# << 2020-21 GAMECOCK BASKETBALL >>

# 2020-21 SCHEDULE

OVERALL: 6-12 | SEC: 4-10

HOME: 3-5 | AWAY: 2-6 | NEUTRAL: 1-1 | NET: 112

#### NOVEMBER

25	-/-	Coker +	Canceled
28	-/-	vs. Liberty ^	L, 78-62
29	-/-	vs. Tulsa ^	W, 69-58
DEC	EMBER		
5	10/18	at Houston	L, 77-67
10	-/-	Wofford	Canceled
14	-/-	at George Washington	Canceled
19	-/-	Clemson	Postponed
23	-/-	SC State	Canceled
29	-/-	at Kentucky*	Postponed
JAN	UARY		
2	-/-	Florida A&M	<b>W</b> , 78-71
6	-/-	Texas A&M*	W, 78-54
9	-/-	at Ole Miss*	Postponed
12	-/-	Tennessee*	Postponed
16	RV/-	at LSU*	L, 85-80
19	19/19	at Missouri*	L, 81-70
23	-/-	Auburn*	L, 109-86
27	-/-	Georgia*	W, 83-59
30	-/-	at Vanderbilt*	L, 93-81

#### FEBRUARY

3	22/23	at Florida*	W, 72-66
6	-/-	Mississippi State*	L, 75-59
9	11/11	Alabama*	L, 81-78
13	-/-	Ole Miss*	L, 81-74
17	19/20	at Tennessee*	L, 93-73
20	20/19	Missouri*	L, 93-78
24	-/-	at Mississippi State*	L, 69-48
27	-/-	at Georgia*	W, 91-70

#### MARCH

2	12/13	Arkansas*	6:30 p.m./SECN
6	-/-	at Kentucky*	Noon/ESPN
10-14	-/-	SEC Tournament (Nashvil	le) & TBD
18-21	-/-	NCAA Tournament 1st/2n	id Rounds= TBD
25-28	-/-	NCAA Regionals <	TBD
APRIL	-		
3	-/-	Final Four %	Indianapolis
5	-/-	National Championship /	Indianapolis

All home games in **bold** | All times listed Eastern | **SECN**+ - SEC Network + | **SECN** - SEC Network | **CBSSN** - CBS Sports Network | \* indicates SEC contest | + exhibition | ^ - Hall of Fame Classic (Kansas City) | & - SEC Tournament (Nashville, Tenn.) | = - NCAA Tournament First and Second Rounds (Various Sites) | < - NCAA Regionals (Various Sites) | % - Final Four (Indianapolis, Ind.) | / - National Championship (Indianapolis, Ind.) \*\* rank listed is at time of game





HEAD COACH: Frank Martin (FIU, '93) AT CAROLINA: 153-131 (9th season) CAREER: 270-185 (14th season) VS. ARKANSAS: 5-6 TOP SCORER: Lawson (17.4 ppg) TOP REBOUNDER: Minaya (6.8 rpg) TOP ASSIST MAKER: Couisnard (3.3 apg) TOP SHOT BLOCKER: McCreary (1.1 bpg) STEALS LEADER: Lawson (1.6 spg) COMMUNICATIONS/PR: Emily Miles TWITTER UPDATES: @GamecockMBB



HEAD COACH: Eric Musselman (San Diego, '87) AT ARKANSAS: 39-17 (2nd) CAREER: 149-51 (6th) VS. CAROLINA: 0-1 TOP SCORER: Moody (16.6 ppg) TOP REBOUNDER: Smith (6.9 rpg) TOP ASSIST MAKER: Tate (4.2 apg) TOP SHOT BLOCKER: Vanover (1.9 bpg) TOP SHOT BLOCKER: Vanover (1.9 bpg) TOP STEALS LEADER: Tate (1.3 spg) COMMUNICATIONS/PR: Mike Cawood TWITTER UPDATES: @RazorbackMBB

# TIPOFF NOTABLES

> South Carolina is set to host Arkansas on Tuesday night in its final home game of the 2020-21 regular season. The 12th-ranked Razorbacks enter action this week on a nine-game SEC win streak, and Arkansas holds second place in the conference standings with 11 SEC wins this season.

> South Carolina snapped its six-game losing streak with a 91-70 road win at Georgia last Saturday, marking the 10th straight Gamecock win over the Bulldogs, and Carolina's fifth consecutive in Athens. Four Gamecocks were in double figures, led by R-sophomore guard Jermaine Couisnard's season high 23.

> Sophomore guard Trae Hannibal continued his hot streak on the offensive end. The Hartsville, S.C., native was 6-of-8 from the field at UGA, en route to matching his career high of 15 points. He also dished out a team high five assists, pulled down a team high eight rebounds and collected a career high four steals in the Carolina win.
 > Rookie forward Tre-Vaughn Minott earned the first start of his career on Saturday at Georgia. The Montreal native began the game

# DIRECTOR OF ATHLETICS COMMUNICATIONS & PUBLIC RELATIONS: EMILY MILES // EFEENEY@MAILBOX.SC.EDU CELL: 803-727-3284 // TWITTER: @EMILYMILES\_SID GAMECOCK MEN'S BASKETBALL SOCIAL MEDIA: #GAMECOCKS TWITTER AND INSTAGRAM: @GAMECOCKMBB FACEBOOK: /GAMECOCKMBB

ON THE WEB: GAMECOCKSONLINE.COM

# GAME 19

**ARENA:** Colonial Life Arena (18,000) BROADCAST: SEC Network PLAY-BY-PLAY: Dave Neal **ANALYST:** Daymeon Fishback **RADIO:** Gamecock Radio Network IN COLUMBIA: 107.5 The Game PLAY-BY-PLAY: Derek Scott **ANALYST:** Casey Manning SIRIUS: - | XM: 190 | INTERNET: 961 WATCH: WatchESPN/ESPN App LIVE STATS: GamecocksOnline.com SERIES: Arkansas leads 20-15 **IN COLUMBIA:** Carolina leads 8-6 SERIES TREND: Carolina has won two straight meetings LAST MEETING: 79-77 Carolina win on Jan. 29, 2021, in Fayetteville

# NUMBERS OF NOTE

**34.1** - The South Carolina duo of AJ Lawson (18.1) and Keyshawn Bryant (16.0) average a combined 34.1 points per SEC game this season, which is the third-ranked tandem in league play behind LSU's Cameron Thomas and Trendon Watford (38.6) and Vanderbilt's Scotty Pippen Jr. and Dylan Disu (36.3).

**3.2** - Junior guard AJ Lawson has made multiple 3s in 12 SEC contests this season, and has made three or more in 10 of those. He paces the SEC in league games with 3.2 made 3s per outing.

**16.94** - The Gamecocks are forcing 16.94 opponent turnovers per game (overall games), which is an SEC best, and 12th nationally.

**15** - South Carolina's 15 steals in the win at Georgia marked the first time the Gamecocks had 15 steals in a game since an 89-79 win over Vanderbilt in Columbia on Jan. 16, 2010, when Carolina also had 15.

# **COMING UP NEXT**

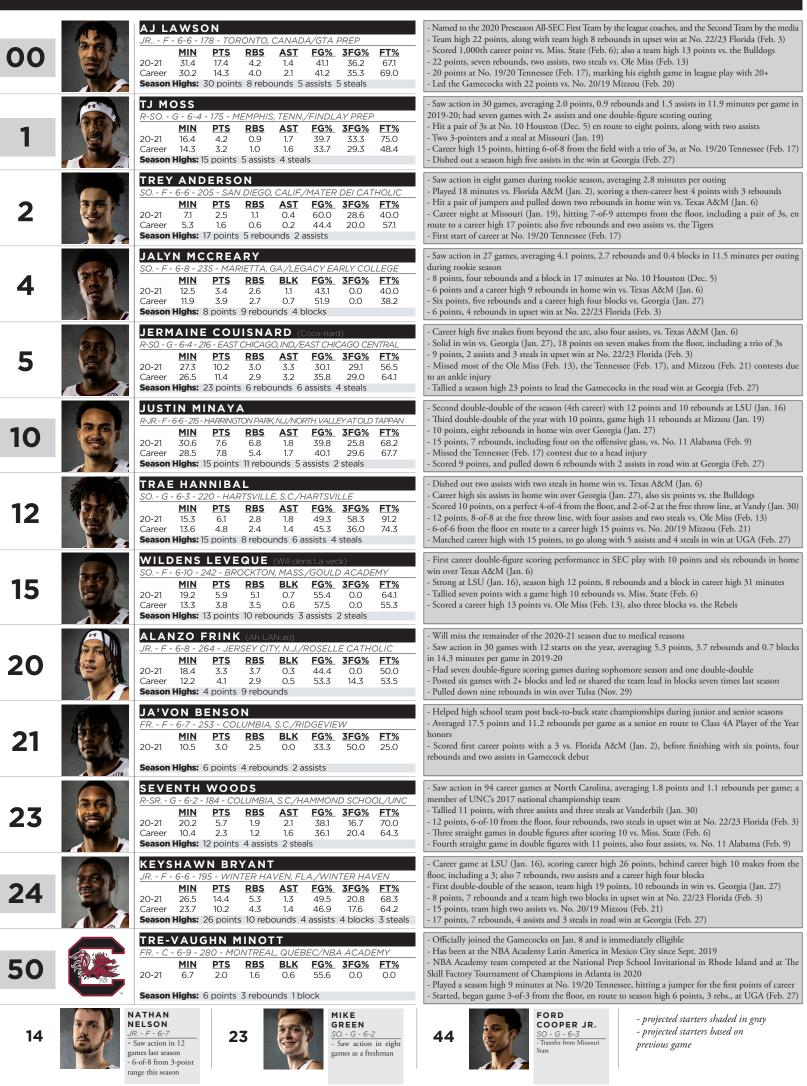
> Carolina travels to face Kentucky on Saturday at Rupp Arena in the regular-season finale for both schools. Tip time versus the Wildcats is set for Noon ET on ESPN.



# **PROBABLE GAMECOCK STARTERS** (BASED ON PREVIOUS GAME)

	#	Name	Ht.	Wt.	Cl.	Hometown	PPG	RPG	Misc.	[
G	00	A. Lawson	6-6	177	Jr.	Toronto, Canada	$17.4^{*}$	4.2	Has 16 double-figure scoring games this season	
G	1	T. Moss	6-4	175	R-So.	Memphis, Tenn.	4.2	0.9	Dished out a team high 5 assists at UGA	
F	10	J. Minaya	6-6	215	R-Jr.	Harrington Park, N.J.	7.6	6.8	9 points, 6 rebounds, 2 assists vs. Georgia	
F	24	K. Bryant	6-6	195	Jr.	Winter Haven, Fla.	14.4	5.3	17 points, 7 rebounds in win at UGA	
F	50	T. Minott	6-9	280	Fr.	Montreal, Quebec	2.0	1.6	First start of career at UGA, 6 points, 3 rebounds	
* i1	<i>idicate</i> :	s team leader				-			*	

# 2020-21 SOUTH CAROLINA BASKETBALL BROADCAST SPOT CHART



# STAT COMPARISON

			NCAA
	SC	ARKANSAS	Rank
Record	6-12	19-5	273/18
Conference Record	4-10	11-4	-
Current Streak	W1	W6	-
Scoring Avg.	73.7	82.4	115/12
Opponent Scoring Avg.	77.4	70.2	309/177
Scoring Margin	-3.7	+12.3	259/19
Field Goal %	.422	.450	265/123
Opponent Field Goal %	.454	.412	260/66
3-Point Field Goal %	.318	.336	260/187
Opponent 3-Point Field Goal %	.354	.319	268/82
3-Point Field Goals Made PG	7.3	7.7	169/131
<u>3-Point Field Goal Attempts PG</u>	23.1	22.9	213/59%
Free Throw %	.661	.738	298/76
Opponent Free Throw %	.756	.684	-
Rebounding Avg.	36.0	40.5	132/10
Opponent Rebounding Avg.	37.2	35.8	-
Rebounding Margin	-1.2	+4.7	232/50
Turnovers Avg.	15.1	12.8	290/127
Opponent Turnover Avg.	16.9	15.2	12/56
Assists Avg.	13.5	15.0	149/69
Blocks Avg.	3.8	5.3	90/9
Steals Avg.	8.8	8.1	15/41
% indicates total attempts			
1 1 1 1 2 2 2			

NCAA stats games through Feb. 28

# **INTERVIEW POLICIES**

All interview requests must be made in advance to SID Emily Miles in the South Carolina Athletics Communications and Public Relations Office. Beginning with the start of practice in October, Miles will release a weekly coach and student-athlete availability schedule to media.

Post-Game Interview Policy: After each home game, South Carolina student-athletes and head coach Frank Martin will be available via Zoom approximately 8-10 minutes following the conclusion of the game. SID Emily Miles will send the Zoom link information the evening before, or the morning of the game.

Road Interview Policy: Interviews with Coach Martin and Gamecock student-athletes while on the road will also be virtually via Zoom this season. SID Emily Miles will send the Zoom link information the evening before, or the morning of the game.

All interviews are to be coordinated through the Communications and Public Relations Office. This allows the staff to arrange the interview when it best suits the student-athlete's and the reporter's schedules. Please contact the Communications and Public Relations Office in advance to make your interview requests. Media are not permitted to contact student-athletes on their own at any time.

Dormitory, apartment and cell phone numbers for student-athletes will not be provided to the media. Should you need to conduct a telephone interview with a student-athlete, a call will be placed to you from the student-athlete at a mutually agreeable time.

#### **SOUTH CAROLINA MEDIA RELATIONS** Emily Miles, primary contact

Associate Director cell: 803-727-3284 e-mail: efeeney@mailbox.sc.edu Twitter: @EmilyMiles\_SID Website: www.GamecocksOnline.com Facebook: www.Facebook.com/GamecockMBB Twitter: @GamecockMBB Instagram: @GamecockMBB

# MORE ON THE NUMBERS

37	15.0	3.00	13.17
> Carolina's 37 made baskets in the road win at Georgia on Feb. 27 matched for the second-most under the direction of head coach Frank Martin, and the most since making 39 in the NIT win vs. High Point in March 2016.	> Over the course of his last two games, sophomore guard Trae Hannibal is averaging 15.0 points per game. During the stretch he is 12-of-14 from the field, and a perfect 3-of-3 from 3-point range.	<ul> <li>&gt; Junior guard AJ Lawson is averaging</li> <li><b>3.00</b> made 3-pointers per game this season, which leads the SEC and is 18th nationally. He has hit multiple</li> <li>3s in 12 conference games this season.</li> </ul>	> The Gamecocks are leading the SEC and rank 13th nationally with <b>13.17</b> offensive rebounds per game this season. Carolina had a season high 23 on the offensive glass in the home win vs. Georgia (Jan. 27).

# A SOUTH CAROLINA WIN WOULD ....

Be Carolina's third in a row over the Razorbacks
Improve the Gamecocks to 9-6 all-time vs. Arkansas in Columbia

• Snap a three-game home losing streak for Carolina

3-of-3 from the floor, and finished with a season highs of six points and three rebounds in the Carolina win.

> The Gamecocks suffered a 69-48 road loss at Mississippi State on Feb. 23. Carolina hit a season low 29.0% from the field, and 19.0% from 3-point range, in the loss. Junior forward Keyshawn Bryant's 14 points marked a team high, and TJ Moss dished out a team best four assists.

> Junior guard AJ Lawson poured in another 20-point performance with a game high 22, and sophomore guard Trae Hannibal and junior forward Keyshawn Bryant each added 15, but the Gamecocks suffered a 93-78 loss to No. 20/19 Missouri at Colonial Life Arena (Feb. 20). The Tigers hit 57.6 percent from the field and held a 16-point halftime advantage in the win.

> Hannibal was a perfect 6-of-6 from the floor, with a pair of 3s, and also a 1-1 mark at the free throw line vs. the Tigers.

# SCOUTING THE RAZORBACKS

> Arkansas is 19-5 overall this season and 11-4 in SEC action.

> The Razorbacks currently ride a nine-game SEC win streak into Tuesday's matchup with the Game-cocks. Arkansas' last SEC loss came on Jan. 16, a 90-59 road matchup at league-champion Alabama.
 > The Razorbacks picked up a pair of wins at home

last week, vs. Alabama and LSU. > Head coach Eric Musselman is in his second season

at Arkansas.

> Four average double-figure points on the year for the Razorbacks, led by Moses Moody's 16.6 points per game. Moody is averaging 42.1 percent from the field, and 36.5 percent from 3-point range this season.

> Moody's 141 free throw attempts this season are second in the SEC and 15th nationally, and his 82.3 percent from the line is fifth in the league.

> Moody is the SEC Freshman of the Week this week after averaging 21.0 points and 6.5 rebounds in the matchups against Alabama and LSU last week.

> As a team, Arkansas leads the SEC with a +12.2 scoring margin, and the 40.5 Razorback rebounds per game is also a league best and top 10 in the nation.

# **GAMECOCK NOTES TO KNOW**

> Head coach Frank Martin is in his ninth season leading the Gamecocks in 2020-21. He is joined by assistant coaches Will Bailey, Chuck Martin and Bruce Shingler, while Andy Assaley is the director of operations for the squad.

Martin is 34-50 (.404) against ranked opponents as a head coach. His teams have four wins over opponents ranked in the top five, and two wins over opponents who are ranked No. 1.

> The Gamecocks have hit double-digit conference victories in four of the last five seasons (11 in 2016, 12 in 2017, 11 in 2019, and 10 in 2020).

> A pair of Gamecocks collected preseason honors from both the media and SEC coaches during the preseason. Junior guard AJ Lawson earned preseason All-SEC Second-Team accolades from the media, while Lawson (First Team) and Couisnard (Second Team) were honored by the SEC coaches on the preseason teams.

> Junior guard AJ Lawson is Carolina's top returning scorer after pacing the team with 13.4 points per game last season.

Five who started the majority of SEC games last season return to the court for Carolina. Lawson, sophomore guard Jermaine Couisnard, who paced the team in league play at 12.1 points per game, junior forward Keyshawn Bryant, junior forward Justin Minaya (missed nine SEC games due to injury last season) and junior forward Alanzo Frink.

> From last season, the biggest absence from the lineup will be graduated four-year starter Maik Kotsar. Kotsar had a career year, averaging 11.2 points and 6.3 rebounds per game, while also leading the Game-

#### FOREVER TOGETHER

The Gamecocks will wear the Forever Together patch on their game uniforms this season as a show of unity against systemic racism and social injustice.



## **CAROLINA BENCH PRODUCTION**

GAME	SC-OPP	DIFF.	SC HIGH BENCH SCORER
vs. Liberty	24-21	+3	Woods, 8
vs. Tulsa	15-19	-4	Moss, 8
at Houston	27-16	+11	McCreary/Moss, 8
Wofford		canceled	
at George Wash.		canceled	
Clemson		postponed	
SC State		canceled	
at Kentucky		postponed	
Florida A&M	15-15	-	Benson, 6
Texas A&M	15-4	+11	McCreary, 6
at Ole Miss		postponed	
Tennessee		postponed	
at LSU	29-6	+23	Bryant, 26
at Missouri	45-18	+27	Bryant, 19
Auburn	33-32	+1	Bryant, 24
Georgia	33-28	+5	Bryant, 19
at Vanderbilt	28-11	+17	Bryant, 13
at Florida	21-7	+14	Bryant, 8
Miss. State	25-11	+14	Bryant, 13
Alabama	10-34	-14	Bryant, 16
Ole Miss	30-17	+13	Hannibal, 12
at Tennessee	28-12	+16	Moss, 15
Missouri	29-35	-6	Hannibal, 15
at Miss. State	20-21	-1	Bryant, 14
at Georgia	46-20	+26	Couisnard, 23
Arkansas			
at Kentucky			

### **CAROLINA SPECIALTY STATS**

(OT) points off turnovers; (PP) points in paint; (2nd) second chance points; (FB) fast break points

#### (South Carolina-Opponent)

GAME	ОТ	РР	2ND	FB
vs. Liberty	10-10	30-30	13-7	10-2
vs. Tulsa	19-21	26-26	10-4	15-6
at Houston	9-21	22-30	9-10	13-18
Wofford		canceled		
at George Wash.		canceled		
Clemson		postponed		
SC State		canceled		
at Kentucky		postponed		
Florida A&M	11-11	40-26	14-5	20-15
Texas A&M	21-15	34-22	20-8	11-7
at Ole Miss		postponed		
Tennessee		postponed		
at LSU	17-14	44-38	17-17	21-11
at Missouri	18-23	32-40	16-9	7-20
Auburn	11-15	30-46	9-21	16-16
Georgia	21-18	44-32	23-16	19-13
at Vanderbilt	19-26	30-32	14-15	13-21
at Florida	16-17	50-30	20-8	14-15
Miss. State	17-22	24-22	11-9	15-6
Alabama	17-17	38-26	11-19	7-13
Ole Miss	21-19	20-22	8-11	6-6
at Tennessee	13-25	30-36	18-12	8-16
Missouri	13-15	32-46	13-4	14-15
at Miss. State	12-14	20-38	4-11	4-11
at Georgia	15-15	48-30	12-7	12-21
Arkansas				
at Kentucky				
SC Total	280	594	242	225
SC Average	15.6	33.0	13.4	12.5
Opp Total	318	572	193	232
Opp Average	17.7	31.8	10.7	12.9



# SOUTHEASTERN CONFERENCE STANDINGS

#### As of Feb. 27

Team	Conference	Overall
Alabama %	14-2	19-6
Arkansas	11-4	19-5
Florida	9-5	13-6
LSU	9-6	14-8
Tennessee	9-7	16-7
Ole Miss	8-8	13-10
Missouri	7-7	14-7
Kentucky	7-8	8-14
Mississippi State	7-9	13-12
Georgia	7-10	14-10
Auburn	6-10	12-13
South Carolina	4-10	6-12
Texas A&M	2-6	8-8
Vanderbilt	3-11	7-13
% - SEC Champion		

#### SCORES AND SCHEDULE IN THE SEC

#### Saturday, February 27

\*at Auburn 77, #25 Tennessee 72 \*South Carolina 91, at Georgia 70 \*at #20 Arkansas 83, LSU 75 \*at Vanderbilt 75, Ole Miss 70 \*Florida 71, at Kentucky 67 \*# Alabama 64, at Mississippi State 59 \*Texas A&M at #24 Missouri postponed

#### Tuesday, March 2

\*Arkansas at South Carolina SEC Network 6:30 pm \*Auburn at Alabama ESPN2 7:00 pm \*Vanderbilt at LSU SEC Network 8:30 pm \*Kentucky at Ole Miss ESPN 9:00 pm

Wednesday, March 3

\*Missouri at Florida SEC Network 6:30 pm \*Mississippi State at Texas A&M SEC Network 8:30 pm

Saturday, March 6

\*South Carolina at Kentucky ESPN 12:00 pm \*Mississippi State at Auburn SEC Network 1:00 pm \*Alabama at Georgia CBS 2:00 pm \*LSU at Missouri SEC Network 3:00 pm \*Texas A&M at Arkansas SEC Network 5:00 pm \*Vanderbilt at Ole Miss SEC Network 7:00 pm

#### Sunday, March 7

\*Florida at Tennessee ESPNU 12:00 pm

AS	SOCIATED PRES	S TOP 25	
Mai	rch 1, 2021		
Rk.	Team	Record	Pts.
1	Gonzaga	24-0	1571
2	Michigan	18-1	1512
3	Baylor	18-1	1450
4	Illinois	18-6	1350
5	Iowa	18-7	1266
6	West Virginia	17-6	1210
7	Ohio State	18-7	1163
8	Alabama	19-6	1130
9	Houston	20-3	1109
10	Villanova	15-4	942
11	Florida State	14-4	897
12	Arkansas	19-5	847
13	Kansas	18-8	785
14	Creighton	17-6	669
15	Texas	14-7	650
16	Oklahoma	14-7	584
17	Oklahoma State	16-6	553
18	Texas Tech	15-8	494
19	San Diego State	19-4	406
20	Loyola Chicago	21-4	367
21	Virginia	15-6	362
22	Virginia Tech	15-5	335
23	Purdue	16-8	192
24	Colorado	19-7	150
25	Wisconsin	16-9	106

Others receiving votes: BYU 101, USC 88, Clemson 47, Florida 24, Tennessee 19, St. Bonaventure 16, Oregon 15, Missouri 13, Wichita State 11, Maryland 9, Toledo 8, Belmont 5, UConn 5, Winthrop 4, North Carolina 4, Louisville 2, UCLA 2, UC Santa Barbara 1, Drake 1

Dropped from rankings: USC 19, Missouri 24, Tennessee 25

## ESPN/USA TODAY TOP 25

Marc	ch 1, 2021		
Rk.	Team	Record	Pts.
1	Gonzaga	24-0	799
2	Michigan	18-1	764
3	Baylor	18-1	733
4	Illinois	18-6	670
5	Alabama	19-6	576
	West Virginia	17-6	576
7	Houston	20-3	556
8	Iowa	19-7	554
9	Villanova	15-4	541
10	Ohio State	18-7	517
11	Florida State	14-4	485
12	Creighton	17-6	385
13	Arkansas	19-5	376
14	Kansas	18-8	359
15	Oklahoma	14-7	323
16	Texas	14-7	252
17	Oklahoma State	16-6	248
18	Texas Tech	15-8	240
19	Virginia Tech	15-5	224
20	Virginia	15-6	217
21	San Diego State	19-4	183
22	Loyola Chicago	21-4	179
23	Purdue	16-8	130
24	USC	19-6	119
25	Oregon	16-5	97

Others receiving votes: Wisconsin 43, Colorado 43, BYU 25, UCLA 25, Wichita State 21, Maryland 21, Drake 19, Clemson 18, Florida 14, UConn 14, Missouri 12, Belmont 11, Tennessee 9, Winthrop 6, North Carolina 6, Rutgers 3, Xavier 2, Louisville 2, Toledo 1, St. Bonaventure 1, Michigan State 1

Dropped from rankings: Wisconsin 24

#### SERIES BREAKDOWN

> Arkansas holds a 20-15 upperhand in the all-time series vs. South Carolina

- > In home games, Carolina is 8-6 vs. the Razorbacks
- > Below is a breakdown of the last 10 meetings:

# ARKANSAS (15-20)

H: 8-6; A: 5	-11;	N: 2-3		
F. 19, 2014	А	64-71		L
M. 13, 2014	Ν	71-69	W	
F. 3, 2015	А	55-75		L
M. 5, 2015	Η	74-78		L
M. 5, 2016	А	76-61	W	
F. 15, 2017	Η	76-83		L
F. 6, 2018	А	65-81		L
M. 8, 2018	Ν	64-69		L
F. 9, 2019	Η	77-65	W	
J. 29, 2020	А	79-77	W	

## **HONORS COURT**

#### > JERMAINE COUISNARD

• Preseason All-SEC Second Team (coaches)

#### > AJ LAWSON

- Preaseason All-SEC Second Team (media)
- Preseason All-SEC First Team (coaches)

# FRANK MARTIN HONORS

#### 2016-17, Recipient

Jim Phelan National Coach of the Year *CollegeInsider.com* 

2015-16, Recipient Jim Phelan Award Mid-Season Honors *CollegeInsider.com* 

2009-10, Finalist

National Coach of the Year Associated Press Naismith Trophy Coach of the Year Atlanta Tipoff Club

2009-10, Finalist Jim Phelan National Coach of the Year *CollegeInsider.com* 

2009-10 District Coach of the Year National Association of Basketball Coaches U.S. Basketball Writers Association

2009-10 Big 12 Coach of the Year League Coaches, Associated Press, The Sporting News, Kansas City Star

2007-08 Big 12 Coach the Year CollegeInsider.com

## **BREAKING DOWN THE DEFENSIVE NUMBERS**

31.8%	0-8	8.8
> The Gamecocks held Georgia to a 2020-21 opponent season low of just 31.8 percent from the field (21-66) in the Carolina home win on Jan. 27. From the three point line, the Bulldogs hit just 4-of-26 attempts, 15.4 percent.	> In Carolina's win at No. 22/23 Florida on Feb. 3, the Gamecock defense held UF to just one point in the final 6:37 of the contest, outscoring the Gators 13-1 in the stretch. The Gamecocks held Florida scoreless on eight field goal attempts during that time.	> South Carolina is first in the SEC and 15th nationally with 8.8 steals per game this season after a season high 15 in the win at Georgia on Feb. 27. In league games, that number jumps to 9.1 per outing, also a league best.

cocks in blocks (1.1 per game) and steals at 1.5 per outing in 2019-20. Kotsar, who was a starter during his rookie season on Carolina's 2017 Final Four squad, also played a team high 30.4 minutes per game a year ago.

> R-sophomore guard Jermaine Couisnard led Carolina with 20 points in the win vs. Tulsa (Nov. 29). It marked the third 20-point outing of his career.

> Junior guard AJ Lawson was named to the Hall of Fame Classic All-Tournament Team after a pair of double-figure scoring outings at the event. Lawson led the Gamecocks with 12 vs. Liberty (Jan. 28), before a 17-point outing behind four 3s in the win over Tulsa. On the weekend, Lawson was 6-of-13 (46.2%) from range, while also dishing out three assists and collecting three steals.

> The Gamecocks held a halftime lead on the road at No. 10 Houston (Dec. 5), however, the Cougars battled back in the second half and closed a 77-67 win. Junior forward Justin Minaya hit all three of his attempts from beyond the arc and led Carolina with 13 points in the loss.

> South Carolina returned to the court for the first time since Dec. 5 when it hosted Florida A&M on Jan. 2. The contest marked the Gamecocks' first game in 28 days due to a combination of positive COVID-19 tests, contact tracing and subsequent quarantining of individuals within the South Carolina program.

> The Gamecocks posted a 78-71 win over Florida A&M on Jan. 2 in their home opener, using a 9-2 run over the final five minutes to secure the win. Junior guard AJ Lawson's then-career high nine made field goals saw him post a team best 25 points in the win, sophomore guard Jermaine Couisnard added 15, and junior forward Justin Minaya posted his first double-double of the season with 10 points and a team high 10 rebounds. The Gamecocks had nine players available for the contest.

> Carolina opened SEC play on Jan. 6 with a 78-54 win over visiting Texas A&M at Colonial Life Arena. Junior guard AJ Lawson scored a career high 30 points in the win, R-sophomore guard Jermaine Couisnard added 15 points and sophomore forward Wildens Leveque scored a season high 10 points for the Gamecocks.

> Carolina held a four-point lead at halftime of its matchup at LSU behind 18 first-half points from junior guard AJ Lawson, but, the Tigers out-scored the Gamecocks 51-42 in the second half to close the home win on Jan. 16. Lawson finished with 22, his third-straight game with 20+, and junior forward Keyshawn Bryant scored a career high 26 in the loss.

> Due to COVID-19 health and safety protocols, South Carolina head coach Frank Martin, assistant coach Chuck Martin, and Doug Edwards, who handles student-athlete development for the team, did not travel with the team to Baton Rouge on Jan. 16. Assistant coach Bruce Shingler was the acting head coach for the matchup vs. the Tigers, along with assistant coach Will Bailey, video coordinator Brian Steele, and special assistant to the head coach John Reynolds.

> Missouri jumped out to a 10-point lead in the first three minutes of the Jan. 19 contest, and the Gamecocks weren't able to overcome the early deficit in the 11-point loss to the 19th-ranked Tigers. Missouri hit 58.3% from the field in the 81-70 win.

> Sophomore forward Trey Anderson had a breakout performance at Mizzou. The San Diego native played a career high 25 minutes off the bench, hitting 7-of-9 from the floor, including a pair of 3s, en route to a career high 17 points. His five rebounds were also a career best.

> Carolina and Auburn traded points early in the matchup at Colonial Life Arena on Jan. 23, but Auburn used an 11-1 run to take a double-digit lead midway through the first half, and out-scored the Gamecocks the rest of the way in the win. Junior forward Keyshawn Bryant continued his hot streak on the offensive end, leading Carolina with 24 points on 9-of-17 shooting from the field. Classmate AJ Lawson matched his career high with six made 3-pointers vs. the Tigers, and r-sophomore guard Jermaine Couisnard dished out a season high six assists. > Anchored by a 19 point, 10 rebound double-double from junior forward Keyshawn Bryant, Carolina snapped a three-game losing streak with an 83-59 win over Georgia at Colonial Life Arena on Jan. 27. Jermaine Couisnard added an SEC season high 18 points, and sophomore guard Trae Hannibal dished out a career best six assists in the win

> The Gamecock defense was locked in from the start vs. Georgia, and held the Bulldogs to opponent season lows of 31.8 percent (21-66) from the floor, and 15.4 percent (4-26) from beyond the arc. The Gamecock defense also forced 20 Georgia turnovers.

> Vanderbilt jumped out to an early lead, and led for all but 57 seconds of the contest against South Carolina on Jan. 30 in Nashville in the 93-81 Commodore win. The Gamecocks hit 50% of their attempts from the field, including 10 from beyond the arc, but Vandy responded with 13 made 3s, and a 22-of-27 mark at the free throw line.

> Junior guard AJ Lawson led Carolina with 21 points at Vandy, his fifth game this season with 20+, and he was also 3-of-9 from 3-point range, marking his seventh contest this season with three or more makes from beyond the arc.

> South Carolina held Florida without a field goal for the final 6:37 of the contest, and used a 13-1 run during that final stretch to post a come-from-behind upset road win over the No. 22/23 ranked Gators on Feb. 3 in Gainesville. Junior guard AJ Lawson scored 22 to pace the Gamecocks, and his eight rebounds were also a team best. It was Carolina's third-straight win in Gainesville.

> Carolina out-scored Florida 50-30 in the paint, mark-

# **KEY STAT**

The Gamecocks are 62-7 (.898) when scoring 80 or more points under the direction of head coach Frank Martin. The losses have come against Alabama - in the four overtime thriller during SEC play in 2017 - vs. Stony Brook early in the 2019-20 season, vs. LSU on Feb. 22, 2020, at Alabama on Feb. 29, 2020, at LSU on Jan. 16, 2021, vs. Auburn on Jan. 23, 2021, and at Vanderbilt on Jan. 30, 2020. ing its highest point in the paint total of the season. Senior guard Seventh Woods played a huge roll in that total, hitting 6-of-10 from the floor, with several of those made baskets in the lane. His 12 points marked a season high.

> South Carolina suffered a 75-59 loss to Mississippi State on Feb. 6 at Colonial Life Arena. The Gamecocks hit just 31.1 percent of their attempts from the floor (19-61), and the Bulldogs connected on 46.4 percent (26-56) in the win. Carolina was also out-rebounded, as MSU held a 46-30 advantage on the glass.

> South Carolina jumped out to an early lead on No. 11/11 Alabama (Feb. 9), but the Crimson Tide battled back to take a three-point lead into the halftime break. The contest featured five lead changes and seven ties, but the Crimson Tide clinched the win with a pair of free throws from James Rojas with two seconds to play.

> The Gamecock defense forced 22 Alabama turnovers, and held the Crimson Tide to just 38.2 percent from the field, but Alabama hit 12 3s, compared to Carolina's six, and UA added 17 at the free throw line.
> The Gamecocks pulled to within five of the Rebel lead with 17 seconds to play, but Ole Miss guard Devontae Shuler blocked a Gamecock shot attempt, and then sealed the win with a pair of free throws at the opposite end, as the Rebels posted an 81-74 win at Colonial Life Arena on Feb. 13.

> Junior guard AJ Lawson scored 22 vs. Ole Miss, his seventh 20-point performance in SEC play this season. He connected on four 3-pointers, his ninth game this season (overall games) with three or more makes from beyond the arc.

> Carolina suffered a 93-73 loss at No. 19/20 Tennessee in mid-week action on Feb. 17. Junior guard AJ Lawson posted his eighth 20-point performance of SEC play with a team high 20 points, and Keyshawn Bryant and TJ Moss each added 15, but the Vols hit 54.2 percent from the field, and were fueled by a 29-point effort by Victor Bailey Jr. in the home win.

# ODDS AND ENDS

> A couple random notes and factoids ...

- Four Gamecocks have at least 120 career assists, led by Seventh Woods with 174, AJ Lawson (167), then Jermaine Couisnard (148) and Justin Minaya (130)

- Lawson has 16 double-figure scoring games this season with 10 of those 20+  $\,$ 

- Prior to its contest vs. Mississippi State, in its previous three games, Carolina made at least 31 field goals in each, with a season high 33 in the home win vs. Georgia (Jan. 27)

- Among the SEC's active career leaders, Lawson is third in scoring (1,117) and fifth in steals (98)

# MINAYA STRONG ON THE GLASS

> R-junior forward Justin Minaya is having a career year on both ends of the floor this season. Minaya paces the Gamecocks with 6.8 rebounds per contest, which is +1.5 rebounds per game over his career average. He has three double-doubles on the year, and also paces the Gamecocks with 2.71 offensive rebounds per game, which is fifth in the SEC and 75th nationally.

> In strictly SEC games, Minaya's 6.7 boards per game is tied for eighth in the conference. He has two double-doubles in league games, and pulled down a season best 11 rebounds at No. 19 Mizzou (Jan. 19).

# **BY THE NUMBERS**

10 - The Gamecocks hit a season high 10 3-pointers in the win vs. Texas A&M on Jan. 6, with half of those on the career high performance of five by Jermaine Couisnard. Lawson added three, and Minaya hit a pair as well. Carolina matched the mark with 10 at Vanderbilt on Jan. 30, and also 10 in the road win at Georgia (Feb. 27).
73.4% - South Carolina returns 73.4 percent of its scoring from last season, including leading scorer, junior guard AJ Lawson who averaged 13.4 points per game

13 - Redshirt-junior forward Justin Minaya led the Gamecocks with a season high 13 points in the Dec. 5 matchup at Houston. Minaya was a combined 1-of-8 from 3 in the first two games of the season, but he was perfect from range vs. the Cougars, hitting all three of his attempts.

# GAME NOTES (LAST THREE GAMES)

## Feb. 27 - at Georgia

> R-sophomore guard Jermaine Couisnard was 8-of-16 from the field today, including a 4-of-8 mark from 3-point range en route to a season high 23 points. Couisnard also pulled down five rebounds, dished out two assists and collected two steals in the win.

> Sophomore guard Trae Hannibal matched a career high with 15 points at UGA, while dishing out five assists, and collecting a career high four steals.

> Rookie forward Tre-Vaughn Minott earned the first start of his career today at Georgia, and began the game 3-of-3 from the floor. He finished with a season high six points, three rebounds and a block.

> Junior forward Keyshawn Bryant was strong on both ends of the court today. He scored 17, connecting on seven makes from the field, including a 3, and he pulled down seven rebounds to go along with four assists, three steals and a block.

> Today's win over Georgia marked the 10th straight victory for the Gamecocks over the Bulldogs, and the fifth straight in Athens.

# Feb. 24 - at Mississippi State

> Junior guard AJ Lawson had 10 points, snapping a four-game streak scoring 20-plus. He made just one 3-pointer after coming in averaging 3.6 per contest in league play.

> Junior Keyshawn Bryant led the team with 14 points off the bench, his 10th game in double figures in 12 SEC contests.

# Feb. 20 - No. 20/19 Missouri

> Junior guard AJ Lawson led the team with 22 points, his fourth straight game with 20-plus points. He hit four 3s, his 11th game of the 2020-21 season knocking down three or more 3s.
 > Lawson now has 11 double figure outings in 12 SEC games this season, scoring 20 or more points nine times in those contests.

> Sophomore Trae Hannibal had a career-high 15 points and was perfect from the field, going 6-for-6. Junior Keyshawn Bryant also scored 15 to round out the Gamecocks in double figures.
 > Senior Nathan Nelson made his first career start today against the Tigers on Senior Day.

17 - The Gamecocks dished a then-season high 17 assists in the win vs. Texas A&M, led by five from R-junior forward Justin Minaya, which matched his career high.

+14 - The Gamecocks out-rebounded Texas A&M (Jan. 6) by 14, its highest margin on the glass this season. It was the highest margin in an SEC contest since a +13 margin over Ole Miss on Dec. 31, 2017 in the SEC opener.

**5** - Junior guard AJ Lawson collected a career best five steals at LSU. It marked the first Gamecock with five takeaways in a game since Sindarius Thornwell also had five vs. Texas A&M on Jan. 7, 2017, in Columbia.

**9+** - In the win over Tulsa on Nov. 29, Carolina held the Golden Hurricane scoreless for 9+ minutes in the second half. Tulsa missed 13 consecutive field goals in the stretch.

**60.6%** - Over the course of his four-game streak scoring in double figures earlier this season, senior guard Seventh Woods hit 60.6 percent of his attempts from the floor (20-33).

7 - Senior guard Seventh Woods dished out a season high seven assists at Tennessee (Feb. 17) against zero turnovers.

**15** - R-sophomore guard TJ Moss hit a trio of 3-pointers, and six shots overall, all career highs, en route to a career best 15 points at No. 19/20 Tennessee last week.

**159** - Lawson is now eighth in Carolina history with 159 made 3-point field goals in his career and he is 34th all-time with 1,117 career points.

**1,000** - AJ Lawson became the 47th member of the Gamecock 1,000 point club vs. MSU last Saturday. He is the sixth Gamecock to hit the mark under the direction of head coach Frank Martin. (Carrera, Thornwell, Notice, Silva, Kotsar).

# GAMECOCKS ADD TRE-VAUGHN MINOTT

> Tre-Vaughn Minott, a freshman center from Montreal, has joined the Gamecocks and is immediately eligible for competition. Minott has been at the NBA Academy Latin America since Sept. 2019. During his time at the Academy, his squad competed at the National Prep School Invitational in Rhode Island and at The Skill Factory Tournament of Champions in Atlanta in 2020.

# LAST SEASON VS. ARKANSAS



GAME 20 (12-8, 4-3 SEC) Fayetteville, Ark. Bud Walton Arena Jan. 29, 2020 Lawson leads Gamecocks in road win

FAYETTEVILLE (AP) - A.J. Lawson scored 19 points for South Carolina and the Gamecocks never trailed but needed an Arkansas missed 3-pointer at the buzzer for a 79-77 victory on Wednesday night.

The Gamecocks (12-8, 4-3 Southeastern Conference) shot 51% from the field, using their size and strength advantage to the effect of 36 points in the paint. Maik Kotsar, Trae Hannibal and Jair Bolden joined Lawson in double figures, scoring 10, 11 and 12, respectively. Mason Jones finished with 34 points and 12 rebounds to lead Arkansas (15-5, 3-4). Isaiah Joe, who missed Arkansas' win on Saturday against TCU with knee inflammation, came off the bench to add 16 points.

The Razorbacks tied the game only once when Jones' driving lay-up and subsequent free throw knotted it at 40-all with about 19 minutes left. South Carolina made five of its next six from the floor and rebuilt its lead to nine.

Arkansas pulled to 78-77 on a pair of Jones free throws with 28 seconds to play and had the final possession with 26 seconds left, but Joe missed a 3-point shot from the corner.

South Carolina's edge in the inside was more pronounced. Arkansas, which played just one player taller than 6-foot-6, was challenged at the rim and shot just 32% in the first half and 41 % for the game.

# GAME 20

Official Basketball Box Score -- Game Totals -- Final Statistics South Carolina vs Arkansas

01/29/20 7:30 pm at Fayetteville, AR

			Total	3-Ptr		Ret	oun	ds							
**	Player		FG-FGA	FG-FGA	FT-FTA	Off	Def	Tot	PF	TP	A	TO	Blk	Stl	Min
10	MINAYA, Justin	f	1-4	1-3	1-2	0	2	2	3	4	0	0	0	0	27
21	KOTSAR, Maik	f	5-9	0-0	0-1	2	7	9	5	10	1	2	1	2	29
24	BRYANT, Keyshawn	f	1-3	0-1	2-2	0	5	5	2	4	2	1	1	0	17
00	LAWSON, AJ	g	8-13	3-7	0-2	0	5	5	2	19	2	1	0	1	38
05	COUISNARD, Jermaine	g	1-6	0-4	3-4	0	1	1	4	5	4	2	0	0	27
01	MOSS, TJ		0-0	0-0	0-2	0	0	0	0	0	0	0	0	0	2
04	MCCREARY, Jalyn		2-3	0-0	2-3	1	2	3	4	6	0	2	0	0	13
12	HANNIBAL, Trae		4-7	0-0	3-6	0	3	3	2	11	1	4	0	0	16
15	LEVEQUE, Wildens		3-3	0-0	2-4	2	3	5	5	8	0	0	0	0	8
20	FRINK, Alanzo		0-0	0-0	0-2	0	0	0	2	0	1	2	0	0	5
52	BOLDEN, Jair		3-7	2-5	4-5	0	3	3	4	12	3	2	0	1	18
	Team					0	0	0							
	Totals		28-55	6-20	17-33	5	31	36	33	79	14	16	2	4	200
FG % 1st Half:         1-2         3-2         5-2         5-3         5-5         5-3         5-4         7-2         7-2           3FG % 1st Half:         1-2         2-2         2-2         7-2         10         1-2         7-2															

Arkansas 77 • 15-5,3-4 SEC Total 3-Ptr

			TULAT	3-ru		, ner	Juni	us .							
**	Player		FG-FGA	FG-FGA	FT-FTA	Off	Def	Tot	PF	TP	Α	TO	Blk	Stl	Min
02	Adrio Bailey	f	2-4	0-0	0-0	0	2	2	4	4	0	3	1	0	13
35	Reggie Chaney	f	1-2	0-0	1-4	2	5	7	4	3	0	1	0	1	22
05	Jalen Harris	g	1-2	1-2	1-4	1	4	5	5	4	3	2	0	0	26
15	Mason Jones	g	9-15	1-6	15-16	1	11	12	4	34	4	7	0	1	34
33	Jimmy Whitt Jr.	g	2-7	0-0	3-6	2	1	3	1	7	0	0	0	1	36
00	Jeantal Cylla		0-2	0-1	0-0	0	0	0	0	0	0	0	0	1	3
01	Isaiah Joe		5-16	5-14	1-2	0	1	1	1	16	0	2	0	1	36
03	Desi Sills		2-6	0-3	5-8	0	3	3	4	9	1	1	0	0	29
24	Ethan Henderson		0-0	0-0	0-0	0	0	0	0	0	0	0	0	0	1
	Team					1	2	3							
	Totals		22-54	7-26	26-40	7	29	36	23	77	8	16	1	5	200
3FG		nd	half: 3-		1% Gan	ne: 2 ne: 3	7-26	26	.9%						Deadball ebounds 6,1

3FG % 1st Half: 4-16 25.0% 2nd half: 3-10 30.0% Game: 7-26 26.9% FT % 1st Half: 8-15 53.3% 2nd half: 18-25 72.0% Game: 26-40 65.0%

Last FG - SC 2nd-02:08, Ark 2nd-01:52. Largest lead - SC by 11 1st-10:09, Ark None. SC led for 37:43. Ark led for 00:00. Game was

Officials: Robert Felder,Owen Scott,Anthony Jordan Technical fouls: South Carolina-None. Arkansas-TEAM. Attendance: 14085 2019-20 Men's Basketball. Round: 0. Arkansas vs South Carolina. Played at Bud

1st 2nd Total Score by periods 38 41 **79** 32 45 **77** 

# GAME NOTES

> Sophomore AJ Lawson had his best game in conference play, leading South Carolina with 19 points. His eight made field goals tied a career-high for the ninth time (fourth time this season).

> In the past four games, Lawson is 22-for-39 (56.4%) from the field.

> Freshman Trae Hannibal scored a career-high 11 points off the bench, all in the second half.

> Redshirt junior Jair Bolden led the bench with 12 points (10 in the second half), his 13th game in double figures this season.

> Senior Maik Kotsar nearly had his second double-double of the season, finishing with 10 points and a team-high nine rebounds.

> Nine different players scored for the Gamecocks in another balanced offensive effort.

> Tonight's victory marks South Carolina's third quadrant one win of the season and second on the road.

> The Gamecocks, who picked up their first win in Bud Walton Arena since 2016, have now won back-to-back games against the Razorbacks for the first time since the 2008 and 2009 SEC regular seasons.

# ROSTER BREAKDOWN

# 2020-21 SOUTH CAROLINA MEN'S BASKETBALL ROSTER

#### **Returning Starters (4)**

-	•	
AJ Lawson		
Jermaine Couisnard		
Keyshawn Bryant		
Justin Minaya		
* based on starters for the b	ull	k oj
the season		Ű

# **Returning Letterwinners (12)**

Trey Anderson Keyshawn Bryant Jermaine Couisnard Alanzo Frink Mike Green Trae Hannibal AJ Lawson Wildens Leveque Jalyn McCreary Justin Minaya TJ Moss Nathan Nelson

# Guards (7)

Ford Cooper Jr. Jermaine Couisnard Mike Green Trae Hannibal AJ Lawson TJ Moss Seventh Woods

# Forwards/Center (9)

Trey Anderson Ja'Von Benson Keyshawn Bryant Alanzo Frink Wildens Leveque Jalyn McCreary Justin Minaya Tre-Vaughn Minott Nathan Nelson

# By Height

Wildens Leveque (6-10) Tre-Vaughn Minott (6-9) Alanzo Frink (6-8) Jalyn McCreary (6-8) Ja'Von Benson (6-7) Nathan Nelson (6-7) Trey Anderson (6-6) Keyshawn Bryant (6-6) AJ Lawson (6-6) Justin Minaya (6-6) Jermaine Couisnard (6-4) TJ Moss (6-4) Ford Cooper Jr. (6-3) Trae Hannibal (6-3) Mike Green (6-2) Seventh Woods (6-2)

No.	Name	Pos.	Ht.	Wt.	Cl.	Exp.	Hometown/High/Last School
2	Trey Anderson	F	6-6	205	SO	1VL	San Diego, Calif./Mater Dei Catholic
21	Ja'Von Benson	F	6-7	253	FR	HS	Columbia, S.C./Ridgeview
24	Keyshawn Bryant	F	6-6	195	JR	2VL	Winter Haven, Fla./Winter Haven
44	Ford Cooper Jr.	G	6-3	187	SO	1VL	Charlotte, N.C./United Faith Christian Academy/Missouri State
5	Jermaine Couisnard	G	6-4	216	R-SO	1VL	East Chicago, Ind./East Chicago Central/Montverde Academy
20	Alanzo Frink	F	6-8	264	JR	2VL	Jersey City, N.J./Roselle (N.J.) Catholic
13	Mike Green	G	6-2	185	SO	1VL	Myrtle Beach, S.C./Christian Academy of Myrtle Beach
12	Trae Hannibal	G	6-3	207	SO	1VL	Hartsville, S.C./Hartsville
00	AJ Lawson	G	6-6	177	JR	2VL	Toronto, Ontario, Canada/GTA Prep
15	Wildens Leveque	F	6-10	242	SO	1VL	Brockton, Mass./Gould Academy
4	Jalyn McCreary	F	6-8	235	SO	1VL	Marietta, Ga./Legacy Early College
10	Justin Minaya	F	6-6	215	R-JR	2VL	Harrington Park, N.J./Northern Valley at Old Tappan
50	Tre-Vaughn Minott	С	6-9	280	FR.	HS N	Montreal, Quebec, Canada/NBA Academy Latin America (Mexico City)
1	TJ Moss	G	6-4	175	R-SO	1VL	Memphis, Tenn./Findlay Prep (Nevada)
14	Nathan Nelson	F	6-7	201	JR	2VL	Murfreesboro, Tenn./Blackman
23	Seventh Woods	G	6-2	184	R-SR	3VL	Columbia, S.C./Hammond School/North Carolina

# Numerical Roster

Alphabetical Roster

1 1411	icitcal itostel						
No.	Name	Pos.	Ht.	Wt.	Cl.	Exp.	Hometown/High/Last School
00	AJ Lawson	G	6-6	177	JR	2VL	Toronto, Ontario, Canada/GTA Prep
1	TJ Moss	G	6-4	175	R-SO	1VL	Memphis, Tenn./Findlay Prep (Nevada)
2	Trey Anderson	F	6-6	205	SO	1VL	San Diego, Calif./Mater Dei Catholic
4	Jalyn McCreary	F	6-8	235	SO	1VL	Marietta, Ga./Legacy Early College
5	Jermaine Couisnard	G	6-4	216	R-SO	1VL	East Chicago, Ind./East Chicago Central/Montverde Academy
10	Justin Minaya	F	6-6	215	R-JR	2VL	Harrington Park, N.J./Northern Valley at Old Tappan
12	Trae Hannibal	G	6-3	220	SO	1VL	Hartsville, S.C./Hartsville
13	Mike Green	G	6-2	185	SO	1VL	Myrtle Beach, S.C./Christian Academy of Myrtle Beach
14	Nathan Nelson	F	6-7	201	JR	2VL	Murfreesboro, Tenn./Blackman
15	Wildens Leveque	F	6-10	242	SO	1VL	Brockton, Mass./Gould Academy
20	Alanzo Frink	F	6-8	264	JR	2VL	Jersey City, N.J./Roselle (N.J.) Catholic
21	Ja'Von Benson	F	6-7	253	FR	HS	Columbia, S.C./Ridgeview
23	Seventh Woods	G	6-2	184	R-SR	3VL	Columbia, S.C./Hammond School/North Carolina
24	Keyshawn Bryant	F	6-6	195	JR	2VL	Winter Haven, Fla./Winter Haven
44	Ford Cooper Jr.	G	6-3	187	SO	1VL	Charlotte, N.C./United Faith Christian Academy/Missouri State
50	Tre-Vaughn Minott	С	6-9	280	FR.	HS N	Aontreal, Quebec, Canada/NBA Academy Latin America (Mexico City)

Head Coach: Frank Martin (Florida International, '93)Assistant Coach: Will Bailey (UAB, '97)Assistant Coach: Chuck Martin (Monmouth, '93)

Assistant Coach: Bruce Shingler (St. Augustine's College, '05)

Strength & Conditioning Coach: Scott Greenawalt (Muskingum College, '98)

Director of Basketball Operations: Andy Assaley (Cincinnati, '96)

Athletic Trainer: Mark Rodger (Buffalo, '01)

Video Coordinator: Brian Steele (South Carolina, '17)

Student-Athlete Development: Doug Edwards (Florida State, '07)

Special Assistant to the Head Coach/Director of On Campus Recruiting: John Reynolds (Citadel, '11)

Administrative Assistant: John Ragin (South Carolina '19) Director of Athletics Communications and Public Relations: Emily Miles (Ball State, '03)

# TOP RETURNING ...

Scorer	Lawson (13.4 ppg)
Rebounder	Minaya (6.0 rpg)
Assist Maker	Couisnard (3.2 apg)
FG Shooter *	Bryant (46.4%)
3-Point FG Shooter \$	Lawson (33.9%)
FT Shooter \$	Lawson (72.4%)
Shot Blocker	Minaya (0.9 bpg)
Steal Maker	Lawson (1.2 spg)

**PRONUNCIATION GUIDE** 

JUH-Von Benson Jermaine Coos-nard Wildens La-veck Tre-Vaughn MY-KNOT

\* at least 100 attempts

\$ at least 50 attempts

# UNIVERSITY INFORMATION

Location	Columbia, S.C.
Founded	
Enrollment	
Nickname	Gamecocks
Colors	Garnet (PMS 202) and Black
National Affiliation	NCAA Division I
Conference	Southeastern (SEC)
Athletics Web Address	www.GamecocksOnline.com
University Web Address	www.sc.edu
President	Bob Caslen
NCAA Representative	Dr. Valinda Littlefield
Athletics Director	Ray Tanner
Basketball Administrator/	Steve Eigenbrot, Executive Associate AD

# **BASKETBALL STAFF/INFORMATION**

Head CoachFrank Martin (Florida International, '93)
153-131 (9th season at South Carolina)
270-185 (14th season overall)
Assistant Coach Will Bailey (UAB, '97)
Assistant CoachChuck Martin (Monmouth, '93)
Assistant Coach Bruce Shingler (St. Augustine's College, '05)
Strength & Conditioning Coach Scott Greenawalt (Muskingum College, '98)
Director of Basketball Operations Andy Assaley (Cincinnati, '96)
Athletic Trainer Mark Rodger (Buffalo, '01)
Video Coordinator Brian Steele (South Carolina, '17)
Student-Athlete Development Doug Edwards (Florida State, '07)
Special Assistant to the Head Coach/
Director of On Campus RecruitingJohn Reynolds (Citadel, '11)
Administrative AssistantJohn Ragin (South Carolina '19)
Director of Athletics Communications and
Public Relations:Emily Miles (Ball State, '03)
Home Arena Colonial Life Arena
Capacity
Arena General Manager Sid Kenyon

# **BASKETBALL HISTORY**

First Year of Basketball	. 1908
All-Time Record	(.531)
Overall Postseason Record	(.600)
NCAA Tournament Appearances	, 1997,
	2017)
NCAA Tournament Record	8-10
Last NCAA Tournament Appearance 2017, Final Four, 77-73 L to G	onzaga
NIT Appearances 12 (1969, 1975, 1978, 1983, 1991,	1996,
2001, 2002, 2005, 2006, 2009,	2016)
NIT Record	22-10
Last NIT Appearance 2016, L vs. Georgia Tech,	83-66
Conference Championships/Titles	


SoCon Regular Season (1927, 1933, 1934. 1945); SoCon Tournament Champion (1933); ACC Regular Season (1970); ACC Champion (1971); SEC Regular Season (1997); SEC East Divison Co-Champions (2009)

# **TEAM INFORMATION**

2019-20 Record	18-13
Southeastern Conference Record/Finish1	0-8/t-6th
SEC Tournament Record	0-0
(NOTE: 2020 SEC Tournament canceled due to COVID-19 p	andemic)
Postseason	N/A
Letterwinners Returning/Lost	12/3
Starters Returning/Lost	
Newcomers	
Roster Breakdown 2 seniors, 4 juniors, 8 sophomores, 1	freshman

# **RETURNING TEAM STATS**

Percentage of Scoring	1672/2275 (73.4%)
Percentage of Field Goals Made	
Percentage of 3-Point Field Goals Made	
Percentage of Free Throws	
Percentage of Rebounding	
Percentage of Offensive Rebounding	
Percentage of Assists	
Percentage of Steals	
Percentage of Blocks	
Percentage of Minutes	4602/6225 (73.9%)





# HEAD COACH FRANK MARTIN

HEAD COACH | 14TH SEASON OVERALL | 270-185 (.593) | NINTH SEASON AT SOUTH CAROLINA | 153-131 (.538)

# THE MARTIN FILE

#### COACHING

Experience 36th year College Experience 21st season College Head Coach Experience 14th season Hire Date At Carolina March 27, 2012

# PERSONAL

Hometown Miami, Fla. Alma Mater Florida International, 1993 (B.A. Physical Ed.) Family Wife, Anya Children, Brandon, Amalia and Christian

#### **COACHING RESUME**

High School Miami Senior High, 1985-93 Varsity Boys' Assistant Coach Junior Varsity Boys' Head Coach North Miami High, Head Coach, 1993-95 Miami Senior High, Head Coach, 1995-98 B.T. Washington High, Head Coach, 1999-2000

College Assistant Coach Northeastern, 2000-04 Cincinnati, 2004-06

College Head Coach

Kansas State, 2006-07

Kansas State, 2007-12 South Carolina, 2012-present

Frank Martin was named the head men's basketball coach at the University of South Carolina on March 27, 2012, becoming the 32nd head coach in the history of the South Carolina program, which enters its 112th season as a varsity sport in 2020-21. Martin owns a 264-173 (.604) overall record as a head coach, entering his 14th season overall, and a 147-119 (.552) record entering his ninth season at South Carolina. Martin was named the 2017 Jim Phelan National Coach of the Year after leading the Gamecocks to the best season in school history during the 2016-17 campaign, as the squad advanced to the program's first Final Four and recorded a school record 26 wins. The 2016-17 campaign would go on to be the best season in school history, as the Gamecocks advanced to the NCAA Tournament for the first time since 2004, posted the first program win in the NCAA Tournament since 1973, and advanced to the school's first Final Four, falling by just four points, 77-73, to Gonzaga in the national semifinals in Phoenix.

In its most recent campaign, Martin had his Gamecocks poised for another postseason run in 2019-20, however, due to the COVID-19 pandemic, the season ended early. South Carolina had posted an 18-13 overall record, and another impressive double-figure win total in league play, as the Gamecocks finished 10-8 in SEC action. Those 10 wins marked the fourth time in the last five seasons that the Gamecocks had double-figure wins in the league, amassing 51 SEC wins during the stretch, with only Kentucky (69) and Florida (54) having more during the timeframe. Once again Martin had his team playing outstanding defense in 2019-20, as the Gamecocks held opponents to just 39.3 percent from the field, which led the SEC and ranked 18th nationally. Carolina also forced 16 opponents to 15 or more turnovers that season. The Gamecocks also led the SEC with an assist-to-turnover ratio of 1.09 and were second in the league with 7.7 steals per game.

Several Gamecocks would earn academic honors once again, collecting SEC Winter and First-Year Academic Honor Roll accolades, and as a team, Carolina earned the NABC Team Academic Excellence Award.

Prior to his appointment in Columbia, Martin spent the previous five seasons as the head coach at Kansas State University, leading the Wildcats to the NCAA Tournament four times, including a trip to the Elite Eight, during the 2009-10 campaign when the squad won a school record 29 contests.

A native of Miami, Fla., Martin earned his bachelor's degree in physical education from Florida International in 1993. He and his wife, Anya, have three children, Brandon, a junior on the men's basketball team at USC Upstate, Amalia and Christian.

YEAR	RECORD	CONFERENCE (FINISH)	POSTSEASON
2007-08	21-12	10-6 (3rd)	1-1; NCAA Tournament 2nd Round
2008-09	22-12	9-7 (t4th)	1-1; NIT
2009-10	29-8	11-5 (t2nd)	3-1; NCAA Tournament Elite Eight
2010-11	23-11	10-6 (t3rd)	1-1; NCAA Tournament Third Round
2011-12	22-11	10-8 (5th)	1-1; NCAA Tournament Third Round
2012-13	14-18	4-14 (t12th)	-
2013-14	14-20	5-13 (13th)	-
2014-15	17-16	6-12 (t11th)	-
2015-16	25-9	11-7 (t3rd)	1-1; NIT
2016-17	26-11	12-6 (t3rd)	4-1; NCAA Final Four
2017-18	17-16	7-11 (t11th)	-
2018-19	16-16	11-7 (t4th)	-
2019-20	18-13	10-8	-
2020-21	6-12	4-10	-
Totals	270-185 (.593)	120-120 (.500)	12-7 (.631)/5 NCAA/2 NIT

# GAMECOCK SUPERLATIVES UNDER MARTIN

**Most Steals** 

1. 15, at Georgia (Feb. 27, 2021)

5. 13, vs. Tulsa (Nov. 29, 2020)

Most Points By Opponent

1. 109, Auburn (Jan. 23, 2021)

2. 97, at Georgia (Jan. 22, 2014)

6. 92, Tennessee (Jan. 29, 2019)

44, vs. Longwood (Nov. 9, 2013)
 45, vs. Limestone (Dec. 27, 2017)

45, vs. Akron (Dec. 28, 2013)

45, vs. Cornell (Nov. 20, 2014)

45, vs. Clemson (Dec. 19, 2014)

Most Field Goals Made By Opponent

2. 36, vs. Tennessee (Jan. 29, 2019)

3. 34, vs. Missouri (Feb. 20, 2021)

5. 33, at St. John's (Nov. 29, 2012)

6. 32, at Tennessee (Feb. 17, 2021)

1. 9, vs. Wyoming (Nov. 19, 2019)

2. 10, vs. Michigan (Nov. 23, 2016)

11, vs. Georgia (Jan. 31, 2015)

5. 13, vs. Limestone (Dec. 27, 2017)

13, vs. Akron (Dec. 28, 2013)

13, vs. Longwood (Nov. 9, 2013)

Highest Opponent Field Goal Percent

69.6 (32-46) vs. Missouri (Feb. 28, 2013)
 61.4 (27-44) at Kentucky (Feb. 5, 2013)

58.8 (30-51) at Alabama (Jan. 9, 2018)
 58.5 (24-41) vs. Auburn (Jan. 12, 2013)

5. 58.3 (28-48) at Missouri (Jan. 19, 2021)

2. 49, at Mississippi State (Feb. 24, 2021)

49, vs. Stony Brook (Nov. 9, 2018)

49, vs. Seton Hall (Dec. 12, 2016)

Most Rebounds By Opponent 1. 62, vs. Alabama (Feb. 7, 2017)

49, vs. LSU (Jan. 19, 2019)

49, vs. LSU (Feb. 14, 2013)

Fewest Rebounds By Opponent

4. 22, vs. Drexel (Dec. 15, 2015)

6. 23, vs. Hofstra (Nov. 22, 2015)

23, vs. Alabama (Jan. 13, 2015)

23, vs. Rider (Nov. 19, 2012)

23, vs. Manhattan (Dec. 22, 2012)

1. 16, vs. Holy Cross (Nov. 13, 2016)

22, vs. Morgan State (Nov. 16, 2012)

20, vs. NC A&T (Dec. 30, 2014)
 21, vs. Wyoming (Nov. 10, 2019)

58.3 (28-48) at Kentucky (Jan. 21, 2017)

3. 11, vs. Georgia (March 9, 2019)

34, at Tennessee (Feb. 13, 2019

32, vs. Missouri (Feb. 28, 2013)

Fewest Field Goals Made By Opponent

1. 40, Auburn (Jan. 23, 2021)

Fewest Points By Opponent 1. 32, vs. Wyoming (Nov. 10, 2019)

3. 93, vs. Missouri (Feb. 20, 2021)

93, at Tennessee (Feb. 17, 2021)

93, at Vanderbilt (Jan. 30, 2021)

13, vs. FIU (Dec. 4, 2016)

13, at Marshall (Dec. 1, 2014)

2. 14, vs. Ole Miss (Feb. 13, 2021)

14, at Virginia (Dec. 22, 2019)

14, vs. Cleveland State (Nov. 15, 2019)

13, vs. Francis Marion (Dec. 30, 2015)

#### Most Field Goals Made

- 1. 39, vs. High Point (March 15, 2016)
- 37, at Georgia (Feb. 27, 2021)
   37, vs. Hofstra (Nov. 22, 2015)
- 35, vs. Marquette (March 17, 2017) 35, vs. Lander (Dec. 27, 2016)
- 34, vs. Georgia (Feb. 26, 2020)
   34, vs. George Washington (Nov. 18, 2018)
   34, vs. Lipscomb (Nov. 27, 2015)
   34, vs. Marshall (Dec. 30, 2013)

#### Most Field Goals Attempted

- 1. 88, vs. Alabama (Feb. 7, 2017)
- 2. 82, vs. Cleveland State (Nov. 15, 2019)
- 3. 81, vs. Miss. State (Jan. 8, 2019)
- 75, vs. Georgia (Jan. 27, 2021)
   75, vs. LSU (Feb. 22, 2020)

#### Highest Field Goal Percent

- 1. 60.0 (39-65) vs. High Point (March 15, 2016)
- 2. 58.7 (27-46) vs. Holy Cross (Nov. 13, 2016)
- 58.3 (28-48) vs. Saint Mary's (Dec. 22, 2013)
   57.7 (30-52) vs. Arkansas (Jan. 26, 2013)
- 5. 56.9 (33-58) at Georgia (Feb. 2, 2019)

#### Most 3-Point Field Goals Made

- 1. 16, at Texas A&M (Jan. 18, 2020) 16, vs. Texas A&M (Feb. 16, 2019)
- 3. 15, vs. Auburn (Jan. 24, 2017)
- 4. 14, at Tennessee (Feb. 13, 2019)
- 13, at Texas A&M (March 5, 2019)
   13, vs. George Washington (Nov. 18, 2018)
   13, vs. Georgia (Feb. 21, 2018)
   13, vs. Rider (Nov. 19, 2012)

#### Most 3-Point Field Goals Attempted

- 1. 32, vs. Illinois State (Nov. 16, 2017)
- 31, vs. Texas A&M (Feb. 16, 2019)
   31, vs. Georgia (Feb. 21, 2018)
   31, vs. Alabama (Feb. 7, 2017)
   31, vs. Mississippi State (March 13, 2013)

#### Highest 3-Point Field Goal Percentage (min. 10 attempts)

- 1. 73.3 (11-15) vs. Auburn (March 12, 2014)
- 2. 68.8 (11-16) at Georgia (Feb. 2, 2019)
- 3. 66.7 (10-15) vs. Arkansas (Feb. 9, 2019)
- 4. 60.9 (14-23) at Tennessee (Feb. 13, 2019)
- 5. 58.3 (7-12) vs. Arkansas (Jan. 26, 2013)

#### Most Free Throws Made

- 1. 46, vs. Memphis (Jan. 2, 2016)
- 2. 35, vs. Alabama (Feb. 7, 2017)
- 3. 30, vs. Arkansas (March 13, 2014)
- 29, vs. Missouri (Jan. 13, 2019)
   29, vs. Norfolk State (Nov. 14, 2015)

#### Most Free Throws Attempted

- 1. 63, vs. Memphis (Jan. 2, 2016)
- 2. 50, vs. Alabama (Feb. 7, 2017)
- 46, vs. Alabama (Jan. 30, 2016)42, vs. Norfolk State (Nov. 14, 2015)
- 5. 41, vs. Mississippi State (Jan. 26, 2016)
- 41, vs. Arkansas (March 13, 2014)

#### Highest Free Throw Percentage (min. 10 attempts)

- 1. 93.8 (15-16) vs. Holy Cross (Nov. 13, 2016)
- 2. 93.3 (14-15) vs. Tennessee (Jan. 20, 2015)
- 92.9 (13-14) at Georgia (Feb. 17, 2015)
   92.3 (12-13) at Tennessee (March 7, 2015)
- 5. 91.7 (11-12) at Tennessee (Feb. 17, 2013)

#### Most Offensive Rebounds

- 26, vs. Cleveland State (Nov. 15, 2019) 26, vs. Vanderbilt (Feb. 13, 2014)
- 3. 24, at St. John's (Nov. 29, 2012)
- 4. 23, vs. Georgia (Jan. 27, 2021)
- 23, vs. Alabama (Feb. 7, 2017)
- 5. 22, at Texas A&M (Feb. 3, 2018)

#### Most Defensive Rebounds

- 1. 38, vs. Oklahoma State (Dec. 6, 2014)
- 38, vs. Longwood (Nov. 9, 2013)
- 3. 37, vs. Limestone (Dec. 27, 2017)
- 4. 35, vs. George Washington (Dec. 1, 2019) 35, vs. Memphis (Jan. 2, 2016)
- 34, vs. Vanderbilt (jan. 9, 2016)
   34, vs. Western Carolina (Nov. 30, 2015)

#### Most Total Rebounds

- 1. 53, vs. Memphis (Jan. 2, 2016)
- 2. 52, vs. Limestone (Dec. 27, 2017)
- 52, vs. Alabama (Feb. 7, 2017)
- 51, vs. Mississippi State (Jan. 26, 2016)
   51, vs. Western Carolina (Nov. 30, 2015)

#### **Most Personal Fouls**

- 1. 33, at Arkansas (Jan. 29, 2020) 33, at Georgia (Feb. 22, 2014)
- 3. 32, vs. Illinois State (Nov. 16, 2017)
- 32, vs. Marshall (Dec. 30, 2013)
- 5. 31, at Texas A&M (Jan. 15, 2014)

#### **Most Points**

- 1. 98, vs. Auburn (Jan. 24, 2017)
- 2. 97, vs. North Greenville (Dec. 31, 2018)
- 3. 94, vs. Georgia (Feb. 26, 2020)
- 94, vs. LSU (Feb. 10, 2016) 94, vs. Hofstra (Nov. 22, 2015)

# Fewest Points

- 1. 36, at Florida (Jan. 30, 2012)
- 41, vs. Florida (Feb. 10, 2018)
   43, at Kentucky (Feb. 14, 2015)
   43, vs. Kentucky (Jan. 24, 2015)
- 4. 44, vs. Tennessee (March 14, 2014)

#### Most Assists

- 1. 25, vs. High Point (March 15, 2016)
- 2. 24, vs. Lipscomb (Nov. 27, 2015)
- 3. 23, vs. Auburn (Jan. 24, 2017)
- 22, vs. Georgia (Feb. 26, 2020)
   22 at Texas A&M (Jan. 18, 2020)
   22 at UMass (Dec. 4, 2019)
   22, at FIU (Nov. 27, 2017)
   22, at Texas A&M (Feb. 6, 2015)
   22, vs. Rider (Nov. 19, 2012)

#### **Fewest Turnovers**

- 1. 5, vs. Georgia (Feb. 21, 2018)
- 5, vs. Gonzaga (April 1, 2017)
- 3. 6, vs. Texas A&M (Jan. 7, 2017)
- 6, vs. Kentucky (March 1, 2014)
- 7, vs. Mississippi State (March 3, 2020)
   7, vs. Gardner-Webb (Nov. 22, 2019)
   7, at Georgia (Jan. 13, 2018)
  - 7, at USF (Dec. 17, 2016)
  - 7, vs. Mississippi State (Feb. 28, 2015)
  - 7, at Georgia (Feb. 17, 2015)
  - 7, vs. Georgia (Feb. 22, 2014)
  - 7, vs. Akron (Dec. 28, 2013)
  - 7, at Kentucky (Feb. 5, 2013)
  - 7, vs. Vanderbilt (Jan. 19, 2013)

#### Most Blocks

1. 12, vs. Coastal Carolina (Nov. 30, 2018)

10, vs. High Point (March 15, 2016)

10 vs. UNC Asheville (Nov. 26, 2014)

- 2. 11, vs. North Greenville (Dec. 31, 2018)
- 11, at Texas A&M (Feb. 3, 2018)
   4. 10, vs. Lander (Dec. 27, 2016)



## > WILL BAILEY, ASSISTANT COACH

- > Is in his first season on staff with the Gamecocks
- > Prior to time at Carolina, was an assistant for four seasons at St. Louis
- > Played collegiatetly at Parkland College and UAB
- > Has over 15 years experience at the Division I level



## > CHUCK MARTIN, ASSISTANT COACH

- > Is in his fourth season on staff at Carolina
- > Has over 15 years of coaching experience at the Division I level
- > Was the head coach at Marist for five years (2008-13)
- > Played collegiately at Champlain Junior College, before finishing his career at Monmouth



# > BRUCE SHINGLER, ASSISTANT COACH

- > Is in his fifth season on staff with the Gamecocks
- > Prior to time at Carolina, was an assistant for four seasons at Towson
- > Played collegiately at St. Augustine's College
- > Prior to time in college, coached AAU, sending over 40 of his players to Division I institutions



# > ANDY ASSALEY, DIRECTOR OF OPERATIONS

- > In his ninth season at Carolina, and his 12th season with Martin
- > Has over 20 years of experience working in college basketball
- > A graduate of Cincinnati



### > SCOTT GREENAWALT, STRENGTH AND CONDITIONING COACH

- > Ninth season with the Gamecocks and his 12th with Martin
- > Has coached over 10 all-conference players, including Michael Beasley (Kansas State) and Sindarius Thornwell (Carolina)
- > Has helped train numerous professional athletes, such as Kevin Youkilis, former MLB player
- > Played football at Muskingum College in Ohio



#### > MARK RODGER, ATHLETIC TRAINER

- > In his 15th season with the Gamecocks
- > Native of Berlin, Germany, and a graduate of the University of Buffalo



## > DOUG EDWARDS, DIRECTOR OF PLAYER DEVELOPMENT

- > Is in his ninth season on staff at Carolina
- > Former standout at Florida State, and was the 15th overall pick in the 1993 NBA Draft by the Atlanta Hawks
- > Brother, Allen, is the head coach at Wyoming



## > BRIAN STEELE, VIDEO COORDINATOR

- > First season on staff with the Gamecocks
- > Prior to his time at Carolina, was an assistant coach at Queens University
- > Three-year letterwinners for the Gamecocks, and was a graduate student manager during historic 2017 Final Four run



JOHN REYNOLDS Director of On-Campus Recruiting/Social Media



**JOHN RAGIN** Graduate Student Manager



**EMILY MILES** Director of Communications and Public Relations



**JULIAN FRANKLIN** Sports Dietician



# **COLONIAL LIFE ARENA**

HOME OF GAMECOCK BASKETBALL [COLONIAL LIFE ARENA RECORD: 213-104 (.671)]

#### FUN FACTS ABOUT COLONIAL LIFE ARENA

> 16,880 cubic yards of earth moved, which is enough to fill 222 swimming pools

> 3,848 tons of steel, which would weigh equal to 96,200 quarters, which would equal \$24,050

> 125 miles of cable, which would stretch between Columbia and Folly Beach

> 1,872 tons of cooling, which would cool an average of 12 grocery stores

> 205,384 bricks and 60,137 concrete blocks, which would stretch the entire length of Lake Murray (41 miles)

> 8,750 gallons of paint, which would paint approximately 115 average Columbia 2-story houses

> 4,781 square yards of carpet, which would carpet approximately the field at Williams-Brice Stadium

> 443 people working on building the arena at a given time, which would staff 44 fast food restaurants

> 1,158,000 man-hours to complete Colonial Life Arena, which would equal two working hours from each person living in the Columbia Metro area



SOUTH CAROLINA VS. KENTUCKY, JAN. 16, 2018

#### KEY ARENA DATES/ MEMORABLE MOMENTS

> April 2001 - Construction begins

> Nov. 24, 2002 - Carolina defeates ETSU, 71-66, in its first contest in the building

> Jan. 8, 2003 - The Gamecocks post a 55-49 win in the first SEC contest at the building over Ole Miss.

> March 15, 2006 - Carolina defeats Western Kentucky, 74-55, in the first round of the Postseason NIT. The Gamecocks would go on to win their second straight NIT Championship later that month.

> Jan. 21, 2009 - Zam Fredrick scores on a last second lay-in to propel the Gamecocks past Florida, 70-69, at the buzzer. Carolina would go on to capture the 2009 SEC Eastern Division Co-Championship.

> Jan. 26, 2010 - Led by heralded senior Devan Downey, Carolina posted its first win over a No. 1 ranked opponent (AP poll) in school history when it defeated top-ranked Kentucky, 68-62.

> Feb. 7, 2017 - The Gamecocks would battle Alabama into a four-overtime contest, with the Crimson Tide eventually closing the 90-86 win. Senior guard Sindarius Thornwell scored 44 points and pulled down 21 rebounds in the game. Carolina would go on to its first Final Four in program history later that season.

> Nov. 15, 2019 - Carolina captures its 200th victory at Colonial Life Arena with a 90-63 win over Cleveland State.



CHRIS SILVA, 2018 AND 2019 FIRST TEAM ALL-SEC (COACHES)



DEVAN DOWNEY VS. KENTUCKY, JAN. 26, 2010



SINDARIUS THORNWELL, 2017 EAST REGIONAL ALL-TOURNAMENT MOST OUTSTANDING PLAYER

# 2020-21 GAMECOCK SUPERLATIVES

20-21

10

6

2

1

20-21

4

1

Career

32

11

9

6

1

Career

18

12

11

Scoring Leaders

Keyshawn Bryant

Justin Minaya

Álanzo Frink

Justin Minaya

AJ Lawson

Keyshawn Bryant

Jermaine Couisnard

**Rebounding Leaders** 

AJ Lawson

# GAMECOCKS' RECORD WHEN ...

At home	3-5
On the road	2-6
At neutral sites	1-1
In overtime	0-0
vs. Top 25 team	1-4
vs. Top 10 team	0-2
vs. Top 3 team	0-0
Leading at half	5-2
Trailing at half	1-10
Tied at half	0-0
Shooting 50% or better	1-1
Shooting between 39-49.9%	5-8
Shooting less than 39%	0-3
Opp. shooting 50% or better	0-6
Opp. shooting between 39-49.9%	3-4
Opp. shooting less than 39%	3-2
Shooting better than opp.	5-2
Shooting worse then/equal to opp.	<u>1-10</u> 4-1
Starters out-score opp. starter Opp. starters score/equal more	2-11
Bench out-scores opp. bench	4-9
Opp. bench scores/equals more	1-3
Having more FTs than opp.	1-5
Having equal/less FTs than opp.	5-8
Have more TOs than opp.	1-4
Having equal/less TOs than opp.	5-8
Having more rebounds than opp.	5-4
Having equal/less rebounds than opp.	1-7
Making 6 or more 3FGs	5-9
Having 15 or more assists	4-4
Score more points in paint than opp.	3-3
Scoring equal/less points in paint than opp.	3-9
Scoring more points off TOs than opp.	1-2
Scoring equal/less points off TOs than opp.	4-10
Scoring more 2nd-chance points than opp.	5-5
Scoring equal/less 2nd-chance points than opp.	2-7
Scoring more fast break points than opp.	2-2
Scoring equal/less fast break points than opp.	4-10
Wearing White uniforms	1-1
Wearing Garnet uniforms	0-4
Wearing Black uniforms	3-5
Wearing Throwback uniforms	<u>2-2</u> 6-12
Playing on live TV/live broadcast Playing in November	1-1
Playing in December	0-1
Playing in January	3-4
Playing in February	2-6
Playing in March	0-0
Playing a day-game	3-4
Playing a night-game	3-8
Playing on Sunday	1-0
Playing on a Monday	0-0
Playing on a Tuesday	0-2
Playing on a Wednesday	3-2
Playing on a Thursday	0-0
Playing on a Friday	0-0
Playing on a Saturday	2-8
Scoring margin is 5 points or less	0-2
Margin is between 6-10	2-2
Margin is between 11-20	1-6
Margin is more than 20	3-2
Scoring 59 points or less	0-2
Scoring 60-69 points	1-2
Scoring 70-79 points	3-5
Scoring 80-89 points	1-3
Scoring 90-99 points	1-0
Scoring 100+ points	0-0

#### Alanzo Frink 6 1 Wildens Leveque 4 3 Jalyn McCreary Trae Hannibal 3 2 2 2 Jermaine Couisnard 1 20-21 Assists Leaders Career Jermaine Couisnard 10 24 21 AJ Lawson 2 Justin Minaya 4 13 TJ Moss 2 8 Trae Hannibal 5 6 Keyshawn Bryant Seventh Woods 1 5 1\* 1 Blocks Leaders 20-21 Career Keyshawn Bryant 8 7 21 Justin Minaya 18 Alanzo Frink 1 11Jalyn McCreary 7 11 Wildens Leveque 5 9 AJ Lawson 2 6 Tre-Vaughn Minott 3 3 Trae Hannibal 1 2 Jermaine Couisnard 1 Seventh Woods 1 $1^*$ **Steals Leaders** 20-21 Career AJ Lawson 19 4 Keyshawn Bryant 15 6 Justin Minaya 9 2 Jermaine Couisnard 8 4 . Trae Hannibal 2 8 Seventh Woods 4\* 4 TJ Moss 2 1 Wildens Leveque 2 1 **Double-Figure Scoring** 20-21 Career AJ Lawson Keyshawn Bryant 16 57 37 13 Justin Minaya 29 8 Jermaine Couisnard 8 26 Trae Hannibal 6 4 Alanzo Frink 6 Seventh Woods 4 4\* 4 TJ Moss 1 Wildens Leveque 3 4 Jalyn McCreary 2 Trey Anderson 1 1 20+ points 20-21 Career AJ Lawson 10 22 Keyshawn Bryant 2 4 Jermaine Couisnard 2 4 Alanzo Frink 1 30+ points 20-21 Career AJ Lawson 1 1 Double-Figure Rebounding 20-21 Career Justin Minaya 3 1 6 Keyshawn Bryant 4 Wildens Leveque 2 1 2 Alanzo Frink

5+ assists	20-21	Career
Jermaine Couisnard	5	10
AJ Lawson	1	10
Justin Minaya	2	3
Trae Hannibal	2	3
TJ Moss	1	2
Seventh Woods	1	1*

Miscellaneo	ous
Largest Half	time Lead
SČ	12, at Georgia (Feb. 27, 2021)
Орр	17, Liberty (Nov. 28, 2020)
Smallest Ha	
SC	1, vs. Tulsa (Nov. 29, 2020)
Орр	3, No. 11/11 Alabama (Feb. 9, 2021)
Fewest Point	ts In First Half
SC	23, at Mississippi State (Feb. 24, 2021)
Орр	31, Houston (Dec. 5, 2020)
Most Points	In First Half
SC	42, vs. Auburn (Jan. 23, 2021)
	57, Auburn (Jan. 23, 2021)
	ts In Second Half
SC	25, at Mississippi State (Feb. 24, 2021)
Орр	25, Tulsa (Nov. 29, 2020)
	In Second Half
SC	50, at Georgia (Feb. 27, 2021)
	52, Auburn (Jan. 23, 2021)
	in Overtime
SC	-
Орр	-
	gin of Victory
SC	24, 2x, last vs. Georgia (Jan. 27, 2021)
Орр	23, Auburn (Jan. 23, 2021)
	rgin of Victory
SC	6, at No. 22/23 Florida (Feb. 3, 2021)
Орр	5, LSU (Jan. 16, 2021)

....

3+ steals	'20-21	Career
AJ Lawson	3	12
Trae Hannibal	1	6
Keyshawn Bryant	3	6 5 5 2
Jermaine Couisnard	2	5
Justin Minaya	1	
Seventh Woods	1	1*
TJ Moss	1	1
Wildens Leveque		1
2+ blocks	'20-21	Career
Keyshawn Bryant	4	10
Justin Minaya	2	7
Alanzo Frink		7
Wildens Leveque	2 3	6
Jalyn McCreary	3	4
AJ Lawson		2
Double-Doubles	'20-21	Career
Justin Minaya	3	5 4
Keyshawn Bryant	1	4
Alanzo Frink		1
Dunks	'20-21	Career
Keyshawn Bryant	21	77
AJ Lawson	6	33
Wildens Leveque	16	24
Trae Hannibal	3	12
Jalyn McCreary	3	8
Alanzo Frink		2 4
Justin Minaya	1	
Justin Iviniaya		-
Tre-Vaughn Minott	3	3

tied for team lead also included \* indicates at Carolina

#### MISCELLANEOUS

Current streak	W1
Home court streak	L4
Away streak	W1
Neutral court streak	W1

# 2020-21 GAME-BY-GAME

Samk Cardina         Nov. 28, 2020         I, 76-42         23-59         390         3-17         1.76         1.81         6.48         161-33         1.6         0.2         7         1.3         2         7         2.00         2.35           Tila & C         1.55         3.81         4.17         2.35         1.81         8.16         12-557         2.5         7.6         1.0         2.4         2         2         2         0.0         3.35           South Cardina         Dec. 5.202         1.77-67         2.50         .460         1.61         .51         1.20         .600         1.22.57         2.6         7.1         1.0         1.0         2         2         0.0         .351           South Cardina         Jan. 2.021         W.78-7         2.65         .450         1.51         .660         1.22.57         1.0         1.0         1.0         0         0.0         .21 <th></th> <th>Date</th> <th>Result</th> <th>FG-A</th> <th>Pct</th> <th>3FG-A</th> <th>Pct</th> <th>FT-A</th> <th>Pct</th> <th>O-D-Total</th> <th>PF</th> <th>Pts</th> <th>Α</th> <th>то</th> <th>Blk</th> <th>Stl</th> <th>Min</th> <th>Half</th>		Date	Result	FG-A	Pct	3FG-A	Pct	FT-A	Pct	O-D-Total	PF	Pts	Α	то	Blk	Stl	Min	Half
Taika &       21-52       404       4.17       .2.35       12-20       600       9-20-29       12       58       10       24       1       8       200       33         South Carolina Nov. 29, 2020       W, 69-58       26-54       .481       9-23       .391       8.13       .615       824-422       17       69       13       24       2       13       200       .31         South Carolina Dec, 5.2020       I, 77-67       2.50       .440       6-17       .355       17.29       .586       12-25-37       26       67       13       19       2       2       200       .35         South Carolina Jan, 2, 2021       W, 78-71       29.70       .414       8.27       .206       12-20       .600       14-29-43       18       78       16       11       19       9       20       .20       .35         South Carolina Jan, 6, 2021       W, 78-71       29.70       .414       8.29       .760       1.42       .419       1.41       32.63       16       18       16       11       19       1       9.00       .20       .33         South Carolina Jan, 6, 2021       W, 84-54       .788       .78       .300       .6	Liberty &			27-48	.563	11-26	.426	13-18	.722	6-21-27	18	78	16	14	4	3	200	43
South Carolina       Nov. 29, 2020       W, 69-58       26.54       4.81       9-23       391       8-13       6.15       8-24-32       17       69       13       24       2       13       200       34         at No. 10 Houstoon       21.55       .382       4-19       .211       31-38       .816       1-25-57       25       77       10       9       8       11       200       .315         Stoth Carolina       Dec. 5, 2020       L, 77-67       .255       .456       6-17       .400       13-19       .686       6-30-36       20       71       11       18       2       5       200       .355         South Carolina       Jan. 6, 2021       W, 78-71       27.07       .414       8-27       .200       15.15       .679       6-23-31       18       76       16       78       17       15       5       7       .200       .331       attribulant       .600       14.294-31       18       76       16       78       17       15       3       2       100       23       23       200       .331       attribulant       .600       14.31       24       24       20       232       .200       .413	South Carolina	Nov. 28, 2020	L, 78-62	23-59	.390	3-17	.176	13-19	.684	16-17-33	16	62	7	13	2	7	200	26
at No. 10 Houston       21-55       3.82       4.19       2.11       31.38       8.16       1.225-37       25       77       10       9       8       11       200       31         South Carolina       Dec. 5, 201       1.,77-67       2.50       440       6-17       .300       7.58       166       67       13       19       2       2       200       35         Flocida A&T       566       6-15       .400       15.19       .684       6-30-36       18       78       16       11       2       8       200       38         Texas A&CM*       7.50       .414       8-27       .206       12.0       .607       17.28+36       18       78       16       11       2       8       200       .33         at (N1/2) Misourt*       27.59       .458       .718       .389       24.32       .750       16.67       12.84       18       18       18       15       6       9       200       .33         at (N1/2) Misourt*       28.48       .513       .385       2.13       .355       2.16       .381       4.22.7       .41       13.22.7       .41       5       13       3       .200	Tulsa &			21-52	.404	4-17	.235	12-20	.600	9-20-29	12	58	10	24	1	8	200	33
South Carolina       Dec. 5, 2020       I, 77-67       22-50       440       6-17       .533       17-29       .586       12-25-77       26       67       13       19       2       2       200       .551         Florida AZM       26-57       .456       .615       .400       13-19       .648       .630-36       20       71       11       18       2       5       200       .531         South Carolina       Jan. 2, 2021       W, 78-71       .340       .525       .200       .1519       .789       .625-31       19       54       11       19       2       2       .00       .341         South Carolina       Jan. 6, 2021       W, 78-54       .266       .718       .728       .677       .728.455       .16       .78       .17       .15       .2       .10       .200       .333         (RV) / LSU*       .759       .458       .718       .358       .203       .667       .728.475       .22       .80       .81       .5       .00       .333       .422       .01       .13       .2       .10       .200       .353         South Carolina       Jan. 19, 2021       I, 81.70       .75       .316 <td< td=""><td>South Carolina</td><td>Nov. 29, 2020</td><td>W, 69-58</td><td>26-54</td><td>.481</td><td>9-23</td><td>.391</td><td>8-13</td><td>.615</td><td>8-24-32</td><td>17</td><td>69</td><td>13</td><td>24</td><td>2</td><td>13</td><td>200</td><td>34</td></td<>	South Carolina	Nov. 29, 2020	W, 69-58	26-54	.481	9-23	.391	8-13	.615	8-24-32	17	69	13	24	2	13	200	34
Florida A&M       26-57       456       6-15       400       13-19       6.64       6-30-36       20       71       11       18       2       5       200       35         South Carolina       Jan. 2, 2021       W, 78-71       29-70       414       8-27       .296       12-20       6.00       14-29-43       18       78       16       11       12       8       200       33         Teas A&M<	at No. 10 Houst	on		21-55	.382	4-19	.211	31-38	.816	12-25-37	25	77	10	9	8	11	200	31
South Carolina       jan. 2, 2021       W, 78-71       29-70       414       8-27       296       12-20       6.00       14-29-34       18       78       16       11       2       8       200       33         Texas AkM*       75.0       340       6-25       .00       155       67       10       57       7       00       33         south Carolina       Jan. 6, 2021       W, 78-50       169       .49       8.00       .33       1014       .716       132-639       22       80       18       15       6       9       .00       .33         south Carolina       Jan. 19, 2021       K. 81-50       .49       .48       .385       .313       .385       .200       .66       19       19       4       6       4       .00       .43         south Carolina       Jan. 19, 2021       K. 81-70       .270       .366       8.28       .266       .819       .41       .201       .50       .5       .5       .200       .200       .201       .201       .201       .201       .201       .201       .201       .201       .201       .201       .201       .201       .201       .201       .201       .201	South Carolina	Dec. 5, 2020	L, 77-67	22-50	.440	6-17	.353	17-29	.586	12-25-37	26	67	13	19	2	2	200	35
Texas A&M*       17-50       .340       5-25       .200       15-19       .789       6-25-31       19       54       11       19       1       9       .200       .27         South Carolina       Jan. 6, 2021       W, 78-54       29.69       .420       10-30       .333       10-15       .667       17-28-45       16       78       17       15       5       7       200       .33         at (RV-) LSU*       27.59       .458       .718       .389       24-32       .750       16       85       10       13       2       10       200       .38         at (RV-) LSU*       2.86       .8149       .429       .266       .2867       .228       81       16       19       4       8       200       .45         South Carolina       Jan. 19, 2021       L, 109-86       28.68       .412       .9.24       .375       21-29       .724       12-23-34       16       86       14       13       4       9       .200       .42         Gorgia*       21.66       .318       .4-26       .154       .31-17       .75       .21-14       .45       .9       .200       .52         South Carolina <td>Florida A&amp;M</td> <td></td> <td></td> <td>26-57</td> <td>.456</td> <td>6-15</td> <td>.400</td> <td>13-19</td> <td>.684</td> <td>6-30-36</td> <td>20</td> <td>71</td> <td>11</td> <td>18</td> <td>2</td> <td>5</td> <td>200</td> <td>35</td>	Florida A&M			26-57	.456	6-15	.400	13-19	.684	6-30-36	20	71	11	18	2	5	200	35
South Carolina       Jan. 6, 2021       W, 78-54       29-69       420       10-30       .333       10-15       667       17.28-45       16       78       17       15       5       7       200       .333         at (RV-) LSU*       27.59       .458       .718       .380       24.32       .70       10.27.37       16       85       10       13       2       200       .343         South Carolina       Jan. 10, 2021       L, 81-70       .366       .513       .385       20.30       .667       .92.8-37       .22       .81       16       19       .4       .8       200       .451         South Carolina       Jan. 23, 2021       L, 109-86       .286       .828       .266       .819       .421       .724       .751       .72       .724       .72       .724       .725       .724       .72       .724       .725       .724       .725       .725       .724       .725       .724       .725       .724       .725       .724       .725       .724       .725       .724       .725       .724       .725       .725       .725       .726       .725       .725       .725       .725       .725       .725       .725 </td <td>South Carolina</td> <td>Jan. 2, 2021</td> <td>W, 78-71</td> <td>29-70</td> <td>.414</td> <td>8-27</td> <td>.296</td> <td>12-20</td> <td>.600</td> <td>14-29-43</td> <td>18</td> <td>78</td> <td>16</td> <td>11</td> <td>2</td> <td>8</td> <td>200</td> <td>38</td>	South Carolina	Jan. 2, 2021	W, 78-71	29-70	.414	8-27	.296	12-20	.600	14-29-43	18	78	16	11	2	8	200	38
at (RV/-) LSU*       27.59       458       7.18       .389       24.32       .750       10-27.37       16       85       10       13       2       10       200       34         South Carolina Jan. 16, 2021       L, 85-80       31-69       .449       8-29       .276       10-14       .714       13-26-39       22       80       18       15       6       9       200       38         at (19/19) Missouri*       284       .583       5-13       .385       20.30       667       9-28-37       22       81       16       19       4       8       200       45         South Carolina Jan. 29, 2021       L, 109-86       28-68       412       9-24       .375       21-29       .724       12-26-38       16       66       14       13       4       9       200       42         Georgia*       21-66       .184       4-26       .154       13-17       .765       23-19-42       15       3       5       40       9       200       42         South Carolina Jan. 20, 2021       W, 83-59       33-75       .440       9-19       .474       8-10       .800       23-22.45       19       83       16       16 <td>Texas A&amp;M*</td> <td></td> <td></td> <td>17-50</td> <td>.340</td> <td>5-25</td> <td>.200</td> <td>15-19</td> <td>.789</td> <td>6-25-31</td> <td>19</td> <td>54</td> <td>11</td> <td>19</td> <td>1</td> <td>9</td> <td>200</td> <td>27</td>	Texas A&M*			17-50	.340	5-25	.200	15-19	.789	6-25-31	19	54	11	19	1	9	200	27
South Carolina       jan. 16, 2021       L, 85-80       31-69       .449       8-29       .276       10-14       .714       13-26-39       22       80       18       15       6       9       200       38         at (19/19) Missouri*       28-48       .583       .513       .385       20.0       .667       9-28-37       22       81       16       19       4       8       200       45         South Carolina       jan. 19, 2021       L, 81-70       .386       8-28       .286       8-19       .421       20-15-35       23       70       15       13       3       5       200       .421         Auburt*       40.77       .519       14-27       .519       15-16       .938       14.32-46       19       19       14       6       4       200       .421         Georgia*       21.66       .318       4-26       .154       13-17       .765       23-19-42       14       59       13       20       4       9       200       .562         South Carolina       jan. 27, 2021       W, 83-5       .440       .52       .53       .66       13       16       7       200       .56	South Carolina	Jan. 6, 2021	W, 78-54	29-69	.420	10-30	.333	10-15	.667	17-28-45	16	78	17	15	5	7	200	33
att (19/19) Missouri*       28-48       5.83       5-13       .385       20-30       .667       9-28-37       22       81       16       19       4       8       200       45         South Carolina Jan. 19, 2021       L, 81-70       27-70       .386       8-28       .286       8-19       421       20-15-35       23       70       15       13       3       5       200       34         Auburn*       40-77       .519       14-27       .519       15-16       .938       14-32-46       19       109       21       14       6       4       200       42         Georgia*       21-66       .318       4-26       .154       13-17       .765       23-19-42       14       59       13       20       4       7       200       26         South Carolina Jan. 27, 2021       K, 83-59       33-75       .440       9-19       .474       8-10       .600       23-22.45       19       83       16       16       7       9       200       35         South Carolina Jan. 30, 2021       L, 93-81       31-62       .500       13-13       9-14       .643       9-22-31       21       81       13       16	at (RV/-) LSU*			27-59	.458	7-18	.389	24-32	.750	10-27-37	16	85	10	13	2	10	200	34
South Carolina Jan. 19, 2021       L, 81-70       27.70       .386       8-28       .286       8-19       .421       20-15-35       23       70       15       13       3       5       200       34         Auburn*       40-77       .519       14-27       .519       15-16       .938       14-32-46       19       109       21       14       6       4       200       57         South Carolina Jan. 23, 2021       L, 109-86       28-68       .412       .924       .375       21-9       .724       12-22.34       16       86       14       13       4       9       200       42         Georgia*       21-66       .318       4-26       .154       13-17       .765       23-19-42       14       59       13       20       4       7       20       26         South Carolina Jan. 27, 2021       W, 83-59       33-75       .440       9-19       .474       8-10       .800       23-245       19       83       16       16       7       9       200       52         South Carolina Jan. 30, 2021       W, 87-52       31-68       .450       .419       .210       6.00       13-30-43       17       72 <t< td=""><td>South Carolina</td><td>Jan. 16, 2021</td><td>L, 85-80</td><td>31-69</td><td>.449</td><td>8-29</td><td>.276</td><td>10-14</td><td>.714</td><td>13-26-39</td><td>22</td><td>80</td><td>18</td><td>15</td><td>6</td><td>9</td><td>200</td><td>38</td></t<>	South Carolina	Jan. 16, 2021	L, 85-80	31-69	.449	8-29	.276	10-14	.714	13-26-39	22	80	18	15	6	9	200	38
Auburn*       40-77       519       14-27       519       15-16       .938       14-32-46       19       109       21       14       6       4       200       57         South Carolina       Jan. 23, 2021       L, 109-86       28-68       .412       9-24       .375       21-29       .724       12-22-34       16       .86       14       .13       4       9       .200       .42         Georgia*       21-66       .318       4-26       .154       13.17       .765       23-19-42       .14       .59       .13       .20       .4       .9       .200       .26         South Carolina       Jan. 30, 2021       L, 93-81       .31-62       .500       10-23       .435       .9-14       .643       .9-22-31       .22       .81       .13       .16       .1       .8       .200       .62         South Carolina       Jan. 30, 2021       L, 93-81       .31-62       .500       10-23       .435       .9-14       .643       .922-31       .22       .81       .13       .16       .1       .8       .200       .62         South Carolina       Fab. 3.2021       W, 77-62       .16.4       .10-19       .526       .13	at (19/19) Misso	ouri*		28-48	.583	5-13	.385	20-30	.667	9-28-37	22	81	16	19	4	8	200	45
South Carolina       Jan. 23, 2021       L, 109-86       28-68       .412       9-24       .375       21-29       .724       12-234       16       86       14       13       4       .9       200       .42         Georgia*       21-66       .318       4-26       .154       13.17       .765       23.19-42       14       59       13       20       4       .7       200       .26         South Carolina       Ja. 77, 2021       W, 83-59       .375       .440       .912       .474       .810       .800       2.32-245       .19       .83       .16       .16       .7       .9       .200       .26         South Carolina       Jan. 30, 2021       L, 93-81       .162       .500       .0-23       .815       .26.2       .80       .21       .600       .827-35       .15       .66       .13       .12       .12       .8       .200       .37         South Carolina       Feb. 3. 2021       W, 77-62       .16.8       .450       .11       .610       .600       .13.30-43       .17       .21       .14       .2       .8       .200       .37         South Carolina       Feb. 3. 2021       L, 75-59       .146	South Carolina	Jan. 19, 2021	L, 81-70	27-70	.386	8-28	.286	8-19	.421	20-15-35	23	70	15	13	3	5	200	34
Georgia*       21-66       .318       4-26       .154       13-17       .765       23-19-42       14       59       13       20       4       7       200       26         South Carolina       Jan. 27, 2021       W, 83-59       33-75       .440       9-19       .474       8-10       .800       23-22-45       19       83       16       16       7       9       200       52         South Carolina       Jan. 30, 2021       L, 93-81       31-62       .500       10-23       .435       9-14       .643       9-22-31       22       81       13       16       1       8       200       37         South Carolina       Feb. 3. 2021       W, 77-62       31-68       .456       4-19       .211       6-10       .600       8-27-35       15       66       13       12       12       8       200       30         South Carolina       Feb. 3. 2021       W, 77-62       31-68       .456       4-19       .211       6-10       .600       13-30-43       17       72       10       13       3       10       200       36         South Carolina       Feb. 6, 2021       L, 75-59       19-61       .311       5	Auburn*			40-77	.519	14-27	.519	15-16	.938	14-32-46	19	109	21	14	6	4	200	57
South Carolina       Jan. 27, 2021       W, 83-59       33-75       .440       9-19       .474       8-10       .800       23-22-45       19       83       16       16       7       9       200       36         at Vanderbilt*       29-59       .492       13-33       .394       22-27       .815       12-26-38       16       93       21       15       4       9       200       52         South Carolina       Jan. 30, 2021       I, 93-81       31-62       .500       10-23       .435       9-14       .643       9-22-31       22       81       13       16       1       8       200       37         at No. 22/23 Florida*       25-62       .403       7-25       .200       610       .600       8-27-35       15       66       13       12       12       8       200       30         South Carolina       Feb. 3. 2021       W, 77-62       31-68       .456       4-19       .211       6-10       .600       13-30-43       17       72       10       13       3       10       200       36         South Carolina       Feb. 3. 2021       I, 75-59       19-61       .311       5-25       .200	South Carolina	Jan. 23, 2021	L, 109-86	28-68	.412	9-24	.375	21-29	.724	12-22-34	16	86	14	13	4	9	200	42
at Vanderbilt*       29-59       .492       13-33       .394       22-27       .815       12-26-38       16       93       21       15       4       9       200       52         South Carolina       Jan. 30, 2021       L, 93-81       31-62       .500       10-23       .435       9-14       .643       9-22-31       22       81       13       16       1       8       200       .37         at No. 22/23 Florida*       25-62       .403       7-25       .280       9-15       .600       8-27-35       15       66       13       12       12       8       200       .40         South Carolina       Feb. 3. 2021       W, 77-62       31-68       .456       .419       .211       6-10       .600       13-30-43       17       72       10       13       3       10       200       .35         South Carolina       Feb. 6, 2021       L, 75-59       19-61       .311       5-25       .200       16-23       .696       11-19-30       16       22       78       15       19       7       12       200       .36       .00       .01/11 Albama*       .02       .8       200       .30       .01       .0.30	Georgia*			21-66	.318	4-26	.154	13-17	.765	23-19-42	14	59	13	20	4	7	200	26
South Carolina       Jan. 30, 2021       L, 93-81       31-62       .500       10-23       .435       9-14       .643       9-22-31       22       81       13       16       1       8       200       .47         at No. 22/23 Florida*       25-62       .403       7-25       .280       9-15       .600       8-27-35       .15       .66       .13       .12       .12       .8       .200       .403         South Carolina       Feb. 3. 2021       W, 77-62       .31-68       .456       .419       .211       .610       .600       13-30-43       .17       .72       .10       .13       .3       .10       .200       .35         Mississippi Stare*       26-56       .464       .10-19       .526       .13-18       .722       .13-33-46       .22       .75       .14       .21       .6       .7       .200       .36         South Carolina       Feb. 6, 2021       L, 75-59       .19-61       .311       .5-25       .200       .666       .11-19-30       .16       .50       .1       .4       .50       .200       .30         South Carolina       Feb. 9, 2021       L, 81-78       .32-72       .44       .6-2       .200	South Carolina	Jan. 27, 2021	W, 83-59	33-75	.440	9-19	.474	8-10	.800	23-22-45	19	83	16	16	7	9	200	36
at No. 22/23 Florida*       25-62       .403       7-25       .280       9-15       .600       8-27-35       15       .66       13       12       12       8       .200       .40         South Carolina       Feb. 3. 2021       W, 77-62       31-68       .456       .4-19       .211       .6-10       .600       13-30-43       .17       .72       10       .13       .3       10       .200       .35         Mississippi State*       .26-56       .464       10-19       .526       .13-18       .722       .13-33-46       .22       .75       .14       .21       .6       .7       .200       .36         South Carolina       Feb. 6, 2021       L, 75-59       19-61       .311       .5-25       .200       16-23       .696       11-19-30       16       .59       .11       .14       .5       .9       .200       .30         No. 11/11 Alabama*       .26-68       .382       12-34       .353       17-20       .850       18-23-41       .19       .81       .16       .22       .8       .8       .200       .36         South Carolina       Feb. 13, 2021       L, 81-74       .25.77       .404       .6-18       .333	at Vanderbilt*			29-59	.492	13-33	.394	22-27	.815	12-26-38	16	93	21	15	4	9	200	52
South Carolina       Feb. 3. 2021       W, 77-62       31-68       .456       4-19       .211       6-10       .600       13-30-43       17       72       10       13       3       10       200       35         Mississippi State*       26-56       .464       10-19       .526       13-18       .722       13-33-46       22       75       14       21       6       7       200       36         South Carolina       Feb. 6, 2021       L, 75-59       19-61       .311       5-25       .200       16-23       .696       11-19-30       16       59       11       14       5       9       200       30         No. 11/11 Alabama*       26-68       .382       12-34       .353       17-20       .850       18-23-41       19       81       16       22       8       8       200       36         South Carolina       Feb. 9, 2021       L, 81-78       32-72       .444       6-25       .240       8-14       .571       15-24-39       22       78       15       19       7       12       200       36         South Carolina       Feb. 13, 2021       L, 81-74       23-57       .404       6-18       .333	South Carolina	Jan. 30, 2021	L, 93-81	31-62	.500	10-23	.435	9-14	.643	9-22-31	22	81	13	16	1	8	200	37
Mississippi State*26-56.46410-19.52613-18.72213-33-46.22.7514.21.6.7.200.36South CarolinaFeb. 6, 2021L, 75-5919-61.3115-25.20016-23.69611-19-301659111459.200.30No. 11/11 Alabama*26-68.38212-34.35317-20.85018-23-4119811622.8.8.200.30South CarolinaFeb. 9, 2021L, 81-78.32-72.444.625.240.8-14.57115-24-39.22.781519.7.12.200.36Ole Miss*.22-44.500.3-10.300.34-44.773.7-23-30.21.81.11.20.3.11.200.36South CarolinaFeb. 13, 2021L, 81-74.23-57.404.6-18.333.22-29.759.11-0-31.25.74.12.19.3.14.200.28at No. 19/20Tennessee*.32-59.542.9-19.474.20-26.769.11-26-37.14.93.26.16.2.8.200.30South CarolinaFeb. 17, 2021L, 93-73.26-65.400.10-24.417.11-12.917.14-20-34.23.73.16.18.3.11.200.36South CarolinaFeb. 20, 2021L, 93-78 </td <td>at No. 22/23 Flo</td> <td>orida*</td> <td></td> <td>25-62</td> <td>.403</td> <td>7-25</td> <td>.280</td> <td>9-15</td> <td>.600</td> <td>8-27-35</td> <td>15</td> <td>66</td> <td>13</td> <td>12</td> <td>12</td> <td>8</td> <td>200</td> <td>40</td>	at No. 22/23 Flo	orida*		25-62	.403	7-25	.280	9-15	.600	8-27-35	15	66	13	12	12	8	200	40
South Carolina       Feb. 6, 2021       L, 75-59       19-61       .311       5-25       .200       16-23       .696       11-19-30       16       59       11       14       5       9       200       30         No. 11/11       Alabama*       26-68       .382       12-34       .353       17-20       .850       18-23-41       19       81       16       22       8       8       200       39         South Carolina       Feb. 9, 2021       L, 81-78       32-72       .444       6-25       .240       8-14       .571       15-24-39       .22       78       15       19       7       12       200       .36         Ole Miss*       22-44       .500       3-10       .300       34-44       .773       7-23-30       21       81       11       20       3       11       200       .36         South Carolina       Feb. 13, 2021       L, 81-74       23-57       .404       6-18       .333       22-29       .759       11-20-31       25       74       12       19       3       14       200       28         at No. 19/20       Tennessee*       32-59       .542       9-19       .474       20-26	South Carolina	Feb. 3. 2021	W, 77-62	31-68	.456	4-19	.211	6-10	.600	13-30-43	17	72	10	13	3	10	200	35
No. 11/11 Alabama*       26-68       .382       12-34       .353       17-20       .850       18-23-41       19       81       16       22       8       8       200       39         South Carolina       Feb. 9, 2021       L, 81-78       32-72       .444       6-25       .240       8-14       .571       15-24-39       22       78       15       19       7       12       200       .36         Ole Miss*       22-44       .500       3-10       .300       34-44       .773       7-23-30       21       81       11       20       3       11       200       36         South Carolina       Feb. 13, 2021       L, 81-74       23-57       .404       6-18       .333       22-29       .759       11-20-31       25       74       12       19       3       14       200       28         at No. 19/20 Tennessee*       32-59       .542       9-19       .474       20-26       .769       11-26-37       14       93       26       16       2       8       200       50         South Carolina       Feb. 17, 2021       L, 93-73       26-65       .400       10-24       .417       11-12       .917       14-	Mississippi State	*		26-56	.464	10-19	.526	13-18	.722	13-33-46	22	75	14	21	6	7	200	36
South Carolina       Feb. 9, 2021       L, 81-78       32-72       .444       6-25       .240       8-14       .571       15-24-39       22       78       15       19       7       12       200       36         Ole Miss*       22-44       .500       3-10       .300       34-44       .773       7-23-30       21       81       11       20       3       11       200       36         South Carolina       Feb. 13, 2021       L, 81-74       23-57       .404       6-18       .333       22-29       .759       11-20-31       25       74       12       19       3       14       200       28         at No. 19/20 Tennessee*       32-59       .542       9-19       .474       20-26       .769       11-26-37       14       93       26       16       2       8       200       50         South Carolina       Feb. 17, 2021       L, 93-73       26-65       .400       10-24       .417       11-12       .917       14-20-34       23       73       16       18       3       11       200       39       30       300       24/ts       .102       .333       17-25       .680       12-23-35       18 <t< td=""><td>South Carolina</td><td>Feb. 6, 2021</td><td>L, 75-59</td><td>19-61</td><td>.311</td><td>5-25</td><td>.200</td><td>16-23</td><td>.696</td><td>11-19-30</td><td>16</td><td>59</td><td>11</td><td>14</td><td>5</td><td>9</td><td>200</td><td>30</td></t<>	South Carolina	Feb. 6, 2021	L, 75-59	19-61	.311	5-25	.200	16-23	.696	11-19-30	16	59	11	14	5	9	200	30
Ole Miss*       22.44       .500       3-10       .300       34.44       .773       7-23.30       21       81       11       20       3       11       200       36         South Carolina       Feb. 13, 2021       L, 81-74       23-57       .404       6-18       .333       22-29       .759       11-20-31       25       74       12       19       3       14       200       28         at No. 19/20       Tennessee*       32-59       .542       9-19       .474       20-26       .769       11-26-37       14       93       26       16       2       8       200       50         South Carolina       Feb. 17, 2021       L, 93-73       26-65       .400       10-24       .417       11-12       .917       14-20-34       23       73       16       18       3       11       200       39         No. 20/19       Missouri*       34-59       .576       9-20       .450       16-19       .842       3-30-33       20       93       15       9       1       8       200       45         South Carolina       Feb. 20, 2021       L, 93-78       27-65       .415       7-23       .304       17-25	No. 11/11 Alaba	ıma*		26-68	.382	12-34	.353	17-20	.850	18-23-41	19	81	16	22	8	8	200	39
South CarolinaFeb. 13, 2021L, 81-7423-57.4046-18.33322-29.75911-20-312574121931420028at No. 19/20Tennessee*32-59.5429-19.47420-26.76911-26-37149326162820050South CarolinaFeb. 17, 2021L, 93-7326-65.40010-24.41711-12.91714-20-342373161831120039No. 20/19Missouri*34-59.5769-20.45016-19.8423-30-3320931591820045South CarolinaFeb. 20, 2021L, 93-7827-65.4157-23.30417-25.68012-23-351878894320029at Mississippi State*24-51.4714-12.33317-22.77312-37-49156916216820038South CarolinaFeb. 24, 2021L, 69-4818-62.2904-21.1908-11.7279-15-2414489115720023at Georgia*22-60.3677-21.33319-27.70411-28-39147012193820029	South Carolina	Feb. 9, 2021	L, 81-78	32-72	.444	6-25	.240	8-14	.571	15-24-39	22	78	15	19	7	12	200	36
at No. 19/20 Tennessee*       32-59       .542       9-19       .474       20-26       .769       11-26-37       14       93       26       16       2       8       200       50         South Carolina       Feb. 17, 2021       L, 93-73       26-65       .400       10-24       .417       11-12       .917       14-20-34       23       73       16       18       3       11       200       39         No. 20/19 Missouri*       34-59       .576       9-20       .450       16-19       .842       3-30-33       20       93       15       9       1       8       200       45         South Carolina       Feb. 20, 2021       L, 93-78       27-65       .415       7-23       .304       17-25       .680       12-23-35       18       78       8       9       4       3       200       29         at Mississippi State*       24-51       .471       4-12       .333       17-22       .773       12-37-49       15       69       16       21       6       8       200       23         South Carolina       Feb. 24, 2021       L, 69-48       18-62       .290       4-21       .190       8-11       .727	Ole Miss*			22-44	.500	3-10	.300	34-44	.773	7-23-30	21	81	11	20	3	11	200	36
South Carolina       Feb. 17, 2021       L, 93-73       26-65       .400       10-24       .417       11-12       .917       14-20-34       23       73       16       18       3       11       200       39         No. 20/19 Missouri*       34-59       .576       9-20       .450       16-19       .842       3-30-33       20       93       15       9       1       8       200       45         South Carolina       Feb. 20, 2021       L, 93-78       27-65       .415       7-23       .304       17-25       .680       12-23-35       18       78       8       9       4       3       200       29         at Mississippi State*       24-51       .471       4-12       .333       17-22       .773       12-37-49       15       69       16       21       6       8       200       38         South Carolina       Feb. 24, 2021       L, 69-48       18-62       .290       4-21       .190       8-11       .727       9-15-24       14       48       9       11       5       7       200       23         at Georgia*       22-60       .367       7-21       .333       19-27       .704       11-28-39 </td <td>South Carolina</td> <td>Feb. 13, 2021</td> <td>L, 81-74</td> <td>23-57</td> <td>.404</td> <td>6-18</td> <td>.333</td> <td>22-29</td> <td>.759</td> <td>11-20-31</td> <td>25</td> <td>74</td> <td>12</td> <td>19</td> <td>3</td> <td>14</td> <td>200</td> <td>28</td>	South Carolina	Feb. 13, 2021	L, 81-74	23-57	.404	6-18	.333	22-29	.759	11-20-31	25	74	12	19	3	14	200	28
No. 20/19 Missouri*34-59.5769-20.45016-19.8423-30-3320931591820045South CarolinaFeb. 20, 2021L, 93-7827-65.4157-23.30417-25.68012-23-351878894320029at Mississippi State*24-51.4714-12.33317-22.77312-37-49156916216820038South CarolinaFeb. 24, 2021L, 69-4818-62.2904-21.1908-11.7279-15-2414489115720023at Georgia*22-60.3677-21.33319-27.70411-28-39147012193820029	at No. 19/20 Ter	nnessee*		32-59	.542	9-19	.474	20-26	.769	11-26-37	14	93	26	16	2	8	200	50
South Carolina       Feb. 20, 2021       L, 93-78       27-65       .415       7-23       .304       17-25       .680       12-23-35       18       78       8       9       4       3       200       29         at Mississippi State*       24-51       .471       4-12       .333       17-22       .773       12-37-49       15       69       16       21       6       8       200       38         South Carolina       Feb. 24, 2021       L, 69-48       18-62       .290       4-21       .190       8-11       .727       9-15-24       14       48       9       11       5       7       200       23         at Georgia*       22-60       .367       7-21       .333       19-27       .704       11-28-39       14       70       12       19       3       8       200       29	South Carolina	Feb. 17, 2021	L, 93-73	26-65	.400	10-24	.417	11-12	.917	14-20-34	23	73	16	18	3	11	200	39
at Mississippi State*       24-51       .471       4-12       .333       17-22       .773       12-37-49       15       69       16       21       6       8       200       38         South Carolina       Feb. 24, 2021       L, 69-48       18-62       .290       4-21       .190       8-11       .727       9-15-24       14       48       9       11       5       7       200       23         at Georgia*       22-60       .367       7-21       .333       19-27       .704       11-28-39       14       70       12       19       3       8       200       29	No. 20/19 Misso	ouri*		34-59	.576	9-20	.450	16-19	.842	3-30-33	20	93	15	9	1	8	200	45
South Carolina       Feb. 24, 2021       L, 69-48       18-62       .290       4-21       .190       8-11       .727       9-15-24       14       48       9       11       5       7       200       23         at Georgia*       22-60       .367       7-21       .333       19-27       .704       11-28-39       14       70       12       19       3       8       200       29	South Carolina	Feb. 20, 2021	L, 93-78	27-65	.415	7-23	.304	17-25	.680	12-23-35	18	78	8	9	4	3	200	29
at Georgia* 22-60 .367 7-21 .333 19-27 .704 11-28-39 14 70 12 19 3 8 200 29	at Mississippi Sta	ate*		24-51	.471	4-12	.333	17-22	.773	12-37-49	15	69	16	21	6	8	200	38
	South Carolina	Feb. 24, 2021	L, 69-48	18-62	.290	4-21	.190	8-11	.727	9-15-24	14	48	9	11	5	7	200	23
South Carolina Feb. 27, 2021 W, 91-70 37-69 .536 10-23 .435 7-13 .538 8-30-38 23 91 20 14 4 15 200 41	at Georgia*			22-60	.367	7-21	.333	19-27	.704	11-28-39	14	70	12	19	3	8	200	29
	South Carolina	Feb. 27, 2021	W, 91-70	37-69	.536	10-23	.435	7-13	.538	8-30-38	23	91	20	14	4	15	200	41



# 2020-21 SOUTH CAROLINA BASKETBALL

OVERALL: 6-12; SEC: 4-10; HOME: 3-5; AWAY: 2-6; NEUTRAL: 1-1

DATE	OPP.	W/L	SCORE	RECORD (SEC)	POINTS	REBOUNDS	ASSISTS	BLOCKS	STEALS	ATTENDANCE
11/28	vs. Liberty &	L	78-62	0-1 (-)	Lawson (12)	Bryant (5)	Minaya/Hannibal (2)	Minaya/McCreary (1)	Lawson (3)	0
11/29	vs. Tulsa &	W	69-58	1-1 (-)	Couisnard (20)	Minaya/Frink (9)	Couisnard (4)	Minaya/Frink (1)	Moss (4)	0
12/5	at No. 10 Houston	L	77-67	1-2 (-)	Minaya (13)	Hannibal (7)	3 with 3	McCreary/Woods (1)	Couisnard (2)	1,859
1/2	Florida A&M	W	78-71	2-2 (-)	Lawson (25)	Minaya (10)	Couisnard (5)	Minaya/Lawson (1)	Couisnard (4)	3,100 (paid)
1/6	Texas A&M*	W	78-54	3-2 (1-0)	Lawson (30)	McCreary (9)	Minaya (5)	Minaya/McCreary (2)	Lawson/Hannibal (2)	3,160 (paid)
1/16	at (RV/-) LSU*	L	85-80	3-3 (1-1)	Bryant (26)	Minaya (10)	Lawson/Couisnard (5)	Bryant (4)	Lawson (5)	2,143
1/19	at (19/19) Mizzou*	L	81-70	3-4 (1-2)	Bryant (19)	Minaya (11)	Lawson/Couisnard (5)	Bryant (2)	Woods (2)	0
1/23	Auburn*	L	109-86	3-5 (1-3)	Bryant (24)	Leveque (10)	Couisnard (6)	4 with 1	3 with 2	3,250 (paid)
1/27	Georgia*	W	83-59	4-5 (2-3)	Bryant (19)	Bryant (10)	Hannibal (6)	McCreary (4)	Bryant (3)	3,156 (paid)
1/30	at Vanderbilt*	L	93-81	4-6 (2-4)	Lawson (21)	Bryant (6)	Couisnard (4)	Leveque (1)	Woods (3)	78
2/3	at #22/23 Florida*	W	72-66	5-6 (3-4)	Lawson (22)	Lawson (8)	Minaya/Couisnard (2)	Bryant (2)	Couisnard (3)	2,282
2/6	Mississippi State*	L	75-59	5-7 (3-5)	Lawson/Bryant (13)	Leveque (10)	Couisnard (4)	Bryant (2)	Couisnard (2)	3,208 (paid)
2/9	#11/11 Alabama*	L	81-78	5-8 (3-6)	Lawson (21)	Minaya (7)	Couisnard (5)	McCreary (3)	Bryant (3)	3,089 (paid)
2/13	Ole Miss*	L	81-74	5-9 (3-7)	Lawson (22)	Minaya (9)	Hannibal (4)	Leveque (3)	Minaya (3)	3,250 (paid)
2/17	at #19/20 Tennessee	e* L	93-73	5-10 (3-8)	Lawson (20)	Bryant (7)	Woods (7)	3 with 1	Bryant (3)	4,191
2/21	#20/19 Missouri*	L	93-78	5-11 (3-9)	Lawson (22) Le	veque/McCreary (	6) Bryant (2)	4 with 1	3 with 1	3,176 (paid)
2/24	at Mississippi State	* L	69-48	5-12 (3-10)	Bryant (14)	Minaya (8)	Moss (4)	Minaya/Leveque (2)	Minaya/Bryant (2)	1,000
2/27	at Georgia*	W	91-70	6-12 (4-10)	Couisnard (23)	Hannibal (8)	Moss/Hannibal (5)	4 with 1	Lawson/Hannibal (4)	1,638

& - Hall of Fame Classic (Kansas City, Mo.) | \* - indicates SEC conteset



GAME 1 (0-1) Kansas City, Mo. T-Mobile Center Nov. 28, 2020 Gamecocks fall in opener

KANSAS CITY (AP) - Kyle Rode scored 18 points and Liberty knocked off its second Southeastern Conference team in three days with a 78-62 victory over South Carolina on Saturday at the Hall of Fame Classic.

The Flames (2-1) made a program-record 19 3-pointers in an 84-73 win over Mississippi State on Thursday and sank eight more in the first half against the Gamecocks on their way to a 43-26 halftime lead. The lead remained in double figures in the second half as Liberty went to 4-1 in their last five games against SEC teams.

Elijah Cuffee and Keegan McDowell added 13 points, Chris Parker had 12 with five assists and Darius McGhee scored 10 points for Liberty, which shot 56% overall. The Flames were 11 of 26 from the arc with five players hitting from long range.

AJ Lawson scored 12 points and Jermaine Couisnard and Keyshawn Bryant 10 each for the Gamecocks, who were playing their season opener after an exhibition against Coker was canceled on Wednesday after the Gamecocks' opponent had issues with its COVID-19 testing. Lawson, Couisnard and Bryant ranked among South Carolina's top five scores last season.



**GAME 2 (1-1)** Kansas City, Mo. T-Mobile Center Nov. 29, 2020

Couisnard scores 20 in win

**KANSAS CITY (AP)** - Jermaine Couisnard scored 20 points, AJ Lawson added 17 points, and South Carolina beat Tulsa 69-58 on Sunday in the Hall of Fame Classic.

South Carolina trailed 51-49 with 10:47 left after Tulsa's 11-3 run. But the Gamecocks answered with a 15-0 spurt -with five points from Lawson - to push their lead into double figures for the rest of the way.

Tulsa went scoreless for nine-plus minutes in the second half, missing 13 consecutive field goals.

Couisnard and Lawson, who led the Gamecocks last season with 13.4 points a game, each made four 3-pointers as South Carolina (1-1) was 9 of 23 from distance. Keyshawn Bryant had his streak of six straight games in double-figure scoring snapped as he finished with two points in 18 minutes.

The teams combined for 44 turnovers.

Brandon Rachal scored 14 points for Tulsa (0-2), and Keyshawn Embery-Simpson and Elijah Joiner each added 11 points. Joiner also grabbed seven rebounds and Embery-Simpson scored all of his points in the first half. Tulsa was just 4 of 17 from 3-point range.

South Carolina is scheduled to play at Houston on Saturday, while Tulsa opens its home schedule against UT Arlington on Friday.



#### GAME 3 (1-2)

Houston, Texas Fertitta Center Dec. 5, 2020 Minaya perfect from 3-point range

HOUSTON (AP) - Quentin Grimes had 23 points and seven rebounds, Tramon Mark added 18 points and No. 10 Houston rallied for a 77-67 win over South Carolina on Saturday night.

Grimes scored 19 points in the second half, including 12 of 13 from the free throw line. Mark scored 11 points after the break, including 6 of 7 from the line.

DeJon Jarreau finished with 11 points and eight rebounds for Houston (4-0), which shot 38% and made 4 of 19 3-point attempts. Houston was helped by 31-for-38 shooting from the free throw line.

Houston coach Kelvin Sampson and his son, assistant coach Kellen Sampson, missed the game because of COVID-19 and contact tracing protocols. The school said the Sampsons were isolating at their homes and not showing symptoms.

Assistant coach Quannas White served as Houston's coach.

Justin Minaya scored 13 points and Jermaine Couisnard and Keyshawn Bryant added 10 points apiece for South Carolina (1-2), which shot 44%. The Gamecocks made 17 of 29 shots from the line.

Houston used a 14-2 run early in the second half and opened up a 48-42 lead on a jumper by Mark with 14 minutes remaining.

After South Carolina closed within 50-49 on a free throw by Wildens Leveque, Houston used a 12-3 spurt and opened a 10-point lead on three free throws by Grimes with eight minutes left.

South Carolina led 35-31 at halftime behind eight points each from TJ Moss and Minaya.

NCAA							0 T-Mol 020-21								Officia	ılış: Mi	ve Roberts, Ter	ry Oglesby	K.B. Burt
outh Carolina - 62		Re	cord: 0- FG	1 3P	FT	Ret	ound	10	Foul					Blo	cke		Shool	ing By P	riod
NO. Name		Min	M-A	M-A	M-A	OR	DR TO	т	PF FI	TP	AS		ST	BS	BA	+/-	1 <sup>st</sup> FG%	10-30	33.3
10 Justin Minaya		30:13	1-4	0-3	0-0				1 1	2	2	1	0	1	0	-5	3PT%	2-11	18.2
20 Alanzo Frink 24 Keyshawn Br	vant F	16:06 29:36	1-3	0-1	2-2		0		0 2		0	0	0	0	0	-13 -1	FT% 2 <sup>nd</sup> FG%	4-5 13-29	80 44.8
24 Keysnawn bi 00 AJ Lawson	yant P G	29.36	5-11	2-6	0-1		1 1		2 2		1	0	3	0	0	-7	2~ PG% 3PT%	13-29	44.8
5 Jermaine Co		25:50	4-13	0-3	2-4		0 0		2 2		1	2	1	0	1	-10	FT%	9-14	64.3
15 Wildens Leve		17:30	1-4	0-0	4-4				4 3		0	0	0	0	2	-6	GM FG%	23-59	39.0
23 Seventh Woo	ds	16:40	4-7	0-0	0-0		0		1 0		0	2	0	0	0	-10	3PT%	3-17	17.6
1 TJ Moss 2 Trey Anderso		20:31	1-3	1-2	0-1				0 1		1	2	1	0	0	-13	FT%	13-19	68.4
2 Trey Anderso 4 Jalyn McCre		02:22 08:58	0-0 2-3	0-0	0-0				0 0		0	0	0	0	0	-3 -4	Dead	i Ball Reb	unds: 3
4 Jalyn McGre 12 Trae Hanniba		11:20	1-3	0-0	1-1				0 1	3	2	1	2	0	0	-4			
eam		11.20	10	00				7	<u> </u>	0	-	1	-	v	•				
otals			23-59	3-17	13-19	16	17 3	3	16 1	3 62	7	13	7	2	4	-16			
											Т	echn	ical	Foul	s::N	ONE			
berty - 78		Re	cord: 2-	1 3P	FT		bour		Fou			_	_		icks				
IO. Name		Min	FG M-A	3P M-A	FI M-A		DOUN DR 1		PF F		AS	то	ST	BIC	BA	+/-	1# FG%	ing By P 15-28	53.6
22 Kyle Rode	F	29:36	4-7	2-5	8-9	4	2	6	2	6 18	1	2	2	0	0	7	3PT%	8-17	47.1
24 Micaiah Abi	F	14:45	1-3	0-1	2-2	0		2		1 4		0	0	0	0	5	FT%	5-6	83.3
1 Chris Parker	G	30:25	5-8	1-2	1-2	0		0		2 12		2	0	0	0	19	2 <sup>nd</sup> FG%	12-20	60.0
2 Darius McGh		27:37	4-11	2-8	0.2														33.3
10 Elijah Cuffee						-			-	1 10		2	0	0	1	5	3PT%	3-9	
	G	23:51	5-7	3-5	0-0	1	2	3	4	1 13	0	1	1	1	0	11	FT%	8-12	66.7
20 Keegan McD	owell	24:21	5-6	3-4	0-0	1	2	3	4 2	1 13 1 13	0	1 1	1 0	1	0	11 15	FT% GM FG%	8-12 27-48	66.7 56.3
20 Keegan McD 32 Blake Prestor	owell					1	2 5 4	3	4 2 1	1 13	0 2 4	1	1	1	0	11	FT%	8-12 27-48	66.7 56.3 42.3
20 Keegan McD 32 Blake Prestor 33 Shiloh Robins 0 Drake Dobbs	owell n ion	24:21 12:28 14:16 12:05	5-6 2-4 0-0 1-2	3-4 0-0 0-0 0-1	0-0 2-3 0-0 0-0	1 1 0 0	2 5 4 2 1	3 6 4 2	4 2 1 3 2	1 13 1 13 2 6 0 0 2 2	0 2 4 1 0	1 1 0 1 3	1 0 0 0	1 0 2 1 0	0 0 1 0	11 15 14 10 1	FT% GM FG% 3PT% FT%	8-12 27-48 11-26	66.7 56.3 42.3 72.2
20 Keegan McD 32 Blake Prestor 33 Shiloh Robins 0 Drake Dobbs 3 Isiah Warfield	owell n ion	24:21 12:28 14:16 12:05 05:12	5-6 2-4 0-0 1-2 0-0	3-4 0-0 0-0 0-1 0-0	0-0 2-3 0-0 0-0 0-0	1 1 0 0 0 0	2 5 4 2 1 0	3 6 4 2 1 0	4 2 1 3 2 0	1 13 1 13 2 6 0 0 2 2 0 0	0 2 4 1 0 0	1 1 1 3 0	1 0 0 0 0	1 2 1 0 0	0 0 1 0 0	11 15 14 10 1 -2	FT% GM FG% 3PT% FT%	8-12 27-48 11-26 13-18	66.7 56.3 42.3 72.2
20 Keegan McD 32 Blake Prestor 33 Shiloh Robins 0 Drake Dobbs 3 Isiah Warfield 25 Josh Price	owell n ion	24:21 12:28 14:16 12:05 05:12 02:18	5-6 2-4 0-0 1-2 0-0 0-0	3-4 0-0 0-0 0-1 0-0 0-0	0-0 2-3 0-0 0-0 0-0 0-0 0-0	1 1 0 0 0 0 0 0	2 5 4 2 1 0 0	3 6 4 2 1 0 0	4 2 1 3 2 0 0	1 13 1 13 2 6 0 0 2 2 0 0 0 0	0 2 4 1 0 0 0	1 0 1 3 0 0	1 0 0 0 0 0	1 2 1 0 0 0	0 1 0 0 0	11 15 14 10 1 -2 -2	FT% GM FG% 3PT% FT%	8-12 27-48 11-26 13-18	66.7 56.3 42.3 72.2
20 Keegan McD 32 Blake Prestor 33 Shiloh Robins 0 Drake Dobbs 3 Islah Warfield 25 Josh Price 4 Tytist Dean	owell n ion	24:21 12:28 14:16 12:05 05:12 02:18 01:26	5-6 2-4 0-0 1-2 0-0 0-0 0-0	3-4 0-0 0-1 0-1 0-0 0-0 0-0	0-0 2-3 0-0 0-0 0-0 0-0 0-0 0-0	1 1 0 0 0 0 0 0 0 0	2 5 4 2 1 0 0 0	3 6 4 2 1 0 0 0	4 2 1 3 2 0 0 0	1 13 1 13 2 6 0 0 2 2 0 0 0 0 0 0	0 2 4 1 0 0 0 0	1 1 1 3 0 0 0 0	1 0 0 0 0 0 0 0	1 2 1 0 0 0 0	0 1 0 0 0 0 0	11 15 14 10 1 -2 -2 -1	FT% GM FG% 3PT% FT%	8-12 27-48 11-26 13-18	66.7 56.3 42.3 72.2
20 Keegan McD 32 Blake Prestor 33 Shiloh Robins 0 Drake Dobbs 3 Isiah Warfield 25 Josh Price 4 Tytist Dean 15 Colton Reed	owell n ion	24:21 12:28 14:16 12:05 05:12 02:18 01:26 00:50	5-6 2-4 0-0 1-2 0-0 0-0 0-0 0-0 0-0	3-4 0-0 0-1 0-1 0-0 0-0 0-0 0-0	0-0 2-3 0-0 0-0 0-0 0-0 0-0 0-0 0-0	1 1 0 0 0 0 0 0	2 5 4 2 1 0 0 0 0	3 6 4 2 1 0 0	4 2 1 3 2 0 0 0 0 0	1 13 1 13 2 6 0 0 2 2 0 0 0 0	0 2 4 1 0 0 0 0 0 0	1 0 1 3 0 0	1 0 0 0 0 0 0 0 0 0 0	1 0 2 1 0 0 0 0 0 0	0 1 0 0 0 0 0 0	11 15 14 10 1 -2 -2 -1 0	FT% GM FG% 3PT% FT%	8-12 27-48 11-26 13-18	66.7 56.3 42.3 72.2
20 Keegan McD 32 Blake Prestor 33 Shiloh Robins 0 Drake Dobbs 3 Isiah Warfield 25 Josh Price 4 Tytist Dean 15 Colton Reed 21 Luke McKay	owell n ion	24:21 12:28 14:16 12:05 05:12 02:18 01:26	5-6 2-4 0-0 1-2 0-0 0-0 0-0	3-4 0-0 0-1 0-1 0-0 0-0 0-0	0-0 2-3 0-0 0-0 0-0 0-0 0-0 0-0	1 1 0 0 0 0 0 0 0 0 0 0	2 5 4 2 1 0 0 0 0	3 6 4 2 1 0 0 0 0	4 2 1 3 2 0 0 0 0 0	1 13 1 13 2 6 0 0 2 2 0 0 0 0 0 0 0 0	0 2 4 1 0 0 0 0 0 0 0 0 0 0	1 1 3 0 0 0 0 0	1 0 0 0 0 0 0 0	1 2 1 0 0 0 0	0 1 0 0 0 0 0	11 15 14 10 1 -2 -2 -1	FT% GM FG% 3PT% FT%	8-12 27-48 11-26 13-18	66.7 56.3 42.3 72.2
20 Keegan McD 32 Blake Prestor 33 Shiloh Robins 0 Drake Dobbs 3 Isiah Warfield 25 Josh Price 4 Tytist Dean 15 Colton Reed 21 Luke McKay eam	owell n ion	24:21 12:28 14:16 12:05 05:12 02:18 01:26 00:50	5-6 2-4 0-0 1-2 0-0 0-0 0-0 0-0 0-0	3-4 0-0 0-1 0-0 0-0 0-0 0-0 0-0 0-0	0-0 2-3 0-0 0-0 0-0 0-0 0-0 0-0 0-0 0-0	1 0 0 0 0 0 0 0 0 0 0 0 0 0 0	2 5 4 2 1 0 0 0 0 0 0 0	3 6 4 2 1 0 0 0 0 0	4 2 1 3 2 0 0 0 0 0	1 13 1 13 2 6 0 0 2 2 0 0 0 0 0 0 0 0 0 0 0 0 0 0 0 0	0 2 4 1 0 0 0 0 0 0 0 0	1 1 3 0 0 0 0 0 0 0	1 0 0 0 0 0 0 0 0 0 0	1 2 1 0 0 0 0 0 0	0 1 0 0 0 0 0 0	11 15 14 10 1 -2 -2 -1 0	FT% GM FG% 3PT% FT%	8-12 27-48 11-26 13-18	66.7 56.3 42.3 72.2
20 Keegan McD 32 Blake Prestor 33 Shiloh Robins 0 Drake Dobbs 3 Isiah Warfield 25 Josh Price 4 Tytist Dean 15 Colton Reed 21 Luke McKay eam	owell n ion	24:21 12:28 14:16 12:05 05:12 02:18 01:26 00:50 00:50	5-6 2-4 0-0 1-2 0-0 0-0 0-0 0-0 0-0 0-0	3-4 0-0 0-1 0-0 0-0 0-0 0-0 0-0 0-0	0-0 2-3 0-0 0-0 0-0 0-0 0-0 0-0 0-0 0-0	1 0 0 0 0 0 0 0 0 0 0 0 0 0 0	2 5 4 2 1 0 0 0 0 0 0 0	3 6 4 2 1 0 0 0 0 0 0 0 0	4 2 3 2 0 0 0 0 0	1 13 1 13 2 6 0 0 2 2 0 0 0 0 0 0 0 0 0 0 0 0 0 0 0 0	0 2 4 1 0 0 0 0 0 0 0	1 1 3 0 0 0 0 0 0 2	1 0 0 0 0 0 0 0 0 0 0 0 0 0 0 0 0	1 0 2 1 0 0 0 0 0 0 0 0 0	0 0 1 0 0 0 0 0 0 0 0 2	11 15 14 10 1 -2 -2 -1 0 -2 16	FT% GM FG% 3PT% FT%	8-12 27-48 11-26 13-18	66.7 56.3 42.3 72.2
20 Keegan McD 32 Blake Presto 33 Shiloh Robins 0 Drake Dobbs 3 Islah Warfield 25 Josh Price 4 Tyrlist Dean 15 Colton Reed 21 Luke McKay eam otals	sc	24:21 12:28 14:16 12:05 05:12 02:18 01:26 00:50 00:50	5-6 2-4 0-0 1-2 0-0 0-0 0-0 0-0 0-0 27-48	3-4 0-0 0-1 0-0 0-0 0-0 0-0 0-0 0-0	0-0 2-3 0-0 0-0 0-0 0-0 0-0 0-0 0-0 0-0 13-18	1 1 0 0 0 0 0 0 0 0 0 0 0 0 0 0 0 0 0 0	2 5 4 2 1 0 0 0 0 0 0 0	3 6 4 2 1 0 0 0 0 0 0 0 0	4 1 3 2 0 0 0 0 0 18	1 13 1 13 2 6 0 0 2 2 2 0	0 2 4 1 0 0 0 0 0 0 0 0 0 0 0 0 0 0 0 0 0 0	1 1 3 0 0 0 0 0 2 14	1 0 0 0 0 0 0 0 0 0 0 0 0 0 0 0 0 0 0 0	1 0 2 1 0 0 0 0 0 0 0 0 4 Foul	0 0 1 0 0 0 0 0 0 0 0 0 0 2 s::N	11 15 14 10 1 -2 -2 -1 0 -2 16	FT% GM FG% 3PT% FT%	8-12 27-48 11-26 13-18	66.7 56.3 42.3 72.2
20 Keegan McD 32 Biake Presto 33 Shiloh Robins 30 Drake Dobbs 31 Isiah Warfield 25 Josh Price 41 Tyrist Dean 15 Colton Reed 21 Luke McKay eam otals Higgest lead	sc 4 (1 <sup>st</sup> 15:59) 2	24:21 12:28 14:16 12:05 05:12 02:18 01:26 00:50 00:50 00:50	5-6 2-4 0-0 1-2 0-0 0-0 0-0 0-0 0-0 0-0 27-48	3-4 0-0 0-1 0-0 0-0 0-0 0-0 0-0 11-26 Points	0-0 2-3 0-0 0-0 0-0 0-0 0-0 0-0 0-0 0-0 13-18	1 1 0 0 0 0 0 0 0 0 0 0 0 0 0 0 0 0 0 0	2 5 4 2 1 0 0 0 0 0 0 0 0 21 <b>SC</b>	3 6 4 2 1 0 0 0 0 0 0 0 27	4 2 1 3 2 0 0 0 0 0 0 0 0 18	1 13 1 13 2 6 0 0 2 2 0 0 0 0 0 0 0 0 0 0 0 0 0 0 0 0	0 2 4 1 0 0 0 0 0 0 0 0 0 0 0 0 0 0 0 0 0 0	1 1 3 0 0 0 0 0 2 14	1 0 0 0 0 0 0 0 0 0 0 0 0 0 0 0 0 0 0 0	1 0 2 1 0 0 0 0 0 0 0 0 4 Foul	0 0 1 0 0 0 0 0 0 0 0 0 0 2 s::N	11 15 14 10 1 -2 -2 -1 0 -2 16	FT% GM FG% 3PT% FT%	8-12 27-48 11-26 13-18	66.7 56.3 42.3 72.2
20 Keegan McD 23 Blake Presto 33 Shiloh Robins 3 Islah Warfield 25 Josh Price 4 Tyrist Dean 15 Colton Reed 21 Luke McKay earn otals	sc 4 (1 <sup>st</sup> 15:59) 2	24:21 12:28 14:16 12:05 05:12 02:18 01:26 00:50 00:50	5-6 2-4 0-0 1-2 0-0 0-0 0-0 0-0 0-0 0-0 27-48 7:34) :58)	3-4 0-0 0-0 0-1 0-0 0-0 0-0 0-0 0-0 11-26 Points Turno Paint	0-0 2-3 0-0 0-0 0-0 0-0 0-0 0-0 0-0 0-0 0-0 13-18 s from vers	1 1 0 0 0 0 0 0 0 0 0 0 0 0 0 0 0 0 0 0	2 5 4 2 1 0 0 0 0 0 0 0 0 0 21 <b>SC</b> 30	3 6 4 2 1 0 0 0 0 0 0 0 0 0 27 10 30	4 2 1 3 2 0 0 0 0 0 0 0 0 18	1 13 1 13 2 6 0 0 2 2 2 2 0 0 0 0 0 0 0 0 0 0 0 0 0 0	0 2 4 1 0 0 0 0 0 0 0 0 0 0 0 0 0 0 0 0 0 0	1 1 3 0 0 0 0 0 2 14 echni Perio	1 0 0 0 0 0 0 0 0 0 0 0 0 0 0 0 0 0 0 0	1 0 2 1 0 0 0 0 0 0 0 0 0 0 0 0 0 0 0 0	0 0 1 0 0 0 0 0 0 0 0 0 0 2 s::N	11 15 14 10 1 -2 -2 -1 0 -2 16	FT% GM FG% 3PT% FT%	8-12 27-48 11-26 13-18	66.7 56.3 42.3 72.2
20 Keegan McD 23 Blake Preston 33 Shitoh Robins 33 Shitoh Robins 31 Saitah Warfield 25 Josh Price 25 Josh Price 25 Josh Price 21 Luke McKay eam otals Higgest lead least Scoring Rum ead Changes	SC 4 (1 <sup>21</sup> 15:59) 2 5(2 <sup>nd</sup> 6:10)	24:21 12:28 14:16 12:05 05:12 02:18 01:26 00:50 00:50 00:50	5-6 2-4 0-0 1-2 0-0 0-0 0-0 0-0 0-0 27-48 7:34) (58)	3-4 0-0 0-0 0-1 0-0 0-0 0-0 0-0 0-0 0-0 11-26 Points Turno Paint Secon	0-0 2-3 0-0 0-0 0-0 0-0 0-0 0-0 0-0 0-0 0-0 0	1 1 0 0 0 0 0 0 0 0 0 0 0 0 0 0 0 0 0 0	2 5 4 2 1 0 0 0 0 0 0 0 0 0 0 0 0 0 0 21 <b>SC</b> 10 30 13	3 6 4 2 1 0 0 0 0 0 0 0 0 0 0 27 10 30 7	4 2 1 3 2 0 0 0 0 0 0 0 0 18	1 13 1 13 2 6 0 0 2 2 2 0	0 2 4 1 0 0 0 0 0 0 0 0 0 0 0 0 0 0 0 0 0 0	1 1 1 3 0 0 0 0 0 0 2 14 Perio	1 0 0 0 0 0 0 0 0 0 0 0 0 0 0 0 0 0 0 0	1 0 2 1 0 0 0 0 0 0 0 0 0 0 0 0 0 0 0 0	0 0 1 0 0 0 0 0 0 0 0 0 0 2 s::N	11 15 14 10 1 -2 -2 -1 0 -2 16	FT% GM FG% 3PT% FT%	8-12 27-48 11-26 13-18	66.7 56.3 42.3 72.2
20 Keegan McD 32 Biake Presto 33 Shiloh Robins 30 Drake Dobbs 31 Isiah Warfield 25 Josh Price 41 Tyrist Dean 15 Colton Reed 21 Luke McKay eam otals Higgest lead	sc sc sc s(2 <sup>rd</sup> 6:10)	24:21 12:28 14:16 12:05 05:12 02:18 01:26 00:50 00:50 00:50	5-6 2-4 0-0 1-2 0-0 0-0 0-0 0-0 0-0 0-0 27-48 27-48	3-4 0-0 0-0 0-1 0-0 0-0 0-0 0-0 0-0 0-0 11-26 Points Turno Paint Secon	0-0 2-3 0-0 0-0 0-0 0-0 0-0 0-0 0-0 0-0 0-0 13-18 s from vers reaks	1 1 0 0 0 0 0 0 0 0 0 0 0 0 0 0 0 0 0 0	2 5 4 2 1 0 0 0 0 0 0 0 0 0 21 <b>SC</b> 30	3 6 4 2 1 0 0 0 0 0 0 0 0 0 27 10 30	4 2 1 3 2 0 0 0 0 0 0 18	1 13 1 13 2 6 0 0 2 2 2 2 0 0 0 0 0 0 0 0 0 0 0 0 0 0	0 2 4 1 0 0 0 0 0 0 0 0 0 0 0 0 0 0 0 0 0 0	1 1 3 0 0 0 0 0 2 14 echni Perio	1 0 0 0 0 0 0 0 0 0 0 0 0 0 0 0 0 0 0 0	1 0 2 1 0 0 0 0 0 0 0 0 0 0 0 0 0 0 0 0	0 0 1 0 0 0 0 0 0 0 0 0 0 2 s::N	11 15 14 10 1 -2 -2 -1 0 -2 16	FT% GM FG% 3PT% FT%	8-12 27-48 11-26 13-18	66.7 56.3 42.3 72.2

# <text><text><text>

👝 LIVESTATS

# GAME 3

2-8 3-6 7-23 2-9 9-14 21-55

							h Ca	aroli	na a	at H	ous	ton									uration: 2 dance: 1,8
NCAA								Fertita													
South Carolina - 67		Pe	cord: 1	1.2												Offic	ials: T	ony Gr	eene, Do	n Daily, Ar	thony Jon
oodin caroning - or			FG	3P	FT	Re	bou	nds	Fo	uls	ΤР	AS	то	ST	Bloc	:ks	+/-		Shoot	ing By P	eriod
NO. Name		Min	M-A	MA	M-A		DR		PF							BA		1 <sup>st</sup>	FG%	11-27	40.71
10 Justin Minaya		F 27:36 F 11:39	4-6	3-3	2-2	0	3	3	4	2	13	0	0	0	0	1	-4		3PT% FT%	5-11 8-16	45.51
20 Alanzo Frink 24 Keyshawn B		F 11:39 F 16:10	1-2	0-0	0-0	0	1	1	2	0	2 10	0	1	0	0	1	-11 -15	-01	FG%	11-23	47.81
00 AJ Lawson		3 29:45			1-3	1	3	4	0	3	5	3	1	0	0	1	-15	2	3PT%	1-6	16.75
5 Jermaine Co			3-9	1-4	3-7	0	1	1	3	3	10	3	5	2	0	1	-15		FT%	9-13	69.21
15 Wildens Leve		24:17	1-4	0-0	3-6	2	3	5	3	5	5	1	3	0	0	1	-1	GN	FG%	22-50	44.01
4 Jalyn McCre	ary	16:48	3-5	0-1	2-4	1	3	4	1	4	8	0	1	0	1	1	1		3PT%	6-17	35.31
1 TJ Moss 12 Trae Hanniba		20:04	2-3	2-2 0-0	2-2 4-4	0	1	1	4	4	8 6	2	2	0	0	1	-8 8	L	FT%	17-29 Ball Reb	58.61
23 Seventh Woo		10:40	0-3	0-0	0-1	0	4	2	2	2	0	1	4	0	1	1	7		Dead	Ball Reb	ounds: 3,
2 Trey Anderso		02:02	0-0	0-0	0-0	0	0	0	0	0	0	0	0	0	0	0	3				
Team						4	3	7			0		0								
Totals			22-50	0 6-17	17-29	12	25	37	26	24	67	13	19	2	2	8	-10				
											Tec	hnic	al Fo	ouls:	Moss	2 <sup>n</sup>	<sup>1</sup> 8:40				
Houston - 77		Re	cord: 4			_			_									_			
NO. Name		Min	FG M-A	3P MA	FT		bou DR		Fo	uls FD	TP	AS	то	ST	Bloc	:ks RA	+/-	.st	Shooti FG%	ing By P 10-30	eriod
4 Justin Gorha	m	F 38:59	2-5	0-1	1-3	3	2	5	4	4	5	2	1	4	2	0	12	1	3PT%	1-13	7.7
55 Brison Gresh		F 13:55	2-4		0-0	2	3	5	5	1	4	0	0	2	1	0	5		FT%	10-13	76.91
3 DeJon Jarrea	au (		4-9	1-2	2-2	3	5	8	5	4	11	3	2	0	1	0	10	2nd	FG%	11-25	44.01
12 Tramon Mark			4-12		9-12	0	4	4	1	5	18	1	0	2	1	0	17		3PT%	3-6	50.01
24 Quentin Grim		3 39:06 06:13	4-12		14-15 0-0	3	4	7	3	8	23 0	3	2	2	0	0	11		FT%	21-25	849
32 Reggie Chan 1 Jamal Shead	ey	24:56	3-7	1-3	2-2	0	1	1	2	1	9	1	1	1	1	1	-5 0	GN	FG% 3PT%	21-55 4-19	38.29
5 Cameron Tys	son	02:55	0-1	0-1	0-0	0	0	0	0	0	0	0	0	0	0	0	-12		FT%	31-38	81.69
13 JWan Rober		13:52	2-3	0-0	3-4	1	3	4	3	2	7	0	0	0	2	0	12	-	Dead	Ball Reb	ounds: 4,
Team						0	3	3			0		0								
Totals			21-5	5 4-19	31-38	12	25	37	25	25	77	10	9	11	8	2	10				
										Te	echn	ical	Foul	s:G	orham	1 2 <sup>n</sup>	<sup>1</sup> 8:40				
	SC	HOU	[	Points	from	Т	SC	но	ul (	Peri	iod b	w Pr	riod	Sci	oring						
Biggest lead		6 (2 <sup>nd</sup> 3		Turnov	rers		9	21			T	1st	2n		TOT						
Best Scoring Rur	al. a.a./	8(2 <sup>nd</sup> 16:		Paint		_	22	30		S	c	35	32		67						
Lead Changes	4			Secon		ce	9	10			°		~		0,						
Times Tied Time with Lead	14:56	22:40		Fast B Bench	reaks	-	13	18		но	U	31	46		77						



GAME 4 (2-2) Columbia, S.C. Colonial Life Arena Jan. 2, 2021 Lawson scores 25 to lead Gamecocks

**COLUMBIA (AP)** - AJ Lawson scored 25 points and made two clinching free throws in the closing seconds as South Carolina held off Florida A&M 78-71 on Saturday, as the Gamecocks played for the first time in 28 days.

The COVID-19 issues that befell the South Carolina (2-2) program ever since Dec. 5 were still in evidence as the team had just nine players available. Jermaine Couisnard added 15 points, five assists and four steals, Justin Minaya picked up his first double-double of the season with 10 points and 10 rebounds.

Justin Speer scored 14 of his career-high 21 points in the second half, hitting four straight from the floor as Florida A&M (1-6) rallied from seven points down into a late lead. Kamron Reaves chipped in 11 points, M.J. Randolph added 10 and D.J. Jones 10. The Rattlers had been idle since Dec. 18.

Lawson scored seven points in the first nine minutes after halftime, including a pair of fast-break dunks off of his own steals, but South Carolina was unable to shake the Rattlers. There were five ties and four lead changes in the second half.

After the Gamecocks took their largest lead, 57-50, Speer scored eight unanswered points to put Florida A&M ahead for the first time since the 5:37 mark of the first half.

Lawson drained a 3-pointer off the break to muscle South Carolina back in front 68-66, and then blocked Randolph at 3:30 to protect a 71-69 lead.

The win was South Carolina's first at home this season and 20th straight win in a home opener. Florida A&M has not played a home game yet this season.

South Carolina opens Southeast Conference play hosting Texas A&M on Wednesday.



overall

points.

added 13 points.

**GAME 5 (3-2, 1-0 SEC)** Columbia, S.C. Colonial Life Arena Jan. 6, 2021 *Lawson career high 30 points* 

COLUMBIA (AP) - AJ Lawson scored 19 of his ca-

reer-high 30 points in the second half as South Carolina

pulled away and beat Texas A&M 78-54 on Wednesday

night in the Gamecocks' Southeastern Conference opener.

South Carolina (3-2, 1-0), which had a 28-day layoff before

an eight-point win over Florida A&M on Saturday, made

10 baskets from beyond the arc and shot 42% (29-of-69)

Lawson was 10-of-22 shooting with three 3-pointers. Jer-

maine Couisnard made a career-best five 3s and finished

with 15 points and four assists. Wildens Leveque added 10

Emanuel Miller scored 17 of his career-best 28 points in

the first half for Texas A&M (6-3, 1-2). He is one of eight

players in the SEC this season who has scored in double

figures in every game they have played. Quenton Jackson

Jackson's 3-pointer pulled the Aggies to 38-34 early in the

second half. The Gamecocks answered with a 17-5 run and

Six players had at least five rebounds for South Carolina,

had a double-digit lead the rest of the way.

which outrebounded the Aggies 45-31.



**GAME 6 (3-3, 1-1 SEC)** Baton Rouge, La. Maravich Center Jan. 16, 2021 Bryant erupts for career high 26

**BATON ROUGE (AP)** - Cameron Thomas scored 25 points, Trendon Watford had 23 points, seven rebounds and five assists, and LSU rallied to beat South Carolina 85-80 on Saturday night.

The Tigers (10-2, 5-1 Southeastern Conference) trailed for nearly 34 minutes of game time but went on a 20-4 run during the final eight minutes with Thomas scoring the last six points to make it 84-76 with 34 seconds left. The Gamecocks (3-3, 1-1) missed 11 straight shots from the field while the game slipped away.

Javonte Smart added 15 points and Darius Days scored 11 for LSU.

Keyshawn Bryant had 26 points and seven rebounds, and AJ Lawson had 22 points, five rebounds and five assists, scoring 18 in the first half for South Carolina. Wildens Leveque and Justin Minaya added 12 points each, Minaya with 10 rebounds and Leveque with eight.

Due to COVID-19 protocols, South Carolina coach Frank Martin, assistant coach Chuck Martin, and Doug Edwards, who handles student-athlete development, were not in attendance. Assistant coach Bruce Shingler made his head coaching debut as the acting coach.

South Carolina has had eight games cancelled or postponed this season.

Oficial basedial file from - Priori           Pointida AMM - Storth Carolina Storth Carolina Storth Carolina Storth Carolina Storth Carolina Storth Carolina Storth Area, Currents 2020 Hinn Basedial           Non. Name         Fit and Max A of a do trop fire no pointing for a storth fire for a stortheq storth fire for a storth fire for a storth fire for a storth fi	BS BA 1 <sup>st</sup> FG% 12-28 42.91
Description           Normality         Reduction for the region of the regi	Officials: Todd Austin, Darron George, Errol Le Blocks +/- Shooting By Period 1 <sup>st</sup> FG% 12-28 42.91
Nome         Mo         For         32         T         Research 14           Nome         Mo         So         39         T         Research 16         Fords 30         Ford 30         Fords 30         Fo	Blocks +/- BS BA +/- 1 <sup>st</sup> FG% 12-28 42.91
FO. Name         FO.         SP         FT         Rebundle         Four stress         Four stress           25 D.J. Jones         F1539         44         04         00         31         2         0         0         10         21         2         0         0         10         21         2         0         0         10         2         2         1         2         3         4         2         0         0         10         2         2         2         0         0         1         2         2         2         10         0         10         1         2         2         2         10         0         1         2         2         2         10         0         1         2         2         2         10         0         1         2         2         2         10         1         1         2         2         2         2         10         1         1         2	Blocks +/- BS BA +/- 1 <sup>st</sup> FG% 12-28 42.91
FO. Name         FO.         SP         FT         Rebundle         Four stress         Four stress           25 D.J. Jones         F1539         44         04         00         31         2         0         0         10         21         2         0         0         10         21         2         0         0         10         2         2         1         2         3         4         2         0         0         10         2         2         2         0         0         1         2         2         2         10         0         10         1         2         2         2         10         0         1         2         2         2         10         0         1         2         2         2         10         0         1         2         2         2         10         1         1         2         2         2         2         10         1         1         2	BS BA */* 1 <sup>st</sup> FG% 12-28 42.9
Min         Wa	1* FG% 12-25 42.9
1         Jalen Speer         G         32-21         7-12         3.5         4.5         0         3.3         2.3         2.1         2         2         2         2         2         2         2         2         3.5         4.5         0         3.3         2.3         2.1         2         3         3         2         3         3         2         3         3         2         3         3         2         3         3         2         3         3         2         3         3         2         3         3         2         3         3         3         3         3         3	
2         Kamron Reaves         G         26:52         4-9         1-3         2-2         0         2         2         4         2         11         3         4         0           3         M.J. Randolph         G         37:37         4-12         0-0         2:5         0         4         4         3         6         10         3         3         2	0 0 -8 3PT% 3-6 50.0*
3 M.J. Randolph G 37:37 4-12 0-0 2-5 0 4 4 3 6 10 3 3 2	0 0 -5 FT% 8-12 66.7 0 0 -9 2nd FG% 14-29 48.3
23 Bryce Moragne G 21:29 1-2 0-0 2-3 0 4 4 3 2 4 0 0 0	1 0 -8 FT% 5-7 71.4*
5 Keith Littles 14:34 2-5 0-2 0-0 0 4 4 1 1 4 1 2 1	0 0 5 GM FG% 26-57 45.6%
21 Johnny Brown 25:11 2-4 2-4 0-0 0 7 7 2 1 6 1 1 0	1 0 -2 3PT% 6-15 40.0*
34 Evins Desir         19:04         2-6         0-0         1-1         2         2         4         1         5         1         3         0           20 Jai Clark         06:13         0-1         0-1         0-0         0 </th <td>0 1 3 FT% 13-19 68.4 0 0 -5 Dead Ball Rebounds 2</td>	0 1 3 FT% 13-19 68.4 0 0 -5 Dead Ball Rebounds 2
Team 3 2 5 0 2	0 0 0 Uead Bail Hebburds: 2
Totals 26-57 6-15 13-19 6 30 36 20 18 71 11 18 5	2 2 -7
Technical	Fouls::NONE
South Carolina - 78 Record: 2-2	
NO. Name Min M-A M-A M-A OR DR TOT PF FD TP AS TO ST	Blocks +/- Shooting By Period 1# FG% 15-37 40.5
10 Justin Minaya F 33:16 3-8 1-4 3-4 4 6 10 2 4 10 2 3 0	1 0 2 3PT% 5-15 33.3
15 Wildens Leveque F 15:54 1-3 0-0 3-4 4 1 5 4 3 5 0 0 0	0 0 -3 FT% 3-8 37.5
00 AJ Lawson G 33:39 9-16 3-9 4-4 1 4 5 3 3 25 0 2 2	1 0 14 2nd FG% 14-33 42.41
5 Jermaine Coulsnard G 36:05 6-17 2-8 1-3 2 4 6 1 5 15 5 1 4 23 Seventh Woods G 27:32 4-9 0-2 0-1 0 4 4 3 2 8 4 2 1	
23         Seventh Woods         G         27:32         4-9         0-2         0-1         0         4         4         3         2         8         4         2         1           2         Trey Anderson         18:06         2-4         0-1         0-0         1         2         3         0         4         1         1         0	
12 Trae Hannibal 19:40 2-9 1-2 0-0 0 3 3 2 1 5 2 2 1	0 0 4 GM FG% 29-70 41.4 0 0 8 3PT% 8-27 29.6
21 Ja'Von Benson 15:48 2-4 1-1 1-4 2 2 4 0 2 6 2 0 0	0 0 9 FT% 12-20 60.01
Team 0 3 3 0 0	Dead Ball Rebounds: 4
Totals 29-70 8-27 12-20 14 29 43 18 20 78 16 11 8	
	I Fouls::NONE
FAM USC Points from FAM USC Period by Period S	coring
Biggest lead 7 (1 <sup>st</sup> 13:56) 7 (2 <sup>nd</sup> 12:01) Turnovers 11 11 1st 2nd	TOT
Best Scoring Run 9(1st 17:25) 6(2nd 14:00) Paint 26 40	71
Lead Changes 12 Second Chance 5 14	
Times Tied         8         Fast Breaks         15         20         USC         38         40           Time with Lead         11:56         23:57         Bench         15         15         USC         38         40	78
Time with Lead 11:56 23:57 Bench 15 15	

# GAME 5

exas A&M - 54						1/06/2	1 Col	Mat : Ionial L 21 Mer	le Are	na, C	Colum	bia								
		Re	cord: 6-	-3 (1-2)											0	fficial	k: Ant	nony Jordan, Rob	b Ronke, Te	arry Ogelsby
			FG	3P	FT		bour		Fou		TP	AS	то	ST	Blo		+/-		ng By Pe	
		Min	M-A	M-A	M-A		DR		PF I							BA		1 <sup>st</sup> FG%	11-28	39.3%
5 Emanuel Mille		34:02	10-15	0-0	8-9	1	5	6			28	1	1	1	0	4	-23	3PT%	2-13	15.4%
45 Kevin Marfo	F		0-0	0-0	0-0	0	2	2		0	0	1	1	0	0	0	-10			100.74
3 Quenton Jack 4 Jaxson Robin			4-10 2-5	3-7 2-5	2-2	2	1	3			13 6	5	0	1	0	1	-15 4	2 <sup>nd</sup> FG%	6-22	27.3%
<ol> <li>Jaxson Hobin</li> <li>Andre Gordon</li> </ol>			2-5	2-5	1-2	0	2	2		2	3	1	3	1	0	0	4	3PT% FT%	3-12 12-16	25.0% 75%
20 Andre Gordon 21 Zach Walker	G	04:00	0-0	0-0	0-0			0			0	0	0	0	0	0	0	F1%	12-16	34.0%
15 Jonathan Aku		08:45	0-0	0-0	1-2	0	1	1		1	1	0	2	0	0	0	-10	GM FG%	5-25	20.0%
0 Jay Jay Chan	dler	20:30	0-5	0-4	2-2	0	0	0		2	2	1	1	2	0	0	-26	FT%	15-19	78.9%
1 Savion Flago		18:32	0-1	0-1	0-0	0	3	3		0	0	0	2	2	1	0	-18	Dead	Ball Bebr	unds: 2.1
2 Hayden Hefne	r	15:47	0-1	0-1	0-0	0	5	5	2	0	0	0	0	0	0	0	-12			
11 Hassan Diarra		11:20	0-3	0-1	0-0	0	0	0	1	0	0	2	4	0	0	0	-1			
31 Luke McGhee		01:54	0-0	0-0	1-2	0	1	1		1	1	0	0	0	0	0	3			
24 LaDamien Bra	dford	05:07	0-0	0-0	0-0	0	0	0	2	0	0	0	0	2	0	0	5			
Team						3	3	6			0		0							
Totals			17-50	5-25	15-19	6	25	31	19	16	54	11	19	9	1	5	-24			
												Te	chn	ical	Foul	ls::N	ONE			
outh Carolina - 78		Re	cord: 3			_			_		_	_	_	_	_		_			
NO. Name		Min	FG	3P	FT			unds TOT	Fo		ΤР	AS	то	ST	BIO	RA	+/-	Shooti 1 <sup>st</sup> FG%	ng By Pe 13-34	38.2%
NO. Name 10 Justin Minava	F		2-6	8-A 2-5	M-A 0-0	5	3	8	1	2	6	5	0	1	2	BA 1	28	1 <sup>34</sup> FG% 3PT%	4-15	38.2%
15 Widens Lever			4-5	0-0	2-3	2	4	6	4	5	0	0	3	0	2	0	6	SP1%	4-15 2.4	20.7%
00 Allawson	ue i G		10-22	3-9	7-8	2	3	5	1	6	30	2	2	2	0	0	31	and EG%	16-35	45.7%
5 Jermaine Cou			5-15	5-11	0-2	0	6	6	0	2	15	4	1	1	0	0	29	101%	6-15	40.0%
23 Seventh Woor			1-5	0-2	0-0	0	2	2	2	2	2	3	6	1	0	0	9	FT%	7-11	63.6%
4 Jalyn McCrea		18:26	3-4	0-0	0-0	4	5	9	4	0	6	1	0	0	2	0	13	GM FG%	29-69	42.0%
12 Trae Hannibal	,	20:12	2.7	0-1	1-2	2	3	5	2	1	5	2	3	2	0	0	3	3PT%	10-30	33.3%
21 Ja'Von Benso	n	05:08	0-2	0-1	0-0	0	1	1	1	0	0	0	0	0	0	0	-4	FT%	10-15	66.7%
2 Trey Anderso	1	08:40	2-3	0-1	0-0	2	0	2	1	1	4	0	0	0	0	0	11	Dead	Ball Rebo	unds: 2, 1
13 Mike Green		01:36	0-0	0-0	0-0	0	0	0	0	0	0	0	0	0	0	0	-3			
		01:36	0-0	0-0	0-0	0	0	0	0	0	0	0	0	0	0	0	-3			
44 Ford Cooper	r.					0	1	1			0		0							
44 Ford Cooper J Team	r.				10-15															
44 Ford Cooper J Team	r.		29-69	10-30	10-13	17	28	45	16	19	78	17	15	7	5	1	24			
44 Ford Cooper J Team				10-30	10-13	117	28	45	16	19	78						24 ONE			
44 Ford Cooper J Team Totals	TAM	USC	5	10-30 Points			28 TAN					Te	chn	ical	Foul	ls::N				
44 Ford Cooper J Team Totals Biggest lead	<b>TAM</b> 0 (1 <sup>st</sup> 20:00) (	USC 29 (2 <sup>nd</sup> 5	5:32)		from				c				chn	ical d So	Foul	ls::N				
44 Ford Cooper Team Totals Biggest lead	<b>TAM</b> 0 (1 <sup>st</sup> 20:00) (	USC	5:32)	Points	from		TAN	1 US 21	C	Per	iod	Te by P 1st	erio 2r	ical d So id	Foul corin	ls::N				
44 Ford Cooper Team Totals Biggest lead Best Scoring Run Lead Changes	<b>TAM</b> 0 (1 <sup>st</sup> 20:00) (	USC 29 (2 <sup>nd</sup> 5 9(1 <sup>st</sup> 13	5:32)	Points Turno Paint Secon	from vers d Char		TAN 15 22 8	1 US	C	Per		Te by P	chn	ical d So nd	Foul	ls::N				
44 Ford Cooper Team Totals Biggest lead Best Scoring Run	TAM 0 (1 <sup>st</sup> 20:00) 11(1 <sup>st</sup> 8:25)	USC 29 (2 <sup>nd</sup> 5 9(1 <sup>st</sup> 13	5:32) :22)	Points Turno Paint	d Char reaks		TAN 15 22	1 US 21		Per	iod	Te by P 1st	erio 2r	ical d So nd 7	Foul corin	ls::N				

Super contract the super	201 Warshamen, Care, Hamengan, 2021 Warshamen, Samen Kamengan, 2021 Warshamen, Samengan, Markan, 2021 Warshamen, Samengan, 2021 Warshamen, 2021 Warshamen,	antbly C lan's Bas Fou T PF 1 2 4 3 4 2 3 2 1	boun DR T 5 4	Re	01/16.5							
	Bit Match Service Station         Test	len's Bas Fou 1 2 4 3 4 2 3 2 1	2020-21 boun DR T 5 4 4	Re	01/16.5							N'a
Nome         Nome <th< th=""><th>Reburds         Further         Pr         A         O         S         Block         H         S</th><th>Fou FPF 2 4 3 4 2 3 2 1</th><th>boun DR T 5</th><th>Re</th><th></th><th></th><th></th><th></th><th></th><th></th><th>AA</th><th>Μ.</th></th<>	Reburds         Further         Pr         A         O         S         Block         H         S	Fou FPF 2 4 3 4 2 3 2 1	boun DR T 5	Re							AA	Μ.
Stands -00         No. Name	Rebounds 00 00 TO         Fouls 17         Page 18         To 18         TO 18         Block 18         A 18         To 18         Block 18         A 18         To 18         Block 18         A 18         To 18         Block 18         A 19         To 18         Block 18         A 19         To 18         St 18         Block 19         St 19         St 10	T PF 1 2 4 3 4 2 3 2 1	DR T 5 4 4									
No. Name         Min         Xa	one not on         Pr         PI	T PF 1 2 4 3 4 2 3 2 1	DR T 5 4 4			3 (1-1)	cord: 34	Re			n Carolina - 80	South
Mito         Mito <th< th=""><th>dir dir för         <th< th=""><th>2 4 3 4 2 3 2 1</th><th>5 4 4</th><th>OR</th><th></th><th></th><th></th><th></th><th></th><th></th><th></th><th></th></th<></th></th<>	dir dir för         för <th< th=""><th>2 4 3 4 2 3 2 1</th><th>5 4 4</th><th>OR</th><th></th><th></th><th></th><th></th><th></th><th></th><th></th><th></th></th<>	2 4 3 4 2 3 2 1	5 4 4	OR								
15       Worksen, F       5.207       6.8       0.0       0.4       4.4       0.4       1.4       1.4       1.5       1.2       0.1       1.1       1.6       1.5       1.5       1.5       1.5       1.6       0.1       1.6       0.5       1.5       1.4       1.6       2.5       1.5       1.5       1.5       1.6       0.6       0.5       2.5       1.5       1.0       0.1       1.5       1.5       1.6       0.0       0.2       2.5       1.5       0.1       0.0       0.5       2.5       1.5       0.1       0.0	$ \begin{array}{c c c c c c c c c c c c c c c c c c c $	4 3 4 2 3 2 1	4						-			
00 Al Lands C   64 00   59   64   22   1 4 5   3 2   2 2   2   0 0   6   1 2   2   2   6   0 0   5   2   2   2   0 0   1 - 1   1   1   1   1   1   2   1 0 0   1 0 0   2   2   2   0 0   1 0 0   2   3   1 0 0   2   3   1 0 0   1 0 0   2   3   1 0 0   1 0 0   2   3   1 0 0   1 0 0   2   3   1 0 0   1 0   1 0 0   1 0   1 0 0   1 0	$ \begin{array}{c c c c c c c c c c c c c c c c c c c $	3 4 2 3 2 1	4									
5. Jermane Countries         C1 1         0         0         1         1         1         0         0         1         1         0         0         1         0         0         1         0 <td>0         1         4         1         5         5         0         1         0         0         12         2         2         0         12         2         7         0         12         2         2         0         0         12         2         2         0         0         1         12         2         2         0         0         1         12         2         2         0         0         1         12         2         2         0         0         1         12         0         0         1         0         0         1         0         0         1         0</td> <td>4 2 3 2 1</td> <td></td>	0         1         4         1         5         5         0         1         0         0         12         2         2         0         12         2         7         0         12         2         2         0         0         12         2         2         0         0         1         12         2         2         0         0         1         12         2         2         0         0         1         12         2         2         0         0         1         12         0         0         1         0         0         1         0         0         1         0	4 2 3 2 1										
23 Sevent Woods G (15.27) 4-4 0 1 0-0 2 2 2 1 0 2 2 2 0 0 1 -1 1 Weighteen Byoels (15.47) 4-5 1 5 2 5 7 3 4 5 2 3 0 1 0 1 0 0 1 2 3 1 0 0 1 1 1 1 11 Julies Sevent Seven	0         2         2         1         0         2         2         0         1         0         1         1         1         0         1         1         1         0         1         1         1         0         1	2 3 2 1										
$ \begin{array}{c c c c c c c c c c c c c c c c c c c $	2         5         7         3         4         8         2         3         4         1         11         parts         15         4         1         11         parts         15         4         1         11         parts         15         4         1         11         11         10         0	3 2 1								nonaiu C no G	Seventh Woo	23
12 Takinandari       0011       12       10       0       0       0       1       1       0       0       0       1       0	0         0         2         1         3         0         1         0         0         2           2         2         1         0         1         2         0         0         0         0         1           1         1         0         0         0         0         0         1         1         0         0         0         0         1         1         0         0         0         0         0         1         1         0         0         0         0         1         1         0         0         0         0         1         1         0         0         0         1         1         0         0         0         1         1         0         0         0         1         1         0         0         0         1         1         0         0         0         1         1         0         0         1         1         0         1         1         1         0         1         1         1         0         1         1         1         0         1         1         1         1         1         0         1         1	2										
14       Nahan Nekon       (22:6)       0.0       0	0         1         1         0         0         0         0         0         0         1           1         2         0         0         1         1         0         0         1         1         0         0         0         1         0         0         0         1         0         0         0         1         0         0         0         1         0         0         0         1         0         0         0         1         0         0         0         1         0         0         0         1         0         0         0         1         0         0         0         1         0         0         0         1         0         0         0         1         0         0         0         1         0         0         0         1         0											
Team         Team <th< td=""><td>0         1         1         0         0         0         0         0         0         1           12         23         0         1</td><td>1</td><td></td><td></td><td></td><td></td><td></td><td></td><td></td><td></td><td></td><td></td></th<>	0         1         1         0         0         0         0         0         0         1           12         23         0         1	1										
Totals         11-00         12-00         02-00         11-00         12-00         02-00         12-00 <t< td=""><td>13         26         39         22         15         00         15         15         16         2         5           Technical Fouls: VONE           Rebounds         Fouls         To         Blocks         #1         Stooling By Particit           1         2         3         2         2         1         0         1         0         3         2         7         4         8         1         1         2         7         4         9         1         4         1</td><td></td><td>1</td><td>0</td><td>0-0</td><td>0-0</td><td>0-0</td><td>02:16</td><td></td><td>n</td><td>Nathan Nelso</td><td>14</td></t<>	13         26         39         22         15         00         15         15         16         2         5           Technical Fouls: VONE           Rebounds         Fouls         To         Blocks         #1         Stooling By Particit           1         2         3         2         2         1         0         1         0         3         2         7         4         8         1         1         2         7         4         9         1         4         1		1	0	0-0	0-0	0-0	02:16		n	Nathan Nelso	14
Technical Fouls: VOIE           Technical Fouls: VOIE           No. Name         No.         No.         Prime         Prim         Prime         Prime <th< td=""><td>Technical Fouls: NONE           Rebounds         Fouls         TP         AS         TO         STO         Stocks         Stocks         Stocks         Stocks         Prif OK         1200         40.           1         2         3         2         5         2         0         1         0         2         sPTh         18         2         3PTh         18         12         3PTh         18         18         18         18         18         18         18         18         18         12         18         19         17         18         12         18         19         17         18         12         18         18         18         18         18         18         18         18         18         18         18         18         18         18         18<td></td><td>2</td><td>1</td><td></td><td></td><td>-</td><td></td><td>_</td><td>-</td><td>n</td><td>Tear</td></td></th<>	Technical Fouls: NONE           Rebounds         Fouls         TP         AS         TO         STO         Stocks         Stocks         Stocks         Stocks         Prif OK         1200         40.           1         2         3         2         5         2         0         1         0         2         sPTh         18         2         3PTh         18         12         3PTh         18         18         18         18         18         18         18         18         18         12         18         19         17         18         12         18         19         17         18         12         18         18         18         18         18         18         18         18         18         18         18         18         18         18         18 <td></td> <td>2</td> <td>1</td> <td></td> <td></td> <td>-</td> <td></td> <td>_</td> <td>-</td> <td>n</td> <td>Tear</td>		2	1			-		_	-	n	Tear
LSU-15         Recent: 92-(5-1)           ND, Name:         Min         R / a         NA         Int         F         Relearneds         Fould         Int         NO         State         State <t< td=""><td>Rebounds         Fouls         TP         AS         TO         ST         Blocks         +/         Shooting By Period           1         2         3         2         5         2         0         0         1         0         2         3         2         5         2         1         0         1         0         2         2         7         4         2         1         7         7         FT%         95         12         1         7         7         91%         16         12         1         7         7         7         91%         91%         16         12         1         7         7         7         91%         91%         16         12         1         7         7         7         91%         91%         16         12         1         7         7         7         7         7         91%         91%         16         12         14         14         14         14         14         14         14         14         14         14         14         14         14         14         14         16         14         14         16         14         14         14</td><td>22</td><td>26 3</td><td>13</td><td>10-14</td><td>8-29</td><td>31-69</td><td></td><td>_</td><td></td><td>lls</td><td>Tota</td></t<>	Rebounds         Fouls         TP         AS         TO         ST         Blocks         +/         Shooting By Period           1         2         3         2         5         2         0         0         1         0         2         3         2         5         2         1         0         1         0         2         2         7         4         2         1         7         7         FT%         95         12         1         7         7         91%         16         12         1         7         7         7         91%         91%         16         12         1         7         7         7         91%         91%         16         12         1         7         7         7         91%         91%         16         12         1         7         7         7         7         7         91%         91%         16         12         14         14         14         14         14         14         14         14         14         14         14         14         14         14         14         16         14         14         16         14         14         14	22	26 3	13	10-14	8-29	31-69		_		lls	Tota
LSU-15         Recent: 92-(5-1)           ND, Name:         Min         R / a         NA         Int         F         Relearneds         Fould         Int         NO         State         State <t< td=""><td>Rebounds         Fouls         TP         AS         TO         ST         Blocks         +/         Shooting By Period           1         2         3         2         5         2         0         0         1         0         2         3         2         5         2         1         0         1         0         2         2         7         4         2         1         7         7         FT%         95         12         1         7         7         91%         16         12         1         7         7         7         91%         91%         16         12         1         7         7         7         91%         91%         16         12         1         7         7         7         91%         91%         16         12         1         7         7         7         7         7         91%         91%         16         12         14         14         14         14         14         14         14         14         14         14         14         14         14         14         14         16         14         14         16         14         14         14</td><td></td><td></td><td></td><td></td><td></td><td></td><td></td><td>-</td><td></td><td></td><td>-</td></t<>	Rebounds         Fouls         TP         AS         TO         ST         Blocks         +/         Shooting By Period           1         2         3         2         5         2         0         0         1         0         2         3         2         5         2         1         0         1         0         2         2         7         4         2         1         7         7         FT%         95         12         1         7         7         91%         16         12         1         7         7         7         91%         91%         16         12         1         7         7         7         91%         91%         16         12         1         7         7         7         91%         91%         16         12         1         7         7         7         7         7         91%         91%         16         12         14         14         14         14         14         14         14         14         14         14         14         14         14         14         14         16         14         14         16         14         14         14								-			-
No. Name         Min         Au         Fr         Spin         Fr         Medium         Spin	OR DR TOT         FF FD         TP         AS TO ST         BS BA         ***         14*         F6%         12:30         40.0           1         2         3         2         5         2         0         0         1         0         -2         3PT%         1:8         12:3           2         5         7         4         8         23         5         4         2         0         1         7         FT%         9:15         6				n	-2 (5-1)	cord: 10	Re			85	ı su -
No. Name         Min         is.a	OR DR TOT         FF FD         TP         AS TO ST         BS BA         ***         14*         F6%         12:30         40.0           1         2         3         2         5         2         0         0         1         0         -2         3PT%         1:8         12:3           2         5         7         4         8         23         5         4         2         0         1         7         FT%         9:15         6	s Fou	boun	Re				.10				
2. Tindon Nutridie         F 1586 7 1/8         0 1         9/1	2 5 7 4 8 23 5 4 2 0 1 7 FT% 9-15 6							Min			Name	NO.
4 Durbu Days         F 10 x07 35         3 4 4 5 9 1 2 1 5 0 2 1 1 15 2 5 5 1 4 1 5 9 1 3 0 0 1 3 0 0 1 3 0 0 1 3 0 0 0 3 0 0 0 1 3 0 0 0 0		3	2	1	1-2	0-0	2-2	19:41	F	son F	Mwani Wilkins	0
4. Durka Daya         F150.71         55         31         44         5         9         1         1         1         5         2         1         1         5         2         1         1         5         2         1         1         5         2         1         1         5         2         1         1         5         2         1         1         5         2         1         1         5         2         1         0         1         0         1         0         1         0         1         0         1         0         1         0         1         0         0         1         1         0         0         0         1         0		4	5	2	9-10	0-1	7-16	35:05			Trendon Watf	2
24 Cancen Thomas       0.372.17/9       28       9.4       9.4       1       <				4	4-4	1-3		30:47			Darius Days	4
15         Andre Hynti         1130         12         0         0         1         2         0         1         2         0												
11 Job Leffanc     2257     22     0     0     1<										mas G		
Str Colores         Oxf3         Colores         Oxf3         O         O         I <td></td>												
3 . Jaken Cook 00300 0-1 00 0 0 0 0 0 0 0 0 0 1 0 1 3 13 10 1 3 13 Totals 27-59 7.16 2452 10 27 37 16 22 85 10 13 10 2 6 15 USC 1500 Biggest lead 11(11'1558) 82'6'0241 Terrores 77 11 15 Period 2 Period Scotting Biggest lead 11(11'1558) 82'6'0241 Terrores 77 11 15 Period 2 Pe												
Using         1         3         4         0         1           Totals         27.59         71.51         52.21         72         71         52         51         10         2         6         51         10         2         6         51         10         2         6         51         10         2         6         51         50         10         2         6         51         50         10         2         6         51         50         10         2         6         51         50         10         2         6         51         50         10         2         6         51         50         10         50         10         2         6         50         10         2         6         50         50         10         50         10         2         6         50         10         10         2         6         50         10 <td< td=""><td></td><td></td><td></td><td></td><td></td><td></td><td>0.</td><td></td><td></td><td></td><td></td><td></td></td<>							0.					
USC         LSU         Points         10 / 2 / 30 / 7.07 / 8.22 / 8.5 / 10 / 12 / 10 / 2 / 6.5 / 15           USC         LSU         Febriat Endow         Febriat Endow         Febriat Endow           Biggest Iasd         11 ((11 / 1558)) 6/27 / 024)         Febriat Endow         11 (11 / 1558) 6/27 / 12 / 12 / 12 / 12 / 12 / 12 / 12 /					0-0	0-0	0-1	03:00				
USC         SU         Points from         USC LSU         Period a Vision 2 **0:18           Biggest lead         11 (1*1350) 8/2**0.50         Temovers         17 / 14         19 / 19 / 10 / 10 / 10 / 10 / 10 / 10 /												
USC         LSU         Points from         USC LSU         Period by Period Scoring           Biggest lead         11 (1*1358) (2*0*204)         Tamovers         17         14         16         ToT           Lead Changes         5         Second Tamover         17         14         16         107		7 16	27 :	10	24-32	7-18	27-59				IS	Tota
Biggest lead         11 (1 <sup>41</sup> 13:58)         6/2 <sup>42</sup> 0:34         Points from         USC LSU         Period by Period Socinitg           Beat Scoring Run         10(1 <sup>41</sup> 13:58)         6/2 <sup>42</sup> 0:34         Turnovers         17         14         1st         2nd         TOT           Beat Scoring Run         10(1 <sup>41</sup> 13:58)         6/2 <sup>41</sup> 2:09         Paint         44         38         USC         38         42         60           Turnovers         3         5         Second Chance         17         17         14         <	Technical Fouls:Watford 2 <sup>nd</sup> 0:18											
Biggest last         11 (11*15:88)         8 (2**1:20)         Paint         17         14         281         Data         Data         Data         Data         281         Data         Data <thdata< th="">         Dat</thdata<>	IISC I SII Deviat by Deviat Consider	1511	lusc		e from	Point	J	LS	Т	USC		
Best Scoring Rum         10(1113358)         8(21113209)         Paint         44         38         Scoring Rum         10(1113358)         8(211131200)         Paint         44         38         Use Control         10(1113326)         8(211131200)         Paint         44         38         Use Control         10(11131200)         Paint         44         38         Use Control         10(11131200)         Use Control         10(111312000)         10(1113120000000000000000000000000000000	renda by renda Sconing							8 (2 <sup>nd</sup> )	:8)	11 (1 <sup>st</sup> 13:58)	jest lead	Bigg
Lead Changes 3 Second Chance 17 17 USC 38 42 80	44 38							8/2 <sup>nd</sup> 1	8) 8	10(1st 13:58)	Scoring Run	Best
Times Ted 4 First Daraha 04 44				ance								
				-				03%	Ť			
		6	20			5				00.48		
		6										Time



**GAME 7 (3-4, 1-2 SEC)** Columbia, Mo. Mizzou Arena Jan. 19, 2021 Anderson career high 17 points

**COLUMBIA, MO. (AP)** - Jeremiah Tilmon had 19 points and 10 rebounds in another efficient performance, and No. 19 Missouri beat South Carolina 81-70 on Tuesday night.

Tilmon, who came in shooting a Southeastern Conference-leading 74% from the floor, improved on that mark by going 8 of 11. Missouri (9-2, 3-2 SEC) had its best shooting performance overall at 58.3%.

Mark Smith scored 18 points and went 3 for 5 from 3-point range for the Tigers. Dru Smith added 16 points on 5-of-6 shooting.

Reserve Keyshawn Bryant scored 19 points for South Carolina (3-4, 1-2) and Trey Anderson had 17, also off the bench, as 45 of the Gamecocks' points came from substitutes.

Missouri jumped out to a 10-0 lead and didn't allow South Carolina to get closer than five points the rest of the way.

The Tigers committed 19 turnovers, but the Gamecocks only scored 18 points off them. South Carolina tied its season high with 70 field goal attempts, but shot 38.6% from the field. The Gamecocks also struggled from the free-throw line, going 8 for 19 (42.1%).



GAME 8 (3-5, 1-3 SEC) Columbia, S.C. Colonial Life Arena Jan. 23, 2021 Bryant scores team high 24

**COLUMBIA (AP)** - Allen Flanigan scored a career-high 24 points with four 3-pointers, Sharife Cooper had a double-double by halftime and Auburn resoundingly thwacked South Carolina 109-86 on Saturday for its first win on the Gamecocks home floor since 2014.

Auburn put up its most points in a Southeastern Conference road win in program history.

Cooper, a freshman who was granted eligibility by the NCAA Jan. 9, scored 16 points and had 12 assists for his second career double-double. He already had 10 points and 11 assists in the books in the first 20 minutes.

Jaylin Williams scored 18 points with seven rebounds, JT Thor added 14 points and seven rebounds and Devan Cambridge scored 10 as the Tigers (9-7, 3-5) made 40 of 77 field goals (52%), including 14 of 27 from beyond the 3-point arc. The Tigers made 15 of 16 free throws to round out the dominating scoring effort.

Cooper's impact was felt in Auburn's breakaway 11-1 run taking a little over two minutes of the first half. Though he took only one shot, and missed, he had four assists and a blocked shot during the run.

The Auburn outburst included back-to-back dunks from Javon Franklin and Williams bracketed around Cooper's block of South Carolina's Trae Hannibal. The dunks pushed Auburn's lead into double digits, 25-14, where it stayed most of the way to halftime and all of the second half.

The Tigers opened the second half with six straight points. Keyshawn Bryant scored 24 points for South Carolina (3-5, 1-3), with AJ Lawson adding 23 and Jermaine Couisnard 16. Couisnard had six assists. The Gamecocks were outrebounded 46-34, outscored on second-chance points 21-9 and 46-30 in the paint.



GAME 9 (4-5, 2-3) Columbia, S.C. Colonial Life Arena Jan. 27, 2021 Bryant has 19 to lead Gamecocks

COLUMBIA (AP) - Keyshawn Bryant had his first double-double of the season and South Carolina's defense smothered Georgia in the Gamecocks' 83-59 win on Wednesday night.

Bryant finished with 19 points, a season-high 10 rebounds and a career-best tying three steals. Jermaine Couisnard added 18 points, AJ Lawson scored 12 points and Justin Minaya 10.

Bryant scored all his 11 first-half points during a 21-4 run that gave South Carolina (4-5, 2-3 Southeastern Conference) the lead for good, and made it 32-19 when Lawson hit a 3-pointer with 3:17 left before the break. Andrew Garcia made a layup to trim Georgia's deficit to 41-35 with 16:38 to play. Couisnard answered with a 3-pointer before Bryant made two free throws and Minaya hit a 3 in an 8-2 spurt, and the Bulldogs trailed by double figures the rest of the way.

Freshman K.D. Johnson scored 13 points and Garcia finished with 10 for Georgia (9-6, 2-6).

The Bulldogs made six of their first 13 shot and led 14-8 after Sahvir Wheeler hit a jumper with 11:33 left in the first half, but shot just 28% (15-of-53) the rest of the way. The Gamecocks defense contested jumpers, challenged shots at the rim and forced three Georgia shot-clock violations. The Bulldogs made just 4-of-26 from 3-point range in their lowest scoring game of the season.

Bryant, a 6-foot-6 junior who missed most of December and half of January for undisclosed reasons, is averaging 22.0 points in four games since returning.

South Carolina snapped a three-game skid.

	Period 3 39.4 3 30.8 57.1 7 37.8 5 26.7 2 33.3 0 38.6 8 28.6 9 42.1
Souricit Carolina at Mesouran         Souricit Carolina at Mesouran         Offician Carolina at Mesouran         Offician Carolina at Mesouran         Offician Carolina at Mesouran         Offician Carolina Caroli	e, Teny W Period 3 39.4 3 30.8 57.1 7 37.8 5 26.7 2 33.3 0 38.6 8 28.6 8 42.1
Distribution         Distribution<	Period 3 39.4 3 30.8 57.1 7 37.8 5 26.7 2 33.3 0 38.6 8 28.6 9 42.1
Nome         No         Fo         37         5	Period 3 39.4 3 30.8 57.1 7 37.8 5 26.7 2 33.3 0 38.6 8 28.6 9 42.1
FO         3P         FT         Reductions         Focial         To         Blocks         Second	3 39.4 8 30.8 57.1 7 37.8 5 26.7 2 33.3 0 38.6 8 28.6 9 42.1
No. Name         Min         ia.         ia	3 39.4 8 30.8 57.1 7 37.8 5 26.7 2 33.3 0 38.6 8 28.6 9 42.1
MD. Auto: Biology         MD         Max	8 30.8 57.1 7 37.8 5 26.7 2 33.3 0 38.6 8 28.6 9 42.1
15         Water Levenge         F         2235         1.4         0.0         0.0         1         1         2         3         0         2         1         0	57.1 7 37.8 5 26.7 2 33.3 0 38.6 8 28.6 9 42.1
0 Allamon G 2448 29 16 01 0 2 2 2 1 5 1 0 0 0 0 0 3 3 5 mmarke Counter 6 3150 242 5 16 3 1 2 3 1 4 5 5 5 0 0 0 3 3 23 Sevent Woods G 1636 15 02 0 0 1 1 2 3 2 1 4 5 5 5 0 0 0 1 1 17 met handbarn Bryat 257 8+2 01 34 2 0 3 3 1 0 1 1 2 0 2 1 4 9 24 Keysham Bryat 257 8+2 01 36 3 2 5 1 4 19 1 2 0 2 1 0 0 0 1 17 Modes 0 101 12 3 0 0 1 6 0 1 1 2 0 2 1 4 9 2 Trey Andrean 2 444 7 2 3 14 3 2 5 4 5 17 2 0 0 0 1 4 1 2 0 2 1 4 9 2 Trey Andrean 2 444 7 2 3 14 3 2 5 4 5 17 2 0 0 0 1 4 1 2 0 2 1 4 9 0 0 1 4 1 1 1 1 1 1 1 1 1 1 1 1 1 1 1 1	7 37.8 5 26.1 2 33.3 0 38.6 8 28.6 9 42.1
5. Jernanie Coulander         G3150         2:12         16         13.1         2.3         1         4         6         5         5         0         0         0         1         3976         4         3         5         5         0         0         1         1         0         0         1         1         0         0         1         1         0         0         1         1	2 33.3 0 38.6 8 28.6 9 42.1
22 Sevent Woods         G 1638         15         02         00         1         1         2         3         1         3         1         3         1         3         1         1         1         PTFs. 40           12 Trace Hunnika         1540         05         1         3         2         1         3         3         1         1         1         PTFs. 40           24 Keyshawn Bryart         2757         8-12         1         3         2         1         4         5         1         6         1         1         0         0         1         1         Berros. 27         2         1         3         2         1         3         3         1         1         1         0         0         1         1         Berros. 27         2         1         3         2         1         3         3         1         1         1         0         0         1         1         0         0         1         1         97         97         1         3         2         1         3         1         1         1         0         0         0         0         0         0         1	0 38.6 8 28.6 9 42.1
24         Keyshawn Bryant         27:57         8:12         0:1         36         3         2         5         1         4         19         1         2         0         2         1         -9         397%         6:2           1         TJ Moss         101:11         23         23         0-0         0         0         1         6         0         1         1         0         0         0         7         6:0         1         1         0         0         0         7         6:0         1         1         0         0         0         7         6:0         1         1         1         0         0         0         7         6:0         1         1         0         0         0         7         6:0         1         1         1         0         0         0         7         6:0         1         1         0         0         0         1         0         0         1         0         0         0         0         0         0         1         0         0         1         0         0         0         0         0         0         0         0         0	8 28.6 9 42.1
1         TJ Moss         10:11         2.3         2.3         0.6         0         0         3         0         6         0         1         1         0         0         PTN         e^1           2         Trey Anderson         24:14         7.4         2.3         1.3         2         5         4         5         17         2         0         0         0         0         Dead Bail           Feam	42.1
2 Trey Anderson 24:14 7-9 2-3 1-3 3 2 5 4 5 17 2 0 0 0 0 6 Dead Ball F Team 4 0 4 0 0 0	
Team 4 0 4 0 0	
	eocunas:
Technical Fouls: NONE	
lissouri - 81 Record: 9-2 (3-2)	
EG 3P ET Rehnunde Foule Blocke Shooting R	Period
NO. Name Min M-A M-A M-A OR DR TOT PF FD	1 61.3
23 Jeremiah Tilmon F 31:56 8-11 0-0 3-5 2 8 10 3 6 19 2 2 3 3 0 11 3PT% 4-1	
24 Kobe Brown F 25:42 4-9 0-2 0-4 2 2 4 2 2 8 3 2 1 0 2 12 FT% 3	
1 Xavier Pinson G 19:03 0-3 0-0 2-4 1 1 2 2 3 2 2 5 0 0 0 3 2 2nd FG% 9-1 12 Dru Smith G 24:58 5-6 2-3 4-4 0 4 4 3 4 16 3 2 0 1 0 14 3PT% 1:	
12 Dru Smith G 36:32 5-9 3-7 5-6 0 2 2 3 3 18 1 3 1 0 0 6 FT% 17:	
2 Drew Buggs 18:38 1-2 0-0 4-5 0 1 1 4 3 6 4 2 2 0 0 5 GM FG% 28-	
5 Mitchell Smith 17:38 1-1 0-0 2-2 2 3 5 2 2 4 0 0 1 0 0 -3 3PT% 5-1	
4 Javon Pickett 17:50 4-7 0-1 0-0 0 3 3 3 0 8 1 2 0 0 1 4 FT% 20:	
0 Torrence Watson 07:43 0-0 0-0 0-0 0 0 0 0 0 0 0 0 0 0 0 0 0	ebounds: i
Team 2 4 6 0 1	
Totals 28-48 5-13 20-30 9 28 37 22 23 81 16 19 8 4 3 11	
Technical Fouls:NONE	
USC MIZZOU Points from USC MIZZOU Period by Period Scoring	
siggest lead 0 (1 <sup>st</sup> 20:00) 18 (2 <sup>rd</sup> 9:08) Turnovers 18 23 1st 2nd TOT	
Best Scoring Run 7(1st 8:56) 10(1st 16:54) Paint 32 40	
Lead Changes 0 Second Change 16 9	
Times Tied 0 Fast Breaks 7 20 MIZZOU 45 36 81	
Time with Lead 00:00 39:07 Bench 45 18 MILLOO 45 35 51	

					1	ubu	Basketba rn at S	out	h C	aroli	na								e: 12:00 P nation: 2: lance: 3,25
NCAA					1		1 Colonial I 120-21 Me				bia						at Adams, Pat		
Auburn - 109		Re	cord: 9													iais: P			
NO. Name		Min	FG M-A	3P M-A	FT M-A		DR TOT		uls FD	ΤР	AS	то	ST	Blo	BA	+/-	Shoo 1 <sup>st</sup> FG%	ting By Pe 19-36	stiod 52.8%
10 JT Thor	F	22:19	5-10	1-2	3-3	3	4 7	2	2	14	0	0	0	2	0	9	3PT1	8-14	57.1%
23 Jaylin William		23:08	8-12	2-3	0-0		5 7	2	0	18	2	1	0	0	0	27	FT%	11-12	91.7%
1 Jamal Johnso 2 Sharife Coope		26:06 26:45	2-8 4-10	1-4	0-0		1 1	2	1	5	0	0	1	0	1	14	2 <sup>nd</sup> FG% 3PT%		51.2% 46.2%
22 Allen Flanigar	G	32:29	7-12	4-6	6-6	2		3	4	24	4	4	1	1	1	21	FT%		100%
44 Dylan Cardwe	ell	11:38	4-7	0-0	0-0		0 2	1	1	8	0	2	0	0	0	3	GM FG%	40-77	51.9%
35 Devan Camb		18:14	4-8	2-5	0-0		2 3	1	1	10	0	0	1	0	1	16	3PT1		51.9%
13 Babatunde Ak 4 Javon Frankli		11:18 11:37	1-2 2-3	0-0	0-0	0	2 2 2 3	1	0	2	0	0	1	1	0	1 6	FT%	15-16 d Ball Reb:	93.8%
5 Chris Moore		09:07	1-1	0-0	0-0	1	0 1	2	0	2	1	0	0	0	0	-6	Dea	u Dan Hebi	aunus: 0, C
12 Lior Berman		04:32	2-4	2-4	0-0	0	1 1	0	0	6	0	0	0	0	1	-6			
14 Preston Cook		02:47	0-0	0-0	0-0	0	0 0	0	0	0	2	1	0	0	0	-2			
Team						1	6 7			0		1							
Totals			40-77	14-2/	15-16	14	32 46	19	16	109		14	4	6	4 s::N	23			
South Carolina - 86		D.	cord: 3	5 /1.30							ie	cnni	carr	roui	S:.IV	UNE			
			FG	3P	FT	Reb	ounds	Fo	uls	тр				Blo	cks		Shoo	ting By Pe	riod
NO. Name		Min	M-A	MA	M-A		OR TOT		FD				ST	BS	BA	+/-	1 <sup>st</sup> FG%		35.1%
10 Justin Minaya		31:15	3-7	0-3	0-0	3	3 6	3	0	6	3	0	1	1	0	-23	3PT1	5-13	38.5%
15 Wildens Leve													÷ 1						
			1-3	0-0	2-2		6 10	1	2	4	0	4	2	1	0	-18	FT%	11-17	64.7%
00 AJ Lawson	G	34:41	6-10	6-8	5-9	1	1 2	2	4	23	2	0	1	0	0	-18 -13	2 <sup>nd</sup> FG%	15-31	48.4%
	G uisnard G	34:41	6-10			1 1	1 2								0	-18		15-31 4-11	
00 AJ Lawson 5 Jermaine Cou 23 Seventh Woo 24 Keyshawn Br	G uisnard G ds G yant	34:41 32:14 15:19 27:55	6-10 4-16 1-5 9-17	6-8 1-5 0-1 1-2	5-9 7-10 2-2 5-6	1 1 0 1	1 2 4 5 0 0 4 5	2 3 2 3	4 7 1 5	23 16 4 24	2 6 1 0	0 4 0 3	1 0 2 2	0 0 0 1	0 2 2 1 0	-18 -13 -13 -2 -16	2 <sup>nd</sup> FG% 3PT% FT% GM FG%	15-31 4-11 10-12 28-68	48.4% 36.4% 83.3% 41.2%
00 AJ Lawson 5 Jermaine Cou 23 Seventh Woo 24 Keyshawn Br 12 Trae Hanniba	G uisnard G ds G yant	34:41 32:14 15:19 27:55 14:10	6-10 4-16 1-5 9-17 3-5	6-8 1-5 0-1 1-2 1-2	5-9 7-10 2-2 5-6 0-0	1 1 0 1 2	1 2 4 5 0 0 4 5 1 3	2 3 2 3 1	4 7 1 5 0	23 16 4 24 7	2 6 1 0 1	0 4 0 3	1 2 2 0	0 0 0 1	0 2 2 1 0	-18 -13 -13 -2 -16 -12	2 <sup>nd</sup> FG% 3PT% FT% GM FG% 3PT%	15-31 4-11 10-12 28-68 9-24	48.4% 36.4% 83.3% 41.2% 37.5%
00 AJ Lawson 5 Jermaine Cou 23 Seventh Woo 24 Keyshawn Br 12 Trae Hanniba 1 TJ Moss	G uisnard G ds G yant I	34:41 32:14 15:19 27:55 14:10 08:39	6-10 4-16 1-5 9-17 3-5 0-3	6-8 1-5 0-1 1-2 1-2 0-2	5-9 7-10 2-2 5-6 0-0 0-0	1 0 1 2 0	1 2 4 5 0 0 4 5 1 3 0 0	2 3 2 3 1	4 7 1 5 0	23 16 4 24 7 0	2 6 1 0 1	0 4 0 3 1 0	1 2 2 0 0	0 0 1 1 0	0 2 2 1 0 1 0	-18 -13 -13 -2 -16 -12 -15	2 <sup>nd</sup> FG% 3PT% FT% GM FG% 3PT% FT%	15-31 4-11 10-12 28-68 9-24 21-29	48.4% 36.4% 83.3% 41.2% 37.5% 72.4%
00 AJ Lawson 5 Jermaine Cou 23 Seventh Woo 24 Keyshawn Br 12 Trae Hanniba	G uisnard G ds G yant I	34:41 32:14 15:19 27:55 14:10	6-10 4-16 1-5 9-17 3-5	6-8 1-5 0-1 1-2 1-2	5-9 7-10 2-2 5-6 0-0	1 0 1 2 0 0	1 2 4 5 0 0 4 5 1 3	2 3 2 3 1	4 7 1 5 0	23 16 4 24 7	2 6 1 0 1	0 4 0 3	1 2 2 0	0 0 0 1	0 2 2 1 0	-18 -13 -13 -2 -16 -12	2 <sup>nd</sup> FG% 3PT% FT% GM FG% 3PT% FT%	15-31 4-11 10-12 28-68 9-24	48.4% 36.4% 83.3% 41.2% 37.5% 72.4%
00 AJ Lawson 5 Jermaine Cou 23 Seventh Woo 24 Keyshawn Br 12 Trae Hanniba 1 TJ Moss 2 Trey Anderso	G uisnard G ds G yant I n n	34:41 32:14 15:19 27:55 14:10 08:39 03:46	6-10 4-16 1-5 9-17 3-5 0-3 0-1	6-8 1-5 0-1 1-2 1-2 0-2 0-1	5-9 7-10 2-2 5-6 0-0 0-0 0-0	1 0 1 2 0 0 0 0 0	1 2 4 5 0 0 4 5 1 3 0 0 0 0 0 0 0 0 0 0	2 3 3 1 1 0	4 7 1 5 0 0 0	23 16 4 24 7 0 2 0	2 6 1 0 1 1 0	0 4 3 1 0 0 0 1	1 2 2 0 0 0	0 0 1 1 0 0	0 2 2 1 0 1 0 0 0	-18 -13 -13 -2 -16 -12 -15 -6	2 <sup>nd</sup> FG% 3PT% FT% GM FG% 3PT% FT%	15-31 4-11 10-12 28-68 9-24 21-29	48.4% 36.4% 83.3% 41.2% 37.5% 72.4%
00 AJ Lawson 5 Jermaine Cou 23 Seventh Woo 24 Keyshawn Br 12 Trae Hanniba 1 TJ Moss 2 Trey Anderso 30 Tre-Vaughn M Team	G uisnard G ds G yant I n n	34:41 32:14 15:19 27:55 14:10 08:39 03:46 06:34	6-10 4-16 1-5 9-17 3-5 0-3 0-1 1-1 0-0	6-8 1-5 0-1 1-2 1-2 0-2 0-2 0-1 0-0 0-0	5-9 7-10 2-2 5-6 0-0 0-0 0-0 0-0 0-0 0-0	1 0 1 2 0 0 0 0 0 0	1 2 4 5 0 0 4 5 1 3 0 0 0 0 0 0 0 0 0 0 3 3	2 3 1 1 0 0	4 7 5 0 0 0 0 0	23 16 4 24 7 0 2 0 2 0	2 6 1 0 1 1 0 0 0	0 4 0 3 1 0 0 0 1	1 2 2 0 0 0 1	0 0 1 1 0 0 0 0	0 2 2 1 0 1 0 0 0 0 0	-18 -13 -13 -2 -16 -12 -15 -6 -2 5	2 <sup>nd</sup> FG% 3PT% FT% GM FG% 3PT% FT%	15-31 4-11 10-12 28-68 9-24 21-29	48.4% 36.4% 83.3% 41.2% 37.5% 72.4%
00 AJ Lawson 5 Jermaine Cou 23 Seventh Woo 24 Keyshawn Br 12 Trae Hanniba 1 TJ Moss 2 Trey Anderso 30 Tre-Vaughn M Team	G uisnard G ds G yant I n n	34:41 32:14 15:19 27:55 14:10 08:39 03:46 06:34	6-10 4-16 1-5 9-17 3-5 0-3 0-1 1-1 0-0	6-8 1-5 0-1 1-2 1-2 0-2 0-2 0-1 0-0 0-0	5-9 7-10 2-2 5-6 0-0 0-0 0-0 0-0	1 0 1 2 0 0 0 0 0 0	1 2 4 5 0 0 4 5 1 3 0 0 0 0 0 0 0 0 0 0	2 3 1 1 0 0	4 7 5 0 0 0 0 0	23 16 4 24 7 0 2 0	2 6 1 0 1 1 0 0 0 0 14	0 4 0 3 1 0 0 0 1 1 3	1 2 2 0 0 1 0 9	0 0 1 1 0 0 0 0 0	0 2 2 1 0 1 0 0 0 0 0 0	-18 -13 -13 -2 -16 -12 -15 -6 -2 5 -23	2 <sup>nd</sup> FG% 3PT% FT% GM FG% 3PT% FT%	15-31 4-11 10-12 28-68 9-24 21-29	48.4% 36.4% 83.3% 41.2% 37.5% 72.4%
00 AJ Lawson 5 Jermaine Cou 23 Seventh Woo 24 Keyshawn Br 12 Trae Hanniba 1 TJ Moss 2 Trey Anderso 30 Tre-Vaughn M Team	G disnard G yant I n n tinott	34:41 32:14 15:19 27:55 14:10 08:39 03:46 06:34 03:58	6-10 4-16 1-5 9-17 3-5 0-3 0-1 1-1 0-0 28-68	6-8 1-5 0-1 1-2 1-2 0-2 0-2 0-1 0-0 0-0	5-9 7-10 2-2 5-6 0-0 0-0 0-0 0-0 0-0 0-0	1 0 1 2 0 0 0 0 0	1 2 4 5 0 0 4 5 1 3 0 0 0 0 0 0 0 0 0 0 3 3	2 3 1 1 0 0	4 7 5 0 0 0 0 0	23 16 4 24 7 0 2 0 2 0	2 6 1 0 1 1 0 0 0 0 14	0 4 0 3 1 0 0 0 1 1 3	1 2 2 0 0 1 0 9	0 0 1 1 0 0 0 0 0	0 2 2 1 0 1 0 0 0 0 0	-18 -13 -13 -2 -16 -12 -15 -6 -2 5 -23	2 <sup>nd</sup> FG% 3PT% FT% GM FG% 3PT% FT%	15-31 4-11 10-12 28-68 9-24 21-29	48.4% 36.4% 83.3% 41.2% 37.5% 72.4%
00 AJ Lawson 5 Jermaine Cot 23 Seventh Woo 24 Keyshawn Br 12 Trae Hanniba 1 TJ Moss 2 Trey Anderso 2 Trey Anderso 14 Nathan Nelso 50 Tre-Vaughn M Team Totals	G iisnard G ds G yant I n n tinott <b>AUB</b>	34:41 32:14 15:19 27:55 14:10 08:39 03:46 06:34 03:58	6-10 4-16 1-5 9-17 3-5 0-3 0-1 1-1 0-0 28-68	6-8 1-5 0-1 1-2 1-2 0-2 0-1 0-0 0-0 9-24	5-9 7-10 2-2 5-6 0-0 0-0 0-0 0-0 0-0 0-0	1 0 1 2 0 0 0 0 0 0 12	1 2 4 5 0 0 4 5 1 3 0 0 0 0 0 0 0 0 0 0 3 3	2 3 1 1 0 0 0	4 7 5 0 0 0 0 0 19	23 16 4 24 7 0 2 0 2 0 86	2 6 1 0 1 1 0 0 0 0 14 Te	0 4 0 3 1 0 0 0 1 1 3 chni	1 2 2 0 0 0 1 0 9 cal	0 0 1 1 0 0 0 0 0 4 Foul	0 2 2 1 0 1 0 0 0 0 0 0 0 0 5::N	-18 -13 -13 -2 -16 -12 -15 -6 -2 5 -23	2 <sup>nd</sup> FG% 3PT% FT% GM FG% 3PT% FT%	15-31 4-11 10-12 28-68 9-24 21-29	48.4% 36.4% 83.3% 41.2% 37.5% 72.4%
00 AJ Lawson 5 Jermaine Cot 23 Seventh Woo 24 Keyshawn Br 12 Trae Hanniba 1 TJ Moss 2 Trey Anderso 2 Trey Anderso 2 Trey Anderso 50 Tre-Vaughn M Team Totals Biggest lead	G iisnard G ds G yant I n n filmott AUB 31 (2 <sup>nd</sup> 5:41)	34:41 32:14 15:19 27:55 14:10 08:39 03:46 06:34 03:58 US	6-10 4-16 1-5 9-17 3-5 0-3 0-1 1-1 0-0 28-68 28-68	6-8 1-5 0-1 1-2 1-2 0-2 0-1 0-0 0-0 9-24	5-9 7-10 2-2 5-6 0-0 0-0 0-0 0-0 0-0 21-29	1 0 1 2 0 0 0 0 0 0 12	1 2 4 5 0 0 4 5 1 3 0 0 0 0 0 0 0 0 0 0 3 3 22 34	2 3 1 1 0 0 0 16	4 7 5 0 0 0 0 0 19	23 16 4 24 7 0 2 0 2 0 86	2 6 1 0 1 1 0 0 0 0 14 14 Te	0 4 0 3 1 0 0 0 1 1 0 1 3 chni erio	1 2 2 0 0 1 0 1 0 2 0 0 1 0 0 1 0 0 1 0 0 1 0 0 1 0 0 0 1 0 0 0 0 1 0	0 0 1 1 0 0 0 0 0 0 0 0 0 0 0	0 2 2 1 0 1 0 0 0 0 0 0 0 5::N	-18 -13 -13 -2 -16 -12 -15 -6 -2 5 -23	2 <sup>nd</sup> FG% 3PT% FT% GM FG% 3PT% FT%	15-31 4-11 10-12 28-68 9-24 21-29	48.4% 36.4% 83.3% 41.2% 37.5% 72.4%
00 AJ Lawson 5 Jermaine Cou 23 Seventh Woo 24 Keyshawn Br 12 Trae Hannba 1 TJ Moss 2 Trey Anderso 14 Nathan Nelso 50 Tre-Vaughn M Team Totals Biggest lead Best Scoring Run	G iisnard G ds G yant I n n filmott AUB 31 (2 <sup>nd</sup> 5:41)	34:41 32:14 15:19 27:55 14:10 08:39 03:46 06:34 03:58	6-10 4-16 1-5 9-17 3-5 0-3 0-1 1-1 0-0 28-68 28-68 28-68	6-8 1-5 0-1 1-2 1-2 0-2 0-1 0-0 0-0 9-24 Point: Turno Paint	5-9 7-10 2-2 5-6 0-0 0-0 0-0 0-0 0-0 0-0 21-29 21-29 s from wers	1 1 2 0 0 0 0 12 12 12 12 12 12 12 12 12 12	1 2 4 5 0 0 4 5 1 3 0 0 0 0 0 0 0 0 3 3 22 34 AUB US 15 1 46 3	2 3 1 1 0 0 0 16	4 7 5 0 0 0 0 0 19	23 16 4 24 7 0 2 0 2 0 86 riod	2 6 1 0 1 1 0 0 0 0 0 1 4 Te by P	0 4 0 3 1 0 0 0 1 3 0 1 3 chni erio 2n	1 2 2 0 0 0 1 0 0 1 0 0 1 0 0 1 0 0 1 0 0 1 0 0 0 1 0	0 0 1 1 0 0 0 0 0 0 0 0 0 0 0 0 0 0 0 0	0 2 2 1 0 1 0 0 0 0 0 0 0 5::N	-18 -13 -13 -2 -16 -12 -15 -6 -2 5 -23	2 <sup>nd</sup> FG% 3PT% FT% GM FG% 3PT% FT%	15-31 4-11 10-12 28-68 9-24 21-29	48.4% 36.4% 83.3% 41.2% 37.5% 72.4%
00 AJ Lawson 5 Jermaine Cot 23 Seventh Woo 24 Keyshawn Br 12 Trae Hanniba 1 TJ Moss 2 Trey Anderso 2 Trey Anderso 2 Trey Anderso 2 Trey Anderso 2 Trey Anderso 2 Trey Anderso 2 Trey Anderso 3 Tre-Vaughn M Totals Biggest lead Best Scoring Rum Lead Changes	G isnard G ds G yant i i n n n 11 (274 5.41) 8 (1 <sup>59</sup> 9.24) 8 (1 <sup>59</sup> 9.24)	34:41 32:14 15:19 27:55 14:10 08:39 03:46 06:34 03:58 US	6-10 4-16 1-5 9-17 3-5 0-3 0-1 1-1 0-0 28-68 28-68 C 7:39) 2:01)	6-8 1-5 0-1 1-2 1-2 0-2 0-1 0-0 0-0 9-24 Points Turno Paint Secon	5-9 7-10 2-2 5-6 0-0 0-0 0-0 0-0 0-0 21-29 21-29 21-29 21-29 x s from wers	1 1 2 0 0 0 0 12 12 12 12 12 12 12 12 12 12	1 2 4 5 0 0 4 5 1 3 0 0 0 0 0 0 0 0 3 3 22 34 AUB US 15 1 46 3 21 1	2 3 1 1 0 0 0 0 16	4 7 5 0 0 0 0 0 19	23 16 4 24 7 0 2 0 2 0 86	2 6 1 0 1 1 0 0 0 0 14 14 Te	0 4 0 3 1 0 0 0 1 1 0 1 3 chni erio	1 2 2 0 0 0 1 0 0 1 0 0 1 0 0 1 0 0 1 0 0 1 0 0 0 1 0	0 0 1 1 0 0 0 0 0 0 0 0 0 0 0	0 2 2 1 0 1 0 0 0 0 0 0 0 5::N	-18 -13 -13 -2 -16 -12 -15 -6 -2 5 -23	2 <sup>nd</sup> FG% 3PT% FT% GM FG% 3PT% FT%	15-31 4-11 10-12 28-68 9-24 21-29	48.4% 36.4% 83.3% 41.2% 37.5% 72.4%
00 AJ Lawson 5 Jermaine Cou 23 Seventh Woo 24 Keyshawn Br 12 Trae Hannba 1 TJ Moss 2 Trey Anderso 14 Nathan Nelso 50 Tre-Vaughn M Team Totals Biggest lead Best Scoring Run	G disnard G ds G yant i n n 1 1 1 1 1 1 1 1 1 1 1 1 1	34:41 32:14 15:19 27:55 14:10 08:39 03:46 06:34 03:58 US	6-10 4-16 1-5 9-17 3-5 0-3 0-1 1-1 0-0 28-68 28-68 201)	6-8 1-5 0-1 1-2 1-2 0-2 0-1 0-0 0-0 9-24 Points Turno Paint Secon	5-9 7-10 2-2 5-6 0-0 0-0 0-0 0-0 0-0 0-0 21-29 21-29 21-29 s from wers	1 1 2 0 0 0 0 12 12 12 12 12 12 12 12 12 12	1 2 4 5 0 0 4 5 1 3 0 0 0 0 0 0 0 0 0 0 0 0 0 0 0	2 3 1 1 0 0 0 16	4 7 5 0 0 0 0 0 19 <b>Pe</b>	23 16 4 24 7 0 2 0 2 0 86 riod	2 6 1 0 1 1 0 0 0 0 0 1 4 Te by P	0 4 0 3 1 0 0 0 1 3 0 1 3 chni erio 2n	1 2 2 0 0 1 0 3 cal 3 5 c d 2	0 0 1 1 0 0 0 0 0 0 0 0 0 0 0 0 0 0 0 0	0 2 2 1 0 1 0 0 0 0 0 0 0 5::N	-18 -13 -13 -2 -16 -12 -15 -6 -2 5 -23	2 <sup>nd</sup> FG% 3PT% FT% GM FG% 3PT% FT%	15-31 4-11 10-12 28-68 9-24 21-29	48.4% 36.4% 83.3% 41.2% 37.5% 72.4%

NC44				_		Geo	rgia	at S	outi	n Ca	arol	ina							Game D	me: 7:00 F aration: 2: dance: 3,1
								cionial I -21 Me				1bia						Doug Shows, T		
ieorgia - 59		Re	cord: 9														346.1			
NO. Name		Min	FG M-A	3P M-A	FT		bou DR		Fo		ΤР	AS	то	ST	Blo	CKS BA	+/-	Shoo 1 <sup>st</sup> FG%	ting By P 11-33	eriod 33.3%
24 P.J. Horne		F 25:22	1-8	0-7	4-4	6	1	7	2	2	6	1	2	0	0	0	-23	3PT5		8.3%
5 Justin Kier	(	3 22:47	0-5	0-4	0-0	0	2	2	0	0	0	3	2	0	0	1	-5	FT%	3-5	60%
14 Tye Fagan	(			0-1	1-2	0	2	2	0	1	9	2	2	2	1	0	-15	2nd FG%	10-33	30.3%
2 Sahvir Wheel		37:58		1-5	2-2	3	6	9	1	4	9	7	4	1	1	1	-18	3PT <sup>5</sup>		21.49
10 Toumani Car		19:00		0-2	3-4	1	2	3	4	2	7	0	1	1	1	0	5	FT%	10-12	83.39
4 Andrew Gard		21:52		0-0	2-3	5	0	5	4	4	10 14	0	1	2	1	3	-20	GM FG%	21-66	31.89
0 K.D. Johnson 3 Christian Bro		23:45		3-7	1-2	0	2	4	1	4	14	0	2	1	0	2	-23	3PT%	4-26	15.49 76.59
13 Jonathan Ner		04:48		0-0	0-0	0	0	0	0	0	0	0	2	0	0	0	-7		d Ball Reb	
25 Tyron McMil		07:46		0-0	0-0	2	0	2	1	0	4	0	1	0	0	0	-6	Dea	u bai neu	20105.2,
23 Mikal Starks		02:06		0-0	0-0	0	0	0	0	0	0	0	0	0	0	0	-3			
11 Jaxon Etter		02:25	0-0	0-0	0-0	0	0	0	0	0	0	0	0	0	0	0	6			
leam						4	4	8			0		3							
lotals			21-66	4-26	13-17	23	19	42	14		59	13	20	7	4	7	-24			
outh Carolina - 83			cord: 4	e (9 %)						Ter	chni	ical F	ouls	сMc	:Milla	n 2 <sup>n</sup>	<sup>4</sup> 9:43	3		
			FG	3P	FT		bou		For		TP	AS	то	ST		icks	+/-		ting By P	
NO. Name		Min	M-A	M-A	M-A	OR		TOT		FD					BS	BA		1st FG%	14-40	35.0%
10 Justin Minay		F 27:39		2-3	0-0	4	4	8	1	5	10	0	0	0	0	1	23	3PT5		37.5%
15 Wildens Leve 00 Al Lawson	eque (	F 17:05		0-0	0-0	1	4	5	4	0	2	3	0	0	1	0	0	FT%	5-7	71.49
5 Jermaine Co		3 20.34			1-2	2		3	1	1	12	2	0	2	0	0	20	2 <sup>nd</sup> FG% 3PT%		54.39 54.59
23 Seventh Woo		3 21:33		0-1	2-2	2	1	3	2	3	8	1	3	0	0	1	23	5P15 FT%	3-3	100%
4 Jalvn McCre		17:08		0-0	0-0	5	0	5	3	0	6	0	3	0	4	1	6	GM EG%	33-75	44.0%
12 Trae Hanniba	el .	17:01	2-3	1-1	1-1	0	2	2	3	1	6	6	1	1	0	0	26	3PT <sup>9</sup>	9-19	47.49
24 Keyshawn B	ryant	26:20			3-3	4		10	2	2	19	1	2	3	1	0	25	FT%	8-10	80.05
		05:18		0-0	0-0	0	1	1	2	0	2	1	1	0	0	0	-6	Dea	d Ball Reb	ounds: 2,
1 TJ Moss					0-0															
1 TJ Moss 2 Trey Anderso		03:56		0-1		1	0	1	0	0	0	1	0	0	0	0	-6			
1 TJ Moss 2 Trey Anderso 14 Nathan Nelso		02:58	0-0	0-0	0-0	0	0	0	0	0	0	0	0	0	0	0	-7			
1 TJ Moss 2 Trey Anderso 14 Nathan Nelso 13 Mike Green			0-0			0	0	0			0		0 2							
1 TJ Moss 2 Trey Anderso 14 Nathan Nelso 13 Mike Green Team		02:58	0-0 0-1	0-0 0-0	0-0 0-0	0 0 1	0 0 2	0 0 3	0	0	0 0	0	0 2 1	0 2	0	0	-7 -6			
1 TJ Moss 2 Trey Anderso 14 Nathan Nelso 13 Mike Green Team		02:58	0-0 0-1	0-0	0-0 0-0	0	0 0 2	0	0	0	0 0 83	0 0 16	0 2 1 16	0 2 9	0 0 7	0 1 4	-7 -6 24			
1 TJ Moss 2 Trey Anderso 14 Nathan Nelso 13 Mike Green Team		02:58	0-0 0-1 33-75	0-0 0-0	0-0 0-0 8-10	0 0 1 23	0 0 2 22	0 0 3 45	0 0 19	0	0 0 83 Tech	0 0 16	0 2 16	0 2 9	0 0 7 Brya	0 1 4 nt 2 <sup>n</sup>	-7 -6	3		
1 TJ Moss 2 Trey Anderso 14 Nathan Nelso	n	02:58	0-0 0-1 33-75	0-0 0-0 9-19 Points	0-0 0-0 8-10	0 0 1 23	0 0 2 22 UG	0 0 3 45	0 0 19	0	0 0 83 Tech	0 0 16 Inica	0 2 1 16 I For	0 2 9 uls:	0 0 7 Bryan	0 1 4 nt 2 <sup>n</sup>	-7 -6 24	3		
1 TJ Moss 2 Trey Anderso 14 Nathan Nelso 13 Mike Green Team Totals Biggest lead	UGA 6 (1 <sup>st</sup> 13:26)	02:58 02:25 USI 31 (2 <sup>nd</sup>	0-0 0-1 33-75 C 3:07)	0-0 0-0 9-19 Points Turno	0-0 0-0 8-10	0 0 1 23	0 0 2 22 UG	0 0 3 45 A US	0 0 19 3C	0	0 0 83 Tech	0 0 16	0 2 1 16 I For	0 2 9 uls:	0 0 7 Brya	0 1 4 nt 2 <sup>n</sup>	-7 -6 24	8		
1 TJ Moss 2 Trey Andersu 14 Nathan Nelso 13 Mike Green Team Totals Biggest lead Best Scoring Rur	UGA	02:58 02:25 USI 31 (2 <sup>nd</sup> 14(1 <sup>st</sup> 5	0-0 0-1 33-75 C 3:07)	0-0 0-0 9-19 Points	0-0 0-0 8-10 s from wers	0 1 23	0 0 2 22 UG	0 0 3 45 A US 2 2 2 4	0 0 19 5C	0 0 13	0 0 83 Tech	0 0 16 Inica	0 2 1 16 I For Perio	0 2 9 uls:	0 0 7 Bryan	0 1 4 nt 2 <sup>n</sup>	-7 -6 24	3		
1 TJ Moss 2 Trey Anders 14 Nathan Nels 13 Mike Green Team Totals	UGA 6 (1 <sup>st</sup> 13:26) 8(1 <sup>st</sup> 13:26)	02:58 02:25 USI 31 (2 <sup>nd</sup> 14(1 <sup>st</sup> 5	0-0 0-1 33-75 C 3:07)	0-0 0-0 9-19 Points Turno Paint	0-0 0-0 8-10 s from wers	0 0 1 23	0 2 22 UG 18 32	0 0 3 45 A US 2 2 4 3 2 2 4 3 2	0 0 19 5C	0 0 13 Pe	0 0 83 Tech	0 0 16 nnica by F	0 2 1 16 16 Perio	0 2 9 uls: dS	0 0 Bryan Corin	0 1 4 nt 2 <sup>n</sup>	-7 -6 24	3		



#### GAME 10 (4-6, 2-4 SEC) Nashville, Tenn. Memorial Gym Jan. 30, 2021

Lawson scores 21 to lead Gamecocks

NASHVILLE (AP) - Maxwell Evans hit five 3-pointers and finished with 29 points - both season highs - and Scotty Pippen Jr. had 23 points and seven assists to help Vanderbilt beat South Carolina 93-81 on Saturday night to snap a six-game losing streak.

Evans went into the game having scored 52 points this season.

It was the first time this season that two Vanderbilt players scored at least 20 points. Dylan Disu added 17 points, seven assists and a career-best tying five steals for the Commodores (5-8, 1-6 Southeastern Conference).

Vanderbilt used a 20-2 run in a span of three minutes, 36 seconds to take the lead for good and make it 23-8 after a dunk by Evans with 13:55 left in the first half. The Gamecocks went 1 for 4 from the field with five turnovers during that span.

AJ Lawson led South Carolina (4-6, 2-4) with 21 points. Keyshawn Bryant scored 13 points, Justin Minaya and Seventh Woods added 11 apiece, and Trae Hannibal had 10.

Vanderbilt, which had lost its first seven conference games in each of the previous two seasons, scored its most points in a game this season. The Commodores, who led by double figures throughout the second half, tied their season high with 21 assists. They also hit 13 3-pointers and outscored South Carolina 22-9 at the free-throw line.



than anyone expected.

paint.'

a lot."

their footing.

to the rankings a brief one.

deficit into an unlikely road victory.

rebounds. Much of that damage came after halftime.

GAME 11 (5-6, 3-4 SEC) Gainesville, Fla. Exactech Arena Feb. 3, 2021

Gamecocks upset Gators

GAINESVILLE (AP) - South Carolina coach Frank Martin was beside himself

as he counted 10 consecutive first-half possessions in which the ball failed to touch the paint. Turnovers. Offensive fouls. Long-range shots.

Martin made it a point of emphasis at the break, and his players responded better

AI Lawson scored 22 points. Seventh Woods added 12 and the Gamecocks beat

No. 22 Florida 72-66 on Wednesday night, potentially making the Gators' return

Keyshawn Bryant added eight points for the Gamecocks, including six in a deci-

sive 13-1 run over the final 6:37 to close the game. That spurt turned a six-point

Brvant scored on two dunks and a putback, a microcosm of Florida's issues all

night. South Carolina (5-6, 3-4 Southeastern Conference) dominated the Gators

(10-5, 6-4) inside, outscoring them 50-30 in the paint and getting 13 offensive

"You've got to make some 3s to win, but whoever wins the fight for the paint still wins the game," Martin said. "The 3s are for the fans and the stats and for all the

people who sit around and say it's a pretty game when it's played that way. I don't disagree. I wish we would could make 15, 16 3s in a game.

"But at the end of the day, if you want to win, you better get that ball in the

Florida was playing its first game as a ranked team in more than 14 months. The Gators snuck into the Top 25 after winning four in a row, including victories against No. 6 Tennessee and at No. 11 West Virginia.

But they looked nothing like the same team against Martin's tough and scrappy

"Every one hurts. This one hurts more because I feel like we laid down," said guard Tre Mann, who led Florida with 17 points and eight rebounds. "They came

out and punched us in the mouth. We just laid down. So yeah, this one hurt

Mann wasn't done ripping his team's effort, which came hours after Florida

forward Keyontae Johnson was ruled out for the season nearly two months after

he collapsed on the court at Florida State. The Gators revamped their offense

without the SEC's preseason player of the year and had finally started to find

'It's been tough for us this year. Every time we get a little bit of success, we tend to come out and play bad and lose focus," Mann said. "I feel like that's what

happened again tonight. We just weren't focused. They came out hungry and they just punked us."

The Gamecocks pounded the ball in the lane early and often, so many times

that Florida ended the game with 12 blocks. But the strategy worked as Lawson made 9 of 16 shots to go along with eight rebounds. Bryant added seven boards. Noah Locke made three 3-pointers for Florida and finished with 15 points. Col-

in Castleton chipped in 11 points, seven rebounds and seven blocks, his fourth outing with at least five blocks in the last six games. But Castleton and fellow big

man Omar Payne got schooled in and around the rim. "It just proved we had fight in us," Lawson said.

bunch that has dealt with COVID-19 issues much of the season



GAME 12 (5-7, 3-5 SEC) Columbia, S.C. Colonial Life Arena Feb. 6, 2021 Lawson scores 1,000th point of career

COLUMBIA (AP) - D.J. Stewart Jr. scored 29 points on 4-for-6 shooting from 3-point range and Mississippi State pulled away from South Carolina in the second half for a 75-59 win on Saturday.

AJ Lawson's dunk with 13:44 remaining to brought the Gamecocks within 50-49. Mississippi State (11-9, 5-6 Southeastern Conference) responded with a 13-0 outburst over the next five minutes and South Carolina never recovered. The run started and ended with jump shots from Stewart

Iverson Molinar scored 16 points for the Bulldogs who finished 26-for-56 (46%) including 10 for 19 (53%) from 3-point range.

South Carolina's (5-7, 3-5) shooting fortunes were just the opposite as the Gamecocks were 19 for 61 (31%) and missed 20 of 25 3-point attempts.

Keyshawn Bryant and Lawson each scored 13 for the Gamecocks and Seventh Woods scored 10.

With the win, the Bulldogs avoided a fifth-straight SEC loss, which previously has happened twice in head coach Ben Howland's six seasons at the Mississippi State helm.

Howland now is 4-3 against Gamecocks coach Frank Martin. Saturday's game was the first in the last seven between the two teams where the victor won by more than six points.

The Gamecocks will play their second of a three-game home stand on Tuesday taking on No. 10-ranked Alabama. The Bulldogs head home to face LSU on Wednesday.

NCAA South Carolina - 81									icore -								Game Tir Game Du	
South Carolina - 81				01	/30/21	Nem	orial G	yma	Vand ium, N ketball							Nance, Steven	Atta	ndance
	B	ecord: 4													s: MKG			
NO. Name	Min	FG M-A	3P M-A	FT M-A		bour DR 1		Fou PF I		AS	то	ST	Blo BS	CKS BA	+/-	Shooti 1 <sup>st</sup> FG%	ng By Pe 14-29	riod 48.3
10 Justin Minaya	F 22:45		2-3	1-2	2	2	4		2 1		2	0	0	0	-7	3PT%	4-10	40.0
15 Wildens Leveque 00 AJ Lawson	F 22:12 G 30:18		0-0	2-4	2	3 2	5		2 4		0	1	1	0	-13	FT% 2 <sup>nd</sup> FG%	5-7 17-33	71.4
5 Jermaine Couisnard	G 30:18		2-6	4-4 0-0	2	2	4		4 2 0 6		1	2	0	1	-16 -20	2 <sup>n0</sup> PG% 3PT%	17-33 6-13	51.5 46.2
23 Seventh Woods	G 24:16		1-2	0-0	0	1	1		1 1		5	3	0	0	-11	FT%	4-7	57.1
4 Jalyn McCreary	13:48		0-0	0-1	0	0	0		2 2		1	2	0	0	1	GM FG%	31-62	50.0
24 Keyshawn Bryant	20:09		1-1	0-0	0	6	6		0 13		1	0	0	0	9	3PT%	10-23	43.5
14 Nathan Nelson	08:36		1-2	0-0	0	1	1		2 3		0	0	0	0	-6	FT%	9-14	64.3
12 Trae Hannibal 2 Trey Anderson	02:58		0-0	0-0	1	2	3		0 0		1	0	0	0	-4	Dead	Ball Rebo	unds:
1 TJ Moss	11:31		0-0	0-0	1	1	2		1 0		1	0	0	0	8			
Team					1	2	3	-	0		0			-	-			
Totals		31-62	10-23	9-14	9	22	31	22 '	6 8			8	1	4	-12			
anderbilt - 93	R	scord: 5	-8 (1-6)							1	lechr	nical	Fou	ls::N	ONE			
NO. Name	Min	FG M-A	3P	FT M-A		bou	nds TOT	FOL	IS T	A	б то	ST	Blo	cks R4	+/-	Shooti 1 <sup>st</sup> FG%	ng By Pe 19-36	riod 52.8
1 Dylan Disu	F 27:33	5-10	2.7	5-6	4	3	7		4 1	7 3	3	5	2	0	26	3PT%	7-19	36.1
50 Ejike Obinna	C 15:59	2-3	0-0	0-0	0	2	2		0 4		3	0	0	0	13	FT%	7-10	7
2 Scotty Pippen Jr.	G 28:16	6-10	3-5	8-8	1	1	2		9 2		1	2	1	0	26	2 <sup>nd</sup> FG%	10-23	43.5
3 Maxwell Evans	G 33:54		5-8	6-10	0		4		7 2			1	0	0	27	3PT%	6-14	42.9
4 Jordan Wright 5 D.J. Harvey	G 24:08	4-7	0-1	1-1	0	4	4		1 9		0	0	0	1	14	FT%	15-17	88.2
5 D.J. Harvey 10 Myles Stute	20:36	2-4 0-3	2-4 0-3	0-0	0	3	3		0 E		1	0	0	0	-1 3	GM FG% 3PT%	29-59 13-33	49.2
12 Trev Thomas	06:08	0-0	0-0	0-0	0	0	0		0 0		1	0	0	0		FT%	22-27	81.5
15 Clevon Brown	11:45	0-3	0-1	0.0	1	4	5								-14			
									0 0		2	0	0	0	-4	Dead	Ball Rebo	unds:
13 Issac McBride	10:56	1-4	1-4	0-0	0	1	1	1	0 3	1	1	1	0	0	-4 -7	Dead	Ball Rebo	unds:
13 Issac McBride 34 Akeem Odusipe	10:56	1-4 0-0	1-4 0-0	0-0	0 2	1 0	1	1 3	0 3	1	1	1 0	0 0 1	0 0	-4 -7 -11	Dead	Ball Rebo	unds:
13 Issac McBride 34 Akeem Odusipe 14 Isaiah Rice	10:56 02:49 01:35	1-4 0-0 0-0	1-4 0-0 0-0	0-0	0 2 0	1 0 0	1 2 0	1 3 0	0 3	1 0 0	1 1 0	1 0 0	0 0 1	0 0 0 0	-4 -7 -11 -6	Dead	Ball Rebo	unds:
13 Issac McBride 34 Akeem Odusipe 14 Isaiah Rice 20 Max Adelman	10:56	1-4 0-0	1-4 0-0	0-0	0 2 0 0	1 0 0	1 2 0	1 3 0		1 0 0	1 1 0	1 0	0 0 1	0 0	-4 -7 -11	Dead	Ball Rebo	unds:
13 Issac McBride 34 Akeem Odusipe 14 Isaiah Rice 20 Max Adelman Feam	10:56 02:49 01:35	1-4 0-0 0-0 0-0	1-4 0-0 0-0	0-0 0-0 0-0	0 2 0 0 2	1 0 0	1 2 0	1 3 0		1 0 0	1 1 0 0	1 0 0	0 0 1	0 0 0 0	-4 -7 -11 -6	Dead	Ball Rebo	unds:
13 Issac McBride 34 Akeem Odusipe 14 Isalah Rice 20 Max Adelman Team Totals	10:56 02:49 01:35 01:03	1-4 0-0 0-0 0-0 29-59	1-4 0-0 0-0 0-0	0-0 0-0 0-0	0 2 0 0 2	1 0 0 3	1 2 0 0 5	1 3 0 0		1 0 0 0	1 1 0 0	1 0 0 0	0 0 1 0 0	0 0 0 0 0 1	-4 -7 -11 -6 -6	Dead	Ball Rebo	unds:
13 Issac McBride 34 Akeem Odusipe 14 Isalah Rice 20 Max Adelman Team Totals SC	10:56 02:49 01:35 01:03 Van	1-4 0-0 0-0 29-59	1-4 0-0 0-0 13-33 Points	0-0 0-0 0-0 22-27	0 2 0 0 2	1 0 0 3 26	1 2 0 5 38	1 3 0 16	0 3 0 0 0 0 0 0 0 0 0 0 0 0 0 0 0 0 0 0	1 0 0 3 21	1 0 1 15 Techr	1 0 0 9 nical	0 0 1 0 0 4 Fou	0 0 0 0 1 Is::N	-4 -7 -11 -6 -6	Dead	Ball Rebo	unds: '
13 Issac McBride 34 Akeem Odusipe 14 Isaiah Ribe 20 Max Adelman Totals Biggest lead 3 (1#18:04	10:56 02:49 01:35 01:03 Vani	1-4 0-0 0-0 29-59 dy 3:58)	1-4 0-0 0-0 13-33 Points Turnor	0-0 0-0 0-0 22-27	0 2 0 0 2	1 0 0 3 26 <b>SC</b> 19	1 2 0 5 38 Va	1 3 0 16 16	0 3 0 0 0 0 0 0 0 0 0 0 0 0 0 0 0 0 0 0	1 0 0 3 21	1 0 0 1 15	1 0 0 9 9	0 0 1 0 0 4 Fou	0 0 0 0	-4 -7 -11 -6 -6	Dead	Ball Rebo	unds:
13 Issac McBride 34 Akeem Odusipe 14 Isalah Rice 20 Max Adelman Totals Biggest lead 3 (1 <sup>21</sup> 18.04 Best Scoring Run 14(1 <sup>21</sup> 8.25	10:56 02:49 01:35 01:03 Vani	1-4 0-0 0-0 29-59 dy 3:58)	1-4 0-0 0-0 13-33 Points Turnor Paint	0-0 0-0 0-0 22-27 from	0 2 0 2 12	1 0 0 3 26 5 0 19 30	1 2 0 0 5 38 Va 2 3	1 3 0 16 16	0 3 0 0 0 0 0 0 0 0 0 0 0 0 0 0 0 0 0 0	1 0 0 0 3 21	1 0 1 15 Techr	1 0 0 9 nical	0 0 1 0 0 4 Fou	0 0 0 0 0 1 Is::N	-4 -7 -11 -6 -6	Dead	Ball Rebo	unds: '
13 Issac McBride 34 Akeem Odusipe 14 Isaiah Ribe 20 Max Adelman Totals Biggest lead 3 (1#18:04	10:56 02:49 01:35 01:03 Vani	1-4 0-0 0-0 29-59 dy 3:58)	1-4 0-0 0-0 13-33 Points Turnor	0-0 0-0 0-0 22-27 from vers	0 2 0 2 12	1 0 0 3 26 <b>SC</b> 19	1 2 0 5 38 Va	1 3 0 0 16 16	0 3 0 0 0 0 22 9	1 0 0 3 21 0 0 0 0 0 0 0 0 0 0 0 0 0 0 0 0 0 0	1 0 1 15 Techr 1st	1 0 0 9 1 1 0 9 1 1 0 0 2 1 0	0 0 1 0 0 4 Fou Scor	0 0 0 0 1 1 1 1 1 1	-4 -7 -11 -6 -6	Dead	Ball Rebo	unds: '

South Carolina - 72				02/03/2	1 Exact	ech A	rena at 9 2020-2					Cente	r, Gair	nesvil		rfficial	s: Arth	iony Ji	ardan. O		, Ron Groc
	!	Re	FG	6 (3-4) 3P	FT	P	boun	de.	Fo	ulo						ocks				ting By I	
NO. Name		Min	M-A	MA	M-A		DR T		PF		TP	AS	то	ST	BS	BA	+/-	15		13-33	
10 Justin Mina			1-6	0-4	0-0	1		2	0	0	2	2	1	1	0	1	-9		3PT%		26.7
15 Wildens Lev 00 AJ Lawson	reque F G		3-5 9-16	0-0	0-0	4		7 8	1	2	6 22	1	2	1	0	2	2		FT% FG%	5-6 18-35	83.3 51.4
5 Jermaine C			4-12	1-5	0-1	0		0 4	4	2	9	2	4	3	0	1	-5	2.	3PT%		0.0
23 Seventh Wo		25:56	6-10	0-2	0-0	0		4	3	2	12	1	1	2	0	2	18		FT%	1-4	25
24 Keyshawn B		19:02	4-9	0-1	0-0	2		7		1	8	0	1	0	2	3	1	GI	IFG%		
12 Trae Hannib 4 Jalvn McCr		15:05 14:44	0-3	0-0	4-4 0-0	1		2	1	3	4	1	1	1	0	1	-9 12		3PT% FT%	4-19 6-10	21.11
4 Jalyn McCh 14 Nathan Nels		13:18	3-0	1-1	0-0	0		4	2	0	3	1	0	0	0	0	2	L			buto bounds: 1
Team						3	1	4		-	0	÷	0	Ū	÷	-	-		0.00	0.0401110	////////
Totals			31-68	4-19	6-10	13	30 4	13	17	14	72	10	13	10	3	12	6				
												Т	echn	ical	Fou	ls::N	ONE				
Florida - 66		Re	FG	-5 (6-4) 3P	FT	Re	bound	ie i	Fo	ıle					Blo	cke			Shoo	ting By I	berind
NO. Name		Min	M-A	M-A	M-A	OR			PF		TP	AS	то	ST	BS	BA	*/-	15	FG%		48.4
5 Omar Payn	e F	23:35	5-5	0-0	0-2	1		4	4	1	10	0	0	0	2	0	-1		3PT%		28.6
12 Colin Castle 1 Tre Mann	ton F G	31:35 36:46	4-12 6-16	0-0	3-4 3-4	3		7 8	2	4	11 17	1	1	0	7 0	2	-4		FT%	6-8	75
10 Noah Locke		30:08	5-10	3-7	2-2	1		3	4	4	15	2	2	0	1	0	-14	2"	d FG% 3PT%		32.3
22 Tyree Apple		37:06	2-9	2-5	0-1	0	4	4	1	5	6	4	2	3	0	1	-6		FT%		42.9
4 Anthony Du		13:29	3-4	0-1	0-0	2	0 3			1	6	1		1	1	0	0	GI	I FG%		
23 Scottie Lewi 33 Jason Jitob		13:51 01:16	0-4	0-2	1-2	0		3	3	1	1	2	2	1	1	0	-7 -3		3PT% FT%		28.0 60.0
44 Niels Lane	20	01:49	0-0	0-0	0-0	0		0	0	0	0	0	0	0	0	0	0			0.10	buto bounds: 5
2 Samson Ru		07:31	0-2	0-2	0-0	0		0	0	0	0	0	0	0	0	0	1				
0 Ques Glove	r	02:54	0-0	0-0	0-0	0		0	0	0	0	0	0	0	0	0	0				
Team Totals			25-62	7.25	9-15	1		4	15	17	0	13	0	8	12	3	-6				
101010			20 02	1 20	0.10			~									13:01				
	USC	FL	Δ							۰.						٠.					
Biggest lead		8 (2 <sup>nd</sup> 1			ts fror	n	USO		LA 17	P	erio	d by									
Best Scoring Ru		9(1#5		Paint	overs		16		30	┨┝		1:	at 2	2nd	TC						
Lead Changes	1:				nd Ch	ianc			8	11	USC	3	5	37	7	2					
Times Tied	8			Fast	Break	s	14		15	۱ŀ	FLA	4		26	6	c .					
	15:51	18:0	13	Benc	:h		21		7	1 L	FLA	4	,	20	0	•					

Worsteige St. 75           NO. Amme           Viol. Amme           Viol. Sonth           11. Version Minlare           20. J. Stewart J.;           20. J. Stewart J.;           20. Lotter Prot           20. Content Prot	Min F 27:49 F 26:03 G 28:54 G 28:50 28:10 29:10 11:47 08:58 03:23	Sord:         11-0         (5-4)           FG         3P         MA           1-3         0-0         3-6         0-0           3-6         0-0         5-11         2-5           1-0         10-17         4-6         3-12         2-5           3-4         2-2         1-1         0-0         0-1         0-1           0-1         0-0         0-1         0-0         0-1         0-1           26-56         10-11         5-7         (3-6)         5-7           FG         3P         MA         MA         0-6         0-5	С	Rebo           08 D           3 4           2 6           0 4           1 3           1 1           0 1           4 2	ounds nunds R TOT 1 7 3 8 4 4 4 4 4 4 4 4 1 6 1 4 1 7 3 46	t Souti de Arene, rs Basket PF F0 2 2 2 4 4 2 2 2 1 2 2 2 1 3 0 1 0 2 2 16 Techni	Columbal bal 2 9 16 29 8 9 2 0 0 0 0 0 5 75	AS 0 1 4 1 5 2 1 0 0 0	TO 2 3 3 4 2 2 0 1 2 21	ST 1 0 3 1 1 1 0 0 7	cials: Blo BS 2 0 0 1 2 1 0 0 0 6		+/- 9 17 6 10 10 18 10 2 -2 16	1 <sup>48</sup> FG% 3PT% FT% 2 <sup>nd</sup> FG% 3PT% FT% GM FG% 3PT% FT%		nos: 3,3 Burdett, 43,39 45,59 55,69 55,69 62,59 88,99 46,49 52,69 72,29
Menineppi 3-75 Menineppi 3-75 3-7 Abd Ado 3-7 Abd Ado	Min           F 27:49         F           26:03         G         25:40           G 35:26         G         29:10           11:47         06:52         03:23           Rec           Min         F         20:20           F         20:20         29:10	FG         3P           1-3         0-0           3-6         0-0           5-11         2-5           10-17         4-6           3-4         2-2           1-1         0-0           0-1         0-0           0-1         0-1	5) FT MAA 0-0 3-7 4-4 5-5 5-5 0-1 1-1 0-0 0-0 0-0 0-0 0-0 9 13-18 FT MA	Rebo         08 D         0         1         0 </th <th>ounds</th> <th>Fouls Fouls PF FC 2 2 4 4 2 2 3 4 2 1 2 2 1 3 0 1 0 22 16</th> <th>trp 2 9 16 29 8 9 2 0 0 0 0 5 75</th> <th>AS 0 1 4 1 5 2 1 0 0 0</th> <th>2 2 3 4 2 2 0 1 2 21</th> <th>ST 1 0 3 1 1 1 0 0 7</th> <th>Blo BS 2 0 0 0 1 2 1 0 0 0</th> <th>cks BA 1 0 1 2 1 0 0 0 0</th> <th>*/- 9 17 6 10 10 10 18 10 2 -2</th> <th>Shooti 1<sup>st</sup> FG% 3PT% FT% 2<sup>nd</sup> FG% 3PT% FT% GM FG% 3PT% FT%</th> <th>ng By Pe 13-30 5-11 5-9 13-26 5-8 8-9 26-56 10-19 13-18</th> <th>riod 43.3' 45.5' 55.6' 50.0' 62.5' 88.9' 46.4' 52.6' 72.2'</th>	ounds	Fouls Fouls PF FC 2 2 4 4 2 2 3 4 2 1 2 2 1 3 0 1 0 22 16	trp 2 9 16 29 8 9 2 0 0 0 0 5 75	AS 0 1 4 1 5 2 1 0 0 0	2 2 3 4 2 2 0 1 2 21	ST 1 0 3 1 1 1 0 0 7	Blo BS 2 0 0 0 1 2 1 0 0 0	cks BA 1 0 1 2 1 0 0 0 0	*/- 9 17 6 10 10 10 18 10 2 -2	Shooti 1 <sup>st</sup> FG% 3PT% FT% 2 <sup>nd</sup> FG% 3PT% FT% GM FG% 3PT% FT%	ng By Pe 13-30 5-11 5-9 13-26 5-8 8-9 26-56 10-19 13-18	riod 43.3' 45.5' 55.6' 50.0' 62.5' 88.9' 46.4' 52.6' 72.2'
NO. Name 24 Abd Ado 35 Tolu, Smith 1 hverson Mainar 3 D.J. Steward Jr. 5 Device Norman 32 Outern Post 4 Cameron Matthews 2 Javian Davis Totals Sooth Camilian - 59 NO. Name 10 Justin Marya 15 Wolson Lavego 3 Seventi Woonsd 3 Seventi Woonsd 4 Keysham Byant	Min           F 27:49         F           26:03         G         25:40           G 35:26         G         29:10           11:47         06:52         03:23           Rec           Min         F         20:20           F         20:20         29:10	FG         3P           1-3         0-0           3-6         0-0           5-11         2-5           10-17         4-6           3-4         2-2           1-1         0-0           0-1         0-0           0-1         0-1	FT M-A 0-0 3-7 4-4 5-5 0-1 1-1 0-0 0-0 0-0 0-0 0-0 9 13-18	08 D 3 4 2 6 0 4 0 3 2 4 0 4 1 3 1 1 0 1 4 3 13 3 8	R TOT 7 8 8 4 4 3 4 4 4 4 4 2 1 7 3 46 4 4 4 4 4 4 4 4 4 4 4 4 4	PF FC 2 2 4 4 2 2 3 4 2 1 2 2 2 1 3 0 1 0 22 16	119 29 166 29 8 9 2 0 0 0 0 0 5 75	0 1 4 1 5 2 1 0 0 0	2 2 3 4 2 2 0 1 2 21	ST 1 0 3 1 1 1 0 0 7	Blo BS 2 0 0 0 1 2 1 0 0 0	cks BA 1 0 1 2 1 0 0 0 0	*/- 9 17 6 10 10 10 18 10 2 -2	Shooti 1 <sup>st</sup> FG% 3PT% FT% 2 <sup>nd</sup> FG% 3PT% FT% GM FG% 3PT% FT%	ng By Pe 13-30 5-11 5-9 13-26 5-8 8-9 26-56 10-19 13-18	riod 43.3 45.5 55.6 50.0 62.5 88.9 46.4 52.6 72.2
NO. Name 24 Abd Ado 35 Tolu, Smith 1 hverson Mainar 3 D.J. Steward Jr. 5 Device Norman 32 Outern Post 4 Cameron Matthews 2 Javian Davis Totals Sooth Camilian - 59 NO. Name 10 Justin Marya 15 Wolson Lavego 3 Seventi Woonsd 3 Seventi Woonsd 4 Keysham Byant	Min           F 27:49         F           26:03         G         25:40           G 35:26         G         29:10           11:47         06:52         03:23           Rec           Min         F         20:20           F         20:20         29:10	FG         3P           1-3         0-0           3-6         0-0           5-11         2-5           10-17         4-6           3-4         2-2           1-1         0-0           0-1         0-0           0-1         0-1	FT M-A 0-0 3-7 4-4 5-5 0-1 1-1 0-0 0-0 0-0 0-0 0-0 9 13-18	08 D 3 4 2 6 0 4 0 3 2 4 0 4 1 3 1 1 0 1 4 3 13 3 8	R TOT 7 8 8 4 4 3 4 4 4 4 4 2 1 7 3 46 4 4 4 4 4 4 4 4 4 4 4 4 4	PF FC 2 2 4 4 2 2 3 4 2 1 2 2 2 1 3 0 1 0 22 16	119 29 166 29 8 9 2 0 0 0 0 0 5 75	0 1 4 1 5 2 1 0 0 0	2 2 3 4 2 2 0 1 2 21	1 0 3 1 1 1 1 0 0 7	BS 2 0 0 1 2 1 0 0 0	BA 1 0 1 2 1 0 0 0 0	9 17 6 10 10 18 10 2 -2	1 <sup>48</sup> FG% 3PT% FT% 2 <sup>nd</sup> FG% 3PT% FT% GM FG% 3PT% FT%	13-30 5-11 5-9 13-26 5-8 8-9 26-56 10-19 13-18	43.3 45.5 55.6 50.0 62.5 88.9 46.4 52.6 72.2
24 Abd/ Ado 35 Tolu Smith 1 hereon Mainar 3 D.J. Steward Jr. 5 Deivon Smith 20 Derek Fountain 20 Derek Fountain 5 Jemaine Colument 5 Jemaine Colument 5 Jemaine Colument 5 Jemaine Colument 20 Sevent Woods 4 Keysham Byard	F 27:49 F 26:03 G 26:54 G 26:526 G 28:526 G 28:526 G 29:10 11:47 06:58 03:23 Win F 20:20 F 20:13	BA         MA         MA           1-3         0-0         3-6         0-0           5-11         2-5         10-17         4-6         3-12         2-5           3-4         2-2         3-4         2-2         1-1         0-0         0-1	MA 0-0 3-7 4-4 5-5 0-1 1-1 1-1 0-0 0-0 0-0 0-0 9 13-18	08 D 3 4 2 6 0 4 0 3 2 4 0 4 1 3 1 1 0 1 4 3 13 3 8	R TOT 7 8 8 4 4 3 4 4 4 4 4 2 1 7 3 46 4 4 4 4 4 4 4 4 4 4 4 4 4	PF FC 2 2 4 4 2 2 3 4 2 1 2 2 2 1 3 0 1 0 22 16	119 29 166 29 8 9 2 0 0 0 0 0 5 75	0 1 4 1 5 2 1 0 0 0	2 2 3 4 2 2 0 1 2 21	1 0 3 1 1 1 1 0 0 7	BS 2 0 0 1 2 1 0 0 0	BA 1 0 1 2 1 0 0 0 0	9 17 6 10 10 18 10 2 -2	1 <sup>48</sup> FG% 3PT% FT% 2 <sup>nd</sup> FG% 3PT% FT% GM FG% 3PT% FT%	13-30 5-11 5-9 13-26 5-8 8-9 26-56 10-19 13-18	43.3 45.5 55.6 50.0 62.5 88.9 46.4 52.6 72.2
24 Abd/ Ado 35 Tolu Smith 1 hereon Mainar 3 D.J. Steward Jr. 5 Deivon Smith 20 Derek Fountain 20 Derek Fountain 5 Jemaine Colument 5 Jemaine Colument 5 Jemaine Colument 5 Jemaine Colument 20 Sevent Woods 4 Keysham Byard	F 27:49 F 26:03 G 26:54 G 26:526 G 28:526 G 28:526 G 29:10 11:47 06:58 03:23 Win F 20:20 F 20:13	1-3 0-0 3-6 0-0 5-11 2-5 10-17 4-6 3-12 2-5 3-4 2-2 1-1 0-0 0-1 0-1 0-1 0-1 26-56 10-19 FG 3P FG 3P MA MA 0-6 0-5	0-0 3-7 4-4 5-5 0-1 1-1 0-0 0-0 0-0 0-0 0-0 9 13-18	3 4 2 6 0 4 0 3 2 4 0 4 1 3 1 1 0 1 4 3 13 3 Rebo	7 8 4 4 3 6 4 4 4 4 4 4 2 1 1 8 7 3 46	2 2 4 4 2 2 3 4 2 1 2 2 2 1 3 0 1 0 22 16	2 9 16 29 8 9 2 0 0 0 0 5 75	1 4 1 5 2 1 0 0 1 4	2 3 4 2 2 0 1 2 21	0 0 3 1 1 1 1 0 0 7	2 0 0 1 2 1 0 0	1 0 1 2 1 0 0 0	17 6 10 10 18 10 2 -2	3PT% FT% 2 <sup>nd</sup> FG% 3PT% FT% GM FG% 3PT% FT%	5-11 5-9 13-26 5-8 8-9 26-56 10-19 13-18	45.5° 55.6° 50.0° 62.5° 88.9° 46.4° 52.6° 72.2°
35         Totk Smith           1         Iverson Molinar           3         D-J. Stewart J.v.           5         Devon Smith           20         Carter Net Rourtain           20         Davine Post           20         Carter Net Rourtain           5         South Caroline - 99           NO. Name         10           10         Justin Hanya           5         Swench Woods           20         Seventh Woods           4         Keystame Brant	F 26:03 G 28:54 G 35:26 G 28:30 29:10 11:47 06:58 03:23 Rec Min F 20:20 F 20:13	5-11 2-5 10-17 4-6 3-12 2-5 3-4 2-2 1-1 0-0 0-1 0-0 0-1 0-1 26-56 10-15 cod: 5-7 (3-6) FG 3P M-A M-A 0-6 0-5	4-4 5-5 0-1 1-1 0-0 0-0 0-0 0-0 9 13-18	0 4 0 3 2 4 1 3 1 1 0 1 4 3 13 3	4 3 4 4 4 2 1 3 46 3 46	4 4 2 2 3 4 2 1 2 2 2 1 3 0 1 0 22 16	16 29 8 9 2 0 0 0 0 75	4 1 5 2 1 0 0 1 4	2 3 4 2 2 0 1 2 21	0 3 1 1 1 0 0 7	0 0 1 2 1 0 0	0 1 2 1 0 0 0	17 6 10 10 18 10 2 -2	2 <sup>nd</sup> FG% 3PT% FT% GM FG% 3PT% FT%	5-9 13-26 5-8 8-9 26-56 10-19 13-18	55.6' 50.0' 62.5' 88.9' 46.4' 52.6' 72.2'
3 D.J. Stevent J.K. 5 Devon Smith 20 Devk Fourtian 20 Quirten Post 2 Quirten Post 2 Juvian Davis 2 Juvian Davis 5 South Caroline - 39 NO. Name 10 Justin Miraya 15 Widens Leveque 10 Justin Miraya 15 Widens Leveque 2 Sevent Woods 2 Sevent Woods	G 35:26 G 28:30 29:10 11:47 08:58 03:23 Rec Min F 20:20 F 20:21	10-17 4-6 3-12 2-5 3-4 2-2 1-1 0-0 0-1 0-1 0-1 0-1 26-56 10-19 FG 3P M-A M-A 0-6 0-5	5-5 0-1 1-1 0-0 0-0 0-0 9 13-18	0 3 2 4 0 4 1 3 1 1 0 1 4 3 13 3	a 3 6 4 4 2 1 7 3 46	3 4 2 1 2 2 2 1 3 0 1 0 22 16	29 8 9 2 0 0 0 75	1 5 2 1 0 0 14	3 4 2 2 0 1 2 21	3 1 1 1 0 0 7	0 1 2 1 0 0	1 2 1 0 0 0	10 10 18 10 2 -2	3PT% FT% GM FG% 3PT% FT%	5-8 8-9 26-56 10-19 13-18	62.5 <sup>4</sup> 88.9 <sup>4</sup> 46.4 <sup>4</sup> 52.6 <sup>4</sup> 72.2 <sup>4</sup>
5 Devison Smith 20 Devisit Fountain 20 Devisit Foundations 2 Javian Davis 2 Javian Davis 2 Javian Davis 2 Javian Davis 2 Javian Davis 2 South Carelina - 59 Not. Name 10 Justin Minaya 15 Wildens Leveque 10 Justin Minaya 15 Wildens Leveque 2 Justin Minaya 15 Wildens Leveque 2 Justin Minaya 2 Seventh Woods 2 Seventh Woods	G 28:30 29:10 11:47 06:58 03:23 Rec Min F 20:20 F 20:13	3-12 2-5 3-4 2-2 1-1 0-0 0-1 0-1 0-1 0-1 26-56 10-19 FG 3P M-A M-A 0-6 0-5	0-1 1-1 0-0 0-0 0-0 9 13-18	2 4 0 4 1 3 1 1 0 1 4 3 13 3	4 4 2 1 7 3 46	2 1 2 2 2 1 3 0 1 0 22 16	8 9 2 0 0 0 75	5 2 1 0 0 14	4 2 0 1 2 21	1 1 0 0 7	1 2 1 0 0	2 1 0 0	10 18 10 2 -2	FT% GM FG% 3PT% FT%	8-9 26-56 10-19 13-18	88.9 46.4 52.6 72.2
20 Derek Fourtain 32 Quarten Post 4 Cameron Matthews 2 Javian Davis Tetals South Carolina - 59 NO. Name 10 Justin Minaya 15 Widens Leveque 00 AJ Lanson 5 Jermaine Guatarand 5 Seventh Woods 4 Jalyn McCreany	29:10 11:47 06:58 03:23 Rec Min F 20:20 F 20:13	3-4 2-2 1-1 0-0 0-1 0-0 0-1 0-1 26-56 10-19 cord: 5-7 (3-5) FG 3P M-A M-A 0-6 0-5	1-1 0-0 0-0 0-0 9 13-18 FT M-A	0 4 1 3 1 1 0 1 4 3 13 3	4 4 2 1 1 1 7 3 46 unds	2 2 2 1 3 0 1 0 22 16	9 2 0 0 75	2 1 0 0	2 2 0 1 2 21	1 1 0 0 7	2 1 0 0	1 0 0	18 10 2 -2	GM FG% 3PT% FT%	26-56 10-19 13-18	46.4 52.6 72.2
22 Outrate Post     4 Cameron Matthews     2 Javian Davis     Totals     South Carolina - 59     NO. Name     10 Justin Minaya     10 Justin Minaya     10 Justin Minaya     5 Jermaine Couloarad     2 Seventh Woods     4 Jalyn McCreany	11:47 06:58 03:23 Rec Min F 20:20 F 20:13	1-1 0-0 0-1 0-0 0-1 0-1 26-56 10-19 cord: 5-7 (3-5) FG 3P M-A M-A 0-6 0-5	0-0 0-0 0-0 9 13-18 FT M-A	1 3 1 1 4 3 13 3	4 2 1 3 46	2 1 3 0 1 0 22 16	2 0 0 0 75	1 0 0 14	2 0 1 2 21	1 0 0 7	1 0 0	0 0 0	10 2 -2	3PT% FT%	10-19 13-18	52.6 72.2
4 Comeron Matthews 2 Javian Davis Team Totals South Carolina - 59 NO. Name 10 Justin Minaya 15 Widens Leveque 00 AJ Lawson 5 Jermaine Coulsmard 23 Seventh Woods 4 Jalyn McCreary 24 Keyshawn Bryant	08:58 03:23 Rec Min F 20:20 F 20:13	0-1 0-0 0-1 0-1 26-56 10-19 cord: 5-7 (3-5) FG 3P M-A M-A 0-6 0-5	0-0 0-0 9 13-18 FT M-A	1 1 0 1 4 3 13 3	2 1 7 3 46	3 0 1 0 22 16	0 0 0 75	0 0 14	0 1 2 21	0 0 7	0	0	2 -2	FT%	13-18	72.2
2 Javian Davis Team Totals South Carolina - 59 NO. Name 10 Justin Minaya 15 Wildens Leveque 00 AJ Lawson 5 Jermaine Coulinard 23 Seventh Woods 4 Jalyn McCreany 24 Keyshawn Bryant	03:23 Rec Min F 20:20 F 20:13	0-1 0-1 26-56 10-19 cord: 5-7 (3-5) FG 3P M-A M-A 0-6 0-5	0-0 9 13-18 FT M-A	0 1 4 3 13 3 Reboi	1 7 3 46	1 0	0 0 75	0	1 2 21	0	0	0	-2			
Totalis South Carolina - 59 NO. Name 10 Justin Minaya 15 Wildens Leveque 00 AJ Lawson 5 Jermaire Coulsnard 23 Seventh Woods 4 Jalyn McCreary 24 Keyshawn Bryant	Rec Min F 20:20 F 20:13	26-56 10-19 cord: 5-7 (3-5) FG 3P M-A M-A 0-6 0-5	9 13-18 FT M-A	4 3 13 3 Reboi	1 7 3 46 unds	22 16	0	14	2	7		Ŭ		Dead	Ball Hebo	unas: 3
Totals South Carolina - 59 NO. Name 10 Justin Minaya 15 Widens Leveque 00 AJ Lawson 5 Jermaine Coulsnard 23 Seventh Woods 4 Jalyn McCreary 24 Keyshawn Bryant	Rec Min F 20:20 F 20:13	FG 3P M-A M-A 0-6 0-5	FT M-A	13 3 Reboi	3 46 unds		75		21		6	5	16			
South Carolina - 59 NO. Name 10 Justin Minaya 15 Wildens Leveque 00 AJ Lawson 5 Jermaine Couisnard 23 Seventh Woods 4 Jalyn McCreary 24 Keyshawn Bryant	Rec Min F 20:20 F 20:13	FG 3P M-A M-A 0-6 0-5	FT M-A	Rebo	unds											
NO. Name 10 Justin Minaya 15 Wildens Leveque 00 AJ Lawson 5 Jermaine Coulsnard 23 Seventh Woods 4 Jalyn McCreary 24 Keyshawn Bryant	Min F 20:20 F 20:13	FG 3P M-A M-A 0-6 0-5	M-A			Techn	icai i									
NO. Name 10 Justin Minaya 15 Wildens Leveque 00 AJ Lawson 5 Jermaine Coulsnard 23 Seventh Woods 4 Jalyn McCreary 24 Keyshawn Bryant	Min F 20:20 F 20:13	FG 3P M-A M-A 0-6 0-5	M-A					. Juli	s:n/i0	190	nery	1.41	3.3/			
10 Justin Minaya 15 Wildens Leveque 00 AJ Lawson 5 Jermaine Coulsnard 23 Seventh Woods 4 Jalyn McCreary 24 Keyshawn Bryant	F 20:20 F 20:13	M-A M-A 0-6 0-5	M-A			Fouls				1	Bloc	ke		Sheeti	ng By Pe	riod
10 Justin Minaya 15 Wildens Leveque 00 AJ Lawson 5 Jermaine Coulsnard 23 Seventh Woods 4 Jalyn McCreary 24 Keyshawn Bryant	F 20:20 F 20:13	0-6 0-5			TOT	PF FD	TP	AS	TO	ST		BA	+/-	1 <sup>st</sup> FG%	9-31	29.0
15 Wildens Leveque 00 AJ Lawson 5 Jermaine Couisnard 23 Seventh Woods 4 Jalyn McCreary 24 Keyshawn Bryant			0-0	1 2	3	2 0	0	1	0	0	0	0	-2	3PT%	1-12	8.3
00 AJ Lawson 5 Jermaine Couisnard 23 Seventh Woods 4 Jalyn McCreary 24 Keyshawn Bryant	G 31:20	2-3 0-0	3-4	4 6	10	2 3	7	1	2	1	1	1	6	FT%	11-16	68.8
23 Seventh Woods 4 Jalyn McCreary 24 Keyshawn Bryant		4-13 2-8	3-5	1 4	5	2 2	13	0	1	0	0		-11	2 <sup>nd</sup> FG%	10-30	33.3
4 Jalyn McCreary 24 Keyshawn Bryant	G 25:32	1-8 0-3	2-3	3 0	3	2 4	4	4	5	2	1	1	-7	3PT%	4-13	30.85
24 Keyshawn Bryant	G 26:42	4-8 2-3	0-0	0 2	2	1 1	10	1	1	1	0	2	1	FT%	5-7	71.45
	11:17	2-4 0-0 4-13 0-3	1-2 5-7	0 0 0 2	0	3 1 2 7	5 13	0	1	0	1		-14 -25	GM FG%	19-61	31.11
	26:28	4-13 0-3	0-0	0 2	2	2 /	13	1	1	1	2	1	-25	3PT% FT%	5-25 16-23	20.05
12 Trae Hannibal	09:09	0-1 0-0	2.2	0 1	1	1 2	2	0	1	1	0		-10		Ball Rebo	
14 Nathan Nelson	06:52	1-1 1-1	0-0	0 0	0	1 0	3	0	0	1	0		-13	Dead	Ball Hebo	unas: 5
2 Trey Anderson	04:06	1-1 0-0	0-0	0 0	0	0 0	2	0	0	1	0	0	1			
Team				2 1	3		0		1							
Totals		19-61 5-25	16-23	11 19	30	16 21	59	11	14	9	5	6	-16			
								Te	chn	cal I	ouls	8::NC	DNE			
MS	U USC	Delet	s from	MS	UUS							-				
Biggest lead 18 (2nd	0:53) 6 (1 <sup>st</sup> 15	E:47) Turno		2			riod	by F				1				
Best Scoring Run 13/2nd				2		4		1st	+	-	TOT	-				
Lead Changes	11		nd Char				ISU	36	3	9	75					
Times Tied	6		Breaks	1					١.							
Time with Lead 29:	6 07:4	5 Bencl	h	1	1 2	5	ISC	30	2	9	59					



GAME 13 (5-8, 3-6 SEC) Columbia, S.C. Colonial Life Arena Feb. 9, 2021 Carolina falls at home

 ${\bf COLUMBIA}\;({\bf AP})$  - John Petty Jr. wasn't going to let another one slip away for Alabama.

The 11th-ranked Crimson Tide were coming off their first Southeastern Conference loss of the season last Saturday and were locked in a tight game with pesky, determined South Carolina.

Behind Petty's 20 points and three 3-pointers, they came through, bouncing back from their loss to No. 10 Missouri with an 81-78 victory over the Gamecocks on Tuesday night.

"I was going to do whatever it took to get a win," Petty said.

It took about every point he could score as the Gamecocks (5-8, 3-6 SEC) rallied from 78-70 down in the final four minutes to cut it to 79-78 with 2 seconds left.

But James Rojas preserved the win with two foul shots to keep Alabama's best league season in more than six decades going. The Crimson Tide (16-5, 11-1) won their sixth straight over the Gamecocks.

"We've got a special thing going this year and we're real motivated," Petty said.

With South Carolina trailing 79-76, coach Frank Martin said he drew up a play with three options for a tying 3-pointer. Instead, Jermaine Couisnard connected with Justin Minaya for an uncontested layup.

The Gamecocks were forced to foul Rojas, who made his free throws. "Instead of running what we asked to run, we just kind of ... no mental connection with the situation," Martin said.

AJ Lawson led South Carolina with 21 points, making five 3-pointers.

The Gamecocks had their chances. Wildens Leveque tied it at 59 with 11:11 left before Alabama went ahead for good on Jaden Shackelford's layup on the following possession. Jahvon Quinerly extended the lead with a jumper.

The Gamecocks scratched back within 65-64 on Lawson's 3-pointer and a foul shot by Bryant. But Petty, the team leader in made 3s, hit another from behind the arc and South Carolina could not rally, losing for the third time in its past four games. Alabama, which fell behind by 22 points to Missouri before losing 68-65,

Alabama, which fell behind by 22 points to Missouri before losing 68-65, trailed South Carolina 16-5 with less than five minutes elapsed.

That's when the long-range shooting of Petty and Joshua Primo got Alabama back in contention. Primo, a 6-foot-6 freshman, had totaled seven points combined in his last three games with only one 3-pointer. This time, he hit three of his team's six 3s in the first 20 minutes and had 10 points at the break.

Quinerly finished with 13 points for the Tide while Petty added eight rebounds, two blocks and a steal.



GAME 14 (3-9, 3-7 SEC) Columbia, S.C. Colonial Life Arena Feb. 13, 2021 Late Gamecock rally falls short

**COLUMBIA** (AP) - Devontae Shuler scored a career-high 31 points in a return to his native South Carolina and his shot block and resulting pair of free throws with nine seconds left helped Ole Miss stave off the Gamecocks 81-74 on Saturday.

Shuler, the reigning Southeastern Conference Player of the Week, was 8-for-13 shooting with 13 points by halftime to notch his 10th straight game in double figures. He added 13 of 16 at the free throw line, seven rebounds four assists and two blocks.

Ole Miss (12-8, 6-6) had been cruising with a double digit lead for almost all of the second half until back-to-back steals by AJ Lawson and Trae Hannibal helped South Carolina (5-9, 3-7) spark a 6-0 run and cut the Ole Miss lead down to 76-69 with 1:28 remaining.

TJ Moss hit a 3-pointer with 17 seconds left and South Carolina trailed by five and got the ball back on a Lawson steal. He missed a 3-pointer and Hannibal's putback attempt was blocked by Shuler, who was fouled and made both to ice the win.

Romello White added 14 points and KJ Buffen 12 for Ole Miss, which shot 50% for the game (22 of 44), but made 34 of 44 free throws.

Lawson led South Carolina with 22 points, making 4 of 12 3-pointers. Wildens Leveque added 13 points with three blocked shots and Hannibal scored six of his 12 points in the final 3:23.

Ole Miss led 36-28 at the half, closing on a 17-9 run from from a 19-19 tie at 6:08 as the Gamecocks missed five of their last seven shots with three turnovers. South Carolina shot 40% in the game.

The Rebels' Luis Rodriguez, fifth in the SEC in steals at 1.7 per game, swiped three and had six points before fouling out. Ole Miss had five steals in the first half and 11 on the game. South Carolina had 14 steals, Justin Minaya with three.



GAME 15 (5-10, 3-8) Knoxville, Tenn. Thompson-Boling Arena Feb. 17, 2021 Lawson scores team high 20

**KNOXVILLE (AP)** - Victor Bailey drilled 7 of 10 3-pointers and scored a career-high 29 points to lead No. 19 Tennessee to a 93-73 victory over South Carolina on Wednesday night.

The game was originally scheduled for Tuesday, but what turned out to be a false positive COVID-19 test for a Tennessee player led to a one-day postponement.

John Fulkerson scored 15 of his 19 points in the second half, Jaden Springer added 16 points and Yves Pons had 10 for the Volunteers (15-5, 8-5 Southeastern Conference).

AJ Lawson led the Gamecocks (5-10, 3-8) with 20 points. Keyshawn Bryant and TJ Moss each scored 15.

Tennessee expanded its 11-point halftime lead to 89-69 late in the second half thanks to a 17-7 run. Fulkerson had eight points in that burst.

Bailey hit 4 of 7 3-pointers and had 14 points to lead Tennessee to a 50-39 halftime advantage. Spring connected on a buzzer-beater jumper to score 10 in the opening half. The Vols were good on 6 of 13 3-pointers in the first 20 minutes.

# <section-header><section-header><section-header><section-header><section-header><section-header><section-header><image><text><text><text>

								ketbal at S												Game Ti Game Du	ration: 2:
кал						213	21 Cc	ionial L	že Ar	ena,	Colum									Attend	ance: 3,2
							2020-	21 Ma	rs Ba	isket	al				ow			Inches		Roberts, 1	
le Miss - 81		De.	cord: 1	2.8 (7.6											ome	ata: /4	uuty	30104	n, menan	Hoberts, I	ary nya
			FG	3P	FT	Re	ebou	nds	Fo	uls	_				Blo	cks		Г	Shooti	ng By Pe	riod
NO. Name		Min	M-A	M-A	M-A	OR	DR	тот	PF	FD	TP	AS	то	ST	BS	BA	*/-	15	FG%	13-27	48.19
0 Romello White		33:08	5-9	0-0	4-6	2	3	5	4	4	14	1	2	0	0	2	7		3PT%	2-7	28.61
21 Robert Allen	F		2-3	0-0	3-3	1	2	3	1	2	7	0	0	0	0	0	-3		FT%	8-10	801
2 Devontae Shu		34:24	8-13	2-5	13-16	0	7	7	3	8	31	4	7	2	2	0	8	2 <sup>n</sup>	d FG%	9-17	52.91
15 Luis Rodrigue 24 Jarkel Joiner	z G	21:13 35:38	2-5 1-8	0-2	2-2	0	3	3	5	1	6 6	1	2	3	1	1	11		3PT% FT%	1-3 26-34	33.31
5 KJ Buffen	0	24:49	3-3	1-1	4-0 5-8	3	4	4	0	4	12	2	4	1	0	0	4 3	GI	FI%		50.01
11 Matthew Murr	ell	09:49	0-1	0-0	0-0	1	0	1	2	0	0	1	2	2	0	0	2		3PT%		30.03
23 Sammy Hunte	er -	08:43	1-1	0-0	1-1	0	1	1	2	1	3	1	1	0	0	0	-2		FT%	34-44	77.31
1 Austin Crowle	y	16:53	0-1	0-1	2-2	0	2	2	3	1	2	0	0	0	0	0	5	_	Dead	Ball Reb:	unds: 5,
eam						0	0	0			0		1								
otals			22-44	3-10	34-44	7	23	30	21		81	11	20	11	3	3	7				
										Т	ech	nical	Fou	ls:Ji	oiner	2 <sup>nd</sup>	6:04				
outh Carolina - 74		Re	cord: 5																		
			FG	3P	FT		ebou		Fo		тр	AS	то	ST		cks	+/-			ng By Pe	
NO. Name		Min	M-A	M-A	M-A		DR		PF							BA		15	FG%	10-27	37.0%
10 Justin Minaya 15 Wildens Level		34:56 17:52	1-5	0-1	3-4 1-4	3 0	6	9	2	4	5 13	0	1	3	0	1	-9 -5		3PT%	3-11 5-6	27.31
00 AJ Lawson	ue r G	35:45	6-19	4-12	6-8	2	5	7	2	3	22	2	1	2	0	1	-5		d ECK	12,20	43.31
5 Jermaine Cou		08:24	0-1	0-1	0-0	0	3	3	0	1	0	0	3	1	0	0	-3	٢.	3PT%	3.7	42.91
23 Seventh Woo		21:43	2.7	0-1	0-0	1	1	2	5	0	4	1	4	1	0	0	-8		FT%	17-23	73.91
4 Jalyn McCrea		14:11	1-3	0-0	1-2	1	0	1	2	2	3	0	3	2	0	0	-8	GI	IFG%	23-57	40.43
24 Keyshawn Br		29:35	3-6	0-1	3-3	1	4	5	5	4	9	3	3	2	0	0	4		3PT%	6-18	33.31
14 Nathan Nelso	1	07:48	1-1	1-1	0-0	0	0	0	1	0	3	1	0	0	0	0	5		FT%	22-29	75.91
12 Trae Hannibal 1 TJ Moss		17:48	2-4	0-0	8-8	1	0	1	2	4	12 3	4	4	2	0	1	-3 3		Dead	Ball Reb:	unds: 7,
1 IJ Moss 2 Trey Anderso		02:04	1-3	1-1	0-0	1	0	1	3	0	3	1	0	1	0	0	3				
eam		02.04	0-1	0-0	00	1	1	2	0	0	0	0	0	0	0	0	-2				
otals			23,57	6.18	22-29	11	20	31	25	21	74	12	19	14	3	3	.7				
										-		Te	chn				ONE				
	MIS	USC															0.42				
liggest lead	18 (2 <sup>nd</sup> 5:45)			oints			MIS	US		Peri	iod b	oy Pe	riod	Sco	oring						
		1 (1 <sup>st</sup> 8:		urnov	rers		19	21	11			1st	2nc	1 1	TOT	1					
lest Scoring Run		7(2 <sup>nd</sup> 4		Paint		_	22	20	41	м	s	36	45		81						
ead Changes	2				d Chan	ce	11	8	41		-			_							
imes Tied ime with Lead	37:06	00:2		ast B Bench	reaks	_	6	6 30	41	US	с	28	46		74						

	Re	aarda E		02/17/2							see									
e F						mpso			ina, B										Atten	aance: +, i
e F				2	020-3	1 Ter	nesse	e Me	n's B	isket	all								trick Evan	
e F			-10 (3-8)												on	ciais:	Joe Lind	isay, Pa	Inck Evan	, WI HOW
e F		FG	3P	FT	Re	bou	nds	Fo	uls	_				Blo	cks		IC.	Shooti	ing By P	eriod
e F	MID	M-A	M-A	M-A	OR	DR	тот	PF		TP	AS	то	ST	BS	BA	+/-		FG%	14-31	45.29
	05:32	0-0	0-0	1-2	1	0	1	0	1	1	0	0	0	0	0	-5		3PT%	7-11	63.69
		3-4	0-0	0-0	2	3	5	3	2	6	1	1	1	0	0	-9		FT%	4-4	100%
nt F	33:13	4-12	1-3	6-6	1	6	7	3	4	15	2	7	3	1	0	-16		FG%	12-34	35.39
G	28:15	8-20	4-10	0-0	2	2	4	3	1	20	0	2	1	0	1	-15		3PT%	3-13	23.11
G	25:59	1-9	1-4	0-0	0	2	2	1	0	3	7	0	1	0	0	-28		FT%	7-8	87.5%
																				40.05
																				41.75
																	L			91.75
ott																		Dead	Ball Heo	ounds: u,
ou	00.10		00	00			7		•				•			10				
		26,65	10.24	11.12			24	23	14		16		11	3	2	-20				
	_	20 00	10.24		14	20	04	20	14	10										
	P.										16	cnn	icai	rou	15:31	UNE				
	ne			FT	Re	how	nds	Fo	uls					Blo	icks			Shooti	ing Ry P	eriod
	Min	M-A	M-A	M-A						TP	AS	то	ST	BS	BA	+/-			17-32	53.19
F	29:29	7-12	0-0	5-7	1	5	6	1	5	19	3	2	2	0	1	16		3PT%	6-13	46.29
F	28:28	5-6	0-0	0-0	3	6	9	3	0	10	1	3	2	1	0	23		FT%	10-10	1005
		4-8	0-0	8-8	1	2	3	1	5	16			0	0	0	17	2nd	FG%	15-27	55.69
																			3-6	50.05
																				62.5%
																				54.29
																				47.49
																				76.91
																		Dead	Ball Reb	ounds: 2,
	02.07	00	00	00	1	1	2	•	•	0	Ŭ	0	Ľ	Ŭ		v				
		32-59	9-19	20-26	11	26	37	14	23	93	26	16	8	2	3	20				
						-					Te	chn	ical	Fou	s::N	ONE				
SCAR	TENN							_												
		F			S				Pe	rioc	l by l									
				ers							1	st	2nd	TC	T					
	2(2 <sup>nd</sup> 1:				_				s	CAR		19	34	7	2					
					æ				Ľ		•	~			·					
				eaks	_				Т	ENP	4 5	50	43	93	3					
03:36	34:11	E	Sench			28	1	2	L			1								
	F G G G G H H H H H H H H H H H H H H H	Re           Min           F         52:50           G         27:22           G         32:01           G         32:01           G         20:12           G         20:12           G         20:12           SCAR         TENN           I <sup>10</sup> 20:22 (2 <sup>nd</sup> 1.1           I <sup>11</sup> 920)         22 (2 <sup>nd</sup> 1.1           B         4	0.72         13           188         13           184         13           185         13           186         16           186         16           186         16           186         16           186         16           187         16           188         16           188         16           188         16           188         16           188         16           188         16           1920         12           1920         12           1920         12           1930         12           1930         12           1930         12           1930         12           1930         12           1930         12           1930         12           1930         12           1930         12           1930         12           1930         12           1930         12           1930         12           1930         12           1930         12	102         13         01           1866         13         01           1865         13         01           225         611         36           225         611         36           225         611         36           8600         1626         124           8600         1622         12           9         200         12         04           1         2020         12         04           0         2020         12         04           0         2020         12         04           0         2020         12         04           0         2020         12         04           0         2020         12         04           0         2020         12         04           0         2020         12         04           0         2020         12         04           0         2020         12         12           0         2020         12         12           0         2020         12         12           0         2020         12         12	07.30         1-3         0-0         0.0         1.2         2.2         1.5         1.0         2.2         2.2         1.5         1.0         2.2         2.2         1.5         1.0         2.2         2.2         1.5         1.0         0.0<	0733         1.3         0.0         0.0         1           1845         1.3         0.1         2.2         1.0         1.0         0.0         1           2255         6-11         3.5         0.0         0.0         1         2.2           2019         1.2         0.0         0.0         1.0         2.4         4           Record: 15.9.69           Min         6.6         3.7         F.8         Ref           1.2         22665         1.024         11.2         1.0         0.0         0.0           1.2         22.03         7.12         0.0         0.0         1.0         1.0         1.0         1.0         1.0         1.0         1.0         1.0         1.0         1.0         1.0         1.0         1.0         1.0         1.0         1.0         1.0         1.0         1.0         0.0         1.0	073         1-3         00         00         1           1864         1-5         00         0         1-22         11           001         1-1         35         00         0         0         0           225         5-1         35         00         0         0         4         3           24-63         10-24         11-12         16         37         7         6           100         1-12         10         3         1         7         7         7           100         100         10         0         0         0         0         1	Min         Max         Max <th>073         1-3         0-0         0-1         1-2         1         1-2         1         2         1         1-2         1         1         1         2         1         <th1< th=""> <th1< th=""> <th1< th="">         &lt;</th1<></th1<></th1<></th> <th><math display="block"> \begin{array}{c c c c c c c c c c c c c c c c c c c </math></th> <th><math display="block">\begin{array}{c c c c c c c c c c c c c c c c c c c </math></th> <th><math display="block"> \begin{array}{c c c c c c c c c c c c c c c c c c c </math></th> <th><math display="block"> \begin{array}{c c c c c c c c c c c c c c c c c c c </math></th> <th><math display="block">\begin{array}{c c c c c c c c c c c c c c c c c c c </math></th> <th><math display="block"> \begin{array}{c c c c c c c c c c c c c c c c c c c </math></th> <th><math display="block"> \begin{array}{ c c c c c c c c c c c c c c c c c c c</math></th> <th><math display="block"> \begin{array}{ c c c c c c c c c c c c c c c c c c c</math></th> <th><math display="block"> \begin{array}{ c c c c c c c c c c c c c c c c c c c</math></th> <th>1         0         0         1         2         1         2         1         2         1         2         1         2         1         2         1         2         1         2         1         2         1         2         1         1         2         1         1         2         1         1         2         1         1         2         1         1         0         0         1         0         1         0         1         0         1         0         1         0         0         1         0         0         1         1         0         0         1         1         1         0         0         1         1         1         1         1         0         0         1</th> <th>1         0         0         1         2         1         2         1         2         1         2         1         2         1         2         1         2         1         2         1         2         1         2         1         2         1         2         1         2         1         2         1         1         2         1         1         2         1</th>	073         1-3         0-0         0-1         1-2         1         1-2         1         2         1         1-2         1         1         1         2         1 <th1< th=""> <th1< th=""> <th1< th="">         &lt;</th1<></th1<></th1<>	$ \begin{array}{c c c c c c c c c c c c c c c c c c c $	$\begin{array}{c c c c c c c c c c c c c c c c c c c $	$ \begin{array}{c c c c c c c c c c c c c c c c c c c $	$ \begin{array}{c c c c c c c c c c c c c c c c c c c $	$\begin{array}{c c c c c c c c c c c c c c c c c c c $	$ \begin{array}{c c c c c c c c c c c c c c c c c c c $	$ \begin{array}{ c c c c c c c c c c c c c c c c c c c$	$ \begin{array}{ c c c c c c c c c c c c c c c c c c c$	$ \begin{array}{ c c c c c c c c c c c c c c c c c c c$	1         0         0         1         2         1         2         1         2         1         2         1         2         1         2         1         2         1         2         1         2         1         2         1         1         2         1         1         2         1         1         2         1         1         2         1         1         0         0         1         0         1         0         1         0         1         0         1         0         0         1         0         0         1         1         0         0         1         1         1         0         0         1         1         1         1         1         0         0         1	1         0         0         1         2         1         2         1         2         1         2         1         2         1         2         1         2         1         2         1         2         1         2         1         2         1         2         1         2         1         2         1         1         2         1         1         2         1



GAME 16 (5-11, 3-9 SEC) Columbia, S.C. Colonial Life Arena Feb. 20, 2021 Lawson scores 22 to lead Gamecocks

**COLUMBIA, S.C. (AP)** - Dru Smith scored 17 and Mark Smith 13 as No. 20 Missouri snapped a three-game losing streak with a 93-78 victory over struggling South Carolina on Saturday.

The Tigers (14-6, 7-6 Southeastern Conference) opened up a 19-point lead in the first half and stayed comfortably in front the rest of the way to sweep the Gamecocks (5-11, 3-9), who lost their fifth consecutive game.

The Smiths, unrelated senior starters, powered Missouri's game-changing 25-12 run in the opening half.

After Trae Hannibal's second straight 3-pointer drew South Carolina to within 20-17 with 11 minutes left in the half, Mark Smith started the surge with 3 and Dru Smith followed with another from long distance.

By the time Dru Smith hit another 3 six minutes later, the Tigers were up  $38\mathchar`23$  and cruising.

South Carolina rallied in the second half to slice its deficit to 59-52 on Justin Minaya's basket with 10 minutes left.

Then the Smiths got going once more, with Mark scoring seven points and Dru four as the Tigers stretched the margin back to 73-56.

The Gamecocks could not respond.

Missouri finished with five players in double figures. Jeremiah Tilmon had 17 points, Xavier Pinson had 16 points and Kobe Brown 12, all in the opening half.

AJ Lawson had a game-high 22 points to lead South Carolina. Missouri was contending for one of the top seeds - and the double-bye that comes with it - in the SEC Tournament before its three-game losing streak.

The Tigers' defense played a big role early on as South Carolina, 12th in league shooting percentage, went 1 of 12 during one stretch. The Gamecocks had missed seven straight when Lawson nailed a 30-footer at the buzzer to give Missouri a 45-29 lead at the half.



GAME 17 (5-12, 3-10 SEC) Starkville, Miss. Humphrey Coliseum Feb. 23, 2021 Gamecocks fall on the road to MSU

**STARKVILLE (AP)** - D.J. Stewart Jr. scored 15 points, Abdul Ado had 11 and Mississippi State jumped out early and cruised to a 69-48 victory over South Carolina on Wednesday night.

Tolu Smith added nine points and 13 rebounds for Mississippi State (13-11, 7-8 Southeastern Conference). Iverson Molinar also chipped in nine points. Stewart added five assists and Ado had eight rebounds and three blocks.

Keyshawn Bryant scored 14 points for South Carolina (5-12, 3-10), which has lost six straight. AJ Lawson had 10 points. The duo entered averaging a combined 35.5 points per SEC game, which is the third-ranked tandem in league play.

Mississippi State opened on a 21-7 run and led 38-23 at the break. Stewart had 12 points and five assists in the half, and the Bulldogs made all 11 of its free throws.

South Carolina cut the deficit to 12 points early in the second half but didn't get closer. The Gamecocks shot 18 of 62 (29%) overall from the field. It was their lowest scoring output since a 75-59 loss to the Bulldogs on Feb. 6.

The Gamecocks last win at Humphrey Coliseum was during the 2017 SEC regular season.

South Carolina plays at Georgia on Saturday. Mississippi State, which has won consecutive games, hosts sixthranked Alabama on Saturday.



GAME 18 (6-12, 4-10 SEC) Athens, Ga. Stegeman Coliseum Feb. 27, 2021 Couisnard leads the way with 23

ATHENS (AP) - Jermaine Cousinard scored a season-high 23 points and South Carolina snapped a six-game losing streak with a 91-70 victory over Georgia on Saturday.

Cousinard came in averaging 9.3 points per game but made 8 of 16 shots, including 4 of 8 from the arc, in leading the Gamecocks (6-12, 4-10 Southeastern Conference) to a season sweep of Georgia (14-10, 7-10), who they also beat 83-59 on Jan. 17. The Gamecocks have defeated the Bulldogs 10 straight times.

Keyshawn Bryant added 17 points, Trae Hannibal 15 points and AJ Lawson 11. Hannibal and Lawson had four steals each with the Gamecocks making 15 thefts. South Carolina shot 54%, including 10 of 23 from the arc, in reaching their highest point total this season.

P.J. Horne scored 17 points, including four 3-pointers, Justin Kier added 16 and Toumani Camara and Andrew Garcia 10 each for Georgia. Salvir Wheeler, who posted the first triple-double in program history in a Tuesday victory over LSU, scored just seven points on 2-of-13 shooting with seven turnovers. He did have five assists giving him a program-record 170 this season, passing Pertha Robinson's 169 in 1994-95.

The Gamecocks led the entire second half with a 12-2 run giving them a 19-point lead with eight minutes to go. The lead reached 25 points late in the game.

South Carolina trailed briefly midway through the first half before a 13-0 run put them ahead for good. The Gamecocks led at halftime 41-29.

NCAA					N	liss	I Bas Duri 21 Co	at S Ionial I	out	h C ena,	arol	ina								Game D	ime: 2:00 luration: 2 dance: 3,1
							2020-	21 Ma	n's Ba	sket	al				Otti	sials: "	Tony C	reens	, Steven.	Anderson,	Olandis Po
Aissouri - 93		Re	cord: 14			_			_						_		_				
NO. Name		Min	FG M-A	3P M-A	FT		bou DR			uls FD	ΤР	AS	то	ST	Blo	BA	+/-		Shool FG%	ing By I 15-30	eriod 50.0%
5 Mitchell Smit	h F		0-1	0-0	0-0	0	4	4	3	0	0	1	0	0	0	1	8	1-	3PT%		46.21
24 Kobe Brown	F	22:05	5-10	1-2	1-3	2	4	6	2	2	12	1	3	3	0	0	5		FT%	9-12	751
1 Xavier Pinso			7-15	2-6	0-0	0	3	3	2	1	16	1	0	2	0	2	6	2 <sup>n</sup>	d FG%	19-29	65.51
12 Dru Smith	G		6-8	2-3	3-3	0	1	1	4	5	17	7	2	2	0	0	17		3PT%		42.91
13 Mark Smith 23 Jeremiah Tilr	G	23:26 20:43	5-8 5-5	3-5 0-0	0-0	0	5	5	3	0	13 17	1	0	0	0	0	17 9		FT%	7-7	1005 57.65
<ol> <li>Jeremian Tilr</li> <li>Torrence Wa</li> </ol>		20:43	5-5	1-4	4-4	1	3	4	1	2	17	0	1	0	1	0	8	GI	M FG% 3PT%		57.61 45.01
4 Javon Picket		15:52	2-4	0-0	0-0	0	2	2	1	1	4	0	0	0	0	1	-4		FT%	16-19	45.01 84.21
2 Drew Buggs		16:52	1-2	0-0	1-2	0	0	0	4	2	3	3	2	1	0	0	10	-	Deat	d Ball Rel	ounds: 2
42 Parker Braun	1	14:22	2-2	0-0	0-0	0	1	1	0	0	4	1	0	0	0	0	-1				
Team						0	5	5	Ľ	_	0		1		_	_					
Totals			34-59	9-20	16-19	3	30	33	20	18	93	15	9	8	1	4	15				
												Te	chn	ical	Fou	ls::N	ONE				
outh Carolina - 78			FG	3P	FT	Re	bou	nds	Fo	uls	тр	AS	TO	ST	Blo	cks	+/-	Г	Shool	ing By I	eriod
NO. Name	-	Min	M-A	MA	M-A			тот	PF					-	BS	BA		15	FG%	10-36	27.81
14 Nathan Nelso 15 Wildens Leve		10:39	0-1	0-0	0-0	1	0	1	3 4	0	0	0	0	0	0	0	-1 -4		3PT% FT%	5-17 4-9	29.41
24 Keyshawn Bi		36:25	6-15	0-0	3-7	2	3	5	4	7	4	2	2	1	1	0	-4		d FG%	17-29	58.61
00 AJ Lawson	G		5-16	4-11	8-10	0	4	4	2	7	22	1	2	1	0	0	-8	2	3PT%		33.31
23 Seventh Woo	ids G	18:50	3-8	0-1	2-2	0	2	2	1	1	8	1	1	1	0	0	-4		FT%	13-16	81.31
4 Jalyn McCre		18:02		0-0	0-1	3	3	6	1	2	2	1	0	0	1	0	-8	GI	M FG%	27-65	41.51
10 Justin Minaya	3	27:15	1-5	0-2	3-4	2	3	5	1	2	5	1	0	0	1	1	-15		3PT%		30.41
1 TJ Moss 12 Trae Hanniba		13:00 21:10	3-7 6-6	1-5	0-0	0	0	0	3	0	7 15	1	2	0	0	0	-12 -11	L	FT%	17-25	68.05
50 Tre-Vaughn I		05:32	0-0	0-0	0-0	2	0	2	0	0	0	0	0	0	1	0	-3		Dear	d Ball Rel	ounds: 3,
Team			• ·			1	1	2	-		0		0								
Totals			27-65	7-23	17-25	12	23	35	18	20	78	8	9	3	4	1	-15				
												Te	chn	ical	Fou	ls::N	ONE				
	MIZ	US		Point	s from		MG	Z US	SC	Pe	riod	by F	erio	d Si	corir	10					
Biggest lead		3 (1 <sup>st</sup> 1		Turno	vers		15		3			1st	2r	ıd	TO	r					
Best Scoring Run	8(1 <sup>st</sup> 10:03)	7(2 <sup>nd</sup> 1		Paint			46		2	N	IIZ	45	4	8	93						
Lead Changes Times Tied	1				nd Cha Breaks	nce	4		3	_	_		-	- -		_					
Times Tied Time with Lead	37:31	02:1		Fast E Bencl			15 35		4 19	U	SC	29	4	9	78						
Time with Lead	37.31	U2.1	_	Denci	1	-	30	4	3	L			-								

NC	AA)					Souti 02/2	421 H		y Co	lseur	n, St	rivit					Off-	ials: -k	ne i i	indsay, Terr		dance: 1; John Gatt
South	Carolina - 48		Re	cord: 5-					_		_	_										
NO	Name		Min	FG	3P M-4	FT		OUND		Fou PF I		TP	AS	то	ST	Blo	RA	+/-		Shoot Shoot	ing By P 8-31	eriod 25.84
	Justin Minaya	F	35:23	1-7	1-5	0-0	1	7 8			1	3	1	2	2	2	0	-19	ľ	3PT%	3-13	23.11
	Nathan Nelson		17:10	2-4	1-2	0-0		0 0			1	5	0	0	0	0	0	-5		FT%	4-6	66.7
	Wildens Lever		24:26	1-4	0-0	1-2		26			2	3	0	1	1	2	1	-19	2	nd FG%	10-31	32.3
	AJ Lawson TJ Moss	G	33:44 26:21	4-12 2-7	1-6 1-4	1-1 2-2	1	12			3	10 7	2	2	1	1	2	-20 -13		3PT% FT%	1-8 4-5	12.5
	Keyshawn Bry		20.21	6-15	0-2	2.2		2 2				14	4	2	2	0	2	-13		F1%	40	29.01
	Jalyn McCrea		05:47	0-1	0-0	0-0	0	1 1			1	0	0	0	0	0	0	-3	۱ſ	3PT%	4-21	19.0
	Jermaine Cou		20:19	1-8	0-1	2-2	0				2	4	1	0	0	0	1	-8		FT%	8-11	72.7
	Tre-Vaughn M	linott	04:49	1-2	0-0	0-2	0				1	2	0	0	0	0	0	-1		Dead	Ball Reb	ounds: 1
13 Fear	Mike Green		07:51	0-2	0-1	0-0	3	0 0		0	0	0	0	0	0	0	0	-4				
ota				18-62	4-21	8-11		5 2		14	15	48	9	11	7	5	6	-21				
1010				10 02	1.51	0 II						10	-					ONE				
lissi:	ssippi State - 69		Re	cord: 1	3-11 (7-	3)												-				
				FG	3P	FT		boun		Fo		TP	AS	то	ST		ocks	+/-			ing By P	
	Name	in F	Min	M-A	M-A	M-A		DR T		PF						BS	BA		1	st FG%	12-26	46.2
	Derek Fountai Abdul Ado	in F	26:19 23:02	3-9 3-5	1-3	0-0 5-6	0		3 8	3	0	7	2	2	0	2	1	30 18		3PT% FT%	3-7 11-11	42.9
	Tolu Smith	F	26:13	4-7	0-0	1-2			13	3	2	9	2	3	0	0	1	15		nd FG%	12-25	48.0
3	D.J. Stewart J	Ir. G	32:18	3-5	1-2	8-9	0	4	4	2	4	15	5	4	1	0	0	22	ľ	3PT%	1-5	20.0
	Deivon Smith	G	31:52	2-5	2-4	0-0	0		3	2	1	6	3	2	2	0	0	11		FT%	6-11	54.5
	Iverson Molina	ar	20:46	3-8	0-2	3-4	0		1	2	3	9	1	1	1	0	0	8	¢	GM FG%	24-51	47.1
	Javian Davis Quinten Post		14:22	2-3 2-4	0-0	0-0	1		5	2	0	4	2	1	2	0	1	2		3PT% FT%	4-12 17-22	33.3 <sup>4</sup> 77.3 <sup>4</sup>
	Cameron Mat	thews	06:26	0-0	0-0	0-0	2		3	0	1	0	0	4	0	0	0	-6	L		Ball Reb	
	Jalen Johnson		04:46	0-2	0-1	0-0	0		0	0	0	0	0	0	0	0	1	0		Deau		701103. L
	Andersson Ga		00:57	2-2	0-0	0-0	1		1	0	0	4	0	0	0	0	0	2				
	Keondre Mont	gomery	00:57	0-1	0-0	0-0	0		0	0	0	0	0	0	1	0	0	2				
Tean Tota				24-51	4-12	17-22			3	15	14	0	16	0	8	6	5	21				
1018	15			29-01	4-12	17-22	12	3/ 1	49	15	14	09						ONE				
	1	USC	MSL	<u> </u>						_			16	schin	ICAI	rou	IS:.IN	UNE				
Rinn	est lead		1 (2 <sup>nd</sup> (		Points			USC	MS		Per	iod	by F									
	Scoring Run	. (	9(1 <sup>st</sup> 14	1.001	Turno	vers		12	1				1st	2	nd	TO.	Г					
	Changes	5(1 <sup>st</sup> 2:37)	9(1* 14	:30)	Paint	d Cha		20 4	3		U	SC	23	2	5	48						
		-									-			+	-	-	-					
	with Lead	00:30	39:05		Bench			20	2		м	SU	38	3	1	69						
Time	is Tied	0	39:05		Fast B	reaks		4	1	1	м	SU	38	3	1	69						

NO. Name         Ma         xa         <	Cane Duration: Attendance: 1, W Howard, Owen S <b>ng By Period</b> 17-32 53.11 4-10 40.0 3-6 50 20-37 54.1 6-13 46.2 4-7 57.11 37-69 53.6 10-23 43.9 7-13 53.8 Ball Rebounds: 1
Bits: B	ng By Period 17:32 53.1' 4-10 40.0' 3-6 50' 20:37 54.1' 6-13 46.2' 4-7 57.1' 37-69 53.6' 10-23 43.5' 7-13 53.8'
Deck         Deck         Field         F	ng By Period 17-32 53.1 4-10 40.0 3-6 50 20.37 54.1 6-13 46.2 4-7 57.1 37-69 53.6 10-23 43.5 7-13 53.8
F0         3P         F7         BP         F7         BP         F8         Board         Fast	17-32         53.1           4-10         40.0           3-6         50           20:37         54.1           6-13         46.2           4-7         57.1           37-69         53.6           10-23         43.5           7-13         53.8
Million         Provide         Provide <t< th=""><th>4-10         40.0           3-6         50           20.37         54.1           6-13         46.2           4-7         57.1           37-69         53.6           10-23         43.5           7-13         53.8  </th></t<>	4-10         40.0           3-6         50           20.37         54.1           6-13         46.2           4-7         57.1           37-69         53.6           10-23         43.5           7-13         53.8
24 Koydawa Dyant         F1 24 K1         70         12         31         7         7         2         31         4         31         1         0         18           50 Tre Vagot More 00 AL landon         G1 101         1         60         0         0         3         2         1 </th <td>3-6         50           20-37         54.1           6-13         46.2           4-7         57.1           37-69         53.6           10-23         43.5           7-13         53.8</td>	3-6         50           20-37         54.1           6-13         46.2           4-7         57.1           37-69         53.6           10-23         43.5           7-13         53.8
S0         Te-Varger Mirod         C1 001         34         00         0         0         3         3         2         0         1         1         1         MPFOR           0.01 Liseson         G3 112         41         0         0         0         3         3         2         0         1         1         1         1         MPFOR           1         TJ Mos         G3 112         41         4         0         1         2         3         1         2         1         1         1         1         M         MPFOR         0         0         1         2         1 <td>20.37 54.1 6-13 46.2 4-7 57.1 37-69 53.6 10-23 43.5 7-13 53.8</td>	20.37 54.1 6-13 46.2 4-7 57.1 37-69 53.6 10-23 43.5 7-13 53.8
OIX ALLINGTON         CG 31:22 [4-11]         36         0.2         1         3         2         1 <th1< th="">         1         <th1< th="">         1</th1<></th1<>	4-7 57.1 37-69 53.6 10-23 43.5 7-13 53.8
S. Jermanic Oxinitation         28:00         8:16         4:8         3:4         1:4         5:4         3:2         1:5         1:4         0:4         3:2         1:5         1:4         0:4         3:2         1:5         1:4         0:4         3:2         1:5         1:4         0:4         0:4         1:4 </th <td>37-69 53.6 10-23 43.5 7-13 53.8</td>	37-69 53.6 10-23 43.5 7-13 53.8
15 Wilden Levergue 1655 1 24 00 0 01 0 1 2 0 6 1 0 1 0 0 2 9 5 5 5 5 5 5 5 5 5 5 5 5 5 5 5 5 5 5	10-23 43.5 7-13 53.8
Total Annobal         22:15         64         1-1         23         17         6         23         15         0         4         0         0         4         23         15         0         4         0         0         6         0 </th <td>7-13 53.8</td>	7-13 53.8
4 Jajon McCrany 0445 1-1 0-0 00 1 0 1 4 0 2 0 0 0 0 0 0 0 5 14 Nathan Netion 01 0-0 00 00 0 0 0 0 0 0 0 0 0 0 0 0 0	
14         Nature Neticon <sup>1</sup> 01 SA         0.0         0 <td></td>	
Totals         37:69         10:23         7:13         6         30         38         23         14         91         20         14         15         4         3         21           Tetrainal Foundation           Tetrainal Foundation           Tetrainal Foundation           Tetrainal Foundation           Tetrainal Foundation           Tetrainal Foundation	
Georgia - 70         Record: 14/10 (7-10)         Technical Fouls: NONE           I         E01.090         ET         Descure Environ         Et al.	
Georgia - 70 Record: 14-10 (7-10)	
EQ 20 ET Roboundo Equilo Plooko Shaat	
FG 3P FT Rebounds Fouls The refuse Blocks Shoot	
NO. Name Min MA MA MA OR DR TOT PF FD TP AS TO ST BS BA +- 14 FG's	ng By Period 11-30 36.7
24 P.J. Home F 29:28 5-10 4-7 3-4 0 4 4 3 3 17 0 1 0 0 0 -14 397%	4-12 33.3
5 Justin Kier G 34:35 5-6 3-4 3-5 0 7 7 0 4 16 2 2 2 0 0 -19 FT%	3-3 100
14 Tye Fagan G 14:29 0-2 0-2 0-0 3 1 4 1 0 0 2 3 0 0 0 -18 2nd FG%	11-30 36.7
2 Sahvir Wheeler 40:00 2-13 0-4 3-4 0 7 7 2 4 7 5 7 1 0 0 -21 3PT%	3-9 33.3
10 Toumani Camara 25:46 4:11 0-2 2-3 4 5 9 3 2 10 2 0 0 1 1 -21 FT% 0 K.D. Johnson 26:35 2-9 0-2 4-7 1 2 3 0 4 8 0 2 2 1 0 -6 GM FP%	16-24 66.7
0 K.D. Johnson 26:35 2-9 0-2 4-7 1 2 3 0 4 8 0 2 2 1 0 -6 GM FG% 4 Andrew Garcia 16:21 3-7 0-0 4-4 1 0 1 3 6 10 1 0 0 1 3 -6 3PT%	22-60 36.7 7-21 33.3
11 Jaxon Etter 12:46 1-2 0-0 0-0 1 1 2 0 2 0 2 3 0 0 0 FT%	19-27 70.4
	Ball Rebounds 5
Totals 22-60 7-21 19-27 11 28 39 14 23 70 12 19 8 3 4 -21	
Technical Fouls: NONE	
USC UGA Points from USC UGA Period by Period Scoring	
Biggest lead 25 (2" 1:16) 2 (1" 11:43) Turnovers 15 15 1st 2nd TOT	
Best Scoring Run 13(1st 7:09) 8(1st 13:06) Paint 48 30	
Lead Changes 2 Second Chance 12 7	
Times Tied 2 Fast Breaks 12 21 Time with Land 071/7 0010 Database 10 000 UGA 29 41 70	
Time with Lead 37:17 00:19 Bench 46 20 004 23 41 70	

# 2 TREY ANDERSON


## SOPHOMORE - F - 6-6 - 205 - SAN DIEGO, CALIF./MATER DEI CATHOLIC/WOODSTOCK ACADEMY

#### CAREER HIGHS

Points	17	at Missouri (Jan. 19, 2021)
FG	7	at Missouri (Jan. 19, 2021)
FGA	9	at Missouri (Jan. 19, 2021)
3FG	2	at Missouri (Jan. 19, 2021)
3FGA	3	at Missouri (Jan. 19, 2021)
FT Made	2	vs. Wichita State (Nov. 26, 2019)
FT Attempts	3	at Missouri (Jan. 19, 2021)
Rebounds	5	at Missouri (Jan. 19, 2021)
Assists	2	at Missouri (Jan. 19, 2021)
Blocks	-	-
Steals	1	vs. Cleveland State (Nov. 15, 2019)
Minutes	25	at Missouri (Jan. 19, 2021)

	OUT ENEMITTED
, 2021)	,
, 2021)	Double-figure scoring
, 2021)	Double-figure rebounding
, 2021)	Double-double
, 2021)	2+ blocks
, 2019)	Team high scoring
, 2021)	Team high rebounding
, 2021)	Team high blocks
, 2021)	_
-	includes led, or shared team high

SUPERLATIVES



#### 2020-21 GAME-BY-GAME

				Tet	-1	2 Delint		Free th			Deke		_							
				Tot		3-Pointe					Rebo									
Opponent	Date	GS	MIN	FG-FGA	PCT	3FG-3FGA	PCT	FT-FTA	PCT	OFF	DEF	тот	AVG	PF	Α	т/о	BLK	STL	PTS	AVG
vs Liberty	11/28/2020		02:22	0-0	.000	0-0	.000	0-0	.000	0	0	0	0.0	0	0	0	0	0	0	0.0
at Houston	12/05/2020		02:02	0-0	.000	0-0	.000	0-0	.000	0	0	0	0.0	0	0	0	0	0	0	0.0
Florida A&M	01/02/2021		18:06	2-4	.500	0-1	.000	0-0	.000	1	2	3	1.0	3	1	1	0	0	4	1.3
Texas A&M	01/06/2021		08:40	2-3	.667	0-1	.000	0-0	.000	2	0	2	1.3	1	0	0	0	0	4	2.0
at Missouri	01/19/2021		24:14	7-9	.778	2-3	.667	1-3	.333	3	2	5	2.0	4	2	0	0	0	17	5.0
Auburn	01/23/2021		03:46	0-1	.000	0-1	.000	0-0	.000	0	0	0	1.7	0	0	0	0	0	0	4.2
Georgia	01/27/2021		03:56	0-1	.000	0-1	.000	0-0	.000	1	0	1	1.6	0	1	0	0	0	0	3.6
at Vanderbilt	01/30/2021		02:58	0-0	.000	0-0	.000	0-0	.000	0	0	0	1.4	0	0	0	0	0	0	3.1
Mississippi St.	02/06/2021		04:06	1-1	1.000	0-0	.000	0-0	.000	0	0	0	1.2	0	0	0	0	1	2	3.0
Ole Miss	02/13/2021		02:04	0-1	.000	0-0	.000	0-0	.000	0	0	0	1.1	0	0	0	0	0	0	2.7
at Tennessee	02/17/2021	*	05:32	0-0	.000	0-0	.000	1-2	.500	1	0	1	1.1	0	0	0	0	0	1	2.5
Totals		1	77:46	12-20	.600	2-7	.286	2-5	.400	8	4	12	1.1	8	4	1	0	1	28	2.5

#### **Player Averages**

	Games Played	Minutes/ game	Points/ game	FG Pct	3FG Pct	FT Pct	Rebounds/ game	Assists/ game	Turnovers/ game	Assist/Turnover ratio	Steals/ game	Blocks/ game
[	11	7.1	2.5	60.0	28.6	40.0	1.1	0.4	0.1	4.0	0.1	0.0

#### PLAYER BIO

Career

1 --

#### 2020-21

20-21

1

> Saw action in the season opener vs. Liberty (Nov. 28)> Played a career high 18 minutes vs. Florida A&M (Jan. 2), scor-

ing four points and three rebounds, both career highs > Breakout performance at No. 19 Mizzou (Jan. 19), scoring a

career high 17 behind seven makes from the floor, including a pair of 3s; also career best five rebounds vs. the Tigers

#### **Career Highlights**

> Scored first points of his career vs. Wichita State (Nov. 26, 2019) during rookie season

#### Personal

> Following prep career, spent a post-grad season at Woodstock
 Academy, averaging 10 points and seven rebounds per game
 > Averaged 16.7 points and a team-best 7.4 rebounds per game

to help lead Mater Dei Catholic squad to a league championship title and a berth in the San Diego Section Open Division semifinal playoffs as a senior

> Named the 2017-18 Mesa League Player of the Year (The Star News) as a senior

> Labeled as a strong shooter, who is a competitor with great length > A sociology major

- > Son of Lisa and Curtis Anderson
- > Has a brother, Dominick, and a sister, Taisha

> Brother, Dominick, played tight end on the University of Tennessee football team

> Credits LeBron James as his favorite NBA player

				Field G	ioals	3-Point		F-Throws		I	Rebo	unds	5						Sco	ring
SEASON	TEAM	GP-GS	MIN/AVG	FG-FGA	FG%	3FG-FGA	3FG%	FT-FTA	FT%	OFF	DEF	тот	AVG	PF-FO	AST	то	BLK	STL	PTS	AVG
2019-20	USC	8-0	22/2.8	0-7	.000	0-3	.000	2-2	1.000	0	0	0	0.0	2-0	0	0	0	1	2	0.3
2020-21	USC	11-1	78/7.1	12-20	.600	2-7	.286	2-5	.400	8	4	12	1.1	8-0	4	1	0	1	28	2.5
ТОТА	4L	19-1	100/5.3	12-27	.444	2-10	.200	4-7	.571	8	4	12	0.6	10-0	4	1	0	2	30	1.6

# 21 JA'VON BENSON

# FRESHMAN - F - 6-7 - 253 - COLUMBIA, S.C./RIDGEVIEW

#### CAREER HIGHS

Points	6	vs. Florida A&M (Jan. 2, 2021)
FG	2	vs. Florida A&M (Jan. 2, 2021)
FGA	4	vs. Florida A&M (Jan. 2, 2021)
3FG	1	vs. Florida A&M (Jan. 2, 2021)
3FGA	1	vs. Florida A&M (Jan. 2, 2021)
FT Made	1	vs. Florida A&M (Jan. 2, 2021)
FT Attempts	4	vs. Florida A&M (Jan. 2, 2021)
Rebounds	4	vs. Florida A&M (Jan. 2, 2021)
Assists	2	vs. Florida A&M (Jan. 2, 2021)
Blocks	-	-
Steals	-	-
Minutes	16	vs. Florida A&M (Jan. 2, 2021)

# 2020-21 GAME-BY-GAME

				Tota	al	3-Point	ers	Free th	rows		Rebo	und	5							
Opponent	Date	GS	MIN	FG-FGA	PCT	3FG-3FGA	PCT	FT-FTA	РСТ	OFF	DEF	тот	AVG	PF	Α	T/O	BLK	STL	PTS	AVG
Florida A&M	01/02/2021		15:48	2-4	.500	1-1	1.000	1-4	.250	2	2	4	4.0	0	2	0	0	0	6	6.0
Texas A&M	01/06/2021		05:08	0-2	.000	0-1	.000	0-0	.000	0	1	1	2.5	1	0	0	0	0	0	3.0
Totals		0	20:56	2-6	.333	1-2	.500	1-4	.250	2	3	5	2.5	1	2	0	0	0	6	3.0

#### **Player Averages**

Games Played	Minutes/ game	Points/ game	FG Pct	3FG Pct	FT Pct	Rebounds/ game	Assists/ game	Turnovers/ game	Assist/Turnover ratio	Steals/ game	Blocks/ game
2	10.5	3.0	33.3	50.0	25.0	2.5	1.0	0.0	2.0	0.0	0.0

#### SUPERLATIVES

	20-21
Double-figure scoring	-
Double-figure rebounding	-
Double-double	-
2+ blocks	-
Team high scoring	-
Team high rebounding	-
Team high blocks	-
Team high steals	-
includes led, or shared team hig	ŗh



#### PLAYER BIO

#### 2020-21

> Tallied six points with a pair of baskets, including the first of his college career - a 3-pointer - in home win vs. Florida A&M (Jan. 2)

#### Personal

> Helped high school team post back-to-back state championships during junior and senior seasons

> Averaged 17.5 points and 11.2 rebounds per game as a senior en route to Class 4A Player of the Year honors

> As a junior, averaged 10 points, 8.7 rebounds and 2.2 blocks per game

 Scored 14 points and collected 10 rebounds in state championship win during junior season

> Son of James Benson and Rennè Outen-Pinckney

> Has four brothers, Kwali, Michael, Miles and Mali, and a sister,

La'La > Credits Michael Jordan as his inspiration in his basketball career

				Field G	ioals	3-Poi	nt	F-Thr	ows		Rebo	und	5						Sco	ring
SEASON	TEAM	GP-GS	MIN/AVG	FG-FGA	FG%	3FG-FGA	3FG%	FT-FTA	FT%	OFF	DEF	тот	AVG	PF-FO	AST	то	BLK	STL	PTS	AVG
2020-21	USC	2-0	21/10.5	2-6	.333	1-2	.500	1-4	.250	2	3	5	2.5	1-0	2	0	0	0	6	3.0
TOTA	۹L	2-0	21/10.5	2-6	.333	1-2	.500	1-4	.250	2	3	5	2.5	1-0	2	0	0	0	6	3.0

# **24** KEYSHAWN BRYANT

#### JUNIOR - F - 6-6 - 195 - WINTER HAVEN, FLA./WINTER HAVEN

#### **CAREER HIGHS**

Points	26	at LSU (Jan. 16, 2021)
FG	10	at LSU (Jan. 16, 2021
FGA	18	at LSU (Jan. 16, 2021
3FG	1	9x, last vs. Auburn (Jan. 23, 2021)
3FGA	3	vs. Stetson (Dec. 30, 2019)
FT Made	5	5x, last vs. Auburn (Jan. 23, 2021)
FT Attempts	9	vs. LSU (Feb. 22, 2020)
Rebounds	13	at Alabama (Feb. 29, 2020)
Assists	5	2x, last at Oklahoma State (Jan. 26, 2019)
Blocks	4	at LSU (Jan. 16, 2021
Steals	3	5x, last at Tennessee (Feb. 17, 2021)
Minutes	39	at Missouri (March 2, 2019)

#### 2020-21 GAME-BY-GAME

				Tota	al	3-Point	ers	Free t	hrows		Rebo	und	5							
Opponent	Date	GS	MIN	FG-FGA	РСТ	3FG-3FGA	PCT	FT-FTA	РСТ	OFF	DEF	тот	AVG	PF	Α	<b>T/O</b>	BLK	STL	PTS	AVG
vs Liberty	11/28/2020	*	29:36	3-8	.375	0-2	.000	4-6	.667	4	3	7	7.0	3	0	3	0	0	10	10.0
vs Tulsa	11/29/2020	*	17:30	1-7	.143	0-1	.000	0-0	.000	0	1	1	4.0	0	1	5	0	1	2	6.0
at Houston	12/05/2020	*	16:10	5-7	.714	0-1	.000	0-0	.000	1	1	2	3.3	4	0	1	0	0	10	7.3
at LSU	01/16/2021		35:03	10-18	.556	1-1	1.000	5-8	.625	2	5	7	4.3	3	2	3	4	0	26	12.0
at Missouri	01/19/2021		27:57	8-12	.667	0-1	.000	3-6	.500	3	2	5	4.4	1	1	2	2	0	19	13.4
Auburn	01/23/2021		27:55	9-17	.529	1-2	.500	5-6	.833	1	4	5	4.5	3	0	3	1	2	24	15.2
Georgia	01/27/2021		26:20	8-15	.533	0-1	.000	3-3	1.000	4	6	10	5.3	2	1	2	1	3	19	15.7
at Vanderbilt	01/30/2021		20:09	6-9	.667	1-1	1.000	0-0	.000	0	6	6	5.4	4	2	1	0	0	13	15.4
at Florida	02/03/2021		19:02	4-9	.444	0-1	.000	0-0	.000	2	5	7	5.6	3	0	1	2	0	8	14.6
Mississippi St.	02/06/2021		26:28	4-13	.308	0-3	.000	5-7	.714	0	2	2	5.2	2	1	1	2	1	13	14.4
Alabama	02/09/2021		26:57	7-11	.636	0-0	.000	2-6	.333	3	3	6	5.3	2	1	5	0	3	16	14.5
Ole Miss	02/13/2021		29:35	3-6	.500	0-1	.000	3-3	1.000	1	4	5	5.3	5	3	3	0	2	9	14.1
at Tennessee	02/17/2021	*	33:13	4-12	.333	1-3	.333	6-6	1.000	1	6	7	5.4	3	2	7	1	3	15	14.2
Missouri	02/20/2021	*	36:25	6-15	.400	0-2	.000	3-7	.429	2	3	5	5.4	1	2	2	1	1	15	14.2
at Mississippi St.	02/24/2021		24:10	6-15	.400	0-2	.000	2-2	1.000	0	2	2	5.1	3	1	2	0	2	14	14.2
at Georgia	02/27/2021	*	27:41	7-10	.700	1-2	.500	2-3	.667	0	7	7	5.3	2	4	3	1	3	17	14.4
Totals		6	424:11	91-184	.495	5-24	.208	43-63	.683	24	60	84	5.3	41	21	44	15	21	230	14.4

#### **Player Averages**

Games Played	Minutes/ game	Points/ game	FG Pct	3FG Pct	FT Pct	Rebounds/ game	Assists/ game	Turnovers/ game	Assist/Turnover ratio	Steals/ game	Blocks/ game
16	26.5	14.4	49.5	20.8	68.3	5.3	1.3	2.8	0.5	1.3	0.9

#### SUPERLATIVES

	20-21	Career
Double-figure scoring	13	37
Double-figure rebounding	-	3
Double-double	-	3
2+ blocks	1	7
Team high scoring	5	10
Team high rebounding	3	11
Team high blocks	3	16
Team high steals	4	13

includes led, or shared team high



#### **PLAYER BIO**

#### 2020-21

> 17 points, four assists and three steals in road win at Georgia (Feb. 27)

> Scored 16 and matched career high with three steals vs. No. 11/11 Alabama (Feb. 9)

> Another strong performance in home win vs. Georgia (Jan. 27), scoring a team high 19, along with a team high 10 rebounds, for his first double-double of the season.

> Led the Gamecocks with 24 points in loss vs. Auburn (Jan. 23) > Scored a team high 19 points at Mizzou (Jan. 19)

> Scored a career high 26 points, behind a career high 10 makes from the floor at LSU (Jan. 16); also blocked a career high four shots vs. the Tigers

> Added 10 points at No. 10 Houston (Dec. 5)

> Scored 10 points with a team high seven rebounds in the season opener vs. Liberty (Nov. 28)

#### **Career Highlights**

> Saw action in 22 games during sophomore campaign, with 20 starts on the year, averaging 9.1 points, 4.4 rebounds, 1.3 assists, 0.8 blocks and 0.8 steals in 21.5 minutes per game

> Posted 10 double-figure scoring games, three double-figure rebounding contests and three double-doubles as a sophomore

> Had five games with 2+ blocks, and led or shared the team lead in scoring three times and in rebounding five times > Finished sophomore season with five-straight double-figure

scoring games, including a career high 22 points at Alabama (Feb. 29, 2020)

#### Personal

> A four-star prospect according to ESPN.com, and a three-star prospect according to 247sports.com

> Averaged 22.5 points and 8.2 rebounds per game during senior season at Winter Haven, helping his squad to the state tournament > Scored over 1,000 points during high school career at Winter Haven

> Named The Ledger's (Lakeland, Fla.), All-County Player of the Year following senior campaign

> Spent junior season at Huntington Prep in West Virginia

> Son of Adrian Bryant III and Shana Edwards

> Has a brother, Adrian Bryant, and two sisters, Dashanqiue and Deondria Henry

> An African American studies major

> Favorite athlete is Andrew Wiggins and his favorite NBA team is

the Minnesota Timberwolves

				Field G	oals	3-Poi	int	F-Thro	ws		Rebo	ounds							Sco	oring
SEASON	TEAM	GP-GS	MIN/AVG	FG-FGA	FG%	3FG-FGA	3FG%	FT-FTA	FT%	OFF	DEF	тот	AVG	PF-FO	AST	то	BLK	STL	PTS	AVG
2018-19	USC	32-26	762/23.8	119-262	.454	6-29	.207	43-75	.573	36	86	122	3.8	75-1	46	64	17	22	287	9.0
2019-20	USC	22-20	475/21.6	77-166	.464	1-15	.067	45-66	.682	28	68	96	4.4	65-1	28	42	18	18	200	9.1
2020-21	USC	16-6	424/26.5	91-184	.495	5-24	.208	43-63	.683	24	60	84	5.3	41-1	21	44	15	21	230	14.4
тот	AL	70-52	1660/23.7	287-612	.469	12-68	.176	131-204	.642	88	214	302	4.3	181-3	95	150	50	61	717	10.2

# 44 FORD COOPER JR.

## SOPHOMORE - G - 6-3 - 187 - CHARLOTTE, N.C./UNITED FAITH CHRISTIAN ACADEMY/MISSOURI STATE

## CAREER HIGHS

Points	7	at Evansville (Jan. 18, 2020)
FG	2	2x, last vs. Bradley (Jan. 15, 2020)
FGA	5	3x, last at UNI (Jan. 29, 2020)
3FG	2	2x, last vs. Bradley (Jan. 15, 2020)
3FGA	4	2x, last at UNI (Jan. 29, 2020)
FT Made	5	at Evansville (Jan. 18, 2020)
FT Attempts	5	at Evansville (Jan. 18, 2020)
Rebounds	7	vs. Valparaiso (Jan. 23, 2020)
Assists	5	at Drake (Jan. 26, 2020)
Blocks	1	vs. Murray State (Dec. 2, 2019)
Steals	3	vs. Bradley (Jan. 15, 2020)
Minutes	32	at Drake (Jan. 26, 2020)

	Career
Double-figure scoring	-
Double-figure rebounding	-
Double-double	-
2+ assists	10
Team high scoring*	-
Team high rebounding*	-
Team high assists*	-
Team high steals*	-

\* at South Carolina



#### 2020-21 GAME-BY-GAME

				Tota	al	3-Pointe	ers	Free th	rows	F	Rebo	ound	5							
Opponent	Date	GS	MIN	FG-FGA	РСТ	3FG-3FGA	РСТ	FT-FTA	РСТ	OFF	DEF	тот	AVG	PF	A	T/O	BLK	STL	PTS	AVG
Texas A&M	01/06/2021		01:36	0-0	.000	0-0	.000	0-0	.000	0	0	0	0.0	0	0	0	0	0	0	0.0
Totals		0	01:36	0-0	.000	0-0	.000	0-0	.000	0	0	0	0.0	0	0	0	0	0	0	0.0

#### Player Averages

Games	Minutes/	Points/	FG	3FG	FT	Rebounds/	Assists/	Turnovers/	Assist/Turnover	Steals/	Blocks/
Played	game	game	Pct	Pct	Pct	game	game	game	ratio	game	game
1	1.6	0.0	0.0	0.0	0.0	0.0	0.0	0.0	0.0	0.0	

#### **PLAYER BIO**

#### 2020-21

> > Immediately eligible to take the court for the Gamecocks this season after the NCAA Division I Council granted a blanket waiver allowing transfer student-athletes to compete immediately last month

# Career Highlights

> Spent freshman season at Missouri State where he played in 27 games with five starts

> In 2019-20, his 2.9 assist-to-turnover ratio in MVC games ranked third in the league (20 assists, 7 turnovers)

#### Personal

> A four-star recruit following prep career in hometown of Charlotte, N.C.

> Spent junior season at United Faith Christian Academy in Charlotte, averaging 7.8 points, 2.3 rebounds and 3.9 assists per game, before reclassifying to the 2019 class

> Played his freshman and sophomore seasons at Carmel Christian School (Matthews, N.C.), helping his squad to a state championship in 2017-18

> Son of Ruby and Ford Cooper Sr.

> Has two sisters, Riley and Elle

> An African American Studies major

				Field G	ioals	3-Poi	int	F-Thr	ows	F	Rebo	unds	5						Sco	ring
SEASON	TEAM	GP-GS	MIN/AVG	FG-FGA	FG%	3FG-FGA	3FG%	FT-FTA	FT%	OFF	DEF	тот	AVG	PF-FO	AST	то	BLK	STL	PTS	AVG
2020-21	USC	1-0	2/1.6	0-0	.000	0-0	.000	0-0	.000	0	0	0	0.0	0-0	0	0	0	0	0	0.0
тот	AL	1-0	2/1.6	0-0	.000	0-0	.000	0-0	.000	0	0	0	0.0	0-0	0	0	0	0	0	0.0

# 5

# JERMAINE COUISNARD

#### R-SOPHOMORE - G - 6-4 - 215 - EAST CHICAGO, IND,/EAST CHICAGO CENTRAL/MONTVERDE ACADEMY (FLA.)

#### CAREER HIGHS

Points	28	at Ole Miss (Feb. 5, 2020 )
FG	9	vs. Kentucky (Jan. 15, 2020)
FGA	22	vs. Kentucky (Jan. 15, 2020)
3FG	5	vs. Texas A&M (Jan. 6, 2021)
3FGA	11	vs. Texas A&M (Jan. 6, 2021)
FT Made	9	2x, last at Mississippi State (Feb. 19, 2020)
FT Attempts	13	at Ole Miss (Feb. 5, 2020)
Rebounds	6	2x, last vs. Texas A&M (Jan. 6, 2021)
Assists	10	vs. Mississippi State (March 3, 2020)
Blocks	1	4x, last vs. LSU (Feb. 22, 2020)
Steals	4	vs. Florida A&M (Jan. 2, 2021)
Minutes	38	at Ole Miss (Feb. 5, 2020)

	20-21	
Double-figure scoring	8	
Double-figure rebounding	-	
Double-double	-	
3+ assists	10	
Team high scoring	2	

includes led, or shared team high

Team high rebounding

Team high assists

SUPERLATIVES



#### 2020-21 GAME-BY-GAME

				Tota	al	3-Pointe	ers	Free th	nrows	F	Rebo	und	5							
Opponent	Date	GS	MIN	FG-FGA	РСТ	3FG-3FGA	РСТ	FT-FTA	PCT	OFF	DEF	тот	AVG	PF	Α	T/O	BLK	STL	PTS	AVG
vs Liberty	11/28/2020	*	25:50	4-13	.308	0-3	.000	2-4	.500	0	0	0	0.0	2	1	2	0	1	10	10.0
vs Tulsa	11/29/2020	*	30:21	7-15	.467	4-8	.500	2-3	.667	1	1	2	1.0	2	4	2	0	2	20	15.0
at Houston	12/05/2020	*	24:49	3-9	.333	1-4	.250	3-7	.429	0	1	1	1.0	3	3	5	0	2	10	13.3
Florida A&M	01/02/2021	*	36:05	6-17	.353	2-8	.250	1-3	.333	2	4	6	2.3	1	5	1	0	4	15	13.8
Texas A&M	01/06/2021	*	34:00	5-15	.333	5-11	.455	0-2	.000	0	6	6	3.0	0	4	1	0	1	15	14.0
at LSU	01/16/2021	*	17:10	1-8	.125	1-6	.167	2-2	1.000	0	1	1	2.7	4	5	0	0	1	5	12.5
at Missouri	01/19/2021	*	31:50	2-12	.167	1-6	.167	1-3	.333	1	2	3	2.7	1	5	5	0	0	6	11.6
Auburn	01/23/2021	*	32:14	4-16	.250	1-5	.200	7-10	.700	1	4	5	3.0	3	6	4	0	0	16	12.1
Georgia	01/27/2021	*	30:03	7-16	.438	3-8	.375	1-2	.500	2	1	3	3.0	1	2	0	0	1	18	12.8
at Vanderbilt	01/30/2021	*	31:32	2-15	.133	2-6	.333	0-0	.000	0	2	2	2.9	0	4	4	0	0	6	12.1
at Florida	02/03/2021	*	32:11	4-12	.333	1-5	.200	0-1	.000	0	4	4	3.0	3	2	2	0	3	9	11.8
Mississippi St.	02/06/2021	*	25:32	1-8	.125	0-3	.000	2-3	.667	3	0	3	3.0	2	4	5	1	2	4	11.2
Alabama	02/09/2021	*	27:46	1-5	.200	0-3	.000	0-0	.000	1	2	3	3.0	3	5	4	1	2	2	10.5
Ole Miss	02/13/2021	*	08:24	0-1	.000	0-1	.000	0-0	.000	0	3	3	3.0	0	0	3	0	1	0	9.7
at Mississippi St.	02/24/2021		20:19	1-8	.125	0-1	.000	2-2	1.000	0	1	1	2.9	2	1	0	0	0	4	9.3
at Georgia	02/27/2021		28:30	8-16	.500	4-8	.500	3-4	.750	1	4	5	3.0	4	2	5	0	2	23	10.2
Totals		14	436:36	56-186	.301	25-86	.291	26-46	.565	12	36	48	3.0	31	53	43	2	22	163	10.2

#### **Player Averages**

Game Playe			Points/ game	FG Pct	3FG Pct	FT Pct	Rebounds/ game	Assists/ game	Turnovers/ game	Assist/Turnover ratio	Steals/ game	Blocks/ game
1	6 2	7.3	10.2	30.1	29.1	56.5	3.0	3.3	2.7	1.2	1.4	0.1

#### **PLAYER BIO**

Career 26 -28 9

1

23

#### 2020-21

9

> Led the Gamecocks with a season high 23 points behind eight made field goals, including four 3s, in road win at Georgia (Feb. 27)

> Not available for Feb. 17 Tennessee and Feb. 20 Missouri contests due to an ankle injury

> 18 points behind seven made baskets, including a trio of 3s, in home win vs. Georgia (Jan. 27)

> Scored 16 points and dished out a season high six assists vs. Auburn (Jan. 23)

> Hit a career high five 3-point field goals in win vs. Texas A&M (Jan. 6)

> 15 points, career high six rebounds and season best five assists in home win vs. Florida A&M (Jan. 2)

> Scored 10 points, dished out three assists and collects two steals at No. 10 Houston (Dec. 5)

> Named to the Preseason All-SEC Second Team (coaches)

#### **Career Highlights**

> Saw action in 30 games with 16 starts during rookie season, averaging 12.1 points, 2.8 rebounds, a team high 3.2 assists and 0.8 steals in 26.0 minutes per game

> In SEC contests, started the final 16 contests of the season, averaging a team high 14.8 points per game; also 2.6 rebounds, a team high 3.6 assists and 0.9 steals per contest

> Tallied 18 double-figure scoring games and 18 games with 3+ assists

> Hit the buzzer beater game winner in breakout performance in home upset win over No. 10/12 Kentucky (Jan. 15, 2020), also the first start of his career

> Tallied a career high 28 points, hitting 8-of-18 from the floor with three 3-pointers and nine makes at the foul line at Ole Miss (Feb. 5, 2020)

> Dished out a career high 10 assists, with no turnovers, in home win over Mississippi State (March 3, 2020), becoming the first Gamecock since March 2008 to hit the double-figure assist mark

#### Personal

> A three-star prospect according to 247sports.com

> Spent 2017-18 season at Montverde Academy

> Averaged 29.2 points, 4.3 rebounds and 3.1 assists per game

during senior campaign at East Chicago Central High School

> Named an Indiana All-Star following senior campaign

> Tallied 45 points during prep career vs. Evansville Bossee, and 36 points against Indianapolis North Central

				Field G	oals	3-Poi	int	F-Thro	ws	I	Rebo	unds	;						Sco	ring
SEASON	TEAM	GP-GS	MIN/AVG	FG-FGA	FG%	3FG-FGA	3FG%	FT-FTA	FT%	OFF	DEF	тот	AVG	PF-FO	AST	то	BLK	STL	PTS	AVG
2019-20	USC	30-16	781/26.0	123-314	.392	36-124	.290	81-121	.669	22	63	85	2.8	84-3	95	66	4	23	363	12.1
2020-21	USC	16-14	437/27.3	56-186	.301	25-86	.291	26-46	.565	12	36	48	3.0	31-0	53	43	2	22	163	10.2
тоти	۱L	46-30	1218/26.5	179-500	.358	61-210	.290	107-167	.641	34	99	133	2.9	115-3	148	109	6	45	526	11.4

# **20** ALANZO FRINK

# JUNIOR - F - 6-8 - 264 - JERSEY CITY, N.J./ROSELLE (N.J.) CATHOLIC


#### CAREER HIGHS

Points	22	vs. Georgia (Feb. 26, 2020)
FG	8	vs. Georgia (Feb. 26, 2020)
FGA	10	2x, last vs. vs. Georgia (Feb. 26, 2020)
3FG	1	2x, at Mississippi State (Feb. 23, 2019)
3FGA	2	vs. Virginia (Dec. 19, 2018)
FT Made	6	vs. Georgia (Feb. 26, 2020)
FT Attempts	9	vs. Georgia (Feb. 26, 2020)
Rebounds	10	vs. Cleveland State (Nov. 15, 2019)
Assists	3	at Georgia (Feb. 12, 2020)
Blocks	3	3x, last vs. Georgia (Feb. 26, 2020)
Steals	2	5x, last vs. Missouri (Feb. 1, 2020)
Minutes	26	vs. Georgia (Feb. 26, 2020)

#### SUPERLATIVES '20-21 Double-figure scoring Double-figure rebounding

Double-figure rebounding	-	1
Double-double	-	1
2+ blocks	-	7
Team high scoring	-	1
Team high rebounding	1	6
Team high blocks	1	11

includes led, or shared team high



#### 2020-21 GAME-BY-GAME

				Tota		3-Pointe		Free th			Rebo		-							
Opponent	Date	GS	MIN	FG-FGA	РСТ	3FG-3FGA	РСТ	FT-FTA	PCT	OFF	DEF	тот	AVG	PF	Α	T/0	BLK	STL	PTS	AVG
vs Liberty	11/28/2020	*	16:06	1-3	.333	0-1	.000	2-2	1.000	1	0	1	1.0	0	0	0	0	0	4	4.0
vs Tulsa	11/29/2020	*	27:32	2-4	.500	0-1	.000	0-2	.000	2	7	9	5.0	3	0	3	1	0	4	4.0
at Houston	12/05/2020	*	11:39	1-2	.500	0-0	.000	0-0	.000	0	1	1	3.7	2	0	1	0	0	2	3.3
Totals		3	55:17	4-9	.444	0-2	.000	2-4	.500	3	8	11	3.7	5	0	4	1	0	10	3.3

#### **Player Averages**

Games Played	Minutes/ game	Points/ game	FG Pct	3FG Pct	FT Pct	Rebounds/ game	Assists/ game	Turnovers/ game	Assist/Turnover ratio	Steals/ game	Blocks/ game
3	18.4	3.3	44.4	0.0	50.0	3.7	0.0	1.3	0.0	0.0	0.3

#### PLAYER BIO

Career

7

#### 2019-20

> Will miss the remainder of the 2020-21 season due to medical reasons

> Pulled down a team high nine rebounds in the win over Tulsa (Nov. 29) at the Hall of Fame Classic in Kansas City

#### **Career Highlights**

> Saw action in 30 games with 12 starts on the year as a sophomore, averaging 5.3 points, 3.7 rebounds and 0.7 blocks in 14.3 minutes per game

> Had seven double-figure scoring games during sophomore season and one double-double

> Scored a career best 22 points behind an 8-of-10 performance from the floor and a 6-of-9 effort at the free throw line, and matched career high with three blocks in home victory over Georgia (Feb. 26, 2020)

> Missed several games due to injury during freshman campaign; returned to see action in 24 games

> Top statistical outing of rookie season came in 9-point, 8-rebound performance vs. No. 5 Virginia (Dec. 19, 2018)

#### Personal

 > Averaged 11.7 points and 4.7 rebounds per game during senior season at Roselle Catholic, helping the squad to a 29-4 record
 > Averaged 16.6 points and 5.9 rebounds per contest over seven

state tournament games to help lead Roselle to the Tournament of Champions title as a senior > Represented the Dominican Republic in the FIBA U18 Amer-

icas Championship during the summer of 2018, averaging 18.2 points, 8.7 rebounds and 1.8 assists per game

> Also represented the Dominican Republic in 2017 (Centrobasket U17 Championship, 18.2 points per game), in 2016 (FIBA U17 World Championships, 14.0 points per game, 7.2 rebounds per game), and in 2015 (Centrobasket U17 Championship and the FIBA Americas U16 Championship)

> Son of Jerome Sr., and Ingrid Frink

> Brother, Jerome, played college basketball at FIU before finishing his career at Long Island University Brooklyn

> A public health major

> Favorite NBA player is Ben Simmons

					ioals	3-Poi	nt	F-Thre	ows		Rebo	ounds	;						Sco	ring
SEASON	TEAM	GP-GS	MIN/AVG	FG-FGA	FG%	3FG-FGA	3FG%	FT-FTA	FT%	OFF	DEF	тот	AVG	PF-FO	AST	то	BLK	STL	PTS	AVG
2018-19	USC	24-0	212/8.8	26-59	.441	2-9	.222	11-25	.440	22	22	44	1.8	52-2	4	15	7	7	65	2.7
2019-20	USC	30-12	428/14.3	59-99	.596	0-3	.000	41-72	.569	54	57	111	3.7	82-3	15	22	20	16	159	5.3
2020-21	USC	3-3	55/18.4	4-9	.444	0-2	.000	2-4	.500	3	8	11	3.7	5-0	0	4	1	0	10	3.3
TOTA	۱L	57-15	696/12.2	89-167	.533	2-14	.143	54-101	.535	79	87	166	2.9	139-5	19	41	28	23	234	4.1

# **23** MIKE GREEN

# SOPHOMORE - G - 6-2 - 185 - MYRTLE BEACH, S.C./CHRISTIAN ACADEMY OF MYRTLE BEACH

#### CAREER HIGHS

3	3x, last vs. Missouri (Feb. 1, 2020)
1	3x, last vs. Missouri (Feb. 1, 2020)
3	vs. Cleveland State (Nov. 15, 2019)
1	2x, last vs. Missouri (Feb. 1, 2020)
1	4x, last vs. Texas A&M (Feb. 8, 2020)
1	vs. Cleveland State (Nov. 15, 2019)
1	vs. Cleveland State (Nov. 15, 2019)
2	vs. Texas A&M (Feb. 8, 2020)
1	vs. Vanderbilt (Jan. 25, 2020)
-	-
2	vs. Cleveland State (Nov. 15, 2019)
8	at Mississippi State (Feb. 24, 2021)
	1 3 1 1 1 2 1 2

SUPERLATIVES		
	20-21	Caree
Double-figure scoring	-	-
Double-figure rebounding	-	-
Double-double	-	-
2+ assists	-	-
Team high scoring	-	-
Team high rebounding	-	-
Team high blocks	-	-

includes led, or shared team high

\_\_\_\_\_



#### 2020-21 GAME-BY-GAME

				Tota	al	3-Pointe	ers	Free th	rows	1	Rebo	unds	5							
Opponent	Date	GS	MIN	FG-FGA	РСТ	3FG-3FGA	РСТ	FT-FTA	РСТ	OFF	DEF	тот	AVG	PF	Α	T/O	BLK	STL	PTS	AVG
Texas A&M	01/06/2021		01:36	0-0	.000	0-0	.000	0-0	.000	0	0	0	0.0	0	0	0	0	0	0	0.0
Georgia	01/27/2021		02:25	0-1	.000	0-0	.000	0-0	.000	0	0	0	0.0	0	0	2	0	2	0	0.0
at Mississippi St.	02/24/2021		07:51	0-2	.000	0-1	.000	0-0	.000	0	0	0	0.0	0	0	0	0	0	0	0.0
Totals		0	11:52	0-3	.000	0-1	.000	0-0	.000	0	0	0	0.0	0	0	2	0	2	0	0.0

#### **Player Averages**

Games Played	Minutes/ game	Points/ game	FG Pct	3FG Pct	FT Pct	Rebounds/ game	Assists/ game	Turnovers/ game	Assist/Turnover ratio	Steals/ game	Blocks/ game
3	4.0	0.0	0.0	0.0	0.0	0.0	0.0	0.7	0.0	0.7	0.0

# PLAYER BIO

#### 2020-21

> Played a career high eight minutes at Mississippi State (Feb. 24) > Saw action vs. Texas A&M (Jan. 6)

#### **Career Highlights**

> Hit a stepback 3 late in a win vs. Vanderbilt (Jan. 25, 2020) for his first career points in an SEC game

> Scored first college points on a lay-up and free throw in home win over Cleveland State (Nov. 15, 2019)

#### Personal

> Scored over 2,000 points during prep career, while also pulling down over 600 rebounds and dishing out over 500 assists > Named South Carolina Independent Schools Association 2018-

19 AA All-State by the High School Sports Report

> Played varsity as an eighth grader, averaging 15 points per game > Noted as a player with high-level shooting ability and excellent vision

> A retail management major

> Son of Mike and Emily Green

> Has a brother, Jack, and a sister, Anna-Kate

> Also played soccer and tennis growing up

				Field G	ioals	3-Poi	int	F-Thr	ows		Rebo	unds							Sco	ring
SEASON	TEAM	GP-GS	MIN/AVG	FG-FGA	FG%	3FG-FGA	3FG%	FT-FTA	FT%	OFF	DEF	тот /	٩VG	PF-FO	AST	то	BLK	STL	PTS	AVG
2019-20	USC	8-0	15/1.8	3-6	.500	2-4	.500	1-1	1.000	1	2	3	0.4	1-0	1	1	0	2	9	1.1
2020-21	USC	3-0	12/4.0	0-3	.000	0-1	.000	0-0	.000	0	0	0	0.0	0-0	0	2	0	2	0	0.0
TOTA	AL	11-0	27/2.4	3-9	.333	2-5	.400	1-1	1.000	1	2	3	0.3	1-0	1	3	0	4	9	0.8

# **12** TRAE HANNIBAL

# SOPHOMORE - G - 6-2 - 217 - HARTSVILLE, S.C./HARTSVILLE

CAREER HIGHS	7	
Points	15	2x, last at Georgia (Feb. 27, 2021)
FG	6	2x, last at Georgia (Feb. 27, 2021)
FGA	9	vs. Florida A&M (Jan. 2, 2021)
3FG	2	vs. Missouri (Feb. 20, 2021)
3FGA	4	vs. LSU (Feb. 22, 2020)
FT Made	8	vs. Ole Miss (Feb. 13, 2021)
FT Attempts	8	vs. Ole Miss (Feb. 13, 2021)
Rebounds	8	at Georgia (Feb. 27, 2021)
Assists	6	vs. Georgia (Jan. 27, 2021)
Blocks	1	3x, last vs. Mississippi State (March 3, 2020)
Steals	4	at Georgia (Feb. 27, 2021)
Minutes	23	vs. Texas A&M (Feb. 8, 2020)

## SUPERLATIVES

	20-21	Career
Double-figure scoring	4	6
Double-figure rebounding	-	-
Double-double	-	-
2+ assists	6	14
Team high scoring	-	-
Team high rebounding	1	1
Team high assists	5	7
Team high steals	1	7

includes led, or shared team high



#### 2020-21 GAME-BY-GAME

				Tot	al	3-Point	ers	Free t	hrows	F	Rebo	unds	5							
Opponent	Date	GS	MIN	FG-FGA	PCT	3FG-3FGA	РСТ	FT-FTA	РСТ	OFF	DEF	тот	AVG	PF	Α	T/O	BLK	STL	PTS	AVG
vs Liberty	11/28/2020		11:20	1-3	.333	0-0	.000	1-1	1.000	0	2	2	2.0	0	2	1	0	2	3	3.0
vs Tulsa	11/29/2020		11:44	2-3	.667	0-0	.000	0-0	.000	0	2	2	2.0	0	0	2	0	0	4	3.5
at Houston	12/05/2020		16:10	1-1	1.000	0-0	.000	4-4	1.000	3	4	7	3.7	3	3	4	0	0	6	4.3
Florida A&M	01/02/2021		19:40	2-9	.222	1-2	.500	0-0	.000	0	3	3	3.5	2	2	2	0	1	5	4.5
Texas A&M	01/06/2021		20:12	2-7	.286	0-1	.000	1-2	.500	2	3	5	3.8	2	2	3	0	2	5	4.6
at LSU	01/16/2021		09:11	1-2	.500	1-1	1.000	0-0	.000	0	0	0	3.2	2	0	0	0	1	3	4.3
at Missouri	01/19/2021		15:40	0-5	.000	0-1	.000	3-4	.750	2	0	2	3.0	3	0	1	0	1	3	4.1
Auburn	01/23/2021		14:10	3-5	.600	1-2	.500	0-0	.000	2	1	3	3.0	1	1	1	1	0	7	4.5
Georgia	01/27/2021		17:01	2-3	.667	1-1	1.000	1-1	1.000	0	2	2	2.9	3	6	1	0	1	6	4.7
at Vanderbilt	01/30/2021		11:55	4-4	1.000	0-0	.000	2-2	1.000	1	2	3	2.9	2	0	1	0	0	10	5.2
at Florida	02/03/2021		15:05	0-3	.000	0-0	.000	4-4	1.000	1	1	2	2.8	1	1	1	0	1	4	5.1
Mississippi St.	02/06/2021		09:09	0-1	.000	0-0	.000	2-2	1.000	0	1	1	2.7	1	0	1	0	1	2	4.8
Alabama	02/09/2021		08:15	0-0	.000	0-0	.000	0-0	.000	1	2	3	2.7	1	0	4	0	1	0	4.5
Ole Miss	02/13/2021		17:48	2-4	.500	0-0	.000	8-8	1.000	1	0	1	2.6	2	4	4	0	2	12	5.0
at Tennessee	02/17/2021		18:45	1-3	.333	0-1	.000	2-2	1.000	1	1	2	2.5	4	3	5	0	1	4	4.9
Missouri	02/20/2021		21:10	6-6	1.000	2-2	1.000	1-1	1.000	0	2	2	2.5	2	1	2	0	0	15	5.6
at Georgia	02/27/2021		22:15	6-8	.750	1-1	1.000	2-3	.667	1	7	8	2.8	2	5	0	0	4	15	6.1
Totals		0	259:30	33-67	.493	7-12	.583	31-34	.912	15	33	48	2.8	31	30	33	1	18	104	6.1

#### **Player Averages**

Games Played	Minutes/ game	Points/ game	FG Pct	3FG Pct	FT Pct	Rebounds/ game	Assists/ game	Turnovers/ game	Assist/Turnover ratio	Steals/ game	Blocks/ game
17	15.3	6.1	49.3	58.3	91.2	2.8	1.8	1.9	0.9	1.1	0.1

# PLAYER BIO

#### 2020-21

 > Matched career high again with 15 points in road win at Georgia (Feb. 27), also a career high four steals vs. the Bulldogs
 > Was a perfect 6-of-6 from the field, including a pair of 3-pointers, en route to a career high 15 points in home contest vs. No. 20/19 Missouri (Feb. 20)

> Scored a then-career high 12 points, and dished out a team high four assists vs. Ole Miss (Feb. 13)

> Scored a season high 10 points at Vanderbilt (Jan. 30)

> Dished out a career high six assists, to go along with six points in home win over Georgia (Jan. 27)

 > Scored six points at No. 10 Houston (Dec. 5), hitting a jumper, and connecting on all four of his attempts at the free throw line
 > Matched for team high with two assists in season opener vs.

Liberty (Nov. 28) at the Hall of Fame Classic in Kansas City

#### 2019-20

> Saw action in 26 games as a rookie, averaging 4.0 points, 2.1 rebounds, 1.2 assists and 1.2 steals per game

> Posted eight games with 2+ assists and two double-figure scoring games

> Top scoring output of the season with 11 points, all in the

second half, in road victory at Arkansas (Jan. 29, 2020)

> Matched season high with 11 points and three steals at Vanderbilt (March 7, 2020)

#### Personal

> Named the Class 4A co-Player of the Year as a senior at Hartsville, finishing his prep career with over 1,500 points, which included a 62-point performance in his final high school contest > Also named the Florence Morning News' boys basketball player

of the year as a senior, when he averaged 26.8 points per game

> Averaged 16.6 points, 7.7 rebounds and 5.2 assists as a junior at Hartsville, also earning all-state honors

> Noted as a player with great athleticism, who plays with pace

> A sport and entertainment management major

> Son of Edward Wilson and Teia Hannibal

> Has two brothers and two sisters

> Lists LeBron James as his favorite NBA player, and his favorite NBA team is the LA Lakers

				Field G	oals	3-Poi	nt	F-Thr	ows		Rebo	ounds	5						Scol	ring
SEASON	TEAM	GP-GS	MIN/AVG	FG-FGA	FG%	3FG-FGA	3FG%	FT-FTA	FT%	OFF	DEF	тот	AVG	PF-FO	AST	то	BLK	STL	PTS	AVG
2019-20	USC	26-0	326/12.6	39-92	.424	2-13	.154	24-40	.600	11	43	54	2.1	45-0	32	39	3	32	104	4.0
2020-21	USC	17-0	260/15.3	33-67	.493	7-12	.583	31-34	.912	15	33	48	2.8	31-0	30	33	1	18	104	6.1
тоти	AL	43-0	586/13.6	72-159	.453	9-25	.360	55-74	.743	26	76	102	2.4	76-0	62	72	4	50	208	4.8

# **OO** AJ LAWSON

## JUNIOR - G - 6-6 - 178 - TORONTO, CANADA/GTA PREP


#### **CAREER HIGHS**

Points	30	vs. Texas A&M (Jan. 6, 2021)
FG	10	vs. Texas A&M (Jan. 6, 2021)
FGA	22	vs. Texas A&M (Jan. 6, 2021)
3FG	6	2x, last vs. Auburn (Jan. 23, 2021)
3FGA	14	at LSU (Jan. 16, 2021
FT Made	12	vs. Cleveland State (Nov. 15, 2019)
FT Attempts	15	vs. Coastal Carolina (Nov. 30, 2018)
Rebounds	9	3x, last vs. Ole Miss (Feb. 19, 2019)
Assists	8	vs. Norfolk State (Nov. 13, 2018)
Blocks	2	2x, last vs. UNI (Nov. 27, 2019)
Steals	5	at LSU (Jan. 16, 2021
Minutes	40	at LSU (Jan. 16, 2021

#### SUPERLATIVES

	20-21	Career
Double-figure scoring	16	57
Double-figure rebounding	-	-
Double-double	-	-
3+ assists	2	27
Team high scoring	9	31
Team high rebounding	1	11
Team high assists	2	21
Team high steals	3	18

includes led, or shared team high



#### 2020-21 GAME-BY-GAME

				Tota		3-Point	arc	Free t	irows		Rebo	und	2							
Opponent	Date	GS	MIN	FG-FGA		3FG-3FGA		FT-FTA		OFF				PF	А	T/O	BLK	STL	PTS	AVG
vs Liberty	11/28/2020	*	20:54	5-11	.455	2-6	.333	0-1	.000	0	1	1	1.0	2	1	0	0	3	12	12.0
vs Tulsa	11/29/2020	*	31:15	5-8	.625	4-7	.571	3-4	.750	0	3	3	2.0	1	2	1	0	0	17	14.5
at Houston	12/05/2020	*	29:45	2-10	.200	0-5	.000	1-3	.333	1	3	4	2.7	0	3	1	0	0	5	11.3
Florida A&M	01/02/2021	*	33:39	9-16	.563	3-9	.333	4-4	1.000	1	4	5	3.3	3	0	2	1	2	25	14.8
Texas A&M	01/06/2021	*	32:51	10-22	.455	3-9	.333	7-8	.875	2	3	5	3.6	1	2	2	0	2	30	17.8
at LSU	01/16/2021	*	40:00	8-19	.421	4-14	.286	2-3	.667	1	4	5	3.8	3	5	3	0	5	22	18.5
at Missouri	01/19/2021	*	24:48	2-9	.222	1-6	.167	0-1	.000	0	2	2	3.6	2	1	0	0	0	5	16.6
Auburn	01/23/2021	*	34:41	6-10	.600	6-8	.750	5-9	.556	1	1	2	3.4	2	2	0	0	1	23	17.4
Georgia	01/27/2021	*	28:34	4-12	.333	3-4	.750	1-2	.500	3	1	4	3.4	1	1	3	1	2	12	16.8
at Vanderbilt	01/30/2021	*	30:18	7-16	.438	3-9	.333	4-4	1.000	2	2	4	3.5	1	1	1	0	2	21	17.2
at Florida	02/03/2021	*	32:50	9-16	.563	2-6	.333	2-5	.400	1	7	8	3.9	4	1	4	0	1	22	17.6
Mississippi St.	02/06/2021	*	31:20	4-13	.308	2-8	.250	3-5	.600	1	4	5	4.0	2	0	1	0	0	13	17.3
Alabama	02/09/2021	*	32:12	8-18	.444	5-13	.385	0-0	.000	0	6	6	4.2	2	1	2	0	2	21	17.5
Ole Miss	02/13/2021	*	35:45	6-19	.316	4-12	.333	6-8	.750	2	5	7	4.4	2	2	1	0	2	22	17.9
at Tennessee	02/17/2021	*	28:15	8-20	.400	4-10	.400	0-0	.000	2	2	4	4.3	3	0	2	0	1	20	18.0
Missouri	02/20/2021	*	32:41	5-16	.313	4-11	.364	8-10	.800	0	4	4	4.3	2	1	2	0	1	22	18.3
at Mississippi St.	02/24/2021	*	33:44	4-12	.333	1-6	.167	1-1	1.000	1	1	2	4.2	0	2	2	1	1	10	17.8
at Georgia	02/27/2021	*	31:12	4-11	.364	3-6	.500	0-2	.000	1	3	4	4.2	3	1	1	0	4	11	17.4
Totals		18	564:44	106-258	.411	54-149	.362	47-70	.671	19	56	75	4.2	34	26	28	3	29	313	17.4

Player A	Averages										
Games Played	Minutes/ game	Points/ game	FG Pct	3FG Pct	FT Pct	Rebounds/ game	Assists/ game	Turnovers/ game	Assist/Turnover ratio	Steals/ game	Blocks/ game
18	31.4	17.4	41.1	36.2	67.1	4.2	1.4	1.6	0.9	1.6	0.2

#### PLAYER BIO

#### 2020-21

> Led Carolina with 22 points vs. Ole Miss (Feb. 13), connecting on four 3-pointers vs. the Rebels

> Scored the 1,000th point of his career vs. Miss. State (Feb. 6)

- > Team highs with 22 points and eight rebounds in upset road win at No. 22/23 Florida (Feb. 3)
- > Matched career high with six 3s vs. Auburn (Jan. 23)
- > 22 points at LSU (Jan. 16), for his third straight game with 20+

points; also five assists vs. the Tigers > Scored a career high 30 points behind a carees best 10 made field goals in SEC opener vs. Texas A&M (Jan. 6)

Season high 25 points, behind a career high nine made field goals, in home win over Florida A&M (Jan. 2)

So Named to the Preseason All-SEC First Team (coaches) and Preseason All-SEC Second Team (media)

#### **Career Highlights**

> Started all 31 games during sophomore campaign, averaging

a team high 13.4 points per game, while also collecting 3.7 rebounds, dishing out 1.9 assists and collecting 1.2 steals in 29.2 minutes per game; posted 23 double-figure scoring games, including six 20-point outings

> Had 10 games with three or more assists, led or shared the team lead in scoring 10 times, in assists seven times and in steals six times

> Named to the SEC All-Freshman Team as a rookie

> Scored 13.4 points, with 4.3 rebounds and 2.9 assists per game during freshman campaign

#### Personal

> Three-star prospect according to 247sports.com

> Before reclassifying to the 2018 class, was ranked as a top-40 prospect in the 2019 class

> Played at the FIBA U18 Americas Championship with Team Canada during the summer of 2018, averaging 14.8 points, 5.4 rebounds and 1.2 assists per game at the event

> Scored an event high 20 points against Ecuador at the FIBA U18 Americas Championship, and tallied 18 points with 12 rebounds against the USA

> During the summer of 2019, represented Canada at the FIBA U19 World Cup in Greece, leading the Canadians with 16.7

points per outing, including an event high 31 points vs. Senegal

> Son of Anthony Lawson and Kathleen Parchment; sas a sister, Keisha

> A public health major

> Favorite athlete is LeBron James

				Field G	oals	3-Poi	nt	F-Thro	ws		Rebo	unds	;						Sco	ring
SEASON	TEAM	GP-GS	MIN/AVG	FG-FGA	FG%	3FG-FGA	3FG%	FT-FTA	FT%	OFF	DEF	тот	AVG	PF-FO	AST	то	BLK	STL	PTS	AVG
2018-19	USC	29-28	884/30.5	130-316	.411	48-134	.358	80-120	.667	27	98	125	4.3	59-1	83	74	7	32	388	13.4
2019-20	USC	31-31	904/29.2	135-326	.414	57-168	.339	89-123	.724	16	98	114	3.7	68-2	58	62	4	37	416	13.4
2020-21	USC	18-18	565/31.4	106-258	.411	54-149	.362	47-70	.671	19	56	75	4.2	34-0	26	28	3	29	313	17.4
тот	AL	78-77	2353/30.2	371-900	.412	159-451	.353	216-313	.690	62	252	314	4.0	161-3	167	164	14	98	1117	14.3

# **15** WILDENS LEVEQUE

## SOPHOMORE - F - 6-11 - 230 - BROCKTON, MASS./GOULD ACADEMY

#### CAREER HIGHS

Points	13	vs. Ole Miss (Feb. 13, 2021)
FG	6	2x, last vs. Ole Miss (Feb. 13, 2021)
FGA	8	at LSU (Jan. 16, 2021
3FG	-	-
3FGA	-	-
FT Made	4	2x, last vs. Liberty (Nov. 28, 2020)
FT Attempts	5	vs. Cleveland State (Nov. 15, 2019)
Rebounds	10	2x, last vs. Mississippi State (Feb. 6, 2021)
Assists	3	vs. Georgia (Jan. 27, 2021)
Blocks	3	2x, last vs. Ole Miss (Feb. 13, 2021)
Steals	3	at Auburn (Jan. 22, 2020)
Minutes	31	at LSU (Jan. 16, 2021

# **SUPERLATIVES**Double-figure scoring

Double-figure scoring	3	4
Double-figure rebounding	2	2
Double-double	-	-
2+ blocks	2	6
Team high scoring	-	-
Team high rebounding	2	3
Team high blocks	3	7

20-21

includes led, or shared team high



#### 2020-21 GAME-BY-GAME

				Tot	al	3-Pointe	ers	Free th	irows		Rebo	und	5							
Opponent	Date	GS	MIN	FG-FGA	РСТ	3FG-3FGA	РСТ	FT-FTA	PCT	OFF	DEF	тот	AVG	PF	Α	T/O	BLK	STL	PTS	AVG
vs Liberty	11/28/2020		17:30	1-4	.250	0-0	.000	4-4	1.000	3	2	5	5.0	4	0	0	0	0	6	6.0
vs Tulsa	11/29/2020		07:26	1-1	1.000	0-0	.000	1-2	.500	0	1	1	3.0	3	0	1	0	2	3	4.5
at Houston	12/05/2020		24:17	1-4	.250	0-0	.000	3-6	.500	2	3	5	3.7	3	1	3	0	0	5	4.7
Florida A&M	01/02/2021	*	15:53	1-3	.333	0-0	.000	3-4	.750	4	1	5	4.0	4	0	0	0	0	5	4.8
Texas A&M	01/06/2021	*	20:53	4-5	.800	0-0	.000	2-3	.667	2	4	6	4.4	4	0	3	1	0	10	5.8
at LSU	01/16/2021	*	30:37	6-8	.750	0-0	.000	0-0	.000	4	4	8	5.0	4	1	2	1	0	12	6.8
at Missouri	01/19/2021	*	12:05	1-4	.250	0-0	.000	0-0	.000	1	1	2	4.6	3	0	1	0	0	2	6.1
Auburn	01/23/2021	*	21:29	1-3	.333	0-0	.000	2-2	1.000	4	6	10	5.3	1	0	4	1	2	4	5.9
Georgia	01/27/2021	*	17:05	1-4	.250	0-0	.000	0-0	.000	1	4	5	5.2	4	3	0	1	0	2	5.4
at Vanderbilt	01/30/2021	*	22:12	1-2	.500	0-0	.000	2-4	.500	2	3	5	5.2	4	1	0	1	1	4	5.3
at Florida	02/03/2021	*	19:36	3-5	.600	0-0	.000	0-0	.000	4	3	7	5.4	1	1	2	0	1	6	5.4
Mississippi St.	02/06/2021	*	20:13	2-3	.667	0-0	.000	3-4	.750	4	6	10	5.8	2	1	2	1	1	7	5.5
Alabama	02/09/2021	*	17:51	3-7	.429	0-0	.000	3-4	.750	3	2	5	5.7	3	1	2	1	0	9	5.8
Ole Miss	02/13/2021	*	17:52	6-7	.857	0-0	.000	1-4	.250	0	0	0	5.3	3	0	0	3	0	13	6.3
at Tennessee	02/17/2021	*	23:41	3-4	.750	0-0	.000	0-0	.000	2	3	5	5.3	3	1	1	0	1	6	6.3
Missouri	02/20/2021	*	16:26	2-2	1.000	0-0	.000	0-0	.000	1	5	6	5.3	4	0	0	0	0	4	6.1
at Mississippi St.	02/24/2021	*	24:26	1-4	.250	0-0	.000	1-2	.500	4	2	6	5.4	3	0	1	2	1	3	5.9
at Georgia	02/27/2021		16:54	3-4	.750	0-0	.000	0-0	.000	1	0	1	5.1	2	1	0	1	0	6	5.9
Totals		14	346:27	41-74	.554	0-0	.000	25-39	.641	42	50	92	5.1	55	11	22	13	9	107	5.9

#### **Player Averages**

Game Playe		Minutes/ game	Points/ game	FG Pct	3FG Pct	FT Pct	Rebounds/ game	Assists/ game	Turnovers/ game	Assist/Turnover ratio	Steals/ game	Blocks/ game
	18	19.2	5.9	55.4	0.0	64.1	5.1	0.6	1.2	0.5	0.5	0.7

#### PLAYER BIO

Career

#### 2020-21

> Scored a career high 13 points, and matched a career high with three blocks vs. Ole Miss (Feb. 13)

> Matched career high with 10 rebounds vs. Mississippi State (Feb. 6)

> First double-figure rebounding game of his career with 10 vs. Auburn (Jan. 23)

> Matched career high with 12 points, and also matched career best with eight rebounds at LSU (Jan. 16)

> Scored 10 points with six rebounds and a block in SEC opener win vs. Texas A&M (Jan. 6)

> Tallied five points and pulled down five rebounds at No. 10 Houston (Dec. 5) in a career high 24 minutes.

> Scored six points with five rebounds in season opener vs. Liberty (Nov. 28) at the Hall of Fame Classic in Kansas City

#### **Career Highlights**

> Saw action in 30 games, averaging 2.4 points, 2.6 rebounds and 0.5 blocks in 9.8 minutes per contest as a freshman

> Posted a season high 12 points in home win over Cleveland State (Nov. 15, 2019), hitting all four of his attempts from the field and connecting on 4-of-5 attempts at the free throw line

> Top scoring output of the SEC campaign came in eight-point

performance in road win at Arkansas (Jan. 29, 2020)

#### Personal

> Averaged 14 points, 13 rebounds and two blocks per game as a junior at Gould Academy, earning NEPSAC AA Honorable

Mention accolades

> Noted as the No. 2 player in the state of Massachusetts by ESPN.com

> Named All-NEPSAC AA following senior season

> Labeled as a competitive player with great form on his shot

> A sport and entertainment management major

> Son of Wildens and Carline Leveque

> Has two sisters, Wildnese and Karyna

> Cousin of Nerlens Noel, who played college basketball at Ken-

tucky, and is currently a member of the New York Knicks > Lists LeBron James as his favorite NBA player, and the Miami Heat as his favorite NBA team

				Field G	oals	3-Poi	int	F-Thr	ows	I	Rebo	ounds	;						Sco	ring
SEASON	TEAM	GP-GS	MIN/AVG	FG-FGA	FG%	3FG-FGA	3FG%	FT-FTA	FT%	OFF	DEF	тот	AVG	PF-FO	AST	то	BLK	STL	PTS	AVG
2019-20	USC	30-8	292/9.7	28-46	.609	0-0	.000	17-37	.459	36	41	77	2.6	62-0	6	16	15	10	73	2.4
2020-21	USC	18-14	346/19.2	41-74	.554	0-0	.000	25-39	.641	42	50	92	5.1	55-0	11	22	13	9	107	5.9
тот	AL	48-22	638/13.3	69-120	.575	0-0	.000	42-76	.553	78	91	169	3.5	117-0	17	38	28	19	180	3.8

# **JALYN MCCREARY**

# SOPHOMORE - F - 6-7 - 225 - MARIETTA, GA./LEGACY EARLY COLLEGE

#### **CAREER HIGHS**

4

Points	11	vs. Vanderbilt (Jan. 25, 2020)
FG	5	vs. Georgia (Feb. 26, 2020)
FGA	8	at Georgia (Feb. 12, 2020)
3FG	-	-
3FGA	1	vs. Cleveland State (Nov. 15, 2019)
FT Made	4	at Texas A&M (Jan. 18, 2020)
FT Attempts	7	vs. North Alabama (Nov. 6, 2019)
Rebounds	9	vs. Texas A&M (Jan. 6, 2021)
Assists	2	2x, last at Georgia (Feb. 12, 2020)
Blocks	4	vs. Georgia (Jan. 27, 2021)
Steals	2	4x, last at Tennessee (Feb. 17, 2021)
Minutes	20	2x, last at Georgia (Feb. 12, 2020)

#### 2020-21 GAME-BY-GAME

										-										
				Tot		3-Point		Free th			Rebo									
Opponent	Date	GS	MIN	FG-FGA	PCT	3FG-3FGA	PCT	FT-FTA	PCT	OFF	DEF	тот	AVG	PF	Α	T/O	BLK	STL	PTS	AVG
vs Liberty	11/28/2020		08:58	2-3	.667	0-0	.000	0-0	.000	0	1	1	1.0	3	0	1	1	0	4	4.0
vs Tulsa	11/29/2020		08:58	0-1	.000	0-0	.000	0-0	.000	1	2	3	2.0	3	0	2	0	0	0	2.0
at Houston	12/05/2020		16:48	3-5	.600	0-1	.000	2-4	.500	1	3	4	2.7	1	0	1	1	0	8	4.0
Texas A&M	01/06/2021		18:26	3-4	.750	0-0	.000	0-0	.000	4	5	9	4.3	4	1	0	2	0	6	4.5
Georgia	01/27/2021		17:08	3-7	.429	0-0	.000	0-0	.000	5	0	5	4.4	3	0	3	4	0	6	4.8
at Vanderbilt	01/30/2021		13:48	1-2	.500	0-0	.000	0-1	.000	0	0	0	3.7	3	0	1	0	2	2	4.3
at Florida	02/03/2021		14:44	3-6	.500	0-0	.000	0-0	.000	1	3	4	3.7	2	1	1	1	1	6	4.6
Mississippi St.	02/06/2021		11:17	2-4	.500	0-0	.000	1-2	.500	0	0	0	3.3	3	0	1	1	0	5	4.6
Alabama	02/09/2021		14:10	1-7	.143	0-0	.000	0-0	.000	0	0	0	2.9	4	1	1	3	0	2	4.3
Ole Miss	02/13/2021		14:11	1-3	.333	0-0	.000	1-2	.500	1	0	1	2.7	2	0	3	0	2	3	4.2
at Tennessee	02/17/2021		07:33	1-3	.333	0-0	.000	0-0	.000	1	1	2	2.6	4	0	1	1	2	2	4.0
Missouri	02/20/2021		18:02	1-4	.250	0-0	.000	0-1	.000	3	3	6	2.9	1	1	0	1	0	2	3.8
at Mississippi St.	02/24/2021		05:47	0-1	.000	0-0	.000	0-0	.000	0	1	1	2.8	1	0	0	0	0	0	3.5
at Georgia	02/27/2021		04:45	1-1	1.000	0-0	.000	0-0	.000	1	0	1	2.6	4	0	0	0	0	2	3.4
Totals		0	174:34	22-51	.431	0-1	.000	4-10	.400	18	19	37	2.6	38	4	15	15	7	48	3.4


#### **Player Averages**

Games Played	Minutes/ game	Points/ game	FG Pct	3FG Pct	FT Pct	Rebounds/ game	Assists/ game	Turnovers/ game	Assist/Turnover ratio	Steals/ game	Blocks/ game
14	12.5	3.4	43.1	0.0	40.0	2.6	0.3	1.1	0.3	0.5	1.1

#### SUPERLATIVES

	20-21	Career
Double-figure scoring	-	2
Double-figure rebounding	-	-
Double-double	-	-
2+ blocks	2	5
Team high scoring	-	-
Team high rebounding	1	3
Team high blocks	2	6
-		

includes led, or shared team high



## PLAYER BIO

#### 2020-21

> Had a career high four blocks in home win over Georgia (Jan. 27); also six points and five rebounds

> Scored six points with a career high nine rebounds in SEC

opener win vs. Texas A&M (Jan. 6)

> Strong first half at No. 10 Houston; scored eight points along with four rebounds vs. the Cougars

> Scored four points in season opener vs. Liberty (Nov. 28)

#### **Career Highlights**

> Saw action in 27 games as a rookie, averaging 4.1 points, 2.7 rebounds and 0.4 blocks in 11.5 minutes per outing

> Had a pair of double-figure scoring games and three games with

2+ blocks; led or shared the team lead in blocks four times

> Top scoring output of the season came in 11-point performance

in home win over Vanderbilt (Jan. 25, 2020)

#### Personal

> Averaged 18 points and six rebounds as a senior at Legacy Early College

> Named a USA Today South Carolina All-State Second Team honoree after helping his squad to a 34-5 overall record during senior campaign

> Scored 18 points to lead his team to the USA National Prep Tournament Championship in March

> Noted as an athletic combo forward with good court awareness > A sport and entertainment management major

> Son of Walter McCreary and Kristie Gordon

> Has a brother, Carter

> Credits Meek Mill as his favorite music artist, and Kevin Durant as his favorite NBA player

				Field G	ioals	3-Poi	nt	F-Thr	ows		Rebo	unds	;						Sco	ring
SEASON	TEAM	GP-GS	MIN/AVG	FG-FGA	FG%	3FG-FGA	3FG%	FT-FTA	FT%	OFF	DEF	тот	AVG	PF-FO	AST	то	BLK	STL	PTS	AVG
2019-20	USC	27-0	311/11.5	47-82	.573	0-1	.000	17-45	.378	29	43	72	2.7	76-2	7	21	12	7	111	4.1
2020-21	USC	14-0	175/12.5	22-51	.431	0-1	.000	4-10	.400	18	19	37	2.6	38-0	4	15	15	7	48	3.4
тот	AL	41-0	486/11.9	69-133	.519	0-2	.000	21-55	.382	47	62	109	2.7	114-2	11	36	27	14	159	3.9

# JUSTIN MINAYA Π


## R-JUNIOR - F - 6-6 - 215 - HARRINGTON PARK, N.J./NORTHERN VALLEY AT OLD TAPPAN

#### **CAREER HIGHS**

Points	18	at Texas A&M (Jan. 18, 2020)
FG	7	vs. North Alabama (Nov. 6, 2019)
FGA	12	2x, last at Auburn (Jan. 22, 2020)
3FG	4	3x, last at Texas A&M (Jan. 18, 2020)
3FGA	8	at Texas A&M (Jan. 18, 2020)
FT Made	6	vs. Boston U (Nov. 19, 2019)
FT Attempts	8	vs. Boston U (Nov. 19, 2019)
Rebounds	12	vs. Vanderbilt (Jan. 25, 2020)
Assists	5	3x, last at Missouri (Jan. 19, 2021)
Blocks	4	vs. Gardner-Webb (Nov. 22, 2019)
Steals	3	vs. Georgia (Feb. 21, 2018)
Minutes	40	at Texas A&M (Jan. 18, 2020)

SUPERLATIVES		
	20-21	Career
Double-figure scoring	7	27
Double-figure rebounding	3	6
Double-double	3	5
2+ assists	6	35
Team high scoring	1	6
Team high rebounding	6	17
Team high assists	3	12

includes led, or shared team high



#### 2020-21 GAME-BY-GAME

				Tota	al	3-Point	ers	Free t	hrows		Rebo	ounds	5							
Opponent	Date	GS	MIN	FG-FGA	РСТ	3FG-3FGA	PCT	FT-FTA	РСТ	OFF	DEF	тот	AVG	PF	Α	T/0	BLK	STL	PTS	AVG
vs Liberty	11/28/2020	*	30:13	1-4	.250	0-3	.000	0-0	.000	0	6	6	6.0	1	2	1	1	0	2	2.0
vs Tulsa	11/29/2020	*	32:02	5-10	.500	1-5	.200	0-0	.000	3	6	9	7.5	1	1	4	1	2	11	6.5
at Houston	12/05/2020	*	27:36	4-6	.667	3-3	1.000	2-2	1.000	0	3	3	6.0	4	0	0	0	0	13	8.7
Florida A&M	01/02/2021	*	33:16	3-8	.375	1-4	.250	3-4	.750	4	6	10	7.0	2	2	3	1	0	10	9.0
Texas A&M	01/06/2021	*	30:00	2-6	.333	2-5	.400	0-0	.000	5	3	8	7.2	1	5	0	2	1	6	8.4
at LSU	01/16/2021	*	39:36	5-10	.500	1-6	.167	1-1	1.000	5	5	10	7.7	2	2	2	1	0	12	9.0
at Missouri	01/19/2021	*	36:39	4-11	.364	2-6	.333	0-2	.000	6	5	11	8.1	4	5	0	1	1	10	9.1
Auburn	01/23/2021	*	31:15	3-7	.429	0-3	.000	0-0	.000	3	3	6	7.9	3	3	0	1	1	6	8.8
Georgia	01/27/2021	*	27:39	4-6	.667	2-3	.667	0-0	.000	4	4	8	7.9	1	0	0	0	0	10	8.9
at Vanderbilt	01/30/2021	*	22:45	4-5	.800	2-3	.667	1-2	.500	2	2	4	7.5	4	1	2	0	0	11	9.1
at Florida	02/03/2021	*	27:18	1-6	.167	0-4	.000	0-0	.000	1	1	2	7.0	0	2	1	0	1	2	8.5
Mississippi St.	02/06/2021	*	20:20	0-6	.000	0-5	.000	0-0	.000	1	2	3	6.7	2	1	0	0	0	0	7.8
Alabama	02/09/2021	*	37:25	6-12	.500	1-6	.167	2-2	1.000	4	3	7	6.7	2	2	0	2	1	15	8.3
Ole Miss	02/13/2021	*	34:56	1-5	.200	0-1	.000	3-4	.750	3	6	9	6.9	2	0	1	0	3	5	8.1
Missouri	02/20/2021		27:15	1-5	.200	0-2	.000	3-4	.750	2	3	5	6.7	1	1	0	1	0	5	7.9
at Mississippi St.	02/24/2021	*	35:23	1-7	.143	1-5	.200	0-0	.000	1	7	8	6.8	2	1	2	2	2	3	7.6
at Georgia	02/27/2021	*	26:03	4-9	.444	1-2	.500	0-1	.000	2	4	6	6.8	3	2	2	0	0	9	7.6
Totals		16	519:41	49-123	.398	17-66	.258	15-22	.682	46	69	115	6.8	35	30	18	13	12	130	7.6

#### **Player Averages**

Games Played	Minutes/ game	Points/ game	FG Pct	3FG Pct	FT Pct	Rebounds/ game	Assists/ game	Turnovers/ game	Assist/Turnover ratio	Steals/ game	Blocks/ game
17	30.6	7.6	39.8	25.8	68.2	6.8	1.8	1.1	1.7	0.7	0.8

# PLAYER BIO

#### 2020-21

> Not available for the Feb. 17 Tennessee game due to a head injury

> 10 points, game high 11 rebounds for third double-double of the season at Mizzou (Jan. 19)

> Posted his second double-double of the season with 12 points and a team high 10 rebounds at LSU (Jan. 16)

> Collected his third-career double-double with 10 points and a team high 10 rebounds in home win vs. Florida A&M (Jan. 2) > Tallied a season and team high 13 points at No. 10 Houston

(Dec. 5), hitting all three attempts from 3-point range > Scored 11 points and pulled down nine rebounds in win vs.

Tulsa (Nov. 29) at the Hall of Fame Classic in Kansas City

#### **Career Highlights**

> As a R-sophomore, averaged 7.8 points, 6.0 rebounds, 2.0

assists, 0.9 blocks and 0.6 steals in 29.8 minutes per game

> In 2019-20, had seven double-figure scoring games, three games with 10+ rebounds, 11 games with 2+ assists and led or shared the team high in rebounding eight times

> Missed nine games during the 2020 SEC campaign due to a hand/wrist injury

> Before suffering knee injury, saw action in five games, averaging 7.4 points and 5.6 rebounds per outing, as a sophomore

> Posted 11 double-figure scoring games as a freshman, including

a season high 17 points in a Gamecock win vs. UMass (Dec. 2, 2017)

#### Personal

> Averaged 19.5 points, 11.3 rebounds and 5.5 assists per game as a senior

> Also played baseball during high school career

> Son of Omar and Rachel Minaya

> Father, Omar, is currently a special assistant to the general manager for the New York Mets; has served as an executive for several Major League Baseball teams, such as the Montreal Expos, the New York Mets and the San Diego Padres > Has a brother, Teddy

> The best advice he has ever received is to "believe in yourself"

> Credits his favorite sport other than basketball as baseball

> Represented the Dominican Republic at the FIBA 2016 U17 World Championship, scoring 6.7 points and pulling down 5.7 rebounds per game

> During the summer of 2018, joined USA East Coast for a tour of Italy, facing national teams from Germany, Italy and the Netherlands over a four-day span

				Field G	oals	3-Poi	nt	F-Thro	ows		Rebo	unds							Sco	ring
SEASON	TEAM	GP-GS	MIN/AVG	FG-FGA	FG%	3FG-FGA	3FG%	FT-FTA	FT%	OFF	DEF	тот	AVG	PF-FO	AST	то	BLK	STL	PTS	AVG
2017-18	USC	32-30	860/26.9	90-231	.390	39-107	.364	35-51	.686	52	82	134	4.2	64-1	47	40	8	20	254	7.9
2018-19	USC	5-5	128/25.6	15-33	.455	2-15	.133	5-7	.714	10	18	28	5.6	18-2	8	4	1	3	37	7.4
2019-20	USC	22-21	655/29.8	59-144	.410	19-72	.264	35-53	.660	41	91	132	6.0	46-2	45	20	20	14	172	7.8
2020-21	USC	17-16	520/30.6	49-123	.398	17-66	.258	15-22	.682	46	69	115	6.8	35-0	30	18	13	12	130	7.6
тот	AL	76-72	2163/28.5	213-531	.401	77-260	.296	90-133	.677	149	260	409	5.4	163-5	130	82	42	49	593	7.8

# 50 TRE-VAUGHN MINOTT

## FRESHMAN - C - 6-9 - 280 - MONTREAL, QUEBEC/NBA ACADEMY LATIN AMERICA

(C : (E   27, 2021)
at Georgia (Feb. 27, 2021)
at Georgia (Feb. 27, 2021)
at Georgia (Feb. 27, 2021)
-
-
-
at Mississippi State (Feb. 23, 2021)
at Georgia (Feb. 27, 2021)
-
3x, last at Georgia (Feb. 27, 2021)
-
at Georgia (Feb. 27, 2021)

## 2020-21 GAME-BY-GAME

				Total		3-Pointers		Free throws		Rebounds										
Opponent	Date	GS	MIN	FG-FGA	РСТ	3FG-3FGA	PCT	FT-FTA	PCT	OFF	DEF	тот	AVG	PF	A	T/O	BLK	STL	PTS	AVG
Auburn	01/23/2021		03:58	0-0	.000	0-0	.000	0-0	.000	0	0	0	0.0	0	0	1	0	0	0	0.0
at Tennessee	02/17/2021		09:19	1-2	.500	0-0	.000	0-0	.000	2	0	2	1.0	1	0	0	1	0	2	1.0
Missouri	02/20/2021		05:32	0-1	.000	0-0	.000	0-0	.000	2	0	2	1.3	0	0	0	1	0	0	0.7
at Mississippi St.	02/24/2021		04:49	1-2	.500	0-0	.000	0-2	.000	0	1	1	1.3	0	0	0	0	0	2	1.0
at Georgia	02/27/2021	*	10:01	3-4	.750	0-0	.000	0-0	.000	0	3	3	1.6	2	0	1	1	0	6	2.0
Totals		1	33:39	5-9	.556	0-0	.000	0-2	.000	4	4	8	1.6	3	0	2	3	0	10	2.0

#### **Player Averages**

Games Played	Minutes/ game	Points/ game	FG Pct	3FG Pct	FT Pct	Rebounds/ game	Assists/ game	Turnovers/ game	Assist/Turnover ratio	Steals/ game	Blocks/ game
5	6.7	2.0	55.6	0.0	0.0	1.6	0.0	0.4	0.0	0.0	0.6

# SUPERLATIVES

	20-21
Double-figure scoring	-
Double-figure rebounding	-
Double-double	-
2+ blocks	-
Team high scoring	-
Team high rebounding	-
Team high blocks	1
-	

includes led, or shared team high



## PLAYER BIO

#### 2020-21

> Top scoring output of the season with six points, to go along with three rebounds and a block in first career start at Georgia (Feb. 27)

> Scored his first career points with a jumper at No. 19/20 Tennessee (Feb. 17)

> Officially joined the Gamecocks on Jan. 8 and is immediately elligible

#### Personal

> Has been at the NBA Academy Latin America in Mexico City since Sept. 2019

> NBA Academy team competed at the National Prep School Invitational in Rhode Island and at The Skill Factory Tournament of Champions in Atlanta in 2020

> Prior to joining NBA Academy Latin America, participated in the 2018 Americas Team Camp

				Field G	ioals	3-Poi	nt	F-Thr	ows		Rebo	unds	5						Sco	ring
SEASON	TEAM	GP-GS	MIN/AVG	FG-FGA	FG%	3FG-FGA	3FG%	FT-FTA	FT%	OFF	DEF	тот	AVG	PF-FO	AST	то	BLK	STL	PTS	AVG
2020-21	USC	5-1	34/6.7	5-9	.556	0-0	.000	0-2	.000	4	4	8	1.6	3-0	0	2	3	0	10	2.0
TOTAL		5-1	34/6.7	5-9	.556	0-0	.000	0-2	.000	4	4	8	1.6	3-0	0	2	3	0	10	2.0

# TJ MOSS

# R-SOPHOMORE - G - 6-4 - 195 - MEMPHIS, TENN./FINDLAY PREP (NEVADA)

#### CAREER HIGHS

Points	15	at Tennessee (Feb. 17, 2021)
FG	6	at Tennessee (Feb. 17, 2021)
FGA	11	at Tennessee (Feb. 17, 2021)
3FG	3	2x, last at Tennessee (Feb. 17, 2021)
3FGA	5	5x, last at Tennessee (Feb. 17, 2021)
FT Made	2	2x, last vs. Tulsa (Nov. 29, 2020)
FT Attempts	2	11x, last vs. Tulsa (Nov. 29, 2020)
Rebounds	5	vs. Wyoming (Nov. 10, 2019)
Assists	5	2x, last at Georgia (Feb. 27, 2021)
Blocks	1	vs. Stetson (Dec. 30, 2019)
Steals	4	vs. Tulsa (Nov. 29, 2020)
Minutes	32	at Wyoming (Dec. 5, 2018)

SUPERLATIVES
2
Double-figure scoring
Double-figure rebounding
Double-double
2+ assists
Team high scoring
Team high rebounding
Team high assists
includes led, or shared team high

#### 2020-21 GAME-BY-GAME

				Tot	<b>a</b> l	3-Point	orc	Free th	rowc		Rebo	und	-							
Opponent	Date	GS	MIN	FG-FGA		3FG-3FGA		FT-FTA			DEF			PF	Α	т/о	BLK	STL	PTS	AVG
vs Liberty	11/28/2020		20:31	1-3	.333	1-2	.500	0-1	.000	1	1	2	2.0	0	1	2	0	1	3	3.0
vs Tulsa	11/29/2020		23:57	3-4	.750	0-0	.000	2-2	1.000	0	1	1	1.5	1	2	2	0	4	8	5.5
at Houston	12/05/2020		20:04	2-3	.667	2-2	1.000	2-2	1.000	0	1	1	1.3	4	2	2	0	0	8	6.3
at LSU	01/16/2021		10:40	0-0	.000	0-0	.000	0-0	.000	0	2	2	1.5	1	1	2	0	0	0	4.8
at Missouri	01/19/2021		10:11	2-3	.667	2-3	.667	0-0	.000	0	0	0	1.2	3	0	1	0	1	6	5.0
Auburn	01/23/2021		08:39	0-3	.000	0-2	.000	0-0	.000	0	0	0	1.0	1	1	0	0	0	0	4.2
Georgia	01/27/2021		05:18	1-1	1.000	0-0	.000	0-0	.000	0	1	1	1.0	2	1	1	0	0	2	3.9
at Vanderbilt	01/30/2021		11:31	0-0	.000	0-0	.000	0-1	.000	1	1	2	1.1	2	1	1	0	0	0	3.4
Mississippi St.	02/06/2021		18:01	0-3	.000	0-2	.000	0-0	.000	0	1	1	1.1	0	3	1	0	1	0	3.0
Alabama	02/09/2021		13:11	1-4	.250	0-3	.000	0-0	.000	0	0	0	1.0	1	0	0	0	1	2	2.9
Ole Miss	02/13/2021		09:54	1-3	.333	1-1	1.000	0-0	.000	1	0	1	1.0	3	1	0	0	1	3	2.9
at Tennessee	02/17/2021		22:35	6-11	.545	3-5	.600	0-0	.000	0	0	0	0.9	2	3	1	0	0	15	3.9
Missouri	02/20/2021		13:00	3-7	.429	1-5	.200	0-0	.000	0	0	0	0.8	3	1	2	0	0	7	4.2
at Mississippi St.	02/24/2021	*	26:21	2-7	.286	1-4	.250	2-2	1.000	0	0	0	0.8	2	4	4	0	1	7	4.4
at Georgia	02/27/2021	*	31:35	1-6	.167	0-4	.000	0-0	.000	1	2	3	0.9	1	5	1	1	2	2	4.2
Totals		2	245:28	23-58	.397	11-33	.333	6-8	.750	4	10	14	0.9	26	26	20	1	12	63	4.2

#### **Player Averages**

Games Played	Minutes/ game	Points/ game	FG Pct	3FG Pct	FT Pct	Rebounds/ game	Assists/ game	Turnovers/ game	Assist/Turnover ratio	Steals/ game	Blocks/ game
15	16.4	4.2	39.7	33.3	75.0	0.9	1.7	1.3	1.3	0.8	0.1

#### PLAYER BIO

Career

4

15

--7

#### 2020-21

20-21

1

5

2

> Dished out a team high four assists at Mississippi State (Feb. 24)
 > Scored a career high 15 points, behind a career high six made field goals, including a trio of 3s at No. 19/20 Tennessee (Feb. 17)
 > Hit a pair of 3s and had two makes at the foul line for eight points at No. 10 Houston (Dec. 5)

> Scored eight points with a team high four steals and two assists in win over Tulsa (Nov. 29) at the Hall of Fame Classic in Kansas City

#### Career Highlights

> Saw action in 30 games during R-freshman season, averaging 2.0 points, 0.9 rebounds and 1.5 assists in 11.9 minutes per game > Scored 10 points, hitting a season high four attempts from the floor, to go along with three assists in upset win vs. No. 10/12 Kentucky (Jan. 15, 2020)

> Saw action in seven games as a rookie before being sidelined for the remainder of the season due to injury

> Posted two double-figure scoring games as a true freshman, including a season high 12 points vs. Providence (Nov. 17, 2018)

#### Personal

> Listed as a four-star prospect according to ESPN.com, and a three-star prospect according to 247sports.com

> Helped lead his Findlay Prep squad to a 32-5 overall record in 2017-18, advancing to the semifinal round of the high school national tournament

> Averaged a team high 6.2 assists per game at Findlay Prep

> Prior to time at Findlay Prep, spent three seasons at Memphis East High School, helping his squad to a combined 65-5 record during his final two seasons

> A fashion merchandising major

> Son of Terrence and Timitra Moss

> Has two brothers, Tevin and Tyler

> Favorite athlete is Kevin Durant

> His dream job is to be a fashion designer and own his own clothing line

	-			Field G	oals	3-Poi	nt	F-Thre	ows	I	Rebo	unds	5						Sco	ring
SEASON	TEAM	GP-GS	MIN/AVG	FG-FGA	FG%	3FG-FGA	3FG%	FT-FTA	FT%	OFF	DEF	тот	AVG	PF-FO	AST	то	BLK	STL	PTS	AVG
2018-19	USC	7-3	143/20.4	16-41	.390	8-24	.333	4-6	.667	0	13	13	1.9	8-0	13	14	0	4	44	6.3
2019-20	USC	30-0	354/11.8	23-85	.271	10-42	.238	5-17	.294	2	24	26	0.9	35-1	44	31	1	8	61	2.0
2020-21	USC	15-2	245/16.4	23-58	.397	11-33	.333	6-8	.750	4	10	14	0.9	26-0	26	20	1	12	63	4.2
тоти	TOTAL		743/14.3	62-184	.337	29-99	.293	15-31	.484	6	47	53	1.0	69-1	83	65	2	24	168	3.2

# 14 NATHAN NELSON

#### JUNIOR - F - 6-6 - 189 - MURFREESBORO, TENN./BLACKMAN

#### CAREER HIGHS

Points	5	2x, last at Mississippi State (Feb. 24, 2021)
FG	2	at Mississippi State (Feb. 24, 2021)
FGA	4	at Mississippi State (Feb. 24, 2021)
3FG	1	6x, last at Mississippi State (Feb. 24, 2021)
3FGA	2	2x, last at Mississippi State (Feb. 24, 2021)
FT Made	2	at Tennessee (Feb. 17, 2021)
FT Attempts	2	at Tennessee (Feb. 17, 2021)
Rebounds	2	2x, last at Tennessee (Feb. 17, 2021)
Assists	1	2x, last vs. Ole Miss (Feb. 13, 2021)
Blocks	-	-
Steals	2	at Tennessee (Feb. 17, 2021)
Minutes	25	at Tennessee (Feb. 17, 2021)

# SUPERLATIVES '20-21 Double-figure scoring Double-figure rebounding Double-double Team high scoring Team high rebounding

includes led, or shared team high



#### 2020-21 GAME-BY-GAME

				Tot	al	3-Point	ers	Free t	hrows		Rebo	unds	5							
Opponent	Date	GS	MIN	FG-FGA	РСТ	3FG-3FGA	PCT	FT-FTA	РСТ	OFF	DEF	тот	AVG	PF	A 1	r/o I	BLK	STL	PTS	AVG
at LSU	01/16/2021		02:16	0-0	.000	0-0	.000	0-0	.000	0	1	1	1.0	1	0	0	0	0	0	0.0
Auburn	01/23/2021		06:34	1-1	1.000	0-0	.000	0-0	.000	0	0	0	0.5	0	0	0	0	1	2	1.0
Georgia	01/27/2021		02:58	0-0	.000	0-0	.000	0-0	.000	0	0	0	0.3	0	0	0	0	0	0	0.7
at Vanderbilt	01/30/2021		08:36	1-2	.500	1-2	.500	0-0	.000	0	1	1	0.5	0	0	0	0	0	3	1.3
at Florida	02/03/2021		13:18	1-1	1.000	1-1	1.000	0-0	.000	0	1	1	0.6	0	1	0	0	0	3	1.6
Mississippi St.	02/06/2021		06:52	1-1	1.000	1-1	1.000	0-0	.000	0	0	0	0.5	1	0	0	0	1	3	1.8
Alabama	02/09/2021		01:58	0-0	.000	0-0	.000	0-0	.000	0	0	0	0.4	0	0	0	0	1	0	1.6
Ole Miss	02/13/2021		07:48	1-1	1.000	1-1	1.000	0-0	.000	0	0	0	0.4	1	1	0	0	0	3	1.8
at Tennessee	02/17/2021		25:08	1-1	1.000	1-1	1.000	2-2	1.000	0	2	2	0.6	2	0	1	0	2	5	2.1
Missouri	02/20/2021	*	10:39	0-1	.000	0-0	.000	0-0	.000	1	0	1	0.6	3	0	0	0	0	0	1.9
at Mississippi St.	02/24/2021	*	17:10	2-4	.500	1-2	.500	0-0	.000	0	0	0	0.5	1	0	0	0	0	5	2.2
at Georgia	02/27/2021		01:04	0-0	.000	0-0	.000	0-0	.000	0	0	0	0.5	0	0	0	0	0	0	2.0
Totals		2	104:22	8-12	.667	6-8	.750	2-2	1.000	1	5	6	0.5	9	2	1	0	5	24	2.0

#### **Player Averages**

Games Played	Minutes/ game	Points/ game	FG Pct	3FG Pct	FT Pct	Rebounds/ game	Assists/ game	Turnovers/ game	Assist/Turnover ratio	Steals/ game	Blocks/ game
12	8.7	2.0	66.7	75.0	100.0	0.5	0.2	0.1	2.0	0.4	0.0

#### PLAYER BIO

Career

#### 2020-21

> Scored a career high five points on a perfect night, hitting a 3 and a 2-of-2 mark at the free throw line in a career best 25 minutes at No. 19/20 Tennessee (Feb. 17)

> Hit a 3-pointer and dished out an assist vs. Ole Miss (Feb. 13)
 > Connected on a 3 and collected a steal vs. Mississippi State (Feb. 6)

> Hit a three and collected an assists in career high 13 minutes of action in upset win at No. 22/23 Florida (Feb. 3)

> Hit the first 3 of his career at Vanderbilt (Jan. 30)

> Saw first action of the season at LSU (Jan. 16)

> Suffered a broken left hand in preseason practice

#### **Career Highlights**

> Has seen action in 16 career games entering junior season

> Scored first points of career in home win over Wyoming on Nov. 10, 2019

#### Personal

> Played prep basketball at Blackman High School in Murfreesboro, Tenn.

> Averaged 9.0 points, 5.7 rebounds and 2.3 assists per game as a senior

> Helped team to a 32-1 record during senior campaign, and the team was ranked second in Tennessee

> Hit 49 percent from the field, 44 percent from 3-point range and 80 percent from the free throw line as a senior

> Named to the Murfreesboro Post's All-County second team

following senior campaign

> Son of Lynn Nelson and Antoinette van Zelm

- > Has a sister, Elizabeth
- > A political science major

> His favorite NBA team is the Memphis Grizzlies

> His dream job is to be a CIA agent

#### **CAREER STATS**

					ioals	3-Point		F-Throws			Rebo	unds		Scor	ing				
SEASON	TEAM	GP-GS	MIN/AVG	FG-FGA	FG%	3FG-FGA	3FG%	FT-FTA	FT%	OFF	DEF	ΤΟΤ Ανα	PF-FO	AST	то	BLK	STL	PTS /	٩VG
2018-19	USC	4-0	6/1.5	0-2	.000	0-1	.000	0-0	.000	0	1	1 0.3	1-0	0	0	0	1	0	0.0
2019-20	USC	12-0	36/3.0	1-6	.167	0-1	.000	0-0	.000	2	0	2 0.2	6-0	0	1	0	0	2	0.2
2020-21	USC	12-2	104/8.7	8-12	.667	6-8	.750	2-2	1.000	1	5	6 0.5	9-0	2	1	0	5	24	2.0
тоти	AL	28-2	146/5.2	9-20	.450	6-10	.600	2-2	1.000	3	6	9 0.3	16-0	2	2	0	6	26	0.9

# **25** SEVENTH WOODS


#### R-SENIOR - G - 6-2 - 189 - COLUMBIA, S.C./HAMMOND/NORTH CAROLINA

#### CAREER HIGHS

Points	14	vs. Gonzaga (Dec. 15, 2018)
FG	6	at Florida (Feb. 3, 2021)
FGA	10	at Florida (Feb. 3, 2021)
3FG	2	3x, last vs. Mississippi State (Feb. 6, 2021)
3FGA	3	vs. Mississippi State (Feb. 6, 2021)
FT Made	4	3x, last vs. Notre Dame (Jan. 15, 2019)
FT Attempts	6	2x, last vs. NC State (Jan. 8, 2017)
Rebounds	4	6x, last vs. Mississippi State (Feb. 6, 2021)
Assists	8	vs. Tennessee Tech (Nov. 16, 2018)
Blocks	1	7x, last vs. Notre Dame (Jan. 15, 2019)
Steals	4	vs. Saint Francis (Nov. 19, 2018)
Minutes	28	vs. Florida A&M (Jan. 2, 2021)

#### **SUPERLATIVES** 20-21 Career Double-figure scoring 4 5 Double-figure rebounding -Double-double 2+ assists 40 6 Team high scoring\* Team high rebounding\* -Team high assists\* 1 1

includes led, or shared team high \* at Carolina



#### 2020-21 GAME-BY-GAME

				Tota	al	3-Pointe	ers	Free t	nrows		Rebo	unds	5							
Opponent	Date	GS	MIN	FG-FGA	РСТ	3FG-3FGA	РСТ	FT-FTA	PCT	OFF	DEF	тот	AVG	PF	Α	т/о	BLK	STL	PTS	AVG
vs Liberty	11/28/2020		16:40	4-7	.571	0-0	.000	0-0	.000	1	0	1	1.0	1	0	2	0	0	8	8.0
vs Tulsa	11/29/2020		09:15	0-1	.000	0-1	.000	0-0	.000	0	0	0	0.5	3	3	2	0	2	0	4.0
at Houston	12/05/2020		10:40	0-3	.000	0-1	.000	0-1	.000	0	2	2	1.0	2	1	1	1	0	0	2.7
Florida A&M	01/02/2021	*	27:32	4-9	.444	0-2	.000	0-1	.000	0	4	4	1.8	3	4	2	0	1	8	4.0
Texas A&M	01/06/2021	*	26:38	1-5	.200	0-2	.000	0-0	.000	0	2	2	1.8	2	3	6	0	1	2	3.6
at LSU	01/16/2021	*	15:27	0-4	.000	0-1	.000	0-0	.000	0	2	2	1.8	2	2	2	0	2	0	3.0
at Missouri	01/19/2021	*	16:36	1-5	.200	0-2	.000	0-0	.000	0	1	1	1.7	2	1	3	0	2	2	2.9
Auburn	01/23/2021	*	15:19	1-5	.200	0-1	.000	2-2	1.000	0	0	0	1.5	2	1	0	0	2	4	3.0
Georgia	01/27/2021	*	21:33	3-9	.333	0-1	.000	2-2	1.000	2	1	3	1.7	2	1	3	0	0	8	3.6
at Vanderbilt	01/30/2021	*	24:16	5-7	.714	1-2	.500	0-0	.000	0	1	1	1.6	2	3	5	0	3	11	4.3
at Florida	02/03/2021	*	25:56	6-10	.600	0-2	.000	0-0	.000	0	4	4	1.8	3	1	1	0	2	12	5.0
Mississippi St.	02/06/2021	*	26:42	4-8	.500	2-3	.667	0-0	.000	0	2	2	1.8	1	1	1	0	1	10	5.4
Alabama	02/09/2021	*	20:15	5-8	.625	0-0	.000	1-2	.500	0	2	2	1.8	4	4	1	0	1	11	5.8
Ole Miss	02/13/2021	*	21:43	2-7	.286	0-1	.000	0-0	.000	1	1	2	1.9	5	1	4	0	1	4	5.7
at Tennessee	02/17/2021	*	25:59	1-9	.111	1-4	.250	0-0	.000	0	2	2	1.9	1	7	0	0	1	3	5.5
Missouri	02/20/2021	*	18:50	3-8	.375	0-1	.000	2-2	1.000	0	2	2	1.9	1	1	1	0	1	8	5.7
Totals		13	323:21	40-105	.381	4-24	.167	7-10	.700	4	26	30	1.9	36	34	34	1	20	91	5.7

#### **Player Averages**

mes ayed	Minutes/ game	Points/ game	FG Pct	3FG Pct	FT Pct	Rebounds/ game	Assists/ game	Turnovers/ game	Assist/Turnover ratio	Steals/ game	Blocks/ game
16	20.2	5.7	38.1	16.7	70.0	1.9	2.1	2.1	1.0	1.3	0.1

#### PLAYER BIO

#### 2020-21

> Dished out a season high seven assists at No. 19/20 Tennessee (Feb. 17)

> Fourth straight game scoring in double figures with 11 vs. No. 11/11 Alabama (Feb. 9); also four assists and a steal

> Third straight game in double figures with 10 points on 4-of-8 shooting from the field vs. Mississippi State (Feb. 6)

> Tallied a season high 12 points on 6-of-10 shooting from the field in upset road win at No. 22/23 Florida (Feb. 3)

> Scored 11 points at Vanderbilt (Jan. 30), for his first double-figure scoring game of the season; also three assists and a team high three steals vs. the Commodores

> Made first start as a Gamecock, scoring eight points with four rebounds and four assists in home win vs. Florida A&M (Jan. 2)
> Score eight points in Gamecock debut, hitting 4-of-7 attempts form the decays. J there (New 20) as the Mull of Emerge Classical

from the floor vs. Liberty (Nov. 28) at the Hall of Fame Classic in Kansas City

> Dished out three assists and collected two steals in win vs. Tulsa (Nov. 29)

#### **Career Highlights**

> Saw action in 94 career games at North Carolina, averaging 1.8 points and 1.1 rebounds per game; a member of UNC's 2017 national championship team

> Played prep career at Hammond School in Columbia, averaging 18.9 points, 4.5 rebounds and five assists per game as a senior

> Helped 2015 Hammond squad capture state championship

> Twice named Mr. Basketball in the state of South Carolina,

while collecting other accolades such as all-region and all-state honors, while also being named the South Carolina Independent Schools Association Player of the Year four times during prep career

#### Personal

> A psychology major

> Son of Luis and Monica Woods

> Youngest of six siblings - has four brothers, Eric, Chris, Charles and Louis, and a sister, Octavia

> Lists Demarcus Cousins as his favorite NBA player

#### **CAREER STATS**

					3-Point		F-Throws		Rebounds								Sco	ring	
SEASON TEA	M GP-GS	MIN/AVG	FG-FGA	FG%	3FG-FGA	3FG%	FT-FTA	FT%	OFF	DEF	тот	AVG	PF-FO	AST	то	BLK	STL	PTS	AVG
2016-17 UN	C 40-0	309/7.7	17-60	.283	2-11	.182	25-41	.610	6	49	55	1.4	28-1	49	42	2	21	61	1.5
2017-18 UN	C 20-0	140/7.0	9-30	.300	0-4	.000	4-5	.800	1	13	14	0.7	21-0	20	12	1	6	22	1.1
2018-19 UN	C 34-1	367/10.8	31-74	.419	4-10	.400	18-28	.643	4	29	33	1.0	39-0	71	51	4	30	84	2.5
2020-21 US	16-13	323/20.2	40-105	.381	4-24	.167	7-10	.700	4	26	30	1.9	36-1	34	34	1	20	91	5.7
TOTAL FOR US	6C 16-13	323/20.2	40-105	.381	4-24	.167	7-10	.700	4	26	30	1.9	36-1	34	34	1	20	91	5.7
TOTAL	110-14	1139/10.4	97-269	.361	10-49	.204	54-84	.643	15	117	132	1.2	124-2	174	139	8	77	258	2.3

# THE LAST TIME IN SOUTH CAROLINA BASKETBALL

#### AN INDIVIDUAL ....

Scored 20 or more points:	South Carolina: Jermaine Couisnard (23), at Georgia (Feb. 27, 2021), in Athens, Ga.
	Opponent: Victor Bailey Jr. (29), Tennessee (Feb. 17, 2021), in Knoxville, Tenn.
Scored 30 or more points:	South Carolina: AJ Lawson (30) vs. Texas A&M (Jan. 6, 2021)
0 105	Opponent: Devontae Shuler (31), vs. Ole Miss (Feb. 13, 2021), in Columbia, S.C.
Scored 35 or more points:	South Carolina: Sindarius Thornwell (44) vs. Alabama, Feb. 7, 2017, in Columbia, S.C.
Scored 40 or more points:	Opponent: Anthony Edwards (36), Georgia, Feb. 26, 2020, in Columbia, S.C. South Carolina: Sindarius Thornwell (44), vs. Alabama, Feb. 7, 2017, in Columbia, S.C.
Scored 40 of more points:	Opponent: Austin Carr (43), Notre Dame, Dec. 30, 1969, in New Orleans, La.
Collected 20 or more rebounds:	South Carolina: Sindarius Thornwell (21), vs. Alabama, Feb. 7, 2017, in Columbia, S.C.
	Opponent: Ekpe Udoh (20), Baylor , Jan. 2, 2010, in Columbia, S.C.
Collected 15 or more rebounds:	South Carolina: Chris Silva (17), vs. Texas A&M, March 5, 2019, in College Station, Texas
	Opponent: Reggie Perry (16), Miss. State, March 3, 2020, in Columbia, S.C.
Made 12 or more field goals:	South Carolina: Laimonas Chatkevicius (15), vs. High Point, March 15, 2016, in Columbia, S.C.
	Opponent: Breein Tyree (12), Ole Miss, Feb. 5, 2020, in Oxford, Miss.
Made 10 or more field goals:	Keyshawn Bryant (10), at LSU, Jan. 16, 2021, in Baton Rouge, La.
	Opponent: D.J. Stewart Jr. (10), Mississippi State, Feb. 6, 2021, in Columbia, S.C.
Attempted 20 or more field goals:	South Carolina: AJ Lawson (20), at Tennessee (Feb. 17, 2021), in Knoxville, Tenn.
	Opponent: Anthony Edwards (22), Georgia, Feb. 26, 2020, in Columbia, S.C.
Attempted 25 or more field goals:	South Carolina: Sindarius Thornwell (25), vs. Alabama, Feb. 7, 2017, in Columbia, S.C.
	Opponent: Kemmy Burgess (26), Alaska-Anchorage, Nov. 24, 2005, in Anchorage, Alaska
Dished 10 or more assists:	South Carolina: Jermaine Couisnard (10), vs. Miss. State, March 3, 2020, in Columbia, S.C.
	Opponent: Sharife Cooper (12), Auburn (Jan. 23, 2021), in Columbia, S.C.
Swiped 5 or more steals:	South Carolina: AJ Lawson (5), at LSU, Jan. 16, 2021, in Baton Rouge, La.
	Opponent: Dylan Disu (5), Vanderbilt (Jan. 30, 2021), in Nashville, Tenn.
Blocked 5 or more shots:	South Carolina: Maik Kotsar (6), vs. North Greenville, Dec. 31, 2018, in Columbia, S.C.
	Opponent: Abdul Adu (6), Mississippi State, Feb. 23, 2019, in Starkville, Miss.
Made 5 or more 3-point field goals:	South Carolina: AJ Lawson (5), vs. Alabama (Feb. 9, 2021), in Columbia, S.C.
	Opponent: Victor Bailey Jr. (7), Tennessee (Feb. 17, 2021), in Knoxville, Tenn.
Attempted 8 or more 3-point field goals:	South Carolina: Jermaine Couisnard (8), at Georgia (Feb. 27, 2021), in Athens, Ga.
Made 10 or more free throws:	Opponent: Victor Bailey Jr. (10), Tennessee (Feb. 17, 2021), in Knoxville, Tenn.
Made 10 of more free throws:	South Carolina: AJ Lawson (12), vs. Cleveland State, Nov. 15, 2019, in Columbia, S.C. Opponent: Devontae Shuler (13), vs. Ole Miss (Feb. 13, 2021), in Columbia, S.C.
Attempted 15 or more free throws:	South Carolina: Chris Silva (16), vs. Georgia, March 9, 2019, in Columbia, S.C.
Attempted 19 of more free unlows.	Opponent: Devonate Shuler (16), vs. Ocle Miss (Feb. 13, 2017), in Columbia, S.C.
Played all 40 minutes of regulation:	South Carolina: AJ Lawson, at LSU, Jan. 16, 2021, in Baton Rouge, La.
rayed an 40 minutes of regulation.	Opponent: Herbert Jones, Alabama, Feb. 29, 2020, in Tuscaloosa, Ala.
A player hit a last-second shot (within 3 seconds) to win a game:	
r puljer me i nov occonti onov (minin ) occonta) to min a gamer	Opponent: JJ Frazier (Free Throws), Georgia, March 11, 2016, in Nashville, Tenn.
A player had a double-double:	South Carolina: Keyshawn Bryant (19 points, 10 rebounds), vs. Georgia (Jan. 27, 2021), in Columbia, S.C.
1 .,	Opponent: Sharife Cooper (16 points, 12 assists), Auburn (Jan. 23, 2021), in Columbia, S.C.
Two or more players had a double-double: South Carolina: Maik Kotsar	(19 points, 10 rebounds) & Keyshawn Bryant (16 points, 10 rebounds), vs. Georgia, Feb. 26, 2020, in Columbia, S.C.
	s, 10 rebounds) & Derek Ogbeide (11 points, 10 rebounds), Georgia, March 9, 2019, in Columbia, S.C
	rolina: Sam Muldrow (16 points, 14 rebounds, 10 blocks) vs. Vanderbilt, Jan. 8, 2011, in Columbia, S.C.
	niel Hackett (Southern California - 22 points, 10 rebounds, 10 assists), Nov. 17, 2007, in Columbia, S.C.
	ina history (Chuck Eidson (25 points, 10 rebounds, 10 assists) vs. SC State, Nov. 29, 2002, in Columbia, S.C
Scored 30 or more points in back-to-back games:	South Carolina: Devan Downey, 30 vs. Kentucky, Jan. 26, 2010, in Columbia, S.C.
-	33 vs. Georgia, Jan. 30, 2010, in Columbia, S.C.
Scored 25 or more points in back-to-back games:	South Carolina: AJ Lawson, 25 vs. Florida A&M, Jan. 2, 2021
	30 vs. Texas A&M , Jan. 6, 2021

# A TEAM ...

Scored 100 or more points:	South Carolina: 103 vs. The Citadel, Nov. 12, 2007, in Columbia, S.C.
	Opponent: 109, Auburn (Jan. 23, 2021), in Columbia, S.C.
Scored 50 points or less:	South Carolina: 47, vs. Wichita State, Nov. 26, 2019, in Cancun
	Opponent: 32, Wyoming, Nov. 10, 2019, in Columbia, S.C.
Scored 50 points in a half:	South Carolina: 50 (2nd half), at Georgia (Feb. 27, 2021), in Athens, Ga.
	Opponent: 50 (1st half), Tennessee (Feb. 17, 2021), in Knoxville, Tenn.
Failed to score 25 points in a half:	South Carolina: 23 (1st half),
	Opponent: 20 (1st half), Georgia, Feb. 12, 2020, in Athens, Ga.

Collected 50 or more rebounds:	South Carolina: 50, vs. USC Upstate, Nov. 6, 2018, in Columbia
concetta 50 of more rebounds.	Opponent: 50, Kentucky, Feb. 5, 2019, in Lexington, Ky.
Shot 60% or better from the field:	South Carolina: 60.0% (39-65), vs. High Point, March 15, 2016, in Columbia, S.C.
Shot 50% or better from the field:	Opponent: 69.6% (32-46) Missouri, Feb. 28, 2013, in Columbia, S.C. South Carolina: 53.6% (37-69), at Georgia (Feb. 27, 2021), in Athens, Ga.
Shot less than 30% from the field:	Opponent: 57.6% (34-59), Missouri (Feb. 20, 2021), in Columbia, S.C. South Carolina: 29.0% (18-62), at Mississippi State (Feb. 24, 2021), in Starkville, Miss.
	Opponent: 27.3% (15-55), Texas A&M, Feb. 8, 2020, in Columbia, S.C.
Shot 50% or better from 3-point range (at least 10 attempts):	South Carolina: 56.5% (13-23), vs. Texas A&M, March 5, 2019, in College Station, Texas
Shot 20% or less from 3-point range (at least 10 attempts):	Opponent: 51.9 (14-27), Auburn (Jan. 23, 2021), in Columbia, S.C. South Carolina: 19.0% (4-21), at Mississippi State (Feb. 24, 2021), in Starkville, Miss.
	Opponent: 15.4% (4-26), vs. Georgia (Jan. 27, 2021), in Columbia, S.C.
Dished 20 or more assists:	South Carolina: 20, at Georgia (Feb. 27, 2021), in Athens, Ga. Opponent: 26, Tennessee (Feb. 17, 2021), in Knoxville, Tenn.
Made 35 or more shots:	South Carolina: 35, vs. Marquette, March 17, 2017, in Greenville, S.C.
1	Opponent: 40, Auburn (Jan. 23, 2021), in Columbia, S.C.
Attempted 80 or more shots:	South Carolina: 82, vs. Cleveland State, Nov. 15, 2019, in Columbia, S.C. Opponent: 83, LSU, Feb. 10, 1996, in Columbia, S.C.
Attempted 70 or more shots:	South Carolina: 72, vs. Alabama (Feb. 9, 2021), in Columbia, S.C.
Made 10 or more 3-pointers:	Opponent: 70, Auburn (Jan. 23, 2021), in Columbia, S.C.
Made 10 or more 5-pointers:	South Carolina: 10, at Georgia (Feb. 27, 2021), in Athens, Ga. Opponent: 12, Alabama (Feb. 9, 2021), in Columbia, S.C.
Did not make a 3-pointer:	South Carolina: vs. USC Upstate, Nov. 6, 2018, in Columbia
Attempted 30 or more 3 pointers	Opponent: Florida, Jan. 18, 2017, in Columbia, S.C.
Attempted 30 or more 3-pointers:	South Carolina: 30, vs. Texas A&M (Jan. 6, 2021) Opponent: 34, Alabama (Feb. 9, 2021), in Columbia, S.C.
Attempted 25 or more 3-pointers:	South Carolina: 25, vs. Alabama (Feb. 9, 2021), in Columbia, S.C.
Mada 20 an mana fina thanna	Opponent: 34, vs. Alabama (Feb. 9, 2021), in Columbia, S.C.
Made 30 or more free throws:	South Carolina: 35, vs. Alabama, Feb. 7, 2017, in Columbia, S.C. Opponent: 34, Ole Miss (Feb. 13, 2021), in Columbia, S.C.
Attempted 40 or more free throws:	South Carolina: 50, vs. Alabama, Feb. 7, 2017, in Columbia, S.C.
	Opponent: 44, Ole Miss (Feb. 13, 2021), in Columbia, S.C.
Swiped 15 or more steals:	South Carolina: 15, at Georgia (Feb. 27, 2021), in Athens, Ga. Opponent: 15, Monmouth, Nov. 15, 2016, in Columbia, S.C.
Blocked 12 or more shots:	South Carolina: 12, vs. Coastal Carolina, Nov. 30, 2018, in Coulmbia, S.C.
Blocked 8 or more shots:	Opponent: 12, Florida (Feb. 3, 2021), in Gainesvlle, Fla. South Carolina: 8, vs. Texas A&M, Feb. 8, 2020, in Columbia, S.C.
blocked o of more shots.	Opponent: 8, Alabama (Feb. 9, 2021), in Columbia, S.C.
Won by 30 or more points:	South Carolina: 34, vs. Wyoming, Nov. 10, 2019, in Columbia, S.C.
Won by 20 or more points:	Opponent: 34, Kentucky, Feb. 14, 2015, in Lexington, Ky. South Carolina: 21, at Georgia (Feb. 27, 2021), in Athens, Ga.
won by 20 of more points.	Opponent: 21, Mississippi State (Feb. 24, 2021), in Starkville, Miss.
Played a single overtime game:	Win: 90-94 vs. Georgia, Feb. 26, 2020, in Columbia, S.C.
Played a double overtime game:	Loss: 72-68 at Mississippi State, Feb. 24, 2018, in Starkville, Miss. Win: 87-85 vs. WKU, Nov. 27, 2010, in Bowling Green, Ky.
r myou a double o fortille galler	Loss: 98-88 vs. Louisville, Feb. 20, 1988, in Columbia, S.C.
South Carolina played a No. 1 Team in the country:	Win: 68-62 vs. No. 1/1 Kentucky, Jan. 26, 2010, in Columbia, S.C.
South Carolina played a top-5 opponent:	Loss: 85-73 loss to No. 1/1 Tennessee, Feb. 13, 2019, in Knoxville, Tenn. Win: 68-62 vs. No. 1/1 Kentucky, Jan. 26, 2010, in Columbia, S.C.
	Loss: 85-73 loss to No. 1/1 Tennessee, Feb. 13, 2019, in Knoxville, Tenn.
South Carolina played a top-10 opponent:	Win: 81-78 win vs. No. 10/12 Kentucky, Jan. 15, 2020, in Columbia, S.C.
South Carolina played a top-25 opponent:	Loss: 77-67 loss at No. 10 Houston, Dec. 5, 2020, in Houston, Texas Win: 77-62 win at No. 22/23 Florida, Feb. 3, 2021, in Gainesvlle, Fla.
	Loss: 93-78 loss vs. Missouri (Feb. 20, 2021), in Columbia, S.C.
South Carolina defeated a ranked opponent:	Home: 81-78 win vs. No. 10/12 Kentucky, Jan. 15, 2020, in Columbia, S.C. Away: 77-62 win at Florida, Feb. 3, 2021, in Gainesvlle, Fla.
	Neutral: 77-70 vs. No. 20/17 Florida, March 26, 2017, in New York City
	SEC Home: 81-78 win vs. No. 10/12 Kentucky, Jan. 15, 2020, in Columbia, S.C.
	SEC Away: 77-72 win at No. 20/22 Florida, Jan. 24, 2018, in Gainesville, Fla.
South Carolina defeated a top-10 opponent:	Non-conference away: 70-59 win at No. 9/7 Virginia, Dec. 22, 2019, in Charlottesville, Va. Home: 81-78 win vs. No. 10/12 Kentucky, Jan. 15, 2020, in Columbia, S.C.
1 11	Away: 70-59 win at No. 9/7 Virginia, Dec. 22, 2019, in Charlottesville, Va.
A South Condina min and a the second	Neutral: 88-81 win vs. No. 7/7 Duke, March 19, 2017, in Greenville, S.C.
A South Carolina win opened the season:	Home: 77-55 win vs. North Alabama on Nov. 6, 2019, in Columbia, S.C. Away: 73-52 win at Wofford on Nov. 10, 2017, in Spartanburg, S.C.
	Neutral: 74-61 win vs. Chaminade, Nov. 19, 2001, in Maui, Hawaii (Maui Invite)
South Carolina opened SEC play:	Home: 78-54 win vs. Texas A&M, Jan. 6, 2021, in Columbia, S.C.
	Away: 85-80 loss at LSU, Jan. 16, 2021, in Baton Rouge, La.



#### 2020-21 South Carolina Men's Basketball Combined Team Statistics All games

Game Records					Score by Periods				
Record	Overall	Home	Away	Neutral	Team	1st	2nd	ОТ	тот
ALL GAMES	6-12	3-5	2-6	1-1	South Carolina	614	712	0	1327
CONFERENCE	4-10	2-5	2-5	0-0		-	/15	0	
NON-CONFERENCE	2-2	1-0	0-1	1-1	Opponents	696	697	0	1393

#### Team Box Score

No	Blaver				Tota		3-Poi	nt	F-Thr	ow		Rebo	ounds									
NO.	Player	GP-GS	MIN	AVG	FG-FGA	FG%	3FG-FGA	3FG%	FT-FTA	FT%	OFF	DEF	тот	AVG	PF	DQ	Α	то	BLK	STL	PTS	AVG
00	LAWSON, AJ	18-18	564:44	31.4	106-258	.411	54-149	.362	47-70	.671	19	56	75	4.2	34	0	26	28	3	29	313	17.4
24	BRYANT, Keyshawn	16-6	424:11	26.5	91-184	.495	5-24	.208	43-63	.683	24	60	84	5.3	41	1	21	44	15	21	230	14.4
5	COUISNARD, Jermaine	16-14	436:36	27.3	56-186	.301	25-86	.291	26-46	.565	12	36	48	3.0	31	0	53	43	2	22	163	10.2
10	MINAYA, Justin	17-16	519:41	30.6	49-123	.398	17-66	.258	15-22	.682	46	69	115	6.8	35	0	30	18	13	12	130	7.6
12	HANNIBAL, Trae	17-0	259:30	15.3	33-67	.493	7-12	.583	31-34	.912	15	33	48	2.8	31	0	30	33	1	18	104	6.1
15	LEVEQUE, Wildens	18-14	346:27	19.2	41-74	.554	0-0	.000	25-39	.641	42	50	92	5.1	55	0	11	22	13	9	107	5.9
23	WOODS, Seventh	16-13	323:21	20.2	40-105	.381	4-24	.167	7-10	.700	4	26	30	1.9	36	1	34	34	1	20	91	5.7
1	MOSS, TJ	15-2	245:28	16.4	23-58	.397	11-33	.333	6-8	.750	4	10	14	0.9	26	0	26	20	1	12	63	4.2
4	MCCREARY, Jalyn	14-0	174:34	12.5	22-51	.431	0-1	.000	4-10	.400	18	19	37	2.6	38	0	4	15	15	7	48	3.4
20	FRINK, Alanzo	3-3	55:17	18.4	4-9	.444	0-2	.000	2-4	.500	3	8	11	3.7	5	0	0	4	1	0	10	3.3
21	BENSON, Ja'Von	2-0	20:56	10.5	2-6	.333	1-2	.500	1-4	.250	2	3	5	2.5	1	0	2	0	0	0	6	3.0
2	ANDERSON, Trey	11-1	77:46	7.1	12-20	.600	2-7	.286	2-5	.400	8	4	12	1.1	8	0	4	1	0	1	28	2.5
50	MINOTT, Tre-Vaughn	5-1	33:39	6.7	5-9	.556	0-0	.000	0-2	.000	4	4	8	1.6	3	0	0	2	3	0	10	2.0
14	NELSON, Nathan	12-2	104:22	8.7	8-12	.667	6-8	.750	2-2	1.000	1	5	6	0.5	9	0	2	1	0	5	24	2.0
13	GREEN, Mike	3-0	11:52	4.0	0-3	.000	0-1	.000	0-0	.000	0	0	0	0.0	0	0	0	2	0	2	0	0.0
44	COOPER JR., Ford	1-0	01:36	1.6	0-0	.000	0-0	.000	0-0	.000	0	0	0	0.0	0	0	0	0	0	0	0	0.0
Теа	am										35	28	63					5				
Tot	tal	18	3600		492-1165	.422	132-415	.318	211-319	.661	237	411	648	36.0	353	2	243	272	68	158	1327	73.7
Op	ponents	18	3605		468-1030	.454	134-379	.354	323-427	.756	190	480	670	37.2	320	4	262	305	77	140	1393	77.4

#### **Team Statistics**

**Team Results** 

	USC	OPP	Date	Opponent		Score	Att.
Scoring	1327	1393	11/28/2020	vs Liberty	L	62-78	0
Points per game	73.7	77.4	11/29/2020	vs Tulsa	W	69-58	0
Scoring margin	-3.7	-	12/05/2020	at Houston	L	67-77	1859
Field goals-att	492-1165	468-1030	01/02/2021	Florida A&M	W	78-71	3100
Field goal pct	.422	.454	01/06/2021	Texas A&M	w	78-54	3160
3 point fg-att	132-415	134-379	01/16/2021	at LSU	L	80-85	2143
3-point FG pct	.318	.354	01/19/2021	at Missouri	L	70-81	0
3-pt FG made per game	7.3	7.4	01/23/2021	Auburn	L	86-109	3250
Free throws-att	211-319	323-427	01/27/2021	Georgia	W	83-59	3156
Free throw pct	.661	.756	01/30/2021	at Vanderbilt	L	81-93	78
F-Throws made per game	11.7	17.9	02/03/2021	at Florida	W	72-66	2282
Rebounds	648	670	02/06/2021	Mississippi St.	L	59-75	3208
Rebounds per game	36.0	37.2	02/09/2021	Alabama	L	78-81	3089
Rebounding margin	-1.2	-	02/13/2021	Ole Miss	L	74-81	3250
Assists	243	262	02/17/2021	at Tennessee	L	73-93	4191
Assists per game	13.5	14.6	02/20/2021	Missouri	L	78-93	3176
Turnovers	272	305	02/24/2021	at Mississippi St.	L	48-69	1000
Turnovers per game	15.1	16.9	02/27/2021	at Georgia	W	91-70	1638
Turnover margin	+1.8	-					
Assist/turnover ratio	0.9	0.9					
Steals	158	140					
Steals per game	8.8	7.8					
Blocks	68	77					
Blocks per game	3.8	4.3					
Winning streak	1	-					
Home win streak	0	-					
Attendance	25389	13191					
Home games-Avg/Game	8-3174	8-1649					
Neutral site-Avg/Game		2-0					





#### 2020-21 South Carolina Men's Basketball Combined Team Statistics In Conference games

				Score by Periods							
Overall	Home	Away	Neutral	Team	1st	2nd	ОТ	тот			
4-10	2-5	2-5	0-0		-		0	-			
4-10	2-5	2-5	0-0		-		0	1051			
0-0	0-0	0-0	0-0	Opponents	554	555	0	1109			
	4-10 4-10	4-10 2-5 4-10 2-5	4-10 2-5 2-5 4-10 2-5 2-5	4-10         2-5         2-5         0-0           4-10         2-5         2-5         0-0	Overall         Home         Away         Neutral           4-10         2-5         2-5         0-0           4-10         2-5         2-5         0-0	Overall         Home         Away         Neutral           4-10         2-5         2-5         0-0           4-10         2-5         2-5         0-0           4-10         2-5         2-5         0-0	Overall         Home         Away         Neutral           4-10         2-5         2-5         0-0           4-10         2-5         2-5         0-0           4-10         2-5         2-5         0-0	Overall         Home         Away         Neutral           4-10         2-5         2-5         0-0           4-10         2-5         2-5         0-0           4-10         2-5         2-5         0-0           0         0-0         504h Carolina         481         570         0			

#### Team Box Score

No	Player				Tota	ıl	3-Poi	nt	F-Thr	ow		Rebo	ounds	;								
NO.	Player	GP-GS	MIN	AVG	FG-FGA	FG%	3FG-FGA	3FG%	FT-FTA	FT%	OFF	DEF	тот	AVG	PF	DQ	Α	то	BLK	STL	PTS	AVG
00	LAWSON, AJ	14-14	449:11	32.1	85-213	.399	45-122	.369	39-58	.672	17	45	62	4.4	28	0	20	24	2	24	254	18.1
24	BRYANT, Keyshawn	13-3	360:55	27.8	82-162	.506	5-20	.250	39-57	.684	19	55	74	5.7	34	1	20	35	15	20	208	16.0
5	COUISNARD, Jermaine	12-10	319:31	26.6	36-132	.273	18-63	.286	18-29	.621	9	30	39	3.3	23	0	40	33	2	13	108	9.0
10	MINAYA, Justin	13-12	396:34	30.5	36-95	.379	12-51	.235	10-16	.625	39	48	87	6.7	27	0	25	10	10	10	94	7.2
12	HANNIBAL, Trae	13-0	200:36	15.4	27-51	.529	6-10	.600	26-29	.897	12	22	34	2.6	26	0	23	24	1	15	86	6.6
15	LEVEQUE, Wildens	14-13	281:20	20.1	37-62	.597	0-0	.000	14-23	.609	33	43	76	5.4	41	0	10	18	13	7	88	6.3
23	WOODS, Seventh	12-12	259:14	21.6	32-85	.376	4-20	.200	7-8	.875	3	20	23	1.9	27	1	26	27	0	17	75	6.3
1	MOSS, TJ	12-2	180:56	15.1	17-48	.354	8-29	.276	2-3	.667	3	7	10	0.8	21	0	21	14	1	7	44	3.7
4	MCCREARY, Jalyn	11-0	139:50	12.7	17-42	.405	0-0	.000	2-6	.333	16	13	29	2.6	31	0	4	11	13	7	36	3.3
2	ANDERSON, Trey	8-1	55:16	6.9	10-16	.625	2-6	.333	2-5	.400	7	2	9	1.1	5	0	3	0	0	1	24	3.0
14	NELSON, Nathan	12-2	104:22	8.7	8-12	.667	6-8	.750	2-2	1.000	1	5	6	0.5	9	0	2	1	0	5	24	2.0
50	MINOTT, Tre-Vaughn	5-1	33:39	6.7	5-9	.556	0-0	.000	0-2	.000	4	4	8	1.6	3	0	0	2	3	0	10	2.0
44	COOPER JR., Ford	1-0	01:36	1.6	0-0	.000	0-0	.000	0-0	.000	0	0	0	0.0	0	0	0	0	0	0	0	0.0
13	GREEN, Mike	3-0	11:52	4.0	0-3	.000	0-1	.000	0-0	.000	0	0	0	0.0	0	0	0	2	0	2	0	0.0
21	BENSON, Ja'Von	1-0	05:08	5.1	0-2	.000	0-1	.000	0-0	.000	0	1	1	1.0	1	0	0	0	0	0	0	0.0
Tea	m									-	24	21	45					4				
Tot	al	14	2800		392-932	.421	106-331	.320	161-238	.676	187	316	503	35.9	276	2	194	205	60	128	1051	75.1
Ор	ponents	14	2799		373-818	.456	109-302	.361	254-332	.765	157	384	541	38.6	246	2	215	240	62	113	1109	79.2

#### **Team Statistics**

	USC	OPP
Scoring	1051	1109
Points per game	75.1	79.2
Scoring margin	-4.1	-
Field goals-att	392-932	373-818
Field goal pct	.421	.456
3 point fg-att	106-331	109-302
3-point FG pct	.320	.361
3-pt FG made per game	7.6	7.8
Free throws-att	161-238	254-332
Free throw pct	.676	.765
F-Throws made per game	11.5	18.1
Rebounds	503	541
Rebounds per game	35.9	38.6
Rebounding margin	-2.7	-
Assists	194	215
Assists per game	13.9	15.4
Turnovers	205	240
Turnovers per game	14.6	17.1
Turnover margin	+2.5	-
Assist/turnover ratio	0.9	0.9
Steals	128	113
Steals per game	9.1	8.1
Blocks	60	62
Blocks per game	4.3	4.4
Winning streak	1	-
Home win streak	0	-
Attendance	22289	11332
Home games-Avg/Game	7-3184	7-1619
Neutral site-Avg/Game	-	0-0

Date Date	Opponent		Score	Att.
01/06/2021	Texas A&M	W	78-54	3160
01/16/2021	at LSU	L	80-85	2143
01/19/2021	at Missouri	L	70-81	0
01/23/2021	Auburn	L	86-109	3250
01/27/2021	Georgia	W	83-59	3156
01/30/2021	at Vanderbilt	L	81-93	78
02/03/2021	at Florida	W	72-66	2282
02/06/2021	Mississippi St.	L	59-75	3208
02/09/2021	Alabama	L	78-81	3089
02/13/2021	Ole Miss	L	74-81	3250
02/17/2021	at Tennessee	L	73-93	4191
02/20/2021	Missouri	L	78-93	3176
02/24/2021	at Mississippi St.	L	48-69	1000
02/27/2021	at Georgia	W	91-70	1638





# South Carolina - Game Highs

South Carolina - Game mights			
POINTS	91		at Georgia (02/27/2021)
	86		Auburn (01/23/2021)
	83		Georgia (01/27/2021)
	81		at Vanderbilt (01/30/2021)
	80		at LSU (01/16/2021)
FIELD GOALS MADE	37		at Georgia (02/27/2021)
	33		Georgia (01/27/2021)
FIELD GOAL ATTEMPTS	75		Georgia (01/27/2021)
	72		Alabama (02/09/2021)
FIELD GOAL PERCENTAGE	.536	(37-69)	at Georgia (02/27/2021)
	.500	(31-62)	at Vanderbilt (01/30/2021)
3 PT FG MADE	10		at Georgia (02/27/2021)
	10		at Tennessee (02/17/2021)
	10		at Vanderbilt (01/30/2021)
	10		Texas A&M (01/06/2021)
3 PT FG ATTEMPTS	30		Texas A&M (01/06/2021)
	29		at LSU (01/16/2021)
3 PT FG PERCENTAGE	.474	(9-19)	Georgia (01/27/2021)
	.435	(10-23)	at Georgia (02/27/2021)
	.435	(10-23)	at Vanderbilt (01/30/2021)
FREE THROWS MADE	22		Ole Miss (02/13/2021)
	21		Auburn (01/23/2021)
FREE THROW ATTEMPTS	29		Ole Miss (02/13/2021)
	29		Auburn (01/23/2021)
	29		at Houston (12/05/2020)
FREE THROW PERCENTAGE	.917	(11-12)	at Tennessee (02/17/2021)
	.800	(8-10)	Georgia (01/27/2021)
REBOUNDS	45		Georgia (01/27/2021)
	45		Texas A&M (01/06/2021)
ASSISTS	20		at Georgia (02/27/2021)
	18		at LSU (01/16/2021)
STEALS	15		at Georgia (02/27/2021)
	14		Ole Miss (02/13/2021)
BLOCKED SHOTS	7		Alabama (02/09/2021)
	7		Georgia (01/27/2021)
TURNOVERS	24		vs Tulsa (N) (11/29/2020)
	19		Ole Miss (02/13/2021)
	19		Alabama (02/09/2021)
	19		at Houston (12/05/2020)
FOULS	26		at Houston (12/05/2020)
	25		Ole Miss (02/13/2021)





# **Opponent - Game Highs**

POINTS         109           93         93           94         .576           13         13	59) Missouri (02/20/2021) Auburn (01/23/2021)
93         93           93         93           93         93           85         1           FIELD GOALS MADE         40           34         34           FIELD GOAL ATTEMPTS         77           68         1           FIELD GOAL PERCENTAGE         .583           3 PT FG MADE         14	at Tennessee (02/17/2021)         at Vanderbilt (01/30/2021)         at LSU (01/16/2021)         Auburn (01/23/2021)         Missouri (02/20/2021)         Auburn (01/23/2021)         Alabama (02/09/2021)         48)       at Missouri (01/19/2021)         59)       Missouri (02/20/2021)         Auburn (01/23/2021)         Auburn (01/23/2021)
93         93           FIELD GOALS MADE         40           34         34           FIELD GOAL ATTEMPTS         77           68         68           FIELD GOAL PERCENTAGE         .583           3 PT FG MADE         14	at Vanderbilt (01/30/2021)         at LSU (01/16/2021)         Auburn (01/23/2021)         Missouri (02/20/2021)         Auburn (01/23/2021)         Alabama (02/09/2021)         48)       at Missouri (01/19/2021)         49)       Missouri (02/20/2021)         40)       Auburn (01/23/2021)         40)       Auburn (01/23/2021)         40)       Auburn (01/23/2021)
FIELD GOALS MADE       40         FIELD GOAL ATTEMPTS       77         FIELD GOAL PERCENTAGE       .583       (28-4)         576       .576       (34-5)         3 PT FG MADE       14       14	at LSU (01/16/2021)         Auburn (01/23/2021)         Missouri (02/20/2021)         Auburn (01/23/2021)         Alabama (02/09/2021)         I8)       at Missouri (01/19/2021)         I8)       at Missouri (02/20/2021)         I8)       at Missouri (01/19/2021)         I9)       Missouri (02/20/2021)         Auburn (01/23/2021)
FIELD GOALS MADE         40           34         34           FIELD GOAL ATTEMPTS         77           68         68           FIELD GOAL PERCENTAGE         .583           3 PT FG MADE         14	Auburn (01/23/2021)         Missouri (02/20/2021)         Auburn (01/23/2021)         Alabama (02/09/2021)         I8)       at Missouri (01/19/2021)         59)       Missouri (02/20/2021)         Auburn (01/23/2021)         Yessen (02/20/2021)         Auburn (01/23/2021)
Image: Second system         34           FIELD GOAL ATTEMPTS         77           68         68           FIELD GOAL PERCENTAGE         .583           3 PT FG MADE         14	Missouri (02/20/2021)         Auburn (01/23/2021)         Alabama (02/09/2021)         Alabama (02/09/2021)         B)       at Missouri (01/19/2021)         S9)       Missouri (02/20/2021)         Auburn (01/23/2021)
FIELD GOAL ATTEMPTS         77           68         68           FIELD GOAL PERCENTAGE         .583         (28-4           .576         .576         (34-5)           3 PT FG MADE         14         14	Auburn (01/23/2021)           Alabama (02/09/2021)           at Missouri (01/19/2021)           issouri (02/20/2021)           Auburn (01/23/2021)
68           FIELD GOAL PERCENTAGE         .583         (28-4           .576         (34-5           3 PT FG MADE         14	Alabama (02/09/2021)         48)       at Missouri (01/19/2021)         59)       Missouri (02/20/2021)         Auburn (01/23/2021)
FIELD GOAL PERCENTAGE         .583         (28-4           .576         (34-5)           3 PT FG MADE         14	18)       at Missouri (01/19/2021)         59)       Missouri (02/20/2021)         Auburn (01/23/2021)
.576 (34-5 3 PT FG MADE 14	59) Missouri (02/20/2021) Auburn (01/23/2021)
<b>3 PT FG MADE</b> 14	Auburn (01/23/2021)
13	:
	at Vanderbilt (01/30/2021)
3 PT FG ATTEMPTS 34	Alabama (02/09/2021)
33	at Vanderbilt (01/30/2021)
3 PT FG PERCENTAGE .526 (10-1	L9) Mississippi St. (02/06/2021)
.519 (14-2	27) Auburn (01/23/2021)
FREE THROWS MADE 34	Ole Miss (02/13/2021)
31	at Houston (12/05/2020)
FREE THROW ATTEMPTS 44	Ole Miss (02/13/2021)
38	at Houston (12/05/2020)
FREE THROW PERCENTAGE .938 (15-1	L6) Auburn (01/23/2021)
.850 (17-2	20) Alabama (02/09/2021)
REBOUNDS 49	at Mississippi St. (02/24/2021)
46	Mississippi St. (02/06/2021)
46	Auburn (01/23/2021)
ASSISTS 26	at Tennessee (02/17/2021)
21	at Vanderbilt (01/30/2021)
21	Auburn (01/23/2021)
STEALS 11	Ole Miss (02/13/2021)
11	at Houston (12/05/2020)
BLOCKED SHOTS 12	at Florida (02/03/2021)
8	Alabama (02/09/2021)
8	at Houston (12/05/2020)
TURNOVERS 24	vs Tulsa (N) (11/29/2020)
22	Alabama (02/09/2021)
FOULS 25	at Houston (12/05/2020)
22	Mississippi St. (02/06/2021)
22	at Missouri (01/19/2021)





### South Carolina - Game Lows

POINTS     48     at Mississippi St. (02/24/2021)       62     Wississippi St. (02/24/2021)       62     W s Liberty (N) (11/28/2020)       63     at Houston (12/05/2020)       64     at Mississippi St. (02/24/2021)       65     at Mississippi St. (02/24/2021)       66     at Mississippi St. (02/24/2021)       7     at Mississippi St. (02/24/2021)       7     bitsissippi St. (02/24/2021)       7     at Houston (12/05/2020)       7     bitsissippi St. (02/24/2021)       7     bitsissippi St. (02/27/2021)       7     bitsissippi St. (02/27/2021)       7     bitsissipi Bitsit	South Carolina - Galile Lows			
62         vs Liberty (N) (11/29/2020)           67         at Houston (12/05/2020)           69         vs Tulsa (N) (11/29/2020)           69         vs Tulsa (N) (11/29/2020)           FIELD GOAL S MADE         18         at Mississippi St. (02/24/2021)           FIELD GOAL ATTEMPTS         50         at Houston (12/05/2020)           FIELD GOAL PERCENTAGE         .290         (18-62)         at Mississippi St. (02/24/2021)           FIELD GOAL PERCENTAGE         .290         (18-62)         at Mississippi St. (02/24/2021)           3         T S Tulsa (N) (11/29/2020)         at Mississipi St. (02/24/2021)         at Mississipi St. (02/24/2021)           3         T FG MADE         3         vs Liberty (N) (11/28/2020)         at Houston (12/05/2020)           3         T FG ATTEMPTS         17         at Houston (12/05/2020)         vs Liberty (N) (11/28/2020)           3         T F G PERCENTAGE         .176         (3-17)         vs Liberty (N) (11/28/2020)           3         T F G PERCENTAGE         .190         (4-21)         at Mississipi St. (02/24/2021)           FREE THROWS MADE         6         at Florida (02/03/2021)         at Missouri (02/23/2021)           FREE THROW PERCENTAGE         .421         (8-19)         at Missouri (01/19/2021)	POINTS	48		at Mississippi St. (02/24/2021)
67         at Houston (12/05/2020)           69         vs Tuts (N) (11/29/2020)           FIELD GOALS MADE         18         at Mississippi St. (02/04/2021)           FIELD GOAL ATTEMPTS         50         at Houston (12/05/2020)           FIELD GOAL PERCENTAGE         200         (18-62)         at Hississippi St. (02/04/2021)           FIELD GOAL PERCENTAGE         .290         (18-62)         at Mississippi St. (02/04/2021)           3 PT FG MADE         .311         (19-61)         Mississippi St. (02/04/2021)           3 PT FG MADE         .3         vs Liberty (N) (11/28/2020)           4         at Florida (02/03/2021)         at Houston (12/05/2020)           3 PT FG ATTEMPTS         17         at Houston (12/05/2020)           3 PT FG PERCENTAGE         .176         (3-17)         vs Liberty (N) (11/28/2020)           3 PT FG PERCENTAGE         .176         (3-17)         vs Liberty (N) (11/28/2020)           10         (4-21)         at Mississippi St. (02/04/2021)         at Houston (12/05/2020)           58         .176         .317         vs Liberty (N) (11/28/2020)         at Houston (12/05/2021)           58         .176         .317         vs Liberty (N) (11/28/2020)         at Houston (12/05/2021)           6         at Florida (02/03/2021)<		59		Mississippi St. (02/06/2021)
69vs Tulsa (N) (11/29/2020)FIELD GOALS MADE18at Mississippi St. (02/24/2021)19Mississippi St. (02/26/2021)FIELD GOAL ATTEMPTS50at Houston (12/05/2020)vs Tulsa (N) (11/29/2020)vs Tulsa (N) (11/29/2020)FIELD GOAL PERCENTAGE.290(18-62)at Mossissippi St. (02/24/2021).311(19-61)mississippi St. (02/24/2021).311(19-61)at Mississippi St. (02/24/2021).311(19-61)at Mississippi St. (02/24/2021).311(19-61)at Mississippi St. (02/24/2021).311.311at Georgia (02/27/2021).311.311at Georgia (02/27/2021).311.311FREE THROW ATTEMPTS.10.311at Georgia (02/27/2021).311FREE THROW PERCENTAGE.321.311at Mississippi St. (02/24/2021).311FREE THROW PERCENTAGE.321.311at Mississippi St. (02/27/2021).311At Mississippi St. (02/27/2021).311At Mississippi St. (02/27/2021).311At Mississippi St. (02/2021).311At Mississippi St. (02/2020).311At Mississippi St. (02/2020)<		62		vs Liberty (N) (11/28/2020)
FIELD GOALS MADE         18         at Mississippi St. (02/24/2021)           19         Mississippi St. (02/06/2021)           FIELD GOAL ATTEMPTS         50         at Houston (12/05/2020)           54         vs Tulsa (N) (11/29/2020)           FIELD GOAL PERCENTAGE         .290         (18-62)         at Mississippi St. (02/06/2021)           3 PT FG MADE         3         vs Liberty (N) (11/28/2020)         at Mississippi St. (02/06/2021)           3 PT FG ATTEMPTS         17         at Houston (12/05/2020)         at Mississippi St. (02/06/2021)           3 PT FG ATTEMPTS         17         at Houston (12/05/2020)         at Hississippi St. (02/06/2021)           3 PT FG PERCENTAGE         .176         (3-17)         vs Liberty (N) (11/28/2020)           3 PT FG PERCENTAGE         .176         (3-17)         vs Liberty (N) (11/28/2020)           3 PT FG PERCENTAGE         .176         (3-17)         vs Liberty (N) (11/28/2020)           4         at Florida (02/03/2021)         at Georgia (01/27/2021)           FREE THROW S MADE         6         at Florida (02/03/2021)           FREE THROW PERCENTAGE         .10         at Georgia (01/27/2021)           538         (7-13)         at Georgia (01/27/2021)           FREE THROW PERCENTAGE         .24         at Mississippi St.		67		at Houston (12/05/2020)
19Mississippi St. (02/06/2021)FIELD GOAL ATTEMPTS50at Houston (12/05/2020)FIELD GOAL PERCENTAGE.20(18-62)at Mississippi St. (02/24/2021)3 PT FG MADE.31(19-61)Mississippi St. (02/24/2021)3 PT FG MADE.33v S Liberty (N) (11/28/2020)4at Mississippi St. (02/03/2021)3 PT FG ATTEMPTS.17at Houston (12/05/2020)3 PT FG PERCENTAGE.176(3-17)vs Liberty (N) (11/28/2020)3 PT FG PERCENTAGE.176(3-17)vs Liberty (N) (11/28/2020)3 PT FG PERCENTAGE.176(3-17)vs Liberty (N) (11/28/2020)10.190(4-21)at Mississippi St. (02/24/2021)FREE THROWS MADE6at Florida (02/03/2021)6.190at Florida (02/03/2021)7at Georgia (01/27/2021)FREE THROW ATTEMPTS10at Florida (02/03/2021)7.383(7-13)at Georgia (02/27/2021)7.39.101/19/2021)7.30Mississippi St. (02/24/2021)8.33.418.33.11/29/2020)8.33.338.33.339.33.11/29/2020)9.33.33.339.34.339.33.339.33.339.34.349.34.349.35.349.34.349.34.34 </th <th></th> <th>69</th> <th></th> <th>vs Tulsa (N) (11/29/2020)</th>		69		vs Tulsa (N) (11/29/2020)
FIELD GOAL ATTEMPTS         50         at Houston (12/05/2020)           FIELD GOAL PERCENTAGE         .290         (18-62)         at Mississippi St. (02/24/2021)           3 3 PT FG MADE         .311         (19-61)         Mississippi St. (02/24/2021)           3 3 PT FG MADE         .3         vs Liberty (N) (11/28/2020)           4         at Florida (02/03/2021)           3 PT FG ATTEMPTS         17         at Houston (12/05/2020)           3 PT FG PERCENTAGE         .176         (3-17)         vs Liberty (N) (11/28/2020)           3 PT FG PERCENTAGE         .176         (3-17)         vs Liberty (N) (11/28/2020)           3 PT FG PERCENTAGE         .176         (3-17)         vs Liberty (N) (11/28/2020)           5 FREE THROWS MADE         6         at Florida (02/03/2021)         at Georgia (02/27/2021)           5 FREE THROW ATTEMPTS         10         at Florida (02/03/2021)         Georgia (01/27/2021)           5 FREE THROW PERCENTAGE         .421         (8-19)         at Missouri (01/19/2021)           5 STS         7         vs Liberty (N) (11/28/2020)         Mississippi St. (02/26/2021)           ASSISTS         7         vs Liberty (N) (11/28/2020)         Mississippi St. (02/26/2021)           ASSISTS         7         vs Liberty (N) (11/28/2020)         Misso	FIELD GOALS MADE	18		at Mississippi St. (02/24/2021)
54         vs Tulsa (N) (11/29/2020)           FIELD GOAL PERCENTAGE         .290         (18-62)         at Mississippi St. (02/24/2021)           .311         (19-61)         Mississippi St. (02/24/2021)           3 PT FG MADE         3         vs Liberty (N) (11/28/2020)           4         at Mississippi St. (02/24/2021)         at Florida (02/03/2021)           3 PT FG ATTEMPTS         17         at Houston (12/05/2020)           3 PT FG PERCENTAGE         .176         (3-17)           .190         (4-21)         at Kississippi St. (02/24/2021)           FREE THROWS MADE         6         at Florida (02/03/2021)           .190         (4-21)         at Mississippi St. (02/24/2021)           FREE THROW ATTEMPTS         10         at Florida (02/03/2021)           .190         (4-21)         at Mississippi St. (02/24/2021)           FREE THROW ATTEMPTS         10         Georgia (02/27/2021)           FREE THROW PERCENTAGE         .421         (8-19)         at Mississippi St. (02/02/021)           .538         (7-13)         at Georgia (02/27/2021)		19		Mississippi St. (02/06/2021)
FIELD GOAL PERCENTAGE         .290         (18-62)         at Mississippi St. (02/24/2021)           .311         (19-61)         Mississippi St. (02/24/2021)         at Mississippi St. (02/24/2021)           3 PT FG MADE         3         vs. Liberty (N) (11/28/2020)         at Mississippi St. (02/24/2021)           3 PT FG ATTEMPTS         17         at Houston (12/05/2020)         at Mississippi St. (02/24/2021)           3 PT FG ATTEMPTS         17         at Houston (12/05/2020)         vs. Liberty (N) (11/28/2020)           3 PT FG PERCENTAGE         .176         (3-17)         vs. Liberty (N) (11/28/2020)           3 PT FG PERCENTAGE         .176         (3-17)         vs. Liberty (N) (11/28/2020)           4         at Florida (02/03/2021)         at Mississippi St. (02/24/2021)           FREE THROWS MADE         6         at Florida (02/03/2021)           FREE THROW ATTEMPTS         10         at Florida (02/03/2021)           FREE THROW PERCENTAGE         .421         (8-19)         at Missouri (01/19/2021)           FREE THROW PERCENTAGE         .421         (8-19)         at Missouri (02/27/2021)           REBOUNDS         .24         at Missouri (02/27/2021)         at Mississippi St. (02/04/2021)           .351STS         .7         vs. Liberty (N) (11/28/2020)         Missouri (02/20/2021)	FIELD GOAL ATTEMPTS	50		at Houston (12/05/2020)
.311         (19-61)         Mississippi St. (02/06/2021)           3 PT FG MADE         3         vs Liberty (N) (11/28/2020)           4         at Mississippi St. (02/24/2021)           4         at Florida (02/03/2021)           3 PT FG ATTEMPTS         17           3 PT FG PERCENTAGE         17           17         vs Liberty (N) (11/28/2020)           3 PT FG PERCENTAGE         1.76           17         vs Liberty (N) (11/28/2020)           3 PT FG PERCENTAGE         1.76           190         (4-21)           4         at Florida (02/03/2021)           5         4           6         at Florida (02/03/2021)           7         at Georgia (02/27/2021)           5         10         4           7         at Georgia (02/27/2021)           5         10         at Florida (02/03/2021)           6         4         10           7         3         3           7         3         3           7         3         4           8         7-13)         3           8         7-13)         3           8         Mississipipi St. (02/04/2021) <td< th=""><th></th><th>54</th><th></th><th>vs Tulsa (N) (11/29/2020)</th></td<>		54		vs Tulsa (N) (11/29/2020)
3 PT FG MADE       3       vs Liberty (N) (11/28/2020)         4       at Mississippi St. (02/24/2021)         3 PT FG ATTEMPTS       17       at Houston (12/05/2020)         3 PT FG PERCENTAGE       17       vs Liberty (N) (11/28/2020)         3 PT FG PERCENTAGE       1.76       (3-17)       vs Liberty (N) (11/28/2020)         3 PT FG PERCENTAGE       1.76       (3-17)       vs Liberty (N) (11/28/2020)         3 PT FG PERCENTAGE       1.76       (3-17)       vs Liberty (N) (11/28/2020)         FREE THROWS MADE       6       at Florida (02/03/2021)       at Georgia (02/27/2021)         FREE THROW ATTEMPTS       10       at Florida (02/03/2021)       at Georgia (01/27/2021)         FREE THROW PERCENTAGE       .421       (8-19)       at Missouri (01/19/2021)         .538       (7-13)       at Georgia (02/27/2021)         REBOUNDS       24       at Mississippi St. (02/06/2021)         ASSISTS       7       vs Liberty (N) (11/28/2020)         8       Missouri (02/20/2021)         5       3       Missouri (02/20/2021)         BLOCKED SHOTS       1       at Vanderbilt (01/30/2021)         2       Florida ASM (01/20/2021)       at Houston (12/05/2020)	FIELD GOAL PERCENTAGE	.290	(18-62)	at Mississippi St. (02/24/2021)
4         at Mississippi St. (02/24/2021)           4         at Florida (02/03/2021)           3 PT FG ATTEMPTS         17         at Houston (12/05/2020)           17         vs Liberty (N) (11/28/2020)         vs Liberty (N) (11/28/2020)           3 PT FG PERCENTAGE         .176         (3-17)         vs Liberty (N) (11/28/2020)           3 PT FG PERCENTAGE         .176         (3-17)         vs Liberty (N) (11/28/2020)           FREE THROWS MADE         6         at Florida (02/03/2021)           FREE THROW ATTEMPTS         10         at Florida (02/23/2021)           FREE THROW PERCENTAGE         .421         (8-19)         at Missouri (01/19/2021)           FREE THROW PERCENTAGE         .421         (8-19)         at Missouri (02/27/2021)           FREE THROW PERCENTAGE         .421         (8-19)         at Mississippi St. (02/24/2021)           Georgia (01/27/2021)         .538         (7-13)         at Georgia (02/27/2021)           REBOUNDS         24         at Mississippi St. (02/06/2021)         At Mississippi St. (02/06/2021)           ASSISTS         7         vs Liberty (N) (11/28/2020)         Mississippi St. (02/20/2021)           BLOCKED SHOTS         1         at Vanderbill (01/30/2021)         Missouri (02/20/2021)           2         Florida A&M (01		.311	(19-61)	Mississippi St. (02/06/2021)
4at Florida (02/03/2021)3 PT FG ATTEMPTS17at Houston (12/05/2020)17vs Liberty (N) (11/28/2020)3 PT FG PERCENTAGE.176(3-17)190(4-21)at Mississipi St. (02/24/2021)FREE THROWS MADE6at Florida (02/03/2021)7at Georgia (02/27/2021)7at Georgia (02/27/2021)7at Georgia (02/27/2021)7florida (02/03/2021)7at Georgia (02/27/2021)7st Florida (02/03/2021)7at Georgia (02/27/2021)7at Georgia (02/27/2021)7st Georgia (02/27/2021)7at Georgia (02/27/2021)8(7-13)8Mississippi St. (02/04/2021)8Missouri (02/20/2021)8Missouri (02/20/2021)8Missouri (02/20/2021)9at Houston (12/05/2020)9at Vanderbiit (01/30/2021)9Florida A&M (01/20/2021)9Florida A&M (01/20/2021)94t Houston (12/05/2020)94t Houston (12/05/2020)94t Houston (12/05/2020)94t Houston (12/05/2020)94t Houston (12/05/2020)94t Houston (12/05/2020)94t Ho	3 PT FG MADE	3		vs Liberty (N) (11/28/2020)
3 PT FG ATTEMPTS         17         at Houston (12/05/2020)           3 PT FG PERCENTAGE         .176         (3-17)         vs Liberty (N) (11/28/2020)           3 PT FG PERCENTAGE         .176         (3-17)         vs Liberty (N) (11/28/2020)           3 PT FG PERCENTAGE         .176         (3-17)         vs Liberty (N) (11/28/2020)           4 Houston (12/05/2021)         at Mississippi St. (02/24/2021)         at Mississippi St. (02/24/2021)           FREE THROW ATTEMPTS         10         at Florida (02/03/2021)           Georgia (01/27/2021)         10         Georgia (01/27/2021)           FREE THROW PERCENTAGE         .421         (8-19)         at Missouri (01/19/2021)           FREE THROW PERCENTAGE         .421         (8-19)         at Georgia (02/27/2021)           REBOUNDS         24         at Mississippi St. (02/04/2021)           ASSISTS         7         Vs Liberty (N) (11/28/2020)           ASSISTS         7         Vs Liberty (N) (11/28/2020)           8         Missouri (02/20/2021)         3           STEALS         2         at Houston (12/05/2020)           8         Missouri (02/20/2021)         3           8         Missouri (02/20/2021)           9         at Vanderbilt (01/30/2021)           9		4		at Mississippi St. (02/24/2021)
17         vs Liberty (N) (11/28/2020)           3 PT FG PERCENTAGE         .176         (3-17)         vs Liberty (N) (11/28/2020)           .190         (4-21)         at Mississippi St. (02/24/2021)           FREE THROWS MADE         6         at Florida (02/03/2021)           7         at Georgia (02/27/2021)           FREE THROW ATTEMPTS         10         at Florida (02/03/2021)           6         at Florida (02/03/2021)           7         at Georgia (01/27/2021)           FREE THROW PERCENTAGE         .421         (8-19)           6         .73         at Georgia (02/27/2021)           FREE THROW PERCENTAGE         .421         (8-19)           7         at Georgia (02/27/2021)           7         at Georgia (02/27/2021)           7         at Georgia (02/27/2021)           8         Mississippi St. (02/06/2021)           8         Missouri (01/19/2021)           8         Missouri (02/20/2021)           8         Missouri (02/20/2021) <th></th> <th>4</th> <th></th> <th>at Florida (02/03/2021)</th>		4		at Florida (02/03/2021)
3 PT FG PERCENTAGE         .176         (3-17)         vs Liberty (N) (11/28/2020)           at Mississippi St. (02/24/2021)         at Mississippi St. (02/24/2021)           FREE THROWS MADE         6         at Florida (02/03/2021)           fREE THROW ATTEMPTS         10         at Florida (02/03/2021)           FREE THROW PERCENTAGE         10         at Florida (02/03/2021)           FREE THROW PERCENTAGE         .421         (8-19)           at Georgia (01/27/2021)         at Georgia (01/27/2021)           FREE THROW PERCENTAGE         .421         (8-19)           at Missouri (01/19/2021)         .538         (7-13)           reBounds         24         at Mississippi St. (02/24/2021)           Mississippi St. (02/06/2021)         .538         (7-13)           ASSISTS         7         vs Liberty (N) (11/28/2020)           BLOCKED SHOTS         2         at Houston (12/05/2020)           3         Missouri (02/20/2021)           2         Florida A&M (01/02/2021)           2         at Houston (12/05/2020)	3 PT FG ATTEMPTS	17		at Houston (12/05/2020)
.190         (4-21)         at Mississippi St. (02/24/2021)           FREE THROWS MADE         6         at Florida (02/03/2021)           7         at Georgia (02/27/2021)           FREE THROW ATTEMPTS         10         at Florida (02/03/2021)           6         at Florida (02/03/2021)           7         at Georgia (01/27/2021)           6         6         at Missouri (01/19/2021)           7         at Georgia (02/27/2021)           8         7         ys Liberty (N) (11/28/2020)           8         7         ys Liberty (N) (11/28/2020)           8         7         ys Liberty (N) (11/28/2020)           8         7         ys Liberty (N) (11/205/2020)           9         7         ys Liberty (N) (11/205/2020)           8         7         3 </th <th></th> <th>17</th> <th></th> <th>vs Liberty (N) (11/28/2020)</th>		17		vs Liberty (N) (11/28/2020)
.190         (4-21)         at Mississippi St. (02/24/2021)           FREE THROWS MADE         6         at Florida (02/03/2021)           7         at Georgia (02/27/2021)           FREE THROW ATTEMPTS         10         at Florida (02/03/2021)           6         at Florida (02/03/2021)           7         at Georgia (01/27/2021)           6         6         at Missouri (01/19/2021)           7         at Georgia (02/27/2021)           8         7         ys Liberty (N) (11/28/2020)           8         7         ys Liberty (N) (11/28/2020)           8         7         ys Liberty (N) (11/28/2020)           8         7         ys Liberty (N) (11/205/2020)           9         7         ys Liberty (N) (11/205/2020)           8         7         3 </th <th>3 PT FG PERCENTAGE</th> <th>.176</th> <th>(3-17)</th> <th>vs Liberty (N) (11/28/2020)</th>	3 PT FG PERCENTAGE	.176	(3-17)	vs Liberty (N) (11/28/2020)
T         at Georgia (02/27/2021)           FREE THROW ATTEMPTS         10         at Florida (02/03/2021)           Image: 100         Georgia (01/27/2021)         Georgia (01/27/2021)           FREE THROW PERCENTAGE         .421         (8-19)         at Missouri (01/19/2021)           FREBOUNDS         24         at Georgia (02/27/2021)           REBOUNDS         24         at Mississippi St. (02/24/2021)           ASSISTS         7         vs Liberty (N) (11/28/2020)           BIOCKED SHOTS         2         at Houston (12/05/2020)           BLOCKED SHOTS         1         at Vanderbilt (01/30/2021)           2         Florida A&M (01/02/2021)           3         Houston (12/05/2020)           3         Houston (12/05/2020)           3         At Vanderbilt (01/30/2021)           3         At Vanderbilt (01/30/2021)           3         At Houston (12/05/2020)		.190	(4-21)	1
FREE THROW ATTEMPTS         10         at Florida (02/03/2021) Georgia (01/27/2021)           FREE THROW PERCENTAGE         .421         (8-19)         at Missouri (01/19/2021)           FREE THROW PERCENTAGE         .421         (8-19)         at Missouri (01/19/2021)           REBOUNDS         .538         (7-13)         at Georgia (02/27/2021)           REBOUNDS         24         at Mississippi St. (02/04/2021)           ASSISTS         7         vs Liberty (N) (11/28/2020)           Missouri (02/20/2021)         8         Missouri (02/20/2021)           STEALS         2         at Houston (12/05/2020)           BLOCKED SHOTS         1         at Vanderbilt (01/30/2021)           Florida A&M (01/02/2021)         2         at Houston (12/05/2020)	FREE THROWS MADE	6		at Florida (02/03/2021)
10Georgia (01/27/2021)FREE THROW PERCENTAGE.421(8-19)at Missouri (01/19/2021).538.713)at Georgia (02/27/2021)REBOUNDS24at Mississippi St. (02/24/2021).30.30Mississippi St. (02/06/2021)ASSISTS.7vs Liberty (N) (11/28/2020).30.30Missouri (02/20/2021)STEALS.2at Houston (12/05/2020)BLOCKED SHOTS.1.4.2.4Vanderbilt (01/30/2021).3.4Vanderbilt (01/30/2021).3.4Vanderbilt (01/20/2021).3.4		7		at Georgia (02/27/2021)
10Georgia (01/27/2021)FREE THROW PERCENTAGE.421(8-19)at Missouri (01/19/2021).538.713)at Georgia (02/27/2021)REBOUNDS24at Mississippi St. (02/24/2021).30.30Mississippi St. (02/06/2021)ASSISTS.7vs Liberty (N) (11/28/2020).30.30Missouri (02/20/2021)STEALS.2at Houston (12/05/2020)BLOCKED SHOTS.1.4.2.4Vanderbilt (01/30/2021).3.4Vanderbilt (01/30/2021).3.4Vanderbilt (01/20/2021).3.4	FREE THROW ATTEMPTS	10		at Florida (02/03/2021)
.538         (7-13)         at Georgia (02/27/2021)           REBOUNDS         24         at Mississippi St. (02/24/2021)           30         Mississippi St. (02/06/2021)           ASSISTS         7         vs Liberty (N) (11/28/2020)           Missouri (02/20/2021)         8           STEALS         2         at Houston (12/05/2020)           BLOCKED SHOTS         1         at Vanderbilt (01/30/2021)           Florida A&M (01/02/2021)         2         at Houston (12/05/2020)		10		
REBOUNDS         24         at Mississippi St. (02/24/2021)           30         Mississippi St. (02/06/2021)           ASSISTS         7         vs Liberty (N) (11/28/2020)           8         Missouri (02/20/2021)           STEALS         2         at Houston (12/05/2020)           BLOCKED SHOTS         1         at Vanderbilt (01/30/2021)           Florida A&M (01/02/2021)         2         at Houston (12/05/2020)	FREE THROW PERCENTAGE	.421	(8-19)	at Missouri (01/19/2021)
30         Mississippi St. (02/06/2021)           ASSISTS         7         vs Liberty (N) (11/28/2020)           8         Missouri (02/20/2021)           STEALS         2         at Houston (12/05/2020)           3         Missouri (02/20/2021)           BLOCKED SHOTS         1         at Vanderbilt (01/30/2021)           2         Florida A&M (01/02/2021)           2         at Houston (12/05/2020)           3         dissouri (02/20/2021)		.538	(7-13)	at Georgia (02/27/2021)
ASSISTS         7         vs Liberty (N) (11/28/2020)           8         Missouri (02/20/2021)           STEALS         2         at Houston (12/05/2020)           3         Missouri (02/20/2021)           BLOCKED SHOTS         1         at Vanderbilt (01/30/2021)           2         Florida A&M (01/02/2021)           2         at Houston (12/05/2020)	REBOUNDS	24		at Mississippi St. (02/24/2021)
8         Missouri (02/20/2021)           STEALS         2         at Houston (12/05/2020)           3         Missouri (02/20/2021)           BLOCKED SHOTS         1         at Vanderbilt (01/30/2021)           2         Florida A&M (01/02/2021)           2         at Houston (12/05/2020)		30		Mississippi St. (02/06/2021)
STEALS         2         at Houston (12/05/2020)           BLOCKED SHOTS         1         at Vanderbilt (01/30/2021)           2         Florida A&M (01/02/2021)           2         at Houston (12/05/2020)	ASSISTS	7		vs Liberty (N) (11/28/2020)
3         Missouri (02/20/2021)           BLOCKED SHOTS         1         at Vanderbilt (01/30/2021)           2         Florida A&M (01/02/2021)           2         at Houston (12/05/2020)		8		Missouri (02/20/2021)
BLOCKED SHOTS         1         at Vanderbilt (01/30/2021)           2         Florida A&M (01/02/2021)           2         at Houston (12/05/2020)	STEALS	2		at Houston (12/05/2020)
2 Florida A&M (01/02/2021) 2 at Houston (12/05/2020)		3		Missouri (02/20/2021)
2 at Houston (12/05/2020)	BLOCKED SHOTS	1		at Vanderbilt (01/30/2021)
		2		Florida A&M (01/02/2021)
2 vs Tulsa (N) (11/29/2020)		2		at Houston (12/05/2020)
		2		vs Tulsa (N) (11/29/2020)
2 vs Liberty (N) (11/28/2020)		2		vs Liberty (N) (11/28/2020)
TURNOVERS         9         Missouri (02/20/2021)	TURNOVERS	9		Missouri (02/20/2021)
11 at Mississippi St. (02/24/2021)		11		at Mississippi St. (02/24/2021)
11 Florida A&M (01/02/2021)		11		Florida A&M (01/02/2021)
FOULS         14         at Mississippi St. (02/24/2021)	FOULS	14		at Mississippi St. (02/24/2021)
16 Mississippi St. (02/06/2021)		16		
16 Auburn (01/23/2021)				:
16 Texas A&M (01/06/2021)				÷
16 vs Liberty (N) (11/28/2020)		16		1





# 2020-21 South Carolina Men's Basketball Team High/Low Analysis All games

# **Opponent - Game Lows**

opponent - dame Lows			
POINTS	54		Texas A&M (01/06/2021)
	58		vs Tulsa (N) (11/29/2020)
	59		Georgia (01/27/2021)
	66		at Florida (02/03/2021)
	69		at Mississippi St. (02/24/2021)
FIELD GOALS MADE	17		Texas A&M (01/06/2021)
	21		Georgia (01/27/2021)
	21		at Houston (12/05/2020)
	21		vs Tulsa (N) (11/29/2020)
FIELD GOAL ATTEMPTS	44		Ole Miss (02/13/2021)
	48		at Missouri (01/19/2021)
	48		vs Liberty (N) (11/28/2020)
FIELD GOAL PERCENTAGE	.318	(21-66)	Georgia (01/27/2021)
	.340	(17-50)	Texas A&M (01/06/2021)
3 PT FG MADE	3		Ole Miss (02/13/2021)
	4		at Mississippi St. (02/24/2021)
	4		Georgia (01/27/2021)
	4		at Houston (12/05/2020)
	4		vs Tulsa (N) (11/29/2020)
3 PT FG ATTEMPTS	10		Ole Miss (02/13/2021)
	12		at Mississippi St. (02/24/2021)
3 PT FG PERCENTAGE	.154	(4-26)	Georgia (01/27/2021)
	.200	(5-25)	Texas A&M (01/06/2021)
FREE THROWS MADE	9		at Florida (02/03/2021)
	12		vs Tulsa (N) (11/29/2020)
FREE THROW ATTEMPTS	15		at Florida (02/03/2021)
	16		Auburn (01/23/2021)
FREE THROW PERCENTAGE	.600	(12-20)	vs Tulsa (N) (11/29/2020)
	.600	(9-15)	at Florida (02/03/2021)
REBOUNDS	27		vs Liberty (N) (11/28/2020)
	29		vs Tulsa (N) (11/29/2020)
ASSISTS	10		at LSU (01/16/2021)
	10		at Houston (12/05/2020)
	10		vs Tulsa (N) (11/29/2020)
STEALS	3		vs Liberty (N) (11/28/2020)
	4		Auburn (01/23/2021)
BLOCKED SHOTS	1		Missouri (02/20/2021)
	1		Texas A&M (01/06/2021)
	1		vs Tulsa (N) (11/29/2020)
TURNOVERS	9		Missouri (02/20/2021)
	9		at Houston (12/05/2020)
			vs Tulsa (N) (11/29/2020)
FOULS	12		
FOULS	12 14		at Georgia (02/27/2021)
FOULS			





#### 2020-21 South Carolina Men's Basketball Player Highs Analysis All games

South Carolina - Individual Game Highs			
POINTS	30		AJ Lawson vs Texas A&M (01/06/2021)
	26		Keyshawn Bryant at LSU (01/16/2021)
	25		AJ Lawson vs Florida A&M (01/02/2021)
	24		Keyshawn Bryant vs Auburn (01/23/2021)
	23		Jermaine Couisnard at Georgia (02/27/2021)
	23		AJ Lawson vs Auburn (01/23/2021)
FIELD GOALS MADE	10		Keyshawn Bryant at LSU (01/16/2021)
	10		AJ Lawson vs Texas A&M (01/06/2021)
FIELD GOAL ATTEMPTS	22		AJ Lawson vs Texas A&M (01/06/2021)
	20		AJ Lawson at Tennessee (02/17/2021)
FIELD GOAL PERCENTAGE (min 5 made)	1.000	(6-6)	Trae Hannibal vs Missouri (02/20/2021)
	.857	(6-7)	Wildens Leveque vs Ole Miss (02/13/2021)
3 PT FG MADE	6	( - /	AJ Lawson vs Auburn (01/23/2021)
	5		AJ Lawson vs Alabama (02/09/2021)
	5		Jermaine Couisnard vs Texas A&M (01/06/2021)
3 PT FG ATTEMPTS	14		AJ Lawson at LSU (01/16/2021)
	13		AJ Lawson vs Alabama (02/09/2021)
3 PT FG PERCENTAGE (min 2 made)	1.000	(3-3)	Justin Minaya at Houston (12/05/2020)
	1.000	(2-2)	Trae Hannibal vs Missouri (02/20/2021)
	1.000	(2-2)	TJ Moss at Houston (12/05/2020)
FREE THROWS MADE	8	(= =)	AJ Lawson vs Missouri (02/20/2021)
	8		Trae Hannibal vs Ole Miss (02/13/2021)
FREE THROW ATTEMPTS	10		AJ Lawson vs Missouri (02/20/2021)
	10		Jermaine Couisnard vs Auburn (01/23/2021)
FREE THROW PERCENTAGE (min 3 made)	1.000	(8-8)	Trae Hannibal vs Ole Miss (02/13/2021)
	1.000	(6-6)	Keyshawn Bryant at Tennessee (02/17/2021)
	1.000	(4-4)	Trae Hannibal at Florida (02/03/2021)
	1.000	(4-4)	AJ Lawson at Vanderbilt (01/30/2021)
	1.000	(4-4)	AJ Lawson vs Florida A&M (01/02/2021)
	1.000	(4-4)	Trae Hannibal at Houston (12/05/2020)
	1.000	(4-4)	Wildens Leveque vs Liberty (N) (11/28/2020)
	1.000	(3-3)	Keyshawn Bryant vs Ole Miss (02/13/2021)
	1.000	(3-3)	Keyshawn Bryant vs Georgia (01/27/2021)
REBOUNDS	11	(3 3)	Justin Minaya at Missouri (01/19/2021)
	10		Wildens Leveque vs Mississippi St. (02/06/2021)
	10		Keyshawn Bryant vs Georgia (01/27/2021)
	10		Wildens Leveque vs Auburn (01/23/2021)
	10		Justin Minaya at LSU (01/16/2021)
	10		Justin Minaya vs Florida A&M (01/02/2021)
ASSISTS	7		Seventh Woods at Tennessee (02/17/2021)
	6		Trae Hannibal vs Georgia (01/27/2021)
	6		Jermaine Couisnard vs Auburn (01/23/2021)
STEALS	5		AJ Lawson at LSU (01/16/2021)
	4		Trae Hannibal at Georgia (02/27/2021)
	4		AJ Lawson at Georgia (02/27/2021)
	4		Jermaine Couisnard vs Florida A&M (01/02/2021)
	4		TJ Moss vs Tulsa (N) (11/29/2020)
BLOCKED SHOTS	4		Jalyn McCreary vs Georgia (01/27/2021)
	4		Keyshawn Bryant at LSU (01/16/2021)
TURNOVERS	7		Keyshawn Bryant at Tennessee (02/17/2021)
	6		Seventh Woods vs Texas A&M (01/06/2021)
FOULS	5		Keyshawn Bryant vs Ole Miss (02/13/2021)
			Seventh Woods vs Ole Miss (02/13/2021)
	5		Seventin WOOUS VS OIE MISS (02/15/2021)





## 2020-21 South Carolina Men's Basketball Player Highs Analysis All games

# **Opponent - Individual Game Highs**

POINTS	31		Devontae Shuler vs Ole Miss (02/13/2021)
	29		Victor Bailey Jr. at Tennessee (02/17/2021)
	29		D.J. Stewart Jr. vs Mississippi St. (02/06/2021)
	29		Maxwell Evans at Vanderbilt (01/30/2021)
	28		Emanuel Miller vs Texas A&M (01/06/2021)
FIELD GOALS MADE	10		D.J. Stewart Jr. vs Mississippi St. (02/06/2021)
	10		Emanuel Miller vs Texas A&M (01/06/2021)
FIELD GOAL ATTEMPTS	19		Cameron Thomas at LSU (01/16/2021)
	17		D.J. Stewart Jr. vs Mississippi St. (02/06/2021)
FIELD GOAL PERCENTAGE (min 5 made)	1.000	(5-5)	Jeremiah Tilmon vs Missouri (02/20/2021)
	1.000	(5-5)	Omar Payne at Florida (02/03/2021)
3 PT FG MADE	7		Victor Bailey Jr. at Tennessee (02/17/2021)
	5		Maxwell Evans at Vanderbilt (01/30/2021)
3 PT FG ATTEMPTS	10		Victor Bailey Jr. at Tennessee (02/17/2021)
	10		John Petty Jr. vs Alabama (02/09/2021)
3 PT FG PERCENTAGE (min 2 made)	1.000	(2-2)	Derek Fountain vs Mississippi St. (02/06/2021)
	.750	(3-4)	Justin Kier at Georgia (02/27/2021)
	.750	(3-4)	Keegan McDowell vs Liberty (N) (11/28/2020)
FREE THROWS MADE	14	(,,,,,,,,,,,,,,,,,,,,,,,,,,,,,,,,,,,,,,	Quentin Grimes at Houston (12/05/2020)
	14		Devontae Shuler vs Ole Miss (02/13/2021)
FREE THROW ATTEMPTS	+ + +		
FREE INKOW ATTEMPTS	16		Devontae Shuler vs Ole Miss (02/13/2021)
	15	(0, 0)	Quentin Grimes at Houston (12/05/2020)
FREE THROW PERCENTAGE (min 3 made)	1.000	(8-8)	Jaden Springer at Tennessee (02/17/2021)
	1.000	(8-8)	Scotty Pippen Jr. at Vanderbilt (01/30/2021)
	1.000	(7-7)	Jeremiah Tilmon vs Missouri (02/20/2021)
	1.000	(6-6)	Allen Flanigan vs Auburn (01/23/2021)
	1.000	(5-5)	D.J. Stewart Jr. vs Mississippi St. (02/06/2021)
	1.000	(4-4)	Andrew Garcia at Georgia (02/27/2021)
	1.000	(4-4)	Torrence Watson vs Missouri (02/20/2021)
	1.000	(4-4)	Jaden Shackelford vs Alabama (02/09/2021)
	1.000	(4-4)	James Rojas vs Alabama (02/09/2021)
	1.000	(4-4)	lverson Molinar vs Mississippi St. (02/06/2021)
	1.000	(4-4)	P.J. Horne vs Georgia (01/27/2021)
	1.000	(4-4)	Dru Smith at Missouri (01/19/2021)
	1.000	(4-4)	Darius Days at LSU (01/16/2021)
	1.000	(3-3)	Dru Smith vs Missouri (02/20/2021)
	1.000	(3-3)	Robert Allen vs Ole Miss (02/13/2021)
	1.000	(3-3)	John Petty Jr. vs Alabama (02/09/2021)
	1.000	(3-3)	JT Thor vs Auburn (01/23/2021)
REBOUNDS	13		Tolu Smith at Mississippi St. (02/24/2021)
	10		Jeremiah Tilmon at Missouri (01/19/2021)
ASSISTS	12		Sharife Cooper vs Auburn (01/23/2021)
	7		Dru Smith vs Missouri (02/20/2021)
			· []
	7		Herbert Jones vs Alabama (02/09/2021)
			Scotty Pippen Jr. at Vanderbilt (01/30/2021)
	7		
STEALS	7		Scotty Pippen Jr. at Vanderbilt (01/30/2021)
STEALS	7 7 7		Scotty Pippen Jr. at Vanderbilt (01/30/2021) Sahvir Wheeler vs Georgia (01/27/2021)
STEALS BLOCKED SHOTS	7 7 7 5		Scotty Pippen Jr. at Vanderbilt (01/30/2021) Sahvir Wheeler vs Georgia (01/27/2021) Dylan Disu at Vanderbilt (01/30/2021)
	7 7 7 5 4		Scotty Pippen Jr. at Vanderbilt (01/30/2021) Sahvir Wheeler vs Georgia (01/27/2021) Dylan Disu at Vanderbilt (01/30/2021) Justin Gorham at Houston (12/05/2020)
	7 7 7 5 4 7		Scotty Pippen Jr. at Vanderbilt (01/30/2021) Sahvir Wheeler vs Georgia (01/27/2021) Dylan Disu at Vanderbilt (01/30/2021) Justin Gorham at Houston (12/05/2020) Colin Castleton at Florida (02/03/2021) Abdul Ado at Mississippi St. (02/24/2021)
	7 7 7 5 4 7 3		Scotty Pippen Jr. at Vanderbilt (01/30/2021) Sahvir Wheeler vs Georgia (01/27/2021) Dylan Disu at Vanderbilt (01/30/2021) Justin Gorham at Houston (12/05/2020) Colin Castleton at Florida (02/03/2021)





## 2020-21 South Carolina Men's Basketball Player Highs Analysis All games

#### **Opponent - Individual Game Highs**

FOULS	5 Luis Rodriguez vs Ole Miss (02/13/2021)	
	5 Herbert Jones vs Alabama (02/09/2021)	
	5 Brison Gresham at Houston (12/05/2020)	
	5 DeJon Jarreau at Houston (12/05/2020)	





#### 2020-21 South Carolina Men's Basketball Category Leaders All games

#### Points

##	Player	G	Pts	Pts/G
00	Lawson, AJ	18	313	17.4
24	Bryant, Keyshawn	16	230	14.4
5	Couisnard, Jermaine	16	163	10.2
10	Minaya, Justin	17	130	7.6
15	Leveque, Wildens	18	107	5.9
12	Hannibal, Trae	17	104	6.1
23	Woods, Seventh	16	91	5.7
1	Moss, TJ	15	63	4.2
4	McCreary, Jalyn	14	48	3.4
2	Anderson, Trey	11	28	2.5
14	Nelson, Nathan	12	24	2.0
20	Frink, Alanzo	3	10	3.3
50	Minott, Tre-Vaughn	5	10	2.0
21	Benson, Ja'Von	2	6	3.0

# Field Goal Percentage

##	Player	FG	Att	Pct
14	Nelson, Nathan	8	12	.667
2	Anderson, Trey	12	20	.600
50	Minott, Tre-Vaughn	5	9	.556
15	Leveque, Wildens	41	74	.554
24	Bryant, Keyshawn	91	184	.495
12	Hannibal, Trae	33	67	.493
20	Frink, Alanzo	4	9	.444
4	McCreary, Jalyn	22	51	.431
00	Lawson, AJ	106	258	.411
10	Minaya, Justin	49	123	.398
1	Moss, TJ	23	58	.397
23	Woods, Seventh	40	105	.381
21	Benson, Ja'Von	2	6	.333
5	Couisnard, Jermaine	56	186	.301

#### **Scoring Average**

##	Player	G	Pts	Pts/G
00	Lawson, AJ	18	313	17.4
24	Bryant, Keyshawn	16	230	14.4
5	Couisnard, Jermaine	16	163	10.2
10	Minaya, Justin	17	130	7.6
12	Hannibal, Trae	17	104	6.1
15	Leveque, Wildens	18	107	5.9
23	Woods, Seventh	16	91	5.7
1	Moss, TJ	15	63	4.2
4	McCreary, Jalyn	14	48	3.4
20	Frink, Alanzo	3	10	3.3
21	Benson, Ja'Von	2	6	3.0
2	Anderson, Trey	11	28	2.5
50	Minott, Tre-Vaughn	5	10	2.0
14	Nelson, Nathan	12	24	2.0

# **Field Goal Attempts**

##	Player	G	Att	Att/G
00	Lawson, AJ	18	258	14.3
5	Couisnard, Jermaine	16	186	11.6
24	Bryant, Keyshawn	16	184	11.5
10	Minaya, Justin	17	123	7.2
23	Woods, Seventh	16	105	6.6

# **Field Goals Made**

##	Player	G	Made	Made/G
00	Lawson, AJ	18	106	5.9
24	Bryant, Keyshawn	16	91	5.7
5	Couisnard, Jermaine	16	56	3.5
10	Minaya, Justin	17	49	2.9
15	Leveque, Wildens	18	41	2.3





#### **3-Point FG Percentage**

##	Player	3FG	Att	Pct
14	Nelson, Nathan	6	8	.750
12	Hannibal, Trae	7	12	.583
21	Benson, Ja'Von	1	2	.500
00	Lawson, AJ	54	149	.362
1	Moss, TJ	11	33	.333
5	Couisnard, Jermaine	25	86	.291
2	Anderson, Trey	2	7	.286
10	Minaya, Justin	17	66	.258
24	Bryant, Keyshawn	5	24	.208
23	Woods, Seventh	4	24	.167

# 3-Point FG Attempts

##	Player	G	Att	Att/G
00	Lawson, AJ	18	149	8.3
5	Couisnard, Jermaine	16	86	5.4
10	Minaya, Justin	17	66	3.9
1	Moss, TJ	15	33	2.2
24	Bryant, Keyshawn	16	24	1.5

#### 3-Point FG Made

##	Player	G	Made	Made/G
00	Lawson, AJ	18	54	3.0
5	Couisnard, Jermaine	16	25	1.6
10	Minaya, Justin	17	17	1.0
1	Moss, TJ	15	11	0.7
12	Hannibal, Trae	17	7	0.4

# **Free Throw Percentage**

##	Player	Made	Att	Pct
14	Nelson, Nathan	2	2	1.000
12	Hannibal, Trae	31	34	.912
1	Moss, TJ	6	8	.750
23	Woods, Seventh	7	10	.700
24	Bryant, Keyshawn	43	63	.683
10	Minaya, Justin	15	22	.682
00	Lawson, AJ	47	70	.671
15	Leveque, Wildens	25	39	.641
5	Couisnard, Jermaine	26	46	.565
20	Frink, Alanzo	2	4	.500
4	McCreary, Jalyn	4	10	.400
2	Anderson, Trey	2	5	.400
21	Benson, Ja'Von	1	4	.250

# Rebounds

##	Player	G	Reb	Reb/G
10	Minaya, Justin	17	115	6.8
15	Leveque, Wildens	18	92	5.1
24	Bryant, Keyshawn	16	84	5.3
00	Lawson, AJ	18	75	4.2
5	Couisnard, Jermaine	16	48	3.0

#### **Rebounds Average**

##	Player	G	Reb	Reb/G
10	Minaya, Justin	17	115	6.8
24	Bryant, Keyshawn	16	84	5.3
15	Leveque, Wildens	18	92	5.1
00	Lawson, AJ	18	75	4.2
20	Frink, Alanzo	3	11	3.7



### **Free Throw Attempts**

##	Player	G	Att	Att/G
00	Lawson, AJ	18	70	3.9
24	Bryant, Keyshawn	16	63	3.9
5	Couisnard, Jermaine	16	46	2.9
15	Leveque, Wildens	18	39	2.2
12	Hannibal, Trae	17	34	2.0

### **Free Throws Made**

##	Player	G	Made	Made/G
00	Lawson, AJ	18	47	2.6
24	Bryant, Keyshawn	16	43	2.7
12	Hannibal, Trae	17	31	1.8
5	Couisnard, Jermaine	16	26	1.6
15	Leveque, Wildens	18	25	1.4

Assists					
##	Player	G	Ast	Ast/G	
5	Couisnard, Jermaine	16	53	3.3	
23	Woods, Seventh	16	34	2.1	
10	Minaya, Justin	17	30	1.8	
12	Hannibal, Trae	17	30	1.8	
00	Lawson, AJ	18	26	1.4	

Steals					
##	Player	G	Stl	Stl/G	
00	Lawson, AJ	18	29	1.6	
5	Couisnard, Jermaine	16	22	1.4	
24	Bryant, Keyshawn	16	21	1.3	
23	Woods, Seventh	16	20	1.3	
12	Hannibal, Trae	17	18	1.1	



#### 2020-21 South Carolina Men's Basketball Category Leaders All games

#### **Offensive Rebounds**

##	Player	G	OReb	OReb/G
10	Minaya, Justin	17	46	2.7
15	Leveque, Wildens	18	42	2.3
24	Bryant, Keyshawn	16	24	1.5
00	Lawson, AJ	18	19	1.1
4	McCreary, Jalyn	14	18	1.3

#### **Defensive Rebounds**

##	Player	G	DReb	DReb/G
10	Minaya, Justin	17	69	4.1
24	Bryant, Keyshawn	16	60	3.8
00	Lawson, AJ	18	56	3.1
15	Leveque, Wildens	18	50	2.8
5	Couisnard, Jermaine	16	36	2.3

# Fouls

	0415				
##	Player	G	PF	PF/G	
15	Leveque, Wildens	18	55	3.1	
24	Bryant, Keyshawn	16	41	2.6	
4	McCreary, Jalyn	14	38	2.7	
23	Woods, Seventh	16	36	2.3	
10	Minaya, Justin	17	35	2.1	

# Foul Outs

##	Player	G	FO
24	Bryant, Keyshawn	16	1
23	Woods, Seventh	16	1

## **Blocked Shots**

##	Player	G	Blk	Blk/G
4	McCreary, Jalyn	14	15	1.1
24	Bryant, Keyshawn	16	15	0.9
10	Minaya, Justin	17	13	0.8
15	Leveque, Wildens	18	13	0.7
00	Lawson, AJ	18	3	0.2

#### Minutes

	initates				
##	Player	G	Min	Min/G	
00	Lawson, AJ	18	565	31:22	
10	Minaya, Justin	17	520	30:34	
5	Couisnard, Jermaine	16	437	27:17	
24	Bryant, Keyshawn	16	424	26:31	
15	Leveque, Wildens	18	346	19:15	

Turr	Turnovers					
##	Player	G	то	TO/G		
24	Bryant, Keyshawn	16	44	2.8		
5	Couisnard, Jermaine	16	43	2.7		
23	Woods, Seventh	16	34	2.1		
12	Hannibal, Trae	17	33	1.9		
00	Lawson, AJ	18	28	1.6		

