2020-21 SCHEDULE / RESULTS

| | | ZU-ZI JGREDULI | . / REJU | | |
|-----|-------|---|---------------------------------|-------------------|-----------------------------|
| | VEMBE | | | | 2-0 |
| 25 | Wed | MISSISSIPPI VALLEY STATE Fayetteville, Ark. • Bud Walton Arena/Nolar | | W | 142 62 |
| 28 | Sat | NORTH TEXAS Fayetteville, Ark. • Bud Walton Arena/Nolai | SECN Plus Richardson Court | W | 69 54 |
| DE | CEMBE | R | | | 7-0 |
| 2 | Wed | UT Arlington Fayetteville, Ark. • Bud Walton Arena/Nolai | SEC Network | W | 72 60 |
| 5 | Sat | LIPSCOMB Fayetteville, Ark. • Bud Walton Arena/Nolai | SECN Plus | W | 86 50 |
| 8 | Tues | at Tulsa Tulsa, Okla. • Donald W. Reynolds Center | ESPN+ | Canc sa COVID- | eled 19 protocols |
| 9 | Wed | SOUTHERN Fayetteville, Ark. • Bud Walton Arena/Nolai | SECN Plus | W | 79 44 |
| 12 | Sat | CENTRAL ARKANSAS Fayetteville, Ark. • Bud Walton Arena/Nolai | SECN Alt. | W | 100 75 |
| 20 | Sun | ORAL ROBERTS Fayetteville, Ark. • Bud Walton Arena/Nolai | SEC Network | W | 87 76 |
| 22 | Tues | ABILENE CHRISTIAN Fayetteville, Ark. • Bud Walton Arena/Nolai | SEC Network | W | 85 72 |
| 30 | Wed | Auburn Auburn, Ala. • Auburn Arena | ESPN2 | W | 97 85 |
| JA | NUARY | | | | 5-4 |
| 2 | Sat | #12/12 MISSOURI * Fayetteville, Ark. • Bud Walton Arena/Nolai | CBS Richardson Court | L | 68 81 |
| 6 | Sat | at #9/8 Tennessee * Knoxville, Tenn. • Thompson-Boling Arena | ESPN2 | L | 74 79 |
| 9 | Sat. | GEORGIA * Fayetteville, Ark. • Bud Walton Arena/Nolai | SEC Network | W | 99 69 |
| 13 | Wed | at LSU * Baton Rouge, La. • Pete Maravich Assembly C | ESPN2 enter | L | 76 92 |
| 16 | Sat | at #RV/24 Alabama * Tuscaloosa, Ala. • Coleman Coliseum | SEC Network | L | 59 90 |
| 20 | Wed | AUBURN * Fayetteville, Ark. • Bud Walton Arena/Nolai | SEC Network | W | 75 73 |
| 23 | Sat | at Vanderbilt * Nashville, Tenn. • Memorial Gymnasium | SEC Network | W | 92 71 |
| 27 | Wed | OLE MISS * Fayetteville, Ark. • Bud Walton Arena/Nolan | SEC Network | W | 74 59 |
| 30 | Sat | at Oklahoma State Stillwater, Okla. • Gallagher-Iba Arena /Eddie | ESPN2 Sutton Court | L | 77 81 |
| FEE | BRUAR | Y | | | 6-0 |
| 2 | Tues | MISSISSIPPI STATE * Fayetteville, Ark. • Bud Walton Arena/Nolan | SEC Network | W | 61 45 |
| 9 | Tues | at Kentucky * Lexington, Ky. • Rupp Arena | ESPN | W | 81 80 |
| 13 | Sat | at #10/10 Missouri * Columbia, Mo. • Mizzou Arena | ESPN2 | W (0 | 1)86 81 |
| 16 | Tues | FLORIDA * Fayetteville, Ark. • Bud Walton Arena/Nolau | | W | 75 64 |
| 20 | Sat | at Texas A&M * Bryan-College Station, Texas · Reed Arena | SEC Network | | nceled 19 protocols |
| 24 | Wed | #6/7 ALABAMA * Fayetteville, Ark. • Bud Walton Arena/Nolan | | W | 81 66 |
| 27 | Sat | LSU * Fayetteville, Ark. • Bud Walton Arena/Nolai | | W | 83 75 |
| MA | RCH | | (| AII TIN | AES CT) |
| 2 | Tues | at South Carolina * Columbia, S.C. · Colonial Life Arena | SEC Network | W | 101 73 |
| 6 | Sat | TEXAS A&M * Fayetteville, Ark. • Bud Walton Arena/Nolan Rick | | | 87 80 ed from 2/6 |
| 12 | Fri | vs #7 seed Missouri Nashville, Tenn. • Bridgestone Arena | SEC Network SEC Quarterfinal | W | 70 64 |
| 13 | Sat | vs #4 seed LSU Nashville, Tenn. • Bridgestone Arena | SEC Semifinal | | 2:30 pm |
| 14 | Sun | SEC CHAMPIONSHIP Nashville, Tenn. • Bridgestone Arena | ESPN | N | loon |

*- SEC Game || HOME GAMES IN CAPS



2021 SEC TOURNAMENT SEMI OURNAMEN Mar. 12-14, 2021 • Nashville, Tenn. • Bridgestone Arena (20,000/3,400) #8/8 #2 SEED ARKANSAS RAZORBACKS OVERALL 22-5 SEC 13-4 AT THE SEC TOURNEY Overall: 27-27 Eric Musselman (San Diego '87) at UA: 42-17 (2nd) Collegiate: 152-51 (6th) 1st RD: 4-10 2nd Rd. #4 SEED LSU TIGERS OVERALL 17-8 SEC 11-6 Quarterfinal: 15-2 at LSU: 81-38 (4th) Semifinal[.] Will Wade (Clemson '05) Overall: 172-83 (21st) Final: 1-6 Versus LSU **RECORD BY OPPONENT** Opponent. Alabama <u>......Record.....Last Meeting</u>1995, W, 69-58 (semi) This will be the 72nd meeting between Arkansas and LSU and 63rd since the Razorbacks joined the SEC. Arkansas leads the all-time series, 38-33, and is 34-28 ..2000, W, 75-67 (final) Auburn. .1-0. ..2019, L, 66-50 (2nd) ..2015, W, 60-49 (semi) versus the Tigers since joining the SEC. Florida 2-5 • Arkansas and LSU are tied 2-2 in games played at the SEC Tournament. Georgia 6-3 ..2017, L, 82-65 (final) Kentúcky. LAST TIME 1 - LSU: 92 - ARK: 76 (Jan. 13, 2021 @ BATON ROUGE) ..2012, W, 70-54 (1st) ..2017, W, 73-72 (quarter) 1121 · Arkansas fell into a 21-point hole early in the first half and could not recover to Ole Miss 1-0 Mississippi State...2-0..... ..2007, W, 81-72 (semi) drop a 92-76 decision at LSU. Missouri .. 2021, W, 70-64 (quarter) ...2018, W, 69-64 (2nd) • Arkansas scored the first four points of the game, but LSU used an 18-0 run to take South Carolina.... 3-2 a 22-7 lead. After an Arkansas basket by Desi Sills, LSU reeled off an 8-0 run to lead2018, L 84-66 (semi) Tennessee 3-4 Texas A&M Vanderbilt. .-0-0.....n/a ...5-1.......2020, W 86-73 (1st) 30-9 with 10:35 left and was in control the rest of the way. · Arkansas showed some fight in the second half, outscoring the Tigers 45-41 in the period thanks to 13 second-half points from Moses Moody and 12 from Sills. **ARK-LSU SERIES INFO:** LSU Had five players score in double figures, shot 53.1 percent from the field and OVERALL ARK Leads.. 38-33 Home ARK Leads .21-8 out-rebounded the Razorbacks. 46-39. Darius Days and Trendon Watford each ARK Trails. 12-19 Away: recorded a double-double. Days finished with 18 points and 13 rebounds while Neutral: . ARK Trails.. 5-6 Watford had a game-high 23 points and 10 boards. SEC ONLY ARK Leads .34-28 MOST RECENT RESULTS: · JD Notae led Arkansas with 22 points with three steals. Moody added 18 and Sills 14. Javlin Williams had 10 rebounds, seven points and two steals. 02/23/16 W 85-65 Н 01/21/17 W 99-86 Н LAST TIME 2 - ARK 83: 92 - LSU: 75 (Feb. 27, 2021 @ FAYETTEVILLE) 02/11/17 78-70 · The 20th-ranked Arkansas Razorbacks used two big runs in the second half to W A take a 21-point lead with six minutes left and held on for an 83-75 over LSU at Bud 01/10/18 1 75-54 Н 02/03/18 94-86 A Walton Arena Н 01/12/19 94-88 (OT) Arkansas was down five points at halftime but had a 17-5 run early in the second Т 02/02/19 -/19 W 90-89 A half to lead by five (53-48) six minutes into the second half. The Hogs later used 01/08/20 A L 79-77 a 14-1 run to race out to a 21-point lead (78-57) with six minutes left in the game. 03/04/20 Н W 99-90 LSU made some 3-pointers down the stretch and Cameron Thomas had put-02/13/21 L 92-76 A back layup with six seconds left to provide the 8-point margin of victory for the 02/27/21 20/- W 83-75 Н Razorbacks • The game was the second straight "revenge" game win for Arkansas. Earlier in the **ARKANSAS IN THE SEC SEMIS:** year, Arkansas lost back-to-back road games at LSU and Alabama by a combined 1992 90-89 vs Alabama L 47 points and allowed over 90 points in each loss. In the return games -with a 1993 92-82 vs Kentucky L healthy Justin Smith - Arkansas defeated #6 Alabama 81-66 followed by the 83-75 1994 90-78 vs Kentucky 1 victory over LSU. 1995 69-58 vs Alabama W · Smith had a double-double (19 points and 10 rebounds). 1996 95-75 vs Kentucky Т Arkansas got 18 points each from Moses Moody and JD Notae. Moody made 11-of-1998 L 99-74 vs Kentucky 14 free throws and added eight rebounds and five assists. Notae contributed six 1999 OT W 84-79 vs Miss State rebounds and two steals to lift the Razorbacks in the second half. 2000 69-67 vs LSU W Overall. Arkansas won the rebound battle and had 17 assists on 27 made baskets. 2001 87-78 vs Kentucky L The Hogs only shot 33 percent from the field in the first half but shot an impressive 2007 81-72 W vs Miss State 55.2 percent in the second. 2008 W 92-91 vs Tennessee LSU's Thomas led all scorers with 25 points and Josh LeBlanc had 10 rebounds. 2015 W 60-49 vs Georgia 2017 W 76-62 vs Vanderbill 2018 L 84-66 vs Tennessee Arkansas Wins 12th Straight vs SEC Opponents Arkansas' 12-game win streak versus SEC opponents ties the program record. The 1993-94 team won 12 straight versus SEC opponents to close the regular-season and by winning its first game in the SEC Tournament. Musselman Like Bridgestone Eric Musselman is 4-0 all-time as a college head coach in Bridgestone Arena, 2-0 in the SEC Tournament and 2-0 in the NCAA tournament while at Nevada.

Musselman is 8-3 overall in conference tournaments and improves to 15-7 all-time in the postseason.

Don't Call it A Comeback

- During Arkansas' 12-game SEC win streak, the Razorbacks have trailed at halftime five times.
- ^ Arkansas has trailed at halftime in three of the last four games.





IC MUSSELMAN **ARKANSAS HEAD COACH**

2021 WERNER LADDER NAISMITH MEN'S COACH OF THE YEAR SEMIFINALIST

152-51 • 6th year as collegiate head coach 503-291 • 14 seasons as professional head coach

COLLEGIATE HEAD COACHING RECORD

| Year | Overall | Conf | Finish | Conf Tourn | Postseason |
|--------------|-----------|-----------|--------------|--------------|-----------------------------|
| 2015-16 | 24-14 | 10-8 | MW (T4th) | 1-1 | 5-1 • CBI Champion |
| 2016-17 | 28-7 | 14-4 | MW (1st) | 3-0 * | 0-1 • #12 seed NCAA 1st Rd |
| 2017-18 | 29-8 | 15-3 | MW (1st) | 1-1 | 2-1 • #7 seed NCAA Sweet 16 |
| 2018-19 | 29-5 | 15-3 | MW (1st) | 1-1 | 0-1 • #7 seed NCAA 1st Rd |
| 2019-20 | 20-12 | 7-11 | SEC (T10th |) 1-0 + | Canceled |
| 2020-21 | 22-5 | 13-4 | SEC (2nd) | 1-0 | |
| Totals | 152-51 | 74-33 | | 8-3 | 7-4 (2-3 NCAA / 5-1 CBI) |
| * - Tournamo | nt champi | m / + - C | EC Tournov o | neolod after | Dd 1 |

Eric Musselman was named Arkansas' 13th head men's basketball coach on April 7, 2019. He has over 30 years of coaching experience, including his sixth as a collegiate head coach and 14 as a professional head coach.

In his first six years as a collegiate head coach, Musselman has won at least 20 games each season (24, 28, 29, 29, 20 and 20).

Prior to entering the collegiate head coaching ranks, Musselman was a head coach for seven professional teams, including two seasons with the Golden State Warriors (2002-04) and one with the Sacramento Kings (2006-07). He has won over 550 games as a professional head coach with a combined winning percentage of .626 (553-330).

Musselman is married to Danyelle Sargent Musselman who has worked at ESPN, Fox Sports and the NFL Network as a broadcaster. Musselman has two sons, Michael and Matthew, and the couple has a daughter, Mariah.

Musselman's father Bill was also an NBA head coach and they were the first father-son combination to become head coaches in the NBA.

MUSSELMAN'S CAREER AS HEAD COACH

NOTE: Professional basketball DOES NOT count postseason toward season W-L record nor to head coach W-L record

| | | | | | Reg. Season | |
|---------|-------------------|----------|--------|-----------------------------------|---------------------------|-------------------------------|
| Year | Team | League | Record | Note for the Season | Div,/Conf. Finish | Postseason |
| 1989-90 | Rapid City | CBA | 42-14 | MOST WINS IN CBA | 1st National Conf. | Finals (8-8) * |
| 1991-92 | Rapid City | CBA | 37-19 | 2nd-most wins in CBA | 1st National Conf. | Finals (9-7) * |
| 1992-93 | Rapid City | CBA | 44-12 | MOST WINS IN CBA | 1st National Conf. | Conf. Finals (5-3) * |
| 1993-94 | Rapid City | CBA | 37-19 | MOST WINS IN CBA | 1st National Conf. | Conf. Finals (5-5) * |
| 1994-95 | Rapid City | CBA | 31-25 | 6th-most wins in CBA | 5th National Conf. | Conf. 1st Rd (0-2) * |
| 1995-96 | Florida | CBA | 41-15 | MOST WINS IN CBA | 1st National Conf. | Conf. Finals (5-3) * |
| 1996-97 | Florida | CBA | 38-18 | 2nd-most wins in CBA | 1st American Conf. | Finals (7-6) * |
| 1995 | Florida | USBL | 25-2 | MOST WINS IN USBL | 1st Overall | Champion (1-0) * |
| 1996 | Florida | USBL | 28-1 | MOST WINS IN USBL | 1st Southern Div. | Champion (3-0) * |
| 2002-03 | Golden State | NBA | 38-44 | 6th Pacific Division | 11th Western Conf. | |
| 2003-04 | Golden State | NBA | 37-45 | T4th Pacific Division | 11th Western Conf. | |
| 2006-07 | Sacramento | NBA | 33-49 | 5th Pacific Division | 11th Western Conf. | |
| 2010-11 | Reno | D-League | 34-16 | 2nd-most wins in NBADL | 1st Western Conf. | Semifinals (2-3) * |
| 2011-12 | Los Angeles | D-League | 38-12 | MOST WINS IN NBADL | 1st Western Conf. | Finals (5-2) * |
| 2015-16 | Nevada | NCAA | 24-14 | Led NCAA in FT Made | T4th Mountain West | CBI Champion (5-1) |
| 2016-17 | Nevada | NCAA | 28-7 | T16th for Most wins NCAA | 1st Mountain West | #12 seed - NCAA 1st Rd (0-1) |
| 2017-18 | Nevada | NCAA | 29-8 | 2nd in NCAA in A-TO ratio | 1st Mountain West | #7 seed - NCAA Sweet 16 (2-1) |
| 2018-19 | Nevada | NCAA | 29-5 | 7th in NCAA in W-L% | 1st Mountain West | #7 seed - NCAA 1st Rd (0-1) |
| 2019-20 | Arkansas | NCAA | 20-12 | Led NCAA in 3Pt% Def | T10th SEC | Canceled |
| 2020-21 | Arkansas | NCAA | 22-5 | • | 2nd SEC | - |
| 2010 | Dominican Te | eam | 5-1 | Silver Medal Centrobasket Cl | hampionship | |
| 2011 | Venezuelan T | eam | 12-9 | 5th FIBA Americas Champion | ship | |
| 2012 | Venezuelan T | eam | 7-4 | Silver Medal FIBA South Ame | rican Championship | |
| | | | | | | |

2020-21 MIGCELLANEOUS STAT

| | MISCELI | | | - | | |
|-------------------------|--------------------|-------------------------|------------------------|--------------------|--------------------|---------------------|
| DOUBLE-F | | | | | 20.21 | 6 |
| <u>Player</u> Davis | <u>16-17</u> NA | <u>17-18</u> NA | <u>18-19</u> NA | <u>19-20</u> NA | <u>20-21</u> 10 | <u>Career</u> 10 |
| Henderson | NA | NA | - | 1 | 0 | 1 |
| lyiola Jackson | NA 14 | 18 N A | 15 23 | NA 14 | | 33 55 |
| Moody | NA | NA | NA | NA | 23 | 23 |
| Notae | NA | 23 | 24 | NA | 19 | 66 |
| Robinson Sills | N A N A | NA | N A 5 | N A 17 | 1 10 | 1 32 |
| Smith | NA | 8 | 13 | 14 | 18 | 53 |
| Tate | 2* | 3 | 25 | 16 | 15 | 61 |
| Vanover | NA | NA | 9 NA | NA | 7 | 16 |
| Williams 20+ POINT | NA Scorii | NA Ng gan | | NA | 1 | 1 |
| Player | 16-17 | 17-18 | 18-19 | 19-20 | 20-21 | Career |
| Davis Iyiola | N A N A | N A 1 | N A 2 | N A M A | 1 | 1 |
| Jackson | 0 | NA | 4 | 4 4 | 0 | 8 |
| Moody | NA | NA | NA | NA | 8 | 8 |
| Notae | NA | 7 | 8 0 | NA | 5 2 | 20 |
| Sills Smith | N A N A | N A 1 | 1 | 3 2 | 2 | 5 6 |
| Tate | 0* | 0 | 2 | 4 | 2 | 8 |
| Vanover | | | | NA | 1 | 2 |
| 30+/40+ P Player | POINT SO 16-17 | 17-18 | 5 GAME 18-19 | 19-20 | 20-21 | Career |
| Jackson | 0/0 | NA | 1/0 | 0/0 | | 1/0 |
| Notae Tate | NA 0* | 1/0 0 | 0/1 1/0 | N A 1/0 | | 1/1 2/0 |
| 3+ THREE- | | | A GAMI | | | 2/0 |
| Player | 16-17 | 17-18 | 18-19 | 19-20 | 20-21 | Career |
| Jackson Moody | 6 NA | N A N A | 10 NA | 9 N A | 3 7 | 28 |
| Moody Notae | NA | NA 7 | NA 11 | NA | 6 | 7 24 |
| Robinson | NA | NA | NA | NA | 1 | 1 |
| Sills | NA | NA | 4 | 7 | 4 | 15 |
| Smith Tate | NA 0* | 0 | 1 | 0 | 0 2 | 1 |
| Vanover | NA | NA | 1 | NA | 1 | 2 |
| 5+ THREE- | POINTE 16-17 | RS IN 1 17-18 | A GAMI | | 20-21 | Carcos |
| <u>Player</u> Moody | NA | NA | <u>18-19</u> NA | <u>19-20</u> NA | <u>20-21</u> | <u>Career</u> 1 |
| Notae | NA | 2 | 4 | NA | | 6 |
| Jackson Sills | 1 NA | NA | 0 | 2 | | 3 2 |
| Vanover | NA | NA | 1 | NA | | 1 |
| DOUBLE FI | GURE R | EBOUN | DING G | AMES | | _ |
| <u>Player</u> Iyiola | <u>16-17</u> NA | <u>17-18</u> 4 | <u>18-19</u> 10 | <u>19-20</u> NA | 20-21 | <u>Career</u> 14 |
| Jackson | 0 | NA NA | 5 | 3 | | 8 |
| Notae | NA | 2 | 3 | NA | | 5 |
| Moody Sills | N A N A | N A N A | N A O | N A O | 1 | 1 |
| Smith | NA | 1 | 2 | 1 | 5 | |
| Tate | 0* | Ó | 1 | 1 | | 9 2 |
| Vanover Williams | N A N A | N A N A | 0 NA | N A N A | 2 | 2 |
| DOUBLE FI | | SSISTS | | | 3 | 3 |
| Player | 16-17 | 17-18 | 18-19 | 19-20 | 20-21 | Career |
| Notae Tate | N A 0* | 0 | 1 | N A O | 2 | 1 |
| DOUBLE-D | | Ū | | | | |
| Player | 16-17 | 17-18 | 18-19 | 19-20 | 20-21 | Career |
| lyiola Jackson | N A 0 | 4 NA | 8 5 | N A 3 | | 12 8 |
| Notae | ŇĂ | 2 | 3 | ŇĂ | | 5 |
| Moody | NA | NA | NA | NA | 1 | 1 |
| Sills Smith | N A N A | N A 1 | 0 2 | 0 | 1 | 1 |
| Tate | 0* | 0 | 1 | 1 | 2 | 4 |
| TRIPLE-DO | | 17 10 | 10 10 | 10 20 | 20 21 | C |
| <u>Player</u> Notae | <u>16-17</u> NA | <u>17-18</u> 0 | <u>18-19</u> 1 | <u>19-20</u> NA | 20-21 | <u>Career</u> 1 |
| 5+ ASSIST | ' GAMES | | | | | |
| Player Davis | <u>16-17</u> NA | <u>17-18</u> NA | 18-19 NA | <u>19-20</u> NA | 20-21 | Career |
| Davis Jackson | NA 1 | NA | N A 5 | 0 | 2 | 2 |
| Moody | NA | NA | NA | NA | 1 | 1 |
| Notae Sills | N A N A | 2 N A | 9 4 | N A O | 3 1 | 14 5 |
| Tate | 0* | 4 4 | 11 | 7 | 7 | 28 |
| 3+ STEALS | | AME | | | | |
| <u>Player</u> Davis | <u>16-17</u> NA | <u>17-18</u> NA | <u>18-19</u> NA | <u>19-20</u> NA | <u>20-21</u> 2 | Career 2 |
| lyiola | NA | 0 | 2 | NA | | 2 |
| Jackson | 1 | NA | 3 | 5 | 1 | 10 |
| Moody Notae | N A N A | N A 11 | N A 8 | N A N A | 2 5 | 2 24 |
| Sills | NA | NA | 1 | 1 | 4 | 6 |
| Smith | NA O* | 0 | 1 | 5 | 3 | 9 |
| Tate Vanover | 0* NA | 6 NA | 1 0 | 4 N A | 3 | 14 1 |
| 3+ BLOCKS | S IN A G | AME | | | | |
| <u>Player</u> | <u>16-17</u> | 17-18 | 18-19 | 19-20 | 20-21 | Career |
| lyiola Moody | N A N A | 2 NA | 5 NA | N A N A | 1 | 7 |
| Notaé | NA | 1 | 2 | NA | 1 | 4 |
| Smith | NA O* | 0 | 2 | 0 | | 2 |
| Tate Vanover | 0* NA | 2 NA | 1 5 | 0 NA | 1 8 | 4 13 |
| Williams | NA | NA | ŇĂ | NA | 1 | 1 |
| | | | | | | |

- ^ Arkansas started its 12-game SEC streak trailing Auburn by 12 (43-31).
- ^ Arkansas tailed at then #10 Missouri by four (35-31).
- ^ Arkansas trailed LSU by five (37-32).
- ^ Arkansas trailed Texas A&M by three (41-38).
- Arkansas is 6-4 this year when trailing at the half.
- Arkansas has distanced itself from the opponents in the second half during its streaks. Here is a breakdown of points scored per half:
- ^ 12-game SEC streak: ARK 1st half: 438 pts (36.5) ARK 2nd half: 515 pts (42.9) OPP 1st half: 406 pts (33.8) OPP 2nd half: 417 pts (34.8) ^ Current 9-gm streak: ARK 1st half: 325 pts (36.1) ARK 2nd half: 387 pts (44.0) OPP 1st half: 303 pts (33.7) OPP 2nd half: 317 pts (35.2)

Smith Helps 2nd Half Success During Streak

- Justin Smith has been a key factor for the Hogs during its current 12-game SEC win streak. Specifically, he has played well in the second halves of those games.
- Smith scored 13 of his 16 points versus Mizzou in the second half, making 6-of-7 FG and he grabbed all eight of his rebounds in the frame.
- ^ Team-best 9.0 ppg in the 2nd half ... making a team-best 47 FG ... shooting a team-best 71.2% from the field
- In the first halves of the 12-game win streak. Smith is:
- ^ team's 4th-best scorer (4.2 ppg) ... shooting just 38.8% from the field

QUAD 1 Wins

- Not only was Arkansas 6-0 in February, it had five QUAD 1 wins in the month.
- ^ Add the win over Missouri in the SEC quarterfinal, Arkansas has six QUAD 1 win over its last nine games.

Leading Scorer

• Moses Moody leads the team and is among the SEC top five in scoring (17.0). However, Moody has only led the team in scoring 10 times in 27 games this season. JD Notae has led the team in scoring six times and Justin Smith five.

Strong Shooting Streak Stops But Continues

- Arkansas had one shooting streak end versus Missouri in the SEC guarterfinal. Entering the game, Arkansas had shot at least 50% from the field in at least one half in seven-straight games, Arkansas "only shot 46.2% from the field in the first half vs LSU and "only" 44.8% in the second.
- HOWEVER, Arkansas has shot at least 43% in 12 of the last 13 games (lone exception was a 16-point win over Mississippi State when the Hogs shot 35.9%).
- ^ In those 12 games, Arkansas has shot 48.1% (355-of-738) from the field

| HOWEVER, over the I | ast 13 games cor | nbined (12-1 reco | ord with a oss a | at Oklahoma S | tate) | | |
|---------------------|------------------|-------------------|------------------|---------------|--------------|---------|----------|
| ARK in Last 13 | 47.1 FG% | 34.5 3PT% | 74.4 FT% | 37.1 rpg | 15.2 assists | 13.2 TO | 80.2 ppg |
| OPP in Last 13 | 41.8 FG% | 32.6 3PT% | 66.2 FT% | 35.4 rpg | 12.2 assists | 15.8 TO | 70.2 ppg |

Sixth Man Has Fourth-Best

· JD Notae carried Arkansas in its guarterfinal win over Missouri.

- ^ Notae scored 27 points, his best as a Razorback and the fourth-best output of his career.
- ^ It was his fifth 20-point game of the season and his 20th 20-point game of his career.
- ^ Scored 12 points during a 16-0 run in the first half to turn a 10-pt deficit (Mizzou's largest lead) into a 6-pt lead ^ Scored 16 of the team's 32 first-half points.
- ^ Made a desperation bank shot in the lane as the shot clock was expiring and 1:19 left in the game to put the Hogs'
- up five (65-60) · LAST FIVE GM

| SU) . | | | | | | | | | | |
|--------------|-----------|--------------|--------------|--------------|---------|-----|-----|-----|-----|----------|
| NS: | OPP | FG / FG% | 3PT / 3% | FT / FT% | REBS | Α | то | BLK | ST | PTS |
| | BAMA | 4-9 / .444 | 2-4 / .500 | 2-5 / .400 | 0-2 = 2 | 3 | 2 | 0 | 2 | 12 |
| | LSU | 5-15 / .333 | 2-6 / .333 | 5-9 / .667 | 2-4 = 6 | 1 | 2 | 0 | 2 | 18 |
| | at USC | 9-16 / .563 | 3-8 / .375 | 0-0 / .000 | 0-5 = 5 | 5 | 3 | 0 | 5 | 21 |
| | TX A&M | 1-6 / .167 | 1-5 / .200 | 6-6 / 1.000 | 0-4 = 4 | 2 | 2 | 0 | 3 | 9 |
| | vs Mizzou | 9-16 / .563 | 4-7 / /571 | 5-6 / .833 | 0-4 = 4 | 4 | 5 | 1 | 1 | 27 |
| | PCT/AVG | 28-62 / .452 | 12-30 / .400 | 19-26 / .731 | 4.2 | 3.0 | 2.8 | 0.2 | 2.6 | 17.4 ppg |
| | | | | | | | | | | |

40 Minute Man

· Moses Moody played all 40 minutes of the second half versus Missouri in the SEC quarterfinal.

^ Moody has played all 40 minutes of the second half in eight straight games and a team-best 13 times this season.

Moody Makes Amends

- Moses Moody only scored five points in the win over Missouri. HOWEVER, he proved why he was voted SEC Freshman of the Year due to his overall strong play.
- ^ Moody tied for the team lead with eight rebounds four on offense.
- ^ Moody took five charges. He entered the game taking seven for the year. He now ranks second on the team in charges taken at 12 - one behind Jaylin Williams.
- This was the fourth time Moody was held to single digits ... ARKANSAS WON THREE NEXT GAME: Beat Georgia: 25 pts (9-15 FG • 2-6 3PT • 5-5 FT)
- ^ Lost at Tenn: 6 pts (1-8 FG 1-4 3PT 5-5 FT)
- ^ Beat Auburn: 5 pts (2-9 FG 0-4 3PT 1-2 FT)
- ^ Beat Ole Miss: 5 pts (1-3 FG 0-1 3 PT 3-5 FT)
- ^ Beat Mizzou: 5 pts (2-6 FG 0-3 3 PT 1-1 FT)
- NEXT GAME: Won at Vandy: 26 pts (10-16 FG 1-4 3 pT 5-5 FT) NEXT GAME: Lost at OK St.: 17 pts (8-13 FG • 1-3 3 pT • 0-1 FT)
- NEXT GAME: ???

AVERAGES 5.3 ppg / 23% FG / 8.3% 3PT / 76.9% FT AVERAGES 22.6 ppg / 61% FG / 31% 3PT / 91% FT

2020-21 MISCELLANEOUS STATS

| RECORD BRE | | | | | | |
|--------------------------------|------------|------------|------------|------------|----------|------------------------|
| At Home | | | | | | 16-1 |
| On The Road | | | | | | 5-4 |
| Neutral | | | | | | 1-0 |
| White Unifor White '94 Th | | k Unifo | rmc | | | 6-0 6-1 |
| White "Hog" | | | 1115 | | | 5-0 |
| Cardinal Uni | | 115 | | | | 5-4 |
| Anthracite U | niform | S | | | | 0-0 |
| GENERAL | | | | | | |
| When Arkans | | | | | | 14-2 |
| When oppon When Arkans | | | | | | 9-3 15-3 |
| When oppon | | | | | | 7-2 |
| LEADS AND D | | 105 115 | L | | | |
| Leading at | | f | | | | 16-1 |
| | | home: | 12-0 ro | oad: 4-1 | neut | |
| Trailing at t | he half | | | 1 - 1 - 0 | 1 | 6-4 |
| Tied at the | half | nome | : 4-1 10 | oad: 1-3 | neut | rai: 1-0 0-0 |
| | | home: (|)-0 ro | ad: 0-0 | l neut | |
| Games decio | | | | | 1 | 3-2 |
| Games decio | led by 6 | 5-to-10 p | points | | | 3-0 |
| With 5:00 l | | | | | | |
| With 2:00 l | | eading: | 21-0 T | railing: | 1-4 Ti | ied: 0-1 1-0 |
| Overtime ga OFFENSE | mes | | | | | 1-0 |
| Scoring less | than 7(|) noints | : | | | 2-2 |
| Scoring 70-7 | | | , | | | 6-3 |
| Scoring 80-8 | | | | | | 8-0 |
| Scoring 90-9 | | | | | | 3-0 |
| Scoring 100+ | | | | | | 3-0 |
| 1 or 2 Player: 3 Players in | | | | | | 0-2 5-1 |
| 4 Players in | | | | | | 11-2 |
| 5-7 Players i | | | | | | 5-0 |
| 8 Players in | Double | Figures | 5 | | | 1-0 |
| At least 1 Pla | | | | 5 | | 11-2 |
| When 2+ Pla When shooti | | | | + 50 | | 5-0 7-1 |
| When shooti | | | | | | 13-2 |
| REBOUNDING | | | percent | | | 10 2 |
| When out-re | | | onent | | | 16-1 |
| When out-re | | | | | | 3-4 |
| When rebou | | | | | | 2-0 |
| When grabbi When forcine | , | | | | | 15-4 12-3 |
| When comm | | | | novers | | 15-1 |
| BY MONTH | | | | | | |
| In November | - | | | | | 2-0 |
| In December | | | | | | 7-0 |
| In January | | | | | | 5-4 |
| In February In March | | | | | | 6-0 3-0 |
| LED HIS TE | AM IN S | SCORIN | IG (INCI | IIDES TI | FS) | 50 |
| Player | 16-17 | 17-18 | 18-19 | 19-20 | 20-21 | Career |
| Davis Iyiola | N A N A | N A 3 | NA 7 | N A N A | 2 0 | 2 10 |
| Jackson Moody | 2 NA | N A N A | 7 NA | 4 NA | 0 10 | 13 10 |
| Notae | NA | 15 | 16 | NA | 6 | 37 |
| Tate Sills | 0 NA | 0 NA | 7 | 5 | 1 2 | 13 4 |
| Smith Vanover | NA | 1 NA | 1 | 3 N A | 5 | 10 3 |
| LED HIS TE | | | | | | |
| Player | 16-17 | 17-18 | 18-19 | 19-20 | 20-21 | Career |
| Davis Henderson | N A N A | N A N A | N A 0 | N A 2 | 1 0 | 1 2 |
| lyiola | NA | 16 | 22 | NA | | 38 |
| Jackson Kimble | 1 NA | N A N A | 13 N A | 7 8 | 0 | 22 8 |
| Moody Notae | N A N A | N A 3 | NA 13 | N A N A | 7 0 | 7 17 |
| Sills | NA | NA | 0 | 2 | 1 | 3 |
| Smith Tate | N A O | 1 0 | 5 2 | 3 4 | 10 1 | 19 7 |
| Vanover Williams | NA NA | N A N A | 3 NA | N A N A | 5 | 8 |
| Annalits | 114 | nA. | 117 | ITA I | 0 | 0 |

12-CAME SEC WIN STREAK

| | | | | | Total | | 3-Poir | nt | F-Thro | W | | Rebou | unds | | | | | | | | | |
|----|-------------------|-------|------|------|---------|-------|---------|------|---------|------|-----|-------|------|------|-----|----|-----|-----|-----|-----|-----|------|
| ## | Player | gp-gs | min | avg | fg-fga | fg% | 3fg-fga | 3fg% | ft-fta | ft% | off | def | tot | avg | pf | dq | а | to | blk | stl | pts | avg |
| 05 | Moses Moody | 12-12 | 407 | 33.9 | 55-132 | .417 | 22-60 | .367 | 64-75 | .853 | 21 | 50 | 71 | 5.9 | 28 | 0 | 24 | 23 | 10 | 12 | 196 | 16.3 |
| 00 | Justin Smith | 12-12 | 408 | 34.0 | 68-117 | .581 | 3-10 | .300 | 25-39 | .641 | 33 | 53 | 86 | 7.2 | 27 | 1 | 26 | 19 | 7 | 15 | 164 | 13.7 |
| 11 | Jalen Tate | 12-12 | 372 | 31.0 | 52-104 | .500 | 11-31 | .355 | 24-35 | .686 | 12 | 33 | 45 | 3.8 | 38 | 3 | 41 | 30 | 8 | 17 | 139 | 11.6 |
| 01 | JD Notae | 12-1 | 263 | 21.9 | 41-113 | .363 | 18-51 | .353 | 37-47 | .787 | 3 | 36 | 39 | 3.3 | 9 | 0 | 24 | 22 | 3 | 18 | 137 | 11.4 |
| 04 | Davonte Davis | 12-9 | 323 | 26.9 | 50-101 | .495 | 0-4 | .000 | 17-23 | .739 | 12 | 47 | 59 | 4.9 | 32 | 0 | 33 | 25 | 2 | 12 | 117 | 9.8 |
| 23 | Connor Vanover | 12-12 | 200 | 16.7 | 29-57 | .509 | 9-25 | .360 | 3-4 | .750 | 8 | 35 | 43 | 3.6 | 18 | 0 | 7 | 13 | 21 | 4 | 70 | 5.8 |
| 03 | Desi Sills | 12-2 | 195 | 16.3 | 24-56 | .429 | 8-26 | .308 | 13-18 | .722 | 1 | 14 | 15 | 1.3 | 18 | 1 | 13 | 11 | 2 | 5 | 69 | 5.8 |
| 10 | Jaylin Williams | 9-0 | 165 | 18.3 | 14-29 | .483 | 3-10 | .300 | 14-19 | .737 | 7 | 37 | 44 | 4.9 | 21 | 0 | 9 | 6 | 7 | 6 | 45 | 5.0 |
| 02 | Vance Jackson Jr. | 11-0 | 64 | 5.8 | 8-20 | .400 | 7-17 | .412 | 0-1 | .000 | 1 | 6 | 7 | 0.6 | 6 | 0 | 4 | 3 | 0 | 2 | 23 | 2.1 |
| 24 | Ethan Henderson | 5-0 | 25 | 5.0 | 3-3 | 1.000 | 0-0 | .000 | 0-2 | .000 | 1 | 1 | 2 | 0.4 | 6 | 0 | 1 | 0 | 4 | 0 | 6 | 1.2 |
| 13 | Emeka Obukwelu | 1-0 | 1 | 1.0 | 0-0 | .000 | 0-0 | .000 | 0-0 | .000 | 0 | 0 | 0 | 0.0 | 0 | 0 | 0 | 0 | 0 | 0 | 0 | 0.0 |
| 22 | Abayomi Iyiola | 1-0 | 2 | 2.0 | 0-0 | .000 | 0-0 | .000 | 0-0 | .000 | 0 | 1 | 1 | 1.0 | 0 | 0 | 0 | 0 | 0 | 0 | 0 | 0.0 |
| | Team | | | | | | | | | | 18 | 20 | 38 | | | | | 5 | | | | |
| | Total | 12 | 2425 | | 344-732 | .470 | 81-234 | .346 | 197-263 | .749 | 117 | 333 | 450 | 37.5 | 203 | 5 | 182 | 157 | 64 | 91 | 966 | 80.5 |
| | Opponents | 12 | 2425 | | 302-735 | .411 | 92-284 | .324 | 135-207 | .652 | 125 | 296 | 421 | 35.1 | 239 | 11 | 144 | 187 | 48 | 80 | 831 | 69.2 |

| Score by Periods | 1st | 2nd | OT | Totals |
|------------------|-----|-----|----|--------|
| Arkansas | 438 | 515 | 13 | 966 |
| Opponents | 406 | 417 | 8 | 831 |

CURRENT 9-CAME WIN STREAK

| | | | | | Total | | 3-Poir | nt | F-Thro | W | | Rebou | inds | | | | | | | | | |
|----|-------------------|-------|------|------|---------|-------|---------|------|---------|------|-----|-------|------|------|-----|----|-----|-----|-----|-----|-----|------|
| ## | Player | gp-gs | min | avg | fg-fga | fg% | 3fg-fga | 3fg% | ft-fta | ft% | off | def | tot | avg | pf | dq | а | to | blk | stl | pts | avg |
| 05 | Moses Moody | 9-9 | 321 | 35.7 | 42-104 | .404 | 21-51 | .412 | 55-63 | .873 | 16 | 41 | 57 | 6.3 | 21 | 0 | 18 | 16 | 7 | 11 | 160 | 17.8 |
| 00 | Justin Smith | 9-9 | 325 | 36.1 | 54-90 | .600 | 2-9 | .222 | 22-35 | .629 | 23 | 45 | 68 | 7.6 | 22 | 1 | 20 | 16 | 6 | 14 | 132 | 14.7 |
| 01 | JD Notae | 9-0 | 206 | 22.9 | 35-87 | .402 | 14-39 | .359 | 27-36 | .750 | 3 | 25 | 28 | 3.1 | 7 | 0 | 20 | 18 | 2 | 16 | 111 | 12.3 |
| 11 | Jalen Tate | 9-9 | 264 | 29.3 | 34-72 | .472 | 4-18 | .222 | 19-24 | .792 | 8 | 26 | 34 | 3.8 | 28 | 2 | 25 | 21 | 6 | 7 | 91 | 10.1 |
| 04 | Davonte Davis | 9-9 | 265 | 29.4 | 35-80 | .438 | 0-4 | .000 | 17-21 | .810 | 8 | 39 | 47 | 5.2 | 25 | 0 | 29 | 17 | 1 | 9 | 87 | 9.7 |
| 10 | Jaylin Williams | 6-0 | 120 | 20.0 | 11-25 | .440 | 2-9 | .222 | 14-19 | .737 | 5 | 28 | 33 | 5.5 | 15 | 0 | 5 | 4 | 5 | 4 | 38 | 6.3 |
| 23 | Connor Vanover | 9-9 | 144 | 16.0 | 22-43 | .512 | 8-20 | .400 | 3-4 | .750 | 6 | 24 | 30 | 3.3 | 15 | 0 | 5 | 11 | 15 | 4 | 55 | 6.1 |
| 03 | Desi Sills | 9-0 | 116 | 12.9 | 11-31 | .355 | 7-20 | .350 | 2-4 | .500 | 1 | 8 | 9 | 1.0 | 9 | 1 | 7 | 9 | 2 | 2 | 31 | 3.4 |
| 02 | Vance Jackson Jr. | 8-0 | 38 | 4.8 | 5-15 | .333 | 4-13 | .308 | 0-0 | .000 | 0 | 4 | 4 | 0.5 | 5 | 0 | 2 | 2 | 0 | 1 | 14 | 1.8 |
| 24 | Ethan Henderson | 4-0 | 23 | 5.8 | 3-3 | 1.000 | 0-0 | .000 | 0-2 | .000 | 1 | 1 | 2 | 0.5 | 5 | 0 | 1 | 0 | 4 | 0 | 6 | 1.5 |
| 13 | Emeka Obukwelu | 1-0 | 1 | 1.0 | 0-0 | .000 | 0-0 | .000 | 0-0 | .000 | 0 | 0 | 0 | 0.0 | 0 | 0 | 0 | 0 | 0 | 0 | 0 | 0.0 |
| 22 | Abayomi Iyiola | 1-0 | 2 | 2.0 | 0-0 | .000 | 0-0 | .000 | 0-0 | .000 | 0 | 1 | 1 | 1.0 | 0 | 0 | 0 | 0 | 0 | 0 | 0 | 0.0 |
| | Team | | | | | | | | | | 11 | 14 | 25 | | | | | 4 | | | | |
| | Total | 9 | 1825 | | 252-550 | .458 | 62-183 | .339 | 159-208 | .764 | 82 | 256 | 338 | 37.6 | 152 | 4 | 132 | 118 | 48 | 68 | 725 | 80.6 |
| | Opponents | 9 | 1825 | | 226-562 | .402 | 78-223 | .350 | 98-152 | .645 | 98 | 231 | 329 | 36.6 | 187 | 11 | 114 | 145 | 31 | 56 | 628 | 69.8 |

| Score by Periods | 1st | 2nd | OT | Totals |
|------------------|-----|-----|----|--------|
| Arkansas | 325 | 387 | 13 | 725 |
| Opponents | 303 | 317 | 8 | 628 |



ARKANSAS RAZORBACKS 2020-21 COMBINED REPORT

| | | | | | | | | <u> </u> | | 50 | | | | ע | | $-\mathbf{U}$ | | | | | | | | | | |
|------|------------------------------|------------|------|------|------|-----|------|----------|-----|------|------|-----|------|------|-----|---------------|------|------|------|----|-----|-----|--------------------|-----------|------|------|
| | | REC | COR | D: | | | | | OVE | RALL | | | HOM | E | | AWAY | (| NE | UTRA | L | | | | | | |
| | | ALL | . GA | MES | | | | | 2 | 2-5 | | | 16-1 | | | 5-4 | | | 1-0 | | | | | | | |
| | | C01 | NFE | RENC | CE | | | | 13 | 3-4 | | | 8-1 | | | 5-3 | | | 0-0 | | | | | | | |
| | | NOI | N-C | ONFE | RENC | E | | | 9 | 9-1 | | | 8-0 | | | 0-1 | | | 1-0 | | | | | | | |
| | | | | | | • T | OTA | | | 3-P | | | | | • R | | UND | | | | | | | | | |
| ## F | Dlavor | GP G | 20 | Min | Ava. | FG | FGA | Pct | 3FG | | Pct | FT | FTA | Pct | Off | Def | Tot | | DE | FO | A | то | Blk | Stl | Pts | ٨٧٨ |
| | <u>Player</u> Maaaa Maadu | | | Min | | | | | | | | | | | 56 | | | Avg | | | | 42 | <u>– Dik</u> 17 | <u>29</u> | | |
| | Moses Moody | 27 2 | | | 33.3 | 141 | 321 | .439 | 51 | 135 | .378 | 126 | 152 | .829 | | 101 | 157 | 5.8 | 59 | 0 | 48 | | | | 459 | |
| | JD Notae | L 1 | | | 22.7 | 115 | 294 | .391 | 48 | 141 | .340 | 84 | 109 | .771 | 13 | 73 | 86 | 3.2 | 37 | 1 | 55 | 55 | 10 | 38 | 362 | |
| | Justin Smith | 23 2 | | | 30.5 | 121 | 229 | .528 | 5 | 23 | .217 | 44 | 73 | .603 | 69 | 89 | 158 | 6.9 | 49 | 1 | 40 | 41 | 13 | 26 | 291 | 12.7 |
| | Jalen Tate | 27 2 | | | 28.9 | 111 | 220 | .505 | 22 | 63 | .349 | 43 | 63 | .683 | 28 | 72 | 100 | 3.7 | 79 | 4 | | 73 | 11 | 32 | 287 | 10.6 |
| 3 | Desi Sills | 27 1 | | | 21.7 | 80 | 180 | .444 | 27 | 79 | .342 | 45 | 64 | .703 | 19 | 54 | 73 | 2.7 | 47 | 1 | 42 | 30 | 6 | 28 | 232 | 8.6 |
| | Davonte Davis | 25 1 | | | 21.8 | 81 | 170 | .476 | 2 | 9 | .222 | 27 | 37 | .730 | 27 | 73 | 100 | 4.0 | 58 | 0 | •. | 38 | 3 | 28 | 191 | 7.6 |
| 23 (| Connor Vanover | 27 2 | 25 | 474 | 17.6 | 70 | 151 | .464 | 24 | 72 | .333 | 20 | 21 | .952 | 27 | 104 | 131 | 4.9 | 37 | 0 | 14 | 21 | 50 | 13 | 184 | 6.8 |
| 10 、 | Jaylin Williams | 22 | 2 | 342 | 15.5 | 28 | 56 | .500 | 7 | 22 | .318 | 22 | 29 | .759 | 24 | 77 | 101 | 4.6 | 43 | 1 | 17 | 21 | 17 | 12 | 85 | 3.9 |
| 2 \ | Vance Jackson Jr. | 26 | 3 | 300 | 11.5 | 34 | 95 | .358 | 23 | 65 | .354 | 8 | 14 | .571 | 10 | 43 | 53 | 2.0 | 22 | 0 | 18 | 13 | 2 | 8 | 99 | 3.8 |
| 12 I | Khalen Robinson | 11 | 0 | 92 | 8.4 | 9 | 21 | .429 | 5 | 12 | .417 | 6 | 8 | .750 | 0 | 10 | 10 | 0.9 | 16 | 1 | 11 | 6 | 1 | 3 | 29 | 2.6 |
| 24 I | Ethan Henderson | 14 | 0 | 78 | 5.6 | 8 | 10 | .800 | 0 | 0 | .000 | 1 | 4 | .250 | 8 | 8 | 16 | 1.1 | 11 | 0 | 1 | 2 | 9 | 0 | 17 | 1.2 |
| 13 I | Emeka Obukwelu | 5 | 0 | 8 | 1.6 | 0 | 1 | .000 | 0 | 1 | .000 | 0 | 0 | .000 | 0 | 1 | 1 | 0.2 | 0 | 0 | 1 | 0 | 0 | 0 | 0 | 0.0 |
| | Bryson Morehead | 3 | Ō | 2 | 0.7 | Ō | 1 | .000 | Ō | 1 | .000 | 0 | Ő | .000 | Ō | Ó | Ó | 0.0 | Ō | 0 | Ó | Õ | Ō | Ó | Ő | 0.0 |
| | Abayomi lyiola | 1 | Ō | 2 | 2.0 | Ő | Ó | .000 | Ō | Ó | .000 | Ō | Ő | .000 | Ō | 1 | 1 | 1.0 | Ō | 0 | Ō | Ō | Ō | Ō | Ō | 0.0 |
| | Brandon Kimble | 4 | 0 | 5 | 1.3 | 0 | Ó | .000 | 0 | 0 | .000 | 0 | 0 | .000 | 0 | 1 | 1 | 0.3 | 0 | 0 | 0 | 1 | 0 | 0 | 0 | 0.0 |
| | TEAM | - | - | , | | | , | | | 5 | | | 2 | | 38 | 51 | 89 | 3.3 | Ō | 5 | | 9 | 5 | 5 | Ō | |
| | The Razorbacks | 27 | | | | 798 | 1749 | .456 | 214 | 623 | .344 | 426 | 574 | .742 | 319 | 758 | 1077 | 39.9 | 458 | 9 | 403 | 352 | 139 | 217 | 2236 | 82.8 |
| | Opponents | 27 | | | | | 1650 | .415 | 201 | 626 | .321 | 332 | 488 | .680 | 266 | 695 | 961 | 35.6 | | | 323 | 416 | | | 1901 | |
| | •• | | | | | | | | - | | | | | | | | | | | | | | | | | |

| Team Statistics | | ARK | O | P | | 5.4 | Ark. | a 4 | р " | • | • • |
|------------------------|------|----------------|------------------|-------|----|--------------------------|----------|---------------------------------------|--------------------|------------------------|-------------------------|
| SCORING | | 2236 | 19 | 01 | - | Date 11/25/20 | Rank | Opponent MISSISSIPPI VALLEY | <u>Result</u> W | <u>Score</u> 142-62 | <u>Attend</u> # 4400 |
| Points per game | | 82.8 | 70 | .4 | L. | 11/25/20 | | NORTH TEXAS | W | 142-62 69-54 | # 4400 # 4400 |
| Scoring margin | | +12.4 | | | 1. | 12/02/20 | | UT ARLINGTON | W | 72-60 | # 4400 |
| FIELD GOALS-ATT | | 798-1749 | 684- | 1650 | | 12/02/20 | | LIPSCOMB | Ŵ | 86-50 | 4266 |
| Field goal pct | | .456 | | 15 | 17 | 12/09/20 | | SOUTHERN U. | Ŵ | 79-44 | 3256 |
| 3 POINT FG-ATT | | 214-623 | 201 | | | 12/12/20 | | CENTRAL ARKANSAS | W | 100-75 | 4189 |
| | | | | | | 12/20/20 | | ORAL ROBERTS | W | 87-76 | 4201 |
| 3-point FG pct | | .344 | | 21 | | 12/22/20 | | ABILENE CHRISTIAN | W | 85-72 | 4110 |
| 3-pt FG made per game | | 7.9 | 7. | | | * 12/30/20 | | at Auburn | W | 97-85 | 1824 |
| FREE THROWS-ATT | | 426-574 | 332 [.] | -488 | | * 01/02/21 | | #12 MISSOURI | L | 68-81 | # 4400 |
| Free throw pct | | .742 | .6 | 80 | | * 01/06/21 | | at #9 Tennessee | L | 74-79 | 4191 |
| F-Throws made per game | | 15.8 | 12 | .3 | | * 01/09/21 | | GEORGIA | W | 99-69 | # 4400 |
| REBOUNDS | | 1077 | 96 | | | * 01/13/21 | | at LSU | L | 76-92 | 2540 |
| Rebounds per game | | 39.9 | 35 | | | * 01/16/21 * 01/20/21 | | at <mark>#24</mark> Alabama AUBURN | L W | 59-90 75-73 | 2055 # 4400 |
| | | +4.3 | | .0 | | * 01/23/21 | | at Vanderbilt | W | 92-71 | # 4400 83 |
| Rebounding margin | | - | | | | * 01/27/21 | | OLE MISS | W | 74-59 | # 4400 |
| ASSISTS | | 403 | | 23 | 9/ | 6 01/30/21 | | at Oklahoma State | Ľ | 77-81 | 3350 |
| Assists per game | | 14.9 | | 2.0 | | * 02/02/21 | | MISSISSIPPI STATE | Ŵ | 61-45 | # 4400 |
| TURNOVERS | | 352 | 41 | | | * 02/09/21 | | at Kentucky | Ŵ | 81-80 | 3075 |
| Turnovers per game | | 13.0 | 15 | i.4 | | * 02/13/21 | | at #10 Missouri | WOT | 86-81 | 3111 |
| Turnover margin | | +2.4 | | - | | * 02/16/21 | 24/ | FLORIDA | W | 75-64 | # 4400 |
| Assist/turnover ratio | | 1.1 | 0 | 8 | | * 02/24/21 | | #6 ALABAMA | W | 81-66 | # 4400 |
| STEALS | | 217 | 17 | | | * 02/27/21 | | LSU | W | 83-75 | # 4400 |
| Steals per game | | 8.0 | 6 | | | * 03/02/21 | | at South Carolina | W | 101-73 | 3193 |
| BLOCKS | | 139 | |)0 | | * 03/06/21 ^ 03/12/21 | | TEXAS A&M | W | 87-80 | # 4400 |
| | | | | | ' | ^ 03/12/21 | 8/8 | vs Missouri | W | 70-64 | 2155 |
| Blocks per game | | 5.1 | 3 | | * | = SEC game | % = | SEC/Big 12 Challenge | | | |
| ATTENDANCE | | 72822 | 234 | | | = SEC Tourn | ament (N | Vashville, Tenn.) | | | |
| Home games-Avg/Game | | 17-4284 | 9-2 | 602 | # | - Sellout | | | | | |
| Neutral site-Avg/Game | | - | 1-0/2 | 2155 | | | | | | | |
| SCORE BY PERIODS: | 1st | 2nd | ОТ | Total | | | | | | | |
| Arkansas | 1031 | 1192 | 13 | 2236 | | | | | | | |
| Opponents | 921 | 972 | 8 | 1901 | | | | | | | |



ARKANSAS RAZORBACKS 2020-21 SEASON RESULTS & LEADERS

| RECORD: ALL GAME CONFEREN NON-CONI | NCE | | | <u>OVER</u> 22 [.] 13- 9- | 5 16-1 4 8-1 | AWAY 5-4 5-3 0-1 | <u>NEUTRAL</u> 1-0 0-0 1-0 | | | | | | | |
|---|-----------|----|-------|---|------------------|---------------------------|-------------------------------------|--------|---------|--------|--------|-------|---------------------------------------|--------------------------------------|
| DATE | TIME (CT) |) | RA | NK | OPPONENT | | TV | | RESULT | ATTEND | RECORD | (SEC) | HIGH POINTS | HIGH REBOUNDS |
| 11/25/20 | 6:30 pm | | - | - | MISSISSIPPI VA | LLEY | SEC Network Plu | s W | 142-62 | # 4400 | 1-0 | | (23)Connor Vanover | (10)Jaylin Williams |
| 11/28/20 | 6:30 pm | | - | - | NORTH TEXAS | | SEC Network Plu | s W | 69-54 | # 4400 | 2-0 | | (18)Justin Smith | (16)Connor Vanover |
| 12/02/20 | 8:00 pm | | - | - | UT ARLINGTON | | SEC Network | W | 72-60 | # 4400 | 3-0 | | (24)Moses Moody (9)Justin Smith | (9)Moses Moody |
| 12/05/20 | 4:00 pm | | - | - | LIPSCOMB | | SEC Network | W | 86-50 | 4266 | 4-0 | | (18)Moses Moody | (9)Connor Vanover |
| 12/09/20 | 7:00 pm | + | - | - | SOUTHERN U. | | SEC Network Plu | s W | 79-44 | 3256 | 5-0 | | (14)Davonte Davis | (9)Connor Vanover |
| 12/12/20 | 7:00 pm | | - | - | CENTRAL ARKA | NSAS | SEC Network Alt. | . W | 100-75 | 4189 | 6-0 | | (22)JD Notae | (10)Connor Vanover |
| 12/20/20 | 1:00 pm | | - | - | ORAL ROBERTS | | SEC Network | W | 87-76 | 4201 | 7-0 | | (22)Justin Smith | (17)Justin Smith |
| 12/22/20 | 4:00 pm | | - | - | ABILENE CHRIS | TIAN | SEC Network | W | 85-72 | 4110 | 8-0 | | (21)Moses Moody | (10)Justin Smith |
| 12/30/20 | 6:00 pm | * | - | - | at Auburn | | ESPN2 | W | 97-85 | 1824 | 9-0 | 1-0 | (23)Desi Sills | (6)Desi Sills (6)Moses Moody |
| 01/02/21 | 11:00 am | * | - | 12/12 | MISSOURI | | CBS | | 68-81 L | # 4400 | 9-1 | 1-1 | (19)JD Notae | (10)Moses Moody |
| 01/06/21 | 7:00 pm | * | - | 9/8 | at Tennessee | | ESPN2 | | 74-79 L | 4191 | 9-2 | 1-2 | (19)JD Notae | (9)Vance Jackson Jr. |
| 01/09/21 | 2:30 pm | * | - | - | GEORGIA | | SEC Network | W | 99-69 | # 4400 | 10-2 | 2-2 | (25)Moses Moody | (9)Jaylin Williams |
| 01/13/21 | 6:00 pm | * | - | - | at LSU | | ESPN2 | | 76-92 L | 2540 | 10-3 | 2-3 | (22)JD Notae | (10)Jaylin Williams |
| 01/16/21 | 2:30 pm | * | - | -/24 | at Alabama | | SEC Network | | 59-90 L | 2055 | 10-4 | 2-4 | (28)Moses Moody | (9)Moses Moody |
| 01/20/21 | 8:00 pm | * | - | - | AUBURN | | SEC Network | W | 75-73 | # 4400 | 11-4 | 3-4 | (22)Desi Sills | (7)Jaylin Williams |
| 01/23/21 | 12:00 pm | ۱* | - | - | at Vanderbilt | | SEC Network | W | 92-71 | 83 | 12-4 | 4-4 | (26)Moses Moody | (8)Moses Moody |
| 01/27/21 | 7:30 pm | * | - | - | OLE MISS | | SEC Network | W | 74-59 | # 4400 | 13-4 | 5-4 | (19)JD Notae | (7)Connor Vanover |
| 01/30/21 | 3:00 pm | % | - | - | at Oklahoma St | ate | ESPN2 | | 77-81 L | 3350 | 13-5 | | (18)Justin Smith | (7)Justin Smith |
| 02/02/21 | 8:00 pm | * | - | - | MISSISSIPPI ST | TE | SEC Network | W | 61-45 | # 4400 | 14-5 | 6-4 | (13)Moses Moody (13)Connor Vanover | (10)Justin Smith |
| 02/09/21 | 7:00 pm | * | - | - | at Kentucky | | ESPN | W | 81-80 | 3075 | 15-5 | 7-4 | (15)Jalen Tate | (7)Moses Moody (7)Jaylin Williams |
| 02/13/21 | 3:00 pm | * | - | 10/10 | at Missouri | | ESPN2 | (OT) W | 86-81 | 3111 | 16.5 | 8-4 | (19) Justin Smith | (6)Justin Smith |
| 02/16/21 | 6:00 pm | * | 24/- | - | FLORIDA | | ESPN2 | W | 75-64 | # 4400 | 17-5 | 9-4 | (18)Davonte Davis | (10)Jaylin Williams |
| 02/24/21 | 8:00 pm | * | 20/20 | 6/7 | ALABAMA | | ESPN2 | W | 81-66 | # 4400 | 18-5 | 10-4 | (24)Moses Moody | (12)Justin Smith |
| 02/27/21 | 1:00 pm | * | 20/20 | - | LSU | | ESPN2 | W | 83-75 | # 4400 | 19-5 | 11-4 | (19)Justin Smith | (10)Justin Smith |
| 03/02/21 | 6:30 pm | * | 12/13 | - | at South Carolin | าล | SEC Network | W | 101-73 | 3193 | 20-5 | 12-4 | (28)Moses Moody | (8)Justin Smith (8)Davonte Davis |
| 03/06/21 | 4:00 pm | * | 12/13 | - | TEXAS A&M | | SEC Network | W | 87-80 | # 4400 | 21-5 | 13-4 | (28)Moses Moody | (7)Jalen Tate |
| 03/12/21 | 6:00 pm | ۸ | 8/8 | - | vs Missouri | | SEC Network | W | 70-64 | 2155 | 22-5 | | (27)JD Notae | (8)Justin Smith (8)Moses Moody |

Home Games in CAPS | * - Southeastern Conference game | % - Big 12/SEC Challenge | ^ - SEC Tournament (Nashville, Tenn. - Bridgestone Arena) + - game was added after Tulsa game (Dec. 10) was canceled due to Tulsa's COVID-19 protocols

- sellout due COVID-19 protocols, arena has limited capacity requirements

| ATTENDANCE SUMMARY | GAMES | TOTALS | AVG/GAME |
|--------------------|-------|--------|----------|
| HOME | 17 | 72822 | 4284 |
| AWAY | 9 | 23422 | 2602 |
| NEUTRAL | 0 | 0 | 0 |
| TOTAL | 26 | 96244 | 3702 |

FALL ACADEMIC HONORS

AD's Honor Roll (3.50-3.99) Justin Smith Moses Moody

Departmental Honor Roll (3.00-3.49) Brandon Kimble Emeka Obukwelu Jaylin Williams Davonte Davis Desi Sills Khalen Robinson

ARKANSAS » 2020-21 RAZORBACK BASKETBALL

6



ARKANSAS RAZORBACKS 2020-21 SEASON STATISTICS • ALL GAMES

| | | | | -0- | | | 1.0 | | | | | | | | | | | | | | | | | |
|--|--------------------------------|----------------------------|---------------------------|------------------------|--------|------|-----|---------|------|-----|-----|------|-----|-----|------|------|-----|----|-----|-----|-----|-----|------|------|
| RECORD: ALL GAMES CONFERENCE NON-CONFERENCE | OVERALL 22-5 13-4 9-1 | HOME 16-1 8-1 8-0 | AWAY 5-4 5-3 0-1 | NEUT 1- 0- 1- | 0 0 | | | | | | | | | | | | | | | | | | | |
| | | | | • 1 | OTAI | • | • 3 | 3 - P T | S • | | | | • R | EBO | UND | S • | | | | | | | | |
| ## Player | GP GS | Min | Avg | FG | FGA | Pct | 3FG | FGA | Pct | FT | FTA | Pct | Off | Def | Tot | Avg | PFI | F0 | Α | T0 | Blk | St | Pts | Avg |
| 5 Moses Moody | 27 27 | 898 | 33.3 | 141 | 321 | .439 | 51 | 135 | .378 | 126 | 152 | .829 | 56 | 101 | 157 | 5.8 | 59 | 0 | 48 | 42 | 17 | 29 | 459 | 17.0 |
| 1 JD Notae | 27 1 | 612 | 22.7 | 115 | 294 | .391 | 48 | 141 | .340 | 84 | 109 | .771 | 13 | 73 | 86 | 3.2 | 37 | 1 | 55 | 55 | 10 | 38 | 362 | 13.4 |
| 0 Justin Smith | 23 23 | | 30.5 | 121 | 229 | .528 | 5 | 23 | .217 | 44 | 73 | .603 | 69 | 89 | 158 | 6.9 | 49 | 1 | 40 | 41 | 13 | 26 | 291 | 12.7 |
| 11 Jalen Tate | 27 27 | | 28.9 | 111 | 220 | .505 | 22 | 63 | .349 | 43 | 63 | .683 | 28 | 72 | 100 | 3.7 | 79 | 4 | 105 | 73 | 11 | 32 | 287 | 10.6 |
| 3 Desi Sills | 27 15 | 586 | i 21.7 | 80 | 180 | .444 | 27 | 79 | .342 | 45 | 64 | .703 | 19 | 54 | 73 | 2.7 | 47 | 1 | 42 | 30 | 6 | 28 | 232 | 8.6 |
| 4 Davonte Davis | 25 12 | 545 | 5 21.8 | 81 | 170 | .476 | 2 | 9 | .222 | 27 | 37 | .730 | 27 | 73 | 100 | 4.0 | 58 | 0 | 51 | 38 | 3 | 28 | 191 | 7.6 |
| 23 Connor Vanover | 27 25 | 474 | 17.6 | 70 | 151 | .464 | 24 | 72 | .333 | 20 | 21 | .952 | 27 | 104 | 131 | 4.9 | 37 | 0 | 14 | 21 | 50 | 13 | 184 | 6.8 |
| 10 Jaylin Williams | 22 2 | 342 | 2 15.5 | 28 | 56 | .500 | 7 | 22 | .318 | 22 | 29 | .759 | 24 | 77 | 101 | 4.6 | 43 | 1 | 17 | 21 | 17 | 12 | 85 | 3.9 |
| 2 Vance Jackson J | r. 26 3 | 300 |) 11.5 | 34 | 95 | .358 | 23 | 65 | .354 | 8 | 14 | .571 | 10 | 43 | 53 | 2.0 | 22 | 0 | 18 | 13 | 2 | 8 | 99 | 3.8 |
| 12 Khalen Robinsor | n 11 0 | 92 | 2 8.4 | 9 | 21 | .429 | 5 | 12 | .417 | 6 | 8 | .750 | 0 | 10 | 10 | 0.9 | 16 | 1 | 11 | 6 | 1 | 3 | 29 | 2.6 |
| 24 Ethan Henderso | n 140 | 78 | 5.6 | 8 | 10 | .800 | 0 | 0 | .000 | 1 | 4 | .250 | 8 | 8 | 16 | 1.1 | 11 | 0 | 1 | 2 | 9 | 0 | 17 | 1.2 |
| 13 Emeka Obukwel | u 50 | 8 | 3 1.6 | 0 | 1 | .000 | 0 | 1 | .000 | 0 | 0 | .000 | 0 | 1 | 1 | 0.2 | 0 | 0 | 1 | 0 | 0 | 0 | 0 | 0.0 |
| 33 Bryson Morehea | d 30 | 2 | 2 0.7 | 0 | 1 | .000 | 0 | 1 | .000 | 0 | 0 | .000 | 0 | 0 | 0 | 0.0 | 0 | 0 | 0 | 0 | 0 | 0 | 0 | 0.0 |
| 22 Abayomi lyiola | 10 | 2 | 2 2.0 | 0 | 0 | .000 | 0 | 0 | .000 | 0 | 0 | .000 | 0 | 1 | 1 | 1.0 | 0 | 0 | 0 | 0 | 0 | 0 | 0 | 0.0 |
| 14 Brandon Kimble | 40 | 5 | 5 1.3 | 0 | 0 | .000 | 0 | 0 | .000 | 0 | 0 | .000 | 0 | 1 | 1 | 0.3 | 0 | 0 | 0 | 1 | 0 | 0 | 0 | 0.0 |
| TEAM | | | | | | | | | | | | | 38 | 51 | 89 | 3.3 | 0 | | | 9 | | | 0 | |
| ARKANSAS | 27 | | | 798 | 1749 | .456 | 214 | 623 | .344 | 426 | 574 | .742 | 319 | 758 | 1077 | 39.9 | 458 | 9 | 403 | 352 | 139 | 217 | 2236 | 82.8 |
| Opponents | 27 | | | 684 | 1650 | .415 | 201 | 626 | .321 | 332 | 488 | .680 | 266 | 695 | 961 | 35.6 | 515 | 16 | 323 | 416 | 100 | 179 | 1901 | 70.4 |
| SCORE BY PERIODS: Arkansas Opponents | 1st 1031 921 | 2nd 1192 972 | OT 13 8 | Tot 223 190 | 36 | | | | | | | | | | | | | | | | | | | |
| DEADBALL REBOUNDS Arkansas Opponents | 6: OFF 72 75 | DEF 23 13 | TOTAL 95 88 | - | | | | | | | | | | | | | | | | | | | | |

ARKANSAS RAZORBACKS 2020-21 STATISTICS • SEC GAMES ONLY

| RECORD: SEC ONLY | OVERALL 13-4 | HOME 8-1 | E AWAY 5-3 | | | | | | | | | | | | | | | | | | | | | |
|--|--------------------|-------------------|-------------------|-------------------|------|------|-----|---------|------|-----|-----|------|-----|-----|-----|------|-----|----|-----|-----|-----|-----|------|------|
| | | | | • T | OTAI | • | • 3 | 3 - P T | S • | | | | • R | EBO | UND | S • | | | | | | | | |
| ## Player | GP GS | Mir | n Avg | FG | FGA | Pct | 3FG | FGA | Pct | FT | FTA | Pct | Off | Def | Tot | Avg | PFF | -0 | Α | T0 | Blk | St | Pts | Avg |
| 5 Moses Moody | 17 17 | | 2 34.8 | 88 | 218 | .404 | 35 | 93 | .376 | 91 | 107 | .850 | 33 | 67 | 100 | 5.9 | 44 | 0 | 32 | 28 | 10 | 19 | 302 | |
| 1 JD Notae | 17 1 | 377 | 22.2 | 64 | 174 | .368 | 26 | 75 | .347 | 54 | 70 | .771 | 7 | 44 | 51 | 3.0 | 19 | 0 | 27 | 34 | 5 | 28 | 208 | 12.2 |
| 0 Justin Smith | 13 13 | 408 | 3 31.4 | 66 | 112 | .589 | 3 | 9 | .333 | 22 | 36 | .611 | 32 | 51 | 83 | 6.4 | 25 | 0 | 25 | 18 | 6 | 14 | 157 | 12.1 |
| 11 Jalen Tate | 17 17 | 524 | 1 30.8 | 77 | 149 | .517 | 15 | 45 | .333 | 32 | 47 | .681 | 13 | 48 | 61 | 3.6 | 55 | 4 | 66 | 48 | 8 | 23 | 201 | 11.8 |
| 4 Davonte Davis | 17 11 | 424 | 4 24.9 | 62 | 128 | .484 | 1 | 7 | .143 | 20 | 27 | .741 | 19 | 55 | 74 | 4.4 | 41 | 0 | 39 | 30 | 3 | 21 | 145 | 8.5 |
| 3 Desi Sills | 17 6 | 333 | 3 19.6 | 40 | 102 | .392 | 14 | 44 | .318 | 26 | 36 | .722 | 9 | 27 | 36 | 2.1 | 30 | 1 | 18 | 18 | 3 | 11 | 120 | 7.1 |
| 23 Connor Vanover | 17 16 | 278 | 3 16.4 | 40 | 91 | .440 | 12 | 41 | .293 | 14 | 15 | .933 | 17 | 48 | 65 | 3.8 | 28 | 0 | 9 | 13 | 25 | 7 | 106 | |
| 10 Jaylin Williams | 15 2 | 266 | 6 17.7 | 23 | 44 | .523 | 4 | 14 | .286 | 18 | 23 | .783 | 17 | 55 | 72 | 4.8 | 36 | 1 | 14 | 16 | 13 | 11 | 68 | 4.5 |
| 2 Vance Jackson J | lr. 16 2 | 167 | 7 10.4 | 19 | 54 | .352 | 14 | 36 | .389 | 3 | 7 | .429 | 4 | 25 | 29 | 1.8 | 12 | 0 | 9 | 7 | 0 | 6 | 55 | 3.4 |
| 24 Ethan Henderso | n 10 C | 43 | 3 4.3 | 3 | 4 | .750 | 0 | 0 | .000 | 1 | 4 | .250 | 4 | 3 | 7 | 0.7 | 6 | 0 | 1 | 2 | 5 | 0 | 7 | 0.7 |
| 33 Bryson Morehea | d 1 (|) (|) 0.0 | 0 | 0 | .000 | 0 | 0 | .000 | 0 | 0 | .000 | 0 | 0 | 0 | 0.0 | 0 | 0 | 0 | 0 | 0 | 0 | 0 | 0.0 |
| 14 Brandon Kimble | 1 (|) 1 | 1 1.0 | 0 | 0 | .000 | 0 | 0 | .000 | 0 | 0 | .000 | 0 | 0 | 0 | 0.0 | 0 | 0 | 0 | 0 | 0 | 0 | 0 | 0.0 |
| 13 Emeka Obukwel | u 2(|) ′ | 1 0.5 | 0 | 0 | .000 | 0 | 0 | .000 | 0 | 0 | .000 | 0 | 0 | 0 | 0.0 | 0 | 0 | 0 | 0 | 0 | 0 | 0 | 0.0 |
| 22 Abayomi lyiola | 1 (|) 1 | 2 2.0 | 0 | 0 | .000 | 0 | 0 | .000 | 0 | 0 | .000 | 0 | 1 | 1 | 1.0 | 0 | 0 | 0 | 0 | 0 | 0 | 0 | 0.0 |
| 12 Khalen Robinso | n 30 |) (| 3.0 | 0 | 0 | .000 | 0 | 0 | .000 | 0 | 0 | .000 | 0 | 2 | 2 | 0.7 | 4 | 0 | 1 | 1 | 0 | 0 | 0 | 0.0 |
| TEAM | | | | | | | | | | | | | 27 | 28 | 55 | 3.2 | 0 | | | 8 | | | 0 | |
| Razorbacks | | | | 482 | 1076 | .448 | 124 | 364 | .341 | | 372 | .755 | 182 | 454 | 636 | 37.4 | 300 | | | 223 | | 140 | 1369 | |
| Opponents | 17 | | | 451 | 1040 | .434 | 138 | 406 | .340 | 223 | 329 | .678 | 177 | 447 | 624 | 36.7 | 330 | 10 | 217 | 265 | 67 | 114 | 1263 | 74.3 |
| SCORE BY PERIODS: Arkansas Opponents | 1st 616 610 | 2nd 740 645 | OT 13 8 | Tot 13(12(| 59 | | | | | | | | | | | | | | | | | | | |
| DEADBALL REBOUNDS Arkansas Opponents | 6: OFF 48 51 | DEF 13 8 | TOTAL 61 59 | | | | | | | | | | | | | | | | | | | | | |



2020-21 RAZORBACK GAME-BY-GAME STATISTICS

| | | | | • T(| DTAL • | | • 3-P | TRS • | • | | | | • | REBC | UNDS | • | | | | | | | |
|---------------------------|----------|--------|-----|------|--------|------|-------|-------|------|-----|-----|------|-----|------|------|------|-----|-----|-----|-----|-----|------|-------|
| Opponent | Date | Score | W/L | FG | FGA | Pct | 3FG | FGA | Pct | FT | FTA | Pct | Off | Def | Tot | Avg | PF | Α | T0 | Blk | Stl | Pts | Avg |
| MISSISSIPPI VALLEY | 11/25/20 | 142-62 | W | 48 | 86 | .558 | 20 | 40 | .500 | 26 | 33 | .788 | 20 | 38 | 58 | 58.0 | 12 | 26 | 7 | 4 | 11 | 142 | 142.0 |
| NORTH TEXAS | 11/28/20 | 69-54 | W | 23 | 55 | .418 | 6 | 22 | .273 | 17 | 26 | .654 | 12 | 28 | 40 | 49.0 | 14 | 10 | 16 | 8 | 9 | 69 | 105.5 |
| UT ARLINGTON | 12/02/20 | 72-60 | W | 25 | 62 | .403 | 7 | 21 | .333 | 15 | 19 | .789 | 17 | 26 | 43 | 47.0 | 16 | 12 | 11 | 4 | 8 | 72 | 94.3 |
| LIPSCOMB | 12/05/20 | 86-50 | W | 33 | 66 | .500 | 11 | 34 | .324 | 9 | 12 | .750 | 10 | 44 | 54 | 48.8 | 21 | 17 | 12 | 7 | 4 | 86 | 92.2 |
| SOUTHERN U. | 12/09/20 | 79-44 | W | 30 | 67 | .448 | 11 | 33 | .333 | 8 | 17 | .471 | 13 | 33 | 46 | 48.2 | 10 | 16 | 12 | 8 | 8 | 79 | 89.6 |
| CENTRAL ARKANSAS | 12/12/20 | 100-75 | W | 40 | 76 | .526 | 12 | 30 | .400 | 8 | 9 | .889 | 7 | 28 | 35 | 46.0 | 15 | 26 | 8 | 8 | 10 | 100 | 91.3 |
| ORAL ROBERTS | 12/20/20 | 87-76 | W | 32 | 77 | .416 | 4 | 24 | .167 | 19 | 27 | .704 | 24 | 34 | 58 | 47.7 | 18 | 14 | 15 | 7 | 8 | 87 | 90.7 |
| ABILENE CHRISTIAN | 12/22/20 | 85-72 | W | 26 | 59 | .441 | 9 | 25 | .360 | 24 | 30 | .800 | 14 | 25 | 39 | 46.6 | 18 | 15 | 13 | 5 | 6 | 85 | 90.0 |
| at Auburn | 12/30/20 | 97-85 | W | 32 | 65 | .492 | 9 | 28 | .321 | 24 | 31 | .774 | 13 | 21 | 34 | 45.2 | 16 | 13 | 10 | 4 | 13 | 97 | 90.8 |
| MISSOURI | 01/02/21 | 68-81 | L | 19 | 71 | .268 | 7 | 28 | .250 | 23 | 34 | .676 | 16 | 20 | 36 | 44.3 | 26 | 7 | 9 | 5 | 13 | 68 | 88.5 |
| at Tennessee | 01/06/21 | 74-79 | L | 29 | 55 | .527 | 8 | 20 | .400 | 8 | 10 | .800 | 6 | 31 | 37 | 43.6 | 22 | 12 | 20 | 2 | 2 | 74 | 87.2 |
| GEORGIA | 01/09/21 | 99-69 | W | 36 | 69 | .522 | 12 | 21 | .571 | 15 | 18 | .833 | 11 | 29 | 40 | 43.3 | 18 | 24 | 14 | 1 | 7 | 99 | 88.2 |
| at LSU | 01/13/21 | 76-92 | L | 26 | 76 | .342 | 8 | 31 | .258 | 16 | 20 | .800 | 17 | 22 | 39 | 43.0 | 20 | 8 | 15 | 2 | 10 | 76 | 87.2 |
| at Alabama | 01/16/21 | 59-90 | L | 21 | 63 | .333 | 4 | 17 | .235 | 13 | 18 | .722 | 10 | 26 | 36 | 42.5 | 15 | 8 | 18 | 5 | 9 | 59 | 85.2 |
| AUBURN | 01/20/21 | 75-73 | W | 30 | 65 | .462 | 4 | 15 | .267 | 11 | 15 | .733 | 13 | 23 | 36 | 42.1 | 20 | 16 | 16 | 5 | 8 | 75 | 84.5 |
| at Vanderbilt | 01/23/21 | 92-71 | W | 36 | 63 | .571 | 8 | 19 | .421 | 12 | 19 | .632 | 11 | 28 | 39 | 41.9 | 15 | 22 | 11 | 5 | 9 | 92 | 85.0 |
| OLE MISS | 01/27/21 | 74-59 | W | 26 | 54 | .481 | 7 | 17 | .412 | 15 | 21 | .714 | 11 | 26 | 37 | 41.6 | 16 | 12 | 12 | 6 | 6 | 74 | 84.4 |
| at Oklahoma State | 01/30/21 | 77-81 | L | 34 | 70 | .486 | 5 | | .333 | 4 | 7 | .571 | 12 | 20 | 32 | 41.1 | 14 | 13 | 15 | 5 | 8 | 77 | 83.9 |
| MISSISSIPPI STATE | 02/02/21 | 61-45 | W | 23 | 64 | .359 | 2 | 17 | .118 | 13 | 14 | .929 | 15 | 30 | 45 | 41.3 | 15 | 13 | 17 | 6 | 10 | 61 | 82.7 |
| at Kentucky | 02/09/21 | 81-80 | W | 27 | 62 | .435 | 9 | 24 | .375 | 18 | 23 | .783 | 5 | 28 | 33 | 40.8 | 19 | 12 | 6 | 3 | 8 | 81 | 82.7 |
| at Missouri | 02/13/21 | 86-81 | Wot | 29 | 62 | .468 | 8 | 21 | .381 | 20 | 23 | .870 | 8 | 26 | 34 | 40.5 | 21 | 18 | 13 | 6 | 6 | 86 | 82.8 |
| Florida | 02/16/21 | 75-64 | W | 28 | 63 | .444 | 4 | 15 | .267 | 15 | 19 | .789 | 13 | 24 | 37 | 40.4 | 13 | 13 | 13 | 5 | 10 | 75 | 82.5 |
| ALABAMA | 02/24/21 | 81-66 | W | 25 | 54 | .463 | 4 | 14 | .286 | 27 | 43 | .628 | 9 | 30 | 39 | 40.3 | 18 | 15 | 13 | 11 | 4 | 81 | 82.4 |
| LSU | 02/27/21 | 83-75 | W | 27 | 62 | .435 | 6 | 20 | .300 | 23 | 31 | .742 | 9 | 36 | 45 | 40.5 | 15 | 17 | 10 | 6 | 7 | 83 | 82.4 |
| at South Carolina | 03/02/21 | 101-73 | W | 37 | 67 | .552 | 15 | 33 | .455 | 12 | 13 | .923 | 5 | 34 | 39 | 40.4 | 18 | 17 | 15 | 4 | 10 | 101 | 83.2 |
| TEXAS A&M | 03/06/21 | 87-80 | W | 31 | 61 | .508 | 9 | 24 | .375 | 16 | 20 | .800 | 10 | 20 | 30 | 40.0 | 13 | 14 | 11 | 2 | 8 | 87 | 83.3 |
| vs Missouri | 03/12/21 | 70-64 | W | 25 | 55 | .455 | 5 | 15 | .333 | 15 | 22 | .682 | 8 | 28 | 36 | 39.9 | 20 | 13 | 20 | 5 | 5 | 70 | 82.8 |
| Arkansas | | 2236 | | 798 | 1749 | .456 | 214 | 623 | .344 | 426 | 574 | .742 | 319 | 758 | 1077 | 39.9 | 458 | 403 | 352 | 139 | 217 | 2236 | 82.8 |
| Opponents | | 1901 | | 684 | 1650 | .415 | 201 | 626 | .321 | 332 | 488 | .680 | 266 | 695 | 961 | 35.6 | 515 | 323 | 416 | 100 | 179 | 1901 | 70.4 |

Games played: 27 Points/game: 82.8 FG Pct: 45.6 3FG Pct: 34.4 FT Pct: 74.2

Rebounds/game: 39.9 Assists/game: 14.9 Turnovers/game: 13.0 Assist/turnover ratio: 1.1 Steals/game: 8.0 Blocks/game: 5.1

Effort. Energy. Enthusiasm. 2020-21 OPPONENT GAME-BY-GAME STATISTICS

| | | | | • T(|)TAL • | | • 3-P | TRS • | | | | | • | REBC | UNDS | • | | | | | | | |
|--------------------|----------|----------------|-----|------|--------|------|-------|-------|------|-----|-----|-------|-----|------|------|------|-----|-----|-----|-----|-----|------|------|
| <u>Opponent</u> | Date | Score | W/L | FG | FGA | Pct | 3FG | FGA | Pct | FT | FTA | Pct | Off | Def | Tot | Avg | PF | A | T0 | Blk | Stl | Pts | Avg |
| MISSISSIPPI VALLEY | 11/25/20 | 142-62 | W | 23 | 72 | .319 | 13 | 39 | .333 | 3 | 6 | .500 | 11 | 22 | 33 | 33.0 | 26 | 12 | 21 | 6 | 3 | 62 | 62.0 |
| NORTH TEXAS | 11/28/20 | 69-54 | W | 21 | 58 | .362 | 2 | 13 | .154 | 10 | 13 | .769 | 10 | 26 | 36 | 34.5 | 17 | 10 | 16 | 2 | 5 | 54 | 58.0 |
| UT ARLINGTON | 12/02/20 | 72-60 | W | 21 | 54 | .389 | 7 | 19 | .368 | 11 | 16 | .688 | 10 | 20 | 30 | 33.0 | 18 | 7 | 13 | 3 | 7 | 60 | 58.7 |
| LIPSCOMB | 12/05/20 | 86-50 | W | 15 | 59 | .254 | 5 | 21 | .238 | 15 | 27 | .556 | 8 | 24 | 32 | 32.8 | 11 | 9 | 7 | 0 | 7 | 50 | 56.5 |
| SOUTHERN U. | 12/09/20 | 79-44 | W | 18 | 63 | .286 | 1 | 13 | .077 | 7 | 10 | .700 | 10 | 29 | 39 | 34.0 | 21 | 5 | 15 | 0 | 6 | 44 | 54.0 |
| CENTRAL ARKANSAS | 12/12/20 | 100-75 | W | 28 | 66 | .424 | 9 | 26 | .346 | 10 | 12 | .833 | 8 | 29 | 37 | 34.5 | 12 | 14 | 14 | 1 | 5 | 75 | 57.5 |
| ORAL ROBERTS | 12/20/20 | 87-76 | W | 25 | 64 | .391 | 8 | 29 | .276 | 18 | 24 | .750 | 7 | 25 | 32 | 34.1 | 22 | 11 | 13 | 7 | 10 | 76 | 60.1 |
| ABILENE CHRISTIAN | 12/22/20 | 85-72 | W | 29 | 61 | .475 | 5 | 22 | .227 | 9 | 15 | .600 | 8 | 20 | 28 | 33.4 | 19 | 13 | 12 | 4 | 3 | 72 | 61.6 |
| at Auburn | 12/30/20 | 97-85 | W | 28 | 54 | .519 | 15 | 29 | .517 | 14 | 24 | .583 | 11 | 23 | 34 | 33.4 | 20 | 18 | 19 | 5 | 6 | 85 | 64.2 |
| MISSOURI | 01/02/21 | 68-81 | L | 24 | 51 | .471 | 5 | 19 | .263 | 28 | 39 | .718 | 10 | 41 | 51 | 35.2 | 29 | 14 | 21 | 1 | 3 | 81 | 65.9 |
| at Tennessee | 01/06/21 | 74-79 | L | 27 | 60 | .450 | 5 | 18 | .278 | 20 | 26 | .769 | 6 | 22 | 28 | 34.5 | 12 | 13 | 5 | 9 | 10 | 79 | 67.1 |
| GEORGIA | 01/09/21 | 99-69 | W | 27 | 63 | .429 | 5 | 19 | .263 | 10 | 13 | .769 | 7 | 23 | 30 | 34.2 | 19 | 11 | 21 | 0 | 5 | 69 | 67.2 |
| at LSU | 01/13/21 | 76-92 | L | 34 | 65 | .523 | 7 | 19 | .368 | 17 | 24 | .708 | 14 | 34 | 48 | 35.2 | 20 | 10 | 19 | 3 | 7 | 92 | 69.2 |
| at Alabama | 01/16/21 | 59-90 | L | 31 | 64 | .484 | 15 | 36 | .417 | 13 | 17 | .765 | 9 | 34 | 43 | 35.8 | 16 | 18 | 14 | 4 | 12 | 90 | 70.6 |
| AUBURN | 01/20/21 | 75-73 | W | 25 | 58 | .431 | 7 | 23 | .304 | 16 | 24 | .667 | 11 | 23 | 34 | 35.7 | 18 | 10 | 17 | 9 | 7 | 73 | 70.8 |
| at Vanderbilt | 01/23/21 | 92-71 | W | 26 | 58 | .448 | 6 | 22 | .273 | 13 | 19 | .684 | 8 | 21 | 29 | 35.2 | 15 | 11 | 16 | 2 | 9 | 71 | 70.8 |
| OLE MISS | 01/27/21 | 74-59 | W | 25 | 57 | .439 | 1 | 16 | .063 | 8 | 12 | .667 | 8 | 21 | 29 | 34.9 | 19 | 9 | 9 | 6 | 8 | 59 | 70.1 |
| at Oklahoma State | 01/30/21 | 77 - 81 | L | 31 | 61 | .508 | 7 | 20 | .350 | 12 | 15 | .800 | 12 | 27 | 39 | 35.1 | 14 | 14 | 19 | 7 | 10 | 81 | 70.7 |
| MISSISSIPPI STATE | 02/02/21 | 61-45 | W | 15 | 49 | .306 | 5 | 19 | .263 | 10 | 18 | .556 | 8 | 26 | 34 | 35.1 | 18 | 10 | 26 | 4 | 9 | 45 | 69.4 |
| at Kentucky | 02/09/21 | 81-80 | W | 25 | 61 | .410 | 14 | 26 | .538 | 16 | 25 | .640 | 12 | 30 | 42 | 35.4 | 18 | 18 | 11 | 2 | 1 | 80 | 69.9 |
| at Missouri | 02/13/21 | 86-81 | Wot | 27 | 61 | .443 | 13 | 32 | .406 | 14 | 21 | .667 | 12 | 27 | 39 | 35.6 | 20 | 15 | 16 | 3 | 6 | 81 | 70.4 |
| Florida | 02/16/21 | 75-64 | W | 23 | 61 | .377 | 4 | 21 | .190 | 14 | 14 | 1.000 | 12 | 24 | 36 | 35.6 | 19 | 6 | 16 | 6 | 9 | 64 | 70.1 |
| ALABAMA | 02/24/21 | 81-66 | W | 26 | 69 | .377 | 11 | 33 | .333 | 3 | 8 | .375 | 13 | 25 | 38 | 35.7 | 32 | 14 | 16 | 3 | 4 | 66 | 70.0 |
| LSU | 02/27/21 | 83-75 | W | 30 | 76 | .395 | 9 | 28 | .321 | 6 | 12 | .500 | 12 | 27 | 39 | 35.8 | 22 | 13 | 8 | 4 | 2 | 75 | 70.2 |
| at South Carolina | 03/02/21 | 101-73 | W | 27 | 72 | .375 | 6 | 23 | .261 | 13 | 23 | .565 | 13 | 26 | 39 | 36.0 | 14 | 13 | 14 | 2 | 9 | 73 | 70.3 |
| TEXAS A&M | 03/06/21 | 87-80 | W | 31 | 61 | .508 | 10 | 23 | .435 | 8 | 10 | .800 | 11 | 20 | 31 | 35.8 | 19 | 14 | 17 | 4 | 7 | 80 | 70.7 |
| vs Missouri | 03/12/21 | 70-64 | W | 22 | 52 | .423 | 6 | 18 | .333 | 14 | 21 | .667 | 5 | 26 | 31 | 35.6 | 25 | 11 | 21 | 3 | 9 | 64 | 70.4 |
| Opponents | | 1901 | | 684 | 1650 | .415 | 201 | 626 | .321 | 332 | 488 | .680 | 266 | 695 | 961 | 35.6 | 515 | 323 | 416 | | 179 | 1901 | 70.4 |
| Arkansas | | 2236 | | 798 | 1749 | .456 | 214 | 623 | .344 | 426 | 574 | .742 | 319 | 758 | 1077 | 39.9 | 458 | 403 | 352 | 139 | 217 | 2236 | 82.8 |

Games played: 27 Points/game: 70.4 FG Pct: 41.5 3FG Pct: 32.1 FT Pct: 68.0

Rebounds/game: 35.6 Assists/game: 12.0 Turnovers/game: 15.4 Assist/turnover ratio: 0.8 Steals/game: 6.6 Blocks/game: 3.7 ONE/



ARKANSAS RAZORBACKS

2020-21 GAME-BY-GAME POINTS-ASSISTS-REBOUNDS

| | | | | 0 | 1 | 2 | 3 | 4 | 5 | 10 | 11 | 12 | 13 | 14 | 22 | 23 | 24 | 33 |
|-----------|----------|--------|-----|---------|--------|---------|---------|--------|---------|----------|---------|----------|----------|--------|---------|---------|-----------|----------|
| Opponent | Date | Score | WL | Smith | Notae | Jackson | Sills | Davis | Moody | Williams | Tate | Robinson | Obukwelu | Kimble | lyiola | Vanover | Henderson | Morehead |
| MVSU | 11/25/20 | 142-62 | W | 13-4-2 | 13-5-7 | 15-7-0 | 19-2-2 | 5-3-2 | 16-3-2 | 9-10-1 | 12-5-6 | 15-2-3 | 0-1-1 | 0-1-0 | DNP-Inj | 23-8-0 | 2-3-0 | 0-0-0 |
| UNT | 11/28/20 | 69-54 | W | 18-6-1 | 16-6-3 | 0-0-0 | 14-3-1 | DNP | 11-2-1 | DNP | 2-4-2 | 2-0-0 | DNP | DNP | DNP-Inj | 6-16-2 | DNP | DNP |
| UTA | 12/02/20 | 72-60 | W | 11-9-2 | 5-2-1 | 0-5-1 | 3-3-2 | DNP | 24-9-1 | 0-3-0 | 14-6-4 | 3-0-1 | DNP | DNP | DNP-Inj | 12-2-0 | DNP | DNP |
| LIPS | 12/05/20 | 86-50 | W | 9-6-0 | 12-4-1 | 10-3-1 | 6-4-2 | 4-3-1 | 18-8-3 | 6-7-1 | 6-4-3 | 5-2-4 | 0-0-0 | 0-0-0 | DNP-Inj | 6-9-1 | 4-4-0 | DNP |
| SU | 12/09/20 | 79-44 | W | 11-4-2 | 12-2-0 | 3-2-2 | 11-3-5 | 14-7-2 | 12-5-2 | 0-2-0 | 12-4-2 | 1-2-1 | 0-0-0 | 0-0-0 | DNP-Inj | 3-9-0 | 0-2-0 | 0-0-0 |
| UCA | 12/12/20 | 100-75 | W | 12-4-1 | 22-2-6 | 6-0-1 | 17-3-4 | 0-1-0 | 15-7-3 | 2-2-0 | 17-1-11 | 0-0-0 | DNP | DNP | DNP-Inj | 9-10-0 | DNP | DNP |
| ORU | 12/20/20 | 87-76 | W | 22-17-0 | 15-5-3 | 5-4-2 | 16-10-2 | 0-1-2 | 18-7-1 | DNP | 8-6-4 | 0-1-0 | DNP | DNP | DNP-Inj | 3-3-0 | DNP | DNP |
| ACU | 12/22/20 | 85-72 | W | 4-10-0 | 19-2-1 | 5-3-2 | 18-3-2 | 0-1-0 | 21-4-2 | 0-1-0 | 8-7-5 | 3-1-1 | DNP | DNP | DNP-Inj | 7-4-2 | DNP | DNP |
| at AUB | 12/30/20 | 97-85 | W | 4-4-1 | 21-3-2 | 0-2-1 | 23-6-2 | 4-1-1 | 16-6-1 | 0-2-1 | 12-3-4 | 0-0-0 | DNP | DNP | DNP-Inj | 17-5-0 | 0-0-0 | DNP |
| MIZZOU | 01/02/21 | 68-81 | L | DNP-Inj | 19-3-1 | 0-0-0 | 6-4-2 | 4-4-0 | 18-10-1 | 8-3-0 | 8-1-1 | 0-0-0 | DNP | DNP | DNP-Inj | 4-7-2 | 1-0-0 | DNP |
| at UT | 01/06/21 | 74-79 | L | DNP-Inj | 19-4-3 | 14-9-1 | 0-2-0 | 2-0-0 | 6-2-1 | 6-2-0 | 15-5-6 | 0-2-1 | DNP | DNP | DNP-Inj | 12-7-0 | 0-0-0 | DNP |
| UGA | 01/09/21 | 99-69 | W | DNP-Inj | 12-0-0 | 15-2-2 | 8-5-2 | 20-7-6 | 25-4-2 | 2-9-2 | 15-4-10 | DNP-Inj | 0-0-0 | 0-0-0 | DNP-Inj | 0-2-0 | 2-1-0 | 0-0-0 |
| at LSU | 01/13/21 | 76-92 | L | DNP-Inj | 22-5-1 | 2-7-1 | 14-4-0 | 4-3-2 | 18-6-2 | 7-10-1 | 6-1-1 | DNP-Inj | DNP | DNP | DNP-Inj | 3-2-0 | 0-0-0 | DNP |
| at BAMA | 01/16/21 | 59-90 | L | 5-1-1 | 5-1-0 | 1-2-0 | 3-2-1 | 5-6-1 | 28-9-1 | 0-2-1 | 10-4-3 | DNP-Inj | DNP | DNP | DNP-Inj | 0-0-0 | 2-4-0 | DNP |
| AUB | 01/20/21 | 75-73 | W | 10-5-2 | 2-1-0 | 3-0-1 | 22-3-2 | 10-4-2 | 5-5-2 | 7-7-2 | 14-4-5 | DNP-Inj | DNP | DNP | DNP-Inj | 2-3-0 | 0-0-0 | DNP |
| at VANDY | 01/23/21 | 92-71 | W | 12-7-2 | 5-5-2 | 6-3-1 | 7-3-4 | 6-2-1 | 26-8-2 | 0-1-1 | 25-5-8 | DNP-Inj | DNP | DNP | DNP-Inj | 5-3-1 | DNP | DNP |
| ОМ | 01/27/21 | 74-59 | W | 10-6-2 | 19-5-2 | 0-0-0 | 9-0-0 | 14-6-1 | 5-1-2 | 0-3-1 | 9-2-3 | DNP-Inj | DNP | - | DNP-Inj | 8-7-1 | DNP | DNP |
| at OSU | 01/30/21 | 77-81 | L | 18-7-4 | 13-3-2 | 0-0-0 | 5-4-2 | 12-4-1 | 17-4-1 | 0-4-1 | 3-0-2 | DNP-Inj | DNP | — | DNP-Inj | 9-4-0 | DNP | DNP |
| MSU | 02/02/21 | 61-45 | W | 10-10-1 | 9-3-2 | 0-0-0 | 0-1-0 | 10-8-2 | 13-7-1 | 0-0-0 | 6-3-5 | DNP-Inj | DNP | - | DNP-Inj | 13-8-2 | 0-0-0 | DNP |
| at UK | 02/09/21 | 81-80 | W | 9-4-3 | 11-2-2 | 5-3-0 | 2-0-1 | 4-2-3 | 14-7-0 | 9-7-0 | 15-4-3 | DNP-Inj | DNP | - | DNP-Inj | 12-4-0 | DNP | DNP |
| at MIZZOU | 02/13/21 | 86-81 | WOT | 19-6-3 | 2-1-0 | 3-1-0 | 8-4-2 | 8-4-3 | 16-5-1 | 4-2-3 | 14-4-4 | DNP-Inj | DNP | — | DNP-Inj | 12-4-2 | DNP | DNP |
| UF | 02/16/21 | 75-64 | W | 15-6-4 | 2-1-1 | 0-0-0 | 0-1-0 | 18-5-3 | 14-5-3 | 4-10-0 | 14-3-2 | DNP-Inj | DNP | — | DNP | 8-3-0 | DNP | DNP |
| BAMA | 02/24/21 | 81-66 | W | 11-12-2 | 12-2-3 | DNP | 0-0-0 | 5-3-1 | 24-5-4 | 13-8-0 | 12-4-4 | DNP-Inj | DNP | - | DNP | 2-1-0 | 2-2-1 | DNP |
| LSU | 02/27/21 | 83-75 | W | 19-10-1 | 18-6-1 | 0-0-0 | 3-0-0 | 15-5-6 | 18-8-5 | 8-6-2 | 2-6-2 | DNP-Inj | DNP | — | DNP | 0-1-0 | DNP | DNP |
| at USC | 03/02/21 | 101-73 | W | 22-8-2 | 21-5-5 | 6-0-2 | 15-1-2 | 4-8-2 | 28-7-2 | DNP | 2-1-1 | DNP-Inj | 0-0-0 | _ | 0-1-0 | 3-6-1 | 0-0-0 | DNP |
| TX A&M | 03/06/21 | 87-80 | W | 11-4-1 | 9-4-2 | 0-0-0 | 0-0-0 | 12-6-5 | 28-5-2 | DNP | 22-7-4 | DNP-Inj | DNP | - | DNP | 5-2-0 | DNP | DNP |
| vs MIZZOU | 03/12/21 | 70-64 | W | 16-8-3 | 27-4-4 | 0-0-0 | 3-2-2 | 11-6-4 | 5-8-0 | DNP | 4-2-0 | DNP-Inj | DNP | - | DNP | 0-1-0 | 4-0-0 | DNP |

ARKANSAS RAZORBACKS 2020-21 STARTING LINEUPS

| Date | Opponent | | | | | | 1st SUB(S) | Outcome | RECORD B | LINEUP: | | | | | RECORD BY | STAR | TER |
|---------|-------------------|------|-------|-------|----------|----------|------------------|---------------|----------|---------|-------|----------|----------|------|-----------|----------|------|
| Nov. 25 | Miss Valley St | Tate | Sills | Moody | Smith | Jackson | Notae / Williams | W, 142-62 | Tate | Sills | Moody | Smith | Jackson | 1-0 | Tate | 27 | 22-5 |
| Nov. 28 | North Texas | Tate | Sills | Moody | Smith | Vanover | Robinson | W, 69-54 | Tate | Sills | Moody | Smith | Vanover | 10-1 | Moody | 27 | 22-5 |
| Dec. 2 | UT Arlington | Tate | Sills | Moody | Smith | Vanover | Jackson | W, 72-60 | Tate | Sills | Moody | Davis | Vanover | 0-1 | Vanover | 25 | 21-4 |
| Dec. 5 | Lipscomb | Tate | Sills | Moody | Smith | Vanover | Williams | W, 86-50 | Tate | Sills | Moody | Williams | Vanover | 0-1 | Smith | 23 | 21-2 |
| Dec. 9 | Southern | Tate | Sills | Moody | Smith | Vanover | Notae | W, 79-44 | Tate | Davis | Moody | Jackson | Vanover | 1-1 | Sills | 15 | 11-4 |
| Dec. 12 | Central Arkansas | Tate | Sills | Moody | Smith | Vanover | Notae | W, 100-75 | Tate | Sills | Moody | Smith | Williams | 0-1 | Davis | 12 | 10-2 |
| Dec. 20 | Oral Roberts | Tate | Sills | Moody | Smith | Vanover | Notae | W, 87-76 | Tate | Notae | Moody | Smith | Vanover | 1-0 | Jackson | 3 | 2-1 |
| Dec. 22 | Abilene Christian | Tate | Sills | Moody | Smith | Vanover | Notae | W, 85-72 | Tate | Davis | Moody | Smith | Vanover | 9-0 | Williams | 2 | 0-2 |
| Dec. 30 | at Auburn | Tate | Sills | Moody | Smith | Vanover | Notae | W, 97-85 | | | , | | | | Notae | 1 | 1-0 |
| Jan. 2 | Missouri | Tate | Sills | Moody | Davis | Vanover | Notae / Williams | L, 68-81 | | | | | | | | | |
| Jan. 6 | at Tennessee | Tate | Sills | Moody | Williams | Vanover | Jackson | L, 74-79 | | | | | | | RECORD BY | 1ST S | UB |
| Jan 9 | Georgia | Tate | Davis | Moody | Jackson | Vanover | Williams | W, 99-69 | | | | | | | (includ | ing ties | 5) |
| Jan. 13 | at LSU | Tate | Davis | Moody | Jackson | Vanover | Sills | L, 76-92 | | | | | | | Notae | 12 | 11-1 |
| Jan. 16 | at Alabama | Tate | Sills | Moody | Smith | Williams | Jackson | L, 59-90 | | | | | | | Williams | 8 | 7-1 |
| Jan. 20 | Auburn | Tate | Notae | Moody | Smith | Vanover | Davis | W, 75-73 | | | | | | | Sills | 5 | 4-1 |
| Jan. 23 | at Vanderbilt | Tate | Sills | Moody | Smith | Vanover | Williams / Davis | W, 92-71 | | | | | | | Davis | 4 | 3-1 |
| Jan. 27 | Ole Miss | Tate | Sills | Moody | Smith | Vanover | Davis / Williams | W, 74-59 | | | | | | | Jackson | 4 | 2-2 |
| Jan. 30 | at Oklahoma St. | Tate | Sills | Moody | Smith | Vanover | Davis | L, 77-81 | | | | | | | Robinson | 1 | 1-0 |
| Feb. 2 | Mississippi State | Tate | Davis | Moody | Smith | Vanover | Sills | W, 61-45 | | | | | | | | | |
| Feb. 9 | at Kentucky | Tate | Davis | Moody | Smith | Vanover | Sills | W, 81-80 | | | | | | | | | |
| Feb. 13 | at Missouri | Tate | Davis | Moody | Smith | Vanover | Sills / Notae W | l, 86-81 (ot) | | | | | | | | | |
| Feb. 16 | Florida | Tate | Davis | Moody | Smith | Vanover | Williams / Sills | W, 75-64 | | | | | | | | | |
| Feb. 24 | Alabama | Tate | Davis | Moody | Smith | Vanover | Williams | W, 81-66 | | | | | | | | | |
| Feb. 27 | LSU | Tate | Davis | Moody | Smith | Vanover | Notae | W, 83-75 | | | | | | | | | |
| Mar. 2 | at South Carolina | Tate | Davis | Moody | Smith | Vanover | Notae | W, 101-73 | | | | | | | | | |
| Mar. 6 | Texas A&M | Tate | Davis | Moody | Smith | Vanover | Notae | W, 87-80 | | | | | | | | | |
| Mar. 12 | vs Missouri | Tate | Davis | Moody | Smith | Vanover | Notae/Jackson | W, 70-64 | | | | | | | | | |
| | | | | | | | | | | | | | | | | | |
| | | | | | | | | | | | | | | | | | |
| | | | | | | | | | | | | | | | | | |



2020-21 SPECIALTY STATS (ARKANSAS/OPPONENT)

| | Pts in | Pts Off | 2nd | Fast | | | Lead | | | | Best Ark | | | | Best Opp | Ark | Орр | |
|--------------------------|---------|---------|---------|---------|---------|------|------|---------|----------|-----|----------|-----|-----------|-----|----------|-------|-------|----------------|
| Opponent | Paint | TO | Chance | Break | Bench | Ties | Chng | Ark Lar | rgest Le | ad | Run | Opp | Largest L | ead | Run | Led | Led | Gm Tied |
| MISS VALLEY ST | 56 / 16 | 43 / 5 | 32/9 | 24 / 15 | 67 / 17 | 0 | 2 | 80 | 2:08 | 2nd | 28-0 | 1 | 19:20 | 1st | 8-0 | 37:56 | 1:54 | 0:10 |
| NORTH TEXAS | 26/34 | 20 / 11 | 14/4 | 14 / 12 | 18 / 18 | 3 | 0 | 20 | 16:11 | 2nd | 10-0 | - | • | • | 9-0 | 36:51 | - | 3:09 |
| UT ARLINGTON | 28 / 14 | 20 / 10 | 21/6 | 11 / 4 | 8 / 18 | 4 | 2 | 21 | 13:05 | 2nd | 13-0 | 3 | 17:25 | 1st | 6-0 | 35:30 | 2:27 | 2:03 |
| LIPSCOMB | 38/16 | 7/7 | 20 / 10 | 18 / 4 | 41 / 24 | 0 | 0 | 42 | 6:30 | 2nd | 12-0 | - | - | - | 9-0 | 39:47 | | 0:13 |
| SOUTHERN | 32 / 26 | 21 / 11 | 21/6 | 16/8 | 30 / 19 | 0 | 0 | 35 | 0:18 | 2nd | 17-0 | - | • | - | 6-0 | 39:40 | | 0:20 |
| CENTRAL ARK. | 54 / 32 | 13 / 11 | 6/10 | 24 / 19 | 30 / 29 | 1 | 1 | 26 | 1:30 | 2nd | 12-0 | 10 | 11:35 | 1st | 7-0 | 27:18 | 11:20 | 1:22 |
| ORAL ROBERTS | 56 / 22 | 19 / 21 | 22/6 | 15 / 11 | 20 / 15 | 2 | 6 | 11 | 0:37 | 2nd | 10-0 | 12 | 19:43 | 2nd | 8-0 | 17:17 | 20:20 | 2:23 |
| ABILENE CHRISTIAN | 24 / 40 | 10 / 10 | 15/9 | 11 / 8 | 27 / 35 | 0 | 1 | 22 | 3:33 | 1st | 11-0 | 1 | 19:30 | 1st | 6-0 | 39:16 | 0:14 | |
| at Auburn | 36 / 20 | 27 / 11 | 16 / 14 | 22 / 20 | 25 / 29 | 2 | 2 | 12 | 0:01 | 2nd | 10-0 | 1 | 16:00 | 1st | 8-0 | 38:33 | 0:19 | 1:08 |
| MISSOURI | 22 / 34 | 15/9 | 11 / 9 | 13/9 | 28 / 10 | 3 | 2 | 2 | 9:16 | 1st | 8-0 | 18 | 3:24 | 2nd | 6-0 | 0:14 | 38:10 | 1:36 |
| at Tennessee | 36 / 36 | 4 / 19 | 2/6 | 8/9 | 35 / 22 | 5 | 5 | 7 | 9:23 | 1st | 7-0 | 8 | 3:56 | 2nd | 7-0 | 24:35 | 11:27 | 3:58 |
| GEORGIA | 34 / 38 | 25 / 8 | 9/6 | 29 / 18 | 24 / 18 | 3 | 7 | 35 | 6:00 | 2nd | 12-0 | 5 | 18:33 | 1st | 8-0 | 34:40 | 3:56 | 1:24 |
| at LSU | 34 / 48 | 18 / 18 | 21 / 25 | 14 / 12 | 43 / 10 | 1 | 1 | 4 | 18:53 | 1st | 12-0 | 31 | 6:10 | 1st | 18-0 | 2:49 | 36:34 | 0:37 |
| at Alabama | 30 / 28 | 6/16 | 11 / 12 | 8 / 20 | 13 / 38 | 1 | 1 | 2 | 19:42 | 1st | 7-0 | 36 | 10:25 | 2nd | 14-0 | 0:44 | 38:41 | 0:35 |
| AUBURN | 48 / 32 | 20 / 21 | 12 / 12 | 15/12 | 42 / 18 | 4 | 5 | 8 | 2:40 | 2nd | 8-0 | 19 | 4:17 | 1st | 9-0 | 10:47 | 25:17 | 3:56 |
| at Vanderbilt | 48 / 34 | 18 / 14 | 16/9 | 13 / 6 | 17 / 26 | 0 | 0 | 21 | 0:10 | 2nd | 9-0 | - | • | • | 7-0 | 39:06 | | 0:56 |
| OLE MISS | 34 / 24 | 15 / 15 | 14 / 11 | 10 / 8 | 33 / 11 | 3 | 2 | 20 | 10:06 | 2nd | 9-0 | 4 | 15:54 | 1st | 7-0 | 34:24 | 1:45 | 3:51 |
| at Oklahoma St. | 46 / 42 | 22 / 20 | 12/13 | 13 / 24 | 25 / 28 | 13 | 6 | 5 | 8:08 | 2nd | 8-0 | 8 | 16:03 | 1st | 8-0 | 5:38 | 25:46 | 8:32 |
| MISSISSIPPI ST | 34 / 12 | 25/4 | 14/8 | 16/4 | 9 / 19 | 2 | 2 | 19 | 1:06 | 2nd | 12-0 | 13 | 9:09 | 1st | 14-0 | 22:30 | 12:46 | 4:44 |
| at Kentucky | 32/ 20 | 12 / 4 | 6 / 11 | 15 / 11 | 27 / 19 | 6 | 13 | 12 | 6:11 | 2nd | 11-0 | 6 | 16:19 | 1st | 8-0 | 22:34 | 15:19 | 2:07 |
| at Missouri | 36 / 28 | 19 / 11 | 11 / 7 | 2 / 12 | 17 / 25 | 13 | 8 | 7 | 11:02 | 2nd | 9-0 | 9 | 9:50 | 1st | 8-0 | 16:43 | 21:53 | 6:23 |
| Florida | 38 / 36 | 21 / 15 | 13 / 13 | 17/6 | 6 / 25 | 1 | 2 | 15 | 18:11 | 2nd | 8-0 | 1 | 4:40 | 2nd | 9-0 | 38:29 | 1:12 | 0:19 |
| ALABAMA | 36 / 28 | 17 / 17 | 10/9 | 10 / 10 | 27 / 24 | 4 | 6 | 16 | 5:22 | 2nd | 11-0 | 6 | 18:08 | 2md | 10-0 | 31:55 | 5:10 | 2:55 |
| LSU | 34 / 32 | 9/6 | 13 / 10 | 19 / 15 | 29 / 13 | 2 | 2 | 21 | 6:00 | 2nd | 9-0 | 10 | 6:26 | 1st | 8-0 | 16:08 | 21:58 | 1:54 |
| at South Carolina | 26 / 34 | 19 / 17 | 6 / 12 | 15 / 28 | 42 / 32 | 3 | 8 | 32 | 4:07 | 2nd | 7-0 | 3 | 17:08 | 1st | 6-0 | 34:48 | 4:01 | 1:11 |
| TEXAS A&M | 36 / 32 | 18 / 15 | 16 / 15 | 13 / 14 | 9/9 | 8 | 11 | 7 | 0:04 | 2nd | 8-0 | 14 | 7:11 | 1st | 8-0 | 9:07 | 26:12 | 4:41 |
| vs Missouri | 30 / 30 | 26 / 20 | 10/4 | 8/0 | 34 / 17 | 7 | 6 | 10 | 5:04 | 2nd | 16-0 | 10 | 9:18 | 1st | 7-0 | 19:22 | 17:50 | 2:48 |

RED INDICATES LARGEST LEADS IN LOSS RED INDICATES Largest deficits In A Win ONE/

| CHARGES DRAWN | (Arkansas career Only) |
|---------------|------------------------|
|---------------|------------------------|

DUNKS (Arkansas career Only)

| 51 | 40.40 | 40.00 | | • |
|-----------|-------|-------|-------|--------|
| Player | 18-19 | 19-20 | 20-21 | Career |
| Davis | - | - | 1 | 1 |
| Henderson | 0 | 1 | 0 | 1 |
| lyiola | - | - | - | - |
| Jackson | - | - | 2 | 2 |
| Moody | - | - | 12 | 12 |
| Notae | - | - | 5 | 5 |
| Robinson | - | - | 2 | 2 |
| Sills | 3 | 5 | 5 | 13 |
| Smith | - | - | 5 | 5 |
| Tate | - | - | 10 | 10 |
| Vanover | - | - | 0 | 0 |
| Williams | - | - | 13 | 13 |

| 51 | 40.40 | 40.00 | | • |
|-----------|-------|-------|-------|--------|
| Player | 18-19 | 19-20 | 20-21 | Career |
| Davis | - | - | 4 | 4 |
| Henderson | 2 | 7 | 5 | 13 |
| lyiola | - | - | - | - |
| Jackson | - | - | 1 | 1 |
| Moody | - | - | 10 | 10 |
| Notae | - | - | 3 | 3 |
| Robinson | - | - | 0 | 0 |
| Sills | 1 | 2 | 4 | 7 |
| Smith | - | • | 28 | 28 |
| Tate | - | - | 5 | 5 |
| Vanover | - | - | 20 | 20 |
| Williams | - | - | 2 | 2 |



ARKANSAS RAZORBACKS 2020-21 GAME HIGHS IN...

| Opponent | DATE | | RESULT | POINTS | REBOUNDS | ASSISTS | STEALS | BLOCKED SHOTS |
|--------------------|----------|--------|--------|----------------------------------|----------------------------------|---|---|--|
| MISSISSIPPI VALLEY | | 142-62 | W | 23-Connor Vanover | 10-Jaylin Williams | 7-JD Notae | 3-Desi Sills Moses Moody Justin Smith | 3-Connor Vanover |
| NORTH TEXAS | 11/28/20 | 69-54 | W | 18-Justin Smith | 16-Connor Vanover | 3-JD Notae | 3-Justin Smith Moses Moody | 6-Connor Vanover |
| UT ARLINGTON | 12/02/20 | 72-60 | W | 24-Moses Moody | 9-Justin Smith Moses Moody | 4-Jalen Tate | 4-Desi Sills | 2-Connor Vanover |
| LIPSCOMB | 12/05/20 | 86-50 | W | 18-Moses Moody | 9-Connor Vanover | 4-Khalen Robinson | 1-Connor Vanover Khalen Robinson Moses Moody Davonte Davis | 4-Connor Vanover |
| SOUTHERN U. | 12/09/20 | 79-44 | W | 14-Davonte Davis | 9-Connor Vanover | 5-Desi Sills | 3-Connor Vanover | 3-Connor Vanover |
| CENTRAL ARKANSAS | 12/12/20 | 100-75 | w | 22-JD Notae | 10-Connor Vanover | 11-Jalen Tate | 3-JD Notae Desi Sills | 2-Justin Smith Connor Vanover |
| ORAL ROBERTS | 12/20/20 | 87-76 | W | 22-Justin Smith | 17-Justin Smith | 4-Jalen Tate | 2-Justin Smith | 3-JD Notae |
| ABILENE CHRISTIAN | 12/22/20 | 85-72 | W | 21-Moses Moody | 10-Justin Smith | 5-Jalen Tate | 2-Desi Sills | 2-Vance Jackson Jr. Moses Moody |
| at Auburn | 12/30/20 | 97-85 | W | 23-Desi Sills | 6-Moses Moody Desi Sills | 4-Jalen Tate | 4-JD Notae | 2-JD Notae |
| MISSOURI | 01/02/21 | 68-81 | L | 19-JD Notae | 10-Moses Moody | 2-Desi Sills Connor Vanover | 3-Davonte Davis Desi Sills | 2-Jaylin Williams Connor Vanover |
| at Tennessee | 01/06/21 | 74-79 | L | 19-JD Notae | 9-Vance Jackson Jr. | 6-Jalen Tate | 1-Jalen Tate Davonte Davis | 1-Connor Vanover Jaylin Williams |
| GEORGIA | 01/09/21 | 99-69 | W | 25-Moses Moody | 9-Jaylin Williams | 10-Jalen Tate | 2-Davonte Davis Jalen Tate | 1-Jaylin Williams |
| at LSU | 01/13/21 | 76-92 | L | 22-JD Notae | 10-Jaylin Williams | 2-Davonte Davis Moses Moody | 3-JD Notae | 1-Davonte Davis Jaylin Williams |
| at Alabama | 01/16/21 | 59-90 | L | 28-Moses Moody | 9-Moses Moody | 3-Jalen Tate | 3-Vance Jackson Jr. | 3-Ethan Henderson |
| AUBURN | 01/20/21 | 75-73 | W | 22-Desi Sills | 7-Jaylin Williams | 5-Jalen Tate | 4-Jalen Tate | 2-Jaylin Williams |
| at Vanderbilt | 01/23/21 | 92-71 | w | 26-Moses Moody | 8-Moses Moody | 8-Jalen Tate | 4-Jalen Tate | 1-Davonte Davis Connor Vanover Justin Smith Moses Moody Jalen Tate |
| OLE MISS | 01/27/21 | 74-59 | W | 19-JD Notae | 7-Connor Vanover | 3-Jalen Tate | 2-Davonte Davis Jalen Tate | 5-Connor Vanover |
| at Oklahoma State | 01/30/21 | 77-81 | L | 18-Justin Smith | 7-Justin Smith | 4-Justin Smith | 3-Davonte Davis | 5-Connor Vanover |
| MISSISSIPPI STATE | 02/02/21 | 61-45 | W | 13-Connor Vanover Moses Moody | 10-Justin Smith | 5-Jalen Tate | 3-Jalen Tate | 3-Connor Vanover |
| at Kentucky | 02/09/21 | 81-80 | W | 15-Jalen Tate | 7-Jaylin Williams Moses Moody | 3-Davonte Davis Justin Smith Jalen Tate | 2-Davonte Davis Justin Smith | 2-Connor Vanover |
| at Missouri | 02/13/21 | 86-81 | WOT | 19-Justin Smith | 6-Justin Smith | 4-Jalen Tate | 2-Moses Moody Justin Smith | 2-Moses Moody Connor Vanover |
| FLORIDA | 02/16/21 | 75-64 | W | 18-Davonte Davis | 10-Jaylin Williams | 4-Justin Smith | 5-Justin Smith | 2-Connor Vanover Justin Smith |
| ALABAMA | 02/24/21 | 81-66 | W | 24-Moses Moody | 12-Justin Smith | 4-Jalen Tate Moses Moody | 2-JD Notae | 4-Jalen Tate |
| LSU | 02/27/21 | 83-75 | W | 19-Justin Smith | 10-Justin Smith | 6-Davonte Davis | 2-JD Notae Jaylin Williams | 4-Jaylin Williams |
| at South Carolina | 03/02/21 | 101-73 | W | 28-Moses Moody | 8-Justin Smith Davonte Davis | 5-JD Notae | 5-JD Notae | 4-Connor Vanover |
| TEVAC ACM | 03/06/21 | 87-80 | W | 28-Moses Moody | 7-Jalen Tate | 5-Davonte Davis | 3-JD Notae | 1-Moses Moody |
| TEXAS A&M | | | | | | | | Justin Smith |

| POINTS tips) | | | | | | | LED TEAM IN | |
|-----------------|---|--|--|--|--|---|---|---|
| | | | | | | <u>y (163)</u> 7 | | 16 |
| | | 7 | | | | 7 | | 6 |
| - | | 6 | | - | | . 6 | | 4 |
| 2 | Vanover | 5 | | 3 | | 6 | | 4 |
| 2 | Tate | 1 | Sills | 2 | Smith | 5 | Notae | 2 |
| 1 | Jackson | 1 | Moody | 2 | Moody | 4 | Davis | 2 |
| 2 | Sills | 1 | Vanover | 1 | Vanover | 2 | Tate | 2 |
| | Davis | 1 | Robinson | 1 | Smith | 2 | Henderson | 2 |
| | | | | | Williams | 1 | Jackson | 1 |
| | | | | | Jackson | 1 | | |
| | | | | | Robinson | 1 | | |
| | POINTS ties) 10 6 5 2 2 1 2 | ties) (including 10 Smith 6 Moody 5 Williams 2 Vanover 2 Tate 1 Jackson 2 Sills | ties)(including ties)10Smith106Moody75Williams62Vanover52Tate11Jackson12Sills1 | ties)(including ties)(including10Smith10Tate6Moody7Davis5Williams6Notae2Vanover5Smith2Tate1Sills1Jackson1Moody2Sills1Vanover | ties)(including ties)(including ties)10Smith10Tate156Moody7Davis55Williams6Notae42Vanover5Smith32Tate1Sills21Jackson1Moody22Sills1Vanover1 | ties)(including ties)(including ties)(including ties)10Smith10Tate15Notae6Moody7Davis5Davis5Williams6Notae4Sills2Vanover5Smith3Tate2Tate1Sills2Smith1Jackson1Moody2Moody2Sills1Vanover1VanoverDavis1Robinson1SmithWilliamsJackson1Robinson1 | ties)(including ties)(including ties)(including ties)10Smith10Tate15Notae76Moody7Davis5Davis75Williams6Notae4Sills62Vanover5Smith3Tate62Tate1Sills2Smith51Jackson1Moody2Moody42Sills1Vanover1Vanover2Davis1Robinson1Smith2Williams1Jackson1Jackson1 | ties)(including ties)(including ties)(including ties)(including ties)10Smith10Tate15Notae7Vanover6Moody7Davis5Davis7Williams5Williams6Notae4Sills6Moody2Vanover5Smith3Tate6Smith2Tate1Sills2Smith5Notae1Jackson1Moody2Moody4Davis2Sills1Vanover1Vanover2TateDavis1Robinson1Smith2HendersonWilliams1Jackson1Jackson1 |



Tota 3-Ptr Rebounds Player FG-FGA FG-FGA FT-FTA Off Def Tot PF TP TO Blk Stl Min ## А A IO Bit 0 2 0 1 3 2 2 5 0 1 2 1 3 6 1 2 4 1 Ronald Williams 11 0-1 0 0 0 2 13 0-0 0-0 1 3 4 0 7 5 4 1 4 2 00 Treylan Smith 3-9 1-3 0-0 1 1 2 15 Kam'Ron Cunningham 0-2 13 37 5-17 02 3-9 1 2 1-2 3 03 Caleb Hunter 3-9 3-5 2 1 10 28 11 Terry Collins 6-18 3-12 0-0 1 1 2 15 36 3 0 1 1-4 2-6 0-0 1 1 1 0 0 1 1 0 0 0 1 2-7 4-9 4 2 1 2 4 1 7 10 0 0 26 23 01 Alexander Perry 2-2 1 5 4 2 5 2 Devin Gordon 0-0 10 Quoiren Walden 0-1 0-0 21 9 23 Donalson Fanord 0-1 0-0 0-0 1 4 3 0 15 Team 0 4 4 Totals 23-72 13-39 3-6 11 22 33 26 62 12 21 6 3 200 FG % 1st Half: 11-38 3FG % 1st Half: 8-22 FT % 1st Half: 0-1 31.9% 33.3% 50.0% 2nd half: 12-34 35.3% Game: 23-72 28.9% Deadball Rebounds 36.4% 2nd half: 2nd half: 5-17 3-5 29.4% 60.0% Game: 13-39 Game: 3-6 0.0%

62 Mississippi Valley State 30 32 ARKANSAS 61 81

61 81

Nov. 26, 2020 • Fayetteville, Ark. • Bud Walton Arena

62 142

Score tied - 0 times. Lead changed - 2 times.

Arkansas 142 • 1-0

| AII | Kalisas 142 • 1-0 | | | | | | | | | | | | | | |
|-----|-----------------------|---------|------------|---------|--------|-----|-------|-----|-------|-----|----|----|-----|-----|----------|
| | | | Total | 3-Ptr | | Re | bound | ds | | | | | | | |
| ## | Player | | FG-FGA | FG-FGA | FT-FTA | Off | Def | Tot | PF | TP | Α | то | Blk | Stl | Min |
| 00 | Justin Smith | f | 6-9 | 0-0 | 1-3 | 3 | 1 | 4 | 0 | 13 | 2 | 0 | 0 | 3 | 20 |
| 02 | Vance Jackson Jr. | f | 5-9 | 4-6 | 1-1 | 2 | 5 | 7 | 0 | 15 | 0 | 1 | 0 | 0 | 15 |
| 11 | Jalen Tate | f | 4-7 | 2-3 | 2-3 | 1 | 4 | 5 | 3 | 12 | 6 | 2 | 0 | 1 | 17 |
| 03 | Desi Sills | g | 8-10 | 2-3 | 1-1 | 1 | 1 | 2 | 0 | 19 | 2 | 0 | 0 | 3 | 19 |
| 05 | Moses Moody | g | 3-12 | 1-6 | 9-10 | 2 | 1 | 3 | 3 | 16 | 2 | 0 | 0 | 3 | 24 |
| 01 | JD Notae | | 3-7 | 2-5 | 5-8 | 2 | 3 | 5 | 4 | 13 | 7 | 1 | 0 | 0 | 24 |
| 04 | Davonte Davis | | 2-5 | 0-1 | 1-1 | 1 | 2 | 3 | 1 | 5 | 2 | 1 | 0 | 0 | 12 |
| 10 | Jaylin Williams | | 3-5 | 2-4 | 1-1 | 2 | 8 | 10 | 0 | 9 | 1 | 1 | 0 | 0 | 20 |
| 12 | Khalen Robinson | | 5-8 | 3-5 | 2-2 | 0 | 2 | 2 | 0 | 15 | 3 | 1 | 0 | 1 | 18 |
| 13 | Emeka Obukwelu | | 0-1 | 0-1 | 0-0 | 0 | 1 | 1 | 0 | 0 | 1 | 0 | 0 | 0 | 3 |
| 14 | Brandon Kimble | | 0-0 | 0-0 | 0-0 | 0 | 1 | 1 | 0 | 0 | 0 | 0 | 0 | 0 | 1 |
| 23 | Connor Vanover | | 8-11 | 4-5 | 3-3 | 3 | 5 | 8 | 0 | 23 | 0 | 0 | 3 | 0 | 19 |
| 24 | Ethan Henderson | | 1-1 | 0-0 | 0-0 | 2 | 1 | 3 | 1 | 2 | 0 | 0 | 1 | 0 | 7 |
| 33 | Bryson Morehead | | 0-1 | 0-1 | 0-0 | 0 | 0 | 0 | 0 | 0 | 0 | 0 | 0 | 0 | 1 |
| | Team | | | | | 1 | 3 | 4 | | | | | | | |
| | Totals | | 48-86 | 20-40 | 26-33 | 20 | 38 | 58 | 12 | 142 | 26 | 7 | 4 | 11 | 200 |
| | FG % 1st Half: 22-39 | | | | | | 48-86 | | 5.8% | | | | | | Deadball |
| | 3FG % 1st Half: 12-19 | | | | | | 20-40 | | 50.0% | | | | | 1 | Rebounds |
| | FT % 1st Half: 5-10 | 50.0% 2 | nd half: 2 | 1-23 91 | .3% Ga | me: | 26-33 | 7 | 8.8% | | | | | | 3,2 |

Officials: Michael Swaboda, Matt Jarman, K.B. Burdette Jr Technical fouls: Mississippi Valley-None. Arkansas-None

Attendance: 4400

| re by periods | 1st | 2nd | Total | | In | Off | 2nd | Fast | |
|--------------------|-----|-----|-------|----------------|----------|-----|--------|-------|---|
| 1ississippi Valley | 30 | 32 | 62 | Points MVSU | Paint | T/O | Chance | Break | 8 |
| rkansas | 61 | 81 | 142 | ARK | 16 56 | 43 | 32 | 24 | |

Last FG - MVSU 2nd-01:37, ARK 2nd-01:03. Largest lead - MVSU by 1 1st-19:20, ARK by 80 2nd-02:08. MVSU led for 01:54. ARK led for 37:56. Game was tied for 00:10.

| | GAME 3 | $\langle \rangle$ | 60 | Mississi ARKAN | ppi Valle SAS | / Stat | te 33 44 | | .7 .8 | 6 7 | - | 72 | 2 | | |
|----|---|-------------------|------------|-------------------|----------------------------|--------|------------------------|------|----------------------|--------|------|-----|-----|-----|--------------------------|
| | AL MARK | MAVERICI | Dec. 2 | 2, 2020 | Fayett | evill | e, Ar | k. • | Bud | Walte | on A | ren | a | 1 | 1 |
| υт | Arlington 60 • 1-3 | | | | | | | | | | | | | | |
| | • | | Total | 3-Ptr | | Re | bound | ds | | | | | | | |
| *# | Player | | FG-FGA | FG-FGA | FT-FTA | Off | Def | Tot | PF | TP | А | то | Blk | Stl | Min |
| 10 | Fredelin De La Cruz | f f | 5-8 | 1-1 | 0-1 | 4 | 2 | 6 | 1 | 11 | 0 | 2 | 1 | 1 | 14 |
| 23 | Patrick Mwamba | f | 0-4 | 0-2 | 0-0 | 1 | 3 | 4 | 2 | 0 | 0 | 0 | 1 | 1 | 16 |
| 14 | David Azore | g | 2-4 | 1-1 | 0-0 | 0 | 1 | 1 | 3 | 5 | 0 | 1 | 0 | 1 | 16 |
| 3 | Shahada Wells | g | 6-11 | 3-4 | 2-4 | 1 | 2 | 3 | 2 | 17 | 3 | 3 | 0 | 1 | 28 |
| 0 | Nicolas Elame | g | 4-14 | 0-1 | 1-2 | 0 | 0 | 0 | 1 | 9 | 3 | 2 | 0 | 1 | 33 |
|)1 | Sam Griffin | | 2-5 | 0-2 | 4-4 | 0 | 2 | 2 | 0 | 8 | 0 | 1 | 0 | 1 | 18 |
| 02 | Jordan Phillips | | 1-1 | 1-1 | 0-0 | 0 | 0 | 0 | 2 | 3 | 1 | 1 | 0 | 1 | 11 |
| 13 | Carson Bischoff | | 1-4 | 1-4 | 0-0 | 0 | 2 | 2 | 1 | 3 | 0 | 0 | 0 | 0 | 12 |
|)5 | Brandyn Talbot | | 0-2 | 0-2 | 0-1 | 0 | 1 | 1 | 1 | 0 | 0 | 0 | 0 | 0 | 9 |
| 12 | Lazaro Rojas | | 0-0 | 0-0 | 2-2 | 0 | 1 | 1 | 2 | 2 | 0 | 0 | 0 | 0 | 8 |
| 4 | Davis Steelman | | 0-0 | 0-0 | 0-0 | 1 | 2 | 3 | 1 | 0 | 0 | 0 | 0 | 0 | 7 |
| 1 | Tre Jones | | 0-0 | 0-0 | 0-0 | 0 | 1 | 1 | 1 | 0 | 0 | 1 | 1 | 0 | 11 |
| 3 | McKade Marquis | | 0-0 | 0-0 | 0-0 | 0 | 0 | 0 | 0 | 0 | 0 | 0 | 0 | 0 | 1 |
| 15 | Grayson Carter | | 0-1 | 0-1 | 2-2 | 2 | 0 | 2 | 1 | 2 | 0 | 1 | 0 | 0 | 16 |
| | Team | | | | | 1 | 3 | 4 | | | | 1 | | | |
| | Totals | | 21-54 | 7-19 | 11-16 | 10 | 20 | 30 | 18 | 60 | 7 | 13 | 3 | 7 | 200 |
| | FG % 1st Half: 12-31 3FG % 1st Half: 3-9 FT % 1st Half: 6-9 | 33.3% 2 | nd half: 4 | -10 40. | 0% Ga | me: | 21-54 7-19 11-16 | 3 | 8.9% 6.8% 8.8% | | | | | | Deadba Rebound 2,1 |

Arkansas 72 • 3-0 Total 3-Ptr Rebounds FG-FGA FG-FGA FT-FTA Off Def Tot ΤР A TO Blk Stl Player PF Min ## 00 11 0-2 1-3 Justin Smith 4-15 3-4 6 3 3 2 11 14 2 4 2 1 0 1 1 35 33 3 ٩ 1-1 Jalen Tate 6-12 5-6 1-6 0-0 1-2 23 03 Connor Vanover 2-3 1 1 2 3 1 2 12 3 0 2 0 1 2 0 1 4 0 0 12 31 Desi Sills 0-3 1 2 2-3 1-3 0-3 6 2 4 2 32 12 20 3 0 0 2 1 05 01 Moses Moody 7-12 8-10 3 0 24 1 1 0 0 9 2 5 3 0 1-5 0-5 2-2 0-0 JD Notae 5 0 0 3 Vance Jackson Jr. 1 3 0 02 1 0 10 Javlin Williams 0-0 0-0 0-0 0 1 1 1 12 0 0 0 0 Khalen Robinson 1-1 0-0 0 13 1-1 12 Team Totals _ 8 200 25-62 7-21 15-19 26 43 16 72 12 11 17 4 Τ FG % 1st Half: 15-32 3FG % 1st Half: 6-14 FT % 1st Half: 8-10 46.9% 42.9% 80.0% 2nd half: 10-30 2nd half: 1-7 2nd half: 7-9 33.3% 14.3% 77.8% Game: Game: Game: 25-62 7-21 15-19 40.3% 33.3% 78.9% Deadball Rebounds Officials: Hunter Allen, Brian O'Connell, Don Daily Technical fouls: UT Arlington-TEAM. Arkansas-None. Attendance: 4400 Score by periods 1st 2nd Total Off T/O 10 20 2nd Chance 6 21 Fast Break 4 11 In Paint 14 28 Bench 18 8 UT Arlington 33 27 44 28 60 72 Points UTA ARK Arkansas Last FG - UTA 2nd-00:18, ARK 2nd-00:39 Score tied - 4 times. Lead changed - 2 times.

| Largest lead - UTA by 3 1st-17:25, ARK by 21 2nd-13:05. |
|--|
| UTA led for 02:27. ARK led for 35:30. Game was tied for 02:03. |







| ## F 13 7 24 2 00 J 01 P 03 J 04 J 11 J 15 F 22 L 34 7 | Texas 54 • 1-1 Player Thomas Bell Cachary Simmons | | | NOV. 2 | 8, 2020 | Fayet | Ceville, Ark | . • Bud | Wali | ton Arer | ıa | 1 |
|---|--|--|---|--|--|---|---|---|---|---|--|--|
| 13 T 24 Z 00 J 01 N 03 J 04 J 11 J 15 F 22 L 34 T | homas Bell | | | Tatal | 3-Ptr | | Dahawada | | | | | |
| 13 T 24 Z 00 J 01 N 03 J 04 J 11 J 15 F 22 L 34 T | homas Bell | | | Total FG-FGA | 5-Ptr FG-FGA | FT-FTA | Rebounds Off Def To | t PF | ТР | Α ΤΟ | Blk | Stl |
| 4 Z 10 J 11 N 13 J 14 J 15 F 2 L 4 T 1 | | | f | 4-8 | 0-1 | 0-0 | | 3 2 | 8 | 1 3 | 0 | 0 |
| 0 J 1 N 3 J 4 J 1 J 5 F 2 L 4 T | | | f | 5-10 | 0-1 | 0-0 | | 7 3 | 10 | 2 3 | 1 | 0 |
| 1 N 3 J 4 J 1 J 5 F 2 L 4 T | | | | | 1-5 | | | | 5 | | 0 | |
| 3 J 4 J 1 J 5 F 2 L 4 T | ames Reese | | g | 2-12 | | 0-0 | | 5 0 | | | | 0 |
| 4 J 1 J 5 F 2 L 4 T | Aardrez McBride | | g | 2-6 | 0-2 | 4-4 | | 7 1 | 8 | 1 2 | 1 | 0 |
| 1 J 5 F 2 L 4 T | avion Hamlet | | g | 1-4 | 0-0 | 3-4 | | 3 3 | 5 | 4 2 | 0 | 1 |
| 5 F 2 L 4 1 1 | alen Jackson | | | 3-6 | 0-1 | 0-0 | | 2 0 | 6 | 1 1 | 0 | 0 |
| 2 L 4 1 1 | J Murray | | | 0-0 | 0-0 | 0-0 | | 0 0 | 0 | 0 0 | 0 | 0 |
| 4 T T | lubin Jones | | | 0-3 | 0-2 | 0-2 | | 2 4 | 0 | 0 3 | 0 | 1 |
| 1 | arry Wise | | | 0-2 | 0-0 | 0-0 | | 2 2 | 0 | 0 1 | 0 | 0 |
| | erence Lewis II | | | 4-7 | 1-1 | 3-3 | 2 2 | 4 2 | 12 | 0 0 | 0 | 3 |
| 1 | eam | | | | | | 0 1 | 1 | | | | |
| | otals | | | 21-58 | 2-13 | 10-13 | 10 26 3 | 6 17 | 54 | 10 16 | 2 | 5 |
| | G % 1st Half: 11-30 G % 1st Half: 1-6 | 36.7% 16.7% | | | -28 35. -7 14. | | , me: 21-58 me: 2-13 | 36.2% 15.4% | | | | De Rei |
| | FT % 1st Half: 4-4 | 100.0% | 2 | nd half: 6 | -9 66. | .7% Ga | me: 10-13 | 76.9% | | | | |
| rkar | isas 69 • 2-0 | | | Total | 3-Ptr | | Rebounds | | | | | |
| F | layer | | | FG-FGA | FG-FGA | FT-FTA | Off Def To | ot PF | TP | A TO | Blk | Stl |
| D J | ustin Smith | | f | 7-13 | 2-3 | 2-6 | 3 3 | 62 | 18 | 1 2 | 1 | 3 |
| | alen Tate | | f | 1-5 | 0-0 | 0-0 | | 4 4 | 2 | 2 3 | 0 | 1 |
| | Connor Vanover | | f | 3-4 | 0-1 | 0-0 | 2 14 1 | | 6 | 2 2 | 6 | 0 |
| | Desi Sills | | | 4-7 | 1-3 | 5-8 | | 3 2 | 14 | 1 5 | 0 | 1 |
| | Aoses Moody | | g | 2-9 | 1-5 | 5-6 | | 2 1 | 14 | 1 1 | 1 | 3 |
| | | | g | | | | | | | | | |
| | D Notae | | | 6-14 | 2-8 | 2-4 | | 6 2 | 16 | 3 3 | 0 | 1 |
| | /ance Jackson Jr. | | | 0-2 | 0-2 | 0-0 | | 0 0 | 0 | 0 0 | 0 | 0 |
| | Chalen Robinson | | | 0-1 | 0-1 | 2-2 | | 0 1 | 2 | 0 0 | 0 | 0 |
| | eam | | | | | | 2 1 | 3 | | | | |
| 1 | otals | | | 23-55 | 6-22 | 17-26 | 12 28 4 | 0 14 | 69 | 10 16 | 8 | 9 |
| | G % 1st Half: 12-29 | 41.4% | - | , nd half: 11 | -26 42. | 20/ 0- | me: 23-55 | 41.8% | | | | |
| | G % 1st Half: 12-29 G % 1st Half: 3-13 | 23.1% | | | -20 42. | | me: 23-55 me: 6-22 | 41.8% 27.3% | | | | De Rei |
| | FT % 1st Half: 11-15 | 73.3% | 2 | nd half: 6 | 11 54. | 5% Ga | me: 17-26 | 65.4% | | | | |
| chnic | s: Randy Heimerman,Ja al fouls: North Texas-TE ance: 4400 | | | | | | | | | | | |
| | y periods | | 1st | 2nd T | otal | | | In | Of | if 2nd | Fa | |
| | | | 27 | | | | Points | Paint | T/0 | | | |
| orth ' | | | _ | | 54 | | UNT | 34 | 11 | | | 2 |
| rkans | as | | 38 | 31 | 59 | | ARK | 26 | 20 | 0 14 | 1 | 4 |
| 6 | DAME 4 | Tr. | | 50 | Lipscom ARKANS | SAS | 24 46 | 26 40 | 8 | ⁶ 8 | b | |
| 3 | 1 min | 22 | | Dec. 5 | , 2020 | Fayett | eville, Ark. | • Bud | Walt | on Aren | а | 1 |
| ipsco | omb 50 • 1-3 | | | Total | 3-Ptr | | Rebounds | | | | | |
| | layer | | | FG-FGA | FG-FGA | FT-FTA | Off Def To | | TP | A TO | Blk | Stl |
| | hsan Asadullah | | c | 4-11 | 0-0 | 2-4 | | 6 2 | 10 | 2 1 | 0 | 0 |
| | Greg Jones | | g | 1-6 | 1-5 | 1-2 | | 1 1 | 4 | 1 0 | 0 | 0 |
| | lomeao Ferguson | | g | 0-5 | 0-0 | 2-4 | | 1 0 | 2 | 1 2 | 0 | 2 |
| | ake Wolfe | | g | 1-7 | 1-2 | 2-3 | | 2 3 | 5 | 0 3 | 0 | 1 |
| | Ailes Miller | | g | 2-8 | 1-4 | 0-2 | | 3 1 | 5 | 2 0 | 0 | 1 |
| | anner Shulman | | | 0-3 | 0-3 | 0-0 | | 1 0 | 0 | 0 0 | 0 | 1 |
| | aleb Coleman | | | 2-5 | 1-2 | 3-4 | | 5 2 | 8 | 1 0 | 0 | 1 |
| | lex Jones | | | 1-3 | 1-1 | 0-0 | | 0 0 | 3 | 1 0 | 0 | 0 |
| 2 (| Carson Cary | | | 3-6 | 0-2 | 0-0 | | 2 0 | 6 | 0 1 | 0 | 0 |
| | arker Hazen | | | 1-5 | 0-2 | 4-6 | 3 7 1 | | 6 | 1 0 | 0 | 1 |
| 3 F | acob Hobbs | | | 0-0 | 0-0 | 1-2 | | 0 0 | 1 | 0 0 | 0 | 0 |
| 3 F 2 J | eam | | | 47.5 | | | | 1 | | | | _ |
| 3 F 2 J 1 | otolo | | | 15-59 | 5-21 | 15-27 | 8 24 3 | 2 11 | 50 | 97 | 0 | 7 |
| 3 F 2 J 1 | otals | | 2 | nd half: 7 | 32 21. | | | | | | | De |
| s F 2 J 1 1 | Otals G % 1st Half: 8-27 | 29.6% | | | | .9% Ga | me: 15-59 | 25.4% | | | | DE |
| 3 F 2 J 1 1 3 | G % 1st Half: 8-27 G % 1st Half: 3-8 FT % 1st Half: 5-10 | 29.6% 37.5% 50.0% | 2 | nd half: 2 nd half: 10 | -13 15. -17 58. | 4% Ga | me: 15-59 me: 5-21 me: 15-27 | 25.4% 23.8% 55.6% | | | | Rel |
| 3 F 2 J 1 1 31 31 | G % 1st Half: 8-27 G % 1st Half: 3-8 FT % 1st Half: 5-10 Isas 86 • 4-0 | 37.5% | 2 | nd half: 10 Total | -17 58. 3-Ptr | 4% Ga 8% Ga | me: 5-21 me: 15-27 Rebounds | 23.8% 55.6% | | | | Re |
| 3 F 2 J 1 1 31 4 4 7 31 | G % 1st Half: 8-27 G % 1st Half: 3-8 FT % 1st Half: 5-10 Isas 86 ● 4-0 | 37.5% | 2 | nd half: 10 Total FG-FGA | -17 58. 3-Ptr FG-FGA | 4% Ga 8% Ga FT-FTA | me: 5-21 me: 15-27 Rebounds Off Def To | 23.8% 55.6% ot PF | ТР | A TO | Blk | Rei |
| 3 F 2 J 1 1 3 1 3 1 3 1 3 1 3 1 3 1 3 1 3 1 3 | G % 1st Half: 8-27 G % 1st Half: 3-8 FT % 1st Half: 5-10 Isas 86 • 4-0 Player Justin Smith | 37.5% | 21 21 f | Total FG-FGA 3-5 | -17 58. 3-Ptr FG-FGA 0-1 | 4% Ga 8% Ga FT-FTA 3-4 | me: 5-21 me: 15-27 Rebounds Off Def To 1 5 | 23.8% 55.6% ht PF 6 1 | 9 | 0 2 | 1 | Rel Stl |
| 3 F 2 J 1 1 31 | G % 1st Half: 8-27 G % 1st Half: 3-8 FT % 1st Half: 5-10 Isaas 86 ● 4-0 Ilayer Lustin Smith alen Tate | 37.5% | 21 | Total FG-FGA 3-5 3-4 | -17 58. 3-Ptr FG-FGA 0-1 0-0 | 4% Ga 8% Ga FT-FTA 3-4 0-0 | me: 5-21 me: 15-27 Rebounds Off Def To 1 5 1 3 | 23.8% 55.6% ot PF 6 1 4 3 | 9 6 | | 1 1 | Rel Stl 0 |
| 3 F 2 J 1 1 31 | G % 1st Half: 8-27 G % 1st Half: 3-8 FT % 1st Half: 5-10 Isas 86 • 4-0 Player Justin Smith | 37.5% | 21 21 f | Total FG-FGA 3-5 | -17 58. 3-Ptr FG-FGA 0-1 | 4% Ga 8% Ga FT-FTA 3-4 | me: 5-21 me: 15-27 Rebounds Off Def To 1 5 1 3 | 23.8% 55.6% ht PF 6 1 | 9 | 0 2 | 1 | Rel Stl |
| F F J T T | G% 1st Half: 8-27 G% 1st Half: 3-8 FT% 1st Half: 5-10 isas 86 • 4-0 'layer ustin Smith alen Tate connor Vanover besi Sills | 37.5% | 21 21 f | Total FG-FGA 3-5 3-4 2-8 2-4 | -17 58. 3-Ptr FG-FGA 0-1 0-0 2-8 1-2 | 4% Ga 8% Ga FT-FTA 3-4 0-0 0-0 1-2 | me: 5-21 me: 15-27 Rebounds Off Def To 1 5 1 3 0 9 0 4 | 23.8% 55.6% t PF 6 1 4 3 9 0 4 0 | 9 6 6 6 | 0 2 3 2 1 0 2 0 | 1 1 4 0 | Rei Stl 0 0 1 0 |
| 3 F 1 1 31 31 33 1 33 1 1 35 | G % 1st Half: 8-27 G % 1st Half: 3-8 FT % 1st Half: 5-10 Isas 86 • 4-0 Hayer ustin Smith alen Tate Connor Vanover Desi Sills Vases Moody | 37.5% | 2i 2i f f | Total FG-FGA 3-5 3-4 2-8 2-4 7-8 | -17 58. 3-Ptr FG-FGA 0-1 0-0 2-8 1-2 2-3 | 4% Ga 8% Ga FT-FTA 3-4 0-0 0-0 1-2 2-3 | me: 5-21 me: 15-27 Rebounds Off Def To 1 5 1 3 0 9 0 4 3 5 | 23.8% 55.6% t PF 6 1 4 3 9 0 4 0 8 2 | 9 6 6 18 | 0 2 3 2 1 0 2 0 3 1 | 1 4 0 0 | Rei Stl 0 0 1 0 1 |
| s F 2 J 1 1 31 31 rrkar F 1 J 2 J 31 J 32 J 33 J 34 J 35 C 36 C 37 J 38 C 39 C 30 J | G % 1st Half: 8-27 G % 1st Half: 3-8 FT % 1st Half: 5-10 Hayer ustin Smith alen Tate Connor Vanover pesi Sills Moses Moody D Notae | 37.5% | 21 21 f f g | Total FG-FGA 3-5 3-4 2-8 2-4 7-8 5-12 | -17 58. 3-Ptr FG-FGA 0-1 0-0 2-8 1-2 2-3 2-7 | 4% Ga 8% Ga FT-FTA 3-4 0-0 0-0 1-2 2-3 0-0 | me: 5-21 me: 15-27 Rebounds Off Def Tc 1 5 1 3 0 9 0 4 3 5 1 3 | 23.8% 55.6% 6 1 4 3 9 0 4 0 8 2 4 5 | 9 6 6 6 | 0 2 3 2 1 0 2 0 | 1 1 4 0 | Rei Sti 0 1 0 1 0 |
| 33 F 1 1 31 31 32 33 34 5 35 1 33 1 34 1 | G% 1st Half: 8-27 G% 1st Half: 3-8 FT% 1st Half: 5-10 Isas 86 4-0 Iayer ustin Smith alen Tate Connor Vanover Desi Sills Joses Moody D Notae Yance Jackson Jr. | 37.5% | 21 21 f f g | Total FG-FGA 3-5 3-4 2-8 2-4 7-8 5-12 3-9 | -17 58. 3-Ptr FG-FGA 0-1 0-0 2-8 1-2 2-3 2-7 2-7 | 4% Ga 8% Ga FT-FTA 3-4 0-0 0-0 1-2 2-3 0-0 2-2 | me: 5-21 me: 15-27 Rebounds Off Def Tc 1 5 1 3 0 9 0 4 3 5 1 3 0 4 3 5 1 3 0 3 | 23.8% 55.6% 6 1 4 3 9 0 4 0 8 2 4 5 3 0 | 9 6 6 18 12 10 | 0 2 3 2 1 0 2 0 3 1 1 3 1 1 | 1 4 0 0 0 0 | Rei Sti 0 1 0 1 0 0 0 0 0 |
| 3 F 1 1 1 3 3 7 1 3 1 3 1 3 1 3 1 3 1 3 1 3 1 3 1 3 2 1 | G % 1st Half: 8-27 G % 1st Half: 3-8 FT % 1st Half: 5-10 Hayer ustin Smith alen Tate Connor Vanover pesi Sills Moses Moody D Notae | 37.5% | 21 21 f f g | Total FG-FGA 3-5 3-4 2-8 2-4 7-8 5-12 | -17 58. 3-Ptr FG-FGA 0-1 0-0 2-8 1-2 2-3 2-7 | 4% Ga 8% Ga FT-FTA 3-4 0-0 0-0 1-2 2-3 0-0 | me: 5-21 me: 15-27 Rebounds Off Def Tc 1 5 1 3 0 9 0 4 3 5 1 3 0 4 3 5 1 3 0 3 | 23.8% 55.6% 6 1 4 3 9 0 4 0 8 2 4 5 | 9 6 6 18 12 | 0 2 3 2 1 0 2 0 3 1 1 3 | 1 4 0 0 0 | Rei Sti 0 1 0 1 0 |
| 33 F 2 J 1 1 31 31 rrkar F F F J J 1 J 31 J 32 J 33 C 33 C 34 J 35 P 36 J 2 V 4 L | G% 1st Half: 8-27 G% 1st Half: 3-8 FT% 1st Half: 5-10 Isas 86 4-0 Iayer ustin Smith alen Tate Connor Vanover Desi Sills Joses Moody D Notae Yance Jackson Jr. | 37.5% | 21 21 f f g | Total FG-FGA 3-5 3-4 2-8 2-4 7-8 5-12 3-9 | -17 58. 3-Ptr FG-FGA 0-1 0-0 2-8 1-2 2-3 2-7 2-7 | 4% Ga 8% Ga FT-FTA 3-4 0-0 0-0 1-2 2-3 0-0 2-2 | me: 5-21 me: 15-27 Rebounds Off Def Tc 1 5 1 3 0 9 0 4 3 5 1 3 0 3 2 1 | 23.8% 55.6% 6 1 4 3 9 0 4 0 8 2 4 5 3 0 | 9 6 6 18 12 10 | 0 2 3 2 1 0 2 0 3 1 1 3 1 1 | 1 4 0 0 0 0 | Rei Sti 0 1 0 1 0 0 0 0 0 |
| 3 F 1 1 31 31 31 31 32 5 33 6 34 5 35 1 33 2 34 1 35 1 36 3 37 3 38 1 39 1 30 3 31 3 32 1 | G % 1st Half: 8-27 G % 1st Half: 3-8 FT % 1st Half: 3-8 FT % 1st Half: 5-10 Isas 86 • 4-0 Uayer Uayer Uayer See S % See S % Se | 37.5% | 21 21 f f g | Total FG-FGA 3-5 3-4 2-8 2-4 7-8 5-12 3-9 2-2 2-5 2-6 | -17 58. 3-Ptr FG-FGA 0-1 0-0 2-8 1-2 2-3 2-7 0-0 1-3 1-3 | 4% Ga 8% Ga FT-FTA 3-4 0-0 0-0 1-2 2-3 0-0 2-2 0-0 1-1 0-0 | me: 5-21 me: 15-27 Rebounds Off Def Tc 1 3 0 9 0 4 3 5 1 3 0 3 2 1 1 6 0 2 | 23.8% 55.6% 6 1 4 3 9 0 4 0 4 0 4 0 8 2 4 5 3 0 3 2 7 4 2 3 | 9 6 18 12 10 4 6 5 | 0 2 3 2 1 0 2 0 3 1 1 3 1 1 1 1 1 1 1 2 4 0 | 1 4 0 0 0 0 0 0 0 0 0 | Rei |
| 3 F 1 1 31 31 31 31 32 J 33 C 34 C 35 P 33 C 34 C 35 P 34 C 35 P 36 C 37 J 38 C 39 C 30 J 31 J 32 V 33 C 34 C 35 J 36 J 37 J 38 E | G % 1st Half: 8-27 G % 1st Half: 3-8 FT % 1st Half: 3-8 FT % 1st Half: 5-10 Issas 86 • 4-0 Valayer Ustin Smith alen Tate Connor Vanover Desi Sills Aoses Moody D Notae Vance Jackson Jr. Aavonte Davis aylin Williams chalen Robinson imeka Obukwelu | 37.5% | 21 21 f f g | Total FG-FGA 3-5 3-4 2-8 2-4 7-8 5-12 3-9 2-2 2-5 | -17 58. 3-Ptr FG-FGA 0-1 0-0 2-8 1-2 2-3 2-7 2-7 0-0 1-3 | 4% Ga 8% Ga FT-FTA 3-4 0-0 0-0 1-2 2-3 0-0 2-2 0-0 1-1 | me: 5-21 me: 15-27 Rebounds Off Def Tc 1 3 0 9 0 4 3 5 1 3 0 3 2 1 1 6 0 2 | 23.8% 55.6% 23.8% 55.6% 23.0% 24.0% 24.0% 24.0% 24.0% 25.3% 20.0% 25.0% 25.6% 25.6% 25.6% 25.6% 25.6% 25.6% 26.0% 27.4% | 9 6 6 18 12 10 4 6 | 0 2 3 2 1 0 2 0 3 1 1 3 1 1 1 1 1 1 1 2 | 1 4 0 0 0 0 0 0 0 | Rei Stl 0 1 0 1 0 0 1 0 0 1 0 0 |
| 3 F 1 1 31 31 31 31 32 J 33 C 34 C 35 P 33 C 34 C 35 P 34 C 35 P 36 C 37 J 38 C 39 C 30 J 31 J 32 V 33 C 34 C 35 J 36 J 37 J 38 E | G % 1st Half: 8-27 G % 1st Half: 3-8 FT % 1st Half: 3-8 FT % 1st Half: 5-10 Isas 86 • 4-0 Uayer Uayer Uayer See S % See S % Se | 37.5% | 21 21 f f g | Total FG-FGA 3-5 3-4 2-8 2-4 7-8 5-12 3-9 2-2 2-5 2-6 | -17 58. 3-Ptr FG-FGA 0-1 0-0 2-8 1-2 2-3 2-7 0-0 1-3 1-3 | 4% Ga 8% Ga FT-FTA 3-4 0-0 0-0 1-2 2-3 0-0 2-2 0-0 1-1 0-0 | me: 5-21 me: 15-27 | 23.8% 55.6% 6 1 4 3 9 0 4 0 4 0 4 0 8 2 4 5 3 0 3 2 7 4 2 3 | 9 6 18 12 10 4 6 5 | 0 2 3 2 1 0 2 0 3 1 1 3 1 1 1 1 1 1 1 2 4 0 | 1 4 0 0 0 0 0 0 0 0 0 | Rei |
| 3 F 2 J 1 1 3 4 5 5 7 7 7 8 3 4 7 7 7 7 7 7 7 7 7 7 7 7 7 | G % 1st Half: 8-27 G % 1st Half: 3-8 FT % 1st Half: 3-8 FT % 1st Half: 5-10 Issas 86 • 4-0 Valayer Ustin Smith alen Tate Connor Vanover Desi Sills Aoses Moody D Notae Vance Jackson Jr. Aavonte Davis aylin Williams chalen Robinson imeka Obukwelu | 37.5% | 21 21 f f g | Total FG-FGA 3-5 3-4 2-8 2-4 7-8 5-12 3-9 2-2 2-5 2-6 0-0 | -17 58. 3-Ptr FG-FGA 0-1 0-0 2-8 1-2 2-3 2-7 0-0 1-3 1-3 0-0 | 4% Ga 8% Ga FT-FTA 3-4 0-0 0-0 1-2 2-3 0-0 2-2 0-0 1-1 0-0 0-0 1-1 0-0 0-0 | me: 5-21 me: 15-27 Rebounds Off Def Tc 1 5 1 3 0 9 0 4 3 5 1 3 0 3 2 1 1 6 0 2 2 0 0 0 0 0 | 23.8% 55.6% 6 1 4 3 9 0 4 0 4 0 4 0 4 0 4 5 3 0 3 2 7 4 2 3 0 0 | 9 6 18 12 10 4 6 5 0 | 0 2 3 2 1 0 2 0 3 1 1 3 1 1 1 1 1 2 4 0 0 0 | 1 4 0 0 0 0 0 0 0 0 0 0 0 | Rei |
| 3 F J 2 J 1 1 3 3 3 4 5 5 1 1 2 1 3 6 7 7 1 3 1 1 3 1 1 3 1 1 3 1 1 1 3 1 1 1 1 1 1 1 1 1 1 1 1 1 | G % 1st Half: 8-27 G % 1st Half: 3-8 FT % 1st Half: 3-8 FT % 1st Half: 5-10 Isas 86 • 4-0 Vance Jacks of 4-0 Vance Jacks of 4-0 Vance Jacks of 7- Vance Jacks on 7- Javonte Davis aylin Williams Gane Davkson Jr. Javonte Davis aylin Williams Gane Jackson Jr. Javonte Davis aylin Williams Gane Jackson Jr. Javonte Davis aylin Williams Gane Jackson Jr. | 37.5% | 21 21 f f g | Total FG-FGA 3-5 3-4 2-8 2-4 7-8 5-12 3-9 2-2 2-5 2-6 0-0 0-0 | -17 58. 3-Ptr FG-FGA 0-1 0-0 2-8 1-2 2-3 2-7 0-0 1-3 1-3 0-0 0-0 0-0 | 4% Ga 8% Ga FT-FTA 3-4 0-0 0-0 1-2 2-3 0-0 2-2 0-0 1-1 1 0-0 0-0 0-0 0-0 0-0 | me: 5-21 me: 15-27 | 23.8% 55.6% bt PF 6 1 4 3 9 0 4 0 8 2 4 5 3 0 3 2 7 4 5 3 0 3 2 7 4 2 3 0 0 0 0 0 0 4 1 | 9 6 6 18 12 10 4 6 5 0 0 0 | 0 2 3 2 1 0 2 0 3 1 1 3 1 1 1 2 4 0 0 0 0 0 | 1 4 0 0 0 0 0 0 0 0 0 0 0 0 0 | Rei Stl 0 1 0 1 0 0 1 0 0 1 0 0 1 0 0 0 |
| 3 F J 2 J 1 1 3 3 4 5 5 7 7 1 3 4 5 7 7 7 1 3 1 1 3 1 1 3 1 1 3 1 1 3 1 1 3 1 1 3 1 1 1 3 1 1 1 3 1 1 1 1 1 1 1 1 1 1 1 1 1 | G % 1st Half: 8-27 G % 1st Half: 3-8 T % 1st Half: 3-10 Sasa 86 • 4-0 Valayer Ustin Smith alen Tate Jonnor Vanover Jeels Sills Joses Moody D Notae Garce Jackson Jr. Joavonte Davis aylin Williams Ichalen Robinson meka Obukwelu trandon Kimble ithan Henderson eam | 37.5% | 21 21 f f g | Total FG-FGA 3-5 3-4 2-8 2-4 7-8 5-12 3-9 2-2 2-5 2-6 0-0 0-0 2-3 | -17 58. 3-Ptr FG-FGA 0-1 0-0 2-8 1-2 2-3 2-7 2-7 0-0 1-3 1-3 0-0 0-0 0-0 0-0 0-0 0-0 | 4% Ga 8% Ga FT-FTA 3-4 0-0 0-0 1-2 2-3 0-0 2-2 0-0 1-1 0-0 0-0 0-0 0-0 0-0 | me: 5-21 me: 15-27 Rebounds Off Def Tc 1 5 1 3 0 9 0 4 3 5 1 3 3 5 1 3 3 5 1 3 3 2 1 3 0 3 2 1 1 6 0 0 0 0 0 0 0 0 1 3 0 0 0 0 0 0 0 0 1 0 0 0 0 0 0 0 0 0 0 0 | 23.8% 55.6% 55.6% 6 1 4 3 9 0 4 0 8 2 4 5 3 0 3 2 7 4 2 3 0 0 0 0 4 1 0 | 9 6 6 18 12 10 4 6 5 0 0 4 | 0 2 3 2 1 0 2 0 3 1 1 3 1 1 1 2 4 0 0 0 0 0 0 0 | 1 4 0 0 0 0 0 0 0 0 0 0 1 | Ref Sti 0 0 1 0 1 0 1 0 1 0 1 0 0 1 0 0 0 0 0 1 0 0 0 1 0 0 0 1 0 0 0 0 0 1 0 0 0 0 0 0 0 0 0 0 0 0 0 |
| 3 F 2 J 1 3 3 4 5 5 M 3 3 6 5 5 M 1 J 2 2 V 4 4 5 5 M 1 J 2 2 V 4 4 5 7 1 3 3 6 5 1 1 3 1 5 1 1 3 1 3 1 3 1 3 1 3 1 3 1 | G % 1st Half: 8-27 G % 1st Half: 3-8 FT % 1st Half: 3-8 FT % 1st Half: 5-10 Isas 86 4-0 Ilayer Ussin Smith alen Tate Connor Vanover besi Sills Aoses Moody D Notae Annee Jackson Jr. Javonte Davis aylin Williams halen Robinson meka Obukwelu than Henderson <u>eam</u> Totals G % 1st Half: 17-35 | 48.6% | 21 21 f f g g | Total FG-FGA 3-5 3-4 2-8 2-4 7-8 2-2 2-5 2-6 0-0 2-2 2-5 2-6 0-0 0-0 2-3 33-66 ad half: 16 | -17 58. 3-Ptr FG-FGA 0-1 0-0 2-8 1-2 2-3 2-7 2-7 2-7 2-7 2-7 0-0 1-3 1-3 0-0 0-0 0-0 1-3 1-3 0-0 0-0 1-3 1-3 0-0 0-0 1-3 1-3 0-0 0-0 1-3 1-3 0-0 0-0 1-3 1-3 0-0 0-0 1-3 1-3 0-0 0-0 1-3 1-3 0-0 0-1 1-3 0-0 1-3 1-3 0-0 0-1 1-3 0-0 0-1 1-3 0-0 0-1 1-3 0-0 1-3 1-3 0-0 0-1 1-3 0-0 1-3 1-3 0-0 1-3 1-3 0-0 1-3 1-3 0-0 1-3 1-3 0-0 1-3 1-3 0-0 1-3 1-3 0-0 1-3 1-3 0-0 1-3 1-3 0-0 1-3 1-3 0-0 1-3 1-3 0-0 1-3 1-3 0-0 1-3 1-3 0-0 1-3 1-3 1-3 0-0 1-3 1-3 1-3 0-0 1-3 1-3 1-3 0-0 1-3 1-3 1-3 1-3 1-3 1-3 1-3 1-3 | 4% Ga 8% Ga FT-FTA 3-4 0-0 0-0 1-2 2-3 0-0 1-1 2-2 0-0 1-1 1 0-0 0-0 0-0 0-0 0-0 0-0 0-0 0 | me: 5-21 me: 15-27 Rebounds Off Def Tc 1 5 1 3 0 9 0 4 3 5 1 3 3 5 1 3 3 5 1 3 3 2 1 3 0 3 2 1 1 6 0 0 0 0 0 0 0 0 1 3 0 0 0 0 0 0 0 0 1 0 0 0 0 0 0 0 0 0 0 0 | 23.8% 55.6% 55.6% 6 1 4 3 9 0 4 0 8 2 4 5 3 0 3 2 4 5 3 0 3 2 7 4 2 3 0 0 0 0 0 0 4 1 0 0 0 4 21 50.0% | 9 6 6 18 12 10 4 6 5 0 0 0 | 0 2 3 2 1 0 2 0 3 1 1 3 1 1 1 2 4 0 0 0 0 0 | 1 4 0 0 0 0 0 0 0 0 0 0 0 0 0 | Ref Sti 0 0 1 0 1 0 1 0 1 0 1 0 0 1 0 0 0 0 0 1 0 0 0 1 0 0 0 1 0 0 0 0 0 1 0 0 0 0 0 0 0 0 0 0 0 0 0 |
| i i i 3 i 3 i 3 i 3 i 3 i 1 j 1 | G % 1st Half: 8-27 G % 1st Half: 3-8 T % 1st Half: 3-8 T % 1st Half: 5-10 Haver Usbin Smith alen Tate Connor Vanover Desi Sills Aoses Moody D Notae Vance Jackson Jr. Avaronte Davis aylin Williams Chalen Robinson Emeka Obukwelu krandon Kimble than Henderson Eeam Totals G % 1st Half: 7-20 G % 1st Half: 7-20 T % 1st Half: 7-20 | 48.6% 35.0% | 21 21 1 1 1 1 1 1 21 21 21 21 21 | Total FG-FGA 3-5 3-4 2-8 2-4 7-8 5-12 3-9 2-2 2-5 2-6 0-0 2-3 33-66 md half: 16 nd half: 4 | -17 58. 3-Ptr FG-FGA 0-1 0-0 2-8 1-2 2-3 2-7 2-7 2-7 2-7 2-7 0-0 1-3 1-3 0-0 0-0 0-0 1-3 1-3 0-0 0-0 1-3 1-3 0-0 0-0 1-3 1-3 0-0 0-0 1-3 1-3 0-0 0-0 1-3 1-3 0-0 0-0 1-3 1-3 0-0 0-0 1-3 1-3 0-0 0-1 1-3 0-0 1-3 1-3 0-0 0-1 1-3 0-0 0-1 1-3 0-0 0-1 1-3 0-0 1-3 1-3 0-0 0-1 1-3 0-0 1-3 1-3 0-0 1-3 1-3 0-0 1-3 1-3 0-0 1-3 1-3 0-0 1-3 1-3 0-0 1-3 1-3 0-0 1-3 1-3 0-0 1-3 1-3 0-0 1-3 1-3 0-0 1-3 1-3 0-0 1-3 1-3 0-0 1-3 1-3 0-0 1-3 1-3 1-3 0-0 1-3 1-3 1-3 0-0 1-3 1-3 1-3 0-0 1-3 1-3 1-3 1-3 1-3 1-3 1-3 1-3 | 4% Ga 8% Ga FT-FTA 3-4 0-0 0-0 1-2 2-3 0-0 1-2 2-2 0-0 1-1 0-0 0-0 0-0 0-0 0-0 9-12 6% Ga 6% Ga | me: 5-21 15-27 Rebounds off Def Tc 1 3 0 9 0 4 3 5 1 3 0 9 0 4 3 5 1 3 2 1 1 6 0 2 0 0 1 3 0 1 1 6 2 1 0 0 1 1 3 5 1 3 2 1 1 1 3 5 1 3 2 1 1 1 3 5 1 3 3 5 1 3 2 1 1 1 3 5 1 3 3 5 1 3 2 1 1 1 3 5 1 3 3 5 1 3 3 5 1 3 2 1 1 1 3 5 1 3 3 5 1 3 1 3 0 4 4 5 1 3 1 3 0 4 3 5 1 3 3 7 1 1 1 6 0 2 0 0 1 3 1 3 1 3 1 3 1 3 1 3 1 3 1 3 | 23.8% 55.6% 55.6% 6 1 4 3 9 0 4 0 8 2 4 5 3 0 3 2 7 4 2 3 0 0 3 2 7 4 2 3 0 0 0 0 0 0 4 1 0 0 4 21 | 9 6 6 18 12 10 4 6 5 0 0 4 | 0 2 3 2 1 0 2 0 3 1 1 3 1 1 1 2 4 0 0 0 0 0 0 0 | 1 4 0 0 0 0 0 0 0 0 0 0 1 | Ref |
| 3 F 2 J 1 | G % 1st Half: 8-27 G % 1st Half: 3-8 T % 1st Half: 3-10 Sasa 86 • 4-0 Valver Ustin Smith alen Tate Connor Vanover Gesi Sills Joses Moody D Notae Gance Jackson Jr. Davonte Davis aylin Williams chalen Robinson meka Obukwelu trandon Kimble than Henderson eam Otals G % 1st Half: 17-35 G % 1st Half: 7-20 | 27.5% 50.0% 48.6% 35.0% 83.3% Poole,Terry | 21 21 1 1 1 1 1 1 2 1 2 1 2 1 2 1 2 1 2 | Total FG-FGA 3-5 3-4 2-8 2-4 7-8 5-12 3-9 2-2 2-5 2-6 0-0 0-0 2-3 3-3-66 md half: 16 nd half: 4 dhalf: | -17 58. 3-Ptr FG-FGA 0-1 0-0 2-8 1-2 2-7 2-7 2-7 0-0 1-3 1-3 1-4 0-0 0-0 0-0 1-3 6 | 4% Ga 8% Ga FT-FTA 3-4 0-0 0-0 1-2 2-3 0-0 1-2 2-2 0-0 1-1 0-0 0-0 0-0 0-0 0-0 9-12 6% Ga 6% Ga | me: 5-21 Rebounds Off Def Tc 1 5-27 Rebounds 1 5-27 Rebounds 0 4 3 5 1 3 0 9 0 4 3 5 1 3 0 3 2 1 1 6 0 2 0 0 0 0 0 0 0 0 1 3 0 0 1 3 0 3 2 1 1 6 0 1 3 - 0 9 0 4 3 5 1 3 0 3 2 1 1 5 3 - 0 9 0 4 3 - 0 9 0 - 0 4 1 3 0 9 0 - 0 4 1 3 0 3 2 1 1 3 0 3 2 1 1 5 5 - 1 3 0 3 0 3 2 1 1 5 5 - 1 3 0 3 0 3 2 1 1 5 5 - 1 3 0 3 0 3 2 1 1 5 0 4 4 - 5 - 1 3 0 3 0 3 0 1 1 5 0 4 0 4 0 - 0 4 0 - 0 4 0 - 0 4 0 - 0 - 0 - 0 - 0 - 0 - 0 - 0 - | 23.8% 55.6% 55.6% 6 1 4 3 9 0 4 0 8 2 4 5 3 0 3 2 7 4 2 3 0 0 0 0 4 1 0 0 4 21 50.0% 32.4% | 9 6 6 18 12 10 4 6 5 0 0 4 | 0 2 3 2 1 0 2 0 3 1 1 3 1 1 1 2 4 0 0 0 0 0 0 0 | 1 4 0 0 0 0 0 0 0 0 0 0 1 | Ref |
| 3 F 2 J 1 1 1 3 4 5 5 7 1 3 3 6 5 7 1 3 1 3 6 7 7 7 7 7 7 7 7 7 7 7 7 7 | G % 1st Half: 8-27 G % 1st Half: 3-8 T % 1st Half: 3-8 T % 1st Half: 5-10 Hayer Ustin Smith alen Tate Connor Vanover essi Sills Aoses Moody D Notae Vance Jackson Jr. Avaronte Davis aylin Williams Chalen Robinson meka Obukwelu Irrandon Kimble than Henderson eam Totals G % 1st Half: 7-20 G % 1st Half: 7-20 F % 7- | 48.6% 35.0% 48.6% 35.0% 83.3% 2°oole,Terry in Asadulla | 21 21 1 1 1 1 1 1 2 1 2 1 2 1 2 1 2 1 2 | Total FG-FGA 3-5 3-4 2-8 2-4 7-8 5-12 3-9 2-2 2-5 2-6 0-0 0-0 2-3 33-66 md half: 16 nd half: 16 nd half: 16 sby ansas-None | -17 58. 3-Ptr FG-FGA 0-1 0-0 2-8 1-2 2-7 2-7 2-7 0-0 1-3 1-3 1-4 0-0 0-0 0-0 1-3 6 | 4% Ga 8% Ga FT-FTA 3-4 0-0 0-0 1-2 2-3 0-0 1-2 2-2 0-0 1-1 0-0 0-0 0-0 0-0 0-0 9-12 6% Ga 6% Ga | me: 5-21 Rebounds Off Def Tc 1 5-27 Rebounds 1 5-27 Rebounds 0 4 3 5 1 3 0 9 0 4 3 5 1 3 0 3 2 1 1 6 0 2 0 0 0 0 0 0 0 0 0 0 1 3 0 9 0 3 2 1 1 6 0 7 1 3 0 9 0 4 3 5 1 3 0 9 0 3 2 1 1 5 3 1 0 9 0 4 1 3 0 9 0 4 1 3 0 9 0 4 1 3 0 3 2 1 1 5 5 1 3 0 3 2 1 1 5 5 1 3 0 3 0 3 2 1 1 5 5 1 3 0 3 0 3 2 1 1 5 5 1 3 0 3 0 3 2 1 1 5 0 4 4 5 1 3 0 3 0 3 2 1 1 5 0 4 4 5 1 3 0 3 0 3 1 3 0 0 0 0 0 0 0 0 0 0 0 0 0 1 0 4 5 1 3 3 0 0 0 0 0 0 0 0 0 1 0 0 0 1 0 0 0 1 0 0 0 1 0 0 0 0 | 23.8% 55.6% 55.6% 6 1 4 3 9 0 4 0 8 2 4 5 3 0 3 2 7 4 2 3 0 0 0 0 4 1 0 0 4 21 50.0% 32.4% | 9 6 6 18 12 10 4 6 5 0 0 4 | 0 2 3 2 1 0 2 0 3 1 1 3 1 1 1 1 1 2 4 0 0 0 0 0 0 0 0 0 17 12 ff 2nd | 1 1 4 0 0 0 0 0 0 0 0 0 0 0 0 0 0 0 0 0 | Res Sti 0 0 1 1 0 1 0 0 1 0 0 1 0 0 1 0 0 1 0 0 1 0 0 1 0 0 1 0 0 0 1 0 0 0 1 0 0 0 0 0 0 0 0 0 0 0 0 0 |

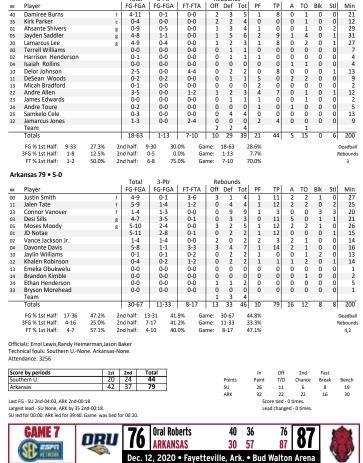
Last FG - LIPS 2nd-01:18. ARK 2nd-00:00

Largest lead - LIPS None, ARK by 42 2nd-06:30. LIPS led for 00:00. ARK led for 39:47. Game was tied for 00:13.

Score tied - 0 times. Lead changed - 0 times.







| Ora | al Roberts 76 • 3-5 | | | | | | | | | | | | | | | |
|-----|----------------------|-------|----|-------------|---------|--------|-----|-------|-----|-------|----|----|----|-----|-----|---------|
| | | | | Total | 3-Ptr | | Re | boun | ds | | | | | | | |
| ## | Player | | | FG-FGA | FG-FGA | FT-FTA | Off | Def | Tot | PF | TP | А | TO | Blk | Stl | Min |
| 00 | Kevin Obanor | | f | 7-12 | 0-1 | 7-8 | 2 | 8 | 10 | 2 | 21 | 0 | 2 | 1 | 1 | 36 |
| 22 | Francis Lĕcis | | f | 0-4 | 0-2 | 2-3 | 2 | 1 | 3 | 3 | 2 | 0 | 1 | 2 | 1 | 19 |
| 02 | Kareem Thompson | | g | 5-14 | 3-6 | 0-0 | 2 | 4 | 6 | 2 | 13 | 3 | 2 | 1 | 0 | 34 |
| 03 | Max Abmas | | g | 4-11 | 1-6 | 2-3 | 0 | 0 | 0 | 4 | 11 | 4 | 2 | 0 | 3 | 33 |
| 10 | RJ Glasper | | g | 5-13 | 1-6 | 3-4 | 0 | 4 | 4 | 4 | 14 | 2 | 2 | 0 | 0 | 33 |
| 11 | Carlos Jürgens | | | 0-2 | 0-1 | 4-6 | 0 | 1 | 1 | 2 | 4 | 1 | 2 | 0 | 3 | 18 |
| 14 | DeShang Weaver | | | 4-7 | 3-6 | 0-0 | 0 | 5 | 5 | 5 | 11 | 1 | 1 | 3 | 1 | 24 |
| 23 | Sheldon Stevens | | | 0-1 | 0-1 | 0-0 | 0 | 0 | 0 | 0 | 0 | 0 | 0 | 0 | 1 | 3 |
| | Team | | | | | | 1 | 2 | 3 | | | | 1 | | | |
| | Totals | | | 25-64 | 8-29 | 18-24 | 7 | 25 | 32 | 22 | 76 | 11 | 13 | 7 | 10 | 200 |
| | FG % 1st Half: 14-35 | 40.0% | 2r | nd half: 11 | L-29 37 | 9% Ga | me: | 25-64 | 3 | 89.1% | | | | | | Deadba |
| | 3FG % 1st Half: 4-15 | 26.7% | | | | | me: | 8-29 | | 27.6% | | | | | F | tebound |
| | FT % 1st Half: 8-11 | 72.7% | 21 | nd half: 10 |)-13 76 | .9% Ga | me: | 18-24 | 7 | 75.0% | | | | | | 3,1 |

Arkansas 87 • 7-0

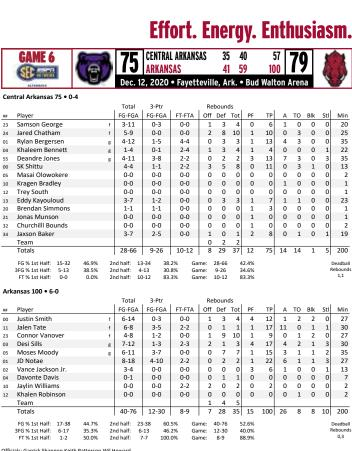
| | | | | Total | 3-Ptr | | Re | boun | ds | | | | | | | |
|----|----------------------|-------|----|-------------|----------|--------|-----|-------|-----|------|----|----|----|-----|-----|----------|
| ## | Player | | | FG-FGA | FG-FGA | FT-FTA | Off | Def | Tot | PF | ΤР | А | TO | Blk | Stl | Min |
| 00 | Justin Smith | | f | 9-20 | 0-3 | 4-5 | 10 | 7 | 17 | 2 | 22 | 0 | 3 | 1 | 2 | 39 |
| 11 | Jalen Tate | | f | 4-10 | 0-1 | 0-0 | 3 | 3 | 6 | 4 | 8 | 4 | 5 | 0 | 1 | 39 |
| 23 | Connor Vanover | | f | 1-5 | 1-3 | 0-0 | 1 | 2 | 3 | 0 | 3 | 0 | 0 | 0 | 0 | 9 |
| 03 | Desi Sills | | g | 6-13 | 1-4 | 3-4 | 4 | 6 | 10 | 3 | 16 | 2 | 1 | 1 | 1 | 34 |
| 05 | Moses Moody | | g | 7-12 | 1-4 | 3-6 | 4 | 3 | 7 | 1 | 18 | 1 | 2 | 1 | 1 | 28 |
| 01 | JD Notae | | | 4-13 | 0-6 | 7-8 | 0 | 5 | 5 | 2 | 15 | 3 | 2 | 3 | 1 | 30 |
| 02 | Vance Jackson Jr. | | | 1-3 | 1-3 | 2-4 | 1 | 3 | 4 | 1 | 5 | 2 | 0 | 0 | 1 | 10 |
| 04 | Davonte Davis | | | 0-1 | 0-0 | 0-0 | 0 | 1 | 1 | 3 | 0 | 2 | 1 | 0 | 1 | 9 |
| 12 | Khalen Robinson | | | 0-0 | 0-0 | 0-0 | 0 | 1 | 1 | 2 | 0 | 0 | 0 | 1 | 0 | 2 |
| | Team | | | | | | 1 | 3 | 4 | | | | 1 | | | |
| | Totals | | | 32-77 | 4-24 | 19-27 | 24 | 34 | 58 | 18 | 87 | 14 | 15 | 7 | 8 | 200 |
| | FG % 1st Half: 12-40 | 30.0% | 2 | nd half: 20 |)-37 54. | 1% Ga | me: | 32-77 | 4 | 1.6% | | | | | | Deadball |
| | 3FG % 1st Half: 2-16 | 12.5% | 21 | nd half: 2 | 2-8 25. | .0% Ga | me: | 4-24 | 1 | 6.7% | | | | | 1 | Rebounds |
| | FT % 1st Half: 4-7 | 57.1% | 2 | nd half: 15 | 5-20 75. | .0% Ga | me: | 19-27 | 7 | 0.4% | | | | | | 3,1 |

Attendance: 4201

k

| Score by periods | 1st | 2nd | Total | | In | Off | 2nd | Fast | |
|------------------|-----|-----|-------|------------|----------|----------|---------|----------|----------|
| Oral Roberts | 40 | 36 | 76 | Points | Paint | T/O | Chance | Break | Bend |
| Arkansas | 30 | 57 | 87 | ORU ARK | 22 56 | 21 19 | 6 23 | 11 15 | 15 20 |

Last FG - ORU 2nd-02:19, ARK 2nd-00:58. Largest lead - ORU by 12 1st-04:53, ARK by 11 2nd-00:37. ORU led for 20:20. ARK led for 17:17. Game was tied for 02:23.



Blk Stl Min

1

3

3

0

Fast Break 19 24

Off T/O 11 13 2nd Chance 10 6

Score tied - 1 time

Lead changed - 1 time.

In Paint 32 54

Points UCA ARK

10 200

Deadball Rebounds 0,3

Bench 29

13 0

5 200

Rebounds 1,1

27

0

Stl Min

Officials: Garrick Shannon, Keith Patterson, Wil Howard Technical fouls: Central Arkansas-None. Arkansas-None Attendance: 4189

##

04

 1st
 2nd
 Total

 35
 40
 75

 41
 59
 100
 Score by periods Central Arkansas Arkansas

Last FG - UCA 2nd-00:24, ARK 2nd-01:30.

Largest lead - UCA by 10 1st-11:35, ARK by 26 2nd-01:30. UCA led for 11:20. ARK led for 27:18. Game was tied for 01:22.

| | GAME 8 | - | 72 | | Christian | | 3 | | 41 | - | 2 | 85 | | | |
|-----|---|-------|-------------|----------|----------------------------|-------|-------|-------|------|------|-------|------|-----|-----|--------|
| | SR mill | U | | ARKAN | | | 47 | _ | 8 | _ | 5 | | / | | 1 |
| | And | | Dec. 2 | 0, 2020 | Fayett | evill | e, A | rk. • | Bud | Wali | ion / | Aren | la | 1 | 8 |
| Abi | lene Christian 72 • 7-2 | | | | | | | | | | | | | | |
| | | | Total | 3-Ptr | | | bound | | | | | | | | |
| NII | Player | | FG-FGA | FG-FGA | FT-FTA | Off | Def | Tot | PF | TP | Α | TO | Blk | Stl | Mi |
| 32 | Joe Pleasant | f | 4-8 | 0-2 | 2-4 | 0 | 3 | 3 | 1 | 10 | 0 | 0 | 1 | 1 | 20 |
| 34 | Kolton Kohl | с | 5-9 | 0-1 | 1-3 | 4 | 0 | 4 | 0 | 11 | 0 | 1 | 0 | 0 | 1 |
| 04 | Damien Daniels | g | 0-2 | 0-1 | 0-0 | 0 | 2 | 2 | 4 | 0 | 1 | 0 | 0 | 0 | 2 |
| 10 | Reggie Miller | g | 2-5 | 0-2 | 0-0 | 2 | 4 | 6 | 4 | 4 | 3 | 2 | 0 | 0 | 2 |
| 20 | Coryon Mason | g | 5-12 | 0-3 | 2-4 | 0 | 2 | 2 | 2 | 12 | 4 | 0 | 0 | 1 | 3 |
| 01 | Logan McLaughlin | | 0-1 | 0-1 | 0-0 | 0 | 1 | 1 | 0 | 0 | 0 | 1 | 0 | 0 | |
| 03 | Airion Simmons | | 4-9 | 1-3 | 0-0 | 1 | 4 | 5 | 1 | 9 | 0 | 2 | 0 | 0 | 1 |
| 05 | Cameron Steele | | 0-0 | 0-0 | 0-0 | 0 | 0 | 0 | 0 | 0 | 0 | 0 | 0 | 0 | 0 |
| 11 | Tobias Cameron | | 0-0 | 0-0 | 0-0 | 0 | 0 | 0 | 0 | 0 | 1 | 0 | 0 | 0 | |
| 12 | Mahki Morris | | 2-4 | 0-1 | 2-2 | 1 | 0 | 1 | 4 | 6 | 1 | 2 | 0 | 0 | 1 |
| 15 | Immanuel Allen | | 1-2 | 0-1 | 0-0 | 0 | 1 | 1 | 2 | 2 | 2 | 3 | 2 | 0 | 2 |
| 42 | Clay Gayman | | 6-9 | 4-7 | 2-2 | 0 | 0 | 0 | 1 | 18 | 1 | 1 | 1 | 1 | 2 |
| | Team | | | | | 0 | 3 | 3 | | | | | | | |
| | Totals | | 29-61 | 5-22 | 9-15 | 8 | 20 | 28 | 19 | 72 | 13 | 12 | 4 | 3 | 20 |
| | FG % 1st Half: 13-33 39 | .4% 2 | nd half: 16 | 5-28 57. | 1% Gar | ne: | 29-61 | 4 | 7.5% | | | | | | Deadb |
| | | | | -11 36 | | | 5-22 | | 2.7% | | | | | F | Rebour |
| | FT % 1st Half: 4-7 57 | .1% 2 | nd half: | 5-8 62 | 5% Gar | ne: | 9-15 | 6 | 0.0% | | | | | | 4,1 |
| Ark | ansas 85 • 8-0 | | | | | | | | | | | | | | |
| | | | Total | 3-Ptr | | Re | bound | ds . | | | | | | | |
| ¥# | Player | | FG-FGA | FG-FGA | FT-FTA | Off | Def | Tot | PF | TP | Α | то | Blk | Stl | Mi |
| 00 | Justin Smith | f | 1-6 | 0-0 | 2-2 | 3 | 7 | 10 | 3 | 4 | 0 | 1 | 0 | 1 | 2 |
| 11 | Jalen Tate | f | 3-8 | 0-2 | 2-4 | 5 | 2 | 7 | 2 | 8 | 5 | 4 | 0 | 1 | 2 |
| 23 | Connor Vanover | f | 2-5 | 0-2 | 3-3 | 1 | 3 | 4 | 2 | 7 | 2 | 1 | 0 | 0 | 2 |
| 23 | | | | | | | 3 | 3 | 4 | 18 | 2 | 2 | | 2 | 2 |

| Connor Vanover | f | 2-5 | 0-2 | 3-3 | 1 | 3 | 4 | 2 | 7 | 2 | 1 | 0 | 0 | 26 |
|-------------------|-------|--|--|---|--|--|---|---|---|---|---|--|---|---|
| Desi Sills | g | 5-11 | 2-6 | 6-7 | 0 | 3 | 3 | 4 | 18 | 2 | 2 | 0 | 2 | 27 |
| Moses Moody | g | 6-10 | 3-5 | 6-8 | 3 | 1 | 4 | 1 | 21 | 2 | 0 | 2 | 0 | 37 |
| JD Notae | | 6-12 | 3-6 | 4-4 | 0 | 2 | 2 | 3 | 19 | 1 | 3 | 0 | 1 | 21 |
| Vance Jackson Jr. | | 2-5 | 1-4 | 0-0 | 0 | 3 | 3 | 1 | 5 | 2 | 0 | 2 | 0 | 22 |
| Davonte Davis | | 0-1 | 0-0 | 0-0 | 0 | 1 | 1 | 2 | 0 | 0 | 1 | 0 | 1 | 5 |
| Jaylin Williams | | 0-0 | 0-0 | 0-0 | 0 | 1 | 1 | 0 | 0 | 0 | 0 | 1 | 0 | 4 |
| Khalen Robinson | | 1-1 | 0-0 | 1-2 | 0 | 1 | 1 | 0 | 3 | 1 | 1 | 0 | 0 | 7 |
| Team | | | | | 2 | 1 | 3 | | | | | | | |
| Totals | | 26-59 | 9-25 | 24-30 | 14 | 25 | 39 | 18 | 85 | 15 | 13 | 5 | 6 | 200 |
| | 36.4% | 2nd half: 5 | -14 35 | 7% Ga | me: | 9-25 | 3 | 6.0% | | | | | | Deadball tebounds 4,1 |
| | | Desi Sills g Moses Moody g DNotae Vance Jackson Jr. Davonte Davis Jaylin Williams Khalen Robinson Team Totals F6 % 1st Half: 14-26 53.8% 2 F6 % 1st Half: 4-11 36.4% | Desi Sills g 5-11 Moses Moody g 6-10 Jo Notae 6-12 Vance Jackson Jr. 2-5 Davonte Davis 0-1 Jaylin Williams 0-0 Khalen Robinson 1-1 Team -7 Totals 26-59 F6 % 1st Half: 14-36-4% 2nd half: 12 | Desi Sills g 5-11 2-6 Moses Moody g 6-10 3-5 JD Notae 6-12 3-6 Vance Jackson Jr. 2-5 1-4 Davonte Davis 0-1 0-0 Jaylin Williams 0-0 0-0 Khalen Robinson 1-1 0-0 Totals 26-59 9-25 F6% ist Half: 14-26 53.8% 2nd half: 12-33 36 F6% ist Half: 4-11 36.4% 2nd half: 12-33 36 | Desi Sills g 5-11 2-6 6-7 Moses Moody g 6-10 3-5 6-8 Jo Notae 6-12 3-6 4-4 Vance Jackson Jr. 2-5 1-4 0-0 Davonte Davis 0-1 0-0 0-0 Jaylin Williams 0-0 0-0 0-0 Khalen Robinson 1-1 0-0 1-2 Team 2-55 9-25 24-30 F6% ist Half: 14-26 53.8% 2nd half: 12-33 36.4% Ga | Desi Sills g 5-11 2-6 6-7 0 Moses Moody g 6-10 3-5 6-8 3 JD Notae 6-12 3-6 4-4 0 Vance Jackson Jr. 2-5 1-4 0-0 0 Davonte Davis 0-1 0-0 0-0 0 Jaylin Williams 0-0 0-0 0 0 Team 26-59 9-25 24-30 14 F6% 1st Half: 14-12 53.8% 2nd half: 12-3 36.4% Game: 2 F6% 1st Half: 4-11 36.4% 2nd half: 5-14 35.7% Game: 2 | Desi Sills g 5-11 2-6 6-7 0 3 Moses Moody g 6-10 3-5 6-8 3 1 JD Notae 6-10 3-5 6-8 3 1 JD Notae 6-12 3-6 4-4 0 2 Vance Jackson Jr. 2-5 1-4 0-0 0 3 Davonte Davis 0-1 0-0 0-0 0 1 Jaylin Williams 0-0 0-0 0-0 0 1 Team 26-59 9-25 24-30 14 25 FG% 1st Half: 4-12 36.4% 2nd half: 12-3 36.4% Game: 26-59 FG% 1st Half: 4-11 36.4% 2nd half: 5-14 35.7% Game: 9-25 | Desi Sills g 5-11 2-6 6-7 0 3 3 Moses Moody g 6-10 3-5 6-8 3 1 4 JD Notae 6-12 3-6 4-4 0 2 2 Vance Jackson Jr. 2-5 1-4 0-0 0 3 3 Davonte Davis 0-1 0-0 0-0 0 1 1 Jaylin Williams 0-0 0-0 0-0 0 1 1 Team 26-59 9-25 24-30 1 42 5 3 FG% 1st Half: 14-126 53.8% 2nd half: 12-3 36.4% Game: 26-59 FG% 1st Half: 4-11 36.4% Znd half: 51.4 35.7% Game: 26-59 | Desi Sills g 5-11 2-6 6-7 0 3 3 4 Moses Moody g 6-10 3-5 6-8 3 1 4 1 JD Notae 6-12 3-6 6-8 3 1 4 1 JD Notae 6-12 3-5 6-8 4 0 2 2 3 Vance Jackson Jr. 2-5 1-4 0-0 0 3 3 1 Davonte Davis 0-1 0-0 0-0 0 1 1 2 Jaylin Williams 0-0 0-0 0-0 0 1 1 0 Team 2 2 1 3 1 4 1 1 0 Totals 26-59 9-25 24-30 14 25 39 18 F6% tst Half: 14-13 36.4% 2nd half: 12-33 36.4% Game: 26-59 44.1% F6% tst | Desi Sills g 5-11 2-6 6-7 0 3 3 4 18 Moses Moody g 6-10 3-5 6-8 3 1 4 1 21 Jo Notae 6-12 3-6 6-44 0 2 2 3 19 Vance Jackson Jr. 2-5 1-4 0-0 0 3 3 1 5 Davonte Davis 0-1 0-0 0-0 0 1 1 2 0 Jaylin Williams 0-0 0-0 0 1 1 0 0 3 3 1 5 Team 2 1 3 - 7 0 3 3 1 0 0 3 3 1 0 0 3 3 1 0 0 3 1 0 0 3 1 1 0 0 3 1 1 0 0 | Desi Sills g 5-11 2-6 6-7 0 3 3 4 18 2 Moses Moody g 6-10 3-5 6-8 3 1 4 1 211 2 JD Notae 6-12 3-6 6-44 0 2 2 3 19 1 Vance Jackson Jr. 2-5 1-4 0-0 0 3 3 1 2 0 0 Javine Jackson Jr. 2-5 1-4 0-0 0 3 3 1 2 0 0 Javine Jackson Jr. 2-5 1-4 0-0 0 3 3 1 2 0 0 Javin Williams 0-0 0-0 0-0 0 1 1 0 0 0 3 3 1 1 0 0 0 3 3 1 1 0 0 0 0 1 1 0 0 </td <td>Desi Sills g 5-11 2-6 6-7 0 3 3 4 18 2 2 Moses Moody g 6-10 3-5 6-8 3 1 4 1 21 2 0 JD Notae 6-12 3-6 4-4 0 2 2 3 19 1 3 Vance Jackson Jr. 2-5 1-4 0-0 0 3 3 1 4 1 21 2 0 Davonte Davis 0-1 0-0 0-0 0 1 1 2 0 0 1 Jaylin Williams 0-0 0-0 0-0 0 1 1 0</td> <td>Desi Sills g 5-11 2-6 6-7 0 3 3 4 18 2 2 0 Moses Moody g 6-10 3-5 6-8 3 1 4 1 21 2 0 2 JD Notae 6-12 3-6 4-4 0 2 2 3 19 1 3 0 Vance Jackson Jr. 2-5 1-4 0-0 0 3 3 1 5 2 0 2 Davonte Davis 0-1 0-0 0-0 0 1 1 2 0 0 1 0 Jaylin Williams 0-0 0-0 0 1 1 0 0 0 1 1 0 0 0 1 1 0 0 0 1 1 0 0 0 1 1 0 0 0 1 1 0 1 1</td> <td>Desi Sills g 5-11 2-6 6-7 0 3 3 4 18 2 2 0 2 Moses Moody g 6-10 3-5 6-8 3 1 4 1 21 2 0 2 0 2 Jo Notae 6-12 3-6 4-4 0 2 3 19 1 3 0 1 Vance Jackson Jr. 2-5 1-4 0-0 0 3 3 1 2 0 0 1 0 0 0 1 2 0 1 0 1 0 0 0 1 1 0 0 0 1 0 0 0 1 1 0 0 1 0 0 1 1 0 0 1 1 0 0 1 0 0 1 1 0 0 1 1 0 1</td> | Desi Sills g 5-11 2-6 6-7 0 3 3 4 18 2 2 Moses Moody g 6-10 3-5 6-8 3 1 4 1 21 2 0 JD Notae 6-12 3-6 4-4 0 2 2 3 19 1 3 Vance Jackson Jr. 2-5 1-4 0-0 0 3 3 1 4 1 21 2 0 Davonte Davis 0-1 0-0 0-0 0 1 1 2 0 0 1 Jaylin Williams 0-0 0-0 0-0 0 1 1 0 | Desi Sills g 5-11 2-6 6-7 0 3 3 4 18 2 2 0 Moses Moody g 6-10 3-5 6-8 3 1 4 1 21 2 0 2 JD Notae 6-12 3-6 4-4 0 2 2 3 19 1 3 0 Vance Jackson Jr. 2-5 1-4 0-0 0 3 3 1 5 2 0 2 Davonte Davis 0-1 0-0 0-0 0 1 1 2 0 0 1 0 Jaylin Williams 0-0 0-0 0 1 1 0 0 0 1 1 0 0 0 1 1 0 0 0 1 1 0 0 0 1 1 0 0 0 1 1 0 1 1 | Desi Sills g 5-11 2-6 6-7 0 3 3 4 18 2 2 0 2 Moses Moody g 6-10 3-5 6-8 3 1 4 1 21 2 0 2 0 2 Jo Notae 6-12 3-6 4-4 0 2 3 19 1 3 0 1 Vance Jackson Jr. 2-5 1-4 0-0 0 3 3 1 2 0 0 1 0 0 0 1 2 0 1 0 1 0 0 0 1 1 0 0 0 1 0 0 0 1 1 0 0 1 0 0 1 1 0 0 1 1 0 0 1 0 0 1 1 0 0 1 1 0 1 |

Officials: Chris Ford, R.B. Clyburn, John Hampto Technical fouls: Abilene Christian-None. Arkansas-None.

| / periods | 1st | 2nd | Total | | In | Off | 2nd | Fast | |
|--|-------|-----|-------|------------|----------|-------------|-------------|---------|--|
| ne Christian | 31 | 41 | 72 | Points | Paint | T/O | Chance | Break | |
| insas | 47 | 38 | 85 | ACU ARK | 40 24 | 10 10 | 9 15 | 8 11 | |
| FG - ACU 2nd-01:03, ARK 2nd-0 | 1:23. | | | | Scor | re tied - C |) times. | | |
| st FG - ACU 2nd-01:03, AKK 2nd-0 rgest lead - ACU by 1 1st-19:30. A | | | | | | | d - 1 time. | | |



| | | | Total | 3-Ptr | | Re | bound | ds | | | | | | | |
|----|----------------------|---------|-------------|----------|--------|-----|-------|-----|------|----|----|----|-----|-----|---------------|
| | Player | | FG-FGA | FG-FGA | FT-FTA | Off | Def | Tot | PF | TP | А | то | Blk | Stl | Min |
| 00 | Justin Smith | f | 2-3 | 0-0 | 0-2 | 1 | 3 | 4 | 1 | 4 | 1 | 1 | 0 | 0 | 12 |
| 23 | Connor Vanover | f | 5-11 | 1-6 | 6-6 | 3 | 2 | 5 | 3 | 17 | 0 | 0 | 1 | 1 | 26 |
| 03 | Desi Sills | g | 8-15 | 4-7 | 3-6 | 4 | 2 | 6 | 0 | 23 | 2 | 2 | 1 | 2 | 35 |
| 05 | Moses Moody | g | 4-11 | 2-6 | 6-6 | 2 | 4 | 6 | 2 | 16 | 1 | 2 | 0 | 2 | 39 |
| 11 | Jalen Tate | g | 5-8 | 0-1 | 2-2 | 0 | 3 | 3 | 4 | 12 | 4 | 2 | 0 | 2 | 29 |
| 01 | JD Notae | | 6-12 | 2-6 | 7-9 | 0 | 3 | 3 | 1 | 21 | 2 | 2 | 2 | 4 | 27 |
| 02 | Vance Jackson Jr. | | 0-2 | 0-2 | 0-0 | 0 | 2 | 2 | 1 | 0 | 1 | 0 | 0 | 0 | 12 |
| 04 | Davonte Davis | | 2-3 | 0-0 | 0-0 | 1 | 0 | 1 | 0 | 4 | 1 | 0 | 0 | 2 | 13 |
| 10 | Jaylin Williams | | 0-0 | 0-0 | 0-0 | 1 | 1 | 2 | 2 | 0 | 1 | 0 | 0 | 0 | 4 |
| 12 | Khalen Robinson | | 0-0 | 0-0 | 0-0 | 0 | 0 | 0 | 1 | 0 | 0 | 0 | 0 | 0 | 2 |
| 24 | Ethan Henderson | | 0-0 | 0-0 | 0-0 | 0 | 0 | 0 | 1 | 0 | 0 | 0 | 0 | 0 | 1 |
| | Team | | | | | 1 | 1 | 2 | | | | 1 | | | |
| | Totals | | 32-65 | 9-28 | 24-31 | 13 | 21 | 34 | 16 | 97 | 13 | 10 | 4 | 13 | 200 |
| | FG % 1st Half: 18-32 | | | | | | 32-65 | | 9.2% | | | | | | Deadball |
| | 3FG % 1st Half: 7-17 | | | | | me: | 9-28 | | 2.1% | | | | | F | Rebounds 4 |
| | FT % 1st Half: 4-6 | 66.7% 2 | nd half: 20 | 0-25 80. | .0% Ga | me: | 24-31 | 7 | 7.4% | | | | | | 4 |

Auburn 85 • 6-3,0-1 SEC

| | | TOLAI | 5-PU | | | bound | us . | | | | | | | |
|-------------------------|---|---|---|---|--|---|---|--|---|---|---|--|--|--|
| Player | | FG-FGA | FG-FGA | FT-FTA | Off | Def | Tot | PF | TP | Α | то | Blk | Stl | Min |
| JT Thor | | 1-4 | 0-2 | 3-6 | 2 | 1 | 3 | 1 | 5 | 2 | 0 | 2 | 0 | 19 |
| Jaylin Williams | | 5-8 | 2-2 | 1-4 | 1 | 1 | 2 | 2 | 13 | 2 | 5 | 0 | 0 | 30 |
| Allen Flanigan | | 6-11 | 3-7 | 4-5 | 3 | 7 | 10 | 3 | 19 | 3 | 5 | 0 | 0 | 29 |
| Justin Powell | | 1-8 | 0-3 | 2-3 | 2 | 4 | 6 | 2 | 4 | 9 | 7 | 0 | 2 | 32 |
| Devan Cambridge | | 5-6 | 5-6 | 0-0 | 0 | 4 | 4 | 3 | 15 | 0 | 0 | 0 | 1 | 21 |
| Jamal Johnson | | 7-11 | 5-7 | 2-2 | 0 | 1 | 1 | 3 | 21 | 0 | 0 | 0 | 3 | 23 |
| Javon Franklin | | 0-1 | 0-1 | 0-2 | 0 | 0 | 0 | 0 | 0 | 2 | 0 | 0 | 0 | 3 |
| Chris Moore | | 0-1 | 0-1 | 2-2 | 1 | 1 | 2 | 1 | 2 | 0 | 0 | 0 | 0 | 15 |
| Babatunde Akingbola | | 1-1 | 0-0 | 0-0 | 0 | 1 | 1 | 3 | 2 | 0 | 0 | 3 | 0 | 12 |
| Dylan Cardwell | | 2-3 | 0-0 | 0-0 | 1 | 3 | 4 | 2 | 4 | 0 | 1 | 0 | 0 | 16 |
| Team | | | | | 1 | 0 | 1 | | | | 1 | | | |
| Totals | | 28-54 | 15-29 | 14-24 | 11 | 23 | 34 | 20 | 85 | 18 | 19 | 5 | 6 | 200 |
| 3FG % 1st Half: 9-17 52 | 2.9% | 2nd half: 6 | -12 50 | 0% Ga | me: | 15-29 | 5 | 51.7% | | | | | | Deadball tebounds 4 |
| | JT Thor Jaylin Williams Allen Flanigan Justin Powell Devan Cambridge Jamal Johnson Javon Franklin Chris Moore Babatunde Akingbola Dylan Cardwell Team Totals F6% 1st Half: 15-28 5: 366 % 1st Half: 15-28 5: | JT Thor Jaylin Williams Allen Flanigan Justin Powell Devan Cambridge Jamal Johnson Javon Franklin Chris Moore Babatunde Akingbola Dylan Cardwell Team Totals FG % 1st Half: 15-28 53.6% 36 % ist Half: 15-17 52.9% | Player FG-FGA JT Thor f 1-4 Jaylin Williams f 5-8 Allen Flanigan g 6-11 Justin Powell g 1-8 Devan Cambridge g 5-6 Jamal Johnson 7-11 Javon Franklin 0-1 Chris Moore 0-1 Babatunde Akingbola 1-1 Dylan Cardwell 2-3 Team 28-54 FG % 1st Half: 15-28 53.6% 2nd half: 1 FG % 1st Half: 15-28 52.6% 2nd half: 1 | Player FG-FGA FG-FGA FG-FGA JT Thor f 1-4 0-2 Jayin Williams f 5-8 2-2 Allen Flanigan g 6-11 3-7 Justin Powell g 5-6 3-3 Devan Cambridge g 5-6 5-6 Jamal Johnson 7-11 5-7 Javon Franklin 0-1 0-1 Chris Moore 0-1 0-1 Babatunde Akingbola 1-1 0-0 Dylan Cardwell 28-54 15-29 FG % 1st Half: 15-28 2nd half: 13-26 SG % 1st Half: 19-17 52.5% 2nd half: 13-26 | Player FG-FGA FG-FGA FG-FGA FT-FTA JT Thor f 1-4 0-2 3-6 Jayin Williams f 5-8 2-2 1-4 Allen Flanigan g 6-11 3-7 4-5 Justin Powell g 1-8 0-3 2-3 Devan Cambridge g 5-6 5-6 0-0 Jamal Johnson 7-11 5-7 2-2 Javon Franklin 0-1 0-1 0-2 Dabatunde Akingbola 1-11 0-0 0-0 Dylan Cardwell 2-3 0-0 0-0 Team 2-3 0-0 0-0 Totals 28-54 15-29 14-24 F6% \stHalf: 15-28 S26% 2nd half: 13-26 50.0% Ga | Player FG-FGA FG-FGA FG-FGA FT-TA Off JT Thor f 1-4 0-2 3-6 2 Jayin Williams f 5-8 0-2 1-4 1 Allen Flanigan g 6-11 3-7 4-55 3 Justin Powell g 1-8 0-3 2-3 2 Devan Cambridge g 5-6 6-0 0 Jamal Johnson 7-11 5-7 2-2 0 Javon Franklin 0-1 0-1 0-2 1 Babatunde Akingbola 1-1 0-1 2-2 1 Babatunde Akingbola 1-1 0-0 0-0 0 Dylan Cardwell 28-54 15-29 14-24 11 Totals 28-54 13-29 14-24 11 FG % 1st Half: 15-78 24/balf: 13-26 50.0% Game: | Player FG-FGA FG-FGA FT-FTA Off Def JT Thor f 1-4 0-2 3-6 2 1 Jayin Williams f 5-8 2-2 1-4 1 1 Jayin Williams f 5-8 6-21 3-7 4-5 3 7 Justin Powell g 1-8 0-3 2-3 2 4 Devan Cambridge g 5-6 0-0 0 4 Jamal Johnson 7-11 5-7 2-2 0 0 Javon Franklin 0-1 0-1 0-2 0 0 Javon Franklin 0-1 0-1 2-2 1 1 Babatunde Akingbola 1-1 0-0 0-0 1 3 Team 28-54 15-29 14-24 1 0 Totals 28-54 15-29 14-24 11 23 F6% 1st Half: 15-28 53.6% 2nd half: 13-26 50.0% | Player FG-FGA FG-FGA FT-FTA Off Def Tot JT Thor f 1-4 0-2 3-6 2 1 3 Jaylin Williams f 5-8 2-2 1-4 1 1 2 Allen Flanigan g 6-11 3-7 4-5 3 7 10 Justin Powell g 1-8 0-3 2-3 2 4 6 Devan Cambridge g 5-6 0-0 0 4 4 Jamal Johnson 7-11 5-7 2-2 0 0 0 Javon Franklin 0-1 0-1 0-2 0 0 0 1 1 Javan Franklin 0-1 0-1 2-2 1 1 2 1 1 1 Dylan Cardwell 2-3 0-0 0 0 1 1 0 1 1 0 1 1 0 1 1 | Player FG-FGA FG-FGA FT-FTA Off Def Tot PF JT Thor f 1.4 0.2 3-6 2 1 3 1 Jaylin Williams f 5-8 2.2 1.4 1 1 2 2 Allen Flanigan g 6-11 3-7 4-5 3 7 10 3 Justin Powell g 1-8 0-3 2-3 2 4 6 2 Devan Cambridge g 5-6 0-0 0 4 4 3 Jamal Johnson 711 5-7 2-2 0 | Player FG-FGA FG-FGA FT-FTA Off Def Tot PF TP JT Thor f 1.4 0.2 3.6 2 1 3 1 5 Jaylin Williams f 5.8 2.2 1.4 1 1 2 1.3 1 5 Jaylin Williams f 5.8 2.2 1.44 1 1 2 1.3 10 3 19 Justin Powell g 6-51 3.7 2.3 2 4 6 2 4 Devan Cambridge g 5.6 5.6 0.0 0 4 4 3 15 Jamal Johnson 7-11 5.7 2.2 0 | Player FG-FGA FG-FGA FT-FTA Off Def Tot PF TP A JT Thor f 14 0-2 3-6 2 1 3 1 5 2 Jaylin Williams f 5-8 2-2 1.4 1 1 2 1.3 19 3 Justin Powell g 6-11 3-7 4-5 3 7 0 3 19 3 Justin Powell g 5-6 0-0 0 4 4 3 15 0 Jamal Johnson 7-11 5-7 2-2 0 0 0 2 0 0 2 10 0 2 0 0 2 0 0 2 0 0 2 0 0 2 0 0 2 0 0 2 0 0 2 0 0 2 0 0 2 0 0 <td>Player FG-FGA FG-FGA FT-FTA Off Def Tot PF TP A TO JT Thor f 144 0-2 3-6 2 1 3 1 5 2 0 Jaylin Williams f 144 0-2 3-64 2 1 3 1 5 2 0 Jaylin Williams f 5-8 2-2 144 1 1 2 13 2 5 Justin Powell g 6-51 3-7 10 3 15 0 0 Jamal Johnson 7-11 5-7 2-2 0 0 4 4 3 15 0 0 Jawon Franklin 0-1 0-1 0-2 0 0 0 2 0 0 2 0 0 0 2 0 0 0 0 2 0 0 0 0 2 0 0</td> <td>Player FG-FGA FG-FGA FT-FTA Off Def Tot F TP A TO BIK JT Thor f 1.4 0.2 3-6 2 1 3 1 5 2 0 2 Jaylin Williams f 1.4 0.2 3-6 2 1 3 1 5 2 0 2 Jaylin Williams f 5-8 2-2 1.4 1 1 2 1.3 9 3 5 0 Justin Powell g 6-51 3-7 2 4 6 2 4 9 7 0 0 Jamal Johnson 7-11 5-7 2-2 0 0 2 0 0 2 0 0 2 0 0 0 0 0 0 0 0 0 0 0 0 0 0 0 0 0 0 0<!--</td--><td>Player FG-FGA FG-FGA FT-FTA Off Def Tot F TP A TO Bik Still JT Thor f 1.4 0.2 3-6 2 1 3 1 5 2 0 2 0 Jaylin Williams f 5-8 2-2 1.4 1 1 2 2 13 2 5 0 0 Justin Powell g 6-51 3-7 4-5 3 7 0 3 15 0 0 0 1 3 2 0 <t< td=""></t<></td></td> | Player FG-FGA FG-FGA FT-FTA Off Def Tot PF TP A TO JT Thor f 144 0-2 3-6 2 1 3 1 5 2 0 Jaylin Williams f 144 0-2 3-64 2 1 3 1 5 2 0 Jaylin Williams f 5-8 2-2 144 1 1 2 13 2 5 Justin Powell g 6-51 3-7 10 3 15 0 0 Jamal Johnson 7-11 5-7 2-2 0 0 4 4 3 15 0 0 Jawon Franklin 0-1 0-1 0-2 0 0 0 2 0 0 2 0 0 0 2 0 0 0 0 2 0 0 0 0 2 0 0 | Player FG-FGA FG-FGA FT-FTA Off Def Tot F TP A TO BIK JT Thor f 1.4 0.2 3-6 2 1 3 1 5 2 0 2 Jaylin Williams f 1.4 0.2 3-6 2 1 3 1 5 2 0 2 Jaylin Williams f 5-8 2-2 1.4 1 1 2 1.3 9 3 5 0 Justin Powell g 6-51 3-7 2 4 6 2 4 9 7 0 0 Jamal Johnson 7-11 5-7 2-2 0 0 2 0 0 2 0 0 2 0 0 0 0 0 0 0 0 0 0 0 0 0 0 0 0 0 0 0 </td <td>Player FG-FGA FG-FGA FT-FTA Off Def Tot F TP A TO Bik Still JT Thor f 1.4 0.2 3-6 2 1 3 1 5 2 0 2 0 Jaylin Williams f 5-8 2-2 1.4 1 1 2 2 13 2 5 0 0 Justin Powell g 6-51 3-7 4-5 3 7 0 3 15 0 0 0 1 3 2 0 <t< td=""></t<></td> | Player FG-FGA FG-FGA FT-FTA Off Def Tot F TP A TO Bik Still JT Thor f 1.4 0.2 3-6 2 1 3 1 5 2 0 2 0 Jaylin Williams f 5-8 2-2 1.4 1 1 2 2 13 2 5 0 0 Justin Powell g 6-51 3-7 4-5 3 7 0 3 15 0 0 0 1 3 2 0 <t< td=""></t<> |

Total 3-Ptr

Officials: Rob Rorke, Vladimir Voyard-Tadal, Terry Oglesby Technical fouls: Arkansas-None. Auburn-None. Attendance: 1824

| Score by periods | 1st | 2nd | Total | | In | Off | 2nd | Fast | |
|------------------|-----|-----|-------|--------|----------|-----|----------|-------|----------|
| Arkansas | 47 | 50 | 97 | Points | Paint | T/O | Chance | Break | Ben |
| Auburn | 41 | 44 | 85 | ARK | 36 20 | 27 | 14 14 | 22 | 25 29 |

Last FG - ARK 2nd-00:00, AUB 2nd-00:11. Largest lead - ARK by 12 2nd-00:00, AUB by 1 1st-16:00. ARK led for 38:33. AUB led for 00:19. Game was tied for 01:08.

| _ | GAME 11 | 1 | 74 | ARKANS #9/8 Tei | SAS Inessee | | 40 33 | | 4 6 | | '4 '9 | 79 |) | 1 | ٢ |
|-----|--|---------|----------|--------------------|----------------|--------|-----------------------|------|----------------------|--------|----------|------|-----|-----|-------------------------|
| - | :36116 | | Jan. (| 5, 2021 • | Knoxville | e, Ter | in. • ' | Thor | npsor | 1-Boli | ng A | rena | | 4 | |
| Ark | kansas 74 • 9-2,1-2 SE | c | | | | | | | | | | | | | |
| | | | Total | 3-Ptr | | Re | bound | ds | | | | | | | |
| ## | Player | | FG-FGA | FG-FGA | FT-FTA | Off | Def | Tot | PF | ΤР | А | то | Blk | Stl | Min |
| 10 | Jaylin Williams | f | 3-3 | 0-0 | 0-0 | 0 | 2 | 2 | 2 | 6 | 0 | 4 | 1 | 0 | 14 |
| 11 | Jalen Tate | f | 7-11 | 1-2 | 0-1 | 0 | 5 | 5 | 4 | 15 | 6 | 6 | 0 | 1 | 30 |
| 23 | Connor Vanover | f | 5-9 | 1-3 | 1-1 | 2 | 5 | 7 | 4 | 12 | 0 | 0 | 1 | 0 | 27 |
| 03 | Desi Sills | g | 0-1 | 0-1 | 0-0 | 2 | 0 | 2 | 2 | 0 | 0 | 3 | 0 | 0 | 18 |
| 05 | Moses Moody | g | 1-8 | 1-4 | 3-3 | 0 | 2 | 2 | 4 | 6 | 1 | 0 | 0 | 0 | 37 |
| 01 | JD Notae | | 7-11 | 2-4 | 3-3 | 0 | 4 | 4 | 1 | 19 | 3 | 4 | 0 | 0 | 28 |
| 02 | Vance Jackson Jr. | | 5-10 | 3-6 | 1-2 | 0 | 9 | 9 | 2 | 14 | 1 | 0 | 0 | 0 | 33 |
| 04 | Davonte Davis | | 1-2 | 0-0 | 0-0 | 0 | 0 | 0 | 1 | 2 | 0 | 1 | 0 | 1 | 5 |
| 12 | Khalen Robinson | | 0-0 | 0-0 | 0-0 | 0 | 2 | 2 | 2 | 0 | 1 | 1 | 0 | 0 | 5 |
| 24 | Ethan Henderson | | 0-0 | 0-0 | 0-0 | 0 | 0 | 0 | 0 | 0 | 0 | 1 | 0 | 0 | 3 |
| | Team | | | | | 2 | 2 | 4 | | | | | | | |
| | Totals | | 29-55 | 8-20 | 8-10 | 6 | 31 | 37 | 22 | 74 | 12 | 20 | 2 | 2 | 200 |
| | FG % 1st Half: 16-28 3FG % 1st Half: 5-11 FT % 1st Half: 3-3 | 45.5% 2 | nd half: | 3-9 33. | 3% Ga | me: | 29-55 8-20 8-10 | 4 | 2.7% 0.0% 0.0% | | | | | | Deadball ebound 0 |

Tennessee 79 • 8-1,2-1 SEC

| | | | Total | 3-Ptr | | Re | bound | ls | | | | | | | |
|------|---|-----------|-------------|---------|--------|-----|---------------|-----|-------------|----|----|-------------|-----|-----|-------------|
| ## | Player | | FG-FGA | FG-FGA | FT-FTA | Off | Def | Tot | PF | ΤP | Α | то | Blk | Stl | Min |
| 10 | John Fulkerson | f | 6-11 | 0-0 | 4-6 | 0 | 8 | 8 | 0 | 16 | 3 | 0 | 3 | 0 | 33 |
| 35 | Yves Pons | f | 3-6 | 0-2 | 0-0 | 2 | 1 | 3 | 0 | 6 | 1 | 0 | 4 | 0 | 33 |
| 05 | Josiah-Jordan James | g | 6-12 | 2-6 | 3-5 | 1 | 8 | 9 | 3 | 17 | 1 | 0 | 1 | 3 | 36 |
| 25 | Santiago Vescovi | g | 1-7 | 0-4 | 2-2 | 0 | 2 | 2 | 3 | 4 | 3 | 2 | 0 | 3 | 24 |
| 45 | Keon Johnson | g | 4-8 | 0-1 | 6-6 | 0 | 2 | 2 | 0 | 14 | 1 | 1 | 0 | 1 | 24 |
| 11 | Jaden Springer | | 2-7 | 1-2 | 0-1 | 0 | 0 | 0 | 2 | 5 | 3 | 1 | 0 | 2 | 21 |
| 12 | Victor Bailey Jr. | | 5-9 | 2-3 | 5-6 | 0 | 1 | 1 | 3 | 17 | 0 | 0 | 1 | 1 | 23 |
| 33 | Uros Plavsic | | 0-0 | 0-0 | 0-0 | 0 | 0 | 0 | 0 | 0 | 0 | 0 | 0 | 0 | 2 |
| 55 | E.J. Anosike | | 0-0 | 0-0 | 0-0 | 0 | 0 | 0 | 1 | 0 | 1 | 0 | 0 | 0 | 4 |
| | Team | | | | | 3 | 0 | 3 | | | | 1 | | | |
| | Totals | | 27-60 | 5-18 | 20-26 | 6 | 22 | 28 | 12 | 79 | 13 | 5 | 9 | 10 | 200 |
| | FG % 1st Half: 14-34 41. | 2% 2 | nd half: 13 | -26 50. | 0% Ga | me: | 27-60 | 4 | 5.0% | | | | | | Deadba |
| | 3FG % 1st Half: 2-10 20. | | | | 5% Ga | | 5-18 | 2 | 7.8% | | | | | 1 | Reboun |
| | FT % 1st Half: 3-5 60. | .0% 2 | nd half: 17 | -21 81 | 0% Ga | me: | 20-26 | 7 | 6.9% | | | | | | 2 |
| Fech | tials: Jason Baker,Olandis Poole,V Inical fouls: Arkansas-None. Tenn ndance: 4191 | | | | | | | | | | | | | | |
| | | _ | | | | | | | In | 0 | ff | 2nd | Fa | | |
| Sco | re by periods | 1st | 2nd T | otal | | | | | | | | 2110 | 10 | st | |
| _ | re by periods ansas | 1st 40 | | 74 | | | Points ARK | | Paint 36 | T/ | 0 | Chance 2 | | eak | Bench 35 |

Last FG - ARK 2nd-00:26, UT 2nd-04:50. Largest lead - ARK by 7 1st-09:23, UT by 8 2nd-03:56. ARK led for 24:35. UT led for 11:27. Game was tied for 03:58.



| N | lissouri | 81 | • | 7-1,1-1 | SEC |
|---|----------|----|---|---------|-----|
| | | | | | |

97 85 **85 M**

47 50

41 44

Pohounda

Score tied - 2 times. Lead changed - 2 times.

| | | | Total | 3-Ptr | | Re | boun | ds | | | | | | | |
|----|----------------------|---------|-------------|----------|--------|-----|-------|-----|-------|----|----|----|-----|-----|----------|
| ## | Player | | FG-FGA | FG-FGA | FT-FTA | Off | Def | Tot | PF | TP | Α | то | Blk | Stl | Min |
| 23 | Jeremiah Tilmon | f | 9-13 | 0-0 | 7-10 | 3 | 8 | 11 | 3 | 25 | 0 | 1 | 0 | 0 | 27 |
| 24 | Kobe Brown | f | 3-4 | 0-0 | 0-0 | 1 | 5 | 6 | 4 | 6 | 0 | 0 | 0 | 0 | 14 |
| 01 | Xavier Pinson | g | 5-11 | 1-4 | 12-15 | 1 | 4 | 5 | 3 | 23 | 4 | 2 | 0 | 0 | 32 |
| 12 | Dru Smith | g | 2-4 | 2-2 | 0-0 | 0 | 3 | 3 | 4 | 6 | 1 | 6 | 1 | 2 | 27 |
| 13 | Mark Smith | g | 3-7 | 2-6 | 3-5 | 1 | 8 | 9 | 4 | 11 | 0 | 8 | 0 | 1 | 35 |
| 00 | Torrence Watson | | 0-2 | 0-2 | 0-2 | 1 | 1 | 2 | 0 | 0 | 0 | 0 | 0 | 0 | 7 |
| 02 | Drew Buggs | | 0-1 | 0-0 | 3-4 | 0 | 4 | 4 | 3 | 3 | 4 | 2 | 0 | 0 | 13 |
| 04 | Javon Pickett | | 2-6 | 0-3 | 1-1 | 0 | 3 | 3 | 4 | 5 | 4 | 2 | 0 | 0 | 24 |
| 05 | Mitchell Smith | | 0-3 | 0-2 | 2-2 | 0 | 3 | 3 | 4 | 2 | 1 | 0 | 0 | 0 | 21 |
| | Team | | | | | 3 | 2 | 5 | | | | | | | |
| | Totals | | 24-51 | 5-19 | 28-39 | 10 | 41 | 51 | 29 | 81 | 14 | 21 | 1 | 3 | 200 |
| | FG % 1st Half: 12-27 | 44.4% 2 | nd half: 12 | 2-24 50 | .0% Ga | me: | 24-51 | 4 | 7.1% | | | | | | Deadball |
| | 3FG % 1st Half: 1-8 | | | | | me: | 5-19 | | 26.3% | | | | | | Rebounds |
| | FT % 1st Half: 8-15 | | | 0-24 83. | | me: | 28-39 | | 1.8% | | | | | | 7,1 |
| | | | | | | | | | | | | | | | |

Arkansas 68 • 9-1,1-1 SEC

| | | | Total | 3-Ptr | | Re | bound | ds | | | | | | | |
|----|---|---------|-------------|----------|--------|-----|---------------|-----|-------|----|---|----|-----|-----|-----------------------------|
| ## | Player | | FG-FGA | FG-FGA | FT-FTA | Off | Def | Tot | PF | ΤР | А | TO | Blk | Stl | Min |
| 11 | Jalen Tate | f | 3-5 | 1-3 | 1-2 | 0 | 1 | 1 | 5 | 8 | 1 | 1 | 0 | 0 | 30 |
| 23 | Connor Vanover | f | 0-11 | 0-5 | 4-4 | 2 | 5 | 7 | 3 | 4 | 2 | 0 | 2 | 2 | 20 |
| 03 | Desi Sills | g | 1-10 | 0-4 | 4-6 | 1 | 3 | 4 | 3 | 6 | 2 | 0 | 0 | 3 | 37 |
| 04 | Davonte Davis | g | 2-6 | 0-0 | 0-2 | 3 | 1 | 4 | 4 | 4 | 0 | 1 | 0 | 3 | 20 |
| 05 | Moses Moody | g | 4-15 | 4-8 | 6-10 | 4 | 6 | 10 | 4 | 18 | 1 | 1 | 1 | 2 | 39 |
| 01 | JD Notae | | 6-18 | 1-4 | 6-7 | 1 | 2 | 3 | 4 | 19 | 1 | 4 | 0 | 2 | 31 |
| 02 | Vance Jackson Jr. | | 0-0 | 0-0 | 0-0 | 0 | 0 | 0 | 0 | 0 | 0 | 0 | 0 | 0 | 1 |
| 10 | Jaylin Williams | | 3-6 | 1-4 | 1-1 | 1 | 2 | 3 | 2 | 8 | 0 | 0 | 2 | 1 | 17 |
| 12 | Khalen Robinson | | 0-0 | 0-0 | 0-0 | 0 | 0 | 0 | 1 | 0 | 0 | 0 | 0 | 0 | 2 |
| 24 | Ethan Henderson | | 0-0 | 0-0 | 1-2 | 0 | 0 | 0 | 0 | 1 | 0 | 0 | 0 | 0 | 3 |
| | Team | | | | | 4 | 0 | 4 | | | | 2 | | | |
| | Totals | | 19-71 | 7-28 | 23-34 | 16 | 20 | 36 | 26 | 68 | 7 | 9 | 5 | 13 | 200 |
| | FG % 1st Half: 8-33 3FG % 1st Half: 4-15 | 26.7% 2 | nd half: 3 | -13 23 | 1% Ga | me: | 19-71 7-28 | 2 | 26.8% | | | | | | Deadball tebounds 5.1 |
| | FT % 1st Half: 10-14 | 71.4% 2 | nd half: 13 | 3-20 65. | .0% Ga | me: | 23-34 | 6 | 57.6% | | | | | | 3,1 |

Officials: Gerald Williams, Terry Wymer, Doug Shows Technical fouls: Missouri-No Arkansas-TFAM 2

| Score by periods | 1st | 2nd | Total |
|------------------|-----|-----|-------|
| | | | |
| Missouri | 33 | 48 | 81 |

| Missouri | 33 | 48 | 81 | Points | Paint | T/O | Chance | Break | B |
|--|----|---------|----|---------------|------------|------------|--------------|---------|---|
| Arkansas | 30 | 38 | 68 | MIZZOU ARK | J 34 22 | 11 15 | 9 11 | 9 13 | |
| Last FG - MIZZOU 2nd-00:48. ARK 2nd-00:24 | | | | | Scor | e tied - 3 | times. | | |
| Largest lead - MIZZOU by 18 2nd-03:24, ARK | | -09:16. | | | | | d - 2 times. | | |

In

Off 2nd Fast

| MIZZOU led for 38:10. ARK led for 00:14. Game was tied for | 01:36. |
|--|--------|



| | | | Total | 3-Ptr | | Re | bound | ds | | | | | | | |
|----|--|----------|------------|-------------------|--------|-----|---------------|-----|------|----|----|----|-----|-----|---------------------------|
| ## | Player | | FG-FGA | FG-FGA | FT-FTA | Off | Def | Tot | PF | TP | Α | то | Blk | Stl | Min |
| 24 | P.J. Horne | f | 4-6 | 2-4 | 0-0 | 0 | 5 | 5 | 2 | 10 | 0 | 0 | 0 | 1 | 36 |
| 05 | Justin Kier | g | 1-5 | 0-2 | 3-3 | 1 | 1 | 2 | 1 | 5 | 2 | 4 | 0 | 0 | 34 |
| 14 | Tye Fagan | g | 3-7 | 0-2 | 1-1 | 0 | 2 | 2 | 0 | 7 | 2 | 0 | 0 | 1 | 24 |
| 02 | Sahvir Wheeler | • | 6-14 | 0-1 | 2-4 | 1 | 3 | 4 | 2 | 14 | 5 | 5 | 0 | 2 | 30 |
| 10 | Toumani Camara | • | 6-13 | 3-6 | 0-0 | 0 | 0 | 0 | 5 | 15 | 0 | 2 | 0 | 0 | 16 |
| 03 | Christian Brown | | 0-4 | 0-2 | 1-2 | 0 | 0 | 0 | 2 | 1 | 0 | 2 | 0 | 1 | 16 |
| 04 | Andrew Garcia | | 6-8 | 0-0 | 3-3 | 3 | 8 | 11 | 4 | 15 | 1 | 4 | 0 | 0 | 19 |
| 11 | Jaxon Etter | | 0-0 | 0-0 | 0-0 | 0 | 0 | 0 | 0 | 0 | 0 | 0 | 0 | 0 | 2 |
| 12 | Josh Taylor | | 0-0 | 0-0 | 0-0 | 0 | 0 | 0 | 0 | 0 | 0 | 0 | 0 | 0 | 1 |
| 13 | Jonathan Ned | | 0-2 | 0-2 | 0-0 | 0 | 1 | 1 | 0 | 0 | 0 | 1 | 0 | 0 | 6 |
| 23 | Mikal Starks | | 1-3 | 0-0 | 0-0 | 1 | 1 | 2 | 3 | 2 | 1 | 0 | 0 | 0 | 14 |
| 25 | Tyron McMillan | | 0-1 | 0-0 | 0-0 | 0 | 0 | 0 | 0 | 0 | 0 | 2 | 0 | 0 | 2 |
| | Team | | | | | 1 | 2 | 3 | | | | 1 | | | |
| | Totals | | 27-63 | 5-19 | 10-13 | 7 | 23 | 30 | 19 | 69 | 11 | 21 | 0 | 5 | 200 |
| | FG % 1st Half: 14-29 3FG % 1st Half: 3-10 | 30.0% 2 | nd half: 2 | -34 38. -9 22. | 2% Ga | me: | 27-63 5-19 | 2 | 2.9% | | | | | | Deadball tebounds 2 |
| | FT % 1st Half: 6-6 | 100.0% 2 | nd half: 4 | -7 57. | 1% Ga | me: | 10-13 | 7 | 6.9% | | | | | | 4 |

Arkansas 99 • 10-2,2-2 SEC

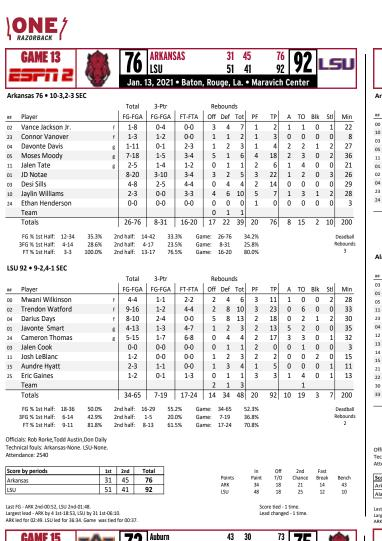
-

| | | | Total 3-Ptr Rebounds | | | | | | | | | | | | |
|-------|-----------------------------|----------------|----------------------|---------|--------|-----|-------|-----|-------|----|----|----|-----|-----|----------|
| ** | Player | | FG-FGA | FG-FGA | FT-FTA | Off | Def | Tot | PF | TP | А | то | Blk | Stl | Min |
| 02 | Vance Jackson Jr. | f | 5-10 | 4-5 | 1-2 | 0 | 2 | 2 | 3 | 15 | 2 | 2 | 0 | 0 | 25 |
| 23 | Connor Vanover | f | 0-0 | 0-0 | 0-0 | 1 | 1 | 2 | 0 | 0 | 0 | 1 | 0 | 0 | 3 |
| 04 | Davonte Davis | g | 9-14 | 1-2 | 1-1 | 1 | 6 | 7 | 4 | 20 | 6 | 3 | 0 | 2 | 37 |
| 05 | Moses Moody | g | 9-15 | 2-6 | 5-5 | 2 | 2 | 4 | 2 | 25 | 2 | 1 | 0 | 1 | 38 |
| 11 | Jalen Tate | g | 5-10 | 1-2 | 4-5 | 1 | 3 | 4 | 2 | 15 | 10 | 1 | 0 | 2 | 35 |
| 01 | JD Notae | | 3-9 | 3-4 | 3-4 | 0 | 0 | 0 | 1 | 12 | 0 | 2 | 0 | 0 | 16 |
| 03 | Desi Sills | | 3-8 | 1-2 | 1-1 | 0 | 5 | 5 | 3 | 8 | 2 | 1 | 0 | 1 | 23 |
| 10 | Jaylin Williams | | 1-2 | 0-0 | 0-0 | 4 | 5 | 9 | 3 | 2 | 2 | 3 | 1 | 1 | 20 |
| 13 | Emeka Obukwelu | | 0-0 | 0-0 | 0-0 | 0 | 0 | 0 | 0 | 0 | 0 | 0 | 0 | 0 | 0+ |
| 14 | Brandon Kimble | | 0-0 | 0-0 | 0-0 | 0 | 0 | 0 | 0 | 0 | 0 | 0 | 0 | 0 | 1 |
| 24 | Ethan Henderson | | 1-1 | 0-0 | 0-0 | 1 | 0 | 1 | 0 | 2 | 0 | 0 | 0 | 0 | 2 |
| 33 | Bryson Morehead | | 0-0 | 0-0 | 0-0 | 0 | 0 | 0 | 0 | 0 | 0 | 0 | 0 | 0 | 0+ |
| | Team | | | | | 1 | 5 | 6 | | | | | | | |
| | Totals | | 36-69 | 12-21 | 15-18 | 11 | 29 | 40 | 18 | 99 | 24 | 14 | 1 | 7 | 200 |
| | FG % 1st Half: 15-34 | 44.1% 2r | nd half: 21 | -35 60. | 0% Ga | me: | 36-69 | 5 | 52.2% | | | | | | Deadball |
| | 3FG % 1st Half: 6-13 | 46.2% 2r | nd half: 6 | -8 75. | 0% Ga | me: | 12-21 | 5 | 57.1% | | | | | F | tebounds |
| | FT % 1st Half: 7-8 | 87.5% 2r | nd half: 8 | 10 80. | 0% Ga | me: | 15-18 | 8 | 33.3% | | | | | | 2,1 |
| Offic | ials: John Hampton, Josue N | lieves,Anthony | Jordan | | | | | | | | | | | | |

Technical fouls: Georgia-None. Arkansas-None.

| Score by periods | 1st | 2nd | Tota |
|------------------|-----|-----|------|
| Georgia | 37 | 32 | 69 |
| Arkansas | 43 | 56 | 99 |

Off 2nd Fast T/O Chance Break 8 6 18 25 9 29 In Paint 38 34 Points UGA ARK Bench 18 24 Score tied - 3 times. Lead changed - 7 times.



| 1 | | | | ARKANS | | | 31 | | 4 | | /5 | | - | | -30 |
|-----|---|-----|--------|--------------------|----------------------------|-------|---------------|-------|------|------|------|------|-----|-----|------------------|
| | | - · | Jan. 2 | 0, 2021 | Fayett | evill | e, Ar | rk. • | Bud | Walt | on / | \ren | а | Y | Y |
| ۱ub | ourn 73 • 8-7,2-5 SEC | | | | | | | | | | | | | | |
| | | | Total | 3-Ptr | | Rel | bounc | ls . | | | | | | | |
| π | Player | | FG-FGA | FG-FGA | FT-FTA | Off | Def | Tot | PF | TP | Α | то | Blk | Stl | Min |
| D | JT Thor | f | 3-8 | 1-3 | 5-6 | 2 | 3 | 5 | 2 | 12 | 0 | 3 | 2 | 3 | 24 |
| 3 | Jaylin Williams | f | 1-5 | 0-2 | 0-0 | 1 | 3 | 4 | 2 | 2 | 2 | 0 | 2 | 0 | 24 |
| L | Jamal Johnson | g | 3-6 | 2-3 | 1-2 | 1 | 2 | 3 | 4 | 9 | 0 | 0 | 0 | 0 | 24 |
| 2 | Sharife Cooper | g | 9-19 | 2-6 | 5-6 | 1 | 3 | 4 | 2 | 25 | 4 | 4 | 0 | 0 | 37 |
| 2 | Allen Flanigan | g | 2-7 | 0-4 | 3-4 | 0 | 4 | 4 | 4 | 7 | 1 | 4 | 0 | 4 | 24 |
| 4 | Javon Franklin | | 3-4 | 2-2 | 0-0 | 1 | 3 | 4 | 1 | 8 | 0 | 1 | 2 | 0 | 11 |
| 5 | Chris Moore | | 1-3 | 0-0 | 1-3 | 2 | 1 | 3 | 0 | 3 | 1 | 0 | 0 | 0 | 12 |
| 3 | Babatunde Akingbola | | 1-1 | 0-0 | 0-1 | 2 | 2 | 4 | 0 | 2 | 0 | 1 | 2 | 0 | 9 |
| 5 | Devan Cambridge | | 0-3 | 0-3 | 1-2 | 0 | 1 | 1 | 1 | 1 | 2 | 1 | 0 | 0 | 23 |
| 4 | Dylan Cardwell | | 2-2 | 0-0 | 0-0 | 1 | 0 | 1 | 2 | 4 | 0 | 2 | 1 | 0 | 12 |
| | Team | | | | | 0 | 1 | 1 | | | | 1 | | | |
| | Totals | | 25-58 | 7-23 | 16-24 | 11 | 23 | 34 | 18 | 73 | 10 | 17 | 9 | 7 | 200 |
| | FG % 1st Half: 16-27 59.3% 3FG % 1st Half: 4-9 44.4% | | | -31 29. -14 21. | | | 25-58 7-23 | | 3.1% | | | | | | Deadba teboun |
| | FT % 1st Half: 7-9 77.8% | | | -14 21. | | | 16-24 | | 6.7% | | | | | | 6,2 |

Arkansas 75 • 11-4,3-4 SEC

| | | | | Total | 3-Ptr | | Re | boun | ds | | | | | | | |
|-------|-------------------------------|--------------|-----|-------------|----------|--------|-----|-------|-----|------|----|----|----|-----|-----|----------|
| ** | Player | | | FG-FGA | FG-FGA | FT-FTA | Off | Def | Tot | PF | TP | А | то | Blk | Stl | Min |
| 00 | Justin Smith | | f | 5-11 | 0-0 | 0-0 | 4 | 1 | 5 | 2 | 10 | 2 | 1 | 0 | 0 | 27 |
| 23 | Connor Vanover | | f | 1-3 | 0-1 | 0-0 | 0 | 3 | 3 | 0 | 2 | 0 | 0 | 0 | 0 | 9 |
| 01 | JD Notae | | g | 0-5 | 0-2 | 2-2 | 0 | 1 | 1 | 0 | 2 | 0 | 2 | 1 | 1 | 10 |
| 05 | Moses Moody | | g | 2-9 | 0-4 | 1-2 | 1 | 4 | 5 | 2 | 5 | 2 | 2 | 1 | 1 | 32 |
| 11 | Jalen Tate | | g | 6-10 | 2-4 | 0-1 | 1 | 3 | 4 | 5 | 14 | 5 | 5 | 1 | 4 | 34 |
| 02 | Vance Jackson Jr. | | | 1-2 | 1-2 | 0-0 | 0 | 0 | 0 | 0 | 3 | 1 | 0 | 0 | 0 | 5 |
| 03 | Desi Sills | | | 7-12 | 0-1 | 8-10 | 0 | 3 | 3 | 3 | 22 | 2 | 1 | 0 | 1 | 32 |
| 04 | Davonte Davis | | | 5-9 | 0-0 | 0-0 | 2 | 2 | 4 | 4 | 10 | 2 | 3 | 0 | 0 | 20 |
| 10 | Jaylin Williams | | | 3-4 | 1-1 | 0-0 | 2 | 5 | 7 | 3 | 7 | 2 | 1 | 2 | 1 | 29 |
| 24 | Ethan Henderson | | | 0-0 | 0-0 | 0-0 | 0 | 0 | 0 | 1 | 0 | 0 | 0 | 0 | 0 | 2 |
| | Team | | | | | | 3 | 1 | 4 | | | | 1 | | | |
| _ | Totals | | | 30-65 | 4-15 | 11-15 | 13 | 23 | 36 | 20 | 75 | 16 | 16 | 5 | 8 | 200 |
| | FG % 1st Half: 12-31 | 38.7% | 21 | nd half: 18 | 3-34 52. | .9% Ga | me: | 30-65 | 4 | 6.2% | | | | | | Deadball |
| | 3FG % 1st Half: 3-10 | 30.0% | 21 | nd half: 1 | -5 20 | .0% Ga | me: | 4-15 | 2 | 6.7% | | | | | F | Rebounds |
| | FT % 1st Half: 4-5 | 80.0% | 21 | nd half: 7 | -10 70. | .0% Ga | me: | 11-15 | 7 | 3.3% | | | | | | 1,1 |
| Offic | cials: Gerry Pollard,Chuck Jo | nes Mike Nar | nce | | | | | | | | | | | | | |
| | nical fouls: Auburn-None. A | | | | | | | | | | | | | | | |
| Atte | ndance: 4400 | | | | | | | | | | | | | | | |
| | | | | | | | | | | | | | | | | |

| ore by periods | 1st | 2nd | Total | | In | Off | 2nd | Fast | |
|----------------|-----|-----|-------|--------|-------|-----|--------|-------|--|
| uburn | 43 | 30 | 73 | Points | Paint | T/O | Chance | Break | |
| A = | 31 | 44 | 75 | AUB | 32 | 21 | 9 | 12 | |
| Arkansas | | 44 | /5 | ARK | 48 | 20 | 12 | 15 | |

Last FG - AUB 2nd-01:03, ARK 2nd-03:29. Largest lead - AUB by 19 1st-04:17, ARK by 8 2nd-02:40. AUB led for 25:17. ARK led for 10:47. Game was tied for 03:56.

16









Off T/O 6 16

Score tied - 1 time. Lead changed - 1 time.

Paint 30 28

Points ARK BAMA

2nd Fast Chance Break 11 8 12 20

Bench 13

Arkansas 59 • 10-4,2-4 SEC

| | 10 4)2 4 01 | | | | | | | | | | | | | | | |
|-----|-----------------------|-------|----|-------------|---------|--------|-----|-------|-----|------|----|---|----|-----|-----|----------|
| | | | | Total | 3-Ptr | | Re | boun | ds | | | | | | | |
| # | Player | | | FG-FGA | FG-FGA | FT-FTA | Off | Def | Tot | PF | TP | Α | то | Blk | Stl | Min |
| 00 | Justin Smith | | f | 2-4 | 0-0 | 1-2 | 1 | 0 | 1 | 2 | 5 | 1 | 3 | 0 | 1 | 18 |
| 0 | Jaylin Williams | | f | 0-1 | 0-0 | 0-0 | 0 | 2 | 2 | 1 | 0 | 1 | 0 | 1 | 1 | 18 |
|)3 | Desi Sills | | g | 1-8 | 0-3 | 1-1 | 1 | 1 | 2 | 3 | 3 | 1 | 2 | 0 | 1 | 23 |
|)5 | Moses Moody | | g | 10-25 | 3-7 | 5-5 | 3 | 6 | 9 | 2 | 28 | 1 | 2 | 0 | 0 | 35 |
| 1 | Jalen Tate | | g | 4-9 | 0-2 | 2-2 | 0 | 4 | 4 | 3 | 10 | 3 | 6 | 0 | 1 | 29 |
|)1 | JD Notae | | | 2-7 | 1-3 | 0-2 | 0 | 1 | 1 | 0 | 5 | 0 | 3 | 1 | 2 | 18 |
| 02 | Vance Jackson Jr. | | | 0-4 | 0-2 | 1-2 | 0 | 2 | 2 | 0 | 1 | 0 | 1 | 0 | 3 | 14 |
| 04 | Davonte Davis | | | 1-3 | 0-0 | 3-4 | 1 | 5 | 6 | 3 | 5 | 1 | 0 | 0 | 0 | 28 |
| 23 | Connor Vanover | | | 0-0 | 0-0 | 0-0 | 0 | 0 | 0 | 0 | 0 | 0 | 0 | 0 | 0 | 2 |
| 4 | Ethan Henderson | | | 1-2 | 0-0 | 0-0 | 2 | 2 | 4 | 1 | 2 | 0 | 1 | 3 | 0 | 15 |
| | Team | | | | | | 2 | 3 | 5 | | | | | | | |
| | Totals | | | 21-63 | 4-17 | 13-18 | 10 | 26 | 36 | 15 | 59 | 8 | 18 | 5 | 9 | 200 |
| | FG % 1st Half: 6-26 | 23.1% | 2r | nd half: 15 | -37 40. | 5% Ga | me: | 21-63 | з | 3.3% | | | | | | Deadball |
| | 3FG % 1st Half: 1-7 | 14.3% | 2r | nd half: 3 | 10 30. | 0% Ga | me: | 4-17 | 2 | 3.5% | | | | | F | Rebounds |
| | FT % 1st Half: 6-7 | 85.7% | 2r | nd half: 7 | -11 63. | 6% Ga | me: | 13-18 | 7 | 2.2% | | | | | | 3 |
| ٩la | bama 90 • 11-3,6-0 SE | с | | | | | | | | | | | | | | |
| | | | | Total | 3-Ptr | | Re | boun | ds | | | | | | | |
| # | Player | | | FG-FGA | FG-FGA | FT-FTA | Off | Def | Tot | PF | TP | А | то | Blk | Stl | Min |
| 03 | Alex Reese | | f | 1-5 | 1-4 | 0-0 | 0 | 3 | 3 | 0 | 3 | 1 | 1 | 0 | 3 | 14 |
| | Harbort Janas | | | 2.4 | 0.1 | 7.0 | 1 | 2 | 4 | 1 | 12 | 2 | 2 | 1 | 2 | 22 |

| labama | 50 - | 11-3,0-0 | JLC |
|--------|------|----------|-----|
| | | | |
| | | | |

| | | | TOLAI | 3-PU | | Re | boun | us | | | | | | | |
|----|--|----|------------|-------------------------------|--------|-----|-------------------------|-----|----------------------|----|----|----|-----|-----|---------------------------|
| ## | Player | | FG-FGA | FG-FGA | FT-FTA | Off | Def | Tot | PF | TP | А | то | Blk | Stl | Min |
| 03 | Alex Reese | f | 1-5 | 1-4 | 0-0 | 0 | 3 | 3 | 0 | 3 | 1 | 1 | 0 | 3 | 14 |
| 01 | Herbert Jones | g | 3-4 | 0-1 | 7-8 | 1 | 3 | 4 | 1 | 13 | 2 | 3 | 1 | 2 | 23 |
| 05 | Jaden Shackelford | g | 6-11 | 4-7 | 0-0 | 0 | 1 | 1 | 2 | 16 | 3 | 1 | 0 | 0 | 24 |
| 11 | Joshua Primo | g | 1-6 | 0-3 | 1-2 | 2 | 3 | 5 | 0 | 3 | 3 | 1 | 0 | 0 | 24 |
| 23 | John Petty Jr. | g | 6-10 | 5-9 | 0-0 | 1 | 3 | 4 | 0 | 17 | 1 | 1 | 0 | 1 | 25 |
| 04 | Juwan Gary | | 4-4 | 1-1 | 0-0 | 0 | 3 | 3 | 2 | 9 | 0 | 0 | 3 | 1 | 7 |
| 12 | Darius Miles | | 3-4 | 2-3 | 0-0 | 0 | 1 | 1 | 2 | 8 | 0 | 2 | 0 | 0 | 13 |
| 13 | Jahvon Quinerly | | 2-8 | 0-4 | 3-4 | 0 | 4 | 4 | 1 | 7 | 4 | 1 | 0 | 1 | 21 |
| 14 | Keon Ellis | | 2-4 | 1-3 | 2-3 | 0 | 2 | 2 | 2 | 7 | 2 | 1 | 0 | 1 | 20 |
| 15 | Tyler Barnes | | 0-0 | 0-0 | 0-0 | 0 | 1 | 1 | 0 | 0 | 0 | 0 | 0 | 1 | 3 |
| 21 | Britton Johnson | | 1-1 | 1-1 | 0-0 | 0 | 0 | 0 | 0 | 3 | 1 | 0 | 0 | 0 | 2 |
| 22 | Keon Ambrose-Hylton | | 2-4 | 0-0 | 0-0 | 1 | 3 | 4 | 0 | 4 | 0 | 1 | 0 | 0 | 10 |
| 30 | Kendall Wall | | 0-2 | 0-0 | 0-0 | 0 | 0 | 0 | 2 | 0 | 1 | 0 | 0 | 2 | 5 |
| 33 | James Rojas | | 0-1 | 0-0 | 0-0 | 0 | 3 | 3 | 4 | 0 | 0 | 2 | 0 | 0 | 9 |
| | Team | | | | | 4 | 4 | 8 | | | | | | | |
| | Totals | | 31-64 | 15-36 | 13-17 | 9 | 34 | 43 | 16 | 90 | 18 | 14 | 4 | 12 | 200 |
| | FG % 1st Half: 15-34 44.1% 3FG % 1st Half: 7-21 33.3% FT % 1st Half: 5-6 83.3% | 21 | nd half: 8 | -30 53. -15 53. -11 72. | 3% Gai | me: | 31-64 15-36 13-17 | 4 | 8.4% 1.7% 6.5% | | | | | | Deadball Rebounds 2 |

Officials: Olandis Poole, Vladimir Voyard-Tadal, Bart Lenox Technical fouls: Arkansas-None. Alabama-None.

Attendance: 2055

 1st
 2nd
 Total

 19
 40
 59

 42
 48
 90
 Score by periods Arkansas Alabama

Last FG - ARK 2nd-01:09, BAMA 2nd-00:56. Largest lead - ARK by 2 1st-19:42, BAMA by 36 2nd-10:25. ARK led for 00:44 BAMA led for 38:41. Gama was tied for 00:35

| GAME 16 | 92 | ARKANSAS Vanderbilt | <mark>45</mark> 35 | 47 36 | <mark>92</mark> 71 | 71 | \bigstar |
|-----------|---------|------------------------|-----------------------|-----------------|-----------------------|--------|------------|
| ALL HINGE | Jan. 23 | , 2021 • Nashvill | e, Tenn. • | Memo | orial Gym | nasium | |

Arkansas 92 • 12-4,4-4 SEC

| | 111000002 22 1)1 102 | - | | | | | | | | | | | | | |
|----|--|----------|------------|--------|--------|-----|------------------------|------|----------------------|----|----|----|-----|-----|---------------------------|
| | | | Total | 3-Ptr | | Re | bound | ls . | | | | | | | |
| ## | Player | | FG-FGA | FG-FGA | FT-FTA | Off | Def | Tot | PF | TP | Α | TO | Blk | Stl | Min |
| 00 | Justin Smith | f | 5-8 | 0-0 | 2-3 | 5 | 2 | 7 | 2 | 12 | 2 | 1 | 1 | 1 | 26 |
| 23 | Connor Vanover | f | 2-3 | 1-2 | 0-0 | 0 | 3 | 3 | 0 | 5 | 1 | 1 | 1 | 0 | 18 |
| 03 | Desi Sills | g | 3-6 | 0-2 | 1-2 | 0 | 3 | 3 | 4 | 7 | 4 | 1 | 0 | 1 | 23 |
| 05 | Moses Moody | g | 10-16 | 1-4 | 5-5 | 3 | 5 | 8 | 2 | 26 | 2 | 2 | 1 | 0 | 35 |
| 11 | Jalen Tate | g | 9-15 | 3-5 | 4-7 | 2 | 3 | 5 | 2 | 25 | 8 | 1 | 1 | 4 | 37 |
| 01 | JD Notae | | 2-10 | 1-4 | 0-0 | 0 | 5 | 5 | 2 | 5 | 2 | 1 | 0 | 0 | 22 |
| 02 | Vance Jackson Jr. | | 2-2 | 2-2 | 0-1 | 1 | 2 | 3 | 1 | 6 | 1 | 1 | 0 | 1 | 17 |
| 04 | Davonte Davis | | 3-3 | 0-0 | 0-1 | 0 | 2 | 2 | 2 | 6 | 1 | 2 | 1 | 1 | 13 |
| 10 | Jaylin Williams | | 0-0 | 0-0 | 0-0 | 0 | 1 | 1 | 0 | 0 | 1 | 1 | 0 | 1 | 9 |
| | Team | | | | | 0 | 2 | 2 | | | | | | | |
| | Totals | | 36-63 | 8-19 | 12-19 | 11 | 28 | 39 | 15 | 92 | 22 | 11 | 5 | 9 | 200 |
| | FG % 1st Half: 17-33 3FG % 1st Half: 6-14 FT % 1st Half: 5-9 | 42.9% 2 | nd half: 2 | -5 40 | 0% Ga | me: | 36-63 8-19 12-19 | 4 | 7.1% 2.1% 3.2% | | | | | | Deadball tebounds 2 |
| | 117013(1101). 5-5 | 55.070 2 | ina main | 10 70. | 0/0 00 | me. | 12-15 | | J.270 | | | | | | |

Vanderbilt 71 • 4-7,0-5 SEC

| | | | | Total | 3-Ptr | | Re | boun | ds | | | | | | | |
|------|---|--------------|------|-------------|--------|--------|-----|-------|-----|-------|----|----|----|-----|-----|----------|
| ## | Player | | | FG-FGA | FG-FGA | FT-FTA | Off | Def | Tot | PF | ΤР | А | TO | Blk | Stl | Min |
| 10 | Myles Stute | | f | 1-3 | 0-2 | 2-3 | 0 | 0 | 0 | 0 | 4 | 0 | 1 | 0 | 1 | 14 |
| 15 | Clevon Brown | | f | 2-4 | 0-1 | 0-1 | 1 | 1 | 2 | 4 | 4 | 0 | 2 | 0 | 0 | 23 |
| 02 | Scotty Pippen Jr. | | g | 6-14 | 0-2 | 3-4 | 1 | 2 | 3 | 1 | 15 | 5 | 4 | 0 | 1 | 30 |
| 04 | Jordan Wright | | g | 2-6 | 0-2 | 2-2 | 1 | 4 | 5 | 2 | 6 | 1 | 2 | 1 | 1 | 27 |
| 05 | D.J. Harvey | | g | 6-10 | 3-6 | 1-1 | 0 | 4 | 4 | 3 | 16 | 0 | 3 | 0 | 1 | 29 |
| 03 | Maxwell Evans | | | 5-8 | 2-5 | 2-3 | 1 | 4 | 5 | 1 | 14 | 1 | 0 | 0 | 2 | 20 |
| 12 | Trey Thomas | | | 1-5 | 1-4 | 0-0 | 0 | 1 | 1 | 2 | 3 | 1 | 3 | 0 | 2 | 24 |
| 13 | Issac McBride | | | 1-3 | 0-0 | 1-3 | 0 | 0 | 0 | 0 | 3 | 3 | 0 | 1 | 1 | 16 |
| 50 | Ejike Obinna | | | 2-5 | 0-0 | 2-2 | 4 | 3 | 7 | 2 | 6 | 0 | 1 | 0 | 0 | 17 |
| | Team | | | | | | 0 | 2 | 2 | | | | | | | |
| _ | Totals | | | 26-58 | 6-22 | 13-19 | 8 | 21 | 29 | 15 | 71 | 11 | 16 | 2 | 9 | 200 |
| | FG % 1st Half: 12-27 | 44.4% | 21 | nd half: 14 | -31 45 | .2% Ga | me: | 26-58 | 4 | 4.8% | | | | | | Deadball |
| | 3FG % 1st Half: 3-9 | 33.3% | 21 | nd half: 3 | -13 23 | .1% Ga | me: | 6-22 | 2 | 27.3% | | | | | F | Rebounds |
| | FT % 1st Half: 8-13 | 61.5% | 21 | nd half: 5 | i-6 83 | .3% Ga | me: | 13-19 | 6 | 58.4% | | | | | | 2 |
| Offi | ials: Wil Howard,K.B. Burde | tt Jr.,Antho | ny J | ordan | | | | | | | | | | | | |
| Tech | nical fouls: Arkansas-None. ndance: 83 | | | | | | | | | | | | | | | |

Score by periods 2nd Chance 16 9 1st 2nd Total Off T/O 18 16 Fast Break 13 6 In Paint 48 34 Points ARK VANDY Bench Arkansas 45 47 92 Vanderbilt 35 36 71 Last FG - ARK 2nd-00:10, VANDY 2nd-01:48. Largest lead - ARK by 21 2nd-00:10, VANDY None. ARK led for 39:06. VANDY led for 00:00. Game was tied for 00:54. Score tied - 0 times. Lead changed - 0 times.



| | | | | Total | 3-Ptr | | Re | bound | ds | | | | | | | |
|----|----------------------|-------|----|-------------|--------|--------|-----|-------|-----|-------|----|---|----|-----|-----|---------|
| nn | Player | | | FG-FGA | FG-FGA | FT-FTA | Off | Def | Tot | PF | TP | А | TO | Blk | Stl | Min |
| 00 | Romello White | | f | 1-5 | 0-0 | 1-1 | 3 | 5 | 8 | 3 | 3 | 1 | 0 | 1 | 1 | 29 |
| 05 | KJ Buffen | | f | 2-7 | 0-0 | 1-2 | 1 | 2 | 3 | 4 | 5 | 0 | 1 | 0 | 0 | 24 |
| 02 | Devontae Shuler | | g | 9-12 | 0-3 | 1-2 | 0 | 3 | 3 | 3 | 19 | 1 | 1 | 0 | 1 | 29 |
| 15 | Luis Rodriguez | | g | 4-6 | 0-1 | 2-2 | 2 | 1 | 3 | 2 | 10 | 2 | 2 | 0 | 2 | 24 |
| 24 | Jarkel Joiner | | g | 5-12 | 0-4 | 1-2 | 0 | 1 | 1 | 3 | 11 | 1 | 1 | 0 | 1 | 34 |
| 01 | Austin Crowley | | | 0-3 | 0-1 | 0-0 | 0 | 2 | 2 | 0 | 0 | 1 | 0 | 0 | 0 | 9 |
| 03 | Khadim Sy | | | 1-3 | 0-2 | 0-0 | 0 | 1 | 1 | 1 | 2 | 0 | 0 | 2 | 0 | 10 |
| 11 | Matthew Murrell | | | 1-4 | 1-2 | 0-0 | 0 | 1 | 1 | 0 | 3 | 2 | 2 | 1 | 0 | 18 |
| 14 | Dimencio Vaughn | | | 1-2 | 0-1 | 0-1 | 0 | 0 | 0 | 2 | 2 | 0 | 2 | 1 | 1 | 8 |
| 21 | Robert Allen | | | 0-1 | 0-1 | 2-2 | 0 | 2 | 2 | 0 | 2 | 1 | 0 | 0 | 2 | 7 |
| 23 | Sammy Hunter | | | 1-2 | 0-1 | 0-0 | 1 | 0 | 1 | 1 | 2 | 0 | 0 | 1 | 0 | 8 |
| | Team | | | | | | 1 | 3 | 4 | | | | | | | |
| | Totals | | | 25-57 | 1-16 | 8-12 | 8 | 21 | 29 | 19 | 59 | 9 | 9 | 6 | 8 | 200 |
| | FG % 1st Half: 11-27 | 40.7% | 21 | nd half: 14 | -30 46 | .7% Ga | me: | 25-57 | 4 | 13.9% | | | | | | Deadba |
| | 3FG % 1st Half: 0-9 | 0.0% | | | | | me: | 1-16 | | 6.3% | | | | | F | Rebound |
| | FT % 1st Half: 3-4 | 75.0% | 21 | nd half: 5 | -8 62 | .5% Ga | me: | 8-12 | 6 | 6.7% | | | | | | 2 |

Arkansas 74 • 13-4.5-4 SEC

| | | | Total | 3-Ptr | | Re | boun | ds | | | | | | | |
|----|--|---------|------------|---------|--------|-----|------------------------|-----|-------------------------|----|----|----|-----|-----|---------------------------|
| ** | Player | | FG-FGA | FG-FGA | FT-FTA | Off | Def | Tot | PF | TP | А | то | Blk | Stl | Min |
| 00 | Justin Smith | f | 4-8 | 1-1 | 1-1 | 1 | 5 | 6 | 1 | 10 | 2 | 1 | 0 | 0 | 30 |
| 23 | Connor Vanover | f | 4-8 | 0-2 | 0-0 | 2 | 5 | 7 | 3 | 8 | 1 | 1 | 5 | 0 | 29 |
| 03 | Desi Sills | g | 3-7 | 1-3 | 2-2 | 0 | 0 | 0 | 2 | 9 | 0 | 0 | 0 | 1 | 24 |
| 05 | Moses Moody | g | 1-3 | 0-1 | 3-5 | 1 | 0 | 1 | 3 | 5 | 2 | 3 | 1 | 0 | 19 |
| 11 | Jalen Tate | g | 3-7 | 2-4 | 1-3 | 1 | 1 | 2 | 3 | 9 | 3 | 3 | 0 | 2 | 37 |
| 01 | JD Notae | | 4-11 | 3-6 | 8-9 | 0 | 5 | 5 | 0 | 19 | 2 | 1 | 0 | 1 | 25 |
| 02 | Vance Jackson Jr. | | 0-1 | 0-0 | 0-0 | 0 | 0 | 0 | 0 | 0 | 0 | 0 | 0 | 0 | 4 |
| 04 | Davonte Davis | | 7-9 | 0-0 | 0-1 | 2 | 4 | 6 | 1 | 14 | 1 | 3 | 0 | 2 | 25 |
| 10 | Jaylin Williams | | 0-0 | 0-0 | 0-0 | 0 | 3 | 3 | 3 | 0 | 1 | 0 | 0 | 0 | 7 |
| | Team | | | | | 4 | 3 | 7 | | | | | | | |
| _ | Totals | | 26-54 | 7-17 | 15-21 | 11 | 26 | 37 | 16 | 74 | 12 | 12 | 6 | 6 | 200 |
| | FG % 1st Half: 13-28 3FG % 1st Half: 3-7 FT % 1st Half: 8-10 | 42.9% 2 | nd half: 4 | -10 40. | 0% Ga | me: | 26-54 7-17 15-21 | 4 | 18.1% 11.2% 71.4% | | | | | | Deadball Rebounds 2 |

Officials: Rob 'Rorke, Ron Groover, Vladimir Voyard-Tadal Technical fouls: Ole Miss-None. Arkansas-None.

Attendance: 4400

| Score by periods | 1st | 2nd | Total | | In | Off | 2nd | Fast | |
|------------------|-----|-----|-------|--------|----------|----------|--------|---------|---|
| Ole Miss | 25 | 34 | 59 | Points | Paint | T/O | Chance | Break | E |
| Arkansas | 37 | 37 | 74 | OM | 24 34 | 15 17 | 11 | 8 10 | |

Last FG - OM 2nd-01:19, ARK 2nd-01:30. Largest lead - OM by 4 1st-15:54, ARK by 20 2nd-10:06. OM led for 01:45. ARK led for 34:24. Game was tied for 03:51.

| | GAME 19 | (GLAD) | 61 | Mississip ARKAN | | | 22 28 | | 23 3 | | 45 61 | 61 | | | |
|----|---|-------------|------------|--------------------|--------|--------|------------------------|-----|-------------------------|------|----------|------|-----|-----|---------------------------|
| | SEC ALLACES | 4 N 8 | Feb. 2 | 2, 2021 • | | eville | _ | | | Walt | on A | rena | 9 | 1 | y |
| Mi | ssissippi State 45 • 10 | 0-9,4-6 SEC | | | | | | | | | | | | | |
| | | | Total | 3-Ptr | | Re | bound | ds | | | | | | | |
| nn | Player | | FG-FGA | FG-FGA | FT-FTA | Off | Def | Tot | PF | TP | Α | то | Blk | Stl | Min |
| 24 | Abdul Ado | f | 1-4 | 0-0 | 0-0 | 0 | 1 | 1 | 0 | 2 | 0 | 0 | 2 | 0 | 23 |
| 35 | Tolu Smith | f | 3-8 | 0-0 | 4-8 | 2 | 3 | 5 | 1 | 10 | 1 | 5 | 0 | 1 | 34 |
| 01 | Iverson Molinar | g | 1-4 | 0-1 | 4-4 | 0 | 3 | 3 | 3 | 6 | 3 | 4 | 0 | 0 | 32 |
| 03 | D.J. Stewart Jr. | g | 4-10 | 0-2 | 0-0 | 0 | 3 | 3 | 3 | 8 | 3 | 4 | 0 | 5 | 36 |
| 05 | Deivon Smith | g | 0-3 | 0-1 | 0-1 | 0 | 4 | 4 | 5 | 0 | 1 | 3 | 1 | 1 | 18 |
| 00 | Jalen Johnson | | 2-5 | 1-3 | 1-2 | 0 | 1 | 1 | 2 | 6 | 0 | 1 | 0 | 0 | 14 |
| 02 | Javian Davis | | 0-0 | 0-0 | 0-0 | 1 | 2 | 3 | 1 | 0 | 1 | 2 | 0 | 0 | 5 |
| 04 | Cameron Matthews | s | 0-2 | 0-1 | 0-0 | 1 | 1 | 2 | 2 | 0 | 0 | 2 | 0 | 0 | 14 |
| 20 | Derek Fountain | | 2-7 | 2-5 | 1-3 | 1 | 3 | 4 | 1 | 7 | 0 | 2 | 1 | 0 | 9 |
| 32 | Quinten Post | | 2-6 | 2-6 | 0-0 | 1 | 1 | 2 | 0 | 6 | 1 | 2 | 0 | 2 | 15 |
| | Team | | | | | 2 | 4 | 6 | | | | 1 | | | |
| | Totals | | 15-49 | 5-19 | 10-18 | 8 | 26 | 34 | 18 | 45 | 10 | 26 | 4 | 9 | 200 |
| | FG % 1st Half: 6-22 3FG % 1st Half: 2-7 FT % 1st Half: 8-12 | 28.6% 21 | nd half: 3 | 12 25 | 0% Ga | me: | 15-49 5-19 10-18 | 2 | 80.6% 26.3% 55.6% | | | | | | Deadbal tebound 4,1 |

Arkansas 61 • 14-5,6-4 SEC

| | | | Total | 3-Ptr | | Re | bound | ds . | | | | | | | |
|-------|--|------|-------------|----------|--------|-----|--------|------|-------------|---------------------|----|-------------|-----|----------|-------------|
| ** | Player | | FG-FGA | FG-FGA | FT-FTA | Off | Def | Tot | PF | TP | А | TO | Blk | Stl | Min |
| 00 | Justin Smith | f | 5-8 | 0-1 | 0-0 | 3 | 7 | 10 | 1 | 10 | 1 | 1 | 0 | 0 | 36 |
| 23 | Connor Vanover | f | 6-11 | 1-4 | 0-0 | 3 | 5 | 8 | 4 | 13 | 2 | 3 | 3 | 2 | 29 |
| 04 | Davonte Davis | g | 4-12 | 0-0 | 2-2 | 2 | 6 | 8 | 2 | 10 | 2 | 3 | 0 | 0 | 35 |
| 05 | Moses Moody | g | 4-12 | 1-4 | 4-4 | 3 | 4 | 7 | 4 | 13 | 1 | 3 | 0 | 2 | 38 |
| 11 | Jalen Tate | g | 2-9 | 0-2 | 2-2 | 1 | 2 | 3 | 2 | 6 | 5 | 2 | 1 | 3 | 29 |
| 01 | JD Notae | | 2-6 | 0-2 | 5-6 | 0 | 3 | 3 | 0 | 9 | 2 | 3 | 0 | 1 | 18 |
| 02 | Vance Jackson Jr. | | 0-1 | 0-1 | 0-0 | 0 | 0 | 0 | 0 | 0 | 0 | 1 | 0 | 0 | 2 |
| 03 | Desi Sills | | 0-3 | 0-1 | 0-0 | 0 | 1 | 1 | 0 | 0 | 0 | 0 | 2 | 0 | 4 |
| 10 | Jaylin Williams | | 0-2 | 0-2 | 0-0 | 0 | 0 | 0 | 2 | 0 | 0 | 1 | 0 | 2 | 9 |
| 24 | Ethan Henderson | | 0-0 | 0-0 | 0-0 | 0 | 0 | 0 | 0 | 0 | 0 | 0 | 0 | 0 | 0+ |
| | Team | | | | | 3 | 2 | 5 | | | | | | | |
| | Totals | | 23-64 | 2-17 | 13-14 | 15 | 30 | 45 | 15 | 61 | 13 | 17 | 6 | 10 | 200 |
| | FG % 1st Half: 10-31 32.39 | 6 2r | nd half: 13 | 3-33 39. | .4% Ga | me: | 23-64 | 3 | 5.9% | | | | | | Deadball |
| | 3FG % 1st Half: 1-10 10.0% | | | L-7 14. | | me: | 2-17 | | 1.8% | | | | | | Rebound |
| | FT % 1st Half: 7-8 87.59 | 6 2r | nd half: 6 | 5-6 100. | .0% Ga | me: | 13-14 | 9 | 2.9% | | | | | | 0 |
| Tech | ials: Doug Sirmons,Todd Austin,Pat inical fouls: Mississippi State-None. ndance: 4400 | | | | | | | | | | | | | | |
| Scor | re by periods | 1st | 2nd T | otal | | | | | In | Of | | 2nd | Fa | | |
| Miss | sissippi State | 22 | 23 | 45 | | | Points | 5 | Paint 12 | T/ | | Thance 8 | | eak I | Bench 19 |
| Arka | ansas | 28 | 33 | 61 | | | ARK | | 34 | 2 | | 14 | 1 | | 9 |
| Large | FG - MSU 2nd-00:48, ARK 2nd-01:06. est lead - MSU by 13 1st-09:09, ARK by 1 led for 12:46. ARK led for 22:30. Game | | | | | | | | | ore tiec ad chai | | | i. | | |

GAME 18 FN 2

77

ARKANSAS

Oklahoma State

34 43

38 43

Jan. 30, 2021 • Stillwater, Okla. • Gallagher-Iba Arena

77 81

81

Arkansas 77 • 13-5 Total 3-Ptr Rebounds Player FG-FGA FG-FGA FT-FTA Off Def Tot PF тр A TO Blk Stl Min ## 00 Justin Smith 9-14 0-0 0-0 4 3 7 3 1 18 4 4 0 0 1 37 0 3 23 Connor Vanover 4-9 1-4 0-0 1 5 26 3 9 Desi Sills 2-4 0-0 4 5 2 0 0 03 1-2 2 2 2 0 0 1 1 1 0 0 15 1 05 Moses Moody 8-13 1-3 0-1 0 4 0 17 32 Jalen Tate 0 0 3 2 2 4 24 11 1-5 0-0 1-2 0 1 3 0 1 2 01 JD Notae 4-12 2 0 2 0 28 2-6 3-4 1 13 0 4 0 0 0 1 1 0 0 3 0 Vance Jackson Jr. 0-0 0-0 0-0 0 0 2 4 0 02 3 28 04 Davonte Davis 6-12 0-0 0-0 2 2 12 Jaylin Williams 0-1 4 2 0 0-0 0 0-0 3 0 1 10 1 7 Team 77 13 15 5 8 200 Totals 34-70 5-15 4-7 12 20 32 14 FG % 1st Half: 16-39 41.0% 2nd half: 18-31 58.1% Game: 34-70 48.6% Deadball 3FG % 1st Half: 1-6 FT % 1st Half: 1-4 16.7% 25.0% 2nd half: 2nd half: 4-9 3-3 5-15 4-7 33.3% 57.1% 44.4% Game: Rebounds 100.0% Game: 0

ONE

Bench 25 28

Oklahoma St. 81 • 11-4

| | | | Total | 3-Ptr | | Re | boun | ds | | | | | | | |
|----|----------------------------|----|------------|----------|--------|-----|-------|-----|------|----|----|----|-----|-----|----------|
| ## | Player | | FG-FGA | FG-FGA | FT-FTA | Off | Def | Tot | PF | ТР | Α | TO | Blk | Stl | Min |
| 12 | Matthew-Alexander Mo | f | 4-10 | 0-0 | 3-6 | 3 | 3 | 6 | 2 | 11 | 2 | 5 | 1 | 2 | 32 |
| 22 | Kalib Boone | f | 8-11 | 0-0 | 0-0 | 6 | 6 | 12 | 1 | 16 | 0 | 0 | 3 | 1 | 31 |
| 00 | Avery Anderson, III | g | 5-7 | 3-4 | 0-0 | 0 | 2 | 2 | 3 | 13 | 0 | 3 | 0 | 0 | 21 |
| 13 | Isaac Likekele | g | 3-8 | 1-3 | 0-0 | 0 | 4 | 4 | 5 | 7 | 5 | 5 | 0 | 3 | 32 |
| 14 | Bryce Williams | g | 2-4 | 0-2 | 2-2 | 0 | 2 | 2 | 1 | 6 | 2 | 0 | 2 | 0 | 24 |
| 02 | Cade Cunningham | | 7-13 | 2-5 | 5-5 | 0 | 7 | 7 | 1 | 21 | 5 | 4 | 0 | 3 | 31 |
| 05 | Rondel Walker | | 2-7 | 1-5 | 2-2 | 1 | 2 | 3 | 1 | 7 | 0 | 2 | 1 | 1 | 27 |
| 20 | Keylan Boone | | 0-1 | 0-1 | 0-0 | 0 | 0 | 0 | 0 | 0 | 0 | 0 | 0 | 0 | 1 |
| 25 | Bernard Kouma | | 0-0 | 0-0 | 0-0 | 0 | 0 | 0 | 0 | 0 | 0 | 0 | 0 | 0 | 1 |
| | Team | | | | | 2 | 1 | 3 | | | | | | | |
| | Totals | | 31-61 | 7-20 | 12-15 | 12 | 27 | 39 | 14 | 81 | 14 | 19 | 7 | 10 | 200 |
| | FG % 1st Half: 16-29 55.2% | _ | | | | me: | 31-61 | - | 0.8% | | | | | | Deadball |
| | 3FG % 1st Half: 3-9 33.3% | - | | | | me: | 7-20 | | 5.0% | | | | | R | tebounds |
| | FT % 1st Half: 3-6 50.0% | 21 | nd half: 9 | 9-9 100. | 0% Ga | me: | 12-15 | 8 | 0.0% | | | | | | 1 |

Officials: Brooks Wells, Bret Smith, Kipp Kissinger Technical fouls: Arkansas-None. Oklahoma St.-None

Attendance: 3350

| xansas 34 43 77 | Points | | | |
|--|------------|----------|------------|----------|
| | 101 | Paint | T/O | Chance |
| Oklahoma St. 38 43 81 | ARK OSU | 46 42 | 22 18 | 12 13 |
| Last FG - ARK 2nd-01:18, OSU 2nd-00:21. Last FG - ARK 2nd-01:18, OSU 2nd-00:20. | USU | Sco | ore tied - | |

Last FG - ARK 2nd-01:18, OSU 2nd-00:21. Largest lead - ARK by 5 2nd-09:30, OSU by 8 1st-16:03. ARK led for 05:38. OSU led for 25:49. Game was tied for 08:32.

| GAME 20 | 81 | ARKANSAS Kentucky | 36 35 | 45 45 | <mark>81</mark> 80 | 81 | IJ |
|---------|----|----------------------|-----------------|-----------------|-----------------------|----|--------|
| ESFII | | Feb. 9, 2021 • Lex | ington, K | iy. • Rup | p Aren | а | 1.11.1 |

Arkansas 81 • 15-5,7-4 SEC

Score tied - 3 times. Lead changed - 2 times.

| | | | Total | 3-Ptr | | Re | bound | ds . | | | | | | | |
|----|--|----------|------------|-------------------------------|--------|-----|------------------------|------|----------------------|----|----|----|-----|-----|-----------------------------|
| ## | Player | | FG-FGA | FG-FGA | FT-FTA | Off | Def | Tot | PF | TP | Α | то | Blk | Stl | Min |
| 00 | Justin Smith | f | 4-10 | 0-1 | 1-2 | 1 | 3 | 4 | 4 | 9 | 3 | 0 | 0 | 2 | 33 |
| 23 | Connor Vanover | f | 4-7 | 2-4 | 2-2 | 0 | 4 | 4 | 2 | 12 | 0 | 0 | 2 | 0 | 17 |
| 04 | Davonte Davis | g | 2-5 | 0-0 | 0-0 | 0 | 2 | 2 | 2 | 4 | 3 | 0 | 0 | 2 | 17 |
| 05 | Moses Moody | g | 4-9 | 4-6 | 2-2 | 1 | 6 | 7 | 3 | 14 | 0 | 0 | 0 | 1 | 29 |
| 11 | Jalen Tate | g | 5-10 | 0-2 | 5-5 | 1 | 3 | 4 | 2 | 15 | 3 | 4 | 0 | 1 | 37 |
| 01 | JD Notae | | 3-11 | 2-6 | 3-4 | 1 | 1 | 2 | 2 | 11 | 2 | 0 | 0 | 1 | 25 |
| 02 | Vance Jackson Jr. | | 2-4 | 1-3 | 0-0 | 0 | 3 | 3 | 0 | 5 | 0 | 0 | 0 | 1 | 9 |
| 03 | Desi Sills | | 1-2 | 0-1 | 0-2 | 0 | 0 | 0 | 1 | 2 | 1 | 1 | 0 | 0 | 10 |
| 10 | Jaylin Williams | | 2-4 | 0-1 | 5-6 | 1 | 6 | 7 | 3 | 9 | 0 | 0 | 1 | 0 | 23 |
| | Team | | | | | 0 | 0 | 0 | | | | 1 | | | |
| | Totals | | 27-62 | 9-24 | 18-23 | 5 | 28 | 33 | 19 | 81 | 12 | 6 | 3 | 8 | 200 |
| | FG % 1st Half: 14-32 3FG % 1st Half: 5-11 FT % 1st Half: 3-6 | 45.5% 2r | nd half: 4 | -30 43. -13 30. -17 88. | 8% Ga | me: | 27-62 9-24 18-23 | 3 | 3.5% 7.5% 8.3% | | | | | | Deadball Rebounds 4,2 |

Kentucky 80 • 5-13,4-7 SEC

Arkansas

| | | | | Total | 3-Ptr | | Re | boun | ds | | | | | | | |
|-------|-------------------------------|-----------|-----|-----------|----------|--------|------|-------|-----|-------|----|----|-----|-----|-----|---------|
| ## | Player | | | FG-FGA | FG-FGA | FT-FTA | Off | Def | Tot | PF | TP | А | TO | Blk | Stl | Min |
| 23 | Isaiah Jackson | | f | 3-7 | 0-0 | 3-6 | 0 | 3 | 3 | 5 | 9 | 1 | 0 | 2 | 0 | 18 |
| 30 | Olivier Sarr | | f | 4-9 | 3-5 | 2-2 | 7 | 3 | 10 | 3 | 13 | 4 | 3 | 0 | 0 | 31 |
| 02 | Devin Askew | | g | 3-8 | 2-5 | 3-4 | 0 | 1 | 1 | 0 | 11 | 6 | 1 | 0 | 0 | 25 |
| 03 | Brandon Boston Jr. | | g | 6-10 | 4-5 | 1-2 | 0 | 7 | 7 | 2 | 17 | 3 | 1 | 0 | 0 | 34 |
| 10 | Davion Mintz | | g | 3-9 | 3-7 | 2-2 | 0 | 3 | 3 | 2 | 11 | 2 | 2 | 0 | 1 | 34 |
| 00 | Jacob Toppin | | | 3-5 | 2-2 | 1-2 | 1 | 5 | 6 | 1 | 9 | 1 | 2 | 0 | 0 | 22 |
| 11 | Dontaie Allen | | | 0-2 | 0-1 | 0-0 | 0 | 0 | 0 | 0 | 0 | 0 | 1 | 0 | 0 | 9 |
| 12 | Keion Brooks Jr. | | | 3-11 | 0-1 | 4-7 | 2 | 5 | 7 | 5 | 10 | 0 | 1 | 0 | 0 | 23 |
| 55 | Lance Ware | | | 0-0 | 0-0 | 0-0 | 0 | 1 | 1 | 0 | 0 | 1 | 0 | 0 | 0 | 4 |
| | Team | | | | | | 2 | 2 | 4 | | | | | | | |
| | Totals | | | 25-61 | 14-26 | 16-25 | 12 | 30 | 42 | 18 | 80 | 18 | 11 | 2 | 1 | 200 |
| | FG % 1st Half: 10-32 | 31.3% | 2n | d half: 1 | 5-29 51 | .7% Gi | ame: | 25-61 | 4 | 1.0% | | | | | | Deadbal |
| | 3FG % 1st Half: 4-9 | 44.4% | 2n | d half: 1 | 0-17 58 | .8% Gi | ame: | 14-26 | 5 | 53.8% | | | | | 1 | Rebound |
| | FT % 1st Half: 11-17 | 64.7% | 2n | d half: | 5-8 62 | .5% Gi | ame: | 16-25 | 6 | 64.0% | | | | | | 3,1 |
| Offic | ials: Ron Groover,Steven And | erson.Pat | Ada | ims | | | | | | | | | | | | |
| | nical fouls: Arkansas-Moses M | | | | rooks Jr | | | | | | | | | | | |
| Atte | ndance: 3075 | | | | | | | | | | | | | | | |
| - | | | _ | | | | | | | | | | | | | |
| SCOL | re by periods | 15 | t | 2nd T | otal | | | | | In | 01 | | 2nd | Fa | | |

 36
 45
 81

 35
 45
 80
 Kentucky Last FG - ARK 2nd-02:33, UK 2nd-00:14. Largest lead - ARK by 12 2nd-06:11, UK by 6 1st-16:19. ARK led for 22:34. UK led for 15:19. Game was tied for 02:07.

| Points | In Paint | Off T/O | 2nd Chance | Fast Break | Bench |
|--------|-------------|-------------------------|---------------------------|---------------|-------|
| ARK | 32 | 12 | 6 | 15 | 27 |
| UK | 20 | 4 | 11 | 11 | 19 |
| | | re tied - 6 d change | i times. d - 13 times. | | |



86 ARKANSAS #10/10 Missouri 86 81 **81** 31 42 13 35 38 8 Feb. 13, 2021 • Columbia, Mo. • Mizzou Arena

Arkansas 86 • 16-5.8-4 SEC Total 3-Ptr Rebounds Player FG-FGA FG-FGA FT-FTA Off Def Tot PF TP A TO Blk Stl Min ## 00 Justin Smith 6-10 1-3 6-7 5 6 2 3 19 3 0 0 2 0 38 1 23 Connor Vanover 5-7 2-4 0-0 12 3 2 25 1 3 4 0 32 Davonte Davis 3-10 0-0 2-2 3 4 2 8 3 1 0 04 1 05 Moses Moody 4-7 2-4 6-6 0 5 5 4 16 1 4 2 2 34 11 Jalen Tate 5-9 1-2 3-4 2 2 4 4 14 4 2 1 1 40 0 1 0 0 JD Notae 1-5 0-1 0-0 1 2 0 0 1 13 01 Vance Jackson Jr. 1-4 1-3 0-0 0 0 0 0 02 1 3 1 8 8 21 03 Desi Sills 3-7 0-2 2-2 1 3 4 1 2 2 0 0 Jaylin Williams 2 0 1-3 1-2 1-2 0 2 4 3 0 14 10 4 1 Team 6 225 Totals 29-62 8-21 20-23 8 26 34 21 86 18 13 6 FG % 1st Half: 10-30 33.3% 2nd half: 16-27 59.3% OT: 3-5 60.0% Game: 29-62 46.8% Deadball 3FG % 1st Half: FT % 1st Half: 4-10 7-8 40.0% 87.5% 4-10 6-6 OT: OT: 2nd half: 40.0% 0-1 7-9 0.0% Game 8-21 38.1% Rebounds 2nd half: 100.0% 77.8% 20-23 87.0% 1 Game:

Missouri 81 • 13-5,6-5 SEC

| | | | lotal | 3-Ptr | | Re | boun | ds | | | | | | | |
|----|----------------------|---------|-------------|---------|---------|-----|------|-------|----|-------|------|----|-------|-----|----------|
| ## | Player | | FG-FGA | FG-FGA | FT-FTA | Off | Def | Tot | PF | ТР | Α | TO | Blk | Stl | Min |
| 05 | Mitchell Smith | f | 3-7 | 2-5 | 0-0 | 3 | 4 | 7 | 5 | 8 | 0 | 1 | 0 | 1 | 27 |
| 24 | Kobe Brown | f | 2-5 | 0-2 | 2-4 | 2 | 7 | 9 | 1 | 6 | 1 | 3 | 0 | 0 | 23 |
| 01 | Xavier Pinson | g | 7-13 | 5-8 | 4-5 | 0 | 3 | 3 | 4 | 23 | 3 | 1 | 0 | 1 | 30 |
| 12 | Dru Smith | g | 5-12 | 2-4 | 3-4 | 0 | 4 | 4 | 2 | 15 | 7 | 6 | 0 | 1 | 43 |
| 13 | Mark Smith | g | 0-8 | 0-5 | 4-4 | 2 | 4 | 6 | 2 | 4 | 0 | 1 | 1 | 0 | 28 |
| 00 | Torrence Watson | | 3-5 | 3-5 | 0-0 | 1 | 1 | 2 | 1 | 9 | 0 | 0 | 1 | 3 | 25 |
| 02 | Drew Buggs | | 3-4 | 1-2 | 1-2 | 0 | 1 | 1 | 0 | 8 | 2 | 1 | 0 | 0 | 15 |
| 04 | Javon Pickett | | 1-3 | 0-1 | 0-0 | 0 | 1 | 1 | 2 | 2 | 1 | 2 | 0 | 0 | 8 |
| 42 | Parker Braun | | 3-4 | 0-0 | 0-2 | 1 | 2 | 3 | 3 | 6 | 1 | 0 | 1 | 0 | 26 |
| | Team | | | | | 3 | 0 | 3 | | | | 1 | | | |
| | Totals | | 27-61 | 13-32 | 14-21 | 12 | 27 | 39 | 20 | 81 | 15 | 16 | 3 | 6 | 225 |
| | FG % 1st Half: 11-25 | 44.0% 2 | nd half: 15 | 5-32 46 | .9% OT: | 1-4 | | 25.05 | 6 | Game: | 27-6 | 51 | 44.39 | 6 | Deadball |
| | 3FG % 1st Half: 6-14 | 42.9% 2 | nd half: 7 | -17 41 | .2% OT: | 0-1 | | 0.05 | 6 | Game: | 13-3 | 32 | 40.69 | 6 F | Rebounds |
| | FT % 1st Half: 7-10 | 70.0% 2 | nd half: 1 | L-2 50 | .0% OT: | 6-9 | | 66.75 | 6 | Game: | 14-2 | 21 | 66.79 | 6 | 3 |
| | | | | | | | | | | | | | | | |

. .

Officials: Wil Howard, Patrick Evans, Joe Lindsay Technical fouls: Arkansas-None. Missouri-None

Attendance: 3111

| Score by periods | 1st | 2nd | OT | Total | | In | Off | 2nd | Fast | |
|------------------|-----|-----|----|-------|---------------|-------------|-----|--------|-------|-------|
| Arkansas | 31 | 42 | 13 | 86 | Points ARK | Paint 36 | T/O | Chance | Break | Bench |
| Missouri | 35 | 38 | 8 | 81 | MIZZOU | 28 | 19 | 7 | 12 | 25 |

Last FG - ARK OT-00:35, MIZZOU OT-02:51. Largest lead - ARK by 7 2nd-11:02, MIZZOU by 9 1st-09:50. ARK led for 16:44. MIZZOU led for 21:53. Game was tied for 06:23.

| Г | GAME 23 | ATT A | 66 | #6/7 Ala | bama | | 38 | 3 2 | 28 | (| 66 | 01 | | ť | ŝ |
|-----|--|-----------------|------------|----------|----------------------------|-------|-----------------------|-------|----------------------|------|------|------|-----|-----|-----------------------------|
| | | (\mathcal{A}) | 00 | #20/20 | ARKANS | AS | 39 | 4 | 2 | - 1 | B1 | 0 | | 8 | -0 |
| - | :SPI12 | ALL ST | Feb. 2 | 4, 2021 | Fayett | evill | e, Aı | 'k. • | Bud | Walt | on / | ۱ren | a | 1 | 1 |
| Ala | bama 66 • 18-6,13-2 | SEC | | | | | | | | | | | | | |
| | | | Total | 3-Ptr | | Re | bound | ds | | | | | | | |
| ** | Player | | FG-FGA | FG-FGA | FT-FTA | Off | Def | Tot | PF | TP | Α | то | Blk | Stl | Min |
| 02 | Jordan Bruner | f | 5-14 | 4-9 | 0-0 | 3 | 3 | 6 | 3 | 14 | 1 | 3 | 0 | 0 | 21 |
| 01 | Herbert Jones | g | 2-6 | 0-0 | 0-1 | 0 | 4 | 4 | 5 | 4 | 4 | 5 | 1 | 1 | 24 |
| 05 | Jaden Shackelford | g | 2-6 | 1-3 | 0-0 | 0 | 1 | 1 | 5 | 5 | 0 | 1 | 0 | 1 | 22 |
| 11 | Joshua Primo | g | 3-6 | 1-3 | 0-0 | 1 | 2 | 3 | 2 | 7 | 1 | 2 | 0 | 0 | 18 |
| 23 | John Petty Jr. | g | 4-8 | 2-3 | 2-2 | 0 | 2 | 2 | 5 | 12 | 2 | 2 | 0 | 2 | 35 |
| 03 | Alex Reese | | 0-5 | 0-5 | 0-0 | 1 | 1 | 2 | 1 | 0 | 0 | 0 | 0 | 0 | 6 |
| 04 | Juwan Gary | | 4-8 | 0-2 | 1-2 | 4 | 5 | 9 | 4 | 9 | 0 | 0 | 2 | 0 | 16 |
| 12 | Darius Miles | | 0-0 | 0-0 | 0-0 | 0 | 0 | 0 | 0 | 0 | 0 | 0 | 0 | 0 | 1 |
| 13 | Jahvon Quinerly | | 5-11 | 3-6 | 0-3 | 0 | 3 | 3 | 2 | 13 | 4 | 2 | 0 | 0 | 33 |
| 14 | Keon Ellis | | 1-5 | 0-2 | 0-0 | 2 | 3 | 5 | 3 | 2 | 2 | 1 | 0 | 0 | 23 |
| 33 | James Rojas | | 0-0 | 0-0 | 0-0 | 0 | 0 | 0 | 2 | 0 | 0 | 0 | 0 | 0 | 1 |
| | Team | | | | | 2 | 1 | 3 | | | | | | | |
| | Totals | | 26-69 | 11-33 | 3-8 | 13 | 25 | 38 | 32 | 66 | 14 | 16 | 3 | 4 | 200 |
| | FG % 1st Half: 14-35 3FG % 1st Half: 7-17 FT % 1st Half: 3-6 | 41.2% 2 | nd half: 4 | -16 25 | .0% Ga | | 26-69 11-33 3-8 | 3 | 7.7% 3.3% 7.5% | | | | | | Deadball tebounds 2,1 |

Arkansas 81 • 18-5.10-4 SEC

| | | | | | Total | 3-Ptr | | ке | boun | as . | | | | | | | |
|----|-----------------|-------|-------|----|-------------|---------|--------|-----|-------|------|------|----|----|----|-----|-----|----------|
| ** | Player | | | | FG-FGA | FG-FGA | FT-FTA | Off | Def | Tot | PF | TP | Α | то | Blk | Stl | Min |
| 00 | Justin Smith | | | f | 5-9 | 0-0 | 1-4 | 5 | 7 | 12 | 2 | 11 | 2 | 3 | 1 | 1 | 39 |
| 23 | Connor Vano | ver | | f | 1-3 | 0-1 | 0-0 | 0 | 1 | 1 | 1 | 2 | 0 | 1 | 1 | 0 | 10 |
| 04 | Davonte Dav | is | | g | 2-3 | 0-1 | 1-1 | 1 | 2 | 3 | 4 | 5 | 1 | 1 | 0 | 0 | 19 |
| 05 | Moses Mood | ly | | g | 3-12 | 2-5 | 16-19 | 1 | 4 | 5 | 2 | 24 | 4 | 1 | 3 | 1 | 39 |
| 11 | Jalen Tate | | | g | 5-7 | 0-1 | 2-5 | 0 | 4 | 4 | 5 | 12 | 4 | 3 | 4 | 0 | 37 |
| 01 | JD Notae | | | | 4-9 | 2-4 | 2-5 | 0 | 2 | 2 | 1 | 12 | 3 | 2 | 0 | 2 | 16 |
| 03 | Desi Sills | | | | 0-2 | 0-0 | 0-0 | 0 | 0 | 0 | 1 | 0 | 0 | 1 | 0 | 0 | 10 |
| 10 | Jaylin Willian | ns | | | 4-8 | 0-2 | 5-7 | 1 | 7 | 8 | 2 | 13 | 0 | 0 | 0 | 0 | 22 |
| 24 | Ethan Hende | rson | | | 1-1 | 0-0 | 0-2 | 1 | 1 | 2 | 0 | 2 | 1 | 0 | 2 | 0 | 8 |
| | Team | | | | | | | 0 | 2 | 2 | | | | 1 | | | |
| | Totals | | | | 25-54 | 4-14 | 27-43 | 9 | 30 | 39 | 18 | 81 | 15 | 13 | 11 | 4 | 200 |
| | FG % 1st Half: | 13-25 | 52.0% | 2 | nd half: 12 | 2-29 41 | .4% Ga | me: | 25-54 | 4 | 6.3% | | | | | | Deadball |
| | 3FG % 1st Half: | 2-5 | 40.0% | 2 | nd half: 2 | 2-9 22 | .2% Ga | me: | 4-14 | 2 | 8.6% | | | | | F | Rebounds |
| | FT % 1st Half: | 11-18 | 61.1% | 21 | nd half: 16 | 6-25 64 | .0% Ga | me: | 27-43 | 6 | 2.8% | | | | | | 10,3 |

Dohound

Technical fouls: Alabama-John Petty Jr. 2; Jahvon Quinerly. Arkansas-Jalen

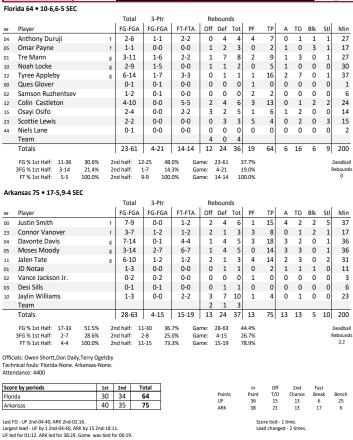
Tate 2. Attendance: 4400

| core by periods | 1st | 2nd | Total | | In | Off | 2nd | Fast | |
|-----------------|-----|-----|-------|-------------|----------|----------|---------|----------|-----|
| Alabama | 38 | 28 | 66 | Points | Paint | T/O | Chance | Break | Ben |
| Arkansas | 39 | 42 | 81 | BAMA ARK | 28 36 | 17 16 | 9 12 | 10 10 | 24 |

Largest lead - BAMA by 6 2nd-18:08, ARK by 16 2nd-05:22. BAMA led for 05:10. ARK led for 31:33. Game was tied for 02:55.

Effort. Energy. Enthusiasm. 64 Florida #74/-30 34 64 #24/- ARKANSAS 40 35 75

Feb. 16, 2021 • Fayetteville, Ark. • Bud Walton Arena



| GAME 24 | LSU | 75 | LSU #20/20 ARKANSAS | 37 32 | 38 51 | 75 89 | 83 | |
|---------|-----|--------|------------------------|----------|----------|-----------------|-------|--|
| ESFILE | | Feb. 2 | 7, 2021 • Fayetteville | , Ark | . • Buo | l Walton | Arena | |

LSU 75 • 14-8,9-6 SEC

GAME 22

01

10

22

00

02

12

15

23

44

....

00

04

05

11

01

02

10

2 117

| | | | Total | 3-Ptr | | Re | bound | ds . | | | | | | | |
|----|--|---------|------------|--------|--------|-----|-----------------------|------|-------------------------|----|----|----|-----|-----|-----------------------------|
| ## | Player | | FG-FGA | FG-FGA | FT-FTA | Off | Def | Tot | PF | TP | Α | TO | Blk | Stl | Min |
| 02 | Trendon Watford | f | 6-15 | 2-2 | 2-3 | 1 | 6 | 7 | 3 | 16 | 2 | 2 | 1 | 0 | 38 |
| 04 | Darius Days | f | 0-8 | 0-8 | 0-0 | 0 | 2 | 2 | 4 | 0 | 2 | 0 | 0 | 0 | 18 |
| 15 | Aundre Hyatt | f | 2-9 | 2-7 | 0-0 | 1 | 2 | 3 | 1 | 6 | 1 | 1 | 0 | 0 | 24 |
| 01 | Javonte Smart | g | 6-14 | 3-3 | 0-1 | 1 | 4 | 5 | 3 | 15 | 4 | 2 | 0 | 0 | 37 |
| 24 | Cameron Thomas | g | 11-19 | 1-5 | 2-4 | 1 | 6 | 7 | 1 | 25 | 1 | 1 | 1 | 0 | 39 |
| 00 | Mwani Wilkinson | | 3-3 | 1-1 | 1-2 | 1 | 1 | 2 | 3 | 8 | 0 | 1 | 1 | 0 | 11 |
| 03 | Jalen Cook | | 0-1 | 0-0 | 0-0 | 1 | 0 | 1 | 0 | 0 | 0 | 1 | 0 | 0 | 3 |
| 11 | Josh LeBlanc | | 1-3 | 0-0 | 1-2 | 4 | 6 | 10 | 4 | 3 | 3 | 0 | 1 | 2 | 23 |
| 25 | Eric Gaines | | 1-4 | 0-2 | 0-0 | 0 | 0 | 0 | 3 | 2 | 0 | 0 | 0 | 0 | 7 |
| | Team | | | | | 2 | 0 | 2 | | | | | | | |
| | Totals | | 30-76 | 9-28 | 6-12 | 12 | 27 | 39 | 22 | 75 | 13 | 8 | 4 | 2 | 200 |
| | FG % 1st Half: 15-41 3FG % 1st Half: 4-15 FT % 1st Half: 3-5 | 26.7% 2 | nd half: 5 | -13 38 | 5% Ga | me: | 30-76 9-28 6-12 | 3 | 89.5% 82.1% 60.0% | | | | | | Deadball tebounds 4,2 |

Arkansas 83 • 19-5.11-4 SEC

| | | | Total | 3-Ptr | | Re | boun | ds | | | | | | | |
|------|------------------------------|--------------|-------------|---------|--------|-----|-------|-----|-------|----|----|----|-----|-----|----------|
| ## | Player | | FG-FGA | FG-FGA | FT-FTA | Off | Def | Tot | PF | ΤР | А | TO | Blk | Stl | Min |
| 00 | Justin Smith | | 8-12 | 1-2 | 2-2 | 3 | 7 | 10 | 2 | 19 | 1 | 2 | 1 | 1 | 38 |
| 23 | Connor Vanover | | f 0-0 | 0-0 | 0-0 | 0 | 1 | 1 | 0 | 0 | 0 | 0 | 1 | 0 | 6 |
| 04 | Davonte Davis | | 7-12 | 0-2 | 1-2 | 0 | 5 | 5 | 3 | 15 | 6 | 0 | 0 | 1 | 38 |
| 05 | Moses Moody | | 3-14 | 1-5 | 11-14 | 3 | 5 | 8 | 1 | 18 | 5 | 1 | 0 | 0 | 36 |
| 11 | Jalen Tate | | g 0-2 | 0-1 | 2-2 | 0 | 6 | 6 | 4 | 2 | 2 | 1 | 0 | 0 | 13 |
| 01 | JD Notae | | 5-15 | 2-6 | 6-9 | 2 | 4 | 6 | 2 | 18 | 1 | 2 | 0 | 2 | 32 |
| 02 | Vance Jackson Jr. | | 0-0 | 0-0 | 0-0 | 0 | 0 | 0 | 0 | 0 | 0 | 0 | 0 | 0 | 2 |
| 03 | Desi Sills | | 1-2 | 1-2 | 0-0 | 0 | 0 | 0 | 0 | 3 | 0 | 1 | 0 | 1 | 6 |
| 10 | Jaylin Williams | | 3-5 | 1-2 | 1-2 | 0 | 6 | 6 | 3 | 8 | 2 | 1 | 4 | 2 | 29 |
| | Team | | | | | 1 | 2 | 3 | | | | 2 | | | |
| | Totals | | 27-62 | 6-20 | 23-31 | 9 | 36 | 45 | 15 | 83 | 17 | 10 | 6 | 7 | 200 |
| | FG % 1st Half: 11-33 | 33.3% | 2nd half: 1 | 5-29 55 | 2% Ga | me: | 27-62 | 4 | 13.5% | | | | | | Deadball |
| | 3FG % 1st Half: 3-11 | 27.3% | 2nd half: | 3-9 33 | .3% Ga | me: | 6-20 | 3 | 80.0% | | | | | F | Rebounds |
| | FT % 1st Half: 7-10 | 70.0% | 2nd half: 1 | 5-21 76 | 2% Ga | me: | 23-31 | 7 | 4.2% | | | | | | 5 |
| | ials: Jason Baker,K.B. Burde | | ns | | | | | | | | | | | | |
| recn | nical fouls: LSU-None. Arka | insas-ivone. | | | | | | | | | | | | | |

Attendance: 4400

| periods | 1st | 2nd | Total | | In | Off | 2nd | Fast |
|--|-----|------|-------|------------|----------|-------------------------|--------------------------|----------|
| | 37 | 38 | 75 | Points | Paint | T/O | Chance | Break |
| sas | 32 | 51 | 83 | LSU ARK | 32 34 | 6 12 | 9 10 | 15 19 |
| -G - LSU 2nd-00:06, ARK 2n st lead - LSU by 10 1st-06:2 | | :00. | | | | re tied - 2 d change | 2 times. d - 2 times. | |

ARKANSAS » 2020-21 RAZORBACK BASKETBALL

Score tied - 13 times. Lead changed - 8 times



Total 3-Ptr Rebounds ## Player FG-FGA FG-FGA FT-FTA Off Def Tot PF ΤР А TO Blk Stl Min Justin Smith 22 1 0 1 4 34 20 8-12 0-0 6-7 1 0 7 1 1 2 1 0 00 8 23 Connor Vanover 6 1-5 1-3 0-0 6 3 2 5 2 0 Davonte Davis 1-2 0-0 2-2 6 2 4 0 20 04 2 0 8 2 2 0 5 0 3 28 0 34 05 Moses Moody 10-15 4-9 4-4 7 7 0-2 3-8 2-4 Jalen Tate JD Notae 1-5 9-16 11 0-0 0 2 2 1 3 3 0 18 0 1 21 5 31 5 0 0-0 5 01 6 15 02 Vance Jackson Ir 2-4 0-0 0 0 0 1 2 0 0 8 5-8 5-7 1 5 2 2 0 26 03 Desi Sills 0-0 0 1 0 0-0 0-0 0 0 0 13 22 Emeka Obukwelu 0-0 0-0 0 0 0 1 0 1 0 0 0 0 0 0 0 0 0 0 1 2 Abayomi Iyiola 0-0 0-0 24 Ethan Henderson 0-0 0-0 0-0 0 0 0 2 0 0 0 0 6 Team 37-67 15-33 12-13 39 18 101 17 200 15 34 4 Totals 5 10 2nd half: 19-34 2nd half: 5-13 2nd half: 9-9 FG % 1st Half: 18-33 3FG % 1st Half: 10-20 FT % 1st Half: 3-4 54.5% 50.0% 75.0% 55.9% 38.5% 100.0% Game: Game: Game: 37-67 15-33 12-13 55.2% 45.5% 92.3% Deadball Rebound: 0,3

South Carolina 73 • 6-13,4-11 SEC

| 30 | util carolilla 73 • 0-13, | +-II SLC | | | | | | | | | | | | | | | |
|----|---------------------------|----------|----|-----------|--------|------|--------|-----|-------|-----|-------|----|----|----|-----|-----|---------------|
| | | | | Total | 3-Ptr | | | Re | boun | ds | | | | | | | |
| ** | Player | | | FG-FGA | FG-FG/ | A | FT-FTA | Off | Def | Tot | PF | TP | Α | то | Blk | Stl | Min |
| 10 | Justin Minaya | | f | 1-5 | 0-3 | | 0-2 | 2 | 2 | 4 | 2 | 2 | 2 | 0 | 0 | 2 | 27 |
| 24 | Keyshawn Bryant | | f | 5-15 | 0-2 | | 3-9 | 3 | 6 | 9 | 1 | 13 | 0 | 2 | 2 | 3 | 31 |
| 50 | Tre-Vaughn Minott | | с | 2-4 | 0-0 | | 0-0 | 2 | 4 | 6 | 3 | 4 | 0 | 1 | 0 | 0 | 16 |
| 00 | AJ Lawson | | g | 6-17 | 4-9 | | 2-2 | 0 | 3 | 3 | 0 | 18 | 0 | 0 | 0 | 0 | 28 |
| 01 | TJ Moss | | g | 1-3 | 0-1 | | 2-2 | 0 | 1 | 1 | 0 | 4 | 7 | 5 | 0 | 3 | 23 |
| 04 | Jalyn McCreary | | | 5-7 | 0-0 | | 0-0 | 2 | 0 | 2 | 4 | 10 | 0 | 1 | 0 | 0 | 15 |
| 05 | Jermaine Couisnard | | | 2-6 | 1-4 | | 3-4 | 1 | 2 | 3 | 2 | 8 | 1 | 1 | 0 | 0 | 24 |
| 12 | Trae Hannibal | | | 3-6 | 0-0 | | 2-2 | 1 | 6 | 7 | 0 | 8 | 2 | 3 | 0 | 1 | 16 |
| 13 | Mike Green | | | 0-1 | 0-1 | | 0-0 | 0 | 0 | 0 | 0 | 0 | 0 | 0 | 0 | 0 | 2 |
| 14 | Nathan Nelson | | | 0-0 | 0-0 | | 0-0 | 0 | 0 | 0 | 0 | 0 | 0 | 1 | 0 | 0 | 3 |
| 15 | Wildens Leveque | | | 0-1 | 0-0 | | 0-0 | 0 | 1 | 1 | 0 | 0 | 0 | 0 | 0 | 0 | 4 |
| 23 | Seventh Woods | | | 2-7 | 1-3 | | 1-2 | 0 | 0 | 0 | 2 | 6 | 1 | 0 | 0 | 0 | 11 |
| | Team | | | | | | | 2 | 1 | 3 | | | | | | | |
| _ | Totals | | | 27-72 | 6-23 | | 13-23 | 13 | 26 | 39 | 14 | 73 | 13 | 14 | 2 | 9 | 200 |
| | FG % 1st Half: 12-43 | 27.9% | | | | 51.7 | | | 27-72 | | 87.5% | | | | | | Deadball |
| | 3FG % 1st Half: 3-13 | 23.1% | | | | 30.0 | | me: | 6-23 | | 26.1% | | | | | F | Rebounds 5 |
| | FT % 1st Half: 5-7 | 71.4% | 2n | d half: 8 | -16 5 | 50.0 | % Ga | me: | 13-23 | - | 6.5% | | | | | | 2 |

Officials: Michael Roberts, Chuck Jones, Tony Greene Technical fouls: Arkansas-None. South Carolina-None Attendance: 3193

| tteridance: 5155 | | | | | | | | | |
|------------------|-----|-----|-------|---------------|----------|----------|--------|----------|--|
| Score by periods | 1st | 2nd | Total | | In | Off | 2nd | Fast | |
| Arkansas | 49 | 52 | 101 | Points ARK | Paint | T/O | Chance | Break | |
| South Carolina | 32 | 41 | 73 | USC | 26 34 | 19 17 | 12 | 15 28 | |

Last FG - ARK 2nd-00:17, USC 2nd-00:38. Largest lead - ARK by 32 2nd-04:07, USC by 3 1st-17:08. ARK led for 34:48. USC led for 04:01. Game was tied for 01:11.

| | GAME 27 | 1000 | | 61 | Missouri | | | 3 | 3 | 31 | (| 64 | 7(| | | ŝ |
|-----|---------------------|-------|---|------------|----------|---------|-----|-------|------|------|------|----|-----|-----|----|-----------|
| | | | Э | 04 | #8/8 AF | RKANSAS | | 32 | 2 3 | 8 | 7 | 0 | /\ |] | ß | |
| | ALL HEIVERS | | ~ | Mar. 1 | 2, 2021 | | | - | | | _ | - | ren | a | 1 | 3 |
| Mis | souri 64 • 16-9,8-2 | SEC | | | | | | | | | | | | | | |
| | | | | Total | 3-Ptr | | R | hous | ds – | | | | | | | |
| | Player | | | FG-FGA | FG-FGA | FT-FTA | Off | Def | Tot | FF | TP | | то | Bik | 55 | Mi |
| 23 | Jeremiah Tilmon | | | 3-6 | 0-0 | 3-7 | 0 | Ð | 0 | 5 | 9 | 0 | Э | a | 1 | 20 |
| 24 | Kobe Brown | | f | 2-5 | 0-2 | 2-2 | 0 | 11 | 11 | 3 | 6 | 1 | 2 | 2 | 3 | 3 |
| 81 | Xavier Pinson | | Б | 5-10 | 1-3 | 3-3 | 0 | Z | 2 | 2 | - 14 | 2 | 4 | a | 1 | 2 |
| 12 | Dru Smith | | 5 | 4-10 | 2-6 | 1-2 | 0 | 1 | 1 | 3 | 11 | 5 | 5 | 0 | 3 | 38 |
| 13 | Mark Smith | | Б | 3-13 | 04 | 1-2 | 3 | 6 | 9 | 2 | - 7 | 0 | 2 | 1 | 1 | 20 |
| 00 | Torrence Watson | | | 0-0 | 0-0 | 0-0 | 0 | 1 | 1 | 0 | 0 | 0 | 0 | 0 | 0 | 4 |
| 22 | Drew Buggs | | | 1-2 | 1-1 | 6-1 | 0 | Ð | 0 | 0 | - 3 | 0 | 1 | a | 0 | 12 |
| 04 | Javon Pickett | | | 3-4 | 1-1 | 0-0 | 2 | 0 | 2 | 4 | 7 | 2 | 2 | 0 | 0 | 21 |
| | Mitchell Smith | | | 0-0 | 0-0 | 2-2 | 0 | 1 | 1 | 5 | Z | 1 | 2 | a | 0 | 10 |
| 42 | Parker Braun | | | 1-2 | 1-1 | 2-2 | 0 | 1 | 1 | 1 | 5 | 0 | 0 | 0 | 0 | (|
| | Team | | | | | | 0 | 3 | 3 | | | | | | | |
| | Totals | | | 22-52 | 6-18 | 14-21 | 5 | 26 | 31 | 25 | 64 | 11 | n | 3 | 9 | 200 |
| | FG% 1st Half: 12-25 | 4105 | 7 | ndkali: 11 | 1.77 TT | D% Ga | | 37.57 | | 275 | | | | | | |
| | JGX1sthaft 34 | SROY | _ | | | | | | | 174 | | | | | | Re-turner |
| | FT%1stHalf: 64 | 66.7% | 2 | nd half: B | 12 66 | 7% Ga | me: | 14-21 | | £.7¥ | | | | | | 3 |
| | | | | | | | | | | | | | | | | |
| An | ansas 70 • 22-5,13- | C SEC | | | | | | | | | | | | | | |
| | | | | Total | 3-Ptr | | | boun | _ | | | | | | | |
| | Player | | | FG-FGA | FG-FGA | FT-FTA | | Def | | PF | TP | | | | _ | Mir |
| 80 | Justin Smith | | | 6-12 | 0-1 | 4.7 | 3 | 5 | 2 | 5 | 16 | 3 | 5 | 1 | 2 | ¥ |
| 23 | Connor Vanover | | 1 | 0-0 | 0-0 | 0-0 | 0 | 1 | 1 | 1 | 0 | 0 | 1 | 0 | 0 | 5 |
| D4 | Davonte Davis | | Б | 4-12 | 0-0 | 3-6 | 0 | 6 | 6 | 4 | п | 4 | 2 | a | 1 | 25 |
| | Moses Moody | | | 26 | 0.2 | 11 | A 1 | 4 | 0 | 2 | E | • | | 1 | 0 | 2 |

| | Connor Vanover | | 1 | 0-0 | 0-0 | 0-0 | 0 | 1 | 1 | 1 | 0 | - | 1 | 0 | 0 | _ |
|----------------------------|---|---|--|-------------------------------------|---------------------------------|--------|------|-------------------------|----|-----------------------|-----|----|-----------|--------|---|---|
| D4 | Davonte Davis | | Б | 4-12 | 0-0 | 3-6 | 0 | 6 | 6 | 4 | ц | 4 | 2 | a | 1 | 29 |
| 05 | Moses Moody | | 5 | 2-6 | 0-3 | 1-1 | 4 | 4 | 8 | 2 | 5 | 0 | 4 | 1 | 0 | 39 |
| 11 | Jalen Tate | | Б | 1-3 | 0-0 | 2-2 | 0 | Z | 2 | з | - 4 | 0 | 2 | a | 0 | 22 |
| 01 | JD Notae | | | 9-16 | 4-7 | 5-6 | 0 | 4 | 4 | 0 | 27 | 4 | 5 | 1 | 1 | 32 |
| | Vance Jackson Jr. | | | 0-0 | 0-0 | 6-0 | 0 | Đ | 0 | 1 | Ð | 0 | D | a | 0 | 4 |
| 03 | Desi Sills | | | 1-4 | 1-4 | 0-0 | 0 | 2 | 2 | 1 | 3 | 2 | 1 | 0 | 1 | 27 |
| 24 | Ethan Henderson | | | 2-2 | 0-0 | 6-0 | 0 | Ð | 0 | 3 | - 4 | 0 | 0 | 2 | 0 | 9 |
| | Team | | | | | | 1 | 4 | 5 | | | | | | | |
| | Totals | | | 25-55 | 5-15 | 15-22 | | 28 | 36 | 20 | 70 | 13 | 20 | 5 | 5 | 200 |
| | | | | | | | | | | | | | | | | |
| | FG % 1st Half: 12-26 | 46.ZY | | haf: 1 | | | ne i | | | 5.5% | | | | | | |
| | FG%1stHaff: 12-26 3FG%1stHaff: 4-9 FT%1stHaff: 4-6 | 46.7% 44.4% 66.7% | Zad I | | 14 10 | 17X Ga | | 5-15 | Э | 5.5% 1.3% 1.2% | | | | | | 3,1 |
| Texts | BFG X 1st Half: 4-9 FT X 1st Half: 4-6 ials: Sieven Anderson, Terry nical fauls: Missouri-Nore. | 44.4% 66.7% Oglesiy,Do | 2nd) 2nd) 2nd) | kali: Kali: 1 | 14 10 | 17X Ga | | 5-15 | Э | a 3 Y | | | | | | -to-outs |
| Text Atte | 3FG X 1st Half: 4-9 FT X 1st Half: 4-6 ials: Sieven Anderson, Terry nical fauls: Missouri-None. Name: | 44.4% 66.7% Oglesiy,Do | 2nd) 2nd) 2nd) | kali: Kali: 1 | 14 10 | 17X Ga | | 5-15 | Э | a 3 Y | | | | | | -to-outs |
| Tech Atte | BFG X 1st Half: 4-9 FT X 1st Half: 4-6 ials: Sieven Anderson, Terry nical fauls: Missouri-Nore. | 44.4% 66.7% Oglesiy,Do | Zndi Zndi g Shu ne. | kalf: : kalf: 1: ws | 14 10 | 17X Ga | | 5-15 15-22 | 6 | 13% 12% | a | | 2=1 | Fast | R | 3,1 |
| Tech Atte Sco | 3FG X 1st Half: 4-9 FT X 1st Half: 4-6 ials: Sieven Anderson, Terry nical fauls: Missouri-None. Name: | 44.4% GE.7% Ogjesiny,Do Arkanso s N o | Zndi Zndi g Shu ne. | kalf: : kalf: 1: www. www. | 1-16 B 1-16 B 10101 64 | 17X Ga | | 5-15 15-22 Points | 3 | 1374 1274 Point | τA | | Character | Been l | R | in an |
| Tech Atte Sco Mis | 3FG % 1st Half: 4-5 FT % 1st Half: 4-6 ials: Steven Anderson, Teny nical fauls: Massuari-None. utance: e lag perioda | 44.4% GB.7% Ogjesiny,Do Anto recor Ho 1 st | 2md 2md ng Sha ng 2m ng 3m 2m ng 3m 3m 3m 3m 3m 3m 3m 3m 3m 3m 3m 3m 3m | kalf: : kalf: 1: www. www. | 1-6 10 1-16 9 | 17X Ga | | 5-15 15-22 | 3 | 13% 12% | | | _ | | R | 3,1 |

Largent Ical - MEZOU by 10 1st-0t 18, AMK by 10 2ml-0k.04. MEZOU ical for 17-10. AMK ical for 19:22. Game was field for 02:40.



Texas A&M 80 • 8-9,2-8 SEC

¹⁰¹ 73

Score tied - 3 times. Lead changed - 8 times.

49 52

32

41

| | | | | Total | 3-Ptr | Rebounds | | | | | | | | | | |
|------|-----------------------------|---------|--------|------------|---------|----------|------|-------|-----|------|----|----|----------|-----|-----|----------|
| ## | Player | | | FG-FGA | FG-FGA | FT-FTA | Off | Def | Tot | PF | ΤР | А | TO | Blk | Stl | Min |
| 05 | Emanuel Miller | | f | 8-15 | 0-0 | 7-7 | 4 | 6 | 10 | 3 | 23 | 4 | 3 | 0 | 1 | 37 |
| 15 | Jonathan Aku | | f | 0-0 | 0-0 | 0-0 | 0 | 5 | 5 | 3 | 0 | 2 | 1 | 0 | 0 | 16 |
| 01 | Savion Flagg | | g | 7-11 | 2-5 | 0-1 | 3 | 2 | 5 | 1 | 16 | 1 | 4 | 1 | 0 | 37 |
| 03 | Quenton Jackson | | g | 9-15 | 5-8 | 0-0 | 1 | 0 | 1 | 2 | 23 | 1 | 3 | 0 | 2 | 30 |
| 20 | Andre Gordon | | g | 3-9 | 2-4 | 1-2 | 0 | 4 | 4 | 0 | 9 | 4 | 2 | 0 | 1 | 31 |
| 00 | Jay Jay Chandler | | | 1-4 | 1-4 | 0-0 | 0 | 2 | 2 | 4 | 3 | 2 | 1 | 0 | 1 | 11 |
| 02 | Hayden Hefner | | | 0-0 | 0-0 | 0-0 | 0 | 0 | 0 | 1 | 0 | 0 | 0 | 0 | 0 | 3 |
| 11 | Hassan Diarra | | | 2-6 | 0-2 | 0-0 | 0 | 0 | 0 | 1 | 4 | 0 | 2 | 0 | 1 | 12 |
| 31 | Luke McGhee | | | 1-1 | 0-0 | 0-0 | 1 | 1 | 2 | 4 | 2 | 0 | 1 | 3 | 1 | 23 |
| | Team | | | | | | 2 | 0 | 2 | | | | | | | |
| | Totals | | | 31-61 | 10-23 | 8-10 | 11 | 20 | 31 | 19 | 80 | 14 | 17 | 4 | 7 | 200 |
| | FG % 1st Half: 16-3 | 5-28 53 | .6% Ga | me: | 31-61 | 5 | 0.8% | | | | | | Deadball | | | |
| | 3FG % 1st Half: 7-15 | 46.7% | 2 | nd half: 3 | | | | 10-23 | | 3.5% | | | | | F | tebounds |
| | FT % 1st Half: 2-2 | 100.0% | 2 | nd half: 6 | 5-8 75. | .0% Ga | me: | 8-10 | 8 | 0.0% | | | | | | 1 |
| ٨٢٩ | Arkansas 87 • 21-5.13-4 SEC | | | | | | | | | | | | | | | |
| - 11 | unsus or • 21-3,13 | - 320 | | | | | | | | | | | | | | |

Total 3-Ptr Rebounds ΤР A TO BIK Stl Player FG-FGA FG-FGA FT-FTA Off Def Tot PF Min ## 0 00 Justin Smith 5-8 0-1 1-4 4 0 4 4 0 11 1 2 1 0 1 0 40 0-0 5 12 23 Connor Vanover 2-3 1-2 0 2 2 f 0 Davonte Davis 2-2 5 3 12 5 4 39 04 5-10 0-0 1 6 2 Moses Moody 9-15 5-8 5-6 3 2 5 2 28 2 0 1 36 05 03 11 Jalen Tate 9-17 2-6 2-2 6 7 4 2 22 4 1 0 37 1 g 0 01 ID Notae 1-6 1-5 6-6 4 1 1 9 2 2 0 28 0 Vance Jackson Jr. 0-0 0-0 0-0 0 0 0 0 0 0 0 02 2 03 Desi Sills 0-2 0-2 0-0 0 0 0 0 0 0 1 0 0 6 Team 8 200 30 13 Totals 31-61 9-24 16-20 10 20 87 14 11 2 Game: 31-61 Game: 9-24 Game: 16-20 60.0% FG % 1st Half: 13-31 41.9% 2nd half: 18-30 50.8% Deadball 3FG % 1st Half: 5-16 FT % 1st Half: 7-8 31.3% 87.5% 2nd half: 4-8 2nd half: 9-12 50.0% 75.0% 37.5% 80.0% Rebounds 4

Officials: Stephen Anderson Vladimir Vovard-Tadal Mike Nance Technical fouls: Texas A&M-None. Arkansas-None. Attendance: 4400

Score by periods 1st 2nd Total

 41
 39
 80

 38
 49
 87
 Texas A&M Arkansas

Last FG - TA&M 2nd-01:13, ARK 2nd-00:04. Largest lead - TA&M by 14 1st-07:11, ARK by 7 2nd-00:04. TA&M led for 26:12. ARK led for 09:07. Game was tied for 04:41.

2nd Chance 15 14 Fast Break 14 13 Off T/O 15 20 Paint 32 36 Score tied - 8 times. Lead changed - 11 times.

Bench 9 9

Points TA&M ARK

