20	<mark>)20-21 SCHEDUL</mark>	E / RESU	Щ	5
NOVEMBI		OFON DI		2-0
25 Wed	MISSISSIPPI VALLEY STATE Fayetteville, Ark. • Bud Walton Arena/Nola		W	142 62
28_Sat	NORTH TEXAS Fayetteville, Ark. • Bud Walton Arena/Nola	SECN Plus n Richardson Court	W	69 54
DECEMBE		CCC Notwork	W	7-0
2 Wed	UT Arlington Fayetteville, Ark. • Bud Walton Arena/Nola			72 60
5 Sat	LIPSCOMB Fayetteville, Ark. • Bud Walton Arena/Nola		W	86 50
8 Tues	at Tulsa Tulsa, Okla. • Donald W. Reynolds Center	ESPN+	Canc a COVID	eled 19 protocols
9 Wed	SOUTHERN Fayetteville, Ark. • Bud Walton Arena/Nola	SECN Plus on Richardson Court	W	79 44
12 <u>Sat</u>	CENTRAL ARKANSAS Fayetteville, Ark. • Bud Walton Arena/Nola	SECN AIt.	W	100 75
20 Sun	ORAL ROBERTS	SEC Network	W	87 76
22 Tues	Fayetteville, Ark. • Bud Walton Arena/Nola ABILENE CHRISTIAN	SEC Network	W	85 72
30 Wed	Fayetteville, Ark. • Bud Walton Arena/Nola Auburn	n Richardson Court ESPN2	W	97 85
JANUARY	Auburn, Ala. • Auburn Arena			5-4
2 Sat	#12/12 MISSOURI *	CBS	L	68 81
6 Sat	at #9/8 Tennessee *	ESPN2	L	74 79
9 Sat.	Knoxville, Tenn. • Thompson-Boling Arena GEORGIA *	SEC Network	W	99 69
13 Wed	Fayetteville, Ark. • Bud Walton Arena/Nola at LSU *	n Richardson Court ESPN2	L	76 92
16 Sat	Baton Rouge, La. • Pete Maravich Assembly of the Rouge at #RV/24 Alabama *	Center SEC Network	ī	59 90
20 Wed	Tuscaloosa, Ala. • Coleman Coliseum AUBURN *	SEC Network	W	75 73
IAI	Fayetteville, Ark. • Bud Walton Arena/Nola	n Richardson Court		
23 Sat	at Vanderbilt * Nashville, Tenn. • Memorial Gymnasium	SEC Network	W	92 71
27 Wed	OLE MISS * Fayetteville, Ark. • Bud Walton Arena/Nola	SEC Network In Richardson Court	W	74 59
30 Sat	at Oklahoma State Stillwater, Okla. • Gallagher-Iba Arena /Eddie		L	77 81
FEBRUAR	Y			6-0
2 Tues	MISSISSIPPI STATE * Fayetteville, Ark. • Bud Walton Arena/Nola		W	61 45
9 Tues	at Kentucky * Lexington, Ky. • Rupp Arena	ESPN	W	81 80
13 Sat	at #10/10 Missouri * Columbia, Mo. • Mizzou Arena	ESPN2	W(0	T) 86 81
16 Tues	FLORIDA * Fayetteville, Ark. • Bud Walton Arena/Nola	ESPN2	W	75 64
20 Sat	at Texas A&M *	SEC Network		nceled
24 Wed	Bryan-College Station, Texas • Reed Arena #6/7 ALABAMA *	ESPN2	W COVIL	9-19 protocols 81 66
27 Sat	Fayetteville, Ark. • Bud Walton Arena/Nola LSU *	n Richardson Court ESPN2	W	83 75
MARCH	Fayetteville, Ark. • Bud Walton Arena/Nola		AII TII	MES CT)
2 Tues	at South Carolina *	SEC Network	W	101 73
6 Sat	Columbia, S.C. · Colonial Life Arena TEXAS A&M *	SEC Network	W	87 80
12 Fri	Fayetteville, Ark. • Bud Walton Arena/Nolan Ric #7 seed Missouri ^	SEC Network	eschedul W	70 64
13 Sat	Nashville, Tenn. • Bridgestone Arena #3 seed LSU ^	SEC Quarterfinal ESPN	·	71 78
19 Fri	Nashville, Tenn. • Bridgestone Arena #14 seed Colgate +	SEC Semifinal	W	86 68
MARKET	Indianapolis, Ind. Bankers Life Fieldhouse #21/21 #6 seed Texas Tech +	NCAA 1st Round	w	68 66
MARKET	Indianapolis, Ind. • Hinkle Fieldhouse	NCAA 2nd Round		
27 Sat	#15 seed Oral Roberts + Indianapolis, Ind. • Bankers Life Fieldhouse	TBS NCAA Sweet 16	W	72 70
29 Mon	#3/3 #1 seed Baylor + Indianapolis, Ind. • Lucas Oil Stadium	CBS NCAA Elite 8 - South		: 57 pm Final

- SEC Game || HOME GAMES IN CAPS
- SEC Tournament (Nashville, Tenn. Bridgestone Arena) NCAA Tournament (Indianapolis, Ind.)



NCAA SOUTH REGION

Mon. • Mar. 29, 2021 • 9:57 pm (ET)/8:57 pm (CT) • Indianapolis, Ind. • Lucas Oil Stadium



45-32

17-8

Overall:

1st RD:

#10/10 #3 SEED ARKANSAS RAZORBACKS OVERALL 25-6 SEC 13-4 Eric Musselman (San Diego '87) at UA: 45-18 (2nd) Collegiate: 155-52 (6th)

#3/3 #1 SEED BAYLOR BEARS OVERALL 25-2 BIG 12 13-1 Scott Drew (Butler '93) at BU: 367-215 (18th) Overall: 387-226 (19th)

TV NETWORK

Jim Nantz (PxP) Grant Hill and Bill Raftery (Analysts) Tracy Wolfson (Sideline)

RAZORBACK SPORTS NETWORK Chuck Barrett (PxP) Matt Zimmerman (Analyst)

WESTWOOD ONE Ryan Radtke (PxP) Robbie Hummel (Analyst)

81.7 | 11th

70.4 | 184th

+11.3 | 21st

.451 | 106th

.413 | 61st

.333 | 190th

7.4 | 160th

.332 | 145th

.740 | 67th

+3.9 | 59th

14.6 | 77th

1.14 | 97th

+2.5 | 45th

4.9 | 17th

7.9 | 44th

16.8 | 128th

SiriusXM XM: 84 • Sirius: 84 Online Channel: 84

LIVE STATS / WATCH ONLINE https://www.ncaa.com/march-madness-live/watch https://www.ncaa.com/march-madness-live/game/503

MADNESS acas 🖨 tru

₽ı

83.0 | 6th

65.3 | 49th

+17.7 | 3rd

.486 | 17th

.431 | 162nd

.408 | 1st

10.0 | 13th

.331 | 141st

.699 | 205th

+4.1 | 53rd

16.6 | 14th

1.41 | 18th

+5.6 | 3rd

3.7 | 92nd

9.0 | 9th

16.9 | 130th

2020-21 STAT

COMPARISON

Scoring Off.

Scoring Def.

Scoring Margin

FG%

FG% Def.

3PT%

3PT Made/Gm

3PT% Def.

FT%

Reb. Margin

Assists/Gm

A/TO Ratio

TO Margin

Blocks/Gm

Steals/Gm

Fouls/Gm

11th Elite 8 Appearance

- Arkansas is making its first appearance in the Elite 8 since 1995 and 11th overall. The last time Arkansas reached the Elite 8, the Razorbacks were national runners up
- · Eric Musselman is making his first appearance in the Elite 8 after taking his teams to two Sweet 16's in the last three NCAA Tournaments. (Nevada in 2018 and Arkansas in 2021.)
- · With the Sweet 16 win, Arkansas has won 15 of its last 17 games.

Familiar Foe in Baylor

- This will be the 144th all-time meeting between longtime Southwest Conference rivals Arkansas and Baylor, but the first meeting since 2009.
- · Baylor is one of Arkansas' oldest rivals. In fact, the Bears were on Arkansas: schedule in the Razorbacks' first season of basketball (1923-24). The first meetings were in Waco n Feb. 18, 1924 and Feb. 19, 1924. Baylor won the first meeting, 33-29, and Arkansas won the second 28-14.
- Arkansas owns a 96-47 advantage in the series, including a 6-4 mark in neutral site games
- Baylor is Arkansas' fifth-most common opponent behind Texas A&M (161; 104-57). Texas (155; 87-68), SMU (155; 96-59) and Rice (144; 103-41).

Comeback Facts, Other Notes

- Arkansas leads the NCAA with 10 victories when trailing by double digits.
- Arkansas has trailed by double digits in eight of its last nine games and are 7-1 in such games. (Lone loss was to LSU in the SEC semifinal.)
- Over the last 10 NCAA Tournaments, Arkansas joins UConn (2014) and Kansas (2012) as the only teams to trail by double digits and win their first three games. UConn went on to win the national championship and Kansas was national runner-up.
- Justin Smith is averaging a double-double (19.7 ppg and 10.7 rpg) in Arkansas' three wins. He has two double-doubles (27 and 12 vs Colgate – 12 and 14 vs Oral Roberts). ^ Smith has led Arkansas in scoring twice and rebounding in all three.
- Jalen Tate is averaging 16.3 points, 4.7 rebounds and 3.0 assists with just four turnovers. He had 17 pts and 7 rebs versus Colgate and a team-best 22 pts and 6 assists versus Oral Roberts.
- Davonte Davis is averaging 14.3 points and 6.7 rebounds. (12 pts and six boards vs Colgate • 15 pts and six rebs vs Texas Tech • 16 pts and eight rebs vs Oral Roberts.

www.ArkansasRazorbacks.com RazorbackMBB @RazorbackMBB @EricPMusselman





2nd Rd. 10-10 Sweet 16. Flite 8: 6-4 Final Four Consolation Championship .1-1 **SEED HISTORY** (since current seed process in 1979) SEED RECÓRD 1995, 1984, 1979 7-3 1999, 1993, 1990, 1983, 1982 8-6 2015, 1989, 1981 4-3 2018 2001 0-2 1-2 2-3 2017, 2006 2008, 2000, 1985 1980 0-1 0-1 1988 2007, 1996 2-2 **SERIES INFO:** OVERALL ARK Leads 96-47 ARK Leads.. Home:... 53-11 ARK Leads. 37-32 Neutral: ARK Leads. . 6-4 MOST RECENT RESULTS: 02/21/87 W 71-67 Н 01/20/88 W 70-62 Н 02/20/88 L 58-57 03/12/88 L 74-73 N (Dallas) 01/21/89 W 88-58 02/22/89 W 89-54 Н



01/10/90 12/- W 99-84

02/10/90 3/- L 82-77

03/10/90 9/- W 115-75

01/26/91 2/- W 73-68

02/26/91 3/- W 106-74

W 85-78

L 70-47

01/05/08

12/30/09

- AT NCAA 2 DOUBLE-DOUBLES

Н

Н

N (Dallas)

N (Dallas)

N (NLR)

AVERAGING A DOUBLE-DOUBLE AT NCAA (19.7 PPG, 10.7 RPG)



MADE GAME WINNER IN ORII **GAME & TIED** CARFER-HIGH WITH 8 REBS PPG, 6.7 RPG



MIISSEI MAN PLAYERS IN THE NBA CALEB MARTIN CODY MARTIN JALEN HARRIS



TV/RADIO ROSTER



0 • Justin SMITH M.S. - Operations Managment



1 • JD NOTAE **Recreation and Sport** Management



2 • Vance JACKSON Jr. M.Ed. - Adult & Lifelong Learning



NUMERICAL ROSTER

3 • Desi **Recreation and Sport** Management



5 • Moses MOODY



10 • Jaylin WILLIAMS **Recreation and Sport**





11 • Jalen M.Ed. - Adult & **Lifelong Learning**



4 • Davonte "Devo"

DAVIS

Recreation and Sport

12 • Khalen "KK" **ROBINSON** Recreation and Sport Management



13 • Emeka **OBUKWELU** Biology/Pre-Med



20 • Kamani **JOHNSON**



22 • Abayomi "Baybe" IYIOLA **Business Accounting**



23 • Connor VANOVER



24 • Ethan **HENDERSON** Recreation and Sport Management



33 • Bryson Morehead Engineering



ERIC MUSSELMAN **Head Coach**



David **PATRICK Associate Head Coach**



Clay MOSER **Assistant Coach**



Corey WILLIAMS **Assistant Coach**



Anthony Earl Dir-Operations Dir.-S/A Devlop. Special Asst. to HC Dir.-Recruiting Recruiting Coord.



Hays



MUSSELMAN

Patrick ACKERMAN



Riley HALL Video Coord.

No.	Name	Pos	. Yr.	Ht.	Wt.	Hometown	Previous School
0	Justin Smith	F	Gr.Sr.	6-7	230	Buffalo Grove, III.	Indiana
1	JD Notae	G	R-Jr.	6-1	195	Covington, Ga.	Jacksonville
2	Vance Jackson Jr.	F	Gr.Sr.	6-9	238	Pasadena, Calif.	New Mexico
3	Desi Sills	G	Jr.	6-2	200	Jonesboro, Ark.	Jonesboro HS
4	Davonte "Devo" Davis	G	Fr.	6-3	180	Jacksonville, Ark.	Jacksonville HS
5	Moses Moody	G	Fr.	6-6	205	Little Rock, Ark.	Montverde Acad.
10	Jaylin Williams	F	Fr.	6-10	245	Fort Smith, Ark.	Northside HS
11	Jalen Tate	G	Gr.Sr.	6-6	175	Pickerington, Ohio	Northern Ky.
12	Khalen "KK" Robinson	G	Fr.	6-0	175	Little Rock, Ark.	Oak Hill Acad.
13	Emeka Obukwelu	F	Sr.	6-8	235	Plano, Texas	UT Tyler
20	Kamani Johnson	F	Jr.	6-7	215	Brooklyn, N.Y.	Little Rock
22	Abayomi "Baybe" lyiola	ı F	R-Jr.	6-9	230	Atlanta, Ga.	Stetson
23	Connor Vanover	F	R-So.	7-3	247	Little Rock, Ark.	California
24	Ethan Henderson	F	Jr.	6-8	210	Little Rock, Ark.	Parkview HS
33	Bryson Morehead	F	Fr.	6-8	160	Katy, Texas Ob	ra D. Tompkins HS
CO	ACHES/STAFF						
	d Coach:					Eric Musselman	(San Diego, 1987)
	asiala Ilaad Caashi						1 1 - 4 - 1 - 1 - 1 - 1 - 1 - 1 - 1

COACHES/STAFF	
Head Coach:	Eric Musselman (San Diego, 1987)
Associate Head Coach:	David Patrick (UL Lafeyette, 2000)
Assistant Coach:	Clay Moser (Wisconsin-La Crosse, 1987)
Assistant Coach:	Corey Williams (Oklahoma State, 2002)
Director of Operations:	Anthony Ruta (Arizona State, 2012)
Special Assistant to Head Coach:	Hays Myers (LSU, 2016)
Director of Student-Athlete Development:	Earl Boykins (Eastern Michigan, 1998)
Video Coordinator:	Riley Hall (Arkansas, 2016)
Director of Recruiting:	Michael Musselman (San Diego, 2018)
Recruiting Coordinator:	Patrick Ackerman (Detroit Mercy, 2016)
Head Strength Coach:	Dave Richardson (Louisiana-Monroe, 1989)
Graduate Assistants:	

Tyson Batiste (Central Connecticut State, 2019) • Jeremiah Bonsu (Dayton, 2017) • Caleb Cline (South Dakota, 2020) • Alex Dellett (Arkansas, 2018) • Colin Donnelly (Michigan State, 2019) • Raheem Martin (Greensboro College, 2016) • Elijah Roth (Arizona, 2020)

	• • •	
PRO	NUNCIATION	
#1	JD Notae	No-Tay
#3	Desi Sills	DEZ-eé
#12	Khalen Robinson	Kay-lin
#13	Emeka Obukwelu	Eh-MEH-kuh Oh-Boo-Quay-Lu
#22	Abayomi lyiola	ah-Bah-YUM-ee EE-EE-oʻh-la
	^ goes by "Baybe"	Bay-Bey
	Anthony Duta	DUU-trip

ROSTER BY STATI

Student Assistant:

ARKANSAS (7)		
Jacksonville		
Little Rocl		
Little Rocl		
Little Rocl		
Jonesboro		
Little Rocl		
Fort Smith		

CALIFORNIA (1)		
Vance Jackson Jr.	Pasadena	

EORGIA (2)	
bayomi Iyiola	Atlanta
D Notae	Covingtor

ILLINOIS (1) GR/ Justin Smith Buffalo Grove Vanc


NEW YORK (1)	
Kamani Johnson	Brooklyn
TEXAS (2)	
Emeka Obukwelu	Plano
Rryson Morehead	Katv

OHIO (1)	
Jalen Tate	Pickeringto

JOIEN	DI GLAS	3
ADUATE	SENIOR (4)	SOPH

MUDILM DI GLAGO			
GRADUATE SENIOR (4) Vance Jackson Jr. Justin Smith	SOPHOMORE (1) Connor Vanover (Redshirt)		
Jalen Tate	FRESHMAN (5) Davonte Davis Moses Moody Bryson Morehead		
SENIOR (1) Emeka Obukwelu			
JUNIOR (4) Abayomi lyiola (Redshirt)	Khalen Robinson Jaylin Williams		

Khalil Garland



Archa (capacity)bud wo	uitoii Aiciiu (17,200)
HISTORY	
First Year of Basketball	1923-24
Seasons	98th
Overall Conference Championships	
NCAA Tournament Record / App	42-32 (.568) / 33
NIT Record / App	6-5 / 4
SEC Tournament Record	28-27
MUSSELMAN COACHING HISTORY	

		Overall	Conf	Conf To	urn NCAA/CBI	ALL POST
COLLEGIATE	6th Yr	155-52	74-33	8-4	5-3 / 5-1	18-8
Nevada	4 yrs	110-34	54-18	6-3	2-3 / 5-1	14-7
Arkansas	2nd yr	45-18	20-15	2-1	3-0 /	5-1
PROFESSIOI	NAL 14	Season	s 50	3-291	(50-39 Posts	eason *)
CBA		7 years	27	0-122	(39-34 Posts	
Rapid	City	5 years	19	91-89	(27-25 Postse	
Florida	a .	2 years	7	9-33	(12-9 Postsea	son *)
USBL		2 years	5	3-3	(4-0 Postsea	son *)
Florida	а	2 years	ĺ	53-3	(4-0 Postseas	on *)
NBA		3 years	10	8-138		
Golder	n State	2 years	7	5-89		
Sacrar	nento	1 vear	3	3-49		

(7-5 Postseason *)

32"

34-16 (2-3 Postseason * Reno 1 year Los Angeles 28-12 (5-2 Postseason *) 24-14 **INTERNATIONAL 3 Years** 5-1 Dominican 1 years 19-13 Venezuelan 2 years

2 years

D-League

Jaylin Williams

- Note, professional basketball does not include playoff results in W-L record ^ - Musselman's pro record including playoffs is 553-330

MISCELLANEOUS MEASURABLES

(Λ-	O OI JUNE LUL	,	
NAME	WINGSPAN	REACH	MAX VERT
Devo Davis	6-7.5"	8′ 5″	34"
Ethan Henderson	6′ 11.5″	8' 8"	44"
Abayomi Iyiola	6' 11.5"	8' 10.5"	28.5"
Vance Jackson	6′ 11′′	8' 9"	29.5"
Moses Moody	7′ 1″	8' 8.5"	30"
JD Notae	6' 6"	8′ 2″	39"
KK Robinson	6' 6"	8' 0"	37''
Desi Sills	6-6.5"	8′ 1.5″	37.5"
Justin Smith	6' 8.5"	8' 6"	48"
Jalen Tate	6' 6"	8' 6.5"	35"
Connor Vanover	7′ 5″	9' 8"	25.5"

Smith Has Historic NCAA Tourney Game vs Colgate: Continues Strong Play

- Justin Smith, who played all 40 minutes versus Colgate, led the Hogs with a career-high 27 points going a career-best 11-of-13 at the free throw line - and 12 rebounds for his fifth double-double of the year.
- · He tied his career-high with five steals and added two blocked shots.
- Smith is just the second player to record 27-plus points, 12-plus rebounds, 5-plus steals and 2-plus blocks in an NCAA Tournament game, joining Kansas great Danny Manning in the 1988 championship game versus Oklahoma. (Manning had 31 points, 18 rebounds, 5 steals and 2 rebounds.)
- Smith once again led the team with 20 points (9-of-11 shooting) in the Texas Tech win.
- · Versus Oral Roberts, Smith scored 12 points and grabbed 14 rebounds (11 offensive) for his sixth double-double of the year and second in three NCAA Tournament games.
- ÎN 3 NCAA TOURNAMENT GAMES: 19.7 ppg 10.7 rpg 56.1% FG (23-41) 81.3% FT (13-16) 3 BLK 6 steals
- · Justin Smith is the only Razorback (since 1996-97) to have two games with at least 10 offensive rebounds in a game. Smith had 11 in the Sweet 16 versus Oral Roberts and had 10 versus Oral Roberts earlier this year.

Tate Was Huge Down the Stretch vs ORU

- · Yes. Dayonte Dayis made the game winner in the Sweet 16 with 3.1 seconds left but Jalen Tate made several key plays to get the Razorbacks to that point. Tate scored 10 of his 22 points inside the final 5:35 for the win.
- · In fact, it was Tate that got the assist on Davis' final basket.
- · With Arkansas down two with 6:04 left, Tate made two free throws to tie the game and then made a layup for a 2-point Razorback lead (62-60 with 5:01 left).
- After ORU tied it back up, Tate made another layup for a 2-point lead with 2:03 left.
- After ORU took a 1-point lead with 1:48 left, Tate hit a jumper in the lane for a 1-point Arkansas lead with 1:34 left.

Devo Gives Freedom of Choice

- · If Justin Smith is not the MVP for the Razorbacks, Davonte Davis would be a close second choice.
- ^ In game one versus Colgate. Davis had 12 points with six rebounds, three assists, two steals and a career-high two blocked shots. When Arkansas was down 14 in the first half, Davis had back-to-back steals for a fastbreak layup and assisted on a fastbreak layup to start a 17-0 run. He led a defensive effort that held the Raiders to just 4-of-11 from the field the last 10 minutes
- ^ In game two versus Texas Tech, he scored 15 points with six rebounds. He also held Tech's leading scorer to zero field goal attempts over the final 10 minutes and just one free throw.
- ^ In game three versus Oral Roberts, Davis had 16 points, including the game winner with 3.1 seconds left. He also tied his career high with eight rebounds.
- Davonte Davis' game-winning basket with 3.1 seconds is Arkansas' first that late an NCAA win since US Reed hit a halfcourt shot at the buzzer to beat Louisville and send Arkansas to the Sweet 16 in 1981.

Moody Struggles vs ORU but Still Shines

· Moses Moody was just 4-of-20 from the field, but he still scored 14 points and added six rebounds. He also tied his career-high with three blocked shots.

Streak Threatened

· Arkansas nearly had its 3-point streak snapped as the Hogs were just 1-of-9 from 3-point range with Jalen Tate making the team's only triple. Arkansas has the nation's third-longest streak of making a 3-pointer now with a trey in 1,074 consecutive games. UNLV leads the list at 1,127 games and Duke is second at 1,112.

Second Half Surge

- · Arkansas has played well in the second half to advance to the Elite 8.
- 42.7 ppg 441 FG% 19 assists 12 TO 4 blocks 10 steals ^ Arkansas
- ^ Opponents 35.0 ppg 41.0 FG% 23 assists 24 TO 4 blocks 5 steals
- Justime Smith leads the Hogs int he second half at the NCAA tournament by averaging 12.0 points and 6.0 rebounds in the period with shooting 63.6% from the field.

Musselman Doesn't Mind Being Down

- · Eric Musselman would certainly prefer to be in the lead, but has no worries when getting down in the NCAA Tournament. Each of Eric Musselman's five NCAA Tournament wins have come despite facing double-digit deficits.
- ^ 2018 NCAA 1st Round: Nevada was down 14 (40-26) to Texas with 18:42 left in regulation. Nevada made a basket with three seconds left to force overtime and defeated the Longhorns by four (87-83).
- ^2018 NCAA 2nd Round: Nevada was down 17 (27-10) to Cincinnati in the first half and down 20 (65-45) with 10:49 left in the second half. Nevada tied it (73-73) with 54 seconds left then sank a basket with three seconds left to win 75-73.
- ^ 2021 NCAA 1st Round: Arkansas was down 14 to Colgate with 5:28 left in the first half before going on a 19-0 run. Arkansas was down six (50-44) with 13:49 left but took a 55-54 lead with 10:20 left and led the rest of the way.
- ^ 2021 NCAA 2nd Round; Arkansas was down 10 to Texas Tech with 10:34 left in the first half before going on a 20-8 run to lead by two going into halftime. Arkansas was never relinquished the lead in the second half.
- ^ 2021 NCAA Sweet 16: Arkansas was down seven at halftime and down 12 to Oral Roberts with 15:26 left in the second half. Arkansas went on an 11-2 run to get to within three (48-45 with 12:44 left). Then down seven with 8:59 left, Arkansas went on a 12-3 run to lead by two (62-60) with 5:01 left.
- ^ 2019 NCAA 1st Round: Nevada did not win but was down 18 (51-33) to Florida with 14:03 left in the game. Nevada worked its deficit to two (63-61) with 2:02 left, but the Gators held on for a 70-61 win.

Impressive 17-Point, Opening-Round Win

- · Arkansas had an impressive 17-point, opening-round win over Colgate in the NCAA Tournament.
- Down 14 with 5:28 left in the first half. Arkansas went on a 17-0 run to end the first half (then scored the first points of the second half for a 19-0 run)., Arkansas held Colgate scoreless for the final 5:28 in the first half, holding the Raiders to 0-of-8 shooting).
- In the decisive 10-0, second-half run, Arkansas held the Raiders scoreless for 3:41.
- The Raiders entered the game second in the NCAA in scoring (86.3 ppg) and seventh in field goal percentage (.498)





2020-21 N						
DOUBLE-FI Player	GURE S 16-17	CORIN 17-18	G GAM 18-19	ES 19-20	20-21	Career
Davis	NA	NA	NA	NA	13	13
Henderson Iyiola	N A N A	NA 18	- 15	1 NA	0	1 33
Jackson	14	NA	23	14	4	55
Moody	NA	NA	NA	NA	26	26
Notae Robinson	N A N A	23 N A	24 N A	N A N A	20 1	67 1
Sills	NA	NA	5	17	10	32
Smith	NA 2*	8	13	14	21	56
Tate Vanover	NA	3 NA	25 9	16 N A	17 7	63 16
Williams	NA_	NA_	NA	NA	1	1
20+ POINT Plaver	SCORII	NG GAI 17-18	MES 18-19	19-20	20-21	Carnor
Davis	NA	NA	NA	NA	1	<u>Career</u> 1
lyiola	NA	.1	2	MA		3
Jackson Moody	O NA	N A N A	4 NA	4 NA	0 8	8 8
Notae	NA	7	8	NA	5	20
Sills	NA	NA	0	3 2	2	5
Smith Tate	NA O*	1	1	4	4	8 9
Vanover	ŇA	NA	1	NA	1	2
30+/40+ P Plaver	OINT S 16-17	CORING 17-18	GAME 18-19	ES 19-20	20-21	Caroor
Jackson	0/0	NA	1/0	0/0		Career 1/0
Notae	NA	1/0	0/1	ΝA		1/1
Tate 3+ THREE- I	O* Dainte	RS IN	1/0 a gam i	1/0		2/0
94 inkee- Player	16-17	17-18	18-19	19-20	20-21	Career
Jackson	6	NA	10	9	3	28
Moody Notae	N A N A	NA 7	N A 11	N A N A	7 7	7 25
Robinson	NA NA	ΝA	NA.	NA NA	í	1
Sills	NA	NA	4	7	4	15
Smith Tate	NA O*	0	1	0	0	1
Vanover	NA	NA	i	NA.	1	2
	POINTE	RS IN	A GAMI		20.21	•
<u>Player</u> Moody	16-17 NA	17-18 NA	18-19 NA	19-20 NA	20-21 1	<u>Career</u> 1
Notae	NA	2	4	NA		6
Jackson	1	NA	0	2		3
Sills Vanover	N A N A	N A N A	0 1	1 NA	1	2
DOUBLE FI	GURE R	EBOUN	DING (GAMES		
Player	16-17 NA	17-18 4	18-19	19-20 NA	20-21	<u>Career</u> 14
lyiola Jackson	N A 0	NA	10 5	3		8
Notae	NA	2	3	NA		5
Moody	N A N A	N A N A	N A	N A	1	1
Sills Smith	NA NA	1 1	0	0 1	1 7	11
Tate	0*	0	1	1		2
Vanover Williams	N A N A	N A N A	O N A	N A N A	2 4	2
	GURE A				7	7
Player	16-17	17-18	18-19	19-20	20-21	Career
Notae Tate	N A 0*	0	1	N A O	2	1
DOUBLE-DO	DUĎLES	;	•		-	
Player	16-17	17-18	18-19	19-20	20-21	Career
lyiola Jackson	NA O	4 NA	8 5	NA 3		12 8
Notae	NA	2	3	NA		5
Moody	NA	NA	NA	NA	1	1
Sills Smith	N A N A	NA 1	0	0 1	1 6	1 10
Tate	0*	Ö	ī	i	2	4
TRIPLE-DO		17-18	10-10	10-20	20-21	Carcas
<u>Player</u> Notae	16-17 NA	0	<u>18-19</u> 1	19-20 NA	20-21	<u>Career</u> 1
5+ ASSIST	GAMES	3				•
Player Davis	16-17 NA	17-18	18-19	19-20	20-21	Career
Davis Jackson	1 1	N A N A	NA 5	N A O	2	2 6
Moody	NA	NA	NA	NA	1	1
Notae Sills	N A N A	2 NA	9	NA O	3 1	14 5
Tate	0*	4	11	7	8	29
		AME				
						Carpor
Player	16-17	17-18	18-19 N A	19-20 N A	20-21	Career
Player Davis			18-19 NA 2	19-20 NA NA	20-21 2 	2
Player Davis Iyiola Jackson	16-17 NA NA 1	17-18 NA O NA	N A 2 3	NA NA 5	2 1	2 2 10
Player Davis Iyiola Jackson Moody	16-17 NA NA 1 NA	17-18 NA O NA NA	NA 2 3 NA	NA NA 5 NA	2 1 2	2 2 10 2
Player Davis Iyiola Jackson Moody Notae Sills	16-17 NA NA 1	17-18 NA O NA	N A 2 3	NA NA 5	2 1	2 2 10
Player Davis Iyiola Jackson Moody Notae Sills Smith	16-17 NA NA 1 NA NA NA	17-18 NA O NA NA 11 NA O	NA 2 3 NA 8 1	NA NA 5 NA NA 1 5	2 1 2 6 4 4	2 10 2 25 6 10
Player Davis Iyiola Jackson Moody Notae Sills Smith Tate	16-17 NA NA 1 NA NA NA NA	17-18 NA O NA NA 11 NA O 6	NA 2 3 NA 8 1 1	NA NA 5 NA NA 1 5	2 1 2 6 4 4 3	2 10 2 25 6 10 14
Player Davis lyiola Jackson Moody Notae Sills Smith Tate Vanover 3+ BLOCKS	16-17 NA NA 1 NA NA NA NA NA	17-18 NA O NA NA 11 NA O 6 NA	NA 2 3 NA 8 1	NA NA 5 NA NA 1 5 4 NA	2 1 2 6 4 4	2 10 2 25 6 10
Player Davis Iyiola Jackson Moody Notae Sills Smith Tate Vanover 3+ BLOCKS Player	16-17 NA NA 1 NA NA NA 0* NA SIN A G 16-17	17-18 NA 0 NA NA 11 NA 0 6 NA 8 AME 17-18	NA 2 3 NA 8 1 1 0	NA NA 5 NA NA 1 5 4 NA	2 1 2 6 4 4 3	2 2 10 2 25 6 10 14 1
Player Davis lyiola Jackson Moody Notae Sills Smith Tate Vanover 3+ BLOCKS Player	16-17 NA NA 1 NA NA NA NA O* NA O* NA IN A G 16-17	17-18 NA O NA NA 11 NA O 6 NA FAME 17-18 2	NA 2 3 NA 8 1 1 1 0	NA NA 5 NA NA 1 5 4 NA 19-20	2 1 2 6 4 4 3 1	2 2 10 2 25 6 10 14 1
Player Davis Jyiola Jackson Moody Notae Sills Smith Tate Vanover 3+ BLOCKS Player Lyiola Moody	16-17 NA NA 1 NA NA NA 0* NA SIN A G 16-17	17-18 NA 0 NA NA 11 NA 0 6 NA 8 AME 17-18	NA 2 3 NA 8 1 1 1 0 0 18-19 5 NA 2	NA NA 5 NA NA 1 5 4 NA	2 1 2 6 4 4 3	2 2 10 2 25 6 10 14 1 Career 7 2
3+ STEALS Player Davis lyiola Jackson Moody Notae Sills Smith Tate Vanover 3+ BLOCKS Player Iyiola Moody Moody Notae Smith	16-17 NA NA NA NA NA O* NA G IN A G 16-17 NA NA	17-18 NA O NA NA 11 NA O 6 NA **AME 17-18 2 NA 1	NA 2 3 NA 8 1 1 1 0 1 0 18-19 5 NA 2 2 2	NA NA 5 NA 1 5 4 NA 19-20 NA NA NA	2 1 2 6 4 4 3 1 20-21	2 2 10 2 25 6 10 14 1 Career 7 2 4
Player Davis Iyiola Jackson Moody Notae Sills Smith Tate Vanover 3+ BLOCKS Player Iyiola Moody Notae	16-17 NA NA 1 NA NA NA O* NA O* NA G IN A G 16-17 NA NA	17-18 NA 0 NA NA 11 NA 0 6 NA AME 17-18 2 NA	NA 2 3 NA 8 1 1 1 0 0 18-19 5 NA 2	NA NA 5 NA NA 1 5 4 NA 19-20 NA NA	2 1 2 6 4 4 3 1 20-21	2 2 10 2 25 6 10 14 1 Career 7 2



- · A group of Razorback student-athlete leaders launched an initiative in September to foster and work toward equality for all members of the Razorback family. The program and its mission were developed out of ongoing discussions by various student-athletes on a number of important topics impacting society.
- The initiative is committed to helping ensure that every individual, regardless of race, gender, religious beliefs or sexual orientation has an equal opportunity to make the most of their lives and talents.
- The initiative was brought forward by the Razorback Athletics African-American Student-Athlete Leadership Council - including freshman guard MOSES MOODY - as part of continuing diversity and inclusion efforts as part of the department's Hogs UNITED program.

but were held to 18 points below their average (68 points) and 101 percentage points below their shooting

- Arkansas won despite being out-rebounded (42-37). Arkansas is now 4-4 this year when being out-rebounded.
- Arkansas is 15-0 this year when scoring at least 80 points.
- Arkansas is 7-0 when at least five players score in double figures.
- Arkansas has won by double-digits in 17 of its 23 wins. Arkansas entered the game 21st in the NCAA in scoring margin. (Colgate entered the game 4th in the NCAA in scoring margin.)

Razorbacks Grind Out Second-Round Win

- Arkansas led Texas Tech by 13 (56-43) with nine minutes left to play in the game. The Hogs only scored 12 points the rest of the way, but turned up the defense to hold on for the two-point win (68-66).
- Justin Smith had a dunk to put Arkansas up four (67-63) with 2:47 left. Tech made three free throws over the next minute ad trailed by one. Max McClung missed the front end of a 1-and-1 at 1:19. and JD Notae made the first of two free throws with 19 seconds left for a 2-point lead. Texas Tech missed its final layup and JD Notae pulled down the rebound for the win.
- Arkansas is just 9-4 when scoring 60-69 points under Musselman but is 16-0 when holding opponents to 60-69 points.
- · As a college head coach, Eric Musselman is just 17-15 when scoring 60-69 points and 60-6 when holding opponents to
- Arkansas held Tech to 36.1 F% (TTU entered the game shooting 44.3 F%).

Williams Has Best Non-Scoring Game Vs Texas Tech

- · Jaylin Williams, who got is third career start, had a huge impact in the Texas Tech win despite scoring just one point.
- He tied his career-high with 10 rebounds, dished out a career-high four assists all in the second half and drew two

Hogs #10 in Polls

- Arkansas fell two spots to #10 in both polls after falling in the SEC semifinals to snap a 12-game SEC win streak. Overall, Arkansas won 12 of its final 14 games heading into the NCAA Championship.
- Arkansas closed the 2020-21 regular season with 11 straight SEC wins the best streak in the league this season and tied for the best SEC win streak in program history. The Razorbacks were rewarded by entering the top 10 at #8 in both national polls for the first time since the end of the 1994-95 season.
- During the Razorbacks' run, Arkansas went from unranked to 24th, to 20th, to 12th and 8th in the polls.

8 Quad 1 Wins over Last 13 Games; 4 of 9 Non-Conf Opp Made NCAA Field

- · Arkansas was 6-0 in the month of February and tallied five QUAD 1 wins in the month: vs Alabama (then #7 NET), at Missouri (then #43 NET), vs Florida (then #29 NET), vs LSU (then #28 NET) and at Kentucky (then #60 NET).
- With a win over Missouri in the SEC quarterfinal, over Colgate in the NCAA first round and over Texas Tech in the NCAA second round, Arkansas has eight QUAD 1 wins over its last 12 games.
- Of Arkansas' nine non-conference opponents, four made the NCAA field including North Texas (W, 69-54), Oral Roberts (W, 87-76), Abilene Christian (W, 85-72) and Oklahoma State (L, 81-77 in SEC-Big 12 Challenge).
- ^ All four won the NCAA first round and ... obviously one Oral Roberts reached the Sweet 16.

Arkansas Won 12-Straight vs SEC Opponents; Following 1994 Footsteps?

- · After defeating Missouri in the SEC quarterfinal, Arkansas' tied a program record with its 12th-straight "W" versus an
- · The 1993-94 team also won 12 straight versus SEC opponents. Ironically, like this year, the 1993-94 team won its final 11 SEC games, won its SEC guarterfinal game and lost in the SEC semifinal.
- Hopefully, this year's team can continue in the 1994 team's footsteps. After losing in the SEC semifinal, the 1994 team ran off six straight in the NCAA Tournament to win the national championship (over Duke in Charlotte).

Smith Helps 2nd Half Success Over Last 17 Games

- Justin Smith has been a key factor for the Hogs going 15-2 over the last 17 games. Specifically, he has played well in the second halves of those games.
- · In the SEC quarterfinal win over Mizzou, Smith scored 13 of his 16 points in the second half, making 6-of-7 FG and he grabbed all eight of his rebounds in the frame.
- In the SEC semifinal loss to LSU, Smith scored 15 of his 21 points in the second alf, making 7-of-9 FG.
- In the NCAA 1st round win over Colgate, Smith scored 18 of his 27 and had 7 of his 12 rebounds in the second half.
- · In the NCAA Sweet 16 win over Oral Roberts, Smith scored 8 of his 12 points and had 9 of his 14 rebounds in the second

SMITH BY HALF THE LAST 17 GAMES

1st HALF: team's 4th-best 5.2 ppg 7 steals 45 0 FG% 3.8 rpg 24 assists 9 BI K 2nd HALF: team's-best 9.8 ppg 69.9 FG% 12 assists 2 BLK 3.9 rpg 14 steals

20+ Overall Wins: 13 SEC Wins: Best SEC Finish in 2015

- Arkansas has won at least 20 games for the second straight season and Coach Musselman has won at least 20 games in each of his six seasons as a collegiate head coach. He is the only Arkansas coach to win 20 in years one and two.
- Arkansas' 13 conference wins ties for the second-best win total in program history and are the most since going 14-2 in the national championship season (1993-94). Arkansas was 13-3 in its first season in the SEC (1991-92). NOTE: Arkansas was one game shy of a full 18-game SEC schedule this season as a previous game with Texas A&M was canceled due to COVID-19 protocols in the Aggie program.
- The second-place regular-season finish is the program's best since finishing 2nd in 2014-15 and ties for the program's best league finish since the SEC went away from divisional play in 2011-12.

High FG% Streak (Minus Tw Games)

- Over the last 17 games, Arkansas shot over 40 percent from the field 15 times. Highlights include:

- Arkansas started slowly at Missouri but heated up: 33.3 FG% 1st half 59.3 FG% 2nd half 60.0 FG% OT
- Arkansas shot 51.5% in the first half versus both Vanderbilt and Florida and shot 52% in the first half vs Alabama.
- Arkansas started slowly vs LSU, shooting 33.3% FG in the first half but shot 55.2% FG in the second half
- Arkansas shot 54.5% in the first half at South Carolina and 55.9% in the second
- Arkansas shot 50.0% in the second half vs Texas A&M and 50.8% for the game.
- Arkansas only shot 41.2% in the fist alf vs Colgate but shot 48.4% in the second.
- While Arkansas only shot 37.7%, the Hogs did shoot 42.9% in the second half to get the win.
- ARKANSAS ENDED THE REGULAR SEASON BY SHOOTING OVER 50% IN A HALF IN SEVEN STRAIGHT GAMES - (1) 59.3% in 2nd half at Mizzou, (2) 51.1% in 1st half vs Florida, (3) 52% in 1st half vs Alabama, (4) 55.2% in 2nd half vs LSU and (5) 54.5% in the first at South Carolina, (6) 55.9% in the second at South Carolina, (7) 60.0% in the second vs Texas A&M

HOWEVER, over the last 17 games combined (15-2 record)...

ARK in Last 17 (15-2) 45.7 FG% 32.2 3PT% 74.0 FT% 14.4 assists 12.8 TO 78.8 ppg 37.8 rpg 41.5 FG% OPP in Last 17 34.5 3PT% 67.4 FT% 36.1 rpg 12.4 assists 15.5 TO 70.2 ppg

Freebies; Arkansas 4th in NCAA in FT Made

- · In two of Arkansas' closest losses, the Razorbacks made single-digit free throws, 8-of-10 in a 5-point loss at Tennessee (UT was 20-of-26)
- 4-of-7 in a 4-point loss at Oklahoma State (OSU was 12-of-15)
- Since the Oklahoma State game, the Hogs have bounced back the last 13 games to make 217-of-288 (75.3%) ... an average of 16.7 makes on 22.2 attempts
- VS BAMA (2/24): Arkansas was 27-of-43 (Bama was 3-of-8) and Moses Moody was 16-of-19
 - The 43 FTA were the 6th most in an SEC regular-season game by Arkansas
 - 16 makes by Moody ties for 6th-most FT made by a Hog in a game 3rd-most in an SEC game 19 attempts by Moody ties for 7th-most FT attempted by a Hog in a game - 3rd most in an SEC game
- VS LSU (2/27): Arkansas was 23-of-31 (LSU was 6-of-12) and Moses Moody was 11-of-14
- VS COLGATE: Arkansas was 22-of-29 (COL was 10-of-17) and Justin Smith was a career-best 11-of-13
- VS ORAL ROBERTS: Arkansas was 13-of-15 (ORU was 10-of-13 including a miss with 31 seconds left to keep the game tied at 70-70)
- Jalen Tate is 13-of-14 at the free throw line at the NCAA Tournament
- Arkansas ranks 4th in the NCAA / 1st in the SEC in free throws made (484)
- Arkansas ranks 7th in the NCAA / 1st in the SEC in free throw attempts (654)
- Moses Moody ranks 7th in the NCAA / 2nd in the SEC in free throws made (144)
- ^ In 2016, Eric Musselman's Nevada squad led the NCAA in FT made (730) and were 2nd in FT attempts (992).
- ^ In 2020, Arkansas' Mason Jones led the NCAA in both FT made (233) and FT attempts (282).
- ^ In his first six years as a college coach, Musselman's teams have ranked 1st (4x) or 2nd (2x) five times in their respective league in free throws made.

Highlights in SEC 12-Game Win Streak

AUBURN: Arkansas was down 19 (37-18) with just over four minutes left in the first half. Arkansas made 8 of its last 10 field goals in the first half to trim the deficit to 12 at the break.

- Arkansas opened the second half on a an 18-4 run and shot 52.9% from the field in the period.
- AT VANDERBILT: Arkansas led from wire-to-wire, dished out 22 assists and shot a season-best 57.1% from the field, including 42.1% from 3-point range. Arkansas has won seven straight and 11 of the last 12 versus Vanderbilt.
- **OLE MISS:** Arkansas held Ole Miss to its season-low 59 points and the Rebels missed their first 14 3-pointers, finishing 1-of-16 from deep.
- MISSISSIPPI STATE: Arkansas snapped a six-game losing streak to Mississippi State dating back to Feb. 9, 2016.
- Arkansas was down 14-2 to start the game as the Razorbacks missed 16 of its first 17 shots of the game. Arkansas used a 21-2 run in the first half and a 10-2 run to start the second to get the win.
- The MSU game was just the first time four Razorback players scored at least 10 points and had seven rebounds in an SEC game (Smith 10 & 10; Vanover 13 & 8; Davis 10 & 8 and Moody 13 & 7). It was just the second time it has ever happened with the other occurring in 1996 versus Troy. (HogStats.com)
- AT KENTUCKY: Arkansas snapped an eight-game losing streak to Kentucky dating back to Feb. 27, 2014.
- Jalen Tate got an offensive rebound, was fouled and made two free throws with 4.3 seconds left to provide the 81-80 final. (Davonte Davis sealed the win with a steal.) The last time Arkansas won that late in a game was Mason Jones banking a 3-pointer from right wing with 0.1 seconds left in OT to win at Georgia Tech, 62-61, on Nov. 25, 2019.
- · Odd stat ... Kentucky shot a season-best 53.8% (14-of-26) from 3-point range, but just 11-of-35 (31.4%) from 2-point.
- AT MISSOURI: Arkansas was 20-of-23 at the free throw line, including 7-of-9 in overtime. The 20 made were the most since making 23-of-34 in an earlier loss to Missouri this year (Jan. 2, 2021). Arkansas has made 20-plus free throws five times this year and has shot over 80% from the line seven times.
- The win was the Razorbacks' first over an AP top 10 program since 2016. It was additionally the Hogs' first road win over an AP top 10 team since 2006. In fact, it was just Arkansas' fifth-ever road win over an AP top 10 team
- FLORIDA: Arkansas got just the third win over the Gators in the last 20 games. Florida had won three straight, 11 of the



	RAZORBACK
2020-21 MISCELLANEOUS STATS	
RECORD BREAKDOWN	
At Home	16-1
On The Road	5-4
Neutral	4-1
White Uniforms	6-0
White '94 Throwback Uniforms	6-2
White "Hog" Uniforms	8-0
Cardinal Uniforms	5-4
Anthracite Uniforms	0-0
GENERAL	
When Arkansas controls the tip	16-3
When opponent controls the tip	10-3
When Arkansas scores first	16-4
When opponent scores first	9-2
LEADS AND DEFICITS	
Leading at the half	18-1
home: 12-0 road:	: 4-1 neutral 2-0
Trailing at the half	7-5
home: 4-1 road	· 1-3 neutral: 2-1

Tied at the half 0-0 home: 0-0 | road: 0-0 | neutral 0-0

Games decided by 1-to-5 points Games decided by 6-to-10 points 3-1With 5:00 left Leading: 24-0 | Trailing: 0-5 | Tied: 1-1 With 2:00 left Leading: 24-0 | Trailing: 1-5 | Tied: 0-1 1-0 Overtime games

OFFENSE

Scoring less than 70 points	3-2
Scoring 70-79 points	7-4
Scoring 80-89 points	9-0
Scoring 90-99 points	3-0
Scoring 100+ points	3-0
1 or 2 Players in Double Figures	0-3
3 Players in Double Figures	5-1
4 Players in Double Figures	13-2
5-7 Players in Double Figures	6-0
8 Players in Double Figures	1-0
At least 1 Player Scores 20+ Points	13-3
When 2+ Players Score 20+ Points	5-1
When shooting at least 50 percent FG	7-1
When shooting at least 33 percent 3FG	13-2

REBOUNDING/TURNOVERS

When out-rebounding opponent	17-2
When out-rebounded	5-4
When rebounds are even	2-0
When grabbing 10+ offensive reb	16-5
When forcing 15+ turnovers	13-3
When committing less than 15 turnovers	18-1
BY MONTH	
In November	2-0

In November	2-0
In December	7-0
In January	5-4
In February	6-0
In March	6-1

LED HIS TEAM IN SCORING (INCLUDES TIES)

Player	16-17	17-18	18-19	19-20	20-21	Caree
Davis	NA	NA	NA	NA	2	2
lyiola	NA	3	7	NA	0	10
Jackson	2	NA	7	4	0	13
Moody	NA	NA	NA	NA	11	11
Notae	NA	15	16	NA	6	37
Tate	0	0	7	5	2	14
Sills	NA	NA	1	1	2	4
Smith	NA	1	1	3	7	12
Vanover	NΔ	NΔ	1	NΔ	2	3

LED HIS TEAM IN REBOUNDING (INCLUDES TIES) 18-19

Davis	NA	NA	NA	NA	1	1
Henderson	NA	NA	0	2	0	2
lyiola	NA	16	22	NA		38
Jackson	1	NA	13	7	1	22
Kimble	NA	NA	NA	8	0	8
Moody	NA	NA	NA	NA	8	8
Notae	NA	3	13	NA	0	17
Sills	NA	NA	0	2	1	3
Smith	NA	1	5	3	12	21
Tate	0	0	2	4	2	8
Vanover	NA	NA	3	NA	5	8
Williams	NA	NA	NA	NA	7	7

MOCKING MOODY

7th pick * NBADraft.net (3/13) NBADraftRoom.com (3/13) 7th pick * NBCSports.com (3/8) 7th pick * CBSSports.com (2/25) 8th pick USAToday.com (2/25) 9th pick 12th pick TankAThon.com (3/6) BleacherReport.com (2/2) 11th pick SBNation.com (2/3) 11th pick 12h pick **Yahoo.com (2/9) ESPN.com (2/2)** 12th pick Stadium.com (2/26) 12th pick ^ 12th pick ^ The Athletic.com (1/8) SI.com (2/25) 12th pick ^ BabcockHoops.com (2/25) 14th pick !

* - 1st SEC player picked ^ - 2nd SEC player picked

! - 3rd SEC player picked



ERIC MUSSELMAN NAISMITH COACH OF THE YEAR **SEMIFINALIST** JIM PHALEN COACH OF THE YEAR **FINALIST**

- · Arkansas head coach Eric Musselman was named one of 10 semifinalists for the 2021 Werner Ladder Naismith Men's Coach of the Year, given by the Atlanta Tipoff Club.
- · Musselman is 1 of 25 finalists for the Jim Phalen Coach o the Year.
- Musselman, who is in his second year at Arkansas, led the Razorbacks to a 22-6 record, a 13-4 SEC scoresheet and a second-place finish in the SEC during the regular season to earn a double-bye to this year's SEC Tournament.
- Musselman has won at least 20 games in each of his six years as a collegiate head coach.
- The 13-4 conference mark (missing one game due to COVID 19) are the most wins by Arkansas since 2015 and iust the fourth time the program has won at least 13 SEC games since joining the league in 1001-92.
- · The 2nd-place finish was the best by the Hogs since 2015, tying for the program's best finish since the league went away from divisional standings in 2011-12.
- · Last year, Arkansas (20-12) was the #11 seed at the SEC Tournament - playing in the opening round of the event. Arkansas was picked to finish sixth in this year's SEC preseason media poll.
- · All of these accomplishments came with a roster that lost two players early that are now in the NBA, just two returning scholarship players that accounted for just 15 percent of last year's offense and nine newcomers.

last 12 and 17 of the last 19 heading into the game.

ALABAMA: Arkansas led for 31:55 but the Crimson Tide scored the first seven points of the second half to lead by six 45-39. Arkansas answered with a 17-2 run – including a 10-0 spurt – to lead by nine. Alabama cut its deficit to four before the Hogs went a 14-2 run to go up 16 with 5:55 left and held a double-digit lead the rest of the way.

LSU: Arkansas was down five at halftime and shot just 33/3% from the field in the half. The Razorbacks bounced back to score 51 second-half points and shot 55.2% from the field. Arkansas used a 17-5 run early in the second half to go from seven down to up five with 14:41 left. LSU got to within three (56-53 with 12:11 left) before Arkansas went on a 22-4 run (including a 14-1 run) to take its largest lead of 21 points with six minutes left.

SOUTH CAROLINA: Three Razorbacks scored over 20 points for a 101-73 win for the program's fourth straight SEC road win. By scoring over 100 points, Arkansas cracked the century mark in an SEC game for the first time since defeating Auburn 101-87 on Feb. 10, 2015. The 28-point win is the 11th-biggest margin of victory in an SEC game, the third-largest in an SEC road game and the 22nd-largest in a road game ever.

TEXAS A&M: Arkansas erased a 14-point, first half deficit (three at halftime) and won for the first time this year when trailing with two minutes to play. Arkansas shot 60% from the field (18-30) and was 4-of-8 from 3PT in the second half. MISSOURI: Arkansas was down 10 to Missouri with 9:18 left in the first half. The Hogs used a 16-0 run and only trailed one at halftime. With the win, Arkansas improved to 15-2 in SEC guarterfinal games.

The Smith Factor ... Playing "Next-Level Basketball"

- Here is a breakdown (WITH TWO CAVEATS) to show the team's success with a "healthy" Justin Smith ... remember, everything in this note centers around the following......
- 1. Even though Justin Smith started and played at Alabama, he was not effective and probably should have waited one more game so I'm not counting that game
- 2. I am not counting any games prior to opening league play (Dec. 30) at Auburn. I am including the Oklahoma State.

 Team "with" Justin Smith: 15-1 1-4 "without." Now, in reality for the year, Arkansas is 24-3 (even with Alabama loss) and 1-3 without (losses to #12 Missouri, at #9 Tennessee and at #24 Alabama)
- Muss says Smith is playing "next-level basketball" and, considering the two caveats above...
- ^ With a healthy Smith, Arkansas averages 2.4 more assists (14.4 to 11.8) and 2.4 less turnovers (12.8 to 15.2)
- ^ With a healthy Smith, Arkansas is shooting 45.7% as a team and shot 39.2% without Smith
- ^ With a healthy Smith, Arkansas is scoring 78.8 ppg as a team and 75.2 ppg without Smith.
- ^ With a healthy Smith, Arkansas is allowing 70.2 ppg as a team and 82.2 ppg without Smith.

RARE AIR

• MOSES MOODY IS 1 OF ONLY 5 NCAA FRESHMEN AVERAGING OVER 16.0 POINTS PER GAME.

1110000	MOODI IS I'VI ONEI S NOAA I'KE	OHINEIT A
	1. Cameron Thomas (LSU)	23.0 ppg
NCAA	2. Cade Cunningham (OK St)	20.1 ppg
	3. Rayshon Harrison (Presbyterian)	17.2 ppg
	4 Moses Mondy (ARK)	17 0 nna

5. Evan Mobley (Southern Cal) 16.5 ppg

MOSES MOODY IS 1 OF ONLY 3 NCAA FRESHMEN AVERAGING OVER 15.0 POINTS AND 5.0 REBOUNDS.

	Cade Cunningham (OK St)	20.1 ppg	6.19 rpg
MCAA	Moses Moody (ARK)	17.0 ppg	5.77 r
	Evan Mobley (Southern Cal)	16.5 ppg	8.81 rpg

 MOSES MOODY IS 1 of 2 PLAYERS (ONLY FROSH) IN THE SEC to rank among the league's top 20 in the following:
 Moses Moody (ARK)
 ^ Scoring (4th)
 ^ FG% (8th)
 ^ 3PT% (15th)
 ^ FT% (12th)
 ^ Rebounds (17th)

 Tre Mann (FLA)
 ^ Scoring (8th)
 ^ FG% (7th)
 ^ 3PT% (9th)
 ^ FT% (6th)
 ^ Rebounds (18th)

• MOSES MOODY IS 1 OF 3 PLAYERS (ONLY FROSH) IN THE SEC to average at least 16.0 points and 5.0 rebounds

	Moses Moody (ARK)	17.0 ppg (4th in SEC)	5.8 rpg (17th in SEC)
1	Trendon Watford (LSU)	16.3 ppg (6th in SEC)	7.4 rpg (5th in SEC)
	Tre Man (FLA)	16.0 ppg (8th in SEC)	5.6 rpg (18th in SEC)

• MOSES MOODY IS 1 OF3 PLAYERS (ONLY FROSH) IN THE SEC shooting at least: 42% FG, 35% 3PT AND 80% FT.

Moses Moody (ARK)	43.4 FG%	36.7 3PT%	80.9 FT%	
Iverson Molinar (MSU)	47.3 FG%	41.9 3PT%	81.0 FT%	
Tre Mann (FLA)	45 9 FG%	40.2 3PT%	831F%	

Moody Closes the Regular-Season 👑

- Moses Moody closed the season o fire.
- ^ He earned back-to-back SEC Freshman of the Week honors in the final two weeks of the regular season.
- ^ His scoring average went from 16.2 to 17.4.
- ^ Tied his career-high three times with 28 at South Carolina, 28 vs Texas A&M and 28 vs LSU in the SEC semifinals. · He added 24 versus #6 Alabama.
- ^ Led the team in rebounding in both SEC tourney games 8 vs Mizzou and 9 vs LSU and averaged 7.0 in the last 6
- ^ Made a career-high five 3-pointers vs Texas A&M, adding four at South Carolina and four vs LSU in the SEC Tourney
- ^ Dished out a career-high five assists vs LSU (2/27), adding four vs Alabama (2/24).
- ^ Had a career-high three steals versus Alabama AND a career-high three blocked shots vs Alabama.

Moses Delivers; Controls the Arc

- Razorback freshman Moses Moody leads the team and ranks fourth in the SEC in scoring (17.0 ppg).
- · He is just the sixth freshman to led UA in points per game during a season
- - ^ Jonathon Modica (11.5 in 2002-03 ^ Patrick Beverley (13.9 in 2006-07)
- · He was the only Hog to make a 3-pointer in each of the first 14 games before going 0-of-4 in game 15 vs Auburn. He has made a 3-pointer in 27 of 31 games.
- He made a season-best five 3-pointers versus Texas A&M and made four triples at Kentucky, at South Carolina and vs LSU in th SEC tourney. He ranks sixth in the SEC with 58 3-pointers made.
- Moody has consecutive free throw streaks of 15, 13, 12 and 12 this season.
- ^ Moody is 7th in the NCAA / 2ndd in the SEC in free throws made (144).
- ^ Moody has set the Arkansas freshman for free throws made (144) and attempted (178) in 31 games. The previous mark was 116-of-169 by Kareem Reid in 1995-96 (in 33 games).

Just A Minute ... or 20

- · At Missouri, Justin Smith and Moses Moody played all 20 minutes of the second half and all five minutes of overtime.
- Moody has played 20 minutes of a half 17 times this season 12 straight.
- Smith played all 40 minutes in the season finale versus Texas A&M and in the NCAA 1st round vs Colgate. He has played all 20 minutes of a half 12 times.
- The following is a list of players that played all 20 minutes of a half this season.

Dec. 12 vs UT Arlington Dec. 20 vs. Oral Roberts Dec. 30 at Auburn Jan. 2 vs Missouri Jan. 13 at LSU Jan. 20 vs Auburn Jan. 23 at Vanderbilt	Moody (2nd) Sills (2nd) Moody (2nd) Moody (2nd) Moody (2nd) Sills (2nd)	Sills (2nd) Williams (2nd)	Sm Dav Sill Tat Var	ody (17x) ith (12x) vis (4x) s (3x) e (3x) nover (3x)
Jan. 27 vs Ole Miss	Moody (2nd) Vanover (2nd)		Wil	liams (1x)
Jan. 30 at Oklahoma St.	Moody (2nd)	Vanover (2nd)		
Feb. 2 vs Mississippi St.	Moody (2nd)	Vanover (2nd)	Smith (2nd)	
Feb. 9 at Kentucky	Moody (2nd)			
Feb. 13 at Missouri	Moody (2nd)	Smith (2nd)		
Feb. 16 vs Florida	Smith (2nd)			
Feb. 24 vs Alabama	Moody (2nd)	Smith (2nd)		
Feb. 27 vs LSU	Moody (2nd)	Smith (2nd)		
Mar. 6 vs Texas A&M	Moody (2nd)	Smith (1st & 2nd)	Davis (2nd)	Tate (2nd)
Mar. 12 vs Missouri (SEC)	Moody (2nd)			
Mar. 13 vs LSU (SEC)	Moody (1st)	Smith (1st)	Davis (2nd)	Tate (2nd)
Mar. 19 vs Colgate (NCAA)	Moody (2nd)	Smith (1st & 2nd)		

Impressive Rebound ... Of 350 NCAA DI Schools

Moody (2nd)

Moody (2nd)

LAST YEAR in NCAA / SEC		THIS YEAR in NCAA / SEC	
342nd in rebound margin / 14th SEC	-6.8	59th in rebound margin / <i>3rd SEC</i>	+3.9
332nd in rebounds per game / 14th SEC	31.53	13th in rebounds per game / 2nd SEC	39.90
325th in offensive rebounds / 14th SEC	7.5	44th in offensive rebounds / 8th SEC	11.97
288th in defensive rebounds / 12th SEC	24.03	29th in defensive rebounds / 2nd SEC	27.94

Smith (2nd)

Smith (2nd)

Davis (2nd)

Davis (2nd)

Tate (2nd)

- This year, Arkansas has produced the top 6 as well as 9 of the top 11 rebounding efforts in the Musselman era
- This year, Arkansas has produced 15 of the top 17 offensive rebounding efforts in the Musselman era
- This year, Arkansas has produced each of the top 3 and 6 of the top 8 defensive rebounding efforts in the Musselman era
- Arkansas leads the SEC in defensive rebound percentage, grabbing 73.8% of opponents'
- Justin Smith's 17 boards vs Oral Roberts is the most (tied) by an SEC player this season.

OTHER REBOUND NOTES

Mar. 21 vs TX Tech (NCAA)

Mar. 27 vs ORU (NCAA)

- Arkansas had 58 rebounds versus both Oral Roberts and Mississippi Valley the most by Arkansas under Musselman and 3rd-most by a Musselman-coached college team.
- Arkansas had 44 defensive rebounds versus Lipscomb THE MOST by a Musselmancoached college team
- · Arkansas' 24 offensive rebounds versus Oral Roberts are the most by Arkansas under Musselman and the second-most by a Musselman-coached college team.
- Arkansas has out-rebounded its opponent 19 times this season and is 17-2 in such games.
- ^ Arkansas only out-rebounded its opponent four times last season (4-0).
- ^ Musselman's collegiate teams are 91-12 when out-rebounding their opponents.
- TENNESSEE MISSED 37 SHOTS (FG and AVAILABLE FT) ARKANSAS HAD 31 **DEFENSIVE REBOUNDS.**
- GEORGIA MISSED 37 SHOTS (FG and AVAILABLE FT) ARKANSAS HAD 29 **DEFENSIVE REBOUNDS.**
- MISS STATE MISSED 38 SHOTS (FG and AVAILABLE FT) ARKANSAS HAD 30 **DEFENSIVE REBOUNDS**

Double Digit Wins; 19th in NCAA/1st in SEC in Scoring Margin

- 17 of Arkansas' 25 wins this year have been in double digits.
- ^ Exceptions were +2 versus Auburn; +1 win over Kentucky; +5 in OT win at Missouri, +8 vs LSU. +7 vs Texas A&M, +6 vs Mizzou in the SEC Tourney, +2 win over Texas Tech in the NCAA 2nd Rd and +2 over Oral Roberts in the NCAA Sweet 16.
- To start the year, Arkansas won each of its first nine games of 2020-21 by double digits – and 10 straight dating back to an 86-73 victory over Vanderbilt in the 2020 SEC
- Arkansas was the first SEC team in six years to open the season with nine-straight wins and all by double figures.
- Thanks to these totals, Arkansas ranks 21st in the NCAA / 1st in the SEC in scoring margin at +11.7.





All-Defensive Team Honors

CURRENT HOGS IN THE NBA



PATRICK BEVERLEY

• 9th Year in NBA

ISAIAH JOE • 1st Year in NBA

- 3x NBA All-Defensive Team
- · 2009 2nd RD/42nd overall

· 2020 - 2nd RD/49th overall

DANIEL GAFFORD · 2nd Year in NBA

- 2019 2nd RD/38th overall



MASON JONES

- · 1st Year in NBA
- 2020 Free Agent



BOBBY PORTIS

- · 6th Year in NBA
- 2015 1st RD/22nd overall

First Round **Draft Picks**

AII-NBA **Selections**

NBA Champions



JSA NBA G LEAGUI	G HDH CLLHUOL
Dusty Hannahs	Santa Cruz Warriors
BELGIUM	
Jabril Durham	Belfius Mons-Hainaut
CHINA	
Sonny Weems	Guangdong Southern
ZECH REPUBLIC	
Delvon Johnson	Svitavy
RANCE	
Courtney Fortson	
Dustin Thomas	BC Souffelweyersheim
GREECE	
Moses Kingsley	AEK
Daryl Macon	AEK
IUNGARY	
Adrio Bailey	OSE Lions
SRAEL	
Coty Clarke	Bnei Hertzeliya

 Rashad Madden Netanya IRAQ Arlando Cook Zakho ITALY Jaylen Barford Vanoli Basket Cremona Charles Thomas Scafati

LUXEMBOURG Michael Jones Larochette B MEXICO

. B.J. Young MACEDONIA Jeantal Cylla Vardar

TUNISIA Willy Kouassi

DSG



Half a Hundred; 11th in NCAA/2nd in SEC in Scoring

- Arkansas has scored 90-plus points six times this season, including four of its wins in SEC play, and scored between 80-89 points an additional 10 times.
- · Arkansas scored 56 second-half points in the win over Georgia. It was the most by Arkansas in the second half of an SEC game since scoring 60 at Alabama on Jan 30, 2002 - a 109-94 final (HogStats.com).
- · Arkansas (down five at halftime) scored 51 second-half points in the LSU win.
- Arkansas scored 49 first-half points in the first half; 52 in the second at South Carolina.

81 in the second half

· Arkansas has scored at least 50 points in a half seven times this season.

61 in the first half **AND** ^ Mississippi Valley State ^ Central Arkansas 59 in the second half ^ Oral Roberts 57 in the second half ^ Georgia 56 in the second half ^ LSU 51 in the second half ^ South Carolina 52 in the second half

- Despite its struggles at LSU and at Alabama, Arkansas still scored 45 and 40 secondhalf points, respectively.
- · Arkansas has at least 40 points in a half 31 times in 31 games.
- Thanks to these totals, Arkansas ranks 11th in the NCAA / 2nd in the SEC in scoring at 81.7 ppg.

Valuing the Ball

- · Coach Musselman preaches to his team to "value the ball."
- Arkansas only has 29 turnovers in three NCAA games (10-9-10).
- Arkansas is 14-3 when committing less than 15 turnovers.
- In his first five years as a collegiate head coach, Musselman's teams have led their respective conference in fewest turnovers per game in each of the last four years, assist-to-turnover ratio three times and turnover margin in each of the last three vears.
- This year in the SEC:
- ^ Arkansas ranks 2nd assist-to-turnover ratio (1.14)
- ^ Arkansas ranks 2nd in turnover margin (+2.5)
- ^ Arkansas ranks 3rd in fewest turnovers per game (12.8)
- Arkansas has committed single-digit turnovers five times this season. 7 vs Miss Valley State • 8 vs UCA • 9 vs Mizzou • 6 at UK 9 vs Tx Tech



NATION'S #5 RECRUITING CLASS

Moses Moody • KK Robsinson • Jaylin Williams • Devo Davis

#5 Recruiting Class; 3 Top Grad Transfers

- · Arkansas' 2020 recruiting class was a consensus top 10 haul. The group included four, four-stars and all are Arkansas natives.
- The ranking did not include three of the top 20 graduate transfers and two players among the nation's top 50 sit-out transfers.

THE FOLLOWING IS A BREAKDOWN:

• 2020 RECRUITING CLASS

- 5th ESPN	8	th 2479	11th Rivals		
• Recruits		ESPN	247 Comp	247	Rivals
Moses Moody	****	45th	45th	40th	56th
POSITION		10th SG	9th SG	8th SG	12th SF
KK Robinson	****	82nd	61st	39th	65th
POSITION		19th PG	11th PG	8th PG	14th PG
Devo Davis	****	89th	113th	153rd	129th
POSITION		19th SG	15th CG	20th SG	27th SG
Jaylin Williams	****	94th	80th	93rd	59th
POSITION		15th C	15th C	13th C	10th C

• GRADUATE TRANSFERS

Jalen Tate **#5 (NBC Sports) #8** (247Sports) **#10** (CBS **AND** Stadium) Vance Jackson Jr. #8 (CBS) #32 (ESPN) #18 (Stadium) Justin Smith #11 (Stadium) #22 (ESPN)

• SIT-OUT TRANSFERS

JD Notae #29 (ESPN) Connor Vanover **#44 (ESPN)**

Poll Wins

Arkansas defeated #10 Missouri (86=81 in overtime) in Columbia.

- ^ The win was the Razorbacks' first over an AP top 10 program since defeating #5 Texas on Jan. 27, 2016, in Bud Walton Arena.
- ^ It was additionally the Hogs' first road win over an AP top 10 team since handing #10 Tennessee a 73-69 defeat on Feb. 25, 2006.
- ^ In fact, it was just Arkansas' fifth-ever road win over an AP top 10 team and, like today. the Razorbacks trailed at halftime in all five wins.
- Two games later, Arkansas defeated Alabama in Fayetteville. The #20 Arkansas vs #6 Alabama game on Feb. 24 was the first top 25 match-up in Bud Walton Arena since then #16 Arkansas defeated then #13 South Carolina. Feb. 18, 1998.
- ^ It was Arkansas' first win over a team ranked #6 since beating then #6 Kentucky on Feb. 20. 1999.
- ^ The 15-point win over a top 10 program is the fifth-largest margin of victory by the Razorbacks all time. (HogStats.com). The top four margins of victory vs top 10 include: +27 vs. #8 Alabama (1/6/2007), +17 at #8 Kentucky (1/25/92), +16 vs #2 Auburn
- Arkansas beat two top 10 teams this year (at #10 Missouri and vs #6 Alabama) in the nation in the same season since the 2008-09 season, taking down #4 Oklahoma, 96-88, on Dec. 20, 2008, and #7 Texas, 67-61, on Jan. 6, 2009.
- ^ The last time Arkansas beat two top 10 programs in the same month was Feb. 2006 versus #10 Florida, 85-81, on Feb. 18, 2006, and #10 Tennessee, 73-69, on Feb. 25, 2006.
- Including the two wins this season over top 10 opponents, the Razorbacks' are just 13-32 versus top 10 opponents since 2000 - including three wins (two this year) since 2010.
- Arkansas defeated #21 Texas Tech in the NCAA second round.
- ^ The last time Arkansas had at least three wins over a ranked team was 2007-08 when the Hogs had four
- ARKANSAS IS NOW 101-154 WHEN FACING A RANKED TEAM.
- Arkansas is 404-115 all-time (9-1 this year) when playing as a ranked AP team.
- ^ Arkansas, then #24, beat Florida is its return to the poll since Jan. 6, 2018,
- ^ Arkansas beat #6 Alabama and LSU in the same week as the #20 team.
- ^ Arkansas beat South Carolina and Texas A&M as the #12 team (AP) in the land.
- ^ Arkansas was 1-1 at the SEC Tournament as the #8 team.
- ^ Arkansas is 3-0 in the NCAA Tournament as the #10 team.
- Eric Musselman is 47-13 when his team is ranked in either poll, 9-1 at Arkansas.

The Avengers

- Arkansas is 5-0 this year when playing an opponent for a second time, including avenging losses to #10 Missouri, #6 Alabama and LSU. Arkansas also swept Auburn and Oral Roberts.
- In his Coach Muss' two years at Arkansas, the Hogs are 8-2 when playing an opponent twice in the same year.
- ^ Last year, Arkansas was swept by Miss State and Arkansas beat A&M the first meeting (SEC opener) but lost to the Aggies in the second meeting (season finale).
- Arkansas is 6-1 when trying to avenge a loss under Coach Musselman
 - ^ Last year: 3-1 Avenged losses to Missouri, Tennessee and LSU but lost when trying to avenge its loss to Miss State.
 - ^ This year, 3-0 Avenged losses to Missouri, Alabama and LSU.

GroundHog Month

- Arkansas went undefeated in February (6-0) for the first time since 1993-94.
- Also this year, Arkansas was undefeated in November (2-0) and December (7-0).
- ^ The last time the program had multiple undefeated months was 1993-94 1-0 in Nov., 7-0 in Dec.. 8-0 in Feb and 1-0 in April.

"Zero" Coincidence

- There is "zero" coincidence that Arkansas won 12 straight SEC games and 14 of the last 16 - thanks to #0 a "healthy" Justin Smith.
- Smith was injured in the first half of the SEC season-opening win at Auburn and had ankle surgery the next day (Jan. 1). Arkansas lost three of the next four games with Smith sidelined and dropped a decision at Alabama with a limited Smith back in the lineup – 14 days after his surgery.
- Since that Alabama game. Arkansas is 14-2 over the last 16. The Hogs are 23-3 with Smith in the starting lineup (lost at Alabama in perhaps a premature return to the lineup, lost a four-point game at Oklahoma State - game was tied with 30 seconds to go and lost a six-point game to LSU in the SEC semis - a game Arkansas was down 1 with 37 seconds left).
- Over the last 17 games, Smith is averaging 15.4 ppg and 7.8 rpg while shooting 59.5% from the field with 36 assists (2.1 avg) and 21 steals (1.2).
- Vs Mississippi State, Smith had a double-double with 10 points and 10 rebounds.
- At Oklahoma State, Smith led the team in scoring (18), rebounds (7) and assists, tying his career-high.
- At Missouri, Smith led the team in scoring (19) and rebounds (6) and tied for the team lead in assists (3).
- Vs Florida, Smith had 15 points (7=9 FG) with six rebounds and career-highs in steals (5) and assists (4).
- Vs Alabama, Smith had a double-double with 11 points and 12 rebounds.

- Vs LSU, Smith recorded his second-straight double-double (19 pts & 10 reb)
- At South Carolina, Smith had 22 points and 8 rebounds.
- Had 21 points and 8 rebounds in the SEC quarterfinal win over Missouri with three assists and two steals
- Added 21 points (10-of-13 FG) and seven rebounds vs LSU in the SEC semis.
- Versus Colgate, had a career-high 27 points making a career-high 11-of-13 at the free throw line – while tying a career-high with five steals ... He added 12 rebounds for his fifth double-double this season.
- Versus Texas Tech, he scored 10 in both halves to lead the team with 20 points.
- Versus Oral Roberts, Smith had his sixth double-double of the year with 12 pints and 14 rebounds, including 11 offensive boards.

No One Made 2 Bigger Plays Than Tate One Week, Except Maybe...

- Jalen Tate was not named the SEC Player of the Week after leading Arkansas to two road wins at Kentucky and at #10 Missouri. However, it would be hard to argue no player made two bigger plays in clutch moments that led to a win ... except his own teammates.
- **1A.** At Kentucky and Arkansas down one, **JALEN TATE** got an offensive rebound with seven seconds left, was fouled and sank two free throws to give Arkansas an 81-80 lead.
- **1B.** Kentucky still had a chance but **DAVONTE DAVIS** followed through with his prediction during a timeout between Tate's free throws that he would make the game winning steal.
- **2A.** With Arkansas up one and 21 seconds left in overtime, Missouri's Dru Smith looked to have a clean line to the basket for a layup. However, .**JALEN TATE** chased him down from behind and blocked the shot.
- **2B.** Tate's block was initially ruled basket interference. After review, it was deemed a clean block. However, by rule, the ball was dead and went to Missouri on alternating possession. On the ensuing play, **MOSES MOODY** stripped Parker Braun, was fouled and made two free throws to put the Hogs up three with 12 seconds left.
- **2C.** With the game still in doubt after Moody's free throws, **DAVONTE DAVIS** picked up Xavier Pinson three-quarter court and got his hand on Pinson's final shot attempt witth 3.7 seconds left that Justin Smith grabbed.
- **2D. JUSTIN SMITH** was fouled, made both free throws to seal the win.
- As a side note, MOSES MOODY was named the College Sports Madness SEC Player of the Week for a second time this season after the Kentucky and Mizzou wins.


Sixth Man Has Fourth-Best

- JD Notae carried Arkansas in its SEC quarterfinal win over Missouri.
- ^ Notae scored 27 points, his best as a Razorback and the fourth-best output of his career
- ^ It was his fifth 20-point game of the season and his 20th 20-point game of his career.
- ^ Scored 12 points during a 16-0 run in the first half to turn a 10-pt deficit (Mizzou's largest lead) into a 6-pt lead
- ^ Scored 16 of the team's 32 first-half points.
- ^ Made a desperation bank shot in the lane as the shot clock was expiring and 1:19 left in the game to put the Hogs' up five (65-60).

J Tate the Great

- Jalen Tate has been exactly what was expected of him ... a long, lock-down defender that is a strong rebounder and pass-first point guard that can score. In other words a stat sheet stuffer.
- During Arkansas' 12-game SEC win streak, Tate averaged 11.6 ppg with a team-best 41 assists and a team-best 17 steals while shooting 50% from the field and 35.5% from 3PT.
- Versus Colgate, Tate scored 17 points and tied a season-high with seven rebounds.
 He added four assists and only committed one turnover in 38:13.
- Versus Texas Tech, Tate was just 2-of-9 from the field but scored 10 points as he made 6-of-6 free throws.
- IN THE NCAA TOURNEY, TATE
- Ranks 2nd on the team with 16.3 ppg
- Averaging 4.7 rebounds
- Leads the team with 12 assists and just four turnovers
- Is 13-of-14 from the free throw line.
- Shooting 43.6% from the field
- ^ He has scored at least 12+ points 16 times this season.
- ^ Thanks to a career-high 11 assists versus UCA and adding 10 versus Georgia, he has a team-best 113 assists.
- ^ In both his double-doubles (UCA and UGA), Tate had a combined 21 assists with just one turnover.
- ^ Has at least four rebounds 18 times






HIGHEST PRAISI

- · Hall of Fame coach Nolan Richardson certainly knows a thing or two about playing defense.
- The architect of "40 Minutes of Hell" recently said of Arkansas' defense on a radio interview...

"Their half-court defense is as strong or as good as any defense I've ever seen."

- Nolan Richardson Hall of Fame Basketball Coach



Patrick On Australian National Team Staff

Basketball Australia released its Australian Men's Basketball Squad for the Tokyo 2020 Olympic Games, and it was announced that University of Arkansas associate head basketball coach David Patrick will serve as assistant coach for this campaign.

Patrick has previously served on the "Boomers" staff, helping the National Team qualify for the Olympics with its performance at the 2019 FIBA Basketball World Cup. Brian Goorjian, who led the National Team at the 2004 and 2008 Olympics, returned to the Boomers as head coach in November 2020 and has asked Patrick to remain on staff this summer.

"I am honored to once again serve with the Australian National team," Patrick said. "I am thrilled Coach Goorjian elected to have me be a part of his staff. We have a lot of NBA, NBL and world-class talent on this squad. Having Coach Goorjian back as the head coach gives us a great opportunity to win a gold medal. I have deep roots in Australia and know the great talent the country has and continues to produce. This is a great honor, and I am thankful to Arkansas head coach Eric Musselman and everyone at the University for allowing me to pursue this opportunity."

The Boomers, currently ranked #3 in the world, reached the semifinals at the 2019 FIBA World Cup.

This Australian Squad includes three NBA players Patrick recruited and coached at previous collegiate coaching stops, including **Patty Mills** (San Antonio Spurs), **Matthew Dellavedova** (Cleveland Cavaliers) and **Ben Simmons** (Philadelphia 76ers).

"Coach Patrick is highly regarded for his coaching and teaching capabilities as well as his personal qualities," said Jan Stirling, general manager High Performance Basketball Australia. "He brings added value of having a deep understanding of our Australian basketball system. Like us, Arkansas has also recognized his depth of knowledge and experience as a respected and valued member to the program and community."

Patrick grew up in Melbourne, Australia, and moved to the United States during high school. He calls himself the "Bermuda Triangle" as he was born in Bermuda and has tri-citizenship in Bermuda. Australia and the United States..



This Devo Gets Satisfaction

- · Davonte "Devo" Davis is making a name for himself as making clutch plays in key
- ^ At Kentucky: Had a steal in the steal in the final seconds to seal the win
- ^ At Missouri: Up 3 pts, blocked a 3-pt shot with 3.7 seconds to seal the win
- ^ Vs. Texas A&M: Had two steals in the final minute to seal the win
- ^ Vs. Colgate, he had steals on back-to-back possessions to start a 17-0 run to end the first half with a layup at the buzzer to give Arkansas a 36-33 lead.
- ^ Vs. Texas Tech, Red Raider leading scorer had zero shot attempts over the final 10 minutes - was 0-of-1 FT - while scoring 15 point and grabbing six boards.

Taking Charge

- · Arkansas has taken 61 charges this season (2.1 per game).
- Arkansas took 10 charges in the SEC Tournament, including nine in the guarterfinal vs Missouri thanks to five by Moses Moody and two by Justin Smith.
- · Jaylin Williams leads the team with 15 charges taken despite missing four games.
- Moses Moody DREW FIVE CHARGES VS MIZZOU IN THE SEC TOURNEY. He has 14 for the season to rank second on the team.
- · Jalen Tate is third with 12.

4 Hogs Top 1,000

- · Although Arkansas' roster has a lot of new faces, the roster has a lot of experience.
- Vance Jackson Jr., drained four 3-pointers during a 28-0 run in the first half of the season opener. With his fourth triple, Jackson eclipsed the 1,000-point plateau. He also grabbed his 500th career rebound in the game.
- Jalen Tate scored his 1,000th career point versus Central Arkansas and dished out his 300th career assist versus Lipscomb. With four boards in the Auburn win (1/20), he grabbed his for 400th career rebound.
- JD Notae scored his 1,000th career point in just his 66th career game played (vs Central Arkansas).
- · Justin Smith became the fourth member at Missouri. Needing just one point entering the game, the graduate transfer made two free throws at the 5:05 mark of the first half to break the barrier. With six rebounds vs Ole Miss, he eclipsed the 500-rebound plateau for his career.

PLAYER	CAREER PTS	TO REACH
VANCE JACKSON	JR 1,094	Scored 1,000th career pt vs MVSU
JALEN TATE	1,298	Scored 1,000th career pt vs UCA
JD NOTAE	1,325	Scored 1,000th career pt vs UCA
JUSTIN SMITH	1.192	Scored 1,000th career pt at MIZ

Moody Honored Dec. 7 and Feb. 15

· Arkansas guard Moses Moody was named the SEC Freshman of the Week and College Sports Madness SEC Player of the Week on Dec. 7. He was also named the College Sports Madness SEC Player of the Week on Feb. 15.

HONOR Dec. 7

- Moody averaged 21 points, 8.5 rebounds and two assists in wins over UT Arlington and Lipscomb. He made 70 percent of his shots from the field (14-of-20) - including 4-of-6 from 3-point range - while going 10-of-13 at the free throw line.
- The Little Rock product had game highs with 24 points and nine rebounds versus UTA to become the first Razorback freshman since Booby Portis in 2014 to have at least 24 and nine in a game. He followed that with an 18-point, eight-rebound performance versus Lipscomb. Moody made 7-of-his-8 shots, including 2-of-3 from 3-point range, while adding three assists in just 24 minutes played.

HONOR Feb. 15

- Moody averaged 15.0 points with 6.0 rebounds but made several highlight reel plays.
- At Kentucky, he led the team with seven rebounds and, after sitting most of the first half due to foul trouble, played all 20 minutes of the second half with 11 points and five rebounds. He made a steal that led to a fastbreak layup.
- At Missouri, he scored Arkansas' first seven points before picking up two early fouls and sitting most of the half. He finished with 16 points (6-of-6 at the FT line), five rebounds, two steals and two blocked shots. He played the final 25 minutes and three big plays in overtime.
- 1. Sank two free throws with 1:17 left to give Arkansas a one-point lead
- 2. Down one, had a key assist to put the Hogs back up one (82-81) with 58 ticks left
- 3. Up one and after Missouri retained possession on a "jump ball", Moody got a steal with 12 ticks left and he was fouled. He made both free throws to put the Hogs up three.

Moody Doubles Up as SEC Freshman of the Week

- Moses Moody was named the SEC Freshman of the Week in each of the last two weeks of the regular season.
- ^ First, Moody helped Arkansas get wins over the top two teams in the SEC (Alabama and LSU, who was tied for 2nd with Arkansas). Second, Arkansas closed the year with a road win at South Carolina and a home win versus Texas A&M.

MARCH 1 HONOR

Averaged 21.0 points and 6.5 rebounds and was a combined 27-of-33 at the free throw

Effort. Energy. Enthusiasm.

line in the two games.

- Set career highs in both games for assists and had a career-high for blocked shots.
- ALABAMA: 24 points 5 rebounds 4 assists 3 blocked shots 1 steal
- LSU: 18 points 8 rebounds 5 assists

MARCH 8 HONOR

- Averaged 28.0 points and 6.0 rebounds. Marked the 3rd time he scored a career-high 28.
- Combined 19-of-30 (63.5%) from the field and 9-of-17 (52.9%) in the two games.
- Played 70 minutes in the two game with ZERO TURNOVERS.
- At South Carolina: 28 points 7 rebounds 2 assists 2 steals
- Versus Texas A&M: 28 points 5 rebounds 2 assists 2 steals Made a career-high 5 3-pointers (5-of-8)
- Made a crucial block at the rim on a dunk attempt with the game tied and 1:30 left in the contest.

3-Ball Streak Continues

- On Feb. 9, 2019, Mason Jones made a 3-pointer at 18:43 of the first half at South Carolina to mark the 1,000th-straight game Arkansas made at least one triple.
- Arkansas fans were getting nervous the streak might end versus Texas Southern in 2019-20. The Razorbacks were 0-of-13 from distance in the first half. However, Isaiah Joe opened the second half with a triple and would make six in the period en route to 29 second-half points - 33 total.
- · Arkansas ranks third on the NCAA active list of teams that have made at least one 3-pointer.

1. UNLV 1,127 consecutive games (season complete) 2. Duke 1,112 consecutive games (season complete) 3. ARKANSAS 1,075 CONSECUTIVE GAMES (THRU 3/27) 4. Western Kentucky 1,068 consecutive games (season complete)

- UNLV and Princeton (959 straight games) have made a 3-pointer in every game since the NCAA adopted the rule in 1986-87.
- The last game Arkansas did not make a 3-pointer was when the Razorbacks went 0-for-2 at Texas on Jan. 07, 1989.










- The Southeastern Conference unveiled its 17th annual men's basketball coaches preseason All-SEC team Thursday with Arkansas junior guard Desi Sills being named to the second team.
- · The Jonesboro product showed great improvement from his freshman to his sophomore season as nearly all his numbers virtually doubled including his scoring (5.3 avg. to 10.6 avg.), his minutes (from 16.9 avg. to 31.2 avg.), 3-pointers made (29 to 47) and rebounds (1.3 avg. to 3.0 avg.).




- Arkansas guard Moses Moody was named the SEC men's basketball Freshman of the Week on Dec. 7.
- · Moody averaged 21 points, 8.5 rebounds and two assists in wins over UT Arlington and Lipscomb. He made 70 percent of his shots from the field (14-of-20) - including 4-of-6 from 3-point range - while going 10-of-13 at the free throw line.
- The Little Rock product had game highs with 24 points and nine rebounds versus UTA. He followed that with an 18-point, eight-rebound performance versus Lipscomb. Moody made 7-of-his-8 shots, including 2-of-3 from 3-point range, while adding three assists in just 24 minutes played.




- · After wins over the top two teams in the SEC, Arkansas guard Moses Moody was named the SEC Freshman of the
- · Moody averaged 21.0 points and 6.5 rebounds while setting career highs in both games for assists and a career-high for blocked shots against Alabama.
- · Versus Alabama, he scored 24 points with 5 rebounds, a then career-high 4 assists, a career-high 3 blocked shots and 1 steal. Moody was additionally a career-best 16-of-19 at the free throw line.
- Versus LSU, he added 18 points, 8 rebounds and a careerhigh 5 assists
- · Was a combined 27-of-33 at the free throw line in the two games.



- After wins over #6 Alabama and LSU, who was tied for 2nd in the SEC, Arkansas was named the National Team of the Week by Andy Katz of NCAA March Madness.
- Arkansas clinched the #2 seed at the SEC Tournament.
- The wins capped a 6-0 February for the Razorbacks with five NCAA QUAD 1 wins.



- In a continuing effort to recognize the accomplishments of student-athletes beyond the field of competition, the SEC once again highlighted a Community Service Team for men's basketball for the 2020-21 season. Freshman Moses Moody was selected as Arkansas' representative.
- Moody has established himself as a leader prior to his arrival at Arkansas and he has continued to do so since arriving on campus. He is a member of the school's Student-Athlete Advisory Committee and serves on Arkansas Athletics' African American Student-Athlete Leadership Council. It was through the latter that he helped the Department develop an "EQUALITY" initiative that resulted in all Razorback uniforms and playing facilities featuring the "EQUALITY" logo. Moody additionally did a virtual book reading for elementary children as well as doing a social media post to discuss the importance of voting.



- · Arkansas head coach Eric Musselman was named one of 10 semifinalists for the 2021 Werner Ladder Naismith Men's Coach of the Year given by the Atlanta Tipoff Club.
- Musselman, who is in his second year at Arkansas, led the Razorbacks to a second-place finish in the SEC during the regular season to earn a double-bye to this year's SEC Tournament. Last year, Arkansas (20-12) was the #11 seed at the SEC Tournament - playing in the opening round of the event. Arkansas was picked to finish sixth in this year's SEC preseason media poll.



- Moses Moody scored 28 points in both wins at South Carolina and versus Texas A&M - to earn SEC Freshman of the Week honors for the second straight week and third time this season. He shared the honor with LSU's Cameron Thomas on Mar. 8.
- Moody joins elite company Daniel Gafford (2017-18), Bobby Portis (2012-13) and Patrick Beverly (2006-07) - as the only Razorbacks to be a three-time SEC Freshman of the Week honoree.
- Moody tied his career high by scoring 28 points in both wins while shooting a combined 19-of-30 (63.5%) from the field and 9-of-17 (52.9%) in the two games (tying his career-high with four triples at USC only to top it with five versus Texas A&M) while playing 70 minutes with zero turnovers.



- · JD Notae was voted the SEC Sixth-Man of the Year by the league's coaches. He becomes the second Razorback to be earn the honor, joining Eric Ferguson (2006).
- Was the team's first substitute off the bench 12 times and Arkansas was 11-1 in such games.
- In the SEC through the regular season, ranked 9th in free throws made (79), 12th in field goals made, 12th in 3-pointers made (44), 13th in steals and 13th in total
- Shot 20 percentage points better from 3-point range in SEC games (.347) than he did for the season (.328).




- JD Notae was named the National Sixth Man of the Year by Bleacher Report. According to the website...
- Notae as been a microwave scorer for the Razorbacks. The second Notae comes off the bench, he's ready to let
- He averages 23.1 points per 40 minutes, as well as 5.7 rebounds, 3.5 assists and 2.6 steals. Already this season, there have been nine games in which Notae scored at least 18 points off the bench. And despite playing only 22.3 minutes on average, he ranks second on the team at 12.9 points per game.
- Notae is going to catch a lot of people by surprise with his explosiveness off the bench during the NCAA tournament.













- Moses Moody was named consensus first team All-SEC as well as the SEC Freshman of the Year (Coaches) and SEC Newcomer of the Year (Media).
- 9th Razorback (11 total honors) to be a consensus first team All-SEC pick.
- · 1st Razorback freshman to be named AP first team and the 2nd to be named Coaches first team All-SEC.
- · 2nd Razorback to be named SEC Freshman of the Year and 3rd to be AP Newcomer of the Year.
- Is the 11th Razorback (15 total honors) to earn first team All-SEC by the coaches and 11th Razorback (13 total honors) to earn first team AP first-team by the media.
- Gives Arkansas its 19th member of the SEC All-Freshman team.











2021 SEC POSTSEASON HONORS

FIRST TEAM ALL-SEC - AP

Herb Jones, Alabama MOSES MOODY, ARKANSAS

Scotty Pippen Jr., Vanderbilt Cameron Thomas, LSU Trendon Watford, LSU

SECOND TEAM ALL-SEC - AP

Tre Mann, Florida Sahvir Wheeler, Georgia John Petty, Alabama Jeremiah Tilmon, Missouri Dru Smith, Missouri

"OF THE YEAR" HONORS - AP

Coach of the Year: Nate Oats, Alabama Player of the Year: Herbert Jones, Alabama Newcomer of the Year: MOSES MOODY, Arkansas

FIRST TEAM ALL-SEC - COACHES

Herbert Jones, Alabama John Petty Jr., Alabama

MOSES MOODY, ARKANSAS

Tre Mann. Florida Cameron Thomas, LSU Devontae Shuler, Ole Miss Dru Smith, Missouri Scotty Pippen Jr., Vanderbilt

SECOND TEAM ALL-SEC - COACHES

Jaden Shackelford, Alabama Colin Castleton, Florida Sahvir Wheeler, Georgia Javonte Smart, LSU Trendon Watford, LSU D.J. Stewart Jr., Mississippi State Jeremiah Tilmon, Missouri AJ Lawson, South Carolina

SEC ALL-FRESHMAN - COACHES

Joshua Primo, Alabama

MOSES MOODY, ARKANSAS

Sharife Cooper, Auburn KD Johnson, Georgia Isaiah Jackson, Kentucky Cameron Thomas, LSU Keon Johnson, Tennessee Jaden Springer, Tennessee

SEC ALL-DEFENSIVE - COACHES

Herbert Jones, Alabama Isaiah Jackson, Kentucky Abdul Ado, Mississippi State Dru Smith, Missouri Yves Pons, Tennessee

"OF THE YEAR" HONORS - COACHES

Coach of the Year: Nate Oats, Alabama Player of the Year: Herbert Jones, Alabama Scholar-Athlete of the Year: Dylan Disu, Vanderbilt Freshman of the Year: MOSES MOODY, Arkansas Sixth-Man of the Year: JD NOTAE, Arkansas Defensive Player of the Year: Herbert Jones, Alabama

SEC COMMUNITY SERVICE TEAM

Tyler Jones, Alabam

MOSES MOODY, ARKANSAS

Babatunde Akingbola, Auburn Anthony Duruji, Florida P.J. Horne, Georgia Olivier Sarr, Kentucky Aundre Hyatt, LSU Jarkel Joiner, Ole Miss Abdul Ado, Mississippi State Mitchell Smith, Missouri Alanzo Frink, South Carolina John Fulkerson, Tennessee Emanuel Miller, Texas A&M Isaiah Rice, Vanderbilt



2020-21 SEC STANDINGS THROUGH SATURDAY - MAR 27 SEC PCT. HOME AWAY OVERALL PCT. **HOME ROAD NEUTRAL** STRK **W8** 1. ALABAMA 16-2 .889 9-0 7-2 26-6 .813 12-1 7-3 2. ARKANSAS 13-4 .765 8-1 5-3 25-6 .807 16-1 5-4 4-1 W3 3. LSU 11-6 .647 7-1 4-5 19-10 .655 11-2 4-6 4-2 L1 4. TENNESSEE 10-7 .588 6-3 4-4 18-9 13-3 4-4 1-2 L2 .667 5. FLORIDA 9-7 .563 5-3 4-4 15-10 .600 6-3 5-5 4-2 L1 6. OLE MISS 10-8 .556 6-3 4-5 16-12 .571 10-4 5-6 1-2 L2 7. MISSOURI 8-8 .500 3-4 5-4 16-10 .615 8-4 6-4 2-2 L2 8. KENTUCKY 8-9 .471 4-4 4-5 9-16 .375 5-6 4-6 0-4 L1 9. MISSISSIPPI STATE 8-10 .444 3-6 5-4 18-14 .533 9-6 5-4 4-4 W3 10. GEORGIA 7-11 .389 5-5 14-12 .539 12-5 2-6 0-1 L2 2-6 4-5 3-6 **AUBURN** 7-11 .389 13-14 .482 8-5 3-8 2-1 W1 12. SOUTH CAROLINA 4-12 .250 2-6 2-6 6-15 .286 3-6 2-7 1-2 L3 13. TEXAS A&M 2-8 .200 1-4 1-4 8-10 .444 6-4 2-4 0-2 L3 3-13 .188 2-6 1-7 9-16 14. VANDERBILT .360 6-7 2-8 1-1 L1

AP (Mar 15)					COACHES (Mar 15)				
1	Gonzaga (60)	26-0	1,500	1	Gonzaga	26-0	800		
2	Illinois	23-6	1,415	2	Illinois	22-6	745		
3	BAYLOR	22-2	1,397	3	BAYLOR	22-2	737		
4	Michigan	20-4	1,280	4	Michigan	20-4	676		
5	ALABAMA	24-6	1,242	5	ALABAMA	24-6	668		
6	Houston	24-3	1,145	6	Houston	23-3	587		
7	Ohio State	21-9	1,138	7	Ohio St.	21-8	586		
8	lowa	21-8	1,132	8	Iowa	21-8	549		
9	Texas	19-7	993	9	Texas	19-7	488		
10	ARKANSAS	22-6	895	10	ARKANSAS	22-6	472		
11	OKLAHOMA ST	20-8	891	11	Kansas	20-8	433		
12	Kansas	20-8	803	12	OKLAHOMA ST	20-8	402		
13	West Virginia	18-9	745	13	West Virginia	18-9	395		
14	Florida State	16-6	651	14	Florida State	16-6	391		
15	Virginia	18-6	584	15	Virginia	18-6	347		
16	San Diego State	23-4	521	16	Loyola-Chicago	24-4	312		
17	Loyola Chicago	24-4	513	17	Villanova	16-6	289		
18	Villanova	16-6	490	18	San Diego St.	23-4	273		
19	Creighton	20-8	411	19	Creighton	20-8	245		
20	Purdue	18-9	382	20	Purdue	18-9	206		
21	TEXAS TECH	17-10	271	21	TEXAS TECH	17-10	132		
22	Colorado	22-8	243	22	Colorado	22-8	127		
23	BYU	20-6	125	23	Southern Cal	22-7	104		
24	Southern Cal	22-7	125	24	Virginia Tech	15-6	101		
25	Virginia Tech	15-6	118	25	Oregon	20-6	73		

RECEIVING VOTES: Georgia Tech 103, RECEIVING VOTES: Brigham Young 55; **TENNESSEE 72**, St. Bonaventure 71, St. Bonaventure 42; Oklahoma 42; Con-Connecticut 62, **LSU 54**, Oregon 40, Oklahoma 40, Wisconsin 26, Winthrop 10, Clemson 5, UC Santa Barbara 2, MISSOURI 2, Cleveland State 3; Clemson 3; Georgetown 2; UCLA 1; UC 2, Georgetown 1

necticut 33; Georgia Tech 18; Wichita St 14: LSU 13: Drake 10: TENNESSEE 9: Winthrop 8; MISSOURI 8; North Texas Santa Barbara 1.

HOGS IN THE POLLS WEEK AP COACH NET Preseason RV/#45 NA RV/#40 No Poll Nov. 30 NA RV/#38 NA Dec. 7 RV/#38 RV/#39 Dec. 14 Dec. 21 RV/#29 RV/#28 Dec. 28 RV/#29 RV/#31 NA Jan. 4 RV/#37 RV/#34 24 RV/#35 RV/#39 Jan. 11 20 Jan. 18 35 --RV/#38 33 Jan. 25 Feb. 1 33 RV/#40 RV/#41 Feb. 8 29 RV/#28 24 Feb. 15 24 Feb. 22 20 20 26 13 19 Mar. 1 12 Mar. 8 8 8 16 Mar. 15 10 10 FINAL

	FINAL
	THE LAST TIME ARKANSAS
	• Ranked on AP Poll Date Top 16-25: #20 02/22/21 Top 11-15: #12 03/01/21
	Top 2-5: #5 03/07/95
	• Vs. Ranked AP Opp - Last Win Top 25: 101-154 (LAST Ways #6 Alabama 2021) #25: 3-4 Vanderbill 1/31/12
	#24: 1-3 Vanderbilt 2/23/00 #23: 3-7 vs Florida (SEC) 3/9/18
	#22: 4-2 Kentucky (OT) 2/23/11 #21: 5-3 Texas Tech (NCAA) 3/21/21
	#20: 10-5 Michigan 1/21/12
	#19: 8-3 at LSÚ 2/2/19 #18: 5-7 at Ole Miss 1/31/10
;	#17: 2-3 at Kentucky 2/27/14 #16: 3-7 LSU 1/20/07 #15: 3-5 Mississippi State 1/7/12
	#15: 3-5 Mississippi State 1/7/12 #14: 5-7 Auburn 2/27/18
	#13: 6-3 Kentucky (OT) 1/14/14 #12: 6-9 Alabama 1/27/07
;	#11: 5-8 Missouri 12/5/95 #10: 5-4 at Missouri 02/13/21
)	#9: 2-5 Arizona 04/02/94 #8 3-4 Alabama 1/6/07
	• Vs. Kanked AP Opp - Last Win Top 25: 101-154 (LSX) Wavs 16 Abbama 202) #25: 3-4 Vanderbiit 1/31/12 #24: 1-3 Vanderbiit 2/39/18 #22: 4-2 Kentucky (SC) 2/23/11 #20: 10-5 Michigan 1/21/12 #20: 10-5 Michigan 1/21/12 #20: 10-5 Michigan 1/21/12 #16: 3-7 LSU 2/21/19 #18: 5-7 at 10 EMISS 1/31/10 #17: 2-3 at Kentucky 2/21/14 #16: 3-7 LSU 1/20/07 #15: 3-5 Mississippi State 1/7/12 #16: 3-7 LSU 1/20/07 #15: 3-5 Mentucky 2/21/18 #14: 5-7 Auburn 2/21/18 #13: 6-3 Kentucky (01) 1/41/4 #12: 6-9 Alabama 1/27/07 #15: 5-8 Missouri 12/59/07 #10: 5-4 Alabama 1/27/07 #17: 1-5 Missouri 0/3/18/19: 2-5 Arizona 04/02/94 #18 3-4 Alabama 1/6/07 #17: 1-5 Texas 1/6/07 #17: 1-5 Tex
	#5: 4-4 Texas A&M 1/27/16 #4: 5-12 Oklahoma 12/30/08
	#3: 0-14 #2: 6-8 Florida 2/5/13
	#1: 1-11 vs. UNC (at PB) 2/12/84

Effort. Energy. Enthusiasm.

NCAA TOURNAMENT ELITE 8

Monday, March 29	TV	(ET)
(2) Houston vs. (12) Oregon State	CBS	7:15 p.m.
Lucas Oil Stadium		
(1) Baylor vs. (3) Arkansas	CBS	9:57 p.m.
Lucas Oil Stadium		
Tuesday, March 30	TV	(ET)
TBD	TBS	7 p.m.
Lucas Oil Stadium		,
TBD	TBS	9:45 p.m.
Lucas Oil Stadium		
Final Four – Saturday, April 3	TV	(ET)
TBD	CBS	5 p.m.
Lucas Oil Stadium Un	ity	
TBD	CBS	8:30 p.m.
Lucas Oil Stadium Uni	ity	
Championship — Monday, April 5	TV	(ET)
TBD	CBS	9 p.m.

2020-21 SEC PRESEASON MEDIA POLL

Lucas Oil Stadium Unity

8. South Carolina 9. Ole Miss 10. Missouri 11. Texas A&M 12. Mississippi State 13. Georgia 14. Vanderbilt
14. Vanderbiit

	O. ARRANSAS			io. ocorgiu					
	7. A	uburn		1	l4. Van	derbi	lt		
•		d By # - Last		• <u>L</u>	ast Time • HOM	Beat I	Ranked (
шаг	T TO I	OP 25: 404-11		шаг			• ROAI		
#25	: 6-2	W, Iona	11/30/14		Vandy	1/31/12	-	(0-0	
124	7-0	W, Florida	2/16/21		Vandy	2/23/00	-	(0-0	
#23	: 61	W, at Vanderbilt	1/10/15		LSU	3/3/92	Texas	3/3/9	
#22	: 8-5	L, at Auburn	1/6/18	#22:	Kentucky	2/23/11	-	(0-1	
#21:	6-4	L, North Texas	12/5/00	#21:	Texas A&M	2/17/18	S. Carolina	2/15/1	
#20	19-5	W, LSU	2/27/21	#20:	Michigan	1/21/12	Alabama	2/28/0	
#19:	16-7	L, Ole Miss	1/17/15	#19:	Auburn	3/5/00	LSU	2/2/1	
#18:	18-8	L, LSU	3/7/15		Vandy		Ole Miss	1/31/1	
#17:	1/1.4	L, #21 Iowa (NCAA)	3/13/99		Ole Miss		Kentucky	2/27/1	
#11. #1/.	19.7	L, #21 IUWd (NGAA)	J [J 77		LSU	1/20/07		(0-4	
#16	1/10	L, #7 Kentucky (SEC)	3/7/98		Miss State			(0-2	
#15:		L, Southern Miss	11/18/00	#14:		2/27/18		(0-3	
#14:	28-4	W, Vanderbilt	2/7/98				_		
#13:	13-3	W, Centenary	12/18/97		Kentucky	1/14/14		(0-1	
#12	21-8	W, Texas A&M	3/6/21		Texas	2/6/82	-	(0-5	
#11:	20-6	W, South Carolina	2/15/92		Missouri	12/5/95	Texas	2/1/7	
#10	153	W, ORU (NCAA)	3/27/21		Florida	2/18/06	Missouri	2/13/2	
#9:		W, #5 Kentucky	1/29/95	#9:			Arizona	12/6/9	
ĦŔ	9-10	L, LSU (SEC)	1/29/95 3/13/21	#8	Alabama	1/6/07	Kentucky	1/25/9	
#8 #7:	18-2	W, Auburn	3/4/95	#7:	Texas	1/6/09	•	(0-1	
#6:	21-3	L, UCLA (NCAA)	4/3/95		Alabama	2/24/21	-	(0-5	
#O. #C.		L, UCLA (NGAA)	4/3/73	#5:	Texas A&M	1/27/16	-	(0-1	
#5:	13-8	L, #3 Kentucky (SEC)	311473	#4:	Oklahoma	12/30/08	Kentucky	2/9/9	
#4:	13-2	W, at Missouri	12/3/94	#3:		(0-1)	- '	(0-3	
#3:		W, Tennessee	1/7/95	#2:	Florida	2/5/13		(0-5	
#2:	38-4	W, Duke (NCAA)	4/4/94	#1:		(0-2)	*	(0-2	
#1:	16-4	W, #14 Georgetown	11/27/94		Note: beat i	#1 UNC (2/1	2/84) in Pine	Bluff	

Versus 2020-21 Opponents

NON-CONFERENCE

SCHOOL	GMS	SERIES RECORD	Н	Α	N	LAST MEETING
Abilene Christian	1	Arkansas Leads, 1-0	1-0	0-0	0-0	H - W, 85-72 (12/20/20)
Baylor	143	Arkansas Leads, 96-47	53-11	37-32	6-4	N - L, 47-70 (12/30/09)
Central Arkansas	7	Arkansas Leads, 7-0	4-0	3-0	0-0	H - W, 100-75 (12/12/20)
Colgate	1	Arkansas Leads, 1-0	0-0	0-0	1-0	N - W, 85-68 (03/19/21)
Lipscomb	2	Arkansas Leads, 2-0	2-0	0-0	0-0	H - W, 86-50 (12/05/20)
Miss Valley State	6	Arkansas Leads, 6-0	6-0	0-0	0-0	H - W, 142-62 (11/25/20)
North Texas	16	Arkansas Leads, 16-0	9-0	1-0	6-0	H - W, 69-54 (11/28/20)
Oklahoma State	53	Arkansas Trails, 15-38	10-9	4-14	1-15	A - L, 77-81 (01/30/21)
Oral Roberts	14	Arkansas Leads, 12-2	8-0	1-2	3-0	N - W, 72-70 (03/37/21)
Southern	3	Arkansas Leads, 3-0	2-0	0-0	1-0	H - W, 79-44 (12/09/20)
Texas-Arlington	9	Arkansas Leads, 9-0	7-0	1-0	1-0	H - W, 72-60 (12/02/20)
Texas Tech	80	Arkansas Trails, 40-40	24-11	11-24	5-5	N - W, 68-66 (03/21/21)

SOUTHEASTERN CONFERENCE

		* * * * * * * * * * * * * * * * * * * *				
SCH00L	GMS	SERIES RECORD	Н	Α	N	LAST MEETING
Alabama	65	Arkansas Leads, 36-29	20-6	8-21	8-2	H - W, 81-66 (02/24/21)
 SEC Only 	55	Arkansas Leads, 29-26	20-6	8-19	1-1	
Auburn	56	Arkansas Leads, 36-20	22-5	13-14	1-1	H - W, 75-73 (01/20/21)
 SEC Only 	55	Arkansas Leads, 36-19	22-5	13-14	1-0	
Florida	39	Arkansas Trails, 13-26	9-7	2-14	2-5	H - W, 75-64 (02/16/21)
 SEC Only 	39	SAME		SAME		
Georgia	40	Arkansas Leads, 24-16	12-3	6-10	6-3	H - W, 99-69 (01/09/21)
• SEC Only	40	SAME		SAME		
Kentucky	45	Arkansas Trails, 12-33	7-8	4-15	1-10	A - W, 81-80 (02/09/21)
• SEC Only	40	Arkansas Trails, 12-28	7-8	4-13	1-8	
LSU	72	Arkansas Leads, 38-34	21-8	12-19	5-7	N - L, 78-71 (03/13/21)
 SEC Only 	63	Arkansas Leads, 34-29	21-8	11-18	2-3	
Ole Miss	83	Arkansas Leads, 50-33	17-11	9-20	24-2	H - W, 74-59 (01/27/21)
• SEC Only	54	Arkansas Leads. 28-27	17-10	9-18	1-0	
Mississippi State	65	Arkansas Leads, 34-31	22-8	7-22	5-1	H - W, 61-45 (02/02/21)
• SEC Only	56	Arkansas Leads, 29-27	21-7	6-20	2-0	
Missouri	56	Arkansas Leads, 30-26	17-10	11-16	2-0	N - W, 70-64 (03/12/21)
 SEC Only 	19	Arkansas Leads. 11-8	7-2	3-6	1-0	
South Carolina	36	Arkansas Leads, 21-15	11-5	7-8	3-2	A - W, 101-73 (03/02/21)
• SEC Only	36	SAME		SAME		
Tennessee	44	Arkansas Trails, 21-23	11-4	4-14	6-5	A - L, 79-74 (01/06/21)
• SEC Only	40	Arkansas Trails, 18-22	11-4	4-14	3-4	
Texas A&M	161	Arkansas Leads, 104-57	59-15	38-38	7-4	H - W, 87-80 (03/06/21)
• SEC Only	15	Arkansas Leads 9-6	7-1	2-5	0-0	
Vanderbilt	41	Arkansas Leads, 29-12	16-3	8-8	5-1	H - W, 92-71 (01/23/21)
• SEC Only	39	Arkansas Leads 28-11	15-3	8-7	5-1	

\bullet Arkansas since joining the southeastern conference \bullet

					SEC	NCAA	NCAA
Season	Coach	Record	Conference	Finish	Seed	Seed	Postseason
1991-92	Nolan Richardson	26-8	13-3	1st Overall	#1-W	#3 Midwest	2nd Round
1992-93	Nolan Richardson	22-9	10-6	1st West	#1-W	#4 East	Sweet 16
1993-94	Nolan Richardson	31-3	14-2	1st Overall	#1-W	#1 Midwest	Champion
1994-95	Nolan Richardson	32-7	12-4	T-1st West	#1-W	#2 Midwest	Runner-up
1995-96	Nolan Richardson	20-13	9-7	T-2nd West	#2-W	#12 East	Sweet 16
1996-97	Nolan Richardson	18-14	8-8	2nd West	#2-W		NIT Final Four
1997-98	Nolan Richardson	24-9	11-5	2nd West	#2-W	#6 West	2nd Round
1998-99	Nolan Richardson	23-11	9-7	2nd West	#2-W	#4 West	2nd Round
1999-00	Nolan Richardson	19-15	7-9	3rd West	#3-W	#11 South	1st Round
2000-01	Nolan Richardson	20-11	10-6	2nd West	#2-W	#7 West	1st Round
2001-02	Nolan Richardson**	14-15	6-10	T-4th West	#5-W		
2002-03	Stan Heath	9-19	4-12	T-5th West	#6-W		
2003-04	Stan Heath	12-16	4-12	6th West	#6-W		
2004-05	Stan Heath	18-12	6-10	4th West	#4-W		
2005-06	Stan Heath	22-10	10-6	T-2nd West	#3-W	#8 Oakland	1st Round
2006-07	Stan Heath	21-14	7-9	3rd West	#3-W	#12 East	1st Round
2007-08	John Pelphrey	23-12	9-7	2nd West	#2-W	#9 East	2nd Round
2008-09	John Pelphrey	14-16	2-14	6th West	#6-W		
2009-10	John Pelphrey	14-18	7-9	T-3rd West	#3-W		
2010-11	John Pelphrey	18-13	7-9	T-3rd West	#4-W		
2011-12	Mike Anderson	18-14	6-10	9th	#9		
2012-13	Mike Anderson	19-13	10-8	7th	#7		
2013-14	Mike Anderson	22-12	10-8	5th	#5		NIT 2nd Round
2014-15	Mike Anderson	27-9	13-5	2nd	#2	#5 West	3rd Round
2015-16	Mike Anderson	16-16	9-9	8th	#9		
2016-17	Mike Anderson	26-10	12-6	3rd	#3	#8 South	2nd Round
2017-18	Mike Anderson	23-12	10-8	T-4th	#6	#7 East	1st Round
2018-19	Mike Anderson	18-16	8-10	T-9th	#9		NIT 2nd Round
2019-20	Eric Musselman	20-12	7-11	T-10th	#11		#
2020-21	Eric Musselman	25-6	13-4	2nd	#2	#3 South	W, 2nd Rd

(Through Games of Sunday - Mar. 14)





3-pt Field Goal Attempts (340 ranked)	29	EC N 3 6	0.2
			82
Assist Turnover Ratio (340 ranked) 1	00	2 1	.14
Assists Per Game (340 ranked)	75	4 1	4.7
Blocked Shots Per Game (340 ranked)	13	4	5
Defensive Rebounds per Game (340 ranked)	29	2 27.	.93
Fewest Fouls (340 ranked)	314	11 5	05
Fewest Turnovers (340 ranked) 2	99	9 3	887
Field-Goal Percentage (340 ranked)	93	4 4	5.4
Field-Goal Percentage Defense (340 ranked)	60	4 4	1.3
Free Throw Attempts (340 ranked)	7		39
Free Throws Made (340 ranked)	6	1 4	471
Free-Throw Percentage (340 ranked)	76	4 7	3.7
	50		.77
Personal Fouls Per Game (340 ranked) 1	27		6.8
Rebound Margin (340 ranked)	64		3.7
Scoring Defense (340 ranked) 1	83	8 70	0.4
Scoring Margin (340 ranked)	19	1 1	1.6
occining circuits (o to tallifical)	7		82
	42	4	8
Three Pt FG Defense (340 ranked)	65		3.5
Three-Point Field Goals Per Game (340 ranked)	33		7.6
	77		3.6
Total 3-point FGM (340 ranked)	40		29
Total Assists (340 ranked)	19		40
	4		50
Total Rebounds (340 ranked)	6		191
Total Rebounds Per Game (340 ranked)	19	2 3	9.7
	7		39
	45		2.5
Turnovers Forced (340 ranked)	41	5 1:	5.4
	54		2.9
Won-Lost Percentage (340 ranked)	16	2	80

won-Lost Percentage (340 ranked)	16		<u>'</u>	80
RAZORBACKS IN THE NCAA/SEC	PLAYER	NCAA	SEC	NO.
3-pt Field Goal Attempts (347 ranked)	JD Notae	76	6	163
- p	Moses Moody	99	8	155
Assist Turnover Ratio (350 ranked)	Jalen Tate	224	6	1.49
Assists Per Game (341 ranked)	Jalen Tate	164	4	3.8
Blocked Shots Per Game (345 ranked)	Connor Vanover	45	5	1.76
Double Doubles (331 ranked)	Justin Smith	108	9	5
	Jalen Tate	331	16	2
Field-Goal Percentage (336 ranked)	Justin Smith	40	2	55
F Th	Moses Moody	212	8	44.7
Free Throw Attempts (348 ranked)	Moses Moody	10	2	171
Erro Throws Made (246 ranked)	JD Notae	118 9	10 3	116
Free Throws Made (346 ranked)	Moses Moody JD Notae	109	10	138 88
Free-Throw Percentage (350 ranked)	Moses Moody	139	11	80.7
riee-illiow reicellage (350 falkea)	JD Notae	247	16	75.9
Minutes Per Game (350 ranked)	Moses Moody	180	7	33:41
Offensive Rebounds Per Game (350 ranked)	Justin Smith	38	2	3.08
orionative Reposition 1 of Same (See Faimes)	Moses Moody	250	17	2.03
Points Per Game (350 ranked)	Moses Moody	103	3	17.1
Rebounds Per Game (350 ranked)	Justin Smith	175	7	7
Steals Per Game (348 ranked)	JD Notae	181	11	1.47
Three-Point Field Goals Per Game (345 ranked)	Moses Moody	263	12	1.93
	JD Notae	329	16	1.8
Total 3-point FGM (341 ranked)	Moses Moody	99	6	58
	JD Notae	135	10	54
Total Assists (341 ranked)	Jalen Tate	61	2	115
Total Blocks (340 ranked)	Connor Vanover	27	4	51
	Moses Moody	340		17 17
	Justin Smith Jaylin Williams	340 340	23 23	17
Total Field Goal Attempts (345 ranked)	Moses Moody	50	23 5	356
lotal Fleid Goal Attempts (343 Faliked)	JD Notae	92	10	331
Total Field Goals Made (343 ranked)	Moses Moody	60	6	159
Total Field Godis Made (G to Fallica)	Justin Smith	106	9	148
	JD Notae	265	17	125
Total Minutes (350 ranked)	Moses Moody	14	2	1010:19
	Jalen Tate	135	14	868:28
Total Points (350 ranked)	Moses Moody	20	2	514
	JD Notae	146	10	392
	Justin Smith	239	19	359
Total Rebounds (350 ranked)	Justin Smith	115	7	183
- 1 1 21 1 1 1 1 1 1 1 1 1 1 1 1 1 1 1 1	Moses Moody	155	10	173
Total Steals (318 ranked)	JD Notae	55	4	44
	Davonte Davis Moses Moody	193 251	14 18	34 32
	Jalen Tate	251 251	18	32 32

^{**} Mike Anderson was 1-1 as interim head coach.
- Due to Co-VID 19, the SEC Tournament was canceled after Rd.1 and, on Feb. 12, the NCAA canceled all games for the season.





RIC MUSSELMAN **ARKANSAS HEAD COACH**

2021 JIM PHELAN COACH OF THE YEAR FINALIST 2021 WERNER LADDER NAISMITH MEN'S COACH OF THE YEAR SEMIFINALIST 155-52 • 6th year as collegiate head coach 503-291 • 14 seasons as professional head coach

COLLEGIATE HEAD COACHING RECORD

Year	Overall	Conf	Finish	Conf Tourn	NCAA/CBIPostseason
2015-16	24-14	10-8	MW (T4th)	1-1	5-1 • CBI Champion
2016-17	28-7	14-4	MW (1st)	3-0 *	0-1 • #12 seed NCAA 1st Rd
2017-18	29-8	15-3	MW (1st)	1-1	2-1 • #7 seed NCAA Sweet 16
2018-19	29-5	15-3	MW (1st)	1-1	0-1 • #7 seed NCAA 1st Rd
2019-20	20-12	7-11	SEC (T10th)) 1-0+	Canceled
2020-21	25-6	13-4	SEC (2nd)	1-1	3-0 • #3 seed
Totals	155-52	74-33		8-4	10-4 (3-3 NCAA / 5-1 CBI)

^{* -} Tournament champion / + - SEC Tourney canceled after Rd 1

Eric Musselman was named Arkansas' 13th head men's basketball coach on April 7, 2019. He has over 30 years of coaching experience, including his sixth as a collegiate head coach and 14 as a professional head coach.

In his first six years as a collegiate head coach, Musselman has won at least 20 games each season (24, 28, 29, 29, 20 and 20).

Prior to entering the collegiate head coaching ranks, Musselman was a head coach for seven professional teams, including two seasons with the Golden State Warriors (2002-04) and one with the Sacramento Kings (2006-07). He has won over 550 games as a professional head coach with a combined winning percentage of .626 (553-330).

Musselman is married to Danyelle Sargent Musselman who has worked at ESPN, Fox Sports and the NFL Network as a broadcaster. Musselman has two sons, Michael and Matthew, and the couple has a daughter, Mariah.

Musselman's father Bill was also an NBA head coach and they were the first father-son combination to become head coaches in the NBA.

MUSSELMAN'S CAREER AS HEAD COACH

NOTE: Professional basketball DOES NOT count postseason toward season W-L record nor to head coach W-L record

					Reg. Season	
Year	Team	League	Record	Note for the Season	Div,/Conf. Finish	Postseason
1989-90	Rapid City	CBA	42-14	MOST WINS IN CBA	1st National Conf.	Finals (8-8) *
1991-92	Rapid City	CBA	37-19	2nd-most wins in CBA	1st National Conf.	Finals (9-7) *
1992-93	Rapid City	CBA	44-12	MOST WINS IN CBA	1st National Conf.	Conf. Finals (5-3) *
1993-94	Rapid City	CBA	37-19	MOST WINS IN CBA	1st National Conf.	Conf. Finals (5-5) *
1994-95	Rapid City	CBA	31-25	6th-most wins in CBA	5th National Conf.	Conf. 1st Rd (0-2) *
1995-96	Florida	CBA	41-15	MOST WINS IN CBA	1st National Conf.	Conf. Finals (5-3) *
1996-97	Florida	CBA	38-18	2nd-most wins in CBA	1st American Conf.	Finals (7-6) *
1995	Florida	USBL	25-2	MOST WINS IN USBL	1st Overall	Champion (1-0) *
1996	Florida	USBL	28-1	MOST WINS IN USBL	1st Southern Div.	Champion (3-0) *
2002-03	Golden State	NBA	38-44	6th Pacific Division	11th Western Conf.	
2003-04	Golden State	NBA	37-45	T4th Pacific Division	11th Western Conf.	
2006-07	Sacramento	NBA	33-49	5th Pacific Division	11th Western Conf.	
2010-11	Reno	D-League	34-16	2nd-most wins in NBADL	1st Western Conf.	Semifinals (2-3) *
2011-12	Los Angeles	D-League	38-12	MOST WINS IN NBADL	1st Western Conf.	Finals (5-2) *
2015-16	Nevada	NCAA	24-14	Led NCAA in FT Made	T4th Mountain West	CBI Champion (5-1)
2016-17	Nevada	NCAA	28-7	T16th for Most wins NCAA	1st Mountain West	#12 seed - NCAA 1st Rd (0-1)
2017-18	Nevada	NCAA	29-8	2nd in NCAA in A-TO ratio	1st Mountain West	#7 seed - NCAA Sweet 16 (2-1)
2018-19	Nevada	NCAA	29-5	7th in NCAA in W-L%	1st Mountain West	#7 seed - NCAA 1st Rd (0-1)
2019-20	Arkansas	NCAA	20-12	Led NCAA in 3Pt% Def	T10th SEC	Canceled
2020-21	Arkansas	NCAA	25-6	-	2nd SEC	#3 seed
2010	Dominican Te	am	5-1	Silver Medal Centrobasket Ch	ampionship	
2011	Venezuelan T	eam	12-9	5th FIBA Americas Champions	ship	
2012	Venezuelan T	eam	7-4	Silver Medal FIBA South Amer	ican Championship	

Effort. Energy. Enthusiasm.

MUSSELMAI	VS.	ALL OPP	ONEN	ITS
Opponent	Overall	at Nevada	at	Last
Abilene Christian	1-0	0-0	1-0	12/20/20
Air Force	7-0	7-0	0-0	03/05/19
Akron	1-0	1-0	0-0	12/22/18
Alabama	2-1	0-0	2-1	02/24/21
Arizona State	1-0	1-0	0-0	12/07/18
Arkansas-Little Rock	1-0	1-0	0-0	11/16/18
Auburn	2-1	0-0	2-1	01/20/21
Austin Peay	1-0	0-0	1-0	11/12/19
Baylor	• FI	RST MEE	TING	•
Boise State	7-2	7-2	0-0	02/02/19
Bradley	1-0	1-0	0-0	12/03/16
Buffalo	1-0	1-0	0-0	11/25/16
BYU	1-0	1-0	0-0	11/06/18
Cal State Fullerton	0-1	0-1	0-0	11/28/15
California Baptist	1-0	1-0	0-0	11/19/18
Central Arkansas	1-0	0-0	1-0	12/20/20
Cincinnati	1-0	1-0	0-0	03/18/18
Coastal Carolina	1-0	1-0	0-0	11/13/15
Colgate	1-0	0-0	1-0	03/19/21
Colorado State	7-1	7-1	0-0	02/02/19
Davidson	1-0	1-0	0-0	11/21/17
Drake	1-0	1-0	0-0	12/12/15
Eastern Washington	1-0	1-0	0-0	03/21/16
Florida	1-2	0-1	1-1	02/16/21
Fresno Pacific	1-0	1-0	0-0	12/09/15
Fresno State	6-3	6-3	0-0	02/23/19
LSU	1-1	0-0	1-1	03/05/20
Georgia	1-1	0-0	1-1	01/09/21
Georgia Tech	1-0	0-0	1-0	11/25/19
Grand Canyon	1-0	1-0	0-0	12/09/18
Hawai'i	1-1	1-1	0-0	11/24/17
Holy Names	1-0	1-0	0-0	11/30/15
Idaho	1-0	1-0	0-0	11/10/17
Illinois State	1-0	1-0	0-0	11/29/17
Indiana	1-0	0-0	1-0	12/29/19
lona	1-1	1-1	0-0	11/26/16
Iowa State	0-1	0-1	0-0	03/16/17
Kentucky	1-1	0-0	1-1	02/09/21
Lipscomb	1-0	0-0	1-0	12/05/20
LSU	2-3	0-0	2-3	03/13/21
Loyola-Chicago	1-1	1-1	0-0	11/28/18
Loyola Marymount	1-0	1-0	0-0	11/14/16
Ole Miss	1-0	0-0	1-0	01/27/21
Massachusetts	1-0	1-0	0-0	11/23/18
Mississippi State	1-2	0-0	1-2	02/03/21
Mississippi Valley	1-0	0-0	1-0	11/25/20
Missouri	3-2	0-0	3-2	03/12/21
Montana	2-0	1-0	1-0	11/16/19
Montana State	1-0	1-0	0-0	11/15/15
Morehead State	2-1	2-1	0-0	04/01/16
New Mexico	5-3	5-3	0-0	02/09/19
North Texas	2-0	0-0	2-0	11/29/20
Northern Kentucky	1-0	0-0	1-0	11/30/19
Oakland	1-0	1-0	0-0	11/23/16
Oklahoma State	0-1	0-0	0-1	01/30/21
Oral Roberts	2-0	0-0	2-0	03/27/21
Oregon State	1-1	1-1	0-0	11/18/16
Pacific	4-0	4-0	0-0	11/09/18

MUSSELMA	TS			
<u>Opponent</u>	Overall	at Nevada	at Arkansas	Last Meeting
Portland State	1-0	1-0	0-0	11/25/15
Radford	1-0	1-0	0-0	12/17/17
Rhode Island	1-0	1-0	0-0	11/13/17
Rice	1-0	0-0	1-0	11/05/19
Saint Mary's	0-1	0-1	0-0	11/11/16
San Diego State	3-7	3-7	0-0	03/0/19
San Francisco	0-1	0-1	0-0	12/23/17
San Jose State	6-0	6-0	0-0	01/09/19
Santa Clara	2-0	2-0	0-0	11/15/17
South Carolina	1-1	0-0	1-1	03/02/21
South Dakota	1-0	0-0	1-0	11/22/19
South Dakota State	1-0	1-0	0-0	12/15/18
Southern	1-0	0-0	1-0	1209/20
Southern Cal	1-0	1-0	0-0	12/01/18
Southern Illinois	1-0	1-0	0-0	12/22/17
Tennessee	1-2	0-0	1-2	01/06/21
Texas	1-0	1-0	0-0	03/16/18
Texas A&M	1-1	0-0	1-1	03/07/20
Texas Tech	1-0	0-0	1-0	03/21/21
TCU	1-1	0-1	1-0	01/25/20
Texas Southern	1-0	0-0	1-0	11/19/19
Texas Tech	0-1	0-1	0-0	12/05/17
Towson	1-0	1-0	0-0	12/21/16
Tulsa	2-0	1-0	1-0	12/14/19
UC Davis	1-0	1-0	0-0	12/19/17
UC Irvine	2-0	2-0	0-0	12/02/17
UC Santa Barbara	1-0	1-0	0-0	12/22/16
UNLV	7-2	7-2	0-0	02/27/19
UT Arlington	1-0	0-0	1-0	12/02/20
Utah	1-0	1-0	0-0	12/29/18
Utah State	7-2	7-2	0-0	03/02/19
Valparaiso	1-0	0-0	1-0	12/21/19
Vanderbilt	3-0	0-0	3-0	01/23/21
Vermont	1-0	1-0	0-0	03/23/16
Washington	1-0	1-0	0-0	12/11/16
Western Kentucky	0-1	0-0	0-1	12/07/19
Wichita State	0-1	0-1	0-0	12/22/15
Wyoming	5-1	5-1	0-0	02/16/19
=				

MUSSELMAN VS. CONFERENCES American Athletic 3-0 I CAA 1-0 I Ohio Valley 3-1 American East C-USA 3-1 Pac-12 1-0 5-1 ACC Horizon League 2-0 Patriot League 1-0 1-0 Atlantic Sun 1-0 Ind./Non D1 2-0 SEC 21-17 Atlantic 10 3-0 Ivy League 0-0 SoCon 0-0 Big East 0-0 MAAC 1-1 Southland 2-0 6-0 Mid-American 1-0 SWAC Big Sky 3-0 MEAC 0-0 Summit League 4-0 Big South 2-0 Big Ten 1-0 Missouri Valley 6-2 Sun Belt 3-0 Big 12 Mountain West 60-21 WCC 8-2 5-2 Northeast 0-0 WAC Big West 2-0

155-52 110-34 45-18

Totals

• 2021 Werner Ladder Naismith Coach of the Year Semifinalist / Jim Phelan Coach of the Year Finalist •

91-43

0-0

.0-0

0-9

...0-1

<u>17-15</u>

...9-4

51-20

.....13-9 10-2 at Arkansas

55-3

...13-1

21-1

.6-0

11-1

0-0 at Arkansas 0-0 at Arkansas

0-0 at Arkansas

0-0 at Arkansas

.0-1 at Arkansas

0-0 at Arkansas

7-2 at Arkansas

.1-2 at Arkansas 1-0 at Arkansas

2-6 at Arkansas

3-1 at Arkansas

8-0 at Arkansas

3-1 at Arkansas

2-0 at Arkansas

4-0 at Arkansas

.2-0 at Arkansas

0-0 at Arkansas

2-0 at Arkansas

.1-0 at Arkansas

0-0 at Arkansas

10 Bruce Pearl

MUSSELMAN MILESTONE WINS OVERALL

 1
 11/13/15
 vs Coastal Carolina (Honolulu, Hawaii)
 73-56

 100
 01/24/19
 Colorado State (Reno, Nev.)
 100-60

 150
 03/02/21
 at South Carolina (Columbia, S.C.)
 101-73

AT ARKANSAS

1 11/05/19 Rice (Fayetteville, Ark.)

MUSSELMAN COAHING HONORS

1996 USBL Coach of the Year

2003 NBA Coach of the Year Runner-Up

2012 NBA D-League Coach of the Year

2016 Bleacher Report's Mountain West Coach of the Year

2017 USBWA District VIII Coach of the Year

018 USBWA District VIII and NABC District 17 Coach of the Year Mountain West Coach of the Year

MUSSELMAN DID YOU KNOWS...

- Named General Manager of CBA's Rapid City Thrillers at age of 22. The next year, became head coach of the Thrillers at he age of 23, the youngest coach in CBA history.
- From 1990-1997, had 26 players called up to the NBA, the highest number in the league during that span ... The only person in CBA history to coach in five league All-Star Games (1990, 1992, 1993, 1994, 1997)
- The first coach in professional basketball history to win 100 games by the age of 28.
- At the age of 37, named head coach of the Golden State Warriors and was the youngest head coach in the NBA at the time.
- He and his father, Bill, were first father-son combination to both become head coaches in NBA history.
- In 2003, was runner-up to San Antonio's Gregg Popovich for NBA Coach of the Year Award voting (231 points, including 26 first-place votes).
- Only needed 130 games to win his 100th game as a collegiate head coach.
- Is the CBA's third all-time winningest coach (270-122 in seven seasons) and the most successful coach (54-3 in two seasons) in the history of the United States Basketball League.
- Led CBA in scoring (116.7 ppg) in 192-93 -2nd in NBA in scoring (102.4 ppg) in 2002-03.

MUSSELMAN RECORD • POINTS SCORED

.0-0.

.0-0.

0-6

. 0-2.

.8-4.

.15-2. 9-1

8-1.

.1-0.

.1-0..

Scoring Below 50 Points:
- At Arkansas

Scoring 50-59 Points:

Scorina 60-69 Points:

Scoring 70-79 Points:

Scoring 80-89 Points:

Scoring 90-99 Points:

Scoring 100 or More Points:

- At Arkansas:.....

- At Arkansas

At Arkansas

At Arkansas ...

· At Arkansas .

- At Arkansas.. Home:....

Home:...

Neutral:

Home:

Neutral:

Home:....

Neutral:

Home:....

Away:

Neutral

Home.

Neutral

Home:

Away:

Neutral:

Awav:

Away:

Away:

Away:

BEST WINNING PERCENTAGE

among active NCAA Division I head coaches (min 5 yrs as a Division I Head Coach)

(https://stats.NCAA.org/head_coaches • Thru Mar. 27, 2021)

1	Mark Few, Gonzaga	.835	627-124	22nd yr
2	Roy Williams, North Carolina	.774	903-264	33rd yr
3	Bill Self, Kansas	.766	729-223	28th yr
4	Mike Krzyzewski, Duke	.764	1170-361	46th yr
5	John Calipari, Kentucky	.763	742-231	29th yr
6	Chris Jans, New Mexico State	.758	116-37	5th yr
7	ERIC MUSSELMAN, ARKANSAS	.749	155-52	6th yr
8	Sean Miller, Arizona	.730	422-156	17th yr
9	Tony Bennett, Virginia	.728	364-136	15th vr

.717 600-237 26th yr



MUSSELMAN RECORD • POINTS ALLOWED

NIO ALLUWED
7-0
5-0
5-0 at Arkansas
0-0 at Arkansas
0-0 at Arkansas
25-1
7-0 7-0 at Arkansas
7-0 at Arkansas
0-0 at Arkansas
0-0 at Arkansas
0-0 at Arkansas 60-6
16-0 11-0 at Arkansas
11-0 at Arkansas
1-0 at Arkansas
4-0 at Arkansas
44-19
12-0
6-4 at Arkansas
4-4 at Arkansas
2-1 at Arkansas
17-15
4-5
1-1 at Arkansas
2 4 -4 4-1
3-4 at Arkansas
0-0 at Arkansas
0-0 at Arkansas
0-0 at Arkansas 2-6 1-3
0-0 at Arkansas
0-0 at Arkansas 2-6 1-3 1-0 at Arkansas 0-3 at Arkansas
0-0 at Arkansas 2-61-31-0 at Arkansas0-3 at Arkansas0-0 at Arkansas
0-0 at Arkansas 2-61-31-0 at Arkansas0-3 at Arkansas0-0 at Arkansas
0-0 at Arkansas 2-61-31-0 at Arkansas0-3 at Arkansas0-0 at Arkansas

Away:.

0-0 at Arkansas

MUSSELMAN RECORD	RRFAKNOWN
OVERALL:	155-52
- AT ARKANSAS	45-18
Home:88-10	30-5 at Arkansas
	9-12 at Arkansas
Neutral:24-11 CONFERENCE GAMES:	6-1 at Arkansas
CUNFERENCE GAMES:	74-33 20-15
	14-5 at Arkansas
Away:29-23	6-10 at Arkansas
VS RANKED TEAMS: 5-8	AS RANKED TEAM:47-13 - AT ARKANSAS9-1
- AT ARKANSAS3-5	- AT ARKANSAS9-1
Home:1-3 / 1-3 at Ark	Home:22-1 / 4-0 at Ark Away:13-6 / 1-0 at Ark Neutral:12-6 / 4-1 at Ark
Awdy	Neutral: 12-6 / 4-1 at Ark
RECORD	BY MONTH:
	9-0 at Arkansas
	11-1 at Arkansas
	8-9 at Arkansas
	9-6 at Arkansas 8-2 at Arkansas
April:1-01	0-0 at Arkansas
WHEN LEADING AT HAL	FTIME: 117-6
at Arkaneae	3/1-2
WHEN TRAILING AT HAL	FTIME: 36-45
WHEN TIED AT HALFTIM	11-16 IE: 2-1
at Arkansas	
OUT-REBOUNDING OPP:	91-12
at Arkansas	21-2
BEING OUT-REBOUNDED	55-37 22-15
REBOUNDS ARE EVEN:	
at Arkansas	2-1
WHEN SCORING FIRST:	91-24
at Arkansas	25-8 ES FIRST: 64-28
at Arkansas	ES FIRST: 64-28
ONE-POSSESSION GAME	ES: 20-12
at Arkansas	5-4
OVERTIME GAMES:	8-6
at Arkansas	
	DTS OD I FSS: 33-21
GAMES DECIDED BY 1-5 at Arkansas	PTS OR LESS: 33-21
GAMES DECIDED BY 1-5 at ArkansasGAMES DECIDED BY 6-1	PTS OR LESS: 33-21 9-7 O PTS: 24-14
GAMES DECIDED BY 1-5 at ArkansasGAMES DECIDED BY 6-1 at Arkansas	PTS OR LESS: 33-21 9-7 O PTS: 24-14 9-6
GAMES DECIDED BY 1-5 at Arkansas	PTS OR LESS: 33-21 9-7 0 PTS: 24-14 9-6 19 PTS: 48-11 15-3
GAMES DECIDED BY 1-5 at Arkansas	PTS OR LESS: 33-21
GAMES DECIDED BY 1-5 at Arkansas	PTS OR LESS: 33-21
GAMES DECIDED BY 1-5 at Arkansas	PTS OR LESS: 33-21
GAMES DECIDED BY 1-5 at Arkansas	PTS OR LESS: 33-21
GAMES DECIDED BY 1-5 at Arkansas	PTS OR LESS: 33-21
GAMES DECIDED BY 1-5 at Arkansas	PTS OR LESS: 33-219-7 0 PTS: 24-149-6 19 PTS: 48-1115-3PLUS PTS: 40-612-2 OR BETTER: 49-211-1 2 THAN OPP: 127-1038-5 THAN OPP: 26-416-13
GAMES DECIDED BY 1-5 at Arkansas	PTS OR LESS: 33-219-7 0 PTS: 24-149-6 19 PTS: 48-1115-3PLUS PTS: 40-612-217-1038-5
GAMES DECIDED BY 1-5 at Arkansas GAMES DECIDED BY 6-1 at Arkansas GAMES DECIDED BY 11-1 at Arkansas GAMES DECIDED BY 20- at Arkansas SHOOTING 50 PERCENT at Arkansas SHOOTING PCT. BETTER at Arkansas SHOOTING PCT. WORSE at Arkansas SHOOTING PCT. SAME A at Arkansas	PTS OR LESS: 33-21
GAMES DECIDED BY 1-5 at Arkansas	PTS OR LESS: 33-21
GAMES DECIDED BY 1-5 at Arkansas GAMES DECIDED BY 6-1 at Arkansas GAMES DECIDED BY 11-1 at Arkansas GAMES DECIDED BY 20- at Arkansas SHOOTING 50 PERCENT at Arkansas SHOOTING PCT. BETTER at Arkansas SHOOTING PCT. WORSE at Arkansas SHOOTING PCT. SAME A at Arkansas OUT-SCORING OPP BENG	PTS OR LESS: 33-21
GAMES DECIDED BY 1-5 at Arkansas GAMES DECIDED BY 6-1 at Arkansas GAMES DECIDED BY 11-1 at Arkansas GAMES DECIDED BY 20- at Arkansas SHOOTING 50 PERCENT at Arkansas SHOOTING PCT. BETTER at Arkansas SHOOTING PCT. WORSE at Arkansas SHOOTING PCT. SAME A at Arkansas OUT-SCORING OPP BENI at Arkansas OUT-SCORING OPP BENI at Arkansas	PTS OR LESS: 33-21
GAMES DECIDED BY 1-5 at Arkansas GAMES DECIDED BY 6-1 at Arkansas GAMES DECIDED BY 11-1 at Arkansas GAMES DECIDED BY 20- at Arkansas SHOOTING 50 PERCENT at Arkansas SHOOTING PCT. BETTER at Arkansas SHOOTING PCT. WORSE at Arkansas SHOOTING PCT. SAME A at Arkansas OUT-SCORING OPP BENG at Arkansas OUT-SCORING OPP BENG at Arkansas OUT-SCORING SY OPP BENG at Arkansas OUT-SCORING SY OPP BENG at Arkansas OUT-SCORING SY OPP BENG at Arkansas	PTS OR LESS: 33-21
GAMES DECIDED BY 1-5 at Arkansas GAMES DECIDED BY 6-1 at Arkansas GAMES DECIDED BY 11-1 at Arkansas GAMES DECIDED BY 20- at Arkansas SHOOTING 50 PERCENT at Arkansas SHOOTING PCT. BETTER at Arkansas SHOOTING PCT. WORSE at Arkansas SHOOTING PCT. SAME A at Arkansas OUT-SCORING OPP BENI at Arkansas BENCH SCORING EVEN: at Arkansas	PTS OR LESS: 33-21
GAMES DECIDED BY 1-5 at Arkansas GAMES DECIDED BY 6-1 at Arkansas GAMES DECIDED BY 11-1 at Arkansas GAMES DECIDED BY 20- at Arkansas SHOOTING 50 PERCENT at Arkansas SHOOTING PCT. BETTER at Arkansas SHOOTING PCT. WORSE at Arkansas SHOOTING PCT. SAME A at Arkansas OUT-SCORING OPP BENG at Arkansas BENCH SCORING EVEN: at Arkansas	PTS OR LESS: 33-21
GAMES DECIDED BY 1-5 at Arkansas GAMES DECIDED BY 6-1 at Arkansas GAMES DECIDED BY 11-1 at Arkansas GAMES DECIDED BY 20- at Arkansas SHOOTING 50 PERCENT at Arkansas SHOOTING PCT. BETTER at Arkansas SHOOTING PCT. WORSE at Arkansas SHOOTING PCT. SAME A at Arkansas OUT-SCORING OPP BENG at Arkansas BENCH SCORING EVEN: at Arkansas	PTS OR LESS: 33-21
GAMES DECIDED BY 1-5 at Arkansas GAMES DECIDED BY 6-1 at Arkansas GAMES DECIDED BY 11-1 at Arkansas GAMES DECIDED BY 20- at Arkansas SHOOTING 50 PERCENT at Arkansas SHOOTING PCT. BETTER at Arkansas SHOOTING PCT. WORSE at Arkansas SHOOTING PCT. SAME A at Arkansas OUT-SCORING OPP BENG at Arkansas BENCH SCORING EVEN: at Arkansas	PTS OR LESS: 33-21
GAMES DECIDED BY 1-5 at Arkansas GAMES DECIDED BY 6-1 at Arkansas GAMES DECIDED BY 11-1 at Arkansas GAMES DECIDED BY 11-1 at Arkansas GAMES DECIDED BY 20- at Arkansas SHOOTING 50 PERCENT at Arkansas SHOOTING PCT. BETTER at Arkansas SHOOTING PCT. WORSE at Arkansas SHOOTING PCT. SAME A at Arkansas OUT-SCORING OPP BEN at Arkansas OUT-SCORING OPP BEN at Arkansas OUT-SCORING EVEN: at Arkansas MOST POINTS BY A NOTE: MISSING RESULTS FROM RA 142 Arkansas Mississippi Val 138 LA D-Fenders Erie BayHawks 135 LA D-Fenders Stockton Kings	PTS OR LESS: 33-21
GAMES DECIDED BY 1-5 at Arkansas GAMES DECIDED BY 6-1 at Arkansas GAMES DECIDED BY 11-1 at Arkansas GAMES DECIDED BY 11-1 at Arkansas GAMES DECIDED BY 20- at Arkansas SHOOTING 50 PERCENT at Arkansas SHOOTING PCT. BETTER at Arkansas SHOOTING PCT. WORSE at Arkansas SHOOTING PCT. SAME A at Arkansas OUT-SCORING OPP BEN at Arkansas OUT-SCORING OPP BEN at Arkansas OUT-SCORING EVEN: at Arkansas MOST POINTS BY A NOTE: MISSING RESULTS FROM RA 142 Arkansas Mississippi Val 138 LA D-Fenders Erie BayHawks 135 LA D-Fenders Stockton Kings	PTS OR LESS: 33-21
GAMES DECIDED BY 1-5 at Arkansas GAMES DECIDED BY 6-1 at Arkansas GAMES DECIDED BY 11-1 at Arkansas GAMES DECIDED BY 11-1 at Arkansas GAMES DECIDED BY 20- at Arkansas SHOOTING 50 PERCENT at Arkansas SHOOTING PCT. BETTER at Arkansas SHOOTING PCT. WORSE at Arkansas SHOOTING PCT. SAME A at Arkansas OUT-SCORING OPP BEN at Arkansas OUT-SCORING OPP BEN at Arkansas OUT-SCORING EVEN: at Arkansas MOST POINTS BY A NOTE: MISSING RESULTS FROM RA 142 Arkansas Mississippi Val 138 LA D-Fenders Erie BayHawks 135 LA D-Fenders Stockton Kings	PTS OR LESS: 33-21
GAMES DECIDED BY 1-5 at Arkansas GAMES DECIDED BY 6-1 at Arkansas GAMES DECIDED BY 11-1 at Arkansas GAMES DECIDED BY 11-1 at Arkansas GAMES DECIDED BY 20- at Arkansas SHOOTING 50 PERCENT at Arkansas SHOOTING PCT. BETTER at Arkansas SHOOTING PCT. WORSE at Arkansas SHOOTING PCT. SAME A at Arkansas OUT-SCORING OPP BEN at Arkansas OUT-SCORING OPP BEN at Arkansas OUT-SCORING EVEN: at Arkansas MOST POINTS BY A NOTE: MISSING RESULTS FROM RA 142 Arkansas MISSING RESULTS FROM RA 142 Arkansas MISSING RESULTS FROM RA 143 IA D-Fenders Stockton Kings 135 IA D-Fenders Stockton Kings STORMS	PTS OR LESS: 33-21
GAMES DECIDED BY 1-5 at Arkansas GAMES DECIDED BY 6-1 at Arkansas GAMES DECIDED BY 11-1 at Arkansas GAMES DECIDED BY 11-1 at Arkansas GAMES DECIDED BY 20- at Arkansas SHOOTING 50 PERCENT at Arkansas SHOOTING PCT. BETTER at Arkansas SHOOTING PCT. WORSE at Arkansas SHOOTING PCT. SAME A at Arkansas OUT-SCORING OPP BEN at Arkansas OUT-SCORING OPP BEN at Arkansas OUT-SCORING EVEN: at Arkansas MOST POINTS BY A NOTE: MISSING RESULTS FROM RA 142 Arkansas MISSING RESULTS FROM RA 142 Arkansas MISSING RESULTS FROM RA 143 IA D-Fenders Stockton Kings 135 IA D-Fenders Stockton Kings STORMS	PTS OR LESS: 33-21
GAMES DECIDED BY 1-5 at Arkansas GAMES DECIDED BY 6-1 at Arkansas GAMES DECIDED BY 11-1 at Arkansas GAMES DECIDED BY 11-1 at Arkansas GAMES DECIDED BY 20- at Arkansas SHOOTING 50 PERCENT at Arkansas SHOOTING PCT. BETTER at Arkansas SHOOTING PCT. WORSE at Arkansas SHOOTING PCT. SAME A at Arkansas OUT-SCORING OPP BEN at Arkansas OUT-SCORING OPP BEN at Arkansas OUT-SCORING EVEN: at Arkansas MOST POINTS BY A NOTE: MISSING RESULTS FROM RA 142 Arkansas MISSING RESULTS FROM RA 142 Arkansas MISSING RESULTS FROM RA 143 IA D-Fenders Stockton Kings 135 IA D-Fenders Stockton Kings STORMS	PTS OR LESS: 33-21
GAMES DECIDED BY 1-5 at Arkansas GAMES DECIDED BY 6-1 at Arkansas GAMES DECIDED BY 11-1 at Arkansas GAMES DECIDED BY 11-1 at Arkansas GAMES DECIDED BY 20- at Arkansas SHOOTING 50 PERCENT at Arkansas SHOOTING PCT. BETTER at Arkansas SHOOTING PCT. WORSE at Arkansas SHOOTING PCT. SAME A at Arkansas OUT-SCORING OPP BEN at Arkansas OUT-SCORING OPP BEN at Arkansas OUT-SCORING EVEN: at Arkansas MOST POINTS BY A NOTE: MISSING RESULTS FROM RA 142 Arkansas MISSING RESULTS FROM RA 142 Arkansas MISSING RESULTS FROM RA 143 IA D-Fenders Stockton Kings 135 IA D-Fenders Stockton Kings STORMS	PTS OR LESS: 33-21

PLAYE	R	GAME HIGHS:
ot Nevert	AF	MOST POINTS:
at Nevada:	45 40	Jordan Caroline at New Mexico 01/07/17 Jordan Caroline at Colorado St 02/06/19
	37	D.J. Fenner vs UNLV 02/08/17
	34 33	Marqueze Coleman at Hawai'i 11/16/15 Caleb Martin at Utah 12/29/18
	32	Marcus Marshall at Wyoming 01/14/17
	32 32	Marcus Marshall at Washington 12/11/16
	30	Tyron Criswell vs Eeastern Washington 03/21/16 4x
at Arkansas:	41	Mason Jones vs Tulsa 12/14/19
	40 38	Mason Jones vs Auburn 02/04/20 Mason Jones vs Miss State 02/15/20
	37	Mason Jones vs Tennessee 02/26/20
	36 34	Mason Jones vs LSU 03/04/20 Mason Jones vs South Carolina 01/29/20
	34	Isaiah Joe at Ole Miss 01/11/20
	33 32	Isaiah Joe vs Texas Southern 11/19/19 Mason Jones vs Rice 11/05/19
SEC Camo: 40 M	30	3x Jones vs Auburn 02/04/20
		oses Moody vs LSU 03/13/20
NCAA Tourney	: 27,	Justin Smith vs Colgate 03/19/21 Jones vs Tulsa 12/14/19
		1 Johns vs. 10158 12/14/19 1 Joe at Ole Miss 01/11/20
		oses Moody vs LSU 03/13/20
Frosh: 28 (4x)	Mos	on Jones vs Auburn 02/04/20 es Moody (Bama, USC, TX A&M, LSU)
Soph: 34 Isaiah	Joe a	it Ole Miss 01/11/20 es vs Tulsa 12/14//19
Senior: 30 Jimm	ıy Wh	itt Jr. vs Vanderbilt 01/15/20
		ason Jones vs Rice 11/05/19 Joe & Mason Jones vs TX A&M 01/04/20
SEO OPCHEL IL IS		
at Nevada:	MU 17	ST FIELD GOALS MADE: Jordan Caroline at New Mexico 01/07/17
	13	Cody Martin vs Utah State 02/17/18
	12 12	Jordan Caroline at UNLV 02/25/17 Cameron Oliver vs Eastern Washington 03/21/16
	12	D.J. Fenner v UNLV 02/08/17
at Arkansas:	14 12	Jimmy Whitt Jr. vs Vanderbilt 01/15/20 Mason Jones vs Auburn 02/04/20
	12	Mason Jones vs Tulsa 12/14/19
	12 11	Mason Jones vs Rice 11/05/19 4x
		OST 3-POINTERS MADE:
at Nevada:	8	Marcus Marshall at UNLV 02/25/17
at Arkanaaa	7	Mason Japan at Toyon ASM 03/07/20
at Arkansas:	7	Mason Jones at Texas A&M 03/07/20 Isaiah Joe at Ole Miss 01/11/20
	6	Isaiah Joe at Texas A&M 03/07/20 Isaiah Joe at Indiana 12/29/19
	6	Isaiah Joe vs Texas Southern 11/19/19
	MO:	ST FREE THROWS MADE:
at Nevada:	15 15	Marcus Marshall vs Boise State 02/22/17
	15	Marqueze Coleman vs UNLV 01/23/16 Marqueze Coleman at Hawai'i 11/16/15
	14	Jordan Caroline vs Rhode Island 11/13/17
at Arkansas:	14	Marcus Marshall at Wyoming 01/14/17 Mason Jones vs Miss State 02/15/20
	16	Moses Moody vs Alabama 02/24/21
	15 12	Mason Jones vs South Carolina 01/29/20 Mason Jones vs LSU 03/04/20
	12	Isaiah Joe vs Tennessee 02/26/20
	12 11	Mason Jones vs Tulsa 12/14/19 Justin Smith vs Colgate 03/19/21
	11 11	Moses Moody vs LSÚ 02/27/21 Jimmy Whitt Jr. at Tennessee 02/11/20
	11	Mason Jones at Missouri 02/08/20
	11	Mason Jones vs Auburn 02/04/20
at Novada:	24	MOST REBOUNDS:
at Nevada:	24 21	Cameron Oliver vs Fresno State 02/1/16 Cameron Oliver at UNLV 02/20/16
	17	Cameron Oliver vs Colorado State 03/04/17
at Arkansas:	16 17	Justin Smith vs Oral Roberts 12/20/20
	16	Connor Vanover vs North Texas 11/28/20
	15 14	Jimmy Whitt Jr. vs LSU 03/04/20 Justin Smith vs Oral Roberts (03/27/21
	12	Justin Smith vs Colgate 03/19/21
	12 12	Justin Smith vs Alabama 02/24/21 Mason Jones vs South Carolina 01/29/20
SEC Comerts "	12	Jimmy Whitt Jr. at Western Ky 12/07/19
SEC Tourney: 9	ипу 9 Мо	Whitt Jr. vs LSU 03/04/20 ses Moody vs LSU 03/13/20
NCAA Tourney	: 14	Justin Smith vs Oral Roberts 03/27/21
Road Game: 12 J	imm	t in Smith vs Oral Roberts 12/20/20 y Whitt Jr. at Western Ky 12/07/19
Neutral Site: 1	2 Ju	stin Smith vs Colgate 03/19/21 stin Smith vs Alabama 02/24/21
Frosh: 10 (5x)	last	by Jaylin Williams vs Texas Tech 03/21/21
Soph: 16 Conn	or Va	es vs South Carolina 01/29/20
Senior 17 Just	in Sı	nith vs Oral Roberts 12/20/20
		Jaylin Williams vs Miss Valley 11/25/20 Jones vs Texas A&M 01/04/20

Effort Engrav Enthusiasm

		T OFFENSIVE REBOUNDS:
at Nevada:	11 8	AJ West at Pacific 11/21/15 Cameron Oliver vs Fresno State 02/1/16
at Arkansas:	11	Justin Smith vs Oral Roberts 03/27/21
	10 6	Justin Smith vs Oral Roberts 12/12/20 Justin Smith vs UT Arlington 12/02/20
	6	Reggie Chaney at Missouri 02/08/20
	5	5x last Justin Smith vs Alabama 02/24/21
		T DEFENSIVE REBOUNDS:
at Nevada:	16 14	Cameron Oliver vs Fresno State 02/1/16 Cameron Oliver vs Colorado State 03/04/17
	14	Cameron Oliver at Wyoming 0/14/17
	13	Cameron Oliver vs Colorado State 03/11/17
at Arkansas:	13 14	Cameron Oliver at Air Force 02/15/17 Connor Vanover vs North Texas 11/28/20
dt Al Kalisas.	14	Jimmy Whitt Jr. vs LSU 03/04/20
	11	Mason Jones vs South Carolina 01/29/20
	9	Connor Vanover vs UCA 12/12/12 Connor Vanover vs Southern 12/09/20
	9	Connor Vanover vs Lipscomb 12/05/20
	9	Jimmy Whitt Jr. at Western Ky 12/07/19 Reggie Chaney vs Northern Ky 11/30/19
	9	Isaiah Joe at Georgia Tech 11/25/19
		MOST ASSISTS:
at Nevada:	11	Cody Martin vs BYU 11/06/18
	11	Cody Martin vs Colorado State 02/25/18
	11 10	Marqueze Coleman vs Holy Names 11/30/15 Cody Martin vs Little Rock 11/16/18
	10	Cody Martin vs Pacific 11/09/18
-1.4-1	10	Marcus Marshall vs Colorado State 03/04/17
at Arkansas:	11 10	Jalen Tate vs UCA 12/12/12 Jalen Tate vs Georgia 01/09/21
	9	Mason Jones at Ole Miss 01/11/20
	8	Jalen Tate at Vanderbilt 01/23/21 Mason Jones vs Vanderbilt 01/15/20
SEC Game: 10		n Tate vs Georgia 01/09/21
SEC Tourney: 6	Maso	n Jones vs Vanderbilt 03/11/20
NCAA Iourney Rud Walton: 1	/: 6 J 1 .lak	Jalen Tate vs Oral Roberts 03/27/21 en Tate vs Central Arkansas 12/12/12
Road Game: 9 N	/ason	Jones at Ole Miss 01/11/20
Neutral Site: (6 Jal	en Tate vs Oral Roberts 03/27/21 Jalen Tate at Tennessee 01/06/21
Frosh: 6 Davo	nte D	avis (2x) vs Georgia and vs LSU
Soph: 7 Isaiah		
		es at Ole Miss 01/11/20 te vs Central Arkansas 12/12/12
	:7 Isa	iah Joe vs Rice 11/05/19
	:7 Isa	iah Joe vs Rice 11/05/19 Harris vs Texas A&M 01/04/20
SEC Opener 5 J	: 7 Isa alen I	iah Joe vs Rice 11/05/19 Harris vs Texas A&M 01/04/20 MOST STEALS:
SEC Opener 5 J	: 7 Isa alen H	iah Joe vs Rice 11/05/19 Harris vs Texas A&M 01/04/20 MOST STEALS: Caleb Martin vs California Baptist 11/19/18
SEC Opener 5 J	: 7 Isa alen I	iah Joe vs Rice 11/05/19 Harris vs Texas A&M 01/04/20 MOST STEALS:
SEC Opener 5 J at Nevada:	: 7 Isa alen F 5 5 5 4	iah Joe vs Rice 11/05/19 arris vs Texas A&M 01/04/20 MOST STEALS: Caleb Martin vs California Baptist 11/19/18 Jordan Caroline at San Diego St 02/12/17 Marqueze Coleman at New Mexico 12/30/15 17x
SEC Opener 5 J at Nevada:	5 5 5 4	iah Joe vs Rice 11/05/19 darris vs Texas A&M 01/04/20 MOST STEALS: Caleb Martin vs California Baptist 11/19/18 Jordan Caroline at San Diego St 02/12/17 Marqueze Coleman at New Mexico 12/30/15 17x Justin Smith vs Colate 03/19/21
SEC Opener 5 J at Nevada:	: 7 Isa alen F 5 5 5 4	iah Joe vs Rice 11/05/19 arris vs Texas A&M 01/04/20 MOST STEALS: Caleb Martin vs California Baptist 11/19/18 Jordan Caroline at San Diego St 02/12/17 Marqueze Coleman at New Mexico 12/30/15 17x
SEC Opener 5 J at Nevada:	5 5 5 4 5 5	iah Joe vs Rice 11/05/19 darris vs Texas A&M 01/04/20 MOST STEALS: Caleb Martin vs California Baptist 11/19/18 Jordan Caroline at San Diego St 02/12/17 Marqueze Coleman at New Mexico 12/30/15 17x Justin Smith vs Colate 03/19/21 JD Notae at South Carolina 03/02/21 Justin Smith vs Florida 02/16/21 Mason Jones at Georgia Tech 11/25/19
SEC Opener 5 J	5 5 5 4 5 5 5	iah Joe vs Rice 11/05/19 darris vs Texas A&M 01/04/20 MOST STEALS: Caleb Martin vs California Baptist 11/19/18 Jordan Caroline at San Diego St 02/12/17 Marqueze Coleman at New Mexico 12/30/15 17x Justin Smith vs Colate 03/19/21 JD Notae at South Carolina 03/02/21 Justin Smith vs Florida 02/16/21
at Nevada: at Arkansas:	5 5 5 5 5 5 5 4	iah Joe vs Rice 11/05/19 darris vs Texas A&M 01/04/20 MOST STEALS: Caleb Martin vs California Baptist 11/19/18 Jordan Caroline at San Diego St 02/12/17 Marqueze Coleman at New Mexico 12/30/15 17x Justin Smith vs Colate 03/19/21 JD Notae at South Carolina 03/02/21 Justin Smith vs Florida 02/16/21 Mason Jones at Georgia Tech 11/25/19 Isaiah Joe vs Texas Southern 11/19/19 Mason Jones vs Rice 11/05/19 Itx last Davonte Davis vs LSU 02/13/21
at Nevada: at Arkansas: SEC Game: 5	5 5 4 5 5 5 4 (3x) I	iah Joe vs Rice 11/05/19 Arris vs Texas A&M 01/04/20 MOST STEALS: Caleb Martin vs California Baptist 11/19/18 Jordan Caroline at San Diego St 02/12/17 Marqueze Coleman at New Mexico 12/30/15 17x Justin Smith vs Colate 03/19/21 Justin Smith vs Florida 02/16/21 Mason Jones at Georgia Tech 11/25/19 Isaiah Joe vs Texas Southern 11/19/19 Mason Jones vs Rice 11/05/19 Ilx last Davonte Davis vs LSU 02/13/21 last JD Notae at South Carolina
at Nevada: at Arkansas: SEC Game: 5 SEC Tourney:	5 5 5 4 5 5 5 4 (3x) I 4 Da	iah Joe vs Rice 11/05/19 darris vs Texas A&M 01/04/20 MOST STEALS: Caleb Martin vs California Baptist 11/19/18 Jordan Caroline at San Diego St 02/12/17 Marqueze Coleman at New Mexico 12/30/15 17x Justin Smith vs Colate 03/19/21 JD Notae at South Carolina 03/02/21 Justin Smith vs Florida 02/16/21 Mason Jones at Georgia Tech 11/25/19 Isaiah Joe vs Texas Southern 11/19/19 Mason Jones vs Rice 11/05/19 Itx last Davonte Davis vs LSU 02/13/21
at Nevada: at Arkansas: SEC Game: 5 SEC Tourney: NCAA Tourney Bud Walton: 5 ()	5 5 5 4 5 5 5 5 4 4 Day : 5 J 3 3x) las	iah Joe vs Rice 11/05/19 Arris vs Texas A&M 01/04/20 MOST STEALS: Caleb Martin vs California Baptist 11/19/18 Jordan Caroline at San Diego St 02/12/17 Marqueze Coleman at New Mexico 12/30/15 17x Justin Smith vs Colate 03/19/21 Justin Smith vs Florida 02/16/21 Mason Jones at Georgia Tech 11/25/19 Isaiah Joe vs Texas Southern 11/19/19 Mason Jones vs Rice 11/05/19 Ilx last Davonte Davis vs LSU 02/13/21 last JD Notae at South Carolina vonte Davis vs LSU 03/13/20 Justin Smith vs Colgate 03/19/21 st Justin Smith vs Colgate 03/19/21
at Nevada: at Arkansas: SEC Game: 5 SEC Tourney: NCAA Tourney Bud Walton: 5 (Road Game: 5	5 5 5 4 5 5 5 5 4 4 Day: 5 J 3x) las	iah Joe vs Rice 11/05/19 darris vs Texas A&M 01/04/20 MOST STEALS: Caleb Martin vs California Baptist 11/19/18 Jordan Caroline at San Diego St 02/12/17 Marqueze Coleman at New Mexico 12/30/15 17x Justin Smith vs Colate 03/19/21 JD Notae at South Carolina 03/02/21 Justin Smith vs Florida 02/16/21 Mason Jones at Georgia Tech 11/25/19 Isaiah Joe vs Texas Southern 11/19/19 Mason Jones vs Rice 11/05/19 11x last Davonte Davis vs LSU 02/13/21 last JD Notae at South Carolina vonte Davis vs LSU 03/13/20 lustin Smith vs Colgate 03/19/21
at Nevada: at Arkansas: SEC Game: 5 SEC Tourney: NCAA Tourne Bud Walton: 5 (Road Game: 5 Neutral Site: Ranked Opp: 4	5 5 5 4 5 5 5 5 4 4 Day (3x) 4 Day (2x) 4 Day Opesi S	iah Joe vs Rice 11/05/19 Arris vs Texas A&M 01/04/20 MOST STEALS: Caleb Martin vs California Baptist 11/19/18 Jordan Caroline at San Diego St 02/12/17 Marqueze Coleman at New Mexico 12/30/15 17x Justin Smith vs Colate 03/19/21 Justin Smith vs Florida 02/16/21 Mason Jones at Georgia Tech 11/25/19 Isaiah Joe vs Texas Southern 11/19/19 Mason Jones vs Rice 11/05/19 Ilx last Davonte Davis vs LSU 02/13/21 last JD Notae at South Carolina vonte Davis vs LSU 03/13/20 Justin Smith vs Florida 02/16/21 Ist Justin Smith vs Florida 02/16/21 Ist JUstin Smith vs Florida 02/16/21 Ist JD Notae at South Carolina ronte Davis vs LSU 03/13/20 ills vs Auburn 02/04/20
SEC Opener 5 J at Nevada: at Arkansas: SEC Game: 5 SEC Tourney: NCAA Tourne Bud Walton: 5 (Road Game: 5 Neutral Site: 1 Ranked Opp: 41 Frosh: 4 Davo	5 5 5 5 5 5 5 4 4 Day (3x) I 4 Day (2x) 4 4 Day (2x) 4 4 Day (2x) 5 5 5 5 5 5 5 5 6 6 7 6 7 6 7 6 7 6 7 6	iah Joe vs Rice 11/05/19 MOST STEALS: Caleb Martin vs California Baptist 11/19/18 Jordan Caroline at San Diego St 02/12/17 Marqueze Coleman at New Mexico 12/30/15 17x Justin Smith vs Colate 03/19/21 JD Notae at South Carolina 03/02/21 Justin Smith vs Florida 02/16/21 Mason Jones at Georgia Tech 11/25/19 Isaiah Joe vs Texas Southern 11/19/19 Mason Jones vs Rice 11/05/19 Ilx last Davonte Davis vs LSU 02/13/21 last JD Notae at South Carolina vonte Davis vs LSU 03/13/20 Justin Smith vs Colgate 03/19/21 st Justin Smith vs Florida 02/16/21 last JD Notae at South Carolina vonte Davis vs LSU 03/13/20 ills vs Auburn 02/04/20 Javis vs LSU 03/13/20 javis vs LSU 03/13/20
SEC Opener 5 J at Nevada: at Arkansas: SEC Game: 5 SEC Tourney: NCAA Tourney Bud Walton: 5 (Road Game: 5 Neutral Site: Ranked Opp: 4 Frosh: 4 Davo Soph: 5 Saiah A	5 5 5 5 4 5 5 5 5 4 4 Day : 5 5 5 5 4 4 Day : 5 5 5 5 5 5 5 5 5 5 5 5 5 5 5 5 5 5	iah Joe vs Rice 11/05/19 Arris vs Texas A&M 01/04/20 MOST STEALS: Caleb Martin vs California Baptist 11/19/18 Jordan Caroline at San Diego St 02/12/17 Marqueze Coleman at New Mexico 12/30/15 17x Justin Smith vs Colate 03/19/21 Justin Smith vs Florida 02/16/21 Mason Jones at Georgia Tech 11/25/19 Isaiah Joe vs Texas Southern 11/19/19 Mason Jones vs Rice 11/05/19 Ilx last Davonte Davis vs LSU 02/13/21 last JD Notae at South Carolina vonte Davis vs LSU 03/13/20 Justin Smith vs Florida 02/16/21 Ist Justin Smith vs Florida 02/16/21 Ist JUstin Smith vs Florida 02/16/21 Ist JD Notae at South Carolina ronte Davis vs LSU 03/13/20 ills vs Auburn 02/04/20
SEC Opener 5 J at Nevada: at Arkansas: SEC Game: 5 SEC Tourney: NCAA Tourne Bud Walton: 5 (Road Game: 5 Neutral Site: Ranked Opp: 41 Frosh: 4 Davo Soph: 5 Isaiah , Junior: 5 (4x)	5 5 5 5 4 5 5 5 5 4 4 Day (3x) last (2x) 4 Day (2x) 4 Day (2x) 5 Jo lest S Jo lest S Just S	iah Joe vs Rice 11/05/19 MOST STEALS: Caleb Martin vs California Baptist 11/19/18 Jordan Caroline at San Diego St 02/12/17 Marqueze Coleman at New Mexico 12/30/15 17x Justin Smith vs Colate 03/19/21 JD Notae at South Carolina 03/02/21 Justin Smith vs Florida 02/16/21 Mason Jones at Georgia Tech 11/25/19 Isaiah Joe vs Texas Southern 11/19/19 Mason Jones vs Rice 11/05/19 Ilx last Davonte Davis vs LSU 02/13/21 last JD Notae at South Carolina vonte Davis vs LSU 03/13/20 Justin Smith vs Colgate 03/19/21 st Justin Smith vs Colgate 03/13/20 ills vs Auburn 02/04/20 Javis vs LSU 03/13/20 ills vs Auburn 02/04/20 Jo Notae vs Colgate 03/19/21 tin Smith vs Colgate 03/19/21 tin Smith vs Colgate 03/19/21
SEC Opener 5 J at Nevada: at Arkansas: SEC Game: 5 SEC Tourney: NCAA Tourney Bud Walton: 5 (Road Game: 5 Neutral Site: Ranked Opp: 44 Frosh: 4 Dopp: 5 Isaiah , Junior: 5 (4x) Season Opener	5 5 5 5 5 5 5 5 5 5 5 5 5 5 5 5 5 5 5	iah Joe vs Rice 11/05/19 darris vs Texas A&M 01/04/20 MOST STEALS: Caleb Martin vs California Baptist 11/19/18 Jordan Caroline at San Diego St 02/12/17 Marqueze Coleman at New Mexico 12/30/15 17x Justin Smith vs Colate 03/19/21 JD Notae at South Carolina 03/02/21 Justin Smith vs Florida 02/16/21 Mason Jones at Georgia Tech 11/25/19 Isaiah Joe vs Texas Southern 11/19/19 Mason Jones vs Rice 11/05/19 11x last Davonte Davis vs LSU 02/13/21 last JD Notae at South Carolina vonte Davis vs LSU 03/13/20 lustin Smith vs Colgate 03/19/21 st Justin Smith vs Colgate 03/19/20 ist Justin Smith vs Colgate 03/13/20 ist Justin Smith vs Colgate 03/13/20 ist Justin Smith vs Colgate 03/13/20 ist Justin Smith vs Colgate 03/19/21 to Justin Smith vs Colgate 03/19/21 is Texas Southern 11/19/19 JD Notae vs Colgate 03/19/21 ison Jones vs Rice 11/05/19
SEC Opener 5 J at Nevada: at Arkansas: SEC Game: 5 SEC Tourney: NCAA Tourney Bud Walton: 5 (Road Game: 5 Neutral Site: Ranked Opp: 44 Frosh: 4 Dopp: 5 Isaiah , Junior: 5 (4x) Season Opener	5 5 5 5 4 5 5 5 5 5 5 5 6 4 6 (3x) 4 Day (2x) 4 Day (2x) 4 Day (2x) 1 Just 1 5 Just 1 5 Malason	iah Joe vs Rice 11/05/19 Arris vs Texas A&M 01/04/20 MOST STEALS: Caleb Martin vs California Baptist 11/19/18 Jordan Caroline at San Diego St 02/12/17 Marqueze Coleman at New Mexico 12/30/15 17x Justin Smith vs Colate 03/19/21 JD Notae at South Carolina 03/02/21 JD Notae at South Carolina 03/02/21 Justin Smith vs Florida 02/16/21 Mason Jones at Georgia Tech 11/25/19 Ilx last Davonte Davis vs LSU 02/13/21 last JD Notae at South Carolina vonte Davis vs LSU 03/13/20 lustin Smith vs Colgate 03/19/21 st Justin Smith vs Colgate 03/19/20 ills vs Auburn 02/04/20 lavis vs LSU 03/13/20 ills vs Auburn 02/04/20 lavis vs LSU 03/13/20 ills vs Colgate 03/19/21 tin Smith vs Colgate 03/19/21 tin Smith vs Colgate 03/19/21 tin Smith vs Colgate 03/19/21 son Jones vs Rice 11/05/19 Jones vs Texas A&M 01/04/20
at Nevada: at Arkansas: SEC Game: 5 SEC Tourney: NCAA Tourney Bud Walton: 5 (Road Game: 5 Neutral Site: Ranked Op: 4 Junior: 5 (4x) Season Opener 3 M	5 5 5 5 4 4 5 5 5 5 5 4 4 4 Day (3x) I 4 4 Day (2x) 4 4 Day (2x) 4 1 Day (2x) 1 2 Just 1 5 Malason M	iah Joe vs Rice 11/05/19 Iarris vs Texas A&M 01/04/20 MOST STEALS: Caleb Martin vs California Baptist 11/19/18 Jordan Caroline at San Diego St 02/12/17 Marqueze Coleman at New Mexico 12/30/15 17x Justin Smith vs Colate 03/19/21 JD Notae at South Carolina 03/02/21 Justin Smith vs Florida 02/16/21 Mason Jones at Georgia Tech 11/25/19 Isaiah Joe vs Texas Southern 11/19/19 Mason Jones vs Rice 11/05/19 11x last Davonte Davis vs LSU 02/13/21 last JD Notae at South Carolina vonte Davis vs LSU 03/13/20 lustin Smith vs Colgate 03/19/21 st Justin Smith vs Colgate 03/19/20 is Texas Southern 11/19/19 JD Notae vs Colgate 03/19/21 tin Smith vs Colgate 03/19/21 son Jones vs Colgate 03/19/21 son Jones vs Rice 11/05/19 Jones vs Texas A&M 01/04/20 IOST BLOCKED SHOTS:
at Nevada: at Arkansas: SEC Game: 5 SEC Tourney: NCAA Tourney Bud Walton: 5 (Road Game: 5 Neutral Site: Ranked Op: 4 Junior: 5 (4x) Season Opener 3 M	5 5 5 5 4 5 5 5 5 5 5 5 6 4 6 (3x) 4 Day (2x) 4 Day (2x) 4 Day (2x) 1 Just 1 5 Just 1 5 Malason	iah Joe vs Rice 11/05/19 Arris vs Texas A&M 01/04/20 MOST STEALS: Caleb Martin vs California Baptist 11/19/18 Jordan Caroline at San Diego St 02/12/17 Marqueze Coleman at New Mexico 12/30/15 17x Justin Smith vs Colate 03/19/21 JD Notae at South Carolina 03/02/21 JD Notae at South Carolina 03/02/21 Justin Smith vs Florida 02/16/21 Mason Jones at Georgia Tech 11/25/19 Ilx last Davonte Davis vs LSU 02/13/21 last JD Notae at South Carolina vonte Davis vs LSU 03/13/20 lustin Smith vs Colgate 03/19/21 st Justin Smith vs Colgate 03/19/20 ills vs Auburn 02/04/20 lavis vs LSU 03/13/20 ills vs Auburn 02/04/20 lavis vs LSU 03/13/20 ills vs Colgate 03/19/21 tin Smith vs Colgate 03/19/21 tin Smith vs Colgate 03/19/21 tin Smith vs Colgate 03/19/21 son Jones vs Rice 11/05/19 Jones vs Texas A&M 01/04/20
SEC Opener 5 J at Nevada: at Arkansas: SEC Game: 5 SEC Tourney: NCAA Tourne Bud Walton: 5 (Road Game: 5 Neutral Site: 4 Rosh: 4 Davo Soph: 5 Isaiah s Junior: 5 (2x) Season Opener SEC Opener 3 M at Nevada:	: 7 Isa alen I 5 5 5 5 5 5 5 5 5 5 5 5 5 5 5 5 5 4 4 Davis Desis D Joseph Just 1 Just	iah Joe vs Rice 11/05/19 Iarris vs Texas A&M 01/04/20 MOST STEALS: Caleb Martin vs California Baptist 11/19/18 Jordan Caroline at San Diego St 02/12/17 Marqueze Coleman at New Mexico 12/30/15 17x Justin Smith vs Colate 03/19/21 JD Notae at South Carolina 03/02/21 JD Notae at South Carolina 03/02/21 Mason Jones at Georgia Tech 11/25/19 Ilx last Davonte Davis vs LSU 02/13/21 last JD Notae at South Carolina vonte Davis vs LSU 03/13/20 lustin Smith vs Colgate 03/19/21 st Justin Smith vs Colgate 03/19/21 st Justin Smith vs Colgate 03/19/21 last JD Notae at South Carolina vonte Davis vs LSU 03/13/20 ills vs Auburn 02/04/20 lavis vs LSU 03/13/20 ills vs Auburn 02/04/20 lavis vs LSU 03/13/20 it exas Southern 11/19/19 JD Notae vs Colgate 03/19/21 ison Jones vs Rice 11/05/19 Jones vs Texas A&M 01/04/20 IOST BLOCKED SHOTS: Cameron Oliver vs Morehead State 04/01/16 7x Connor Vanover vs North Texas 11/28/20
SEC Opener 5 J at Nevada: at Arkansas: SEC Game: 5 SEC Tourney: NCAA Tourne Bud Walton: 5 (Road Game: 5 Neutral Site: 4 Rosh: 4 Davo Soph: 5 Isaiah s Junior: 5 (2x) Season Opener SEC Opener 3 M at Nevada:	5 5 5 4 5 5 5 5 4 4 5 5 5 5 5 4 4 4 Day: 5 J J Justi : 5 Malason M 6 5 6 5 5 6 5 6 5 5 6 6 5 5 6 6 5 6 6 5 5 6	iah Joe vs Rice 11/05/19 Arris vs Texas A&M 01/04/20 MOST STEALS: Caleb Martin vs California Baptist 11/19/18 Jordan Caroline at San Diego St 02/12/17 Marqueze Coleman at New Mexico 12/30/15 17x Justin Smith vs Colate 03/19/21 Justin Smith vs Florida 02/16/21 Mason Jones at Georgia Tech 11/25/19 Isaiah Joe vs Texas Southern 11/19/19 Mason Jones vs Rice 11/05/19 Ilix last Davonte Davis vs LSU 02/13/21 Ilix last Davonte Davis vs LSU 02/13/21 Ilast JD Notae at South Carolina vonte Davis vs LSU 03/13/20 Justin Smith vs Florida 02/16/21 Isat JD Notae at South Carolina ronte Davis vs LSU 03/13/20 Justin Smith vs Florida 02/16/21 Ilast JD Notae at South Carolina ronte Davis vs LSU 03/13/20 Justin Smith vs Florida 02/16/21 Isat JD Notae at South Carolina ronte Davis vs LSU 03/13/20 Justin Smith vs Florida 02/16/21 Isat JD Notae at South Carolina ronte Davis vs LSU 03/13/20 Justin Smith vs Florida 02/19/21 Ison Jones vs Rice 11/05/19 Jones vs Texas A&M 01/04/20 OST BLOCKED SHOTS: Cameron Oliver vs Morehead State 04/01/16 7x Connor Vanover vs North Texas 11/28/20 Connor Vanover vs North Texas 11/28/20 Connor Vanover at Oklahoma St. 01/30/21
at Nevada: at Arkansas: SEC Game: 5 SEC Tourney: NCAA Tourney NCAA Tourne Bud Walton: 5 (Road Game: 5 Neutral Site: 4 Roshe 4 Davo Soph: 5 Isaiah s Junior: 5 (2x) Season Opener SEC Opener 3 M at Nevada:	5 5 5 5 4 4 5 5 5 5 5 4 4 4 Day 2 1 4 Day 2 1 4 Day 2 1 5 J J J State 1 3 J State 1 5 J State 2 1 5 Mark 2 1 5	iah Joe vs Rice 11/05/19 Iarris vs Texas A&M 01/04/20 MOST STEALS: Caleb Martin vs California Baptist 11/19/18 Jordan Caroline at San Diego St 02/12/17 Marqueze Coleman at New Mexico 12/30/15 17x Justin Smith vs Colate 03/19/21 JD Notae at South Carolina 03/02/21 JD Notae at South Carolina 03/02/21 Mason Jones at Georgia Tech 11/25/19 Ilx last Davonte Davis vs LSU 02/13/21 last JD Notae at South Carolina vonte Davis vs LSU 03/13/20 lustin Smith vs Colgate 03/19/21 st Justin Smith vs Colgate 03/19/21 st Justin Smith vs Colgate 03/19/21 last JD Notae at South Carolina vonte Davis vs LSU 03/13/20 ills vs Auburn 02/04/20 lavis vs LSU 03/13/20 ills vs Auburn 02/04/20 lavis vs LSU 03/13/20 it exas Southern 11/19/19 JD Notae vs Colgate 03/19/21 ison Jones vs Rice 11/05/19 Jones vs Texas A&M 01/04/20 IOST BLOCKED SHOTS: Cameron Oliver vs Morehead State 04/01/16 7x Connor Vanover vs North Texas 11/28/20
SEC Opener 5 J at Nevada: at Arkansas: SEC Game: 5 SEC Tourney: NCAA Tourne Bud Walton: 5 (Road Game: 5 Neutral Site: 4 Rosh: 4 Davo Soph: 5 Isaiah s Junior: 5 (2x) Season Opener SEC Opener 3 M at Nevada:	5 5 5 5 4 4 5 5 5 5 5 4 4 Dav 2 6 4 Dav 2 6 6 5 5 5 5 5 6 6 6 5 5 5 5 5 6 6 6 5 5 5 5 5 6 6 6 6 6 5 5 5 5 5 6	iah Joe vs Rice 11/05/19 MOST STEALS: Caleb Martin vs California Baptist 11/19/18 Jordan Caroline at San Diego St 02/12/17 Marqueze Coleman at New Mexico 12/30/15 17x Justin Smith vs Colate 03/19/21 JUstin Smith vs Florida 02/16/21 Mason Jones at Georgia Tech 11/25/19 Isaiah Joe vs Texas Southern 11/19/19 Mason Jones at Georgia Tech 11/25/19 Ilx last Davonte Davis vs LSU 02/13/21 Ilx last Davonte Davis vs LSU 02/13/21 Ilast JD Notae at South Carolina vonte Davis vs LSU 03/13/20 Justin Smith vs Colqate 03/19/21 st JD Notae at South Carolina ronte Davis vs LSU 03/13/20 Jose vs Rice 11/05/19 JD Notae vs Colqate 03/19/21 sion Jones vs Rice 11/05/19 Jones vs Texas A&M 01/04/20 OST BLOCKED SHOTS: Cameron Oliver vs Morehead State 04/01/16 7x Connor Vanover vs North Texas 11/28/20 Connor Vanover vs North Texas 11/28/20 Connor Vanover vs Ole Miss 01/27/21 Adrio Bailey vs Valpo 12/21/19 Adrio Bailey vs Valpo 12/21/19 Adrio Bailey vs Texas Southern 11/19/19
SEC Opener 5 J at Nevada: at Arkansas: SEC Game: 5 SEC Tourney: NCAA Tourne Bud Walton: 5 (Road Game: 5 Neutral Site: 4 Rosh: 4 Davo Soph: 5 Isaiah s Junior: 5 (2x) Season Opener SEC Opener 3 M at Nevada:	5 5 5 5 5 5 5 5 5 5 5 5 5 5 5 6 4 9 1 2 5 5 5 5 5 5 5 5 5 6 4 9 1 2 5 5 5 5 5 5 5 6 1 2 5 6 1	iah Joe vs Rice 11/05/19 Arris vs Texas A&M 01/04/20 MOST STEALS: Caleb Martin vs California Baptist 11/19/18 Jordan Caroline at San Diego St 02/12/17 Marqueze Coleman at New Mexico 12/30/15 17x Justin Smith vs Colate 03/19/21 JUSTIN Smith vs Florida 02/16/21 Mason Jones at Georgia Tech 11/25/19 Isaiah Joe vs Texas Southern 11/19/19 Mason Jones vs Rice 11/05/19 IIx last Davonte Davis vs LSU 02/13/21 last JD Notae at South Carolina vonte Davis vs LSU 03/13/20 Justin Smith vs Colgate 03/19/21 st Justin Smith vs Florida 02/16/21 Ilast JD Notae at South Carolina vonte Davis vs LSU 03/13/20 Justin Smith vs Colgate 03/19/21 st JUSTIN Smith vs Florida 02/16/21 Last JD Notae at South Carolina vonte Davis vs LSU 03/13/20 Jotavis vs LSU 03/19/21 JD Notae vs Colgate 03/19/21 JD Notae vs Colgate 03/19/21 JONOTE VS TEXAS A&M 01/04/20 JOST BLOCKED SHOTS: Cameron Oliver vs Morehead State 04/01/16 Tx Connor Vanover vs North Texas 11/28/20 Connor Vanover vs Ole Miss 01/27/21 Adrio Bailey vs Valpo 12/21/19 Adrio Bailey vs Valpo 12/21/19 Connor Vanover at South Carolina 02/03/21
SEC Opener 5 J at Nevada: at Arkansas: SEC Game: 5 SEC Tourney: NCAA Tourne Bud Walton: 5 (Road Game: 5 Neutral Site: 4 Rosh: 4 Davo Soph: 5 Isaiah s Junior: 5 (2x) Season Opener SEC Opener 3 M at Nevada:	5 5 5 4 5 5 5 5 5 4 4 5 5 5 5 5 4 4 1 Dav S Dote V S Dote	iah Joe vs Rice 11/05/19 MOST STEALS: Caleb Martin vs California Baptist 11/19/18 Jordan Caroline at San Diego St 02/12/17 Marqueze Coleman at New Mexico 12/30/15 17x Justin Smith vs Colate 03/19/21 JUstin Smith vs Florida 02/16/21 Mason Jones at Georgia Tech 11/25/19 Isaiah Joe vs Texas Southern 11/19/19 Mason Jones at Georgia Tech 11/25/19 Ilx last Davonte Davis vs LSU 02/13/21 Ilx last Davonte Davis vs LSU 02/13/21 Ilast JD Notae at South Carolina vonte Davis vs LSU 03/13/20 Justin Smith vs Colqate 03/19/21 st JD Notae at South Carolina ronte Davis vs LSU 03/13/20 Jose vs Rice 11/05/19 JD Notae vs Colqate 03/19/21 sion Jones vs Rice 11/05/19 Jones vs Texas A&M 01/04/20 OST BLOCKED SHOTS: Cameron Oliver vs Morehead State 04/01/16 7x Connor Vanover vs North Texas 11/28/20 Connor Vanover vs North Texas 11/28/20 Connor Vanover vs Ole Miss 01/27/21 Adrio Bailey vs Valpo 12/21/19 Adrio Bailey vs Valpo 12/21/19 Adrio Bailey vs Texas Southern 11/19/19
SEC Opener 5 J at Nevada: at Arkansas: SEC Game: 5 SEC Tourney: NCAA Tourney Bud Walton: 5 (Road Game: 5 Neutral Site: Ranked Op: 44 Frosh: 4 Dianior: 5 (4x) Season Opener	5 5 5 4 5 5 5 5 5 4 4 1 4 1 2 1 2 1 2 1 2 1 2 1 2 1 2 1 2	iah Joe vs Rice 11/05/19 Arris vs Texas A&M 01/04/20 MOST STEALS: Caleb Martin vs California Baptist 11/19/18 Jordan Caroline at San Diego St 02/12/17 Marqueze Coleman at New Mexico 12/30/15 17x Justin Smith vs Colate 03/19/21 JD Notae at South Carolina 03/02/21 Justin Smith vs Florida 02/16/21 Mason Jones at Georgia Tech 11/25/19 Isaiah Joe vs Texas Southern 11/19/19 Mason Jones vs Rice 11/05/19 Ilx last Davonte Davis vs LSU 02/13/21 last JD Notae at South Carolina vonte Davis vs LSU 03/13/20 Justin Smith vs Colgate 03/19/21 Ist JD Notae at South Carolina ronte Davis vs LSU 03/13/20 Justin Smith vs Colgate 03/19/21 Ist JD Notae at South Carolina ronte Davis vs LSU 03/13/20 Jones vs Rice 11/05/19 JD Notae vs Colgate 03/19/21 Jannae vs Rice 11/05/19 JD Notae vs Colgate 03/19/21 Jones vs Rice 11/05/19 Jones Vs Texas A&M 01/04/20 IOST BLOCKED SHOTS: Cameron Oliver vs Morehead State 04/01/16 7x Connor Vanover vs North Texas 11/28/20 Connor Vanover vs Ole Miss 01/27/21 Adrio Bailey vs Valpo 12/21/19 Adrio Bailey vs Valpo 12/21/19 Connor Vanover at South Carolina 02/03/21 Jaylin Williams vs LSU 02/27/21 Jalen Tate vs Alabama 02/24/21 Connor Vanover vs Lipscomb 12/05/20
SEC Opener 5 J at Nevada: at Arkansas: SEC Game: 5 SEC Tourney: NCAA Tourne Bud Walton: 5 (C Road Game: 5 Neutral Site: Ranked Opp: 41 Frosh: 4 Davo Soph: 5 Isaiah . Junior: 5 (4x) Season Opener SEC Opener 3 M at Nevada: at Arkansas:	5 5 5 5 4 5 5 5 5 5 4 4 4 4 4 4 4 4 4 4	iah Joe vs Rice 11/05/19 darris vs Texas A&M 01/04/20 MOST STEALS: Caleb Martin vs California Baptist 11/19/18 Jordan Caroline at San Diego St 02/12/17 Marqueze Coleman at New Mexico 12/30/15 17x Justin Smith vs Colate 03/19/21 JD Notae at South Carolina 03/02/21 Justin Smith vs Florida 02/16/21 Mason Jones at Georgia Tech 11/25/19 Isaiah Joe vs Texas Southern 11/19/19 Mason Jones vs Rice 11/05/19 Ilx last Davonte Davis vs LSU 02/13/21 last JD Notae at South Carolina vonte Davis vs LSU 03/13/20 lustin Smith vs Colgate 03/19/21 st Justin Smith vs Florida 02/16/21 last JD Notae at South Carolina vonte Davis vs LSU 03/13/20 ilis vs Auburn 02/04/20 lavis vs LSU 03/13/20 ilis vs Auburn 02/04/20 lavis vs LSU 03/13/20 ilis vs Auburn 02/04/20 lavis vs LSU 03/19/21 tin Smith vs Colgate 03/19/21 tin Smith vs Colgate 03/19/21 son Jones vs Rice 11/05/19 Jones vs Texas A&M 01/04/20 OST BLOCKED SHOTS: Cameron Oliver vs Morehead State 04/01/16 7x Connor Vanover vs North Texas 11/28/20 Connor Vanover vs Ole Miss 01/27/21 Adrio Bailey vs Texas Southern 11/19/19 Connor Vanover vs Ole Miss 01/27/21 Jaylin Williams vs LSU 02/27/21 Adrio Bailey at LSU 01/07820
SEC Opener 5 J at Nevada: at Arkansas: SEC Game: 5 SEC Tourney: NCAA Tourne Bud Walton: 5 (Road Game: 5 Neutral Site: 1 Ranked Opp: 4 1 Frosh: 4 Davo Soph: 5 Isaiah 1 Junior: 5 (2x) Season Opener SEC Opener 3 M at Nevada: at Arkansas: SEC Game: 5 SEC Game: 5 SEC Game: 5 SEC Tourney:	5 5 5 4 5 5 5 5 5 4 4 4 4 4 4 4 4 4 4 4	iah Joe vs Rice 11/05/19 Arris vs Texas A&M 01/04/20 MOST STEALS: Caleb Martin vs California Baptist 11/19/18 Jordan Caroline at San Diego St 02/12/17 Marqueze Coleman at New Mexico 12/30/15 17x Justin Smith vs Colate 03/19/21 JD Notae at South Carolina 03/02/21 Justin Smith vs Florida 02/16/21 Mason Jones at Georgia Tech 11/25/19 Isaiah Joe vs Texas Southern 11/19/19 Mason Jones vs Rice 11/05/19 Ilx last Davonte Davis vs LSU 02/13/21 last JD Notae at South Carolina vonte Davis vs LSU 03/13/20 Justin Smith vs Colgate 03/19/21 st Justin Smith vs Florida 02/16/21 Last JD Notae at South Carolina vonte Davis vs LSU 03/13/20 Justin Smith vs Florida 02/16/21 Last JD Notae at South Carolina vonte Davis vs LSU 03/13/20 Jotae vs LSU 03/13/20 Jotae vs Colgate 03/19/21 JSU 03/13/20 JONES VS COLGATE 03/19/21 JSU 03/13/20 JONES VS COLGATE 03/19/21 JONES VS COLGATE 03/19/21 JONES VS TEXAS A&M 01/04/20 JOST BLOCKED SHOTS: Cameron Oliver vs Morehead State 04/01/16 Tx Connor Vanover vs North Texas 11/28/20 Connor Vanover vs North Texas 11/28/20 Connor Vanover vs Ole Miss 01/27/21 Adrio Bailey vs Valpo 12/21/19 Adrio Bailey vs Valpo 12/21/19 Connor Vanover vs Lipscomb 12/05/20 Adrio Bailey at LSU 01/07820 or Vanover vs Ole Miss 01/27/21 Jalen Tate vs Alabama 02/24/21 Connor Vanover vs Lipscomb 12/05/20 Adrio Bailey at LSU 01/07820 or Vanover vs Ole Miss 01/27/21 () Jast Ethan Henderson vs LSU 03/13/21
SEC Opener 5 J at Nevada: at Arkansas: SEC Game: 5 SEC Tourney: NCAA Tourne Bud Walton: 5 (C Road Game: 5 Neutral Site: Roshier 5 (2x) Season Opener SEC Opener 3 M at Nevada: at Arkansas: SEC Game: 5 SEC Tourney: NCAA Tourney: NCAA Tourney: NCAA Tourney: NCAA Tourney: NCAA Tourney:	5 5 5 5 4 5 5 5 5 5 4 4 4 4 4 4 4 4 4 4	iah Joe vs Rice 11/05/19 darris vs Texas A&M 01/04/20 MOST STEALS: Caleb Martin vs California Baptist 11/19/18 Jordan Caroline at San Diego St 02/12/17 Marqueze Coleman at New Mexico 12/30/15 17x Justin Smith vs Colate 03/19/21 JD Notae at South Carolina 03/02/21 Justin Smith vs Florida 02/16/21 Mason Jones at Georgia Tech 11/25/19 Isaiah Joe vs Texas Southern 11/19/19 Mason Jones vs Rice 11/05/19 Ilx last Davonte Davis vs LSU 02/13/21 last JD Notae at South Carolina vonte Davis vs LSU 03/13/20 lustin Smith vs Colgate 03/19/21 st Justin Smith vs Florida 02/16/21 last JD Notae at South Carolina vonte Davis vs LSU 03/13/20 list vs Auburn 02/04/20 lavis vs LSU 03/13/20 list vs Auburn 02/04/20 lavis vs LSU 03/13/20 list vs Auburn 02/04/20 lost s Southern 11/19/19 JD Notae vs Colgate 03/19/21 tin Smith vs Colgate 03/19/21 son Jones vs Rice 11/05/19 Jones vs Texas A&M 01/04/20 IOST BLOCKED SHOTS: Cameron Oliver vs Morehead State 04/01/16 7x Connor Vanover vs North Texas 11/28/20 Connor Vanover vs Ole Miss 01/27/21 Adrio Bailey vs Valpo 12/21/19 Adrio Bailey vs Valpo 12/21/19 Adrio Bailey vs Valpo 12/21/19 Adrio Bailey at LSU 01/07820 or Vanover vs Ole Miss 01/27/21 Jaylin Williams vs LSU 02/27/21 Jaylin Williams vs LSU 03/13/21 loses Moody vs Oral Roberts 03/27/21
at Nevada: at Arkansas: SEC Game: 5 SEC Tourney: NCAA To	5 5 5 5 4 4 Days I Same Does i South Boundary South	iah Joe vs Rice 11/05/19 Arris vs Texas A&M 01/04/20 MOST STEALS: Caleb Martin vs California Baptist 11/19/18 Jordan Caroline at San Diego St 02/12/17 Marqueze Coleman at New Mexico 12/30/15 17x Justin Smith vs Colate 03/19/21 Justin Smith vs Florida 02/16/21 Mason Jones at Georgia Tech 11/25/19 Isaiah Joe vs Texas Southern 11/19/19 Mason Jones at Georgia Tech 11/25/19 Ix last Davonte Davis vs LSU 02/13/21 Ilx last Davonte Davis vs LSU 02/13/21 Ilx last Davonte Davis vs LSU 03/13/20 Ilustin Smith vs Colqate 03/19/21 Ist Justin Smith vs Florida 02/16/21 Iast JD Notae at South Carolina vonte Davis vs LSU 03/13/20 Ilustin Smith vs Colqate 03/19/21 Ist Justin Smith vs Ilogate 03/19/21 Ist JD Notae at South Carolina vonte Davis vs LSU 03/13/20 Ills vs Auburn 02/04/20 IDS Notae vs Colqate 03/19/21 Ison Jones vs Rice 11/05/19 Jones vs Texas A&M 01/04/20 IOST BLOCKED SHOTS: Cameron Oliver vs Morehead State 04/01/16 7x Connor Vanover vs North Texas 11/28/20 Connor Vanover vs Ole Miss 01/27/21 Adrio Bailey vs Valpo 12/21/19 Adrio Bailey vs Valpo 12/21/19 Connor Vanover vs Lusscomb 12/05/20 Adrio Bailey vs Texas Southern 11/19/19 Connor Vanover vs Lusscomb 12/05/20 Adrio Bailey vs Texas Southern 11/19/19 Connor Vanover vs Lusscomb 12/05/20 Adrio Bailey vs Ilpscomb 12/05/20 Adrio Bailey vs LSU 01/07820 or Vanover vs Ole Miss 01/27/21 Olast Ethan Henderson vs LSU 03/13/21 floses Moody vs Oral Roberts 03/27/21 floses Moody vs Oral Roberts 03/27/21
SEC Game: 5 J at Nevada: at Arkansas: SEC Game: 5 SEC Tourney: NCAA Tourne Bud Walton: 5 (CR) Season Opener SEC Opener 3 M at Nevada: at Arkansas: SEC Game: 5 (2x) Season Opener SEC Opener 3 M at Nevada: at Arkansas: SEC Game: 5 SEC Tourney: NCAA Tourne Bud Walton: 6 Road Game: 5 SEC Tourney: NCAA Tourne Bud Walton: 6 Road Game: 5 SEC Tourney: NCAA Tourne Bud Walton: 6 Road Game: 5 SEC Tourney: NCAA Tourne Bud Walton: 6 Road Game: 5 SEC Tourney: NCAA Tourne Bud Walton: 6 Road Game: 5 SEC Tourney: NCAA Tourne Bud Walton: 6 Road Game: 5 SEC Tourney: NCAA Tourne Bud Walton: 6 Road Game: 5 SEC Tourney: NCAA Tourne Bud Walton: 6 Road Game: 5 SEC Tourney: NCAA Tourney:	5 5 5 5 4 4 5 5 5 5 5 4 4 4 4 4 4 4 4 4	iah Joe vs Rice 11/05/19 darris vs Texas A&M 01/04/20 MOST STEALS: Caleb Martin vs California Baptist 11/19/18 Jordan Caroline at San Diego St 02/12/17 Marqueze Coleman at New Mexico 12/30/15 17x Justin Smith vs Colate 03/19/21 JD Notae at South Carolina 03/02/21 Justin Smith vs Florida 02/16/21 Mason Jones at Georgia Tech 11/25/19 Isaiah Joe vs Texas Southern 11/19/19 Mason Jones vs Rice 11/05/19 Ilx last Davonte Davis vs LSU 02/13/21 last JD Notae at South Carolina vonte Davis vs LSU 03/13/20 lustin Smith vs Colgate 03/19/21 st Justin Smith vs Florida 02/16/21 last JD Notae at South Carolina vonte Davis vs LSU 03/13/20 list vs Auburn 02/04/20 lavis vs LSU 03/13/20 list vs Auburn 02/04/20 lavis vs LSU 03/13/20 list vs Auburn 02/04/20 lost svs LSU 03/13/20 list vs Auburn 02/04/20 lost svs LSU 03/13/20 list vs Auburn 02/04/20 lost svs LSU 03/13/20 lost svs LSU 03/13/21 lost suburn 11/19/19 OST BLOCKED SHOTS: Cameron Oliver vs Morehead State 04/01/16 7x Connor Vanover vs Ole Miss 01/27/21 Adrio Bailey vs Valpo 12/21/19 Adrio Bailey vs LSU 01/07820 or Vanover vs Ole Miss 01/27/21 Jaylin Williams vs LSU 02/27/21 Jaylin Williams vs LSU 02/27/21 Jaylin Williams vs LSU 03/13/21 loses Moody vs Oral Roberts 03/27/21 nor Vanover vs Ole Miss 01/27/21 loses Moody vs Oral Roberts 03/27/21 nor Vanover vs Ole Miss 01/27/21 Bailey vs Valpo 12/21/19
at Nevada: at Arkansas: SEC Game: 5 SEC Tourney: NCAA To	5 5 5 5 4 5 5 5 5 5 4 4 Days least Sound of the Dollarst Sound of	iah Joe vs Rice 11/05/19 Arris vs Texas A&M 01/04/20 MOST STEALS: Caleb Martin vs California Baptist 11/19/18 Jordan Caroline at San Diego St 02/12/17 Marqueze Coleman at New Mexico 12/30/15 17x Justin Smith vs Colate 03/19/21 Justin Smith vs Florida 02/16/21 Mason Jones at Georgia Tech 11/25/19 Isaiah Joe vs Texas Southern 11/19/19 Mason Jones at Georgia Tech 11/25/19 Ix last Davonte Davis vs LSU 02/13/21 Ilx last Davonte Davis vs LSU 02/13/21 Ilx last Davonte Davis vs LSU 03/13/20 Ilustin Smith vs Colqate 03/19/21 Ist Justin Smith vs Florida 02/16/21 Iast JD Notae at South Carolina vonte Davis vs LSU 03/13/20 Ilustin Smith vs Colqate 03/19/21 Ist JU Notae at South Carolina vonte Davis vs LSU 03/13/20 Illustin Smith vs Colqate 03/19/21 Ist JD Notae vs Colqate 03/19/21 Ist msmith vs Colqate 03/19/21 Ison Jones vs Rice 11/05/19 Jones vs Texas A&M 01/04/20 IOST BLOCKED SHOTS: Cameron Oliver vs Morehead State 04/01/16 7x Connor Vanover vs North Texas 11/28/20 Connor Vanover vs Ole Miss 01/27/21 Adrio Bailey vs Valpo 12/21/19 Adrio Bailey vs Texas Southern 11/19/19 Connor Vanover vs Ole Miss 01/27/21 Adrio Bailey vs Texas Southern 11/19/19 Connor Vanover vs LU 03/13/21 Islael Tate vs Alabama 02/24/21 Connor Vanover vs Ole Miss 01/27/21 Olast Ethan Henderson vs LSU 03/13/21 Ioses Moody vs Oral Roberts 03/27/21 Inor Vanover at Oklahoma State 01/30/21 Bailey vs Valpo 12/21/19 en Tate vs Alabama 02/24/21
SEC Game: 5 J at Nevada: at Arkansas: SEC Game: 5 SEC Tourney: NCAA Tourney Bud Walton: 5 (Road Game: 5 Neutral Site: 4 Frosh: 4 Davo Soph: 5 Isaiah is Junior: 5 (2x) Season Opener SEC Opener 3 M at Nevada: at Arkansas: SEC Game: 5 SEC Tourney: NCAA Tourney Bud Walton: 6 Road Game: 5 Neutral Site: 5 Renked Opp: 4 Ranked Opp: 4 Ranked Opp: 4 Ranked Opp: 5 Renked Opp: 4 Ranked Opp: 4 Road Game: 5 Reutral Site: 5 Renked Opp: 4 Ranked Opp: 4 Ranke	5 5 5 5 4 5 5 5 5 5 4 4 4 4 4 4 4 4 4 4	iah Joe vs Rice 11/05/19 darris vs Texas A&M 01/04/20 MOST STEALS: Caleb Martin vs California Baptist 11/19/18 Jordan Caroline at San Diego St 02/12/17 Marqueze Coleman at New Mexico 12/30/15 17x Justin Smith vs Colate 03/19/21 JD Notae at South Carolina 03/02/21 Justin Smith vs Florida 02/16/21 Mason Jones at Georgia Tech 11/25/19 Isaiah Joe vs Texas Southern 11/19/19 Mason Jones vs Rice 11/05/19 Ilx last Davonte Davis vs LSU 02/13/21 last JD Notae at South Carolina vonte Davis vs LSU 03/13/20 lustin Smith vs Colgate 03/19/21 st Justin Smith vs Florida 02/16/21 last JD Notae at South Carolina vonte Davis vs LSU 03/13/20 list vs Auburn 02/04/20 lavis vs LSU 03/13/20 list vs Auburn 02/04/20 lavis vs LSU 03/13/20 list vs Auburn 02/04/20 lost svs LSU 03/13/20 list vs Auburn 02/04/20 lost svs LSU 03/13/20 list vs Auburn 02/04/20 lost svs LSU 03/13/20 lost svs LSU 03/13/21 lost suburn 11/19/19 OST BLOCKED SHOTS: Cameron Oliver vs Morehead State 04/01/16 7x Connor Vanover vs Ole Miss 01/27/21 Adrio Bailey vs Valpo 12/21/19 Adrio Bailey vs LSU 01/07820 or Vanover vs Ole Miss 01/27/21 Jaylin Williams vs LSU 02/27/21 Jaylin Williams vs LSU 02/27/21 Jaylin Williams vs LSU 03/13/21 loses Moody vs Oral Roberts 03/27/21 nor Vanover vs Ole Miss 01/27/21 loses Moody vs Oral Roberts 03/27/21 nor Vanover vs Ole Miss 01/27/21 Bailey vs Valpo 12/21/19

Season Opener: 3 Connor Vanover vs Miss Valley 11/25/20 SEC Opener 1 Adrio Bailey & Jimmy Whitt vs TX A&M 01/04/20

TEAM CAME LIGHT.

ILAM	GAME HIGHS:				
MOST POINTS:					
at Nevada:	119 vs Fresno State 12/09/15 110 vs UMass 11/23/18 108 vs Holy Names 11/30/15 105 at New Mexico 01/07/17 104 vs UNLV 02/08/17 103 at Wyoming 01/24/18 102 vs Fresno State 01/31/18 101 at UNLV 02/28/18	W, 119-70 W, 110-87 W, 108-57 W, 105-104 (0T) W, 104-77 L, 103-104 (20T) W, 102-92 W, 101-75			
at Arkansas:	100 vs Colorado State 01/23/19 142 vs Mississippi Valley 11/25/20 101 at South Carolina 03/02/21 100 vs UCA 12/12/12 99 vs LSU 03/04/20 98 vs Tulsa 12/14/19 97 at Auburn 12/30/20 98 vs Rice 11/05/19 91 vs Rice 11/05/19	W, 100-60 W, 142-62 W, 101-75 W, 99-69 W, 99-90 W, 98-79 W, 97-89 W, 92-71 W, 91-43			
MOST FIELD GOALS MADE:					
at Nevada:	40 vs UMass 11/23/18 40 vs Fresno State 12/09/15 40 vs Holy Names 11/30/15 38 vs San Jose State 0/09/19 38 vs UNLV 02/08/17				

	38	vs UNLV 02/08/17
at Arkansas	48	
		vs Central Arkansas 12/12/20
		at South Carolina 03/02/21
		vs Rice 11/05/19
		at Vanderbilt 01/23/21
		vs Georgia 01/09/21
		vs Tulsa 12/14/19
	33	
	32	at Auburn 12/30/20
MO	ST	FIELD GOALS ATTEMPTED:
at Nevada:	80	
	77	
	75	
	74	vs Wyoming 01/03/18
	74	at Wyoming 01/24/18
	74	at Pacific 11/21/15
at Arkansas	86	vs Mississippi Valley 11/25/20
	77	vs Oral Roberts 12/20/20
	76	
		vs Central Arkansas 12/12/20
	71	vs Missouri 01/02/21
	71	vs Texas Southern 11/19/19

В	EST FIELD (GOAL PERCENTAGE:
at Nevada:	.615 (40-65)	vs UMass 11/23/18
	.597 (40-67)	vs Fresno State 12/09/15
	.597 (40-67)	vs Holy Names 11/30/15
	.593 (32-54)	at Utah State 02/17/18
	.589 (33-56)	vs Fresno State 01/31/18
at Arkansas:	.571 (36-63)	at Vanderbilt 01/23/21
	.567 (34-60)	vs Tulsa 12/14/19
	.558 (48-86)	vs Mississippi Valley 11/25/20
	.552 (37-67)	at South Carolina 03/02/21
	.552 (37-67)	vs Rice 11/05/19
		vs TCU 01/25/20
	.527 (29-55)	at Tennessee 01/06/21
	.526 (40-76)	vs Central Arkansas 12/12/20
	.522 (36-69)	vs Georgia 01/09/21
	.508 (31-61)	vs Texas A&M 03/06/21
	.500 (33-66)	vs Lipscomb 12/05/20
	.500 (28-56)	vs LSU 03/04/20

MO	ST 3	-POINT FIELD GOALS MADE:
at Nevada:	17	
	15	vs Pacific 11/09/18
	15	at Air Force 01/06/18
	15	at Santa Clara 11/15/17
	15	at New Mexico 01/07/17
at Arkansas	20	
	15	at South Carolina 03/02/21
	14	at Texas A&M 03/07/20
	12	vs Georgia 01/09/21
	12	
	12	
	12	
	12	
	11	vs Southern 12/09/20
	11	vs Lipscomb 12/05/20
	11	vs Tulsa 12/14/19
MOST	3-P(DINT FIELD GOALS ATTEMPTED:
at Novada:	30	vc South Dakota Stato 12/15/19

MOST	3-P0	INT	FIELD	GOALS	ATTEMPTED:	
Nevada:	39	vs So	outh Dako	ota State 12	/15/18	

MOSI	J-LA	INI FIELD GUALS AI IEMPIED.
at Nevada:	39	vs South Dakota State 12/15/18
	37	at Fesno State 01/12/19
	37	vs San Jose State 02/21/18
	34	vs San Jose State 01/09/19
	34	at Pacific 11/18/17
at Arkansas		vs Mississippi Valley 11/25/20
	34	vs Lipscomb 12/05/20
	33	at South Carolina 03/02/21

33	vs Southern 12/09/20
32	at Texas A&M 03/07/20
31	at LSU 01/13/21
31	at Indiana 12/29/19

	or at illuidi	Id 12/29/19
BEST 3	-POINT FIE	ELD GOAL PERCENTAGE:
at Nevada:	.600 (6-10)	vs Morehead State 03/30/16
	.588 (10-17)	at Fresno State 12/27/17
	.579 (11-19)	vs Southern Ilinois 12/22/17
	.550 (11/20)	vs Oakland 11/23/16
	.542 (13-24)	at UNLV 02/28/18
	.542 (13-24)	at Air Force 02/15/17
at Arkansas	.667 (6-9)	vs TCU 01/25/20
	.571 (12-21)	vs Georgia 01/09/21
	.500 (20-40)	vs Mississippi Valley 11/25/20
	.480 (12-25)	vs Missouri 02/22/20
	.455 (15-33)	at South Carolina 03/02/21
	.438 (14-32)	at Texas A&M 03/07/20
	.429 (12-28)	vs Vanderbilt 03/11/20
	.421 (8-19)	at Vanderbilt 01/23/21
	.412 (7-17)	vs Ole Miss 01/27/21
	.400 (8-20)	at Tennessee 01/06/21
	.400 (12-30)	vs Central Arkansas 12/12/20
	.400 (10-25)	vs Auburn 02/04/20
	.400 (10-25)	vs Rice 11/05/19
	.400 (8-20)	at Ole Miss 01/11/20

	.400) (8-20) at the MISS 01/11/20
	MOS	T FREE THROWS MADE:
at Nevada:	39	vs Morehead State 04/01/16
	36	vs Rhode Island 11/13/17
	35	vs Tulsa 11/22/18
	31	at Wyoming 01/14/17
	30	at Wyoming 01/24/18
at Arkansas	36	vs LSU 03/04/20
	28	at Missouri 02/08/20
	27	vs Alabama 02/24/21
	27	vs Tennessee 02/26/20
	26	vs Mississippi Valley 11/25/20
	26	at Tennessee 02/11/20
	26	vs South Carolina 01/29/20
M	net i	DEE THOOMS ATTEMPTED.

	26	vs South Carolina 01/29/20
MC	ST F	REE THROWS ATTEMPTED:
at Nevada:	45	vs Morehead State 04/01/16
	44	vs Rhode Island 11/13/17
	43	at Pacific 11/21/15
	42	vs Tulsa 11/22/18
at Arkansas	54	vs LSU 03/04/20
	43	vs Alabama 02/24/21
	40	vs South Carolina 01/29/20
	39	at Missouri 02/08/20
	36	at Tennessee 02/11/20
	34	
	33	vs Mississippi Valley 11/25/20
	33	vs Tennessee 02/26/20
RF	ST F	RFF THROW PERCENTAGE:

	MACT	DEDOUNDC.
	.870 (20-23)	at Missouri 02/13/21
	.885 (23-26)	vs Mississippi State 02/15/20
	.889 (16-18)	vs Austin Peay 12/03/19
	.917 (11-12)	vs South Dakota 11/22/19
	.923 (12-13)	at South Carolina 03/02/21
	.929 (13-14)	vs Mississippi State 02/02/21
at Arkansas	.944 (17-18)	at LSU 01/08/20
	.885 (23-26)	at Hawai'i 11/16/15
	.885 (23-26)	vs Montana 03/16/16
	.889 (16-18)	at Fresno State 12/27/17
	.900 (18-20)	at Pacific 11/18/17
	.929 (13-14)	at Cal State Fulerton 11/28/15
at Nevada:	.929 (13-14)	vs Loyola-Chicago 03/22/18
	-91 1 WEE 11	INON I ENGENTAGE.

		5 (23-26) vs Mississippi State 02/15/20 0 (20-23) at Missouri 02/13/21
		MOST REBOUNDS:
at Nevada:	61	at Pacific 11/21/15
	60	
	57	vs Fresno State 02/13/16
	53	at UNLV 02/20/16
	50	
at Arkansas	58	
	58	
	54	
	46 45	
		vs LSO 02/21/21 vs Mississippi State 02/02/21
	45	vs Rice 11/05/19
	43	
	42	
	40	
	40	vs North Texas 11/28/20
M	OS 1	OFFENSIVE REBOUNDS:
at Nevada:	25	at Pacific 11/21/15
	19	vs Fresno Pacific 12/09/15
	19	vs Fresno State 02/13/16
	19	vs Florida 03/21/19
at Arkansas	24	
	20	
	18	
	17	at LSU 01/13/21
	17 16	vs UT Arlington 12/02/20
	16	
	15	
	14	
	14	vs Montana 11/16/19



MOST	DEFENSIVE REBOUNDS:
43	vs Fresno State 02/13/16
	vs San Jose State 12/28/16 vs Fresno Pacific 12/09/15
40	vs Little Rock 11/16/18
38	vs Mew Mexico 02/09/19
44	vs Lipscomb 12/05/20 vs Mississippi Valley 11/25/20
36	vs LSU 02/27/21
36	vs Valparaiso 12/21/19
	vs Rice 11/05/19 vs Oral Roberts 12/20/20
33	vs Southern 12/09/20
	MOST ASSISTS:
29	vs Holy Names 11/30/15
	at Santa Clara 11/15/17 vs Illinois State 11/29/17
25 25	at New Mexico 01/07/17
24	vs UC Davis 12/19/17
26	vs Central Arkansas 12/12/20
	vs Mississippi Valley 11/25/20 at Vanderbilt 01/23/21
21	vs Georgia 01/09/21
	vs Vanderbilt 01/15/20 vs Rice 11/05/19
לו	MOST STEALS:
15	vs San Jose State 01/09/19
15	vs Utah State 01/02/19
12	vs New Mexico 01/28/17
	at New Mexico 12/30/15 4x
	at Georgia Tech 11/25/19
14	vs Auburn 02/04/20
	vs Rice 11/05/19 Missouri 01/02/21
13	at Auburn 12/30/20
13	vs Texas Southern 11/19/19
12	vs Tulsa 12/14/19
	OST BLOCKED SHOTS:
	at Oregon State 12/05/15 at Wyoming 01/20/16
10	vs Holy Names 11/30/15
9	vs UNLV 03/08/18
	at New Mexico 01/07/17 3x
11	vs Alabama 02/24/21
10	vs Texas Southern 11/19/19
	vs Central Arkansas 12/12/20 vs Southern 12/09/20
8	vs North Texas 11/28/20
	at Texas A&M 03/07/20
	vs Valparaiso 12/21/19 vs Oral Roberts 12/20/20
7	vs Lipscomb 12/05/20
	vs Vanderbilt 03/11/20 vs Tulsa 12/14/19
	MOST TURNOVERS: at Texas Tech 12/05/17
21	vs Morehead State 03/30/16
20	vs Fresno Pacific 12/09/15
	at San Diego State 03/11/16 3x
21	vs Rice 11/05/19
20	vs Missouri 03/12/21
	at Tennessee 01/06/21
19	vs Austin Peay 12/03/19 vs Valparaiso 12/21/19
18	at Alabama 01/16/21
	MOST FOULS:
38	at Wichita State 12/22/15
	at New Mexico 01/07/17
30 30	at New Mexico 12/30/15
30 28	at New Mexico 12/30/15 at Utah State 03/02/19
30 28 32	at Utah State 03/02/19 at Missouri 02/08/20
30 28 32 28	at Utah State 03/02/19 at Missouri 02/08/20 Missouri 01/02/21
30 28 32	at Utah State 03/02/19 at Missouri 02/08/20 Missouri 01/02/21 at Texas A&M 03/07/20
30 28 32 28 28 26 23	at Utah State 03/02/19 at Missouri 02/08/20 Missouri 01/02/21 at Texas A&M 03/07/20 at Tennessee 02/11/20 vs South Carolina 01/29/20
30 28 32 28 28 26	at Utah State 03/02/19 at Missouri 02/08/20 Missouri 01/02/21 at Texas A&M 03/07/20 at Tennessee 02/11/20
	43 42 41 40 38 43 36 36 35 34 33 3

UPPU	NER	I GAME HIGHS (at Ark)
POINTS	99	at Georgia 02/29/20
	92	at LSU 01/13/21
		at Alabama 01/16/21
		vs LSU 03/04/20
		at Western Kentucky 12/07/19
	85	at Auburn 12/30/20



1 RAZORBACK	I
FG MADE	38 at Georgia 02/29/20
	34 at LSU 01/13/21
	31 vs Texas A&M 03/06/21
	31 at Oklahoma State 01/31/21
	31 at Alabama 01/16/21
	31 vs LSU 03/04/20
	31 at Western Kentucky 12/07/19
FG ATTEMPTS	76 vs LSU 02/21/27
	72 at South Carolina 02/03/21
	72 vs Mississippi Valley 11/25/20
	72 vs Valparaiso 12/21/19
	70 vs LSÚ 03/04/20
	69 vs Georgia 01/09/21
FG PCT	.588 (30-51) vs Mississippi State 02/15/20
	.567 (38-67) at Georgia 02/29/20
	.523 (34-65) at LSU 01/13/21
	.519 (28-54) at Auburn 12/30/20
	.509 (28-55) vs South Carolina 01/29/20
	.508 (31-61) vs Texas A&M 03/06/21
	.508 (31-61) at Oklahoma State 01/31/21
- DT 1/4 DF	.500 (23-46) at Florida 02/18/20
3 PT MADE	15 at Alabama 01/16/21 15 at Auburn 12/30/20
	15 at Auburn 12/30/20 14 at Kentucky 02/09/21
	13 at Missouri 02/13/21
	13 vs Mississippi Valley 11/25/20
3 PT ATT	39 vs Mississippi Valley 11/25/20
JIIAII	33 vs Alabama 02/24/21
	32 at Missouri 02/13/21
	31 vs Oral Roberts 03/27/21
	31 vs Auburn 02/04/20
	31 at Alabama 02/01/20
3 PT PCT	.538 (14-26) at Kentucky 02/09/21
	.517 (15-29) at Auburn 12/30/20
	.474 (9-19) vs LSU 03/13/21
	.444 (12-27) vs Colgate 03/19/21
	.435 (10-23) vs Texas A&M 03/06/21
	.435 (10-23) at Georgia 02/29/20
	.417 (15-36) at Alabama 01/16/21

IN SIX YEARS AS A COLLEGIATE HEAD COACH

- » Led the NCAA in 3-pt FG Pct Defense (2020)
- » Led the NCAA in Free Throws Made (2016)
- » Ranked 1st (3x) or 2nd (3x) six times in the league in FT Made
- Ranked 1st (3x) or 2nd (2x) five times in the league in FT Attempts
- » 6x Ranked among NCAA top 25 in FT Made **AND FT Attempts**
- » 4x Led the league in Fewest Turnovers (2017, '18, '19, '20)
- » 4x Led the league in Scoring Margin (2017, '18, '19, '21)
- » 4x Led the league in Overall W-L Percentage (2017, '18, '19, '21)
- » 3x Led the league in Assist-To-TO Ratio (2017, '18, '19)
- » 3x In NCAA top 20 in 3PTFG% Defense (2017, '18, '20)

OTHER TEAM HIGHLIGHTS

- » 2nd in the NCAA in Assist-To-TO Ratio (2018)
- » 2nd in the NCAA in Total Rebounds (2016)
- » 3rd in the NCAA in Total Blocked Shots (2016)
- » 4th in the NCAA in Rebound Margin (2016)
- » 4th in the NCAA in Fewest TO Per Gm (2018)
- » 7th in the NCAA in Scoring Offense (2021)
- » 7th in the NCAA in Blocks Per Game (2016)
- » 9th in the NCAA in Scoring Margin (2019)
- » 9th in the NCAA in Turnover Margin (2020)
- » 10th in the NCAA in Total Assists (2018)

PLAYER HIGHLIGHTS

- » 5 Players in the NBA over past two years
- » 4x Player led his league in 3-PT FG Made **AND 3-PT FG Attempts**
- » 3x Player led his league in points scored
- » 3 All-American Honors
- (Caleb Martin 2x, Mason Jones)
- » 2 Conference Players of the Year
- » 1 Conference Freshman of the Year
- » 2 Conference Newcomers of the Year
- 5 All-Defensive Team Honors » 2 Conference 6th Man Award
- » 1 Conference Defensive Player of the Year
- » 16 All-Conference Honors

FT MADE	34 at Missouri 02/08/20 28 vs Missouri 01/02/21	
	27 at Mississippi State 01/22/20	
FT ATTEMPTS	25 at Ole Miss 01/11/20 44 at Missouri 02/08/20	
	39 vs Missouri 01/02/21 33 vs South Carolina 01/29/20	
	31 at Texas A&M 03/07/20	
	31 at Mississippi State 01/22/20	
FT PCT	1.000 (14-14) vs Florida 02/16/21 .962 (25-26) at Ole Miss 01/11/20	
	.871 (27-31) at Mississippi State 01/22/20	
	.867 (13-15) vs LSU 03/13/21 .846 (11-13) vs Austin Peay 12/03/19	
REBOUNDS	53 at LSU 01/08/20	
	52 at Missouri 02/08/20 51 vs Missouri 01/02/21	
	48 at LSU 01/13/21	
	47 vs Kentucky 01/18/20	
OFF REB	47 at Georgia Tech 11/25/19 23 at LSU 01/08/20	
OTT KED	16 at Missouri 02/08/20	
	15 4x	
DEF REB	41 vs Missouri 01/02/21 37 at Georgia Tech 11/25/19	
	35 vs Kentucky 01/18/20	
	34 at Alabama 01/16/21 34 at LSU 01/13/21	
	34 vs Valparaiso 12/21/19	
ASSISTS	18 at Kentucky 02/09/21	
	18 at Alabama 01/16/21 17 vs Colgate 03/19/21	
	17 at Tennessee 02/11/20	
	15 at Missouri 02/13/21 15 at Texas A&M 03/07/20	
STEALS	15 at Texas A&M 03/07/20 12 at Alabama 01/16/21	
	10 vs LSU 03/13/21	
	10 at Oklahoma State 01/30/21 10 at Tennessee 01/06/21	
	10 vs Northern Kentucky 11/30/19	
	9 vs Missouri 03/12/21 9 vs Valparaiso 12/21/19	
	9 vs Rice 11/05/19	
BLOCKS	9 vs Auburn 01/20/21	
	9 at Tennessee 01/06/21 7 at Oklahoma State 01/30/21	
	7 vs Oral Roberts 12/20/20	
	6 vs Ole Miss 01/27/21 6 vs Mississippi Valley 11/25/20	
	6 vs Mississippi State 02/15/20	
	6 at Tennessee 02/11/20 6 at Alabama 02/01/20	
	6 vs Texas Southern 11/19/19	
TURNOVERS	27 vs Rice 11/05/19	
	26 vs Mississippi State 02/02/21 24 at Georgia Tech 11/25/19	
	24 vs Texas Southern 11/19/19	
	23 vs Montana 11/16/19 22 vs Colgate 03/19/21	
	21 vs Missouri 03/12/21	
	21 vs Georgia 01/09/21	
	21 vs Missouri 01/02/21 21 vs Austin Peay 12/03/19	
FOULS	35 vs LSU 03/04/20	
	33 vs South Carolina 01/29/20 32 vs Alabama 02/24/21	
	29 vs Missouri 01/02/21	
	27 at Missouri 02/08/20	
	27 vs Valparaiso 12/21/19	

ARKANSAS TEAM GAME LOWS:

FEWEST PTS	59	
	59	at Florida 02/18/20
	61	
	61	at Tennessee 02/11/20
	62	at Georgia Tech 11/25/19
FEWEST FG	15	
	19	
	19	vs Kentucky 01/18/20
	20	vs North Texas 11/12/19
	20	vs Montana 11/16/19
FEWEST FGA	45	vs North Texas 11/12/19
	46	vs Austin Peay 12/03/19
	49	at Tennessee 02/11/20
LOWEST FG%	.26	68 (19-71) vs Missouri 01/02/21
	.306	6 (15-49) at Tennessee 02/11/20
	.33	33 (21-63) at Alabama 01/16/21
	.333	3 (19-57) vs Kentucky 01/18/20
	.34	12 (26-79) at LSU 01/13/21
	.35	59 (23-64) vs Mississippi State 02/02/21
FEWEST 3PT FG	1	vs Oral Roberts 03/27/21
	2	vs Mississippi State 02/02/21

vs Northern Kentucky 11/30/19

at Missouri 02/08/20

Effort, Energy, Enthusiasm.

EIIU	ווע	. Elletyy. Elithusiasiii.
	3	at Florida 02/18/20
FEWERT O FOA	4	9x last vs Texas Tech 03/21/21
FEWEST 3 FGA	9 9	vs Oral Roberts 03/27/21 vs TCU 01/25/20
	14	vs Alabama 02/24/21
	14	at Missouri 02/08/20
	15 15	vs Missouri 03/12/21 vs Florida 02/16/21
	15	at Oklahoma State 01/31/21
LOWEST 3 PT%		(1-9) vs Oral Roberts 03/27/21
		(2-17) vs Mississippi State 02/02/21 (4-24) vs Oral Roberts 12/20/20
		(4-24) vs Oral Roberts 12/20/20 (3-18) vs Northern Kentucky 11/30/19
		(3-16) at Florida 02/18/20
) (4-20) vs Montana 11/16/19) (4-20) vs South Dakota 11/22/19
) (4-20) at Mississippi State 01/22/20
FEWEST FT	4	at Oklahoma State 01/30/21
	6 7	at Mississippi State 01/22/20 vs Rice 11/05/19
	8	at Tennessee 01/06/21
	8	vs Central Arkansas 12/12/20
	8 8	vs Southern 12/09/20 vs Vanderbilt 01/15/20
FEWEST FTA	7	at Oklahoma State 01/30/21
TEMESTICA	8	vs Central Arkansas 12/12/20
	10	at Tennessee 01/06/21
	11 11	vs Rice 11/05/19 at Mississippi State 01/22/20
	12	vs Lipscomb 12/05/20
	12	vs South Dakota 11/22/19
LOWEST FT%	12	at Indiana 12/29/19 1 (8-17) vs Southern 12/09/20
EUNEST 1170		(8-15) vs Vanderbilt 01/15/20
		6 (6-11) at Mississippi State 01/22/20
FEWEST REBS	23	(16-26) vs Auburn 02/04/20 vs Missouri 02/22/20
TEMEST KEDS	24	vs North Texas 11/12/19
	24	at LSU 01/08/20
FEWEST OFF REB	25 2	at Texas A&M 03/07/20 vs Missouri 02/22/20
TEWEST OFF KED	3	at LSU 01/08/20
	3	at Georgia Tech 11/25/19
	4 5	vs North Texas 11/12/19 at South Carolina 03/02/21
	5	at Kentucky 02/09/21
FEWEST DEF REB	15	at Florida 02/18/20
	18 18	at Tennessee 02/11/20 vs TCU 01/25/20
	19	vs Mississippi State 02/15/20
FEWEST ASSISTS	6	at Tennessee 02/11/20
	7 7	vs Missouri 01/02/21 at Alabama 02/01/20
	8	6x - last at Alabama 01/16/21
FEWEST STEALS	0	vs Texas Tech 03/21/21
	2 4	at Tennessee 01/06/21 at Western Kentucky 12/07/19
	4	vs Mississippi State 02/15/20
	4	vs LSU 03/04/20
FEWEST BLOCKS	1	vs Texas Tech 03/21/21
	1	vs Georgia 01/09/21 vs Northern Kentucky 11/30/19
	i	vs South Carolina 01/29/20
	1	vs Mississippi State 02/15/20
	1	at Florida 02/18/20 8x last at Tennessee 01/06/21
FEWEST TO	5	vs LSU 03/04/20
	6	at Kentucky 02/09/21
	6 7	at Georgia 02/29/20 5x
FOULS	10	vs Southern 12/09.20
	12 14	vs Mississippi Valley 11/25/20 vs North Texas 11/28/20
	14	vs Texas Southern 11/19/19
	14	vs Norhtern Kentucky 11/30/19
	14	vs Valparaiso 12/21/19

UDDUNENT CAME LOWS (of Arth)

UPPUN	INI GAME LUWS (at Ark)	•
FEWEST PTS	43 vs Rice 11/05/19	
	43 vs North Texas 11/12/19	
	44 vs Southern 12/09/20	
	45 vs Mississippi State 02/02/21	
	46 vs Montana 11/16/19	
FEWEST FG	I5 vs Mississippi State 02/02/21	
	15 vs Lipscomb 12/05/20	
	l6 vs Rice 11/05/19	
	17 vs North Texas 11/12/19	
	18 vs Southern 12/09/20	
	18 vs Montana 11/16/19	
FEWEST FGA	45 vs Texas A&M 01/04/20	
	46 at Florida 02/18/20	
	48 vs Vanderbilt 01/15/20	
	49 vs Mississippi State 02/02/21	
LOWEST FG%	. 254 (15-59) vs Lipscomb 12/05/20	
	.286 (18-63) vs Southern 12/09/20	
	286 (16-56) vs Rice 11/05/19	
	.306 (15-49) vs Mississippi State 02/20/21	
	.321 (18-56) vs Montana 11/16/19	

0	N	Ξ	7
 RAZ	ORBA	I <i>CK</i>	ш

ettort.	ĿŊ	ergy. Enthusiasm.
FEWEST 3PT FG	1	vs Ole Miss 01/27/21 vs Southern 12/09/20
	2	vs North Texas 11/28/20
	2	vs Rice 11/05/19 vs North Texas 11/12/19
	2	vs Montana 11/16/19
	2	vs Texas Southern 11/19/19 at Georgia Tech 11/25/19
FEWEST 3 FGA	7	vs Mississippi State 02/15/20
	11 12	vs Texas Southern 11/19/19 vs South Dakota 11/22/19
	12	at Georgia Tech 11/25/19
LOWEST 3 PT%		3 (1-116) vs Ole Miss 01/27/21 7 (1-13) vs Southern 12/09/20
		(2-25) vs Rice 11/05/19 (2-17) vs North Texas 11/12/19
	.190	(4-21) vs Florida 02/16/21
		(2-16) vs Montana 11/16/19 I (2-13) vs North Texas 11/28/20
	.167	(2-12) at Georgia Tech 11/25/19
FEWEST FT	3	vs Alabama 02/24/21 vs Mississippi Valley 11/25/20
	6	vs LSU 02/27/21
	7 7	vs Southern 12/09/20 vs North Texas 11/12/19
	7 8	vs Valparaiso 12/21/19
	8	vs Texas A&M 03/06/21 vs Ole Miss 01/27/21
EWEST FTA	8 3	vs Montana 11/16/19 vs Alabama 02/24/21
EMESILIA	6	vs Mississippi Valley 11/25/20
	10 10	vs Texas A&M 03/06/21 vs Southern 12/09/20
	11	vs Valparaiso 12/21/19
	12 13	vs LSU 02/27/21 vs Georgia 01/09/21
LOWEST FT%		5 (3-8) vs Alabama 02/24/21
		0 (6-12) vs LSU 02/27/21 (9-18) at Indiana 12/29/19
		(17-33) vs South Carolina 01/29/20
		(12-22) vs Vanderbilt 01/15/20 6 (10-18) vs Mississippi State 02/02/21
EWEST REBS	27 28	vs Rice 11/05/19 at Tennessee 01/06/21
	28	
	28	vs Mississippi State 02/15/20 vs Ole Miss 01/27/21
	29	at Vanderbilt 01/23/21
		vs Georgia 01/09/21 vs UT Arlington 12/02/20
	30	vs South Dakota 11/22/19
	30 30	vs Austin Peay 12/03/19 vs Vanderbilt 01/15/20
EWEST OFF REBS	4	vs Mississippi State 02/15/20
	4 5	vs Vanderbilt 01/15/20 vs Missouri 03/12/21
	5 5	vs South Carolina 01/29/20
FEWEST DEF REBS		vs Northern Kentucky 11/30/19 vs Texas A&M 03/06/21
	20 20	vs Abilene Christian 12/20/20 vs UT Arlington 12/02/20
	20	vs Tennessee 02/26/20
	20 21	vs Austin Peay 12/03/19 vs Ole Miss 01/27/21
	21	at Vanderbilt 01/23/21
	21 21	vs TCU 01/25/20 vs Rice 11/05/19
FEWEST ASSISTS	5	vs Southern 12/09/20
	6	vs Florida 02/16/21 at 0le Miss 01/11/20
	6	at Missouri 02/08/20
	7 7	vs Rice 11/05/19 at Georgia Tech 11/25/19
TWEET CTT C	7	at Florida 02/18/20
FEWEST STEALS	0 1	vs Vanderbilt 01/15/20 at Kentucky 02/09/21
	1 2	at LSU 01/08/20 vs LSU 02/27/21
	2	at Georgia 02/29/20
EWEST BLOCKS	0	vs Georgia 01/09/21
	0	Southern 12/09/20 vs North Texas 11/12/19
	0	vs Austin Peay 12/03/19
FEWEST TO	5	9x last vs Missouri 01/02/21 at Tennessee 01/06/21
	7	vs Lipscomb 12/05/20 vs LSU 02/27/21
	9	vs Texas Tech 03/21/21
	9	vs Ole Miss 01/27/21 at Mississippi State 01/22/20
FEWEST FOULS	12	at Tennessee 01/06/21
	12 14	vs Central Arkansas 12/12/20 vs LSU 03/13/21
	14	at South Carolina 03/02/21
	14	at Oklahoma State 01/30/21
	15	4 x last at Texas A&M 03/07/20

MIICC TEAMC II	V TUE N		MEEDE	NCE CTA	\TC
MUSS TEAMS II				NCE STA	
0 -1 E0 111	2015-16	2016-17	2017-18	2018-19	2019-20
3-pt FG Att	176 / 8	37/2	29 / 2	51/2	115 / 5
A-Turnover Ratio	232 / 9	13/1	2/1	15/1	140 / 4
Assists/Gm	220 / 9	32 / 1	27 / 2	75/3	226 / 10
Blocks/Gm	7/1	64/3	74 / 2	100 / 2	84 / 9
Def Reb/Gm	19 / 1	31/2	92/6	31/2	287 / 12
Fewest Fouls	342 / 11	105 / 3	253 / 9	184 / 6	322 / 12
Fewest TO	335 / 11	59 / 1	24/1	21/1	59/1
FG Pct	251 / 9	146 / 5	60/3	68 / 4	147 / 6
FG Pct Defense	28 / 2	120 / 7	140 / 4	42 / 3	169 / 12
FT Attempts	2/1	13 / 1	16 / 2	16 / 1	8/2
FT Made	1/1	24 / 2	9/2	17 / 1	3/1
FT Pct .	43 / 2	159 / 6	66 / 2	167 / 6	102 / 6
Off Reb/Gm	76 / 2	132 / 3	255 <u>/</u> 7	205 / 6	325 / 14
Fouls/Gm	275 / 8	35 / 1	95/1	126 / 3	311 / 11
Reb Margin	4/2	72 / 1	232 / 81	97 / 3	342 / 14
Scoring Defense	177 / 5	151 / 6	191 / 6	55 / 1	185 / 9
Scoring Margin	117 / 5	39 / 1	27 / 1	9/1	70 / 4
Scoring Offense	113 / 5	37 / 1	18 / 2	28 / 1	56 / 5
Steals/Gm	98 / 3	262 / 8	174 / 6	172 / 4	41/1
3 Pt FG Defense	59 / 2	18 / 2	20 / 1	113 / 3	1/1
3 PT FG/Game	323 / 11	33 / 2	31/3	74 / 3	143 / 4
3 PT FG Pct	314 / 11	42 / 1	26/2	155 / 6	175 / 5
3 PT FGM	251 / 9	22 / 2	15 / 2	59 / 2	129 / 4
Total Assists	112 / 2	30 / 2	10/1	69 / 2	251 / 10
Total Blocks	3/1	50/3	44/1	88 / 2	81 / 7
Total Rebounds	2/1	25/3	44 / 2	63 / 2	306 / 14
Total Rebs/Gm	18/1	41/1	171 / 6	72 / 4	322 / 14
Total Steals	40 / 3	208 / 9	85 <i>/</i> 2	157 / 4	34 / 1
Turnover Margin	184 / 5	169 / 7	22/2	22/1	9/1
Turnovers Forced	154 / 5	306 / 10	191 / 6	127 / 3	29/1
Fewest TO/Gm	208 / 7	26/2	4/1	13 / 1	47 / 1
W-L Pct	93 / 3	17/1	17/1	7/1	89 / 5
					,



RAZORBACKS

Effort. Energy. Enthusiasm.

MOSES MOODY G | Fr. | 6-6 | 205





2021 1st Team All-SEC (AP & Coaches) 2021 SEC All-Freshman Team (Coaches) 2021 SEC MBB Community Service Team

- 2021 SEC Freshman of the Year (Coaches)
- 2021 SEC Newcomer of the Year (AP)
- 3x SEC Freshman of the Week
- Born May 31, 2002 in Little Rock

Born May 31, 2002 in Little Rock
• Parents: Kareem and Rona Moody
Consensus 4-star ... MaxPreps HS HM All-American ... Rated 37th (247Sports), 42nd (ESPN), 53rd (Rivals)

Serves on Arkansas Athletics' African American S-A Leadership Council and SAAC.

MADE THE AD'S HONOR ROLL (GPA BETWEEN 3.5-3.99) FOR FALL 2020

- Leads the team, ranks 4th in the SEC and 4TH AMONG NCAA FRESHMEN in scoring
- 1 OF 3 NCAA FRESHMEN AVERAGING OVER 15.0 POINTS AND 5.0 REBOUNDS.
- THE ONLY PLAYER IN THE SEC to average at least 17.0 points and 5.0 rebounds
- 1 OF 2 PLAYERS IN THE SEC among the league's top 20 in : PPG (4th) FG% (8th) 3PT% (15th) FT% (12th) RPG (17th).
- 1 OF 3 PLAYERS IN THE SEC shooting at least: 42% FG, 35% 3PT AND 80% FT
- Is 12 points shy of passing Scotty Thurman (1992-93) for the Arkansas freshman scoring record.
- Ranks 7th in the NCAA / 2nd in the SEC in FT Made (144)
- Set the UA freshman record for FT Made (144) and Attempted (178) in 31 gms previous Kareem Reid (116-169 in 1995-96 33 gms).
- Was 16-of-19 at the line in the Alabama win ... 16 makes ties for 6th-most by a Hog in a game 3rd-most in an SEC game ... 19 attempts tie for 7th-most by a Hog in a game – 3rd most in an SEC game.
- Double figure points in 27 of 31 games (single-digits: 6 at UT, 5 vs AUB & 5 vs Ole Miss, 5 vs Mizzou)
- Led the team in scoring 11x, led the team in rebounding 8x and led the team in scoring & rebounding in the same game 4x.

Little Rock, Ark. | Montverde (Fla.) Academy

- Named SEC Freshman of the Week and College Sports Madness SEC Player of the Week (Dec. 7)
- Named College Sports Madness SEC Player of the Week (Feb. 15)
- Named back-to-back SEC Freshman of the Week (Mar. 1 and Mar. 8)
- Leads the team in Plus-Minus at +320 (next closest is Justin Smith at +282).
- · Had 21 deflections in two games at the SEC Tournament (11 vs Mizzou and 10 vs LSU) ... Had 11 deflections in two games (at Missouri and vs Mississippi State) - LEADS THE TEAM IN DEFLECTIONS with 162
- Second on the team in drawing charges with 14 took five vs Mizzou in the SEC quarterfinal.

DURING 12-GM SEC WIN STREAK: Team-Best 16.3 ppg — 2nd-Best 5.9 Rebs — Team-Best 36.7 (22-600) 3PT% — 24 assists / 10 BLKS / 12 steals

2020-21 HIGHLIGHTS

- Scored 19 in his collegiate debut making 9-of-10 from the free throw line ... Added three steals
- Named SEC Freshman of the Week / College Sports Madness SEC Player of the Week (Dec. 7) ... Averaged 21 points and 8.5 rebounds in wins over UT Arlington and Lipscomb ... Was 14-fof-20 from the field - including 4-of-6 from 3-point range - while going 10-of-13 at the free throw line ... Had game highs with 24 points and nine rebounds versus UTA (first Hog frosh since Bobby Portis in 2014 to have at least 24 and nine in a game ... Followed that with an 18-point, eight-rebound performance versus Lipscomb. Moody made 7-of-his-8 shots, including 2-of-3 from 3-point range
- Stuffed the stat sheet versus Central Arkansas with 15 points, seven rebounds, three assists, two steals and a blocked shot
- Led all scorers with 21 points in the Abilene Christian win
- Tied for the team lead with six rebounds at Auburn ... Scored 16 points, including two early 3-pointers to set the tone in the win
- Recorded his first career double-double versus Mizzou (1/2) with 18 points and career-high 10 rebounds ... Made a season-high four 3-pointers
- Scored 25 points in the win over Georgia ... Had a team-best and season-best 11 deflections
- Had 18 points at LSU, including 13 in the second half to help Arkansas outscore the Tigers in the period ... Added six rebounds (four offensive)
- Led the team in both points career-high 28 and rebounds season's second-best total of nine at Alabama ... Scored 14 of Arkansas' first 15 points . His 25 field goal attempts were the most by a Razorback since 2010 and ties for fourth-most by a Razorback in an SEC game
- Only scored five points in the win over Auburn and was 0-of-4 from 3-point range ... However, all five came in the final nine minutes of the game ... With the game tied at 56, got an offensive rebound and put-back to give Arkansas a lead it would not relinquish ... Sealed win with a defensive rebound with three
- Scored a game-high 26 points (13 in each half) at Vanderbilt with a team-best eight rebounds
- Made 8-of-13 shots for 17 points (11 in the second half) at Oklahoma State
- · Led the team in scoring with 13 points versus Mississippi State, adding seven rebounds and two steals ... Scored 11 of the team's 28 first-half points
- Had 12 points at Kentucky and tied for the team lead with seven rebounds ... Only played nine minutes with three points and two rebounds in first half ... Played all 20 minutes of the second half with 11 points (3-of-5 3PT) with five rebounds
- · At Missouri, scored Arkansas' first seven points but picked up two early fouls to sit most of the period ... Played the final 25 minutes of the game and made two big plays in overtime to get the win ... Had an assist to give Arkansas the lead with 58 seconds left, had a steal and followed by two free throws with 12 seconds left to go up three
- Struggled a little vs Florida but finished with 14 points thanks to 6-of-7 at the free throw line ... Added three assists, a steal and two blocked shots ... Was 6-of-6 at the line inside the final 1:40
- Named SEC Freshman of the Week (3/1) in wins over the top two teams in the league as he averaged 21.0 points and 6.5 rebounds while setting career highs in both games for assists and had a career-high for blocked shots. ... Scored a game-high 24 in the Alabama win, (16-of-19 at the free throw line) ... added then career highs in assists (4) ... Tied career high with blocked shots (3) .. Then pumped in 18 in the LSU win as he set a career high in assists (5) with eight rebounds
- Named SEC Freshman of the Week (3/8) for the second straight week ... He tied his career high by scoring 28 points in both wins while shooting 63 percent from the field and 52.9 percent from 3-point range (tying his career-high with four triples at USC only to top it with five versus Texas A&M) while playing 70 minutes with zero turnovers ... At South Carolina, tied a career highs in points (28), FG Made (10) and 3's Made (4) ... Had 17 first-half points, making 7-of-11 from the field and three 3-pointers ... Perhaps saved his best for last in the season finale win over Texas A&M .. Once again tied his career high with 28 points while making a career-high five 3-pointers (5-of-8) ... Added five rebounds, two assists and two steals ... Made a huge block with 1:30 left and the game tied — A&M looked to have a dunk but Moody blocked it at the rim.
- Only scored five points (2-of-6 shooting) in the SEC tourney win over Mizzou ... HOWEVER, was superb in all other facets of the game ... Tied for the team lead in rebounds (8), had a team-best 11 deflections, TOOK FIVE CHARGES.
- For the third time in four games, tied is career high with 28 points versus LSU in the SEC semifinal ... Also led the team in rebounds (9) with two steals and 10 defections
- Struggled from the field vs Oral Roberts in the Sweet 16 but still scored 14 points with six rebounds ... Tied career high with three blocked shots,

"He Beat the Streets"

An except from an original poem by Moses Moody first performed for his senior speech at Montverde Academy Feb. 20, 2020.

When you see me, what's your first impression?

Are you willing to learn this lesson or are you distracted by my complexion?

An impoverished black male making his way out of the streets

Is the equivalent to a flower blooming through the concrete.

https://www.voutube.com/watch?v=oUSnmc7XhNM

RAZORBACK FRESHMEN TO LEAD THE TEAM IN SCORING

1944-45 18.7 ppg **George Kok Scotty Thurman** 1992-93 17.4 ppg Joe Johnson 1999-00 16.0 ppg Jonathon Modica 2002-03 11.5 ppg Patrick Beverley 2006-07 13.9 ppg MOSES MOODY 2020-21 17.0 ppg

UA RECORD FROSH WATCH

Arkansas Freshman Scoring Average:

George Kok 18.7 ppg Scotty Thurman 17.4 ppg Moses Moody 17.1 ppg

Arkansas Freshman Points:

Scotty Thurman 540 (31 gm) Moses Moody 528 (31 gm)

Arkansas Freshman FT Made:

Moses Moody 144 (31 am) Kareem Reid 116 (33 gm)

Arkansas Freshman FT Att:

178 (31 gm) Moses Moody Kareem Reid 169 (33 gm)



MOSES MOODY HONORS:

- ^ Second team All-American (Andy Katz NCAA March Madness)
- ^ Kyle Macy National Freshman of the Year Finalist
- ^ USBWA All-District VII
- ^ NABC first team All-District 20
- ^ SEC Freshman of the Year (Coaches)
- ^ SEC Newcomer of the Year (Media)
- ^ First team All-SEC (Coaches)
- ^ First team All-SEC (AP)
- ^ First team All-SEC (USA TODAY Sports Network)
- ^ SEC All-Freshman Team
- ^ A 3x SEC Freshman of the Week
- ^ SEC Men's Basketball Community Service Team
- 1st Razorback since Bobby Portis (2015) to earn second team All-America. Moody is the 31st Razorback to earn an All-American honor; 3rd consecutive year a Hog has done so.
- 1st Razorback freshman to be AP first team All-SEC
- 2nd Razorback frosh to be first team All-SEC (Coaches), joining Scotty Thurman (1993)
- 2nd Razorback to be Coaches SEC Freshman of the Year, joining Patrick Beverley (2007)
- 3rd Razorback to be AP SEC Newcomer of the Year, joining Patrick Beverley (2007) and Joe Johnson (2000)
- 9th Razorback (11 total honors) to be a consensus first team All-SEC pick. (Scotty Thurman and Corliss Williamson were two-time, consensus first team All-SEC. This is the third straight year Arkansas has produced a consensus first team All-SEC selection.)
- 11th Razorback (15 total honors) to earn first-team All-SEC (Coaches)
- 11th Razorback (13 total honors) to earn first-team All-SEC (Media)
- 19th Razorback on the SEC All-Freshman team.



				N	105	ES N	100	DY :	2020	-21	GAME	S1	AT	5								
Opponent	Date	GS	Min	FG	FGA	Pct	3FG	3A	Pct	FT	FTA P	ct	0	D	Tot Avg	PF FO	A	T0	Blk	Stl	Pts	Avg
MISSISSIPPI VALLEY	11/25/20	*	24	3	12	.250	1	6	.167	9	10 .90	0	2	1	3 3.0	3 0	2	0	0	3	16	16.0
NORTH TEXAS	11/28/20	*	29	2	9	.222	1	4	.250	6	6 1.00	0	1	1	2 2.5	1 0	1	1	1	3	11	13.5
UT ARLINGTON	12/02/20	*	32	7	12	.583	2	3	.667	8	10 .80	0	3	6	9 4.7	3 0	1	2	0	0	24	17.0
LIPSCOMB	12/05/20	*	24	7	8	.875	2	3	.667	2	3 .60	57	3	5	8 5.5	2 0	3	1	0	1	18	17.3
SOUTHERN U.	12/09/20	*	26	5	10	.500	2	4	.500	0	0 .00	0	3	2	5 5.4	1 0	2	2	1	0	12	16.2
CENTRAL ARKANSAS	12/12/20	*	35	6	11	.545	3	7	.429	0	0 .00	0	0	7	7 5.7	1 0	3	1	1	2	15	16.0
ORAL ROBERTS	12/20/20	*	28	7	12	.583	1	4	.250	3	6 .50	0	4	3	7 5.9	1 0	1	2	1	1	18	16.3
ABILENE CHRISTIAN	12/22/20	*	37	6	10	.600	3	5	.600	6	8 .75	0	3	1	4 5.6	1 0	2	0	2	0	21	16.9
at Auburn	12/30/20	*	39	4	11	.364	2	6	.333	6	6 1.00	0	2	4	6 5.7	2 0	1	2	0	2	16	16.8
MISSOURI	01/02/21	*	39	4	15	.267	4	8	.500	6	10 .60	0	4	6	10 6.1	4 0	1	1	1	2	18	16.9
at Tennessee	01/06/21	*	37	1	8	.125	1	4	.250	3	3 1.00	0	0	2	2 5.7	4 0	1	0	0	0	6	15.9
GEORGIA	01/09/21	*	38	9	15	.600	2	6	.333	5	5 1.00	0	2	2	4 5.6	2 0	2	1	0	1	25	16.7
at LSU	01/13/21	*	36	7	18	.389	1	5	.200	3	4 .75	0	5	1	6 5.6	4 0	2	3	0	2	18	16.8
at Alabama	01/16/21	*	35	10	25	.400	3	7	.429	5	5 1.00		3	6	9 5.9	2 0	1	2	0	0	28	17.6
AUBURN	01/20/21	*	32	2	9	.222	0	4	.000	1	2 .50	0	1	4	5 5.8	20	2	2	1	1	5	16.7
at Vanderbilt	01/23/21	*	35	10	16	.625	1	4	.250	5	5 1.00	0	3	5	8 5.9	2 0	2	2	1	0	26	17.3
OLE MISS	01/27/21	*	19	1	3	.333	0	1	.000	3	5 .60	0	1	0	1 5.6	3 0	2	3	1	0	5	16.6
at Oklahoma State	01/30/21	*	32	8	13	.615	1	3	.333	0	1 .00	0	0	4	4 5.6	0 0	1	- 1	0	0	17	16.6
MISSISSIPPI STATE	02/02/21	*	38	4	12	.333	1	4	.250	4	4 1.00	0	3	4	7 5.6	4 0	1	3	0	2	13	16.4
at Kentucky	02/09/21	*	29	4	9	.444	4	6	.667	2	2 1.00	0	1	6	7 5.7	3 0	0	0	0	1	14	16.3
at Missouri	02/13/21	*	34	4	7	.571	2	4	.500	6	6 1.00	0	0	5	5 5.7	4 0	1	4	2	2	16	16.3
FLORIDA	02/16/21	*	36	3	14	.214	2	7	.286	6	7 .85	7	1	4	5 5.6	0 0	3	3	0	1	14	16.2
ALABAMA	02/24/21	*	39	3	12	.250	2	5	.400	16	19 .84		1	4	5 5.6	20	4	- 1	3	1	24	16.5
LSU	02/27/21	*	36	3	14	.214	1	5	.200	11	14 .78	6	3	5	8 5.7	1 0	5	- 1	0	0	18	16.6
at South Carolina	03/02/21	*	34	10	15	.667	4	9	.444	4	4 1.00		0	7	7 5.8	3 0	2	0	0	2	28	17.0
TEXAS A&M	03/06/21	*	36	9	15	.600	5	8	.625	5	6 .83	3	3	2	5 5.7	20	2	0	1	2	28	17.5
vs Missouri	03/12/21	*	39	2	6	.333	0	3	.000	1	1 1.00	0	4	4	8 5.8	20	0	4	- 1	0	5	17.0
vs LSU	03/13/21	*	39	8	16	.500	4	10	.400	8	12 .66	7	3	6	9 5.9	4 0	1	3	0	2	28	17.4
vs Colgate	03/19/21	*	35	4	8	.500	1	4	.250	3	5 .60		0	1	1 5.8	3 0	0	_1	0	1	12	17.2
vs Texas Tech	03/21/21	*	39	6	11	.545	2	6	.333	1	2 .50		2	4	6 5.8	20	1	1	0	0	15	17.1
vs Oral Roberts	03/27/21	*	38	4	20	.200	0	3	.000	6	7 .85		1	5	6 5.8	4 0	0	2	3	1	14	17.0
Totals		31	1049	163	376	.434	58	158	.367	144	178 .80	9	62 1	117	179 5.8	72 0	50	49	20	33	528	17.0



TOP SCORING FROSH IN NCAA 1. Cameron Thomas - LSU 2. Cade Cunningham - Oklahoma St. 20.2 ppg 3. Rayshon Harrison, Presbyterian 17.2 ppg 4. MOSES MOODY - ARKANSAS 16.8 ppg 5. Evan Mobley - Southern Cal

DOUBLE-DOUBLES (1) FROSH 01/03/21 • MISSOURI

18 pts 10 reb Led the Razorbacks in Pts:...
 Led the Razorbacks in Rebs: Led Razorbacks in Pts & Rebs Same Gm: CAREER: Double-figure Pts:...
Double-figure Rebs:

Gms with 5+ Rebs: WHERE MOODY RANKS

Gms with 3+ Assists.

Category FT Made (138) 9th 1st FT Att (171) 10th 1st Total Points (487) 20th 2nd 2nd 1st Total Minutes (1010:19) 14th 1st Scoring (17.1) Total FG Att (356) Total FG Made (159) 103rd 3rd 1st 5th 1st 50th 6th 60th 1st FT% (.807) 139th 11th 1st Minutes/Gm (33:41) 180th 7th 1st Total 3's Made (58) 99th 5th 1st 3PT FG% (.374) 12th 1st 263rd 3PT Made/Game (1.93) 12th 1st Total Rebounds (173) 155th 10th 2nd FG% (.447) 212th 8th 2nd 3PT FG Att (155) 99th 8th Offensive Rebounds (2.03) 250th 17th 2nd Rebounds/Gm (5.7) 17th 2nd Total Blocks (17) 340th 23rd Total Steals (32) 251st 18th

PERSONAL BESTS

Season: 28 (4x) last vs LSU (03/13/21) SEC: 28 (3x) last vs Texas A&M (03/06/21)

FG MADE

Season: 10 (3x) last at South Carolina (03/02/21) SEC: 10 (3x) last at South Carolina (03/02/21)

FG ATTEMPTED

at Alabama (01/16/21) **at Alabama (01/16/21)** Season: 25 SEC: 25

3-POINT FG MADE

vs Texas A&M (03/06/21) vs Texas A&M (03/06/21)

Season: 9 last at South Carolina (03/02/21)
SEC: 9 last at South Carolina (03/02/21)

FT MADE

vs Alabama (02/24/21) vs Alabama (02/24/21) Season: 16 SEC: 16 FT ATTEMPTED

vs Alabama (02/24/21 Season: 19 SEC: 19

vs Alabama (02/24/21) REBOUNDS

vs Missouri (01/02/21) vs Missouri (01/02/21) Season: 10 SEC: 10

ASSISTS

Season: 5 vs LSU (02/27/21) vs LSU (02/27/21)

STEALS

Season: 3 (2x) | last vs North Texas (11/28/20) SEC: 2 (5x) | last at Missouri (02/13/21)

BLOCKED SHOTS

last vs Oral Roberts (03/27/21) vs Alabama (02/24/21)

39:26 vs Missouri (03/12/21) 39:18 vs Alabama (02/24/21)

	MOSES MOODY CAREER STATISTICS																							
Year	GP	GS	Min	Avg	FG	FGA	Pct	3FG	3FGA	Pct	FT	FTA	Pct	Off	Def	Tot	Avg	PF FO	Ast	TO	Blk	Stl	Pts	Avg
2020-21	30	30	1011	33.7	159	356	.447	58	155	.374	138	171	.807	61	112	173	5.8	68 0	50	47	17	32	514	17.1









•2021 2nd Team All-SEC (USA TODAY Sports Network) • Named to Seth Davis' ALL-GLUE Team

• Born: Mar. 1, 1999 in Highland Park, III.

WITH "HEALTHY" SMITH LAST 17 GAMES: ARK IS 15-2

15.4 ppg

- Parents: Edward and Lucy Smith • Graduated in just 3 years from Indiana's Kelley School of Business (B.S.B.) - Spring of 2020
- Pursuing his master's in operations management at the University of Arkansas.

@justinsmith3 MADE THE AD'S HONOR ROLL (GPA BETWEEN 3.5-3.99) FOR FALL 2020

Rated the 11th-best Graduate Transfer in the Nation by TheStadium.com.

- Played in all of Indiana's 98 games (with 73 starts) in his three years ... Earned 2019 Academic All-Big Ten.
- Injured his right ankle in the first half at Auburn (Dec. 30) ... Had surgery Jan. 1 ... Missed the Mizzou, Tennessee, Georgia and LSU games (Team was 1-3) ... Returned to the lineup 15 days later to start at Alabama BUT WAS STILL LIMITED.

AVFRAGES

- Arkansas is 24-3 with Smith in the starting lineup (one of those losses was his return at Alabama)
- 42nd NCAA / 2nd SEC in field goal percentage (.542) ... thanks to a team-best 31 dunks • Leads the team and 6th in the SEC in rebounding (7.3 avg.) — 21st NCAA / 1st in the SEC in off rebs (3.37)
- Tied for team lead with 155 deflections ... Has the team's 2 BEST, single-game deflection totals this year: 15 (FLA) & 14 (UNT) ... 10 each vs Bama and LSU
- Has a team-best +13.20 per 40 minutes and +10.44 per 40 minutes

Valley and tied career high with three steals ● Led the Razorbacks with 18 points and 14 deflections versus North Texas, making 2-of-3 from 3-point range • Tied for the team lead with nine rebounds, including six offensive boards, versus UTA • Had two dunks versus Southern — Both making ESPN's Top 10 Plays • Posted double-double versus Oral Roberts ... Led all players with a season-high 22 points and a career-high 17 rebounds, including 10 offensive boards ... First Razorback with at least 22 points and 17 rebounds since Nick Davis (Nov. 21, 1997) • Followed that with a 10-rebound performance versus

7.8 rpg 2.1 apg 59.8 FG% • Scored Arkansas' first points of the 2020-21 season ... Finished with 13 versus Mississippi 5 DOUBLE-DOUBLES - 2 AT NCAA (Avg Double-Do Double-Digit Points 16x — 5+ rebounds 15x — 2+ assists 12x Career-high 27 points vs Colgate; Added 20 vs Texas Tech Career-high 5 steals vs Florida AND Colgate led team in Pts and Rebs at Okla State and vs Colgate Then SEC-best 19 pts vs LSU followed by SEC-best 22 at USC 1st HALF: team 3rd-best 5.3 ppg 46.6 FG% 3.8 RPG • 2nd HALF: team-best 9.9 ppg 70.8 FG% 3.6 RPG Abilene Christian • Only played 11:47 in the first half at Auburn before exiting with an ankle

injury but had four points, four rebounds and an assist • In his first fully-healthy game since the surgery; had 12 points and seven rebounds at Vanderbilt .. Had five offensive boards (team had 11) • Led Arkansas in points (18), rebounds (7) and assists (4) at Oklahoma State .. tied career-high with four assists • Tallied his second double-double of the year with 10 points and 10 rebounds versus Mississippi State ... Scored all 10 points in the second half ... Tied a season high with seven defensive boards • At Missouri, he led the team in both scoring (19) and rebounds (6) ... Struggled early with his only points being two free throws in the first half — which put him over 1,000 for his career ... He scored 11 second-half pints and six of the team's 13 points in overtime .. He made both field goals in OT and made two free throws with three seconds left to seal the win ... Made a career-high six free throws • Posted the team's best deflection total of the year with 15 versus Florida ... Had a career-high five steals and tied his career-high with four assists ... Was 7-f-9 from the field ad scored 15 points • Recorded his third double-double of the year in the win over Alabama ... Scored 11 of his 12 points in the second half and had seven of his 12 rebounds in the frame .. Had three dunks in the game • For the second straight game, posted a double-double — his fourth of the year — with a team-best 19 points and 10 rebounds ... Helped the Hogs out-score the Tigers 51-38 in the second half as 12 of his 19 came in the period, making 5-of-6 shots team-best 19 points and 10 rebounds ... Helped the Hogs out-score the Tigers 51-38 in the second hair as 12 of his 19 came in the period, making 5-of-6 shots and both free throws ... Added 10 deflections • Had his third-straight impressive performance at South Carolina ... Tied his season high with 22 points, which is his best in an SEC game, and he tied a career high with six free throws made ... His eight field goals made were his best in an SEC game ... Tied for the team lead with eight rebounds • Only scored 11 in the season finale versus Texas A&M, but had nine in the second half (4-of-5 shooting) in the second half as the Hogs completed a come-from-behind win ... Played all 40 minutes • In SEC quarters vs Mizzou, had 16 pts, tied for team-high 8 rebs, with 3 assists, two steals, a blocked shot and he took two charges ... Was 6-of-7 shooting in the 2nd half with 13 of 16 point and ALL 8 REBOUNDS • In the SEC semis vs LSU, had 21 points (10-of-13 shooting) with seven boards and two assists ... Scored 15 of 21 pts in second half (7-of-9 shooting) • Played all 40 minutes vs Colgate in the NCAA, had a career-high 27 points - going a career-best 11-of-13 at the free throw line - and 12 rebounds for his fifth double-double of the year and fourth in the last 11 games ... Tied his career-high with five steals and added two blocked shots to become just the second player to record 27-plus points, 12-plus rebounds, 5-plus steals and 2-plus blocks in an NCAA Tournament game, joining Kansas great Danny Manning in the 1988 championship game • Led the team with 20 points (9-of-11 shooting) with six rebounds • Posted a double-double vs ORU in the Sweet 16 with 12 points and 14 rebounds (11 offensive).

				J	JUS'	TIN :	SMIT	TH 2	2020	-21	GAM	IE S	TAT	5								
Opponent	Date	GS	Min _I	FG	FGA	Pct	3FG	3A	Pct	FT	FTA	Pct	0	D	Tot Avg	PF FO	A	T0	Blk	StI	Pts	Avg
MISSISSIPPI VALLEY	11/25/20	*	20	6	9	.667	0	0	.000	1	3	.333	3	1	4 4.0	0 0	2	0	0	3	13	13.0
NORTH TEXAS	11/28/20	*	36	7	13	.538	2	3	.667	2	6	.333	3	3	6 5.0	2 0	1	2	1	3	18	15.5
UT ARLINGTON	12/02/20	*	35	4	15	.267	0	2	.000	3	4	.750	6	3	9 6.3	3 0	2	2	0	1	11	14.0
LIPSCOMB	12/05/20	*	18	3	5	.600	0	- 1	.000	3	4	.750	1	5	6 6.3	1 0	0	2	1	0	9	12.8
SOUTHERN U.	12/09/20	*	27	4	9	.444	0	1	.000	3	6	.500	3	1	4 5.8	1 0	2	2	1	0	11	12.4
CENTRAL ARKANSAS	12/12/20	*	27	6	14	.429	0	3	.000	0	0	.000	1	3	4 5.5	4 0	1	2	2	0	12	12.3
ORAL ROBERTS	12/20/20	*	39	9	20	.450	0	3	.000	4	5	.800	10	7	17 7.1	2 0	0	3	1	2		13.7
ABILENE CHRISTIAN	12/22/20	*	25	1	6	.167	0	0	.000	2	2 1	.000	3	7	10 7.5	3 0	0	1	0	1	4	12.5
at Auburn	12/30/20	*	12	2	3	.667	0	0	.000	0	2	.000	1	3	4 7.1	1 0	1	1	0	0	4	11.6
MISSOURI	01/02/21	DNP.																				
at Tennessee	01/06/21	DNP.	-Inj																			
GEORGIA	01/09/21	DNP.	-Inj																			
at LSU	01/13/21	DNO.	-Inj																			
at Alabama	01/16/21	*	18	2	4	.500	0	0	.000	1	2	.500	1	0	1 6.5	2 0	1	3	0	1	5	10.9
AUBURN	01/20/21	*	27	5	11	.455	0	0	.000	0	0	.000	4	1	5 6.4	2 0	2	1	0	0	10	10.8
at Vanderbilt	01/23/21	*	26	5	8	.625	0	0	.000	2	3	.667	5	2	7 6.4	2 0	2	1	1	1		10.9
OLE MISS	01/27/21	*	30	4	8	.500	1	1	1.000	1	11	.000	1	5	6 6.4	1 0	2	1	0	0	10	10.8
at Oklahoma State	01/30/21	*	37	9	14	.643	0	0	.000	0	0	.000	4	3	7 6.4	3 0	4	4	0	0		11.4
MISSISSIPPI STATE	02/02/21	*	36	5	8	.625	0	1	.000	0	0	.000	3	7	10 6.7	1 0	1	_1	0	0		11.3
at Kentucky	02/09/21	*	33	4	10	.400	0	1	.000	1	2	.500	1	3	4 6.5	4 0	3	0	0	2	9	11.1
at Missouri	02/13/21	*	38	6	10	.600	1	3	.333	6	7	.857	1	5	6 6.5	2 0	3	0	0	2		11.6
FLORIDA	02/16/21	*	37	7	9	.778	0	0	.000	1	2	.500	2	4	6 6.4	1 0	4	2	2	5		11.8
ALABAMA	02/24/21	*	39	5	9	.556	0	0	.000	1	4	.250	5	7	12 6.7	2 0	2	3	1_	1		11.7
LSU	02/27/21	*	38	8	12	.667	1	2	.500	2	2 1	.000	3	7	10 6.9	2 0	1	2	1	1	19	12.1
at South Carolina	03/02/21	*	34	8	12	.667	0	0	.000	6	7	.857	1	7	8 7.0	1 0	2	_1	0	1		12.6
TEXAS A&M	03/06/21	*	40	5	8	.625	0	1	.000	1	4	.250	4	0	4 6.8	4 0	1	2	1	0		12.5
vs Missouri	03/12/21	*	30	6	12	.500	0	1	.000	4	7	.571	3	5	8 6.9	5 1	3	5	1	2	16	12.7
vs LSU	03/13/21	*	39	10	13	.769	0	0	.000	1	3	.333	4	3	7 6.9	2 0	2	5	1	0		13.0
vs Colgate	03/19/21		40	8	16	.500	0	0	.000	11	13	.846	4	8	12 7.1	2 0	1	2	2	5		13.6
vs Texas Tech	03/21/21	*	39	9	11	.818	0	0	.000	2	3	.667	3	3	6 7.0	2 0	2	1	1	0		13.8
vs Oral Roberts	03/27/21	*	38	6	14	.429	0	0	.000	0	0	.000	11	3	14 7.3	3 0	1	2	0	1		13.7
Totals		27 8	358	154	283	.544	5	23	.217	58	92	.630	91 1	06	197 7.3	58 1	46	51	17	32	371	13.7

DOUBLE-DOUBL ^ - back-to-back qu	L E ame	S (10	J)
FRESHMAN			(1)
11/12/17 • HOWARD		16 pts	12 reb
SOPHOMORE			(2)
01/22/19 • at Northwestern		10 pts	12 reb
02/02/19 • at Michigan St		13 pts	10 reb
JUNIOR			(1)
12/13/19 • NEBRASKA		16 pts	10 reb
SENIOR			(6)
12/20/20 • ORAL ROBERTS		22 pts	17 reb
02/02/21 • MISSISSIPPI STATE			10 reb
02/24/21 • ALABAMA	٨		12 reb
02/27/21 • LSU	٨		10 reb
03/19/21 • vs Colgate			12 reb
03/27/21 • vs Oral Roberts		12 pts	14 reb

 Scored 1,000th Point at MIZZOU (02/13/21))
 Grabbed 500th career rebound vs MISS (1/27)
• Led his team in Pts:1
Led his team in Rebs:
• CAREER: Double-figure Pts:5
20-pt gms:
Double-figure Rebs12
DEDSONAL RESTS

Season:	27	vs Colgate (03/19/21)
Career:	27	vs Colgate (03/19/21)
SEC:	22	at South Carolina (03/02/21)

FG MADE

Season:	10	vs LSU (03/13/21)
Career:	11	vs Western Illinois (11/05/19)
SEC:	8	at South Carolina (03/02/21)

FG ATTEMPTED

Season:	20	vs Oral Roberts (12/20/20)
Career:	20	vs Oral Roberts (12/20/20)
SEC:	12 (2x)	last at South Carolina (03/02/21)

3-POINT FG MADE

Season:	2	vs North Texas (11/28/20)
Career:	3	vs Michigan State (03/02/19)
SEC:	1 (3x)	last vs LSU (02/27/21)

3-PT FG ATTEMPTS

Season:	3 (3x)	last vs Oral Roberts (12/20/20)
Career:	9	vs Michigan State (03/02/19)
SEC:	3	at Missouri (02/13/21)

ET MADE

	MUE	
Season:	11	vs Colgate (03/19/21)
Career:	11	vs Colgate (03/19/21)
SEC:	6 (2x)	last at South Carolina (03/02/21)

FT ATTEMPTED

Season:	13	vs colgate (U3/19/21)
Career:	13	vs Colgate (03/19/21)
SEC:	7 (2x)	last at South Carolina (03/02/21)

REBOUNDS

Season:	17	vs Oral Roberts (12/20/20)
Career:	17	vs Oral Roberts (12/20/20)
SEC:	12	vs Alahama (02/24/21)

ASSI	ISTS	
Season:	4 (2x)	last vs Florida (02/16/21)
Career:	4 (3x)	last vs Florida (02/16/21)
SEC:	4	vs Florida (02/16/21)

CTEAL C

Season:	5 (2x)	last vs Colgate (03/19/21)
Career:	5 (2x)	last vs Colgate (03/19/21)
CEU.	5	ve Florida (02/16/21)

BLOCKED SHOTS

Season:	2 (2x)	last vs Florida (02/16/21)
Career:	3	at Michigan State (02/02/19)
SEC:	2	vs Florida (02/16/21)

MINUTES

Season:	40:00 (2)	x) last vs Colgate (03/19/21)
Career:	40:17	vs Nebraska (12/13/19)
SEC:	40:00	vs Texas A&M (03/06/21)

	JUSTIN SMITH CAREEK STATISTICS																								
Year	GP	GS	Min	Avg	FG	FGA	Pct	3FG	3FGA	Pct	FT	FTA	Pct	Off	Def	Tot	Avg	PF I	FO	Ast	TO	Blk	Stl	Pts	Avg
2017-18 (IND)	31	9	463	14.9	82	149	.550	3	10	.300	33	49	.673	43	55	98	3.2	58	1	7	34	10	7	200	6.5
2018-19 (IND)	35	32	866	24.7	122	246	.496	7	32	.219	36	70	.514	61	95	156	4.5	84	1	28	65	15	22	287	8.2
2019-20 (IND)	32	32	971	30.3	127	258	.492	10	38	.263	70	104	.673	62	103	165	5.2	66	0	29	50	10	31	334	10.4
2020-21 (ARK)	26	26	820	31.5	148	269	.550	5	23	.217	58	92	.630	80	103	183	7.0	55	1	45	49	17	31	359	13.8
TOTAL	124	99	3120	25.2	479	922	.520	25	103	.243	197	315	.625	246	356	602	4.9	263	3	109	198	52	91	1180	9.5









SEC Coaches

SIXTH MAN OF THE YEAR

Born: Oct. 27, 1998 in Covington, Ga.

· Mother: Stacy Notae The 1st person to contact Notae when entered transfer portal was Coach Muss at Nevada ... When Muss came Arkansas, Notae came on official visit.

Rated the 29th-best "Sit-Out" Transfer in the Nation by ESPN.com for the 2020-21 season.

@jdnotae

@dimebagnotae

- Sat out the 2019-20 season at Arkansas due to NCAA transfer regulations.
- · Was second team All-ASUN as a sophomore and ASUN Freshman of the Year

Named the Bleacher Report National Sixth Man of the Year and the SEC Coaches Sixth Man of the Year ... Was Arkansas' first sub 14 times and Arkansas was 12-2 in those games ... 3rd on the team in scoring BUT leads the team in scoring 22.5 points per 40 minutes (Moody is second at 20.1 ppg).

- · Scored in double figures in 20 times this season ... Led team in scoring six times
- · Lone start for the season came at home vs Auburn (1/20).

• Had a game-high seven assists with five rebounds in the season opener • Had 16 points and six rebounds versus North Texas • Scored his 1,000th career point (5:09 of 2nd half) versus Central Arkansas ... Had a game-high 22 points, including 17 in the second half, adding three steals and six assists with just one turnover • Versus Oral Roberts, finished with 15 points, 5 rebounds, three assists and tied career-high with three blocked shots ... Made a then career-high seven free throws (7-of-8) • Scored 19 in the win over Abilene Christian, including 17 in the second half ... Made two key 3-pointers —one to put Arkansas up 12 with 3:05 left and hit another to seal the win 1:23 left • Scored 21 in the win at Auburn, including 19 in the second half ... Made a then career-high seven free throws and had a season-high four assists • Led the team with 19 points at Tennessee (season-best 63.6% shooting 7-of-11 FG) ... Added four rebounds and three assists • Led Arkansas and tied a season-high with 22 points at LSU, including 14 in the first half ... Scored nine points during a 12-0 run for the Hogs • Broke out of a three-game slump by leading the team with 19 points vs Ole Miss - 14 in the second half ... Only made four shots form the field but three were 3's ... Had career-highs for free throws made (8) and free throws attempted - tied (9) ... Added five rebounds for the second straight game • Scored 11 points at Kentucky, including eight in the first half and making 2-of-3 from deep in the period • Broke a mini slump with a 12-point performance in the Alabama win, making 2-of-4 from 3-point range ... His last triple gave Arkansas its largest lead (16 points with 5:22 left in the game) ... Added three assists (his most in 12 games) with two steals • Played his best overall game — including his best defensive game — in the win over LSU ... Scored 18 points while tying a season-best with six rebounds (his most in an SEC game) and two steals while taking his fourth charge of the season • Trumped that performance the next time out in the win at South Carolina with 21 points, five rebounds, five assists and five steals ... The 21 points and five assists both tie his best performances in an SEC game ... He became the first Razorback to have at least 20-5-5-5 in a game since Kareem Reid versus Louisville on Dec. 9, 1997 (HogStats.com) • Only scored nine in the season finale versus Texas A&M but they all came in the second half (making 6-of-6 FT) as Arkansas completed the come-from-behnd win ... Added four rebounds and three steals • In the SEC quarters, had a season-best 27 points — his best as a Hog and 4th-best overall in his career — with four assists and four rebounds • Added three steals in SEC semis vs LSU • Only made three 3's vs Colgate but all three were key and added three steals ... Down four, Notae scored six straight to put the hogs up two with 10:20 left ... With the game tied, made a triple and two free throws and Arkansas led the rest of the way ... Last 3 came with 3:21 left to put the game out of reach • Down 10 in the first half to Texas Tech, hit back-to-back 3-pointers to start a 20-8 run to end the first half and give Arkansas a 2-point lead ... Only scored once in the second, a free throw with 19 seconds for a 2-point lead ... Grabbed the final reound on the defensive end to seal to win over the Red Raiders.

					JL	NU	TAE	20	<u> 20-2</u>	<u> 1 G.</u>	ME STA	T5								
Opponent	Date	GS	Min	FG	FGA	Pct	3FG	3A	Pct	FT	FTA Pct	0	D	Tot Avg	PF FO	A	T0	Blk	Stl	Pts Av
MISSISSIPPI VALLEY	11/25/20		24	3	7	.429	2	5	.400	5	8 .625	2	3	5 5.0	4 0	7	1	0	0	13 13.
NORTH TEXAS	11/28/20		24	6	14	.429	2	8	.250	2	4 .500	2	4	6 5.5	2 0	3	3	0	1	16 14.
UT ARLINGTON	12/02/20		12	1	5	.200	1	3	.333	2	2 1.000	0	2	2 4.3	0 0	1	1	0	0	5 11.
LIPSCOMB	12/05/20		22	5	12	.417	2	7	.286	0	0 .000	1	3	4 4.3	5 1	1	3	0	0	12 11.
SOUTHERN U.	12/09/20		15	5	11	.455	2	8	.250	0	1 .000	0	2	2 3.8	1 0	0	0	0	1	12 11.
CENTRAL ARKANSAS	12/12/20		27	8	18	.444	4	10	.400	2	2 1.000	0	2	2 3.5	1 0	6	1	- 1	3	22 13.
ORAL ROBERTS	12/20/20		30	4	13	.308	0	6	.000	7	8 .875	0	5	5 3.7	2 0	3	2	3	1	15 13.
ABILENE CHRISTIAN	12/22/20		21	6	12	.500	3	6	.500	4	4 1.000	0	2	2 3.5	3 0	1	3	0	1	19 14.
at Auburn	12/30/20		27	6	12	.500	2	6	.333	7	9 .778	0	3	3 3.4	1 0	2	2	2	4	21 15.
MISSOURI	01/02/21		31	6	18	.333	1	4	.250	6	7 .857	1	2	3 3.4	4 0	1	4	0	2	19 15.
at Tennessee	01/06/21		28	7	11	.636	2	4	.500	3	3 1.000	0	4	4 3.5	1 0	3	4	0	0	19 15.
GEORGIA	01/09/21		16	3	9	.333	3	4	.750	3	4 .750	0	0	0 3.2	1 0	0	2	0	0	12 15.
at LSU	01/13/21		26	8	20	.400	3	10	.300	3	4 .750	3	2	5 3.3	3 0	1	2	0	3	22 15.
at Alabama	01/16/21		18	2	7	.286	1	3	.333	0	2 .000	0	1	1 3.1	0 0	0	3	1	2	5 15.
AUBURN	01/20/21	*	10	0	5	.000	0	2	.000	2	2 1.000	0	- 1	1 3.0	0 0	0	2	- 1	1	2 14.
at Vanderbilt	01/23/21		22	2	10	.200	1	4	.250	0	0 .000	0	5	5 3.1	2 0	2	1	0	0	5 13.
OLE MISS	01/27/21		25	4	11	.364	3	6	.500	8	9 .889	0	5	5 3.2	0 0	2	1	0	- 1	19 14.
at Oklahoma State	01/30/21		28	4	12	.333	2	6	.333	3	4 .750	1	2	3 3.2	0 0	2	2	0	2	13 13.
MISSISSIPPI STATE	02/02/21		18	2	6	.333	0	2	.000	5	6 .833	0	3	3 3.2	0 0	2	3	0	1	9 13.
at Kentucky	02/09/21		25	3	11	.273	2	6	.333	3	4 .750	1	- 1	2 3.2	2 0	2	0	0	1	11 13.
at Missouri	02/13/21		13	1	5	.200	0	- 1	.000	0	0 .000	0	- 1	1 3.0	0 0	0	0	0	1	2 13.
FLORIDA	02/16/21		11	1	3	.333	0	0	.000	0	0 .000	0	- 1	1 3.0	0 0	1	- 1	1	0	2 12.
ALABAMA	02/24/21		16	4	9	.444	2	4	.500	2	5 .400	0	2	2 2.9	1 0	3	2	0	2	12 12.
LSU	02/27/21		32	5	15	.333	2	6	.333	6	9 .667	2	4	6 3.0	2 0	1	2	0	2	18 12.
at South Carolina	03/02/21		31	9	16	.563	3	8	.375	0	0 .000	0	5	5 3.1	1 0	5	3	0	5	21 13.
TEXAS A&M	03/06/21		28	1	6	.167	1	5	.200	6	6 1.000	0	4	4 3.2	1 0	2	2	0	3	9 12.
vs Missouri	03/12/21		32	9	16	.563	4	7	.571	5	6 .833	0	4	4 3.2	0 0	4	5	1	1	27 13.
vs LSU	03/13/21		26	4	14	.286	1	7	.143	0	0 .000	2	1	3 3.2	1 0	3	3	0	3	9 13.
vs Colgate	03/19/21		31	4	12	.333	3	8	.375	3	5 .600	1	4	5 3.2	1 0	2	1	0	3	14 13.
vs Texas Tech	03/21/21		23	2	11	.182	2	7	.286	1	2 .500	0	3	3 3.2	2 0	0	2	0	0	7 13.
vs Oral Roberts	03/27/21		13	1	6	.167	0	2	.000	2	2 1.000	0	3	3 3.2	1 0	0	2	0	2	4 12.
Totals	·	1	705	126	337	.374	54	165	.327	90	118 .763	16	84	100 3.2	42 1	60	63	10	46	396 12.

TRIPLE-DOUBLES (1) Pts-Reb-Asst

15-10-10

16 pts 14 reb

* - part of a triple double

ONE

01/09/19 • at Kennesaw State

DOUBLE-DOUBLES (5)

FRESHMAN		(2)
11/26/17 • Gardner-Webb	17 pts	10 reb
12/09/17 • Florida National	14 pts	10 reb
SOPHOMORE		(3)
01/05/19 • Lipscomb	^ 12 pts	13 reb
01/09/19 • at Kennesaw State	^ * 15 pts	10 reb

	000th Point vs UCA (12/20/20)	
 Led his to 	eam in Pts:	37
	eam in Rebs:	
• CAREER:	Double-figure Pts:	67
	20-pt gms:	
	Gms with a 3PT FG:	72
	Gms with 3+ 3PT FG:	

PERSONAL BESTS

POINTS

01/30/19 • Stetson

^ - back-to-back games

vs Missouri (03/12/21 Season: Career: 40 SEC: 21 (2x) vs Florida Memorial (11/21/18) last at South Carolina (03/02/21)

FG MADE

last vs Missouri (03/12/21 nnzsa2 vs Florida Memorial (11/21/18) at South Carolina (03/02/21) Career: 16

FG ATTEMPTED

Season:	20	last at LSU (01/12/21)
Career:	23	at NC State (12/22/17)
SEC:	20	at LSU (01/12/21)

3-POINT FG MADE

Season:	4 (ZX)	last vs missouri (U3/12/21)
Career:	5 (6x)	last vs FGCU (03/01/19)
SEC:	3 (3x)	last vs Ole Miss (01/27/21)

3-PT FG ATTEMPTS

season: 10 (2x) Career: 14 last at LSU (01/12/21) vs FGCU (03/01/19) at LSU (01/12/21)

FT MADE

vs Ole Miss (01/27/21) vs Ole Miss (01/27/21) vs Ole Miss (01/27/21) Season: Career: 8 SEC:

FT ATTEMPTED

Season: 9 (3x) | last vs LSU (02/27/21)
Career: 9 (4x) | last vs LSU (02/27/21)
SEC: 9 (3x) | last vs LSU (02/27/21)

REBOUNDS

Career: 14 SEC: 6 last vs LSU (02) vs Stetson (01/30/19) vs LSU (02/27/21)

ASSISTS

vs Mississippi Valley State (11/25/20) at Kennesaw State (01/09/19) Career: 10 at South Carolina (03/02/21)

STEALS

at South Carolina (03/02/21) Season: last at South Carolina (03/02/21) at South Carolina (03/02/21) Career: 5 (3x)

BLOCKED SHOTS

vs Oral Roberts (12/20/20)
last vs Oral Roberts (12/20/20) Career: 3 (4x) at Auburn (12/30/20)

MINUTES

season: 32:08 Career: 46 vs Missouri (03/12/21) vs Gardner-Webb (11/26/17)

	JD NOTAE CAREER STATISTICS																							
Year	GP	GS	Min	Avg	FG	FGA	Pct	3FG	3FGA	Pct	FT	FTA	Pct	Off	Def	Tot	Avg	PF FO	Ast	TO	Blk	Stl	Pts	Avg
2017-18 (JACK) 28	28	879	31.4	159	388	.410	49	121	.405	65	93	.699	28	103	131	4.7	60 2	54	72	14	49	432	15.4
2018-19 (JACK) 32	23	932	29.1	177	415	.427	62	194	.320	81	111	.730	29	168	197	6.2	76 4	109	106	14	52	497	15.5
2019-20 -	- REDSHII	RTED A	ARK (TR	ANSFER)																				
2020-21 (ark) 31	1	705	22.7	126	337	.374	54	165	.327	90	118	.763	16	84	100	3.2	42 1	60	63	10	46	396	12.8
TOTAL	91	52	2516	27.6	462	1140	.405	165	480	.344	236	322	.733	73	355	428	4.7	178 7	223	241	38	147	1325	14.6

VANCE JACKSON Gr.Sr. | F | 6-9 | 238

• Born Aug. 20, 1997 in Pasadena, Calif.

Parents: Desiree Temple and Vance Jackson Sr.

- Graduated from New Mexico Spring of 2020, B.A. in interpersonal communication
- Pursuing his master's in adult and lifelong learning at the University of Arkansas.
- If he could have played with any former Razorback, it would have been Joe Johnson.

Pasadena, Calif. | New Mexico

• Rated the 8th-best Grad Transfer in the Nation by CBSSports.com — 18th-best by Stadium.com — 32nd-best by ESPN.

@ygvance

- Played his freshman season at UConn on AAC All-Rookie Team before transferring to New Mexico ... Scored 990 points in his first three collegiate seasons (92 games with 65 starts)
- For his career has scored 1,089 points and grabbed 547 rebounds.

2020-21 HIGHLIGHTS:

RAZORBACKS

- Eclipsed 1,000 career points and 500 career rebounds, getting 15 and seven respectively, in season-opening win vs Mississippi Valley ... Made four treys during a 28-0 run in the first half ... Finished 4-of-6 from 3PT.
- · After back-to-back games with no points, scored 10 in the win versus Lipscomb, making a pair of 3-pointers.
- Played 22 minutes versus Abilene Christian (22; high of 23 vs Lipscomb) .. Had two assists and his first two blocked shots of the season.
- · Had a breakout game at Tennessee ... Played a season-high 33 minutes ... Scored 14 points (2nd-best of the season) with a season-best nine rebounds (all defensive) ... Made 3-of-6 from 3-point range and added nine rebounds.
- Followed that by scoring 15 points —making 4-of-5 from 3-point range in the win over Georgia.
- Entered the Alabama game with three steals in 13 games but had three alone versus the Crimson Tide.
- Only played 4:44 in the home win vs Auburn, but sank a key 3-pointer late in the first half to start Arkansas' comeback from 19 points down.
- Was effective in his 17 minutes at Vanderbilt, going 2-of-2 from the field (both 3's) and grabbing three rebounds.
 Drained two triples at South Carolina to end a dry spell with just two 3-pointers over an eight-game span.

Opponent	Date	GS	Min	FG	FGA	Pct	3FG	3A	Pct	FT	FTA	Pct	0	D	Tot	Avg	PF		A	TO	Blk	StI	Pts	Avg
MISSISSIPPI VALLEY	11/25/20	*	15	5	9	.556	4	6	.667	1		1.000	2	5	7	7.0	_	0	0	1	0	0	15	15.0
NORTH TEXAS	11/28/20		9	0	2	.000	0	2	.000	0	0	.000	0	0	0	3.5	0	0	0	0	0	0	0	7.5
UT ARLINGTON	12/02/20		20	0	5	.000	0	3	.000	0	0	.000	1	4	5	4.0	0	0	1	3	0	0	0	5.0
LIPSCOMB	12/05/20		23	3	9	.333	2	7	.286	2	2	1.000	0	3	3	3.8		0	1	- 1	0	0	10	6.3
SOUTHERN U.	12/09/20		14	1	4	.250	1	4	.250	0	0	.000	2	0	2	3.4	2	0	2	- 1	0	0	3	5.6
CENTRAL ARKANSAS	12/12/20		13	3	4	.750	0	0	.000	0	0	.000	0	0	0	2.8	3	0	1	0	0	1	6	5.7
ORAL ROBERTS	12/20/20		10	1	3	.333	1	3	.333	2	4	.500	1	3	4	3.0	1	0	2	0	0	1	5	5.6
ABILENE CHRISTIAN	12/22/20		22	2	5	.400	1	4	.250	0	0	.000	0	3	3	3.0	1	0	2	0	2	0	5	5.5
at Auburn	12/30/20		12	0	2	.000	0	2	.000	0	0	.000	0	2	2	2.9	1	0	1	0	0	0	0	4.9
MISSOURI	01/02/21		1	0	0	.000	0	0	.000	0	0	.000	0	0	0	2.6	0	0	0	0	0	0	0	4.4
at Tennessee	01/06/21		33	5	10	.500	3	6	.500	1	2	.500	0	9	9	3.2	2	0	1	0	0	0	14	5.3
GEORGIA	01/09/21	*	25	5	10	.500	4	5	.800	1	2	.500	0	2	2	3.1	3	0	2	2	0	0	15	6.1
at LSU	01/13/21	*	22	1	8	.125	0	4	.000	0	0	.000	3	4	7	3.4	1	0	1	1	0	1	2	5.8
at Alabama	01/16/21		14	0	4	.000	0	2	.000	1	2	.500	0	2	2	3.3	0	0	0	1	0	3	1	5.4
AUBURN	01/20/21		5	1	2	.500	1	2	.500	0	0	.000	0	0	0	3.1	0	0	1	0	0	0	3	5.3
at Vanderbilt	01/23/21		17	2	2	1.000	2	2	1.000	0	1	.000	1	2	3	3.1	1	0	1	1	0	1	6	5.3
OLE MISS	01/27/21		4	0	1	.000	0	0	.000	0	0	.000	0	0	0	2.9	0	0	0	0	0	0	0	5.0
at Oklahoma State	01/30/21		3	0	0	.000	0	0	.000	0	0	.000	0	0	0	2.7	2	0	0	0	0	0	0	4.7
MISSISSIPPI STATE	02/02/21		2	0	1	.000	0	1	.000	0	0	.000	0	0	0	2.6	0	0	0	1	0	0	0	4.5
at Kentucky	02/09/21		9	2	4	.500	1	3	.333	0	0	.000	0	3	3	2.6	0	0	0	0	0	1	5	4.5
at Missouri	02/13/21		8	1	4	.250	1	3	.333	0	0	.000	0	1	1	2.5	1	0	0	1	0	0	3	4.4
FLORIDA	02/16/21		3	0	2	.000	0	2	.000	0	0	.000	0	0	0	2.4	1	0	0	0	0	0	0	4.2
ALABAMA	02/24/21		DNP																					
LSU	02/27/21		2	0	0	.000	0	0	.000	0	0	.000	0	0	0	2.3	0	0	0	0	0	0	0	4.0
at South Carolina	03/02/21		8	2	4	.500	2	4	.500	0	0	.000	0	0	0	2.2	1	0	2	0	0	0	6	4.1
TEXAS A&M	03/06/21		2	0	0	.000	0	0	.000	0	0	.000	0	0	0	2.1	1	0	0	0	0	0	0	4.0
vs Missouri	03/12/21		4	0	0	.000	0	0	.000	0	0	.000	0	0	0	2.0	1	0	0	0	0	0	0	3.8
vs LSU	03/13/21		DNP																					
vs Colgate	03/19/21		DNP																					
vs Texas Tech	03/21/21		DNP																					
vs Oral Roberts	03/27/21		DNP																					
Totals		3	300	34	95	.358	23	65	.354	8	14	.571	10	43	53	2.0	22	0	18	13	2	8	99	3.8

VANCE JACKSON 2020-21 GAME STATS

DOUBLE-DOUBLES SOPHOMORE (5)	(0)
11/13/18 • IONA 18	pts 12 reb
01/05/19 • NEVADA 18	pts 10 reb
	pts 12 reb
01/19/19 • WYOMING 13	pts 10 reb
03/09/19 • at Wyoming 13	pts 11 reb
JUNIOR (3)	
01/01/20 • at San Jose State ^ 25	pts 13 reb
	pts 13 reb
03/04/20 • vs San Jose State 26	pts 12 reb
^ - consecutive games	

 Scored 1,000th Pt and Grabbed 500th Reb vs Miss Valley State (12/25/20)
• Led his team in Pts:13
• Led his team in Rebs:
• CAREER: Double-figure Pts:54
20-pt gms:8
Gms with 3+ 3PT FG:28
Double-figure Rebs:5
DEDCANAL RECTS

	PE	KOUNAL BESIS
OIN	TS	
ason:	15 (2x)	last vs Georgia (01/09/21)
reer:	30	vs Fresno State (02/02/19)

vs Georgia (01/09/21) **FG MADE** vs Georgia (01/09/21)

Career: SEC:	9 (3x)	last vs San Jose St (03/04/20) vs Georgia (01/09/21)
		APTED Last vs Georgia (01/09/21)

Career: SEC:	16 (2x)	last vs San Jose St (03/04/20) last vs Georgia (01/09/21)

3-PV		FU MADE
Season:	4 (2x)	vs Georgia (01/09/21)
Career:	6 (2x)	last vs Wyoming (02/08/20) vs Georgia (01/09/21)
SEC:	4	vs Georgia (01/09/21)

3-PT	FG .	ATTEMPTS
Season:	6 (2x)	at Tennessee (01/06/21)
Career:	11 (2x)	last at Air Force (02/26/20)
SEC:	6	at Tennessee (01/06/21)

ET MADE

Season:		last vs Oral Roberts (12/20/20) vs Fresno State (02/02/19)
Career:	10	vs Fresno State (02/02/19)
SEC:	1 (2x)	last vs Georgia (01/09/21)

Season:		vs Oral Roberts (12/20/20)
Career:	11	vs Fresno State (02/02/19) last vs Georgia (01/09/21)
SEC:	2 (2x)	last vs Georgia (01/09/21)

KED	JURE	
Season:	9	at Tennessee (01/06/21)
Career:	13 (2x)	vs Fresno State (01/07/20)
SEC:	9	at Tennessee (01/06/21)

ASSI	STS	
Season:	2 (5x)	last at South Carolina (3/02/21)
Career:	7	vs Nevada (01/05/19)
SEC:	2 (2x)	last at South Carolina (3/02/21)

STE/	\LS	
Season:	3	at Alabama (01/16/21)
Career:	4	vs Wyoming (03/13/19) at Alabama (01/16/21)
SEC:	3	at Alabama (01/16/21)

BLOCK	ED SHOT		
Season: 2	vs Abilene	e Christian (12/22/	/20)
Career: 2	(3x) last vs Al	bilene Christian (12/20/20)
CEU-			

MINU	JTES	
Season:	33:25	at Tennessee (01/06/21)
Career:	37:30	vs Utah State (03/05/20)
SEC.	33.25	at Tennessee (01/06/21)

								VANC	E JA	CKSOI	ı JR.	CARE	ER ST/	ATIST	ICS										
Year	GP	GS	Min	Avg	FG	FGA	Pct	3FG	3FGA	Pct	FT	FTA	Pct	Off	Def	Tot	Avg	PF I	- 0	Ast	TO	Blk	Stl	Pts	Avg
2016-17((UConn) 32	21	835	26.1	79	193	.409	50	126	.397	50	74	.676	22	101	123	3.8	74	2	44	42	5	10	258	8.1
2017-18	- REDSHIR	TED																							
2018-19	(UNM) 32	16	887	27.8	137	338	.405	57	172	.331	89	137	.650	42	182	224	7.0	60	1	85	80	4	35	420	13.1
2019-20	(UNM) 28	28	756	27.1	101	224	.414	50	146	.342	60	84	.714	34	113	147	5.3	51	0	36	59	9	28	312	11.1
2020-21	(ARK) 26	3	300	11.5	34	95	.358	23	65	.354	8	14	.571	10	43	53	2.0	22	0	18	13	2	8	99	3.8
TOTAL	118	68	2778	23.5	351	850	.413	180	509	.354	207	309	.670	108	439	547	4.6	207	3	183	194	20	81	1089	9.2









• Born Dec. 29, 1998 in Jonesboro

• Parents: Desi and Shawna Sills

Only Hog to play all 97 UA games the last three years

• "I have to be honest, I have to thank the quarantine because I fell out of love, the enjoyment of the game. I fell back in love with the game, the process and the grind."

MADE THE DEPARTMENT'S HONOR ROLL (GPA BETWEEN 3.0-3.49) FOR FALL 2020

@desisills3

Voted Preseason All-SEC second team by the league's coaches

- Had 10 deflections each versus UT Arlington and Central Arkansas and nine each versus Mississippi Valley State and at Auburn.
- In two wins against Auburn this year had career-high 23 pts on the road and 22 pts at home.

2020-21 HIGHLIGHTS:

AZORBACKS

- Scored 19 in the season opener, tying career high for FG made, going 8-of-10 from the field (2-of-3 3PT) ... Scored 12 in the second half, including seven to start the period as Arkansas out-scored MVSU 16-0 over the first 2:56 minutes.
- Had 14 versus North Texas, going 5-of-8 at the free throw line.
- Tied a career high with four steals versus UT Arlington.
- Had his best career assist-to-turnover game versus Southern with five helpers and zero turnovers ... Added 11 points (3-of-5 from 3-point range).
- Posted his first career Double-Double versus Oral Roberts with 16 points and a career-high 10 rebounds ... Added two assists, a steal and a blocked shot ... Led the team in Plus/Minus (+18).
- · Had 18 versus Abilene Christian, including 16 in the first half as Arkansas raced out to a 22-point lead in the period ... Added two assists and two steals.
- Scored a career-high 23 points at Auburn, making 4-of-5 from 3-point range ... Also led th team (tied) with six rebounds, including four on offense.
- · Broke a mini slump by scoring 14 at LSU, including 12 in the second half to help Arkansas outscore the Tigers in the period.
- Led Arkansas to win vs Auburn (1/20) ... Scored 22 points (2nd-best career effort) including 14 in the second half to help Arkansas erase a 12-ponit halftime
 deficit ... Made and attempted career-highs for free throws (8-of-10) and was 7-of-12 from the field (seven FG made was 2nd-best career effort).
- Injured his shoulder in the first half vs Mississippi State ... Only played 4:06 in the first half, but had career-high two blocked shots.
- · Had a sneaky good night in the Missouri win, scoring eight points with four rebounds and two assists.
- Came up huge off the bench in the South Carolina win with 15 points on 5-of-7 shooting from 3-point range ... He made each of his of his first four 3-pointers and tied his career high with five 3-pointers made.
- Provided big minutes in the Sweet 16 win over Oral Roberts ... Led the team with Plus-Minus of 11 (only player in double figures) with six rebounds, four assists
 and two steals in 28 minutes played.

					DE	SI S	ILLS)20 - 2		AME		ITS									
Opponent	Date	GS	Min	FG	FGA	Pct	3FG	3A	Pct	FT	FTA	Pct	0	D	Tot Avg	∣ PF F	0 1	\ T0	Blk	Stl	Pts	Avg
MISSISSIPPI VALLEY	11/25/20	*	19	8	10	.800	2	3	.667	1	1	1.000	1	- 1	2 2.0	0 () 2	2 0	0	3	19	19.0
NORTH TEXAS	11/28/20	*	36	4	7	.571	1	3	.333	5	8	.625	0	3	3 2.5	2 (15	0	1	14	16.5
UT ARLINGTON	12/02/20	*	31	1	6	.167	0	3	.000	1	2	.500	1	2	3 2.7	2 (0	4	3	12.0
LIPSCOMB	12/05/20	*	13	2	4	.500	1	2	.500	1	2	.500	0	4	4 3.0	0 (0	0	6	10.5
SOUTHERN U.	12/09/20	*	21	4	7	.571	3	5	.600	0	1	.000	0	3	3 3.0	0 () ;	i 0	1	1	11	10.6
CENTRAL ARKANSAS	12/12/20	*	30	7	12	.583	1	3	.333	2	3	.667	2	1	3 3.0	4 () 4	1 2	1	3	17	11.7
ORAL ROBERTS	12/20/20	*	34	6	13	.462	1	4	.250	3	4	.750	4	6	10 4.0	3 () 2	! 1	1	1	16	12.3
ABILENE CHRISTIAN	12/22/20	*	27	5	11	.455	2	6	.333	6	7	.857	0	3	3 3.9	4 () 2	2	0	2	18	13.0
at Auburn	12/30/20	*	35	8	15	.533	4	7	.571	3	6	.500	4	2	6 4.1	0 0			1	2	23	14.1
MISSOURI	01/02/21	*	37	1	10	.100	0	4	.000	4	6	.667	1	3	4 4.1	3 () 2	2 0	0	3	6	13.3
at Tennessee	01/06/21	*	18	0	1	.000	0	1	.000	0	0	.000	2	0	2 3.9	2 () () 3	0	0	0	12.1
GEORGIA	01/09/21		23	3	8	.375	1	2	.500	1		1.000	0	5	5 4.0	3 () 2	1	0	1	8	11.8
at LSU	01/13/21		29	4	8	.500	2	5	.400	4	4	1.000	0	4	4 4.0	2 () (0	0	0	14	11.9
at Alabama	01/16/21	*	23	1	8	.125	0	3	.000	1	1	1.000	1	1	2 3.9	3 (1 2	0	1	3	11.3
AUBURN	01/20/21		32	7	12	.583	0	1	.000	8	10	.800	0	3	3 3.8	3 () 2	! 1	0	1	22	12.0
at Vanderbilt	01/23/21	*	23	3	6	.500	0	2	.000	1	2	.500	0	3	3 3.8	4 () 4	1	0	1	7	11.7
OLE MISS	01/27/21	*	24	3	7	.429	1	3	.333	2	2	1.000	0	0	0 3.5	2 () (0	0	1	9	11.5
at Oklahoma State	01/30/21	*	15	2	4	.500	1	2	.500	0	0	.000	2	2	4 3.6	1 () 2	2 0	0	1	5	11.2
MISSISSIPPI STATE	02/02/21		4	0	3	.000	0	1	.000	0	0	.000	0	1	1 3.4	0 0) (0	2	0	0	10.6
at Kentucky	02/09/21		10	1	2	.500	0	- 1	.000	0	2	.000	0	0	0 3.3	1 () 1	1	0	0	2	10.2
at Missouri	02/13/21		21	3	7	.429	0	2	.000	2	2	1.000	1	3	4 3.3	1 () 2	2	0	0	8	10.0
FLORIDA	02/16/21		6	0	1	.000	0	1	.000	0	0	.000	0	- 1	1 3.2	0 0) (0	0	0	0	9.6
ALABAMA	02/24/21		10	0	2	.000	0	0	.000	0	0	.000	0	0	0 3.0	1 () () 1	0	0	0	9.2
LSU	02/27/21		6	1	2	.500	1	2	.500	0	0	.000	0	0	0 2.9	0 0	(1	0	1	3	8.9
at South Carolina	03/02/21		26	5	8	.625	5	7	.714	0	0	.000	0	1	1 2.8	5 1	2	2	0	0	15	9.2
TEXAS A&M	03/06/21		6	0	2	.000	0	2	.000	0	0	.000	0	0	0 2.7	0 0	() 1	0	0	0	8.8
vs Missouri	03/12/21		27	1	4	.250	1	4	.250	0	0	.000	0	2	2 2.7	1 () 2	! 1	0	1	3	8.6
vs LSU	03/13/21		4	0	2	.000	0	2	.000	0	0	.000	0	1	1 2.6	1 ((2	0	0	0	8.3
vs Colgate	03/19/21		13	1	2	.500	0	0	.000	1	2	.500	0	0	0 2.6	1 () 1	1	0	2	3	8.1
vs Texas Tech	03/21/21		3	0	1	.000	0	1	.000	0	0	.000	0	1	1 2.5	1 ((0	0	0	0	7.8
vs Oral Roberts	03/27/21		28	1	4	.250	0	1	.000	0	0	.000	0	6	6 2.6	1 (1 4		0	2	2	7.6
Totals		15	634	82	189	.434	27	83	.325	46	66	.697	19	62	81 2.6	51 1	47	34	6	32	237	7.6



DOUBLE-DOUB	LES (1))
JUNIOR		(1)
12/201/20 • ORAL ROBERTS	16 pts	10 reb

• Led the Razorbacks in Pts:4
• Led the Razorbacks in Rebs:3
• CAREER: Double-figure Pts:31
20-pt gms:5
Gms with a 3PT FG:48
Gms with 3+ 3PT FG:14
Gms with 5+ Assists:5
Gms with Double-Digit Rebs1

	VIII	o men boable bigit nebe
		RSONAL BESTS
POIN		at Auburn (12/30/20)
Season: Career:	23 23	at Auburn (12/30/20)
SEC:	23	at Auburn (12/30/20)
FG M		
Season:	8 (2x)	at Auburn (12/30/20)
Career: SEC:	8 (3x) 8 (2x)	last at Auburn (12/30/20) last at Auburn (12/30/20)
		IPTED
Season:	15	at Auburn (12/30/20)
Career: SEC:	15 (3x) 15	last at Auburn (12/30/20) at Auburn (12/30/20)
3-PO		FG MADE
Season:	5	at South Carolina (03/02/21)
Career:	5 (2x)	last at South Carolina (03/02/21)
SEC:	5	at South Carolina (03/02/21)
3-PT	' FG / 7 (2x)	ATTEMPTS last at South Carolina (03/02/21)
Season: Career:	8 (2x)	last at Tennessee (02/11/20)
SEC:	8	at Tennessee (02/11/20)
FT M	ADE	
Season:	8	vs Auburn (01/20/21)
Career:	8	vs Auburn (01/20/21)
SEC:	8	vs Auburn (01/20/21)
		IPTED
Season: Career:	10 10	vs Auburn (01/20/21) vs Auburn (01/20/21)
SEC:	10	vs Auburn (01/20/21)
REBO	DUND	
Season:	10	vs Oral Roberts (12/20/20)
Career:	10	vs Oral Roberts (12/20/20))
SEC:	7	vs Vanderbilt (01/15/20)
ASSI Season:	STS	Southern (12/09/20)
Career:	6	vs FIU (12/01/18)
SEC:	5	vs LSU (01/12/19)
STE/		UT 1 1: 1 40 (00 (00)
Season:	4 (2)	vs UT Arlington (12/02/20)
Career: SEC:	4 (2x)	last vs UT Arlington (12/02/20) vs Auburn (02/04/20)
ULU.		TO NUVUIII (UL/UT/LU)
RI O	KED	
BLOC Season		SHOTS
BLOC Season: Career: SEC:	KED 2 2 2	

									DESI	SILLS	CARE	ER SI	ATIST	ICS											
Year	GP	GS	Min	Avg	FG	FGA	Pct	3FG	3FGA	Pct	FT	FTA	Pct	Off	Def	Tot	Avg	PF I	FO	Ast	ТО	Blk	Stl	Pts	Avg
2018-19	34	8	576	16.9	55	125	.440	29	63	.460	40	57	.702	12	31	43	1.3	68	2	58	53	0	21	179	5.3
2019-20	32	24	997	31.2	117	275	.425	47	143	.329	59	91	.648	20	75	95	3.0	96	4	39	44	5	30	340	10.6
2020-21	31	15	634	20.5	82	189	.434	27	83	.325	46	66	.697	19	62	81	2.6	51	1	47	34	6	32	237	7.6
TOTAL	97	47	2207	22.8	254	589	.431	103	289	.356	145	214	.678	51	168	219	2.3	215	7	144	131	11	83	756	7.8

MINUTES Season: 37:26 Career: 40:50

37:26 vs Missouri (01/02/21) 40:50 vs Auburn (02/04/20) 40:50 vs Auburn (02/04/20)

DAVONTE "DEVO"

• Born Sept. 24, 2001 in Jacksonville

• Mother: Terrie Davis / Grandmother Yvette Davis

Consensus 4-star ... 2020 ADG Player of the Year ... 4x first team All-State

@MrDevoBuckets • Wants to open a zoo to educate people about animals ... biggest hobby is fishing.

His dream team: LeBron James, Paul George, Kevin Garnett and Giannis Antetokounmpo

G | Fr. | 6-3 | 180 Jacksonville, Ark. | Jacksonville HS 🔼 @devofor3

MADE THE DEPARTMENT'S HONOR ROLL (GPA BETWEEN 3.0-3.49) FOR FALL 2020

- High energy guy ... Praised for his ability to get loose balls and offensive rebound ... Has a knack for scoring in the lane and off the bounce
- · Led the team with 10 deflections at Auburn, nine versus Missouri and nine at LSU ... Added 10 vs Georgia.
- · Second on the team lead with deflections with 160
- Scored the game-winner with 3.1 seconds in the Sweet 16 (16 points) and tied his career-high with eight rebounds.

AZORBACIOS

2020-21 HIGHLIGHTS

- Led the team with 14 points versus Southern, adding seven rebounds in just 16:20 minutes played
- Sparked Arkansas with his play off the bench versus Oral Roberts ... 1 of 4 players with a Plus-Minus in double figures (+10).
- · Saw playing time increase at Auburn in the SEC opener due to Justin Smith injury ... Made four "game-winning" plays during a decisive 10-0 run to help secure win: PLAY 1: With Arkansas up two, 76-74, tipped a loose rebound to Connor Vanover that led to two free throws by Moses Moody ... PLAY 2: With Arkansas up four, 78-74, got the offensive rebound off Desi Sills FT miss that led to a JD Notae layup ... PLAY 3: With Arkansas now up six, 80-74, made a steal in what ESPN analyst Jimmy Dykes called "the best defensive play of the year" at the time ... The steal led to a fastbreak and two made free throws by Connor Vanover ... PLAY 4: With Arkansas now up eight, 82-74, sank a jumper from the left elbow as the shot clock was winding down to cap the 10-0 run.
- In his first career start (vs Missouri Jan. 2), had four rebounds and a career-high three steals.
- · Was impressive on both ends of the floor in the win over Georgia ... Scored a season-high 20 points with seven rebounds, six assists and two steals ... Also did a good job guarding UGA point guard Sahvir Wheeler ... Had 10 deflections and tied Moses Moody with a Plus-Minus of +33 for the game.
- Scored 10 points all in the second half in the win over Auburn (1/20) to help Arkansas erase a 12-point halftime deficit.
- · Came off the bench vs Ole Miss to provide a huge spark at the time as he made his first four shots with two steals that led to layups... Finished with 14 points (7-of-9 shooting) and six rebounds.
- Sparked Arkansas in the first half at Oklahoma State, scoring 8 of his 13 points and getting all three of his steals.
- In his fourth start, just missed a double-double with 10 points and a season-high eight rebounds with two assists versus Mississippi State.
- Only scored four points and had just two rebounds at Kentucky, but impacted the game ... Led the team with +9 thanks to three assists zero turnovers and two steals ... The last steal came on the final play to seal the win
- At Missouri, only scored eight points, but two came on a layup with 58 seconds left in overtime ... Added three assists ... Sealed the win with a blocked shot with 4.7 seconds left.
- Led the team with 18 points in the win over Florida ... Added five rebounds and three assists ... After Florida took its only lead 62-61, Devo put the Hogs back on top with a fast break layup and he added two free throws with 28 seconds left to go up eight.
- In the LSU win, had 15 points, five rebounds and a season-high six assists ... Was a bright spot in the first half with seven points and four assists.
- · At South Carolina, tied for the team lead and tied his career-high with eight rebounds .. Added two assists and two steals.
- · Closed the regular season with a 12-point performance in the Texas A&M win, making several key baskets ... Led the team in assists (5) with five rebounds ... Made two critical steals down the stretch ... First, with 45 seconds left and Arkansas up one, he tipped an inbounds pass and eventually made a pass to Justin Smith for a fast break dunk ... Second, up five with eight seconds left, had a steal and fast break dunk to seal the win.
- · Had two solid games in the SEC Tournament as he averaged 7.0 rebounds, 4.5 assists and 2.5 steals and 15 deflections ... Versus Missouri, had six boards, four assists and 11 points ... Versus LSU, pulled down eight boards, tying a season-high, with five assists (just one turnover) and a season-high four steals, adding 10 deflections.
- Versus Colgate, Started a 17-0 first half run with two steals and made a layup at the buzzer in the run for a 36-33 halftime lead .. Finished with 12 points, six rebounds, three assist, two steals, and career-high two blocked shots

DAVONTE DAVIS 2020-21 GAME STATE

- In the Texas Tech win, had 15 points and six rebounds ... Did not allow TTU leading scorer to get off a shot over the final 10 minutes.
- Scored the game-winner with 3.1 seconds left in the Sweet 16 win ... Finished with 16 points and tied his career high with eight rebounds

				U	AVU	NTE	<i>D</i> :1	/15	202	J-21	GAME		15										
Opponent	Date	GS	Min	FG	FGA	Pct	3FG	3A	Pct	FT	FTA Pct	0	D		Avg	PF F	0	A	T0	Blk	Stl	Pts	Avg
MISSISSIPPI VALLEY	11/25/20		12	2	5	.400	0	1	.000	1	1 1.000	1	2	3	3.0	1 ()	2	1	0	0	5	5.0
NORTH TEXAS	1/28/20		DNP																				
UT ARLINGTON	12/02/20		DNP																				
LIPSCOMB	12/05/20		15	2	2	1.000	0	0	.000	0	0 .000	2	- 1		3.0	2 ()	1	1	0	1	4	4.5
SOUTHERN U.	12/09/20		16	5	8	.625	1	1	1.000	3	3 1.000	3	4	7	4.3	1 ()	2	1	0	0	14	7.7
CENTRAL ARKANSAS	12/12/20		7	0	1	.000	0	0	.000	0	0 .000	0	1	1	3.5	0 0)	0	0	0	0	0	5.8
ORAL ROBERTS	12/20/20		9	0	- 1	.000	0	0	.000	0	0 .000	0	- 1		3.0	3 ()	2	1	0	1	0	4.6
ABILENE CHRISTIAN	12/22/20		5	0	1	.000	0	0	.000	0	0 .000	0	1		2.7	2 ()	0	1	0	1	0	3.8
at Auburn	12/30/20		13	2	3	.667	0	0	.000	0	0 .000	1	0		2.4	0 0)	1	0	0	2	4	3.9
MISSOURI	01/02/21	*	20	2	6	.333	0	0	.000	0	2 .000	3	- 1		2.6	4 ()	0	1	0	3	4	3.9
at Tennessee	01/06/21		5	1	2	.500	0	0	.000	0	0 .000	0	0		2.3	1 0)	0	1	0	1	2	3.7
GEORGIA	01/09/21	*	37	9	14	.643	1	2	.500	1	1 1.000	1	6		2.8	4 0		6	3	0	2	20	5.3
at LSU	01/13/21	*	27	1	11	.091	0	- 1	.000	2	3 .667	1	2	3	2.8	1 0)	2	2	1	2	4	5.2
at Alabama	01/16/21		28	1	3	.333	0	0	.000	3	4 .750	1	5	6	3.1	3 0		1	0	0	0	5	5.2
AUBURN	01/20/21		20	5	9	.556	0	0	.000	0	0 .000	2	2	4	3.2	4 0)	2	3	0	0	10	5.5
at Vanderbilt	01/23/21		13	3	3	1.000	0	0	.000	0	1 .000	0	2	2	3.1	2 0)	1	2	1	1	6	5.6
OLE MISS	01/27/21		25	7	9	.778	0	0	.000	0	1 .000	2	4	6	3.3	1 0)	1	3	0	2	14	6.1
at Oklahoma State	01/30/21		28	6	12	.500	0	0	.000	0	0 .000	2	2		3.3	4 0		1	1	0	3	12	6.5
MISSISSIPPI STATE	02/02/21	*	35	4	12	.333	0	0	.000	2	2 1.000	2	6		3.6	2 0)	2	3	0	0	10	6.7
at Kentucky	02/09/21	*	17	2	5	.400	0	0	.000	0	0 .000	0	2		3.5	2 0)	3	0	0	2	4	6.6
at Missouri	02/13/21	*	32	3	10	.300	0	0	.000	2	2 1.000	1	3		3.5	2 0)	3	0	1	0	8	6.6
FLORIDA	02/16/21	*	36	7	14	.500	0	- 1	.000	4	4 1.000	1	4		3.6	3 0)	3	2	0	1	18	7.2
ALABAMA	02/24/21	*	19	2	3	.667	0	1	.000	1	1 1.000	1	2		3.6	4 0)	1	1	0	0	5	7.1
LSU	02/27/21	*	38	7	12	.583	0	2	.000	1	2 .500	0	5		3.6	3 0		6	0	0	1	15	7.5
at South Carolina	03/02/21	*	20	1	2	.500	0	0	.000	2	2 1.000	2	6	8	3.8	2 0)	2	5	0	2	4	7.3
TEXAS A&M	03/06/21	*	39	5	10	.500	0	0	.000	2	2 1.000	1	5	6	3.9	3 0)	5	4	0	2	12	7.5
vs Missouri	03/12/21	*	29	4	12	.333	0	0	.000	3	6 .500	0	6		4.0	4 0)	4	2	0	1	11	7.6
vs LSU	03/13/21	*	36	2	7	.286	0	1	.000	2	2 1.000	2	6	8	4.2	2 0)	5	1	0	4	6	7.6
vs Colgate	03/19/21	*	32	6	11	.545	0	0	.000	0	0 .000	3	3	6	4.2	3 0	1	3	4	2	2	12	7.7
vs Texas Tech	03/21/21	*	37	7	15	.467	0	1	.000	1	2 .500	0	6	6	4.3	2 0)	1	1	0	0	15	8.0
vs Oral Roberts	03/27/21	*	34	7	13	.538	0	0	.000	2	2 1.000	2	6		4.4	3 0		2	2	0	0	16	8.3
Totals		16	684	103	216	.477	2	11	.182	32	43 .744	34	94	128	4.4	68 (52	46	5	34	240	8.3

 Led the Razorbacks in Pts:
 Led the Razorbacks in Rebs:
• CAREER: Double-figure Pts:12
20-pt gms:1
Gms with a 3PT FG:2
Gms with 3+ 3PT FG:
Gms with 5+ Rebs:10

IN 5 POSTSEASON GAMES (SEC/NCAA)

- 12.0 ppg
- 6.8 rpg
- 3.0 assists

"He just has a knack for doing some special stuff. He's going to be an All-SEC guard one of these days. Right now he just plays harder than anyone on the floor."

JIMMY DYKES

ESPN ANALYST

2/9/21 game at Kentucky

RAZORBACK FRESHMEN TO HAVE 15+ PTS • 5+ REBS • 5+ ASSISTS IN A GAME

(Courtesy HogStats.com)

vs LSU (2/27/21) 15 • 5 • 6 Devo Davis vs UGA (01/09/21) Devo Davis 20 • 7 • 6 Courtney Fortson vs LSU (01/31/09) 17 • 7 • 9

PERSONAL BESTS POINTS vs Georgia (01/09/21) vs Georgia (01/09/21) Season: SEC: 20 **20 FG MADE** vs Georgia (01/09/21 vs Georgia (01/09/21) **FG ATTEMPTED** Season: 14 (2x) last vs Florida (02/16/21) SEC: 14 (2x) last vs Florida (02/16/21) 3-POINT FG MADE Season: 1 (2x) vs Georgia (01/09/21) SEC: 1 vs Georgia (01/09/21) **3-PT FG ATTEMPTS** Season: 2 SEC: 2 vs Georgia (01/09/21) vs Georgia (01/09/21) **FT MADE** vs Florida (02/16/21) vs Florida (012/16/21) FT ATTEMPTED Season: 6 vs Missouri (03/13/21) SEC: 4 (2x) last vs Florida (012/16/21) REBOUNDS Season: 8 (4x) | last vs Oral Roberts (03/27/21) SEC: 8 (2x) | last at South Carolina (03/02/21) ASSISTS last vs LSU (02/27/21) last vs LSU (02/27/21) Season: 6 (2x) SEC: 6 (2x) **STEALS** Season: SEC: vs LSU (03/13/21) vs Missouri (01/02/21) **BLOCKED SHOTS** Season: 2 vs Colgate (03/19/21) SEC: 1 (3x) last at Missouri (02/13/21) **MINUTES**

38:52 vs Texas A&M (03/06/21) 38:52 vs Texas A&M (03/06/21)

								DA	VONT	E DAV	IS CA	REER	STATI	STIC	S									
Year	GP	GS	Min	Avg	FG	FGA	Pct	3FG	3FGA	Pct	FT	FTA	Pct	Off	Def	Tot	Avg	PF FO	Ast	ТО	Blk	Stl	Pts	Avg
2020-21	29	16	684	23.6	103	216	.477	2	11	.182	32	43	.744	34	94	128	4.4	68 0	62	46	5	34	240	8.3





• Born June 29, 2002 in Fort Smith

Paents: Michael and Linda Williams

Consensus 4-star ... 2020 Gatorade Arkansas Player of the Year ... Top state prospect by 247

 Led Razorbacks in Pts: Led Razorbacks in Rebs:

Double-figure Rebs:....

Gms with a 3PT Made ..

Gms with 5+ Rebs: ..

CAREER: Double-figure Pts:....

20-pt gms:

Among incoming Frosh: Rated 56th by Rivals, 85th by 24tSports and 91st by ESPN

Fort Smith, Ark. | Northside HS @thejaylinwilliams_ • If he could play with any former Razorback it would be Patrick Beverley or Corliss Williamson

MADE THE DEPARTMENT'S HONOR ROLL (GPA BETWEEN 3.0-3.49) FOR FALL 2020

- · LEADS THE TEAM BY TAKING 15 CHARGES this season, including two each versus UT Arlington, Georgia, LSU (1/13), Auburn (1/20) and Texas Tech.
- Earned his first career start at Tennessee. Also started at Alabama and versus Texas Tech.

@Jay_MWilliams_

Is the only Razorback to come off the bench and get 10 rebounds three times in a season: Mississippi Valley State, at LSU and vs Florida. (HogStats.com) ... Had 10 boards in the start versus Texas Tech.

- On a per 40-minute basis, averages a team-best 12.2 rebounds ... Averages 9.2 points and 1.8 blocked shots.
- Had a season-best 10 deflections in the LSU win.
- Second on the team with a +13:18 Plus-Minus per 40 minutes ... Led the team with +30 vs Bama in 22 minutes

2020-21 HIGHLIGHTS

- In his collegiate debut (Miss Valley St.) had a game-high 10 rebounds, including eight defensively ... Just missed a double-double, scoring nine points (2-5 FG • 2-4 3PT)
- Scored six points with seven rebounds, including six on the defensive end, versus Lipscomb...
- Had two rebounds and an assist in 4:20 played at Auburn.
- · Saw extended time versus Missouri and responded with eight points and two blocked shots
- Earned his first career start at Tennessee ... Scored six points on 3-of-3 shooting
- · Came off the bench versus Georgia ... Only scored two points but impacted the game in other areas ... Led the team with nine rebounds (four offensive), took two charges and had two assists with a steal and a blocked shot.
- Tied a season-high by pulling down 10 rebounds at LSU, scored seven points and added two steals ... Took two charges.
- Had a breakout game in the win over Auburn (1/20) ... Scored seven points (including a 3-pointer) with seven rebounds, two assists, two blocked shots and a steal ... Played all 20 minutes of the second half in the come-from-behind win ... Grabbed an offensive rebound in midair and threw it down for his first career dunk to cap a 18-4 run and give Arkansas its first lead (47-45).
- Only played nine minutes versus Mississippi State, but had two steals to tie his season high.
- · Had nine points and tied for team-high in rebounds with seven in the Kentucky win .. Made a season-high 5-of-6 free throws ... Scored four points late in the game, including a put-back on the offensive end at 3:06 to make the score 74-68 and making two free throws with 1:51 left to make the score 78-73.
- Injured his right knee in the first half at Oklahoma State ... Missed the second half versus the Cowboys and played just nine minutes versus Mississippi State.
- Played 23 minutes at Kentucky and had nine points and tied for team high with seven rebounds.
- · Dished out a career-high three assists at Missouri.
- · Tied his career high with 10 rebounds (seven defensive) vs Florida.
- Scored a career-high 13 points in the win over Alabama .. Had a +30 in his 22 minutes played ... Was dominant in the second half ... scored 12 of his 13 points in the second half and he pulled down all eight of his rebounds in the period.
- Stuffed the stat sheet in the LSU win .. Season-high four blocked shots and tied season-high with two steals ... Added10 deflections, 8 points, 6 rebounds and 2 assists and was a team-best +15 in season-high 29:49 minutes played.
- In his third career start versus Texas Tech in the NCAA second round only scored one pint but tied his career high with 10 rebounds and had a career-high four assists ... Had six boards and all four rebounds in the second half ... Also took two charges.

			JA	YLIN	W		AME	5 202	20-2	1 GAN	AE :	STA	TS								
Opponent	Date	GS Min	FG		Pct	3FG	3A	Pct	FT		ct	0	D	Tot Avg	PF FO	A	T0	Blk	Stl	Pts	Avg
MISSISSIPPI VALLEY	11/25/20	20	3	5 .	600	2	4	.500	1	1 1.0	00	2	8	10 10.0	0 0	1	1	0	0	9	9.0
NORTH TEXAS	1/28/20	DNP																			
UT ARLINGTON	12/02/20	12	0		000	0	0	.000	0	0 .0		1	2	3 6.5	0 0	0		1	1	0	4.5
LIPSCOMB	12/05/20	18	2	5 .4	400	1	3	.333	1	1 1.00	00	1	6	7 6.7	4 0	1	2	0	0	6	5.0
SOUTHERN U.	12/09/20	13	0		000	0	1	.000	0	2 .00		0	2	2 5.5	1 0	0	1	2	0	0	3.8
CENTRAL ARKANSAS	12/12/20	2	0	0 .0	000	0	0	.000	2	2 1.00	00	2	0	2 4.8	0 0	0	0	0	0	2	3.4
ORAL ROBERTS	12/20/20	DNP																			
ABILENE CHRISTIAN	12/22/20	4	0	0 .0	000	0	0	.000	0	0 .0	00	0	1	1 4.2	0 0	0	0	- 1	0	0	2.8
at Auburn	12/30/20	4	0		000	0	0	.000	0	0 .0	00	1	1	2 3.9	2 0	1	0	0	0	0	2.4
MISSOURI	01/02/21	17	3	6 .		1	4	.250	1	1 1.00		1	2	3 3.8	2 0	0	0	2	1	8	3.1
at Tennessee	01/06/21	* 14	3	3 1.0		0	0	.000	0		00	0	2	2 3.6	2 0	0	4	1	0	6	3.4
GEORGIA	01/09/21	20	1	2 .	500	0	0	.000	0	0 .0	00	4	5	9 4.1	3 0	2	3	1	1	2	3.3
at LSU	01/13/21	28	2	3.	667	0	0	.000	3	3 1.00	00	4	6	10 4.6	5 1	1	3	1	2	7	3.6
at Alabama	01/16/21	* 18	0	1 .0	000	0	0	.000	0	0 .00	00	0	2	2 4.4	1 0	1	0	1	1	0	3.3
AUBURN	01/20/21	29	3	4 .	750	1	1	1.000	0	0 .00	00	2	5	7 4.6	3 0	2	1	2	1	7	3.6
at Vanderbilt	01/23/21	9	0	0 .0	000	0	0	.000	0	0 .00	00	0	1	1 4.4	0 0	1	1	0	1	0	3.4
OLE MISS	01/27/21	7	0	0 .0	000	0	0	.000	0	0 .00	00	0	3	3 4.3	3 0	1	0	0	0	0	3.1
at Oklahoma State	01/30/21	7	0	1 .0	000	0	0	.000	0	0 .00	00	1	3	4 4.3	2 0	1	0	0	0	0	2.9
MISSISSIPPI STATE	02/02/21	9	0	2 .0	000	0	2	.000	0	0 .00	00	0	0	0 4.0	2 0	0	1	0	2	0	2.8
at Kentucky	02/09/21	23	2	4 .	500	0	1	.000	5	6 .83	33	1	6	7 4.2	3 0	0	0	1	0	9	3.1
at Missouri	02/13/21	14	1	3 .:	333	1	2	.500	1	2 .50	00	0	2	2 4.1	4 0	3	1	0	0	4	3.2
FLORIDA	02/16/21	23	1	3 .:	333	0	0	.000	2	2 1.00	00	3	7	10 4.4	1 0	0	1	0	0	4	3.2
ALABAMA	02/24/21	22	4	8 .	500	0	2	.000	5	7 .7	14	1	7	8 4.5	2 0	0	0	0	0	13	3.7
LSU	02/27/21	29	3	5 .0	500	1	2	.500	1	2 .50	00	0	6	6 4.6	3 0	2	1	4	2	8	3.9
at South Carolina	03/02/21	DNP-ill																			
TEXAS A&M	03/06/21	DNP-ill																			
vs Missouri	03/12/21	DNP-ill																			
vs LSU	03/13/21	DNP-ill																			
vs Colgate	03/19/21	5	0	1 .0	000	0	0	.000	0	0 .00	00	0	3	3 4.5	2 0	0	0	0	0	0	3.7
vs Texas Tech	03/21/21	* 28	0	4 .(000	0	1	.000	1	2 .50	00	2	8	10 4.8	3 0	4	2	0	0	1	3.6
vs Oral Roberts	03/27/21	* 9	1	3 .:	333	0	0	.000	0	0 .00	00	0	3	3 4.7	1 0	0	0	0	0	2	3.5
Totals		4 384	29	64 .4	453	7	23	.304	23	31 .74	42	26	91	117 4.7	49 1	21	23	17	12	88	3.5

	PE	RSONAL BESTS
POIN		
Season: SEC:	13 13	vs Alabama (02/24/21) vs Alabama (02/24/21)
	IADE	13 Alabama (OL/L-1/L1)
Season:	4	vs Alabama (02/24/21)
SEC:	4	vs Alabama (02/24/21)
FG A Season:	TTEI 8	MPTED vs Alabama (02/24/21)
SEC:	8	vs Alabama (02/24/21)
3-P0		FG MADE
Season: SEC:	2 1 (3x)	vs Mississippi Valley State (11/25/20) last at Missouri (02/13/21)
3-PT		ATTEMPTS
Season:	4 (2x)	last vs Missouri (01/02/21)
SEC:	4	vs Missouri (01/02/21)
Season:	IADE 5	vs Alabama (02/24/21)
SEC:	Š	vs Alabama (02/24/21)
FT A		MPTED (00/04/01)
Season: SEC:	7 7	vs Alabama (02/24/21) vs Alabama (02/24/21)
REB	DUNE	
Season:	10 (4x)	
SEC:	10 (2x)	last vs Florida (02/16/21)
Season:	4	vs Texas Tech (03/21/21)
SEC:	3	at Missouri (02/13/21)
STE/ Season:	ALS 2 (3x)	last vs LSU (02/27/21)
SEC:	2 (3x)	last vs LSU (02/27/21)
BLO	CKED	
Season: SEC:	4	vs LSU (02/27/21) vs LSU (02/27/21)
	 JTES	אס רפה (הקורוורוו
Season:	29:49	vs LSU (02/27/21)
SEC:	29:49	vs LSU (02/27/21)

	JAYLIN WILLIAMS CAREER STATISTICS Year GP GS Min Avg FG FGA Pct 3FG 3FGA Pct FT FTA Pct Off Def Tot Avg PF FO Ast TO Blk Stl Pts																							
Year	GP	GS	Min	Avg	FG	FGA	Pct	3FG	3FGA	Pct	FT	FTA	Pct	Off	Def	Tot	Avg	PF FO	Ast	ТО	Blk	Stl	Pts	Avg
2020-21	25	4	384	15.4	29	64	.453	7	23	.304	23	31	.742	26	91	117	4.7	49 1	21	23	17	12	88	3.5







@jalen_tate11

- Born June 18, 1998 in Toledo, Ohio
- Parents: Jermaine and Jenice Tate
- Graduated from Northern Kentucky Spring of 2020 B.A. in organizational leadership
- Pursuing his master's in adult and lifelong learning at the University of Arkansas
- If he could play with any former Razorback it would be Patrick Beverley.

Rated the 5th-best Graduate Transfer in the Nation by NBCSports.com — 8th-best by 247Sports.com.

Scored 950 points at NKU and finished in the NKU top 20 for career assists (285), steals (129) and blocked shots (53) ... Horizon League Defensive Player of the Year (2020) — 3x Horizon League All-Defensive Team (2018, 2019, 2020) — All-Horizon League Third Team (2020) — Horizon League Tournament MVP (2020) — 2x Horizon League All-Tournament Team (2019, 2020) — Horizon League All-Freshman Team (2018).

- Praised by Coach Musselman for his leadership on the floor and in huddles ... USUALLY ASSIGNED TO DEFEND THE OPPONENT'S BEST OFFENSIVE PLAYER
- · Third on the team by taking 12 charges
- Has 1,000-plus career points 400-plus career rebounds 300-plus career assists
- · Has two double-doubles this year (UCA and UGA) ... Had a combined 21 assists with one turnover in the two games.
- In addition to strong offensive efforts in wins over Auburn (14 pts) and Vandy (25 pts), had 18 deflections nine in each game ... Added season-best 10 deflections versus Mississippi State
- In the NCAA Tournament: 16.3 ppg (2nd best on the team) 4.7 rpg 4.0 assists/gm 0.75 TO/gm

- Only played 17 minutes in the opener, but had 12 points, six assists, five rebounds and a steal
- Stuffed the stat sheet versus UTA with 14 points, six rebounds, four assists, a steal and a blocked shot ... Also had the team's best plus/minus at +17.
- Third career double-double first in points and assist versus Central Arkansas with 17 points and a career-high 11 assists .. Had zero turnovers.

- Only played 27 minutes versus Abilene Christian due to an ankle injury ... Had season-high seven rebounds and five assists before exiting.
 Had 15 points (7-of-11 shooting), six assists and five rebounds at Tennessee.
 For the second-straight game, had 15 points but added 10 assists versus Georgia for his second double-double of the year ... Only committed one turnover in his 35 minutes played with two steals and four rebounds.
- Kept Arkansas in the game vs Auburn (1/20) by scoring 10 of his 14 points in the first half, including a 3-pointer to trim a 16-point deficit with 2:06 left (Arkansas would trail by 12 at the break and won the game) ... Added five assists and a season-high four steals
- · Had his best game as a Razorback (and second-best career game overall) ... Scored a season-high 25 points (9-of-15 FG and 3-of-5 3PT) with eight assists, one turnover, five rebounds and tied season-high with four steals.
- Only scored six points in the Mississippi State win, but had a season-high 10 deflections, with three steals and a blocked shot, adding five assists.
- · Scored a team-high 15 points (first time to lead the team in scoring this year) and hit two free throws with 4.3 seconds left to give Arkansas an 81-80 wiat Kentucky ... Made a season-high five free throws (5-of-5).
- For the second straight game, made a key play late to give Arkansas a win at #10 Missouri as he blocked a shot with 21 seconds left in overtime and the Hogs up one ... Finished with 14 points, four assists and four rebounds.
 Tallied 12 points with four rebounds in the win over Alabama ... Led the team with four assists and had a career-high four blocked shots ... Set the tone in the
- first half, scoring all 12 of his points and making all five field goal attempts in the period.
- Only played 12 minutes due to foul trouble in the LSU win, but had six rebounds his best in an SEC game -
- · Closed the season with an impressive performance versus Texas A&M ... Scored 22 points, including 14 in the first half to keep the Hogs in the game ... Had a team-best seven rebounds with four assists.
- Scored 17 in the NCAA win over Colgate with seven rebounds, four assists and just one turnover in 38:13 ... During a 17-0 run in the first half, scored or assisted on 10 of the points
- · Led the team with 22 points in the Sweet 16 win over Oral Roberts ... Added a team-best six assists with just one turnover in 38 minutes ... Scored 10 of his 22 points inside the final 5:35 for the win AND assisted on the game-winning shot.

					JAI	(EN	TAT	E 2	020-	21 G	AME S	1/:	TS										
Opponent	Date	GS	Min	FG	FGA	Pct	3FG	3A	Pct	FT	FTA Po	tΙ	0	D To	t Avg	PF	F0	A	T0	Blk	Stl	Pts	Avg
MISSISSIPPI VALLEY	11/25/20	*	17	4	7	.571	2	3	.667	2	3 .66	7	1	4 5	5.0	3	0	6	2	0	1	12	12.0
NORTH TEXAS	11/28/20	*	26	1	5	.200	0	0	.000	0	0 .00	0	2	2 4	4.5	4	0	2	3	0	1	2	7.0
UT ARLINGTON	12/02/20	*	33	6	12	.500	1	3	.333	1	1 1.00	0	3	3 6	5.0	2	0	4	1	1	1	14	9.3
LIPSCOMB	12/05/20	*	13	3	4	.750	0	0	.000	0	0 .00	0	1	3 4	4.8	3	0	3	2	1	0	6	8.5
SOUTHERN U.	12/09/20	*	25	5	9	.556	1	4	.250	1	2 .50	0	0	4 4	4.6	1	0	2	2	0	2	12	9.2
CENTRAL ARKANSAS	12/12/20	*	30	6	8	.750	3	5	.600	2	2 1.00	0	0	1 1	1 4.0	1	0	11	0	1	1	17	10.5
ORAL ROBERTS	12/20/20	*	39	4	10	.400	0	1	.000	0	0 .00	0	3	3 6	4.3	4	0	4	5	0	1	8	10.1
ABILENE CHRISTIAN	12/22/20	*	26	3	8	.375	0	2	.000	2	4 .50	0	5	2 7	4.6	2	0	5	4	0	1	8	9.9
at Auburn	12/30/20	*	29	5	8	.625	0	1	.000	2	2 1.00	0	0	3 3	3 4.4	4	0	4	2	0	2	12	10.1
MISSOURI	01/02/21	*	30	3	5	.600	1	3	.333	1	2 .50	0	0	1 1	1 4.1	5	1	1	1	0	0	8	9.9
at Tennessee	01/06/21	*	30	7	11	.636	1	2	.500	0	1 .00		0	5 5	4.2	4	0	6	6	0	1	15	10.4
GEORGIA	01/09/21	*	35	5	10	.500	1	2	.500	4	5 .80	0	1	3 4	4.2	2	0	10	1	0	2	15	10.8
at LSU	01/13/21	*	21	2	5	.400	1	4	.250	1	2 .50	0	0	1 1	3.9	2	0	1	4	0	0	6	10.4
at Alabama	01/16/21	*	29	4	9	.444	0	2	.000	2	2 1.00		•	4 4	3.9		0	3	6	0	1	10	10.4
AUBURN	01/20/21	*	34	6	10	.600	2	4	.500	0	1 .00	0	1	3 4	3.9	5	1	5	5	1	4	14	10.6
at Vanderbilt	01/23/21	*	37	9	15	.600	3	5	.600	4	7 .57	1	2	3 5	4.0	2	0	8	1	1	4	25	11.5
OLE MISS	01/27/21	*	37	3	7	.429	2	4	.500	1	3 .33		1	1 2	. 0.,	3	0	3	3	0	2	9	11.4
at Oklahoma State	01/30/21	*	24	1	5	.200	0	0	.000	1	2 .50		0	0 (1	0	2	4	0	1	3	10.9
MISSISSIPPI STATE	02/02/21	*	29	2	9	.222	0	2	.000	2	2 1.00		1	2 3	3.6	2	0	5	2	1	3	6	10.6
at Kentucky	02/09/21	*	37	5	10	.500	0	2	.000	5	5 1.00	0	1 :	3 4	3.7	2	0	3	4	0	1	15	10.9
at Missouri	02/13/21	*	40	5	9	.556	1	2	.500	3	4 .75	0	2	2 4	3.7	4	0	4	2	1	1	14	11.0
FLORIDA	02/16/21	*	31	6	10	.600	1	2	.500	1	2 .50	0	2	1 3		4	0	2	3	0	2	14	11.1
ALABAMA	02/24/21	*	37	5	7	.714	0	1	.000	2	5 .40		0	4 4	7.1	5	2	4	3	4	0	12	11.2
LSU	02/27/21	*	13	0	2	.000	0	1	.000	2	2 1.00	0	0	6 6	3.8	4	0	2	- 1	0	0	2	10.8
at South Carolina	03/02/21	*	18	1	5	.200	0	2	.000	0	0 .00	0	1	0 1	3.6	2	0	1	3	0	0	2	10.4
TEXAS A&M	03/06/21	*	37	9	17	.529	2	6	.333	2	2 1.00	0	1 -	6 7	3.8	2	0	4	1	0	0	22	10.9
vs Missouri	03/12/21	*	22	1	3	.333	0	0	.000	2	2 1.00	0	0	2 2	3.7	3	0	0	2	0	0	4	10.6
vs LSU	03/13/21	*	25	1	6	.167	1	4	.250	0	2 .00	0	0	5 5	3.8	4	0	4	1	1	0	3	10.4
vs Colgate	03/19/21	*	38	6	13	.462	1	4	.250	4	4 1.00	0	1	6 7	3.9	3	0	4	1	0	0	17	10.6
vs Texas Tech	03/21/21	*	31	2	9	.222	0	1	.000	6	6 1.00	0	2	1 3	3.8	4	0	2	2	0	0	10	10.6
vs Oral Roberts	03/27/21	*	38	9	17	.529	1	3	.333	3	4 .75	0	2	2 4	3.8	4	0	6	1	0	1	22	10.9
Totals		31	911	129	265	.487	25	75	.333	56	79 .70	9	33 8	6 119	3.8	94	4	121	78	12	33	339	10.9

DOUBLE-DOUBL	ES (4	
SOPHOMORE		(1)
01/26/19 • MILWAUKEE	13 pts	10 reb
JUNIOR		(1)
01/31/20 • at Green Bay	17 pts	12 reb
GRAD SENIOR		(2)
12/20/20 • CENTRAL ARKANSAS	17 pts	11 ast
01/09/21 • GEORGIA	15 pts	10 ast

 Dished 300th career assist vs LIP (12/05/20) Scored 1,000th career point vs UCA (12/20) Grabbed 400th career rebound vs AUB (1/20)
• Led his team in Pts:14
• Led his team in Rebs:7
• CAREER: Double-figure Pts:62
20-pt gms:8
Gms with 5+ Assists:28
Gms with 3+ Steals: 12

	ms with 5+ Assist ms with 3+ Steals	
P	ERSONAL BE	STS
AINTE		

at Vanderbilt (01/23/21) areer: 31 vs IUPUI (02/14/20) at Vanderbilt (01/23/21) **FG MADE**

season: 9 (2x)
Career: 11
SEC: last vs Texas A&M (03/06/21) **at Green Bay (02/14/20)** last vs Texas A&M (03/06/21) 9 (2x)

FG ATTEMPTED Career: 19

last vs Texas A&M (03/06/21) **at Green Bay (02/14/20)** last vs Texas A&M (03/06/21) **3-PT FG MADE**

Career: 4

last at Vanderbilt (01/23/21) at Green Bay (02/14/20) at Vanderbilt (01/23/21) 3-PT FG ATT vs Texas A&M (03/06/21) vs Texas A&M (03/06/21) vs Texas A&M (03/06/21)

Career: 6 SEC:

Season:

FT MADE at Kentucky (02/09/21) vs Green Bay (03/09/20) at Kentucky (02/09/21) Career: 10

FT ATTEMPTED

at Vanderbilt (01/23/2 vs Green Bay (03/09/20) at Vanderbilt (01/23/21)

REBOUNDS

last vs Colgate (03/19/21) **at Green Bay (01/31/20)** vs Texas A&M (03/06/21) Season: 7 (3x) Career: 12

ASSISTS

vs Central Arkansas (12/20/20) **vs Central Arkansas (12/20/20)** vs Georgia (01/09/21) Season: Career: 11

STEALS

vs Auburn (01/20/21) **vs IUPUI (02/14/20)** vs Auburn (01/20/21) Career: 6

BLOCKED SHOTS

vs Alabama (02/24/21) vs Alabama (02/24/21) vs Alabama (02/24/21) Season: SEC: SEC:

MINUTES

at Missouri (02/13/21) at Missouri (02/13/21) Season: 40:36 Career: 40:36 40:36 at Missouri (02/13/21)

* - Granted medical re	dshirt in	2016-17 du	e to injury	<u> </u>	JALEN TATE CAREER STATISTICS																		
Year GP	GS	Min	Avg	FG	FGA	Pct	3FG	3FGA	Pct	FT	FTA	Pct	Off	Def	Tot	Avg	PF FO	Ast	ТО	Blk	Stl	Pts	Avg
2016-17 (NKU)* 8	8	150	18.8	14	34	.418	1	10	.100	8	24	.333	4	12	16	2.0	24 1	13	10	2	7	37	4.6
2017-18 (NKU) 32	31	731	22.8	71	151	.470	6	28	.214	35	55	.634	9	63	72	2.3	102 3	65	37	19	44	183	5.7
2018-19 (NKU) 31	23	837	27.0	159	295	.539	24	59	.407	83	136	.610	30	106	136	4.4	92 1	128	76	21	37	425	13.7
2019-20 (NKU) 22	20	666	30.3	112	231	.485	8	44	.182	73	108	.676	34	84	118	5.4	66 1	79	60	11	41	305	13.9
2020-21 (ARK) 31	31	911	29.4	129	265	.487	25	75	.333	56	79	.709	33	86	119	3.8	94 4	121	78	12	33	339	10.9
TOTAL 124	113	3295	26.6	485	976	.497	64	216	.296	255	402	.634	110	351	461	3.7	378 10	406	261	65	162	1289	10.4



🕽 @onekrob2 Fr. | G | 6-0 | 175



- Born Aug. 7, 2001 in Little Rock
- Parents: Kelvin and Rheagan Robinson
- Consensus 4-star ... 3x first team All-State (2x in Ark. and once in Va.) • Among incoming Frosh: Rated 36th by 247Sports, 62nd by Rivals and 79th by ESPN
- If he could play with any former Razorback it would be Daniel Gafford

MADE THE DEPARTMENT'S HONOR ROLL (GPA BETWEEN 3.0-3.49) FOR FALL 2020

Had surgery to repair a one fracture on his right foot on Jan. 10, 2021 ... Will be out for rest of the season (at least four months)

2020-21 HIGHLIGHTS

Little Rock, Ark. | Oak Hill Academy

• Scored 15 in collegiate debut (5-8 FG • 3-5 3PT) with three assists, three rebounds and a steal.

😈 @khal2n



Opponent	Date	GS Min	FG	FGA Pct	3FG	3A	Pct	FT	FTA	Pct	0		Tot Avg	PF FO	A	TO E	ilk S			vg
MISSISSIPPI VALLEY	11/25/20	18	5	8 .625	3	5	.600	2	2	1.000	0	2	2 2.0	0 0	3	1	0	1 1		5.0
NORTH TEXAS	11/28/20	6	0	1 .000	0	1	.000	2	2	1.000	0	0	0 1.0	1 0	0	0	0	0		3.5
UT ARLINGTON	12/02/20	13	1	1 1.000	1	1	1.000	0	0	.000	0	0	0 0.7	5 1	1	0	0	0	3 6	5.7
LIPSCOMB	12/05/20	21	2	6 .333	1	3	.333	0	0	.000	0	2	2 1.0	3 0	4	0	0	1	5 6	5.3
SOUTHERN U.	12/09/20	14	0	4 .000	0	2	.000	1	2	.500	0	2	2 1.2	1 0	1	2	0	1		5.2
CENTRAL ARKANSAS	12/12/20	2	0	0 .000	0	0	.000	0	0	.000	0	0	0 1.0	0 0	0	1	0	0		1.3
ORAL ROBERTS	12/20/20	2	0	0 .000	0	0	.000	0	0	.000	0	1	1 1.0	20	0	0	1	0	0 3	3.7
ABILENE CHRISTIAN	12/22/20	7	1	1 1.000	0	0	.000	1	2	.500	0	1	1 1.0	0 0	1	1	0	0		3.6
at Auburn	12/30/20	2	0	0 .000	0	0	.000	0	0	.000	0	0	0 0.9	1 0	0	0	0	0		3.2
MISSOURI	01/02/21	2	0	0 .000	0	0	.000	0	0	.000	0	0	0 0.8	1 0	0	0	0	0	0 2	2.9
at Tennessee	01/06/21	5	0	0 .000	0	0	.000	0	0	.000	0	2	2 0.9	20	1	1	0	0	0 2	2.6
GEORGIA	01/09/21	DNP-Inj																		
at LSU	01/13/21	DNP-Inj																		
at Alabama	01/16/21	DNP-Inj																		
AUBURN	01/20/21	DNP-Inj																		
at Vanderbilt	01/23/21	DNP-Inj																		
OLE MISS	01/27/21	DNP-Inj																		
at Oklahoma State	01/30/21	DNP-Inj																		
MISSISSIPPI STATE	02/02/21	DNP-Inj																		
at Kentucky	02/09/21	DNP-Inj																		
at Missouri	02/13/21	DNP-Inj																		
FLORIDA	02/16/21	DNP-Inj																		
ALABAMA	02/24/21	DNP-Inj																		
LSU	02/27/21	DNP-Inj																		
at South Carolina	03/02/21	DNP-Inj																		
TEXAS A&M	03/06/21	DNP-Inj																		
vs Missouri	03/12/21	DNP-Inj																		
vs LSU	03/13/21	DNP-Inj																		
vs Colgate	03/19/21	DNP-Inj																		
vs Texas Tech	03/21/21	DNP-Inj																		
vs Oral Roberts	03/27/21	DNP-Inj																		_
Totals		0 92	9	21 .429	5	12	.417	6	8	.750	0	10	10 0.9	16 1	11	6	1	3 2	9 2	2.6

KHALEN ROBINSON 2020-21 GAME STATS

		RSONAL BESTS
POIN Season: SEC:	15 15 •	vs Mississippi Valley State (11/25/20)
FG M Season: SEC:	ADE 5 -	vs Mississippi Valley State (11/25/20)
FG A' Season: SEC:	TTEN 8 -	NPTED vs Mississippi Valley State (11/25/20)
3-PO Season: SEC:	3 -	FG MADE vs Mississippi Valley State (11/25/20)
3-PT Season: SEC:	FG / 5 -	ATTEMPTS vs Mississippi Valley State (11/25/20)
FT M Season: SEC:	ADE 2 (2x) -	last vs North Texas (11/28/20)
FT A' Season: SEC:	2 (3x) -	IPTED last vs Southern (12/098/20)
REBO Season: SEC:	OUND 3 2	vs Mississippi Valley State (11/25/20) at Tennessee (01/06/21)
ASSI Season: SEC:	STS 4 1	vs Lipscomb (12/05/20) at Tennessee (01/06/21)
STE <i>A</i> Season: SEC:	NLS 1 -	vs Mississippi Valley State (11/25/20)
BLOC Season: SEC:	KED	SHOTS vs Oral Roberts (12/20/20)

vs Mississippi Valley State (11/25/20) at Tennessee (01/06/21)

													R STA											
Year	GP	GS	Min	Avg	FG	FGA	Pct	3FG	3FGA	Pct	FT	FTA	Pct	Off	Def	Tot	Avg	PF FO	Ast	ТО	Blk	Stl	Pts	Avg
2020-21	11	0	92	8.4	9	21	.429	5	12	.417	6	8	.750	0	10	10	0.9	16 1	11	6	1	3	29	2.6

ABAYOMI "BAYBE"

R-Jr. | F | 6-9 | 230 Atlanta, Ga. | Stetson Univ.



@abosticall baybe_iyiola

• Played two seasons at Stetson University, transferring to Arkansas for the 2019-20 season ... Originally from Nigeria but played all four years of high school at Greenforest Academy ... Led the Hatters in both scoring (10.8 avg.) and rebounding (7.6 avg.) in 2018-19 and was named to the 2018 ASUN All-Freshman team.

- Had knee (right) surgery in the summer ... Began practicing with the team on Dec. 26.
- Officially came off the "IR" as he dressed for the Florida game (Feb. 16).
- · Saw his first game action at South Carolina and he pulled down a rebound.

Effort. Energy. Enthusiasm.

- Born: Jan. 20, 1998 in Ibadan, Nigeria
- Parents: Son of Lasisi and Alirat Iyiola
- Pronounced ah-BAH-yum-Mee EE-EE-oh-la ... Goes by Baybe (pronounced Bay-bey)
- In 2 yrs at Stetson, led the Hatters in scoring 10x and rebounding 38x
- Member of SAAC ... Had knee surgery in summer of 2020 and will be out until Jan. 2021

• 66 rebs t	n 400
	eam in Pts:10
	am in Rebs:
	Double-figure Pts:33
	20-pt gms:3
	Double-figure Rebs:14
	Games with 3+ Blks:

DOUBLE-DOUBLE	S (12	2)
SOPHOMORE		(8)
11/11/18 • at Missouri State	14 pts	11 reb
11/23/18 • VMI ^	12 pts	13 reb
11/26/18 • at Bethune-Cookman ^	16 pts	10 reb
12/05/18 • Western Illinois	22 pts	11 reb
01/27/19 • Lipscomb	12 pts	10 reb
	15 pts	11 reb
	16 pts	12 reb
02/26/19 • at North Florida	16 pts	13 reb
^ - back-to-back games		
FRESHMAN		(4)
11/10/17 • Webber International	21 pts	13 reb
01/13/18 • USC Upstate	12 pts	11 reb
02/10/18 • at NJÍT	12 pts	11 reb
02/26/18 • at Lipscomb	18 pts	10 reb

								202															
Opponent	Date	GS Min	FG	FGA	Pct	3FG	3A	Pct	FT	FTA	Pct	0	D	Tot	Avg	PF	F0	A	TO_	Blk	StI	Pts	Av
MISSISSIPPI VALLEY	11/25/20	DNP-Inj																			_		
NORTH TEXAS	1/28/20	DNP-Inj																					
UT ARLINGTON	12/02/20	DNP-Inj																					
LIPSCOMB	12/05/20	DNP-Inj																					
SOUTHERN U.	12/09/20	DNP-Inj																					
CENTRAL ARKANSAS	12/12/20	DNP-Inj																					
DRAL ROBERTS	12/20/20	DNP-Inj																					
ABILENE CHRISTIAN	12/22/20	DNP-Inj																					
at Auburn	12/30/20	DNP-Inj																					
MISSOURI	01/02/21	DNP-Inj																					
at Tennessee	01/06/21	DNP-Inj																					
GEORGIA	01/09/21	DNP-Inj																					
at LSU	01/13/21	DNP-Inj																					
at Alabama	01/16/21	DNP-Ini																					
AUBURN	01/20/21	DNP-Ini																					
at Vanderbilt	01/23/21	DNP-Ini																					
DLE MISS	01/27/21	DNP-Ini																			\neg		
at Oklahoma State	01/30/21	DNP-Ini																					
MISSISSIPPI STATE	02/02/21	DNP-Ini																			\neg		
at Kentucky	02/09/21	DNP-Ini																					
at Missouri	02/13/21	DNP-Ini																			\neg		
FLORIDA	02/16/21	DNP																					
ALABAMA	02/24/21	DNP																					
LSU	02/27/21	DNP																					
at South Carolina	03/02/21	2	0	0	.000	0	0	.000	0	0	.000	0	1	1	1.0	0	0	0	0	0	0	0	0.0
TEXAS A&M	03/06/21	DNP	_	_	.000	_	Ť	.000	_	Ť	.000					Ť		_	Ť	Ť			0.1
vs Missouri	03/12/21	DNP																					
vs LSU	03/13/21	DNP																					
vs Colgate	03/19/21	DNP																					
vs Texas Tech	03/21/21	DNP																					
vs Oral Roberts	03/27/21	DNP																			-		
Totals	UJĮLIĮLI	0 2	0	0	.000	0	0	.000	0	0	.000	0	1	1	1.0	0	0	0	n	0	0	0	0.0

		RSONAL BESTS
	TS	MOONINE DESTO
Season:		
Career:	40	vs Florida Memorial (11/21/18)
SEC:		
FG M Season:	AVE	
Career:	16	vs Florida Memorial (11/21/18)
SEC:		
	TTEN	IPTED
Season: Career:	23	at NC State (12/22/17)
SEC:	LJ	at No State (12/22/11)
3-P0	INT	FG MADE
Season:		
Career:	5 (6x)	last vs FGCU (03/01/19)
SEC:		
3-PT Season:	FG /	ATTEMPTS
Career:	14	vs FGCU (03/01/19)
SEC:	•	10 1000 (00)0.9.17
FT M	ADE	
Season:	/ /F\	11 -1 N11 F1: 1- (01/04/10)
Career: SEC:	6 (5x)	last at North Florida (01/24/19)
	TTEN	IPTED
Season:		
Career:	9	vs Bethune-Cookman (11/30/17)
SEC:		
REBC Season:	DUND)S
Career:	14	vs Stetson (01/30/19)
SEC:		,,,,
ASSI	STS	<u> </u>
Season:	10	at Vannacau State (01/00/10)
Career: SEC:	10	at Kennesaw State (01/09/19)
STEA	116	
Season:	ILS	
Career:	5 (2x)	at FGCU (02/02/19)
SEC:		
	KED	SHOTS
Season:	2 (2v)	last vs North Florida (02/20/10)
	3 (3x)	last vs North Florida (02/20/19)

vs Gardner-Webb (11/26/17)

Season: Career: 46 SEC:

								AB	OYOM	I IYIO	LA CA	REER	STAT	ISTIC	S									
Year	GP	GS	Min	Avg	FG	FGA	Pct	3FG	3FGA	Pct	FT	FTA	Pct	Off	Def	Tot	Avg	PF FO	Ast	ТО	Blk	Stl	Pts	Avg
2017-18 (STE	ET) 32	8	616	19.3	139	268	.519	0	3	.000	44	65	.677	77	122	199	6.2	97 3	5	35	21	16	322	10.1
2018-19 (STE	ET) 31	31	709	22.9	135	279	.484	1	8	.125	63	86	.733	85	150	235	7.6	88 3	14	40	37	30	334	10.8
2019-20 - R	EDSHI	RTED																						
2020-21 (ARI	к) 1	0	2	2.0	0	0	.000	0	0	.000	0	0	.000	0	1	1	1.0	0 0	0	0	0	0	0	0.0
TOTAL	64	39	1327	20.7	274	547	.501	1	11	.091	107	151	.709	162	273	435	6.8	185 36	19	75	58	46	656	10.3





· Born: June 23, 1999 in Little Rock

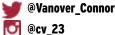
· Parents: Chris and Robyn Vanover

Mother played for UA women's basketball (1986-89) and led team in blocked shots 3x

• Has two older brothers, twins Brandon (7-0) and Justin (7-1)

Rated the 44th-best "Sit-Out" Transfer in the Nation by ESPN.com

R-So. | F | 7-3 | 247 Little Rock, Ark. | California



• Rated the 44th-best "Sit-Out" Transfer in the Nation by ESPN.com for the 2020-21 season.

 Played one season at Cal ... Averaged 12.8 points and 5.0 rebounds over his final 10 games ... Included in the 10-game span was a career-high 24 points versus Stanford and eight boards against Southern California ... Led the team with 35 blocked shots and shot 35.5 percent from 3-point range (27-of-76).

· Coach Musselman said his play at Auburn in the SEC opener was "his best overall game" ... Also praised for his effort in the win over Ole Miss

- Has only missed one free throw this season (his 20th attempt) and is 20-of-21 for the season.
- Had six blocks vs North Texas Over the last 10 regular-season games, had 25 blocked shots (2.5 avg.) including 5 vs Ole Miss 5 at Ok State 4 at USC
- ^ 5th SEC / 35th NCAA in blocked shots (1.82) 26th in NCAA / 3rd SEC in total blocked shots (51)
- On a per 40 minute basis, averages 15.4 pts *.7 rebounds 4.3 blocks
- Starting with SEC play, made just 4 of his first 21 (19%) from 3-point range ... LAST 11 GMS: 9-of-25 (36%)

- Had a game-high 23 points one shy of his career high and tied a then career-high with eight rebounds ... Drained 4-of-5 from 3-point range and added three blocked shots ... 23 pts ties for 3rd-best production by a Razorback in his debut since 1980
- Only scored six points, but had a career-high 16 rebounds and tied his career-high with six blocked shots ... Only Razorback on record to have as many as 16 rebounds and six blocked shots in a game ... Only SEC player to have 16 and 6 since in a game since Kentucky's Anthony Davis had 16 and 6 (ironically with just six points too) in the 2012 national championship game.
- Scored 12 points in just 12 minutes versus UT Arlington, making 5-of-6 shots, including 2-of-3 from 3-point range.
- Was just 2-of-8 from the field (all 3-pointers) versus Lipscomb but had a game-high nine rebounds with four blocked shots in just 15 minutes played.
- Only scored three points vs Southern (a 3-pointer) but had nine rebounds (all defensive) with three blocked shots and a career-high three steals.
- · Had his second carer double-digit rebound game with 10 versus Central Arkansas (nine defensive) ... Added nine points and two blocked shots.
- Pumped in 17 points, making 6-of-6 from the free throw line, at Auburn with five rebounds.
- Contributed 12 points and seven rebounds at Tennessee, making 5-of-9 FG and 1-of-3 3PT.
- In the win vs Ole Miss, only scored eight points, but effected the game in may ways ... Had a team-best seven rebounds (only had 10 in previous five games) and blocked five shots (only had five in his previous 10 games) ... Played all 20 minutes of the second half and 28:45 for the game (only played 40 total minutes his previous five games including 18 at Vandy).
- For the second straight game, had five blocked shots (all in the second half) at Oklahoma State.
- Led Arkansas with 13 points versus Mississippi State, adding eight rebounds, three blocked shots and two steals ... Played all 20 minutes of the second half with 11 points six boards both steals and all three blocked shots.
- Made four field goals and scored 12 points at Kentucky ... Sank 2-of-4 3-pointers and had two dunks ... Snapped an eight-game streak with no free throws by going 2-of-2 ... Recorded two blocked shots.
- · Had 12 points and two blocked shots at Missouri ... Struggled early (zero stats in 4:07 playing time in the first half) ... Played 18:26 of the second half and scored all 12 of his points (5-of-6 shooting overall and 2-of-3 form 3-point range) with two assists.
- Was a strong presence in the middle at South Carolina with six rebounds and four blocked shots

				CO	NNO	DR V	ANO		R 20	20-2	1 G	AME	STAT	S									
Opponent	Date	GS	Min	FG	FGA	Pct	3FG	3A	Pct	FT	FTA	Pct	0	D T	ot Avg	PF	FO	A	TO	Blk	StI	Pts	Avg
MISSISSIPPI VALLEY	11/25/20		19	8	11	.727	4	5	.800	3	3	1.000	3	5	8 8.0	0	0	0	0	3	0	23	23.0
NORTH TEXAS	11/28/20	*	34	3	4	.750	0	- 1	.000	0	0	.000	2 1	4	16 12.0	2	0	2	2	6	0	6	14.5
UT ARLINGTON	12/02/20	*	12	5	6	.833	2	3	.667	0	0	.000	1	1	2 8.7	1	0	0	0	2	1	12	13.7
LIPSCOMB	12/05/20	*	15	2	8	.250	2	8	.250	0	0	.000	0	9	9 8.8	0	0	1	0	4	1	6	11.8
SOUTHERN U.	12/09/20	*	20	1	4	.250	1	3	.333	0	0	.000	0	9	9 8.8	1	0	0	0	3	3	3	10.0
CENTRAL ARKANSAS	12/12/20	*	27	4	8	.500	1	2	.500	0	0	.000	1	9 '	0 9.0	1	0	0	1	2	0	9	9.8
ORAL ROBERTS	12/20/20	*	9	1	5	.200	1	3	.333	0	0	.000	1	2	3 8.1	0	0	0	0	0	0	3	8.9
ABILENE CHRISTIAN	12/22/20	*	26	2	5	.400	0	2	.000	3	3	1.000		3	4 7.6	_	0	2	1	0	0	7	8.6
at Auburn	12/30/20	*	26	5	11	.455	1	6	.167	6	6	1.000	3	2	5 7.3	3	0	0	0	1	1	17	9.6
MISSOURI	01/02/21	*	20	0	11	.000	0	5	.000	4	4	1.000	2	5	7 7.3	3	0	2	0	2	2	4	9.0
at Tennessee	01/06/21	*	27	5	9	.556	1	3	.333	1	1	1.000	2	5	7 7.3	4	0	0	0	1	0	12	9.3
GEORGIA	01/09/21	*	3	0	0	.000	0	0	.000	0	0	.000	1	1	2 6.8	0	0	0	1	0	0	0	8.5
at LSU	01/13/21	*	8	1	3	.333	1	2	.500	0	0	.000	1	1	2 6.5	1	0	0	0	0	0	3	8.1
at Alabama	01/16/21		2	0	0	.000	0	0	.000	0	0	.000	•	0	0 6.0	-	0	0	0	0	0	0	7.5
AUBURN	01/20/21	*	9	1	3	.333	0	1_	.000	0	0	.000		3	3 5.8		0	0	0	0	0	2	7.1
at Vanderbilt	01/23/21	*	18	2	3	.667	1	2	.500	0	0	.000		3	3 5.6		0	1	1	1	0	5	7.0
OLE MISS	01/27/21	*	29	4	8	.500	0	2	.000	0	0	.000		5	7 5.7	3	0	1_	1	5	0	8	7.1
at Oklahoma State	01/30/21	*	26	4	9	.444	1	4	.250	0	0	.000		3	4 5.6	1	0	0	3	5	1	9	7.2
MISSISSIPPI STATE	02/02/21	*	29	6	11	.545	1	4	.250	0	0	.000		5	8 5.7		0	2	3	3	2	13	7.5
at Kentucky	02/09/21	*	17	4	7	.571	2	4	.500	2	2	1.000	0	4	4 5.7		0	0	0	2	0	12	7.7
at Missouri	02/13/21	*	25	5	7	.714	2	4	.500	0	0	.000		3	4 5.6		0	2	3	2	0	12	7.9
FLORIDA	02/16/21	*	17	3	7	.429	1	2	.500	1	2	.500	2	1	3 5.5	_	0	0	1	2	1	8	7.9
ALABAMA	02/24/21	*	10	1	3	.333	0	1	.000	0	0	.000	0	1	1 5.3	_	0	0	1	_1_	0	2	7.7
LSU	02/27/21	*	6	0	0	.000	0	0	.000	0	0	.000	0	1	1 5.1		0	0	0	1	0	0	7.3
at South Carolina	03/02/21	*	20	1	5	.200	1	3	.333	0	0	.000	0	6	6 5.1		0	1_	1	4	0	3	7.2
TEXAS A&M	03/06/21	*	12	2	3	.667	1	2	.500	0	0	.000	•	2	2 5.0	-	0	0	1	0	1	5	7.1
vs Missouri	03/12/21	*	8	0	0	.000	0	0	.000	0	0	.000	0	1	1 4.9		0	0	1	0	0	0	6.8
vs LSU	03/13/21	*	5	0	3	.000	0	2	.000	0	0	.000	_	0	0 4.7		0	0	0	1	0	0	6.6
vs Colgate	03/19/21	*	4	0	1	.000	0	0	.000	0	0	.000	0	0	0 4.5	0	0	0	0	0	0	0	6.3
vs Texas Tech	03/21/21		DNP																				
vs Oral Roberts	03/27/21		DNP																				
<u>Totals</u>		27	483	70	155	.452	24	74	.324	20	21	.952	27 10	4 1	31 4.5	37	0	14	21	51	13	184	6.3

• Led his team in Pts:3 • Led his team in Rebs:7
• CAREER: Double-figure Pts:14
Double-figure rebs:2
20-pt gms:2
Gms with a 3 PT FG:29
Gms with 3+ 3PT FG:2
Gms with 3+ Blks: 12

PLAYERS IN THE NCA WITH 50+ BLOCKS AND 20+ 3'S MADE

Connor Vanover, ARK 51 blocks 24 3's Havden Koval, UNCG 65 blocks 26 3's Jav Huff, UVa 62 blocks 28.3's

Vanover the first Arkansas player with 50+ blocks and 20+ 3's made in a season. Only nine other Hogs have reached those levels in an entire career: (HogStats.com)

Carl Baker (54 BLK • 29 3's) Todd Day (102 BLK • 226 3's) Ron Huery (70 BLK • 94 3's) Vincent Hunter (79 BLK • 32 3's) Bobby Portis (104 BLK • 23 3's) Marshawn Powell (96 BLK • 42 3's) Michael Qualls (55 BLK • 103 3's) Darnell Robinson (62 BLK • 28 3's) Mike Washington (107 BLK • 22 3's)

PERSONAL BESTS

POIN	ITS	
Season:	23	vs Mississippi Valley State (11/25/20)
Career:	24	vs Mississippi Valley State (11/25/20) at Stanford (03/07/19)
SEC:	17	at Auburn (12/30/20)

FG MADE

Season:	8	vs Mississippi Valley State (11/25/20)
Career:	9	at Stanford (03/07/19)
cet.	6	vs Mississinni State (02/02/21)

FG ATTEMPTED

eason:	11 (4x)	last vs Mississippi State (02/02/21)
areer:	15	vs Washington (02/28/19)
SEC:	11 (3x)	last vs Mississippi State (02/02/21)

Season:	4	vs Mississippi Valley State (11/25/20)
Career:	5	at Stanford (03/07/19)
SEC:	2 (2)x	last at Missouri (02/13/21)

3-PT FG ATTEMPTS

Season:	8	vs Lipscomb (12/055/20)
Career:	8	vs Lipscomb (12/05/20) at Auburn (12/30/20)
SEC:	6	at Auburn (12/30/20)

FT MADE

Season:	6	at Auburn (12/30/20)
Career:	6	at Auburn (12/30/20)
SEC:	6	at Auburn (12/30/20)

ET ATTEMPTED

	١	LIMIT I LIV
Season:	6	at Auburn (12/30/20)
Career:	6	at Auburn (12/30/20) at Auburn (12/30/20)
SEC:	6	at Auburn (12/30/20)

REBOUNDS vs North Toyas (11/28/20)

7	eel	ete	,,
S	EC:	8	vs Mississippi State (02/02/21)
C	areer:	16	vs North Texas (11/28/20)

Season:	2 (5x)	last at Missouri (02/13/21)
Career:	2 (7x)	last at Missouri (02/13/21)
SEC:	2 (2x)	last at Missouri (02/13/21)

CTEAL C

eason:	3	vs Southern (12/09/20)
areer:	3	vs Southern (12/19/20)
EC:	2 (2x)	last vs Mississippi State (02/02/21)

BLOCKED SHOTS . ac /11/20/20\

Career: 6 (2x) last vs North Texas (11/28/2	
CEC. E Ol. Miss (01/07/01)	N۱
	υ,
SEC: 5 vs Ole Miss (01/27/21)	

MINUTES

Season:	34:05	vs North Texas (11/28/20)
Career:	34:05	vs North Texas (11/28/20)
SEC.	28-45	at Auburn (12/30/20)

	CONNOR VANOVER CAREER STATISTICS																							
Year	GP	GS	Min	Avg	FG	FGA	Pct	3FG	3FGA	Pct	FT	FTA	Pct	Off	Def	Tot	Avg	PF FC	Ast	TO	Blk	Stl	Pts	Avg
2018-19 (CAL)	28	15	491	17.5	83	177	.469	27	76	.355	16	24	.667	21	62	83	3.0	38 2	2 5	18	35	7	209	7.5
2019-20 - REI	DSHII	RTED																						
2020-21 (ARK)	29	27	483	16.7	70	155	.452	24	74	.324	20	21	.952	27	104	131	4.5	37 (14	21	51	13	184	6.3
TOTAL	57	42	974	17.1	153	332	.461	51	150	.340	36	45	.800	48	166	214	3.8	75 2	! 19	39	86	20	393	6.9

DERSON Little Rock. Ark. | Parkview Magnet HS



• Born: Feb. 14, 2000 in Little Rock

Parents: Eric and Eileen Henderson

 His ultimate pick-up game would be his team (with Kobe, LeBron, Shaql & Kyrie) vs. Stephen, Magic, Stockton, The Admiral & Kareem.

• If he could play with any former Razorback it would be Scottie Thurman.

 Led the Razorbacks in Rebs: ... Double-figure Pts:



· Has been productive in his limited playing time.

On a per 40-minute basis, averages 8.1 points, .8 rebounds and 4.6 blocked shots.

• Of his 10 field goals made, seven are dunks ... For his career: 27 FG made with 16 dunks

 Has 12 blocked shots for the season — 5 in two games vs Alabama (3 there and 2 here) and five at the SEC Tournament (2 vs Mizzou and 3 vs LSU)

• Had a productive 15:31 minutes played at Alabama with four rebounds and a season-high three blocked shots.

- · Also played well in the win over Alabama ... Had two points, two rebounds, an assist and two blocked shots in 7:33.
- · Provided a spark in the first half in the SEC quarterfinal win over Missouri ... Played strong defense, making two shots (both dunks) with two blocked shots.
- Rewarded by playing a season-high 26:24 in the SEC semifinals versus LSU ... Was 2-of-4 shooting (both dunks) with a season-high seven rebounds and three blocked shots.

			31	AN				N 20		21 G		E ST	ΑT	5									
Opponent	Date	GS Min	FG	FGA	Pct	3FG	3A	Pct	FT	FTA	Pct	0	D	Tot		PF		A		Blk	Stl	Pts	Avg
MISSISSIPPI VALLEY	11/25/20	7	1	11	1.000	0	0	.000	0	0	.000	2	- 1	3	3.0	1	0	0	0	- 1	0	2	2.0
NORTH TEXAS	1/28/20	DNP																					
UT ARLINGTON	12/02/20	DNP																					
LIPSCOMB	12/05/20	14	2	3	.667	0	0	.000	0	0	.000	1	3	4	3.5	1	0	0	0	- 1	0	4	3.0
SOUTHERN U.	12/09/20	5	0	0	.000	0	0	.000	0	0	.000	1	1	2	3.0	0	0	0	0	0	0	0	2.0
CENTRAL ARKANSAS	12/12/20	DNP																					
ORAL ROBERTS	12/20/20	DNP																					
ABILENE CHRISTIAN	12/22/20	DNP																					
at Auburn	12/30/20	1	0	0	.000	0	0	.000	0	0	.000	0	0	0	2.3	1	0	0	0	0	0	0	1.5
MISSOURI	01/02/21	3	0	0	.000	0	0	.000	1	2	.500	0	0	0	1.8	0	0	0	0	0	0	1	1.4
at Tennessee	01/06/21	3	0	0	.000	0	0	.000	0	0	.000	0	0	0	1.5	0	0	0	1	0	0	0	1.2
GEORGIA	01/09/21	2	1	11	1.000	0	0	.000	0	0	.000	1	0	1	1.4	0	0	0	0	0	0	2	1.3
at LSU	01/13/21	3	0		.000	0	0	.000	0	0	.000	0	0	0	1.3	1	0	0	0	0	0	0	1.1
at Alabama	01/16/21	15	1	2	.500	0	0	.000	0	0	.000	2	2	4	1.6	1	0	0	1	3	0	2	1.2
AUBURN	01/20/21	2	0	0	.000	0	0	.000	0	0	.000	0	0	0	1.4	1	0	0	0	0	0	0	1.1
at Vanderbilt	01/23/21	DNP																					
OLE MISS	01/27/21	DNP																					
at Oklahoma State	01/30/21	DNP																					
MISSISSIPPI STATE	02/02/21	0	0	0	.000	0	0	.000	0	0	.000	0	0	0	1.3	0	0	0	0	0	0	0	1.0
at Kentucky	02/09/21	DNP																					
at Missouri	02/13/21	DNP																					
FLORIDA	02/16/21	DNP																					
ALABAMA	02/24/21	8	1	11	1.000	0	0	.000	0	2	.000	1	1	2	1.3	0	0	1	0	2	0	2	1.1
LSU	02/27/21	DNP																					
at South Carolina	03/02/21	6	0	0	.000	0	0	.000	0	0	.000	0	0	0	1.2	2	0	0	0	0	0	0	1.0
TEXAS A&M	03/06/21	DNP																					
vs Missouri	03/12/21	9	2	2 1	.000	0	0	.000	0	0	.000	0	0	0	1.1	3		0	0	2	0	4	1.2
vs LSU	03/13/21	26	2	4	.500	0	0	.000	0	0	.000	4	3	7	1.5	2	0	1	1	3	0	4	1.4
vs Colgate	03/19/21	DNP																					
vs Texás Tech	03/21/21	DNP																					
vs Oral Roberts	03/27/21	2	0		.000	0	0	.000	0	0	.000	0	0	0	1.4		0	0	0	0	0	0	1.2
Totals		0 108	10	14	.714	0	0	.000	1	4	.250	12	11	23	1.4	13	0	2	3	12	0	21	1.2

		RSONAL BESTS
POIN		lact we I CII (02/12/21)
Season: Career:	4 (3x) 10	last vs LSU (03/13/21) vs LSU (03/04/20)
SEC:	10	vs LSU (03/04/20)
FG M		13 100 (03/07/10)
Season:	2 (3x)	last vs LSU (03/13/21)
Career:	3 (3x)	last vs LSU (03/13/21)
SEC:	3 (2x)	last vs LSU (03/04/20)
EG A	TTEN	IPTED
Season:	4	vs LSU (03/13/21)
Career:	6	at Providence (03/19/19)
SEC:	4	at Florida (02/18/20)
3-P0	INT	FG MADE
Career:		
3-PT	FG /	ATTEMPTS
Career:		
FT M	ADE	
Season:	1	vs Missouri (01/02/21)
Career:	4	vs LSU (03/04/20)
SEC:	4	vs LSU (03/04/20)
FT A		IPTED
Season:	3	vs Missouri (01/02/21)
Career:	9	vs LSU (03/04/20)
SEC:	9	vs LSU (03/04/20)
REBO		
Season:	7	vs LSU (03/13/21)
Career: SEC:	9	vs Tennessee (02/26/20) vs Tennessee (02/26/20)
		A2 16IIII62266 (07/70/70)
ASSI		lact us LSU (02/12/21)
Season: Career:	1 (2x) 2	last vs LSU (03/13/21) at Texas A&M (03/07/20)
SEC:	2	at Texas A&M (03/07/20)
STEA		at lends ham (00/01/E0)
Season:	·F	
Career:	2	at Tennessee (01/15/19)
SEC:	2	at Tennessee (01/15/19)
BLOC		
Season:	3 (2x)	last vs LSU (03/13/21)
Career:	4	at Texas A&M (03/07/20)
SEC:	4	at Texas A&M (03/07/20)
MINU	ITES	
	26:24	vs LSU (03/13/21)
zeason.		
Season: Career: SEC:	29:53 29:53	vs Tennessee (02/26/20)

ETHAN HENDERSON CAREER STATISTICS																								
Year	GP	GS	Min	Avg	FG	FGA	Pct	3FG	3FGA	Pct	FT	FTA	Pct	Off	Def	Tot	Avg	PF FO	Ast	ТО	Blk	Stl	Pts	Avg
2018-19	12	0	51	4.3	5	10	.500	0	0	.000	1	3	.333	3	9	12	1.0	6 0	1	3	2	3	11	0.9
2019-20	20	6	184	9.2	12	21	.571	0	0	.000	7	17	.412	16	30	46	2.3	32 1	4	2	16	4	31	1.6
2020-21	17	0	108	6.4	10	14	.714	0	0	.000	1	4	.250	12	11	23	1.4	13 0	2	3	12	0	21	1.2
TOTAL	49	6	343	7.0	27	45	.600	0	0	.000	9	24	.375	31	50	81	1.7	51 1	7	8	30	7	63	1.3



ARKANSAS RAZORBACKS

2020-21 SEASON RESULTS & LEADERS

RECORD:	OVER		NEUTRAL							
ALL GAMES CONFERENCE	25 ⁻		4-1 0-0							
NON-CONFERENCE	12-		4-1							
DATE TIME (CT) R A I	N K	OPPONENT	TV		RESULT	ATTEND	RECORD	(SEC)	HIGH POINTS	HIGH REBOUNDS
11/25/20 6:30 pm -	_	MISSISSIPPI VALLEY	SEC Network Plus	W	142-62	# 4400	1-0		(23)Connor Vanover	(10)Jaylin Williams
11/28/20 6:30 pm -	-	NORTH TEXAS	SEC Network Plus	W	69-54	# 4400	2-0		(18) Justin Smith	(16)Connor Vanover
12/02/20 8:00 pm -	-	UT ARLINGTON	SEC Network	W	72-60	# 4400	3-0		(24)Moses Moody (9)Justin Smith	(9)Moses Moody
12/05/20 4:00 pm -	-	LIPSCOMB	SEC Network	W	86-50	4266	4-0		(18)Moses Moody	(9)Connor Vanover
12/09/20 7:00 pm + -	-	SOUTHERN U.	SEC Network Plus	W	79-44	3256	5-0		(14)Davonte Davis	(9)Connor Vanover
12/12/20 7:00 pm -	-	CENTRAL ARKANSAS	SEC Network Alt.	W	100-75	4189	6-0		(22)JD Notae	(10)Connor Vanover
12/20/20 1:00 pm -	-	ORAL ROBERTS	SEC Network	W	87-76	4201	7-0		(22)Justin Smith	(17)Justin Smith
12/22/20 4:00 pm -	-	ABILENE CHRISTIAN	SEC Network	W	85-72	4110	8-0		(21)Moses Moody	(10)Justin Smith
12/30/20 6:00 pm * -	-	at Auburn	ESPN2	W	97-85	1824	9-0	1-0	(23)Desi Sills	(6)Desi Sills (6)Moses Moody
01/02/21 11:00 am * -	12/12	MISSOURI	CBS		68-81 L	# 4400	9-1	1-1	(19)JD Notae	(10)Moses Moody
01/06/21 7:00 pm * -	9/8	at Tennessee	ESPN2		74-79 L	4191	9-2	1-2	(19)JD Notae	(9)Vance Jackson Jr.
01/09/21 2:30 pm * -	_	GEORGIA	SEC Network	W	99-69	# 4400	10-2	2-2	(25)Moses Moody	(9)Jaylin Williams
01/13/21 6:00 pm * -	_	at LSU	ESPN2		76-92 L	2540	10-3	2-3	(22)JD Notae	(10) Jaylin Williams
01/16/21 2:30 pm * -	-/24	at Alabama	SEC Network		59-90 L	2055	10-4	2-4	(28)Moses Moody	(9)Moses Moody
01/20/21 8:00 pm * -	_	AUBURN	SEC Network	W	75-73	# 4400	11-4	3-4	(22)Desi Sills	(7)Jaylin Williams
01/23/21 12:00 pm * -	_	at Vanderbilt	SEC Network	W	92-71	83	12-4	4-4	(26)Moses Moody	(8)Moses Moody
01/27/21 7:30 pm * -	-	OLE MISS	SEC Network	W	74-59	# 4400	13-4	5-4	(19)JD Notae	(7)Connor Vanover
01/30/21 3:00 pm % -	-	at Oklahoma State	ESPN2		77-81 L	3350	13-5		(18) Justin Smith	(7)Justin Smith
02/02/21 8:00 pm * -	-	MISSISSIPPI STATE	SEC Network	W	61-45	# 4400	14-5	6-4	(13)Moses Moody (13)Connor Vanover	(10)Justin Smith
02/09/21 7:00 pm * -	-	at Kentucky	ESPN	W	81-80	3075	15-5	7-4	(15)Jalen Tate	(7)Moses Moody (7)Jaylin Williams
02/13/21 3:00 pm * -	10/10	at Missouri	ESPN2 (OT) W	86-81	3111	16.5	8-4	(19) Justin Smith	(6)Justin Smith
02/16/21 6:00 pm * 24/-	-	FLORIDA	ESPN2	W	75-64	# 4400	17-5	9-4	(18)Davonte Davis	(10)Jaylin Williams
02/24/21 8:00 pm * 20/20	6/7	ALABAMA	ESPN2	W	81-66	# 4400	18-5	10-4	(24)Moses Moody	(12)Justin Smith
02/27/21 1:00 pm * 20/20	-	LSU	ESPN2	W	83-75	# 4400	19-5	11-4	(19) Justin Smith	(10)Justin Smith
03/02/21 6:30 pm * 12/13	-	at South Carolina	SEC Network	W	101-73	3193	20-5	12-4	(28)Moses Moody	(8)Justin Smith (8)Davonte Davis
03/06/21 4:00 pm * 12/13	_	TEXAS A&M	SEC Network	W	87-80	# 4400	21-5	13-4	(28)Moses Moody	(7)Jalen Tate
03/12/21 6:00 pm ^ 8/8	-	vs Missouri	SEC Network	W	70-64	2155	22-5		(27)JD Notae	(8)Justin Smith (8)Moses Moody
03/13/21 2:00 pm ^ 8/8	-	vs LSU	ESPN		71-78 L	3164	22-6		(28)Moses Moody	(9)Moses Moody
03/19/21 12:45 pm +1 10/10	-	vs Colgate	truTV	W	85-68	2199	23-6		(27) Justin Smith	(12)Justin Smith
03/21/21 6:10 pm +2 10/10	21/21	vs Texas Tech	TNT	W	68-66	1053	24-6		(20)Justin Smith	(10)Jaylin Williams
03/27/21 7:25 pm +1 10/10	-	vs Oral Roberts	TBS	W	72-70	3630	25-6		(22)Jalen Tate	(14)Justin Smith

Home Games in CAPS | * - Southeastern Conference game | % - Big 12/SEC Challenge | ^ - SEC Tournament (Nashville, Tenn. - Bridgestone Arena)

- sellout due COVID-19 protocols, arena has limited capacity requirements

ATTENDANCE SUMMARY	GAMES	TOTALS	AVG/GAME
HOME	17	72822	4284
AWAY	9	23422	2602
NEUTRAL	5	12201	2440
TOTAL	31	108445	3498

FALL ACADEMIC HONORS

AD's Honor Roll (3.50-3.99)
Justin Smith

Moses Moody

Departmental Honor Roll (3.00-3.49)Brandon KimbleEmeka ObukweluDavonte DavisJaylin WilliamsDesi SillsKhalen Robinson

^{+ =} NCAA Championship (1-Bankers Life Fieldhouse • 2-Hinkle Fieldhouse • 3-Lucas Oil Stadium)

 $[\]mbox{+-}\mbox{game}$ was added after Tulsa game (Dec. 10) was canceled due to Tulsa's COVID-19 protocols



ARKANSAS RAZORBACKS

2020-21 COMBINED REPORT

RECORD:	OVERALL	HOME	AWAY	NEUTRAL
ALL GAMES	25-6	16-1	5-4	4-1
CONFERENCE	13-4	8-1	5-3	0-0
NON-CONFERENCE	12-2	8-0	0-1	4-1

				• T	OTA	L •	•	3-P.	TS •				• R	EBC	UND	5 •								
## Player	GP GS	Min	Avg	FG	FGA	Pct	3FG	FGA	Pct	FT	FTA	Pct	Off	Def	Tot	Avg	PF	FO	Α	TO	Blk	Stl	Pts	Avg
5 Moses Moody	31 31	1049	33.8	163	376	.434	58	158	.367	144	178	.809	62	117	179	5.8	72	0	50	49	20	33	528	17.Ŏ
0 Justin Smith	27 27	858	31.8	154	283	.544	5	23	.217	58	92	.630	91	106	197	7.3	58	1	46	51	17	32	371	13.7
1 JD Notae	31 1	705	22.7	126	337	.374	54	165	.327	90	118	.763	16	84	100	3.2	42	1	60	63	10	46	396	12.8
11 Jalen Tate	31 31	911	29.4	129	265	.487	25	75	.333	56	79	.709	33	86	119	3.8	94	4	121	78	12	33	339	10.9
4 Davonte Davis	29 16	684	23.6	103	216	.477	2	11	.182	32	43	.744	34	94	128	4.4	68	0	62	46	5	34	240	8.3
3 Desi Sills	31 15	634	20.5	82	189	.434	27	83	.325	46	66	.697	19	62	81	2.6	51	1	47	34	6	32	237	7.6
23 Connor Vanover	29 27	483	16.7	70	155	.452	24	74	.324	20	21	.952	27	104	131	4.5	37	0	14	21	51	13	184	6.3
2 Vance Jackson Jr.	26 3	300	11.5	34	95	.358	23	65	.354	8	14	.571	10	43	53	2.0	22	0	18	13	2	8	99	3.8
10 Jaylin Williams	25 4	384	15.4	29	64	.453	7	23	.304	23	31	.742	26	91	117	4.7	49	1	21	23	17	12	88	3.5
12 Khalen Robinson	11 0	92	8.4	9	21	.429	5	12	.417	6	8	.750	0	10	10	0.9	16	1	11	6	1	3	29	2.6
24 Ethan Henderson	17 0	108	6.4	10	14	.714	0	0	.000	1	4	.250	12	11	23	1.4	13	0	2	3	12	0	21	1.2
13 Emeka Obukwelu	5 0	8	1.6	0	1	.000	0	1	.000	0	0	.000	0	1	1	0.2	0	0	1	0	0	0	0	0.0
33 Bryson Morehead	3 0	2	0.7	0	1	.000	0	1	.000	0	0	.000	0	0	0	0.0	0	0	0	0	0	0	0	0.0
22 Abayomi lyiola	1 0	2	2.0	0	0	.000	0	0	.000	0	0	.000	0	1	1	1.0	0	0	0	0	0	0	0	0.0
14 Brandon Kimble	4 0	5	1.3	0	0	.000	0	0	.000	0	0	.000	0	1	1	0.3	0	0	0	1	0	0	0	0.0
TEAM													41	55	96	3.1	0			9			0	
The Razorbacks	31			909	2017	.451	230	691	.333	484	654	.740	371	866	1237	39.9	522	9	453	397	153	246	2532	81.7
Opponents	31			783	1894	.413	240	722	.332	377	551	.684	309	806	1115	36.0	586	16	376	474	111	200	2183	70.4

Team Statistics	ARK	OPP
SCORING	2532	2183
Points per game	81.7	70.4
Scoring margin	+11.3	-
FIELD GOALS-ATT	909-2017	783-1894
Field goal pct	.451	.413
3 POINT FG-ATT	230-691	240-722
3-point FG pct	.333	.332
3-pt FG made per game	7.4	7.7
FREE THROWS-ATT	484-654	377-551
Free throw pct	.740	.684
F-Throws made per game	15.6	12.2
REBOUNDS	1237	1115
Rebounds per game	39.9	36.0
Rebounding margin	+3.9	-
ASSISTS	453	376
Assists per game	14.6	12.1
TURNOVERS	397	474
Turnovers per game	12.8	15.3
Turnover margin	+2.5	-
Assist/turnover ratio	1.1	0.8
STEALS	246	200
Steals per game	7.9	6.5
BLOCKS	153	111
Blocks per game	4.9	3.6
ATTENDANCE	72822	35623
Home games-Avg/Game	17-4284	9-2602
Neutral site-Avg/Game	-	5-2440

SCORE BY PERIODS:	1st	2nd	ОТ	<u>Total</u>
Arkansas	1165	1354	13	2532
Opponents	1060	1115	8	2183

		Ark.				
	Date	Rank	Opponent	Result	Score	Attend
	11/25/20		MİSSISSIPPI VALLEY	W	142-62	# 4400
	11/28/20		NORTH TEXAS	W	69-54	# 4400
	12/02/20		UT ARLINGTON	W	72-60	# 4400
	12/05/20		LIPSCOMB	W	86-50	4266
	12/09/20		SOUTHERN U.	W	79-44	3256
	12/12/20		CENTRAL ARKANSAS	W	100-75	4189
	12/20/20		ORAL ROBERTS	W	87-76	4201
	12/22/20		ABILENE CHRISTIAN	W	85-72	4110
*	12/30/20		at Auburn	W	97-85	1824
*	01/02/21		#12 MISSOURI	L	68-81	# 4400
*	01/06/21		at #9 Tennessee	L	74-79	4191
*	01/09/21		GEORGIA	W	99-69	# 4400
*	01/13/21		at LSU	L	76-92	2540
*	01/16/21		at #24 Alabama	L	59-90	2055
*	01/20/21		AUBURN	W	75-73	# 4400
*	01/23/21		at Vanderbilt	W	92-71	83
*	01/27/21		OLE MISS	W	74-59	# 4400
%	01/30/21		at Oklahoma State	L	77-81	3350
*	02/02/21		MISSISSIPPI STATE	W	61-45	# 4400
*	02/09/21		at Kentucky	W	81-80	3075
*	02/13/21		at #10 Missouri	WOT	86-81	3111
*	02/16/21	24/	FLORIDA	W	75-64	# 4400
*	02/24/21	20/20	#6 ALABAMA	W	81-66	# 4400
*	02/27/21	20/20	LSU	W	83-75	# 4400
*	03/02/21	12/13	at South Carolina	W	101-73	3193
*	03/06/21	12/13	TEXAS A&M	W	87-80	4400
٨	03/12/21	8/8	vs Missouri	W	70-64	2155
٨	03/13/21	8/8	vs LSU	L	71-78	3164
+	03/19/21	10/10	vs Colgate-1	W	85-68	2199
+	03/21/21	10/10	#21 vs Texas Tech-2	W	68-66	1053
+	03/27/21	10/10	vs Oral Roberts-1	W	72-70	3630

^{* =} SEC game % = SEC/Big 12 Challenge
^ = SEC Tournament (Nashville, Tenn.)
+ = NCAA Tournament (Indianapolis: 1-Bankers Life FH • 2-Hinkle FH)

^{# -} Sellout



2020-21 GAME HIGHS IN...

Opponent	DATE		RESULT	POINTS	REBOUNDS	ASSISTS	STEALS	BLOCKED SHOTS
MISSISSIPPI VALLEY	11/25/20	142-62	W	23-Connor Vanover	10-Jaylin Williams	7-JD Notae	3-Desi Sills Moses Moody Justin Smith	3-Connor Vanover
NORTH TEXAS	11/28/20	69-54	W	18-Justin Smith	16-Connor Vanover	3-JD Notae	3-Justin Smith Moses Moody	6-Connor Vanover
UT ARLINGTON	12/02/20	72-60	W	24-Moses Moody	9-Justin Smith Moses Moody	4-Jalen Tate	4-Desi Sills	2-Connor Vanover
LIPSCOMB	12/05/20	86-50	W	18-Moses Moody	9-Connor Vanover	4-Khalen Robinson	1-Connor Vanover Khalen Robinson Moses Moody Davonte Davis	4-Connor Vanover
SOUTHERN U.	12/09/20	79-44	W	14-Davonte Davis	9-Connor Vanover	5-Desi Sills	3-Connor Vanover	3-Connor Vanover
CENTRAL ARKANSAS	12/12/20	100-75	W	22-JD Notae	10-Connor Vanover	11-Jalen Tate	3-JD Notae Desi Sills	2-Justin Smith Connor Vanover
ORAL ROBERTS	12/20/20		W	22-Justin Smith	17-Justin Smith	4-Jalen Tate	2-Justin Smith	3-JD Notae
ABILENE CHRISTIAN	12/22/20	85-72	W	21-Moses Moody	10-Justin Smith	5-Jalen Tate	2-Desi Sills	2-Vance Jackson Jr. Moses Moody
at Auburn	12/30/20	97-85	W	23-Desi Sills	6-Moses Moody Desi Sills	4-Jalen Tate	4-JD Notae	2-JD Notae
MISSOURI	01/02/21	68-81	L	19-JD Notae	10-Moses Moody	2-Desi Sills Connor Vanover	3-Davonte Davis Desi Sills	2-Jaylin Williams Connor Vanover
at Tennessee	01/06/21	74-79	L	19-JD Notae	9-Vance Jackson Jr.	6-Jalen Tate	1-Jalen Tate Davonte Davis	1-Connor Vanover Jaylin Williams
GEORGIA	01/09/21	99-69	W	25-Moses Moody	9-Jaylin Williams	10-Jalen Tate	2-Davonte Davis Jalen Tate	1-Jaylin Williams
at LSU	01/13/21	76-92	L	22-JD Notae	10-Jaylin Williams	2-Davonte Davis Moses Moody	3-JD Notae	1-Davonte Davis Jaylin Williams
at Alabama	01/16/21	59-90	L	28-Moses Moody	9-Moses Moody	3-Jalen Tate	3-Vance Jackson Jr.	3-Ethan Henderson
AUBURN	01/20/21	75-73	W	22-Desi Sills	7-Jaylin Williams	5-Jalen Tate	4-Jalen Tate	2-Jaylin Williams
at Vanderbilt	01/23/21	92-71	W	26-Moses Moody	8-Moses Moody	8-Jalen Tate	4-Jalen Tate	1-Davonte Davis Connor Vanover Justin Smith Moses Moody Jalen Tate
OLE MISS	01/27/21	74-59	W	19-JD Notae	7-Connor Vanover	3-Jalen Tate	2-Davonte Davis Jalen Tate	5-Connor Vanover
at Oklahoma State	01/30/21	77-81	L	18-Justin Smith	7-Justin Smith	4-Justin Smith	3-Davonte Davis	5-Connor Vanover
MISSISSIPPI STATE	02/02/21	61-45	W	13-Connor Vanover Moses Moody	10-Justin Smith	5-Jalen Tate	3-Jalen Tate	3-Connor Vanover
at Kentucky	02/09/21	81-80	W	15-Jalen Tate	7-Jaylin Williams Moses Moody	3-Davonte Davis Justin Smith Jalen Tate	2-Davonte Davis Justin Smith	2-Connor Vanover
at Missouri	02/13/21	86-81	WOT	19-Justin Smith	6-Justin Smith	4-Jalen Tate	2-Moses Moody Justin Smith	2-Moses Moody Connor Vanover
FLORIDA	02/16/21	75-64	W	18-Davonte Davis	10-Jaylin Williams	4-Justin Smith	5-Justin Smith	2-Connor Vanover Justin Smith
ALABAMA	02/24/21	81-66	W	24-Moses Moody	12-Justin Smith	4-Jalen Tate Moses Moody	2-JD Notae	4-Jalen Tate
LSU	02/27/21	83-75	W	19-Justin Smith	10-Justin Smith	6-Davonte Davis	2-JD Notae Jaylin Williams	4-Jaylin Williams
at South Carolina	03/02/21	101-73	W	28-Moses Moody	8-Justin Smith Davonte Davis	5-JD Notae	5-JD Notae	4-Connor Vanover
TEXAS A&M	03/06/21	87-80	W	28-Moses Moody	7-Jalen Tate	5-Davonte Davis	3-JD Notae	1-Moses Moody Justin Smith
vs Missouri	03/12/21	70-64	W	27-JD Notae	8-Moses Moody Justin Smith	4-JD Notae Davonte Davis	2-Justin Smith	2-Ethan Henderson
vs LSU	03/13/21	71-78	L	28-Moses Moody	9-Moses Moody	5-Davonte Davis	4-Davonte Davis	3-Ethan Henderson
vs Colgate	03/19/21	85-68	W	27-Justin Smith	12-Justin Smith	4-Jalen Tate	5-Justin Smith	2-Davonte Davis Justin Smith
vs Texas Tech	03/21/21	68-66	W	20-Justin Smith	10-Jaylin Williams	4-Jaylin Williams	None	1-Justin Smith
vs Oral Roberts	03/27/21	72-70	W	22-Jalen Tate	14-Justin Smith	6-Jalen Tate	2-Desi Sills	3-Moses Moody
							JD Notae	

LED TEAM IN PO		LED TEAM I		LED TEAM II		LED TEAM II	N STEALS	LED TEAM	
(including ti	es)	_(including	g ties)	_(includir	ng ties)	(includin	g ties)	(includin	ig ties)
Moody	11	Smith	12	Tate	17	Davis	8	Vanover	16
Smith	7	Moody	8	Davis	6	Notae	8	Williams	6
Notae	6	Williams	7	Notae	4	Sills	7	Smith	6
Sills	2	Vanover	5	Smith	3	Tate	6	Moody	5
Vanover	2	Tate	1	Sills	2	Smith	6	Henderson	3
Tate	2	Jackson	1	Moody	2	Moody	4	Davis	3
Davis	2	Sills	1	Williams	1	Vanover	2	Notae	2
		Davis	1	Vanover	1	Smith	2	Tate	2
				Robinson	1	Williams	1	Jackson	1
						Jackson	1		
						Robinson	1		



ARKANSAS RAZORBACKS 2020-21 SEASON STATISTICS • ALL GAMES

RECORD:	OVERALL	HOME	AWAY	NEUTRAL
ALL GAMES	25-6	16-1	5-4	4-1
CONFERENCE	13-4	8-1	5-3	0-0
NON-CONFERENCE	12-2	8-0	0-1	4-1

				• T	OTA		• 3	3-PT	S •				• R	EBO	UND	S •								
## Player	GP GS	Min	Avg	FG		Pct	3FG	FGA	Pct	FT	FTA	Pct	Off	Def	Tot	Avg	PFI	-0	Α	T0	Blk	St	Pts	Avg
5 Moses Moody	31 31	1049	33.8	163	376	.434	58	158	.367	144	178	.809	62	117	179	5.8	72	0	50	49	20	33	528	17.0
0 Justin Smith	27 27	858	31.8	154	283	.544	5	23	.217	58	92	.630	91	106	197	7.3	58	1	46	51	17	32	371	13.7
1 JD Notae	31 1	705	22.7	126	337	.374	54	165	.327	90	118	.763	16	84	100	3.2	42	1	60	63	10	46	396	12.8
11 Jalen Tate	31 31	911	29.4	129	265	.487	25	75	.333	56	79	.709	33	86	119	3.8	94	4	121	78	12	33	339	10.9
4 Davonte Davis	29 16	684	23.6	103	216	.477	2	11	.182	32	43	.744	34	94	128	4.4	68	0	62	46	5	34	240	8.3
3 Desi Sills	31 15	634	20.5	82	189	.434	27	83	.325	46	66	.697	19	62	81	2.6	51	1	47	34	6	32	237	7.6
23 Connor Vanover	29 27	483	16.7	70	155	.452	24	74	.324	20	21	.952	27	104	131	4.5	37	0	14	21	51	13	184	6.3
2 Vance Jackson Jr.	26 3	300	11.5	34	95	.358	23	65	.354	8	14	.571	10	43	53	2.0	22	0	18	13	2	8	99	3.8
10 Jaylin Williams	25 4	384	15.4	29	64	.453	7	23	.304	23	31	.742	26	91	117	4.7	49	1	21	23	17	12	88	3.5
12 Khalen Robinson	11 0	92	8.4	9	21	.429	5	12	.417	6	8	.750	0	10	10	0.9	16	1	11	6	1	3	29	2.6
24 Ethan Henderson	17 0	108	6.4	10	14	.714	0	0	.000	1	4	.250	12	11	23	1.4	13	0	2	3	12	0	21	1.2
13 Emeka Obukwelu	5 0	8	1.6	0	1	.000	0	1	.000	0	0	.000	0	1	1	0.2	0	0	1	0	0	0	0	0.0
33 Bryson Morehead	3 0	2	0.7	0	1	.000	0	1	.000	0	0	.000	0	0	0	0.0	0	0	0	0	0	0	0	0.0
22 Abayomi lyiola	1 0	2	2.0	0	0	.000	0	0	.000	0	0	.000	0	1	1	1.0	0	0	0	0	0	0	0	0.0
14 Brandon Kimble	4 0	5	1.3	0	0	.000	0	0	.000	0	0	.000	0	1	1	0.3	0	0	0	1	0	0	0	0.0
TEAM													41	55	96	3.1	0			9			0	
Arkansas	31			909	2017	.451	230	691	.333	484	654	.740	371	866	1237	39.9	522	9	453	397	153	246	2532	81.7
Opponents	31			783	1894	.413	240	722	.332	377	551	.684	309	806	1115	36.0	586	16	376	474	111	200	2183	70.4
2225 DV DEDIGDS																								

SCORE BY PERIODS: 2nd ОТ 1st Total 1354 1115 2532 2183 13 Arkansas 1165 1060 Opponents

OVERALL HOME AWAY

TOTAL 110 103 DEADBALL REBOUNDS: OFF DEF 26 17 84 Arkansas Opponents

ARKANSAS RAZORBACKS

2020-21 STATISTICS • SEC GAMES ONLY



| | | | • T | OTAL | . • | • 3 | 3 - P T | S • | | |
 | • R
 | EB0
 | UND
 | S • | | | |
 | | | | |
|-------|---|---|--|--|---|---|---|--|--|--
--
---|---
--
--
--
--	---	---	---	--
GP GS	Min	Avg	FG	FGA
 | Off
 | Def
 | Tot
 | Avg | PFI | FO | Α | TO
 | Blk | St | Pts | Αv |
| 17 17 | 592 | 34.8 | 88 | 218 | .404 | 35 | 93 | .376 | 91 | 107 | .850
 | 33
 | 67
 | 100
 | 5.9 | 44 | 0 | 32 | 28
 | 10 | 19 | 302 | 17. |
| 17 1 | 377 | 22.2 | 64 | 174 | .368 | 26 | 75 | .347 | 54 | 70 | .771
 | 7
 | 44
 | 51
 | 3.0 | 19 | 0 | 27 | 34
 | 5 | 28 | 208 | 12. |
| 13 13 | 408 | 31.4 | 66 | 112 | .589 | 3 | 9 | .333 | 22 | 36 | .611
 | 32
 | 51
 | 83
 | 6.4 | 25 | 0 | 25 | 18
 | 6 | 14 | 157 | 12. |
| 17 17 | 524 | 30.8 | 77 | 149 | .517 | 15 | 45 | .333 | 32 | 47 | .681
 | 13
 | 48
 | 61
 | 3.6 | 55 | 4 | 66 | 48
 | 8 | 23 | 201 | 11. |
| 17 11 | 424 | 24.9 | 62 | 128 | .484 | 1 | 7 | .143 | 20 | 27 | .741
 | 19
 | 55
 | 74
 | 4.4 | 41 | 0 | 39 | 30
 | 3 | 21 | 145 | 8. |
| 17 6 | 333 | 19.6 | 40 | 102 | .392 | 14 | 44 | .318 | 26 | 36 | .722
 | 9
 | 27
 | 36
 | 2.1 | 30 | 1 | 18 | 18
 | 3 | 11 | 120 | 7. |
| 17 16 | 278 | 16.4 | 40 | 91 | .440 | 12 | 41 | .293 | 14 | 15 | .933
 | 17
 | 48
 | 65
 | 3.8 | 28 | 0 | 9 | 13
 | 25 | 7 | 106 | 6. |
| 15 2 | 266 | 17.7 | 23 | 44 | .523 | 4 | 14 | .286 | 18 | 23 | .783
 | 17
 | 55
 | 72
 | 4.8 | 36 | 1 | 14 | 16
 | 13 | 11 | 68 | 4. |
| 16 2 | 167 | 10.4 | 19 | 54 | .352 | 14 | 36 | .389 | 3 | 7 | .429
 | 4
 | 25
 | 29
 | 1.8 | 12 | 0 | 9 | 7
 | 0 | 6 | 55 | 3. |
| 10 0 | 43 | 4.3 | 3 | 4 | .750 | 0 | 0 | .000 | 1 | 4 | .250
 | 4
 | 3
 | 7
 | 0.7 | 6 | 0 | 1 | 2
 | 5 | 0 | 7 | 0. |
| 1 0 | 0 | 0.0 | 0 | 0 | .000 | 0 | 0 | .000 | 0 | 0 | .000
 | 0
 | 0
 | 0
 | 0.0 | 0 | 0 | 0 | 0
 | 0 | 0 | 0 | 0. |
| 1 0 | 1 | 1.0 | 0 | 0 | .000 | 0 | 0 | .000 | 0 | 0 | .000
 | 0
 | 0
 | 0
 | 0.0 | 0 | 0 | 0 | 0
 | 0 | 0 | 0 | 0. |
| 2 0 | 1 | 0.5 | 0 | 0 | .000 | 0 | 0 | .000 | 0 | 0 | .000
 | 0
 | 0
 | 0
 | 0.0 | 0 | 0 | 0 | 0
 | 0 | 0 | 0 | 0. |
| 1 0 | 2 | 2.0 | 0 | 0 | .000 | 0 | 0 | .000 | 0 | 0 | .000
 | 0
 | 1
 | 1
 | 1.0 | 0 | 0 | 0 | 0
 | 0 | 0 | 0 | 0. |
| 3 0 | 9 | 3.0 | 0 | 0 | .000 | 0 | 0 | .000 | 0 | 0 | .000
 | 0
 | 2
 | 2
 | 0.7 | 4 | 0 | 1 | 1
 | 0 | 0 | 0 | 0. |
| | | | | | | | | | | |
 | 27
 | 28
 | 55
 | 3.2 | 0 | | | 8
 | | | 0 | |
| 17 | | | 482 | 1076 | .448 | 124 | 364 | .341 | 281 | 372 | .755
 | 182
 | 454
 | 636
 | 37.4 | 300 | 6 | 241 | 223
 | 78 | 140 | 1369 | 80. |
| 17 | | | 451 | 1040 | .434 | 138 | 406 | .340 | 223 | 329 | .678
 | 177
 | 447
 | 624
 | 36.7 | 330 | 10 | 217 | 265
 | 67 | 114 | 1263 | 74. |
| | 17 17
17 1
13 13
17 17
17 11
17 6
17 16
15 2
16 2
10 0
1 0
2 0
1 0
3 0 | 17 17 592
17 1 377
13 13 408
17 17 524
17 11 424
17 6 333
17 16 278
15 2 266
16 2 167
10 0 43
1 0 0
1 0 1
2 0 1
1 0 2
3 0 9 | 17 17 592 34.8
17 1 377 22.2
13 13 408 31.4
17 17 524 30.8
17 11 424 24.9
17 6 333 19.6
17 16 278 16.4
15 2 266 17.7
16 2 167 10.4
10 0 43 4.3
1 0 0 0.0
1 0 1 1.0
2 0 1 0.5
1 0 2 2.0
3 0 9 3.0 | GP GS Min Avg FG 17 17 592 34.8 88 17 1 377 22.2 64 13 13 408 31.4 66 17 17 524 30.8 77 17 11 424 24.9 62 17 6 333 19.6 40 17 16 278 16.4 40 15 2 266 17.7 23 16 2 167 10.4 19 10 0 43 4.3 3 1 0 0 0.0 0 1 0 1 1.0 0 2 0 1 0.5 0 1 0 2 2.0 0 3 0 9 3.0 0 | GP GS Min Avg FG FGA 17 17 592 34.8 88 218 17 1 377 22.2 64 174 13 13 408 31.4 66 112 17 17 524 30.8 77 149 17 11 424 24.9 62 128 17 6 333 19.6 40 102 17 16 278 16.4 40 91 15 2 266 17.7 23 44 16 2 167 10.4 19 54 10 0 43 4.3 3 4 1 0 0 0.0 0 0 1 0 1 1.0 0 0 2 0 1 0.5 0 0 1 0 2 2.0 0 0 3 0 9 3.0 0 0 | GP GS Min Avg FG FGA Pct 17 17 592 34.8 88 218 .404 17 1 377 22.2 64 174 .368 13 13 408 31.4 66 112 .589 17 17 524 30.8 77 149 .517 17 11 424 24.9 62 128 .484 17 6 333 19.6 40 102 .392 17 16 278 16.4 40 91 .440 15 2 266 17.7 23 44 .523 16 2 167 10.4 19 54 .352 10 0 43 4.3 3 4 .750 1 0 0 0.0 0 0 0.000 1 0 1 1.0 0 0.000 2 0 1 0.5 0 0.000 1 0 2 2.0 0 0 0.000 3 0 9 3.0 0 0 0.000 | GP GS Min Avg FG FGA Pct SFG 17 GFG 17 FG PG FGA Pct SFG 18 GFG Pct SFG 17 GFG Pct SFG 18 GFG 18 GFG 18 GFG Pct SFG 18 GFG 18 GFG | GP GS Min Avg FG FGA Pct 3FG FGA 17 17 592 34.8 88 218 .404 35 93 17 1 377 22.2 64 174 .368 26 75 13 13 408 31.4 66 112 .589 3 9 17 17 524 30.8 77 149 .517 15 45 17 11 424 24.9 62 128 .484 1 7 17 6 333 19.6 40 102 .392 14 44 17 16 278 16.4 40 91 .440 12 41 15 2 266 17.7 23 44 .523 4 14 16 2 167 10.4 19 54 .352 14 36 10 0 43 4.3 3 4 .750 0 0 1 0 0 0.0 0 0.000 0 0 1 0 1 1.0 0 0.000 0 0 2 0 1 0.5 0 0 .000 0 0 3 0 9 3.0 0 0 .000 0 0 482 1076 .448 124 364 | GP GS Min Avg FG FGA Pct 3FG FGA Pct 17 17 592 34.8 88 218 .404 35 93 .376 17 1 377 22.2 64 174 .368 26 75 .347 13 13 408 31.4 66 112 .589 3 9 .333 17 17 524 30.8 77 149 .517 15 45 .333 17 11 424 24.9 62 128 .484 1 7 .143 17 6 333 19.6 40 102 .392 14 44 .318 17 16 278 16.4 40 91 .440 12 41 .293 15 2 266 17.7 23 44 .523 4 14 .286 16 2 167 10.4 19 54 .352 14 36 .389 10 0 43 4.3 3 4 .750 0 0 0.000 1 0 0 0.0 0 0.000 0 0 0.000 1 0 1 1.0 0 0 0.000 0 0 0.000 2 0 1 0.5 0 0 0.000 0 0 0.000 3 0 9 3.0 0 0 0.000 0 0 0 0.000 482 1076 .448 124 364 .341 | GP GS Min Avg FG FGA Pct 3FG FGA Pct FT 17 17 592 34.8 88 218 .404 35 93 .376 91 17 1 377 22.2 64 174 .368 26 75 .347 54 13 13 408 31.4 66 112 .589 3 9 .333 22 17 17 524 30.8 77 149 .517 15 45 .333 32 17 11 424 24.9 62 128 .484 1 7 .143 20 17 6 333 19.6 40 102 .392 14 44 .318 26 17 16 278 16.4 40 91 .440 12 41 .293 14 15 2 266 17.7 23 44 .523 4 14 .286 18 16 2 167 10.4 19 54 .352 14 36 .389 3 10 0 43 4.3 3 4 .750 0 0 0.000 1 1 0 0 0.0 0 0 0 0.000 0 0 0.000 0 1 0 1 1.0 0 0 0 .000 0 0 0 .000 0 2 0 1 0.5 0 0 .000 0 0 0 .000 0 0 0.000 0 2 0 1 0.5 0 0 .000 0 0 0 .000 0 0 .000 0 3 0 9 3.0 0 0 0 .000 0 0 0 .000 0 482 1076 .448 124 364 .341 281 | GP GS Min Avg FG FGA Pct 3FG FGA Pct 3FG FGA Pct FT FTA 17 17 592 34.8 88 218 .404 35 93 .376 91 107 17 1 377 22.2 64 174 .368 26 75 .347 54 70 13 13 408 31.4 66 112 .589 3 9 .333 22 36 17 17 524 30.8 77 149 .517 15 45 .333 32 47 17 11 424 24.9 62 128 .484 1 7 .143 20 27 17 6 333 19.6 40 102 .392 14 44 .318 26 36 17 16 278 16.4 40 91 .440 <td>GP GS Min Avg FG FGA Pct 3FG FGA Pct 3FG FGA Pct 17 17 592 34.8 88 218 .404 35 93 .376 91 107 .850 17 1 377 22.2 64 174 .368 26 75 .347 54 70 .771 13 13 408 31.4 66 112 .589 3 9 .333 22 36 .611 17 17 524 30.8 77 149 .517 15 45 .333 32 47 .681 17 11 424 24.9 62 128 .484 1 7 .143 20 27 .741 17 6 333 19.6 40 102 .392 14 44 .318 26 36 .722 17 16 278 16.4 40 91 .440 12 41</td> <td>GP GS Min Avg FG FGA Pct 3FG FGA Pct Off 17 17 592 34.8 88 218 .404 35 93 .376 91 107 .850 33 17 1 377 22.2 64 174 .368 26 75 .347 54 70 .771 7 13 13 408 31.4 66 112 .589 3 9 .333 22 36 .611 32 17 17 524 30.8 77 149 .517 15 45 .333 32 47 .681 13 17 11 424 24.9 62 128 .484 1 7 .143 20 27 .741 19 17 6 333 19.6 40 102 .392 14 44 .318 26 36 .722 9 17 16 278 16.4 <td< td=""><td>GP GS Min Avg FG FGA Pct 3FG FGA Pct FT FTA Pct Off Def 17 17 592 34.8 88 218 .404 35 93 .376 91 107 .850 33 67 17 1 377 22.2 64 174 .368 26 75 .347 54 70 .771 7 44 13 13 408 31.4 66 112 .589 3 9 .333 22 36 .611 32 51 17 17 524 30.8 77 149 .517 15 45 .333 32 47 .681 13 48 17 11 424 24.9 62 128 .484 1 7 .143 20 27 .741 19 55 17 6 333 19.6 40<td>GP GS Min Avg FG FGA Pct 3FG FGA Pct 5FG FGA Pct FT FTA Pct Off Def Tot Off Def Tot 17 17 592 34.8 88 218 .404 35 93 .376 91 107 .850 33 67 100 17 1 377 22.2 64 174 .368 26 75 .347 54 70 .771 7 44 51 13 13 408 31.4 66 112 .589 3 9 .333 22 36 .611 32 51 83 17 17 524 30.8 77 149 .517 15 45 .333 32 47 .681 13 48 61 17 11 424 24.9 62 128 .484 1 7 .143 20 27 .741 19 55 74 17 6 333 19.6 40 102 .392 14 44 .318 26 36 .722 9 27 36 17 16 278 16.4 40 91 .440 12 41 .293 14 15 .933 17 48 65 15 2 266 17.7 23 44 .523 4 14 .286 18 23 .783 17 55 72 16 2 167 10.4 19 54 .352 14 36 .389 3 7 .429 4 25 29 10 0 43 4.3 3 4 .750 0 0 0.000 1 4 .250 4 3 7 1 0 1 1.0 0 0 0 .000 0 0 .000 0 0 .000 0 0 .000 0 0 .000 0 0 .000 1 0 1 1.0 0 0 0 .000 0 0 .000 0 0 .000 0 0 .000 0 0 .000 0 0 .000 2 0 1 0.5 0 0 .000 0 0 .000 0 0 .000 0 0 .000 0 0 .000 0 0 .000
 2 0 1 0.5 0 0 .000 0 0 .000 0 0 .000 0 0 .000 0 0 .000 0 0 .000 0 0 .000 0 0 .000 2 0 1 0.5 0 0 .0000 0 0 .0000 0 0 .000 0 0 .000 0 0 .000 0 0 .000 0 0 .000 0 0 .000 0 0 .000 0 0 .000 0 0 .000</td><td>GP GS Min Avg FG FGA Pct 3FG FGA Pct PC 3FG FGA Pc</td><td>GP GS Min Avg FG FGA Pct 3FG FGA Pct FT FTA Pct Off Def Tot Avg PFI 17 17 592 34.8 88 218 .404 35 93 .376 91 107 .850 33 67 100 5.9 44 17 1 377 22.2 64 174 .368 26 75 .347 54 70 .771 7 44 51 3.0 19 13 13 408 31.4 66 112 .589 3 9 .333 32 27 .681 13 48 61 3.6 .55 17 11 424 24.9 62 128 .484 1 7 .143 20 27 .741 19 55 .74 4.4 41 17 16 278 16.4 40 91<</td><td>GP GS Min Avg FG FGA Pct 3FG FGA Pct FT FTA Pct Off Def Tot Avg PF FO 17 17 592 34.8 88 218 .404 35 93 .376 91 107 .850 33 67 100 5.9 44 0 17 1 377 22.2 64 174 .368 26 75 .347 54 70 .771 7 44 51 3.0 19 0 13 13 408 31.4 66 112 .589 3 9 .333 22 36 .611 32 51 83 6.4 25 0 17 17 524 30.8 77 149 .517 15 45 .333 32 47 .681 13 48 61 3.6 55 4 17 11 424 24.9 62 128 .484 1 7 .143 20 27 .741 19 55 74 4.4 41 0 17 6 333 19.6 40 102 .392 14 44 .318 26 36 .722 9 27 36 2.1 30 1 17 16 278 16.4 40 91 .440 12 41 .293 14 15 .933 17 48 65 3.8 28 0 15 2 266 17.7 23 44 .523 4 14 .286 18 23 .783 17 55 72 4.8 36 1 16 2 167 10.4 19 54 .352 14 36 .389 3 7 .429 4 25 29 1.8 12 0 10 0 43 4.3 3 4 .750 0 0 0.000 1 4 .250 4 3 7 0.7 6 0 1 0 0 43 4.3 3 4 .750 0 0 0.000 1 4 .250 4 3 7 0.7 6 0 1 0 0 43 4.3 3 4 .750 0 0 0.000 0 0 0.000 0 0 0 0 0 0 0 0 0</td><td>GP GS Min Avg FG FGA Pct 3FG FGA Pct FT FTA Pct Off Def Tot Avg PFO A 17 17 592 34.8 88 218 .404 35 93 .376 91 107 .850 33 67 100 5.9 44 0 32 17 1 377 22.2 64 174 .368 26 75 .347 54 70 .771 7 44 51 3.0 19 0 27 13 13 408 31.4 66 112 .589 3 9 .333 32 47 .681 13 48 61 3.6 55 4 66 17 17 524 30.8 77 149 .517 15 45 .333 32 47 .681 13 48 61 3.6 .55 4 66 <t< td=""><td>GP GS Min Avg FG FGA Pct 3FG FGA Pct FT FTA Pct Off Def Tot Avg PF FO A TO 17 17 592 34.8 88 218 .404 35 93 .376 91 107 .850 33 67 100 5.9 44 0 32 28 17 1 377 22.2 64 174 .368 26 75 .347 54 70 .771 7 44 51 3.0 19 0 27 34 13 13 408 31.4 66 112 .589 3 9 .333 22 36 .611 32 51 83 6.4 25 0 25 18 17 17 524 30.8 77 149 .517 15 45 .333 32 47 .681 13 48 61 3.6 55 4 66 48 17 11 424 24.9 62 128 .484 1 7 .143 20 27 .741 19 55 74 4.4 41 0 39 30 17 6 333 19.6 40 102 .392 14 44 .318 26 36 .722 9 27 36 2.1 30 1 18 18 17 16 278 16.4 40 91 .440 12 41 .293 14 15 .933 17 48 65 3.8 28 0 9 13 15 2 266 17.7 23 44 .523 4 14 .286 18 23 .783 17 55 72 4.8 36 1 14 16 16 2 167 10.4 19 54 .352 14 36 .389 3 7 .429 4 25 29 1.8 12 0 9 7 10 0 43 4.3 3 4 .750 0 0 0.000 1 4 .250 4 3 7 0.7 6 0 1 2 1 0 0 0.0 0 0 0.000 0 0 0.000 0 0 0.000 0 0 0 0.0 0 0 0 0 0 0 0 0 0 0 0 0 0 0 0 0 0 0 0</td><td>GP GS Min Avg FG FGA Pct 3FG FGA Pct FT FTA Pct Off Def Tot Avg PFFO A TO BIK 17 17 592 34.8 88 218 .404 35 93 .376 91 107 .850 33 67 100 5.9 44 0 32 28 10 17 1 377 22.2 64 174 .368 26 75 .347 54 70 .771 7 44 51 3.0 19 0 27 34 5 13 13 408 31.4 66 112 .589 3 9 .333 22 36 .611 32 51 83 6.4 25 0 25 18 6 17 17 524 30.8 77 149 .517 15 45 .333 32 47 .681 13 48 61 3.6 55 4 66 48 8 17 11 424 24.9 62 128 .484 1 7 .143 20 27 .741 19 55 74 4.4 41 0 39 30 3 17 6 333 19.6 40 102 .392 14 44 .318 26 36 .722 9 27 36 2.1 30 1 18 18 3 17 16 278 16.4 40 91 .440 12 41 .293 14 15 .933 17 48 65 3.8 28 0 9 13 25 15 2 266 17.7 23 44 .523 4 14 .286 18 23 .783 17 55 72 4.8 36 1 14 16 13 16 2 167 10.4 19 54 .352 14 36 .389 3 7 .429 4 25 29 1.8 12 0 9 7 0 10 0 43 4.3 3 4 .750 0 0 .000 1 4 .250 4 3 7 0.7 6 0 1 2 5 1 0 0 0.0 0 0 0.00 0 0 .000 0 0 .000 0 0 0 0 0 0 0 0 0 0 0 0 0 2 0 1 0.5 0 0 .000 0 0 .000 0 0 .000 0 0 0 0</td><td>GP GS Min Avg FG FGA Pct 3FG FGA Pct 5T FTA Pct Off Def Tot Avg PFFO A TO BIK St 17 17 592 34.8 88 218 .404 35 93 .376 91 107 .850 33 67 100 5.9 44 0 32 28 10 19 17 1 377 22.2 64 174 .368 26 75 .347 54 70 .771 7 44 51 3.0 19 0 27 34 5 28 13 13 408 31.4 66 112 .589 3 9 .333 22 36 .611 32 51 83 6.4 25 0 25 18 6 14 17 17 524 30.8 77 149 .517 15 45 .333 32 47 .681 13 48 61 3.6 55 4 66 48 8 23 17 11 424 24.9 62 128 .484 1 7 .143 20 27 .741 19 55 74 4.4 41 0 39 30 3 21 17 16 278 16.4 40 91 .440 12 41 .293 14 15 .933 17 48 65 3.8 28 0 9 13 25 7 15 2 266 17.7 23 44 .523 4 14 .286 18 23 .783 17 55 72 4.8 36 1 14 16 13 11 16 2 167 10.4 19 54 .352 14 36 .389 3 7 .429 4 25 29 1.8 12 0 9 7 0 6 10 0 43 4.3 3 4 .750 0 0 0.000 1 4 .250 4 3 7 0.7 6 0 1 2 5 0 1 1 0 0 0.0 0 0 0 0.000 0 0 0.000 0 0 0</td><td>GP GS Min Avg FG FGA Pct 3FG FGA Pct FT FTA Pct Off Def Tot Avg PFFO A TO Blk St Pts 17 17 592 34.8 88 218 .404 35 93 .376 91 107 .850 33 67 100 5.9 44 0 32 28 10 19 302 17 1 377 22.2 64 174 .368 26 75 .347 54 70 .771 7 44 51 3.0 19 0 27 34 5 28 208 13 13 408 31.4 66 112 .589 3 9 .333 22 36 .611 32 51 83 6.4 25 0 25 18 6 14 157 17 7 524 30.8 77 149 .517 15 45 .333 32 47 .681 13 48 61 3.6 55 4 66 48 8 23 201 17 11 424 24.9 62 128 .484 1 7 .143 20 27 .741 19 55 74 4.4 41 0 39 30 30 3 21 145 17 6 333 19.6 40 102 .392 14 44 .318 26 36 .722 9 27 36 2.1 30 1 18 18 3 11 120 17 16 278 16.4 40 91 .440 12 41 .293 14 15 .933 17 48 65 3.8 28 0 9 13 25 7 106 15 2 266 17.7 23 44 .523 4 14 .286 18 23 .783 17 55 72 4.8 36 1 14 16 13 11 68 16 2 167 10.4 19 54 .352 14 36 .389 3 7 .429 4 25 29 1.8 12 0 9 7 0 6 55 10 0 43 4.3 3 4 .750 0 0 0.000 1 4 .250 4 3 7 0.7 6 0 1 2 5 0 7 1 0 6 55 10 0 43 4.3 3 4 .750 0 0 0.000 1 4 .250 4 3 7 0.7 6 0 1 2 5 0 7 1 0 6 55 10 0 1 1.0 0 0.00 0 0 0.000 0 0 0.000 0 0 0.000 0 0 0.00 0 0 0 0 0 0 0 0 0 0 0 0 0 0 0 0 0 0 0</td></t<></td></td></td<></td> | GP GS Min Avg FG FGA Pct 3FG FGA Pct 3FG FGA Pct 17 17 592 34.8 88 218 .404 35 93 .376 91 107 .850 17 1 377 22.2 64 174 .368 26 75 .347 54 70 .771 13 13 408 31.4 66 112 .589 3 9 .333 22 36 .611 17 17 524 30.8 77 149 .517 15 45 .333 32 47 .681 17 11 424 24.9 62 128 .484 1 7 .143 20 27 .741 17 6 333 19.6 40 102 .392 14 44 .318 26 36 .722 17 16 278 16.4 40 91 .440 12 41 | GP GS Min Avg FG FGA Pct 3FG FGA Pct Off 17 17 592 34.8 88 218 .404 35 93 .376 91 107 .850 33 17 1 377 22.2 64 174 .368 26 75 .347 54 70 .771 7 13 13 408 31.4 66 112 .589 3 9 .333 22 36 .611 32 17 17 524 30.8 77 149 .517 15 45 .333 32 47 .681 13 17 11 424 24.9 62 128 .484 1 7 .143 20 27 .741 19 17 6 333 19.6 40 102 .392 14 44 .318 26 36 .722 9 17 16 278 16.4 <td< td=""><td>GP GS Min Avg FG FGA Pct 3FG FGA Pct FT FTA Pct Off Def 17 17 592 34.8 88 218 .404 35 93 .376 91 107 .850 33 67 17
1 377 22.2 64 174 .368 26 75 .347 54 70 .771 7 44 13 13 408 31.4 66 112 .589 3 9 .333 22 36 .611 32 51 17 17 524 30.8 77 149 .517 15 45 .333 32 47 .681 13 48 17 11 424 24.9 62 128 .484 1 7 .143 20 27 .741 19 55 17 6 333 19.6 40<td>GP GS Min Avg FG FGA Pct 3FG FGA Pct 5FG FGA Pct FT FTA Pct Off Def Tot Off Def Tot 17 17 592 34.8 88 218 .404 35 93 .376 91 107 .850 33 67 100 17 1 377 22.2 64 174 .368 26 75 .347 54 70 .771 7 44 51 13 13 408 31.4 66 112 .589 3 9 .333 22 36 .611 32 51 83 17 17 524 30.8 77 149 .517 15 45 .333 32 47 .681 13 48 61 17 11 424 24.9 62 128 .484 1 7 .143 20 27 .741 19 55 74 17 6 333 19.6 40 102 .392 14 44 .318 26 36 .722 9 27 36 17 16 278 16.4 40 91 .440 12 41 .293 14 15 .933 17 48 65 15 2 266 17.7 23 44 .523 4 14 .286 18 23 .783 17 55 72 16 2 167 10.4 19 54 .352 14 36 .389 3 7 .429 4 25 29 10 0 43 4.3 3 4 .750 0 0 0.000 1 4 .250 4 3 7 1 0 1 1.0 0 0 0 .000 0 0 .000 0 0 .000 0 0 .000 0 0 .000 0 0 .000 1 0 1 1.0 0 0 0 .000 0 0 .000 0 0 .000 0 0 .000 0 0 .000 0 0 .000 2 0 1 0.5 0 0 .000 0 0 .000 0 0 .000 0 0 .000 0 0 .000 0 0 .000 2 0 1 0.5 0 0 .000 0 0 .000 0 0 .000 0 0 .000 0 0 .000 0 0 .000 0 0 .000 0 0 .000 2 0 1 0.5 0 0 .0000 0 0 .0000 0 0 .000 0 0 .000 0 0 .000 0 0 .000 0 0 .000 0 0 .000 0 0 .000 0 0 .000 0 0 .000</td><td>GP GS Min Avg FG FGA Pct 3FG FGA Pct PC 3FG FGA Pc</td><td>GP GS Min Avg FG FGA Pct 3FG FGA Pct FT FTA Pct Off Def Tot Avg PFI 17 17 592 34.8 88 218 .404 35 93 .376 91 107 .850 33 67 100 5.9 44 17 1 377 22.2 64 174 .368 26 75 .347 54 70 .771 7 44 51 3.0 19 13 13 408 31.4 66 112 .589 3 9 .333 32 27 .681 13 48 61 3.6 .55 17 11 424 24.9 62 128 .484 1 7 .143 20 27 .741 19 55 .74 4.4 41 17 16 278 16.4 40 91<</td><td>GP GS Min Avg FG FGA Pct 3FG FGA Pct FT FTA Pct Off Def Tot Avg PF FO 17 17 592 34.8 88 218 .404 35 93 .376 91 107 .850 33 67 100 5.9 44 0 17 1 377 22.2 64 174 .368 26 75 .347 54 70 .771 7 44 51 3.0 19 0 13 13 408 31.4 66 112 .589 3 9 .333 22 36 .611 32 51 83 6.4 25 0 17 17 524 30.8 77 149 .517 15 45 .333 32 47 .681 13 48 61 3.6 55 4 17 11 424 24.9 62 128 .484 1 7 .143 20 27 .741 19 55 74 4.4 41 0 17 6 333 19.6 40 102 .392 14 44 .318 26 36 .722 9 27 36 2.1 30 1 17 16 278 16.4 40 91 .440 12 41 .293 14 15 .933 17 48 65 3.8 28 0 15 2 266 17.7 23 44 .523 4 14 .286 18 23 .783 17 55 72 4.8 36 1 16 2 167 10.4 19 54 .352 14 36 .389 3 7 .429 4 25 29 1.8 12 0 10 0 43 4.3 3 4 .750 0 0 0.000 1 4 .250 4 3 7 0.7 6 0 1 0 0 43 4.3 3 4 .750 0 0 0.000 1 4 .250 4 3 7 0.7 6 0 1 0 0 43 4.3 3 4 .750 0 0 0.000 0 0 0.000 0 0 0 0 0 0 0 0 0</td><td>GP GS Min Avg FG FGA Pct 3FG FGA Pct FT FTA Pct Off Def Tot Avg PFO A 17 17 592 34.8 88 218 .404 35 93 .376 91 107 .850 33 67 100 5.9 44 0 32 17 1 377 22.2 64 174 .368 26 75 .347 54 70 .771 7 44 51 3.0 19 0 27 13 13 408 31.4 66 112 .589 3 9 .333 32 47 .681 13 48 61 3.6 55 4 66 17 17 524 30.8 77 149 .517 15 45 .333 32 47 .681 13 48 61 3.6 .55 4 66 <t< td=""><td>GP GS Min Avg FG FGA Pct 3FG FGA Pct FT FTA Pct Off Def Tot Avg PF FO A TO 17 17 592 34.8 88 218 .404 35 93 .376 91 107 .850 33 67 100 5.9 44 0 32 28 17 1 377 22.2 64 174 .368 26 75 .347 54 70 .771 7 44 51 3.0 19 0 27 34 13 13 408 31.4 66 112 .589 3 9 .333 22 36 .611 32 51 83 6.4 25 0 25 18 17 17 524 30.8 77 149 .517 15 45 .333 32 47 .681 13 48 61 3.6 55 4 66 48 17 11 424 24.9 62 128 .484 1 7 .143 20 27 .741 19 55 74 4.4 41 0 39 30 17 6 333 19.6 40 102 .392 14 44 .318 26 36 .722 9 27 36 2.1 30 1 18 18 17 16 278 16.4 40 91 .440 12 41 .293 14 15 .933 17 48 65 3.8 28 0 9 13 15 2 266 17.7 23 44 .523 4 14 .286 18 23 .783 17 55 72 4.8 36 1 14 16 16 2 167 10.4 19 54 .352 14 36 .389 3 7 .429 4 25 29 1.8 12 0 9 7 10 0 43 4.3 3 4 .750 0 0 0.000 1 4 .250 4 3 7 0.7 6 0 1 2 1 0 0 0.0 0 0 0.000 0 0 0.000 0 0 0.000 0 0 0 0.0 0 0 0 0 0 0 0 0 0 0 0 0 0 0 0 0 0 0 0</td><td>GP GS Min Avg FG FGA Pct 3FG FGA Pct FT FTA Pct Off Def Tot Avg PFFO A TO BIK 17 17 592 34.8 88 218 .404 35 93 .376 91 107 .850 33 67 100 5.9 44 0 32 28 10 17 1 377 22.2 64 174 .368 26 75 .347 54 70 .771 7 44 51 3.0 19 0 27 34 5 13 13 408 31.4 66 112 .589 3 9 .333 22 36 .611 32 51 83 6.4 25 0 25 18 6 17 17 524 30.8 77 149 .517 15 45 .333 32 47 .681 13 48 61 3.6 55 4 66 48 8 17 11 424 24.9 62 128 .484 1 7 .143 20 27 .741 19 55 74 4.4 41 0 39 30 3 17 6 333 19.6 40 102 .392 14 44 .318 26 36 .722 9 27 36 2.1 30 1 18 18 3 17 16 278 16.4 40 91 .440 12 41 .293 14 15 .933 17 48 65 3.8 28 0 9 13 25 15 2 266 17.7 23 44 .523 4 14 .286 18 23 .783 17 55 72 4.8 36 1 14 16 13 16 2 167 10.4 19 54 .352 14 36 .389 3 7 .429 4 25 29 1.8 12 0 9 7 0 10 0 43 4.3 3 4 .750 0 0 .000 1 4 .250 4 3 7 0.7 6 0 1 2 5 1 0 0 0.0 0 0 0.00 0 0 .000 0 0 .000 0 0 0 0 0 0 0 0 0 0 0 0 0 2 0 1 0.5 0 0 .000 0 0 .000 0 0 .000 0 0 0 0</td><td>GP GS Min Avg FG FGA Pct 3FG FGA Pct 5T FTA Pct Off Def Tot Avg PFFO A TO BIK St 17 17 592 34.8 88 218 .404 35 93 .376 91 107 .850 33 67 100 5.9 44 0 32 28 10 19 17 1 377 22.2 64 174 .368 26 75 .347 54 70 .771 7 44 51 3.0 19 0 27 34 5 28 13 13 408 31.4 66 112 .589 3 9 .333 22 36 .611 32 51 83 6.4 25 0 25 18 6 14 17 17 524 30.8 77 149 .517 15 45 .333 32 47 .681 13 48 61 3.6 55 4 66 48 8 23 17 11 424 24.9 62 128 .484 1 7 .143 20 27 .741 19 55 74 4.4 41 0 39 30 3 21 17 16 278 16.4 40 91 .440 12 41 .293 14 15 .933 17 48 65 3.8 28 0 9 13 25 7 15 2 266 17.7 23 44 .523 4 14 .286 18 23 .783 17 55 72 4.8 36 1 14 16 13 11 16 2 167 10.4 19 54 .352 14 36 .389 3 7 .429 4 25 29 1.8 12 0 9 7 0 6 10 0 43 4.3 3 4 .750 0 0 0.000 1 4 .250 4 3 7 0.7 6 0 1 2 5 0 1 1 0 0 0.0 0 0 0 0.000 0 0 0.000 0 0 0</td><td>GP GS Min Avg FG FGA Pct 3FG FGA Pct FT FTA Pct Off Def Tot Avg PFFO A TO Blk St Pts 17 17 592 34.8 88 218 .404 35 93 .376 91 107 .850 33 67 100 5.9 44 0 32 28 10 19 302 17 1 377 22.2 64 174 .368 26 75 .347 54 70 .771 7 44 51 3.0 19 0 27 34 5 28 208 13 13 408 31.4 66 112 .589 3 9 .333 22 36 .611 32 51 83 6.4 25 0 25 18 6 14 157 17 7 524 30.8 77 149 .517 15 45 .333 32 47 .681 13 48 61 3.6 55 4 66 48 8 23 201 17 11 424 24.9 62 128 .484 1 7 .143 20 27 .741 19 55 74 4.4 41 0 39 30 30 3 21 145 17 6 333 19.6 40 102 .392 14 44 .318 26 36 .722 9 27 36 2.1 30 1 18 18 3 11 120 17 16 278 16.4 40 91 .440 12 41 .293 14 15 .933 17 48 65 3.8 28 0 9 13 25 7 106 15 2 266 17.7 23 44 .523 4 14 .286 18 23 .783 17 55 72 4.8 36 1 14 16 13 11 68 16 2 167 10.4 19 54 .352 14 36 .389 3 7 .429 4 25 29 1.8 12 0 9 7 0 6 55 10 0 43 4.3 3 4 .750 0 0 0.000 1 4 .250 4 3 7 0.7 6 0 1 2 5 0 7 1 0 6 55 10 0 43 4.3 3 4 .750 0 0 0.000 1 4 .250 4 3 7 0.7 6 0 1 2 5 0 7 1 0 6 55 10 0 1 1.0 0 0.00 0 0 0.000 0 0 0.000 0 0 0.000 0 0 0.00 0 0 0 0 0 0 0 0 0 0 0 0 0 0 0 0 0 0 0</td></t<></td></td></td<> | GP GS Min Avg FG FGA Pct 3FG FGA Pct FT FTA Pct Off Def 17 17 592 34.8 88 218 .404 35 93 .376 91 107 .850 33 67 17 1 377 22.2 64 174 .368 26 75 .347 54 70 .771 7 44 13 13 408 31.4 66 112 .589 3 9 .333 22 36 .611 32 51 17 17 524 30.8 77 149 .517 15 45 .333
 32 47 .681 13 48 17 11 424 24.9 62 128 .484 1 7 .143 20 27 .741 19 55 17 6 333 19.6 40 <td>GP GS Min Avg FG FGA Pct 3FG FGA Pct 5FG FGA Pct FT FTA Pct Off Def Tot Off Def Tot 17 17 592 34.8 88 218 .404 35 93 .376 91 107 .850 33 67 100 17 1 377 22.2 64 174 .368 26 75 .347 54 70 .771 7 44 51 13 13 408 31.4 66 112 .589 3 9 .333 22 36 .611 32 51 83 17 17 524 30.8 77 149 .517 15 45 .333 32 47 .681 13 48 61 17 11 424 24.9 62 128 .484 1 7 .143 20 27 .741 19 55 74 17 6 333 19.6 40 102 .392 14 44 .318 26 36 .722 9 27 36 17 16 278 16.4 40 91 .440 12 41 .293 14 15 .933 17 48 65 15 2 266 17.7 23 44 .523 4 14 .286 18 23 .783 17 55 72 16 2 167 10.4 19 54 .352 14 36 .389 3 7 .429 4 25 29 10 0 43 4.3 3 4 .750 0 0 0.000 1 4 .250 4 3 7 1 0 1 1.0 0 0 0 .000 0 0 .000 0 0 .000 0 0 .000 0 0 .000 0 0 .000 1 0 1 1.0 0 0 0 .000 0 0 .000 0 0 .000 0 0 .000 0 0 .000 0 0 .000 2 0 1 0.5 0 0 .000 0 0 .000 0 0 .000 0 0 .000 0 0 .000 0 0 .000 2 0 1 0.5 0 0 .000 0 0 .000 0 0 .000 0 0 .000 0 0 .000 0 0 .000 0 0 .000 0 0 .000 2 0 1 0.5 0 0 .0000 0 0 .0000 0 0 .000 0 0 .000 0 0 .000 0 0 .000 0 0 .000 0 0 .000 0 0 .000 0 0 .000 0 0 .000</td> <td>GP GS Min Avg FG FGA Pct 3FG FGA Pct PC 3FG FGA Pc</td> <td>GP GS Min Avg FG FGA Pct 3FG FGA Pct FT FTA Pct Off Def Tot Avg PFI 17 17 592 34.8 88 218 .404 35 93 .376 91 107 .850 33 67 100 5.9 44 17 1 377 22.2 64 174 .368 26 75 .347 54 70 .771 7 44 51 3.0 19 13 13 408 31.4 66 112 .589 3 9 .333 32 27 .681 13 48 61 3.6 .55 17 11 424 24.9 62 128 .484 1 7 .143 20 27 .741 19 55 .74 4.4 41 17 16 278 16.4 40 91<</td> <td>GP GS Min Avg FG FGA Pct 3FG FGA Pct FT FTA Pct Off Def Tot Avg PF FO 17 17 592 34.8 88 218 .404 35 93 .376 91 107 .850 33 67 100 5.9 44 0 17 1 377 22.2 64 174 .368 26 75 .347 54 70 .771 7 44 51 3.0 19 0 13 13 408 31.4 66 112 .589 3 9 .333 22 36 .611 32 51 83 6.4 25 0 17 17 524 30.8 77 149 .517 15 45 .333 32 47 .681 13 48 61 3.6 55 4 17 11 424 24.9 62 128 .484 1 7 .143 20 27 .741 19 55 74 4.4 41 0 17 6 333 19.6 40 102 .392 14 44 .318 26 36 .722 9 27 36 2.1 30 1 17 16 278 16.4 40 91 .440 12 41 .293 14 15 .933 17 48 65 3.8 28 0 15 2 266 17.7 23 44 .523 4 14 .286 18 23 .783 17 55 72 4.8 36 1 16 2 167 10.4 19 54 .352 14 36 .389 3 7 .429 4 25 29 1.8 12 0 10 0 43 4.3 3 4 .750 0 0 0.000 1 4 .250 4 3 7 0.7 6 0 1 0 0 43 4.3 3 4 .750 0 0 0.000 1 4 .250 4 3 7 0.7 6 0 1 0 0 43 4.3 3 4 .750 0 0 0.000 0 0 0.000 0 0 0 0 0 0 0 0 0</td> <td>GP GS Min Avg FG FGA Pct 3FG FGA Pct FT FTA Pct Off Def Tot Avg PFO A 17 17 592 34.8 88 218 .404 35 93 .376 91 107 .850 33 67 100 5.9 44 0 32 17 1 377 22.2 64 174 .368 26 75 .347 54 70 .771 7 44 51 3.0 19 0 27 13 13 408 31.4 66 112 .589 3 9 .333 32 47 .681 13 48 61 3.6 55 4 66 17 17 524 30.8 77 149 .517 15 45 .333 32 47 .681 13 48 61 3.6 .55 4 66 <t< td=""><td>GP GS Min Avg FG FGA Pct 3FG FGA Pct FT FTA Pct Off Def Tot Avg PF FO A TO 17 17 592 34.8 88 218 .404 35 93 .376 91 107 .850 33 67 100 5.9 44 0 32 28 17 1 377 22.2 64 174 .368 26 75 .347 54 70 .771 7 44 51 3.0 19 0 27 34 13 13 408 31.4 66 112 .589 3 9 .333 22 36 .611 32 51 83 6.4 25 0 25 18 17 17 524 30.8 77 149 .517 15 45 .333 32 47 .681 13 48 61 3.6 55 4 66 48 17 11 424 24.9 62 128 .484 1 7 .143 20 27 .741 19 55 74 4.4 41 0 39 30 17 6 333 19.6 40 102 .392 14 44 .318 26 36 .722 9 27 36 2.1 30 1 18 18 17 16 278 16.4 40 91 .440 12 41 .293 14 15 .933 17 48 65 3.8 28 0 9 13 15 2 266 17.7 23 44 .523 4 14 .286 18 23 .783 17 55 72 4.8 36 1 14 16 16 2 167 10.4 19 54 .352 14 36 .389 3 7 .429 4 25 29 1.8 12 0 9 7 10 0 43 4.3 3 4 .750 0 0 0.000 1 4 .250 4 3 7 0.7 6 0 1 2 1 0 0 0.0 0 0 0.000 0 0 0.000 0 0 0.000 0 0 0 0.0 0 0 0 0 0 0 0 0 0 0 0 0 0 0 0 0 0 0 0</td><td>GP GS Min Avg FG FGA Pct 3FG FGA Pct FT FTA Pct Off Def Tot Avg PFFO A TO BIK 17 17 592 34.8 88 218 .404 35 93 .376 91 107 .850 33 67 100 5.9 44 0 32 28 10 17 1 377 22.2 64 174 .368 26 75 .347 54 70 .771 7 44 51 3.0 19 0 27 34 5 13 13 408 31.4 66 112 .589 3 9 .333 22 36 .611 32 51 83 6.4 25 0 25 18 6 17 17 524 30.8 77 149 .517 15 45 .333 32 47 .681 13 48 61 3.6 55 4 66 48 8 17 11 424 24.9 62 128 .484 1 7 .143 20 27 .741 19 55 74 4.4 41 0 39 30 3 17 6 333 19.6 40 102 .392 14 44 .318 26 36 .722 9 27 36 2.1 30 1 18 18 3 17 16 278 16.4 40 91 .440 12 41 .293 14 15 .933 17 48 65 3.8 28 0 9 13 25 15 2 266 17.7 23 44 .523 4 14 .286 18 23 .783 17 55 72 4.8 36 1 14 16 13 16 2 167 10.4 19 54 .352 14 36 .389 3 7 .429 4 25 29 1.8 12 0 9 7 0 10 0 43 4.3 3 4 .750 0 0 .000 1 4 .250 4 3 7 0.7 6 0 1 2 5 1 0 0 0.0 0 0 0.00 0 0 .000 0 0 .000 0 0 0 0 0 0 0 0 0 0 0 0 0 2 0 1 0.5 0 0 .000 0 0 .000 0 0 .000 0 0 0 0</td><td>GP GS Min Avg FG FGA Pct 3FG FGA Pct 5T FTA Pct Off Def Tot Avg PFFO A TO BIK St 17 17 592 34.8 88 218 .404 35 93 .376 91 107 .850 33 67 100 5.9 44 0 32 28 10 19 17 1 377 22.2 64 174 .368 26 75 .347 54 70 .771 7 44 51 3.0 19 0 27 34 5 28 13 13 408 31.4 66 112 .589 3 9 .333 22 36 .611 32 51 83 6.4 25 0 25 18 6 14 17 17 524 30.8 77 149 .517 15 45 .333 32 47 .681 13 48 61 3.6 55 4 66 48 8 23 17 11 424 24.9 62 128 .484 1 7 .143 20 27 .741 19 55 74 4.4 41 0 39 30 3 21 17 16 278 16.4 40 91 .440 12 41 .293 14 15 .933 17 48 65 3.8 28 0 9 13 25 7 15 2 266 17.7 23 44 .523 4 14 .286 18 23 .783 17 55 72 4.8 36 1 14 16 13 11 16 2 167 10.4 19 54 .352 14 36 .389 3 7 .429 4 25 29 1.8 12 0 9 7 0 6 10 0 43 4.3 3 4 .750 0 0 0.000 1 4 .250 4 3 7 0.7 6 0 1 2 5 0 1 1 0 0 0.0 0 0 0 0.000 0 0 0.000 0 0 0</td><td>GP GS Min Avg FG FGA Pct 3FG FGA Pct FT FTA Pct Off Def Tot Avg PFFO A TO Blk St Pts 17 17 592 34.8 88 218 .404 35 93 .376 91 107 .850 33 67 100 5.9 44 0 32 28 10 19 302 17 1 377 22.2 64 174 .368 26 75 .347 54 70 .771 7 44 51 3.0 19 0 27 34 5 28 208 13 13 408 31.4 66 112 .589 3 9 .333 22 36 .611 32 51 83 6.4 25 0 25 18 6 14 157 17 7 524 30.8 77 149 .517 15 45 .333 32 47 .681 13 48 61 3.6 55 4 66 48 8 23 201 17 11 424 24.9 62 128 .484 1 7 .143 20 27 .741 19 55 74 4.4 41 0 39 30 30 3 21 145 17 6 333 19.6 40 102 .392 14 44 .318 26 36 .722 9 27 36 2.1 30 1 18 18 3 11 120 17 16 278 16.4 40 91 .440 12 41 .293 14 15 .933 17 48 65 3.8 28 0 9 13 25 7 106 15 2 266 17.7 23 44 .523 4 14 .286 18 23 .783 17 55 72 4.8 36 1 14 16 13 11 68 16 2 167 10.4 19 54 .352 14 36 .389 3 7 .429 4 25 29 1.8 12 0 9 7 0 6 55 10 0 43 4.3 3 4 .750 0 0 0.000 1 4 .250 4 3 7 0.7 6 0 1 2 5 0 7 1 0 6 55 10 0 43 4.3 3 4 .750 0 0 0.000 1 4 .250 4 3 7 0.7 6 0 1 2 5 0 7 1 0 6 55 10 0 1 1.0 0 0.00 0 0 0.000 0 0 0.000 0 0 0.000 0 0 0.00 0 0 0 0 0 0 0 0 0 0 0 0 0 0 0 0 0 0 0</td></t<></td> | GP GS Min Avg FG FGA Pct 3FG FGA Pct 5FG FGA Pct FT FTA Pct Off Def Tot Off Def Tot 17 17 592 34.8 88 218 .404 35 93 .376 91 107 .850 33 67 100 17 1 377 22.2 64 174 .368 26 75 .347 54 70 .771 7 44 51 13 13 408 31.4 66 112 .589 3 9 .333 22 36 .611 32 51 83 17 17 524 30.8 77 149 .517 15 45 .333 32 47 .681 13 48 61 17 11 424 24.9 62 128 .484 1 7 .143 20 27 .741 19 55 74 17 6 333 19.6 40 102 .392 14 44 .318 26 36 .722 9 27 36 17 16 278 16.4 40 91 .440 12 41 .293 14 15 .933 17 48 65 15 2 266 17.7 23 44 .523 4 14 .286 18 23 .783 17 55 72 16 2 167 10.4 19 54 .352 14 36 .389 3 7 .429 4 25 29 10 0 43 4.3 3 4 .750 0 0 0.000 1 4 .250 4 3 7 1 0 1 1.0 0 0 0 .000 0 0 .000 0 0 .000 0 0 .000 0 0 .000 0 0 .000 1 0 1 1.0 0 0 0 .000 0 0 .000 0 0 .000 0 0 .000 0 0 .000 0 0 .000 2 0 1 0.5 0 0 .000 0 0 .000 0 0 .000 0 0 .000 0 0 .000 0 0 .000 2 0 1 0.5 0 0 .000 0 0 .000 0 0 .000 0 0 .000 0 0 .000 0 0 .000 0 0 .000 0 0 .000 2 0 1 0.5 0 0 .000 0 0 .000 0 0 .000 0 0 .000 0 0 .000 0 0 .000 0 0 .000 0 0 .000 0 0 .000 0 0 .000 0 0 .000 0 0 .000 0 0 .000 0 0 .000 0 0 .000 0 0 .000
0 0 .000 0 0 .0000 0 0 .0000 0 0 .000 0 0 .000 0 0 .000 0 0 .000 0 0 .000 0 0 .000 0 0 .000 0 0 .000 0 0 .000 | GP GS Min Avg FG FGA Pct 3FG FGA Pct PC 3FG FGA Pc | GP GS Min Avg FG FGA Pct 3FG FGA Pct FT FTA Pct Off Def Tot Avg PFI 17 17 592 34.8 88 218 .404 35 93 .376 91 107 .850 33 67 100 5.9 44 17 1 377 22.2 64 174 .368 26 75 .347 54 70 .771 7 44 51 3.0 19 13 13 408 31.4 66 112 .589 3 9 .333 32 27 .681 13 48 61 3.6 .55 17 11 424 24.9 62 128 .484 1 7 .143 20 27 .741 19 55 .74 4.4 41 17 16 278 16.4 40 91< | GP GS Min Avg FG FGA Pct 3FG FGA Pct FT FTA Pct Off Def Tot Avg PF FO 17 17 592 34.8 88 218 .404 35 93 .376 91 107 .850 33 67 100 5.9 44 0 17 1 377 22.2 64 174 .368 26 75 .347 54 70 .771 7 44 51 3.0 19 0 13 13 408 31.4 66 112 .589 3 9 .333 22 36 .611 32 51 83 6.4 25 0 17 17 524 30.8 77 149 .517 15 45 .333 32 47 .681 13 48 61 3.6 55 4 17 11 424 24.9 62 128 .484 1 7 .143 20 27 .741 19 55 74 4.4 41 0 17 6 333 19.6 40 102 .392 14 44 .318 26 36 .722 9 27 36 2.1 30 1 17 16 278 16.4 40 91 .440 12 41 .293 14 15 .933 17 48 65 3.8 28 0 15 2 266 17.7 23 44 .523 4 14 .286 18 23 .783 17 55 72 4.8 36 1 16 2 167 10.4 19 54 .352 14 36 .389 3 7 .429 4 25 29 1.8 12 0 10 0 43 4.3 3 4 .750 0 0 0.000 1 4 .250 4 3 7 0.7 6 0 1 0 0 43 4.3 3 4 .750 0 0 0.000 1 4 .250 4 3 7 0.7 6 0 1 0 0 43 4.3 3 4 .750 0 0 0.000 0 0 0.000 0 0 0 0 0 0 0 0 0 | GP GS Min Avg FG FGA Pct 3FG FGA Pct FT FTA Pct Off Def Tot Avg PFO A 17 17 592 34.8 88 218 .404 35 93 .376 91 107 .850 33 67 100 5.9 44 0 32 17 1 377 22.2 64 174 .368 26 75 .347 54 70 .771 7 44 51 3.0 19 0 27 13 13 408 31.4 66 112 .589 3 9 .333 32 47 .681 13 48 61 3.6 55 4 66 17 17 524 30.8 77 149 .517 15 45 .333 32 47 .681 13 48 61 3.6 .55 4 66 <t< td=""><td>GP GS Min Avg FG FGA Pct 3FG FGA Pct FT FTA Pct Off Def Tot Avg PF FO A TO 17 17 592 34.8 88 218 .404 35 93 .376 91 107 .850 33 67 100 5.9 44 0 32 28 17 1 377 22.2 64 174 .368 26 75 .347 54 70 .771 7 44 51 3.0 19 0 27 34 13 13 408 31.4 66 112 .589 3 9 .333 22 36 .611 32 51 83 6.4 25 0 25 18 17 17 524 30.8 77 149 .517 15 45 .333 32 47 .681 13 48 61 3.6 55 4 66 48 17 11 424 24.9 62 128 .484 1 7 .143 20 27 .741 19 55 74 4.4 41 0 39 30 17 6 333 19.6 40 102 .392 14 44 .318 26 36 .722 9 27 36 2.1 30 1 18 18 17 16 278 16.4 40 91 .440 12 41 .293 14 15 .933 17 48 65 3.8 28 0 9 13 15 2 266 17.7 23 44 .523 4 14 .286 18 23 .783 17 55 72 4.8 36 1 14 16 16 2 167 10.4 19 54 .352 14 36 .389 3 7 .429 4 25 29 1.8 12 0 9 7 10 0 43 4.3 3 4 .750 0 0 0.000 1 4 .250 4 3 7 0.7 6 0 1 2 1 0 0 0.0 0 0 0.000 0 0 0.000 0 0 0.000 0 0 0 0.0 0 0 0 0 0 0 0 0 0 0 0 0 0 0 0 0 0 0 0</td><td>GP GS Min Avg FG FGA Pct 3FG FGA Pct FT FTA Pct Off Def Tot Avg PFFO A TO BIK 17 17 592 34.8 88 218 .404 35 93 .376 91 107 .850 33 67 100 5.9 44 0 32 28 10 17 1 377 22.2 64 174 .368 26 75 .347 54 70 .771 7 44 51 3.0 19 0 27 34 5 13 13 408 31.4 66 112 .589 3 9 .333 22 36 .611 32 51 83 6.4 25 0 25 18 6 17 17 524 30.8 77 149 .517 15 45 .333 32 47 .681 13 48 61 3.6 55 4 66 48 8 17 11 424 24.9 62 128 .484 1 7 .143 20 27 .741 19 55 74 4.4 41 0 39 30 3 17 6 333 19.6 40 102 .392 14 44 .318 26 36 .722 9 27 36 2.1 30 1 18 18 3 17 16 278 16.4 40 91 .440 12 41 .293 14 15 .933 17 48 65 3.8 28 0 9 13 25 15 2 266 17.7 23 44 .523 4 14 .286 18 23 .783 17 55 72 4.8 36 1 14 16 13 16 2 167 10.4 19 54 .352 14 36 .389 3 7 .429 4 25 29 1.8 12 0 9 7 0 10 0 43 4.3 3 4 .750 0 0 .000 1 4 .250 4 3 7 0.7 6 0 1 2 5 1 0 0 0.0 0 0 0.00 0 0 .000 0 0 .000 0 0 0 0 0 0 0 0 0 0 0 0 0 2 0 1 0.5 0 0 .000 0 0 .000 0 0 .000 0 0 0 0</td><td>GP GS Min Avg FG FGA Pct 3FG FGA Pct 5T FTA Pct Off Def Tot Avg PFFO A TO BIK St 17 17 592 34.8 88 218 .404 35 93 .376 91 107 .850 33 67 100 5.9 44 0 32 28 10 19 17 1 377 22.2 64 174 .368 26 75 .347 54 70 .771 7 44 51 3.0 19 0 27 34 5 28 13 13 408 31.4 66 112 .589 3 9 .333 22 36 .611 32 51 83 6.4 25 0 25 18 6 14 17 17 524 30.8 77 149 .517 15 45 .333 32 47 .681 13 48 61 3.6 55 4 66 48 8 23 17 11 424 24.9 62 128 .484 1 7 .143 20 27 .741 19 55 74 4.4 41 0 39 30 3 21 17 16 278 16.4 40 91 .440 12 41 .293 14 15 .933 17 48 65 3.8 28 0 9 13 25 7 15 2 266 17.7 23 44 .523 4 14 .286 18 23 .783 17 55 72 4.8 36 1 14 16 13 11 16 2 167 10.4 19 54 .352 14 36 .389 3 7 .429 4 25 29 1.8 12 0 9 7 0 6 10 0 43 4.3 3 4 .750 0 0 0.000 1 4 .250 4 3 7 0.7 6 0 1 2 5 0 1 1 0 0 0.0 0 0 0 0.000 0 0 0.000 0 0 0</td><td>GP GS Min Avg FG FGA Pct 3FG FGA Pct FT FTA Pct Off Def Tot Avg PFFO A TO Blk St Pts 17 17 592 34.8 88 218 .404 35 93 .376 91 107 .850 33 67 100 5.9 44 0 32 28 10 19 302 17 1 377 22.2 64 174 .368 26 75 .347 54 70 .771 7 44 51 3.0 19 0 27 34 5 28 208 13 13 408 31.4 66 112 .589 3 9 .333 22 36 .611 32 51 83 6.4 25 0 25 18 6 14 157 17 7 524 30.8 77 149 .517 15 45 .333 32 47 .681 13 48 61 3.6 55 4 66 48 8 23 201 17 11 424 24.9 62 128 .484 1 7 .143 20 27 .741 19 55 74 4.4 41 0 39 30 30 3 21 145 17 6 333 19.6 40 102 .392 14 44 .318 26 36 .722 9 27 36 2.1 30 1 18 18 3 11 120 17 16 278 16.4 40 91 .440 12 41 .293 14 15 .933 17 48 65 3.8 28 0 9 13 25 7 106 15 2 266 17.7 23 44 .523 4 14 .286 18 23 .783 17 55 72 4.8 36 1 14 16 13 11 68 16 2 167 10.4 19 54 .352 14 36 .389 3 7 .429 4 25 29 1.8 12 0 9 7 0 6 55 10 0 43 4.3 3 4 .750 0 0 0.000 1 4 .250 4 3 7 0.7 6 0 1 2 5 0 7 1 0 6 55 10 0 43 4.3 3 4 .750 0 0 0.000 1 4 .250 4 3 7 0.7 6 0 1 2 5 0 7 1 0 6 55 10 0 1 1.0 0 0.00 0 0 0.000 0 0 0.000 0 0 0.000 0 0 0.00 0 0 0 0 0 0 0 0 0 0 0 0 0 0 0 0 0 0 0</td></t<> | GP GS Min Avg FG FGA Pct 3FG FGA Pct FT FTA Pct Off Def Tot Avg PF FO A TO 17 17 592 34.8 88 218 .404 35 93 .376 91 107 .850 33 67 100 5.9 44 0 32 28 17 1 377 22.2 64 174 .368 26 75 .347 54 70 .771 7 44 51 3.0 19 0 27 34 13 13 408 31.4 66 112 .589 3 9 .333 22 36 .611 32 51 83 6.4 25 0 25 18 17 17 524 30.8 77 149 .517 15 45 .333 32 47 .681 13 48 61 3.6 55 4 66 48 17 11 424 24.9 62 128 .484 1 7 .143 20 27 .741 19 55 74 4.4 41 0 39 30 17 6 333 19.6 40 102 .392 14 44 .318 26 36 .722 9 27 36 2.1 30 1 18 18 17 16 278 16.4 40 91 .440 12 41 .293 14 15 .933 17 48 65 3.8 28 0 9 13 15 2 266 17.7 23 44 .523 4 14 .286 18 23 .783 17 55 72 4.8 36 1 14 16 16 2 167 10.4 19 54 .352 14 36 .389 3 7 .429 4 25 29 1.8 12 0 9 7 10 0 43 4.3 3 4 .750 0 0 0.000 1 4 .250 4 3 7 0.7 6 0 1 2 1 0 0 0.0 0 0 0.000 0 0 0.000 0 0 0.000 0 0 0 0.0 | GP GS Min Avg FG FGA Pct 3FG FGA Pct FT FTA Pct Off Def Tot Avg PFFO A TO BIK 17 17 592 34.8 88 218 .404 35 93 .376 91 107 .850 33 67 100 5.9 44 0 32 28 10 17 1 377 22.2 64 174 .368 26 75 .347 54 70 .771 7 44 51 3.0 19 0 27 34 5 13 13 408 31.4 66 112 .589 3 9 .333 22 36 .611 32 51 83 6.4 25 0 25 18 6 17 17 524 30.8 77 149 .517 15 45 .333 32 47 .681 13 48 61 3.6 55 4 66 48 8 17 11 424 24.9 62 128 .484 1 7 .143 20 27 .741 19 55 74 4.4 41 0 39 30 3 17 6 333 19.6 40 102 .392 14 44 .318 26 36 .722 9 27 36 2.1 30 1 18 18 3 17 16 278 16.4 40 91 .440 12 41 .293 14 15 .933 17 48 65 3.8 28 0 9 13 25 15 2 266 17.7 23 44 .523 4 14 .286 18 23 .783 17 55 72 4.8 36 1 14 16 13 16 2 167 10.4 19 54 .352 14 36 .389 3 7 .429 4 25 29 1.8 12 0 9 7 0 10 0 43 4.3 3 4 .750 0 0 .000 1 4 .250 4 3 7 0.7 6 0 1 2 5 1 0 0 0.0 0 0 0.00 0 0 .000 0 0 .000 0 0 0 0 0 0 0 0 0 0 0 0 0 2 0 1 0.5 0 0 .000 0 0 .000 0 0 .000 0 0 0 0 | GP GS Min Avg FG FGA Pct 3FG FGA Pct 5T FTA Pct Off Def Tot Avg PFFO A TO BIK St 17 17 592 34.8 88 218 .404 35 93 .376 91 107 .850 33 67 100 5.9 44 0 32 28 10 19 17 1 377 22.2 64 174 .368 26 75 .347 54 70 .771 7 44 51 3.0 19 0 27 34 5 28 13 13 408 31.4 66 112 .589 3 9 .333 22 36 .611 32 51 83 6.4 25 0 25 18 6 14 17 17 524 30.8 77 149 .517 15 45 .333 32 47 .681 13 48 61 3.6 55 4 66 48 8 23 17 11 424 24.9 62 128 .484 1 7 .143 20 27 .741 19 55 74 4.4 41 0 39 30 3 21 17 16 278 16.4 40 91 .440 12 41 .293 14 15 .933 17 48 65 3.8 28 0 9 13 25 7 15 2 266 17.7 23 44 .523 4 14 .286 18 23 .783 17 55 72 4.8 36 1 14 16 13 11 16 2 167 10.4 19 54 .352 14 36 .389 3 7 .429 4 25 29 1.8 12 0 9 7 0 6 10 0 43 4.3 3 4 .750 0 0 0.000 1 4 .250 4 3 7 0.7 6 0 1 2 5 0 1 1 0 0 0.0 0 0 0 0.000 0 0 0.000 0 0 0 | GP GS Min Avg FG FGA Pct 3FG FGA Pct FT FTA Pct Off Def Tot Avg PFFO A TO Blk St Pts 17 17 592 34.8 88 218 .404 35 93 .376 91 107 .850 33 67 100 5.9 44 0 32 28 10 19 302 17 1 377 22.2 64 174 .368 26 75 .347 54 70 .771 7 44 51 3.0 19 0 27 34 5 28 208 13 13 408 31.4 66 112 .589 3 9 .333 22 36 .611 32 51 83
6.4 25 0 25 18 6 14 157 17 7 524 30.8 77 149 .517 15 45 .333 32 47 .681 13 48 61 3.6 55 4 66 48 8 23 201 17 11 424 24.9 62 128 .484 1 7 .143 20 27 .741 19 55 74 4.4 41 0 39 30 30 3 21 145 17 6 333 19.6 40 102 .392 14 44 .318 26 36 .722 9 27 36 2.1 30 1 18 18 3 11 120 17 16 278 16.4 40 91 .440 12 41 .293 14 15 .933 17 48 65 3.8 28 0 9 13 25 7 106 15 2 266 17.7 23 44 .523 4 14 .286 18 23 .783 17 55 72 4.8 36 1 14 16 13 11 68 16 2 167 10.4 19 54 .352 14 36 .389 3 7 .429 4 25 29 1.8 12 0 9 7 0 6 55 10 0 43 4.3 3 4 .750 0 0 0.000 1 4 .250 4 3 7 0.7 6 0 1 2 5 0 7 1 0 6 55 10 0 43 4.3 3 4 .750 0 0 0.000 1 4 .250 4 3 7 0.7 6 0 1 2 5 0 7 1 0 6 55 10 0 1 1.0 0 0.00 0 0 0.000 0 0 0.000 0 0 0.000 0 0 0.00 |

OT 13 **SCORE BY PERIODS:** 2nd Total 1st 740 1369 616 Arkansas 645 Opponents 610 1263

DEADBALL REBOUNDS: OFF DEF TOTAL 13 8 61 59 Arkansas Opponents

RECORD:



SEC TOURNAMENT ONLY

OVERALL RECORD: SEC TOURNEY ONLY 1-1



			• T	OTAL •	• 3	-PT	S •				• R	EB0	UND	5 •								
## Player	GP GS	Min Avg	FG	FGA Pct	3FG	FGA	Pct	FT	FTA	Pct	Off	Def	Tot	Avg	PF F	0	Α	T0	Blk	St	Pts	Avg
0 Justin Smith	2 2	69 34.5	16	25 .640	0	1	.000	5	10	.500	7	8	15	7.5	7	1	5	10	2	2	37	18.5
1 JD Notae	2 0	58 29.0	13	30 .433	5	14	.357	5	6	.833	2	5	7	3.5	1	0	7	8	1	4	36	18.0
5 Moses Moody	2 2	78 39.0	10	22 .455	4	13	.308	9	13	.692	7	10	17	8.5	6	0	1	7	1	2	33	16.5
4 Davonte Davis	2 2	65 32.5	6	19 .316	0	1	.000	5	8	.625	2	12	14	7.0	6	0	9	3	0	5	17	8.5
24 Ethan Henderson	2 0	35 17.5	4	6 .667	0	0	.000	0	0	.000	4	3	7	3.5	5	0	1	1	5	0	8	4.0
11 Jalen Tate	2 2	47 23.5	2	9 .222	1	4	.250	2	4	.500	0	7	7	3.5	7	0	4	3	1	0	7	3.5
3 Desi Sills	2 0	31 15.5	1	6 .167	1	6	.167	0	0	.000	0	3	3	1.5	2	0	2	3	0	1	3	1.5
2 Vance Jackson Jr.	1 0	4 4.0	0	0 .000	0	0	.000	0	0	.000	0	0	0	0.0	1	0	0	0	0	0	0	0.0
23 Connor Vanover	2 2	13 6.5	0	3 .000	0	2	.000	0	0	.000	0	1	1	0.5	1	0	0	1	1	0	0	0.0
TEAM											2	5	7	3.5	0			0			0	
The Hogs	2		52	120 .433	11	41	.268	26	41	.634	24	54	78	39.0	36	1	29	36	11	14	141	70.5
Opponents	2		50	118 .424	15	37	.405	27	36	.750	18	52	70	35.0	39	2	19	35	5	19	142	71.0

SCORE BY PERIODS: 1st 2nd Total Arkansas 69 72 141 Opponents 73 69 142 DEF TOTAL DEADBALL REBOUNDS: OFF Arkansas Opponents 9

ARKANSAS RAZORBACKS

NCAA TOURNAMENT ONLY



NCAA TOURNEY ONLY 3-0

			• T	OTAL	•	• 3	-PT	S •				• R	EB0	UND)\$ •								
## Player	GP GS	Min Avg	FG	FGA	Pct	3FG F	GA	Pct	FT	FTA	Pct	Off	Def	Tot	Avg	PFI	FO	Α	TO	Blk	St	Pts	Avg
0 Justin Smith	3 3	117 39.0	23	41	.561	0	0	.000	13	16	.813	18	14	32	10.7	7	0	4	5	3	6	59	19.7
11 Jalen Tate	3 3	107 35.7	17	39	.436	2	8	.250	13	14	.929	5	9	14	4.7	11	0	12	4	0	1	49	16.3
4 Davonte Davis	3 3	103 34.3	20	39	.513	0	1	.000	3	4	.750	5	15	20	6.7	8	0	6	7	2	2	43	14.3
5 Moses Moody	3 3	112 37.3	14	39	.359	3	13	.231	10	14	.714	3	10	13	4.3	9	0	1	4	3	2	41	13.7
1 JD Notae	3 0	67 22.3	7	29	.241	5	17	.294	6	9	.667	1	10	11	3.7	4	0	2	5	0	5	25	8.3
3 Desi Sills	3 0	44 14.7	2	7	.286	0	2	.000	1	2	.500	0	7	7	2.3	3	0	5	2	0	4	5	1.7
10 Jaylin Williams	3 2	42 14.0	1	8	.125	0	1	.000	1	2	.500	2	14	16	5.3	6	0	4	2	0	0	3	1.0
24 Ethan Henderson	2 0	4 2.0	0	0	.000	0	0	.000	0	0	.000	0	0	0	0.0	0	0	0	0	0	0	0	0.0
23 Connor Vanover	1 1	4 4.0	0	1	.000	0	0	.000	0	0	.000	0	0	0	0.0	0	0	0	0	0	0	0	0.0
TEAM												2	3	5	1.7	0			0			0	
Muss Bus	3		84	203	.414	10	42	.238	47	61	.770	36	82	118	39.3	48	0	34	29	8	20	225	75.0
Opponents	3		71	178	.399	30	77	.390	32	48	.667	30	85	115	38.3	57	0	45	44	9	11	204	68.0

SCORE BY PERIODS: Total 2nd Arkansas 128 225 Opponents 99 105 204 DEADBALL REBOUNDS: OFF DEF TOTAL 10 15 Arkansas Opponents



2020-21 RAZORBACK GAME-BY-GAME STATISTICS

				• T(OTAL •		• 3-P	TRS)				•	REBO	OUNDS	•							
<u>Opponent</u>	Date	Score	W/L	FG	FGA	Pct	3FG	FGA	Pct	FT	FTA	Pct	Off	Def	Tot	Avg	PF	Α	T0	Blk	Stl	Pts	Avg
MISSISSIPPI VALLEY	11/25/20	142-62	W	48	86	.558	20	40	.500	26	33	.788	20	38	58	58.0	12	26	7	4	11	142	142.0
NORTH TEXAS	11/28/20	69-54	W	23	55	.418	6	22	.273	17	26	.654	12	28	40	49.0	14	10	16	8	9	69	105.5
UT ARLINGTON	12/02/20	72-60	W	25	62	.403	7	21	.333	15	19	.789	17	26	43	47.0	16	12	11	4	8	72	94.3
LIPSCOMB	12/05/20	86-50	W	33	66	.500	11	34	.324	9	12	.750	10	44	54	48.8	21	17	12	7	4	86	92.2
SOUTHERN U.	12/09/20	79-44	W	30	67	.448	11	33	.333	8	17	.471	13	33	46	48.2	10	16	12	8	8	79	89.6
CENTRAL ARKANSAS	12/12/20	100-75	W	40	76	.526	12	30	.400	8	9	.889	7	28	35	46.0	15	26	8	8	10	100	91.3
ORAL ROBERTS	12/20/20	87-76	W	32	77	.416	4	24	.167	19	27	.704	24	34	58	47.7	18	14	15	7	8	87	90.7
ABILENE CHRISTIAN	12/22/20	85-72	W	26	59	.441	9	25	.360	24	30	.800	14	25	39	46.6	18	15	13	5	6	85	90.0
at Auburn	12/30/20	97-85	W	32	65	.492	9	28	.321	24	31	.774	13	21	34	45.2	16	13	10	4	13	97	90.8
MISSOURI	01/02/21	68-81	L	19	71	.268	7	28	.250	23	34	.676	16	20	36	44.3	26	7	9	5	13	68	88.5
at Tennessee	01/06/21	74-79	L	29	55	.527	8	20	.400	8	10	.800	6	31	37	43.6	22	12	20	2	2	74	87.2
GEORGIA	01/09/21	99-69	W	36	69	.522	12	21	.571	15	18	.833	11	29	40	43.3	18	24	14	1	7	99	88.2
at LSU	01/13/21	76-92	L	26	76	.342	8	31	.258	16	20	.800	17	22	39	43.0	20	8	15	2	10	76	87.2
at Alabama	01/16/21	59-90	L	21	63	.333	4	17	.235	13	18	.722	10	26	36	42.5	15	8	18	5	9	59	85.2
AUBURN	01/20/21	75-73	W	30	65	.462	4	15	.267	11	15	.733	13	23	36	42.1	20	16	16	5	8	75	84.5
at Vanderbilt	01/23/21	92-71	W	36	63	.571	8	19	.421	12	19	.632	11	28	39	41.9	15	22	11	5	9	92	85.0
OLE MISS	01/27/21	74-59	W	26	54	.481	7	17	.412	15	21	.714	11	26	37	41.6	16	12	12	6	6	74	84.4
at Oklahoma State	01/30/21	77-81	L	34	70	.486	5	15	.333	4	7	.571	12	20	32	41.1	14	13	15	5	8	77	83.9
MISSISSIPPI STATE	02/02/21	61-45	W	23	64	.359	2	17	.118	13	14	.929	15	30	45	41.3	15	13	17	6	10	61	82.7
at Kentucky	02/09/21	81-80	W	27	62	.435	9	24	.375	18	23	.783	5	28	33	40.8	19	12	6	3	8	81	82.7
at Missouri	02/13/21	86-81	Wot	29	62	.468	8	21	.381	20	23	.870	8	26	34	40.5	21	18	13	6	6	86	82.8
FLORIDA	02/16/21	75-64	W	28	63	.444	4	15	.267	15	19	.789	13	24	37	40.4	13	13	13	5	10	75	82.5
ALABAMA	02/24/21	81-66	W	25	54	.463	4	14	.286	27	43	.628	9	30	39	40.3	18	15	13	11	4	81	82.4
LSU	02/27/21	83-75	W	27	62	.435	6	20	.300	23	31	.742	9	36	45	40.5	15	17	10	6	7	83	82.4
at South Carolina	03/02/21	101-73	W	37	67	.552	15	33	.455	12	13	.923	5	34	39	40.4	18	17	15	4	10	101	83.2
TEXAS A&M	03/06/21	87-80	W	31	61	.508	9	24	.375	16	20	.800	10	20	30	40.0	13	14	11	2	8	87	83.3
vs Missouri	03/12/21	70-64	W	25	55	.455	5	15	.333	15	22	.682	8	28	36	39.9	20	13	20	5	5	70	82.8
vs LSU	03/13/21	71-78	L	27	65	.415	6	26	.231	11	19	.579	16	26	42	40.0	16	16	16	6	9	71	82.4
vs Colgate	03/19/21	85-68	W	29	64	.453	5	16	.313	22	29	.759	9	27	36	39.8	15	11	10	4	13	85	82.5
	03/21/21	68-66	W	26	62	.419	4	17	.235	12	17	.706	9	27	36	39.7	16	10	9	1	0	68	82.0
vs Oral Roberts	03/27/21	72-70	W	29	77	.377	1	9	.111	13	15	.867	18	28	46	39.9	17	13	10	3	7	72	81.7
Arkansas		2532		909	2017	.451	230	691	.333	484	654	.740	371	866	1237	39.9	522	453	397	153	246	2532	81.7
Opponents		2183		783	1894	.413	240	722	.332	377	551	.684	309	806	1115	36.0	586	376	474	111	200	2183	70.4

Games played: 31 Points/game: 81.7 FG Pct: 45.1 3FG Pct: 33.3 FT Pct: 74.0

Rebounds/game: 39.9 Assists/game: 14.6 Turnovers/game: 12.8 Assist/turnover ratio: 1.1

Steals/game: 7.9 Blocks/game: 4.9



2020-21 OPPONENT GAME-BY-GAME STATISTICS

				•T(OTAL•		• 3-P	TRS	,					REBO	UNDS	•						ı	
<u>Opponent</u>	Date	Score	W/L	FG	FGA	Pct	3FG	FGA	Pct	FT	FTA	Pct	Off	Def	Tot	Avg	PF	Α	T0	Blk	Stl	Pts	Avg
MISSISSIPPI VALLEY	11/25/20	142-62	W	23	72	.319	13	39	.333	3	6	.500	11	22	33	33.0	26	12	21	6	3	62	62.0
NORTH TEXAS	11/28/20	69-54	W	21	58	.362	2	13	.154	10	13	.769	10	26	36	34.5	17	10	16	2	5	54	58.0
UT ARLINGTON	12/02/20	72-60	W	21	54	.389	7	19	.368	11	16	.688	10	20	30	33.0	18	7	13	3	7	60	58.7
LIPSCOMB	12/05/20	86-50	W	15	59	.254	5	21	.238	15	27	.556	8	24	32	32.8	11	9	7	0	7	50	56.5
SOUTHERN U.	12/09/20	79-44	W	18	63	.286	1	13	.077	7	10	.700	10	29	39	34.0	21	5	15	0	6	44	54.0
CENTRAL ARKANSAS	12/12/20	100-75	W	28	66	.424	9	26	.346	10	12	.833	8	29	37	34.5	12	14	14	1	5	75	57.5
ORAL ROBERTS	12/20/20	87-76	W	25	64	.391	8	29	.276	18	24	.750	7	25	32	34.1	22	11	13	7	10	76	60.1
ABILENE CHRISTIAN	12/22/20	85-72	W	29	61	.475	5	22	.227	9	15	.600	8	20	28	33.4	19	13	12	4	3	72	61.6
at Auburn	12/30/20	97-85	W	28	54	.519	15	29	.517	14	24	.583	11	23	34	33.4	20	18	19	5	6	85	64.2
MISSOURI	01/02/21	68-81	L	24	51	.471	5	19	.263	28	39	.718	10	41	51	35.2	29	14	21	1	3	81	65.9
at Tennessee	01/06/21	74-79	L	27	60	.450	5	18	.278	20	26	.769	6	22	28	34.5	12	13	5	9	10	79	67.1
GEORGIA	01/09/21	99-69	W	27	63	.429	5	19	.263	10	13	.769	7	23	30	34.2	19	11	21	0	5	69	67.2
at LSU	01/13/21	76-92	L	34	65	.523	7	19	.368	17	24	.708	14	34	48	35.2	20	10	19	3	7	92	69.2
at Alabama	01/16/21	59-90	L	31	64	.484	15	36	.417	13	17	.765	9	34	43	35.8	16	18	14	4	12	90	70.6
AUBURN	01/20/21	75-73	W	25	58	.431	7	23	.304	16	24	.667	11	23	34	35.7	18	10	17	9	7	73	70.8
at Vanderbilt	01/23/21	92-71	W	26	58	.448	6	22	.273	13	19	.684	8	21	29	35.2	15	11	16	2	9	71	70.8
OLE MISS	01/27/21	74-59	W	25	57	.439	1	16	.063	8	12	.667	8	21	29	34.9	19	9	9	6	8	59	70.1
at Oklahoma State	01/30/21	77-81	L	31	61	.508	7	20	.350	12	15	.800	12	27	39	35.1	14	14	19	7	10	81	70.7
MISSISSIPPI STATE	02/02/21	61-45	W	15	49	.306	5	19	.263	10	18	.556	8	26	34	35.1	18	10	26	4	9	45	69.4
at Kentucky	02/09/21	81-80	W	25	61	.410	14	26	.538	16	25	.640	12	30	42	35.4	18	18	11	2	1	80	69.9
at Missouri	02/13/21	86-81	Wot	27	61	.443	13	32	.406	14	21	.667	12	27	39	35.6	20	15	16	3	6	81	70.4
FLORIDA	02/16/21	75-64	W	23	61	.377	4	21	.190	14	14	1.000	12	24	36	35.6	19	6	16	6	9	64	70.1
ALABAMA	02/24/21	81-66	W	26	69	.377	11	33	.333	3	8	.375	13	25	38	35.7	32	14	16	3	4	66	70.0
LSU	02/27/21	83-75	W	30	76	.395	9	28	.321	6	12	.500	12	27	39	35.8	22	13	8	4	2	75	70.2
at South Carolina	03/02/21	101-73	W	27	72	.375	6	23	.261	13	23	.565	13	26	39	36.0	14	13	14	2	9	73	70.3
TEXAS A&M	03/06/21	87-80	W	31	61	.508	10	23	.435	8	10	.800	11	20	31	35.8	19	14	17	4	7	80	70.7
vs Missouri	03/12/21	70-64	W	22	52	.423	6	18	.333	14	21	.667	5	26	31	35.6	25	11	21	3	9	64	70.4
vs LSU	03/13/21	71-78	L	28	66	.424	9	19	.474	13	15	.867	13	26	39	35.7	14	8	14	2	10	78	70.7
vs Colgate	03/19/21	85-68	W	23	58	.397	12	27	.444	10	17	.588	11	31	42	35.9	24	17	22	2	5	68	70.6
vs Texas Tech	03/21/21	68-66	W	22	61	.361	10	20	.500	12	18	.667	13	25	38	36.0	19	12	9	3	3	66	70.4
vs Oral Roberts	03/27/21	72-70	W	29	77	.377	1	9	.111	13	15	.867	18	28	46	39.9	17	13	10	3	7	72	81.7
Arkansas		2532		909	2017	.451	230	691	.333	484	654	.740	371	866	1237	39.9	522	453	397	153	246	2532	81.7
Opponents		2183		783	1894	.413	240	722	.332	377	551	.684	309	806	1115	36.0	586	376	474	111	200	2183	70.4
- •				•						1			•										

Games played: 31 Points/game: 81.7 FG Pct: 45.1 3FG Pct: 33.3 FT Pct: 74.0

Rebounds/game: 39.9 Assists/game: 14.6 Turnovers/game: 12.8 Assist/turnover ratio: 1.1

Steals/game: 7.9 Blocks/game: 4.9



2020-21 GAME-BY-GAME POINTS-ASSISTS-REBOUNDS

				0	1	2	3	4	5	10	11	12	13	14	22	23	24	33
Opponent	Date	Score	WL	Smith	Notae	Jackson	Sills	Davis	Moody	Williams	Tate	Robinson	Obukwelu	Kimble	lyiola	Vanover	Henderson	Morehead
MVSU	11/25/20	142-62	W	13-4-2	13-5-7	15-7-0	19-2-2	5-3-2	16-3-2	9-10-1	12-5-6	15-2-3	0-1-1	0-1-0	DNP-Inj	23-8-0	2-3-0	0-0-0
UNT	11/28/20	69-54	W	18-6-1	16-6-3	0-0-0	14-3-1	DNP	11-2-1	DNP	2-4-2	2-0-0	DNP	DNP	DNP-Inj	6-16-2	DNP	DNP
UTA	12/02/20	72-60	W	11-9-2	5-2-1	0-5-1	3-3-2	DNP	24-9-1	0-3-0	14-6-4	3-0-1	DNP	DNP	DNP-Inj	12-2-0	DNP	DNP
LIPS	12/05/20	86-50	W	9-6-0	12-4-1	10-3-1	6-4-2	4-3-1	18-8-3	6-7-1	6-4-3	5-2-4	0-0-0	0-0-0	DNP-Inj	6-9-1	4-4-0	DNP
SU	12/09/20	79-44	W	11-4-2	12-2-0	3-2-2	11-3-5	14-7-2	12-5-2	0-2-0	12-4-2	1-2-1	0-0-0	0-0-0	DNP-Inj	3-9-0	0-2-0	0-0-0
UCA	12/12/20	100-75	W	12-4-1	22-2-6	6-0-1	17-3-4	0-1-0	15-7-3	2-2-0	17-1-11	0-0-0	DNP	DNP	DNP-Inj	9-10-0	DNP	DNP
ORU	12/20/20	87-76	W	22-17-0	15-5-3	5-4-2	16-10-2	0-1-2	18-7-1	DNP	8-6-4	0-1-0	DNP	DNP	DNP-Inj	3-3-0	DNP	DNP
ACU	12/22/20	85-72	W	4-10-0	19-2-1	5-3-2	18-3-2	0-1-0	21-4-2	0-1-0	8-7-5	3-1-1	DNP	DNP	DNP-Inj	7-4-2	DNP	DNP
at AUB	12/30/20	97-85	W	4-4-1	21-3-2	0-2-1	23-6-2	4-1-1	16-6-1	0-2-1	12-3-4	0-0-0	DNP	DNP	DNP-Inj	17-5-0	0-0-0	DNP
MIZZOU	01/02/21	68-81	L	DNP-Inj	19-3-1	0-0-0	6-4-2	4-4-0	18-10-1	8-3-0	8-1-1	0-0-0	DNP	DNP	DNP-Inj	4-7-2	1-0-0	DNP
at UT	01/06/21	74-79	L	DNP-Inj	19-4-3	14-9-1	0-2-0	2-0-0	6-2-1	6-2-0	15-5-6	0-2-1	DNP	DNP	DNP-Inj	12-7-0	0-0-0	DNP
UGA	01/09/21	99-69	W	DNP-Inj	12-0-0	15-2-2	8-5-2	20-7-6	25-4-2	2-9-2	15-4-10	DNP-Inj	0-0-0	0-0-0	DNP-Inj	0-2-0	2-1-0	0-0-0
at LSU	01/13/21	76-92	L	DNP-Inj	22-5-1	2-7-1	14-4-0	4-3-2	18-6-2	7-10-1	6-1-1	DNP-Inj	DNP	DNP	DNP-Inj	3-2-0	0-0-0	DNP
at BAMA	01/16/21	59-90	L	5-1-1	5-1-0	1-2-0	3-2-1	5-6-1	28-9-1	0-2-1	10-4-3	DNP-Inj	DNP	DNP	DNP-Inj	0-0-0	2-4-0	DNP
AUB	01/20/21	75-73	W	10-5-2	2-1-0	3-0-1	22-3-2	10-4-2	5-5-2	7-7-2	14-4-5	DNP-Inj	DNP	DNP	DNP-Inj	2-3-0	0-0-0	DNP
at VANDY	01/23/21	92-71	W	12-7-2	5-5-2	6-3-1	7-3-4	6-2-1	26-8-2	0-1-1	25-5-8	DNP-Inj	DNP	DNP	DNP-Inj	5-3-1	DNP	DNP
OM	01/27/21	74-59	W	10-6-2	19-5-2	0-0-0	9-0-0	14-6-1	5-1-2	0-3-1	9-2-3	DNP-Inj	DNP	_	DNP-Inj	8-7-1	DNP	DNP
at OSU	01/30/21	77-81	L	18-7-4	13-3-2	0-0-0	5-4-2	12-4-1	17-4-1	0-4-1	3-0-2	DNP-Inj	DNP	_	DNP-Inj	9-4-0	DNP	DNP
MSU	02/02/21	61-45	W	10-10-1	9-3-2	0-0-0	0-1-0	10-8-2	13-7-1	0-0-0	6-3-5	DNP-Inj	DNP	_	DNP-Inj	13-8-2	0-0-0	DNP
at UK	02/09/21	81-80	W	9-4-3	11-2-2	5-3-0	2-0-1	4-2-3	14-7-0	9-7-0	15-4-3	DNP-Inj	DNP	_	DNP-Inj	12-4-0	DNP	DNP
at MIZZOU	02/13/21	86-81	WOT	19-6-3	2-1-0	3-1-0	8-4-2	8-4-3	16-5-1	4-2-3	14-4-4	DNP-Inj	DNP	_	DNP-Inj	12-4-2	DNP	DNP
UF	02/16/21	75-64	W	15-6-4	2-1-1	0-0-0	0-1-0	18-5-3	14-5-3	4-10-0	14-3-2	DNP-Inj	DNP	_	DNP	8-3-0	DNP	DNP
BAMA	02/24/21	81-66	W	11-12-2	12-2-3	DNP	0-0-0	5-3-1	24-5-4	13-8-0	12-4-4	DNP-Inj	DNP	_	DNP	2-1-0	2-2-1	DNP
LSU	02/27/21	83-75	W	19-10-1	18-6-1	0-0-0	3-0-0	15-5-6	18-8-5	8-6-2	2-6-2	DNP-Inj	DNP	_	DNP	0-1-0	DNP	DNP
at USC	03/02/21	101-73	W	22-8-2	21-5-5	6-0-2	15-1-2	4-8-2	28-7-2	DNP	2-1-1	DNP-Inj	0-0-0	_	0-1-0	3-6-1	0-0-0	DNP
TX A&M	03/06/21	87-80	W	11-4-1	9-4-2	0-0-0	0-0-0	12-6-5	28-5-2	DNP	22-7-4	DNP-Inj	DNP	_	DNP	DNP	5-2-0	DNP
vs MIZZOU	03/12/21	70-64	W	16-8-3	27-4-4	0-0-0	3-2-2	11-6-4	5-8-0	DNP	4-2-0	DNP-Inj	DNP	_	DNP	0-1-0	4-0-0	DNP
vs LSU	03/13/21	71-78	L	21-7-2	9-3-3	DNP	0-1-0	6-8-5	28-9-1	DNP	3-5-4	DNP-Inj	DNP	_	DNP	0-0-0	4-7-1	DNP
vs COLGATE	03/19/21	85-68	W	27-12-1	14-5-2	DNP	3-0-1	12-6-3	12-1-0	0-3-0	17-7-4	DNP-Inj	DNP	_	DNP	0-0-0	0-0-0	DNP
vs TX TECH	03/21/21	68-66	W	20-6-2	7-3-0	DNP	0-1-0	15-6-1	15-6-1	1-10-4	10-3-2	DNP-Inj	DNP	_	DNP	DNP	DNP	DNP
vs ORU	03/27/21	72-70	W	12-14-1	4-3-0	DNP	2-6-4	16-8-2	14-6-0	2-3-0	22-4-6	DNP-Inj	DNP	_	DNP	DNP	0-0-0	DNP

ARKANSAS RAZORBACKS

2020-21 STARTING LINEUPS

Date	Opponent						1st SUB(S)	Outcome
Nov. 25	Miss Valley St	Tate	Sills	Moody	Smith	Jackson	Notae / Williams	W, 142-62
Nov. 28	North Texas	Tate	Sills	Moody	Smith	Vanover	Robinson	W, 69-54
Dec. 2	UT Arlington	Tate	Sills	Moody	Smith	Vanover	Jackson	W, 72-60
Dec. 5	Lipscomb	Tate	Sills	Moody	Smith	Vanover	Williams	W, 86-50
Dec. 9	Southern	Tate	Sills	Moody	Smith	Vanover	Notae	W, 79-44
Dec. 12	Central Arkansas	Tate	Sills	Moody	Smith	Vanover	Notae	W, 100-75
Dec. 20	Oral Roberts	Tate	Sills	Moody	Smith	Vanover	Notae	W, 87-76
Dec. 22	Abilene Christian	Tate	Sills	Moody	Smith	Vanover	Notae	W, 85-72
Dec. 30	at Auburn	Tate	Sills	Moody	Smith	Vanover	Notae	W, 97-85
Jan. 2	Missouri	Tate	Sills	Moody	Davis	Vanover	Notae / Williams	L, 68-81
Jan. 6	at Tennessee	Tate	Sills	Moody	Williams	Vanover	Jackson	L, 74-79
Jan 9	Georgia	Tate	Davis	Moody	Jackson	Vanover	Williams	W, 99-69
Jan. 13	at LSU	Tate	Davis	Moody	Jackson	Vanover	Sills	L, 76-92
Jan. 16	at Alabama	Tate	Sills	Moody	Smith	Williams	Jackson	L, 59-90
Jan. 20	Auburn	Tate	Notae	Moody	Smith	Vanover	Davis	W, 75-73
Jan. 23	at Vanderbilt	Tate	Sills	Moody	Smith	Vanover	Williams / Davis	W, 92-71
Jan. 27	Ole Miss	Tate	Sills	Moody	Smith	Vanover	Davis / Williams	W, 74-59
Jan. 30	at Oklahoma St.	Tate	Sills	Moody	Smith	Vanover	Davis	L, 77-81
Feb. 2	Mississippi State	Tate	Davis	Moody	Smith	Vanover	Sills	W, 61-45
Feb. 9	at Kentucky	Tate	Davis	Moody	Smith	Vanover	Sills	W, 81-80
Feb. 13	at Missouri	Tate	Davis	Moody	Smith	Vanover	Sills / Notae W,	86-81 (ot)
Feb. 16	Florida	Tate	Davis	Moody	Smith	Vanover	Williams / Sills	W, 75-64
Feb. 24	Alabama	Tate	Davis	Moody	Smith	Vanover	Williams	W, 81-66
Feb. 27	LSU	Tate	Davis	Moody	Smith	Vanover	Notae	W, 83-75
Mar. 2	at South Carolina	Tate	Davis	Moody	Smith	Vanover	Notae	W, 101-73
Mar. 6	Texas A&M	Tate	Davis	Moody	Smith	Vanover	Notae	W, 87-80
Mar. 12	vs Missouri	Tate	Davis	Moody	Smith	Vanover	Notae/Jackson	W, 70-64
Mar. 13	vs LSU	Tate	Davis	Moody	Smith	Vanover	Henderson/Notae	L, 71-78
Mar. 19	vs Colgate	Tate	Davis	Moody	Smith	Vanover	Williams	W, 85-68
Mar. 21	vs Texas Tech	Tate	Davis	Moody	Smith	Williams	Notae	W, 68-66
Mar. 27	vs Oral Roberts	Tate	Davis	Moody	Smith	Williams	Notae / Sills	W, 72-70

RECORD	BY LINEUP:					RECORD B	Y STAF	RTER
Tate	Sills	Moody	Smith	Jackson	1-0	Tate	31	25-6
Tate	Sills	Moody	Smith	Vanover	10-1	Moody	31	25-6
Tate	Sills	Moody	Davis	Vanover	0-1	Smith	27	24-3
Tate	Sills	Moody	Williams	Vanover	0-1	Vanover	27	22-5
Tate	Davis	Moody	Jackson	Vanover	1-1	Davis	16	13-3
Tate	Sills	Moody	Smith	Williams	0-1	Sills	15	11-4
Tate	Notae	Moody	Smith	Vanover	1-0	Jackson	3	2-1
Tate	Davis	Moody	Smith	Vanover	10-1	Williams	3	1-2
Tate	Davis	Moody	Smith	Williams	2-0	Notae	1	1-0

RECORD BY		
Notae	15	13-2
Williams	9	8-1
Sills	6	5-1
Davis	4	3-1
Jackson	4	2-2
Henderson	1	0-1
Robinson	1	1-0



2020-21 SPECIALTY STATS (ARKANSAS/OPPONENT)

	Pts in	Pts Off	2nd	Fast			Lead		Best Ark		Best Opp	Ark	Орр	
Opponent	Paint	TO	Chance	Break	Bench	Ties	Chng	Ark Largest Lead	Run	Opp Largest Lead	Run	Led	Led	Gm Tied
MISS VALLEY ST	56 / 16	43 / 5	32 / 9	24 / 15	67 / 17	0	2	80 2:08 2nd	28-0	1 19:20 1st	8-0	37:56	1:54	0:10
NORTH TEXAS	26 / 34	20 / 11	14 / 4	14 / 12	18 / 18	3	0	20 16:11 2nd	10-0		9-0	36:51	-	3:09
UT ARLINGTON	28 / 14	20 / 10	21 / 6	11 / 4	8 / 18	4	2	21 13:05 2nd	13-0	3 17:25 1st	6-0	35:30	2:27	2:03
LIPSCOMB	38 / 16	7/7	20 / 10	18 / 4	41 / 24	0	0	42 6:30 2nd	12-0		9-0	39:47		0:13
SOUTHERN	32 / 26	21 / 11	21 / 6	16 / 8	30 / 19	0	0	35 0:18 2nd	17-0		6-0	39:40		0:20
CENTRAL ARK.	54 / 32	13 / 11	6/10	24 / 19	30 / 29	1	1	26 1:30 2nd	12-0	10 11:35 1st	7-0	27:18	11:20	1:22
ORAL ROBERTS	56 / 22	19 / 21	22 / 6	15 / 11	20 / 15	2	6	11 0:37 2nd	10-0	12 19:43 2nd	8-0	17:17	20:20	2:23
ABILENE CHRISTIAN	24 / 40	10 / 10	15/9	11 / 8	27 / 35	0	1	22 3:33 1st	11-0	1 19:30 1st	6-0	39:16	0:14	
at Auburn	36 / 20	27 / 11	16 / 14	22 / 20	25 / 29	2	2	12 0:01 2nd	10-0	1 16:00 1st	8-0	38:33	0:19	1:08
MISSOURI	22 / 34	15/9	11/9	13 / 9	28 / 10	3	2	2 9:16 1st	8-0	18 3:24 2nd	6-0	0:14	38:10	1:36
at Tennessee	36 / 36	4 / 19	2/6	8/9	35 / 22	5	5	7 9:23 1st	7-0	8 3:56 2nd	7-0	24:35	11:27	3:58
GEORGIA	34 / 38	25 / 8	9/6	29 / 18	24 / 18	3	7	35 6:00 2nd	12-0	5 18:33 1st	8-0	34:40	3:56	1:24
at LSU	34 / 48	18 / 18	21 / 25	14 / 12	43 / 10	1	1	4 18:53 1st	12-0	31 6:10 1st	18-0	2:49	36:34	0:37
at Alabama	30 / 28	6 / 16	11 / 12	8 / 20	13 / 38	1	1	2 19:42 1st	7-0	36 10:25 2nd	14-0	0:44	38:41	0:35
AUBURN	48 / 32	20 / 21	12 / 12	15 / 12	42 / 18	4	5	8 2:40 2nd	8-0	19 4:17 1st	9-0	10:47	25:17	3:56
at Vanderbilt	48 / 34	18 / 14	16/9	13 / 6	17 / 26	0	0	21 0:10 2nd	9-0		7-0	39:06		0:56
OLE MISS	34 / 24	15 / 15	14 / 11	10 / 8	33 / 11	3	2	20 10:06 2nd	9-0	4 15:54 1st	7-0	34:24	1:45	3:51
at Oklahoma St.	46 / 42	22 / 20	12 / 13	13 / 24	25 / 28	13	6	5 8:08 2nd	8-0	8 16:03 1st	8-0	5:38	25:46	8:32
MISSISSIPPI ST	34 / 12	25 / 4	14 / 8	16 / 4	9 / 19	2	2	19 1:06 2nd	12-0	13 9:09 1st	14-0	22:30	12:46	4:44
at Kentucky	32/20	12 / 4	6 / 11	15 / 11	27 / 19	6	13	12 6:11 2nd	11-0	6 16:19 1st	8-0	22:34	15:19	2:07
at Missouri	36 / 28	19 / 11	11 / 7	2 / 12	17 / 25	13	8	7 11:02 2nd	9-0	9 9:50 1st	8-0	16:43	21:53	6:23
FLORIDA	38 / 36	21 / 15	13 / 13	17 / 6	6 / 25	1	2	15 18:11 2nd	8-0	1 4:40 2nd	9-0	38:29	1:12	0:19
ALABAMA	36 / 28	17 / 17	10/9	10 / 10	27 / 24	4	6	16 5:22 2nd	11-0	6 18:08 2md	10-0	31:55	5:10	2:55
LSU	34 / 32	9/6	13 / 10	19 / 15	29 / 13	2	2	21 6:00 2nd	9-0	10 6:26 1st	8-0	16:08	21:58	1:54
at South Carolina	26 / 34	19 / 17	6/12	15 / 28	42 / 32	3	8	32 4:07 2nd	7-0	3 17:08 1st	6-0	34:48	4:01	1:11
TEXAS A&M	36 / 32	18 / 15	16 / 15	13 / 14	9/9	8	11	7 0:04 2nd	8-0	14 7:11 1st	8-0	9:07	26:12	4:41
vs Missouri	30 / 30	26 / 20	10 / 4	0/8	34 / 17	6	7	10 5:04 2nd	16-0	10 9:18 1st	7-0	19:22	17:50	2:48
vs LSU	38 / 36	20 / 21	6/17	8/6	13 / 16	5	7	8 13:32 1st	9-0	12 7:25 2nd	12-0	16:43	21:19	1:58
vs Colgate	34 / 18	34 / 15	15 / 7	21 / 5	17 / 26	6	7	17 0:16 2nd	19-0	14 5:28 1st	10-0	14:31	21:23	4:06
vs Texas Tech	28 / 20	4/5	10 / 13	4 / 10	7/6	3	4	13 9:04 2nd	70	10 10:34 1st	11-0	26:55	10:47	2:18
vs Oral Roberts	42 / 30	19 / 7	18 / 6	11 / 10	6/0	10	7	4 3:43 2nd	10-0	12 15:26 2nd	8-0	4:38	29:29	5:53

RED INDICATES LARGEST UA LEADS IN LOSS RED INDICATES LARGEST UA DEFICITS IN A WIN

DEFLECTIONS (ARK career Only)

Player	18-19	19-20	20-21	Career
Davis	-	-	160	160
Henderson	7	30	22	59
lyiola	-	-	-	-
Jackson	-	-	24	24
Moody	-	-	162	162
Notae	-	-	133	133
Robinson	-	-	4	4
Sills	60	82	105	247
Smith	-	-	158	158
Tate	-	-	142	142
Vanover	-	-	104	104
Williams	-	-	81	81

MOST IN A GAME 2020-21:

15 Smith (FLA) 14 Smith (UNT)

11 Moody (UGA ● vs MIZ) Tate (vs LSU)

10 Smith (LSU) Vanover (UNT • SOU) Moody (MSU • vs LSU)
Davis (@AUB • UGA • vs LSU)
9 Sills (MVSU • @AUB)
Williams (AUB)

Vanover (LIP)

Smith (TXAM)

Williams (LSU) Sills (UTA ● UCA) Tate (MSU)

Davis (MIZ • @ LSU) Tate (AUB ● @ VAN) Smith (COL)

CHARGES DRAWN (Arkansas career Only)

Player	18-19	19-20	20-21	Career
Davis	-	-	2	2
Henderson	0	1	0	1
lyiola	-	-	-	-
Jackson	-	-	2	2
Moody	-	-	14	14
Notae	-	-	6	6
Robinson	-	-	2	2
Sills	3	5	5	13
Smith	-	-	6	6
Tate	-	-	12	12
Vanover	-	-	0	0
Williams	-	-	15	15
Williams	-	-	15	15

MOST IN A GAME 2020-21: 5 Moody (vs MIZ)

DUNKS (Arkansas career Only)

Player	18-19	19-20	20-21	Career
Davis	-	-	5	5
Henderson	2	7	7	16
lyiola	-	-	-	-
Jackson	-	-	1	1
Moody	-	-	10	10
Notae	-	-	3	3
Robinson	-	-	0	0
Sills	1	2	4	7
Smith	-	-	35	35
Tate	-	-	5	5
Vanover	-	-	20	20
Williams	-	-	2	2







36.4%

0.0%

62 Mississippi Valley State 30 32 ARKANSAS 61 81 61 81

Nov. 26, 2020 • Fayetteville, Ark. • Bud Walton Arena





Nov. 28, 2020 • Fayetteville, Ark. • Bud Walton Arena

ARKANSAS

27 27 38

Effort. Energy. Enthusiasm.

Mississippi Valley 62 • 0-1

			Total	3-Ptr		Re	boun	ds .							
##	Player		FG-FGA	FG-FGA	FT-FTA	Off	Def	Tot	PF	TP	Α	TO	Blk	Stl	Min
13	Ronald Williams	f	0-1	0-0	0-0	1	3	4	5	0	0	2	0	0	11
00	Treylan Smith	g	3-9	1-3	0-0	1	1	2	4	7	1	3	2	0	15
02	Kam'Ron Cunningham	g	5-17	3-9	0-2	1	1	2	1	13	2	5	0	0	37
03	Caleb Hunter	g	3-9	3-5	1-2	2	1	3	4	10	1	2	1	0	28
11	Terry Collins	g	6-18	3-12	0-0	1	1	2	2	15	3	6	1	2	36
01	Alexander Perry		2-7	1-4	2-2	1	4	5	2	7	3	1	1	0	26
10	Devin Gordon		4-9	2-6	0-0	2	2	4	4	10	0	1	0	0	23
21	Quoiren Walden		0-1	0-0	0-0	1	1	2	1	0	1	0	1	1	9
23	Donalson Fanord		0-1	0-0	0-0	1	4	5	3	0	1	1	0	0	15
	Team					0	4	4							
	Totals	П	23-72	13-39	3-6	11	22	33	26	62	12	21	6	3	200

35.3%

29.4% 60.0%

Game: 13-39 Game: 3-6

50.0%

2nd half: 12-34

2nd half: 5-17

2nd half: 3-5

Arkansas 142 • 1-0

FG % 1st Half: 11-38

3FG % 1st Half: 8-22 FT % 1st Half: 0-1

			Total	3-Ptr		Re	boun	ds							
##	Player		FG-FGA	FG-FGA	FT-FTA	Off	Def	Tot	PF	TP	Α	TO	Blk	Stl	Min
00	Justin Smith	f	6-9	0-0	1-3	3	1	4	0	13	2	0	0	3	20
02	Vance Jackson Jr.	f	5-9	4-6	1-1	2	5	7	0	15	0	1	0	0	15
11	Jalen Tate	f	4-7	2-3	2-3	1	4	5	3	12	6	2	0	1	17
03	Desi Sills	g	8-10	2-3	1-1	1	1	2	0	19	2	0	0	3	19
05	Moses Moody	g	3-12	1-6	9-10	2	1	3	3	16	2	0	0	3	24
01	JD Notae		3-7	2-5	5-8	2	3	5	4	13	7	1	0	0	24
04	Davonte Davis		2-5	0-1	1-1	1	2	3	1	5	2	1	0	0	12
10	Jaylin Williams		3-5	2-4	1-1	2	8	10	0	9	1	1	0	0	20
12	Khalen Robinson		5-8	3-5	2-2	0	2	2	0	15	3	1	0	1	18
13	Emeka Obukwelu		0-1	0-1	0-0	0	1	1	0	0	1	0	0	0	3
14	Brandon Kimble		0-0	0-0	0-0	0	1	1	0	0	0	0	0	0	1
23	Connor Vanover		8-11	4-5	3-3	3	5	8	0	23	0	0	3	0	19
24	Ethan Henderson		1-1	0-0	0-0	2	1	3	1	2	0	0	1	0	7
33	Bryson Morehead		0-1	0-1	0-0	0	0	0	0	0	0	0	0	0	1
	Team					1	3	4							
	Totals		48-86	20-40	26-33	20	38	58	12	142	26	7	4	11	200
	FG % 1st Half: 22-39						48-86		5.8%						Deadball
	3FG % 1st Half: 12-19						20-40		0.0%					F	tebounds 3.2
	FT % 1st Half: 5-10	50.0% 2	nd half: 21	I-23 91	3% Ga	me:	26-33	7	8.8%						3,2

Officials: Michael Swaboda, Matt Jarman, K.B. Burdette Jr Technical fouls: Mississippi Valley-None. Arkansas-None Attendance: 4400

Score by periods	1s	t 2nd	Total
Mississippi Valley	30	32	62
Arkansas	63	1 81	142

Last FG - MVSU 2nd-01:37, ARK 2nd-01:03. Largest lead - MVSU by 1 1st-19:20, ARK by 80 2nd-02:08. MVSU led for 01:54. ARK led for 37:56. Game was tied for 00:10

Score tied - 0 times. Lead changed - 2 times.







44 28

60 72





Fast Break 15 24 Bench 17 67





50 Lipscomb ARKANSA ARKANSAS

24 26 46 40 Dec. 5, 2020 • Fayetteville, Ark. • Bud Walton Arena

86 50 86



UT Arlington 60 • 1-3

GAME 3

			Total	3-Ptr		Rel	bound	ds							
##	Player		FG-FGA	FG-FGA	FT-FTA	Off	Def	Tot	PF	TP	Α	TO	Blk	Stl	Min
10	Fredelin De La Cruz	f	5-8	1-1	0-1	4	2	6	1	11	0	2	1	1	14
23	Patrick Mwamba	f	0-4	0-2	0-0	1	3	4	2	0	0	0	1	1	16
04	David Azore	g	2-4	1-1	0-0	0	1	1	3	5	0	1	0	1	16
13	Shahada Wells	g	6-11	3-4	2-4	1	2	3	2	17	3	3	0	1	28
20	Nicolas Elame	g	4-14	0-1	1-2	0	0	0	1	9	3	2	0	1	33
01	Sam Griffin		2-5	0-2	4-4	0	2	2	0	8	0	1	0	1	18
02	Jordan Phillips		1-1	1-1	0-0	0	0	0	2	3	1	1	0	1	11
03	Carson Bischoff		1-4	1-4	0-0	0	2	2	1	3	0	0	0	0	12
05	Brandyn Talbot		0-2	0-2	0-1	0	1	1	1	0	0	0	0	0	9
12	Lazaro Rojas		0-0	0-0	2-2	0	1	1	2	2	0	0	0	0	8
14	Davis Steelman		0-0	0-0	0-0	1	2	3	1	0	0	0	0	0	7
21	Tre Jones		0-0	0-0	0-0	0	1	1	1	0	0	1	1	0	11
33	McKade Marquis		0-0	0-0	0-0	0	0	0	0	0	0	0	0	0	1
35	Grayson Carter		0-1	0-1	2-2	2	0	2	1	2	0	1	0	0	16
	Team					1	3	4				1			
	Totals		21-54	7-19	11-16	10	20	30	18	60	7	13	3	7	200

3FG % 1st Half: FT % 1st Half: Arkansas 72 • 3-0

			Total	3-Ptr		Re	boun	ds							
##	Player		FG-FGA	FG-FGA	FT-FTA	Off	Def	Tot	PF	TP	Α	то	Blk	Stl	Min
00	Justin Smith	f	4-15	0-2	3-4	6	3	9	3	11	2	2	0	1	35
11	Jalen Tate	f	6-12	1-3	1-1	3	3	6	2	14	4	1	1	1	33
23	Connor Vanover	f	5-6	2-3	0-0	1	1	2	1	12	0	0	2	1	12
03	Desi Sills	g	1-6	0-3	1-2	1	2	3	2	3	2	1	0	4	31
05	Moses Moody	g	7-12	2-3	8-10	3	6	9	3	24	1	2	0	0	32
01	JD Notae		1-5	1-3	2-2	0	2	2	0	5	1	1	0	0	12
02	Vance Jackson Jr.		0-5	0-3	0-0	1	4	5	0	0	1	3	0	0	20
10	Jaylin Williams		0-0	0-0	0-0	1	2	3	0	0	0	1	1	1	12
12	Khalen Robinson		1-1	1-1	0-0	0	0	0	5	3	1	0	0	0	13
	Team					1	3	4							
	Totals		25-62	7-21	15-19	17	26	43	16	72	12	11	4	8	200

33.3% 14.3% 77.8%

FG % 1st Half: 15-32 46.9% 3FG % 1st Half: 6-14 42.9% FT % 1st Half: 8-10 80.0% Officials: Hunter Allen, Brian O'Connell, Don Daily Technical fouls: UT Arlington-TEAM. Arkansas-None. Attendance: 4400

Score by periods	1st	2nd	Total
UT Arlington	33	27	60
Arkansas	44	28	72

Last FG - UTA 2nd-00:18, ARK 2nd-00:39. Largest lead - UTA by 3 1st-17:25, ARK by 21 2nd-13:05. UTA led for 02:27. ARK led for 35:30. Game was tied for 02:03.

North Texas 54 • 1-1

			Total	3-Ptr		Re	boun	ds							
##	Player		FG-FGA	FG-FGA	FT-FTA	Off	Def	Tot	PF	TP	Α	TO	Blk	StI	Min
13	Thomas Bell	f	4-8	0-1	0-0	0	3	3	2	8	1	3	0	0	17
24	Zachary Simmons	f	5-10	0-1	0-0	1	6	7	3	10	2	3	1	0	28
00	James Reese	g	2-12	1-5	0-0	2	3	5	0	5	1	1	0	0	33
01	Mardrez McBride	g	2-6	0-2	4-4	1	6	7	1	8	1	2	1	0	30
03	Javion Hamlet	g	1-4	0-0	3-4	1	2	3	3	5	4	2	0	1	30
04	Jalen Jackson		3-6	0-1	0-0	0	2	2	0	6	1	1	0	0	16
11	JJ Murray		0-0	0-0	0-0	0	0	0	0	0	0	0	0	0	1
15	Rubin Jones		0-3	0-2	0-2	2	0	2	4	0	0	3	0	1	22
22	Larry Wise		0-2	0-0	0-0	1	1	2	2	0	0	1	0	0	8
34	Terence Lewis II		4-7	1-1	3-3	2	2	4	2	12	0	0	0	3	15
	Team					0	1	1							
	Totals		21-58	2-13	10-13	10	26	36	17	54	10	16	2	5	200
	FG % 1st Half: 11-30 3FG % 1st Half: 1-6					me: me:	21-58 2-13		6.2%						Deadball Rebounds

Game: 2-13 Game: 10-13

Arkansas 69 • 2-0

3FG % 1st Half: 1-6 FT % 1st Half: 4-4

			Total	3-Ptr		Re	boun	ds							
##	Player		FG-FGA	FG-FGA	FT-FTA	Off	Def	Tot	PF	TP	Α	TO	Blk	Stl	Min
00	Justin Smith	f	7-13	2-3	2-6	3	3	6	2	18	1	2	1	3	36
11	Jalen Tate	f	1-5	0-0	0-0	2	2	4	4	2	2	3	0	1	26
23	Connor Vanover	f	3-4	0-1	0-0	2	14	16	2	6	2	2	6	0	34
03	Desi Sills	g	4-7	1-3	5-8	0	3	3	2	14	1	5	0	1	36
05	Moses Moody	g	2-9	1-4	6-6	1	1	2	1	11	1	1	1	3	29
01	JD Notae		6-14	2-8	2-4	2	4	6	2	16	3	3	0	1	24
02	Vance Jackson Jr.		0-2	0-2	0-0	0	0	0	0	0	0	0	0	0	9
12	Khalen Robinson		0-1	0-1	2-2	0	0	0	1	2	0	0	0	0	6
	Team					2	1	3							
	Totals		23-55	6-22	17-26	12	28	40	14	69	10	16	8	9	200
	FG % 1st Half: 12-29						23-55		1.8%						Deadball
	3FG % 1st Half: 3-13 FT % 1st Half: 11-15					me: me:	6-22 17-26		7.3% 5.4%					1	tebounds 3

Officials: Randy Heimerman, Jason Baker, Tony Greene Technical fouls: North Texas-TEAM, Arkansas-None Attendance: 4400

Score by periods	1st	2nd	Total
North Texas	27	27	54
Δrkansas	38	31	69

Last FG - UNT 2nd-00:30, ARK 2nd-03:47. Largest lead - UNT None, ARK by 20 2nd-16:11. UNT led for 00:00. ARK led for 36:51. Game was tied for 03:09.

Lead changed - 0 times.

Lipscomb 50 • 1-3

GAME 4

			Total	3-Ptr		Re	boun	ds							
##	Player		FG-FGA	FG-FGA	FT-FTA	Off	Def	Tot	PF	TP	Α	TO	Blk	Stl	Min
23	Ahsan Asadullah	с	4-11	0-0	2-4	3	3	6	2	10	2	1	0	0	24
01	Greg Jones	g	1-6	1-5	1-2	0	1	1	1	4	1	0	0	0	24
03	Romeao Ferguson	g	0-5	0-0	2-4	0	1	1	0	2	1	2	0	2	18
10	Jake Wolfe	g	1-7	1-2	2-3	0	2	2	3	5	0	3	0	1	19
25	Miles Miller	g	2-8	1-4	0-2	0	3	3	1	5	2	0	0	1	24
04	Tanner Shulman		0-3	0-3	0-0	0	1	1	0	0	0	0	0	1	10
05	Kaleb Coleman		2-5	1-2	3-4	2	3	5	2	8	1	0	0	1	14
11	Alex Jones		1-3	1-1	0-0	0	0	0	0	3	1	0	0	0	16
12	Carson Cary		3-6	0-2	0-0	0	2	2	0	6	0	1	0	0	21
13	Parker Hazen		1-5	0-2	4-6	3	7	10	2	6	1	0	0	1	27
22	Jacob Hobbs		0-0	0-0	1-2	0	0	0	0	1	0	0	0	0	3
	Team					0	1	1							
	Totals		15-59	5-21	15-27	8	24	32	11	50	9	7	0	7	200
	FG % 1st Half: 8-27	29.6% 2	nd half: 7	-32 21	.9% Ga	me:	15-59	2	5.4%						Deadball
	3FG % 1st Half: 3-8	37.5% 2	nd half: 2	-13 15	.4% Ga	me:	5-21	2	3.8%					F	Rebounds
	FT % 1st Half: 5-10	50.0% 2	nd half: 10	0-17 58	8% Ga	me:	15-27	5	5.6%						4,1

Arkansas 86 • 4-0

~	alisas 00 - 4 -0														
			Total	3-Ptr		Re	bound	ds							
##	Player		FG-FGA	FG-FGA	FT-FTA	Off	Def	Tot	PF	TP	Α	TO	Blk	StI	Min
00	Justin Smith	f	3-5	0-1	3-4	1	5	6	1	9	0	2	1	0	18
11	Jalen Tate	f	3-4	0-0	0-0	1	3	4	3	6	3	2	1	0	13
23	Connor Vanover	f	2-8	2-8	0-0	0	9	9	0	6	1	0	4	1	15
03	Desi Sills	g	2-4	1-2	1-2	0	4	4	0	6	2	0	0	0	13
05	Moses Moody	g	7-8	2-3	2-3	3	5	8	2	18	3	1	0	1	24
01	JD Notae		5-12	2-7	0-0	1	3	4	5	12	1	3	0	0	22
02	Vance Jackson Jr.		3-9	2-7	2-2	0	3	3	0	10	1	1	0	0	23
04	Davonte Davis		2-2	0-0	0-0	2	1	3	2	4	1	1	0	1	15
10	Jaylin Williams		2-5	1-3	1-1	1	6	7	4	6	1	2	0	0	18
12	Khalen Robinson		2-6	1-3	0-0	0	2	2	3	5	4	0	0	1	21
13	Emeka Obukwelu		0-0	0-0	0-0	0	0	0	0	0	0	0	0	0	3
14	Brandon Kimble		0-0	0-0	0-0	0	0	0	0	0	0	0	0	0	1
24	Ethan Henderson		2-3	0-0	0-0	1	3	4	1	4	0	0	1	0	14
	Team					0	0	0							
	Totals		33-66	11-34	9-12	10	44	54	21	86	17	12	7	4	200
	FG % 1st Half: 17-35 48.6	% 21	nd half: 16	5-31 51.	.6% Ga	me:	33-66	5	0.0%						Deadball
	3FG % 1st Half: 7-20 35.0						11-34		2.4%					F	tebounds
	FT % 1st Half: 5-6 83.3	% 21	nd half: 4	l-6 66.	.7% Ga	me:	9-12	7	5.0%						1

Largest lead - LIPS None, ARK by 42 2nd-06:30. LIPS led for 00:00. ARK led for 39:47. Game was tied for 00:13.

Last FG - LIPS 2nd-01:18. ARK 2nd-00:00

Score by periods	1st	2nd	Total
Lipscomb	24	26	50
Arkansas	46	40	86

Score tied - 0 times Lead changed - 0 times.

2nd half: 10-30





SOUTHERN ADVANCES ARKANSAS

20 24 42 37



75 CENTRAL ARKANSAS

35 40 41 59

57 100

Dec. 9, 2020 • Fayetteville, Ark. • Bud Walton Arena

30	utnern 0. 44 • 0-3														
			Total	3-Ptr		Re	bound	ds							
nn	Player		FG-FGA	FG-FGA	FT-FTA	Off	Def	Tot	PF	TP	Α	TO	Blk	Stl	Min
40	Damiree Burns	f	4-11	0-1	0-0	2	3	5	1	8	0	1	0	0	21
35	Kirk Parker	С	0-4	0-0	0-0	2	2	4	0	0	0	1	0	0	12
01	Ahsante Shivers	g	0-9	0-5	0-0	1	3	4	1	0	0	1	0	2	29
05	Jayden Saddler	g	4-8	1-1	0-0	1	5	6	2	9	1	4	0	1	31
20	Lamarcus Lee	g	4-9	0-4	0-0	1	2	3	1	8	0	2	0	1	27
00	Terrell Williams		0-0	0-0	0-0	0	1	1	0	0	0	0	0	0	7
02	Harrison Henderson		0-1	0-0	0-0	0	1	1	1	0	0	0	0	0	4
04	Isaiah Rollins		0-0	0-0	0-0	0	0	0	0	0	1	1	0	0	4
10	Delor Johnson		2-5	0-0	4-4	0	2	2	0	8	0	0	0	1	13
11	DeSean Woods		0-2	0-2	0-0	0	1	1	5	0	2	2	0	0	9
13	Micah Bradford		0-1	0-0	0-0	0	0	0	2	0	0	0	0	0	2
22	Andre Allen		3-5	0-0	1-2	1	2	3	4	7	0	1	0	1	12
23	James Edwards		0-0	0-0	0-0	0	1	1	1	0	0	1	0	0	2
24	Andre Toure		0-2	0-0	0-0	0	0	0	1	0	1	0	0	0	5
25	Samkelo Cele		0-3	0-0	0-0	0	4	4	0	0	0	0	0	0	13
32	Jamarcus Jones		1-3	0-0	2-4	0	0	0	2	4	0	0	0	0	9
	Team					2	2	4				1			
	Totals		18-63	1-13	7-10	10	29	39	21	44	5	15	0	6	200
	FG % 1st Half: 9-33 2	7.3% 2r	nd half: 9	30 30.	0% Ga	me:	18-63	2	8.6%						Deadball
	3FG % 1st Half: 1-8 1	2.5% 2r	nd half: 0	l-5 0.	0% Ga	me:	1-13		7.7%					R	ebounds
	FT % 1st Half: 1-2 5	0.0% 2r	nd half: 6	i-8 75.	0% Ga	me:	7-10	7	0.0%						3

Arkansas 79 ● 5-0

AI	Kalisas / 3 • 3-U														
			Total	3-Ptr		Re	bound	ds							
nn	Player		FG-FGA	FG-FGA	FT-FTA	Off	Def	Tot	PF	TP	Α	TO	Blk	Stl	Min
00	Justin Smith	f	4-9	0-1	3-6	3	1	4	1	11	2	2	1	0	27
11	Jalen Tate	f	5-9	1-4	1-2	0	4	4	1	12	2	2	0	2	25
23	Connor Vanover	f	1-4	1-3	0-0	0	9	9	1	3	0	0	3	3	20
03	Desi Sills	g	4-7	3-5	0-1	0	3	3	0	11	5	0	1	1	21
05	Moses Moody	g	5-10	2-4	0-0	3	2	5	1	12	2	2	1	0	26
01	JD Notae		5-11	2-8	0-1	0	2	2	1	12	0	0	0	1	15
02	Vance Jackson Jr.		1-4	1-4	0-0	2	0	2	2	3	2	1	0	0	14
04	Davonte Davis		5-8	1-1	3-3	3	4	7	1	14	2	1	0	0	16
10	Jaylin Williams		0-1	0-1	0-2	0	2	2	1	0	0	1	2	0	13
12	Khalen Robinson		0-4	0-2	1-2	0	2	2	1	1	1	2	0	1	14
13	Emeka Obukwelu		0-0	0-0	0-0	0	0	0	0	0	0	0	0	0	1
14	Brandon Kimble		0-0	0-0	0-0	0	0	0	0	0	0	1	0	0	2
24	Ethan Henderson		0-0	0-0	0-0	1	1	2	0	0	0	0	0	0	5
33	Bryson Morehead		0-0	0-0	0-0	0	0	0	0	0	0	0	0	0	1
	Team					1	3	4							
	Totals		30-67	11-33	8-17	13	33	46	10	79	16	12	8	8	200
	FG % 1st Half: 17-36	47.2% 21	nd half: 13	3-31 41.	.9% Ga	me:	30-67	4	4.8%						Deadball
	3FG % 1st Half: 4-16	25.0% 21	nd half: 7	-17 41.	2% Ga	me:	11-33	3	3.3%					F	Rebounds
	FT % 1st Half: 4-7	57 1% 2	nd half· 4	-10 40	0% Ga	me.	8-17	4	7 1%						4.7

Officials: Errol Lewis,Randy Heimerman,Jason Baker Technical fouls: Southern U.-None. Arkansas-None. Attendance: 3256

Score by periods	1st	2nd	Total
Southern U.	20	24	44
Arkansas	42	37	79

Last FG - SU 2nd-04:03, ARK 2nd-00:18. Largest lead - SU None, ARK by 35 2nd-00:18. SU led for 00:00. ARK led for 39:40. Game was tied for 00:20.

Ī	44	Points	Paint	T/O	Chance	Break	Bencl
	79	SU	26	11	6	8	19
		ARK	32	22	22	16	30
			Sco	re tied - 0	times.		
			Lea	d change	d - 0 times.		
1	L.						

GAME 7



Oral Roberts 76 ARKANSAS

40 36 30 57

76 87









41 38

72 **85** 85





Oral Boherts 76 • 3-5

		Total	3-Ptr			DUN	ds							
	Player	FG-FGA	FG-FGA	FT-FTA	Off	Def	Tot	PF	TP	A	то	Bik	댔	Min
	Kevin Obanor	7-12	0-1	7-8	2	8	10	2	21	0	2	1	1	36
02	Kareem Thompson	5-14	3-6	0-0	2	4	6	2	13	3	2	1	0	34
•	Max Abmas	4-11	1-6	2-3	0	D	0	4	11	4	2	a	3	33
10	RJ Glasper	5-13	1-6	3-4	0	4	4	4	14	2	2	0	0	33
11	Carlos Jurgens	0-2	0-1	4-6	0	1	1	2	4	1	2	a	3	18
14	DeShang Weaver	4-7	3-6	0-0	0	5	5	5	11	1	1	3	1	24
72	Francis Lacis	0.4	0-2	2-3	2	1	3	3	2	0	1	2	1	19
23	Sheldon Stevens	0-1	0-1	0-0	0	0	0	0	0	0	0	0	1	3
	Team				1	2	3				1			
	Totals	25-64	8-29	18-24	7	25	32	22	76	11	13	7	10	200

Arkansas 87 • 7-0

		Total	3-Ptr		, RE	boun	ds							
m	Player	FIG-FIGA	FG-FGA	FT-FTA	Off	Def	Tot	PF	TP		то	Bik	앺	Min
-	Justin Smith r	9-20	0-3	4-5	10	7	17	2	22	0	3	1	2	39
11	Jalen Tate f	4-10	0-1	0-0	3	3	6	4	8	4	5	0	1	39
23	Cornor Vanover r	1-5	1-3	6-0	1	2	3	0	3	0	0	a	0	9
03	Desi Sills 5	6-13	1-4	3-4	4	6	10	3	16	2	1	1	1	34
	Moses Mondy 5	7-12	1-4	3-6	4	3	7	1	18	1	2	1	1	28
01	JD Notae	4-13	0-6	7-8	0	5	5	2	15	3	2	3	1	30
100	Vance Jackson Jr.	1-3	1-3	2-4	1	3	4	1	5	2	0	a	1	10
04	Davonte Davis	0-1	0-0	0-0	0	1	1	3	0	2	1	0	1	9
12	Chalen Robinson	0-0	0-0	6-0	0	1	1	2	D	0	0	1	0	2
	Team				1	3	4				1			
	Totals	32-77	4-24	19-27	24	34	52	18	27	14	15	7	2	200

FG% 1st Half: 12-40 FG% 1st Half: 2-15 FT% 1st Half: 4-7

Score by periods	14	200	Total
Oral Roberts	4	36	76
Artemen	30	57	87

30 O Y

Lock PG - CHU Zaut-02-19, ARX Zaut-02-19. Longost beat - CRU by 12 19-04-29, AMX by 11 Zaut-00-97. CRU led for 20-29. ARX hed for 17-17. Genee: was fixed for 02-29.



Central Arkansas 75 • 0-4

Samson George

Rylan Bergersen

Khaleem Bennett

Kragen Bradley

Eddy Kayouloud Brendan Simmons

Jonas Munson

24 Jared Chatham

SK Shittu Masai Olowokere

Trev South



FG-FGA 0-0 0-0

Total Rebounds FG-FGA FT-FTA Off Def Tot 3-11 2 8 10 4-12 4 3 0 0 0 0 0 1 1-4 0-1 2-4 4-11 4-4 3-8 1-1 2-2 2-2 35 13 0-0 0-0 0-0 n 0-0 0-0 0-0 0-0 1 1 0 0 0 0 0 0 0 0 0 0 0 1 0 3-7 1-1 1-2 1-1 0-0 1 0-0 0-0 0-0 0 0 0 0 3-7 2-5 0-0 19

Dec. 12, 2020 • Fayetteville, Ark. • Bud Walton Arena

FG % 1st Half: 15-32 3FG % 1st Half: 5-13 FT % 1st Half: 0-0 2nd half: 4-13 2nd half: 10-12

34 Jaxson Baker

Ar	kansas 100 • 6-0														
			Total	3-Ptr		Re	boun	ds							
##	Player		FG-FGA	FG-FGA	FT-FTA	Off	Def	Tot	PF	TP	Α	TO	Blk	Stl	Min
00	Justin Smith	f	6-14	0-3	0-0	1	3	4	4	12	1	2	2	0	27
11	Jalen Tate	f	6-8	3-5	2-2	0	1	1	1	17	11	0	1	1	30
23	Connor Vanover	f	4-8	1-2	0-0	1	9	10	1	9	0	1	2	0	27
03	Desi Sills	g	7-12	1-3	2-3	2	1	3	4	17	4	2	1	3	30
05	Moses Moody	g	6-11	3-7	0-0	0	7	7	1	15	3	1	1	2	35
01	JD Notae		8-18	4-10	2-2	0	2	2	1	22	6	1	1	3	27
02	Vance Jackson Jr.		3-4	0-0	0-0	0	0	0	3	6	1	0	0	1	13
04	Davonte Davis		0-1	0-0	0-0	0	1	1	0	0	0	0	0	0	7
10	Jaylin Williams		0-0	0-0	2-2	2	0	2	0	2	0	0	0	0	2
12	Khalen Robinson		0-0	0-0	0-0	0	0	0	0	0	0	1	0	0	2
	Team					1	4	5							
	Totals		40-76	12-30	8-9	7	28	35	15	100	26	8	8	10	200
	FG % 1st Half: 17-38	44.7% 2	nd half: 2	3-38 60.	5% Ga	me:	40-76	5	2.6%						Deadball
	3FG % 1st Half: 6-17					me:	12-30		0.0%					F	Rebounds
	FT % 1st Half: 1-2	50.0% 2	nd half:	7-7 100.	.0% Ga	me:	8-9	8	8.9%						0,3

Officials: Garrick Shannon,Keith Patterson,Wil Howard Technical fouls: Central Arkansas-None. Arkansas-None Attendance: 4189

Score by periods	1st	2nd	Total
Central Arkansas	35	40	75
Arkansas	41	59	100

Last FG - UCA 2nd-00:24, ARK 2nd-01:30. Largest lead - UCA by 10 1st-11:35, ARK by 26 2nd-01:30. UCA led for 11:20. ARK led for 27:18. Game was tied for 01:22. Score tied - 1 time. Lead changed - 1 time.

E 8	- A		Abilene Christian	31
THE STREET	1 117		ARKANSAS	41
18000	_	Dec. 2	0, 2020 • Fayettevi	ille, Ark.

			Total	3-Ptr		Re	boun	ds							
##	Player		FG-FGA	FG-FGA	FT-FTA	Off	Def	Tot	PF	TP	Α	TO	Blk	Stl	Min
32	Joe Pleasant	f	4-8	0-2	2-4	0	3	3	1	10	0	0	1	1	20
34	Kolton Kohl	c	5-9	0-1	1-3	4	0	4	0	11	0	1	0	0	15
04	Damien Daniels	g	0-2	0-1	0-0	0	2	2	4	0	1	0	0	0	22
10	Reggie Miller	g	2-5	0-2	0-0	2	4	6	4	4	3	2	0	0	21
20	Coryon Mason	g	5-12	0-3	2-4	0	2	2	2	12	4	0	0	1	33
01	Logan McLaughlin		0-1	0-1	0-0	0	1	1	0	0	0	1	0	0	6
03	Airion Simmons		4-9	1-3	0-0	1	4	5	1	9	0	2	0	0	18
05	Cameron Steele		0-0	0-0	0-0	0	0	0	0	0	0	0	0	0	0+
11	Tobias Cameron		0-0	0-0	0-0	0	0	0	0	0	1	0	0	0	5
12	Mahki Morris		2-4	0-1	2-2	1	0	1	4	6	1	2	0	0	13
15	Immanuel Allen		1-2	0-1	0-0	0	1	1	2	2	2	3	2	0	24
42	Clay Gayman		6-9	4-7	2-2	0	0	0	1	18	1	1	1	1	23
	Team					0	3	3							
	Totals		29-61	5-22	9-15	8	20	28	19	72	13	12	4	3	200
	FG % 1st Half: 13-33	39.4% 2	nd half: 16	5-28 57.	1% Ga	me:	29-61	4	7.5%						Deadball
	3FG % 1st Half: 1-11	9.1% 2	nd half: 4	-11 36.	.4% Ga	me:	5-22	2	2.7%					F	Rebounds
	FT % 1st Half: 4-7	57.1% 2	nd half: 5	5-8 62.	.5% Ga	me:	9-15	6	0.0%						4,1

Arkansas 85 • 8-0

			Total	3-Ptr		Re	bound	ds							
uu	Player		FG-FGA	FG-FGA	FT-FTA	Off	Def	Tot	PF	TP	Α	TO	Blk	Stl	Min
00	Justin Smith	f	1-6	0-0	2-2	3	7	10	3	4	0	1	0	1	25
11	Jalen Tate	f	3-8	0-2	2-4	5	2	7	2	8	5	4	0	1	26
23	Connor Vanover	f	2-5	0-2	3-3	1	3	4	2	7	2	1	0	0	26
03	Desi Sills	g	5-11	2-6	6-7	0	3	3	4	18	2	2	0	2	27
05	Moses Moody	g	6-10	3-5	6-8	3	1	4	1	21	2	0	2	0	37
01	JD Notae		6-12	3-6	4-4	0	2	2	3	19	1	3	0	1	21
02	Vance Jackson Jr.		2-5	1-4	0-0	0	3	3	1	5	2	0	2	0	22
04	Davonte Davis		0-1	0-0	0-0	0	1	1	2	0	0	1	0	1	5
10	Jaylin Williams		0-0	0-0	0-0	0	1	1	0	0	0	0	1	0	4
12	Khalen Robinson		1-1	0-0	1-2	0	1	1	0	3	1	1	0	0	7
	Team					2	1	3							
	Totals		26-59	9-25	24-30	14	25	39	18	85	15	13	5	6	200
	FG % 1st Half: 14-26 3FG % 1st Half: 4-11 FT % 1st Half: 15-20	36.4% 2	nd half: 5	-14 35.	7% Ga	me:	26-59 9-25 24-30	3	4.1% 6.0% 0.0%						Deadball tebounds 4,1

Officials: Chris Ford,R.B. Clyburn,John Hampton Technical fouls: Abilene Christian-None. Arkansas-None. Attendance: 4110

Score by periods	1st	2nd	Total
Abilene Christian	31	41	72
Arkansas	47	38	85

Last FG - ACU 2nd-01:03, ARK 2nd-01:23. Largest lead - ACU by 1 1st-19:30, ARK by 22 1st-03:33. ACU led for 00:14. ARK led for 39:16. Game was tied for 00:30.

Off T/O 10 10 2nd Fast Chance Break 9 8 15 11

Score tied - 0 times. Lead changed - 1 time.





ARKANSAS Auburn

41 44





44.4%

2nd half: 12-24

2nd half: 4-11 2nd half: 20-24

01 #12/12 Missouri

33 48

Effort. Energy. Enthusiasm.



Rebounds 7,1

Arkansas 97 • 9-0,1-0 SEC

	,														
			Total	3-Ptr		Re	boun	ds							
nn	Player		FG-FGA	FG-FGA	FT-FTA	Off	Def	Tot	PF	TP	Α	TO	Blk	Stl	Min
00	Justin Smith	f	2-3	0-0	0-2	1	3	4	1	4	1	1	0	0	12
23	Connor Vanover	f	5-11	1-6	6-6	3	2	5	3	17	0	0	1	1	26
03	Desi Sills	g	8-15	4-7	3-6	4	2	6	0	23	2	2	1	2	35
05	Moses Moody	g	4-11	2-6	6-6	2	4	6	2	16	1	2	0	2	39
11	Jalen Tate	g	5-8	0-1	2-2	0	3	3	4	12	4	2	0	2	29
01	JD Notae		6-12	2-6	7-9	0	3	3	1	21	2	2	2	4	27
02	Vance Jackson Jr.		0-2	0-2	0-0	0	2	2	1	0	1	0	0	0	12
04	Davonte Davis		2-3	0-0	0-0	1	0	1	0	4	1	0	0	2	13
10	Jaylin Williams		0-0	0-0	0-0	1	1	2	2	0	1	0	0	0	4
12	Khalen Robinson		0-0	0-0	0-0	0	0	0	1	0	0	0	0	0	2
24	Ethan Henderson		0-0	0-0	0-0	0	0	0	1	0	0	0	0	0	1
	Team					1	1	2				1			
	Totals		32-65	9-28	24-31	13	21	34	16	97	13	10	4	13	200
	FG % 1st Half: 18-32	56.3% 2	nd half: 14	1-33 42	.4% Ga	me:	32-65	4	19.2%						Deadball
	3FG % 1st Half: 7-17					me:	9-28		32.1%					F	Rebounds
	FT % 1st Half: 4-6	66.7% 21	nd half: 20)-25 80	.0% Ga	me:	24-31	7	77.4%						4

Auburn 85 • 6-3,0-1 SEC

			Total	Total 3-Ptr Rebounds											
nn	Player		FG-FGA	FG-FGA	FT-FTA	Off	Def	Tot	PF	TP	Α	TO	Blk	Stl	Min
10	JT Thor	f	1-4	0-2	3-6	2	1	3	1	5	2	0	2	0	19
23	Jaylin Williams	f	5-8	2-2	1-4	1	1	2	2	13	2	5	0	0	30
22	Allen Flanigan	g	6-11	3-7	4-5	3	7	10	3	19	3	5	0	0	29
24	Justin Powell	g	1-8	0-3	2-3	2	4	6	2	4	9	7	0	2	32
35	Devan Cambridge	g	5-6	5-6	0-0	0	4	4	3	15	0	0	0	1	21
01	Jamal Johnson		7-11	5-7	2-2	0	1	1	3	21	0	0	0	3	23
04	Javon Franklin		0-1	0-1	0-2	0	0	0	0	0	2	0	0	0	3
05	Chris Moore		0-1	0-1	2-2	1	1	2	1	2	0	0	0	0	15
13	Babatunde Akingbola		1-1	0-0	0-0	0	1	1	3	2	0	0	3	0	12
44	Dylan Cardwell		2-3	0-0	0-0	1	3	4	2	4	0	1	0	0	16
	Team					1	0	1				1			
	Totals		28-54	15-29	14-24	11	23	34	20	85	18	19	5	6	200
	FG % 1st Half: 15-28 53.6%	_					28-54		1.9%						Deadball
	3FG % 1st Half: 9-17 52.9%	21	nd half: 6	-12 50.	.0% Ga	me:	15-29	5	1.7%					F	Rebounds

80.0%

Officials: Rob Rorke, Vladimir Voyard-Tadal, Terry Oglesby Technical fouls: Arkansas-None. Auburn-None. Attendance: 1824

Score by periods	1st	2nd	Total
Arkansas	47	50	97
Auburn	41	11	85

Last FG - ARK 2nd-00:00, AUB 2nd-00:11. Largest lead - ARK by 12 2nd-00:00, AUB by 1 1st-16:00. ARK led for 38:33. AUB led for 00:19. Game was tied for 01:08

97	Points	Paint	T/O	Chance	Break	Ben
0.5	ARK	36	27	14	22	2.
85	AUB	20	11	14	20	2

Lead changed - 2 times

Game: 14-24

2nd half: 22.2% 2nd half: 12-15

74 ARKANSAS #9/8 Tennessee

34 40 33 46

74 79







Arkansas 74 • 9-2,1-2 SEC

FT % 1st Half: 2-9

			Total	3-Ptr		Re	bound	ds							
##	Player		FG-FGA	FG-FGA	FT-FTA	Off	Def	Tot	PF	TP	Α	TO	Blk	Stl	Min
10	Jaylin Williams	f	3-3	0-0	0-0	0	2	2	2	6	0	4	1	0	14
11	Jalen Tate	f	7-11	1-2	0-1	0	5	5	4	15	6	6	0	1	30
23	Connor Vanover	f	5-9	1-3	1-1	2	5	7	4	12	0	0	1	0	27
03	Desi Sills	g	0-1	0-1	0-0	2	0	2	2	0	0	3	0	0	18
05	Moses Moody	g	1-8	1-4	3-3	0	2	2	4	6	1	0	0	0	37
01	JD Notae		7-11	2-4	3-3	0	4	4	1	19	3	4	0	0	28
02	Vance Jackson Jr.		5-10	3-6	1-2	0	9	9	2	14	1	0	0	0	33
04	Davonte Davis		1-2	0-0	0-0	0	0	0	1	2	0	1	0	1	5
12	Khalen Robinson		0-0	0-0	0-0	0	2	2	2	0	1	1	0	0	5
24	Ethan Henderson		0-0	0-0	0-0	0	0	0	0	0	0	1	0	0	3
	Team					2	2	4							
	Totals		29-55	8-20	8-10	6	31	37	22	74	12	20	2	2	200
	FG % 1st Half: 16-28	57.1% 2	nd half: 13	3-27 48.	1% Ga	me:	29-55	5	2.7%						Deadball
	3FG % 1st Half: 5-11					me:	8-20		0.0%					F	tebounds
	FT % 1st Half: 3-3	100.0% 21	nd half: 5	-7 71.	.4% Ga	me:	8-10	8	0.0%						0

Tennessee 79 • 8-1,2-1 SEC

			Total	3-Ptr		Re	bound	ds							
##	Player		FG-FGA	FG-FGA	FT-FTA	Off	Def	Tot	PF	TP	Α	TO	Blk	Stl	Min
10	John Fulkerson	f	6-11	0-0	4-6	0	8	8	0	16	3	0	3	0	33
35	Yves Pons	f	3-6	0-2	0-0	2	1	3	0	6	1	0	4	0	33
05	Josiah-Jordan James	g	6-12	2-6	3-5	1	8	9	3	17	1	0	1	3	36
25	Santiago Vescovi	g	1-7	0-4	2-2	0	2	2	3	4	3	2	0	3	24
45	Keon Johnson	g	4-8	0-1	6-6	0	2	2	0	14	1	1	0	1	24
11	Jaden Springer		2-7	1-2	0-1	0	0	0	2	5	3	1	0	2	21
12	Victor Bailey Jr.		5-9	2-3	5-6	0	1	1	3	17	0	0	1	1	23
33	Uros Plavsic		0-0	0-0	0-0	0	0	0	0	0	0	0	0	0	2
55	E.J. Anosike		0-0	0-0	0-0	0	0	0	1	0	1	0	0	0	4
	Team					3	0	3				1			
	Totals		27-60	5-18	20-26	6	22	28	12	79	13	5	9	10	200
	FG % 1st Half: 14-34 41.2 3FG % 1st Half: 2-10 20.0	0% 21	nd half: 3	-8 37.	5% Ga	me:	27-60 5-18	2	15.0% 27.8%						Deadball tebounds
	FT % 1st Half: 3-5 60.0	D% 21	nd half: 17	-21 81.	.0% Ga	me:	20-26	7	6.9%						2

Officials: Jason Baker. Olandis Poole. Vladimir Vovard-Tadal Technical fouls: Arkansas-None. Tennessee-None Attendance: 4191

Score by periods	1st	2nd	Total
Arkansas	40	34	74
Tennessee	33	46	79

Last FG - ARK 2nd-00:26, UT 2nd-04:50. Largest lead - ARK by 7 1st-09:23, UT by 8 2nd-03:56. ARK led for 24:35. UT led for 11:27. Game was tied for 03:58.

Chance Break

Score tied - 5 times. Lead changed - 5 times.

Missouri 81 • 7-1,1-1 SEC

01	ARKANSAS	30	38	68	
	2, 2021 • Fayette	eville, Ark.	• Bud	Walton	A

		Total	3-Ptr		ds									
##	Player	FG-FGA	FG-FGA	FT-FTA	Off	Def	Tot	PF	TP	Α	TO	Blk	Stl	Min
23	Jeremiah Tilmon f	9-13	0-0	7-10	3	8	11	3	25	0	1	0	0	27
24	Kobe Brown f	3-4	0-0	0-0	1	5	6	4	6	0	0	0	0	14
01	Xavier Pinson g	5-11	1-4	12-15	1	4	5	3	23	4	2	0	0	32
12	Dru Smith g	2-4	2-2	0-0	0	3	3	4	6	1	6	1	2	27
13	Mark Smith g	3-7	2-6	3-5	1	8	9	4	11	0	8	0	1	35
00	Torrence Watson	0-2	0-2	0-2	1	1	2	0	0	0	0	0	0	7
02	Drew Buggs	0-1	0-0	3-4	0	4	4	3	3	4	2	0	0	13
04	Javon Pickett	2-6	0-3	1-1	0	3	3	4	5	4	2	0	0	24
05	Mitchell Smith	0-3	0-2	2-2	0	3	3	4	2	1	0	0	0	21
	Team				3	2	5							
	Totals	24-51	5-19	28-39	10	41	51	29	81	14	21	1	3	200

50.0%

Game: 24-51

47.1%

BFG % 1st Half: 1-8 FT % 1st Half: 8-15 Arkansas 68 • 9-1,1-1 SEC

FG % 1st Half: 12-27

	,														
			Total	3-Ptr		Rel	bound	İs							
##	Player		FG-FGA	FG-FGA	FT-FTA	Off	Def	Tot	PF	TP	Α	TO	Blk	Stl	Min
11	Jalen Tate	f	3-5	1-3	1-2	0	1	1	5	8	1	1	0	0	30
23	Connor Vanover	f	0-11	0-5	4-4	2	5	7	3	4	2	0	2	2	20
03	Desi Sills	8	1-10	0-4	4-6	1	3	4	3	6	2	0	0	3	37
04	Davonte Davis	8	2-6	0-0	0-2	3	1	4	4	4	0	1	0	3	20
05	Moses Moody	8	4-15	4-8	6-10	4	6	10	4	18	1	1	1	2	39
01	JD Notae		6-18	1-4	6-7	1	2	3	4	19	1	4	0	2	31
02	Vance Jackson Jr.		0-0	0-0	0-0	0	0	0	0	0	0	0	0	0	1
10	Jaylin Williams		3-6	1-4	1-1	1	2	3	2	8	0	0	2	1	17
12	Khalen Robinson		0-0	0-0	0-0	0	0	0	1	0	0	0	0	0	2
24	Ethan Henderson		0-0	0-0	1-2	0	0	0	0	1	0	0	0	0	3
	Team					4	0	4				2			
	Totals		19-71	7-28	23-34	16	20	36	26	68	7	9	5	13	200
	FG % 1st Half: 8-33	24.2%	2nd half: 1:	1-38 28	.9% Ga	me: 1	19-71	2	6.8%						Deadball
	3FG % 1st Half: 4-15						7-28		5.0%					F	Rebound:
	FT % 1st Half: 10-14	71.4%	2nd half: 13	3-20 65	0% Ga	me: 2	23-34	6	7.6%						5,1

Officials: Gerald Williams. Terry Wymer. Doug Shows Technical fouls: Missouri-None. Arkansas-TEAM 2. Attendance: 4400

core by periods	1st	2nd	Total		In	Off	2nd	Fast	
Missouri	33	48	81	Points	Paint	T/O	Chance	Break	
Arkansas	30	38	68	MIZZOU ARK	22	11 15	11	13	

Last FG - MIZZOU 2nd-00:48, ARK 2nd-00:24. Largest lead - MIZZOU by 18 2nd-03:24, ARK by 2 1st-09:16. MIZZOU led for 38:10. ARK led for 00:14. Game was tied for 01:36.

Lead changed - 2 times. 69

99





69 Georgia ARKANSAS Georgia

37 32 43 56 Jan. 9, 2021 • Fayetteville, Ark. • Bud Walton Arena

99



			Total	3-Ptr		Re	boun	ds							
##	Player		FG-FGA	FG-FGA	FT-FTA	Off	Def	Tot	PF	TP	Α	TO	Blk	Stl	Min
24	P.J. Horne	f	4-6	2-4	0-0	0	5	5	2	10	0	0	0	1	36
05	Justin Kier	g	1-5	0-2	3-3	1	1	2	1	5	2	4	0	0	34
14	Tye Fagan	g	3-7	0-2	1-1	0	2	2	0	7	2	0	0	1	24
02	Sahvir Wheeler	٠	6-14	0-1	2-4	1	3	4	2	14	5	5	0	2	30
10	Toumani Camara	٠	6-13	3-6	0-0	0	0	0	5	15	0	2	0	0	16
03	Christian Brown		0-4	0-2	1-2	0	0	0	2	1	0	2	0	1	16
04	Andrew Garcia		6-8	0-0	3-3	3	8	11	4	15	1	4	0	0	19
11	Jaxon Etter		0-0	0-0	0-0	0	0	0	0	0	0	0	0	0	2
12	Josh Taylor		0-0	0-0	0-0	0	0	0	0	0	0	0	0	0	1
13	Jonathan Ned		0-2	0-2	0-0	0	1	1	0	0	0	1	0	0	6
23	Mikal Starks		1-3	0-0	0-0	1	1	2	3	2	1	0	0	0	14
25	Tyron McMillan		0-1	0-0	0-0	0	0	0	0	0	0	2	0	0	2
	Team					1	2	3				1			
	Totals		27-63	5-19	10-13	7	23	30	19	69	11	21	0	5	200
	FG % 1st Half: 14-29 48.3%	21	nd half: 13	1-34 38.	2% Ga	me:	27-63	4	2.9%						Deadball
	3FG % 1st Half: 3-10 30.0%	21	nd half: 2	!-9 22.	2% Ga	me:	5-19	2	6.3%					F	Rebounds

Arkansas 99 • 10-2,2-2 SEC

			Total	3-Ptr		Re	bound	ds							
##	Player		FG-FGA	FG-FGA	FT-FTA	Off	Def	Tot	PF	TP	Α	TO	Blk	Stl	Min
02	Vance Jackson Jr.	f	5-10	4-5	1-2	0	2	2	3	15	2	2	0	0	25
23	Connor Vanover	f	0-0	0-0	0-0	1	1	2	0	0	0	1	0	0	3
04	Davonte Davis	g	9-14	1-2	1-1	1	6	7	4	20	6	3	0	2	37
05	Moses Moody	g	9-15	2-6	5-5	2	2	4	2	25	2	1	0	1	38
11	Jalen Tate	g	5-10	1-2	4-5	1	3	4	2	15	10	1	0	2	35
01	JD Notae		3-9	3-4	3-4	0	0	0	1	12	0	2	0	0	16
03	Desi Sills		3-8	1-2	1-1	0	5	5	3	8	2	1	0	1	23
10	Jaylin Williams		1-2	0-0	0-0	4	5	9	3	2	2	3	1	1	20
13	Emeka Obukwelu		0-0	0-0	0-0	0	0	0	0	0	0	0	0	0	0+
14	Brandon Kimble		0-0	0-0	0-0	0	0	0	0	0	0	0	0	0	1
24	Ethan Henderson		1-1	0-0	0-0	1	0	1	0	2	0	0	0	0	2
33	Bryson Morehead		0-0	0-0	0-0	0	0	0	0	0	0	0	0	0	0+
	Team					1	5	6							
	Totals		36-69	12-21	15-18	11	29	40	18	99	24	14	1	7	200
	FG % 1st Half: 15-34 44.1%	2n	2nd half: 21-35 60.0% Game: 36-69 52.2% Deadbal												

6-8 8-10

Officials: John Hampton, Josue Nieves, Anthony Jordan Technical fouls: Georgia-None. Arkansas-None. Attendance: 4400

3FG % 1st Half: 6-13 FT % 1st Half: 7-8

1st 2nd Total 37 32 69 Georgia

Last FG - UGA 2nd-00:18. ARK 2nd-00:34.

Score tied - 3 times

46.2% 87.5%



76 ARKANSAS

31 45 41 51

76 92 **92**

LSU Jan. 13, 2021 • Baton, Rouge, La. • Maravich Center

			Total	3-Ptr		Re	boun	ds							
##	Player		FG-FGA	FG-FGA	FT-FTA	Off	Def	Tot	PF	TP	Α	TO	Blk	Stl	Min
02	Vance Jackson Jr.	f	1-8	0-4	0-0	3	4	7	1	2	1	1	0	1	22
23	Connor Vanover	f	1-3	1-2	0-0	1	1	2	1	3	0	0	0	0	8
04	Davonte Davis	g	1-11	0-1	2-3	1	2	3	1	4	2	2	1	2	27
05	Moses Moody	g	7-18	1-5	3-4	5	1	6	4	18	2	3	0	2	36
11	Jalen Tate	g	2-5	1-4	1-2	0	1	1	2	6	1	4	0	0	21
01	JD Notae		8-20	3-10	3-4	3	2	5	3	22	1	2	0	3	26
03	Desi Sills		4-8	2-5	4-4	0	4	4	2	14	0	0	0	0	29
10	Jaylin Williams		2-3	0-0	3-3	4	6	10	5	7	1	3	1	2	28
24	Ethan Henderson		0-0	0-0	0-0	0	0	0	1	0	0	0	0	0	3
	Team					0	1	1							
	Totals	Т	26-76	8-31	16-20	17	22	39	20	76	8	15	2	10	200

FG % 1st Half: 12-34 33.3% Game: 26-76 Deadball Rebounds 3FG % 1st Half: BFG % 1st Half: 4-14 FT % 1st Half: 3-3 28.6% 2nd half: 4-17 23.5% Game: 8-31 25.8% 2nd half: 13-17

LSU 92 • 9-2,4-1 SEC

			Total	3-Ptr		Re	boun	ds							
##	Player		FG-FGA	FG-FGA	FT-FTA	Off	Def	Tot	PF	TP	Α	TO	Blk	Stl	Min
00	Mwani Wilkinson	f	4-4	1-1	2-2	2	4	6	3	11	1	0	0	2	28
02	Trendon Watford	f	9-16	1-2	4-4	2	8	10	3	23	0	6	0	0	33
04	Darius Days	f	8-10	2-4	0-0	5	8	13	2	18	0	2	1	2	30
01	Javonte Smart	g	4-13	1-3	4-7	1	2	3	2	13	5	2	0	0	35
24	Cameron Thomas	g	5-15	1-7	6-8	0	4	4	2	17	3	3	0	1	32
03	Jalen Cook		0-0	0-0	0-0	0	1	1	2	0	0	1	0	0	3
11	Josh LeBlanc		1-2	0-0	0-0	1	2	3	2	2	0	0	2	0	15
15	Aundre Hyatt		2-3	1-1	0-0	1	3	4	1	5	0	0	0	1	11
25	Eric Gaines		1-2	0-1	1-3	0	1	1	3	3	1	4	0	1	13
	Team					2	1	3				1			
	Totals		34-65	7-19	17-24	14	34	48	20	92	10	19	3	7	200
	FG % 1st Half 18-36 50.0% 2nd half 16-29 55.2% Game: 34-65 52.3% Deadhall														

20.0%

Officials: Rob Rorke,Todd Austin,Don Daily Technical fouls: Arkansas-None. LSU-None. Attendance: 2540

3FG % 1st Half: 6-14

FT % 1st Half: 9-11

Score by periods	1st	2nd	Total
Arkansas	31	45	76
LSU	51	41	92

42.9%

2nd half:

2nd half: 8-13

Last FG - ARK 2nd-00:52, LSU 2nd-01:48. Largest lead - ARK by 4 1st-18:53, LSU by 31 1st-06:10. ARK led for 02:49. LSU led for 36:34. Game was tied for

Auburn ARKANSAS

43 30 31 44

73 75







Game: 7-19

Auburn 73 • 8-7.2-5 SEC

			Total	3-Ptr		Re	bound	ds							
nn	Player		FG-FGA	FG-FGA	FT-FTA	Off	Def	Tot	PF	TP	Α	TO	Blk	Stl	Min
10	JT Thor	f	3-8	1-3	5-6	2	3	5	2	12	0	3	2	3	24
23	Jaylin Williams	f	1-5	0-2	0-0	1	3	4	2	2	2	0	2	0	24
01	Jamal Johnson	g	3-6	2-3	1-2	1	2	3	4	9	0	0	0	0	24
02	Sharife Cooper	g	9-19	2-6	5-6	1	3	4	2	25	4	4	0	0	37
22	Allen Flanigan	g	2-7	0-4	3-4	0	4	4	4	7	1	4	0	4	24
04	Javon Franklin		3-4	2-2	0-0	1	3	4	1	8	0	1	2	0	11
05	Chris Moore		1-3	0-0	1-3	2	1	3	0	3	1	0	0	0	12
13	Babatunde Akingbola		1-1	0-0	0-1	2	2	4	0	2	0	1	2	0	9
35	Devan Cambridge		0-3	0-3	1-2	0	1	1	1	1	2	1	0	0	23
44	Dylan Cardwell		2-2	0-0	0-0	1	0	1	2	4	0	2	1	0	12
	Team					0	1	1				1			
	Totals		25-58	7-23	16-24	11	23	34	18	73	10	17	9	7	200
	3FG % 1st Half: 4-9 4	4.4% 2	nd half: 3	3-14 21	.4% Ga	me: me: me:	25-58 7-23 16-24	3	13.1% 80.4% 56.7%						Deadball Rebounds 6,2
	1170 ISC 11011. 7 5 7.				.070 00		10 1-	,							

Arkansas 75 • 11-4,3-4 SEC

			Total	3-Ptr	1 1 1										
##	Player		FG-FGA	FG-FGA	FT-FTA	Off	Def	Tot	PF	TP	Α	TO	Blk	Stl	Min
00	Justin Smith	f	5-11	0-0	0-0	4	1	5	2	10	2	1	0	0	27
23	Connor Vanover	f	1-3	0-1	0-0	0	3	3	0	2	0	0	0	0	9
01	JD Notae	g	0-5	0-2	2-2	0	1	1	0	2	0	2	1	1	10
05	Moses Moody	g	2-9	0-4	1-2	1	4	5	2	5	2	2	1	1	32
11	Jalen Tate	g	6-10	2-4	0-1	1	3	4	5	14	5	5	1	4	34
02	Vance Jackson Jr.		1-2	1-2	0-0	0	0	0	0	3	1	0	0	0	5
03	Desi Sills		7-12	0-1	8-10	0	3	3	3	22	2	1	0	1	32
04	Davonte Davis		5-9	0-0	0-0	2	2	4	4	10	2	3	0	0	20
10	Jaylin Williams		3-4	1-1	0-0	2	5	7	3	7	2	1	2	1	29
24	Ethan Henderson		0-0	0-0	0-0	0	0	0	1	0	0	0	0	0	2
	Team					3	1	4				1			
	Totals		30-65	4-15	11-15	13	23	36	20	75	16	16	5	8	200
	FG % 1st Half: 12-31 38.7% 2nd hal 3FG % 1st Half: 3-10 30.0% 2nd hal			L-5 20.	0% Ga	me:	30-65 4-15	2	6.2% 6.7%						Deadball tebounds 1.1
	FT % 1st Half: 4-5	80.0% 2	nd half: 7	-10 70.	0% Ga	me:	11-15	/	3.3%						1,1

Officials: Gerry Pollard, Chuck Jones, Mike Nance Technical fouls: Auburn-None. Arkansas-None. Attendance: 4400

Score by periods	1st	2nd	Total
Auburn	43	30	73
Arkansas	31	44	75

Last FG - AUB 2nd-01:03, ARK 2nd-03:29. Largest lead - AUB by 19 1st-04:17, ARK by 8 2nd-02:40. AUB led for 25:17. ARK led for 10:47. Game was tied for 03:56.

Score tied - 4 times. Lead changed - 5 times.



ARKANSAS #--/24 Alabama

42 48 Jan. 16, 2021 • Tuscaloosa. Ala. • Coleman Coliseum

90



Arkansas 59 • 10-4,2-4 SEC

			Total	3-Ptr		Re	bound	ds							
##	Player		FG-FGA	FG-FGA	FT-FTA	Off	Def	Tot	PF	TP	Α	TO	Blk	Stl	Min
00	Justin Smith	f	2-4	0-0	1-2	1	0	1	2	5	1	3	0	1	18
10	Jaylin Williams	f	0-1	0-0	0-0	0	2	2	1	0	1	0	1	1	18
03	Desi Sills	g	1-8	0-3	1-1	1	1	2	3	3	1	2	0	1	23
05	Moses Moody	g	10-25	3-7	5-5	3	6	9	2	28	1	2	0	0	35
11	Jalen Tate	g	4-9	0-2	2-2	0	4	4	3	10	3	6	0	1	29
01	JD Notae		2-7	1-3	0-2	0	1	1	0	5	0	3	1	2	18
02	Vance Jackson Jr.		0-4	0-2	1-2	0	2	2	0	1	0	1	0	3	14
04	Davonte Davis		1-3	0-0	3-4	1	5	6	3	5	1	0	0	0	28
23	Connor Vanover		0-0	0-0	0-0	0	0	0	0	0	0	0	0	0	2
24	Ethan Henderson		1-2	0-0	0-0	2	2	4	1	2	0	1	3	0	15
	Team					2	3	5							
	Totals		21-63	4-17	13-18	10	26	36	15	59	8	18	5	9	200
	FG % 1st Half: 6-26	23.1% 2	nd half: 15	5-37 40.	.5% Ga	me:	21-63	3	33.3%						Deadbal
	3FG % 1st Half: 1-7					me:	4-17		23.5%					- 1	Rebound

			Total	3-Ptr		Re	boun	ds							
##	Player		FG-FGA	FG-FGA	FT-FTA	Off	Def	Tot	PF	TP	Α	TO	Blk	Stl	Min
03	Alex Reese	f	1-5	1-4	0-0	0	3	3	0	3	1	1	0	3	14
01	Herbert Jones	g	3-4	0-1	7-8	1	3	4	1	13	2	3	1	2	23
05	Jaden Shackelford	g	6-11	4-7	0-0	0	1	1	2	16	3	1	0	0	24
11	Joshua Primo	g	1-6	0-3	1-2	2	3	5	0	3	3	1	0	0	24
23	John Petty Jr.	g	6-10	5-9	0-0	1	3	4	0	17	1	1	0	1	25
04	Juwan Gary		4-4	1-1	0-0	0	3	3	2	9	0	0	3	1	7
12	Darius Miles		3-4	2-3	0-0	0	1	1	2	8	0	2	0	0	13
13	Jahvon Quinerly		2-8	0-4	3-4	0	4	4	1	7	4	1	0	1	21
14	Keon Ellis		2-4	1-3	2-3	0	2	2	2	7	2	1	0	1	20
15	Tyler Barnes		0-0	0-0	0-0	0	1	1	0	0	0	0	0	1	3
21	Britton Johnson		1-1	1-1	0-0	0	0	0	0	3	1	0	0	0	2
22	Keon Ambrose-Hylton		2-4	0-0	0-0	1	3	4	0	4	0	1	0	0	10
30	Kendall Wall		0-2	0-0	0-0	0	0	0	2	0	1	0	0	2	5
33	James Rojas		0-1	0-0	0-0	0	3	3	4	0	0	2	0	0	9
	Team					4	4	8							
	Totals	П	31-64	15-36	13-17	9	34	43	16	90	18	14	4	12	200
	FG % 1st Half: 15-34 44.1% 3FG % 1st Half: 7-21 33.3%						31-64 15-36		18.4% 11.7%						Deadball Rebounds
	FT % 1ct Half: 5-6 83.3%						13-30		76.5%						2

Officials: Olandis Poole, Vladimir Voyard-Tadal, Bart Lenox Technical fouls: Arkansas-None. Alabama-None. Attendance: 2055

Score by periods	1st	2nd	Total
Arkansas	19	40	59
Alabama	42	48	90

Last FG - ARK 2nd-01:09, BAMA 2nd-00:56 Largest lead - ARK by 2 1st-19:42, BAMA by 36 2nd-10:25. ARK led for 00:44. BAMA led for 38:41. Game was tied for 00:35

Score tied - 1 time. Lead changed - 1 time.



ARKANSAS Vanderbilt

45 35 36 92 71



Arkansas 92 • 12-4,4-4 SEC

			iotai	J-F LI		. 110	Douill	٠.							
##	Player		FG-FGA	FG-FGA	FT-FTA	Off	Def	Tot	PF	TP	Α	TO	Blk	Stl	Min
00	Justin Smith	f	5-8	0-0	2-3	5	2	7	2	12	2	1	1	1	26
23	Connor Vanover	f	2-3	1-2	0-0	0	3	3	0	5	1	1	1	0	18
03	Desi Sills	g	3-6	0-2	1-2	0	3	3	4	7	4	1	0	1	23
05	Moses Moody	g	10-16	1-4	5-5	3	5	8	2	26	2	2	1	0	35
11	Jalen Tate	g	9-15	3-5	4-7	2	3	5	2	25	8	1	1	4	37
01	JD Notae		2-10	1-4	0-0	0	5	5	2	5	2	1	0	0	22
02	Vance Jackson Jr.		2-2	2-2	0-1	1	2	3	1	6	1	1	0	1	17
04	Davonte Davis		3-3	0-0	0-1	0	2	2	2	6	1	2	1	1	13
10	Jaylin Williams		0-0	0-0	0-0	0	1	1	0	0	1	1	0	1	9
	Team					0	2	2							
	Totals		36-63	8-19	12-19	11	28	39	15	92	22	11	5	9	200
	FG % 1st Half: 17-33					me:	36-63		7.1%						Deadball
	3FG % 1st Half: 6-14					me:	8-19		2.1%					F	Rebounds
	FT % 1st Half: 5-9	55.6% 2r	nd half: 7	-10 70.	.0% Ga	me:	12-19	6	3.2%						2

Vanderbilt 71 • 4-7,0-5 SEC

3FG % 1st Half: 3-9 FT % 1st Half: 8-13

			Total	3-Ptr	-Ptr Rebounds										
##	Player		FG-FGA	FG-FGA	FT-FTA	Off	Def	Tot	PF	TP	Α	TO	Blk	Stl	Min
10	Myles Stute	f	1-3	0-2	2-3	0	0	0	0	4	0	1	0	1	14
15	Clevon Brown	f	2-4	0-1	0-1	1	1	2	4	4	0	2	0	0	23
02	Scotty Pippen Jr.	g	6-14	0-2	3-4	1	2	3	1	15	5	4	0	1	30
04	Jordan Wright	g	2-6	0-2	2-2	1	4	5	2	6	1	2	1	1	27
05	D.J. Harvey	g	6-10	3-6	1-1	0	4	4	3	16	0	3	0	1	29
03	Maxwell Evans		5-8	2-5	2-3	1	4	5	1	14	1	0	0	2	20
12	Trey Thomas		1-5	1-4	0-0	0	1	1	2	3	1	3	0	2	24
13	Issac McBride		1-3	0-0	1-3	0	0	0	0	3	3	0	1	1	16
50	Ejike Obinna		2-5	0-0	2-2	4	3	7	2	6	0	1	0	0	17
	Team					0	2	2							
	Totals		26-58	6-22	13-19	8	21	29	15	71	11	16	2	9	200
	FG % 1st Half: 12-27 44	.4% 2r	nd half: 14	-31 45.	2% Ga	me:	26-58	4	4.8%						Deadball
3FG % 1st Half: 3-9 33.3% 2nd half: 3-13 23.1% Game: 6-22 27.3%												F	Rebound		

Officials: Wil Howard,K.B. Burdett Jr.,Anthony Jordan Technical fouls: Arkansas-None. Vanderbilt-None Attendance: 83

33.3% 61.5%

2nd half:

Score by periods	1st	2nd	Total
Arkansas	45	47	92
Vanderbilt	35	36	71
Variacibile	33	50	







Ole Miss **ARKANSAS** Jan. 27, 2021 • Fayetteville, Ark. • Bud Walton Arena

25 34 37 37 74



Oklahoma State

34 43 38 43

Effort. Energy. Enthusiasm.

81

Jan. 30, 2021 • Stillwater, Okla. • Gallagher-Iba Arena

			Total	3-Ptr	r Rebounds			ds							
nn	Player		FG-FGA	FG-FGA	FT-FTA	Off	Def	Tot	PF	TP	Α	TO	Blk	Stl	Min
00	Romello White	f	1-5	0-0	1-1	3	5	8	3	3	1	0	1	1	29
05	KJ Buffen	f	2-7	0-0	1-2	1	2	3	4	5	0	1	0	0	24
02	Devontae Shuler	g	9-12	0-3	1-2	0	3	3	3	19	1	1	0	1	29
15	Luis Rodriguez	g	4-6	0-1	2-2	2	1	3	2	10	2	2	0	2	24
24	Jarkel Joiner	g	5-12	0-4	1-2	0	1	1	3	11	1	1	0	1	34
01	Austin Crowley		0-3	0-1	0-0	0	2	2	0	0	1	0	0	0	9
03	Khadim Sy		1-3	0-2	0-0	0	1	1	1	2	0	0	2	0	10
11	Matthew Murrell		1-4	1-2	0-0	0	1	1	0	3	2	2	1	0	18
14	Dimencio Vaughn		1-2	0-1	0-1	0	0	0	2	2	0	2	1	1	8
21	Robert Allen		0-1	0-1	2-2	0	2	2	0	2	1	0	0	2	7
23	Sammy Hunter		1-2	0-1	0-0	1	0	1	1	2	0	0	1	0	8
	Team					1	3	4							
	Totals		25-57	1-16	8-12	8	21	29	19	59	9	9	6	8	200
	FG % 1st Half: 11-27					me:	25-57	4	13.9%						Deadball
	3FG % 1st Half: 0-9					me:	1-16		6.3%					-	Rebound:
	FT % 1st Half: 3-4	75.0% 2	nd half:	5-8 62	.5% Ga	me:	8-12	(56.7%						2

Arkansas 74 • 13-4.5-4 SEC

			Total	3-Ptr	Ptr Rebounds										
un	Player		FG-FGA	FG-FGA	FT-FTA	Off	Def	Tot	PF	TP	Α	TO	Blk	Stl	Min
00	Justin Smith	f	4-8	1-1	1-1	1	5	6	1	10	2	1	0	0	30
23	Connor Vanover	f	4-8	0-2	0-0	2	5	7	3	8	1	1	5	0	29
03	Desi Sills	g	3-7	1-3	2-2	0	0	0	2	9	0	0	0	1	24
05	Moses Moody	g	1-3	0-1	3-5	1	0	1	3	5	2	3	1	0	19
11	Jalen Tate	g	3-7	2-4	1-3	1	1	2	3	9	3	3	0	2	37
01	JD Notae		4-11	3-6	8-9	0	5	5	0	19	2	1	0	1	25
02	Vance Jackson Jr.		0-1	0-0	0-0	0	0	0	0	0	0	0	0	0	4
04	Davonte Davis		7-9	0-0	0-1	2	4	6	1	14	1	3	0	2	25
10	Jaylin Williams		0-0	0-0	0-0	0	3	3	3	0	1	0	0	0	7
	Team					4	3	7							
	Totals		26-54	7-17	15-21	11	26	37	16	74	12	12	6	6	200
	FG % 1st Half: 13-28 3FG % 1st Half: 3-7 FT % 1st Half: 8-10	nd half: 4	-10 40.	.0% Ga	me:	26-54 7-17 15-21	4	18.1% 11.2% 71.4%						Deadball tebounds 2	

Technical fouls: Ole Miss-None. Arkansas-None. Attendance: 4400

Score by periods	1st	2nd	Total		In	Off	2nd	Fast	
Ole Miss	25	34	59	Points	Paint	T/0	Chance	Break	Beno
Arkansas	37	37	74	OM ARK	24 34	15 17	14	10	33

Last FG - OM 2nd-01:19, ARK 2nd-01:30. Largest lead - OM by 4 1st-15:54, ARK by 20 2nd-10:06. OM led for 01:45. ARK led for 34:24. Game was tied for 03:51.







22 23 28 33 45 61







45 45 80



Mississippi State 45 • 10-9,4-6 SEC

				Total	3-Ptr											
пп	Player			FG-FGA	FG-FGA	FT-FTA	Off	Def	Tot	PF	TP	Α	TO	Blk	StI	Min
24	Abdul Ado		f	1-4	0-0	0-0	0	1	1	0	2	0	0	2	0	23
35	Tolu Smith		f	3-8	0-0	4-8	2	3	5	1	10	1	5	0	1	34
01	Iverson Molinar		g	1-4	0-1	4-4	0	3	3	3	6	3	4	0	0	32
03	D.J. Stewart Jr.		g	4-10	0-2	0-0	0	3	3	3	8	3	4	0	5	36
05	Deivon Smith		g	0-3	0-1	0-1	0	4	4	5	0	1	3	1	1	18
00	Jalen Johnson			2-5	1-3	1-2	0	1	1	2	6	0	1	0	0	14
02	Javian Davis			0-0	0-0	0-0	1	2	3	1	0	1	2	0	0	5
04	Cameron Matthews			0-2	0-1	0-0	1	1	2	2	0	0	2	0	0	14
20	Derek Fountain			2-7	2-5	1-3	1	3	4	1	7	0	2	1	0	9
32	Quinten Post			2-6	2-6	0-0	1	1	2	0	6	1	2	0	2	15
	Team						2	4	6				1			
	Totals			15-49	5-19	10-18	8	26	34	18	45	10	26	4	9	200
	FG % 1st Half: 6-22	nd half: 9	-27 33	.3% Ga	me:	15-49	3	80.6%						Deadball		
	3FG % 1st Half: 2-7	28.6%					me:	5-19		6.3%					F	Rebounds
	FT % 1st Half: 8-12	66.7%	21	nd half:	2-6 33	.3% Ga	me:	10-18	5	5.6%						4,1

Arkansas 61 • 14-5,6-4 SEC

			Total	3-Ptr											
nn	Player		FG-FGA	FG-FGA	FT-FTA	Off	Def	Tot	PF	TP	Α	TO	Blk	Stl	Min
00	Justin Smith	f	5-8	0-1	0-0	3	7	10	1	10	1	1	0	0	36
23	Connor Vanover	f	6-11	1-4	0-0	3	5	8	4	13	2	3	3	2	29
04	Davonte Davis	g	4-12	0-0	2-2	2	6	8	2	10	2	3	0	0	35
05	Moses Moody	g	4-12	1-4	4-4	3	4	7	4	13	1	3	0	2	38
11	Jalen Tate	g	2-9	0-2	2-2	1	2	3	2	6	5	2	1	3	29
01	JD Notae		2-6	0-2	5-6	0	3	3	0	9	2	3	0	1	18
02	Vance Jackson Jr.		0-1	0-1	0-0	0	0	0	0	0	0	1	0	0	2
03	Desi Sills		0-3	0-1	0-0	0	1	1	0	0	0	0	2	0	4
10	Jaylin Williams		0-2	0-2	0-0	0	0	0	2	0	0	1	0	2	9
24	Ethan Henderson		0-0	0-0	0-0	0	0	0	0	0	0	0	0	0	0+
	Team					3	2	5							
	Totals		23-64	2-17	13-14	15	30	45	15	61	13	17	6	10	200
	FG % 1st Half: 10-31					me:	23-64		5.9%						Deadball
	3FG % 1st Half: 1-10					me:	2-17		1.8%					F	tebounds
	FT % 1st Half: 7-8	87.5% 2	nd half: 6	6-6 100.	.0% Ga	me:	13-14	9	2.9%						0

Officials: Doug Sirmons,Todd Austin,Pat Adams Technical fouls: Mississippi State-None. Arkansas-TEAM. Attendance: 4400

Score by periods	1st	2nd	Total
Mississippi State	22	23	45
Arkansas	28	33	61

Last FG - MSU 2nd-00:48, ARK 2nd-01:06. Largest lead - MSU by 13 1st-09:09, ARK by 19 2nd-01:06. MSU led for 12:46. ARK led for 22:30. Game was tied for 04:44.



Score tied - 2 times. Lead changed - 2 times.

Arkansas 77 • 13-5

		Total	3-Ptr		Rebounds FTA Off Def Tot									
##	Player	FG-FGA	FG-FGA	FT-FTA	Off	Def	Tot	PF	TP	Α	TO	Blk	Stl	Min
00	Justin Smith	9-14	0-0	0-0	4	3	7	3	18	4	4	0	0	37
23	Connor Vanover	4-9	1-4	0-0	1	3	4	1	9	0	3	5	1	26
03	Desi Sills	2-4	1-2	0-0	2	2	4	1	5	2	0	0	1	15
05	Moses Moody	8-13	1-3	0-1	0	4	4	0	17	1	1	0	0	32
11	Jalen Tate	1-5	0-0	1-2	0	0	0	1	3	2	4	0	1	24
01	JD Notae	4-12	2-6	3-4	1	2	3	0	13	2	2	0	2	28
02	Vance Jackson Jr.	0-0	0-0	0-0	0	0	0	2	0	0	0	0	0	3
04	Davonte Davis	6-12	0-0	0-0	2	2	4	4	12	1	1	0	3	28
10	Jaylin Williams	0-1	0-0	0-0	1	3	4	2	0	1	0	0	0	7
	Team				1	1	2							
	Totals	34-70	5-15	4-7	12	20	32	14	77	13	15	5	8	200

58.1%

Game: 34-70

48.6%

FT % 1st Half: Oklahoma St. 81 • 11-4

FG % 1st Half: 16-39

41.0%

2nd half: 18-31

			Total	3-Ptr											
##	Player		FG-FGA	FG-FGA	FT-FTA	Off	Def	Tot	PF	TP	Α	TO	Blk	Stl	Min
12	Matthew-Alexander Mo	f	4-10	0-0	3-6	3	3	6	2	11	2	5	1	2	32
22	Kalib Boone	f	8-11	0-0	0-0	6	6	12	1	16	0	0	3	1	31
00	Avery Anderson, III	g	5-7	3-4	0-0	0	2	2	3	13	0	3	0	0	21
13	Isaac Likekele	g	3-8	1-3	0-0	0	4	4	5	7	5	5	0	3	32
14	Bryce Williams	g	2-4	0-2	2-2	0	2	2	1	6	2	0	2	0	24
02	Cade Cunningham		7-13	2-5	5-5	0	7	7	1	21	5	4	0	3	31
05	Rondel Walker		2-7	1-5	2-2	1	2	3	1	7	0	2	1	1	27
20	Keylan Boone		0-1	0-1	0-0	0	0	0	0	0	0	0	0	0	1
25	Bernard Kouma		0-0	0-0	0-0	0	0	0	0	0	0	0	0	0	1
	Team					2	1	3							
	Totals		31-61	7-20	12-15	12	27	39	14	81	14	19	7	10	200
	FG % 1st Half: 16-29 55.2%					me:	31-61		0.8%						Deadball
	3FG % 1st Half: 3-9 33.3% FT % 1st Half: 3-6 50.0%			-11 36. a-9 100		me:	7-20 12-15		15.0% IO 0%					-	Rebounds

Officials: Brooks Wells, Bret Smith, Kipp Kissinger Technical fouls: Arkansas-None. Oklahoma St.-None Attendance: 3350

Score by periods	1st	2nd	Total
Arkansas	34	43	77
Oklahoma St	38	43	81

Last FG - ARK 2nd-01:18, OSU 2nd-00:21. Largest lead - ARK by 5 2nd-09:30, OSU by 8 1st-16:03 ARK led for 05:38. OSU led for 25:49. Game was tied f

Score tied - 13 times. Lead changed - 6 times

Off T/O 22 18

ARKANSAS 36 81 Kentucky 35

Arkansas 81 • 15-5,7-4 SEC

			Total	3-Ptr		Re	boun	ds							
##	Player		FG-FGA	FG-FGA	FT-FTA	Off	Def	Tot	PF	TP	Α	TO	Blk	Stl	Min
00	Justin Smith	f	4-10	0-1	1-2	1	3	4	4	9	3	0	0	2	33
23	Connor Vanover	f	4-7	2-4	2-2	0	4	4	2	12	0	0	2	0	17
04	Davonte Davis	g	2-5	0-0	0-0	0	2	2	2	4	3	0	0	2	17
05	Moses Moody	g	4-9	4-6	2-2	1	6	7	3	14	0	0	0	1	29
11	Jalen Tate	g	5-10	0-2	5-5	1	3	4	2	15	3	4	0	1	37
01	JD Notae		3-11	2-6	3-4	1	1	2	2	11	2	0	0	1	25
02	Vance Jackson Jr.		2-4	1-3	0-0	0	3	3	0	5	0	0	0	1	9
03	Desi Sills		1-2	0-1	0-2	0	0	0	1	2	1	1	0	0	10
10	Jaylin Williams		2-4	0-1	5-6	1	6	7	3	9	0	0	1	0	23
	Team					0	0	0				1			
	Totals		27-62	9-24	18-23	5	28	33	19	81	12	6	3	8	200
	FG % 1st Half: 14-32	43.8%	2nd half: 1	3-30 43	.3% Ga	me:	27-62	4	3.5%						Deadball
	3FG % 1st Half: 5-11					me:	9-24		7.5%					F	Rebounds
	FT % 1st Half: 3-6	50.0%	2nd half: 1	5-17 88	.2% Ga	me:	18-23	7	8.3%						4,2

Kentucky 80 • 5-13,4-7 SEC

FT % 1st Half: 11-17

			Total	3-Ptr		Rel	boun	ds .	FG-FGA FG-FGA FT-FTA Off Def Tot PF TP A TO Blk Stl Mi							
##	Player		FG-FGA	FG-FGA	FT-FTA	Off	Def	Tot	PF	TP	Α	TO	Blk	Stl	Min	
23	Isaiah Jackson	f	3-7	0-0	3-6	0	3	3	5	9	1	0	2	0	18	
30	Olivier Sarr	f	4-9	3-5	2-2	7	3	10	3	13	4	3	0	0	31	
02	Devin Askew	g	3-8	2-5	3-4	0	1	1	0	11	6	1	0	0	25	
03	Brandon Boston Jr.	g	6-10	4-5	1-2	0	7	7	2	17	3	1	0	0	34	
10	Davion Mintz	g	3-9	3-7	2-2	0	3	3	2	11	2	2	0	1	34	
00	Jacob Toppin		3-5	2-2	1-2	1	5	6	1	9	1	2	0	0	22	
11	Dontaie Allen		0-2	0-1	0-0	0	0	0	0	0	0	1	0	0	9	
12	Keion Brooks Jr.		3-11	0-1	4-7	2	5	7	5	10	0	1	0	0	23	
55	Lance Ware		0-0	0-0	0-0	0	1	1	0	0	1	0	0	0	4	
	Team					2	2	4								
	Totals		25-61	14-26	16-25	12	30	42	18	80	18	11	2	1	200	
	FG % 1st Half: 10-32 3FG % 1st Half: 4-9						25-61 14-26		1.0%						Deadball Rebounds	

62.5%

Game: 16-25

64.0%

Officials: Ron Groover.Steven Anderson.Pat Adams Technical fouls: Arkansas-Moses Moody. Kentucky-Keion Brooks Jr. Attendance: 3075

64.7%

2nd half: 5-8

Score by periods	1st	2nd	Total
Arkansas	36	45	81
Kentucky	35	45	80

Last FG - ARK 2nd-02:33, UK 2nd-00:14. Largest lead - ARK by 12 2nd-06:11, UK by 6 1st-16:19. ARK led for 22:34. UK led for 15:19. Game was tied for 02:07.

Off T/O 12 Points ARK UK Score tied - 6 times Lead changed - 13 times.

Bench





86 ARKANSAS #10/10 Missouri

31 42 13 35 38 8 81

Feb. 13, 2021 • Columbia, Mo. • Mizzou Arena







64 Florida

30 40



Arkansas 86 • 16-5.8-4 SEC

			Total	3-Ptr		Rebounds									
##	Player		FG-FGA	FG-FGA	FT-FTA	Off	Def	Tot	PF	TP	Α	TO	Blk	Stl	Min
00	Justin Smith	f	6-10	1-3	6-7	1	5	6	2	19	3	0	0	2	38
23	Connor Vanover	f	5-7	2-4	0-0	1	3	4	3	12	2	3	2	0	25
04	Davonte Davis	g	3-10	0-0	2-2	1	3	4	2	8	3	0	1	0	32
05	Moses Moody	g	4-7	2-4	6-6	0	5	5	4	16	1	4	2	2	34
11	Jalen Tate	g	5-9	1-2	3-4	2	2	4	4	14	4	2	1	1	40
01	JD Notae		1-5	0-1	0-0	0	1	1	0	2	0	0	0	1	13
02	Vance Jackson Jr.		1-4	1-3	0-0	0	1	1	1	3	0	1	0	0	8
03	Desi Sills		3-7	0-2	2-2	1	3	4	1	8	2	2	0	0	21
10	Jaylin Williams		1-3	1-2	1-2	0	2	2	4	4	3	1	0	0	14
	Team					2	1	3							
	Totals		29-62	8-21	20-23	8	26	34	21	86	18	13	6	6	225

FG % 1st Half: 10-30 33.3% 2nd half: 16-27 59.3% OT: 3-5 60.0% Game: 29-62 46.8% 3FG % 1st Half: FT % 1st Half: 4-10 6-6 8-21 38.1%

Missouri 81 • 13-5,6-5 SEC

			Total	3-Ptr		Re	boun	ds							
##	Player		FG-FGA	FG-FGA	FT-FTA	Off	Def	Tot	PF	TP	Α	TO	Blk	Stl	Min
05	Mitchell Smith	f	3-7	2-5	0-0	3	4	7	5	8	0	1	0	1	27
24	Kobe Brown	f	2-5	0-2	2-4	2	7	9	1	6	1	3	0	0	23
01	Xavier Pinson	g	7-13	5-8	4-5	0	3	3	4	23	3	1	0	1	30
12	Dru Smith	g	5-12	2-4	3-4	0	4	4	2	15	7	6	0	1	43
13	Mark Smith	g	0-8	0-5	4-4	2	4	6	2	4	0	1	1	0	28
00	Torrence Watson		3-5	3-5	0-0	1	1	2	1	9	0	0	1	3	25
02	Drew Buggs		3-4	1-2	1-2	0	1	1	0	8	2	1	0	0	15
04	Javon Pickett		1-3	0-1	0-0	0	1	1	2	2	1	2	0	0	8
42	Parker Braun		3-4	0-0	0-2	1	2	3	3	6	1	0	1	0	26
	Team					3	0	3				1			
	Totals		27-61	13-32	14-21	12	27	39	20	81	15	16	3	6	225
	FG % 1st Half: 11-25				9% OT:	1-4		25.09		Game:			44.39		Deadball
	3FG % 1st Half: 6-14	42.9% 2	nd half: 7	-17 41	2% OT:	0-1		0.09	6	Game:	13-3	32	40.69	6 1	Rebound:

Officials: Wil Howard, Patrick Evans, Joe Lindsay Technical fouls: Arkansas-None. Missouri-None Attendance: 3111

Score by periods	1st	2nd	OT	Total
Arkansas	31	42	13	86
Missouri	35	38	8	81

Last FG - ARK OT-00:35, MIZZOU OT-02:51. Largest lead - ARK by 7 2nd-11:02, MIZZOU by 9 1st-09:50. ARK led for 16:44. MIZZOU led for 21:53. Game was tied for 06:23.

Off T/O 19 11 Chance 11 7

Score tied - 13 times. Lead changed - 8 times



66 #6/7 Alabama #20/20 ARKANSAS #6/7 Alabama

38 28 39 42 81









Uzıf

#20/20 ARKANSAS 32 51 Feb. 27, 2021 • Fayetteville, Ark. • Bud Walton Arena

37

89

Alabama 66 • 18-6,13-2 SEC

	,	-													
			Total	3-Ptr		Re	boun	ds							
uu	Player		FG-FGA	FG-FGA	FT-FTA	Off	Def	Tot	PF	TP	Α	TO	Blk	Stl	Min
02	Jordan Bruner	f	5-14	4-9	0-0	3	3	6	3	14	1	3	0	0	21
01	Herbert Jones	g	2-6	0-0	0-1	0	4	4	5	4	4	5	1	1	24
05	Jaden Shackelford	g	2-6	1-3	0-0	0	1	1	5	5	0	1	0	1	22
11	Joshua Primo	g	3-6	1-3	0-0	1	2	3	2	7	1	2	0	0	18
23	John Petty Jr.	g	4-8	2-3	2-2	0	2	2	5	12	2	2	0	2	35
03	Alex Reese		0-5	0-5	0-0	1	1	2	1	0	0	0	0	0	6
04	Juwan Gary		4-8	0-2	1-2	4	5	9	4	9	0	0	2	0	16
12	Darius Miles		0-0	0-0	0-0	0	0	0	0	0	0	0	0	0	1
13	Jahvon Quinerly		5-11	3-6	0-3	0	3	3	2	13	4	2	0	0	33
14	Keon Ellis		1-5	0-2	0-0	2	3	5	3	2	2	1	0	0	23
33	James Rojas		0-0	0-0	0-0	0	0	0	2	0	0	0	0	0	1
	Team					2	1	3							
	Totals		26-69	11-33	3-8	13	25	38	32	66	14	16	3	4	200
	FG % 1st Half: 14-35 3FG % 1st Half: 7-17 FT % 1st Half: 3-6	41.2% 2	nd half: 4	-16 25.	.0% Ga		26-69 11-33 3-8	3	37.7% 33.3% 37.5%						Deadball tebounds 2,1

Arkansas 81 • 18-5.10-4 SEC

			Total	3-Ptr		Re	boun	ds							
uu	Player		FG-FGA	FG-FGA	FT-FTA	Off	Def	Tot	PF	TP	Α	TO	Blk	Stl	Min
00	Justin Smith	f	5-9	0-0	1-4	5	7	12	2	11	2	3	1	1	39
23	Connor Vanover	f	1-3	0-1	0-0	0	1	1	1	2	0	1	1	0	10
04	Davonte Davis	g	2-3	0-1	1-1	1	2	3	4	5	1	1	0	0	19
05	Moses Moody	g	3-12	2-5	16-19	1	4	5	2	24	4	1	3	1	39
11	Jalen Tate	g	5-7	0-1	2-5	0	4	4	5	12	4	3	4	0	37
01	JD Notae		4-9	2-4	2-5	0	2	2	1	12	3	2	0	2	16
03	Desi Sills		0-2	0-0	0-0	0	0	0	1	0	0	1	0	0	10
10	Jaylin Williams		4-8	0-2	5-7	1	7	8	2	13	0	0	0	0	22
24	Ethan Henderson		1-1	0-0	0-2	1	1	2	0	2	1	0	2	0	8
	Team					0	2	2				1			
	Totals		25-54	4-14	27-43	9	30	39	18	81	15	13	11	4	200

22.2%

3FG % 1st Half: 2-5 FT % 1st Half: 11-18 40.0% 61.1% Game: 4-14 Game: 27-43 2nd half: 16-25 64.0% Officials: Lee Cassell,Steven Anderson,Doug Shows Technical fouls: Alabama-John Petty Jr. 2; Jahvon Quinerly. Arkansas-Jalen

2nd half:

Attendance: 4400

Score by periods	1st	2nd	Total
Alabama	38	28	66
Arkansas	39	42	81

Last FG - BAMA 2nd-00:54, ARK 2nd-02:14. Largest lead - BAMA by 6 2nd-18:08, ARK by 16 2nd-05:22. BAMA led for 05:10. ARK led for 31:33. Game was tied for 02:55.

62.8%

Score tied - 4 times. Lead changed - 6 times.

#24/- ARKANSAS Feb. 16, 2021 • Fayetteville, Ark. • Bud Walton Arena



			rotai	3-Ptr		Rei	ooun	us							
nn	Player		FG-FGA	FG-FGA	FT-FTA	Off	Def	Tot	PF	TP	Α	TO	Blk	Stl	Min
04	Anthony Duruji	f	2-6	1-1	2-2	0	4	4	4	7	0	1	1	1	27
05	Omar Payne	f	1-1	0-0	0-0	1	2	3	0	2	1	0	3	1	17
01	Tre Mann	g	3-11	1-6	2-2	1	7	8	2	9	1	3	0	1	27
10	Noah Locke	g	2-9	1-5	0-0	1	1	2	0	5	1	0	0	0	30
22	Tyree Appleby	g	6-14	1-7	3-3	0	1	1	1	16	2	7	0	1	37
00	Ques Glover		0-1	0-1	0-0	0	0	0	1	0	0	0	0	0	1
02	Samson Ruzhentsev		1-2	0-1	0-0	0	0	0	2	2	0	0	0	0	6
12	Colin Castleton		4-10	0-0	5-5	2	4	6	3	13	0	1	2	2	24
15	Osayi Osifo		2-4	0-0	2-2	3	2	5	1	6	1	2	0	0	14
23	Scottie Lewis		2-2	0-0	0-0	0	3	3	5	4	0	2	0	3	15
44	Niels Lane		0-1	0-0	0-0	0	0	0	0	0	0	0	0	0	2
	Team					4	0	4							
	Totals		23-61	4-21	14-14	12	24	36	19	64	6	16	6	9	200
	FG % 1st Half: 11-36	30.6% 2	nd half: 12	25 48.	0% Ga	me:	23-61	3	37.7%						Deadbal

Arkansas 75 • 17-5.9-4 SEC

			Total	3-Ptr		Re	boun	ds							
nn	Player		FG-FGA	FG-FGA	FT-FTA	Off	Def	Tot	PF	TP	Α	TO	Blk	StI	Min
00	Justin Smith	f	7-9	0-0	1-2	2	4	6	1	15	4	2	2	5	37
23	Connor Vanover	f	3-7	1-2	1-2	2	1	3	3	8	0	1	2	1	17
04	Davonte Davis	g	7-14	0-1	4-4	1	4	5	3	18	3	2	0	1	36
05	Moses Moody	g	3-14	2-7	6-7	1	4	5	0	14	3	3	0	1	36
11	Jalen Tate	g	6-10	1-2	1-2	2	1	3	4	14	2	3	0	2	31
01	JD Notae		1-3	0-0	0-0	0	1	1	0	2	1	1	1	0	11
02	Vance Jackson Jr.		0-2	0-2	0-0	0	0	0	1	0	0	0	0	0	3
03	Desi Sills		0-1	0-1	0-0	0	1	1	0	0	0	0	0	0	6
10	Jaylin Williams		1-3	0-0	2-2	3	7	10	1	4	0	1	0	0	23
	Team					2	1	3							
	Totals		28-63	4-15	15-19	13	24	37	13	75	13	13	5	10	200
	FG % 1st Half: 17-33						28-63		4.4%						Deadball
	3FG % 1st Half: 2-7					me:	4-15		6.7%					R	tebounds 2,2
	FT % 1st Half: 4-4	100.0% 2	nd half: 11	l-15 73	.3% Ga	me:	15-19	7	8.9%						2,2

Officials: Owen Shortt, Don Daily, Terry Ogelsby Technical fouls: Florida-None, Arkansas-None Attendance: 4400

Score by periods	1st	2nd	Total
Florida	30	34	64
Arkansas	40	35	75

Last FG - UF 2nd-04:40, ARK 2nd-02:16. Largest lead - UF by 1 2nd-04:40, ARK by 15 2nd-18:11. UF led for 01:12. ARK led for 38:29. Game was tied for 00:19.

Score tied - 1 time. Lead changed - 2 times.

75

2nd Chance 13 13



LSU 75 • 14-8,9-6 SEC

			Total	3-Ptr		Re	boun	ds							
##	Player		FG-FGA	FG-FGA	FT-FTA	Off	Def	Tot	PF	TP	Α	TO	Blk	Stl	Min
02	Trendon Watford	f	6-15	2-2	2-3	1	6	7	3	16	2	2	1	0	38
04	Darius Days	f	0-8	0-8	0-0	0	2	2	4	0	2	0	0	0	18
15	Aundre Hyatt	f	2-9	2-7	0-0	1	2	3	1	6	1	1	0	0	24
01	Javonte Smart	g	6-14	3-3	0-1	1	4	5	3	15	4	2	0	0	37
24	Cameron Thomas	g	11-19	1-5	2-4	1	6	7	1	25	1	1	1	0	39
00	Mwani Wilkinson		3-3	1-1	1-2	1	1	2	3	8	0	1	1	0	11
03	Jalen Cook		0-1	0-0	0-0	1	0	1	0	0	0	1	0	0	3
11	Josh LeBlanc		1-3	0-0	1-2	4	6	10	4	3	3	0	1	2	23
25	Eric Gaines		1-4	0-2	0-0	0	0	0	3	2	0	0	0	0	7
	Team					2	0	2							
	Totals		30-76	9-28	6-12	12	27	39	22	75	13	8	4	2	200
	FG % 1st Half: 15-41 3FG % 1st Half: 4-15 FT % 1st Half: 3-5	26.7% 2	nd half: 5	-13 38	.5% Ga	me: me: me:	30-76 9-28 6-12	3	39.5% 32.1% 50.0%						Deadball Rebounds 4,2

Arkansas 83 • 19-5.11-4 SEC

					Rebounds										
			Total	3-Ptr		Re	boun	ds .							
##	Player		FG-FGA	FG-FGA	FT-FTA	Off	Def	Tot	PF	TP	Α	TO	Blk	Stl	Min
00	Justin Smith	f	8-12	1-2	2-2	3	7	10	2	19	1	2	1	1	38
23	Connor Vanover	f	0-0	0-0	0-0	0	1	1	0	0	0	0	1	0	6
04	Davonte Davis	g	7-12	0-2	1-2	0	5	5	3	15	6	0	0	1	38
05	Moses Moody	g	3-14	1-5	11-14	3	5	8	1	18	5	1	0	0	36
11	Jalen Tate	g	0-2	0-1	2-2	0	6	6	4	2	2	1	0	0	13
01	JD Notae		5-15	2-6	6-9	2	4	6	2	18	1	2	0	2	32
02	Vance Jackson Jr.		0-0	0-0	0-0	0	0	0	0	0	0	0	0	0	2
03	Desi Sills		1-2	1-2	0-0	0	0	0	0	3	0	1	0	1	6
10	Jaylin Williams		3-5	1-2	1-2	0	6	6	3	8	2	1	4	2	29
	Team					1	2	3				2			
	Totals		27-62	6-20	23-31	9	36	45	15	83	17	10	6	7	200
	FG % 1st Half: 11-33	33.3%	nd half: 16	5-29 55	.2% Ga	me:	27-62	4	3.5%						Deadball
	3FG % 1st Half: 3-11	27.3%	nd half:	3-9 33	.3% Ga	me:	6-20	3	0.0%					F	Rebounds
	FT % 1st Half: 7-10	70.0%	nd half: 16	half: 16-21 76.2% Game: 23-31 74.2%											5

Officials: Jason Baker, K.B. Burdett Jr, Pat Adams Technical fouls: LSU-None. Arkansas-None. Attendance: 4400

Score by periods 1st 2nd 37 38 75 Arkansas 32 51

Last FG - LSU 2nd-00:06, ARK 2nd-00:16. Largest lead - LSU by 10 1st-06:26, ARK by 21 2nd-06:00. LSU led for 21:58. ARK led for 16:08. Game was tied for 01:54.







41 32







Mar. 6, 2021 • Fayetteville, Ark. • Bud Walton Arena

#12/13 ARKANSAS

38

Effort. Energy. Enthusiasm.



Rebounds

Arkansas 101 • 20-5,12-4 SEC

			Total	3-Ptr		Rebounds A Off Def Tot 1 7 8									
##	Player		FG-FGA	FG-FGA	FT-FTA	Off	Def	Tot	PF	TP	Α	TO	Blk	Stl	Min
00	Justin Smith	f	8-12	0-0	6-7	1	7	8	1	22	2	1	0	1	34
23	Connor Vanover	f	1-5	1-3	0-0	0	6	6	1	3	1	1	4	0	20
04	Davonte Davis	g	1-2	0-0	2-2	2	6	8	2	4	2	5	0	2	20
05	Moses Moody	g	10-15	4-9	4-4	0	7	7	3	28	2	0	0	2	34
11	Jalen Tate	g	1-5	0-2	0-0	1	0	1	2	2	1	3	0	0	18
01	JD Notae		9-16	3-8	0-0	0	5	5	1	21	5	3	0	5	31
02	Vance Jackson Jr.		2-4	2-4	0-0	0	0	0	1	6	2	0	0	0	8
03	Desi Sills		5-8	5-7	0-0	0	1	1	5	15	2	2	0	0	26
13	Emeka Obukwelu		0-0	0-0	0-0	0	0	0	0	0	0	0	0	0	1
22	Abayomi Iyiola		0-0	0-0	0-0	0	1	1	0	0	0	0	0	0	2
24	Ethan Henderson		0-0	0-0	0-0	0	0	0	2	0	0	0	0	0	6
	Team					1	1	2							
	Totals		37-67	15-33	12-13	5	34	39	18	101	17	15	4	10	200
	FG % 1st Half: 18-33	54.5% 2	nd half: 19	-34 55.	9% Ga		37-67	5	5.2%						Deadball
	3FG % 1st Half: 10-20						15-33		5.5%					F	Rebounds
	FT % 1st Half: 3-4												0,3		

South Carolina 73 • 6-13,4-11 SEC

			Total	3-Ptr		Re	boun	ds							
##	Player		FG-FGA	FG-FGA	FT-FTA	Off	Def	Tot	PF	TP	Α	TO	Blk	Stl	Min
10	Justin Minaya	f	1-5	0-3	0-2	2	2	4	2	2	2	0	0	2	27
24	Keyshawn Bryant	f	5-15	0-2	3-9	3	6	9	1	13	0	2	2	3	31
50	Tre-Vaughn Minott	c	2-4	0-0	0-0	2	4	6	3	4	0	1	0	0	16
00	AJ Lawson	g	6-17	4-9	2-2	0	3	3	0	18	0	0	0	0	28
01	TJ Moss	g	1-3	0-1	2-2	0	1	1	0	4	7	5	0	3	23
04	Jalyn McCreary		5-7	0-0	0-0	2	0	2	4	10	0	1	0	0	15
05	Jermaine Couisnard		2-6	1-4	3-4	1	2	3	2	8	1	1	0	0	24
12	Trae Hannibal		3-6	0-0	2-2	1	6	7	0	8	2	3	0	1	16
13	Mike Green		0-1	0-1	0-0	0	0	0	0	0	0	0	0	0	2
14	Nathan Nelson		0-0	0-0	0-0	0	0	0	0	0	0	1	0	0	3
15	Wildens Leveque		0-1	0-0	0-0	0	1	1	0	0	0	0	0	0	4
23	Seventh Woods		2-7	1-3	1-2	0	0	0	2	6	1	0	0	0	11
	Team					2	1	3							
	Totals		27-72	6-23	13-23	13	26	39	14	73	13	14	2	9	200
	FG % 1st Half: 12-43					me:	27-72		37.5%						Deadball
	3FG % 1st Half: 3-13					me:	6-23		26.1%					F	Rebounds 5
	FT % 1st Half: 5-7	71.4%	nd half: 8	-16 5	0.0% G	ıme:	13-23	5	6.5%						5

Officials: Michael Roberts, Chuck Jones, Tony Greene Technical fouls: Arkansas-None. South Carolina-None Attendance: 3193

Score by periods	1st	2nd	Total
Arkansas	49	52	101
South Carolina	32	//1	73

Last FG - ARK 2nd-00:17, USC 2nd-00:38. Largest lead - ARK by 32 2nd-04:07, USC by 3 1st-17:08. ARK led for 34:48. USC led for 04:01. Game was tied for 01:11.

lotai		In	Ott	2nd	Fast	
101	Points	Paint	T/O	Chance	Break	Be
73	ARK USC	26 34	19 17	12	15 28	4

Rehounds





Total 3-Ptr

64 Missouri #8/8 ARKANSAS Mar. 12, 2021 • Nashville, Tenn. • Bridgestone Arena

31 33 32 38

64 70







Missouri 64 • 16-9

			iotai	3-r ti		I/C	Douill	us							
##	Player		FG-FGA	FG-FGA	FT-FTA	Off	Def	Tot	PF	TP	Α	TO	Blk	Stl	Min
23	Jeremiah Tilmon	f	3-6	0-0	3-7	0	0	0	5	9	0	3	0	1	26
24	Kobe Brown	f	2-5	0-2	2-2	0	11	11	3	6	1	2	2	3	32
01	Xavier Pinson	g	5-10	1-3	3-3	0	2	2	2	14	2	4	0	1	25
12	Dru Smith	g	4-10	2-6	1-2	0	1	1	3	11	5	5	0	3	38
13	Mark Smith	g	3-13	0-4	1-2	3	6	9	2	7	0	2	1	1	26
00	Torrence Watson		0-0	0-0	0-0	0	1	1	0	0	0	0	0	0	4
02	Drew Buggs		1-2	1-1	0-1	0	0	0	0	3	0	1	0	0	12
04	Javon Pickett		3-4	1-1	0-0	2	0	2	4	7	2	2	0	0	21
05	Mitchell Smith		0-0	0-0	2-2	0	1	1	5	2	1	2	0	0	10
42	Parker Braun		1-2	1-1	2-2	0	1	1	1	5	0	0	0	0	6
	Team					0	3	3							
	Totals		22-52	6-18	14-21	5	26	31	25	64	11	21	3	9	200
	FG % 1st Half: 12-25 48.0%	21	nd half: 10)-27 37.	0% Ga	me:	22-52	4	2.3%						Deadball
	3EG % 1ct Half: 3_6 50.0%	21	nd half: 3	.12 25	n% Ga	ma.	6-18	-	3 3%					F	Rehounds

Arkansas 70 • 22-5

			Total	3-Ptr		Re	boun	ds							
##	Player		FG-FGA	FG-FGA	FT-FTA	Off	Def	Tot	PF	TP	Α	TO	Blk	Stl	Min
00	Justin Smith	f	6-12	0-1	4-7	3	5	8	5	16	3	5	1	2	30
23	Connor Vanover	f	0-0	0-0	0-0	0	1	1	1	0	0	1	0	0	8
04	Davonte Davis	g	4-12	0-0	3-6	0	6	6	4	11	4	2	0	1	29
05	Moses Moody	g	2-6	0-3	1-1	4	4	8	2	5	0	4	1	0	39
11	Jalen Tate	g	1-3	0-0	2-2	0	2	2	3	4	0	2	0	0	22
01	JD Notae		9-16	4-7	5-6	0	4	4	0	27	4	5	1	1	32
02	Vance Jackson Jr.		0-0	0-0	0-0	0	0	0	1	0	0	0	0	0	4
03	Desi Sills		1-4	1-4	0-0	0	2	2	1	3	2	1	0	1	27
24	Ethan Henderson		2-2	0-0	0-0	0	0	0	3	4	0	0	2	0	9
	Team					1	4	5							
	Totals		25-55	5-15	15-22	8	28	36	20	70	13	20	5	5	200
	FG % 1st Half: 12-26	46.2% 2r	nd half: 13	3-29 44.	8% Ga	me:	25-55	4	5.5%						Deadball

68.8%

Game: 15-22

Officials: Steven Anderson. Terry Oglesby. Doug Shows Technical fouls: Missouri-None. Arkansas-None

Score by periods		1st	2nd	Total
Missouri		33	31	64
Arkansas	- 3	32	38	70

FT % 1st Half: 4-6 66.7% 2nd half: 11-16

Last FG - MIZZOU 2nd-00:17, ARK 2nd-01:19.
Largest lead - MIZZOU by 10 1st-09:18, ARK by 10 2nd-05:04.
MIZZOU led for 17:50. ARK led for 19:22. Game was tied for 02:48.

Points	In Paint	Off T/O	2nd Chance	Fast Break	Bench
MIZZOU	30	20	4	8	17
ARK	30	26	9	0	34

Score tied - 6 times. Lead changed - 7 times.

Texas A&M 80 • 8-9,2-8 SEC

			Total	3-Ptr		Re	boun	ds							
##	Player		FG-FGA	FG-FGA	FT-FTA	Off	Def	Tot	PF	TP	Α	TO	Blk	Stl	Min
05	Emanuel Miller	f	8-15	0-0	7-7	4	6	10	3	23	4	3	0	1	37
15	Jonathan Aku	f	0-0	0-0	0-0	0	5	5	3	0	2	1	0	0	16
01	Savion Flagg	g	7-11	2-5	0-1	3	2	5	1	16	1	4	1	0	37
03	Quenton Jackson	g	9-15	5-8	0-0	1	0	1	2	23	1	3	0	2	30
20	Andre Gordon	g	3-9	2-4	1-2	0	4	4	0	9	4	2	0	1	31
00	Jay Jay Chandler		1-4	1-4	0-0	0	2	2	4	3	2	1	0	1	11
02	Hayden Hefner		0-0	0-0	0-0	0	0	0	1	0	0	0	0	0	3
11	Hassan Diarra		2-6	0-2	0-0	0	0	0	1	4	0	2	0	1	12
31	Luke McGhee		1-1	0-0	0-0	1	1	2	4	2	0	1	3	1	23
	Team					2	0	2							
	Totals		31-61	10-23	8-10	11	20	31	19	80	14	17	4	7	200
	FG % 1ct Half: 16-33 //8 5%	2	nd half: 15	. 28 53	6% Ga	ma.	31-61		n 8%						Doadha

37 5%

3FG % 1st Half: 7-15 FT % 1st Half: 2-2 Arkansas 87 • 21-5,13-4 SEC

46.7%

2nd half

			Total	3-Ptr		Rel	bound	ds							
##	Player		FG-FGA	FG-FGA	FT-FTA	Off	Def	Tot	PF	TP	Α	TO	Blk	Stl	Min
00	Justin Smith	f	5-8	0-1	1-4	4	0	4	4	11	1	2	1	0	40
23	Connor Vanover	f	2-3	1-2	0-0	0	2	2	0	5	0	1	0	1	12
04	Davonte Davis	g	5-10	0-0	2-2	1	5	6	3	12	5	4	0	2	39
05	Moses Moody	g	9-15	5-8	5-6	3	2	5	2	28	2	0	1	2	36
11	Jalen Tate	g	9-17	2-6	2-2	1	6	7	2	22	4	1	0	0	37
01	JD Notae		1-6	1-5	6-6	0	4	4	1	9	2	2	0	3	28
02	Vance Jackson Jr.		0-0	0-0	0-0	0	0	0	1	0	0	0	0	0	2
03	Desi Sills		0-2	0-2	0-0	0	0	0	0	0	0	1	0	0	6
	Team					1	1	2							
	Totals		31-61	9-24	16-20	10	20	30	13	87	14	11	2	8	200
	FG % 1st Half: 13-31	41.9% 2	nd half: 18	8-30 60.	.0% Ga	me:	31-61	5	0.8%						Deadball
	3FG % 1st Half: 5-16	31.3% 2	nd half:	4-8 50.	.0% Ga	me:	9-24	3	37.5%					F	Rebounds
	FT % 1st Half: 7-8	87.5% 2	nd half: 9	-12 75.	0% Ga	me:	16-20	8	30.0%						4

Officials: Stephen Anderson Vladimir Voyard-Tadal Mike Nance Technical fouls: Texas A&M-None. Arkansas-None. Attendance: 4400

Score by periods	1st	2nd	Total	l	In	Off	2nd
Texas A&M	41	39	80	Points	Paint	T/O	Chano
Arkansas	38	49	87	TA&M	32	15	15

Last FG - TA&M 2nd-01:13, ARK 2nd-00:04. Largest lead - TA&M by 14 1st-07:11, ARK by 7 2nd-00:04. TA&M led for 26:12. ARK led for 09:07. Game was tied for 04:41.

Score tied - 8 times. Lead changed - 11 times



Fast Break 14 13

GAME 28

78 LSU #8/ #8/8 ARKANSAS

40 38 37 34 Mar. 13, 2021 • Nashville, Tenn. • Bridgestone Arena

78 71



ISU 78 • 18-8

			lotai	3-Ptr		. Ke	pound	as .							
##	Player		FG-FGA	FG-FGA	FT-FTA	Off	Def	Tot	PF	TP	Α	TO	Blk	Stl	Min
02	Trendon Watford	f	4-11	1-1	0-1	1	6	7	1	9	1	5	0	3	38
04	Darius Days	f	5-9	2-5	1-1	1	7	8	3	13	0	1	0	0	27
15	Aundre Hyatt	f	0-1	0-0	0-0	0	0	0	0	0	0	0	0	0	6
01	Javonte Smart	g	7-16	1-5	4-4	2	2	4	1	19	4	4	0	2	40
24	Cameron Thomas	g	6-18	4-6	5-5	1	1	2	1	21	2	2	1	3	40
00	Mwani Wilkinson		1-2	0-0	0-0	1	0	1	3	2	0	0	0	0	13
11	Josh LeBlanc		2-2	0-0	0-0	2	6	8	2	4	0	1	0	1	14
25	Eric Gaines		3-7	1-2	3-4	2	3	5	3	10	1	1	1	1	22
	Team					3	1	4							
	Totals		28-66	9-19	13-15	13	26	39	14	78	8	14	2	10	200
	FG % 1st Half: 16-34 3FG % 1st Half: 5-10 FT % 1st Half: 3-3	50.0% 2	nd half:	1-9 44.	4% Ga	me:	28-66 9-19 13-15	4	12.4% 17.4% 86.7%						Deadball Rebounds 0

Arkansas 71 • 22-6

			Total	3-Ptr		Re	bound	ds							
##	Player		FG-FGA	FG-FGA	FT-FTA	Off	Def	Tot	PF	TP	Α	TO	Blk	Stl	Min
00	Justin Smith	f	10-13	0-0	1-3	4	3	7	2	21	2	5	1	0	39
23	Connor Vanover	f	0-3	0-2	0-0	0	0	0	0	0	0	0	1	0	5
04	Davonte Davis	g	2-7	0-1	2-2	2	6	8	2	6	5	1	0	4	36
05	Moses Moody	g	8-16	4-10	8-12	3	6	9	4	28	1	3	0	2	39
11	Jalen Tate	g	1-6	1-4	0-2	0	5	5	4	3	4	1	1	0	25
01	JD Notae		4-14	1-7	0-0	2	1	3	1	9	3	3	0	3	26
03	Desi Sills		0-2	0-2	0-0	0	1	1	1	0	0	2	0	0	4
24	Ethan Henderson		2-4	0-0	0-0	4	3	7	2	4	1	1	3	0	26
	Team					1	1	2							
	Totals		27-65	6-26	11-19	16	26	42	16	71	16	16	6	9	200
	FG % 1st Half: 15-37 3FG % 1st Half: 5-14 FT % 1st Half: 2-6	35.7% 2	nd half: 1	-12 8.	3% Ga	me:	27-65 6-26 11-19	2	1.5% 3.1% 7.9%						Deadball tebounds 4,1

Officials: Bart Lenox,Patrick Evans,Terry Oglesby Technical fouls: LSU-None. Arkansas-None. Attendance: 3164

Score by periods	1st	2nd	Total		
LSU	40	38	78	Points	
Arkansas	37	34	71	LSU ARK	

Last FG - LSU 2nd-00:26, ARK 2nd-00:37. Largest lead - LSU by 12 2nd-07:25, ARK by 8 1st-13:32. LSU led for 21:16. ARK led for 16:43. Game was tied for 01:58.

Score tied - 5 times. Lead changed - 7 times.

Off T/O Chance 17 3 Break





50.0%

2nd half: 7-11

68 Colgate #10/10 ARKANSAS

33 35 49 36







			Total	3-Ptr		Re	boun	ds							
##	Player		FG-FGA	FG-FGA	FT-FTA	Off	Def	Tot	PF	TP	Α	TO	Blk	Stl	Min
04	Ryan Moffatt	f	0-0	0-0	0-0	0	3	3	2	0	1	1	1	0	24
14	Keegan Records	f	2-5	0-0	2-6	4	4	8	3	6	1	2	0	0	25
00	Nelly Cummings	g	4-13	4-8	2-2	0	3	3	4	14	4	3	0	1	28
01	Jordan Burns	g	4-13	3-6	2-2	2	1	3	4	13	4	6	0	2	30
15	Tucker Richardson	g	3-10	1-5	2-2	0	4	4	2	9	5	2	0	2	33
05	David Maynard		0-0	0-0	0-0	1	2	3	0	0	0	0	1	0	5
13	Jack Ferguson		4-9	3-6	0-0	1	5	6	2	11	1	6	0	0	28
30	Sam Thomson		0-0	0-0	1-2	0	1	1	0	1	0	0	0	0	4
33	Oliver Lynch-Daniels		1-2	1-2	0-0	0	3	3	3	3	1	0	0	0	11
55	Jeff Woodward		5-6	0-0	1-3	0	2	2	4	11	0	2	0	0	12
	Team					3	3	6							
	Totals		23-58	12-27	10-17	11	31	42	24	68	17	22	2	5	200
				-26 42. -13 46.			23-58 12-27		9.7%						Deadball Rebounds

63.6%

Game: 10-17

58.8%

Arkansas 85 • 23-6

FT % 1st Half: 3-6

			Total	3-Ptr		Re	bound	ds							
##	Player		FG-FGA	FG-FGA	FT-FTA	Off	Def	Tot	PF	TP	Α	TO	Blk	Stl	Min
00	Justin Smith	f	8-16	0-0	11-13	4	8	12	2	27	1	2	2	5	40
23	Connor Vanover	f	0-1	0-0	0-0	0	0	0	0	0	0	0	0	0	4
04	Davonte Davis	g	6-11	0-0	0-0	3	3	6	3	12	3	4	2	2	32
05	Moses Moody	g	4-8	1-4	3-5	0	1	1	3	12	0	1	0	1	35
11	Jalen Tate	g	6-13	1-4	4-4	1	6	7	3	17	4	1	0	0	38
01	JD Notae		4-12	3-8	3-5	1	4	5	1	14	2	1	0	3	31
03	Desi Sills		1-2	0-0	1-2	0	0	0	1	3	1	1	0	2	13
10	Jaylin Williams		0-1	0-0	0-0	0	3	3	2	0	0	0	0	0	5
24	Ethan Henderson		0-0	0-0	0-0	0	0	0	0	0	0	0	0	0	2
	Team					0	2	2							
	Totals		29-64	5-16	22-29	9	27	36	15	85	11	10	4	13	200
	FG % 1st Half: 14-33						29-64		5.3%						Deadball
	3FG % 1st Half: 2-9					me:	5-16		1.3%					F	tebounds 2
	FT % 1st Half: 6-8	75.0% 2	nd half: 16	5-21 76.	.2% Ga	me:	22-29	/	5.9%						-

Officials: Michael Greenstein, Lee Cassell, Verne Harris

Score by periods	1st	2nd	Total
Colgate	33	35	68
Arkansas	36	49	85

Last FG - COLG 2nd-01:25, ARK 2nd-00:16. Largest lead - COLG by 14 1st-05:28, ARK by 17 2nd-00:16.
COLG led for 21:19. ARK led for 14:35. Game was tied for 04:06. Points COLG ARK T/O 15 34 Chance 7 15 Break 5 21

Lead changed - 7 times.





2nd half: 13-29

2nd half: 2-13

2nd half:



35 35 #10/10 ARKANSAS 28 44

Game: 26-59 Game: 8-30

Game: 10-13

44.1%







		Total	3-Ptr		Re	boun	ds							
##	Player	FG-FGA	FG-FGA	FT-FTA	Off	Def	Tot	PF	TP	Α	TO	Blk	Stl	Min
00	Kevin Obanor	4-7	1-4	3-3	0	11	11	2	12	1	4	0	0	40
02	Kareem Thompson	4-8	1-5	0-0	0	6	6	0	9	5	1	1	2	37
03	Max Abmas	8-19	3-8	6-8	1	1	2	3	25	4	5	0	0	40
11	Carlos Jurgens	6-13	1-4	0-0	2	4	6	4	13	2	2	0	0	35
14	DeShang Weaver	0-4	0-3	0-0	0	1	1	1	0	1	0	0	0	11
22	Francis Lacis	4-6	2-4	1-2	2	4	6	4	11	3	1	3	1	29
23	Sheldon Stevens	0-2	0-2	0-0	0	0	0	0	0	0	0	0	0	5
	Team				1	2	3							
	Totals	26-59	8-30	10-13	6	29	35	14	70	16	13	4	3	197

44.8%

15.4%

77.8%

Arkansas 72 • 25-6

FG % 1st Half: 13-30 3FG % 1st Half: 6-17

FT % 1st Half: 3-4

43.3%

35.3%

75.0%

		Total	3-Ptr		Re	boun	ds							
##	Player	FG-FGA	FG-FGA	FT-FTA	Off	Def	Tot	PF	TP	Α	TO	Blk	Stl	Min
00	Justin Smith	6-14	0-0	0-0	11	3	14	3	12	1	2	0	1	38
10	Jaylin Williams	1-3	0-0	0-0	0	3	3	1	2	0	0	0	0	9
04	Davonte Davis	7-13	0-0	2-2	2	6	8	3	16	2	2	0	0	34
05	Moses Moody	4-20	0-3	6-7	1	5	6	4	14	0	2	3	1	38
11	Jalen Tate	9-17	1-3	3-4	2	2	4	4	22	6	1	0	1	38
01	JD Notae	1-6	0-2	2-2	0	3	3	1	4	0	2	0	2	13
03	Desi Sills	1-4	0-1	0-0	0	6	6	1	2	4	1	0	2	28
24	Ethan Henderson	0-0	0-0	0-0	0	0	0	0	0	0	0	0	0	2
	Team				2	0	2							
	Totals	29-77	1-9	13-15	18	28	46	17	72	13	10	3	7	200

FG % 1st Half: 11-35 31.4% 2nd half: 18-42 42.9% Game: 29-77 37.7% BFG % 1st Half: 1-7 FT % 1st Half: 5-6 3FG % 1st Half 14 3% 2nd half 0-2 0.0% Game: 1-9 11 1% Rebounds 83.3%

Officials: Larry Scirotto, Joe Lindsay, Keith Kimble Technical fouls: Oral Roberts-TEAM. Arkansas-None. Attendance: 3630

Score by periods	1st	2nd	Total
acore by perious	151	ZIIU	Total
Oral Roberts	35	35	70
Arkansas	28	44	72

Last FG - ORU 2nd-01:48. ARK 2nd-00:03. Largest lead - ORU by 12 2nd-15:26, ARK by 4 2nd-03:43.

ORU led for 29:29. ARK led for 04:38. Game was tied for 05:53.

Fast Break 10 11 2nd Chance Points ORU ARK T/0 19 Score tied - 10 times



#21/21 Texas Tech 66 #10/10 ARKANSAS

33

Mar. 21, 2021 • Indianapolis, Ind. • Hinkle Fieldhouse

Tovac	Tach	66	10_1

			Total	3-Ptr		Re	bound	ds							
##	Player		FG-FGA	FG-FGA	FT-FTA	Off	Def	Tot	PF	TP	Α	TO	Blk	Stl	Min
14	Marcus Santos-Silva	f	2-7	0-0	1-2	4	1	5	1	5	1	1	0	0	19
00	Mac McClung	g	2-6	1-2	4-7	1	2	3	2	9	2	1	1	0	35
01	Terrence Shannon, J	g	6-16	3-4	5-5	1	2	3	3	20	0	0	0	1	35
11	Kyler Edwards	g	4-11	3-6	0-1	2	6	8	4	11	5	3	1	1	35
15	Kevin McCullar	g	6-13	1-4	2-3	2	6	8	4	15	2	1	0	0	34
02	Jamarius Burton		0-0	0-0	0-0	0	0	0	1	0	0	2	1	1	9
03	Clarence Nadolny		0-0	0-0	0-0	0	1	1	1	0	1	1	0	0	5
05	Micah Peavy		0-4	0-0	0-0	1	2	3	3	0	1	0	0	0	15
10	Tyreek Smith		0-0	0-0	0-0	0	0	0	0	0	0	0	0	0	1
21	Avery Benson		0-0	0-0	0-0	0	0	0	0	0	0	0	0	0	2
23	Chibuzo Agbo		2-4	2-4	0-0	0	2	2	0	6	0	0	0	0	10
	Team					2	3	5							
	Totals		22-61	10-20	12-18	13	25	38	19	66	12	9	3	3	200
	FG % 1st Half: 12-33 36.4% 3FG % 1st Half: 4-10 40.0%	21	nd half: 6	10 60	.0% Ga	me:	22-61 10-20	5	6.1%						Deadball Rebounds 3.2
	FT % 1st Half: 3-7 42.9%	21	nd half: 9	-11 81	.8% Ga	me:	12-18	6	6.7%						3,2

Arkansas 68 • 24-6

			Total	3-Ptr		Re	boun	ds							
##	Player		FG-FGA	FG-FGA	FT-FTA	Off	Def	Tot	PF	TP	Α	TO	Blk	Stl	Min
00	Justin Smith	f	9-11	0-0	2-3	3	3	6	2	20	2	1	1	0	39
10	Jaylin Williams	f	0-4	0-1	1-2	2	8	10	3	1	4	2	0	0	28
04	Davonte Davis	g	7-15	0-1	1-2	0	6	6	2	15	1	1	0	0	37
05	Moses Moody	g	6-11	2-6	1-2	2	4	6	2	15	1	1	0	0	39
11	Jalen Tate	g	2-9	0-1	6-6	2	1	3	4	10	2	2	0	0	31
01	JD Notae		2-11	2-7	1-2	0	3	3	2	7	0	2	0	0	23
03	Desi Sills		0-1	0-1	0-0	0	1	1	1	0	0	0	0	0	3
	Team					0	1	1							
	Totals		26-62	4-17	12-17	9	27	36	16	68	10	9	1	0	200

FG % 1st Half: 14-33 42.4% 2nd half: 12-29 41.4% Game: 26-62 41.9% 3FG % 1st Half: 2-10 FT % 1st Half: 3-4 20.0% 75.0% 2nd half: 2-7 2nd half: 9-13 Rebounds 5,2

Officials: Brent Hampton,Tony Chiazza,Pat Adams Technical fouls: Texas Tech-None. Arkansas-Davonte Davis. Attendance: Second Round

Score by periods	1st	2nd	Total
Texas Tech	31	35	66
Δrkansas	33	35	68

Last FG - TTU 2nd-03:06, ARK 2nd-02:47. Largest lead - TTU by 10 1st-10:34, ARK by 13 2nd-09:04 TTU led for 10:47. ARK led for 26:55. Game was tied for

ST TIME AN ARKANSAS PLAYER...

SCORING •

Scored 25 Points: 27 Justin Smith vs Colgate (03/19/21)

Scored 30 Points: 30 Mason Jones at Texas A&M (03/07/20) Scored 40 Points: 40 Mason Jones vs Auburn (02/04/20) Scored 50 Points: 51 Rotnei Clarke vs. Alcorn State (11/13/09)

RECORD: 51 Rotnei Clarke vs. Alcorn State (11/13/09)

• FIELD GOALS MADE •

Made 15 Field Goals: 15 (15-21) Rotnei Clarke vs. Alcorn State (11/13/09) Made 20 Field Goals: 20 (2-30) Dean Tolson vs. Texas A&M (03/02/74) RECORD: 20 (20-30) Dean Tolson vs. Texas A&M (03/02/74)

FIELD GOALS ATTEMPTED •

Attempted 20 Field Goals: 20 (8-20) JD Notae at LSU (01/13/21) Attempted 25 Field Goals: 25 (10-25) Moses Moody at Alabama (01/16/21) RECORD: 30 (20-30) Dean Tolson vs. Texas A&M (03/02/74)

FIELD GOAL PERCENTAGE

Shot 100% FG (Min. 7 att): Daniel Gafford (7-7) at Texas Tech (01/26/19) RECORD (min 8 att): 100% 8x - Best: Daryll Saulsberry (10-10) 1975

• 3-POINTERS MADE •

Made 7 3-pointers: 8 (8-11) Mason JOnes at Texas A&M (03/07/20) Made 10 3-pointers: 10 (10-13) by Isaiah Joe vs. FIU (12/01/18) Made 11-Plus 3-pointers: 13 (13-17) by Rotnei Clarke vs. Alcorn State (11/13/09)

RECORD: 13 (13-17) by Rotnei Clarke vs. Alcorn State (11/13/09) (SEC record)

3-POINTERS ATTEMPTED •

Attempted 15 3-Pointers: 15 (6-15) Isaiah Joe at Texas A&M (03/07/20) Attempted 20 3-Pointers: 24 (10-24) Pat Bradley vs. North Texas (12/30/98) RECORD: 24 (10-24) Pat Bradley vs. North Texas (12/30/98) (SEC record)

• FREE THROWS MADE •

Made 10 Free Throws: 11 Justin Smith (11-13) vs Colgate (03/19/21) Made 15 Free Throws: 16 (16-19) Moses Moody vs Alabama (02/24/21) Made 20 Plus Free Throws: 22 (22-24) Martin Terry vs. Texas A&M (01/22/72) RECORD: 22 (22-24) by Martin Terry vs. Texas A&M (01/22/72)

• FREE THROWS ATTEMPTED •

Attempted 15 Free Throws: 19 (16-19) Mason Jones vs Tennessee (02/26/20) Attempted 20 Free Throws: 21 (18-21) Moses Moody vs Alabama (02/24/21) Attempted 24 Plus Free Throws: 24 (22-24) Martin Terry vs. Texas A&M (01/22/72) RECORD: 24 (22-24) Martin Terry vs. Texas A&M (01/22/72)

• FREE THROW PERCENTAGE •

Shot 100% FT (min 10 att): 12-12 Isaiah Joe vs Tennessee (02/26/20) RECORD (min. 11 att): 9x - Best: Tommy Boyer (18-18) in 1963

• REBOUNDS •

Grabbed 10-14 Rebounds: 14 Justin Smith vs Colgate (03/27/21) Grabbed 15-20 Rebounds: 17 Justin Smith vs Oral Roberts (12/20/20) Grabbed 20-Plus Rebounds: 23 Nick Davis vs. Jackson State (11/21/97)

RECORD: 23 by Nick Davis vs. Jackson State (11/21/97)

- Grabbed 10 Offensive Rebounds: 111 Justin Smith vs Oral Roberts (03/27/21)
- Grabbed 14 Defensive Rebounds: 14 Connor Vanover vs North Texas (11/28/20)

ASSISTS

Had 10 Assists: 10 by Jalen Tate vs Georgia (01/09/21)

Had 15 Assists: 15 by Dontell Jefferson vs. Portland State (11/18/05) RECORD: 15 by Dontell Jefferson vs. Portland State (11/18/05)

STEALS •

Had 5 Steals: 5 Justin Smith vs Colgate (03/19/21) Had 6-7 Steals: 6 Isaiah Joe at Georgia Tech (11/25/19) Had 8-9 Steals: 9 Robert Shepard at Arizona (12/06/92)

RECORD: 9 by Robert Shepard at Arizona (12/06/92)

BLOCKED SHOTS

Had 5 Blocks: 5 Connor Vanover at Oklahoma State (01/30/21) Had 6-9 Blocks: 6 Connor Vanover vs North Texas (11/28/20)

Had 10 Blocks: 10 Steven Hill vs. Texas State (12/06/05)

RECORD: 10 Steven Hill vs. Texas St. (12/06/05) & Oliver Miller vs. Texas (02/04/90)

• TURNOVERS •

Committed 5-9 Turnovers: 5 Davonte Davis at South Carolina (03/02/21) Committed 10 Plus Turnovers: 10 Courtney Fortson at South Carolina (02/21/09)

• MINUTES PLAYED •

38 Minutes (Regulation): 38:30 Justin Smith vs Oral Roberts (03/27/21)

39 Minutes (Regulation): 39:26 Moses Moody vs Missouri (03/12/21) 40 Minutes (Regulation): 40:00 Justin Smith vs Colgate (03/19/21)

40 Minutes (OT): 40:00 Jimmy Whitt Jr., at Missouri (02/08/20)

45 Plus Minutes: 47 by BJ Young vs. Auburn (01/16/13)

• MISCELLANEOUS •

Effort. Energy. Enthusiasm.

2 Players Scored 20+ Pts In Same Game: Moses Moody (28) & Justin Smith (21) vs LSU (03/13/21)

3 Players Scored 20+ Pts in Same Game: at South Carolina (03/02/20) Moses Moody (28), Justin Smith (22) and JD Notae (21)

2 Players Scored 20+ Pts In Back-To-Back Gms: Jones (37/26) & Joe (22/26)

vs. Tennessee (02/26/20) and at Georgia (02/29/20) 2 Players Scored 20+ Pts In 3 Straight: Jones (41/20/21) & Joe (20/21/24) vs Tulsa (12/14/19), Valpo (12/21/19) and Indiana (12/29/19)

8 Players Scored in Double Digits: Mississippi Valley State (11/25/20) Vanover (25), Sills (19), Moody (16), Jackson (15), Robinson (15), Smith (13),

Notae (13), Tate 12) Scored 20 or More Points in Five-Plus Consecutive Games: (5) by Mason Jones 37. 26. 36. 30. 22 (02/26/20 to 03/11/20)

Scored 20 or More Points in 10-Plus Consecutive Games: (11) by Todd Day

Scored 20 or More Points in 10-Plus Consecutive Games: (11) by Todd Day 20, 23, 26, 26, 22, 31, 23, 21, 27, 21, 20 (12/01/90 to 01/12/91)

Scored 30 or More Points in 3 Straight Games: Mason Jones (only Razorback) 34 vs. S. Carolina (01/29/20), 30 at Alabama (02/01/20), 40 vs Auburn (02/04/20)

Most Points in Back-To-Back Games: 82 by Martin Terry 35 at TCU (02/20/73) and 47 vs. SMU (02/24/73)

Consecutive Free Throws Made: 48 by Ricky Medlock (20 gms; 12/21/74 to 03/04/75)

Double-Double: Pts/Rebs: Justin Smith (12 & 14) vs Oral Roberts (03/27/21)

Double-Double: Pts/Resists: Jalen Tate (15 & 10) vs Georgia (01/09/21)

Two Players with Double-Double in Same Game: vs Oral Roberts (12/20/20)

Justin Smith (22 pts. 17 rebs) and Desi Sills (16 pts. 10 rebs)

Justin Smith (22 pts, 17 rebs) and Desi Sills (16 pts, 10 rebs)

Three Players with Double-Double in Same Game: vs Alabama (01/16/10) – Marshawn Powell 18 pts, 10 rebs), Mike Washington (17 pts, 13 rebs) and Courtney Fortson (12 pts, 10 assists)

Had 5-Plus Assists in 5-Plus Consecutive Games: (6) by Jalen Harris

11, 6, 10, 12, 7, 10 (11/21/81 thru 12/15/18)

Had 10 or More Assists in Back-to-Back Games: Jalen Harris

Had 10 or More Assists in Back-to-Back Games: Jalen Harris 10 vs. FIU (12/01/18) and 12 at Colorado State (12/05/18)

Three-Plus Players with 5-Plus Assists in a Game: vs. Montana State (11/21/18)

Jalen Harris (11), Isaiah Joe (5) and Desi Sills (5)

Had 5 or More Steals in Back-to-Back Games: Ronnie Brewer 5 vs. Western Illinois (01/01/06) and 5 vs. Mississippi State (01/07/06)

AST TIME AN OPPONENT PLAYER...

SCORING •

Scored 30 Points: 30 Saben Lee vs Vanderbilt (03/11/20) Scored 40 Points: 45 Jodie Meeks vs. Kentucky (02/14/09)

Scored 50 Points: 56 Oscar Robertson vs. Cincinnati (03/15/58) (on record)

FIELD GOALS MADE

Made 15 Field Goals: 17 (17-24) Jodie Meeks vs. Kentucky (02/14/09)

Made 20 Field Goals: 21 Oscar Robertson vs. Cincinnati (03/15/58) (on record)

FIELD GOALS ATTEMPTED •

Attempted 20 Field Goals: 22 (11-22) Braden Shackelford at Alabama (02/01/20) Attempted 25 Field Goals: 28 (11-28) Devan Downey vs. South Carolina (02/17/10)

• FIELD GOAL PERCENTAGE •

Shot 100% FG (Min. 7 att): Adam Wing (8-8) vs. Evansville (12/08/15)

3-POINTERS MADE

Made 7 3-pointers: 7 (7-15) Tyler Hall vs. Montana State (11/21/18) Made 10 3-pointers: 10 (10-19) Lance Weems at Auburn (01/06/96)

3-POINTERS ATTEMPTED •

Attempted 15 3-pointers: 15 (7-15) Tyler Hall vs. Montana State (11/21/18) Attempted 20 3-pointers: 22 (5-22) Jeff Fryer vs. Loyola Marymount (03/16/89)

• FREE THROWS MADE •

Made 10 Free Throws: 12 (12-15) Xavier Pinson (01/02/21) Made 15 Free Throws: 15 (15-17) Keyontae Johnson at Florida (02/18/20)

FREE THROWS ATTEMPTED •

Attempted 15 Free Throws: 15 (12-15) Xavier Pinson (01/02/21) Attempted 20 Free Throws: 24 (18-24) Frank Williams vs. Illinois (12/08/01)

FREE THROW PERCENTAGE

Shot 100% FT (min 10 att): 14-14 Grant Williams at Tennessee (01/15/19)

REBOUNDS • Grabbed 15-19 Rebounds: 18 Kevin Samuel vs TCU (01/25/20)

Grabbed 20 Rebounds: 20 Antonio McDyess vs. Alabama (03/11/95) • Grabbed 10 Offensive Rebounds: 11 Tyler Davis at Texas A&M (01/30/18)

• Grabbed 10 Defensive Rebounds: 11 Kevin Samuel vs TCU (01/25/20)

Had 10 Assists: 11 Tremont Waters vs. LSU (01/12/19)

Had 13 Assists: 13 Chuck Evans at Mississippi State (01/27/93) (on record)

Had 5 Steals: 6 Alpha Diallo at Providence (03/19/19) Had 8 Steals: 8 Terry Conerway vs. Texas State (12/21/02)

BLOCKED SHOTS

Had 6-9 Blocks: 7 Stefan Moody at Ole Miss (02/13/16) Had 10 Plus Blocks: 10 P.J. Roberson vs. Grambling State (11/26/11)

• TURNOVERS •

Committed 5-9 Turnovers: 5 TJ Moss at South Carolina (03/02/21)

Committed 10 Plus Turnovers: 12 Devin Gibson vs. UTSA (12/12/07)

LAST TIME ARKANSAS HIGHS...

Scored 100-119 Points: 101 at South Carolina (103/02/21)

Scored 120-Plus Points: 142 vs. Mississippi Valley State (11/25/20)

Scored 50 Points in 1st Half: 61 vs Miss Valley State (11/25/20)

Scored 50 Points in 2nd Half: 52 at South Carolina (03/02/21)

Scored 60 or More Points in a Half: 61 (1st) vs. Miss Valley State (11/25/20)

Scored 70 or More Points in a Half: 71 (1st) vs. Alcorn (11/13/09)

Scored 80 or More Points in a Half: 81 (2nd) vs. Miss Valley State (11/2520)

Most Points in a Half: 88 (2nd) vs. U.S. International (12/09/89)

FIELD GOALS MADE

Made 40 Field Goals: 40 (40-76) vs Central Arkansas (12/12/20)

Made 50 Field Goals: 57 (57-99) vs. Troy (12/10/96)

RECORD: 68 (68-101) vs. U.S. International (12/09/89)

FIELD GOALS ATTEMPTED •

Attempted 80 Field Goals: 86 (48-86) vs Miss Valley State (11/25/20)

Attempted 90 Field Goals: 99 (57-99) vs. Troy (12/10/96)

Attempted 100 Field Goals: 101 (68-101) vs. US International (12/09/89)

RECORD: 101 (68-101) vs. U.S. International (12/09/89)

• FIELD GOAL PERCENTAGE •

Shot 60% FG: 60.9 (42-69) vs. FIU (12/01/18) Shot 70% or Better FG: 72.7 (32-44) vs. Alabama State (12/21/83)

RECORD: 79.4 (27-34) vs. Texas Tech (1979)

• 3-POINTERS MADE •

Made 15 3-pointers: 15 (15-33) at South Carolina (03/02/21)

Made 20 3-pointers: 20 (20-40) vs Miss Valley State (11/25/20)

RECORD: 21 (21-37) vs. Troy (12/10/96)

3-POINTERS ATTEMPTED •

Attempted 30 3-pointers: 33 (15-33) at South Carolina (02/03/21)

Attempted 40 3-pointers: 40 (20-40) vs Miss Valley State (11/25/20)

RECORD: 54 (19-54) vs. North Texas (12/30/98)

• 3-POINT PERCENTAGE •

Shot 50% 3PT FG (min. 15 att): 57.1 (12-21) vs Georgia (01/09/21) Shot 60% or Better 3PT FG (min. 15 att): 61.1 (11-18) at Vanderbilt (03/06/19)

RECORD (min. 15 att): 66.7 (16-24) vs. Mississippi State (01/09/16)

• FREE THROWS MADE •

Made 20 Free Throws: 27 (27-43) vs Alabama (02/24/21)

Made 30 Free Throws: 36 (36-54) vs LSU (03/04/20)

Made 40 Free Throws: 41 (41-49) at Kentucky (01/25/92)

RECORD: 48 (48-53) vs. Ole Miss (01/17/04)

FREE THROW ATTEMPTS

Attempted 40 Free Throws: 43 (27-43) vs Alabama (02/24/21)

Attempted 50 Free Throws: 54 (36-54) vs LSU (03/04/20)

Attempted 60 Free Throws: 65 vs. TCU (1955)

RECORD: 65 vs. TCU (1955)

FREE THROW PERCENTAGE

Shot 80% FT (min. 10 att): 87.0 (20-23) at Missouri (02/13/21)

Shot 90% or Better FT (min. 10 att): 92.3 (12-13) at South Carolina (03/02/21)

RECORD (min 10 att): 100 3x - Best 16-16 at Kentucky (02/27/14)

REBOUNDS •

Grabbed 40 Rebounds: 40 vs Georgia (01/09/21)

Grabbed 50 Rebounds: 54 vs Lipscomb (12/05/20)

Grabbed 55-Plus Rebounds: 58 vs Oral Roberts (12/20/20)

RECORD: 77 vs. Jackson State (01/22/02)

Had 25 Assists: 26 vs Central Arkansas (12/12/20)

Had 30 Assists: 32 vs. Jackson State (11/22/96)

Had 40 Assists: 40 vs. Troy (12/10/96)

RECORD: 47 vs. U.S. International (12/09/89)

• STEALS •

Had 15 Steals: 15 at Georgia Tech (11/25/19)

Had 20 Steals: 24 vs. Maryland-Eastern Shore (01/02/01)

Had 25 Steals: 26 vs. Louisiana-Monroe (11/25/00)

RECORD: 26 vs. Louisiana-Monroe (11/25/00)

BLOCKED SHOTS

Had 10 Blocks: 11 vs Alabama (02/24/21)

Had 13 Blocks: 14 vs. Georgia (01/29/19)

Had 15 Blocks: 15 vs. South Alabama (12/30/91)

RECORD: 18 vs. Missouri (12/05/95)

MOST TURNOVERS

Had 25 Turnovers: 25 at South Carolina (02/21/09)

Had 30 Turnovers: 32 vs. Providence (11/16/07)

RECORD: 32 vs. Providence (11/16/07)

Committed 25 Fouls: 28 vs Missouri (01/02/21)

Committed 30 Fouls: 32 at Missouri (02/08/20)

RECORD: 38 vs. Missouri (12/04/61)

.AST TIME ARKANSAS LOWS...

• SCORING •

Held to 40-45 Points: 43 at Florida (01/22/11)

Held to 46-49 Points: 46 at Mississippi State (02/09/16)

Held to 50-55 Points: 50 vs. Florida (03/14/19)

Held to 56-59 Points: 59 at Alabama (01/16/21)

Held to 19 Points or Less in a Half: 19 (1st half) at Alabama (01/16/21)

• FIELD GOALS •

Held to Below 20 Field Goals Made: 15 (15-49) at Tennessee (02/11/20)

• FIELD GOAL PERCENTAGE •

Held to 20-29% FG: 26.8 (19-71) vs Missouri (01/02/2

Held to 30-35% FG: .333 (19-57) vs Kentucky (01/18/20)

• 3-POINTERS •

Did not Make a 3-pointer: 0 (0-2) at Texas (01/07/89)

Held to 1-3 3-PT FG Made: 1 (1-9) vs Oral Roberts (03/27/21)

Attempted Single-Digit 3-pointers: 9 (6-9) vs TCU (01//25/20)

• 3-POINT PERCENTAGE •

Shot 10% or Worse 3PT FG: 10.0 (1-10) at Mississippi State (02/09/16)

Shot 11-19% 3PT FG: 11.1 (1-9) vs Oral Roberts (03/27/21)

• FREE THROWS •

Made Single Digit Free Throws: 4 (4-7) at Oklahoma State (01/30/21)

Attempted Single Digit Free Throws: 7 (4-7) at Oklahoma State (01/30/21)

• FREE THROW PERCENTAGE •

Shot 40-49% FT: 47.1 (8-17) vs Southern (12/09/20)

Shot Below 40% FT: 26.7 (4-15) at Texas A&M (01/09/13)

REBOUNDING

Had 19 or Fewer Rebounds: 19 at Missouri (03/05/13) Had 20-25 Rebounds: 25 at Texas A&M (03/07/20)

• ASSISTS •

Held to 6 Assists or less: 6 at Tennessee (02/11/20)

STEALS •

Had O Steals: vs Texas Tech (03/21/21)

Had 1 Steal: 1 vs Florida (03/09/18) Had 2-4 Steals: 2 at Tennessee (01/06/21)

BLOCKED SHOTS

Had No Blocked Shots: 0 vs Missouri (1/23/19)

FEWEST TURNOVERS

Had 1-4 Turnovers: 4 vs Georgia (01/29/19)

Had 5-9 Turnovers: 6 at Kentucky (02/09/21)

Had Single Digit Fouls: 9 vs LSU (02/17/07)

ARKANSAS MISCELLANEOUS...

Played in an OT game: Played in a 20T game: Played in a 30T game:	02/13/21 at Missouri 01/23/18 at Georgia 02/09/80 vs. Houston	W, 86-81 (0T) W, 80-77 (2 0T) L, 90-84 (3 0T)
Beat AP team ranked 21-25:	03/21/21 vs. #21 TX Tech (NCAA)	W, 68-66
Beat AP team ranked 16-20:	02/02/19 at #19 LSU	W, 90-89
Beat AP team ranked 11-15:	02/27/18 vs. #14 Auburn	W, 91-82
Beat AP team ranked 6-10:	02/24/21 vs. #6 Alabama	W, 81-66
Beat AP team ranked 2-5:	01/27/16 vs. #5 Texas A&M	W, 74-71
Beat AP team ranked #1:	02/12/84 vs. #1 North Carolina (PB)	W, 65-64
Beat AP Top 25 team at home:	02/24/21 vs. #6 Alabama	W, 81-66
Beat AP Top 10 team at home:	02/24/21 vs. #6 Alabama	W, 81-66
Beat AP Top 25 team on road:	02/13/21 at #10 Missouri	W, 86-81 (OT)
Beat AP Top 10 team on road:	02/13/21 at #10 Missouri	W, 86-81 (OT)



AST TIME AN OPPONENT HIGHS...

• SCORING •

Scored 100 Points: 106 at Tennessee (01/15/19) Scored 110 Points: 117 at Ole Miss (12/10/73

Scored 50 Points in 1st Half: 55 at Tennessee (01/15/19) Scored 50 Points in 2nd Half: 56 vs LSU (03/04/20)

Scored 60 or More Points in a Half: 60 (1st half) vs. Alabama (0228/96)

• FIELD GOALS MADE •

Made 30 Field Goals: 31 (31-61) at Oklahoma State (01/30/21)

Made 40 Field Goals: 40 (40-68) by Texas (01/05/10) Made 45 Field Goals: 45 (45-80) vs. Pittsburgh (12/29/86)

• FIELD GOALS ATTEMPTED •

Attempted 70 Field Goals: 72 (27-72) at South Carolina (03/027/20)

Attempted 80 Field Goals: 83 (31-83) by FIU (12/01/018)

• FIELD GOAL PERCENTAGE •

Shot 60% FG: 61.1 (15-23) vs. Auburn (02/17/16) Shot 65% FG: 67.7 (4-65) vs. North Carolina (03/23/08) Shot 69% FG: 69.8 (37-53) at Auburn (01/14/95)

• 3-POINTERS MADE •

Made 15 3-pointers: 15 (15-36) at Alabama (01/16/21)

Made 17 3-pointers: 17 (17-33) at Auburn (02/20/19)

• 3-POINTERS ATTEMPTED •

Attempted 25 3-pointers: 28 (9-28) vs LSU (02/27/21) Attempted 30 3-pointers: 31 (8-31) vs Oral Roberts (03/27/21) Attempted 35 3-pointers: 36 (15-36) at Alabama (01/16/21)

3-POINT PERCENTAGE •

Shot 50% 3PT FG (min 15 att): 53.8 (14-26) at Kentucky (02/09/21) Shot 60% or Better 3PT FG (min 15 att): 62.7 (10-15) at South Carolina (02/09/19)

• FREE THROWS •

Made 20 Free Throws: 20 (20-26) at Tennessee (01/06/21)

Made 30 Free Throws: 34 (34-44) at Missouri (02/08/19) Made 40 Free Throws: 40 (40-50) vs. UMass (11/25/94)

• FREE THROW ATTEMPTS •

Attempted 35 Free Throws: 39 (26-39) vs Missouri (01/02/21)

Attempted 40 Free Throws: 44 (34-44) at Missouri (02/08/18) Attempted 50 Free Throws: 50 (39-50) vs. South Carolina (03/11/04)

• FREE THROW PERCENTAGE •

Shot 80% FT (min. 10 att): .840 (21-25) at Florida (02/18/20) Shot 90% or Better FT (min. 10 att): .962 (25-26) at Ole Miss (01/11/20)

Shot 100% (min. 10 att): 1.000 (14-14) vs Florida (02/16/21

• REBOUNDING •

Grabbed 45 Rebounds: 48 at LSU (01/13/21) Grabbed 50 Rebounds: 51 vs Missouri (01/02/21)

Grabbed 55-Plus Rebounds: 56 vs. Georgia (01/29/19)

Grabbed 20 Offensive Rebounds: 23 at LSU (01/08/20)

ASSISTS •

Had 25 Assists: 25 vs. Louisville (11/17/09)

Had 30 Assists: 30 at UAB (01/27/90)

• STEALS •

Had 15 Steals: 15 at LSU (02/24/10)

Had 18 Steals: 18 vs. Alcorn State (12/02/95)

BLOCKED SHOTS •

Had 10 Blocks: 10 at Tennessee (01/22/14) Had 13 Blocks: 13 at Mississippi State (01/14/10)

MOST TURNOVERS

Had 20 Turnovers: 22 vs Colgate (03/19/21)

Had 25 Turnovers: 26 vs Mississippi State (02/02/21) Had 30 Turnovers: 30 vs. Louisiana-Monroe (12/31/04)

FOULS

Committed 30-plus Fouls: 32 vs Alabama (02/24/21)

RECORD: 36 vs. Centenary (12/04/82)

LAST TIME AN OPPONENT LOWS

• SCORING • Held to 30-39 Points: 33 vs. Vanderbilt (01/12/13)

Held to 40-45 Points: 45 vs Mississippi State (02/02/21)

Held to 46-49 Points: 46 vs Montana (11/16/19)

Held to 50-55 Points: 50 vs Lipscomb (12/05/20)

Held to 56-59 Points: 55 vs Vanderbilt (01/15/20)

Held to 19 Points or Less in a Half: 18 vs Montana (11/16/19)

• FIELD GOAL PERCENTAGE •

Held to 21% or Worse FG: .2097 (13-62) vs. Jackson State (11/22/02) Held to 20-29% FG: .286 (18-63) vs Southern (12/09/19)

Held to 30-35% FG: .306 (15-49) vs Mississippi State (02/02/21)

• 3-POINTERS •

Did not Make a 3-pointer: 0 (0-10) by Mississippi State (02/07/15) Held to 1 3-PT FG Made: 1 (1-13) vs Southern (12/09/20) Held to 2-4 3-PT FG Made: 4 (4-17) vs Tennessee (02/26/20)

Held to 5-7 3-PT FG Made: 5 (5-19) vs Mississippi State (02/02/21)

• 3-POINT PERCENTAGE •

Shot 10% or Worse 3PT FG: 6.3 (1-16) vs Ole Miss (01/27/21) Shot 11-16% 3PT FG: 15.4 (2-13) vs North Texas (11/28/20) Shot 17-19% 3PT FG: 19.0 (4-21) vs Florida (02/16/21)

FREE THROWS

Made 1-5 Free Throws: 3 (3-8) vs Alabama (02/24/21) Made 6-9 Free Throws: 8 (8-10) vs Texas A&M (03/06/21)

FREE THROW ATTEMPTS

Attempted Single Digit Free Throws: 8 (3-8) vs Alabama (02/24/21)

• FREE THROW PERCENTAGE •

Shot 40-49% FT: 37.5 (3-8) vs Alabama (02/24/21)

Shot Below 40% FT: 38.1 (8-21) vs. Texas State (12/22/18)

REBOUNDING

Had 19 or Fewer Rebounds: 19 vs, Missouri-Kansas City (12/02/06) Had 20-25 Rebounds: 25 at Texas Tech (01/26/19)

ASSISTS •

Held 5 Assists or Fewer: 5 vs Southern (12/09/20)

STEALS •

Had No Steals: 0 vs Vanderbilt (01/15/20) Had 1 Steal: 1 at Kentucky (02/09/21)

Had 2-4 Steals: 3 vs Texas Tech (03/21/21)

• BLOCKED SHOTS •

Had No Blocked Shots: 0 (3x in 2020-21) vs Lipscomb / Southern / Georgia

FEWEST TURNOVERS

Had 0-5 Turnovers: 5 at Tennessee (01/06/21) Had 6-9 Turnovers: 9 vs Texas Tech (03/21/21)

Had Single Digit Fouls: 8 at Michigan (12/08/12)

Committed 10-14 Fouls: 14 at South Carolina (03/02/21)

Seth Davis' ALL-GLUE Team & USA TODAY 2nd tm All-SEC ... Injured ankle (12/30), surgery (1/1), returned CAREER HIGHS JUSTIN SMITH at (1/16) ... Led tm in scoring 7x, reb 12x ... 1,000th career pt at Mizzou – 500th career reb vs Ole Miss ... IN SEC: PTS: 27 vs Colgate (03/19/21) F • Gr.Sr. • 6-7 • 230 1st off rebs / 2nd FG% / 6th in Rebs ... 10 career Double-Doubles / 6 at ARK ... 24 of ArK's 25 wins with Smith REB: 17 vs Oral Roberts (12/20/20) AST: 4 (3x) last Florida (02/16/21) 371 13.7 STL: 5 (2x) vs Colgate (03/19/21) 27 27 858 31.8 125 100 3158 25.3 .630 91 106 .625 257 359 17 32 371 13.7 STL: 5 (2x) vs Colgate (03/19/21) 52 92 1192 9.5 BLK: 3 at Michigan State (02/02/19) 936 110 200 485 103 197 315 616 Pronounced No-Tay NATIONAL (Bleacher Report) AND SEC (Coaches) 6th MAN OF THE YEAR. 1st sub 15x & team was 13-2 in CAREER HIGHS those games ... Led team in scoring 6x ... Scored 1,000th career point vs UCA (game-high 22 pts w/ 6 assists, G • R-Jr. • 6-1 • 195 PTS: 40 vs Florida Memorial (11/21/18) 3 steals) ... 5 career Double-Doubles including a Triple-Double ... 10th in the SEC in FT made, 10th in 3's made. REB: 14 Stetson (01/30/19) FT FTA Pct Off Def Tot Avg PF FO Ast TO BIK Sti AST: 10 at Kennesaw State (01/09/19) GP GS STL: 5 (3x) last at S. Carolina (03/02/21) 52 2516 27.6 1325 14.6 BLK: 3 (4x) last at Oral Roberts (12/20/20) Scored 1,000th career point & grabbed his 500th career rebound in season opener vs Miss Valley with CAREER HIGHS VANCE JACKSON JR. 15 pts (4-6 3PT) and 7 rebs ... 8 career Double-Doubles ... Had nine rebs at UT and seven at LSU ... Scored PTS: 30 vs Fresno State (02/02/19) SEC-best 15 vs Georgia ... Rated the 8th-best Graduate Transfer in the Nation by CBSSports.com **REB:** 13 (2x) last vs Fresno State (02/02/19) GP GS Min FG FGA Pct 3FG 3FGA Pct FT FTA Pct Off Def Tot Avg PF FO Ast TO BIK Stl Pts / AST: 7 vs Nevada (01/05/19) 4 vs Wvoming (03/03/19) .571 10 43 53 2.0 .670 108 439 547 4.6 STL: 180 509 68 2778 23.5 207 309 183 194 20 81 1089 BLK: 2 (2x) last vs Nevada (02/18/20) **DESI SILLS** Preseason All-SEC 2nd team (coaches) ... 1st career Double-Double vs ORU (16 pts and career-high 10 rebs) **CAREER HIGHS** ... Led Hogs to sweep vs Auburn: 1st - Career-high 23 points & six rebounds ... 2nd - 22 pts in home win G • Jr. • 6-2 • 200 Jonesboro, Ark. PTS: 23 at Auburn (12/30/20) ... Broke out of slump with 15 at USC, making a career-high 5-of-7 3-pointers ... Had 4 assists in Sweet 16 REB: 10 vs Oral Roberts (12/20/20) AST: 6 vs FILL (12/01/18) FG FGA Pct 3FG 3FGA Pct STL: 4 (2x) last vs UT Arlington (12/02/20) .325 .356 46 66 .697 145 214 .678 51 168 219 2.3 254 589 .431 103 289 BLK: 2 Mississinni State (02/02/21) Hit game-winner vs ORU in Sweet 16 (16 pts & tied career-high w/ 8 reb) ... Game-high 18 vs FLA ... Led team CAREER HIGHS DAVONTE "DEVO" DAVIS w/ 14 pts & w/ 7 rebs vs Southern ... Made 4 "game-winning" plays at AUB ... Had 20 pts, 7 reb & 6 assists PTS: 20 vs Georgia (01/09/21) G • Fr. • 6-3 • 180 Jacksonville, Ark 4 vs UGA ... Game-clinching steals at UK and vs TX A&M ... Had 15 pts, 5 reb & 6 assists vs LSU. REB: 8 (4x) last vs Oral Roberts (03/27/21) GP GS Min Avg FG FGA Pct 3FG 3FGA Pct FT FTA Pct Off Def Tot Avg PF FO Ast TO BIK StI Pts Avg AST: 6 (2x) last vs LSU (02/27/21) STL: 4 vs LSU (03/13/21) 2020-21 29 16 684 23.6 103 216 .477 <u>2 11 .182 32 43 .744 34 94 128 4.4 68 0 62 46 5 34 240 8.3</u> BLK: 1 (3x) at Missouri (02/13/21) 2nd TEAM ANDY KATZ ALL-AMERICAN ... KYLE MACY NATIONAL FROSH OF THE YEAR FINALIST ... SEC FRESHMAN CAREER HIGHS MOSES MOODY OF THE YEAR / 1st TEAM ALL-SEC / SEC ALL-FRESHMAN TEAM / SEC COMMUNITY SERVICE TEAM ... 3x SEC Frosh PTS: 28 (4x) last vs LSU (03/13/21) of the Week ... 4th in the SEC in scoring/4th among NCAA FR ... 7th NCAA in FT made ... Projected top 15 NBA pick Little Rock, Ark. REB: 10 vs Missouri (01/02/21) FGA Pct 3FG 3FGA Pct F1 F1A Pct 0ff Def Tot Avg PF F0 Ast T0 Blk St1 Pts Avg 376 .434 58 158 .367 144 178 .809 62 117 179 5.8 72 0 50 49 20 33 528 17.0 GS AST: 5 vs | SU (02/27/21) STL: 3 (2x) last vs North Texas (11/28/20) 2020-21 31 31 1049 33.8 BLK: 3 (2x) last vs Oral Roberts (03/27/21) Leads team with 15 charges taken ... Grabbed 10 rebounds 4x: vs MVSU , 10 at LSU, 10 vs FLA and 10 vs TX CAREER HIGHS JAYLIN WILLIAMS Tech .. Only Hog to come of the bench and get 10 boards 3x ... 9 reb vs UGA ... Scored career-high 13 (w/ 8 PTS: 13 vs Alabama (02/24/21) 10 F • Fr. • 6-10 • 245 Fort Smith, Ark. boards) in win vs Bama ... At UK, career-high 5-of-6 FT with team-best 7 rebs ... Career-high 4 assistvs TTU REB: 10 (4x) last vs Texas Tech (03/21/21) FG FGA Pct 3FG 3FGA Pct FT FTA Pct Off Def Tot Avg PF FO Ast TO BIK Stl GP GS Min **AST:** 4 vs Texas TEch (03/21/21) **STL:** 2 (2x) last vs Mississippi St. (02/02/21) BLK: 2 (3x) last at LSU (01/13/21) 1,000th career pt vs UCA · 400th career reb vs AUB · 300th career assist vs LIP ... 4 career Double-Doubles CAREER HIGHS JALEN TATE (ARK: 17 pts & career-high 11 assists vs UCA - 15 & 10 vs UGA) At VII: 25 pts 8 asts Sank 2 FT w/4 3 ticks PTS: 31 vs IUPUI (02/14/20) left to win at UK: Blkd shot to win at Mizzou ... Team-best 22 pts w/ 6 assists vs ORU in Sweet 16. REB: 12 at Green Bay (01/31/20) AST: 11 vs Central Arkansas (12/20/20) STL: 6 vs IUPUI (02/14/20) 124 113 3295 26.6 216 .296 255 402 .634 110 351 406 261 65 162 1289 10.4 BLK: 4 vs Alabama (02/24/21) **"KK" ROBINSON** Had surgery on his right foot on Jan. 10 and will miss the rest of the 2020-21 season. CAREER HIGHS Rated the 36th-best incoming freshman in the nation and the 7th-best combo guard by 247Sports.com G • Fr. • 6-0 • 175 PTS: 15 vs Mississippi Valley State (11/25/20) 2020 MaxPreps Virginia All-State first team Little Rock Ark REB: 2 vs Mississippi Valley State (11/25/20) Pct 3FG 3FGA Pct FT FTA Pct Off Def Tot Avg PF FO Ast TO BIK Sti **AST:** 4 vs Lipscomb (12/05/20) GP GS Min STL: 1 vs Mississippi Valley State (11/25/20) 2020-21 11 0 92 8.4 21 .429 <u>5 12 .417 6 8 .750 0 10 10 0.9 16 1</u> Pronounced ah-BAH-yum-Mee EE-EE-oh-la ... Goes by Baybe (pronounced Bay-bey) ... Had knee (right) **ABAYOMI** "BAYBE" **IYIOLA** CAREER HIGHS surgery in the summer and started practicing with the team in Dec. 26 ... Officially came off the "IR" as PTS: 26 at USF (11/28/18) **22** F • R-Jr. • 6-9 • 230 Atlanta, Ga. he dressed for the Florida game (Feb. 16) ... Saw 1st game action at USC (3/2) ... Serves on Arkansas' SAAC REB: 13 (3x) last at North Florida (01/15/20) Pts Avg AST: 2 (2x) last at North Florida (02/26/19) GP GS Min Avg Pct Off Def Tot Avg STL: 4 at Jacksonville (02/13/19) 39 1327 20.7 **58 46 656 10.3 BLK:** 2 (2x) last at North Florida (02/26/19) 11 .091 107 151 .709 162 273 435 6.8 185 36 1 of 3 in the NCAA with 50 BLKS and 20 3's made ... At least seven rebounds in 9x this year and at CONNOR VANOVER CAREER HIGHS least 3 BLKS 8x ... 4th SEC in BLKS (1.8) ... Game-high 23 pts (4-of-5 3PT FG) w/ 8 reb & 3 BLK vs MVSU .. PTS: 24 at Stanford (03/07/19) Career-high 16 boards and 6 blocks vs N. TX ... Had 10 rebs vs UCA ... Had 17 pts in win at Auburn Little Rock Ark REB: 16 vs North Texas (11/28/20) FT FTA Pct Off Def Tot Avg PF FO Ast 20 21 .952 27 104 131 4.5 37 0 14 GP GS Min AST: 2 vs Washington State (03/02/19) STL: 3 vs Southern (12/09/20) 57 42 974 17.1 153 332 .461 51 150 .340 36 45 .800 48 166 214 3.8 75 2 19 39 BLK: 6 (2x) last vs North Texas (11/28/20) CAREER 86 20 393 6.9 Has 12 blocked shots this season - 5 in 2 gms vs Bama and 5 in 2 gms at SEC tourney .. Had 3e blocked ETHAN HENDERSON shots at Bama ... Provided spark in 1st half vs Mizzou in SEC with 2 BLKS ... Had season-high 7 boards with PTS: 10 vs LSU (03/04/20) 3 BLKS vs LUS in SEC ... Has made 10 FG this year with 7 dunks // For career, has 27 FG made with 16 dunks REB: 9 vs Tennessee (02/26/20) Little Rock, Ark AST: 1 UT Arlington (11/23/18) STL: 2 at Tennessee (01/15/19) 45 .600 0 .000 31 1.3 BLK: 4 at Texas A&M (03/07/20) As collegiate HC, players have earned 2 conference POY honors, 3 All-American honors and 14 all-confer-**ERIC MUSSELMAN** ence honors ... In 1st 5 years in college, won 20 games 5x & 3 conf. titles; played in 3 NCAA tourneys and University of Arkansas Head Coach won CBI championship ... Only needed 130 games as collegiate HC to record 100 wins ... In 20 seasons as a San Diego, 1987 HC, finished 1st in his conf./division 13 times ... In 14 seasons as a pro HC, led league in wins 7x (2nd-most As ARKANSAS Head Coach: 45-18 (2nd vr) wins 3x) ... 1st coach in pro basketball history to win 100 games by the age of 28 ... In 7 years as head coach As Collegiate Head Coach: 155-52 (6th yr) As Pro Head Coach: 503-291 (14 seasons) in CBA, a league-best 24 of his players were called up to the NBA and he coached five All-Star games.



ARKANSAS IN THE NCAA TOURNAMENT

NCAA TOURNAMENT RESULTS (45-32, .584)

34th NCAA Tournament bids [33rd appearance]

The 1944 team earned an NCAA bid but was unable to participate due to an autimobile accident prior to the tournament

2021 SOUTH REGIONAL

#3 seed

1st RD: Arkansas 85, Colgate 68 2nd RD: Arkansas 68, Texas Tech 66 Sweet 16: Arkansas 72, Oral Roberts 70 Elite Eight: Arkansas vs Baylor

2018 EAST REGIONAL

#7 seed

1st RD: Butler 79. Arkansas 62

2017 SOUTH REGIONAL

#8 seed

1st RD: Arkansas 77, Seton Hall 71 2nd RD: North Carolina 72. Arkansas 65

2015 WEST REGIONAL

#5 seed

2nd RD: Arkansas 56, Wofford 53 3rd RD: North Carolina 87. Arkansas 78

2008 EAST REGIONAL

#9 seed

1st RD: Arkansas 86. Indiana 72 2nd RD: North Carolina 108, Arkansas 77

2007 EAST REGIONAL

#12 seed

1st rnd: Southern California 77. Arkansas 60

2006 OAKLAND REGIONAL

#8 seed

1st RD: Bucknell 59, Arkansas 55

2001 WEST REGIONAL

#7 seed

1st RD: Georgetown 63, Arkansas 61

2000 SOUTH REGIONAL #11 seed

1st rnd: Miami (Fla.) 75. Arkansas 71

1999 WEST REGIONAL

#4 seed

1st RD: Arkansas 94. Siena 80 2nd RD: Iowa 82. Arkansas 72

1998 WEST REGIONAL

#6 seed

1st RD: Arkansas 74. Nebraska 65 2nd RD: Utah 69. Arkansas 65

1996 EAST REGIONAL

#12 seed

1st RD: Arkansas 86. Penn State 80 2nd RD: Arkansas 65, Marguette 56 Sweet 16: Massachusetts 79, Arkansas 63



1995 MIDWEST REGIONAL #2 seed

1st RD: Arkansas 79, Texas Southern 78

2nd RD: Arkansas 96, Syracuse 94 (OT) Sweet 16: Arkansas 96, Memphis 91 (OT) Elite Eight: Arkansas 68. Virginia 61

FINAL FOUR

Semifinal: Arkansas 75. North Carolina 68 Championship Game: UCLA 89, Arkansas 78

NATIONAL RUNNER-UP

1994 MIDWEST REGIONAL

#1 seed

1st RD: Arkansas 94. North Carolina A&T 79 2nd RD: Arkansas 85, Georgetown 73 Sweet 16: Arkansas 103, Tulsa 84 Elite Eight: Arkansas 76, Michigan 68

FINAL FOUR

Semifinal: Arkansas 91. Arizona 82 Championship Game: Arkansas 76. Duke 72

NATIONAL CHAMPION

1993 EAST REGIONAL

#4 seed

1st RD: Arkansas 94, Holy Cross 64 2nd RD: Arkansas 80. St. John's 74 Sweet 16: North Carolina 80, Arkansas 74

1992 MIDWEST REGIONAL

#3 seed

1st RD: Arkansas 80, Murray State 60 2nd RD: Memphis State 82. Arkansas 80

1991 SOUTHEAST REGIONAL

#1 seed

1st RD: Arkansas 117, Georgia State 76 2nd RD: Arkansas 97. Arizona State 90 Sweet 16: Arkansas 93, Alabama 70 Elite Eight: Kansas 93, Arkansas 81

1990 MIDWEST REGIONAL

#4 seed

1st RD: Arkansas 68, Princeton 64 2nd RD: Arkansas 86. Dayton 84 Sweet 16: Arkansas 96, North Carolina 73 Elite Eight: Arkansas 88. Texas 85

FINAL FOUR

Semifinal: Duke 97, Arkansas 83

1989 MIDWEST REGIONAL

#5 seed

1st RD: Arkansas 120, Loyola-Marymount 101 2nd RD: Louisville 93. Arkansas 74

1988 SOUTHEAST REGIONAL **#11** seed

1st RD: Villanova 82, Arkansas 74

1985 WEST REGIONAL #9 seed

1st RD: Arkansas 63, Iowa 54 2nd RD: St. John's 68, Arkansas 65

1984 EAST REGIONAL

#2 seed

2nd RD: Virginia 53, Arkansas 51 (OT)

1983 MIDEAST REGIONAL #4 seed

2nd RD: Arkansas 78, Purdue 68 Sweet 16: Louisville 65. Arkansas 63

1982 MIDWEST REGIONAL #4 seed

2nd RD: Kansas State 65. Arkansas 64

1981 MIDWEST REGIONAL #5 seed

1st RD: Arkansas 73. Mercer 67 2nd RD: Arkansas 74. Louisville 73

Sweet 16: LSU 72. Arkansas 56

1980 MIDWEST REGIONAL #10 seed

1st RD: Kansas State 71. Arkansas 53

1979 MIDWEST REGIONAL #2 seed

2nd RD: Arkansas 74. Weber State 63 Sweet 16: Arkansas 73. Louisville 62 Elite Eight: Indiana State 73, Arkansas 71

1978 FAR WEST REGIONAL

1st RD: Arkansas 73. Weber State 52 Sweet 16: Arkansas 74, UCLA 70

Elite Eight: Arkansas 61. Cal State Fullerton 58

FINAL FOUR

Semifinal: Kentucky 64, Arkansas 59 3rd-Place Game: Arkansas 71, Notre Dame 69

NATIONAL BRD-PLACE

1977 MIDWEST REGIONAL

1st RD: Wake Forest 86. Arkansas 80

1958 WEST REGIONAL

Elite Eight: Oklahoma State 65, Arkansas 40 **Regional Consolation:** Cincinnati 97, Arkansas 62

1949 WESTERN REGIONAL

Elite Eight: Oregon State 56, Arkansas 38 Regional Consolation: Arkansas 64, Wyoming 40

1945 WESTERN REGIONAL

Elite Eight: Arkansas 79, Oregon 76

FINAL FOUR

Semifinal: Oklahoma A&M 68. Arkansas 41

1941 WESTERN REGIONAL

Elite Eight: Arkansas 52, Wyoming 40

FINAL FOUR

Semifinal: Washington State 64, Arkansas 53