G10: Oklahoma vs Arkansas

Saturday, Dec. 11, 2021 | 12:30 p.m. CT BOK Center (17,839), Tulsa ESPN2 | Sooner Sports Radio Network

33 NCAA TOURNAMENTS 🔶 5 FINAL FOURS 🔶 4 BIG 12 TITLES 🔶 33 ALL-AMERICANS 🔶 34 POSTSEASON APPEARANCES IN THE LAST 39 YEARS

OKLAHOMA SCHEDULE/RESULTS

N1 N9	Rogers State (EXH) Northwestern State		W, 106-57 W, 77-59
N12 N18	UTSA vs. ECU		W, 96-44 W, 79-74
N18	Indiana State		W, 79-74 W, 87-63
N21	Utah State		L, 73-70
N24	Houston Baptist		W, 57-40
N27	UCF		W, 65-62
D1	12/14 Florida		W, 74-67
D7	Butler+		L, 66-62
D11	vs. 10/12 Arkansas^	12:30 PM	ESPN2
D19	UT Arlington	2 PM	BSOK
D22	Alcorn State	7 PM	SS.TV
J1	Kansas State	7 PM	ESPNU
J4	at Baylor	6 PM	ESPN2
J8	Iowa State	5 PM	ESPN
J11	at Texas	7:30 PM	LHN
J15	at TCU	3 PM	ESPN2
J18	Kansas	6 PM	ESPN
J22	Baylor	2 PM	ESPN+
J26	at West Virginia	7 PM	ESPN2
J29	at Auburn%	1 PM	ESPN
J31	TCU	8 PM	ESPN
F5	at Oklahoma State	TBD	ESPN
F9	Texas Tech	8 PM	ESPN
F12	at Kansas	12 PM	CBS
F15	Texas	6 PM	ESPN
F19	at Iowa State	1 PM	ESPN+
F22 F26	at Texas Tech Oklahoma State	7 PM 11 AM	ESPN+ CBS
F26	Oklanoma State	I I AM	CBS
M1	West Virginia	6 PM	ESPN
M5	at Kansas State Big 12 Championship	3 PM TBD	ESPN+ TBD
M9			

+ Big East - Big 12 Battle
 ^ Played at BOK Center (Tulsa, Okla.)

% Big 12/SEC Challenge

! Plaved at T-Mobile Center (Kansas City, Mo.)

GETTING SOCIAL WITH THE #SOONERS

Twitter	@OU_MBBall
Instagram	
Facebook	
Preferred Hashtag	#Sooners

OU ATHLETICS COMMUNICATIONS

Associate Director/MBB Contact	Brent Beerends
Email	beerends@ou.edu
Cell	405-738-7754
Office:	405-325-7014



¢	J	VS		
OKLA	HOMA		ARKA	NSAS
RV/RV RANKING*	7-2	OVERALL *AP/COACHES	9-0	12/10 RANKING*
8th BIG 12	-	CONF.	-	1st _{SEC}
OU: 1st //	Moser 7-2 (.778) 300-244 (.551)	HEAD COACH	AU: 3rd // 5	Sselman 4-19 (.740) 164-53 (.756)
14.7 #35 Groves	74.1	POINTS PER GAME	83.3	18.7 #1 Notae
6.3 #35 Groves	34.8	REBOUNDS PER GAME	40.3	8.7 #10 Williams
11 #1 Hill	69	OFFENSIVE REBOUNDS	108	26 #5 Toney
49 #35 Groves	244	DEFENSIVE REBOUNDS	255	62 #10 Williams
4.2 #0 Goldwire	16.3	ASSISTS PER GAME	16.8	4.0 #10 Williams
1.4 #2 Gibson	8.3	STEALS PER GAME	8.8	3.0 #1 Notae
0.8 #1 Hill	2.1	BLOCKS PER GAME	3.6	1.0 #23 Vanover #10 Williams
2.2 #0 Goldwire	13.2	TURNOVERS PER GAME	11.1	2.3 #1 Notae #4 Davis
.424 #35 Groves	.329	3PT% (MIN. 3 ATTEMPTS PER GAME)	.285	.345 #11 Lykes
19-57 #2 Gibson	70-213	3PT MADE ATTEMPTED (MOST MADE)	51-179	18-67 #1 Notae
.674 #1 Hill	.494	FG% (MIN. 3 ATTEMPTS PER GAME)	.481	.695 #5 Toney
53-90 #35 Groves	254-514	FG MADE ATTEMPTED (MOST MADE)	277-576	66-152 #1 Notae
895 #2 Gibson	.718	FT% (MIN. 2 ATTEMPTS PER GAME)	.697	.824 #11 Lykes
17-19 #2 Gibson	89-124	FT MADE ATTEMPTED (MOST MADE)	51-179	42-51 #11 Lykes

FROM THE TIP

Oklahoma dropped its first home non-conference game of the season Tuesday against Butler (66-62). It also was the first overtime game of the season. Elijah Harkless led OU with 16 points.

MEN'S BASKETBALI

▶ The RV/RV Sooners (7-2, 0-0 Big 12) play No. 10/12 Arkansas (9-0, 0-0 SEC) in the BOK Center Saturday. It is the first game for OU in the BOK Center since OU beat USC, 81-70, Dec. 15, 2018. Oklahoma improved to 9-1. Christian James' tailied a double-double (16 points, 15 rebounds).

▶ OU earned the 74-67 victory over then-No. 14 Florida Dec. 1. It was the first win for the Sooners over a non-conference AP top-25 team since OU topped then-No. 9 Alabama 66-61 Jan. 30, 2021 in the SEC/ Big 12 Challenge.

▶ The Sooners are 8-0 in their last eight games against the SEC. The streak started with a 65-60 victory over Florida at the Battle For Atlantis (11/21/18) and continued with the 74-67 victory over the Gators (12/1/21).

▶ Porter Moser claimed his 300th career victory when the Sooners beat Florida Dec. 1. He amassed 188 wins at Loyola Chicago.

▶ The victory against Florida marks the second time a **Porter Moser** led team had beat the Gators when they were ranked in the AP top 15. In 2017, the Loyola Ramblers beat then-No. 5 Florida 65-59 in Gainesville. It was the Ramblers' first win over a top-five team since 1984.

▶ The Sooners are off to a 7-2 start and **Porter Moser** is only the third coach in program history to achieve a 7-2 start or better in their first season at Oklahoma. Lon Kruger (8-1, 2011) and Kelvin Sampson (7-2, 1994) are the others. Both eventually led an OU team to the Final Four.

▶ Tanner Groves led the OU offense against UTSA and finished with 21 points on 9-for-16 shooting from the field. Groves averaged 18.0 points and 7.0 rebounds per game against NSU and UTSA and was named Big 12 Newcomer of the Week (11/15).

▶ Jordan Goldwire tied a career-high with 14 points against Indiana State. It was the first game he finished with double-figure points in the Crimson and Cream.

▶ Tanner Groves is the only Sooner to have scored 20-plus points in a game this season. Groves has accomplished the feat three times and scored 20 points on 8-for-11 shooting against the Gators and was named Big 12 Newcomer of the Week for the second time this season (12/6).

▶ Tanner Groves and Jalen Hill were named to the Myrtle Beach Invitational All-Tournament team. Umoja Gibson and Jordan Goldwire received second team accolades, while Elijah Harkless was honorable mention.

Oklahoma is 20th in the NCAA in field goal percentage (49.4%).

▶ Moser was named the 15th head coach in University of Oklahoma men's basketball history by Vice President and Director of Athletics Joe Castiglione on April 3, 2021. Nearly 10 years to the day Lon Kruger was hired on April 1, 2011.

▶ In his previous four years in the Windy City, Moser claimed three regular season Missouri Valley Conference titles, won six NCAA Tournament games, secured two Sweet 16 berths and reached the 2018 Final Four. During that stretch, Moser totaled a record of 99-36 (.733), and tied for the 10th most wins by a Division I head coach since the start of the 2017-18 season.

▶ The 2017-18 season was historic for the Moser led Ramblers, who tallied a school record 32 wins and reached their first Final Four appearance since winning the NCAA Championship in 1963. Loyola earned a No. 7 ranking in the final USA Today Coaches Poll and was just the fourth No. 11 seed ever to advance to the Final Four.



2021-22 AVERAGES

MIN

GP-GS PTS REB AST

9.2 6.2 1.6 29.1

9-9



TODAY'S OPPONENT: Arkansas



Date/Time . Saturday, De	ec. 11 at 12:30 p.m. (CT)
ΤV	ESPN2
Site	BOK Center, Tulsa, Okla.
2021-22 UA Record	
UA Head Coach	Eric Musselman
Record at UA (Seasons)	54-19 (3rd)

ARKANSAS SERIES HISTORY

Games	
Standing	UA leads, 16-12
At Norman	OU leads, 9-3
At Fayetteville	UA leads, 9-3
At Neutral Site	UA leads, 4-0
Last Win	78-63 (12/10/11) Norman
Last Home Win	
Last Road Win	
Last Neutral Win	N/A
Last Loss 92-83	3 (11/23/17) Portland, Ore.
Last Home Loss	
Last Road Loss	
Last Neutral Loss	
Largest Margin of Victor	y 30, 87-57 (12/5/98)
Largest Margin of Defea	at 10, 84-74 (12/1/10)
Current Streak	Arkansas, W2

NEXT UP: Ut arlington



Date/TimeS	Sunday, Dec 19 at 2 p.m. (CT)
TV	Bally Sports Oklahoma
Site	Lloyd Noble Center, Norman
2021-22 UTA Record	d
UTA Head Coach	Greg Young
Record at UTA (Sease	ons) 2-5 (1st)

UT ARLINGTON SERIES HISTORY

Games	7
Standing	OU leads, 7-0
At Norman	
At Arlington	OU leads, 1-0
At Neutral Site	
Last Win9	1-89 (12/17/13) Norman
Last Home Win	
Last Road Win	
Last Neutral Win	N/A
Last Loss	N/A
Last Home Loss	N/A
Last Road Loss	N/A
Last Neutral Loss	N/A
Largest Margin of Victory	32, 89-57 (1/25/69)
Largest Margin of Defeat	N/Á
Current Streak	Oklahoma, W7

UT ARLINGTON QUICK HITTERS ...

▶ Oklahoma is 7-0 against UT Arlington and first played Jan. 25, 1969. The Sooners earned the 32-point victory (89-57).

▶ It will mark the second time UT Arlington has played in the Sooner State this season. UTA opened its season with an 88-45 loss to Oklahoma State.

GAME OVERVIEW

Oklahoma (7-2, 0-0 Big 12) and No. 10/12 Arkansas (9-0, 0-0 SEC) play in the Cardinal & Crimson Classic at BOK Center in Tulsa, Okla., Saturday, Dec. 11. Tip is scheduled for 12:30 p.m. CT and will air on the Sooner Sports Radio Network (KRX0 107.7 FM The Franchise in Oklahoma City; KTBZ 1430 AM in Tulsa; Varsity Radio App) with Toby Rowland and Kevin Henry announcing. The game will air on ESPN2 with Mark Neely and Tim Welsch on the call.

LAST MEETING: OKLAHOMA VS. ARKANSAS

Arkansas 92, Oklahoma 83
Thursday, Nov. 23, 2017
Moda Center
Portland, Ore.

Score by periods	1st	2nd	Total	GAME LEADER	S OKLAHOMA	ARKANSAS
Arkansas	50	42	92	Points	Young, 28	Macon, 27
Oklahoma	45	38	83	Rebounds	Lattin, 10	Thomas, 9
				Assists	Young, 5	Thompson, 5

• Oklahoma fell to Arkansas, 92-83, in the opening round of the PK80 Invitational in Portland.

▶ Freshman Trae Young led the Sooners with 28 points, but Oklahoma had just one field goal in a five-minute span late in the game. Oklahoma finished 2 of 12 attempts in the second half.

Christian James added 13 points and Khadeem Lattin recorded a double-double (10 points, 10 rebounds) for the Sooners.

▶ The Sooners finished the PK80 Invitational with wins over Portland and Oregon. Against Oregon, Young recorded 30 points in the second half alone and finished with 43 on 11-for-22 shooting. He went 17-for-18 from the free throw line.

SCOUTING THE RAZORBACKS

▶ No. 10/12 Arkansas enters the Cardinal & Crimson Classic undefeated (9-0) and under the direction of third year head coach Eric Musselman. Prior to his arrival in Fayetteville, Musselman coached at Nevada.

▶ The Razorbacks opened the season with a trio of victories over Mercer (74-61), Gardner-Webb (86-69) and Northern lowa (93-80) before playing in the Hall of Fame Classic. UA topped Big 12 opponent Kansas State 72-64 before concluding the two-game event with a 73-67 win over Cincinnati. Arkansas beat its next four opponents - Penn (76-60), Central Arkansas (97-60), Little Rock (93-78) and Charlotte (86-66)

▶ In its last game prior to the clash in Tulsa, Arkansas earned the 20 point victory over Charlotte. JD Notae led Arkansas with 23 points on 9-for-18 shooting and grabbed 10 boards. Davonte Davis pitched in 18 points, Jaylin Williams added 15 and Chris Lykes tallied 13.

Against the 49ers, Arkansas shot 53.1% from the field (34-64). The Razorbacks outrebounded Charlotte (41-21).

SERIES HISTORY: ARKANSAS

• Oklahoma and Arkansas are slated to play for the 29th time. UA has won the previous two meetings between the two schools, but Oklahoma enters the contest with eight-consecutive wins over SEC opponents.

▶ The Sooners have not lost to the Razorbacks in the state of Oklahoma since the 1977-78 season and have won fivestraight games. The two programs have previously played one neutral site game in the Sooner State in 1944-45. UA won the game 54-51.

▶ OU won the last meeting between the two schools in Oklahoma. In Lon Kruger's first year, the Sooners improved to 7-1 and beat the Razorbacks 78-63. Junior guard Steven Pledger went 9-for-12 from the field and 3-for-5 from 3-point range to finish with a team-high 22 points (19 in the second half).

The last time Oklahoma faced a ranked Arkansas team was Dec. 23, 2000. The then-No. 18 Sooners beat No. 25 Arkansas 88-79 in overtime in Norman. OU finished the season 26-7 and 12-4 in the Big 12 and won the Big 12 Tournament.

During the 1998-99 season, unranked Oklahoma faced then-No. 19 Arkansas and beat the Razorbacks, 87-57.

DAVID PATRICK | ARKANSAS CONNECTION

▶ David Patrick, Oklahoma's associate head men's basketball coach, came to OU after serving the 2020-21 season as associate head coach at Arkansas, helping the Razorbacks to their first NCAA Tournament Elite Eight appearance since 1995 and a final No. 6 ranking in the coaches poll.

▶ They finished 25-7 on the year and posted a 13-4 mark in the SEC after going 20-12 and 7-11 the year before his arrival in Fayetteville. UA ranked 11th nationally in 2020-21 in scoring offense (81.4 ppg) and led the SEC in scoring margin (+10.6 per game).



OKLAHOMA QUICK FACTS

Official Name: University of Oklahoma
Location: Norman, Okla.
Founded: 1890
Enrollment: 31,255
Nickname: Sooners
Colors: Crimson and Cream
University President: Joseph Harroz Jr.
Athletics Director: Joe Castiglione
Arena: Lloyd Noble Center (11,562)
First Year of Basketball: 1907-08
NCAA Tournament Appearances: 33 (43-33)
NIT Appearances: 7 (10-7)
All-Time Record: 1,713-1,107 (.607)
Regular Season Conference Championships:
14 (1928, 1929, 1939, 1940, 1942, 1944,
1947, 1949, 1979, 1984, 1985, 1988, 1989,
2005)
Conference Tournament Championships: 7
(1979, 1985, 1988, 1990, 2001, 2002, 2003)
Head Coach: Porter Moser (First year at OU)
Alma Mater: Creighton '90
Career Record: 300-244 (18th year)
Oklahoma Record: 7-2 (First year)
NCAA Appearances: 2
NIT Appearances: 1
Associate Head Coaches: David Patrick (UL
Lafayette '00), K.T. Turner (Oklahoma City, '03)
Assistant Coach: Emmanuel Dildy (Eastern Illinois '05)
Director of Operations: Mike Shepherd
(Kansas State '92)
Video Coordinator: Will Saxon
Athletic Trainer: Robert Fulton
Special Assistant to the Head Coach and
Director of Scouting: Matt Gordon
Director of Video Operations and Player
Development: Clayton Custer
Equipment Manager: Marco Griego
Graduate Assistants: Cade Davis, Toni Malnati, Dylan Mihalke
Official Website: SoonerSports.com
OKLAHOMA IN THE AP POLL

LANUIVIA IN THE AF FU

WEEK	AP	COACHES
Preseason	-	-
11/15	-	-
11/22	-	-
11/29	-	-
12/6	RV	RV

BIG 12 STANDINGS (12/9)

	— BIG 12 —				— OVERALL —				
TEAM	W-L	%	Н	A		%	Н	A	N
Baylor	-	-	-	-	8-0	1.000	6-0	0-0	3-0
lowa State	-	-	-	-	8-0	1.000	5-0	1-0	2-0
West Virginia	-	-	-	-	8-1	.889	6-0	0-0	2-1
Kansas	-	-	-	-	7-1	.875	4-1	2-0	1-0
TCU	-	-	-	-	7-1	.875	5-0	0-0	2-1
Texas Tech	-	-	-	-	7-1	.875	5-0	0-1	2-0
Texas	-	-	-	-	6-1	.857	6-0	0-1	1-0
Oklahoma	-	-	-	-	7-2	.778	4-1	1-0	2-1
Oklahoma State	-	-	-	-	6-3	.667	3-3	1-0	2-0
Kansas State	-	-	-	-	5-3	.625	4-1	0-0	1-2

OKLAHOMA LAST TIME OUT ...

Butler 66, (RV/RV) Oklahoma 62 = Dec. 7, 2021 = Lloyd Noble Center = Norman

Score by periods	1st	2nd	Total	LEADERS	OKLAHOMA	BUTLER
Butler	21	33	66	Points Rebounds	Harkless, 16 Three Tied, 5	Harris, 26 Golden, 7
Oklahoma	31	23	62	Assists	Goldwire, 4	Thompson, 3

Elijah Harkless hit a 3-pointer with two second remaining to force overtime but Oklahoma (7-2, 0-0 Big 12) fell to Butler (6-3, 0-0 Big East) 66-62 in the Big East/Big 12 Battle Tuesday at Lloyd Noble Center.

A trio of Sooners, led by Harkless, finished with double-figure points. Harkless opened overtime with five points and finished the night with a team-best 16 points on 7-for-13 shooting. Tanner Groves and Jordan Goldwire each tallied 10 points.

▶ With 1:38 remaining, Goldwire splashed in a 3-pointer and put the Sooners up, 62-58. Butler rattled off an 8-0 run to conclude the game and outscored OU 12-8 in overtime.

WHERE DO THEY RANK?

▶ The Sooners are third in the Big 12 and 20th nationally in field goal percentage (49.4%). Oklahoma is second in the conference in total assists (147) and 55th nationally.

OU leads the Big 12 in 3-point made (70) and attempts (213). Umoja Gibson is third in the league in 3-point attempts (57) and has taken 26.7% of OU's 3-point shots. Among active players, Gibson is 20th in 3-pointers made (102), 24th in threes per game (2.61) and 30th in 3-point attempts (678).

▶ Tanner Groves is fourth in the league in defensive rebounds per game (5.44) and third in field goal percentage (58.9%) and 44th in the NCAA.

▶ Jordan Goldwire in third in the Big 12 in total assists (38) and 92nd nationally. Goldwire is tied for 63rd among active career leaders in steals (141)

FATHER-SON COMBO

Oklahoma is one of 20 NCAA Division I men's basketball programs with a father-son, coach-player combination (Porter Moser and Jake Moser, a freshman guard) and the only such combo in the Big 12.

IT RUNS IN THE FAMILY

Oklahoma is one of 16 NCAA DI teams that have two brothers (Tanner and Jacob Groves) on the team. The Sooners have had three pairs of brothers play on the same team - (Groves brothers, Waymen and William Tisdale, and Blake and Taylor Griffin).

EFFICIENCY IS KEY

Oklahoma is 20th in the nation and second in the Big 12 in field goal percentage (49.4%).

▶ OU tallied five games during the 27-game, 2020-21 slate with a 50% or greater field goal percentage. The 2021-22 squad has already amassed five such games.

▶ The last time a team finished the season shooting 50% or greater was the 1984-85 season.

▶ Jalen Hill is shooting impressive 67.4% (31-46) from the field. Hill's percentage would rank as the best in a single season at OU (min. 2.0 made per game). Jamuni McNeace finished the 2017-18 season with a 67.1%, edging Blake Griffin's 65.4%.

OKLAHOMA IN THE PORTER MOSER ERA

Overall Record7-2
Home4-1
Road1-0
Neutral2-1
Record in Big 12 Regular Season Play N/A
Home
RoadN/A
Record vs. Non-Conference Opponents7-2
Home
Road1-0
Neutral
vs. AP Top 251-0
Home
RoadN/A
NeutralN/A
vs. AP Top 151-0
Home
RoadN/A
Neutral
vs. AP Top 10N/A
HomeN/A
RoadN/A
NeutralN/A
vs. AP Top 5 N/A
HomeN/A
RoadN/A
NeutralN/A
vs. AP Ranked Big 12 Opponents N/A
HomeN/A
RoadN/A
NeutralN/A
vs. AP Ranked Non-Conference Opponents1-0
Home1-0
RoadN/A
NeutralN/A
Both OU and Opponent are Ranked N/A
HomeN/A
RoadN/A
NeutralN/A

TEAM HIGHS IN THE MOSER ERA

Points	
FG Made	39, vs. UTSA, 11/12/21
FG Attempted	67, vs. UTSA, 11/12/21
FG%	
3FG Made	11, vs. UTSA, 11/12/21
3FG Attempted	
3FG%	42.3, vs. UTSA, 11/12/21
FT Made	14, vs. Florida, 12/1/21
FT Attempted	. 20, vs. East Carolina, 11/18/21
FT%	87.5, vs. Utah St., 11/21/21
Total Rebounds	52, vs. UTSA, 11/12/21
Assists	
Steals	. 10, 4x, last vs. Florida, 12/1/21
Blocks	4, vs. UTSA, 11/12/21
Opp. Turnovers 21	vs. Houston Baptist, 11/24/21

PLAYER HIGHS IN THE MOSER ERA

TANNER GROVES: NEWCOMER OF THE WEEK

▶ Oklahoma senior **Tanner Groves** was named Big 12 Newcomer of the Week twice. Groves was honored by the conference after the first week of the season and again earned the same honor after helping Oklahoma beat then-No. 14 Florida 74-67 Wednesday, Dec. 1.

Against the Gators, Groves led Oklahoma in points (20) and rebounds (8). The Spokane, Wash., product, shot 8-for-11 (72.7%) from the field and added two assists and a block.

► Groves, a transfer from Eastern Washington and 2021 Big Sky Conference Player of the Year, led the Sooners in points against Northwestern State and UTSA, scoring 15 points against the Demons in the season opener, and breaking the 20-point (21 points) threshold against the Roadrunners.

Against Northwestern State, Groves earned the start and played 27 minutes. His 15 points were a team high, as were his nine rebounds. Groves added a block and steal in the 77-59 victory.

▶ The elder Groves found his rhythm against UTSA and led the OU offense with 21 points on 9-for-16 shooting from the field. The Spokane, Wash., product, wrangled five boards and added one block on the night.

Groves' nine field goals were tied for the second most in a single game that week in the league. Only Kansas' Ochai Agbaji, who was named Big 12 Player of the Week, tallied more field goals made (11) in a game.

▶ The senior averaged 18.0 points and 7.0 rebounds per contest (all defensive) in the two games. He ranked fourth in the Big 12 in points and defensive rebounds per game and 10th in total rebounds per contest.

▶ He finished the week 15-of-25 for a .600 field goal percentage and was one of two Big 12 players to attempt 25 or more shots and have a .600 or higher field goal percentage.

TANNER GROVES: SENIOR CLASS AWARD

Tanner Groves is one of 30 men's basketball student-athletes that has been selected as a 2021-22 Senior CLASS Award candidate.

▶ To be eligible for the award, a student-athlete must be classified as an NCAA Division I senior and have notable achievements in four areas of excellence: community, classroom, character and competition.

► Groves, a transfer from Eastern Washington, graduated from EWU prior to his arrival in Norman with a degree in interdisciplinary studies and was a three-time winter Big Sky All-Academic team honoree. He is pursuing a Master of Organizational Leadership degree at Oklahoma.

▶ He has volunteered his time with charities, food banks and basketball camps and is involved with Oklahoma's Team Impact teammate Jude Starkey.

On the court, Groves was named the 2020-21 Big Sky Conference Player of the Year and was selected to the All-Big Sky team and NABC All-District 6 first team in the same season.

▶ The Spokane, Wash., product, has twice been named Big 12 Newcomer of the Week in his short time with the Crimson and Cream, and is Oklahoma's team leader in points (14.7) and rebounds (6.3) per game. Groves is third in the Big 12 in field-goal percentage (58.9%) and fourth in defensive rebounds per game (5.4).

▶ The men's candidates will be narrowed to ten finalists later in the season, and those names will be placed on the official ballot. Ballots will be distributed through a nationwide voting system to media, coaches and fans, who will then select the men's basketball student-athletes that exemplifies excellence in the four Cs of community, classroom, character and competition.

> The Senior CLASS Award winners will be announced during the 2022 NCAA Men's Final Four® this spring.

ROSTER BY THE NUMBERS

▶ The Sooners return just 27.1% of their scoring and 33.8% of their minutes played from last season.

▶ The Sooners return the lowest percentage of their scoring from last season in the Big 12 and are second lowest in minutes played returning in the conference.

Oklahoma's roster features eight transfers, which is tied with Penn State for the most of any major conference program and is ranked 10th nationally.

▶ OU has seven NCAA DI transfers which is tied for sixth nationally and is the most among any major conference program.

GET TO KNOW THE NEWCOMERS

OKLAHOMA MEN'S BASKETBALL VS ARKANSAS



The Associated Press announced its All-Time Top 100 in 2017, a ranking system to determine the top programs in men's college basketball since the AP poll began in 1949. Oklahoma ranked 20th in the All-Time Top 100 – the second highest of any team in the Big 12.

To determine the all-time Top 100, the AP formula counted poll appearances (one point each) to mark consistency and No. 1 rankings (two points each) to acknowledge elite programs. The AP doesn't release a poll after the NCAA Tournament, so eventual national champions are not factored into these rankings.

Below are numbers breaking down Oklahoma's history in the AP poll and the Sooners' place in the All-time Top 100.

Oklahoma ranks second among Big 12 schools in the All-Time Top 100. Kansas (No. 5) is the only school in the conference ahead of the Sooners.

Oklahoma's football program ranks second in the AP Football All-Time Top 100. OU is the only Big 12 school to finish in the top 20 of the All-Time Top 100 in both football and men's basketball.

▶ Since the mid-80s, the Sooners have appeared in a majority of all AP polls. Oklahoma has been voted a top-25 team in 55 percent of AP polls since the start of the 1984 season.

▶ The Sooners have gone nine seasons of being ranked in every AP poll of that season - most recently 2015-16 when Lon Kruger's squad was in the top 10 of every week's poll.

Oklahoma has been ranked No. 1 in the country for a total of eight weeks, most recently claiming the top spot for three straight weeks in 2015-16. All eight No. 1 appearances have come since 1988.

 Oklahoma has reached the Final Four on five occasions - 1939, 1947, 1988, 2002 and 2016.

▶ OU has seen two players earn National Player of the Year honors in the past 11 years (the most of any school in that span) - Blake Griffin (2008-09) and Buddy Hield (2015-16). ▶ With the base of his first team assembled, Moser netted his first signee in **Alston Mason**, a 6-1 guard from Overland Park, Kan. Mason, a three-star recruit, already had a relationship with OU's new head coach, as he was recruited by Moser during his time leading the Ramblers. Mason is from the same high school as Clay Custer, whom Moser coached at Loyola.

► The 2021-22 freshman class features Mason, **Bijan Cortes** and **C.J. Noland**. Cortes and Noland, who signed under Kruger, were each ranked as four-star recruits by Rivals and 247Sports and maintained their commitment to the Sooners because of their belief in Moser and what he is building in Norman. The trio represent the only freshman scholarship signees on Moser's first OU team.

▶ In early May 2021, Moser announced the addition of four transfers – super senior forward **Ethan Chargois** (from SMU), super senior guard **Jordan Goldwire** (from Duke), redshirt senior forward **Tanner Groves** and his brother, junior forward **Jacob Groves** (both from Eastern Washington).

▶ Tulsa product **Chargois** started 86 of his 108 career games at SMU, averaging 9.5 points, 4.9 rebounds and 1.7 assists in 24.1 minutes per contest. Despite his large frame, he also flashed an ability to shoot from the outside by knocking down 120 career 3-pointers (made 31.8% of his attempts). Chargois finished his SMU career ranked 40th in school history in scoring (1,024 points), 33rd in rebounds (531), tied for 13th in blocked shots (70) and 18th in games started.

An experienced 6-2 point guard from Norcross, Ga., **Goldwire** played in 116 games at Duke. He joins the Sooners as a graduate transfer with one season of eligibility remaining. During his senior season with the Blue Devils, the guard averaged 5.8 points, 4.0 assists, 2.1 rebounds and 2.2 steals in 28.5 minutes per game. A member of the 2021 All-ACC Defensive Team, Goldwire ranked second in the ACC and third among all major conference players in steals per game (2.2) in 2020-21. The new Sooner is expected to pair well in the OU backcourt with Harkless, who was second in the Big 12 in steals (1.9) last season.

▶ The 2021 Big Sky Conference Player of the Year, 6-10 forward **Tanner Groves** averaged 17.2 points, 8.0 rebounds, 1.3 assists and 1.1 blocks while shooting 56.0% from the field as a junior at Eastern Washington. He ranked second in the Big Sky in rebounds and field goal percentage while finishing fourth in scoring and sixth in blocked shots. In 24 games last season, he tallied nine double-doubles and scored at least 20 points seven times. Over his three-year career, the elder Groves is shooting 54.7% from the field, 37.3% from behind the arc (41-110) and 74.0% from the free throw line. He has two years of eligibility remaining.

▶ The 6-9 **Jacob Groves** is coming off a sophomore campaign at EWU in which he averaged 9.3 points and 4.2 rebounds per game while shooting 55.2% from the field, 36.4% from 3-point range (16-44) and 75.7% from the foul line. Against Kansas in the NCAA Tournament, he made 8 of 11 shots (4 for 5 from 3-point range) and finished with 23 points and nine boards.

▶ In June, Moser went to the transfer portal again, signing super senior **Marvin Johnson**. Johnson, a guard who earned first-team All-Ohio Valley Conference honors last season at Eastern Illinois, scored in double figures in 23 of 26 contests and ranked in the top 10 in the OVC in scoring (15.3 points per game), assists (4.7 assists per game) and steals (1.9). The 6-6, 190-pounder played in 26 of 27 games for Eastern Illinois last year and started 22.

▶ OU announced its only junior college signee – **Akol Mawein** – in late May. Mawein was rated by 247Sports as the No. 4 overall junior college recruit in the 2021 class and the No. 1 power forward. The 6-10, 230-pound Mawein, who was born in South Sudan and grew up in Sydney, Australia, spent the last two years at Navarro College in Corsicana, Texas. In 22 games last season he averaged 12.5 points, 5.2 rebounds and 1.0 assist while adding 17 steals and 13 blocks as Navarro finished 16-6 and won 10 of its last 11 contests.

▶ The 2021-22 roster was finally completed with the addition of freshman walk-on Jake Moser.

RETURNERS

▶ Moser started building his 2021-22 team with five returning players – Elijah Harkless, Umoja Gibson, Rick Issanza, Jalen Hill and Blake Seacat.

▶ Harkless and Gibson have the most experience donning the Crimson and Cream. Gibson started in 15 of his 27 games last year and averaged 27.0 minutes per contest – the fourth-highest mark on the team. The Waco, Texas, native is OU's leading returning scorer, tallying 9.1 points per game and shooting an impressive 41.1% (58 of 141) from 3-point range.

▶ Gibson flashed his sharp-shooting ability last season with an 8-of-11 performance from the 3-point line against West Virginia, finishing with a season-high 29 points. Harkless played in 23 games last season and made 17 starts, the most of any returning Sooner, and averaged 8.1 points per contest. The senior guard scored in double figures eight times last season, including in three of the last four games. He finished with 16 points against Missouri in the opening round of the NCAA Tournament and is the team's leading returning rebounder at 5.4 per game.

▶ Hill appeared in 25 games during the 2020-21 campaign and made five starts. The versatile forward averaged 4.4 points and 2.9 rebounds per contest. Hill started in both NCAA Tournament games last season against Missouri and Gonzaga.

After redshirting his first season in Norman, **Issanza** totaled 23 minutes in his five games last year. The 7-1 center looks to have a bigger impact on both ends of the court for Moser.

STAFF ASSEMBLED

Moser hired David Patrick and K.T. Turner as associate head coaches. Patrick spent the previous season as the associate

head coach at Arkansas, and Turner held the same title at Texas during the 2020-21 campaign. Emanuel Dildy joined the Sooners as an assistant coach after serving in the same role at Northwestern and previously under Moser at Loyola Chicago from 2013-16.

Moser rounded out his staff with Matt Gordon (Special Assistant to the Head Coach and Director of Recruiting) and Clayton Custer (Director of Video Operations and Player Development). Both were on his Ramblers staff. Bryce Daub (Director of Strength and Performance) and Mike Shepherd (Director of Operations) remained on staff in their roles previously held under Lon Kruger, who retired in March.

MEET THE NEW GUYS: 2022 SIGNING CLASS

Oklahoma head men's basketball coach Porter Moser announced Wednesday, Nov. 10 the signing of 2022 guards Otega Oweh, Benny Schröder and Milos Uzan to National Letters of Intent.

• Oweh and Uzan are both ranked in the ESPN100 and it is the first time since the 2019 signing class that two Sooner signees have been in the ESPN100.

▶ A 6-6 guard from Somerset, N.J., Oweh is a four-star prospect on ESPN.com, 247Sports and Rivals. Oweh is ranked No. 73 by 247Sports, No. 76 by Rivals and No. 89 by ESPN nationally. Oweh appeared in 56 career games for Blair Academy prior to his senior season. During the 2019-20 campaign for Blair Academy, he averaged 14.9 points, 6.5 rebounds, 2.4 steals and 1.9 assists per game. Oweh led Team Final EYBL (PA) to a 17U Peach Jam title and averaged 14.9 points, 4.9 rebounds, 1.8 steals and 1.3 assists per game. He was named Nike EYBL Peach Jam Breakout Player of the Session.

▶ Uzan, a 6-4 point guard from Las Vegas, is ranked No. 52 on the ESPN100 and the No. 1 prospect in Nevada. He is a four-star prospect by 247Sports and ESPN and a three star by Rivals. Uzan and Dream City Christian (Ariz.) attended the 2021 Geico Top Flight Invite. Uzan also played for Prolific Prep in the 30-game Grind Session in Arizona and averaged 13 points, 6.0 assists and 5.0 rebounds per game. Prior to his time in Arizona, he led Desert Pines High School to the 2020 Nevada state championship game.

Schröder, a 6-7 wing from Germany, was labeled the top international prospect by ESPN. He plays for Kickz IBAM (International Basketball Academy Munich) in the U19 NBBL, and averages 29 points, 6.0 boards and 4.0 assists per game. He played for the U18 German National Team that played in the 2021 FIBA U18 European Challengers tournament. He averaged 16.6 points, 5.8 rebounds, and 2.4 assists in 23 minutes per game. In Germany's final game against North Macedonia, he tallied 21 points on 9-for-12 shooting. Prior to his time with IBA, He played the 2020-21 season for TSV Oberhaching and spent time with FC Bayern Munich U16 (2017-19) and U19 (2019-20) teams. In 2019, he was named the JBBL (U19) Top 4 MVP.

JUDE STARKEY JOINS THE SOONERS

Jude Starkey officially signed with the Sooners Saturday, Nov. 6 as OU's Team Impact teammate. Starkey was diagnosed with leukemia and is in the remission stage of his treatment. He was paired with the Sooners through Team IMPACT - an organization that has matched over 2,200 kids on over 700 college campuses. Two other Team IMPACT teammates are matched with OU teams.

FROM LAST SEASON

▶ Oklahoma was 10-3 at Lloyd Noble Center during the 2020-21 slate.

Lon Kruger added 16 victories to his impressive win total last season, giving the former head coach 195 victories with the Crimson and Cream. Kruger finished his 35 year career with 674 victories.

OU burst into the AP Top 25 last season after a stretch in late January where the Sooners beat three top-10 teams in eight days. By defeating No. 9 Kansas, No. 5 Texas and No. 9 Alabama, Oklahoma became just the third team in NCAA history to beat top-10 teams in back-to-back games, joining Michigan (2014) and lowa (1987).

▶ In the month of January, Oklahoma became the first college basketball team since 1974 to beat four top-10 teams in one calendar month.

Oklahoma committed only 11.0 turnovers per game - the second fewest in the Big 12 and 30th best in Division I.

The Sooners led the league in fewest fouls committed per game, fouling an average of 14.7 times - the 22nd-lowest in the country. Oklahoma showed the same discipline in 2019-20, committing only 14.4 personal fouls per game – the third fewest in the country.

Oklahoma made seven of the last eight NCAA Tournaments. Oklahoma is one of only three Big 12 schools with at least six NCAA Tournament appearances during that span, joined only by lowa State and Kansas. Oklahoma was on the verge of another trip to the Big Dance in 2020 before the event was cancelled due to COVID-19.

The Sooners made their 33rd NCAA Tournament appearance in 2021, its 28th trip in the past 37 years. The Sooners' 28 NCAA Tournament appearances since 1984 are the ninth most in the nation during that span, behind only Kansas, Duke, North Carolina, Arizona, Connecticut, Kentucky, Michigan State and Syracuse.

HONORING LON KRUGER

During halftime of Oklahoma's game against Florida, the Sooners celebrated the illustrious career of Lon Kruger. Kruger, who coached Oklahoma for 10 seasons, retired at the end of the 2020-21

RESULTS AND GAME LEADERS

Date	Opponent	W/L	Score	Margin	Attend.	Points Leader	Rebounds Leader	Assists Leader
11/1	Rogers State (EXH)	W	106-57	49	5,948	J. Groves (20)	Chargois, Issanza (6)	Chargois (5)
11/9	Northwestern State	W	77-59	18	6,022	T. Groves, Hill (15)	T. Groves (9)	Goldwire (4)
11/12	UTSA	W	96-44	52	6,320	T. Groves (21)	Hill (11)	Goldwire (5)
11/18	vs. East Carolina	W	79-74	5	1,237	Goldwire, Gibson (13)	T. Groves/Harkless (6)	Goldwire (6)
11/19	vs. Indiana State	W	87-63	24	1,131	T. Groves (24)	T. Groves (8)	Harkless (5)
11/21	vs. Utah State	L	73-70	-3	1,101	T. Groves (18)	Hill (10)	Four Tied (3)
11/24	Houston Baptist	W	57-40	17	5,828	Harkless (13)	Harkless (9)	Hill, Goldwire (3)
11/27	at UCF	W	65-62	3	4,198	Gibson (13)	Five Tied (4)	Goldwire (7)
12/1	#14 Florida	W	74-67	7	9,539	T. Groves (20)	T. Groves (8)	Hill/Goldwire (4)
12/7	Butler	L	66-62	-4	8,654	Harkless (16)	T. Groves/Hill/Noland (5)	Goldwire (4)
12/11	vs. Arkansas							
12/19	UT Arlington							
12/22	Alcorn State							
1/1	Kansas State							
1/4	at Baylor							
1/8	Iowa State							
1/11	at Texas							
1/15	at TCU							
1/18	Kansas							
1/22	Baylor							
1/26	at West Virginia							
1/29	at Auburn							
1/31	TCU							
2/5	at Oklahoma State							
2/9	Texas Tech							
2/12	at Kansas							
2/15	Texas							
2/19	at Iowa State							
2/22	at Texas Tech							
2/26	Oklahoma State							
3/1	West Virginia							
3/5	at Kansas State							

POINTS-REBOUNDS-ASSISTS

	<u> </u>	0	1	2	3	5	11	14	15	20	22	30	34	35	44	55
Date	Opponent	GOLDWIRE	HILL	GIBSON	MASON	JOHNSON	MAWEIN	CORTES	CHARGOIS	ISSANZA	NOLAND	MOSER	J. GROVES		SEACAT	HARKLESS
11/1	Rogers State (EXH)	5-2-4	9-3-0	19-2-2	6-0-3	DNP	2-1-3	6-1-3	6-1-3	5-3-0	13-2-3	0-1-0	20-1-1	2-3-2	0-2-0	13-2-2
11/9	Northwestern State	9-2-4	15-8-3	13-2-1	6-0-2	0-0-0	0-1-0	2-1-0	2-0-0	0-2-0	9-1-2	0-0-0	2-1-0	15-9-1	0-0-0	4-3-3
1/12	UTSA	2-1-5	6-11-2	10-2-0	8-4-1	10-3-0	2-1-2	3-3-3	6-4-1	1-4-0	8-4-1	3-0-0	6-3-1	21-5-3	0-0-0	10-4-3
1/18	vs. East Carolina	13-2-6	12-5-2	13-1-0	3-0-0	DNP	DNP	2-0-1	5-2-2	7-2-0	2-1-1	DNP	0-2-1	12-6-1	DNP	10-6-1
1/19	vs. Indiana State	14-0-2	4-5-2	11-3-4	3-1-0	2-2-0	2-2-0	4-2-1	7-5-2	0-0-0	3-3-1	0-0-0	11-2-0	24-8-3	0-0-0	2-6-5
1/21	vs. Utah State	7-4-3	10-10-2	16-0-3	0-0-0	0-0-0	DNP	0-0-	4-2-0	0-0-0	5-2-2	DNP	0-0-0	18-7-3	DNP	10-4-3
1/24	Houston Baptist	11-3-3	4-4-3	3-0-0	0-0-0	4-1-0	0-2-0	0-1-0	2-1-1	0-0-0	7-1-0	0-0-0	8-4-0	5-4-2	0-0-0	13-9-2
1/27	at UCF	11-4-7	9-4-0	13-2-2	0-0-0	DNP	DNP	0-0-1	12-4-1	DNP	0-0-1	DNP	2-1-0	9-4-2	DNP	9-4-2
2/1	#14 Florida	8-2-4	18-4-4	15-4-1	DNP	DNP	DNP	0-1-1	2-2-0	DNP	4-1-2	DNP	0-5-0	20-8-2	DNP	7-1-2
2/7	Butler	10-0-4	5-5-2	8-1-2	DNP	DNP	DNP	0-1-3	2-4-0	DNP	6-5-0	DNP	5-3-0	10-5-1	DNP	16-4-2
2/11	vs. Arkansas															
2/19	UT Arlington															
2/22	Alcorn State															
/1	Kansas State															
/4	at Baylor															
/8	Iowa State															
1/11	at Texas															
/15	at TCU															
/18	Kansas															
/22	Baylor															
/26	at West Virginia															
/29	at Auburn															
/31	TCU															
/5	at Oklahoma State															
/9	Texas Tech															
/12	at Kansas															
/15	Texas															
/19	at Iowa State															
/22	at Texas Tech															
/26	Oklahoma State															
/1	West Virginia															
\$/5	at Kansas State															

GAME-BY-GAME TEAM STATS

11.1 Boyons Salade (2014) 21.02 4.04 6.020 30.01 9-13 90.00 20.0 5 1.14 0 0 30.2 25.8 106 100 Notroveckorn Salade 20-57 43.9 9.17 17.0 64.3 40.40 113 0.1 11 13 0 5 25 9.0 75.0<			FG-A	Pct.	3FG-A	Pct.	FT-A	Pct.	0-D-T	PF	Α	то	В	S	1	2	ТР
etal Oklahoma 38.6 38.6 4.1 6.4 1.2 16 11 3 8 20 9.7 20 10 16	11/1	0 ()															
eta Notantoma 9-67 68.2 11.26 42.3 7.12 58.3 19-62 11.3 14 13 14 14 14 14 14 14 14 14 14 14 14 14 14 14 14 14 14 14 14 <td>11/9</td> <td></td>	11/9																
11/16 Said Daving 7-51 6.20 7-10 90.81 13.20 6.0 1.4 90. 1.0 0 4 39. 96. 74 17.9 Indian State 8-4.37 4.21 8-7.7 22.2 9.4 74.3 1.0 16. 9 4 49.8 30. 93.8 13.0 10 98.3 10.0 83.4 94.8 74.0 17.0 Unitaria State 9.47.0 7.0 2.9 9.10 11.3 10.0	11/12																
11/19 Numan State 49.47 47.1 67.2 22.2 9.4 64.3 57.2 12 11	11/18																
11/1 Use State 22-56 41.8 7.26 29.9 0.21 99.2 90-99.3 14 16 13 0 5 32 44 7.3 104 Hoursen Bagint 15-46 54.22 9-33 7.6 97.5 524.25 16 7 21 1 6 97 13 40 70 104 Hoursen Bagint 15-46 54.8 2.00 104.3 13 11 12 2 8 6 97 14 16 19 2 16 19 2 10 10 3 1 1 6 13 1 16 19 2 2 8 5 95 25 35 14 10 13 10 16 19 2 4 16 13 10 10 3 10 16 13 10 10 3 10 14 14 2 7 31 23 8 32 25 35 25 35 25 35 25 35 <t< td=""><td>11/19</td><td></td><td></td><td></td><td></td><td></td><td></td><td></td><td></td><td></td><td></td><td></td><td></td><td></td><td></td><td></td><td></td></t<>	11/19																
11/24 Notation Sapinet 10-46 34.8 2-33 15.4 6-10 0.00 7.242 1 2 2 8 5 6 6 1 1 1 1 1 1 1 1 1 1 1 1 1 1 1 1 1 1	11/21																
1272 Oklahoma 24.44 64.5 64.0 64.0 64.0 64.0 9 24 33 35 62 211 414 Plotta 24-57 42.1 14.24 16.7 15.1 16 16 18 2 10 28 37 65 62 81-53 15.1 16 16 18 2 10 28 37 7 7 7 16 16 16 16 1 10 37 7 7 7 7 16 <t< td=""><td>11/24</td><td>Houston Baptist</td><td>16-46</td><td>34.8</td><td>2-13</td><td>15.4</td><td>6-10</td><td>60.0</td><td>7-28-35</td><td>16</td><td>7</td><td>21</td><td></td><td></td><td>27</td><td>13</td><td>40</td></t<>	11/24	Houston Baptist	16-46	34.8	2-13	15.4	6-10	60.0	7-28-35	16	7	21			27	13	40
211 af 47 A Florida 24-57 22.1 4-24 16-7 15-18 82.3 924-33 17 7 16 6 7 36 31 67 210 at 0Kahoma 28-58 41.3 7.12 82.6 7.12 7.37 92-53 11 1 1 1 0 21 33 66 211 Advancea 28-58 41.8 7.12 82.6 11 7.12 12 1 1 0 21 33 66 211 Advancea 28-58 41.8 7.12 82.6 18 14 14 14 2 7 31 28.0 662 211 Advancea 28-58 41.6 9-31 28.0 5-28-30 18 14 14 2 7 31 28.0 662 211 Advancea 28.0 5-28-30 18 14 14 14 14 14 14 14 14 14 14 14 14 14 14 14 14 14	11/27	Oklahoma	24-44	54.5	6-17	35.3	11-13	84.6	5-21-26	10	16	19	2	10		37	65
277 Butter 28.68 41.8 7.10 36.8 7.12 58.3 15.28.43 11 7 13 1 6 21 33 66 2211 Arkansas at Oklahoma 25.66 44.6 9-31 22.0 3-5 60.0 5-25-30 18 14 14 2 7 31 23 62 2211 Arkansas at Oklahoma 27.1 3.5 60.0 5-25-30 18 14 14 14 2 7 31 23 62 2211 Arkansas at Oklahoma 27.1 27.5	12/1	#14 Florida	24-57	42.1	4-24	16.7	15-18	83.3	9-24-33	17	7	16	6	7	36	31	67
2/11 Atkinatas at Oklahoma 2/2 Ations State at Oklahoma /// at Oklahoma /// Kanss State at Oklahoma /// Kanss State at Oklahoma /// Oklahoma ////// Oklahoma ///////// Oklahoma /////////// Oklahoma ////////////////////////////////////	12/7	Butler	26-63	41.3	7-19	36.8	7-12	58.3	15-28-43	11	7	13	1	6	21	33	66
2/19 Uf Arlington 22 Alcon State 20 Alcon State 41 Kansas Stata at Oklahoma Alcon State 42 Oklahoma 43 Uklahoma 44 Oklahoma 45 Iowa State 46 Alcon State 47 Oklahoma 41 Oklahoma 42 Bylerr 43 Oklahoma 44 Vetry Inia 41 Vetry Inia 42 Oklahoma 43 Oklahoma 44 Vetry Inia 45 Texes 46 Oklahoma 47 Oklahoma 47 Oklahoma 47 Oklahoma 47 Oklahoma <td>12/11</td> <td>Arkansas</td> <td></td>	12/11	Arkansas															
at Oklahoma 11 at Oklahoma 20 Akansa State at Oklahoma at Baylor 28 Jova State at Oklahoma at Baylor 28 Jova State at Oklahoma at Baylor 20 Atkona at Toxa Atkona at Toxa Attoxa 20 Baylor at Oklahoma Attoxa 210 Oklahoma 211 Oklahoma at Oklahoma Attoxa 212 Baylor 213 Atkona at Oklahoma Attoxa 214 Atkona 215 Baylor 216 Oklahoma 217 Oklahoma 218 Attoxa 219 Oklahoma 210 Atkona 211 Atkona 212 Atkona 213 Atkona 214 Oklahoma 215 Toxasa </td <td>12/19</td> <td>UT Arlington</td> <td></td>	12/19	UT Arlington															
/1 Kansas State at Oklahoma /4 Oklahoma at Baylor /8 kova State at Oklahoma /11 Oklahoma at TCJ Oklahoma at TCJ Oklahoma at TCJ Oklahoma at TCJ Oklahoma at Oklahoma at Oklahoma /12 Baylor at Oklahoma at Oklahoma /12 Baylor /13 TCJ /14 Kahoma /15 Oklahoma at Auburn ////////////////////////////////////	12/22																
/4 Oklahoma at Baylor at Baylor /8 lows State at Oklahoma (Mahoma) /11 Oklahoma at Texas (Mahoma) /15 Oklahoma at TCU (Mahoma) /18 Kansas at Oklahoma (Mahoma) /28 Baylor at Oklahoma (Mahoma) /29 Oklahoma at Wet Wighina (Mahoma) /29 Oklahoma at Auburn (Mahoma) /29 Oklahoma at Oklahoma (Mahoma) /29 Oklahoma at Oklahoma (Mahoma) /17 TCU /18 Oklahoma at Oklahoma (Mahoma) /11 TCU /12 Oklahoma /13 TCU /14 Oklahoma /15 Texas /16 Texas /17 Texas /18 Oklahoma /19 Oklahoma <td>1/1</td> <td>Kansas State</td> <td></td>	1/1	Kansas State															
/8 lowa State at Oklahoma /11 Oklahoma at Texas /15 Oklahoma at TOJ /18 Kansas at Oklahoma /22 Bajor at Oklahoma Attentationa /22 Bajor at Oklahoma Attentationa /23 Oklahoma /24 Oklahoma at Vest Virginia Attentationa /25 Oklahoma at Vest Virginia Attentationa /24 Oklahoma at Vest Virginia Attentationa /25 Oklahoma at Oklahoma Attentationa /26 Oklahoma /27 Oklahoma at Vest Virginia Attentationa /27 Oklahoma at Oklahoma Attentationa /27 Oklahoma at Oklahoma Attentationa /28 Oklahoma /29 Texas Tech at Vikahoma /21 Oklahoma /22 Oklahoma /23 Oklahoma /24 Oklahoma /25 Oklahoma /26 Oklahoma /27 Oklahoma /28 Oklahoma /29 O	1/4	Oklahoma															
/11 Oklahoma at Texas /15 Oklahoma at TCU /18 Kansas at Oklahoma /22 Baylor at Oklahoma /23 Oklahoma at West Virginia /24 Oklahoma at Auburn /25 Oklahoma at Auburn /26 Oklahoma at Auburn /27 Baylor at Auburn /28 Oklahoma at Auburn /29 Oklahoma at Auburn /21 Oklahoma at Oklahoma State /29 Texas Tech at Oklahoma at Kansas /29 Texas Tech at Oklahoma at Kansas /21 Oklahoma at Kansas /22 Oklahoma at lowa State /23 Oklahoma at lowa State /24 Oklahoma at lowa State /22 Oklahoma at lowa State /22 Oklahoma at Oklahoma /24 Oklahoma at Oklahoma /25 Oklahoma at Oklahoma /26 Oklahoma at Oklahoma /27 Oklahoma at Oklahoma /28 Oklahoma at Oklahoma /29 Oklahoma State	1/8	Iowa State															
/15 Oklahoma at TCU /18 Kansas at Oklahoma /22 Baylor at Oklahoma /26 Oklahoma at West Virginia /29 Oklahoma at Auburn /31 TCU at Oklahoma at Oklahoma /34 TCU at Oklahoma at Oklahoma /35 Oklahoma at Oklahoma /41 Oklahoma at Oklahoma /12 Oklahoma at Oklahoma /13 Tevas Tech at Oklahoma /14 Oklahoma at Kansas /15 Tevas Tech at Oklahoma /16 Tevas Tech at Oklahoma /17 Oklahoma at Kansas /18 Oklahoma at Tevas Tech /19 Oklahoma at Tevas Tech /14 Oklahoma at Tevas Tech /15 Tevas Tech at Oklahoma /16 West Virginia at Oklahoma /17 Oklahoma at Tevas Tech /17 Oklahoma at Tevas Tech /18 Oklahoma at Tevas Tech /19 Oklahoma at Oklahoma /10 Oklahoma /17 Oklahoma	1/11																
at Oklahoma /22 Baylor at Oklahoma /26 Oklahoma /27 Oklahoma at West Virginia /29 Oklahoma at Auburn /20 Oklahoma at	1/15																
at Öklahoma 2/26 Oklahoma at West Virginia 2/29 Oklahoma at Auburn 7/31 TCU at Auburn 7/31 TCU at Oklahoma at Oklahoma at Oklahoma 1/31 TCU at Oklahoma at Oklahoma at Oklahoma 1/31 Texas Tech at Oklahoma at Kansas 1/12 Oklahoma 1/13 Oklahoma 1/14 Oklahoma 1/15 Oklahoma 1/16 Oklahoma 1/17 Oklahoma 1/16 Oklahoma 1/17 Oklahoma 1/16 Oklahoma <	1/18																
at West Virginia /29 Oklahoma at Aubum /31 TCU at Oklahoma at Oklahoma at Oklahoma State /9 Texas Tech at Oklahoma /12 Oklahoma at Kansas /13 Texas Tech at Oklahoma /14 Oklahoma at Boklahoma /15 Texas Tech at Oklahoma /16 Texas Tech at Oklahoma /17 Oklahoma at Bokas /18 Oklahoma at Ibwa State /19 Oklahoma at Ibwa State /10 Oklahoma at Ibwa State /10 Oklahoma at Oklahoma /17 Oklahoma at Ibwa State /18 Oklahoma at Oklahoma /17 Oklahoma at Ibwa State /18 Oklahoma at Oklahoma /19 Oklahoma at Ibwa State /10 West Virginia at Oklahoma /11 Oklahoma	1/22	,															
/29 Oklahoma at Auburn /31 TCU at Oklahoma /31 TCU at Oklahoma /32 Oklahoma at Oklahoma /10 Texas Tech at Oklahoma /11 Oklahoma at Kansas /12 Oklahoma at Kansas /13 Texas at Oklahoma /14 Oklahoma at Texas Tech at Oklahoma at Texas Tech /15 Texas at Oklahoma /16 Texas at Oklahoma /17 Oklahoma at Texas Tech /18 Oklahoma at Texas Tech /19 Oklahoma at Texas Tech /10 Oklahoma at Oklahoma /11 Oklahoma di Oklahoma	1/26																
at Oklahoma V5 Oklahoma state V9 Texas Tech at Oklahoma at Oklahoma At Oklahoma V10 Oklahoma state V11 Oklahoma state V12 Oklahoma state V13 Texas at Oklahoma state V14 Oklahoma state V15 Texas at Oklahoma state V16 Texas at Oklahoma state V17 Oklahoma state at Oklahoma state V17 Oklahoma state at Oklahoma state V18 Oklahoma state at Oklahoma state V19 Oklahoma state at Oklahoma state V19 Oklahoma state at Oklahoma state at Oklahoma V11 West Virginia at Oklahoma V11 Oklahoma state V11 Oklahoma V11 Oklahoma	1/29																
at Oklahoma State V9 Texas Tech at Oklahoma V12 Oklahoma at Kansas V15 Texas at Oklahoma at Iowa State V22 Oklahoma at Texas Tech V24 Oklahoma at Texas Tech V25 Oklahoma at Texas Tech V26 Oklahoma at Texas Tech V27 Oklahoma at Texas Tech V26 Oklahoma at Texas Tech V19 Oklahoma at Texas Tech V10 Oklahoma at Oklahoma	1/31																
at Oklahoma //12 Oklahoma //12 Oklahoma //15 Texas at Oklahoma Oklahoma //19 Oklahoma //19 Oklahoma //12	2/5																
at Kansas V15 Texas at Oklahoma at lowa State V22 Oklahoma at Texas Tech V26 Okahoma State at Oklahoma V17 West Virginia at Oklahoma V17 West Virginia at Oklahoma V17 Oklahoma	2/9																
at Oklahoma V19 Oklahoma at Iowa State V/22 Oklahoma at Texas Tech V/26 Okahoma State at Oklahoma at Iowa State v/17 West Virginia at Oklahoma at Oklahoma v/1 Oklahoma State	2/12																
at lowa State //22 Oklahoma at Texas Tech //26 Okahoma State at Oklahoma //1 West Virginia at Oklahoma //1 Oklahoma	2/15	Texas at Oklahoma															
at Texas Tech V/26 Okahoma State at Oklahoma V/1 West Virginia at Oklahoma V/1 Oklahoma	2/19	at Iowa State															
at Oklahoma V1 West Virginia at Oklahoma V1 Oklahoma	2/22	at Texas Tech															
at Oklahoma //1 Oklahoma	2/26	at Oklahoma															
	3/1	at Oklahoma															
	3/1																

SCORING + SPECIALTY STATS

		First	t Half	Secor	nd Half	To	tal	Sta	rters	Be	nch	In the	e Paint	Fast	Break	Second	l Chance	Off Tu	rnovers
Date	Opponent	OU	Opp.	00	Opp.	OU	Opp.	00	Opp.	00	Opp.	00	Opp.	OU	Opp.	00	Opp.	00	Opp.
11/1	Rogers State (EXH)	53	32	53	25	106	57	48	37	58	20	36	20	7	3	2	4	22	5
11/9	Northwestern State	28	25	49	34	77	59	56	40	21	19	44	28	20	5	4	6	14	12
11/12	UTSA	33	10	34	63	96	44	49	34	47	10	46	10	16	4	7	8	19	6
11/18	vs. East Carolina	39	38	40	36	79	74	60	52	19	22	30	30	11	12	11	5	18	13
11/19	vs. Indiana State	38	30	49	33	87	63	55	56	32	7	48	34	14	7	10	4	17	12
11/21	vs. Utah State	30	32	40	41	70	73	61	69	9	4	34	32	17	7	8	6	18	14
11/24	Houston Baptist	22	27	35	13	57	40	36	30	21	10	30	24	4	2	8	7	32	10
11/27	at UCF	28	24	37	38	65	62	41	45	14	17	34	14	16	12	5	11	20	20
12/1	#14 Florida	37	36	37	31	74	67	68	48	6	19	38	34	10	2	6	5	19	17
12/7	Butler	31	21	23	33	8	12	49	23	13	43	28	34	8	7	3	10	10	13
12/11	vs. Arkansas																		
12/19	UT Arlington																		
12/22	Alcorn State																		
1/1	Kansas State																		
1/4	at Baylor																		
1/8	Iowa State																		
1/11	at Texas																		
1/15	at TCU																		
1/18	Kansas																		
1/22	Baylor																		
1/26	at West Virginia																		
1/29	at Auburn																		
1/31	TCU																		
2/5	at Oklahoma State																		
2/9	Texas Tech																		
2/12	at Kansas																		
2/15	Texas																		
2/19	at Iowa State																		
2/22	at Texas Tech																		
2/26	Oklahoma State																		
3/1	West Virginia																		
3/5	at Kansas State																		

STARTERS

Date	Opponent	Starters	Date	Opponent	Starters
11/1	Rogers State (EXH)	Goldwire, Hill, Gibson, T. Groves, Harkless	1/11	at Texas	
11/9	Northwestern State	Goldwire, Hill, Gibson, T. Groves, Harkless	1/15	at TCU	
11/12	UTSA	Goldwire, Hill, Gibson, T. Groves, Harkless	1/18	Kansas	
11/18	vs. East Carolina	Goldwire, Hill, Gibson, T. Groves, Harkless	1/22	Baylor	
11/19	vs. Indiana State	Goldwire, Hill, Gibson, T. Groves, Harkless	1/26	at West Virginia	
11/21	vs. Utah State	Goldwire, Hill, Gibson, T. Groves, Harkless	1/29	at Auburn	
11/24	Houston Baptist	Goldwire, Hill, Gibson, T. Groves, Harkless	1/31	TCU	
11/27	at UCF	Goldwire, Hill, Gibson, T. Groves, Harkless	2/5	at Oklahoma State	
12/1	#14 Florida	Goldwire, Hill, Gibson, T. Groves, Harkless	2/9	Texas Tech	
12/7	Butler	Goldwire, Hill, Gibson, T. Groves, Harkless	2/12	at Kansas	
12/11	vs. Arkansas		2/15	Texas	
12/19	UT Arlington		2/19	at Iowa State	
12/22	Alcorn State		2/22	at Texas Tech	
1/1	Kansas State		2/26	Oklahoma State	
1/4	at Baylor		3/1	West Virginia	
1/8	Iowa State		3/5	at Kansas State	

DOUBLE-DIGIT PERFORMANCES AND GAME LEADERS

							l	LED OU IN	
	10+ POINTS	20+ POINTS	30+ POINTS	10+ REBOUNDS	10+ ASSISTS	DOUBLE-DOUBLES	POINTS	REBOUNDS	ASSISTS
Ethan Chargois	1							1	
Bijan Cortes									
Umoja Gibson	7						3		1
Jordan Goldwire	5						1	1	7
Jacob Groves	1								
Tanner Groves	4	3					5	6	1
Elijah Harkless	5						2	2	2
Jalen Hill	4						1	5	2
Rick Issanza									
Marvin Johnson	1								
Alston Mason									
Akol Mawein									
Jake Moser									
C.J. Noland								1	
Blake Seacat									

GAME MARGINS

	1	2	3	4	5	6	7	8	9	10	11	12	13	14	15	16+	OU IN GAMES DECIDED BY
	-	-	1	-	1	-	1	-	-	-	-	-	-	-	-	4	5 points or less2-2
Losses by	-	-	1	1	-	-	-	-	-	-	-	-	-	-	-	-	6-10 points
																	11-19 points2-0
																	20 or more points

LEADS AND DEFICITS	
Largest lead	Largest halftime deficit in a win5, vs. Houston Baptist, 11/24/21 Largest deficit in a win9, vs. Houston Baptist, 11/24/21 Largest winning margin
Largest halftime lead5, vs. Houston Baptist, 11/12/21 Largest halftime deficit5, vs. Houston Baptist, 11/24/21	Largest withing margin

OU'S RECORD WHEN...

Home
Road
Neutral Site
Overtime
Big 12 Conference Games0-0
Non-Conference Games
vs. AP Top 25 opponents 1-0
vs. major conferences 1-0
vs. other conferences 6-2
On no days rest1-0
On one days rest0-1
On two days rest
On three days rest1-0
On four days rest0-0
One five+ days rest2-1
Ahead at the half6-1
Behind at the half1-1
Tied at the half0-0
FG% of .500 or more5-0
FG% less than .5002-2
Better FG% than opp7-2
Worse FG% than opp0-0
Same FG% as opp0-0
More 3-point field goals
Fewer 3-point field goals1-0

Same 3-point field goals.1-0Bench outscores opponent bench4-1Fewer or same bench points.3-1More points in the paint.6-1Fewer or same points in the paint1-1More fast break points6-2Fewer or same fast break points1-0More second chance points.4-1Fewer or same second chance points.4-1Fewer or same second chance points.3-1Outrebound opponent.5-0Tied or outrebounded by opponent2-2Same or fewer TOs than opp.5-1More TOs than opp.2-1Score fewer than 50 pts.1-0Score 60-69 pts.1-1Score 80-89 pts.1-0Score 90 or more pts.1-0Allow 60-69 pts.1-0Allow 60-69 pts.1-0Allow 70-79 pts.3-1Allow 70-79 pts.3-1Allow 70-79 pts.1-0
Allow 90 or more pts0-0

TEAM HIGHS AND LOWS

OKLAHOMA

	HIGH	LOW
Points	96, vs. UTSA, 11/12/21	57, vs. Houston Baptist, 11/24/21
Points in a Half	63 (second), vs. UTSA, 11/12/21	22 (first), vs. Houston Baptist, 11/24/21
Points in an Overtime Period	8, vs. Butler, 12/7/21	
Field Goals	39, vs. UTSA, 11/12/21	21, vs. Houston Baptist, 11/24/21
Field Goal Attempts	67, vs. UTSA, 11/12/21	44, vs. UCF, 11/27/21
Field Goal Percentage	58.2, vs. UTSA, 11/12/21	37.5, vs. Houston Baptist, 11/24/21
3-Point Field Goals	11, vs. UTSA, 11/12/21	5, vs. Houston Baptist, 11/24/21
3-Point Field Goal Attempts	33, vs. Utah State, 11/21/21	17, vs. UCF, 11/27/21
3-Point Field Goal Percentage (min. 10 att.)	42.9, vs. Indiana State, 11/19/21	20.0, vs. Houston Baptist, 11/24/21
Free Throws Made	21, vs. East Carolina, 11/18/21	3, vs. Butler, 12/7/21
Free Throw Attempts	27, vs. East Carolina, 11/18/21	5, vs. Butler, 12/7/21
Free Throw Percentage (min. 10 att.)	84.6, vs. UCF, 11/27/21	36.4, vs. Northwestern State, 11/9/21
Offensive Rebounds	11, vs. Indiana State, 11/19/21	3, vs. Northwestern State, 11/9/21
Defensive Rebounds	42, vs. UTSA, 11/12/21	21, vs. UCF, 11/27/21
Total Rebounds	52, vs. UTSA, 11/12/21	26, vs. UCF, 11/27/21
Personal Fouls	20, vs. Utah State, 11/21/21	10, vs. UCF, 11/27/21
Assists	22, vs. UTSA, 11/12/21	10 vs. Utah State, 11/21/21
Turnovers	19, vs. UCF, 11/27/21	10, vs. UTSA, 11/12/21
Blocked Shots	4, vs. UTSA, 11/12/21	0, vs. East Carolina, 11/18/21
Steals	10, 3x, last vs. UCF, 11/27/21	4, vs. East Carolina, 11/18/21

OPPONENTS

	HIGH	LOW
Points	74, East Carolina, 11/18/21	40, Houston Baptist, 11/24/21
Points in a Half	41 (second), vs. Utah State, 11/21/21	10 (first), UTSA, 11/12/21
Points in an Overtime Period	12, Butler, 12/7/21	
Field Goals	27, East Carolina, 11/18/21	15, UTSA, 11/12/21
Field Goal Attempts	66, UTSA, 11/12/21	46, Houston Baptist, 11/24/21
Field Goal Percentage	52.9, East Carolina, 11/18/21	22.7, UTSA, 11/12/21
3-Point Field Goals	11, UCF, 11/27/21	2, Houston Baptist, 11/24/21
3-Point Field Goal Attempts	31, UTSA, 11/12/21	13, Houston Baptist, 11/24/21
3-Point Field Goal Percentage (min. 10 att.)	45.8, UCF, 11/27/21	15.4, Houston Baptist, 11/24/21
Free Throws Made	20, vs. Utah State, 11/21/21	5, UCF, 11/27/21
Free Throw Attempts	21, vs. Utah State, 11/21/21	8, UCF, 11/27/21
Free Throw Percentage (min. 10 att.)	95.2, vs. Utah State, 11/21/21	46.2, Northwestern State, 11/9/21
Offensive Rebounds	15, vs. Butler, 12/7/21	4, East Carolina, 11/18/21
Defenseive Rebounds	30, vs. Utah State, 11/21/21	15, UCF, 11/27/21
Total Rebounds	43, vs. Butler, 12/7/21	23, 2x, last, UCF, 11/27/21
Personal Fouls	19, East Carolina, 11/18/21	11, vs. Butler, 12/7/21
Assists	16, vs. Utah State, 11/21/21	5, UTSA, 11/12/21
Turnovers	21, Houston Baptist, 11/24/21	11, East Carolina, 11/18/21
Blocked Shots	4, UCF, 11/27/21	0, 3x, last vs. Utah State, 11/21/21
Steals	11, East Carolina, 11/18/21	4, UTSA, 11/12/21

INDIVIDUAL TOP PERFORMANCES

OKLAHOMA HIGHS

Points 24, Tanner Groves, vs. Indiana St., 11/19/21 Points in a Half 16, Tanner Groves, vs. Indiana St., 11/19/21 Field Goals 10, Tanner Groves, vs. Indiana St., 11/19/21 Field Goal Attempts 16, Tanner Groves, vs. UTSA, 11/12/21 FG Pct. (min. 5 made) 85.7, Jalen Hill, vs. Northwestern State, 11/9/21 3-Point Field Goals 4, Umoja Gibson, vs. UtAh St., 11/21/21 3-Point FG Attempts 11, Umoja Gibson, vs. Butler, 12/7/21 3-Point FG Pct. (min. 3 made) 60.0, Umoja Gibson, at UCF, 11/24/21 60.0, Tanner Groves, vs. Indiana St., 11/19/21 60.0, Tanner Groves, vs. Indiana St., 11/19/21 Free Throws Made 6, Jalen Hill, vs. Florida, 12/1/21 Free Throw Attempts 7, Jalen Hill, vs. Florida, 12/1/21 Free Throw Pct. (min. 5 made) 1.000, Umoja Gibson, vs. Indiana St., 11/19/21 1.000, Goldwire, vs East Carolina, 11/18/21 1.000, Goldwire, vs East Carolina, 11/18/21 Rebounds 11, Jalen Hill, vs. UTSA, 11/12/21 Assists 7, Jordan Goldwire, at UCF, 11/24/21 5, Jordan Goldwire, vs. Utah St., 11/21/21 5, Jordan Goldwire vs. Utah St., 11/21/21 Blocked Shots 2, Jalen Hill, vs. Indiana St., 11/19/21 Steals 4, Elijah Harkl		
Field Goals10, Tanner Groves, vs. Indiana St., 11/19/21Field Goal Attempts16, Tanner Groves, vs. UTSA, 11/12/21FG Pct. (min. 5 made)85.7, Jalen Hill, vs. Northwestern State, 11/9/213-Point Field Goals4, Umoja Gibson, vs. UtAh St., 11/21/213-Point FG Attempts11, Umoja Gibson, vs. Butler, 12/7/213-Point FG Pct. (min. 3 made)60.0, Umoja Gibson, vs. Butler, 12/7/213-Point FG Pct. (min. 3 made)60.0, Umoja Gibson, at UCF, 11/24/2160.0, Tanner Groves, vs. Indiana St., 11/19/21Free Throws Made6, Jalen Hill, vs. Florida, 12/1/21Free Throw Attempts7, Jalen Hill, vs. Florida, 12/1/21Free Throw Pct. (min. 5 made)1.000, Umoja Gibson, vs. Indiana St., 11/19/211.000, Goldwire, vs East Carolina, 11/18/21Free Throw Pct. (min. 5 made)1.000, Umoja Gibson, vs. Indiana St., 11/19/21Rebounds11, Jalen Hill, vs. UTSA, 11/12/21Sists7, Jordan Goldwire, at UCF, 11/24/215, Jordan Goldwire vs. Utah St., 11/21/21Blocked Shots2, Jalen Hill, vs. Indiana St., 11/19/21Steals4, Elijah Harkless, vs. Florida 12/1/21	Points	24, Tanner Groves, vs. Indiana St., 11/19/21
Field Goal Attempts16, Tanner Groves, vs. UTSA, 11/12/21FG Pct. (min. 5 made)85.7, Jalen Hill, vs. Northwestern State, 11/9/213-Point Field Goals4, Umoja Gibson, vs. Utah St., 11/21/213-Point FG Attempts11, Umoja Gibson, vs. Butler, 12/7/213-Point FG Pct. (min. 3 made)60.0, Umoja Gibson, at UCF, 11/24/2160.0, Tanner Groves, vs. Indiana St., 11/19/21Free Throws Made6, Jalen Hill, vs. Florida, 12/1/216, Jordan Goldwire, vs East Carolina, 11/18/21Free Throw Attempts7, Jalen Hill, vs. Florida, 12/1/21Free Throw Pct. (min. 5 made)1.000, Umoja Gibson, vs. Indiana St., 11/19/211.000, Goldwire, vs East Carolina, 11/18/21Tree Throw Pct. (min. 5 made)1.000, Jumoja Gibson, vs. Indiana St., 11/19/21Tree Throw State7, Jalen Hill, vs. UTSA, 11/12/21Blocked Shots2, Jalen Hill, vs. Indiana St., 11/19/215 Steals4, Elijah Harkless, vs. Florida 12/1/21	Points in a Half	16, Tanner Groves, vs. Indiana St., 11/19/21
FG Pct. (min. 5 made) 85.7, Jalen Hill, vs. Northwestern State, 11/9/21 3-Point Field Goals 4, Umoja Gibson, vs. Utah St., 11/21/21 3-Point FG Attempts 11, Umoja Gibson, vs. Butler, 12/7/21 3-Point FG Pct. (min. 3 made) 60.0, Umoja Gibson, at UCF, 11/24/21 60.0, Tanner Groves, vs. Indiana St., 11/19/21 Free Throws Made 6, Jalen Hill, vs. Florida, 12/1/21 6, Jordan Goldwire, vs East Carolina, 11/18/21 Free Throw Attempts 7, Jalen Hill, vs. Florida, 12/1/21 Free Throw Pct. (min. 5 made) 1.000, Umoja Gibson, vs. Indiana St., 11/19/21 1.000, Goldwire, vs East Carolina, 11/18/21 1.000, Goldwire, vs East Carolina, 11/18/21 Free Throw Pct. (min. 5 made) 1.000, Umoja Gibson, vs. Indiana St., 11/19/21 1.000, Goldwire, vs East Carolina, 11/18/21 1.000, Goldwire, vs East Carolina, 11/18/21 Rebounds 11, Jalen Hill, vs. UTSA, 11/12/21 Assists 7, Jordan Goldwire, at UCF, 11/24/21 5, Jordan Goldwire vs. Utah St., 11/21/21 5, Jordan Goldwire vs. Utah St., 11/21/21 Blocked Shots 2, Jalen Hill, vs. Indiana St., 11/19/21 Steals 4, Elijah Harkless, vs. Florida 12/1/21	Field Goals	10, Tanner Groves, vs. Indiana St., 11/19/21
3-Point Field Goals 4, Umoja Gibson, vs. Utah St., 11/21/21 3-Point FG Attempts 11, Umoja Gibson, vs. Butler, 12/7/21 3-Point FG Pct. (min. 3 made) 60.0, Umoja Gibson, at UCF, 11/24/21 60.0, Tanner Groves, vs. Indiana St., 11/19/21 Free Throws Made 6, Jalen Hill, vs. Florida, 12/1/21 6, Jordan Goldwire, vs East Carolina, 11/18/21 Free Throw Attempts 7, Jalen Hill, vs. Florida, 12/1/21 Free Throw Pct. (min. 5 made) 1.000, Umoja Gibson, vs. Indiana St., 11/19/21 1.000, Goldwire, vs East Carolina, 11/18/21 Rebounds 11, Jalen Hill, vs. Indiana St., 11/12/21 Assists 7, Jordan Goldwire, at UCF, 11/24/21 5, Jordan Goldwire, at UCF, 11/24/21 5, Jordan Goldwire vs. Utah St., 11/21/21 Blocked Shots 2, Jalen Hill, vs. Indiana St., 11/19/21 Steals 4, Elijah Harkless, vs. Florida 12/1/21	Field Goal Attempts	16, Tanner Groves, vs. UTSA, 11/12/21
3-Point FG Attempts11, Umoja Gibson, vs. Butler, 12/7/213-Point FG Pct. (min. 3 made)60.0, Umoja Gibson, at UCF, 11/24/2160.0, Tanner Groves, vs. Indiana St., 11/19/21Free Throws Made6, Jalen Hill, vs. Florida, 12/1/216, Jordan Goldwire, vs East Carolina, 11/18/21Free Throw Attempts7, Jalen Hill, vs. Florida, 12/1/211.000, Umoja Gibson, vs. Indiana St., 11/19/211.000, Goldwire, vs East Carolina, 11/18/21Free Throw Pct. (min. 5 made)1.000, Umoja Gibson, vs. Indiana St., 11/19/211.000, Goldwire, vs East Carolina, 11/18/21Rebounds11, Jalen Hill, vs. UTSA, 11/12/21Assists7, Jordan Goldwire, at UCF, 11/24/215, Jordan Goldwire vs. Utah St., 11/21/21Blocked Shots2, Jalen Hill, vs. Indiana St., 11/19/21Steals4, Elijah Harkless, vs. Florida 12/1/21	FG Pct. (min. 5 made)	85.7, Jalen Hill, vs. Northwestern State, 11/9/21
3-Point FG Pct. (min. 3 made)60.0, Umoja Gibson, at UCF, 11/24/21 60.0, Tanner Groves, vs. Indiana St., 11/19/21Free Throws Made6, Jalen Hill, vs. Florida, 12/1/21 6, Jordan Goldwire, vs East Carolina, 11/18/21Free Throw Attempts7, Jalen Hill, vs. Florida, 12/1/21Free Throw Pct. (min. 5 made)1.000, Umoja Gibson, vs. Indiana St., 11/19/21 1.000, Goldwire, vs East Carolina, 11/18/21Rebounds11, Jalen Hill, vs. Indiana St., 11/12/21 1.000, Goldwire, vs East Carolina, 11/18/21Rebounds5, Elijah Harkless, at UCF, 11/24/21 5, Jordan Goldwire vs. Utah St., 11/21/21Blocked Shots2, Jalen Hill, vs. Indiana St., 11/19/21 5, Jordan Goldwire, vs. Utah St., 11/19/21	3-Point Field Goals	4, Umoja Gibson, vs. Utah St., 11/21/21
60.0, Tanner Groves, vs. Indiana St., 11/19/21 Free Throws Made 6, Jalen Hill, vs. Florida, 12/1/21 6, Jordan Goldwire, vs East Carolina, 11/18/21 Free Throw Attempts 7, Jalen Hill, vs. Florida, 12/1/21 Free Throw Pct. (min. 5 made) 1.000, Umoja Gibson, vs. Indiana St., 11/19/21 1.000, Goldwire, vs East Carolina, 11/18/21 Rebounds 11, Jalen Hill, vs. UTSA, 11/12/21 Assists 7, Jordan Goldwire, at UCF, 11/24/21 Turnovers 5, Elijah Harkless, at UCF, 11/24/21 5, Jordan Goldwire vs. Utah St., 11/12/21 Blocked Shots 2, Jalen Hill, vs. Indiana St., 11/19/21 Steals 4, Elijah Harkless, vs. Florida 12/1/21	3-Point FG Attempts	11, Umoja Gibson, vs. Butler, 12/7/21
6, Jordan Goldwire, vs East Carolina, 11/18/21 Free Throw Attempts 7, Jalen Hill, vs. Florida, 12/1/21 Free Throw Pct. (min. 5 made) 1.000, Umoja Gibson, vs. Indiana St., 11/19/21 1.000, Goldwire, vs East Carolina, 11/18/21 Rebounds 11, Jalen Hill, vs. UTSA, 11/12/21 Assists 7, Jordan Goldwire, at UCF, 11/24/21 Turnovers 5, Elijah Harkless, at UCF, 11/24/21 5, Jordan Goldwire vs. Utah St., 11/12/21 Blocked Shots 2, Jalen Hill, vs. Indiana St., 11/19/21 Steals 4, Elijah Harkless, vs. Florida 12/1/21	3-Point FG Pct. (min. 3 made)	
Free Throw Pct. (min. 5 made) 1.000, Umoja Gibson, vs. Indiana St., 11/19/21 1.000, Goldwire, vs East Carolina, 11/18/21 Rebounds 11, Jalen Hill, vs. UTSA, 11/12/21 Assists 7, Jordan Goldwire, at UCF, 11/24/21 Turnovers 5, Elijah Harkless, at UCF, 11/24/21 5, Jordan Goldwire vs. Utah St., 11/12/21 Blocked Shots 2, Jalen Hill, vs. Indiana St., 11/19/21 Steals 4, Elijah Harkless, vs. Florida 12/1/21	Free Throws Made	
1.000, Goldwire, vs East Carolina, 11/18/21 Rebounds 11, Jalen Hill, vs. UTSA, 11/12/21 Assists 7, Jordan Goldwire, at UCF, 11/24/21 Turnovers 5, Elijah Harkless, at UCF, 11/24/21 Sj. Jordan Goldwire vs. Utah St., 11/21/21 Blocked Shots 2, Jalen Hill, vs. Indiana St., 11/19/21 Steals 4, Elijah Harkless, vs. Florida 12/1/21	Free Throw Attempts	7, Jalen Hill, vs. Florida, 12/1/21
Assists 7, Jordan Goldwire, at UCF, 11/24/21 Turnovers 5, Elijah Harkless, at UCF, 11/24/21 5, Jordan Goldwire vs. Utah St., 11/21/21 Blocked Shots 2, Jalen Hill, vs. Indiana St., 11/19/21 Steals 4, Elijah Harkless, vs. Florida 12/1/21	Free Throw Pct. (min. 5 made)	
Turnovers 5, Elijah Harkless, at UCF, 11/24/21 5, Jordan Goldwire vs. Utah St., 11/21/21 Blocked Shots 2, Jalen Hill, vs. Indiana St., 11/19/21 Steals 4, Elijah Harkless, vs. Florida 12/1/21	Rebounds	11, Jalen Hill, vs. UTSA, 11/12/21
5, Jordan Goldwire vs. Utah St., 11/21/21Blocked Shots2, Jalen Hill, vs. Indiana St., 11/19/21Steals4, Elijah Harkless, vs. Florida 12/1/21	Assists	7, Jordan Goldwire, at UCF, 11/24/21
Steals 4, Elijah Harkless, vs. Florida 12/1/21	Turnovers	
	Blocked Shots	2, Jalen Hill, vs. Indiana St., 11/19/21
	Steals	

OPPONENT HIGHS

Points	26, Chuck Harris, Butler, 12/7/21
Points in a Half	15, Dhieu Deing, UTSA, 11/12/21
Field Goals	10, Chuck Harris, Butler, 12/7/21 10, Cameron Henry, Indiana St., 11/19/21
Field Goal Attempts	12, Chuck Harris, Butler, 12/7/21
FG Pct. (min. 5 made)	75.0, Kendal Coleman, Northwestern State, 11/9/21
3-Point Field Goals	5, Darin Green Jr., UCF, 11/24/21 5, Dheiu Deing, UTSA, 11/12/21
3-Point Field Goal Attempt	ts 12, Dheiu Deing, UTSA, 11/12/21
3-Point FG Pct. (min. 3 ma	de) 57.1, Chuck Harris, Butler, 12/7/21
Free Throws	7, Brandon Suggs, East Carolina, 11/19/21
Free Throw Attempts	9, Brandon Suggs, East Carolina, 11/19/21
Free Throw Pct. (min. 5 m	ade) 100.0, Tyree Appleby, Florida, 12/1/21
Rebounds	19, Justin Bean, vs. Utah St., 11/21/21
Assists	8, Darius Perry, UCF, 11/24/21
Turnovers	6, Colin Castleton, Florida, 12/1/21
Blocked Shots	4, Colin Castleton, 12/1/21
Steals	4, Cameron Henry, Indiana St., 11/19/21

OKLAHOMA'S TOP INDIVIDUAL PERFORMANCES

POINTS

24	
21	
20	Tanner Groves, vs. Florida, 12/1/21
18	Jalen Hill, vs. Florida, 12/1/21
16	Elijah Harkless, 12/8/21
16	Tanner Groves, vs. Utah St., 11/21/21
16	Umoja Gibson, vs. Utah St., 11/21/21

REBOUNDS

11	Jalen Hill, vs. UTSA, 11/12/21
10	
9	Elijah Harkless, vs. Houston Baptist, 11/24/21
9	

ASSISTS

7	Jordan Goldwire, at UCF, 11/24/21
	Jordan Goldwire, vs. East Carolina, 11/18/21
5	Elijah Harkless, vs. Indiana State, 11/19/21
5	Jordan Goldwire, vs. UTSA, 11/12/21

BLOCKED SHOTS

2Jalen Hill, vs. Indiana State, 11/19/21
1Bijan Cortes, vs. Butler, 12/7/21
1Ethan Chargois, vs. Butler, 12/7/21
1 Tanner Groves, vs. Florida, 12/1/21
1Jalen Hill, at UCF, 11/24/21
1Ethan Chargois, 11/24/21
1Tanner Groves, vs. Indiana State, 11/19/21
1Jalen Hill, vs. UTSA, 11/12/21
1 Tanner Groves, vs. UTSA, 11/12/21
1Elijah Harkless, vs. UTSA, 11/12/21
1 C.J. Noland, vs. UTSA, 11/12/21
1Jalen Hill, vs. Northwestern State, 11/9/21
1Tanner Groves, vs. Northwestern State, 11/9/21
1Rick Issanza, vs. Northwestern State, 11/9/21

STEALS

4	Elijah Harkless, vs. Florida, 12/1/21
	Jordan Goldwire, at UCF, 11/24/21
3	Jalen Hill, at UCF, 11/24/21
3	Umoja Gibson, vs. Indiana State, 11/19/21
3	
3	Jalen Hill, vs. Northwestern State, 11/9/21

3-POINT FIELD GOALS

4	Umoja Gibson, vs. Utah St., 11/21/21
3	Umoja Gibson, at UCF, 11/24/21
3	Umoja Gibson, vs. East Carolina, 11/18/21
3	Umoja Gibson, vs. Northwestern State, 11/9/21

FREE THROW MAKES

6	Jalen Hill, vs. Florida, 12/1/21
6	Jordan Goldwire, vs. East Carolina, 11/18/21
5	Umoja Gibson, vs. Indiana State, 11/19/21
5	Elijah Harkless, vs. East Carolina, 11/18/21

SEASON STATS

Ne	Disusa				Tota	ıl	3-Poir	nt	F-Th	'OW		Reb	ounds									
No.	Player	GP-GS	MIN	AVG	FG-FGA	FG%	3FG-3FGA	3FG%	FT-FTA	FT%	OFF	DEF	TOT	AVG	PF	DQ	A	TO	BLK	STL	PTS	AVG
35	GROVES, Tanner	9-9	234:58	26.1	53-90	.589	14-33	.424	12-19	.632	8	49	57	6.3	24	1	18	13	4	3	132	14.7
2	GIBSON, Umoja	9-9	264:29	29.4	33-86	.384	19-57	.333	17-19	.895	0	15	15	1.7	12	0	13	7	0	13	102	11.3
0	GOLDWIRE, Jordan	9-9	267:58	29.8	34-69	.493	8-25	.320	11-13	.846	5	12	17	1.9	18	0	38	20	2	11	87	9.7
1	HILL, Jalen	9-9	262:15	29.1	31-46	.674	4-11	.364	17-20	.850	11	45	56	6.2	21	1	20	14	7	10	83	9.2
55	HARKLESS, Elijah	9-9	258:57	28.8	31-75	.413	9-34	.265	10-17	.588	8	33	41	4.6	16	0	24	17	1	14	81	9.0
22	NOLAND, CJ	9-0	121:40	13.5	19-36	.528	4-12	.333	2-2	1.000	3	16	19	2.1	6	0	10	8	1	8	44	4.9
15	CHARGOIS, Ethan	9-0	86:37	9.6	17-24	.708	2-5	.400	6-11	.545	9	15	24	2.7	14	0	7	12	2	6	42	4.7
34	GROVES, Jacob	9-0	121:07	13.5	13-34	.382	4-16	.250	4-7	.571	4	17	21	2.3	12	0	2	6	0	2	34	3.8
5	JOHNSON, Marvin	5-0	21:22	4.3	6-14	.429	2-5	.400	2-3	.667	1	5	6	1.2	1	0	0	0	0	1	16	3.2
3	MASON, Alston	7-0	59:22	8.5	8-22	.364	2-12	.167	2-3	.667	1	4	5	0.7	4	0	3	6	0	2	20	2.9
20	ISSANZA, Rick	6-0	26:11	4.4	3-8	.375	1-0	.000	2-6	.333	3	5	8	1.3	3	0	0	1	1	0	8	1.3
14	CORTES, Bijan	9-0	72:37	8.1	3-5	.600	2-1	1.000	4-4	1.000	0	9	9	1.0	4	0	10	5	1	4	11	1.2
11	MAWEIN, Akol	4-0	14:22	3.6	2-3	.667	1-0	.000	0-0	.000	1	5	6	1.5	0	0	2	0	0	1	4	1.0
30	MOSER, Jake	4-0	06:28	1.6	1-1	1.000	2-1	1.000	0-0	.000	0	0	0	0.0	1	0	0	0	0	0	3	0.8
44	SEACAT, Blake	4-0	06:35	1.6	0-1	.000	0-1	.000	0-0	.000	0	0	0	0.0	0	0	0	0	0	0	0	0.0
Tear	n										15	14	29					10				
Tota	l	9	1825		254-514	.494	70-213	.329	89-124	.718	69	244	313	34.8	136	2	147	119	19	75	667	74.1
Opp	onents	9	1825		203-503	.404	55-200	.275	87-126	.690	75	215	290	32.2	129	0	91	136	16	61	548	60.9

LAST THREE GAMES

					Tota	ıl	3-Poir	nt	F-Th	row		Reb	ounds	;								
No.	Player	GP-GS	MIN	AVG	FG-FGA	FG%	3FG-3FGA	3FG%	FT-FTA	FT%	OFF	DEF	TOT	AVG	PF	DQ	A	TO	BLK	STL	PTS	AVG
35	GROVES, Tanner	3-3	71:37	23.9	14-22	.636	3-7	.429	3-7	.429	5	11	16	5.3	8	0	6	4	1	1	34	11.3
2	GIBSON, Umoja	3-3	85:27	28.5	9-26	.346	5-16	.313	8-8	1.000	0	6	6	2.0	3	0	3	3	0	3	31	10.3
1	HILL, Jalen	3-3	86:54	29.0	11-14	.786	1-2	.500	8-9	.889	2	10	12	4.0	5	0	7	6	2	3	31	10.3
0	GOLDWIRE, Jordan	3-3	94:03	31.4	13-28	.464	2-7	.286	2-2	1.000	3	6	9	3.0	6	0	14	5	1	8	30	10.0
55	HARKLESS, Elijah	3-3	89:47	29.9	10-25	.400	2-10	.200	7-10	.700	1	13	14	4.7	4	0	6	8	0	7	29	9.7
15	CHARGOIS, Ethan	3-0	36:36	12.2	6-8	.750	1-2	.500	3-3	1.000	2	5	7	2.3	4	0	2	5	1	2	16	5.3
5	JOHNSON, Marvin	1-0	06:30	6.5	1-5	.200	1-2	.000	2-2	1.000	0	1	1	1.0	0	0	0	0	0	0	4	4.0
22	NOLAND, CJ	3-0	34:24	11.5	5-10	.500	2-3	.333	0-0	.000	0	2	2	0.7	2	0	3	4	0	1	11	3.7
34	GROVES, Jacob	3-0	41:32	13.8	4-10	.400	0-3	.000	2-4	.500	1	9	10	3.3	4	0	0	1	0	1	10	3.3
44	SEACAT, Blake	1-0	01:17	1.3	0-0	.000	0-0	.000	0-0	.000	0	0	0	0.0	0	0	0	0	0	0	0	0.0
3	MASON, Alston	2-0	13:44	6.9	0-5	.000	0-4	.000	0-0	.000	0	0	0	0.0	0	0	0	1	0	0	0	0.0
14	CORTES, Bijan	3-0	28:00	9.3	0-2	.000	0-0	.000	0-0	.000	0	2	2	0.7	2	0	2	2	0	2	0	0.0
30	MOSER, Jake	1-0	01:17	1.3	0-0	.000	0-0	.000	0-0	.000	0	0	0	0.0	1	0	0	0	0	0	0	0.0
20	ISSANZA, Rick	1-0	03:51	3.9	0-1	.000	0-0	.000	0-0	.000	0	0	0	0.0	1	0	0	0	0	0	0	0.0
11	MAWEIN, Akol	1-0	05:01	5.0	0-1	.000	0-0	.000	0-0	.000	1	1	2	2.0	0	0	0	0	0	0	0	0.0
Tear	n					2 2 2 2 2 2 2 2 2 2 2 2 2 2 2 2 2 2 2					8	5	13					5				
Tota	l	3	600		73-157	.465	15-56	.268	35-45	.778	23	71	94	31.3	40	0	43	44	5	28	196	65.3
Opp	onents	3	600		63-154	.409	17-61	.279	26-36	.722	24	67	91	30.3	48	0	29	55	11	22	169	56.3

NEUTRAL SITE GAMES

					Tot	al	3-Poi	nt	F-Th	row		Reb	ounds									
No.	Player	GP-GS	MIN	AVG	FG-FGA	FG%	3FG-3FGA	3FG%	FT-FTA	FT%	OFF	DEF	TOT	AVG	PF	DQ	A	TO	BLK	STL	PTS	AVG
35	GROVES, Tanner	3-3	76:30	25.5	20-36	.556	5-12	.417	7-8	.875	3	19	22	7.3	9	1	7	6	1	1	52	17.3
2	GIBSON, Umoja	3-3	98:51	33.0	12-28	.429	7-17	.412	9-10	.900	0	4	4	1.3	5	0	7	2	0	7	40	13.3
0	GOLDWIRE, Jordan	3-3	85:46	28.6	12-22	.545	3-9	.333	9-10	.900	1	4	5	1.7	6	0	11	11	1	3	36	12.0
1	HILL, Jalen	3-3	87:39	29.2	9-14	.643	1-3	.333	7-8	.875	4	16	20	6.7	9	0	6	1	3	4	26	8.7
55	HARKLESS, Elijah	3-3	89:10	29.7	8-24	.333	3-14	.214	3-5	.600	6	10	16	5.3	7	0	10	2	0	2	22	7.3
15	CHARGOIS, Ethan	3-0	24:01	8.0	7-11	.636	1-2	.500	1-2	.500	5	4	9	3.0	5	0	4	5	0	0	16	5.3
34	GROVES, Jacob	3-0	33:57	11.3	4-12	.333	2-6	.333	1-1	1.000	1	3	4	1.3	3	0	1	3	0	1	11	3.7
22	NOLAND, CJ	3-0	38:29	12.8	4-12	.333	2-6	.333	1-0	.000	1	6	7	2.3	3	0	4	1	0	5	10	3.3
20	ISSANZA, Rick	3-0	14:04	4.7	3-4	.750	0-0	.000	2-4	.250	1	1	2	0.7	1	0	0	1	0	0	7	2.3
3	MASON, Alston	3-0	15:59	5.3	2-6	.333	2-5	.400	0-0	.000	0	1	1	0.3	3	0	0	3	0	0	6	2.0
14	CORTES, Bijan	3-0	24:39	8.2	2-2	1.000	0-0	.000	2-2	1.000	0	2	2	0.7	2	0	2	2	0	1	6	2.0
11	MAWEIN, Akol	1-0	03:13	3.2	1-1	1.000	0-0	.000	0-0	.000	0	2	2	2.0	0	0	0	0	0	0	2	2.0
5	JOHNSON, Marvin	2-0	04:44	2.4	1-3	.333	0-0	.000	0-1	.000	0	2	2	1.0	0	0	0	0	0	0	2	1.0
44	SEACAT, Blake	1-0	01:28	1.5	0-1	.000	0-1	.000	0-0	.000	0	0	0	0.0	0	0	0	0	0	0	0	0.0
30	MOSER, Jake	1-0	01:28	1.5	0-0	.000	0-0	.000	0-0	.000	0	0	0	0.0	0	0	0	0	0	0	0	0.0
Tear	m										6	3	9					3				
Tota	al	3	600		85-176	.483	26-75	.347	40-51	.784	28	77	105	35.0	53	1	52	40	5	24	236	78.7
Opp	onents	3	600		74-163	.454	20-72	.278	42-55	.764	18	72	90	30.0	45	0	39	40	3	24	210	70.0

Record

18-11

18-11

18-12

10-19

17-13

9-19

15-16

7-23

15-16

10-22

24-13

15-17

18-14

32-6

20-15

26-5

Postseason Canceled

300-244

Pct.

.621

.600

.567

.321

.484

.233

.484

.313

.649

.469

.563

.842

.588

.656

.839

.551

PORTER MOSER YEAR BY YEAR

School

Little Rock

2001-02 Little Rock

2002-03 Little Rock

2003-04 Illinois State

2004-05 Illinois State

2005-06 Illinois State

2006-07 Illinois State 2011-12 Loyola Chicago

2012-13 Loyola Chicago

2013-14 Loyola Chicago

2014-15 Loyola Chicago

2015-16 Loyola Chicago

2016-17 Loyola Chicago

2017-18* Loyola Chicago

2018-19^ Loyola Chicago

2019-20# Loyola Chicago

2020-21* Loyola Chicago

NCAA Tournament ^ NIT

2021-22 Oklahoma

Totals

Year

2000-01



MOSER FILE First Year at Oklahoma

Hometown: Naperville, III. Alma Mater: Creighton, '90 Years Coached: 17 Career Record: 300-244 (.551) Record at OU: 7-2 (.778) Postseason Appearances: 4 (2 NCAA, 1 NIT, 1 CBI)

►FAMILY

Wife: Megan Daughter: Jordan Sons: Jake, Max, Ben

COACHING HISTORY 2021-Present: Oklahoma

Head Coach 2011-21: Loyola Chicago Head Coach 2008-11: St. Louis Associate Head Coach 2007-08: St. Louis Assistant Coach 2003-07: Illinois State Head Coach 2000-03: Little Rock Head Coach 1999-2000: Little Rock Assistant Coach 1997-99: Texas A&M Assistant Coach 1995-96: Wisconsin-Milwaukee Assistant Coach 1991-95: Texas A&M Assistant Coach 1990-91: Creighton Graduate Assistant Coach

PORTER MOSER

FOUR POSTSEASON APPEARANCES • 2018 NCAA FINAL FOUR 2021 NCAA SWEET SIXTEEN • 12 ALL-CONFERENCE SELECTIONS TWO AP HONORABLE MENTION ALL-AMERICANS

One of the most successful coaches of the past half-decade, Porter Moser was named the 15th head coach in University of Oklahoma men's basketball history by Vice President and Director of Athletics Joe Castiglione on April 3, 2021.

Over the previous four seasons at Loyola University Chicago, Moser (pronounced "MOzer") claimed three regular-season Missouri Valley Conference titles, won six NCAA Tournament games, secured two Sweet 16 berths and reached the 2018 Final Four. During that stretch, Moser totaled a record of 99-36 (.733) – tied for the 10th most wins by a Division I head coach since the start of the 2017-18 season.

Moser led the Ramblers to a 26-5 record and Missouri Valley Conference regular season and tournament titles in the 2020-21 season. As an eight seed in the NCAA Tournament, his squad upset No. 1-seed Illinois in the second round to advance to the Sweet 16 for the second time since 2018.

This past season's Rambler squad ranked second in adjusted defensive efficiency

(KenPom.com), allowing only 87.0 points per 100 possessions. Loyola's 16-2 record in MVC play set a program record for most wins in conference play.

A 17-year Division I head coach, the 52-year-old Moser is most known for his run to the 2018 Final Four.

After assembling a 25-5 regular season record (15-3 in MVC play), Moser guided Loyola to seven straight postseason wins, claiming the 2018 Missouri Valley tournament title and making a historic run to the pinnacle event of college basketball as a No. 11 seed. The Ramblers' run included wins over Miami, Tennessee, Nevada and Kansas State.

Moser boasts six NCAA Tournament wins since 2018 – tied for the seventh most nationally in that time frame. Loyola, Gonzaga and Houston are the only teams outside of major conferences to reach two of the last three Sweet 16s.

In his 10 seasons with Loyola, Moser assembled a 188-141 (.571) record and reached the postseason every year since 2017, winning the CBI title in 2017 and qualifying for the NIT in 2019 in addition to the Ramblers' NCAA Tournament runs in 2018 and 2021. The 2020 postseason was canceled due to COVID-19.

The 2018 Missouri Valley Coach of the Year, Moser has mentored his student-athletes to multiple league honors over recent seasons.

His roster has boasted three of the last four Missouri Valley Players of the Year and two of the last four MVC Defensive Players of the Year.

Owner of a 293-242 (.548) career record, Moser was hired for his first head coaching job in 2000 at Arkansas-Little Rock. In three seasons with the Trojans, Moser took over a program that went 4-24 during the season prior to his hiring and went 18-11 just one year later. The Trojans ranked last in the conference in several defensive categories prior to his tenure, but Moser turned the program around in just one season to finish with the Sun Belt's best field goal percentage defense and second-best scoring defense.

He steered the Trojans to a 54-34 overall record before heading to Illinois State in 2003. After his 2003-04 squad notched a 10-19 record, Moser improved to 17-13 in 2004-05 despite being picked to finish last in the league in the preseason poll.

Following four years at Illinois State, Moser worked under legendary coach Rick Majerus at Saint Louis as an assistant coach from 2007 through 2011.

He then returned to a head coaching role by being named Loyola's head coach prior to the 2011-12 season.

A Chicago area native, Moser grew up in Naperville, III. He was a two-year starter at Creighton and helped lead the Jays to the 1989 Missouri Valley Conference title and a berth in the NCAA Tournament. He graduated in 1990 with a degree in business management.

Immediately following his collegiate playing career, Moser began his path in coaching at his alma mater as a graduate assistant. He left Creighton for an assistant coach role at Texas A&M for four seasons followed by a year at Wisconsin-Milwaukee. Moser returned to Texas A&M for two more seasons (1996-98) on the Aggies' bench, then served as an assistant coach at Little Rock for two years before his promotion to head coach.

Moser and his wife, Megan, have four children – Jordan, who is a member of OU's women's basketball team, Jake, who is on the Sooners' men's basketball team, and Max and Ben.

BOOMER SOONER



OKLAHOMA MEN'S BASKETBALL VS ARKANSAS 🛽

OKLAHOMA MEN'S BASKETBALL VS ARKANSAS



finance.

Tailled a career-high 26 points on six 3-pointers and added 12 rebounds and six assists against Rochelle Zell High School (2/13) ... Helped Loyola Academy to a 30-4 record his junior season ... Team won its 2020 conference championship before the season was stopped due to the covid pandemic ... Undefeated home season as a junior ... Loyola Academy ranked in the top 10 in Illinois during his junior campaign ... Father, Porter is the Oklahoma head men's basketball coach ... Has three siblings, one sister (Jordan) and two brothers (Ben and Max) ... Jordan is on the OU women's basketball team ... Undefected on major (plans to focus on business).

Transferred from Eastern Washington after two seasons ... Two-time Big Sky All-Academic Team honoree ... Appeared in 24 games (14 starts) at EWU last season ... Notched season highs in points (23) and 3-pointers made (4), and tied a season high in rebounds (9) in NCAA Tournament opening round against Kansas (3/20) ... Second Team All-Greater Spokane League honors as a senior at Shadle Park High School ... Father played basketball at Shadle Park HS and Community Colleges of Spokane ... Mother (formerly Tara Flugel) still owns the Whitworth University scoring record of 2,040 points and is in the school's Hall of Fame ... Major is sports business.

Transferred from Eastern Washington after three seasons ...2021 Myrtle Beach Invitational All-Tournament Team ... Two-time Big 12 Newcomer of the Week (11/1, 12/6)2021-22 Senior CLASS Award candidate ... Three-time Big Sky All-Academic Team honoree ... 2021 Big Sky Conference NWP, All-Big Sky First Team and NABC All-District 6 First Team ... Two-Time Big Sky Conference Player of the Week ... Earned All-State honors at Shadle Park High School as a senior ... Greater Spokane League MVP as a jurior ... ASB Vice President at Shadle Park and a member of the school's National Honor Society ... 2016-17 Shadle Park's Scholar-Athlete of the Year ... Father played basketball at Shadle Park HS and Community Colleges of Spokane ... Mother (formerty Tara Fluge) still owns the Whitworth University scoring record of 2,040 points and is in the school's Hall of Fame ... Graduated in summer 2021 from Eastern Washington with a degree interdisciplinary studies ... Pursuing a Master of Organizational Leadership degree.

Joined the Sooners from Jenks High School ... Named an Oklahoma All-State honorable mention

selection his senior season. An All-Frontier Conference Third Team selection . It is grantfather, Dick Bass, played basketball for the Sooners in the mid-1950s ... Plans to major in business

2021 Myrtle Beach Invitational Honorable Mention ... Transferred to Oklahoma after the 2019-20

season from Cal State Northridge ... Appeared in 23 games (17 starts) last season for the Sooners

at least 10.0 points, 5.5 rebounds, 2.5 assists and 1.6 steals during the 2019-20 season (Cal State Northridge) ... His sophomore year was highlighted by the first triple-double in CSUN history

Division Tournament as a senior ... Named to the All-Baseline First Team and to the Sun-Daily Bulletin All-Area Team ... Major is communications.

. Helped lead Etiwanda High School (Calif.) to a third-place finish at the CIF Southern Section Open

Originally was not going to play last season ... One of only 17 NCAA Division I players to average

SEASON HIGHS

PTS: 11, vs. Indiana State, 11/19/21 REBS: 5, vs. Florida, 12/1/21 AST: 1, vs. UTSA, 11/12/21 STLS: 1, 2x, last vs. Houston Baptist, 11/24/21 BLKS: N/A FGM: 4, vs. Indiana State, 11/19/21 SFGM: 2, vs. Indiana State, 11/19/21

SEASON HIGHS

PTS: 24, vs. Indiana State, 11/19/21 REBS: 9, vs. Northwestern State, 11/29/21 AST: 3, 3x, Iast vs. Utah St. 11/21/21 STLS: 1, 3x, Iast vs. Houston Baptist, 11/24/21 BLKS: 1, 4x, Iast vs. Florida, 12/1/21 FGM: 10, vs. Indiana State, 11/19/21 3PGM: 3, vs. Indiana State, 11/19/21

SEASON HIGHS PTS: N/A REBS: N/A AST: N/A STLS: N/A BLKS: N/A SPGM: N/A 3PGM: N/A

SEASON HIGHS

PTS: 16, vs. Butler, 12/7/21 REBS: 9, vs. Houston Baptist, 11/24/21 AST: 5, vs. Indiana State, 11/19/21 STLS: 4, vs. Florida, 12/1/21 BLKS: 1, vs. UTSA, 11/12/21 FGM: 7, vs. Butler, 12/7/21 3PGM: 2, 3x, last vs. Butler, 12/7/21 CAREER/SEASON HIGHS PTS: 3, vs. UTSA, 11/12/21 REBS: N/A AST: N/A STLS: N/A BLKS: N/A FGM: 1, vs. UTSA, 11/12/21 3FGM: 1, vs. UTSA, 11/12/21

CAREER HIGHS

PTS: 23, vs. Kansas, 3/20/21* REBS: 9, 2x, last vs. Kansas, 3/20/21* AST: 3, 3x, last vs. Idaho State, 3/3/21* STLS: 3, 2x, last vs. Kansas, 3/20/21* FGM: 10, vs. Montana, 3/12/21* SFGM: 4, vs. Kansas, 3/20/21*

CAREER HIGHS

PTS: 35, vs. Kansas, 3/20/21* REBS: 15, vs. Sacramento State, 1/31/21* AST: 3, vs. last vs. Utah St. 1/1/21/21 STLS: 3, at Montana, 2/20/21* BLKS: 4, vs. Northern Arizona, 2/4/19* FGM: 11, vs. Kansas, 3/20/21*

CAREER HIGHS

PTS: N/A REBS: 2, vs. Houston Baptist, 12/29/20 AST: 1, 2x, last vs. FAMU, 12/12/20 STLS: 1, vs. FAMU, 12/12/20 BLKS: 1, vs. TCU, 1/12/21 FGM: N/A SPGM: N/A

CAREER HIGHS

PTS: 30, at UC Irvine, 3/4/20* REBS: 13, 2x, last vs. Kansas State, 1/19/21 AST: 10, vs. St. Katherine, 1/4/20* STLS: 8, vs. San Fran St., 12/22/19* BLKS: 2, vs. Kansas, 3/11/21 FGM: 12, at UC Irvine, 3/4/20* SPGM: 4, vs. UC Irvine, 2/22/20*

* at previous school



BOOMER SOONER



JORDAN GOLDWIRE (6-3, 194, SR., G)

NORCROSS, GA. (DUKE)

2021-22 (SUPER SENIOR): Played in nine games (nine starts) ... Named to the Myrtle Beach Invitational All-Tournament Second Team ... Led OU in assists in the first three games of the season ... Scored 13 points and finished 6-for-6 from the free throw line against East Carolina (11/18) ... Tied a career high with 14 points on 5-for-7 shooting against Indiana State (11/19) ... Netted 11 points on 5-for-10 shooting in 57-40 victory over Houston Baptist (11/24) ... Tallied season highs in assists (7), minutes played (34:13) and steals (4) in 65-62 victory over UCF (11/27) and added 11 points on 4-for-8 shooting ... Finished with 10 points on 4-for-9 shooting and a team-high four assists against Butler (12/7).

2020-21 (AT DUKE): All-ACC Defensive Team … Played in all 24 games (11 starts) … Averaged 5.8 points, 4.0 assists, 2.9 rebounds and 2.25 steals per game … Led the ACC in assist/turnover ratio (+2.82) … Ranked second in the ACC in steals (2.25) and seventh in the conference in assists (4.0) … Finished the season with 20 multi-steal games — the second-most in the nation — and was 15th nationally in steal percentage, according to KenPom … Tallied 10 points and grabbed five rebounds in the Champions Classic against No. 8 Michigan State (12/1) … Finished with seven points, six assists, five rebounds and three steals in 32 minutes in win over Bellarmine (12/4) … Recorded four steals and assists, while econing tive points in the ACC/Big Ten Challenge versus No. 6 Illinois (12/8) … Tallied nine points, three rebounds and two assists at Notre Dame (12/16) … Scored 12 points, recorded three steals and had six assists recorded four steals and game-high five assists vs. Wake Forest (1/9) … Dished out six assists, recorded four steals and game-high five assists vs. Wake Forest (1/9) … Dished out six assists, recorded four steals and grabbed three rebounds at Virginia Tech (1/12) … Registered 11 points, seven assists and four rebounds vs. Georgia Tech (1/26) … Grabbed six rebounds vs. Notre Dame (2/9) … Recorded five points and four assists at Wake Forest (2/17) … Helped Duke defat No. 7 Virginia (2/20) with four points, four assists, four steals and three boards … Matched his career high with eight assists at Georgia Tech (3/2) … Tallied four points, four assists, four steals and three boards … Matched his career high with eight assists at Georgia Tech (3/2) … Tallied career high with eight assists at Georgia Tech (3/2) … Tallied career high with eight assists at Georgia Tech (3/2) … Tallied career high with eight assists at Georgia Tech (3/2) …

PERSONAL: Born in Lawrenceville, Ga. ... Son of Courtney and Connie Goldwire ... Has a sister, Jaylen ... Cousin, Devin Mitchell, played basketball at Georgia State University ... Graduated in summer 2021 from Duke with a degree in sociology ... Pursuing a second bachelor's degree.

1			a Property							
2021-2	22 AVE	RAGE	S		SEASON	HIGHS				
GP-GS	PTS	REB	AST	MIN	Points	14, vs. Indiana St., 11/19/21	3-Pt FGA	5, vs. Butler, 12/7/21	Assists	7, at UCF, 11/27/21
	-		701		FGM	5, 2x, last vs. Houston Baptist, 11/24/21	FTM	6, vs. East Carolina, 11/18/21	Blocks	1, 2x, last vs. Houston Baptist, 11/24/21
9-9	9.7	1.9	4.2	29.8	FGA	10, 2x, last, vs. Florida, 12/1/21	FTA	6, vs. East Carolina, 11/18/21	Steals	4, at UCF, 11/27/21
					3-Pt FGM	2, vs. Butler, 12/7/21	Rebounds	4, 2x, last at UCF, 11/27/21	Minutes	37:39, vs. Butler, 12/7/21

CAREE	R AVE	RAGES	;		CAREER H	IGHS				
GP-GS	PTS	REB	AST	MIN	Points	14, 2x, last vs. Indiana St., 11/19/21	3-Pt FGA	7, vs. Pittsburgh, 1/28/20	Assists	8, at Georgia Tech, 3/2/21
	FIJ	NLD	AJI		FGM	6, vs. Wake Forest, 1/9/21	FTM	6, vs. East Carolina, 11/18/21	Blocks	2, vs. Winthrop, 11/29/19
125-35	3.4	1.6	2.0	17.3	FGA	10, 5x, last, vs. Florida, 12/1/21	FTA	6, vs. East Carolina, 11/18/21	Steals	5, vs. Winthrop, 11/29/19
					3-Pt FGM	4, vs. Boston College, 3/9/21	Rebounds	6, 5x		

GAME BY	GAME											
DATE	OPPONENT	MIN	FG	3FG	FT	0-D-T	PF	Α	TO	В	S	TP
11/1	Rogers State (EXH)*	19:31	2-3	0-1	1-2	1-1-2	0	4	2	0	2	4
11/9	Northwestern State*	29:04	4-6	1-3	0-0	1-1-2	1	4	0	0	0	9
11/12	UTSA*	21:26	1-4	0-1	0-0	1-2-3	2	9	2	0	0	11
11/18	vs. East Carolina*	30:59	3-6	1-5	6-6	0-2-2	1	6	4	0	0	13
11/19	vs. Indiana State*	21:31	5-7	1-1	3-3	0-0-0	3	2	2	0	1	14
11/21	vs. Utah State*	33:16	4-9	1-4	0-1	1-2-3	2	3	5	1	2	9
11/24	Houston Baptist*	25:42	5-10	1-3	0-0	2-1-3	1	3	2	1	1	11
11/27	at UCF*	34:13	4-8	1-2	2-2	0-4-4	3	7	1	0	4	11
12/1	#14 Florida*	34:08	4-10	0-2	0-0	1-1-2	2	4	2	0	3	8
12/7	Butler*	34:39	4-9	2-5	0-1	0-0-0	4	4	2	0	0	10
12/11	vs. Arkansas											
12/19	UT Arlington											
12/22	Alcorn State											
1/1	Kansas State											
1/4	at Baylor											
1/8	Iowa State											
1/11	at Texas											
1/15	at TCU											
1/18	Kansas											
1/22	Baylor											
1/26	at West Virginia											
1/22	at Auburn											
1/31	TCU											
2/5	at Oklahoma State											
2/9	Texas Tech											
2/12	at Kansas											
2/15	Texas											
2/19	at Iowa State											
2/22	at Texas Tech											
2/26	Oklahoma State											
3/1	West Virginia											
3/5	at Kansas State											
	TOTALS	267:58	34-69	8-25	11-13	5-12-17	18	38	20	2	11	87

CAREER ST	TATS													
SEASON	TEAM	GP-GS	MIN/AVG	FG/FG%	3FG/3FG%	FT/FT%	0-D-T/AVG	PF-F0	Α	т0	BLK	STL	PTS	AVG
2017-18	Duke	26-0	169/6.5	9-28/.321	5-19/.263	3-4/.750	3-9-12/0.5	19-0	24	7	0	9	26	1.0
2018-19	Duke	35-0	298/8.5	12-44/.273	3-25/.120	3-6/.500	6-21-27/0.8	30-0	23	12	0	20	30	0.9
2019-20	Duke	31-15	749/24.2	58-119/.487	17-48/.354	14-22/.636	18-59-77/2.5	48-0	70	27	5	47	147	4.7
2020-21	Duke	24-11	685/28.5	53-140/.379	19-57/.333	14-19/.737	19-51-70/2.9	521	96	34	2	54	139	5.8
2021-22	OU	9-9	268/29.8	34-69/.493	8-25/.320	11-13/.846	5-12-17/1.9	18-0	38	20	2	11	87	9.7
TOTAL FOR OU		9-9	268/29.8	34-69/.493	8-25/.320	11-13/.846	5-12-17/1.9	18-0	38	20	2	11	87	9.7
TOTAL		125-35	2168/17.3	166-400/.415	52-174/.299	45-64/.703	51-152-203/1.6	167-1	251	100	9	141	429	3.4



JALEN HILL (6-6, 218, JR., F)

LAS VEGAS, NEV. (CLARK HS)

2021-22 (JUNIOR): Appeared in nine games (nine starts) ... Named to the Myrtle Beach Invitational All-Tournament Team ... Recorded 15 points and eight rebounds in season opener against Northwestern State (11/9) ... Logged a career-high 11 rebounds against UTSA (11/12) ... Finished with 12 points against East Carolina (11/18) ... Logged first double-double (10 points, 10 rebounds) against Utah State (11/21) in Myrtle Beach Invitational Championship game ... Enjoyed career highs in points (18), assists (4), free throws made (6) and free throws attempted (7) in 74-67 victory over No. 14 Florida (12/1).

▶ 22020-21 (SOPHOMORE): Appeared in 25 games (five starts) ... Averaged 4.4 points and 2.9 rebounds ... Shot 44.7 (38-85) from the field ... Scored seven points and grabbed six rebounds in first apperance of the season against UTSA (12/3) ... Tied his season-high with six rebounds against Texas Tech (12/22) ... Scored a then-season-best nine points at Texas (1/26) and finished 3-for-3 from the 3-point line ... Notched eight points and five rebounds against Alabama (1/30) in first start of the season ... Tallied a season-high 32:40 minutes at Texas Tech (2/1) ... Scored a season-best 11 points against Masama (1/30) in first start of the games against Missouri (3/20) and Gonzaga (3/22) ... Tied his season high for points (11) against Gonzaga.

PERSONAL: Born in San Jose, Calif. ... Son of Rod and Chris Hill ... Has one younger sister, Jordan ... Major is communications.

		-	1. 1 1 1 1 1 1 1 1 1 1 1 1 1 1 1 1 1 1							
2021-2	22 AVE	RAGE	5		SEASON HI	GHS				
GP-GS	PTS	REB	AST	MIN	Points	18, vs. Florida, 12/1/21	3-Pt FGA	3, vs. Northwestern State, 11/9/21	Assists	4, vs. Florida, 12/1/21
	-		AUI		FGM	6, 2x, last, vs. Florida, 12/1/21	FTM	6, vs. Florida, 12/1/21	Blocks	2, vs. Indiana St., 11/19/21
9-9	9.2	6.2	2.2	29.1	FGA	8, 2x, last, vs. Florida, 12/1/21	FTA	7, vs. Florida, 12/1/21	Steals	3, 2x, last at UCF, 11/27/21
	1				3-Pt FGM	2, vs. Northwestern State, 11/9/21	Rebounds	11, vs. UTSA, 11/12/21	Minutes	36:23, vs. Butler, 12/7/21

CAREE	R AVE	RAGES	;		CAREER HIGH	HS				
GP-GS	PTS	REB	AST	MIN	Points	18, vs. Florida, 12/1/21	3-Pt FGA	11, at Texas Tech, 2/1/21	Assists	4, vs. Florida, 12/1/21
	-				FGM	6, 2x, last, vs. Florida, 12/1/21	FTM	6, vs. Florida, 12/1/21	Blocks	2, 5x, last vs. Indiana St., 11/19/21
64-15	3.9	3.0	0.8	16.0	FGA	11, at Texas Tech, 2/1/21	FTA	7, vs. Florida, 12/1/21	Steals	3, 3x, last at UCF, 11/27/21
					3-Pt FGM	3, at Texas, 1/26/21	Rebounds	11, vs. UTSA, 11/12/21		

GAME BY	GAME											
DATE	OPPONENT	MIN	FG	3FG	FT	0-D-T	PF	Α	т0	В	S	TP
11/1	Rogers State (EXH)*	16:56	4-7	1-2	0-0	0-3-3	3	0	2	0	0	9
11/9	Northwestern State*	27:29	6-7	2-3	1-1	2-6-8	1	3	3	1	3	15
11/12	UTSA*	23:50	3-5	0-1	0-0	2-9-11	1	2	2	1	0	6
11/18	vs. East Carolina*	29:59	3-3	1-1	5-6	1-4-5	3	2	0	0	1	12
11/19	vs. Indiana State*	27:29	2-3	0-0	0-0	2-3-5	3	2	1	2	1	4
11/21	vs. Utah State*	30:11	4-8	0-2	2-2	1-9-10	3	2	0	1	2	10
11/24	Houston Baptist*	21:27	1-2	0-0	2-2	0-4-4	2	3	2	1	0	4
11/27	at UCF*	31:41	4-4	1-1	0-0	1-3-4	1	0	1	1	3	9
12/1	#14 Florida*	33:46	6-8	0-1	6-7	1-3-4	2	4	3	0	0	18
12/7	Butler*	36:23	2-6	0-2	1-2	1-4-5	5	2	2	0	0	5
12/11	vs. Arkansas											
12/19	UT Arlington											
12/22	Alcorn State											
1/1	Kansas State											
1/4	at Baylor											
1/8	Iowa State											
1/11	at Texas											
1/15	at TCU											
1/18	Kansas											
1/22	Baylor											
1/26	at West Virginia											
1/22	at Auburn											
1/31	TCU											
2/5	at Oklahoma State											
2/9	Texas Tech											
2/12	at Kansas											
2/15	Texas											
2/19	at Iowa State											
2/22	at Texas Tech											
2/26	Oklahoma State											
3/1	West Virginia											
3/5	at Kansas State											
	TOTALS	262:15	31-46	4-11	17-20	11-45-56	21	20	14	7	10	83

CAREER S	TATS													
SEASON	TEAM	GP-GS	MIN/AVG	FG/FG%	3FG/3FG%	FT/FT%	0-D-T/AVG	PF-F0	Α	TO	BLK	STL	PTS	AVG
2019-20	OU	30-1	327/10.9	21-53/.396	4-16/.250	12-19/.632	17-45-62/2.1	31-0	12	15	11	8	58	1.9
2020-21	OU	25-5	434/17.3	38-85/.447	7-21/.333	27-38/.711	31-41-72/2.9	45-1	19	15	17	16	110	4.4
2021-22	OU	9-9	262/29.1	34-46/.674	4-11/.364	17-20/.850	11-45-56/6.2	21-1	20	14	7	10	83	9.2
TOTAL		64-15	1023/16.0	90-184/.489	15-48/.313	56-77/.727	59-131-190/3.0	97-2	51	44	25	34	251	3.9

UMOJA GIBSON (6-1, 169, SR., G)

2021-22 (SENIOR): Appeared in nine games (nine starts) ... Named to the Myrtle Beach Invitational All-Tournament Second Team ... Scored 13 points in season opener against Northwestern State (11/9) ... Scored 10 points on 4-of-7 shooting against UTSA (11/12) ... Reached double-figure points (13) against East Carolina (11/18) ... Tallied 11 points against Indiana State (11/19/21), while going 5-for-5 from the free throw line ... Concluded five-game, double-digit scoring streak to start the year with 16 points against Utah State (11/21) on 5-for-10 shooting and 4-for-7 from 3-point range ... Led the Sooners in 65-62 victory at UCF with 13 points (11/27) ... Scored 15 points in 74-67 victory over No. 14 Florida (12/1).

WACO, TEXAS (NORTH TEXAS)

2020-21 (JUNIOR): Appeared in all 27 games with 15 starts, averaging 9.1 points, 3.1 rebounds and 1.2 assists per game ... Started the final 13 games ... Scored in double figures in 13 games ... Shot team-high .411 from 3-point range (58-141) and made at least three 3-pointers in 11 games ... Started the season opener against UTSA (12/3) and scored eight points with three assists in 17:51 minutes of action ... Registered first double-digit scoring game against Oral Roberts (2/16), tallying 14 points on 5-for-9 shooting (4-for-7 from three) ... Scored a season-high 29 points against West Virginia (1/2) in 30:28 minutes of action ... Recorded season high sin field goals made (10), 3-pointers made (8) and 3-pointers attempted (11) against the Mountaineers ... Assembled seven-game, double-digit scoring streak from 1/23 to 2/20 (scored 97 points) ... Notched season high 48:39 minutes played and scored 19 points at West Virginia (2/13) in a double-overtime win ... Logged a season-best 11 rebounds, his only double-figure rebounding game of the season, at Kansas State (2/23) ... Scored in double figures in back-to-back games against Oklahoma State (2/27 & 3/1) ... Started both NCAA Tournament games against Missouri (3/20) and Gonzaga (3/22).

PERSONAL: Born in Waco, Texas ... Son of Umoja and Nicole Gibson ... Father played football at North Texas ... Graduated in summer 2021 with a degree in multidisciplinary studies ... Pursuing a Master of Organizational Leadership degree.

	41	100								
2021-2	22 AVE	RAGE	S		SEASON H	GHS				
GP-GS	PTS	REB	AST	MIN	Points	16, vs. Utah St., 11/21/21	3-Pt FGA	11, vs. Butler, 12/7/21	Assists	4, vs. Indiana St., 11/19/21
ui -uo	-	TILD	701	IVIIIN	FGM	5, 3x, last, vs. Florida, 12/1/21	FTM	5, vs. Indiana St., 11/19/21	Blocks	N/A
9-9	11.3	1.7	1.4	29.4	FGA	13, vs. Northwestern State, 11/9/21	FTA	5, vs. Indiana St., 11/19/21	Steals	3, vs. Indiana St., 11/19/21
			1		3-Pt FGM	4, vs. Utah St., 11/21/21	Rebounds	4, vs. Florida, 12/1/21	Minutes	37:36, vs. Utah St., 11/21/21

CAREE	R AVE	RAGES	;		CAREER HIGHS	;				
GP-GS	PTS	REB	AST	MIN	Points	32, vs. Angelo St., 11/6/18	3-Pt FGA	15, 2x, last vs. WKU, 2/9/19	Assists	5, 3x, last vs. Humboldt St., 11/9/18
	-		AJI		FGM	8, vs. West Virginia, 1/2/21	FTM	8, vs. UTSA, 1/23/20	Blocks	1, 5x
102-80	12.1	2.6	1.7	28.7	FGA	10, 3x	FTA	11, vs. UTSA, 1/23/20	Steals	4, 7x
					3-Pt FGM	8, vs. West Virginia, 1/2/21	Rebounds	11, at Kansas State, 2/23/21		

GAME BY	GAME											
DATE	OPPONENT	MIN	FG	3FG	FT	0-D-T	PF	Α	TO	В	S	TP
11/1	Rogers State (EXH)*	19:48	7-8	4-4	1-1	0-2-2	2	2	0	0	2	19
11/9	Northwestern State*	24:03	5-13	3-8	0-1	0-2-2	0	1	0	0	0	13
11/12	UTSA*	20:43	4-7	2-5	0-0	0-2-2	2	0	1	0	2	10
11/18	vs. East Carolina*	34:25	4-10	3-8	2-3	0-1-1	3	0	2	0	2	13
11/19	vs. Indiana State*	26:50	3-8	0-2	5-5	0-3-3	1	4	0	0	3	11
11/21	vs. Utah State*	37:36	5-10	4-7	2-2	0-0-0	1	3	0	0	2	16
11/24	Houston Baptist*	25:05	1-9	1-7	0-0	0-0-0	0	0	1	0	2	3
11/27	at UCF*	26:52	3-5	3-5	4-4	0-2-2	1	2	2	0	0	13
12/1	#14 Florida*	33:30	5-12	1-4	4-4	0-4-4	2	1	0	0	1	15
12/7	Butler*	35:25	3-12	2-11	0-0	0-1-1	2	2	1	0	1	8
12/11	vs. Arkansas											
12/19	UT Arlington											
12/22	Alcorn State											
1/1	Kansas State											
1/4	at Baylor											
1/8	Iowa State											
1/11	at Texas											
1/15	at TCU											
1/18	Kansas											
1/22	Baylor											
/26	at West Virginia											
1/22	at Auburn											
1/31	TCU											
2/5	at Oklahoma State											
2/9	Texas Tech											
2/12	at Kansas											
2/15	Texas											
2/19	at Iowa State											
2/22	at Texas Tech											
2/26	Oklahoma State											
3/1	West Virginia											
3/5	at Kansas State											
	TOTALS	264:29	33-86	19-57	17-19	0-15-15	12	13	7	0	13	102

CAREER S	TATS													
SEASON	TEAM	GP-GS	MIN/AVG	FG/FG%	3FG/3FG%	FT/FT%	0-D-T/AVG	PF-F0	Α	т0	BLK	STL	PTS	AVG
2017-18	UNT	2-2	40/20.0	8-21/.381	4-10/.400	1-2/.500	3-5-8/4.0	4-0	4	2	1	3	21	10.5
2018-19	UNT	33-23	958/29.0	130-325/.400	99-252/.393	56-70/.800	10-78-88/2.7	85-0	63	69	2	46	415	12.6
2019-20	UNT	31-31	943/30.4	147-357/.412	86-218/.394	71-84/.845	2-66-68/2.2	45-0	59	76	1	44	451	14.5
2020-21	OU	27-15	727/26.9	83-211/.393	58-141/.411	22-30/.733	16-67-83/3.1	35-0	33	19	1	32	246	9.1
2021-22	OU	9-9	264/29.4	33-86/.384	19-57/.333	17-19/.895	0-15-15/1.7	12-0	13	7	0	13	102	11.3
TOTAL FOR OU	l	36-24	992/27.5	116-297/.391	77-198/.389	39-40/.796	16-82-98/2.7	47-0	46	26	1	45	348	9.7
TOTAL		102-80	2932/28.7	401-1000/.401	266-678/.392	167-205/.815	31-231-262/2.6	181-0	172	173	5	138	1235	12.1



ALSTON MASON (6-2, 169, Fr., G) OVERLAND PARK KAN. (BLUE VALLEY NORTHWEST HS)

HIGH SCHOOL: Three-star recruit according to Rivals and 247Sports ... Averaged 22.4 points, 4.7 assists and 2.0 steals per game while shooting 44% from 3-point range at Blue Valley Northwest High School ... Named to the Kansas All-State First Team twice ... Two-time All Eastern Kansas League (EKL) First Team ... 2021 EKL Player of the Year ... Two-time EKL champion ... Sunflower League Freshman of the Year.

PERSONAL: Born in Tournai, Belgium ... Son of Alton and Anita Mason ... Has three siblings (Alton, Ania and Aniah) ... Major is communications.

2021-2	22 SEA	SON/C	AREEF	ł	SEASON/CA	REER HIGHS				
GP-GS	PTS	REB	AST	MIN	Points	8, vs. UTSA, 11/12/21	3-Pt FGA	3, 2x, last vs. Houston Baptist, 11/24/21	Assists	2, vs. Northwestern State, 11/9/21
	-				FGM	3, 2x, last vs. UTSA, 11/12/21	FTM	2, vs. UTSA, 11/12/21	Blocks	N/A
7-0	2.9	0.7	0.9	8.5	FGA	6, vs. UTSA, 11/12/21	FTA	2, vs. UTSA, 11/12/21	Steals	2, vs. UTSA, 11/12/21
					3-Pt FGM	1, vs. Indiana St., 11/19/21	Rebounds	4, vs. UTSA, 11/12/21	Minutes	15:02, vs. Northwestern State, 11/9/21

DATE	OPPONENT	MIN	FG	3FG	FT	0-D-T	PF	Α	то	В	S	TP
11/1	Rogers State (EXH)	17:19	2-3	2-2	0-0	0-0-0	1	3	1	0	0	6
11/9	Northwestern State	15:02	3-4	0-1	0-1	0-0-0	1	2	0	0	0	6
11/12	UTSA	14:36	3-6	0-2	2-2	1-3-4	0	1	2	0	2	8
11/18	vs. East Carolina	2:43	1-1	1-1	0-0	0-0-0	0	0	2	0	0	3
1/19	vs. Indiana State	9:19	1-4	1-3	0-0	0-1-1	2	0	1	0	0	3
1/21	vs. Utah State	3:57	0-1	0-1	0-0	0-0-0	1	0	0	0	0	0
1/24	Houston Baptist	9:09	0-3	0-3	0-0	0-0-0	0	0	1	0	0	0
1/27	at UCF	4:35	0-2	0-1	0-0	0-0-0	0	0	0	0	0	0
12/1	#14 Florida						DNP					
12/7	Butler						DNP					
2/11	vs. Arkansas											
2/19	UT Arlington											
2/22	Alcorn State											
/1	Kansas State											
/4	at Baylor											
/8	lowa State											
/11	at Texas											
/15	at TCU											
/18	Kansas											
/22	Baylor											
/26	at West Virginia											
/22	at Auburn											
/31	TCU											
2/5	at Oklahoma State											
/9	Texas Tech											
2/12	at Kansas											
2/15	Texas											
/19	at Iowa State											
/22	at Texas Tech											
/26	Oklahoma State											
/1	West Virginia											
	at Kansas State											
3/1	West Virginia											

CAREER STATS GP-GS AVG TEAM MIN/AVG PF-F0 то BLK STL PTS SEASON FG/FG% 3FG/3FG% FT/FT% O-D-T/AVG A 2021-22 OU 7-0 59/8.5 8-22/.364 2-12/.167 2-3/.667 1-4-5/0.7 4-0 6 20 2.9 3 0 TOTAL 7-0 59/8.5 8-22/.364 2-12/.167 2-3/.667 1-4-5/0.7 4-0 3 6 0 2 20 2.9



MARVIN JOHNSON (6-5, 184, SR., G)

ARDMORE, OKLA. (EASTERN ILLINOIS)

> 2021-22 (SUPER SENIOR): Appeared in five games ... Scored 10 points on 4-of-6 shooting against UTSA (11/12/21).

2020-21 (AT EASTERN ILLINOIS): Appeared in 26 games (22 starts) ... Named first team All-Ohio Valley Conference ... Tallied 15.3 points, 5.2 rebounds, 4.7 assists and 1.9 steals per game ... Registered 16 blocks ... Shot 45.5 percent from the field and 30.6 percent (26 for 85) from 3-point range ... Posted 23 double-figure point games ... Finished the final nine games of the season in double-figure points ... Scored 20-plus points in five games ... Notched five double-doubles on the season ... Tallied a season-high 28 points against SIUE on (1/26) ... Tallied 11 points and 11 rebounds (first double-double) against Western Illinois (1/21) ... Recorded 19 points and 10 assists (second double-double) at Belmont (1/21) ... Recorded 18 points with 10 rebounds (Fourth double-double) at SIUE (2/2) ... Notched 25 points and 10 assists vs. Tennessee State (2/6) ... Tallied a season-high five steals against Austin Peay (1/9) and at Tennessee State (1/23).

2019-20 (AT EASTERN ILLINOIS): Played in 26 games (nine starts) ... Averaged 8.8 points and 3.5 rebounds per game ... Scored in double figures 11 times ... Ranked seventh in the OVC with 37 steals ... Tallied a season-high 16 points four times — against Indiana Northwest (11/18), at Purdue Fort Wayne (12/4), at Tennessee State (1/2) and against Eastern Kentucky (2/6) ... Grabbed a season-high nine boards at Eastern Kentucky (1/9).

PERSONAL: Born in Ardmore, Okla. ... Son of Marvin Johnson and Shayala Purvey ... Has three siblings – Shalexis Fuller, Smaiya Purvey and London Purvey ... Major in planned program.

2021-	22 SE/	SON/C	AREER	}	SEASON HIGHS					
GP-GS	PTS	REB	AST	MIN	Points	10, vs. UTSA, 11/12/21	3-Pt FGA	3, vs. UTSA, 11/12/21	Assists	N/A
	FIJ	nld		IVIIIN	FGM	4, vs. UTSA, 11/12/21	FTM	2, vs. Houston Baptist, 11/24/21	Blocks	N/A
5-0	3.2	1.2	0.0	4.3	FGA	6, vs. UTSA, 11/12/21	FTA	2, vs. Houston Baptist, 11/24/21	Steals	1, vs. UTSA, 11/12/21
					3-Pt FGM	2, vs. UTSA, 11/12/21	Rebounds	3, vs. UTSA, 11/12/21	Minutes	9:04, vs. UTSA, 11/12/21

CAREE	R AVE	RAGES	;		CAREER HIG	HS				
GP-GS	PTS	REB	AST	MIN	Points	28, vs. SIUE, 1/26/21	3-Pt FGA	7, vs. UT Martin, 2/27/21	Assists	10, vs. Tennessee State, 2/6/21
	FIS	NLD	AJI	IVIIIN	FGM	12, vs. SIUE, 1/26/21	FTM	6, 3x, last vs. EKU, 1/16/21	Blocks	3, 2x, last vs. Austin Peay, 1/9/21
57-31	11.3	4.1	3.5	24.3	FGA	22, at Jacksonville, State, 2/11/21	FTA	8, vs. EKU, 1/16/21	Steals	6, at Incarnate Word, 11/24/19
					3-Pt FGM	2, 9x, last vs. UTSA, 11/12/21	Rebounds	11, vs. Austin Peay, 1/9/21		

GAME BY	GAME											
DATE	OPPONENT	MIN	FG	3FG	FT	0-D-T	PF	Α	т0	В	S	TP
11/1	Rogers State (EXH)						DNP					
11/9	Northwestern State	1:04	0-0	0-0	0-0	0-0-0	0	0	0	0	0	0
11/12	UTSA	9:04	4-6	2-3	0-0	1-2-3	1	0	0	0	1	10
11/18	vs. East Carolina						DNP					
11/19	vs. Indiana State	4:34	1-3	0-0	0-1	0-2-2	0	0	0	0	0	2
11/21	vs. Utah State	0:10	0-0	0-0	0-0	0-0-0	0	0	0	0	0	0
1/24	Houston Baptist	6:30	1-5	0-2	2-2	0-1-1	0	0	0	0	0	4
1/27	at UCF						DNP					
2/1	#14 Florida						DNP					
12/7	Butler						DNP					
12/11	vs. Arkansas											
2/19	UT Arlington											
2/22	Alcorn State											
/1	Kansas State											
/4	at Baylor											
/8	Iowa State											
/11	at Texas											
/15	at TCU											
/18	Kansas											
/22	Baylor											
/26	at West Virginia											
/22	at Auburn											
/31	TCU											
/5	at Oklahoma State											
/9	Texas Tech											
/12	at Kansas											
/15	Texas											
/19	at Iowa State											
/22	at Texas Tech											
/26	Oklahoma State											
/1	West Virginia											
8/5	at Kansas State											
	TOTALS	21:22	6-14	2-5	2-3	1-5-6	1	0	0	0	1	16

CAREER ST	TATS													
SEASON	TEAM	GP-GS	MIN/AVG	FG/FG%	3FG/3FG%	FT/FT%	0-D-T/AVG	PF-F0	Α	TO	BLK	STL	PTS	AVG
2019-20	EIU	26-9	572/22/0	84-124/.393	9-33/.273	52-71/.732	26-66-92/3.5	54-0	77	78	10	37	229	8.8
2020-21	EIU	26-22	791/30.4	158-347/.455	26-85/.306	55-75/.733	33-103-136/5.2	67-3	121	116	16	50	397	15.3
2021-22	OU	5-0	21/4.3	6-14/.429	2-5/.400	2-3/.667	1-5-6/1.2	1-0	0	0	0	1	16	3.2
TOTAL FOR OU		5-0	21/4.3	6-14/.429	2-5/.400	2-3/.667	1-5-6/1.2	1-0	0	0	0	1	16	3.2
TOTAL		57-31	1385/24.3	248-575/.432	37-123/.301	109-149/.732	60-174-234/4.1	122-3	198	194	26	88	642	11.3



AKOL MAWEIN (6-8, 221, JR., F)

SYDNEY, AUSTRALIA (NAVARRO COLLEGE)

> 2020-21 (AT NAVARRO COLLEGE): Played in 22 games ... Averaged 12.5 points, 5.2 rebounds and 1.0 assist per game ... Recorded 17 steals and 13 blocks ... Team finished 16-6 and won 10 of its last 11 contests ... Scored 15 points or more in nine games ... Shot 48.1% from the field, 31.3% from 3-point range (21 of 67) and 70.2% from the free throw line (66 of 94).

HIGH SCHOOL: Rated by 247Sports as the No. 4 overall junior college recruit from the 2021 class and No. 1 power forward ... Played his final two years of high school basketball at Southwest Christian Academy in Little Rock, Ark. ... Helped the Lions to the National Association of Christian Athletes championship game both seasons.

▶ PERSONAL: Born in South Sudan ... Grew up in Sydney, Australia ... Major is human relations.

2021-2	22 SEA	SON/C	AREEF	ł
GP-GS	PTS	REB	AST	MIN
4-0	1.0	1.5	0.5	3.6

REER HIGHS				
2, 2x, last vs. Indiana St., 11/19/21	3-Pt FGA	N/A	Assists	2, vs. UTSA, 11/12/21
1, 2x, last vs. Indiana St., 11/19/21	FTM	N/A	Blocks	N/A
1, 2x, last vs. Indiana St., 11/19/21	FTA	N/A	Steals	1, vs. UTSA, 11/12/21
N/A	Rebounds	2, 2x, last vs. Houston Baptist, 11/24/21	Minutes	5:04, vs. UTSA, 11/12/21
	2, 2x, last vs. Indiana St., 11/19/21 1, 2x, last vs. Indiana St., 11/19/21 1, 2x, last vs. Indiana St., 11/19/21	2, 2x, last vs. Indiana St., 11/19/21 1, 2x, last vs. Indiana St., 11/19/21 1, 2x, last vs. Indiana St., 11/19/21 FTA	2, 2x, last vs. Indiana St., 11/19/21 3-Pt FGA N/A 1, 2x, last vs. Indiana St., 11/19/21 FTM N/A 1, 2x, last vs. Indiana St., 11/19/21 FTA N/A	2, 2x, last vs. Indiana St., 11/19/21 3-Pt FGA N/A Assists 1, 2x, last vs. Indiana St., 11/19/21 FTM N/A Blocks 1, 2x, last vs. Indiana St., 11/19/21 FTA N/A Steals

GAME BY (GAME											
DATE	OPPONENT	MIN	FG	3FG	FT	0-D-T	PF	Α	то	В	S	TP
11/1	Rogers State (EXH)	10:22	1-2	0-1	0-0	0-1-1	0	0	0	0	0	2
11/9	Northwestern State	1:04	0-0	0-0	0-0	0-1-1	0	0	0	0	0	0
11/12	UTSA	5:04	1-1	0-0	0-0	0-1-1	0	2	0	0	1	2
11/18	vs. East Carolina						DNP					
11/19	vs. Indiana State	3:13	1-1	0-0	0-0	0-2-2	0	0	0	0	0	2
11/21	vs. Utah State						DNP					
11/24	Houston Baptist	5:01	0-1	0-0	0-0	1-1-2	0	0	0	0	0	0
11/27	at UCF						DNP					
12/1	#14 Florida						DNP					
12/7	Butler						DNP					
12/11	vs. Arkansas											
12/19	UT Arlington											
12/22	Alcorn State											
1/1	Kansas State											
1/4	at Baylor											
1/8	lowa State											
1/11	at Texas											
1/15	at TCU											
1/18	Kansas											
1/22	Baylor											
1/26	at West Virginia											
1/22	at Auburn											
1/31	TCU											
2/5	at Oklahoma State											
2/9	Texas Tech											
2/12	at Kansas											
2/15	Texas											
2/19	at Iowa State											
2/22	at Texas Tech											
2/26	Oklahoma State											
3/1	West Virginia											
3/5	at Kansas State											
	TOTALS	14:22	2-3	0-0	0-0	1-5-6	0	2	0	0	1	4
* Starter												

CAREER STATS AVG TEAM GP-GS MIN/AVG FT/FT% PF-F0 BLK STL PTS SEASON FG/FG% 3FG/3FG% O-D-T/AVG A то 2021-22 OU 4-0 14/3.6 2-3/.667 0-0/.000 0-0/.000 1-5-6/1.5 0-0 0 1.0 2 0 TOTAL 4-0 14/3.6 2-3/.667 0-0/.000 0-0/.000 1-5-6/1.5 0-0 2 0 0 1 4 1.0



BIJAN CORTES (6-3, 194, FR., G)

▶ HIGH SCHOOL: Rated a four-star recruit by ESPN.com ... Three-start prospect according to Rivals and 247Sports ... Tanked as a top-25 point guard by 247Sports ... Averaged 22.1 points, 5.4 rebounds and 5.8 assists per game ... Shot 83% from the free throw line as a senior ... Earned the 2021 Shelter Insurance Mr. Basketball Okahoma Award ... A 2020 first-team 4A All-State selection ... Named player of the year in the Western Athletic Conference, Oklahoma Basketball Coaches Association Region 1 and Northwest Oklahoma ... Oklahoma MaxPreps Player of the Year ... Helped lead Kingfisher to state titles in 2019 and 2021 ... Averaged 21.9 point, 5.8 assists, 5.6 rebounds and 2.6 steals per game as a junior ... Shot 58% from the field, 51% from 3-point range and 82% from the foul line ... Helped lead Team Griffin to the 2019 Peach Jam title.

KINGFISHER, OKLA. (KINGFISHER HS)

PERSONAL: Born in Kingfisher, Okla. ... Son of Mariana and Yobany Cortes ... Has one sister (Jaelin Cortes) ... Major is journalism.

2021-22 SEASON/CAREER GP-GS PTS REB AST MIN											
GP-GS	PTS	REB	AST	MIN							
9-0	1.2	1.0	1.1	8.1							

SEASON H	IGHS				
Points	4 vs. Indiana St., 11/19/21	3-Pt FGA	1, vs. UTSA, 11/12/21	Assists	3, 2x, last vs. Butler, 12/7/21
FGM	1, 3x, last vs. Indiana St., 11/19/21	FTM	2, 2x, last vs. Indiana St., 11/19/21	Blocks	1, vs. Butler, 12/7/21
FGA	1, 5x, last, vs. Florida, 12/1/21	FTA	2, 2x, last vs. Indiana St., 11/19/21	Steals	1, 4x, last, vs. Florida, 12/1/21
3-Pt FGM	1, vs. UTSA, 11/12/21	Rebounds	3, vs. UTSA, 11/12/21	Minutes	14:21, vs. Indiana St., 11/19/21

ers State (EXH) hwestern State A ast Carolina didana State ttah State ston Baptist Florida er rkansas	13:56 1:04 9:04 6:24 14:21 3:55 13:01 9:07 5:52 9:50	3-4 0-0 1-1 1-1 1-1 0-0 0-1 0-0 0-1	0-0 0-0 1-1 0-0 0-0 0-0 0-0 0-0	0-1 2-2 0-0 0-0 2-2 0-0	0-1-1 0-1-1 0-3-3 0-0-0 0-2-2	PF 1 0 0 1 1 1 1 1 1 1 1 1 1 1 1 1 1 1 1	A 3 0 3 1	1 1 0 1	1 0 0 0	S 1 0 1	6 2 3
A ast Carolina Idiana State Itah State ston Baptist CF Florida er	9:04 6:24 14:21 3:55 13:01 9:07 5:52	1-1 1-1 1-1 0-0 0-1 0-0	1-1 0-0 0-0 0-0 0-0	0-0 0-0 2-2 0-0	0-3-3 0-0-0 0-2-2	0	3	0	0	1	3
ast Carolina ndiana State Itah State ston Baptist CF Florida er	6:24 14:21 3:55 13:01 9:07 5:52	1-1 1-1 0-0 0-1 0-0	0-0 0-0 0-0 0-0	0-0 2-2 0-0	0-0-0 0-2-2	1	1			· · ·	
ndiana State Itah State ston Baptist CF Florida er	14:21 3:55 13:01 9:07 5:52	1-1 0-0 0-1 0-0	0-0 0-0 0-0	2-2 0-0	0-2-2		1	1	0		
Itah State ston Baptist CF Florida er	3:55 13:01 9:07 5:52	0-0 0-1 0-0	0-0 0-0	0-0		1				0	2
ston Baptist CF Florida er	13:01 9:07 5:52	0-1 0-0	0-0				1	1	0	0	4
CF Florida er	9:07 5:52	0-0			0-0-0	0	0	0	0	1	0
Florida er	5:52		0.0	0-0	0-1-1	1	0	0	0	1	0
er		0.1	0-0	0-0	0-0-0	0	1	1	0	0	0
	9:50	U-1	0-0	0-0	0-1-1	1	1	1	0	1	0
rkaneae		0-0	0-0	0-0	0-1-1	0	3	0	1	0	0
ii nai iodo											
rlington											
rn State											
as State											
aylor											
State											
xas											
CU											
as											
or											
est Virginia											
Jburn											
klahoma State											
s Tech											
ansas											
S											
01.1											
wa State											
wa State xas Tech											
xas Tech homa State t Virginia											
	ech i State inia	ech I State	ech State nia State	ech State nia State	ech State nia State	ech State nia State	ech State nia State	ech State nia State	ech State nia State	ech State nia State	ech State nia State

CAREER STATS SEASON TEAM GP-GS MIN/AVG FG/FG% 3FG/3FG% FT/FT% 0-D-T/AVG PF-F0 Α T0 BLK STL PTS AVG 2021-22 OU 9-0 73/8.1 3-5/.600 1-1/1.000 4-4/1.000 4-0 10 0-9-9 11 5 1.2 4 TOTAL 9-0 73/8.1 3-5/.600 1-1/1.000 4-4/1.000 0-9-9 4-0 10 5 4 11 1.2



ETHAN CHARGOIS (6-9, 231, SR., F/C)

TULSA, OKLA. (SMU)

> 2021-22 (SUPER SENIOR): Appeared in nine games ... Tallied 12 points on 4-for-5 shooting at UCF (11/27) in his first double-digit scoring game as a Sooner.

2020-21 (AT SMU): Started all 17 games ... Averaged 8.8 points, 5.4 rebounds and 2.5 assists per game ... Tallied 12 points and a career-high six assists12 points in the season opening win against Sam Houston State (11/25) ... Tied career-high 12 rebounds against Cincinnati in the AAC quarterfinals (3/12) ... Notched a team-high 20 points and added nine rebounds vs Houston Baptist (12/2) ... Sixth career double-double (12 points and 11 boards) in a win against Texas A&M Corpus Christi (11/30) ... Finished SMU career T-13th in blocked shots (70), 18th in games started (86), 33rd in rebounds (531) and 40th in points (1024).

HIGH SCHOOL: Averaged 18.5 points, 8.8 rebounds and 2.6 assists per game ... Shot 55.7 percent from the field (167-for-300) as a senior at Union High School in Tulsa, Okla... McDonald's All-American Nominee ... Named to the All-State Tournament First Team and Tournament of Champions All-Tournament Team ... Super 5 Honorable Mention in 2016 ... Averaged 15.0 points and 8.0 rebounds as a junior to lead Union to the state tournament ... 2014 6A Oklahoma State Champion ... Tallied 10.1 points and 7.1 rebounds per game with Team Griffin in the 2016 Nike EYBL summer circuit ... Three-star recruit ... Ranked as high as No. 38 at his position and as high as No. 4 overall in Oklahoma.

PERSONAL: Born in Tulsa, Okla. ... Son of John and Pam Chargois ... Has one brother (Seth) ... Graduated in spring 2021 from SMU with a degree in applied physiology and sports management ... Pursuing a Master of Human Relations degree.

2021-2	22 SE/	SON/C	AREEP	1	SEASON HIGH	S				
GP-GS	PTS	REB	AST	MIN	Points	12, at UCF, 11/27/21	3-Pt FGA	2, at UCF, 11/27/21	Assists	2, 2x, last vs. Indiana St., 11/19/21
	FIJ				FGM	4, at UCF, 11/27/21	FTM	3, at UCF, 11/27/21	Blocks	1, at UCF, 11/27/21
9-0	4.7	2.7	0.8	9.6	FGA	5, at UCF, 11/27/21	FTA	4, vs. UTSA, 11/12/21	Steals	2, 2x, last vs. Butler, 12/7/21
		1	I		3-Pt FGM	1, 2x, last at UCF, 11/27/21	Rebounds	5, vs. Indiana St., 11/19/21	Minutes	15:07, at UCF, 11/27/21

CAREE	R AVE	RAGES	;		CAREER H	GHS				
GP-GS	PTS	REB	AST	MIN	Points	25, vs. Southern Miss, 11/11/18	3-Pt FGA	10, vs. Lipscomb, 12/2/20	Assists	6, vs. Sam Houston, 11/25/20
	FIJ		-		FGM	8, x5	FTM	9, vs. Houston Baptist, 12/2/20	Blocks	4, vs New Orleans, 12/13/17
117-86	9.4	4.7	1.6	23.0	FGA	17, 3x, last vs. Southern Miss, 11/11/18	FTA	10, vs. Houston Baptist, 12/2/20	Steals	3, 7x
					3-Pt FGM	4, 2x, last vs. Southern Miss, 11/11/18	Rebounds	12, 3x, last vs. Wichita State, 1/30/19		

GAME BY G	AME											
DATE	OPPONENT	MIN	FG	3FG	FT	0-D-T	PF	Α	то	В	S	TP
11/1	Rogers State (EXH)	11:15	3-4	0-1	0-6	0-6-6	0	5	0	1	0	6
11/9	Northwestern State	8:30	1-1	0-0	0-2	0-0-0	1	0	0	0	2	2
11/12	UTSA	9:05	2-3	0-1	2-4	1-3-4	2	1	1	0	0	6
11/18	vs. East Carolina	9:49	2-3	0-0	1-2	0-2-2	1	2	3	0	0	5
11/19	vs. Indiana State	7:16	3-4	1-1	0-0	3-2-5	1	2	1	0	0	7
11/21	vs. Utah State	6:56	2-4	0-1	0-0	2-0-2	3	0	1	0	0	4
11/24	Houston Baptist	8:55	1-2	0-0	0-0	1-0-1	1	1	0	0	0	2
11/27	at UCF	15:07	4-5	1-2	3-3	1-3-4	0	1	2	1	1	12
12/1	#14 Florida	12:34	1-1	0-0	0-0	0-2-2	3	0	3	0	1	2
12/7	Butler	8:25	1-1	0-0	0-0	1-3-4	2	0	1	1	2	2
12/11	vs. Arkansas											
12/19	UT Arlington											
12/22	Alcorn State											
1/1	Kansas State											
1/4	at Baylor											
1/8	lowa State											
1/11	at Texas											
1/15	at TCU											
1/18	Kansas											
/22	Baylor											
/26	at West Virginia											
/22	at Auburn											
/31	TCU											
2/5	at Oklahoma State											
2/9	Texas Tech											
2/12	at Kansas											
2/15	Texas											
2/19	at Iowa State											
2/22	at Texas Tech											
2/26	Oklahoma State											
3/1	West Virginia											
3/5	at Kansas State											
	TOTALS	86:37	17-24	2-5	6-11	9-15-24	14	7	12	2	6	42

CAREER S	TATS													
SEASON	TEAM	GP-GS	MIN/AVG	FG/FG%	3FG/3FG%	FT/FT%	0-D-T/AVG	PF-F0	Α	т0	BLK	STL	PTS	AVG
2017-18	SMU	31-24	661/21.3	101-218/.463	35-105/.333	44-77/.571	46-89-135/4.4	82-1	33	41	21	25	281	9.1
2018-19	SMU	32-31	924/28.9	133-306/.435	45-129/.349	86-123/.699	65-133-198/6.2	93-0	61	63	23	29	397	12.4
2019-20	SMU	28-14	610/21.8	68-183/.372	21-83/.253	39-59/.661	40-66-106/3.8	58-0	45	41	19	17	196	7.0
2020-21	SMU	17-17	410/24.1	51-137/.372	19-60/.317	29-44/.659	22-70-92/5.4	36-0	43	36	7	15	150	8.8
2021-22	OU	9-0	87/9.6	17-24/.708	2-5/.400	6-11/.545	9-15-24/2.7	14-0	7	12	2	6	42	4.7
TOTAL FOR OU		9-0	87/9.6	17-24/.708	2-5/.400	6-11/.545	9-15-24/2.7	14-0	7	12	2	6	42	4.7
TOTAL		117-86	2692/23.0	370-868/.426	122-382/.319	204-314/.650	182-373-555/4.7	283-1	189	193	72	91	1066	9.1



RICK ISSANZA (7-1, 230, R-S0., C)

> 2020-21 (R-SOPHOMORE): Appeared in six games ... Tallied a career-high seven points and three field goals against East Carolina (11/18).

2020-21 (R-FRESHMAN): Appeared in five games ... Grabbed first career rebound in 4-plus minutes in first OU appearance at Xavier (12/9) ... Registered first two points and a season-high six boards against Florida A&M (12/12) ... Added two points on his first career field goal against Houston Baptist (12/19) ... Made first Big 12 appearance at Kansas (1/9) ... Recorded two rebounds, a block and steal in 5-plus minutes against TCU (1/12).

KINSHASA, CONGO (BELLA VISTA PREP)

HIGH SCHOOL: A three-star recruit according to Rivals ... Ranked as a top-40 center in the 2019 class by Rivals ... Comes to Oklahoma from Bella Vista Prep in Scottsdale, Ariz. ... As a high school senior, averaged 11.0 points, 8.1 rebounds and 4.8 blocks while shooting 64 percent from the field.

PERSONAL: Born in Kinshasa, Congo ... Son of Moniques and Jacques Issanza ... One of nine children ... Has five brothers: Jamon, Ken, Gordon, Chris and Dan ... Has three older sisters: Tylda, Elikya and Jennifer ... Major is information studies.

ZUZI-ZZ SEASUN AVERAUES												
GP-GS	PTS	REB	AST	MIN								
6-0	1.3	1.3	0.0	4.4								

SEASON HIGH	1S				
Points	7, vs. East Carolina, 11/18/21	3-Pt FGA	N/A	Assists	N/A
FGM	3, vs. East Carolina, 11/18/21	FTM	1, 2x, last vs. East Carolina, 11/18/21	Blocks	1, vs. UTSA, 11/12/21
FGA	4, vs. East Carolina, 11/18/21	FTA	2, 3x, last vs. Indiana St., 11/19/21	Steals	N/A
3-Pt FGM	N/A	Rebounds	6, vs. UTSA, 11/12/21	Minutes	7:56
		-		-	

CAREE	R AVE	RAGES	;		CAREER HIGH	IS				
GP-GS	PTS	REB	AST	MIN	Points	7, vs. East Carolina, 11/18/21	3-Pt FGA	N/A	Assists	N/A
	FIS	NLD			FGM	3, vs. East Carolina, 11/18/21	FTM	2, vs. Florida A&M, 12/12/20	Blocks	1, 3x, last vs. UTSA, 11/12/21
11-0	1.1	1.5	0.0	4.5	FGA	4, vs. East Carolina, 11/18/21	FTA	4, vs. Florida A&M, 12/12/20	Steals	1, vs. TCU, 1/12/21
L					3-Pt FGM	N/A	Rebounds	6, vs. Florida A&M, 12/12/20		

DATE	OPPONENT	MIN	FG	3FG	FT	0-D-T	PF	Α	TO	В	S	TP
1/1	Rogers State (EXH)	9:19	1-1	0-0	3-3	2-4-6	3	0	0	0	0	5
1/9	Northwestern State	3:20	0-0	0-0	0-0	0-2-2	0	0	0	1	0	0
1/12	UTSA	4:56	0-3	0-0	1-2	2-2-4	1	0	0	1	0	1
1/18	vs. East Carolina	7:56	3-4	0-0	1-2	1-1-2	1	0	0	0	0	7
1/19	vs. Indiana State	6:05	0-0	0-0	0-2	0-0-0	0	0	1	0	0	0
1/21	vs. Utah State	0:04	0-0	0-0	0-0	0-0-0	0	0	0	0	0	0
1/24	Houston Baptist	3:51	0-1	0-0	0-0	0-0-0	1	0	0	0	0	0
1/27	at UCF						DNP					
2/1	#14 Florida						DNP					
2/7	Butler						DNP					
2/11	vs. Arkansas											
2/19	UT Arlington											
2/22	Alcorn State											
/1	Kansas State											
/4	at Baylor											
/8	lowa State											
/11	at Texas											
/15	at TCU											
/18	Kansas											
/22	Baylor											
/26	at West Virginia											
/22	at Auburn											
/31	TCU											
/5	at Oklahoma State											
/9	Texas Tech											
/12	at Kansas											
/15	Texas											
/19	at Iowa State											
/22	at Texas Tech											
/26	Oklahoma State											
/1	West Virginia											
/5	at Kansas State											
	TOTALS	26:11	3-8	0-0	2-6	3-5-8	3	0	1	1	0	8

CAREER S	TATS													
SEASON	TEAM	GP-GS	MIN/AVG	FG/FG%	3FG/3FG%	FT/FT%	O-D-T/AVG	PF-F0	Α	TO	BLK	STL	PTS	AVG
2020-21	OU	5-0	23/4.7	1-3/.333	0-0/.000	2-4/.500	3-6-9/1.8	2-0	0	0	2	1	4	0.8
2021-22	OU	6-0	26/4.4	3-8/.375	0-0/.000	2-6/.333	3-5-8/1.3	3-0	0	1	1	0	8	1.3
TOTAL		11-0	49/4.5	4-11/.364	0-0/.000	4-10/.400	6-11-17/1.5	5-0	0	1	3	1	12	1.1



C.J. NOLAND (6-2, 229, FR., G)

WAXAHACHIE, TEXAS (WAXAHACIE HS)

▶ HIGH SCHOOL: Four-star recruit by Rivals and 247Sports ... Ranked 86th nationally and the 20th best shooting guard by Rivals... Guided high school team as a senior to 20-3 record ... As a junior, averaged 20.0 points, 7.3 rebounds, 2.7 assists and 2.0 steals per game ... Shot 54.2% from the field and 73.7% from the foul line ... First-team all-district selection as both a sophomore and junior ... Named to all-region team in 2020 ... Recruited by Baylor to play tight end in ninth grade ... 2021 DFW Inside High School Sports' MVP Bobblehead award.

PERSONAL: Born in Dallas, Texas ... Full name is Colbe Jaedon Noland but goes by C.J. ... Son of Nicole and Belvis Noland ... Father played basketball at Kansas State ... Has two sisters - Sydni Noland and Brittany Lacy ... Major is business.

S	ł	AREEF	SON/C	22 SEA	2021-2
P(MIN	AST	REB	PTS	GP-GS
F	13.5	1.1	2.1	4.9	9-0

SEASON/C	CAREER HIGHS				
Points	9, vs. Northwestern State, 11/9/21	3-Pt FGA	4, vs. Utah St., 11/21/21	Assists	2, 3x, last, vs. Florida, 12/1/21
FGM	4, 2x, last vs. UTSA, 11/12/21	FTM	2, vs. Butler, 12/7/21	Blocks	1, vs. UTSA, 11/12/21
FGA	6, 2x, last vs. Utah St., 11/21/21	FTA	2, vs. Butler, 12/7/21	Steals	3, vs. Indiana St., 11/19/21
3-Pt FGM	1, 4x, last vs. Houston Baptist, 11/24/21	Rebounds	5, vs. Butler, 12/7/21	Minutes	17:27, vs. Utah St., 11/21/21

	OPPONENT	MIN	FG	3FG	FT	0-D-T	PF	Α	TO	В	S	TP
11/1	Rogers State (EXH)	20:13	4-6	3-4	2-2	0-2-2	0	3	0	0	0	13
11/9	Northwestern State	16:11	4-6	1-2	0-0	0-1-1	1	2	1	0	1	9
11/12	UTSA	15:49	4-4	0-0	0-0	2-2-4	0	1	0	1	0	8
11/18	vs. East Carolina	9:14	1-2	0-0	0-0	0-1-1	0	1	0	0	0	2
11/19	vs. Indiana State	11:49	1-4	1-2	0-0	0-3-3	1	1	0	0	3	3
11/21	vs. Utah State	17:27	2-6	1-4	0-0	1-2-3	2	2	1	0	2	5
11/24	Houston Baptist	14:09	3-5	1-2	0-0	0-1-1	2	0	2	0	0	7
11/27	at UCF	9:39	0-1	0-0	0-0	0-0-0	0	1	2	0	1	0
12/1	#14 Florida	10:36	2-4	0-1	0-0	0-1-1	0	2	0	0	0	4
12/7	Butler	16:48	2-4	0-1	2-2	0-5-5	0	0	2	0	1	6
12/11	vs. Arkansas											
2/19	UT Arlington											
12/22	Alcorn State											
/1	Kansas State											
/4	at Baylor											
/8	lowa State											
/11	at Texas											
/15	at TCU											
/18	Kansas											
/22	Baylor											
/26	at West Virginia											
/22	at Auburn											
1/31	TCU											
2/5	at Oklahoma State											
2/9	Texas Tech											
2/12	at Kansas											
2/15	Texas											
2/19	at Iowa State											
2/22	at Texas Tech											
2/26	Oklahoma State											
3/1	West Virginia											
3/5	at Kansas State											

CAREER STATS AVG GP-GS PF-F0 TEAM BLK PTS SEASON MIN/AVG FG/FG% 3FG/3FG% FT/FT% O-D-T/AVG A T0 STL 2021-22 OU 9-0 19-36/.528 4-12/.333 2-2/1.000 3-16-19/2.1 6-0 10 44 4.9 8 TOTAL 9-0 122/13.5 19-36/.528 4-12/.333 2-2/1.000 3-16-19/2.1 6-0 10 8 1 8 44 4.9



JAKE MOSER (6-1, 187, FR., G)

▶ HIGH SCHOOL: Attended Loyola Academy ... Tallied a career-high 26 points on six 3-pointers and added 12 rebounds and six assists against Rochelle Zell High School (2/13) ... Helped Loyola Academy to a 30-4 record his junior season ... Team won its 2020 conference championship before the season was stopped due to the covid pandemic ... Undefeated home season as a junior ... Loyola Academy ranked in the top 10 in Illinois during his junior campaign.

NORMAN, OKLA. (LOYOLA ACADEMY)

PERSONAL: Born in Little Rock, Ark. ... Son of Porter and Megan Moser ... Father, Porter is the Oklahoma head men's basketball coach ... Has three siblings, one sister (Jordan) and two brothers (Ben and Max) ... Jordan is on the OU women's basketball team ... Undecided on major (plans to focus on business).

2021-2	22 SEA	SON/C	AREER		SEASON/CARE	ER HIGHS				
GP-GS	PTS	REB	AST	MIN	Points	3, vs. UTSA, 11/12/21	3-Pt FGA	1, vs. UTSA, 11/12/21	Assists	N/A
ur-uə	-	NED	-	IVITIN	FGM	1, vs. UTSA, 11/12/21	FTM	N/A	Blocks	N/A
4-0	0.8	0.0	0.0	1.6	FGA	1, vs. UTSA, 11/12/21	FTA	N/A	Steals	N/A
					3-Pt FGM	1, vs. UTSA, 11/12/21	Rebounds	N/A	Minutes	2:46, vs. UTSA, 11/12/21

DATE	OPPONENT	MIN	FG	3FG	FT	0-D-T	PF	Α	TO	В	S	TP
11/1	Rogers State (EXH)	2:52	0-0	0-0	0-0	1-0-1	0	0	1	0	0	0
11/9	Northwestern State	0:57	0-0	0-0	0-0	0-0-0	0	0	0	0	0	0
11/12	UTSA	2:46	1-1	1-1	0-0	0-0-0	0	0	0	0	0	3
11/18	vs. East Carolina						DNP					
11/19	vs. Indiana State	1:28	0-0	0-0	0-0	0-0-0	0	0	0	0	0	0
11/21	vs. Utah State						DNP					
11/24	Houston Baptist	1:17	0-0	0-0	0-0	0-0-0	1	0	0	0	0	0
11/27	at UCF						DNP					
12/1	#14 Florida						DNP					
12/7	Butler						DNP					
12/11	vs. Arkansas											
2/19	UT Arlington											
2/22	Alcorn State											
/1	Kansas State											
/4	at Baylor											
/8	lowa State											
/11	at Texas											
/15	at TCU											
/18	Kansas											
/22	Baylor											
/26	at West Virginia											
/22	at Auburn											
/31	TCU											
2/5	at Oklahoma State											
2/9	Texas Tech											
2/12	at Kansas											
2/15	Texas											
2/19	at Iowa State											
/22	at Texas Tech											
/26	Oklahoma State											
3/1	West Virginia											
/5	at Kansas State											

CAREER STATS GP-GS TEAM MIN/AVG O-D-T/AVG PF-F0 **TO** BLK STL PTS SEASON FG/FG% 3FG/3FG% FT/FT% Α AVG 2021-22 OU 4-0 6/1.6 1-1/1.000 1-1/1.000 0-0/.000 0-0-0 0.0 1-0 0.8 0 0 0 TOTAL 4-0 6/1.6 1-1/1.000 1-1/1.000 0-0/.000 0-0-0 0.0 1-0 0 0 0 3 0.8



JACOB GROVES (6-9, 210, JR., F)

SPOKANE, WASH. (EASTERN WASHINGTON)

2021-22 (JUNIOR): Appeared in nine games ... Scored a season-high 11 points on 4-for-7 shooting against Indiana State (11/19/21) ... Logged four rebounds against Houston Baptist (11/24) ... Tallied a career-best five rebounds against No. 14 Florida (12/1).

2020-21 (AT EASTERN WASHINGTON): Winter Big Sky Conference All-Academic team ... Appeared in 24 games (14 starts) ... Averaged 9.3 points and 4.2 rebounds per game ... Shot 55.2 percent from the field ... Tallied 10 games with double-figure points ... Notched 16 points and eight rebounds in season opener at Washington State (11/28) ... Added 10 points in 30-plus minutes ... Assembled three-game double-dire stark from 2/1 to 2/6 (scored 40 points) ... Scored 12 points in 11 minutes at Idaho (2/4) Tallied a then season-high 17 points against Idaho (2/6) ... Notched nine rebounds in 32 minutes against Idaho State (3/3) ... Recorded 21 points and a season-high 10 field goals made and vs. Montana (3/12) ... Tallied 15 points against Montana State (3/13) ... Notched season high in points (23) and 3-pointers made (4), and tied a season high in rebounds (9) in NCAA Tournament opening round against Kansas (3/20) ... Four 3-pointers made were a season high.

PERSONAL: Parents are Randy and Tara Groves ... Has two brothers, Dylynn and Tanner ... Tanner, also a member of the Sooners, played three seasons at EWU ... Farther played basketball at Shadle Park HS and Community Colleges of Spokane ... Mother (formerly Tara Flugel) still owns the Whitworth University scoring record of 2,040 points and is in the school's Hall of Fame ... Major is sports business.

	State of the local division of the local div		and the second se							
2021-2	22 AVE	RAGE	S		SEASON HIGH	S				
GP-GS	PTS	REB	AST	MIN	Points	11, vs. Indiana St., 11/19/21	3-Pt FGA	4, vs. Indiana St., 11/19/21	Assists	1, 2x, last vs. East Carolina, 11/18/21
ui -us	115	TILD	701	IVIIIN	FGM	4, vs. Indiana St., 11/19/21	FTM	2, vs. Houston Baptist, 11/24/21	Blocks	N/A
9-0	3.8	2.3	0.2	13.5	FGA	7, vs. Indiana St., 11/19/21	FTA	4, vs. Houston Baptist, 11/24/21	Steals	1, 2x, last vs. Houston Baptist, 11/24/21
				J	3-Pt FGM	2, vs. Indiana St., 11/19/21	Rebounds	5, vs. Florida, 12/1/21	Minutes	19:24, vs. Northwestern State, 11/9/21

CAREE	ER AVE	RAGES	;		CAREER HI	GHS				
GP-GS	PTS	REB	AST	MIN	Points	23, vs. Kansas, 3/20/21	3-Pt FGM	4, vs. Kansas, 3/20/21	FTA	6, vs. Montana, 1/9/20
	115		AUI		FGM	10, vs. Montana, 3/12/21	3-Pt FGA	5, 2x, last vs. Kansas, 3/20/21	Rebounds	9, 2x, last vs. Kansas, 3/20/21
57-14	5.6	2.8	0.5	14.0	FGA	16, at Washington State, 11/28/20	FTM	5, vs. Florida, 12/1/21	Assists	3, 3x, last vs. Idaho St., 3/3/21
							-			

GAME BY	GAME											
DATE	OPPONENT	MIN	FG	3FG	FT	0-D-T	PF	Α	то	В	S	TP
11/1	Rogers State (EXH)	16:50	7-7	6-6	0-0	0-1-1	1	1	0	0	0	20
11/9	Northwestern State	19:24	1-3	0-1	0-0	0-1-1	2	0	2	0	0	2
11/12	UTSA	16:07	2-5	1-3	1-2	1-2-3	3	1	0	0	0	6
11/18	vs. East Carolina	13:26	0-3	0-0	0-0	0-2-2	1	1	0	0	0	0
11/19	vs. Indiana State	12:36	4-7	2-4	1-1	1-1-2	1	0	2	0	1	11
11/21	vs. Utah State	7:55	0-2	0-2	0-0	0-0-0	1	0	1	0	0	0
11/24	Houston Baptist	17:59	3-4	0-1	2-4	1-3-4	0	0	0	0	1	8
11/27	at UCF	10:31	1-4	0-2	0-0	0-1-1	2	0	1	0	0	2
12/1	#14 Florida	13:02	0-2	0-0	0-0	0-5-5	2	0	0	0	0	0
12/7	Butler	10:06	2-4	1-3	0-0	1-2-3	0	0	0	0	0	5
12/11	vs. Arkansas											
12/19	UT Arlington											
12/22	Alcorn State											
1/1	Kansas State											
1/4	at Baylor											
1/8	lowa State											
1/11	at Texas											
1/15	at TCU											
1/18	Kansas											
1/22	Baylor											
1/26	at West Virginia											
1/22	at Auburn											
1/31	TCU											
2/5	at Oklahoma State											
2/9	Texas Tech											
2/12	at Kansas											
2/15	Texas											
2/19	at Iowa State											
2/22	at Texas Tech											
2/26	Oklahoma State											
3/1	West Virginia											
3/5	at Kansas State											
	TOTALS	121:07	13-34	4-16	4-7	4-17-21	12	2	6	0	2	34

CAREER ST	TATS													
SEASON	TEAM	GP-GS	MIN/AVG	FG/FG%	3FG/3FG%	FT/FT%	0-D-T/AVG	PF-F0	Α	т0	BLK	STL	PTS	AVG
2019-20	EWU	24-0	154/6.4	25-49/.510	2-14/.143	9-16/.563	11-26-37/1.5	23-0	7	15	0	6	61	2.5
2020-21	EWU	24-14	522/21.8	90-163/.552	16-44/.364	28-37/.757	23-77-100/4.2	60-2	22	29	3	11	224	9.3
2021-22	OU	9-0	121/13.5	13-34/.382	4-16/.250	4-7/.571	4-17-21/2.3	12-0	2	6	0	2	34	3.8
TOTAL FOR OU		9-0	121/13.5	13-34/.382	4-16/.250	4-7/.571	4-17-21/2.3	12-0	2	6	0	2	34	3.8
TOTAL		57-14	798/14.0	128-246/.520	22-74/.297	41-60/.683	38-120-158/2.8	95-2	31	50	3	19	319	5.6



TANNER GROVES (6-10, 235, SR., F/C)

SPOKANE, WASH. (EASTERN WASHINGTON)

2021-22 (SENIOR): Appeared in nine games (nine starts) ... Named Big 12 Newcomer of the Week (11/15) after averaging 18.0 points and 7.0 rebounds against Northwestern State and UTSA ... Selected to the Myrtle Beach Invitational All-Tournament team after averaging 17.3 points, 7.0 rebounds and 3.0 assists per game in three games ... Named Big 12 Newcomer of the Week (12/6) after recording team highs in points (20) and rebounds (8) in 74-67 victory over then-No.14 Florida (12/1) ... One of 30 selected as a 2021-22 Senior CLASS Award candidate ... Finished with a team-best 15 points and nine rebounds in the season-opening 75-9 victory over Northwestern State ... Scored 20-plus points (21 | 9-for-16) for the first time as a Sooner against UTSA (11/12) ... Recorded a season-high 24 points on 10-for-15 shooting against Rate (11/19/21) ... Led OU with 16 points on 6-for-14 shooting in Myrtle Beach Invitational Championship game against Utak (11/2) ...

2020-21 (AT EASTERN WASHINGTON): Big Sky All-Academic Team ... Big Sky Conference MVP ... All-Big Sky First Team ... NABC All-District 6 First Team ... Two-Time Big Sky Conference Player of the Week ... Started all 24 games for EWU ... Scored in double figures in 23 games and finished the season with a 21-game double-digit points streak ... Averaged 17.2 points and 8.0 rebounds per game ... Fanked second in the Big Sky in rebounds per contest... Ranked 33rd in the NCAA In Field goal percentage (.560%) ... Led the Big Sky in field goal percentage (.560) ... Led the Big Sky in field goal percentage (.560) ... Finished fourth in the Big Sky in points per game (17.2) and sixth in blocked shots (1.1) ... Tallied 17 points and 1 ne rebounds to open the season at Washington State (11/28) ... Added 13 points at Arizona (12/5) ... Recorded 13 rebounds in 27 minutes at Oregon (12/7) ... Logged first double-double (10 points and 12 rebounds) of the season against tdaho (12/11) ... Notched 26 points (9 for-13) and 13 rebounds (second double-double) at Northern Arizona (12/19) ... Assembled a 20-plus point from 12/19 to 1/21 (23 points and 8.75 rebounds per game) ... Recorded a season-high 15 rebounds and tallied his fifth double-double (14 points and 10 rebounds) at Northern Colorado (1/23) ... Recorded a season-high 15 rebounds and tallied his fifth double-double (14 points and 10 rebounds) against Montana (2/14) ... Tallied 15 points with 11 rebounds (eight double-double (14 points and 10 rebounds) against Montana (2/11) ... Finished with 14 points and 14 rebounds (ninth double-double) vs. Montana State (3/13) ... Recorded a season-high 35 points (11-for-18) against Kansas (3/20) in the opening round of the NCAA Tournament.

PERSONAL: Parents are Randy and Tara Groves ... Has two brothers, Dylynn and Jacob ... Jacob, also a member of the Sooners, played three seasons at EWU ... Farther played basketball at Shadle Park HS and Community Colleges of Spokane ... Mother (formerly Tara Flugel) still owns the Whitworth University scoring record of 2,040 points and is in the school's Hall of Farme ... Graduated in summer 2021 from Eastern Washington with a degree in interdisciplinary studies ... Pursuing a Master of Organizational Leadership degree.

		197								
2021-2	22 AVE	RAGE	S		SEASON HIGHS	5				
GP-GS	PTS	REB	AST	MIN	Points	24, vs. Indiana St., 11/19/21	3-Pt FGA	5, 4x, last vs. Utah St., 11/21/21	Assists	3, 3x, last vs. Utah St., 11/21/21
ui -uo			-		FGM	10, vs. Indiana St., 11/19/21	FTM	3, 2x, last vs. Utah St., 11/21/21	Blocks	1, 4x, last, vs. Florida, 12/1/21
9-9	14.7	6.3	2.0	26.1	FGA	16, vs. UTSA, 11/12/21	FTA	5, vs. Florida, 12/1/21	Steals	1, 3x, last vs. Houston Baptist, 11/24/21
L		1			3-Pt FGM	3, vs. Indiana St., 11/19/21	Rebounds	9, vs. Northwestern State, 11/9/21	Minutes	36:33, vs. Butler, 12/7/21

CAREE	R AVE	RAGES	;		CAREER HIGHS					
GP-GS	PTS	REB	AST	MIN	Points	35, vs. Kansas, 3/20/21	3-Pt FGA	11, vs. Kansas, 3/20/21	Assists	3, 9x, last, vs. Utah St., 11/21/21
ur-us	FIJ	NLD	AJI		FGM	11, vs. Kansas, 3/20/21	FTM	9, 2x, last at Montana St., 2/11/21	Blocks	4, vs. Northern Arizona, 2/4/19
92-36	8.6	4.4	0.7	15.6	FGM	18, vs. Kansas, 3/20/21	FTA	9, 4x	Steals	3, at Montana, 2/20/21
					3-Pt FGM	5, vs. Kansas, 3/20/21	Rebounds	15, vs. Sacramento State, 1/31/21		

GAME BY	GAME											
DATE	OPPONENT	MIN	FG	3FG	FT	0-D-T	PF	Α	т0	В	S	TP
11/1	Rogers State (EXH)*	17:46	1-3	0-1	0-2	0-3-3	1	2	1	0	0	2
11/9	Northwestern State*	27:06	6-9	2-5	1-2	0-9-9	3	1	1	1	1	15
11/12	UTSA*	23:13	9-16	2-5	1-2	0-5-5	1	3	2	1	0	21
11/18	vs. East Carolina*	21:44	4-7	1-2	3-3	1-5-6	5	1	2	0	0	12
11/19	vs. Indiana State*	26:39	10-15	3-5	1-2	0-8-8	0	3	3	1	1	24
11/21	vs. Utah State*	28:08	6-14	1-5	3-3	2-6-8	4	3	1	0	0	16
11/24	Houston Baptist*	19:48	2-5	1-3	0-0	0-4-4	3	2	1	0	1	5
11/27	at UCF*	24:33	4-6	0-1	1-2	2-2-4	2	2	1	0	0	9
12/1	#14 Florida*	27:16	8-11	2-3	2-5	3-5-8	3	2	2	1	0	20
12/7	Butler*	36:33	4-7	2-4	0-0	0-5-5	3	1	0	0	0	10
12/11	vs. Arkansas											
12/19	UT Arlington											
12/22	Alcorn State											
1/1	Kansas State											
1/4	at Baylor											
1/8	Iowa State											
1/11	at Texas											
1/15	at TCU											
1/18	Kansas											
1/22	Baylor											
1/26	at West Virginia											
1/22	at Auburn											
1/31	TCU											
2/5	at Oklahoma State											
2/9	Texas Tech											
2/12	at Kansas											
2/15	Texas											
2/19	at Iowa State											
2/22	at Texas Tech											
2/26	Oklahoma State											
3/1	West Virginia											
3/5	at Kansas State											
	TOTALS	234:58	53-90	14-33	12-19	8-49-57	24	18	13	4	3	132

CAREER S	TATS													
SEASON	TEAM	GP-GS	MIN/AVG	FG/FG%	3FG/3FG%	FT/FT%	0-D-T/AVG	PF-F0	Α	TO	BLK	STL	PTS	AVG
2018-19	EWU	28-2	233/8.3	30-72/.417	5-13/.385	13-20/.650	21-39-60/2.1	57-1	7	22	18	2	78	2.8
2019-20	EWU	31-1	314/10.1	69-116/.595	14-34/.412	14-22/.636	30-64-94/3.0	73-2	11	18	18	3	166	5.4
2020-21	EWU	24-24	650/27.1	153-273/.560	22-63/.349	84-108/.778	32-159-191/8.0	81-4	32	45	26	6	412	17.2
2021-22	OU	9-9	235/26.1	53-90/.589	14-33/.424	12-19/.632	8-49-57/6.3	24-1	18	13	4	3	132	14.7
TOTAL FOR OU	J	9-9	235/26.1	53-90/.589	14-33/.424	12-19/.632	8-49-57/6.3	24-1	18	13	4	3	132	14.7
TOTAL		92-36	1432/15.6	305-551/.554	55-143/.385	123-169/.728	91-311-402/4.4	235-8	68	98	66	14	788	8.6

BLAKE SEACAT (6-4, 201, JR., G)

TULSA, OKLA. (JENKS HS)

▶ 2020-21 (SOPHOMORE): Appeared in four games ... Recorded one assist action in the season opener against UTSA (12/3) ... Notched another assist and one steal against Florida A&M (12/12) ... Tallied two rebounds against Houston Baptist (12/19) ... Recorded one rebound against TCU (1/12).

HIGH SCHOOL: Joined the Sooners from Jenks High School ... Named an Oklahoma All-State honorable mention selection his senior season ... An All-Frontier Conference Third Team selection.

PERSONAL: Born in Tulsa, Okla. ... Son of Kathy Elliott and Robert Seacat ... Has one older brother (Brandon) and three older sisters (Morgan, Miranda and Taylor) ... His Grandfather, Dick Bass, played basketball for the Sooners in the mid-1950s ... Plans to major in business finance.

2021-2	22 AVE	RAGE	5	
GP-GS	PTS	REB	AST	MIN
4-0	0.0	0.0	0.0	1.6

AHOM

		SEASON HIGHS					
r	MIN	Points	N/A	3-Pt FG Attempts	1, vs. Indiana St., 11/19/21	Assists	N/A
<u> </u>		FG Made	N/A	FT Made	N/A	Blocks	N/A
	1.6	FG Attempts	1, vs. Indiana St., 11/19/21	FT Attempts	N/A	Steals	N/A
		3-Pt FG Made	N/A	Rebounds	N/A	Minutes	2:46, vs. UTSA, 11/12/21
				-			

CAREE	R AVE	RAGES	5		CAREER HIGHS					
GP-GS	PTS	REB	AST	MIN	Points	2, vs. UTRGV, 12/30/19	3-Pt FG Attempts	N/A	Assists	1, 2x, last vs. FAMU, 12/12/20
	-		AJI		FG Made	N/A	FT Made	2, vs. UTRGV, 12/30/19	Blocks	1, vs. TCU, 1/12/21
11-0	0.2	0.3	0.2	2.0	FG Attempts	1, vs. FAMU, 12/12/20	FT Attempts	2, vs. UTRGV, 12/30/19	Steals	1, vs. FAMU, 12/12/20
					3-Pt FG Made	N/A	Rebounds	2, vs. Houston Baptist, 12/19/20		

GAME BY	GAME											
DATE	OPPONENT	MIN	FG	3FG	FT	0-D-T	PF	Α	TO	В	S	TP
11/1	Rogers State (EXH)	4:32	0-2	0-1	0-0	0-2-2	0	0	0	0	1	0
11/9	Northwestern State	1:04	0-0	0-0	0-0	0-0-0	0	0	0	0	0	0
11/12	UTSA	2:46	0-0	0-0	0-0	0-0-0	0	0	0	0	0	0
11/18	vs. East Carolina						DNP					
11/19	vs. Indiana State	1:28	0-1	0-1	0-0	0-0-0	0	0	0	0	0	0
11/21	vs. Utah State						DNP					
11/24	Houston Baptist	1:17	0-0	0-0	0-0	0-0-0	0	0	0	0	0	0
11/27	at UCF						DNP					
12/1	#14 Florida						DNP					
12/7	Butler						DNP					
12/11	vs. Arkansas											
12/19	UT Arlington											
12/22	Alcorn State											
1/1	Kansas State											
1/4	at Baylor											
1/8	lowa State											
1/11	at Texas											
1/15	at TCU											
1/18	Kansas											
1/22	Baylor											
1/26	at West Virginia											
1/22	at Auburn											
1/31	TCU											
2/5	at Oklahoma State											
2/9	Texas Tech											
2/12	at Kansas											
2/15	Texas											
2/19	at Iowa State											
2/22	at Texas Tech											
2/26	Oklahoma State											
3/1	West Virginia											
3/5	at Kansas State											
	TOTALS	6:35	0-1	0-1	0-0	0-0-0	0	0	0	0	0	0

CAREER S	TATS													
SEASON	TEAM	GP-GS	MIN/AVG	FG/FG%	3FG/3FG%	FT/FT%	O-D-T/AVG	PF-F0	Α	Т0	BLK	STL	PTS	AVG
2019-20	OU	3-0	5/1.6	0-0/.000	0-0/.000	2-2/1.000	0-0-0/0.0	0-0	0	0	0	0	2	0.7
2020-21	OU	4-0	11/2.7	0-1/.000	0-0/.000	0-0/.000	0-3-3/0.8	0-0	2	0	1	1	0	0.0
2021-22	OU	4-0	7/1.6	0-1/.000	0-1/.000	0-0/.000	0-0-0/0.0	0-0	0	0	0	0	0	0.0
TOTAL		11-0	22/2.0	0-2/.000	0-1/.000	2-2/1.000	0-3-3/0.3	0-0	2	0	1	1	2	0.2



ELIJAH HARKLESS (6-3, 194, SR., G) SAN BERNARDINO, CALIF. (CAL STATE NORTHRIDGE)

2021-22 (SENIOR): Appeared in nine games (nine starts) ... Named Myrtle Beach Invitational honorable mention ... Scored 10 points on 4-of-5 shooting from the field against UTSA (11/12) ... Added double-figure scoring games at Myrtle Beach Invitational with 10 points against East Carolina (11/18) and Utah State (11/21) ... Led the Sooners with 13 points on 4-for-8 shooting and nine rebounds in 57-40 victory over Houston Baptist (11/24) ... Hit key shot late against UCF (11/27) to seal victory over the Knights ... Led OU with 16 points on 7-for-13 shooting against Butler (12/7) and hit key 3-pointer to force overtime.

2020-21 (JUNIOR): Appeared in 23 games (17 starts) ... Averaged 8.1 points, 5.4 rebounds, 2.3 assists and 1.9 steals per game ... Ranked second in Big 12 in steals per contest ... Had eight games with double-figure points and two games with 10-plus rebounds ... Made first OU appearance against Oral Roberts (12/16), netting four rebounds in 9:35 minutes of action ... Finished 3-for-4 from the free throw line against Houston Baptist (12/19) for first OU points and recorded three steal ... Finished 2-for-2 from the field against Texas Tech (12/22) in his first Big 12 action ... Made first start of the season at Kansas (1/9), registering five points and five rebounds in a then-season-high 13 rebounds with eight points against Kansas State (1/19) ... Reached double-digit points (11) for the first time as a Sooner at Texas (1/26) ... Scored in double figures (14 points) for the second straight game against Alabama (1/30) ... Scored season-high 19 points against lowa State (2/27), finishing 4-for-8 from the field and 2-for-4 from there ... Registered 12 points and nine rebounds against lowa State (2/27), finishing 4-for-8 from the field and 2-for-7 from the field and 2-for-7 from the field and 2-for-7 from the field and 2-for-2 from the field and 2-for-7 from the field and 2-for-7 from the field and 2-for-2 from the field and 2-for-8 from the field and 2-for-2 from the field and 2-for-7 from the field and 2-for-8 from the field and 2-for-7 from the field and

PERSONAL: Mother is Sherice Sterling and father is Kevin Harkless ... Has two sisters, Lynesha and Creation Harkless ... Has two brothers, Kevin and Aaron Harkless ... Major is communications.

2021-2	22 AVE	RAGE	S		SEASON HIGI	HS				
GP-GS	PTS	REB	AST	MIN	Points	16, vs. Butler, 12/7/21	3-Pt FGA	7, vs. Utah St., 11/21/21	Assists	5, vs. Indiana St., 11/19/21
					FGM	7, vs. Butler, 12/7/21	FTM	4, vs. Houston Baptist, 11/24/21	Blocks	1, vs. UTSA, 11/12/21
9-9	9.0	4.6	2.7	28.8	FGA	13, vs. Butler, 12/7/21	FTA	5, 2x, last vs. Houston Baptist, 11/24/21	Steals	4, vs. Florida, 12/1/21
L					3-Pt FGM	2, 3x, last vs. Butler, 12/7/21	Rebounds	9, vs. Houston Baptist, 11/24/21	Minutes	33:51, vs. Butler, 12/7/21

CAREE	R AVE	RAGES	;		CAREER HIGHS					
GP-GS	PTS	REB	AST	MIN	Points	30, at UC Irvine, 3/4/20	3-Pt FGA	7, 2x, last, vs. Utah St., 11/21/21	Assists	10, vs. St. Katherine, 1/4/20
	-	NLD	AJI		FGM	12, at UC Irvine, 3/4/20	FTM	10, vs. St. Katherine, 1/4/20	Blocks	2, vs. Kansas, 3/11/21
82-51	8.3	4.8	2.5	25.8	FGA	19, at UC Irvine, 3/4/20	FTA	14, vs. St. Katherine, 1/4/20	Steals	8, vs. San Fran. St., 12/22/19
					3-Pt FGM	4, at UC Irvine, 3/4/20	Rebounds	13, 2x, last vs. Kansas State, 1/19/21		

GAME BY	GAME											
DATE	OPPONENT	MIN	FG	3FG	FT	0-D-T	PF	Α	TO	В	S	ТР
11/1	Rogers State (EXH)*	19:21	4-6	2-4	3-3	0-2-2	1	2	1	0	1	13
11/9	Northwestern State*	24:38	2-8	0-2	0-2	0-3-3	2	3	3	0	1	4
11/12	UTSA*	21:31	4-5	2-3	0-0	0-4-4	1	3	0	1	1	10
11/18	vs. East Carolina*	33:22	3-8	1-5	3-5	4-2-6	2	2	0	0	1	10
11/19	vs. Indiana State*	25:22	1-6	0-2	0-0	2-4-6	2	5	1	0	0	2
11/21	vs. Utah State*	30:26	4-10	2-7	0-0	0-4-4	3	3	1	0	1	10
11/24	Houston Baptist*	26:49	4-8	1-4	4-5	1-8-9	1	2	2	0	2	13
11/27	at UCF*	33:42	4-9	0-3	1-2	0-4-4	1	2	5	0	1	9
12/1	#14 Florida*	29:16	2-8	1-3	2-3	0-1-1	2	2	1	0	4	7
12/7	Butler*	33:51	7-13	2-5	0-0	1-3-4	2	2	4	0	3	16
12/11	vs. Arkansas											
12/19	UT Arlington											
12/22	Alcorn State											
1/1	Kansas State											
1/4	at Baylor											
1/8	Iowa State											
1/11	at Texas											
1/15	at TCU											
1/18	Kansas											
1/22	Baylor											
1/26	at West Virginia											
1/22	at Auburn											
1/31	TCU											
2/5	at Oklahoma State											
2/9	Texas Tech											
2/12	at Kansas											
2/15	Texas											
2/19	at Iowa State											
2/22	at Texas Tech											
2/26	Oklahoma State											
3/1	West Virginia											
3/5	at Kansas State											
	TOTALS	258/:57	31-75	9-34	10-17	8-33-41	16	24	17	1	14	81

CAREER S	TATS													
SEASON	TEAM	GP-GS	MIN/AVG	FG/FG%	3FG/3FG%	FT/FT%	0-D-T/AVG	PF-F0	Α	T0	BLK	STL	PTS	AVG
2018-19	CSUN	18-2	257/14.3	20-48/.417	3-9/.333	28-55/.509	8-37-45/2.5	39-0	38	31	2	16	71	3.9
2019-20	CSUN	32-23	943/29.5	121-266/.455	18-50/.360	83-119/.697	39-145-184/5.8	77-2	94	68	12	54	343	10.7
2020-21	OU	23-17	657/28.6	61-161/.422	17-53/.321	33-52/.635	21-104-125/5.4	60-4	53	47	6	44	186	8.4
2021-22	OU	9-9	259/28.8	31-75/.413	9-34/.265	10-17/.588	8-33-41/4.6	16-0	24	17	1	14	81	9.0
TOTAL FOR OU	J	32-26	916/28.6	99-236/.419	26-87/.299	43-69/.623	29-137-166/5.2	76-4	77	64	7	58	267	8.3
TOTAL		82-51	2116/25.8	240-550/.436	47-146/.322	154-243/.634	76-319-395/4.8	192-6	209	163	21	128	681	8.3

OKLAHOMA MEN'S BASKETBALL VS ARKANSAS

GAME 1 | OKLAHOMA 77, NORTHWESTERN STATE 59 (11/9/21 NORMAN) Northwestern St. - 59 FG NO. Name 4 Kendal Colemar Min M-A M-A OR DR TOT BS B FG% 11-31 35.5% Kendal Coleman
 A Kendal Coleman
 Larry Owens
 Brian White
 LaTerrance Reed
 LaTerrance Reed
 Cedric Garrett
 Emareyon McDonald
 Szurabi Zhgenti
 Lake Kine 9-12 4-7 1-6 2-3 2 4 0 3 0 2 0 3 0 5 0 0 0 3 2 2 0 3 0 1 2 1 3PT% FT% 1-9 2-4 11.19 6 3 5 0 3 4 3 1 3 2 1 2 1 2 1 2 0 0 0 0 1 0 0 0 0 0 0 0 0 0 0 0 0 C 20:50 0-0 0 50% 0 4 2 1 0 0 0 1 0 1 2 0 0 0 0 0 0 0 0 0 0-0 0-1 0-3 1-5 2-3 2-4 14-26 2-8 4-9 G 16:09 G 21:57 G 23:06 53.8% 25.0% 44.4% 2-5 0-1 2-8 1-7 3-4 3-6 0-3 1-3 0-1 1-2 2-2 0-0 0-0 0-0 0-0 0-0 0-0 0-0 0-0 FG% 2 1 2 1 1 1 1 0 5 2 4 3 8 6 0 2 0 13 0 1 0 0 1 0 1 0 0 3PT% FT% 25-57 3-17 6-13 20:03 FG% 43.9% 17.6% 18:18 3PT% FT% 10 Jalen King
15 Jovan Zelenbaba
13 Jordan Potts
34 Robert Chougkaz 0-1 0-1 0-2 0-0 24:11 46.2% 10:03 10:25 07:48 33 Stavros Polatoglou 03:47 0-0 0-0 0-0 0 0 1 0 0 1 0 0 0 -6 34 13 11 13 5 0 3 -18 Total 25-57 3-17 6-13 6 28 ahoma - 77 FG ing By F lebounds Shoot TO ST M-A 6-7 6-9 4-6 12-27 4-15 0-2 NO. Name Min OR DR TOT 44 49 M-A B/ FG%
 FG%
 12-27
 44.4%

 3PT%
 4-15
 26.7%

 FT%
 0-2
 0%

 #FG%
 20-31
 64.5%
 Jalen Hill Tanner Groves 27:29 27:06 2-3 2-5 1-3 1-1 1-2 0-0 1 35 2 0 1 8 9 2 3 1 4 1 3 2 0 2 0 0 0 0 0 0 0 0 0 0 0 0 0 0 1 0 1 0 2 1 0 0 0 0 0 0 0 0 0 0 0 0 0 3 1 2 1 1 1 1 2 0 0 0 0 0 0 0 0 0 1 0 3 0 0 1 2 0 0 0 0 1 0 0 1 0 0 Jordan Goldwire G 29:04 3PT% FT% IFG% 3PT% FT% 5-10 4-9 32-58 9-25 4-11 50.0% 44.4% 55.2% 2 55 Umoja Gibson G 24:03 5-13 2-8 3-8 0-1 0-2 0 2 0 3 0 0 0 1 0 1 0 1 0 2 0 0 0 1 0 1 0 1 0 1 0 0 2 3 0 1 13 4 9 2 0 0 0 2 0 0 2 0 0 0 0 0 0 0 1 0 0 0 0 0 0 0 0 17 6 55 Elijah Harkless
 3 Alston Mason
 15 Ethan Chargois
 22 CJ Noland G 24:38 0-2 0 15:02 08:30 16:11 0-1 0-2 0-0 0-1 0-0 1-2 3-5 1-1 4-6 1-3 0-0 0-0 0-0 0-0 0-0 0-0 0 0 0 2 0 0 0 0 0 1 36.0% 36.4% 34 Jacob Groves 20 Rick Issanza 5 Marvin Johnso 0
0
0 19:24 0-1 0-0 03:20 0-0 0-0 0-0 0-0 0-0 0-0 0-0 2 0 1 1 0 03.20 01:04 01:04 01:04 0-0 2-2 0-0 Akol Maweir Bijan Cortes 0 01:04 44 Blake Seacat 0 0 0 Jake Moser 00:57 0-0 0-0 0-0 0 0 0 0 Totals 32-58 9-25 4-11 3 29 32 12 13 16 11 8 3 0 18

NSU	OKLA	Deinte from	NCU					
2 (1 st 19·21)	26 (2 nd 7·21)			-	Period b	-	-	
(-)	- 1 /	Turnovers				1st	2nd	TOT
7(2 ^{nu} 19:34)	10(1 st 6:02)	Paint	28	44	NCII	25	24	59
3		Second Chance	6	4	1130	25	34	39
4		Fast Breaks	5	20	OKLA	00	40	77
03:02	33:17	Bench	19	21	UKLA	20	49	
	2 (1 st 19:21) 7(2 nd 19:34)	2 (1 st 19:21) 26 (2 nd 7:21) 7(2 nd 19:34) 10(1 st 6:02) 3 4	2 (1st 19:21) 26 (2 nd 7:21) Points from 7(2 nd 19:34) 10(1 st 6:02) Paint 3 Second Chance 4 Fast Breaks	2 (1st 19:21) 26 (2 nd 7:21) Points from NSU 7(2 nd 19:34) 10(1 st 6:02) Paint 28 3 3 Second Chance 6 4 Fast Breaks 5	Points from NSU (OKLA) 7(2 nd 19:21) 26 (2 nd 7:21) Turnovers 12 14 7(2 nd 19:34) 10(1 st 6:02) Paint 28 44 3 Second Chance 6 4 4 Fast Breaks 5 20	2 (1 st 19:21) 26 (2 rd 7:21) Points from NSU OKLA Period b 7(2 rd 19:34) 10(1 st 6:02) Paint 28 44 NSU 3 Second Chance 6 4 4 Fast Breaks 5 20	2 (1 st 19:21) 26 (2 rd 7:21) Points from NSU OKLA Period by Period 7(2 rd 19:34) 10(1 st 6:02) Paint 28 44 1st 3 Second Chance 6 4 NSU 25 0KL 28 4 Fast Breaks 5 20 0KL 28 0KL 28	Points from NSU OKLA Period by Period S: 2 (1 st 19:21) 26 (2 nd 7:21) Turnovers 12 14 7(2 nd 19:34) 10(1 ^{stl} 6:02) Paint 28 44 1st 2nd 3 Second Chance 6 4 Subscription 5 20 OKLA 28 34

NORMAN (AP) — Tanner Groves had 15 points and nine rebounds in his first game for Oklahoma, Jalen Hill scored 12 of his 15 points in the second half and the Sooners beat Northwestern State 77-59 on Tuesday night in the season opener for both teams.

Porter Moser, who came in from Loyola-Chicago to replace retired coach Lon Kruger, won his debut for Oklahoma.

The Sooners' top three scorers from last season have moved on but Groves — a transfer from midmajor Eastern Washington — paced them with nine first-half points before Hill, Umoja Gibson and freshman CJ Noland led Oklahoma's offensive explosion in the second half.

Hill scored six points and Gibson and Noland each hit a 3-pointer in a 15-1 run that gave the Sooners a 43-28 lead with 15:25 to play. Gibson and Groves each made a layup and a 3-pointer in a 10-0 spurt that pushed the lead to 21 points about five minutes later.

Gibson scored eight of his 13 points, and Noland seven of his nine, in the second half.

Kendal Coleman led Northwestern State with 19 points on 9-of-12 shooting and Larry Owens scored 10 points.

Oklahoma shot 20 of 31 (64.5%) from the field, including 5 of 10 from 3-point range, as it scored 49 second-half points.

GAME 2 | OKLAHOMA 96, UTSA 44 (11/12/21 | NORMAN)

				FG	3P	FT	Rel	bour	nds	For	ıls	ΤР		70	ST	Blo	cks	,	Shooti	ng By Pe	eriod
NO. I	Name		Min	M-A	M-A	M-A	OR	DR	тот	PF	FD	IP	AS	то	SI	BS	ΒА	+/-	1 st FG%	5-31	16.19
0 (Cedrick Alley	Jr. F	22:08	1-8	1-5	0-0	0	2	2	3	0	3	0	2	1	0	0	-33	3PT%	0-10	0.0
24 、	Jacob Germai	ny C	22:49	3-10	0-3	0-0	1	1	2	1	2	6	0	2	0	1	0	-33	FT%	0-0	09
1 [Darius McNeil	I G	30:32	0-3	0-1	0-0	0	2	2	0	0	0	1	2	1	0	0	-37	2 nd FG%	10-35	28.6
3 [Dhieu Deing	G	26:31	5-15	5-12	0-0	1	2	3	1	3	15	0	2	0	0	1	-28	3PT%	8-21	38.19
21 .	Jordan Ivy-Cu	rry G	24:42	3-15	1-4	3-4	0	3	3	0	3	10	0	1	1	0	2	-28	FT%	6-10	609
10 E	Erik Czumbel		27:00	1-4	0-2	0-1	1	1	2	2	1	2	3	1	0	0	1	-40	GM FG%	15-66	22.7
11 l	Lachlan Bofing	ler	08:51	1-4	0-1	0-0	1	2	3	1	1	2	0	0	0	0	0	-6	3PT%	8-31	25.89
12 F	Phoenix Ford		10:18	0-1	0-0	0-2	3	2	5	3	1	0	1	1	0	0	0	-10	FT%	6-10	60.09
4 .	Josh Farmer		15:15	1-5	1-2	2-2	2	3	5	1	1	5	0	4	1	0	0	-14	Dead	Ball Rebo	ounds: 1
20 L	Lamin Sabally		06:22	0-0	0-0	0-0	0	1	1	0	0	0	0	0	0	0	0	-13			
13 /	Artan Jabbar		02:46	0-0	0-0	0-0	0	0	0	0	0	0	0	0	0	0	0	-9			
32 I	Isaiah Addo-A	nkrah	02:46	0-1	0-1	1-1	0	0	0	0	0	1	0	0	0	0	0	-9			
Team	l.						3	1	4			0		0							
Totals	s			15-66	6 8-31	6-10	12	20	32	12	12	44	5	15	4	1	4	-52			
Oklaho	oma - 96		Re	cord: 2 FG	-0 3P	FT	Re	ebou	inds	Fo	uls	70		70	ST	Blo	ocks	,	Shooti	ng By Pe	eriod
NO. I	Name		Min	M-A	M-A	M-A	OR	DR	тот	PF	FD	TP	AS	то	SI	BS	ва	+/-	1 st FG%	15-28	53.69
1,	Jalen Hill	F	23:50	3-5	0-1	0-0	2	9	11	1	2	6	2	2	0	1	0	32	3PT%	2-10	20.0%
35 -	Tanner Grove	s F	23:13	9-16	2-5	1-2	0	5	5	1	3	21	3	2	0	1	1	37	FT%	1-2	50%
0.	Jordan Goldwi	re G	21:26	1-4	0-1	0-0	0	1	1	1	0	2	5	2	0	0	0	30	2 nd FG%	24-39	61.5%
2 1	Umoja Gibson	G	20:43	4-7	2-5	0-0	0	2	2	2	0	10	0	1	2	0	0	31	3PT%	9-16	56.39
55 B	Elijah Harkless	s G	21:31	4-5	2-3	0-0	0	4	4	1	2	10	з	0	1	1	0	31	FT%	6-10	60%
3 /	Alston Mason		14:36	3-6	0-2	2-2	1	3	4	0	1	8	1	2	2	0	0	11	GM FG%	39-67	58.29
15 E	Ethan Chargoi	s	09:05	2-3	0-1	2-4	1	3	4	2	2	6	1	1	0	0	0	9	3PT%	11-26	42.39
22 (CJ Noland		15:49	4-4	0-0	0-0	2	2	4	0	0	8	1	0	0	1	0	17	FT%	7-12	58.39
34 .	Jacob Groves		16:07	2-5	1-3	1-2	1	2	3	3	1	6	1	0	0	0	0	16	Dead	Ball Rebo	ounds: 3
20 H	Rick Issanza		04:56	0-3	0-0	1-2	2	2	4	1	1	1	0	0	0	0	0	-3			
5 1	Marvin Johnso	n	09:04	4-6	2-3	0-0	1	2	3	1	0	10	0	0	1	0	0	13			
14 E	Bijan Cortes		09:04	1-1	1-1	0-0	0	з	3	0	0	3	з	0	1	0	0	13			
11 /	Akol Mawein		05:04	1-1	0-0	0-0	0	1	1	0	0	2	2	0	1	0	0	5			
	Jake Moser		02:46	1-1	1-1	0-0	0	0	0	0	0	3	0	0	0	0	0	9			
30 、			02:46	0-0	0-0	0-0	0	0	0	0	0	0	0	0	0	0	0	9			
	Blake Seacat		02.40																		
			02.40				0	3	3			0		0							
44 E			02.40	39-67	11-26	7-12		3 42	3 52	13	12	0 96	22	0 10	8	4	1	52			
44 E Team					11-26	7-12			-	13	-	96		10			<u> </u>	52 ^d 0:32			
44 E Team		UTSA	OKL					42	52		Те	96 chn	ical	10 Foul	s:Jo	hnsc	n 2 ⁿ	I			
44 E Team Totals	s	UTSA 2 (1 st 17:02) 5	OKL	A	Points	from		42	-		Те	96 chn	ical	10	s:Jo	hnsc Sco	n 2 ⁿ	I			

Biggest lead	a cost caract	and a new			-	i chioù L		100 0	coring
			Turnovers	6	19		1st	2nd	TOT
Best Scoring Run	4(1 st 17:02)	17(1 st 9:15)	Paint	10	46				
Lead Changes		2	Second Chance	8	7	UTSA	10	34	44
Times Tied		2	Fast Breaks	4	16	OKLA	33	63	96
Time with Lead	01:02	36:04	Bench	10	47	UKLA	33	63	90

NORMAN (AP) — Tanner Groves scored 21 points, including a pair of dunks and a pair of 3-pointers, and Oklahoma erupted for 63 second-half points to defeat the University of Texas San Antonio 96-44 on Friday night.

Fourteen Sooners reached the scoring column against UTSA, including Elijah Harkless, Marvin Johnson and Umoja Gibson with 10 points each. Jalen Hill scored six points and pulled down 11 rebounds, including nine on defense.

Oklahoma shot 39-of-57 for the game but was 24-of-39 (61.5%) in the second half as they outscored UTSA 63-34. The Sooners used a 17-0 run to break away from a 4-4 tie in the first half.

Dhieu Deing led the Roadrunners (1-1) with 15 points, all on 3-pointers. Deing was 5-for-12 from behind the arc and UTSA finished at 23% shooting, making 15 of 66 shots, including 8-of-31 from distance.

Groves, and his brother Jacob, transferred to Norman off of Eastern Washington's NCAA Tournament team last season. They are among 10 newcomers for new Sooners coach Porter Moser, who was hired away from Loyola-Chicago, an NCAA Tournament fan favorite in recent seasons. vith Lo

09.29

Oklahoma - 79 FG Min M-A NO. Name м-а M-A OR DR TOT BS BA FG% 15-23 65.2 5-6 3-3 1 Jalen Hill 35 Tanner Groves 3-3 4-7 1-1 1-2 3PT% FT% 4-9 5-6 44.4% 83.3% 1 4 1 5 0 2 0 1 4 2 0 2 0 2 F 21:44 0 0 6 2 1 6 2 0 Jordan Goldwire 2 Umoja Gibson 55 Elijah Harkless 15 Ethan Chargois 6-6 2-3 3-5 1-2 0 0 0 0 0 0 0 10-25 4-12 16-21 40.0% 33.3% 76.2% 3-6 4-10 3-8 2-3 0-3 1-1 1-2 3-4 1-1 1-4 FG% 30.59 6 2 2 1 0 1 0 4 0 3 0 2 0 0 1-4 3-8 1-5 0-0 G 34:25 G 33:22 13 10 5 0 3 2 7 3PT% FT% 09:49 0 0 0 I FG% 25-48 52.1% 38.1% 34 Jacob Grove 3 Alston Maso 22 CJ Noland 20 Rick Issanza 14 Bijan Cortes Jacob Groves Alston Mason 13:26 0-0 0-0 2 0 3PT% FT% 8-21 2 0 1 2 0 0-0 0-0 1-2 0 0 0 0 0 0 1-1 21-27 02:43 0 0 0 0 0 0 -3 77.8% 0 0 2 09:14 07:55 06:24 CJ Noland Rick Issanza 0-0 0-0 0-0 0-0 2 31 18 16 16 4 0 0 5 East Carolina - 74 FG M-A AS TO ST BS BA NO. Name Min M-A M-A OR DR TOT PF FD FG% 16-28 57.1 F 18:36 C 24:20 G 35:35 G 36:52 0 0 0 0 0 0 0 0 0 0 1-6 4-6 7-14 3-7 3-10 3-6 Vance Jackson 1-3 0-0 1-6 1-2 3PT% FT% 30.0% 50% 0-0 3-4 7-9 21 Ludgy Debaut 6 3 4 8 18 14 9 12 8 0 2 -6 -3 -5 -8 3 4 47.8% Tristen Newton Brandon Suggs 2 4 FG% 11-23 6 1 0 3 0 0 3PT% FT% GM FG% 3PT% FT% 4-9 10-14 27-51 7-19 13-20 0 3 5 3 44.4% 71.4% 4-8 4-5 3-3 0-1 0-2 3-4 1-1 0-1 1-2 1-2 1-3 0-0 0 0 0 0 0 0 0 0 JJ Miles 23:45 0 0 0 0 1 0 1 0 5 0 3 4 2 1 2 2 3 2 2 1 0 2 0 12 Tremont Robinso 20 Alanzo Frink 23 Brandon Johnson 3 RJ Felton 25:36 3 52.9% 36.8% 12:16 19:07 0 5 65.0% 0-0 0 2 1 13 11 11 0 0 -5 hnical Fouls ECU OU Points from OU ECU by Pe riod Scoring eriod Biggest lead 12 (2nd 11:12) 4 (1st 6:03)
 Turnovers
 18
 13

 Paint
 30
 30

 Second Chance
 11
 5
 1st 2nd TOT est Scoring Run 9(1st 16:30) 8(1st 11:19 40 79 οu 39 Lead Changes 12 Times Tied Fast Breaks ECU 38 36 74

GAME 3 | OKLAHOMA 79, EAST CAROLINA 74 (11/18/21 | CONWAY, S.C.)

CONWAY, S.C. (AP) — Jordan Goldwire and Umoja Gibson each scored 13 points and Oklahoma beat East Carolina 79-74 on Thursday night in the Myrtle Beach Invitational.

19 22

Tristen Newton's 3-pointer pulled the Pirates to 77-74 with 13 seconds left, their closest margin since the opening minute of the second half. Goldwire sealed it with two free throws.

Tanner Groves and Jalen Hill added 12 points apiece for Oklahoma (3-0). Elijah Harkless had 10 points. They combined for 17 of the Sooners' 31 rebounds.

Gibson made three 3-pointers while five others made one apiece for the Sooners, who shot 52% (25 of 48) overall.

Groves opened the second half with a three-point play, sparking a 22-6 run that stretched the Sooners' one-point halftime lead to 61-49, their largest advantage of the game. Harkless added seven points during the stretch.

Newton scored 18 points to lead East Carolina (3-1). Brandon Suggs added 14 points and Tremont Robinson-White had 12.

It was the first meeting between the teams, and Oklahoma's first in the invitational.

GAME 4 | OKLAHOMA 87, INDIANA STATE 63 (11/19/21 | CONWAY, S.C.)

Oklał	oma - 87		Re	cord: 4	0																	
				FG	3P	FT	R	ebou	unds	Fo	uls	ΤР	AS	то	ST	Blo	ocks	+/-	1	Shooti	ng By Pe	riod
NO.	Name		Min	M-A	M-A	M-A	OF	DR	тот	PF	FD	IP	AS	10	51	BS	ва	+/-	1 st	FG%	15-32	46.9%
1	Jalen Hill	F	27:29	2-3	0-0	0-0	2	3	5	3	0	4	2	1	1	2	0	15		3PT%	4-13	30.8%
35	Tanner Groves	F	26:39	10-15	3-5	1-2	0	8	8	0	2	24	3	3	1	1	0	10		FT%	4-4	100%
0	Jordan Goldwire	G	21:31	5-7	1-1	3-3	0	0	0	3	2	14	2	2	1	0	0	28	2 nd	FG%	18-32	56.3%
2	Umoja Gibson	G	26:50	3-8	0-2	5-5	0	3	3	1	3	11	4	0	3	0	1	14		3PT%	5-8	62.5%
55	Elijah Harkless	G	25:22	1-6	0-2	0-0	2	4	6	2	0	2	5	1	0	0	1	9		FT%	8-12	66.7%
3	Alston Mason		09:19	1-4	1-3	0-0	0	1	1	2	0	3	0	1	0	0	0	-2	GM	FG%	33-64	51.6%
15	Ethan Chargois		07:16	3-4	1-1	0-0	3	2	5	1	1	7	2	1	0	0	0	17		3PT%	9-21	42.9%
34	Jacob Groves		12:36	4-7	2-4	1-1	1	1	2	1	1	11	0	2	1	0	0	15		FT%	12-16	75.0%
22	CJ Noland		11:49	1-4	1-2	0-0	0	3	3	1	0	3	1	0	3	0	0	25	I	Dead	Ball Rebo	unds: 1,
20	Rick Issanza		06:05	0-0	0-0	0-2	0	0	0	0	1	0	0	1	0	0	0	-3	1			
14	Bijan Cortes		14:21	1-1	0-0	2-2	0	2	2	1	1	4	1	1	0	0	0	-2	l			
5	Marvin Johnson		04:34	1-3	0-0	0-1	0	2	2	0	1	2	0	0	0	0	0	-2	l			
11	Akol Mawein		03:13	1-1	0-0	0-0	0	2	2	0	0	2	0	0	0	0	0	-4	1			
30	Jake Moser		01:28	0-0	0-0	0-0	0	0	0	0	0	0	0	0	0	0	0	0	l			
44	Blake Seacat		01:28	0-1	0-1	0-0	0	0	0	0	0	0	0	0	0	0	0	0	l			
ear	n						3	0	3			0		1					l			
Γota	ls			33-64	9-21	12-16	11	31	42	15	12	87	20	14	10	3	2	24	1			
													Te	chn	ical	Foul	s::N	ONE				
ndia	na St 63		Re	cord: 3	2																	
				FG	3P	FT	Re	bou	nds	For	ıls	ΤР	AS	то	ST	Blo	cks	+/-		Shooti	ng By Pe	riod
NO.	Name		Min	M-A	M-A	M-A	OR	DR	тот	PF	FD		AB		31	BS	BA	+/-	1 st	FG%	12-28	42.9%
3	Kailex Stephens	F	28:57	3-9	1-5	0-1	1	5	6	0	1	7	3	3	1	0	0	-6		3PT%	3-14	21.4%
1	Julian Larry	G	36:47	0-2	0-1	1-2	0	2	2	3	2	1	0	1	2	0	1	-27		FT%	3-5	60%
4	Cooper Neese	G	29:34	4-9	1-5	2-3	1	3	4	1	3	11	0	5	1	0	0	-25	2 nd	FG%	12-29	41.4%
12	Micah Thomas	G	35:56	4-11	1-5	3-3	0	0	0	4	3	12	1	2	0	0	0	-23		3PT%	3-13	23.1%
41	Cameron Henry	G	36:47	10-19	2-7	3-5	2	6	8	0	6	25	4	4	4	2	1	-28		FT%	6-9	66.7%
24	Zach Hobbs		09:56	0-0	0-0	0-0	0	2	2	3	0	0	1	0	0	0	0	-3	GM	FG%	24-57	42.1%
35	Dearon Tucker		06:29	0-1	0-0	0-0	1	0	1	0	0	0	0	1	0	0	1	-20		3PT%	6-27	22.2%
5	Cameron Crawford		04:34	0-1	0-1	0-0	0	1	1	0	0	0	0	0	0	0	0	3		FT%	9-14	64.3%
50	Nick Hittle		04:34	0-2	0-2	0-0	0	2	2	1	0	0	0	0	0	0	0	2	1	Dead	Ball Rebo	unds: 2, I
13	Sam Mervis		03:13	1-1	0-0	0-0	0	0	0	0	0	2	1	0	0	0	0	4	l			
10	O' MACH		03:13	2-2	1-1	0-0	0	1	1	0	0	5	0	0	0	0	0	3	l			
14	Simon Wilbar						0	1	1			0		0					1			
14 Tear	n			24-57	6-27	9-14	5	23	28	12	15	63	10	16	8	2	3	-24	1			
14 Tear	n			24-57	6-27	9-14	5	23	28	12	15	63						-24 ONE	1			
14	n Is		ISI				5				15	63										
14 Tear Tota	n Is O	-	ISL		Points	s from	5	OL	JIS	U	_			chn	ical	Foul	Is::N					
14 Tear Tota Bigg	n Is lest lead 28 (2 ⁿⁱ	^d 3:48)	4 (1 st 1;	J 3:38)	Points	s from	5	Ol 17	J IS 7 1	U 2	_		Te	chn	ical d So	Foul	s::N					
14 Tear Tota Bigg	n Is O	^d 3:48)		J 3:38) :01)	Points Turno Paint	s from		OL 17 48	J IS 7 1 3 3	U 2 4	Pe		Te by P	erio	ical d So d	Foul	s::N					

CONWAY, S.C. (AP) — Tanner Groves scored a season-high 24 points and grabbed eight rebounds in leading Oklahoma to an 87-63 victory over Indiana State on Friday in a Myrtle Beach Invitational semifinal.

14 7 ISU 30 33 63

Fast Breaks

Times Tied

Groves was 10-of-15 shooting, hitting three 3-pointers. Jordan Goldwire added 14 points and Umoja Gibson and Tanner's brother, Jacob Groves, scored 11 each. The Sooners (4-0) shot over 56% in the second half when they broke the game open.

Division II transfer Cameron Henry had a season-high 25 points on 10-of-19 shooting with eight rebounds to lead the Sycamores (3-3). Micha Thomas added 12 points and Cooper Neese 11.

The Sooners led the entire second half though the Sycamores stayed within single digits until Ethan Chargois' 3-pointer with 15 minutes remaining. His shot came early in a 23-4 run that put Oklahoma ahead by 25 after a 3-pointer by Tanner Groves.

Tanner Groves scored 16 points on 7-of-9 shooting to lead Oklahoma to a 38-30 halftime lead. Jacob Groves had five points in a 13-0 run that gave the Sooners a 19-10 lead midway through the half. Three-pointers by Tanner Groves and Alston Mason in the final minute put the Sooners on top 38-30 at the break.

The Sooners will play Utah State in Sunday's tournament title game with the Sycamores taking on New Mexico State

GAME 5 | UTAH STATE 73, OKLAHOMA 70 (11/21/21 | CONWAY, S.C.)

Utah	St 73		Rec	ord: 4-	1																
				FG	3P	FT	R	lebo	unds	F	ouls	тр	AS	то	ST	Blo	icks	+/-	Shooti	ng By Pe	eriod
NO.	Name		Min	M-A	M-A	M-A	0	RDF	тот 1	PF	FD		AS	10	31	BS	ва	+/-	1 st FG%	11-27	40.7%
4	Brandon Horvath	F	30:52	3-8	1-4	6-6	C	4	4	4	5	13	2	0	1	0	0	7	3PT%	4-13	30.8%
34	Justin Bean	F	38:32	8-11	2-2	6-7	5	14	19	1	7	24	2	2	2	0	0	5	FT%	6-6	100%
5	RJ Eytle-Rock	G	28:17	3-6	0-2	4-4	0	1	1	2	2	10	1	3	0	0	0	-3	2 nd FG%	12-28	42.9%
15	Rylan Jones	G	35:19	3-13	0-5	0-0	1	3	4	3		6	6	2	1	0	2	4	3PT%	3-13	23.1%
22	Brock Miller	G	28:58	5-11	4-10	2-2	0	1	1	2	2	16	1	0	0	0	0	6	FT%	14-15	93.3%
з	Steven Ashworth		23:23	1-3	0-2	2-2	0	4	4	0	1	4	3	3	0	1	0	4	GM FG%	23-55	41.8%
32	Trevin Dorius		06:16	0-1	0-0	0-0	0	1	1	2	0	0	0	1	1	0	0	-7	3PT%	7-26	26.9%
24	Zee Hamoda		05:12	0-2	0-1	0-0	1	1	2	0	0	0	1	0	0	0	0	-1	FT%	20-21	95.2%
11	Max Shulga		03:11	0-0	0-0	0-0	C	0	0	0	0	0	0	0	0	0	0	0	Dead	Ball Rebo	unds: 0,
Tear	n						2	1	3			0		2							
Tota	ls			23-55	7-26	20-2	1 9	30) 39	14	1 20	73	16	13	5	1	2	3			
				FG M-A	3P	FT		bou		Fou		ΤР	AS	то	ST	Blo	cks BA	+/-		ng By Pe	
	Name		Min		M-A	M-A	OR		-	PF			-	-					1 st FG%	11-34	32.4%
1	Jalen Hill Tanner Groves	F		4-8	0-2	2-2	1	9	10 8	3	2	10	2	0	2	1	0	4	3PT%	4-19	21.1%
35	Jordan Goldwire	F		6-14	1-5	3-3 0-1	2		-	4	5	16	3	1	0	0	0	5	FT%	4-4	100%
0		G		4-9 5-10	1-4	2-2	1	2	3	2	1	9 16	3	5 0	2	1	0	0	2 nd FG%	16-30	53.3%
2 55	Umoja Gibson Elijah Harkless	G		5-10	2-7	2-2	0	0	0	1	1	16	3	1	2	0	0	0	3PT%	5-14	35.7%
3	Alston Mason	G	03:57	4-10 0-1	0-1	0-0	0	4	4	3	2	0	0	0	0	0	0	-5	FT%	3-4	75%
22	CJ Noland		17:26	2-6	1-4	0-0	1	2	3	2	1	5	2	1	2	0	0	-5 -14	GM FG% 3PT%	27-64	42.2%
22						0-0	0	0	~	2	0	0	0	1	0	0	0	-10	3P1% FT%	9-33 7-8	27.3% 87.5%
24																			F176		67.3%
34	Jacob Groves		07:55	0-2	0-2				0				0	1				0			1.0
15	Ethan Chargois		06:56	2-4	0-1	0-0	2	ō	2	3	2	4	0	1	0	0	0	0	Dead	Ball Rebo	unds: 0,
15 14	Ethan Chargois Bijan Cortes		06:56 03:55	2-4 0-0	0-1 0-0	0-0 0-0	2 0	0	2 0	3 0	2 0	4 0	0	0	0	0	0	1	Dead	Ball Rebo	unds: 0,
15 14 5	Ethan Chargois Bijan Cortes Marvin Johnson		06:56 03:55 00:09	2-4 0-0 0-0	0-1 0-0 0-0	0-0 0-0 0-0	2 0 0	0 0 0	2 0 0	3 0 0	2 0 0	4 0 0	0	0	0 1 0	0 0 0	0 0 0	1	Dead	Ball Rebo	unds: 0,
15 14 5 20	Ethan Chargois Bijan Cortes Marvin Johnson Rick Issanza		06:56 03:55	2-4 0-0	0-1 0-0	0-0 0-0	2 0	0	2 0 0	3 0	2 0	4 0	0	0	0	0	0	1	Dead	Ball Rebo	unds: 0, (
15 14 5	Ethan Chargois Bijan Cortes Marvin Johnson Rick Issanza n		06:56 03:55 00:09	2-4 0-0 0-0	0-1 0-0 0-0 0-0	0-0 0-0 0-0 0-0	2 0 0	0 0 0 0	2 0 0 0 2	3 0 0	2 0 0	4 0 0 0	0	0 0 0	0 1 0	0 0 0	0 0 0	1	Dead	Ball Rebo	unds: 0, (
15 14 5 20 Tear	Ethan Chargois Bijan Cortes Marvin Johnson Rick Issanza n		06:56 03:55 00:09	2-4 0-0 0-0 0-0	0-1 0-0 0-0 0-0	0-0 0-0 0-0 0-0	2 0 0 0	0 0 0 0	2 0 0 0 2	3 0 0 0	2 0 0 0	4 0 0 0	0 0 0 16	0 0 0 0 10	0 1 0 0	0 0 0 0	0 0 0 0	1 -1 -1 -3	Dead	Ball Rebo	unds: 0, (
15 14 5 20 Tear	Ethan Chargois Bijan Cortes Marvin Johnson Rick Issanza n	:U	06:56 03:55 00:09	2-4 0-0 0-0 0-0 27-64	0-1 0-0 0-0 0-0 9-33	0-0 0-0 0-0 0-0 7-8	2 0 0 1 8	0 0 0 0 1 24	2 0 0 2 32	3 0 0 20	2 0 0 14	4 0 0 0 70	0 0 0 16	0 0 0 10	0 1 0 10 10	0 0 0 2 Foul	0 0 0 1 s::N	1 -1 -1 -3	Dead	Ball Rebo	unds: 0, (
15 14 5 20 Tear Tota	Ethan Chargois Bijan Cortes Marvin Johnson Rick Issanza n Ils	:U 11:06) 7	06:56 03:55 00:09 00:04	2-4 0-0 0-0 27-64	0-1 0-0 0-0 0-0	0-0 0-0 0-0 0-0 7-8	2 0 0 1 8	0 0 0 0	2 0 0 2 32 32	3 0 0 20	2 0 0 14	4 0 0 0 70	0 0 0 16	0 0 0 10	0 1 0 10 10	0 0 0 2 Foul	0 0 0 1 s::N	1 -1 -1 -3	Dead	Ball Rebo	unds: 0, (

Biggest lead									
		7 (2 nd 13:51)		14	18		1st	2nd	TOT
Best Scoring Run	8(1 st 11:06)	5(2 nd 14:23)	Paint	32	34				-
Lead Changes		5	Second Chance	6	8	USU	32	41	73
Times Tied	1	10	Fast Breaks	7	17	UOK	30	40	70
Time with Lead	09:50	22:22	Bench	4	9	UUK	30	40	70

tes:Utah State #34 Justin Bean is Myrtle Beach Invitational MVP ♦

CONWAY, S.C. (AP) — Justin Bean scored 24 points and grabbed a career-high 19 rebounds, Brock Miller hit two huge 3-pointers and Utah State defeated Oklahoma 73-70 on Sunday in the championship game of the Myrtle Beach Invitational.

The Aggies trailed much of the second half before Miller hit a 3-pointer for a 67-66 lead with 1:46 remaining. About a minute later, he hit another 3-pointer for a 70-66 lead. After Umoja Gibson made a pair of free throws to draw the Sooners within 70-68, they were forced to foul. Bean made 3 of 4 from the line to wrap it up for Utah State.

Miller finished with 16 points, making 4 of 10 3-pointers. Brandon Horvath added 13 points and RJ Eytle-Rock scored 10 for the Aggies (4-1).

Gibson and Tanner Groves scored 16 each for Oklahoma (4-1), which was dealt the first loss of the Porter Moser era.

Utah State led 32-30 at halftime then Oklahoma opened the second half with an extended 20-11 run. The Sooners led 57-50 at the nine-minute mark but four quick points by Utah State forced an Oklahoma timeout.

Oklahoma maintained the lead but Utah State was within 64-62 after Miller score in the paint with 3:03 to go. The teams traded baskets before Miller hit the 3-pointer to give the Aggies their first lead of the second half.

GAME 6 | OKLAHOMA 57 | HOUSTON BAPTIST 40 (11/24/21 | NORMAN)

				FG	3P	FT	Re	bou	nds	Fou	IIS	_				Blo	cks			Shootin	ng By Pe	riod
NO.	Name		Min	M-A	M-A	M-A	OR	DR	тот	PF	FD	TP	AS	то	ST	BS	BA	+/-		FG%	11-19	57.9%
15	Zion Tordoff	F	19:53	5-7	0-0	1-2	0	5	5	2	3	11	0	3	2	0	0	-11		3PT%	1-4	25.0%
23	Darius Lee	F	27:35	1-3	0-0	0-0	2	6	8	0	0	2	1	2	1	0	0	-6		FT%	4-6	66.7%
33	Sam Hofman	F	23:23	1-3	0-2	0-0	1	1	2	0	1	2	0	0	0	0	0	-6	2nd	FG%	5-27	18.5%
2	Za-Ontay Boothman	G	31:54	2-8	1-5	1-2	0	7	7	3	3	6	2	2	0	0	1	-5	_	3PT%	1-9	11.19
10	Jade Tse	G	28:05	4-7	1-1	0-0	0	0	0	3	1	9	2	3	2	0	1	-15		FT%	2-4	50%
0	Zach lyeyemi		18:50	2-5	0-0	3-4	2	2	4	4	3	7	1	2	0	0	0	-7	GM	FG%	16-46	34.89
3	Brycen Long		16:45	0-3	0-2	0-0	0	1	1	1	0	0	0	1	0	0	0	-16		3PT%	2-13	15.49
12	Deshon Proctor		10:22	0-4	0-1	0-0	1	3	4	2	0	0	1	1	0	0	0	-20		FT%	6-10	60.0%
13	Khristion Courseault		13:32	0-3	0-1	0-0	0	0	0	1	1	0	0	3	1	0	0	0	_	Dead	Ball Rebo	unds: 2.
11	Jason Thompson		05:12	0-1	0-1	1-2	0	0	0	0	1	1	0	3	0	1	0	-2				
21	Tristan Moore		04:29	1-2	0-0	0-0	0	0	0	0	0	2	0	0	0	0	0	3				
Tear	n						1	3	4			0		1								
Tota	ls			16-46	2-13	6-10	7	28	35	16	13	40	7	21	6	1	2	-17				
					1								T			Fou		ONE				
	ioma - 57		De	cord: 5										com	ncai	100	13					
JKIdi	ioina - 57		ne	FG	3P	FT	D.	ahai	Inds	Eo	uls	1	1	1	1	DL	ocks	-	-	Shooti	ng By Pe	riod
NO	Name		Min	M-A	M-A	M-A		DR	TOT		FD	TΡ	AS	то	ST	BS	RA	+/-		FG%	9-29	31.0%
1	Jalen Hill	F	21:27	1-2	0-0	2-2	0	4	4	2	2	4	3	2	0	1	0	8		3PT%	1-12	8.3%
35	Tanner Groves	F	19:48	2-5	1-3	0-0	0	4	4	3	2	5	2	1	1	0	0	18		FT%	3-3	100%
~~		г	19.40	2-5	1-3	0-0	0		4	3	2	э	2			0	0			F176	3-3	44 4%
				E 10	1 0	0.0	0		0	4		4.4	0			4	0	00				
0	Jordan Goldwire	G	25:42	5-10	1-3	0-0	2	1	3	1	1	11	3	2	1	1	0	20	-	FG%	12-27	
2	Umoja Gibson	G	25:05	1-9	1-7	0-0	0	0	0	0	1	3	0	1	2	0	0	11	-	3PT%	4-13	30.8%
2 55	Umoja Gibson Elijah Harkless	-	25:05 26:49	1-9 4-8	1-7 1-4	0-0 4-5	0 1	0	0	0	1 5	3 13	0 2	1 2	2	0	0	11 26	-	3PT% FT%	4-13 7-10	30.8% 70%
2 55 3	Umoja Gibson Elijah Harkless Alston Mason	G	25:05 26:49 09:09	1-9 4-8 0-3	1-7 1-4 0-3	0-0 4-5 0-0	0 1 0	0 8 0	0 9 0	0 1 0	1 5 0	3 13 0	0 2 0	1 2 1	2 2 0	0 0 0	0 0 0	11 26 -9	- GM	3PT% FT% FG%	4-13 7-10 21-56	30.8% 70% 37.5%
2 55 3 15	Umoja Gibson Elijah Harkless Alston Mason Ethan Chargois	G	25:05 26:49 09:09 08:55	1-9 4-8 0-3 1-2	1-7 1-4 0-3 0-0	0-0 4-5 0-0 0-0	0 1 0 1	0 8 0 0	0 9 0 1	0 1 0 1	1 5 0 1	3 13 0 2	0 2 0 1	1 2 1 0	2 2 0 0	0 0 0 0 0	0 0 0 0 0	11 26 -9 9	- GM	3PT% FT% FG% 3PT%	4-13 7-10 21-56 5-25	30.8% 70% 37.5% 20.0%
2 55 3 15 22	Umoja Gibson Elijah Harkless Alston Mason Ethan Chargois CJ Noland	G	25:05 26:49 09:09 08:55 14:09	1-9 4-8 0-3 1-2 3-5	1-7 1-4 0-3 0-0 1-2	0-0 4-5 0-0 0-0 0-0	0 1 0 1	0 8 0 0	0 9 0 1	0 1 0 1 2	1 5 0 1 0	3 13 0 2 7	0 2 0 1 0	1 2 1 0 2	2 2 0 0	0 0 0 0 0 0 0	0 0 0 0 0 0 0	11 26 -9 9 1	- GM	3PT% FT% FG% 3PT% FT%	4-13 7-10 21-56 5-25 10-13	30.8% 70% 37.5% 20.0% 76.9%
2 55 3 15 22 20	Umoja Gibson Elijah Harkless Alston Mason Ethan Chargois CJ Noland Rick Issanza	G	25:05 26:49 09:09 08:55 14:09 03:51	1-9 4-8 0-3 1-2 3-5 0-1	1-7 1-4 0-3 0-0 1-2 0-0	0-0 4-5 0-0 0-0 0-0 0-0	0 1 0 1 0 0 0	0 8 0 0 1	0 9 0 1 1 0	0 1 0 1 2 1	1 5 0 1 0 0	3 13 0 2 7 0	0 2 0 1 0 0	1 2 1 0 2 0	2 2 0 0 0 0	0 0 0 0 0 0 0	0 0 0 0 0 0 0 0 0 0 0 0 0 0 0 0 0 0 0 0	11 26 -9 9 1 0	- GM	3PT% FT% FG% 3PT% FT%	4-13 7-10 21-56 5-25	30.8% 70% 37.5% 20.0% 76.9%
2 55 3 15 22 20 34	Umoja Gibson Elijah Harkless Alston Mason Ethan Chargois CJ Noland Rick Issanza Jacob Groves	G	25:05 26:49 09:09 08:55 14:09 03:51 17:59	1-9 4-8 0-3 1-2 3-5 0-1 3-4	1-7 1-4 0-3 0-0 1-2 0-0 0-1	0-0 4-5 0-0 0-0 0-0 0-0 0-0 2-4	0 1 0 1 0 0 0	0 8 0 0 1 0 3	0 9 0 1 1 0 4	0 1 0 1 2 1 0	1 5 0 1 0 0 3	3 13 0 2 7 0 8	0 2 0 1 0 0 0 0	1 2 1 0 2 0 0	2 2 0 0 0 0 0 1	0 0 0 0 0 0 0	0 0 0 0 0 0 0 0 0 0 0 0 0 0 0 0 0 0 0 0	11 26 -9 9 1 0 12	- GM	3PT% FT% FG% 3PT% FT%	4-13 7-10 21-56 5-25 10-13	30.8% 70% 37.5% 20.0% 76.9%
2 55 3 15 22 20 34 14	Umoja Gibson Elijah Harkless Alston Mason Ethan Chargois CJ Noland Rick Issanza Jacob Groves Bijan Cortes	G	25:05 26:49 09:09 08:55 14:09 03:51 17:59 13:01	1-9 4-8 0-3 1-2 3-5 0-1 3-4 0-1	1-7 1-4 0-3 0-0 1-2 0-0 0-1 0-1 0-0	0-0 4-5 0-0 0-0 0-0 0-0 2-4 0-0	0 1 0 1 0 0 1 1 0	0 8 0 1 0 3 1	0 9 0 1 1 0 4 1	0 1 0 1 2 1 0 1 0	1 5 0 1 0 0	3 13 0 2 7 0 8 0	0 2 0 1 0 0 0 0 0	1 2 1 2 0 0 0 0 0	2 2 0 0 0 0 1 1	0 0 0 0 0 0 0 0 0 0 0	0 0 0 0 0 0 0 0 0	11 26 -9 9 1 0 12 -2	- GM	3PT% FT% FG% 3PT% FT%	4-13 7-10 21-56 5-25 10-13	30.8% 70% 37.5% 20.0% 76.9%
2 55 3 15 22 20 34 14 5	Umoja Gibson Elijah Harkless Alston Mason Ethan Chargois CJ Noland Rick Issanza Jacob Groves Bijan Cortes Marvin Johnson	G	25:05 26:49 09:09 08:55 14:09 03:51 17:59 13:01 06:30	1-9 4-8 0-3 1-2 3-5 0-1 3-4 0-1 1-5	1-7 1-4 0-3 0-0 1-2 0-0 0-1 0-0 0-2	0-0 4-5 0-0 0-0 0-0 0-0 2-4 0-0 2-2	0 1 0 1 0 0 1 0 1 0 0 0	0 8 0 1 0 3 1 1	0 9 0 1 1 0 4 1 1	0 1 2 1 0 1 0 1 0	1 5 0 1 0 3 0 1	3 13 0 2 7 0 8 0 4	0 2 0 1 0 0 0 0 0 0 0	1 2 1 2 0 0 0 0 0 0 0 0	2 2 0 0 0 0 1 1 1 0	0 0 0 0 0 0 0 0 0 0 0 0 0	0 0 0 0 0 0 0 1 0	11 26 -9 9 1 0 12 -2 -4	- GM	3PT% FT% FG% 3PT% FT%	4-13 7-10 21-56 5-25 10-13	30.8% 70% 37.5% 20.0% 76.9%
2 55 3 15 22 20 34 14 5 11	Umoja Gibson Elijah Harkless Alston Mason Ethan Chargois CJ Noland Rick Issanza Jacob Groves Bijan Cortes Marvin Johnson Akol Mawein	G	25:05 26:49 09:09 08:55 14:09 03:51 17:59 13:01 06:30 05:01	1-9 4-8 0-3 1-2 3-5 0-1 3-4 0-1 1-5 0-1	1-7 1-4 0-3 0-0 1-2 0-0 0-1 0-0 0-1 0-2 0-0	0-0 4-5 0-0 0-0 0-0 0-0 2-4 0-0 2-2 0-0	0 1 0 1 0 0 1 0 0 1 0 1	0 8 0 1 0 3 1 1 1	0 9 0 1 1 0 4 1 1 1 2	0 1 0 1 2 1 0 1 0 1 0 0 0	1 5 0 1 0 3 0 1 0	3 13 0 2 7 0 8 0 4 0	0 2 0 1 0 0 0 0 0 0 0 0	1 2 1 2 0 0 0 0 0 0 0 0 0 0 0	2 2 0 0 0 1 1 1 0 0 0	0 0 0 0 0 0 0 0 0 0 0 0 0 0 0	0 0 0 0 0 0 0 1 0 0	11 26 -9 9 1 0 12 -2 -2 -4 -3	- GM	3PT% FT% FG% 3PT% FT%	4-13 7-10 21-56 5-25 10-13	30.8% 70% 37.5% 20.0% 76.9%
2 55 3 15 22 20 34 14 5 11 30	Umoja Gibson Elijah Harkless Alston Mason Ethan Chargois CJ Noland Rick Issanza Jacob Groves Bijan Cortes Marvin Johnson Akol Mawein Jake Moser	G	25:05 26:49 09:09 08:55 14:09 03:51 17:59 13:01 06:30 05:01 01:17	1-9 4-8 0-3 1-2 3-5 0-1 3-4 0-1 1-5 0-1 0-0	1-7 1-4 0-3 0-0 1-2 0-0 0-1 0-0 0-2 0-0 0-0	0-0 4-5 0-0 0-0 0-0 0-0 2-4 0-0 2-2 0-0 0-0	0 1 0 1 0 0 1 0 0 1 0 1 0 0	0 8 0 1 0 3 1 1 1 1 0	0 9 0 1 1 0 4 1 1 2 0	0 1 0 1 2 1 0 1 0 0 1 0 0 1	1 5 0 1 0 0 3 0 1 0 1 0 0 0	3 13 0 2 7 0 8 0 4 0 4 0 0	0 2 0 1 0 0 0 0 0 0 0 0 0 0 0	1 2 1 2 0 0 0 0 0 0 0 0 0 0 0 0	2 2 0 0 0 0 1 1 0 0 0 0 0 0 0	0 0 0 0 0 0 0 0 0 0 0 0 0 0 0 0	0 0 0 0 0 0 0 1 0 0 0 0	11 26 -9 9 1 0 12 -2 -4 -3 -1	- GM	3PT% FT% FG% 3PT% FT%	4-13 7-10 21-56 5-25 10-13	30.8% 70% 37.5% 20.0% 76.9%
2 55 3 15 22 20 34 14 5 11 30 44	Umoja Gibson Elijah Harkless Alston Mason Ethan Chargois CJ Noland Rick Issanza Jacob Groves Bijan Cortes Marvin Johnson Akol Mawein Jake Moser Blake Seacat	G	25:05 26:49 09:09 08:55 14:09 03:51 17:59 13:01 06:30 05:01	1-9 4-8 0-3 1-2 3-5 0-1 3-4 0-1 1-5 0-1	1-7 1-4 0-3 0-0 1-2 0-0 0-1 0-0 0-1 0-2 0-0	0-0 4-5 0-0 0-0 0-0 0-0 2-4 0-0 2-2 0-0	0 1 0 0 1 0 1 0 1 0 1 0 0 0	0 8 0 1 0 3 1 1 1 0 0 0	0 9 0 1 1 0 4 1 1 2 0 0 0	0 1 0 1 2 1 0 1 0 1 0 0 0	1 5 0 1 0 3 0 1 0	3 13 0 2 7 0 8 0 4 0 4 0 0 0 0	0 2 0 1 0 0 0 0 0 0 0 0	1 2 1 2 0 0 0 0 0 0 0 0 0 0 0 0 0 0	2 2 0 0 0 1 1 1 0 0 0	0 0 0 0 0 0 0 0 0 0 0 0 0 0 0	0 0 0 0 0 0 0 1 0 0	11 26 -9 9 1 0 12 -2 -2 -4 -3	- GM	3PT% FT% FG% 3PT% FT%	4-13 7-10 21-56 5-25 10-13	30.8% 70% 37.5% 20.0% 76.9%
2 55 3 15 22 20 34 14 5 11 30 44 Tear	Umoja Gibson Elijah Harkless Alston Mason Ethan Chargois CJ Noland Rick Issanza Jacob Groves Bijan Cortes Marvin Johnson Akol Mavein Jake Moser Blake Seacat n	G	25:05 26:49 09:09 08:55 14:09 03:51 17:59 13:01 06:30 05:01 01:17	1-9 4-8 0-3 1-2 3-5 0-1 3-4 0-1 1-5 0-1 0-0 0-0	1-7 1-4 0-3 0-0 1-2 0-0 0-1 0-0 0-2 0-0 0-0 0-0 0-0	0-0 4-5 0-0 0-0 0-0 2-4 0-0 2-2 0-0 2-2 0-0 0-0 0-0	0 1 0 1 0 0 1 0 0 1 0 0 1 0 0 3	0 8 0 1 0 3 1 1 1 1 0 0 0	0 9 0 1 1 0 4 1 1 2 0 0 4	0 1 0 1 2 1 0 1 0 0 1 0 0 1 0	1 5 0 1 0 3 0 3 0 1 0 0 0 0	3 13 0 2 7 0 8 0 4 0 0 0 0 0 0	0 2 0 1 0 0 0 0 0 0 0 0 0 0 0	1 2 1 0 2 0 0 0 0 0 0 0 0 0 1	2 2 0 0 0 0 1 1 1 0 0 0 0 0 0	0 0 0 0 0 0 0 0 0 0 0 0 0 0 0 0 0 0	0 0 0 0 0 0 0 0 0 0 0 1 0 0 0 0 0	11 26 -9 9 1 0 12 -2 -4 -3 -1 -1	- GM	3PT% FT% FG% 3PT% FT%	4-13 7-10 21-56 5-25 10-13	30.8% 70% 37.5% 20.0% 76.9%
2 55 3 15 22 20 34 14 5 11 30 44	Umoja Gibson Elijah Harkless Alston Mason Ethan Chargois CJ Noland Rick Issanza Jacob Groves Bijan Cortes Marvin Johnson Akol Mavein Jake Moser Blake Seacat n	G	25:05 26:49 09:09 08:55 14:09 03:51 17:59 13:01 06:30 05:01 01:17	1-9 4-8 0-3 1-2 3-5 0-1 3-4 0-1 1-5 0-1 0-0	1-7 1-4 0-3 0-0 1-2 0-0 0-1 0-0 0-2 0-0 0-0 0-0 0-0	0-0 4-5 0-0 0-0 0-0 0-0 2-4 0-0 2-2 0-0 0-0	0 1 0 1 0 0 1 0 0 1 0 0 1 0 0 3	0 8 0 1 0 3 1 1 1 0 0 0	0 9 0 1 1 0 4 1 1 2 0 0 0	0 1 0 1 2 1 0 1 0 0 1 0 0 1 0	1 5 0 1 0 0 3 0 1 0 1 0 0 0	3 13 0 2 7 0 8 0 4 0 0 0 0 0 0	0 2 0 1 0 0 0 0 0 0 0 0 0 0 0 1 1	1 2 1 0 2 0 0 0 0 0 0 0 0 0 0 1 12	2 2 0 0 0 0 0 0 1 1 1 0 0 0 0 0 0 0 8 8	0 0 0 0 0 0 0 0 0 0 0 0 0 0 0 0 0 0 0	0 0 0 0 0 0 0 0 0 0 0 0 0 0 0 0 1 1 0 0 0 0	11 26 -9 9 1 0 12 -2 -4 -3 -1 -1 17	- GM	3PT% FT% FG% 3PT% FT%	4-13 7-10 21-56 5-25 10-13	30.8% 70% 37.5% 20.0% 76.9%
2 55 3 15 22 20 34 14 5 11 30 44 Tear	Umoja Gibson Elijah Harkless Alston Mason Ethan Chargois CJ Noland Rick Issanza Jacob Groves Bijan Cortes Marvin Johnson Akol Mavein Jake Moser Blake Seacat n	G	25:05 26:49 09:09 08:55 14:09 03:51 17:59 13:01 06:30 05:01 01:17	1-9 4-8 0-3 1-2 3-5 0-1 3-4 0-1 1-5 0-1 0-0 0-0	1-7 1-4 0-3 0-0 1-2 0-0 0-1 0-0 0-2 0-0 0-0 0-0 0-0	0-0 4-5 0-0 0-0 0-0 2-4 0-0 2-2 0-0 2-2 0-0 0-0 0-0	0 1 0 1 0 0 1 0 0 1 0 0 1 0 0 3	0 8 0 1 0 3 1 1 1 1 0 0 0	0 9 0 1 1 0 4 1 1 2 0 0 4	0 1 0 1 2 1 0 1 0 0 1 0 0 1 0	1 5 0 1 0 3 0 3 0 1 0 0 0 0	3 13 0 2 7 0 8 0 4 0 0 0 0 0 0	0 2 0 1 0 0 0 0 0 0 0 0 0 0 0 1 1	1 2 1 0 2 0 0 0 0 0 0 0 0 0 0 1 12	2 2 0 0 0 0 0 0 1 1 1 0 0 0 0 0 0 0 8 8	0 0 0 0 0 0 0 0 0 0 0 0 0 0 0 0 0 0 0	0 0 0 0 0 0 0 0 0 0 0 0 0 0 0 0 1 1 0 0 0 0	11 26 -9 9 1 0 12 -2 -4 -3 -1 -1	- GM	3PT% FT% FG% 3PT% FT%	4-13 7-10 21-56 5-25 10-13	30.8% 70% 37.5% 20.0% 76.9%
2 55 3 15 22 20 34 14 5 11 30 44 Tear	Umoja Gibson Elijah Harkless Alston Mason Ethan Chargois CJ Noland Rick Issanza Jacob Groves Bijan Cortes Marvin Johnson Akol Mavein Jake Moser Blake Seacat n	G	25:05 26:49 09:09 08:55 14:09 03:51 17:59 13:01 06:30 05:01 01:17	1-9 4-8 0-3 1-2 3-5 0-1 3-4 0-1 1-5 0-1 0-0 0-0 21-56	1-7 1-4 0-3 0-0 1-2 0-0 0-1 0-0 0-2 0-0 0-0 0-0 0-0	0-0 4-5 0-0 0-0 0-0 2-4 0-0 2-2 0-0 0-0 0-0 0-0 10-13	0 1 0 1 0 0 1 0 0 1 0 0 1 0 0 3 3 9	0 8 0 1 0 3 1 1 1 1 0 0 0	0 9 0 1 1 1 0 4 1 1 2 0 0 0 4 34	0 1 0 1 2 1 0 1 0 1 0 1 0 1 1 0 1 3	1 5 0 1 0 3 0 1 0 0 0 0 1 6	3 13 0 2 7 0 8 0 4 0 0 0 0 57	0 2 0 1 0 0 0 0 0 0 0 0 0 0 0 1 1	1 2 1 0 2 0 0 0 0 0 0 0 0 1 12 echr	2 2 0 0 0 1 1 1 0 0 0 0 0 0 0 0 0 0 0 0	0 0 0 0 0 0 0 0 0 0 0 0 0 0 0 0 0 2 Fou	0 0 0 0 0 0 0 0 0 0 0 0 0 0 0 0 1 0 0 0 1 0 0 0 1 0 0 0 1 0	11 26 -9 9 1 0 12 -2 -4 -3 -1 -1 17	- GM	3PT% FT% FG% 3PT% FT%	4-13 7-10 21-56 5-25 10-13	30.8% 70% 37.5% 20.0% 76.9%

40
40
57
5/

NORMAN (AP) — Tanner Groves buried a 3-pointer for the lead early in the second half and Oklahoma found the range and roared past Houston Baptist 57-40 on Wednesday night.

Elijah Harkless scored 13 points with nine rebounds and Jordan Goldwire scored 11 for Oklahoma.

The Sooners (5-1) trailed 27-22 at halftime after shooting 31% in the first 20 minutes, making just 9 of 29 shots, including 1-for-12 from 3-point distance. They shot 44% after halftime.

Houston Baptist (1-4), meanwhile, ended the first half shooting nearly 60%, sinking 11 of 19 shots but was held to just three field goals in 23 tries through the first 17 minutes of the second half.

Consecutive 3-pointers by Gibson and Tanner Groves ignited an 18-0 run that had the Sooners going from five points down to leading by 13 in just under seven minutes.

Zion Tordoff led Houston Baptist scoring nine of his 11 points in the first half.

est Scoring Run 10(1st 5:56) 9(1st 12:49)

ead Changes imes Tied

Time with Lead

Paint

Second Chance

				FG	3P	FT	B	ebou	nds	E	puls					Blo	cks			Shooti	ng By Pe	riod
NO	Name		Min	M-A	M-A	M-A	1	DR		1.1.1	FD	TP	AS	то	ST	BS	BA	+/-		FG%	11-23	47.8%
1	Jalen Hill	F	31:41	4-4	1-1	0-0	1	3	4	1	1	9	0	1	3	1	0	14	Ľ	3PT%	3-9	33.3%
35	Tanner Groves			4-6	0-1	1-2	2	2	4	2	3	9	2	1	Ő	0	1	0		FT%	3-4	75%
0	Jordan Goldwire	G	34:13	4-8	1-2	2-2	0	4	4	3	1	11	7	1	4	0	1	11	2nd	FG%	13-21	61.9%
2	Umoja Gibson	G	26:52	3-5	3-5	4-4	0	2	2	1	2	13	2	2	0	0	0	-6	_	3PT%	3-8	37.5%
55	Elijah Harkless	G	33:42	4-9	0-3	1-2	0	4	4	1	3	9	2	5	1	0	1	4		FT%	8-9	88.9%
22	CJ Noland		09:40	0-1	0-0	0-0	0	0	0	0	0	0	1	2	1	0	0	-4	GM	FG%	24-44	54.5%
14	Bijan Cortes		09:07	0-0	0-0	0-0	0	0	0	0	1	0	1	1	0	0	0	-6		3PT%	6-17	35.3%
34	Jacob Groves		10:31	1-4	0-2	0-0	0	1	1	2	0	2	0	1	0	0	0	-9		FT%	11-13	84.6%
15	Ethan Chargois		15:07	4-5	1-2	3-3	1	3	4	0	4	12	1	2	1	1	0	3		Dead	Ball Rebo	unds: 2,
3	Alston Mason		04:35	0-2	0-1	0-0	0	0	0	0	0	0	0	0	0	0	1	8				
Tea	n						1	2	3			0		3								
Tota	ls			24-44	6-17	11-13	5	21	26	10	15	65	16	19	10	2	4	3				
ICE	60		Ba	cord: 4-									10	echn	ical	Fou	s::N	ONE				
	62		ne	FG	3P	FT	Ro	bour	de	Fo	ule					Blo	rke			Shooti	ng By Pe	riod
NO	Name		Min	M-A	M-A			DR '		PF		TP	AS	то	ST	BS	BA	+/-		FG%	9-26	34.6%
21	C.J. Walker	F	23:25	2-3	1-1	0-0	0	3	3	3	1	5	1	2	1	2	0	5	Ľ.	3PT%	4-13	30.8%
34	Cheikh Mbacke Diong	F		0-2	0-0	0-0	3	4	7	1	1	0	0	3	0	1	0	-6		FT%	2-2	100%
2	Darius Perry	G	32:19	7-13	2-5	0-2	1	2	3	0	2	16	8	3	1	0	0	11	2nd	FG%	14-25	56.0%
13	Brandon Mahan	G	33:33	2-6	1-4	2-2	0	0	0	2	2	7	1	2	1	1	0	-1	~	3PT%	7-11	63.6%
22	Darin Green Jr.	G	30:14	6-13	5-10	0-0	0	1	1	3	1	17	2	0	2	0	0	-4		FT%	3-6	50%
11	Tyem Freeman		17:55	2-4	0-0	3-4	3	1	4	2	3	7	2	3	2	0	1	-2	GM	FG%	23-51	45.1%
20	Sean Mobley		09:05	0-1	0-1	0-0	0	2	2	0	0	0	0	0	0	0	0	-4		3PT%	11-24	45.8%
3	Isaiah Adams		06:15	0-2	0-1	0-0	0	0	0	0	0	0	0	2	0	0	0	-1		FT%	5-8	62.5%
0	Darius Johnson		07:41	1-1	0-0	0-0	0	0	0	з	0	2	0	0	1	0	0	-14		Dead	Ball Rebo	unds: 2,
24	Dre Fuller Jr.		07:09	1-1	0-0	0-0	0	1	1	1	0	2	0	1	0	0	0	0				
1	Tony Johnson Jr.		13:00	2-5	2-2	0-0	0	1	1	0	0	6	1	2	1	0	1	1				
	n						1	0	1			0		0								
Tea				23-51	11.24	5-8	8	15	23	15	10	62	15	18	9	4	2	-3				
	ls			23.21	11-2-4																	
	ls			20.01	11-24	10.01							Т	echn	ical	Foul	s::N	ONE				
Tea Tota	ls OKL		UCI		Points	12.21		ок		CE.						Foul		ONE				

GAME 7 | OKLAHOMA 65, UCF 62 (11/27/21 | ORLANDO, FLA.)

ORLANDO, Fla. (AP) — Umoja Gibson scored 13 points, Elijah Harkless hit a big jumper in the final
minute, and Oklahoma held off UCF 65-62 on Saturday.

34 14

11 OKL 28 37 12 UCF 24 38

OKL 28 37 65

Oklahoma led 63-54 after Tanner Groves made one of two free throws with 3:11 remaining in the second half. UCF quickly went on an 8-0 run as Darin Green Jr. hit a 3-pointer, Darius Perry made two free throws and Green made another 3-pointer.

Leading just 63-62 with 52 seconds left, Oklahoma worked the clock and Harkless connected for a 65-62 lead with 20 seconds to go. UCF struggled to find a shot on the ensuing possession and Tony Johnson Jr. missed in the paint with 2 seconds left. Harkless grabbed the rebound and time ran out.

Jordan Goldwire scored 12 points and Ethan Chargois 12 for the Sooners (6-1). Six players combined to score 63 of Oklahoma's 65 points.

Green led the Knights with 17 points, 15 of which came on 5 of 10 3-point shooting. Perry had 16 points and eight assists.

The Sooners made 55% from the field and UCF stayed close by making 11 of 24 3-pointers, shooting 45% overall.

The largest lead of the first half was a brief six-point advantage, 15-9, for the Sooners on the way to a 28-24 halftime edge. The Knights managed to keep it close despite shooting only 35% from the field.

GAME 8 | OKLAHOMA 74, #14 Florida (12/1/21 | NORMAN)

				FG	3P	FT	Re	bou	nds	Fo	uls					Blo	cks		Shooti	ng By Pe	eriod
NO.	Name		Min	M-A	M-A	M-A	OR	DR	тот	PF	FD	TP	AS	то	ST	BS	BA	+/-	1 st FG%	14-26	53.8%
4	Anthony Duruji	F	22:49	3-7	0-2	1-2	2	1	3	4	1	7	2	1	1	0	0	-14	3PT%	0-9	0.0%
12	Colin Castleton	F	29:48	5-9	0-1	4-5	3	8	11	3	5	14	1	6	1	4	0	-6	FT%	8-10	80%
0	Myreon Jones	G	39:39	2-7	1-6	0-0	0	1	1	4	1	5	0	1	1	0	0	-8	2 nd FG%	10-31	32.3%
22	Tyree Appleby	G	28:11	2-12	2-10	5-5	0	2	2	2	4	11	2	3	1	0	0	-9	3PT%	4-15	26.7%
23	Brandon McKissic	G	29:04	5-10	1-4	0-0	2	1	3	3	0	11	0	3	0	0	1	-8	FT%	7-8	87.5%
24	Phlandrous Fleming Jr.		31:13	6-11	0-1	5-6	1	5	6	0	5	17	1	0	2	1	0	4	GM FG%	24-57	42.1%
1	CJ Felder		13:34	1-1	0-0	0-0	0	5	5	1	1	2	1	2	1	1	0	6	3PT%	4-24	16.7%
Tear	n						1	1	2			0		0					FT%	15-18	83.3%
Tota	ls			24-57	4-24	15-18	9	24	33	17	17	67	7	16	7	6	1	-7	Dead	Ball Rebo	unds: 2,
Oklah	ioma - 74		Rec	ord: 7-	1							•	Те	echn	ical	Foul	s::N	ONE			
Oklah	ioma - 74		Rec	ord: 7- FG	1 3P	FT	Re	bou	nds	Fo	uls	тр			1	Foul				ng By Pe	eriod
	noma - 74 Name		Ree	FG M-A	-	M-A			nds тот	Fo	FD	TP			1			+/-		ng By Pe 15-30	
	Name Jalen Hill	F		FG	3P							TP			1	Blo	cks		Shooti		50.0%
NO.	Name Jalen Hill Tanner Groves	F	Min 33:46 27:16	FG M-A 6-8 8-11	3P M-A 0-1 2-3	M-A 6-7 2-5	OR	DR	тот 4 8	PF 2 3	FD	18 20	AS 4 2	TO 3 2	ST 0	Blo BS	cks BA 0 1	+/- 19 4	Shooti 1 st FG%	15-30	50.0% 28.6%
NO. 1 35 0	Name Jalen Hill Tanner Groves Jordan Goldwire	F	Min 33:46 27:16 34:08	FG M-A 6-8 8-11 4-10	3P M-A 0-1 2-3 0-2	M-A 6-7 2-5 0-0	OR 1 3 1	DR 3 5 1	тот 4 8 2	PF 2 3 2	FD 5 3	18 20 8	AS 4	TO 3 2 2	ST 0 0 3	Blo BS 0 1 0	скя ва 0 1 0	+/- 19 4 2	Shooti 1 st FG% 3PT%	15-30 2-7	50.0% 28.6% 100%
NO. 1 35 0 2	Name Jalen Hill Tanner Groves Jordan Goldwire Umoja Gibson	F G G	Min 33:46 27:16 34:08 33:30	FG M-A 6-8 8-11 4-10 5-12	3P M-A 0-1 2-3 0-2 1-4	M-A 6-7 2-5 0-0 4-4	OR 1 3 1 0	DR 3 5 1 4	тот 4 8 2 4	PF 2 3 2 2	FD 5 3 1 2	18 20 8 15	AS 4 2 4 1	TO 3 2 2 0	ST 0 0 3	Blo BS 0 1 0 0	cks BA 0 1 0 2	+/- 19 4 2 7	Shooti 1 st FG% 3PT% FT% 2 nd FG% 3PT%	15-30 2-7 5-5 13-27 2-7	50.0% 28.6% 100% 48.1% 28.6%
NO. 1 35 0 2 55	Name Jalen Hill Tanner Groves Jordan Goldwire Umoja Gibson Elijah Harkless	F	Min 33:46 27:16 34:08 33:30 29:16	FG M-A 6-8 8-11 4-10 5-12 2-8	3P M-A 0-1 2-3 0-2 1-4 1-3	M-A 6-7 2-5 0-0 4-4 2-3	OR 1 3 1 0 0	DR 3 5 1 4	тот 4 8 2 4 1	PF 2 3 2 2 2 2	FD 5 3 1 2 4	18 20 8 15 7	AS 4 2 4 1 2	TO 3 2 2 0 1	ST 0 0 3 1 4	Blo BS 0 1 0 0 0 0	cks BA 0 1 0 2 2	+/- 19 4 2 7 0	Shooti 1 st FG% 3PT% FT% 2 nd FG% 3PT% FT%	15-30 2-7 5-5 13-27 2-7 9-14	50.0% 28.6% 100% 48.1% 28.6% 64.3%
NO. 1 35 0 2 55 14	Name Jalen Hill Tanner Groves Jordan Goldwire Umoja Gibson Elijah Harkless Bijan Cortes	F G G	Min 33:46 27:16 34:08 33:30 29:16 05:52	FG M-A 6-8 8-11 4-10 5-12 2-8 0-1	3P M-A 0-1 2-3 0-2 1-4 1-3 0-0	M-A 6-7 2-5 0-0 4-4 2-3 0-0	OR 1 3 1 0 0 0	DR 3 5 1 4 1 1	TOT 4 8 2 4 1 1	PF 2 3 2 2 2 1	FD 5 3 1 2 4 0	18 20 8 15 7 0	AS 4 2 4 1 2 1	TO 3 2 2 0 1	ST 0 3 1 4 1	Blo BS 0 1 0 0 0 0 0	cks BA 0 1 0 2 2 0	+/- 19 4 2 7 0 5	Shooti 1 st FG% 3PT% FT% 2 nd FG% 3PT% FT% GM FG%	15-30 2-7 5-5 13-27 2-7 9-14 28-57	50.0% 28.6% 100% 48.1% 28.6% 64.3% 49.1%
NO. 1 35 0 2 55 14 15	Name Jalen Hill Tanner Groves Jordan Goldwire Umoja Gibson Elijah Harkless Bijan Cortes Ethan Chargois	F G G	Min 33:46 27:16 34:08 33:30 29:16 05:52 12:34	FG M-A 6-8 8-11 4-10 5-12 2-8 0-1 1-1	3P M-A 0-1 2-3 0-2 1-4 1-3 0-0 0-0	M-A 6-7 2-5 0-0 4-4 2-3 0-0 0-0	OR 1 3 1 0 0 0 0	DR 3 5 1 4 1 1 2	TOT 4 8 2 4 1 1 2	PF 2 3 2 2 1 3 3	FD 5 3 1 2 4 0 0	18 20 8 15 7 0 2	AS 4 2 4 1 2 1 0	TO 3 2 2 0 1 1 3	ST 0 3 1 4 1 1	Blo BS 0 1 0 0 0 0 0 0	cks BA 0 1 0 2 2	+/- 19 4 2 7 0 5 2	Shooti 1 st FG% 3PT% FT% 2 nd FG% 3PT% GM FG% 3PT%	15-30 2-7 5-5 13-27 2-7 9-14 28-57 4-14	50.0% 28.6% 100% 48.1% 28.6% 49.1% 28.6%
NO. 1 35 0 2 55 14 15 34	Name Jalen Hill Tanner Groves Jordan Goldwire Umoja Gibson Elijah Harkless Bijan Cortes Ethan Chargois Jacob Groves	F G G	Min 33:46 27:16 34:08 33:30 29:16 05:52 12:34 13:02	FG M-A 6-8 8-11 4-10 5-12 2-8 0-1 1-1 0-2	3P M-A 0-1 2-3 0-2 1-4 1-3 0-0 0-0 0-0 0-0	M-A 6-7 2-5 0-0 4-4 2-3 0-0 0-0 0-0 0-0	OR 1 3 1 0 0 0 0 0	DR 3 5 1 4 1 1 2 5	TOT 4 8 2 4 1 1 2 5	PF 2 3 2 2 1 3 2 1 3 2	FD 5 3 1 2 4 0 0 2	18 20 8 15 7 0 2 0	AS 4 2 4 1 2 1 0 0	TO 3 2 2 0 1 1 3 0	ST 0 0 3 1 4 1 1 0	Blo BS 0 1 0 0 0 0 0 0 0 0	cks BA 0 1 0 2 2 0 0 0 1	+/- 19 4 2 7 0 5 2 -10	Shooti 1 st FG% 3PT% FT% 2 nd FG% 3PT% FT% GM FG% 3PT% FT%	15-30 2-7 5-5 13-27 2-7 9-14 28-57 4-14 14-19	50.0% 28.6% 100% 48.1% 28.6% 64.3% 49.1% 28.6% 73.7%
NO. 1 35 0 2 55 14 15 34 22	Name Jalen Hill Tanner Groves Jordan Goldwire Umoja Gibson Elijah Harkless Bijan Cortes Ethan Chargois Jacob Groves CJ Noland	F G G	Min 33:46 27:16 34:08 33:30 29:16 05:52 12:34	FG M-A 6-8 8-11 4-10 5-12 2-8 0-1 1-1	3P M-A 0-1 2-3 0-2 1-4 1-3 0-0 0-0	M-A 6-7 2-5 0-0 4-4 2-3 0-0 0-0	OR 1 3 1 0 0 0 0 0 0 0 0 0	DR 3 5 1 4 1 1 2 5 1	TOT 4 8 2 4 1 1 2 5 1	PF 2 3 2 2 1 3 3	FD 5 3 1 2 4 0 0	18 20 8 15 7 0 2 0 4	AS 4 2 4 1 2 1 0	TO 3 2 2 0 1 1 3 0 0	ST 0 3 1 4 1 1	Blo BS 0 1 0 0 0 0 0 0	cks BA 0 1 0 2 2 0	+/- 19 4 2 7 0 5 2	Shooti 1 st FG% 3PT% FT% 2 nd FG% 3PT% FT% GM FG% 3PT% FT%	15-30 2-7 5-5 13-27 2-7 9-14 28-57 4-14	50.0% 28.6% 48.1% 28.6% 64.3% 49.1% 28.6% 73.7%
NO. 1 35 0 2 55 14 15 34	Name Jalen Hill Tanner Groves Jordan Goldwire Umoja Gibson Elijah Harkless Bijan Cortes Ethan Chargois Jacob Groves CJ Noland n	F G G	Min 33:46 27:16 34:08 33:30 29:16 05:52 12:34 13:02	FG M-A 6-8 8-11 4-10 5-12 2-8 0-1 1-1 0-2 2-4	3P M-A 0-1 2-3 0-2 1-4 1-3 0-0 0-0 0-0 0-0 0-1	M-A 6-7 2-5 0-0 4-4 2-3 0-0 0-0 0-0 0-0	OR 1 3 1 0 0 0 0 0	DR 3 5 1 4 1 1 2 5	TOT 4 8 2 4 1 1 2 5	PF 2 3 2 2 1 3 2 0	FD 5 3 1 2 4 0 0 2	18 20 8 15 7 0 2 0	AS 4 2 4 1 2 1 0 0	TO 3 2 2 0 1 1 3 0	ST 0 0 3 1 4 1 1 0	Blo BS 0 1 0 0 0 0 0 0 0 0	cks BA 0 1 0 2 2 0 0 0 1	+/- 19 4 2 7 0 5 2 -10	Shooti 1 st FG% 3PT% FT% 2 nd FG% 3PT% FT% GM FG% 3PT% FT%	15-30 2-7 5-5 13-27 2-7 9-14 28-57 4-14 14-19	50.0% 28.6% 48.1% 28.6% 64.3% 49.1% 28.6% 73.7%

	FLA	OKLA	Points from		OKLA		-		
Biggest lead	2 (2nd 15.54)	10 (1 st 15:05)		FLA	-	Period b	-		
			Turnovers	17	19		1st	2nd	TOT
Best Scoring Run	8(1 st 10:47)	9(1 st 17:36)	Paint	34	38	-		~	07
Lead Changes		6	Second Chance	5	6	FLA	36	31	67
Times Tied		7	Fast Breaks	2	10	OKLA	07	37	74
Time with Lead	01:21	34:07	Bench	19	6	UKLA	37	3/	/4

me Notes:Est Attendance: 7350

7

NORMAN (AP) — Tanner Groves scored 20 points to lead Oklahoma to a 74-67 victory over No. 14 Florida on Wednesday night.

Groves, a transfer from Eastern Washington, shot 8-of-11 and had eight rebounds.

Jalen Hill scored 18 points and Umoja Gibson added 15 for Oklahoma (7-1), which earned its biggest win yet under new coach Porter Moser. He picked up his 300th career coaching win after previous stops at Arkansas-Little Rock, Illinois State and Loyola Chicago.

Phlandrous Fleming Jr. scored 17 points and Colin Castleton added 14 points, 11 rebounds and four blocks for Florida (6-1).

The Sooners led 9-0 before the Gators scored on a free throw nearly four minutes into the game. The Gators committed five turnovers before making a shot.

Florida chipped away throughout the half and took the lead for the first time on three free throws by Tyree Appleby just over a minute before the break. Oklahoma recovered and led 37-36 at halftime.

A 3-pointer by Groves pushed the lead to seven with just under 6 minutes remaining, and Hill followed with a thunderous right-handed jam that gave the Sooners a 65-56 lead and prompted a Florida timeout.

Florida rallied, and a 3-pointer by Appleby cut Oklahoma's lead to 69-67 with about 2 minutes remaining. But Hill scored, was fouled and made the free throw to push the Sooners' lead back to five, and Oklahoma remained in control from there.

At halftime of Wednesday's game, Oklahoma recognized former head coach Lon Kruger, who announced his retirement after last season following a decade of service at OU and over 30 seasons as a college coach.

The Sooners return to Lloyd Noble Center Tuesday, Dec. 7 when they host Butler at 8 p.m. CT on ESPN 2.

GAME 9 I BUTLER 66, (RV/RV) OKLAHOMA 62 (12/7/21 I NORMAN)

| | | | FG | 3P | FT | D. | ahor
 | Inds
 | Ea | ouls
 | |
 | |
 | Blo | oko | | Shooti | ng By Pe | ariad |
|-----------------------------------|--|---|--|--|---|---
--
--|---|---
--
--|--
--
--|--|--
--|---|--|---|---|
| Name | | Min | M-A | M-A | M-A | | DR
 | TOT
 | | FD
 | ΤР | AS
 | то | ST
 | BS | BA | +/- | 1st FG% | 9-27 | 33.3% |
| Ty Groce | F | 20:27 | 1-2 | 1-2 | 0-0 | 0 | 0
 | 0
 | 3 | 1
 | 3 | 0
 | 1 | 0
 | 0 | 0 | -4 | 3PT% | 3-8 | 37.5% |
| Bryce Golden | F | 22:03 | 5-9 | 0-1 | 0-2 | 4 | 3
 | 7
 | 1 | 2
 | 10 | 1
 | 4 | 0
 | 0 | 0 | -7 | FT% | 0-2 | 0% |
| Aaron Thompson | G | 42:32 | 3-8 | 0-0 | 1-4 | 0 | 4
 | 4
 | 1 | 3
 | 7 | 3
 | 3 | 1
 | 0 | 1 | 8 | 2nd FG% | 14-31 | 45.2% |
| Jayden Taylor | G | 13:46 | 0-2 | 0-1 | 0-0 | 0 | 1
 | 1
 | 0 | 0
 | 0 | 0
 | 1 | 1
 | 0 | 1 | -10 | 3PT% | 3-10 | 30.0% |
| Jair Bolden | G | 22:19 | 1-8 | 1-5 | 0-0 | 1 | 4
 | 5
 | 0 | 3
 | 3 | 0
 | 0 | 1
 | 0 | 0 | -2 | FT% | 2-4 | 50% |
| D.J. Hughes | | 22:57 | 3-4 | 0-0 | 0-0 | 2 | 4
 | 6
 | 1 | 1
 | 6 | 0
 | 0 | 1
 | 0 | 0 | 11 | :OT FG% | 3-5 | 60.0% |
| Chuck Harris | | 35:26 | 10-21 | 4-7 | 2-2 | 0 | 6
 | 6
 | 2 | 3
 | 26 | 1
 | 0 | 1
 | 1 | 0 | 7 | 3PT% | 1-1 | 100.0% |
| Christian David | | 22:01 | 2-6 | 0-0 | 0-0 | 5 | 0
 | 5
 | 2 | 0
 | 4 | 0
 | 1 | 0
 | 0 | 0 | 11 | FT% | 5-6 | 83.3% |
| Simas Lukosius | | 21:01 | 1-3 | 1-3 | 4-4 | 1 | 5
 | 6
 | 1 | 5
 | 7 | 2
 | 1 | 1
 | 0 | 0 | 9 | GM FG% | 26-63 | 41.3% |
| Myles Wilmoth | | 02:28 | 0-0 | 0-0 | 0-0 | 0 | 0
 | 0
 | 0 | 0
 | 0 | 0
 | 0 | 0
 | 0 | 0 | -3 | 3PT% | 7-19 | 36.8% |
| 1 | | | | | | 2 | 1
 | 3
 | |
 | 0 |
 | 2 |
 | | | | FT% | 7-12 | 58.3% |
| s | | | 26-63 | 7-19 | 7-12 | 15 | 28
 | 43
 | 11 | 18
 | 66 | 7
 | 13 | 6
 | 1 | 2 | 4 | Dead | Ball Rebo | ounds: 2, 0 |
| | | | | | | |
 |
 | |
 | ΤР | AS
 | то | ST
 | | | +/- | | | |
| | | | M-A | M-A | M-A | OR | DR
 | тот
 | | FD
 | |
 | 10 |
 | BS | BA | T /- | 1 st FG% | 13-25 | 52.0% |
| | | | | | | 1 | 4
 | 5
 | | 2
 | 5 |
 | 2 | 0
 | 0 | 1 | 0 | 3PT% | 3-10 | 30.0% |
| | | | | | | |
 |
 | |
 | 10 |
 | |
 | | | | | 2-2 | 100% |
| | | | | | · · | |
 |
 | |
 | |
 | | ~
 | | | | | 9-24 | 37.5% |
| | | | | | | |
 |
 | |
 | |
 | |
 | | | | | 4-17 | 23.5% |
| | G | | | | | |
 |
 | |
 | |
 | |
 | | | | | | 33.3% |
| Ethan Chargois
C.I. Noland | | 08:25 | 1-1 | 0-0 | 0-0 | 1 | 3
 | 4
 | 2 | 0
 | 2 | 0
 | 1 | 2
 | 1 | 0 | -3 | :OT FG% | 3-7 | 42.9% |
| | | 16:47 | 2-4 | 0-1 | 2-2 | 0 | 5
 | 5
 | 0 | 2
 | 6
0 | 0
 | 2 | 1
 | 0 | 0 | -12 | 3PT% | 2-4
0-0 | 50.0%
0% |
| | | | | 0.0 | | |
 |
 | |
 | |
 | 0 | 0
 | 1 | 0 | 9 | FT% | | |
| Bijan Cortes | | 09:50 | 0-0 | 0-0 | 0-0 | 0 | 1
 | 1
 | |
 | | 0
 | 0 | 0
 | 0 | 0 | 0 | | | |
| Bijan Cortes
Jacob Groves | | | 0-0
2-4 | 0-0
1-3 | 0-0
0-0 | 1 | 2
 | 3
 | 0 | 0
 | 5 | 0
 | 0 | 0
 | 0 | Ō | 2 | GM FG% | 25-56 | 44.6% |
| Bijan Cortes
Jacob Groves | | 09:50 | 2-4 | 1-3 | 0-0 | 1 | 2
 | 3
 | 0 | 0
 | 5
0 | ÷
 | 2 |
 | | ÷ | | 3PT% | 25-56
9-31 | 44.6%
29.0% |
| Bijan Cortes
Jacob Groves | | 09:50 | | | ~ ~ | 1 | 2
 | 3
 | | 0
 | 5 | 14
 | 2
14 | 7
 | 2 | 1 | -4 | 3PT%
FT% | 25-56
9-31
3-5 | 44.6%
29.0%
60.0% |
| Bijan Cortes
Jacob Groves
s | | 09:50
10:06 | 2-4
25-56 | 1-3 | 0-0 | 1 | 2
 | 3
 | 0 | 0
 | 5
0 | 14
 | 2
14 | 7
 | 2 | 1 | | 3PT%
FT% | 25-56
9-31
3-5 | 44.6%
29.0% |
| Bijan Cortes
Jacob Groves
s | U
)T0:04) | 09:50
10:06 | 2-4
25-56 | 9-31 | 0-0 | 1 | 2
 | 3
2
30
 | 0 | 0
11
 | 5
0
62 | 14
T
 | 2
14
echr | 7
nical
 | 2 | 1
Is::N | -4
ONE | 3PT%
FT% | 25-56
9-31
3-5 | 44.6%
29.0%
60.0% |
| | Sryce Golden
Aaron Thompson
Aaron Thompson
Jair Bolden
Duck Harris
Chruck Harris
Chruck Harris
Chruck Harris
Christian David
Simas Lukoslus
Myles Wilmoth
Simas Lukoslus
Myles Wilmoth
Siman Galdwire
Jalen Hill
Tanrer Groves
Jordan Goldwire
Umöjä Gibson
Eijah Harkless | Bryce Golden F Granon Thompson G Aaron Thompson G Gara Bolden G Gara Bolden G Gara Bolden G Chuck Harris Chuck Harris Chuck Harris Chuck Harris Chuck Harris Myles Wilmoth G Jaden Hill F Tanner Groves F Jaden Hill F Tanner Groves F Jordan Goldwire G Umoig Gibson G G Umoig Gibson G G Gibson G G | Bryce Golden F 22:03 Aaron Thompson G 42:32 Aaron Thompson G 42:32 Jair Bolden G 13:46 Jair Bolden 22:57 5 Druck Harris 35:26 5 Christian David 22:101 1 Simas Lukosius 21:011 02:28 Imma - 62 Rer Name Name Min Jalen Hill F 36:24 Tordan Goldwire G 37:39 Jurioga Gibson G 35:25 | Bryce Golden F 22:03 5:9 Aaron Thompson G 42:32 3:8 Aaron Thompson G 13:46 0:2 Jar Bolden G 22:7 3:4 Dub, Hughes 22:57 3:4 0:2 Jar Bolden G 22:10 1:6 Druck Harris 35:26 10:21 2:6 Simas Lukosius 21:01 1:3 4 Myles Wilmoth 02:28 0:0 9 s 26:63 10:21 1:3 ma • 62 Recort: 74 1:3 1:4 Jalen Hill F 3:62:4 2:6:63 Tanner Grouve M M A Jalen Hill F 3:62:4 2:6:33 Urnigi Gibbson G 3:52:5 3:1 Urnigi Gibbson G 3:55:5 3:1 | Bryce Golden F 22:03 5-9 0-1 Aaron Thompson G 42:32 3-8 0-0 Jar Bolden G 12:346 0-2 0-1 Jar Bolden G 22:19 1-8 1-5 Jult Bybe 22:57 3-4 0-0 Scatt 0.21 1-6 0-0 Scatt 0.22 1-2 1-6 0-0 Scatt 0.22 1-2 1-0 1-3 1-3 Scatt 0.21 2-6 0-0 0-0 0-0 0-0 Scatt 0.22 0.0 0-0 | Bryce Golden F 22:03 5-9 0-1 0-2 Aaron Thompson G 42:32 3-8 0-0 1.4 Aaron Thompson G 13:46 0-2 0-1 0-0 Jar Bolden G 22:19 1-8 1-5 0-0 Jar Bolden G 22:19 1-8 1-5 0-0 Dub Hughes 22:57 3-4 0-0 0-0 Christian David 22:01 1-3 1-3 4-4 Myles Wilmoth 02:28 0-0 0-0 0-0 Sa 26:63 7:19 7:12 ma- 62 Record: 7-2 1-3 1-3 4-4 Jalen Hill F 6:24 2.6 0-2 1-2 Tanner Grover F 96:33 4-7 2.4 0-0 Unsign Expect F 36:34 4-9 2.5 0-1 Unsign Expect F 86:34 4-7 2.4 0-2 2.4 | Bryce Golden F 22:03 5.9 0-1 0-2 4 Araron Thompson G 42:32 3-8 0-0 1-4 0 Jara Bolden G 13:46 0-2 0-1 0-0 0 Jair Bolden G 21:47 1-8 1-5 0-0 1 Jair Bolden G 22:19 1-8 1-5 0-0 1 0-0 0 Dublighes 22:57 3-4 0-0 0-0 0 0-0 2 Druck Harris 35:26 10-21 4-7 2-2 0-0 0-0 0-0 5 Simas Lukosius 21:01 1.3 1.3 4.4 1 1 1.4 4 1 Myles Wilmoth 02:28 0-0 0 0-0 0 0 0 0 0 0 0 0 0 0 0 0 0 0 0 0 0 0 0 <t< td=""><td>Bryce Golden F 22:03 5.9 0.1 1.2 4 3 Aaron Thompson 6 42:32 3.8 0.0 1.4 0 4 3 Aaron Thompson G 12:48 0.4 0.0 0.4 1.4 0.0 0 1.4 0.4 3 Jair Bolden G 12:48 0.2 1.8 1.5 0.0 0.0 1.4 1.4 Dub Hughes 22:57 3.4 0.0 0.2 1.4 4 2.0 1.4 4 2.0 1.4 4 2.0 1.4 4 2.0 1.4 4 2.0 1.4 4 2.0 1.4 1.0 1.3 1.3 1.4 1.5 0.0</td><td>Bryce Golden F 22:03 5.9 0.4 0.2 4 3 7 Aaron Thompson G 42:32 3.8 0.0 1.4 0 0.4 3 7 Aaron Thompson G 13:46 0.2 0.1 1.4 0.4 3 7 Jar Bolden G 13:46 0.2 0.1 0.0 0.4 1 1 Jar Bolden G 22:19 1.8 1.5 0.0 1.4 4 5 Christian David 22:01 1.3 1.3 4.4 7 2.2 0 6 6 Name Lukosius 21:01 1.3 1.3 4.4 1 5 6 Minoth 02:28 0.0 0.0 0.0 0</td></t<> <td>Bryce Golden F 2203 5-9 0-1 0-2 4 3 7 1 Aaron Thompson G 42-32 3-8 0-0 1-4 0 4 4 1 1 Jare Dolden G 12-34 0-2 0-1 0 0 1 1 0 Jare Bolden G 22-19 1-8 1-5 0-0 1 4 6 1 Dub Hughes 22-57 3-4 0-0 0 0 0 6 6 2 Stristan David 22-01 1-8 1-4 7 0<td>Bryce Golden F 2233 5-6 0-1 0-2 4 3 7 1 2 Aaron Thompson G 42.32 3-8 0-0 1-4 0 4 4 1 1 3 Aaron Thompson G 13.46 0-2 0-1 0-0 1 4 4 1 0 0 Jar Bolden G 22:19 1-8 1.5 0-0 1 4 5 0 1 1 0 0 1 1 0 0 1 1 0 0 1 1 0 0 1 1 0 0 1 1 0 0 0 1 1 0 0 0 1 1 0</td><td>Bryce
Golden F 2233 5.9 0.1 0.2 4 3 7 1 2 10 Aaron Thompson G 42.32 3.8 0.0 1.4 0 4 4 1 3 7 1 2 10 Aaron Thompson G 42.46 0.2 0.1 0.4 0 1 0 0 0 1 1 0 0 1 1 0 0 1 1 0 0 1 1 0 0 0 1 1 0 0 0 1 1 0 0 0 1 1 0 <t< td=""><td>Bryce Golden F 22:03 5.9 0.1 0.2 4 3 7 1 2 10 1 Aaron Thompson 6 42:32 3-8 0-0 1-4 0 4 4 1 3 7 1 2 10 1 Aaron Thompson 6 42:32 3-8 0-0 1-4 0 4 4 1 3 7 3 0 0 0 1 1 0 0 0 0 1 4 5 0 3 3 0 0 0 1 4 5 0 3 3 0 <</td><td>Bryos Golden F 22:03 5-9 0-1 0-2 4 3 7 1 2 10 1 4 Araon Thompson G 42:32 3-8 0-0 1-4 0 4 4 1 3 7 3 3 Araon Thompson G 42:32 3-8 0-0 1-4 0 0 0 0 0 1 1 0 0 0 1 1 0 0 0 1 1 0 0 0 1 1 5 0 1 1 5 0 <t< td=""><td>Bryos Goden F 22.03 5-9 0-1 0-2 4 3 7 1 2 10 1 4 0 Araon Thompson G 42.32 3-8 0-1 0-2 4 3 7 1 2 10 1 4 0 Araon Thompson G 14.346 0-2 0-1 1-4 0 4 1 1 0 0 0 0 0 0 0 0 1 <</td><td>Bryce Golden F 22.03 5.9 01 0.2 4 3 7 1 2 10 1 4 0 0 Aaron Thompson G 42.32 3.8 0-1 0 0 1 1 4 1 3 7 3 3 1 0 0 Aaron Thompson G 13.46 0.2 0-1 0 0 1 1 0 0 0 1 1 0 0 0 1 1 0 0 0 1 1 0 0 0 1 1 0 0 0 1 1 0 0 0 0 0 0 0 0 0 0 0 0 1 1 0</td><td>Bryce Golden F 22:03 5-9 0-1 0-2 4 3 7 1 2 10 1 4 0 0 0 0 Aaron Thompson G 4:3:3 7 1 2 10 1 4 1 3 7 3 3 1 0 0 0 1 1 0 1 0</td><td>Bryon Golden F 22.03 5-9 0-1 0-2 4 3 7 1 2 10 1 4 0 0 0 0 0 1 4 3 7 1 2 10 1 4 0 0 0 0 0 1 1 0 1 0 1 7 3 3 1 0 1 0 1 0 1 0 1 0 1 0 1 0 1 1 0 1 1 0 1 1 0 1 1 0 1 1 0 1 1 0 1 1 0 1 1 0 1 1 0 1 1 0 1 1 1 1 1 1 1 1 1 1 1 1 1 1 1 1 <th1< th=""> 1 <th1< th=""> <th1< th=""></th1<></th1<></th1<></td><td>Bryos Golden F 22.03 5.9 0.1 0.2 4 3 7 1 2 10 1 4 0 0 0 7 TTS-
gate Action Thompson 0 0.4 0.4 4 1 3 7 1 2 10 1 4 0 0 0 7 7 7 3 3 1 1 0 1 8 9</td><td>Bryce Golden F 22:03 5-9 6-1 0-2 4 3 7 1 2 10 1 4 0 0 0 0 7 7 3 3 1 0 1 4 0 1 1 0 1 0 1 0 1 0 1 0 1 1 0 1 1 0 1 1 0 1 1 0 1 1 0 1 0 0 2 1</td></t<></td></t<></td></td> | Bryce Golden F 22:03 5.9 0.1 1.2 4 3 Aaron Thompson 6 42:32 3.8 0.0 1.4 0 4 3 Aaron Thompson G 12:48 0.4 0.0 0.4 1.4 0.0 0 1.4
0.4 3 Jair Bolden G 12:48 0.2 1.8 1.5 0.0 0.0 1.4 1.4 Dub Hughes 22:57 3.4 0.0 0.2 1.4 4 2.0 1.4 4 2.0 1.4 4 2.0 1.4 4 2.0 1.4 4 2.0 1.4 4 2.0 1.4 1.0 1.3 1.3 1.4 1.5 0.0 | Bryce Golden F 22:03 5.9 0.4 0.2 4 3 7 Aaron Thompson G 42:32 3.8 0.0 1.4 0 0.4 3 7 Aaron Thompson G 13:46 0.2 0.1 1.4 0.4 3 7 Jar Bolden G 13:46 0.2 0.1 0.0 0.4 1 1 Jar Bolden G 22:19 1.8 1.5 0.0 1.4 4 5 Christian David 22:01 1.3 1.3 4.4 7 2.2 0 6 6 Name Lukosius 21:01 1.3 1.3 4.4 1 5 6 Minoth 02:28 0.0 0.0 0.0 0 | Bryce Golden F 2203 5-9 0-1 0-2 4 3 7 1 Aaron Thompson G 42-32 3-8 0-0 1-4 0 4 4 1 1 Jare Dolden G 12-34 0-2 0-1 0 0 1 1 0 Jare Bolden G 22-19 1-8 1-5 0-0 1 4 6 1 Dub Hughes 22-57 3-4 0-0 0 0 0 6 6 2 Stristan David 22-01 1-8 1-4 7 0 <td>Bryce Golden F 2233 5-6 0-1 0-2 4 3 7 1 2 Aaron Thompson G 42.32 3-8 0-0 1-4 0 4 4 1 1 3 Aaron Thompson G 13.46 0-2 0-1 0-0 1 4 4 1 0 0 Jar Bolden G 22:19 1-8 1.5 0-0 1 4 5 0 1 1 0 0 1 1 0 0 1 1 0 0 1 1 0 0 1 1 0 0 1 1 0 0 0 1 1 0 0 0 1 1 0</td> <td>Bryce Golden F 2233 5.9 0.1 0.2 4 3 7 1 2 10 Aaron Thompson G 42.32 3.8 0.0 1.4 0 4 4 1 3 7 1 2 10 Aaron Thompson G 42.46 0.2 0.1 0.4 0 1 0 0 0 1 1 0 0 1 1 0 0 1 1 0 0 1 1 0 0 0 1 1 0 0 0 1 1 0 0 0 1 1 0 <t< td=""><td>Bryce Golden F 22:03 5.9 0.1 0.2 4 3 7 1 2 10 1 Aaron Thompson 6 42:32 3-8 0-0 1-4 0 4 4 1 3 7 1 2 10 1 Aaron Thompson 6 42:32 3-8 0-0 1-4 0 4 4 1 3 7 3 0 0 0 1 1 0 0 0 0 1 4 5 0 3 3 0 0 0 1 4 5 0 3 3 0 <</td><td>Bryos Golden F 22:03 5-9 0-1 0-2 4 3 7 1 2 10 1 4 Araon Thompson G 42:32 3-8 0-0 1-4 0 4 4 1 3 7 3 3 Araon Thompson G 42:32 3-8 0-0 1-4 0 0 0 0 0 1 1 0 0 0 1 1 0 0 0 1 1 0 0 0 1 1 5 0 1 1 5 0 <t< td=""><td>Bryos Goden F 22.03 5-9 0-1 0-2 4 3 7 1 2 10 1 4 0 Araon Thompson G 42.32 3-8 0-1 0-2 4 3 7 1 2 10 1 4 0 Araon Thompson G 14.346 0-2 0-1 1-4 0 4 1 1 0 0 0 0 0 0 0 0 1 <</td><td>Bryce Golden F 22.03 5.9 01 0.2 4 3 7 1 2 10 1 4 0 0 Aaron Thompson G 42.32 3.8 0-1 0 0 1 1 4 1 3 7 3 3 1 0 0 Aaron Thompson G 13.46 0.2 0-1 0 0 1 1 0 0 0 1 1 0 0 0 1 1 0 0 0 1 1 0 0 0 1 1 0 0 0 1 1 0 0 0 0 0 0 0 0 0 0 0 0 1 1 0</td><td>Bryce Golden F 22:03 5-9 0-1 0-2 4 3 7 1 2 10 1 4 0 0 0 0 Aaron Thompson G 4:3:3 7 1 2 10 1 4 1 3 7 3 3 1 0 0 0 1 1 0 1 0 0 0 0 0
 0 0</td><td>Bryon Golden F 22.03 5-9 0-1 0-2 4 3 7 1 2 10 1 4 0 0 0 0 0 1 4 3 7 1 2 10 1 4 0 0 0 0 0 1 1 0 1 0 1 7 3 3 1 0 1 0 1 0 1 0 1 0 1 0 1 0 1 1 0 1 1 0 1 1 0 1 1 0 1 1 0 1 1 0 1 1 0 1 1 0 1 1 0 1 1 0 1 1 1 1 1 1 1 1 1 1 1 1 1 1 1 1 <th1< th=""> 1 <th1< th=""> <th1< th=""></th1<></th1<></th1<></td><td>Bryos Golden F 22.03 5.9 0.1 0.2 4 3 7 1 2 10 1 4 0 0 0 7 TTS-
gate Action Thompson 0 0.4 0.4 4 1 3 7 1 2 10 1 4 0 0 0 7 7 7 3 3 1 1 0 1 8 9</td><td>Bryce Golden F 22:03 5-9 6-1 0-2 4 3 7 1 2 10 1 4 0 0 0 0 7 7 3 3 1 0 1 4 0 1 1 0 1 0 1 0 1 0 1 0 1 1 0 1 1 0 1 1 0 1 1 0 1 1 0 1 0 0 2 1</td></t<></td></t<></td> | Bryce Golden F 2233 5-6 0-1 0-2 4 3 7 1 2 Aaron Thompson G 42.32 3-8 0-0 1-4 0 4 4 1 1 3 Aaron Thompson G 13.46 0-2 0-1 0-0 1 4 4 1 0 0 Jar Bolden G 22:19 1-8 1.5 0-0 1 4 5 0 1 1 0 0 1 1 0 0 1 1 0 0 1 1 0 0 1 1 0 0 1 1 0 0 0 1 1 0 0 0 1 1 0 | Bryce Golden F 2233 5.9 0.1 0.2 4 3 7 1 2 10 Aaron Thompson G 42.32 3.8 0.0 1.4 0 4 4 1 3 7 1 2 10 Aaron Thompson G 42.46 0.2 0.1 0.4 0 1 0 0 0 1 1 0 0 1 1 0 0 1 1 0 0 1 1 0 0 0 1 1 0 0 0 1 1 0 0 0 1 1 0 <t< td=""><td>Bryce Golden F 22:03 5.9 0.1 0.2 4 3 7 1 2 10 1 Aaron Thompson 6 42:32 3-8 0-0 1-4 0 4 4 1 3 7 1 2 10 1 Aaron Thompson 6 42:32 3-8 0-0 1-4 0 4 4 1 3 7 3 0 0 0 1 1 0 0 0 0 1 4 5 0 3 3 0 0 0 1 4 5 0 3 3 0 <</td><td>Bryos Golden F 22:03 5-9 0-1 0-2 4 3 7 1 2 10 1 4 Araon Thompson G 42:32 3-8 0-0 1-4 0 4 4 1 3 7 3 3 Araon Thompson G 42:32 3-8 0-0 1-4 0 0 0 0 0 1 1 0 0 0 1 1 0 0 0 1 1 0 0 0 1 1 5 0 1 1 5 0 <t< td=""><td>Bryos Goden F 22.03 5-9 0-1 0-2 4 3 7 1 2 10 1 4 0 Araon Thompson G 42.32 3-8 0-1 0-2 4 3 7 1 2 10 1 4 0 Araon Thompson G 14.346 0-2 0-1 1-4 0 4 1 1 0 0 0 0 0 0 0 0 1 <</td><td>Bryce Golden F 22.03 5.9 01 0.2 4 3 7 1 2 10 1 4 0 0 Aaron Thompson G 42.32 3.8 0-1 0 0 1 1 4 1 3 7 3 3 1 0 0 Aaron Thompson G 13.46 0.2 0-1 0 0 1 1 0 0 0 1 1 0 0 0 1 1 0 0 0 1 1 0 0 0 1 1 0 0 0 1 1 0 0 0 0 0 0 0 0 0 0 0
 0 1 1 0</td><td>Bryce Golden F 22:03 5-9 0-1 0-2 4 3 7 1 2 10 1 4 0 0 0 0 Aaron Thompson G 4:3:3 7 1 2 10 1 4 1 3 7 3 3 1 0 0 0 1 1 0 1 0</td><td>Bryon Golden F 22.03 5-9 0-1 0-2 4 3 7 1 2 10 1 4 0 0 0 0 0 1 4 3 7 1 2 10 1 4 0 0 0 0 0 1 1 0 1 0 1 7 3 3 1 0 1 0 1 0 1 0 1 0 1 0 1 0 1 1 0 1 1 0 1 1 0 1 1 0 1 1 0 1 1 0 1 1 0 1 1 0 1 1 0 1 1 0 1 1 1 1 1 1 1 1 1 1 1 1 1 1 1 1 <th1< th=""> 1 <th1< th=""> <th1< th=""></th1<></th1<></th1<></td><td>Bryos Golden F 22.03 5.9 0.1 0.2 4 3 7 1 2 10 1 4 0 0 0 7 TTS-
gate Action Thompson 0 0.4 0.4 4 1 3 7 1 2 10 1 4 0 0 0 7 7 7 3 3 1 1 0 1 8 9</td><td>Bryce Golden F 22:03 5-9 6-1 0-2 4 3 7 1 2 10 1 4 0 0 0 0 7 7 3 3 1 0 1 4 0 1 1 0 1 0 1 0 1 0 1 0 1 1 0 1 1 0 1 1 0 1 1 0 1 1 0 1 0 0 2 1</td></t<></td></t<> | Bryce Golden F 22:03 5.9 0.1 0.2 4 3 7 1 2 10 1 Aaron Thompson 6 42:32 3-8 0-0 1-4 0 4 4 1 3 7 1 2 10 1 Aaron Thompson 6 42:32 3-8 0-0 1-4 0 4 4 1 3 7 3 0 0 0 1 1 0 0 0 0 1 4 5 0 3 3 0 0 0 1 4 5 0 3 3 0 < | Bryos Golden F 22:03 5-9 0-1 0-2 4 3 7 1 2 10 1 4 Araon Thompson G 42:32 3-8 0-0 1-4 0 4 4 1 3 7 3 3 Araon Thompson G 42:32 3-8 0-0 1-4 0 0 0 0 0 1 1 0 0 0 1 1 0 0 0 1 1 0 0 0 1 1 5 0 1 1 5 0 <t< td=""><td>Bryos Goden F 22.03 5-9 0-1 0-2 4 3 7 1 2 10 1 4 0 Araon Thompson G 42.32 3-8 0-1 0-2 4 3 7 1 2 10 1 4 0 Araon Thompson G 14.346 0-2 0-1 1-4 0 4 1 1 0 0 0 0 0 0 0 0 1 <</td><td>Bryce Golden F 22.03 5.9 01 0.2 4 3 7 1 2 10 1 4 0 0 Aaron Thompson G 42.32 3.8 0-1 0 0 1 1 4 1 3 7 3 3 1 0 0 Aaron Thompson G 13.46 0.2 0-1 0 0 1 1 0 0 0 1 1 0 0 0 1 1 0 0 0 1 1 0 0 0 1 1 0 0 0 1 1 0 0 0 0 0 0 0 0 0 0 0 0 1 1 0</td><td>Bryce Golden F 22:03 5-9 0-1 0-2 4 3 7 1 2 10 1 4 0 0 0 0 Aaron Thompson G 4:3:3 7 1 2 10 1 4 1 3 7 3 3 1 0 0 0 1 1 0 1 0</td><td>Bryon Golden F 22.03 5-9 0-1 0-2 4 3 7 1 2 10 1
 4 0 0 0 0 0 1 4 3 7 1 2 10 1 4 0 0 0 0 0 1 1 0 1 0 1 7 3 3 1 0 1 0 1 0 1 0 1 0 1 0 1 0 1 1 0 1 1 0 1 1 0 1 1 0 1 1 0 1 1 0 1 1 0 1 1 0 1 1 0 1 1 0 1 1 1 1 1 1 1 1 1 1 1 1 1 1 1 1 <th1< th=""> 1 <th1< th=""> <th1< th=""></th1<></th1<></th1<></td><td>Bryos Golden F 22.03 5.9 0.1 0.2 4 3 7 1 2 10 1 4 0 0 0 7 TTS-
gate Action Thompson 0 0.4 0.4 4 1 3 7 1 2 10 1 4 0 0 0 7 7 7 3 3 1 1 0 1 8 9</td><td>Bryce Golden F 22:03 5-9 6-1 0-2 4 3 7 1 2 10 1 4 0 0 0 0 7 7 3 3 1 0 1 4 0 1 1 0 1 0 1 0 1 0 1 0 1 1 0 1 1 0 1 1 0 1 1 0 1 1 0 1 0 0 2 1</td></t<> | Bryos Goden F 22.03 5-9 0-1 0-2 4 3 7 1 2 10 1 4 0 Araon Thompson G 42.32 3-8 0-1 0-2 4 3 7 1 2 10 1 4 0 Araon Thompson G 14.346 0-2 0-1 1-4 0 4 1 1 0 0 0 0 0 0 0 0 1 < | Bryce Golden F 22.03 5.9 01 0.2 4 3 7 1 2 10 1 4 0 0 Aaron Thompson G 42.32 3.8 0-1 0 0 1 1 4 1 3 7 3 3 1 0 0 Aaron Thompson G 13.46 0.2 0-1 0 0 1 1 0 0 0 1 1 0 0 0 1 1 0 0 0 1 1 0 0 0 1 1 0 0 0 1 1 0 0 0 0 0 0 0 0 0 0 0 0 1 1 0 | Bryce Golden F 22:03 5-9 0-1 0-2 4 3 7 1 2 10 1 4 0 0 0 0 Aaron Thompson G 4:3:3 7 1 2 10 1 4 1 3 7 3 3 1 0 0 0 1 1 0 1 0 | Bryon Golden F 22.03 5-9 0-1 0-2 4 3 7 1 2 10 1 4 0 0 0 0 0 1 4 3 7 1 2 10 1 4 0 0 0 0 0 1 1 0 1 0 1 7 3 3 1 0 1 0 1 0 1 0 1 0 1 0 1 0 1 1 0 1 1 0 1 1 0 1 1 0 1 1 0 1 1 0 1 1 0 1 1 0 1 1 0 1 1 0 1 1 1 1 1 1 1 1 1 1 1 1 1 1 1 1 <th1< th=""> 1 <th1< th=""> <th1< th=""></th1<></th1<></th1<> | Bryos Golden F 22.03 5.9 0.1 0.2 4 3 7 1 2 10 1 4 0 0 0 7 TTS-
gate Action Thompson 0 0.4 0.4 4 1 3 7 1 2 10 1 4 0 0 0 7 7 7 3 3 1 1 0 1 8 9 | Bryce Golden F 22:03 5-9 6-1 0-2 4 3 7 1 2 10 1 4 0 0 0 0 7 7 3 3 1 0 1 4 0 1 1 0 1 0 1 0 1 0 1 0 1 1 0 1 1 0 1 1 0 1 1 0 1 1 0 1 0 0 2 1 |

Dimmont load	et OT	nd	i olinta irolli	50	OKLA	Period	Dy	Peric	a sc	oring
		13 (2 nd 14:43)	Turnovers	13	10		1st	2nd	OT1	TOT
Best Scoring Run	11(2 nd 0:21)	8(1 st 9:20)	Paint	34	28					
Lead Changes		5	Second Chance	10	3	BU	21	33	12	66
Times Tied		5	Fast Breaks	7	8	OKLA	21	23	8	62
Time with Lead	03:14	37:28	Bench	43	13	UKLA	31	23	0	02

NORMAN (AP) — Chuck Harris buried a 3 to take the lead and Simas Lukosius grabbed a clutch defensive rebound and hit a pair of free throws with 12 seconds left to give Butler a 66-62 overtime win over Oklahoma in a Big East/Big 12 Battle Tuesday night.

Elijah Harkless and Jordan Goldwire each hit 3-pointers to put the Sooners up, 62-58 with 1:38 to play. D.J. Hughes got a tip-in and Harris stepped behind a screen and drilled an open 3 with :35 left to give the Bulldogs the lead. Harkless drove for a layup that rolled off the rim and Lukosius grabbed the rebound. The freshman from Lithuania hit both free throws for a three-point lead and Aaron Thompson rebounded Umoja Gibson's missed 3 and hit one of two from the line to set the final margin.

C.J. Noland scored with 13:14 left in regulation to put Oklahoma up, 41-28, but Butler battled back, using a 9-0 run capped by a Harris trey to cut the deficit to 44-41 midway through the half. After Jacob Groves hit a jumper and a 3, Butler went on an 11-0 run that included a Lukosius 3 for the lead and a Harris jumper for a 52-49 lead with :22 left. Goldwire got Oklahoma within one and Lukosius answered with two free throws before Harkless buried a 3 with :02 left to force overtime.

Harris finished with a season-high 26 points, hitting 4 of 7 from deep, to lead Butler (6-3). Bryce Golden added 10 points and grabbed seven boards.

Harkless finished with 16 points and Goldwire and Tanner Groves each added another 10 for Oklahoma (7-2), which had its 26-game home win streak against nonconference opponents snapped.

2021-22 OKLAHOMA MEN'S BASKETBALL ROSTER

NUMERICAL

No.	Name	Pos.	CI.	Ht.	Wt.	Hometown (Last School)
0	Jordan Goldwire	G	Sr.#	6-3	194	Norcross, Ga. (Duke)
1	Jalen Hill**	F	Jr.	6-6	218	Las Vegas, Nev. (Clark HS)
2	Umoja Gibson*	G	Sr.	6-1	169	Waco, Texas (North Texas)
3	Alston Mason	G	Fr.	6-2	169	Overland Park, Kan. (Blue Valley Northwest HS)
5	Marvin Johnson	G	Sr.#	6-5	184	Ardmore, Okla. (Eastern Illinois)
11	Akol Mawein	F	Jr.	6-8	221	Sydney, Australia (Navarro [Texas] College)
14	Bijan Cortes	G	Fr.	6-3	194	Kingfisher, Okla. (Kingfisher HS)
15	Ethan Chargois	F/C	Sr.#	6-9	231	Tulsa, Okla. (SMU)
20	Rick Issanza*	С	R-So.	7-1	230	Kinshasha, Congo (Bella Vista Prep [Ariz.])
22	C.J. Noland	G	Fr.	6-2	229	Waxahachie, Texas (Waxahachie HS)
30	Jake Moser^	G	Fr.	6-3	187	Norman, Okla. (Loyola Academy [III.])
34	Jacob Groves	F	Jr.	6-9	210	Spokane, Wash. (Eastern Washington)
35	Tanner Groves	F/C	Sr.	6-10	235	Spokane, Wash. (Eastern Washington)
44	Blake Seacat^**	G	Jr.	6-4	201	Tulsa, Okla. (Jenks HS)
55	Elijah Harkless*	G	Sr.	6-3	194	San Bernardino, Calif. (Cal State Northridge)

ALPHABETICAL

No.	Name	Pos.	CI.	Ht.	Wt.	Hometown (Last School)
15	Ethan Chargois	F/C	Sr.#	6-9	231	Tulsa, Okla. (SMU)
14	Bijan Cortes	G	Fr.	6-3	194	Kingfisher, Okla. (Kingfisher HS)
2	Umoja Gibson*	G	Sr.	6-1	169	Waco, Texas (North Texas)
0	Jordan Goldwire	G	Sr.#	6-3	194	Norcross, Ga. (Duke)
34	Jacob Groves	F	Jr.	6-9	210	Spokane, Wash. (Eastern Washington)
35	Tanner Groves	F/C	Sr.	6-10	235	Spokane, Wash. (Eastern Washington)
55	Elijah Harkless*	G	Sr.	6-3	194	San Bernardino, Calif. (Cal State Northridge)
1	Jalen Hill**	F	Jr.	6-6	218	Las Vegas, Nev. (Clark HS)
20	Rick Issanza*	С	R-So.	7-1	230	Kinshasha, Congo (Bella Vista Prep [Ariz.])
5	Marvin Johnson	G	Sr.#	6-5	184	Ardmore, Okla. (Eastern Illinois)
3	Alston Mason	G	Fr.	6-2	169	Overland Park, Kan. (Blue Valley Northwest HS)
11	Akol Mawein	F	Jr.	6-8	221	Sydney, Australia (Navarro [Texas] College)
30	Jake Moser^	G	Fr.	6-3	187	Norman, Okla. (Loyola Academy [III.])
22	C.J. Noland	G	Fr.	6-2	229	Waxahachie, Texas (Waxahachie HS)
44	Blake Seacat^**	G	Jr.	6-4	201	Tulsa, Okla. (Jenks HS)

* Letters earned at Oklahoma

"Super senior" (was also a senior in 2020-21)

^ Walk-on

STAFF


Head Coach: Porter Moser (Creighton '90) Associate Head Coach: David Patrick (UL Lafayette '00) Associate Head Coach: K.T. Turner (Oklahoma City '03) Assistant Coach: Emanuel Dildy (Eastern Illinois '05) Director of Operations: Mike Shepherd (Kansas State '92) Special Assistant to the Head Coach and Director of Scouting: Matt Gordon (Illinois State '06) Director of Video Operations and Player Development: Clayton Custer (Loyola Chicago '18) Strength and Performance Coach: Bryce Daub (Central Washington '08)

Athletic Trainer: Robert Fulton (West Texas A&M '00)

PRONUNCIATION GUIDE

Ethan **Chargois**: SHAG-waw **Bijan Cortes**: BEE-zhyan COR-tez **Umoja** Gibson: oo-MOH-jah Rick **Issanza**: ih-SAHN-zah **Alston** Mason: ALL-stun **Akol Mawein**: uh-COLE MAY-win Jake **Moser**: MO-zer Porter **Moser**: MO-zer

PHOTO ROSTER




0 JORDAN GOLDWIRE 6-3, 194, Sr.#, Guard Norcross, Ga.




1 JALEN HILL 6-6, 218, Jr., Forward Las Vegas, Nev.



2 UMOJA GIBSON 6-1, 169, Sr., Guard Waco, Texas



3 ALSTON MASON 6-2, 169, Fr., Guard Overland Park, Kan.




5 MARVIN JOHNSON 6-5, 184, Sr.#, Guard Ardmore, Okla.



11 AKOL MAWEIN 6-8, 221, Jr., Forward Sydney, Australia



14 BIJAN CORTES 6-3, 194, Fr., Guard Kingfisher, Okla.



15 ETHAN CHARGOIS Tulsa, Okla.



20 RICK ISSANZA 6-9, 231, Sr.#, Forward 7-1, 230, R-So., Center Kinshasa, Congo



22 C.J. NOLAND 6-2, 229, Fr., Guard Waxahachie, Texas



30 JAKE MOSER 6-3, 187, Fr., Guard Norman, Okla.



6-9, 210, Jr., Forward Spokane, Wash.

#Super senior (was also a senior in 2020-21)



35 TANNER GROVES 6-10, 235, Sr., Forward Spokane, Wash.



44 BLAKE SEACAT 6-4, 201, Jr., Guard Tulsa, Okla.



55 ELIJAH HARKLESS 6-3, 194, Sr., Guard San Bernardino, Calif.