# << 2021-22 GAMECOCK BASKETBALL >>

# 2021-22 SCHEDULE

**OVERALL**: 10-6 | **SEC**: 1-3

HOME: 7-2 | AWAY: 1-3 | NEUTRAL: 2-1 | NET: 112

## NOVEMBER

4	-/-	Benedict +	W, 101-76
9	-/-	USC Upstate	W, 78-60
12	-/-	vs. Princeton ^	L, 66-62
14	-/-	vs. Western Kentucky ^	W, 75-64
18	-/-	UAB	W, 66-63
23	-/-	Wofford	W, 85-74
28	-/-	Rider	W, 65-58

#### DECEMBER

1	-/-	at Coastal Carolina	L, 80-56
5	-/-	Georgetown	W, 80-67
12	-/-	vs. Florida State %	W, 66-65
14	-/-	Allen	W, 110-55
18	-/-	at Clemson	L, 56-70
22	-/-	Army	W, 105-75
29	-/-	SC State	postponed

#### JANUARY

4	#9/9	Auburn*	L, 66-81
8	-/-	at Vanderbilt*	W, 72-20
11	#22/23	at Tennessee*	L, 44-64
15	-/-	Florida*	L, 63-71
18	-/-	at Arkansas*	7 p.m./SECN
22	-/-	Georgia*	3:30 p.m./SECN
26	-/-	Vanderbilt*	7 p.m./ESPNU
29	-/-	at Texas A&M*	8:30 p.m./SECN

#### **FEBRUARY**

1	-/-	at Mississippi State*	7 p.m./ESPNU
5	#22/23	Tennessee*	1 p.m./CBS
8	#18/17	Kentucky*	7 p.m./ESPN/2
12	-/-	at Georgia*	1 p.m./SECN
15	-/-	at Ole Miss*	7 p.m./ESPNU
19	#12/12	LSU*	3:30 p.m./SECN
23	-/-	Mississippi State*	6:30 p.m./SECN
26	#24/25	at Alabama*	6 p.m./SECN

# MARCH


2-4 -/-

	•		
1	-/-	Missouri* 7 p.m.	/ESPNU
5	#4/4	at Auburn* 1 p.1	n./SECN
9-13	-/-	vs. SEC Tournament &	TBA
17-18	-/-	NCAA Tournament First Round =	TBA
19-20	-/-	NCAA Tournament Second Round =	TBA
24-25	-/-	Sweet 16 #	TBA
26-27	-/-	Elite 8 #	TBA
APRI	IL		

All home games in **bold** | All times listed Eastern | **SECN+** - SEC Network + | **SECN** - SEC Network | **ACCN** - ACC Network | \* indicates SEC contest | + exhibition | ^ - Asheville Championship (Asheville, N.C.) | % - No Room For Racism Classic (Rock Hill, S.C.) | & - SEC

Final Four /

Tournament (Tampa, Fla.) | = - NCAA Tournament First and Second Rounds (various sites | # - NCAA Regionals (various sites) | / - Final Four (New Orleans, La.) | \*\* rank listed is at time of game



## ASSOCIATE DIRECTOR

# **COMMUNICATIONS & PUBLIC RELATIONS:**

 ${\tt MICHAEL\ DeBATES}\ /\!\!/\ {\tt MDEBATES} @ {\tt MAILBOX.SC.EDU}$ 

**CELL**: 712-348-5863 // **TWITTER**: @MDEBATES

GAMECOCK MEN'S BASKETBALL SOCIAL MEDIA:

#GAMECOCKS // #FOREVERTOTHEE

 $\textbf{TWITTER AND INSTAGRAM}: @\mathsf{GAMECOCKMBB}$ 

FACEBOOK: /GAMECOCKMBB

ON THE WEB:

GAMECOCKSONLINE.COM /SPORTS/MENS-BASKETBALL



10-6, 1-3 SEC SOUTH CAROLINA

HEAD COACH: Frank Martin (FIU, '93)
AT CAROLINA: 163-140 (10th season)
CAREER: 280-194 (15th season)

**VS. ARKANSAS:** 5-7

TOP SCORER: Stevenson (11.3 ppg)
TOP REBOUNDER: Leveque (5.8 rpg)
TOP ASSIST MAKER: Stevenson (2.6 apg)
TOP SHOT BLOCKER: Bryant (1.3 bpg)
TOP STEALS LEADER: Stevenson (1.3 spg)
COMMUNICATIONS/PR: Michael DeBates
TWITTER UPDATES: @GamecockMBB



12-5, 2-3 SEC ARKANSAS HEAD COACH: Eric Musselman (San Diego, '87)

AT FLORIDA: 56-24 (3rd season)

CAREER: 166-58 (6th season)

VS. CAROLINA: 1-1

TOP SCORER: Notae (18.8 ppg)
TOP REBOUNDER: Williams (8.8 rpg)
TOP ASSIST MAKER: Davis (3.9 apg)
TOP SHOT BLOCKER: Williams (1.1 bpg)

TOP STEALS LEADER: Notae (2.6 spg)
COMMUNICATIONS/PR: Mike Cawood
TWITTER UPDATES: @RazorbackMBB

# TIPOFF NOTABLES

> Carolina fell at home in the team's most recent outing, 71-63, to Flroida (Jan. 15); the Gamecocks had another tough day shooting the ball, finishing the game 26-of-75 (34.7 percent); Carolina had just nine turnovers (season low against NCAA D1 competition) and pulled down 21 offensive rebounds in the game (season high against NCAA D1 competition)

> The Gamecocks had a tough second half on the road at No. 22/23 Tennessee on Tuesday (Jan. 11), falling 66-46 after trailing by only six at halftime; outside of James Reese V (15 points, 6-of-11 FG), Carolina struggled shooting the ball (17-for-49, 34.7 percent); the team also was plagued by 23 turnovers

# GAME 17

**ARENA:** Bud Walton Arena (19,200)

BROADCAST: SEC Network

PLAY-BY-PLAY: Dave Neal ANALYST: Jon Sundvold RADIO: Gamecock Radio Network IN COLUMBIA: 107.5 The Game PLAY-BY-PLAY: Derek Scott ANALYST: Casey Manning

SIRIUS: --- | XM: 381 | SXM APP: 971 WATCH: WatchESPN/ESPN App LIVE STATS: GamecocksOnline.com SERIES: Arkansas leads, 21-15 IN FAYETTEVILLE: Arkansas leads, 11-5

**NEUTRAL:** Arkansas leads, 3-2

**SERIES TREND:** Gamecocks won last meeting at Bud Walton Arena, 79-77, on Jan. 29, 2020 **LAST MEETING:** 101-73, Arkansas win on March 2, 2021 at Colonial Life Arena

# NUMBERS OF NOTE

**9** - South Carolina has held nine opponents below 40 percent shooting this season

**39.6%** - South Carolina has limited opponents to just 39.6 percent shooting this season, the 36th best FG percentage defense in the country (3rd in SEC)

**5.1** - The Gamecocks average 5.1 blocks per game, good for 32nd nationally and third in the SEC

1995-96 - South Carolina has scored 100 points multiple times this season, marking a first for the program since 1995-96

**28-for-28** - Erik Stevenson leads all players in the nation who are perfect at the FT line this season with 28 made FTs; he's made 31-in-a-row dating back to last season (last missed with 0:44 remaining at Washington on 1/9/21)

**13.8** - Carolina is averaging 13.8 offensive rebounds per game this season, which leads the SEC and is 13th nationally

**7-0** - The Gamecocks are undefeated when scoring 70 or more points this season

# **COMING UP NEXT**

> South Carolina returns home to face Georgia (5-12, 0-4 SEC) for another Saturday afternoon contest at Colonial Life Arena. Dave Neal (pxp) and Jon Sundvold (analyst) are on the call for the 3:30 p.m. (ET) broadcast on the SEC Network.

# PROBABLE GAMECOCK STARTERS (BASED ON PREVIOUS GAME)

#	Name	Ht.	Wt.	Cl.	Hometown	PPG	RPG	Misc.
1	Jacobi Wright	6-2	180	Fr.	Fort Mill, S.C.	4.8	1.8	2.2 assists per game this season
0	James Reese V	6-4	170	Gr.	Columbia, S.C.	10.0	2.9	Leads team with 2.1 3-point FGs made per game
10	Erik Stevenson	6-4	209	Sr.	Lacey, Wash.	11.3*	4.6	28-of-28 at the free throw line this season
24	Keyshawn Bryant	6-6	187	Sr.	Winter Haven, Fla.	7.2	2.9	Leads team with 1.3 blocks per game
15	Wildens Leveque	6-10	255	Jr.	Brockton, Mass.	9.5	5.8*	Scored in double figures five of his last seven games
* inc	dicates team leader							

# 2021-22 SOUTH CAROLINA BASKETBALL BROADCAST SPOT CHART



# JAMES REESE V - 170 - EASTOVER, S.C./NORTH TEXA

MIN **PTS** REB FG% 3FG% **AST** FT% 2.9 Career 23.8 79 28 10 414 34.3 86.3 **Season Highs:** 15 points 5 rebounds 4 assists 4 steals

Had game-high 15 points at No. 22/23 Tennessee (Jan. 11); went 6-for-11 and 3-of-6 from deep Led team with 13 points in 72-70 road win at Vanderbilt (Jan. 8)

Scored 13 points in win vs. Florida State (Dec. 12), all in the second half, including a 10-0 run all by himself, which included a pair of 3-pointers
- Spent freshman season at Buffalo (2017-18), before playing the 2018-19 season at Odessa College, and

Matched season high with 11 points in blowout win vs. Army (Dec. 22); also had four assists & two steals

JACOBI WRIGHT **REB** FG% 3FG%

1.8

Scored 8 points, with a season high six rebounds and team and season high six assists in win vs. Georgetown (Dec. 5)

First career start, season high 11 points, and two assists at Coastal Carolina (Dec. 1) Spent junior and senior seasons at Legacy Early College High School; averaged 16.4 points, 3.6 rebounds, 3.7 assists and 1.2 steals per game as a senior; team captain as a senior

**Season Highs:** 11 points 6 rebounds 6 assists 2 steals

21-22

CHICO CARTER JR. FG% FT% AST 21-22 0.5 493 19.0 84.0 8.9 1.8 48.9 43.8 Career 1.4

34.5

28.6

Scored season high 21 points off the bench at Clemson (Dec. 18); was 9-for-10 at the free throw line, both single game career highs for makes and attempts at the charity stripe Prior to time at Carolina, earned two letters at Murray State, averaging 9.7 points, 1.6 rebounds and

Had 20 points (3-for-3 3FGs) and matched a career high with three steals in blowout win vs. Army (Dec. 22)



TRE-VAUGHN MINOTT

Season Highs: 21 points 2 rebounds 6 assists 3 steals

PTS REB **BLK** FG% 3FG% FT% 25.0 2.0 2.1 75.0 0.0 24 22 22 0.4633 00 20.0 Career Season Highs: 8 points 5 rebounds 3 blocks

2.1 assists in 21.3 minutes per game (48 games played) Scored career-high eight points after starting in blowout win vs. Army (Dec. 22)

Had career-high three blocks in start at Clemson (Dec. 18)

Led team with 12 points off the bench vs. Florida (Jan. 15)

the 2019-20 and 2020-21 campaigns at North Texas

Matched his career high with six points in blowout win vs. Allen (Dec. 14); also had five rebounds

2-of-3 from the field, 4 points, 3 rebounds in win vs. Georgetown (Dec. 5)

Saw action in eight games as a freshman in 2020-21, with three starts after joining the team in January Averaged 2.5 points and 2.4 rebounds in 9.1 minutes per game during rookie season

5

JERMAINE COUISNARD 21-22 215 2.6 2.8 394 36.0 22 11.0 3.0 30.3 36.4 Career

Season Highs: 17 points 7 rebounds 7 assists 3 steals

Scored nine points (all in second half) to help lead team to 72-70 win at Vanderbilt (Jan. 8) Has missed four games due to injury: Coastal Carolina (Dec. 1), Florida State (Dec. 12), Allen (Dec. 14) and Army (Dec. 22) Scored 14 points, behind a trio of 3s, and dished out an assist in win vs. Wofford (Nov. 23)

Career highs so far this season in FG percentage (42.4%) and 3FG percentage (38.3%)

16 points behind a trio of 3s, along with a career high seven rebounds vs. WKU (Nov. 14)

10



ERIK STEVENSON SR. - G - 6-4 - 209 - LACEY, WASH./WASHINGTON **REB** AST FG% 3FG% FT% 2.6 Career 24.3 91 41 22 35.6 294 816 Season Highs: 25 points 8 rebounds 6 assists 6 steals 3 blocks

five rebounds and a team-high four assists - 25 points, 6 rebounds, 3 asissts, 2 steals; five 3-pointers, in win vs. Wofford (Nov. 23)
- Team high 15 points, three 3s, and a steal in win vs. UAB (Nov. 18)
- As a junior at Washington, saw action in all 26 games with 23 starts on the year, averaging 9.3 points

Led team with eight rebounds vs. No. 9/9 Auburn (Jan. 4); also had four points and three assists

Had 10 points vs. Florida (Jan. 15), entering the 1,000-point club with his second bucket of the game

Matched season high with 25 points vs. No. 9/9 Auburn (Jan. 4); was 5-for-8 from deep and also had

AJ WILSON **PTS RBS BLK** FG% 3FG% FT% 21-22 16.8 3.7 4.2 0.8 40.6 20.0 66.7 4.4 44.8 28.2 Season Highs: 9 points 8 rebounds 3 assists 2 steals 2 blocks

Collected six rebounds in win vs. Florida State (Dec. 12) Scored a season high 9 points, with 2 blocks in win vs. Georgetown (Dec. 5)

Made Gamecock debut in win vs. Wofford (Nov. 23), scoring four points with three rebounds

As a senior, became George Mason's all-time leader in blocked shots (212), and ranked No. 23 nationally with 2.29 blocks per game Had first career double-double with 10 points and 11 rebounds vs. Allen (Dec. 14); also had career high five assists



BRANDON MARTIN FT% 21-22 2.7 4.7 2.8 2.5 46.3 49.7 20.0 21.4 57.1 60.4 09 13.4 0.5 Career Season Highs: 10 points 11 rebounds 5 assists 2 steals

MY (FLA.)

56.5

63.4

First start as a Gamecock vs. UAB (Nov. 18), scoring three points, with a team high eight rebounds Scored first points as a Gamecock in win vs. WKU (Nov. 14), scoring 7, along with 3 rebounds, 2 assists, 2 steals Prior to joining the Gamecocks, played three seasons at USC Upstate, averaging 5.3 points and 2.4 rebounds in 56 career games for the Spartans Oldest son of Gamecock head coach Frank Martin

15



**WILDENS LEVEQUE REB BLK** FG% <u>3FG%</u> FT% 1.0 9.5 5.8 65.8 0.0 61.7 15.5 52 40 0.6 617 00 57.7 Career Season Highs: 14 points 11 rebounds 3 blocks 3 steals

Double figures in five of last seven games; seven games this season with six or more rebounds

Had 11 points, seven rebounds and two blocks vs. No. 9/9 Auburn (Jan. 4)

6-of-8 from the field en route to 14 points, and two steals in win vs. Georgetown (Dec. 5)

13 points, 7 rebounds, one steal and one block in win vs. UAB (Nov. 18); 7-8 at the free throw line

Scored eight, and pulled down a career best 11 rebounds in win vs. WKU (Nov. 14)

First career double-double with 12 points, game high 10 rebounds vs. Princeton (Nov. 12); 6-6 FG Went 8-for-13 and scored a career-high 22 points with three steals in blowout victory vs. Army (Dec. 22)



Season Highs: 22 points 8 rebounds 4 assists 3 steals 2 blocks

Led team with 12 points, two steals and two blocks in blowout win vs. Allen (Dec. 14); also pulled down seven rebounds and matched season high with four assists Had team-high 16 points, team high 7 rebounds and a steal in win vs. Florida State (Dec. 12); was

named SEC Freshman of the Week for performance in the victory

12 points, 3 assists, 4 rebounds; clinched game at free throw line in win vs. UAB (Nov. 18)

24

55

13



KEYSHAWN BRYANT SR. - F - 6-6 - 187 - WINTER HAVEN, FLA/WINTER HAVEN MIN REB **BLK** FG% 3FG% **PTS** FT% 23.0 9.9 4.2 0.8 45.4 18.4 61.6

Injured his left shoulder vs. No. 9/9 Auburn (Jan. 4) and was limited; returned to action at Vanderbilt (Jan. 8) Scored the game-winning basket in the win over Florida State (Dec. 12)

11 points, team high 8 rebounds and two blocks in win vs. Georgetown (Dec. 5)

Carolina's top returning scorer (14.4 ppg) and rebounder (5.4 rpg) Named to the SEC Coaches Preseason All-SEC Second Team

Matched season high with five rebounds vs. Florida (Jan. 15)

8 points, 5 rebounds in college debut vs. USC Upstate (Nov. 9)

4 points, 4 rebounds and a block vs. Princeton (Nov. 12)

Career Season Highs: 17 points 5 rebounds 2 assists 2 steals 3 blocks JOSH GRAY

55 - BROOKLYN, N.Y./LSU MIN **REB BLK** FG% 3FG% FT% 21-22 13.1 3.2 3.6 0.5 50.0 0.0 50.0 Career 2.6 0.4 50.0 0.0 Season Highs: 9 points 8 rebounds 2 assists 2 steals 3 blocks

17 points, 5 rebounds, 2 assists, 2 steals, 3 blocks in season debut vs. Rider (Nov. 28)

Scored five points and had a block in 72-70 road win at Vanderbilt (Jan. 8)

Had seven points and five rebounds in just nine minutes of action in victory vs. Army (Dec. 22)

3-of-3 from the field, and scored 9 points with 4 rebounds in win vs. Georgetown (Dec. 5) Blocked a season high three shots in home win vs. Rider (Nov. 28)

Scored six points, and pulled in three rebounds in win vs. Wofford (Nov. 23)

8 points, 8 rebounds, two assists and a steal in 25 minutes of action vs. USC Upstate (Nov. 9)

Played freshman season at LSU where he averaged 0.8 points and 1.2 rebounds in 10 games played

Played freshman season of high school basketball at Neumann-Goretti in Philadelphia, before finishing



FG% 0.6 57.7

**Season Highs:** 8 points 5 rebounds 1 steal 2 blocks 2 assists



MIKE GREEN MYRTLE BEACH, S.C. - Had career-high 11 points in blowout win vs. Allen (Dec. 15)



JA'VON BENSON LUMBIA, S.C. - Had career-high 8 points in blow out win vs. Allen (Dec. 15)

prep career at Camden (N.J.) High School

JR. - G - 6-3 - 202 CHARLOTTE, N.C. - Scored first career points at Carolina in blowout win vs. Allen (Dec. 14)

- projected starters shaded in gray - projected starters based on previous game

#### STAT COMPARISON NCAA Rank Record 10-6 12-5 121/72 Conference Record 1-3 Current Streak L2 Scoring Avg. 71.9 79.6 177/29 Opponent Scoring Avg. 67.6 69.4 147/192 Scoring Margin +4.4 +10.2164/63 Field Goal % 43.3 45.9 229/99 Opponent Field Goal % 39.6 42.9 36/192 3-Point Field Goal % 32.4 29.7 237/317 Opponent 3-Point Field Goal % 32.4 35.1 145/281 3-Point Field Goals Made PG 6.9 231/279 6.3 21.2 3-Point Field Goal Attempts PG 21.2 % Free Throw % 330/105 64.6 73.0 Opponent Free Throw % 66.3 72.0 Rebounding Avg. 40.1 38.3 Opponent Rebounding Avg. 35.4 32.0 Rebounding Margin +4.6 +6.3 74/41 Turnovers Avg. 15.8 12.8 336/150 Opponent Turnover Avg. 16.1 15.2 38/69 15.5 Assists Avg. 13.4 175/62 Blocks Avg. 5.1 4.2 32/79 8.1 Steals Avg. 8.1 66/64 % indicates total attempts NCAA stats games through Jan. 16

# INTERVIEW POLICIES

All interview requests must be made in advance to Assistant AD Emily Miles in the South Carolina Athletics Communications and Public Relations Office. Beginning with the start of practice in October, Miles will release a weekly coach and student-athlete availability schedule to media.

Post-Game Interview Policy: After each home game, the South Carolina student-athletes will address the media first, then head coach Frank Martin. Visiting team press conferences will be conducted via Zoom, as a general rule. Each team will provide a link to its own press conference. There may be exceptions in which the visiting head coach will come to the media room for an in-person press conference. (Depending on deadline, this may be altered on a game-by-game basis).

Road Interview Policy: Interviews with Coach Martin and Gamecock student-athletes while on the road will be scheduled according to the home/ event post-game media procedure (non-conference play). During SEC play, postgame will be via Zoom.

All interviews are to be coordinated through the Communications and Public Relations Office. This allows the staff to arrange the interview when it best suits the student-athlete's and the reporter's schedules. Please contact the Communications and Public Relations Office in advance to make your interview requests. Media are not permitted to contact student-athletes on their own at any time.

All interviews will take place at the designated media interview site for that day as listed in the weekly availability schedule.

Dormitory, apartment and cell phone numbers for student-athletes will not be provided to the media. Should you need to conduct a telephone interview with a student-athlete, a call will be placed to you from the student-athlete at a mutually agreeable time.

# SOUTH CAROLINA MEDIA RELATIONS

Michael DeBates, primary contact Associate Director

cell: 712-348-5863

e-mail: mdebates@mailbox.sc.edu

Twitter: @mdebates

Website: www.GamecocksOnline.com

Facebook: www.Facebook.com/GamecockMBB

Twitter: @GamecockMBB Instagram: @GamecockMBB

# **NOTABLE NUMBERS**

*65.8%* 

9-0

> Senior guard Erik Stevenson entered the 1,000 career point club in the team's last game vs. Florida (Jan. 15). He has 180 so far in 2021-22, he had 241 last season at Washington and he had 585 combined in his two seasons at Wichita State (1,006 career points).

> Junior forward Wildens Leveque paces the Gamecocks with a 65.8 percent FG percentage. The Brockton, Mass., native is 52-for-79 this season and has scored in double figures eight times.

> South Carolina is 9-0 this season when out-shooting its opponent from the field. The team is 4-0 when shooting greater than 50 percent from the floor.

> All 11 players who played in the team's road win at Vanderbilt (Jan. 8) scored and had a rebound. Eight players scored five or more points, six players grabbed three or more rebounds, eight players recorded a steal and six players tallied an assist.

# A SOUTH CAROLINA WIN WOULD ...

- Snap a two-game losing streak
- Improve the team to 2-1 on the road in league play this season
- Be the second-straight victory at Bud Walton Arena for the Gamecocks dating back to the 2020 season

> South Carolina bounced back with a big road win, 72-70 at Vanderbilt (Jan. 8); it was a balanced effort for the Gamecocks as all 11 players who saw action in the game scored and had a rebound; the team shot 54.9 percent (28-for-51), the highest percentage under head coach Frank Martin on the road in league play (second highest in SEC play under Martin only trailing 57.7% vs. Arkansas on 1/26/13); Carolina improved to 4-0 when shooting 50 percent or higher this season with the win; James Reese V limited the SEC's leading scorer, Scotty Pippen Jr., to just 4-of-11 shooting while forcing seven turnovers > The Gamecocks fell at home, 81-66, to No. 9 Auburn in the team's first league game earlier this week (Jan. 4); Carolina trailed by as many as 21 and rallied late to pull within eight but fell short; Erik Stevenson matched his season high with 25 points; he was 5-for-8 from downtown while also pulling down five rebounds and leading the team with four assists > South Carolina bounced back with a 105-75 win over Army on Dec. 22; the team eclipsed the century mark for the second time this season (first time to score 100+ on multiple occasions since 1995-96) ; the Carters (Devin and Chico) combined for 42 points as the team shot 58.6 percent from the floor (41-of-70); the team's 61 points in the first half marked the team's first time scoring 60+ in a half since tallying 65 in the Second Round of the 2017 NCAA Tournament vs. Duke in Greenville, S.C.

> The Gamecocks fell on the road at in-state rival Clemson, 70-56, on Dec. 18; Carolina limited the Tigers to just 33.3 percent shooting, but also struggled offensively with a 32.7 percent shooting clip (second lowest of season) and a season-low four assists; Chico Carter Jr. led the team with a season-high 21 points (2-for-4 3FGs, 9-for-10 FTs) > South Carolina scored the most points in the Frank Martin era and its most points in a game since 1995 (won 112-61 vs. The Citadel on 12/21/95) in a 110-51 victory vs. Allen (Dec. 14); the 15 players suited

up for Carolina each scored in the game; Brandon Martin had his first career double-double with 10 points and 11 rebounds - he also had a career-high five assists; the Gamecocks dished out 31 assists total, the second best mark in program history (school record is 33 in win over Georgia Southern in 1976). > Rookie guard Devin Carter matched his career high with 16 points, and he pulled down a team best seven rebounds, while graduate student guard James Reese V scored 13 - all in the second half - as South Carolina overcame a 16-point first-half deficit to post a 66-65 win over Florida State on Dec. 12 at the No Room For Racism Classic in Rock Hill.

- > Following his standout performance in the win over FSU, Devin Carter earned his first-career SEC Freshman of the Week award on Monday, Dec. 13 > Carolina posted a convincing 80-67 win over Georgetown at Colonial Life Arena Dec. 5 in non-conference action. The Hoyas never led in the contest, and the Gamecock defense held Georgetown to just 32.9 percent (23-70) from the floor.
- > The Gamecocks fell 80-56 in their first true road contest of the season at Coastal Carolina on Dec. 1. CCU led for the majority of the first half, before the Gamecocks pulled to within one at halftime, however, the Chanticleers out-scored Carolina 44-21 in the second half to capture the non-conference win.
- > The Gamecocks trailed for the majority of their contest with Rider at Colonial Life Arena on Nov. 28, but a 3-pointer from senior forward Keyshawn Bryant tied the contest at 36-all with 12:30 to go, and Carolina was able to maintain its lead the remainder of the game to close the 65-58 non-conference win
- > Carolina captured a big win over visiting Wofford on Nov. 23 at Colonial Life Arena, posting an 85-74 victory over the Terriers. Senior guard Erik Stevenson had his best performance this season, hitting nine field goals, including five 3-pointers, en route to a 25-point performance. His six rebounds were also a team best.
- > Rookie guard Devin Carter was clutch at the free throw line, hitting all four of his attempts in the final five seconds of play to clinch a 66-63 Gamecock win over visiting UAB at Colonial Life Arena on Nov. 18. The Blazers, who are the preseason pick to win C-USA this season, battled back from a 16-point deficit to make it a one-point game with a minute remaining in the matchup, but Carter sank all four

# CAROLINA BENCH PRODUCTION

GAME	SC-OPP	DIFE.	SC HIGH BENCH SCORER
USC Upstate	24-24	-	Woodley, 8
vs. Princeton	12-19	-7	D. Carter, 6
vs. WKU	26-5	+21	D. Carter, 16
UAB	14-22	-8	D. Carter, 12
Wofford	21-15	+6	D. Carter, 7
Rider	29-11	+18	Bryant, 17
at Coastal Carolina	19-11	+8	C. Carter, 7
Georgetown	32-13	+19	Bryant, 11
vs. Florida State	36-16	+20	D. Carter, 16
Allen	77-11	+66	D. Carter, 12
at Clemson	31-14	+17	C. Carter, 21
Army	45-26	+19	D. Carter, 22
SC State	-	-	-
Auburn	11-40	-29	Couisnard, 9
at Vandy	30-11	+19	Couisnard, 9
at Tennessee	25-17	+8	Wright, 7
Florida	29-27	+2	C. Carter, 12
at Arkansas			
Georgia			
Vandy			
at TAMU			
at Miss. State			
Tennessee			
Kentucky			
at Georgia			
at Ole Miss			
LSU			
Miss. State			
at Alabama			
Missouri			
at Auburn			

# **CAROLINA SPECIALTY STATS**

(PP) points in paint; (OT) points off turnovers; (2nd) second chance points; (FB) fast break points

(South Carolina-Opponent)

GAME	PP	OT	2ND	FB
USC Upstate	42-20	20-15	16-5	13-9
vs. Princeton	28-14	22-15	15-8	4-0
vs. WKU	34-28	23-23	11-5	20-20
UAB	24-26	13-21	10-10	8-4
Wofford	20-18	22-16	11-11	10-7
Rider	20-20	12-9	11-10	9-15
at Coastal Carolina	18-32	11-12	19-16	0-25
Georgetown	42-30	14-12	21-11	10-6
vs. Florida State	38-20	19-23	16-15	2-6
Allen	60-14	23-5	23-4	24-9
at Clemson	20-32	16-21	6-16	4-7
Army	56-35	29-9	23-4	24-19
SC State	-	-	-	-
Auburn	24-36	19-26	19-7	10-11
at Vandy	34-20	24-18	10-7	16-9
at Tennessee	16-28	13-21	6-9	10-9
Florida	20-34	19-10	13-16	13-10
at Arkansas				
Georgia				
Vandy				
at TAMU				
at Miss. State				
Tennessee				
Kentucky				
at Georgia				
at Ole Miss				
LSU				
Miss. State				
at Alabama				
Missouri				
at Auburn				
SC Total	480	286	214	154
SC Average	30.0	17.9	13.4	10.4
Opp Total	407	225	122	157
Opp Average	25.4	14.7	7.6	9.8



# SOUTHEASTERN **CONFERENCE STANDINGS**

As of Jan. 13, 2022

Team	Conference	Overall
Auburn	4-0	15-1
Texas A&M	3-0	14-2
Kentucky	3-1	13-3
LSU	3-1	15-1
Mississippi State	2-1	11-4
Alabama	2-2	11-5
Tennessee	2-2	11-4
South Carolina	1-2	10-5
Ole Miss	1-2	9-6
Missouri	1-2	7-8
Vanderbilt	1-2	9-6
Arkansas	1-3	11-5
Florida	0-3	9-6
Georgia	0-3	5-11

# SCORES AND SCHEDULE IN THE SEC

# Tuesday, January 4

\*#9 Auburn 81, at South Carolina 66

\*at #21 LSU 65, #16 Kentucky 60 \*Texas A&M 81, at Georgia 79

\*Vanderbilt 75, at Arkansas 74

Wednesday, January 5 \*#15 Alabama 83, at Florida 70

\*at #18 Tennessee 66, Ole Miss 60 ot

\*Mississippi State at Missouri postponed

# Saturday, January 8

\*South Carolina 72, at Vanderbilt 70

\*at Texas A&M 86, Arkansas 81 \*at Missouri 92, #15 Alabama 86

\*at #16 Kentucky 92, Georgia 77

\*at #21 LSU 79, #18 Tennessee 67

\*at #9 Auburn 85, Florida 73

\*at Ole Miss 82, Mississippi State 72

# Tuesday, January 11

\*at #22 Tennessee 66, South Carolina 46

\*#18 Kentucky 78, at Vanderbilt 66

\*at Texas A&M 67, Ole Miss 51 \*#4 Auburn 81, at #24 Alabama 77

# Wednesday, January 12

\*#12 LSU 64, at Florida 58

\*at Mississippi State 88, Georgia 72 \*at Arkansas 87, Missouri 43

Saturday, January 15
\*Tennessee at Kentucky ESPN 1:00 pm

\*Florida at South Carolina SEC Network 1:00 pm

\*Arkansas at LSU ESPN2 2:00 pm

\*Texas A&M at Missouri SEC Network 3:30 pm

\*Alabama at Mississippi State SEC Network 6:00 pm

\*Vanderbilt at Georgia ESPN2 6:00 pm \*Auburn at Ole Miss SEC Network 8:30 pm

Tuesday, January 18 \*Missouri at Ole Miss ESPNU 7:00 pm

\*South Carolina at Arkansas SEC Network 7:00 pm \*Tennessee at Vanderbilt SEC Network 9:00 pm

# **ASSOCIATED PRESS TOP 25**

Ian 10 2022

Jan	ı. 10	, 2022			
1	₽,	Baylor (61)	15-0	1525	-
2	(%)	Gonzaga	12-2	1440	<b>↑</b> 2
3	Uela	UCLA	10-1	1376	<b>1</b> 2
4	B	Auburn	14-1	1193	^5
5	8	USC	13-0	1152	<b>1</b> 2
6	A	Arizona	12-1	1144	<b>↑</b> 2
7	50	Purdue	13-2	1139	↓4
8		Duke	12-2	1130	<b>√</b> 6
9	\$	Kansas	12-2	1031	<b>√</b> 3
10	6	Michigan State	13-2	1011	-
11	¥e	Houston	14-2	949	<b>1</b>
12	LSU	LSU	14-1	889	19
13	W	Wisconsin	13-2	784	110
14	V	Villanova	11-4	682	↑5
15	4	Iowa State	13-2	648	<b>↓</b> 4
16	0	Ohio State	10-3	510	<b>√</b> 3
17	X	Xavier	12-2	453	↑5
18	*	Kentucky	12-3	438	<b>↓</b> 2
19	T	Texas Tech	11-3	373	<b>↑</b> 6
20	*	Seton Hall	11-3	342	↑4
21	$\forall$	Texas	12-3	282	<b>↓</b> 7
22	T	Tennessee	10-4	277	↓4
23	4	Providence	14-2	250	<b>↓</b> 7
24	0	Alabama	11-4	237	<b>↓</b> 9
25	I	Illinois	11-3	208	<b>↑</b> 1

Others receiving votes: Oklahoma 122, Loyola Chicago 96, Miami 65, West Virginia 20, UConn 17, Indiana 12, Colorado State 10, San Diego State 9, Davidson 5, San Francisco 2, Iowa 2, BYU 2

Dropped from rankings: Colorado State 20

# ESPN/USA TODAY TOP 25

Jan. 10, 2022

RK	TEA	М	REC	PTS	TREND
1	₽,	Baylor (32)	15-0	800	-
2	(%)	Gonzaga	12-2	735	<b>1</b> 2
3	Uela	UCLA	10-1	702	<b>1</b> 2
4	*	Auburn	14-1	615	↑5
5	20	Purdue	13-2	606	<b>↓</b> 2
6	A	Arizona	12-1	601	11
7	S.	USC	13-0	595	<b>1</b>
8	D	Duke	12-2	590	<b>√</b> 6
9	6	Michigan State	13-2	558	11
10	\$	Kansas	12-2	553	44
11	¥c	Houston	14-2	431	13
12	LSU	LSU	14-1	399	19
13	W	Wisconsin	13-2	391	110
14	V	Villanova	11-4	380	11
15	0	Ohio State	10-3	312	<b>√</b> 3
16	4	Iowa State	13-2	305	<b>√</b> 5
17	*	Kentucky	12-3	272	<b>↓</b> 4
18	1	Seton Hall	11-3	219	↑4
19	T	Texas Tech	11-3	210	<b>↑</b> 6
20	4	Providence	14-2	191	<b>√</b> 3
21	X	Xavier	12-2	190	13
22	~	Texas	12-3	154	<b>√</b> 6
23	T	Tennessee	10-4	131	<b>√</b> 5
24	I	Illinois	11-3	108	<b>1</b> 2
25	0	Alabama	11-4	105	<b>√</b> 5

Others receiving votes: Miami 75, Colorado State 64, Oklahoma 39, Loyola Chicago 34, UConn 13, Davidson 6, Indiana 6, BYU 5, West Virginia 4, Belmont 1

Dropped from rankings: Colorado State 19

## SERIES BREAKDOWN

> Arkansas leads the all-time series with South Carolina, 21-15, including a 11-5 advantage at home
> The Gamecocks have won two of the last three meetings at Bud Walton Arena dating back to 2016
> Carolina has won two of the last three in the series with back-to-back victories in 2019 and 2020

# VS. ARKANSAS (21-15, HOGS LEAD)

## H: 8-7 ; A: 5-11 ; N: 2-3

Last 10 games in the series...

M. 13, 2014	N	71-69	W	
F. 3, 2015	A	55-75		L
M. 5, 2015	Н	74-78		L
M. 5, 2016	A	76-61	W	
F. 15, 2017	Н	83-76		L
F. 6, 2018	A	65-81		L
M. 8, 2018	N	64-69		L
F. 9, 2019	Н	77-65	W	
J. 29, 2020	A	79-77	W	
M. 2, 2021	Н	73-101		L

# HONORS COURT

## > KEYSHAWN BRYANT

• Preseason All-SEC Second Team (coaches)

# > JERMAINE COUISNARD

• Asheville Championship All-Tournament Team

# > DEVIN CARTER

• SEC Freshman of the Week - Dec. 13

# FRANK MARTIN HONORS

2016-17, Recipient

Jim Phelan National Coach of the Year CollegeInsider.com

2015-16, Recipient

Jim Phelan Award Mid-Season Honors CollegeInsider.com

2009-10, Finalist

National Coach of the Year Associated Press

Naismith Trophy Coach of the Year

Atlanta Tipoff Club

2009-10, Finalist

Jim Phelan National Coach of the Year CollegeInsider.com

2009-10 District Coach of the Year

National Association of Basketball Coaches U.S. Basketball Writers Association

2009-10 Big 12 Coach of the Year

League Coaches, Associated Press, The Sporting News, Kansas City Star

2007-08 Big 12 Coach the Year CollegeInsider.com

# **NOTABLE NUMBERS**

*16.1* 

> South Carolina ranks 38th nationally, forcing 16.1 opponent turnovers per contest. That mark is sixth in the SEC. All 16 of Carolina's opponents this season have committed at least 14 turnovers. 75 3s

> James Reese V (29), Erik Stevenson (28) and Jermaine Couisnard (18) have combined to knock down 75 3s so far during the 2021-22 season, accounting for 68.2 percent of the team's makes (110-for-339) from behind the arc.

2.1

> Reese V leads the team averaging 2.1 made 3s per contest, which ranks 11th in the SEC. He's averaging a career-best 38.2 percent from downtown this season (29-of-76). The AC Flora product has six games with three or more made 3s.

of his attempts late in the contest to secure the Carolina win.

> Following its first loss of the season, Carolina rebounded with a 75-64 victory over Western Kentucky on Nov. 14 in its final contest at the inaugural Asheville Championship. Junior guard Jermaine Couisnard and rookie guard Devin Carter led Carolina with 16 points each, and graduate student guard James Reese V tallied a season high 14 points behind four makes from 3-point range.

> The Gamecocks suffered their first loss of the season on Nov. 12, falling 66-62 to Princeton. Carolina struggled from the field, hitting just 36.2 percent overall, and just 15.4 percent (4-26) from 3-point range. Princeton made 11 3-pointers in the win.

> Junior forward Wildens Leveque posted the first double-double of his career with a dominant 12-point, 10-rebound performance vs. Princeton on Nov. 12. Leveque, who was 6-of-6 from the field, played 32 minutes of action, including 18:52 of the second half. Four of his rebounds were on the offensive end.

> The Gamecocks improved to 84-30 all-time in season openers when they posted a 78-60 victory over USC Upstate in the 2021-22 opener on Nov. 9 at Colonial Life Arena. Junior guard Jermaine Couisnard and junior forward Wildens Leveque led the Gamecocks with 14 points each, while Couisnard dished out a game high seven assists in the win.

> Head coach Frank Martin is in his 10th season leading the Gamecocks. He is assisted by associate head coach Chuck Martin (fifth season), assistant coaches Will Bailey (second season) and Brian Steele (first season), and the director of operations is Andy Assaley (10th season). > South Carolina posted a 101-76 exhibition win vs. Benedict on Nov. 4. James Reese V led all scorers with 21 in the contest.

> The 2021-22 campaign is the 20th season of basketball at Colonial Life Arena. The facility opened just prior to the 2002-03 campaign.

> South Carolina returns three of its top five scorers from a season ago, including senior forward Keyshawn Bryant (14.4 ppg), junior guard Jermaine Couisnard (10.1 ppg) and junior forward Wildens Leveque (6.1 ppg).

> The Gamecocks welcome nine newcomers to the team this season, including a trio of freshmen in Devin Carter, Ta'Quan Woodley and Jacobi Wright. Six transfers are also set for their first season at Carolina in Chico Carter Jr. (Murray State), Josh Gray (LSU), Brandon Martin (USC Upstate), James Reese V (North Texas), Erik Stevenson (Washington) and AJ Wilson (George Mason).

# **SCOUTING ARKANSAS**

> The Razorbacks are fresh off impressive, back-to-back victories vs. Missouri (81-43) and at No. 12/12 LSU (65-58). JD Notae led the team with 19 points in both games.

Notae is the leading scorer in the SEC and ranks 50th nationally, averaging 18.8 points per game. He also leads the league (ranked eighth nationally) in steals per game (2.6).

> Arkansas gets to the line often, ranking fourth in the nation in free throws made (284) and fifth in the country in free throws attempted (389). They lead the SEC in both categories and rank fourth in the league in free

throw percentage at 73.0 percent (284-for-389).

> The Hogs average 79.6 points per game, which is good for fourth in the SEC and 29th nationally.

> Four other players average double figures alongside Notae.

> Jaylin Williams leads the team averaging 8.8 rebounds per game, which is third in the SEC and 40th nationally.

# DID YOU KNOW?

> First-year assistant coach Brian Steele is one of 28 assistants nationally who are 30 or younger. Steele just turned 28 on Nov. 10. A three-year letterwinner for the Gamecocks on the hardwood (2012-15), Steele saw action in 50 career games in the Garnet and Black, with four starts. After knee injuries dotted his first three seasons on the court, Steele opted to serve as a student assistant coach during the 2015-16 campaign. He did the same during the historic 2016-17 season that saw Carolina reach the Final Four, and then was a graduate assistant manager the following year.

# **BY THE NUMBERS**

**3,018** - South Carolina's six incoming transfer student-athletes combined to score 3,018 points during their college careers prior to joining the Gamecocks, led by Erik Stevenson's 826 career points.

**212** - AJ Wilson saw action in 114 games during his career at George Mason. As a junior, Wilson set GMU's all-time record for blocks in a single season with 92, and he concluded his career as the school's all-time record holder in the category with 212 blocks.

**87.3%** - James Reese V entered action this season having hit 62 of his 71 career attempts at the foul line, 87.3 percent. Reese was 15-of-16 (93.8%) at the line as a freshman at Buffalo, 23-of-24 (95.8%) as a junior at North Texas, and he was 24-of-31 (77.4%) at the free throw line for the Mean Green last season.

**68.5%** - Leveque is 50-of-73 from the field so far during the 2021-22 season, good for nearly 70 percent.

100% - Erik Stevenson is a perfect 28-for-28 at the FT-line so far this season and leads the country in made FTs for those players who haven't missed yet in 2021-22.

:52 - Junior guard Jermaine Couisnard almost gave the Gamecocks the winning edge vs. Princeton on Nov. 12, as the East Chicago, Ind., native hit a trio of 3s in the final 52 seconds of play to twice pull the Gamecocks to within three of the Tigers.

**12/10** - Junior forward Wildens Leveque posted the first double-double of his career with 12 points, and a game high 10 rebounds vs. Princeton (Nov. 12). Leveque was 6-of-6 from the floor, including a pair of highlight reel dunks in the matchup.

**8-for-8** - Rookie guard Devin Carter was a perfect 8-of-8 from the free throw line in the win vs. WKU (Nov. 14). He had 16 points, dished out a team high four assists and also had eight rebounds.

16 - Carter's 16 points against the Hilltoppers and his 16

# **KEY STAT**

The Gamecocks are 66-7 (.904) when scoring 80 or more points under the direction of head coach Frank Martin since 2012-13.

# GAMECOCKS INK TWO ON SIGNING DAY

> South Carolina head coach Frank Martin and his staff signed two future Gamecocks to National Letters of Intent on signing day, Nov. 10.



## Martin on Davis:

"Zach is an unbelievable young man, who loves South Carolina, loves the University and he is so excited to be a part of our program. He's a 6'8 combo guard who plays pass first, and who can impact the game in so many different ways. Zach has been taught the game and how to play it the right way, by his father, who is also his high school coach. We're extremely excited about adding the size and length at the guard spot that he will bring to our team, for both offensive and defensive purposes. Zach has the ability to become a great, great player."



# Martin on Hankins-Sanford:

"Daniel is our first recruit from the Charlotte area since I've been at South Carolina. He is the kind of player, that, when I watch guys play, attracts my eyes right away because of his competitiveness, his aggression and the passion that he plays with. He is a multi-talented 6'6 physical guard, who has grown tremendously over the last three years in his understanding of how to play basketball. Daniel was his conference's player of the year last year as a junior, and he is beloved by his teammates and classmates at Chambers. He will add that Gamecock toughness that we have built our program on, and he is excited to be a part of our program here at South Carolina."

points in the comeback win vs. Florida State (Dec. 12) were season highs at the time.

**32 & 45 & 41** - Carolina made 32 field goals against Georgetown (Dec. 5), then a season high, and followed that up with 45 made shots vs. Allen (Dec. 14), the most ever in the Frank Martin era. The team then made 41 shots vs. Army (Dec. 22), the second most in the Martin era. **20** - The Gamecocks dished out 20 assists in the win over the Hoyas, the most since posting 20 in a road win at Georgia last season (Feb. 27, 2021).

31 & 59 - Carolina had 31 assists in the win over the Yellow Jackets on Dec. 14, the most in the Frank Martin era and second most in program history. The team also had 59 rebounds, which was the most in the Martin era by six.

10/11 - Senior forward Brandon Martin had his first career double-double in the blowout win vs. Allen; he had 10 points, 11 rebounds and a career high five assists. 110 - Carolina's 110 points vs. Allen were its most since 1995.

175. 15 different Gamecocks scored in the Allen win, including five players in double figures: D. Carter (12), Leveque (12), Green (11), Bryant (10) and Martin (10).

105 - Carolina scored 105 points in a 30-point rout vs. Army (Dec. 22), marking the first time since 1995-96 the team has scored 100 or more on multiple occasions.

22 - Devin Carter scored a career-high 22 points on 8-of-13 shooting vs. the Black Knights.

9 - South Carolina has held nine opponents below 40 percent shooting this season.

54.9% - South Carolina shot 54.9 percent (28-for-51) from the floor in its win at Vanderbilt (Jan. 8). That marks the highest FG percentage in league play on the road under head coach Frank Martin. It's the second highest FG percentage under Martin in SEC play behind only 57.7 percent in a 75-54 win over Arkansas on Jan. 26, 2013 - his first season in Columbia.

11 - All 11 players scored and had a rebound for South Carolina in the team's win against the Commordoes. Six different players recorded an assist, eight different players tallied a steal and five different players recorded a block in the team victory.

**39.6%** - South Carolina has limited opponents to just 39.6 percent shooting this season, the 36th best FG percentage defense in the country (3rd in SEC).

13.8 - Carolina is averaging 13.8 offensive rebounds per game this season, which leads the SEC and is 13th nationally; the team had a season high (against NCAA D1 competition) 21 offensive boards vs. Florida (Jan. 15)

**7-0** - The Gamecocks are undefeated when scoring 70 or more points this season

9-0 - South Carolina is 9-0 this season when out-shooting its opponent from the field. The team is 4-0 when shooting greater than 50 percent from the floor

> South Carolina head coach Frank Martin, and his son, senior forward Brandon Martin, are one of 23 father-son coach-player duos in Division I this season. See below for the full list (school: head coach, son):

Boise State: Leon Rice, Max Rice UConn: Dan Hurley, Andrew Hurley Detroit Mercy: Mike Davis, Antoine Davis Illinois-Chicago: Luke Yaklich, Griffin Yaklich Iowa: Fran McCaffery, Connor/Patrick McCaffery Liberty: Ritchie McKay, Gabriel McKay Memphis: Penny Hardaway, Jayden Hardaway Michigan: Juwan Howard, Jace Howard Michigan State: Tom Izzo, Steven Izzo Milwaukee: Pat Baldwin, Patrick Baldwin Jr. Miss. Valley State: Lindsey Hunter, Caleb Hunter Nebraska: Fred Hoiberg, Sam Hoiberg Oklahoma: Porter Moser, Jacob Moser South Carolina: Frank Martin, Brandon Martin South Carolina State: Antonio Madlock, Antonio Madlock Jr. USC Upstate: Dave Dickerson, Dave Dickerson III Southern: Sean Woods, DeSean Woods Syracuse: Jim Boeheim, Buddy/Jimmy Boeheim Texas Southern: Johnny Jones, John Jones

Utah State: Ryan Odom, Connor Odom
Western Illinois: Rob Jeter, III Rob Jeter IV
WKU: Rick Stansbury, Noah Stansbury
Wright State: Scott Nagy, TJ Nagy

# ROSTER BREAKDOWN

# **Returning Letterwinners (7)**

Ja'Von Benson

Keyshawn Bryant

Ford Cooper Jr.

Jermaine Couisnard

Mike Green

Wildens Leveque

Tre-Vaughn Minott

# Guards (8)

Chico Carter Jr.

Devin Carter

Ford Cooper Jr.

Jermaine Couisnard

Mike Green

James Reese V

Erik Stevenson

Jacobi Wright

# Forwards/Centers (8)

Ja'Von Benson

Keyshawn Bryant

Josh Gray

Wildens Leveque

Brandon Martin

Tre-Vaughn Minott

AJ Wilson

Ta'Quan Woodley

# By Height

Mike Green (6-2)

Jacobi Wright (6-2)

Chico Carter Jr. (6-3)

Devin Carter (6-3)

Ford Cooper Jr. (6-3)

Jermaine Couisnard (6-4)

James Reese V (6-4)

Erik Stevenson (6-4)

Brandon Martin (6-5) Keyshawn Bryant (6-6)

Ja'Von Benson (6-7)

AJ Wilson (6-7)

Ta'Quan Woodley (6-8)

Tre-Vaughn Minott (6-9)

Wildens Leveque (6-10)

Josh Gray (7-0)

# 2021-22 SOUTH CAROLINA MEN'S BASKETBALL ROSTER

# Alphabetical Roster

No.	Name	Pos.	Ht.	Wt.	Cl.	Exp.	Hometown/Last School
21	Ja'Von Benson	F	6-7	250	SO	1VL	Columbia, S.C./Ridgeview
24	Keyshawn Bryant	F	6-6	187	SR	3VL	Winter Haven, Fla./Winter Haven
2	Chico Carter Jr.	G	6-3	189	JR	2VL	Columbia, S.C./Murray State
23	Devin Carter	G	6-3	188	FR	HS	Miami, Fla./Brewster Academy
44	Ford Cooper Jr.	G	6-3	202	JR	2VL	Charlotte, N.C./Missouri State
5	Jermaine Couisnard	G	6-4	211	JR	2VL	East Chicago, Ind./Montverde Academy
33	Josh Gray	F	7-0	255	SO	1VL	Brooklyn, N.Y./LSU
13	Mike Green	G	6-2	190	JR	2VL	Myrtle Beach, S.C./Christian Academy of Myrtle Beach
15	Wildens Leveque	F	6-10	255	JR	2VL	Brockton, Mass./Gould Academy
14	Brandon Martin	F	6-5	232	SR	3VL	Miami, Fla./USC Upstate
4	Tre-Vaughn Minott	C	6-9	270	SO	1VL	Montreal, Quebec/NBA Academy Latin America (Mexico City)
0	James Reese V	G	6-4	170	GR	4VL	Eastover, S.C./North Texas
10	Erik Stevenson	G	6-4	209	SR	3VL	Lacey, Wash./Washington
12	AJ Wilson	F	6-7	234	GR	4VL	Laurel, Md./George Mason
55	Ta'Quan Woodley	F	6-8	280	FR	HS	Camden, N.J./Camden
1	Jacobi Wright	G	6-2	180	FR	HS	Fort Mill, S.C./Legacy Early College

# Numerical Roster

No.	Name	Pos.	Ht.	Wt.	Cl.	Exp.	Hometown/Last School
0	James Reese V	G	6-4	170	GR	4VL	Eastover, S.C./North Texas
1	Jacobi Wright	G	6-2	180	FR	HS	Fort Mill, S.C./Legacy Early College
2	Chico Carter Jr.	G	6-3	189	JR	2VL	Columbia, S.C./Murray State
4	Tre-Vaughn Minott	C	6-9	270	SO	1VL	Montreal, Quebec/NBA Academy Latin America (Mexico City)
5	Jermaine Couisnard	G	6-4	211	JR	2VL	East Chicago, Ind./Montverde Academy
10	Erik Stevenson	G	6-4	209	SR	3VL	Lacey, Wash./Washington
12	AJ Wilson	F	6-7	234	GR	4VL	Laurel, Md./George Mason
13	Mike Green	G	6-2	190	JR	2VL	Myrtle Beach, S.C./Christian Academy of Myrtle Beach
14	Brandon Martin	F	6-5	232	SR	3VL	Miami, Fla./USC Upstate
15	Wildens Leveque	F	6-10	255	JR	2VL	Brockton, Mass./Gould Academy
21	Ja'Von Benson	F	6-7	250	SO	1VL	Columbia, S.C./Ridgeview
23	Devin Carter	G	6-3	188	FR	HS	Miami, Fla./Brewster Academy
24	Keyshawn Bryant	F	6-6	187	SR	3VL	Winter Haven, Fla./Winter Haven
33	Josh Gray	F	7-0	255	SO	1VL	Brooklyn, N.Y./LSU
44	Ford Cooper Jr.	G	6-3	202	JR	2VL	Charlotte, N.C./Missouri State
55	Ta'Quan Woodley	F	6-8	280	FR	HS	Camden, N.J./Camden

Head Coach: Frank Martin (Florida International, '93)

Associate Head Coach: Chuck Martin (Monmouth, '93)

Assistant Coach: Will Bailey (UAB, '97)

Assistant Coach: Brian Steele (South Carolina, '17)

Strength & Conditioning Coach: Scott Greenawalt (Muskingum College, '98)

Director of Basketball Operations: Andy Assaley (Cincinnati, '96)

Athletic Trainer: Mark Rodger (Buffalo, '01)

Video Coordinator: John Ragin (South Carolina '19)

Student-Athlete Development: Doug Edwards (Florida State, '07)

Special Assistant to the Head Coach/Dir. of On Campus Recruiting, Social Media: John Reynolds (Citadel, '11)

Associate Director/Athletics Communications and Public Relations: Michael DeBates (Iowa State, '14)

# TOP RETURNING ...

Scorer	Bryant, 14.4 ppg
Rebounder	Bryant, 5.4 rpg
Assist Maker	Couisnard, 3.2 apg
FG Shooter *	Leveque, 58.4%
3-Point FG Shooter \$	Couisnard, 28.9%
FT Shooter \$	Leveque, 64.1%
Shot Blocker	Bryant, 0.9 bpg
Steal Maker	Bryant, 1.3 spg

<sup>\*</sup> at least 75 attempts \$ at least 30 attempts

# **PRONUNCIATION GUIDE**

Juh-VON Benson Jermaine COOS-nard WILL-dins La-VECK Trevaughn MY-not TAY-quan Woodley



# **HEAD COACH FRANK MARTIN**

HEAD COACH | 15TH SEASON OVERALL | 280-194 (.590) | 10TH SEASON AT SOUTH CAROLINA | 163-140 (.538)

# THE MARTIN FILE

# **COACHING**

Experience 37th year

College Experience 22nd season

College Head Coach Experience 15th season

Hire Date At Carolina March 27, 2012

# **PERSONAL**

Hometown

Miami, Fla.

Alma Mater

Florida International, 1993 (B.A. Physical Ed.)

Family

Wife, Anya

Children, Brandon, Amalia and Christian

# **COACHING RESUME**

High School
Miami Senior High, 1985-93
Varsity Boys' Assistant Coach
Junior Varsity Boys' Head Coach
North Miami High, Head Coach, 1993-95
Miami Senior High, Head Coach, 1995-98
B.T. Washington High, Head Coach, 1999-2000

College Assistant Coach Northeastern, 2000-04 Cincinnati, 2004-06 Kansas State, 2006-07

College Head Coach Kansas State, 2007-12 South Carolina, 2012-present Frank Martin was named the head men's basketball coach at the University of South Carolina on March 27, 2012, becoming the 32nd head coach in the history of the South Carolina program, which enters its 113th season as a varsity sport in 2021-22. Martin owns a 270-188 (.589) overall record as a head coach, entering his 15th season overall, and a 153-134 (.533) record entering his 10th season at South Carolina. Martin was named the 2017 Jim Phelan National Coach of the Year after leading the Gamecocks to the best season in school history during the 2016-17 campaign, as the squad advanced to the program's first Final Four and recorded a school record 26 wins.

Prior to his appointment in Columbia, Martin spent the previous five seasons as the head coach at Kansas State University, leading the Wildcats to the NCAA Tournament four times, including a trip to the Elite Eight, during the 2009-10 campaign when the squad won a school record 29 contests.

Prior to his time on the sidelines in the college ranks, Martin spent 15 years in high school coaching in Miami, Fla., including the last seven as a head coach.

A native of Miami, Fla., Martin earned his bachelor's degree in physical education from Florida International in 1993. He and his wife, Anya, have three children, Brandon, a senior on the men's basketball team at Carolina, Amalia and Christian.

# FRANK MARTIN HONORS

2016-17, Recipient

Jim Phelan National Coach of the Year CollegeInsider.com

2015-16, Recipient

Jim Phelan Award Mid-Season Honors CollegeInsider.com

# 2009-10, Finalist

National Coach of the Year Associated Press Naismith Trophy Coach of the Year Atlanta Tipoff Club

# 2009-10, Finalist

Jim Phelan National Coach of the Year

CollegeInsider.com

# 2009-10 District Coach of the Year

National Association of Basketball Coaches U.S. Basketball Writers Association

# 2009-10 Big 12 Coach of the Year

League Coaches, Associated Press, The Sporting News, Kansas City Star

2007-08 Big 12 Coach the Year CollegeInsider.com

MARTIN'S	CAREER RE	CORD, YEAR-BY-YEAR	
YEAR	RECORD	CONFERENCE (FINISH)	POSTSEASON
2007-08 // KSU	21-12	10-6 (3rd)	1-1; NCAA Tournament 2nd Round
2008-09 // KSU	22-12	9-7 (t4th)	1-1; NIT
2009-10 // KSU	29-8	11-5 (t2nd)	3-1; NCAA Tournament Elite Eight
2010-11 // KSU	23-11	10-6 (t3rd)	1-1; NCAA Tournament Third Round
2011-12 // KSU	22-11	10-8 (5th)	1-1; NCAA Tournament Third Round
2012-13 // SC	14-18	4-14 (t12th)	-
2013-14 // SC	14-20	5-13 (13th)	-
2014-15 // SC	17-16	6-12 (t11th)	-
2015-16 // SC	25-9	11-7 (t3rd)	1-1; NIT
2016-17 // SC	26-11	12-6 (t3rd)	4-1; NCAA Final Four
2017-18 // SC	17-16	7-11 (t11th)	-
2018-19 // SC	16-16	11-7 (t4th)	-
2019-20 // SC	18-13	10-8	-
2020-21 // SC	6-15	4-12	-
2021-22 // SC	10-6	1-3	
Totals 2	280-194 (.590)	121-125 (.492)	12-7 (.631)/5 NCAA/2 NIT

# GAMECOCK SUPERLATIVES UNDER MARTIN

## Most Field Goals Made

- 1. 45, vs. Allen (Dec. 14, 2021)
- 2. 41, vs. Army (Dec. 22, 2021)
- 3. 39, vs. High Point (March 15, 2016)
- 4. 37, at Georgia (Feb. 27, 2021) 37, vs. Hofstra (Nov. 22, 2015)

#### Most Field Goals Attempted

- 1. 88, vs. Alabama (Feb. 7, 2017)
- 2. 43, vs. Allen (Dec. 14, 2021)
- 3. 82, vs. Cleveland State (Nov. 15, 2019)
- 4. 81, vs. Miss. State (Jan. 8, 2019)
- 5. 76, vs. USC Upstate (Nov. 9, 2021)

# **Highest Field Goal Percent**

- 1. 60.0 (39-65) vs. High Point (March 15, 2016)
- 2. 59.6 (31-52) vs. Wofford (Nov. 23, 2021)
- 3. 58.7 (27-46) vs. Holy Cross (Nov. 13, 2016)
- 4. 58.6 (41-70) vs. Army (Dec. 22, 2021)
- 5. 58.3 (28-48) vs. Saint Mary's (Dec. 22, 2013)

#### Most 3-Point Field Goals Made

- 1. 16, at Texas A&M (Jan. 18, 2020) 16, vs. Texas A&M (Feb. 16, 2019)
- 3. 15, vs. Auburn (Jan. 24, 2017)
- 4. 14, at Tennessee (Feb. 13, 2019)
- 5. 13, at Texas A&M (March 5, 2019)
- 13, vs. George Washington (Nov. 18, 2018)
  - 13, vs. Georgia (Feb. 21, 2018)
  - 13, vs. Rider (Nov. 19, 2012)

# Most 3-Point Field Goals Attempted

- 1. 32, vs. Allen (Dec. 14, 2021)
  - 32, vs. Illinois State (Nov. 16, 2017)
- 3. 31, vs. Texas A&M (Feb. 16, 2019)
- 31, vs. Georgia (Feb. 21, 2018)
  - 31, vs. Alabama (Feb. 7, 2017)
  - 31, vs. Mississippi State (March 13, 2013)

# Highest 3-Point Field Goal Percentage (min. 10 attempts)

- 1. 73.3 (11-15) vs. Auburn (March 12, 2014)
- 2. 68.8 (11-16) at Georgia (Feb. 2, 2019)
- 3. 66.7 (10-15) vs. Arkansas (Feb. 9, 2019)
- 4. 60.9 (14-23) at Tennessee (Feb. 13, 2019)
- 5. 58.3 (7-12) vs. Arkansas (Jan. 26, 2013)

# Most Free Throws Made

- 1. 46, vs. Memphis (Jan. 2, 2016)
- 2. 35, vs. Alabama (Feb. 7, 2017)
- 3. 30, vs. Arkansas (March 13, 2014)
- 4. 29, vs. Missouri (Jan. 13, 2019)
  - 29, vs. Norfolk State (Nov. 14, 2015)

# Most Free Throws Attempted

- 1. 63, vs. Memphis (Jan. 2, 2016)
- 2. 50, vs. Alabama (Feb. 7, 2017)
- 46, vs. Alabama (Jan. 30, 2016)
- 4. 42, vs. Norfolk State (Nov. 14, 2015)
- 5. 41, vs. Mississippi State (Jan. 26, 2016) 41, vs. Arkansas (March 13, 2014)

# Highest Free Throw Percentage (min. 10 attempts)

- 1. 93.8 (15-16) vs. Holy Cross (Nov. 13, 2016)
- 2. 93.3 (14-15) vs. Tennessee (Jan. 20, 2015)
- 3. 92.9 (13-14) at Georgia (Feb. 17, 2015)
- 4. 92.3 (12-13) at Tennessee (March 7, 2015)
- 5. 91.7 (11-12) at Tennessee (Feb. 17, 2021)

# Most Offensive Rebounds

- 1. 26, vs. Cleveland State (Nov. 15, 2019) 26, vs. Vanderbilt (Feb. 13, 2014)
- 3. 24, at St. John's (Nov. 29, 2012)
- 4. 23, vs. Allen (Dec. 14, 2021)
  - 23, vs. Georgia (Jan. 27, 2021) 23, vs. Alabama (Feb. 7, 2017)

## Most Defensive Rebounds

- 1. 38, vs. Oklahoma State (Dec. 6, 2014) 38, vs. Longwood (Nov. 9, 2013)
- 3. 37, vs. Limestone (Dec. 27, 2017)
- 4. 36, vs. Allen (Dec. 14, 2021)
- 5. 35, vs. USC Upstate (Nov. 9, 2021)
  - 35, vs. George Washington (Dec. 1, 2019)
  - 35, vs. Memphis (Jan. 2, 2016)

# **Most Total Rebounds**

- 1. 59, vs. Allen (Dec. 14, 2021)
- 2. 53, vs. Memphis (Jan. 2, 2016)
- 3. 52, vs. USC Upstate (Nov. 9, 2021)
  - 52, vs. Limestone (Dec. 27, 2017)
- 52, vs. Alabama (Feb. 7, 2017)

## **Most Personal Fouls**

- 1. 33, at Arkansas (Jan. 29, 2020) 33, at Georgia (Feb. 22, 2014)
- 32, vs. Illinois State (Nov. 16, 2017)
- 32, vs. Marshall (Dec. 30, 2013)
- 5. 31, at Texas A&M (Jan. 15, 2014)

#### **Most Points**

- 1. 110, vs. Allen (Dec. 14, 2021)
- 2. 105, vs. Army (Dec. 22, 2021)
- 3. 98, vs. Auburn (Jan. 24, 2017)
- 4. 97, vs. North Greenville (Dec. 31, 2018)
- 5. 94, vs. Georgia (Feb. 26, 2020)
- 94, vs. LSU (Feb. 10, 2016)
- 94, vs. Hofstra (Nov. 22, 2015)

#### Fewest Points

- 1. 36, at Florida (Jan. 30, 2012)
- 2. 41, vs. Florida (Feb. 10, 2018)
- 43, at Kentucky (Feb. 14, 2015)
- 43, vs. Kentucky (Jan. 24, 2015) 4. 44, at Tennessee (Jan. 11, 2022)
- 44, vs. Tennessee (March 14, 2014)

# Most Assists

- 1. 31, vs. Allen (Dec. 14, 2021)
- 2. 25, vs. High Point (March 15, 2016)
- 3. 24, vs. Lipscomb (Nov. 27, 2015)
- 4. 23, vs. Auburn (Jan. 24, 2017) 5. 22, vs. Georgia (Feb. 26, 2020)
- 22 at Texas A&M (Jan. 18, 2020)
- 22 at UMass (Dec. 4, 2019)
- 22, at FIU (Nov. 27, 2017)
- 22, at Texas A&M (Feb. 6, 2015)
- 22, vs. Rider (Nov. 19, 2012)

# Fewest Turnovers

- 1. 5, vs. Georgia (Feb. 21, 2018)
  - 5, vs. Gonzaga (April 1, 2017)
- 3. 6, vs. Texas A&M (Jan. 7, 2017)
- 6, vs. Kentucky (March 1, 2014)
- 5. 7, vs. Mississippi State (March 3, 2020)
- 7, vs. Gardner-Webb (Nov. 22, 2019)
- 7, at Georgia (Jan. 13, 2018)
- 7, at USF (Dec. 17, 2016)
- 7, vs. Mississippi State (Feb. 28, 2015)
- 7, at Georgia (Feb. 17, 2015)
- 7, vs. Georgia (Feb. 22, 2014)
- 7, vs. Akron (Dec. 28, 2013)
- 7, at Kentucky (Feb. 5, 2013) 7, vs. Vanderbilt (Jan. 19, 2013)

# Most Blocks

- 1. 12, vs. Coastal Carolina (Nov. 30, 2018)
- 2. 11, vs. North Greenville (Dec. 31, 2018)
- 11, at Texas A&M (Feb. 3, 2018)
- 4. 10, vs. Lander (Dec. 27, 2016) 10, vs. High Point (March 15, 2016)
  - 10 vs. UNC Asheville (Nov. 26, 2014)

## **Most Steals**

- 1. 15, at Georgia (Feb. 27, 2021)
- 2. 14, vs. Ole Miss (Feb. 13, 2021)
  - 14, at Virginia (Dec. 22, 2019)

  - 14, vs. Cleveland State (Nov. 15, 2019)
- 5. 13, vs. Tulsa (Nov. 29, 2020)
  - 13, vs. FIU (Dec. 4, 2016)
  - 13, vs. Francis Marion (Dec. 30, 2015)
  - 13, at Marshall (Dec. 1, 2014)

# Most Points By Opponent

- 1. 109, Auburn (Jan. 23, 2021)
- 2. 101, Arkansas (March 2, 2021)
- 3. 97, at Georgia (Jan. 22, 2014)
- 4. 93, vs. Missouri (Feb. 20, 2021)
  - 93, at Tennessee (Feb. 17, 2021) 93, at Vanderbilt (Jan. 30, 2021)
- Fewest Points By Opponent 1. 32, vs. Wyoming (Nov. 10, 2019)
- 2. 44, vs. Longwood (Nov. 9, 2013)
- 3. 45, vs. Limestone (Dec. 27, 2017)
  - 45, vs. Akron (Dec. 28, 2013)
  - 45, vs. Cornell (Nov. 20, 2014)
  - 45, vs. Clemson (Dec. 19, 2014)

# Most Field Goals Made By Opponent

- 1. 40, Auburn (Jan. 23, 2021)
- 2. 37, vs. Arkansas (March 2, 2021) 3. 36, vs. Tennessee (Jan. 29, 2019)
- 4. 34, vs. Missouri (Feb. 20, 2021)
- 34, at Tennessee (Feb. 13, 2019

# Fewest Field Goals Made By Opponent

- 1. 9, vs. Wyoming (Nov. 19, 2019)
- 2. 10, vs. Michigan (Nov. 23, 2016)
- 3. 11, vs. Georgia (March 9, 2019) 11, vs. Georgia (Jan. 31, 2015)
- 5. 13, vs. Limestone (Dec. 27, 2017)
  - 13, vs. Akron (Dec. 28, 2013) 13, vs. Longwood (Nov. 9, 2013)

# **Highest Opponent Field Goal Percent**

- 1. 69.6 (32-46) vs. Missouri (Feb. 28, 2013)
- 2. 61.4 (27-44) at Kentucky (Feb. 5, 2013)
- 3. 58.8 (30-51) at Alabama (Jan. 9, 2018)
- 4. 58.5 (24-41) vs. Auburn (Jan. 12, 2013) 5. 58.3 (28-48) at Missouri (Jan. 19, 2021)

58.3 (28-48) at Kentucky (Jan. 21, 2017)

- Most Rebounds By Opponent
- 1. 62, vs. Alabama (Feb. 7, 2017)
- 2. 51, at Clemson (Dec. 18, 2021) 3. 49, at Coastal Carolina (Dec. 1, 2021)
  - 49, at Mississippi State (Feb. 24, 2021)
  - 49, vs. LSU (Jan. 19, 2019)
  - 49, vs. Stony Brook (Nov. 9, 2018)
  - 49, vs. Seton Hall (Dec. 12, 2016) 49, vs. LSU (Feb. 14, 2013)

# Fewest Rebounds By Opponent

- 1. 16, vs. Holy Cross (Nov. 13, 2016) 2. 20, vs. Allen (Dec. 14, 2021)
- 20, vs. NC A&T (Dec. 30, 2014) 4. 21, vs. Wyoming (Nov. 10, 2019)
- 5. 22, vs. Drexel (Dec. 15, 2015) 22, vs. Morgan State (Nov. 16, 2012)

# GAMECOCK BASKETBALL STAFF



# > CHUCK MARTIN, ASSOCIATE HEAD COACH

- > Is in his fifth season on staff at Carolina
- > Has over 20 years of coaching experience at the Division I level
- > Was the head coach at Marist for five years (2008-13)
- > Played collegiately at Champlain Junior College, before finishing his career at Monmouth



# > WILL BAILEY, ASSISTANT COACH

- > Is in his second season on staff with the Gamecocks
- > Prior to time at Carolina, was an assistant for four seasons at St. Louis
- ${\sf >}$  Played collegiately at Parkland College and UAB
- > Has over 15 years experience at the Division I level



# > BRIAN STEELE, ASSISTANT COACH

- > Second year on staff, and first as an assistant, after serving as video coordinator last season
- > Prior to his time at Carolina, was an assistant coach at Queens University
- > Three-year letterwinner for the Gamecocks, and was a graduate student manager during historic 2017 Final Four run



# > ANDY ASSALEY, DIRECTOR OF OPERATIONS

- > In his 10th season at Carolina, and his 15th season with Martin
- > Has over 20 years of experience working in college basketball
- > A graduate of Cincinnati
- > Named one of college basketball's top 50 support staff by Silver Waves media in late October



# > SCOTT GREENAWALT, STRENGTH AND CONDITIONING COACH

- > 10th season with the Gamecocks and his 15th with Martin
- > Has coached over 10 all-conference players, including Michael Beasley (Kansas State), Sindarius Thornwell (Carolina) and Chris Silva (Carolina)
- > Has helped train numerous professional athletes, such as Kevin Youkilis, former MLB player
- > Played football at Muskingum College in Ohio



# > MARK RODGER, ATHLETIC TRAINER

- > In his 16th season with the Gamecocks
- > Native of Berlin, Germany, and a graduate of the University of Buffalo



# > DOUG EDWARDS, DIRECTOR OF PLAYER DEVELOPMENT

- > Is in his 10th season on staff at Carolina
- > Former standout at Florida State, and was the 15th overall pick in the 1993 NBA Draft by the Atlanta Hawks



# > JOHN RAGIN, VIDEO COORDINATOR

- > First season on staff with the Gamecocks
- > Former player under Martin at Carolina



JOHN REYNOLDS Director of On-Campus Recruiting/Social Media



LUKE COLWELL Graduate Student Manager



MICHAEL DeBATES Associate Director Communications & Public Relations



JOE O'CLAIR Assistant AD Marketing & Fan Experience



**DANIEL CARTER** Video Producer Men's Basketball



CHRIS
LEEVY JOHNSON
Life Coach/
Director of Team
Development

JEREMY FORD Sports Dietician (not pictured)



# COLONIAL LIFE ARENA

HOME OF GAMECOCK BASKETBALL [COLONIAL LIFE ARENA RECORD: 219-105 (.676)]

#### **FUN FACTS ABOUT COLONIAL LIFE ARENA**

- > 16,880 cubic yards of earth moved, which is enough to fill 222 swimming pools
- > **3,848** tons of steel, which would weigh equal to 96,200 quarters, which would equal \$24,050
- > 125 miles of cable, which would stretch between Columbia and Folly Beach
- > 1,872 tons of cooling, which would cool an average of 12 grocery
- > 205,384 bricks and 60,137 concrete blocks, which would stretch the entire length of Lake Murray (41 miles)
- > **8,750** gallons of paint, which would paint approximately 115 average Columbia 2-story houses
- > 4,781 square yards of carpet, which would carpet approximately the field at Williams-Brice Stadium
- > 443 people working on building the arena at a given time, which would staff 44 fast food restaurants
- > 1,158,000 man-hours to complete Colonial Life Arena, which would equal two working hours from each person living in the Columbia Metro area



SOUTH CAROLINA VS. KENTUCKY, JAN. 16, 2018

# KEY ARENA DATES/ MEMORABLE MOMENTS

- > April 2001 Construction begins
- > **Nov. 24, 2002 -** Carolina defeates ETSU, 71-66, in its first contest in the building
- > Jan. 8, 2003 The Gamecocks post a 55-49 win in the first SEC contest at the building over Ole Miss.
- > March 15, 2006 Carolina defeats Western Kentucky, 74-55, in the first round of the Postseason NIT. The Gamecocks would go on to win their second straight NIT Championship later that month.
- > **Jan. 21, 2009 -** Zam Fredrick scores on a last second lay-in to propel the Gamecocks past Florida, 70-69, at the buzzer. Carolina would go on to capture the 2009 SEC Eastern Division Co-Championship.
- > **Jan. 26, 2010** Led by heralded senior Devan Downey, Carolina posted its first win over a No. 1 ranked opponent (AP poll) in school history when it defeated top-ranked Kentucky, 68-62.
- > Feb. 7, 2017 The Gamecocks would battle Alabama into a four-overtime contest, with the Crimson Tide eventually closing the 90-86 win. Senior guard Sindarius Thornwell scored 44 points and pulled down 21 rebounds in the game. Carolina would go on to its first Final Four in program history later that season.
- > Nov. 15, 2019 Carolina captures its 200th victory at Colonial Life Arena with a 90-63 win over Cleveland State.



CHRIS SILVA, 2018 AND 2019 FIRST TEAM ALL-SEC (COACHES)



DEVAN DOWNEY VS. KENTUCKY, JAN. 26, 2010



SINDARIUS THORNWELL, 2017 EAST REGIONAL ALL-TOURNAMENT MOST OUTSTANDING PLAYER

# 2021-22 GAMECOCK SUPERLATIVES

# GAMECOCKS' RECORD WHEN ...

At home	7-2
On the road	1-3 2-1
At neutral sites	
In overtime vs. Top 25 team	0-0
vs. Top 10 team	0-2
vs. Top 3 team	0-0
Leading at half	8-0
Trailing at half	2-6
Tied at half	0-0
Shooting 50% or better	4-0
Shooting between 39-49.9%	6-1
Shooting less than 39%	0-5
Opp. shooting 50% or better	0-2
Opp. shooting between 39-49.9%	3-3
Opp. shooting less than 39%	7-1
Shooting better than opp.	9-0
Shooting worse then/equal to opp.	1-6
Starters out-score opp. starter	4-3
Opp. starters score/equal more	6-3
Bench out-scores opp. bench	8-4
Opp. bench scores/equals more	2-2
Having more FTs than opp.	3-0
Having equal/less FTs than opp.	7-6
Have more TOs than opp.	4-3
Having equal/less TOs than opp.	6-3
Having more rebounds than opp.	9-2
Having equal/less rebounds than opp.	1-4
Making 6 or more 3FGs	6-4
Having 15 or more assists	5-1
Score more points in paint than opp.	8-1
Scoring equal/less points in paint than opp.	2-5
Scoring more points off TOs than opp.	7-2
Scoring equal/less points off TOs than opp.	3-4
Scoring more 2nd-chance points than opp.	8-3
Scoring equal/less 2nd-chance points than opp.	2-3
Scoring more fast break points than opp.	7-3
Scoring equal/less fast break points than opp.	3-3
Wearing White uniforms	1-1
Wearing Garnet uniforms Wearing Black uniforms	1-1
Wearing Throwback White uniforms	5-2
Wearing Throwback Garnet uniforms	2-2
Playing on live TV/live broadcast	10-6
Playing in November	5-1
Playing in December	4-2
Playing in January	1-3
Playing in February	0-0
Playing in March	0-0
Playing a day-game	5-1
Playing a night-game	5-5
Playing on Sunday	4-0
Playing on a Monday	0-0
Playing on a Tuesday	3-2
Playing on a Wednesday	1-1
Playing on a Thursday	1-0
Playing on a Friday	0-1
Playing on a Saturday	1-2
Scoring margin is 5 points or less	3-1
Margin is between 6-10	1-1
Margin is between 11-20	4-3
Margin is more than 20	2-1
Scoring 59 points or less	0-3
Scoring 60-69 points	3-3
Scoring 70-79 points	3-0
Scoring 80-89 points	2-0
	0-0
Scoring 90-99 points	

# MISCELLANEOUS

Current streak	L2
Home court streak	L2
Away streak	L1
Neutral court streak	W2

Scoring Leaders	'21-22	Career
Keyshawn Bryant	1	13
Jermaine Couisnard	3	12
Chico Carter	2	12
Devin Carter	4	4
Erik Stevenson	4	4*
Wildens Leveque	3	3
James Reese V	2	2*
Rebounding Leaders	'21-22	Career
Keyshawn Bryant	2	15
Wildens Leveque	4	9
Erik Stevenson	5	5*
Brandon Martin	3	3*
AJ Wilson	2	2*
Josh Gray	1	1*
Ja'Von Benson	1	1
	1	1
Devin Carter		

Assists Leaders	'21-22	Career
Jermaine Couisnard	5	29
Erik Stevenson	6	6*
Keyshawn Bryant		5
Jacobi Wright	5	5
Devin Carter	3	3
James Reese V	3	3*
Chico Carter	2	2*
Brandon Martin	2	2*
AJ Wilson	1	1*
Ja'Von Benson	1	1

Blocks Leaders	'21-22	Career
Keyshawn Bryant	6	28
Wildens Leveque	5	14
Ta'Quan Woodley	4	4
Tre-Vaughn Minott	1	4
Devin Carter	3	3
Erik Stevenson	3	3*
Josh Gray	3	3*
AJ Wilson	3	3*
Jermaine Couisnard	1	2
Ja'Von Benson	1	1
James Reese V	1	1
Jacobi Wright	1	1

Steals Leaders	'21-22	Career
Keyshawn Bryant	3	18
Jermaine Couisnard	2	10
Erik Stevenson	4	4*
Wildens Leveque	2	4
Devin Carter	4	4
James Reese V	3	3*
AJ Wilson	2	2*
Josh Gray	1	1*
Ja'Von Benson	1	1
Ta'Quan Woodley	1	1
Chico Carter	2	2*
Jacobi Wright	1	1

Double-Figure Scoring	'21-22	Career
Erik Stevenson	10	45
James Reese V	8	43
Keyshawn Bryant	2	41
Jermaine Couisnard	5	31
Chico Carter	3	28
Wildens Leveque	8	13
Brandon Martin	1	12
Devin Carter	5	5
Jacobi Wright	2	2
Mike Green	1	1
20 .	101 00	

20+ points	'21-22	Career
Keyshawn Bryant		4
Jermaine Couisnard		4
Erik Stevenson	2	8
Chico Carter	2	2*
Devin Carter	1	1

30+ points	21-22	Caree
-		

Miscellane	ous
Largest Hal	ftime Lead
SČ	29, vs. Allen (Dec. 14, 2021)
Орр	15, vs. Auburn (Jan. 4, 2022)
Smallest Ha	alftime Lead
SC	2, at Vanderbilt (Jan. 8, 2022)
Орр	1, Coastal Carolina (Dec. 1, 2021)
Fewest Poin	its In First Half
SC	24, at Clemson (Dec. 18, 2021)
	24, at Tennessee (Jan .11, 2022)
Орр	22, Allen (Dec. 14, 2021)
Most Points	s In First Half
SC	61, vs. Army (Dec. 22, 2021)
Орр	44, Auburn (Jan. 4, 2022)
Fewest Poin	its In Second Half
SC	21, at Coastal Carolina (Dec. 1, 2021)
Орр	26, USC Upstate (Nov. 9, 2021)
Most Points	s In Second Half
SC	59, vs. Allen (Dec. 14, 2021)
Орр	44, Coastal Carolina (Dec. 1, 2021)
Most Points	s in Overtime
SC	-
Орр	-
Largest Ma	rgin of Victory
SČ	59, vs. Allen (Dec. 14, 2021)
Орр	24, Coastal Carolina (Dec. 1, 2021)
Smallest Ma	argin of Victory
SC	1, vs. Florida State (Dec. 12, 2021)
Орр	4, Princeton (Nov. 12, 2021)

Double-Figure Rebounding	'21-22	Career
Keyshawn Bryant		4
Wildens Leveque	2	4
Brandon Martin	1	1
5+ assists	'21-22	Career
Jermaine Couisnard	1	11
Erik Stevenson	3	11
Chico Carter Jr.	1	4
Jacobi Wright	1	1
3+ steals	'21-22	Career
Erik Stevenson	2	14
Jermaine Couisnard	2	7
Keyshawn Bryant		7 5 2
Wildens Leveque	1	
Devin Carter	1	1
Chico Carer	1	1*
2+ blocks	'21-22	Career
Keyshawn Bryant	6	17
Wildens Leveque		8
Erik Stevenson	2 2 2	6
Ta'Quan Woodley	2	2
AJ Wilson	1	52
Josh Gray	1	1*
Devin Carter	1	1
Tre-Vaughn Minott	1	1
Ja'Von Benson	î	1
,	_	_
Double-Doubles	'21-22	Career
Keyshawn Bryant		4
Wildens Leveque	1	1
Dunks	'21-22	Career
Keyshawn Bryant	8	85
Wildens Leveque	15	43
Tre-Vaughn Minott	5	10
Devin Carter	8	8
JaVon Benson	2	2
Josh Gray	2 2 2	2*
AJ Wilson	2	2*
James Reese	1	1*
Jermaine Couisnard		1
Ta'Quan Woodley	1	1
~ ,		

tied for team lead also included \* indicates at Carolina

	Date	Result	FG-A	Pct	3FG-A	Pct	FT-A	Pct	O-D-Total	PF	Pts	A	ТО	Blk	Stl	Min	Half
USC Upstate			21-52	.404	7-18	.389	11-22	.500	3-31-34	21	60	11	20	5	8	200	34
South Carolina	Nov. 9, 2021	W, 78-60	30-76	.395	4-19	.211	14-21	.667	17-35-52	17	78	10	14	6	10	200	43
vs. Princeton &			20-47	.426	11-31	.355	15-24	.625	9-27-36	19	66	15	18	0	2	200	31
outh Carolina	Nov. 12, 2021	L, 66-62	25-69	.362	4-26	.154	8-14	.571	19-26-45	25	62	12	11	3	12	200	25
s. Western Kentı	ucky &		23-60	.383	6-24	.250	12-19	.632	10-18-28	15	64	12	18	3	17	200	24
South Carolina	Nov. 14, 2021	W, 75-64	26-57	.456	9-27	.333	14-18	.778	13-33-46	16	75	15	24	5	12	200	31
JAB			21-61	.344	6-22	.273	15-24	.625	14-22-36	19	63	9	15	1	14	200	25
outh Carolina	Nov. 18, 2021	W, 66-63	22-52	.423	8-17	.471	14-20	.700	10-27-37	19	66	12	22	5	9	200	35
Wofford			22-57	.386	12-35	.343	18-23	.783	9-15-24	19	74	14	14	0	10	200	38
outh Carolina	Nov. 23, 2021	W, 85-74	31-52	.596	12-22	.545	11-15	.733	5-25-30	22	85	18	17	4	5	200	42
Rider			21-57	.368	5-13	.385	11-18	.611	13-24-37	24	58	11	14	3	7	200	28
outh Carolina	Nov. 28, 2021	W, 65-58	22-55	.400	6-20	.300	15-26	.577	14-24-38	18	65	9	12	9	6	200	2
t Coastal Carolir	na		24-57	.421	5-18	.278	27-38	.711	16-33-49	13	80	12	14	4	11	200	30
outh Carolina	Dec. 1, 2021	L, 80-56	20-70	.286	7-30	.233	9-11	.818	17-21-38	22	56	8	14	4	7	200	3
Georgetown			23-70	.329	5-24	.208	16-22	.727	21-26-47	17	67	10	17	4	8	200	2
outh Carolina	Dec. 5, 2021	W, 80-67	32-70	.457	4-16	.250	12-20	.600	16-27-43	19	80	20	10	6	6	200	30
s. Florida State ^			19-51	.373	6-21	.286	21-28	.750	10-23-33	21	65	8	17	3	9	200	30
outh Carolina	Dec. 12, 2021	W, 66-65	26-59	.441	4-14	.286	10-20	.500	14-27-41	22	66	7	17	2	7	200	30
s. Allen			20-62	.323	8-24	.333	3-4	.750	5-15-20	10	51	11	14	5	4	200	2:
South Carolina	Dec. 14, 2021	W, 110-51	45-83	.542	12-32	.375	8-12	.667	23-36-59	9	110	31	8	9	9	200	5
t Clemson			21-63	.333	5-22	.227	23-31	.742	19-32-51	18	70	10	14	5	5	200	30
outh Carolina	Dec. 18, 2021	L, 70-56	18-55	.327	5-20	.250	15-20	.750	8-27-35	29	56	4	15	7	2	200	24
s. Army			29-72	.403	9-18	.500	8-16	.500	21-16-37	20	75	15	18	1	8	200	4:
outh Carolina	Dec. 22, 2021	W, 105-75	41-70	.586	8-15	.533	15-21	.714	15-24-39	18	105	16	15	8	10	200	6
s. #9/9 Auburn			29-56	.518	6-14	.429	17-23	.739	9-25-34	15	81	14	16	7	9	200	4
outh Carolina	Jan. 4, 2022	L, 66-81	24-58	.414	10-24	.417	8-13	.615	11-21-32	20	66	16	20	3	6	200	25
t Vanderbilt			18-46	.391	8-22	.364	26-36	.722	9-17-26	20	70	13	19	4	13	200	3:
outh Carolina	Jan. 8, 2022	W, 72-70	28-51	.549	3-17	.176	13-18	.722	7-23-30	28	72	15	22	5	11	200	3.
t #22/23 Tennes	see		24-55	.436	7-21	.333	11-25	.440	12-28-40	18	64	15	15	4	11	200	3
outh Carolina	Jan. 11, 2022	L, 46-66	17-49	.347	6-19	.316	6-17	.353	10-28-38	20	46	10	23	3	7	200	2
s. Florida			27-49	.551	7-22	.318	10-15	.667	8-27-35	10	71	17	15	11	8	200	30
	Jan. 15, 2022	L, 63-71	26-75	.347	8-22	.364	3-5	.600	21-17-38	15	63	10	9	3	10	200	2



# 2021-22 SOUTH CAROLINA BASKETBALL

OVERALL: 10-6 // SEC: 1-3 // HOME: 7-2 // AWAY: 1-3 // NEUTRAL: 2-1

DATE	OPP.	W/L	SCORE	RECORD (SEC)	POINTS	REBOUNDS	ASSISTS	BLOCKS	STEALS	ATTENDANCE
Nov. 9	USC Upstate	W	78-60	1-0 (0-0)	Couisnard/Leveque (14.0)	3 with 8	Couisnard (7)	Stevenson (3)	Stevenson (3)	10,092 (paid)
Nov. 12	vs. Princeton &	L	66-62	1-1 (0-0)	Couisnard (17)	Leveque (10)	Stevenson (5)	Three tied (1)	Steventon (6)	2,296
Nov. 14	vs. WKU &	W	75-64	2-1 (0-0)	Couisnard/D.Carter (16)	Leveque (11)	D. Carter (4)	Stevenson/Woodley (2)	Reese (4)	2,362
Nov. 18	UAB	W	66-63	3-1 (0-0)	Stevenson (15)	Martin (8)	Three tied (3)	Woodley (2)	Couisnard (3)	8,856 (paid)
Nov. 23	Wofford	W	85-74	4-1 (0-0)	Stevenson (25)	Stevenson (6)	Reese (4)	Four tied (1)	Wilson/Stevenson (2)	8,411 (paid)
Nov. 28	Rider	W	65-58	5-1 (0-0)	Bryant (17)	Leveque (6)	Wright (4)	Bryant/Gray (3)	Reese/Bryant (2)	8,027 (paid)
Dec. 1	at Coastal Carolina	L	80-56	5-2 (0-0)	Stevenson (12)	Wilson (8)	Three tied (2)	Bryant (2)	Wilson/Gray (2)	2,924
Dec. 5	Georgetown	W	80-67	6-2 (0-0)	Leveque (14)	Bryant (8)	Wright (6)	Wilson/Bryant (2)	Leveque (2)	9,207 (paid)
Dec. 12	vs. Florida State	W	66-65	7-2 (0-0)	D. Carter (16)	D. Carter (7)	Stevenson (4)	Bryant (2)	Bryant (2)	1,523
Dec. 14	vs. Allen	W	110-51	8-2 (0-0)	D. Carter/Leveque (12)	Martin (11)	Stevenson/C. Carter (	6) D. Carter (2)	Bryant/D. Carter (2)	7,872 (paid)
Dec. 18	at Clemson	L	70-56	8-3 (0-0)	C. Carter (21)	Stevenson (7)	Four tied (1)	Bryant/Minott (3)	Benson/Woodley (1)	6,677
Dec. 22	vs. Army	W	105-75	9-3 (0-0)	D. Carter (22) Ste	venson/Martin	(6) Stevenson (5)	Bryant/Benson (2)	C. Carter/D.Carter (3)	9,181 (paid)
Jan. 4	vs. #9/9 Auburn	L	66-81	9-4 (0-1)	Stevenson (25)	Wilson (8)	Stevenson (4)	Leveque (2)	Reese (2)	8,529 (paid)
Jan. 8	at Vanderbilt	W	72-70	10-4 (1-1)	Reese (13)	Stevenson (6)	Couisnard/Wright (4	Five tied (1)	Three tied (2)	5,581
Jan. 11	at #22/23 Tenness	ee L	46-66	10-5 (1-2)	Reese (15)	Stevenson (6)	Couisnard/Wright (3	) Leveque (3)	D. Carter (2)	15,262
Jan. 15	vs. Florida	L	63-71	10-6 (1-3)	C. Carter (12)	Bryant (8)	Three tied (2)	Three tied (1)	Three tied (2)	10,813 (paid)

 $\dot{\sigma} \text{-} \textit{Asheville Championship (Asheville, N.C.)} \mid \land \text{-} \textit{No Room for Racism Classic (Rock Hill, S.C.)} \mid \ \ast \text{-} \textit{indicates SEC conteset} \mid \textit{home games in } \textbf{bold}$ 





# **GAME 1 (1-0)**

Columbia, S.C. Colonial Life Arena Nov. 9, 2021

Gamecocks win opener at home

COLUMBIA (AP) - Jermaine Couisnard scored 14 points and made seven assists, Wildens Leveque also scored 14 points with eight rebounds and South Carolina defeated USC-Upstate 78-60 Tuesday night.

Bryson Mozone scored 20 points and Jalen Brazeale added 17 to lead USC-Upstate, which was outrebounded 52-34.

The Spartans made a run early. Mozone hit a 3-pointer, lifting USC-Upstate into a 6-4 lead, and added two more from distance as he and Jordan Gainey scored 16 points to fashion a 17-8 lead by 12:59 of the first half.

The lead lasted for less than two minutes as South Carolina reeled off the next 10 points, controlling the offensive glass to keep possession.

The larger, stronger Gamecocks were never in jeopardy the rest of the way. They scored 20 points off 20 Upstate turnovers and dominated the offensive glass, 17-3.

The Gamecocks are 84-30 in season openers, rebounding from last season's season-opening loss to Liberty.





# **GAME 2 (1-1)**

Asheville, N.C. Harrah's Cherokee Center Nov. 12, 2021 Carolina suffers first loss of the season





Asheville, N.C. Harrah's Cherokee Center Nov. 14, 2021 3 in double figures for Carolina

**GAME 3 (2-1)** 

ASHEVILLE - South Carolina (1-1) suffered a 66-62 loss to Princeton (2-0) in its opening contest at the Asheville Championship on Friday night. The Gamecocks will face Western Kentucky (1-1) on Sunday at 5 PM in their final matchup at the Harrah's Cherokee Center.

Junior forward Wildens Leveque was a perfect 6-of-6 from the field, en route to 12 points, and he matched his career high with 10 rebounds for the first double-double of his career. Junior guard Jermaine Couisnard led all scorers with 17 points, and senior guard Erik Stevenson added 14 for Carolina

Princeton would use strong shooting from 3-point range in the win, hitting 11-of-31 attempts from beyond the arc, compared to just four makes from 3 from the Gamecocks.

Carolina held a 19-9 upperhand with 11:38 to go in the first half before Princeton would close the opening 20 minutes of play on a 22-6 run to hold a 31-25 upperhand at the half. Couisnard would tie the contest at 33-33 early in the second half, and a pair of free throws from Stevenson with 9:46 to play would give the Gamecocks a slight 44-43 advantage.

Strong outside shooting, and makes at the foul line had the Princeton lead at 56-50 with 3:58 to play. Princeton held a 61-53 advantage with under a minute to play before Couisnard would hit his first of three 3s in the final 52 seconds of play to bring the Gamecocks within five at 61-56. The Tigers would make one free throw at the opposite end on the next play, but Couisnard would answer, hitting another 3 to bring Carolina within three at 62-59 with 36 seconds to play.

After more Tiger free throws, Couisnard would sink another 3 to bring the score to 65-62 with 8.4 seconds to play, but Princeton's Drew Friberg would collect the inbounds pass and be fouled, and he would seal the 66-62 Tiger win at the free throw line.

ASHEVILLE (AP) - Jermaine Couisnard hit a clutch 3-pointer to blunt a Western Kentucky rally, finishing with 16 points, and South Carolina held off the Hilltoppers 75-64 in the consolation game of the inaugural Asheville Championship on Sunday.

Devin Carter also scored 16 for the Gamecocks (2-1) and James Reese scored 14 points, draining four 3-pointers.

Carter, who finished 8-of-8 at the line, made six-straight free throws and Erik Stevenson added a drive off a steal and a 3-pointer as South Carolina broke open a three-point game with an 11-1 run at the midpoint of the second half.

Western Kentucky (1-2) never led after halftime but kept whittling South Carolina's leads down to one possession. After the surge by Carter and Stevenson eventually led to a 15-point Gamecocks advantage, the Hilltoppers scored eight in a row to trail 68-61 with 3:28 to go.

That's when Couisnard rattled home a corner 3, sparking a 9-4 breakaway to get the lead back to 15.

South Carolina had its best showing of the young season from beyond the arc, making 9-of-27. The Gamecocks are 16-for-69 from deep in three games.

Josh Anderson scored 16 points to lead four Hilltoppers into double-figure scoring. Jairus Hamilton added 13 with three steals, Dayvion McKnight 11 with four steals and Jaylen Butz scored 10 with three steals.

# GAME 1

				FG	3P	FT	Re	bou	nds	Fo	uls					Blo	cks		Shootii	ng By Pe	riod
NO.	Name		Min	M-A	M-A	M-A			TOT				AS	то	ST			+/-	1st FG%	18-47	38.3
15	Wildens Levegue	F	27:06	4-8	0-0	6-10	5	3	8	3	7	14	0	0	2	2	1	17	3PT%	3-10	30.0
33	Josh Gray	C	25:51	4-7	0-0	0-2	1	7	8	3	3	8	2	1	1	0	1	19	FT%	4-7	57.1
0	James Reese V	G	27:39	4-9	1-3	0-0	0	1	1	1	0	9	0	2	2	0	0	10	2 <sup>nd</sup> FG%	12-29	41.4
5	Jermaine Couisnard	G	25:01	5-12	1-4	3-3	2	4	6	0	3	14	7	4	0	0	1	22	3PT%	1-9	11.15
10	Erik Stevenson	G	26:07	3-13	1-7	2-2	1	5	6	2	2	9	0	1	3	3	1	7	FT%	10-14	71.4
55	Ta'Quan Woodley		12:24	4-5	0-0	0-0	3	2	5	5	0	8	0	3	1	0	0	3	GM FG%	30-76	39.5
1	Jacobi Wright		12:02	1-5	1-3	0-0	0	1	1	2	0	3	0	0	0	0	0	-3	3PT%	4-19	21.1
4	Tre-Vaughn Minott		04:19	0-0	0-0	0-0	1	0	1	0	2	0	0	1	0	0	0	-3	FT%	14-21	66.7
23	Devin Carter		18:57	3-10	0-2	1-2	0	1	1	0	2	7	0	1	1	0	1	9	Dead	Ball Rebo	unds: 4
21	Ja'Von Benson		10:20	1-4	0-0	0-0	1	7	8	0	0	2	0	1	0	1	0	0			
2	Chico Carter, Jr.		07:09	1-2	0-0	2-2	0	0	0	1	2	4	1	0	0	0	0	8			
14	Brandon Martin		03:05	0-1	0-0	0-0	0	0	0	0	0	0	0	0	0	0	0	1			
Tear	m						3	4	7			0		0							
Tota	ls			30-76	4-19	14-21	17	35	52	17	21	78	10	14	10	6	5	18			

							100	cnnica	rouis:
	UPS	USC	Points from	LIDO	USC				
Biggest lead	a (45) 40 50)	ra rend a rac	Points from			Period	by Pe	eriod S	coring
55			Turnovers	15	20		1st	2nd	TOT
Best Scoring Run	8(1 <sup>st</sup> 12:59)	10(1 <sup>st</sup> 11:03)	Paint	20	42				
Lead Changes		4	Second Chance	5	16	UPS	34	26	60
Times Tied		2	Fast Breaks	9	13	USC	40	35	78
Time with Lead	05:07	33:20	Bench	24	24	USC	43	35	40

<u>e Livestats</u>

<u>a Livestats</u>

# GAME 2

									etball												Game Ti	
									at S												Garne Du	ration: 2
M	22					11/12			s Che				hovile	1								
	"							1021-2	22 Mer	ra Ba	SAGE	al				Office	iale:	Torry I	Onloci	ov. Byron J	orrett Fva	n Burnu
rino	ton - 66		Re	cord: 2-	0													,	.,	,,,,,,,,,,		
				FG	3P	FT	Re	ebou	ınds	Fo	ouls	-		TO		Blo	cks			Shooti	ng By Po	eriod
NO.	Name		Min	M-A	M-A	M-A	OR	DR	TOT	PF	FD	IP	AS	10	SI	BS	ВА	+/-	15	FG%	12-28	42.91
5	Drew Friberg	F	32:21	2-7	1-4	3-4	0	1	1	3	2	8	1	0	0	0	0	4	Ш	3PT%	5-17	29.49
20	Tosan Evbuomwan	F	29:30	3-8	0-2	6-11	3	6	9	4	9	12	4	4	0	0	0	6	Ш	FT%	2-4	501
54	Zach Martini	F	20:58	2-5	1-4	1-2	1	0	1	4	2	6	0	1	0	0	0	8	2 <sup>n</sup>	d FG%	8-19	42.19
13	Jaelin Llewellyn	G	35:32	5-9	4-8	2-3	2	7	9	2	6	16	3	6	0	0	1	3	Ш	3PT%	6-14	42.91
14	Ethan Wright	G	16:16	1-3	1-3	2-2	0	4	4	0	1	5	2	4	0	0	0	7	Ш	FT%	13-20	681
3	Ryan Langborg		32:04	4-11	4-10	1-2	0	4	4	1	2	13	3	1	1	0	1	2	GI	M FG%	20-47	42.69
4	Matt Allocco		16:28	1-1	0-0	0-0	0	1	1	4	2	2	2	0	0	0	0	0	Ш	3PT%	11-31	35.51
44	Mason Hooks		02:20	0-0	0-0	0-0	0	0	0	0	0	0	0	0	0	0	0	-6	Ш	FT%	15-24	62.51
32	Keeshawn Kellman		11:06	2-3	0-0	0-0	1	1	2	1	1	4	0	2	0	0	1	-1	-	Dead	Ball Rebo	unds: 1,
	Elijah Barnes		03:21	0-0	0-0	0-0	0	0	0	0	0	0	0	0	1	0	0	-3				
40	Max Johns		00:04	0-0	0-0	0-0	0	0	0	0	0	0	0	0	0	0	0	0				
Tean	1						2	3	5			0		0								
Tota	ls			20-47	11-31	15-24	9	27	36	19	25	66	15	18	2	0	3	4				
													Te	chn	ical	Foul	s::N	ONE				
outh	Carolina - 62		Re	cord: 1-	1																	
				FG	3P	FT	Reb	oun	ıds	For	ıls	TP		TO	~~	Blo	cks			Shooti	ng By Po	eriod
NO.	Name		Min	M-A	M-A	M-A	OR I	DR '	гот	PF	FD	IP	AS	10	SI	BS	ВА	+/-	15	FG%	12-31	38.75
15	Wildens Leveque	F	32:08	6-6	0-0	0-3	4	6	10	3	6	12	1	2	0	0	0	0	П	3PT%	1-10	10.09
33	Josh Grou	0	21:46	1.2	0.0	0.0	2	4	7	4	4	2	4	1	4	1	n	.2	ш	ET%	0.0	09

													AS								
NO	Name	M	Min	M-A	M-A	M-A	OR	DR	TOT	PF	FD	IP	AS	10	31	BS	ВА	+/-	1st FG%	12-31	38.7%
15	Wildens Leveque	F 32	2:08	6-6	0-0	0-3	4	6	10	3	6	12	1	2	0	0	0	0	3PT%	1-10	10.0%
33	Josh Gray (	21	1:46	1-2	0-0	0-0	3	4	7	4	1	2	1	1	1	1	0	-2	FT%	0.0	0%
0	James Reese V (	31	1:48	2-12	1-5	0-0	1	2	3	2	0	5	3	2	1	0	0	4	2 <sup>nd</sup> FG%	13-38	34.2%
5	Jermaine Couisnard (	3 29	9:49	7-18	3-8	0-0	1	1	2	1	5	17	1	2	3	0	0	3	3PT%	3-16	18.8%
10	Erik Stevenson (	35	5:30	4-18	0-10	6-6	2	6	8	3	3	14	5	1	6	0	0	2	FT%	8-14	57.1%
55	Ta'Quan Woodley	18	3:17	2-4	0-0	0-1	3	1	4	4	2	4	0	1	0	1	0	-1	GM FG%	25-69	36.29
1	Jacobi Wright	11	1:01	1-3	0-2	0-0	0	0	0	3	0	2	0	0	1	0	0	-5	3PT%	4-26	15.4%
23	Devin Carter	12	2:52	2-5	0-1	2-4	2	1	3	2	2	6	1	1	0	1	0	-8	FT%	8-14	57.1%
21	Ja'Von Benson	02	2:11	0-1	0-0	0-0	0	1	1	1	0	0	0	1	0	0	0	-5	Dead	Ball Rebo	unds: 4,
2	Chico Carter, Jr.	02	2:40	0-0	0-0	0-0	0	1	1	1	0	0	0	0	0	0	0	-6			
14	Brandon Martin	01	1:58	0-0	0-0	0-0	0	0	0	1	0	0	0	0	0	0	0	-2			
Tea	n					•	3	3	6			0		0							
Tota	ls			25-69	4-26	8-14	19	26	45	25	19	62	12	11	12	3	0	-4			
_										•			Te	echn	ical	Foul	ls::N	ONE			

	Prin	036	Points from	Drin	251				
Biggest lead	a settle sec		Turnovers	FIIII	030	Period	by Pe	eriod S	coring
			Turnovers	15	22		1st	2nd	TOT
Best Scoring Run	9(2 <sup>nd</sup> 6:27)	10(2 <sup>nd</sup> 13:39)		14	28	Prin		45	
Lead Changes		7	Second Chance	8	15	Prin	31	35	66
Times Tied		6	Fast Breaks	0	4	USC	25	37	62
Time with Lead	22:06	14:22	Bench	19	12	USC	20	3/	02

# GAME 3

	<b>да</b> sm Kv 64		D.	cord: 1-	•		421	Harra	y. at Ys Ch 22 Ma	aroke	Cer	tor, A					Offici	als: Te	ny Oglesby, Amy	y Bonner, I	Byron J
	Name		Min	FG M-A	3P M-A	FT M-A			nds TOT			ΤP	AS	то	ST	Blo	ocks BA	+/-	Shootii 1st FG%	ng By Po 9-29	eriod 31.
1	Jaylen Butz	F	22:39	4-9	0-1	2-5	2	4	6	3	3	10	1	2	3	1	0	9	3PT%	3-12	25
3	Jairus Hamilton	F	33:01	5-11	2-6	1-3	2	4	6	1	2	13	0	4	3	0	1	-9	FT%	3-9	33
4	Josh Anderson	G	37:17	5-7	2-3	4-4	1	3	4	3	3	16	2	0	2	1	0	-6	2 <sup>nd</sup> FG%	14-31	45
14	Luke Frampton	G	31:43	3-10	1-7	2-2	1	0	1	4	1	9	3	1	3	0	1	-12	3PT%	3-12	25
20	Dayvion McKnight	G	35:32	4-13	0-1	3-3	2	4	6	2	4	11	5	7	4	0	2	-5	FT%	9-10	
33	Jamarion Sharp		17:21	1-2	0-0	0-1	1	1	2	1	1	2	0	1	1	1	0	-20	GM FG%	23-60	38
25	Camron Justice		17:02	1-6	1-5	0-1	0	0	0	0	1	3	0	2	1	0	0	-6	3PT%	6-24	25
13	Sherman Brashear		05:25	0-2	0-1	0-0	1	0	1	1	1	0	1	0	0	0	1	-6	FT%	12-19	63
Tear	n			•	•		0	2	2			0		1					Dead	Ball Rebo	unds
Tota	ls			23-60	6-24	12-19	10	18	28	15	16	64	12	18	17	3	5	-11	ĺ		
out	Carolina - 75		Re	cord: 2-	1								Te	chr	ical	Fou	ıls::N	ONE			
						-	n.			r.						DI			01		

000	Carolina - 75		ne	cord: 2-		_	_			_	_	_	_	_	_	_		_			
				FG	3P	FT	Re	bou	nds	Fo	uls	TP	AS	TO	ST	Blo	cks	4/-		ng By Pe	
NO.	Name		Min	M-A	M-A	M-A	OR	DR	TOT	PF	FD		~~		٠.	BS	BA	***	1st FG%	12-28	42.9
15	Wildens Leveque	F	26:16	4-4	0-0	0-2	4	7	11	4	3	8	1	1	3	0	0	2	3PT%	5-15	33.35
33	Josh Gray	C	14:22	1-4	0-1	2-2	3	1	4	1	1	4	1	1	0	1	1	-3	FT%	2-5	405
0	James Reese V	G	35:41	5-11	4-9	0-0	1	2	3	1	1	14	3	0	4	0	0	0	2 <sup>nd</sup> FG%	14-29	48.35
5	Jermaine Couisnard	G	23:52	5-9	3-6	3-4	0	7	7	1	4	16	1	9	0	0	0	13	3PT%	4-12	33.35
10	Erik Stevenson	G	21:38	3-12	1-8	0-0	1	2	3	3	0	7	1	2	1	2	1	16	FT%	12-13	92.35
1	Jacobi Wright		14:22	0-2	0-0	0-0	0	3	3	2	0	0	2	2	0	0	0	-1	GM FG%	26-57	45.65
55	Ta'Quan Woodley		09:02	0-1	0-0	1-2	1	1	2	1	1	1	0	2	1	2	0	2	3PT%	9-27	33.35
23	Devin Carter		26:09	4-10	0-2	8-8	2	6	8	1	5	16	4	3	1	0	1	10	FT%	14-18	77.85
14	Brandon Martin		17:42	3-3	1-1	0-0	0	3	3	1	0	7	2	1	2	0	0	5	Dead	Ball Rebo	unds: 3
2	Chico Carter, Jr.		01:46	0-0	0-0	0-0	0	0	0	0	0	0	0	1	0	0	0	-1			
4	Tre-Vaughn Minott		09:10	1-1	0-0	0-0	1	0	1	1	0	2	0	0	0	0	0	12			
lean	1				•	•	0	1	1			0		2							
Total	İs			26-57	9-27	14-18	13	33	46	16	15	75	15	24	12	5	3	11			
							_						Te	chn	ical	Foul	s::N	ONE			

Biggest lead	-		Points from	WKU	USC	Period	by Pe	eriod S	coring
55		15 (2 <sup>nd</sup> 6:35)	Turnovers	23	23		1st	2nd	TOT
Best Scoring Run	8(2 <sup>nd</sup> 3:28)	8(1 <sup>st</sup> 5:56)	Paint	28	34	140001			
Lead Changes		3	Second Chance	5	11	WKU	24	40	64
Times Tied		4	Fast Breaks	20	20	USC	31	44	75
Time with Lead	04:29	30:40	Bench	5	26	USC	31	44	/5

<u> LIVESTATS</u>





# **GAME 4 (3-1)**

Columbia, S.C. Colonial Life Arena Nov. 18, 2021

Carter seals win at free throw line

**COLUMBIA (AP)** - Devin Carter hit two free throws with two seconds left and South Carolina held off UAB to earn a 66-63 win Thursday night, handing the Blazers their first loss in four games.

James Reese V hit a 3-pointer with just under three minutes left to put the Gamecocks in front by five, 62-57, but UAB battled back behind two free throws from Michael Ertel and two more from Jordan Walker with 1:02 left. Walker missed a layup with :06 left and Carter drew the foul and made both free throws to make it 64-61. Walker hit two free throws to make it a one-point game, 64-63, and Carter drew the foul on the inbounds pass and closed the game out at the line.

Erik Stevenson finished with 15 points to lead South Carolina (3-1) but fouled out with 1:44 left. Reese added 14 points, Wildens Leveque 13 and Carter contributed 12 points off the bench, hitting 6 of 10 from the free-throw line.

Walker paced UAB with 15 points, dished three assists and collected four steals. Quan Jackson and Ertel each added 12 points.





# GAME 5 (4-1)

Columbia, S.C.
Colonial Life Arena
Nov. 23, 2021
Stevenson scores 25 in win



65

58

# **GAME 6 (5-1)**

Columbia, S.C.
Colonial Life Arena
Nov. 28, 2021
Bryant scores 17 in debut

**COLUMBIA (AP)** - Erik Stevenson finished with 25 points, six rebounds and three assists to spark South Carolina to an 85-74 victory over Wofford on Tuesday night.

Stevenson made 9 of 14 shots from the floor, including 5 of 7 from 3-point range, for the Gamecocks (4-1). James Reese V pitched in with 15 points and four assists, while Jermaine Couisnard hit three 3s and scored 14

South Carolina trailed by as many as eight points in the first half, but Reese and Stevenson both hit from distance in the final 70 seconds to give the Gamecocks a 42-38 lead at intermission.

Couisnard hit a 3 to open the second half, Stevenson followed with a bucket and Reese hit from distance to cap an 8-0 run that put South Carolina on top 50-38. The Terriers battled back to knot the score at 50 on a 3-pointer by Morgan Safford, but Reese hit a jumper, Couisnard and Stevenson followed with 3s and Jacobi Wright sank a jumper in a 10-0 run that gave the Gamecocks a 60-50 lead with 12:12 remaining. They stayed comfortably in front from there.

Sophomore Max Klesmit scored a career-high 27 for Wofford (4-2), hitting 8 of 10 shots with five 3-pointers. Isaiah Bigelow scored 13 with seven rebounds, but he made just 3 of 12 shots - 2 of 10 from distance. Safford had 11 points off the bench, while Ryan Larson scored 10.

**COLUMBIA** - South Carolina (5-1) earned a hard-fought victory on Saturday vs. Rider (3-5) at Colonial Life Arena, 65-58. Keyshawn Bryant had a big day in his first action of the season, with a game-high 17 points off the bench. He added five rebounds, three blocks and a pair of steals.

The Gamecocks trailed for much of the first half as the Broncs led by as many as nine points. Carolina clawed back late to make it a three-point game at the break, 28-25.

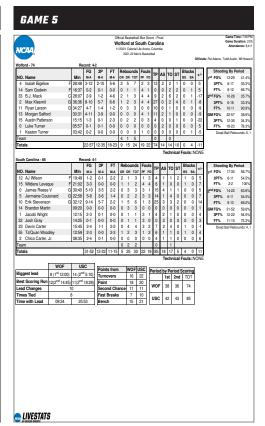
Rider remained in front until a banked in three from Bryant in the second half tied the game, 36-36.

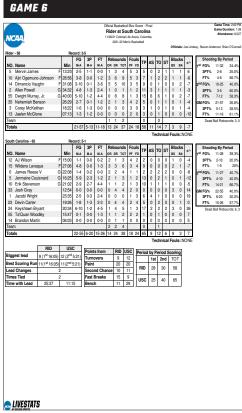
Bryant knocked down a pair of free throws at the 10:47 mark, giving the Gamecocks their first lead since the 18:07 mark of the first half, 38-36.

South Carolina ramped up the defensive pressure and did not trail for the remainder of the contest, seeing its lead grow to as many as 12 with just over five minutes to play.

# 

<u> LIVESTATS</u>









80

# **GAME 7 (5-2)**

Conway, S.C.
HTC Center
Dec. 1, 2021
Gamecocks fall on the road



80

Columbia, S.C.
Colonial Life Arena
Dec. 5, 2021
Gamecocks hold Hoyas to 32.9% FG

**GAME 8 (6-2)** 



66

# Rock Hill, S.C. Rock Hill Sports & Event Center Dec. 12, 2021 Gamecocks rally from down 16

**GAME 9 (7-2)** 

65

CONWAY (AP) - Essam Mostafa had 23 points and 13 rebounds and Coastal Carolina pulled away in the second half to upset South Carolina 80-56 on Wednesday night.

It was Coastal Carolina's first win against a Power Five opponent since beating Utah early in the 2019-20 season.

The Chanticleers had a one-point halftime lead and opened the second on a 24-4 run and cruised from there. Mostafa scored 12 points during the stretch.

Mostafa, a sophomore center from Cairo, Egypt, was 6 of 13 from the field and 11-of-16 shooting at the free-throw line. He entered averaging 18.5 points and 10.5 rebounds while shooting 50% from the field. It was his third double-double of the season.

South Carolina pulled to 64-52 with 8:21 remaining. Mustafa's layup and consecutive dunks from Vince Cole and Wilfried Likayi pushed the Chanticleer's lead to 18 with 4:42 to play.

Rudi Williams added 19 points and six assists for the Chanticleers (3-2). Cole finished with 16 points.

Erik Stevenson scored 12 points and Jacobi Wright had 11 for the Gamecocks (5-2), which ended a four-game win streak while playing in Conway for the first time. The Gamecocks shot 19% (6 of 32) from the floor and had nine turnovers in the second half.

South Carolina forward Josh Gray was ejected with 1.6 seconds remaining in the game for shoving a CCU player.

Coast Carolina beat the Gamecocks for the second time - an 88-74 victory in Columbia in 1993.

**COLUMBIA (AP)** - Wildens Leveque scored 14 points, 10 South Carolina players scored and the balanced Gamecocks defeated Georgetown 80-67 on Sunday.

Leveque made 6 of 8 shots for the Gamecocks (6-2), who improved to 5-0 at home. Keyshawn Bryant and James Reese V each added 11 points with Bryant also having a team-leading eight rebounds.

Reese scored all five of his second-half points in the last 5:14. He hit a 3-pointer then stole the ball from Georgetown's Donald Carey and fed to Jacobi Wright for a fastbreak layup that pushed South Carolina's lead to 15, 70-55, with 4:48 to play.

Carey led the Hoyas (3-4) with 20 points, including four 3-pointers, and seven rebounds. Aminu Mohammed added 17 points and eight rebounds. Dante Harris scored 13 with six assists.

Georgetown shot 22% in the first half as South Carolina led 36-27 at the break. The Hoyas were able to get as close as six points several times in the second half until Leveque made three straight baskets, including a one-handed dunk at the 7:56 mark.

Georgetown entertains UMBC on Wednesday. South Carolina breaks for a week for finals, resuming basketball Sunday, Dec. 12 at the No Room for Racism Classic, an eight-team event at Rock Hill, S.C. ROCK HILL (AP) - James Reese V and Devin Carter combined for 23 second-half points and South Carolina overcame a 16-point deficit to edge Florida State 66-65 on Sunday.

Carter's bucket with three minutes left gave the Gamecocks (7-2) the lead for good and they held on when Malik Osborne missed a wide-open 3-pointer at the buzzer.

Carter finished with 16 points and a team-high seven rebounds. Reese added 13 points with three 3-pointers and Wildens Leveque had 10 points. The Gamecocks were without second-leading scorer Jermaine Cousinard (12.1), who was dealing with an ankle injury. He has missed two of the Gamecocks' last three games with injuries.

Osborne led the Seminoles (5-4), who lost their third straight, with 15 points with three 3-pointers plus nine rebounds. Caleb Mills added 13 points.

Carter and Reese put together scoring streaks in the second half to get the Gamecocks their first lead since the opening minutes. Carter scored seven unanswered points and a few minutes later Reese followed with a 10-0 run including a pair of 3-pointers and a steal and layup to put the Gamecocks up 54-50. The Seminoles tied it with 3:25 remaining before Carter's go-ahead basket.

Florida State outscored the Gamecocks 23-5 over seven minutes to take a 27-11 lead and stayed ahead by double figures until South Carolina got a 12-3 run with seven points from Carter to cut the Seminoles' lead to 36-30 by halftime.

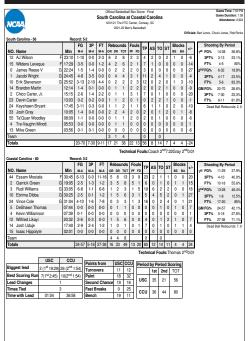
Each team committed 17 turnovers. The Gamecocks outscored Florida State 38-20 in the paint, making up for a 10-of-20 free-throw showing compared to the Seminoles' 21-of-28.

The neutral site game was part of the No Room for Racism Classic.

South Carolina is next host to Allen on Tuesday while Florida State is home against Lipscomb on Wednesday.

# GAME 7

<u>e Livestats</u>



# GAME 8

<u>a Livestats</u>

NC4A					Geo	org	etow 21 Col 2021-1	n at	Soi Re Ar	uth ena,	Car	olina	3						111	Game Di Attend	me: 2:00 P anation: 1:5 fance: 9,21 hael Rober
Georgetown - 67		Re	cord: 3-	4											۰	шсы	ac Dou	g anu	MS, JOE LI	itzsey, nec	THAT FOUR
NO. Name		Min	FG	3P MA	FT		bour	nds	For	uls	TP	AS	то	ST	Blo	cks RA	+/-		Shooti FG%	ng By P	22.0%
32 Malcolm Wilson	С	18:07	2-4	0-0	0-1	3	2	5	3	1	4	0	0	0	0	1	-5	1*	3PT%	3-15	20.0%
Aminu Mohammed	G	32:00	6-11	1-3	4-7	3	5	8	4	6	17	1	2	2	0	2	-5		FT%	6-7	85.7%
Dante Harris	G	34:52	4-13	0-2	5-5	2	4	6	2	5	13	6	3	2	0	0	-8		FG%	14-29	48.3%
11 Kaiden Rice	G	21:02	0-10	0-8	0-0	2	1	3	0	1	0	0	4	2	0	1	-19	2.	3PT%	2.9	22.2%
13 Donald Carey	G	31:51	6-12	4-8	4-5	1	6	7	2	3	20	2	4	1	2	0	-4		FT%	10-15	86.7%
21 Ryan Mutombo	ŭ	16:23	4-9	0-0	0-0	5	1	6	2	0	8	0	0	0	2	1	-6	GI	I FG%	23-70	32.9%
23 Collin Holloway		20:37	1-5	0-2	1-2	3	2	5	1	2	3	0	2	0	0	0	-5		3PT%	5-24	20.8%
12 Jordan Riley		11:21	0-3	0-0	2-2	0	2	2	2	1	2	0	1	0	0	1	-6		FT%	16-22	72.7%
3 Tyler Beard		02:37	0-0	0-0	0-0	0	0	0	0	0	0	0	0	0	0	0	-4	_	Dead	Rall Reb	ounds: 5.0
4 Jalin Billingsley		11:10	0-3	0-1	0-0	1	1	2	1	0	0	1	0	1	0	0	-3				
Team						1	2	3	Т		0		1								
Totals			23-70	5-24	16-22	21	26	47	17	19	67	10	17	8	4	6	-13				
				_								Te	ohn	ioal	Foul	er-M	ONIE				
		Re	cord: 6-	,										···		J	0112				
soum Carolina - 80			FG	3P	FT	R	ebou	nds	Fo	uls	TD	40	то.	СТ	Blo	cks		Г	Shooti	ng By P	eriod
NO. Name		Min		3P M-A	FT M-A	R		nds TOT		uls FD	ΤP	AS	то	ST	Blo 88	cks BA	+/-	151	Shooti FG%	ng By P 16-41	eriod 39.0%
	F		FG								TP 9	AS 0	<b>TO</b>	ST 1			+/- 13	151			
NO. Name	F	Min 26:51 21:17	FG M-A 4-7 6-8	M-A 1-2 0-0	M-A 0-0 2-2	0R 1 2	DR	TOT	PF 4 3	FD 2		0	0		8S 2 0	0 0	13	151	FG%	16-41	39.0%
NO. Name  12 AJ Wilson  15 Wildens Leveque  0 James Reese V	F	Min 26:51 21:17 31:37	FG M-A 4-7 6-8 5-13	M-A 1-2 0-0 1-5	M-A 0-0 2-2 0-0	OR 1 2	2 2 1	3 4 2	PF 4 3 0	FD 2 3 0	9 14 11	0 0 3	0 1 1	1 2 1	2 0 0	0 0 0	13 11 17	ľ	FG% 3PT%	16-41 1-9	39.0% 11.1%
NO. Name  12 AJ Wilson  15 Wildens Leveque  0 James Reese V  1 Jacobi Wright	F G	Min 26:51 21:17 31:37 26:52	FG M-A 4-7 6-8 5-13 3-7	M-A 1-2 0-0 1-5 0-2	M-A 0-0 2-2 0-0 2-5	OR 1 2 1	2 2 1 6	3 4 2 6	9F 4 3 0	2 3 0 3	9 14 11 8	0 0 3 6	0 1 1 2	1 2 1 0	8S 2 0 0 0	0 0 0 0	13 11 17	ľ	FG% 3PT% FT%	16-41 1-9 3-5	39.0% 11.1% 60%
12 AJ Wilson 15 Wildens Leveque 0 James Reese V 1 Jacobi Wright 10 Erik Stevenson	F	Min 26:51 21:17 31:37 26:52 13:48	FG M-A 4-7 6-8 5-13 3-7 2-4	M-A 1-2 0-0 1-5 0-2 2-3	M-A 0-0 2-2 0-0 2-5 0-0	0R 1 2 1 0	2 2 1 6	3 4 2 6	PF 4 3 0 1 3	2 3 0 3 0	9 14 11 8 6	0 0 3 6 4	0 1 1 2	1 2 1 0 0	8S 2 0 0 0	0 0 0 0 0	13 11 17 17	20	FG% 3PT% FT% FG% 3PT% FT%	16-41 1-9 3-5 16-29 3-7 9-15	39.0% 11.1% 60% 55.2% 42.9% 60%
NO. Name 12 AJ Wilson 15 Wildens Leveque 0 James Reese V 1 Jacobi Wright 10 Erik Stevenson 5 Jermaine Couisnard	F G	Min 26:51 21:17 31:37 26:52 13:48 12:28	FG M-A 4-7 6-8 5-13 3-7 2-4 2-7	M-A 1-2 0-0 1-5 0-2 2-3 0-3	M-A 0-0 2-2 0-0 2-5 0-0 0-1	0R 1 2 1 0 0	2 2 1 6 1	3 4 2 6 1	PF 4 3 0 1 3 0	2 3 0 3 0	9 14 11 8 6 4	0 0 3 6 4	0 1 1 2 0	1 2 1 0 0 1	8S 2 0 0 0 0 0 0 0	0 0 0 0 0	13 11 17 17 17	20	FG% 3PT% FT% FG% 3PT% FT%	16-41 1-9 3-5 16-29 3-7 9-15 32-70	39.0% 11.1% 60% 55.2% 42.9% 60% 45.7%
NO. Name  12 AJ Wilson  15 Wildens Leveque  0 James Reese V  1 Jacobi Wright  10 Erik Stevenson  5 Jermaine Coulsnard  24 Keyshawn Bryant	F G	Min 26:51 21:17 31:37 26:52 13:48 12:28 18:51	FG M-A 4-7 6-8 5-13 3-7 2-4 2-7 4-10	M-A 1-2 0-0 1-5 0-2 2-3 0-3 0-0	M-A 0-0 2-2 0-0 2-5 0-0 0-1 3-4	0R 1 2 1 0 0 0 3	2 2 1 6 1 1 5	TOT 3 4 2 6 1 1 8	PF 4 3 0 1 3 0 2	2 3 0 3 0 1 2	9 14 11 8 6 4 11	0 0 3 6 4 2	0 1 1 2 0 0 3	1 2 1 0 0 1	8S 2 0 0 0 0 0 0 0 2	0 0 0 0 0 0 2	13 11 17 17 17 17 -3	20	FG% 3PT% FT% FG% 3PT% FT% 4 FG% 3PT%	16-41 1-9 3-5 16-29 3-7 9-15 32-70 4-16	39.0% 11.1% 60% 55.2% 42.9% 60% 45.7% 25.0%
NO. Name  12 AJ Wilson  15 Wildens Leveque  0 James Reese V  1 Jacobi Wright  10 Erk Stevenson  5 Jermaine Coulsnard  24 Keyshawn Bryant  4 Tre-Vaughn Minott	F G	Min 26:51 21:17 31:37 26:52 13:48 12:28 18:51 05:27	FG M-A 4-7 6-8 5-13 3-7 2-4 2-7 4-10 2-3	M-A 1-2 0-0 1-5 0-2 2-3 0-3 0-0 0-0	M-A 0-0 2-2 0-0 2-5 0-0 0-1 3-4 0-0	0R 1 2 1 0 0 0 3 3	DR 2 2 1 6 1 1 5 0	TOT 3 4 2 6 1 1 8 3	9F 4 3 0 1 3 0 2 2	2 3 0 3 0 1 2	9 14 11 8 6 4 11 4	0 0 3 6 4 2 0	0 1 1 2 0 0 3	1 2 1 0 0 1 1	8S 2 0 0 0 0 0 0 2 0	BA 0 0 0 0 0 0 2	13 11 17 17 17 -3 -5 -6	20	FG% 3PT% FT% 4 FG% 3PT% FT% 4 FG% 3PT% 5PT% FT%	16-41 1-9 3-5 16-29 3-7 9-15 32-70 4-16 12-20	39.0% 11.1% 60% 55.2% 42.9% 60% 45.7% 25.0% 60.0%
NO. Name  12 AJ Wilson 15 Wilders Leveque 0 James Reese V 1 Jacobi Wright 10 Erk Stevenson 5 Jermaine Coulsnard 24 Keyshawn Bryant 4 Tre-Vaughn Minott 23 Devin Carter	F G	Min 26:51 21:17 31:37 26:52 13:48 12:28 18:51 05:27 19:32	FG M-A 4-7 6-8 5-13 3-7 2-4 2-7 4-10 2-3 1-5	M-A 1-2 0-0 1-5 0-2 2-3 0-3 0-0 0-0 0-1	M-A 0-0 2-2 0-0 2-5 0-0 0-1 3-4 0-0 2-2	0R 1 2 1 0 0 0 3 3 2	DR 2 2 1 6 1 1 5 0 2	TOT 3 4 2 6 1 1 8 3 4	9F 4 3 0 1 3 0 2 2 3	FD 2 3 0 3 0 1 2 0 3	9 14 11 8 6 4 11 4	0 0 3 6 4 2 0 4	0 1 1 2 0 0 3 1	1 2 1 0 0 1 1 0 0 0	8S 2 0 0 0 0 0 0 2 0 1	BA 0 0 0 0 0 0 2 1	13 11 17 17 17 -3 -5 -6 1	20	FG% 3PT% FT% 4 FG% 3PT% FT% 4 FG% 3PT% 5PT% FT%	16-41 1-9 3-5 16-29 3-7 9-15 32-70 4-16 12-20	39.0% 11.1% 60% 55.2% 42.9% 60% 45.7% 25.0% 60.0%
NO. Name 12 AJ Wilson 15 Wildens Leveque 0 James Reese V 1 Jacobi Wright 10 Erik Stevenson 5 Jermaine Coulsnard 24 Keyshawn Bryant 4 Tre-Yaughn Minott 23 Devin Carter 14 Brandon Martin	F G	Min 26:51 21:17 31:37 26:52 13:48 12:28 18:51 05:27 19:32 05:46	FG M-A 4-7 6-8 5-13 3-7 2-4 2-7 4-10 2-3 1-5 0-3	M-A 1-2 0-0 1-5 0-2 2-3 0-3 0-0 0-1 0-0	M-A 0-0 2-2 0-0 2-5 0-0 0-1 3-4 0-0 2-2 0-0	0R 1 2 1 0 0 0 3 3 2 1	DR 2 2 1 6 1 1 5 0 2 2	TOT 3 4 2 6 1 1 8 3 4 3	PF 4 3 0 1 3 0 2 2 3 1	FD 2 3 0 3 0 1 2 0 3 0	9 14 11 8 6 4 11 4 4 0	0 0 3 6 4 2 0 0 4	0 1 1 2 0 0 3 1 1	1 2 1 0 0 1 1 1 0 0 0 0	8S 2 0 0 0 0 0 0 2 0 1 0 0	BA 0 0 0 0 0 0 0 0 2 1 0 1	13 11 17 17 17 -3 -5 -6 1	20	FG% 3PT% FT% 4 FG% 3PT% FT% 4 FG% 3PT% 5PT% FT%	16-41 1-9 3-5 16-29 3-7 9-15 32-70 4-16 12-20	39.0% 11.1% 60% 55.2% 42.9% 60% 45.7% 25.0% 60.0%
NO. Name 12 AJ Wilson 15 Wilders Leveque 0 James Reese V 1 Jacobi Wright 10 Erik Stevenson 5 Jermaine Coulsnard 24 Keyshawn Bryant 4 Tre-Vaughn Minott 23 Devin Carter 14 Brandon Marth 3 Josh Gray	F G	Min 26:51 21:17 31:37 26:52 13:48 12:28 18:51 05:27 19:32 05:46 12:43	FG M-A 4-7 6-8 5-13 3-7 2-4 2-7 4-10 2-3 1-5 0-3 3-3	M-A 1-2 0-0 1-5 0-2 2-3 0-3 0-0 0-0 0-1 0-0 0-0	M-A 0-0 2-2 0-0 2-5 0-0 0-1 3-4 0-0 2-2 0-0 3-6	0R 1 2 1 0 0 0 3 3 2 1 2	DR 2 2 1 6 1 1 5 0 2 2 2 2	TOT 3 4 2 6 1 1 8 3 4 3 4 3	9F 4 3 0 1 3 0 2 2 3 1 0	FD 2 3 0 3 0 1 2 0 3 0 3	9 14 11 8 6 4 11 4 4 0 9	0 0 3 6 4 2 0 0 4 1	0 1 1 2 0 0 3 1 1 0	1 2 1 0 0 1 1 1 0 0 0 0	8S 2 0 0 0 0 0 0 2 0 1 0 1	BA 0 0 0 0 0 0 0 2 1 0 1 0	13 11 17 17 17 -3 -5 -6 1 -2 5	20	FG% 3PT% FT% 4 FG% 3PT% FT% 4 FG% 3PT% 5PT% FT%	16-41 1-9 3-5 16-29 3-7 9-15 32-70 4-16 12-20	39.0% 11.1% 60% 55.2% 42.9% 60% 45.7% 25.0% 60.0%
NO. Name 12 AJ Wilson 15 Widens Leveque 0 James Reese V 1 Jacobi Wright 10 Erik Stevenson 5 Jermaine Coulsnard 24 Keyshawn Bryart 4 Tre-Yaughn Minott 23 Devin Carler 14 Brandon Martin 33 Doin Gray 55 Ta'Ouan Woodley	F G	Min 26:51 21:17 31:37 26:52 13:48 12:28 18:51 05:27 19:32 05:46 12:43 03:28	FG M-A 4-7 6-8 5-13 3-7 2-4 2-7 4-10 2-3 1-5 0-3 3-3 0-0	M-A 1-2 0-0 1-5 0-2 2-3 0-3 0-0 0-0 0-1 0-0 0-0	M-A 0-0 2-2 0-0 2-5 0-0 0-1 3-4 0-0 2-2 0-0 3-6 0-0	0R 1 2 1 0 0 0 3 3 2 1 2 0	2 2 1 6 1 1 5 0 2 2 2 2	TOT 3 4 2 6 1 1 8 3 4 3 4 2	9F 4 3 0 1 3 0 2 2 3 1 0 0	FD 2 3 0 3 0 1 2 0 3 0 3 0 3	9 14 11 8 6 4 11 4 4 0 9	0 0 3 6 4 2 0 0 4 1 0	0 1 1 2 0 0 3 1 1 0 1	1 2 1 0 0 1 1 1 0 0 0 0 0 0	8S 2 0 0 0 0 0 0 2 0 1 0 1 0 0	BA 0 0 0 0 0 0 0 2 1 0 1 0 0 0 0	13 11 17 17 17 -3 -5 -6 1 -2 5 2	20	FG% 3PT% FT% 4 FG% 3PT% FT% 4 FG% 3PT% 5PT% FT%	16-41 1-9 3-5 16-29 3-7 9-15 32-70 4-16 12-20	39.0% 11.1% 60% 55.2% 42.9% 60% 45.7% 25.0% 60.0%
NO. Name 12 AJ Wilson 15 Wilders Leveque 0 James Reese V 1 Jacob Wright 10 Erik Stevenson 5 Jermaine Coulsnard 24 Keyshawn Bryant 4 Tre-Yaughm Minott 23 Devin Carter 14 Brandon Gray 55 Ta'Quan Woodley 55 Ta'Quan Woodley 5	F G	Min 26:51 21:17 31:37 26:52 13:48 12:28 18:51 05:27 19:32 05:46 12:43 03:28 00:40	FG M-A 4-7 6-8 5-13 3-7 2-4 2-7 4-10 2-3 1-5 0-3 3-3 0-0 0-0	M-A 1-2 0-0 1-5 0-2 2-3 0-3 0-0 0-0 0-1 0-0 0-0 0-0	M-A 0-0 2-2 0-0 2-5 0-0 0-1 3-4 0-0 2-2 0-0 3-6 0-0 0-0	0R 1 2 1 0 0 3 3 2 1 2 0	2 2 1 6 1 1 5 0 2 2 2 2 2	TOT 3 4 2 6 1 1 8 3 4 3 4 2 0	PF 4 3 0 1 3 0 2 2 3 1 0 0 0	2 3 0 3 0 1 2 0 3 0 3 0 0 3 0 0 3 0 0 0 0 0 0 0 0 0	9 14 11 8 6 4 11 4 4 0 9 0	0 0 3 6 4 2 0 0 4 1 0 0	0 1 1 2 0 0 3 1 1 0 0 0	1 2 1 0 0 1 1 1 0 0 0 0 0 0 0 0	8S 2 0 0 0 0 0 0 0 1 0 0 1 0 0 0 0 0 0 0 0	BA 0 0 0 0 0 0 0 2 1 0 0 0 0 0 0 0 0 0 0 0	13 11 17 17 17 17 -3 -5 -6 1 -2 5 2 -1	20	FG% 3PT% FT% 4 FG% 3PT% FT% 4 FG% 3PT% 5PT% FT%	16-41 1-9 3-5 16-29 3-7 9-15 32-70 4-16 12-20	39.0% 11.1% 60% 55.2% 42.9% 60% 45.7% 25.0% 60.0%
NO. Name 12 AJ Wilson 15 Wilders Leveque 15 Widers Leveque 10 James Reese V 1 Jacobi Wright 10 Erik Stevensnard 24 Keyshawn Bryant 4 Tre-Vaughn Minott 23 Devin Carlot 14 Brandon Martin 33 Devin Carlot 35 Ta'Quan Woodley 2 Chico Carter, Jr. 3 Mike Green	F G	Min 26:51 21:17 31:37 26:52 13:48 12:28 18:51 05:27 19:32 05:46 12:43 03:28	FG M-A 4-7 6-8 5-13 3-7 2-4 2-7 4-10 2-3 1-5 0-3 3-3 0-0	M-A 1-2 0-0 1-5 0-2 2-3 0-3 0-0 0-0 0-1 0-0 0-0	M-A 0-0 2-2 0-0 2-5 0-0 0-1 3-4 0-0 2-2 0-0 3-6 0-0	0R 1 2 1 0 0 3 3 2 1 2 0 0	2 2 1 6 1 1 5 0 2 2 2 2 2 0 0	TOT 3 4 2 6 1 1 8 3 4 3 4 2 0 0 0	9F 4 3 0 1 3 0 2 2 3 1 0 0	FD 2 3 0 3 0 1 2 0 3 0 3 0 0	9 14 11 8 6 4 11 4 4 0 9 0 0	0 0 3 6 4 2 0 0 4 1 0	0 1 1 2 0 0 3 1 1 0 0 0 0 0	1 2 1 0 0 1 1 1 0 0 0 0 0 0	8S 2 0 0 0 0 0 0 2 0 1 0 1 0 0	BA 0 0 0 0 0 0 0 2 1 0 1 0 0 0 0	13 11 17 17 17 -3 -5 -6 1 -2 5 2	20	FG% 3PT% FT% 4 FG% 3PT% FT% 4 FG% 3PT% 5PT% FT%	16-41 1-9 3-5 16-29 3-7 9-15 32-70 4-16 12-20	39.0% 11.1% 60% 55.2% 42.9% 60% 45.7% 25.0% 60.0%
NO. Name 12 AJ Wilson 15 Widens Leveque 0 James Reese V Jacob Wilght 1 Derk Stevenson 5 Jermaine Coulsrand 24 Keyshawn Bryart 4 Tre-Vaughn Mnott 23 Devin Carter 14 Brandon Martin 33 Josh Gray 55 Ta Quan Woodley 5 Chico Carter, Jr. 13 Mike Green Team	F G	Min 26:51 21:17 31:37 26:52 13:48 12:28 18:51 05:27 19:32 05:46 12:43 03:28 00:40	FG M-A 4-7 6-8 5-13 3-7 2-4 2-7 4-10 2-3 1-5 0-3 3-3 0-0 0-0	M-A 1-2 0-0 1-5 0-2 2-3 0-0 0-0 0-0 0-0 0-0 0-0 0-0 0-0	M-A 0-0 2-2 0-0 2-5 0-0 0-1 3-4 0-0 2-2 0-0 3-6 0-0 0-0 0-0	0R 1 2 1 0 0 0 3 3 2 1 2 0 0 0 1	2 2 1 6 1 1 5 0 2 2 2 2 2 0 0	TOT 3 4 2 6 1 1 8 3 4 3 4 2 0 0 0 2	9F 4 3 0 1 3 0 2 2 3 1 0 0 0 0 0	FD 2 3 0 3 0 1 2 0 3 0 0 0 0	9 14 11 8 6 4 11 4 4 0 9 0 0 0	0 0 3 6 4 2 0 0 4 1 0 0	0 1 1 2 0 0 3 1 1 0 0 0 0 0 0 0 0 0 0 0 0 0	1 2 1 0 0 0 1 1 0 0 0 0 0 0 0 0	8S 2 0 0 0 0 0 0 1 0 0 0 0 0 0 0 0 0 0 0 0	BA 0 0 0 0 0 0 0 1 0 0 0 0 0 0 0 0 0 0 0	13 11 17 17 17 17 -3 -5 -6 1 -2 5 2 -1 -1	20	FG% 3PT% FT% 4 FG% 3PT% FT% 4 FG% 3PT% 5PT% FT%	16-41 1-9 3-5 16-29 3-7 9-15 32-70 4-16 12-20	39.0% 11.1% 60% 55.2% 42.9% 60% 45.7% 25.0% 60.0%
NO. Name 12 AJ Wilson 15 Wilders Leveque 15 Widers Leveque 10 James Reese V 1 Jacobi Wright 10 Erik Stevensnard 24 Keyshawn Bryant 4 Tre-Vaughn Minott 23 Devin Carlot 14 Brandon Martin 33 Devin Carlot 35 Ta'Quan Woodley 2 Chico Carter, Jr. 3 Mike Green	F G	Min 26:51 21:17 31:37 26:52 13:48 12:28 18:51 05:27 19:32 05:46 12:43 03:28 00:40	FG M-A 4-7 6-8 5-13 3-7 2-4 2-7 4-10 2-3 1-5 0-3 3-3 0-0 0-0	M-A 1-2 0-0 1-5 0-2 2-3 0-3 0-0 0-0 0-1 0-0 0-0 0-0	M-A 0-0 2-2 0-0 2-5 0-0 0-1 3-4 0-0 2-2 0-0 3-6 0-0 0-0	0R 1 2 1 0 0 3 3 2 1 2 0 0	2 2 1 6 1 1 5 0 2 2 2 2 2 0 0	TOT 3 4 2 6 1 1 8 3 4 3 4 2 0 0 0	PF 4 3 0 1 3 0 2 2 3 1 0 0 0	FD 2 3 0 3 0 1 2 0 3 0 0 0 0	9 14 11 8 6 4 11 4 4 0 9 0 0	0 0 3 6 4 2 0 0 4 1 0 0 0	0 1 1 2 0 0 3 1 1 0 0 0 0 1 0 0 0 0 0 0 0 0 0 0	1 2 1 0 0 1 1 1 0 0 0 0 0 0 0 0 0 0 0 0	8S 2 0 0 0 0 0 0 2 0 1 0 0 0 0 0 0 0 0 0 0	BA 0 0 0 0 0 0 0 1 0 0 0 0 0 0 0 0 0 0 0	13 11 17 17 17 17 -3 -5 -6 1 -2 5 2 -1 -1	20	FG% 3PT% FT% 4 FG% 3PT% FT% 4 FG% 3PT% 5PT% FT%	16-41 1-9 3-5 16-29 3-7 9-15 32-70 4-16 12-20	39.0% 11.1% 60% 55.2% 42.9% 60% 45.7% 25.0%
NO. Name 12 AJ Wilson 15 Midden Euroque 0 James Reese V 1 Jacob Wildyid 1 Jacob Wildyid 10 Erik Sovenson 1 Jacob Wildyid 10 Erik Sovenson 10 E	F G	Min 26:51 21:17 31:37 26:52 13:48 12:28 18:51 05:27 19:32 05:46 12:43 03:28 00:40 00:40	FG M-A 4-7 6-8 5-13 3-7 2-4 4-10 2-3 1-5 0-3 3-3 0-0 0-0 0-0	M-A 1-2 0-0 1-5 0-2 2-3 0-0 0-0 0-0 0-0 0-0 0-0 0-0 0-0	M-A 0-0 2-2 0-0 2-5 0-0 0-1 3-4 0-0 2-2 0-0 3-6 0-0 0-0 0-0	0R 1 2 1 0 0 0 3 3 2 1 2 0 0 0 1	2 2 1 6 1 1 5 0 2 2 2 2 2 0 0	TOT 3 4 2 6 1 1 8 3 4 3 4 2 0 0 0 2	9F 4 3 0 1 3 0 2 2 3 1 0 0 0 0 0	FD 2 3 0 3 0 1 2 0 3 0 0 0 0	9 14 11 8 6 4 11 4 4 0 9 0 0 0	0 0 3 6 4 2 0 0 4 1 0 0 0	0 1 1 2 0 0 3 1 1 0 0 0 0 1 0 0 0 0 0 0 0 0 0 0	1 2 1 0 0 1 1 1 0 0 0 0 0 0 0 0 0 0 0 0	8S 2 0 0 0 0 0 0 1 0 0 0 0 0 0 0 0 0 0 0 0	BA 0 0 0 0 0 0 0 1 0 0 0 0 0 0 0 0 0 0 0	13 11 17 17 17 17 -3 -5 -6 1 -2 5 2 -1 -1	20	FG% 3PT% FT% 4 FG% 3PT% FT% 4 FG% 3PT% 5PT% FT%	16-41 1-9 3-5 16-29 3-7 9-15 32-70 4-16 12-20	39.0% 11.1% 60% 55.2% 42.9% 60% 45.7% 25.0% 60.0%
NO. Name 12 AJ Wilson 15 Wilders Everque 0 James Reese V 1 Jacob Wilders 1 Jacob Wilders 1 Jacob Wilders 10 Erik Breverson 2 Merchann Bryant 2 Merchann Bryant 4 Tre Vaughn Minott 23 Devn Custer 14 Brandon Marin 3 Josh Gray 5 TROUGH Woodley 2 Chick Cester Jr. 1 Mile Green Totals  GEO	F G G G	Min 26:51 21:17 31:37 26:52 13:48 12:28 18:51 05:27 19:32 05:46 12:43 03:28 00:40 00:40	FG M-A 4-7 6-8 5-13 3-7 2-4 2-7 4-10 2-3 1-5 0-3 3-3 0-0 0-0 0-0	M-A 1-2 0-0 1-5 0-2 2-3 0-3 0-0 0-0 0-1 0-0 0-0 0-0 0-0	M-A 0-0 2-2 0-0 2-5 0-0 0-1 3-4 0-0 2-2 0-0 3-6 0-0 0-0 0-0	0R 1 2 1 0 0 0 3 3 2 1 2 0 0 0 1	2 2 1 6 1 1 5 0 2 2 2 2 2 0 0	TOT 3 4 2 6 1 1 8 3 4 3 4 2 0 0 0 2 43	9F 4 3 0 1 3 0 2 2 3 1 0 0 0 0 0 0 0	FD 2 3 0 3 0 1 2 0 3 0 0 0 0 17	9 14 11 8 6 4 11 4 4 0 9 0 0 0 0	0 0 3 6 4 2 0 0 4 1 0 0 0	0 1 1 2 0 0 3 1 1 0 0 0 0 0 0 0 0 0 0 0 0 0 0 0	1 2 1 0 0 1 1 1 0 0 0 0 0 0 0 0 0 0 0 0	8S 2 0 0 0 0 0 0 0 1 0 0 0 0 0 0 0 0 0 0 0	BA 0 0 0 0 0 0 0 2 1 0 0 0 0 0 4 s::N	13 11 17 17 17 17 -3 -5 -6 1 -2 5 2 -1 -1	20	FG% 3PT% FT% 4 FG% 3PT% FT% 4 FG% 3PT% 5PT% FT%	16-41 1-9 3-5 16-29 3-7 9-15 32-70 4-16 12-20	39.0% 11.1% 60% 55.2% 42.9% 60% 45.7% 25.0% 60.0%
NO. Name  12 AJ Wilson  13 AJ Wilson  15 Wilderias Euroque  0 James Reses V  1 Jacob Wilright  10 Erik Stwenston  5 Jermaine Coulerand  24 Keyshame Bryant  25 Devin Carter  14 Brandon Marin  33 Josh Gray  55 Ta'Ouan Woodley  2 Chico Carter, Jr.  13 Mike Green  Team  Totals  GEO  Biggest lead  0 (11*20)	F G G G	Min 26:51 21:17 31:37 26:52 13:48 18:51 05:27 19:32 05:46 00:40 USC 6 (2 <sup>nd</sup> 2	FG M-A 4-7 6-8 5-13 3-7 2-4 2-7 4-10 2-3 1-5 0-3 3-3 0-0 0-0 0-0 32-70	M-A 1-2 0-0 1-5 0-2 2-3 0-3 0-0 0-0 0-1 0-0 0-0 0-0 0-0 0-0 0-0	MA 0-0 2-2 0-0 0-1 3-4 0-0 2-2 0-0 3-6 0-0 0-0 12-20 12-20	0R 1 2 1 0 0 0 3 3 2 1 2 0 0 0 1	2 2 1 6 1 1 5 0 2 2 2 2 0 0 1 1 27	TOT 3 4 2 6 1 1 8 3 4 3 4 2 0 0 0 2 43	PF 4 3 0 1 3 0 2 2 3 1 0 0 0 0 19	FD 2 3 0 3 0 1 2 0 3 0 0 0 0 17	9 14 11 8 6 4 11 4 4 0 9 0 0 0 0	0 0 3 6 4 2 0 0 4 1 0 0 0 0	0 1 1 2 0 0 3 1 1 0 0 0 0 0 0 0 0 0 0 0 0 0 0 0	1 2 1 0 0 1 1 1 0 0 0 0 0 0 0 0 6 ical	8S 2 0 0 0 0 0 0 0 1 0 0 0 0 0 0 0 0 0 0 0	BA 0 0 0 0 0 0 0 2 1 0 0 0 0 0 4 s::N	13 11 17 17 17 17 -3 -5 -6 1 -2 5 2 -1 -1	20	FG% 3PT% FT% 4 FG% 3PT% FT% 4 FG% 3PT% 5PT% FT%	16-41 1-9 3-5 16-29 3-7 9-15 32-70 4-16 12-20	39.0% 11.1% 60% 55.2% 42.9% 60% 45.7% 25.0% 60.0%
NO. Name  12 AJ Wilson 15 Wildens Leveque 0 James Reses V 1 Jacob Wilright 10 Erik Soverston 5 Jemains Coulerand 24 Keysham Bryart 4 Tree Vasgin Misrot 25 Devor Carter 4 Tree Vasgin Misrot 55 Ta'Claum Woodley 55 Ta'Claum Woodley 11 Jemain Soverston 13 Mike Green Totals  GEO Bilggest lead 0 (1"20) Beat Scorting Run 7	F G G G G G G G G G G G G G G G G G G G	Min 26:51 21:17 31:37 26:52 13:48 12:28 18:51 05:27 19:32 05:46 12:43 03:28 00:40 00:40	FG M-A 4-7 6-8 5-13 3-7 2-4 2-7 4-10 2-3 1-5 0-3 3-3 0-0 0-0 0-0 32-70	M-A 1-2 0-0 1-5 0-2 2-3 0-3 0-0 0-0 0-1 0-0 0-0 0-0 0-0 0-0 0-0 0-0	MA 0-0 2-2 0-0 0-1 3-4 0-0 2-2 0-0 0-1 3-6 0-0 0-0 0-0 12-20 s from wers	08 1 2 1 0 0 0 3 3 2 1 2 0 0 0 1 1 1 1 1 1 1 1 1 1 1 1 1 1	2 2 1 6 1 1 5 0 2 2 2 2 0 0 1 27 GEC 12 30	TOT 3 4 2 6 1 1 8 3 4 3 4 2 0 0 2 43 14 4 4 4 4 4 4 4 4 4 4 4 4 4 4 4 4 4	PF 4 3 0 1 3 0 2 2 3 1 0 0 0 0 19	Per Per	9 14 11 8 6 4 11 4 4 0 9 0 0 0 0	0 0 3 6 4 2 0 0 4 1 0 0 0 Te	0 1 1 2 0 0 3 1 1 0 0 0 0 0 0 0 0 0 0 0 0 0 0 0	1 2 1 0 0 0 1 1 1 0 0 0 0 0 0 0 0 0 0 0	8S 2 0 0 0 0 0 0 0 1 0 0 0 0 0 0 0 0 0 0 0	BA 0 0 0 0 0 0 0 2 1 0 0 0 0 0 4 s::N	13 11 17 17 17 17 -3 -5 -6 1 -2 5 2 -1 -1	20	FG% 3PT% FT% 4 FG% 3PT% FT% 4 FG% 3PT% 5PT% FT%	16-41 1-9 3-5 16-29 3-7 9-15 32-70 4-16 12-20	39.0% 11.1% 60% 55.2% 42.9% 60% 45.7% 25.0% 60.0%
NO. Name 12 Al Wilson 13 Al Wilson 15 Wilders Exercise 0 James Reses V 1 Jacob Wilryft 10 Erik Stwerston 5 Jermaine Coulanard 24 Keyshame Bryart 25 Devin Carter 14 Brandon Marin 33 Josh Gray 55 Ta'Cuan Woodley 2 Chico Carter, Jr. 13 Mike Green Team Totals	F G G G	Min 26:51 21:17 31:37 26:52 13:48 18:51 05:27 19:32 05:46 00:40 USC 6 (2 <sup>nd</sup> 2	FG M-A 4-7 6-8 5-13 3-7 2-4 4-10 2-3 1-5 0-3 3-3 0-0 0-0 0-0 32-70	M-A 1-2 0-0 1-5 0-2 2-3 0-3 0-0 0-0 0-0 0-0 0-0 0-0 0-0 0-0 0	MA 0-0 2-2 0-0 0-1 3-4 0-0 2-2 0-0 3-6 0-0 0-0 12-20 12-20	08 1 2 1 0 0 0 3 3 2 1 2 0 0 0 1 1 1 1 1 1 1 1 1 1 1 1 1 1	2 2 1 6 1 1 5 0 2 2 2 2 0 0 1 1 27	TOT 3 4 2 6 1 1 8 3 4 3 4 2 0 0 0 2 43	9F 4 3 0 1 3 0 2 2 3 1 0 0 0 0 0 0 0 0 0 0 0 0 0 0	Per Per	9 14 11 8 6 4 11 4 4 0 9 0 0 0 0 80	0 0 3 6 4 2 0 0 4 1 0 0 0 0 Te	0 1 1 2 0 0 0 3 1 1 0 0 0 0 0 0 0 0 0 0 0 0 0 0	1 2 1 0 0 0 1 1 1 0 0 0 0 0 0 0 0 0 0 0	8S 2 0 0 0 0 0 0 2 0 1 0 0 0 0 0 0 0 0 0 0	BA 0 0 0 0 0 0 0 2 1 0 0 0 0 0 4 s::N	13 11 17 17 17 17 -3 -5 -6 1 -2 5 2 -1 -1	20	FG% 3PT% FT% 4 FG% 3PT% FT% 4 FG% 3PT% 5PT% FT%	16-41 1-9 3-5 16-29 3-7 9-15 32-70 4-16 12-20	39.0% 11.1% 60% 55.2% 42.9% 60% 45.7% 25.0% 60.0%

# GAME 9

<u> LIVESTATS</u>

									Sou												
MCAA					12/12/2								на							Atten	dance: 1,52
WC-194							2021	22 Ma	n's Ba	sket	tail										
																					Official
Florida St 65		Re	cord: 5-	4																	
			FG	3P	FT		bou		Fo	Sin	ΤP	AS	то	ST	Blo	cks	*	Ш	Shoot	ing By P	eriod
NO. Name		Min	M-A	M-A	M-A	OR	DR	TOT	PF	FD	IP	МЭ	10	31	BS	ВА	+/-	1	st FG%	12-29	41.4%
10 Malik Osborn	e F	33:23	4-8	3-6	4-6	3	6	9	2	4	15	0	1	2	1	0	-9	Ш	3PT%	3-10	30.0%
22 John Butler	F	23:15	3-5	1-3	1-2	1	4	5	3	1	8	0	3	1	0	0	-14	Ш	FT%	9-12	75%
0 RavQuan Eva	ens G	24:05	1-6	0-1	2-2	1	1	2	1	3	4	1	2	2	0	0	-9	2	nd FG%	7-22	31.8%
2 Anthony Polite	. G	24:03	1-4	1-3	6-6	1	3	4	3	4	9	4	0	1	0	0	16	П	3PT%	3-11	27.3%
4 Caleb Mills	G	31:38	4-13	0-3	5-5	0	3	3	3	5	13	2	4	2	1	2	3	Ш	FT%	12-16	75%
1 Jalen Warley		19:37	3-5	1-1	1-2	0	0	0	2	2	8	1	3	1	0	0	-3	G	M FG%	19-51	37.3%
35 Matthew Clev	eland	17:01	2-7	0-2	1-2	2	1	3	3	1	5	0	2	0	0	0	-7	Ш	3PT%		28.6%
24 Naheem McI		09:03	1-1	0-0	1-3	2	2	4	2	2	3	0	0	0	1	0	10	Ш	FT%	21-28	75.0%
21 Cam'Ron Flet	rher	04:15	0-1	0-1	0-0	0	0	0	1	0	0	0	1	0	0	0	5	-	Deer	Dell Deb	ounds: 1.0
31 Wyatt Wilkes	UTICI	13:40	0-1	0-1	0-0	0	1	1	1	0	0	0	1	0	0	0	3		Dear	Dáil Néu	ounus. I, I
Team		10.40	0.	٠.	00	0	2	2	·	٥	0	0	0	٥	٠	•	٥				
Totals		_	19-51			•	_	33	21	22	65		17			2	.1				
Totals			19-51	6-21	21-28	10	23	33	21	22	В	8	•••	9	3	_					
												Te	chn	ical	Foul	ls::N	ONE				
South Carolina - 66		Re	cord: 7-	2																	
			FG	3P	FT	Re	bou	nds	For	uls	TP	AS	то	ST	Blo	cks	#/-	Г	Shoot	ing By P	eriod
NO. Name		Min	M-A	M-A	M-A	OR	DR	TOT	PF	FD	IP	МЭ	10	31	BS	ВА	+/-	h	st FG%	12-31	38.7%
12 AJ Wilson	F	22:50	1-2	0-0	0-0	2	4	6	2	2	2	0	0	0	0	0	-13	Ш	3PT%	1-6	16.7%
15 Wildens Leve	oue F	19:46	3-3	0-0	4-6	3	2	5	4	4	10	1	1	0	0	0	5	Ш	FT%	5-10	50%
0 James Reese	V G	18:08	5-9	3-4	0-0	0	1	1	3	0	13	0	1	1	0	0	4	,	nd FG%	14-28	50.0%
James Reese     Jacobi Wright		18:08	5-9 0-6	0-2	0-0	0	0	1	1	0	13	0	1	1	0	0	4	2			
1 Jacobi Wright	G										0							2	3PT%	3-8	37.5%
Jacobi Wright     Erik Stevenso	in G	26:40 22:27	0-6 2-9	0-2 1-4	0-0	0	0	0	1	0	0 5	1 4	3	1	0	0	-4 11	ľ	3PT% FT%	3-8 5-10	37.5% 50%
1 Jacobi Wright 10 Erik Stevenso 24 Keyshawn Br	in G yant	26:40 22:27 18:45	0-6 2-9 3-7	0-2 1-4 0-1	0-0 0-0 1-3	0 3 0	0 2 2	0 5 2	1 1 3	0 2 2	0 5 7	1 4 1	3 4 3	1 0 2	0 0 2	0 0	-4 11 -7	ľ	3PT% FT% M FG%	3-8 5-10 26-59	37.5% 50% 44.1%
1 Jacobi Wright 10 Erik Stevenso 24 Keyshawn Br 2 Chico Carter,	in G yant	26:40 22:27 18:45 13:20	0-6 2-9 3-7 4-7	0-2 1-4 0-1 0-1	0-0 0-0 1-3 0-0	0 3 0 0	2 2 0	0 5 2 0	1 1 3 0	0 2 2 1	0 5 7 8	1 4 1 0	3 4 3 0	1 0 2 1	0 0 2 0	0 0 1 2	-4 11 -7 5	ľ	3PT% FT% M FG% 3PT%	3-8 5-10 26-59 4-14	37.5% 50% 44.1% 28.6%
1 Jacobi Wright 10 Erik Stevenso 24 Keyshawn Br 2 Chico Carter, 23 Devin Carter	in G yant Jr.	26:40 22:27 18:45 13:20 24:13	0-6 2-9 3-7 4-7 6-12	0-2 1-4 0-1 0-1 0-2	0-0 0-0 1-3 0-0 4-7	0 3 0 0 3	0 2 2 0 4	0 5 2 0 7	1 1 3 0 3	0 2 2 1 6	0 5 7 8	1 4 1 0 0	3 4 3 0 2	1 0 2 1 1	0 0 2 0 0	0 0 1 2 0	-4 11 -7 5 -6	ľ	3PT% FT% M FG% 3PT% FT%	3-8 5-10 26-59 4-14 10-20	37.5% 50% 44.1% 28.6% 50.0%
1 Jacobi Wright 10 Erik Stevenso 24 Keyshawn Br 2 Chico Carter, 23 Devin Carter 4 Tre-Vaughn N	G in G yant Jr.	26:40 22:27 18:45 13:20 24:13 10:16	0-6 2-9 3-7 4-7 6-12 0-1	0-2 1-4 0-1 0-1 0-2 0-0	0-0 0-0 1-3 0-0 4-7 0-2	0 3 0 0 3 0	0 2 2 0 4 2	0 5 2 0 7 2	1 1 3 0 3 2	0 2 2 1 6 2	0 5 7 8 16 0	1 4 1 0 0 0	3 4 3 0 2	1 0 2 1 1 1	0 0 2 0 0 0	0 0 1 2 0	-4 11 -7 -5 -6	ľ	3PT% FT% M FG% 3PT% FT%	3-8 5-10 26-59 4-14 10-20	37.5% 50% 44.1% 28.6% 50.0%
1 Jacobi Wright 10 Erik Stevenso 24 Keyshawn Br 2 Chico Carter, 23 Devin Carter 4 Tre-Vaughn M 14 Brandon Mart	G in G yant Jr.	26:40 22:27 18:45 13:20 24:13 10:16 02:50	0-6 2-9 3-7 4-7 6-12 0-1 0-1	0-2 1-4 0-1 0-1 0-2 0-0 0-0	0-0 0-0 1-3 0-0 4-7 0-2 0-0	0 3 0 0 3 0 0	0 2 2 0 4 2	0 5 2 0 7 2	1 1 3 0 3 2	0 2 2 1 6 2 0	0 5 7 8 16 0	1 4 1 0 0 0 0	3 4 3 0 2 2	1 0 2 1 1 1 0	0 0 2 0 0 0 0	0 0 1 2 0 0	-4 11 -7 5 -6 -5 -4	ľ	3PT% FT% M FG% 3PT% FT%	3-8 5-10 26-59 4-14 10-20	37.5% 50% 44.1% 28.6% 50.0%
1 Jacobi Wright 10 Erk Stevensc 24 Keyshawn Br 2 Chico Carter, 23 Devin Carter 4 Tre-Vaughn Mart 14 Brandon Mart 33 Josh Gray	Gin G yant Jr. finott	26:40 22:27 18:45 13:20 24:13 10:16 02:50 09:50	0-6 2-9 3-7 4-7 6-12 0-1 1-1	0-2 1-4 0-1 0-2 0-0 0-0 0-0	0-0 0-0 1-3 0-0 4-7 0-2 0-0 1-2	0 3 0 0 0 0	0 2 2 0 4 2 1	0 5 2 0 7 2 1	1 1 3 0 3 2 0 2	0 2 1 6 2 0	0 5 7 8 16 0 3	1 4 1 0 0 0 0 0 0	3 4 3 0 2 2 0	1 0 2 1 1 1 0 0	0 0 2 0 0 0 0	0 0 1 2 0 0 0	-4 11 -7 5 -6 -5 -4 1	ľ	3PT% FT% M FG% 3PT% FT%	3-8 5-10 26-59 4-14 10-20	37.5% 50% 44.1% 28.6% 50.0%
1 Jacobi Wright 10 Erik Stevenso 24 Keyshawn Br 2 Chico Carter, 23 Devin Carter 4 Tre-Vaughn M 14 Brandon Mart 33 Josh Gray 55 Ta'Quan Woo	Gin G yant Jr. finott	26:40 22:27 18:45 13:20 24:13 10:16 02:50	0-6 2-9 3-7 4-7 6-12 0-1 0-1	0-2 1-4 0-1 0-1 0-2 0-0 0-0	0-0 0-0 1-3 0-0 4-7 0-2 0-0	0 3 0 0 3 0 0 0	0 2 2 0 4 2 1 0 3	0 5 2 0 7 2 1 0 4	1 1 3 0 3 2	0 2 2 1 6 2 0	0 5 7 8 16 0 3 2	1 4 1 0 0 0 0	3 4 3 0 2 2 0 1	1 0 2 1 1 1 0	0 0 2 0 0 0 0	0 0 1 2 0 0	-4 11 -7 5 -6 -5 -4	ľ	3PT% FT% M FG% 3PT% FT%	3-8 5-10 26-59 4-14 10-20	37.5% 50% 44.1% 28.6% 50.0%
1 Jacobi Wright 10 Erik Stevensc 24 Keyshawn Br 2 Chico Carter, 23 Devin Carter 4 Tre-Vaughn N 14 Brandon Mart 33 Josh Gray 55 Ta'Quan Woo Team	Gin G yant Jr. finott	26:40 22:27 18:45 13:20 24:13 10:16 02:50 09:50	0-6 2-9 3-7 4-7 6-12 0-1 0-1 1-1	0-2 1-4 0-1 0-1 0-2 0-0 0-0 0-0	0-0 0-0 1-3 0-0 4-7 0-2 0-0 1-2 0-0	0 3 0 0 3 0 0 0 1	0 2 2 0 4 2 1 0 3	0 5 2 0 7 2 1 0 4	1 1 3 0 3 2 0 2	0 2 2 1 6 2 0 1	0 5 7 8 16 0 3 2	1 4 1 0 0 0 0 0 0	3 4 3 0 2 2 0 1 0	1 0 2 1 1 1 0 0 0	0 0 0 0 0 0	0 0 1 2 0 0 0 0	-4 11 -7 5 -6 -5 -4 1	ľ	3PT% FT% M FG% 3PT% FT%	3-8 5-10 26-59 4-14 10-20	37.5% 50% 44.1% 28.6% 50.0%
1 Jacobi Wright 10 Erik Stevenso 24 Keyshawn Br 2 Chico Carter, 23 Devin Carter 4 Tre-Vaughn M 14 Brandon Mart 33 Josh Gray 55 Ta'Quan Woo	Gin G yant Jr. finott	26:40 22:27 18:45 13:20 24:13 10:16 02:50 09:50	0-6 2-9 3-7 4-7 6-12 0-1 1-1	0-2 1-4 0-1 0-1 0-2 0-0 0-0 0-0	0-0 0-0 1-3 0-0 4-7 0-2 0-0 1-2	0 3 0 0 3 0 0 0 1	0 2 2 0 4 2 1 0 3	0 5 2 0 7 2 1 0 4	1 1 3 0 3 2 0 2	0 2 2 1 6 2 0 1	0 5 7 8 16 0 3 2	1 4 1 0 0 0 0 0 0	3 4 3 0 2 2 0 1	1 0 2 1 1 1 0 0	0 0 2 0 0 0 0	0 0 1 2 0 0 0	-4 11 -7 5 -6 -5 -4 1	ľ	3PT% FT% M FG% 3PT% FT%	3-8 5-10 26-59 4-14 10-20	37.5% 50% 44.1% 28.6% 50.0%
1 Jacobi Wright 10 Erik Stevensc 24 Keyshawn Br 2 Chico Carter, 23 Devin Carter 4 Tre-Vaughn N 14 Brandon Mart 33 Josh Gray 55 Ta'Quan Woo Team	Gin G yant Jr. finott	26:40 22:27 18:45 13:20 24:13 10:16 02:50 09:50	0-6 2-9 3-7 4-7 6-12 0-1 0-1 1-1	0-2 1-4 0-1 0-1 0-2 0-0 0-0 0-0	0-0 0-0 1-3 0-0 4-7 0-2 0-0 1-2 0-0	0 3 0 0 3 0 0 0 1	0 2 2 0 4 2 1 0 3	0 5 2 0 7 2 1 0 4	1 1 3 0 3 2 0 2	0 2 2 1 6 2 0 1	0 5 7 8 16 0 3 2	1 4 1 0 0 0 0 0 0 0 7	3 4 3 0 2 2 0 1 0	1 0 2 1 1 1 0 0	0 0 0 0 0 0	0 0 1 2 0 0 0 0	-4 11 -7 5 -6 -5 -4 1 18	ľ	3PT% FT% M FG% 3PT% FT%	3-8 5-10 26-59 4-14 10-20	37.5% 50% 44.1% 28.6% 50.0%
1 Jacobi Wright 10 Erik Stevensc 24 Keyshawn Br 2 Chico Carter, 23 Devin Carter 4 Tre-Vaughn N 14 Brandon Mart 33 Josh Gray 55 Ta'Quan Woo Team	Gin G yant Jr. finott	26:40 22:27 18:45 13:20 24:13 10:16 02:50 09:50	0-6 2-9 3-7 4-7 6-12 0-1 0-1 1-1 1-1	0-2 1-4 0-1 0-1 0-2 0-0 0-0 0-0 0-0	0-0 0-0 1-3 0-0 4-7 0-2 0-0 1-2 0-0	0 3 0 0 3 0 0 0 1 2	0 2 2 0 4 2 1 0 3 6	0 5 2 0 7 2 1 0 4 8	1 1 3 0 3 2 0 2 1	0 2 2 1 6 2 0 1 1	0 5 7 8 16 0 0 3 2 0 66	1 4 1 0 0 0 0 0 0	3 4 3 0 2 2 0 1 0 0 17	1 0 2 1 1 1 0 0 0 7 ical	0 0 2 0 0 0 0 0	0 0 1 2 0 0 0 0 0	-4 11 -7 5 -6 -5 -4 1 18	ľ	3PT% FT% M FG% 3PT% FT%	3-8 5-10 26-59 4-14 10-20	37.5% 50% 44.1% 28.6% 50.0%
Jacobi Wright     Erik Stevensc     Keyshawn Br.     Chico Carter,     Devin Carter,     Ter-Vaughn M.     Brandhom M.     Josh Gray     Team     Totals	G n G yant Jr. tinott in tley	26:40 22:27 18:45 13:20 24:13 10:16 02:50 09:50 10:55	0-6 2-9 3-7 4-7 6-12 0-1 0-1 1-1 1-1	0-2 1-4 0-1 0-2 0-0 0-0 0-0 4-14	0-0 0-0 1-3 0-0 4-7 0-2 0-0 1-2 0-0	0 3 0 0 3 0 0 0 1 2	0 2 2 0 4 2 1 0 3 6	0 5 2 0 7 2 1 0 4 8 41	1 1 3 0 3 2 0 2 1	0 2 2 1 6 2 0 1 1	0 5 7 8 16 0 0 3 2 0 66	1 4 1 0 0 0 0 0 0 0 7	3 4 3 0 2 2 0 1 0 0 17	1 0 2 1 1 1 0 0 0 7 ical	0 0 2 0 0 0 0 0	0 0 1 2 0 0 0 0 0	-4 11 -7 5 -6 -5 -4 1 18	ľ	3PT% FT% M FG% 3PT% FT%	3-8 5-10 26-59 4-14 10-20	37.5% 50% 44.1% 28.6% 50.0%
Jacobi Wright     Erik Stevensc     Keyshawn Br.     Chico Carter,     Devin Carter     Ter-Vaughn M.     Brandh M.     Josh Gray     Team     Totals  Biggest lead	in G yant Jr. finott in dley  FSU 16 (1st 10:57)	26:40 22:27 18:45 13:20 24:13 10:16 02:50 09:50 10:55	0-6 2-9 3-7 4-7 6-12 0-1 0-1 1-1 1-1	0-2 1-4 0-1 0-2 0-0 0-0 0-0 4-14	0-0 0-0 1-3 0-0 4-7 0-2 0-0 1-2 0-0	0 3 0 0 3 0 0 0 1 2	0 2 2 0 4 2 1 0 3 6	0 5 2 0 7 2 1 0 4 8 41	1 1 3 0 3 2 0 2 1	0 2 2 1 6 2 0 1 1	0 5 7 8 16 0 0 3 2 0 66	1 4 1 0 0 0 0 0 0	3 4 3 0 2 2 0 1 0 0 17	1 0 2 1 1 1 0 0 0 7 ical	0 0 2 0 0 0 0 0	0 0 1 2 0 0 0 0 0 0	-4 11 -7 5 -6 -5 -4 1 18	ľ	3PT% FT% M FG% 3PT% FT%	3-8 5-10 26-59 4-14 10-20	37.5% 50% 44.1% 28.6% 50.0%
Jacobi Wright     Erik Stevensc     Keyshawn Br.     Chico Carter,     Devin Carter,     Ter-Vaughn M.     Brandhom M.     Josh Gray     Team     Totals	in G yant Jr. finott in dley  FSU 16 (1 <sup>st</sup> 10:57)	26:40 22:27 18:45 13:20 24:13 10:16 02:50 09:50 10:55	0-6 2-9 3-7 4-7 6-12 0-1 1-1 1-1 26-59	0-2 1-4 0-1 0-2 0-0 0-0 0-0 4-14	0-0 0-0 1-3 0-0 4-7 0-2 0-0 1-2 0-0	0 3 0 0 3 0 0 0 1 2	0 2 2 0 4 2 1 0 3 6	0 5 2 0 7 2 1 0 4 8 41	1 1 3 0 3 2 0 2 1	0 2 2 1 6 2 0 1 1	0 5 7 8 16 0 0 3 2 0 66	1 4 1 0 0 0 0 0 0 0 Te	3 4 3 0 2 2 0 1 0 0 17 ochn	1 0 2 1 1 1 0 0 0 7 ical and	0 0 2 0 0 0 0 0 0 0 0	0 0 1 2 0 0 0 0 0 0 0	-4 11 -7 5 -6 -5 -4 1 18	ľ	3PT% FT% M FG% 3PT% FT%	3-8 5-10 26-59 4-14 10-20	37.5% 50% 44.1% 28.6% 50.0%
Jacobi Wright     Erik Stevensc     Keyshawn Br.     Chico Carter,     Devin Carter     Ter-Vaughn M.     Brandh M.     Josh Gray     Team     Totals  Biggest lead	in G yant Jr. finott in dley  FSU 16 (1st 10:57)	26:40 22:27 18:45 13:20 24:13 10:16 02:50 09:50 10:55	0-6 2-9 3-7 4-7 6-12 0-1 1-1 1-1 26-59	0-2 1-4 0-1 0-2 0-0 0-0 0-0 0-0 4-14 Point	0-0 0-0 1-3 0-0 4-7 0-2 0-0 1-2 0-0	0 3 0 0 3 0 0 1 2 14	0 2 2 0 4 2 1 0 3 6 27	0 5 2 0 7 2 1 0 4 8 41	1 1 3 0 3 2 0 2 1	0 2 2 1 6 2 0 1 1	0 5 7 8 16 0 0 3 2 0 66	1 4 1 0 0 0 0 0 0 0 7 Te	3 4 3 0 2 2 0 1 0 0 17 ochn	1 0 2 1 1 1 0 0 0 7 ical	0 0 2 0 0 0 0 0 0	0 0 1 2 0 0 0 0 0 0 0	-4 11 -7 5 -6 -5 -4 1 18	ľ	3PT% FT% M FG% 3PT% FT%	3-8 5-10 26-59 4-14 10-20	37.5% 50% 44.1% 28.6% 50.0%
Jacobi Wright     Erik Stevenss     Chico Carter,     Chico Carter,     Devin Carter     Tre-Vaughn M     Brandon Mart     Josh Gray     Totals     Biggest lead  Best Scoring Run Lead Changes	G G G G G G G G G G G G G G G G G G G	26:40 22:27 18:45 13:20 24:13 10:16 02:50 09:50 10:55	0-6 2-9 3-7 4-7 6-12 0-1 1-1 1-1 26-59	0-2 1-4 0-1 0-1 0-2 0-0 0-0 0-0 0-0 4-14 Point Turn Paint Seco	0-0 0-0 1-3 0-0 4-7 0-2 0-0 1-2 0-0 10-20 10-20	0 3 0 0 3 0 0 1 2 14	0 2 2 0 4 2 1 0 3 6 27 FS 23 20 15	0 5 2 0 7 2 1 0 4 8 41	1 1 3 0 3 2 0 2 1 1 22 2 1 9 88	0 2 2 1 6 2 0 1 1	0 5 7 8 16 0 0 3 2 0 66	1 4 1 0 0 0 0 0 0 0 7 Te	3 4 3 0 2 2 0 1 0 0 17 echn	1 0 2 1 1 1 0 0 0 7 7 iical od S	0 0 2 0 0 0 0 0 0 0 0 Foul	0 0 1 2 0 0 0 0 0 0 3 s::N	-4 11 -7 5 -6 -5 -4 1 18	ľ	3PT% FT% M FG% 3PT% FT%	3-8 5-10 26-59 4-14 10-20	37.5% 50% 44.1% 28.6% 50.0%
Jacobi Wright     Erik Stevenss     Chico Carter,     Chico Carter,     Devin Carter     Tre-Vaughn h     Brandon Mart     Sosh Gray     Sos Ta'Quan Woo Team     Totals  Biggest lead  Best Scoring Run	G G G G G G G G G G G G G G G G G G G	26:40 22:27 18:45 13:20 24:13 10:16 02:50 09:50 10:55	0-6 2-9 3-7 4-7 6-12 0-1 1-1 1-1 26-59	0-2 1-4 0-1 0-1 0-2 0-0 0-0 0-0 0-0 4-14 Point Turn Paint Seco	0-0 0-0 1-3 0-0 4-7 0-2 0-0 1-2 0-0 10-20 10-20	0 3 0 0 3 0 0 1 2 14	0 2 2 0 4 2 1 0 3 6 27	0 5 2 0 7 2 1 0 4 8 41	1 1 3 0 3 2 0 2 1 2 1	0 2 2 1 6 2 0 1 1	0 5 7 8 16 0 0 3 2 0 66	1 4 1 0 0 0 0 0 0 0 Te	3 4 3 0 2 2 0 1 0 0 17 echn	1 0 2 1 1 1 0 0 0 7 ical and	0 0 2 0 0 0 0 0 0 0 0	0 0 1 2 0 0 0 0 0 0 3 s::N	-4 11 -7 5 -6 -5 -4 1 18	ľ	3PT% FT% M FG% 3PT% FT%	3-8 5-10 26-59 4-14 10-20	37.5% 50% 44.1% 28.6%



110

# GAME 10 (8-2)

Columbia, S.C.
Colonial Life Arena
Dec. 14, 2021

All 15 Gamecocks score in win



56



70

Clemson, S.C.
Littlejohn Coliseum
Dec. 18, 2021
Carter scores season-high 21 points

GAME 11 (8-3)



105

# 75

# GAME 12 (9-3)

Columbia, S.C.
Colonial Life Arena
Dec. 22, 2021
Carters combine for 42 points in win

**COLUMBIA (AP)** -- Wildens Leveque scored 12 points in 11 minutes of play and South Carolina overwhelmed NAIA-member Allen University 110-51 on Tuesday night.

It was the largest margin of victory for South Carolina since a 53-point (108-55) win over Furman during the 1967-68 season. The Gamecocks, who had not scored 100 points in a game since the 2007-08 season, have done it twice this season. They improved to 48-1 all-time when topping the century mark.

Leveque sank 5 of 6 shots from the floor for the Game-cocks (8-2), who shot 54% overall. Devin Carter came off the bench to contribute 12 points, seven rebounds and four assists. Reserve Brandon Martin finished with 10 points, 11 rebounds and five assists, while Mike Green hit three 3-pointers and scored 11. Keyshawn Bryant had 10 points.

Carter scored nine points in the first half as the Gamecocks took a 51-22 lead into intermission. South Carolina topped 100 on Green's 3-pointer with 3:31 remaining in the game. The Gamecocks finished with 31 assists - the second best in school history. South Carolina had 33 assists in a win over Georgia Southern in 1976.

Jaylen Green led the Yellow Jackets with 12 points, while Andre Baker scored 11.

South Carolina dominated the boards 59-20 and outscored Allen 60-14 in the paint. The Yellow Jackets made just 20 of 62 shots (32.3%).

**CLEMSON, S.C. (AP)** -- Hunter Tyson scored 18 points and grabbed 13 rebounds to lead Clemson to a 70-56 win over South Carolina Saturday, the Tigers' third straight and sixth consecutive victory on their home court to start the season.

Clemson took control of the game with a 9-0 run at the end of the first half that was stemmed only by a 3-pointer by the Gamecocks' Chico Carter Jr., and a 22-3 run to open the second half.

South Carolina responded with a 12-0 run of its own in the second half, but never got within single digits.

The Gamecocks (8-3) are 0-2 on the road to start the season, losing twice to in-state rivals.

Tyson was 6 of 12 from the floor and 6 of 9 from the line. PJ Hall added 16 points, grabbed eight rebounds and blocked three shots for Clemson (8-4), and David Collins added 12 points and eight rebounds.

Carter converted 9 of 10 from the free throw line and led South Carolina with 21 points. Erik Stevenson added 10 points and seven boards.

Clemson faces Virginia in an ACC battle Wednesday. South Carolina hosts Army Wednesday.

**COLUMBIA (AP)** -- Devin Carter and Chico Carter Jr. combined for 42 points and South Carolina scored a season high in defeating Army 105-75 on Wednesday.

Devin Carter was 8-of-13 shooting in scoring a career-high 22 points. Chico Carter Jr., unrelated to Devin, shot 7 of 13 and made his three 3-point attempts for 20 points. Erik Stevenson added 13 points and Jacobi Wright 11 for the Gamecocks (9-3), who shot 59%, making 8 of 15 3-point tries.

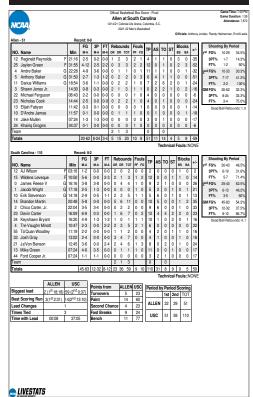
Josh Caldwell scored 18 points on 8-of-15 shooting and Jalen Rucker and Chris Mann added 12 each for the Black Knights (6-6). Army shot 40% and made 9 of 18 from the arc but gave up 29 points off turnovers and was outscored by 20 in the paint. They had eight shots blocked.

South Carolina took control late in the first half, leading by 18 at the break. The lead never dipped below 16 in the second half with the Gamecocks going up by as many as 32. It was the second time in three games the Gamecocks scored over 100 points, the other coming against NCAA Division II-member Allen.

Army held an early lead for seven minutes of the first half before matters unraveled for the Black Knights with the Gamecocks shooting 67% and scoring 23 points off 12 Army turnovers to lead 61-43.

This was only the second meeting between the programs. Army defeated South Carolina 59-45 in the quarterfinals of the 1969 NIT at Madison Square Garden.

# GAME 10





**LIVESTATS** 

NC44		South Carolina at Clemson 12/1927 Littigehr Collean Collean Collean 2002-12/Meris Baskatbal Officials: Mike Robots, Tod Steve Ar																			
WCAIA,						1218	21 Lit	tleichn	Colis	aum.	Clems	on .								Atten	lance: 6,5
							2021	22 Mei	n's Ba	sket	ball										
outh Carolina - 56		Re	cord: 8-	3											011	icials	Mike	Robert	s, Ted Va	lentine, Ste	ve Anders
			FG	3P	FT	Re	bou	ınds	For	uls	TP	AS	то		Blo	cks		Г	Shooti	ng By P	eriod
NO. Name		Min	M-A	M-A	M-A	OR	DR	TOT	PF	FD	IP	AS	10	SI	BS	BA	+/-	1 <sup>st</sup>	FG%	8-25	32.0%
24 Keyshawn Br	vant f	29:39	2-12	0-2	1-2	1	1	2	4	1	5	0	3	0	3	2	-22		3PT%	4-13	30.81
4 Tre-Vaughn I	Ainott C	13:21	0-0	0-0	0-1	1	5	6	4	3	0	0	2	0	3	0	-12		FT%	4-4	100%
1 Jacobi Wrigh	1 0	26:15	2-6	1-2	0-0	0	3	3	2	0	5	0	2	0	0	0	-5	200	FG%	10-30	33.3%
5 Jermaine Cor	uisnard G	24:05	1-3	1-3	2-2	0	1	1	2	2	5	0	2	0	0	0	-18	Г	3PT%	1-7	14.3%
10 Erik Stevens	on G	30:08	3-12	1-6	3-3	2	5	7	3	2	10	1	0	0	0	0	4		FT%	11-16	68.8%
2 Chico Carter,	Jr.	29:40	5-13	2-4	9-10	0	2	2	2	8	21	1	2	0	0	3	-5	GN	IFG%	18-55	32.7%
14 Brandon Mar	tin	20:13	2-3	0-1	0-0	0	2	2	2	0	4	1	2	0	0	0	-10	Г	3PT%	5-20	25.0%
55 Ta'Quan Woo	odlev	10:26	0-0	0-0	0-0	1	4	5	5	1	0	0	1	1	0	0	-3		FT%	15-20	75.0%
21 Ja'Von Bensi	on	16:13	3-6	0-2	0-2	2	3	5	4	1	6	1	1	1	1	0	1	-	Dead	Dall Dah	unds: 2
Team				_		1	1	2			0		0	_		_			Dead	Dell'Iso	ruinus. L.
Totals			18-55	5-20	15-20	8	27	35	29	18	56	4	15	2	7	5	-14				
-						-	_			-		_	-		Coad	-					
demson - 70		Re	cord: 8-	4																	
			FG	3P	FT	Re	bou	ınds	Fo	uls	TP	AS	то	ST	Blo	cks			Shooti	ng By P	eriod
NO. Name		Min	M-A	M-A	M-A	OR	DR	TOT	PF	FD	IP	AS	10	51	BS	ВА	+/-	ıst	FG%	10-34	29.4%
5 Hunter Tyson	1	31:52	6-12	0-3	6-9	6	7	13	2	6	18	1	2	1	0	1	17	Г	3PT%	2-11	18.2%
24 PJ Hall		29:12	5-14	0-1	6-8	3	5	8	4	7	16	2	0	1	3	2	22		FT%	8-13	61.5%
2 Al-Amir Daw	es (	23:11	2-12	1-9	3-4	0	3	3	2	3	8	3	1	1	0	1	16	200	FG%	11-29	37.9%
4 Nick Honor		34:47	0-7	0-3	2-2	1	1	2	2	1	2	2	1	0	0	0	0	r	3PT%	3-11	27.3%
13 David Collins		33:44	4-11	1-2	3-4	3	5	8	2	5	12	0	3	1	1	2	12		FT%	15-18	83.3%
12 Alex Hemeny	vav	14:59	3-5	3-4	0-0	0	3	3	3	1	9	0	1	0	0	0	13	GN	LEG%	21-63	33.3%
1 Ian Schieffelin	1	06:08	0-0	0-0	2-2	0	0	0	1	1	2	1	0	0	0	0	-8	-	3PT%	5-22	22.7%
33 Naz Bohanno	ın	11:42	0-0	0-0	0-0	0	3	3	1	2	0	1	3	1	0	0	-2		FT%	23-31	74.2%
3 Chase Hunte	r	13:19	1-2	0-0	1-2	2	3	5	0	2	3	0	1	0	1	1	1	-	Dead	Rall Reb	unds:4
10 Ben Middlebr	ooks	01:06	0-0	0-0	0-0	0	0	0	1	0	0	0	1	0	0	0	-1				
Team						4	2	6			n		1				_				
Totals			21-63	5-22	23-31	19	32	51	18	28	70	10	14	5	5	7	14				
101013			L1:00	ULL	2001	10	-	01	10	LU	1.0				Foul	-					
												10	CIIII	icai	r oui	314	ONL				
	SOC	CLI		Poin	ts fron	n	SC	oc c	LE	1 15			D		Scori	_					
Biggest lead	5 (1 <sup>st</sup> 12:59)	25 (2 <sup>nd</sup> ·	12:25)	Turn	overs	_	1	6	21	r	erio	15		ou a	TO						
Best Scoring Run	12(2 <sup>nd</sup> 8:40)	16(2 <sup>nd</sup> 1	12:25)	Pain	t		2	20	32	١.	soc	24	+	32	56	÷					
Lead Changes		4			and Ch		9 1	6	16	1113	300	24	٠.	32	30	١.					
Times Tied		1		Fast	Break	s	*	4	7	IT.	A. F										
Time with Lead	10:52	25:5	50	Beno	ch		3	11	14	Ш'	ULE	30	,	40	/(	1					
Time with Lead	10:52	25.5	50	Bend	ch		3	11	14	L	CLE	30	) [	40	70	)					

# GAME 12

NO.	West Point - 75		D.				12/22	21 Col	onial Lit	et Sou le Arena ls Baske	Colur					on	licials:	k: By	yron Jamett, W		dance: S
Army NO.			D-					2021-2	2 Meni	s Baske	ball					on	licials:	к Ву	yron Jamett, W	iii Howard	l, Troy N
NO.	West Point - 75		D-															,			
				cord: 6-	6																
				FG	3P	FT		oun		ouls	TP	AS	то	ST	Blo		+/-	11		ng By P	eriod
4	Name		Min	M-A	M-A	M-A		OR T		F FD			-		BS	BA		Ħ	1st FG%	16-36	44.
	Chris Mann Charlie Peters		21:19	4-10	2-3	2-3	1			0 2	12	1	0	1	0	3	-8 -21	Н	3PT%	6-11 5-7	54.1 71.
	Josh Caldwell	on (		1-6 8-15	1-2	1-2	5			3 2	18	0	4	1	0	1	-21	Ш	2nd FG%	13-36	36.
	Jalen Rucker			5-15	2-7	0-0	2			4 0	12	4	4	0	0	0	-23	H	3PT%	3-7	42.
23	Aaron Duhart		19:48	2-4	1-1	0-1		0		2 4	5	3	2	1	0	0	-17	П	FT%	3-9	33.
	Matt Dove		22:20	2-4	0-0	1-2				1 3	5	4	1	2	1	1	-7	Н	GM FG%	29-72	40.
	TJ Small		07:20	2-3	0-1	1-1				2 1	5	0	0	0	0	0	-7	Н	3PT%	9-18	50.
	AJ Allenspach Jared Cross		10:54	0-4	0-0	0-0				1 1	0	0	2	0	0	1	-21 -19	ļL	FT%	8-16	50.1
	Kwabena Dav	is	08:02	2-6	1-2	2-2				1 1	7	0	1	0	0	0	-19	L	Dead	Ball Reb	ounds:
	Abe Johnson	-	06:08	0-0	0-0	0-3				2 2	0	0	0	0	0	0	-2	L			
2	Brendan Thiel	e	04:24	1-1	1-1	0-0	0	1		0 0	3	0	1	0	0	0	0	L			
	Isaiah Caldwe		07:59	0-1	0-0	1-2				0 1	1	1	0	0	0	0	-2	ı			
	Jordan Colem		05:37	0-0	0-0	0-0				1 0	0	0	1	0	0	0	0	ı			
	Blane St. Clair		03:23	1-2	0-0	0-0			0	0 0	2	0	1	0	0	1	-1	1			
Tean Total				29-72	0.10	8-16				0 18	75	15			1						
TOta	15			20-12	2-10	0.10	21	10 4									5	1			
Couth	Carolina - 105									_	,,,		18 chn	8 ical		8 leN	-30 ONE	]			
OUUIII			Da.	cont- 0.							,,,						-30 ONE	]			
	Carolina - Iuo		Re	cord: 9-	3 3P	FT	Re	boun	ıds	Fouls		Te	echn	ical	Fou			]   	Shooti	ng By P	eriod
NO.	Name		Re Min			FT N-A		boun		Fouls	TP	Te	echn		Fou	ls::N		16	Shooti 1 <sup>st</sup> FG%	ng By P 24-36	eriod 66.
24	Name Keyshawn Br		Min 13:29	FG M-A 3-6	3P M-A 1-1	M-A 1-3	or 1	DR 1	тот 2	F FD	TP	AS 0	TO 3	ST 0	Blo BS 2	ls::N cks BA 0	*/- 1	16	1 <sup>st</sup> FG% 3PT%	24-36 6-9	66. 66.
24 4	Name Keyshawn Br Tre-Vaughn M	linott (	Min 13:29 14:19	FG MA 3-6 4-4	3P M-A 1-1 0-0	M-A 1-3 0-1	0R 1 0	DR 1	2 2	F FD 5 2 2 1	TP 8 8	AS 0 0	TO 3 2	ST 0	Blo BS 2 1	ls::N ocks BA 0	+/- 1 6		1 <sup>st</sup> FG% 3PT% FT%	24-36 6-9 7-8	66. 66.
24 4 1	Name Keyshawn Br Tre-Vaughn M Jacobi Wright	linott (	Min 13:29 14:19 28:13	FG MA 3-6 4-4 4-8	3P M-A 1-1 0-0 2-4	N-A 1-3 0-1 1-2	0R 1 0 0	DR 1	2 2 2	FF FD 5 2 2 1 0 1	TP 8 8 11	AS 0 0 4	TO 3 2	ST 0 0 2	Blo BS 2 1	ocks BA 0 0	+/- 1 6 24		1 <sup>st</sup> FG% 3PT% FT% 2 <sup>nd</sup> FG%	24-36 6-9 7-8 17-34	66. 66. 87.
24 4 1 2	Name Keyshawn Bri Tre-Vaughn M Jacobi Wright Chico Carter,	linott ( Jr. (	Min 13:29 14:19 28:13 27:47	FG M-A 3-6 4-4 4-8 7-13	3P M-A 1-1 0-0 2-4 3-3	N-A 1-3 0-1 1-2 3-3	0R 1 0 0	DR 1	2 2 2 2	FF FD 5 2 2 1 0 1 1 2	TP 8 8 11 20	AS 0 0 4 1	TO 3 2 1 4	ST 0 0 2 3	Blo BS 2 1 0	Is::N BA 0 0 0	+/- 1 6 24 19		1 <sup>st</sup> FG% 3PT% FT% 2 <sup>nd</sup> FG% 3PT%	24-36 6-9 7-8 17-34 2-6	66. 87. 50. 33.
24 4 1 2	Name Keyshawn Br Tre-Vaughn M Jacobi Wright	linott ( Jr. (	Min 13:29 14:19 28:13 27:47	FG MA 3-6 4-4 4-8	3P M-A 1-1 0-0 2-4	N-A 1-3 0-1 1-2	0R 1 0 0	DR 1 2 2 1 5	2 2 2 2 1 6	FF FD 5 2 2 1 0 1	TP 8 8 11	AS 0 0 4 1 5	TO 3 2	ST 0 0 2	Blo BS 2 1	ocks BA 0 0	+/- 1 6 24		1 <sup>st</sup> FG% 3PT% FT% 2 <sup>nd</sup> FG%	24-36 6-9 7-8 17-34	66. 87. 50. 33. 61.
24 4 1 2 10 23 14	Name Keyshawn Bry Tre-Vaughn N Jacobi Wright Chico Carter, Erik Stevenso Devin Carter Brandon Marti	linott ( Ur. ( n (	Min 13:29 2 14:19 3 28:13 3 27:47 3 26:39 25:02 23:58	FG MA 3-6 4-4 4-8 7-13 4-6 8-13 4-5	3P M-A 1-1 0-0 2-4 3-3 1-2 1-3 0-0	1-3 0-1 1-2 3-3 4-4 5-6 0-1	0R 1 0 0 0 1 1	DR 1 2 2 1 5 2 4	2 2 2 1 6 3	FF FD 5 2 2 1 0 1 1 2 2 4 0 5 1 2	TP 8 8 11 20 13 22 8	AS 0 0 4 1 5 2	TO 3 2 1 4 2 0	ST 0 0 2 3 1 3 1	Blc 88 2 1 0 0 1 0 0 0 0	0 0 0 1 0 0	+/- 1 6 24 19 17 22 22		1 <sup>st</sup> FG% 3PT% FT% 2 <sup>nd</sup> FG% 3PT% FT% GM FG% 3PT%	24-36 6-9 7-8 17-34 2-6 8-13 41-70 8-15	66. 66. 87. 50. 33. 61. 58.
24 4 1 2 10 23 14 55	Name Keyshawn Bri Tre-Vaughn M Jacobi Wright Chico Carter, Erik Stevenso Devin Carter Brandon Marti Ta'Quan Woo	linott ( Ur. ( n ( in	Min 13:29 14:19 28:13 3:27:47 3:26:39 25:02 23:58 15:42	FG M-A 3-6 4-4 4-8 7-13 4-6 8-13 4-5 2-3	3P M-A 1-1 0-0 2-4 3-3 1-2 1-3 0-0 0-0	1-3 0-1 1-2 3-3 4-4 5-6 0-1 0-0	0R 1 0 0 0 1 1 2 2	DR 1 2 2 1 5 2 4 2	2 2 2 2 1 6 3 6 4	FF FD 5 2 2 1 0 1 1 2 2 4 0 5 1 2 2 0	TP 8 8 11 20 13 22 8 4	AS 0 0 4 1 5 2 2 1	TO 3 2 1 4 2 0 0	ST 0 0 2 3 1 3 1 0	Blc BS 2 1 0 0 1 1 0 0 1 1	0 0 0 0 0 0 0 0 0 0 0 0 0 0 0 0 0 0 0	#/- 1 6 24 19 17 22 22 21		1 <sup>st</sup> FG% 3PT% FT% 2 <sup>nd</sup> FG% 3PT% FT% GM FG% 3PT% FT%	24-36 6-9 7-8 17-34 2-6 8-13 41-70 8-15 15-21	66. 66. 87. 50. 33. 61. 58. 53. 71.
24 4 1 2 10 23 14 55 21	Name Keyshawn Bri Tre-Vaughn M Jacobi Wright Chico Carter, Erik Stevenso Devin Carter Brandon Marti Ta'Quan Woo Ja'Von Benso	linott ( Ur. ( n ( in	Min 13:29 14:19 28:13 27:47 6 26:39 25:02 23:58 15:42 11:44	FG MA 3-6 4-4 4-8 7-13 4-6 8-13 4-5 2-3 2-4	3P M-A 1-1 0-0 2-4 3-3 1-2 1-3 0-0 0-0 0-2	1-3 0-1 1-2 3-3 4-4 5-6 0-1 0-0 0-0	0R 1 0 0 1 1 2 2	DR 1 2 2 1 5 2 4 2 3	2 2 2 2 1 6 3 6 4 5	FF FD 5 2 2 1 0 1 1 2 2 4 0 5 1 2 2 0 3 0	TP 8 8 11 20 13 22 8 4 4	AS 0 0 4 1 5 2 2 1 1 1	TO 3 2 1 4 2 0 0 1 2	ST 0 0 2 3 1 3 1 0 0	Bic BS 2 1 0 0 1 0 0 1 2	0 0 0 0 0 0 0 0 0 0 0 0 0 0 0 0 0 0 0	+/- 1 6 24 19 17 22 22 21 8		1 <sup>st</sup> FG% 3PT% FT% 2 <sup>nd</sup> FG% 3PT% FT% GM FG% 3PT% FT%	24-36 6-9 7-8 17-34 2-6 8-13 41-70 8-15	66. 66. 87. 50. 33. 61. 58. 53. 71.
24 4 1 2 10 23 14 55 21 33	Name Keyshawn Bry Tre-Vaughn M Jacobi Wright Chico Carter, Erik Stevenso Devin Carter Brandon Marti Ta'Quan Woo Ja'Von Benso Josh Gray	linott ( Ur. ( n ( in	Min 13:29 14:19 28:13 27:47 6 26:39 25:02 23:58 15:42 11:44 08:15	FG MA 3-6 4-4 4-8 7-13 4-6 8-13 4-5 2-3 2-4 3-7	3P M-A 1-1 0-0 2-4 3-3 1-2 1-3 0-0 0-0 0-2 0-0	M-A 1-3 0-1 1-2 3-3 4-4 5-6 0-1 0-0 0-0 1-1	0R 1 0 0 1 1 2 2 2	DR 1 2 2 1 5 2 4 2 3 1	2 2 2 1 6 3 6 4 5 5 5	FF FD 5 2 2 1 0 1 1 2 2 4 0 5 1 2 2 0 3 0 2 3	TP 8 8 11 20 13 22 8 4 4 7	AS 0 0 4 1 5 2 2 1 1 0	TO 3 2 1 4 2 0 0 1 2 0	ST 0 0 2 3 1 3 1 0 0 0	Blc 88 2 1 0 0 1 1 0 0 1 2 0	0 0 0 0 0 0 0 0 0 0 0 0 0 0 0 0 0 0 0	+/- 1 6 24 19 17 22 21 8 9		1 <sup>st</sup> FG% 3PT% FT% 2 <sup>nd</sup> FG% 3PT% FT% GM FG% 3PT% FT%	24-36 6-9 7-8 17-34 2-6 8-13 41-70 8-15 15-21	66. 66. 87. 50. 33. 61. 58. 53. 71.
24 4 1 2 10 23 14 55 21 33	Name Keyshawn Bry Tre-Vaughn M Jacobi Wright Chico Carter, Erik Stevenso Devin Carter Brandon Marti Ta'Quan Woo Ja'Von Benso Josh Gray Mike Green	linott ( Ur. ( n ( in	Min 13:29 14:19 28:13 27:47 6 26:39 25:02 23:58 15:42 11:44	FG MA 3-6 4-4 4-8 7-13 4-6 8-13 4-5 2-3 2-4	3P M-A 1-1 0-0 2-4 3-3 1-2 1-3 0-0 0-0 0-2	1-3 0-1 1-2 3-3 4-4 5-6 0-1 0-0 0-0	0R 1 0 0 1 1 2 2	DR 1 2 2 1 5 2 4 2 3	2 2 2 1 6 3 6 4 5 5 5	FF FD 5 2 2 1 0 1 1 2 2 4 0 5 1 2 2 0 3 0	TP 8 8 11 20 13 22 8 4 4	AS 0 0 4 1 5 2 2 1 1 1	TO 3 2 1 4 2 0 0 1 2	ST 0 0 2 3 1 3 1 0 0	Bic BS 2 1 0 0 1 0 0 1 2	0 0 0 0 0 0 0 0 0 0 0 0 0 0 0 0 0 0 0	+/- 1 6 24 19 17 22 22 21 8		1 <sup>st</sup> FG% 3PT% FT% 2 <sup>nd</sup> FG% 3PT% FT% GM FG% 3PT% FT%	24-36 6-9 7-8 17-34 2-6 8-13 41-70 8-15 15-21	66. 66. 87. 50. 33. 61. 58. 53. 71.
24 4 1 2 10 23 14 55 21 33 13 Tean	Name Keyshawn Bry Tre-Vaughn M Tre-Vaughn M Chico Carter, Erik Stevenso Devin Carter Brandon Marti Ta'Quan Woo Ja'Von Benso Josh Gray Mike Green	linott ( Ur. ( n ( in	Min 13:29 14:19 28:13 27:47 6 26:39 25:02 23:58 15:42 11:44 08:15	FG MA 3-6 4-4 4-8 7-13 4-6 8-13 4-5 2-3 2-4 3-7	3P M.A 1-1 0-0 2-4 3-3 1-2 1-3 0-0 0-0 0-2 0-0 0-0	M-A 1-3 0-1 1-2 3-3 4-4 5-6 0-1 0-0 0-0 1-1 0-0	0R 1 0 0 0 1 1 2 2 2 4 0	DR 1 2 2 1 5 2 4 2 3 1 0 1 1	2 2 2 2 1 6 3 6 4 5 5 0	FF FD 5 2 2 1 0 1 1 2 2 4 0 5 1 2 2 0 3 0 2 3	TP  8  8  11  20  13  22  8  4  4  7  0	AS 0 0 4 1 5 2 2 1 1 0 0	TO 3 2 1 4 2 0 0 1 2 0 0	ST 0 0 2 3 1 3 1 0 0 0	Blc BS 2 1 0 0 1 1 2 0 1 1	0 0 0 0 0 0 0 0 0 0 0 0 0 0 0 0 0 0 0	+/- 1 6 24 19 17 22 21 8 9		1 <sup>st</sup> FG% 3PT% FT% 2 <sup>nd</sup> FG% 3PT% FT% GM FG% 3PT% FT%	24-36 6-9 7-8 17-34 2-6 8-13 41-70 8-15 15-21	66. 66. 87. 50. 33. 61. 58. 53. 71.
24 4 1 2 10 23 14 55 21 33 13	Name Keyshawn Bry Tre-Vaughn M Tre-Vaughn M Chico Carter, Erik Stevenso Devin Carter Brandon Marti Ta'Quan Woo Ja'Von Benso Josh Gray Mike Green	linott ( Ur. ( n ( in	Min 13:29 14:19 28:13 27:47 6 26:39 25:02 23:58 15:42 11:44 08:15	FG MA 3-6 4-4 4-8 7-13 4-6 8-13 4-5 2-3 2-4 3-7 0-1	3P M.A 1-1 0-0 2-4 3-3 1-2 1-3 0-0 0-0 0-2 0-0 0-0	M-A 1-3 0-1 1-2 3-3 4-4 5-6 0-1 0-0 0-0 1-1 0-0	0R 1 0 0 0 1 1 2 2 2 4 0	DR 1 2 2 1 5 2 4 2 3 1 0 1 1	2 2 2 2 1 6 3 6 4 5 5 0	FF FD 5 2 1 0 1 1 2 2 4 0 5 1 2 2 0 3 0 2 3 0 0	TP  8  8  11  20  13  22  8  4  7  0	AS 0 0 4 1 5 2 2 1 1 0 0 0	TO 3 2 1 4 2 0 0 1 2 0 0 0 1 1 2	ST 0 0 2 3 1 3 1 0 0 0 0 10	Blc 88 2 1 0 0 1 0 0 1 2 0 1 1	9 cks BA 0 0 0 0 0 0 0 0 0 0 0 0 0 0 0 0 0 0	+/- 1 6 24 19 17 22 22 21 8 9 1		1 <sup>st</sup> FG% 3PT% FT% 2 <sup>nd</sup> FG% 3PT% FT% GM FG% 3PT% FT%	24-36 6-9 7-8 17-34 2-6 8-13 41-70 8-15 15-21	66. 66. 87. 50. 33. 61. 58. 53. 71.
24 4 1 2 10 23 14 55 21 33 13 Tean	Name Keyshawn Bry Tre-Vaughn M Tre-Vaughn M Chico Carter, Erik Stevenso Devin Carter Brandon Marti Ta'Quan Woo Ja'Von Benso Josh Gray Mike Green	linott ( Ur. ( n ( in	Min 13:29 14:19 28:13 27:47 6 26:39 25:02 23:58 15:42 11:44 08:15	FG MA 3-6 4-4 4-8 7-13 4-6 8-13 4-5 2-3 2-4 3-7 0-1	3P M-A 1-1 0-0 2-4 3-3 1-2 1-3 0-0 0-0 0-2 0-0 0-0 8-15	M-A 1-3 0-1 1-2 3-3 4-4 5-6 0-1 0-0 0-0 1-1 0-0	0R 1 0 0 0 1 1 2 2 2 4 0 2	DR 1 1 2 2 1 5 2 4 2 3 1 0 1	2 2 2 2 1 6 3 6 4 5 5 5 0 3	PF FD 5 2 2 1 0 1 1 2 2 4 4 0 5 1 2 2 0 3 0 0 0 1 18 20	TP  8  8  11  20  13  22  8  4  7  0  105	AS 0 0 4 1 5 2 2 1 1 0 0 0 Te	TO 3 2 1 4 2 0 0 1 1 2 0 0 15	ST 0 0 2 3 1 3 1 0 0 0 0 10 ical	Blc BS 2 1 0 0 1 0 1 2 0 1 2 7	0 0 0 0 0 0 0 0 0 0 0 0 0 0 0 0 0 0 0	+/- 1 6 24 19 17 22 22 21 8 9 1		1 <sup>st</sup> FG% 3PT% FT% 2 <sup>nd</sup> FG% 3PT% FT% GM FG% 3PT% FT%	24-36 6-9 7-8 17-34 2-6 8-13 41-70 8-15 15-21	66. 66. 87. 50. 33. 61. 58. 53. 71.
24 4 1 2 10 23 14 55 21 33 13 Tean	Name Keyshawn Bri Tre-Vaughn M Jacobi Wright Chico Carter, Erik Stevenso Devin Carter Brandon Marit Ta'Quan Woo Ja'Von Benso Josh Gray Mike Green n	inott ()  O  O  O  O  O  O  ARM	Min 13:29 14:19 3:28:13 3:27:47 3:26:39 25:02 23:58 15:42 11:44 08:15 04:52	FG MA 3-6 4-4 4-8 7-13 4-6 8-13 4-5 2-3 3-7 0-1 41-70	3P M-A 1-1 0-0 2-4 3-3 1-2 1-3 0-0 0-0 0-2 0-0 0-0 8-15	N-A 1-3 0-1 1-2 3-3 4-4 5-6 0-1 0-0 0-0 1-1 0-0	0R 1 0 0 0 1 1 2 2 2 4 0 2	DR 1 1 2 2 1 5 2 4 2 3 1 0 1 24	2 2 2 1 6 3 6 4 5 5 5 0 3 3 9 US	PF FD 5 2 2 1 0 1 1 2 2 4 0 5 1 2 2 0 3 0 0 0 0 0 0 0 0 0 0 0 0 0 0 0 0	TP  8  8  11  20  13  22  8  4  7  0  105	AS 0 0 4 1 5 2 2 1 1 0 0 0 Te	TO 3 2 1 4 2 0 0 1 1 2 0 0 0 15 echn	ST 0 0 2 3 1 3 1 0 0 0 0 10 ical d Si	Bic BS 2 1 0 0 1 0 0 1 2 0 1 1 8 Four confirmation of the confirma	9 (18::N)  10 (18::N)  10 (18::N)  10 (18::N)	+/- 1 6 24 19 17 22 22 21 8 9 1		1 <sup>st</sup> FG% 3PT% FT% 2 <sup>nd</sup> FG% 3PT% FT% GM FG% 3PT% FT%	24-36 6-9 7-8 17-34 2-6 8-13 41-70 8-15 15-21	66. 66. 87. 50. 33. 61. 58. 53. 71.
24 4 1 2 10 23 14 55 21 33 13 Tean	Name Keyshawn Bry Tre-Vaughn M Tre-Vaughn M Chico Carter, Erik Stevenso Devin Carter Brandon Marti Ta'Quan Woo Ja'Von Benso Josh Gray Mike Green	Inott (  O  Ir. (  O  In  In  In  ARM  8 (1 <sup>st</sup> 14:39)	Min 13:29 28:13 32:47 47 43 26:39 25:02 23:58 15:42 11:44 08:15 04:52 USC 32 (2 <sup>nd</sup> 13:42 11:44 13:45 14:52 15:45	FG MA 3-6 4-4 4-8 7-13 4-6 8-13 4-5 2-3 2-4 3-7 0-1 41-70	3P M-A 1-1 0-0 2-4 3-3 1-2 1-3 0-0 0-0 0-2 0-0 0-0 0-0 Points	N-A 1-3 0-1 1-2 3-3 4-4 5-6 0-1 0-0 0-0 1-1 0-0	0R 1 0 0 0 1 1 2 2 2 4 0 2	DR 1 1 2 2 1 5 2 4 2 3 1 0 1 24  ARM 9	2 2 2 2 1 6 3 6 4 5 5 5 0 3	PF FD 5 2 2 1 0 1 1 2 2 4 0 5 1 2 2 0 3 0 0 0 0 1 8 20 C P	TP  8 8 8 11 20 13 22 8 4 7 0 105	AS 0 0 4 1 5 2 2 1 1 0 0 0 Te	TO 3 2 1 4 2 0 0 1 2 0 0 1 5 echn	ST 0 0 2 3 1 3 1 0 0 0 0 10 ical	Bic	9 (18::N)  10 (18::N)  10 (18::N)  10 (18::N)	+/- 1 6 24 19 17 22 22 21 8 9 1		1 <sup>st</sup> FG% 3PT% FT% 2 <sup>nd</sup> FG% 3PT% FT% GM FG% 3PT% FT%	24-36 6-9 7-8 17-34 2-6 8-13 41-70 8-15 15-21	66. 66. 87. 50. 33. 61. 58. 53. 71.
24 4 1 2 10 23 14 55 21 33 13 Tean Tota	Name Keyshawn Bri Tre-Vaughn M Jacobi Wright Chico Carter, Erik Stevenso Devin Carter Brandon Marti Ta'Ouan Woo Ja'Von Benso Josh Gray Mike Green n Is	Inott (  O  Ir. (  O  In  In  In  ARM  8 (1 <sup>st</sup> 14:39)	Min 13:29 2 14:19 3 28:13 3 27:47 4 25:02 23:58 15:42 11:44 08:15 04:52 USC 32 (27d 7 12(1st 11) 12	FG MA 3-6 4-4 4-8 7-13 4-6 8-13 4-5 2-3 2-4 3-7 0-1 41-70	3P M-A 1-1 0-0 2-4 3-3 1-2 1-3 0-0 0-0 0-2 0-0 0-0 0-0 0-0 Points	N-A 1-3 0-1 1-2 3-3 4-4 5-6 0-1 0-0 0-0 1-1 0-0 15-21	0R 1 0 0 0 1 1 2 2 4 0 2 15	DR 1 1 2 2 1 5 2 4 2 3 1 0 1 24	2 2 2 1 6 3 6 4 5 5 5 0 3 3 9 US	PF FD 5 2 2 1 1 1 2 2 4 1 1 2 2 4 1 1 2 2 0 3 0 0 0 0 0 0 0 0 0 0 0 0 0 0 0 0	TP  8  8  11  20  13  22  8  4  7  0  105	AS 0 0 4 1 5 2 2 1 1 0 0 0 Te	TO 3 2 1 4 2 0 0 1 2 0 0 1 5 echn	ST 0 0 2 3 1 3 1 0 0 0 0 10 ical d Si	Bic BS 2 1 0 0 1 0 0 1 2 0 1 1 8 Four confirmation of the confirma	9 (18::N)  10 (18::N)  10 (18::N)  10 (18::N)	+/- 1 6 24 19 17 22 22 21 8 9 1		1 <sup>st</sup> FG% 3PT% FT% 2 <sup>nd</sup> FG% 3PT% FT% GM FG% 3PT% FT%	24-36 6-9 7-8 17-34 2-6 8-13 41-70 8-15 15-21	66. 66. 87. 50. 33. 61. 58. 53. 71.
24 4 1 2 10 23 14 55 21 33 13 Tean Tota	Name Keyshawn Bri Tre-Vaughn M Jacobi Wright Chico Carter, Erik Stevenso Devin Carter Brandon Marit Tra'Quan Woo Ja'Von Benso Josh Gray Mike Green In	Inott (  Inot	Min 13:29 2 14:19 3 22:13 3 27:47 7 26:39 25:02 22:58 15:42 11:44 08:15 04:52 USC	FG MA 3-6 4-4 4-8 7-13 4-6 8-13 4-5 2-3 2-4 41-70 411-70	3P M-A 1-1 0-0 2-4 3-3 1-2 1-3 0-0 0-0 0-2 0-0 0-0 Points Turno Paint Secor	N-A 1-3 0-1 1-2 3-3 4-4 5-6 0-1 0-0 0-0 1-1 0-0	0R 1 0 0 0 1 1 2 2 2 2 4 0 2 15	DR 1 1 2 2 1 5 2 4 2 3 1 0 1 24  ARM 9 36	2 2 2 2 1 6 3 6 4 5 5 5 0 3	PF FD 5 2 2 1 0 1 1 2 2 4 0 5 1 2 2 0 3 0 0 0 0 1 18 20 0 0 0 0 1 18 20 0 0 0 0 0 1 18 20 0 0 0 0 0 0 0 0 0 0 0 0 0 0 0 0 0 0	TP  8 8 8 11 20 13 22 8 4 7 0 105	AS 0 0 0 4 1 5 2 2 1 1 1 0 0 0 16 16 Te	TO 3 2 1 4 2 0 0 1 1 2 0 0 0 1 15 echn  Period 1 2 1 3	ST 0 0 2 3 1 3 1 0 0 0 0 ical d Sind 2	Bic	0 0 0 0 0 0 0 0 0 0 0 0 0 0 0 0 0 0 0	+/- 1 6 24 19 17 22 22 21 8 9 1		1 <sup>st</sup> FG% 3PT% FT% 2 <sup>nd</sup> FG% 3PT% FT% GM FG% 3PT% FT%	24-36 6-9 7-8 17-34 2-6 8-13 41-70 8-15 15-21	66. 66. 87. 50. 33. 61. 58. 53. 71.



# GAME 13 (9-4, 0-1 SEC)

Columbia, S.C. Colonial Life Arena Jan. 4, 2022

Stevenson scores 25 to match season high



70

# GAME 14 (10-4, 1-1 SEC)

Nashville, Tenn. Memorial Gym Jan. 8, 2022 Balanced effort leads Gamecocks in Music City



46

# ...

# GAME 15 (10-5, 1-2 SEC)

Knoxville, Tenn.
Thompson–Boling Arena
Jan. 11, 2022
Reese leads all scorers with 15 points

COLUMBIA (AP) -- Wendell Green Jr. scored a season-high 22 points and No. 9 Auburn beat South Carolina 81-66 for its 10th straight win Tuesday night.

The Tigers (13-1, 2-0 Southeastern Conference) were up by 21 points in the second half before the Gamecocks cut it to 63-55 with about seven minutes left. But Green stepped forward again with two foul shots and 7-foot-1 Walker Kessler jammed home a basket as Auburn opened 2-0 in the league for the first time in four years.

Auburn made the Top 10 for the first time this season - and fourth time in the past five seasons - and had little trouble justifying their lofty spot most of the way against the Gamecocks. Green was practically unstoppable in the first 20 minutes, the 5-foot-11 sophomore going for 14 points as he made six of 10 shots and grabbed five rebounds. Green has six points in a 17-5 run by the Tigers to take control. Green had a three-point play to increase the margin to 12 points. When he blew by the defense for an uncontested layup two minutes later, a frustrated South Carolina coach Frank Martin called time out.

Nothing the Gamecocks did stopped Green, who moments later connected on a long, floating 3-pointer several feet behind the line to go up 44-27.

Kessler, the North Carolina transfer, was coming off a triple-double (16 points, 10 rebounds, 11 blocks) in Auburn's win over LSU last time out.

And Kessler was a presence in this one, his length keeping South Carolina from getting close the basket as Auburn outscored the Gamecocks 24-8 on points in the paint.

Kessler wasn't too far off a second straight triple double, finishing with 12 points, 10 boards and four of Auburn's six blocked shots.

The Tigers hadn't won this many in a row since notching 12 straight victories late in the 2018-2019 season. That streak came to an end in the Final Four, a 63-62 semifinal loss to Virginia.

Erik Stevenson tied his season high with 25 points for South Carolina.

NASHVILLE (AP) -- James Reese V scored 13 points and Vanderbilt failed to get up a shot in the final 6.3 seconds as South Carolina pulled out a 72-70 win on Saturday.

Myles Stute, who led the Commodores with 19 points, made 1 of 2 free throws with 12 seconds left. Reese responded with 1 of 2 from the line with 6.3 seconds to go.

Following a timeout, Scotty Pippen Jr. took the ball the length of the court but as he drove to the basket tried to kick out out as time expired.

Wildens Leveque added 10 for the Gamecocks (10-4, 1-1 Southeastern Conference).

Pippen scored 15 of his 17 in the second half and Jordan Wright had 15 for the Commodores (9-5, 1-1), who had their four-game winning streak snapped.

South Carolina led 34-32 at the half. Four free throws by Pippen had Vanderbilt within 49-48 but Jermaine Couisnard hit a 3 and scored the last seven points in an 8-0 run to make it 57-48 just past the midpoint. A three-point play by Reese produced the big lead at 64-53 with 6:08 to go.

Pippen's jumper pulled Vanderbilt within 69-67 with 1:34 remaining. Devin Carter made a dunk for South Carolina with just under a minute to play but Pippen made two more free throws and it was 71-69 at 40 seconds.

The Gamecocks ran the clock down but missed a 3-pointer and Stute was fouled on the rebound.

South Carolina was only 3 of 17 from 3-point range but shot 55% (28 of 51) overall. The Gamecocks went 13 of 18 from the foul line but Vanderbilt, which shot just 39% despite going 8 of 22 behind the arc, made 26 of 36 free throws.

South Carolina plays at No. 18 Tennessee on Tuesday while Vanderbilt is home against Kentucky.

**KNOXVILLE, Tenn. (AP)** -- Santiago Vescovi scored 14 points to help No. 22 Tennessee overcome a sluggish start and beat South Carolina, 66-46 on Tuesday night.

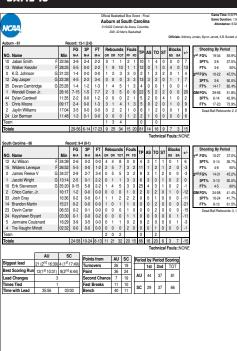
The Volunteers (11-4, 2-2 Southeastern Conference), who live by the 3-point shot, missed their first five attempts and didn't hit their first 3-pointer until 2 minutes were left in the first half. The score was tied at 22 when Tennessee went on a 12-2 run that spilled over into the second half.

Josiah-Jordan James had 11 points and 12 rebounds to aid the Tennessee effort. James hit a 3-pointer at the buzzer to end the first half that gave the Vols a spark. Zakai Zeigler had 11 points and John Fulkerson added 10.

James Reese led the Gamecocks (10-5, 1-2) with 15 points.

# GAME 13

<u>a Livestats</u>



# GAME 14

LIVESTATS

								Bas Ca	rolin													ration: 2:
v	"AA								orial G											,	Attend	ance: 5,5
ar.	1444							2021	22 Mer	γs B	sket	ball										
outi	h Carolina - 72		Re	cord: 1	0-4 (1-1	1)											Offi	icials: I	Don Daily, Oi	andis Po	oole, Pi	atrick Eva
				FG	3P	FT	Re	hou	nds	Fo	uls					Blo	cks		Sho	otina l	By Pe	riod
NO.	. Name		Min	M-A	M-A	M-A	OR	DR	TOT	PF	FD	TP	AS	то	ST	BS	ВА	+/-	1 <sup>st</sup> FG9	16	3-25	64.09
12	AJ Wilson	-	08:52	2-2	0-0	2-2	1	2	3	4	1	6	1	0	1	1	0	0	3PT	% 1	1-7	14.39
15	Wildens Leves	que f	28:32	4-6	0-0	2-2	1	2	3	5	3	10	1	0	0	1	0	4	FT%	. 1	1-1	100%
0	James Reese	V 0	30:42	5-11	1-6	2-3	0	2	2	1	4	13	0	1	0	1	0	5	and FG%	12	2-26	46.29
1	Jacobi Wright	0	14:43	2-4	0-1	0-0	1	2	3	2	0	4	4	3	2	0	1	2	3PT	% 2	-10	20.01
10	Erik Stevenso	n G	27:22	4-7	1-4	0-0	0	6	6	3	2	9	3	2	1	0	0	5	FT%	12	2-17	70.69
5	Jermaine Cou	isnard	25:17	3-8	1-4	2-4	1	3	4	2	3	9	4	3	2	1	1	0	GM FG*	- 26	1-51	54.93
14	Brandon Marti	in	17:31	0-0	0-0	3-4	0	1	1	1	2	3	0	2	1	0	0	1	3PT	K 2	-17	17.69
23	Devin Carter		14:34	2-4	0-1	1-2	1	2	3	2	1	5	0	4	0	0	1	-10	FT%		1-18	72.29
33	Josh Grav		10:48	2-2	0-0	1-1	0	1	1	2	2	5	0	2	1	1	0	0				unds:4
	Keyshawn Bry	vant	11:43	3-5	0-0	0-0	1	0	1	5	2	6	0	2	1	0	1	-5	De	ao Bali	Hebo	unos: 4,
2	Chico Carter		09:56	1-2	0-0	0-0	0	1	1	1	0	2	2	1	2	0	0	8				
		JI.	09.30	1-2	0-1	0-0		1	2	-	U	0	۷	2	۷.	U	U	٥				
Tear				_		_	1		_	_		,		_								
				28-51	3-17	13-18	7	23	30	28	20	72	15	22	11	5	4	2				
Tota	,,,																					
Tota													Te	echn	ical	Foul	ls::N	ONE				
	lerbilt - 70		Re	cord: 9-	-5 (1-1)								Te	echn	ical	Foul	ls::N	ONE				
			Re	cord: 9	-5 (1-1) 3P	FT	Re	bou	nds	Fo	uls	TO.				Foul			Sho	oting I	By Pe	riod
and			Re			FT MA			nds TOT		uls FD	ΤP			ST			one +/-	Sho 1 <sup>st</sup> FG <sup>5</sup>		By Pe	
and	lerbilt - 70 . Name	1	Min 25:52	FG	3P					PF 3		<b>TP</b>				Blo	cks			10		38.5%
NO.	lerbilt - 70 . Name		Min 25:52	FG M-A	3P M-A	M-A	OR	DR	TOT	PF	FD		AS	то	ST	Blo	cks BA	+/-	1 <sup>st</sup> FG9	10% 6	0-26	38.59
NO.	. Name Myles Stute Quentin Millor	a-Brown B	Min 25:52 21:51	FG M-A 4-8	3P M-A 4-7	M-A 7-8	OR 1	DR 3	TOT 4	PF 3	FD 5	19	AS 0	TO 1	ST 2	Blo BS	cks BA	*/- 2	1 <sup>st</sup> FG <sup>5</sup> 3PT	10 % 6	)-26 -16	38.59 37.59 85.79
NO. 10 42 2	lerbilt - 70  Name Myles Stute	a-Brown F	Min 25:52 21:51 34:03	FG M-A 4-8 2-4	3P M-A 4-7 0-0	M-A 7-8 3-5	0R 1 2	DR 3 2	TOT 4	9F 3 5	FD 5	19	<b>AS</b> 0 2	TO 1 0	ST 2	Blo BS 0 3	cks BA 1	*/- 2 4	1 <sup>st</sup> FG <sup>9</sup> 3PT FT%	10 % 6	0-26 -16 3-7	38.59 37.59 85.79 40.09
NO. 10 42 2	. Name Myles Stute Quentin Millor Scotty Pippen	a-Brown II Jr. G man G	Min 25:52 21:51 34:03 24:24	FG M-A 4-8 2-4 4-11	3P M-A 4-7 0-0 0-3	7-8 3-5 9-10	OR 1 2 1	3 2 2	4 4 3	PF 3 5 2	5 4 7	19 7 17	<b>AS</b> 0 2 6	TO 1 0 7	ST 2 1 0	Blo BS 0 3	cks BA 1 0	*/- 2 4 1	1st FG% 3PT FT% 2nd FG%	5 10 % 6 6 8	0-26 -16 3-7 -20	38.59 37.59 85.79 40.09 33.39
NO. 10 42 2 3 4	. Name Myles Stute Quentin Millor Scotty Pippen Rodney Chatn	a-Brown F Jr. G man G	Min 25:52 21:51 34:03 24:24	FG M-A 4-8 2-4 4-11 0-1	3P M-A 4-7 0-0 0-3 0-0	MA 7-8 3-5 9-10 1-2	OR 1 2 1 0	DR 3 2 2 2 2	4 4 3 2	PF 3 5 2 2	5 4 7 3	19 7 17	0 2 6	1 0 7	2 1 0 2	Blo BS 0 3 0	cks BA 1 0 2	+/- 2 4 1 -16 8	1 <sup>51</sup> FG <sup>5</sup> 3PT FT <sup>5</sup> 2 <sup>nd</sup> FG <sup>5</sup> 3PT FT <sup>5</sup>	6 10 % 6 6 8 % 2	0.26 -16 3-7 -20 2-6 0.29	38.59 37.59 85.79 40.09 33.39 689
NO. 10 42 2 3 4	. Name Myles Stute Quentin Millor. Scotty Pippen Rodney Chatn Jordan Wright Jamaine Mani	a-Brown B Jr. G man G : G	Min 25:52 21:51 34:03 24:24 30:13	FG M-A 4-8 2-4 4-11 0-1 5-11	3P M-A 4-7 0-0 0-3 0-0 4-7	MA 7-8 3-5 9-10 1-2 1-2	OR 1 2 1 0 0 4	DR 3 2 2 2 1	TOT 4 4 3 2 1	PF 3 5 2 2 4	5 4 7 3	19 7 17 1 15 9	0 2 6 1 0	TO 1 0 7 1 4	ST 2 1 0 2 3 2	BIO BS 0 3 0 0	cks BA 1 0 2 1	4/- 2 4 1 -16 8 -3	1 <sup>st</sup> FG <sup>5</sup> 3PT FT <sup>5</sup> 2 <sup>nd</sup> FG <sup>5</sup> 3PT FT <sup>5</sup> GM FG <sup>5</sup>	5 10 % 6 6 8 8 2 20 5 18	0-26 -16 3-7 -20 2-6 0-29	38.59 37.59 85.79 40.09 33.39 699 39.19
NO. 10 42 2 3 4 23 5	Name Myles Stute Quentin Millor. Scotty Pippen Rodney Chatn Jordan Wright Jamaine Man. Shane Dezoni	a-Brown B Jr. G man G : G	Min 25:52 21:51 34:03 24:24 30:13 17:19	FG M-A 4-8 2-4 4-11 0-1 5-11 2-5	3P M-A 4-7 0-0 0-3 0-0 4-7 0-0	M-A 7-8 3-5 9-10 1-2 1-2 5-9	OR 1 2 1 0 0 4 1	DR 3 2 2 2 1 2	TOT 4 4 3 2 1 6	9F 3 5 2 2 4 2 0	5 4 7 3 1	19 7 17 1 15 9	0 2 6 1 0 0	1 0 7 1 4 2	ST 2 1 0 2 3 2 2	Blo BS 0 3 0 0 1	cks BA 1 0 2 1 0 0	+/- 2 4 1 -16 8 -3 1	1 <sup>51</sup> FG <sup>5</sup> 3PT FT <sup>5</sup> 2 <sup>nd</sup> FG <sup>5</sup> 3PT FT <sup>5</sup>	5 10 % 6 6 8 % 2 5 18 % 8	0.26 -16 3-7 -20 2-6 0.29	38.59 37.59 85.79 40.09 33.39 699 39.19 36.49
NO. 10 42 2 3 4 23 5	Name Myles Stute Quentin Millor. Scotty Pippen Rodney Chatn Jordan Wright. Jamaine Manu Shane Dezoni Trey Thomas	a-Brown B IJr. G man G : G	Min 25:52 21:51 34:03 24:24 30:13 17:19 13:24 17:52	FG M-A 4-8 2-4 4-11 0-1 5-11 2-5 0-0 0-4	3P M-A 4-7 0-0 0-3 0-0 4-7 0-0 0-0 0-4	MA 7-8 3-5 9-10 1-2 1-2 5-9 0-0 0-0	OR 1 2 1 0 0 4 1 0	DR 3 2 2 2 1 2 0 2	TOT 4 4 3 2 1 6 1 2	9F 3 5 2 2 4 2 0	FD 5 4 7 3 1 7 0 1	19 7 17 1 15 9 0	0 2 6 1 0 0 2	TO 1 0 7 1 4 2 0 2	2 1 0 2 3 2 2	BIO BS 0 3 0 0 1 0	cks BA 1 0 2 1 0 0 0 0	+/- 2 4 1 -16 8 -3 1 4	1st FG5 3PT FT5; 2nd FG5 3PT FT5; GM FG5 3PT FT5;	5 10 % 6 5 8 5 20 5 18 % 8	0-26 -16 3-7 -20 2-6 0-29 3-46 -22 3-36	38.59 37.59 85.79 40.09 33.39 699 39.19 36.49 72.29
NO. 10 42 2 3 4 23 5 12 0	Name Myles Stute Quentin Millor. Scotty Pippen Rodney Chatn Jordan Wright Jamaine Mant Shane Dezoni Trey Thomas Tyrin Lawrenc	a-Brown B IJr. G man G : G	Min 25:52 21:51 34:03 24:24 30:13 17:19 13:24 17:52 12:13	FG M-A 4-8 2-4 4-11 0-1 5-11 2-5 0-0 0-4 1-2	3P M-A 4-7 0-0 0-3 0-0 4-7 0-0 0-0 0-4 0-1	MA 7-8 3-5 9-10 1-2 1-2 5-9 0-0 0-0 0-0	0R 1 2 1 0 0 4 1 0 0	DR 3 2 2 2 1 2 0 2 0	TOT 4 4 3 2 1 6 1 2 0	9F 3 5 2 2 4 2 0 0	FD 5 4 7 3 1 7 0 1 0	19 7 17 1 15 9 0	0 2 6 1 0 0 2 1 1	TO 1 0 7 1 4 2 0 2 0	2 1 0 2 3 2 2 0 1	Bio 0 3 0 0 1 0 0	0 2 1 0 0 0 1	+/- 2 4 1 -16 8 -3 1 4 -5	1st FG5 3PT FT5; 2nd FG5 3PT FT5; GM FG5 3PT FT5;	5 10 % 6 5 8 5 20 5 18 % 8	0-26 -16 3-7 -20 2-6 0-29 3-46 -22 3-36	38.59 37.59 85.79 40.09 33.39 699 39.19 36.49 72.29
NO. 10 42 2 3 4 23 5 12 0 15	Name Myles Stute Quentin Millor Scotty Pippen Rodney Chatr Jordan Wright Jamaine Man Shane Dezoni Trey Thomas Tyrin Lawrenc Terren Frank	a-Brown B IJr. G man G : G	Min 25:52 21:51 34:03 24:24 30:13 17:19 13:24 17:52	FG M-A 4-8 2-4 4-11 0-1 5-11 2-5 0-0 0-4	3P M-A 4-7 0-0 0-3 0-0 4-7 0-0 0-0 0-4	MA 7-8 3-5 9-10 1-2 1-2 5-9 0-0 0-0	0R 1 2 1 0 0 4 1 0 0	0R 3 2 2 2 1 2 0 2 0	TOT 4 4 3 2 1 6 1 2 0 0	9F 3 5 2 2 4 2 0	FD 5 4 7 3 1 7 0 1	19 7 17 1 15 9 0 0	0 2 6 1 0 0 2 1	1 0 7 1 4 2 0 2 0	2 1 0 2 3 2 2	BIO BS 0 3 0 0 1 0	cks BA 1 0 2 1 0 0 0 0	+/- 2 4 1 -16 8 -3 1 4	1st FG5 3PT FT5; 2nd FG5 3PT FT5; GM FG5 3PT FT5;	5 10 % 6 5 8 5 20 5 18 % 8	0-26 -16 3-7 -20 2-6 0-29 3-46 -22 3-36	38.59 37.59 85.79 40.09 33.39 699 39.19 36.49 72.29
NO. 10 42 2 3 4 23 5 12 0 15 Tear	Myles Stute Cuentin Millor. Scotty Pippen Rodney Chatr Jordan Wright. Jamaine Man Shane Dezoni Trey Thomas Tyrin Lawrenc Terren Frank	a-Brown B IJr. G man G : G	Min 25:52 21:51 34:03 24:24 30:13 17:19 13:24 17:52 12:13	FG M-A 4-8 2-4 4-11 0-1 5-11 2-5 0-0 0-4 1-2 0-0	3P M-A 4-7 0-0 0-3 0-0 4-7 0-0 0-4 0-1 0-0	MA 7-8 3-5 9-10 1-2 1-2 5-9 0-0 0-0 0-0	0R 1 2 1 0 0 4 1 0 0 0	3 2 2 2 1 2 0 2 0 3	TOT 4 4 3 2 1 6 1 2 0 0 3	9F 3 5 2 2 4 2 0 1 1	5 4 7 3 1 7 0 1 0	19 7 17 1 15 9 0 0 2 0	0 2 6 1 0 0 2 1 1 0 0	1 0 7 1 4 2 0 2 0 0	ST 2 1 0 2 3 2 2 0 1 0	Blo BS 0 3 0 0 1 0 0 0 0	1 0 2 1 0 0 0 0 1 0 0	+/- 2 4 1 -16 8 -3 1 4 -5 -6	1st FG5 3PT FT5; 2nd FG5 3PT FT5; GM FG5 3PT FT5;	5 10 % 6 5 8 5 20 5 18 % 8	0-26 -16 3-7 -20 2-6 0-29 3-46 -22 3-36	stiod 38.5% 37.5% 85.7% 40.0% 33.3% 69% 39.1% 36.4% 72.2% unds: 6,
NO. 10 42 2 3 4 23 5 12 0	Myles Stute Cuentin Millor. Scotty Pippen Rodney Chatr Jordan Wright. Jamaine Man Shane Dezoni Trey Thomas Tyrin Lawrenc Terren Frank	a-Brown B IJr. G man G : G	Min 25:52 21:51 34:03 24:24 30:13 17:19 13:24 17:52 12:13	FG M-A 4-8 2-4 4-11 0-1 5-11 2-5 0-0 0-4 1-2	3P M-A 4-7 0-0 0-3 0-0 4-7 0-0 0-4 0-1 0-0	MA 7-8 3-5 9-10 1-2 1-2 5-9 0-0 0-0 0-0	0R 1 2 1 0 0 4 1 0 0	0R 3 2 2 2 1 2 0 2 0	TOT 4 4 3 2 1 6 1 2 0 0 3	9F 3 5 2 2 4 2 0 0	5 4 7 3 1 7 0 1 0	19 7 17 1 15 9 0 0	0 2 6 1 0 0 2 1 1 0 13	TO 1 0 7 1 4 2 0 2 0 0 2 19	ST 2 1 0 2 3 2 2 0 1 0	Bio BS 0 3 0 0 0 1 0 0 0 0	cks BA 1 0 2 1 0 0 0 0 0 1 0	+/- 2 4 1 -16 8 -3 1 4 -5 -6	1st FG5 3PT FT5; 2nd FG5 3PT FT5; GM FG5 3PT FT5;	5 10 % 6 5 8 5 20 5 18 % 8	0-26 -16 3-7 -20 2-6 0-29 3-46 -22 3-36	38.5% 37.5% 85.7% 40.0% 33.3% 69% 39.1% 36.4% 72.2%
NO. 10 42 2 3 4 23 5 12 0 15 Tear	Myles Stute Cuentin Millor. Scotty Pippen Rodney Chatr Jordan Wright. Jamaine Man Shane Dezoni Trey Thomas Tyrin Lawrenc Terren Frank	a-Brown 8 Jr. C man C n ie	Min 25:52 21:51 34:03 24:24 30:13 17:19 13:24 17:52 12:13 02:49	FG M-A 4-8 2-4 4-11 0-1 5-11 2-5 0-0 0-4 1-2 0-0	3P M-A 4-7 0-0 0-3 0-0 4-7 0-0 0-4 0-1 0-0	MA 7-8 3-5 9-10 1-2 1-2 5-9 0-0 0-0 0-0	0R 1 2 1 0 0 4 1 0 0 0	3 2 2 2 1 2 0 2 0 3	TOT 4 4 3 2 1 6 1 2 0 0 3	9F 3 5 2 2 4 2 0 1 1	5 4 7 3 1 7 0 1 0	19 7 17 1 15 9 0 0 2 0	0 2 6 1 0 0 2 1 1 0 13	TO 1 0 7 1 4 2 0 2 0 0 2 19	ST 2 1 0 2 3 2 2 0 1 0	Blo BS 0 3 0 0 1 0 0 0 0	cks BA 1 0 2 1 0 0 0 0 0 1 0	+/- 2 4 1 -16 8 -3 1 4 -5 -6	1st FG5 3PT FT5; 2nd FG5 3PT FT5; GM FG5 3PT FT5;	5 10 % 6 5 8 5 20 5 18 % 8	0-26 -16 3-7 -20 2-6 0-29 3-46 -22 3-36	38.5% 37.5% 85.7% 40.0% 33.3% 69% 39.1% 36.4% 72.2%
NO. 10 42 2 3 4 23 5 12 0 15 Tear	Name Myles Stute Ouerin Milor Scotly Pippen Rodney Chatn Jordan Wright Jordan Wright Jordan Wright Tyrin Lawren Trey Thomas Tyrin Lawren Terren Frank	a-Brown in Jr. Grand Gra	Min 25:52 21:51 34:03 24:24 30:13 17:19 13:24 17:52 12:13 02:49	FG MA 4-8 2-4 4-11 0-1 5-11 2-5 0-0 0-4 1-2 0-0	3P M-A 4-7 0-0 0-3 0-0 4-7 0-0 0-4 0-1 0-0	MA 7-8 3-5 9-10 1-2 1-2 5-9 0-0 0-0 0-0 26-36	0R 1 2 1 0 0 4 1 0 0 0 0 9	3 2 2 2 1 2 0 2 0 3	TOT 4 4 3 2 1 6 1 2 0 0 3	9F 3 5 2 2 4 2 0 0 1 1	FD 5 4 7 3 1 7 0 1 0 0	19 7 17 1 15 9 0 0 2 0 70	0 2 6 1 0 0 2 1 1 0 0 13	1 0 7 1 4 2 0 2 0 0 2 19	ST 2 1 0 2 3 2 2 0 1 0 13 ical	Bio BS 0 3 0 0 0 1 0 0 0 0 4	cks BA 1 0 2 1 0 0 0 0 0 1 0 0 5	+/- 2 4 1 -16 8 -3 1 4 -5 -6	1st FG5 3PT FT% 2nd FG5 3PT FT% GM FG5 3PT FT%	5 10 % 6 5 8 5 20 5 18 % 8	0-26 -16 3-7 -20 2-6 0-29 3-46 -22 3-36	38.59 37.59 85.79 40.09 33.39 699 39.19 36.49 72.29
NO. 10 42 2 3 4 23 5 12 0 15 Tear	Myles Stute Cuentin Millor. Scotty Pippen Rodney Chatr Jordan Wright. Jamaine Man Shane Dezoni Trey Thomas Tyrin Lawrenc Terren Frank	a-Brown 8 Jr. C man C n ie	Min 25:52 21:51 34:03 24:24 30:13 17:19 13:24 17:52 12:13 02:49	FG M-A 4-8 2-4 4-11 0-1 5-11 2-5 0-0 0-4 1-2 0-0	3P MA 4-7 0-0 0-3 0-0 4-7 0-0 0-4 0-1 0-0 8-22	MA 7-8 3-5 9-10 1-2 1-2 5-9 0-0 0-0 0-0 0-0	0R 1 2 1 0 0 4 1 0 0 0 0 9	DR 3 2 2 2 1 2 0 2 0 0 3	TOT 4 4 4 3 2 1 6 1 2 0 0 3 26	9F 3 5 2 2 4 2 0 0 1 1	FD 5 4 7 3 1 7 0 1 0 0	19 7 17 1 15 9 0 0 2 0 70	0 2 6 1 0 0 2 1 1 0 0 13 Te	TO 1 0 7 1 4 2 0 2 0 0 2 19 echn	ST 2 1 0 2 3 2 2 0 1 0 13 ical	Blo BS 0 3 0 0 0 0 1 0 0 0 0 0 0 0 0 0 0 0 0 0	cks BA 1 0 2 1 0 0 0 0 0 1 0 5 ls::N	+/- 2 4 1 -16 8 -3 1 4 -5 -6	1st FG5 3PT FT% 2nd FG5 3PT FT% GM FG5 3PT FT%	5 10 % 6 5 8 5 20 5 18 % 8	0-26 -16 3-7 -20 2-6 0-29 3-46 -22 3-36	38.59 37.59 85.79 40.09 33.39 699 39.19 36.49 72.29
NO. 10 42 2 3 4 23 5 12 0 15 Tear	Name Myles Stute Ouerin Milor Scotly Pippen Rodney Chatn Jordan Wright Jordan Wright Jordan Wright Tyrin Lawren Trey Thomas Tyrin Lawren Terren Frank	a-Brown in Jr. Grand Gra	Min 25:52 21:51 34:03 24:24 30:13 17:19 13:24 17:52 12:13 02:49	FG MA 4-8 2-4 4-11 0-1 5-11 2-5 0-0 0-4 1-2 0-0 18-46	3P MA 4-7 0-0 0-3 0-0 4-7 0-0 0-4 0-1 0-0 8-22	MA 7-8 3-5 9-10 1-2 1-2 5-9 0-0 0-0 0-0 0-0	0R 1 2 1 0 0 4 1 0 0 0 0 9	0R 3 2 2 2 2 1 2 0 0 0 0 3 17	TOT 4 4 3 2 1 6 1 2 0 0 3 26	9F 3 5 2 2 4 2 0 0 1 1	FD 5 4 7 3 1 7 0 1 0 0 Pe	19 7 17 1 15 9 0 0 2 0 0 70	0 2 6 1 0 0 2 1 1 0 0 Te	1 0 7 1 4 2 0 2 0 0 2 19 eechn	ST 2 1 0 2 3 2 2 0 1 0 13 ical d S ind	Blo BS 0 3 0 0 0 0 1 0 0 0 0 0 0 0 0 0 0 0 0 0	CKS BA 1 0 2 1 0 0 0 1 0 5 is::N	+/- 2 4 1 -16 8 -3 1 4 -5 -6	1st FG5 3PT FT% 2nd FG5 3PT FT% GM FG5 3PT FT%	5 10 % 6 5 8 5 20 5 18 % 8	0-26 -16 3-7 -20 2-6 0-29 3-46 -22 3-36	38.59 37.59 85.79 40.09 33.39 699 39.19 36.49 72.29
NO. 10 42 2 3 4 23 5 12 0 15 Tear Total	Name Myles Stute Ouenth Milors Scotly Pippen Bodney Chatn Jordan Wright Jordan Wright Jordan Wright Jordan Pamaine Mann Shane Dezoni Trey Thomas Tryin Lawren Terren Frank m als	a-Brown fi i Jr. C man C i C ii C ii C II (2 <sup>nd</sup> 7:18)	Min 25:52 21:51 34:03 24:24 30:13 17:19 13:24 17:52 12:13 02:49 Vand 6 (1st 8):55:55:55:55:55:55:55:55:55:55:55:55:55	FG MA 4-8 2-4 4-11 0-1 5-11 2-5 0-0 0-4 1-2 0-0 18-46 FG	3P MA 4-7 0-0 0-3 0-0 4-7 0-0 0-4 0-1 0-0 8-22	MA 7-8 3-5 9-10 1-2 1-2 5-9 0-0 0-0 0-0 0-0	OR 1 2 1 0 0 4 1 0 0 0 9	0R 3 2 2 2 1 2 0 2 0 0 3 17	TOT 4 4 3 2 1 6 1 2 0 0 3 26 Vani	9F 3 5 2 2 4 2 0 0 1 1	FD 5 4 7 3 1 7 0 1 0 0 Pe	19 7 17 1 15 9 0 0 2 0 70	0 2 6 1 0 0 2 1 1 0 0 13 Te	1 0 7 1 4 2 0 2 0 0 2 19 eechn	ST 2 1 0 2 3 2 2 0 1 0 13 ical	Blo BS 0 3 0 0 0 0 1 0 0 0 0 0 0 0 0 0 0 0 0 0	CKS BA 1 0 2 1 0 0 0 1 0 5 is::N	+/- 2 4 1 -16 8 -3 1 4 -5 -6	1st FG5 3PT FT% 2nd FG5 3PT FT% GM FG5 3PT FT%	5 10 % 6 5 8 5 20 5 18 % 8	0-26 -16 3-7 -20 2-6 0-29 3-46 -22 3-36	38.59 37.59 85.79 40.09 33.39 699 39.19 36.49 72.29
/and 10 42 2 3 4 23 5 12 0 15 Tear Tota	lerbilt - 70  Name Myles Stute Ouentin Millor: Scothy Pippen Rodney Chatr Jordan Wright Jamaine Man Shane Dez oni Trey Thomas Tryrin Lawrenc Terren Frank m als gest lead t Scoring Run	a-Brown if Jr. Coman Coman Coman Coman Coman Compan	Min 25:52 21:51 34:03 24:24 30:13 17:19 13:24 17:52 12:13 02:49   Vand 6 (1st 8: 61:55 61:	FG MA 4-8 2-4 4-11 0-1 5-11 2-5 0-0 0-4 1-2 0-0 18-46 Y F 447) T 142) F 8	3P MA 4-7 0-0 0-3 0-0 4-7 0-0 0-4 0-1 0-0 8-22	MA 7-8 3-5 9-10 1-2 1-2 5-9 0-0 0-0 0-0 0-0 126-36	OR 1 2 1 0 0 4 1 0 0 0 9	0R 3 2 2 2 1 2 0 2 0 0 3 17	TOT 4 4 3 2 1 6 1 2 0 0 3 26 Van. 18 20	9F 3 5 2 2 4 2 0 0 1 1	FD 5 4 7 3 1 7 0 1 0 0 Pe	19 7 17 1 15 9 0 0 2 0 0 70	0 2 6 1 0 0 2 1 1 1 0 by F 1s 3	1 0 7 1 4 2 0 0 2 19 19 Perior st 2 4 :	2 1 0 2 3 2 2 0 1 0 13 ical	Blo BS 0 3 0 0 0 0 1 0 0 0 0 0 0 0 0 0 0 0 0 0	CKS BA 1 0 2 1 0 0 0 1 0 5 is::N	+/- 2 4 1 -16 8 -3 1 4 -5 -6	1st FG5 3PT FT% 2nd FG5 3PT FT% GM FG5 3PT FT%	5 10 % 6 5 8 5 20 5 18 % 8	0-26 -16 3-7 -20 2-6 0-29 3-46 -22 3-36	38.59 37.59 85.79 40.09 33.39 699 39.19 36.49 72.29
/and 10 42 2 3 4 23 5 12 0 15 Tear Tota	Name Myles Sute Quentin Millor Scottly Pippen Rodney Chatn Jamaine Mann Shane Dezoni Trey Thomas Tyrin Lawrenc Terren Frank mals gest lead t Scoring Run d Changes	a-Brown is Jr. Coman Coman Comman Com	Min 25:52 21:51 34:03 24:24 30:13 17:19 13:24 17:52 12:13 02:49   Vand 6 (1st 8: 61:55 61:	FG MA 4-8 2-4 4-11 0-1 5-11 2-5 0-0 0-4 1-2 0-0 18-46 FF	3P MA 4-7 0-0 0-3 0-0 4-7 0-0 0-4 0-1 0-0 8-22	MA 7-8 3-5 9-10 1-2 1-2 5-9 0-0 0-0 0-0 0-0 0-0 0-0 0-0 0-0 0-0 0	OR 1 2 1 0 0 4 1 0 0 0 9	3 2 2 2 1 2 0 0 0 3 17	TOT 4 4 3 2 1 6 1 2 0 0 3 26 Vanu 18 20 7	9F 3 5 2 2 4 2 0 0 1 1 1	FD 5 4 7 3 1 7 0 1 0 0 Pe	19 7 17 1 15 9 0 0 2 0 0 70	0 2 6 1 0 0 2 1 1 1 0 by F 1s 3	1 0 7 1 4 2 0 0 2 19 19 Perior st 2 4 :	ST 2 1 0 2 3 2 2 0 1 0 13 ical d S ind	Blo BS 0 3 0 0 0 0 1 0 0 0 0 0 0 0 0 0 0 0 0 0	CKS BA 1 0 2 1 0 0 0 1 0 5 is::N	+/- 2 4 1 -16 8 -3 1 4 -5 -6	1st FG5 3PT FT% 2nd FG5 3PT FT% GM FG5 3PT FT%	5 10 % 6 5 8 5 20 5 18 % 8	0-26 -16 3-7 -20 2-6 0-29 3-46 -22 3-36	38.5% 37.5% 85.7% 40.0% 33.3% 69% 39.1% 36.4% 72.2%

# GAME 15

NC44 South Carolina - 46		Official Baskethall Box Score - Final South Carollina at Tennessee 01/11/22 Thompson Boling Awara, Vinoville, Tienn. 2021-22 Martis Basketball																Game Ti Game Du	
South Carolina - 46					01/11/						ville, T	enn.				_			
		Res	ord: 10	0-5 (1-2	,									Off	licials	Chuc	k Jones, Steve A	nderson, 1	ed Valer
NO. Name		Min	FG M-A	3P M-A	FT MA	Rel or	boun DR T	ds or	Foul:		AS	то	ST	Blo 88	cks BA	+/-	Shooti 1 <sup>st</sup> FG%	9-24	riod 37.5
12 AJ Wilson	F	06:49	0-0	0-0	0-0	0		2	3 1		0	0	0	0	0	2	3PT%	4-12	33.3
15 Wildens Lever		23:51	0-3	0-0	0-0	2		5	2 0		0	3	1	3	1	-12	FT%	2-6	33.3
James Reese     Jermaine Cou		27:26 16:29	6-11 0-2	3-6 0-1	0-0	0		5	2 2		0	3	1	0	0	-20 -11	2 <sup>nd</sup> FG%	8-25	32.0
10 Erik Stevenso		26:39	2-10	1-6	0-0	1		6	2 0		2	3	1	0	0	-16	3PT%	2-7 4-11	28.6
33 Josh Gray		09:53	0-0	0-0	0-1	1		2	2 1		0	0	0	0	0	-1	GM FG%	17-49	34.7
14 Brandon Marti		13:50	2-4	0-0	0-0	1		1	0 0		0	1	0	0	1	-9	3PT%	6-19	31.6
24 Keyshawn Bry	ant	15:21	2-6	0-2	1-1	1		1	4 1		0	4	0	0	0	-11	FT%	6-17	35.3
1 Jacobi Wright		21:39	2-6	1-3	2-2	0		3	0 2		3	2	0	0	0	-9	Dead	Ball Rebo	unds: 5
23 Devin Carter 55 Ta'Quan Woo	da.	12:38	0.1	0-0	1-5	1		4	1 3		0	0	0	0	0	-14			
4 Tre-Vaughn N		01:41	0-0	0-0	0-2	0		0	1 1		0	0	1	0	0	-14			
2 Chico Carter,		09:34	2-4	0-0	0-2	0		0	1 1		0	0	0	0	1	1			
Team						2	3	5		0		1							
Totals			17-49	6-19	6-17	10	28 :	38	20 1	8 46	10	23	7	3	4	-20			
Tennessee - 66		Day	wed- 1	1-4 (2-2							Т	echr	ical	Fou	ls::N	ONE			
			FG	3P	FT		boui DR		Fou		AS	то	ST	Blo	cks	+/-		ng By P	
NO. Name 10 John Fulkerso	n F	Min 28:08	M-A 5-8	0-0	M-A	0R	DR 6	7		2 10	0	0	0	2	BA 0	22	1 <sup>st</sup> FG% 3PT%	9-22	40.9 37.5
13 Olivier Nkamh			2-5	0-0	2-4	1	3	4		2 6		3	0	0	0	-2	5P1%	9-18	50
1 Kennedy Cha		25:12	2-7	1-2	3-8	1	4	5		7 8	3	1	2	0	2	7	2nd FG%	15-33	45.5
25 Santiago Veso			5-12	2-9	2-5	1	2	3		3 14		4	2	0	0	26	3PT%	4-13	30.8
30 Josiah-Jordan	James G	32:34	3-6	2-4	3-4	4	8	12		2 11	2	1	1	1	0	19	FT%	2-7	28.6
33 Uros Plavsic 5 Zakai Zeigler		14:47	0-3 5-8	0-0	0-2	1	2	3		1 0	0	1 2	1 4	0	1	0 23	GM FG%	24-55	43.6
24 Justin Powell		19:16	0-0	0-0	0-0	1	1	2		0 0		1	0	1	0	5	3PT% FT%	7-21	33.3
2 Brandon Hunt	ley-Hatfield	02:26	0-1	0-0	0-0	0	0	0		0 0	0	0	0	0	0	-1		Ball Reb	
12 Victor Bailey J		08:45	2-5	1-3	1-2	0	0	0		1 6		0	0	0	0	-1			
15 Jahmai Mash	ack	02:12	0-0	0-0	0-0	0	0	0	2	0 0	0	0	1	0	0	2			
Team Totals			24 55	7-21	11.25		28	40	18 2		15	15	11	4	3	20			
10(815			24-30	7-21	11-23	12	20	40	10 2	.0 00				Fou	•		1		
		TENI										eciii	iicai	rou	15				
	USC														_				
Biggest lead		2 (2 <sup>nd</sup> 0			from		USC			Perio									
	6 (1 <sup>st</sup> 15:35) 2	2 (2 <sup>nd</sup> 0	1:35)	Turno			13	2	21		Ţ	ist	2nd	TC					
Biggest lead Best Scoring Run Lead Changes Times Tied	6 (1 <sup>st</sup> 15:35) 2		1:35) :15)		vers d Cha			2		Perio	Ţ				ıΤ				



# GAME 16 (10-6)

Columbia, S.C. Colonial Life Arena Jan. 15, 2022 All 15 Gamecocks score in win





GAME 17

# GAME 17

Fayetteville, Ark. Bud Walton Arena Jan. 18, 2022



# **GAME 18**

Columbia, S.C. Colonial Life Arena Jan. 22, 2022

COLUMBIA (AP) -- Phlandrous Fleming Jr. and Kowacie Reeves scored 14 points each and Florida beat South Carolina 71-63 on Saturday for its first Southeastern Conference win of the season.

Colin Castleton added 10 points, 10 points fewer than his average in conference play, but had a career-tying eight blocks plus seven rebounds. Florida (10-6, 1-3) avoided its its first 0-4 SEC start since 1950.

Chico Carter Jr. scored 12 points and Erik Stevenson added 10 for the Gamecocks (10-6, 1-3).

In its three SEC losses - all against teams ranked in the top 15 - Florida shot 40%. Against the Gamecocks, the Gators shot 55% to 35% for South Carolina.

South Carolina, which trailed by 13 after CJ Felder sparked an 8-0 Gators run with a pair of dunks, got within six after a Carter 3-pointer with 1:14 remaining. Florida ran the shot clock down then Reeves saved a rebound as he flew out of bounds. South Carolina was forced to foul and Tyree Appleby made two free throws before a final Castleton block - Florida's 11th of the

The Gamecocks only lead was 2-0. Two turnovers and three missed shots by the Gamecocks helped Florida go on a 9-0 run and take the game's first double-digit lead at 21-10 with Elijah Kennedy capping the spurt with five points, including a 3-pointer. The lead reached 14 before South Carolina scored the final five points, including a Jacobi Wright 3-pointer to close within 36-28.

GAME 18

# GAME 16

M	аа							Flo	rida 5/22 C	sketba at S	out	h Ca Irena,	Colum	na								Game D	me: 1:00 PM ination: 1:46 ince: 10,813
									202	1-22 M	eris i	Basket	ball			Offic	sials: A	Arthor	ny Joro	an, V	fadimir Voya	nd-Tadal,	Jason Baker
Florio	ta - 71			Re		0-6 (1-3					_									_			
					FG	3P	FT			unds		ouls	TP	AS	то	ST		cks	+/-	Ш		ng By P	
	Name	_	_	Min	M-A	M-A	M-A			101		F FD				1	BS	BA		15	# FG%	14-28	50.0%
4	Anthony Duru		F	24:53	2-2	0-0	0-0			6	2		4	2	0	0	0	0	5	Ш	3PT%	5-14	35.7%
	Colin Castleto		F	27:48	4-7	0-1	2-2			7	1		10	2	2	0	8	1	5	ш	FT%	3-4	75%
	Kowacie Reev		G	23:09	4-6	2-3	4-5			2	0		14	0	0	2	0	0	3	2	nd FG%	13-21	61.9%
	Brandon McK			22:35	1-3	0-2	0-0			6	2		2	4	3	0	0	0	9	Ш	3PT%	2-8	25.0%
	Phlandrous Fl	eming Jr.	G	26:42	6-11	2-5	0-1		1 2	3	1		14	1	2	1	1	1	-8	Ш	FT%	7-11	63.6%
1	CJ Felder			14:33	2-3	0-1	0-0			- 1	2		4	0	2	0	1	1	1	G	M FG%	27-49	55.1%
	Tyree Appleby			24:59	1-4	0-2	2-3			- 1	1		4	6	2	2	0	0	11	Ш	3PT%	7-22	31.8%
0	Myreon Jones			14:33	2-6	2-5	2-4			- 1	0		8	1	3	1	0	0	6	L	FT%	10-15	66.7%
	Jason Jitoboh			12:12	3-3	0-0	0-0			4	1		6	0	0	1	1	0	3		Dead	Ball Reb	unds: 2, 2
	Elijah Kenned	у		08:36	2-4	1-3	0-0		_	2	0	0	5	1	0	1	0	0	5				
Tear								1		2	┸		0	ш	1		_		_				
Tota	ls				27-49	7-22	10-1	5 8	3 27	35	10	15	71	17	15	8	11	3	8				
														Te	echr	ical	Foul	s::N	ONE				
South	Carolina - 63			Re	cord: 1	0-6 (1-3	0																
					FG	3P	FT	Re	bou	nds	Fo	uls					Blo	cks		Г	Shootii	ng By P	eriod
NO.	Name			Min	M-A	MA	M-A	OR	DR	TOT	PF	FD	TP	AS	TO	ST	BS	ВА	+/-	15	# FG%	12-36	33.3%
15	Wildens Leve	nue	F	16:14	2-6	0-0	3-4	2	2	4	4	2	7	0	0	2	1	1	-5	Ш	3PT%	2.8	25.0%
24	Kevshawn Br		E	18:37	2-11	0-0	0-0	4	4	8	0	0	4	0	0	1	0	2	1	Ш	FT%	2-2	100%
0	James Reese		G		3-10		0-0	1	2	3	3	1	8	2	1	1	0	0	-11		nd FG%	14-39	35.9%
1	Jacobi Wright		G	22:26	2-7	1-3	0-0	1	1	2	1	0	5	1	1	0	1	0	-3	1	3PT%	R-14	42.9%
	Erik Stevenso			23:53	4-12		0-0	0	2	2	1		10	1	2	2	1	3	-1	Ш	FT%	1-3	33.3%
	Devin Carter			15:51	3-4	1-1	0-0	1	0	1	3		7	1	1	2	0	0	-7		M FG%	26-75	34.7%
5	Jermaine Co.	ionard		17:31	2-10		0-1	1	1	2	1	1	4	2	2	0	0	2	-5	ľ	3PT%	8-22	36.4%
	Brandon Mart			15:55	1-3	0-1	0-0	2	1	3	1	1	2	2	1	0	0	0	-12	Ш	FT%	3-5	60.0%
	Josh Gray			10:29	1-1	0-0	0-0	0	0	0	1	0	2	0	0	1	0	0	-6	ᆫ			ounds: 1. 0
2	Chico Carter.	.lr		15:32	5-9	2-4	0-0	0	0	0	0		12	0	1	0	0	2	6		Dead	sei neu	unus. 1, u
55	Ta'Quan Woo			13:17	1-2	0-0	0-0	4	1	5	0	2	2	1	0	1	0	1	3				
Tear		ucy		10.17		100	00	5	3	8	۰	-	0	÷	0		_	÷	ŭ				
Tota					26-7	5 8-22	3-5	21	17	38	15	10	63	10	9	10	3	11	-8				
1018	15				20-1	0.22	30	21	17	30	13	10	W		-	-	_			l .			
														16	ecnr	licai	roul	S::N	ONE				
		FLA		USC	<u> </u>	Points	from	_	FL	A lus	30							1					
Bigg	est lead	13 (1 <sup>st</sup> 2:49	9) 2	(1 <sup>st</sup> 18		Turno			10		9	Per	100	by P	erio 2n		oring TOT	4					
Best	Scoring Run	9(1 <sup>st</sup> 11:04	1) 6	3(2 <sup>nd</sup> 9:	26)	Paint			34		10	Б			31	-	71	1					
Lead	I Changes		1		71	Secon	d Cha	ance	16	1	3	FL	Α.	36	3	•	71						
Time	s Tied		1		71	Fast B	reaks	3	10	1 1	3							1					
Time	with Lead	37:49	Т	00:17	7	Bench			27	2	9	US	SC	28	35	1	63						

LIVESTATS

20

# JA'VON BENSON 21

# So. - Forward - 6-7 - 250 - Columbia, S.C./Ridgeview

#### **CAREER HIGHS** Statistic Points 8 vs Allen 12/14/21 Rebounds 8 vs USC Upstate 11/09/21 2 vs Florida A&M 01/02/21 Assists Steals at Clemson 12/18/21 vs Army West Point 12/22/21 Blocks FG Made 3 vs Allen 12/14/21, at Clemson 12/18/21 FG Attempts 3FG Made 6 vs Allen 12/14/21, at Clemson 12/18/21 1 vs Florida A&M 01/02/21 2 at Clemson 12/18/21, vs Army West Point 12/22/21 2 vs Allen 12/14/21 3FG Attempts

4 vs Florida A&M 01/02/21, vs Allen 12/14/21

SUPERLATIVES		
	'21-22	Career
Double-figure scoring	-	_
Double-figure rebounding	-	-
Double-double	-	-
2+ blocks	1	1
Team high scoring	-	-
Team high rebounding	1	1
Team high blocks	1	1
Team high assists	1	1
Team high steals	1	1



includes led, or shared team high

## 2020-21 GAME-BY-GAME

FT Made

FT Attempts

				Tota	al	3-Pointe	ers	Free th	rows		Rebo	und	5							
Opponent	Date	GS	MIN	FG-FGA	PCT	3FG-3FGA	PCT	FT-FTA	PCT	OFF	DEF	тот	AVG	PF	Α	то	BLK	STL	PTS	AVG
USC Upstate	11/09/2021		10:20	1-4	.250	0-0	.000	0-0	.000	1	7	8	8.0	0	0	1	1	0	2	2.0
vs Princeton	11/12/2021		02:11	0-1	.000	0-0	.000	0-0	.000	0	1	1	4.5	1	0	1	0	0	0	1.0
Allen	12/14/2021		12:45	3-6	.500	0-0	.000	2-4	.500	2	4	6	5.0	1	0	2	1	0	8	3.3
at Clemson	12/18/2021		16:13	3-6	.500	0-2	.000	0-2	.000	2	3	5	5.0	4	1	1	1	1	6	4.0
Army West Point	12/22/2021		11:44	2-4	.500	0-2	.000	0-0	.000	2	3	5	5.0	3	1	2	2	0	4	4.0
Totals		0	53:13	9-21	.429	0-4	.000	2-6	.333	7	18	25	5.0	9	2	7	5	1	20	4.0

**Player Averages** 

,											
Games Played	Minutes/ game	Points/ game	FG Pct	3FG Pct	FT Pct	Rebounds/ game	Assists/ game	Turnovers/ game	Assist/Turnover ratio	Steals/ game	Blocks/ game
5	10.6	4.0	42.9	0.0	33.3	5.0	0.4	1.4	0.3	0.2	1.0

# PLAYER BIO

#### 2021-22

- > Scored four points, had five rebounds and a career high two blocks in rout of Army (Dec. 22)
- > Had six points, five rebounds, a block and a steal at Clemson (Dec. 18)
- > Scored career high eight points in 110-51 win vs. Allen (Dec. 14)
- > Played 10 minutes in season opener vs. USC Upstate (Nov. 9), collecting a career best eight rebounds, with two points and a

# Career Highlights

- > Saw action in three games during rookie season (2020-21)
- > Helped high school team post back-to-back state championships during junior and senior seasons
- > Averaged 17.5 points and 11.2 rebounds per game as a senior en route to Class 4A Player of the Year honors

# Personal

- > Son of James Benson and Rennè Outen-Pinckney
- > Has four brothers, Kwali, Michael, Miles and Mali, and a sister,
- > Credits Lebron James as his inspiration in his basketball career
- > His advice to young people is to "be yourself and be you!"
- > After basketball, would like to be a coach
- > Began playing basketball at the age of five
- > Chose South Carolina because "they believed in my academic and athletic abilities"
- > Major is undecided

				Field G	ioals	3-Poir	nt	F-Thr	ows	F	Rebo	unds	5						Sco	ring
SEASON	TEAM	GP-GS	MIN/AVG	FG-FGA	FG%	3FG-3FGA	3FG%	FT-FTA	FT%	OFF	DEF	тот	AVG	PF-FO	A ·	ΤО	BLK	STL	PTS	AVG
2020-21	USC	3-0	23/7.7	2-7	.286	1-3	.333	1-4	.250	3	3	6	2.0	1-0	2	0	1	0	6	2.0
2021-22	USC	5-0	53/10.6	9-21	.429	0-4	.000	2-6	.333	7	18	25	5.0	9-0	2	7	5	1	20	4.0
TOTA	ΔL	8-0	76/9.5	11-28	.393	1-7	.143	3-10	.300	10	21	31	3.9	10-0	4	7	6	1	26	3.3

# KEYSHAWN BRYANT

# Sr. - Forward - 6-6 - 187 - Winter Haven, Fla./Winter Haven

CAREER HIGHS		
Single Game Highs		
Statistic	Value	
Points	26	at LSU 01/16/21
Rebounds	13	at Alabama 02/29/20
Assists	5	at Oklahoma St. 01/26/19, vs Auburn 01/22/19
Steals	3	7 times
Blocks	4	at LSU 01/16/21
FG Made	10	at LSU 01/16/21
FG Attempts	18	at LSU 01/16/21
3FG Made	1	16 times
3FG Attempts	3	6 times
FT Made	6	at Tennessee 02/17/21
FT Attempts	9	vs LSU 02/22/20, vs Arkansas 03/02/21

	'21-22	Career
Double-figure scoring	3	42
Double-figure rebounding	-	3
Double-double	-	3
2+ blocks	6	13
Team high scoring	1	12
Team high rebounding	1	13
Team high blocks	6	23
Team high steals	3	16

includes led, or shared team high



INSTAGRAM: \_kbryant23 TWITTER: @kiddbryant25

## 2020-21 GAME-BY-GAME

		Total		3-Pointers		Free throws		s Rebounds												
Opponent	Date	GS	MIN	FG-FGA	PCT	3FG-3FGA	PCT	FT-FTA	PCT	OFF	DEF	тот	AVG	PF	Α	то	BLK	STL	PTS	AVG
Rider	11/28/2021		20:34	6-10	.600	1-2	.500	4-5	.800	1	4	5	5.0	1	2	2	3	2	17	17.0
at Coastal Carolina	12/01/2021		17:45	3-11	.273	0-3	.000	0-0	.000	1	1	2	3.5	1	1	1	2	0	6	11.5
Georgetown	12/05/2021		18:51	4-10	.400	0-0	.000	3-4	.750	3	5	8	5.0	2	0	3	2	1	11	11.3
vs Florida St.	12/12/2021		18:45	3-7	.429	0-1	.000	1-3	.333	0	2	2	4.3	3	1	3	2	2	7	10.3
Allen	12/14/2021		16:20	4-9	.444	1-3	.333	1-2	.500	1	0	1	3.6	1	1	0	0	2	10	10.2
at Clemson	12/18/2021	*	29:39	2-12	.167	0-2	.000	1-2	.500	1	1	2	3.3	4	0	3	3	0	5	9.3
Army West Point	12/22/2021	*	13:29	3-6	.500	1-1	1.000	1-3	.333	1	1	2	3.1	5	0	3	2	0	8	9.1
Auburn	01/04/2022		03:30	0-1	.000	0-0	.000	0-2	.000	0	0	0	2.8	1	0	0	0	0	0	8.0
at Vanderbilt	01/08/2022		11:43	3-5	.600	0-0	.000	0-0	.000	1	0	1	2.6	5	0	2	0	1	6	7.8
at Tennessee	01/11/2022		15:21	2-6	.333	0-2	.000	1-1	1.000	1	0	1	2.4	4	0	4	0	0	5	7.5
Florida	01/15/2022	*	18:37	2-11	.182	0-0	.000	0-0	.000	4	4	8	2.9	0	0	0	0	1	4	7.2
Totals		3	184:34	32-88	.364	3-14	.214	12-22	.545	14	18	32	2.9	27	5	21	14	9	79	7.2

	riayer F	werages										
	Games	Minutes/	Points/	FG Pct	3FG	FT Pct	Rebounds/	Assists/	Turnovers/	Assist/Turnover	Steals/	Blocks/
- [	Played	game	game		Pct		game	game	game	ratio	game	game
	11	16.8	7.2	36.4	21.4	54.5	2.9	0.5	1.9	0.2	0.8	1.3

# PLAYER BIO

#### 2021-22

- > Injured left shoulder vs. No. 9/9 Auburn (Jan. 4) and did not return to the game
- > Had eight points and a pair of blocks in rout of Army (Dec. 22)
- > Matched season high with three blocks at Clemson (Dec. 18)
- > Had 10 points and a pair of steals in blowout win vs. Allen (Dec. 14) > Scored 11 points with a team high eight rebounds and two blocks
- in win vs. Georgetown (Dec. 5) > Scored 17 points, along with five rebounds, two assists, two steals and three blocks in home win over Rider (Nov. 28)
- > Named to the SEC Coaches Preseason All-SEC Second Team
- > Suspended for the first five games of the season due to violation of athletic department policy

# Career Highlights

- > As a junior, averaged 14.4 points, 5.4 rebounds and 0.9 blocks in 26.9 minutes per game; posted 15 double-figure scoring games and led or shared the team lead in scoring seven times, and in blocks
- > Hit a career high 10 field goals, en route to a career best 26 points at LSU (Jan. 16, 2021); also had seven rebounds, two assists and four blocks vs. the Tigers
- > Saw action in 22 games during sophomore campaign, with 20 starts on the year, averaging 9.1 points, 4.4 rebounds, 1.3 assists, 0.8 blocks and 0.8 steals in 21.5 minutes per game
- > Saw action in all 32 contests during rookie season, averaging 9.0 points, 3.8 rebounds and 1.4 assists in 23.8 minutes per game

# Personal

- > An interdisciplinary studies major
- > Son of Adrian Bryant II and Shana Edwards
- > Has three brothers, Adrian Bryant III, Adrian Bryant and Daquawn Henry, and four sisters, Dashanqiue and Deondria Henry, and Adrien and Kalahari Bryant
- > Lists his favorite NBA team as the Minnesota Timberwolves
- > Wears jersey number 24 because Kobe Bryant is his father's fa-
- > Credits his family as his inspiration in his basketball career

		_		Field G	oals	3-Poi	nt	F-Thro	ws		Rebo	unds						Scoring		
SEASON	TEAM	GP-GS	MIN/AVG	FG-FGA	FG%	3FG-3FGA	3FG%	FT-FTA	FT%	OFF	DEF	TOT	AVG	PF-FO	Α	то	BLK	STL	PTS	AVG
2018-19	USC	32-26	762/23.8	119-262	.454	6-29	.207	43-75	.573	36	86	122	3.8	75-1	46	64	17	22	287	9.0
2019-20	USC	22-20	475/21.6	77-166	.464	1-15	.067	45-66	.682	28	68	96	4.4	65-1	28	42	18	18	200	9.1
2020-21	USC	18-8	485/26.9	102-211	.483	6-29	.207	49-79	.620	27	71	98	5.4	46-1	23	48	17	24	259	14.4
2021-22	USC	11-3	185/16.8	32-88	.364	3-14	.214	12-22	.545	14	18	32	2.9	27-2	5	21	14	9	79	7.2
TOT	AL	83-57	1906/23.0	330-727	.454	16-87	.184	149-242	.616	105	243	348	4.2	213-5	102	175	66	73	825	9.9

# 2 CHICO CARTER JR.

# Jr. - Guard - 6-3 - 189 - Columbia, S.C./Cardinal Newman School/Murray State

#### **CAREER HIGHS**

Statistic	Value	
Points	27	at Tennessee Tech 02/27/21
Rebounds	5	vs Brescia 11/16/19, at Tennessee Tech 02/27/21, vs Greenville 11/29/20
Assists	9	vs Brescia 11/16/19
Steals	3	4 times
Blocks	1	8 times
FG Made	9	at Eastern Ky. 02/06/21, vs Southeast Mo. St. 02/12/21, at Tennessee Tech 02/27/21
FG Attempts	18	at Tennessee Tech 02/27/21
3FG Made	4	vs Jacksonville St. 01/21/21, vs Southeast Mo. St. 02/12/21, vs Transylvania 12/15/20
3FG Attempts	7	vs Jacksonville St. 01/21/21, vs UT Martin 02/13/21
FT Made	9	at Clemson 12/18/21
FT Attempts	10	at Clemson 12/18/21

	'21-22	Career
Double-figure scoring	2	27
Double-figure rebounding	-	-
Double-double	-	-
3+ assists	1	19
2+ steals	2	18
Team high scoring	1	11
Team high rebounding*	-	-
Team high blocks*	-	-
Team high steals*	2	2*

includes led, or shared team high \* indicates at South Carolina

INSTAGRAM: chicocarterjr
TWITTER: @ccarterjr3

## 2020-21 GAME-BY-GAME

				Tota	al	3-Point	ers	Free th	irows	Rebounds										
Opponent	Date	GS	MIN	FG-FGA	PCT	3FG-3FGA	PCT	FT-FTA	PCT	OFF	DEF	гот	AVG	PF	Α	то	BLK	STL	PTS	AVG
USC Upstate	11/09/2021		07:09	1-2	.500	0-0	.000	2-2	1.000	0	0	0	0.0	1	1	0	0	0	4	4.0
vs Princeton	11/12/2021		02:40	0-0	.000	0-0	.000	0-0	.000	0	1	1	0.5	1	0	0	0	0	0	2.0
vs Western Ky.	11/14/2021		01:46	0-0	.000	0-0	.000	0-0	.000	0	0	0	0.3	0	0	1	0	0	0	1.3
UAB	11/18/2021		01:30	0-0	.000	0-0	.000	0-0	.000	0	0	0	0.3	0	0	1	0	0	0	1.0
Wofford	11/23/2021		08:35	2-4	.500	0-1	.000	0-0	.000	0	0	0	0.2	0	1	1	0	0	4	1.6
at Coastal Carolina	12/01/2021		15:15	2-6	.333	1-4	.250	2-2	1.000	0	1	1	0.3	3	0	1	0	0	7	2.5
Georgetown	12/05/2021		00:40	0-0	.000	0-0	.000	0-0	.000	0	0	0	0.3	0	0	0	0	0	0	2.1
vs Florida St.	12/12/2021		13:20	4-7	.571	0-1	.000	0-0	.000	0	0	0	0.3	0	0	0	0	1	8	2.9
Allen	12/14/2021		22:04	3-5	.600	3-4	.750	0-0	.000	0	2	2	0.4	0	6	0	1	0	9	3.6
at Clemson	12/18/2021		29:40	5-13	.385	2-4	.500	9-10	.900	0	2	2	0.6	2	1	2	0	0	21	5.3
Army West Point	12/22/2021	*	27:47	7-13	.538	3-3	1.000	3-3	1.000	0	1	1	0.6	1	1	4	0	3	20	6.6
Auburn	01/04/2022		10:17	1-2	.500	0-0	.000	0-0	.000	0	0	0	0.6	1	0	2	1	0	2	6.3
at Vanderbilt	01/08/2022		09:56	1-2	.500	0-1	.000	0-0	.000	0	1	1	0.6	1	2	1	0	2	2	5.9
at Tennessee	01/11/2022		09:34	2-4	.500	0-0	.000	0-2	.000	0	0	0	0.6	1	0	0	0	0	4	5.8
Florida	01/15/2022		15:32	5-9	.556	2-4	.500	0-0	.000	0	0	0	0.5	0	0	1	0	0	12	6.2
Totals		1	175:45	33-67	.493	11-22	.500	16-19	.842	0	8	8	0.5	11	12	14	2	6	93	6.2

Player Averages

Games Played	Minutes/ game	Points/ game	FG Pct	3FG Pct	FT Pct	Rebounds/ game	Assists/ game	Turnovers/ game	Assist/Turnover ratio	Steals/ game	Blocks/ game
15	11.7	6.2	49.3	50.0	84.2	0.5	0.8	0.9	0.9	0.4	0.1

# PLAYER BIO

#### 2021-22

- > Had 20 points and was a perfect 3-for-3 from downtown in rout of Army (Dec. 22) ; also matched career high with three steals
- > Led the team with 21 points off the bench at Clemson (Dec. 18); logged career highs for made FTs (9) and FT attempts (10)
- > Had nine points and team-high six assists in blowout win vs.
- Allen (Dec. 14); was 3-for-4 from downtown
- Scored season high seven points at Coastal Carolina (Dec. 1)
   Dished out an assist and scored four points in season opener vs.
   USC Upstate (Nov. 9)

# Career Highlights

- > Prior to time at Carolina, earned two letters at Murray State, averaging 9.7 points, 1.6 rebounds and 2.1 assists in 21.3 minutes per game (48 games played)
- > As a sophomore for the Racers, started the final nine games of the season, averaging 16.9 points during the stretch, hitting 51.8 percent (57-110) of his attempts from the field
- > As a freshman, saw action in 22 games, averaging 6.3 points per game with 51 assists on the year
- > Played high school basketball at Cardinal Newman School in Columbia
- > Averaged 24.5 points, 5.6 rebounds and 4.0 assists per game as a senior when he helped Cardinal Newman to the state title
- > Was Cardinal Newman School's all-time leading scorer at the conclusion of his prep career with 1,868 points

# Personal

- > Son of Chico Sr. and Kitty Carter
- > Has a sister, Cierra
- > Both parents played basketball at Morris College, and his sister played basketball at Furman University
- > Cierra had a standout career on the court for Furman (2015-18), earning several postseason accolades
- > After basketball, he would like to coach, or own his own business
- > Chose South Carolina because "I'm from Columbia, so when I got the opportunity to come back I couldn't pass it up. Coach Martin and I had a relationship coming out of high school, so that played a part in my coming to South Carolina as well."
- > A sociology major

				Field G	oals	3-Poi	nt	F-Thre	ows		Rebo	unds	6					Scoring		
SEASON	TEAM	GP-GS	MIN/AVG	FG-FGA	FG%	3FG-3FGA	3FG%	FT-FTA	FT%	OFF	DEF	тот	AVG	PF-FO	Α	TO	BLK	STL	PTS	AVG
2019-20	MSU	22-2	396/18.0	48-108	.444	13-34	.382	29-33	.879	3	31	34	1.5	39-0	51	34	3	13	138	6.3
2020-21	MSU	26-9	626/24.1	122-240	.508	46-104	.442	39-48	.813	3	41	44	1.7	36-0	50	52	3	29	329	12.7
2021-22	USC	15-1	176/11.7	33-67	.493	11-22	.500	16-19	.842	0	8	8	0.5	11-0	12	14	2	6	93	6.2
TOTAL FO	R USC	15-1	176/11.7	33-67	.493	11-22	.500	16-19	.842	0	8	8	0.5	11-0	12	14	2	6	93	6.2
TOTA	<b>AL</b>	63-12	1198/19.0	203-415	.489	70-160	.438	84-100	.840	6	80	86	1.4	86-0	113	100	8	48	560	8.9

# 23 DEVIN CARTER

# Fr. - Guard - 6-3 - 188 - Miami, Fla./Doral Academy/Brewster Academy

## **CAREER HIGHS**

Statistic	Value	
Points	22	vs Army West Point 12/22/21
Rebounds	8	vs Western Ky. 11/14/21
Assists	4	vs Georgetown 12/05/21, vs Allen 12/14/21, vs Western Ky. 11/14/21
Steals	3	vs Army West Point 12/22/21
Blocks	2	vs Allen 12/14/21
FG Made	8	vs Army West Point 12/22/21
FG Attempts	13	vs Army West Point 12/22/21
3FG Made	1	5 times
3FG Attempts	3	vs Rider 11/28/21, vs Allen 12/14/21, vs Army West Point 12/22/21
FT Made	8	vs Western Ky. 11/14/21
FT Attempts	10	vs UAB 11/18/21

## **SUPERLATIVES**

'21-22
5
-
-
8
1
4
1
2

includes led, or shared team high



INSTAGRAM: devincart3r
TWITTER: @kingcarter2225

# 2020-21 GAME-BY-GAME

				Tota	al	3-Point	ers	Free tl	hrows		Rebo	unds	5							
Opponent	Date	GS	MIN	FG-FGA	PCT	3FG-3FGA	PCT	FT-FTA	PCT	OFF	DEF	тот	AVG	PF	Α	то	BLK	STL	PTS	AVG
USC Upstate	11/09/2021		18:57	3-10	.300	0-2	.000	1-2	.500	0	1	1	1.0	0	0	1	0	1	7	7.0
vs Princeton	11/12/2021		12:52	2-5	.400	0-1	.000	2-4	.500	2	1	3	2.0	2	1	1	1	0	6	6.5
vs Western Ky.	11/14/2021		26:09	4-10	.400	0-2	.000	8-8	1.000	2	6	8	4.0	1	4	3	0	1	16	9.7
UAB	11/18/2021		20:22	3-6	.500	0-1	.000	6-10	.600	0	4	4	4.0	3	3	4	0	0	12	10.3
Wofford	11/23/2021		15:45	2-4	.500	1-1	1.000	2-2	1.000	0	4	4	4.0	3	2	4	1	0	7	9.6
Rider	11/28/2021		19:26	1-8	.125	1-3	.333	2-3	.667	0	4	4	4.0	2	0	2	0	0	5	8.8
at Coastal Carolina	12/01/2021		13:03	0-2	.000	0-2	.000	0-0	.000	1	1	2	3.7	0	2	2	0	1	0	7.6
Georgetown	12/05/2021		19:32	1-5	.200	0-1	.000	2-2	1.000	2	2	4	3.8	3	4	1	1	0	4	7.1
vs Florida St.	12/12/2021		24:13	6-12	.500	0-2	.000	4-7	.571	3	4	7	4.1	3	0	2	0	1	16	8.1
Allen	12/14/2021		16:09	6-9	.667	0-3	.000	0-0	.000	1	6	7	4.4	0	4	4	2	2	12	8.5
Army West Point	12/22/2021		25:02	8-13	.615	1-3	.333	5-6	.833	1	2	3	4.3	0	2	0	0	3	22	9.7
Auburn	01/04/2022		06:33	0-2	.000	0-1	.000	0-0	.000	0	0	0	3.9	1	0	2	0	0	0	8.9
at Vanderbilt	01/08/2022		14:34	2-4	.500	0-1	.000	1-2	.500	1	2	3	3.8	2	0	4	0	0	5	8.6
at Tennessee	01/11/2022		14:10	1-2	.500	1-1	1.000	1-5	.200	1	3	4	3.9	1	2	2	0	2	4	8.3
Florida	01/15/2022		15:51	3-4	.750	1-1	1.000	0-0	.000	1	0	1	3.7	3	1	1	0	2	7	8.2
Totals		0	262:38	42-96	.438	5-25	.200	34-51	.667	15	40	55	3.7	24	25	33	5	13	123	8.2

riayei F	verages										
Games Played	Minutes/ game	Points/ game	FG Pct	3FG Pct	FT Pct	Rebounds/ game	Assists/ game	Turnovers/ game	Assist/Turnover ratio	Steals/ game	Blocks/ game
15	17.5	8.2	43.8	20.0	66.7	3.7	1.7	2.2	0.8	0.9	0.3

# PLAYER BIO

#### 2021-22

- > Scored career high 22 points (8-of-13 FGs) to lead team in rout of Army (Dec. 22); also had a career high with three steals
- > Led team with 12 points, two blocks and two steals in blowout win vs. Allen (Dec. 14) ; also had seven rebounds and four assists
- > Led the Gamecocks with 16 points and seven rebounds in comefrom-behind win over Florida State (Dec. 12); scored 11 points in the second half; earned SEC Freshman of the Week honors for the performance on Dec. 13
- > Scored 12 points, and sealed win at the free throw line, hitting all four of his attempts in the final five seconds of action vs. UAB (Nov. 18)
- > Had 16 points in win vs. WKU (Nov. 14), also a team high four assists and eight rebounds
- > Tallied six points and three rebounds vs. Princeton (Nov. 12)
- > Scored seven points and collected a steal in college debut vs. USC Upstate (Nov. 9)

# Personal

- > Son of Cassie and Anthony Carter
- > Has a brother, Josh
- > Father, Anthony, spent 13 seasons in the NBA, playing with the Miami Heat, San Antonio Spurs, Minnesota Timberwolves, Denver Nuggets, New York Knicks and Toronto Raptors. He is currently the Player Development Coach for the Miami Heat.
- > His advice to young people is "always work hard, everything is possible!"
- > Lists James Harden as his favorite professional basketball player > Chose South Carolina because "of the connection I had with Coach Frank Martin and Coach Chuck Martin was a big part of it. Also, the culture of South Carolina meant a lot."
- > Began playing basketball at age three
- > A public health major

				Field G	ioals	3-Poi	1 11110110			Rebo	unds	5				Scoring				
SEASON	TEAM	GP-GS	MIN/AVG	FG-FGA	FG%	3FG-3FGA	3FG%	FT-FTA	FT%	OFF	DEF	тот	AVG	PF-FO	Α	то	BLK	STL	PTS	AVG
2021-22	USC	15-0	263/17.5	42-96	.438	5-25	.200	34-51	.667	15	40	55	3.7	24-0	25	33	5	13	123	8.2
TOT	AL	15-0	263/17.5	42-96	.438	5-25	.200	34-51	.667	15	40	55	3.7	24-0	25	33	5	13	123	8.2

# 44 FORD COOPER JR.

# Jr. - Guard - 6-3 - 202 - Charlotte, N.C./United Faith Christian Academy/Missouri State

# **CAREER HIGHS**

Statistic	Value	
Points	7	at Evansville 01/18/20
Rebounds	7	vs Valparaiso 01/23/20
Assists	5	at Drake 01/26/20
Steals	3	vs Bradley 01/15/20
Blocks	1	vs Murray St. 12/03/19
FG Made	2	vs Bradley 01/15/20, vs Saint Joseph's 11/22/19
FG Attempts	5	at UNI 01/29/20, vs Bradley 01/15/20, at Evansville 01/18/20
3FG Made	2	vs Bradley 01/15/20, vs Saint Joseph's 11/22/19
3FG Attempts	4	at UNI 01/29/20, vs Bradley 01/15/20
FT Made	5	at Evansville 01/18/20
FT Attempts	5	at Evansville 01/18/20

SUPERLATIVES		
	'21-22	Career
Double-figure scoring	-	-
Double-figure rebounding	-	-
Double-double	-	-
2+ assists	1	11
Team high scoring*	-	-
Team high rebounding*	-	-
Team high assists*	-	-
-		

includes led, or shared team high \* at South Carolina



INSTAGRAM: fordcooper1\_

TWITTER: -

# 2020-21 GAME-BY-GAME

				Tot	al	3-Point	ers	Free th	rows	F	Rebo	und	5							
Opponent	Date	GS	MIN	FG-FGA	PCT	3FG-3FGA	PCT	FT-FTA	PCT	OFF	DEF	тот	AVG	PF	Α	то	BLK	STL	PTS	AVG
Allen	12/14/2021		07:24	1-1	1.000	1-1	1.000	0-0	.000	0	0	0	0.0	0	2	1	0	0	3	3.0
Totals		0	07:24	1-1	1.000	1-1	1.000	0-0	.000	0	0	0	0.0	0	2	1	0	0	3	3.0

## **Player Averages**

Games Played	Minutes/ game	Points/ game	FG Pct	3FG Pct	FT Pct	Rebounds/ game	Assists/ game	Turnovers/ game	Assist/Turnover ratio	Steals/ game	Blocks/ game
1	7.4	3.0	100.0	100.0	0.0	0.0	2.0	1.0	2.0	0.0	0.0

# PLAYER BIO

#### 2021-22

> Made season debut in blowout win vs. Allen (Dec. 14); scored first career points as a Gamecock knocking down a corner three; also had two assists in seven minutes of action

# Career Highlights

- > Spent freshman season at Missouri State where he played in 27 games with five starts
- > His 2.9 assist-to-turnover ratio in MVC games ranked third in the league (20 assists, 7 turnovers) in 2019-20

- > Son of Ruby and Ford Cooper Sr.
- > Has two sisters, Riley and Elle
- > His advice to young people is "never stop imagining" > Credits Mexico as his favorite vacation destination, and his favorite dessert is cake
- > An African American Studies major

				Field (	Goals	3-Poi	nt	F-Thr	ows	l	Rebo	und	S						Sco	ring
SEASON	TEAM	GP-GS	MIN/AVG	FG-FGA	FG%	3FG-3FGA	3FG%	FT-FTA	FT%	OFF	DEF	тот	AVG	PF-FO	Α	то	BLK	STL	PTS	AVG
2019-20	MSU	27-5	323/12.0	14-48	.292	13-35	.371	9-11	.818	2	24	26	1.0	38-1	31	21	1	14	50	1.9
2020-21	USC	1-0	2/1.6	0-0	.000	0-0	.000	0-0	.000	0	0	0	0.0	0-0	0	0	0	0	0	0.0
2021-22	USC	1-0	7/7.4	1-1	1.000	1-1	1.000	0-0	.000	0	0	0	0.0	0-0	2	1	0	0	3	3.0
TOTAL FO	R USC	2-0	9/4.5	1-1	1.000	1-1	1.000	0-0	.000	0	0	0	0.0	0-0	2	1	0	0	3	1.5
TOTA	\L	29-5	332/11.5	15-49	.306	14-36	.389	9-11	.818	2	24	26	0.9	38-1	33	22	1	14	53	1.8

# JERMAINE COUISNARD

# R-Jr. - Guard - 6-4 - 211 - East Chicago, Ind./East Chicago Central/Montverde Academy (Fla.)

#### **CAREER HIGHS**

Statistic	Value	
Points	28	at Ole Miss 02/05/20
Rebounds	7	vs Western Ky. 11/14/21
Assists	10	vs Mississippi St. 03/03/20
Steals	4	vs Florida A&M 01/02/21
Blocks	1	7 times
FG Made	9	vs Kentucky 01/15/20
FG Attempts	22	vs Kentucky 01/15/20
3FG Made	5	vs Texas A&M 01/06/21
3FG Attempts	11	vs Texas A&M 01/06/21
FT Made	9	at Mississippi St. 02/19/20, at Ole Miss 02/05/20
FT Attempts	13	at Ole Miss 02/05/20

SUPERLATIVES		
	'21-22	Career
Double-figure scoring	5	31
Double-figure rebounding	-	-
Double-double	-	-
3+ assists	4	32
Team high scoring	3	12
Team high rebounding	-	1
Team high assists	4	27

includes led, or shared team high



INSTAGRAM: thegreayjay5
TWITTER: @The\_\_Future11

## 2020-21 GAME-BY-GAME

				Tota	al	3-Pointe	ers	Free t	hrows	-	Rebo	unds	5							
Opponent	Date	GS	MIN	FG-FGA	PCT	3FG-3FGA	PCT	FT-FTA	PCT	OFF	DEF	тот	AVG	PF	Α	то	BLK	STL	PTS	AVG
USC Upstate	11/09/2021	*	25:01	5-12	.417	1-4	.250	3-3	1.000	2	4	6	6.0	0	7	4	0	0	14	14.0
vs Princeton	11/12/2021	*	29:49	7-18	.389	3-8	.375	0-0	.000	1	1	2	4.0	1	1	2	0	3	17	15.5
vs Western Ky.	11/14/2021	*	23:52	5-9	.556	3-6	.500	3-4	.750	0	7	7	5.0	1	1	9	0	0	16	15.7
UAB	11/18/2021	*	27:11	3-9	.333	1-5	.200	0-0	.000	0	2	2	4.3	2	3	6	0	3	7	13.5
Wofford	11/23/2021	*	22:58	5-8	.625	3-6	.500	1-4	.250	0	2	2	3.8	3	1	4	0	0	14	13.6
Rider	11/28/2021	*	16:25	5-9	.556	2-3	.667	1-2	.500	2	1	3	3.7	1	0	2	0	1	13	13.5
Georgetown	12/05/2021		12:28	2-7	.286	0-3	.000	0-1	.000	0	1	1	3.3	0	2	0	0	1	4	12.1
at Clemson	12/18/2021	*	24:05	1-3	.333	1-3	.333	2-2	1.000	0	1	1	3.0	2	0	2	0	0	5	11.3
Auburn	01/04/2022		16:29	3-9	.333	3-5	.600	0-0	.000	0	1	1	2.8	0	2	0	0	0	9	11.0
at Vanderbilt	01/08/2022		25:17	3-8	.375	1-4	.250	2-4	.500	1	3	4	2.9	2	4	3	1	2	9	10.8
at Tennessee	01/11/2022	*	16:29	0-2	.000	0-1	.000	1-2	.500	0	0	0	2.6	1	3	4	0	1	1	9.9
Florida	01/15/2022		17:31	2-10	.200	0-2	.000	0-1	.000	1	1	2	2.6	1	2	2	0	0	4	9.4
Totals		8	257:35	41-104	.394	18-50	.360	13-23	.565	7	24	31	2.6	14	26	38	1	11	113	9.4

**Player Averages** 

	Games Played	Minutes/ game	Points/ game	FG Pct	3FG Pct	FT Pct	Rebounds/ game	Assists/ game	Turnovers/ game	Assist/Turnover ratio	Steals/ game	Blocks/ game
Г	12	21.5	9.4	39.4	36.0	56.5	2.6	2.2	3.2	0.7	0.9	0.1

# PLAYER BIO

#### 2021-22

- > Scored nine points (all in the second half) to help lead team to 72-70 win at Vanderbilt (Jan. 8); tied for the team lead with four assists and a pair of steals
- > Hit a trio of 3s, and scored 14 points in home win vs. Wofford (Nov. 23)
- > Named to the Asheville Championship All-Tournament Team > Matched for team high with 16 points in win vs. WKU (Nov.
- > Matched for team high with 16 points in win vs. WKU (Nov. 14)
- > Game high 17 points and three steals vs. Princeton (Nov. 12) > Scored 14 points, and dished out a game high seven assists, while also collecting six rebounds in season opener vs. USC

# Upstate (Nov. 9) Career Highlights

- > As a sophomore, averaged 10.1 points, 3.0 rebounds, a team high 3.2 assists and 1.3 steals in 27.0 minutes per game
- > Saw action in 30 games with 16 starts during rookie season, averaging 12.1 points, 2.8 rebounds, a team high 3.2 assists and 0.8 steals in 26.0 minutes per game
- > Hit the buzzer beater game winner in breakout performance in home upset win over No. 10/12 Kentucky (Jan. 15, 2020), also the first start of his career
- > Tallied a career high 28 points, hitting 8-of-18 from the floor with three 3-pointers and nine makes at the foul line at Ole Miss (Feb. 5, 2020)
- > Dished out a career high 10 assists, with no turnovers, in home win over Mississippi State (March 3, 2020), becoming the first Gamecock since March 2008 to hit the double-figure assist mark > SEC All-Freshman Team (coaches)

# Personal

- > An interdisciplinary studies major
- > Son of Jermaine Couisnard and Raven Merkerson
- > Has two sisters, Maya and Kalani
- > Lists LeBron James as his favorite athlete
- > His advice to young people is to "keep working! Always have confidence and listen to your parents."
- > Began playing basketball at age six
- > Chose South Carolina because "of the great coaching staff, that could help me on the court and also off the court."

				Field G	oals	3-Poi	nt	F-Thro	ws		Rebo	unds							Sco	ring
SEASON	TEAM	GP-GS	MIN/AVG	FG-FGA	FG%	3FG-3FGA	3FG%	FT-FTA	FT%	OFF	DEF	TOT	AVG	PF-FO	Α	TO	BLK	STL	PTS	AVG
2019-20	USC	30-16	781/26.0	123-314	.392	36-124	.290	81-121	.669	22	63	85	2.8	84-3	95	66	4	23	363	12.1
2020-21	USC	17-14	460/27.0	58-192	.302	26-90	.289	29-50	.580	13	38	51	3.0	33-0	54	44	2	22	171	10.1
2021-22	USC	12-8	258/21.5	41-104	.394	18-50	.360	13-23	.565	7	24	31	2.6	14-0	26	38	1	11	113	9.4
TOT	AL	59-38	1498/25.4	222-610	.364	80-264	.303	123-194	.634	42	125	167	2.8	131-3	175	148	7	56	647	11.0


# JOSH GRAY

# So. - Forward - 7-0 - 255 - Brooklyn, N.Y./Putnam Science Academy/LSU

CAREER HIGHS		
Statistic	Value	
Points	9	vs Georgetown 12/05/21
Rebounds	8	vs USC Upstate 11/09/21
Assists	2	vs USC Upstate 11/09/21, vs Wofford 11/23/21
Steals	2	at Coastal Carolina 12/01/21
Blocks	3	vs Rider 11/28/21
FG Made	4	vs USC Upstate 11/09/21
FG Attempts	7	vs USC Upstate 11/09/21, vs Army West Point 12/22/21
3FG Attempts	1	vs Western Ky. 11/14/21
FT Made	3	vs Georgetown 12/05/21
FT Attempts	6	vs Georgetown 12/05/21

SUPERLATIVES		
	'21-22	Career
Double-figure scoring	-	_
Double-figure rebounding	-	-
Double-double	-	-
2+ blocks	1	1
Team high scoring*	-	-
Team high rebounding*	1	1
Team high blocks*	3	3

includes led, or shared team high \* at South Carolina



INSTAGRAM: joshgrayofficial TWITTER: @NWNBJosh

# 2020-21 GAME-BY-GAME

				Tot	al	3-Point	ers	Free th	irows	ı	Rebo	unds	5							
Opponent	Date	GS	MIN	FG-FGA	PCT	3FG-3FGA	PCT	FT-FTA	PCT	OFF	DEF	тот	AVG	PF	Α	то	BLK	STL	PTS	AVG
USC Upstate	11/09/2021	*	25:51	4-7	.571	0-0	.000	0-2	.000	1	7	8	8.0	3	2	1	0	1	8	8.0
vs Princeton	11/12/2021	*	21:45	1-2	.500	0-0	.000	0-0	.000	3	4	7	7.5	4	1	1	1	1	2	5.0
vs Western Ky.	11/14/2021	*	14:22	1-4	.250	0-1	.000	2-2	1.000	3	1	4	6.3	1	1	1	1	0	4	4.7
UAB	11/18/2021		12:14	1-2	.500	0-0	.000	0-0	.000	1	4	5	6.0	1	0	0	0	1	2	4.0
Wofford	11/23/2021		14:25	0-1	.000	0-0	.000	0-0	.000	0	1	1	5.0	3	2	0	0	0	0	3.2
Rider	11/28/2021		12:54	0-0	.000	0-0	.000	0-0	.000	0	4	4	4.8	2	0	0	3	0	0	2.7
at Coastal Carolina	12/01/2021		10:05	1-4	.250	0-0	.000	0-0	.000	2	2	4	4.7	2	0	1	0	2	2	2.6
Georgetown	12/05/2021		12:43	3-3	1.000	0-0	.000	3-6	.500	2	2	4	4.6	0	0	1	1	0	9	3.4
vs Florida St.	12/12/2021		09:50	1-1	1.000	0-0	.000	1-2	.500	0	0	0	4.1	2	0	1	0	0	3	3.3
Allen	12/14/2021		13:02	2-4	.500	0-0	.000	0-0	.000	3	4	7	4.4	0	1	0	1	0	4	3.4
Army West Point	12/22/2021		08:15	3-7	.429	0-0	.000	1-1	1.000	4	1	5	4.5	2	0	0	0	0	7	3.7
Auburn	01/04/2022		10:36	0-2	.000	0-0	.000	0-1	.000	1	1	2	4.3	2	0	1	0	0	0	3.4
at Vanderbilt	01/08/2022		10:48	2-2	1.000	0-0	.000	1-1	1.000	0	1	1	4.0	2	0	2	1	1	5	3.5
at Tennessee	01/11/2022		09:53	0-0	.000	0-0	.000	0-1	.000	1	1	2	3.9	2	0	0	0	0	0	3.3
Florida	01/15/2022		10:29	1-1	1.000	0-0	.000	0-0	.000	0	0	0	3.6	1	0	0	0	1	2	3.2
Totals		3	197:13	20-40	.500	0-1	.000	8-16	.500	21	33	54	3.6	27	7	9	8	7	48	3.2

**Player Averages** 

	Games Played	Minutes/ game	Points/ game	FG Pct	3FG Pct	FT Pct	Rebounds/ game	Assists/ game	Turnovers/ game	Assist/Turnover ratio	Steals/ game	Blocks/ game
ſ	15	13.1	3.2	50.0	0.0	50.0	3.6	0.5	0.6	0.8	0.5	0.5

# PLAYER BIO

#### 2021-22

- > Had seven points and five rebounds in just eight minutes of action in rout of Army (Dec. 22)
- > Perfect 3-of-3 from the floor in win vs. Georgetown (Dec. 5), finishing with a career high nine points

  > Dished out two assists in win vs. Wofford (Nov. 23)
- > Scored eight points and was one of three to collect a team high eight rebounds in season opener vs. USC Upstate (Nov. 9)

# Career Highlights

- > Played freshman season at LSU where he averaged 0.8 points and
- 1.2 rebounds in 10 games played
- > Prior to college career, spent a season at Putnam Science Academy (Connecticut) helping his team capture the co-National Prep Championship and a 36-4 overall record

# Personal

- > Son of Mr. and Mrs. Gray
- > Is the youngest of three siblings
- > Lists Giannis Antetokounmpo as his favorite professional basket-
- > His favorite dessert is cheesecake, and his favorite vacation spot is France
- > A mass communications major

				Field G	oals	3-Poi	nt	F-Thr	ows		Rebo	und	s						Scor	ing
SEASON	TEAM	GP-GS	MIN/AVG	FG-FGA	FG%	3FG-3FGA	3FG%	FT-FTA	FT%	OFF	DEF	тот	AVG	PF-FO	Α	то	BLK	STL	PTS A	AVG
2020-21	LSU	10-0	33/3.3	3-6	.500	0-0	.000	2-7	.286	5	7	12	1.2	7-0	0	2	1	0	8	8.0
2021-22	USC	15-3	197/13.1	20-40	.500	0-1	.000	8-16	.500	21	33	54	3.6	27-0	7	9	8	7	48	3.2
TOTAL FO	R USC	15-3	197/13.1	20-40	.500	0-1	.000	8-16	.500	21	33	54	3.6	27-0	7	9	8	7	48	3.2
TOTA	<b>AL</b>	25-3	231/9.2	23-46	.500	0-1	.000	10-23	.435	26	40	66	2.6	34-0	7	11	9	7	56	2.2

# 13 MIKE GREEN

# Jr. - Guard - 6-2 - 190 - Myrtle Beach, S.C./Christian Academy of Myrtle Beach

# **CAREER HIGHS**

Statistic	Value	
Points	11	vs Allen 12/14/21
Rebounds	2	vs Texas A&M 02/08/20
Assists	1	vs Vanderbilt 01/25/20
Steals	2	vs Cleveland St. 11/15/19, vs Georgia 01/27/21
Blocks	1	vs Army West Point 12/22/21
FG Made	4	vs Allen 12/14/21
FG Attempts	6	vs Allen 12/14/21
3FG Made	3	vs Allen 12/14/21
3FG Attempts	5	vs Allen 12/14/21
FT Made	1	vs Cleveland St. 11/15/19
FT Attempts	1	vs Cleveland St. 11/15/19

	'21-22	Career
D 11 C :	1	Carcer
Double-figure scoring	1	1
Double-figure rebounding	-	-
Double-double	-	-
2+ assists	-	-
Team high scoring	-	-
Team high rebounding	-	-
Team high blocks	-	-

includes led, or shared team high



**INSTAGRAM:** themikegreen **TWITTER:** @TheMikeGreen\_

# 2020-21 GAME-BY-GAME

				Tota	al	3-Pointe	ers	Free th	rows	- 1	Rebo	unds	;							
Opponent	Date	GS	MIN	FG-FGA	PCT	3FG-3FGA	PCT	FT-FTA	PCT	OFF	DEF	тот	AVG	PF	Α	то	BLK	STL	PTS	AVG
at Coastal Carolina	12/01/2021		03:56	0-1	.000	0-1	.000	0-0	.000	0	0	0	0.0	0	0	0	0	0	0	0.0
Georgetown	12/05/2021		00:40	0-0	.000	0-0	.000	0-0	.000	0	0	0	0.0	0	0	0	0	0	0	0.0
Allen	12/14/2021		07:24	4-6	.667	3-5	.600	0-0	.000	0	1	1	0.3	1	0	0	0	1	11	3.7
Army West Point	12/22/2021		04:52	0-1	.000	0-0	.000	0-0	.000	0	0	0	0.3	0	0	0	1	0	0	2.8
Totals		0	16:52	4-8	.500	3-6	.500	0-0	.000	0	1	1	0.3	1	0	0	1	1	11	2.8

Player Averages

riayei <i>F</i>	werayes										
Games Played	Minutes/ game	Points/ game	FG Pct	3FG Pct	FT Pct	Rebounds/ game	Assists/ game	Turnovers/ game	Assist/Turnover ratio	Steals/ game	Blocks/ game
4	4.2	2.8	50.0	50.0	0.0	0.3	0.0	0.0	0.0	0.3	0.3

# PLAYER BIO

#### 2021-22

- > Scored career-high 11 points in blowout win vs. Allen (Dec. 14)
- ; went 4-for-6 from the field and 3-for-5 from behind the arc
- > Saw first action of the season at Coastal Carolina (Dec. 1)

# Career Highlights

- > Saw action in five games as a sophomore, collecting two steals vs. Georgia (Jan. 27)
- > Hit a stepback 3 late in a win vs. Vanderbilt (Jan. 25, 2020) for his first career points in an SEC game
- > Scored first college points on a lay-up and free throw in home win over Cleveland State (Nov. 15, 2019)

# Personal

- > Scored over 2,000 points during prep career, while also pulling down over 600 rebounds and dishing out over 500 assists
- > Named South Carolina Independent Schools Association 2018-
- 19 AA All-State by the High School Sports Report
- > Played varsity as an eighth grader, averaging 15 points per game
- > A finance major
- > Son of Mike and Emily Green
- > Has a brother, Jack, and a sister, Anna-Kate
- > Also played soccer and tennis growing up

				Field G	ioals	3-Poi	nt	F-Th	ows		Rebo	und	s						Sco	ring
<b>SEASON</b>	TEAM	GP-GS	MIN/AVG	FG-FGA	FG%	3FG-3FGA	3FG%	FT-FTA	FT%	OFF	DEF	тот	AVG	PF-FO	Α	то	BLK	STL	PTS	AVG
2019-20	USC	8-0	15/1.8	3-6	.500	2-4	.500	1-1	1.000	1	2	3	0.4	1-0	1	1	0	2	9	1.1
2020-21	USC	5-0	16/3.1	0-6	.000	0-3	.000	0-0	.000	0	0	0	0.0	0-0	0	3	0	2	0	0.0
2021-22	USC	4-0	17/4.2	4-8	.500	3-6	.500	0-0	.000	0	1	1	0.3	1-0	0	0	1	1	11	2.8
TOT	AL	17-0	47/2.8	7-20	.350	5-13	.385	1-1	1.000	1	3	4	0.2	2-0	1	4	1	5	20	1.2


# 15 WILDENS LEVEQUE

# Jr. - Forward - 6-10 - 255 - Brockton, Mass./Gould Academy

CAREER HIGHS		
Julijuc	vuiuc	
Points	8	vs Allen 12/14/21
Rebounds	8	vs USC Upstate 11/09/21
Assists	2	vs Florida A&M 01/02/21
Steals	1	at Clemson 12/18/21
Blocks	2	vs Army West Point 12/22/21
FG Made	3	vs Allen 12/14/21, at Clemson 12/18/21
FG Attempts	6	vs Allen 12/14/21, at Clemson 12/18/21
3FG Made	1	vs Florida A&M 01/02/21
3FG Attempts	2	at Clemson 12/18/21, vs Army West Point 12/22/21
FT Made	2	vs Allen 12/14/21
FT 444		Florida ACM 01/02/01 Allen 12/14/01

SUPERLATIVES		
	'21-22	Career
Double-figure scoring	8	23
Double-figure rebounding	2	4
Double-double	1	1
2+ blocks	4	10
Team high scoring	3	3
Team high rebounding	4	7
Team high blocks	3	11

includes led, or shared team high



**INSTAGRAM:** w15dens **TWITTER:** @WildensLeveque

## 2020-21 GAME-BY-GAME

				Tot	al	3-Point	ers	Free ti	hrows	Rebounds										
Opponent	Date	GS	MIN	FG-FGA	PCT	3FG-3FGA	PCT	FT-FTA	PCT	OFF	DEF	тот	AVG	PF	Α	то	BLK	STL	PTS	AVG
USC Upstate	11/09/2021	*	27:06	4-8	.500	0-0	.000	6-10	.600	5	3	8	8.0	3	0	0	2	2	14	14.0
vs Princeton	11/12/2021	*	32:09	6-6	1.000	0-0	.000	0-3	.000	4	6	10	9.0	3	1	2	0	0	12	13.0
vs Western Ky.	11/14/2021	*	26:16	4-4	1.000	0-0	.000	0-2	.000	4	7	11	9.7	4	1	1	0	3	8	11.3
UAB	11/18/2021	*	26:24	3-8	.375	0-0	.000	7-8	.875	2	5	7	9.0	1	0	1	1	1	13	11.8
Wofford	11/23/2021	*	21:02	3-3	1.000	0-0	.000	0-0	.000	1	1	2	7.6	4	1	0	1	0	6	10.6
Rider	11/28/2021	*	27:06	4-8	.500	0-0	.000	1-3	.333	3	3	6	7.3	3	0	0	2	0	9	10.3
at Coastal Carolina	12/01/2021	*	17:29	3-5	.600	0-0	.000	1-2	.500	4	2	6	7.1	2	1	0	0	0	7	9.9
Georgetown	12/05/2021	*	21:18	6-8	.750	0-0	.000	2-2	1.000	2	2	4	6.8	3	0	1	0	2	14	10.4
vs Florida St.	12/12/2021	*	19:46	3-3	1.000	0-0	.000	4-6	.667	3	2	5	6.6	4	1	1	0	0	10	10.3
Allen	12/14/2021	*	10:50	5-6	.833	0-0	.000	2-3	.667	2	1	3	6.2	1	0	0	1	1	12	10.5
Auburn	01/04/2022	*	26:52	5-5	1.000	0-0	.000	1-2	.500	2	5	7	6.3	3	1	2	2	1	11	10.5
at Vanderbilt	01/08/2022	*	28:32	4-6	.667	0-0	.000	2-2	1.000	1	2	3	6.0	5	1	0	1	0	10	10.5
at Tennessee	01/11/2022	*	23:51	0-3	.000	0-0	.000	0-0	.000	2	3	5	5.9	2	0	3	3	1	0	9.7
Florida	01/15/2022	*	16:14	2-6	.333	0-0	.000	3-4	.750	2	2	4	5.8	4	0	0	1	2	7	9.5
Totals		14	324:54	52-79	.658	0-0	.000	29-47	.617	37	44	81	5.8	42	7	11	14	13	133	9.5

Player Averages

- 3												
	Games Played	Minutes/ game	Points/ game	FG Pct	3FG Pct	FT Pct	Rebounds/ game	Assists/ game	Turnovers/ game	Assist/Turnover ratio	Steals/ game	Blocks/ game
	1.4	22.2	0.5	65.9	0.0	61.7	5.0	0.5	0.8	0.6	0.0	1.0

# PLAYER BIO

#### 2021-22

- > Had 10 points, his fifth straight game in double figures, in 72-70 win at Vanderbilt (Jan. 8)
- > Was 5-for-5 from the field and scored 11 points with seven rebounds vs. No. 9/9 Auburn (Jan. 4)
- > Led team with 12 points in just 11 minutes of action in blowout win vs. Allen (Dec. 14)
- > Scored a team high 14 points, and colleted two steals in win vs. Georgetown (Dec. 5)
- > Went 10-of-10 from the field in two games at Asheville Championship; scored eight points with a career high 11 rebounds in win vs. WKU (Nov. 14)
- > First career double-double with 12 points and 10 rebounds vs. Princeton (Nov. 12); was 6-of-6 from the field vs. the Tigers
- > Matched career high with 14 points, along with eight rebounds, two steals and two blocks in season opener vs. USC Upstate (Nov. 9)

# Career Highlights

- > As a sophomore, saw action in all 21 games with 15 starts on the year; hit 58.4 percent (52-89) of his attempts from the field
- > Scored a career high 14 points vs. Ole Miss (March 11) in SEC Tournament play
- > Saw action in 30 games, averaging 2.4 points, 2.6 rebounds and 0.5 blocks in 9.8 minutes per contest as a freshman

# Personal

- > A psychology major
- > Son of Wildens and Carline Leveque
- > Has two sisters, Wildnese and Karyna
- > Cousin of Nerlens Noel, who played college basketball at Kentucky, and is currently a member of the New York Knicks
- > Lists LeBron James as his favorite NBA player, and the Miami Heat as his favorite NBA team
- > Chose South Carolina because "of the culture and passion, and Frank."
- > Averaged 14 points, 13 rebounds and two blocks per game as a junior at Gould Academy, earning NEPSAC AA Honorable Mention accolades

# **CAREER STATS**

				Field G	ioals	3-Poir	nt	F-Thr	Rebounds					Scoring						
<b>SEASON</b>	TEAM	GP-GS	MIN/AVG	FG-FGA	FG%	3FG-3FGA	3FG%	FT-FTA	FT%	OFF	DEF	TOT	AVG	PF-FO	ΑΊ	ГО	BLK	STL	PTS A	VG
2020-21	USC	3-0	23/7.7	2-7	.286	1-3	.333	1-4	.250	3	3	6	2.0	1-0	2	0	1	0	6 2	2.0
2021-22	USC	5-0	53/10.6	9-21	.429	0-4	.000	2-6	.333	7	18	25	5.0	9-0	2	7	5	1	20 4	1.0
TOT	AL	8-0	76/9.5	11-28	.393	1-7	.143	3-10	.300	10	21	31	3.9	10-0	4	7	6	1	26 3	.3

29

# 14 BRANDON MARTIN

# Sr. - Forward - 6-5 - 232 - Miami, Fla./Cardinal Newman School/USC Upstate

#### **CAREER HIGHS**

Statistic	Value	
Points	26	at LSU 01/16/21
Rebounds	13	at Alabama 02/29/20
Assists	5	at Oklahoma St. 01/26/19, vs Auburn 01/22/19
Steals	3	7 times
Blocks	4	at LSU 01/16/21
FG Made	10	at LSU 01/16/21
FG Attempts	18	at LSU 01/16/21
3FG Made	1	16 times
3FG Attempts	3	6 times
FT Made	6	at Tennessee 02/17/21
FT Attempts	9	vs LSU 02/22/20, vs Arkansas 03/02/21

SUPERLATIVES		
	'21-22	Career
Double-figure scoring	1	12
Double-figure rebounding	1	1
Double-double	-	-
2+ blocks	-	-
Team high scoring*	-	-
Team high rebounding*	3	3*
Team high blocks*	-	-

includes led, or shared team high \* at South Carolina



INSTAGRAM: bmarttinn
TWITTER: @Kvng\_0

## 2020-21 GAME-BY-GAME

				Tot	al	3-Point	ers	Free th	rows		Rebo	und	5							
Opponent	Date	GS	MIN	FG-FGA	PCT	3FG-3FGA	PCT	FT-FTA	PCT	OFF	DEF	тот	AVG	PF	Α	то	BLK	STL	PTS	AVG
USC Upstate	11/09/2021		03:05	0-1	.000	0-0	.000	0-0	.000	0	0	0	0.0	0	0	0	0	0	0	0.0
vs Princeton	11/12/2021		01:58	0-0	.000	0-0	.000	0-0	.000	0	0	0	0.0	1	0	0	0	0	0	0.0
vs Western Ky.	11/14/2021		17:42	3-3	1.000	1-1	1.000	0-0	.000	0	3	3	1.0	1	2	1	0	2	7	2.3
UAB	11/18/2021	*	23:48	1-4	.250	0-1	.000	1-2	.500	3	5	8	2.8	0	1	1	1	0	3	2.5
Wofford	11/23/2021		09:20	0-0	.000	0-0	.000	0-0	.000	0	3	3	2.8	0	0	0	0	0	0	2.0
Rider	11/28/2021		06:03	0-0	.000	0-0	.000	0-0	.000	0	1	1	2.5	0	0	0	0	0	0	1.7
at Coastal Carolina	12/01/2021		12:14	1-4	.250	0-1	.000	0-0	.000	0	1	1	2.3	2	0	2	0	1	2	1.7
Georgetown	12/05/2021		05:46	0-3	.000	0-0	.000	0-0	.000	1	2	3	2.4	1	1	0	0	0	0	1.5
vs Florida St.	12/12/2021		02:50	0-1	.000	0-0	.000	0-0	.000	0	1	1	2.2	0	0	0	0	0	0	1.3
Allen	12/14/2021		20:48	5-8	.625	0-0	.000	0-0	.000	5	6	11	3.1	0	5	0	1	0	10	2.2
at Clemson	12/18/2021		20:13	2-3	.667	0-1	.000	0-0	.000	0	2	2	3.0	2	1	2	0	0	4	2.4
Army West Point	12/22/2021		23:58	4-5	.800	0-0	.000	0-1	.000	2	4	6	3.3	1	2	0	0	1	8	2.8
Auburn	01/04/2022		15:21	0-2	.000	0-0	.000	0-0	.000	1	0	1	3.1	1	0	2	0	0	0	2.6
at Vanderbilt	01/08/2022		17:31	0-0	.000	0-0	.000	3-4	.750	0	1	1	2.9	1	0	2	0	1	3	2.6
at Tennessee	01/11/2022		13:50	2-4	.500	0-0	.000	0-0	.000	1	0	1	2.8	0	0	1	0	0	4	2.7
Florida	01/15/2022		15:55	1-3	.333	0-1	.000	0-0	.000	2	1	3	2.8	1	2	1	0	0	2	2.7
Totals		1	210:22	19-41	.463	1-5	.200	4-7	.571	15	30	45	2.8	11	14	12	2	5	43	2.7

**Player Averages** 

Games Played	Minutes/ game	Points/ game	FG Pct	3FG Pct	FT Pct	Rebounds/ game	Assists/ game	Turnovers/ game	Assist/Turnover ratio	Steals/ game	Blocks/ game
16	13.1	2.7	46.3	20.0	57.1	2.8	0.9	0.8	1.2	0.3	0.1

# PLAYER BIO

#### 2021-22

- > Had eight points and six rebounds in rout of Army (Dec. 22)
- > Recorded first career double-double with 10 points and career-high 11 rebounds in blowout win vs. Allen (Dec. 14); also had career-high five assists in the game
- > First start as a Gamecock in win vs. UAB (Nov. 18); pulled down a team high, and matched career high, with eight rebounds versus the Blazers
- > Played key role in Gamecock win over WKU (Nov. 14), playing solid defense, and also scoring seven points, including a 3-points; also three rebounds, 2 assists and two steals in 18 minutes of action
- > Saw action in season opener vs. USC Upstate (Nov. 9)

# Career Highlights

- > Prior to joining the Gamecocks, played three seasons at USC Upstate, averaging 5.3 points and 2.4 rebounds in 56 career games for the Spartans
- > Junior season with the Spartans was cut short due to injuries
- > Scored a career best 23 points behind nine made field goals vs. VMI (Dec. 29, 2019) during sophomore campaign
- > Began college career with a six-point performance vs. South Carolina (Nov. 6, 2018) at Colonial Life Arena, while also blocking one shot and collecting a steal in the matchup
- > Played high school basketball at Cardinal Newman School in Columbia, earning all-state and all-region honors during prep career
- > A member of the 500-rebound club at Cardinal Newman
- > Averaged 14 points and 10 rebounds per game during senior season
- > Spent a post-grad year at St. Thomas More School (Connecticut)

# Personal

- > Son of Frank, and stepmother, Anya, Martin and mother, Kimberly Hicks
- > Has three brothers, Kameron, Justin and Christian, and two sisters, Amalia and Ariel
- > Father, Frank, is the head men's basketball coach for the Gamecocks
- > Mother, Kimberly, played college basketball at FAU, and then played professionally in Venezuela, Israel and Germany
- > His advice to young people is "keep working hard and don't let anyone tell you that you can't do things!"
- > Lists Kevin Durant, Steph Curry and Lebron James as his favorite professional basketball players

# **CAREER STATS**

# **BRYANT.** Kevshawn

DIVIAN	, ,	- y Sila	VV 1 1																	
		Field Goals 3-Point F-Throws Rebounds							Scoring											
SEASON	TEAM	GP-GS	MIN/AVG	FG-FGA	FG%	3FG-3FGA	3FG%	FT-FTA	FT%	OFF	DEF	TOT	AVG	PF-FO	Α	то	BLK	STL	PTS	AVG
2018-19	USC	32-26	762/23.8	119-262	.454	6-29	.207	43-75	.573	36	86	122	3.8	75-1	46	64	17	22	287	9.0
2019-20	USC	22-20	475/21.6	77-166	.464	1-15	.067	45-66	.682	28	68	96	4.4	65-1	28	42	18	18	200	9.1
2020-21	USC	18-8	485/26.9	102-211	.483	6-29	.207	49-79	.620	27	71	98	5.4	46-1	23	48	17	24	259	14.4
2021-22	USC	11-3	185/16.8	32-88	.364	3-14	.214	12-22	.545	14	18	32	2.9	27-2	5	21	14	9	79	7.2
TOTA	ΔL	83-57	1906/23.0	330-727	.454	16-87	.184	149-242	.616	105	243	348	4.2	213-5	102	175	66	73	825	9.9

# TRE-VAUGHN MINOTT

# So. - Forward - 6-9 - 270 - Montreal, Quebec, Canada/NBA Academy Latin America

#### **CAREER HIGHS**

Statistic	Value	
Points	8	vs Army West Point 12/22/21
Rebounds	6	vs Arkansas 03/02/21, at Clemson 12/18/21
Steals	1	vs Florida St. 12/12/21, at Tennessee 01/11/22
Blocks	3	at Clemson 12/18/21
FG Made	4	vs Army West Point 12/22/21
FG Attempts	4	4 times
FT Made	2	vs Allen 12/14/21
FT Attemnts	2	4 times

SUPERLATIVES		
	'21-22	Career
Double-figure scoring	-	_
Double-figure rebounding	-	-
Double-double	-	-
2+ blocks	1	1
Team high scoring	-	-
Team high rebounding	-	-
Team high blocks	1	2

includes led, or shared team high



INSTAGRAM: 4\_realtv
TWITTER: @4\_realtv

## 2020-21 GAME-BY-GAME

				Tot	al	3-Pointe	ers	Free ti	nrows	ı	Rebo	unds	5							
Opponent	Date	GS	MIN	FG-FGA	PCT	3FG-3FGA	PCT	FT-FTA	PCT	OFF	DEF	тот	AVG	PF	Α	то	BLK	STL	PTS	AVG
USC Upstate	11/09/2021		04:19	0-0	.000	0-0	.000	0-0	.000	1	0	1	1.0	0	0	1	0	0	0	0.0
vs Western Ky.	11/14/2021		09:10	1-1	1.000	0-0	.000	0-0	.000	1	0	1	1.0	1	0	0	0	0	2	1.0
at Coastal Carolina	12/01/2021		05:53	0-0	.000	0-0	.000	0-0	.000	0	1	1	1.0	0	0	0	0	0	0	0.7
Georgetown	12/05/2021		05:27	2-3	.667	0-0	.000	0-0	.000	3	0	3	1.5	2	0	1	0	0	4	1.5
vs Florida St.	12/12/2021		10:16	0-1	.000	0-0	.000	0-2	.000	0	2	2	1.6	2	0	2	0	1	0	1.2
Allen	12/14/2021		10:47	2-3	.667	0-0	.000	2-2	1.000	2	3	5	2.2	2	0	0	0	0	6	2.0
at Clemson	12/18/2021	*	13:21	0-0	.000	0-0	.000	0-1	.000	1	5	6	2.7	4	0	2	3	0	0	1.7
Army West Point	12/22/2021	*	14:19	4-4	1.000	0-0	.000	0-1	.000	0	2	2	2.6	2	0	2	1	0	8	2.5
Auburn	01/04/2022		02:32	0-0	.000	0-0	.000	0-0	.000	0	0	0	2.3	2	0	1	0	0	0	2.2
at Tennessee	01/11/2022		01:41	0-0	.000	0-0	.000	0-2	.000	0	0	0	2.1	1	0	0	0	1	0	2.0
Totals		2	77:45	9-12	.750	0-0	.000	2-8	.250	8	13	21	2.1	16	0	9	4	2	20	2.0

**Player Averages** 

1	riayei A	werages										
	Games Plaved	Minutes/ game	Points/ game	FG Pct	3FG Pct	FT Pct	Rebounds/ game	Assists/ game	Turnovers/ game	Assist/Turnover ratio	Steals/ game	Blocks/ game
ų	.,	J	3.						<b>J</b>		<u> </u>	
- [	10	7.8	2.0	75.0	0.0	25.0	2.1	0.0	0.9	0.0	0.2	0.4

# PLAYER BIO

#### 2021-22

- > Had career high eight points in rout of Army (Dec. 22)
- > Tied for the team lead with three blocks at Clemson (Dec. 18)
- > Matched career high with six points in blowout win vs. Allen (Dec. 14); also had five rebounds
- > Posted a season high four points in win vs. Georgetown (Dec. 5)
- > Posted two points with one rebound in win vs. WKU (Nov. 14)
- > Saw action vs. USC Upstate (Nov. 9) in season opener, collecting one rebound

# Career Highlights

- > Saw action in eight games, with three starts on the year after joining the Gamecocks in January
- > Averaged 2.5 points and 2.4 rebounds in 9.1 minutes per game during rookie season
- > Prior to joining the Gamecocks, was at the NBA Academy Latin America in Mexico City since Sept. 2019

# Personal

- > Son of Michelle Minott
- > Has one sister, Ann-Marie Wright
- > His advice to young people is: "Keep working. Your time will come and neveral feel discouraged. Someone is out there watching you and they'll find you in time, just keep working and keep a positive spirit."
- > Can play seven instruments: piano, drums, bass guitar, acoustic guitar, trumpet, tenor saxophone and the flute
- > Wears jersey number four because it is the number of his birth month of April
- > His favorite professional basketball player is LeBron James
- > Began playing basketball at age seven
- > Chose South Carolina because "I felt it was the perfect fit for the way I play."
- > A sport and entertainment management major

				Field G	ioals	3-Poir	nt	F-Thr	ows	I	Rebo	unds	5						Sco	ring
SEASON	TEAM	GP-GS	MIN/AVG	FG-FGA	FG%	3FG-3FGA	3FG%	FT-FTA	FT%	OFF	DEF	TOT	AVG	PF-FO	Α	то	BLK	STL	PTS	AVG
2020-21	USC	8-3	73/9.1	10-18	.556	0-0	.000	0-2	.000	8	11	19	2.4	9-0	0	3	4	0	20	2.5
2021-22	USC	10-2	78/7.8	9-12	.750	0-0	.000	2-8	.250	8	13	21	2.1	16-0	0	9	4	2	20	2.0
TOT	4L	18-5	151/8.4	19-30	.633	0-0	.000	2-10	.200	16	24	40	2.2	25-0	0	12	8	2	40	2.2

# O JAMES REESE V

# Gr. - Guard - 6-4 - 170 - Eastover, S.C./AC Flora/Buffalo/Odessa/North Texas

#### **CAREER HIGHS**

Statistic	Value	
Points	21	at Marshall 02/26/21, vs Mississippi Val. 11/26/20
Rebounds	9	vs Western Ky. 03/13/21
Assists	6	vs Central Penn 12/09/17
Steals	4	at UTSA 01/09/21, vs Western Ky. 11/14/21
Blocks	2	vs St. Bonaventure 12/02/17, at VCU 11/08/19
FG Made	8	at Marshall 02/26/21, vs Mississippi Val. 11/26/20
FG Attempts	15	vs Villanova 03/21/21
3FG Made	5	vs Mississippi Val. 11/26/20
3FG Attempts	10	vs Villanova 03/21/21
FT Made	5	vs Central Penn 12/09/17, vs Robert Morris 12/16/17
FT Attempts	6	vs Central Penn 12/09/17, vs UTEP 01/15/21

SUPERLATIVES		
	'21-22	Career
Double-figure scoring	7	43
Double-figure rebounding	-	-
Double-double	-	-
2+ assists	7	25
2 + steals	4	26
Team high scoring*	2	2
Team high rebounding*	-	-
Team high steals*	3	3

includes led, or shared team high \* at South Carolina



INSTAGRAM: jamesreese\_
TWITTER: @2kreesee

## 2020-21 GAME-BY-GAME

				Total 3-Poir			ers	Free th	hrows	ı	Rebo	und	5							
Opponent	Date	GS	MIN	FG-FGA	PCT	3FG-3FGA	PCT	FT-FTA	PCT	OFF	DEF	тот	AVG	PF	Α	то	BLK	STL	PTS	AVG
USC Upstate	11/09/2021	*	27:39	4-9	.444	1-3	.333	0-0	.000	0	1	1	1.0	1	0	2	0	2	9	9.0
vs Princeton	11/12/2021	*	31:48	2-12	.167	1-5	.200	0-0	.000	1	2	3	2.0	2	3	2	0	1	5	7.0
vs Western Ky.	11/14/2021	*	35:41	5-11	.455	4-9	.444	0-0	.000	1	2	3	2.3	1	3	0	0	4	14	9.3
UAB	11/18/2021	*	30:18	5-8	.625	4-5	.800	0-0	.000	0	2	2	2.3	4	3	3	0	1	14	10.5
Wofford	11/23/2021	*	30:40	5-10	.500	3-5	.600	2-2	1.000	0	3	3	2.4	3	4	1	0	1	15	11.4
Rider	11/28/2021	*	22:08	1-4	.250	0-2	.000	0-0	.000	2	2	4	2.7	1	2	2	0	2	2	9.8
at Coastal Carolina	12/01/2021	*	22:24	1-5	.200	1-4	.250	0-0	.000	0	2	2	2.6	2	0	0	0	0	3	8.9
Georgetown	12/05/2021	*	31:37	5-13	.385	1-5	.200	0-0	.000	1	1	2	2.5	0	3	1	0	1	11	9.1
vs Florida St.	12/12/2021	*	18:08	5-9	.556	3-4	.750	0-0	.000	0	1	1	2.3	3	0	1	0	1	13	9.6
Allen	12/14/2021	*	16:16	3-8	.375	3-8	.375	0-0	.000	0	4	4	2.5	1	2	1	0	0	9	9.5
Auburn	01/04/2022	*	34:37	2-9	.222	2-7	.286	3-4	.750	0	5	5	2.7	3	3	1	0	2	9	9.5
at Vanderbilt	01/08/2022	*	30:42	5-11	.455	1-6	.167	2-3	.667	0	2	2	2.7	1	0	1	1	0	13	9.8
at Tennessee	01/11/2022	*	27:26	6-11	.545	3-6	.500	0-0	.000	0	5	5	2.8	2	0	3	0	1	15	10.2
Florida	01/15/2022	*	30:15	3-10	.300	2-7	.286	0-0	.000	1	2	3	2.9	3	2	1	0	1	8	10.0
Totals		14	389:39	52-130	.400	29-76	.382	7-9	.778	6	34	40	2.9	27	25	19	1	17	140	10.0

Player Averages

- 1	. luye. r	tre. ages										
	Games Played	Minutes/ game	Points/ game	FG Pct	3FG Pct	FT Pct	Rebounds/ game	Assists/ game	Turnovers/ game	Assist/Turnover ratio	Steals/ game	Blocks/ game
ı	14	27.8	10.0	40.0	20.2	77.0	2.0	1.0	1.4	1.0	1.0	0.1
					38.7							1 () [

# PLAYER BIO

#### 2021-22

- > Led the team with 13 points in 72-70 road win at Vanderbilt (Jan. 8) > Crucial in come-back win over Florida State (Dec. 12); scored
- 13 points all in the second half and hit a trio of 3s in the win > Scored 15, and dished out a team high four assists in win vs. Wofford (Nov. 23)
- > Season high 14 points, behind four makes from 3-point range, in win vs. WKU (Nov. 14); also matched career high with four steals
- > Scored nine points with two steals in season opener vs. USC Upstate (Nov. 9)
- > In exhibition vs. Benedict (Nov. 4), was 9-of-11 from the field, including a trio of 3s, en route to game high 21 points

# Career Highlights

- > Prior to time at South Carolina, spent freshman season at Buffalo (2017-18), before playing the 2018-19 season at Odessa College, and the 2019-20 and 2020-21 campaigns at North Texas
- > At Buffalo, saw action in 24 contests, averaging 2.5 points per game; the Bulls advanced to the second round of the NCAA Tournament and upset Arizona in the first round that season
- > At Odessa, averaged 16 points per game en route to NJCAA All-American Third-Team honors
- > Led Odessa to the national tournament, where it earned the No. 6 overall seed; made 80 3-pointers at a 42 percent average
- > At North Texas, started all 59 games he played in, averaging 9.7 points per game
- > Helped the Mean Green claim the C-USA Championship and reach the second round of the 2021 NCAA Tournament, scoring 13 points, with two assists and three steals in the NCAA firstround overtime win over Purdue
- > Also helped North Texas earn the 2020 C-USA Regular Season championship

# Personal

- > Son of James Reese and Shavonda Patterson
- > Has two sisters, LaRhonda and JaMia
- > Lists his favorite professional basketball player is Lebron James
- > His advice to young people is "keep working for what you want, it'll come in due time."
- > Lists his favorite vacation destination as Dubai, and his favorite dessert is banana pudding
- > Chose South Carolina because "it's home for me!"
- > An African American studies major

				Field G	oals	3-Poi	nt	F-Thr	ows		Rebo	unds							Sco	ring
SEASON	TEAM	GP-GS	MIN/AVG	FG-FGA	FG%	3FG-3FGA	3FG%	FT-FTA	FT%	OFF	DEF	TOT	AVG	PF-FO	Α	то	BLK	STL	PTS	AVG
2017-18	UB	25-3	196/7.8	19-60	.317	8-41	.195	15-16	.938	6	16	22	0.9	33-0	17	11	4	8	61	2.4
2019-20	UNT	31-31	858/27.7	96-216	.444	53-145	.366	23-24	.958	13	81	94	3.0	62-0	21	32	5	30	268	8.6
2020-21	UNT	28-28	890/31.8	112-268	.418	57-166	.343	24-31	.774	13	106	119	4.3	59-0	39	34	5	42	305	10.9
2021-22	USC	13-13	359/27.6	49-120	.408	27-69	.391	7-9	.778	5	32	37	2.8	24-0	23	18	1	16	132	10.2
TOTAL FO	R USC	13-13	359/27.6	49-120	.408	27-69	.391	7-9	.778	5	32	37	2.8	24-0	23	18	1	16	132	10.2
TOTA	AL.	97-75	2303/23.7	276-664	.416	145-421	.344	69-80	.863	37	235	272	2.8	178-0	100	95	15	96	766	7.9

# 10 ERIK STEVENSON

# Sr. - G - 6-4 - 209 - Lacey, Wash./Timberline/Wichita State/Washington

#### **CAREER HIGHS**

Statistic	Value	
Points	29	vs Ole Miss 01/04/20
Rebounds	9	vs Appalachian St. 11/16/18, vs Tulsa 03/08/20, vs East Carolina 01/01/20
Assists	9	vs Oral Roberts 11/23/19
Steals	6	vs Princeton 11/12/21
Blocks	3	vs USC Upstate 11/09/21
FG Made	11	at UCF 02/13/20
FG Attempts	21	at UCF 02/13/20
3FG Made	6	at California 01/09/21
3FG Attempts	12	at UCF 02/13/20
FT Made	9	vs Texas Southern 11/09/19
FT Attempts	9	vs Rice 11/25/18, vs Texas Southern 11/09/19, at California 01/09/21

SUPERLATIVES		
	'21-22	Career
Double-figure scoring	8	44
Double-figure rebounding	-	-
Double-double	-	-
2+ assists	10	67
2 + steals	1	33
Team high scoring*	2	2
Team high rebounding*	4	4
Team high steals*	2	2

includes led, or shared team high \* at South Carolina



INSTAGRAM: erikstevenson10
TWITTER: @ej\_stevenson5

#### 2020-21 GAME-BY-GAME

			Tota	ıl	3-Point	ers	Free t	hrows		Rebo	und	5								
Opponent	Date	GS	MIN	FG-FGA	PCT	3FG-3FGA	PCT	FT-FTA	PCT	OFF	DEF	тот	AVG	PF	Α	то	BLK	STL	PTS	AVG
USC Upstate	11/09/2021	*	26:07	3-13	.231	1-7	.143	2-2	1.000	1	5	6	6.0	2	0	1	3	3	9	9.0
vs Princeton	11/12/2021	*	35:30	4-18	.222	0-10	.000	6-6	1.000	2	6	8	7.0	3	5	1	0	6	14	11.5
vs Western Ky.	11/14/2021	*	21:38	3-12	.250	1-8	.125	0-0	.000	1	2	3	5.7	3	1	2	2	1	7	10.0
UAB	11/18/2021	*	23:43	6-9	.667	3-5	.600	0-0	.000	1	2	3	5.0	5	0	1	1	1	15	11.3
Wofford	11/23/2021	*	32:12	9-14	.643	5-7	.714	2-2	1.000	1	5	6	5.2	1	3	3	0	2	25	14.0
Rider	11/28/2021	*	21:02	2-9	.222	2-6	.333	4-4	1.000	1	1	2	4.7	1	2	1	0	1	10	13.3
at Coastal Carolina	12/01/2021	*	25:52	3-13	.231	2-10	.200	4-4	1.000	0	2	2	4.3	2	0	2	1	0	12	13.1
Georgetown	12/05/2021	*	13:48	2-4	.500	2-3	.667	0-0	.000	0	1	1	3.9	3	4	0	0	0	6	12.3
vs Florida St.	12/12/2021	*	22:27	2-9	.222	1-4	.250	0-0	.000	3	2	5	4.0	1	4	4	0	0	5	11.4
Allen	12/14/2021	*	14:18	2-9	.222	0-5	.000	1-1	1.000	2	3	5	4.1	1	6	0	0	1	5	10.8
at Clemson	12/18/2021	*	30:08	3-12	.250	1-6	.167	3-3	1.000	2	5	7	4.4	3	1	0	0	0	10	10.7
Army West Point	12/22/2021	*	26:39	4-6	.667	1-2	.500	4-4	1.000	1	5	6	4.5	2	5	2	1	1	13	10.9
Auburn	01/04/2022	*	35:20	9-15	.600	5-8	.625	2-2	1.000	1	4	5	4.5	3	4	3	0	1	25	12.0
at Vanderbilt	01/08/2022	*	27:22	4-7	.571	1-4	.250	0-0	.000	0	6	6	4.6	3	3	2	0	1	9	11.8
at Tennessee	01/11/2022	*	26:39	2-10	.200	1-6	.167	0-0	.000	1	5	6	4.7	2	2	3	0	1	5	11.3
Florida	01/15/2022	*	23:53	4-12	.333	2-4	.500	0-0	.000	0	2	2	4.6	1	1	2	1	2	10	11.3
Totals		16	406:37	62-172	.360	28-95	.295	28-28	1.000	17	56	73	4.6	36	41	27	9	21	180	11.3

#### **Player Averages**

Games Played	Minutes/ game	Points/ game	FG Pct	3FG Pct	FT Pct	Rebounds/ game	Assists/ game	Turnovers/ game	Assist/Turnover ratio	Steals/ game	Blocks/ game
16	25.4	11.3	36.0	29.5	100.0	4.6	2.6	1.7	1.5	1.3	0.6

# PLAYER BIO

#### 2021-22

- > Matched season high with 25 points vs. No. 9/9 Auburn; went 5-for-8 from 3; also had five rebounds and led team with four assists > Had 13 points and led the team with six rebounds and five assists in rout of Army (Dec. 22)
- > Breakout performance with 9 makes from the field, including 5 from 3-point range, en route to team high 25 points in win vs. Wofford (Nov. 23); also collected a team high six rebounds
- > Team high 15 points, behind three makes from 3-point range, in win vs. UAB (Nov. 18)

# Career Highlights

- > Prior to time at Carolina, spent freshman and sophomore campaigns at Wichita State, and junior season at Washington
- > Averaged 6.5 points, 3.7 rebounds and 2.1 assists per game during freshman season at Wichita State in 2018-19, helping his team to the semifinals of the NIT
- > Had eight double-figure scoring games as a freshman, and also ranked second on the team with 31 steals on the year
- > As a sophomore at WSU, was the team's second-leading scorer at 11.1 points per game, while he also averaged 4.7 rebounds in 24.7 minutes per game; also collected a team high 47 steals in 2019-20 > Scored in double-figures 16 times as a sophomore, with four 20-point performances
- > Tallied a career high 29 points vs. Ole Miss (Jan. 4, 2020), hitting nine field goals, including five 3-pointers in the Wichita State win
- > As a junior at Washington, saw action in all 26 games with 23 starts on the year, averaging 9.3 points and 3.6 rebounds in 26.4 minutes per game
- > Had 12 double-figure scoring games for the Huskies, and was second on the team with 37 makes from 3-point range

# Personal

- > Son of Craig and Debbie Stevenson
- > Has a sister, Rebecca, who played college basketball at Chadron State and Black Hills State
- > Father, Craig, played college basketball at the University of Puget Sound, before playing professionally overseas, and his mother, Debbie, played college basketball at Saint Martin's University
- > His advice to young people is "work ethic and mental strength will get you anywhere you want to go."
- > Chose South Carolina because "of the culture and style of play."
- > His favorite ice cream is mint chocolate chip, and his favorite vacation destinations are the beach, Hawaii or Cancun
- > An interdisciplinary studies major

				Field G	oals	3-Poi	nt	F-Thro	ows		Rebo	unds							Sco	ring
SEASON	TEAM	GP-GS	MIN/AVG	FG-FGA	FG%	3FG-3FGA	3FG%	FT-FTA	FT%	OFF	DEF	TOT	AVG	PF-FO	Α	то	BLK	STL	PTS	AVG
2018-19	WSU	37-11	812/21.9	78-240	.325	44-158	.278	41-52	.788	20	116	136	3.7	102-1	78	58	7	31	241	6.5
2019-20	WSU	31-21	766/24.7	114-302	.377	51-168	.304	65-83	.783	14	133	147	4.7	77-1	70	54	9	47	344	11.1
2020-21	UW	26-23	688/26.4	87-244	.357	37-124	.298	30-38	.789	14	80	94	3.6	67-2	55	47	7	29	241	9.3
2021-22	USC	16-16	407/25.4	62-172	.360	28-95	.295	28-28	1.000	17	56	73	4.6	36-1	41	27	9	21	180	11.3
TOTAL FO	OR USC	16-16	407/25.4	62-172	.360	28-95	.295	28-28	1.000	17	56	73	4.6	36-1	41	27	9	21	180	11.3
TOT	AL	110-71	2672/24.3	341-958	.356	160-545	.294	164-201	.816	65	385	450	4.1	282-5	244	186	32	128	1006	9.1

# 12 AJ WILSON

# Gr. - Forward - 6-7 - 234 - Laurel, Md./Elev8 Prep Academy/George Mason

#### **CAREER HIGHS**

	_	
Statistic	Value	
Points	24	vs Saint Joseph's 03/11/20
Rebounds	14	vs UMBC 12/21/19, vs New Mexico St. 11/27/19, vs Nebraska 11/26/19
Assists	4	vs James Madison 11/16/19, vs Howard 11/28/20
Steals	3	vs Massachusetts 01/22/20, vs Queens (NC) 11/26/20
Blocks	8	vs CSUN 11/18/17
FG Made	10	vs Rhode Island 01/28/20, vs Saint Joseph's 03/11/20
FG Attempts	17	vs VMI 12/21/20
3FG Made	3	vs VMI 12/21/20
3FG Attempts	5	at Davidson 01/25/20, vs VMI 12/21/20
FT Made	8	vs Loyola Maryland 11/19/19, vs Old Dominion 11/25/19
FT Attempts	12	vs Loyola Maryland 11/19/19, vs Old Dominion 11/25/19, vs Saint Joseph's 01/20/21

	'21-22	Career
Double-figure scoring	-	35
Double-figure rebounding	-	14
Double-double	-	8
2+ blocks	1	52
3+ blocks	-	34
Team high scoring*	-	-
Team high rebounding*	1	1
Team high blocks*	3	3

includes led, or shared team high \* at South Carolina



INSTAGRAM: aj12wilson
TWITTER: @Aj12Wilson

# 2020-21 GAME-BY-GAME

						3-Pointe	ers	Free t	hrows		Rebo	unds	5							
Opponent	Date	GS	MIN	FG-FGA	PCT	3FG-3FGA	PCT	FT-FTA	PCT	OFF	DEF	тот	AVG	PF	Α	то	BLK	STL	PTS	AVG
Wofford	11/23/2021	*	19:49	1-2	.500	0-1	.000	2-2	1.000	2	1	3	3.0	1	1	1	1	2	4	4.0
Rider	11/28/2021	*	15:00	1-1	1.000	0-0	.000	0-2	.000	2	1	3	3.0	4	0	0	1	0	2	3.0
at Coastal Carolina	12/01/2021	*	23:10	1-10	.100	0-0	.000	2-3	.667	6	2	8	4.7	2	2	0	1	2	4	3.3
Georgetown	12/05/2021	*	26:51	4-7	.571	1-2	.500	0-0	.000	1	2	3	4.3	4	0	0	2	1	9	4.8
vs Florida St.	12/12/2021	*	22:50	1-2	.500	0-0	.000	0-0	.000	2	4	6	4.6	2	0	0	0	0	2	4.2
Allen	12/14/2021	*	03:16	1-2	.500	0-0	.000	0-0	.000	2	0	2	4.2	0	0	0	1	0	2	3.8
Auburn	01/04/2022	*	24:39	2-6	.333	0-2	.000	0-0	.000	4	4	8	4.7	0	3	1	0	1	4	3.9
at Vanderbilt	01/08/2022	*	08:52	2-2	1.000	0-0	.000	2-2	1.000	1	2	3	4.5	4	1	0	1	1	6	4.1
at Tennessee	01/11/2022	*	06:49	0-0	.000	0-0	.000	0-0	.000	0	2	2	4.2	3	0	0	0	0	0	3.7
Totals		9	151:15	13-32	.406	1-5	.200	6-9	.667	20	18	38	4.2	20	7	2	7	7	33	3.7

Player Averages

iuyei r	verages										
Games Played	Minutes/ game	Points/ game	FG Pct	3FG Pct	FT Pct	Rebounds/ game	Assists/ game	Turnovers/ game	Assist/Turnover ratio	Steals/ game	Blocks/ game
9	16.8	3.7	40.6	20.0	66.7	4.2	0.8	0.2	3.5	0.8	0.8

# PLAYER BIO

#### 2021-22

- > Pulled down a team-best eight rebounds vs. No. 9/9 Auburn (Jan. 4)
   > Made Gamecock debut in win vs. Wofford (Nov. 23), scoring four points, with three rebounds and a block
- > Missed season opener vs. USC Upstate (Nov. 9) due to a lower back injury
- > Scored nine points with six rebounds, two blocks and two steals in exhibition win vs. Benedict (Nov. 4)

#### Career Highlights

- > Prior to time at Carolina, earned four letters at George Mason Averaged 6.8 points and 4.5 rebounds in 114 games for the Patriots
- > As a senior, became George Mason's all-time leader in blocked shots (212), and ranked No. 23 nationally with 2.29 blocks per game as a senior
- > Named to the 2021 A-10 All-Defensive Team, and was named the A-10's Most Improved Player in 2020
- > As a junior, set GMU's all-time record for blocks in a single season with  $92\,$
- > Career high of 24 points vs. Saint Joseph's (March 11, 2020), and he hit his career high of 14 rebounds three times, most recently vs. UMBC (Dec. 21, 2019)
- > Had a career high of eight blocks vs. Cal State Northridge (Nov. 18, 2017)

# Personal

- > Son of Tony and Gina Wilson
- > Has three sisters, Autumn, Tatyana and Taylore
- > Began playing basketball at the age of five
- > Following his basketball career, would like to go into coaching
- > His advice to young people is "do the right thing even when no one is watching."
- > Chose South Carolina because "the coaching staff and I had a mutual and genuine interest in each other and we had a mutual understanding that we want to win. They were up front, straight forward and honest, and that's what stuck with me the most. It was a no brainer after that."
- > Earned his bachelor of science degree in health, fitness and recreational resources with a focus of sports management from George Mason

				Field G	oals	3-Poi	nt	F-Thro	ws		Rebo	unds							Sco	ring
SEASON	TEAM	GP-GS	MIN/AVG	FG-FGA	FG%	3FG-3FGA	3FG%	FT-FTA	FT%	OFF	DEF	TOT	AVG	PF-FO	Α	TO	BLK	STL	PTS	AVG
2017-18	GMU	31-0	359/11.6	42-88	.477	4-13	.308	28-50	.560	37	53	90	2.9	58-1	3	19	34	9	116	3.7
2018-19	GMU	30-0	327/10.9	42-82	.512	0-3	.000	28-49	.571	36	42	78	2.6	48-0	3	18	38	15	112	3.7
2019-20	GMU	32-30	887/27.7	148-325	.455	14-43	.326	79-131	.603	92	145	237	7.4	77-2	33	60	92	18	389	12.2
2020-21	GMU	21-20	481/22.9	69-174	.397	5-21	.238	20-40	.500	34	70	104	5.0	44-1	17	28	48	7	163	7.8
2021-22	USC	9-9	151/16.8	13-32	.406	1-5	.200	6-9	.667	20	18	38	4.2	20-0	7	2	7	7	33	3.7
TOTAL FO	R USC	9-9	151/16.8	13-32	.406	1-5	.200	6-9	.667	20	18	38	4.2	20-0	7	2	7	7	33	3.7
TOTA	AL .	123-59	2205/17.9	314-701	.448	24-85	.282	161-279	.577	219	328	547	4.4	247-4	63	127	219	56	813	6.6

# 55 TA'QUAN WOODLEY

# Fr. - Forward - 6-8 - 280 - Camden, N.J./Camden


# **CAREER HIGHS**

Statistic	Value	
Points	8	vs USC Upstate 11/09/21
Rebounds	5	vs USC Upstate 11/09/21, at Clemson 12/18/21, vs Florida 01/15/22
Assists	2	vs Allen 12/14/21
Steals	1	6 times
Blocks	2	vs UAB 11/18/21, vs Western Ky. 11/14/21
FG Made	4	vs USC Upstate 11/09/21
FG Attempts	5	vs USC Upstate 11/09/21
FT Made	2	vs Wofford 11/23/21
FT Attempts	3	vs Wofford 11/23/21, vs Rider 11/28/21

## **SUPERLATIVES**

	'21-22
Double-figure scoring	-
Double-figure rebounding	-
Double-double	-
2+ blocks	1
Team high scoring	-
Team high rebounding	-
Team high blocks	3
-	

includes led, or shared team high



INSTAGRAM: t\_boogi
TWITTER: @T\_boogi5

## 2020-21 GAME-BY-GAME

	I to the state of					3-Pointers		Free th	rows	I	Rebo	unds	5							
Opponent	Date	GS	MIN	FG-FGA	PCT	3FG-3FGA	PCT	FT-FTA	PCT	OFF	DEF	тот	AVG	PF	Α	то	BLK	STL	PTS	AVG
USC Upstate	11/09/2021		12:24	4-5	.800	0-0	.000	0-0	.000	3	2	5	5.0	5	0	3	0	1	8	8.0
vs Princeton	11/12/2021		18:17	2-4	.500	0-0	.000	0-1	.000	3	1	4	4.5	4	0	1	1	0	4	6.0
vs Western Ky.	11/14/2021		09:02	0-1	.000	0-0	.000	1-2	.500	1	1	2	3.7	1	0	2	2	1	1	4.3
UAB	11/18/2021		14:29	0-2	.000	0-0	.000	0-0	.000	2	0	2	3.3	2	1	4	2	1	0	3.3
Wofford	11/23/2021		12:59	2-3	.667	0-0	.000	2-3	.667	1	2	3	3.2	1	1	1	1	0	6	3.8
Rider	11/28/2021		15:47	0-1	.000	0-0	.000	1-3	.333	1	1	2	3.0	2	0	1	0	0	1	3.3
at Coastal Carolina	12/01/2021		08:09	1-1	1.000	0-0	.000	0-0	.000	0	1	1	2.7	2	0	1	0	0	2	3.1
Georgetown	12/05/2021		03:28	0-0	.000	0-0	.000	0-0	.000	0	2	2	2.6	0	0	0	0	0	0	2.8
vs Florida St.	12/12/2021		10:55	1-1	1.000	0-0	.000	0-0	.000	1	3	4	2.8	1	0	0	0	0	2	2.7
Allen	12/14/2021		11:19	2-2	1.000	0-0	.000	0-0	.000	1	1	2	2.7	0	2	0	1	1	4	2.8
at Clemson	12/18/2021		10:26	0-0	.000	0-0	.000	0-0	.000	1	4	5	2.9	5	0	1	0	1	0	2.5
Army West Point	12/22/2021		15:42	2-3	.667	0-0	.000	0-0	.000	2	2	4	3.0	2	1	1	1	0	4	2.7
at Tennessee	01/11/2022		12:38	0-1	.000	0-0	.000	1-2	.500	1	3	4	3.1	1	0	0	0	0	1	2.5
Florida	01/15/2022		13:17	1-2	.500	0-0	.000	0-0	.000	4	1	5	3.2	0	1	0	0	1	2	2.5
Totals		0	168:52	15-26	.577	0-0	.000	5-11	.455	21	24	45	3.2	26	6	15	8	6	35	2.5

**Player Averages** 

Games Played	Minutes/ game	Points/ game	FG Pct	3FG Pct	FT Pct	Rebounds/ game	Assists/ game	Turnovers/ game	Assist/Turnover ratio	Steals/ game	Blocks/ game
14	12.1	2.5	57.7	0.0	45.5	3.2	0.4	1.1	0.4	0.4	0.6

# PLAYER BIO

#### 2021-22

- > Had four points and four rebounds in rout of Army (Dec. 22)
- > Blocked a team high two shots in win vs. UAB (Nov. 18)
- > Hit 4-of-5 attempts from the field, scoring eight points, along with five rebounds and a steal in season opener win vs. USC Upstate (Nov. 9)

#### Personal

- > A three-star prospect and the number four prospect in the state of New Jersey according to ESPN.com
- > Played freshman season of high school basketball at Neumann-Goretti in Philadelphia, before finishing prep career at Camden (N.J.) High School
- > As a junior, helped Camden High team to 29-1 record, including a season-ending 25-game win streak
- > Averaged 10 rebounds per game and led his team with 71 blocks during junior campaign
- > As a freshman, helped Neumann-Goretti squad capture the 2018 PIAA Class 3A state title
- > Son of Lionel and Mae Woodley
- > Has three brothers, Zomire, Stephine and Rashon
- > His advice to young people is to "stay focused, stay out of trouble and chase your dream."
- > Lists his favorite professional athlete as Serena Williams
- > Chose South Carolina because he "felt the love from the coaches, felt like I was going to be taken care of and it felt like family."
- > Major is undecided

				Field G	ioals	3-Poii	nt	F-Thr	ows	ı	Rebo	unds	5						Sco	ring
SEASON	TEAM	GP-GS	MIN/AVG	FG-FGA	FG%	3FG-3FGA	3FG%	FT-FTA	FT%	OFF	DEF	тот	AVG	PF-FO	Α	то	BLK	STL	PTS	AVG
2021-22	USC	14-0	169/12.1	15-26	.577	0-0	.000	5-11	.455	21	24	45	3.2	26-2	6	15	8	6	35	2.5
TOTA	\L	14-0	169/12.1	15-26	.577	0-0	.000	5-11	.455	21	24	45	3.2	26-2	6	15	8	6	35	2.5

# 1 JACOBI WRIGHT

# Fr. - Guard - 6-2 - 180 - Fort Mill, S.C./Legacy Early College

#### **CAREER HIGHS**

Statistic	Value	
Points	11	at Coastal Carolina 12/01/21, vs Army West Point 12/22/21
Rebounds	6	vs Georgetown 12/05/21
Assists	6	vs Georgetown 12/05/21
Steals	2	vs Army West Point 12/22/21, at Vanderbilt 01/08/22
Blocks	1	vs Florida 01/15/22
FG Made	4	at Coastal Carolina 12/01/21, vs Army West Point 12/22/21
FG Attempts	8	at Coastal Carolina 12/01/21, vs Army West Point 12/22/21
3FG Made	3	at Coastal Carolina 12/01/21
3FG Attempts	5	at Coastal Carolina 12/01/21
FT Made	2	4 times
ET Attompts		vs Coorgotown 13/0E/21

## **SUPERLATIVES**

	'21-22
Double-figure scoring	2
Double-figure rebounding	-
Double-double	-
2+ assists	8
Team high scoring	-
Team high rebounding	-
Team high assists	5

includes led, or shared team high



INSTAGRAM: \_jacobi
TWITTER: @JacobiWright

## 2020-21 GAME-BY-GAME

			Total 3-Pointers			Free tl	Rebounds													
Opponent	Date	GS	MIN	FG-FGA	PCT	3FG-3FGA	PCT	FT-FTA	PCT	OFF	DEF	тот	AVG	PF	Α	то	BLK	STL	PTS	AVG
USC Upstate	11/09/2021		12:02	1-5	.200	1-3	.333	0-0	.000	0	1	1	1.0	2	0	0	0	0	3	3.0
vs Princeton	11/12/2021		11:01	1-3	.333	0-2	.000	0-0	.000	0	0	0	0.5	3	0	0	0	1	2	2.5
vs Western Ky.	11/14/2021		14:22	0-2	.000	0-0	.000	0-0	.000	0	3	3	1.3	2	2	2	0	0	0	1.7
UAB	11/18/2021		20:01	0-4	.000	0-0	.000	0-0	.000	0	0	0	1.0	1	1	1	0	1	0	1.3
Wofford	11/23/2021		12:15	2-3	.667	0-1	.000	0-0	.000	0	1	1	1.0	3	2	1	0	0	4	1.8
Rider	11/28/2021		23:35	2-5	.400	0-3	.000	2-4	.500	0	0	0	0.8	1	4	1	0	0	6	2.5
at Coastal Carolina	12/01/2021	*	24:45	4-8	.500	3-5	.600	0-0	.000	0	4	4	1.3	3	2	4	0	1	11	3.7
Georgetown	12/05/2021	*	26:52	3-7	.429	0-2	.000	2-5	.400	0	6	6	1.9	1	6	2	0	0	8	4.3
vs Florida St.	12/12/2021	*	26:40	0-6	.000	0-2	.000	0-0	.000	0	0	0	1.7	1	1	3	0	1	0	3.8
Allen	12/14/2021	*	17:18	2-5	.400	1-3	.333	0-0	.000	0	0	0	1.5	1	2	0	0	1	5	3.9
at Clemson	12/18/2021	*	26:15	2-6	.333	1-2	.500	0-0	.000	0	3	3	1.6	2	0	2	0	0	5	4.0
Army West Point	12/22/2021	*	28:13	4-8	.500	2-4	.500	1-2	.500	0	2	2	1.7	0	4	1	0	2	11	4.6
Auburn	01/04/2022	*	13:14	2-5	.400	0-1	.000	2-2	1.000	0	1	1	1.6	3	3	3	0	1	6	4.7
at Vanderbilt	01/08/2022	*	14:43	2-4	.500	0-1	.000	0-0	.000	1	2	3	1.7	2	4	3	0	2	4	4.6
at Tennessee	01/11/2022		21:39	2-6	.333	1-3	.333	2-2	1.000	0	3	3	1.8	0	3	2	0	0	7	4.8
Florida	01/15/2022	*	22:27	2-7	.286	1-3	.333	0-0	.000	1	1	2	1.8	1	1	1	1	0	5	4.8
Totals		9	315:22	29-84	.345	10-35	.286	9-15	.600	2	27	29	1.8	26	35	26	1	10	77	4.8

## **Player Averages**

Games Played	Minutes/ game	Points/ game	FG Pct	3FG Pct	FT Pct	Rebounds/ game	Assists/ game	Turnovers/ game	Assist/Turnover ratio	Steals/ game	Blocks/ game
16	19.7	4.8	34.5	28.6	60.0	1.8	2.2	1.6	1.3	0.6	0.1

# PLAYER BIO

#### 2021-22

- > Had 11 points (tied season high) and dished out four assists in rout of Army (Dec. 22) ; was 2-for-4 from deep in the game
- > Dished out a season best and team high six assists in win vs. Georgetown (Dec. 5)
- > Scored a season high 11 points in first-career start at Coastal Carolina (Dec. 1)
- > Scored a season high six points, and dished out a team and season high four assists in win over Rider (Nov. 28)
- > Scored four points in home win vs. Wofford (Nov. 23)
- > Hit a first-half 3, and collected a rebound in season opener win vs. USC Upstate (Nov. 9)

#### Personal

- > A four star prospect according to ESPN.com and the No. 4 prospect in the state
- > Spent junior and senior seasons at Legacy Early College High School
- > Averaged 16.4 points, 3.6 rebounds, 3.7 assists and 1.2 steals per game as a senior; team captain as a senior
- > Top scoring output during senior campaign came in 32-point performance vs. Sunrise Christian Academy
- > As a junior, averaged 17.4 points, 3.7 rebounds, 5.3 assists and 1.7 steals per game
- > Spent sophomore season at Fort Mill High School, averaging 25.3 points per game
- > Son of Chris and Mikisha Wright
- > Has a sister, Kiana
- > His advice to young people is "believe in yourself, or nobody else will, everyone's journey is different."
- > Chose South Carolina because "it feels like home, the family environment. I felt like I fit the system, and I felt like the coaching staff and style fit me. I wanted to play at the highest level in the SEC."
- > Began playing basketball at the age of five
- > Lists Devin Booker as his favorite professional basketball player
- > A sport and entertainment management major

				Field Goals 3-Point F-Throws Rebounds									Sco	ring							
	SEASON	TEAM	GP-GS	MIN/AVG	FG-FGA	FG%	3FG-3FGA	3FG%	FT-FTA	FT%	OFF	DEF	тот	AVG	PF-FO	Α	то	BLK	STL	PTS	AVG
	2021-22	USC	16-9	315/19.7	29-84	.345	10-35	.286	9-15	.600	2	27	29	1.8	26-0	35	26	1	10	77	4.8
	TOTA	۸L	16-9	315/19.7	29-84	.345	10-35	.286	9-15	.600	2	27	29	1.8	26-0	35	26	1	10	77	4.8



## 2021-22 South Carolina Men's Basketball Combined Team Statistics All games

Page 1/1 as of Jan 15, 2022

**Game Records** 

Record	Overall	Home	Away	Neutral
ALL GAMES	10-6	7-2	1-3	2-1
CONFERENCE	1-3	0-2	1-1	0-0
NON-CONFERENCE	9-3	7-0	0-2	2-1

Score by Periods

Team	1st	2nd	ОТ	тот
South Carolina	553	598	0	1151
Opponents	516	565	0	1081

Team Box Score

Na	Player				Tota	I	3-Poi	nt	F-Thr	ow		Rebo	unds									
NO.	Player	GP-GS	MIN	AVG	FG-FGA	FG%	3FG-3FGA	3FG%	FT-FTA	FT%	OFF	DEF	тот	AVG	PF	DQ	Α	то	BLK	STL	PTS	AVG
10	STEVENSON, Erik	16-16	406:37	25.4	62-172	.360	28-95	.295	28-28	1.000	17	56	73	4.6	36	1	41	27	9	21	180	11.3
0	REESE V, James	14-14	389:39	27.8	52-130	.400	29-76	.382	7-9	.778	6	34	40	2.9	27	0	25	19	1	17	140	10.0
15	LEVEQUE, Wildens	14-14	324:54	23.2	52-79	.658	0-0	.000	29-47	.617	37	44	81	5.8	42	1	7	11	14	13	133	9.5
5	COUISNARD, Jermaine	12-8	257:35	21.5	41-104	.394	18-50	.360	13-23	.565	7	24	31	2.6	14	0	26	38	1	11	113	9.4
23	CARTER, Devin	15-0	262:38	17.5	42-96	.438	5-25	.200	34-51	.667	15	40	55	3.7	24	0	25	33	5	13	123	8.2
24	BRYANT, Keyshawn	11-3	184:34	16.8	32-88	.364	3-14	.214	12-22	.545	14	18	32	2.9	27	2	5	21	14	9	79	7.2
2	CARTER, JR., Chico	15-1	175:45	11.7	33-67	.493	11-22	.500	16-19	.842	0	8	8	0.5	11	0	12	14	2	6	93	6.2
1	WRIGHT, Jacobi	16-9	315:22	19.7	29-84	.345	10-35	.286	9-15	.600	2	27	29	1.8	26	0	35	26	1	10	77	4.8
21	BENSON, Ja'Von	5-0	53:13	10.6	9-21	.429	0-4	.000	2-6	.333	7	18	25	5.0	9	0	2	7	5	1	20	4.0
12	WILSON, AJ	9-9	151:15	16.8	13-32	.406	1-5	.200	6-9	.667	20	18	38	4.2	20	0	7	2	7	7	33	3.7
33	GRAY, Josh	15-3	197:13	13.1	20-40	.500	0-1	.000	8-16	.500	21	33	54	3.6	27	0	7	9	8	7	48	3.2
44	COOPER JR., Ford	1-0	07:24	7.4	1-1	1.000	1-1	1.000	0-0	.000	0	0	0	0.0	0	0	2	1	0	0	3	3.0
13	GREEN, Mike	4-0	16:52	4.2	4-8	.500	3-6	.500	0-0	.000	0	1	1	0.3	1	0	0	0	1	1	11	2.8
14	MARTIN, Brandon	16-1	210:22	13.1	19-41	.463	1-5	.200	4-7	.571	15	30	45	2.8	11	0	14	12	2	5	43	2.7
55	WOODLEY, Ta'Quan	14-0	168:52	12.1	15-26	.577	0-0	.000	5-11	.455	21	24	45	3.2	26	2	6	15	8	6	35	2.5
4	MINOTT, Tre-Vaughn	10-2	77:45	7.8	9-12	.750	0-0	.000	2-8	.250	8	13	21	2.1	16	0	0	9	4	2	20	2.0
Tea	ım										30	33	63					9				
Tot	:al	16	3200		433-1001	.433	110-339	.324	175-271	.646	220	421	641	40.1	317	6	214	253	82	129	1151	71.9
Op	ponents	16	3200		362-915	.396	113-349	.324	244-368	.663	188	379	567	35.4	279	4	197	258	60	144	1081	67.6

#### **Team Statistics**

	USC	OPF
Scoring	1151	1081
Points per game	71.9	67.6
Scoring margin	+4.4	-
Field goals-att	433-1001	362-915
Field goal pct	.433	.396
3 point fg-att	110-339	113-349
3-point FG pct	.324	.324
3-pt FG made per game	6.9	7.1
Free throws-att	175-271	244-368
Free throw pct	.646	.663
F-Throws made per game	10.9	15.3
Rebounds	641	567
Rebounds per game	40.1	35.4
Rebounding margin	+4.6	-
Assists	214	197
Assists per game	13.4	12.3
Turnovers	253	258
Turnovers per game	15.8	16.1
Turnover margin	+0.3	-
Assist/turnover ratio	0.8	0.8
Steals	129	144
Steals per game	8.1	9.0
Blocks	82	60
Blocks per game	5.1	3.8
Winning streak	0	
Home win streak	0	-
Attendance	80987	30444
Home games-Avg/Game	9-8999	4-7611
Neutral site-Avg/Game	-	3-2060

#### **Team Results**

Date	Opponent		Score	Att.
11/09/2021	USC Upstate	W	78-60	10092
11/12/2021	vs Princeton	L	62-66	2296
11/14/2021	vs Western Ky.	W	75-64	2362
11/18/2021	UAB	W	66-63	8856
11/23/2021	Wofford	W	85-74	8411
11/28/2021	Rider	W	65-58	8027
12/01/2021	at Coastal Carolina	L	56-80	2924
12/05/2021	Georgetown	W	80-67	9207
12/12/2021	vs Florida St.	W	66-65	1523
12/14/2021	Allen	W	110-51	7872
12/18/2021	at Clemson	L	56-70	6677
12/22/2021	Army West Point	W	105-75	9181
01/04/2022	Auburn	L	66-81	8528
01/08/2022	at Vanderbilt	W	72-70	5581
01/11/2022	at Tennessee	L	46-66	15262
01/15/2022	Florida	L	63-71	10813





## 2021-22 South Carolina Men's Basketball Combined Team Statistics In Conference games

Page 1/1 as of Jan 15, 2022

**Game Records** 

Record	Overall	Home	Away	Neutral
ALL GAMES	1-3	0-2	1-1	0-0
CONFERENCE	1-3	0-2	1-1	0-0
NON-CONFERENCE	0-0	0-0	0-0	0-0

**Score by Periods** 

Team	1st	2nd	ОТ	тот
South Carolina	115	132	0	247
Opponents	142	146	0	288

#### **Team Box Score**

NI -	Diaman				Tota	ıl	3-Poii	nt	F-Th	row	Rebounds											
NO.	Player	GP-GS	MIN	AVG	FG-FGA	FG%	3FG-3FGA	3FG%	FT-FTA	FT%	OFF	DEF	тот	AVG	PF	DQ	Α	то	BLK	STL	PTS	AVG
10	STEVENSON, Erik	4-4	113:13	28.3	19-44	.432	9-22	.409	2-2	1.000	2	17	19	4.8	9	0	10	10	1	5	49	12.3
0	REESE V, James	4-4	123:00	30.8	16-41	.390	8-26	.308	5-7	.714	1	14	15	3.8	9	0	5	6	1	4	45	11.3
15	LEVEQUE, Wildens	4-4	95:29	23.9	11-20	.550	0-0	.000	6-8	.750	7	12	19	4.8	14	1	2	5	7	4	28	7.0
5	COUISNARD, Jermaine	4-1	75:46	18.9	8-29	.276	4-12	.333	3-7	.429	2	5	7	1.8	4	0	11	9	1	3	23	5.8
1	WRIGHT, Jacobi	4-3	72:03	18.0	8-22	.364	2-8	.250	4-4	1.000	2	7	9	2.3	6	0	11	9	1	3	22	5.5
2	CARTER, JR., Chico	4-0	45:19	11.3	9-17	.529	2-5	.400	0-2	.000	0	1	1	0.3	3	0	2	4	1	2	20	5.0
23	CARTER, Devin	4-0	51:08	12.8	6-12	.500	2-4	.500	2-7	.286	3	5	8	2.0	7	0	3	9	0	4	16	4.0
24	BRYANT, Keyshawn	4-1	49:11	12.3	7-23	.304	0-2	.000	1-3	.333	6	4	10	2.5	10	1	0	6	0	2	15	3.8
12	WILSON, AJ	3-3	40:20	13.4	4-8	.500	0-2	.000	2-2	1.000	5	8	13	4.3	7	0	4	1	1	2	10	3.3
14	MARTIN, Brandon	4-0	62:37	15.7	3-9	.333	0-1	.000	3-4	.750	4	2	6	1.5	3	0	2	6	0	1	9	2.3
33	GRAY, Josh	4-0	41:46	10.4	3-5	.600	0-0	.000	1-3	.333	2	3	5	1.3	7	0	0	3	1	2	7	1.8
55	WOODLEY, Ta'Quan	2-0	25:55	13.0	1-3	.333	0-0	.000	1-2	.500	5	4	9	4.5	1	0	1	0	0	1	3	1.5
4	MINOTT, Tre-Vaughn	2-0	04:13	2.1	0-0	.000	0-0	.000	0-2	.000	0	0	0	0.0	3	0	0	1	0	1	0	0.0
Tea	m										10	7	17					5				
Tot	al	4	800		95-233	.408	27-82	.329	30-53	.566	49	89	138	34.5	83	2	51	74	14	34	247	61.8
Op	ponents	4	800		98-206	.476	28-79	.354	64-99	.646	38	97	135	33.8	63	1	59	65	26	41	288	72.0

#### **Team Statistics**

	USC	OPI
Scoring	247	288
Points per game	61.8	72.0
Scoring margin	-10.3	-
Field goals-att	95-233	98-206
Field goal pct	.408	.476
3 point fg-att	27-82	28-79
3-point FG pct	.329	.354
3-pt FG made per game	6.8	7.0
Free throws-att	30-53	64-99
Free throw pct	.566	.646
F-Throws made per game	7.5	16.0
Rebounds	138	135
Rebounds per game	34.5	33.8
Rebounding margin	+0.8	-
Assists	51	59
Assists per game	12.8	14.8
Turnovers	74	65
Turnovers per game	18.5	16.3
Turnover margin	-2.3	-
Assist/turnover ratio	0.7	0.9
Steals	34	41
Steals per game	8.5	10.3
Blocks	14	26
Blocks per game	3.5	6.5
Winning streak	0	
Home win streak	0	-
Attendance	19341	20843
Home games-Avg/Game	2-9671	2-10422
Neutral site-Avg/Game	-	0-0

#### **Team Results**

Date	Opponent		Score	Att.
01/04/2022	Auburn	L	66-81	8528
01/08/2022	at Vanderbilt	W	72-70	5581
01/11/2022	at Tennessee	L	46-66	15262
01/15/2022	Florida	L	63-71	10813





## 2021-22 South Carolina Men's Basketball Category Leaders All games

**Points** 

		1		
##	Player	G	Pts	Pts/G
10	Stevenson, Erik	16	180	11.3
0	Reese V, James	14	140	10.0
15	Leveque, Wildens	14	133	9.5
23	Carter, Devin	15	123	8.2
5	Couisnard, Jermaine	12	113	9.4
2	Carter, Jr., Chico	15	93	6.2
24	Bryant, Keyshawn	11	79	7.2
1	Wright, Jacobi	16	77	4.8
33	Gray, Josh	15	48	3.2
14	Martin, Brandon	16	43	2.7
55	Woodley, Ta'Quan	14	35	2.5
12	Wilson, AJ	9	33	3.7
21	Benson, Ja'Von	5	20	4.0
4	Minott, Tre-Vaughn	10	20	2.0
13	Green, Mike	4	11	2.8
44	Cooper Jr., Ford	1	3	3.0

**Field Goal Percentage** 

##	Player	FG	Att	Pct
44	Cooper Jr., Ford	1	1	1.000
4	Minott, Tre-Vaughn	9	12	.750
15	Leveque, Wildens	52	79	.658
55	Woodley, Ta'Quan	15	26	.577
33	Gray, Josh	20	40	.500
13	Green, Mike	4	8	.500
2	Carter, Jr., Chico	33	67	.493
14	Martin, Brandon	19	41	.463
23	Carter, Devin	42	96	.438
21	Benson, Ja'Von	9	21	.429
12	Wilson, AJ	13	32	.406
0	Reese V, James	52	130	.400
5	Couisnard, Jermaine	41	104	.394
24	Bryant, Keyshawn	32	88	.364
10	Stevenson, Erik	62	172	.360
1	Wright, Jacobi	29	84	.345

**Scoring Average** 

##	Player	G	Pts	Pts/G
10	Stevenson, Erik	16	180	11.3
0	Reese V, James	14	140	10.0
15	Leveque, Wildens	14	133	9.5
5	Couisnard, Jermaine	12	113	9.4
23	Carter, Devin	15	123	8.2
24	Bryant, Keyshawn	11	79	7.2
2	Carter, Jr., Chico	15	93	6.2
1	Wright, Jacobi	16	77	4.8
21	Benson, Ja'Von	5	20	4.0
12	Wilson, AJ	9	33	3.7
33	Gray, Josh	15	48	3.2
44	Cooper Jr., Ford	1	3	3.0
13	Green, Mike	4	11	2.8
14	Martin, Brandon	16	43	2.7
55	Woodley, Ta'Quan	14	35	2.5
4	Minott, Tre-Vaughn	10	20	2.0

**Field Goal Attempts** 

##	Player	G	Att	Att/G
10	Stevenson, Erik	16	172	10.8
0	Reese V, James	14	130	9.3
5	Couisnard, Jermaine	12	104	8.7
23	Carter, Devin	15	96	6.4
24	Bryant, Keyshawn	11	88	8.0

### **Field Goals Made**

##	Player	G	Made	Made/G
10	Stevenson, Erik	16	62	3.9
0	Reese V, James	14	52	3.7
15	Leveque, Wildens	14	52	3.7
23	Carter, Devin	15	42	2.8
5	Couisnard, Jermaine	12	41	3.4





## 2021-22 South Carolina Men's Basketball Category Leaders All games

Page 2/3 **as of Jan 15, 2022** 

**3-Point FG Percentage** 

##	Player	3FG	Att	Pct
44	Cooper Jr., Ford	1	1	1.000
2	Carter, Jr., Chico	11	22	.500
13	Green, Mike	3	6	.500
0	Reese V, James	29	76	.382
5	Couisnard, Jermaine	18	50	.360
10	Stevenson, Erik	28	95	.295
1	Wright, Jacobi	10	35	.286
24	Bryant, Keyshawn	3	14	.214
23	Carter, Devin	5	25	.200
12	Wilson, AJ	1	5	.200
14	Martin, Brandon	1	5	.200

**Free Throw Percentage** 

LIE	rree inrow Percentage						
##	Player	Made	Att	Pct			
10	Stevenson, Erik	28	28	1.000			
2	Carter, Jr., Chico	16	19	.842			
0	Reese V, James	7	9	.778			
23	Carter, Devin	34	51	.667			
12	Wilson, AJ	6	9	.667			
15	Leveque, Wildens	29	47	.617			
1	Wright, Jacobi	9	15	.600			
14	Martin, Brandon	4	7	.571			
5	Couisnard, Jermaine	13	23	.565			
24	Bryant, Keyshawn	12	22	.545			
33	Gray, Josh	8	16	.500			
55	Woodley, Ta'Quan	5	11	.455			
21	Benson, Ja'Von	2	6	.333			
4	Minott, Tre-Vaughn	2	8	.250			

#### **Rebounds**

##	Player	G	Reb	Reb/G
15	Leveque, Wildens	14	81	5.8
10	Stevenson, Erik	16	73	4.6
23	Carter, Devin	15	55	3.7
33	Gray, Josh	15	54	3.6
14	Martin, Brandon	16	45	2.8

**3-Point FG Attempts** 

##	Player	G	Att	Att/G
10	Stevenson, Erik	16	95	5.9
0	Reese V, James	14	76	5.4
5	Couisnard, Jermaine	12	50	4.2
1	Wright, Jacobi	16	35	2.2
23	Carter, Devin	15	25	1.7

### **3-Point FG Made**

##	Player	G	Made	Made/G
0	Reese V, James	14	29	2.1
10	Stevenson, Erik	16	28	1.8
5	Couisnard, Jermaine	12	18	1.5
2	Carter, Jr., Chico	15	11	0.7
1	Wright, Jacobi	16	10	0.6

**Free Throw Attempts** 

##	Player	G	Att	Att/G
23	Carter, Devin	15	51	3.4
15	Leveque, Wildens	14	47	3.4
10	Stevenson, Erik	16	28	1.8
5	Couisnard, Jermaine	12	23	1.9
24	Bryant, Keyshawn	11	22	2.0

## **Free Throws Made**

##	Player	G	Made	Made/G
23	Carter, Devin	15	34	2.3
15	Leveque, Wildens	14	29	2.1
10	Stevenson, Erik	16	28	1.8
2	Carter, Jr., Chico	15	16	1.1
5	Couisnard, Jermaine	12	13	1.1

#### **Assists**

##	Player	G	Ast	Ast/G
10	Stevenson, Erik	16	41	2.6
1	Wright, Jacobi	16	35	2.2
5	Couisnard, Jermaine	12	26	2.2
0	Reese V, James	14	25	1.8
23	Carter, Devin	15	25	1.7





## 2021-22 South Carolina Men's Basketball Category Leaders All games

Page 3/3 **as of Jan 15, 2022** 

**Rebounds Average** 

##	Player	G	Reb	Reb/G
15	Leveque, Wildens	14	81	5.8
21	Benson, Ja'Von	5	25	5.0
10	Stevenson, Erik	16	73	4.6
12	Wilson, AJ	9	38	4.2
23	Carter, Devin	15	55	3.7

# Steals

##	Player	G	Stl	StI/G
10	Stevenson, Erik	16	21	1.3
0	Reese V, James	14	17	1.2
15	Leveque, Wildens	14	13	0.9
23	Carter, Devin	15	13	0.9
5	Couisnard, Jermaine	12	11	0.9

## **Offensive Rebounds**

##	Player	G	OReb	OReb/G
15	Leveque, Wildens	14	37	2.6
33	Gray, Josh	15	21	1.4
55	Woodley, Ta'Quan	14	21	1.5
12	Wilson, AJ	9	20	2.2
10	Stevenson, Erik	16	17	1.1

### **Blocked Shots**

##	Player	G	Blk	Blk/G
15	Leveque, Wildens	14	14	1.0
24	Bryant, Keyshawn	11	14	1.3
10	Stevenson, Erik	16	9	0.6
33	Gray, Josh	15	8	0.5
55	Woodley, Ta'Quan	14	8	0.6

### **Defensive Rebounds**

##	Player	G	DReb	DReb/G
10	Stevenson, Erik	16	56	3.5
15	Leveque, Wildens	14	44	3.1
23	Carter, Devin	15	40	2.7
0	Reese V, James	14	34	2.4
33	Gray, Josh	15	33	2.2

### **Minutes**

##	Player	G	Min	Min/G
10	Stevenson, Erik	16	407	25:25
0	Reese V, James	14	390	27:50
15	Leveque, Wildens	14	325	23:12
1	Wright, Jacobi	16	315	19:43
23	Carter, Devin	15	263	17:31

## **Fouls**

##	Player	G	PF	PF/G
15	Leveque, Wildens	14	42	3.0
10	Stevenson, Erik	16	36	2.3
0	Reese V, James	14	27	1.9
24	Bryant, Keyshawn	11	27	2.5
33	Gray, Josh	15	27	1.8

#### **Turnovers**

##	Player	G	то	TO/G
5	Couisnard, Jermaine	12	38	3.2
23	Carter, Devin	15	33	2.2
10	Stevenson, Erik	16	27	1.7
1	Wright, Jacobi	16	26	1.6
24	Bryant, Keyshawn	11	21	1.9

#### **Foul Outs**

. • •	. •		
##	Player	G	FO
24	Bryant, Keyshawn	11	2
55	Woodley, Ta'Quan	14	2
10	Stevenson, Erik	16	1
15	Leveque, Wildens	14	1





Page 1/3 as of Jan 15, 2022

South Carolina - Individual Game Highs

South Carolina - Individual Game Highs			
POINTS	25		Erik Stevenson vs Auburn (01/04/2022)
	25		Erik Stevenson vs Wofford (11/23/2021)
	22		Devin Carter vs Army West Point (12/22/2021)
	21		Chico Carter, Jr. at Clemson (12/18/2021)
	20		Chico Carter, Jr. vs Army West Point (12/22/2021)
FIELD GOALS MADE	9		Erik Stevenson vs Auburn (01/04/2022)
	9		Erik Stevenson vs Wofford (11/23/2021)
FIELD GOAL ATTEMPTS	18		Jermaine Couisnard vs Princeton (N) (11/12/2021)
	18		Erik Stevenson vs Princeton (N) (11/12/2021)
FIELD GOAL PERCENTAGE (min 5 made)	1.000	(6-6)	Wildens Leveque vs Princeton (N) (11/12/2021)
, , , ,	1.000	(5-5)	Wildens Leveque vs Auburn (01/04/2022)
3 PT FG MADE	5		Erik Stevenson vs Auburn (01/04/2022)
	5		Erik Stevenson vs Wofford (11/23/2021)
3 PT FG ATTEMPTS	10		Erik Stevenson at Coastal Carolina (12/01/2021)
	10		Erik Stevenson vs Princeton (N) (11/12/2021)
3 PT FG PERCENTAGE (min 2 made)	1.000	(3-3)	Chico Carter, Jr. vs Army West Point (12/22/2021)
( = <del></del>	.800	(4-5)	James Reese V vs UAB (11/18/2021)
FREE THROWS MADE	9	( )	Chico Carter, Jr. at Clemson (12/18/2021)
	8		Devin Carter vs Western Ky. (N) (11/14/2021)
FREE THROW ATTEMPTS	10		Chico Carter, Jr. at Clemson (12/18/2021)
TREE THROW ATTEM TO	10		Devin Carter vs UAB (11/18/2021)
	10		Wildens Leveque vs USC Upstate (11/09/2021)
FREE THROW PERCENTAGE (min 3 made)	1.000	(8-8)	Devin Carter vs Western Ky. (N) (11/14/2021)
TREE TIMOW I ERCENTAGE (IIIII 5 IIIdde)	1.000	(6-6)	Erik Stevenson vs Princeton (N) (11/12/2021)
	1.000	(4-4)	Erik Stevenson vs Army West Point (12/22/2021)
	1.000	(4-4)	Erik Stevenson at Coastal Carolina (12/01/2021)
	1.000	(4-4)	Erik Stevenson vs Rider (11/28/2021)
	1.000	(3-3)	Chico Carter, Jr. vs Army West Point (12/22/2021)
	1.000	(3-3)	Erik Stevenson at Clemson (12/18/2021)
	1.000	(3-3)	Jermaine Couisnard vs USC Upstate (11/09/2021)
REBOUNDS	11	(3 3)	Brandon Martin vs Allen (12/14/2021)
REDOUNDS	11		Wildens Leveque vs Western Ky. (N) (11/14/2021)
ASSISTS	7		Jermaine Couisnard vs USC Upstate (11/09/2021)
A331313	6		Erik Stevenson vs Allen (12/14/2021)
	6		Chico Carter, Jr. vs Allen (12/14/2021)
	6		Jacobi Wright vs Georgetown (12/05/2021)
STEALS	6		Erik Stevenson vs Princeton (N) (11/12/2021)
JILALI	4		James Reese V vs Western Ky. (N) (11/14/2021)
BLOCKED SHOTS	3		Wildens Leveque at Tennessee (01/11/2022)
DEGULES SHOTS	3		Keyshawn Bryant at Clemson (12/18/2021)
	3		Tre-Vaughn Minott at Clemson (12/18/2021)
	3		Keyshawn Bryant vs Rider (11/28/2021)
	3		Josh Gray vs Rider (11/28/2021)
	3		Erik Stevenson vs USC Upstate (11/09/2021)
TURNOVERS	9		Jermaine Couisnard vs Western Ky. (N) (11/14/2021)
10012.10	6		Jermaine Couisnard vs Western Ry. (N) (11/14/2021)
FOULS	5		Keyshawn Bryant at Vanderbilt (01/08/2022)
10020	5		Wildens Leveque at Vanderbilt (01/08/2022)
	5		Keyshawn Bryant vs Army West Point (12/22/2021)
	5		Ta'Quan Woodley at Clemson (12/18/2021)
	5		Erik Stevenson vs UAB (11/18/2021)
			:
	5		Ta'Quan Woodley vs USC Upstate (11/09/2021)





Page 2/3 **as of Jan 15, 2022** 

**Opponent - Individual Game Highs** 

POINTS	Opponent - Individual Game Highs			
Proceedings	POINTS	27		Max Klesmit vs Wofford (11/23/2021)
Presentable		23		Essam Mostafa at Coastal Carolina (12/01/2021)
Precision Made		22		Wendell Green Jr. vs Auburn (01/04/2022)
FIELD GOAL S MADE		20		Donald Carey vs Georgetown (12/05/2021)
B		20		Bryson Mozone vs USC Upstate (11/09/2021)
FIELD GOAL ATTEMPTS	FIELD GOALS MADE	8		Josh Caldwell vs Army West Point (12/22/2021)
16		8		Max Klesmit vs Wofford (11/23/2021)
FREE THROW ATTEMPTS	FIELD GOAL ATTEMPTS	16		Jordan Walker vs UAB (11/18/2021)
3 PT FG MADE		16		Bryson Mozone vs USC Upstate (11/09/2021)
3 PT FG MADE	FIELD GOAL PERCENTAGE (min 5 made)	1.000	(5-5)	Walker Kessler vs Auburn (01/04/2022)
A   Myles Stute at Vanderbilt (01/08/2022)   jordan Wright at Vanderbilt (01/08/2022)   jordan Wright at Vanderbilt (01/08/2021)   jordan Wright at Vanderbilt (01/08/2022)   jordan Wright vs Wright (01/08/2022)   jor		.800	(8-10)	Max Klesmit vs Wofford (11/23/2021)
A	3 PT FG MADE	5		Max Klesmit vs Wofford (11/23/2021)
A		4		Myles Stute at Vanderbilt (01/08/2022)
A		4		Jordan Wright at Vanderbilt (01/08/2022)
## Ryan Langborg vs Princeton (N) (11/12/2021) ## Bryson Mozone vs USC Upstate (11/09/2021) ## Bree THROWS MADE ## Bree THROW ATTEMPTS ## E Ssam Mostafa at Coastal Carolina (12/01/2021) ## Essam M		4		Donald Carey vs Georgetown (12/05/2021)
## Bryson Mozone vs USC Upstate (11/09/2021)  ## Bryson Mozone vs User vs		4		Jaelin Llewellyn vs Princeton (N) (11/12/2021)
3 PT FG ATTEMPTS		4		Ryan Langborg vs Princeton (N) (11/12/2021)
10   Ryan Langborg vs Princeton (N) (11/12/2021)   Bryson Mazone vs USC Upstate (11/09/2021)   Bryson Mazone vs USC Upstate (11/09/2021)   Bryson Mazone vs USC Upstate (11/09/2021)   Alex Hemenway at Clemson (12/18/2021)   Alex Hemenway at Clemson (12/18/2021)   Alex Hemenway at Clemson (12/01/2021)   Bryson Mazone vs USC Upstate (11/09/2021)   Alex Hemenway at Clemson (12/01/2021)   Alex Hemenway at Clemson (12/01/2021)   Bree THROW SMADE		4		Bryson Mozone vs USC Upstate (11/09/2021)
10   Bryson Mozone vs USC Upstate (11/09/2021)   3 PT FG PERCENTAGE (min 2 made)   1.000   (2-2)   Zep Jasper vs Auburn (01/04/2022)     750   (3-4)   Alex Hemenway at Clemson (12/18/2021)     FREE THROWS MADE   11   Essam Mostafa at Coastal Carolina (12/01/2021)     FREE THROW ATTEMPTS   16   Essam Mostafa at Coastal Carolina (12/01/2021)     Tosan Evbuonwan vs Princeton (N) (11/12/2021)     Alex Hemenway vs Princeton (N) (11/12/2021)     Tosan Evbuonwan vs Princeton (N) (11/12/2021)     Tosan Evbuonwan vs Princeton (N) (11/12/2021)     Alex Hemenway vs Princeton (11/16/2021)     Tosan Evbuonwan vs Princeton (N) (11/18/2021)     Tosan Evbuonwan vs Princeton (12/18/2021)	3 PT FG ATTEMPTS	10		Isaiah Bigelow vs Wofford (11/23/2021)
3 PT FG PERCENTAGE (min 2 made)		10		Ryan Langborg vs Princeton (N) (11/12/2021)
1.750   (3-4)   Alex Hemenway at Clemson (12/18/2021)		10		
FREE THROWS MADE	3 PT FG PERCENTAGE (min 2 made)	1.000	(2-2)	
FREE THROWS MADE	·	.750		Alex Hemenway at Clemson (12/18/2021)
Scotty Pippen Jr. at Vanderbilt (01/08/2022)   FREE THROW ATTEMPTS	FREE THROWS MADE	11		
Essam Mostafa at Coastal Carolina (12/01/2021)   Tosan Evbuomwan vs Princeton (N) (11/12/2021)   Tosan Evbuomwan vs Princeto		9		
11   Tosan Evbuomwan vs Princeton (N) (11/12/2021)	FREE THROW ATTEMPTS	16		
Throw Percentage (min 3 made)		11		Tosan Evbuomwan vs Princeton (N) (11/12/2021)
1.000   (6-6)	FREE THROW PERCENTAGE (min 3 made)	1.000	(7-7)	Wendell Green Jr. vs Auburn (01/04/2022)
1.000   (6-6)   Max Klesmit vs Wofford (11/23/2021)   1.000   (5-5)   Caleb Mills vs Florida St. (N) (12/12/2021)   1.000   (5-5)   Dante Harris vs Georgetown (12/05/2021)   1.000   (4-4)   John Klesmit vs UAB (11/18/2021)   Jordan Walker vs UA		1.000		
1.000   (5-5)   Dante Harris vs Georgetown (12/05/2021)   Dwight Murray, Jr. vs Rider (11/28/2021)   Michael Ertel vs UAB (11/18/2021)   Josh Anderson vs Western Ky. (N) (11/14/2021)   Essam Mostafa at Coastal Carolina (12/01/2021)   Essam Mostafa at Coastal Carolina (12/01/2021)   Essam Mostafa at Coastal Carolina (12/01/2021)   Steppen Jr. at Vanderbilt (01/08/2022)   Dante Harris vs Georgetown (12/05/2021)   Rudi Williams at Coastal Carolina (12/01/2021)   Dwight Murray, Jr. vs Rider (11/28/2021)   Ryan Larson vs Wofford (11/23/2021)   Josh Anderson vs Wofford (11/23/2021)   Josh Anderson vs Wofford (11/23/2021)   Jordan Walker vs UAB (11/18/2021)   Jordan Walker vs UAB (11/18/2021)   Dayvion McKnight vs Western Ky. (N) (11/14/2021)   Dayvion McKnigh		1.000	(6-6)	
1.000		1.000	(5-5)	Caleb Mills vs Florida St. (N) (12/12/2021)
1.000   (4-4)   Michael Ertel vs UAB (11/18/2021)   1.000   (4-4)   Jordan Walker vs UAB (11/18/2021)   1.000   (4-4)   Josh Anderson vs Western Ky. (N) (11/14/2021)   1.000   (4-4)   Jalen Breazeale vs USC Upstate (11/09/2021)   1.000   (3-3)   Dayvion McKnight vs Western Ky. (N) (11/14/2021)   1.000   (3-3)   Dayvion McKnight vs Western Ky. (N) (11/14/2021)   Essam Mostafa at Coastal Carolina (12/01/2021)   Essam Mostafa at Coastal Carolina (12/01/2021)   Essam Mostafa at Coastal Carolina (12/01/2021)		1.000	(5-5)	Dante Harris vs Georgetown (12/05/2021)
1.000		1.000	(4-4)	Dwight Murray, Jr. vs Rider (11/28/2021)
1.000		1.000	(4-4)	Michael Ertel vs UAB (11/18/2021)
1.000		1.000	(4-4)	Jordan Walker vs UAB (11/18/2021)
1.000   (3-3)   Dayvion McKnight vs Western Ky. (N) (11/14/2021)		1.000	(4-4)	Josh Anderson vs Western Ky. (N) (11/14/2021)
REBOUNDS		1.000	(4-4)	Jalen Breazeale vs USC Upstate (11/09/2021)
13		1.000	(3-3)	Dayvion McKnight vs Western Ky. (N) (11/14/2021)
ASSISTS  6 Tyree Appleby vs Florida (01/15/2022)  5 Scotty Pippen Jr. at Vanderbilt (01/08/2022)  Dante Harris vs Georgetown (12/05/2021)  Rudi Williams at Coastal Carolina (12/01/2021)  Dwight Murray, Jr. vs Rider (11/28/2021)  Ryan Larson vs Wofford (11/23/2021)  STEALS  4 Zakai Zeigler at Tennessee (01/11/2022)  Dylan Cardwell vs Auburn (01/04/2022)  Vince Cole at Coastal Carolina (12/01/2021)  4 Wax Klesmit vs Wofford (11/23/2021)  Max Klesmit vs Wofford (11/23/2021)  Jordan Walker vs UAB (11/18/2021)  Dayvion McKnight vs Western Ky. (N) (11/14/2021)  BLOCKED SHOTS  8 Colin Castleton vs Florida (01/15/2022)	REBOUNDS	13		Hunter Tyson at Clemson (12/18/2021)
Scotty Pippen Jr. at Vanderbilt (01/08/2022)   Dante Harris vs Georgetown (12/05/2021)   Dante Harris vs Georgetown (12/05/2021)   Rudi Williams at Coastal Carolina (12/01/2021)   Dwight Murray, Jr. vs Rider (11/28/2021)   Ryan Larson vs Wofford (11/23/2021)   STEALS		13		Essam Mostafa at Coastal Carolina (12/01/2021)
Dante Harris vs Georgetown (12/05/2021)   Rudi Williams at Coastal Carolina (12/01/2021)   Dwight Murray, Jr. vs Rider (11/28/2021)   Ryan Larson vs Wofford (11/23/2021)   STEALS	ASSISTS	6		Tyree Appleby vs Florida (01/15/2022)
Rudi Williams at Coastal Carolina (12/01/2021)   Dwight Murray, Jr. vs Rider (11/28/2021)   Ryan Larson vs Wofford (11/23/2021)   STEALS		6		Scotty Pippen Jr. at Vanderbilt (01/08/2022)
Dwight Murray, Jr. vs Rider (11/28/2021)   Ryan Larson vs Wofford (11/23/2021)   STEALS		6		Dante Harris vs Georgetown (12/05/2021)
STEALS         4         Zakai Zeigler at Tennessee (01/11/2022)           4         Dylan Cardwell vs Auburn (01/04/2022)           4         Vince Cole at Coastal Carolina (12/01/2021)           4         Max Klesmit vs Wofford (11/23/2021)           4         Jordan Walker vs UAB (11/18/2021)           4         Dayvion McKnight vs Western Ky. (N) (11/14/2021)           BLOCKED SHOTS         8		6		Rudi Williams at Coastal Carolina (12/01/2021)
STEALS         4         Zakai Zeigler at Tennessee (01/11/2022)           Dylan Cardwell vs Auburn (01/04/2022)         Dylan Cardwell vs Auburn (01/04/2022)           Vince Cole at Coastal Carolina (12/01/2021)         Max Klesmit vs Wofford (11/23/2021)           Jordan Walker vs UAB (11/18/2021)         Dayvion McKnight vs Western Ky. (N) (11/14/2021)           BLOCKED SHOTS         8         Colin Castleton vs Florida (01/15/2022)		6		
4		6		Ryan Larson vs Wofford (11/23/2021)
4   Vince Cole at Coastal Carolina (12/01/2021)     4   Max Klesmit vs Wofford (11/23/2021)     4   Jordan Walker vs UAB (11/18/2021)     5   Dayvion McKnight vs Western Ky. (N) (11/14/2021)     6   BLOCKED SHOTS   8   Colin Castleton vs Florida (01/15/2022)	STEALS	4		:
4   Max Klesmit vs Wofford (11/23/2021)   4   Jordan Walker vs UAB (11/18/2021)   Dayvion McKnight vs Western Ky. (N) (11/14/2021)   BLOCKED SHOTS   8   Colin Castleton vs Florida (01/15/2022)		4		Dylan Cardwell vs Auburn (01/04/2022)
4   Jordan Walker vs UAB (11/18/2021)   Dayvion McKnight vs Western Ky. (N) (11/14/2021)		4		Vince Cole at Coastal Carolina (12/01/2021)
4Dayvion McKnight vs Western Ky. (N) (11/14/2021)BLOCKED SHOTS8Colin Castleton vs Florida (01/15/2022)		4		Max Klesmit vs Wofford (11/23/2021)
BLOCKED SHOTS 8 Colin Castleton vs Florida (01/15/2022)		4		Jordan Walker vs UAB (11/18/2021)
		4		
4 Walker Kessler vs Auburn (01/04/2022)	BLOCKED SHOTS	8		
		4		Walker Kessler vs Auburn (01/04/2022)





Page 3/3 **as of Jan 15, 2022** 

**Opponent - Individual Game Highs** 

TURNOVERS	7	Scotty Pippen Jr. at Vanderbilt (01/08/2022)
	7	Dayvion McKnight vs Western Ky. (N) (11/14/2021)
FOULS	5	Quentin Millora-Brown at Vanderbilt (01/08/2022)
	5	Garrick Green at Coastal Carolina (12/01/2021)
	5	Mervin James vs Rider (11/28/2021)
	5	Ajiri Ogemuno-Johnson vs Rider (11/28/2021)





Page 1/4 as of Jan 15, 2022

**South Carolina - Game Highs** 

South Carolina - Game Highs			
POINTS	110		Allen (12/14/2021)
	105		Army West Point (12/22/2021)
	85		Wofford (11/23/2021)
	80		Georgetown (12/05/2021)
	78		USC Upstate (11/09/2021)
FIELD GOALS MADE	45		Allen (12/14/2021)
	41		Army West Point (12/22/2021)
FIELD GOAL ATTEMPTS	83		Allen (12/14/2021)
	76		USC Upstate (11/09/2021)
FIELD GOAL PERCENTAGE	.596	(31-52)	Wofford (11/23/2021)
	.586	(41-70)	Army West Point (12/22/2021)
3 PT FG MADE	12		Allen (12/14/2021)
	12		Wofford (11/23/2021)
3 PT FG ATTEMPTS	32		Allen (12/14/2021)
	30		at Coastal Carolina (12/01/2021)
3 PT FG PERCENTAGE	.545	(12-22)	Wofford (11/23/2021)
	.533	(8-15)	Army West Point (12/22/2021)
FREE THROWS MADE	15		Army West Point (12/22/2021)
	15		at Clemson (12/18/2021)
	15		Rider (11/28/2021)
FREE THROW ATTEMPTS	26		Rider (11/28/2021)
	21		Army West Point (12/22/2021)
	21		USC Upstate (11/09/2021)
FREE THROW PERCENTAGE	.818	, ,	at Coastal Carolina (12/01/2021)
	.778	(14-18)	vs Western Ky. (N) (11/14/2021)
REBOUNDS	59		Allen (12/14/2021)
	52		USC Upstate (11/09/2021)
ASSISTS	31		Allen (12/14/2021)
	20		Georgetown (12/05/2021)
STEALS	12		vs Western Ky. (N) (11/14/2021)
	12		vs Princeton (N) (11/12/2021)
BLOCKED SHOTS	9		Allen (12/14/2021)
	9		Rider (11/28/2021)
TURNOVERS	24		vs Western Ky. (N) (11/14/2021)
	23		at Tennessee (01/11/2022)
FOULS	29		at Clemson (12/18/2021)
	28		at Vanderbilt (01/08/2022)





Page 2/4 as of Jan 15, 2022

**Opponent - Game Highs** 

Opponent - Game Highs			
POINTS	81		Auburn (01/04/2022)
	80		at Coastal Carolina (12/01/2021)
	75		Army West Point (12/22/2021)
	74		Wofford (11/23/2021)
	71		Florida (01/15/2022)
FIELD GOALS MADE	29		Auburn (01/04/2022)
	29		Army West Point (12/22/2021)
FIELD GOAL ATTEMPTS	72		Army West Point (12/22/2021)
	70		Georgetown (12/05/2021)
FIELD GOAL PERCENTAGE	.551	(27-49)	Florida (01/15/2022)
	.518	(29-56)	Auburn (01/04/2022)
3 PT FG MADE	12		Wofford (11/23/2021)
	11		vs Princeton (N) (11/12/2021)
3 PT FG ATTEMPTS	35		Wofford (11/23/2021)
	31		vs Princeton (N) (11/12/2021)
3 PT FG PERCENTAGE	.500	(9-18)	Army West Point (12/22/2021)
	.429	(6-14)	Auburn (01/04/2022)
FREE THROWS MADE	27		at Coastal Carolina (12/01/2021)
	26		at Vanderbilt (01/08/2022)
FREE THROW ATTEMPTS	38		at Coastal Carolina (12/01/2021)
	36		at Vanderbilt (01/08/2022)
FREE THROW PERCENTAGE	.783	(18-23)	
	.750	(21-28)	vs Florida St. (N) (12/12/2021)
	.750	(3-4)	Allen (12/14/2021)
REBOUNDS	51		at Clemson (12/18/2021)
	49		at Coastal Carolina (12/01/2021)
ASSISTS	17		Florida (01/15/2022)
	15		at Tennessee (01/11/2022)
	15		Army West Point (12/22/2021)
	15		vs Princeton (N) (11/12/2021)
STEALS	17		vs Western Ky. (N) (11/14/2021)
	14		UAB (11/18/2021)
BLOCKED SHOTS	11		Florida (01/15/2022)
	7		Auburn (01/04/2022)
TURNOVERS	20		USC Upstate (11/09/2021)
	19		at Vanderbilt (01/08/2022)
FOULS	24		Rider (11/28/2021)
	21		vs Florida St. (N) (12/12/2021)
	21		USC Upstate (11/09/2021)





Page 3/4 as of Jan 15, 2022

## **South Carolina - Game Lows**

South Carolina - Game Lows			
POINTS	46		at Tennessee (01/11/2022)
	56		at Clemson (12/18/2021)
	56		at Coastal Carolina (12/01/2021)
	62		vs Princeton (N) (11/12/2021)
	63		Florida (01/15/2022)
FIELD GOALS MADE	17		at Tennessee (01/11/2022)
	18		at Clemson (12/18/2021)
FIELD GOAL ATTEMPTS	49		at Tennessee (01/11/2022)
	51		at Vanderbilt (01/08/2022)
FIELD GOAL PERCENTAGE	.286	(20-70)	at Coastal Carolina (12/01/2021)
	.327	(18-55)	at Clemson (12/18/2021)
3 PT FG MADE	3		at Vanderbilt (01/08/2022)
	4		vs Florida St. (N) (12/12/2021)
	4		Georgetown (12/05/2021)
	4		vs Princeton (N) (11/12/2021)
	4		USC Upstate (11/09/2021)
3 PT FG ATTEMPTS	14		vs Florida St. (N) (12/12/2021)
	15		Army West Point (12/22/2021)
3 PT FG PERCENTAGE	.154	(4-26)	vs Princeton (N) (11/12/2021)
	.176	(3-17)	at Vanderbilt (01/08/2022)
FREE THROWS MADE	3		Florida (01/15/2022)
	6		at Tennessee (01/11/2022)
FREE THROW ATTEMPTS	5		Florida (01/15/2022)
	11		at Coastal Carolina (12/01/2021)
FREE THROW PERCENTAGE	.353	(6-17)	at Tennessee (01/11/2022)
	.500	(10-20)	vs Florida St. (N) (12/12/2021)
REBOUNDS	30		at Vanderbilt (01/08/2022)
	30		Wofford (11/23/2021)
ASSISTS	4		at Clemson (12/18/2021)
	7		vs Florida St. (N) (12/12/2021)
STEALS	2		at Clemson (12/18/2021)
	5		Wofford (11/23/2021)
BLOCKED SHOTS	2		vs Florida St. (N) (12/12/2021)
	3		Florida (01/15/2022)
	3		at Tennessee (01/11/2022)
	3		Auburn (01/04/2022)
	3		vs Princeton (N) (11/12/2021)
TURNOVERS	8		Allen (12/14/2021)
	9		Florida (01/15/2022)
	9		1.0.144 (01,10,1011)
FOULS	9		Allen (12/14/2021)





Page 4/4 as of Jan 15, 2022

**Opponent - Game Lows** 

Opponent - Game Lows			
POINTS	51		Allen (12/14/2021)
	58		Rider (11/28/2021)
	60		USC Upstate (11/09/2021)
	63		UAB (11/18/2021)
	64		vs Western Ky. (N) (11/14/2021)
FIELD GOALS MADE	18		at Vanderbilt (01/08/2022)
	19		vs Florida St. (N) (12/12/2021)
FIELD GOAL ATTEMPTS	46		at Vanderbilt (01/08/2022)
	47		vs Princeton (N) (11/12/2021)
FIELD GOAL PERCENTAGE	.323	(20-62)	Allen (12/14/2021)
	.329	(23-70)	Georgetown (12/05/2021)
3 PT FG MADE	5		at Clemson (12/18/2021)
	5		Georgetown (12/05/2021)
	5		at Coastal Carolina (12/01/2021)
	5		Rider (11/28/2021)
3 PT FG ATTEMPTS	13		Rider (11/28/2021)
	14		Auburn (01/04/2022)
3 PT FG PERCENTAGE	.208	(5-24)	Georgetown (12/05/2021)
	.227	(5-22)	at Clemson (12/18/2021)
FREE THROWS MADE	3		Allen (12/14/2021)
	8		Army West Point (12/22/2021)
FREE THROW ATTEMPTS	4		Allen (12/14/2021)
	15		Florida (01/15/2022)
FREE THROW PERCENTAGE	.440	(11-25)	at Tennessee (01/11/2022)
	.500	(11-22)	USC Upstate (11/09/2021)
	.500	(8-16)	Army West Point (12/22/2021)
REBOUNDS	20		Allen (12/14/2021)
	24		Wofford (11/23/2021)
ASSISTS	8		vs Florida St. (N) (12/12/2021)
	9		UAB (11/18/2021)
STEALS	2		vs Princeton (N) (11/12/2021)
	4		Allen (12/14/2021)
BLOCKED SHOTS	0		Wofford (11/23/2021)
	0		vs Princeton (N) (11/12/2021)
TURNOVERS	14		at Clemson (12/18/2021)
	14		Allen (12/14/2021)
	14		at Coastal Carolina (12/01/2021)
	14		Rider (11/28/2021)
	14		Wofford (11/23/2021)
FOULS	10		Florida (01/15/2022)
	10		Allen (12/14/2021)

