

28 NCAA TOURNAMENT APPEARANCES • 23 CONFERENCE CHAMPIONSHIPS • 21 ALL-AMERICANS • 45 NBA DRAFT SELECTIONS



#### H: 6-2 | A: 0-3 | N: 1-2 Non-Con: 6-6 | SEC: 1-1 AP Top-25: 1-2

DATE	OPPONENT		TIME/RESULT
Nov. 9	Central Michigan	SECN+	W, 78-68
Nov. 15	Kansas City	SECN+	L, 80-66
Nov. 18	Northern Illinois	SECN+	W, 54-37
Nov. 21	vs. SMU#	CBSSN	W, 80-75 (OT)
Nov. 22	vs. FSU#	CBSSN	L, 81-58
Nov. 26	Wichita State	SEC Netwo	rk L., 61-55
Nov. 29	Paul Quinn	SECN+	W, 91-59
Dec. 2	at Liberty	ESPN+	L, 66-45
Dec.7	Eastern Illinois	SECN+	W, 72-44
Dec. 11	at#8 Kansas	ESPN	L, 102-65
Dec. 18	Utah	SEC Netwo	rk W, 83-75
Dec. 22	vs. Illinois^	B10 Netwo	rk L, 63-88
Dec. 29	at #18/17 Kentucky*	SEC Netwo	rk L, 56-83
Jan. 5	Mississippi State*	SEC Netwo	rk PPD
Jan. 8	#15/20 Alabama*	SEC Netwo	ork W, 92-86
Jan. 12	at Arkansas*	SEC Netwo	
Jan. 15	Texas A&M*	SEC Netwo	rk 2:30 p.m.
Jan. 18	at Ole Miss*	ESPNU	6 p.m.
Jan. 22	at Alabama*	SEC Netwo	rk 5 p.m.
Jan. 29	at Iowa State	ESPNU	1 p.m.
Feb. 2	Florida*	SEC Netwo	rk 8 p.m.
Feb. 5	at Texas A&M*	ESPN2	3 p.m.
Feb. 8	at Vanderbilt*	SEC Netwo	rk 8 p.m.
Feb. 12	Ole Miss*	SEC Netwo	
Feb. 15	Arkansas*	SEC Netwo	
Feb. 19	at Mississippi State*		
Feb. 22	Tennessee*	SEC Netwo	
Feb. 26	at LSU*	SEC Netwo	
		- 10 . 10 . 10	100 pilli
March 1	at South Carolina*	ESPNU	6 p.m.
March 5	Georgia	SEC Netwo	

Mar. 9-13 SEC Tournament (Tampa, Fla.)

# - Fabletics Jacksonville Classic (UNF Arena, Jacksonville, Fla.) ^ - McBride Homes Braggin' Rights (Enterprise Center, St.

Louis, Mo.)

\* - SFC Conference Game



#### GAME 15 • JAN. 12, 2021 • 8 PM CT • FAYETTEVILLE, ARK. • BUD WALTON ARENA

VS

# **MISSOURI TIGERS**

7-7 (1-1 SEC)

• Kobe and Kaleb Brown will face a familiar face

on the other side of the court Wednesday, as

Au'Diese Toney is the brother's first cousin as all

• Mizzou earned its first top-25 win of the season

Tigers' remain undefeated (6-0) when scoring

• It was the first win of the season for Mizzou

when allowing more than 80 points as the

• Against the Tide, Mizzou had a season high

points and assists (19). Mizzou also had 16

offensive boards, meaning they rebounded

• Kobe Brown earned SEC Player of the week

honors after his 30-point performance in the

• Brown became the 27th Mizzou player to have

• Mizzou is 5-0 this season when both Kobe

Brown and Javon Pickett score 10+ points.

• The Tigers' win against Alabama marked the

third-straight season Mizzou has defeated a

top-25 opponent and the first win against No. 15

a 30+ point game and just the second to do so

exactly half of the teams' missed shots.

Tigers win against #15 Alabama.

against an SEC opponent.

since 2010.

Head Coach: Cuonzo Martin (Purdue, 2000) Record at Missouri: 73-63 (.542) / 5th year Career Record: 259-184 (.587) / 14th year vs. Arkansas: 7-7



MUTIGERS.COM

more than 70 points.

STORYLINES

three grew up in Huntsville, Ala.

last Saturday against #15 Alabama.

TV | SEC Network PxP: Mike Morgan Analyst: Jon Sundvold

**VIDEO STREAM** WatchESPN and ESPN app

**BROADCAST INFO** RADIO | Tiger Radio Network PxP: Mike Kelly Analyst: Chris Gervino Engineer: Matt Winegardner

> SATELLITE | SiriusXM XM: 392 | SXM App: 982



- Mizzou's strength of schedule ranks 18th in the nation according to ESPN's BPI.
- Mizzou has recorded multiple blocks in its last six-straight games, led by Trevon Brazile.
- Brazile has 15 blocks through six games, averaging 2.5 per game, and has lead Mizzou in blocks in every game he has played.
- Kobe Brown ranks third in the SEC in rebounds per game (8.8) and field goal percentage (52.4). Brown is also 10th in points per game with 15.3.
- Brown is approaching 400 career rebounds, currently sitting at 398.
- Missouri ranks 36th in the country in opponent free throw percentage. The Tigers opponents have shot at just 66.7 percent from the line as opposed to Mizzou who shoots 72.9 percent.
- As a team, Missouri ranks 23rd nationally in offensive rebounds/game (13.14).
- The Tigers are rebounding 37 percent of their missed field goals.
- Missouri is averaging 79 points in wins this season compared to 58 points in losses.
- Ronnie DeGray III ranks fifth in the SEC in offensive rebounds, averaging 2.79/game.
- The Tigers are 7-1 this season when outrebounding their opponent.

# **PROBABLE STARTERS** (based off last game)

MIZZ	ou		HT.	WT.	YR.	HOMETOWN	PPG	RPG	APG
#4	G	Javon Pickett	6-5	215	Sr.	Belleville, Ill.	8.9	3.1	1.8
#5	G	Jarron Coleman	6-5	210	R-Jr.	Indianapolis, Ind.	9.3	3.4	2.9
#12	G	DaJuan Gordon	6-3	190	Jr.	Chicago, III.	8.8	4.5	1.3
#23	F	Trevon Brazile	6-9	215	Fr.	Springfield, Mo.	6.3	3.8	0.9
#24	F	Kobe Brown	6-8	250	Jr.	Huntsville, Ala.	15.3	8.8	2.4
ARKA	NSA:	S	HT.	WT.	YR.	HOMETOWN	PPG	RPG	APG
#0	G	Stanley Umude	6-6	210	Gr.	San Antonio, Texas	10.5	4.0	0.8
#1	G	JD Notae	6-2	190	Sr.	Covington, Ga.	18.8	4.7	3.3
#5	G	Au'Diese Toney	6-6	205	Sr.	Huntsville, Ala.	11.2	5.6	0.9
#10	F	Jaylin Williams	6-10	240	So.	Fort Smith, Ark.	7.0	8.5	3.4
#14	G	Jaxson Robinson	6-6	185	So.	Ada, Okla.	5.2	1.9	0.7

# 

Career Record: 165-58 / 7th year vs. Mizzou: 3-2

02

**ARKANSAS RAZORBACKS** 

10-5 (0-3 SEC)

Head Coach: Eric Musselman (San Diego, 1987)

Record at Alabama: 55-24 / 3rd year

MISSOURI TIGERS

**GAME NOTES** 

# **QUICK FACTS**

#### THE BASICS

Location	Columbia, Mo.
Founded	
Enrollment	
Nickname	Tigers
Colors	Black and Gold
Mascot	Truman the Tiger
Faculty Athletics Represent	tative Pamela Bruzina
Chancellor	Mun Choi
Director of Athletics	Desiree Reed-Francois
Arena (Capacity)	Mizzou Arena (15,061)
Court	Norm Stewart Court
Conference	Southeastern

#### THE TEAM

Starters Returning/Lost	1/4
Lettermen Returning/Lost	3/13
Newcomers	9
2020-21 Record	.16-10
2020-21 SEC Record	8-8
SEC Finish	7th

# **MEDIA INFORMATION**

#### CREDENTIALS

Outlets interested in obtaining credentials to cover Mizzou men's basketball home games must apply for credentials via the Strategic Communications office at least 24 hours prior to the contest. No requests will be taken over the phone. Media covering Mizzou Athletics are subject to the SEC credential policy.

#### PHOTOS/LOGOS/VIDEO REQUESTS

Media members wishing to obtain photos and logos related to Mizzou Athletics should contact the communications office. In certain instances. Mizzou Athletics may provide highlight footage of games or events.

#### **MEDIA INTERVIEWS**

Head Coach Cuonzo Martin will hold a weekly media availability at Mizzou Arena during the 2021-22 season. Notification of the weekly availability will be sent to the media at least 24 hours prior.

Post-game press conferences with head coach Cuonzo Martin and 2-3 players will occur following a 10-minute cooling off period. Playing areas, team locker rooms and other team spaces are private areas and not open to media access

All other media requests should be made directly to the Strategic Communications office through Courtney Day (cmday@missouri.edu, 573-489-5672).

#### **MU STRATEGIC COMMUNICATIONS**

Men's Basketball Contact	Courtney Day
Phone	
E-mail	cmday@missouri.edu
Sr. Associate AD	Ryan Koslen
Email	koz@missouri.edu
Associate Director	Molly O'Mara
Assistant Director	Jacob Bell
Assistant Director	Emma Donnelly
Assistant	Paul McCaw



# 2021-22 NUMERICAL ROSTER

No.	Name	Pos.	Ht.	Wt.	CI.
0	Anton Brookshire	G	6-1	175	Fr.
1	Amari Davis	G	6-2	175	Jr.
2	Sean Durugordon	F	6-5	215	R-Fr.
4	Javon Pickett	G	6-5	215	Sr.
5	Jarron Coleman	G	6-5	210	R-Jr.
11	Yaya Keita	F	6-8	240	Fr.
12	DaJuan Gordon	G	6-3	190	Jr.
13	Kaleb Brown	G	6-6	250	Fr.
21	Ronnie DeGray III	F	6-6	225	So.
23	Trevon Brazile	F	6-9	215	Fr.
24	Kobe Brown	F	6-8	250	Jr.
32	Jordan Wilmore	F	7-3	300	So.

#### STAFF

Head Coach: Cuonzo Martin Record at Mizzou: 73-63 (5th Year) Overall Record: 259-184 (14th Season)

Assistant Coach: Cornell Mann, 5th Season Assistant Coach: Chris Hollender, 5th Season Assistant Coach: Marco Harris Stevens, 5th Season on staff Athletic Performance: Marcus Edwards. First Season Athletic Trainer: Chris Perrin, First Season Director of Basketball Operations: Paul Rorvig, 8th Season Assistant to the Head Coach: John Poettgen, 13th Season Graduate Assistant: Stedman Allen. First Season Graduate Assistant: Danny Giangrande, First Season Graduate Assistant: Rich McBride. First Season Graduate Assistant: Zack Smith, First Season

#### **PRONUNCIATION GUIDE**

TREVON Brazile	Trehv-in (Not Tray) Brazil
Sean DURUGORDON	Dur-uh-gordon
DAJUAN Gordon	DAY-sch-Juan
JAVON Pickett	Juh-VAHN
Yaya KEITA	Kay-ta
CUONZO Martin	KHAN-zo

# FOLLOW THE COACHING STAFF

Head Coach Cuonzo Martin Twitter: @CuonzoMartin Instagram: @coachcuonzo

Assistant Coach Cornell Man

Instagram: @coachcorn313

Twitter: @8mileCorn

**Assistant Coach Chris** Hollender Twitter: @CoachHollender Instagram: @coachhollender

#### **Assistant Coach Marco**

Harris-Stevens Twitter: @MarcoHarris\_ Instagram: @coach\_marco\_harris618

# Laurel, Md. (Skills Factory Prep) **ROSTER BREAKDOWN**

Hometown (Previous School)

Springfield, Mo. (Kickapoo HS)

Belleville, III. (Belleville East HS)

Queens, N.Y. (Putnam Science Academy)

Trotwood, Ohio (Green Bay)

Indianapolis, Ind. (Ball State)

Chicago, III. (Kansas State)

Huntsville, Ala. (Lee HS) Parker, Colo. (UMass)

Huntsville, Ala. (Lee HS)

St. Louis, Mo. (De Smet Jesuit)

Springfield, Mo. (Kickapoo HS)

#### **BY CLASS**

Freshman (5) - Brazile, Ka. Brown, Brookshire, Durugordon, Keita Sophomore (2) - DeGray III, Wilmore Junior (4) - Ko. Brown, Coleman, Davis, Gordon Senior (1) - Pickett

#### **BY HOME STATE**

Missouri (3) - Brookshire, Brazile, Keita Alabama (2) - Ka. Brown, Ko. Brown Illinois (2) - Gordon, Pickett Colorado (1) - DeGray III Indiana (1) - Coleman Maryland (1) - Wilmore New York (1) - Durugordon Ohio (1) - Davis

#### **BY POSITION**

Guard (6) - Brookshire, Ka. Brown, Coleman, Davis, Gordon, Pickett Forward (6) - Brazile, Ko. Brown, DeGray III, Durugordon, Keita, Wilmore

#### **RETURNEES (3)**

#4 - Javon Pickett #24 - Kobe Brown #32 - Jordan Wilmore

#### **NEWCOMERS (9)**

Transfers (4)	#0 - Anton Brookshire
#1 - Amari Davis	#2 - Sean Durugordon
#5 - Jarron Coleman	#11 - Yaya Keita
#12 - DaJuan Gordon	#13 - Kaleb Brown
#21 - Ronnie DeGray III	#23 - Trevon Brazile

Freshman (5)

#### A WIN WOULD...

- Be the 1,654th win in program history.
- Be Cuonzo Martin's 74th win at Mizzou.
- Be Martin's 260th win as a head coach.

#### **ACTIVE STREAKS**

- 33-straight games with multiple double-digit scorers.
- Kobe Brown: 25-straight games with a field goal made
- Kobe Brown: Has started 50-straight games for the Tigers dating back to Feb. 4, 2020.
- Jarron Coleman: Seven-straight games with a threepointer

#### **MIZZOU VS. ARKANSAS - SERIES HISTORY**

Arkansas owns the tight 30-26 lead in the all-time series, including a 17-11 advantage in Fayetteville.
 Mizzou took one of the three meetings between the two programs last year, with an 81-68 win in Bud Walton Arena.
 SERIES HISTORY • ARKANSAS LEADS 30-26

• 27 of the 56 all-time games have been decided by five points or less, including four of the last six.

• Mizzou's previous five losses in the all-time series has been by an average of six points.

#### **'TIS THE SEASON**

- Once Mizzou entered the month of December, the Tigers will not face a team outside the top-100 NET rankings until March.
- In December, Mizzou played three games against 2020-21 NCAA Tournament teams (Liberty, Kansas and Illinois) in addition to matchups against Utah and SEC preseason favorite Kentucky.
- Prior to the start of the season, 247Sports ranked the Tigers schedule as the fourth-strongest in the SEC behind just Kentucky, Alabama and Tennessee.

#### **BLOCKIN' BRAZILE**

• After missing the opening eight games with an undisclosed health issue, freshman Trevon Brazile has made a splash for the Tigers as he has 16 blocks through just six games.

• Brazile has led the Tigers in blocks in every game he has played in, including six blocks against Illinois (12/22).

• His six blocks against the Illini tied for the fourth-most in a single-game by any Mizzou player and was the third most by an MU freshman.

• The last Mizzou freshman to record six or more blocks in a game was Arthur Johnson in 2000-01.

TOTAL BLOCKS AMONG NCAA DIVISION 1 FRESHMAN 2021-22						
	PLAYER	BLK	GP	Julian Reese (Maryland)	19	15
1.	Johni Broome (Morehead St.)	49	15	Tevin Smith (Denver)	19	17
2.	Chet Holmgren (Gonzaga)	47	14	Trey Townsend (Oakland)	19	15
3.	DaRon Holmes II (Dayton)	36	15	16. Daimion Collins (Kentucky)	18	14
4.	Norchad Omier (Arkansas St.)	35	15	Efton Reid (LSU)	18	15
5.	Jalen Duren (Memphis)	32	12	18. Trevon Brazile (Missouri)	16	6
6.	Charles Bediako (Alabama)	26	15	Isaiah Cottrell (West Virginia)	16	14
7.	Nick Jourdain (Temple)	23	15	Kenneth Lofton (La. Tech)	16	15
8.	Fousseyni Traore (BYU)	22	16			
9.	Sadaidriene Hall (SFA)	20	14			
	Lucas Moerman (Air Force)	20	11			
11.	Aziz Bandaogo (Akron)	19	12			
	Teafale Lenard (Middle Tenn.)	19	15			

• Brazile's 16 blocks are tied for 18th nationally among freshman, and are the most by any freshman who has played in 10 or less games. His blocks are 13th among true freshman (five of the above listed played in 2020-21 but maintained a year of eligibility).

# 2021-22 SEC STANDINGS

	(as	of games	played thro	ough Jan. 1	0
SCHOOL	OVERALL	PCT	CONF.	PCT	
Auburn	13-1	.929	3-0	1.000	
Texas A&M	12-2	.857	2-0	1.000	
Alabama	11-3	.786	2-1	.667	
Kentucky	11-2	.786	2-1	.667	
LSU	13-1	.929	2-1	.668	
Ole Miss	8-5	.615	1-1	.500	
Mississippi State	10-3	.769	1-1	.500	
Missouri	6-7	.462	1-1	.500	
South Carolina	9-4	.692	1-1	.500	
Vanderbilt	9-4	.692	1-1	.500	
Tennessee	10-3	.769	1-1	.500	
Arkansas	10-4	.714	0-3	.000	
Florida	9-4	.692	0-2	.000	
Georgia	5-9	.357	0-2	.000	

# 2021-22 SEC PRESEASON MEDIA

1.	Kentucky	8.	Mississippi State
2.	Alabama	9.	Ole Miss
3.	Arkansas	10.	Missouri
4.	Tennessee	11.	South Carolina
5.	Auburn	12.	Texas A&M
6.	LSU	13.	Vanderbilt
7.	Florida	14.	Georgia

# **SEC CAREER LEADERS**

(as of games played through Jan. 10) CAREER LEADERS - POINTS

0

1

Ι.	2178	Kellan Grady	Kentucky
2.	1677	Stanley Umude	Arkansas
3.	1659	Phlandro Fleming Jr.	Florida
4.	1602	JD Notae	Arkansas
5.	1434	Garrison Brooks	Mississippi State
6.	1430	Jailyn Ingram	Georgia
7.	1426	Chris Lykes	Arkansas
З.	1357	Jarkel Joiner	Ole Miss
9.	1321	Tyree Appleby	Florida
10.	1276	Brandon McKissic	Florida
11.	1228	Noah Gurley	Alabama
12.	1172	Jaden Shackelford	Alabama
13.	1122	Aaron Cook	Georgia
14.	1097	Scotty Pippen Jr.	Vanderbilt
15.	1090	Amari Davis	Missouri

#### **BY THE NUMBERS**



The number of blocks freshman Trevon Brazile has put up in just his first five collegiate games. Averaging nearly three per game.

## **RECORD WHEN...**

Home         6-2           Away         0-2           Neutral         1-2	
Leading at Halftime4-0 Trailing at Halftime	
OT Games1-0	
Games decided by less than 5 points1-0 Games decided by 6-9 points2-1 Games decided by 10-19 points2-1 Games decided by 20+ points2-5	
Shoots 50% or higher	
Higher FG% than opp5-0 Lower FG% than opp2-7	
Outrebound Opponent	
Fewer Turnovers than Opp.       3-2         More Turnovers than Opp.       3-5         Equal Turnovers.       1-0	
More FT Att. than Opp.6-3Less FT Att. than Opp.1-4Same FT Att. as Opp.0-0	
Scores 59 or fewer points         1-4           Scores 60-69 points         0-3           Scores 70-79 points         2-0           Scores 80-89 points         2-0           Scores 90-99 points         2-0           Scores 100 or more points         0-0	
Opp. scores 59 or fewer points3-0Scores 60-69 points1-2Scores 70-79 points2-0Scores 80-89 points1-4Scores 90-99 points0-0Scores 100 or more points0-1	
Games following a loss	
Make 10+ 3-pointers0-0 Opp. makes 10+ 3-pointers1-5	
White Jerseys    6-3      Black Jerseys    1-2      Gold Jerseys    0-2	
November         4-3           December         2-4           January         1-0           February         0-0           March         0-0           Monday         1-2           Tuesday         2-0           Wednesday         0-1           Thursday         1-1           Friday         0-1           Saturday         2-0	
Sunday	

#### **SEEING 20-20**

- Kobe Brown joined an elite and short list of Missouri Tigers to have a 20-20 game after his historical 20 point, 23 rebound game against Paul Quinn (11/29/21).
- Brown is the first 20-20 game since Curtis Berry against Kansas on Jan. 9, 1980. His 23 boards are the most in a
- Mizzou game since Gene Jones' 26 against Rutgers on Dec. 15, 1966.
- Brown's 23 boards are the second most in a single-game across NCAA Division 1 basketball this season and he is one
  of only two SEC players to have a 20+ rebound game this season.

20 POINT, 20 REBO	OUND GAMES AT M	IZZOU		
PLAYER	OPPONENT	PTS-REB	DATE	
Bob Reiter	Kansas State	23-27	1/15/1955	
Charles Henke	Arkansas	20-20	12/3/1958	
Ned Monsees	Saint Louis	24-24	12/12/1964	
John Brown	Kansas	21-21	2/27/1973	
Al Eberhard	Kansas	25-20	2/27/1973	
Al Eberhard	Oklahoma	21-21	12/26/1973	
Al Eberhard	Iowa State	31-20	1/12/1974	
Curtis Berry	Kansas	20-20	1/9/1980	
Kobe Brown	Paul Quinn	20-23	11/29/21	

• Brown also had six assists in the game, making it the first instance since 2010-11 any Division 1 player has had 20 points, 23 rebounds and six assists (according to College Basketball Reference.)

#### SECOND CHANCE SUCCESS

- Since the season opener, Mizzou has shown what its success on the offensive glass can do.
- The Tigers rank 23rd nationally and third in the SEC in terms of offensive boards, averaging 13.14 per game.
  Against Alabama, Mizzou recorded 16 rebounds with 32 missed shots, meaning the Tigers had a second-chance
- opportunity on half of their misses from the field.
- The Tigers recorded 16 offensive rebounds in the season opener against Central Michigan, resulting in 18 secondchance points. Mizzou gave up just seven second-chance points to their opponents.
- The 16 offensive rebounds are the most for Missouri in a season-opener since Nov. 14, 2014 against Kansas City.

#### **TRANSFER U**

- The offseason following the 2021 NCAA National Championship was shaped by an influx of transfers, with over 1,300 players entering the NCAA Transfer Portal. With 350 Division 1 programs, that is nearly four players per school.
- Mizzou's offseason was no different than many across the country, as the Tigers welcomed four transfers to the roster.
- The Tigers return just 19.7 percent of its minutes played from a year ago, including starter Kobe Brown.

# FEWEST RETURNING MINUTES IN DIVISION 1

SCHOOL	% OF RETURNING MIN	SCHOOL	% OF RETURNING MIN
UT-Martin	0.0	Duquesne	23.2
Portland	8.5	Iowa State	25.1
Creighton	18.0	Robert Morris	26.3
Missouri	19.7	Boston College	27.6

- Head Coach Cuonzo Martin has had plenty of success in his tenure at Mizzou with transfers, including the likes of Dru Smith and Kassius Robertson who both went on to be All-SEC performers.
- All four incoming transfers averaged at least 27 minutes per game and 12.4 points per game in 2020-21.

#### **SHARP SHOOTERS**

- Jarron Coleman was one of the nation's top shooters from deep a season ago, despite missing several games due to injury. Coleman shot 42.3 percent from deep, which was among the nation's best, however Coleman did not qualify for the minimum number of games played.
- The junior has a career 46.3 field goal percentage and totaled 31 three-pointers in his 13 games played in 2020-21.
- Strengthening the Tigers' shooting depth is Ronnie DeGray III who shot 54.3 percent from the field as a freshman and Amari Davis who averaged 17.2 points per game, ranking fourth in the Horizon League as a sophomore.

#### **HEIGHT SPEAKS**

- Sophomore Jordan Wilmore tops out the Mizzou height roster, standing at 7'3".
- The Laurel, Md. native is the tallest known player in Mizzou Hoops history and among the tallest across Division 1.

#### TALLEST D1 MEN'S BASKETBALL PLAYERS

HEIGHT	<b>SCHOOL</b>	ATHLETE
7'5"	Western Kentucky	Jamarion Sharp
7'4"	Purdue	Zach Edey
7'4"	Saint Mary's	Matt Van Komen
7'4"	Washington	Riley Sorn
7'4"	Arkansas	Connor Vanover
7'3"	Mizzou	Jordan Wilmore

• With no player listed shorter than 6'1", the Tigers average height is 6'6" making them one of the SEC's tallest.

• Mizzou ranks third among all SEC programs in average heights, with only Mississippi State and Georgia being higher.

#### **REPLACING LEADING SCORER**

• Replacing the leading scorer isn't anything new for head coach Cuonzo Martin, who has done so three times since arriving in Columbia.

# **FIRST POINT SCORED**

Jump Shot 3-Pointer	3 2	
Lay-up	5	
Free Throw	3	
Tip-in		
Dunk	1	
Player		
DaJuan Gordon	4	
Kobe Brown	4	
Javon Pickett	3	
Amari Davis	2	
Jordan Wilmore	1	
Trevon Brazile		
Anton Brookshire		
Kaleb Brown		
Jarron Coleman		
Sean Durugordon		
Ronnie DeGray III		
Yaya Keita		

# **FIRST OFF BENCH**

Player	
Jarron Coleman	7
Anton Brookshire	4
Yaya Keita	2
Ronnie DeGray III	1
Trevon Brazile	
Kaleb Brown	
Kobe Brown	
Amari Davis	
Sean Durugordon	
DaJuan Gordon	
Javon Pickett	
Jordan Wilmore	

# FT SHOOTING (LAST 5 MIN./OT)

Player	FT-FTA
Trevon Brazile	3-4
Anton Brookshire	3-4
Kaleb Brown	
Kobe Brown	17-21
Jarron Coleman	6-8
Amari Davis	7-8
Sean Durugordon	13-15
Ronnie DeGray III	10-10
DaJuan Gordon	4-5
Yaya Keita	1-1
Javon Pickett	3-4
Jordan Wilmore	0-1
TEAM	67-81

- Martin will be tasked with it once again after the graduation of 2020-21 leading scorer, Dru Smith.
- After losing 2018-19 leading scorer, Jordan Geist, Coach Martin brought in transfer, Dru Smith, who led the Tigers in both 2019-20 and 2020-21.
  - The Tigers also lost their leading scorer in 2018-19, after the graduation of Kassius Robertson.
- Following Robertson's departure, Jordan Geist saw an impressive jump by doubling his scoring average per game.

#### **BROTHERLY LOVE**

- Freshman Kaleb Brown joins the Mizzou Tigers roster, reuniting with his older brother, Kobe, who is a junior.
- The Browns' are the first brother duo to be on a MU roster together since Michael Porter Jr. and Jontay Porter in 17-18.
- They join the Porters, in addition to Phil and Matt Pressey, as the only brothers to play for the Tigers this century.

D1 BROTHERS PLAYING ON SAME TEAM IN 2021-22 SEASON				
BROTHERS Andrew and Alex Anderson Jimmy and Buddy Boeheim Daniel and Neal Begovich Triston and Tyler Broughton Kobe and Kaleb Brown	SCHOOL South Alabama Syracuse Stanford San Diego St. Mizzou	Makai Ashton-Langford and DeMarr Langford Jr. Patrick and Connor McCaffery Trey and Bryce McGowens Keegan and Kris Murray Azuolas and Tautvilas Tubelis	Boston College Iowa Nebraska Iowa Arizona	
Johnny and Jordan Davis Milos and Veljko Ilic	Wisconsin Loyola-Maryland	Marcus and Michael Wethers Lamar and Shamar Wright	SMU SIUE	

• Both Kaleb and Kobe played under the direction of their father, Greg, at Lee High School in Huntsville, Ala.

• Nationally, 13 schools report 14 sets of brothers playing together. The Browns' are the only set of brothers in the SEC.

#### **COACHING TENURE**

- The Mizzou sideline features an experienced and highly tenured staff together, with Cuonzo Martin and all three of his assistants entering their fifth season with the program.
- Assistant coaches Cornell Mann and Chris Hollender have served in their posts since Martin's first season in 2017-18, while Marco Harris-Stevens began with the Tigers as Director of Player Development before being elevated to his current position prior to the 2019-20 season.
- Hollender and Mann both earned accolades over the summer, as Mann was invited to the TopConnect Basketball Virtual Symposium as one of the top assistants nationwide. Hollender was awarded the Rising Coaches Lifetime Award for his lifetime of service to the coaching profession.

#### SHOW ME STATE SUCCESS

- Mizzou made a splash in the recruiting ranks as some of the state's top prospects chose to stay home.
- Mizzou signed three of the top-six ranked players in the state of Missouri, the most top-10 in-state recruits for Mizzou since before 2001, when 247Sports began its state rankings.
- Anton Brookshire led the class with a No. 2 ranking in the state, Trevon Brazile at four and Yaya Keita at six.

#### SET FOR THE FUTURE

- In Nov., Mizzou added three members to its 2022 freshman class Aidan Shaw, Christian Jones and Jackson Francois.
- The class is highlighted by Aidan Shaw, a consensus four-star prospect and top-60 recruit in the class.
- Shaw is the No. 3 player in the state of Kansas and the highest-rated recruit to commit to the Tigers since Martin's first recruiting class in 2017. Shaw picked Mizzou over the likes of Arkansas, Kansas and Iowa.
- Christian Jones is the latest talented athlete out of East St. Louis to commit to the Tigers. A combo guard, he averaged 11 points, six assists, four rebounds and over two steals per game last year.
- Jackson Francois, son of Mizzou Director of Athletics Desiree Reed-Francois, also announced his intention to walk-on to the Tigers team next fall.

#### THE CUONZO MARTIN ERA

- In the previous three season's before Martin's arrival, Mizzou had won 27 total games including zero against ranked opponents and zero in true road games.
- Entering his fifth season with the Tigers, Martin has won 66 total games, seven against ranked opponents and 15 true road wins. He reached 250 career wins on Feb. 20 at South Carolina.
- Martin's 66 wins at Mizzou are the most for a Tiger head coach since Mike Anderson in 2010-11.
- In 2020-21, the Tigers won six true road games, the most for Mizzou since the team's 2011-12 Big 12 Champion Squad won seven true road games. Before 2011-12, Mizzou hadn't won six true road games in the same campaign since 1999.
- Mizzou is 28-0 in the Cuonzo Martin era when holding opponents to 59 or fewer points.
- The Tigers returned to the Big Dance in 2021, marking the second time in three tournaments held during Martin's tenure that Mizzou has been in the NCAA Tournament (the 2020 tournament was not held due to COVID-19)
- The Tigers have finished above the Preseason SEC poll ranking in three of Martin's four seasons, with the lone outlier in 2018-19 being affected by a brevy of injuries.

#### **MIZZOU MADE IN THE NBA**

- Over the summer, Mizzou graduate Dru Smith became the latest Missouri Tiger to make a splash in the NBA.
- After going undrafted, Smith received an invitation to the Miami Heat Summer League where he was then signed to an undisclosed contract in September and attended the Heat's training camp.
- Current Tigers in the NBA include the likes of Michael Porter Jr. (Denver Nuggets) and Jordan Clarkson (Utah Jazz).
   Porter Jr. was selected 14th overall by the Denver Nuggets in the 2018 NBA Draft, becoming the first Tiger to be
- selected in the first round since DeMarre Carroll was taken 27th overall in 2009.
- Porter Jr. was Mizzou's highest NBA Draft pick since Keyon Dooling was selected 10th by the Orlando Magic in 2000.
- In his first full season as a starter in Denver, Porter Jr. averaged 19.0 points, 7.3 rebounds and 0.9 blocks in 2020-21.
- Jordan Clarkson is averaging 15.3 points per game over his 11 year career, the highest average of any former MU player.
- Clarkson put up a personal-best 18.4 points per game in 2020-21 with the Utah Jazz. He was awarded the NBA Sixth Man of the Year award in 2021, becoming the first Utah Jazz player to ever do so.

# THE LAST TIME...

# 

INDIVIDUAL Scored 25 or more points	Tv
Scored 35 or more points	<b>Fi</b> Ja (13
Scored 20+ points in back-to-back games Xavier Pinson (2/15, 2/18/20) Scored 20+ points in three-straight games Kassius Robertson (1/24, 1/27, 1/31/18)	Si
Grabbed 15 or more rebounds23, Kobe Brown vs. Paul Quinn (11/29/21) Grabbed 20 or more rebounds23, Kobe Brown vs. Paul Quinn (11/29/21)	Se Ki
Made 10 or more field goals	Τv
Hit five or more three-pointers	Tł
Make 10 or more free throws         10, Kobe Brown vs. Alabama (1/8/22)           Attempted 15 Free Throws         15, Jeremiah Tilmon vs. TCU (1/30/21)	Т
Recorded a double-double	Tł
Record back-to-back double-doubles	
Dished out 10 or more assists	
TEAM           Scored 100 or more points           Scored less than 50 points           Scored less than 50 points           Scored less than 50 points and won           45 vs. Liberty (12/2/21)           Scored less than 50 points and won           45 vs. DePaul (11/14/97)           Allowed 100 points or more	
Held an opponent to less than 40 points37 vs. NIU (11/18/21)Held an opponent to less than 50 points44 vs. EIU (12/7/21)	
Had 50 rebounds or more       .52 vs. Arkansas (2/8/20)         Had 20 assists or more       .20 vs. St. John's (11/24/17)         Had 30 assists or more       .33 vs. Central Arkansas (12/18/10)         Had 10 steals or more       .13 vs. Eastern Illinois (12/7/21)         Forced 20 turnovers       .21 vs. UT Arlington (12/4/18)	
Held opponent to less than 25% FG         .241 vs. Northern Illinois (11/18/21)           Shot better than 60% FG         .615 vs. Florida (1/11/20)           Shot better than 70% FG         .752 vs. Hawaii Loa (12/6/89)           Shot under 30% FG         .286 vs. Liberty (12/2/21)           Shot better than 90% FT         .962 vs. Texas A&M (1/21/20)	
Attempted 40 FT	
Won an overtime game       vs. SMU (11/21/21)         Lost an overtime game       vs. Xaiver (11/12/19)         Played a 2OT game       vs. Texas A&M (3/14/14)         Played a 3OT game       vs. Iowa State, 4OT (1/13/01)	
Defeated an AP Top 25 teamNo. 15 Alabama (1/8/22)	
Had a 20-point win         28 vs. Eastern Illinois (12/7/21)           Had a 30-point win         32 vs. Paul Quinn (11/29/21)           Had a 40-point win         40 vs. Incarnate Word (11/6/19)           Had a 50-point win         58 vs. Chicago State (12/30/19)	
Scored 50+ points in the paint	
Won back-to-back road gamesat Alabama, at Ole Miss (1/31/18, 2/6/18) Won by double-digits over an SEC team	
Two players record a double-doubleRussell Woods and Terrence Phillips vs. Ole Miss (1/21/17)	

Two players	hit 5+ 3-pointers	Jordan Barnett and Jordan Geist vs. Green Bay (12/9/17)
<b>Five players</b> Javon Picket (13), Kobe Br	t (18), Jarron Coleman (	vs. Central Michigan (11/9/21) (14), Amari Davis (14), Ronnie DeGray III
	th (14), Jordan Geist (12	vs. Oral Roberts (12/7/18) ?), Jeremiah Tilmon (12), Torrence Watson (12), Kevin Puryear (12), Xavier Pinson (11)
Kim English	(20), Justin Stafford (16	<b>es</b> vs. North Alabama (1/5/11) i), Laurence Bowers (16), Marcus Denmon Michael Dixon, Jr. (10), Ricky Kreklow (10)
Two players	score 20+ points	vs. Auburn (2/15/20) Dru Smith (28), Xavier Pinson (28)
Three player		vs. Xaiver (11/17/16) Kevin Puryear (22), Terrence Phillips (21)
Two players	record 10+ rebounds	vs. Arkansas (2/8/20) Reed Nikko (11), Mitchell Smith (11)
Three player		



# CUONZO MARTIN

# Head Coach | Fifth Season at Mizzou

#### CAREER RECORDS

Overall Record: 258-182 Conference Games (regular season): 116-112

# ► THE MARTIN FILE

Birthplace: St. Louis, Mo. Hometown: East St. Louis, III. (Lincoln HS) Alma Matter: Purdue, 2000 Wife: Roberta Children: Sons Joshua and Chase, Daughter Addison

#### **PLAYING CAREER**

Purdue Boilermakers	1991-95
Vancouver Grizzlies	1995-96
Grand Rapids Mackers	1996-97
Milwaukee Bucks	1997
Ciro Avellino	1997-98

#### **COACHING CAREER**

West Lafayette HS (asst.)	1999-00
Purdue (asst.)	2000-07
Purdue (assoc. HC)	2007-08
Missouri State	2008-11
Tennessee	2011-14
California	2014-17
Missouri	2017-Pres.

Cuonzo Martin was introduced as the 19th head coach of Mizzou Men's Basketball on March 20, 2017. Martin, who now enters his fifth season at Mizzou after spending three seasons as head coach at California, has averaged 19.5 wins in 13 seasons as a head coach with nine postseason appearances over the last 12 years to his credit.

Martin, who was born in St. Louis and moved to East St. Louis, Ill., as a young child, owns a 13-year head coaching record of 252-177 (.587), which includes a three-year mark of 62-39 (.614) at California. In his first season at Mizzou, Martin took over a program that had won just 27 games in the previous three seasons. The Tigers went from eight wins in 2016-17 to 20 victories in Martin's first season at the helm. It marked Martin's seventh 20-win campaign in a 10-season stretch, and he became the second first-year head coach in Mizzou history to lead the Tigers to 20 wins.

Martin is coming off an impressive 2020-21 season, navigating the rigors of the COVID-19 pandemic. In the shortened campaign, Mizzou went 16-10 and secured and NCAA Tournament berth for the second time in four seasons. It was the Tigers' 28th NCAA Tournament appearance in program history. Prior to Martin's arrival, Mizzou hadn't reached the Big Dance since 2013.

In 2020-21, Mizzou spent 11 consecutive weeks in the AP Top 25, reaching as high as No. 10 nationally for the first time since Jan. 7, 2013. Martin's squad went undefeated in non conference play and finished the season with three wins over Top 10 teams (No. 6 Illinois, No. 6 Tennessee and No. 10 Alabama) in the same campaign for the first time since 2011-12.

# ► COACH MARTIN: CAREER BREAKDOWN

Year	School	Ove	erall	Confe	rence	Finish	Postseason
2008-09	Missouri State	11-20	.355	3-15	.167	10th	
2009-10	Missouri State	24-12	.667	8-10	.444	7th	CIT Champs
2010-11	Missouri State	26-9	.743	15-3	.833	1st	NIT Second Round
TOTALS	3 SEASONS	61-41	.598	26-28	.481		
2011-12	Tennessee	19-15	.559	10-6	.625	T-2nd	NIT Second Round
2012-13	Tennessee	20-13	.606	11-7	.611	T-5th	NIT First Round
2013-14	Tennessee	24-13	.649	11-7	.611	4th	NCAA Sweet Sixteen
TOTALS	3 SEASONS	63-41	.606	32-20	.615		
2014-15	California	18-15	.545	7-11	.389	T-8th	
2015-16	California	23-11	.676	12-6	.667	T-3rd	NCAA First Round
2016-17	California	21-13	.618	10-8	.556	5th	NIT First Round
TOTALS	3 SEASONS	62-39	.614	29-25	.537		
2017-18	Missouri	20-13	.606	10-8	.556	T-4th	NCAA First Round
2018-19	Missouri	15-17	.469	5-13	.278	12th	
2019-20	Missouri	15-16	.484	7-11	.389	10th	
2020-21	Missouri	16-10	.615	8-8	.500	7th	NCAA First Round
TOTALS	4 SEASONS	66-56	.545	30-40	.429		

OVERALL 13 SEASONS 252-177 .587 117-113 .508

# **COACH MARTIN:** HEAD-TO-HEAD

# OVERALL

OVERALL			
SCHOOL	W	L	PCT.
Air Force	1	0	1.000
Alabama	6	5	.545
Alcorn State	2	0	1.000
Arizona	1	6	.143
Arizona State	4	2	.667
Arkansas	7	7	.500
Arkansas State	4 6	0 5	1.000 . <b>545</b>
Auburn Bradley	4	<b>3</b>	.545 .571
Butler	0	<u> </u>	.000
Cal Poly	2	0	1.000
Central Arkansas	1	0	1.000
Central Michigan	2	0	1.000
Chaminade	1	0	1.000
Chicago State	1	0	1.000
College of Charleston	0	1	.000
Charleston Southern	0	1	.000
Chattanooga	1	0	1.000
The Citadel	3	0	1.000
Colorado	3	2	.600
UConn	1	0	1.000
Coppin State	1	0	1.000
Creighton	5	3	.625
Cal-State Bakersfield	0	2	.000
Davidson	1	0	1.000
Drake	4	2	.667
Duke	0	1	.000
East Carolina	1	0	1.000
Eastern Illinois	1	0	1.000
Eastern Michigan	1	0	1.000
Eastern Washington	1	0	1.000
East Tennessee State	1	0	1.000
Evansville	5	2	.714
Florida	5	5	.500
Florida State	0	2	.000
Fresno State	1	0	1.000
Georgetown	0	<u>1</u> 5	.000
Georgia	1	<u> </u>	.583
<u>Green Bay</u> Hawaii		1	<u>1.000</u> .000
Illinois	<u> </u>	2	.600
Illinois State	3	3	.500
Incarnate Word	2	0	1.000
Indiana State	2	5	.286
lowa	1	0	1.000
Iowa State	1	1	.500
Kansas	0	1	.000
Kansas City	0	1	.000
Kansas State	0	1	.000
Kennesaw State	3	0	1.000
Kentucky	3	7	.300
Liberty	1	1	.500
Little Rock	3	0	1.000
Long Beach State	1	0	1.000
Louisiana Tech	2	0	1.000
Louisiana-Monroe	1	0	1.000
LSU	3	4	.429
Maryland Eastern Shore	1	0	1.000
UMass	1	0	1.000
Memphis	0	3	.000
Mercer	1	1	.500
Miami (FL)	0	1	.000
Miami (OH)	1	0	1.000
Michigan	0	1	.000
Middle Tennessee	1	2	.333
Mississippi State	4	6	.400
Missouri	2	1	.667

SCHOOL	w	L	PCT.
Montana	1	0	.000
Morehead State	3	0	1.000
Murray State	1	0	1.000
Nevada	2	0	1.000
Norfolk State	1	0	1.000
NC State	0	1	.000
North Florida	1	0	1.000
Northern Illinois	1	0	1.000
Northern Iowa	1	5	.167
Northern Kentucky	1	0	1.000
Oakland	1	1	.500
Oklahoma	0	2	.000
Oklahoma State	0	2	.000
Ole Miss	3	9	.250
Oral Roberts	3	0	1.000
Oregon	2	5	.286
Oregon State	7	1	.875
Pacific	2	0	1.000
Pepperdine	1	0	1.000
Pitt	0	1	.000
Presbyterian	1	0	1.000
Princeton	2	0	1.000
Paul Quinn	1	0	1.000
Rice	1	0	1.000
Richmond	0	1	.000.
Sam Houston State	1	0	1.000
San Diego State	0	2	.000
Savannah State	1	0	1.000
Seton Hall	0	1	.000
Seattle	1	0	1.000
SMU	1	0	1.000
South Carolina	9	2	.818
South Dakota State	1	0	1.000
Southeastern Louisiana	1	0	1.000
Southern Illinois	5	3	.625
Southern Indiana	1	0	1.000
Saint Louis	2	0	1.000
St. John's (NY)	1	0	1.000
Saint Mary's (Calif.)	1	0	1.000
Stanford	2	4	.333
Stephen F. Austin	1	0	1.000
Syracuse	1	0	1.000
Temple	1	1	.500
Tennessee	2	5	.286
Tennessee State	1	0	1.000
Tennessee Tech	1	0	1.000
Texas	0	1	.000
Texas A&M	4	6	.400
Tulsa	1	2	.333
UC Davis	1	0	1.000
UC Irvine	2	0	1.000
UC Santa Barbara	1	0	1.000
UCF	2	0	1.000
UCLA	2	2	.500
UNC Asheville	2	0	1.000
UNC Greensboro	1	0	1.000
Upper Iowa	1	0	1.000
USC	3	1	.750
USC Upstate	1	0	1.000
UT Arlington	1	0	1.000
UT Martin	2	0	1.000
Utah	4	6	.400
UTEP	0	1	.000
Valparaiso	0	1	.000
Vanderbilt	7	2	.778
Virginia	1	3	.250
Wagner	1	0	1.000
Wake Forest	1	0	1.000
Washington	4	0	1.000
		~	

SCHOOL	w	L	PCT.
Washington State	5	0	1.000
West Virginia	0	1	.000
Western Carolina	1	0	1.000
Wichita State	5	7	.417
Wisconsin	0	1	.000
Wofford	1	0	1.000
Wyoming	3	0	1.000
Xavier	3	2	.600

# AT MIZZOU (2017-PRES.)

AT MIZZOU (2017-PRE	S.)		
SCHOOL	W	L	PCT.
<u>Alabama</u>	4	2	.667
Arkansas	4	5	.444
Auburn	1	4	.200
Bradley	1	0	1.000
Central Arkansas	1	0	1.000
Central Michigan	2	0	1.000
Eastern Illinois	1	0	1.000
Emporia State	1	0	1.000
Florida	2	2	.500
Florida State	0	1	.000
Georgia	5	2	.714
Green Bay	1	0	1.000
Illinois	3	2	.600
lowa State	1	1	.500
Kansas	0	1	.000
Kansas City	0	1	.000
Kansas State	0	1	.000
Kennesaw State	1	0	1.000
Kentucky	2	3	.400
Liberty	1	1	.500
LSU	0	4	.000
Long Beach State	1	0	1.000
Miami (OH)	1	0	1.000
Mississippi State	1	5	.167
Morehead State	2	0	1.000
North Florida	1	0	1.000
Oklahoma	0	1	.000
Ole Miss	2	6	.250
Oral Roberts	2	0	1.000
Oregon	1	0	1.000
Oregon State	1	0	1.000
Paul Quinn	1	0	1.000
South Carolina	4	2	.667
Stephen F. Austin	1	0	1.000
St. John's	1	0	1.000
Syracuse	1	0	1.000
TCU	2	0	1.000
Temple	1	1	.500
Tennessee	2	4	.333
Texas A&M	3	4	.429
UCF	2	0	1.000
UCLA	2	2	.500
UT Arlington	1	0	1.000
Utah	1	1	.500
Vanderbilt	3	0	1.000
	<u> </u>	0	1.000
Wagner Wichita State	1	1	.500
	0	2	
West Virginia	-		.000
Xavier	1	1	.500

## **SEASON/CAREER BESTS**

#### POINTS

2021-22...... 8 vs. Eastern Illinois (12/7/21) SEC.....2 at Kentucky (12/29/21)

#### MINUTES

2021-2225	vs. Eastern Illinois (12/7/21)
SEC	11 at Kentucky (12/29/21)

#### FIELD GOALS MADE

2021-22 3 vs. Eastern Illinois (12/7/21	.)
SEC1 at Kentucky (12/29/21	.)

#### FIELD GOALS ATTEMPTED

2021-22	5, Twice
SEC3 at Kentucky	(12/29/21)

#### **3-POINT FIELD GOALS MADE**

SEC.....

#### **3-POINT FIELD GOALS ATTEMPTED**

2021-22...... 4 vs. Eastern Illinois (12/7/21) SEC.....2 at Kentucky (12/29/21)

#### FREE THROWS MADE

2021-22	.2 vs. Illinois (12/22/21)
SEC.	

#### FREE THROWS ATTEMPTED

2021-22..... 2. Twice SEC.....

#### REBOUNDS

2021-22	
SEC	3 at Kentucky (12/29/21

#### ASSISTS

2021-22		Twice
SEC1	at Kentucky (12/2	9/21

#### BLOCKS

2021-22.

# SEC..

STEALS

2021-22	.2 vs.	Paul	Quinn	(11/29	/21
SEC.					

# O ANTON BROOKSHIRE FRESHMAN · Guard · 6-1 · 175 · Springfield, Mo. · Kickapoo HS

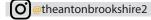
- Recorded first career start in 83-75 win against Utah.
- · Hit his stride in the Eastern Illinois game with a careerhigh eight points and three assists after hitting two threepointers in the first half, despite opening his career 0-15 from deep.
- Ranked a Top 100 recruit nationally and second in the state of Missouri by ESPN.
- Won the Missouri Class 6 state championship at Kickapoo with current teammate, Trevon Brazile.
- Ended his high school career with 1,874 points, the most in Kickapoo history and the seventh-most in the history of the city of Springfield.
- Averaged 18.2 points and 5.4 assists during his senior campaign where he was a 2021 McDonald's All-American nominee and the 2021 Springfield News-Leader Player of the Year.

# 2021-22 GAME-BY-GAME STATS

DATE	OPPONENT	St	MIN	FG-FGA	РСТ	3FG-FGA	РСТ	FT-FTA	РСТ	OFF	DEF	тот	PF	А	т/о	BLK	STL	PTS
11/9	CENTRAL MICHIGAN		9	0-3	.000	0-3	.000	0-0	.000	0	3	3	1	1	0	0	0	0
11/15	KANSAS CITY		14	2-5	.400	0-3	.000	0-0	.000	0	0	0	2	1	2	0	0	4
11/19	NORTHERN ILLINOIS		4	0-1	.000	0-1	.000	0-0	.000	0	0	0	0	0	0	0	0	0
11/21	vs. SMU		1	0-0	.000	0-0	.000	0-0	.000	0	0	0	1	0	1	0	0	0
11/22	vs. Florida State		13	0-3	.000	0-3	.000	0-0	.000	0	1	1	1	3	1	0	0	0
11/26	WICHITA STATE						DNP	- Coach's	Decision	n								
11/29	PAUL QUINN		16	1-4	.250	0-3	.000	1-2	.500	0	4	4	9	7	4	0	2	7
12/2	at Liberty		5	0-0	.000	0-0	.000	0-0	.000	0	1	1	0	0	0	0	0	0
12/7	EASTERN ILLINOIS		25	3-5	.600	2-4	.500	0-0	.000	0	2	2	0	3	3	0	0	8
12/11	at Kansas		19	1-3	.333	1-1	1.000	0-0	.000	1	0	1	1	2	2	0	1	3
12/18	UTAH	*	9	0-3	.000	0-3	.000	0-0	.000	0	1	1	2	0	0	0	1	0
/22	vs. Illinois	*	12	1-2	.500	1-1	1.000	2-2	1.000	0	1	1	0	1	0	0	0	5
12/29	at Kentucky	*	11	1-3	.333	0-2	.000	0-0	.000	0	3	3	0	1	1	0	0	2
1/4	MISSISSIPPI STATE						GAM	1E POSTPO	ONED									
1/8	ALABAMA						DNP	- Health/S	Safety P	rotoco								
1/11	at Arkansas																	
1/15	TEXAS A&M																	
1/18	at Ole Miss																	
1/22	at Alabama																	
1/25	AUBURN																	
1/29	at Iowa State																	
2/1	FLORIDA																	
2/5	at Texas A&M																	
2/8	at Vanderbilt																	
2/12	OLE MISS																	
2/15	ARKANSAS																	
2/19	at Mississippi State																	
2/22	TENNESSEE																	
2/26	at LSU																	
3/1	at South Carolina																	
3/5	GEORGIA																	

#### **PRODUCTION TRACKER**

	This Season	Career
Games with 10+ points		
Games with 20+ points		
Games with 10+ rebounds		
Games with 3+ assists	2	2
Games with 2+ steals		
Double-doubles		
Streak double-digit games		
Streak games with 3-pointer	2	2
Lead MU in scoring		
Led MU in rebounds		
Led MU in assists	2	2
Led MU in blocks		
Led MU in steals	3	3



@AntBrookshire

0.1	DEEE	OTIC	-
1.1	ULLU	) (° I A I	
- I.A	пггп	ואור. ו	
- 0/ 1			

	GP-GS	MIN	AVG	FG-A	РСТ	3FG-A	РСТ	FT-A	РСТ	OFF-DEF	тот	AVG	PF-FO	AST	то	BLK	STL	PTS	AVG
2021-22	12-3	140	11.7	9-32	.281	4-24	.167	3-4	.750	1-12	13	1.1	12-0	14	11	0	4	25	2.1
TOTAL	12-3	140	11.7	9-32	.281	4-24	.167	3-4	.750	1-12	13	1.1	12-0	14	11	0	4	25	2.1

# **1 AMARI DAVIS**

# **SEASON/CAREER BESTS**

#### POINTS

2021-22		17, Twice
Career	35 vs. Wright State	(12/27/20)
Conference	35 vs. Wright State	(12/27/20)

#### MINUTES

2021-22	.38 vs. SMU (11/21/21)
Career	. 48 vs. IPFW (2/25/21)
Conference	. 48 vs. IPFW (2/25/21)

#### FIELD GOALS MADE

2021-22	7, Twice
Career14 vs.	Wright State (12/27/20)
Conference14 vs.	Wright State (12/27/20)

#### FIELD GOALS ATTEMPTED

2021-22	14 vs. Central Michigan (11/9/21)
Career	24 vs. Wright State (12/27/20)
Conference	24 vs. Wright State (12/27/20)

#### **3-POINT FIELD GOALS MADE**

2021-22	
Career	4 vs. Milwaukee (12/19/20)
Conference	4 vs. Milwaukee (12/19/20)

#### **3-POINT FIELD GOALS ATTEMPTED**

2021-226 vs.	Central Michigan (11/9/21)
Career	
Conference	8 vs. IUPUI (2/5/21)

#### FREE THROWS MADE

2021-22	7 vs. SMU (11/21/21)	)
Career	12 vs. Youngstown State (1/1/21)	,
Conference	12 vs. Youngstown State (1/1/21)	,

#### FREE THROWS ATTEMPTED

2021-22	7 vs. SMU (11/21/21	L)
Career	12 vs. Youngstown State (1/1/21	L)
Conference	12 vs. Youngstown State (1/1/21	L)

#### REBOUNDS

2021-227 vs. Kansas City (11/15/21)
Career9, Twice
Conference 8 vs. Youngstown State (2/27/20)

#### ASSISTS

2021-22	4 vs. Paul Quinn (11/29/21)
Career	5, Three times
Conference	5, Three times

#### BLOCKS

2021-22	1, Twice
Career	2, Three times
Conference	2, Twice

#### STEALS

2021-22			2, Twice	
Career5	vs.	IPFW	(1/22/21)	
Conference5	VS.	IPFW	(1/22/21)	

# JUNIOR • Guard • 6-2 • 175 • Trotwood, Ohio • Green Bay

- Is 28th among all active D1 players in career scoring average.
- Has scored double-digits in six-straight games.
- 2020-21 Second Team All-Horizon League after leading
- Green Bay in scoring (17.1), steals (32) and minutes (34.6). • Ranked fourth in the Horizon League in points per game as a sophomore.
- Career 47-percent shooter from the field and 75.1 percent from the foul line, making 80.4 percent of his attempts at the charity stripe in 2020-21.
- 2019-20 Horizon League Freshman of the Year, becoming the first player in Green Bay history to do so.
- Broke Green Bay's all-time freshman scoring record, surpassing current Virginia head coach Tony Bennett and finish the season with 524 points.
- Averaged 15.9 points and 4.0 rebounds per game in 33 contests as a true freshman.

# 2021-22 GAME-BY-GAME STATS

DATE	OPPONENT	St	MIN	FG-FGA	РСТ	3FG-FGA	РСТ	FT-FTA	РСТ	OFF	DEF	тот	PF	А	т/о	BLK	STL	PTS
11/9	CENTRAL MICHIGAN	*	33	6-14	.429	2-6	.333	0-1	.00	3	1	4	3	2	1	0	1	14
11/15	KANSAS CITY	*	31	1-6	.167	0-2	.000	3-4	.750	1	6	7	2	2	1	0	2	5
11/19	NORTHERN ILLINOIS	*	27	0-5	.000	0-2	.000	0-0	.000	0	0	0	2	0	1	0	0	0
11/21	vs. SMU	*	38	3-13	.231	1-2	.500	7-7	1.000	4	2	6	3	1	0	0	0	14
11/22	vs. Florida State	*	27	6-9	.667	2-2	1.000	0-2	.000	0	1	1	0	0	2	2	0	14
11/26	WICHITA STATE	*	29	7-13	.538	1-2	.500	2-2	1.000	1	0	1	1	0	1	0	0	17
11/29	PAUL QUINN	*	31	6-10	.600	1-4	.250	1-2	.500	1	2	3	2	4	1	1	0	14
12/2	at Liberty	*	31	4-11	.367	0-3	.000	5-5	1.000	1	0	1	2	1	1	0	0	13
12/7	EASTERN ILLINOIS	*	31	6-11	.545	0-2	.000	3-3	1.000	3	3	6	2	0	1	1	1	15
12/11	at Kansas	*	25	0-6	.000	0-1	.000	0-0	.000	0	1	1	0	0	3	0	1	0
12/18	UTAH		30	7-13	.538	1-5	.200	2-2	1.000	2	3	5	2	0	0	0	0	17
12/22	vs. Illinois		23	1-7	.143	0-1	.000	0-0	.000	0	1	1	2	1	2	0	1	2
12/29	at Kentucky		24	3-10	.300	1-2	.500	3-4	.750	1	1	2	3	1	0	0	1	10
1/4	MISSISSIPPI STATE GAME POSTPONED																	
1/8	ALABAMA						DNP	- Health/	Safety P	rotoco								
1/11	at Arkansas																	
1/15	TEXAS A&M																	
1/18	at Ole Miss																	
1/22	at Alabama																	
1/25	AUBURN																	
1/29	at Iowa State																	
2/1	FLORIDA																	
2/5	at Texas A&M																	
2/8	at Vanderbilt																	
2/12	OLE MISS																	
2/15	ARKANSAS																	
2/19	at Mississippi State																	
2/22	TENNESSEE																	
2/26	at LSU																	
3/1	at South Carolina																	
3/5	GEORGIA																	
																		_

### **PRODUCTION TRACKER**

	This Season	Career
Games with 10+ points	8	55
Games with 20+ points		16
Games with 10+ rebounds		
Games with 3+ assists		11
Games with 2+ steals	2	19
Double-doubles		
Streak double-digit games	6	11
Streak games with 3-pointer	4	5
Lead MU in scoring	4	4
Led MU in rebounds	1	1
Led MU in assists		
Led MU in blocks	1	1
Led MU in steals	4	4



#### 🕖 @amari937

	GP-GS	MIN	AVG	FG-A	РСТ	3FG-A	РСТ	FT-A	РСТ	OFF-DEF	тот	AVG	PF-FO	AST	то	BLK	STL	PTS	AVG
2019-20*	33-27	947	28.7	215-418	.514	0-8	.000	94-133	.707	48-85	133	4.0	93-3	50	55	7	32	524	15.9
2020-21*	25-24	885	35.4	159-377	.422	23-82	.280	90-112	.804	16-76	92	3.7	59-1	47	38	8	34	431	17.2
2021-22	13-10	380	29.2	50-128	.391	9-34	.265	26-32	.813	17-21	28	2.9	24-0	12	14	2	9	135	10.4
TOTAL*	71-61	2209	31.1	424-923	.459	32-124	.258	210-277	.758	80-182	262	3.7	176-4	109	107	17	75	1090	15.4



# **SEASON/CAREER BESTS**

#### POINTS

2021-22	11 at Kansas (12/11/21)
SEC	6 at Kentucky (12/29/21)

#### MINUTES

2021-22	11	at Kentucky	(12/29/21)
SEC	11	at Kentucky	(12/29/21)

#### FIELD GOALS MADE

2021-22	3 at Kansas (12/11/21)
SEC	2 at Kentucky (12/29/21)

#### FIELD GOALS ATTEMPTED

2021-226	at Kentucky (12/29/21)
SEC6	at Kentucky (12/29/21)

#### **3-POINT FIELD GOALS MADE**

2021-22	1, Twice
SEC	.1 at Kentucky (12/29/21)

#### **3-POINT FIELD GOALS ATTEMPTED**

2021-22	.2 at Kentucky (12/29/21)
SEC	.2 at Kentucky (12/29/21)

#### FREE THROWS MADE

2021-22	5 at Kansas (12/11/21)
SEC	1 at Kentucky (12/29/21)

#### FREE THROWS ATTEMPTED

2021-22	5 at Kansas (12/11/21)
SEC	2 at Kentucky (12/29/21)

#### REBOUNDS

2021-22	3,	Four	times
SEC			

#### ASSISTS

2021-22..... SEC...

#### BLOCKS

2021-22...

## SEC.....

STEALS

```
2021-22...
                                  .... 1, Three times
SEC
```

# 2 SEAN DURUGORDON *RS-FRESHMAN* · Forward · 6-5 · 215 · Queens, N.Y. · Putnam Science Acad.


- · Enrolled at Mizzou in Spring 2021 and joined the team to travel and practice through the end of the season.
- As a junior at Canterbury, averaged 23 points and 11.5 rebounds per game while shooting 44 percent from 3-point range.
- Led Canterbury High School to a 21-2 overall record during his junior campaign.
- Ranked as the No. 38 small forward nationally by Rivals.
- First Queens native to join the program since Mizzou's alltime leading scorer, Derrick Chievous put together one of the best careers in program history from 1984-88.

# 2021-22 GAME-BY-GAME STATS

DATE	OPPONENT	St	MIN	FG-FGA	РСТ	3FG-FGA	РСТ	FT-FTA	РСТ	OFF	DEF	тот	PF	А	т/о	BLK	STL	PTS
11/9	CENTRAL MICHIGAN		1	0-1	.000	0-1	.000	1-2	.500	0	0	0	0	0	0	0	0	1
11/15	KANSAS CITY		4	0-0	.000	0-0	.000	0-0	.000	0	0	0	0	0	2	0	1	0
11/19	NORTHERN ILLINOIS		DNP - Coach's Decision															
11/21	vs. SMU						DNP	- Coach's	Decision	ı								
11/22	vs. Florida State		4	2-2	1.000	1-1	1.000	1-2	.500	3	0	3	0	0	0	0	0	6
11/26	WICHITA STATE						DNP	- Coach's	Decision	1								
11/29	PAUL QUINN		4	2-5	.400	0-0	.000	2-2	1.000	2	1	3	1	0	0	0	0	6
12/2	at Liberty		9	0-2	.000	0-0	.000	2-2	1.000	3	0	3	0	1	1	0	0	2
12/7	EASTERN ILLINOIS		8	0-2	.000	0-1	.000	2-2	1.000	0	0	0	0	0	1	0	0	2
12/11	at Kansas		6	3-4	.750	0-1	.000	5-5	1.000	1	2	3	0	0	1	0	1	11
12/18	UTAH		3	1-3	.333	0-0	.000	0-0	.000	1	0	1	0	0	0	0	1	2
12/22	vs. Illinois		7	1-4	.250	0-1	.000	0-0	.000	1	0	1	1	0	0	0	0	2
12/29	at Kentucky		11	2-6	.333	1-2	.500	1-2	.500	0	0	0	0	0	0	0	0	6
1/4	MISSISSIPPI STATE						GAM	1E POSTP	ONED									
1/8	ALABAMA		1	0-1	.000	0-1	.000	0-0	.000	0	0	0	0	0	0	0	0	0
1/11	at Arkansas																	
1/15	TEXAS A&M																	
1/18	at Ole Miss																	
1/22	at Alabama																	
1/25	AUBURN																	
1/29	at Iowa State																	
2/1	FLORIDA																	
2/5	at Texas A&M																	
2/8	at Vanderbilt																	
2/12	OLE MISS																	
2/15	ARKANSAS																	
2/19	at Mississippi State																	
2/22	TENNESSEE																	
2/26	at LSU																	
3/1	at South Carolina																	
3/5	GEORGIA																	

#### **PRODUCTION TRACKER**

	This Season	Career
Games with 10+ points	1	1
Games with 20+ points		
Games with 10+ rebounds		
Games with 3+ assists		
Games with 2+ steals		
Double-doubles		
Streak double-digit games	1	1
Streak games with 3-pointer	1	1
Lead MU in scoring		
Led MU in rebounds		
Led MU in assists		
Led MU in blocks		
Led MU in steals	1	1



#### odurugordon @

	TED	OTA:
	2FFR	NI2

	GP-GS	MIN	AVG	FG-A	РСТ	3FG-A	РСТ	FT-A	РСТ	OFF-DEF	тот	AVG	PF-FO	AST	то	BLK	STL	PTS	AVG
2021-22	11-0	59	5.4	11-30	.367	2-8	.250	14-17	.824	11-3	14	1.3	2-0	1	5	0	3	38	3.5
TOTAL	11-0	59	5.4	11-30	.367	2-8	.250	14-17	.824	11-3	14	1.3	2-0	1	5	0	3	38	3.5

# 4 JAVON PICKETT

# **SEASON/CAREER BESTS**

#### POINTS

2021-22	
Career	21 at South Carolina (1/13/19)
SEC	21 at South Carolina $(1/13/19)$

#### MINUTES

2021-22	
Career	
SEC	

#### FIELD GOALS MADE

2021-22	8,	Twice
Career	8,	Twice
SEC	7,	Twice

#### FIELD GOALS ATTEMPTED

2021-22	14 vs. Central Michigan (11/9/21)
Career	
SEC	15 vs. Alabama (1/16/19)

#### **3-POINT FIELD GOALS MADE**

2021-22	
Career	3 vs. Texas A&M (2/9/19)
SEC	3 vs. Texas A&M (2/9/19)

#### **3-POINT FIELD GOALS ATTEMPTED**

2021-226 vs. Central Michigan (11/9/21)
Career7, Twice
SEC7, Twice

#### FREE THROWS MADE

2021-22	
Career	5 vs. Oral Roberts (11/25/20)
SEC	4, Twice

#### FREE THROWS ATTEMPTED

2021-225 vs	. Kansas City (11/15/21)
Career	.7 vs. Arkansas (2/8/20)
SEC	.7 vs. Arkansas (2/8/20)

#### REBOUNDS

2021-227 v	s. Wichita State (11/26/21)
Career	. 10 at Vanderbilt (2/26/20)
SEC	. 10 at Vanderbilt (2/26/20)

#### ASSISTS

2021-22	. 5 vs.	Eastern	Illinois	(12/7/21)
Career	. 5 vs.	Eastern	Illinois	(12/7/21)
SEC				4, Twice

#### BLOCKS

2021-22	
Career	2 vs. Oral Roberts (12/17/18)
SEC	1, Five times

#### STEALS

2021-223	vs. Central Michigan (11/9/21)
Career3,	Twice; last vs. Central Michigan
SEC	

# SENIOR • Guard • 6-5 • 215 • Belleville, Ill. • Belleville East HS

- Mizzou is 21-10 in Pickett's career when he scores in doubledigits.
- Is Mizzou's lone senior on the 2021-22 roster.
- Mizzou's go to sixth man in 2020-21, averaged 6.2 points and 2.3 rebounds per game off the bench.
- Shot a career-best 50.4 percent from the field the best clip by any Mizzou guard in 2020-21.
- Scored in double figures seven times with Mizzou going 5-2 in those games.
- Played in all 31 of Mizzou's games as a sophomore, including starting 22 contests.
- Started in 31 of Mizzou's 32 games as a freshman (2018-19).
- Led all Mizzou freshman in 2018-19 with 7.7 points per game.




# 2021-22 GAME-BY-GAME STATS

DATE	OPPONENT	St	MIN	FG-FGA	РСТ	3FG-FGA	РСТ	FT-FTA	РСТ	OFF	DEF	тот	PF	Α	T/O	BLK	STL	PTS
11/9	CENTRAL MICHIGAN	*	39	8-14	.571	2-6	.333	0-0	.000	1	4	5	1	3	1	0	3	18
11/15	KANSAS CITY	*	34	3-9	.333	0-1	.000	3-5	.000	2	4	6	5	1	5	2	0	9
11/19	NORTHERN ILLINOIS	*	34	3-7	.429	0-0	.000	2-3	.667	1	0	1	0	1	0	0	1	8
11/21	vs. SMU	*	24	1-4	.250	0-1	.000	0-0	.000	0	0	0	2	1	2	0	0	2
11/22	vs. Florida State	*	27	2-12	.167	1-4	.250	3-4	.750	0	0	0	0	1	1	1	0	8
11/26	WICHITA STATE	*	35	3-11	.273	0-4	.000	1-3	.333	2	5	7	0	1	0	0	1	7
11/29	PAUL QUINN	*	25	5-10	.500	2-3	.667	0-2	.000	0	2	2	3	1	0	1	0	12
12/2	at Liberty	*	24	0-4	.000	0-2	.000	0-0	.000	1	2	3	2	0	2	0	0	0
12/7	EASTERN ILLINOIS	*	27	5-10	.500	0-4	.000	0-0	.000	0	2	2	1	5	1	0	0	10
12/11	at Kansas	*	34	8-12	.667	1-2	.500	2-2	1.000	2	1	3	4	2	1	0	0	19
12/18	UTAH	*	31	5-9	.556	0-1	.000	2-2	1.000	0	2	2	5	3	3	0	0	12
12/22	vs. Illinois	*	32	1-8	.125	1-2	.500	0-0	.000	0	3	3	2	1	1	0	0	3
12/29	at Kentucky	*	25	1-7	.143	0-1	.000	0-0	.000	0	6	6	3	2	2	0	1	2
1/4	MISSISSIPPI STATE						GAI	4E POSTP	ONED									
1/8	ALABAMA	*	39	7-12	.583	0-1	.000	1-1	1.000	2	1	3	1	3	0	0	1	15
1/11	at Arkansas																	
1/15	TEXAS A&M																	
1/18	at Ole Miss																	
1/22	at Alabama																	
1/25	AUBURN																	
1/29	at Iowa State																	
2/1	FLORIDA																	
2/5	at Texas A&M																	
2/8	at Vanderbilt																	
2/12	OLE MISS																	
2/15	ARKANSAS																	
2/19	at Mississippi State																	
2/22	TENNESSEE																	
2/26	at LSU																	
3/1	at South Carolina																	
3/5	GEORGIA																	
																	_	

### **PRODUCTION TRACKER**

	This Season	Career
Games with 10+ points	5	30
Games with 20+ points		1
Games with 10+ rebounds		1
Games with 3+ assists	4	11
Games with 2+ steals	1	10
Double-doubles		
Streak double-digit games	3	3
Streak games with 3-pointer	1	9
Lead MU in scoring	3	7
Led MU in rebounds	1	6
Led MU in assists	3	11
Led MU in blocks	2	8
Led MU in steals	2	15



#### 

	GP-GS	MIN	AVG	FG-A	РСТ	3FG-A	РСТ	FT-A	РСТ	OFF-DEF	тот	AVG	PF-FO	AST	то	BLK	STL	PTS	AVG
2018-19	31-31	807	26.0	94-257	.366	33-105	.314	19-36	.528	33-70	103	3.3	73-2	46	48	3	23	240	7.7
2019-20	31-22	837	27.0	81-208	.389	15-52	.288	28-46	.609	42-78	120	3.9	73-3	43	43	5	17	205	6.6
2020-21	26-2	462	17.8	69-137	.504	9-25	.360	13-15	.867	17-44	61	2.3	50-0	22	25	4	4	160	6.2
2021-22	14-14	429	30.7	52-129	.403	7-32	.219	14-22	.636	11-32	43	3.1	29-2	25	19	3	8	125	8.9
TOTAL	102-69	2535	24.9	296-731	.405	64-214	.299	74-119	.622	103-224	327	3.2	225-7	136	135	15	52	730	7.2

# **5 JARRON COLEMAN**

# **SEASON/CAREER BESTS**

#### POINTS

2021-22	18 vs. Alabama (1/8/22)
Career	.33 vs. Toledo (3/11/21)
Conference	.33 vs. Toledo (3/11/21)

#### MINUTES

2021-22	38 vs. Central Michigan (11/9/21)
Career	38 vs. Central Michigan (11/9/21)
Conference	

#### FIELD GOALS MADE

2021-22	7 vs. Illinois (12/22/21)
Career	.12 vs. Toledo (2/29/20)
Conference	.12 vs. Toledo (2/29/20)

#### FIELD GOALS ATTEMPTED

2021-22	17 vs. Alabama (1/8/22)
Career	21 vs. Toledo (3/11/21)
Conference	

#### **3-POINT FIELD GOALS MADE**

2021-22		4, Twice
Career6	vs. Central Michi	igan (2/27/21)
Conference6	vs. Central Michi	igan (2/27/21)

#### **3-POINT FIELD GOALS ATTEMPTED**

2021-22	11 vs. Alabam	a (1/8/22)
Career	11 vs. Alabam	a (1/8/22)
Conference	11 vs. Alabam	a (1/8/22)

#### FREE THROWS MADE

2021-22	.4 vs. Alabama (1/8/22)
Career	6, Twice
Conference	6, Twice

#### FREE THROWS ATTEMPTED

2021-22	6 vs. Alabama (1/8/22)
Career	7, Twice
Conference	7, Twice

#### REBOUNDS

2021-22	.8 vs. A	labama	(1/8/22)
Career	11 vs.	. Toledo	(3/5/21)
Conference	11 vs.	. Toledo	(3/5/21)

#### ASSISTS

2021-227	vs. SMU (11/21/21)
Career 8 vs. Eastern	Michigan (1/14/20)
Conference 8 vs. Eastern	Michigan (1/14/20)

#### BLOCKS

2021-22	
Career	2 vs. Kent State (2/4/20)
Conference	2 vs. Kent State (2/4/20)

#### STEALS

2021-22	.2 vs. Wichita State (11/26/21)
Career	
Conference	

# RS-JUNIOR • Guard • 6-5 • 210 • Indianapolis, Ind. • Ball State

- Averaged 13.8 points, 5.2 rebounds and a team-high 3.2 assists while shooting 47.7 percent from the field, 42.3 percent from deep and 78.1 percent at the free throw line.
- Over Ball State's last five games of the 2020-21 campaign, Coleman scored at least 24 points three times in that span, highlighted by a career-high 33-point outburst vs. No. 1-seed Toledo in the MAC Tournament.
- 2019-20 MAC Freshman of the Year after leading all conference freshman during league play in scoring, rebounding and assists.
- Averaged 9.3 points in his first collegiate campaign, cracking the Top Ten of Ball State's all-time freshman scoring list. • Redshirted his first season on campus at Ball State.
- Was ranked the No. 7 player out of the state of Indiana in his 2018 class.
- Nickname is Boogie.

# 2021-22 GAME-BY-GAME STATS

DATE	OPPONENT	St	MIN	FG-FGA	РСТ	3FG-FGA	РСТ	FT-FTA	РСТ	OFF	DEF	тот	PF	А	т/о	BLK	STL	PTS
11/9	CENTRAL MICHIGAN	*	38	4-8	.500	4-7	.571	2-2	1.000	0	3	3	2	5	0	1	1	14
11/15	KANSAS CITY	*	17	3-6	.500	0-1	.000	0-2	.000	0	3	3	1	0	1	0	0	6
11/19	NORTHERN ILLINOIS		33	4-9	.444	1-5	.200	0-0	.000	0	5	5	3	3	4	0	0	9
11/21	vs. SMU		34	2-11	.182	1-4	.250	0-0	.000	0	4	4	3	7	6	0	0	5
11/22	vs. Florida State		21	0-3	.000	0-3	.000	2-2	1.000	0	1	1	1	3	1	0	0	2
11/26	WICHITA STATE		32	4-10	.400	1-5	.200	1-2	.500	1	3	4	2	4	3	1	2	10
11/29	PAUL QUINN		21	4-11	.364	1-6	.167	0-0	.000	0	0	0	0	3	3	0	1	9
12/2	at Liberty		20	2-7	.286	1-5	.200	0-0	.000	0	1	1	4	0	4	0	1	5
12/7	EASTERN ILLINOIS						DN	P - Team P	olicy									
12/11	at Kansas						DN	P - Team P	olicy									
12/18	UTAH		26	3-10	.300	2-6	.333	0-2	.000	0	5	5	0	1	0	0	0	8
12/22	vs. Illinois		26	7-9	.778	1-2	.500	1-1	1.000	0	2	2	2	0	1	0	1	16
12/29	at Kentucky		24	4-9	.444	2-6	.333	0-0	.000	1	4	5	1	3	5	0	0	10
1/4	MISSISSIPPI STATE						GAN	1E POSTP	ONED									
1/8	ALABAMA	*	32	5-17	.294	4-11	.364	4-6	.667	3	5	8	3	6	3	0	0	18
1/11	at Arkansas																	
1/15	TEXAS A&M																	
1/18	at Ole Miss																	
1/22	at Alabama																	
1/25	AUBURN																	
1/29	at Iowa State																	
2/1	FLORIDA																	
2/5	at Texas A&M																	
2/8	at Vanderbilt																	
2/12	OLE MISS																	
2/15	ARKANSAS																	
2/19	at Mississippi State																	
2/22	TENNESSEE																	
2/26	at LSU																	
3/1	at South Carolina																	
3/5	GEORGIA																	

### **PRODUCTION TRACKER**

	This Season	Career
Games with 10+ points	5	28
Games with 20+ points		4
Games with 10+ rebounds		1
Games with 3+ assists	7	32
Games with 2+ steals	1	8
Double-doubles		1
Streak double-digit games	3	5
Streak games with 3-pointer	6	11
Lead MU in scoring	2	2
Led MU in rebounds		
Led MU in assists	6	5
Led MU in blocks	1	1
Led MU in steals		



#### @jarron\_coleman

	GP-GS	MIN	AVG	FG-A	РСТ	3FG-A	РСТ	FT-A	РСТ	OFF-DEF	тот	AVG	PF-FO	AST	то	BLK	STL	PTS	AVG
2019-20*	31-25	790	25.5	109-239	.456	26-80	.325	44-67	.657	25-123	148	4.8	56-1	91	83	8	27	288	9.3
2020-21*	13-10	350	26.9	62-130	.477	31-73	.425	25-32	.781	15-53	68	5.2	25-0	42	41	9	6	180	13.8
2021-22	12-3	327	27.3	42-110	.382	18-61	.295	10-17	.588	5-36	41	3.4	22-0	35	31	2	6	112	9.3
TOTAL*	56-38	1469	26.2	213-479	.445	75-214	.350	79-116	.681	45-212	257	4.6	103-1	168	155	16	42	580	10.4

# 11 YAYA KEITA

# **SEASON/CAREER BESTS**

#### POINTS

2021-22.....6 vs. Central Michigan (11/9/21) SEC.....

#### MINUTES

2021-2214	vs. Paul Quinn (11/29/21)
SEC	5 at Kentucky (12/29/21)

#### FIELD GOALS MADE

2021-22......2 vs. Central Michigan (11/9/21) SEC.....

#### FIELD GOALS ATTEMPTED

2021-22	
SEC	2 at Kentucky (12/29/21)

#### **3-POINT FIELD GOALS MADE**

2021-221	1 vs. SMU (11/21/21)
SEC	

#### 3-POINT FIELD GOALS ATTEMPTED

2021-221, Three	times
SEC1 at Kentucky (12/2	29/21)

#### FREE THROWS MADE

2021-22......2 vs. Central Michigan (11/9/21) SEC.....

#### FREE THROWS ATTEMPTED

2021-22......2, Three times SEC.....

#### REBOUNDS

2021-22	5 vs. Utah	(12/18/21)
SEC	L at Kentucky	(12/29/21)

#### ASSISTS

2021-221,	Twic
SEC	

#### BLOCKS

2021-22.....1 vs. Wichita State (11/26/21) SEC.....

#### STEALS

2021-22	2 vs.	Illinois	(12/22/	/21
SEC				

# FRESHMAN · Forward · 6-8 · 240 · St. Louis, Mo. · De Smet Jesuit HS

- Did not play his senior year at De Smet in St. Louis after suffering a knee injury.
- The Tigers' opener against Central Michigan marked his first basketball game in nearly two years.
- Ranked in Rivals' Top 150 nationally prior to the injury his senior season.
- Tabbed the No. 24 center nationally in the class of 2021.
- Played for head coach Kent Williams at De Smet, who was an assistant coach on Cuonzo Martin's staff at both Tennessee and Missouri State.
- Shot 51.2 percent from the field as a junior, averaging 8.0 points and 9.2 rebounds.
- Moved to the United States from Mali before high school.
- Grew up playing soccer before switching to basketball as a teenager.

# 2021-22 GAME-BY-GAME STATS

DATE	OPPONENT	St	MIN	FG-FGA	РСТ	3FG-FGA	РСТ	FT-FTA	РСТ	OFF	DEF	тот	PF	Α	т/о	BLK	STL	PTS
11/9	CENTRAL MICHIGAN		13	2-3	.667	0-0	.000	2-2	.000	2	1	3	1	0	2	0	0	6
11/15	KANSAS CITY		4	0-0	.000	0-0	.000	0-0	.000	0	0	0	0	1	0	0	0	0
11/19	NORTHERN ILLINOIS		4	0-0	.000	0-0	.000	0-0	.000	0	0	0	2	0	1	0	0	0
11/21	vs. SMU		5	1-1	1.000	1-1	1.000	0-0	.000	0	2	2	2	0	1	1	0	3
11/22	vs. Florida State		14	1-2	.500	0-0	.000	0-0	.000	1	1	2	0	0	1	1	0	2
11/26	WICHITA STATE		1	0-0	.000	0-0	.000	1-2	.500	0	0	0	1	0	0	1	0	1
11/29	PAUL QUINN		15	0-1	.000	0-0	.000	1-2	.500	0	1	1	5	0	1	0	1	1
12/2	at Liberty		4	0-0	.000	0-0	.000	1-2	.500	1	2	3	2	0	0	0	0	1
12/7	EASTERN ILLINOIS		3	0-0	.000	0-0	.000	0-0	.000	1	1	2	0	0	0	0	0	0
12/11	at Kansas		8	0-2	.000	0-0	.000	0-0	.000	0	0	0	1	0	0	0	1	0
12/18	UTAH		8	1-4	.250	0-0	.000	0-0	.000	5	0	5	2	0	0	0	1	2
12/22	vs. Illinois		11	0-2	.000	0-1	.000	0-0	.000	1	2	3	3	1	0	0	2	0
12/29	at Kentucky		5	0-2	.000	0-1	.000	0-0	.000	1	0	1	1	0	0	0	0	0
1/4	MISSISSIPPI STATE						GAN	1E POSTPO	DNED									
1/8	ALABAMA						DNP	- Coach's	Decisior	۱								
1/11	at Arkansas																	
1/15	TEXAS A&M																	
1/18	at Ole Miss																	
1/22	at Alabama																	
1/25	AUBURN																	
1/29	at Iowa State																	
2/1	FLORIDA																	
2/5	at Texas A&M																	
2/8	at Vanderbilt																	
2/12	OLE MISS																	
2/15	ARKANSAS																	
2/19	at Mississippi State																	
2/22	TENNESSEE																	
2/26	at LSU																	
3/1	at South Carolina																	
3/5	GEORGIA																	

#### **PRODUCTION TRACKER**

	This Season	Career
Games with 10+ points		
Games with 20+ points		
Games with 10+ rebounds		
Games with 3+ assists		
Games with 2+ steals	1	1
Double-doubles		
Streak double-digit games		
Streak games with 3-pointer	1	1
Lead MU in scoring		
Led MU in rebounds		
Led MU in assists	1	1
Led MU in blocks	1	1
Led MU in steals	3	3



#### **Y**@Yayakei26625378

	GP-GS	MIN	AVG	FG-A	РСТ	3FG-A	РСТ	FT-A	РСТ	OFF-DEF	тот	AVG	PF-FO	AST	то	BLK	STL	PTS	AVG
2021-22	13-0	95	7.3	5-17	.294	1-3	.333	5-8	.625	12-10	22	1.7	20-1	2	6	1	7	16	1.2
TOTAL	13-0	95	7.3	5-17	.294	1-3	.333	5-8	.625	12-10	22	1.7	20-1	2	6	1	7	16	1.2



# **12 DAJUAN GORDON**

# **SEASON/CAREER BESTS**

#### POINTS

2021-2217	7 vs. Paul Quinn (11/29/21)
Career	
Conference	

#### MINUTES

2021-22	37 vs. SMU (11/21/21)
Career	
Conference	

#### FIELD GOALS MADE

2021-22 7 vs. Eastern Illinois (12/7/22	L)
Career7, Twic	e
Conference7 vs. TCU (1/2/22	L)

#### FIELD GOALS ATTEMPTED

2021-22	14 vs. Paul Quinn (11/29/21)
Career	. 16 vs. Oklahoma State (1/9/21)
Conference	16 vs. Oklahoma State (1/9/21)

#### **3-POINT FIELD GOALS MADE**

2021-22	4 vs. Paul Quin	n (11/29/21)
Career	4 vs. Paul Quin	n (11/29/21)
Conference		3, Three times

#### **3-POINT FIELD GOALS ATTEMPTED**

2021-22	.9 vs. Pa	aul Quinn	(11/29/21)
Career	9 vs. Pa	aul Quinn	(11/29/21)
Conference		6,	Three times

#### FREE THROWS MADE

2021-22				3, Twice
Career	11 vs.	lowa	State	(12/15/20)
Conference	11 vs.	lowa	State	(12/15/20)

#### FREE THROWS ATTEMPTED

2021-22		Twice
Career	11 vs. Iowa State (12/1	5/20)
Conference	11 vs. Iowa State (12/1	5/20)

#### REBOUNDS

2021-22	8 vs. SMU (11/21/21)
Career 12 vs.	Jacksonville (12/21/20)
Conference	

#### ASSISTS

2021-224 vs	s. Kansas City (11/15/21)
Career	.5 vs. Omaha (12/29/20)
Conference	4 vs. Baylor (12/19/20)

#### BLOCKS

2021-22	1, Three times
Career	2 vs. Marquette (12/7/19)
Conference1 vs	. Oklahoma State (2/11/20)

#### STEALS

2021-22	
Career4, Twice	
Conference4, Twice	

# JUNIOR • Guard • 6-3 • 190 • Chicago, III. • Kansas State

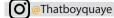
- Started 22 of 25 games in 2020-21 at Kansas State, averaging 9.4 points, 5.5 rebounds and 1.4 assists in 26.1 minutes per contest.
- Led the Wildcats' starting lineup in rebounding from the guard position and boasted a team-best four double-doubles in his sophomore campaign.
- Ten of his 13 double-figure scoring performances in 2020-21 came against Big 12 opponents.
- Was the only true freshman to play in all 32 games for the Wildcats in 2019-20, averaging 6.3 points on 44.3 percent shooting.
- Earned 2020 Academic All-Big 12 Rookie Team honors and Spring 2020 Big 12 Commissioner's Honor Roll recognition with a 4.0 GPA.
- $\bullet$  Was the No. 71 recruit nationally, ranked by Rivals in the 2019 class.
- Led his high school to a combined 61-7 record and back-toback Class 4A State Tournament appearances.
- Was the 2019 Chicago Sun-Times City Player of the Year.

# 2021-22 GAME-BY-GAME STATS

DATE	OPPONENT	St	MIN	FG-FGA	РСТ	3FG-FGA	РСТ	FT-FTA	РСТ	OFF	DEF	тот	PF	А	T/O	BLK	STL	PTS
11/9	CENTRAL MICHIGAN						DNF	- NCAA F	Ruling						-			
11/15	KANSAS CITY	*	34	3-5		1-2	.500	0-0	.000	0	4	4	2	4	4	0	2	7
11/19	NORTHERN ILLINOIS	*	26	1-7	.143	1-4	.250	0-0	.000	1	7	8	1	2	1	1	3	3
11/21	vs. SMU	*	37	6-13	.462	1-4	.250	1-2	.500	2	6	8	2	2	2	1	1	14
11/22	vs. Florida State	*	28	2-11	.182	1-5	.200	2-2	1.000	2	3	5	1	2	4	1	0	7
11/26	WICHITA STATE	*	26	2-5	.400	0-2	.000	0-0	.000	2	1	3	2	0	3	0	0	4
11/29	PAUL QUINN	*	23	5-14	.357	4-9	.444	3-4	.750	3	2	5	1	1	0	0	2	17
12/2	at Liberty	*	21	0-5	.000	0-1	.000	2-2	1.000	1	1	2	2	1	1	0	1	2
12/7	EASTERN ILLINOIS	*	23	7-12	.583	0-3	.000	0-0	.000	2	3	5	2	0	1	1	2	14
12/11	at Kansas	*	24	4-11	.364	1-3	.333	1-3	.333	2	3	5	4	3	1	0	0	10
12/18	UTAH	*	19	1-5	.200	0-2	.000	3-4	.750	0	5	5	1	0	0	0	1	5
12/22	vs. Illinois	*	18	3-6	.500	1-3	.333	1-1	1.000	2	1	3	2	1	4	0	0	8
12/29	at Kentucky	*	22	4-10	.400	0-1	.000	0-0	.000	1	3	4	5	0	2	0	0	8
1/4	MISSISSIPPI STATE						GAN	1E POSTPO	ONED									
1/8	ALABAMA	*	31	5-12	.417	2-6	.333	3-4	.750	0	2	2	4	1	4	0	2	15
1/11	at Arkansas																	
1/15	TEXAS A&M																	
1/18	at Ole Miss																	
1/22	at Alabama																	
1/25	AUBURN																	
1/29	at Iowa State																	
2/1	FLORIDA																	
2/5	at Texas A&M																	
2/8	at Vanderbilt																	
2/12	OLE MISS																	
2/15	ARKANSAS																	
2/19	at Mississippi State																	
2/22	TENNESSEE																	
2/26	at LSU																	
3/1	at South Carolina																	
3/5	GEORGIA																	

## **PRODUCTION TRACKER**

	This Season	Career
Games with 10+ points	3	26
Games with 20+ points		4
Games with 10+ rebounds		1
Games with 3+ assists	2	27
Games with 2+ steals	5	11
Double-doubles		1
Streak double-digit games	2	5
Streak games with 3-pointer	4	11
Lead MU in scoring		
Led MU in rebounds	2	2
Led MU in assists	3	3
Led MU in blocks	1	1
Led MU in steals	5	5



#### <sup>0</sup>thatboyquaye

	GP-GS	MIN	AVG	FG-A	РСТ	3FG-A	РСТ	FT-A	РСТ	OFF-DEF	тот	AVG	PF-FO	AST	то	BLK	STL	PTS	AVG
2019-20*	32-11	775	24.2	78-176	.443	24-73	.329	21-32	.656	52-58	110	3.4	72-1	23	50	5	40	201	6.3
2020-21*	25-22	713	28.5	81-216	.375	18-83	.217	48-63	.762	36-102	138	5.5	62-0	35	60	1	30	228	9.1
2021-22	14-14	429	20.7	52-129	.403	7-32	.219	14-22	.636	11-32	43	3.1	29-2	25	19	3	8	125	8.9
TOTAL*	102-69	2535	24.9	296-731	.405	64-214	.299	74-119	.622	103-224	327	3.2	225-7	136	135	15	52	730	7.2

# **13 KALEB BROWN**

# **SEASON/CAREER BESTS**

POINTS	
2021-22	2, Twice
Career	
SEC	2 vs. Alabama (1/8/22)

#### MINUTES Career.....

SEC......18 vs. Alabama (1/8/22)

#### FIELD GOALS MADE

2021-22	1,	Twice
Career		
SEC		

#### FIELD GOALS ATTEMPTED

2021-222,	Twice
Career	
SEC2 vs. Alabama (1/2	8/22)

#### **3-POINT FIELD GOALS MADE**

2021-22
Career
SEC

#### **3-POINT FIELD GOALS ATTEMPTED**

2021-22	2 at Kansas (12/11/21)
Career	
SEC	1, Twice

#### FREE THROWS MADE

2021-22
Career
SEC

#### FREE THROWS ATTEMPTED

2021-22	
Career	
SEC	

#### REBOUNDS

2021-22	2 at Kansas (12/11/21)
Career	
SEC	

#### ASSISTS

2021-22	2 at Kansas (12/11/21)
Career	
SEC	

#### BLOCKS

2021-22
Career
SEC

STEALS	
2021-221, T	wice
Career	

```
SEC....
```

# FRESHMAN · Guard · 6-6 · 250 · Huntsville, Ala. · Lee HS

- · Played for his father, Greg, at Lee High School where he helped the Generals to a Class 5A Alabama State Championship.
- Younger brother of teammate, Kobe Brown.
- Named to the 2021 AL.com All-Tennessee Valley Boys Basketball Team and earned ASWA First Team All-State honors and Super All-State Team recognition.
- Averaged 16.3 points, seven rebounds, nine assists and shot 88 percent from the free throw line as a high school senior.



# 2021-22 GAME-BY-GAME STATS

ITRAL MICHIGAN ISAS CITY RTHERN ILLINOIS SMU Florida State HITA STATE					DNP	ONP - Illne - Coach's		1								
RTHERN ILLINOIS SMU Florida State							Decision	1								
SMU Florida State					0110											
lorida State					DNP	- Coach's	Decision	1								
					DNP	- Coach's	Decision	1								
HITA STATE	4	4 0-1	.000	0-1	.000	0-0	.000	0	0	0	0	0	0	0	0	0
					DNP	- Coach's	Decision	1								
IL QUINN	4	4 1-1	1.000	0-0	.000	0-0	.000	0	1	1	0	0	0	0	0	2
iberty	8	3 0-0	.000	0-0	.000	0-0	.000	0	0	0	1	0	1	0	2	0
TERN ILLINOIS	6	5 0-0	.000	0-0	.000	0-0	.000	0	0	0	1	1	0	0	0	0
ansas	1	1 0-2	.000	0-2	.000	0-2	.000	0	2	2	1	2	1	0	1	0
H					DNP	- Coach's	Decision	I								
llinois	2	2 0-0	.000	0-0	.000	0-0	.000	0	0	0	0	0	0	0	0	0
entucky	ź	2 0-1	.000	0-1	.000	0-0	.000	0	0	0	0	0	0	0	0	0
SISSIPPI STATE																
BAMA	1	8 1-2	.500	0-1	.000	0-0	.000	0	3	3	0	2	1	1	0	2
rkansas																
AS A&M																
le Miss																
labama																
BURN																
owa State																
RIDA																
exas A&M																
anderbilt																
MISS																
ANSAS																
lississippi State																
NECCEE																
NESSEE																
SU																
	e Miss Jabama JRN va State IDA kas A&M nderbilt MISS NNSAS	e Miss Jama JRN va State IDA vas A&M nderbilt MISS Sissispip State JESSEE	e Miss Jbama JRN va State IDA vas A&M nderbilt MISS sissippi State JESSEE	e Miss Jama JRN va State IDA vas A&M nderbilt MISS Sissippi State JESSEE	e Miss Jbama JRN va State IDA Kas A&M nderbilt MISS Sissippi State JESSEE	e Miss Jbama JRN va State IDA derbilt derbilt MISS Sissippi State JESSEE	e Miss JBAN JRN va State IDA Cas A&M nderbilt MISS Sissippi State IESSEE	e Miss Jbama JRN va State IDA IDA derbilt derbilt MISS Sissippi State IESSEE	e Miss Jbama JRN va State IDA derbilt derbilt MISS Sissippi State IESSEE	e Miss Jbama JRN va State IDA Construction JDA CON JDA CONST JDA CONST JDA CONST JDA CONST	e Miss Jbama JRN va State IDA derbilt derbilt 4ISS sissippi State IESSEE	e Miss Jbama JRN va State IDA derbilt derbilt MISS Sissippi State IESSEE	e Miss Jbama JRN va State IDA derbilt derbilt MISS Sissippi State IESSEE	e Miss JBama JRN va State IDA Cas A&M nderbilt MISS Sissippi State IESSEE	e Miss Jbama JRN va State IDA derbilt derbilt MISS Sissippi State IESSEE	e Miss Jbama JRN va State IDA Cas A&M nderbilt MISS Sissippi State IESSEE

### **PRODUCTION TRACKER**

	This Season	Career
Games with 10+ points		
Games with 20+ points		
Games with 10+ rebounds		
Games with 3+ assists		
Games with 2+ steals		
Double-doubles		
Streak double-digit games		
Streak games with 3-pointer		
Lead MU in scoring		
Led MU in rebounds		
Led MU in assists		
Led MU in blocks		
Led MU in steals	1	1



	GP-GS	MIN	AVG	FG-A	РСТ	3FG-A	РСТ	FT-A	РСТ	OFF-DEF	тот	AVG	PF-FO	AST	то	BLK	STL	PTS	AVG
2021-22	8-0	58	7.3	2-7	.286	0-5	.000	0-2	.000	0-6	6	0.8	3-0	5	3	1	4	4	0.5
TOTAL	8-0	58	7.3	2-7	.286	0-5	.000	0-2	.000	0-6	6	0.8	3-0	5	3	1	4	4	0.5

# **SEASON/CAREER BESTS**

#### POINTS

2021-22	18 vs. SMU (11/21/21)
Career21	vs. Rhode Island (1/13/21)
Conference21	s. Rhode Island (1/13/21)

#### MINUTES

2021-22	
Career43	vs. George Mason (12/30/20)
Conference43	vs. George Mason (12/30/20)

#### FIELD GOALS MADE

2021-22	
Career8	s. Saint Joseph's (3/4/21)
Conference8	s. Saint Joseph's (3/4/21)

#### FIELD GOALS ATTEMPTED

2021-22	
Career	13 vs. Rhode Island (2/6/21)
Conference	13 vs. Rhode Island (2/6/21)

#### **3-POINT FIELD GOALS MADE**

20	)21-22	2,	Twice
С	areer2,	Three	times
С	onference	2,	Twice

#### **3-POINT FIELD GOALS ATTEMPTED**

2021-22			4, Twice
Career	13 vs.	Rhode	Island (2/6/21)
Conference	13 vs.	Rhode	Island (2/6/21)

#### FREE THROWS MADE

2021-22	6, Twice
Career	6, Three times
Conference 6 vs.	Rhode Island (1/13/21)

#### FREE THROWS ATTEMPTED

2021-227 vs.	Cer	ntral Mio	chigan	(11/9/21)	1
Career8	vs.	Rhode	Island	(1/13/21)	1
Conference8	vs.	Rhode	Island	(1/13/21)	)

#### REBOUNDS

2021-2212	vs. Central	Michigan	(11/9/21)
Career12	vs. Central	Michigan	(11/9/21)
Conference		Fordham	(1/17/21)

#### ASSISTS

2021-22 3 vs	s. Eastern Illinois (12/7/21)
Career	
Conference	

#### BLOCKS

2021-22	
Career	
Conference	3 vs. La Salle (1/9/21)

#### STEALS

2021-22 3 vs. Eastern Illinois (12/7/21)	
Career 3 vs. Eastern Illinois (12/7/21)	
Conference2 vs. Rhode Island (1/13/21)	

# 21 RONNIE DEGRAY III *sophomore* · Forward · 6 · 6 · 225 · Parker, Colo. · UMass

- First Missouri Tiger to score a double-double in his debut since 2018.
- Started 14 of 15 games as a freshman at UMass, playing more than 27 minutes per game.
- Averaged 8.7 points and 4.6 rebounds with a 54.3 field goal percentage and 37 percent from behind the arc.
- · Was set to be UMass' leading returning rebounder in 2021-22 prior to transferring to Mizzou.
- Chipped in at least eight points nine times in 15 games as a freshman, including a career-high 21 points against Rhode Island.
- Earned Atlantic 10 Rookie of the Week honors on Jan. 18.
- Played two seasons of prep school hoops at Woodstock Academy in Woodstock, Conn.
- Was a three-star recruit and the No. 8 player overall in the state of Colorado out of high school.
- Father, Ronnie DeGray II, played college basketball at Colorado before signing professionally overseas.



# 2021-22 GAME-BY-GAME STATS

DATE	OPPONENT	St	MIN	FG-FGA	РСТ	3FG-FGA	РСТ	FT-FTA	РСТ	OFF	DEF	тот	PF	Α	T/O	BLK	STL	PTS
11/9	CENTRAL MICHIGAN		31	4-9	.444	1-4	.250	4-7	.571	7	5	12	2	1	2	3	0	13
11/15	KANSAS CITY		30	4-9	.444	2-3	.667	4-6	.667	1	3	4	4	1	1	0	1	14
11/19	NORTHERN ILLINOIS		21	2-5	.400	0-1	.000	6-6	1.000	4	3	7	0	0	0	1	1	10
11/21	vs. SMU		33	5-6	.833	2-3	.667	6-6	1.000	1	5	6	3	0	1	2	3	18
11/22	vs. Florida State		22	0-2	.000	0-1	.000	2-2	1.000	2	2	4	0	1	3	0	0	2
11/26	WICHITA STATE		29	3-10	.300	0-4	.000	0-0	.000	2	4	6	3	1	0	0	1	6
11/29	PAUL QUINN	*	27	2-5	.400	0-2	.000	3-4	.750	6	2	8	1	1	2	0	2	7
12/2	at Liberty	*	35	2-8	.250	1-3	.333	1-2	.500	2	5	7	2	1	2	0	1	6
12/7	EASTERN ILLINOIS	*	27	2-7	.286	0-2	.000	2-2	1.000	4	1	5	2	3	3	0	3	6
12/11	at Kansas		20	2-6	.333	0-3	.000	1-1	1.000	1	0	1	2	0	1	0	1	5
12/18	UTAH		32	3-7	.429	1-2	.500	3-6	.500	3	4	7	1	0	0	2	0	10
12/22	vs. Illinois		16	1-3	.333	0-1	.000	1-1	1.000	1	0	1	3	0	0	0	2	3
12/29	at Kentucky		25	3-6	.500	1-4	.250	1-1	1.000	3	1	4	2	1	1	0	0	8
1/4	MISSISSIPPI STATE						GAM	1E POSTPO	ONED									
1/8	ALABAMA		22	1-2	.500	1-1	1.000	0-0	.000	2	1	3	1	0	1	0	0	3
1/11	at Arkansas																	
1/15	TEXAS A&M																	
1/18	at Ole Miss																	
1/22	at Alabama																	
1/25	AUBURN																	
1/29	at Iowa State																	
2/1	FLORIDA																	
2/5	at Texas A&M																	
2/8	at Vanderbilt																	
2/12	OLE MISS																	
2/15	ARKANSAS																	
2/19	at Mississippi State																	
2/22	TENNESSEE																	
2/26	at LSU																	
3/1	at South Carolina																	
3/5	GEORGIA																	

### **PRODUCTION TRACKER**

This Season	Career
5	8
	1
1	2
1	4
3	3
1	1
4	4
2	3
2	2
2	2
4	4
	5 1 1 3 1 4 2 2

O. ronnie.degray

#### @Ronnie\_DeGray23

	GP-GS	MIN	AVG	FG-A	РСТ	3FG-A	РСТ	FT-A	РСТ	OFF-DEF	тот	AVG	PF-FO	AST	то	BLK	STL	PTS	AVG
2020-21*	15-4	410	27.3	51-94	.543	10-27	.370	19-31	.613	20-49	69	4.6	35-2	21	22	4	5	131	8.7
2021-22	14-3	370	26.5	34-85	.400	9-34	.265	34-44	.773	39-36	75	5.4	26-0	10	17	9	14	111	7.9
TOTAL	29-17	780	26.9	85-179	.475	19-61	.311	53-75	.707	59-85	144	5.0	61-2	31	39	13	19	242	8.3

# **23 TREVON BRAZILE**

# **SEASON/CAREER BESTS**

#### POINTS

2021-22	11 vs.	Illinois (12/22/21)
Career		
SEC	9 vs.	Alabama (1/8/21)

#### MINUTES

2021-22	.26 at Kentucky (12/29/21)
Career	
SEC	.26 at Kentucky (12/29/21)

#### FIELD GOALS MADE

2021-22	
Career	
SEC	3 vs. Alabama (1/8/21)

#### FIELD GOALS ATTEMPTED

2021-22	6 vs. Illinois (12/22/21)
Career	
SEC	4, Twice

#### **3-POINT FIELD GOALS MADE**

2021-22	2 at Kansas (12/11/21)
Career	
SEC	

#### **3-POINT FIELD GOALS ATTEMPTED**

2021-22	4 vs. Illinois (12/22/21)
Career	
SEC	2 at Kentucky (12/29/21)

#### FREE THROWS MADE

2021-22	4 vs. Illinois (12/22/21)
Career	
SEC	3 vs. Alabama (1/8/21)

# FREE THROWS ATTEMPTED

2021-22	0 vs.		Z/ZZ/ZI)
Career			
SEC	5 vs.	Alabama	(1/8/21)

#### REBOUNDS

	7 vs. Alabama (1/8/21)
Career SEC	7 vs. Alabama (1/8/21)
ASSISTS	
2021-22	3 vs. Alabama (1/8/21)
Career	
SEC	3 vs. Alabama (1/8/21)

0L0	0 10.	/ (10) 21)
BLOCKS		
2021-22	6 vs.	Illinois (12/22/21)
Career		
SEC	3 vs.	Alabama (1/8/21)

#### 

# FRESHMAN · Forward · 6-9 · 215 · Springfield, Mo. · Kickapoo HS

- Made first career start in 83-75 win against Utah.
- Won the Missouri Class 6 state championship at Kickapoo in 2021, with now-Missouri teammate Anton Brookshire.
- Exploded for 18 points, 11 rebounds and four blocked shots in Kickapoo's sectional title win over Nixa.
- Named a 2021 MBCA All-State selection.
- Ranked the fourth-best prospect in the state of Missouri by 247 sports and the No. 178 prospect nationally.
- Averaged 11.2 points and 5.1 rebounds per game at Parkview High School as a junior.

# 2021-22 GAME-BY-GAME STATS

DATE	OPPONENT	St	MIN	FG-FGA	РСТ	3FG-FGA	РСТ	FT-FTA	РСТ	OFF	DEF	тот	PF	Α	T/O	BLK	STL	PTS
11/9	CENTRAL MICHIGAN						D	NP - Med	ical									
11/15	KANSAS CITY						D	NP - Med	ical									
11/19	NORTHERN ILLINOIS		DNP - Medical															
11/21	vs. SMU		DNP - Medical															
11/22	vs. Florida State		DNP - Medical															
11/26	WICHITA STATE		DNP - Medical															
11/29	PAUL QUINN		DNP - Medical															
12/2	at Liberty						D	NP - Med	ical									
12/7	EASTERN ILLINOIS		14	1-2	.500	0-1	.000	2-4	.500	0	2	2	1	0	0	1	1	4
12/11	at Kansas		20	3-4	.750	2-3	.667	2-2	1.000	0	1	1	1	1	1	2	0	10
12/18	UTAH	*	17	0-1	.000	0-1	.000	0-0	.000	0	3	3	2	1	0	2	0	0
12/22	vs. Illinois	*	24	3-6	.500	1-4	.250	4-6	.667	2	3	5	1	0	2	6	0	11
12/29	at Kentucky	*	26	2-4	.500	0-2	.000	0-1	.000	0	5	5	2	0	2	2	0	4
1/4	MISSISSIPPI STATE						GAM	1E POSTP	ONED									
1/8	ALABAMA	*	23	3-4	.750	0-0	.000	3-5	.600	1	6	7	1	3	0	3	1	9
1/11	at Arkansas																	
1/15	TEXAS A&M																	
1/18	at Ole Miss																	
1/22	at Alabama																	
1/25	AUBURN																	
1/29	at Iowa State																	
2/1	FLORIDA																	
2/5	at Texas A&M																	
2/8	at Vanderbilt																	
2/12	OLE MISS																	
2/15	ARKANSAS																	
2/19	at Mississippi State																	
2/22	TENNESSEE																	
2/26	at LSU																	
3/1	at South Carolina																	
3/5	GEORGIA																	

#### **PRODUCTION TRACKER**

	This Season	Career
Games with 10+ points	2	2
Games with 20+ points		
Games with 10+ rebounds		
Games with 3+ assists	1	1
Games with 2+ steals		
Double-doubles		
Streak double-digit games	1	1
Streak games with 3-pointer	1	1
Lead MU in scoring		
Led MU in rebounds		
Led MU in assists		
Led MU in blocks	6	6
Led MU in steals		



#### @trevonbrazile2

 _		

	GP-GS	MIN	AVG	FG-A	РСТ	3FG-A	РСТ	FT-A	РСТ	OFF-DEF	тот	AVG	PF-FO	AST	то	BLK	STL	PTS	AVG
2021-22	6-4	124	20.7	12-21	.571	3-11	.273	11-18	.611	3-20	23	3.8	8-0	5	5	16	2	38	6.3
TOTAL	6-4	124	20.7	12-21	.571	3-11	.273	11-18	.611	3-20	23	3.8	8-0	5	5	16	2	38	6.3

# 24 KOBE BROWN

# **SEASON/CAREER BESTS**

#### POINTS

2021-22	30 vs. Alabama (1/8/21)
Career	30 vs. Alabama (1/8/21)
SEC	30 vs. Alabama (1/8/21)

#### MINUTES

2021-22	36, Twice
Career	36, Twice
SEC	Three times

#### FIELD GOALS MADE

2021-22	.9 vs.	Alabama (1/8/21)
Career	.9 vs.	Alabama (1/8/21)
SEC	.9 vs.	Alabama (1/8/21)

#### FIELD GOALS ATTEMPTED

2021-22	16 vs. Illinois (12/22/21)
Career	15, Twice
SEC.	15 at Georgia (2/16/21)

#### **3-POINT FIELD GOALS MADE**

2021-22	3 vs. SMU (11/21/21)
Career	3 vs. SMU (11/21/21)
SEC	2, Six times

#### **3-POINT FIELD GOALS ATTEMPTED**

2021-22	7 vs. Illinois (12/22/21)
Career	6, Three times
SEC	. 6 at Arkansas (2/22/20)

#### FREE THROWS MADE

2021-22	11 vs. Utah (12/18/21)
Career	11 vs. Utah (12/18/21)
SEC	10 vs. Alabama (1/8/21)

#### FREE THROWS ATTEMPTED

2021-22	13 vs. Utah (12/18/21)
Career	13 vs. Utah (12/18/21)
SEC	.11 vs. Alabama (1/8/21)

#### REBOUNDS

2021-22	23 vs. Paul Quinn (11/29/21)
Career	23 vs. Paul Quinn (11/29/21)
SEC	

#### ASSISTS

2021-22	6, Twice
Career	6, Twice
SEC	4 vs. Alabama (1/8/21)

#### BLOCKS

2021-224 vs. Northern Illing	ois (11/18/21)
Career4 vs. Northern Illing	ois (11/18/21)
SEC	2, Six times

#### STEALS

2021-22	5 vs.	Eastern	Illinois (12/7/21)
Career	5 vs.	Eastern	Illinois (12/7/21)
SEC			3, Twice

# JUNIOR • Forward • 6-8 • 250 • Huntsville, Ala. • Lee HS

- Recorded three-straight double-doubles from 11/29-12/7, the first Tiger to do so since DeMarre Carroll in 2009.
- Shot 60.2 percent from 2-point range and 47.1 overall in 2020-21 after starting all 26 games.
  Exploded late in the season, averaging 11.0 points and 6.8
- boards over Mizzou's final eight games.
- Two-time SEC Academic Honor Roll
- Became the third Mizzou freshman with 150+ points, 100+ boards, 25+ steals and 10+ blocks since 2000, joining Jontay Porter and Arthur Johnson.
- Shot 40.1 percent from the field his freshman season and 74.4 percent from the free throw line, becoming the 10th Mizzou freshman since 1995 to shoot at least 40 percent overall and 74 percent at the line.
- Was a four-star recruit by ESPN out of high school.
- Earned USA Today All-USA Alabama First-Team and AL.com Huntsville Region Player of the Year honors playing for Lee High School, under the head coaching direction of his father Greg.

# 2021-22 GAME-BY-GAME STATS

DATE	OPPONENT	St	MIN	FG-FGA	РСТ	3FG-FGA	РСТ	FT-FTA	РСТ	OFF	DEF	тот	PF	А	т/о	BLK	STL	PTS
11/9	CENTRAL MICHIGAN	*	23	2-5	.400	0-0	.000	6-8	.750	3	6	9	4	2	4	0	1	10
11/15	KANSAS CITY	*	25	8-11	.727	1-2	.500	3-5	.600	1	3	4	4	0	2	1	1	20
11/19	NORTHERN ILLINOIS	*	36	5-8	.625	0-1	.000	3-5	.600	1	12	13	0	6	3	4	1	13
11/21	vs. SMU	*	35	8-15	.533	3-6	.500	5-6	.833	2	5	7	4	2	3	1	1	24
11/22	vs. Florida State	*	26	6-7	.857	1-2	.500	0-0	.000	1	2	3	3	1	2	0	0	13
11/26	WICHITA STATE	*	35	3-14	.214	0-1	.000	2-4	.500	3	5	8	2	3	4	0	4	8
11/29	PAUL QUINN	*	34	8-13	.615	0-2	.000	4-6	.667	8	15	23	1	6	2	1	2	20
12/2	at Liberty	*	36	5-11	.455	1-5	.200	3-4	.750	3	7	10	1	2	5	1	3	14
12/7	EASTERN ILLINOIS	*	30	4-7	.571	0-2	.000	3-4	.750	2	9	11	3	2	2	1	5	11
12/11	at Kansas	*	24	2-3	.667	0-0	.000	1-2	.500	3	3	6	4	2	4	1	0	5
12/18	UTAH	*	25	8-11	.727	0-1	.000	11-13	.846	4	2	6	3	1	3	1	1	27
12/22	vs. Illinois	*	28	5-16	.313	1-7	.143	2-2	1.000	2	5	7	1	1	2	0	2	13
12/29	at Kentucky	*	24	2-9	.222	0-3	.000	2-2	1.000	0	3	3	4	1	1	1	1	6
1/4	MISSISSIPPI STATE						GAI	ME POSTP	ONED									
1/8	ALABAMA	*	31	9-13	.692	2-3	.667	10-11	.909	5	8	13	4	4	1	1	0	30
1/11	at Arkansas																	
1/15	TEXAS A&M																	
1/18	at Ole Miss																	
1/22	at Alabama																	
1/25	AUBURN																	
1/29	at Iowa State																	
2/1	FLORIDA																	
2/5	at Texas A&M																	
2/8	at Vanderbilt																	
2/12	OLE MISS																	
2/15	ARKANSAS																	
2/19	at Mississippi State																	
2/22	TENNESSEE																	
2/26	at LSU																	
3/1	at South Carolina																	
3/5	GEORGIA																	
														_				_


### **PRODUCTION TRACKER**

	This Season	Career
Games with 10+ points	10	23
Games with 20+ points	4	5
Games with 10+ rebounds	4	8
Games with 3+ assists	3	6
Games with 2+ steals	4	12
Double-doubles	5	7
Streak double-digit games	5	5
Streak games with 3-pointer	2	4
Lead MU in scoring	7	10
Led MU in rebounds	8	23
Led MU in assists	4	5
Led MU in blocks	4	14
Led MU in steals	7	18

(O)@thekobe24brown

#### @TheKobe24Brown

	GP-GS	MIN	AVG	FG-A	РСТ	3FG-A	РСТ	FT-A	РСТ	OFF-DEF	тот	AVG	PF-FO	AST	то	BLK	STL	PTS	AVG
2019-20	30-36	544	18.1	63-157	.401	19-75	.253	29-39	.744	32-80	112	3.7	59-0	16	39	11	29	174	5.8
2020-21	26-26	553	21.3	81-172	.471	16-64	.250	31-57	.544	46-116	162	6.2	72-2	22	34	10	15	209	8.0
2021-22	14-14	412	29.5	75-143	.524	9-35	.257	55-72	.764	38-85	123	8.8	38-0	33	38	13	22	214	15.3
TOTAL	70-66	1510	21.6	219-472	.464	44-174	.253	115-168	.685	116-281	397	5.7	169-2	71	111	34	66	597	8.5



# **SEASON/CAREER BESTS**

#### POINTS

2021-22	11 vs. Northern Illinois (11/18/21)
Career	11 vs. Northern Illinois (11/18/21)
SEC	

#### MINUTES

2021-22	.16 vs	. Northern Illinois (11/18/21)
Career	.16 vs	. Northern Illinois (11/18/21)
SEC		9 vs. Tennessee (12/30/20)

#### FIELD GOALS MADE

2021-225 vs.	Northern	Illinois (11/18/21)
Career5 vs.	Northern	Illinois (11/18/21)
SEC	1 vs.	Auburn (1/26/21)

#### FIELD GOALS ATTEMPTED

2021-227 vs.	Northern Illinois (11/18/21)
Career7 vs.	Northern Illinois (11/18/21)
SEC	

#### **3-POINT FIELD GOALS MADE**

2021-22
Career
SEC

#### **3-POINT FIELD GOALS ATTEMPTED**

2021-22..... Career.. SEC ......

#### FREE THROWS MADE

2021-22	1, Twice
Career	1, Twice
SEC	

#### **FREE THROWS ATTEMPTED**

2021-222	, Twice
Career	
SEC	

#### REBOUNDS

2021-22	6, Twice
Career	6, Twice
SEC	.3 vs. Tennessee (12/30/20)

#### ASSISTS

2021-22	
Career	1 vs. Tennessee (12/30/20)
SEC	1 vs. Tennessee (12/30/20)

#### BLOCKS

2021-22	)
Career	)
SEC	

#### STEALS

2021-22 1 vs. Eastern Illinois (12/7/2	21)
Career1 vs. Eastern Illinois (12/7/2	21)
SEC	

# 32 JORDAN WILMORE *SOPHOMORE* · Forward · 7-3 · 300 · Laurel, Md. · Skills Factory Prep

- One of the tallest players in the country and underwent a strong physical transformation over the offseason.
- Appeared in five games as a true freshman, playing behind All-SEC center Jeremiah Tilmon, Jr.
- Helped steer Whitehaven High School in Memphis, Tenn. to a 25-8 record and 2019 District Championship under coach Faragi Phillips, who is now an assistant at Vanderbilt.
- Senior campaign in high school was highlighted by a 28-point outburst where he averaged more than eight points, three blocks and nearly 10 rebounds per game.

# 2021-22 GAME-BY-GAME STATS

DATE	OPPONENT	St	MIN	FG-FGA	РСТ	3FG-FGA	РСТ	FT-FTA	РСТ	OFF	DEF	тот	PF	А	т/о	BLK	STL	PTS
11/9	CENTRAL MICHIGAN	*	13	1-4	.250	0-0	.000	0-0	.000	0	0	0	2	0	0	0	0	2
11/15	KANSAS CITY		7	0-0	.000	0-0	.000	1-2	.500	0	0	0	1	0	0	0	0	1
11/19	NORTHERN ILLINOIS	*	16	5-7	.714	0-0	.000	1-2	.500	1	5	6	3	0	1	3	0	11
11/21	vs. SMU	*	15	0-6	.000	0-0	.000	0-1	.000	3	3	6	3	0	1	0	2	0
11/22	vs. Florida State	*	10	2-3	.667	0-0	.000	0-1	.000	1	1	2	0	0	2	0	0	4
11/26	WICHITA STATE	*	13	1-3	.333	0-0	.000	0-0	.000	1	2	3	4	0	1	1	0	2
11/29	PAUL QUINN						DNP	- Coach's	Decision	۱								
12/2	at Liberty		4	1-1	1.000	0-0	.000	0-0	.000	0	0	0	1	0	1	0	0	2
12/7	EASTERN ILLINOIS		6	1-1	1.000	0-0	.000	0-0	.000	1	1	2	2	0	1	0	1	2
12/11	at Kansas	*	9	1-2	.500	0-0	.000	0-0	.000	0	1	1	4	1	3	0	1	2
12/18	UTAH						DNP	- Coach's	Decision	۱								
12/22	vs. Illinois		1	0-0	.000	0-0	.000	0-0	.000	0	0	0	0	0	0	0	0	0
12/29	at Kentucky		1	0-0	.000	0-0	.000	0-0	.000	0	0	0	2	0	0	0	0	0
1/4	MISSISSIPPI STATE						GAN	1E POSTPO	ONED									
1/8	ALABAMA		3	0-0	.000	0-0	.000	0-0	.000	0	0	0	0	0	0	0	0	0
1/11	at Arkansas																	
1/15	TEXAS A&M																	
1/18	at Ole Miss																	
1/22	at Alabama																	
1/25	AUBURN																	
1/29	at Iowa State																	
2/1	FLORIDA																	
2/5	at Texas A&M																	
2/8	at Vanderbilt																	
2/12	OLE MISS																	
2/15	ARKANSAS																	
2/19	at Mississippi State																	
2/22	TENNESSEE																	
2/26	at LSU																	
3/1	at South Carolina																	
3/5	GEORGIA																	

#### **PRODUCTION TRACKER**

	This Season	Career
Games with 10+ points	1	1
Games with 20+ points		
Games with 10+ rebounds		
Games with 3+ assists		
Games with 2+ steals		
Double-doubles		
Streak double-digit games	1	1
Streak games with 3-pointer		
Lead MU in scoring		
Led MU in rebounds		
Led MU in assists		
Led MU in blocks		
Led MU in steals	1	1



#### @big\_jordan20

0.4	n	C C	n	01	FA.	T
IΔ	к	Ьŀ	ĸ	N	IΔ	Ľ
UN	н	ᇿ		U	n	•

	GP-GS	MIN	AVG	FG-A	РСТ	3FG-A	РСТ	FT-A	РСТ	OFF-DEF	тот	AVG	PF-FO	AST	то	BLK	STL	PTS	AVG
2020-21	5-0	21	4.1	2-4	.500	0-0	.000	0-0	.000	1-5	6	1.2	6-0	1	2	0	0	4	0.8
2021-22	12-6	97	8.1	12-27	.444	0-0	.000	2-6	.333	7-13	20	1.7	22-0	1	10	6	2	26	2.2
TOTAL	17-6	118	6.9	14-31	.452	0-0	.000	2-6	.333	8-18	26	1.5	28-0	2	12	6	2	30	1.8

# > 2021-22 SEASON STATS



## 2021-22 Missouri Men's Basketball Combined Team Statistics All games

Page 1/1 as of Jan 09, 2022

Gan	ne Records								Score by	Perio	ds											
Reco	ord		Ove	erall	Home	A	way M	Veutral	Team					1	.st		2n	nd	C	т		тот
ALL	GAMES			7-7	6-2		0-3	1-2	Missouri						96		54			8		958
CON	IFERENCE			1-1	1-0		0-1	0-0														
NON	I-CONFERENCE			6-6	5-2		0-2	1-2	Opponen	ts				40	65		52	7	1	3		1005
	m Box Score																					
					Tota	l I	3-Poi	nt	F-Thre	w		Rebo	ounds	;								
No.	Player	GP-GS	MIN	AVG			3-Poii 3FG-3FGA				OFF				PF	DQ	Α	то	BLK	STL	PTS	AVG
	Player		<b>MIN</b> 413:08								<b>OFF</b> 38	DEF			<b>PF</b> 38	<b>DQ</b> 0	<b>A</b> 33	-		-	-	
24	Player	14-14		29.5	FG-FGA	FG%	3FG-3FGA	3FG%	<b>FT-FTA</b> 55-72	FT%		DEF	тот	AVG		-		38	13	22	-	15.3

Ор	ponents	14	2825		362-795	.455	116-304	.382	165-252	.655	129	345	474	33.9	237	6	175	192	40	89	1005	71.8
Tot	al	14	2825		347-845	.411	74-292	.253	190-264	.720	184	340	524	37.4	235	4	160	193	56	96	958	68.4
Теа	m										22	25	47					7				
13	BROWN, Kaleb	8-0	58:11	7.3	2-7	.286	0-5	.000	0-2	.000	0	6	6	0.8	3	0	5	3	1	4	4	0.5
11	KEITA, Yaya	13-0	94:38	7.3	5-17	.294	1-3	.333	5-8	.625	12	10	22	1.7	20	1	2	6	1	7	16	1.2
0	BROOKSHIRE, Anton	12-3	140:11	11.7	9-32	.281	4-24	.167	3-4	.750	1	12	13	1.1	12	0	14	11	0	4	25	2.1
32	WILMORE, Jordan	12-6	96:48	8.1	12-27	.444	0-0	.000	2-6	.333	7	13	20	1.7	22	0	1	10	6	2	26	2.2
2	DURUGORDON, Sean	11-0	59:22	5.4	11-30	.367	2-8	.250	14-17	.824	11	3	14	1.3	2	0	1	5	0	3	38	3.5
23	BRAZILE, Trevon	6-4	123:57	20.7	12-21	.571	3-11	.273	11-18	.611	3	20	23	3.8	8	0	5	5	16	2	38	6.3
21	DEGRAY III, Ronnie	14-3	370:24	26.5	34-85	.400	9-34	.265	34-44	.773	39	36	75	5.4	26	0	10	17	9	14	111	7.9
12	GORDON, DaJuan	13-13	331:41	25.5	43-116	.371	12-45	.267	16-22	.727	18	41	59	4.5	29	1	17	27	3	15	114	8.8
4	PICKETT, Javon	14-14	429:22	30.7	52-129	.403	7-32	.219	14-22	.636	11	32	43	3.1	29	2	25	19	3	8	125	8.9
5	COLEMAN, Jarron	12-3	327:19	27.3	42-110	.382	18-61	.295	10-17	.588	5	36	41	3.4	22	0	35	31	2	6	112	9.3
T	DAVIS, Amari	13-10	379:59	29.2	50-128	.391	9-34	.265	26-32	.813	1/	21	38	2.9	24	0	12	14	2	9	135	10.4

#### **Team Statistics**

	MIZZOU	OPP
Scoring	958	1005
Points per game	68.4	71.8
Scoring margin	-3.4	-
Field goals-att	347-845	362-795
Field goal pct	.411	.455
3 point fg-att	74-292	116-304
3-point FG pct	.253	.382
3-pt FG made per game	5.3	8.3
Free throws-att	190-264	165-252
Free throw pct	.720	.655
F-Throws made per game	13.6	11.8
Rebounds	524	474
Rebounds per game	37.4	33.9
Rebounding margin	+3.6	-
Assists	160	175
Assists per game	11.4	12.5
Turnovers	193	192
Turnovers per game	13.8	13.7
Turnover margin	-0.1	-
Assist/turnover ratio	0.8	0.9
Steals	96	89
Steals per game	6.9	6.4
Blocks	56	40
Blocks per game	4.0	2.9
Winning streak	1	-
Home win streak	4	-
Attendance	57195	39666
Home games-Avg/Game	8-7149	3-13222
Neutral site-Avg/Game	-	3-6075

Date	Opponent	i.	Score	Att.
11/09/2021	Central Mich.	W	78-68	7272
11/15/2021	Kansas City	L	66-80	6887
11/18/2021	Northern III.	w	54-37	6302
11/21/2021	vs SMU	Wot	80-75	1632
11/22/2021	vs Florida St.	L	58-81	1641
11/26/2021	Wichita St.	L	55-61	6608
11/29/2021	Paul Quinn	W	91-59	6106
12/02/2021	at Liberty	L	45-66	4005
12/07/2021	Eastern III.	W	72-44	6335
12/11/2021	at Kansas	L	65-102	16300
12/18/2021	Utah	W	83-75	6782
12/22/2021	vs Illinois	L	63-88	14953
12/29/2021	at Kentucky	L	56-83	19361
01/08/2022	Alabama	w	92-86	10903



# **GAME-BY-GAME STAT LEADERS**

OPPONENT	RESULT	POINTS	REBOUNDS	ASSISTS	STEALS	BLOCKS
Central Michigan	W, 78-68	18, Pickett	12, DeGray III	5, Coleman	3, Pickett	3, DeGray III
Kansas City	L, 66-80	20, Ko. Brown	7, Davis	4, Gordon	2, Gordon/Davis	2, Pickett
Northern Illinois	W, 54-37	13, Ko. Brown	13, Ko. Brown	6, Ko. Brown	3, Gordon	4, Ko. Brown
vs. SMU	W, 80-75	24, Ko. Brown	8, Gordon	7, Coleman	2, DeGray III	3, DeGray III
vs. Florida State	L, 58-81	14, Davis	5, Gordon	3, Coleman/Brookshire	2, Davis	None
Wichita State	L, 55-61	17, Davis	8, Ko. Brown	4, Coleman	4, Ko. Brown	1, Three players
Paul Quinn College	W, 91-59	20, Ko. Brown	23, Ko. Brown	6, Ko. Brown	2, Four players	1, Three players
at Liberty	L, 45-66	14, Ko. Brown	10, Ko. Brown	2, Ko. Brown	3, Ko. Brown	1, Ko. Brown
Eastern Illinois	W, 72-44	15, Davis	11, Ko. Brown	5, Pickett	5, Ko. Brown	1, Four players
at Kansas	L, 65-102	19, Pickett	6, Ko. Brown	3, Gordon	1, Seven players	2, Brazile
Utah	W, 83-75	27, Ko. Brown	7, DeGray III	3, Pickett	1, Five players	2, Two players
vs. Illinois	L, 63-88	16, Coleman	7, Ko. Brown	1, Six players	2, Three players	6, Brazile
at Kentucky	L, 56-83	10, Davis/Coleman	6, Pickett	3, Coleman	1, Three players	2, Brazile
Mississippi State	Game Postponed					
Alabama	W, 92-86	30, Ko. Brown	13, Ko. Brown	6, Coleman	2, Gordon	3, Brazile
at Arkansas						
Texas A&M						
at Ole Miss						
at Alabama						
Auburn						
at Iowa State						
Florida						
at Texas A&M						
at Vanderbilt						
Ole Miss						
Arkansas						
at Mississippi State						
Tennessee						
at LSU						
at South Carolina						
Georgia						

# STARTING LINEUPS (listed in order of positions, 1-5)

2-3	Davis, Gordon, Pickett, Ko. Brown, Wilmore
2-1	Davis, Gordon, Pickett, Ko. Brown, DeGray III
1-2	Brookshire, Gordon, Pickett, Ko. Brown, Brazile
1-0	Coleman, Gordon, Pickett, Ko. Brown, Brazile
1-0	Coleman, Davis, Pickett, Ko. Brown, Wilmore
0-1	Coleman, Davis, Gordon, Pickett, Ko. Brown

CAREER DOUBL	E-DOUBLES			
PLAYER/GAME	DATE	DOUBLE	DOUBLE	TOTAL
Kobe Brown Arkansas LSU Northern Illinois Paul Quinn Liberty Eastern Illinois Alabama	Feb. 22, 2020 March 6, 2021 Nov. 18, 2021 Nov, 29, 2021 Dec. 2, 2021 Dec. 7, 2021 Jan. 8, 2022	17 points 11 points 13 points 20 points 14 points 11 points 30 points	10 rebounds 10 rebounds 13 rebounds 23 rebounds 10 rebounds 11 rebounds 13 rebounds	1st 2nd 3rd 4th 5th 6th 7th
<i>Jarron Coleman</i> at Toledo*	March 5, 2021	14 points	11 rebounds	1st
<i>Ronnie DeGray III</i> Central Michigan	Nov. 9, 2021	13 points	12 rebounds	1st
<b>DaJuan Gordon</b> at Iowa State* Jacksonville* Oklahoma State*	Dec. 15, 2020 Dec. 21, 2020 Jan. 9, 2021	15 points 13 points 14 points	11 rebounds 12 rebounds 11 rebounds	1st 2nd 3rd

# **TEAM GAME HIGHS & LOWS**

MIZZOU LOW	CATEGORY	OPPONENT HIGH	OPPONENT LOW
45 at Liberty (12/2/21)	Points Scored	102 at Kansas (12/11/21)	37 vs. Northern Illinois (11/18/21)
14 at Liberty (12/2/21)	First Half Points	49 at Kansas (12/11/21)	19 vs. Paul Quinn (11/29/21)
29 at Kentucky (12/29/21)	Second Half Points	53 at Kansas (12/11/21)	16 vs. Northern Illinois (11/18/21)
	OT Points	13, vs. SMU (11/21/21)	
20 vs. Northern Illinois (11/18/21)	FG Made	33, Four times	13 vs. Northern Illinois (11/18/21)
49 vs. Northern Illinois (11/18/21)	FG Attempts	65 at Kentucky (12/29/21)	50, Twice
.286 at Liberty (12/2/21)	FG Percentage	.611 vs. Florida State (11/22/21)	.241 vs. Northern Illinois (11/18/21)
2, Twice	3-Point FG Made	14 at Kansas (12/11/21)	4, Three times
.105 vs. Eastern Illinois (12/7/21)	3-Point FG Percentage	.519 at Kansas (12/11/21)	.190 vs. Northern Illinois (11/18/21)
7, Twice	FT Made	22, Twice	4, Eastern Illinois (12/7/21)
10 at Kentucky (12/29/21)	FT Attempts	32 at Kansas (12/11/21)	8 vs. Florida State (11/22/21)
.538 vs. Wichita State (11/26/21)	FT Percentage	.891 vs. Utah (12/18/21)	.444 vs. Eastern Illinois (12/7/21)
6 vs. Kansas City (11/15/21)	Offensive Rebounds	13, Twice	6, Twice
15, Twice	Defensive Rebounds	36 at Kentucky (12/29/21)	14 vs. Eastern Illinois (12/7/21)
26 at Kansas (12/11/21)	Total Rebounds	49 at Kentucky (12/29/21)	21 vs. Eastern Illinois (12/7/21)
6, Three times	Assists	20, Twice	4 vs. Northern Illinois (11/18/21)
6 vs. Utah (12/18/21)	Turnovers	19, Twice	7 vs. Alabama (1/8/22)
0 vs. Florida State (11/22/21)	Blocked Shots	6, Three times	1, Three times
3 at Kentucky (12/29/21)	Steals	10, Twice	3, Twice
6 vs. Florida State (11/22/21)	Fouls	24 vs. Kansas City (11/15/21)	11 vs. Eastern Illinois (12/7/21)
	45 at Liberty (12/2/21) 14 at Liberty (12/2/21) 29 at Kentucky (12/29/21) 20 vs. Northern Illinois (11/18/21) 49 vs. Northern Illinois (11/18/21) 286 at Liberty (12/2/21) 2, Twice 105 vs. Eastern Illinois (12/7/21) 7, Twice 10 at Kentucky (12/29/21) 538 vs. Wichita State (11/26/21) 6 vs. Kansas (12/11/21) 15, Twice 26 at Kansas (12/11/21) 6, Three times 6 vs. Utah (12/18/21) 0 vs. Florida State (11/22/21) 3 at Kentucky (12/29/21)	45 at Liberty (12/2/21)       Points Scored         14 at Liberty (12/2/21)       First Half Points         29 at Kentucky (12/29/21)       Second Half Points         29 at Kentucky (12/29/21)       Second Half Points         20 vs. Northern Illinois (11/18/21)       FG Made         49 vs. Northern Illinois (11/18/21)       FG Attempts         .286 at Liberty (12/2/21)       FG Percentage         2. Twice       3-Point FG Made         .105 vs. Eastern Illinois (12/7/21)       FT Made         10 at Kentucky (12/29/21)       FT Attempts         .538 vs. Wichita State (11/26/21)       FT Percentage         6 vs. Kansas City (11/15/21)       Offensive Rebounds         15, Twice       Defensive Rebounds         26 at Kansas (12/11/21)       Total Rebounds         6 vs. Utah (12/18/21)       Turnovers         0 vs. Florida State (11/22/21)       Blocked Shots         3 at Kentucky (12/29/21)       Steals	45 at Liberty (12/2/21)       Points Scored       102 at Kansas (12/11/21)         14 at Liberty (12/2/21)       First Half Points       49 at Kansas (12/11/21)         29 at Kentucky (12/29/21)       Second Half Points       53 at Kansas (12/11/21)         20 vs. Northern Illinois (11/18/21)       FG Made       33, Four times         49 vs. Northern Illinois (11/18/21)       FG Attempts       65 at Kentucky (12/29/21)         .286 at Liberty (12/2/21)       FG Percentage       .611 vs. Florida State (11/22/21)         2, Twice       3-Point FG Made       14 at Kansas (12/11/21)         .105 vs. Eastern Illinois (12/7/21)       3-Point FG Percentage       .519 at Kansas (12/11/21)         .105 vs. Eastern Illinois (12/7/21)       FT Made       22, Twice         .10 at Kentucky (12/29/21)       FT Attempts       32 at Kansas (12/11/21)         .538 vs. Wichita State (11/26/21)       FT Percentage       .891 vs. Utah (12/18/21)         .6 vs. Kansas (12/11/21)       Offensive Rebounds       13, Twice         .15, Twice       Defensive Rebounds       36 at Kentucky (12/29/21)         .6 vs. Utah (12/18/21)       Total Rebounds       49 at Kentucky (12/29/21)         .6 vs. Utah (12/18/21)       Turnovers       19, Twice         .6 vs. Utah (12/18/21)       Turnovers       19, Twice         .6

# **INDIVIDUAL GAME HIGHS & LOWS**

CATEGORY	MIZZOU	OPPONENT
Points Scored	30, Kobe Brown vs. Alabama (1/8/22)	29, Kendric Davis vs. SMU (11/21/21)
FG Made	9, Kobe Brown vs. Alabama (1/8/22)	10, Two players
FGs Attempted	17, Jarron Coleman vs. Alabama (1/8/22)	17. Two players
Highest FG% (min. 5 made)	.857, Kobe Brown vs. Florida State (11/22/21)	.667, Two players
<u>3-Point FG Made</u>	4, Three times	6, Evan Gilyard II vs. Kansas City (11/15/21)
<u>3-Point FGs Attempted</u>	11, Jarron Coleman vs. Alabama (1/8/22)	10, Jermaine Jackson Jr. vs. Central Michigan (11/9/21)
3-Point FG % (min. 5 attempts)	.571, Jarron Coleman vs. Central Michigan (11/9/21)	.750, Evan Gilyard II vs. Kansas City (11/15/21)
FT Made	11, Kobe Brown vs. Utah (12/18/21)	9, Oscar Tshiebwe at Kentucky (12/29/21)
FT Attempted	13, Kobe Brown vs. Utah (12/18/21)	11, Marcus Weathers vs. SMU (11/21/21)
FT % (min. 6 attempts)	1.000, Three times	.900, Oscar Tshiebwe at Kentucky (12/29/21)
Offensive Rebounds	8, Kobe Brown vs. Paul Quinn (11/29/21)	7, Oscar Tshiebwe at Kentucky (12/29/21)
Defensive Rebounds	15, Kobe Brown vs. Paul Quinn (11/29/21)	13, Oscar Tshiebwe at Kentucky (12/29/21)
Total Rebounds	23, Kobe Brown vs. Paul Quinn (11/29/21)	20, Oscar Tshiebwe at Kentucky (12/29/21)
Assists	7, Jarron Coleman vs. SMU (11/21/21)	9, Sahvir Wheeler at Kentucky (12/29/21)
Turnovers	6, Jarron Coleman vs. SMU (11/21/21)	5, Two players
Blocked Shots	6, Trevon Brazile vs. Illinois (12/22/21)	3, Two players
Steals	5, Kobe Brown vs. Eastern Illinois (12/7/21)	3, Marvin Nesbitt Jr. vs. Kansas City (11/15/21)
Minutes	39, Javon Pickett Twice	43, Kendric Davis vs. SMU (11/21/21)

# **LEAD/DEFICIT BREAKDOWNS**

GAME	HT SCORE	FINAL	LARGEST LEAD	LARGEST DEIFICT	TIMES TIED	LEAD CHANGES	TIME LED
Central Michigan	45-29	78-68	19 (48-29, 19:27-2H)	6 (14-8, 13:09-1H)	3	2	31:10
Kansas City	23-32	66-80	2 (4-2, 17:26-1H)	22 (56-34, 11:20 2H)	1	4	0:35
Northern Illinois	24-21	54-37	17 (54-37, 0:40-2H)	5 (21-16, 3:19-1H)	4	6	27:48
SMU	18-29	80-75	7 (16-9, 8:15-1H)	13 (36-23, 17:17-2H)	4	4	19:07
Florida State	23-44	58-81	0 (0-0, 20:00-1H)	28 (76-50, 3:57-2H)	0	0	0:00
Wichita State	23-26	55-61	0 (0-0, 20:00-1H)	13 (42-55, 3:15-2H)	2	0	0:00
Paul Quinn	42-19	91-59	32 (55-23, 16:19-2H)	1 (10-9, 12:11-1H)	1	2	39:20
at Liberty	14-35	45-66	0 (0-0, 20:00-1H)	26 (33-7, 4:37-1H)	0	0	0:00
Eastern Illinois	32-21	72-44	28 (72-44, 0:47-2H)	2 (17-15, 7:36-1H)	4	2	33:31
<u>at Kansas</u>	27-49	65-102	0 (0-0, 20:00-1H)	41 (102-61, 1:08-2H)	0	0	38:41
Utah	32-33	83-75	9 (82-73, 0:11-2H)	5 (65-60, 7:05-2H)	11	21	13:05
Illinois	26-40	63-88	2 (8-6, 17:46-1st)	37 (79-42, 7:16-2H)	0	2	0:16
Kentucky	27-44	56-83	1 (17-18, 12:15-1st)	27 (83-56, 0:10-2H)	0	2	2:05
Alabama	40-43	92-86	18 (72-54, 10:44-2H)	8 (43-35, 1:15-1H)	3	6	26:19

# **NCAA RANKING SUMMARY**

Category	National	SEC	Value
3-Point FG Attempts	219	12	292
Assist-TO Ratio	305	14	0.83
Assists/Game	297	13	11.4
Blocks/Game	92	10	4.0
Defensive Rebounds/Game	272	11	24.29
Fewest Fouls	198	7	235
Fewest Turnovers	216	9	193
FG Percentage	307	13	41.1
FG Percentage Defense	305	13	45.5
FT Attempts	131	10	264
FT Made	121	10	190
FT Percentage	146	7	72.0
Offensive Rebounds/Game	23	3	13.14
Personal Fouls/Game	190	9	16.8
Rebound Margin	112	8	3.6
Scoring Defense	249	11	71.8
Scoring Margin	281	14	-3.4
Scoring Offense	264	14	68.4
Steals/Game	176	13	6.9
3-Point FG Defense	340	14	38.2
<u>3-Point FG/Game</u>	332	14	5.3
<u>3-Point FG Percentage</u>	347	14	25.3
Total 3-Point FGM	313	14	74
Total Assists	274	13	160
Total Blocks	96	10	56
Total Rebounds	153	10	524
Total Rebounds/Game	115	9	37.43
Total Steals	179	13	96
Turnover Margin	209	12	-0.1
Turnovers Forced	155	10	13.71
Turnovers/Game	227	12	13.8
WL Percentage	202	13	50.0

		(as of ga	mes played	d through Jan. 9)
Category	Player	National	SEC	Value
Block/Game	Kobe Brown	268	15	0.93
Defensive Reb/Game	Kobe Brown	66	4	6.07
Double-Doubles	Kobe Brown	39	3	5
	Ronnie DeGray III	323	18	1
FG Percentage	Kobe Brown	73	3	52.4
Free Throw Attempts	Kobe Brown	67	4	72
Free Throws Made	Kobe Brown	76	5	55
Free Throw Percentage	Kobe Brown	227	11	76.4
Offensive Reb/Game	Ronnie DeGray III	84	5	2.79
	Kobe Brown	100	7	2.71
Points/Game	Kobe Brown	206	10	15.3
Rebounds/Game	Kobe Brown	38	3	8.8
Steals/Game	Kobe Brown	194	16	1.57
Total Blocks	Trevon Brazile	160	12	16
	Kobe Brown	239	16	13
Total FG Made	Kobe Brown	222	12	75
Total Points	Kobe Brown	198	11	214
Total Rebounds	Kobe Brown	50	4	123
Total Steals	Kobe Brown	166	13	22

## ► GAME 1 VS. CENTRAL MICHIGAN

NC	'AA						Cent 1/09/2	Basketba ral Mic 1 Mizzou zzou vs. I	<b>h.a</b> Arena	t Mis Colu	SSO mbia,	uri						i Jarrett, Gerald	Game Du Attend	me: 7:00 Pi iration: 2:0 lance: 7,27
Centr	al Mich 68		Be	cord: 1-	1										01	ricialis	: Byro	i Jarrett, Gerald	willams, P	sobert Feibe
				FG	3P	FT	Reb	ounds	Fo	uls	TP	AS	то	sт	Blo	cks	+/-	Shooti	ng By Pe	eriod
NO.	Name		Min	M-A	M-A	M-A	OR (	ов тот	PF	FD	IP	AS		51	BS	ва	+/-	1 <sup>st</sup> FG%	13-34	38.2%
3	Harrison Hende	erson F	18:51	2-8	0-4	1-2	1	34	3	4	5	0	2	1	0	-	-21	3PT%	3-14	21.4%
12	Miroslav Staf	F	21:50	5-10	2-5	3-4	2	24	3	4	15	1	5	0	0	0	5	FT%	0-1	0%
0	Brian Taylor	G	35:21	3-6	1-3	0-1	1	78	2	2	7	0	0	2	1	0	-16	2 <sup>nd</sup> FG%	12-27	44.4%
2	Kevin Miller	G	20:49	4-9	1-3	0-0	0	0 0	0	0	9	2	0	0	0	2	2	3PT%	6-16	37.5%
32	Oscar Lopez Jr	. G	37:32	2-9	0-3	2-4	2	57	4	2	6	2	1	1	0	0	-9	FT%	9-13	69.2%
10	Jermaine Jacks	son Jr.	30:25	6-13	5-10	2-2	0	1 1	0	1	19	5	4	1	0	1	-9	GM FG%	25-61	41.0%
15	Aundre Polk		13:17	3-4	0-0	1-1	1	0 1	3	1	7	0	0	1	1	0	5	3PT%	9-30	30.0%
11	Cameron Healy		06:39	0-0	0-0	0-0	0	0 0	0	2	0	0	0	0	0	0	-11	FT%	9-14	64.3%
5	Jack Webb		15:16	0-2	0-2	0-0	1	12	3	0	0	1	0	0	0	0	4	Dead	Ball Rebo	ounds: 3, 0
Tear	n						2	24			0		0							
Tota	ls			25-61	9-30	9-14	10 2	21 31	18	16	68	11	12	6	2	4	-10			
lisso	ouri - 78		Re	cord: 1-I	0											s::N	0.112			
				FG	3P	FT		bounds		ouls	ТР	AS		ST	Blo	ocks	+/-		ng By Pe	
NO.	Name		Min	FG M-A	3P M-A	M-A	OR	DR TO	r PF	FD		AS	то	ST	Blo	BA	+/-	1 <sup>st</sup> FG%	17-31	54.8%
NO. 24	Name Kobe Brown	F	Min 23:19	FG M-A 2-5	3P M-A 0-0	м-а 6-8	OR 3	DR TO	г р <del>г</del> 4	FD 4	10	<b>AS</b> 2	то 4	<b>ST</b>	Blo BS 0	BA 0	+/- 8	1 <sup>st</sup> FG% 3PT%	17-31 7-17	54.8% 41.2%
NO. 24 32	Name Kobe Brown Jordan Wilmore	e F	Min 23:19 12:53	FG M-A 2-5 1-4	3P M-A 0-0 0-0	м-а 6-8 0-0	0R 3 0	<b>DR TO</b> 6 9 0 0	F PF	FD 4 0	10 2	<b>AS</b> 2 0	<b>TO</b> 4 0	<b>ST</b> 1	Blo BS 0	BA 0	+/- 8 8	1 <sup>st</sup> FG% 3PT% FT%	17-31 7-17 4-8	54.8% 41.2% 50%
NO. 24 32 1	Name Kobe Brown Jordan Wilmore Amari Davis	e F G	Min 23:19 12:53 33:07	FG M-A 2-5 1-4 6-14	3P M-A 0-0 0-0 2-6	M-A 6-8 0-0 0-1	0R 3 0 3	DR TO 6 9 0 0 1 4	r PF 4 2 3	FD 4 0 3	10 2 14	<b>AS</b> 2 0 2	<b>TO</b> 4 0 1	<b>ST</b> 1 0 1	Blc BS 0 0 0	оскя ва 0 1	+/- 8 8 14	1 <sup>st</sup> FG% 3PT% FT% 2 <sup>nd</sup> FG%	17-31 7-17 4-8 10-30	54.8% 41.2% 50% 33.3%
NO. 24 32 1 4	Name Kobe Brown Jordan Wilmore Amari Davis Javon Pickett	F G G	Min 23:19 12:53 33:07 38:59	FG M-A 2-5 1-4 6-14 8-14	3P M-A 0-0 2-6 2-6	M-A 6-8 0-0 0-1 0-0	OR 3 0 3 1	DR TOT 6 9 0 0 1 4 4 5	r PF 4 2 3 1	FD 4 0 3 0	10 2 14 18	<b>AS</b> 2 0 2 3	<b>TO</b> 4 0 1	<b>ST</b> 1 0 1 3	Blc BS 0 0 0 0	0 0 1 1 0	+/- 8 8 14 10	1 <sup>st</sup> FG% 3PT% FT% 2 <sup>nd</sup> FG% 3PT%	17-31 7-17 4-8 10-30 2-10	54.8% 41.2% 50% 33.3% 20.0%
NO. 24 32 1 4 5	Name Kobe Brown Jordan Wilmore Amari Davis Javon Pickett Jarron Colemar	F G G	Min 23:19 12:53 33:07 38:59 38:00	FG M-A 2-5 1-4 6-14 8-14 4-8	3P M-A 0-0 2-6 2-6 4-7	M-A 6-8 0-0 0-1 0-0 2-2	OR 3 0 3 1 0	DR         TOT           6         9           0         0           1         4           4         5           3         3	r PF 4 2 3 1 2	FD 4 0 3 0 1	10 2 14 18 14	AS 2 0 2 3 5	<b>TO</b> 4 0 1 1 0	<b>ST</b> 1 0 1 3 1	Blc BS 0 0 0 0 1	0 0 1 1 0 0	+/- 8 8 14 10 7	1 <sup>st</sup> FG% 3PT% FT% 2 <sup>nd</sup> FG% 3PT% FT%	17-31 7-17 4-8 10-30 2-10 11-14	54.8% 41.2% 50% 33.3% 20.0% 78.6%
NO. 24 32 1 4 5 11	Name Kobe Brown Jordan Wilmore Amari Davis Javon Pickett Jarron Colemar Yaya Keita	e F G G n G	Min 23:19 12:53 33:07 38:59 38:00 13:04	FG M-A 2-5 1-4 6-14 8-14 4-8 2-3	3P N-A 0-0 2-6 2-6 4-7 0-0	M-A 6-8 0-0 0-1 0-0 2-2 2-2	OR 3 0 3 1 0 2	DR         TOT           6         9           0         0           1         4           4         5           3         3           1         3	r PF 4 2 3 1 2 1 2	FD 4 0 3 0 1 4	10 2 14 18 14 6	<b>AS</b> 2 0 2 3	<b>TO</b> 4 0 1 1 0 2	ST 1 0 1 3 1 0	Blc BS 0 0 0 0 1 0	DCKS BA 0 1 1 0 0 0 0	+/- 8 8 14 10 7 -4	1 <sup>st</sup> FG% 3PT% FT% 2 <sup>nd</sup> FG% 3PT% FT% GM FG%	17-31 7-17 4-8 10-30 2-10 11-14 27-61	54.8% 41.2% 50% 33.3% 20.0% 78.6% 44.3%
NO. 24 32 1 4 5 11 0	Name Kobe Brown Jordan Wilmore Amari Davis Javon Pickett Jarron Coleman Yaya Keita Anton Brookshii	e F G G n G	Min 23:19 12:53 33:07 38:59 38:00 13:04 08:53	FG M-A 2-5 1-4 6-14 8-14 4-8 2-3 0-3	3P M-A 0-0 2-6 2-6 4-7 0-0 0-3	M-A 6-8 0-0 0-1 0-0 2-2 2-2 2-2 0-0	OR 3 0 3 1 0 2 0	DR         TOT           6         9           0         0           1         4           4         5           3         3           1         3           3         3	r PF 4 2 3 1 2 1 1	FD 4 0 3 0 1 4 0	10 2 14 18 14 6 0	AS 2 0 2 3 5 0	<b>TO</b> 4 0 1 1 0 2 0	ST 1 0 1 3 1 0 0	Blc BS 0 0 0 0 1 0 0 0	0 BA 0 1 1 0 0 0 0 0	+/- 8 8 14 10 7 -4 -1	1 <sup>st</sup> FG% 3PT% FT% 2 <sup>nd</sup> FG% 3PT% FT% GM FG% 3PT%	17-31 7-17 4-8 10-30 2-10 11-14 27-61 9-27	54.8% 41.2% 50% 33.3% 20.0% 78.6% 44.3% 33.3%
NO. 24 32 1 4 5 11 0 21	Name Kobe Brown Jordan Wilmore Amari Davis Javon Pickett Jarron Coleman Yaya Keita Anton Brookshii Ronnie DeGray	P F G G n G	Min 23:19 12:53 33:07 38:59 38:00 13:04 08:53 30:44	FG M-A 2-5 1-4 6-14 8-14 4-8 2-3 0-3 4-9	3P N-A 0-0 2-6 2-6 4-7 0-0 0-3 1-4	M-A 6-8 0-0 0-1 0-0 2-2 2-2 0-0 4-7	OR 3 0 3 1 0 2 0 7	DR         TOT           6         9           0         0           1         4           4         5           3         3           1         3           3         3           5         12	r PF 4 2 3 1 2 1 1 2 1 2	FD 4 0 3 0 1 4	10 2 14 18 14 6 0 13	AS 2 0 2 3 5 0 1 1	<b>TO</b> 4 0 1 1 0 2 0 2	<b>ST</b> 1 0 1 3 1 0 0 0	Blc BS 0 0 0 0 1 0 0 3	DCKS BA 0 1 1 0 0 0 0	+/- 8 14 10 7 -4 -1 8	1 <sup>st</sup> FG% 3PT% FT% 2 <sup>nd</sup> FG% 3PT% FT% GM FG% 3PT% FT%	17-31 7-17 4-8 10-30 2-10 11-14 27-61 9-27 15-22	54.8% 41.2% 50% 33.3% 20.0% 78.6% 44.3% 33.3% 68.2%
NO. 24 32 1 4 5 11 0 21 2	Name Kobe Brown Jordan Wilmore Amari Davis Javon Pickett Jarron Colemar Yaya Keita Anton Brookshii Ronnie DeGray Sean Durugordo	P F G G n G	Min 23:19 12:53 33:07 38:59 38:00 13:04 08:53	FG M-A 2-5 1-4 6-14 8-14 4-8 2-3 0-3	3P M-A 0-0 2-6 2-6 4-7 0-0 0-3	M-A 6-8 0-0 0-1 0-0 2-2 2-2 2-2 0-0	OR 3 0 3 1 0 2 0	DR         TOT           6         9           0         0           1         4           5         3           1         3           3         3           5         12           0         0	r PF 4 2 3 1 2 1 1	FD 4 0 3 0 1 4 0 5	10 2 14 18 14 6 0	AS 2 0 2 3 5 0	<b>TO</b> 4 0 1 1 0 2 0 2 0	ST 1 0 1 3 1 0 0	Blc BS 0 0 0 0 1 0 0 0	0 BA 0 1 1 0 0 0 0 0 0 0 0	+/- 8 8 14 10 7 -4 -1	1 <sup>st</sup> FG% 3PT% FT% 2 <sup>nd</sup> FG% 3PT% FT% GM FG% 3PT% FT%	17-31 7-17 4-8 10-30 2-10 11-14 27-61 9-27 15-22	54.8% 41.2% 50% 33.3% 20.0% 78.6% 44.3% 33.3% 68.2%
NO. 24 32 1 4 5 11 0 21 2 Tear	Name Kobe Brown Jordan Wilmore Amari Davis Javon Pickett Jarron Colemar Yaya Keita Anton Brockshii Ronnie DeGray Sean Durugordo n	P F G G n G	Min 23:19 12:53 33:07 38:59 38:00 13:04 08:53 30:44	FG M-A 2-5 1-4 6-14 8-14 4-8 2-3 0-3 4-9 0-1	3P M-A 0-0 2-6 2-6 4-7 0-0 0-3 1-4 0-1	M-A 6-8 0-0 0-1 0-0 2-2 2-2 0-0 4-7 1-2	OR 3 0 3 1 0 2 0 7 0 0 0	DR         TOT           6         9           0         0           1         4           4         5           3         3           1         3           3         3           5         12           0         0           5         5	r PF 4 2 3 1 2 1 1 2 1 1 2 0	FD 4 0 3 0 1 4 0 5 1	10 2 14 18 14 6 0 13 1 0	AS 2 0 2 3 5 0 1 1 0	<b>TO</b> 4 0 1 1 1 0 2 0 2 0 2 0 2	ST 1 0 1 3 1 0 0 0 0 0	Blc BS 0 0 0 0 1 0 0 3 0	DCKS BA 0 1 1 0 0 0 0 0 0 0 0 0	+/- 8 8 14 10 7 -4 -1 8 0	1 <sup>st</sup> FG% 3PT% FT% 2 <sup>nd</sup> FG% 3PT% FT% GM FG% 3PT% FT%	17-31 7-17 4-8 10-30 2-10 11-14 27-61 9-27 15-22	54.8% 41.2% 50% 33.3% 20.0% 78.6% 44.3% 33.3%
NO. 24 32 1 4 5 11 0 21 2	Name Kobe Brown Jordan Wilmore Amari Davis Javon Pickett Jarron Colemar Yaya Keita Anton Brockshii Ronnie DeGray Sean Durugordo n	P F G G n G	Min 23:19 12:53 33:07 38:59 38:00 13:04 08:53 30:44	FG M-A 2-5 1-4 6-14 8-14 4-8 2-3 0-3 4-9	3P N-A 0-0 2-6 2-6 4-7 0-0 0-3 1-4	M-A 6-8 0-0 0-1 0-0 2-2 2-2 0-0 4-7	OR 3 0 3 1 0 2 0 7 0 0 0	DR         TOT           6         9           0         0           1         4           5         3           1         3           3         3           5         12           0         0	r PF 4 2 3 1 2 1 1 2 1 1 2 0	FD 4 0 3 0 1 4 0 5	10 2 14 18 14 6 0 13 1	AS 2 0 2 3 5 0 1 1 0 1 1 0	<b>TO</b> 4 0 1 1 0 2 0 2 0 2 12	ST 1 0 1 3 1 0 0 0 0 0 0 0	Blc BS 0 0 0 0 0 1 1 0 0 3 0 0	DCKS BA 0 1 1 1 0 0 0 0 0 0 0 0 0 2	+/- 8 8 14 10 7 -4 -1 8 0	1 <sup>st</sup> FG% 3PT% FT% 2 <sup>nd</sup> FG% 3PT% FT% GM FG% 3PT% FT%	17-31 7-17 4-8 10-30 2-10 11-14 27-61 9-27 15-22	54.8% 41.2% 50% 33.3% 20.0% 78.6% 44.3% 33.3% 68.2%
NO. 24 32 1 4 5 11 0 21 2 Tear	Name Kobe Brown Jordan Wilmore Amari Davis Javon Pickett Jarron Colemar Yaya Keita Anton Brockshii Ronnie DeGray Sean Durugordo n	e F G G G T G G T G T C G	Min 23:19 12:53 33:07 38:59 38:00 13:04 08:53 30:44 01:01	FG M-A 2-5 1-4 6-14 8-14 4-8 2-3 0-3 4-9 0-1 27-61	3P M-A 0-0 2-6 2-6 4-7 0-0 0-3 1-4 0-1	M-A 6-8 0-0 0-1 0-0 2-2 2-2 0-0 4-7 1-2	OR 3 0 3 1 0 2 0 7 0 0 0	DR         TOT           6         9           0         0           1         4           4         5           3         3           1         3           3         3           5         12           0         0           5         5	r PF 4 2 3 1 2 1 1 2 1 1 2 0	FD 4 0 3 0 1 4 0 5 1	10 2 14 18 14 6 0 13 1 0	AS 2 0 2 3 5 0 1 1 0 1 1 0	<b>TO</b> 4 0 1 1 0 2 0 2 0 2 12	ST 1 0 1 3 1 0 0 0 0 0 0 0	Blc BS 0 0 0 0 0 1 1 0 0 3 0 0	DCKS BA 0 1 1 1 0 0 0 0 0 0 0 0 0 2	+/- 8 8 14 10 7 -4 -1 8 0	1 <sup>st</sup> FG% 3PT% FT% 2 <sup>nd</sup> FG% 3PT% FT% GM FG% 3PT% FT%	17-31 7-17 4-8 10-30 2-10 11-14 27-61 9-27 15-22	54.8% 41.2% 50% 33.3% 20.0% 78.6% 44.3% 33.3% 68.2%
NO. 24 32 1 4 5 11 0 21 2 7 Tear Tota	Name Kobe Brown Jordan Wilmore Amarl Davis Javon Pickett Jaron Colemar Yaya Keita Anton Brookshii Ronnie DeGray Sean Durugordo n Is	e F G G G T G G T G T CMU	Min 23:19 12:53 33:07 38:59 38:00 13:04 08:53 30:44 01:01	FG M-A 2-5 1-4 6-14 8-14 4-8 2-3 0-3 4-9 0-1 27-61 27-61	3P M-A 0-0 2-6 2-6 4-7 0-0 0-3 1-4 0-1 9-27 Point	M-A 6-8 0-0 0-1 0-0 2-2 2-2 0-0 4-7 1-2 15-22 ts from	OR 3 0 3 1 0 2 0 7 0 0 0 16	DR         TOT           6         9           0         0           1         4           5         3           3         3           5         12           0         0           5         5           28         44	r PF 4 2 3 1 2 1 1 2 1 1 2 0 0	FD 4 0 3 0 1 4 0 5 1 18 18	10 2 14 18 14 6 0 13 1 0 78	AS 2 0 2 3 5 0 1 1 0 14 Te	TO 4 0 1 1 0 2 0 2 12 chni Peri	ST 1 0 1 3 1 0 0 0 0 6 ical	Blc BS 0 0 0 0 1 0 3 0 4 Foul Scori	DCKS BA 0 1 1 1 0 0 0 0 0 0 0 0 0 0 0 0 0 0 0	+/- 8 8 14 10 7 -4 -1 8 0	1 <sup>st</sup> FG% 3PT% FT% 2 <sup>nd</sup> FG% 3PT% FT% GM FG% 3PT% FT%	17-31 7-17 4-8 10-30 2-10 11-14 27-61 9-27 15-22	54.8% 41.2% 50% 33.3% 20.0% 78.6% 44.3% 33.3% 68.2%
NO. 24 32 1 4 5 11 0 21 2 7 Tear Tota Bigg	Name Kobe Brown Jordan Wilmore Amari Davis Javon Pickett Jarron Colemar Yaya Keita Anton Brookshii Ronnie DeGray Sean Durugordo n Is est lead 6	e F G G G T G T C MU G C MU G G G G G G G G G G G G G G G G G G	Min 23:19 12:53 33:07 38:59 38:00 13:04 08:53 30:44 01:01	FG M-A 2-5 1-4 6-14 8-14 4-8 2-3 0-3 4-9 0-1 27-61 27-61 29:27)	3P M-A 0-0 2-6 2-6 4-7 0-0 0-3 1-4 0-1 9-27 Point	M-A 6-8 0-0 0-1 0-0 2-2 2-2 0-0 4-7 1-2 15-22 ts from overs	OR 3 0 3 1 0 2 0 7 0 0 0 16	DR         TOT           6         9           0         0           1         4           3         3           1         3           3         3           5         12           0         0           5         5           28         44	r PF 4 2 3 1 2 1 1 2 0 0	FD 4 0 3 0 1 4 0 5 1 1 18 P	10 2 14 18 14 6 0 13 1 1 0 78	AS 2 0 2 3 5 0 1 1 0 14 Te d by 1s	TO 4 0 1 1 0 2 0 2 0 2 12 chni t 2 2 12 chni t 2 2 12 chni 1 2 1 2 1 2 1 2 1 1 2 1 2 1 1 2 1 1 2 1 1 1 2 1 1 1 2 1 1 2 1 1 2 1 1 2 1 2 1 1 2 1 1 1 1 2 1 1 1 2 1 1 1 2 1 1 1 2 1 1 1 2 1 1 1 1 1 1 1 1 1 1 1 1 1	ST 1 0 1 3 1 0 0 0 0 0 0 0 0 0 0 0 0 0	Blc BS 0 0 0 0 1 0 0 3 0 0 Foul	Docks BA 0 1 1 0 0 0 0 0 0 0 0 0 0 0 0 0 0 0 0	+/- 8 8 14 10 7 -4 -1 8 0	1 <sup>st</sup> FG% 3PT% FT% 2 <sup>nd</sup> FG% 3PT% FT% GM FG% 3PT% FT%	17-31 7-17 4-8 10-30 2-10 11-14 27-61 9-27 15-22	54.8% 41.2% 50% 33.3% 20.0% 78.6% 44.3% 33.3% 68.2%
NO. 24 32 1 4 5 11 0 21 2 Tear Tota Bigg Bes	Name Kobe Brown Jordan Wilmore Amarl Davis Javon Pickett Jaron Colemar Yaya Keita Anton Brookshii Ronnie DeGray Sean Durugordo n Is	e F G G G T G T C MU G C MU G G G G G G G G G G G G G G G G G G	Min 23:19 12:53 33:07 38:59 38:00 13:04 08:53 30:44 01:01 9 (2 <sup>nd</sup> - 10(1 <sup>st</sup> 2	FG M-A 2-5 1-4 6-14 8-14 4-8 2-3 0-3 4-9 0-1 27-61 27-61 29:27)	3P MA 0-0 2-6 2-6 4-7 0-0 0-3 1-4 0-1 9-27 Point Turn Paint	M-A 6-8 0-0 0-1 0-0 2-2 2-2 0-0 4-7 1-2 15-22 ts from overs	OR 3 0 3 1 0 2 0 7 0 0 0 16	DR         TOT           6         9           0         0           1         4           5         3           1         3           5         12           0         0           5         5           28         44           19         22	r PF 4 2 3 1 2 1 1 2 1 1 2 0 0 16 16 <b>MIZ</b>	FD 4 0 3 0 1 4 0 5 1 1 18 P	10 2 14 18 14 6 0 13 1 0 78	AS 2 0 2 3 5 0 1 1 0 14 Te d by 1s	TO 4 0 1 1 0 2 0 2 0 2 12 chni t 2 2 12 chni t 2 2 12 chni 1 2 1 2 1 2 1 2 1 1 2 1 2 1 1 2 1 1 2 1 1 1 2 1 1 1 2 1 1 2 1 1 2 1 1 2 1 2 1 1 2 1 1 1 1 2 1 1 1 2 1 1 1 2 1 1 1 2 1 1 1 2 1 1 1 1 1 1 1 1 1 1 1 1 1	ST 1 0 1 3 1 0 0 0 0 6 ical	Blc BS 0 0 0 0 1 0 3 0 4 Foul Scori	Docks BA 0 1 1 0 0 0 0 0 0 0 0 0 0 0 0 0 0 0 0	+/- 8 8 14 10 7 -4 -1 8 0	1 <sup>st</sup> FG% 3PT% FT% 2 <sup>nd</sup> FG% 3PT% FT% GM FG% 3PT% FT%	17-31 7-17 4-8 10-30 2-10 11-14 27-61 9-27 15-22	54.8% 41.2% 50% 33.3% 20.0% 78.6% 44.3% 33.3% 68.2%
NO. 24 32 1 4 5 11 0 21 2 Tear Tota Bigg Bess	Name Kobe Brown Jordan Wilmore Amari Davis Javon Pickett Jarron Colemar Yaya Keita Anton Brookshin Ronnie DeGray Sean Durugordo n Is est lead 6 Scoring Run 9	e F G G G re III on <u>CMU</u> 5 (1 <sup>st</sup> 13:09) 1 (2 <sup>nd</sup> 13:10)	Min 23:19 12:53 33:07 38:59 38:00 13:04 08:53 30:44 01:01 9 (2 <sup>nd</sup> ) 10(1 <sup>st</sup> 2	FG M-A 2-5 1-4 6-14 8-14 4-8 2-3 0-3 4-9 0-1 27-61 27-61 29:27)	3P MA 0-0 2-6 2-6 4-7 0-0 0-3 1-4 0-1 9-27 9-27 9-27 Point Turn Paint Seco	M-A 6-8 0-0 0-1 0-0 2-2 2-2 0-0 4-7 1-2 15-22 15-22 ts from overs	OR 3 0 3 1 0 2 0 7 0 0 7 0 0 1 6	DR         TOT           6         9           0         0           1         4           5         3           1         3           3         3           5         12           0         0           5         5           28         44           19         22	r PF 4 2 3 1 2 1 1 2 0 0 16 16 <b>MIZ</b> 36	FD 4 0 3 0 1 4 0 5 1 1 18 P (	10 2 14 18 14 6 0 13 1 1 0 78	AS 2 0 2 3 5 0 1 1 0 14 Te d by J 22 3 5 0 1 1 2 3 5 0 1 1 1 0 1 1 2 3 5 0 1 1 1 0 1 1 1 0 1 1 1 0 1 1 1 0 1 1 1 0 1 1 1 0 1 1 1 0 1 1 1 0 1 1 1 1 0 1 1 1 0 1 1 1 0 1 1 1 0 1 1 1 0 1 1 1 0 1 1 1 0 1 1 1 0 1 1 1 1 0 1 1 1 1 0 1 1 1 1 1 1 1 1 1 1 1 1 1	TO 4 0 1 1 0 2 0 2 0 2 12 bchni t 2 0 2 12 bchni t 2 0 2 12 bchni t 2 1 1 1 1 1 1 1 1 1 1 1 1 1	ST 1 0 1 3 1 0 0 0 0 0 0 0 0 0 0 0 0 0	Blc BS 0 0 0 0 1 0 0 3 0 0 Foul	Docks BA 0 1 1 0 0 0 0 0 0 0 0 0 0 0 0 0 0 0 0	+/- 8 8 14 10 7 -4 -1 8 0	1 <sup>st</sup> FG% 3PT% FT% 2 <sup>nd</sup> FG% 3PT% FT% GM FG% 3PT% FT%	17-31 7-17 4-8 10-30 2-10 11-14 27-61 9-27 15-22	54.8% 41.2% 50% 33.3% 20.0% 78.6% 44.3% 33.3% 68.2%

Mizzou won its sixth-straight season opener as the Tigers took down Central Michigan, 78-68, with five different players in double-digits. Ronnie DeGray III impressed in his Mizzou debut with his second career double-double (13 pts, 12 rebounds) while Javon Pickett led the Tigers with 18 points on 8-of-14 shooting.

GAME 3	VS. N	OR	ГНЕ	RN	IILL	.11	10	IS	;													
NCAA					-	Nor 1/18/3	ther 21 Miz	etball <b>n III.</b> zou A 2 Mer	at	Mis Colur	SOU nbia,	ri				Offi	cials: S	ileve Ar	iderson,	Game Du Attend	ne: 7:00 PN ration: 1:48 ance: 6,302	2
Northern III 37		Re	cord: 1																			
			FG	3P			oun		Fou		тр	AS	то	ST	Blo		+/-			ng By Pe		
NO. Name		Min	M-A	M-A		OR				FD		-	-	-	BS	BA			FG%	8-27	29.6%	
11 Chinedu Kings			1-6	0-0				0	1	1	3	0	1	1	0	1	-5		3PT%	1-9	11.1%	
0 Keshawn Will			1-10	1-3				3	1	5	7	0	1	2	0	2	-18		FT%	4-6	66.7%	
1 Trendon Hank			3-17	0-9			-	2	3	4	8	0	2	0	0	4	-8	~	FG%	5-27	18.5%	
24 Darweshi Hur			2-8	1-4				7	3	0	5	1	1	0	0	1	-16		3PT%	3-12	25.0%	
50 Anthony Crun			1-2	0-1		-	-	2	2	0	2	0	0	0	0	0	-11		FT%	3-4	75%	
13 Adong Makuo	d .	09:15	2-2	0-0		0		1	4	0	4	0	2	0	0	0	-1	GM	FG%	13-54	24.1%	
5 Chris Osten		15:53	1-4	0-0	0-0	1	4	5	0	0	2	0	1	0	0	0	-6		3PT%	4-21	19.0%	
12 Zool Kueth		20:45	2-4	2-4	0-0	0	1	1	1	0	6	1	1	0	1	0	-7		FT%	7-10	70.0%	
2 Kaleb Thornto	n	07:25	0-0	0-0	0-0	0	0	0	0	0	0	0	0	0	0	0	-5		Dead	Ball Rebo	unds: 4, 1	
22 Edward Manu	el	03:07	0-0	0-0	0-0	0	1	1	0	0	0	1	0	0	0	0	-2					
3 Noah Kon		08:50	0-1	0-0	0-0	3	1	4	0	1	0	1	1	0	0	1	-6					
Team						2	4	6			0		1									
Totals			13-54	4-21	7-10	8 2	24 ;	32	15	11	37	4	11	3	1	9	-17					
												Т	echn	ical	Foul	s::N	ONE					
Missouri - 54		Re	cord: 2-	.1																		
			FG	3P	FT	Be	bou	nds	Fo	uls					Blo	cks			Shooti	na By Pe	riod	
NO. Name		Min	M-A	M-A	M-A	OR	DR	тот	PF	FD	TP	AS	то	ST	BS	BA	+/-	1st	FG%	9-24	37.5%	
24 Kobe Brown	F	36.06	5-8	0-1	3-5	1	12	13	0	5	13	6	3	1	4	0	22	Γ.	3PT%	1-11	9.1%	
32 Jordan Wilmo	re E	16:07	5-7	0-0	1-2	1	5	6	3	1	11	0	1	0	3	0	9		FT%	5-7	71.4%	
1 Amari Davis	G		0-5	0-2	0-0	0	0	0	2	0	0	0	1	0	0	0	7	ond	FG%	11-25	44.0%	
4 Javon Pickett	G		3-7	0-0	2-3	1	0	1	0	3	8	1	0	1	0	0	15	-	3PT%	1-3	33.3%	
12 DaJuan Gord			1-7	1-4	0-0	1	7	8	1	1	3	2	1	3	1	0	22		5P1%	7-9	77.8%	
5 Jarron Colem		32:35	4-9	1-5	0-0	0	5	5	3	0	9	3	4	0	0	0	16		FG%	20-49	40.8%	
11 Yaya Keita	an	03:31	0-0	0-0	0-0	0	0	0	2	0	0	0	1	0	0	0	-3		PG% 3PT%	20-49	40.8%	
21 Ronnie DeGra	av III	20:58	2-5	0-1	6-6	4	3	7	0	5	10	0	0	1	1	1	-2		FT%	12-16	75.0%	
0 Anton Brooks		03:37	0-1	0-1	0-0	4	0	0	0	0	0	0	0	0	0	0	-1	_				
	11110	00.07	0-1	0.1	0.0	0	0	0	•	0	0	0	1		0	0	-1		Dead	Ball Hebo	unds: 0, 0	
Team			20-49	2-14	12-16	8	32	40		15	54	12	12	6	9		17					
Totals			20-49	2-14	12-16	8	32	40		15	94					1						
												Т	echn	lical	Foul	s::N	ONE					
	NIU	MIZ		alata .			1IU		a e													
Biggest lead	5 (1 <sup>st</sup> 3:19) 17	7 (2nd 0-		Points		r		MIZ	41	Peri					oring	4						
		· ·	-7	urnov	ers	_	8	9	41		1	1st	2nd	1 1	гот	1						
Best Scoring Run		2(2 <sup>nd</sup> 5:		Paint		_	6	34	41	NIL	1	21	16		37	1						
Lead Changes	6		1 15	Second	d Chane	ce	8	8	11		· I ·			1	5.	1						
	-		_						- 1													
Times Tied Time with Lead	4	28:09	-	ast Br Bench	reaks		0	6 19	11	MIZ	, .	24	30		54	1						

Behind junior Kobe Brown's third career double-double, Mizzou men's basketball defeated Northern Illinois, 54-37, Thursday night at Mizzou Arena. Brown and sophomores Jordan Wilmore and Ronnie DeGray III accounted for 34 points. The stout defense held Northern Illinois to just six points int he paint and NIU's lowest point total since 2013.

#### ► GAME 2 VS. KANSAS CITY

NC	аа					1	(an	sas	City ou Are	at N	icore - <b>lisso</b> olumbia : City	uri		Officia	le- Mic	ke Van	ce Via	dimir Voyard-Ta		ance: 6,8
Kansa	as City - 80		Re	cord: 1-	2									Jincie	15. MIN	ve van	ce, via	unni voyaro-ra	uai, marqu	ies retugi
				FG	3P	FT	1	ebou		Fou		AS	а то	ST	Blo		+/-		ng By Pe	eriod
	Name		Min	M-A	M-A	M-A		DR		PF	FD			-	BS	BA		1 <sup>st</sup> FG%	12-32	37.59
20	Josiah Allick	F	15:37	0-3	0-1	0-0	0	4	4		1 0		1	0	0	1	-2	3PT%	5-15	33.39
1	Evan Gilyard I		35:09	10-15	6-8	2-3	1	3	4		7 2		4	2	0	1	8	FT%	3-6	50%
4	Jacob Johnson		19:03	2-2	0-0	0-0	0	1	1		0 4		0	2	0	0	7	2 <sup>nd</sup> FG%	16-23	69.69
11	Anderson Kopp		34:55	4-7	3-5	1-2	0	7	7		3 1		2	0	0	0	9	3PT%	6-8	75.09
	Marvin Nesbitt		36:20	7-17	0-3	6-10	2	3	5	4	5 2		2	3	0	1	10	FT%	10-14	71.49
5	Shemarri Allen		29:22	2-4	0-1	3-4	1	4	5		2		4	1	1	0	3	GM FG%	28-55	50.99
34	Jack Chapmar	1 I	07:21	0-3	0-2	0-0	1	1	2	0	0 0	0	0	0	0	0	8	3PT%	11-23	47.89
	Caden Boser		10:10	1-2	1-2	0-0	1	1	2		0 3		0	0	0	0	10	FT%	13-20	65.09
21	Sam Martin		12:03	2-2	1-1	1-1	0	1	1	1	2 6		1	0	0	0	17	Dead	Ball Rebo	ounds: 4
Tear	n				· · · ·		0	1	1		(		0							
Tota	ls			28-55	11-23	13-20	6	26	32	24	20 8	) 12	14	8	1	3	14			
Aisso	ouri - 66		Re	cord: 1-							lech:	ical I	Fouls	:Gily						
				FG	3P	FT		boun		Foul	S TF	1		:Gily	Bloc	cks			ng By Pe	
	Name	F	Re Min			FT M-A 3-5	Rel or		от		s D	AS	то	ST	Bloc		4:35 +/-	Shooti 1 <sup>st</sup> FG% 3PT%	10-26	38.5
NO.	Name		Min	FG M-A	3P M-A 1-2	M-A	OR	DR 1 3	от I 4	Foul PF F	<b>s</b> 7 20	<b>AS</b> 0	<b>то</b> 2	<b>ST</b>	Bloc BS	CKS BA 0	4:35 +/- -9	1 <sup>st</sup> FG%		38.5°
NO. 24	Name Kobe Brown	G	Min 25:32 31:22	FG M-A 8-11	3P M-A	M-A 3-5 3-4	OR 1 1	DR 1	от 4 7	Foul PFF 4 7 2 3	5 TF	AS	<b>TO</b> 2 1	<b>ST</b> 1 2	Bloc BS 1 0	CKS BA 0 0	4:35 +/- -9 -8	1 <sup>st</sup> FG% 3PT% FT%	10-26 1-6 2-2	38.5° 16.7° 100°
NO. 24 1	Name Kobe Brown Amari Davis	G	Min 25:32	FG M-A 8-11 1-6	3P M-A 1-2 0-2	M-A 3-5	OR 1 1 2	DR 1 3 6	от 4 7 6	Foul PF F 4 7 2 3 5 5	5 9	AS 0 2 1	<b>TO</b> 2 1 5	<b>ST</b> 1 2 0	Bloc BS 1 0 2	CKS BA 0	4:35 +/- -9 -8 -10	1 <sup>st</sup> FG% 3PT% FT% 2 <sup>nd</sup> FG%	10-26 1-6 2-2 14-25	38.5 16.7 100 56.0
NO. 24 1 4 5	Name Kobe Brown Amari Davis Javon Pickett	G G In G	Min 25:32 31:22 34:18	FG M-A 8-11 1-6 3-9	3P M-A 1-2 0-2 0-1	M-A 3-5 3-4 3-5	OR 1 1	DR 1 3 6 4	от 4 7 6 3	Foul PF F 4 1 2 3 5 8 1 2	5 9	AS 0 2	<b>TO</b> 2 1	<b>ST</b> 1 2	Bloc BS 1 0	<b>BA</b> 0 0	4:35 +/- -9 -8	1 <sup>st</sup> FG% 3PT% FT%	10-26 1-6 2-2	38.5 16.7 100 56.0 37.5
NO. 24 1 4 5	Name Kobe Brown Amari Davis Javon Pickett Jarron Colema	G G In G In G	Min 25:32 31:22 34:18 16:53	FG M-A 8-11 1-6 3-9 3-6	3P M-A 1-2 0-2 0-1 0-1	M-A 3-5 3-4 3-5 0-2	OR 1 1 2 0	DR 1 3 6 4 3	от 4 7 6 3 4	Foul PF F 2 3 5 5 1 2 2 1	<b>s</b> TF 7 20 3 5 5 9 2 6	AS 0 2 1 0	<b>TO</b> 2 1 5 1	<b>ST</b> 1 2 0 0	Bloc BS 1 0 2 0	<b>Cks</b> <b>BA</b> 0 0 0 0	4:35 +/- -9 -8 -10 -8	1 <sup>st</sup> FG% 3PT% FT% 2 <sup>nd</sup> FG% 3PT% FT%	10-26 1-6 2-2 14-25 3-8 12-22	38.5 16.7 100 56.0 37.5 54.5
NO. 24 1 4 5 12	Name Kobe Brown Amari Davis Javon Pickett Jarron Colema DaJuan Gordo	G G In G In G Ire	Min 25:32 31:22 34:18 16:53 34:34	FG M-A 8-11 1-6 3-9 3-6 3-5	3P M-A 1-2 0-2 0-1 0-1 1-2	M-A 3-5 3-4 3-5 0-2 0-0	0R 1 2 0 0	DR 1 3 6 4 3 4	тот и 4 7 6 3 4 0	Foul PF F 4 7 5 8 1 2 2 1 2 1	<b>s</b> <b>TF</b> 7 20 3 5 5 9 2 6 1 7	AS 0 2 1 0 4	<b>TO</b> 2 1 5 1 4	<b>ST</b> 1 2 0 2	Bloc BS 1 0 2 0 0	<b>cks</b> <b>BA</b> 0 0 0 0 0	4:35 +/- -9 -8 -10 -8 -8	1 <sup>st</sup> FG% 3PT% FT% 2 <sup>nd</sup> FG% 3PT%	10-26 1-6 2-2 14-25 3-8	38.59 16.79 1009 56.09 37.59 54.59 47.19
NO. 24 1 4 5 12 0	Name Kobe Brown Amari Davis Javon Pickett Jarron Colema DaJuan Gordo Anton Brooksh	G G In G In G In G Ill	Min 25:32 31:22 34:18 16:53 34:34 14:08	FG M-A 8-11 1-6 3-9 3-6 3-5 2-5	3P M-A 1-2 0-2 0-1 0-1 1-2 0-3	M-A 3-5 3-4 3-5 0-2 0-0 0-0	0R 1 2 0 0 0	DR 1 3 6 4 3 4 0	rot 1 4 7 6 3 4 0 4	Foul PF F 2 3 5 5 2 1 2 1 2 1 2 1 2 1 2 1	15 TF 10 7 20 3 5 5 9 2 6 1 7 0 4	AS 0 2 1 0 4 1	<b>TO</b> 2 1 5 1 4 2	ST 1 2 0 2 0	Bloc BS 1 0 2 0 0 0 0	<b>Cks</b> <b>BA</b> 0 0 0 0 0 0 0	4:35 +/- -9 -8 -10 -8 -8 -15	1 <sup>st</sup> FG% 3PT% FT% 2 <sup>nd</sup> FG% 3PT% FT% GM FG%	10-26 1-6 2-2 14-25 3-8 12-22 24-51	38.59 16.79 1009 56.09 37.59 54.59 47.19 28.69
NO. 24 1 4 5 12 0 21	Name Kobe Brown Amari Davis Javon Pickett Jarron Colema DaJuan Gordo Anton Brooksh Ronnie DeGra	G G In G In G In G Ill	Min 25:32 31:22 34:18 16:53 34:34 14:08 29:50	FG M-A 8-11 1-6 3-9 3-6 3-5 2-5 4-9	3P M-A 1-2 0-2 0-1 0-1 1-2 0-3 2-3	M-A 3-5 3-4 3-5 0-2 0-0 0-0 0-0 4-6	OR 1 2 0 0 0 1	DR 1 3 6 4 3 4 0 3	ot   4 7 6 3 4 0 4 0 4 0	Foul PF F 4 7 2 3 5 5 1 2 2 1 2 1 2 1 2 1 2 1 2 1 4 4	<b>IN</b> <b>TF</b> <b>10</b> <b>7</b> <b>20</b> <b>3</b> <b>5</b> <b>9</b> <b>2</b> <b>6</b> <b>1</b> <b>7</b> <b>20</b> <b>3</b> <b>5</b> <b>9</b> <b>2</b> <b>6</b> <b>1</b> <b>7</b> <b>20</b> <b>3</b> <b>5</b> <b>9</b> <b>2</b> <b>6</b> <b>1</b> <b>7</b> <b>2</b> <b>1</b> <b>1</b> <b>7</b> <b>2</b> <b>1</b> <b>1</b> <b>7</b> <b>1</b> <b>1</b> <b>1</b> <b>1</b> <b>1</b> <b>1</b> <b>1</b> <b>1</b>	AS 0 2 1 0 4 1 1	<b>TO</b> 2 1 5 1 4 2 1	<b>ST</b> 1 2 0 2 0 1	Bloc BS 1 0 2 0 0 0 0 0	<b>Cks</b> BA 0 0 0 0 0 0 0 1	4:35 +/- -9 -8 -10 -8 -8 -15 -2	1 <sup>st</sup> FG% 3PT% FT% 2 <sup>nd</sup> FG% 3PT% FT% 3PT% FT%	10-26 1-6 2-2 14-25 3-8 12-22 24-51 4-14	38.5° 16.7° 100° 56.0° 37.5° 54.5° 47.1° 28.6° 58.3°
NO. 24 1 4 5 12 0 21 32	Name Kobe Brown Amari Davis Javon Pickett Jarron Colema DaJuan Gordo Anton Brooksh Ronnie DeGra Jordan Wilmor	G G In G In G Ire y III e	Min 25:32 31:22 34:18 16:53 34:34 14:08 29:50 06:33	FG M-A 8-11 1-6 3-9 3-6 3-5 2-5 4-9 0-0	3P M-A 1-2 0-2 0-1 0-1 1-2 0-3 2-3 0-0	M-A 3-5 3-4 3-5 0-2 0-0 0-0 0-0 4-6 1-2	OR 1 2 0 0 0 1 0	DR 1 3 4 3 4 0 3 0	rot     1       4     7       6     3       3     4       0     4       0     0       0     0       0     0	Foul PF F 2 3 5 5 2 1 2 1 2 1 2 1 2 1 2 1 1 2 1 2 1 1 1 1	<b>s</b> <b>b</b> <b>7</b> <b>2</b> <b>3</b> <b>5</b> <b>9</b> <b>2</b> <b>6</b> <b>1</b> <b>7</b> <b>2</b> <b>6</b> <b>1</b> <b>7</b> <b>2</b> <b>6</b> <b>1</b> <b>7</b> <b>2</b> <b>6</b> <b>1</b> <b>7</b> <b>2</b> <b>6</b> <b>1</b> <b>7</b> <b>2</b> <b>1</b> <b>1</b> <b>7</b> <b>2</b> <b>1</b> <b>1</b> <b>1</b> <b>1</b> <b>1</b> <b>1</b> <b>1</b> <b>1</b>	AS 0 2 1 0 4 1 1 0	<b>TO</b> 2 1 5 1 4 2 1 0	<b>ST</b> 1 2 0 2 0 1 0	Bloc BS 1 0 2 0 0 0 0 0 0 0 0	<b>Cks</b> <b>BA</b> 0 0 0 0 0 0 1 0	4:35 +/- -9 -8 -10 -8 -8 -15 -2 -12	1 <sup>st</sup> FG% 3PT% FT% 2 <sup>nd</sup> FG% 3PT% FT% 3PT% FT%	10-26 1-6 2-2 14-25 3-8 12-22 24-51 4-14 14-24	38.5° 16.7° 100° 56.0° 37.5° 54.5° 47.1° 28.6° 58.3°
NO. 24 1 4 5 12 0 21 32 11	Name Kobe Brown Amari Davis Javon Pickett Jaron Colema DaJuan Gordo Anton Brooksh Ronnie DeGra Jordan Wilmor Yaya Keita Sean Durugoro	G G In G In G Ire y III e	Min 25:32 31:22 34:18 16:53 34:34 14:08 29:50 06:33 03:11	FG M-A 8-11 1-6 3-9 3-6 3-5 2-5 4-9 0-0 0-0 0-0	3P M-A 1-2 0-2 0-1 0-1 1-2 0-3 2-3 0-0 0-0	M-A 3-5 3-4 3-5 0-2 0-0 0-0 4-6 1-2 0-0	OR 1 2 0 0 0 1 0 0 0 0	DR 1 3 4 3 4 0 3 0 0	rot     1       4     7       6     3       3     4       0     4       0     0       0     0       0     0	Foul PF F 2 3 5 5 2 1 2 0 4 4 1 1 0 0	<b>s</b> <b>b</b> <b>7</b> <b>2</b> <b>3</b> <b>5</b> <b>9</b> <b>2</b> <b>6</b> <b>1</b> <b>7</b> <b>2</b> <b>6</b> <b>1</b> <b>7</b> <b>2</b> <b>6</b> <b>1</b> <b>7</b> <b>2</b> <b>6</b> <b>1</b> <b>7</b> <b>2</b> <b>6</b> <b>1</b> <b>7</b> <b>2</b> <b>1</b> <b>1</b> <b>7</b> <b>2</b> <b>1</b> <b>1</b> <b>1</b> <b>1</b> <b>1</b> <b>1</b> <b>1</b> <b>1</b>	AS 0 2 1 0 4 1 1 0 1	<b>TO</b> 2 1 5 1 4 2 1 0 0	ST 1 2 0 2 0 1 0 1 0	Bloc BS 1 0 2 0 0 0 0 0 0 0 0 0 0 0	<b>cks</b> <b>BA</b> 0 0 0 0 0 0 1 0 0 0	4:35 +/- -9 -8 -10 -8 -15 -2 -12 -12 -1	1 <sup>st</sup> FG% 3PT% FT% 2 <sup>nd</sup> FG% 3PT% FT% 3PT% FT%	10-26 1-6 2-2 14-25 3-8 12-22 24-51 4-14 14-24	38.59 16.79 1009 56.09 37.59 54.59 47.19 28.69 58.39
NO. 24 1 4 5 12 0 21 32 11 2	Name Kobe Brown Amari Davis Javon Pickett Jarron Colema DaJuan Gordo Anton Brooksh Ronnie DeGra Jordan Wilmor Yaya Keita Sean Durugoro n	G G In G In G Ire y III e	Min 25:32 31:22 34:18 16:53 34:34 14:08 29:50 06:33 03:11	FG M-A 8-11 1-6 3-9 3-6 3-5 2-5 4-9 0-0 0-0 0-0	<b>3Р</b> м-А 1-2 0-2 0-1 1-2 0-3 2-3 0-0 0-0 0-0 0-0	M-A 3-5 3-4 3-5 0-2 0-0 0-0 4-6 1-2 0-0	0R 1 2 0 0 0 0 1 0 0 0 0 1 0 0 1	DR 1 3 6 4 3 4 0 3 0 0 0 0 0 1	or 1 4 7 6 3 4 0 4 0 4 0 0 0 0 2	Foul PF F 2 3 5 5 2 1 2 0 4 4 1 1 0 0	s         TF           7         20           3         5           9         6           1         7           0         4           14         14           1         1           0         0           0         0           0         0	AS 0 2 1 0 4 1 1 0 1	<b>TO</b> 2 1 5 1 4 2 1 0 0 2	ST 1 2 0 2 0 1 0 1 0	Bloc BS 1 0 2 0 0 0 0 0 0 0 0 0 0 0	<b>cks</b> <b>BA</b> 0 0 0 0 0 0 1 0 0 0	4:35 +/- -9 -8 -10 -8 -15 -2 -12 -12 -1	1 <sup>st</sup> FG% 3PT% FT% 2 <sup>nd</sup> FG% 3PT% FT% 3PT% FT%	10-26 1-6 2-2 14-25 3-8 12-22 24-51 4-14 14-24	38.59 16.79 1009 56.09 37.59 54.59 47.19 28.69 58.39
NO. 24 1 4 5 12 0 21 32 11 2 Tear	Name Kobe Brown Amari Davis Javon Pickett Jarron Colema DaJuan Gordo Anton Brooksh Ronnie DeGra Jordan Wilmor Yaya Keita Sean Durugoro n	G G In G In G Ire y III e	Min 25:32 31:22 34:18 16:53 34:34 14:08 29:50 06:33 03:11	FG M-A 8-11 1-6 3-9 3-6 3-5 2-5 4-9 0-0 0-0 0-0 0-0	<b>3Р</b> м-А 1-2 0-2 0-1 1-2 0-3 2-3 0-0 0-0 0-0 0-0	M-A 3-5 3-4 3-5 0-2 0-0 0-0 4-6 1-2 0-0 0-0 0-0	0R 1 2 0 0 0 0 1 0 0 0 0 1 0 0 1	DR 1 3 6 4 3 4 0 3 0 0 0 0 0 1	or 1 4 7 6 3 4 0 4 0 4 0 0 0 0 2	Foul PF F 2 3 5 5 2 1 2 0 4 4 1 1 0 0 0 0	Is         TF           7         20           3         5           9         6           1         7           0         4           14         14           1         1           0         0           0         0           0         0           0         0	AS 0 2 1 0 4 1 1 0 1 0 1 0 10	<b>TO</b> 2 1 5 1 4 2 1 0 0 2 0	ST 1 2 0 0 2 0 1 0 1 0 1 7	Bloc BS 1 0 2 0 0 0 0 0 0 0 0 0 0 0 0 0	Cks BA 0 0 0 0 0 0 0 0 0 0 0 0 0 0 1 0 0 0	+/- -9 -8 -10 -8 -15 -2 -12 -1 3 -14	1 <sup>st</sup> FG% 3PT% FT% 2 <sup>nd</sup> FG% 3PT% FT% 3PT% FT%	10-26 1-6 2-2 14-25 3-8 12-22 24-51 4-14 14-24	38.59 16.79 1009 56.09 37.59 54.59 47.19 28.69 58.39
NO. 24 1 4 5 12 0 21 32 11 2 Tear	Name Kobe Brown Amari Davis Javon Pickett Jarron Colema DaJuan Gordo Anton Brooksh Ronnie DeGra Jordan Wilmor Yaya Keita Sean Durugoro n	G G In G In G Ire y III e	Min 25:32 31:22 34:18 16:53 34:34 14:08 29:50 06:33 03:11	FG M-A 8-11 1-6 3-9 3-6 3-5 2-5 4-9 0-0 0-0 0-0 0-0 24-51	3P M-A 1-2 0-2 0-1 1-2 0-3 2-3 0-0 0-0 0-0 0-0 4-14	M-A 3-5 3-4 3-5 0-2 0-0 0-0 4-6 1-2 0-0 0-0 0-0 14-24	0R 1 2 0 0 0 0 1 0 0 0 0 1 0 0 1	DR 1 3 6 4 3 4 0 3 0 0 0 0 1 24	rot ( 4 7 6 3 4 0 4 0 4 0 0 0 0 2 2 30 2	Foul PF F 4 1 2 3 5 5 2 1 2 1 2 1 2 1 2 1 2 1 2 1 2 1	is         TF           7         2(2)           3         5           9         2           6         1           7         0           4         14           1         1           0         0           0         0           13         66	AS 0 2 1 0 4 1 1 0 1 0 10 0	TO 2 1 5 1 4 2 1 0 0 2 0 1 18	ST 1 2 0 0 2 0 1 0 0 1 7 1 1 2 0 1 0 1 1 2 0 1 0 1 0 1 0 1 0 1 0 1 0 1 0 1 0 1 0 1 0 1 0 0 0 1 0 1 0 0 0 1 0 0 0 1 0 0 0 1 0 0 0 1 0 0 0 1 0 0 0 1 0 0 0 1 0 0 0 1 0 0 0 1 0 0 0 0 1 0 0 0 0 0 0 1 0 0 0 0 0 0 0 0 0 0 0 0 0	Bloc BS 1 0 2 0 0 0 0 0 0 0 0 0 0 0 0 0	Cks         BA           0         0           0         0           0         0           0         0           0         0           0         0           0         0           0         0           0         0           1         1           1         2 <sup>nd</sup>	+/- -9 -8 -10 -8 -15 -2 -12 -1 3 -14	1 <sup>st</sup> FG% 3PT% FT% 2 <sup>nd</sup> FG% 3PT% FT% 3PT% FT%	10-26 1-6 2-2 14-25 3-8 12-22 24-51 4-14 14-24	38.5° 16.7° 100° 56.0° 37.5° 54.5° 47.1° 28.6° 58.3°
NO. 24 1 5 12 0 21 32 11 2 Tear Tota	Name Kobe Brown Amari Davis Javon Pickett Jaron Colema DaJuan Gordd Anton Brooksh Ronnie DeGra Jordan Wilmor Yaya Keita Sean Durugord n IIS	G G n G n G ire y III e don	Min 25:32 31:22 34:18 16:53 34:34 14:08 29:50 06:33 03:11 03:39	FG M-A 8-11 1-6 3-9 3-6 3-5 2-5 4-9 0-0 0-0 0-0 0-0 24-51	3P M-A 1-2 0-2 0-1 1-2 0-3 2-3 0-0 0-0 0-0 0-0 4-14	M-A 3-5 3-4 3-5 0-2 0-0 0-0 4-6 1-2 0-0 0-0 14-24 ts from	0R 1 2 0 0 0 0 1 0 0 0 0 1 0 0 1	DR 1 3 6 4 3 4 0 3 0 0 0 0 1 24 KC	or         i           4         7           6         3           3         4           0         4           0         0           2         30           330         2	Foul PF F 4 2 5 5 1 2 2 ( 4 4 1 1 0 ( 0 ( 21 2 12 12	Is         TF           7         20           3         5           9         6           1         7           0         4           14         14           1         1           0         0           0         0           0         0           0         0	AS 0 2 1 0 4 1 1 0 1 0 10 10 10 0 0 0 0 0 0 0	TO 2 1 5 1 4 2 1 0 0 2 0 1 18 1 Four	ST 1 2 0 0 2 0 1 0 0 1 0 1 7 IIS:F	Bloc BS 1 0 2 0 0 0 0 0 0 0 0 0 0 0 0 0	Cks BA 0 0 0 0 0 0 0 0 0 0 0 0 0 1 0 0 0 0 1 1 0	+/- -9 -8 -10 -8 -15 -2 -12 -1 3 -14	1 <sup>st</sup> FG% 3PT% FT% 2 <sup>nd</sup> FG% 3PT% FT% 3PT% FT%	10-26 1-6 2-2 14-25 3-8 12-22 24-51 4-14 14-24	38.5° 16.7° 100° 56.0° 37.5° 54.5° 47.1° 28.6° 58.3°
NO. 24 1 4 5 12 0 21 32 11 2 Tear Tota Bigg	Name Kobe Brown Amari Davis Javon Pickett Jaron Colema DaJuan Gordd Anton Brooksh Ronnie DeGra Jordan Wilmor Yaya Keita Sean Durugord n IIS	G G In G Iire y III e don KC	Min 25:32 31:22 34:18 16:53 34:34 14:08 29:50 06:33 03:11 03:39	FG M-A 8-11 1-6 3-9 3-6 3-5 2-5 4-9 0-0 0-0 0-0 0-0 24-51 17:26)	3P M-A 1-2 0-2 0-1 1-2 0-3 2-3 0-0 0-0 0-0 0-0 4-14	M-A 3-5 3-4 3-5 0-2 0-0 0-0 4-6 1-2 0-0 0-0 14-24 ts from overs	0R 1 2 0 0 0 0 1 0 0 0 0 1 0 0 1	DR 1 3 6 4 3 4 0 3 0 0 0 0 1 24	rot ( 4 7 6 3 4 0 4 0 4 0 0 0 0 2 2 30 2	Foul PF F 4 2 5 5 1 2 2 ( 4 4 1 ( 0 ( 0 ( 21 2 2 1 2 2 1 2 1 2 1 2 1 2 1 2 2 1 2 2 1 2 1 2 1 2 2 2 2 2 2 2 2 2 2 2 2 2	Image: second system         Image: se	AS 0 2 1 0 4 1 1 0 10 10 10 10 110 1	TO 2 1 5 1 4 2 1 0 0 2 0 18 For Peri 2 2 1 1 2 1 1 4 2 1 1 2 1 1 4 2 1 1 2 1 1 2 1 1 2 1 1 2 1 1 2 1 1 2 1 1 2 1 1 2 1 1 2 1 1 2 1 1 2 1 1 2 1 1 2 1 1 2 1 1 2 1 1 2 1 1 2 1 1 2 1 1 1 2 1 1 1 2 1 1 1 1 1 1 1 1 1 1 1 1 1	ST 1 2 0 0 2 0 1 0 0 1 0 1 7 1 ST 7 od S nd	Bloc BS 1 0 2 0 0 0 0 0 0 0 0 0 0 0 0 0 0 0 0 0	cks         BA           0         0           0         0           0         0           0         0           0         0           0         0           0         0           0         0           0         0           1         0           1         0           1         0           1         0           1         0           1         0           1         0	+/- -9 -8 -10 -8 -15 -2 -12 -1 3 -14	1 <sup>st</sup> FG% 3PT% FT% 2 <sup>nd</sup> FG% 3PT% FT% 3PT% FT%	10-26 1-6 2-2 14-25 3-8 12-22 24-51 4-14 14-24	38.5° 16.7° 100° 56.0° 37.5° 54.5° 47.1° 28.6° 58.3°
NO. 24 1 5 12 0 21 32 11 2 Tear Tota Bigg	Name Kobe Brown Amari Davis Javon Pickett Jaron Colema DaJuan Gordd Anton Brooksh Ronnie DeGra Jordan Wilmor Yaya Keita Sean Durugord n Is	G G In G In G In G In G In G In G In C In C In C In C In C In C In C In C	Min           25:32           31:22           34:18           16:53           34:34           14:08           29:50           06:33           03:31           03:39           M           2 (1 <sup>st</sup> )           8(2 <sup>nd</sup> )	FG M-A 8-11 1-6 3-9 3-6 3-5 2-5 4-9 0-0 0-0 0-0 0-0 24-51 17:26)	3P M-A 1-2 0-2 0-1 1-2 0-3 2-3 0-0 0-0 0-0 0-0 0-0 4-14 Point Turne Paint	M-A 3-5 3-4 3-5 0-2 0-0 0-0 4-6 1-2 0-0 0-0 14-24 ts from overs	OR 1 1 2 0 0 0 0 1 0 0 0 1 6	DR 1 3 6 4 3 4 0 3 0 0 0 1 24 <b>KC</b>	or         i           4         7           6         3           4         0           4         0           4         0           0         0           2         30           30         2           30         1	Foul PF F 4 2 5 5 2 0 4 4 1 0 0 0 0 12 21 2 12 0 6	is         TF           7         2(2)           3         5           9         2           6         1           7         0           4         14           1         1           0         0           0         0           13         66	AS 0 2 1 0 4 1 1 0 1 0 10 10 10 0 0 0 0 0 0 0	TO 2 1 5 1 4 2 1 0 0 2 0 18 For Peri 2 2 1 1 2 1 1 4 2 1 1 2 1 1 4 2 1 1 2 1 1 2 1 1 2 1 1 2 1 1 2 1 1 2 1 1 2 1 1 2 1 1 2 1 1 2 1 1 2 1 1 2 1 1 2 1 1 2 1 1 2 1 1 2 1 1 2 1 1 2 1 1 1 2 1 1 1 2 1 1 1 1 1 1 1 1 1 1 1 1 1	ST 1 2 0 0 2 0 1 0 0 1 0 1 7 IIS:F	Bloc BS 1 0 2 0 0 0 0 0 0 0 0 0 0 0 0 0	cks         BA           0         0           0         0           0         0           0         0           0         0           0         0           0         0           0         0           0         0           1         0           1         0           1         0           1         0           1         0           1         0           1         0	+/- -9 -8 -10 -8 -15 -2 -12 -1 3 -14	1 <sup>st</sup> FG% 3PT% FT% 2 <sup>nd</sup> FG% 3PT% FT% 3PT% FT%	10-26 1-6 2-2 14-25 3-8 12-22 24-51 4-14 14-24	38.5° 16.7° 100° 56.0° 37.5° 54.5° 47.1° 28.6° 58.3°
NO. 24 1 5 12 0 21 32 11 2 Tear Tota Bigg Best Leac	Name Kobe Brown Amari Davis Javon Pickett Jarron Colema DaJuan Gordo Anton Brooksh Ronnie DeGraa Jordan Wilmor Yaya Keita Sean Durugora n gest lead Scoring Run	G G G in G irre y III e don <u>KC</u> 22 (2 <sup>nd</sup> 11:20) 6(2 <sup>nd</sup> 14:08)	Min 25:32 31:22 34:18 16:53 34:34 14:08 29:50 06:33 03:11 03:39 M 2 (1 <sup>st</sup> 8(2 <sup>nd</sup>	FG M-A 8-11 1-6 3-9 3-6 3-5 2-5 4-9 0-0 0-0 0-0 0-0 24-51 17:26)	3P M-A 1-2 0-2 0-1 1-2 0-3 2-3 0-0 0-0 0-0 0-0 4-14 Point Turne Paint Seco	M-A 3-5 3-4 3-5 0-2 0-0 0-0 4-6 1-2 0-0 0-0 14-24 ts from overs	OR 1 1 2 0 0 0 1 0 0 0 1 0 0 1 6 I I I I I I I I I I I I I	DR 1 3 6 4 3 4 0 3 0 0 0 1 24 <b>KC</b> 20 32	ot 1 4 7 6 3 4 0 4 0 0 0 0 2 2 30 2 2 30 2 2 30 2 2 30 2 30 2 30 2 30 3 3 4 4 0 0 0 0 1 1 1 1 1 1 1 1 1 1 1 1 1 1	Foul PF F 4 7 2 3 5 8 1 2 2 1 2 0 4 4 1 1 0 0 0 0 21 2 12 12 1 2 1 2 1 2 1 2 1 2	Image: second system         Image: se	AS 0 2 1 0 4 1 1 0 10 10 10 10 110 1	TO 2 1 5 1 4 2 1 0 0 2 0 18 For 2 4 2 1 5 1 4 2 1 5 1 4 2 1 5 1 4 2 1 5 1 4 2 1 5 1 4 2 1 5 1 4 2 1 5 1 4 2 1 5 1 4 2 1 5 1 4 2 1 5 1 4 2 1 5 1 4 2 1 5 1 4 2 1 5 1 4 2 1 5 1 4 2 1 5 1 5 1 4 2 1 5 1 1 1 1 1 1 1 1 1 1 1 1 1	ST 1 2 0 0 2 0 1 0 0 1 0 1 7 1 ST 7 od S nd	Bloc BS 1 0 2 0 0 0 0 0 0 0 0 0 0 0 0 0 0 0 0 0	cks         BA           0         0           0         0           0         0           0         0           1         0           1         0           1         0           1         0           1         0	+/- -9 -8 -10 -8 -15 -2 -12 -1 3 -14	1 <sup>st</sup> FG% 3PT% FT% 2 <sup>nd</sup> FG% 3PT% FT% 3PT% FT%	10-26 1-6 2-2 14-25 3-8 12-22 24-51 4-14 14-24	38.5° 16.7° 100° 56.0° 37.5° 54.5° 47.1° 28.6° 58.3°

Kobe Brown had a lights out performance, finishing the night one point shy of a career-high. Brown shot 8-of-11 in the 80-66 loss to Kansas City, while also contributing four rebounds and a block. Ronnie DeGray III added his second-consecutive game with double-digits, scoring 14 points. Amari Davis led Mizzou tying a game-high seven rebounds.

NC	ZAA,						1/21/2	Mis 21 UM	sketbal SOUI NF Arer -22 Mer	n <b>iat</b> na, Ja	SM	IU nville, l					Offic	ials:	Fony Gr		Game Tir Game Du Attend	ration: 2: ance: 1,6
lisso	ouri - 80		Re	cord: 3- FG	1 3P	FT	De	hou	unds	Fo	ule	-				Blog	ke		-	Shootir	ng By Pe	riod
NO.	Name		Min	M-A	M-A	M-A	OR			PF	FD	TP	AS	то	ST	BS	BA	+/-		FG%	7-33	21.2%
24	Kobe Brown	F		8-15	3-6	5-6	2	5	7	4	4	24	2	3	1	1	0	7		SPT%	3-10	30.0%
32	Jordan Wilmo	re F	15:19	0-6	0-0	0-1	3	3	6	3	1	0	0	1	0	2	1	-4	1	FT%	1-2	50%
1	Amari Davis	G	37:59	3-13	1-2	7-7	4	2	6	3	5	14	1	0	0	0	1	3	2nd	FG%	14-27	51.9%
4	Javon Pickett	G	23:57	1-4	0-1	0-0	0	0	0	2	0	2	1	2	0	0	0	-4		3PT%	5-10	50.0%
12	DaJuan Gordo	on G	37:04	6-13	1-4	1-2	2	6	8	2	5	14	2	2	1	1	1	8	1	FT%	11-13	84.6%
5	Jarron Colema	an	34:46	2-11	1-4	0-0	0	4	4	3	1	5	7	6	0	0	1	9	:OT	FG%	5-9	55.6%
11	Yaya Keita		05:42	1-1	1-1	0-0	0	2	2	2	0	3	0	1	1	0	0	5		3PT%	1-1	100.0%
21	Ronnie DeGra		33:47	5-6	2-3	6-6	1	5	6	3	7	18	0	1	2	3	0	1	1	FT%	7-7	100%
0	Anton Brooks	hire	01:22	0-0	0-0	0-0	0	0	0	1	0	0	0	1	0	0	0	0		FG%	26-69	37.7%
Tear	n						6	4	10			0		1						3PT%	9-21	42.9%
Tota	ls			26-69	9-21	19-22	18	31	49	23	23	80	13	18	5		4	5		FT%	19-22	86.4%
MU	- 75		Re	cord: 3-	2			0.	49	20	23	00				7 Fouls					Ball Rebo	unds: 1, (
				FG	3P	FT	Re	bou	Inds	Foi	uls	TP	Te	chn		Fouls	s::N(			Dead I	ng By Pe	riod
NO.	Name		Min	FG M-A	3P M-A	M-A	Re	bou	Inds TOT	Fo	uls FD	ТР	Te AS	TO	ical ST	Fouls Bloc BS	ks BA	>NE	1 <sup>st</sup>	Dead I Shootir FG%	ng By Pe 9-29	riod 31.0%
NO. 22	Name Isiah Jasey	F	Min 16:36	FG M-A 0-2	3P M-A 0-0	M-A 0-0	Re or	bou DR 4	Inds TOT 5	Foi PF 3	uls FD 0	<b>TP</b>	Te AS 0	TO 1	st 0	Bloc BS 0	s::No ks BA 0	+/- -3	1 <sup>st</sup>	Dead I Shootir FG% 3PT%	ng By Pe 9-29 3-10	riod 31.0% 30.0%
NO. 22 50	Name Isiah Jasey Marcus Weath	hers F	Min 16:36 27:48	FG M-A 0-2 3-9	3P M-A 0-0 0-1	M-A 0-0 7-11	Re 0R 1 2	bou DR 4 2	Inds TOT 5 4	For PF 3 4	JIS FD 0 6	<b>TP</b> 0 13	<b>AS</b> 0 3	TO 1	ical ST	Bloc BS 0	ks BA 0 2	+/- -3 -15	1 <sup>st</sup>	Dead I Shootir FG% 3PT% FT%	9-29 3-10 8-12	riod 31.0% 30.0% 66.7%
NO. 22	Name Isiah Jasey	hers F	Min 16:36 27:48 43:22	FG M-A 0-2	3P M-A 0-0 0-1 4-6	M-A 0-0	Re 0R 1 2 0	bou DR 4	Inds TOT 5	For PF 3 4 3	uls FD 0	<b>TP</b> 0 13 29	<b>AS</b> 0 3 3	<b>TO</b> 1 5	ST 0 1	Bloc BS 0 0 0	s::No ks BA 0	+/- -3 -15 -4	1 <sup>st</sup>	Dead I Shootir FG% 3PT% FT% FG%	9-29 3-10 8-12 11-23	riod 31.0% 30.0% 66.7% 47.8%
NO. 22 50 3	Name Isiah Jasey Marcus Weath Kendric Davis	hers F	Min 16:36 27:48 43:22 39:18	FG M-A 0-2 3-9 10-15	3P M-A 0-0 0-1	M-A 0-0 7-11 5-6	Re 0R 1 2	DR 4 2 4	<b>Inds</b> TOT 5 4 4	For PF 3 4	<b>JIS</b> FD 0 6 9	<b>TP</b> 0 13	<b>AS</b> 0 3	TO 1	ST 0 1	Bloc BS 0	ks BA 0 2 0	+/- -3 -15	1 <sup>st</sup>	Dead I Shootir FG% 3PT% FT%	9-29 3-10 8-12	riod 31.0% 30.0% 66.7%
NO. 22 50 3 5	Name Isiah Jasey Marcus Weath Kendric Davis Emmanuel Ba	hers F condournel C	Min 16:36 27:48 43:22 39:18	FG M-A 0-2 3-9 10-15 2-6	3P M-A 0-0 0-1 4-6 2-4	M-A 0-0 7-11 5-6 2-2	Re 0R 1 2 0	bou DR 4 2 4 2	<b>Inds</b> TOT 5 4 4 2	For PF 3 4 3 5	<b>JIS</b> FD 0 6 9	TP 0 13 29 8	<b>AS</b> 0 3 3 0	TO 1 5 3	<b>ST</b> 0 1 1	Bloc BS 0 0 0 0	ks BA 0 2 0 2	+/- -3 -15 -4 2	1 <sup>st</sup>	Dead I Shootir FG% 3PT% FT% FG% 3PT%	9-29 3-10 8-12 11-23 2-4	riod 31.0% 30.0% 66.7% 47.8% 50.0%
NO. 22 50 3 5 10	Name Isiah Jasey Marcus Weath Kendric Davis Emmanuel Ba Zach Nutall	hers F indoumel G G	Min 16:36 27:48 43:22 39:18 34:04	FG M-A 0-2 3-9 10-15 2-6 2-7	3P M-A 0-0 0-1 4-6 2-4 1-2	M-A 0-0 7-11 5-6 2-2 3-4	Re or 1 2 0 0 0	bou DR 4 2 4 2 4	<b>Inds</b> TOT 5 4 4 4 2 4	Foi PF 3 4 3 5 0	<b>JIS</b> FD 0 6 9 1 3	<b>TP</b> 0 13 29 8 8	<b>AS</b> 0 3 0 3 3	TO 1 1 5 3 0	ical ST 0 1 1 1 0	Bloc BS 0 0 0 0 0 0	<b>ks</b> BA 0 2 0 2 0	+/- -3 -15 -4 2 -6	1 <sup>st</sup> 2 <sup>nd</sup>	Dead I Shootir FG% 3PT% FT% FG% 3PT% FT%	9-29 3-10 8-12 11-23 2-4 9-13	riod 31.0% 30.0% 66.7% 47.8% 50.0% 69.2%
NO. 22 50 3 5 10 25	Name Isiah Jasey Marcus Weath Kendric Davis Emmanuel Ba Zach Nutall Tristan Clark	hers F indoumel G G	Min 16:36 27:48 43:22 39:18 34:04 27:18	FG M-A 0-2 3-9 10-15 2-6 2-7 3-6	3P M-A 0-0 0-1 4-6 2-4 1-2 0-0	M-A 0-0 7-11 5-6 2-2 3-4 0-0	Re OR 1 2 0 0 0 1 1	DR 4 2 4 2 4 3	<b>Inds</b> TOT 5 4 4 2 4 4 4	Foi PF 3 4 3 5 0 1	<b>FD</b> 0 6 9 1 3 1	TP 0 13 29 8 8 8 6	<b>AS</b> 0 3 0 3 0 3 0	TO 1 1 5 3 0 1	ical ST 0 1 1 1 0 0	<b>Bloc</b> <b>BS</b> 0 0 0 0 0 0 2	<b>ks</b> BA 0 2 0 2 0 2	+/- -3 -15 -4 2 -6 3	1 <sup>st</sup> 2 <sup>nd</sup> :OT	Dead I Shootir FG% 3PT% FT% FG% 3PT% FT% FG%	9-29 3-10 8-12 11-23 2-4 9-13 4-5	riod 31.0% 30.0% 66.7% 47.8% 50.0% 69.2% 80.0%
NO. 22 50 3 5 10 25 23 2 1	Name Isiah Jasey Marcus Weath Kendric Davis Emmanuel Ba Zach Nutall Tristan Clark Michael Weatt Jalen Smith Zhuric Phelps	hers F andoumel G o hers	Min 16:36 27:48 43:22 39:18 34:04 27:18 25:12 09:16 01:58	FG M-A 0-2 3-9 10-15 2-6 2-7 3-6 2-8 2-3 0-1	3P M-A 0-0 0-1 4-6 2-4 1-2 0-0 0-2 0-1 0-1	M-A 0-0 7-11 5-6 2-2 3-4 0-0 3-6	Re OR 1 2 0 0 0 1 0 1 0	DR 4 2 4 2 4 3 5	<b>Inds</b> TOT 5 4 4 4 2 4 4 5	For PF 3 4 3 5 0 1 5 1 1 1	uls FD 0 6 9 1 3 1 3 0 0	TP 0 13 29 8 8 6 7 4 0	<b>AS</b> 0 3 0 3 0 3 0 0 0	TO 1 1 5 3 0 1 2 0 1	<b>ST</b> 0 1 1 1 0 0 1 1 1 0 0	Bloc BS 0 0 0 0 0 0 2 2 0 0 0	ks BA 0 2 0 2 0 2 0 2 1 0 0 2	+/- -3 -15 -4 2 -6 3 -1	1 <sup>st</sup> 2 <sup>nd</sup>	Dead I Shootir FG% 3PT% FT% FG% 3PT% FG% 3PT%	9-29 3-10 8-12 11-23 2-4 9-13 4-5 2-3	riod 31.0% 30.0% 66.7% 47.8% 50.0% 69.2% 80.0% 66.7%
NO. 22 50 3 5 10 25 23 2	Name Isiah Jasey Marcus Weatt Kendric Davis Emmanuel Ba Zach Nutall Tristan Clark Michael Weatt Jalen Smith	hers F andoumel G o hers	Min 16:36 27:48 43:22 39:18 34:04 27:18 25:12 09:16	FG M-A 0-2 3-9 10-15 2-6 2-7 3-6 2-8 2-3	3P M-A 0-0 0-1 4-6 2-4 1-2 0-0 0-2 0-1	M-A 0-0 7-11 5-6 2-2 3-4 0-0 3-6 0-0	Re OR 1 2 0 0 0 1 0 0 0 0 0 0 0 0	bou DR 4 2 4 2 4 3 5 1 0 0	<b>Inds</b> TOT 5 4 4 2 4 4 5 1 0 0	For PF 3 4 3 5 0 1 5 1	uls FD 0 6 9 1 3 1 3 0	TP 0 13 29 8 8 6 7 4 0 0	<b>AS</b> 0 3 0 3 0 0 0 0 0	TO 1 1 5 3 0 1 2 0	<b>ST</b> 0 1 1 0 0 1 1 1	Bloc BS 0 0 0 0 0 0 0 2 2 0	ks BA 0 2 0 2 0 2 1 0	+/- -3 -15 -4 2 -6 3 -1 1	1 <sup>st</sup> 2 <sup>nd</sup> :OT	Dead I FG% 3PT% FT% FG% 3PT% FG% 3PT% FT% FG% 3PT%	9-29 3-10 8-12 11-23 2-4 9-13 4-5 2-3 3-4 24-57 7-17	riod 31.0% 30.0% 66.7% 47.8% 50.0% 69.2% 80.0% 66.7% 75% 42.1% 41.2%
NO. 22 50 3 5 10 25 23 2 1	Name Isiah Jasey Marcus Weath Kendric Davis Emmanuel Ba Zach Nutall Tristan Clark Michael Weath Jalen Smith Zhuric Phelps Stefan Todoro	hers F andoumel G o hers	Min 16:36 27:48 43:22 39:18 34:04 27:18 25:12 09:16 01:58	FG M-A 0-2 3-9 10-15 2-6 2-7 3-6 2-8 2-3 0-1 0-0	3P M-A 0-0 0-1 4-6 2-4 1-2 0-0 0-2 0-1 0-1 0-1 0-0	M-A 0-0 7-11 5-6 2-2 3-4 0-0 3-6 0-0 0-0 0-0 0-0	Re OR 1 2 0 0 0 1 0 0 0 0 0 0 3	bou <u>DR</u> 4 2 4 2 4 3 5 1 0 0 2	<b>Inds</b> TOT 5 4 4 2 4 4 5 1 0 0 5	For PF 3 4 3 5 0 1 5 1 1 0	<b>JIS</b> <b>FD</b> 0 6 9 1 3 1 3 0 0 0 0	TP 0 13 29 8 8 8 6 7 4 0 0 0	<b>AS</b> 0 3 0 3 0 0 0 0 0 0 0 0 0 0	TO 1 1 5 3 0 1 2 0 1	<b>ST</b> 0 1 1 1 0 0 1 1 1 0 0 0	Bloc BS 0 0 0 0 0 0 2 2 0 0 0	ks BA 0 2 0 2 0 2 0 2 1 0 0 2	+/- -3 -15 -4 2 -6 3 -1 1 -1 -3 1	1 <sup>st</sup> 2 <sup>nd</sup> :OT	Dead I FG% 3PT% FT% FG% 3PT% FG% 3PT% FT% FG% 3PT% FT%	9-29 3-10 8-12 11-23 2-4 9-13 4-5 2-3 3-4 24-57 7-17 20-29	riod 31.0% 30.0% 66.7% 47.8% 50.0% 69.2% 80.0% 66.7% 75% 42.1% 41.2% 69.0%
NO. 22 50 3 5 10 25 23 2 1 13 Tear	Name Isiah Jasey Marcus Weatt Kendric Davis Emmanuel Ba Zach Nutall Tristan Clark Michael Weatt Jalen Smith Jalen Smith Zhuric Phelps Stefan Todoro n	hers F andoumel G o hers	Min 16:36 27:48 43:22 39:18 34:04 27:18 25:12 09:16 01:58	FG M-A 0-2 3-9 10-15 2-6 2-7 3-6 2-8 2-3 0-1	3P M-A 0-0 0-1 4-6 2-4 1-2 0-0 0-2 0-1 0-1	M-A 0-0 7-11 5-6 2-2 3-4 0-0 3-6 0-0 0-0 0-0	Re OR 1 2 0 0 0 1 0 0 0 0 0 0 0 0	bou DR 4 2 4 2 4 3 5 1 0 0	<b>Inds</b> TOT 5 4 4 2 4 4 5 1 0 0	For PF 3 4 3 5 0 1 5 1 1 0	uls FD 0 6 9 1 3 1 3 0 0	TP 0 13 29 8 8 6 7 4 0 0	<b>AS</b> 0 3 0 3 0 3 0 0 0 0 0 0 0	TO 1 1 5 3 0 1 2 0 1 2 0 1 0	<b>ST</b> 0 1 1 1 0 0 1 1 1 0 0	Bloc BS 0 0 0 0 0 0 2 2 0 0 0	ks BA 0 2 0 2 0 2 0 2 1 0 0 2	+/- -3 -15 -4 2 -6 3 -1 1 -3	1 <sup>st</sup> 2 <sup>nd</sup> :OT	Dead I FG% 3PT% FT% FG% 3PT% FG% 3PT% FT% FG% 3PT% FT%	9-29 3-10 8-12 11-23 2-4 9-13 4-5 2-3 3-4 24-57 7-17	riod 31.0% 30.0% 66.7% 47.8% 50.0% 69.2% 80.0% 66.7% 75% 42.1% 41.2% 69.0%
NO. 22 50 3 5 10 25 23 2 1 13 Tear	Name Isiah Jasey Marcus Weatt Kendric Davis Emmanuel Ba Zach Nutall Tristan Clark Michael Weatt Jalen Smith Jalen Smith Zhuric Phelps Stefan Todoro n	hers F indoumel C hers ivic	Min 16:36 27:48 43:22 39:18 34:04 27:18 25:12 09:16 01:58 00:08	FG M-A 0-2 3-9 10-15 2-6 2-7 3-6 2-8 2-3 0-1 0-0 24-57	3P M-A 0-0 0-1 4-6 2-4 1-2 0-0 0-2 0-1 0-1 0-1 0-0	M-A 0-0 7-11 5-6 2-2 3-4 0-0 3-6 0-0 0-0 0-0 0-0	Re OR 1 2 0 0 0 1 0 0 0 0 0 0 3	bou <u>DR</u> 4 2 4 2 4 3 5 1 0 0 2	<b>Inds</b> TOT 5 4 4 2 4 4 5 1 0 0 5	For PF 3 4 3 5 0 1 5 1 1 0	<b>JIS</b> <b>FD</b> 0 6 9 1 3 1 3 0 0 0 0	TP 0 13 29 8 8 8 6 7 4 0 0 0	<b>AS</b> 0 3 0 0 3 0 0 0 0 0 0 0 0 9	TO 1 1 1 5 3 0 1 2 0 1 0 1 0 1 1 5 3 0 1 2 0 1 1 2 0 1 1 2 0 1 1 5 3 0 1 1 5 3 0 1 1 5 3 0 1 1 5 3 0 1 1 5 3 0 1 1 5 3 0 1 1 5 3 0 1 1 5 3 0 1 1 5 3 0 1 1 5 3 0 1 1 5 3 0 1 1 5 3 0 1 1 5 5 5 5 5 5 5 5 5 5 5 5 5	<b>ST</b> 0 1 1 1 0 0 1 1 1 0 0 1 1 5	<b>Bloc</b> <b>BS</b> 0 0 0 0 0 0 2 2 0 0 0 0 0 0 0 0 0 0 0 0 0	ks BA 0 2 0 2 0 2 0 2 1 0 0 2 1 0 0 0 2 7	+/- -3 -15 -4 2 -6 3 -1 1 -3 1 -5	1 <sup>st</sup> 2 <sup>nd</sup> :OT	Dead I FG% 3PT% FT% FG% 3PT% FG% 3PT% FT% FG% 3PT% FT%	9-29 3-10 8-12 11-23 2-4 9-13 4-5 2-3 3-4 24-57 7-17 20-29	riod 31.0% 30.0% 66.7% 47.8% 50.0% 69.2% 80.0% 66.7% 75% 42.1% 41.2% 69.0%
NO. 22 50 3 5 10 25 23 2 1 13 Tear Tota	Name Isiah Jasey Marcus Weatt Kendric Davis Emmanuel Ba Zach Nutall Tristan Clark Michael Weatt Jalen Smith Zhuric Phelps Stefan Todoro n Is	hers F Indoumel C C hers wic MIZZ	Min 16:36 27:48 43:22 39:18 34:04 27:18 25:12 09:16 01:58 00:08 SI	FG M-A 0-2 3-9 10-15 2-6 2-7 3-6 2-7 3-6 2-8 2-3 0-1 0-0 24-57	3P M-A 0-0 0-1 4-6 2-4 1-2 0-0 0-2 0-1 0-1 0-0 7-17	M-A 0-0 7-11 5-6 2-2 3-4 0-0 3-6 0-0 0-0 0-0 0-0	Re or 1 2 0 0 0 1 0 0 0 0 0 0 0 3 7	bou DR 4 2 4 2 4 3 5 1 0 0 2 27	<b>TOT</b> 5 4 4 4 2 4 4 5 1 0 0 0 5 3 4	For PF 3 4 3 5 0 1 5 1 1 0	uls FD 0 6 9 1 3 1 3 0 0 0 23	TP 0 13 29 8 8 6 7 4 0 0 0 75	AS           0           3           0           3           0	TO 1 1 5 3 0 1 2 0 1 0 1 1 5 3 0 1 2 0 1 1 5 3 0 1 2 0 1 1 5 3 0 1 2 0 1 5 5 5 5 5 5 5 5 5 5 5 5 5	ST 0 1 1 1 0 0 1 1 1 0 0 1 1 1 0 0 5 ical	<b>Bloc</b> <b>BS</b> 0 0 0 0 0 2 2 0 0 0 0 0 4 Fouls	S::No       BA       0       2       0       2       0       2       0       2       0       2       0       2       0       2       0       0       0       0       0       0       0       0       0       0       0       0       0       0       0       0	+/- -3 -15 -4 2 -6 3 -1 1 -3 1 -5	1 <sup>st</sup> 2 <sup>nd</sup> :OT	Dead I FG% 3PT% FT% FG% 3PT% FG% 3PT% FT% FG% 3PT% FT%	9-29 3-10 8-12 11-23 2-4 9-13 4-5 2-3 3-4 24-57 7-17 20-29	riod 31.0% 30.0% 66.7% 47.8% 50.0% 69.2% 80.0% 66.7% 75% 42.1% 41.2% 69.0%
NO. 22 50 3 5 10 25 23 2 1 3 7 13 Tear Tota Bigg	Name Isiah Jasey Marcus Weath Kendric Davis Emmanuel Ba Zach Nutall Tristan Clark Michael Weath Jalen Smith Zhuric Phelps Stefan Todoro m Is est lead	hers F andoumel C hers wic MIZZ 7 (1 <sup>st</sup> 8:15)	Min 16:36 27:48 43:22 39:18 34:04 27:18 25:12 09:16 01:58 00:08	FG M-A 0-2 3-9 10-15 2-6 2-7 3-6 2-7 3-6 2-8 2-3 0-1 0-0 24-57	3P M-A 0-0 0-1 4-6 2-4 1-2 0-0 0-2 0-1 0-1 0-0 7-17 Poi	M-A 0-0 7-11 5-6 2-2 3-4 0-0 3-6 0-0 0-0 0-0 0-0 0-0 0-0 20-29	Re or 1 2 0 0 0 1 0 0 0 0 0 0 3 7 m	bou DR 4 2 4 2 4 3 5 1 0 0 2 27	<b>TOT</b> 5 4 4 4 2 4 4 5 1 0 0 0 5 3 4	For PF 3 4 3 5 0 1 5 1 1 0 23	uls FD 0 6 9 1 3 1 3 0 0 0 23	TP 0 13 29 8 8 6 7 4 0 0 0 75	AS           0           3           0           3           0	TO 1 1 5 3 0 1 2 0 1 2 0 1 1 5 3 0 1 2 0 1 1 2 0 1 1 2 0 1 1 2 0 1 1 2 0 1 1 2 0 1 1 2 0 1 1 2 0 1 1 2 0 1 1 2 0 1 1 2 0 1 1 2 0 1 1 2 1 1 1 1 1 1 1 1 1 1 1 1 1	ST 0 1 1 1 0 0 1 1 1 0 0 1 1 1 0 0 1 5 ical	Bloc           BS         0           0         0           0         0           0         0           2         0           0         0           0         0           0         0           0         0           0         0           0         0           0         0           0         0           4         Fouls	S::No       BA       0       2       0       2       0       2       0       2       0       2       0       2       0       2       0       0       0       0       0       0       0       0       0       0       0       0       0       0       0       0	+/- -3 -15 -4 2 -6 3 -1 1 -3 1 -5	1 <sup>st</sup> 2 <sup>nd</sup> :OT	Dead I FG% 3PT% FT% FG% 3PT% FG% 3PT% FT% FG% 3PT% FT%	9-29 3-10 8-12 11-23 2-4 9-13 4-5 2-3 3-4 24-57 7-17 20-29	riod 31.0% 30.0% 66.7% 47.8% 50.0% 69.2% 80.0% 66.7% 75% 42.1% 41.2% 69.0%
NO. 22 50 3 5 10 25 23 2 1 3 7 13 Tear Tota Bigg	Name Isiah Jasey Marcus Weath Kendric Davis Emmanuel Ba Zach Nutall Tristan Clark Michael Weath Jalen Smith Zhuric Phelps Stefan Todoro m Is est lead	hers F Indoumel C C hers wic MIZZ	Min 16:36 27:48 43:22 39:18 34:04 27:18 25:12 09:16 01:58 00:08 SI	FG M-A 0-2 3-9 10-15 2-6 2-7 3-6 2-8 2-3 0-1 0-0 24-57 24-57	3P M-A 0-0 0-1 4-6 2-4 1-2 0-0 0-2 0-1 0-1 0-0 7-17 Poi	M-A 0-0 7-11 5-6 2-2 3-4 0-0 3-6 0-0 0-0 0-0 0-0 0-0 0-0 0-0 0-0	Re or 1 2 0 0 0 1 0 0 0 0 0 0 3 7 m	DR 4 2 4 2 4 3 5 1 0 0 2 27	Inds TOT 5 4 4 2 4 4 2 4 4 5 1 0 0 5 34 MIZZ	For PF 3 4 3 5 0 1 5 1 1 0 23 SML	<b>IIS</b> <b>FD</b> 0 6 9 1 3 1 3 0 0 0 0 23	TP 0 13 29 8 8 6 7 4 0 0 0 75	Te AS 0 3 0 0 0 0 0 0 0 0 0 0 0 0 0 0 0 0 0	TO 1 1 5 3 0 1 2 0 1 2 0 1 1 5 3 0 1 2 0 1 1 2 0 1 1 2 0 1 1 2 0 1 1 2 0 1 1 2 0 1 1 2 0 1 1 2 0 1 1 2 0 1 1 2 0 1 1 2 0 1 1 2 0 1 1 2 1 1 1 1 1 1 1 1 1 1 1 1 1	ical           ST           0           1           1           0           1           1           0           1           1           0           1           0           1           0           1           0           1           0           5           ical           riod           0	Bloc BS 0 0 0 0 0 0 0 0 0 0 0 0 0	is::No           is::No           is::No           is::No           is::No           ing	+/- -3 -15 -4 2 -6 3 -1 1 -3 1 -5	1 <sup>st</sup> 2 <sup>nd</sup> :OT	Dead I FG% 3PT% FT% FG% 3PT% FG% 3PT% FT% FG% 3PT% FT%	9-29 3-10 8-12 11-23 2-4 9-13 4-5 2-3 3-4 24-57 7-17 20-29	riod 31.0% 30.0% 66.7% 47.8% 50.0% 69.2% 80.0% 66.7% 75% 42.1% 41.2% 69.0%
NO. 22 50 3 5 10 25 23 2 1 13 Tear Tota Bigg	Name Isiah Jasey Marcus Weath Kendric Davis Emmanuel Ba Zach Nutall Tristan Clark Michael Weath Jalen Smith Zhuric Phelps Stefan Todoro n Is est lead	hers         F           andoumel         C           of thers         C           wic         C           7 (1 <sup>st</sup> 8:15)         7 (1 <sup>st</sup> 8:15)           7 (1 <sup>st</sup> 0 <sup>T</sup> 4:47)         C	Min 16:36 27:48 43:22 39:18 34:04 27:18 25:12 09:16 01:58 00:08 SI 13 (2 <sup>nc</sup>	FG M-A 0-2 3-9 10-15 2-6 2-7 3-6 2-8 2-3 0-1 0-0 24-57 24-57	3P M-A 0-0 0-1 4-6 2-4 1-2 0-0 0-2 0-1 0-1 0-0 7-17 7-17 Poi Tur Pai	M-A 0-0 7-11 5-6 2-2 3-4 0-0 3-6 0-0 0-0 0-0 0-0 0-0 0-0 0-0 0-0	Re OR 1 2 0 0 0 0 0 0 0 0 0 0 0 0 0	DR 4 2 4 2 4 2 4 3 5 1 0 0 2 27	Inds TOT 5 4 4 2 4 4 2 4 4 5 1 0 0 5 34 MIZZ 9	PF 3 4 3 5 0 1 5 1 1 0 23 23	<b>IIS</b> <b>FD</b> 0 6 9 1 3 1 3 0 0 0 0 23	TP 0 13 29 8 8 6 7 4 0 0 0 75	Te AS 0 3 0 0 0 0 0 0 0 0 0 0 0 0 0 0 0 0 0	TO 1 1 5 3 0 1 2 0 1 2 0 1 1 5 3 0 1 2 0 1 1 2 0 1 1 2 0 1 1 2 0 1 1 2 0 1 1 2 0 1 1 2 0 1 1 2 0 1 1 2 0 1 1 2 0 1 1 2 0 1 1 2 0 1 1 2 1 1 1 1 1 1 1 1 1 1 1 1 1	ical           ST           0           1           1           0           1           1           0           1           1           0           1           0           1           0           1           0           1           0           1           0           1           0           1           0           1           0           1           0           1           0           1           0           1           1           0           0           1           1           1           1           1           1           1           1           1           1           1           1           1           1           1           1 <td>Bloc BS 0 0 0 0 0 0 0 0 0 0 0 0 0</td> <td>ks BA 0 2 0 2 0 2 1 0 0 2 1 0 0 2 1 0 0 2 1 0 0 2 1 0 0 2 1 0 0 2 1 0 0 2 1 0 0 2 1 0 0 2 1 0 0 2 1 0 0 2 0 0 2 0 0 1 0 1</td> <td>+/- -3 -15 -4 2 -6 3 -1 1 -3 1 -5</td> <td>1<sup>st</sup> 2<sup>nd</sup> :OT</td> <td>Dead I FG% 3PT% FT% FG% 3PT% FG% 3PT% FT% FG% 3PT% FT%</td> <td>9-29 3-10 8-12 11-23 2-4 9-13 4-5 2-3 3-4 24-57 7-17 20-29</td> <td>riod 31.0% 30.0% 66.7% 47.8% 50.0% 69.2% 80.0% 66.7% 75% 42.1% 41.2% 69.0%</td>	Bloc BS 0 0 0 0 0 0 0 0 0 0 0 0 0	ks BA 0 2 0 2 0 2 1 0 0 2 1 0 0 2 1 0 0 2 1 0 0 2 1 0 0 2 1 0 0 2 1 0 0 2 1 0 0 2 1 0 0 2 1 0 0 2 1 0 0 2 0 0 2 0 0 1 0 1	+/- -3 -15 -4 2 -6 3 -1 1 -3 1 -5	1 <sup>st</sup> 2 <sup>nd</sup> :OT	Dead I FG% 3PT% FT% FG% 3PT% FG% 3PT% FT% FG% 3PT% FT%	9-29 3-10 8-12 11-23 2-4 9-13 4-5 2-3 3-4 24-57 7-17 20-29	riod 31.0% 30.0% 66.7% 47.8% 50.0% 69.2% 80.0% 66.7% 75% 42.1% 41.2% 69.0%
22 50 3 5 10 25 23 2 1 13 Tear Tota Bigg Best	Name Isiah Jasey Marcus Weatt Kendric Davis Emmanuel Ba Zach Nutal Tristan Clark Michael Weatt Jalen Smith Jalen Smith Zhuric Phelps Stefan Todoro n Isis Stefan Todoro N Isis	hers         F           indoumel         C           indoumel         C           wic         C	Min 16:36 27:48 43:22 39:18 34:04 27:18 25:12 09:16 01:58 00:08 SI 13 (2 <sup>nc</sup> 18(1 <sup>s</sup>	FG M-A 0-2 3-9 10-15 2-6 2-7 3-6 2-8 2-3 0-1 0-0 24-57 24-57	3P M-A 0-0 0-1 4-6 2-4 1-2 0-0 0-2 0-1 0-1 0-1 0-1 0-1 7-17 Poi Tur Pai Sec	M-A 0-0 7-11 5-6 2-2 3-4 0-0 3-6 0-0 0-0 0-0 0-0 0-0 20-29 novers	Re OR 1 2 0 0 0 1 0 0 0 0 0 0 0 0 0 0 0 7 m m	DR 4 2 4 2 4 3 5 1 0 0 2 27	<b>Inds</b> ToT 5 4 4 2 4 4 2 4 4 5 1 0 0 5 34 <b>MIZZ</b> 9 22	For PF 3 4 3 5 0 1 5 1 1 0 23 SML 26	<b>FD</b> 0 6 9 1 3 1 3 0 0 0 23	TP 0 13 29 8 8 6 7 4 0 0 0 75	Te AS 0 3 0 0 0 0 0 0 0 0 0 0 0 0 0	TO 1 1 5 3 0 1 2 0 1 2 0 1 1 5 5 3 0 1 2 0 1 1 2 0 1 1 2 0 1 1 2 0 1 1 2 0 1 1 2 0 1 1 2 0 1 1 2 0 1 1 2 0 1 1 2 0 1 1 2 0 1 1 2 0 1 1 2 1 1 1 1 1 1 1 1 1 1 1 1 1	ST 0 1 1 1 0 0 1 1 1 0 0 1 1 1 0 0 1 1 1 0 0 1 1 1 0 0 1 1 1 0 0 0 1 1 1 0 0 0 1 1 1 0 0 0 1 1 1 0 0 0 1 1 1 0 0 0 1 1 1 0 0 0 1 1 1 0 0 0 1 1 1 0 0 0 1 1 1 0 0 0 1 1 1 0 0 0 1 1 1 0 0 0 1 1 1 0 0 0 1 1 1 0 0 0 1 1 1 0 0 0 1 1 1 0 0 0 1 1 1 0 0 0 0 1 1 1 0 0 0 0 0 0 0 0 0 0 0 0 0	Bloc BS 0 0 0 0 0 0 2 2 0 0 0 0 0 0 0 0 0 0 0	is::No           is::No           is::No           is::No           is::No           ing	+/- -3 -15 -4 2 -6 3 -1 1 -3 1 -5	1 <sup>st</sup> 2 <sup>nd</sup> :OT	Dead I FG% 3PT% FT% FG% 3PT% FG% 3PT% FT% FG% 3PT% FT%	9-29 3-10 8-12 11-23 2-4 9-13 4-5 2-3 3-4 24-57 7-17 20-29	riod 31.0% 30.0% 66.7% 47.8% 50.0% 69.2% 80.0% 66.7% 75% 42.1% 41.2% 69.0%

After going down 13 points in the second half, the Tigers shot 7-of-10 from the field in the final six minutes of Sunday night's game, including nine points by Ronnie DeGray III, to force Mizzou's first overtime game of the season. Mizzou defeated SMU, 80-75, moving to 2-0 in the Jacksonville Classic. Kobe Brown had a career-high 24 points while DaJuan Gordon had eight rebounds.

## ▶ GAME 5 VS. FLORIDA STATE

	Jd 31 01		ne	FG	3P	FT	Po	bou	ndo	Fo	ulo.					Pla	cks			Cheatie	na By Pe	niad
NO	Name		Min	M-A	M-A	M-A			TOT		FD	ΤР	AS	то	ST	BS	BA	+/-	1st	FG%	18-28	64.3%
10	Malik Osborne	F		4-6	2-3	0-0	1	6	7	0	0	10	0	1	0	0	0	22	Ľ	3PT%	5-11	45.5%
11	Tanor Ngom	С	13:01	1-2	0-1	0-0	2	2	4	1	1	2	0	0	0	2	0	14		FT%	3-4	75%
0	RavQuan Evans	G	16:35	3-6	1-3	1-2	0	0	0	0	1	8	6	1	0	0	0	27	ond	FG%	15-26	57.7%
2	Anthony Polite	G	21:12	6-9	2-3	0-0	0	3	3	1	1	14	2	3	2	0	0	23	-	3PT%	5-13	38.5%
4	Caleb Mills	G	24:47	3-5	1-2	1-2	0	1	1	3	1	8	3	1	2	0	0	23		FT%	2-4	50%
1	Jalen Warley		19:36	2-2	0-0	0-0	0	2	2	1	0	4	1	2	1	0	0	-1	GM	FG%	33-54	61.1%
22	John Butler		13:01	1-3	0-2	0-0	0	1	1	3	0	2	3	0	1	0	0	10		3PT%	10-24	41.7%
24	Naheem McLeod		06:38	0-0	0-0	0-0	0	0	0	2	0	0	0	0	0	0	0	2		FT%	5-8	62.5%
35	Matthew Cleveland		17:35	4-8	0-2	2-2	0	4	4	1	1	10	1	2	1	1	0	4	-	Dead I	Ball Rebo	unds: 3.
31	Wyatt Wilkes		13:08	1-2	1-2	1-2	0	1	1	1	1	4	1	0	0	0	0	-1				
21	Cam'Ron Fletcher		17:38	5-6	2-3	0-0	0	1	1	1	0	12	1	2	1	0	0	11				
15	Quincy Ballard		03:34	1-1	0-0	0-0	1	0	1	0	0	2	0	0	1	0	0	-4				
12	Justin Lindner		03:11	1-1	0-0	0-0	0	1	1	1	0	2	0	0	0	0	0	-3				
30	Harrison Prieto		03:11	1-2	1-2	0-0	1	0	1	1	0	3	0	1	0	0	0	-3				
40	Isaac Spainhour		02:36	0-0	0-0	0-0	0	1	1	0	0	0	0	1	1	0	0	-3				
42	Cleveland Yates		02:36	0-0	0-0	0-0	0	0	0	0	0	0	1	0	0	0	0	-3				
44	Max Thorpe		02:36	0-1	0-1	0-0	0	0	0	0	0	0	0	0	0	0	0	-3				
Tear	n						1	1	2			0		2								
Tota	ls			33-54	10-24	1 5-8	6	24	30	16	6	81	19	16	10	3	0	23				
Tota	ls			33-54	10-24	5-8	6	24	30	16	6	81				÷		23 ONE				
	lls Duri - 58		Re	cord: 3-	2							81				Fou	Is::N					
Aiss	ouri - 58			cord: 3-	2 3P	FT	Re	ebou	inds	Fo	uls		Т	echr	ical	Fou Blo	ls::N cks	ONE			ng By Pe	
Miss NO.	ouri - 58 Name		Min	FG M-A	2 3P M-A	FT M-A	Re	bou	Inds TOT	Fo	uls FD	ТР	To AS	echn TO	ical ST	Fou Blo BS	IS::N CKS BA	ONE +/-	1 <sup>st</sup>	FG%	9-22	40.9%
NO.	Name Kobe Brown	F	Min 26:09	cord: 3- FG M-A 6-7	2 3P M-A 1-2	FT M-A 0-0	Re or	bou DR 2	inds TOT 3	Fo PF 3	uls FD	<b>TP</b>	T( AS 1	TO 2	ical ST 0	Fou Blo BS	CKS BA 0	+/- -10	1 <sup>st</sup>	FG% 3PT%	9-22 2-9	40.9% 22.2%
NO. 24 32	<b>Name</b> Kobe Brown Jordan Wilmore	F	Min 26:09 10:30	FG M-A 6-7 2-3	2 3P M-A 1-2 0-0	FT M-A 0-0 0-1	Re OR 1	bou DR 2 1	Inds TOT 3 2	Fo PF 3 0	uls FD 1	<b>TP</b> 13 4	T( AS 1 0	TO 2 2	ical ST 0 0	Fou Blo BS 0 0	Cks BA 0	+/- -10 -6	ĺ	FG% 3PT% FT%	9-22 2-9 3-6	40.9% 22.2% 50%
NO. 24 32 1	Name Kobe Brown Jordan Wilmore Amari Davis	F	Min 26:09 10:30 27:26	FG M-A 6-7 2-3 6-9	2 3P M-A 1-2 0-0 2-2	FT M-A 0-0 0-1 0-2	Re or 1 1 0	2 1	inds тот 3 2 1	Fo PF 3 0 0	uls FD 1 1 3	<b>TP</b> 13 4 14	<b>AS</b> 1 0 0	TO 2 2 2	ical ST 0 2	Fou Blo BS 0 0 0	<b>cks</b> BA 0 1 0	+/- -10 -6 -23	ĺ	FG% 3PT% FT% FG%	9-22 2-9 3-6 12-33	40.9% 22.2% 50% 36.4%
NO. 24 32 1 4	Name Kobe Brown Jordan Wilmore Amari Davis Javon Pickett	F G G	Min 26:09 10:30 27:26 27:04	Cord: 3- FG M-A 6-7 2-3 6-9 2-12	2 3P M-A 1-2 0-0 2-2 1-4	FT M-A 0-0 0-1 0-2 3-4	Re OR 1 1 0 0	2 1 0	Inds TOT 3 2 1 0	Fo PF 3 0 0	uls FD 1 3 3	<b>TP</b> 13 4 14 8	<b>AS</b> 1 0 1	TO 2 2 2 1	<b>ST</b> 0 2 1	Fou Blo BS 0 0 0 0	<b>cks</b> BA 0 1 0	+/- -10 -6 -23 -16	ĺ	FG% 3PT% FT% FG% 3PT%	9-22 2-9 3-6 12-33 4-13	40.9% 22.2% 50% 36.4% 30.8%
NO. 24 32 1 4 12	Name Kobe Brown Jordan Wilmore Amari Davis Javon Pickett DaJuan Gordon	F	Min 26:09 10:30 27:26 27:04 27:57	Cord: 3- FG M-A 6-7 2-3 6-9 2-12 2-11	2 3P M-A 1-2 0-0 2-2 1-4 1-5	FT M-A 0-0 0-1 0-2 3-4 2-2	Re or 1 1 0 2	2 1 1 3	inds TOT 3 2 1 0 5	Fo PF 3 0 0 0 1	uls FD 1 3 3 3	<b>TP</b> 13 4 14 8 7	To AS 1 0 1 2	TO 2 2 2 1 4	ical ST 0 2 1	<b>Blo</b> BS 0 0 0 0 0	Cks BA 0 1 0 1 1	+/- -10 -6 -23 -16 -14	2 <sup>nd</sup>	FG% 3PT% FT% FG% 3PT% FT%	9-22 2-9 3-6 12-33 4-13 7-9	40.9% 22.2% 50% 36.4% 30.8% 77.8%
NO. 24 32 1 4 12 11	Name Kobe Brown Jordan Wilmore Amari Davis Javon Pickett DaJuan Gordon Yaya Keita	F G G	Min 26:09 10:30 27:26 27:04 27:57 14:17	<b>FG</b> <b>M-A</b> 6-7 2-3 6-9 2-12 2-11 1-2	2 3P M-A 1-2 0-0 2-2 1-4 1-5 0-0	FT M-A 0-0 0-1 0-2 3-4 2-2 0-0	Re OR 1 1 0 2 1	2 1 1 3 1	<b>Inds</b> TOT 3 2 1 0 5 2	Fo PF 3 0 0 0 1 0	uls FD 1 3 3 3 1	TP 13 4 14 8 7 2	To AS 1 0 1 2 0	TO 2 2 2 1 4 1	<b>ST</b> 0 2 1 1	<b>Blo</b> BS 0 0 0 0 0 0 0	cks BA 0 1 0 1 1 0	+/- -10 -6 -23 -16 -14 -5	2 <sup>nd</sup>	FG% 3PT% FT% FG% 3PT% FT% FG%	9-22 2-9 3-6 12-33 4-13 7-9 21-55	40.9% 22.2% 50% 36.4% 30.8% 77.8% 38.2%
NO. 24 32 1 4 12 11 5	Name Kobe Brown Jordan Wilmore Amari Davis Javon Pickett DaJuan Gordon Yaya Keita Jarron Coleman	F G G	Min 26:09 10:30 27:26 27:04 27:57 14:17 21:33	<b>FG</b> M-A 6-7 2-3 6-9 2-12 2-11 1-2 0-3	2 3P M-A 1-2 0-0 2-2 1-4 1-5 0-0 0-3	FT M-A 0-0 0-1 0-2 3-4 2-2 0-0 2-2	Re or 1 1 0 2 1 0	2 1 1 3 1	100 100 100 100 100 100 100 100 100 100	Fo PF 3 0 0 1 1 0	uls FD 1 3 3 3 1 1	TP 13 4 14 8 7 2 2	To AS 1 0 1 2 0 3	TO 2 2 2 1 4 1 1	ical ST 0 2 1 1 1 0	<b>Blo</b> BS 0 0 0 0 0 0 0 0 0 0	Cks BA 0 1 0 1 1 0 0	+/- -10 -6 -23 -16 -14 -5 -19	2 <sup>nd</sup>	FG% 3PT% FT% FG% 3PT% FG% 3PT%	9-22 2-9 3-6 12-33 4-13 7-9 21-55 6-22	40.9% 22.2% 50% 36.4% 30.8% 77.8% 38.2% 27.3%
NO. 24 32 1 4 12 11 5 21	Name Kobe Brown Jordan Wilmore Amari Davis Javon Pickett DaJuan Gordon Yaya Keita Jarron Coleman Ronnie DeGray III	F G G	Min 26:09 10:30 27:26 27:24 27:57 14:17 21:33 22:08	Cord: 3- FG M-A 6-7 2-3 6-9 2-12 2-11 1-2 0-3 0-2	2 3P M-A 1-2 0-0 2-2 1-4 1-5 0-0 0-3 0-1	FT M-A 0-0 0-1 0-2 3-4 2-2 0-0 2-2 2-2	Re OR 1 1 0 2 1 0 2	2 1 1 0 3 1 1 2	<b>Inds</b> TOT 3 2 1 0 5 2 1 4	Fo PF 3 0 0 0 1 0 1 0	uls FD 1 3 3 3 1 1 1 1	TP 13 4 14 8 7 2 2 2	T AS 1 0 1 2 0 3 1	TO 2 2 2 1 4 1 3	<b>ST</b> 0 0 2 1 1 1 0 0	<b>Blo</b> BS 0 0 0 0 0 0 0 0 0 0 0 0	Cks BA 0 1 0 1 1 0 0 0 0	+/- -10 -6 -23 -16 -14 -5 -19 -17	2 <sup>nd</sup>	FG% 3PT% FT% FG% 3PT% FG% 3PT% FT%	9-22 2-9 3-6 12-33 4-13 7-9 21-55 6-22 10-15	40.9% 22.2% 50% 36.4% 30.8% 77.8% 38.2% 27.3% 66.7%
NO 24 32 1 4 12 11 5 21 0	Name Kobe Brown Jordan Wilmore Javon Pickett DaJuan Gordon Yaya Ketta Jaron Coleman Ronnie DeGray III Anton Brockshire	F G G	Min 26:09 10:30 27:26 27:04 27:57 14:17 21:33 22:08 13:34	Cord: 3- FG M-A 6-7 2-3 6-9 2-12 2-11 1-2 0-3 0-2 0-3	2 3P M-A 1-2 0-0 2-2 1-4 1-5 0-0 0-3 0-1 0-3	FT M-A 0-0 0-1 0-2 3-4 2-2 0-0 2-2 2-2 2-2 0-0	Re OR 1 1 0 2 1 0 2 0 2 0	2 1 1 0 3 1 1 2 1 1 2 1	<b>Inds</b> TOT 3 2 1 0 5 2 1 4 1	Fo PF 3 0 0 1 0 1 0 1 0 1	uls FD 1 3 3 3 1 1 1 1 1	TP 13 4 14 8 7 2 2 2 2 0	AS 1 0 1 2 0 3 1 3	TO 2 2 2 1 4 1 1 3 1	ical ST 0 0 2 1 1 1 1 0 0 0 0	<b>Blo</b> BS 0 0 0 0 0 0 0 0 0 0 0 0 0 0 0 0 0 0	Cks BA 0 1 0 1 1 0 0 0 0 0 0 0	+/- -10 -6 -23 -16 -14 -5 -19 -17 -5	2 <sup>nd</sup>	FG% 3PT% FT% FG% 3PT% FG% 3PT% FT%	9-22 2-9 3-6 12-33 4-13 7-9 21-55 6-22 10-15	40.9% 22.2% 50% 36.4% 30.8% 77.8% 38.2% 27.3% 66.7%
NO. 24 32 1 4 12 11 5 21 0 2	Name Kobe Brown Jordan Wilmore Amari Davis Javon Pickett DaJuan Gordon Yaya Keita Jarron Coleman Ronnie DeGray III Anton Brookshire Sean Durugordon	F G G	Min 26:09 10:30 27:26 27:04 27:57 14:17 21:33 22:08 13:34 04:41	Cord: 3- FG M-A 6-7 2-3 6-9 2-12 2-11 1-2 0-3 0-2 0-3 2-2	2 3P M-A 1-2 0-0 2-2 1-4 1-5 0-0 0-3 0-1 0-3 1-1	FT M-A 0-0 0-1 0-2 3-4 2-2 0-0 2-2 2-2 0-0 1-2	Re OR 1 1 0 2 1 0 2 0 3	2 1 1 0 3 1 1 2 1 0 3 1 1 2 1 0	<b>inds</b> ToT 3 2 1 0 5 2 1 4 1 3	Fo PF 3 0 0 0 1 0 1 0 1 0 1 0	uls FD 1 1 3 3 3 1 1 1 1 1 1 1 1	TP 13 4 14 8 7 2 2 2 0 6	AS 1 0 1 2 0 3 1 3 0 0	TO 2 2 2 2 1 4 1 1 3 1 0	ical ST 0 0 2 1 1 1 1 0 0 0 0 0	Blo BS 0 0 0 0 0 0 0 0 0 0 0 0 0 0 0 0 0 0	Cks BA 0 1 0 1 1 0 1 0 0 0 0 0 0 0	+/- -10 -6 -23 -16 -14 -5 -19 -17 -5 0	2 <sup>nd</sup>	FG% 3PT% FT% FG% 3PT% FG% 3PT% FT%	9-22 2-9 3-6 12-33 4-13 7-9 21-55 6-22 10-15	40.9% 22.2% 50% 36.4% 30.8% 77.8% 38.2% 27.3% 66.7%
NO. 24 32 1 4 12 11 5 21 0 2 13	Name Kobe Brown Jordan Wilmore Amari Davis Javon Pickett DaJuan Gordon Yaya Keita Jarron Coleman Romin DeGray III Anton Brockshire Sean Durugordon Kaleb Brown	F G G	Min 26:09 10:30 27:26 27:04 27:57 14:17 21:33 22:08 13:34	Cord: 3- FG M-A 6-7 2-3 6-9 2-12 2-11 1-2 0-3 0-2 0-3	2 3P M-A 1-2 0-0 2-2 1-4 1-5 0-0 0-3 0-1 0-3	FT M-A 0-0 0-1 0-2 3-4 2-2 0-0 2-2 2-2 2-2 0-0	Ref OR 1 1 1 0 2 1 0 2 0 3 0 0	2 1 1 0 3 1 1 2 1 0 0 0 0	<b>Inds</b> TOT 3 2 1 0 5 2 1 4 1 3 0	Fo PF 3 0 0 1 0 1 0 1 0 1	uls FD 1 3 3 3 1 1 1 1 1	TP 13 4 14 8 7 2 2 2 0 6 0	AS 1 0 1 2 0 3 1 3	<b>TO</b> 2 2 2 1 4 1 1 3 1 0 0	ical ST 0 0 2 1 1 1 1 0 0 0 0	<b>Blo</b> BS 0 0 0 0 0 0 0 0 0 0 0 0 0 0 0 0 0 0	Cks BA 0 1 0 1 1 0 0 0 0 0 0	+/- -10 -6 -23 -16 -14 -5 -19 -17 -5	2 <sup>nd</sup>	FG% 3PT% FT% FG% 3PT% FG% 3PT% FT%	9-22 2-9 3-6 12-33 4-13 7-9 21-55 6-22 10-15	40.9% 22.2% 50% 36.4% 30.8% 77.8% 38.2% 27.3% 66.7%
NO. 24 32 1 4 12 11 5 21 0 2 13 Tea	har - 58 Name Kobe Brown Jordan Wilmore Amari Davis Javon Pickett DaJuan Gordon Yaya Keita Jarron Coleman Ronnie DeGray III Anton Brockshire Sean Durugordon Kaleb Brown n	F G G	Min 26:09 10:30 27:26 27:04 27:57 14:17 21:33 22:08 13:34 04:41	Cord: 3- FG M-A 6-7 2-3 6-9 2-12 2-11 1-2 0-3 0-2 0-3 2-2 0-3 2-2 0-1	<b>3P</b> <b>M-A</b> 1-2 0-0 2-2 1-4 1-5 0-0 0-3 0-1 0-3 1-1 0-1	FT M-A 0-0 0-1 0-2 3-4 2-2 0-0 2-2 2-2 0-0 1-2 0-0 1-2 0-0	Re OR 1 1 0 2 1 0 2 0 3 0 2 0 2	2 1 1 0 3 1 1 2 1 0 0 0 3	Inds TOT 3 2 1 0 5 2 1 4 1 3 0 5 5	Fo PF 3 0 0 0 1 0 1 0 1 0 1 0	uls FD 1 1 3 3 1 1 1 1 1 1 1 0	TP 13 4 14 8 7 2 2 2 0 6 0 0 0	AS 1 0 1 2 0 3 1 3 0 0 0 0 0 0 0 0 0 0 0 0 0	TO 2 2 2 1 4 1 1 3 1 0 0 0	iical ST 0 0 2 1 1 1 0 0 0 0 1 1 1 0 0 0 1 1 1 0 0 0 1 1 1 0 0 0 1 1 1 0 0 0 1 1 1 1 1 1 1 1 1 1 1 1 1	<b>Blo</b> BS 0 0 0 0 0 0 0 0 0 0 0 0 0 0 0 0 0 0	cks BA 0 1 0 1 1 0 0 0 0 0 0 0 0 0 0	+/- -10 -6 -23 -16 -14 -5 -19 -17 -5 0 0	2 <sup>nd</sup>	FG% 3PT% FT% FG% 3PT% FG% 3PT% FT%	9-22 2-9 3-6 12-33 4-13 7-9 21-55 6-22 10-15	40.9% 22.2% 50% 36.4% 30.8% 77.8% 38.2% 27.3% 66.7%
NO. 24 32 1 4 12 11 5 21 0 2 13 Tea	har - 58 Name Kobe Brown Jordan Wilmore Amari Davis Javon Pickett DaJuan Gordon Yaya Keita Jarron Coleman Ronnie DeGray III Anton Brockshire Sean Durugordon Kaleb Brown n	F G G	Min 26:09 10:30 27:26 27:04 27:57 14:17 21:33 22:08 13:34 04:41	Cord: 3- FG M-A 6-7 2-3 6-9 2-12 2-11 1-2 0-3 0-2 0-3 2-2	2 3P M-A 1-2 0-0 2-2 1-4 1-5 0-0 0-3 0-1 0-3 1-1	FT M-A 0-0 0-1 0-2 3-4 2-2 0-0 2-2 2-2 0-0 1-2	Re OR 1 1 0 2 1 0 2 0 3 0 2 0 2	2 1 1 0 3 1 1 2 1 0 0 0 0	<b>Inds</b> TOT 3 2 1 0 5 2 1 4 1 3 0	Fo PF 3 0 0 0 1 0 1 0 1 0 1 0	uls FD 1 1 3 3 3 1 1 1 1 1 1 1	TP 13 4 14 8 7 2 2 2 0 6 0	AS 1 0 1 2 0 3 1 3 0 0 1 1 3 0 0 1 1 1 1 1 1 1 1 1 2 0 1 1 2 0 1 1 1 1 1 1 1 1 1 1 1 1 1	TO 2 2 2 2 1 4 1 1 3 1 0 0 0 0 17	<b>ST</b> 0 0 2 1 1 1 1 0 0 0 0 1 6	<b>Fou</b> <b>Blo</b> <b>Bs</b> 0 0 0 0 0 0 0 0 0 0 0 0 0	cks BA 0 1 0 1 1 0 0 0 0 0 0 0 0 0 0 3	+/- -10 -6 -23 -16 -14 -5 -19 -17 -5 0 0	2 <sup>nd</sup>	FG% 3PT% FT% FG% 3PT% FG% 3PT% FT%	9-22 2-9 3-6 12-33 4-13 7-9 21-55 6-22 10-15	40.9% 22.2% 50% 36.4% 30.8% 77.8% 38.2% 27.3% 66.7%
NO. 24 32 1 4 12 11 5 21 0 2 13	har - 58 Name Kobe Brown Jordan Wilmore Amari Davis Javon Pickett DaJuan Gordon Yaya Keita Jarron Coleman Ronnie DeGray III Anton Brockshire Sean Durugordon Kaleb Brown n	F G G	Min 26:09 10:30 27:26 27:04 27:57 14:17 21:33 22:08 13:34 04:41	Cord: 3- FG M-A 6-7 2-3 6-9 2-12 2-11 1-2 0-3 0-2 0-3 2-2 0-3 2-2 0-1	<b>3P</b> <b>M-A</b> 1-2 0-0 2-2 1-4 1-5 0-0 0-3 0-1 0-3 1-1 0-1	FT M-A 0-0 0-1 0-2 3-4 2-2 0-0 2-2 2-2 0-0 1-2 0-0 1-2 0-0	Re OR 1 1 0 2 1 0 2 0 3 0 2 0 2	2 1 1 0 3 1 1 2 1 0 0 0 3	Inds TOT 3 2 1 0 5 2 1 4 1 3 0 5 5	Fo PF 3 0 0 0 1 0 1 0 1 0 1 0	uls FD 1 1 3 3 1 1 1 1 1 1 1 0	TP 13 4 14 8 7 2 2 2 0 6 0 0 0	AS 1 0 1 2 0 3 1 3 0 0 1 1 3 0 0 1 1 1 1 1 1 1 1 1 2 0 1 1 1 1 1 1 1 1 1 1 1 1 1	TO 2 2 2 2 1 4 1 1 3 1 0 0 0 0 17	<b>ST</b> 0 0 2 1 1 1 1 0 0 0 0 1 6	<b>Fou</b> <b>Blo</b> <b>Bs</b> 0 0 0 0 0 0 0 0 0 0 0 0 0	cks BA 0 1 0 1 1 0 0 0 0 0 0 0 0 0 0 3	+/- -10 -6 -23 -16 -14 -5 -19 -17 -5 0 0	2 <sup>nd</sup>	FG% 3PT% FT% FG% 3PT% FG% 3PT% FT%	9-22 2-9 3-6 12-33 4-13 7-9 21-55 6-22 10-15	40.9% 22.2% 50% 36.4% 30.8% 77.8% 38.2% 27.3% 66.7%
NO. 24 32 1 4 12 11 5 21 0 2 13 Tea	Name Kobe Brown Jordan Wilmore Amari Davis Javon Pickett DaJuan Gordon Yaya Keita Jarron Coleman Ronnie DeGray III Anton Brockshire Sean Durugordon Kaleb Brown n	F G G	Min 26:09 10:30 27:26 27:04 27:57 14:17 21:33 22:08 13:34 04:41	Cord: 3 FG M-A 6-7 2-3 6-9 2-12 2-11 1-2 0-3 0-2 0-3 0-2 0-3 2-2 0-1 21-55	<b>3P</b> <b>M-A</b> 1-2 0-0 2-2 1-4 1-5 0-0 0-3 0-1 0-3 1-1 0-1	FT M-A 0-0 0-1 0-2 3-4 2-2 0-0 2-2 2-2 0-0 1-2 0-0 1-2 0-0 10-15	Re OR 1 1 0 2 1 0 2 0 3 0 2 0 2	2 1 1 0 3 1 1 2 1 0 0 0 3	<b>Inds</b> TOT 3 2 1 0 5 2 1 4 1 3 0 5 27	Fo PF 3 0 0 1 0 1 0 1 0 1 0 0 6	uls FD 1 1 3 3 3 1 1 1 1 1 1 1 1 1 1 1 1 1 1	TP 13 4 14 8 7 2 2 2 0 6 0 0 58	AS 1 0 1 2 0 3 1 3 0 0 1 1 3 0 0 1 1 1 1 1 1 1 1 1 2 0 1 1 1 1 1 1 1 1 1 1 1 1 1	TO 2 2 2 1 4 1 1 3 1 0 0 0 17 echn	ST 0 0 2 1 1 1 0 0 0 0 1 6 iical	<b>Blo</b> <b>Bs</b> 0 0 0 0 0 0 0 0 0 0 0 0 0	CKS BA 0 1 0 1 1 0 0 0 0 0 0 0 0 0 0 0 0 0 0	+/- -10 -6 -23 -16 -14 -5 -19 -17 -5 0 0	2 <sup>nd</sup>	FG% 3PT% FT% FG% 3PT% FG% 3PT% FT%	9-22 2-9 3-6 12-33 4-13 7-9 21-55 6-22 10-15	40.9% 22.2% 50% 36.4% 30.8% 77.8% 38.2% 27.3%

Mizzou men's basketball dropped a hard-fought matchup to Florida State, 81-58, in the championship game of the Jacksonville Classic presented by Fabletics on Monday night. Mizzou moves to 3-2 on the season, following a thrilling overtime win yesterday against SMU. Amari Davis eclipsed 1,000 career points with a team-high 14 points.

G	iAME 7	' VS. P/	AUL	QU	JIN	N C	:0	LL	EQ.	GE												
NC	ал					c	Pa 11/3	ul Q 29/21	uinr Mizzo	at N	Score <b>lisso</b> , Colur sketbal	uri			0	licia	e- Po	rick E	rane	Brian O'Co	Game Du Attend	me: 7:00 M iration: 1:4 lance: 6,10
Paul	Quinn - 59		Re	cord: 0															-uno,			
				FG	3P	FT		oour		Fou			S T	ss		Bloc		+/-			ng By Pe	
1	Name Ja'Mare Redu	is G	Min 25:54	M-A 3-9	M-A			DR 3		PFF	-	+	1 2				BA	-27	15	t FG%	9-29	31.0%
	Steven Tynes			0-3	0-1	0-2 2-2	1	3	4		36		1 2			0 0	1			3PT% FT%	1-3 0-4	33.3% 0%
10 22	Spencer McE	-		5-9	0-0	3.7	6	2	2 11		6 13		2 3			0	0	-18 -23		d FG%	14-30	46.7%
23	Bruce Scott	way G		1-6	0-0	0-0	1	2	3		1 2		2 0		·   ·	0	1	-23	2	3PT%	14-30 3-7	46.7%
30	Trevoin Shaw			2-8	0-0	0-2	0	2	3		1 4		4 1			1	0	-26		SP1% FT%	3-7 9-14	42.9% 64.3%
2	Ja'Mere Bedu		22:19	1-4	0-0	1-2	2	4	6		2 3		0 2			0	0	-28		M FG%	23-59	39.0%
11	Anei Anei-Yor		20:48	6-11	0-2	0-0	1	2	3		2 12		2 3			0	0	-10		3PT%	4-10	40.0%
5	Chris Scaife		01:01	0-0	0-0	0-0	0	0	0		0 0		0 1	0		0	0	-3		FT%	9-18	50.0%
0	Brandon John	ison	20:53	5-9	4-6	3-3	0	2	2	2	2 1	7	0 1		0 0	0	1	-15		Dead	Ball Behr	ounds: 4.
3	TJ Mingo		02:08	0-0	0-0	0-0	0	0	0	0	0 0		0 1	(	0 1	0	0	-1				
Tean	1						2	0	2		0		2	2	-							
	-			23-59		9-18	13	23	36	18 1			11 1 nical		_	1 oac	3 :h 1 <sup>s</sup>	-32 19:09				
	ls uri - 91		Re	23-59 cord: 4-		9-18 FT		23 ebou		18 1 Fot	T	ech	nical	Fou	ls:C	·	ch 1 <sup>s</sup>			Shooti	ng By Pe	eriod
Aisso	-		Re	cord: 4-	3		Re			For	T	ech	nical	Fou	IS:C	oac	ch 1 <sup>s</sup>			Shootii	ng By Pe 15-39	eriod 38.5%
Aisso	uri - 91		Min 27:21	cord: 4-	3 3P	FT	Re	bou DR 2	nds	For	IIS FD T	ech	nical AS 1	Fou 70 \$	<b>Is</b> :C ST 2	oac Blo	cks				• •	
NO.	uri - 91 Name Ronnie DeGra Kobe Brown	F	Min 27:21 34:08	FG M-A 2-5 8-13	3 3P M-A 0-2 0-2	FT M-A 3-4 4-6	Re OR 6 8	bou DR 2 15	nds TOT 8 23	Fou PF	Ti IIS FD 4 3 2	P /	nical AS 1	Fou	<b>IS</b> :C <b>ST</b> 2 2	Coac Blo BS	cks BA 0 1	<sup>1</sup> 9:09 +/- 13 45		t FG%	15-39	38.5%
NO. 21 24 1	uri - 91 Name Ronnie DeGra Kobe Brown Amari Davis	F	Min 27:21 34:08 30:53	FG M-A 2-5 8-13 6-10	3 M-A 0-2 0-2 1-4	FT M-A 3-4 4-6 1-2	<b>Ве</b> ОВ 6 8	2 15 2	nds тот 8 23 3	Fot PF 1 1 2	Tr IIS T FD 7 4 3 2 0 1	P /	nical AS 1 1 6 4	Fou 2 2 1	<b>IS:</b> C <b>ST</b> 2 2 0	Юас ВІо ВS 0 1	cks BA 0 1 0	*9:09 +/- 13 45 29	1 <sup>s</sup>	I FG% 3PT% FT%	15-39 4-19 8-12 19-35	38.5% 21.1% 66.7% 54.3%
NO. 21 24 1 4	uri - 91 Name Ronnie DeGra Kobe Brown Amari Davis Javon Pickett	, G G	Min 27:21 34:08 30:53 24:34	FG M-A 2-5 8-13 6-10 5-10	3 M-A 0-2 0-2 1-4 2-3	FT M-A 3-4 4-6 1-2 0-2	Re OR 6 8 1	2 15 2 2	nds ToT 8 23 3 2	Foi PF 1 1 2 3	Tr 115 T FD T 4 3 2 0 1 1 1	P /	nical AS 1 1 6 4 1	Fou 2 2 1 0	<b>ST</b> 2 2 0 0	соас вв 0 1 1	cks BA 0 1 0	*9:09 +/- 13 45 29 23	1 <sup>s</sup>	d FG% 3PT% FT% d FG% 3PT%	15-39 4-19 8-12 19-35 4-10	38.5% 21.1% 66.7% 54.3% 40.0%
NO. 21 24 1 4 12	uri - 91 Name Ronnie DeGra Kobe Brown Amari Davis Javon Pickett DaJuan Gorde	F G G Dn G	Min 27:21 34:08 30:53 24:34 22:34	FG MA 2-5 8-13 6-10 5-10 5-14	3 M-A 0-2 0-2 1-4 2-3 4-9	FT M-A 3-4 4-6 1-2 0-2 3-4	Re OR 6 8 1 0 3	DR 2 15 2 2 2 2	nds ToT 8 23 3 2 5	Foi PF 1 1 2 3 1	T FD 4 3 2 0 1 1 1 1 1	P /	nical AS 1 6 4 1 1 1	Fou 2 2 1 0 0	<b>ST</b> 2 2 0 0 2	соас вs 0 1 1 1 0	cks BA 0 1 0 0 0	*9:09 +/- 13 45 29 23 13	1 <sup>8</sup> 2 <sup>n</sup>	FG% 3PT% FT% FG% 3PT% FT%	15-39 4-19 8-12 19-35 4-10 7-12	38.5% 21.1% 66.7% 54.3% 40.0% 58.3%
NO. 21 24 1 4 12 0	uri - 91 Name Ronnie DeGra Kobe Brown Amari Davis Javon Pickett DaJuan Gordk Anton Brooksi	F G G on G hire	Min 27:21 34:08 30:53 24:34 22:34 16:22	Cord: 4 FG M-A 2-5 8-13 6-10 5-10 5-14 1-4	3 M-A 0-2 0-2 1-4 2-3 4-9 0-3	FT M-A 3-4 4-6 1-2 0-2 3-4 1-2	Re OR 6 8 1 0 3 0	DR 2 15 2 2 2 0	nds TOT 8 23 3 2 5 0	Fot PF 1 1 2 3 1 4	Ti FD T 4 3 2 0 1 1 1 4 1 1 1	P /	nical AS 1 1 6 4 1 1 2	Fou 2 2 1 0 0 0	<b>ST</b> 2 2 0 2 2 2 2 2 2 2	оас вв 0 1 1 1 0 0	cks BA 0 1 0 0 0 0	+/- 13 45 29 23 13 15	1 <sup>8</sup> 2 <sup>n</sup>	* FG% 3PT% FT% d* FG% 3PT% FT% M FG%	15-39 4-19 8-12 19-35 4-10 7-12 34-74	38.5% 21.1% 66.7% 54.3% 40.0% 58.3%
NO. 21 24 1 4 12 0 5	uri - 91 Name Ronnie DeGra Kobe Brown Amari Davis Javon Pickett DaJuan Gorde Anton Brooksi Jarron Colema	F G G on G hire	Min 27:21 34:08 30:53 24:34 22:34 16:22 20:40	согd: 4- FG м-А 2-5 8-13 6-10 5-10 5-14 1-4 4-11	3 M-A 0-2 0-2 1-4 2-3 4-9 0-3 1-6	FT M-A 3-4 4-6 1-2 0-2 3-4 1-2 0-0	Re 0R 6 8 1 0 3 0 0	2 15 2 2 2 0	nds TOT 8 23 3 2 5 0 0	For PF 1 1 2 3 1 4 0	To FD 4 3 2 0 1 1 1 1 1 1 1 1 1	<b>P</b> 7 10 4 2 7 3 9	nical AS 1 1 6 4 1 1 2 3	Fou 22 21 00 00 33	<b>ST</b> 2 2 0 0 2 2 1	Blo BS 0 1 1 1 0 0 0	cks BA 0 1 0 0 0 0 0	+/- 13 45 29 23 13 15 -2	1 <sup>8</sup> 2 <sup>n</sup>	FG% 3PT% FT% 4 FG% 3PT% FT% M FG% 3PT%	15-39 4-19 8-12 19-35 4-10 7-12 34-74 8-29	38.5% 21.1% 66.7% 54.3% 40.0% 58.3% 45.9% 27.6%
NO. 21 24 1 4 12 0 5 11	uri - 91 Name Ronnie DeGra Kobe Brown Amari Davis Javon Pickett DaJuan Gord Anton Brooksi Jaron Colem: Yaya Keita	F G G on G hire	Min 27:21 34:08 30:53 24:34 22:34 16:22 20:40 14:52	FG M-A 2-5 8-13 6-10 5-10 5-14 1-4 4-11 0-1	3 M-A 0-2 0-2 1-4 2-3 4-9 0-3 1-6 0-0	FT M-A 3-4 4-6 1-2 0-2 3-4 1-2 0-0 1-2	Re OR 6 8 1 0 3 0 0 0 0	DR 2 15 2 2 2 0 0	nds ToT 8 23 3 2 5 0 0 1	For PF 1 1 2 3 1 4 0 5	Ti FD 7 4 2 3 2 0 1 1 1 4 1 1 1 1 2	P / 7 7 4 2 7 3 9 1	nical AS 1 1 6 4 1 1 2 3 0	Fou 22 21 10 00 00 31 1	ST 2 2 0 2 2 1 1	Blo BS 0 1 1 1 0 0 0 0	Cks BA 0 1 0 0 0 0 0 0 0 0 0	+/- 13 45 29 23 13 15 -2 9	1 <sup>8</sup> 2 <sup>n</sup>	* FG% 3PT% FT% 4 FG% 3PT% FT% M FG% 3PT% FT%	15-39 4-19 8-12 19-35 4-10 7-12 34-74 8-29 15-24	38.5% 21.1% 66.7% 54.3% 40.0% 58.3% 45.9% 27.6% 62.5%
NO. 21 24 1 4 12 0 5 11 13	uri - 91 Name Ronnie DeGra Kobe Brown Amari Davis Javon Pickett DaJuan Gord Anton Brooksi Jarron Colem: Jarron Colem: Yaya Keita Kaleb Brown	F G On G hire an	Min 27:21 34:08 30:53 24:34 16:22 20:40 14:52 04:21	FG M-A 2-5 8-13 6-10 5-10 5-14 1-4 4-11 0-1 1-1	3 M-A 0-2 0-2 1-4 2-3 4-9 0-3 1-6 0-0 0-0 0-0	FT M-A 3-4 4-6 1-2 0-2 3-4 1-2 0-0 1-2 0-0	Re 0R 6 8 1 0 3 0 0 0 0 0 0	DR 2 15 2 2 2 0 0 1 1	nds TOT 8 23 3 2 5 0 0 1 1	For PF 1 1 2 3 1 4 0 5 0	Ti FD 7 4 3 2 0 1 1 1 4 1 1 1 1 1 2 0	<b>P</b> 7 0 4 2 7 3 3 9 1 2	nical AS 1 1 6 4 1 1 2 3 0 0 0	Fou 22 21 10 00 33 11 00	ST 2 2 2 0 0 2 2 1 1 1 0	Вю вs 0 1 1 1 0 0 0 0 0	Cks BA 0 1 0 0 0 0 0 0 0 0 0 0	+/- 13 45 29 23 13 15 -2 9 7	1 <sup>8</sup> 2 <sup>n</sup>	* FG% 3PT% FT% 4 FG% 3PT% FT% M FG% 3PT% FT%	15-39 4-19 8-12 19-35 4-10 7-12 34-74 8-29 15-24	38.5% 21.1% 66.7% 54.3% 40.0% 58.3% 45.9% 27.6% 62.5%
Misso 21 24 1 24 12 0 5 11 13 2	uri - 91 Name Ronnie DeGra Kobe Brown Amari Davis Javon Pickett DaJuan Gord Anton Brooksi Jarron Colem: Yaya Keita Kaleb Brown Sean Durugor	F G On G hire an	Min 27:21 34:08 30:53 24:34 22:34 16:22 20:40 14:52	FG M-A 2-5 8-13 6-10 5-10 5-14 1-4 4-11 0-1	3 M-A 0-2 0-2 1-4 2-3 4-9 0-3 1-6 0-0	FT M-A 3-4 4-6 1-2 0-2 3-4 1-2 0-0 1-2	Re OR 6 8 1 0 3 0 0 0 0	DR 2 15 2 2 2 0 0 1 1 1	nds ToT 8 23 3 2 5 0 0 0 1 1 3	For PF 1 1 2 3 1 4 0 5	Tenno Final Antice Tenno Final A	P / 7 10 4 2 7 3 3 9 1 2 3 3	nical AS 1 1 6 4 1 1 2 3 0 0 0 0	Fou 22 21 10 00 33 11 00	ST 2 2 0 2 2 1 1	Blo BS 0 1 1 1 0 0 0 0	Cks BA 0 1 0 0 0 0 0 0 0 0 0	+/- 13 45 29 23 13 15 -2 9	1 <sup>8</sup> 2 <sup>n</sup>	* FG% 3PT% FT% 4 FG% 3PT% FT% M FG% 3PT% FT%	15-39 4-19 8-12 19-35 4-10 7-12 34-74 8-29 15-24	38.5% 21.1% 66.7% 54.3% 40.0% 58.3% 45.9% 27.6% 62.5%
Misso NO. 21 24 1 24 12 0 5 11 13 2 Tean	uri - 91 Name Ronnie DeGra Kobe Brown Amari Davis Javon Pickett DaJuan Gordk Anton Brooksi Jarron Colema Yaya Keita Kaleb Brown Sean Durugor	F G On G hire an	Min 27:21 34:08 30:53 24:34 16:22 20:40 14:52 04:21	FG M-A 2-5 8-13 6-10 5-10 5-14 1-4 4-11 0-1 1-1	3 M-A 0-2 0-2 1-4 2-3 4-9 0-3 1-6 0-0 0-0 0-0	FT M-A 3-4 4-6 1-2 0-2 3-4 1-2 0-0 1-2 0-0 1-2 0-0 2-2	Re OR 6 8 1 0 3 0 0 0 0 2	DR 2 15 2 2 2 0 0 1 1	nds TOT 8 23 3 2 5 0 0 1 1	For pF 1 1 1 2 3 1 4 0 5 0 1	To T	P / 7 7 4 2 7 3 3 9 1 2 2 3 0	nical AS 1 1 6 4 1 1 2 3 0 0 0 0	Fou 22 21 10 00 33 11 00 00 00 00	IS:C ST 2 2 0 0 2 2 1 1 1 0 0	Coac Blo BS 0 1 1 1 0 0 0 0 0 0 0 0	Cks BA 0 1 0 0 0 0 0 0 0 0 0 0	+/- 13 45 29 23 13 15 -2 9 7 8	1 <sup>8</sup> 2 <sup>n</sup>	* FG% 3PT% FT% 4 FG% 3PT% FT% M FG% 3PT% FT%	15-39 4-19 8-12 19-35 4-10 7-12 34-74 8-29 15-24	38.5% 21.1% 66.7% 54.3% 40.0% 58.3% 45.9% 27.6% 62.5%
Misso NO. 21 24 1 24 12 0 5 11 13 2 Tean	uri - 91 Name Ronnie DeGra Kobe Brown Amari Davis Javon Pickett DaJuan Gordk Anton Brooksi Jarron Colema Yaya Keita Kaleb Brown Sean Durugor	F G On G hire an	Min 27:21 34:08 30:53 24:34 16:22 20:40 14:52 04:21	FG M-A 2-5 8-13 6-10 5-10 5-14 1-4 4-11 0-1 1-1 2-5	3 M-A 0-2 0-2 1-4 2-3 4-9 0-3 1-6 0-0 0-0 0-0 0-0	FT M-A 3-4 4-6 1-2 0-2 3-4 1-2 0-0 1-2 0-0	Re OR 6 8 1 0 3 0 0 0 0 0 2 1	DR 2 15 2 2 2 0 0 1 1 1 2 2 2 2 0 0 1 1 2	nds TOT 8 23 3 2 5 0 0 1 1 3 3 3	For PF 1 1 2 3 1 4 0 5 0	To T	P / 7 7 4 2 7 3 3 9 1 2 2 3 0	nical AS 1 1 6 4 1 1 2 3 0 0 0 18	Fou 22 22 11 00 00 33 11 00 00 00 99	ST 2 2 2 0 0 2 2 1 1 1 0 0 0	ва вв 0 1 1 1 0 0 0 0 0 0 0 0 0 0 0 0 0	cks BA 0 1 0 0 0 0 0 0 0 0 0 0 1	+/- 13 45 29 23 13 15 -2 9 7	1 <sup>8</sup> 2 <sup>n</sup>	* FG% 3PT% FT% 4 FG% 3PT% FT% M FG% 3PT% FT%	15-39 4-19 8-12 19-35 4-10 7-12 34-74 8-29 15-24	38.5% 21.1% 66.7% 54.3% 40.0% 58.3% 45.9% 27.6% 62.5%
Misso NO. 21 24 1 4 12 0 5 11 13 2 Tean Tota	uri - 91 Name Ronnie DeGra Kobe Brown Amari Davis Javron Pickett DaJuan Gord Anton Brooks Jarron Colem. Yaya Keita Kaleb Brown Sean Durugor 1 Is	F G On G hire an don	Min 27:21 34:08 30:53 24:34 16:22 20:40 14:52 04:21 04:15 MI	Cord: 4- FG M-A 2-5 8-13 6-10 5-10 5-14 1-4 4-11 0-1 1-1 2-5 34-74	3 M-A 0-2 0-2 1-4 2-3 4-9 0-3 1-6 0-0 0-0 0-0 0-0 8-29	FT M-A 3-4 4-6 1-2 0-2 3-4 1-2 0-0 1-2 0-0 2-2 15-24	Re OR 6 8 1 0 3 0 0 0 0 2 1 21	DR 2 15 2 2 2 2 0 0 1 1 1 2 28	nds TOT 8 23 3 2 5 0 0 1 1 3 3 49	PF 1 1 2 3 1 4 0 5 0 1 1 8	Trend to the second sec	P / 7 7 4 2 7 3 9 1 2 3 0 1 1	AS 1 1 6 4 1 1 2 3 0 0 0 0 1 18 Tec	Fou 22 22 11 00 00 00 00 00 00 00 00 00 00 00 00	ST 2 2 2 0 0 2 2 1 1 0 0 0 1 1 0 0 0 2 2 1 1 1 0 0 0 1 1 0 0 0 1 1 1 1	Вю В В В В В В В В В В В В В	cks BA 0 1 0 0 0 0 0 0 0 0 0 0 0 0 0 1 5::N	+/- 13 45 29 23 13 15 -2 9 7 8 32	1 <sup>8</sup> 2 <sup>n</sup>	* FG% 3PT% FT% 4 FG% 3PT% FT% M FG% 3PT% FT%	15-39 4-19 8-12 19-35 4-10 7-12 34-74 8-29 15-24	38.5% 21.1% 66.7% 54.3% 40.0% 58.3% 45.9% 27.6% 62.5%
Misso NO. 21 24 1 4 12 0 5 11 13 2 Tean Tota	uri - 91 Name Ronnie DeGra Kobe Brown Amari Davis Javon Pickett DaJuan Gordk Anton Brooksi Jarron Colema Yaya Keita Kaleb Brown Sean Durugor	F G On G hire an don	Min 27:21 34:08 30:53 24:34 16:22 20:40 14:52 04:21 04:15 MI	Cord: 4- FG M-A 2-5 8-13 6-10 5-10 5-14 1-4 4-11 0-1 1-1 2-5 34-74	3 3P M-A 0-2 0-2 1-4 2-3 4-9 0-3 1-6 0-0 0-0 0-0 8-29 Poin	FT M-A 3-4 4-6 1-2 0-2 3-4 1-2 0-0 1-2 0-0 1-2 0-0 2-2	Re OR 6 8 1 0 3 0 0 0 0 2 1 21	DR 2 15 2 2 2 0 0 1 1 1 2 2 2 2 0 0 1 1 2	nds Tot 8 23 3 2 5 0 0 1 1 3 3 49 AC	For pF 1 1 1 2 3 1 4 0 5 0 1	Trend to the second sec	P / 7 7 4 2 7 3 9 1 2 3 0 1 1	nical AS 1 1 6 4 1 1 2 3 0 0 0 1 1 1 Experimentary Tec	Fou 2 2 2 1 0 0 0 3 1 0 0 0 9 hnic erio	ST 2 2 2 0 0 2 2 1 1 0 0 1 1 0 0 1 1 0 0 1 1 0 0 0 1 1 0 0 0 0 1 1 0 0 0 0 0 0 0 0 0 0 0 0 0	Blo BS 0 1 1 1 0 0 0 0 0 0 0 0 0 0 0 0 0 0 0	cks BA 0 1 0 0 0 0 0 0 0 0 0 0 0 0 0 0 0 0 0	+/- 13 45 29 23 13 15 -2 9 7 8 32	1 <sup>8</sup> 2 <sup>n</sup>	* FG% 3PT% FT% 4 FG% 3PT% FT% M FG% 3PT% FT%	15-39 4-19 8-12 19-35 4-10 7-12 34-74 8-29 15-24	38.5% 21.1% 66.7% 54.3% 40.0% 58.3% 45.9% 27.6% 62.5%
Misso NO. 21 24 1 24 1 12 0 5 11 13 2 Tean Tota Bigg	uri - 91 Name Ronnie DeGra Kobe Brown Amari Davis Javron Pickett DaJuan Gord Anton Brooks Jarron Colem. Yaya Keita Kaleb Brown Sean Durugor 1 Is	F G On G hire an don PQC 1 (1 <sup>st</sup> 12:11):	Min 27:21 34:08 30:53 24:34 16:22 20:40 14:52 04:21 04:15 MI	<b>FG</b> <b>MA</b> 2-5 8-13 6-10 5-10 5-10 5-10 5-10 1-4 4-11 0-1 1-1 2-5 34-74 <b>Z</b> <b>Z</b>	3 3P M-A 0-2 0-2 1-4 2-3 4-9 0-3 1-6 0-0 0-0 0-0 8-29 Poin	FT M-A 3-4 4-6 1-2 0-2 3-4 1-2 0-0 1-2 0-0 1-2 2-2 15-24 ts from overs	Re OR 6 8 1 0 3 0 0 0 0 2 1 21	DR 2 15 2 2 2 0 0 1 1 1 2 28 <b>PC</b>	nds ToT 8 23 3 2 5 0 0 1 1 3 3 49 0 0 1 1 3 3 2 5 0 0 1 1 3 3 2 5 0 0 0 1 1 1 3 3 2 5 0 0 0 1 1 1 1 1 1 1 1 1 1 1 1 1	For PF 1 1 2 3 1 4 0 5 0 1 1 1 8 18	Trend	P / 7 20 4 2 7 3 9 1 1 2 3 3 0 1 1 1 1 1 1 1	nical AS 1 1 6 4 1 1 2 3 0 0 0 1 1 1 Exercise by P 1st	Fou 2 2 2 1 0 0 0 3 3 1 0 0 0 0 0 0 0 0 0 0 0 0 0	IIS:C ST 2 2 0 0 2 2 1 1 1 0 0 2 2 1 1 1 0 0 0 1 1 0 0 0 1 1 0 0 0 2 2 1 1 1 0 0 0 2 2 1 1 1 1	Blo BS 0 1 1 1 0 0 0 0 0 0 0 0 0 0 0 0 0 0 0	cks BA 0 1 0 0 0 0 0 0 0 0 0 0 0 0 0 0 0 0 0	+/- 13 45 29 23 13 15 -2 9 7 8 32	1 <sup>8</sup> 2 <sup>n</sup>	* FG% 3PT% FT% 4 FG% 3PT% FT% M FG% 3PT% FT%	15-39 4-19 8-12 19-35 4-10 7-12 34-74 8-29 15-24	38.5% 21.1% 66.7% 54.3% 40.0% 58.3% 45.9% 27.6% 62.5%
NO. 21 24 1 4 12 0 5 11 13 2 Tean Tota Bigg Best	uri - 91 Name Romie DeGra Kobe Brown Amari Davis Javon Pickett DaJuan Gord Anton Brooksi Jaron Colem Yaya Keita Kateb Brown Sean Durugor 1 Is est lead	F G G on G hire an don 1 (1 <sup>st</sup> 12:11) : 8(2 <sup>nd</sup> 14:37)	Min 27:21 34:08 24:34 22:34 16:22 20:40 14:52 04:21 04:15 MIZ 32 (2 <sup>nd</sup>	<b>FG</b> <b>MA</b> 2-5 8-13 6-10 5-10 5-10 5-10 5-10 1-4 4-11 0-1 1-1 2-5 34-74 <b>Z</b> <b>Z</b>	3 3P M-A 0-2 0-2 1-4 2-3 4-9 0-3 1-6 0-0 0-0 0-0 0-0 0-0 8-29 Poin Turn Pain	FT M-A 3-4 4-6 1-2 0-2 3-4 1-2 0-0 1-2 0-0 1-2 2-2 15-24 ts from overs	Re OR 6 8 1 0 3 0 0 0 2 1 21 n	DR 2 15 2 2 2 0 0 1 1 1 2 28 <b>PC</b> 3	nds ToT 8 23 3 2 5 0 0 1 1 3 3 49 0 0 1 1 3 49 0 0 0 1 1 3 3 49 0 0 0 0 0 0 0 0 0 0 0 0 0	For PF 1 1 2 3 1 4 0 5 0 1 1 18 18	Trend to the second sec	P / 7 20 4 2 7 3 9 1 1 2 3 3 0 1 1 1 1 1 1 1	nical AS 1 1 6 4 1 1 2 3 0 0 0 1 1 1 Experimentary Tec	Fou 2 2 2 1 0 0 0 3 1 0 0 0 9 hnic erio	IIS:C ST 2 2 0 0 2 2 1 1 1 0 0 2 2 1 1 1 0 0 0 1 1 0 0 0 1 1 0 0 0 2 2 1 1 1 0 0 0 2 2 1 1 1 1	Blo BS 0 1 1 1 0 0 0 0 0 0 0 0 0 0 0 0 0 0 0	cks BA 0 1 0 0 0 0 0 0 0 0 0 0 0 0 0 0 0 0 0	+/- 13 45 29 23 13 15 -2 9 7 8 32	1 <sup>8</sup> 2 <sup>n</sup>	* FG% 3PT% FT% 4 FG% 3PT% FT% M FG% 3PT% FT%	15-39 4-19 8-12 19-35 4-10 7-12 34-74 8-29 15-24	38.5% 21.1% 66.7% 54.3% 40.0% 58.3% 45.9% 27.6% 62.5%
Misso NO. 21 24 1 4 12 0 5 11 13 2 Tean Tota Bigg Best Lead	uri - 91 Name Romie DeGra Kobe Brown Amari Davis Javon Pickett Daluan Gordt Anton Brooksi Jarron Colem. Yaya Keita Kabeb Brown Sean Durugor I sest Lead Scoring Run	F G G n G hire an don 1 (1 <sup>st</sup> 12:11) : 8(2 <sup>nd</sup> 14:37)	Min           27:21           34:08           24:34           22:34           16:22           20:40           14:52           04:15           04:15           32 (2 <sup>nd</sup> )           14(1 <sup>st</sup> )	<b>FG</b> <b>MA</b> 2-5 8-13 6-10 5-10 5-10 5-10 5-10 1-4 4-11 0-1 1-1 2-5 34-74 <b>Z</b> <b>Z</b>	3 3P M-A 0-2 0-2 1-4 2-3 4-9 0-3 1-6 0-0 0-0 0-0 0-0 8-29 Poin Turn Paint Seco	FT M-A 3-4 4-6 1-2 0-2 3-4 1-2 0-0 1-2 0-0 1-2 2-2 15-24 ts from overs t	Re OR 6 8 1 0 0 0 0 2 1 21 anc	DR 2 15 2 2 2 0 0 1 1 1 2 28 <b>PC</b> 3	nds ToT 8 23 3 2 5 0 0 1 1 3 3 49 0 6 2 2	Fou PF 1 1 2 3 1 4 0 5 0 1 1 1 18 18	Trend	P / 7 10 4 2 7 3 3 3 1 1 2 3 3 3 1 1 2 3 3 3 1 1 2 3 3 1 1 1 1 1 1 1 1 1 1 1 1 1 1 1 1 1 1	nical AS 1 1 6 4 1 1 2 3 0 0 0 1 1 1 Exercise by P 1st	Fou 2 2 2 1 0 0 0 3 3 1 0 0 0 0 0 0 0 0 0 0 0 0 0	Is:C ST 2 2 2 0 0 2 2 1 1 0 0 2 2 1 1 0 0 0 2 2 1 1 0 0 0 2 2 1 1 0 0 0 0	Blo BS 0 1 1 1 0 0 0 0 0 0 0 0 0 0 0 0 0 0 0	cks BA 0 1 0 0 0 0 0 0 0 0 0 0 0 0 0 0 0 0 0	+/- 13 45 29 23 13 15 -2 9 7 8 32	1 <sup>8</sup> 2 <sup>n</sup>	* FG% 3PT% FT% 4 FG% 3PT% FT% M FG% 3PT% FT%	15-39 4-19 8-12 19-35 4-10 7-12 34-74 8-29 15-24	38.5% 21.1% 66.7% 54.3% 40.0% 58.3% 45.9% 27.6%

Kobe Brown was dominant in the Missouri men's basketball team's win against Paul Quinn College Monday night inside Mizzou Arena as the Tigers won 91-59. Brown recorded 20 points and 23 rebounds, becoming the first Tiger to do so since Curtis Berry did so in 1980. Brown's 23 rebounds are the seventh most in school history, and the most since Dec. 15, 1966.

#### ► GAME 6 VS. WICHITA STATE

NC	ад						w	al Bask <b>ichita</b> 26/21 N 2021-2	St.	at M Aren	Miss a, Colu	our umbia	ri								Game Du	me: 8:00 P iration: 1:5
Vichit	a St 61		Re	cord: 5-	1											01	ficials	: Terry	Ogles	by, Mike I	Nance, Ani	hony Jorda
				FG	3P	FT	Re	boun	ds	Fou	uls .					Blo	cks			Shooti	ng By P	eriod
NO.	Name		Min	M-A	M-A	M-A	OR	DR 1	от	PF	FD	TP	AS	то	ST	BS	BA	+/-	1 <sup>st</sup>	FG%	9-24	37.5%
24	Morris Udeze	F	22:57	6-8	0-0	3-8	2	3	5	3	5	15	0	3	0	1	0	10		3PT%	3-10	30.0%
32	Joe Pleasant	F	17:36	1-3	1-2	1-2	0	0	0	2	1	4	1	0	0	1	0	-3		FT%	5-8	62.5%
0	Dexter Dennis	s G	27:17	1-2	1-2	0-0	0	2	2	1	0	3	0	3	0	1	0	2	2 <sup>nd</sup>	<sup>i</sup> FG%	14-25	56.0%
1	Tyson Etienne	e G	35:29	7-17	3-9	1-2	0	5	5	2	3	18	1	0	2	1	0	11		3PT%	3-7	42.9%
3	Craig Porter J	r. G	25:42	0-4	0-1	0-1	1	6	7	2	1	0	4	2	0	2	1	0		FT%	4-12	33.3%
4	Ricky Council	IV	25:29	2-2	1-1	1-3	0	7	7	1	3	6	1	4	0	0	0	-1	GN	IFG%	23-49	46.9%
5	Clarence "Mor	nzy" Jackson	13:26	0-2	0-1	1-2	1	3	4	1	1	1	0	2	2	0	0	8		3PT%	6-17	35.3%
11	Kenny Pohto		15:43	4-6	0-1	2-2	3	4	7	1	1	10	1	2	0	0	1	2		FT%	9-20	45.0%
22	Qua Grant		14:18	2-5	0-0	0-0	2	0	2	0	0	4	0	2	2	0	1	6	_	Dead	Ball Reb	ounds: 6,
2	Chaunce Jenk	kins	02:03	0-0	0-0	0-0	0	0	0	0	0	0	0	0	0	0	0	-5				
Team	1						0	2	2			0		0								
_				23-49	6-17	9-20	9	32		14	15	61	8	18	6	6	3	6				
						9-20	9	32	11	14		•••				÷	÷	17:55				
	s uri - 55		Re	23-49 cord: 3-3		9-20		boun		Fou	Te	chr	nical	Fou	ls:C	÷	2 <sup>nd</sup>	17:55		Shooti	ng By Pi	eriod
Aisso			Re Min	cord: 3-	3		Re		is I	Fou	Te	chr		Fou		oach	2 <sup>nd</sup>		1 <sup>st</sup>	Shooti FG%	ng By Po 10-31	
Aisson	uri - 55	F		cord: 3-	3 3P	FT	Re	boun DR T	is ot	Fou PF	Te IIS FD	chr	nical	Fou	ls:C	oach Blo	cks	17:55	1 <sup>st</sup>			32.3%
NO.	uri - 55 Name		Min	FG M-A	3 3P M-A	FT M-A	Re	boun DR T 5	IS DT 8	Fou PF	Te IIS FD 5	chr	nical AS	Fou	Is:C	Blo BS	cks	17:55 +/-	1 <sup>st</sup>	FG%	10-31	32.3% 0.0%
Misson NO. 24 32	uri - 55 Name Kobe Brown		Min 34:37	Cord: 3-3 FG M-A 3-14	3 3P M-A 0-1	FT M-A 2-4	Re or	boun DR T 5 2	<b>is</b> рт 8 3	Fou PF 1 2 4	Te Ils FD 5 0	chr rP 8	AS 3	Fou TO 4	Is:C ST 4	Blo BS 0	cks BA 4	+/- -3	Ĺ	FG% 3PT%	10-31 0-5	32.3% 0.0% 60%
NO. 24 32 1	uri - 55 Name Kobe Brown Jordan Wilmor	re F	Min 34:37 13:04	Cord: 3- FG M-A 3-14 1-3	3 3P M-A 0-1 0-0	FT M-A 2-4 0-0	Re OR 3	boun DR T 5 2 0	<b>is</b> от 8 3	Fou PF 1 2 4 1	Te IIS 1 FD 1 5 0 1 1	chr rP 8 2	AS 3 0	Fou TO 4	1s:C ST 4 0	Blo BS 0 1	cks BA 4	+/- -3 -6	Ĺ	FG% 3PT% FT%	10-31 0-5 3-5	32.3% 0.0% 60% 37.1%
NO. 24 32 1 4	uri - 55 Name Kobe Brown Jordan Wilmor Amari Davis	re F G G	Min 34:37 13:04 28:43	Cord: 3- FG M-A 3-14 1-3 7-13	3 3P M-A 0-1 0-0 1-2	FT M-A 2-4 0-0 2-2	Re OR 3 1	boun DR T 5 2 0 5	<b>1s</b> ot 1 8 3 1 7	Fou PF 1 2 4 1 0	Te 115 1 5 0 1 1 5	chr 7P 8 2 17	AS 3 0 0	Fou TO 4 1	st 4 0	Blo BS 0 1 0	2 <sup>nd</sup> BA 4 0 0	+/- -3 -6 -9	Ĺ	FG% 3PT% FT% <sup>1</sup> FG%	10-31 0-5 3-5 13-35	eriod 32.3% 0.0% 60% 37.1% 15.4% 50%
NO. 24 32 1 4 12	uri - 55 Name Kobe Brown Jordan Wilmor Amari Davis Javon Pickett	re F G G on G	Min 34:37 13:04 28:43 34:41	Cord: 3-3 FG M-A 3-14 1-3 7-13 3-11	3 3P M-A 0-1 0-0 1-2 0-4	FT M-A 2-4 0-0 2-2 1-3	Re OR 3 1 2	boun DR T 5 2 0 5 1	<b>is</b> рт і 8 3 1 7 3	Fou 2 4 1 2	Te 115 1 5 0 1 1 5 0 0 1 1 1	chr 8 2 17 7	AS 3 0 1	Fou TO 4 1 0	st 5 4 0 1	Blo BS 0 1 0 0	cks BA 4 0 1	+/- -3 -6 -9 -3	2 <sup>nc</sup>	FG% 3PT% FT% FG% 3PT%	10-31 0-5 3-5 13-35 2-13	32.3% 0.0% 60% 37.1% 15.4%
NO. 24 32 1 4 12 5	uri - 55 Name Kobe Brown Jordan Wilmor Amari Davis Javon Pickett DaJuan Gordo	re F G G on G an	Min 34:37 13:04 28:43 34:41 25:23	Cord: 3-3 FG M-A 3-14 1-3 7-13 3-11 2-5	3 3P M-A 0-1 0-0 1-2 0-4 0-2	FT M-A 2-4 0-0 2-2 1-3 0-0	Re or 3 1 2 2	boun DR T 5 2 0 5 1 3	<b>1s</b> ot 1 8 3 1 7 3 4	Fou 2 4 1 2 2 2 2	Te IIS 1 FD 1 5 0 1 1 1 5 0 1 1 1 5 0 1 1 1 1 1 1 1 1 1 1 1 1 1	chr 8 2 17 7 4	AS 3 0 0 1 0	Fou TO 4 1 1 0 3	4 0 1 0	Blo BS 0 1 0 0 0	Cks BA 4 0 0 1 0	+/- -3 -6 -9 -3 -10	2 <sup>nc</sup>	FG% 3PT% FT% FG% 3PT% FT%	10-31 0-5 3-5 13-35 2-13 4-8	32.3% 0.0% 60% 37.1% 15.4% 50%
NO. 24 32 1 4 12 5 21	uri - 55 Name Kobe Brown Jordan Wilmon Amari Davis Javon Pickett DaJuan Gordo Jarron Colema	re F G G on G an	Min 34:37 13:04 28:43 34:41 25:23 32:42	cord: 3- FG M-A 3-14 1-3 7-13 3-11 2-5 4-10	3 3P M-A 0-1 0-0 1-2 0-4 0-2 1-5	FT M-A 2-4 0-0 2-2 1-3 0-0 1-2	Re OR 3 1 2 2 1	boun DR T 5 2 0 5 1 3 4	<b>1s</b> ot 1 8 3 1 7 3 4	Fou PF 1 2 4 1 2 2 2 3	Te FD 7 5 0 1 1 1 5 0 0 1 1 1 1 1 1 1 1 1 1 1 1	rP 8 2 17 7 4 10	AS 3 0 1 0 4	Fou TO 4 1 0 3 3	st 4 0 1 2	Blo BS 0 1 0 0 0 1	cks BA 4 0 1 0 1 0	+/- -3 -6 -9 -3 -10 1	2 <sup>nc</sup>	FG% 3PT% FT% FG% 3PT% FT% FT%	10-31 0-5 3-5 13-35 2-13 4-8 23-66	32.3% 0.0% 60% 37.1% 15.4% 50% 34.8%
NO. 24 32 1 4 12 5 21 11	uri - 55 Name Kobe Brown Jordan Wilmor Amari Davis Javon Pickett DaJuan Gordc Jarron Colema Ronnie DeGra Yaya Keita	re F G G on G an	Min 34:37 13:04 28:43 34:41 25:23 32:42 29:35	<b>FG</b> <b>M-A</b> 3-14 1-3 7-13 3-11 2-5 4-10 3-10	3 3P M-A 0-1 0-0 1-2 0-4 0-2 1-5 0-4	FT M-A 2-4 0-0 2-2 1-3 0-0 1-2 0-0	Re or 3 1 2 2 1 2	boun DR T 5 2 0 5 1 3 4 0	<b>is</b> рт i 8 3 1 7 3 4 6	Fou PF 1 2 4 1 2 2 2 3	Te FD 5 0 1 5 0 1 1 1 1 1 1 1 1 1	chr rP 8 2 17 7 4 10 6	AS 3 0 1 0 4 1	Fou TO 4 1 1 0 3 3 0	<b>ST</b> 4 0 1 0 2 1	Blo BS 0 1 0 0 0 1 0 0 1 0	<b>cks</b> <b>BA</b> 4 0 1 0 1 0 1 0	+/- -3 -6 -9 -3 -10 1 -2	2 <sup>nc</sup>	FG% 3PT% FT% <sup>1</sup> FG% 3PT% FG% 3PT% FT%	10-31 0-5 3-5 13-35 2-13 4-8 23-66 2-18 7-13	32.3% 0.0% 60% 37.1% 15.4% 50% 34.8% 11.1% 53.8%
NO. 24 32 1 4 12 5 21	uri - 55 Name Kobe Brown Jordan Wilmor Amari Davis Javon Pickett DaJuan Gordd Jarron Colema Ronnie DeGra Yaya Keita	re F G G on G an	Min 34:37 13:04 28:43 34:41 25:23 32:42 29:35	<b>FG</b> <b>M-A</b> 3-14 1-3 7-13 3-11 2-5 4-10 3-10	3 3P M-A 0-1 0-0 1-2 0-4 0-2 1-5 0-4	FT M-A 2-4 0-0 2-2 1-3 0-0 1-2 0-0 1-2	Re or 3 1 2 2 1 2 0	boun DR T 5 2 0 5 1 3 4 0 1	ds por 8 3 1 7 7 3 4 6 0 3 3	Fou PF 1 2 4 1 2 2 2 3	Te FD 5 0 1 1 5 0 1 1 1 1 1 1 1 1 1	chr 7 8 2 17 7 4 10 6 1	AS 3 0 1 0 4 1	Fou TO 4 1 1 0 3 3 0 0	<b>ST</b> 4 0 1 0 2 1	Blo BS 0 1 0 0 0 1 0 0 1 0	<b>cks</b> <b>BA</b> 4 0 1 0 1 0 1 0	+/- -3 -6 -9 -3 -10 1 -2	2 <sup>nc</sup>	FG% 3PT% FT% <sup>1</sup> FG% 3PT% FG% 3PT% FT%	10-31 0-5 3-5 13-35 2-13 4-8 23-66 2-18 7-13	32.3% 0.0% 60% 37.1% 15.4% 50% 34.8% 11.1% 53.8%
NO. 24 32 1 4 12 5 21 11 Team	uri - 55 Name Kobe Brown Jordan Wilmor Amari Davis Javon Pickett DaJuan Gordd Jarron Colema Ronnie DeGra Yaya Keita	re F G G on G an	Min 34:37 13:04 28:43 34:41 25:23 32:42 29:35	Cord: 3-3 FG M-A 3-14 1-3 7-13 3-11 2-5 4-10 3-10 0-0	3 M-A 0-1 0-0 1-2 0-4 0-2 1-5 0-4 0-0 0-0	FT M-A 2-4 0-0 2-2 1-3 0-0 1-2 0-0 1-2	Re OR 3 1 2 2 1 2 0 2	boun DR T 5 2 0 5 1 3 4 0 1	ds por 8 3 1 7 7 3 4 6 0 3 3	Fou 2 4 1 2 2 3 1	Te FD 5 0 1 1 5 0 1 1 1 1 1 1 1 1 1	chr 7P 8 2 17 7 4 10 6 1 0	AS 3 0 0 1 0 4 1 0 4 9	Fou TO 4 1 1 0 3 0 0 0 12	ST 4 0 1 0 2 1 0 8	Blo BS 0 1 0 0 0 1 0 1 0 1 3	2 <sup>nd</sup> cks BA 4 0 1 0 1 0 0 6	+/- -3 -6 -9 -3 -10 1 -2 2	2 <sup>nc</sup>	FG% 3PT% FT% <sup>1</sup> FG% 3PT% FG% 3PT% FT%	10-31 0-5 3-5 13-35 2-13 4-8 23-66 2-18 7-13	32.3% 0.0% 60% 37.1% 15.4% 50% 34.8% 11.1% 53.8%
NO. 24 32 1 4 12 5 21 11 Team	uri - 55 Name Kobe Brown Jordan Wilmor Amari Davis Javon Pickett DaJuan Gordd Jarron Colema Ronnie DeGra Yaya Keita	re F G G on G an	Min 34:37 13:04 28:43 34:41 25:23 32:42 29:35	Cord: 3- FG M-A 3-14 1-3 7-13 3-11 2-5 4-10 3-10 0-0 23-66	3 <b>3P</b> M-A 0-1 0-0 1-2 0-4 0-2 1-5 0-4 0-0 2-18	FT M-A 2-4 0-0 2-2 1-3 0-0 1-2 0-0 1-2 7-13	Re OR 3 1 2 2 1 2 0 2	boun DR T 5 2 0 5 1 3 4 0 1 21 3	ds or 8 3 1 7 3 4 6 6 0 3 3 5	Fou PF 2 4 1 0 2 3 1 15	Te FD 1 5 0 1 1 5 0 0 1 1 1 1 1 1 1 1 3 5	chr 7 8 2 17 7 4 10 6 1 0 55	AS 3 0 1 0 4 1 0 9 To	Fou TO 4 1 1 0 3 3 0 0 0 12 echn	ST 4 0 1 0 2 1 0 8 ical	Blo BS 0 1 0 0 1 0 0 1 0 1 3 Fou	cks BA 4 0 1 0 1 0 0 1 0 0 1 8 ::N	+/- -3 -6 -9 -3 -10 1 -2 2 -6	2 <sup>nc</sup>	FG% 3PT% FT% <sup>1</sup> FG% 3PT% FG% 3PT% FT%	10-31 0-5 3-5 13-35 2-13 4-8 23-66 2-18 7-13	32.3% 0.0% 60% 37.1% 15.4% 50% 34.8% 11.1% 53.8%
Misson 24 32 1 4 12 5 21 11 Team Total	uri - 55 Name Kobe Brown Jordan Wilmon Amari Davis Javon Pickett DaJuan Gordd Jarron Colema Ronnie DeGra Yaya Keita	re F G G on G an ay III	Min 34:37 13:04 28:43 34:41 25:23 32:42 29:35 01:15 MIZ	Cord: 3- FG M-A 3-14 1-3 7-13 3-11 2-5 4-10 3-10 0-0 23-66	3 3P M-A 0-1 0-0 1-2 0-4 0-2 1-5 0-4 0-0 2-18 Points	FT M-A 2-4 0-0 2-2 1-3 0-0 1-2 0-0 1-2 7-13 from	Re OR 3 1 2 2 1 2 0 2	boun DR T 5 2 0 5 1 3 4 0 1 21 3 WSL	ds   pot   8 3 1 7 3 4 6 6 0 0 3 8 5 1 1 7 7 3 4 4 6 0 0 1 8 5	Fou PF 1 2 4 1 0 2 3 1 1 5 1	Te FD 1 5 0 1 1 5 0 0 1 1 1 1 1 1 1 1 3 5	chr 7 8 2 17 7 4 10 6 1 0 55	AS 3 0 1 0 4 1 0 9 To by F	Fou TO 4 1 1 0 3 0 0 0 0 12 echn Perio	ST 4 0 1 0 2 1 0 8 ical d Sc	Blo BS 0 1 0 0 1 0 0 1 0 1 0 1 5 0 0 1 0 7 5 0 0 1 0 7 5 7 5 7 6 7 7 7 7 7 7 7 7 7 7 7 7 7 7	cks BA 4 0 1 0 1 0 0 1 0 0 0 8 5::N	+/- -3 -6 -9 -3 -10 1 -2 2 -6	2 <sup>nc</sup>	FG% 3PT% FT% <sup>1</sup> FG% 3PT% FG% 3PT% FT%	10-31 0-5 3-5 13-35 2-13 4-8 23-66 2-18 7-13	32.3% 0.0% 60% 37.1% 15.4% 50% 34.8% 11.1% 53.8%
NO. 24 32 1 4 12 5 21 11 Team Total	uri - 55 Name Kobe Brown Jordan Wilmon Javon Pickett DaJuan Gordo Javon Pickett DaJuan Gordo Javon Pickett DaJuan Gordo Javon Pickett Name Seriest Iead	re F G G On G an ay III 13 (2 <sup>nd</sup> 3:14)	Min 34:37 13:04 28:43 34:41 25:23 32:42 29:35 01:15 MIZ	Cord: 3-1 FG M-A 3-14 1-3 7-13 3-11 2-5 4-10 3-10 0-0 23-66 23-66	3 <b>3P</b> M-A 0-1 0-0 1-2 0-4 0-2 1-5 0-4 0-0 2-18	FT M-A 2-4 0-0 2-2 1-3 0-0 1-2 0-0 1-2 7-13 from	Re OR 3 1 2 2 1 2 0 2	boun DR T 5 2 0 5 1 3 4 0 1 21 3	ds or 8 3 1 7 3 4 6 6 0 3 3 5	Fou PF 1 2 4 1 2 2 3 1 15 1 1 1 1	Te FD 1 5 0 1 1 1 1 1 1 1 1 1 1 1 1 1	chr rP 8 2 17 7 4 10 6 1 0 55 iod	nical AS 3 0 0 1 0 4 1 0 4 1 0 9 9 To by F	Fou TO 4 1 1 0 3 0 0 0 12 Perio t 2r	s:C ST 4 0 1 0 2 1 0 2 1 0 8 ical d Sc nd	Blo BS 0 1 0 0 1 0 0 1 0 1 0 1 3 Fou	cks BA 4 0 1 0 1 0 0 1 0 0 0 8 5::N	+/- -3 -6 -9 -3 -10 1 -2 2 -6	2 <sup>nc</sup>	FG% 3PT% FT% <sup>1</sup> FG% 3PT% FG% 3PT% FT%	10-31 0-5 3-5 13-35 2-13 4-8 23-66 2-18 7-13	32.3% 0.0% 60% 37.1% 15.4% 50% 34.8% 11.1% 53.8%
Misson 24 32 1 4 12 5 21 11 Team <b>Total</b> Bigge	uri - 55 Name Kobe Brown Jordan Wilmon Javon Pickett DaJuan Gordo Javon Pickett DaJuan Gordo Javon Pickett DaJuan Gordo Javon Pickett Name Seriest Iead	re F G G on G an ay III WSU	Min 34:37 13:04 28:43 34:41 25:23 32:42 29:35 01:15 MIZ 0 (1 <sup>st</sup> 20	Cord: 3-3 FG M-A 3-14 1-3 7-13 3-11 2-5 4-10 3-10 0-0 23-66 23-66 1 1000	3 3P M-A 0-1 0-1 0-2 1-2 0-4 0-2 1-5 0-4 0-0 2-18 Points Turnov	FT M-A 2-4 0-0 2-2 1-3 0-0 1-2 0-0 1-2 7-13 7-13 from vers	Re OR 3 1 1 2 1 2 1 2 1 2 14	boun DR T 5 2 0 5 1 3 4 0 1 21 3 WSL 10 30	is         is           pt         is           8         3           1         7           3         4           65         0           35         1           15         1           11         11	Fou PF 2 4 1 0 2 3 1 15 1 6	Te FD 1 5 0 1 1 5 0 0 1 1 1 1 1 1 1 1 3 5	chr rP 8 2 17 7 4 10 6 1 0 55 iod	AS 3 0 1 0 4 1 0 9 To by F	Fou TO 4 1 1 0 3 0 0 0 12 Perio t 2r	s:C ST 4 0 1 0 2 1 0 2 1 0 8 ical d Sc nd	Blo BS 0 1 0 0 1 0 0 1 0 1 0 1 5 0 0 1 0 7 5 0 0 1 0 7 5 7 5 7 6 7 7 7 7 7 7 7 7 7 7 7 7 7 7	cks BA 4 0 1 0 1 0 0 1 0 0 0 8 5::N	+/- -3 -6 -9 -3 -10 1 -2 2 -6	2 <sup>nc</sup>	FG% 3PT% FT% <sup>1</sup> FG% 3PT% FG% 3PT% FT%	10-31 0-5 3-5 13-35 2-13 4-8 23-66 2-18 7-13	32.3% 0.0% 60% 37.1% 15.4% 50% 34.8% 11.1% 53.8%
NO. 24 32 1 4 12 5 21 11 Team Total Biggo Best Lead	uri - 55 Name Kobe Brown Jordan Wilmor Amari Davis Javon Pickett DaJuan Gordc Jaron Colema Ronnie DeGra Yaya Keita Ss ss Scoring Run	re F G G on G an ay III <u>WSU</u> 13 (2 <sup>nd</sup> 3:14) 8(2 <sup>nd</sup> 10:57)	Min 34:37 13:04 28:43 34:41 25:23 32:42 29:35 01:15 MIZ 0 (1 <sup>st</sup> 20	Cord: 3-3 FG M-A 3-14 1-3 7-13 3-11 2-5 4-10 3-10 0-0 23-66 23-66	3 3P M-A 0-1 0-0 1-2 0-4 0-2 1-5 0-4 0-2 1-5 0-4 0-2 1-5 0-4 0-2 1-5 0-4 0-2 1-5 0-4 0-0 0-2 1-5 0-4 0-2 1-5 0-4 0-2 1-5 0-4 0-4 0-2 1-5 0-4 0-4 0-2 1-5 0-4 0-4 0-4 0-4 0-4 0-4 0-4 0-4	FT M-A 2-4 0-0 2-2 1-3 0-0 1-2 0-0 1-2 7-13 7-13 from vers	Re OR 3 1 1 2 1 2 0 2 14 Ance	boun DR T 5 2 0 5 1 3 4 0 1 21 3 4 0 1 21 3 4 0 1 3 4 0 1 3 4 0 1 3 4 0 1 3 4 0 1 3 4 0 1 3 4 0 1 3 4 0 1 3 4 0 1 3 4 0 1 3 4 0 1 3 1 1 1 1 1 1 1 1 1 1 1 1 1	Js         I           0         3           3         4           6         0           3         85           MII         36	Fou PF 2 4 1 0 2 3 1 15 1 6 6 6	Te FD 1 5 0 1 1 1 1 1 1 1 1 1 1 1 1 1	chr 8 2 17 7 4 10 6 1 0 55 iod	nical AS 3 0 0 1 0 4 1 0 4 1 0 9 9 To by F	Fou           4           1           0           3           0           0           12           eechn           Perioo           1           3           3           0           0           12           33           34           35           36           37           38           39           30           12           33           30           31           32           33           33           34           35           36           37           38           39           30           31           32           33           34           35           36           37           38           39           310           310           310           310           310	ST 4 0 1 0 2 1 0 2 1 0 8 8 ical d So nd 5	Blo BS 0 1 0 0 1 0 0 1 0 1 0 1 3 Fou	cks BA 4 0 1 0 1 0 0 1 0 0 0 8 5::N	+/- -3 -6 -9 -3 -10 1 -2 2 -6	2 <sup>nc</sup>	FG% 3PT% FT% <sup>1</sup> FG% 3PT% FG% 3PT% FT%	10-31 0-5 3-5 13-35 2-13 4-8 23-66 2-18 7-13	32.3% 0.0% 60% 37.1% 15.4% 50% 34.8% 11.1%

Despite a team-high 17 points by Amari Davis, the Missouri men's basketball team couldn't overcome a slow start falling to Wichita State, Friday evening at home, 61-55. Wichita State (4-1) took the early lead, and despite multiple attempts, Mizzou was never able to overtake the Shocker's efforts. Down 12 with a minute and a half left, Mizzou went on an 8-2 run to end the game, but the clock ran out on any last-minute comeback attempt.

#### ► GAME 8 VS. LIBERTY

				FG	3P	FT	D	h a .	a da	<b>E</b> .	al a		-			DI	alea					
								bou DR	TOT	Fo	FD	ΤР	AS	то	ST	Blo	CKS RA	+/-			ng By Pe	
	Name	_	Min	M-A	M-A	M-A 1-2		<del>Б</del>		2				~				10		FG%	3-21	14.39
21 24	Ronnie DeGray III	F	34:55	2-8	1-3	3-4	2	5	7	2	3	6	1	2	1	0	1	-19		3PT%	0-7 8-9	0.09
	Kobe Brown		36:35	5-11	1-5		3		10		5	14	2	5	3		0	-18		FT%		88.99
1	Amari Davis	G	31:28	4-11	0-3	5-5	1	0	1	2	2	13	1	1	0	0	0	-11	-	FG%	11-28	39.39
4	Javon Pickett	G	23:58	0-4	0-2	0-0	1	2	3	2	1	0	0	2	0	0	0	-9		3PT%	3-12	25.09
12	DaJuan Gordon	G	21:41	0-5	0-1	2-2	1	1	2	2	2	2	1	1	1	0	0	-17		FT%	6-8	759
5	Jarron Coleman		20:09	2-7	1-5	0-0	0	1	1	4	0	5	0	4	1	0	0	-11	GM	FG%	14-49	28.69
32	Jordan Wilmore		04:03	1-1	0-0	0-0	0	0	0	1	0	2	0	1	0	0	0	-3		3PT%	3-19	15.89
0	Anton Brookshire		05:13	0-0	0-0	0-0	0	1	1	0	0	0	0	1	0	0	0	-9		FT%	14-17	82.49
11	Yaya Keita		04:27	0-0	0-0	1-2	1	2	3	2	1	1	0	0	0	0	0	-2		Dead	Ball Rebo	ounds:2,
2	Sean Durugordon		09:14	0-2	0-0	2-2	3	0	3	0	1	2	1	1	0	0	1	-5				
13	Kaleb Brown		08:17	0-0	0-0	0-0	0	0	0	1	0	0	0	1	2	0	0	-1				
Tean	n						2	3	5			0		0								
Tota	ls			14-49	3-19	14-17	14	22	36	17	15	45	6	19	8	1	2	-21				
													Te	echn	ical	Fou	ls::N	ONE				
ibert	ty - 66		Re	cord: 4	-3																	
				FG	3P	FT	Re	bou	inds	Fo	uls	ΤР	AS	то	ст	Blo	ocks			Shooti	ng By Pe	eriod
NO.	Name		Min	M-A	M-A	M-A	OR	DR	тот	PF	FD	IP	AS	10	51	BS	BA	+/-	1 <sup>st</sup>	FG%	13-28	46.49
20	Keegan McDowell	F	33:01	4-9	2-5	2-3	1	5	6	2	3	12	2	1	0	0	0	19		3PT%	6-14	42.99
22	Kyle Rode	F	19:00	1-2	0-1	0-0	0	3	3	3	0	2	2	1	1	0	0	8		FT%	3-7	42.99
33	Shiloh Robinson	F	37:18	6-10	2-3	1-3	2	1	3	3	3	15	1	2	1	0	0	24	2nd	FG%	11-22	50.09
2	Darius McGhee	G	35:19	7-18	5-13	1-2	0	0	0	1	2	20	4	5	5	0	0	24	-	3PT%	5-13	38.5%
23	Joseph Venzant	G	21:07	0-1	0-1	1-2	3	4	7	3	1	1	0	0	0	0	0	17		FT%	4-7	57.19
1	Brody Peebles		13:38	2-2	2-2	0-0	0	0	0	0	1	6	1	2	0	1	0	8	GM	FG%	24-50	48.09
32	Blake Preston		11:25	3-3	0-0	1-1	0	5	5	1	2	7	1	0	1	1	0	4		3PT%	11-27	40.7%
13	D.I Moore		07:30	1-2	0-0	0-0	0	1	1	1	0	2	0	0	1	0	1	0		FT%	7-14	50.09
3	Isiah Warfield		14:16	0-1	0-1	0-1	0	0	0	1	3	0	2	0	1	0	0	0	<u> </u>	Dood	Ball Rebo	undo: A
	Micaiah Abii		04:21	0-1	0-0	1-2	0	0	0	0	1	1	0	0	0	0	0	-2		Deau	ball Hebu	unus.4,
11	Jonathan Jackson		01:09	0-1	0-1	0-0	0	1	1	0	0	0	0	0	0	0	0	1				
0	Drake Dobbs		00:58	0-0	0-0	0-0	0	0	0	0	1	0	0	0	0	0	0	1				
4	Stephen Burggraf		00:58	0-0	0-0	0-0	0	0	0	0	0	0	0	0	0	0	0	1				
Tean			00.00	00	00	00	1	2	3	Ŭ		0	Ŭ	1	Ŭ	, v		1 ·				
Tota				24-50	11-27	7-14	7	22	29	15	17	66	13	12	10	2	1	21				
				2100			Ľ		20	10		00	-					ONE				
	MIZ	-	LIB											senni	icai	i ou	10					
Diaa					Points			MIZ		3	Per	iod	by P	erio	d Sc	orin	g					
	est lead 0 (1st 20:00	· /	- (	- /	Turnov	ers		6	18				1st	2nd	ł	тот	1					
	Scoring Run 5(2 <sup>nd</sup> 19:3		13(1 <sup>st</sup> 4		Paint		-	16	26	5	м	z	14	31	Τ	45	I					
	I Changes	0			Secono Fast Bi		nce	13	8	-							4					
	with Lead 00:00	0	39:44		Fast Bi Bench	eaks		2	16	_	LI	в	35	31		66						

Liberty (4-3), who owns the second-longest home winning streak in the country, won 66-45 after a slow start by Mizzou. The Tigers were led by Kobe Brown who recorded his third double-double of the season and second-straight with 14 points and 10 rebounds. Amari Davis joined Brown in double-digits with 13, for his fifth-consecutive game.

## ► GAME 9 VS. EASTERN ILLINOIS

aste	11 111 44	ne	cora: 24	•																	
			FG	3P	FT	Ret	oound	s F	oul	S TR	- A	S T	0	sт	Blo	cks	+/-			ng By Pe	riod
NO.	Name	Min	M-A	M-A	M-A	OR	DR TO	T P	FF	D	1		<u> </u>		BS	BA	<b>T</b> /-	1 <sup>st</sup>	FG%	9-27	33.3%
20	Sammy Friday IV F	13:51	1-4	0-0	0-0	1	2 3	2	2	1 2	. (	0	2	0	0	0	-11		3PT%	3-13	23.1%
55	Rodolfo Rufino Bolis F	18:51	3-6	0-2	2-5	2	1 3	0	) 5	5 8		1 3	2	1	0	0	-17		FT%	0-0	0%
з	Kejuan Clements G	22:59	3-7	0-3	0-1	0	3 3	2	2 2				1	0	0	1	-7	2 <sup>nd</sup>	FG%	9-23	39.1%
13	Henry Abraham G	35:35	2-6	1-3		0	2 2						3	1	0	1	-23		3PT%	1-4	25.0%
40	Kashawn Charles G	16:33	2-8	1-4	~ ~	0	2 2						D	1	1	1	-13		FT%	4-9	44.4%
5	Paul Bizimana	21:58	0-3	0-2	0-0	1	1 2							2	0	0	-12	GM	FG%	18-50	36.0%
34	Jermaine Hamlin	25:20	5-9	0-0	0-1	1	0 1	C					3	0	1	0	-16		3PT%	4-17	23.5%
32	Dan Luers	17:16	2-5	2-3		0	2 2	3						2	0	1	-11		FT%	4-9	44.4%
21	Chris Robinson	10:17	0-1	0-0		0	1 1	1					2	0	0	0	-13		Dead	Ball Rebo	unds: 2, 2
4	CJ Lane	09:28	0-0	0-0		0	0 0							0	0	0	-7				
12	Micah Schnyders	04:38	0-0	0-0		0	0 0	- 1 -				-	1	0	0	0	-7				
10	Elijah Wood	03:14	0-1	0-0	••	0	0 0		) (		(	-	D	0	0	0	-3				
Tear	1					2	0 2			0		1	2								
Tota	s		18-50	4-17	4-9	7	14 21	1	11	4 44	1	11 1	9	7	2	4	-28				
												Tec	hni	ical	Foul	s::N	ONE				
lisso	uri - 72	Re	cord: 5-	4																	
			FG	3P	FT	R	eboun	ds	Fou	uls _	TP .	AS	то	ST	Blo	cks			Shootin	ng By Pe	riod
NO.	Name	Min	M-A	M-A	M-A	OF	DR 1		PF	FD		-	-	5	BS	BA	+/-	1 <sup>st</sup>	FG%	11-28	39.3%
21	Ronnie DeGray III F	26:36	2-7	0-2	2-2	4	1	5	2	1	6	3	3	3	0	1	28		3PT%	2-13	15.4%
24	Kobe Brown F	30:42	4-7	0-2	3-4	2	9	11	3	3 1	11	2	2	5	1	0	17		FT%	8-11	72.7%
1	Amari Davis G	30:55	6-11	0-2	3-3	3	3	6	2	2	15	0	1	1	1	0	21	2 <sup>nd</sup>	FG%	18-29	62.1%
4	Javon Pickett G	26:55	5-10	0-4	0-0	0	2	2	1	1 1	0	5	1	0	0	1	21		3PT%	0-6	0.0%
12	DaJuan Gordon G	22:47	7-12	0-3	0-0	2	3	5	2	0 1	14	0	1	2	1	0	20		FT%	4-4	100%
0	Anton Brookshire	24:21	3-5	2-4	0-0	0	2	2	0		8	3	3	0	0	0	18	GM	FG%	29-57	50.9%
2	Sean Durugordon	08:18	0-2	0-1	2-2	0	0	0	0		2	0	1	0	0	0	-1		3PT%	2-19	10.5%
23	Trevon Brazile	14:19	1-2	0-1	2-4	0	2	2	1		4	0	0	1	1	0	2		FT%	12-15	80.0%
32	Jordan Wilmore	05:13	1-1	0-0	0-0	1	1	2	2		2	0	1	1	0	0	4		Dead	Ball Rebo	unds: 1, 0
13	Kaleb Brown	06:40	0-0	0-0	0-0	0	0	0	1	~	0	1	0	0	0	0	7				
11	Yaya Keita	03:14	0-0	0-0	0-0	1	1	2	0	-	0	0	0	0	0	0	3				
Tear	1					1	4	5			0		1								
Tota	s		29-57	2-19	12-15	14	28	42	14	11 7	72	14	14	13	4	2	28				
												Teo	hni	ical	Foul	s::N	ONE				
	EIU	MIZ	- C			_															
Bigg	est lead 2 (1 <sup>st</sup> 10:34) 2	8 (2 <sup>nd</sup> (		Points Turnov			<b>EIU</b> 11	26		Perie		by Pe									
	2 (1 10.01) 2	11(1 <sup>st</sup> 3		Paint	verS		24	26			1	1st	2nd	d	TOT						
	Changes 2	11(1-3	-7	Paint Secon	d Cha	nce		18		EIU		21	23	3	44						
	s Tied 2			Fast B		n ice	0	18	_		+	_				-					
	with Lead 01:59	33:5		Bench			18	16	_	MIZ	:   :	32	40		72						
mile	With Load 01.39	00.0	-	Dericii			10	10	_												

The University of Missouri men's basketball team dominated both ends of the floor in its 72-44 win against Eastern Illinois, Tuesday night at Mizzou Arena. Kobe Brown led the effort with his third consecutive double-double, in addition to a career-high five steals. As a team, the Tigers shot a seasonhigh 51 percent from the field, including 50 points in the paint.

	SAME 1	1 vs. u																				
NC	744					c	121	Utek Utek uz:-a	at i	Aller Arm	iou , Cel	t Title								ierreit D	Owner PA	nen 3200 F Hallens II: Kanan U,T
Anto -	70		De la	eores 7-	4																	
				FG	3P	FT		bour		Fo		TP	AS	то	ST	Blo		+/-		Shooti	ng By P	
	Name		Min	M-A	M-A	M-A	OR	DR 1	TOT	봔	FD		~~			BS	BA		1 <sup>st</sup>	FG%	12-29	41.4%
	Riley Battin	F		2-7	1-5	2-2	1	0	1	5	1	7	0	3	1	0	0	-5	L	ЗРТ%	6-13	46.2%
2	Both Gach	G	30:10	3-9	2-5	7-8	0	5	5	3	5	15	4	1	0	1	1	-4	1	FT%	3-5	60%
10	Marco Anthon		30:45	6-13	0-2	4-6	3	5	8	0	6	16	2	1	1	0	2	-11	2 <sup>nc</sup>	FG%	12-28	42.9%
20	Lazar Stefano			0-3	0-1	2-2	1	1	2	4	2	2	1	2	0	0	0	-6	Ľ	ЗРТ%	4-12	33.3%
25	<b>Rollie Worster</b>	G	29:07	3-8	1-2	0-0	0	4	4	3	1	7	1	2	0	1	1	-12	1	FT%	14-16	87.5%
0	Lahat Thioune		13:57	2-3	0-0	0-1	1	4	5	2	2	4	0	2	0	0	0	1	GM	FG%	24-57	42.15
1	David Jenkins	Jr.	25:33	6-10	4-7	2.2	0	0	0	1	1	18	1	1	0	0	1	-3		3PT%	10-25	40.05
55	Gabe Madsen		15:40	2-3	2-3	0-0	Ō	Ő	0	2	ò	6	1	0	Ō	Ō	0	-1		FT%	17-21	81.0%
5	Jaxon Brench	lev	07:36	0-1	0-0	0-0	0	1	1	3	ō	0	0	0	1	0	0	1	_		Ball Pade	
Tear				• /			3	4	7	Ť	Ť	ŏ	Ť	Ō				· ·				
Tota			-																			
				24-57	10-25	17.21	9	24	33	23	18	75	10	12	3	2	5	-8				
	10			24-57	10-25	17-21	9	24	33	23	18	75	10	12	3	2	5	-8				
						17-21	9	24	33	23	18	75				2						
	ni - 63			eorei: 4	5							75				Foul	lec:N		_	<b>6</b> h#	8- 8	-de-d
	<b>-</b>			FG	SP	FT	Re	boun	ids	Fo	uls	75 TP				Blo	ie::N				ng By Pi	
NO.	Name		Min	FG M-A	3P M-A	FT M-A	Re	boun DR 1	Ids TOT	Fo	uls FD	TP	AS	то	ST	Blo	icks BA	+/-	196	FG%	14-38	36.8%
NO. 23	Name Trevon Brazile	ə F	Min 16:30	FG M-A 0-1	<b>ЗР</b> м-а 0-1	FT M-A 0-0	Re or 0	boun DR 1 3	ids rot 3	For PF	uls FD 0	<b>ТР</b> 0	AS 1	то 0	ST 0	Blo BS 2	CKS BA 0	+/- 1	186	FG% 3PT%	14-38 2-16	36.8% 12.5%
NO. 23 24	Name Trevon Brazile Kobe Brown	F	Min 16:30 24:36	FG M-A 0-1 8-11	3P M-A 0-1 0-1	FT M-A 0-0 11-13	Re on 0 4	boun DR 1 3 2	ids rot 3 6	For PF 2 3	FD 9	TP 0 27	AS 1	0 3	<b>ST</b> 0	Blo BS 2 1	BA 0 0	+/- 1 10	Ľ	FG% 3PT% FT%	14-38 2-16 2-6	36.8% 12.5% 33.3%
NO. 23 24 0	Name Trevon Brazile Kobe Brown Anton Brooksi	F hire G	Min 16:30 24:36 09:20	FG M-A 0-1 8-11 0-3	3P M-A 0-1 0-3	FT M-A 0-0 11-13 0-0	Re or 0 4 0	boun DR 1 3 2 1	ids rot 3 6 1	For PF 2 3 2	UIS FD 0 9 0	TP 0 27 0	AS 1 1 0	<b>TO</b> 0 3 0	<b>ST</b> 0 1	Blo 85 2 1 0	ecks BA 0 0	+/- 1 10 -1	Ľ	FG% 3PT% FT% FG%	14-38 2-16 2-6 15-28	36.89 12.59 33.39 53.69
NO. 23 24 0 4	Name Trevon Brazile Kobe Brown Anton Brooksi Javon Pickett	F hire G G	Min 16:30 24:36 09:20 31:28	FG M-A 0-1 8-11 0-3 5-9	3P N-A 0-1 0-3 0-3	FT M-A 0-0 11-13 0-0 2-2	Re or 0 4 0 0	boun 3 2 1 2	ds rot 3 6 1 2	For PF 2 3 2 5	UIS FD 0 9 0 2	TP 0 27 0 12	AS 1 1 3	TO 0 3 0 3	<b>ST</b> 0 1 1 0	Blo BS 2 1 0 0	BA 0 0 0 0	+/- 1 10 -1 4	Ľ	FG% 3PT% FT% FG% 3PT%	14-38 2-16 2-6 15-28 2-5	36.89 12.59 33.39 53.69 40.09
NO. 23 24 0 4 12	Name Trevon Brazile Kobe Brown Anton Brooksi Javon Pickett DaJuan Gorde	hire G G on G	Min 16:30 24:36 09:20 31:28 18:59	FG M-A 0-1 8-11 0-3 5-9 1-5	3P M-A 0-1 0-1 0-3 0-1 0-2	FT M-A 0-0 11-13 0-0 2-2 3-4	Re on 4 0 0 0	boun 3 2 1 2 5	ds rot 3 6 1 2 5	For PF 2 3 2 5 1	UIS FD 0 9 0 2 3	TP 0 27 0 12 5	AS 1 1 3 0	TO 0 3 0 3 0	<b>ST</b> 0 1 1 0	Bio 85 2 1 0 0 0	BA 0 0 0 0 1	+/- 1 10 -1 4 4	Ľ	FG% 3PT% FT% FG%	14-38 2-16 2-6 15-28	36.89 12.59 33.39 53.69 40.09
NO. 23 24 0 4 12 5	Name Trevon Brazile Kobe Brown Anton Brooksi Javon Pickett DaJuan Gorde Jarron Colema	F hire G G on G an	Min 16:30 24:36 09:20 31:28 18:59 26:50	<b>FG</b> <b>M-A</b> 0-1 8-11 0-3 5-9 1-5 3-10	3P M-A 0-1 0-1 0-3 0-1 0-2 2-6	FT M-A 0-0 11-13 0-0 2-2 3-4 0-2	Re or 0 4 0 0 0 0 0	boun 3 2 1 2 5 5	ds rot 3 6 1 2 5 5	For PF 2 3 2 5 1 0	<b>FD</b> 0 9 0 2 3 1	TP 0 27 0 12 5 8	AS 1 1 3 0 1	TO 0 3 0 3 0 0	<b>ST</b> 0 1 1 0 1 0	Bio 88 2 1 0 0 0 0	Cks BA 0 0 0 0 1 0	+/- 1 10 -1 4 4 6	2 <sup>nc</sup>	FG% 3PT% FT% FG% 3PT% FT%	14-38 2-16 2-6 15-28 2-5 19-23 29-66	36.8% 12.5% 33.3% 53.6% 40.0% 82.6% 43.9%
NO. 23 24 0 4 12 5 21	Name Trevon Brazile Kobe Brown Anton Brooksi Javon Pickett DaJuan Gordk Jarron Colema Ronnie DeGra	F hire G G on G an	Min 16:30 24:36 09:20 31:28 18:59 26:50 31:19	FG M-A 0-1 8-11 0-3 5-9 1-5 3-10 3-7	3P M-A 0-1 0-1 0-3 0-1 0-2 2-6 1-2	FT M-A 0-0 11-13 0-0 2-2 3-4 0-2 3-6	Re or 0 4 0 0 0 0 3	boun 3 2 1 2 5 4	ds rot 3 6 1 2 5 5 7	For PF 2 3 2 5 1 0 1	UIS FD 0 9 0 2 3 1 5	112 5 10	AS 1 1 0 3 0 1 0	TO 0 3 0 3 0 0 0	<b>ST</b> 0 1 1 0 1 0	Blo 85 2 1 0 0 0 0 2	Cks BA 0 0 0 0 1 0 0	+/- 1 10 -1 4 4 6 10	2 <sup>nc</sup>	FG% 3PT% FT% FG% 3PT% FG% 3PT%	14-38 2-16 2-6 15-28 2-5 19-23 29-66 4-21	36.81 12.51 33.31 53.61 40.01 82.61 43.91 19.07
NO. 23 24 0 4 12 5 21 1	1-8 Name Trevon Brazile Kobe Brown Anton Brooksi Javon Pickett DaJuan Gordt Jarron Colema Ronnie DeGra Amari Davis	hire G G on G an ay III	Min 16:30 24:36 09:20 31:28 18:59 26:50 31:19 30:01	<b>FG</b> <b>M-A</b> 0-1 8-11 0-3 5-9 1-5 3-10 3-7 7-13	3P M-A 0-1 0-1 0-3 0-1 0-2 2-6 1-2 1-5	FT M-A 0-0 11-13 0-0 2-2 3-4 0-2 3-6 2-2	Re 0R 0 4 0 0 0 0 3 2	boun 3 2 1 2 5 5 4 3	ds rot 3 6 1 2 5 5 7 5	For PF 2 3 2 5 1 0 1 2	uls FD 0 9 0 2 3 1 5 2	TP 0 27 0 12 5 8 10 17	AS 1 1 0 3 0 1 0 0	TO 0 3 0 3 0 0 0 0 0	ST 0 1 1 0 0 0 0	Bio 85 2 1 0 0 0 2 0 2 0	Cks BA 0 0 0 0 1 0 0 0 0 0	+/- 1 10 -1 4 4 6 10 9	2 <sup>nc</sup>	FG% 3PT% FT% FG% 3PT% FG% 3PT% FT%	14-38 2-16 2-6 15-28 2-5 19-23 29-66 4-21 21-29	36.89 12.59 33.39 53.69 40.09 82.69 43.99 19.09 72.49
NO. 23 24 0 4 12 5 21 1 2	Name Trevon Brazile Kobe Brown Anton Brooksi Javon Pickett DaJuan Gorde Jarron Colema Ronnie DeGra Amari Davis Sean Durugon	hire G G on G an ay III	Min 16:30 24:36 09:20 31:28 18:59 26:50 31:19 30:01 03:22	FG M-A 0-1 8-11 0-3 5-9 1-5 3-10 3-7 7-13 1-3	3P M-A 0-1 0-3 0-1 0-2 2-6 1-2 1-5 0-0	FT M-A 0-0 11-13 0-0 2-2 3-4 0-2 3-6 2-2 3-6 2-2 0-0	Re 0R 0 4 0 0 0 0 0 3 2 1	boun 3 2 1 2 5 5 4 3 0	ror 3 6 1 2 5 5 7 5 1	For PF 2 3 2 5 1 0 1 2 0	<b>FD</b> 0 9 0 2 3 1 5 2 0	TP 0 27 0 12 5 8 10 17 2	<b>AS</b> 1 1 0 3 0 1 0 0 0 0 0	TO 0 3 0 3 0 0 0 0 0 0	ST 0 1 1 0 1 0	Bio 85 2 1 0 0 0 2 0 0 0	BA 0 0 0 0 0 0 0 0 0 0 0 0 0 0 0 0 0 0 0	+/- 1 10 -1 4 6 10 9 2	2 <sup>nc</sup>	FG% 3PT% FT% FG% 3PT% FG% 3PT% FT%	14-38 2-16 2-6 15-28 2-5 19-23 29-66 4-21	36.89 12.59 33.39 53.69 40.09 82.69 43.99 19.09 72.49
NO. 23 24 0 4 12 5 21 1 2 11	Name Trevon Brazile Kobe Brown Anton Brooksi Javon Pickett DaJuan Gorde Jarron Colem Ronnie DeGra Amari Davis Sean Durugor Yaya Keita	hire G G on G an ay III	Min 16:30 24:36 09:20 31:28 18:59 26:50 31:19 30:01	<b>FG</b> <b>M-A</b> 0-1 8-11 0-3 5-9 1-5 3-10 3-7 7-13	3P M-A 0-1 0-1 0-3 0-1 0-2 2-6 1-2 1-5	FT M-A 0-0 11-13 0-0 2-2 3-4 0-2 3-6 2-2	Re 0R 0 4 0 0 0 0 3 2	boun 3 2 1 2 5 4 3 0 0	ds rot 3 6 1 2 5 5 7 5	For PF 2 3 2 5 1 0 1 2	uls FD 0 9 0 2 3 1 5 2	TP 0 27 0 12 5 8 10 17 2 2	AS 1 1 0 3 0 1 0 0	TO 0 3 0 0 0 0 0 0 0 0 0	ST 0 1 1 0 0 0 0	Bio 85 2 1 0 0 0 2 0 2 0	Cks BA 0 0 0 0 1 0 0 0 0 0	+/- 1 10 -1 4 4 6 10 9	2 <sup>nc</sup>	FG% 3PT% FT% FG% 3PT% FG% 3PT% FT%	14-38 2-16 2-6 15-28 2-5 19-23 29-66 4-21 21-29	36.8% 12.5% 33.3% 53.6% 40.0% 82.6% 43.9% 19.0% 72.4%
NO. 23 24 0 4 12 5 21 1 2 1	Name Trevon Brazile Kobe Brown Anton Brooksi Javon Pickett DaJuan Gorde Jarron Colem Ronnie DeGra Amari Davis Sean Durugor Yaya Keita	hire G G on G an ay III	Min 16:30 24:36 09:20 31:28 18:59 26:50 31:19 30:01 03:22	FG M-A 0-1 8-11 0-3 5-9 1-5 3-10 3-7 7-13 1-3	3P M-A 0-1 0-3 0-1 0-2 2-6 1-2 1-5 0-0	FT M-A 0-0 11-13 0-0 2-2 3-4 0-2 3-6 2-2 3-6 2-2 0-0	Re 0R 0 4 0 0 0 0 0 3 2 1	boun 3 2 1 2 5 5 4 3 0	ror 3 6 1 2 5 5 7 5 1	For PF 2 3 2 5 1 0 1 2 0	<b>FD</b> 0 9 0 2 3 1 5 2 0	TP 0 27 0 12 5 8 10 17 2	<b>AS</b> 1 1 0 3 0 1 0 0 0 0 0	TO 0 3 0 3 0 0 0 0 0 0	ST 0 1 1 0 0 0 0	Bio 85 2 1 0 0 0 2 0 0 0	BA 0 0 0 0 0 0 0 0 0 0 0 0 0 0 0 0 0 0 0	+/- 1 10 -1 4 6 10 9 2	2 <sup>nc</sup>	FG% 3PT% FT% FG% 3PT% FG% 3PT% FT%	14-38 2-16 2-6 15-28 2-5 19-23 29-66 4-21 21-29	36.8% 12.5% 33.3% 53.6% 40.0% 82.6% 43.9% 19.0% 72.4%
NO. 23 24 0 4 12 5 21 1 2	Name Trevon Brazile Kobe Brown Anton Brooksi Javon Pickett DaJuan Gorde Jarron Colerni Ronnie DeGrs Amari Davis Sean Durugor Yaya Kelta n	hire G G on G an ay III	Min 16:30 24:36 09:20 31:28 18:59 26:50 31:19 30:01 03:22	FG M-A 0-1 8-11 0-3 5-9 1-5 3-10 3-7 7-13 1-3 1-3 1-4	3P M-A 0-1 0-3 0-1 0-2 2-6 1-2 1-5 0-0 0-0 0-0	FT M-A 0-0 11-13 0-0 2-2 3-4 0-2 3-6 2-2 3-6 2-2 0-0	Re or 4 0 0 0 0 0 0 3 2 1 5 1	boun 3 2 1 2 5 5 4 3 0 0 0	ds ror 3 6 1 2 5 5 7 5 1 5 1 5 1	For PF 2 3 2 5 1 0 1 2 0	<b>FD</b> 0 9 0 2 3 1 5 2 0 1	TP 0 27 0 12 5 8 10 17 2 2	<b>AS</b> 1 1 0 3 0 1 0 0 0 0 0	TO 0 3 0 0 0 0 0 0 0 0 0	ST 0 1 1 0 0 0 0	Bio 85 2 1 0 0 0 2 0 0 0	BA 0 0 0 0 0 0 0 0 0 0 0 0 0 0 0 0 0 0 0	+/- 1 10 -1 4 6 10 9 2	2 <sup>nc</sup>	FG% 3PT% FT% FG% 3PT% FG% 3PT% FT%	14-38 2-16 2-6 15-28 2-5 19-23 29-66 4-21 21-29	36.8% 12.5% 33.3% 53.6% 40.0% 82.6% 43.9% 19.0% 72.4%
NO. 23 24 0 4 12 5 21 1 2 11 Tean	Name Trevon Brazile Kobe Brown Anton Brooksi Javon Pickett DaJuan Gorde Jarron Colerni Ronnie DeGrs Amari Davis Sean Durugor Yaya Kelta n	hire G G on G an ay III	Min 16:30 24:36 09:20 31:28 18:59 26:50 31:19 30:01 03:22	FG M-A 0-1 8-11 0-3 5-9 1-5 3-10 3-7 7-13 1-3 1-3 1-4	3P M-A 0-1 0-3 0-1 0-2 2-6 1-2 1-5 0-0 0-0 0-0	FT M-A 0-0 11-13 0-0 2-2 3-4 0-2 3-6 2-2 0-0 0-0	Re or 4 0 0 0 0 0 0 3 2 1 5 1	boun 3 2 1 2 5 5 4 3 0 0 0	ds ror 3 6 1 2 5 5 7 5 1 5 1 5 1	For PF 2 3 2 5 1 0 1 2 0 2 2 5 1 0 1 2 0 2	<b>FD</b> 0 9 0 2 3 1 5 2 0 1	TP 0 27 0 12 5 8 10 17 2 2 0	AS 1 1 0 3 0 1 0 0 0 0 0 0 6	TO 0 3 0 0 0 0 0 0 0 0 0 0 0 0 0	ST 0 1 1 0 0 0 1 1 5	Bio 85 2 1 0 0 0 2 0 0 0 0 0 0 0 0	ecks BA 0 0 0 0 0 0 0 0 0 0 0 1 2	+/- 1 10 -1 4 4 6 10 9 2 -5 8	2 <sup>nc</sup>	FG% 3PT% FT% FG% 3PT% FG% 3PT% FT%	14-38 2-16 2-6 15-28 2-5 19-23 29-66 4-21 21-29	36.8% 12.5% 33.3% 53.6% 40.0% 82.6% 43.9% 19.0% 72.4%
NO. 23 24 0 4 12 5 21 1 2 11 Tean	Name Trevon Brazile Kobe Brown Anton Brooksi Javon Pickett DaJuan Gorde Jarron Colerni Ronnie DeGrs Amari Davis Sean Durugor Yaya Kelta n	Fine G G on G an ay III don	Min 16:30 24:36 09:20 31:28 18:59 26:50 31:19 30:01 03:22 07:35	<b>FG</b> <b>M-A</b> 0-1 8-11 0-3 5-9 1-5 3-10 3-7 7-13 1-3 1-4 29-66	3P M-A 0-1 0-3 0-1 0-2 2-6 1-2 1-5 0-0 0-0 0-0	FT M-A 0-0 11-13 0-0 2-2 3-4 0-2 3-6 2-2 0-0 0-0	Re or 4 0 0 0 0 0 0 3 2 1 5 1	boun 3 2 1 2 5 5 4 3 0 0 0	ds ror 3 6 1 2 5 5 7 5 1 5 1 5 1	For PF 2 3 2 5 1 0 1 2 0 2 2 5 1 0 1 2 0 2	<b>FD</b> 0 9 0 2 3 1 5 2 0 1	TP 0 27 0 12 5 8 10 17 2 2 0	AS 1 1 0 3 0 1 0 0 0 0 0 0 6	TO 0 3 0 0 0 0 0 0 0 0 0 0 0 0 0	ST 0 1 1 0 0 0 1 1 5	Blo BS 2 1 0 0 0 0 0 0 0 0 0 0 0 0 0	ecks BA 0 0 0 0 0 0 0 0 0 0 0 1 2	+/- 1 10 -1 4 4 6 10 9 2 -5 8	2 <sup>nc</sup>	FG% 3PT% FT% FG% 3PT% FG% 3PT% FT%	14-38 2-16 2-6 15-28 2-5 19-23 29-66 4-21 21-29	36.8% 12.5% 33.3% 53.6% 40.0% 82.6% 43.9% 19.0% 72.4%
NO. 23 24 0 4 12 5 21 1 2 11 Tean Tota	II - EX Name Trevon Brazile Kobe Brown Anton Brooks Javon Pickett DaJuan Gorde Jaron Colem Romie DeGra Amari Davis Seen Durugon Yaya Keita n Ie	F hire G G on G an ay III don UTAH	Min 16:30 24:36 09:20 31:28 18:59 26:50 31:19 30:01 03:22 07:35	<b>FG</b> <b>M-A</b> 0-1 8-11 0-3 5-9 1-5 3-10 3-7 7-13 1-3 1-4 29-66	3P M-A 0-1 0-3 0-1 0-2 2-6 1-2 1-5 0-0 0-0 0-0	FT M-A 0-0 11-13 0-0 2-2 3-4 0-2 3-6 2-2 0-0 0-0 21-29	Re or 0 4 0 0 0 0 0 0 0 0 1 5 1 16	boun 3 2 1 2 5 5 4 3 0 0 0	ror 3 6 1 2 5 5 7 5 1 5 1 41	For PF 2 3 2 5 1 0 1 2 0 2 18	<b>FD</b> 0 9 0 2 3 1 5 2 0 1 23	TP 0 27 0 12 5 8 10 17 2 0 83	AS 1 1 0 0 0 0 0 0 0 6 F	TO 0 3 0 0 0 0 0 0 0 0 0 0 0 0 0 0 0 0 0	ST 0 1 1 0 0 0 1 1 1 5	Blo 85 2 1 0 0 0 0 2 0 0 0 0 0 5 <b>Fou</b>	BA 0 0 0 0 0 0 0 0 0 0 0 1 0 0 0 0 1 2 1 8 3 1	+/- 1 10 -1 4 4 6 10 9 2 -5 8	2 <sup>nc</sup>	FG% 3PT% FT% FG% 3PT% FG% 3PT% FT%	14-38 2-16 2-6 15-28 2-5 19-23 29-66 4-21 21-29	36.8% 12.5% 33.3% 53.6% 40.0% 82.6% 43.9% 19.0% 72.4%
NO. 23 24 0 4 12 5 21 1 2 11 Tean Tota	Al - FB Name Trevon Brazili Xobe Brown Anton Brooksi Javon Pickett Daluan Gord Daluan Gord Daluan Cord Daluan Cord Namari Davis Sean Durugon Yaya Kelta In Is eet Ised	hire G G on G an ay III don <b>UTAH</b>	Min 16:30 24:36 09:20 31:28 18:59 26:50 31:19 30:01 03:22 07:35 MIE 8 (2 <sup>rd</sup>	<b>FG</b> <b>M-A</b> 0-1 8-11 0-3 5-9 1-5 3-10 3-7 7-13 1-3 1-3 1-4 <b>29-66</b>	<b>3P</b> <b>M-A</b> 0-1 0-3 0-1 0-2 2-6 1-2 1-5 0-0 0-0 0-0 4-21	FT MA 0-0 11-13 0-0 2-2 3-4 0-2 3-6 2-2 0-0 0-0 21-29 21-29	Re or 0 4 0 0 0 0 3 2 1 5 1 16	boun 3 2 1 2 5 4 3 0 0 0 25 	Indis TOT 3 6 1 2 5 5 7 5 1 5 1 5 1 41 M	For PF 2 3 2 5 1 0 1 2 0 2 18	<b>FD</b> 0 9 0 2 3 1 5 2 0 1 23	TP 0 27 0 12 5 8 10 17 2 0 83	AS 1 1 0 3 0 1 0 0 0 0 6 Fa	TO 0 3 0 0 0 0 0 0 0 0 0 0 0 0 0 0 0 0 0	ST 0 1 1 0 0 1 1 1 5 5 0 0 0 1 1 1 0 0 0 1 1 0 0 0 1 1 1 0 0 0 1 1 1 0 0 0 1 1 0 0 0 0 1 1 0	Blo ss 2 1 0 0 0 0 0 0 0 0 0 5 Foul Scori	Cks BA 0 0 0 0 1 0 0 0 1 0 0 1 2 1 1 2 1 1 1 2	+/- 1 10 -1 4 6 10 9 2 -5 8	2 <sup>nc</sup>	FG% 3PT% FT% FG% 3PT% FG% 3PT% FT%	14-38 2-16 2-6 15-28 2-5 19-23 29-66 4-21 21-29	36.8% 12.5% 33.3% 53.6% 40.0% 82.6% 43.9% 19.0% 72.4%
NO. 23 24 0 4 12 5 21 1 2 11 7 ean Tota	II - EX Name Trevon Brazile Kobe Brown Anton Brooks Javon Pickett DaJuan Gorde Jaron Colem Romie DeGra Amari Davis Seen Durugon Yaya Keita n Ie	hire G G on G an ay III don <b>UTAH</b>	Min 16:30 24:36 09:20 31:28 18:59 26:50 31:19 30:01 03:22 07:35 MIE 8 (2 <sup>rd</sup>	<b>FG</b> <b>M-A</b> 0-1 8-11 0-3 5-9 1-5 3-10 3-7 7-13 1-3 1-4 <b>29-66</b> <b>2</b>	3P HAA 0-1 0-1 0-3 0-1 0-2 2-6 1-2 1-5 0-0 0-0 0-0 4-21 Points	FT MA 0-0 11-13 0-0 2-2 3-4 0-2 3-6 2-2 0-0 0-0 21-29 21-29	Re or 0 4 0 0 0 0 3 2 1 5 1 16	boun 3 2 1 2 5 5 4 3 0 0 0 0 25	ds rot 3 6 1 2 5 5 7 5 1 5 1 5 1 4 1 4 1	For PF 2 3 2 5 1 0 1 2 0 2 18 IIZ	Pe	TP 0 27 0 12 5 8 10 17 2 2 0 83	AS 1 1 0 3 0 1 0 0 0 6 F	TO 0 3 0 0 0 0 0 0 0 0 0 0 0 0 0 0 0 0 0	5 0 1 1 0 0 1 1 0 0 1 1 5 5 0 0 1 1 0 0 0 1 1 0 0 0 1 1 0 0 0 1 1 0 0 0 0 1 1 0 0 0 0 1 1 0 0 0 0 1 1 0	Bio Bio Bio Bio Bio Bio Bio Corrication Bio Bio Bio Bio Bio Bio Bio Bio	BA 0 0 0 0 0 1 0 0 0 0 1 0 0 0 1 0 0 0 1 0 0 0 1 0 0 0 1 0 0 0 0 1 0	+/- 1 10 -1 4 6 10 9 2 -5 8	2 <sup>nc</sup>	FG% 3PT% FT% FG% 3PT% FG% 3PT% FT%	14-38 2-16 2-6 15-28 2-5 19-23 29-66 4-21 21-29	36.8% 12.5% 33.3% 53.6% 40.0% 82.6% 43.9% 19.0% 72.4%
NO. 23 24 0 4 12 5 21 1 2 11 Tean Tota	Al - FB Name Trevon Brazili Xobe Brown Anton Brooksi Javon Pickett Daluan Gord Daluan Gord Daluan Cord Daluan Cord Namari Davis Sean Durugon Yaya Kelta In Is eet Ised	hire G G on G an ay III don <b>UTAH</b>	Min 16:30 24:36 09:20 31:28 18:59 26:50 31:19 30:01 03:22 07:35 MI <b>9 (2<sup>rd</sup></b>	<b>FG</b> <b>M-A</b> 0-1 8-11 0-3 5-9 1-5 3-10 3-7 7-13 1-3 1-4 <b>29-66</b> <b>2</b>	5 3P 8-A 0-1 0-1 0-3 0-1 0-2 2-6 1-2 1-5 0-0 0-0 0-0 4-21 Points Tarmo Paint	FT MA 0-0 11-13 0-0 2-2 3-4 0-2 3-6 2-2 0-0 0-0 21-29 21-29	Re or 0 4 0 0 0 0 0 3 2 1 5 1 1 6	boun DR 1 3 2 1 2 5 4 3 0 0 0 25 UTAI 7	ds rot 3 6 1 2 5 5 7 5 1 5 1 5 1 4 1 3 3	For PF 2 3 2 5 1 0 1 2 0 2 18 IIZ IS	Pe	TP 0 27 0 12 5 8 10 17 2 0 83	AS 1 1 0 3 0 1 0 0 0 6 F	TO 0 3 0 0 0 0 0 0 0 0 0 0 0 0 0 0 0 0 0	ST 0 1 1 0 0 1 1 1 5 5 0 0 0 1 1 1 0 0 0 1 1 0 0 0 1 1 1 0 0 0 1 1 1 0 0 0 1 1 0 0 0 0 1 1 0	Blo ss 2 1 0 0 0 0 0 0 0 0 0 5 Foul Scori	BA 0 0 0 0 0 1 0 0 0 0 1 0 0 0 1 0 0 0 1 0 0 0 1 0 0 0 1 0 0 0 0 1 0	+/- 1 10 -1 4 6 10 9 2 -5 8	2 <sup>nc</sup>	FG% 3PT% FT% FG% 3PT% FG% 3PT% FT%	14-38 2-16 2-6 15-28 2-5 19-23 29-66 4-21 21-29	36.8% 12.5% 33.3% 53.6% 40.0% 82.6% 43.9% 19.0% 72.4%
NO. 23 24 0 4 12 5 21 1 2 11 Tean Tota	nt - 53 Name Trevon Brazile Kobe Brown Kobe Brown Jaron Pickett DaJuan Brooks Jaron Colem DaJuan Gord Jaron Colem Fornie DeGra Seen Durugor Yaya Keita n is ext lead Cooring Run	hire G G on G an ay III don UTAH 8 (2 <sup>nd</sup> 10:28) 8(2 <sup>nd</sup> 10:28)	Min 16:30 24:36 09:20 31:28 18:59 26:50 31:19 30:01 03:22 07:35 ME <b>9 (2<sup>rd</sup> 1</b>	<b>FG</b> <b>M-A</b> 0-1 8-11 0-3 5-9 1-5 3-10 3-7 7-13 1-3 1-4 <b>29-66</b> <b>2</b>	5 3P 8-A 0-1 0-1 0-2 2-6 1-2 1-5 0-0 0-0 0-0 4-21 Points Family Booor	FT M-A 0-0 11-13 0-0 2-2 3-4 0-2 3-6 2-2 0-0 0-0 21-29 21-29 5 from	Re or 0 4 0 0 0 0 0 3 2 1 5 1 1 6	boun 3 2 1 2 5 5 4 3 0 0 0 25 UTAI 7 18	H M 1 3 5 5 7 5 1 5 1 4 1 3 1 4 1 3	For PF 2 3 2 5 1 0 1 2 0 2 18 18 18 18 18 18 18 18 18 18	Pe	TP 0 27 0 12 5 8 10 17 2 2 0 83	AS 1 1 0 3 0 1 0 0 0 6 P	TO 0 3 0 0 0 0 0 0 0 0 0 0 0 0 0 0 0 0 0	5 0 1 1 0 0 1 1 0 0 1 1 5 5 0 0 1 1 0 0 0 1 1 0 0 0 1 1 0 0 0 1 1 0 0 0 0 1 1 0 0 0 0 1 1 0 0 0 0 1 1 0	Bio Bio Bio Bio Bio Bio Bio Corrication Bio Bio Bio Bio Bio Bio Bio Bio	ecks BA 0 0 0 0 0 1 0 0 0 1 0 0 0 1 0 0 0 1 0 0 0 1 0 0 0 1 0 0 0 1 5	+/- 1 10 -1 4 6 10 9 2 -5 8	2 <sup>nc</sup>	FG% 3PT% FT% FG% 3PT% FG% 3PT% FT%	14-38 2-16 2-6 15-28 2-5 19-23 29-66 4-21 21-29	36.8% 12.5% 33.3% 53.6% 40.0% 82.6% 43.9% 19.0% 72.4%

In a back-and-forth matchup that featured 21 ties and 11 lead changes, the University of Missouri men's basketball team put together a stellar showing in an 83-72 victory against Utah, Saturday afternoon at Mizzou Arena. The win marked the first in program history for Mizzou against the Utes and moved the Tigers to 6-5 on the season. Kobe Brown had a career-high 27 points.

#### ► GAME 10 VS. KANSAS

MISSO	ouri - 65	не	cord: 5-	<u> </u>													_	-			
			FG	3P	FT			nds	Fo		ΤР	AS	то	ST	Blo		+/-			ng By Pe	
	Name	Min	M-A	M-A	M-A	OR		TOT	PF			-	-		BS	BA		1 <sup>st</sup>	FG%	11-26	42.3%
24	Kobe Brown F		2-3	0-0	1-2	3	3	6	4	2	5	2	4	0	1	0	-24		3PT%	3-6	50.0%
32	Jordan Wilmore F	08:21	1-2	0-0	0-0	0	1	1	4	1	2	1	3	1	0	0	-16		FT%	2-2	100%
1	Amari Davis G	24:58	0-6	0-1	0-0	0	1	1	0	2	0	0	3	1	0	2	-40	2 <sup>n</sup>	<sup>i</sup> FG%	13-29	44.8%
4	Javon Pickett G	33:20	8-12	1-2	2-2	2	1	3	4	1	19	2	1	0	0	1	-35		3PT%	2-10	20.0%
12	DaJuan Gordon G	24:24	4-11	1-3	1-3	2	3	5	4	3	10	3	1	0	0	1	-16		FT%	10-15	66.7%
0	Anton Brookshire	19:35	1-3	1-1	0-0	1	0	1	1	0	3	2	2	1	0	1	-4	GM	IFG%	24-55	43.6%
21	Ronnie DeGray III	19:58	2-6	0-3	1-1	1	0	1	2	2	5	0	1	1	0	0	-23		3PT%	5-16	31.3%
23	Trevon Brazile	19:54	3-4	2-3	2-2	0	1	1	1	1	10	1	1	0	2	0	-13		FT%	12-17	70.6%
11	Yaya Keita	08:03	0-2	0-0	0-0	0	0	0	1	0	0	0	0	1	0	1	0		Dead	Ball Rebo	unds: 1, 0
13	Kaleb Brown	11:53	0-2	0-2	0-2	0	2	2	1	1	0	2	1	1	0	0	-16				
2	Sean Durugordon	05:50	3-4	0-1	5-5	1	2	3	0	3	11	0	1	1	0	0	2				
Tear	n					1	1	2			0		2								
Tota	ls		24-55	5-16	12-17	11	15	26	23	16	65	13	20	7	3	6	-37				
						1	Fact	nnica	I Eo	ule	Coa	ch 1 <sup>8</sup>	stg.16	S\A/ili	more	ond	12.11				
	as - 102		cord: 8-				1001	mea		uia	.00a	511 1	0.10		more	2	12.11				
van s	13 - 102	ne	FG	3P	FT	Po	hou	inds	Fo	ulo		1	1	1	DI.	ocks			Shooti	ng By Pe	riod
	Name	Min	M-A	M-A	M-A		DR	TOT		FD	TP	AS	то	ST	BS	BA	+/-	. e1	FG%	16-28	57.1%
33	David McCormack F		3-6	0-0	5-7	4	3	7	3	5	11	3	2	1	1	2	28	1	3PT%	6-11	54.5%
2	Christian Braun G	20:44	3-0 5-9	1-4	2-3	4	4	4	0	5 4	13	3	1	1	3	2	31		SP1%	11-13	54.5% 84.6%
2	Daiuan Harris G		5-9	3-4	0-0	0	4	4	0	4	13	2	1	1	0	0	29		FI%		
			2-3	3-4 1-2	5-6		2	2		4	10	5	2			0		2'"		17-31	54.8%
11		28:37	2-3 7-12	1-2	2-4	0	3	3	1	4	10	5	1	0	0	0	36		3PT%	8-16	50.0%
30		30:08	3-5	0-0	3-4	2	4	2	2	1	21	1	2		2	0	30		FT%	11-19	57.9%
44	Mitch Lightfoot	12:09 17:39	3-5	0-0	3-4	2	0	2	5	1	-	1		0	0	1	8	GM	IFG%	33-59	55.9%
10						1			· ·		7		1	0			12		3PT%	14-27	51.9%
55	Jalen Coleman-Lands	12:07	3-3	2-2	0-0		1	2	1	0	8	2	0	2	0	0	12		FT%	22-32	68.8%
1	Joseph Yesufu	08:09	1-3	1-2	0-0	0	0	0	1	0	3	3	1	1	0	0	5		Dead	Ball Rebo	unds: 8, 1
21	Zach Clemence	07:07	0-3	0-2	2-4	1	2	3	0	2	2	0	0	0	0	0	1				
24	KJ Adams, Jr.	05:50	0-1	0-0	2-2	2	0	2	1	1	2	0	0	0	0	0	-3				
12	Chris Teahan	03:11	1-1	1-1	0-0	0	0	0	0	0	3	0	0	0	0	0	0				
	Michael Jankovich	01:02	0-1	0-1	0-0	0	0	0	1	0	0	0	0	0	0	0	-4				
Tear						2	1	3			0		0								
Tota	ls		33-59	14-27	22-32	13	23	36	16	21	102	20	11	6	6	3	37				
												Te	echn	ical	Fou	s::N	ONE				
	MIZ	KU	1	Point	from		м	7 4	U							-					
Bigg	est lead 0 (1 <sup>st</sup> 20:00)	\$1 (2 <sup>nd</sup>	5:15)	Turne		-	8		22	P	eriod	.,	-	-							
Best	Scoring Run 5(1st 10:17) 1	3(2 <sup>nd</sup> 1	8:54)	Paint	1013		38		32	$\vdash$		1st			TO						
l ear	Changes 0	-1	/	Secor	nd Cha	nce	12	2 2	20	N	ΛIZ	27	3	8	65						

Despite a season-high 19 points by Javon Pickett, No. 8 Kansas took the return of the HyVee Hoops Border Showdown, 102-65. Pickett's 19 points came on 8-of-12 shooting including three rebounds and two assists. Sean Durugordon had his first career double-digit scoring effort, coming off the bench in the final six minutes to score 11 points. DaJuan Gordon also contributed doubledigit efforts with 10 including five rebounds and a team-high three assists.

#### ► GAME 12 VS. ILLINOIS

Miss	ouri - 45		Re	cord: 4-							_		_					_				
				FG	3P	FT	Re	bou	nds	Fo	uls	тр	AS	то	ST	Blo	cks	+/-	11		ng By P	eriod
	Name		Min	M-A	M-A	M-A	OR	DR	TOT		FD		-	-	-	BS	BA		1 <sup>st</sup>	FG%	3-21	14.39
21	Ronnie DeGray III	F		2-8	1-3	1-2	2	5	7	2	3	6	1	2	1	0	1	-19	11	3PT%	0-7	0.09
24	Kobe Brown	F	36:35	5-11	1-5	3-4	3	7	10	1	5	14	2	5	3	1	0	-18	11	FT%	8-9	88.9%
1	Amari Davis	G	31:28	4-11	0-3	5-5	1	0	1	2	2	13	1	1	0	0	0	-11	2 <sup>nd</sup>	d FG%	11-28	39.3%
4	Javon Pickett	G	23:58	0-4	0-2	0-0	1	2	3	2	1	0	0	2	0	0	0	-9	11	3PT%	3-12	25.0%
12	DaJuan Gordon	G	21:41	0-5	0-1	2-2	1	1	2	2	2	2	1	1	1	0	0	-17	11	FT%	6-8	75%
5	Jarron Coleman		20:09	2-7	1-5	0-0	0	1	1	4	0	5	0	4	1	0	0	-11	GN	IFG%	14-49	28.6%
32	Jordan Wilmore		04:03	1-1	0-0	0-0	0	0	0	1	0	2	0	1	0	0	0	-3	11	3PT%	3-19	15.8%
0	Anton Brookshire		05:13	0-0	0-0	0-0	0	1	1	0	0	0	0	1	0	0	0	-9	11	FT%	14-17	82.4%
11	Yaya Keita		04:27	0-0	0-0	1-2	1	2	3	2	1	1	0	0	0	0	0	-2		Dead	Ball Reb	ounds:2,
2	Sean Durugordon		09:14	0-2	0-0	2-2	3	0	3	0	1	2	1	1	0	0	1	-5				
13	Kaleb Brown		08:17	0-0	0-0	0-0	0	0	0	1	0	0	0	1	2	0	0	-1				
Tea	n						2	3	5			0		0								
Tota	ls			14-49	3-19	14-17	14	22	36	17	15	45	6	19	8	1	2	-21	i i			
-													Te	echn	ical	Fou	s::N	ONE				
ihor	tv - 66		Po	cord: 4-																		
libei	iy - 00		ne	FG	3P	FT	De	hou	Inds	Eo	uls					BI	ocks	1		Shooti	ng By Pi	nind
NO	Name		Min	M-A	M-A	M-A	OR		тот		FD	TP	AS	то	ST	BS	BA	+/-	1st		13-28	46.4%
20	Keegan McDowell	F		4-9	2-5	2-3	1	5	6	2	3	12	2	1	0	0	0	19	11	3PT%	6-14	42.9%
20	Kyle Rode	F	19:00	1-2	0-1	0-0	0	3	3	3	0	2	2	1	1	0	0	8	11	SP1%	3-7	42.9%
33	Shiloh Robinson	Ē	37:18	6-10	2-3	1-3	2	1	3	3	3	15	1	2	1	0	0	24	- 74	d FG%	11-22	50.0%
2	Darius McGhee	G	35:19	7-18	5-13	1-2	0	0	0	1	2	20	4	5	5	0	0	24	2	3PT%	5-13	38.5%
23	Joseph Venzant	G		0-1	0-1	1-2	3	4	7	3	2	1	4	0	0	0	0	17	i I	SP1%	5-13 4-7	38.5%
1	Brody Peebles	G	13:38	2-2	2-2	0-0	0	0	0	0	1	6	1	2	0	1	0	8		FT%	24-50	48.0%
32	Blake Preston		11:25	3-3	0-0	1-1	0	5	5	1	2	7	1	0	1	1	0	4	GN	3PT%	24-50	48.0%
13	D.I Moore		07:30	1-2	0-0	0-0	0	1	1	1	0	2	0	0	1	0	1	0	11	SP1% FT%	7-14	40.7%
3	Isiah Warfield		14:16	0-1	0-1	0-1	0	0	0	1	3	0	2	0	1	0	0	0		/ .		
24	Micaiah Abii		04:21	0-1	0-0	1-2	0	0	0	0	1	1	0	0	0	0	0	-2		Dead	Ball Reb	ounds:4,
11	Jonathan Jackson		01:09	0-1	0-0	0-0	0	1	1	0	0	0	0	0	0	0	0	1				
0	Drake Dobbs		00:58	0-0	0-0	0-0	0	0	0	0	1	0	0	0	0	0	0	1				
4	Stephen Burggraf		00:58	0-0	0-0	0-0	0	0	0	0	0	0	0	0	0	0	0	1				
4 Tea			00.56	0-0	0.0	0.0	1	2	3	0	0	0	0	1	0	0	0					
				04.50	111.07			2	-	45	17	÷	10		10		1		i i			
				24-50	11-27	7-14	7	22	29	15	17	66	13	12	10	2		21	1			
Tota	115												Te	echn	ical	Fou	Is::N	ONE				
	115																					
	MIZ	2	LIB	T	Dointo	from	T	MIZ	1.16	2	_						-					
Tota		-		070	Points			MIZ			Per		by P				g					
Tota	Miz gest lead 0 (1 <sup>st</sup> 2)	0:00) 2	26 (1 <sup>st</sup> 4	:37)	Turnov			6	18		Per		by P 1st	erio 2nd		orin TOT	g					
Tota Bigg Bes	miz gest lead 0 (1 <sup>st</sup> 2t t Scoring Run 5(2 <sup>nd</sup> 1)	- 0:00) 2 9:35)		:37) :37)	Furnov Paint	ers	)CP	6 16	18 26		Per MI				ł		g					
Tota Bigg Bes Lea	Miz gest lead 0 (1 <sup>st</sup> 2)	0:00) 2	26 (1 <sup>st</sup> 4	:37) :37) F	Turnov	ers d Char	ice	6	18			z	1st	2nd	1	тот	g					

In just his fourth collegiate game, freshman Trevon Brazile had a career night against a tough Illinois squad Saturday in the McBride Homes Braggin' Rights game. Brazile topped nearly all his career bests with 11 points, 5 rebounds and six blocks. His six blocks tie for the fourth-most in a single-game in Mizzou history and are the third most by any Tiger freshman in a game.

# ► GAME 13 VS. KENTUCKY

	/uii - Ju	ne								_										
			FG	3P	FT	Rel	bour	nds	Fou	ls	тр	AS	то	ST	Blo	cks	+/-	Shooti	ng By Pe	eriod
NO.	Name	Min	M-A	M-A	M-A	OR	DR 1	тот	PF I	=D		70	10	51	BS	BA	Ŧ/-	1 <sup>st</sup> FG%	12-35	34.3%
23	Trevon Brazile F	26:04	2-4	0-2	0-1	0	5	5	2	1	4	0	2	0	2	0	-15	3PT%	3-11	27.3%
24	Kobe Brown F	23:44	2-9	0-3	2-2	0	3	3	4	1	6	1	1	1	1	0	-15	FT%	0-1	0%
0	Anton Brookshire G	11:33	1-3	0-2	0-0	0	3	3	0	1	2	1	1	0	0	0	-23	2nd FG%	10-32	31.3%
4	Javon Pickett G	24:26	1-7	0-1	0-0	0	6	6		1	2	2	2	1	0	2	-27	3PT%	2-14	14.3%
12	DaJuan Gordon G	21:58	4-10	0-1	0-0	1	3	4	5	2	8	0	2	0	0	1	-9	FT%	7-9	77.8%
1	Amari Davis	23:59	3-10	1-2	3-4	1	1	2	3	4	10	1	0	1	0	0	-5	GM FG%	22-67	32.8%
5	Jarron Coleman	24:55	4-9	2-6	0-0	1	4	5		1	10	3	5	0	0	0	0	3PT%	5-25	20.0%
21	Ronnie DeGray III	25:09	3-6	1-4	1-1	3	1	4	2	1	8	1	1	0	0	0	-13	FT%	7-10	70.0%
11	Yaya Keita	04:33	0-2	0-1	0-0	1	0	1	1	0	0	0	0	0	0	0	-9	Dead	Ball Rebo	ounds: 2, 1
2	Sean Durugordon	11:19	2-6	1-2	1-2	0	0	0		1	6	0	0	0	0	1	-13			
32	Jordan Wilmore	00:30	0-0	0-0	0-0	0	0	0	-	0	0	0	0	0	0	0	-2			
13	Kaleb Brown	01:50	0-1	0-1	0-0	0	0	0	0	0	0	0	0	0	0	0	-4			
Tear	n					2	0	2			0		0							
Tota	ls		22-67	5-25	7-10	9	26	35	23	13	56	9	14	3	3	4	-27			
												Te	echr	ical	Fou	Is::N	IONE			
Kentu	icky - 83	Re	cord: 10	-2 (1-0	)															
			FG	3P	FT	Br	bou	nds	For	uls					Blo	ocks	1	Shooti	ng By Pe	eriod
NO.	Name	Min	M-A	M-A	M-A	OR	DR	тот	PF	FD	TP	AS	то	ST	BS	BA	+/-	1 <sup>st</sup> FG%	15-31	48.4%
12	Keion Brooks Jr. F	27:03	7-11	0-1	3-4	2	7	9	1	3	17	1	1	0	2	0	31	3PT%	4-10	40.0%
34	Oscar Tshiebwe F	30:01	2-10	0-0	9-10	7	13	20	4	6	13	0	4	1	2	1	11	FT%	10-12	83.3%
2	Sahvir Wheeler G	35:12	5-12	0-2	1-2	0	2	2	1	3	11	9	1	2	0	1	28	2nd FG%	13-34	38.2%
3	TyTy Washington Jr. G	30:05	6-13	2-4	0-0	1	5	6	2	2	14	2	1	2	0	0	15	3PT%	1-7	14.3%
31	Kellan Grady G																			85.7%
31	Kellari Grady G	32:54	2-5	2-5	2-2	0	1	1	1	1	8	0	0	1	0	0	22	FT%	12-14	
0	Jacob Toppin	32:54 10:34	2-5 1-2	2-5 0-0	2-2 2-2	0	1	1	1 2	1 3	8 4	0 0	0 2	1	0	0	-6	FT% GM FG%	28-65	43.1%
												· ·			~			/-		
0	Jacob Toppin	10:34	1-2	0-0	2-2	0	1	1	2	3	4	0	2	1	0	0	-6	GM FG%	28-65	43.1%
0 10	Jacob Toppin Davion Mintz	10:34 14:59	1-2 3-8	0-0 1-4	2-2 0-0	0	1	1	2 0	3 2	4 7	0	2	1 1	0	0	-6 6	GM FG% 3PT% FT%	28-65 5-17 22-26	43.1% 29.4%
0 10 4	Jacob Toppin Davion Mintz Daimion Collins	10:34 14:59 05:00	1-2 3-8 1-1	0-0 1-4 0-0	2-2 0-0 0-0	0 0 1	1 1 3	1 1 4	2 0 0	3 2 0	4 7 2	0 0 0	2 1 1	1 1 0	0 0 0	0 1 0	-6 6 6	GM FG% 3PT% FT%	28-65 5-17 22-26	43.1% 29.4% 84.6%
0 10 4 23	Jacob Toppin Davion Mintz Daimion Collins Bryce Hopkins	10:34 14:59 05:00 05:00	1-2 3-8 1-1 1-2	0-0 1-4 0-0 0-0	2-2 0-0 0-0 0-0	0 0 1 0	1 1 3 0	1 1 4 0	2 0 0	3 2 0 0	4 7 2 2	0 0 0 0	2 1 1 0	1 1 0 0	0 0 0 0 0	0 1 0 0	-6 6 6	GM FG% 3PT% FT%	28-65 5-17 22-26	43.1% 29.4% 84.6%
0 10 4 23 55	Jacob Toppin Davion Mintz Daimion Collins Bryce Hopkins Lance Ware Dontaie Allen	10:34 14:59 05:00 05:00 07:22	1-2 3-8 1-1 1-2 0-0	0-0 1-4 0-0 0-0 0-0	2-2 0-0 0-0 0-0 5-6	0 0 1 0 0	1 1 3 0 3	1 1 4 0 3	2 0 0 0	3 2 0 0 3	4 7 2 2 5	0 0 0 0	2 1 1 0 0	1 1 0 0 0	0 0 0 0 0	0 1 0 0	-6 6 6 12	GM FG% 3PT% FT%	28-65 5-17 22-26	43.1% 29.4% 84.6%
0 10 4 23 55 11	Jacob Toppin Davion Mintz Daimion Collins Bryce Hopkins Lance Ware Dontaie Allen n	10:34 14:59 05:00 05:00 07:22	1-2 3-8 1-1 1-2 0-0	0-0 1-4 0-0 0-0 0-0	2-2 0-0 0-0 0-0 5-6	0 0 1 0 0 0 2	1 1 3 0 3 0	1 1 4 0 3 0	2 0 0 0	3 2 0 0 3 0	4 7 2 2 5 0	0 0 0 0	2 1 1 0 0 0	1 1 0 0 0	0 0 0 0 0	0 1 0 0	-6 6 6 12	GM FG% 3PT% FT%	28-65 5-17 22-26	43.1% 29.4% 84.6%
0 10 4 23 55 11 Tear	Jacob Toppin Davion Mintz Daimion Collins Bryce Hopkins Lance Ware Dontaie Allen n	10:34 14:59 05:00 05:00 07:22	1-2 3-8 1-1 1-2 0-0 0-1	0-0 1-4 0-0 0-0 0-0 0-1	2-2 0-0 0-0 0-0 5-6 0-0	0 0 1 0 0 0 2	1 1 3 0 3 0 0	1 1 4 0 3 0 2	2 0 0 1 1	3 2 0 0 3 0	4 7 2 5 0 0	0 0 0 0 0 0 0 12	2 1 1 0 0 0 0 11	1 1 0 0 0 0 0 8	0 0 0 0 0 0 0	0 1 0 0 0 0 3	-6 6 6 12 4	GM FG% 3PT% FT% Dead	28-65 5-17 22-26	43.1% 29.4% 84.6%
0 10 4 23 55 11 Tear	Jacob Toppin Davion Mintz Daimion Collins Bryce Hopkins Lance Ware Dontaie Allen n Is	10:34 14:59 05:00 05:00 07:22 01:50	1-2 3-8 1-1 1-2 0-0 0-1 28-65	0-0 1-4 0-0 0-0 0-0 0-1 5-17	2-2 0-0 0-0 5-6 0-0 22-26	0 0 1 0 0 0 2	1 1 3 0 3 0 0 36	1 1 4 0 3 0 2 49	2 0 0 1 1 13	3 2 0 0 3 0	4 7 2 5 0 0	0 0 0 0 0 0 0 12	2 1 1 0 0 0 0 11	1 1 0 0 0 0 0 8	0 0 0 0 0 0 0	0 1 0 0 0 0 3	-6 6 6 12 4	GM FG% 3PT% FT% Dead	28-65 5-17 22-26	43.1% 29.4% 84.6%
0 10 4 23 55 11 Tear <b>Tota</b>	Jacob Toppin Davion Mintz Damion Collins Bryce Hopkins Lance Ware Dontaie Allen n Is MOU	10:34 14:59 05:00 05:00 07:22 01:50	1-2 3-8 1-1 1-2 0-0 0-1 28-65	0-0 1-4 0-0 0-0 0-0 0-1 5-17	2-2 0-0 0-0 5-6 0-0 22-26 s from	0 0 1 0 0 0 2	1 1 3 0 3 0 36 <b>MO</b>	1 1 4 0 3 0 2 49	2 0 0 1 1 13	3 2 0 0 3 0 23	4 7 2 5 0 0 83	0 0 0 0 0 12	2 1 1 0 0 0 11	1 0 0 0 0 8 ical	0 0 0 0 0 0 0	0 1 0 0 0 3 Is::N	-6 6 6 12 4	GM FG% 3PT% FT% Dead	28-65 5-17 22-26	43.1% 29.4% 84.6%
0 10 4 23 55 11 Tear Tota Bigg	Jacob Toppin Davion Mintz Damion Collins Bryce Hopkins Lance Ware Dontaie Allen m Is Is Is Is Is	10:34 14:59 05:00 05:00 07:22 01:50 UK' 27 (2 <sup>nd</sup>	1-2 3-8 1-1 1-2 0-0 0-1 28-65 <b>Y</b> 0:10)	0-0 1-4 0-0 0-0 0-0 0-1 5-17 Point Turno	2-2 0-0 0-0 5-6 0-0 22-26 s from	0 0 1 0 0 0 2	1 1 3 0 3 0 0 36 MO 8	1 4 0 3 0 2 49	2 0 0 1 1 13	3 2 0 0 3 0 23	4 7 2 5 0 0 83	0 0 0 0 0 12	2 1 0 0 1 1 1 0 0 0 11 Peri	1 0 0 0 0 8 ical	0 0 0 0 0 4 Fou	0 1 0 0 0 3 Is::N	-6 6 6 12 4	GM FG% 3PT% FT% Dead	28-65 5-17 22-26	43.1% 29.4% 84.6%
0 10 4 23 55 11 Tear Tota Bigg	Jacob Toppin Davion Mintz Damion Collins Bryce Hopkins Lance Ware Dontaie Allen n Is V V Lot 1 (1 <sup>st</sup> 12:15) Scoring Run 12(1 <sup>st</sup> 12:15)	10:34 14:59 05:00 05:00 07:22 01:50 UK 27 (2 <sup>nd</sup> 14(2 <sup>nd</sup>	1-2 3-8 1-1 1-2 0-0 0-1 28-65 <b>Y</b> 0:10)	0-0 1-4 0-0 0-0 0-1 5-17 <b>Point</b> <b>Turno</b> <b>Paint</b>	2-2 0-0 0-0 5-6 0-0 22-26 s from	0 0 1 0 0 0 2 13	1 1 3 0 3 0 0 3 6 <b>MO</b> 8 8 28	1 1 4 0 3 0 2 49 U U 3 3 3	2 0 0 1 1 1 13 <b>KY</b> 21 86	3 2 0 3 0 23	4 7 2 5 0 0 83	0 0 0 0 0 12 Te	2 1 1 0 0 0 11 11 echn St 2	1 0 0 0 8 iical	0 0 0 0 0 0 0 7 0 0 0 0 0 0 0 0 0 0 0 0	0 1 0 0 0 0 3 <b>is::</b> N	-6 6 6 12 4	GM FG% 3PT% FT% Dead	28-65 5-17 22-26	43.1% 29.4% 84.6%
0 10 4 23 55 11 Tear Tota Bigg Best Lead	Jacob Toppin Davion Mirz Davion Mirz Davino Collins Bryce Hopkins Lance Ware Dontaie Allen n Is Scoring Run 12(1 <sup>st</sup> 12:15) 1 Changes 2	10:34 14:59 05:00 05:00 07:22 01:50 UK 27 (2 <sup>nd</sup> 14(2 <sup>nd</sup>	1-2 3-8 1-1 1-2 0-0 0-1 28-65 <b>Y</b> 0:10)	0-0 1-4 0-0 0-0 0-0 0-1 5-17 <b>Point</b> <b>Turno</b> <b>Paint</b> Secon	2-2 0-0 0-0 5-6 0-0 22-26 s from overs	0 0 1 0 0 2 13	1 1 3 0 3 0 0 36 MO 8 28 7	1 1 4 0 3 0 2 49	2 0 0 1 1 13 13 <b>KY</b> 21 36	3 2 0 3 0 23	4 7 2 5 0 0 83	0 0 0 0 0 12 Te	2 1 1 0 0 0 11 11 echn St 2	1 0 0 0 8 iical	0 0 0 0 0 0 4 Fou	0 1 0 0 0 0 3 <b>is::</b> N	-6 6 6 12 4	GM FG% 3PT% FT% Dead	28-65 5-17 22-26	43.1% 29.4% 84.6%
0 10 4 23 55 11 Tear Tota Bigg Best	Jacob Toppin Davion Mintz Damion Collins Bryce Hopkins Lance Ware Dontaie Allen n Is V V Lot 1 (1 <sup>st</sup> 12:15) Scoring Run 12(1 <sup>st</sup> 12:15)	10:34 14:59 05:00 05:00 07:22 01:50 UK 27 (2 <sup>nd</sup> 14(2 <sup>nd</sup>	1-2 3-8 1-1 1-2 0-0 0-1 28-65 <b>Y</b> 0:10) 3:00)	0-0 1-4 0-0 0-0 0-0 0-1 5-17 <b>Point</b> <b>Turno</b> <b>Paint</b> Secon	2-2 0-0 0-0 5-6 0-0 22-26 s from overs and Cha Breaks	0 0 1 0 0 2 13	1 1 3 0 3 0 0 3 6 <b>MO</b> 8 8 28	1 1 4 0 3 0 2 49 1 1 2 3 3 3 1 1 2 4 9 1 1 1 1 1 1 1 1 1 1 1 1 1	2 0 0 1 1 1 13 <b>KY</b> 21 86	3 2 0 3 0 23 23	4 7 2 5 0 0 83	0 0 0 0 0 12 Te	2 1 1 0 0 0 11 11 echn 8t 2 7	1 0 0 0 8 iical	0 0 0 0 0 0 0 7 0 0 0 0 0 0 0 0 0 0 0 0	0 1 0 0 0 0 0 0 0 1 s::N ng T 5	-6 6 6 12 4	GM FG% 3PT% FT% Dead	28-65 5-17 22-26	43.1% 29.4% 84.6%

Despite the final result, the University of Missouri men's basketball team showed several bursts of potential against #18 Kentucky, Wednesday evening in an 83-56 loss in Rupp Arena. The Tigers had multiple opportunities in the second half, keeping the game within 10, before Kentucky went on a run in the final six minutes of the game to secure the victory.

#### ► GAME 14 VS. ALABAMA Alabama at Missouri Game Duration: 2:05 Attendance: 10,903 NCAA 01/08/22 Mizzou Arena, Columi Mizzou vs. #15 Alabama Officials: Tony Greene, Byron Jarrett, Wil Howard Alabama 1-4 (2-1 3P M-A 0-2 0-0 3-8 FG M-A 4-8 1-4 5-15 Shooti ng By Pe 17-32 AS TO ST iod 53.19 NO. Name 4 Juwan Gary 10 Charles Bediako 5 Jaden Shackelford Min BS BA FG% M-A 1-3 OR DR TOT 24:24 2 3 3PT% 6-12 50.0% 2 1 3 2 2 4 0 2 2 2 3 5 1 1 2 0 2 2 1 6 7 2 1 3 2 1 17 2 19 4 12 1 9 1 13 4 5 2 0 0 0 1 1 0 0 0 1 0 0 1 0 0 1 4 0 0 0 0 1 1 2 1 2 2 C 07:52 G 36:04 0-0 4-4 1-3 2-2 0-0 1-2 2-2 1 FT% 3-5 60% 0 0 3 1 0 0 -10 -10 -10 -18 -18 12 10 FG% 3PT% FT% 16-35 3-12 8-11 45.7% 25.0% 72.7% 5 Jaden Shackelfor 13 Jahvon Quinerly 14 Keon Ellis 0 Noah Gurley 3 JD Davison 2 Darius Miles G 32:39 G 28:38 25:10 25:01 18:47 9-13 4-9 4-6 5-8 1-4 0-2 2-6 1-1 2-3 1-2 2 3 2 1 4 MFG% 33-67 3PT% 9-24 FT% 11-16 49.39 37.59 0 0 3 0 0 68.8% 22 Keon Ambrose-Hylton 01:25 0-0 0-0 0-0 0 0 31 18 14 86 15 7 6 6 5 -6 Totals 24 11-16 11 20 Technica Missouri - 92 FG 3P M-A M-A FT Rebounds Blocks Shooting By Period Fouls NO. Name 23 Trevon Brazile 24 Kobe Brown 4 Javon Pickett 5 Jarron Coleman 12 DaJuan Gordon 21 Bazeria DoCere TP AS TO ST ST Blocks BS BA 1 3 0 0 1 1 1 0 1 0 0 2 2 0 2 0 0 0 0 1 0 0 0 0 0 0 0 0 0 0 0 0 0 Shooting By Pr 1st FG% 15-31 3PT% 5-13 FT% 5-7 2nd FG% 16-32 3PT% 4-11 FT% 16-20 GM FG% 31-63 3PT% 9-24 FT% 21-27 48.4% 38.5% 71.4% 50.0% 36.4% Min F 23:24 F 31:05 G 38:55 G 32:19 G 29:58 0-0 2-3 0-1 4-11 3-4 9-13 7-12 5-17 5-12 1-2 1-2 5 15 6 0 2 -7 7 3 4 3 6 1 0 2 0 0 30 15 18 15 3 2 0 3 4 1 1 0 0 2-6 1-1 80% 49.2% 37.5% 77.8% 21 Ronnie DeGray III 21:48 18:27 0-1 0-0 0-1 13 Kaleb Brown 32 Jordan Wilmore 2 Sean Durugordon 0-0 02.59 01:05 0 Totals 31-63 9-24 21-27 16 27 43 14 18 92 19 10 4 5 6 6 Technical Fou UA MIZ Points fromUAMIZTurnovers137Paint4636 Period by Period Scoring 1st 2nd TOT Biggest lead 8 (1<sup>st</sup> 1:51) 18 (2<sup>nd</sup> 10:44) est Scoring Run 9(1<sup>st</sup> 15:09) 9(1<sup>st</sup> 17:04) Paint +o co Second Chance 11 17 Fast Breaks 14 7 Bench 27 5 **UA** 43 43 86 Lead Changes Times Tied

In arguably the team's best offensive performance of the season, the University of Missouri men's basketball team took down No. 15 Alabama inside Mizzou Arena, 92-86. In its first conference win of the year, the Tigers had a seasonhigh 92 points scored led by a career-high 30 from Kobe Brown. Mizzou had four players contribute double-digit scoring efforts as Jarron Coleman had a seasonbest 18, in addition to 15 from Javon Pickett and DaJuan Gordon.

Bench

Time with Lead 10:34 26:19

мιΖ 40 52 92

	олск зн	EET vs. ARKANSAS - JAN.	12         MIZZOU (7-7) vs. ALABAMA (10-4)         Saturday, Jan. 12; 8 PM CT; Bud Walton Arena (Fayetteville, Ark.)         15           14         KENPOM: 148         KENPOM: 54         SERIES: 30-26, Arkansas   LAST MEETING: Arkansas, 70-64 (Bridgestone Arena - Nashville, Tern.)         15
0	MIZZOU	ANTON BROOKSHIRE G = FR = 6-1 = 170 Springfield, Mo.	LAST GAME DNP         Ranked Top-100 recruit nationally and second in the state of Missouri by ESPN.         MIN       PPG       RPG       FG%       3PT%       FT%         SEA       11.7       2.1       1.1       1.2       .281       .167       .750         CAR       11.7       2.1       1.1       1.2       .281       .167       .750
1		AMARI DAVIS G = JR = 6-2 = 175 Trotwood, Ohio	LAST GAME DNP         Recorded 1,000 career point against Florida State         MIN       PPG       RPG       FG%       3PT%       FT%         SEA       29.2       10.4       2.9       0.9       .391       .265       .813         CAR       31.1       15.4       3.7       1.5       .459       .258       .758
2	MIZZOLI	SEAN DURUGORDON F = R-FR = 6-5 = 210 Queens, N.Y.	LAST GAME 1 MIN, 0-1 FG       Enrolled at Mizzou in January 2021 and trained with the team during the 2021 NCAA Tournament run.         MIN       PFG       RPG       FG%       3PT%       FT%         SEA       5.4       3.5       1.3       0.1       .444       .000       .333         CAR       5.4       3.5       1.3       0.1       .444       .000       .333
4	MIZZOU	<b>JAVON PICKETT</b> G = SR = 6-5 = 215 Belleville, III.	LAST GAME       Mizzou is 21-10 in his career when Pickett scores double-digits.         15 PTS, 3 REB, 3 AST       Mizzou is 21-10 in his career when Pickett scores double-digits.         MIN       PPG       RPG       APG       FG%         SEA       30.7       8.9       3.1       1.8       .403       .219       .636         CAR       24.9       8.9       3.1       1.3       .405       .299       .622
5	MIZZOU	<b>JARRON COLEMAN</b> G = R-JR = 6-5 = 210 Indianapolis, Ind.	LAST GAME18 PTS, 4-of-11 3-PT, 8 REBMIN PPG RPG APG FG% 3PT% FT%SEA 27.39.33.42.9.382.295.588CAR 26.210.44.63.0.445.350.681
11		<b>YAYA KEITA</b> F = FR = 6-8 = 240 St. Louis, Mo.	LAST GAME DNP       Did not play his senior year in high school after suffering a knee injury but was tabbed the No. 24 center in the class of 2021 prior to the injury.         MIN       PPG       RPG       APG       FG%       3PT%         SEA       7.3       1.2       1.7       0.2       .294       .333       .625         CAR       7.3       1.2       1.7       0.2       .294       .333       .625
12		DAJUAN GORDON G = JR = 6-3 = 185 Chicago, III.	LAST GAME       15 PTS, 2 REB, 2 STL         15 PTS, 2 REB, 2 STL       2019-20 All-Big 12 Rookie Team after being the only true freshman to play in all 32 games for Kansas State.         NIN       PPG       RPG APG       FG%       3PT%         SEA       25.5       8.8       4.5       1.3       .371       .267       .727         CAR       25.9       7.8       4.4       1.1       .398       .269       .726
13		<b>KALEB BROWN</b> G = FR = 6-6 = 265 Huntsville, Ala.	Made career debut against Florida State         18 MIN, 2 PTS, 3 REB, 2 AST       Made career debut against Florida State         Younger brother of teammate, Kobe Brown.         PIR       PPG       RPG       APG       FG%       3PT%       FT%         SEA       7.3       0.5       0.8       0.6       .286       .000       .000         CAR       7.3       0.5       0.8       0.6       .286       .000       .000
21		<b>RONNIE DEGRAY III</b> F = SO = 6-6 = 225 Parker, Colo.	LAST GAME         3 PTS, 3 REB, 1-1 3-FG         MIN       PPG       RPG       FG%       3PT%       FT%         SEA       26.5       7.9       5.4       0.7       .400       .265       .773         CAR       26.9       8.3       5.0       1.1       .475       .311       .707
23	MIZZOU	<b>TREVON BRAZILE</b> F = FR = 6-9 = 215 Springfield, Mo.	LAST GAME         9 PTS, 7 REB, 3 BLK, 3 AST         MIN PPG RPG APG FG% 3PT% FT%         SEA 20.7       6.3       3.8       0.8       .571       .273       .611         CAR 20.7       6.3       3.8       0.8       .571       .273       .611
24		KOBE BROWN F ■ JR ■ 6-8 ■ 255 Huntsville, Ala.	LAST GAME 30 PTS, 13 REB, 4 AST         SEC Player of the Week (1/10/22)         MIN       PPG       RPG       FG%       3PT%         FT%       Banks third in the SEC in both rebounds per game and field goal percenage.       Mizzou's returning points and rebound leader from 2019-20 where he started all 26 games as a sophomore.         SEA       29.5       15.3       8.8       2.4       .524       .257       .764         CAR       21.6       8.5       5.7       1.0       .464       .253       .685
32		<b>JORDAN WILMORE</b> F = S0 = 7-3 = 310 Laurel, Md.	LAST GAME         3 MIN       3 MIN         Career-game against Northern Illinois with 11 points, six rebounds and three blocks.         0 ne of the tallest players in NCAA Division 1 men's basketball.         Played limited minutes his freshman season behind All-SEC center, Jeremiah Tilmon Jr.         CAR       6.9       1.8       1.5       0.1       .452       .000       .333
НС		CUONZO MARTIN Born: Sept. 23, 1971 (St. Louis, Mo.) Hometown: East St. Louis, III. Alma Mater: Purdue, 2000	CAREER RECORD       MIZZOU       ASSISTANT COACHES       TRAINER: Chris Perrin         Averaging 19.4 wins per season as head coach.       72-51 (540)       72-51 (540)       Seven 20-win seasons in 13 campaigns as head coach.         Purdue Career #s (1991-95): 13.1 PPG, 3.8 RP-, 45.1% 3PT.       Comell Mann       Comell Mann       Chris Hollender       Marco Harris-Stevens         1995 First-team All-Big Ten; 57th pick in 1995 NBA Draft.       Comell Mann       Chris Hollender       Marco Harris-Stevens       Stedman Allen, Danny Giangrande, Rich McBride, Zack

# **TV/RADIO ROSTER**



**#0 ANTON BROOKSHIRE** (An-Tahn Brookshire) G ● Fr. ● 6-1 ● 170 Springfield, Mo.



(Juh-ron Coleman) G ● Jr. ● 6-5 ● 210 Indianapolis, Ind.



#21 RONNIE DEGRAY III (Ronnie Duh-Gray) F • So. • 6-6 • 225 Parker, Colo.





**#11 YAYA KEITA** (Ya-ya Kay-ta) F • Fr. • 6-8 • 240 St. Louis, Mo.



**#23 TREVON BRAZILE** (Trehv-in Brazil) F • Fr. • 6-9 • 215 Springfield, Mo.



G ● R-Fr. ● 6-5 ● 210 Bronx, N.Y.





**#24 KOBE BROWN** F • Jr. • 6-8 • 240 Huntsville, Ala.





**#13 KALEB BROWN** G • Fr. • 6-6 • 285 Huntsville, Ala.



F • So. • 7-3 • 310 Laurel, Md.