

Official Basketball Box Score - Final Arkansas at Ole Miss 02/22/22 The Sandy and John Black Pavilion at Ole Miss, Oxford

2021-22 Women's Basketball

Officials: Brian Hall, Angelica Suffren, Kevin Pethtel

| Arkan | Arkansas - 62 Record: 16-11 (6-8) | | | | | | | | | | | | | | | | | |
|-------|-----------------------------------|---|-------|------|-----|-----|----|----------|-----|-------|----|----|--------|----|----|-----|-----|-------------|
| | | | | FG | 3P | FT | Re | Rebounds | | Fouls | | ΤР | 10 | то | ет | Blo | cks | +/- |
| NO. | Name | | Min | M-A | M-A | M-A | OR | DR | тот | PF | FD | 16 | Z J | 10 | 51 | BS | BA | T /- |
| 2 | Samara Spencer | G | 33:04 | 8-18 | 2-5 | 1-2 | 1 | 5 | 6 | 2 | 8 | 19 | 5 | 3 | 2 | 0 | 1 | -10 |
| 13 | Sasha Goforth | G | 35:43 | 6-14 | 1-3 | 0-0 | 3 | 2 | 5 | 3 | 0 | 13 | 1 | 0 | 1 | 2 | 2 | -8 |
| 23 | Amber Ramirez | G | 40:00 | 6-9 | 3-4 | 0-0 | 0 | 4 | 4 | 0 | 0 | 15 | 1 | 4 | 1 | 0 | 2 | -8 |
| 24 | Jersey Wolfenbarger | G | 26:30 | 3-5 | 0-0 | 1-1 | 2 | 5 | 7 | 3 | 2 | 7 | 2 | 1 | 0 | 1 | 1 | -7 |
| 43 | Makayla Daniels | G | 26:30 | 1-9 | 0-5 | 2-2 | 0 | 4 | 4 | 3 | 2 | 4 | 3 | 1 | 1 | 0 | 1 | -4 |
| 11 | Rylee Langerman | | 21:05 | 1-4 | 0-2 | 0-0 | 0 | 3 | 3 | 1 | 0 | 2 | 2 | 1 | 0 | 0 | 1 | -2 |
| 55 | Emrie Ellis | | 17:08 | 1-4 | 0-1 | 0-0 | 2 | 0 | 2 | 3 | 0 | 2 | 1 | 2 | 0 | 1 | 1 | -1 |
| Tear | Team | | | | | | | 3 | 4 | | | 0 | | 1 | | | | |
| Tota | Totals 26-63 6-20 4-5 | | | | | | | 26 | 35 | 15 | 12 | 62 | 15 | 13 | 5 | 4 | 9 | -8 |
| | | | | | | | | | | | | | | | | | | |

Technical Fouls::NONE

| Shooting By Period | | | | | | | | | | | | |
|--------------------|------|-------|-------|--|--|--|--|--|--|--|--|--|
| 1 st | FG% | 6-15 | 40.0% | | | | | | | | | |
| | 3PT% | 1-4 | 25.0% | | | | | | | | | |
| | FT% | 2-2 | 100% | | | | | | | | | |
| 2 nd | FG% | 5-14 | 35.7% | | | | | | | | | |
| | 3PT% | 0-2 | 0.0% | | | | | | | | | |
| | FT% | 0-0 | 0% | | | | | | | | | |
| 3 rd | FG% | 7-17 | 41.2% | | | | | | | | | |
| | 3PT% | 4-8 | 50.0% | | | | | | | | | |
| | FT% | 0-0 | 0% | | | | | | | | | |
| 4 th | FG% | 8-17 | 47.1% | | | | | | | | | |
| | 3PT% | 1-6 | 16.7% | | | | | | | | | |
| | FT% | 2-3 | 66.7% | | | | | | | | | |
| GM | FG% | 26-63 | 41.3% | | | | | | | | | |
| | 3PT% | 6-20 | 30.0% | | | | | | | | | |
| | FT% | 4-5 | 80.0% | | | | | | | | | |

Dead Ball Rebounds: 1, 1

45.0% 100.0% 66.7% 25.0%

| Ole M | liss - 70 | | Ree | cord: 21 | -6 (9- | 5) | | | | | | | | | | | | | | 2000 | Dairneo | 0000. |
|-------|---------------------|---|-------|----------|--------|-------|----|-----|-----|----|-----|----|----|----|----|-----|-----|-----|-----------------|--------|---------|-------|
| | | | | FG | 3P | FT | Re | bou | nds | Fo | uls | ΤР | 40 | то | ст | Blo | cks | . / | | Shooti | ng By P | eriod |
| NO. | Name | | Min | M-A | M-A | M-A | OR | DR | тот | PF | FD | IP | AS | 10 | 51 | BS | ва | +/- | 1 st | FG% | 9-20 | 45.0 |
| 5 | Snudda Collins | F | 28:49 | 3-6 | 3-5 | 0-0 | 0 | 2 | 2 | 0 | 0 | 9 | 0 | 0 | 0 | 2 | 0 | 23 | | 3PT% | 2-2 | 100.0 |
| 24 | Madison Scott | F | 30:07 | 5-11 | 0-0 | 2-6 | 2 | 7 | 9 | 3 | 3 | 12 | 3 | 0 | 0 | 4 | 2 | 12 | | FT% | 2-3 | 66.7 |
| 0 | Shakira Austin | С | 32:58 | 4-11 | 0-0 | 3-7 | 4 | 12 | 16 | 1 | 4 | 11 | 4 | 4 | 1 | 3 | 0 | 20 | 2 ⁿ | d FG% | 4-16 | 25.0 |
| 1 | Lashonda Monk | G | 28:01 | 5-9 | 0-0 | 6-8 | 0 | 2 | 2 | 2 | 4 | 16 | 3 | 1 | 2 | 0 | 0 | 22 | | 3PT% | 1-3 | 33.3 |
| 2 | Mimi Reid | G | 24:19 | 1-2 | 0-0 | 0-0 | 2 | 1 | 3 | 1 | 2 | 2 | 4 | 1 | 0 | 0 | 1 | 7 | | FT% | 2-4 | 50 |
| 3 | Donnetta Johnson | | 02:54 | 1-3 | 0-0 | 0-0 | 0 | 0 | 0 | 0 | 0 | 2 | 0 | 0 | 0 | 0 | 0 | -8 | 3rc | FG% | 9-18 | 50.0 |
| 4 | Jaiyah Harris-Smith | | 03:14 | 0-0 | 0-0 | 0-0 | 1 | 0 | 1 | 0 | 0 | 0 | 1 | 0 | 0 | 0 | 0 | -6 | Ĩ | 3PT% | 1-3 | 33.3 |
| 11 | lyanla Kitchens | | 04:06 | 0-0 | 0-0 | 0-0 | 0 | 0 | 0 | 3 | 0 | 0 | 0 | 2 | 0 | 0 | 0 | -9 | | FT% | 0-0 | 0 |
| 15 | Angel Baker | | 28:41 | 8-18 | 1-4 | 0-0 | 0 | 1 | 1 | 2 | 1 | 17 | 0 | 1 | 0 | 0 | 1 | -9 | ⊿th | FG% | 5-7 | 71.4 |
| 32 | Caitlin McGee | | 12:05 | 0-1 | 0-0 | 1-2 | 3 | 2 | 5 | 0 | 1 | 1 | 0 | 1 | 1 | 0 | 0 | -7 | | 3PT% | 0-1 | 0.0 |
| 10 | Destiny Salary | | 02:21 | 0-0 | 0-0 | 0-0 | 1 | 0 | 1 | 0 | 0 | 0 | 0 | 0 | 0 | 0 | 0 | -2 | | FT% | 8-16 | 50 |
| 23 | Jacorriah Bracey | | 02:25 | 0-0 | 0-0 | 0-0 | 0 | 0 | 0 | 0 | 0 | 0 | 0 | 0 | 0 | 0 | 0 | -3 | GN | / FG% | 27-61 | 44.3 |
| Tear | n | | | | | | 1 | 1 | 2 | | | 0 | | 0 | | | | | | 3PT% | 4-9 | 44.4 |
| Tota | ls | | | 27-61 | 4-9 | 12-23 | 14 | 28 | 42 | 12 | 15 | 70 | 15 | 10 | 4 | 9 | 4 | 8 | | FT% | 12-23 | 52.2 |

33.3% 50% 50.0% 33.3% 0% 71.4% 0.0% 50% 44.3% 44.4% 52.2%

| | ARK | MISS | |
|------------------|-------------------------|---------------------------|-------|
| <u> </u> | | | Point |
| | | 14 (3 rd 4:15) | Turn |
| Best Scoring Run | 6(2 nd 2:53) | 9(1 st 5:00) | Paint |
| Lead Changes | | Seco | |
| Times Tied | | Fast | |
| Time with Lead | 01:11 | 36:45 | Benc |

its from ARK MISS 12 novers 6 32 34 ond Chance 5 16 Breaks 3 9 ch 4 20

Technical Fouls::NONE

Dead Ball Rebounds: 4, 0

| 5 | | Period by Period Scoring | | | | | | | | | | | | |
|---|------|--------------------------|-----|-----|-----|-----|--|--|--|--|--|--|--|--|
| | | 1st | 2nd | 3rd | 4th | тот | | | | | | | | |
| | ARK | 15 | 10 | 18 | 19 | 62 | | | | | | | | |
| | MISS | 22 | 11 | 19 | 18 | 70 | | | | | | | | |





Official Basketball Play by Play - 1st Period Arkansas at Ole Miss

02/22/22 The Sandy and John Black Pavilion at Ole Miss, Oxford 2021-22 Women's Basketball

Officials: Brian Hall, Angelica Suffren, Kevin Pethtel

Period 1

| ISS | 0 Austin S 1 Monk L | 2 Reid M | | 5 Collins S | 24 Scott M |
|-----------|--|----------------|---------|------------------------------|-------------------------------|
| RK | 2 Spencer S 13 Gofort | h S 24 Wolfenb | arger J | 23 Ramirez A | 43 Daniels M |
| Game Time | MISS | Score | Diff | | ARK |
| 10:00 | 0 AUSTIN S jumpball won | | | 24 WOLFENBARGER J jumpb | all lost |
| 09:51 | 5 COLLINS S 2pt FG outside the paint, jump shot mis | ssed | | | |
| 09:47 | 0 AUSTIN S offensive rebound (1) | | | | |
| 09:44 | 24 SCOTT M 2pt FG second chance in the paint, jum made (2) | p shot 2-0 | 2 | | |
| 09:44 | 0 AUSTIN S assist (1) | | | | |
| 09:14 | | | | 2 SPENCER S 3pt FG , jump s | hot missed |
| 09:11 | 0 AUSTIN S defensive rebound (2) | | | | |
| 08:58 | 1 MONK L 2pt FG outside the paint, jump shot missed | d | | | |
| 08:55 | | | | 24 WOLFENBARGER J defens | sive rebound (1) |
| 08:44 | | | | 13 GOFORTH S 2pt FG in the | paint, layup missed |
| 08:42 | 0 AUSTIN S defensive rebound (3) | | | | |
| 08:31 | 0 AUSTIN S 2pt FG outside the paint, jump shot miss | ed | | | |
| 08:28 | | | | 43 DANIELS M defensive rebo | ound (1) |
| 08:20 | | 2-2 | 0 | 2 SPENCER S 2pt FG in the pa | aint, jump shot made (2) |
| 08:20 | | | | 43 DANIELS M assist (1) | |
| 07:55 | 0 AUSTIN S 2pt FG in the paint, layup missed | | | | |
| 07:51 | | | | 2 SPENCER S defensive rebo | und (1) |
| 07:46 | | 2-4 | -2 | 13 GOFORTH S 2pt FG in the | paint, layup made (2) |
| 07:46 | | | | 2 SPENCER S assist (1) | |
| 07:33 | 24 SCOTT M 2pt FG in the paint, jump shot missed | | | | |
| 07:30 | 24 SCOTT M offensive rebound (1) | | | | |
| 07:30 | 24 SCOTT M foul drawn (1) | | | 43 DANIELS M foul shooting (| 1 - 1) |
| 07:30 | 24 SCOTT M free throw 1 - 2 made (3) | 3-4 | -1 | | |
| 07:30 | 24 SCOTT M free throw 2 - 2 missed | | | | |
| 07:29 | | | | 13 GOFORTH S defensive reb | ound (1) |
| 07:23 | 1 MONK L foul personal (1 - 1) | | | 43 DANIELS M foul drawn (1) | |
| 07:00 | | | | turnover shot clock (1) | |
| 06:51 | 24 SCOTT M 2pt FG from turnover outside the paint, missed | jump shot | | | |
| 06:46 | | | | 43 DANIELS M defensive rebo | ound (2) |
| 06:41 | | | | 24 WOLFENBARGER J 2pt FC | G in the paint, layup blocked |
| 06:41 | 0 AUSTIN S block (1) | | | | |
| 06:41 | 1 MONK L defensive rebound (1) | | | | |
| 06:35 | 5 COLLINS S 3pt FG fast break, jump shot made (3) | 6-4 | 2 | | |
| 06:35 | 1 MONK L assist (1) | | | | |
| 06:07 | | | | 43 DANIELS M 2pt FG in the p | aint, layup blocked |
| 06:07 | 24 SCOTT M block (1) | | | | |
| 06:02 | 24 SCOTT M defensive rebound (2) | | | | |
| 05:58 | 2 REID M 2pt FG in the paint, layup made (2) | 8-4 | 4 | | |
| 05:58 | 24 SCOTT M assist (1) | | | | |
| 05:49 | | | | 43 DANIELS M 3pt FG , jump s | shot missed |
| 05:45 | 24 SCOTT M defensive rebound (3) | | | | |
| 05:30 | 0 AUSTIN S 2pt FG in the paint, jump shot missed | | | | |



02/22/22 The Sandy and John Black Pavilion at Ole Miss, Oxford 2021-22 Women's Basketball

| Game Time | MISS | Score | Diff | ARK |
|-----------|--|--------|----------|--|
| 05:27 | | | | 13 GOFORTH S defensive rebound (2) |
| 05:20 | | | | 23 RAMIREZ A 2pt FG in the paint, layup blocked |
| 05:20 | 24 SCOTT M block (2) | | | |
| 05:20 | 0 AUSTIN S defensive rebound (4) | | | |
| 05:02 | 1 MONK L 2pt FG in the paint, jump shot missed | | | |
| 05:00 | 0 AUSTIN S offensive rebound (5) | | | |
| 05:00 | 0 AUSTIN S 2pt FG second chance in the paint, layup made (2) | 10-4 | 6 | |
| 05:00 | 0 AUSTIN S foul drawn (1) | | | 24 WOLFENBARGER J foul shooting (1 - 2) |
| 05:00 | | Timeou | ut media | • |
| 05:00 | 1 MONK L substitution out | | | |
| 05:00 | 2 REID M substitution out | | | |
| 05:00 | 5 COLLINS S substitution out | | | |
| 05:00 | 24 SCOTT M substitution out | | | |
| 05:00 | 3 JOHNSON D substitution in | | | |
| 05:00 | 4 HARRIS-SMITH J substitution in | | | |
| 05:00 | 15 BAKER A substitution in | | | |
| 05:00 | 32 MCGEE C substitution in | | | |
| 05:00 | | | | 2 SPENCER S substitution out |
| 05:00 | | | | 24 WOLFENBARGER J substitution out |
| 05:00 | | | | 11 LANGERMAN R substitution in |
| 05:00 | | | | 55 ELLIS E substitution in |
| 05:00 | 0 AUSTIN S free throw 1 - 1 made (3) | 11-4 | 7 | |
| 05:00 | 0 AUSTIN S substitution out | | | |
| 05:00 | 11 KITCHENS I substitution in | | | |
| 04:30 | | 11-6 | 5 | 13 GOFORTH S 2pt FG in the paint, layup made (4) |
| 04:30 | | | | 55 ELLIS E assist (1) |
| 04:16 | 15 BAKER A 2pt FG outside the paint, jump shot missed | | | |
| 04:12 | | | | defensive rebound (7) |
| 04:03 | 11 KITCHENS I foul shooting (1 - 2) | | | 43 DANIELS M foul drawn (2) |
| 04:03 | | 11-7 | 4 | 43 DANIELS M free throw 1 - 2 made (1) |
| 04:03 | | 11-8 | 3 | 43 DANIELS M free throw 2 - 2 made (2) |
| 04:03 | | | | 43 DANIELS M substitution out |
| 04:03 | | | | 2 SPENCER S substitution in |
| 03:40 | 3 JOHNSON D 2pt FG outside the paint, jump shot made (2) | 13-8 | 5 | |
| 03:40 | 4 HARRIS-SMITH J assist (1) | | | |
| 03:27 | | 13-10 | 3 | 2 SPENCER S 2pt FG in the paint, layup made (4) |
| 03:16 | 3 JOHNSON D 2pt FG outside the paint, jump shot missed | | | |
| 03:12 | | | | 11 LANGERMAN R defensive rebound (1) |
| 03:07 | | 13-13 | 0 | 2 SPENCER S 3pt FG , jump shot made (7) |
| 03:07 | | | | 23 RAMIREZ A assist (1) |
| 02:43 | 3 JOHNSON D 2pt FG outside the paint, jump shot missed | | | |
| 02:38 | 4 HARRIS-SMITH J offensive rebound (1) | | | |
| 02:30 | 11 KITCHENS I turnover lost ball (1) | | | |
| 02:30 | 3 JOHNSON D substitution out | | | |
| 02:30 | 4 HARRIS-SMITH J substitution out | | | |
| 02:30 | 11 KITCHENS I substitution out | | | |
| 02:30 | 15 BAKER A substitution out | | | |
| 02:30 | 32 MCGEE C substitution out | | | |
| 02:30 | 0 AUSTIN S substitution in | | | |





02/22/22 The Sandy and John Black Pavilion at Ole Miss, Oxford 2021-22 Women's Basketball

| Game Time | MISS | Score | Diff | ARK |
|-----------|---|--------------|------|--|
| 02:30 | 1 MONK L substitution in | | | |
| 02:30 | 2 REID M substitution in | | | |
| 02:30 | 5 COLLINS S substitution in | | | |
| 02:30 | 24 SCOTT M substitution in | | | |
| 02:04 | | | | 13 GOFORTH S 2pt FG from turnover in the paint, layup missed |
| 02:02 | 24 SCOTT M defensive rebound (4) | | | |
| 01:53 | 24 SCOTT M 2pt FG outside the paint, jump shot made (5) | 15-13 | 2 | |
| 01:53 | 2 REID M assist (1) | | | |
| 01:44 | | | | 2 SPENCER S 3pt FG , jump shot missed |
| 01:40 | 0 AUSTIN S defensive rebound (6) | | | |
| 01:33 | 5 COLLINS S 3pt FG , jump shot made (6) | 18-13 | 5 | |
| 01:33 | 0 AUSTIN S assist (2) | | | |
| 01:06 | | 18-15 | 3 | 23 RAMIREZ A 2pt FG in the paint, layup made (2) |
| 00:50 | 0 AUSTIN S 2pt FG outside the paint, jump shot made (5) | 20-15 | 5 | |
| 00:32 | 1 MONK L steal (1) | | | 55 ELLIS E turnover lost ball (1) |
| 00:26 | 0 AUSTIN S 2pt FG fast break from turnover in the paint, layup made (7) | 22-15 | 7 | |
| 00:26 | 1 MONK L assist (2) | | | |
| 00:02 | | | | 2 SPENCER S 2pt FG in the paint, layup missed |
| 00:01 | | | | 55 ELLIS E offensive rebound (1) |
| | EN | D OF PERIOD | | |
| | | SS 22-15 ARK | | |





Arkansas - 15

Official Basketball Box Score - 1st Period **Arkansas at Ole Miss** 02/22/22 The Sandy and John Black Pavilion at Ole Miss, Oxford 2021-22 Women's Basketball

Officials: Brian Hall, Angelica Suffren, Kevin Pethtel

+/--10 -7 -7 -6 -3 -1

-1

-7

Technical Fouls::NONE

| | | | FG | 3P | FT | Re | bou | nds | Fo | uls | ΤР | AS | то | ST | Blo | cks | ſ |
|------|-----------------------|-------|------|-----|-----|----|-----|-----|----|-----|----|----|----|----|-----|-----|---|
| NO. | Name | Min | M-A | M-A | M-A | OR | DR | тот | PF | FD | IP | AS | 10 | 31 | BS | BA | |
| 2 | Samara Spencer G | 09:03 | 3-6 | 1-3 | 0-0 | 0 | 1 | 1 | 0 | 0 | 7 | 1 | 0 | 0 | 0 | 0 | ſ |
| 13 | Sasha Goforth G | 10:00 | 2-4 | 0-0 | 0-0 | 0 | 2 | 2 | 0 | 0 | 4 | 0 | 0 | 0 | 0 | 0 | |
| 23 | Amber Ramirez G | 10:00 | 1-2 | 0-0 | 0-0 | 0 | 0 | 0 | 0 | 0 | 2 | 1 | 0 | 0 | 0 | 1 | |
| 24 | Jersey Wolfenbarger G | 05:00 | 0-1 | 0-0 | 0-0 | 0 | 1 | 1 | 1 | 0 | 0 | 0 | 0 | 0 | 0 | 1 | |
| 43 | Makayla Daniels G | 05:57 | 0-2 | 0-1 | 2-2 | 0 | 2 | 2 | 1 | 2 | 2 | 1 | 0 | 0 | 0 | 1 | |
| 11 | Rylee Langerman | 05:00 | 0-0 | 0-0 | 0-0 | 0 | 1 | 1 | 0 | 0 | 0 | 0 | 0 | 0 | 0 | 0 | |
| 55 | Emrie Ellis | 05:00 | 0-0 | 0-0 | 0-0 | 1 | 0 | 1 | 0 | 0 | 0 | 1 | 1 | 0 | 0 | 0 | |
| Tean | n | | | | | 0 | 1 | 1 | | | 0 | | 1 | | | | |
| Tota | ls | | 6-15 | 1-4 | 2-2 | 1 | 8 | 9 | 2 | 2 | 15 | 4 | 2 | 0 | 0 | 3 | |

| Shooting By Period | | | | | | | | | | | | |
|---------------------|------|--------|--|--|--|--|--|--|--|--|--|--|
| 1 st FG% | 6-15 | 40.0% | | | | | | | | | | |
| 3PT% | 1-4 | 25.0% | | | | | | | | | | |
| FT% | 2-2 | 100% | | | | | | | | | | |
| GM FG% | 6-15 | 40.0% | | | | | | | | | | |
| 3PT% | 1-4 | 25.0% | | | | | | | | | | |
| FT% | 2-2 | 100.0% | | | | | | | | | | |

Dead Ball Rebounds: 0, 0

Ole Miss - 22

FG 3P FT Rebounds Fouls Blocks TΡ AS то ST +/-Min OR DR TOT PF FD BS NO. Name M-A M-A M-A BA 2-3 Snudda Collins 07:30 0 0 13 5 F 2-2 0-0 0 0 0 6 0 0 0 0 0 F 24 Madison Scott 07:30 2-4 0-0 1-2 1 3 4 0 1 5 1 0 0 2 0 13 С 0 Shakira Austin 07:30 3-6 0-0 2 7 2 0 0 14 1-1 4 6 0 1 0 1 G 2 1 Lashonda Monk 07:30 0-2 0-0 0-0 0 1 1 1 0 0 0 1 0 0 13 2 Mimi Reid G 0-0 0-0 0 0 2 1 13 07:30 1-1 0 0 0 0 0 0 0 Donnetta Johnson 3 02:30 1-3 0-0 0-0 0 0 0 2 0 0 -6 0 0 0 0 0 02:30 0 4 Jaiyah Harris-Smith 0-0 0-0 0-0 1 0 1 0 0 1 0 0 0 0 -6 11 Iyanla Kitchens 02:30 0-0 0-0 0-0 0 0 0 1 0 0 0 0 0 0 -7 1 Angel Baker 02:30 0-0 0 0 -6 15 0-1 0-0 0 0 0 0 0 0 0 0 0 02:30 32 Caitlin McGee 0-0 0-0 0-0 0 0 0 0 0 0 0 0 0 0 0 -6 Team 0 0 0 0 0 22 Totals 9-20 2-2 2-3 4 8 12 2 2 7 1 3 0 7 1 Technical Fouls::NONE

| Shooting By Period | | | | | | | | | | | | |
|--------------------|------|------|--------|--|--|--|--|--|--|--|--|--|
| 1 st | FG% | 9-20 | 45.0% | | | | | | | | | |
| | 3PT% | 2-2 | 100.0% | | | | | | | | | |
| | FT% | 2-3 | 66.7% | | | | | | | | | |
| GM | FG% | 9-20 | 45.0% | | | | | | | | | |
| | 3PT% | 2-2 | 100.0% | | | | | | | | | |
| | FT% | 2-3 | 66.7% | | | | | | | | | |

Dead Ball Rebounds: 0, 0

| | ARK | MISS | | | | | | | | | |
|------------------|--------------------------|--------------------------|---------------|-----|------|-------|-----|------|------|-----|------|
| Dimment load | | | Points from | ARK | MISS | Peric | d b | y Pe | riod | Sco | ring |
| Biggest lead | 2 (1 ⁵¹ 7:46) | 7 (1 st 5:00) | Turnovers | 0 | 2 | | 1st | 2nd | 3rd | 4th | TOT |
| Best Scoring Run | 5(1 st 3:07) | 9(1 st 5:00) | Paint | 10 | 8 | | | | | | |
| Lead Changes | 1 | 2 | Second Chance | 0 | 6 | ARK | 15 | 10 | 18 | 19 | 62 |
| Times Tied | 1 | 2 | Fast Breaks | 0 | 5 | MISS | 00 | 44 | 19 | 18 | 70 |
| Time with Lead | 01:11 | 06:45 | Bench | 0 | 2 | 10122 | 22 | 11 | 19 | 10 | 70 |





2021-22 Women's Basketball

Officials: Brian Hall, Angelica Suffren, Kevin Pethtel

Period 2

| Quarter Starte | rs: | | | | | |
|----------------|---|-----------------------|--------|----------|------------------------------|----------------------------------|
| MISS | 0 Austin S 2 | Reid M | 5 Coll | ins S | 15 Baker A | 24 Scott M |
| ARK | 2 Spencer S 1 | 1 Langerman R | 23 Ra | mirez A | 24 Wolfenbarger J | 43 Daniels M |
| Game Time | MISS | | Score | Diff | | ARK |
| 10:00 | 1 MONK L substitution out | | | | | |
| 10:00 | 15 BAKER A substitution in | | | | | |
| 10:00 | | | | | 13 GOFORTH S substitution o | ut |
| 10:00 | | | | | 55 ELLIS E substitution out | |
| 10:00 | | | | | 24 WOLFENBARGER J subst | itution in |
| 10:00 | | | | | 43 DANIELS M substitution in | |
| 09:51 | 2 REID M foul drawn (1) | | | | 43 DANIELS M foul offensive | (2 - 1) |
| 09:51 | | | | | 43 DANIELS M turnover offen | sive (1) |
| 09:25 | 15 BAKER A turnover lost ball (1) | | | | 2 SPENCER S steal (1) | |
| 09:21 | 24 SCOTT M foul personal (1 - 1) | | | | 2 SPENCER S foul drawn (1) | |
| 09:21 | | | | | 11 LANGERMAN R substitution | on out |
| 09:21 | | | | | 13 GOFORTH S substitution in | 1 |
| 08:56 | | | | | 2 SPENCER S 2pt FG from tur | nover in the paint, layup missed |
| 08:53 | 0 AUSTIN S defensive rebound (7) | | | | | |
| 08:49 | 24 SCOTT M 2pt FG in the paint, layup mis | ssed | | | | |
| 08:45 | 0 AUSTIN S offensive rebound (8) | | | | | |
| 08:45 | 0 AUSTIN S 2pt FG second chance in the | paint, layup made (9) | 24-15 | 9 | | |
| 08:23 | | | 24-17 | 7 | 2 SPENCER S 2pt FG in the p | aint, layup made (9) |
| 08:23 | | | | | 43 DANIELS M assist (2) | |
| 08:16 | 24 SCOTT M foul personal (2 - 2) | | | | 2 SPENCER S foul drawn (2) | |
| 08:16 | 2 REID M substitution out | | | | | |
| 08:16 | 24 SCOTT M substitution out | | | | | |
| 08:16 | 1 MONK L substitution in | | | | | |
| 08:16 | 32 MCGEE C substitution in | | | | | |
| 07:57 | 32 MCGEE C steal (1) | | | | 23 RAMIREZ A turnover bad p | bass (1) |
| 07:51 | 5 COLLINS S 3pt FG from turnover, jump s | shot missed | | | | |
| 07:47 | 32 MCGEE C offensive rebound (1) | | | | | |
| 07:46 | | | Timeou | ut media | - | |
| 07:46 | | | | | 2 SPENCER S substitution ou | t |
| 07:46 | | | | | 11 LANGERMAN R substitution | on in |
| 07:43 | 15 BAKER A 2pt FG from turnover second jump shot made (2) | chance in the paint, | 26-17 | 9 | | |
| 07:43 | 1 MONK L assist (3) | | | | | |
| 07:15 | | | | | 13 GOFORTH S 2pt FG in the | paint, layup missed |
| 07:12 | 32 MCGEE C defensive rebound (2) | | | | | |
| 07:00 | 32 MCGEE C foul drawn (1) | | | | 13 GOFORTH S foul shooting | (1 - 2) |
| 07:00 | 0 AUSTIN S substitution out | | | | | |
| 07:00 | 24 SCOTT M substitution in | | | | | |
| 07:00 | 32 MCGEE C free throw 1 - 2 made (1) | | 27-17 | 10 | | |
| 07:00 | 32 MCGEE C free throw 2 - 2 missed | | | | | |
| 06:58 | | | | | 23 RAMIREZ A defensive rebo | ound (1) |
| 06:49 | | | | | 23 RAMIREZ A turnover bad p | |
| 06:49 | 5 COLLINS S substitution out | | | | | × / |
| | | | | 1 | | |





02/22/22 The Sandy and John Black Pavilion at Ole Miss, Oxford

2021-22 Women's Basketball

| Game Time | MISS | Score | Diff | ARK |
|-----------|---|-------|------|---|
| 06:49 | 10 SALARY D substitution in | | | |
| 06:27 | 32 MCGEE C 2pt FG from turnover in the paint, layup missed | | | |
| 06:24 | | | | 11 LANGERMAN R defensive rebound (2) |
| 06:02 | | 27-19 | 8 | 11 LANGERMAN R 2pt FG in the paint, layup made (2) |
| 06:02 | | | | 24 WOLFENBARGER J assist (1) |
| 05:51 | 24 SCOTT M 2pt FG in the paint, layup missed | | | |
| 05:49 | 10 SALARY D offensive rebound (1) | | | |
| 05:49 | jump ball situation | | | |
| 05:49 | | | | 43 DANIELS M substitution out |
| 05:49 | | | | 2 SPENCER S substitution in |
| 05:44 | 15 BAKER A 2pt FG second chance outside the paint, jump shot missed | | | |
| 05:41 | | | | 24 WOLFENBARGER J defensive rebound (2) |
| 05:23 | | | | 2 SPENCER S turnover bad pass (1) |
| 04:54 | 15 BAKER A 2pt FG from turnover outside the paint, jump shot missed | | | |
| 04:51 | | | | 24 WOLFENBARGER J defensive rebound (3) |
| 04:42 | | | | 2 SPENCER S 2pt FG outside the paint, jump shot missed |
| 04:37 | | | | 24 WOLFENBARGER J offensive rebound (4) |
| 04:37 | | | | 24 WOLFENBARGER J 2pt FG second chance in the paint, layup missed |
| 04:36 | 24 SCOTT M defensive rebound (5) | | | |
| 04:32 | 1 MONK L 2pt FG outside the paint, jump shot missed | | | |
| 04:28 | | | | defensive rebound (15) |
| 04:28 | 1 MONK L substitution out | | | |
| 04:28 | 10 SALARY D substitution out | | | |
| 04:28 | 2 REID M substitution in | | | |
| 04:28 | 3 JOHNSON D substitution in | | | |
| 04:28 | | | | 24 WOLFENBARGER J substitution out |
| 04:28 | | | | 55 ELLIS E substitution in |
| 04:07 | | | | 11 LANGERMAN R 3pt FG , jump shot missed |
| 04:03 | | | | 13 GOFORTH S offensive rebound (3) |
| 04:04 | | 27-21 | 6 | 13 GOFORTH S 2pt FG second chance in the paint, layup made (6) |
| 04:04 | 3 JOHNSON D substitution out | | | |
| 04:04 | 5 COLLINS S substitution in | | | |
| 04:04 | 24 SCOTT M substitution out | | | |
| 04:04 | 0 AUSTIN S substitution in | | | |
| 03:51 | 32 MCGEE C turnover lost ball (1) | | | 23 RAMIREZ A steal (1) |
| 03:36 | | | | 13 GOFORTH S 2pt FG from turnover in the paint, layup blocked |
| 03:36 | 5 COLLINS S block (1) | | | |
| 03:33 | 5 COLLINS S defensive rebound (1) | | | |
| 03:08 | 0 AUSTIN S 2pt FG outside the paint, jump shot missed | | | |
| 03:04 | | | | 2 SPENCER S defensive rebound (2) |
| 02:53 | | 27-23 | 4 | 13 GOFORTH S 2pt FG in the paint, layup made (8) |
| 02:32 | 0 AUSTIN S 2pt FG outside the paint, jump shot missed | | | |
| 02:29 | | | | 11 LANGERMAN R defensive rebound (3) |
| 02:22 | | | | 13 GOFORTH S 3pt FG , jump shot missed |
| 02:19 | 2 REID M defensive rebound (1) | | | |
| 02:18 | Timeout 30 Sec | | | |





02/22/22 The Sandy and John Black Pavilion at Ole Miss, Oxford

2021-22 Women's Basketball

| Game Time | MISS | Score | Diff | ARK |
|-----------|---|-------------|------|--|
| 02:18 | 32 MCGEE C substitution out | | | |
| 02:18 | 24 SCOTT M substitution in | | | |
| 02:00 | 5 COLLINS S 3pt FG , jump shot made (9) | 30-23 | 7 | |
| 02:00 | 24 SCOTT M assist (2) | | | |
| 01:48 | | | | 11 LANGERMAN R turnover travel (1) |
| 01:34 | 2 REID M foul drawn (2) | | | 11 LANGERMAN R foul personal (1 - 3) |
| 01:29 | 15 BAKER A 3pt FG from turnover, jump shot missed | | | |
| 01:25 | 2 REID M offensive rebound (2) | | | |
| 01:21 | 2 REID M 2pt FG from turnover second chance in the paint, layup blocked | | | |
| 01:21 | | | | 13 GOFORTH S block (1) |
| 01:19 | 2 REID M offensive rebound (3) | | | |
| 01:08 | 15 BAKER A 2pt FG from turnover second chance outside the paint, jump shot made (4) | 32-23 | 9 | |
| 00:54 | | 32-25 | 7 | 2 SPENCER S 2pt FG in the paint, layup made (11) |
| 00:43 | 0 AUSTIN S foul drawn (2) | | | 55 ELLIS E foul shooting (1 - 4) |
| 00:43 | 2 REID M substitution out | | | |
| 00:43 | 1 MONK L substitution in | | | |
| 00:43 | 0 AUSTIN S free throw 1 - 2 missed | | | |
| 00:43 | offensive dead ball rebound (1) | | | |
| 00:43 | 0 AUSTIN S free throw 2 - 2 made (10) | 33-25 | 8 | |
| 00:43 | 24 SCOTT M substitution out | | | |
| 00:43 | 4 HARRIS-SMITH J substitution in | | | |
| 00:25 | | | | 13 GOFORTH S 2pt FG in the paint, layup missed |
| 00:23 | | | | 55 ELLIS E offensive rebound (2) |
| 00:21 | | | | 55 ELLIS E 2pt FG second chance in the paint, jump shot missed |
| 00:18 | 0 AUSTIN S defensive rebound (9) | | | |
| 00:01 | 15 BAKER A 2pt FG outside the paint, jump shot missed | | | |
| 00:01 | | | | defensive dead ball rebound (1) |
| | EN | D OF PERIOD | | |
| | MIS | S 33-25 ARK | | |





Arkansas - 10

Official Basketball Box Score - 2nd Period **Arkansas at Ole Miss** 02/22/22 The Sandy and John Black Pavilion at Ole Miss, Oxford 2021-22 Women's Basketball

Officials: Brian Hall, Angelica Suffren, Kevin Pethtel

| | | | FG | 3P | FT | Re | ebou | nds | Fo | | | AS | то | ет | Blo | cks | . / |
|------|-----------------------|---------|------|-----|-----|----|------|-----|----|----|----|----|----|----|-----|-----|-----|
| NO. | Name | Min | M-A | M-A | M-A | OR | DR | тот | PF | FD | 16 | AS | 10 | 51 | BS | ва | +/- |
| 2 | Samara Spencer 0 | i 08:03 | 2-4 | 0-0 | 0-0 | 0 | 1 | 1 | 0 | 2 | 4 | 0 | 1 | 1 | 0 | 0 | 0 |
| 13 | Sasha Goforth C | 09:21 | 2-6 | 0-1 | 0-0 | 1 | 0 | 1 | 1 | 0 | 4 | 0 | 0 | 0 | 1 | 1 | -1 |
| 23 | Amber Ramirez 0 | i 10:00 | 0-0 | 0-0 | 0-0 | 0 | 1 | 1 | 0 | 0 | 0 | 0 | 2 | 1 | 0 | 0 | -1 |
| 24 | Jersey Wolfenbarger C | 05:32 | 0-1 | 0-0 | 0-0 | 1 | 2 | 3 | 0 | 0 | 0 | 1 | 0 | 0 | 0 | 0 | -1 |
| 43 | Makayla Daniels 0 | i 04:11 | 0-0 | 0-0 | 0-0 | 0 | 0 | 0 | 1 | 0 | 0 | 1 | 1 | 0 | 0 | 0 | -1 |
| 11 | Rylee Langerman | 08:25 | 1-2 | 0-1 | 0-0 | 0 | 2 | 2 | 1 | 0 | 2 | 0 | 1 | 0 | 0 | 0 | -1 |
| 55 | Emrie Ellis | 04:28 | 0-1 | 0-0 | 0-0 | 1 | 0 | 1 | 1 | 0 | 0 | 0 | 0 | 0 | 0 | 0 | 0 |
| Team | 1 | | | | | 0 | 1 | 1 | | | 0 | | 0 | | | | |
| Tota | s | | 5-14 | 0-2 | 0-0 | 3 | 7 | 10 | 4 | 2 | 10 | 2 | 5 | 2 | 1 | 1 | -1 |

| Shooting By Period | | | | | | | | | | | | |
|---------------------|------|-------|--|--|--|--|--|--|--|--|--|--|
| 2 nd FG% | 5-14 | 35.7% | | | | | | | | | | |
| 3PT% | 0-2 | 0.0% | | | | | | | | | | |
| FT% | 0-0 | 0% | | | | | | | | | | |
| GM FG% | 5-14 | 35.7% | | | | | | | | | | |
| 3PT% | 0-2 | 0.0% | | | | | | | | | | |
| FT% | 0-0 | 0.0% | | | | | | | | | | |

Dead Ball Rebounds: 0, 1

Ole Miss - 11

Technical Fouls::NONE

| | | | | FG | 3P | FT | Re | bou | nds | Fo | uls | ΤР | AS | то | ST | Blo | cks | +/- |
|------|---------------------|---|-------|------|-----|-----|----|-----|-----|----|-----|----|----|-------------|-------|-----|-------|-----|
| NO. | Name | | Min | M-A | M-A | M-A | OR | DR | тот | PF | FD | 16 | AS | 10 | 51 | BS | ВА | +/- |
| 5 | Snudda Collins | F | 07:15 | 1-2 | 1-2 | 0-0 | 0 | 1 | 1 | 0 | 0 | 3 | 0 | 0 | 0 | 1 | 0 | 5 |
| 24 | Madison Scott | F | 06:14 | 0-2 | 0-0 | 0-0 | 0 | 1 | 1 | 2 | 0 | 0 | 1 | 0 | 0 | 0 | 0 | 1 |
| 0 | Shakira Austin | С | 07:04 | 1-3 | 0-0 | 1-2 | 1 | 2 | 3 | 0 | 1 | 3 | 0 | 0 | 0 | 0 | 0 | 4 |
| 1 | Lashonda Monk | G | 04:32 | 0-1 | 0-0 | 0-0 | 0 | 0 | 0 | 0 | 0 | 0 | 1 | 0 | 0 | 0 | 0 | 2 |
| 2 | Mimi Reid | G | 05:28 | 0-1 | 0-0 | 0-0 | 2 | 1 | 3 | 0 | 2 | 0 | 0 | 0 | 0 | 0 | 1 | -1 |
| 15 | Angel Baker | | 10:00 | 2-6 | 0-1 | 0-0 | 0 | 0 | 0 | 0 | 0 | 4 | 0 | 1 | 0 | 0 | 0 | 1 |
| 32 | Caitlin McGee | | 05:58 | 0-1 | 0-0 | 1-2 | 1 | 1 | 2 | 0 | 1 | 1 | 0 | 1 | 1 | 0 | 0 | -3 |
| 10 | Destiny Salary | | 02:21 | 0-0 | 0-0 | 0-0 | 1 | 0 | 1 | 0 | 0 | 0 | 0 | 0 | 0 | 0 | 0 | -2 |
| 3 | Donnetta Johnson | | 00:24 | 0-0 | 0-0 | 0-0 | 0 | 0 | 0 | 0 | 0 | 0 | 0 | 0 | 0 | 0 | 0 | -2 |
| 4 | Jaiyah Harris-Smith | | 00:44 | 0-0 | 0-0 | 0-0 | 0 | 0 | 0 | 0 | 0 | 0 | 0 | 0 | 0 | 0 | 0 | 0 |
| Tean | n | | | | | | 0 | 0 | 0 | | | 0 | | 0 | | | | |
| Tota | ls | | | 4-16 | 1-3 | 2-4 | 5 | 6 | 11 | 2 | 4 | 11 | 2 | 2 | 1 | 1 | 1 | 1 |
| | | | | | - | | - | | | • | | | ٦ | Fech | nical | Fou | ls::N | ONE |

| Shoo | Shooting By Period | | | | | | | | | | | |
|---------------------|--------------------|-------|--|--|--|--|--|--|--|--|--|--|
| 2 nd FG% | 4-16 | 25.0% | | | | | | | | | | |
| ЗРТ% | 6 1-3 | 33.3% | | | | | | | | | | |
| FT% | 2-4 | 50% | | | | | | | | | | |
| GM FG% | 4-16 | 25.0% | | | | | | | | | | |
| 3PT% | 6 1-3 | 33.3% | | | | | | | | | | |
| FT% | 2-4 | 50.0% | | | | | | | | | | |

Dead Ball Rebounds: 1, 0

| | ARK | MISS | Points from | | MISS | | | | | _ | |
|------------------|---------------------------|---------------------------|---------------|----|------|-------|-----|-----|-----|-----|-----|
| Biggest lead | 0 (1 st 10:00) | 10 (2 nd 7:00) | Turnovers | | | Peric | | - | | - | |
| | | | | 0 | 4 | | 1st | 2nd | 3rd | 4th | TOT |
| Best Scoring Run | 6(211 2:53) | 5(211 1:08) | Paint | 10 | 4 | ARK | 15 | 10 | 18 | 19 | 62 |
| Lead Changes | | 0 | Second Chance | 2 | 6 | / | | | | | Ŭ- |
| Times Tied | | 0 | Fast Breaks | 0 | 0 | MISS | 22 | 11 | 19 | 18 | 70 |
| Time with Lead | 00:00 | 08:56 | Bench | 2 | 5 | WI33 | 22 | | 19 | 10 | 10 |





Arkanese - 25

Officials: Brian Hall, Angelica Suffren, Kevin Pethtel

| NO. Name | I |
|----------|---|
| | |

| | | | FG | 3P | FT | Re | ebou | nds | Fo | uls | ΤР | AS | то | ST | Blo | cks | • /- | |
|------|-----------------------|-------|-------|-----|-----|----|------|-----|----|-----|----|----|----|----|-----|-----|------|---|
| NO. | Name | Min | M-A | M-A | M-A | OR | DR | тот | PF | FD | 16 | AS | 10 | 51 | BS | ва | +/- | 1 |
| 2 | Samara Spencer G | 17:06 | 5-10 | 1-3 | 0-0 | 0 | 2 | 2 | 0 | 2 | 11 | 1 | 1 | 1 | 0 | 0 | -10 | |
| 13 | Sasha Goforth G | 19:21 | 4-10 | 0-1 | 0-0 | 1 | 2 | 3 | 1 | 0 | 8 | 0 | 0 | 0 | 1 | 1 | -8 | |
| 23 | Amber Ramirez G | 20:00 | 1-2 | 0-0 | 0-0 | 0 | 1 | 1 | 0 | 0 | 2 | 1 | 2 | 1 | 0 | 1 | -8 | 2 |
| 24 | Jersey Wolfenbarger G | 10:32 | 0-2 | 0-0 | 0-0 | 1 | 3 | 4 | 1 | 0 | 0 | 1 | 0 | 0 | 0 | 1 | -7 | |
| 43 | Makayla Daniels G | 10:08 | 0-2 | 0-1 | 2-2 | 0 | 2 | 2 | 2 | 2 | 2 | 2 | 1 | 0 | 0 | 1 | -4 | |
| 11 | Rylee Langerman | 13:25 | 1-2 | 0-1 | 0-0 | 0 | 3 | 3 | 1 | 0 | 2 | 0 | 1 | 0 | 0 | 0 | -2 | G |
| 55 | Emrie Ellis | 09:28 | 0-1 | 0-0 | 0-0 | 2 | 0 | 2 | 1 | 0 | 0 | 1 | 1 | 0 | 0 | 0 | -1 | |
| Tean | n | | | | | 0 | 2 | 2 | | | 0 | | 1 | | | | | |
| Tota | ls | | 11-29 | 1-6 | 2-2 | 4 | 15 | 19 | 6 | 4 | 25 | 6 | 7 | 2 | 1 | 4 | -8 | |

Shooting By Period 1st FG% 6-15 40.0% 3PT% 25.0% 1-4 FT% 2-2 100% 2nd FG% 5-14 35.7% 3PT% 0-2 0.0% FT% 0-0 0% 11-29 GM FG% 37.9% 3PT% 1-6 16.7% FT% 2-2 100.0%

Dead Ball Rebounds: 0, 1

Ole Miss - 33

| | | | FG | 3P | FT | Re | ebou | nds | Fouls | | ТР | 10 | то | ST | Blo | cks | +/- |
|------|---------------------|-------|-------|-----|-----|----|------|-----|-------|----|----|----|----|----|-----|-----|-----|
| NO. | Name | Min | M-A | M-A | M-A | OR | DR | тот | PF | FD | 16 | AS | 10 | 51 | BS | BA | +/- |
| 5 | Snudda Collins F | 14:45 | 3-5 | 3-4 | 0-0 | 0 | 1 | 1 | 0 | 0 | 9 | 0 | 0 | 0 | 1 | 0 | 18 |
| 24 | Madison Scott F | 13:44 | 2-6 | 0-0 | 1-2 | 1 | 4 | 5 | 2 | 1 | 5 | 2 | 0 | 0 | 2 | 0 | 14 |
| 0 | Shakira Austin C | 14:34 | 4-9 | 0-0 | 2-3 | 3 | 6 | 9 | 0 | 2 | 10 | 2 | 0 | 0 | 1 | 0 | 18 |
| 1 | Lashonda Monk G | 12:02 | 0-3 | 0-0 | 0-0 | 0 | 1 | 1 | 1 | 0 | 0 | 3 | 0 | 1 | 0 | 0 | 15 |
| 2 | Mimi Reid G | 12:58 | 1-2 | 0-0 | 0-0 | 2 | 1 | 3 | 0 | 2 | 2 | 1 | 0 | 0 | 0 | 1 | 12 |
| 3 | Donnetta Johnson | 02:54 | 1-3 | 0-0 | 0-0 | 0 | 0 | 0 | 0 | 0 | 2 | 0 | 0 | 0 | 0 | 0 | -8 |
| 4 | Jaiyah Harris-Smith | 03:14 | 0-0 | 0-0 | 0-0 | 1 | 0 | 1 | 0 | 0 | 0 | 1 | 0 | 0 | 0 | 0 | -6 |
| 11 | Iyanla Kitchens | 02:30 | 0-0 | 0-0 | 0-0 | 0 | 0 | 0 | 1 | 0 | 0 | 0 | 1 | 0 | 0 | 0 | -7 |
| 15 | Angel Baker | 12:30 | 2-7 | 0-1 | 0-0 | 0 | 0 | 0 | 0 | 0 | 4 | 0 | 1 | 0 | 0 | 0 | -5 |
| 32 | Caitlin McGee | 08:28 | 0-1 | 0-0 | 1-2 | 1 | 1 | 2 | 0 | 1 | 1 | 0 | 1 | 1 | 0 | 0 | -9 |
| 10 | Destiny Salary | 02:21 | 0-0 | 0-0 | 0-0 | 1 | 0 | 1 | 0 | 0 | 0 | 0 | 0 | 0 | 0 | 0 | -2 |
| Tean | n | | | | | 0 | 0 | 0 | | | 0 | | 0 | | | | |
| Tota | ls | | 13-36 | 3-5 | 4-7 | 9 | 14 | 23 | 4 | 6 | 33 | 9 | 3 | 2 | 4 | 1 | 8 |

Technical Fouls::NONE

Technical Fouls::NONE

| | Shooti | ng By P | eriod |
|-----------------|--------|---------|--------|
| 1 st | FG% | 9-20 | 45.0% |
| | 3PT% | 2-2 | 100.0% |
| | FT% | 2-3 | 66.7% |
| 2 nd | FG% | 4-16 | 25.0% |
| | 3PT% | 1-3 | 33.3% |
| | FT% | 2-4 | 50% |
| GM | FG% | 13-36 | 36.1% |
| | 3PT% | 3-5 | 60.0% |
| | FT% | 4-7 | 57.1% |

Dead Ball Rebounds: 1, 0

| | ARK | MISS | | | | | | | | | |
|------------------|--------------------------|---------------------------|---------------|-----|------|-------|-----|-------|------|-----|------|
| r | | | Points from | ARK | MISS | Perio | h h | v Pei | rind | Sco | ring |
| Biggest lead | 2 (1 st 7:46) | 10 (2 nd 7:00) | Turnovers | 0 | 6 | | | | | | TOT |
| Best Scoring Run | 6(2 nd 2:53) | 9(1 st 5:00) | Paint | 20 | 12 | | | | | | |
| Lead Changes | | 2 | Second Chance | 2 | 12 | ARK | 15 | 10 | 18 | 19 | 62 |
| Times Tied | | 2 | Fast Breaks | 0 | 5 | MISS | 00 | 11 | 19 | 18 | 70 |
| Time with Lead | 01:11 | 16:45 | Bench | 2 | 7 | 11122 | 22 | | 19 | 18 | 70 |

BY GENIUS SPORTS



02/22/22 The Sandy and John Black Pavilion at Ole Miss, Oxford 2021-22 Women's Basketball

Officials: Brian Hall, Angelica Suffren, Kevin Pethtel

Period 3

| Quarter Starte | ers: | | | | | |
|----------------|--|--------------------|------------|-------|-----------------------------|-----------------------------|
| MISS | 0 Austin S 1 M | lonk L | 2 Reid M | | 5 Collins S | 24 Scott M |
| ARK | 2 Spencer S 13 | Goforth S | 23 Ramirez | A | 24 Wolfenbarger J | 43 Daniels M |
| Game Time | MISS | | Score | Diff | | ARK |
| 10:00 | 4 HARRIS-SMITH J substitution out | | | | | |
| 10:00 | 15 BAKER A substitution out | | | | | |
| 10:00 | 2 REID M substitution in | | | | | |
| 10:00 | 24 SCOTT M substitution in | | | | | |
| 10:00 | | | | | 11 LANGERMAN R substitut | ion out |
| 10:00 | | | | | 55 ELLIS E substitution out | |
| 10:00 | | | | | 24 WOLFENBARGER J subs | stitution in |
| 10:00 | | | | | 43 DANIELS M substitution i | n |
| 09:41 | | | | | 2 SPENCER S 2pt FG in the | paint, layup missed |
| 09:38 | 0 AUSTIN S defensive rebound (10) | | | | | |
| 09:24 | 24 SCOTT M 2pt FG in the paint, layup blocked | Ł | | | | |
| 09:24 | | | | | 24 WOLFENBARGER J bloc | k (1) |
| 09:19 | 24 SCOTT M offensive rebound (6) | | | | | |
| 09:19 | 24 SCOTT M 2pt FG second chance in the pair | nt, layup made (7) | 35-25 | 10 | | |
| 09:04 | | | | | 23 RAMIREZ A 2pt FG in the | paint, layup blocked |
| 09:04 | 0 AUSTIN S block (2) | | | | | |
| 08:57 | 24 SCOTT M defensive rebound (7) | | | | | |
| 08:56 | 24 SCOTT M 2pt FG fast break in the paint, lay | up made (9) | 37-25 | 12 | | |
| 08:35 | | | | | 2 SPENCER S 2pt FG in the | paint, layup missed |
| 08:32 | 0 AUSTIN S defensive rebound (11) | | | | | |
| 08:19 | 1 MONK L 2pt FG in the paint, jump shot misse | d | | | | |
| 08:16 | offensive rebound (28) | | | | | |
| 08:16 | 2 REID M turnover bad pass (1) | | | | | |
| 08:16 | 5 COLLINS S substitution out | | | | | |
| 08:16 | 15 BAKER A substitution in | | | | | |
| 07:52 | 24 SCOTT M foul personal (3 - 1) | | | | 2 SPENCER S foul drawn (3 |) |
| 07:51 | | | 37-28 | 9 | 23 RAMIREZ A 3pt FG from t | urnover, jump shot made (5) |
| 07:51 | | | | | 2 SPENCER S assist (2) | |
| 07:18 | 15 BAKER A 2pt FG in the paint, layup made (6 | 6) | 39-28 | 11 | | |
| 07:18 | 24 SCOTT M assist (3) | | | | | |
| 07:02 | | | | | 2 SPENCER S 2pt FG in the | paint, layup missed |
| 06:59 | 0 AUSTIN S defensive rebound (12) | | | | | |
| 06:40 | 1 MONK L 2pt FG outside the paint, jump shot | made (2) | 41-28 | 13 | | |
| 06:40 | 2 REID M assist (2) | | | | | |
| 06:23 | | | | | 2 SPENCER S 3pt FG , jump | shot missed |
| 06:20 | 0 AUSTIN S defensive rebound (13) | | | | | |
| 06:09 | 24 SCOTT M 2pt FG in the paint, layup blocked | k | | | | |
| 06:09 | | | | | 13 GOFORTH S block (2) | |
| 06:05 | | | | | 23 RAMIREZ A defensive rel | bound (2) |
| 06:04 | | | 41-31 | 10 | 23 RAMIREZ A 3pt FG fast b | reak, jump shot made (8) |
| 06:02 | | | | | Timeout 30 Sec | |
| 06:02 | | | Timeout | media | | |
| 06:02 | 2 REID M substitution out | | | | | |





02/22/22 The Sandy and John Black Pavilion at Ole Miss, Oxford

2021-22 Women's Basketball

| 06:02 5 COLL 06:02 32 MCG 06:02 06:02 06:02 06:02 06:02 06:02 06:02 06:02 06:02 06:02 05:51 15 BAK 05:47 32 MCG 05:16 05:16 05:07 15 BAK 05:03 0 AUST 05:02 0 AUST 05:02 0 AUST 04:59 32 MCG | MISS DTT M substitution out INS S substitution in GEE C substitution in ER A 3pt FG , jump shot missed GEE C offensive rebound (3) (L 2pt FG second chance in the paint, layup made (4) GEE C defensive rebound (4) ER A 2pt FG outside the paint, jump shot missed IN S offensive rebound (14) IN S 2pt FG second chance outside the paint, jump shot GEE C offensive rebound (5) INS S 3pt FG second chance, jump shot missed | Score | Diff | ARK ARK |
|--|---|--------|----------|---|
| 06:02 5 COLL 06:02 32 MCG 06:02 06:02 06:02 06:02 06:02 06:02 06:02 06:02 05:51 15 BAK 05:47 32 MCG 05:35 1 MONH 05:16 05:07 05:03 0 AUST 05:02 0 AUST 04:59 32 MCG 04:53 0 4:49 04:46 0 | INS S substitution in GEE C substitution in ER A 3pt FG , jump shot missed GEE C offensive rebound (3) < L 2pt FG second chance in the paint, layup made (4) GEE C defensive rebound (4) ER A 2pt FG outside the paint, jump shot missed IN S offensive rebound (14) IN S 2pt FG second chance outside the paint, jump shot GEE C offensive rebound (5) | 43-31 | | 24 WOLFENBARGER J substitution out 11 LANGERMAN R substitution in 55 ELLIS E substitution in 43 DANIELS M 2pt FG outside the paint, jump shot missed |
| 06:02 32 MCG 06:02 06:02 06:02 06:02 06:02 06:02 06:02 06:02 05:51 15 BAK 05:47 32 MCG 05:35 1 MONH 05:16 05:07 05:07 15 BAK 05:03 0 AUST 05:02 0 AUST 05:03 0 AUST 04:59 32 MCG 04:53 0 4:49 04:49 0 4:46 | EE C substitution in ER A 3pt FG , jump shot missed EE C offensive rebound (3) C L 2pt FG second chance in the paint, layup made (4) EE C defensive rebound (4) ER A 2pt FG outside the paint, jump shot missed IN S offensive rebound (14) IN S 2pt FG second chance outside the paint, jump shot EEE C offensive rebound (5) | 43-31 | | 24 WOLFENBARGER J substitution out 11 LANGERMAN R substitution in 55 ELLIS E substitution in 43 DANIELS M 2pt FG outside the paint, jump shot missed |
| 06:02 06:02 06:02 06:02 05:51 15 BAKI 05:47 32 MCG 05:35 05:16 05:07 05:03 05:02 04:59 04:58 04:53 04:49 04:46 | ER A 3pt FG , jump shot missed GEE C offensive rebound (3) (L 2pt FG second chance in the paint, layup made (4) GEE C defensive rebound (4) ER A 2pt FG outside the paint, jump shot missed IN S offensive rebound (14) IN S 2pt FG second chance outside the paint, jump shot GEE C offensive rebound (5) | 43-31 | | 24 WOLFENBARGER J substitution out 11 LANGERMAN R substitution in 55 ELLIS E substitution in 43 DANIELS M 2pt FG outside the paint, jump shot missed |
| 06:02 06:02 06:02 05:51 15 BAK 05:47 32 MCG 05:35 05:16 05:07 05:03 05:02 04:59 04:58 04:53 04:49 04:46 | GEE C offensive rebound (3) (L 2pt FG second chance in the paint, layup made (4) GEE C defensive rebound (4) ER A 2pt FG outside the paint, jump shot missed IN S offensive rebound (14) IN S 2pt FG second chance outside the paint, jump shot GEE C offensive rebound (5) | 43-31 | | 24 WOLFENBARGER J substitution out 11 LANGERMAN R substitution in 55 ELLIS E substitution in 43 DANIELS M 2pt FG outside the paint, jump shot missed |
| 06:02 06:02 05:51 15 BAK 05:47 32 MCG 05:35 1 MONE 05:16 0 05:07 15 BAK 05:03 0 AUST 05:02 0 AUST 05:02 0 AUST 04:59 32 MCG 04:53 0 4:49 04:46 0 | GEE C offensive rebound (3) (L 2pt FG second chance in the paint, layup made (4) GEE C defensive rebound (4) ER A 2pt FG outside the paint, jump shot missed IN S offensive rebound (14) IN S 2pt FG second chance outside the paint, jump shot GEE C offensive rebound (5) | 43-31 | | 11 LANGERMAN R substitution in 55 ELLIS E substitution in 43 DANIELS M 2pt FG outside the paint, jump shot missed 43 DANIELS M 2pt FG outside the paint, jump shot missed 43 DANIELS M 2pt FG outside the paint, jump shot missed |
| 06:02 05:51 15 BAKI 05:47 32 MCG 05:35 1 MONH 05:16 | GEE C offensive rebound (3) (L 2pt FG second chance in the paint, layup made (4) GEE C defensive rebound (4) ER A 2pt FG outside the paint, jump shot missed IN S offensive rebound (14) IN S 2pt FG second chance outside the paint, jump shot GEE C offensive rebound (5) | 43-31 | | 55 ELLIS E substitution in 43 DANIELS M 2pt FG outside the paint, jump shot missed 43 DANIELS M 2pt FG outside the paint, jump shot missed 43 DANIELS M defensive rebound (3) |
| 05:51 15 BAKI 05:47 32 MCG 05:35 1 MONH 05:16 | GEE C offensive rebound (3) (L 2pt FG second chance in the paint, layup made (4) GEE C defensive rebound (4) ER A 2pt FG outside the paint, jump shot missed IN S offensive rebound (14) IN S 2pt FG second chance outside the paint, jump shot GEE C offensive rebound (5) | 43-31 | | 43 DANIELS M 2pt FG outside the paint, jump shot missed 43 DANIELS M 2pt FG outside the paint, jump shot missed 43 DANIELS M defensive rebound (3) |
| 05:47 32 MCG 05:35 1 MONH 05:16 32 MCG 05:12 32 MCG 05:07 15 BAK 05:03 0 AUST 05:02 0 AUST 04:59 32 MCG 04:58 5 COLL 04:49 04:46 | GEE C offensive rebound (3) (L 2pt FG second chance in the paint, layup made (4) GEE C defensive rebound (4) ER A 2pt FG outside the paint, jump shot missed IN S offensive rebound (14) IN S 2pt FG second chance outside the paint, jump shot GEE C offensive rebound (5) | 43-31 | | 43 DANIELS M defensive rebound (3) |
| 05:35 1 MONH 05:16 32 MCG 05:07 15 BAKI 05:03 0 AUST 05:02 0 AUST 04:59 32 MCG 04:58 5 COLL 04:53 04:49 04:46 04:46 | K L 2pt FG second chance in the paint, layup made (4) GEE C defensive rebound (4) ER A 2pt FG outside the paint, jump shot missed IN S offensive rebound (14) IN S 2pt FG second chance outside the paint, jump shot GEE C offensive rebound (5) | 43-31 | | 43 DANIELS M defensive rebound (3) |
| 05:16 05:12 32 MCG 05:07 15 BAK 05:03 0 AUST 05:02 0 AUST 04:59 32 MCG 04:58 5 COLL 04:53 04:49 04:46 04:46 | GEE C defensive rebound (4) ER A 2pt FG outside the paint, jump shot missed IN S offensive rebound (14) IN S 2pt FG second chance outside the paint, jump shot GEE C offensive rebound (5) | | | 43 DANIELS M defensive rebound (3) |
| 05:12 32 MCG 05:07 15 BAK 05:03 0 AUST 05:02 0 AUST 04:59 32 MCG 04:58 5 COLL 04:53 04:49 04:46 04:46 | ER A 2pt FG outside the paint, jump shot missed IN S offensive rebound (14) IN S 2pt FG second chance outside the paint, jump shot GEE C offensive rebound (5) | | | 43 DANIELS M defensive rebound (3) |
| 05:07 15 BAKI 05:03 0 AUST 05:02 0 AUST missed 04:59 04:59 32 MCG 04:58 5 COLL 04:53 04:49 04:46 04:46 | ER A 2pt FG outside the paint, jump shot missed IN S offensive rebound (14) IN S 2pt FG second chance outside the paint, jump shot GEE C offensive rebound (5) | | | |
| 05:03 0 AUST 05:02 0 AUST missed 04:59 04:59 32 MCG 04:58 5 COLL 04:53 04:49 04:46 04:46 | IN S offensive rebound (14) IN S 2pt FG second chance outside the paint, jump shot GEE C offensive rebound (5) | | | |
| 05:02 0 AUST missed 04:59 32 MCG 04:58 5 COLL 04:53 04:49 04:46 04:46 | IN S 2pt FG second chance outside the paint, jump shot GEE C offensive rebound (5) | | | |
| 05:02 missed 04:59 32 MCG 04:58 5 COLL 04:53 04:49 04:46 04:46 | GEE C offensive rebound (5) | | | |
| 04:58 5 COLL 04:53 04:49 04:46 | | | | |
| 04:53 04:49 04:46 | INS S 3pt FG second chance, jump shot missed | | | |
| 04:53 04:49 04:46 | | | | |
| 04:46 | | | | 11 LANGERMAN R 3pt FG , jump shot missed |
| | | | - | |
| 04:36 | | | | 13 GOFORTH S offensive rebound (4) |
| | | | | 11 LANGERMAN R 2pt FG second chance in the paint, layup blocked |
| 04:36 5 COLL | INS S block (2) | | | |
| 04:32 15 BAK | ER A defensive rebound (1) | | | |
| 04:15 15 BAK | ER A 2pt FG in the paint, jump shot made (8) | 45-31 | 14 | |
| 04:01 | | 45-33 | 12 | 13 GOFORTH S 2pt FG in the paint, layup made (10) |
| 03:29 0 AUST | IN S 2pt FG outside the paint, jump shot missed | | | |
| 03:26 | | | | 43 DANIELS M defensive rebound (4) |
| 03:13 | | 45-35 | 10 | 43 DANIELS M 2pt FG outside the paint, jump shot made (4) |
| 03:13 | | | | 13 GOFORTH S assist (1) |
| 02:50 1 MONE | K L 2pt FG in the paint, layup made (6) | 47-35 | 12 | |
| 02:25 | | Timeou | ut media | |
| 02:25 0 AUST | IN S substitution out | | | |
| 02:25 1 MONE | くL substitution out | | | |
| 02:25 5 COLL | INS S substitution out | | | |
| 02:25 32 MCG | GEE C substitution out | | | |
| 02:25 2 REID | M substitution in | | | |
| 02:25 11 KITC | CHENS I substitution in | | | |
| 02:25 23 BRA | CEY J substitution in | | | |
| 02:25 24 SCO | TT M substitution in | | | |
| 02:18 | | 47-37 | 10 | 23 RAMIREZ A 2pt FG outside the paint, jump shot made (10) |
| 02:18 | | | | 43 DANIELS M assist (3) |
| 02:00 jump ba | all situation | | | |
| 02:00 | | | | 13 GOFORTH S substitution out |
| 02:00 | | | | 43 DANIELS M substitution out |
| 02:00 | | | | 2 SPENCER S substitution in |
| 02:00 | | | | 24 WOLFENBARGER J substitution in |
| 01:55 15 BAK | ER A foul drawn (1) | | | 55 ELLIS E foul personal (2 - 1) |
| 01:50 15 BAK | ER A 3pt FG , jump shot made (11) | 50-37 | 13 | |





02/22/22 The Sandy and John Black Pavilion at Ole Miss, Oxford 2021-22 Women's Basketball

| Game Time | MISS | Score | Diff | ARK |
|-----------|---|----------------|------|---|
| 01:50 | 2 REID M assist (3) | | | |
| 01:34 | | | | 55 ELLIS E 3pt FG , jump shot missed |
| 01:30 | 24 SCOTT M defensive rebound (8) | | | |
| 01:23 | 15 BAKER A 2pt FG in the paint, jump shot blocked | | | |
| 01:23 | | | | 55 ELLIS E block (1) |
| 01:22 | | | | defensive rebound (24) |
| 01:22 | 11 KITCHENS I foul personal (2 - 2) | | | 24 WOLFENBARGER J foul drawn (1) |
| 01:09 | | 50-40 | 10 | 23 RAMIREZ A 3pt FG , jump shot made (13) |
| 00:49 | 11 KITCHENS I foul offensive (3 - 3) | | | 2 SPENCER S foul drawn (4) |
| 00:49 | 11 KITCHENS I turnover offensive (2) | | | |
| 00:49 | 11 KITCHENS I substitution out | | | |
| 00:49 | 0 AUSTIN S substitution in | | | |
| 00:40 | | | | 23 RAMIREZ A 3pt FG from turnover, jump shot missed |
| 00:36 | | | | 2 SPENCER S offensive rebound (3) |
| 00:22 | | 50-43 | 7 | 2 SPENCER S 3pt FG from turnover second chance, jump shot made (14) |
| 00:22 | | | | 11 LANGERMAN R assist (1) |
| 00:02 | 15 BAKER A 2pt FG in the paint, layup made (13) | 52-43 | 9 | |
| | . <u>.</u> | END OF PERIOD | | · |
| | | MISS 52-43 ARK | | |





Arkansas - 18

Officials: Brian Hall, Angelica Suffren, Kevin Pethtel

| | | | FG | 3P | FT | Re | bou | nds | Fo | uls | ΤР | AS | то | ет | Blo | cks | •/- |
|-------|---------------------|-------|------|-----|-----|----|-----|-----|----|-----|----|----|----|----|-----|-----|---------|
| NO. | Name | Min | M-A | M-A | M-A | OR | DR | тот | PF | FD | 16 | AS | 10 | 51 | BS | ва | +/- |
| 2 | Samara Spencer G | 05:58 | 1-5 | 1-2 | 0-0 | 1 | 0 | 1 | 0 | 2 | 3 | 1 | 0 | 0 | 0 | 0 | -1 |
| 13 | Sasha Goforth G | 08:00 | 1-1 | 0-0 | 0-0 | 1 | 0 | 1 | 0 | 0 | 2 | 1 | 0 | 0 | 1 | 0 | -2 |
| 23 | Amber Ramirez G | 10:00 | 4-6 | 3-4 | 0-0 | 0 | 1 | 1 | 0 | 0 | 11 | 0 | 0 | 0 | 0 | 1 | -1 |
| 24 | Jersey Wolfenbarger | 05:58 | 0-0 | 0-0 | 0-0 | 0 | 0 | 0 | 0 | 1 | 0 | 0 | 0 | 0 | 1 | 0 | -1 |
| 43 | Makayla Daniels G | 08:00 | 1-2 | 0-0 | 0-0 | 0 | 2 | 2 | 0 | 0 | 2 | 1 | 0 | 0 | 0 | 0 | -2 |
| 11 | Rylee Langerman | 06:02 | 0-2 | 0-1 | 0-0 | 0 | 0 | 0 | 0 | 0 | 0 | 1 | 0 | 0 | 0 | 1 | 1 |
| 55 | Emrie Ellis | 06:02 | 0-1 | 0-1 | 0-0 | 0 | 0 | 0 | 1 | 0 | 0 | 0 | 0 | 0 | 1 | 0 | 1 |
| Team | 1 | | | | | 0 | 1 | 1 | | | 0 | | 0 | | | | |
| Total | S | | 7-17 | 4-8 | 0-0 | 2 | 4 | 6 | 1 | 3 | 18 | 4 | 0 | 0 | 3 | 2 | -1 |
| | | | | | | | | | | | | | | | | | <u></u> |

| Shoot | ing By P | eriod |
|---------------------|----------|-------|
| 3 rd FG% | 7-17 | 41.2% |
| 3PT% | 4-8 | 50.0% |
| FT% | 0-0 | 0% |
| GM FG% | 7-17 | 41.2% |
| 3PT% | 4-8 | 50.0% |
| FT% | 0-0 | 0.0% |

Dead Ball Rebounds: 0, 0

Ole Miss - 19

Technical Fouls::NONE

| | | | FG | 3P | FT | Re | Rebounds F | | Fo | uls | ΤР | AS | то | ST | Blo | cks | +/- |
|------|---------------------|-------|------|-----|-----|----|------------|-----|----|-----|----|----|------|-------|-----|-----|-----|
| NO. | Name | Min | M-A | M-A | M-A | OR | DR | тот | PF | FD | IF | A3 | 10 | 31 | BS | ВА | +/- |
| 5 | Snudda Collins F | 05:21 | 0-1 | 0-1 | 0-0 | 0 | 0 | 0 | 0 | 0 | 0 | 0 | 0 | 0 | 1 | 0 | 6 |
| 24 | Madison Scott F | 06:23 | 2-4 | 0-0 | 0-0 | 1 | 2 | 3 | 1 | 0 | 4 | 1 | 0 | 0 | 0 | 2 | -1 |
| 0 | Shakira Austin C | 08:24 | 0-2 | 0-0 | 0-0 | 1 | 4 | 5 | 0 | 0 | 0 | 0 | 0 | 0 | 1 | 0 | 3 |
| 1 | Lashonda Monk G | 07:35 | 3-4 | 0-0 | 0-0 | 0 | 0 | 0 | 0 | 0 | 6 | 0 | 0 | 0 | 0 | 0 | 4 |
| 2 | Mimi Reid G | 06:23 | 0-0 | 0-0 | 0-0 | 0 | 0 | 0 | 0 | 0 | 0 | 2 | 1 | 0 | 0 | 0 | -1 |
| 4 | Jaiyah Harris-Smith | 00:00 | 0-0 | 0-0 | 0-0 | 0 | 0 | 0 | 0 | 0 | 0 | 0 | 0 | 0 | 0 | 0 | 0 |
| 15 | Angel Baker | 08:16 | 4-7 | 1-2 | 0-0 | 0 | 1 | 1 | 0 | 1 | 9 | 0 | 0 | 0 | 0 | 1 | -3 |
| 32 | Caitlin McGee | 03:37 | 0-0 | 0-0 | 0-0 | 2 | 1 | 3 | 0 | 0 | 0 | 0 | 0 | 0 | 0 | 0 | 2 |
| 11 | Iyanla Kitchens | 01:36 | 0-0 | 0-0 | 0-0 | 0 | 0 | 0 | 2 | 0 | 0 | 0 | 1 | 0 | 0 | 0 | -2 |
| 23 | Jacorriah Bracey | 02:25 | 0-0 | 0-0 | 0-0 | 0 | 0 | 0 | 0 | 0 | 0 | 0 | 0 | 0 | 0 | 0 | -3 |
| Team | 1 | | | | | 1 | 0 | 1 | | | 0 | | 0 | | | | |
| Tota | s | | 9-18 | 1-3 | 0-0 | 5 | 8 | 13 | 3 | 1 | 19 | 3 | 2 | 0 | 2 | 3 | 1 |
| | | | | | | | | | | | | - | Tooh | niaal | Eau | | |

| Shooting By Period | | | | | | | | | |
|--------------------|------|------|-------|--|--|--|--|--|--|
| 3 rd | FG% | 9-18 | 50.0% | | | | | | |
| | 3PT% | 1-3 | 33.3% | | | | | | |
| | FT% | 0-0 | 0% | | | | | | |
| GM | FG% | 9-18 | 50.0% | | | | | | |
| | 3PT% | 1-3 | 33.3% | | | | | | |
| | FT% | 0-0 | 0.0% | | | | | | |

Dead Ball Rebounds: 0, 0

| | ARK | MISS | | | | | | | | | |
|------------------|-------------------------|---------------------------|---------------|-----|------|-------|------|------|------|-----|------|
| | | | Points from | ARK | MISS | Peric | bd b | v Pe | riod | Sco | rina |
| | , , | 14 (3 rd 4:15) | Turnovers | 6 | 0 | | | | | | TOT |
| Best Scoring Run | 6(3 rd 0:22) | 4(3 rd 8:56) | Paint | 2 | 14 | | | | | | |
| Lead Changes | (| 0 | Second Chance | 3 | 4 | ARK | 15 | 10 | 18 | 19 | 62 |
| Times Tied | (| 0 | Fast Breaks | 3 | 2 | MICC | 00 | 44 | 10 | 10 | 70 |
| Time with Lead | 00:00 | 09:41 | Bench | 0 | 9 | MISS | 22 | 11 | 19 | 18 | 70 |
| | | | | | | | | | | | |

Technical Fouls::NONE





02/22/22 The Sandy and John Black Pavilion at Ole Miss, Oxford 2021-22 Women's Basketball

Officials: Brian Hall, Angelica Suffren, Kevin Pethtel

Period 4

| Quarter Starte | ers: | | | | | |
|----------------|--|-------------------------|--------|----------|-------------------------------------|---------------------------|
| MISS | 0 Austin S | 1 Monk L | 2 Re | eid M | 15 Baker A | 24 Scott M |
| ARK | 2 Spencer S | 11 Langerman R | 23 F | amirez A | 24 Wolfenbarger J | 55 Ellis E |
| Game Time | MISS | | Score | Diff | ARK | (|
| 10:00 | 23 BRACEY J substitution out | | | | | |
| 10:00 | 1 MONK L substitution in | | | | | |
| 09:44 | | | | | 55 ELLIS E 2pt FG in the paint, lay | up blocked |
| 09:44 | 24 SCOTT M block (3) | | | | | |
| 09:41 | 24 SCOTT M defensive rebound (9) | | | | | |
| 09:31 | 15 BAKER A 2pt FG outside the paint, ju | ump shot made (15) | 54-43 | 11 | | |
| 09:05 | | | 54-45 | 9 | 55 ELLIS E 2pt FG in the paint, jur | np shot made (2) |
| 09:05 | | | | | 11 LANGERMAN R assist (2) | |
| 08:43 | 0 AUSTIN S foul drawn (3) | | | | 24 WOLFENBARGER J foul shoot | ting (2 - 1) |
| 08:43 | 15 BAKER A substitution out | | | | | |
| 08:43 | 5 COLLINS S substitution in | | | | | |
| 08:43 | 0 AUSTIN S free throw 1 - 2 made (11) | | 55-45 | 10 | | |
| 08:43 | 0 AUSTIN S free throw 2 - 2 missed | | | | | |
| 08:41 | | | | | 2 SPENCER S defensive rebound | l (4) |
| 08:33 | 0 AUSTIN S foul personal (1 - 1) | | | | 2 SPENCER S foul drawn (5) | |
| 08:31 | | | | | 55 ELLIS E turnover out of bounds | s (2) |
| 08:22 | 24 SCOTT M foul drawn (2) | | | | 55 ELLIS E foul shooting (3 - 2) | |
| 08:22 | | | | | 11 LANGERMAN R substitution or | ut |
| 08:22 | | | | | 55 ELLIS E substitution out | |
| 08:22 | | | | | 13 GOFORTH S substitution in | |
| 08:22 | | | | | 43 DANIELS M substitution in | |
| 08:22 | 24 SCOTT M free throw 1 - 2 made (10) | | 56-45 | 11 | | |
| 08:22 | 24 SCOTT M free throw 2 - 2 missed | | | | | |
| 08:20 | | | | | 23 RAMIREZ A defensive rebound | d (3) |
| 07:59 | | | 56-47 | 9 | 24 WOLFENBARGER J 2pt FG in | the paint, layup made (2) |
| 07:37 | 0 AUSTIN S turnover bad pass (1) | | | | | |
| 07:23 | 0 AUSTIN S steal (1) | | | | 2 SPENCER S turnover bad pass | (2) |
| 07:18 | 1 MONK L 2pt FG fast break from turnov made (8) | ver in the paint, layup | 58-47 | 11 | | |
| 07:18 | 0 AUSTIN S assist (3) | | | | | |
| 07:00 | | | 58-49 | 9 | 2 SPENCER S 2pt FG in the paint | , layup made (16) |
| 07:00 | | | | | 24 WOLFENBARGER J assist (2) | |
| 06:48 | 24 SCOTT M 2pt FG in the paint, jump s | hot made (12) | 60-49 | 11 | | |
| 06:48 | 2 REID M assist (4) | | | | | |
| 06:38 | | | 60-51 | 9 | 24 WOLFENBARGER J 2pt FG in | the paint, layup made (4) |
| 06:38 | | | | | 2 SPENCER S assist (3) | |
| 06:38 | 1 MONK L foul shooting (2 - 2) | | | | 24 WOLFENBARGER J foul drawn | n (2) |
| 06:38 | 1 MONK L substitution out | | | | | |
| 06:38 | 15 BAKER A substitution in | | | | | |
| 06:38 | | | 60-52 | 8 | 24 WOLFENBARGER J free throw | 1 - 1 made (5) |
| 06:17 | 0 AUSTIN S foul drawn (4) | | | | 24 WOLFENBARGER J foul shoot | ting (3 - 3) |
| 06:17 | Timeout 30 Sec | | | | | |
| 06:17 | | | Timeou | t media | | |





02/22/22 The Sandy and John Black Pavilion at Ole Miss, Oxford

| Game Time | MISS | Score | Diff | ARK |
|---------------|---|-------|------|--|
| 06:17 | 0 AUSTIN S free throw 1 - 2 missed | | | |
| 06:17 | offensive dead ball rebound (2) | | | |
| 06:17 | 0 AUSTIN S free throw 2 - 2 missed | | | |
| 06:16 | | | | 2 SPENCER S defensive rebound (5) |
| 06:05 | 2 REID M foul personal (1 - 3) | | | 2 SPENCER S foul drawn (6) |
| 06:03 | | 60-55 | 5 | 13 GOFORTH S 3pt FG , jump shot made (13) |
| 06:03 | | | | 2 SPENCER S assist (4) |
| 05:37 | 15 BAKER A 2pt FG outside the paint, jump shot missed | | | |
| 05:34 | | | | 2 SPENCER S defensive rebound (6) |
| 05:31 | | | | 2 SPENCER S 2pt FG in the paint, layup blocked |
| 05:31 | 0 AUSTIN S block (3) | | | |
| 05:30 | | | | offensive rebound (30) |
| 05:28 | | | | Timeout 30 Sec |
| 05:19 | | | | 43 DANIELS M 3pt FG second chance, jump shot missed |
| 05:16 | 0 AUSTIN S defensive rebound (15) | | | |
| 05:07 | 0 AUSTIN S turnover lost ball (2) | | | 2 SPENCER S steal (2) |
| 05:02 | | | | 2 SPENCER S turnover bad pass (3) |
| 05:02 | 2 REID M substitution out | | | |
| 05:02 | 1 MONK L substitution in | | | |
| 04:41 | 0 AUSTIN S turnover lost ball (3) | | | 43 DANIELS M steal (1) |
| 04:36 | | | | 43 DANIELS M 2pt FG from turnover in the paint, layup missed |
| 04:33 | 1 MONK L defensive rebound (2) | | | |
| 04:11 | 15 BAKER A 2pt FG outside the paint, jump shot made (17) | 62-55 | 7 | |
| 03:54 | | 62-57 | 5 | 24 WOLFENBARGER J 2pt FG outside the paint, jump shot made (7) |
| 03:54 | | | | 2 SPENCER S assist (5) |
| 03:35 | 15 BAKER A 3pt FG , jump shot missed | | | |
| 03:32 | | | | 24 WOLFENBARGER J defensive rebound (5) |
| 03:19 | | 62-59 | 3 | 2 SPENCER S 2pt FG in the paint, layup made (18) |
| 02:57 | 0 AUSTIN S turnover bad pass (4) | | | 13 GOFORTH S steal (1) |
| 02:49 | | | | 43 DANIELS M 3pt FG from turnover, jump shot missed |
| 02:47 | defensive rebound (40) | | | |
| 02:47 | jump ball situation | | | |
| 02:47 | Timeout 30 Sec | | | |
| 02:34 | 1 MONK L foul drawn (1) | | | 13 GOFORTH S foul shooting (2 - 4) |
| 02:34 | 1 MONK L free throw 1 - 2 made (9) | 63-59 | 4 | |
| 02:34 | 1 MONK L free throw 2 - 2 made (10) | 64-59 | 5 | |
| 02:21 | | | | 43 DANIELS M 3pt FG, jump shot missed |
| 02:18 | | | | 13 GOFORTH S offensive rebound (5) |
| 02:18 | jump ball situation | | | |
| 02:17 | | | | 24 WOLFENBARGER J turnover bad pass (1) |
| 02:07 | 1 MONK L 2pt FG from turnover in the paint, layup made (12) | 66-59 | 7 | |
| 02:07 | 0 AUSTIN S assist (4) | | | |
| 01:45 | | | | 13 GOFORTH S 3pt FG , jump shot missed |
| 01:39 | | | | 24 WOLFENBARGER J offensive rebound (6) |
| 01:26 | 15 BAKER A foul personal (1 - 4) | | | 2 SPENCER S foul drawn (7) |
| 01:20 | | | | 23 RAMIREZ A turnover bad pass (3) |
| VI.I <i>I</i> | | l | | |
| 01:17 | | | | Timeout 30 Sec |





02/22/22 The Sandy and John Black Pavilion at Ole Miss, Oxford

| Game Time | MISS | Score | Diff | ARK |
|-----------|-------------------------------------|----------------|------|---|
| 00:58 | | | | 13 GOFORTH S 2pt FG from turnover in the paint, layup blocked |
| 00:58 | 24 SCOTT M block (4) | | | |
| 00:54 | 5 COLLINS S defensive rebound (2) | | | |
| 00:54 | 1 MONK L foul drawn (2) | | | 2 SPENCER S foul personal (1 - 5) |
| 00:54 | 1 MONK L free throw 1 - 2 made (13) | 67-59 | 8 | |
| 00:54 | 1 MONK L free throw 2 - 2 made (14) | 68-59 | 9 | |
| 00:46 | 15 BAKER A foul personal (2 - 5) | | | 2 SPENCER S foul drawn (8) |
| 00:46 | | | | 2 SPENCER S free throw 1 - 2 missed |
| 00:46 | | | | offensive dead ball rebound (2) |
| 00:46 | | 68-60 | 8 | 2 SPENCER S free throw 2 - 2 made (19) |
| 00:45 | 1 MONK L foul drawn (3) | | | 2 SPENCER S foul personal (2 - 6) |
| 00:45 | 1 MONK L free throw 1 - 2 missed | | | |
| 00:45 | offensive dead ball rebound (3) | | | |
| 00:45 | 1 MONK L free throw 2 - 2 made (15) | 69-60 | 9 | |
| 00:45 | | | | Timeout 60 Sec |
| 00:38 | | 69-62 | 7 | 23 RAMIREZ A 2pt FG in the paint, layup made (15) |
| 00:37 | 24 SCOTT M foul drawn (3) | | | 13 GOFORTH S foul personal (3 - 7) |
| 00:37 | 24 SCOTT M free throw 1 - 2 missed | | | |
| 00:37 | offensive dead ball rebound (4) | | | |
| 00:37 | 24 SCOTT M free throw 2 - 2 missed | | | |
| 00:36 | | | | 23 RAMIREZ A defensive rebound (4) |
| 00:34 | 1 MONK L steal (2) | | | 23 RAMIREZ A turnover lost ball (4) |
| 00:31 | 1 MONK L foul drawn (4) | | | 43 DANIELS M foul personal (3 - 8) |
| 00:31 | 1 MONK L free throw 1 - 2 made (16) | 70-62 | 8 | |
| 00:31 | 1 MONK L free throw 2 - 2 missed | | | |
| 00:31 | | | | 24 WOLFENBARGER J defensive rebound (7) |
| 00:22 | | | | 43 DANIELS M 3pt FG , jump shot missed |
| 00:19 | 0 AUSTIN S defensive rebound (16) | | | |
| | | END OF GAME | | |
| | | MISS 70-62 ARK | | |





Arkansas - 19

Official Basketball Box Score - 4th Period **Arkansas at Ole Miss** 02/22/22 The Sandy and John Black Pavilion at Ole Miss, Oxford 2021-22 Women's Basketball

Officials: Brian Hall, Angelica Suffren, Kevin Pethtel

| | | | | FG | 3P | FT | Re | ebou | nds | Fo | uls | ΤР | AS | то | ST | Blo | cks | +/- |
|------|---------------------|---|-------|------|-----|-----|----|------|-----|----|-----|----|----|-------------|-------|-----|-------|-----|
| NO. | Name | | Min | M-A | M-A | M-A | OR | DR | тот | PF | FD | IP | AS | 10 | 51 | BS | ва | +/- |
| 2 | Samara Spencer | G | 10:00 | 2-3 | 0-0 | 1-2 | 0 | 3 | 3 | 2 | 4 | 5 | 3 | 2 | 1 | 0 | 1 | 1 |
| 13 | Sasha Goforth | G | 08:22 | 1-3 | 1-2 | 0-0 | 1 | 0 | 1 | 2 | 0 | 3 | 0 | 0 | 1 | 0 | 1 | 2 |
| 23 | Amber Ramirez | G | 10:00 | 1-1 | 0-0 | 0-0 | 0 | 2 | 2 | 0 | 0 | 2 | 0 | 2 | 0 | 0 | 0 | 1 |
| 24 | Jersey Wolfenbarger | G | 10:00 | 3-3 | 0-0 | 1-1 | 1 | 2 | 3 | 2 | 1 | 7 | 1 | 1 | 0 | 0 | 0 | 1 |
| 43 | Makayla Daniels | G | 08:22 | 0-5 | 0-4 | 0-0 | 0 | 0 | 0 | 1 | 0 | 0 | 0 | 0 | 1 | 0 | 0 | 2 |
| 11 | Rylee Langerman | | 01:38 | 0-0 | 0-0 | 0-0 | 0 | 0 | 0 | 0 | 0 | 0 | 1 | 0 | 0 | 0 | 0 | -1 |
| 55 | Emrie Ellis | | 01:38 | 1-2 | 0-0 | 0-0 | 0 | 0 | 0 | 1 | 0 | 2 | 0 | 1 | 0 | 0 | 1 | -1 |
| Tean | Team | | | | | | 1 | 0 | 1 | | | 0 | | 0 | | | | |
| Tota | Fotals | | | 8-17 | 1-6 | 2-3 | 3 | 7 | 10 | 8 | 5 | 19 | 5 | 6 | 3 | 0 | 3 | 1 |
| | | | | | | | | | | | | | ٦ | Fech | nical | Fou | ls::N | ONE |

| | Shooti | ng By Po | eriod |
|-----------------|--------|----------|-------|
| 4 th | FG% | 8-17 | 47.1% |
| | 3PT% | 1-6 | 16.7% |
| | FT% | 2-3 | 66.7% |
| GM | FG% | 8-17 | 47.1% |
| | 3PT% | 1-6 | 16.7% |
| | FT% | 2-3 | 66.7% |

Dead Ball Rebounds: 1, 0

Ole Miss - 18

| | | | | - | | | | | | | | | | - | | | |
|------|------------------|-------|-----|-----|------|----|------|-----|----|-----|----|----|----|----|-----|-----|-----|
| | | | FG | 3P | FT | Re | ebou | nds | Fo | uls | ТР | AS | то | ST | Blo | cks | +/- |
| NO. | Name | Min | M-A | M-A | M-A | OR | DR | тот | PF | FD | IF | AS | 10 | 31 | BS | BA | +/- |
| 5 | Snudda Collins F | 08:43 | 0-0 | 0-0 | 0-0 | 0 | 1 | 1 | 0 | 0 | 0 | 0 | 0 | 0 | 0 | 0 | -1 |
| 24 | Madison Scott F | 10:00 | 1-1 | 0-0 | 1-4 | 0 | 1 | 1 | 0 | 2 | 3 | 0 | 0 | 0 | 2 | 0 | -1 |
| 0 | Shakira Austin C | 10:00 | 0-0 | 0-0 | 1-4 | 0 | 2 | 2 | 1 | 2 | 1 | 2 | 4 | 1 | 1 | 0 | -1 |
| 1 | Lashonda Monk G | 08:24 | 2-2 | 0-0 | 6-8 | 0 | 1 | 1 | 1 | 4 | 10 | 0 | 1 | 1 | 0 | 0 | 3 |
| 2 | Mimi Reid G | 04:58 | 0-0 | 0-0 | 0-0 | 0 | 0 | 0 | 1 | 0 | 0 | 1 | 0 | 0 | 0 | 0 | -4 |
| 23 | Jacorriah Bracey | 00:00 | 0-0 | 0-0 | 0-0 | 0 | 0 | 0 | 0 | 0 | 0 | 0 | 0 | 0 | 0 | 0 | 0 |
| 15 | Angel Baker | 07:55 | 2-4 | 0-1 | 0-0 | 0 | 0 | 0 | 2 | 0 | 4 | 0 | 0 | 0 | 0 | 0 | -1 |
| Tean | n | | | | | 0 | 1 | 1 | | | 0 | | 0 | | | | |
| Tota | ls | | 5-7 | 0-1 | 8-16 | 0 | 6 | 6 | 5 | 8 | 18 | 3 | 5 | 2 | 3 | 0 | -1 |

| | Shoot | ing By P | eriod |
|-----------------|-------|----------|-------|
| 4 th | FG% | 5-7 | 71.4% |
| | 3PT% | 0-1 | 0.0% |
| | FT% | 8-16 | 50% |
| GM | FG% | 5-7 | 71.4% |
| | 3PT% | 0-1 | 0.0% |
| | FT% | 8-16 | 50.0% |

Dead Ball Rebounds: 3, 0

| | ARK | MISS | |
|------------------|---------------------------|---------------------------|---|
| Biggest lead | 0 (1 st 10:00) | 11 (4 th 9:31) | |
| Best Scoring Run | 6(4 th 6:03) | 6(4 th 0:54) | 1 |
| Lead Changes | (|) | |
| Times Tied | (|) | 1 |
| Time with Lead | 00:00 | 09:44 | |
| • | | | • |

| Points from | ARK | MISS | Perio | d b | y Per | riod | Sco | ring |
|---------------|-----|------|--------|-----|-------|------|-----|------|
| Turnovers | 0 | 6 | | 1st | 2nd | 3rd | 4th | TOT |
| Paint | 12 | 6 | | | | | 10 | |
| Second Chance | 0 | 0 | ARK | 15 | 10 | 18 | 19 | 62 |
| Fast Breaks | 0 | 2 | MISS | 00 | | 10 | 10 | 70 |
| Bench | 2 | 4 | 111122 | 22 | | 19 | 18 | 70 |

Technical Fouls::NONE





| Arkan | sas - 37 | | | | | | | | | | | | | | | | | |
|-------|---------------------|---------|-------|------|-----|----|------|-----|----|-----|----|----|----|----|-----|-----|-----|---------------------|
| | | | FG | 3P | FT | Re | ebou | nds | Fo | uls | ТР | 10 | то | ст | Blo | cks | . / | Sho |
| NO. | Name | Min | M-A | M-A | M-A | OR | DR | тот | PF | FD | | AS | 10 | 51 | BS | BA | +/- | 3 rd FG% |
| 2 | Samara Spencer G | i 15:58 | 3-8 | 1-2 | 1-2 | 1 | 3 | 4 | 2 | 6 | 8 | 4 | 2 | 1 | 0 | 1 | 0 | 3PT |
| 13 | Sasha Goforth G | 16:22 | 2-4 | 1-2 | 0-0 | 2 | 0 | 2 | 2 | 0 | 5 | 1 | 0 | 1 | 1 | 1 | 0 | FT% |
| 23 | Amber Ramirez G | i 20:00 | 5-7 | 3-4 | 0-0 | 0 | 3 | 3 | 0 | 0 | 13 | 0 | 2 | 0 | 0 | 1 | 0 | 4 th FG% |
| 24 | Jersey Wolfenbarger | 15:58 | 3-3 | 0-0 | 1-1 | 1 | 2 | 3 | 2 | 2 | 7 | 1 | 1 | 0 | 1 | 0 | 0 | 3PT |
| 43 | Makayla Daniels G | i 16:22 | 1-7 | 0-4 | 0-0 | 0 | 2 | 2 | 1 | 0 | 2 | 1 | 0 | 1 | 0 | 0 | 0 | FT% |
| 11 | Rylee Langerman | 07:40 | 0-2 | 0-1 | 0-0 | 0 | 0 | 0 | 0 | 0 | 0 | 2 | 0 | 0 | 0 | 1 | 0 | GM FG% |
| 55 | Emrie Ellis | 07:40 | 1-3 | 0-1 | 0-0 | 0 | 0 | 0 | 2 | 0 | 2 | 0 | 1 | 0 | 1 | 1 | 0 | 3PT |
| Tear | n | | | | | 1 | 1 | 2 | | | 0 | | 0 | | | | | FT% |
| Tota | ls | | 15-34 | 5-14 | 2-3 | 5 | 11 | 16 | 9 | 8 | 37 | 9 | 6 | 3 | 3 | 5 | 0 | De |

ooting By Period 3% 7-17 41.2% '**T%** 4-8 50.0% % 0-0 0% 3% 8-17 47.1% Т% 1-6 16.7% % 2-3 66.7% 15-34 44.1% 3% Т% 5-14 35.7% 2-3 66.7% % ead Ball Rebounds: 1, 0

Ole Miss - 37

| Ole M | iss - 37 | | | | | | | | | | | | | | | | |
|-------|---------------------|-------|-------|-----|------|----|-----|-----|----|-----|----|----|----|----|-----|-----|-----|
| | | | FG | 3P | FT | Re | bou | nds | Fo | uls | ΤР | AS | то | ST | Blo | cks | +/- |
| NO. | Name | Min | M-A | M-A | M-A | OR | DR | тот | PF | FD | IF | AS | 10 | 31 | BS | BA | +/- |
| 5 | Snudda Collins F | 14:04 | 0-1 | 0-1 | 0-0 | 0 | 1 | 1 | 0 | 0 | 0 | 0 | 0 | 0 | 1 | 0 | 5 |
| 24 | Madison Scott F | 16:23 | 3-5 | 0-0 | 1-4 | 1 | 3 | 4 | 1 | 2 | 7 | 1 | 0 | 0 | 2 | 2 | -2 |
| 0 | Shakira Austin C | 18:24 | 0-2 | 0-0 | 1-4 | 1 | 6 | 7 | 1 | 2 | 1 | 2 | 4 | 1 | 2 | 0 | 2 |
| 1 | Lashonda Monk G | 15:59 | 5-6 | 0-0 | 6-8 | 0 | 1 | 1 | 1 | 4 | 16 | 0 | 1 | 1 | 0 | 0 | 7 |
| 2 | Mimi Reid G | 11:21 | 0-0 | 0-0 | 0-0 | 0 | 0 | 0 | 1 | 0 | 0 | 3 | 1 | 0 | 0 | 0 | -5 |
| 4 | Jaiyah Harris-Smith | 00:00 | 0-0 | 0-0 | 0-0 | 0 | 0 | 0 | 0 | 0 | 0 | 0 | 0 | 0 | 0 | 0 | 0 |
| 15 | Angel Baker | 16:11 | 6-11 | 1-3 | 0-0 | 0 | 1 | 1 | 2 | 1 | 13 | 0 | 0 | 0 | 0 | 1 | -4 |
| 32 | Caitlin McGee | 03:37 | 0-0 | 0-0 | 0-0 | 2 | 1 | 3 | 0 | 0 | 0 | 0 | 0 | 0 | 0 | 0 | 2 |
| 11 | Iyanla Kitchens | 01:36 | 0-0 | 0-0 | 0-0 | 0 | 0 | 0 | 2 | 0 | 0 | 0 | 1 | 0 | 0 | 0 | -2 |
| 23 | Jacorriah Bracey | 02:25 | 0-0 | 0-0 | 0-0 | 0 | 0 | 0 | 0 | 0 | 0 | 0 | 0 | 0 | 0 | 0 | -3 |
| Tean | n | | | | | 1 | 1 | 2 | | | 0 | | 0 | | | | |
| Tota | ls | | 14-25 | 1-4 | 8-16 | 5 | 14 | 19 | 8 | 9 | 37 | 6 | 7 | 2 | 5 | 3 | 0 |

| | Shooti | ng By Po | eriod |
|-----------------|--------|----------|-------|
| 3 rd | FG% | 9-18 | 50.0% |
| | 3PT% | 1-3 | 33.3% |
| | FT% | 0-0 | 0% |
| 4 th | FG% | 5-7 | 71.4% |
| | 3PT% | 0-1 | 0.0% |
| | FT% | 8-16 | 50% |
| GM | FG% | 14-25 | 56.0% |
| | 3PT% | 1-4 | 25.0% |
| | FT% | 8-16 | 50.0% |

Dead Ball Rebounds: 3, 0

| | ARK | MISS | | | | | | | | | | |
|------------------|---------------------------|---------------------------|---------------|-----|------|--------------------------|----|----|----|----|-----|--|
| | | | Points from | ARK | MISS | Period by Period Scoring | | | | | | |
| Biggest lead | 0 (1 st 10:00) | 14 (3 rd 4:15) | Turnovers | 6 | 6 | | | | - | - | TOT | |
| Best Scoring Run | 6(3 rd 0:22) | 6(4 th 0:54) | Paint | 14 | 20 | | | | | | | |
| Lead Changes | | 0 | Second Chance | 3 | 4 | ARK | 15 | 10 | 18 | 19 | 62 | |
| Times Tied | | 0 | Fast Breaks | 3 | 4 | MISS | 00 | 44 | 19 | 18 | 70 | |
| Time with Lead | 00:00 | 19:41 | Bench | 2 | 13 | 10122 | 22 | | 19 | 10 | 70 | |

-

Technical Fouls::NONE


Technical Fouls::NONE

| BY GENIUS SPORTS |
|------------------|
|------------------|



 $\{ \mbox{Players} => 0, 1, 2, 3, 4, 5, 10, 11, 12, 15, 22, 23, 24, 25, 32, 40; \} \mbox{FG} \mbox{Types} => \mbox{All; Results} => \mbox{All;}$

{ Players => 1, 2, 3, 4, 11, 13, 15, 22, 23, 24, 25, 30, 43, 55; } FG Types => All; Results => All;







Arkansas

Officials: Brian Hall, Angelica Suffren, Kevin Pethtel

| | anouo | | | | | | | | | | | | | | | | |
|----|---------------------|-------|------------|---------|-------------|-----|--------|---------|------|-------|----------|----|--------|----|-----------|----|-----|
| No | Name | Mi | Mins Score | | Points Diff | | Points | per Min | Ass | sists | Rebounds | | Steals | | Turnovers | | |
| NO | Name | On | Off | On | Off | On | Off | On | Off | On | Off | On | Off | On | Off | On | Off |
| 2 | Samara Spencer | 33:04 | 06:56 | 50 - 60 | 12 - 10 | -10 | 2 | 1.51 | 1.73 | 11 | 4 | 29 | 6 | 5 | 0 | 12 | 1 |
| 11 | Rylee Langerman | 21:05 | 18:55 | 33 - 35 | 29 - 35 | -2 | -6 | 1.57 | 1.53 | 7 | 8 | 19 | 16 | 2 | 3 | 6 | 7 |
| 13 | Sasha Goforth | 35:43 | 04:17 | 54 - 62 | 8 - 8 | -8 | 0 | 1.51 | 1.87 | 13 | 2 | 32 | 3 | 4 | 1 | 11 | 2 |
| 23 | Amber Ramirez | 40:00 | 00:00 | 62 - 70 | 0 - 0 | -8 | 0 | 1.55 | 0.00 | 15 | 0 | 35 | 0 | 5 | 0 | 13 | 0 |
| 24 | Jersey Wolfenbarger | 26:30 | 13:30 | 39 - 46 | 23 - 24 | -7 | -1 | 1.47 | 1.70 | 11 | 4 | 25 | 10 | 4 | 1 | 11 | 2 |
| 43 | Makayla Daniels | 26:30 | 13:30 | 41 - 45 | 21 - 25 | -4 | -4 | 1.55 | 1.56 | 12 | 3 | 22 | 13 | 4 | 1 | 9 | 4 |
| 55 | Emrie Ellis | 17:08 | 22:52 | 31 - 32 | 31 - 38 | -1 | -7 | 1.81 | 1.36 | 6 | 9 | 13 | 22 | 1 | 4 | 3 | 10 |

Ole Miss

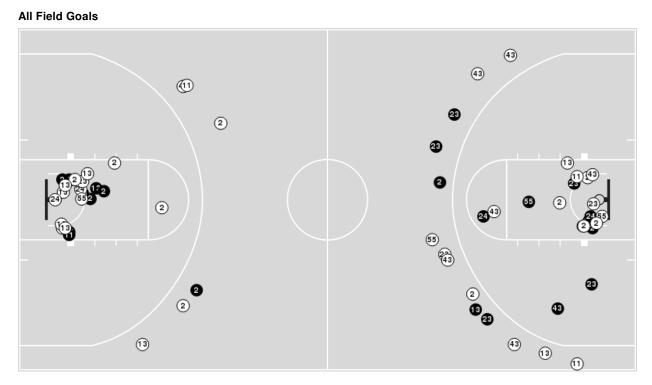
| No | Name | Mi | ns | Sco | ore | Point | ts Diff | Points | per Min | Ass | sists | Rebo | ounds | Ste | als | Turn | overs |
|----|---------------------|-------|-------|---------|---------|-------|---------|--------|---------|-----|-------|------|-------|-----|-----|------|-------|
| NO | Name | On | Off | On | Off | On | Off | On | Off | On | Off | On | Off | On | Off | On | Off |
| 0 | Shakira Austin | 32:58 | 07:02 | 64 - 44 | 6 - 18 | 20 | -12 | 1.94 | 0.85 | 13 | 2 | 38 | 4 | 4 | 0 | 8 | 2 |
| 1 | Lashonda Monk | 28:01 | 11:59 | 55 - 33 | 15 - 29 | 22 | -14 | 1.96 | 1.25 | 12 | 3 | 33 | 9 | 4 | 0 | 5 | 5 |
| 2 | Mimi Reid | 24:19 | 15:41 | 47 - 40 | 23 - 22 | 7 | 1 | 1.93 | 1.47 | 12 | 3 | 27 | 15 | 2 | 2 | 6 | 4 |
| 3 | Donnetta Johnson | 02:54 | 37:06 | 3 - 11 | 67 - 51 | -8 | 16 | 1.03 | 1.81 | 1 | 14 | 1 | 41 | 0 | 4 | 1 | 9 |
| 4 | Jaiyah Harris-Smith | 03:14 | 36:46 | 3 - 9 | 67 - 53 | -6 | 14 | 0.93 | 1.82 | 1 | 14 | 2 | 40 | 0 | 4 | 1 | 9 |
| 5 | Snudda Collins | 28:49 | 11:11 | 56 - 33 | 14 - 29 | 23 | -15 | 1.94 | 1.25 | 11 | 4 | 35 | 7 | 4 | 0 | 8 | 2 |
| 10 | Destiny Salary | 02:21 | 37:39 | 0 - 2 | 70 - 60 | -2 | 10 | 0.00 | 1.86 | 0 | 15 | 2 | 40 | 0 | 4 | 0 | 10 |
| 11 | lyanla Kitchens | 04:06 | 35:54 | 5 - 14 | 65 - 48 | -9 | 17 | 1.22 | 1.81 | 2 | 13 | 2 | 40 | 0 | 4 | 2 | 8 |
| 15 | Angel Baker | 28:41 | 11:19 | 41 - 50 | 29 - 12 | -9 | 17 | 1.43 | 2.56 | 7 | 8 | 26 | 16 | 2 | 2 | 8 | 2 |
| 23 | Jacorriah Bracey | 02:25 | 37:35 | 5 - 8 | 65 - 54 | -3 | 11 | 2.07 | 1.73 | 1 | 14 | 1 | 41 | 0 | 4 | 1 | 9 |
| 24 | Madison Scott | 30:07 | 09:53 | 59 - 47 | 11 - 15 | 12 | -4 | 1.96 | 1.11 | 13 | 2 | 31 | 11 | 3 | 1 | 8 | 2 |
| 32 | Caitlin McGee | 12:05 | 27:55 | 12 - 19 | 58 - 43 | -7 | 15 | 0.99 | 2.08 | 2 | 13 | 12 | 30 | 1 | 3 | 2 | 8 |



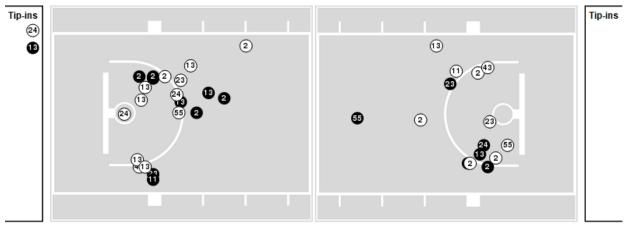


$Players => 1, 2, 3, 4, 11, 13, 15, 22, 23, 24, 25, 30, 43, 55 FG \ \mbox{Types} => \mbox{AllResults} => \mbox{All}$

Arkansas



Blow Up Chart



| N Made 🔿 |) Missed |
|----------|----------|
|----------|----------|

N - Player Number

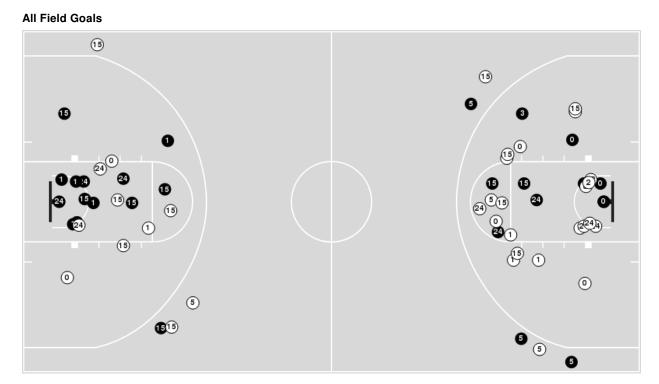
| Arkansas | M/A | % | Arkansas | M/A | % |
|-------------|-------|----|----------------------|--------------|-----|
| Field Goals | 26/63 | 41 | Points in the Paint | 34 (17 / 38) | 45 |
| 2 Points | 20/43 | 47 | Fast Break Points | 3 (1/1) | 100 |
| 3 Points | 6/20 | 30 | Second Chance Points | 5 (2/6) | 33 |
| Free Throws | 4/5 | 80 | Effective FG% | 46 | • |

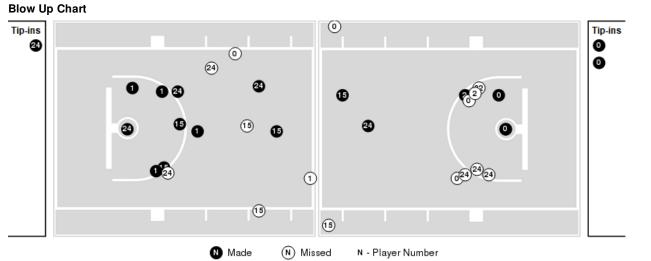




Players => 0, 1, 2, 3, 4, 5, 10, 11, 12, 15, 22, 23, 24, 25, 32, 40FG Types=>AllResults=>All

Ole Miss





| Ole Miss | M/A | % | Ole Miss | M/A | % |
|-------------|-------|----|----------------------|--------------|-----|
| Field Goals | 27/61 | 44 | Points in the Paint | 32 (16 / 28) | 57 |
| 2 Points | 23/52 | 44 | Fast Break Points | 9 (4/4) | 100 |
| 3 Points | 4/9 | 44 | Second Chance Points | 16 (9/14) | 64 |
| Free Throws | 12/23 | 52 | Effective FG% | 48 | • |





Official Basketball Rotations Summary - Final **Arkansas at Ole Miss** 02/22/22 The Sandy and John Black Pavilion at Ole Miss, Oxford 2021-22 Women's Basketball

Arkansas

| Lineup | Quarter On | Time On | Quarter Off | Time Off | Time on Court | Score | Score Diff | Reb | Stl | Tov | Ass | PPP |
|--|---------------|------------|----------------|-------------|------------------|-------|---------------|-----|-----|-----|-----|--------|
| 2- Spencer S/ 13- Goforth S/ 23- Ramirez A/ 24- Wolfenbarger J/ 43- Daniels M/ | 1 | 10:00 | 1 | 05:00 | 05:00 | 4-10 | -6 | 6 | 0 | 1 | 2 | 0.4444 |
| 11- Langerman R/ 13- Goforth S/ 23- Ramirez A/ 43- Daniels M/ 55- Ellis E/ | 1 | 05:00 | 1 | 04:03 | 00:57 | 4-1 | 3 | 1 | 0 | 0 | 1 | 2.1277 |
| 2- Spencer S/ 11- Langerman R/ 13- Goforth S/ 23- Ramirez A/ 55- Ellis E/ | 1 | 04:03 | 2 | 10:00 | 04:03 | 7-11 | -4 | 2 | 0 | 1 | 1 | 1.1667 |
| 2- Spencer S/ 11- Langerman R/ 23- Ramirez A/ 24- Wolfenbarger J/ 43- Daniels M/ | 2 | 10:00 | 2 | 09:21 | 00:39 | 0-0 | 0 | 0 | 1 | 1 | 0 | 0.0000 |
| 2- Spencer S/ 13- Goforth S/ 23- Ramirez A/ 24- Wolfenbarger J/ 43- Daniels M/ | 2 | 09:21 | 2 | 07:46 | 01:35 | 2-2 | 0 | 0 | 0 | 1 | 1 | 0.6667 |
| 11- Langerman R/ 13- Goforth S/ 23- Ramirez A/ 24- Wolfenbarger J/ 43- Daniels M/ | 2 | 07:46 | 2 | 05:49 | 01:57 | 2-3 | -1 | 2 | 0 | 1 | 1 | 0.6667 |
| 2- Spencer S/ 11- Langerman R/ 13- Goforth S/ 23- Ramirez A/ 24- Wolfenbarger J/ | 2 | 05:49 | 2 | 04:28 | 01:21 | 0-0 | 0 | 4 | 0 | 1 | 0 | 0.0000 |
| 2- Spencer S/ 11- Langerman R/ 13- Goforth S/ 23- Ramirez A/ 55- Ellis E/ | 2 | 04:28 | 3 | 10:00 | 04:28 | 6-6 | 0 | 4 | 1 | 1 | 0 | 0.8571 |
| 2- Spencer S/ 13- Goforth S/ 23- Ramirez A/ 24- Wolfenbarger J/ 43- Daniels M/ | 3 | 10:00 | 3 | 06:02 | 03:58 | 6-8 | -2 | 1 | 0 | 0 | 1 | 0.8571 |
| 11- Langerman R/ 13- Goforth S/ 23- Ramirez A/ 43- Daniels M/ 55- Ellis E/ | 3 | 06:02 | 3 | 02:00 | 04:02 | 6-6 | 0 | 3 | 0 | 0 | 2 | 1.2000 |
| 2- Spencer S/ 11- Langerman R/ 23- Ramirez A/ 24- Wolfenbarger J/ 55- Ellis E/ | 3 | 02:00 | 4 | 08:22 | 03:38 | 8-8 | 0 | 3 | 0 | 1 | 2 | 1.3333 |
| 2- Spencer S/ 13- Goforth S/ 23- Ramirez A/ 24- Wolfenbarger J/ 43- Daniels M/ | 4 | 08:22 | 4 | 00:00 | 08:22 | 17-15 | 2 | 9 | 3 | 5 | 4 | 0.9279 |





Ole Miss

| Lineup | Quarter On | Time On | Quarter Off | Time Off | Time on Court | Score | Score Diff | Reb | Stl | Tov | Ass | PPP |
|---|---------------|------------|----------------|-------------|------------------|-------|---------------|-----|-----|-----|-----|--------|
| 0- Austin S/ 1- Monk L/ 2- Reid M/ 5- Collins S/ 24- Scott M/ | 1 | 10:00 | 1 | 05:00 | 05:00 | 10-4 | 6 | 9 | 0 | 0 | 3 | 1.0121 |
| 0- Austin S/ 3- Johnson D/ 4- Harris-Smith J/ 15- Baker A/ 32- McGee C/ | 1 | 05:00 | 1 | 05:00 | 00:00 | 1-0 | 1 | 0 | 0 | 0 | 0 | 2.2727 |
| 3- Johnson D/ 4- Harris-Smith J/ 11- Kitchens I/ 15- Baker A/ 32- McGee C/ | 1 | 05:00 | 1 | 02:30 | 02:30 | 2-9 | -7 | 1 | 0 | 1 | 1 | 0.5000 |
| 0- Austin S/ 1- Monk L/ 2- Reid M/ 5- Collins S/ 24- Scott M/ | 1 | 02:30 | 2 | 10:00 | 02:30 | 9-2 | 7 | 2 | 1 | 0 | 3 | 2.2500 |
| 0- Austin S/ 2- Reid M/ 5- Collins S/ 15- Baker A/ 24- Scott M/ | 2 | 10:00 | 2 | 08:16 | 01:44 | 2-2 | 0 | 2 | 0 | 1 | 0 | 1.0000 |
| 0- Austin S/ 1- Monk L/ 5- Collins S/ 15- Baker A/ 32- McGee C/ | 2 | 08:16 | 2 | 07:00 | 01:16 | 2-0 | 2 | 2 | 1 | 0 | 1 | 2.0000 |
| 1- Monk L/ 5- Collins S/ 15- Baker A/ 24- Scott M/ 32- McGee C/ | 2 | 07:00 | 2 | 06:49 | 00:11 | 1-0 | 1 | 0 | 0 | 0 | 0 | 1.1364 |
| 1- Monk L/ 10- Salary D/ 15- Baker A/ 24- Scott M/ 32- McGee C/ | 2 | 06:49 | 2 | 04:28 | 02:21 | 0-2 | -2 | 2 | 0 | 0 | 0 | 0.0000 |
| 2- Reid M/ 3- Johnson D/ 15- Baker A/ 24- Scott M/ 32- McGee C/ | 2 | 04:28 | 2 | 04:04 | 00:24 | 0-2 | -2 | 0 | 0 | 0 | 0 | 0.0000 |
| 2- Reid M/ 5- Collins S/ 15- Baker A/ 24- Scott M/ 32- McGee C/ | 2 | 04:04 | 2 | 04:04 | 00:00 | 0-0 | 0 | 0 | 0 | 0 | 0 | 0.0000 |
| 0- Austin S/ 2- Reid M/ 5- Collins S/ 15- Baker A/ 32- McGee C/ | 2 | 04:04 | 2 | 02:18 | 01:46 | 0-2 | -2 | 2 | 0 | 1 | 0 | 0.0000 |
| 0- Austin S/ 2- Reid M/ 5- Collins S/ 15- Baker A/ 24- Scott M/ | 2 | 02:18 | 2 | 00:43 | 01:34 | 5-2 | 3 | 2 | 0 | 0 | 1 | 2.5000 |
| 0- Austin S/ 1- Monk L/ 5- Collins S/ 15- Baker A/ 24- Scott M/ | 2 | 00:43 | 2 | 00:43 | 00:00 | 1-0 | 1 | 0 | 0 | 0 | 0 | 1.1364 |
| 0- Austin S/ 1- Monk L/ 4- Harris-Smith J/ 5- Collins S/ 15- Baker A/ | 2 | 00:43 | 3 | 10:00 | 00:44 | 0-0 | 0 | 1 | 0 | 0 | 0 | 0.0000 |
| 0- Austin S/ 1- Monk L/ 2- Reid M/ 5- Collins S/ 24- Scott M/ | 3 | 10:00 | 3 | 08:16 | 01:44 | 4-0 | 4 | 5 | 0 | 1 | 0 | 1.3333 |
| 0- Austin S/ 1- Monk L/ 2- Reid M/ 15- Baker A/ 24- Scott M/ | 3 | 08:16 | 3 | 06:02 | 02:14 | 4-6 | -2 | 2 | 0 | 0 | 2 | 1.3333 |
| 0- Austin S/ 1- Monk L/ 5- Collins S/ 15- Baker A/ 32- McGee C/ | 3 | 06:02 | 3 | 02:25 | 03:37 | 6-4 | 2 | 5 | 0 | 0 | 0 | 1.2000 |
| 2- Reid M/ 11- Kitchens I/ 15- Baker A/ 23- Bracey J/ 24- Scott M/ | 3 | 02:25 | 3 | 00:49 | 01:36 | 3-5 | -2 | 1 | 0 | 1 | 1 | 1.0000 |
| 0- Austin S/ 2- Reid M/ 15- Baker A/ 23- Bracey J/ 24- Scott M/ | 3 | 00:49 | 4 | 10:00 | 00:49 | 2-3 | -1 | 0 | 0 | 0 | 0 | 2.0000 |
| 0- Austin S/ 1- Monk L/ 2- Reid M/ 15- Baker A/ 24- Scott M/ | 4 | 10:00 | 4 | 08:43 | 01:17 | 2-2 | 0 | 1 | 0 | 0 | 0 | 2.0000 |
| 0- Austin S/ 1- Monk L/ 2- Reid M/ 5- Collins S/ 24- Scott M/ | 4 | 08:43 | 4 | 06:38 | 02:05 | 6-6 | 0 | 0 | 1 | 1 | 2 | 1.2605 |
| 0- Austin S/ 2- Reid M/ 5- Collins S/ 15- Baker A/ 24- Scott M/ | 4 | 06:38 | 4 | 05:02 | 01:36 | 0-4 | -4 | 1 | 0 | 1 | 0 | 0.0000 |
| 0- Austin S/ 1- Monk L/ 5- Collins S/ 15- Baker A/ 24- Scott M/ | 4 | 05:02 | 4 | 00:00 | 05:02 | 10-7 | 3 | 4 | 1 | 3 | 1 | 0.9615 |





Arkansas

| Lineup | Time | Score | Score Diff | Pts/Min | Reb | Stl | Τον | Ass | PPP |
|---|-------|-------|------------|---------|-----|-----|-----|-----|--------|
| 2- Spencer S/ 13- Goforth S/ 23- Ramirez A/ 24- Wolfenbarger J/ 43- Daniels M/ | 18:55 | 29-35 | -6 | 1.5330 | 16 | 3 | 7 | 8 | 0.7771 |
| 2- Spencer S/11- Langerman R/13- Goforth S/23- Ramirez A/55- Ellis E/ | 08:31 | 13-17 | -4 | 1.5264 | 6 | 1 | 2 | 1 | 1.0000 |
| 11- Langerman R/ 13- Goforth S/ 23- Ramirez A/ 43- Daniels M/ 55- Ellis E/ | 04:59 | 10-7 | 3 | 2.0067 | 4 | 0 | 0 | 3 | 1.4535 |
| 2- Spencer S/ 11- Langerman R/ 23- Ramirez A/ 24- Wolfenbarger J/ 55- Ellis E/ | 03:38 | 8-8 | 0 | 2.2018 | 3 | 0 | 1 | 2 | 1.3333 |
| 11- Langerman R/ 13- Goforth S/ 23- Ramirez A/ 24- Wolfenbarger J/ 43- Daniels M/ | 01:57 | 2-3 | -1 | 1.0256 | 2 | 0 | 1 | 1 | 0.6667 |
| 2- Spencer S/11- Langerman R/13- Goforth S/23- Ramirez A/24- Wolfenbarger J/ | 01:21 | 0-0 | 0 | 0.0000 | 4 | 0 | 1 | 0 | 0.0000 |
| 2- Spencer S/ 11- Langerman R/ 23- Ramirez A/ 24- Wolfenbarger J/ 43- Daniels M/ | 00:39 | 0-0 | 0 | 0.0000 | 0 | 1 | 1 | 0 | 0.0000 |





| iss | | | | | | | | | |
|--|-------|-------|------------|---------|-----|-----|-----|-----|--------|
| Lineup | Time | Score | Score Diff | Pts/Min | Reb | Stl | Tov | Ass | PPP |
| 0- Austin S/ 1- Monk L/ 2- Reid M/ 5- Collins S/ 24- Scott M/ | 11:19 | 29-12 | 17 | 2.5626 | 16 | 2 | 2 | 8 | 1.3401 |
| 0- Austin S/ 1- Monk L/ 5- Collins S/ 15- Baker A/ 24- Scott M/ | 05:02 | 11-7 | 4 | 2.1854 | 4 | 1 | 3 | 1 | 0.9752 |
| 0- Austin S/ 2- Reid M/ 5- Collins S/ 15- Baker A/ 24- Scott M/ | 04:54 | 7-8 | -1 | 1.4286 | 5 | 0 | 2 | 1 | 1.0174 |
| 0- Austin S/ 1- Monk L/ 5- Collins S/ 15- Baker A/ 32- McGee C/ | 04:53 | 8-4 | 4 | 1.6382 | 7 | 1 | 0 | 1 | 1.333 |
| 0- Austin S/ 1- Monk L/ 2- Reid M/ 15- Baker A/ 24- Scott M/ | 03:31 | 6-8 | -2 | 1.7062 | 3 | 0 | 0 | 2 | 1.500 |
| 3- Johnson D/ 4- Harris-Smith J/ 11- Kitchens I/ 15- Baker A/ 32- McGee C/ | 02:30 | 2-9 | -7 | 0.8000 | 1 | 0 | 1 | 1 | 0.500 |
| 1- Monk L/ 10- Salary D/ 15- Baker A/ 24- Scott M/ 32- McGee C/ | 02:21 | 0-2 | -2 | 0.0000 | 2 | 0 | 0 | 0 | 0.000 |
| 0- Austin S/ 2- Reid M/ 5- Collins S/ 15- Baker A/ 32- McGee C/ | 01:46 | 0-2 | -2 | 0.0000 | 2 | 0 | 1 | 0 | 0.000 |
| 2- Reid M/ 11- Kitchens I/ 15- Baker A/ 23- Bracey J/ 24- Scott M/ | 01:36 | 3-5 | -2 | 1.8750 | 1 | 0 | 1 | 1 | 1.000 |
| 0- Austin S/ 2- Reid M/ 15- Baker A/ 23- Bracey J/ 24- Scott M/ | 00:49 | 2-3 | -1 | 2.4490 | 0 | 0 | 0 | 0 | 2.000 |
| 0- Austin S/ 1- Monk L/ 4- Harris-Smith J/ 5- Collins S/ 15- Baker A/ | 00:44 | 0-0 | 0 | 0.0000 | 1 | 0 | 0 | 0 | 0.000 |
| 2- Reid M/ 3- Johnson D/ 15- Baker A/ 24- Scott M/ 32- McGee C/ | 00:24 | 0-2 | -2 | 0.0000 | 0 | 0 | 0 | 0 | 0.000 |
| 1- Monk L/ 5- Collins S/ 15- Baker A/ 24- Scott M/ 32- McGee C/ | 00:11 | 1-0 | 1 | 5.4545 | 0 | 0 | 0 | 0 | 1.136 |
| 0- Austin S/ 3- Johnson D/ 4- Harris-Smith J/ 15- Baker A/ 32- McGee C/ | 00:00 | 1-0 | 1 | œ | 0 | 0 | 0 | 0 | 2.272 |
| 2- Reid M/ 5- Collins S/ 15- Baker A/ 24- Scott M/ 32- McGee C/ | 00:00 | 0-0 | 0 | NaN | 0 | 0 | 0 | 0 | 0.000 |

