

GAME 34 : #13 VERMONT (28–5, 17–1 AE) vs. #4 ARKANSAS (25–8, 13–5 AE) | MARCH 17, 2022 | KEYBANK ARENA | BUFFALO, N.Y.

TELEVISION: TNT with BRAD NESSLER, BRENDAN HAYWOOD & EVAN WASHBURN RADIO: WESTWOOD ONE with SCOTT GRAHAM & JOHN CRISPIN RADIO: THE GAME with BRIAN MCLAUGHLIN



A

RPG 4.5 4.6 5.3 9.6 3.8

18.4 11.8

11.0 10.5 8.3

L, 82-64 vs. Texas A6M (Mar. 12) W, 79-67 vs. LSU (Mar. 11) L, 78-74 at #13 Tennessee (Mar. 5) W, 77-76 vs. LSU (Mar. 2) W, 75-73 vs. #6 Kentucky (Feb. 26)

APG 3.7 1.0

0.8 2.6 2.9

KENPOM

No. 20

#THISISVERMONT

2021-22 MEN'S BASKETBALL SCHEDULE

OVERALL America ef Home Road Neutral	IST	28-5 17-1 16-0 10-4 2-1	
OCTOBER 30	SAINT MICHAEL'S (Exh.)	W, 105-60	
NOVEMBER 6 11 13 16 19 22 23 24 27	SAINT ANSELM (Exh.) at Northern Iowa at #21 Maryland WPI YALE vs. OAKLAND # vs. EVANSVILLE # vs. APPALACHIAN STATE # at UNCG	W, 94-72 W, 71-57 L, 68-57 W, 81-48 W, 61-53 L, 63-61 W, 58-49 W, 65-63 L, 54-51	
DECEMBER 1 7 10 22	DARTMOUTH at Providence at Brown COLGATE	W, 83-65 L, 68-58 W, 70-65 W, 78-68	
JANUARY 6 12 15 19 22 26 29 31	NEW HAMPSHIRE* STONY BROOK* at UMBC* t NJIT* HARTFORD* at Stony Brook* MAINE* UALBANY*	W, 82-68 W, 98-65 W, 86-69 W, 83-57 W, 82-72 W, 80-67 W, 81-68 W, 73-61	
FEBRUARY 2 5 9 12 14 16 19 23 26	NJIT* at UMass Lowell* BINGHAMTON* at UAlbany* at Hartford* at New Hampshire* UMBC* at Binghamton* UMASS LOWELL*	W. 90-67 W. 78-67 W. 82-51 W. 76-63 I. 75-74 (0T) W. 71-50 W. 86-59 W. 66-49 W. 62-61	
MARCH 1 6 9 12 17	at Maine" #8 NJIT ^ #6 BINGHAMTON ^ #2 UMBC ^ #4 Arkansas ~	W. 75-56 W, 98-59 W, 74-42 W, 82-43 9:20 p.m.	
Home game in BOLDFACE *America East Conference Game # Gulf Coast Showcase [Estero, Fla.]			

America East Playoffs (Campus Sites) ~ NCAA Tournamen't

ATHLETIC COMMUNICATIONS

RYAN MANLEY, ASST. DIRECTOR OF ATHLETIC COMMUNICATIONS email: rmanley@uvm.edu phone: 802-399-8390 website: UVMathletics.com mailing address: 97 Spear Street, Patrick Gymnasium Burlington, VT 05405

Inside the Matchup: THE SCOUTING REPORT

VERMONT CATAMOUNTS HEAD COACH: John Becker Tr. Season: 11th Record at UVM: 257-101 (148-28 AE) **PPG** 17.2 16.2 8.4 7.7 **RPG** 5.7 4.5 **APG** 1.3 2.3 2.9 1.1 LEADERS 28-5 Rvan Davis 17-1 Ben Shungu 6.3 1.3 74.9 Isaiah Powell Aaron Deloney Justin Mazzulla 60.3 49.3% 7.4 3.3 19 41.0% LAST 5 GAMES 36.4% W, 82-43 vs. UMBC (Mar. 12) W, 74-42 vs. Binghamton (Mar. 9) W, 98-59 vs. NJIT (Mar. 6) W, 75-56 at Maine (Mar. 1) W, 62-61 vs. UMass Lowell (Feb. 26) 34.4% 74.7% 35.1 15.2 9.7 5.2 **NET RANKING KENPOM**

Cats in the NCAA Tournament

No. 52

	MES <u>in tou</u> rna		OPPONENT	DEQUIT		RECORDS IN TOUR	NAMENT
DATE	ROUND	SEED	OPPONENT	RESULT	HIGH UVM SCORER	Overall	2-7
3/21/19	FIRST	#13	#4 Florida St.	L. 76-69	Anthony Lamb, 16	As 13	1-3
3/16/17	FIRST	#13	#4 Purdue	L. 80-70	Anthoný Lamb, 20	As 15	0-1
3/16/12	FIRST	#16	#1North Carolina	L. 77-58	Sandro Cárrisimo, 11	As 16	1-3
3/14/12	FIRST FOUR	#16	#16 Lamar	W. 71-59	Four McGlvnn, 18	Last 5	1-4
3/19/10	FIRST	#16	#1Svracuse	W.79-56	Margus Blakely, 17	Under Becker	1-3
			,		1		
		r				In Buffalo	0-2

OVERALL RECORD

CONFERENCE RECORD

POINTS PER GAME

OPPONENT'S PPG

FG PERCENTAGE

OPPONENT'S FG%

3PT PERCENTAGE

OPPONENT'S 3PT%

FT PERCENTAGE

REBOUNDS PER GAME

ASSISTS PER GAME

TURNOVERS PER GAME

STEALS PER GAME

BLOCKS PER GAME

ARKANSAS RAZORBACKS

HEAD COACH: Eric Musselman

Record at Arkansas: 70-27

25-8

13-5

74.9

64.8 42.2%

37.9%

31.8%

28.0%

77.2%

39.0

12.6

12.4

7.7

4.1

Season: 3rd

LEADERS JD Notae

Stanley Umude

Au Diese Toney Jaylin Williams

Davonte Davis

LAST 5 GAMES

NET RANKING

No. 20

NOTABLE IN TOURNAMENT

UVM registered its first NCAA Tournament victory, upsetting No. 4 Syracuse in 2005

2.5

No. 59

Setting the Scene

BACK TO THE BIG DANCE

Vermont makes its eighth NCAA Tournament appearance and first since 2019. The Catamounts are seeded No. 13 for the third time in program history, matching its highest seed. The Catamounts are 2-7 all-time in the NCAA Tournament

DOMINANT IN THE PLAYOFFS

The Catamounts were dominant en route to their league-record ninth America East Championship, outscoring opponents +110 in the three playoff games. UVM's 39-point victory was the highest in a conference championship since 1989

EXPERIENCE IN THE LINEUP

UVM has one of the oldest starting lineups in the country with graduate student Ben Shungu, fifth year Justin Mazzulla and seniors Ryan Davis, Isaiah Powell, and Finn Sullivan in the starting five.

CATS AS A 13

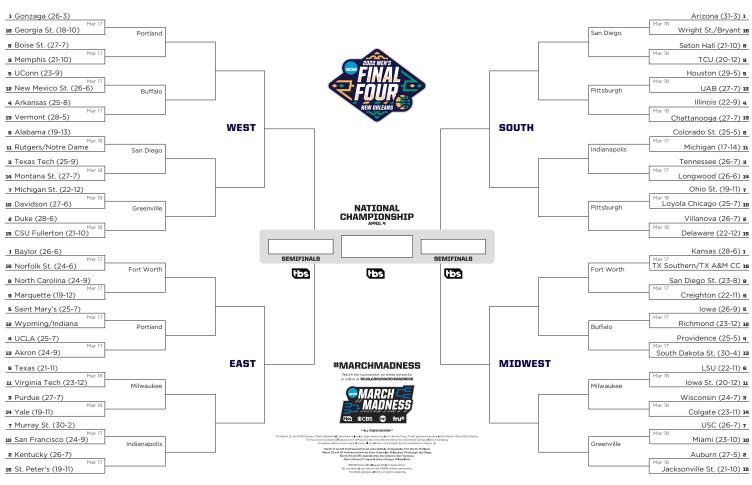
Vermont's biggest win in program history came as a No. 13 seed in the 2005 NCAA Tournament. The Catamounts upset No. 4 Syracuse, led by Germain Mopa Njila (20 pts). T.J. Sorrentine (17 pts), and Taylor Coppenrath (16 pts)

Getting to Know THE VERMONT CATAMOUNTS

VERMONT QUICK FACTS	
Location	Burlington, Vermont
Founded	1791
Enrollment	13.826
National Affiliation	NCAA Division I
Conference	America East
Nickname/Abbreviation	UVM*
*Universitas Virdis Montis, Latin for Unive	rsity of the Green Mountains
School Mascot	Catamount
School Colors	Green & Gold
Home Court (Capacity)	Roy L. Patrick Gymnasium (3,200)
President	Dr. Suresh Garimella
Director of Athletics	Jeff Schulman '89

TEAM HISTORY	
Inaugural Season	1900-01
All-Time Record	1,310-1,024 (.561)
America East Record (1979-presen	t) 383-268 (.588)
America East Championships	9
Most Recent America East Champio	onship 2022
First America East Championship	2003
NCAA Tournament Appearances	8 - 2022
America East Player of the Year Aw	ards 14
Most Recent AE Player of the Year	Ryan Davis, 2021-22
All-Time Leading Scorer	Eddie Benton '96 - 2,474 points
Winningest Coach	Tom Brennan - 264 wins
Catamounts in NBA All-Time	1

2022 NCAA TOURNAMENT



VERMONT'S AMERICA EAST AWARD WINNERS

KEVIN ROBERSON PLAYER OF THE YEAR: Ryan Davis COACH OF THE YEAR: John Becker SIXTH MAN OF THE YEAR: Aaron Deloney ALL-CONFERENCE FIRST TEAM: Ryan Davis & Ben Shungu ALL-CONFERENCE THIRD TEAM: Isaiah Powell ALL-DEFENSIVE TEAM: Ben Shungu

PLAYER OF THE YEAR

- Ryan Davis is the fifth Catamount to earn back-to-back Player of the Year awards, joining Taylor Coppenrath, Margus Blakely, Trae Bell-Haynes, and Anthony Lamb
- The senior wins the Player of the Year honor for the 14th time in program history
- Davis extends Vermont's streak to six-straight Player of the Year honors, which is the longest active streak in the country
- The Catamounts are one of only four teams in NCAA history to have six-straight Players of the Year

COACH OF THE YEAR

- Cioffi Men's Basketball Head Coach John Becker wins the award for a league-record sixth time
- Becker was won the award in five of the last six seasons he is the only coach in league history to ever win four straight (2017-2020)
- Becker has guided the Catamounts to a 27-5 (17-1 AE) record the 17 conference wins are the most in school history

SIXTH MAN OF THE YEAR

 Deloney is the fifth Catamount in program history to be named Sixth Man of the Year. and first since Ryan Davis in 2020

CATS IN THE TOURNEY

CATS IN NCAA TOURNAMENT

 Vermont matches its highest seed in program history, earning No. 13 for the fourth time
 The Catamounts are 1-3 as a No. 13 seed, with its biggest win in program history coming over No. 4 Syracuse in the 2005 NCAA Tournament

DATE	ROUND	SEED	OPPONENT	RESULT	HIGH UVM SCORER
3/21/19	FIRST	#13	#4 Florida St.	L, 76-69	Anthony Lamb, 16
3/16/17	FIRST	#13	#4 Purdue	L, 80-70	Anthony Lamb, 20
3/16/12	FIRST	#16	#1 North Carolina	L, 77-58	Sandro Carrisimo, 11
3/14/12	FIRST FOUR	#16	#16 Lamar	W, 71-59	Four McGlynn, 18
3/19/10	FIRST	#16	#1 Syracuse	L, 79-56	Marqus Blakely, 17
3/20/05	SECOND	#13	#5 Michigan St.	L, 72-61	T.J. Sorrentine, 26
3/18/05	FIRST	#13	#4 Syracuse	W, 60-57 (OT)Germain Mopa Njila, 20
3/18/04	FIRST	#15	#2 UConn	L. 70-53	T.J. Sorrentine, 19
3/20/03	FIRST	#16	#1Arizona	L, 80-51	Taylor Coppenrath, 18

INSIDE THE SEED

- + No. 13 seeds have a 31-113 record in the First Round of the NCAA Tournament
- A pair of 13 seeds advanced in the 2021 NCAA Tournament, with Ohio defeating Virginia (W. 62-58) and North Texas defeating Purdue (W. 78-69)
- Fourteen No. 13 seeds have pulled off the First Round upset since the Catamounts beat No. 4 Syracuse in 2005
- No. 13 seeds are 6-2 in games that are decided by one point

CLOSE TO HOME

- The Catamounts play an NCAA Tournament game in the Northeast for the sixth time in program history and the third time in Buffalo
- Vermont last appeared in Buffalo for the 2010 NCAA Tournament when it faced No. 1 Syracuse -- the Cats were also in Buffalo for the 2004 NCAA Tournament game against No. 2 UConn

TOUNAMENT NOTES

2019 NCAA TOURNAMENT

- The 13th-seeded Vermont Catamounts had their season come to an end with a 76-69 loss to the fourth-seeded Florida State Seminoles in the first round of the NCAA Tournament on Thursday afternoon. UVM finished the season with a 27-7 record
- Vermont had four players score at least 15 points, highlighted by a team-high 16 points from Anthony Lamb.
- Stef Smith followed with 15 points, six boards, and one steal.
- Ben Shungu tallied a career-high 15 points on 6-of-8 shooting including a perfect 3-for-3 from downtown.
 Ernie Duncan rounded out the scoring attack with 15
- Enile boncan roomed oor the scoring attack w points.
 Fasia Sussett and Babia Duages based at the G
- Érnie, Everett, and Robin Duncan became the first trio of brothers to play in an NCAA Tournament game together.

2017 NCAA TOURNAMENT

- The 13th-seeded Vermont Catamounts closed the books on a historic season after falling to fourthseeded Purdue with an 80-70 defeat in the first round of the NCAA Tournament at the BMO Harris Bradley Center in Milwaukee
- Anthony Lamb capped off a tremendous rookie campaign with a 20-point outing in his March

Madness debut.

- The freshman shot 8-of-12 from the floor with nine rebounds and three steals
- Trae Bell-Haynes approached a triple-double with 15 points, seven boards, and six assists.
- Vermont finished the season with a 29-6 record after setting the conference and program records for total victories
- + UVM had the longest winning streak (21) in the nation

2012 NCAA TOURNAMENT

 Vermont won the America East Championship for the fifth time in the last 10 years when it knocked off top seed Stony Brook on the road. The Catamounts advanced to the NCAA Tournament where they topped Lamar in the First Four for only their second-ever NCAA victory, before falling to No. 1 North Carolina.

2010 NCAA TOURNAMENT

 Senior Marqus Blakely paced the Cats in his final game in a Vermont uniform with 17 points, nine rebounds andfour steals but it wasn't enough as the #16 seeded Catamounts fell to #1 seed Syracuse 79-56 in the first round ofthe NCAA Tournament on March 19 in Buffalo, N.Y.

2005 NCAA TOURNAMENT

- After a 24-6 mark during the regular season. Vermont earned a #13 seed on its way to stunning Syracuse 60-57 in overtime for the Catamounts first-ever NCAA victory.
- Germain Mopa Njila had a huge game with 20 points, nine rebounds, five assists and four steals to lead the Cats.
- T.J. Sorrentine drilled a long three "From the Parking Lot" in overtime to clinch the game
- Vermont battled a tough Michigan St. team in the second round, but fell 72-61.

2004 NCAA TOURNAMENT

- Vermont, a #15 seed, jumped out to an early 7-0 lead against second-seeded Connecticut but the Huskies wore the Catamounts down to pull out a 70-53 victory on March 18 in Buffalo, N.Y.
- T.J. Sorrentine led the Cats with 19 points, while Taylor Coppenrath added 12.

2003 NCAA TOURNAMENT

- The Catamounts made their first-ever NCAA appearance in 2003 as a #16 seed when they traveled to Salt Lake City. Utah to face #1 seed Arizona.
- Vermont fell 80-51 in the contest, in what would be the first of three straight trips to the NCAA Tournament.

HOW WE GOT HERE

DOMINANCE IN THE AE PLAYOFFS

- Vermont dominated the 2022 America East Playoffs. outscoring opponents by +110 in the three victories
- The +110 margin is the largest by any team in a single conference tournament over the last 40 seasons
- The Catamounts were the first team to win three straight conference tournament games by 30 points or more in the last 40 seasons
- Vermont's 39-point win over No. 2 UMBC in the America East Championship was the largest margin of victory in a conference championship since 1989 when South Alabama beat Jacksonville by 46

MOST OUTSTANDING PLAYER

- Ben Shungu was named the America East Playoffs Most Outstanding Player, leading the Catamounts to their ninth conference title
- Shungu tallied 19 points in the championship game on 9-of-17 shooting, pulled in a team-high six rebounds, and registered three steals
- The graduate student averaged 19.0 points, 5.0 rebounds, and shot 55.3% from the field in Vermont's three victories
- + Shungu, Ryan Davis, and Finn Sullivan were also named to the All-Championship Team

SHUNGU IN CHAMPIONSHIPS AT PATRICK GYM

 Ben Shungu won his sixth championship game at Patrick Gym. dating back to his freshman year at Rice Memorial High School (2013)
 The South Burlington, Vt. native has a 6-2 record in title games at Patrick Gym

+	 The South Burlington, Vt. native has a 6-2 record in title game 			s at Patri
	YEAR RESULT		OPPONENT	
	2022	W. 82-43	UMBC	
	2019	W.66-49	UMBC	
	2018	L, 65-62	UMBC	
	2017	W. 56-53	UAlbany	
	2016	L, 34-29	Burlington HS	
	2015	W. 61-54	Burlington HS	
	2014	W.66-35	Mt. Mansfield	
	2013	W, 48-40 (OT)	St. Johnsbury	

PLAYER OF THE YEAR IN THE PLAYOFFS

- Ryan Davis averaged 17.3 points per game in Vermont's three playoff wins, and picked up five rebounds per game
- The senior was 66.8% from the field and 71.4% from long range

BECKER'S FIFTH

- John Becker registered his fifth America East Championship in 11 seasons as head coach of the Catamounts
- The UVM bench boss is 4-3 all-time in the conference championship game -- the 2020 Title was awarded to Vermont as the top-seed remaining in the tournament, prior to the cancelation due to COVID-19

CAT NUMBERS IN THE AE PLAYOFFS

- Vermont held opponents to a 48.0 scoring average in the conference tournament games
- Opponents shot 36.5% from the field and 34.0% from long range against the Catamounts
- + UVM outrebounded opponents by an average margin of 12.7 boards per game
- The Catamounts averaged a 2.9 assist / turnover ratio in the playoffs, averaging 18.3 assists per game
- Vermont averaged 6.3 turnovers per game, including a four-turnover game against No. 6 Binghamton in the semifinals

THE HOMECOURT ADVANTAGE

- Vermont hosted all three of its America East Playoff games and capped off a perfect home slate at Patrick Gym
- The Catamounts were 16-0 in Burlington this season -- one of only 16 teams in Division I to go undefeated at home
- Vermont's I6-game winning streak at Patrick Gym is tied for the 11th longest streak in the nation
- The unbeaten home slate is the first in program history
- Vermont is 79-11 at Patrick Gym over the last six seasons, and 73-8 in front of fans

VERMONT NOTES

UVM ALL-TIME VS. SEC

 Vermont is still searching for its first victory over a current member of the SEC

UVM is winless in 15 meetings	s with SEC members
SCHOOL	RECORD
Florida	0-3
Georgia	0-2
Kentucky	0-1
Mississippi State	0-1
South Carolina	0-2
Tennessee	0-2
Texas A&M	0-2
Vanderbilt	0-2

FINAL AMERICA EAST STANDINGS

	mbmdo			
SCHOOL	CONF	OVR	STRK	
Vermont -x	17-1	28-5	W8	
UMBC	11-7	18-14	L1	
Stony Brook *	10-8	18-13	W2	
New Hampshire	10-8	15-13	L1	
UAlbany	9-9	13-18	L3	
Hartford	9-9	12-20	L1	
Binghamton	8-10	12-17	L1	
UMass Lowell	7-11	15-16	L1	
NJIT	6-12	11-18	L5	
Maine	3-15	6-23	L3	

FIRST TO CLINCH

 UVM was the first D-I program to clinch a conference regular season title this season with a 71-50 win at UNH on Feb. 16

6-GAME LEAD

 Vermont won the America East Regular Season Title by six names -- the largest margin in league history

Six guines the i	argesenia	nymmicayi	Junioun
SEASON	YR	MARGIN	AE RESULT
Vermont	2022	6	17-1
Northeastern	1984	5	14-0*
Delaware	1992	5	14-0*
Drexel	1996	4	17-1*
Vermont	2017	4	16-0*
Vermont	2020	4	14-2*

*Won America East Championship

17 AE WINS

- The 2021-22 Catamounts are the first team in program history to reach 17 wins in league play
- Vermont is just the fifth team in America East history to reach 17 league wins - Boston University (1997 6 2004), Drexel (1996), and Northeasten (1987)

CONSECUTIVE REGULAR SEASON TITLES

- Vermont has earned at least a share of the Regular Season Title in each of the last six seasons
- The Catamounts have the second-longest active streak in the country

RK	SCHOOL	REG. SEASON TITLES
1.	Gonzaga (WCC)	10
2.	Vermont (America East)	6
3.	South Dakota St. (Summi	t) 5
4.	Colgate (Patriot)	4

AMERICA EAST IN THE NET RANKINGS

- Vermont is the lone America East school to crack the top-100 in the NCAA Net Rankings
- The Cats were also recently ranked No. 59 by KenPom

SCHOOL Vermont Stony Brook UMBC New Hampshire UMass Lowell Hartford UAlbany Bioobacton	RK 52 233 235 237 248 284 284 285 296
Maine	353

1K SHUNGU

- Ben Shungu became the 42nd player in program history to reach the 1.000-point milestone in the America East Semifinal win
- He was the second Catamount to reach the milestone this season -- Ryan Davis notched his 1,000th point against UMBC on Feb. 19

RECEIVING VOTES

- Vermont received at least three points in the AP Top-25 poll on Monday -- marking the second week with three points
- The Catamounts have received at least one vote in each of the last four polls

UVM has received votes in four of the last six seasons				
SEASON	WKS RV	FINAL RECORD	POSTSEASON	
2021-22	5		NCAA	
2019-20	7	26-7 (14-2/1st) 27-8 (15-1/1st)		
2017-18	2	27-8 [15-1/1st]	NIŢ	
2016-17	6	29-6 (16-0/1st)	NCAA (1st)	

CHASING HISTORY

- Vermont can become the second team to match a program-best 29 wins with a First Round victory
- The 2021-22 Catamounts are tied for the best 33-game record in program history
- Vermont has reached the 28-5 mark for the second time in program history and the first since 2016-17

SEASON	WINS FINAL RECORD	POSTSEASON
2021-22	28	NCAA
2016-17	28 29-6(16-0/1st)	NCAA (1st)

HOT START TO LEAGUE PLAY

- Vermont began league play with 12 straight wins for the fifth time in program history and the first time since 2017-18
- Four of the previous UVM teams with 12+ wins to start America East play have gone on to win the conference title

SEASON	WINS	FINAL RECORD	POSTSEASON
2021-22	16	16-0/1st*	NCAA (1st)
2004-05	13	16-2/1st*	NCAA (2nd)
2017-18	12	15-1/1st	NÌTÍ
2003-04	12	15-3/2nd*	NCAA (1st)
2021-22	12	17-1/1st*	NCÀA

CATS IN LEAGUE PLAY

- The UVM offense posted a 79.2 scoring average against conference foes
- The Catamounts outscored its America East counterparts by 16.7 points per game
- Vermont made a league-best 52.1% of its field goal attempts in league play, and converted on 41.0% of its threes
- The Cats also controlled the glass, outrebounding AE opponents by 8.6 boards per game
- + Vermont's ATO of 1.52 in league play led AE

CATS IN THE RANKINGS

STAT	NCAA	AE	Value
Field-Goal Percentage	5	1	49.3
Scoring Margin	5	1	14.6
Assist Turnover Ratio	6	1	1.57
Won-Lost Percentage	6	1	84.8
Turnovers Per Game	7	2	9.7
Scoring Defense	10	1	60.3
Personal Fouls Per Game	13	3	13.8
Fewest Turnovers	19	2	320
Rebound Margin	22	1	6.3
Defensive Rebounds per Game	23	1	27.76
Total Assists	31	1	502
Total 3-point FGM	38	3	289
Assists Per Game	40	1	15.2
Fewest Fouls	41	4	454
Field-Goal Percentage Defense	e 48	1	41
3-pt Field-Goal Percentage	49	4	36.4
3-pt Field Goals Per Game	55	3	8.8
3-pt Field Goal Attempts	64	2	793
Free-Throw Percentage	70	3	74.7
Scoring Offense	73	1	74.9
Turnover Margin	76	1	1.6

FROM THE FIELD

- Vermont has shot 49.3% from the field this season which ranks No. 5 in the country
- The Catamounts have converted on 51.3% of their field goal attempts over the last 15 games
- Ryan Davis has shot 59.0% from the floor this season, which ranks No. 16 in the Division I
- + Ben Shungu ranks No. 57 with a 52.5% FG%

TAKING CARE OF THE BALL

- The Catamounts average 9.7 turnovers per game this season, which ranks No. 7 in the country
- UVM ranks No. 6 in Assist/Turnover with a ratio of 1.57
 Vermont's fewest amount of turnovers in a single-
- game (4) came in the Semifinal win over Binghamton + UVM's highest turnover total (16) came against
- Providence in a 68-58 loss

DEFENSE, DEFENSE, DEFENSE

- A staple of UVM teams under John Becker has been defense
- Opponents have averaged only 60.3 points per game against the Catamounts, which is No. 10 in the country and No. 1 in America East

SCORING MARGIN

- Vermont has the fifth-best scoring margin in the country (+14.6)
- The Catamounts have won by double digits in 20 of their last 22 games

DEPTH

- UVM has had 10 different players register double figures this season
- 10 different Catamounts registered double figures in America East play
- Five different Cat's had 20-point games in league play

PLAYER OF THE YEAR

- Ryan Davis became the fifth Catamount to earn backto-back Player of the Year honors
- Davis has been incredibly efficient from the floor with his 59.0% field goal percentage -- he shot 66.0% from

VERMONT NOTES

the field in league play

- The senior has converted on 64.4% of his field goal attempts over the last 10 games
- Davis was No. 2 in America East in conference scoring (17.5 ppg) and No. 1 in overall scoring (17.2 ppg)
- Ryan Davis became the 41st Catamount in program history to reach the 1000-point milestone, and the ninth under HC John Becker on Feb. 19

SHUNGU SHOWTIME

- Ben Shungu was No. 3 in conference scoring with 17.4 points per game in league play - Shungu was No. 3 in field goal percentage (56.5%) and No. 1 in three-point percentage (51.3%)
- The grad student was ranked No. 4 in the league in season-long scoring with 15.8 points per game
- Shungu has registered 20+ points in nine games this season, five times in conference play

POWELL PASSING THE ROCK

- Isaiah Powell averaged 3.6 assists in league play, which was No. 5 in America East
- The senior had tallied nine assists in back-to-back games for the Catamounts, in wins over Stony Brook and UMBC
- Powell's Assist/Turnover Ratio of 1.4 in conference play ranked No. 6 in America East

THE REST OF THE FIVE

- Justin Mazzulla (7.4 ppg) and Finn Sullivan (7.0 ppg) round out Vermont's starting five
- Sullivan ranks No. 2 in steals per game (1.1) and blocks per game (0.5)
- Mazzulla is No. 3 on the Cats in steals per game (0.9)
- The fifth year has averaged 8.0 ppg with a 56.8% field goal percentage in his last 15 games

DELONEY'S SPARK OFF THE BENCH

- Aaron Deloney has provided a huge spark for the Catamounts off the bench in the last 22 games and earned Sixth Man of the Year
- The guard has averaged 9.7 points per game over that stretch, including a career-high 24 points against NJIT on Feb. 2
- Deloney was 8-for-8 from the field and 4-for-4 from deep against the Highlanders
- + Ranked No. 3 on UVM in scoring (9.7) in league play
- Deloney has hit 43.7% (29-of-59) of his threes in his role over the last 22 games
- Vermont is 21-3 this season when scoring more bench points than its opponent and 16-1 when Deloney sinks a trey. 24-1 when he has one field goal

FEWEST CONFERENCE LOSSES

- Since the 2016-17 season. Vermont has only suffered 10 losses to America East opponents in league play
 During that six-year run, the Catamounts have an
- During that six-year run, the catamounts in 86–10 record in conference play

RK	SCHOOL	CONFERENCE
1.	Gonzaga	4
2.	Vermont	10
3.	Belmont	14
4.	New Mexico State	16
5.	South Dakota State	17

AMERICA EAST DOMINANCE

+ Since the start of the 2002-2003 season, Vermont

has tallied 259 America East wins - the most in the conference

SCHOOL	WINS
Vermont	259
Stony Brook	181
UAlbany	172
Hartford	148
New Hampshire	136
UMBC	132
Binghamton	121
Maine	110
UMass Lowell	60
NJIT	12

BECKER'S AMERICA EAST DOMINANCE

 Since John Becker took over prior to the 2011-12 season. Vermont has tallied 148 America East wins - the most in the conference

SCHOOL	WINS
Vermont	148
Stony Brook	125
UAlbany	105
Hartford	88
New Hampshire	84
UMBC	79
UMass Lowell	60
Binghamton	42
Maine	41
NJIT	12

AMERICA EAST CHAMPIONSHIPS

- Vermont has won nine America East Championships, which is the most in conference history
- The Catamounts have won four championships under head coach John Becker's guidance - three in the last five seasons

SCHOOL	TITLES	MOST RECENT
Vermont	9	2020
Northeastern*	7	1991
Boston University*	6	2011
UAlbany	5	2015
Drexel*	3	1996
UMBC	2	2019
*No looper members of Omeric:	a Fact	

*No longer members of America East

AMERICA EAST PLAYER OF THE YEAR RUN

- Vermont has had an America East Player of the Year in each of the last six seasons
- Ryan Davis was the most recent Catamount to win the Kevin Roberson Player of the Year award
- A Catamount has been named America East Player of the Year 14 times in program history - the most in conference history

PLAYER	POSITION	YEAR
Ryan Davis	Forward	2021-22
Ryan Davis	Forward	2020-21
Anthony Lamb	Forward	2019-20
Anthony Lamb	Forward	2018-19
Trae Bell-Haynes	Guard	2017-18
Trae Bell-Haynes	Guard	2016-17

CONSECUTIVE PLAYER OF THE YEARS: PER SCHOOL

- The Catamounts own the longest active Player of the Year streak among Division I programs RK SCHOOL CONSECUTIVE POY
 - Vermont (America East)

6

4

1. Vermont (America 2. Gonzaga (WCC)

3.	Liberty (ASUN)	3
	Villanova (Big East)	3

CONSECUTVE PLAYER OF THE YEARS: NCAA

 Vermont became the fourth school in NCAA history to collect at least six consecutive Player of the Year awards

SCHUUL	YEHRS
Vermont (America East)	2017-22
Gonzaga (WCC)	2001-08
Long Beach State (Big West)	1970-75
Texas A&M (Southwest)	1960-66

ALL-CONFERENCE BIGS

 Vermont has produced an All-Conference forward in each season under head coach John Becker

YEAR	YEAR
2022	Ryan Davis, Isaiah Powell
2021	Ryan Davis
2020	Anthony Lamb
2019	Anthony Lamb
2018	Payton Henson, Drew Urquhart
2017	Payton Henson
2016	Ethan O'Day
2015	Ethan O'Day
2014	Brian Voelkel, Clancy Rugg
2013	Brian Voelkel, Clancy Rugg
2012	Brian Voelkel, Matt Glass

IN A WINNING CLASS

- Vermont has boasted a 147-38 record dating since the start of the 2016-17, and have boasted the eighthhighest winning percentage (.795)
- The Catamounts have three America East Titles since the start of 2016-17, and have grabbed at least a share of the regular season title in each season
- UVM's three highest single-season win totals have been achieved in the past six seasons - 29 wins in 2016-17, 28 wins in 2021-22, 27 wins in 2017-18, 2018-19,

RK 1. 2. 3.	SCHOOL Gonzaga Villanova New Mexico State Kansas	W-L 190-17 162-39 149-37 165-41	PCT . .918 .802 .801 .801
6. 7. 8. 9. 10.	Houston Vermont Belmont Virginia Duke Baylor	161-40 147-38 151-40 149-42 155-46 146-49	.801 .795 .791 .772 .771 .749

CATS IN NEW ENGLAND

 Vermont has compiled 451 wins since the start of the 2002-03 season - tied for the most among Division I schools in New Fooland

SCHOOIS IN NEW ENGLAND.	
SCHOOL	WINS
UConn	451
Vermont	451
Providence	361
Rhode Island	352
Boston University	346

FOUR-STRAIGHT COACH OF THE YEAR AWARDS

- John Becker earned four consecutive America East Coach of the Year awards (2017, 2018, 2019, 2020)
- + Only three coaches have won more consecutive Coach of the Year awards in Division I history

TV CHART



EVAN

POSITION: Guard CLASS: First Year WEIGHT: 208 HEIGHT: 6-4 HOMETOWN: Springfield, Mo. PREVIOUS SCHOOL: New Hampton School PRONUNCIATION: Gill-or-ee



CLASS: Senior POSITION: Forward

HEIGHT: 6-6 WEIGHT: 220 HOMETOWN: Albany, N.Y. PREVIOUS SCHOOL: Colonie



CLASS: Junior POSITION: Guard HEIGHT: 6-0 WEIGHT: 165 HOMETOWN: Portland, Ore. PREVIOUS SCHOOL: Grant PRONUNCIATION: Da-lone-ee



SULLIVAN

POSITION: Guard CLASS: Senior HEIGHT: 6-4 WEIGHT: 195 HOMETOWN: San Diego, Calif. PREVIOUS SCHOOL: Univ, of San Diego

NIG

WEIGHT: 210



SAI

CLASS: First Year POSITION: Guard HEIGHT: 6-5 WEIGHT: 215 HOMETOWN: Ajax, Ontario PREVIOUS SCHOOL: Rothesay Netherwood PRONUNCIATION: Al-uh-moo-too

ERIC

BECKETI

POSITION: Guard

WEIGHT: 225

CLASS: Junior

HEIGHT: 6-4

HOMETOWN: Aiax, Ontario

PREVIOUS SCHOOL: Tilton School

CLASS: Sophomore POSITION: Forward

PREVIOUS SCHOOL: Cape Fear Academy

HOMETOWN: Montreal, Quebec

PRONUNCIATION: George Luh-fave

WEIGHT: 200

HEIGHT: 6-9



POSITION: Guard CLASS: Senior HEIGHT: 6-3 WEIGHT: 190

HOMETOWN: Cincinnati, Ohio PREVIOUS SCHOOL: Western Carolina



POSITION: Guard CLASS: Fifth Year HEIGHT: 6-3 WEIGHT: 195 HOMETOWN: Johnston, R.I. PREVIOUS SCHOOL: George Washington PRONUNCIATION: Muh-zoo-luh



POSITION: Forward CLASS: Senior HEIGHT: 6-8 WEIGHT: 250 HOMETOWN: Schaumburg, III. PREVIOUS SCHOOL: Conant





POSITION: Forward WEIGHT: 210 PREVIOUS SCHOOL: Oklahoma State



SHUNGU CLASS: Grad Student POSITION: Guard HEIGHT: 6-2 WEIGHT: 200 HOMETOWN: South Burlington, Vt. PREVIOUS SCHOOL: Rice Memorial

PRONUNCIATION: Shun-goo



CLASS: First Year POSITION: Guard HEIGHT: 5-10 WEIGHT: 180 HOMETOWN: Burlington, Vt. PREVIOUS SCHOOL: Rice Memorial PRONUNCIATION: Me-shell Die-yee-she-me-yay



HEIGHT: 6-5 WEIGHT: 190 HOMETOWN: Evansville, Ind. PREVIOUS SCHOOL: Evansville Harrison



TITLE: Director of Basketball Operations SEASONS: 9th ALMA MATER: Vermont '17





TITLE: Meghan and Robert Cioffi Men's Basketball Head Coach SEASONS: 11th UVM RECORD: 229-96 (131-27 AE) ALMA MATER: Catholic '90




TITLE: Associate Head Coach SEASONS: 9th ALMA MATER: Marist '09







SEASONS: 1st ALMA MATER: St. Anselm '15



POSITION: Guard CLASS: Senior



6





PREVIOUS SCHOOL: Vermont Academy



ALPHABETICAL ROSTER

NO.	NAME	POS.	HT.	WT.	CL.	HOMETOWN/HIGH SCHOOL (PREVIOUS COLLEGE)
2	Sam Alamutu	G	6-5	215	Fr.	Ajax, Ontario/Rothesay Netherwood School
20	Eric Beckett	G	6-4	225	Jr.	Ajax, Ontario/Tilton School
35	Ryan Davis	F	6-8	250	Sr.	Schaumburg, III./Conant
1	Aaron Deloney	G	6-0	165	Jr.	Portland, Ore./Grant
5	Duncan Demuth	F	6-8	210	Sr.	Seminole, Fla./Seminole (Oklahoma State)
55	Robin Duncan	G	6-5	190	Jr.	Evansville, Ind./Evansville Harrison
32	Nick Fiorillo	F	6-7	210	R-So.	Scarborough, Maine/Scarborough
4	Kam Gibson	G	6-3	190	Sr.	Cincinnati, Ohio/Walnut Hills (Western Carolina)
0	Evan Guillory	G	6-4	208	Fr.	Springfield, Mo./New Hampton School
34	Georges Lefebvre	G	6-9	200	So.	Montreal, Quebec/Cape Fear Academy
21	Justin Mazzulla	G	6-3	195	5th	Johnston, R.I./Bishop Hendricken (George Washington)
25	Michel Ndayishimiye	G	5-10	180	Fr.	Burlington, Vt./Rice Memorial
12	Bailey Patella	F	6-5	185	5th	Lenox, Mass./Vermont Academy
14	Isaiah Powell	F	6-6	220	Sr.	Albany, N.Y. / Colonie
24	Ben Shungu	G	6-2	200	Gr.	South Burlington, Vt./Rice Memorial
15	Finn Sullivan	G	6-4	195	Sr.	San Diego, Calif. / Torrey Pines (San Diego)

VERMONT MEN'S BASKETBALL STAFF

Cioffi Men's Basketball Head Coach: John Becker (Catholic '90), 11th season Associate Head Coach: Ryan Schneider (Marist '09), 9th season Assistant Coach: Bryson Johnson (Bucknell '13), 1st season Assistant Coach: Chris Santo (St. Anselm '15), 1st season Director of Basketball Operations: Derryk O'Grady (Vermont '17), 9th season Athletic Trainer: Eugene Santos (Quinnipiac '12), 8th season Assistant Director of Athletics, Director of Athletic Performance: Marc Hickok (UConn '03), 10th season Assistant Director of Athletic Communications: Ryan Manley (Vermont '18), 1st season Student Managers: Ollie Allen, Justin Morse, Will Fischer, Ben Platt

PRONUNCIATIONS

0	Evan Guillory
1	Aaron Deloney
2	Sam Alamutu
5	Duncan Demuth
21	Justin Mazzulla
24	Ben Shungu
25	Michel Ndayishimiye
32	Nick Fiorillo
34	Georges Lefebvre

GILL-or-ee Duh-lone-ee Al-uh-moo-too Duh-mooth Muh-zoo-luh SHUN-goo Me-shell Die-yee-she-me-yay Fee-oh-rill-oh George Luh-fave

GEOGRAPHIC

UNITED STATES

California: Finn Sullivan Florida: Duncan Demuth Indiana: Robin Duncan Illinois: Ryan Davis Massachusetts: Bailey Patella Maine: Nick Fiorillo Missouri: Evan Guillory New York: Isaiah Powell Ohio: Kam Gibson

CANADA

Ontario: Sam Alamutu, Eric Beckett Quebec: Georges Lefebvre

CLASS

FIRST-YEAR Sam Alamutu Michel Ndayishimiye Evan Guillory

SOPHOMORE Georges Lefebvre Nick Fiorillo (RS)

GRADUATE STUDENT

Justin Mazzulla **Bailey Patella**

FIFTH YEAR

Eric Beckett Aaron Deloney

JUNIOR

Ben Shungu

SENIOR

Isaiah Powell Kam Gibson Robin Duncan Finn Sullivan Ryan Davis Duncan Demuth

POSITION

GUARDS

Sam Alamutu Michel Ndayishimiye Evan Guillory Eric Beckett Kam Gibson Aaron Deloney Robin Duncan **Finn Sullivan** Justin Mazzulla Ben Shungu

FORWARDS

Oregon: Aaron Deloney

Vermont: Ben Shungu,

Michel Ndayishimiye

Rhode Island: Justin Mazzulla

Georges Lefebvre Isaiah Powell Duncan Demuth

Nick Fiorillo **Ryan Davis Bailey Patella**

#ThisIsVermont UVMathletics.com @UVMmbb

PLAYER PROFILES

CLASS: First Year **POSITION: Guard** HEIGHT: 6-4 WEIGHT: 208 HOMETOWN: Springfield, Mo. **PREVIOUS SCHOOL: New Hampton School** PRONUNCIATION: GILL-or-ee

CAREER: 1.6 PPG | 0.9 RPG | 0.2 APG | 47.8 FG% | 00.0 3PT% | 64.3 FT%

GAME LOGS

CODEED HIGHS

CAREER HIGHS 5 2x. last at Stony Brook (1/26/22) 3 3x. last at URIbany (2/12/22) 1 3x. last vs. UMBC (3/12/22) 1 vs. UMBC (2/19/22)	POINTS Rebounds Assists Blocks Stfals	SEASON HIGHS 5 2x, last at Stony Brook [1/26/22] 3 3x, last at URIbany [2/12/22] 1 3x, last vs. UMBC [3/12/22] 1 vs. UMBC [2/19/22] 1 vs. UMBC [2/19/22]
2 3x, vs. NJIT (2/2/22)	FG MADE 3PT MADE	2 3x, vs. NJIT (2/2/22)
5 at UAlbany (2/12/22) 6 at UAlbany (2/12/22) 17 at NJIT (1/19/22)	FT MADE FT ATTEMPTS MINUTES	5 at UAlbany (2/12/22) 6 at UAlbany (2/12/22) 17 at NJIT (1/19/22)


EVAN GUILLORY: Joins the Catamounts after earning a NEPSAC Championship with New Hampton ... Averaged 20.0 points, 6.0 rebounds, and 2.0 assists as a senior ... Ranked fifth in the New England Class of 2021.

				Tot	al	3-Pointe	ers	Free tl	nrows		Rebo	und	5							
Opponent	Date	GS	MIN	FG-FGA	PCT	3FG-3FGA	PCT	FT-FTA	PCT	OFF	DEF	тот	AVG	PF	Α	то	BLK	STL	PTS	AVC
WPI	11/16/2021		13:36	1-4	.250	0-1	.000	3-3	1.000	1	2	3	3.0	2	1	1	0	0	5	5.0
Yale	11/19/2021		06:52	0-0	.000	0-0	.000	0-2	.000	1	0	1	2.0	0	0	0	0	0	0	2.5
vs Evansville	11/23/2021		03:19	0-0	.000	0-0	.000	0-0	.000	0	0	0	1.3	1	0	0	0	0	0	1.7
Dartmouth	12/01/2021		03:52	1-2	.500	0-0	.000	0-1	.000	0	0	0	1.0	0	0	0	0	0	2	1.8
Colgate	12/22/2021		02:02	0-0	.000	0-0	.000	0-0	.000	0	0	0	0.8	0	0	0	0	0	0	1.4
New Hampshire	01/06/2022		01:04	0-0	.000	0-0	.000	0-0	.000	0	0	0	0.7	0	0	0	0	0	0	1.2
Stony Brook	01/12/2022		10:28	2-3	.667	0-1	.000	0-1	.000	1	0	1	0.7	4	0	2	0	0	4	1.6
at NJIT	01/19/2022		16:59	1-3	.333	0-0	.000	0-0	.000	1	1	2	0.9	0	1	1	0	0	2	1.6
at Stony Brook	01/26/2022		11:06	2-3	.667	0-1	.000	1-1	1.000	2	1	3	1.1	2	0	0	0	1	5	2.0
Maine	01/29/2022		01:56	0-0	.000	0-0	.000	0-0	.000	0	0	0	1.0	0	0	0	0	0	0	1.8
NJIT	02/02/2022		06:41	2-2	1.000	0-0	.000	0-0	.000	0	2	2	1.1	1	0	3	0	0	4	2.0
Binghamton	02/09/2022		03:59	0-0	.000	0-0	.000	0-0	.000	0	0	0	1.0	0	1	0	0	0	0	1.8
at Albany (NY)	02/12/2022		14:15	0-1	.000	0-0	.000	5-6	.833	2	1	3	1.2	1	0	1	0	1	5	2.1
at Hartford	02/14/2022		02:33	0-1	.000	0-1	.000	0-0	.000	0	0	0	1.1	1	0	1	0	0	0	1.9
at New Hampshire	02/16/2022		05:48	0-1	.000	0-0	.000	0-0	.000	0	0	0	1.0	1	0	1	0	0	0	1.8
UMBC	02/19/2022		06:16	0-1	.000	0-0	.000	0-0	.000	2	0	2	1.1	1	0	2	1	0	0	1.7
at Binghamton	02/23/2022		00:55	0-0	.000	0-0	.000	0-0	.000	0	0	0	1.0	0	0	0	0	0	0	1.6
NJIT	03/06/2022		03:56	1-1	1.000	0-0	.000	0-0	.000	0	0	0	0.9	0	0	0	0	0	2	1.6
Binghamton	03/09/2022		01:48	0-0	.000	0-0	.000	0-0	.000	0	1	1	0.9	0	0	0	0	0	0	1.5
UMBC	03/12/2022		03:08	1-1	1.000	0-0	.000	0-0	.000	0	0	0	0.9	0	1	0	0	0	2	1.6
Totals		0	120:32	11-23	.478	0-4	.000	9-14	.643	10	8	18	0.9	14	4	12	1	2	31	1.6

Player A	verages										
Games Played	Minutes/ game	Points/ game	FG Pct	3FG Pct	FT Pct	Rebounds/ game	Assists/ game	Turnovers/ game	Assist/Turnover ratio	Steals/ game	Blocks/ game
20	6.0	1.6	47.8	0.0	64.3	0.9	0.2	0.6	0.3	0.1	0.1

CLASS: Junior POSITION: Guard HEIGHT: 6-0 WEIGHT: 165 HOMETOWN: Portland, Ore. **PREVIOUS SCHOOL: Grant** PRONUNCIATION: Da-lone-ee

CAREER: 4.9 PPG | 1.1 RPG | 1.1 APG | 41.1 FG% | 32.4 3PT% | 74.0 FT%



AARON DELONEY: Named Oregon High School Gatorade Player of the Year prior to Vermont ... Scored 1,823 points for Grant High School, which ranks second all-time in school history ... America East Rookie of the Week (Mar. 2, 2020)

2022 AMERICA EAST SIXTH MAN OF THE YEAR

GAME LOGS

				Tot	al	3-Point	ers	Free ti	nrows	F	lebo	unds								
Opponent	Date	GS	MIN	FG-FGA	PCT	3FG-3FGA	PCT	FT-FTA	PCT	OFF	DEF	тот	AVG	PF	A	то	BLK	STL	PTS	AVO
at UNI	11/11/2021		17:05	1-5	.200	0-1	.000	0-0	.000	0	0	0	0.0	3	2	1	0	0	2	2.0
at Maryland	11/13/2021		08:10	0-2	.000	0-2	.000	0-0	.000	0	0	0	0.0	2	0	0	0	0	0	1.0
WPI	11/16/2021		14:20	1-4	.250	0-2	.000	2-3	.667	0	0	0	0.0	1	2	0	0	1	4	2.0
Yale	11/19/2021		06:41	0-1	.000	0-0	.000	0-0	.000	0	0	0	0.0	0	0	0	0	0	0	1.5
vs Evansville	11/23/2021		02:05	0-0	.000	0-0	.000	0-0	.000	0	1	1	0.2	1	0	1	0	0	0	1.2
Dartmouth	12/01/2021		02:21	1-3	.333	1-2	.500	0-0	.000	0	0	0	0.2	0	0	0	0	0	3	1.5
at Brown	12/10/2021		01:31	0-0	.000	0-0	.000	0-0	.000	0	0	0	0.1	0	0	0	0	0	0	1.3
Colgate	12/22/2021		17:34	5-8	.625	3-4	.750	5-6	.833	0	1	1	0.3	1	0	1	0	1	18	3.4
New Hampshire	01/06/2022		17:08	1-2	.500	0-0	.000	3-4	.750	0	0	0	0.2	1	2	1	0	1	5	3.6
Stony Brook	01/12/2022		14:56	4-5	.800	3-4	.750	0-0	.000	0	2	2	0.4	0	2	1	0	2	11	4.3
at UMBC	01/15/2022		19:04	3-6	.500	2-3	.667	2-2	1.000	0	2	2	0.5	0	0	0	0	1	10	4.8
at NJIT	01/19/2022		19:32	2-7	.286	0-3	.000	2-2	1.000	1	2	3	0.8	4	0	2	0	0	6	4.9
Hartford	01/22/2022		17:47	3-5	.600	0-2	.000	2-2	1.000	1	1	2	0.8	0	0	0	0	0	8	5.2
at Stony Brook	01/26/2022		10:42	1-2	.500	1-2	.500	2-2	1.000	0	1	1	0.9	0	1	0	0	1	5	5.1
Maine	01/29/2022		13:21	4-8	.500	0-2	.000	1-2	.500	1	1	2	0.9	1	1	2	0	0	9	5.4
Albany (NY)	01/31/2022		17:17	2-4	.500	1-1	1.000	0-0	.000	0	3	3	1.1	0	1	0	1	1	5	5.4
NJIT	02/02/2022		17:29	8-8	1.000	4-4	1.000	4-5	.800	0	0	0	1.0	2	0	1	0	0	24	6.5
at UMass Lowell	02/05/2022		18:52	3-6	.500	1-4	.250	2-2	1.000	0	2	2	1.1	2	2	0	0	0	9	6.6
Binghamton	02/09/2022		17:45	2-7	.286	0-4	.000	3-4	.750	0	3	3	1.2	0	3	1	1	0	7	6.6
at Albany (NY)	02/12/2022		09:37	2-6	.333	0-4	.000	0-0	.000	0	0	0	1.1	2	0	0	0	1	4	6.5
at Hartford	02/14/2022		20:57	4-7	.571	3-5	.600	2-3	.667	0	2	2	1.1	0	0	0	0	0	13	6.8
at New Hampshire	02/16/2022		14:33	1-4	.250	1-3	.333	0-0	.000	0	4	4	1.3	1	1	1	0	0	3	6.6
UMBC	02/19/2022		19:19	7-10	.700	3-5	.600	3-4	.750	0	2	2	1.3	3	1	1	0	1	20	7.2
at Binghamton	02/23/2022		14:42	3-8	.375	1-5	.200	2-2	1.000	0	1	1	1.3	3	3	1	0	0	9	7.3
UMass Lowell	02/26/2022		23:29	4-9	.444	1-3	.333	3-4	.750	1	0	1	1.3	1	0	1	0	2	12	7.5
at Maine	03/01/2022		19:29	5-8	.625	2-4	.500	2-4	.500	2	1	3	1.3	2	1	1	0	0	14	7.7
NJIT	03/06/2022		18:03	4-6	.667	3-4	.750	0-0	.000	0	0	0	1.3	0	3	0	0	1	11	7.9
Binghamton	03/09/2022		17:01	2-6	.333	1-4	.250	2-2	1.000	0	0	0	1.3	1	3	0	0	0	7	7.8
UMBC	03/12/2022		20:34	1-3	.333	1-1	1.000	0-0	.000	0	2	2	1.3	3	5	1	0	1	3	7.7
Totals		0	431:24	74-150	.493	32-78	.410	42-53	.792	6	31	37	1.3	34	33	17	2	14	222	7.7

Games Minutes/ Points/ game FG Pct 3FG Pct Rebounds/ Assists/ game game Tur Steals/ game game game 49.3 41.0 79.2 1.3 0.6 1.9

PLAYER PROFILES

CLASS: First Year **POSITION: Guard** HEIGHT: 6-5 WEIGHT: 215 HOMETOWN: Ajax, Ontario PREVIOUS SCHOOL: Rothesay Netherwood PRONUNCIATION: Al-uh-moo-too

CAREER: 0.0 PPG | 0.0 RPG | 0.0 APG | 00.0 FG% | 00.0 3PT% | 00.0 FT%

CAREER HIGHS		SEASON HIGHS
	POINTS	
	REBOUNDS	
	ASSISTS	
	BLOCKS	
	STEALS	
	FG MADE	
	3PT MADE	
	FT MADE	
	FT ATTEMPTS	
	MINUTES	

SAM ALAMUTU: Joins the Catamounts after three seasons with Rothesay Netherwood School (RNS) ... Captained RNS and was named Team MVP ... Named to the All-National Prepartory (NPA) First Team as a junior ... Graduated with distinction from RNS.

CLASS: Senior **POSITION: Guard** HEIGHT: 6-3 WEIGHT: 190 HOMETOWN: Cincinnati, Ohio PREVIOUS SCHOOL: Western Carolina

CAREER: 9.1 PPG | 2.0 RPG | 1.2 APG | 43.0 FG% | 38.3 3PT% | 68.9 FT%

CAREER HIGHS

24	POINTS
34 at SMU (11/14/18)	1 011110
8 at Citadel (2/6/21)	REBOUNDS
5 2x, last vs. Citadel (2/16/19)	ASSISTS
2 vs. VMI (2/23/19)	BLOCKS
3 2x, last vs. Bowling Green (12/21/18)	STEALS
12 at SMU (11/14/18)	FG MADE
8 at SMU (11/14/18)	3PT MADE
5 vs. ETSU (1/26/19)	FT MADE
5 vs. ETSU (1/26/19	FT ATTEMPT
44 at Furman (12/1/18)	MINUTES



KAM GIBSON: Transfers to Vermont from Western Carolina ... Averaged 10.4 points and 2.1 rebounds per game ... Named to SoCon All-Freshman Team in 2018-19 ... Sophomore season shortened due to injury.

				Tot	al	3-Point	ers	Free t	hrows	F	Rebo	unds	5							
Opponent	Date	GS	MIN	FG-FGA	PCT	3FG-3FGA	PCT	FT-FTA	PCT	OFF	DEF	тот	AVG	PF	Α	то	BLK	STL	PTS	AV
at UNI	11/11/2021	*	18:44	3-5	.600	1-2	.500	0-0	.000	0	1	1	1.0	1	0	1	0	0	7	7.0
at Maryland	11/13/2021	*	24:34	1-6	.167	1-4	.250	1-2	.500	0	2	2	1.5	2	1	1	0	0	4	5.5
WPI	11/16/2021	*	17:16	4-7	.571	3-6	.500	0-0	.000	0	0	0	1.0	0	1	1	0	0	11	7.3
Yale	11/19/2021	*	14:35	0-4	.000	0-3	.000	0-1	.000	0	0	0	0.8	2	0	1	0	0	0	5.5
vs Oakland	11/22/2021	*	17:54	2-8	.250	1-6	.167	1-2	.500	0	3	3	1.2	1	1	2	0	0	6	5.6
vs Evansville	11/23/2021	*	23:15	2-5	.400	1-3	.333	2-2	1.000	0	3	3	1.5	1	0	1	0	0	7	5.8
vs Appalachian St.	11/24/2021	*	21:42	1-4	.250	0-2	.000	1-2	.500	0	1	1	1.4	0	2	0	0	0	3	5.4
at UNC Greensboro	11/27/2021	*	17:10	3-5	.600	0-0	.000	1-3	.333	0	1	1	1.4	1	0	1	0	0	7	5.6
Dartmouth	12/01/2021		18:16	4-7	.571	2-3	.667	0-2	.000	0	1	1	1.3	0	2	0	0	1	10	6.1
at Providence	12/07/2021		08:54	0-1	.000	0-0	.000	0-0	.000	0	0	0	1.2	0	1	1	0	0	0	5.5
Colgate	12/22/2021		04:31	0-1	.000	0-1	.000	0-0	.000	0	0	0	1.1	1	0	0	0	0	0	5.0
at NJIT	01/19/2022		06:22	0-2	.000	0-2	.000	0-0	.000	0	2	2	1.2	2	0	0	0	0	0	4.6
NJIT	02/02/2022		03:54	1-3	.333	0-1	.000	1-2	.500	0	0	0	1.1	0	1	0	0	1	3	4.5
Binghamton	02/09/2022		03:59	3-4	.750	1-1	1.000	0-0	.000	0	0	0	1.0	1	0	0	0	0	7	4.6
at Albany (NY)	02/12/2022		09:55	1-3	.333	0-2	.000	2-2	1.000	0	0	0	0.9	0	0	2	0	0	4	4.6
at Hartford	02/14/2022	*	38:04	5-15	.333	5-12	.417	3-3	1.000	1	4	5	1.2	2	1	0	0	2	18	5.4
at New Hampshire	02/16/2022		20:13	2-4	.500	1-3	.333	2-2	1.000	0	1	1	1.2	2	2	1	0	0	7	5.5
UMBC	02/19/2022		17:55	2-7	.286	2-6	.333	0-0	.000	0	7	7	1.5	0	0	0	0	1	6	5.6
at Binghamton	02/23/2022		09:30	2-3	.667	2-3	.667	0-1	.000	0	4	4	1.6	1	0	0	0	0	6	5.6
UMass Lowell	02/26/2022		04:13	0-2	.000	0-1	.000	0-0	.000	0	0	0	1.6	0	0	0	0	0	0	5.3
at Maine	03/01/2022	*	31:31	2-9	.222	1-5	.200	1-2	.500	1	5	6	1.8	1	2	0	0	0	6	5.3
NIT	03/06/2022		16:06	4-7	.571	3-5	.600	1-2	.500	1	1	2	1.8	0	1	0	0	0	12	5.6
Binghamton	03/09/2022		09:12	2-2	1.000	2-2	1.000	0-0	.000	0	1	1	1.7	0	1	0	0	0	6	5.7
UMBC	03/12/2022		05:19	0-1	.000	0-1	.000	0-0	.000	0	1	1	1.7	0	0	0	1	0	0	5.4
Totals		10	363:03	44-115	.383	26-74	.351	16-28	.571	3	38	41	1.7	18	16	12	1	5	130	5.4

Player A	Averages	
C	Minuteral	-

Games Played	Minutes/ game	Points/ game	FG Pct	3FG Pct	FT Pct	Rebounds/ game	Assists/ game	Turnovers/ game	Assist/Turnover ratio	Steals/ game	Blocks/ game
24	15.1	5.4	38.3	35.1	57.1	1.7	0.7	0.5	1.3	0.2	0.0

PLAYER PROFILES

CLASS: Senior **POSITION:** Forward WEIGHT: 210 HEIGHT: 6-8 HOMETOWN: Seminole, Fla. PREVIOUS SCHOOL: Oklahoma State PRONUNCIATION: Duh-mooth

CAREER: 1.1 PPG | 1.1 RPG | 0.2 APG | 29.3 FG% | 25.0 3PT% | 44.1 FT%

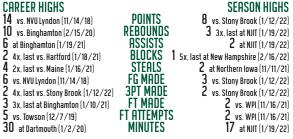
CAREER HIGHS		SEASON HIGHS	GAME LOGS
10 vs. Gallaudet (11/27/19)	POINTS		
6 vs. Col. of Charleston [11/18/18]	REBOUNDS		
2 vs. UAlbany (3/3/20)	ASSISTS		
2 at Charlotte (11/10/18)	BLOCKS		
2 at Kansas State (2/23/19)	STEALS		
4 vs. Gallaudet (11/27/19)	FG MADE		
1 9x, last vs. UAlbany (1/2/21)	3PT MADE		
2 4x, last vs. St. Bona. (11/8/19)	FT MADE		
4 3x, last at Minnesota (11/30/18)	FT ATTEMPTS		
25 vs. Gallaudet (11/27/19)	MINUTES		

DUNCAN DEMUTH: Transfered to Vermont from Oklahoma State after rookie season ... Saw action in all 32 games as a freshman at OSU ... Averaged 1.0 points a season ago in 11 gaves with Vermont ... Careerhigh points (10) came in first year at UVM.

POSITION: Forward CLASS: Fifth Year HEIGHT: 6-5 WEIGHT: 185 HOMETOWN: Lenox, Mass. PREVIOUS SCHOOL: Vermont Academy

CAREER: 2.4 PPG | 2.0 RPG | 0.5 APG | 49.0 FG% | 28.0 3PT% | 69.5 FT%

CAREER HIGHS



BAILEY PATELLA: 7Returns to UVM for extra season due to COVID waiver ... Averaged 4.9 points and 2.9 rebounds in 15 games last season

				Tot	al	3-Point	ers	Free t	hrows	1	Rebo	unds								
Opponent	Date	GS	MIN	FG-FGA	PCT	3FG-3FGA	РСТ	FT-FTA	РСТ	OFF	DEF	TOT #	٩VG	PF	Α	TO E	ILK S	TLE	PTS	AV
at UNI	11/11/2021		08:22	0-1	.000	0-0	.000	0-0	.000	0	3	3	3.0	0	1	0	0	2	0	0.0
at Maryland	11/13/2021		01:16	0-0	.000	0-0	.000	0-0	.000	0	0	0	1.5	0	1	0	0	0	0	0.0
WPI	11/16/2021		14:25	1-1	1.000	0-0	.000	2-2	1.000	0	0	0	1.0	1	1	1	0	0	4	1.3
Yale	11/19/2021		09:23	1-3	.333	0-1	.000	0-0	.000	1	0	1	1.0	1	0	0	0	0	2	1.5
vs Oakland	11/22/2021		12:51	0-1	.000	0-1	.000	0-0	.000	0	2	2	1.2	1	0	0	0	0	0	1.3
vs Evansville	11/23/2021		05:03	0-1	.000	0-0	.000	0-0	.000	0	1	1	1.2	3	1	0	0	0	0	1.
vs Appalachian St.	11/24/2021		02:58	0-0	.000	0-0	.000	0-0	.000	0	0	0	1.0	0	0	0	0	0	0	0.
Dartmouth	12/01/2021		13:54	0-0	.000	0-0	.000	3-4	.750	1	2	3	1.3	0	1	1	1	1	3	1.
at Providence	12/07/2021		03:31	0-0	.000	0-0	.000	0-0	.000	0	0	0	1.1	2	0	1	0	0	0	1.
at Brown	12/10/2021		14:10	0-2	.000	0-2	.000	0-0	.000	0	2	2	1.2	0	0	0	0	0	0	0.
Colgate	12/22/2021		13:56	0-3	.000	0-3	.000	0-0	.000	0	2	2	1.3	1	0	0	1	0	0	0.
Stony Brook	01/12/2022		15:02	3-3	1.000	2-2	1.000	0-0	.000	0	1	1	1.3	0	1	1	0	0	8	1.
at UMBC	01/15/2022		06:17	0-1	.000	0-0	.000	0-0	.000	0	0	0	1.2	1	0	0	0	0	0	1.
at NJIT	01/19/2022		16:32	2-3	.667	0-1	.000	0-0	.000	1	2	3	1.3	3	2	1	1	0	4	1.
Hartford	01/22/2022		06:11	1-2	.500	1-1	1.000	0-0	.000	0	0	0	1.2	0	0	0	0	0	3	1.
at Stony Brook	01/26/2022		02:33	0-0	.000	0-0	.000	0-0	.000	0	0	0	1.1	0	1	0	0	0	0	1.
Maine	01/29/2022		12:47	1-2	.500	0-1	.000	0-0	.000	0	0	0	1.1	1	1	0	0	0	2	1.
Albany (NY)	01/31/2022		04:08	1-2	.500	1-1	1.000	0-0	.000	0	0	0	1.0	1	0	0	0	0	3	1.
NJIT	02/02/2022		13:28	0-2	.000	0-1	.000	0-0	.000	0	1	1	1.0	0	1	0	0	0	0	1.
at UMass Lowell	02/05/2022		03:23	0-0	.000	0-0	.000	0-0	.000	0	1	1	1.0	0	0	0	0	1	0	1.
Binghamton	02/09/2022		09:21	0-0	.000	0-0	.000	0-0	.000	0	1	1	1.0	1	0	1	1	1	0	1.
at Hartford	02/14/2022		06:08	0-0	.000	0-0	.000	0-0	.000	0	1	1	1.0	1	0	1	0	0	0	1.
at New Hampshire	02/16/2022		07:35	0-0	.000	0-0	.000	0-0	.000	0	2	2	1.0	1	0	0	1	0	0	1.
UMBC	02/19/2022		06:16	0-0	.000	0-0	.000	0-0	.000	1	0	1	1.0	0	0	0	0	0	0	1.
at Binghamton	02/23/2022		02:57	0-2	.000	0-0	.000	0-0	.000	1	0	1	1.0	1	0	0	0	0	0	1.
UMass Lowell	02/26/2022	*	03:24	0-0	.000	0-0	.000	0-0	.000	0	0	0	1.0	0	0	0	0	0	0	1.
at Maine	03/01/2022		15:48	0-3	.000	0-1	.000	0-0	.000	0	2	2	1.0	1	0	2	0	0	0	1.
NIIT	03/06/2022		07:00	2-3	.667	0-1	.000	0-0	.000	0	0	0	1.0	0	0	0	0	0	4	1.
Binghamton	03/09/2022		02:10	0-0	.000	0-0	.000	0-0	.000	0	1	1	1.0	0	0	0	0	0	0	1.
UMBC	03/12/2022		03:08	2-2	1.000	0-0	.000	0-0	.000	0	0	0	1.0	0	0	0	0	0	4	1.
Totals		1	243:56	14-37	.378	4-16	.250	5-6	.833	5	24	29	1.0	20	11	9	5	5	37	1.
Player Averag																	,			
Games Minut			FG Pct	3FG F	T Pct	Rebounds		sists/	Turno		1	Assist			/er		eals/		Bloc	
Played gam		e		Pct		game		ame	gai	-			ratio	0			ame	_	gan	
30	8.1 1	2	37.8	25.0	83.3	1.	0	0.4		0	.3				1.2	2	0.3	2		0.:



CLASS: Senior HEIGHT: 6-6 HOMETOWN: Albany, N.Y. PREVIOUS SCHOOL: Colonie

POSITION: Forward WEIGHT: 220

CAREER: 6.3 PPG | 4.3 RPG | 1.7 APG | 43.2 FG% | 28.1 3PT% | 70.9 FT%

2022 AMERICA EAST ALL-CONFERENCE (THIRD TEAM) |

CAREER HIGHS		SEASON HIGHS
20 at Towson (11/30/18)	POINTS	17 3x, last vs.Colgate (12/22/21)
11 at Maryland (11/13/21))	REBOUNDS	11 at Maryland (11/13/21)
9 2x, last at UMBC (1/15/22)	ASSISTS	9 2x, last at UMBC (1/15/22)
2 3x, last vs. UNH (1/6/22)	BLOCKS	2 3x, last vs. UNH [1/6/22]
2 3x, last vs. WPI (11/16/21)	STEALS	2 vs. WPI (11/16/21)
8 2x, last vs. Evansville (11/23/21)	FG MADE	8 vs. Evansville (11/23/21)
3 3x, last vs. Colgate (12/22/21)	3PT MADE	3 2x, last vs. Colgate (12/22/21)
6 vs. Dartmouth (1/2/19)	FT MADE	5 2x, last vs. Hartford (1/22/22)
8 vs. Dartmouth (1/2/19)	FT ATTEMPTS	6 2x, last vs. Hartford (1/22/22)
38 NUT (12/20/20)	MINIITES	38 vc Dop State (11/24/21)

38 vs. App State (11/24/21) MINUIES **JÖ** vs. NJIT [12/28/20] ISAIAH POWELL: Second-highest rebounds per game (5.2) for the Catamounts a season ago ... Career-high 20 points came in his rookie season ... Sat out first half of sophomore season until

redshirt was lifted for conference play.

				Tota		3-Point		Free t				ounds							
Opponent	Date	GS	MIN	FG-FGA	PCT	3FG-3FGA	PCT	FT-FTA	PCT	OFF	DEF	тот	AVG	PF	Α	то	BLK	STL	PTS
at UNI	11/11/2021	*	32:31	7-15	.467	3-9	.333	0-0	.000	2	3	5	5.0	1	2	1	1	1	1
at Maryland	11/13/2021	*	33:38	5-12	.417	2-3	.667	2-2	1.000	2	9	11	8.0	0	3	0	0	0	1
WPI	11/16/2021	*	22:56	4-8	.500	1-4	.250	0-0	.000	2	7	9	8.3	0	4	1	2	2	1
Yale	11/19/2021	*	34:28	4-8	.500	0-1	.000	0-0	.000	1	6	7	8.0	3	2	1	0	0	;
vs Evansville	11/23/2021	*	30:43	8-14	.571	0-2	.000	1-1	1.000	2	5	7	7.8	2	0	3	0	2	1
vs Appalachian St.	11/24/2021	*	37:33	2-5	.400	1-4	.250	2-2	1.000	0	3	3	7.0	3	2	1	0	0	
at UNC Greensboro	11/27/2021	*	36:41	3-10	.300	1-6	.167	0-0	.000	0	7	7	7.0	1	3	0	1	1	
Dartmouth	12/01/2021	*	29:39	5-7	.714	1-2	.500	0-0	.000	0	5	5	6.8	1	1	1	0	0	1
at Providence	12/07/2021	*	35:49	4-10	.400	1-5	.200	0-0	.000	1	7	8	6.9	3	3	2	0	1	
at Brown	12/10/2021	*	34:09	5-9	.556	1-5	.200	4-4	1.000	0	8	8	7.0	2	1	1	0	0	1
Colgate	12/22/2021	*	32:55	6-12	.500	3-6	.500	2-2	1.000	0	6	6	6.9	1	1	2	2	1	1
New Hampshire	01/06/2022	*	30:12	1-2	.500	0-1	.000	0-0	.000	0	7	7	6.9	3	0	2	2	0	
Stony Brook	01/12/2022	*	29:48	2-7	.286	1-4	.250	2-2	1.000	2	8	10	7.2	2	9	2	1	0	
at UMBC	01/15/2022	*	30:47	4-5	.800	0-0	.000	5-6	.833	0	7	7	7.1	4	9	4	0	0	1
at NJIT	01/19/2022	*	17:38	1-3	.333	0-0	.000	4-4	1.000	0	2	2	6.8	1	3	3	0	0	
Hartford	01/22/2022	*	34:22	5-9	.556	1-2	.500	5-6	.833	3	4	7	6.8	1	3	4	1	1	1
at Stony Brook	01/26/2022	*	28:39	0-3	.000	0-2	.000	0-0	.000	0	5	5	6.7	2	4	3	0	0	
Maine	01/29/2022	*	21:48	2-2	1.000	1-1	1.000	0-0	.000	0	4	4	6.6	2	3	4	0	1	
Albany (NY)	01/31/2022	*	34:01	6-9	.667	2-3	.667	0-0	.000	1	6	7	6.6	1	5	2	0	0	1
NJIT	02/02/2022	*	20:59	1-5	.200	0-1	.000	0-0	.000	2	4	6	6.6	1	3	2	0	1	
at UMass Lowell	02/05/2022	*	31:22	4-9	.444	2-3	.667	2-2	1.000	2	2	4	6.4	3	2	1	0	0	1
Binghamton	02/09/2022	*	25:14	3-7	.429	2-3	.667	2-4	.500	1	3	4	6.3	0	2	3	0	0	1
at Albany (NY)	02/12/2022	*	34:52	2-6	.333	0-1	.000	4-5	.800	0	6	6	6.3	2	6	3	0	0	
at Hartford	02/14/2022	*	37:13	1-7	.143	0-1	.000	3-3	1.000	0	6	6	6.3	1	3	2	0	0	1
at New Hampshire	02/16/2022	*	32:59	2-5	.400	1-2	.500	1-2	.500	0	9	9	6.4	1	3	2	0	1	
UMBC	02/19/2022	*	20:13	3-4	.750	0-1	.000	2-2	1.000	2	6	8	6.5	2	3	2	0	1	
at Binghamton	02/23/2022	*	30:49	1-2	.500	0-0	.000	0-2	.000	1	2	3	6.3	3	0	2	1	1	
UMass Lowell	02/26/2022	*	35:47	2-7	.286	0-2	.000	0-1	.000	2	7	9	6.4	1	3	4	0	0	
at Maine	03/01/2022	*	19:28	1-3	.333	0-0	.000	0-0	.000	1	4	5	6.4	0	3	2	0	0	
NJIT	03/06/2022	*	21:49	2-5	.400	1-3	.333	0-0	.000	0	3	3	6.3	1	2	0	0	0	
Binghamton	03/09/2022	*	27:51	0-4	.000	0-1	.000	3-4	.750	2	5	7	6.3	0	3	0	1	0	
UMBC	03/12/2022	*	24:51	4-6	.667	0-1	.000	0-1	.000	0	6	6	6.3	1	1	2	0	0	
Totals		32	951:44	100-220	.455	25-79	.316	44-55	.800	29	172	201	6.3	49	92	62	12	14	26

Points/ game FG Pct 3FG Pct FT Pct Played game game game game game game 8.4 45.5 31.6 80.0

NN S

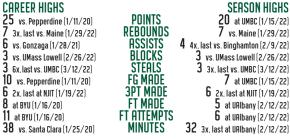
CLASS: Senior HEIGHT: 6-4 HOMETOWN: San Diego, Calif. PREVIOUS SCHOOL: San Diego

WEIGHT: 195

POSITION: Guard

CAREER: 6.3 PPG | 2.5 RPG | 1.5 APG | 40.0 FG% | 32.4 3PT% | 73.0 FT%

CAREER HIGHS



FINN SULLIVAN: Transfers to Vermont after three seasons at San Diego ... Averaged 6.9 points, 2.3 renounds, and 2.7 assists per game a season ago ... Registered 16 points against No. 1 Gonzaga in 2021 .

			Tot	al	3-Point	ers	Free t	hrows	R	ebou	inds								
Date	GS	MIN	FG-FGA	PCT	3FG-3FGA	PCT	FT-FTA	PCT	OFF	DEFT	тот	AVG	PF	A	то	BLK	STL	PTS	AV
11/11/2021		19:53	3-8	.375	2-6	.333	0-0	.000	0	2	2	2.0	2	1	0	1	3	8	8.0
11/13/2021		18:29	0-3	.000	0-2	.000	0-0	.000	0	0	0	1.0	3	0	1	0	0	0	4.0
11/16/2021		15:45	2-4	.500	2-3	.667	0-0	.000	2	2	4	2.0	0	0	0	0	0	6	4.
11/19/2021		12:39	2-3	.667	1-2	.500	0-0	.000	1	1	2	2.0	1	0	1	0	0	5	4.8
11/22/2021		29:10	4-8	.500	4-8	.500	0-0	.000	1	5	6	2.8	1	3	3	0	1	12	6.2
11/23/2021		22:28	1-6	.167	0-2	.000	0-0	.000	1	4	5	3.2	0	0	0	0	2	2	5.5
11/24/2021		26:52	2-5	.400	0-2	.000	2-2	1.000	2	3	5	3.4	2	2	0	1	1	6	5.6
11/27/2021		26:12	5-7	.714	2-4	.500	0-0	.000	0	2	2	3.3	1	2	0	2	3	12	6.4
12/01/2021	*	26:23	4-8	.500	3-6	.500	2-2	1.000	1	3	4	3.3	2	3	0	0	1	13	7.1
12/07/2021	*	21:27	2-7	.286	0-5	.000	0-0	.000	0	0	0	3.0	2	0	4	1	1	4	6.8
12/10/2021	*	21:51	3-9	.333	1-4	.250	0-0	.000	0	0	0	2.7	3	1	2	0	0	7	6.8
12/22/2021	*	25:06	2-3	.667	1-2	.500	1-1	1.000	1	2	3	2.8	2	3	0	0	0	6	6.8
01/06/2022	*	26:46	2-5	.400	0-2	.000	1-2	.500	0	3	3	2.8	1	3	1	0	0	5	6.6
01/12/2022	*	22:10	6-8	.750	4-5	.800	3-3	1.000	2	0	2	2.7	1	1	0	1	1	19	7.5
01/15/2022	*	31:35	7-14	.500	6-12	.500	0-0	.000	0	3	3	2.7	2	1	0	0	2	20	8.3
01/19/2022	*	23:25	6-7	.857	6-6	1.000	0-0	.000	1	3	4	2.8	0	4	0	0	2	18	8.9
01/22/2022	*	31:12	2-8	.250	1-5	.200	0-1	.000	0	5	5	2.9	2	4	0	1	0	5	8.7
01/26/2022	*	26:36	3-5	.600	2-4	.500	0-0	.000	0	5	5	3.1	2	0	1	1	0	8	8.7
01/29/2022	*	24:53	1-4	.250	0-3	.000	3-4	.750	1	6	7	3.3	2	4	0	1	0	5	8.5
01/31/2022	*	31:34	0-3	.000	0-3	.000	0-0	.000	1	2	3	3.3	2	2	1	0	2	0	8.1
02/02/2022	*	21:20	1-6	.167	1-5	.200	0-0	.000	0	3	3	3.2	2	2	0	0	2	3	7.8
02/05/2022	*	27:02	1-4	.250	0-3	.000	0-0	.000	0	2	2	3.2	3	3	1	0	1	2	7.5
02/09/2022	*	25:30	2-3	.667	0-1	.000	3-3	1.000	0	3	3	3.2	0	4	1	2	0	7	7.5
02/12/2022	*	31:22	4-9	.444	2-6	.333	5-6	.833	0	4	4	3.2	1	1	1	1	0	15	7.8
02/19/2022	*	20:14	1-4	.250	0-2	.000	0-0	.000	0	1	1	3.1	0	2	0	0	2	2	7.6
02/23/2022	*	22:18	1-5	.200	0-2	.000	0-0	.000	1	1	2	3.1	2	2	2	1	1	2	7.4
02/26/2022		23:17	2-8	.250	0-3	.000	1-2	.500	1	4	5	3.1	4	0	2	3	2	5	7.3
03/01/2022	*	28:48	1-3	.333	0-2	.000	1-2	.500	0	5	5	3.2	0	3	2	0	0	3	7.:
03/06/2022	*	21:51	2-6	.333	2-5	.400	2-2	1.000	0	3	3	3.2	1	3	1	0	2	8	7.3
03/09/2022	*	22:31	1-5	.200	0-2	.000	0-0	.000	1	3	4	3.2	3	3	1	0	1	2	7.0
03/12/2022	*	21:52	5-8	.625	3-5	.600	1-1	1.000	0	3	3	3.2	1	2	1	0	3	14	7.2
	22	750:32	78-186	.419	43-122	.352	25-31	.806	17	83 1	100	3.2	48	59	26	16	33	224	7.2
	11/1 1/2021 11/1 3/2021 11/1 3/2021 11/1 4/2021 11/1 4/2021 11/2/2/021 11/2/3/2021 11/2/3/2021 11/2/3/2021 11/2/3/2021 11/2/3/2021 11/2/3/2021 01/02/2022 01/12/2022 01/12/2022 01/2/2/2022 01/3/2/2022 01/3/2/2022 01/3/2/2022 01/3/2/2022 02/3/2/2022 02/3/2/2022 03/06/2022 03/06/2022 03/06/2022 03/06/2022 03/06/2022 03/06/2022 03/06/2022	11111021 111130201 11132021 11132021 11162021 11162021 11162021 11221021 112210201 1122102021 1122100201 1122100201 120702021 120702021 120702021 120702021 120702021 120702021 120702021 120702021 120702021 120702021 10152022 1015202	11/11/2021 19-53 11/13/2021 18-29 11/13/2021 18-29 11/13/2021 15-45 11/13/2021 15-45 11/13/2021 15-45 11/13/2021 12-54 11/13/2021 12-54 11/12/2021 25-10 11/23/2021 26-12 11/21/2021 26-12 12/07/2021 21-13 12/07/2021 21-15 12/07/2021 21-15 10/06/2022 31-34 01/13/2022 31-34 01/13/2022 31-34 02/05/2022 20-12 02/05/2022 20-12 02/05/2022 22-182 02/05/2022 22-142 02/05/2022 22-142 02/05/2022 22-142 02/05/2022 22-142 02/05/2022 22-142 02/05/2022 22-142 03/06/2022 22-145 03/06/2022 22-151 03/06/2022 22-152	11/11/2021 19:53 3:8 11/12/2021 19:53 3:8 11/12/2021 16:29 0:3 11/16/2021 15:45 2:4 11/16/2021 15:45 2:4 11/16/2021 15:45 2:4 11/16/2021 12:90 3:8 11/12/2021 12:29:10 4:8 11/12/2021 2:28:16 1 11/27/2021 2:65:2 2:5 12/20/2021 2:61:3 4:6 12/00/2021 2:15:1 3:9 12/20/2021 2:56:6 2:3 0/16/2022 2:21:0 6:8 0/15/2022 2:21:0 6:8 0/15/2022 2:32:5 6:7 0/15/2022 2:32:5 7:14 0/15/2022 2:31:3 1:4 0/15/2022 2:31:3 1:4 0/15/2022 2:32:5 6:7 0/12/2022 2:31:2 4:0 0/12/2022 2:31:2 4:0 0/12/2022 <td< th=""><th>11/11/2021 19:53 3.8 3.97 11/13/2021 19:53 3.6 3.05 11/13/2021 15:34 2.4 500 11/19/2021 15:34 2.4 500 11/13/2021 12:39 2.3 657 11/12/2021 2:28 1.4 1.67 11/24/2021 2:612 5.7 7.14 11/21/2021 2:151 3.9 3.33 12/20/2021 2:151 3.9 3.33 12/20/2021 2:151 3.9 3.33 12/20/2021 2:151 3.9 3.33 12/20/2021 2:151 3.9 3.33 12/20/2021 2:150 6.8 7.50 01/15/2022 2:325 6.7 8.75 01/15/2022 2:325 6.7 8.75 01/15/2022 2:325 6.7 8.75 01/26/2022 2:325 6.7 8.75 01/26/2022 2:333 1.4 2.50 020/26</th><th>$\begin{array}{c c c c c c c c c c c c c c c c c c c$</th><th>$\begin{array}{c c c c c c c c c c c c c c c c c c c$</th><th>$\begin{array}{c c c c c c c c c c c c c c c c c c c$</th><th>$\begin{array}{cccccccccccccccccccccccccccccccccccc$</th><th>$\begin{array}{cccccccccccccccccccccccccccccccccccc$</th><th>$\begin{array}{cccccccccccccccccccccccccccccccccccc$</th><th>$\begin{array}{cccccccccccccccccccccccccccccccccccc$</th><th>$\begin{array}{cccccccccccccccccccccccccccccccccccc$</th><th>$\begin{array}{cccccccccccccccccccccccccccccccccccc$</th><th>$\begin{array}{cccccccccccccccccccccccccccccccccccc$</th><th>$\begin{array}{cccccccccccccccccccccccccccccccccccc$</th><th>$\begin{array}{cccccccccccccccccccccccccccccccccccc$</th><th>$\begin{array}{cccccccccccccccccccccccccccccccccccc$</th><th>$\begin{array}{cccccccccccccccccccccccccccccccccccc$</th></td<>	11/11/2021 19:53 3.8 3.97 11/13/2021 19:53 3.6 3.05 11/13/2021 15:34 2.4 500 11/19/2021 15:34 2.4 500 11/13/2021 12:39 2.3 657 11/12/2021 2:28 1.4 1.67 11/24/2021 2:612 5.7 7.14 11/21/2021 2:151 3.9 3.33 12/20/2021 2:151 3.9 3.33 12/20/2021 2:151 3.9 3.33 12/20/2021 2:151 3.9 3.33 12/20/2021 2:151 3.9 3.33 12/20/2021 2:150 6.8 7.50 01/15/2022 2:325 6.7 8.75 01/15/2022 2:325 6.7 8.75 01/15/2022 2:325 6.7 8.75 01/26/2022 2:325 6.7 8.75 01/26/2022 2:333 1.4 2.50 020/26	$\begin{array}{c c c c c c c c c c c c c c c c c c c $	$\begin{array}{c c c c c c c c c c c c c c c c c c c $	$\begin{array}{c c c c c c c c c c c c c c c c c c c $	$ \begin{array}{cccccccccccccccccccccccccccccccccccc$	$\begin{array}{cccccccccccccccccccccccccccccccccccc$	$ \begin{array}{cccccccccccccccccccccccccccccccccccc$	$\begin{array}{cccccccccccccccccccccccccccccccccccc$	$ \begin{array}{cccccccccccccccccccccccccccccccccccc$	$ \begin{array}{cccccccccccccccccccccccccccccccccccc$					

1**1, H**FL

CLASS: Junior POSITION: Guard HEIGHT: 6-4 WEIGHT: 225 HOMETOWN: Ajax, Ontario **PREVIOUS SCHOOL: Tilton School**

CAREER: 2.3 PPG | 0.8 RPG | 0.2 APG | 44.9 FG% | 36.0 3PT% | 60.0 FT%

GAME LOGS

CAREER HIGHS 13 at Stony Brook (1/26/22)

3 vs. WPI [11/16/21] 2 vs. Gallaudet (11/27/19) vs. Yale (12/1/19) 2 2x, last at UMBC (2/18/21) vs. Gallaudet (11/27/19) **2** vs. Gallaudet (11/27/19) 2 2x, last at Binghamton (1/10/21) 2 5x, last vs, Maine (1/17/21) 5x, last vs. Maine (1/17/21) 20 vs. Gallaudet (11/27/19)

SEASON HIGHS 13 at Stony Brook (1/26/22) **3** vs. WPI [11/16/21] 1 vs. WPI [11/16/21] 1 at Stony Brook (1/26/22) 5 at Stony Brook (1/26/22) 3 at Stony Brook (1/26/22) ----15 at Stony Brook [1/26/22]

ERIC BECKETT: One of two Ajax, Ontario natives on the Catamounts ... Averaged 2.1 points per game a season ago ... Had a season-high four points twice in 2020-21 ... Helped guide Tilton Schoool to a NEPSAC Championship prior to Vermont.

POINTS

REBOUNDS

ASSISTS

BLOCKS

STEALS

FG MADE

3PT MADE

FT MADE

FT ATTEMPTS

MINUTES

				Tota	al	3-Pointe	ers	Free th	irows	F	Rebo	unds	5							
Opponent	Date	GS	MIN	FG-FGA	РСТ	3FG-3FGA	РСТ	FT-FTA	PCT	OFF	DEF	тот	AVG	PF	Α	то	BLK	STL	PTS	AVG
WPI	11/16/2021		04:47	0-0	.000	0-0	.000	0-0	.000	0	3	3	3.0	0	1	0	0	0	0	0.0
New Hampshire	01/06/2022		01:31	0-0	.000	0-0	.000	0-0	.000	0	0	0	1.5	0	0	0	0	0	0	0.0
at Stony Brook	01/26/2022		14:34	5-7	.714	3-4	.750	0-0	.000	1	0	1	1.3	1	0	0	0	1	13	4.3
Maine	01/29/2022		04:45	0-0	.000	0-0	.000	0-0	.000	0	0	0	1.0	0	0	1	0	0	0	3.3
NJIT	02/02/2022		08:57	3-4	.750	0-0	.000	0-0	.000	0	1	1	1.0	1	0	0	0	0	6	3.8
Totals		0	34:34	8-11	.727	3-4	.750	0-0	.000	1	4	5	1.0	2	1	1	0	1	19	3.8
Player Avera	layer Averages																			
Games Minu Played gar			FG Pct	3FG Pct	FT Pct	Rebounds/		sists/	Turno	overs, me	1	Assis	t/Tu ratio		ver		Stea			cks/ me

1.0

0.2

0.2

3.8 72.7 75.0 0.0

6.9

CLASS: Fifth Year **POSITION: Guard** HEIGHT: 6-3 WEIGHT: 195 HOMETOWN: Johnston, R.I. PREVIOUS SCHOOL: George Washington PRONUNCIATION: Muh-zoo-luh

0.2

0.0

1.0

CAREER: 6.5 PPG | 3.3 RPG | 2.3 APG | 45.2 FG% | 32.1 3PT% | 68.3 FT%

CODEED HIGHS

SEASON HIGHS 21 at New Hampshire (2/16/22) 8 vs. Binghamton (2/9/22) 5 at Stony Brook (1/26/22) 2 vs. Dartmouth (12/1/21) 4 at Binghamton (2/23/22) 7 at New Hampshire (2/16/22) 6 vs. Yale (11/19/21) 5 vs. Yale (11/19/21) 34 at Hartford (2/14/22)

JUSTIN MAZZULLA: Transfered to Vermont from George Washington for the 2020-21 season ... Averaged 8.3 points and 3.8 rebounds per game in his first season as a Catamount ... Brother, Joe, is an assistant coach for the Boston Celtics.

				To	tal	3-Point	ers	Free t	hrows		Rebo	ounds								
Opponent	Date	GS	MIN	FG-FGA	PCT	3FG-3FGA	PCT	FT-FTA	PCT	OFF	DEF	тот	AVG	PF	Α	то	BLK	STL	PTS	A١
at UNI	11/11/2021		26:07	3-6	.500	1-3	.333	2-2	1.000	0	2	2	2.0	3	2	1	0	0	9	9
at Maryland	11/13/2021		12:39	0-2	.000	0-0	.000	0-0	.000	0	2	2	2.0	2	1	0	0	0	0	4
WPI	11/16/2021		14:01	4-6	.667	1-2	.500	1-2	.500	0	1	1	1.7	1	2	0	0	2	10	1
Yale	11/19/2021		16:19	1-5	.200	0-4	.000	6-6	1.000	0	1	1	1.5	0	1	0	0	0	8	6
vs Oakland	11/22/2021	*	29:24	2-6	.333	0-1	.000	3-5	.600	2	5	7	2.6	3	3	1	0	1	7	
vs Evansville	11/23/2021		23:18	3-3	1.000	0-0	.000	1-2	.500	1	0	1	2.3	2	2	0	0	0	7	1
vs Appalachian St.	11/24/2021		26:10	3-6	.500	0-2	.000	3-3	1.000	2	2	4	2.6	2	0	0	0	1	9	
at UNC Greensboro	11/27/2021		25:34	2-3	.667	0-1	.000	2-2	1.000	2	1	3	2.6	2	4	1	0	2	6	
Dartmouth	12/01/2021	*	27:15	4-6	.667	0-0	.000	2-2	1.000	1	2	3	2.7	1	2	1	2	1	10	
at Providence	12/07/2021	*	29:26	1-4	.250	0-1	.000	0-0	.000	1	6	7	3.1	2	3	3	0	1	2	
at Brown	12/10/2021	*	32:49	3-9	.333	2-4	.500	3-4	.750	1	3	4	3.2	2	1	0	1	3	11	
Colgate	12/22/2021	*	22:08	2-9	.222	0-4	.000	2-2	1.000	3	2	5	3.3	3	3	0	0	0	6	
New Hampshire	01/06/2022	*	28:47	4-7	.571	1-2	.500	1-2	.500	1	2	3	3.3	3	2	0	0	1	10	
Stony Brook	01/12/2022	*	24:39	4-7	.571	2-4	.500	0-0	.000	1	1	2	3.2	1	1	2	0	0	10	
at UMBC	01/15/2022	*	23:18	3-8	.375	1-3	.333	0-0	.000	0	3	3	3.2	2	1	1	0	2	7	
at NJIT	01/19/2022	*	18:45	1-3	.333	0-0	.000	1-1	1.000	1	1	2	3.1	1	2	1	0	0	3	
Hartford	01/22/2022	*	27:29	1-3	.333	0-2	.000	1-2	.500	1	4	5	3.2	4	3	0	0	1	3	
at Stony Brook	01/26/2022	*	24:28	1-6	.167	1-4	.250	0-0	.000	2	4	6	3.4	1	5	2	0	0	3	
Maine	01/29/2022	*	25:26	5-6	.833	0-0	.000	0-0	.000	1	1	2	3.3	0	1	0	0	2	10	
Albany (NY)	01/31/2022	*	25:20	4-7	.571	1-3	.333	2-2	1.000	0	1	1	3.2	0	1	1	0	0	11	
NJIT	02/02/2022	*	22:44	1-1	1.000	0-0	.000	2-2	1.000	0	1	1	3.1	2	1	2	0	2	4	
at UMass Lowell	02/05/2022	*	29:50	4-5	.800	1-2	.500	2-2	1.000	0	4	4	3.1	3	2	2	0	0	11	
Binghamton	02/09/2022	*	31:24	6-8	.750	1.1	1.000	0-0	.000	2	6	8	3.3	1	1	1	0	0	13	
at Albany (NY)	02/12/2022	*	29:43	3-4	.750	1-2	.500	2-2	1.000	0	1	1	3.3	3	2	0	0	2	9	l
at Hartford	02/14/2022	*	33:52	3-10	.300	1-3	.333	1-2	.500	0	2	2	3.2	1	2	1	0	1	8	
at New Hampshire	02/16/2022	*	31:02	7-10	.700	6-8	.750	1-2	.500	1	1	2	3.2	3	0	1	0	0	21	Ì
UMBC	02/19/2022	*	24:57	3-5	.600	2-4	.500	0-0	.000	1	1	2	3.1	2	2	1	1	0	8	
at Binghamton	02/23/2022	*	30:27	1-5	.200	0-2	.000	0-0	.000	0	4	4	3.1	2	1	0	1	4	2	
UMass Lowell	02/26/2022	*	11:22	0-3	.000	0-2	.000	0-0	.000	0	1	1	3.1	1	1	1	0	0	0	
NJIT	03/06/2022	*	23:42	5-6	.833	0-0	.000	1-1	1.000	1	4	5	3.1	3	4	1	0	0	11	l
Binghamton	03/09/2022	*	28:45	0-0	.000	0-0	.000	3-4	.750	0	6	6	3.2	3	1	1	0	2	3	
UMBC	03/12/2022	*	29:54	3-5	.600	0-1	.000	0-0	.000	1	3	4	3.3	3	3	0	0	0	6	İ
Totals		25	811:04	87-174	.500	22-65	.338	42-52	.808	26	78	104	3.3	62	60	25	5	28	238	İ.
Player Averag Games Minut	es/ Point		G Pct	3FG F	T Pct	Rebounds		sists/	Turn		:/	Assi			ver		Stea		Blog	
Played gam		•		PCt		game		ame	ga	me			rat	io		_	gam	-	gai	
32 3	25.3 7	.4	50.0	33.8	80.8	3.	3	1.9		0	.8				2.4	4		0.9		1

#24 BEN SHUNGU

CLASS: Graduate Student POSITION: Guard HEIGHT: 6-2 WEIGHT: 200 HOMETOWN: South Burlington, Vt. PREVIOUS SCHOOL: Rice Memorial PRONUNCIATION: SHUN-goo

CAREER: 8.3 PPG | 3.6 RPG | 1.8 APG | 50.1 FG% | 39.7 3PT% | 70.6 FT%

AE ALL-CONFERENCE FIRST TEAM (2022) | AE ALL-CONFERENCE SECOND TEAM (2021) | AE DEFENSIVE PLAYER OF THE YEAR (2020) | AE ALL-DEFENSIVE TEAM (2020, 2021, 2022)

CAREER HIGHS

•	GAME	۱ſ
)	סייויזט	ш
-		

CHREEK HIGHS		2EH20N HIGH2
29 at New Hampshire (1/6/22)	POINTS	29 at New Hampshire (1/6/22)
12 at Hartford (2/14/22)	REBOUNDS	12 at Hartford (2/14/22)
9 at Binghamton (1/9/21)	ASSISTS	6 2x, last at Stony Brook (1/26/22)
2 2x, last at Hartford (2/14/22)	BLOCKS	2 at Hartford (2/14/22)
3 5x, last vs. UMBC (3/12/22)	STEALS	3 3x, last vs. UMBC (3/12/22))
11 at New Hampshire (1/6/22)	FG MADE	11 at New Hampshire (1/6/22)
4 3x, last vs. UMass Lowell (2/5/22)		4 3x, last vs. UMass Lowell (2/5/22)
11 vs. Maine (1/29/22)	FT MADE	11 vs. Maine (1/29/22)
12 vs. Maine (1/29/22)	FT ATTEMPTS	12 vs. Maine (1/29/22)
42 vs. NJIT (12/28/20)	MINUTES	40 at Hartford (2/14/22)
4C VS. NJII (12/28/20)	MINUILJ	40 at Hartford (2/14/22)

BEN SHUNGU: . The 2020 America East Defensive Player of the Year ... Two-time All-Defensive Team (2020-21) ... All-Conference First Team (2022) ... Returns to Vermont for extra season due to COVID waiver ... Was a walk-on before earning full scholarship.

				Tota	l I	3-Point	ers	Free t	nrows		Rebo	unds								
Opponent	Date	GS	MIN	FG-FGA	PCT	3FG-3FGA	PCT	FT-FTA	РСТ	OFF	DEF	тот	AVG	PF	A	то	BLK	STL	PTS	AVC
at UNI	11/11/2021	*	30:38	6-11	.545	3-7	.429	4-4	1.000	0	7	7	7.0	4	1	4	0	2	19	19.
at Maryland	11/13/2021	*	37:10	10-18	.556	4-6	.667	3-4	.750	1	2	3	5.0	3	2	3	0	3	27	23.
WPI	11/16/2021	*	23:12	0-2	.000	0-1	.000	0-0	.000	0	3	3	4.3	0	2	3	0	0	0	15.
Yale	11/19/2021	*	33:57	4-11	.364	1-6	.167	4-8	.500	0	7	7	5.0	1	2	0	0	0	13	14.
vs Oakland	11/22/2021	*	37:59	2-9	.222	1-4	.250	5-7	.714	1	6	7	5.4	3	5	0	0	1	10	13.
vs Evansville	11/23/2021	*	26:25	5-10	.500	2-5	.400	0-0	.000	0	5	5	5.3	3	2	2	0	1	12	13.
vs Appalachian St.	11/24/2021	*	31:20	6-9	.667	2-5	.400	3-4	.750	1	3	4	5.1	2	2	4	0	1	17	14.0
at UNC Greensboro	11/27/2021	*	32:12	1-9	.111	0-3	.000	0-1	.000	1	2	3	4.9	4	2	3	1	0	2	12.
Dartmouth	12/01/2021	*	23:10	4-7	.571	1-4	.250	4-4	1.000	0	2	2	4.6	4	4	2	0	1	13	12.6
at Providence	12/07/2021	*	33:55	8-18	.444	2-5	.400	2-2	1.000	1	1	2	4.3	2	1	3	0	0	20	13.3
at Brown	12/10/2021	*	33:13	6-11	.545	0-3	.000	6-7	.857	0	5	5	4.4	0	3	4	1	1	18	13.
Colgate	12/22/2021	*	34:48	4-10	.400	1-4	.250	0-0	.000	1	6	7	4.6	2	6	3	0	1	9	13.3
New Hampshire	01/06/2022	*	31:23	11-16	.688	4-6	.667	3-4	.750	0	1	1	4.3	3	4	1	0	2	29	14.5
Stony Brook	01/12/2022	*	27:22	5-10	.500	3-4	.750	0-0	.000	0	5	5	4.4	3	0	1	1	1	13	14.4
at UMBC	01/15/2022	*	33:56	5-9	.556	1-3	.333	2-5	.400	1	4	5	4.4	2	3	1	0	1	13	14.3
at NJIT	01/19/2022	*	20:31	6-7	.857	1-1	1.000	0-0	.000	0	2	2	4.3	0	1	1	0	3	13	14.3
Hartford	01/22/2022	*	34:08	9-13	.692	3-4	.750	3-4	.750	0	3	3	4.2	2	1	1	0	2	24	14.8
at Stony Brook	01/26/2022	*	32:56	8-14	.571	3-8	.375	2-2	1.000	0	3	3	4.1	1	6	4	1	2	21	15.
Maine	01/29/2022	*	29:44	4-8	.500	0-0	.000	11-12	.917	0	3	3	4.1	1	1	1	0	1	19	15.4
Albany (NY)	01/31/2022	*	34:48	7-12	.583	2-4	.500	0-1	.000	1	4	5	4.1	1	3	3	1	0	16	15.4
NJIT	02/02/2022	*	25:28	5-10	.500	2-4	.500	2-2	1.000	1	4	5	4.1	2	3	1	0	1	14	15.3
at UMass Lowell	02/05/2022	*	34:15	9-15	.600	4-5	.800	2-3	.667	1	1	2	4.0	0	2	1	0	0	24	15.
Binghamton	02/09/2022	*	24:52	4-9	.444	3-4	.750	0-0	.000	0	6	6	4.1	0	1	2	0	0	11	15.5
at Albany (NY)	02/12/2022	*	29:16	6-10	.600	2-2	1.000	4-5	.800	0	4	4	4.1	2	2	2	0	2	18	15.0
at Hartford	02/14/2022	*	39:56	8-15	.533	2-8	.250	3-5	.600	4	8	12	4.4	3	3	3	2	2	21	15.8
at New Hampshire	02/16/2022	*	30:31	9-13	.692	3-5	.600	1-1	1.000	1	1	2	4.3	0	2	1	0	1	22	16.
UMBC	02/19/2022	*	25:20	5-10	.500	3-5	.600	2-2	1.000	0	3	3	4.3	1	3	0	0	0	15	16.0
at Binghamton	02/23/2022	*	30:30	6-15	.400	2-6	.333	2-2	1.000	1	7	8	4.4	2	3	2	0	2	16	16.
UMass Lowell	02/26/2022	*	32:51	5-12	.417	1-5	.200	0-3	.000	0	6	6	4.5	2	2	0	0	2	11	15.
at Maine	03/01/2022	*	22:35	6-11	.545	2-6	.333	0-0	.000	2	2	4	4.5	0	2	0	0	1	14	15.
NJIT	03/06/2022	*	23:54	7-12	.583	1-5	.200	0-0	.000	2	3	5	4.5	2	1	1	1	2	15	15.8
Binghamton	03/09/2022	*	30:48	10-18	.556	3-9	.333	0-3	.000	0	4	4	4.5	1	1	2	0	2	23	16.0
UMBC	03/12/2022	*	34:37	9-17	.529	1-5	.200	0-0	.000	0	6	6	4.5	1	1	0	0	3	19	16.
Totals		33	1007:40	200-381	.525	63-152	.414	68-95	.716	20	129	149	4.5	57	77	59	8	41	531	16.

Games Plaved	Minutes/ game	Points/ game	FG Pct	3FG Pct	FT Pct	Rebounds/ game	Assists/ game	Turnovers/ game	Assist/Turnover ratio	Steals/ game	Blocks/ game
33	30.5	16.1	52.5	41.4	71.6	4.5	2.3	1.8	1.3	1.2	0.2

#25 MICHEL NDAYISHIMIYE

CLASS: First Year	POSITION: Guard
HEIGHT: 5-10	WEIGHT: 180
HOMETOWN: Burlington, Vi	t.
PREVIOUS SCHOOL: Rice Me	emorial

PRONUNCIATION: Me-shell Die-yee-she-me-yay

CAREER: 0.0 PPG | 0.0 RPG | 0.0 APG | 0.0 FG% | 0.0 3PT% | 0.0 FT%

CAREER HIGHS	DOINTO	SEASON HIGHS	GAME LOGS
	POINTS		
	REBOUNDS		
	ASSISTS		
	BLOCKS		
	STEALS		
	FG MADE		
	<u>3PT MADE</u>		
	FT MADE		
	FT ATTEMPTS		
	MINUTES		

MICHEL NDAYISHIMIYE: Will be sitting out this season (redshirt) ... 2021 Vermont Gatorade Player of the Year ... Two-time Mr. Basketball Vermont (2020, 2021) ... Averaged 29.6 points, 5.9 rebounds, 5.8 assists as a senior for Rice.

#32 NICK FIORILLO

CLASS: R- Sophomore POSITION: Forward HEIGHT: 6-7 WEIGHT: 210 HOMETOWN: Scarborough, Maine PREVIOUS SCHOOL: Scarborough PRONUNCIATION: Fee-oh-rill-oh

CAREER: 4.0 PPG | 2.3 RPG | 0.7 APG | 43.4 FG% | 33.0 3PT% | 66.7 FT%

GAME LOGS

CAREER HIGHS		SEASON HIGHS
4 at NJIT (1/19/22)	POINTS	18 at NJIT (1/19/22)
8 vs. Colgate (12/22/21)	REBOUNDS	8 vs. Colgate (12/22/21)
3 4x, last vs. UMBC (2/19/22)	ASSISTS	3 4x, last vs. UMBC (2/19/22)
1 4x, last vs. UMass Lowell (2/26/22		3x, last vs. UMass Lowell (2/26/22)
2 vs. Maine (1/29/22)	STEALS	2 vs. Maine (1/29/22)
6 2x, last at Maine (3/1/22)	FG MADE	6 2x, last at Maine (3/1/22)
4 at NJIT (1/19/22)	3PT MADE	4 at NJIT (1/19/22)
2 6x, last vs. Binghamton (3/9/22)	FT MADE	2 Gx, last vs. Binghamton (3/9/22)
3 at NJIT (1/19/22)	FT ATTEMPTS	3 at NJIT (1/19/22)
28 at New Hampshire (2/16/22)	MINUIES	28 at New Hampshire (2/16/22)

NICK FIORILLO: Made 11 appearances a season ago ... Shot 48.5% from the field and 34.8% from deep ... Two-time All-Maine First Team prior to Vermont ... Scarborough High School's all-time leading scorer (1.217 points).

				Tota	n I	3-Pointe	ers	Free th	rows		Rebo	unds	5							
Opponent	Date	GS	MIN	FG-FGA	PCT	3FG-3FGA	PCT	FT-FTA	PCT	OFF	DEF	тот	AVG	PF	A	то	BLK	STL	PTS	AV
at UNI	11/11/2021	*	16:55	1-5	.200	0-3	.000	0-0	.000	1	2	3	3.0	2	3	1	0	1	2	2.0
at Maryland	11/13/2021		09:37	2-3	.667	0-1	.000	0-0	.000	1	0	1	2.0	3	0	0	0	0	4	3.0
WPI	11/16/2021		12:43	1-5	.200	0-3	.000	0-0	.000	1	3	4	2.7	0	3	0	0	0	2	2.
Yale	11/19/2021		07:13	2-5	.400	1-3	.333	0-0	.000	0	0	0	2.0	1	0	0	0	0	5	3.3
vs Oakland	11/22/2021		10:05	0-2	.000	0-2	.000	0-0	.000	0	3	3	2.2	0	0	0	1	0	0	2.0
vs Evansville	11/23/2021		13:37	0-2	.000	0-2	.000	2-2	1.000	0	3	3	2.3	0	0	0	0	0	2	2.5
vs Appalachian St.	11/24/2021		13:44	2-4	.500	2-3	.667	1-2	.500	0	4	4	2.6	1	0	0	0	0	7	3.:
at UNC Greensboro	11/27/2021		11:57	0-2	.000	0-2	.000	0-0	.000	0	1	1	2.4	1	1	1	0	0	0	2.8
Dartmouth	12/01/2021		12:36	1-3	.333	0-2	.000	0-0	.000	0	1	1	2.2	1	0	0	0	0	2	2.
at Providence	12/07/2021		12:12	0-1	.000	0-1	.000	0-0	.000	1	2	3	2.3	1	0	0	0	1	0	2.4
at Brown	12/10/2021		06:43	0-0	.000	0-0	.000	0-0	.000	0	1	1	2.2	0	1	0	0	0	0	2.2
Colgate	12/22/2021		22:47	2-5	.400	1-3	.333	0-0	.000	1	7	8	2.7	2	0	0	0	0	5	2.4
New Hampshire	01/06/2022		05:18	0-0	.000	0-0	.000	0-2	.000	0	1	1	2.5	0	0	0	0	0	0	2.2
Stony Brook	01/12/2022		08:20	1-2	.500	0-1	.000	0-0	.000	0	0	0	2.4	3	1	1	0	0	2	2.2
at UMBC	01/15/2022		11:10	0-1	.000	0-1	.000	0-1	.000	0	2	2	2.3	1	1	1	0	0	0	2.:
at NJIT	01/19/2022		21:33	6-12	.500	4-8	.500	2-3	.667	2	5	7	2.6	3	2	2	0	1	18	3.:
Hartford	01/22/2022		03:56	0-0	.000	0-0	.000	0-0	.000	1	0	1	2.5	1	0	0	0	0	0	2.9
at Stony Brook	01/26/2022		09:51	1-2	.500	1-2	.500	0-0	.000	0	3	3	2.6	0	2	1	0	0	3	2.9
Maine	01/29/2022		16:40	3-5	.600	2-3	.667	0-0	.000	0	1	1	2.5	1	0	0	0	2	8	3.2
Albany (NY)	01/31/2022		09:50	1-4	.250	0-3	.000	0-0	.000	0	1	1	2.4	0	1	0	0	0	2	3.
NJIT	02/02/2022		18:26	2-4	.500	2-3	.667	0-0	.000	0	0	0	2.3	2	2	0	0	0	6	3.2
at UMass Lowell	02/05/2022		09:59	0-1	.000	0-1	.000	0-0	.000	0	3	3	2.3	1	0	1	0	0	0	3.1
Binghamton	02/09/2022		16:26	3-5	.600	2-3	.667	2-2	1.000	1	3	4	2.4	2	2	2	0	0	10	3.4
at Albany (NY)	02/12/2022		08:05	0-1	.000	0-1	.000	0-0	.000	0	1	1	2.3	1	0	0	0	0	0	3.3
at Hartford	02/14/2022		07:47	1-2	.500	1-2	.500	0-0	.000	0	0	0	2.2	0	0	0	0	0	3	3.2
at New Hampshire	02/16/2022	*	27:02	2-4	.500	0-1	.000	0-0	.000	1	4	5	2.3	2	3	1	0	0	4	3.3
UMBC	02/19/2022		18:42	3-7	.429	1-4	.250	0-0	.000	0	4	4	2.4	0	3	0	1	0	7	3.4
at Binghamton	02/23/2022		13:11	0-1	.000	0-1	.000	2-2	1.000	2	3	5	2.5	1	1	1	0	0	2	3.4
UMass Lowell	02/26/2022		11:56	3-5	.600	2-4	.500	0-0	.000	1	2	3	2.5	2	0	0	1	1	8	3.5
at Maine	03/01/2022		19:22	6-12	.500	2-5	.400	0-0	.000	1	6	7	2.7	4	1	1	0	0	14	3.9
NJIT	03/06/2022		17:23	4-6	.667	2-3	.667	2-2	1.000	0	3	3	2.7	1	0	1	0	0	12	4.
Binghamton	03/09/2022		16:00	2-4	.500	1-2	.500	2-2	1.000	2	2	4	2.7	1	1	0	0	1	7	4.3
UMBC	03/12/2022		14:16	1-4	.250	0-1	.000	0-0	.000	1	5	6	2.8	2	0	1	0	1	2	4.3
Totals		2	435:21	50-119	.420	24-74	.324	13-18	.722	17	76	93	2.8	40	28	15	3	8	137	4.

Games Weiter Points

SEASON HIGHS

CLASS: SophomorePOSITION: ForwardHEIGHT: 6-9WEIGHT: 200HOMETOWN: Montreal, QuebecPREVIOUS SCHOOL: Cape Fear AcademyPRONUNCIATION: George Luh-fave

game

game

game 0.8

game 2.8

CAREER: 1.1 PPG | 0.8 RPG | 0.1 APG | 54.5 FG% | -- 3PT% | 71.4 FT%

CAREER HIGHS 4 at Maine (3/1/22)

	dl Mdille (3/1/22)
2	4x,1 ast vs. NJIT (3/6/22)
1	vs. Stony Brook (1/12/22)
1	2x, last vs. WPI (11/16/21)
	-
1	6x, last at Maine (3/1/22)
	-
3	vs. NJIT (3/6/22)
4	vs. NJIT (3/6/22)
5	at Binghamton (1/10/21)

POINTS 4 at Maine (3/1/22) REBOUNDS 2 3x, last vs. NJIT (3/6/22) ASSISTS 1 vs. Stony Brook (1/12/22) BLOCKS 1 vs. WPI (11/16/21) STEALS **1** 4x, last at Maine (3/1/22) ft made **3** vs. NJIT (3/6/22) FT ATTEMPTS 4 vs. NJIT (3/6/22) MINUTES 4 3x, last vs, NJIT (3/6/22)

GEORGES LEFEBVRE: Appeared in five games as a rookie ... Scored a two points twice ... Collected North Carolina Independent Schools Athletic Association All-Conference honors at Cape Fear Academy ... Was an honor-roll student at Cape Fear.

				Tot	al	3-Point	ers	Free th	nrows		Rebo	unds								
Opponent	Date	GS	MIN	FG-FGA	РСТ	3FG-3FGA	PCT	FT-FTA	PCT	OFF	DEF	тот	AVG	PF	Α	то	BLK	STL	PTS	AVC
at UNI	11/11/2021		01:38	0-0	.000	0-0	.000	0-0	.000	0	0	0	0.0	0	0	0	0	0	0	0.0
WPI	11/16/2021		03:47	1-1	1.000	0-0	.000	0-0	.000	1	0	1	0.5	0	0	0	1	0	2	1.0
Stony Brook	01/12/2022		03:53	0-1	.000	0-0	.000	0-0	.000	2	0	2	1.0	0	1	0	0	0	0	0.7
NJIT	02/02/2022		03:54	0-0	.000	0-0	.000	0-0	.000	0	1	1	1.0	1	0	0	0	1	0	0.5
Binghamton	02/09/2022		02:11	1-1	1.000	0-0	.000	0-0	.000	0	2	2	1.2	0	0	0	0	0	2	0.8
at New Hampshire	02/16/2022		02:28	0-1	.000	0-0	.000	0-0	.000	0	0	0	1.0	1	0	0	0	0	0	0.7
UMBC	02/19/2022		02:31	1-1	1.000	0-0	.000	0-0	.000	0	0	0	0.9	1	0	1	0	0	2	0.9
at Maine	03/01/2022		02:13	1-1	1.000	0-0	.000	2-3	.667	0	1	1	0.9	1	0	0	0	0	4	1.3
NJIT	03/06/2022		03:56	0-0	.000	0-0	.000	3-4	.750	1	1	2	1.0	2	0	1	0	0	3	1.4
Binghamton	03/09/2022		01:48	0-0	.000	0-0	.000	0-0	.000	0	0	0	0.9	0	0	0	0	0	0	1.3
UMBC	03/12/2022		03:08	0-0	.000	0-0	.000	0-0	.000	0	1	1	0.9	0	0	0	0	0	0	1.2
Totals		0	31:27	4-6	.667	0-0	.000	5-7	.714	4	6	10	0.9	6	1	2	1	1	13	1.2

	Points/ game	FG Pct	3FG Pct	FT Pct	Rebounds/ game	Assists/ game	Turnovers/ game	Assist/Turnover ratio	Steals/ game	Blocks/ game
2.9	1.2	66.7	0.0	71.4	0.9	0.1	0.2	0.5	0.1	0.1
1	l game	i game game	l game game FG Pct	game game FG Pct Pct	game game FG Pct Pct FT Pct	a game game FG Pct Pct FT Pct game	i game game FG Pct Pct FT Pct game game	a game game FG Pct Pct FT Pct game game game	a game game FG Pct Pct FT Pct game game game ratio	i game game FG Pct Pct FT Pct game game game ratio game

сеосом нісно

CLASS: Senior **POSITION:** Forward HEIGHT: 6-8 WEIGHT: 250 HOMETOWN: Schaumburg, III. **PREVIOUS SCHOOL: Conant**

CAREER: 11.5 PPG | 4.4 RPG | 0.8 APG | 55.2 FG% | 36.2 3PT% | 80.9 FT%

AE PLAYER OF THE YEAR (2021, 2022) AE ALL-CONFERENCE FIRST TEAM (2021, 2022) NABC ALL-DISTRICT FIRST TEAM (2021) USBWA ALL-DISTRICT TEAM (2021)

CODEED HIGHS

CHREEK MIGNJ		эспром шапр
28 vs. WPI (11/16/21)	POINTS	28 vs. WPI (11/16/21)
12 vs. Stony Brook (2/13/21)	REBOUNDS	9 3x, last at UMBC (1/15/22)
4 3x, last vs. UMBC (2/19/22)	ASSISTS	4 2x, last vs. UMBC (2/19/22)
4 2x, last vs. UMass Lowell (2/26/2		2x, last_vs. UMass Lowell (2/26/22)
2 6x, last at UNCG (11/27/21)	STEALS	2 2x, last at UNCG (11/27/21)
13 vs. WPI (11/16/21)	FG MADE	13 vs. WPI (11/16/21)
4 at Brown (12/10/21)	3PT MADE	4 at Brown (12/10/21)
7 vs. Yale (11/19/21)	FT MADE	7 vs. Yale (11/19/21)
10 2x, last vs. Stony Brook (2/13/21)	FT ATTEMPTS	9 vs. Yale (11/19/21)
34 at UMBC (2/18/21)	MINUTES	34 vs. Oakland (11/22/21)

RYAN DAVIS: Kevin Roberson America East Player of the Year (2021, 2022)... Led the Catamonts with 18.5 points and 6.3 rebounds per game last season ... Led conference in field goal percentage (52.5%) ... Earned NABC All-District First Team, and USBWA All-District Honors

				Tota			Free ti			Rebounds										
Opponent	Date	GS	MIN	FG-FGA	PCT	3FG-3FGA	PCT	FT-FTA	PCT	OFF	DEF	тот	AVG	PF	Α	то	BLK	STL	PTS	AVG
at Maryland	11/13/2021	*	26:08	3-12	.250	0-3	.000	2-2	1.000	1	2	3	3.0	2	0	1	0	0	8	8.0
WPI	11/16/2021	*	23:30	13-21	.619	0-3	.000	2-3	.667	6	3	9	6.0	2	1	1	3	0	28	18.0
Yale	11/19/2021	*	32:47	5-13	.385	1-4	.250	7-9	.778	1	8	9	7.0	2	3	1	4	2	18	18.0
vs Oakland	11/22/2021	*	33:50	10-18	.556	2-5	.400	2-3	.667	0	5	5	6.5	1	1	2	0	1	24	19.5
vs Evansville	11/23/2021	*	26:23	3-12	.250	1-5	.200	2-4	.500	3	3	6	6.4	0	2	3	1	0	9	17.4
vs Appalachian St.	11/24/2021	*	26:16	5-15	.333	1-5	.200	3-3	1.000	1	6	7	6.5	3	0	1	1	0	14	16.8
at UNC Greensboro	11/27/2021	*	31:06	8-15	.533	1-7	.143	0-2	.000	0	3	3	6.0	2	1	1	2	2	17	16.9
Dartmouth	12/01/2021	*	31:11	6-10	.600	0-1	.000	4-5	.800	1	7	8	6.3	0	1	1	1	0	16	16.8
at Providence	12/07/2021	*	31:57	6-8	.750	2-2	1.000	5-6	.833	1	4	5	6.1	3	1	1	1	0	19	17.0
at Brown	12/10/2021	*	33:05	5-8	.625	4-4	1.000	2-4	.500	0	4	4	5.9	3	1	2	0	1	16	16.9
Colgate	12/22/2021	*	24:12	5-8	.625	3-5	.600	4-6	.667	1	3	4	5.7	3	2	3	0	0	17	16.9
New Hampshire	01/06/2022	*	34:42	7-10	.700	2-2	1.000	3-4	.750	1	6	7	5.8	1	2	1	0	0	19	17.1
Stony Brook	01/12/2022	*	23:33	6-7	.857	3-3	1.000	2-3	.667	1	5	6	5.8	1	3	2	0	0	17	17.1
at UMBC	01/15/2022	*	26:58	9-13	.692	3-5	.600	0-0	.000	3	6	9	6.1	5	1	1	1	0	21	17.4
at NJIT	01/19/2022	*	18:27	6-10	.600	1-3	.333	0-0	.000	1	6	7	6.1	2	2	2	0	0	13	17.1
Hartford	01/22/2022	*	34:20	6-9	.667	3-4	.750	6-6	1.000	1	3	4	6.0	2	1	2	0	0	21	17.3
at Stony Brook	01/26/2022	*	27:01	7-10	.700	1-3	.333	5-6	.833	1	4	5	5.9	4	1	3	1	0	20	17.5
Maine	01/29/2022	*	23:11	9-14	.643	0-2	.000	3-4	.750	2	2	4	5.8	2	1	1	0	0	21	17.7
Albany (NY)	01/31/2022	*	29:41	6-8	.750	1-3	.333	4-5	.800	1	4	5	5.8	2	1	0	0	0	17	17.6
NJIT	02/02/2022	*	17:40	6-8	.750	2-3	.667	2-2	1.000	1	3	4	5.7	0	0	1	0	0	16	17.6
at UMass Lowell	02/05/2022	*	29:35	8-11	.727	2-3	.667	2-2	1.000	1	7	8	5.8	2	1	4	2	1	20	17.7
Binghamton	02/09/2022	*	19:23	5-8	.625	1-2	.500	0-0	.000	1	5	6	5.8	0	4	1	0	0	11	17.4
UMBC	02/19/2022	*	18:47	8-10	.800	1-3	.333	1-1	1.000	1	3	4	5.7	1	4	1	0	0	18	17.4
at Binghamton	02/23/2022	*	26:49	7-14	.500	0-4	.000	5-7	.714	0	3	3	5.6	1	0	0	1	0	19	17.5
UMass Lowell	02/26/2022	*	28:04	4-7	.571	1-4	.250	4-4	1.000	1	7	8	5.7	1	1	2	4	0	13	17.3
at Maine	03/01/2022	*	18:13	5-11	.455	0-2	.000	6-6	1.000	3	4	7	5.8	3	2	0	0	0	16	17.2
NJIT	03/06/2022	*	18:41	5-7	.714	1-2	.500	2-2	1.000	3	4	7	5.8	2	0	2	1	0	13	17.1
Binghamton	03/09/2022	*	22:12	8-12	.667	2-3	.667	1-1	1.000	0	3	3	5.7	3	1	0	1	0	19	17.1
UMBC	03/12/2022	*	21:01	9-13	.692	2-2	1.000	0-1	.000	3	2	5	5.7	2	1	1	0	0	20	17.2
Totals		29	758:44	190-322	.590	41-97	.423	79-101	.782	40	125	165	5.7	55	39	41	24	7	500	17.2

59.0 42.3 78.2

CLASS: Senior HEIGHT: 6-5 HOMETOWN: Evansville, Ind.

POSITION: Guard WEIGHT: 190

PREVIOUS SCHOOL: Evansville Harrison

ga

CAREER: 3.8 PPG | 3.5 RPG | 2.5 APG | 42.0 FG% | 18.9 3PT% | 60.0 FT%

Player Averages

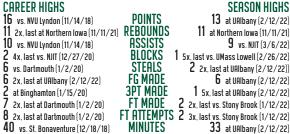
gar

Games

Points/ game

FG Pct 3FG Pct FT Pct

CAREER HIGHS



ROBIN DUNCAN: Was the third brother to join the program (Ernie '19, Everett '20) ... Part of the first trio of brothers to play in an NCAA Tournament game together (2019) ... Named to the America East All-Rookie Team in 2019 ... Appeared in all 15 games last season.

GAME LOGS

				Tot	al	3-Point	ers	Free t	hrows		Reb	ounds	5							
Opponent	Date	GS	MIN	FG-FGA	PCT	3FG-3FGA	PCT	FT-FTA	PCT	OFF	DEF	тот	AVG	PF	A	то	BLK	STL	PTS	AV
at UNI	11/11/2021	*	28:07	3-4	.750	1-2	.500	0-0	.000	1	10	11	11.0	1	4	0	0	2	7	7
at Maryland	11/13/2021	*	28:19	0-2	.000	0-1	.000	0-1	.000	2	4	6	8.5	4	1	1	1	1	0	3
WPI	11/16/2021	*	19:42	0-2	.000	0-1	.000	0-0	.000	0	3	3	6.7	0	2	0	0	0	0	2
Yale	11/19/2021	*	25:06	1-2	.500	0-0	.000	0-0	.000	1	5	6	6.5	3	2	0	0	0	2	2
vs Oakland	11/22/2021	*	28:47	1-3	.333	0-2	.000	0-0	.000	0	2	2	5.6	1	0	2	0	0	2	2
vs Evansville	11/23/2021	*	23:24	1-1	1.000	0-0	.000	0-0	.000	0	2	2	5.0	2	1	2	0	0	2	1
vs Appalachian St.	11/24/2021	*	13:25	1-3	.333	0-1	.000	0-0	.000	0	0	0	4.3	1	1	0	0	0	2	
at UNC Greensboro	11/27/2021	*	19:08	0-2	.000	0-2	.000	0-0	.000	1	2	3	4.1	2	4	0	0	0	0	
Dartmouth	12/01/2021		11:23	0-0	.000	0-0	.000	0-0	.000	0	2	2	3.9	1	2	1	0	0	0	
at Providence	12/07/2021		22:49	1-2	.500	0-0	.000	2-2	1.000	0	1	1	3.6	4	3	1	1	0	4	
at Brown	12/10/2021		22:29	1-2	.500	0-1	.000	1-2	.500	0	3	3	3.5	3	2	1	0	1	3	
New Hampshire	01/06/2022		23:09	5-7	.714	1-2	.500	1-1	1.000	0	1	1	3.3	3	0	3	0	0	12	
Stony Brook	01/12/2022		19:49	2-3	.667	1-2	.500	2-2	1.000	0	3	3	3.3	1	2	0	0	0	7	
at UMBC	01/15/2022		16:55	1-3	.333	0-1	.000	0-0	.000	1	3	4	3.4	1	3	0	0	1	2	
at NJIT	01/19/2022		20:16	0-2	.000	0-1	.000	0-0	.000	0	4	4	3.4	0	3	0	0	1	0	
Hartford	01/22/2022		10:35	1-4	.250	0-1	.000	0-0	.000	0	1	1	3.3	1	1	1	0	0	2	
t Stony Brook	01/26/2022		11:34	1-1	1.000	0-0	.000	0-2	.000	0	2	2	3.2	1	0	0	0	1	2	
Maine	01/29/2022		25:29	1-2	.500	0-0	.000	0-0	.000	1	6	7	3.4	0	3	1	0	0	2	
Albany (NY)	01/31/2022		13:21	2-2	1.000	1.1	1.000	0-0	.000	0	0	0	3.2	2	3	2	0	0	5	
NIIT	02/02/2022		19:00	4-6	.667	0-1	.000	0-0	.000	1	4	5	3.3	2	4	0	0	1	8	
at UMass Lowell	02/05/2022		15:42	0-2	.000	0-1	.000	0-0	.000	0	3	3	3.3	2	4	0	0	0	0	
Binghamton	02/09/2022		19:56	2-3	.667	0-1	.000	0-0	.000	0	2	2	3.2	1	2	0	0	0	4	
at Albany (NY)	02/12/2022	*	32:55	6-9	.667	1-2	.500	0-0	.000	4	3	7	3.4	0	1	1	1	2	13	
at Hartford	02/14/2022	*	38:30	3-3	1.000	0-0	.000	0-0	.000	1	1	2	3.3	2	4	2	0	0	6	
at New Hampshire	02/16/2022	*	27:49	4-6	.667	0-0	.000	0-1	.000	0	3	3	3.3	0	3	1	1	0	8	
UMBC	02/19/2022		19:30	0-2	.000	0-1	.000	0-0	.000	0	1	1	3.2	1	6	1	0	0	0	
at Binghamton	02/23/2022		17:52	2-6	.333	0-1	.000	4-6	.667	2	5	7	3.4	0	1	1	0	0	8	
UMass Lowell	02/26/2022		25:37	2-6	.333	0-1	.000	5-8	.625	2	3	5	3.4	4	3	1	1	1	9	
at Maine	03/01/2022		22:33	1-2	.500	0-0	.000	0-0	.000	1	1	2	3.4	1	3	2	0	0	2	
NJIT	03/06/2022		23:39	1-3	.333	0-1	.000	0-0	.000	2	5	7	3.5	2	9	1	0	1	2	
Binghamton	03/09/2022		19:54	1-2	.500	1-1	1.000	1-2	.500	0	0	0	3.4	2	1	0	0	1	4	
UMBC	03/12/2022		18:12	2-3	.667	0-0	.000	0-0	.000	0	2	2	3.3	1	3	1	0	0	4	
Totals		11	684:58	50-100	.500	6-28	.214	16-27	.593	20	87	107	3.3	49	81	26	5	13	122	
Player Averag																				
Games Minute Played game	e gam	e	FG Pct	Pct	r Pct	Rebounds game	g	sists/ ame		novers/ Assist/Tu ame rat						Steal gam	e	Bloc gar	n	
32 2	1.4 3	8.8	50.0	21.4	59.3	3.	.3	2.5			0.8				3.1		(0.4		







JOHN BECKER

CIOFFI MEN'S BASKETBALL HEAD COACH

AE COACH OF THE YEAR: 2014. 2017. 2018. 2019. 2020. 2022 NABC DISTRICT I COACH OF THE YEAR: 2018. 2019. 2020. 2022 USBWA DISTRICT I COACH OF THE YEAR: 2017. 2019 ECAC COACH OF THE YEAR : 2017

HUGH DURHAM NAT'L COACH OF THE YEAR FINALIST: 2017, 2019, 2020 Collegemadness.com Mid-Major Coach of the Year: 2018 Skip Prosser Man of the Year Award Finalist: 2014

THE BENCH BOSS

- Became the first coach in America East history to win Coach of the Year four years in a row
- One of seven coaches in the history of America East to record over 100 regular season conference wins
- Set the program record in 2016-17 for most overall wins in AE history. longest overall and AE winning streak, and only AE team to ever sweep the league's major awards
- + Became fastest coach in school history to win 200 career Division I games (288 games) as well as 250 (351 games)
- + Owns the three highest single-season win totals in school history 29 wins in 2016-17, 28 in 2021-22 and 27 in 2017-18, 2018-19
- + First coach in school history to lead UVM to nine straight 20-win seasons in first nine years
- + Led Vermont to America East Championships in 2012, 2017, 2019 and 2020, 2022
- Was just the fifth coach in America East history to earn 20 or more wins in his first season at a school (24-12).
- + Set a new Vermont record for most wins by a rookie coach (24), which is the fourth-highest win total in school history.
- + Has the highest winning percentage in the America East Tournament among active AE coaches (4th all-time)
- + Most national postseason wins by an America East and Vermont head coach (5)
- Led UVM to the America East title game in six out of eight seasons

COACHING TRACK

- Was at UVM for five seasons prior to being named head coach. Spent three years as an assistant coach and two seasons as the director of basketball operations under Mike Lonergan.
- Came to Vermont after two-year stint as top assistant at his alma mater, Catholic Univ. Helped the team post a 41-17 mark, including a 21-7 record and NCAA Division III Tournament appearance (2005-06).
- Served as the head men's basketball coach at Gallaudet Univ. from 1997-99. Gallaudet is the country's only four-year liberal arts college for the deaf and hard of hearing. Was an assistant coach at Gallaudet from 1994-97 and the head men's tennis coach at the school from 1995-97.

Rk Coach (years)	Yrs	Gms	Record (Win %)
1. Tom Brennan (1986-05)	19	540	264-276 (.489)
2. John 'Fuzzy' Evans (1940-65)	23	456	260-196 (.571)
3. John Becker (2011-present)	11	358	257-101 (.718)
4. Mike Lonergan (2005-11)	6	194	126-68 (.649)
5. Peter Salzberg (1972-81)	9	233	105-128 (.441)

TOP-5 ALL-TIME WINNINGEST COACHES AT VERMONT

MILESTONES

- Earned 100th America East win on Feb. 2, 2019 with 74-65 win at UMass Lowell the fastest by an AE coach (120 games) and seventh AE coach to reach the career century mark
- Became fastest UVM coach to reach 200 career Division I wins (288 games) with win over Towson on Dec. 7, 2019
- + Becker registered his 250th Division-I win to clinch the AE Regular Season Title at New Hampshire on Feb. 16, 2022
- Picked up 127th career win (195 games) at Albany on Jan. 25, 2016 to move into 3rd place on UVM's all-time wins list
- Is the only mid-major coach in the country hired in 2011-12 to post nine straight 20-win seasons.

BY THE SEASON

- 2012 America East Championship & NCAA app.
- 2013 America East Championship Game & CBI app.
- 2014 America East Regular Season Championship & NIT app.
- 2015 America East Semifinals & CBI Semifinals
- 2016 America East Championship Game & CBI Semifinals
- 2017 America East Regular Season & Championship, NCAA app.
- 2018 America East Regular Season Championship & NIT app.
- 2019 America East Regular Season & Championship, NCAA app.
- 2020 America East Regular Season & Championship
- 2021 America East Regular Season Championship
- 2022- America Regular Season & Championship, NCAA app.

JOHN BECKER

Meghan & Rob Cioffi Men's Basketball Head Coach 11th Season Twitter: @CoachBeckerUVM

PERSONAL

Children: Katherine, Ella

EDUCATION

College: Catholic, 1990 Graduate Degree: George Wash., 2001

COACHING EXPERIENCE

Vermont, head coach
Vermont, asst. coach
Vermont, dir. operations
Catholic Univ., asst. coach
Gallaudet, head coach
Gallaudet, asst. coach

DIVISION I HEAD COACHING RECORD

				-
Year	School	Overall	Conf.	Postseason
2011-12	Vermont	24-12	13-3	NCAA
2012-13	Vermont	21-12	11-5	CBI
2013-14	Vermont	22-11	15-1	NIT
2014-15	Vermont	20-14	12-4	CBI
2015-16	Vermont	23-14	11-5	CBI
2016-17	Vermont	29-6	16-0	NCAA
2017-18	Vermont	27-8	15-1	NIT
2018-19	Vermont	27-7	14-2	NCAA
2019-20	Vermont	26-7	14-2	
2020-21	Vermont	10-5	10-4	
2021-22	Vermont	28-5 ⁻	17-1	
TOTALS	11 seasons	257-101	148-28	

RARIFIED AIR

John Becker is one of three active coaches with 20 wins in their first nine seasons as Division I head coach at a single school (current school in parenthesis)

John Becker - Vermont	
Jamie Dixon - Pittsburgh (TCU)	_
Mark Few - Gonzaga	_

From the 52 Division I head coaches hired prior to the 2011-12 season, Becker has the highest winning percentage among coaches who are still active.

(current school in parenthesis)

John Becker - Vermont	.718	
Michael White - La. Tech. (Florida)	.655	
Jim Larranaga - Miami	.614	
Ed Cooley - Providence	.610	

Becker accrued 100 career regular season conference wins in 120 games - tied for the fourth-fastest in NCAA history.

COACH	TEAM	Conf .	GMS
1. Mark Few	Gonzaga	WCC	112
2. Adolph Rupp	Kentucky	sec	116
3. John Chaney	Temple	A-10	118
T4. Bill Self	Kansas	Big XII	120
T4. John Becker	Vermont	AE	120

VERALL	RECORD: 28	-5 HOME: 16-0	AWAY: 10-4	NEUTRAL: 2-1		AMERICA EAST RECORD: 17-1	HOME: 9-0 AWAY: 8-	1
DATE	RECORD	OPPONENT	W/L	HIGH SCORER	HIGH REBOUNDS	HIGH ASSISTS	HIGH BLOCKS	ATTD
N. 11	1-0	at Northern Iowa	W. 71-57	Shungu - 19	Duncan - 11	Duncan - 4	Powell/Sullivan - 1	1,773
N. 13	1-1	at #21 Maryland	L. 68-57	Shungu - 27	Powell - 11	Powell - 3	Shungu - 2	13,42
N. 16	2-1	WPI	W, 81-48	Davis - 28	Davis, Powell - 9	Powell - 4	Davis - 3	2,004
N. 19	3-1	YALE	W, 61-53	Davis - 18	Davis - 9	Davis - 3	Davis - 4	2,188
N. 22	3-2	vs. Oakland #	L, 63-61	Davis - 24	Shungu, Mazzulla -	- 7 Shungu - 5	Fiorillo - 1	415
N. 23	4-2	vs. Evansville #	W, 58-49	Powell - 17	Powell - 7	3 players - 2	Davis - 1	337
N. 24	5-2	vs. Appalachian State #	W, 65-63	Shungu - 17	Davis - 7	4 players - 2	Davis/Sullivan - 1	213
N. 27	5-3	at UNCG	L. 54-51	Davis - 17	Powell - 7	Duncan, Mazzulla - 4	Davis/Sullivan - 2	1,739
D. 1	6-3	DARTMOUTH	W, 83-65	Davis - 16	Davis - 8	Shungu - 4	Mazzulla - 2	2.32
D. 7	6-4	at Providence	L, 68-58	Shungu - 20	Powell - 8	3 players - 3	3 players - 1	5.08
D. 10	7-4	at Brown	W. 70-65	Shungu - 18	Powell - 8	Shungu - 3	Mazzulla/Shungu - 1	1,226
D. 28	8-4	COLGATE	W, 78-68	Deloney - 18	Shungu - 7	Shungu - 6	Powell - 2	1,964
J. 6	9-4 (1-0)	NEW HAMPSHIRE *	W, 82-68	Shungu - 29	Davis, Powell - 7	Shungu - 4	Powell - 2	1,779
J. 12	10-4 (2-0)	STONY BROOK *	W, 98-65	Sullivan - 19	Powell - 10	Powell - 9	3 players - 1	1,92
J. 15	11-4 (3-0)	at UMBC *	W. 86-69	Davis - 21	Davis - 9	Powell - 9	Davis - 1	1,028
J. 19	12-4 (4-0)	at NJIT *	W.83-57	Fiorillo/Sullivan - 18	Fiorillo/Davis - 7	Sullivan - 4	Patella - 1	314
J. 22	13-4 (5-0)	HARTFORD *	W, 82-72	Shungu - 24	Powell - 7	Sullivan - 4	Powell/Sullivan - 1	2,51
J. 26	14-4 (6-0)	at Stony Brook *	W. 80-67	Shungu - 21	Mazzulla - 6	Shungu - 6	3 players - 1	2.50
J. 29	15-4 (7-0)	MAINE *	W, 81-67	Davis - 21	Sullivan/Duncan -	7 Sullivan - 4	Sullivan - 1	2,45
J. 31	16-4 (8-0)	UALBANY *	W, 73-61	Davis - 17	Powell - 7	Powell - 5	Shungu/Deloney - 1	2,09
F. 2	17-4 (9-0)	NJIT *	W, 90-67	Deloney - 24	Powell - 6	Duncan - 4		2,03
F. 5	18-4 (10-0)	at UMass Lowell *	W. 78-67	Shungu - 24	Davis - 8	Duncan - 4	Davis - 2	602
F. 9	19-4 (11-0)	BINGHAMTON *	W, 82-51	Mazzulla - 13	Mazzulla - 8	Davis/Sullivan - 4	Sullivan - 2	2,124
F. 12	20-4 (12-0)	at UAlbany *	W. 76-63	Shungu - 18	Duncan - 7	Powell - 6	Duncan/Sullivan - 1	2.40
F. 14	20-5 (12-1)	at Hartford *	L. 75-74 (OT)	Shungu - 21	Shungu - 12	Duncan - 4	Shungu - 2	390
F. 16	21-5 (13-1)	at New Hampshire *	W. 71-50	Shungu - 22	Powell - 9	3 players - 3	Duncan/Patella - 1	791
F. 19	22-5 (14-1)	UMBC *	W, 86-59	Deloney - 20	Powell - 8	Duncan - 6	3 players - 1	2.64
F. 23	23-5 [15-1]	at Binghamton *	W.66-49	Davis - 19	Shungu - 8	Shungu/Deloney - 3	4 players - 1	1,851
F. 26	24-5 (16-1)	UMass Lowell *	W, 62-61	Davis -13	Powell - 9	Powell/Duncan - 3	Davis - 4	2,60
M. 1	25-5 (17-1)	at Maine *	W.75-56	Davis - 16	Davis/Fiorillo - 7	3 players - 3		697
M. 6	26-5 (17-1)	#8 NJIT ^	W, 98-59	Shungu - 15	Davis/Duncan - 7	Duncan - 9	Davis/Shungu - 1	2,19
M. 9	27-5 (17-1)	#6 BINGHAMTON ^	W, 74-42	Shungu - 23	Powell - 7	3 players - 3	Davis/Powell - 1	2,29
M. 12	28-5 (17-1)	#2 UMBC ^	W, 82-43	Davis - 20	3 players - 6	Deloney - 5	Gibson - 1	3,26

VERMONT RECORDS

VERMONT'S SINGLE-GAME RECORDS

Most Points	122 vs. NVU Lyndon (11/16/18)
Field Goals Made	49 vs. Maine (12/3/75)
3PT Field Goals	19 vs. Stony Brook (1/12/21)
Free Throws	40 vs. New Hampshire (2/114/10)
Rebounds	73 vs. Loyola (Md.) (12/27/69)
Assists	31 vs. Middlebury (2/22/82)
Steals	24 vs. Norwich (12/2/91)
Most Turnovers	33 vs. Northeastern (12/5/85)
Fewest Turnovers	3 vs. Boston U (3/10/90)

VERMONT INDIVIDUAL SINGLE-GAME RECORDS

Points in a Game 54, E	ddie Benton vs. Drexel (1/29/94)
Field Goals Made 18. Taylor Coppe	enrath vs. Northeastern (1/7/04)
Consecutive Field Goals Made 11, Luke A	pfeld at Towson (11-11 - 12/23/11)
3PT Field Goals Made 11, T.J. Sorre	ntine vs. Northeastern (1/17/02)
Free Throws Made 21, E	ddie Benton vs. Drexel (1/29/94)
Consecutive Free Throws Made 42, Eddie E	lenton (4 games - 2/11-2/20/93)
Rebounds 29, B	enny Becton vs. Maine (12/7/62)
Assists 15, T.J.	Sorrentine vs. Albany (11/30/00)
Blocks 13, Kevin Rober	rson vs. New Hampshire (1/9/92)
Steals 9. Howard Hud	son vs. Saint Michael's (12/8/82)

VERMONT TEAM HIGHS & LOWS

POINTS

High: 98, 2x, last vs. NJIT (3/6/22) Low: 51 at UNCG (11/27/21)

POINTS IN THE FIRST HALF High: 53 vs. Stony Brook (1/12/21) Low: 20 at Providence (12/7/21)

POINTS IN THE SECOND HALF High: 50 vs. NJIT (3/6/22) Low: 21 at #21 Maryland (11/13/21)

REBOUNDS

High: 46 at Binghamton (2/23/22) Low: 26 at UNCG (11/27/21)

ASSISTS High: 24 vs. UMBC [2/19/22]

Low: 8 vs. Evansville (11/23/21)

STEALS

High: 11 at Northern Iowa (11/11/21) Low: 1, 2x, last at Maine (3/1/22)

BLOCKS

High: 9 vs. UMass Lowell (2/26/22) Low: 0 2x, last at Maine (3/1/22

TURNOVERS

High: 16 at Providence (12/7/21) Low: 4 vs. Binghamton (3/9/22)

FIELD GOALS MADE

High: 37 2x, last vs. UMBC (3/12/22) Low: 20 vs. Yale (11/19/21)

FIELD GOAL PERCENTAGE

High: 62.5% vs. Stony Brook (1/12/21) Low 35.0% at #21 Maryland (11/13/21)

3PT FIELD GOALS MADE

High: 19 vs. Stony Brook (1/12/21) Low: 3 vs. Maine (1/29/22)

3PT FIELD GOAL PERCENTAGE

High: 63.3% vs. Stony Brook (1/12/21) Low: 16.0% at UNCG (11/27/21)

FREE THROWS MADE

High: 22 at UAlbany (2/12/22) Low: 1 vs. UMBC (3/12/22)

FREE THROW PERCENTAGE

High: 100% at Northern Iowa (11/11/21) Low: 33.3% vs. UMBC [3/12/122]

NOTABLE GAMES

20	חו	nıı	TL	C OI	MF S
r I	I-P		•••	11 11	мг.

21-22 8 2 - 1 9 1	Car . 15 2 7 2 1 11
8 2 - 1 - 9	15 2 7 2 1 1
2 - 1 - 9	2 7 2 1 11
- 1 - 9	7 2 1 11
1 - 9	2 1 11
- 9	1 11
9	11
-	
1	-
	2
ING GAMES	
21-22	CAR.
	2
27	49
9	12
-	1
2	13
4	4
4	39
11	33
-	2
11	22
30	51
8	27
	150
UNDING GHI 21-22	4ES Car.
-	5
1	2
-	2
2	2
1	2
TED	
21-22	CAR.
5/0	26/0
29/29	97/48
29/0	72/0
0/0	63/3
32/11	111/46
33/2	44/2
24/10	89/64
20/0	20/0
12/0	17/0
32/25	117/84
30/1	112/2
32/32	96/49
33/33	127/78
31/22	105/40
>	
-22)	
-22)	
	nd (11/13/21)
	nd (11/13/21)
t #21 Maryla	
t #21 Maryla	nd (11/13/21) rd (2/14/22)
t #21 Maryla	
t #21 Maryla	
t #21 Maryla	
	1 27 9 - 2 4 4 11 - 11 30 8 UNDING GAN 21-22 - 1 - 2 1 - 2 1 - 2 1 - 2 1 - 2 - 1 - 2 - 1 - 2 - - 2 - - - - - - - - - - - - -

FOUR-YEAR SITUATIONAL RECORDS

FURE-LEHK 2110H110NF	IL RELUK	N2		
UVM RECORD WHEN	18-19	19-20	20-21	21-22
Plavs at home	16-2	10-3	6-3	16-0
Plays on the road	11-4	12-3	4-2	10-4
Plays at a neutral site	0-1	1-1	0-0	2-1
Record vs. Am. East (reg. sea.)	14-2	13-2	10-4	17-1
Record against non-conf.	12-7	10-5	0-0	8-4
After a win	21-7	16-6	9-2	22-5
After a loss	5-0	6-1	1-2	5-0
Leads at the half	22-1	20-3	8-2	27-2
Trails at the half	3-4	2-4	1-3	1-3
Tied at the half	2-2	1-0	1-0	0-0
Plays an overtime game	1-0	0-0	0-0	0-1
Shoots 50% or better	8-0	8-0	6-0	16-0
Shoots less than 50%	19-7	15-7	4-5	12-5
Opp. shoots less than 50%	24-3	22-5	10-3	23-5
Shoots better than opp.	23-1	21-1	9-0	22-0
Shoots worse than opp.	4-6	2-6	1-5	6-5
Has more FTM than opp.	22-4	16-2	8-2	18-2
Has equal FTM	2-0	0-0	0-0	1-0
Has less FTM than opp.	3-3	7-5	2-3	9-3
Has more FTM than opp. FTA	17-2	9-1	6-0	15-2
Outrebounds opp.	18-2	20-2	7-3	25-2
ls outrebounded	4-5	3-5	2-2	1-2
Has equal rebounds	5-0	0-0	1-0	2-1
Has more TOs than opp.	7-3	8-4	4-3	7-2
Has equal or less TOs than opp.	20-4	16-3	6-2	21-3
Scores more/equal bench pts.	16-2	20-4	6-1	21-3
Scores less bench pts.	11-5	3-3	4-4	7-2
Plays a ranked opp.	0-2	0-1	0-0	0-1
Makes 5+ 3-Pt. shots	24-6	19-5	9-4	25-4
No UVM players foul out	22-3	18-6	9-3	24-5
1+ UVM player fouls out	4-4	3-1	1-1	1-0
Has 20+ assists	2-0	3-0	0-0	7-0
Wears white uniforms	14-2	11-4	5-3	18-1
Wears green uniforms	4-2	12-3	3-2	10-0
Wears gold uniforms	6-0	0-0	0-0	0-0
Wears black uniforms	3-3	0-0	2-0	0-4
Plays in tournaments	2-3	2-2	0-1	5-1
Plays in November	5-3	6-2	0-0	5-3
Plays in December	4-1	3-3	2-2	3-1
Plays in January	7-1	7-1	5-1	8-0
Plays in February	6-1	7-1	3-1	8-1
Plays in March	4-1	2-0	0-1	4-0
Plays during the day	5-1	6-1	8-2	11-2
Plays at night	21-5	17-6	2-3	17-3
Plays on Sunday	1-1	1-2	5-0	1-0
Plays on Monday	1-1	0-0	0-2	1-2
Plays on Tuesday	3-0	1-1 7-2	1-0	3-1 11-0
Plays on Wednesday	8-1 0-2		0-0	
Plays on Thursday		2-0	1-0	2-0
Plays on Friday Diava on Saturday	2-2 12-0	2-0	0-1 1 1	2-0 8-2
Plays on Saturday Marcia ia Entra ar Iana	12-0 3-0	10-1 4-4	3-2 1-2	8-2 3-3
Margin is 5 pts. or less Margin is between 6-10	3-0 8-4	4-4 2-2	4-2	5-5 4-1
Margin is between 11-20	8-2	2-2 6-1	4-2 2-1	4-1 11-1
Margin is more than 20	8-1	10-0	3-0	10-0
Has a 20-pt. scorer	19-5	10-0	6-2	11-4
Has a 30-pt. scorer	5-0	10-J 1-1	0-2	0-0
Scores 59 points or less	1-0	3-3	0-0 0-1	1-3
Scores 60+ points of less	24-7	20-4	10-4	25-2
Scores 70+ points	24-7 21-1	20-4 14-2	7-1	23-2 21-1
Scores 80+ points	6-0	14-2 6-0	7-1 5-1	21-1 14-0
Scores 90+ points	6-0 1-0	8-0 3-0	5-1 1-0	14-0 3-0
Scores 100+ points	1-0 1-0	0-0	0-0	0-0
Allows 61 points or more	12-7	0-0 8-6	u-u 4-5	15-4
Allows 60 points or less	15-0	15-1	4-J 6-0	13-4
	.5 0	10 1		.5 1

THE LAST TIME

INDIVIDUAL

Scored 30-39 Points

TEAM UVM Played a Ranked Oppon	ent	6+
No. 1 Top 5 Top 10 Top 25	11/19/04 at No. 1 Kansas 11/12/18 at No. 2 Kansas 11/19/19 at No. 7 Virginia 11/13/21 at No. 71 Maryland	Má
UVM Defeated a Ranked Opp No. 1 Top 5 Top 10	N/A N/A N/A	Ma
Top 25 100 Points by a Team By UVM By Opp.	11/13/06 (77-63) at No. 14 Boston College 122 vs. NVU-Lyndon (11/14/18) 100 by UMass Lowell (2/8/16)	Ma
40+ Point Win By UVM By Opp.	84-44 at Binghamton (1/10/21) 106-64 by Providence (11/24/09)	Sh
30-39 Point Win By UVM By Opp.	82-43 vs. UMBC /22) 94-56 by Rhode Island (12/30/04)	Sh
Overtime Game UVM Win UVM Loss	83-73 vs. St. Bonaventure (12/18/18) 75-74 at Hartford (2/14/22)	Sh
Double Overtime Game UVM Win UVM Loss	83-73 vs. St. Bonaventure (12/18/18) 81-80 vs. NJIT (12/28/20)	Ma
Triple Overtime Game UVM Win UVM Loss	98-95 at Hartford (2/2/96) N/A	Ma
Won Game in Final Seconds By UVM By Opp.	Ben Shungu at 0:00 UVM defeated App State, 65-63 (11/24/21) Moses Flowers w/ 0:04 left in OT	Ma
5 Players in Double Figures By UVM By Opp.	Hartford, 75-74 in OT (2/14/22) vs. Binghamton (2/9./22) by St. Bonaventure (12/16/17 - L, 81-79)	Sh

by St. Bonaventure (12/16/17 - L, 81-79) 47 vs. NVU Lyndon (11/14/18) N/A
-
N/A N/A
s 18 at UMBC (2/19/21) 16 by Binghamton (3/9/22)
72 vs. Gallaudet (11/27/19) N/A
%[35-of-56) vs. Stony Brook (1/12/22) 62.8% (27-of-43), Hartford (3/6/21)
N/R N/R
eld 27.3% (15-of-55) at Boston U. (1/8/13) 27.8 by UMBC (3/12/22)
ls 10 vs. Binghamton (3/9/22) 12 by Hartford (2/14/22)
ls 19 vs. Stony Brook (1/12/22) 18 by Purdue (11/15/16)
0-4 at Dartmouth (1/4/14) 0-17 by Maine (3/3/12)
t Line % (19-of-30) vs. Stony Brook (1/12/22) 53 2% (12-of-19) by Cincinnati (12/3/19)

	Made 30-39 Free Throws	
8-59)	By UVM	36 at Binghamton (3/2/14)
1-79)	Ву Орр.	31 by Florida State (3/21/19)
	Made 40+ Free Throws	
4 /10]	By UVM	40 vs. UNH (2/14/10)
4/18) N/A	ву отм Ву Орр.	40 vs. own (2/14/10) 40 by Binghamton (3/2/14)
N/H	,	40 by binghamon (3/ 2/ 14)
	Made 5 or Fewer Free Throws	
N/A	By UVM	1 vs. UMBC (3/12/22)
N/A	Ву Орр.	5 by Hartford (2/14/22)
	Shot over 90% From the Foul L	ine
9/21)	By UVM	90.0% (9-for-10) at NJIT (1/19/22)
3/22]	By Opp.	1.000 (11-for-11) by Dartmouth (12/1/21)
J/ LL)	,	
	Shot 100% From the Foul Line	
7/19]	By UVM	6-for-6 at Northern Iowa (11/11/21)
N/A	Ву Орр.	11-for-11 by Dartmouth (12/1/21)
	Had 50+ Rebounds	
2/22]	By UVM	52 vs. NVU-Lyndon (11/14/18)
6/21)	Ву Орр.	52 by Providence (11/24/09)
,	Had CO. Dehavada	• • •
	Had 60+ Rebounds	Club Dischartes (1/25/06)
N/A	By UVM	61 vs. Binghamton (1/25/06) N/A
N/A	Ву Орр.	N/H
	Had 20-29 Assists	
8/13]	By UVM	23 vs. NJIT (3/6/22)
2/22]	Ву Орр.	25 by Marquette (12/5/17)
	Had 30+ Assists	
3/22]	By UVM	N/A
4/22]	By Opp.	N/A
+/ <u>C</u> C J		
	Had 10+ Blocked Shots	
2/22]	By UVM	10 vs. Dartmouth (1/2/19)
5/16]	Ву Орр.	11 by Harvard (1/3/16)
	Had 15+ Steals	
4/14]	By UVM	N/A
3/12]	, By Opp.	16 by Quinnipiac (12/21/08)
e,,		
2/22]		
3/19]		
	I	
	5+ Steals by a Player	
3/22]	By UVM	5. Trae Bell-Haynes at Harvard (1/3/16)
3/16]	Ву Орр.	5. Ray Sanders, Albany (1/9/16)

Scored 30-39 Point	s	10+ Free Throws Ma	ide by a Player	5+ Steals by a Play	er		
By UVM	33, Anthony Lamb at UAlbany (2/1/20)	By UVM	11, Ben Shungu vs. Maine (1/29/22)	By UVM	5, Trae Bell-Haynes at Harvard (1/3/16)		
By Opp.	34 by Austin Williams, Hartford (2/14/22)	Ву Орр.	11, DJ Fenner, Nevada (3/23/16)	, By Opp.	5. Ray Sanders, Albany (1/9/16)		
by upp.	34 DY RUSLIII WIIIIdillis, Rdi LIUTU (27 147 22)	57 566		by opp.	3, kay banaci 3, mbany (i/ 3/ 10)		
Scored 40-49 Point	ts	15+ Rebounds by a	Player	Double-Double by a Player (Pts/Reb)			
By UVM	42, Anthony Lamb vs. St. Bonaventure (12/18/18)	By UVM	15, Brian Voelkel vs. UNH (1/20/14)	By UVM	21/12 - Ben Shungu at Hartford (2/14/22)		
,	43. Jameel Warney. Stony Brook (3/12/16)	, Ву Орр.	16, Jamal Cain, Oakland (11/22/21)	, By Opp.	22/16 - Jamal Cain, Oakland (11/22/21)		
Ву Орр.	45, Jailleel Walley, Stully Bluck (5/12/10)	57 566		ву орр.	12/10 - Trey Townsend, Oakland (11/22/21)		
Scored 50+ Points		20+ Rebounds by a	ı Player		12/10 - 1189 10WIISBIIU, Udkidiiu (11/22/21)		
By UVM	54, Eddie Benton vs. Drexel (1/29/94)	By UVM	20, Margus Blakely vs. Maine (1/28/09)	Double-Double by	a Player (Pts/Ast)		
,	N/A	Ву Орр.	21, James Thompson IV, Eastern Mich. (12/17/16)	By UVM	16/10 - Robin Duncan vs. NVU Lyndon (11/14/18)		
Ву Орр.	N/ H			Ву Орр.	10/10 - Quentin Grimes, Kansas (11/12/18)		
Two Players Score	20+ Points	Two Players with 1	0+ Rebounds	ny ohh:			
By UVM	Ben Shunqu (22), Justin Mazzulla (21)	By UVM	Brian Voelkel (16) & Clancy Rugg (10)	Double-Double by	a Player (Reb/Ast)		
by onn	at New Hampshire (2/16/22)		at UMBC (2/9/13)	By UVM	11/10 - Brian Voelkel vs. Siena (11/12/13)		
D., 0		Ву Орр.	Jamal Cain (16), Trey Townsend (10)	, By Opp.	N/A		
Ву Орр.	Nate Watson (24), A.J. Reeves (24)	57 566	Dakland (11/22/21)	ву орр.			
	Providence (12/7/21)			Triple Double by a	Player (Pts/Reb/Ast)		
10 Field Coole Med	la hy a Navar	10+ Assists by a Pla	ayer	By UVM	10/14/10 - Brian Voelkel vs. UNH (3/8/14)*		
10+ Field Goals Mad		By UVM	10, Robin Duncan vs. NVU Lyndon (11/14/18)	, By Opp.	N/A		
By UVM	11, Ben Shungu vs. New Hampshire (1/6/22)	, By Opp.	10, Quentin Grimes of Kansas (11/12/18)		e in America East Tournament History (Quarterfinals)		
Ву Орр.	13. Austin Williams, Hartford (2/14/22)	ву орр.		ist triple-uuuui			
Diaver Chet 1 000 y	vith 5+ Field Goal Attempts	5+ Blocks by a Play	/er				
,	•	By UVM	6, Anthony Lamb vs. Dartmouth (1/2/19)				
By UVM	8-8, Aaron Deloney vs. NJIT (2/2/22)	, By Opp.	5, Jameel Warney, Stony Brook (3/8/15)				
Ву Орр.	5-5, Ja'Shonte Wright-McLeish, Maine (1/29/22)	by opp.					
5+ 3pt Field Goals N	lade by a Daver	10+ Blocks by a Pla	yer				
•		By UVM	13, Kevin Roberson vs. UNH (1/9/92)				
By UVM	6, Justin Mazzulla at New Hamphsire (2/16/22)	, By Opp.	N/A				
Ву Орр.	5, Ja'Shonte Wright-McLeish, Maine (1/29/22)	2, 000					



2021-22 Vermont Men's Basketball **Combined Team Statistics** All games

Page 1/1 as of Mar 12, 2022

Game Records	_ Score by Periods								
Record	Overall	Home	Away	Neutral	Team	1st	2nd	ОТ	тот
ALL GAMES	28-5	16-0	10-4	2-1	Vermont	1226	1240	7	2473
CONFERENCE	17-1	9-0	8-1	0-0				/	
NON-CONFERENCE	11-4	7-0	2-3	2-1	Opponents	919	1063	8	1990

Теа	m Box Score																					
No	Player				Tota	l	3-Poir	nt	F-Thre	bw		Reb	ounds									
NO.	Player	GP-GS	MIN	AVG	FG-FGA	FG%	3FG-3FGA	3FG%	FT-FTA	FT%	OFF	DEF	тот	AVG	PF	DQ	Α	то	BLK	STL	PTS	AVG
35	DAVIS, Ryan	29-29	758:44	26.2	190-322	.590	41-97	.423	79-101	.782	40	125	165	5.7	55	1	39	41	24	7	500	17.2
24	SHUNGU, Ben	33-33	1007:40	30.5	200-381	.525	63-152	.414	68-95	.716	20	129	149	4.5	57	0	77	59	8	41	531	16.1
14	POWELL, Isaiah	32-32	951:44	29.7	100-220	.455	25-79	.316	44-55	.800	29	172	201	6.3	49	0	92	62	12	14	269	8.4
1	DELONEY, Aaron	29-0	431:24	14.9	74-150	.493	32-78	.410	42-53	.792	6	31	37	1.3	34	0	33	17	2	14	222	7.7
21	MAZZULLA, Justin	32-25	811:04	25.3	87-174	.500	22-65	.338	42-52	.808.	26	78	104	3.3	62	0	60	25	5	28	238	7.4
15	SULLIVAN, Finn	31-22	750:32	24.2	78-186	.419	43-122	.352	25-31	.806	17	83	100	3.2	48	0	59	26	16	33	224	7.2
4	GIBSON, Kam	24-10	363:03	15.1	44-115	.383	26-74	.351	16-28	.571	3	38	41	1.7	18	0	16	12	1	5	130	5.4
32	FIORILLO, Nick	33-2	435:21	13.2	50-119	.420	24-74	.324	13-18	.722	17	76	93	2.8	40	0	28	15	3	8	137	4.2
55	DUNCAN, Robin	32-11	684:58	21.4	50-100	.500	6-28	.214	16-27	.593	20	87	107	3.3	49	0	81	26	5	13	122	3.8
20	BECKETT, Eric	5-0	34:34	6.9	8-11	.727	3-4	.750	0-0	.000	1	4	5	1.0	2	0	1	1	0	1	19	3.8
0	GUILLORY, Evan	20-0	120:32	6.0	11-23	.478	0-4	.000	9-14	.643	10	8	18	0.9	14	0	4	12	1	2	31	1.6
12	PATELLA, Bailey	30-1	243:56	8.1	14-37	.378	4-16	.250	5-6	.833	5	24	29	1.0	20	0	11	9	5	5	37	1.2
34	LEFEBVRE, Georges	11-0	31:27	2.9	4-6	.667	0-0	.000	5-7	.714	4	6	10	0.9	6	0	1	2	1	1	13	1.2
Теа	im										44	55	99					13				
Tot	al	33	6625		910-1844	.493	289-793	.364	364-487	.747	242	916	1158	35.1	454	1	502	320	83	172	2473	74.9
Op	ponents	33	6631		741-1809	.410	234-681	.344	274-400	.685	208	743	951	28.8	531	9	323	374	93	162	1990	60.3

	UVM	OPP	Date	Opponent		Score	Att.
Scoring	2473	1990	11/11/2021	at UNI	W	71-57	1773
Points per game	74.9	60.3	11/13/2021	at Maryland	L	57-68	13424
Scoring margin	+14.6	-	11/16/2021	WPI	W	81-48	2004
Field goals-att	910-1844	741-1809	11/19/2021	Yale	W	61-53	2188
Field goal pct	.493	.410	11/22/2021	vs Oakland	L	61-63	415
3 point fg-att	289-793	234-681	11/23/2021	vs Evansville	W	58-49	337
3-point FG pct	.364	.344	11/24/2021	vs Appalachian St.	W	65-63	213
3-pt FG made per game	8.8	7.1	11/27/2021	at UNC Greensboro	L	51-54	1739
Free throws-att	364-487	274-400	12/01/2021	Dartmouth	w	83-65	2321
Free throw pct	.747	.685	12/07/2021	at Providence	L	58-68	5087
F-Throws made per game	11.0	8.3	12/10/2021	at Brown	W	70-65	1226
Rebounds	1158	951	12/22/2021	Colgate	W	78-68	1964
Rebounds per game	35.1	28.8	01/06/2022	New Hampshire	W	82-68	1779
Rebounding margin	+6.3	-	01/12/2022	Stony Brook	W	98-65	1929
Assists	502	323	01/15/2022	at UMBC	W	86-69	1028
Assists per game	15.2	9.8	01/19/2022	at NJIT	W	83-57	314
Turnovers	320	374	01/22/2022	Hartford	W	82-72	2519
Turnovers per game	9.7	11.3	01/26/2022	at Stony Brook	W	80-67	2504
Turnover margin	+1.6		01/29/2022	Maine	W	81-68	2452
Assist/turnover ratio	1.6	0.9	01/31/2022	Albany (NY)	W	73-61	2096
Steals	172	162	02/02/2022	NJIT	W	90-67	2036
Steals per game	5.2	4.9	02/05/2022	at UMass Lowell	W	78-67	602
Blocks	83	93	02/09/2022	Binghamton	W	82-51	2124
Blocks per game	2.5	2.8	02/12/2022	at Albany (NY)	W	76-63	2403
Winning streak	8	2.0	02/14/2022	at Hartford	Lot	74-75	390
Home win streak	16	-	02/16/2022	at New Hampshire	W	71-50	791
	36418	33833	02/19/2022	UMBC	W	86-59	2645
Attendance			02/23/2022	at Binghamton	W	66-49	1855
Home games-Avg/Game	16-2276	14-2417	02/26/2022	UMass Lowell	W	62-61	2606
Neutral site-Avg/Game	-	3-322	03/01/2022	at Maine	W	75-56	697
			03/06/2022	NJIT	W	98-59	2199
			03/09/2022	Binghamton	w	74-42	2290
			03/12/2022	UMBC	W	82-43	3266

2021-22 STAT LEADERS: OVERALL

Points

##	Player	G	Pts	Pts/G
24	Shungu, Ben	33	531	16.1
35	Davis, Ryan	29	500	17.2
14	Powell, Isaiah	32	269	8.4
21	Mazzulla, Justin	32	238	7.4
15	Sullivan, Finn	31	224	7.2
1	Deloney, Aaron	29	222	7.7
32	Fiorillo, Nick	33	137	4.2
4	Gibson, Kam	24	130	5.4
55	Duncan, Robin	32	122	3.8
12	Patella, Bailey	30	37	1.2
0	Guillory, Evan	20	31	1.6
20	Beckett, Eric	5	19	3.8
34	Lefebvre, Georges	11	13	1.2

Field Goal Percentage

##	Player	FG	Att	Pct
20	Beckett, Eric	8	11	.727
34	Lefebvre, Georges	4	6	.667
35	Davis, Ryan	190	322	.590
24	Shungu, Ben	200	381	.525
21	Mazzulla, Justin	87	174	.500
55	Duncan, Robin	50	100	.500
1	Deloney, Aaron	74	150	.493
0	Guillory, Evan	11	23	.478
14	Powell, Isaiah	100	220	.455
32	Fiorillo, Nick	50	119	.420
15	Sullivan, Finn	78	186	.419
4	Gibson, Kam	44	115	.383
12	Patella, Bailey	14	37	.378

3-Point FG Percentage

##	Player	3FG	Att	Pct
20	Beckett, Eric	3	4	.750
35	Davis, Ryan	41	97	.423
24	Shungu, Ben	63	152	.414
1	Deloney, Aaron	32	78	.410
15	Sullivan, Finn	43	122	.352
4	Gibson, Kam	26	74	.351
21	Mazzulla, Justin	22	65	.338
32	Fiorillo, Nick	24	74	.324
14	Powell, Isaiah	25	79	.316
12	Patella, Bailey	4	16	.250
55	Duncan, Robin	6	28	.214

Free Throw Percentage ## Player Pct Made Att 12 Patella, Bailey .833 6 5 21 Mazzulla, Justin 42 52 .808 15 Sullivan, Finn 14 Powell, Isaiah 1 Deloney, Aaron 35 Davis, Ryan 25 31 .806 .800 44 55 Deloney, Aaron 42 53 .792 79 101 .782 32 Fiorillo, Nick 24 Shungu, Ben 34 Lefebvre, Georges 13 18 .722 95 .716 68 5 .714 7 0 Guillory, Evan 9 14 .643 55 Duncan, Robin 16 27 .593 4 Gibson, Kam 16 28 .571

Rebounds									
##	Player	G	Reb	Reb/G					
14	Powell, Isaiah	32	201	6.3					
35	Davis, Ryan	29	165	5.7					
24	Shungu, Ben	33	149	4.5					
55	Duncan, Robin	32	107	3.3					
21	Mazzulla, Justin	32	104	3.3					

Rebounds Average

##	Player	G	Reb	Reb/G
14	Powell, Isaiah	32	201	6.3
35	Davis, Ryan	29	165	5.7
24	Shungu, Ben	33	149	4.5
55	Duncan, Robin	32	107	3.3
21	Mazzulla, Justin	32	104	3.3

Offensive Rebounds									
##	Player	G	OReb	OReb/G					
35	Davis, Ryan	29	40	1.4					
14	Powell, Isaiah	32	29	0.9					
21	Mazzulla, Justin	32	26	0.8					
24	Shungu, Ben	33	20	0.6					
55	Duncan, Robin	32	20	0.6					

Defensive Rebounds ## Player DReb DReb/G G 14 Powell, Isaiah 32 172 5.4 24 Shungu, Ben 33 129 3.9 35 Davis, Ryan 29 125 4.3 55 Duncan, Robin 32 87 2.7 15 Sullivan, Finn 31 83 2.7

Scoring Average

##	Player	G	Pts	Pts/G
35	Davis, Ryan	29	500	17.2
24	Shungu, Ben	33	531	16.1
14	Powell, Isaiah	32	269	8.4
1	Deloney, Aaron	29	222	7.7
21	Mazzulla, Justin	32	238	7.4
15	Sullivan, Finn	31	224	7.2
4	Gibson, Kam	24	130	5.4
32	Fiorillo, Nick	33	137	4.2
55	Duncan, Robin	32	122	3.8
20	Beckett, Eric	5	19	3.8
0	Guillory, Evan	20	31	1.6
12	Patella, Bailey	30	37	1.2
34	Lefebvre, Georges	11	13	1.2

Field Goal Attempts

##	Player	G	Att	Att/G
24	Shungu, Ben	33	381	11.5
35	Davis, Ryan	29	322	11.1
14	Powell, Isaiah	32	220	6.9
15	Sullivan, Finn	31	186	6.0
21	Mazzulla, Justin	32	174	5.4

Field Goals Made

##	Player	G	Made	Made/G
24	Shungu, Ben	33	200	6.1
35	Davis, Ryan	29	190	6.6
14	Powell, Isaiah	32	100	3.1
21	Mazzulla, Justin	32	87	2.7
15	Sullivan, Finn	31	78	2.5

Att/G

4.6

3.9

3.3

2.5

Barbon FG Attempts ## Player G Att 24 Shungu, Ben 33 152 15 Sullivan, Finn 31 122 35 Davis, Ryan 29 97 14 Powell, Isaiah 32 79

1	Deloney, Aaron	29	78	2.7
_	pint FG Made			
##	Player	G	Made	Made/G
24	Shungu, Ben	33	63	1.9
15	Sullivan, Finn	31	43	1.4
35	Davis, Ryan	29	41	1.4
1	Deloney, Aaron	29	32	1.1
4	Gibson, Kam	24	26	1.1

Free Throw Attempts

##	Player	G	Att	Att/G
35	Davis, Ryan	29	101	3.5
24	Shungu, Ben	33	95	2.9
14	Powell, Isaiah	32	55	1.7
1	Deloney, Aaron	29	53	1.8
21	Mazzulla, Justin	32	52	1.6

Free Throws Made

##	Player	G	Made	Made/G
35	Davis, Ryan	29	79	2.7
24	Shungu, Ben	33	68	2.1
14	Powell, Isaiah	32	44	1.4
1	Deloney, Aaron	29	42	1.4
21	Mazzulla, Justin	32	42	1.3

Assists

##	Player	G	Ast	Ast/G
14	Powell, Isaiah	32	92	2.9
55	Duncan, Robin	32	81	2.5
24	Shungu, Ben	33	77	2.3
21	Mazzulla, Justin	32	60	1.9
15	Sullivan, Finn	31	59	1.9

Steals

##	Player	G	Stl	Stl/G
24	Shungu, Ben	33	41	1.2
15	Sullivan, Finn	31	33	1.1
21	Mazzulla, Justin	32	28	0.9
14	Powell, Isaiah	32	14	0.4
1	Deloney, Aaron	29	14	0.5

-											
Blocked Shots											
##	Player	G	Blk	Blk/G							
35	Davis, Ryan	29	24	0.8							
15	Sullivan, Finn	31	16	0.5							
14	Powell, Isaiah	32	12	0.4							
24	Shungu, Ben	33	8	0.2							
21	Mazzulla, Justin	32	5	0.2							

Minutes ## Player Min Min/G G 24 Shungu, Ben 33 1008 30:32 14 Powell, Isaiah 32 952 29:45 21 Mazzulla, Justin 32 811 25:21 35 Davis, Ryan 29 759 26:10 15 Sullivan, Finn 31 751 24:13



2021-22 Vermont Men's Basketball **Combined Team Statistics** In Conference games

Page 1/1 as of Mar 02, 2022

Game Records					Score by Periods				
Record	Overall	Home	Away	Neutral	Team	1st	2nd	ОТ	тот
ALL GAMES	17-1	9-0	8-1	0-0		730	688	7	1425
CONFERENCE	17-1	9-0	8-1	0-0	Vermont			/	-
NON-CONFERENCE	0-0	0-0	0-0	0-0	Opponents	516	601	8	1125

Теа	m Box Score																					
No	Player				Tota	l	3-Poir	nt	F-Thre	w		Rebo	ounds	5								
NO.	Player	GP-GS	MIN	AVG	FG-FGA	FG%	3FG-3FGA	3FG%	FT-FTA	FT%	OFF	DEF	тот	AVG	PF	DQ	Α	то	BLK	STL	PTS	AVG
35	DAVIS, Ryan	15-15	376:24	25.1	99-150	.660	21-46	.457	43-50	.860	19	68	87	5.8	27	1	24	21	9	1	262	17.5
24	SHUNGU, Ben	18-18	540:22	30.0	118-209	.565	41-80	.513	37-51	.725	12	67	79	4.4	25	0	42	25	5	23	314	17.4
1	DELONEY, Aaron	18-0	305:58	17.0	59-112	.527	23-58	.397	33-42	.786	6	27	33	1.8	22	0	18	13	2	10	174	9.7
21	MAZZULLA, Justin	17-17	443:33	26.1	51-98	.520	18-42	.429	13-17	.765	11	38	49	2.9	30	0	28	16	2	15	133	7.8
15	SULLIVAN, Finn	16-15	418:02	26.1	40-96	.417	22-64	.344	17-23	.739	7	50	57	3.6	24	0	36	12	11	15	119	7.4
14	POWELL, Isaiah	18-18	516:11	28.7	41-95	.432	10-27	.370	30-39	.769	17	92	109	6.1	30	0	64	47	5	6	122	6.8
4	GIBSON, Kam	10-2	145:36	14.6	18-52	.346	12-36	.333	9-12	.750	2	23	25	2.5	9	0	6	3	0	4	57	5.7
55	DUNCAN, Robin	18-3	380:34	21.1	37-69	.536	4-16	.250	12-20	.600	13	46	59	3.3	22	0	46	16	3	7	90	5.0
32	FIORILLO, Nick	18-1	237:33	13.2	32-68	.471	17-43	.395	6-10	.600	9	39	48	2.7	24	0	19	11	2	4	87	4.8
20	BECKETT, Eric	4-0	29:47	7.4	8-11	.727	3-4	.750	0-0	.000	1	1	2	0.5	2	0	0	1	0	1	19	4.8
0	GUILLORY, Evan	12-0	81:59	6.8	7-15	.467	0-3	.000	6-8	.750	8	5	13	1.1	11	0	2	11	1	2	20	1.7
34	LEFEBVRE, Georges	6-0	17:10	2.9	3-5	.600	0-0	.000	2-3	.667	2	4	6	1.0	4	0	1	1	0	1	8	1.3
12	PATELLA, Bailey	16-1	131:50	8.2	8-20	.400	4-8	.500	0-0	.000	3	11	14	0.9	11	0	6	6	3	2	20	1.3
Tea	im										31	30	61					9				
Tot	al	18	3625		521-1000	.521	175-427	.410	208-275	.756	141	501	642	35.7	241	1	292	192	43	91	1425	79.2
Op	ponents	18	3625		424-1014	.418	134-361	.371	143-206	.694	119	369	488	27.1	291	5	182	195	56	97	1125	62.5

	UVM	OPP	Date
Scoring	1425	1125	01/06/2022
Points per game	79.2	62.5	01/12/2022
Scoring margin	+16.7	-	01/15/2022
Field goals-att	521-1000	424-1014	01/19/2022
Field goal pct	.521	.418	01/22/2022
3 point fg-att	175-427	134-361	01/26/2022
3-point FG pct	.410	.371	01/29/2022
3-pt FG made per game	9.7	7.4	01/31/2022
Free throws-att	208-275	143-206	02/02/2022
Free throw pct	.756	.694	02/05/2022
F-Throws made per game	11.6	7.9	02/09/2022
Rebounds	642	488	02/12/2022
Rebounds per game	35.7	27.1	02/14/2022
Rebounding margin	+8.6	-	02/16/2022
Assists	292	182	02/19/2022
Assists per game	16.2	10.1	02/23/2022
Turnovers	192	195	02/26/2022
Turnovers per game	10.7	10.8	03/01/2022
Turnover margin	+0.2	-	
Assist/turnover ratio	1.5	0.9	
Steals	91	97	
Steals per game	5.1	5.4	
Blocks	43	56	
Blocks per game	2.4	3.1	
Winning streak	5	-	
Home win streak	9	-	
Attendance	20186	10584	
Home games-Avg/Game	9-2243	9-1176	
Neutral site-Avg/Game	-	0-0	

Team Results				
Date	Opponent		Score	Att.
01/06/2022	New Hampshire	W	82-68	1779
01/12/2022	Stony Brook	W	98-65	1929
01/15/2022	at UMBC	W	86-69	1028
01/19/2022	at NJIT	W	83-57	314
01/22/2022	Hartford	W	82-72	2519
01/26/2022	at Stony Brook	W	80-67	2504
01/29/2022	Maine	W	81-68	2452
01/31/2022	Albany (NY)	W	73-61	2096
02/02/2022	NJIT	W	90-67	2036
02/05/2022	at UMass Lowell	W	78-67	602
02/09/2022	Binghamton	W	82-51	2124
02/12/2022	at Albany (NY)	W	76-63	2403
02/14/2022	at Hartford	Lot	74-75	390
02/16/2022	at New Hampshire	W	71-50	791
02/19/2022	UMBC	W	86-59	2645
02/23/2022	at Binghamton	W	66-49	1855
02/26/2022	UMass Lowell	W	62-61	2606
03/01/2022	at Maine	w	75-56	697

2021-22 STAT LEADERS: CONFERENCE GAMES

Points

##	Player	G	Pts	Pts/G
24	Shungu, Ben	18	314	17.4
35	Davis, Ryan	15	262	17.5
1	Deloney, Aaron	18	174	9.7
21	Mazzulla, Justin	17	133	7.8
14	Powell, Isaiah	18	122	6.8
15	Sullivan, Finn	16	119	7.4
55	Duncan, Robin	18	90	5.0
32	Fiorillo, Nick	18	87	4.8
4	Gibson, Kam	10	57	5.7
0	Guillory, Evan	12	20	1.7
12	Patella, Bailey	16	20	1.3
20	Beckett, Eric	4	19	4.8
34	Lefebvre, Georges	6	8	1.3

Field Goal Percentage

##	Player	FG	Att	Pct
20	Beckett, Eric	8	11	.727
35	Davis, Ryan	99	150	.660
34	Lefebvre, Georges	3	5	.600
24	Shungu, Ben	118	209	.565
55	Duncan, Robin	37	69	.536
1	Deloney, Aaron	59	112	.527
21	Mazzulla, Justin	51	98	.520
32	Fiorillo, Nick	32	68	.471
0	Guillory, Evan	7	15	.467
14	Powell, Isaiah	41	95	.432
15	Sullivan, Finn	40	96	.417
12	Patella, Bailey	8	20	.400
4	Gibson, Kam	18	52	.346

3-Point FG Percentage

##	Player	3FG	Att	Pct
20	Beckett, Eric	3	4	.750
24	Shungu, Ben	41	80	.513
12	Patella, Bailey	4	8	.500
35	Davis, Ryan	21	46	.457
21	Mazzulla, Justin	18	42	.429
1	Deloney, Aaron	23	58	.397
32	Fiorillo, Nick	17	43	.395
14	Powell, Isaiah	10	27	.370
15	Sullivan, Finn	22	64	.344
4	Gibson, Kam	12	36	.333
55	Duncan, Robin	4	16	.250

Free	Free Throw Percentage						
##	Player	Made	Att	Pct			
35	Davis, Ryan	43	50	.860			
1	Deloney, Aaron	33	42	.786			
14	Powell, Isaiah	30	39	.769			
21	Mazzulla, Justin	13	17	.765			
4	Gibson, Kam	9	12	.750			
0	Guillory, Evan	6	8	.750			
15	Sullivan, Finn	17	23	.739			
24	Shungu, Ben	37	51	.725			
34	Lefebvre, Georges	2	3	.667			
55	Duncan, Robin	12	20	.600			
32	Fiorillo, Nick	6	10	.600			

##	Player	G	Reb	Reb/G
14	Powell, Isaiah	18	109	6.1
35	Davis, Ryan	15	87	5.8
24	Shungu, Ben	18	79	4.4
55	Duncan, Robin	18	59	3.3
15	Sullivan, Finn	16	57	3.6

Rebounds Average

ite bounds Artenage				
##	Player	G	Reb	Reb/G
14	Powell, Isaiah	18	109	6.1
35	Davis, Ryan	15	87	5.8
24	Shungu, Ben	18	79	4.4
15	Sullivan, Finn	16	57	3.6
55	Duncan, Robin	18	59	3.3

Offensive Rebounds

##	Player	G	OReb	OReb/G
35	Davis, Ryan	15	19	1.3
14	Powell, Isaiah	18	17	0.9
55	Duncan, Robin	18	13	0.7
24	Shungu, Ben	18	12	0.7
21	Mazzulla, Justin	17	11	0.6

Defensive Rebounds

##	Player	G	DReb	DReb/G
14	Powell, Isaiah	18	92	5.1
35	Davis, Ryan	15	68	4.5
24	Shungu, Ben	18	67	3.7
15	Sullivan, Finn	16	50	3.1
55	Duncan, Robin	18	46	2.6

Scoring Average

##	Player	G	Pts	Pts/G
35	Davis, Ryan	15	262	17.5
24	Shungu, Ben	18	314	17.4
1	Deloney, Aaron	18	174	9.7
21	Mazzulla, Justin	17	133	7.8
15	Sullivan, Finn	16	119	7.4
14	Powell, Isaiah	18	122	6.8
4	Gibson, Kam	10	57	5.7
55	Duncan, Robin	18	90	5.0
32	Fiorillo, Nick	18	87	4.8
20	Beckett, Eric	4	19	4.8
0	Guillory, Evan	12	20	1.7
34	Lefebvre, Georges	6	8	1.3
12	Patella, Bailey	16	20	1.3

Field Goal Attempts

##	Player	G	Att	Att/G
24	Shungu, Ben	18	209	11.6
35	Davis, Ryan	15	150	10.0
1	Deloney, Aaron	18	112	6.2
21	Mazzulla, Justin	17	98	5.8
15	Sullivan, Finn	16	96	6.0

Field Goals Made

##	Player	G	Made	Made/G
24	Shungu, Ben	18	118	6.6
35	Davis, Ryan	15	99	6.6
1	Deloney, Aaron	18	59	3.3
21	Mazzulla, Justin	17	51	3.0
14	Powell, Isaiah	18	41	2.3

3-Point FG Attempts

##	Player	G	Att	Att/G
24	Shungu, Ben	18	80	4.4
15	Sullivan, Finn	16	64	4.0
1	Deloney, Aaron	18	58	3.2
35	Davis, Ryan	15	46	3.1
32	Fiorillo, Nick	18	43	2.4

3-Point FG Made

##	Player	G	Made	Made/G
24	Shungu, Ben	18	41	2.3
1	Deloney, Aaron	18	23	1.3
15	Sullivan, Finn	16	22	1.4
35	Davis, Ryan	15	21	1.4
21	Mazzulla, Justin	17	18	1.1

Free Throw Attempts

##	Player	G	Att	Att/G
24	Shungu, Ben	18	51	2.8
35	Davis, Ryan	15	50	3.3
1	Deloney, Aaron	18	42	2.3
14	Powell, Isaiah	18	39	2.2
15	Sullivan, Finn	16	23	1.4

Free Throws Made

##	Player	G	Made	Made/G
35	Davis, Ryan	15	43	2.9
24	Shungu, Ben	18	37	2.1
1	Deloney, Aaron	18	33	1.8
14	Powell, Isaiah	18	30	1.7
15	Sullivan, Finn	16	17	1.1

Assists

##	Player	G	Ast	Ast/G
14	Powell, Isaiah	18	64	3.6
55	Duncan, Robin	18	46	2.6
	Shungu, Ben	18	42	2.3
15	Sullivan, Finn	16	36	2.3
21	Mazzulla, Justin	17	28	1.6

Steals

##	Player	G	Stl	Stl/G
24	Shungu, Ben	18	23	1.3
21	Mazzulla, Justin	17	15	0.9
15	Sullivan, Finn	16	15	0.9
1	Deloney, Aaron	18	10	0.6
55	Duncan, Robin	18	7	0.4

Blocked Shots									
##	Player	G	Blk	Blk/G					
15	Sullivan, Finn	16	11	0.7					
35	Davis, Ryan	15	9	0.6					
24	Shungu, Ben	18	5	0.3					
14	Powell, Isaiah	18	5	0.3					
55	Duncan, Robin	18	3	0.2					

Minutes

##	Player	G	Min	Min/G
24	Shungu, Ben	18	540	30:01
14	Powell, Isaiah	18	516	28:41
21	Mazzulla, Justin	17	444	26:05
15	Sullivan, Finn	16	418	26:08
55	Duncan, Robin	18	381	21:09



2021-22 Vermont Men's Basketball **Combined Team Statistics** Specific games

Page 1/1 as of Mar 14, 2022

Game Records					Score by Periods				
Record	Overall	Home	Away	Neutral	Team	1st	2nd	ОТ	тот
ALL GAMES	8-4	4-0	2-3	2-1	Verment	372	422	0	794
CONFERENCE	0-0	0-0	0-0	0-0	Vermont	3/2		0	
NON-CONFERENCE	8-4	4-0	2-3	2-1	Opponents	329	392	0	721

Теа	m Box Score																					
No	Player				Tota	al	3-Poi	nt	F-Thr	ow		Reb	ounds	6								
NO.	riayei	GP-GS	MIN	AVG	FG-FGA	FG%	3FG-3FGA	3FG%	FT-FTA	FT%	OFF	DEF	тот	AVG	PF	DQ	Α	то	BLK	STL	PTS	AVG
35	DAVIS, Ryan	11-11	320:26	29.1	69-140	.493	15-44	.341	33-47	.702	15	48	63	5.7	21	0	13	17	13	6	186	16.9
24	SHUNGU, Ben	12-12	377:58	31.5	56-125	.448	17-53	.321	31-41	.756	6	49	55	4.6	28	0	32	31	2	11	160	13.3
14	POWELL, Isaiah	11-11	361:02	32.8	53-110	.482	14-47	.298	11-11	1.000	10	66	76	6.9	17	0	22	13	6	8	131	11.9
21	MAZZULLA, Justin	12-5	285:10	23.8	28-65	.431	4-22	.182	25-30	.833	13	27	40	3.3	23	0	24	7	3	11	85	7.1
15	SULLIVAN, Finn	12-4	266:16	22.2	30-71	.423	16-46	.348	5-5	1.000	9	24	33	2.8	19	0	15	11	5	12	81	6.8
4	GIBSON, Kam	11-8	186:51	17.0	20-53	.377	9-30	.300	6-14	.429	0	12	12	1.1	9	0	8	9	0	1	55	5.0
1	DELONEY, Aaron	8-0	69:48	8.7	8-23	.348	4-11	.364	7-9	.778	0	2	2	0.3	8	0	4	3	0	2	27	3.4
32	FIORILLO, Nick	12-1	150:09	12.5	11-37	.297	4-25	.160	3-4	.750	5	27	32	2.7	12	0	8	2	1	2	29	2.4
55	DUNCAN, Robin	11-8	242:38	22.1	9-23	.391	1-10	.100	3-5	.600	5	34	39	3.5	22	0	22	8	2	4	22	2.0
0	GUILLORY, Evan	5-0	29:41	5.9	2-6	.333	0-1	.000	3-6	.500	2	2	4	0.8	3	0	1	1	0	0	7	1.4
34	LEFEBVRE, Georges	2-0	05:25	2.7	1-1	1.000	0-0	.000	0-0	.000	1	0	1	0.5	0	0	0	0	1	0	2	1.0
12	PATELLA, Bailey	11-0	99:49	9.1	2-12	.167	0-7	.000	5-6	.833	2	12	14	1.3	9	0	5	3	2	3	9	0.8
20	BECKETT, Eric	1-0	04:47	4.8	0-0	.000	0-0	.000	0-0	.000	0	3	3	3.0	0	0	1	0	0	0	0	0.0
Теа	m										10	20	30					4				
Tot	al	12	2400		289-666	.434	84-296	.284	132-178	.742	78	326	404	33.7	171	0	155	109	35	60	794	66.2
Op	ponents	12	2406		263-647	.406	84-273	.308	111-161	.689	76	313	389	32.4	197	3	121	141	29	57	721	60.1

Team Statistics

Те

	UVM	OPI
Scoring	794	721
Points per game	66.2	60.1
Scoring margin	+6.1	-
Field goals-att	289-666	263-647
Field goal pct	.434	.406
3 point fg-att	84-296	84-273
3-point FG pct	.284	.308
3-pt FG made per game	7.0	7.0
Free throws-att	132-178	111-161
Free throw pct	.742	.689
F-Throws made per game	11.0	9.3
Rebounds	404	389
Rebounds per game	33.7	32.4
Rebounding margin	+1.3	-
Assists	155	121
Assists per game	12.9	10.1
Turnovers	109	141
Turnovers per game	9.1	11.8
Turnover margin	+2.7	-
Assist/turnover ratio	1.4	0.9
Steals	60	57
Steals per game	5.0	4.8
Blocks	35	29
Blocks per game	2.9	2.4
Winning streak	2	-
Home win streak	4	-
Attendance	8477	23249
Home games-Avg/Game	4-2119	5-4650
Neutral site-Avg/Game		3-322

eam Results									
Date	Opponent		Score	Att.					
11/11/2021	at UNI	W	71-57	1773					
11/13/2021	at Maryland	L	57-68	13424					
11/16/2021	WPI	W	81-48	2004					
11/19/2021	Yale	W	61-53	2188					
11/22/2021	vs Oakland	L	61-63	415					
11/23/2021	vs Evansville	W	58-49	337					
11/24/2021	vs Appalachian St.	w	65-63	213					
11/27/2021	at UNC Greensboro	L	51-54	1739					
12/01/2021	Dartmouth	W	83-65	2321					
12/07/2021	at Providence	L	58-68	5087					
12/10/2021	at Brown	W	70-65	1226					
12/22/2021	Colgate	W	78-68	1964					

2021-22 STAT LEADERS: NON-CONFERENCE GAMES

Points

##	Player	G	Pts	Pts/G
35	Davis, Ryan	11	186	16.9
24	Shungu, Ben	12	160	13.3
14	Powell, Isaiah	11	131	11.9
21	Mazzulla, Justin	12	85	7.1
15	Sullivan, Finn	12	81	6.8
4	Gibson, Kam	11	55	5.0
32	Fiorillo, Nick	12	29	2.4
1	Deloney, Aaron	8	27	3.4
55	Duncan, Robin	11	22	2.0
12	Patella, Bailey	11	9	0.8
0	Guillory, Evan	5	7	1.4
34	Lefebvre, Georges	2	2	1.0

Field Goal Percentage

FIE	Field Goal Percentage				
##	Player	FG	Att	Pct	
34	Lefebvre, Georges	1	1	1.000	
35	Davis, Ryan	69	140	.493	
14	Powell, Isaiah	53	110	.482	
24	Shungu, Ben	56	125	.448	
21	Mazzulla, Justin	28	65	.431	
15	Sullivan, Finn	30	71	.423	
55	Duncan, Robin	9	23	.391	
4	Gibson, Kam	20	53	.377	
1	Deloney, Aaron	8	23	.348	
0	Guillory, Evan	2	6	.333	
32	Fiorillo, Nick	11	37	.297	
12	Patella, Bailey	2	12	.167	

3-Point FG Percentage

##	Player	3FG	Att	Pct
1	Deloney, Aaron	4	11	.364
15	Sullivan, Finn	16	46	.348
35	Davis, Ryan	15	44	.341
24	Shungu, Ben	17	53	.321
4	Gibson, Kam	9	30	.300
14	Powell, Isaiah	14	47	.298
21	Mazzulla, Justin	4	22	.182
32	Fiorillo, Nick	4	25	.160
55	Duncan, Robin	1	10	.100

Free Throw Percentage

##	Player	Made	Att	Pct
14	Powell, Isaiah	11	11	1.000
15	Sullivan, Finn	5	5	1.000
21	Mazzulla, Justin	25	30	.833
12	Patella, Bailey	5	6	.833
1	Deloney, Aaron	7	9	.778
24	Shungu, Ben	31	41	.756
32	Fiorillo, Nick	3	4	.750
35	Davis, Ryan	33	47	.702
55	Duncan, Robin	3	5	.600
0	Guillory, Evan	3	6	.500
4	Gibson, Kam	6	14	.429

Rebounds				
##	Player	G	Reb	Reb/G
14	Powell, Isaiah	11	76	6.9
35	Davis, Ryan	11	63	5.7
24	Shungu, Ben	12	55	4.6
21	Mazzulla, Justin	12	40	3.3
55	Duncan, Robin	11	39	3.5

Rebounds Average ## Player Reb Reb/G G 14 Powell, Isaiah 76 11 6.9 35 Davis, Ryan 11 63 5.7 24 Shungu, Ben 55 Duncan, Robin 21 Mazzulla, Justin 12 55 4.6 3.5 3.3 11 39 40 12

Offensive Rebounds

##	Player	G	OKeb	OReb/G
35	Davis, Ryan	11	15	1.4
21	Mazzulla, Justin	12	13	1.1
14	Powell, Isaiah	11	10	0.9
15	Sullivan, Finn	12	9	0.8
24	Shungu, Ben	12	6	0.5
21 14 15	Mazzulla, Justin Powell, Isaiah Sullivan, Finn	11 12	10 9	C

Defensive Rebounds

##	Player	G	DReb	DReb/G
14	Powell, Isaiah	11	66	6.0
24	Shungu, Ben	12	49	4.1
35	Davis, Ryan	11	48	4.4
55	Duncan, Robin	11	34	3.1
21	Mazzulla, Justin	12	27	2.3

Scoring Average

##	Player	G	Pts	Pts/G
35	Davis, Ryan	11	186	16.9
24	Shungu, Ben	12	160	13.3
14	Powell, Isaiah	11	131	11.9
21	Mazzulla, Justin	12	85	7.1
15	Sullivan, Finn	12	81	6.8
4	Gibson, Kam	11	55	5.0
1	Deloney, Aaron	8	27	3.4
32	Fiorillo, Nick	12	29	2.4
55	Duncan, Robin	11	22	2.0
0	Guillory, Evan	5	7	1.4
34	Lefebvre, Georges	2	2	1.0
12	Patella, Bailey	11	9	0.8

Field Goal Attempts

##	Player	G	Att	Att/G
35	Davis, Ryan	11	140	12.7
24	Shungu, Ben	12	125	10.4
14	Powell, Isaiah	11	110	10.0
15	Sullivan, Finn	12	71	5.9
21	Mazzulla, Justin	12	65	5.4

Field Goals Made

##	Player	G	Made	Made/G
35	Davis, Ryan	11	69	6.3
24	Shungu, Ben	12	56	4.7
14	Powell, Isaiah	11	53	4.8
15	Sullivan, Finn	12	30	2.5
21	Mazzulla, Justin	12	28	2.3

3-Point FG Attempts

##	Player	G	Att	Att/G
24	Shungu, Ben	12	53	4.4
14	Powell, Isaiah	11	47	4.3
15	Sullivan, Finn	12	46	3.8
35	Davis, Ryan	11	44	4.0
4	Gibson, Kam	11	30	2.7

3-Point FG Made

##	Player	G	Made	Made/G
24	Shungu, Ben	12	17	1.4
15	Sullivan, Finn	12	16	1.3
35	Davis, Ryan	11	15	1.4
14	Powell, Isaiah	11	14	1.3
4	Gibson, Kam	11	9	0.8

Free Throw Attempts ## Player G Att Att/G 35 Davis, Ryan 11 47 4.3 24 Shungu, Ben 21 Mazzulla, Justin 12 41 3.4 2.5 1.3 12 30 4 Gibson, Kam 14 Powell, Isaiah 11 14 11 1.0 11

Free Throws Made

##	Player	G	Made	Made/G
35	Davis, Ryan	11	33	3.0
24	Shungu, Ben	12	31	2.6
21	Mazzulla, Justin	12	25	2.1
14	Powell, Isaiah	11	11	1.0
1	Deloney, Aaron	8	7	0.9

Assists

##	Player	G	Ast	Ast/G
24	Shungu, Ben	12	32	2.7
21	Mazzulla, Justin	12	24	2.0
14	Powell, Isaiah	11	22	2.0
55	Duncan, Robin	11	22	2.0
15	Sullivan, Finn	12	15	1.3

Steals ## Player Stl Stl/G G 15 Sullivan, Finn 12 12 1.0 Sunivari, Film Shungu, Ben Mazzulla, Justin Powell, Isaiah Davis, Ryan 12 11 0.9 0.9 0.7 12 11 11 8 0.5 11 6

Blocked Shots

##	Player	G	BIK	BIK/G
35	Davis, Ryan	11	13	1.2
14	Powell, Isaiah	11	6	0.5
15	Sullivan, Finn	12	5	0.4
21	Mazzulla, Justin	12	3	0.3
24	Shungu, Ben	12	2	0.2

....

Minutes

##	Player	G	Min	Min/G
24	Shungu, Ben	12	378	31:30
14	Powell, Isaiah	11	361	32:49
35	Davis, Ryan	11	320	29:08
21	Mazzulla, Justin	12	285	23:46
15	Sullivan, Finn	12	266	22:11



2021-22 Vermont Men's Basketball **Combined Team Statistics** Specific games

Page 1/1 as of Mar 12, 2022

Game Records				Score by Periods							
Record	Overall	Home	Away	Neutral	Team	1st	2nd	ОТ	тот		
ALL GAMES	3-0	3-0	0-0	0-0		124	130	0	254		
CONFERENCE	0-0	0-0	0-0	0-0	Vermont			0			
NON-CONFERENCE	3-0	3-0	0-0	0-0	Opponents	74	70	0	144		

					Tota	n l	3-Poir	nt	F-Th	row		Reb	ound	5								
NO.	Player	GP-GS	MIN	AVG	FG-FGA	FG%	3FG-3FGA	3FG%	FT-FTA	FT%	OFF	DEF	тот	AVG	PF	DQ	Α	то	BLK	STL	PTS	AVG
24	SHUNGU, Ben	3-3	89:19	29.8	26-47	.553	5-19	.263	0-3	.000	2	13	15	5.0	4	0	3	3	1	7	57	19.0
35	DAVIS, Ryan	3-3	61:54	20.6	22-32	.688	5-7	.714	3-4	.750	6	9	15	5.0	7	0	2	3	2	0	52	17.3
15	SULLIVAN, Finn	3-3	66:14	22.1	8-19	.421	5-12	.417	3-3	1.000	1	9	10	3.3	5	0	8	3	0	6	24	8.0
1	DELONEY, Aaron	3-0	55:38	18.5	7-15	.467	5-9	.556	2-2	1.000	0	2	2	0.7	4	0	11	1	0	2	21	7.0
32	FIORILLO, Nick	3-0	47:39	15.9	7-14	.500	3-6	.500	4-4	1.000	3	10	13	4.3	4	0	1	2	0	2	21	7.0
21	MAZZULLA, Justin	3-3	82:21	27.4	8-11	.727	0-1	.000	4-5	.800	2	13	15	5.0	9	0	8	2	0	2	20	6.7
4	GIBSON, Kam	3-0	30:37	10.2	6-10	.600	5-8	.625	1-2	.500	1	3	4	1.3	0	0	2	0	1	0	18	6.0
14	POWELL, Isaiah	3-3	74:31	24.8	6-15	.400	1-5	.200	3-5	.600	2	14	16	5.3	2	0	6	2	1	0	16	5.3
55	DUNCAN, Robin	3-0	61:45	20.6	4-8	.500	1-2	.500	1-2	.500	2	7	9	3.0	5	0	13	2	0	2	10	3.3
12	PATELLA, Bailey	3-0	12:18	4.1	4-5	.800	0-1	.000	0-0	.000	0	1	1	0.3	0	0	0	0	0	0	8	2.7
0	GUILLORY, Evan	3-0	08:52	3.0	2-2	1.000	0-0	.000	0-0	.000	0	1	1	0.3	0	0	1	0	0	0	4	1.3
34	LEFEBVRE, Georges	3-0	08:52	3.0	0-0	.000	0-0	.000	3-4	.750	1	2	3	1.0	2	0	0	1	0	0	3	1.0
Теа	m										3	5	8									
Tot	al	3	600		100-178	.562	30-70	.429	24-34	.706	23	89	112	37.3	42	0	55	19	5	21	254	84.7
Op	ponents	3	600		54-148	.365	16-47	.340	20-33	.606	13	61	74	24.7	43	1	20	38	8	8	144	48.0

Team S	statistics
--------	------------

	UVM	OPF
Scoring	254	144
Points per game	84.7	48.0
Scoring margin	+36.7	-
Field goals-att	100-178	54-148
Field goal pct	.562	.365
3 point fg-att	30-70	16-47
3-point FG pct	.429	.340
3-pt FG made per game	10.0	5.3
Free throws-att	24-34	20-33
Free throw pct	.706	.606
F-Throws made per game	8.0	6.7
Rebounds	112	74
Rebounds per game	37.3	24.7
Rebounding margin	+12.7	-
Assists	55	20
Assists per game	18.3	6.7
Turnovers	19	38
Turnovers per game	6.3	12.7
Turnover margin	+6.3	-
Assist/turnover ratio	2.9	0.5
Steals	21	8
Steals per game	7.0	2.7
Blocks	5	8
Blocks per game	1.7	2.7
Winning streak	3	-
Home win streak	3	-
Attendance	7755	0
Home games-Avg/Game	3-2585	0-0
Neutral site-Avg/Game	-	0-0

Team Results	
Date	Opponent
02/06/2022	NUT

Date	Opponent		Score	Att.
03/06/2022	NJIT	W	98-59	2199
03/09/2022	Binghamton	W	74-42	2290
03/12/2022	UMBC	W	82-43	3266



Official Basketball Box Score - Final **UMBC** at Vermont

03/12/22 Roy L. Patrick Gymnasium, Burlington, Vt. 2021-22 Men's Basketball

Game Time: 11:00 AM Game Duration: 1:42 Attendance: 3,266

> 25.0% 33.3% 66.7% 30.0% 16.7% 80% 27.8% 27.8% 72.7%

Officials: Nathan Farrell, Adam Vandenburgh, Vasili Mallios

UMBC - 43

Totals

UMBO	C - 43		Re	cord: 18	-14		_			_		_				_						
				FG	3P	FT	Re	bou	nds	Fo	uls	ТР	40	то	ст	Blo	cks	. /		Shootii	ng By Pe	eriod
NO.	Name		Min	M-A	M-A	M-A	OR	DR	тот	PF	FD	IP	AS	10	51	BS	BA	+/-	1 st	FG%	6-24	25.0
15	Yaw Obeng-Mensah	F	12:23	2-5	0-0	0-0	1	2	3	2	0	4	1	0	1	0	0	-12		3PT%	4-12	33.3
25	Nathan Johnson	F	23:37	0-3	0-1	0-0	0	1	1	2	2	0	1	0	1	0	0	-23		FT%	4-6	66.7
0	Keondre Kennedy	G	32:17	3-8	2-5	0-0	0	8	8	1	0	8	1	4	1	1	0	-28	2 nd	FG%	9-30	30.0
1	L.J. Owens	G	27:22	1-5	0-2	2-4	0	2	2	3	3	4	0	1	1	0	0	-37		3PT%	1-6	16.7
5	Darnell Rogers	G	31:01	4-13	2-7	0-0	0	0	0	0	4	10	0	1	0	0	0	-31		FT%	4-5	80
10	Szymon Wojcik		18:14	2-7	0-1	2-2	2	5	7	1	2	6	0	2	0	1	1	-16	GM	FG%	15-54	27.8
41	Jacob Boonyasith		23:58	0-2	0-0	0-0	1	0	1	0	0	0	1	2	0	0	0	-22		3PT%	5-18	27.8
32	Dimitrije Spasojevic		08:51	0-4	0-0	0-0	1	1	2	0	0	0	1	0	0	0	0	-12		FT%	8-11	72.7
34	Matteo Picarelli		15:29	2-5	1-2	4-5	0	0	0	0	2	9	0	1	0	0	0	-16		Dead	Ball Rebo	ounds:
3	Hakim Byrd		03:24	1-1	0-0	0-0	0	0	0	0	0	2	0	0	0	0	0	1				
24	Brendan Davis		03:24	0-1	0-0	0-0	0	1	1	0	1	0	0	0	0	0	0	1				
Tear	n				•		2	1	3			0		1		•						
Tota	lls			15-54	5-18	8-11	7	21	28	9	14	43	5	12	4	2	1	-39				
				•	•	•							т	ochr	hical	Fou	le…N					

ounds: 3, 0

Technical Fouls::NONE Vermont - 82 Record: 28-5 FG 3P FT Rebounds Fouls Blocks TΡ AS то ST +/-NO. Name OR DR TOT Min M-A M-A PF FD BS ВΑ M-A F 2 0 14 Isaiah Powell 24:51 6 2 0 28 4-6 0-1 0-1 0 6 1 8 1 0 F 2 35 Ryan Davis 21:01 9-13 2-2 0-1 3 2 5 2 20 1 1 0 0 0 34 G 2 15 Finn Sullivan 21:52 5-8 3-5 1-1 0 3 3 1 1 14 1 3 0 0 20 21 Justin Mazzulla G 29:54 3-5 0-1 0-0 1 3 4 3 2 6 3 0 0 0 26 1 24 Ben Shungu G 34:37 1-5 6 19 0 3 38 9-17 0-0 0 6 1 1 1 0 1 32 Nick Fiorillo 14:16 1-4 0-1 0-0 5 6 2 0 2 0 0 0 7 1 1 1 Aaron Deloney 20:34 1-3 1-1 0-0 0 2 2 3 0 3 5 0 0 25 1 1 1 55 Robin Duncan 18:12 2-3 0-0 0-0 0 2 2 1 1 4 3 1 0 0 0 19 4 Kam Gibson 05:19 0-1 0-1 0-0 0 1 1 0 0 0 0 0 0 1 0 1 0 Evan Guillory 03:08 1-1 0-0 0-0 0 0 0 0 0 2 1 0 0 0 0 -1 12 Bailey Patella 03:08 2-2 0-0 0-0 0 0 0 0 0 4 0 0 0 0 0 -1 34 Georges Lefebvre 03:08 0-0 0-0 0-0 0 1 1 0 0 0 0 0 0 0 0 -1 Team 2 1 3 0 0

37-63

7-17 1-3

7 32 39

Shooti	ng By Pe	eriod
1 st FG%	17-33	51.5%
3PT%	2-9	22.2%
FT%	1-3	33.3%
2 nd FG%	20-30	66.7%
3PT%	5-8	62.5%
FT%	0-0	0%
GM FG%	37-63	58.7%
3PT%	7-17	41.2%
FT%	1-3	33.3%

Dead Ball Rebounds: 0, 0

1 Technical Fouls::NONE

2

39

7

8

17

	UMBC	UVM	P		
Biggest lead	3 (1 st 18:56)	42 (2 nd 2:13)			
Best Scoring Run	5(1 st 7:03)	13(2 nd 3:55)	Ρ		
Lead Changes	1				
Times Tied	0				
Time with Lead	00:30	38:26	В		

Points from	UMBC	UVM	Period by Period Scoring									
Turnovers	5	8	ľ		1st	2nd	TOT					
Paint	16	56	Ì				40					
Second Chance	2	6		UMBC	20	23	43					
ast Breaks	0	10	ľ	UVM	07	45	00					
Bench	17	15		UVIM	37	45	82					

9 82

14



Official Basketball Box Score - Final **Binghamton at Vermont**

Game Time: 7:00 PM Game Duration: 1:44 Attendance: 2,290

03/09/22 Roy L. Patrick Gymnasium, Burlington, VT 2021-22 Men's Basketball

Officials: Adam Vandenburgh, Carl Luciano, WIII Flowers

singi	amton - 42		TIC	cord: 12 FG	3P	FT	Bo	hou	nds	Fo	uls					BIA	cks		Shooti	ng By Pe	riod
NO	Name		Min	M-A	M-A	M-A	-		TOT	PF		ΤР	AS	то	ST	BS	BA	+/-	1 st FG%	11-26	42.3%
21	Oghenevole Akuwovo	F		2-3	0-0	0-1	1	3	4	3	1	4	1	3	0	1	0	-7	3PT%	4-7	57.1%
0	John McGriff	G		3-8	1-2	0-0	0	1	4	2	1	4	1	3	0	0	0	-21	FT%	4-7 1-2	57.19
-							-		т Г		1	10	1	3	1	1	4				
3	Jacob Falko	G	32:06	4-10	1-3	4-6	0	5	5	2	1	13	2	1	1	1	1	-20	2 nd FG%	5-18	27.8%
11	Dan Petcash	G	23:54	2-3	0-1	0-0	0	3	3	2	0	4	0	0	0	1	0	-16	3PT%	0-6	0.0%
24	Christian Hinckson	G	28:35	3-9	1-3	0-0	2	2	4	5	2	7	0	2	1	1	1	-17	FT%	5-9	55.6%
23	Tyler Bertram		23:25	1-4	1-2	2-4	0	4	4	3	3	5	1	1	0	0	0	-24	GM FG%	16-44	36.4%
2	Bryce Beamer		12:15	0-3	0-1	0-0	0	1	1	1	0	0	0	0	0	0	0	-19	3PT%	4-13	30.8%
10	George Tinsley		14:49	0-1	0-0	0-0	0	3	3	0	0	0	0	0	0	0	0	-6	FT%	6-11	54.5%
13	Taveion White		08:16	0-0	0-0	0-0	0	0	0	1	0	0	0	0	0	1	0	-6	Dead	Ball Rebo	unds: 1,
1	Hakon Hjalmarsson		02:43	1-2	0-0	0-0	0	0	0	0	0	2	0	0	0	0	0	-6			
4	Kellen Amos		02:43	0-0	0-0	0-0	0	1	1	0	0	0	0	1	0	0	0	-6			
15	Ador Athuai		02:43	0-0	0-0	0-0	0	0	0	0	0	0	0	0	0	0	0	-6			
22	Alex Brodsky		02:10	0-1	0-1	0-0	0	0	0	0	0	0	0	0	0	0	0	-6			
Tear	n						1	2	3			0		2							
Tota	ls			16-44	4-13	6-11	4	25	29	19	14	42	5	13	2	5	2	-32			
	Technical Fouls::NONE																				

Verm	ont - 74	Re	cord: 27	7-5							-							
			FG	3P	FT	Re	bou	Inds	Fo	uls	ΤР	10	то	ет	Blo	cks	+/-	
NO.	Name	Min	M-A	M-A	M-A	OR	DR	тот	PF	FD	16	AS	10	31	BS	ва	+/-	1
14	Isaiah Powell F	27:51	0-4	0-1	3-4	2	5	7	0	2	3	3	0	0	1	2	10	
35	Ryan Davis F	22:12	8-12	2-3	1-1	0	3	3	3	3	19	1	0	0	1	1	9	
15	Finn Sullivan G	22:31	1-5	0-2	0-0	1	3	4	3	1	2	3	1	1	0	2	10	2
21	Justin Mazzulla G	28:45	0-0	0-0	3-4	0	6	6	3	3	3	1	1	2	0	0	24	
24	Ben Shungu G	30:48	10-18	3-9	0-3	0	4	4	1	6	23	1	2	2	0	0	17	
1	Aaron Deloney	17:01	2-6	1-4	2-2	0	0	0	1	1	7	3	0	0	0	0	15	G
55	Robin Duncan	19:54	1-2	1-1	1-2	0	0	0	2	1	4	1	0	1	0	0	25	
32	Nick Fiorillo	16:00	2-4	1-2	2-2	2	2	4	1	2	7	1	0	1	0	0	17	
4	Kam Gibson	09:12	2-2	2-2	0-0	0	1	1	0	0	6	1	0	0	0	0	15	-
12	Bailey Patella	02:10	0-0	0-0	0-0	0	1	1	0	0	0	0	0	0	0	0	6	I
0	Evan Guillory	01:48	0-0	0-0	0-0	0	1	1	0	0	0	0	0	0	0	0	6	I
34	Georges Lefebvre	01:48	0-0	0-0	0-0	0	0	0	0	0	0	0	0	0	0	0	6	I
Tear	n	•				1	2	3			0		0					I
Tota	ls		26-53	10-24	12-18	6	28	34	14	19	74	15	4	7	2	5	32	I
												Ŧ						

Shooting By Period												
1 st FG%	16-30	53.3%										
3PT%	7-14	50.0%										
FT%	0-1	0%										
2 nd FG%	10-23	43.5%										
3PT%	3-10	30.0%										
FT%	12-17	70.6%										
GM FG%	26-53	49.1%										
3PT%	10-24	41.7%										
FT%	12-18	66.7%										
Dead Ball Rebounds: 2, 0												

Technical Fouls::NONE

	Bing	UVM				·			
Biggest lead	0 (1 st 10:00)		Points from	Bing	UVM	Period	by Pe	eriod S	coring
	, ,	32 (2 nd 0:37)	Turnovers	2	17		1st	2nd	TOT
Best Scoring Run	9(2 nd 18:51)	10(1 st 7:52)	Paint	22	28	D .	07		40
Lead Changes		2	Second Chance	2	4	Bing	27	15	42
Times Tied		1	Fast Breaks	0	3	иум	39	35	74
Time with Lead	00:59	37:51	Bench	7	24		39	30	74



Official Basketball Box Score - Final NJIT at Vermont

Game Time: 2:00 PM Game Duration: 1:43 Attendance: 2,199

03/06/22 Roy L. Patrick Gymnasium, Burlington, VT 2021-22 Men's Basketball

Officials: Vasili Mallios, Tommy Deneen, Matt Dorn

NJIT	- 59		Re	cord: 11	-18																	
				FG	3P	FT	Re	bou	nds	Fo	uls	тп	40	то	ст	Blo	cks	. /		Shooti	ng By Pe	eriod
NO.	Name		Min	M-A	M-A	M-A	OR	DR	тот	PF	FD	ТР	AS	10	51	BS	BA	+/-	1 st	FG%	10-25	40.0
5	Miles Coleman	F	36:13	9-17	2-6	2-4	0	2	2	3	4	22	1	2	1	0	0	-36		3PT%	4-7	57.1
15	Matt Faw	F	31:30	3-10	3-6	2-2	0	3	3	4	3	11	0	2	0	0	1	-29		FT%	3-4	75
21	Souleymane Diakite	F	12:43	1-4	0-0	0-0	0	2	2	2	0	2	0	0	0	0	0	-22	2 ⁿ	d FG%	13-25	52.0
35	Da'mir Faison	F	40:00	3-6	0-0	0-0	0	1	1	2	0	6	3	0	0	1	1	-39		3PT%	3-9	33.3
24	Mekhi Gray	G	38:41	2-7	1-3	2-4	1	2	3	1	5	7	1	5	0	0	0	-44		FT%	3-7	42.9
25	Keeshawn Mason		20:02	4-5	0-0	0-1	0	2	2	3	1	8	0	4	1	0	0	-15	GI	/I FG%	23-50	46.0
10	Eyal Nankin		09:44	0-0	0-0	0-0	0	1	1	0	1	0	2	0	0	0	0	-8		3PT%	7-16	43.8
33	Kjell de Graaf		11:07	1-1	1-1	0-0	0	2	2	0	0	3	3	0	0	0	0	-2		FT%	6-11	54.5
Tear	n						1	0	1			0		0						Dead	Ball Rebo	ounds: 1
Tota	ls			23-50	7-16	6-11	2	15	17	15	14	59	10	13	2	1	2	-39				
Technical Fouls::NONE																						

40.0% 5 57.1% 75% 5 52.0% 33.3% 42.9% 46.0% 43.8% 54.5%

ebounds: 1, 0

				FG	3P	FT	Re	bou	nds	Fo	uls	1			~ -	Blo	cks	,	
NO.	Name		Min	M-A	M-A	M-A	OR	DR	тот	PF	FD	ТР	AS	то	ST	BS	ва	+/-	1 st
14	Isaiah Powell	F	21:49	2-5	1-3	0-0	0	3	3	1	0	5	2	0	0	0	0	33	
35	Ryan Davis	F	18:41	5-7	1-2	2-2	3	4	7	2	1	13	0	2	0	1	1	29	
15	Finn Sullivan	G	21:51	2-6	2-5	2-2	0	3	3	1	1	8	3	1	2	0	0	20	2 nd
21	Justin Mazzulla	G	23:42	5-6	0-0	1-1	1	4	5	3	2	11	4	1	0	0	0	27	
24	Ben Shungu	G	23:54	7-12	1-5	0-0	2	3	5	2	2	15	1	1	2	1	0	33	
1	Aaron Deloney		18:03	4-6	3-4	0-0	0	0	0	0	1	11	3	0	1	0	0	17	GM
55	Robin Duncan		23:39	1-3	0-1	0-0	2	5	7	2	1	2	9	1	1	0	0	20	
32	Nick Fiorillo		17:23	4-6	2-3	2-2	0	3	3	1	2	12	0	1	0	0	0	11	
4	Kam Gibson		16:06	4-7	3-5	1-2	1	1	2	0	3	12	1	0	0	0	0	6	
12	Bailey Patella		07:00	2-3	0-1	0-0	0	0	0	0	0	4	0	0	0	0	0	-1	
0	Evan Guillory		03:56	1-1	0-0	0-0	0	0	0	0	0	2	0	0	0	0	0	1	
34	Georges Lefebvre		03:56	0-0	0-0	3-4	1	1	2	2	2	3	0	1	0	0	0	-1	
Tean	n						0	2	2			0		0					
Totals 37-62 13-29 11-13 10 29 39 14 15 98 23 8 6 2 1 39																			

+/-		Shooti	ng By Pe	eriod
+/-	1	st FG%	19-35	54.3%
33		3PT%	7-16	43.8%
29		FT%	3-3	100%
20	2	nd FG%	18-27	66.7%
27		3PT%	6-13	46.2%
33		FT%	8-10	80%
17	Ģ	M FG%	37-62	59.7%
20		3PT%	13-29	44.8%
11		FT%	11-13	84.6%
6		Dead	Ball Rebo	ounds: 2, 0

	NJIT	UVM	P
Biggest lead	0 (1 st 20:00)	43 (2 nd 5:15)	Т
Best Scoring Run	6(1 st 0:48)	14(2 nd 13:30)	Ρ
Lead Changes		0	S
Times Tied		1	F
Time with Lead	00:00	38:59	B

oints from	NJIT	UVM	Period by Period Scoring								
urnovers	11	25			1st	2nd	TOT				
Paint	30	46			07		50				
Second Chance	0	13		NJIT	27	32	59				
ast Breaks	2	14		υνм	48	50	98				
Bench	11	46		0.01	48	50	98				