DUKE BASKETBALL | GAME NOTES

GoDuke.com | @DukeMBB | #HereComesDuke

» 2021-22 SCHEDULE | H: 15-3; A: 9-2; N: 7-1

<i>"</i> L			1011LD0DL 11. 13-3, A	. о-с, и.	/	
Date OCTO	AP R Duke		Opponent	TV	Tim	e/Result
0 30	9 9	_	WINSTON-SALEM STATE EXHIB	ACCNX	\M+68	106-38
	EMBER	77-1		ACCIVA	VV	100 30
N 9	9	10	vs. Kentucky - 1	ESPN	W+8	79-71
N 12	9	-	ARMY WEST POINT - 2	ACCN	W+26	82-56
N 13	9	-	CAMPBELL - 2	ACCNX	W+11	67-56
N 16	7	_	GARDNER-WEBB	RSN	W+40	92-52
N 19	7	-	LAFAYETTE	ACCN	W+33	88-55
N 22	5	-	THE CITADEL	ACCN	W+26	107-81
N 26	5	1	vs. Gonzaga - 3	ESPN	W+3	84-81
N 30	1	-	at Ohio State - 4	ESPN	1.5	66-71
	MBER			LUIT		- 00 11
D 14	2	-	SOUTH CAROLINA STATE	ACCN	W+41	103-62
D 16	2	_	APPALACHIAN STATE	ESPN2	W+25	92-67
D 18	2	-	ELON	ACCN	W+31	87-56
D 22	2	۲۷	VIRGINIA TECH *	ESPN2	W+11	76-65
	JARY			LUITAL		10 03
J 4	2	-	GEORGIA TECH *	ACCN	W+12	69-57
J 8	2	-	MIAMI *	ACCN	L-2	74-76
J 12	- 8	-	at Wake Forest *	ACCN	W+12	76-64
J 15	8	-	NC STATE *	ABC	W+15	88-73
J 18	6	-	at Florida State *	ESPN OT	L ¹	78-79
J 22	6	-	SYRACUSE *	ESPN	W+20	79-59
J 25	9	-	CLEMSON *	ESPN2	W+2	71-69
J 29	9	-	at Louisville *	ESPN	W+9	74-65
J 31	9	-	at Notre Dame * RESCHEDULE FROM 1/1		W+14	57-43
	RUARY	(7-1		20111	<u></u>	01 10
F 5	9	-	at North Carolina *	ESPN	W+20	87-67
F 7	7	-	VIRGINIA *	ESPN	L1	68-69
F 10	7	-	at Clemson * RESCHEDULE FROM 12/29		W+18	82-64
F 12	7	-	at Boston College *	ACCN	W+11	72-61
F 15	9	-	WAKE FOREST *	ESPN	W+2	76-74
F 19	9	-	FLORIDA STATE *	ESPN	W+18	88-70
F 23	7	-	at Virginia *	ESPN	W+4	65-61
F 26	7	-	at Syracuse *	ESPN	W+25	97-72
_	CH (6-	-2)				
M 1	4		at Pittsburgh *	ACCN	W+30	86-56
M 5	4	-	NORTH CAROLINA *	ESPN	L-13	81-94
M 10	7	-	vs. Syracuse - 5	ESPN	W+9	88-79
M 11	7	-	vs. Miami - 5	ESPN	W+4	80-76
M 12	7	-	vs. Virginia Tech - 5	ESPN	L-15	67-82
M 18	9	-	vs. Cal State Fullerton - 6	CBS	W+17	78-61
M 20	9	-	vs. Michigan State - 6	CBS	W+9	85-76
M 24	9	12	vs. Texas Tech - 7	CBS	W+5	78-73

1 - State Farm Champions Classic (Madison Square Garden; New York) 2 - Duke Veterans Day Weekend Showcase Presented by Ameritas

TRS

8:49 p.m.

- 3 Continental Tire Challenge (T-Mobile Arena; Las Vegas) 4 - Big Ten/ACC Challenge
- 5 ACC Tournament (Barclays Center; Brooklyn, N.Y.) 6 - NCAA Tournament (Bon Secours Wellness Arena; Greenville, S.C.) 7 - NCAA Tournament (Chase Center; San Francisco, Calif.)

Duke/opponent AP ranking at time of game

» BASKETBALL COMMUNICATIONS

M 26 9 17 vs. Arkansas - 7

Executive Director of Communications: Mike DeGeorge » mvd8@duke.edu // C: 919-384-6601 // 0: 919-668-1712 Assistant Director of Communications: Kyle Williams

» kyle.williams@duke.edu // C: 203-858-8650 // O: 919-668-4393

» SAT., MARCH 26, 2022 | CHASE CENTER [17,514] | SAN FRANCISCO, CALIF. | 8:49 P.M. ET







ARKANSAS RAZORBACKS

28-8 1 OVERALL S

183-61 .750

CAREER (7th YEAR)

13-5 SEC (4th)

Eric Musselman SAN DIEGO '87

HEAD COACH

#17/#18 AP/COACHES RANK

73-27 .730

AT ARKANSAS (3rd YEAR)

31-6 OVERALL

16-4 #9/#10 ACC (1st) AP / COACHES RANK

Mike Krzyzewski ARMY '69

HEAD COACH

DUKE BLUE DEVILS

1,201-367 .766 CAREER (47th YEAR)

1,128-308 .786 AT DUKE (42nd YEAR)

NETWORK TBS
Play-by-Play Jim Nantz
Analyst Bill Raftery
Analyst Grant Hill
Reporter Tracy Wolfson
Producer Mark Wolff

» RADI	■ ∠ LEARFIELD
NETWORK	BLUE DEVIL SPORTS
PxP/Analyst	David Shumate/John Roth
NETWORK	WESTWOOD ONE
PxP/Analyst	Ryan Radtke/Steve Lavin
Producer	Mike Eaby
Cirius/YM	84/84

» DUKE IN THE NCAA TOURNAMENT

OVERALL RECORD	117-38; 44th appearance
Under Mike Krzyzewski	100-30; 36th appearance
In Regional Final	16-6
Vs. Arkansas	1-1
As No. 2-seed	33-1
Vs. No. 4-seed	7-1



» Sophomore **Jeremy Roach** has scored 24 of his 30 points over the last two games in the second half -- including 5-of-5 from the field for 11 points in the final five minutes of each.

» THE OPENING TIP

- » A win away from the Final Four, No. 2 Duke battles No. 4 Arkansas Saturday night in San Francisco in the championship game of the NCAA Tournament West Regional at Chase Center.
- » Duke's 23 Elite Eight appearances are third most in NCAA history, while the 17 trips to the Elite Eight by head coach Mike Krzyzewski extend his NCAA record. Duke is 16-6 in the regional final round.
- » The Blue Devils and Razorbacks have met three times previously, including twice in the Final Four. In 1990, Duke won, 97-83, to reach the championship game, while Arkansas won the title in 1994, 76-72.
- » The Blue Devils own the best winning percentage in NCAA Tournament history at .755 (117-38), while the program's 117 wins rank third and five championships are fourth most.
- » Only five programs have more tournament wins than Coach K's 100 - Kentucky (129),UNC (128), Duke (117), Kansas (111) and UCLA (108).
- » Sophomore Jeremy Roach has scored 15 points in each of Duke's last two wins over Michigan State and Texas Tech -- of his 30 points, 24 have come in the second half.
- » A second-team consensus All-American and the ACC Freshman of the Year, Paolo Banchero is the program's 75th All-American (52nd under Coach K). He is the 31st consensus pick under Coach K.
- » In the postseason, Banchero is averaging team highs in points (17.7), rebounds (7.8), assists (4.0) and steals (1.7), while shooting .586 from the field with two 20-point games and three double-doubles.
- » Sophomore Mark Williams'. 713 field goal percentage is second on Duke's single-season list. He would lead the nation, but falls just short of the minimum five field goals per game to qualify (4.9).
- » Williams is the nation's only player shooting .700+ from the field and .700+ free throws (min. 150 FG). Since at least 1992-93, only one other player in college basketball has posted a similar statline.
- » Duke has trailed or been tied in the final five minutes of four postseason wins this season -- Syracuse, Miami, Michigan State, Texas Tech -- and closed those games on combined runs of 57-22.

» STATS COMPARISON | 2021-22 SEASON STATS

80.2	.492	.370	.738	67.4	.417	.319	+4.2	16.8	1.6	5.7	6.4	13.5
POINTS	FG%	3FG%	FT%	SCORING DEFENSE	FG% DEFENSE	3FG% DEFENSE	REBOUND MARGIN	ASSISTS	AST-TURN RATIO	BLOCKS	STEALS	FOULS
76.1	.434	.304	.757	68.0	.409	.324	+3.3	13.9	1.1	4.1	7.6	16.9

» RADIO / TV ROSTER



O • WENDELL MOORE JR. F | 6-5 | 213 | Jr. | Captain Charlotte, N.C.



1 • TREVOR KEELS G | 6-5 | 221 | Fr. Clinton, Md.



2 • JAYLEN BLAKES G | 6-2 | 208 | Fr. Somerset, N.J.



3 • JEREMY ROACH G | 6-2 | 172 | So. Leesburg, Va.



5 • PAOLO BANCHERO F | 6-10 | 250 | Fr. Seattle, Wash.



12 • THEO JOHN F | 6-9 | 242 | Gr. Minneapolis, Minn.



13 • JOEY BAKER F | 6-6 | 206 | Sr. | Captain Fayetteville, N.C.



15 • MARK WILLIAMS C | 7-1 | 242 | So. Virginia Beach, Va.



21 • AJ GRIFFIN F | 6-6 | 222 | Fr. Ossining, N.Y.



30 • MICHAEL SAVARINO G | 6-0 | 182 | Jr. Durham, N.C.



34 • BATES JONES F | 6-8 | 222 | Gr. Charlotte, N.C.



45 • KEENAN WORTHINGTON F | 6-8 | 224 | Jr. Chapel Hill, N.C.



52 • STANLEY BORDEN C | 7-0 | 240 | Fr. Istanbul, Turkey



55 • SPENCER HUBBARD G | 5-8 | 160 | So. Los Angeles, Calif.

Seasons of Men's Basketball	117th in 2021-22
Total Games	3,155
Duke all-time record	2,245-910 (.711)
Duke all-time ACC record (regular season only)	690-340 (.670)
Duke under Coach K	1,128-308 (.785)
Duke record in Cameron Indoor Stadium	930-171 (.845)
ACC Championships	21 (last in 2018-19)
NCAA Tournament Appearances	44 (last in 2021-22)
NIT Postseason Appearances	5 (last in 1980-81)
20+ Win Seasons	56 (last in 2021-22)
30+ Win Seasons	16 (last in 2021-22)
AP Top 10 Finishes	38 (last in 2021-22)
AP No. 1 Finishes	8 (last in 2018-19)
Years Ranked No. 1 in the country (AP only)	24 (last in 2021-22)
Overtime Games	134 (70-64)
Duke 100-Point Games	195 (189-6)
National Players of the Year	13 honors / 11 players (last in 2018-19)
National Defensive Players of the Year	9 honors / 6 players (last in 2005-06)
National Freshman of the Year	6 (last in 2019-20)
All-American Honors	75 (last in 2021-22)
Academic All-American Honors	20 (last in 2015-16)
ACC Players of the Year	18 (last in 2019-20)
ACC Freshmen of the Year	13 (last in 2021-22)
ACC Defensive Player of the Year	5 (last in 2021-22)

#	Name	Pos	Ht	Wt	Yr	Hometown	High School / Previous
0	Wendell Moore Jr.*	F	6-5	213	Jr.	Charlotte, N.C.	Cox Mill
1	Trevor Keels	G	6-5	221	Fr.	Clinton, Md.	St. Paul VI (Va.)
2	Jaylen Blakes	G	6-2	208	Fr.	Somerset, N.J.	Blair Academy
3	Jeremy Roach	G	6-2	172	So.	Leesburg, Va.	St. Paul VI
5	Paolo Banchero	F	6-10	250	Fr.	Seattle, Wash.	O'Dea
12	Theo John	F	6-9	242	Gr.	Minneapolis, Minn.	Champlin Park / Marquette
13	Joey Baker*	F	6-6	206	Sr.	Fayetteville, N.C.	Trinity Christian School
15	Mark Williams	С	7-1	242	So.	Virginia Beach, Va.	IMG Academy (Fla.)
21	AJ Griffin	F	6-6	222	Fr.	Ossining, N.Y.	Archbishop Stepinac
30	Michael Savarino	G	6-0	182	Jr.	Durham, N.C.	Durham Academy
34	Bates Jones	F	6-8	222	Gr.	Charlotte, N.C.	Charlotte Latin / Davidson
15	Keenan Worthington	F	6-9	224	Jr.	Chapel Hill, N.C.	Blair Academy (N.J.)
52	Stanley Borden	С	7-0	240	Fr.	Istanbul, Turkey	Istanbul Int'l Comm. School
55	Spencer Hubbard	G	5-8	160	So.	Los Angeles, Calif.	Harvard Westlake

Head Coach: Mike Krzyzewski (Army '69); 42nd season at Duke

Associate Head Coaches: Jon Scheyer (Duke '10); Chris Carrawell (Duke '00)

Assistant Coach: Nolan Smith (Duke '11)

Director of Player Development: **Amile Jefferson** (Duke '16)

* captain

» PI	RONUNCIATIONS	
1	Trevor Keels	like deals
2	Jaylen Blakes	"JAY-lynn"
5	Paolo Banchero	"PAUL-oh "ban-CARE-oh"
	Mike Krzyzewski	"sha-SHEF-ski"

» RECORD BY STARTING LINEUP	
Roach, Keels, Banchero, Moore, Williams	12-2
Griffin, Keels, Banchero, Moore, Williams	9-3
Roach, Griffin, Banchero, Moore, Williams	10-1<
> Last game starting 5	

» ACC WEEKLY HONO	RS	
2021-22 SEASON		
Paolo Banchero	Freshman of the Week (11/15, 11/	29, 12/27, 1/17, 1/24, 1/31)
AJ Griffin	Freshman	of the Week (11/22, 2/7)
Wendell Moore Jr.	Pla	yer of the Week (11/29)
Trevor Keels	Freshman o	f the Week (12/20, 2/14)
CAREER HONORS		
Paolo Banchero	Freshman of the Week	6
A I Griffin	Freshman of the Week	2

Trevor Keels Freshman of the Week Wendell Moore Jr. Player of the Week NOTABLE

Over the last nine-plus seasons (since the start of 2013-14), Duke has had an ACC Rookie of the Week in 74 of a possible 153 weeks. Twenty-one different Blue Devils have won the award at least once in that time. as of March 7, 2022

» GAME NOTES

117TH SEASON OF DUKE BASKETBALL

- » The 2021-22 campaign marks the 117th season of Duke Basketball.
- » The Blue Devils have compiled a 2,245-908 all-time record to rank fourth all-time in victories.
- » Only Kentucky (2,355), Kansas (2,353) and North Carolina (2,319) have more all-time wins than Duke.
- » Duke's all-time .711 winning percentage is also the fourth-best in NCAA history, behind only Kentucky (.762), North Carolina (.735) and Kansas (.728).

NCAA | ALL-TIME WINS

Rk	Team	Win-Loss (Pct.)	First Season
1.	Kentucky	2,355-737 (.762)	1903
2.	Kansas	2,353-877 (.728)	1899
3.	North Carolina	2,319-838 (.735)	1911
4.	Duke	2,245-910 (.711)	1906
5.	Temple	1,962-1,119 (.637)	1895

through games on March 24, 2022

NCAA TOURNEY SUPREMACY

- » With five national titles and 116 tournament wins, Duke is among the most successful programs in NCAA Tournament history.
- » Since winning the program's first title in 1991, Duke's five titles are the most in the NCAA in this span.
- » Duke's 24 consecutive appearances between 1996 and 2019 rank tied for the third longest streak in NCAA history.
- » The Blue Devils have played in 36 of the past 38 NCAA Tournaments that have been confested.
- » Duke is 117-38 (.755) all-time in the NCAA Tournament, which is No. 1 in winning percentage and third in wins.
- » The coach with the most wins in NCAA Tournament history (100-30), Mike Krzyzewski is in his NCAA-record 36th tournament. Coach K's .769 tourney win percentage is second to only John Wooden (.825).
- » Duke is in the Elite Eight for the 23rd time in program history and the 17th time under Coach K to extend his NCAA record.
- » Duke has been to the Elite Eight in each of its last three NCAA Tournament appearances (2018, 2019, 2022).
- » Duke's complete NCAA Tournament Record Book can be found on pages 11-20.

DUKE IN NCAA TOURNAMENT | ALL-TIME

	No.	Rank	Leader
Appearances	44th	5th	Kentucky, 59th
Games	155	4th	Kentucky, 182
Wins	117	3rd	Kentucky, 129
Winning Pct.	.755	1st	Duke, .755
Elite Eight Appearances	23	3rd	Kentucky, 34
National Titles	5	t-4th	UCLA, 11

COACH K IN NCAA TOURNAMENT | ALL-TIME BY COACH

	No.	Rank	Leader
Appearances	36th	1st	Coach K, 36th
Games	130	1st	Coach K, 130
Wins	100	1st	Coach K, 100
Winning Pct.	.769	2nd	John Wooden, .825
Elite Eight App.	17th	1st	Coach K, 17
National Titles	5	2nd	John Wooden, 10

DUKE VS. ARKANSAS

- » Duke and Arkansas have met just three previous times, but not since the Razorbacks clipped the Blue Devils to win the 1994 National Championship, 76-72, in Charlotte, N.C.
- Duke beat Arkansas, 97-83, in the 1990 Final Four in Denver to advance to the Championship Game.
- » The only non-Final Four meeting was a 98-88 UA victory in the NIT Season Tipoff, Nov. 21, 1990 at Madison Square Garden.

ON THIS DATE

- » Duke is 6-1 when playing on March 26, last playing on this date in 2010 — a 70-57 win over Purdue in the South Regional Semifinal in Houston behind 24 points from Kyle Singler.
- » In 1988, Duke defeated top-seeded Temple, 63-53, to win the East Regional in East Rutherford, N.J. and advance to the Final Four.
- » The next season, it was a win over top-seeded Georgetown in East Rutherford on this date to reach the Final Four.
- » Wins over Purdue (in 1994) and Illinois (2004) also lifted Duke to the Final Four in those seasons.

THE SHOT: 30-YEAR ANNIVERSARY

- » March 28 marks the 30-year anniversary of one of the greatest shots in sports history — Christian Laettner's buzzer beater to stun Kentucky, 104-103, in the East Regional final in Philadelphia.
- The shot propelled Duke into the 1992 Final Four, where the Blue Devils went on to become the first team in nearly two decades to win back-to-back National Championships.

TOURNAMENT SUCCESS UNDER K

- » Duke has a high level of success in tournaments under Coach K, winning 20 in-season, 15 ACC and five NCAA Tournaments for a total of 40 championships in his tenure.
- » The Blue Devils claimed the 2K Empire Classic in 2018-19 -- the program's 20th in-season crown, and won the ACC Tournament for the 15th time in 2019.

DUKE TOURNAMENT RECORDS | UNDER COACH K

VV	L	PCL.	iities
69	24	.742	15
100	30	.769	5
100	18	.847	20
269	72	.789	40
	69 100 100	69 24 100 30 100 18	69 24 .742 100 30 .769 100 18 .847

NCAA SWEET 16 NOTABLES

- » Texas Tech became the 82nd different program that Coach K has defeated in the NCAA Tournament.
- » Duke trailed 33-29 at halftime -- now 3-2 when trailing at the half.
 » Trailing 56-55 with 8:19 remaining, Duke finished the game 8-of-8 from the field and 6-of-9 at the free throw line.
- » Duke shot 17-of-24 from the field in the second half the .708 shooting percentage was its single-half high this season.
- » The 78 points allowed by Texas Tech were its most yielded in regulation this season.
- Duke is 16-3 overall this season in road and neutral site games.
 Duke had five players in double figures in points for the game.
- » Duke surpassed the 10,000-point mark by a Coach K teams in the NCAA Tournament -- only five programs have scored at least 10,000 points in the tournament (Kentucky, UNC, UCLA, Duke, Kansas).

LATE POSTSEASON HEROICS LIFT BLUE DEVILS

- » Duke has trailed or been tied in the final five minutes of four postseason wins this season trailed Syracuse, 79-78, with 3:32 remaining in the ACC quarterfinals, was tied with Miami, 65-65, with five minutes left in the ACC semifinals, trailed Michigan State, 70-65, with five minutes remaining in the NCAA second round and trailed Texas Tech, 68-66, with 3:16 left.
- » Duke closed those games on combined runs of 57-22, including scoring the final 10 points of the Syracuse game, out-scoring Michigan State, 20-6, and finishing the Texas Tech game on a 12-5 run.
- » The combination of sophomore Jeremy Roach (15 points), junior Wendell Moore Jr. (12), freshman Paolo Banchero (11) and freshman Trevor Keels (10) and accounted for nearly 85 percent of Duke's points in those runs.
- » Syracuse was a sizzling 47 percent from the field and 50 percent from three-point (13-of-26) range before missing its final nine shots, including five from behind the arc.
- » Duke made clutch free throws and forced Miami's experienced backcourt into multiple turnovers to pull away.
- backcourt into multiple turnovers to pull away.
 Against Sparty, Duke hit its final five shots from the field, made 8-of-10 free throws, while blocking two MSU shots and getting a timely steal as the 20-6 game-ending run produced an 85-76 win.
- » Freshman Trevor Keels hit a clutch three to tie the MSU game at 72-72, while Roach's triple from the left wing put Duke up four 78-74 with 1:15 to play.
- » In the Texas Tech comeback, Duke trailed by as many as four (56-52) with 9:24 left before Banchero triggered a game-ending 26-17 run with a three-pointer with 8:19 remaining. Duke was 8-of-8 from the field over the final 8:19 in that game.

DUKE'S GAME-ENDING RUNS IN THE POSTSEASON

vs. Syracuse	Time remaining: 3:32
Score	Duke trailed, 79-78
Duke stats	3/3 FG, 1/1 3FG, 3/4 FT, 5 rebs, 1 block, 1 stl
Cuse stats	0/9 FG, 0/5 3FG, 1 turn
Run	Duke 10-0
Final score	Duke, 88-79
vs. Miami	Time remaining: 5:00
Score	Tied, 65-65
Duke stats	1/2 FG, 13/17 FT, 4 rebs, 1 stl
Miami stats	3/7 FG, 1/3 3FG, 4 rebs, 2 turns
Run	Duke, 15-11
Final score	Duke, 80-76
vs. Michigan State	Time remaining: 5:00
Score	Duke trailed, 70-65
Duke stats	5/5 FG, 2/2 3FG, 8/10 FT, 5 rebs, 2 blks, 1 stl
MSU stats	2/9 FG, 0/3 3FG, 3 rebs, 1 turn
Run	Duke, 20-6
Final score	Duke, 85-76
vs. Texas Tech	Time remaining: 3:15
Score	Duke trailed, 68-66
Duke stats	3/3 FG, 1/1 3FG, 5/7 FT, 4 rebs, 1 blk, 1 stl
TTU stats	2/6 FG, 1/3 3FG, 1 reb, 1 turn
Run	Duke, 12-5
Final score	Duke, 78-73

» DUKE VS. ARKANSAS | ALL-TIME SERIES | ARKANSAS LEADS, 2-1

Date	Location	Result	Leading Duke Scorer
3/31/1990	Denver, Colorado	W, 97-83	Phil Henderson, 28
11/21/1990	New York, N.Y.	L, 88-98	Christian Laettner, 28
4/4/1994	Charlotte, N.C.	L, 72-76	Antonio Lang, 15

	2021-22	Caree
DOUBLE-FIGURE SCORING GAMES	2E (20 E)	25 (20 5
Paolo Banchero Nendell Moore Jr.	35 (30-5) 29 (25-4)	35 (30-5
Mark Williams	23 (19-4)	49 (38-11 30 (24-6
AJ Griffin	22 (20-2)	22 (20-2
Trevor Keels	22 (20-2)	22 (20-2
Jeremy Roach	14 (13-1)	26 (19-7
Joey Baker	6 (6-0)	12 (11-1
Theo John^	1 (1-0)	23 (15-8)
Bates Jones		3 (3-0)
20+ POINT GAMES	44.40.0	44.40
Paolo Banchero	14 (10-4)	14 (10-4
Vendell Moore Jr. NJ Griffin	5 (5-0)	9 (7-2
revor Keels	5 (5-0) 3 (3-0)	5 (5-0 3 (3-0
Mark Williams	1 (1-0)	3 (2-
leremy Roach		1 (0-
loey Baker		1 (1-0
80+ POINT GAMES		
O+ REBOUND GAMES		
Mark Williams	11 (10-1)	13 (12-
Paolo Banchero	11 (10-1)	11 (10-
Vendell Moore Jr. Trevor Keels	2 (1-1)	4 (2-2
revor keeis Theo John	1 (1-0)	1 (1-0 9 (7-2)
Bates Jones		1 (1-0)
OOUBLE-DOUBLES		
aolo Banchero	11 (10-1)	11 (10-
Mark Williams	9 (8-1)	11 (8-
Vendell Moore Jr.	2 (1-1)	4 (2-2
revor Keels	1 (1-0)	1 (1-0
heo John		6 (5-1)
O-10 GAMES		
Mark Williams	1 (1-0)	2 (2-0
Paolo Banchero	1 (0-1)	1 (0-
revor Keels Vendell Moore Jr.	1 (1-0)	1 (1-0 1 (0-
venden moore st.		1 (0
3+ STEAL GAMES		
revor Keels Vendell Moore Jr.	6 (6-0) 5 (5-0)	6 (6-0
aolo Banchero	3 (3-0)	3 (3-0
Jeremy Roach	2 (2-0)	3 (2-
loey Baker	1 (1-0)	2 (1-
J Griffin	1 (0-1)	1 (0-
Mark Williams		1 (0-
3+ THREE-POINT FG GAMES		
AJ Griffin	12 (12-0)	12 (12-0
Vendell Moore Jr.	7 (6-1)	9 (7-2
loey Baker	5 (5-0)	11 (10-
revor Keels	5 (5-0)	5 (5-0
Jeremy Roach	4 (4-0)	5 (5-0
Paolo Banchero Bates Jones	3 (3-0)	3 (3-0 2 (2-0)
		L (L 0)
SCORING LEADERS Paolo Banchero	19 (15-4)	19 (15-4
Vendell Moore Jr.	7 (6-1)	11 (7-4
AJ Griffin	5 (5-0)	5 (5-0
revor Keels	5 (5-0)	5 (5-0
Mark Williams	4 (3-1)	7 (4-3
leremy Roach	1 (1-0)	3 (1-2
loey Baker		1 (1-0
REBOUNDING LEADERS		
Paolo Banchero	19 (17-2)	19 (17-2
Mark Williams	13 (12-1)	18 (16-2
Vendell Moore Jr.	4 (1-3)	11 (5-6
AJ Griffin Trevor Keels	2 (2-0) 1 (1-0)	2 (2-0 1 (1-0
Theo John	1 (1-0)	1 (1-(
Jeremy Roach	1 (1-0)	1 (1-0
ASSISTS LEADERS		
Vendell Moore Jr.	17 (14-3)	22 (16-6
	9 (8-1)	9 (8-
	8 (7-1)	14 (10-4
Paolo Banchero	0 (1 1)	
Paolo Banchero Jeremy Roach Frevor Keels	6 (5-1)	6 (5-
Paolo Banchero Jeremy Roach		6 (5- 1 (0-

» CURRENT STREAKS

Overall	Won 3
Unranked teams anywhere	Won 2
Ranked teams anywhere	Won 4
Home	Loss 1
Home ACC	Loss 1
Home non-conference	Won 8
Home unranked non-conference	Won 13
Home ranked teams	Won 1
Home unranked teams	Loss 1
Road	Won 8
Road ACC	Won 8
Road ranked teams	Loss 1
Road unranked teams	Won 8
Neutral	Won 3
Neutral ranked teams	Won 4
Neutral unranked teams	Won 2

CONSECUTIVE MADE FREE THROWS	Season Long	Active
Wendell Moore Jr.	19	7
Mark Williams	6	5
Bates Jones	4	4
AJ Griffin	8	3
Theo John	4	2
Trevor Keels	7	2
Paolo Banchero	10	1
Joey Baker	16	-
Jeremy Roach	8	-
Spencer Hubbard	1	-
Keenan Worthington	1	-

CONSECUTIVE GAMES PLAYED WITH 3-POINT FIELD GOAL

AJ Griffin	5
Jeremy Roach	3
Paolo Banchero	3
Michael Savarino	1

GAMES PLAYED	2021-22	Duke Career
Joey Baker	34 (29-5)	88 (65-23)
Wendell Moore Jr.	37 (31-6)	86 (65-21)
Jeremy Roach	37 (31-6)	60 (43-17)
Mark Williams	37 (31-6)	60 (43-17)
Paolo Banchero	37 (31-6)	37 (31-6)
AJ Griffin	37 (31-6)	37 (31-6)
Theo John	36 (30-6)	36 (30-6)
Trevor Keels	34 (28-6)	34 (28-6)
Bates Jones	27 (23-4)	27 (23-4)
Jaylen Blakes	21 (20-1)	21 (20-1)
Michael Savarino	11 (10-1)	13 (11-2)
Keenan Worthington	9 (8-1)	11 (9-2)
Spencer Hubbard	3 (3-0)	3 (3-0)
Stanley Borden	1 (1-0)	1 (1-0)

STARTS	Consecutive	Career
Wendell Moore Jr.	52	66 (49-17)
Mark Williams	48	52 (40-12)
Paolo Banchero	37	37 (31-6)
AJ Griffin	23	23 (19-4)
Jeremy Roach	3	43 (32-11)
Trevor Keels		26 (21-5)
Joey Baker		4 (4-0)

Record in such games in ()

» WIN-LOSS STATS

Wins	,
11113	Losses
81.7	72.3
65.2	78.5
.499	.456
.409	.457
.377	.325
.316	.339
.734	.760
38.3	36.0
+5.1	-0.3
17.2	14.7
9.9	12.2
+1.6	-5.3
6.9	3.5
5.6	5.8
	65.2 .499 .409 .377 .316 .734 .38.3 +5.1 .17.2 9.9 +1.6 6.9

DUKE IN NBA ARENAS

- For a college team that has produced 21 current NBA players, Duke has been tough to beat when playing in NBA venues.
- Duke is a combined 91-31 (.746) in 12 current NBA venues.
- The Blue Devils have won 20 of their last 24 at NBA venues, including a 118-84 win over Kentucky at Bankers Life Fieldhouse in the 2018 Champions Classic, going 3-0 in the 2019 ACC Tournament at the Spectrum Center in Charlotte, a win over Virginia Tech in the 2019 Sweet 16 at Capital One Arena in Washington, D.C., beating Kentucky in the Champions Classic this season at MSG, and going 2-1 at the ACC Tournament at Barclays Center in Brooklyn.
- Duke is 1-0 in Chase Center after Thursday's win.

DUKE AT CURRENT NBA ARENAS

Arena	NBA Team	Duke's Record
Madison Square Garden	New York	39-18
Spectrum Center	Charlotte	10-1
Barclays Center	Brooklyn	9-1
United Center	Chicago	8-2
Wells Fargo Center	Philadelphia	7-1
Capital One Arena	Washington	7-5
Moda Center	Portland	4-0
Gainbridge Fieldhouse	Indiana	3-0
State Farm Arena	Atlanta	2-1
Amway Center	Orlando	1-0
Chase Center	Golden State	1-0
TD Garden	Boston	0-1

Duke

NC State

NC State

Virginia

Duke

Virginia

GT, UNC, FSU

Georgia Tech

North Carolina

North Carolina

Georgia Tech

Duke

Virginia

Georgia Tech

Florida State

North Carolina

North Carolina

Duke North Carolina

Mike Krzyzewski

MOST TOTAL ALL-ACC HONORS

(FIRST, SECOND & THIRD TEAMS)

MOST FIRST-TEAM ALL-ACC

HONORS (ALL-TIME)

MOST FIRST-TEAM ALL-ACC

HONORS (IN COACH K ERA)

MOST FIRST-TEAM ALL-ACC

HONORS (BY COACH)

CONSECUTIVE YEARS WITH A

FIRST-TEAM PICK (ACTIVE)

MOST ACC DEFENSIVE PLAYER

OF THE YEAR HONORS

MOST ACC FRESHMAN OF THE

YEAR HONORS

MOST ALL-FRESHMAN TEAM PICKS

MOST ALL-DEFENSIVE TEAM PICKS

12

Miami, UNC, Syracuse, Wake

153

85

76

20

DUKE'S ACC AWARD WINNERS

- Mark Williams was honored as the ACC's Defensive Player of the Year and Paolo Banchero was named the ACC's Freshman of the Year, leading five Blue Devils honored on All-ACC teams.
- Banchero was a first-team All-ACC pick, with junior Wendell Moore Jr., on the second team. Williams on the third team and freshman AJ Griffin named honorable mention.
- Williams and Moore were tapped to the All-Defensive Team, while Banchero, Griffin and Trevor Keels were All-Freshman picks.
- Duke now boasts at least one first-team All-ACC nick in 15 consecutive seasons -- the ACC's longest active streak hy far
- Banchero is the Blue Devils' 76th first-teamer (second most in ACC history) and the 51st first-teamer under Coach K (most by a coach) and the 100th overall All-ACC pick
- under Coach K (most). Williams is the program's fifth Defensive Player of the Year -- most since the award was established in 2004-05 and Duke's second in three years.
- Banchero is Duke's leagueleading 13th ACC Freshman of the Year with eight coming in the last 11 seasons.
- Duke has had at least one All-Freshman pick in 11 consecutive seasons and the Blue Devils' 34 selections are most all-time.
- The Blue Devils also boast the league's most All-Defensive selections with 21.

ACC FRESHMAN OF THE YEAR UNDER COACH K

Chris Duhon (2001)	Brandon Ingram (2016)
Kyle Singler (2008)	Marvin Bagley III (2018)
Austin Rivers (2012)	Zion Williamson (2019)
Jabari Parker (2014)	Vernon Carey Jr. (2020)
Jahlil Okafor (2015)	Paolo Banchero (2022)

ACC DEFENSIVE PLAYERS OF THE YEAR LINDER COACH K

Shelden Williams (2005)	Tre Jones (2020)
Shelden Williams (2005)	Mark Williams (2022)
DeMarcus Nelson (2008)	

BANCHERO: CONSENSUS ALL-AMERICAN

- Freshman Paolo Banchero has been named a Consensus Second Team All-American for the 2021-22 season, becoming the 31st consensus selection under head coach Mike Krzyzewski
- Banchero was a second-team pick from the NABC and the USBWA, while the Sporting News and the AP had him on the third team.
- Banchero is the ninth Duke freshman to be named an All-American, joining recent first-year stars Vernon Carey Jr. (2020), RJ Barrett and Zion Williamson in 2019 and Marvin Bagley III (2018).
- Overall, Banchero is the 75th Duke All-American and the 52nd under head coach Mike Krzyzewski.

DUKE CONSENSUS ALL-AMERICANS | SINCE 2010

Jon Scheyer, 2010 (2nd)	Marvin Bagley III, 2018 (1st)
Nolan Smith, 2011 (1st)	RJ Barrett, 2019 (1st)
Mason Plumlee, 2013 (2nd)	Zion Williamson, 2019 (1st)
Jabari Parker, 2014 (1st)	Vernon Carey Jr., 2020 (2nd)
Jahlil Okafor, 2015 (1st)	Paolo Banchero, 2022 (2nd)
Luke Kennard, 2017 (2nd)	

MOORE DOES IT ALL

- Junior Wendell Moore Jr., earned his first career All-ACC honor, landing a spot on the second team after establishing himself as one of the conference's most complete players this season.
- He ranks fourth in the league in assists (4.5), 15th in steals (1.38) and fourth in assist/turnover ratio (2.26).
- Moore is one of only two players nationally -- and the only power conference player -- shooting .500+ from the field, .400+ from three-point range and averaging 5.0+ rebounds and 4.0+ assists.
- The captain has stepped up this postseason, averaging 15.7 points on .508 from the field, .417 from three-point range and .957 (22-of-23) from the free throw line in both the ACC and NCAA Tournaments.
- In three ACC Tournament games in Brooklyn, Moore registered 18.0 points -- including a career-high 26 vs. Syracuse -- with 5.0 rebounds and 3.7 assists to earn ACC All-Tournament First Team honors.
- A finalist for the Julius Erving Small Forward of the Year Award, Moore has five games this season with at least five assists and no turnovers -- Duke is 5-0 in those contests.
- Moore, an ACC All-Defensive pick, is one of the nation's premier perimeter defenders, regularly drawing the opponent's best offensive match up. This season, opponents are shooting just .356 from the field and .313 from three-point range with Moore as the primary defender.

MOORE'S STATS BY SEASON

	IVIIII	FG%0	<i>3FG%</i> 0	ReD	ASL	PLS	
Freshman	24.0	.416	.211	4.2	1.9	7.4	
Sophomore	27.5	.417	.301	4.8	2.7	9.7	
Junior	33.8	.509	.411	5.3	4.5	13.5	

BANCHERO ENJOYING MONSTER SEASON

- ACC Freshman of the Year Paolo Banchero leads all true freshmen nationally in scoring (17.2), is sixth in rebounding (7.8) and fifth in field goal percentage (.480).
- The rookie is averaging 19.0 points in his last nine games after scoring 13.0 over his previous seven. He went 7-of-12 from the field for 22 points, four rebounds, four assists and three steals in Thursday's Sweet 16 win over Texas Tech
- A finalist for the Karl Malone Power Forward of the Year Award and the Wooden Award. Banchero came through with several key plays to help Duke claw back from late deficits in each of its last two NCAA Tournament wins over Michigan State and Texas Tech.
- He ended a 9-0 Spartans run with a spinning drive and layup. assisted on a Trevor Keels three to tie it at 72, gave Duke the lead with 2:05 left with a finish through contact, before blocking a shot.
- Against the Red Raiders, Banchero scored nine points during a game-ending 26-17 run that included a pair of clutch threes.
- The freshman has three double-doubles and two 20-point games through the first six postseason games of his career.
- Duke's first player from the state of Washington since Quin Snyder, Banchero averaged 16.0 points on .633 shooting (19-of-30) with 8.7 rebounds and 4.0 assist in the ACC Tournament.

TRUE FRESHMAN SCORING LEADERS | POWER CONFERENCE

Rk	Player (School)	Avg.
1.	Paolo Banchero (Duke)	17.2
2.	Jabari Smith (Auburn)	16.9
3.	Bryce McGowens (Nebraska)	16.8
throi	ugh games on March 24, 2022	

TRUE FRESHMAN REBOUNDING LEADERS | POWER CONFERENCE

THOE THESTIMAN REDOCTIONS EEADERS TOWER CONTENENCE					
Rk	Player (School)	Avg.			
1.	Aminu Mohammed (Georgetown)	8.2			
2.	Paolo Banchero (Duke)	7.8			
3.	Jabari Smith (Auburn)	7.4			
through games on March 24, 2022					

MOST DOLIDI E-DOLIDI ES DV TOLIS EDESUMAN I DOMED CONSEDENCE

MO21	DOODLE-DOODLES BY INCE LKESUMAN LOMER CONLE	RENCE
Rk	Player (School)	No.
1.	Paolo Banchero (Duke)	11
	Aminu Mohammed (Georgetown)	11
3.	Jabari Smith (Auburn)	7
throu	gh games on March 24, 2022	

WILLIAMS: THE NATION'S ONLY 70%/70% PLAYER

- Sophomore Mark Williams is the only player in the country shooting better than .700 from the field and better than .700 from the free throw line this season (min. 150 field goals).
- Since at least the 1992-93 season, only one player in college basketball has finished a season shooting better than .700 from the field and .700 at the free throw line (min. 150 field goals) --Belmont's Evan Bradds -- two-time Ohio Valley Player of the Year -who was .714 from the field and .705 at the line as a junior in 2016.
- The .713 field goal percentage would lead the NCAA, but Williams falls short of the minimum 5.0 field goals per game to qualify (4.9).
- Williams is also on pace for one of the best single-season field goal shooting efforts in Duke history, currently ranking second on the list behind only Christian Laettner's .723 in 1989.
- Williams, whose tip-in dunk was the game-winner against Wake Forest with 0.4 seconds has 92 dunks this season -- the second most in season at Duke and six shy of Marvin Bagley III's 98 in 2018.
- The sophomore had 17 points on 8-of-9 shooting with nine rebounds and six blocked shots against Gonzaga to help Duke grind out a three-point victory in Las Vegas.
- In Thursday's Texas Tech win, Williams logged four dunks and was 6-of-9 from the field for 16 points, eight rebounds and 13 blocks.
- He has 13 blocks through three NCAA Tournament games -- only two Blue Devils have had more blocks in a single NCAA Tournament (Shane Battier, 16, in 2001 and Shelden Williams, 15, in 2006).
- Also an accomplished rim protector, the ACC Defensive Player of the Year is the only Blue Devils besides Shelden Williams to block more than 100 shots in a season.

SINGLE-SEASON FIELD GOAL PCT. LEADERS | DUKE

Rk	Name, Year	FG	FGA	Pct		
1.	Christian Laettner (Fr.), 1989	115	159	.723		
2.	Mark Williams (So.), 2022	181	254	.713		
3.	Marshall Plumlee (Gr.), 2016	106	154	.688		
4.	Zion Williamson (Fr.), 2019	296	435	.680		
5.	Carlos Boozer (Jr.), 2002	230	346	.665		
minin	minimum 100 field goals made					

SINGLE-SEASON DUNKS RECORD | DUKE

Rk	Name, Year	No.
1.	Marvin Bagley III (Fr.), 2018	98
2.	Mark Williams (So.), 2021	82
3.	Mason Plumlee (Sr.), 2013	87
4.	Zion Williamson (Fr.), 2019	72
5.	Jahlil Okafor (Fr.), 2015	64

SINGLE-SEASON BLOCKED SHOT RECORD | DUKE

Rk	Name, Year	No.
1.	Shelden Williams (Sr.), 2006	137
2.	Shelden Williams (Jr.), 2005	122
3.	Shelden Williams (So.), 2004	111
4.	Mark Williams (So.), 2022	107
5.	Mike Gminski (Sr.), 1980	97

ROACH SHINING IN BIG MOMENTS

- Roach has scored 15 points in each of Duke's last two wins, with 24 of those combined 30 points coming in the second half.
- After falling behind by five to Michigan State with 5:10 remaining in the Round of 32, the sophomore delivered two crucial plays. The first came via a transition bucket that cut the Duke deficit to 70-69, one of multiple drives to the basket that saw him finish through contact.
- With 1:16 left, Roach got the ball on the wing with the shot clock under five seconds and knocked down a three-pointer to extend the Blue Devils' lead to four.
- Three of his career-high-tying seven field goals in Thursday's Sweet 16 game vs. Texas Tech came in the final 3:35, including back-to-back pullup jumpers that increased the Duke lead to five.
- Roach has scored in double figures in eight of his last 12 games after just six double-digit efforts over the first 25 contests.
- Over the last 10 games, Roach is averaging 12.3 points on .550 from the field and .400 from behind the arc.
- He also dished out five assists against Texas Tech and is fifth in the ACC in assist/turnover ratio (2.07).

JEREMY ROACH | VERSUS MICHIGAN STATE AND TEXAS TECH

	FG	Pct.	3FG	Pct.	FΤ	Pct.	Pts.
Game	13/21	.619	1/4	.250	3/4	.750	30
2nd Half	11/14	.786*	1/2	.500	1/2	.500	24*
Last 5 Minutes	5/5	1.000*	1/1	1.000	0/1	.000	11*
* leads team							

CONFERENCE CONSISTENCY

- Duke secured its 27th consecutive season of finishing .500 or better in conference play -- the nation's second longest active streak among current power conference teams (Kansas, 33).
- Duke claimed the program's 20th ACC regular season title -- first since 2009-10 and first outright crown since 2005-06.
- Duke went on to win ACC Tournament titles in both 2006 and 2010, and all-time has won 10 of its 20 ACC Tournaments when entering as the regular-season champion or co-champion.
- Head coach Mike Krzyzewski owns 13 regular-season crowns, topped only by Dean Smith (16) for most by a head coach.
- Coach K's 13 regular-season titles are more than any single ACC program besides Duke and North Carolina.
- Duke's 16 conference wins tie a school record for most ACC wins in a single-season (the 1998-99 team was 16-0), while the Blue Devils' nine ACC road wins are a school record

ACTIVE STREAKS OF .500+ IN CONFERENCE PLAY | BY CURRENT MAJOR CONFERENCE TEAMS

27*
11*
11*
10*

MOST ACC REGULAR SEASON TITLES | ACTIVE TEAMS

1.	North Carolina	32
2.	Duke	20
3.	Mike Krzyzewski	13
4.	Virginia	10
5.	NC State	7

DUKE GOES WIRE-TO-WIRE IN AP TOP 10

- With the release of the final AP poll on Monday, Duke has gone wire-to-wire in the top 10 this season.
- » It marks the 19th time under Mike Krzyzewski that a Duke team spent an entire season ranked in the top 10 and first since 2019 - the last three to accomplish it have reached the Elite Eight (2013, 2019) or won a national championship (2015).
- Four of the five national championships have come in seasons that Duke went wire-to-wire in the top 10.
- Duke opened this season at No. 9 in the preseason poll and climbed to No. 1 on Nov. 29 following the win over then No. 1 Gonzaga.
- In the program's history, it marked the 145th week that Duke had been ranked No. 1 in the AP poll -- most weeks ranked No. 1 all-time.
- Duke has been ranked No. 1 in the AP Poll now 90 times since the start of the 1998-99 season, far and away the most in the nation in that span (North Carolina is second 39)
- Duke's 284 games (243-41) at No. 1 are the most all-time.
- Under Coach K. Duke has played 255 of those games -- also the most in NCAA history for one coach. The Blue Devils are 219-36 under Coach K at No. 1.
- Under Coach K, Duke has played more games as a No. 1 team (255) than as an unranked team (161).
- At No. 9 this week, Duke is ranked in the top 10 for the 716th week. Since the inception of the AP in 1949, Duke has spent 57 percent
- of the polls in the top 10. The Blue Devils have also been ranked in the top 10 at least once in 26 consecutive seasons -- the longest active streak nationally.

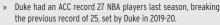
NCAA Finish

ENTIRE SEASON IN AP TOP 10 | UNDER COACH K

11010	HUAA I IIIISII	L	"	JCUJUII
	2nd Round	8	23	1985
	Final Four	3	37	1986
Spent entire year #1	Champion	2	34	1992
	2nd Round	8	24	1993
	Final Four	6	28	1994
	Elite Eight	4	32	1998
	Final Four	2	37	1999
Spent entire year top 4	Champion	4	35	2001
Spent entire year top 3	Sweet 16	4	31	2002
	Final Four	6	32	2004
Spent entire year top 3	Sweet 16	4	32	2006
	Sweet 16	7	30	2009
	Champion	5	35	2010
Spent entire year top 5	Sweet 16	5	32	2011
	2nd Round	7	27	2012
	Elite Eight	6	30	2013
Spent entire year top 5	Champion	4	35	2015
Spent entire year top 5	Elite Eight	6	32	2019
		6	31	2022

» DUKE IN THE NBA

- A total of 87 former Duke players have appeared on NBA rosters.
- Overall, 42 Duke players have been selected in the first round of the NBA Draft in the Coach K era, including 24 in the past 10 years.
- There are 21 Duke players on current NBA rosters (including inactive and two-way players) -- the most currently by any ACC school.



- Four Duke players have been selected No. 1 in the NBA Draft Art Heyman (1963), Elton Brand (1999), Kyrie Irving (2011) and Zion Williamson (2019).
- Duke now boasts 68 players drafted under head coach Mike Krzvzewski.
- Duke has had at least one player selected in 34 of the 41 drafts under Coach K, including at least one in 11 consecutive drafts. In that span since 2011, 28 Blue Devils have been drafted.
- Coach K's 42 first-round selections remain a Draft record.
- Duke has had 28 players selected in the NBA Draft Lottery, the most in the nation since the system was put into place in 1985.
- Overall, between Duke and USA Basketball, Coach K has coached 113 NBA players.
- In 1999, Duke became the first program in the history of the NBA Draft to have four players from the same school selected in the first round. Three of the four - Elton Brand (Chicago), Trajan Langdon (Cleveland) and Corey Maggette (Seattle) were lottery picks.
- In 2002, Jason Williams (2nd overall) and Mike Dunleavy (3rd) became the first college teammates in the history of the NBA Draft to be the first two collegians selected.
- Six former Duke players -- Jeff Mullins (Golden State, 1975), Danny Ferry (San Antonio, 2003), Shane Battier (Miami, 2012 and 2013), Kyrie Irving (Cleveland, 2016), Dahntay Jones (Cleveland, 2016) and Quinn Cook (Golden State, 2018; L.A. Lakers 2020) -- have been part of NBA championship teams.
- Through the 2020-21 season, Coach K's former Duke players have accumulated more than \$2.5 billion in NBA contracts.
- Lottery selections who played for Krzyzewski at Duke have combined to earn more than \$2 billion in contracts, an average of nearly \$70 million per individual.
- Duke's and Coach K's ties to the NBA run deeper than just the players on the floor. Including former Blue Devil Quin Snyder as the head coach of the Utah Jazz, more than 20 of Coach K's former players, assistant coaches, staff and managers occupy positions on NBA coaching staffs or in front offices.

DUKE'S CURRENT NBA PLAYERS (21)

Grayson Allen	Milwaukee Bucks
Marvin Bagley III	Detroit Pistons
RJ Barrett	New York Knicks
Vernon Carey Jr.	Washington Wizards
Wendell Carter Jr.	Orlando Magic
Seth Curry	Brooklyn Nets
Rodney Hood	Los Angeles Clippers
Brandon Ingram	New Orleans Pelicans
Kyrie Irving	Brooklyn Nets
Frank Jackson	Detroit Pistons
Jalen Johnson	Atlanta Hawks
Tre Jones	San Antonio Spurs
Tyus Jones	Memphis Grizzlies
Luke Kennard	Los Angeles Clippers
Mason Plumlee	Charlotte Hornets
Cam Reddish	New York Knicks
Austin Rivers	Denver Nuggets
Jayson Tatum	Boston Celtics
Gary Trent Jr.	Toronto Raptors
Zion Williamson	New Orleans Pelicans*
Justise Winslow	Portland Trailblazers
rosters as of February 2022	

rosters as of February 2022

two-way contract

* inactive

Note

#TheBrotherhood

» CAREER DOUBLE-DOUBLES (BY DATE) Player (No.) Date Opponent Pts Rebs ^Theo John (1) 11/6/18 UMBC 10 ^Theo John (2) 1/12/19 Seton Hall 10 11 ^Theo John (3) 1/23/19 DePaul 16 10 ^Theo John (4) 2/20/19 Butler 15 17 11 Wendell Moore Jr. (1) 2/8/20 at UNC 10 ^Theo John (5) 2/18/20 Creighton 12 10 ^Theo John (6) 11/25/20 Ark-PB 12 Wendell Moore Jr. (2) 2/9/21 Notre Dame 24 10 Mark Williams (1) 2/22/21 11 Syracuse 18 Mark Williams (2) 3/10/21 Louisville 23 19 Wendell Moore Jr. (3) 11/12/2 Army 10* 18 12 Paolo Banchero (1) 11/12/21 Army Mark Williams (3) 11/19/21 Lafayette 14 15 17 11 Paolo Banchero (2) 1/4/22 Georgia Tech Mark Williams (4) 1/4/22 Georgia Tech 10 14 Wendell Moore Jr. (4) 1/8/22 12 12 Miami Mark Williams (5) 1/15/22 NC State 11 Paolo Banchero (3) 1/18/22 at Florida State 20 12 Paolo Banchero (4) 1/22/22 13 Syracuse 15 10 Mark Williams (6) 1/25/22 10 Clemson Paolo Banchero (5) 1/29/22 at Louisville 11 15 1/29/22 Mark Williams (7) at Louisville 11 2/5/22 at North Carolina 13 Paolo Banchero (6) 10 Paolo Banchero (7) 2/10/22 at Clemson 15 10 2/10/22 Trevor Keels (1) at Clemson 25 11 Paolo Banchero (8) 2/12/22 at Boston Coll 16 14 Mark Williams (8) 2/15/22 10 Wake Forest 16 Mark Williams (9) 2/26/22 at Syracuse 28 12 Mark Williams (10) 3/5/22 North Carolina 16 13 3/10/22 Paolo Banchero (9) vs. Syracuse 10 10 Mark Williams (11) 3/10/22 vs. Syracuse 15 16 Paolo Banchero (10) 3/11/22 vs. Miami 18 11 Paolo Banchero (11) 3/18/22 vs. CS Fullerton 17 10

bold - this season

PAOLO BANCHERO

» 2021-22 HONORS & AWARDS

Preseason ACC Player of the Year Preseason ACC Freshman of the Year Preseason All-ACC (First Team) NABC Player of the Year preseason watch list Naismith Player of the Year preseason watch list Wooden Award national ballot Karl Malone Award finalist ACC Freshman of the Week (11/15, 11/29, 12/27, 1/17, 1/24, 1/31) ACC Freshman of the Year First Team All-ACC ACC All-Freshman Team Third Team All-American (Sporting News and AP) Second Team All-America (NABC and USBWA)

Second Team All-America (NABC and USBWA)
Consensus Second Team All-America
First Team ACC All-Tournament Team
First Team NABC All-District

AJ GRIFFIN

Julius Erving Award preseason watch list ACC Freshman of the Week (11/22, 2/7) Honorable Mention All-ACC ACC All-Freshman Team

TREVOR KEELS

ACC Freshman of the Week (12/20, 2/14) ACC All-Freshman Team

WENDELL MOORE JR.

Preseason All-ACC (Second Team)
ACC Player of the Week (11/29)
Wooden Award midseason watch list
Julius Erving Award finalist
Second Team All-ACC
ACC All-Defensive Team
First Team ACC All-Tournament Team

JEREMY ROACH

Bob Cousy Award preseason watch list

MARK WILLIAMS

Preseason All-ACC (Second Team)
Wooden Award preseason watch list
Kareem Abdul-Jabbar Award watch list
Naismith Defensive Player of the Year Award finalist
ACC Defensive Player of the Year
Third Team All-ACC
ACC All-Defensive Team

SEASON SUMMARY

- » In June, Hall of Fame head coach Mike Krzyzewski announced the 2021-22 season would be his final season before retirement, and the University named associate head coach Jon Scheyer as Krzyzewski's successor.
- » Coming off a 13-11 season that was stunted by the COVID-19 pandemic, the Blue Devils missed the NCAA Tournament and lost their three leading scorers from last year's team.
- » Along with rising senior Joey Baker, rising junior Wendell Moore Jr., and sophomores Mark Williams and Jeremy Roach, Duke welcomed the nation's No. 4 freshman class that featured McDonald's All-Americans Paolo Banchero, Trevor Keels and AJ Griffin.
- » Duke was picked as the preseason favorite in the ACC.
- » Opening the season by beating both then-No. 10 Kentucky and No. 1 Gonzaga in November, Duke registered two of the season's marquee non-conference victories
- » The Kentucky win, 79-71, came in the State Farm Champions Classic at Madison Square Garden, while the Gonzaga victory, 84-81, came in front of 20,389 at T-Mobile Arena in Las Vegas -- a record crowd to watch a basketball game in the state of Nevada.
- » Duke went 16-4 in the ACC to capture the program's 20th regularseason title, the 13th under Coach K and the first since 2010.
- » The Blue Devils advanced to the championship game of the ACC Tournament before falling to red-hot Virginia Tech.
- » Of Duke's five regular-season losses, the first four came by a combined nine points -- five at Ohio State (71-66), two to Miami (76-74), one at Florida State in overtime (79-78) and one to Virginia (69-68) on a three-point buzzer-beater. In each of those games, Duke held a lead in the games' final minute.
- » Duke's +14.2 scoring margin in ACC road games stands as the second largest ACC road scoring margin in program history.
- » The Blue Devils have won 15 of 18 games played away from Cameron Indoor Stadium and ended the season on an eight-game ACC road winning streak — the third longest in program history.
- » Duke was 6-0 following a loss this season, winning those games by an average of 19.5 points.
- » The balanced Blue Devils have five players averaging double figures in points. Over the last 10 games, six different players have led the team in scoring, including career highs from three players.
- » One of the nation's best offensive teams, Duke is ranked No. 2 in offensive efficiency by KenPom. The Blue Devils entered the NCAA Tournament ranked ninth nationally in scoring margin, ninth in scoring offense, ninth in field goal percentage and 10th in assists per game — leading the ACC in each category.
- » Duke entered the NCAA Tournament ranked third nationally in assist/turnover ratio and the Blue Devils feature two of the ACC's top six in assist/turnover ratio this season.
- » Defensively, Duke spent much of the season as the only power conference team leading its respective conference in both field goal percentage defense and three-point defense.
- » Duke has spent much of the season ranked in the top 10 nationally in blocked shots, led by ACC Defensive Player of the Year Mark Williams, who leads the ACC and is top-10 in the nation in blocks.
- » Paolo Banchero was named ACC Freshman of the Year. He is one of just three ACC players ranked in league's top 10 in both scoring and rebounding.
- » Duke senior Joey Baker and graduate transfers Theo John (Marquette) and Bates Jones (Davidson) were the only active Blue Devils to have played on NCAA Tournament teams before last Friday.
- » Duke last appeared in the NCAA Tournament in 2019. The 2020 tournament was canceled by the COVID-19 pandemic and the Blue Devils did not earn a berth in 2021 -- snapping a streak of 24 consecutive appearances (tied for the third longest in NCAA history).

DUKE VS. RANKED OPPONENTS

- » Duke is 239-155 (.607) vs. ranked teams under Coach K, with a 159-83 (.657) mark since the 1996-97 season.
- » Duke is unbeaten versus ranked teams this season -- including multiple top-10 wins (beating then-No. 10 Kentucky in the Champions Classic , 79-71, then No. 1-Gonzaga in Las Vegas, 84-81) and Thursday's 78-73 win over No. 12 Texas Tech.
- » Of the 20 teams with multiple top-10 wins, only Duke, Texas Tech and Arkansas have one that includes a win over No. 1.
- » In the Coach K era, Duke is 224-126 (.640) overall when each team is ranked in the Top 25 ... 147-87 (.628) overall when each team is ranked in the top 15 ... 89-63 (.586) overall when each team is ranked in the top 10 ... 34-18 (.654) when each team is ranked in the top five.
- He has more wins over the AP No.1 team (7) than any active coach.
 With the win over No.3 Virginia on Eeb. 9, 2019. Coach K broke a tie
- With the win over No. 3 Virginia on Feb. 9, 2019, Coach K broke a tie with Dean Smith for most wins in top-three games (11).

THREE-POINT STREAK

- » Duke has connected on at least one three-pointer in 1,151 straight games, the second-longest streak nationally.
- » It has been more than 30 years since Duke was held without a three-point field goal -- Dec. 30, 1989, versus Hawai'i.

CONSECUTIVE GAMES WITH A 3-POINT FIELD GOAL | ACTIVE

Rk	School	Games	Next Game
1.	UNLV	1,162	season complete
2.	Duke	1,151	vs. Arkansas (3/26)
3.	Western Kentucky	1,097	season complete
4.	East Tennessee State	1,092	season complete

through games on March 24, 2022

DOWN TO THE WIRE

- Duke's first four losses this season came by a total of nine points

 five at Ohio State (71-66), two at home against Miami (76-74), one
 in overtime at Florida State (79-78) and one to Virginia (69-68).

 In each, Duke held a lead in the games' final 70 seconds.
- » Duke led OSU, 66-64, with 1:03 to play before the Buckeyes scored the game's final seven points for a 71-66 victory.
- » Against Miami, the Blue Devils led 74-71 with 45 seconds and the Hurricanes scored the game's last five points for the 76-74 win.
- » At FSU, Duke took a 67-65 lead with 30 seconds left thanks to a Mark Williams' dunk, but a RayQuan Evans bucket with 1.6 seconds left is sent the game to overtime. Duke led 76-74 with 60 seconds left in OT. before FSU scored five of the final seven points for the 79-78 win.
- » Duke led Virginia 68-66 before Reece Beekman's three-pointer with 1.1 seconds remaining for UVa's 69-68 win.
- » Over Duke's last 43 setbacks, only eight have been by more than double digits and seven have come in overtime.

DUKE'S ROAD SUCCESS

- » Duke's eight-game road winning streak is the longest active by a power conference team and the fourth-longest active overall.
- » The Blue Devils are 9-2 on the road this season 9-1 in on the road in the ACC with a scoring margin of +14.2, which is Duke's second largest in a season under Coach K.
- » Duke has trailed for a combined 20:21 on the road in the ACC this season -- never trailing at North Carolina, Louisville, Clemson, Syracuse and Pitt and for just 1:45 at Notre Dame (when it was 2-0).
- » Duke has allowed 70+ just twice on the road in regulation -- Ohio State (71) and Syracuse (72). The game at FSU was tied at 67 heading to overtime.
- » Duke won three consecutive ACC road games in succession -beating Louisville, Notre Dame and North Carolina -- for just the second time in the Coach K era (2019-20).
- » Duke won three straight road games in succession again -- beating Virginia, Syracuse and Pitt to close the road portion of its schedule.

DUKE'S SCORING MARGIN IN ACC ROAD GAMES | COACH K ERA

Rk	Season	Win-Loss	Margin
1.	1998-99	8-0	+21.1
2.	2021-22	9-1	+14.2
3.	1997-98	7-1	+13.3
	1999-00	8-0	+13.3
5.	2001-02	6-2	+12.6

ACTIVE ROAD WINNING STREAKS | POWER CONFERENCE TEAMS

TOTITE	TOAD WINNING STREAMS I OWER COM ENERGE TEA	IIII
Rk	Team	Streak
1.	Duke	8
2.	North Carolina	5
	Miami	5
4.	Wisconsin	4
	Colorado	4

through games on March 7, 2022

LONGEST ACC ROAD WINNING STREAKS | DUKE HISTORY

RK	Team	Streak
1.	Feb. 8, 1998 - Feb. 14, 2001	ACC RECORD 24
2.	Feb. 19, 1962 - Feb. 18, 1964	14
3.	Jan. 7, 2012 - Feb. 28, 2012	8
	Jan. 29, 2021 - current	8
4.	Jan. 8, 2006 - Feb. 22, 2006	7
	Jan. 8, 2019 - Feb. 23, 2019	7

MORE ON THE ROAD

- » Duke has handed three teams this season their first (and only) home loss -- North Carolina (12-1), Notre Dame (10-1) and Wake Forest (13-1).
- Over the last five years, Duke is 7-0 when facing a team on a 10+ game home winning streak.

Date	Streak	Result
1/15/18	10 wins	W, 80-75
2/18/18	13 wins	W, 66-57
1/12/19	10 wins	W, 80-78
2/9/19	13 wins	W, 81-71
1/12/22	10 wins	W, 76-64
1/31/22	10 wins	W, 57-43
2/5/22	12 wins	W, 87-67
	1/15/18 2/18/18 1/12/19 2/9/19 1/12/22 1/31/22	1/15/18 10 wins 2/18/18 13 wins 1/12/19 10 wins 2/9/19 13 wins 1/12/22 10 wins 1/31/22 10 wins

^{*}was a triple-double (19 points, 10 rebounds and 10 assists)
^at Marquette



1,201-367 (.766)
1,128-308 (.786)
572-76 (.883)
272-154 (.638)
284-78 (.785)
466-193 (.707)
265-65 (.803)
201-128 (.611)
535-217 (.711)
69-24 (.742)
100-30 (.769)
239-155 (.607)

» COACH K'S MILESTONE WINS

OVERALL	
1	vs. Lehigh, 11/28/75 (56-29)
100	vs. Clemson, 2/24/82 (73-72 [30T])
200	vs. Alabama, 12/13/86 (76-67)
300	vs. Richmond, 3/16/90 (81-46)
400	at Iowa, 12/22/93 (79-76)
500	vs. North Carolina, 2/28/98 (77-75)
600	vs. North Carolina, 3/11/01 (82-80)
700	vs. Toledo, 12/12/04 (82-54)
800	at NC State, 3/1/08 (87-86)
900	vs. Michigan, 3/20/11 (73-71)
903	vs. Michigan State, 11/15/11 (74-69)
1,000	vs. St. John's, 1/25/15 (77-68)
1,100	vs. Syracuse, 3/23/18 (69-65)
1,200	vs. Michigan State, 3/20/22 (85-76)

AT DUKE	
1	vs. Stetson, 11/29/80 (67-49)
100	at St. Joseph's, 1/13/86 (87-66)
200	vs. West Virginia, 3/18/89 (70-63)
300	vs. Northeastern, 12/7/92 (103-72)
400	vs. Murray State, 3/14/97 (71-68)
500	vs. Villanova, 11/17/00 (98-85)
600	at Clemson, 1/3/04 (73-54)
700	vs. Georgia Tech, 2/18/07 (71-62)
800	vs. Kansas State, 11/23/10 (82-68)
900	vs. Florida State, 1/25/14 (78-56)
1,000	vs. Utah Valley, 11/11/17 (99-69)
1,100	vs. Campbell, 11/13/21 (67-56)

AT CAMERON INDOOR STADIUM

1	vs. Stetson, 11/29/80 (67-49)
100	vs. William & Mary, 1/11/89 (100-38)
200	vs. Western Carolina, 12/20/96 (104-54)
300	vs. Florida State, 1/29/04 (56-49)
400	vs. Michigan State, 12/1/10 (84-79)
500	vs. Pittsburgh, 2/4/17 (72-64)

» COACH K BY THE NUMBERS

	Gold medals as head coach of U.S. Men's National Team
6	(3 Olympics, 1 FIBA World Championship, 1 FIBA World
	Cup. 1 FIBA Americas)

9	Players who have been named National Player of the
	Year a total of 11 times

12	Final Four	appearances,	tied	for	the	most	in	NCAA
TC	history by a coach							

15	ACC Tournament championships, the most in league
To	history by a coach

|--|

36	NCAA	Tournament	bids,	the	most	in	tournamen
30	history	y by a coach					

38	Players	who	have	combined	to	earn	All-Americ
30	honors a						

100	NCAA Tournament victories, the most in the history of
TOO	the event

255	Games coached with Duke at No. 1 in the AP poll; 219-3
633	(.859) record

1,201 Career wins, the most in college basketball history

\$2 5R	Total NBA salary earned by Coach K's former player (through 2020-21 season)
مد.عم	(through 2020-21 season)

» COACH K AMONG THE ELITE

CARE	ER WINS ALL DIVISIONS	
1.	^ Mike Krzyzewski, Army, Duke	1,201
2.	Herb McGee, Jefferson	1,096
3.	^ Jim Boeheim, Syracuse	998
4.	Glenn Robinson, Franklin & Marshall	967
5.	Don Meyer, Hamline, Lipscomb, Northern State	923
throu	gh games on March 24, 2022; ^ - active coach	

CAREER WINS | DIVISION I

1.	^ Mike Krzyzewski, Army, Duke	1,201
2.	^ Jim Boeheim, Syracuse	997
3.	Jim Calhoun, Northeastern, UConn, St. Joseph's (Conn.)	920
4.	^ Bob Huggins, Walsh, Akron, Cincinnati, K-State, West Virginia	917
5.	Roy Williams, Kansas, North Carolina	903
6.	Bob Knight, Army, Indiana, Texas Tech	902
7.	Dean Smith, North Carolina	879
8.	Adolph Rupp, Kentucky	876
9.	Jim Phelan, Mt. St. Mary's	830
10.	Rollie Massimino, Stony Brook, Villanova, UNLV, Cleve. St., Keisel	816
throu	ah asmos on March 24, 2022: A - active coach	

CAREER WINS AT ONE SCHOOL | DIVISION I

	1.	^ Mike Krzyzewski, Duke	1,128
	2.	^ Jim Boeheim, Syracuse	998
	3.	Dean Smith, North Carolina	879
	4.	Adolph Rupp, Kentucky	876
	5.	Jim Phelan, Mount St. Mary's	830
	throu	ah asmos on March 24 2022: A = active ceach	

CAREER ACC WINS | REGULAR SEASON & TOURNAMENT

1.	^ Mike Krzyzewski, Duke	535
2.	Dean Smith, North Carolina	422
3.	Roy Williams, North Carolina	240
4.	Gary Williams, Maryland	210
5.	^ Leonard Hamilton, Florida State	189
6.	^ Tony Bennett, Virginia	174
7.	Frank McGuire, North Carolina, South Carolina	160
8.	Bobby Cremins, Georgia Tech	149
9.	Lefty Driesell, Maryland	139
10.	Vic Bubas, Duke	128

through 2022 ACC Tournament; ^ - active coach

NCAA	TOURNAMENT WINS DIVISION I		
1.	^ Mike Krzyzewski, Duke	100	
2.	Roy Williams, Kansas & North Carolina	79	
3.	Dean Smith, North Carolina	65	
4.	^ Jim Boeheim, Syracuse	57	
5.	^ Tom Izzo, Michigan State	53	
6.	^ Bill Self, Tulsa, Illinois & Kansas	51	
7.	Jim Calhoun, Northeastern & Connecticut	49	
8.	John Wooden, UCLA	47	
9.	Lute Olson, Iowa & Arizona	46	
10.	Bob Knight, Indiana & Texas Tech	45	
through games on March 24, 2022; ^ - active coach			



It does not take long for a conversation about the highest levels of success in the basketball world to turn to the name Krzyzewski. In 41 seasons at Duke, Mike Krzyzewski - a Naismith Hall of Fame coach, fivetime national champion and 12-time Final Four participant - has built a dynasty that few programs in the history of the game can match.

No coach in Division I men's basketball history has won more games than Coach K's 1,201.

Announcing his retirement in June ahead of his 42nd season at Duke, and 47th overall as a head coach at both Duke and Army West Point, Krzyzewski owns an 1,201-367 record as a head coach, including a 1,128-308 mark at Duke.

The numbers that illustrate Coach K's career are simply staggering:
 Five national championships (1991, 1992, 2001, 2010, 2015)
 Six gold medals as head coach of the U.S. Men's National Team

- Nine National Players of the Year (11 honors) Six National Defensive Players of the Year (nine honors)
- 10 consecutive top-10 AP poll finishes (1997-06)
- 12 National Coach of the Year honors (eight seasons)
- 12 Final Four appearances (tied for most in NCAA history)
- 13 ACC regular season championships
- 15 ACC Tournament championships (most in league history)
- 28 NBA Lottery picks (most in Draft history)
- 36 NCAA Tournament bids (most by one coach)
- 38 All-America selections (52 honors)
 69 ACC Tournament wins (most in league history)
- 68 NBA Draft selections, including 42 first-round picks
- 100 NCAA Tournament wins (most in NCAA history) 127 weeks ranked No.1 in the AP poll (most by a coach in poll history) 535 ACC wins (most in league history)
- 575 weeks ranked in the top 10 of the AP poll (most by a coach in poll history)
- 668 weeks ranked in the AP poll (most by a coach in poll history)
- 1,187 victories at Duke (most in NCAA history at one school) 1,201 career wins (most in NCAA history)

Coach K became the Division I men's career wins leader on Nov. 15, 2011, at Madison Square Garden, moving past his former coach Bob Knight with his 903rd victory. His historic 1,000th career victory came against St. John's at The World's Most Famous Arena on Jan. 25, 2015, as he became the first Division I men's basketball coach to achieve a four-figure win total.

Krzyzewski's 1,128 victories at Duke are an NCAA record by a coach at one school. With 1,128 of the Blue Devils' 2,245 all-time victories, Coach K has presided over more than half (50.2 percent) of the men's basketball wins in Duke history.

Krzyzewski has won a league-record 535 ACC games (regular season and tournament), passing former North Carolina head coach Dean Smith (422) on Feb. 4, 2015. He has also won an ACC-record 201 conference

Coach K's five national championships are the second-most in NCAA history. Krzyzewski and former Connecticut coach Jim Calhoun are the only coaches in NCAA history to win national championships in three different decades.

Coach K has led the Blue Devils into the NCAA Tournament 36 times - more than any other coach in history. His streak of guiding Duke to 24 consecutive NCAA Tournament appearances from 1996 to 2019 ranked as the longest streak in NCAA history, surpassing Dean Smith's 23 consecutive appearances from 1975 to 1997.

Krzyzewski holds NCAA Tournament records for games coached (130) and wins (100) while ranking second all-time and leading active coaches with a .769 NCAA Tournament winning percentage (min. 20 games). He has reached the Sweet 16 on 26 occasions, six more than any other coach in NCAA history, and has advanced to the Elite Eight 17 times.

Of the 1,436 games Krzyzewski has coached at Duke, 1,275 - 88.8 percent - have been as a ranked team. The Blue Devils are 1,038-237 (.814) as a ranked team under Coach K.

Coach K has taken top-ranked Duke teams into games on 255 occasions and compiled a 219-36 (.859) record as the AP's No. 1 team, ranking first in poll history in both number of games and wins as coach of a topranked squad.

Krzyzewski has tutored 68 NBA Draft picks during his time at Duke, including a total of 42 first-round selections that leads all active coaches. Duke has had at least one player taken in 34 of the 41 NBA Drafts during the Krzyzewski Era.

Since the inception of the NBA Draft Lottery in 1985, Coach K and Duke have produced 28 lottery picks - a draft-record total for both a school and a coach.

Through the 2020-21 season, Coach K's former Duke players have accumulated more than \$2.5 billion in NBA contracts. Lottery selections who played for Krzyzewski at Duke have combined to earn more than \$2 billion in contracts, an average of nearly \$70 million per individual.

Under Coach K's watch, Duke has produced multiple All-ACC Academic selections in 12 of the last 13 years. The 2015 NCAA championship team featured a program-high five All-ACC Academic honorees. Quin Snyder, Amile Jefferson and Grayson Allen are the only players in Duke history to earn All-ACC Academic honors four times. Jefferson, a three-time captain, departed the university in 2017 with both bachelor's and

Krzyzewski has had six players collect a total of nine CoSIDA Academic All-America honors, headlined by two-time first-team honores Battier (2000, 2001) and Mason Plumlee (2012, 2013). Allen became the sixth in 2016 when he garnered second-team accolades

Fittingly, Coach K has earned nearly every award imaginable. The crown jewel of that haul, however, came in 2001 when he was inducted into the Naismith Basketball Hall of Fame

Since his enshrinement in Springfield, Mass., Krzyzewski has also been inducted into the Army Sports Hall of Fame (2009), the Chicagoland Sports Hall of Fame (2010) and the Duke Athletics Hall of Fame (2011).

While establishing Duke as one of college basketball's dynastic programs, Krzyzewski simultaneously spent more than decade as one of the architects of the revitalization of USA Basketball. During his tenure at the helm of the program, the U.S. National Team amassed an extraordinary 88-1 record and claimed gold medals at the 2007 FIBA Americas Championship, 2008 Beijing Olympics, 2010 FIBA World Championship, 2012 London Olympics, 2014 FIBA World Cup and 2016 Rio Olympics, as well as a bronze medal at the 2006 FIBA

Coach K was 24-0 in the Olympics as head coach of the USMNT and his time at the helm ended with the team in the midst of a National Team-record 76-game winning streak that began in 2006.

Sustained success under Coach K has resulted in coaching opportunities for several of his former players, as well as his former assistant coaches from both Duke and Army, More than 25 of Coach K's former players or assistants are currently either coaching or working in front office roles across professional and college basketball.

Ten of Coach K's former players or staff are currently Division I head coaches: Tommy Amaker (Harvard), Kenneth Blakeney (Howard), Mike Brey (Notre Dame), Jeff Capel (Pittsburgh), Chris Collins (Northwestern), Johnny Dawkins (Central Florida), Bobby Hurley (Arizona State), Nate James (Austin Peay), Greg Paulus (Niagara) and Mike Schrage (Elon). James assumed the Austin Peay position following the 2020-21 season.

Quin Snyder is currently the head coach of the NBA's Utah Jazz, headlining a long list of former players, staff and managers that are connected to the NBA. That list also includes Grant Hill as part-owner of the Atlanta Hawks, Elton Brand as general manager of the Philadelphia 76ers, Trajan Langdon as general manager of the New Orleans Pelicans and Shane Battier as vice president of analytics and development for the Miami Heat.

Krzyzewski has shown a firm commitment to taking care of his own, having at least three former Duke captains on his staff every season since 1996-97. The Blue Devils have won three NCAA titles, 12 ACC Tournament championships and eight ACC regular season crowns during that time.

The 2021-22 staff of Jon Scheyer, Chris Carrawell and Nolan Smith all held the captain role during their playing careers at Duke

Giving Back

MEDICAL STAFF

Brooklyn

Pittsburgh

Austin Peav

Krzyzewski has been diligently committed to public service, both locally and nationally, throughout his coaching career. He is currently serving on boards for, while also assuming vital roles with, the Duke Children's Hospital, the Jimmy V Foundation for Cancer Research, the NABC Foundation, the CEO Roundtable on Cancer and the Emily Krzyzewski Center.

Coach K's philanthropic activities also include the establishment and funding of the Emily Krzyzewski Center, a community center in Durham named in honor of his late mother. The Center's mission is to inspire economically disadvantaged students to dream big, act with character and purpose, strive for academic excellence and reach their highest potential as future citizen leaders.

In May 2018, Coach K and his wife Mickie announced their single-largest philanthropic gift, a \$3 million donation to the Emily K Center to kick start a \$15 million fundraising campaign for the Durham-based Center, That campaign concluded on December 31, 2020 and raised \$18.85 million to exceed the goal.

To access Krzyzewski's full biography, visit www.GoDuke.com/CoachK

KRZYZEWSKI'S COACHING/FRONT OFFICE TREE as of October 2021 DIR/BUSINESS STRATEGY \$ Derek Rhodes '15 Miami

\$ Ryan Kelly '16

Jeff Capel '97

Nate James '01

		NBA HEAD COACH
Utah		Quin Snyder '89
		NBA FRONT OFFICE
Cleveland	SCOUT	David Henderson '86
New Orleans	ADVISOR	Danny Ferry '89
Atlanta	OWNER	Grant Hill '94
NBA	INTERN	Cherokee Parks '95
Philadelphia	GENERAL MANAGER	Elton Brand '99
New Orleans	GENERAL MANAGER	Trajan Langdon '99
Miami	CONSULTANT	Shane Battier '01
Golden State	ASSISTANT GM	Mike Dunleavy, Jr. '02
Miami	CEO	\$ Nick Arison '03
NBA	ASSOC VP/STATS TECHNOLOGY	\$ Charlie Rohlf '05
Oklahoma City	VP/TEAM COUNSEL & STRATEGIC ALIGN	\$ Amanda Green '06
Sacramento	ASSISTANT GM	% Ken Catanella '06
Washington	SENIOR DIR/OPS & TECH	%\$ Kevin Cullen '07
Washington	ASSISTANT GM	\$ Brett Greenberg '08
Denver	ASST DIR/PRO PERSONNEL	Martynas Pocius '09
Washington	STRATEGY & ANALYTICS	\$ Ian McKiernan '15

....

\$ Brady Graber '17	GM, MEMPHIS HUSTLE	Memphis
\$ Shane Turner '18	OPERATIONS ASSISTANT	Memphis
\$ Michael Scheinert '20	ANALYTICS COORD	Detroit
NDA ACCICTANT COACUEC		
NBA ASSISTANT COACHES		
Chip Engelland '83		San Antonio
Antonio Lang '94		Cleveland
Shelden Williams '06	G-LEAGUE	Atlanta
Dave McClure '09		Memphis
COLLEGE HEAD COACHES		
Johnny Dawkins '86		UCF
Tommy Amaker '87		Harvard
Bobby Hurley '93		Arizona State
Kenny Blakeney '95		Howard
Chris Collins '96		Northwestern

Greg Paulus '09		Niagara			
# Mike Brey		Notre Dame			
* Mike Schrage		Elon			
COLLEGE ASSISTANT	COACHES/STAFF				
Chris Carrawell '00		Duke			
Jon Scheyer '10		Duke			
Nolan Smith '11		Duke			
Tyler Thornton '14		Howard			
%\$ Mike Sotsky '15		Harvard			
Amile Jefferson '16		Duke			
OTHER LEAGUES					
Todd Anderson '85	ASST COACH - PRO LEAGUE	Qatar			
	# - former assistant coach				
· ·		_			
	* - former director of basketball operations				
	% - former staff assistant				
\$	- former student manager				

Duke graduation year (or last year on roster) listed

» COACH K NOTES

THERE'S ONLY 1K

- » Mike Krzyzewski owns a 1,201-367 (,766) record as a head coach, including a 1,128-308 (,786) mark at Duke.
- » Coach K became the first Division I men's coach to record 1,000 career victories with a win over St. John's on Jan. 25, 2015 at Madison Square Garden.
- » He is also the only D-I men's basketball coach officially credited with 1,000 wins at one school, winning his 1,000th over Utah Valley on November 11, 2017 at Cameron Indoor.
- » Krzyzewski has won a record 535 ACC games (regular season and tournament). He has 466 regular-season ACC wins, and 201 ACC road wins.
- » He owns 1,128 of Duke's 2,245 all-time wins, translating to 50.2 percent of the wins in Duke history.
- » Duke had won 20+ games in 24 straight seasons from 1996 to 2019, making Coach K the second Division I men's coach to do so.
- » Coach K has achieved 36 20-win seasons at Duke, each coming over the last 39 seasons.

TOURNAMENT SUCCESS UNDER K

- » Duke has a high level of success in tournaments under Coach K, winning 20 in-season, 15 ACC and five NCAA Tournaments for a total of 40 championships in his tenure.
- » The Blue Devils claimed the 2K Empire Classic in 2018-19 -- the program's 20th in-season crown, and won the ACC Tournament in for the 15th time in 2019.

DUKE TOURNAMENT RECORDS | UNDER COACH K

	VV	L	PCI.	iities
ACC Tournament	69	24	.742	15
NCAA Tournament	100	30	.769	5
In-Season Tournaments	100	18	.847	20
Total	269	72	.789	40

RACKING UP MAJOR TITLES

- » Duke head coach Mike Krzyzewski has won five NCAA titles, three Olympic gold medals and two FIBA World Cup/World Championship crowns for a total of 10 major championships.
- » Coach K's 10 titles tie him for the second-most major men's basketball championships all-time.

TOTAL MAJOR MEN'S CHAMPIONSHIPS | HEAD COACHES

Coach	Titles
Phil Jackson	11 (all NBA)
^ Mike Krzyzewski	10 (5 NCAA, 3 OLY, 2 WC)
John Wooden	10 (all NCAA)
Red Auerbach	9 (all NBA)
John Kundla	5 (all NBA)
^ Gregg Popovich	5 (all NBA)
Pat Rilev	5 (all NBA)
	Phil Jackson ^ Mike Krzyzewski John Wooden Red Auerbach John Kundla ^ Gregg Popovich

^ - active coach; games through the 2020-21 season

THE GOLD STANDARD

- » Mike Krzyzewski finished his tenure as U.S. National Team head coach with a flourish as the USA defeated Serbia for the gold medal at the Rio Olympics.
- » Coach K is the only coach man or woman to lead a country to three Olympic basketball gold medals.
- » Coach K was 24-0 in the Olympics as head coach of the U.S. National Team. He was part of five Olympic gold medal-winning coaching staffs for the U.S., helping his country compile a 40-0 record in those fournaments
- » Krzyzewski concluded his tenure as U.S. National Team head coach with an 88-1 record, finishing it off with a National Team-record 76-game winning streak intact.

COACH K ON SIRIUS/XM

- » Mike Krzyzewski hosts his own SiriusXM Satellite Radio program. Now in its 17th season, "Basketball and Beyond with Coach K" offers a mix of topical issues, interviews with special guests and Krzyzewski's personal perspective on principles for life on and off the court.
- » Coach K and his co-host, Dave Sims, can be heard on the hour-long program each week during basketball season.
- » The show debuts Thursdays at 6 p.m. ET on ESPNU Radio on SiriusXM (channel 84) or on the SiriusXM app.
- $\ensuremath{\text{w}}$ Episodes are also available to subscribers through SiriusXM On Demand.
- » Guests have included LeBron James, Kobe Bryant, Roger Federer, former Chairman of the Joint Chiefs of Staff General Martin Dempsey, Bobby Flay, Bill Belichick, Dale Earnhardt, Jr., Drew Brees, Kevin Durant and Cal Ripken, Jr.

» COACH K AT DUKE

Year	Overall	ACC	Notes
1981	17-13	6-8 (t5th)	NIT Quarterfinals
1982	10-17	4-10 (t6th)	
1983	11-17	3-11 (7th)	
1984	24-10	7-7 (t3rd)	NCAA Tournament
1985	23-8	8-6 (t4th)	NCAA Tournament
1986	37-3	12-2 (1st)	NCAA Runnerup
1987	24-9	9-5 (3rd)	NCAA Sweet 16
1988	28-7	9-5 (3rd)	NCAA Final Four
1989	28-8	9-5 (t2nd)	NCAA Final Four
1990	29-9	9-5 (2nd)	NCAA Runnerup
1991	32-7	11-3 (1st)	NCAA Champion
1992	34-2	14-2 (1st)	NCAA Champion
1993	24-8	10-6 (t3rd)	NCAA Tournament
1994	28-6	12-4 (1st)	NCAA Runnerup
1995	9-3	0-1	Out (back surgery)
1996	18-13	8-8 (t4th)	NCAA Tournament
1997	24-9	12-4 (1st)	NCAA Tournament
1998	32-4	15-1 (1st)	NCAA Elite Eight
1999	37-2	16-0 (1st)	NCAA Runnerup
2000	29-5	15-1 (1st)	NCAA Sweet 16
2001	35-4	13-3 (t1st)	NCAA Champion
2002	31-4	13-3 (2nd)	NCAA Sweet 16
2003	26-7	11-5 (3rd)	NCAA Sweet 16
2004	31-6	13-3 (1st)	NCAA Final Four
2005	27-6	11-5 (3rd)	NCAA Sweet 16
2006	32-4	14-2 (1st)	NCAA Sweet 16
2007	22-11	8-8 (t6th)	NCAA Tournament
2008	28-6	13-3 (2nd)	NCAA Tournament
2009	30-7	11-5 (2nd)	NCAA Sweet 16
2010	35-5	13-3 (t1st)	NCAA Champion
2011	32-5	13-3 (2nd)	NCAA Sweet 16
2012	27-7	13-3 (2nd)	NCAA Tournament
2013	30-6	14-4 (2nd)	NCAA Elite Eight
2014	26-9	13-5 (3rd)	NCAA Tournament
2015	35-4	15-3 (2nd)	NCAA Champion
2016	25-11	11-7 (t5th)	NCAA Sweet 16
2017	28-9	11-7 (t5th)	NCAA Tournament
2018	29-8	13-5 (2nd)	NCAA Elite Eight
2019	32-6	14-4 (3rd)	NCAA Elite Eight
2020	25-6	15-5 (4th)	postseason canceled
2021	13-11	9-9 (10th)	-
2022	31-6	16-4 (1st)	NCAA Tournament
		(/	

» COACH K'S CAREER RECO	ORD	
	Overall	2021-22
Overall	1,128-308	31-6
At Home	572-76	15-3
On the Road	271-154	9-2
Neutral Site	284-78	7-1
ACC Games (regular season)	466-193	16-4
Home	265-65	7-3
Road	201-128	9-1
Non-Conference (regular season)	490-60	10-1
Home	305-11	8-0
Road	70-25	0-1
Neutral	116-24	2-0
ACC Tournament	69-24	2-1
NCAA Tournament	100-30	3-0
Shoots 60% or better	85-4	
Shoots 50% or better	583-38	16-0
Holds Opp. to Less than 50%	976-132	29-5
Holds Opp. to Less than 40%	464-17	11-1
Holds Opp. to Less than 30%	50-0	1-0
Outrebounds opponent	736-85	20-2
Overtime game	34-31	0-1
Double-overtime game	0-5	
Triple-overtime game	1-0	
vs. Ranked opponent	239-155	3-0
vs. Unranked opponent	889-153	28-6
vs. om ankea opponent	007133	20 0
In November	178-18	7-1
In December	216-31	4-0
In January	275-86	7-2
In February	255-87	7-1
In March	196-80	6-2
In April	9-5	
Scores 59 points or less	19-23	1-0
Scores 60-69	120-94	3-3
Scores 70-79	313-127	10-2
Scores 80-89	343-52	12-1
Scores 90-99	209-9	3-0
Scores 100+ points	124-3	2-0
Games decided by 1 point	39-25	0-2
Games decided by 2-5 points	139-116	6-2
Games decided by 6-10 points	216-75	4-0
ounies decided by 0 10 points	Z10 1 J	4-0



DUKE FRESHMAN SINGLE-SEASON RECORDS

3-POINT FIELD GOALS MADE			
Rk Name, Year	3FG		
1. Gary Trent Jr., 2018	97		
2. J.J. Redick, 2003	95		
3. Cam Reddish, 2019	89		
4. Brandon Ingram, 2016	80		
5. Jason Williams, 2000	73		
RJ Barrett, 2019	73		
7. AJ Griffin, 2022	69		
8. Jon Scheyer, 2007	61		
9. Trajan Langdon, 1995	59		
10. Austin Rivers, 2012	58		

3-POINT FIELD GOAL PCT.					
Rk	Name, Year	3FG	3FGA	Pct	
1.	Daniel Ewing, 2002	32	70	.457	
2.	AJ Griffin, 2022	69	152	.454	
3.	Chris Collins, 1993	37	85	.435	
4.	Trajan Langdon, 1995	59	138	.428	
5.	Jeff Capel, 1994	32	76	.421	
6.	Justise Winslow, 2015	46	110	.418	
7.	Brandon Ingram, 2016	80	195	.410	
8.	Gary Trent Jr., 2018	97	241	.402	
9.	J.J. Redick, 2003	95	238	.399	
10	Frank Jackson 2017	51	120	305	

Minimum 30 three-point field goals made

REBOUND AVERAGE			
Rk Name, Year	G	Reb	Avg
1. Marvin Bagley III, 2018 [3]	33	366	11.1
2. Mike Gminski, 1977 [5]	27	289	10.7
3. Wendell Carter Jr., 2018	37	335	9.1
4. Zion Williamson, 2019	33	293	8.9
5. Vernon Carey Jr., 2020	31	272	8.8
5. Jabari Parker, 2014	35	306	8.7
6. Gene Banks, 1978	34	292	8.6
7. Jahlil Okafor, 2015	38	322	8.5
8. Paolo Banchero, 2022	37	287	7.8
9. RJ Barrett, 2019	38	289	7.6
10. Elton Brand, 1998	21	154	7.3
Jayson Tatum, 2017	29	213	73

ASS	ASSIST-TO-TURNOVER RATIO					
Rk	Name, Years	Α	TO	A:TO		
1.	Tre Jones, 2019	192	53	3.62		
2.	Tyus Jones, 2015	217	76	2.86		
3.	Chris Duhon, 2001	174	61	2.85		
4.	Trevor Keels, 2022	97	43	2.26		
5.	Trevon Duval, 2018	207	102	2.03		
6.	Steve Wojciechowski, 1995	81	42	1.93		
7.	Bobby Hurley, 1990	288	166	1.73		
8.	Tommy Amaker, 1984	163	101	1.61		
9.	Jeff Capel, 1994	108	68	1.59		
	Greg Paulus, 2006	187	118	1.59		
11.	Jason Williams, 2000	220	139	1.58		
minin	minimum 20 games played and 2.0 assist per game					

DOUBLE-DOUBLES

Rk	Name, Year	No
1.	▲Marvin Bagley III, 2018	22
2.	Wendell Carter Jr., 2018	16
3.	Vernon Carey Jr., 2020	15
4.	Jabari Parker, 2014	14
	Gene Banks, 1978	14
	Zion Williamson, 2019	14
7.	Mike Gminski, 1977	12
8.	Jahlil Okafor, 2015	11
	Paolo Banchero, 2022	11
10.	RJ Barrett, 2019	10

MOS	ST 20-POINT GAMES	
Rk	Name, Year	No
1.	▲RJ Barrett, 2019 [1]	26
2.	Zion Williamson, 2019 [2]	23
3.	Jabari Parker, 2014 [4]	18
4.	Marvin Bagley III, 2018 [5]	17
5.	Jahlil Okafor, 2015 [t-8]	14
	Brandon Ingram, 2016 [t-8]	14
	Paolo Banchero, 2022	14
8.	Vernon Carey Jr., 2020	13
9.	Gene Banks, 1978 [t-16]	11
10.	Mike Gminski, 1977	10

MOST 10-REBOUND GAMES	
Rk Name, Year	No
1. Marvin Bagley III, 2018	22
2. Wendell Carter Jr., 2018	16
3. Mike Gminski, 1977	15
Vernon Carey Jr., 2020	15
5. Jabari Parker, 2014	14
Gene Banks, 1978	14
Zion Williamson, 2019	14
8. Jahlil Okafor, 2015	11
Paolo Banchero, 2022	11
10. RJ Barrett, 2019	9

DUKE SINGLE-SEASON RECORDS

FIELD GOAL PCT.			
Rk Name, Year	FG	FGA	Pct
1. Christian Laettner (Fr.), 1989	115	159	.723
2. Mark Williams (So.), 2022	181	254	.713
3. Marshall Plumlee (Gr.), 2016	106	154	.688
4. Zion Williamson (Fr.), 2019 [2]	296	435	.680
5. Carlos Boozer (Jr.), 2002 [5]	230	346	.665
6. Jahlil Okafor (Fr.), 2015 [6]	279	420	.664
7. Cherokee Parks (So.), 1993 [9]	161	247	.652
8. Alaa Abdelnaby (Jr.), 1989	123	194	.634
9. Erik Meek (Sr.), 1995	118	190	.621
10. Elton Brand (So.), 1999	255	411	.6204
minimum 100 field goals made			

ACC record is minimum is 5.0 field goals made per game

3-POINT FIELD GOAL PCT.

Rk Name, Year	3FG	3FGA	Pct		
 Christian Laettner (Sr.), 1992 [1] 	54	97	.557		
2. Chip Engelland (Sr.), 1983	41	74	.554		
Jeff Capel (So.), 1995	63	137	.460		
4. AJ Griffin, 2022	69	152	.454		
5. Greg Paulus (So.), 2007	68	151	.450		
6. Quin Snyder (Jr.), 1988	41	92	.446		
7. Shane Battier (Jr.), 2000	79	178	.444		
Matthew Hurt (So.), 2021	56	126	.444		
9. Chris Collins (Sr.), 1996	79	179	.4413		
10. Trajan Langdon (So.), 1997	86	195	.4410		
minimum 35 three-point field goals made					

ACC record is minimum 2.5 field goals made per game

BLOCKED SHOTS

KK	name, year	G	BIK	AVG
1.	Shelden Williams (Sr.), 2006 [4]	36	137	3.8
2.	Shelden Williams (Jr.), 2005 [6]	33	122	3.7
3.	Shelden Williams (So.), 2004	37	111	3.0
4.	Mark Williams (So.), 2022	37	107	2.9
5.	Mike Gminski (Sr.), 1980	33	97	2.9
6.	Mike Gminski (So.), 1978	32	92	2.9
7.	Mike Gminski (Fr.), 1977	27	90	3.3
8.	Shane Battier (Sr.), 2001	39	88	2.3
9.	Elton Brand (So.), 1999	39	86	2.2
10.	Josh McRoberts (So.), 2007	33	82	2.5

BLOCKED SHOTS PER GAME

Rk	Name, Year	G	BIK	Avg
1.	Shelden Williams (Sr.), 2006 [t-7]	36	137	3.81
2.	Shelden Williams (Jr.), 2005	33	122	3.70
3.	Mike Gminski (Fr.), 1977	27	90	3.33
4.	Shelden Williams (So.), 2004	37	111	3.00
5.	Mike Gminski (Sr.), 1980	33	97	2.94
6.	Mark Williams (So.), 2022	37	107	2.89
7.	Mike Gminski (So.), 1978	33	92	2.88
8.	Josh McRoberts (So.), 2007	33	82	2.48
9.	Shane Battier (Sr.), 2001	39	88	2.26
10.	Cherokee Parks (Jr.), 1994	34	76	2.24

DUNKS

Rk	Name, Year	No
1.	Marvin Bagley III (Fr.), 2018	98
2.	Mark Williams (So.), 2022	92
3.	Mason Plumlee (Sr.), 2013	87
4.	Zion Williamson (Fr.), 2019	72
5.	Jahlil Okafor (Fr.), 2015	64
6.	Jabari Parker (Fr.), 2014	61
7.	Mason Plumlee (Jr.), 2012	60
	Marshall Plumlee (Gr.), 2016	60
9.	Shelden Williams (Sr.), 2006	58
	Wendell Carter Jr. (Fr.), 2018	58

ΓRI	IPI	F-	DC	IIIR	LFS

	I LL DOODLLO	
Rk	Name, Years	N
1.	Art Heyman (Sr.), 1963	
	vs. Virginia, 2/28/1963 (21 points, 18 rebounds, 10 assists)	
	Gene Banks (Fr.), 1978	
	vs. Lehigh, 1/9/1978 (13 points, 12 rebounds, 11 assists)	
	Shelden Williams (Sr.), 2006	
	vs. Maryland, 1/11/2006 (19 points, 11 rebounds, 10 blocked shots)	
	RJ Barrett (Fr.), 2019	
	vs. NC State, 2/16/2019 (23 points, 11 rebounds, 10 assists)	
	Wendell Moore Jr. (Jr.), 2022	
	vs. Army West Point, 11/21/2021 (19 points, 10 rebounds, 10 assists)	
	· · · · · · · · · · · · · · · · · · ·	

MOST 5-BLOCKED SHOT GAMES

MOS	1 3 DECCRED SHOT CAMES	
Rk	Name, Year	No
1.	Shelden Williams (Sr.), 2006	12
2.	Shelden Williams (Jr.), 2005	10
3.	Shelden Williams (So.), 2004	9
4.	Mike Gminski (So.), 1978	7
5.	Mike Gminski (Fr.), 1977	6
	Mark Williams (So.), 2022	6
7.	Mike Gminski (Sr.), 1980	5
	Josh McRoberts (So.), 2007	5
9.	Cherokee Parks (Jr.), 1994	4
	Amile Jefferson (Gr.), 2017	4

DUKE SINGLE-SEASON TEAM RECORDS

20-PLUS WIN SEASONS

	56 times	last in 2021-22				
30-l	PLUS WIN SEASONS 16 times	last in 2021-22				
MOS	T ACC VICTORIES					
1.	1998-99	16-0				
	2021-22	16-4				
3.	1997-98	15-1				
	1999-2000	15-1				
	2014-15	15-3				
	2019-20	15-5				
7.	1962-63	14-0				
	1991-92	14-2				
	2005-06	14-2				
	2012-13	14-4				
	2018-19	14-4				

CONSECUTIVE WINNING SEASONS

1.	1995-96 - Present	27
2.	1950-51 - 1971-72	22
3.	1927-28 - 1937-38	11
	1983-84 - 1993-94	11
5.	1916-17 - 1920-21	5
	1976-77 - 1980-81	5

CONSECUTIVE NON-LOSING SEASONS

	0E00111E 11011 E0011	
1.	1939-40 - 1971-72	33
2.	1995-96 - Present	27
3.	1927-28 - 1937-38	11
	1983-84 - 1993-94	11
5.	1908-09 - 1914-15	7

ACC ROAD WINNING STREAK

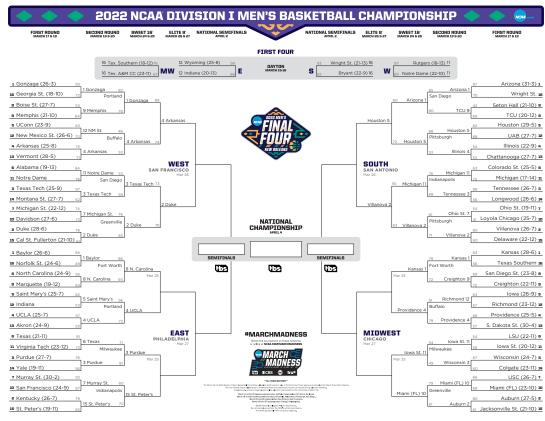
1.	▲ Feb. 8, 1998 - Feb. 14, 2001	2
2.	Feb. 19, 1962 - Feb. 18, 1964	14
3.	Jan. 7, 2012 - Feb. 28, 2012	
	Jan. 29, 2022 - current	1
5.	Jan. 8, 2006 - Feb. 22, 2006	
	Jan. 8, 2019 - Feb. 23, 2019	
7.	Feb. 29, 1964 - Feb. 23, 1965	(
	Feb. 1, 1986 - Jan. 21, 1987	

FEWEST PLAYERS TO FOUL OUT

1.	2021-22	1
2.	1961-62	5
	1993-94	5
4.	1997-98	6
	2018-19	6
6.	1992-93	1
	2014-15	7

▲ - ACC Record ◆ - NCAA Record [#] - ACC All-Time Team Ranking

DUKE'S NCAA TOURNAMENT RECORD BOOK



Round	Date	Site	Opponent	W/L	Score	Duke Higi
1955 EAST REC		N V I NV	1211		70.74	22 71:
First Round	3/8	New York, N.Y.	Villanova	L	73-74	22 - Tobii
1960 EAST REG						
First Round	3/8	New York, N.Y.	Princeton	W	84-60	26 - Kistle
Reg. Semifinal	3/11	Charlotte, N.C.	St. Joseph's	W	58-56	22 - Youngkii
Reg. Final	3/12	Charlotte, N.C.	New York U.	L	59-74	20 - Kistle
1963 EAST REC	SIONAL					
Reg. Semifinal	3/15	College Park, Md.	New York U.	W	81-76	25 - Mullin
Reg. Final	3/16	College Park, Md.	St. Joseph's	W	73-59	24 - Mullin
Nat. Semifinal	3/22	Louisville, Ky.	Loyola, III.	Ü.	75-94	29 - Heyma
Nat. Consol.	3/23	Louisville, Ky.	Oregon State	W	85-63	22 - Heyma
1964 EAST REC	IONAI					
Reg. Semifinal	3/13	Raleigh, N.C.	Villanova	W	87-73	43 - Mullin
Reg. Final	3/14	Raleigh, N.C.	Connecticut	W	101-54	30 - Mullin
		Kansas City, Mo.	Michigan	W	91-80	25 - Buckle
Nat Semitinai	3//()					
Nat. Final 1966 EAST REC		Kansas City, Mo.	UCLA	Ĺ	83-98	22 - Mullin
Nat. Semifinal Nat. Final 1966 EAST REG Reg. Semifinal Reg. Final	3/21					22 - Mullin 22 - Verg
Nat. Final 1966 EAST REC Reg. Semifinal Reg. Final	3/21 GIONAL 3/11	Kansas City, Mo. Raleigh, N.C.	UCLA St. Joseph's	Ü. W	83-98 76-74	22 - Mullin 22 - Verg 22 - Mari
Nat. Final 1966 EAST REC Reg. Semifinal Reg. Final Nat. Semifinal	3/21 GIONAL 3/11 3/12	Kansas City, Mo. Raleigh, N.C. Raleigh, N.C.	UCLA St. Joseph's Syracuse	W W	83-98 76-74 91-81	22 - Mullin 22 - Verg 22 - Mari 29 - Mari
Nat. Final 1966 EAST REC Reg. Semifinal Reg. Final Nat. Semifinal Nat. Consol.	3/21 GIONAL 3/11 3/12 3/18 3/19	Kansas City, Mo. Raleigh, N.C. Raleigh, N.C. College Park, Md.	UCLA St. Joseph's Syracuse Kentucky	W W L	76-74 91-81 79-83	22 - Mullin 22 - Verg 22 - Mari 29 - Mari
Nat. Final 1966 EAST REC Reg. Semifinal Reg. Final Nat. Semifinal Nat. Consol. 1978 EAST REC	3/21 GIONAL 3/11 3/12 3/18 3/19	Kansas City, Mo. Raleigh, N.C. Raleigh, N.C. College Park, Md.	UCLA St. Joseph's Syracuse Kentucky	W W L	76-74 91-81 79-83	22 - Mullin 22 - Verg 22 - Mari 29 - Mari 23 - Mari
Nat. Final 1966 EAST REC Reg. Semifinal Reg. Final Nat. Semifinal Nat. Consol. 1978 EAST REC	3/21 GIONAL 3/11 3/12 3/18 3/19 GIONAL	Raleigh, N.C. Raleigh, N.C. College Park, Md. College Park, Md. Charlotte, N.C.	UCLA St. Joseph's Syracuse Kentucky Utah Rhode Island	W W L W	76-74 91-81 79-83 79-77	22 - Mullin 22 - Verg 22 - Mari 29 - Mari 23 - Mari
Nat. Final 1966 EAST REC Reg. Semifinal Reg. Final Nat. Semifinal Nat. Consol. 1978 EAST REC First Round Reg. Semifinal	3/21 GIONAL 3/11 3/12 3/18 3/19 GIONAL 3/12 3/17	Raleigh, N.C. Raleigh, N.C. College Park, Md. College Park, Md. Charlotte, N.C. Providence, R.I.	St. Joseph's Syracuse Kentucky Utah	W W L W	76-74 91-81 79-83 79-77	22 - Mullin 22 - Verg 22 - Mari 29 - Mari 23 - Mari 25 - Gminsl
Nat. Final 1966 EAST REC Reg. Semifinal Reg. Final Nat. Semifinal Nat. Consol. 1978 EAST REC First Round Reg. Semifinal Reg. Final	3/21 GIONAL 3/11 3/12 3/18 3/19 GIONAL 3/12	Raleigh, N.C. Raleigh, N.C. College Park, Md. College Park, Md. Charlotte, N.C.	UCLA St. Joseph's Syracuse Kentucky Utah Rhode Island Pennsylvania	W W L W	76-74 91-81 79-83 79-77 63-62 84-80	22 - Mullin 22 - Verg 22 - Mari 29 - Mari 23 - Mari 21 - two player 23 - Spanarke
Nat. Final 1966 EAST REC Reg. Semifinal Reg. Final Nat. Semifinal Nat. Consol. 1978 EAST REC First Round Reg. Semifinal Reg. Semifinal Nat. Semifinal	3/21 GIONAL 3/11 3/12 3/18 3/19 GIONAL 3/12 3/17 3/19	Raleigh, N.C. Raleigh, N.C. College Park, Md. College Park, Md. Charlotte, N.C. Providence, R.I. Providence, R.I.	UCLA St. Joseph's Syracuse Kentucky Utah Rhode Island Pennsylvania Villanova	W W L W	76-74 91-81 79-83 79-77 63-62 84-80 90-72	22 - Mullin 22 - Verg 22 - Mari 29 - Mari 23 - Mari 21 - two player 23 - Spanark 29 - Gminsl
Nat. Final 1966 EAST REC Reg. Semifinal	3/21 SIONAL 3/11 3/12 3/18 3/19 SIONAL 3/12 3/17 3/19 3/25 3/27	Raleigh, N.C. Raleigh, N.C. College Park, Md. College Park, Md. Charlotte, N.C. Providence, R.I. Providence, R.I. St. Louis, Mo. St. Louis, Mo.	UCLA St. Joseph's Syracuse Kentucky Utah Rhode Island Pennsylvania Villanova Notre Dame	W W L W	83-98 76-74 91-81 79-83 79-77 63-62 84-80 90-72 90-86	22 - Mullin 22 - Verg 22 - Mari 29 - Mari 23 - Mari 25 - Gminsl 21 - two player 23 - Spanarke 29 - Gminsl 22 - Bank
Nat. Final 1966 EAST REC Reg. Semifinal Reg. Final Nat. Semifinal Nat. Consol. 1978 EAST REC First Round Reg. Semifinal Reg. Final Nat. Semifinal Nat. Final	3/21 SIONAL 3/11 3/12 3/18 3/19 SIONAL 3/12 3/17 3/19 3/25 3/27	Raleigh, N.C. Raleigh, N.C. College Park, Md. College Park, Md. Charlotte, N.C. Providence, R.I. Providence, R.I. St. Louis, Mo. St. Louis, Mo.	UCLA St. Joseph's Syracuse Kentucky Utah Rhode Island Pennsylvania Villanova Notre Dame	W W L W	83-98 76-74 91-81 79-83 79-77 63-62 84-80 90-72 90-86	22 - Mullin 22 - Verg 22 - Mari 29 - Mari 23 - Mari 21 - two player 23 - Spanarke 29 - Gminsl
Nat. Final 1966 EAST REC Reg. Semifinal Reg. Final Nat. Semifinal Nat. Consol. 1978 EAST REC First Round Reg. Semifinal Reg. Final Nat. Semifinal Nat. Semifinal Nat. Semifinal Nat. Semifinal Nat. Semifinal Nat. Final	3/21 3/11 3/12 3/18 3/19 3/19 3/12 3/17 3/19 3/25 3/27 SIONAL 3/11	Raleigh, N.C. Raleigh, N.C. Raleigh, N.C. College Park, Md. College Park, Md. Charlotte, N.C. Providence, R.I. Providence, R.I. St. Louis, Mo. St. Louis, Mo. NO. 2 SEED Raleigh, N.C.	UCLA St. Joseph's Syracuse Kentucky Utah Rhode Island Pennsylvania Villanova Notre Dame Kentucky	W W L W	83-98 76-74 91-81 79-83 79-77 63-62 84-80 90-72 90-86 88-94	22 - Mullin 22 - Verg 22 - Mari 29 - Mari 23 - Mari 21 - two player 23 - Spanarke 29 - Gminsl 22 - Bank
Nat. Final 1966 EAST REC Reg. Semifinal Reg. Final Nat. Semifinal Nat. Consol. 1978 EAST REC First Round Reg. Semifinal Nat. Semifinal Nat. Semifinal Nat. Final 1979 EAST REC Second Round	3/21 SIONAL 3/11 3/12 3/18 3/19 SIONAL 3/12 3/17 3/19 3/25 3/27 GIONAL 3/11 REGIONAL	Kansas City, Mo. Raleigh, N.C. Raleigh, N.C. College Park, Md. College Park, Md. Charlotte, N.C. Providence, R.I. Providence, R.I. St. Louis, Mo. St. Louis, Mo. NO. 2 SEED Raleigh, N.C. AL NO. 4 SEED	St. Joseph's Syracuse Kentucky Utah Rhode Island Pennsylvania Villanova Notre Dame Kentucky St. John's ^{10E}	W W L W	83-98 76-74 91-81 79-83 79-77 63-62 84-80 90-72 90-86 88-94 78-80	22 - Mullin 22 - Verg 22 - Mari 29 - Mari 23 - Mari 25 - Gminsl 21 - two player 23 - Spanarke 29 - Gminsl 22 - Bank
Nat. Final 1966 EAST REC Reg. Semifinal Reg. Final Nat. Semifinal Nat. Consol. 1978 EAST REC First Round Reg. Semifinal Reg. Final Nat. Semifinal Nat. Semifinal Nat. Semifinal Nat. Semifinal Nat. Semifinal Nat. Final	3/21 3/11 3/12 3/18 3/19 3/19 3/12 3/17 3/19 3/25 3/27 SIONAL 3/11	Raleigh, N.C. Raleigh, N.C. Raleigh, N.C. College Park, Md. College Park, Md. Charlotte, N.C. Providence, R.I. Providence, R.I. St. Louis, Mo. St. Louis, Mo. NO. 2 SEED Raleigh, N.C.	UCLA St. Joseph's Syracuse Kentucky Utah Rhode Island Pennsylvania Villanova Notre Dame Kentucky	W W L W	83-98 76-74 91-81 79-83 79-77 63-62 84-80 90-72 90-86 88-94	22 - Mullin 22 - Verg 22 - Mari 29 - Mari 23 - Mari 21 - two player 23 - Spanarke 29 - Gminsl 22 - Bank

Round Date Site			Opponent	W/L	Score	Duke High
First Round	3/15	Houston, Texas	Pepperdine ^{14MW}	W	75-62	22 - Henderson
Second Round	3/17	Houston, Texas	Boston College ^{11MW}	- ï	73-74	18 - Dawkins
		,				
1986 EAST REG	IONAL	NO. 1 SEED				
First Round	3/13	Greensboro, N.C.	Miss. Valley St.16E	W	85-78	27 - Dawkins
Second Round	3/15	Greensboro, N.C.	Old Dominion ^{8E}	W	89-61	25 - Dawkins
Reg. Semifinal	3/21	E. Rutherford, N.J.	DePaul ^{12E}	W	74-67	25 - Dawkins
Reg. Final	3/23	E. Rutherford, N.J.	Navy ^{7E}	W	71-50	28 - Dawkins
Nat. Semifinal	3/29	Dallas, Texas	Kansas ^{1MW}	W	71-67	24 - Dawkins
Nat. Final	3/31	Dallas, Texas	Louisville ^{2W}	L	69-72	24 - Dawkins
1987 MIDWEST		AL NO. 5 SEED				
First Round	3/12	Indianapolis, Ind.	Texas A&M ^{12MW}	W	58-51	20 - Strickland
Second Round	3/14	Indianapolis, Ind.	Xavier ^{13MW}	W	65-60	20 - Amaker
Reg. Semifinal	3/20	Cincinnati, Ohio	Indiana™	L	82-88	23 - Amaker
1988 EAST REG						
First Round	3/17	Chapel Hill, N.C.	Boston U. ^{15E}	W	85-69	21 - Ferry
Second Round	3/19	Chapel Hill, N.C.	SMU ^{7E}	W	94-79	31 - Strickland
Reg. Semifinal	3/24	E. Rutherford, N.J.	Rhode Island ^{11E}	W	73-72	17 - Ferry
Reg. Final	3/26	E. Rutherford, N.J.	Temple ^{1E}	W	63-53	21 - Strickland
Nat. Semifinal	4/2	Kansas City, Mo.	Kansas ^{6MW}	L	59-66	19 - Ferry
1989 EAST REG	IONAL I	NO 2 SEED				
First Round	3/16	Greensboro, N.C.	S.C. State ^{15E}	W	90-69	22 - Henderson
Second Round	3/18	Greensboro, N.C.	West Virginia ^{7E}	W	70-63	20 - Ferry
Reg. Semifinal	3/24	E. Rutherford, N.J.	Minnesota ^{11E}	W	87-70	21 - two players
Reg. Final	3/26	E. Rutherford, N.J.	Georgetown ^{1E}	W	85-77	24 - Laettner
Nat. Semifinal	4/1	Seattle, Wash.	Seton Hall ^{3W}	L	78-95	34 - Ferry
Nat. Seminina	7/1	Jeattie, wasii.	Jeton Han		10 73	J4 ICITY
1990 EAST REG	SIONAL	NO. 3 SEED				
First Round	3/16	Atlanta, Ga.	Richmond ^{14E}	W	81-46	22 - Abdelnaby
Second Round	3/18	Atlanta, Ga.	St. John's ^{6E}	W	76-72	22 - Brickey
Reg. Semifinal	3/22	E. Rutherford, N.J.	UCLA ^{7E}	W	90-81	28 - Henderson
Reg. Final	3/24	E. Rutherford, N.J.	Connecticut ^{1E}	Wot	79-78	27 - Abdelnaby
Nat. Semifinal	3/31	Denver, Colo.	Arkansas ^{4MW}	W	97-83	28 - Henderson
Nat. Final	4/2	Denver, Colo.	UNLV ^{IW}	L	73-103	21 - Henderson

» DUKE	S NC	AA TOURNAI	MENT RESUI	LTS									
Round	Date	Site L NO. 2 SEED NATION	Opponent	W/L	Score	Duke High	Round		Site I) REGIONAL NO. 1 SEEI	Opponent	W/L	Score	Duke High
First Round	3/14	Minneapolis, Minn.	N.E. Louisiana ^{15MW}	W	102-73	22 - Laettner	First Round	3/16	Greensboro, N.C.	Southern ^{16S}	W	70-54	29 - two players
Second Round	3/16	Minneapolis, Minn.	lowa ^{7MW}	W	85-70	19 - Laettner	Second Round	3/18	Greensboro, N.C.	George Washington ⁸⁵	W	74-61	20 - Redick
Reg. Semifinal	3/22	Pontiac, Mich.	Connecticut ^{11MW}	W	81-67	19 - Laettner	Reg. Semifinal	3/23	Atlanta, Ga.	LSU ^{4S}	Ĺ	54-62	23 - Williams
Reg. Final	3/24	Pontiac, Mich.	St. John's4MW	W	78-61	20 - Hurley							
Nat. Semifinal	3/30	Indianapolis, Ind.	UNLV ^{IW}	W	79-77	28 - Laettner			REGIONAL NO. 6 SEED				
Nat. Final	4/1	Indianapolis, Ind.	Kansas ^{3SE}	W	72-65	18 - Laettner	First Round	3/15	Buffalo, N.Y.	VCU ^{11W}	L	77-79	25 - Paulus
1002 5157 050		NO 4 CEED NATIONAL 4					2000 WEST DE	010111	Luc aceen				
First Round		NO. 1 SEED NATIONAL (Campbell ^{16E}	W	02-E4	22 - Laottnor	2008 WEST RE			Palmont15W	W	71-70	21 - Hondorson
Second Round	3/19 3/21	Greensboro, N.C. Greensboro, N.C.	lowa ^{9E}	W	82-56 75-62	22 - Laettner 21 - Davis	First Round Second Round	3/20	Washington, D.C. Washington, D.C.	Belmont ^{15W} West Virginia ^{7W}	- W	71-70 67-73	21 - Henderson 18 - Henderson
Reg. Semifinal	3/26	Philadelphia, Pa.	Seton Hall ^{4E}	W	81-69	16 - two players	Second Round	JILL	wasiiiigtoii, v.c.	west virginia		01 13	io Helluerson
Reg. Final	3/28	Philadelphia, Pa.	Kentucky ^{2E}	Wot	104-103	31 - Laettner	2009 EAST REG	GIONAL	NO 2 SEED				
Nat. Semifinal	4/4	Minneapolis, Minn.	Indiana ^{2W}	W	81-78	26 - Hurley	First Round	3/19	Greensboro, N.C.	Binghamton ^{15E}	W	86-62	15 - Scheyer
Nat. Final	4/6	Minneapolis, Minn.	Michigan ^{6SE}	W	71-51	19 - Laettner	Second Round	3/21	Greensboro, N.C.	Texas ^{7E}	W	74-69	24 - Henderson
	-,,-						Reg. Semifinal	3/26	Boston, Mass.	Villanova ^{3E}	Ĺ	54-77	15 - Singler
1993 MIDWEST	REGIONA	AL NO. 3 SEED											
First Round	3/18	Chicago, III.	S. Illinois ^{14MW}	W	105-70	25 - Hurley			. NO. 1 SEED NATIONA				
Second Round	3/20	Chicago, III.	California ^{6MW}	L	77-82	32 - Hurley	First Round	3/19	Jacksonville, Fla.	Arkansas Pine-Bluff ^{16S}	W	74-44	22 - Singler
1004 001171174	CT DEGI	NAL					Second Round	3/21	Jacksonville, Fla.	California ^{8S}	W	68-53	20 - Smith
		ONAL NO. 2 SEED	7271T	14/	02.70	20 0-11:	Reg. Semifinal	3/26	Houston, Texas	Purdue ^{4S}	W	70-57	24 - Singler
First Round Second Round	3/18 3/20	St. Petersburg, Fla. St. Petersburg, Fla.	Texas Southern ^{15SE} Michigan State ^{7SE}	W	82-70 85-74	20 - Collins 25 - Hill	Reg. Final Nat. Semifinal	3/28 4/3	Houston, Texas Indianapolis, Ind.	Baylor ^{3S} West Virginia ^{2E}	W	78-71 78-57	29 - Smith 23 - Scheyer
Reg. Semifinal	3/24	Knoxville, Tenn.	Marquette ^{6SE}	W	59-49	22 - Hill	Nat. Final	4/5	Indianapolis, Ind.	Butler ^{5W}	W	61-59	19 - Singler
Reg. Final	3/26	Knoxville, Tenn.	Purdue ^{ISE}	W	69-60	19 - two players	Nat. I IIIai	7/ J	maianapons, ma.	Dutiei	**	01 37	17 Sillylei
Nat. Semifinal	4/2	Charlotte, N.C.	Florida ^{3E}	W	70-65	25 - Hill	2011 WEST REG	IONAL I	NO. 1 SEED				
Nat. Final	4/4	Charlotte, N.C.	Arkansas ^{IMW}	L.	72-76	15 - Lang	Second Round	3/18	Charlotte, N.C.	Hampton ^{16W}	W	87-45	14 - Irving
							Third Round	3/20	Charlotte, N.C.	Michigan ^{8W}	W	73-71	24 - Smith
1996 SOUTHEA	ST REGIO	NAL NO. 8 SEED					Reg. Semifinal	3/24	Anaheim, Calif.	Arizona ^{5W}	L	77-93	28 - Irving
First Round	3/14	Indianapolis, Ind.	E. Michigan ^{9SE}	L	60-75	15 - two players							
							2012 SOUTH RI						
		NAL NO. 2 SEED					Second Round	3/16	Greensboro, N.C.	Lehigh ^{15S}	L	70-75	19 - two players
First Round	3/14	Charlotte, N.C.	Murray State ^{15SE}	W	71-68	25 - Capel							
Second Round	3/16	Charlotte, N.C.	Providence ^{10SE}	L	87-98	26 - Capel	2013 MIDWEST			A 16 15WW	w	70.71	26 6
1000 L COUTU DI	CONAL	LNO 1CEED					Second Round	3/22	Philadelphia, Pa.	Albany ^{15MW}	W	73-61	26 - Curry
1998 SOUTH RE First Round	3/13	Lexington, Ky.	Radford ^{16S}	W	99-63	23 - McLeod	Third Round Reg. Semifinal	3/24	Philadelphia, Pa. Indianapolis, Ind.	Creighton ^{7MW} Michigan State ^{3MW}	W	66-50 71-61	21 - Sulaimon 29 - Curry
Second Round	3/15	Lexington, Ky.	Oklahoma State ^{8S}	W	79-73	22 - McLeod	Reg. Final	3/31	Indianapolis, Ind.	Louisville ^{1MW}	VV I	63-85	17 - Plumlee
Reg. Semifinal	3/20	St. Petersburg, Fla.	Syracuse ^{5S}	W	80-67	20 - Brand	Neg. i iliai	3/31	iliulaliapolis, iliu.	Louisville		03 03	11 Fluilliee
Reg. Final	3/22	St. Petersburg, Fla.	Kentucky ^{2S}	-"-	84-86	19 - McLeod	2014 MIDWEST	REGION	ALL NO. 3 SEED				
neg. i mai	O/LL	ot. r eteroburg, riu.	неписку		0100	17 INCECOU	Second Round	3/21	Raleigh, N.C.	Mercer ^{14MW}	L	71-78	23 - Cook
1999 EAST REG	GIONAL	NO. 1 SEED							,				
First Round	3/12	Charlotte, N.C.	Florida A&M ^{16E}	W	99-58	17 - Brand	2015 SOUTH RI	EGIONAL	. NO. 1 SEED NATIONA	L CHAMPION			
Second Round	3/14	Charlotte, N.C.	Tulsa ^{9E}	W	97-56	19 - Avery	Second Round	3/20	Charlotte, N.C.	Robert Morris ^{16S}	W	85-56	22 - Cook
Reg. Semifinal	3/19	E. Rutherford, N.J.	SW Missouri St. ^{12E}	W	78-61	24 - Langdon	Third Round	3/22	Charlotte, N.C.	San Diego State ⁸⁵	W	68-49	26- Okafor
Reg. Final	3/21	E. Rutherford, N.J.	Temple ^{6E}	W	85-64	23 - Langdon	Reg. Semifinal	3/27	Houston, Texas	Utah ^{5S}	W	63-57	21 - Winslow
Nat. Semifinal	3/27	St. Petersburg, Fla.	Michigan State ^{IMW}	W	68-62	18 - Brand	Reg. Final	3/29	Houston, Texas	Gonzaga ^{2S}	W	66-52	16 - two players
Nat. Final	3/29	St. Petersburg, Fla.	Connecticut™	L	74-77	25 - Langdon	Nat. Semifinal Nat. Final	4/4 4/6	Indianapolis, Ind. Indianapolis, Ind.	Michigan State ^{7E} Wisconsin ^{1W}	W	81-61 68-63	19 - Winslow 23 - T. Jones
2000 EAST RE	GIONAL	NO 1 SEED					Nat. Filiai	4/0	iliulaliapolis, iliu.	MI2COLIZIII	VV	00-03	23 - 1. Julies
First Round	3/17	Winston-Salem, N.C.	Lamar ^{16E}	W	82-55	18 - Williams	2016 WEST REC	GIONAL I	NO. 4 SEED				
Second Round	3/19	Winston-Salem, N.C.	Kansas ^{8E}	W	69-64	21 - Battier	First Round			UNC Wilmington ^{13W}	W	93-85	23 - two players
Reg. Semifinal	3/24	Syracuse, N.Y.	Florida ^{5E}	L	78-87	20 - Battier	Second Round	3/19	Providence, R.I.	Yale ^{12W}	W	71-64	29 - Allen
							Reg. Semifinal	3/24	Anaheim, Calif.	Oregon ^{IW}	L	68-82	24 - Ingram
		NO. 1 SEED NATIONAL (
First Round	3/15	Greensboro, N.C.	Monmouth ^{16E}	W	95-52	22 - Williams	2017 EAST REG						
Second Round	3/17	Greensboro, N.C.	Missouri ^{9E}	W	94-81	31 - Williams	First Round	3/17	Greenville, S.C.	Troy ^{15E}	W	87-65	21 - Allen
Reg. Semifinal	3/22	Philadelphia, Pa.	UCLA ^{4E}	W	76-63	34 - Williams	Second Round	3/19	Greenville, S.C.	South Carolina ^{7E}	L	81-88	20 - Allen
Reg. Final	3/24	Philadelphia, Pa.	USC ^{6E}	W	79-69	28 - Williams	2010 MIDWEST	DECION	VI NU 3 CEED				
Nat. Semifinal Nat. Final	3/31 4/2	Minneapolis, Minn. Minneapolis, Minn.	Maryland ^{3W} Arizona ^{2MW}	W	95-84 82-72	25 - Battier 21 - Dunleavy	2018 MIDWEST First Round	3/15	Pittsburgh, Pa.	Iona ^{15MW}	W	89-67	22 - Bagley
Nat. I IIIai	4/2	минеарона, мин.	ALIZUIIG	VV	02 12	Zi Duilleavy	Second Round	3/17	Pittsburgh, Pa.	Rhode Island ^{7MW}	W	87-62	22 - Bagley
2002 SOUTH R	FGIONAL	I NO 1 SEED					Reg. Semifinal	3/23	Omaha, Neb.	Syracuse ^{11MW}	W	69-65	22 - Bagley
First Round	3/14	Greenville, S.C.	Winthrop ^{16S}	W	84-37	19 - two players	Reg. Final	3/25	Omaha, Neb.	Kansas ^{1MW}	Lot	81-85	20 - Duval
Second Round	3/16	Greenville, S.C.	Notre Dame ^{8S}	W	84-77	18 - two players		0/20	omana, nob.	Hamoud	201	0. 00	20 5010.
Reg. Semifinal	3/21	Lexington, Ky.	Indiana ^{5S}	Ĺ	73-74	19 - Boozer	2019 EAST REG	SIONAL I	NO. 1 SEED				
							First Round	3/22	Columbia, S.C.	North Dakota St.16E	W	85-62	26 - Barrett
2003 WEST RE	GIONAL	NO. 3 SEED					Second Round	3/24	Columbia, S.C.	UCF ^{9E}	W	77-76	32 - Williamson
First Round	3/20	Salt Lake City, Utah	Colorado State ^{14W}	W	67-57	23 - Jones	Reg. Semifinal	3/29	Washington, D.C.	Virginia Tech⁴E	W	75-73	23 - Williamson
Second Round	3/22	Salt Lake City, Utah	C. Michigan ^{11W}	W	86-60	28 - Jones	Reg. Final	3/31	Washington, D.C.	Michigan State ^{2E}	L	67-68	24 - Williamson
Reg. Semifinal	3/27	Anaheim, Calif.	Kansas ^{2W}	L	65-69	23 - Jones							
2004145	/ee:	DEGIGNAL LAST CONTRACTOR					2020 Champion	nship car	nceled due to COVID-19 pa	andemic			
		REGIONAL NO. 1 SEED		w	07.71	20 D 111	2022 WEST 25	010111	I NO 2 CEEP				
First Round	3/18	Raleigh, N.C.	Alabama State ^{16S}	W	96-61	20 - Randolph	2022 WEST RE			Cal Ctata Fullt 15	W	70 (1	17 D
Second Round	3/20	Raleigh, N.C.	Seton Hall ⁸⁵	W	90-62	21 - Redick	First Round	3/18	Greenville, S.C.	Cal State Fullerton ¹⁵	W	78-61	17 - Banchero
Reg. Semifinal Reg. Final	3/26 3/28	Atlanta, Ga. Atlanta, Ga.	Illinois ^{4S} Xavier ^{7S}	W	72-62 66-63	18 - Deng 19 - Deng	Second Round Reg. Semifinal	3/20	Greenville, S.C. San Francisco, Calif.	Michigan State ⁷ Texas Tech ³	W	85-76 78-73	19 - Banchero 22 - Banchero
Nat. Semifinal	4/3	San Antonio, Texas	Connecticut ^{2W}	L	78-79		Reg. Semininal	3/24	San Francisco, Calif.	Arkansas ⁴	AĄ	10-13	TT DUILLIEIO
Nat. Seillillidi	4/3	Sall Alltollio, 16xdS	connecticut:"	L	10-17	16 - Deng	ney. Filldi	3/20	Sali Francisco, Calif.	WI KOLIPOZ.			
2005 AUSTIN	CHTIIOS	REGIONAL NO. 1 SEED											
First Round	3/18	Charlotte, N.C.	Delaware State ^{16S}	W	57-46	14 - Williams							
Second Round	3/20	Charlotte, N.C.	Mississippi State ^{9S}	W	63-55	22 - Ewing							
	3/26	Austin, Texas	Michigan State ^{5S}	L	68-78	19 - Williams							
Reg. Semifinal													

» DUKE IN THE NCAA TOURNAMENT 44th in 2022 NCAA Tournament Appearances National Championships Championship Game Appearances Final Four Appearances 16 Elite Eight Appearances 23rd in 2022 Sweet 16 Appearances 28th in 2022 Times Advanced in NCAA Tournament 37 Overall NCAA Tournament Record 117-38 (.755) As an at-large bid 50-19 (.725) 67-19 (.779) As an automatic bid 14 (last in 2019) As a No. 1-seed NCAA Record under Krzyzewski 100-30 (.769)

AS A PARTICIPANT (INCLUDES FINAL FOUR GAMES)

Out of East Region	58-16 (.784)
Out of South Region*	25-6 (.806)
Out of Southeast Region	6-3 (.667)
Out of Mideast Region	2-1 (.667)
Out of Midwest Region	16-6 (.727)
Out of West Region	10-6 (.625)
*!!!:d th- 2004/2004 Attt- D:d th-	2005 44:

* - will consider the 2004/2006 Atlanta Region and the 2005 Austin Region the South Region

RECORD BY ROUND

First Round*	30-3 (.909)
Second Round*	27-9 (.750)
Third Round	3-0 (1.000)
Regional Semifinal	23-9 (.719)
Regional Final	16-6 (.727)
National Semifinal	11-5 (.688)
National Championship	5-6 (.455)
National Consolation	2-0 (1.000)
*Since the tournament expanded in 1985, Duke's Ro	ound of 32 record is

*Since the tournament expanded in 1985, Duke's Round of 32 record is 25-5 (.833) -- the NCAA referred to the Round of 32 as the "Third Round" from 2011 to 2015.

BY DECADE

1950-59	0-1 (.000)
1960-69	11-4 (.733)
1970-79	4-2 (.667)
1980-89	18-7 (.720)
1990-99	32-7 (.821)
2000-09	23-9 (.719)
2010-19	26-8 (.765)
2020-present	3-0 (.000)

NCAA APPEARANCES (44)

1955, 1960, 1963, 1964, 1966, 1978, 1979, 1980, 1984, 1985, 1986, 1987, 1988, 1989, 1990, 1991, 1992, 1993, 1994, 1996, 1997, 1998, 1999, 2000, 2001, 2002, 2003, 2004, 2005, 2006, 2007, 2008, 2009, 2010, 2011, 2012, 2013, 2014, 2015, 2016, 2017, 2018, 2019, **2022**

NCAA TITLES (5)

1991, 1992, 2001, 2010, 2015

TITLE GAME APPEARANCES (11)

1964, 1978, 1986, 1990, 1991, 1992, 1994, 1999, 2001, 2010, 2015

FINAL FOUR APPEARANCES (16)

1963, 1964, 1966, 1978, 1986, 1988, 1989, 1990, 1991, 1992, 1994, 1999, 2001, 2004, 2010, 2015

REGIONAL CHAMPIONSHIPS (16)

1963 (East), 1964 (East), 1966 (East), 1978 (East), 1986 (East), 1988 (East), 1989 (East), 1990 (East), 1991 (Midwest), 1992 (East), 1994 (Southeast), 1999 (East), 2001 (East), 2004 (Atlanta/South), 2010 (South), 2015 (South)

ELITE EIGHT APPEARANCES (23)

1960, 1963, 1964, 1966, 1978, 1980, 1986, 1988, 1989, 1990, 1991, 1992, 1994, 1998, 1999, 2001, 2004, 2010, 2013, 2015, 2018, 2019, **2022**

Elite Eight Records begin in 1951, the first year that all teams in the tournament would be required to win at least one game to advance to the Elite Eight.

SWEET 16 APPEARANCES (27)

1978, 1980, 1986, 1987, 1988, 1989, 1990, 1991, 1992, 1994, 1998, 1999, 2000, 2001, 2002, 2003, 2004, 2005, 2006, 2009, 2010, 2011, 2013, 2015, 2016, 2018, 2019, **2022**

Sweet 16 Records begin in 1975, the first year that all teams in the tournament would be required to win at least one game to advance to the Sweet 16. Duke was also among the final 16 teams remaining in the NCAA Tournament field in 1955, 1960, 1963, 1964 and 1966.

DUKE IN THE NCAA TOURNAMENT

- » Duke has earned its 44th all-time bid to the NCAA Tournament -fifth most in NCAA history -- and the 36th under head coach Mike Krzyzewski, breaking a tie with Jim Boeheim for most appearances by a head coach.
- » The Blue Devils have played in 36 of the past 38 NCAA Tournaments that have been contested.
- » Duke is 117-38 (.755) all-time in the NCAA Tournament, which is No. 1 all-time in winning percentage and third in wins.
- » Duke is a No. 2-seed for the 13th time in program history, and for the first time since 2018.
- » The program's first national championship in 1991 came as a No. 2-seed.
- » Since 1985, Duke has been a top-three seed 31 times, four more than the next-closest school (Kansas, 27).
- » Duke has advanced to the Elite Eight 23rd times, third most in NCAA history.

ALL-TIME NCAA TOURNAMENT APPEARANCES

ı.	Kentucky*	59
2.	North Carolina	52
3.	Kansas	50
4.	UCLA*	49
5.	Duke	44
6.	Indiana	40
	Villanova*	40
8.	Louisville*	39
	Syracuse*	39
10.	Notre Dame	37
includ	les 2022 Tournament; * does not include vacated years	

CONSECUTIVE NCAA TOURNAMENT APPEARANCES

1.	Kansas (1990-current)	32
2.	North Carolina (1975-2001)	27
3.	Duke (1996-2019)	24
	Michigan State (1998-current)	24
5.	Gonzaga (1999-current)	23

NCAA TOURNAMENT GAMES

1.	Kentucky*	182
2.	North Carolina	176
3.	Kansas	159
4.	Duke	155
5.	UCLA*	149
6.	Syracuse*	105
7.	Michigan State	104
8.	Villanova*	103
9.	Louisville*	102
10.	Indiana	101
throu	ah asmos on March 24: * doos not include vacated vears	

through games on March 24; * does not include vacated years

MOST NO. 1-SEEDS | NCAA HISTORY

1.	North Carolina	17
2.	Kansas	15
3.	Duke	14
4.	Kentucky	12
5.	Virginia	7
	Arizona	7

includes 2022 Tournament

NCAA TOURNAMENT WINS

1.	Kentucky*	129
2.	North Carolina	128
3.	Duke	117
4.	Kansas	111
5.	UCLA*	108
6.	Michigan State	70
7.	Indiana	66
	Syracuse*	66
	Villanova	66
10.	Louisville*	61

through games on March 24; * does not include vacated years

NCAA TOURNAMENT WINNING PERCENTAGE (MIN. 20 GAMES)

1.	Duke	.755 (117-38)
2.	North Carolina	.727 (128-48)
3.	UCLA*	.725 (108-41)
4.	Kentucky*	.709 (129-53)
5.	Florida*	.703 (45-19)
6.	Kansas	.698 (111-48)
7.	Michigan*	.694 (59-26)
8.	Michigan State	.673 (70-34)
9.	Connecticut*	.655 (57-30)
10.	Indiana	.654 (66-35)

through games on March 24; * does not include vacated years

NCAA SWEET 16 APPEARANCES

1.	North Carolina	30
2.	Duke	28
3.	Kentucky*	2
4.	Kansas	2
5.	UCLA*	2
6.	Syracuse*	20
7.	Arizona	19
8.	Michigan State	18
9.	Indiana	1
	Louisville*	1
inalu	des 2022 Tournaments * de se not include vacated vacar	

includes 2022 Tournament; * does not include vacated years

Sweet 16 Records begin in 1975, the first year that all teams in the tournament would be required to win at least one game to advance to the Sweet 16. Duke was also among the final 16 teams remaining in the NCAA Tournament field in 1955, 1960, 1963, 1964 and 1966.

NCAA SWEET 16 APPEARANCES | SINCE 1998

14
14
14
13
12
12
12
11
10
_

14 15 16

2-0

4-1 11-1 14-0

Total

102-31

» DUKE'S NCAA TOURNAMENT SEED GRID

Opp. 1 2 3 4 5 6 7 8 9 10 11 12 13

1 3-1 5-4 2-0 5-1 3-4 3-0 3-0 9-0 5-0 -- -- 2-0 --

3-1 5-4 2-0 5-1 3-4 3-0 3-0 9-0 5-0 2-0 54-10 14-0 11-1 2 4-3 4-2 1-0 1-1 8-2 0-2 4-0 33-11 0-1 1-0 1-2 4-1 3 1-1 --1-1 9-6 1-1 0-1 2-0 1-0 4-2 5 0 - 11-0 1-0 2-1 6 ------0-1 --0-1 7 0-0 0-1 0-1

9-0 5-1

NCAA seeding process began in 1979

9-7

Totals

5-5 6-2 7-1

3-4 5-4 12-2

NCAA ELITE EIGHT APPEARANCES 1. Kentucky

2.		
	North Carolina	26
3.	Duke	23
4.	Kansas	22
5.	UCLA*	2
6.	Michigan State	14
7.	Kansas State	12
	Villanova	12
9.	Arizona	1
	Louisville*	1
	Michigan*	1
	,	
46	<u>Connecticut</u> gh games on March 24; * does not include vacated year	1
tourna to the	Eight Records begin in 1951, the first year that all tea ament would be required to win at least one game to Elite Eight. ELITE EIGHT APPEARANCES SINCE 1998	ims in the o advance
1.	Kentucky	1
2.	North Carolina	10
	Kansas	10
	Michigan State	10
	Duke	10
6.	Connecticut	8
٥.	Florida	8
8.	Arizona	
9.	Gonzaga	
7.		
11	Villanova	
11.	Ohio State	4
	Syracuse	4
	Michigan	4
	UCLA gh games on March 24	
2	11(*) **	10
3.	UCLA* Kentucky	18 17
3. 4.	Kentucky Duke	17 16
3. 4. 5.	Kentucky Duke Kansas	17 16 14
3. 4.	Kentucky Duke Kansas Ohio State*	17 16 14 10
3. 4. 5. 6.	Kentucky Duke Kansas Ohio State* Michigan State	17 16 14 10 10
3. 4. 5.	Kentucky Duke Kansas Ohio State* Michigan State Indiana	17 16 14 10 10
3. 4. 5. 6.	Kentucky Duke Kansas Ohio State* Michigan State Indiana Louisville*	17 16 14 10 10 8
3. 4. 5. 6.	Kentucky Duke Kansas Ohio State* Michigan State Indiana Louisville* Arkansas	17 16 14 10 10 8 8
3. 4. 5. 6.	Kentucky Duke Kansas Ohio State* Michigan State Indiana Louisville*	17 16 14 10 10 8 8
3. 4. 5. 6.	Kentucky Duke Kansas Ohio State* Michigan State Indiana Louisville* Arkansas	17 16 14 10 10 10 8 8
3. 4. 5. 6.	Kentucky Duke Kansas Ohio State* Michigan State Indiana Louisville* Arkansas Cincinnati	17 16 14 10 10 10 8 8
3. 4. 5. 6.	Kentucky Duke Kansas Ohio State* Michigan State Indiana Louisville* Arkansas Cincinnati Houston	17 16 12 10 10 10 8 8 8 6 6
3. 4. 5. 6. 8.	Kentucky Duke Kansas Ohio State* Michigan State Indiana Louisville* Arkansas Cincinnati Houston Oklahoma State	17 16 12 10 10 10 8 8 8 6 6
3. 4. 5. 6. 8. 9.	Kentucky Duke Kansas Ohio State* Michigan State Indiana Louisville* Arkansas Cincinnati Houston Oklahoma State Syracuse gh 2021 season; * does not include vacated years	17 16 12 10 10 10 8 8 8 6 6
3. 4. 5. 6. 8. 9. NCAA	Kentucky Duke Kansas Ohio State* Michigan State Indiana Louisville* Arkansas Cincinnati Houston Oklahoma State Syracuse gh 2021 season; * does not include vacated years FINAL FOUR APPEARANCES SINCE 1998	17 16 14 10 10 10 8 8 6 6 6 6
3. 4. 5. 6. 8. 9. NCAA 1.	Kentucky Duke Kansas Ohio State* Michigan State Indiana Louisville* Arkansas Cincinnati Houston Oklahoma State Syracuse gh 2021 season; * does not include vacated years FINAL FOUR APPEARANCES SINCE 1998 Michigan State	177 16 14 10 10 10 8 8 6 6 6 6
3. 4. 5. 6. 8. 9. NCAA 1. 2.	Kentucky Duke Kansas Ohio State* Michigan State Indiana Louisville* Arkansas Cincinnati Houston Oklahoma State Syracuse gh 2021 season; * does not include vacated years FINAL FOUR APPEARANCES SINCE 1998 Michigan State North Carolina	177 16 14 10 10 10 8 8 6 6 6 6 6
3. 4. 5. 6. 8. 9. NCAA 1.	Kentucky Duke Kansas Ohio State* Michigan State Indiana Louisville* Arkansas Cincinnati Houston Oklahoma State Syracuse gh 2021 season; * does not include vacated years FINAL FOUR APPEARANCES SINCE 1998 Michigan State North Carolina Duke	177 16 14 10 10 10 8 8 8 6 6 6 6
3. 4. 5. 6. 8. 9. NCAA 1. 2.	Kentucky Duke Kansas Ohio State* Michigan State Indiana Louisville* Arkansas Cincinnati Houston Oklahoma State Syracuse gh 2021 season; * does not include vacated years FINAL FOUR APPEARANCES SINCE 1998 Michigan State North Carolina Duke Connecticut	177 16 14 10 10 10 8 8 8 6 6 6 6
3. 4. 5. 6. 8. 9. NCAA 1. 2.	Kentucky Duke Kansas Ohio State* Michigan State Indiana Louisville* Arkansas Cincinnati Houston Oklahoma State Syracuse gh 2021 season; * does not include vacated years FINAL FOUR APPEARANCES SINCE 1998 Michigan State North Carolina Duke Connecticut Kentucky	177 16 16 16 17 17 17 18 18 18 18 18 18 18 18 18 18 18 18 18
3. 4. 5. 6. 8. 9. NCAA 1. 2. 3.	Kentucky Duke Kansas Ohio State* Michigan State Indiana Louisville* Arkansas Cincinnati Houston Oklahoma State Syracuse gh 2021 season; * does not include vacated years FINAL FOUR APPEARANCES SINCE 1998 Michigan State North Carolina Duke Connecticut Kentucky Kansas	177 16 14 14 10 10 10 10 10 6 6 6 6 6 6 6 6 6 6 6 6
3. 4. 5. 6. 8. 9. NCAA 1. 2.	Kentucky Duke Kansas Ohio State* Michigan State Indiana Louisville* Arkansas Cincinnati Houston Oklahoma State Syracuse gh 2021 season; * does not include vacated years FINAL FOUR APPEARANCES SINCE 1998 Michigan State North Carolina Duke Connecticut Kentucky Kansas Florida	177 162 103 103 103 103 103 103 103 103 103 103
3. 4. 5. 6. 8. 9. WCAA 1. 2. 3. 7.	Kentucky Duke Kansas Ohio State* Michigan State Indiana Louisville* Arkansas Cincinnati Houston Oklahoma State Syracuse gh 2021 season; * does not include vacated years FINAL FOUR APPEARANCES SINCE 1998 Michigan State North Carolina Duke Connecticut Kentucky Kansas Florida UCLA	177 16 16 16 17 16 17 16 17 17 17 17 17 17 17 17 17 17 17 17 17
3. 4. 5. 6. 8. 9. NCAA 1. 2. 3.	Kentucky Duke Kansas Ohio State* Michigan State Indiana Louisville* Arkansas Cincinnati Houston Oklahoma State Syracuse gh 2021 season; * does not include vacated years FINAL FOUR APPEARANCES SINCE 1998 Michigan State North Carolina Duke Connecticut Kentucky Kansas Florida UCLA Ohio State	177 16 16 16 17 16 17 17 17 17 17 17 17 17 17 17 17 17 17
3. 4. 5. 6. 8. 9. WCAA 1. 2. 3. 7.	Kentucky Duke Kansas Ohio State* Michigan State Indiana Louisville* Arkansas Cincinnati Houston Oklahoma State Syracuse gh 2021 season; * does not include vacated years FINAL FOUR APPEARANCES SINCE 1998 Michigan State North Carolina Duke Connecticut Kentucky Kansas Florida UCLA	177 16 16 16 17 16 17 16 17 17 17 17 17 17 17 17 17 17 17 17 17
3. 4. 5. 6. 8. 9. WCAA 1. 2. 3. 7.	Kentucky Duke Kansas Ohio State* Michigan State Indiana Louisville* Arkansas Cincinnati Houston Oklahoma State Syracuse gh 2021 season; * does not include vacated years FINAL FOUR APPEARANCES SINCE 1998 Michigan State North Carolina Duke Connecticut Kentucky Kansas Florida UCLA Ohio State	177 16 16 17 17 18 18 18 18 18 18 18 18 18 18 18 18 18
3. 4. 5. 6. 8. 9. NCAA 1. 2. 3. 7. 9.	Kentucky Duke Kansas Ohio State* Michigan State Indiana Louisville* Arkansas Cincinnati Houston Oklahoma State Syracuse gh 2021 season; * does not include vacated years FINAL FOUR APPEARANCES SINCE 1998 Michigan State North Carolina Duke Connecticut Kentucky Kansas Florida UCLA Ohio State UCLA	177 16 16 17 17 18 18 18 18 18 18 18 18 18 18 18 18 18
3. 4. 5. 6. 8. 9. NCAA 1. 2. 3. 7. 9.	Kentucky Duke Kansas Ohio State* Michigan State Indiana Louisville* Arkansas Cincinnati Houston Oklahoma State Syracuse gh 2021 season; * does not include vacated years FINAL FOUR APPEARANCES SINCE 1998 Michigan State North Carolina Duke Connecticut Kentucky Kansas Florida UCLA Ohio State UCLA Villanova gh 2021 season	177 16 16 16 17 16 17 17 17 17 17 17 17 17 17 17 17 17 17
3. 4. 5. 6. 8. 9. NCAA 1. 2. 3. 7. 9. NCAA	Kentucky Duke Kansas Ohio State* Michigan State Indiana Louisville* Arkansas Cincinnati Houston Oklahoma State Syracuse gh 2021 season; * does not include vacated years FINAL FOUR APPEARANCES SINCE 1998 Michigan State North Carolina Duke Connecticut Kentucky Kansas Florida UCLA Ohio State UCLA Villanova gh 2021 season CHAMPIONSHIP GAME APPEARANCES	177 16 16 16 17 16 17 17 17 18 18 18 18 18 18 18 18 18 18 18 18 18
3. 4. 5. 6. 8. 9. NCAA 1. 2. 3. 7. 9.	Kentucky Duke Kansas Ohio State* Michigan State Indiana Louisville* Arkansas Cincinnati Houston Oklahoma State Syracuse gh 2021 season; * does not include vacated years FINAL FOUR APPEARANCES SINCE 1998 Michigan State North Carolina Duke Connecticut Kentucky Kansas Florida UCLA Ohio State UCLA Villanova gh 2021 season CHAMPIONSHIP GAME APPEARANCES UCLA*	177 16 16 17 17 18 18 18 18 18 18 18 18 18 18 18 18 18
3. 4. 5. 6. 8. 9. NCAA 1. 2. 3. V. NCAA 1. 1. 1. 1. 1. 1. 1. 1. 1. 1. 1. 1. 1.	Kentucky Duke Kansas Ohio State* Michigan State Indiana Louisville* Arkansas Cincinnati Houston Oklahoma State Syracuse gh 2021 season; * does not include vacated years FINAL FOUR APPEARANCES SINCE 1998 Michigan State North Carolina Duke Connecticut Kentucky Kansas Florida UCLA Ohio State UCLA Villanova gh 2021 season CHAMPIONSHIP GAME APPEARANCES UCLA* Kentucky	177 160 160 170 170 180 180 180 180 180 180 180 180 180 18
3. 4. 5. 6. 8. 9. NCAA 1. 2. 3. 7. 9. NCAA	Kentucky Duke Kansas Ohio State* Michigan State Indiana Louisville* Arkansas Cincinnati Houston Oklahoma State Syracuse gh 2021 season; * does not include vacated years FINAL FOUR APPEARANCES SINCE 1998 Michigan State North Carolina Duke Connecticut Kentucky Kansas Florida UCLA Ohio State UCLA Villanova gh 2021 season CHAMPIONSHIP GAME APPEARANCES UCLA* Kentucky Kentucky Kansas	177 16 16 16 16 16 16 16 16 16 16 16 16 16 1
3. 4. 5. 6. 8. 9. NCAA 1. 2. 3. NCAA 1. 3.	Kentucky Duke Kansas Ohio State* Michigan State Indiana Louisville* Arkansas Cincinnati Houston Oklahoma State Syracuse gh 2021 season; * does not include vacated years FINAL FOUR APPEARANCES SINCE 1998 Michigan State North Carolina Duke Connecticut Kentucky Kansas Florida UCLA Ohio State UCLA Villanova gh 2021 season CHAMPIONSHIP GAME APPEARANCES UCLA* Kentucky Kentucky Kentucky Duke North Carolina	177 16 16 16 17 16 16 16 16 16 16 16 16 16 16 16 16 16
3. 4. 5. 6. 8. 9	Kentucky Duke Kansas Ohio State* Michigan State Indiana Louisville* Arkansas Cincinnati Houston Oklahoma State Syracuse gh 2021 season; * does not include vacated years FINAL FOUR APPEARANCES SINCE 1998 Michigan State North Carolina Duke Connecticut Kentucky Kansas Florida UCLA Ohio State UCLA Villanova gh 2021 season CHAMPIONSHIP GAME APPEARANCES UCLA* Kentucky Kentucky Kansas	177 168 168 179 170 170 170 170 170 170 170 170 170 170

1.	UCLA	11
2.	Kentucky	8
3.	North Carolina	6
4.	Duke	5
	Indiana	5
6.	Connecticut	4
7.	Kansas	3
	Villanova	3
hrou	igh 2021 season	

NCAA TOURNEY WINS SINCE 2000

- » Duke has 52 NCAA Tournament wins this millennium, third-most most nationally in that time frame.
- » Duke's three national titles since 2000 are tied with Connecticut and North Carolina for the most nationally in that span.

NCAA TOURNAMENT WINS | SINCE 2000

1.	Kansas	53
2.	North Carolina	52
	Duke	52
4.	Michigan State	47
5.	Kentucky	45
6.	Florida	39
7.	Gonzaga	38
8.	Wisconsin	35
9.	Connecticut	33
	Syracuse	33
throu	igh games on March 24	

TOP-THREE SEEDS THE NORM

Duke was a No. 8 seed in the 1996 NCAA Tournament. In the Blue Devils' 24 tournament appearances since, Duke has been a top-three seed 22 times overall and in 12 of the last 13 appearances.

DUKE NCAA TOURNAMENT SEED BREAKDOWN | SINCE 1997

No. 1 seed: 12 times (last 2019)

No. 2 seed: 8 times (last 2022)

No. 3 seed: 2 times (last 2014) No. 4 seed: 1 time (last 2016)

No. 6 seed: 1 time (last 2007)

K LEADS THE WAY

- » Duke head coach Mike Krzyzewski has won a record 100 NCAA Tournament games. Only one other active coach (Jim Boeheim) has coached in more than 90 NCAA Tournament contests.
- Dean Smith and Roy Williams are the only coaches other than Krzyzewski and Boeheim to coach in at least 90 NCAA Tournament games.
- » Krzyzewski has coached in a record 130 NCAA Tournament games, 24 more than the second-place Williams.

COACH K IN THE NCAA TOURNEY

- Mike Krzyzewski has a record 100 NCAA Tournament victories to his credit. On the strength of a 63-55 win over Mississippi State on March 20, 2005, Coach K passed Dean Smith as the winningest coach in NCAA Tournament history.
- Coach K's .769 NCAA Tournament winning percentage (100-30) is the highest among all active coaches (minimum of 20 games).
- Krzyzewski has coached in more NCAA Tournament games (130) than any NCAA coach. He also holds the NCAA record with 36 tournament appearances.

MOST NCAA TOURNAMENT WINS

1.	^ Mike Krzyzewski (Duke)	100
2.	Roy Williams (Kansas, Nortl	n Carolina) 79
3.	Dean Smith (North Carolina) 65
4.	^ Jim Boeheim (Syracuse)*	57
5.	^ Tom Izzo (Michigan State)	53
^ acti	ve coach	
throu	gh games on March 24	* does not include vacated years

HIGHEST NCAA TOURNAMENT WIN PCT. MIN. 20 GAMES				
1.	John Wooden (UCLA)	.825 (47-10)		
2.	^ Mike Krzyzewski (Duke)	.769 (100-30)		
3.	^ Roy Williams (Kansas, North Carolina)	.745 (79-27)		
4.	Billy Donovan (Florida)	.745 (35-12)		
5.	^ John Calipari (UMass, Memphis, Kentucky)*	.723 (47-18)		
6.	^ Tom Izzo (Michigan State)	.697 (53-23)		
^ active coach; through games on March 24				

NCAA TOURNAMENT GAMES BY COACH

1.	^ Mike Krzyzewski (Duke)	130
2.	Roy Williams (Kansas, North Carolina)	106
3.	Dean Smith (North Carolina)	92
4.	^ Jim Boeheim (Syracuse)*	92
5.	^ Tom Izzo (Michigan State)	76
^ acti	ive coach	

through games on March 24; * does not include vacated years

NCAA	TOURNAMENT APPEARANCES BY COACH	
1.	^ Mike Krzyzewski (Duke)	36
2.	^ Jim Boeheim (Syracuse)	35
3.	Roy Williams (Kansas, North Carolina)	30
4.	Bob Knight (Indiana, Texas Tech)	28
5.	Lute Olsen (Iowa, Arizona)*	27
	Dean Smith (North Carolina)	27
includ	les 2022 Tournament; * does not include vacated years	
CONS	ECUTIVE NCAA TOURNAMENT APPEARANCES BY COACH	
1.	Mike Krzyzewski (Duke - 1996-2019)	24
	Tom Izzo (Michigan State - 1998-current)	24
3.	Dean Smith (North Carolina - 1975-97)	23
	Bill Self (Tulsa, Illinois, Kansas - 1999-current)	23
5.	Mark Few (Gonzaga - 2000-current)	22

NCAA SWEET 16 APPEARANCES BY COACH

includes 2022 Tournament

1.	^ Mike Krzyzewski (Duke)	26
2.	^ Jim Boeheim (Syracuse)	20
3.	Roy Williams (Kansas, North Carolina)	19
4.	Dean Smith (North Carolina)	16
5.	^ John Calipari (UMass, Memphis, Kentucky)	15
6.	Bob Knight (Indiana, Texas Tech)	14
	^ Tom Izzo (Michigan State)	14
	^ Bill Self (Tulsa, Illinois, Kansas)	14
9.	Jim Calhoun (Connecticut)	13
	Denny Crum (Louisville)	13
inclu	des 2022 Tournament	

NCAA SWEET 16 APPEARANCES BY COACH | SINCE 1998

1.	^ Mike Krzyzewski (Duke)	18
2.	^ Tom Izzo (Michigan State)	14
	^ Bill Self (Tulsa, Illinois, Kansas)	14
4.	Roy Williams (Kansas, North Carolina)	13
5.	^ John Calipari (Memphis, Kentucky)	12
6.	^ Jim Boeheim (Syracuse)	11
	^ Mark Few (Gonzaga)	11
8.	Billy Donovan (Florida)	8
	Jim Calhoun (Connecticut)	8
	^ Jay Wright (Villanova)	8
inalu	dan 2022 Taurnamant	

includes 2022 Tournament

» NCAA TOURNEY VS. CONFERENCES

American Athletic	1-0
America East	3-0
Atlantic Coast	3-0
Atlantic 10	8-0
A-Sun	1-1
Big East	10-8
Big Eight	2-1
Big South	3-0
Big Ten	16-5
Big 12	6-2
Big West	2-1
Colonial	3-1
East Coast	3-0
ECAC	1-0
Great Midwest	1-0
Horizon League	2-0
Independents	6-4
Ivy League	4-0
Metro Atlantic Athletic	1-0
Metro	0-1
Mid-American	1-1
Mideastern	4-0
Missouri Valley	3-0
Mountain West	2-0
Northeast	2-0
Ohio Valley	1-0
Patriot	0-1
Pac-12	7-5
Southeastern	5-7
Southwest	3-0
Southwestern Athletic	5-0
Summit League	1-0
Sun Belt	2-0
West Coast	2-0
Western Athletic	2-0
Yankee	1-0
Conference based on what league opponent was	in at the time of the game

1.	ELITE EIGHT APPEARANCES BY COACH ^ Mike Krzyzewski (Duke)	
2.	Dean Smith (North Carolina)	
3.	Roy Williams (Kansas, North Carolina)	
	gh games on March 24	
NCAA 1.	ELITE EIGHT APPEARANCES ACTIVE COACHES Mike Krzyzewski (Duke)	
2.	John Calipari (UMass, Memphis, Kentucky)	
3.	Tom Izzo (Michigan State)	
throu	gh games on March 24	
	FINAL FOUR APPEARANCES BY COACH	
1.	^ Mike Krzyzewski (Duke)	
	John Wooden (UCLA)	
3.	Dean Smith (North Carolina)	
4.	Roy Williams (Kansas, North Carolina)	
5.	^ Tom Izzo (Michigan State)	
6.	Denny Crum (Louisville)	
	Adolph Rupp (Kentucky)	
8.	Bob Knight (Indiana)	
	Guy Lewis (Houston)	
	Lute Olson (Iowa, Arizona)	
	Rick Pitino (Providence, Kentucky, Louisville)*	
	^ Jim Boeheim (Syracuse)	
throu	gh 2021 season * does not include vaca	ited yea
	FINAL FOUR WINS BY COACH	
	John Wooden (UCLA)	
2.	^ Mike Krzyzewski (Duke)	
3.	Adolph Rupp (Kentucky)	
	Roy Williams (Kansas, North Carolina)	
5.	Dean Smith (North Carolina)	
throu	gh 2021 season	
	FINAL FOUR GAMES BY COACH	
_1		
2.	^ Mike Krzyzewski (Duke)	
3.	Dean Smith (North Carolina)	
4.	Roy Williams (Kansas, North Carolina)	
5.	Adolph Rupp (Kentucky)	

	CHAMPIONSHIP GAME APPEARANCES BY COACH	
1.	John Wooden (UCLA)	12
2.	Mike Krzyzewski (Duke)	9
3.	Dean Smith (North Carolina)	8
throu	gh 2021 season	
	CHAMPIONSHIP GAME APPEARANCES BY ACTIVE COACH	
1.	Mike Krzyzewski (Duke)	9
2.	Roy Williams (Kansas, North Carolina)	6
3.	Jim Boeheim (Syracuse)	3
3. throu	Jim Boeheim (Syracuse) gh 2021 season	
3. throu	Jim Boeheim (Syracuse)	
3. throu	Jim Boeheim (Syracuse) gh 2021 season TITLES BY COACH John Wooden (UCLA)	3
3. throu NCAA 1.	Jim Boeheim (Syracuse) gh 2021 season I TITLES BY COACH John Wooden (UCLA) Mike Krzyzewski (Duke)	10
3. throu NCAA 1. 2.	Jim Boeheim (Syracuse) gh 2021 season I TITLES BY COACH John Wooden (UCLA) Mike Krzyzewski (Duke)	10 5
3. throu NCAA 1. 2. 3.	Jim Boeheim (Syracuse) gh 2021 season TITLES BY COACH John Wooden (UCLA) Mike Krzyzewski (Duke) Adolph Rupp (Kentucky)	10 5
3. throu NCAA 1. 2. 3.	Jim Boeheim (Syracuse) gh 2021 season TITLES BY COACH John Wooden (UCLA) Mike Krzyzewski (Duke) Adolph Rupp (Kentucky) Jim Calhoun (Connecticut)	10

California	1-3
Colorado	1-1
District of Columbia	2-2
Florida	6-2
Georgia	4-1
Illinois	1-1
Indiana	10-2
Kentucky	4-3
Maryland	3-1
Michigan	2-0
Minnesota	6-0
Missouri	2-3
Nebraska	1-1
New Jersey	10-0
New York	1-3
North Carolina	34-6
Ohio	0-1
Pennsylvania	8-0
Rhode Island	4-0
South Carolina	6-1
Tennessee	2-0
Texas	6-4
Utah	2-0
Washington	0-2

» NCAA TOURNEY RECORD BY STATE

This season marks the 30th anniversary of Duke's 1992 National Championship, and "The Shot" to beat Kentucky in the Elite Eight in Philadelphia.



» DUKE'S NCAA TOURNEY MATCHUPS Alabama State Albany 1-0 Arizona 1-1 Arkansas 1-1 Arkansas Pine-Bluff 1-0 1-0 Baylor Belmont 1-0 Binghamton 1-0 Boston College 0-1 Boston University 1-0 Butler 1-0 Cal State Fullerton 1-0 California 1-1 Campbell 1-0 Central Michigan 1-0 Colorado State 1-0 3-2 1-0 Connecticut Creighton 1-0 1-0 Delaware State DePaul 0-1 Eastern Michigan Florida 1-1 1-0 1-0 Florida A&M Georgetown 1-0 1-0 1-0 George Washington Gonzaga Hampton 1-0 Illinois 1-2 1-0 Indiana lona 2-0 lowa 3-3 2-3 Kansas Kentucky 1-0 Lamar Lehigh 0-1

Louisiana-Monroe	1-0
Louisiana State	0-1
Louisville	0-2
Loyola (III.)	0-1
Marquette	1-0
Maryland	1-0
Mercer	0-1
Michigan	3-0
Michigan State	5-2
Minnesota	1-0
Mississippi State	1-0
Mississippi Valley State	1-0
Missouri	1-0
Monmouth	1-0
Murray State	1-0
Navy	1-0
Nevada-Las Vegas	1-1
New York	1-1
North Dakota State	1-0
Notre Dame	2-0
Oklahoma State	1-0
Old Dominion	1-0
Oregon	0-1
Oregon State	1-0
Pennsylvania	2-0
Pepperdine	1-0
Princeton	1-0
Providence	0-1
Purdue	2-1
Radford	1-0
Rhode Island	3-0
Richmond	1-0
Robert Morris	1-0
San Diego State	1-0
St. John's	2-1

St. Joseph's	3-0
Seton Hall	2-1
South Carolina	0-1
South Carolina State	1-0
Southern	1-0
Southern Cal	1-0
Southern Illinois	1-0
SMU	1-0
SW Missouri State	1-0
Syracuse	3-0
Temple	2-0
Texas	1-0
Texas A&M	1-0
Texas Southern	1-0
Texas Tech	1-0
Troy	1-0
Tulsa	1-0
UCF	1-0
UCLA	2-1
UNC Wilmington	1-0
Utah	2-0
VCU	0-1
Villanova	2-2
Virginia Tech	1-0
Washington	0-1
West Virginia	2-1
Winthrop	1-0
Wisconsin	1-0
Xavier	2-0
Yale	1-0

» DUKE NCAA TOURNAMENT RECORDS | GAME

TEAM	INDIVIDUAL	REBOUNDS
MOST POINTS SCORED	POINTS	1. Jay Buckley vs. St. Joseph's, 3/16/1963 Shelden Williams vs. Southern, 3/16/2006
Duke vs. Southern Illinois, 3/18/1993 105	1. Jeff Mullins vs. Villanova, 3/13/1964 43	3. Jay Buckley vs. New York University, 3/15/1963
Opp 2x; last by Kentucky, 3/28/1992 103	2. Danny Ferry vs. Seton Hall, 4/1/1989 34	4. Mike Lewis vs. St. Joseph's, 3/11/1966
FEWERT DOINTS COOPED	Jason Williams vs. UCLA, 3/22/2001 34	Jack Marin vs. St. Joseph's, 3/11/1966
FEWEST POINTS SCORED Duke vs. Pennsylvania, 3/8/1980 52	4. Bobby Hurley vs. California, 3/20/1993 32 Zion Williamson vs UCF, 3/24/2019 32	Elton Brand vs. Michigan State, 3/27/1999 Shelden Williams vs. Mississippi State, 3/20/2005
Opp by Winthrop, 3/14/2002 37	5. Kevin Strickland vs. SMU, 3/19/1988 31	Amile Jefferson vs. South Carolina, 3/19/2017
	Christian Laettner vs. Kentucky, 3/28/1992 31	
LARGEST VICTORY MARGIN	Jason Williams vs. Missouri, 3/17/2001 31	ASSISTS
Duke vs. Connecticut, 3/14/1964 [101-54] 47 vs. Winthrop, 3/14/2002 [84-37] 47	FIELD GOALS MADE	1. Quin Snyder vs. SMU, 3/19/1988 2. Quinn Cook vs. Albany, 3/22/2013
Opp by UNLV, 4/2/1990 [101-71] 30	1. Jeff Mullins vs. Villanova, 3/13/1964	R.I Barrett vs. Virginia Tech 3/29/2019
	2. Jeff Mullins vs. Connecticut, 3/14/1964 14	4. Bobby Hurley vs. Campbell, 3/19/1992
LARGEST HALFTIME MARGIN	3. Mike Gminski vs. Notre Dame, 3/25/1978 13	Bobby Hurley vs. Kentucky, 3/28/1992 6. Chris Duhon vs. Monmouth, 3/15/2001
Duke vs. Winthrop, 3/14/2002 [52-15] 37	Johnny Dawkins vs. Navy, 3/23/1986 13 Danny Ferry vs. Seton Hall, 4/1/1989 13	6. Chris Duhon vs. Monmouth, 3/15/2001 Jason Williams vs. Missouri, 3/17/2001
MOST FIELD GOALS MADE	Sum y ron y ron octon riam, 1,1,1505	Grayson Allen vs. Iona, 3/15/2018
Duke 2x; last vs. Northeast Lousiana, 3/14/1991 43	FIELD GOALS ATTEMPTED	
Opp by Kentucky, 3/27/1978 39	1. Art Heyman vs. Loyola-Chicago, 3/22/1963 30 2. Danny Ferry vs. Seton Hall, 4/1/1989 29	STEALS 1. Grant Hill vs. California, 3/20/1993
MOST FIELD GOAL ATTEMPTS	3. Jeff Mullins vs. Villanova, 3/13/1964 28	2. Tommy Amaker vs. Old Dominion, 3/15/1986
Duke vs. Loyola-Chicago, 3/22/1963 82	4. Jack Marin vs. Utah, 3/19/1966 26	Tommy Amaker vs. Louisville, 3/31/1986
Opp by Oregon State, 3/23/1963 87	Jason Williams vs. USC, 3/24/01 26	4. Phil Henderson vs. Richmond, 3/16/1990
HIGHEST FIELD GOAL PCT.	FIELD GOAL PCT.	Grant Hill vs. Iowa, 3/16/1991 Chris Duhon vs. Central Michigan, 3/22/03
Duke vs. Southern Illinois, 3/18/1993 .632	1. Christian Laettner vs. Kentucky, 3/28/1992 [10-10] 1.000	Ciiris builon vs. central michigan, 3/22/03
Opp by Washington, 3/18/1984 .705	2. Marshall Plumlee vs. UNC Wilmington, 3/17/2016 [9-10] .900	BLOCKED SHOTS
FEWERT FIELD COALS MADE	3. Johnny Dawkins vs. Old Dominion, 3/15/1986 [10-12] .833	1. Shane Battier vs. Kansas, 3/19/2000
FEWEST FIELD GOALS MADE Duke 2x; last vs. Villanova, 3/26/2009 16	4. Mason Plumlee vs. Albany, 3/22/2013 [9-11] .818 Jahlil Okafor vs. Robert Morris, 3/20/2015 [9-11] .818	2. Mike Gminski vs. Pennsylvania, 3/17/1978 Shelden Williams vs. George Washington, 3/18/2006
Opp 2x; by Creighton, 3/24/2013 16	Minimum 10 field goal attempts	4. Amile Jefferson vs. South Carolina, 3/19/2017
		5. Cherokee Parks vs. Marquette, 3/24/1994
FEWEST FIELD GOAL ATTEMPTS Duke 19 Town ASM 2/12/1007	3-POINT FIELD GOALS MADE 1. Quinn Cook vs. Mercer, 3/21/2014 7	Elton Brand vs. SW Missouri State, 3/19/1999
Duke vs. Texas A&M, 3/12/1987 36 Opp by Mercer, 3/21/2014 45	1. Quinn Cook vs. Mercer, 3/21/2014 7 2. Phil Henderson vs. UCLA, 3/22/1990 6	Casey Sanders vs. Colorado State, 3/20/2003 Casey Sanders vs. Kansas, 3/27/2003
5 p 5 moreon of 2 / 2011	Bobby Hurley vs. Indiana, 4/4/1992 6	Shelden Williams vs. Xavier, 3/28/04
MOST 3-POINT FIELD GOALS	Bobby Hurley vs. Southern Illinois, 3/18/1993 6	Josh McRoberts vs. VCU, 3/15/2007
Duke vs. Monmouth, 3/15/2001 18 Opp vs. Kansas, 3/25/2018 13	Bobby Hurley vs. California, 3/20/1993 6 Jason Williams vs. UCLA, 3/22/2001 6	Marshall Plumlee vs. Yale, 3/19/2016 Mark Williams vs. Cal State Fullerton, 3/18/2022
95 vs. National, 0/20/2010	Jason Williams vs. Monmouth, 3/15/2001 6	Mark Williams vs. Michigan State, 3/20/2022
MOST 3-POINT ATTEMPTS	Seth Curry vs. Michigan State, 3/29/2013 6	
Duke vs. Monmouth, 3/15/2001 38 Opp vs. Kansas, 3/25/2018 36	Quinn Cook vs. Robert Morris, 3/20/2015 6	MINUTES PLAYED 1. Bobby Hurley vs. Kentucky, 3/28/1992
υμμ vs. καιιsαs, <i>3/23/2</i> 010 30	3-POINT FIELD GOAL ATTEMPTS	Grayson Allen vs. Kansas, 3/25/2018
HIGHEST 3-POINT PCT.	1. Bobby Hurley vs. California, 3/20/1993 18	3. Gary Trent, Jr. vs. Kansas, 3/25/2018
Duke vs. Southern Illinois, 3/18/1993 .737 (14-of-19)	2. Jason Williams vs. UCLA, 3/22/2001 13	Marvin Bagley III vs. Kansas, 3/25/2018
<u>Opp</u> by Arizona, 3/24/2011 .600 (9-of-15)	3. Jason Williams vs. Missouri, 3/17/2001 12 J.J. Redick vs. Alabama State, 3/18/2004 12	5. Bobby Hurley vs. Connecticut, 3/24/1990 Christian Laettner vs. Kentucky, 3/28/1992
MOST FREE THROWS MADE	Rasheed Sulaimon vs. Mercer, 3/21/2014 12	Trevon Duval vs. Kansas, 3/25/2018
Duke vs. Seton Hall, 3/20/2004 34		
Opp by South Carolina, 3/19/2017 27	3-POINT FIELD GOAL PCT. 1. Bobby Hurley vs. Southern Illinois, 3/18/1993 [6-7] .857	
MOST FREE THROW ATTEMPTS	2. Trajan Langdon vs. Temple, 3/21/1999 [5-6] .833	
Duke vs. UNC Wilmington, 3/17/2016 43	3. Jeff Capel vs. Providence, 3/16/1997 [4-5] .800	
Opp by Villanova, 3/8/1955 42	Trevon Duval vs. Iona, 3/15/2018 [4-5] .800 5. J.J. Redick vs. Central Michigan. 3/22/2003 [5-7] .714	
HIGHEST FREE THROW PCT.	5. J.J. Redick vs. Central Michigan, 3/22/2003 [5-7] .714 Grayson Allen vs. Yale, 3/19/2016 [5-7] .714	
Duke vs. Michigan State, 3/29/2013 .923	Tre Jones vs. Virginia Tech 3/29/2019 [5-7] .714	
vs. Mercer, 3/21/2014 .923	Minimum five three-point field goal attempts	
Opp by Temple, 3/26/1988 .929 Minimum 10 free throws attempted	FREE THROWS MADE	
,	1. Grayson Allen vs. UNC Wilmington, 3/17/2016 15	
MOST REBOUNDS	2. Jim Spanarkel vs. Notre Dame, 3/25/1978	
Duke vs. Connecticut, 3/14/1964 60 Opp by Oregon State, 3/23/1963 54	Christian Laettner vs. Kansas, 4/1/1991 12 Shane Battier vs. Missouri, 3/17/2001 12	
opp by oregon state, s/25/1705	Rasheed Sulaimon vs. Michigan State, 3/29/2013 12	
MOST ASSISTS	•	
Duke vs. Robert Morris, 3/20/2015 28 Opp by UCLA, 3/21/1964 22	FREE THROWS ATTEMPTED 1. Grayson Allen vs. UNC Wilmington, 3/17/2016 17	
Opp by UCLA, 3/21/1964 22	2. Art Heyman vs. St. Joseph's, 3/16/1963	
MOST STEALS	3. Art Heyman vs. New York, 3/15/1963 14	
Duke 4x; last vs. UCLA, 3/22/2001 17	David Henderson vs. Pepperdine, 3/15/1985 14	
Opp by UNLV, 4/2/1990 16	Shelden Williams vs. Delaware State, 3/18/2005 14 Rasheed Sulaimon vs. Michigan State, 3/29/2013 14	
MOST BLOCKED SHOTS		
Duke vs. Temple, 3/26/1988 11	FREE THROW PCT.	
Opp by Iowa, 3/21/1992 10	1. Jim Spanarkel vs. Notre Dame, 3/25/1978 [12-12] 1.000 Christian Laettner vs. Kansas, 4/1/1991 [12-12] 1.000	
	Christian Laettner vs. Kentucky, 3/28/1992 [10-10] 1.000	
	Shelden Williams vs. G. Washington, 3/18/2006 [9-9] 1.000	
	Jon Scheyer vs. West Virginia, 3/22/2008 [9-9] 1.000	
	Bobby Hurley vs. California, 3/20/1993 [8-8] 1.000 Luke Kennard vs. South Carolina, 3/19/2017 [8-8] 1.000	
	Minimum eight made free throws	

» DUKE NCAA TOURNAMENT RECORDS | SEASON

	NTS	ae -
<u>1. </u>	Jason Williams, 2001 Johnny Dawkins, 1986	154 153
<u>۷.</u> 3.	Shane Battier, 2001	135
3. 4.	Phil Henderson, 1990	130
5 .	Christian Laettner, 1991	125
	·	
POI 1.	NTS PER GAME (MIN. TWO GAMES) Jeff Mullins, 1964	29.0
2.	Bobby Hurley, 1993	28.5
3.	Zion Williamson, 2019	26.0
4.	Jason Williams, 2001	25.7
5.	Johnny Dawkins, 1986 Jeff Capel, 1997	25.5 25.5
		20.0
FIE 1.	LD GOALS MADE Johnny Dawkins, 1986	66
2.	Jason Williams, 2001	52
3.	Jeff Mullins, 1964	50
4.	Phil Henderson, 1990	48
5.	Mike Gminski, 1978	45
	Zion Williamson, 2019	45
FIE	LD GOAL ATTEMPTS	
1	Jason Williams, 2001	113
2.	Johnny Dawkins, 1986	110
3.	Phil Henderson, 1990	105
4. 5.	Nolan Smith, 2010 Jeff Mullins, 1964	93
	I D 0041 DEDOCRITAGE (MIN. 25 50)	
tie 1.	LD GOAL PERCENTAGE (MIN. 25 FG) Christian Laettner, 1989	[26-33] .788
2.	Marvin Bagley III, 2018	[31-45] .689
3.	Alaa Abdelnaby, 1990	[42-64] .656
4.	Elton Brand, 1999	[37-57] .649
5. Tur	Jahlil Okafor, 2015 REE-POINT FIELD GOALS MADE	[40-63] .635
1 mr 1.	Jason Williams, 2001	23
2.	Phil Henderson, 1990	17
	Trajan Langdon, 1999	17
4.	Jon Scheyer, 2010	16
5.	Bobby Hurley, 1992	15
	William Avery, 1999	15
	Shane Battier, 2001 J.J. Redick, 2004	15 15
тнг	REE-POINT FIELD GOAL ATTEMPTS	
1.	Jason Williams, 2001	66
2.	Phil Henderson, 1990	44
3.	Jon Scheyer, 2010	43
4.	Shane Battier, 2001 J.J. Redick, 2004	42 42
THE	REE-POINT FIELD GOAL PERCENTAGE (MIN. 10 3FG)
1	Trajan Langdon, 1999	[17-32] .53
2.	William Avery, 1999	[15-29] .517
3.	Seth Curry, 2013	[12-24] .500
4. 5.	Bobby Hurley, 1992 Bobby Hurley, 1993	.484 [15-31] .480 [12-25]
		[
FRE 1.	EE THROWS MADE Christian Laettner, 1991	49
2.	Christian Laettner, 1990	42
3.	Shane Battier, 2001	38
4.	Art Heyman, 1963	35
5.	Jim Spanarkel, 1978	32
FRE	EE THROWS ATTEMPTED	
1.	Christian Laettner, 1991	54
2.	Christian Laettner, 1990	52
3.	Art Heyman, 1963	5
4.	Shane Battier, 2001	45
5.	Elton Brand, 1999	40

FREE	THROW PERCENTAGE (MIN. 20 FT)	
1.	Tyus Jones, 2015	[22-24] .917
2.	Kyrie Irving, 2011	[21-23] .913
3.	Christian Laettner, 1991	[49-54] .907
4.	Jon Scheyer, 2010	[26-29] .897
5.	Gerald Henderson, 2009	[21-24] .875
	DUNDS	
1	Shane Battier, 2001	61
2.	Brian Zoubek, 2010	60
3.	Christian Laettner, 1990	56
	Justise Winslow, 2015	56
5.	Cherokee Parks, 1994	55
	Elton Brand, 1999	55
DED	OUNDS DED CAME (MIN. TWO CAMES)	
	OUNDS PER GAME (MIN. TWO GAMES) Shelden Williams, 2006	15.0
<u>1.</u> 2.	Shelden Williams, 2005	11.3
	RJ Barrett, 2019	
3.	•	11.0 10.5
J.	Art Heyman, 1963 Amile Jefferson, 2017	10.5
	Shane Battier, 2001	
5.	Stidile battlet, 2001	10.2
ASSI	272	
1.	Bobby Hurley, 1992	47
2.	Bobby Hurley, 1991	43
3.	Bobby Hurley, 1990	39
4.	Grant Hill, 1994	34
5.	Tommy Amaker, 1986	32
J.	Tolliny Amaker, 1700	JL_
ASSI	STS PER GAME (MIN. TWO GAMES)	
1.	Bobby Hurley, 1993	8.0
2.	Bobby Hurley, 1992	7.8
3.	Bobby Hurley, 1991	7.2
4.	Jason Williams, 2000	6.7
5.	Bobby Hurley, 1990	6.5
0.	Bossy Harrey, 1990	0.0
STE/	ALS	
1.	Tommy Amaker, 1986	18
2.	Grant Hill, 1991	15
3.	Chris Duhon, 2001	14
	Jason Williams, 2001	14
5.	Mark Alarie, 1986	13
٥.	Christian Laettner, 1992	13
STE/	ALS PER GAME (MIN. TWO GAMES)	
1	Grant Hill, 1993	4.5
2.	Tommy Amaker, 1985	3.5
	Gerald Henderson, 2008	3.5
4.	Chris Duhon, 2003	3.3
	Daniel Ewing, 2005	3.3
BL00	CKS	
1	Shane Battier, 2001	16
2.	Shelden Williams, 2006	15
3.	Mike Gminski, 1978	13
	Shane Battier, 2000	13
	Mark Williams, 2022	13
6.	Elton Brand, 1999	12
	Casey Peters, 2003	12
	CKS PER GAME (MIN. TWO GAMES)	
1	Shelden Williams, 2006	5.0
2.	Amile Jefferson, 2017	4.5
3.	Shane Battier, 2000	4.3
	Mark Williams, 2022	4.3
5.	Casey Peters, 2003	4.0
6.	Shelden Williams, 2005	3.0
	Marshall Plumlee, 2016	3.0

MII	NUTES PLAYED	
1.	Bobby Hurley, 1992	230
2.	Nolan Smith, 2010	227
3.	Shane Battier, 2001	225
	Jon Scheyer, 2010	225
5.	Christian Laettner, 1992	223
MII	NUTES PER GAME (MIN. TWO GAMES)	
1.	Tommy Amaker, 1987	40.0
	Grayson Allen, 2016	40.0
3.	Brandon Ingram, 2016	39.7
4.	Johnny Dawkins, 1985	39.5
	Grayson Allen, 2018	39.5

» DUKE NCAA TOURNAMENT RECORDS | CAREER

	Player, Years			Pts
1.				407
2.				278
3.				269 269
-	Grant Hill, 1991-94			
	Jason Williams, 2000-02			243
	Bobby Hurley, 1990-93			239
	Phil Henderson, 1988-91 J.J. Redick, 2003-06			223
	Johnny Dawkins, 1983-86			214
	Kyle Singler, 2008-11			209
				202
	RING AVERAGE Name, Years	G	Pts	Avg
1.	Jeff Mullins, 1962-64	8	200	25.0
2.	Johnny Dawkins, 1983-86	9	214	23.8
3.	Jason Williams, 2000-02	12	243	20.3
4.	Mike Gminski, 1977-80	9	178	19.8
5.	Christian Laettner, 1989-92	23	407	17.7
6.	Gene Banks, 1978-80	9	153	17.0
7.	Roshown McLeod, 1997-98	6	97	16.2
8.	J.J. Redick, 2003-06	14	223	15.9
	Mark Alarie, 1983-86	9	143	15.9
10.	Jack Marin, 1964-66	8	122	15.3
	D GOALS MADE			
Rk				FG
	Christian Laettner, 1989-92			128
	Grant Hill, 1991-94			103
	Danny Ferry, 1986-89			101
4. 5.	Shane Battier, 1998-01 Phil Henderson, 1988-91			88 86
Э.	Johnny Dawkins, 1983-86			86
IEL	D GOAL ATTEMPTS			
Rk	Player, Years			FG/
	Danny Ferry, 1986-89			218
	Christian Laettner, 1989-92			213
	Jason Williams, 2000-02			207
	Grant Hill, 1991-94 Phil Henderson, 1988-90			196 193
IEL	D GOAL PCT.			
Rk 1.	Name, Years Mason Plumlee, 2010-13	FG 46 28	FGA 65 43	Pct .708
Rk 1. 2.	Name, Years Mason Plumlee, 2010-13 Kenny Dennard, 1978-80		65 43	.708 .651
Rk 1. 2. 3.	Name, Years Mason Plumlee, 2010-13 Kenny Dennard, 1978-80 Carlos Boozer, 2000-02	46 28 47	65 43 75	.708 .651 .627
1. 2. 3. 4.	Name, Years Mason Plumlee, 2010-13 Kenny Dennard, 1978-80 Carlos Boozer, 2000-02 Elton Brand, 1998-99	46 28 47 55	65 43 75 88	.708 .651 .627
1. 2. 3. 4. 5.	Name, Years Mason Plumlee, 2010-13 Kenny Dennard, 1978-80 Carlos Boozer, 2000-02 Elton Brand, 1998-99 Alaa Abdelnaby, 1987-90 Christian Laettner, 1989-92	46 28 47	65 43 75	.708 .651 .627 .625
Rk 1. 2. 3. 4. 5. 6.	Name, Years Mason Plumlee, 2010-13 Kenny Dennard, 1978-80 Carlos Boozer, 2000-02 Elton Brand, 1998-99 Alaa Abdelnaby, 1987-90 Christian Laettner, 1989-92 mum 25 field goals made	46 28 47 55 63	65 43 75 88 102	.708 .651 .627 .625
Rk 1. 2. 3. 4. 5. 6. Minin	Name, Years Mason Plumlee, 2010-13 Kenny Dennard, 1978-80 Carlos Boozer, 2000-02 Elton Brand, 1998-99 Alaa Abdelnaby, 1987-90 Christian Laettner, 1989-92 mum 25 field goals made	46 28 47 55 63	65 43 75 88 102	.708 .651 .627 .625 .618
Rk 1. 2. 3. 4. 5. 6. Minin	Name, Years Mason Plumlee, 2010-13 Kenny Dennard, 1978-80 Carlos Boozer, 2000-02 Eltlon Brand, 1998-99 Alaa Abdelnaby, 1987-90 Christian Laettner, 1989-92 mum 25 field goals made DINT FIELD GOALS MADE Player, Years	46 28 47 55 63	65 43 75 88 102	.708 .651 .627 .625 .618
Rk 1. 2. 3. 4. 5. 6. Minii	Name, Years Mason Plumlee, 2010-13 Kenny Dennard, 1978-80 Carlos Boozer, 2000-02 Elton Brand, 1998-99 Alaa Abdelnaby, 1987-90 Christian Laettner, 1989-92 mum 25 field goals made DINT FIELD GOALS MADE Player, Years Bobby Hurley, 1990-93	46 28 47 55 63	65 43 75 88 102	.708 .651
Rk 1. 2. 3. 4. 5. 6. Minin B-PC Rk 1.	Name, Years Mason Plumlee, 2010-13 Kenny Dennard, 1978-80 Carlos Boozer, 2000-02 Elton Brand, 1998-99 Alaa Abdelnaby, 1987-90 Christian Laettner, 1989-92 mum 25 field goals made DINT FIELD GOALS MADE Player, Years Bobby Hurley, 1990-93 J.J. Redick, 2003-06 Jason Williams, 2000-02	46 28 47 55 63	65 43 75 88 102	.708 .651 .627 .625 .618 .601
Rk 1. 2. 3. 4. 5. 6. Minin 8-PC Rk 1. 2.	Name, Years Mason Plumlee, 2010-13 Kenny Dennard, 1978-80 Carlos Boozer, 2000-02 Eltlon Brand, 1998-99 Alaa Abdelnaby, 1987-90 Christian Laettner, 1989-92 mum 25 field goals made DINT FIELD GOALS MADE Player, Years Bobby Hurley, 1990-93 J.J. Redick, 2003-06 Jason Williams, 2000-02 Trajan Langdon, 1995-99	46 28 47 55 63	65 43 75 88 102	.708 .651 .627 .625 .618 .601
Rk 1. 2. 3. 4. 5. 6. Minin 1. 2. 3.	Name, Years Mason Plumlee, 2010-13 Kenny Dennard, 1978-80 Carlos Boozer, 2000-02 Elton Brand, 1998-99 Alaa Abdelnaby, 1987-90 Christian Laettner, 1989-92 mum 25 field goals made DINT FIELD GOALS MADE Player, Years Bobby Hurley, 1990-93 J.J. Redick, 2003-06 Jason Williams, 2000-02	46 28 47 55 63	65 43 75 88 102	.708 .651 .627 .625 .618 .601
Rk 1. 2. 3. 4. 5. 6. Mininis 8-PC Rk 1. 2. 3. 4.	Name, Years Mason Plumlee, 2010-13 Kenny Dennard, 1978-80 Carlos Boozer, 2000-02 Elton Brand, 1998-99 Alaa Abdelnaby, 1987-90 Christian Laettner, 1989-92 mum 25 field goals made DINT FIELD GOALS MADE Player, Years Bobby Hurley, 1990-93 J.J. Redick, 2003-06 Jason Williams, 2000-02 Trajan Langdon, 1995-99 Daniel Ewing, 2002-05	46 28 47 55 63	65 43 75 88 102	.708 .651 .627 .625 .618 .601
Rk 1. 2. 3. 4. 5. 6. Minimis 3-PC Rk 1. 2. 3. 4. 4.	Name, Years Mason Plumlee, 2010-13 Kenny Dennard, 1978-80 Carlos Boozer, 2000-02 Elton Brand, 1998-99 Alaa Abdelnaby, 1987-90 Christian Laettner, 1989-92 mum 25 field goals made DINT FIELD GOALS MADE Player, Years Bobby Hurley, 1990-93 J.J. Redick, 2003-06 Jason Williams, 2000-02 Trajan Langdon, 1995-99 Daniel Ewing, 2002-05 DINT FIELD GOAL ATTEMPTS Player, Years	46 28 47 55 63	65 43 75 88 102	3FGA
Rk 1. 2. 3. 4. 5. 6. Miniii 8-PC Rk 1. 2. 3. 4. 8-PC Rk 1. 1. 8-PC	Name, Years Mason Plumlee, 2010-13 Kenny Dennard, 1978-80 Carlos Boozer, 2000-02 Eltlon Brand, 1998-99 Alaa Abdelnaby, 1987-90 Christian Laettner, 1989-92 mum 25 field goals made DINT FIELD GOALS MADE Player, Years Bobby Hurley, 1990-93 J.J. Redick, 2003-06 Jason Williams, 2000-02 Trajan Langdon, 1995-99 Daniel Ewing, 2002-05 DINT FIELD GOAL ATTEMPTS Player, Years J.J. Redick, 2003-06	46 28 47 55 63	65 43 75 88 102	3FG 3FG 3FG 3FG 3FG 3FG 3FGA
Rk 1. 2. 3. 4. 5. 6. Minimal 2. 3. 4. 4. 8-PC Rk 1. 2. 3. 4. 1. 2. 2. 2. 2. 2. 2. 2. 2. 2. 2. 2. 2. 2.	Name, Years Mason Plumlee, 2010-13 Kenny Dennard, 1978-80 Carlos Boozer, 2000-02 Eltlon Brand, 1998-99 Alaa Abdelnaby, 1987-90 Christian Laettner, 1989-92 mum 25 field goals made DINT FIELD GOALS MADE Player, Years Bobby Hurley, 1990-93 J.J. Redick, 2003-06 Jason Williams, 2000-02 Trajan Langdon, 1995-99 Daniel Ewing, 2002-05 DINT FIELD GOAL ATTEMPTS Player, Years J.J. Redick, 2003-06 Jason Williams, 2000-02	46 28 47 55 63	65 43 75 88 102	.7088.6511.627.6625.6188.601
Rk 1. 2. 3. 4. 5. 6. dinini 8-PC Rk 1. 2. 3. 4. 8-PC Rk 1. 2. 3. 3. 3.	Name, Years Mason Plumlee, 2010-13 Kenny Dennard, 1978-80 Carlos Boozer, 2000-02 Elton Brand, 1998-99 Alaa Abdelnaby, 1987-90 Christian Laettner, 1989-92 mum 25 field goals made DINT FIELD GOALS MADE Player, Years Bobby Hurley, 1990-93 J.J. Redick, 2003-06 Jason Williams, 2000-02 Trajan Langdon, 1995-99 Daniel Ewing, 2002-05 DINT FIELD GOAL ATTEMPTS Player, Years J.J. Redick, 2003-06 Jason Williams, 2000-02 Bobby Hurley, 1990-93	46 28 47 55 63	65 43 75 88 102	.708 .651 .627 .625 .688 .601 .601 .376 .42 .42 .43 .39 .36 .28 .28
Rk 1. 2. 3. 4. 5. 6. Minimal 2. 3. 4. 4. 8-PC Rk 1. 2. 3. 4. 1. 2. 2. 2. 2. 2. 2. 2. 2. 2. 2. 2. 2. 2.	Name, Years Mason Plumlee, 2010-13 Kenny Dennard, 1978-80 Carlos Boozer, 2000-02 Elton Brand, 1998-99 Alaa Abdelnaby, 1987-90 Christian Laettner, 1989-92 mum 25 field goals made DINT FIELD GOALS MADE Player, Years Bobby Hurley, 1990-93 JJ. Redick, 2003-06 Jason Williams, 2000-02 Trajan Langdon, 1995-99 Daniel Ewing, 2002-05 DINT FIELD GOAL ATTEMPTS Player, Years JJ. Redick, 2003-06 Jason Williams, 2000-02 Bobby Hurley, 1990-93 Shane Battier, 1998-01	46 28 47 55 63	65 43 75 88 102	.708 .651 .627 .625 .618 .601 .601 .3FG .28 .393 .28 .28 .397 .397 .397 .397 .397 .397 .397 .397
Rk 1. 2. 3. 4. 5. 6. Minini 3-PC Rk 1. 2. 3. 4. 5. 6. 3. 4. 5.	Name, Years Mason Plumlee, 2010-13 Kenny Dennard, 1978-80 Carlos Boozer, 2000-02 Elton Brand, 1998-99 Alaa Abdelnaby, 1987-90 Christian Laettner, 1989-92 mum 25 field goals made DINT FIELD GOALS MADE Player, Years Bobby Hurley, 1990-93 JJ. Redick, 2003-06 Jason Williams, 2000-02 Trajan Langdon, 1995-99 Daniel Ewing, 2002-05 DINT FIELD GOAL ATTEMPTS Player, Years JJ. Redick, 2003-06 Jason Williams, 2000-02 Bobby Hurley, 1990-93 Shane Battler, 1998-01	46 28 47 55 63	65 43 75 88 102	.7088.6511.627.6625.6188.601
Rk 1. 2. 3. 4. 5. 6. Minini 3-PC Rk 1. 2. 3. 4. 5. 6. 3. 4. 5.	Name, Years Mason Plumlee, 2010-13 Kenny Dennard, 1978-80 Carlos Boozer, 2000-02 Elton Brand, 1998-99 Alaa Abdelnaby, 1987-90 Christian Laettner, 1989-92 mum 25 field goals made DINT FIELD GOALS MADE Player, Years Bobby Hurley, 1990-93 J.J. Redick, 2003-06 Jason Williams, 2000-02 Trajan Langdon, 1995-99 Daniel Ewing, 2002-05 DINT FIELD GOAL ATTEMPTS Player, Years J.J. Redick, 2003-06 Jason Williams, 2000-02 Bobby Hurley, 1990-93 Shane Battier, 1998-01 Grayson Allen, 2015-18 DINT FIELD GOAL PCT. Name, Years	46 28 47 55 63	65 43 75 88 102	.708 .651 .627 .625 .618 .601 .601 .3FG .28 .393 .28 .28 .397 .397 .397 .397 .397 .397 .397 .397
Rk 1. 2. 3. 4. 5. 6. Minim 1. 2. 3. 4. 1. 2. 3. 4. 5. 4. 5. 4. 5. 3. 4. 5. 3. 4. 5. 3. 4. 5.	Name, Years Mason Plumlee, 2010-13 Kenny Dennard, 1978-80 Carlos Boozer, 2000-02 Elton Brand, 1998-99 Alaa Abdelnaby, 1987-90 Christian Laettner, 1989-92 mum 25 field goals made DINT FIELD GOALS MADE Player, Years Bobby Hurley, 1990-93 J.J. Redick, 2003-06 Jason Williams, 2000-02 Trajan Langdon, 1995-99 Daniel Ewing, 2002-05 DINT FIELD GOAL ATTEMPTS Player, Years J.J. Redick, 2003-06 Jason Williams, 2000-02 Bobby Hurley, 1990-93 Shane Battier, 1998-01 Grayson Allen, 2015-18	46 28 47 55 63 128	65 43 75 88 102 213	.708 .651 .627 .625 .618 .601 .601 .601 .601 .601 .601 .601 .601
Rk 1. 2. 3. 4. 5. 6. Minimi 4. 2. 3. 4. 5. 4. 5. 4. 5. 6. 6. 6. 6. 6. 6. 6. 6. 6. 6. 6. 6. 6.	Name, Years Mason Plumlee, 2010-13 Kenny Dennard, 1978-80 Carlos Boozer, 2000-02 Eltion Brand, 1998-99 Alaa Abdelnaby, 1987-90 Christian Laettner, 1989-92 mum 25 field goals made DINT FIELD GOALS MADE Player, Years Bobby Hurley, 1990-93 J.J. Redick, 2003-06 Jason Williams, 2000-02 Trajan Langdon, 1995-99 Daniel Ewing, 2002-05 DINT FIELD GOAL ATTEMPTS Player, Years J.J. Redick, 2003-06 Jason Williams, 2000-02 Bobby Hurley, 1990-93 Shane Battier, 1998-01 Grayson Allen, 2015-18 DINT FIELD GOAL PCT. Name, Years William Avery, 1998-99 Jeff Capel, 1994-97	46 28 47 55 63 128 3FG 20 19	65 43 75 88 102 213	.708 .651 .627 .625 .618 .601 .601 .3FGA .28 .28 .33 .36 .28 .27 .27 .27 .27 .27 .27 .27 .27 .27 .27
1. 2. 3. 4. 5. 6. 6. 6. 6. 6. 6. 6. 6. 6. 6. 6. 6. 6.	Name, Years Mason Plumlee, 2010-13 Kenny Dennard, 1978-80 Carlos Boozer, 2000-02 Eltlon Brand, 1998-99 Alaa Abdelnaby, 1987-90 Christian Laettner, 1989-92 mum 25 field goals made DINT FIELD GOALS MADE Player, Years Bobby Hurley, 1990-93 J.J. Redick, 2003-06 Jason Williams, 2000-02 Trajan Langdon, 1995-99 Daniel Ewing, 2002-05 DINT FIELD GOAL ATTEMPTS Player, Years J.J. Redick, 2003-06 Jason Williams, 2000-02 Bobby Hurley, 1990-93 Shane Battier, 1998-01 Grayson Allen, 2015-18 DINT FIELD GOAL PCT. Name, Years William Avery, 1998-99 Jeff Capel, 1994-97 Daniel Ewing, 2002-05	46 28 47 55 63 128 3F6 20 19 28	65 43 75 88 102 213 3FGA 37 38 61	.708 .651 .627 .625 .618 .601 .601 .601 .601 .601 .601 .601 .601
Rk 1. 2. 3. 4. 5. 6. <i>Minimis</i> 3-PC Rk 1. 2. 3. 4. 5. 5. 5. 5. 5. 7. CRk 1. 2. 3. 4. 5. 4. 5. 7. CRk 1. 2. 3. 4. 4. 5. 7. CRk 1. 2. 3. 4. 7. CRK 1. 2. 4. 4. 4. 4. 4. 4. 4. 4. 4. 4. 4. 4. 4.	Name, Years Mason Plumlee, 2010-13 Kenny Dennard, 1978-80 Carlos Boozer, 2000-02 Elton Brand, 1998-99 Alaa Abdelnaby, 1987-90 Christian Laettner, 1989-92 mun 25 field goals made DINT FIELD GOALS MADE Player, Years Bobby Hurley, 1990-93 J.J. Redick, 2003-06 Jason Williams, 2000-02 Trajan Langdon, 1995-99 Daniel Ewing, 2002-05 DINT FIELD GOAL ATTEMPTS Player, Years J.J. Redick, 2003-06 Jason Williams, 2000-02 Bobby Hurley, 1990-93 Shane Battier, 1998-01 Grayson Allen, 2015-18 DINT FIELD GOAL PCT. Name, Years William Avery, 1998-99 Jeff Capel, 1994-97 Daniel Ewing, 2002-05 Bobby Hurley, 1990-93	46 28 47 55 63 128 3F6 20 19 28 42	65 43 75 88 102 213 3FGA 37 38	.708 .6516 .627 .625 .618 .601 3FG/ 44 .526 .618 .601 3FG/ 77 Pct .541 .500
1. 2. 3. 4. 5. 6. 6. 6. 6. 6. 6. 6. 6. 6. 6. 6. 6. 6.	Name, Years Mason Plumlee, 2010-13 Kenny Dennard, 1978-80 Carlos Boozer, 2000-02 Elton Brand, 1998-99 Alaa Abdelnaby, 1987-90 Christian Laettner, 1989-92 mum 25 field goals made DINT FIELD GOALS MADE Player, Years Bobby Hurley, 1990-93 JJ. Redick, 2003-06 Jason Williams, 2000-02 Trajan Langdon, 1995-99 Daniel Ewing, 2002-05 DINT FIELD GOAL ATTEMPTS Player, Years JJ. Redick, 2003-06 Jason Williams, 2000-02 Trajan Langdon, 1995-99 Daniel Ewing, 2002-05 DINT FIELD GOAL ATTEMPTS Player, Years JJ. Redick, 2003-06 Jason Williams, 2000-02 Bobby Hurley, 1990-93 Shane Battier, 1998-01 Grayson Allen, 2015-18 DINT FIELD GOAL PCT. Name, Years William Avery, 1998-99 Jeff Capel, 1994-97 Daniel Ewing, 2002-05 Bobby Hurley, 1990-93 Kyle Singler, 2008-11	46 28 47 55 63 128 3F6 20 19 28	65 43 75 88 102 213 3FGA 37 38 61	.708 .651 .627 .625 .618 .601 .601 .601 .601 .601 .601 .601 .601
1. 2. 3. 4. 5. 6. 6. 6. 6. 6. 6. 6. 6. 6. 6. 6. 6. 6.	Name, Years Mason Plumlee, 2010-13 Kenny Dennard, 1978-80 Carlos Boozer, 2000-02 Elton Brand, 1998-99 Alaa Abdelnaby, 1987-90 Christian Laettner, 1989-92 mum 25 field goals made DINT FIELD GOALS MADE Player, Years Bobby Hurley, 1990-93 JJ. Redick, 2003-06 Jason Williams, 2000-02 Trajan Langdon, 1995-99 Daniel Ewing, 2002-05 DINT FIELD GOAL ATTEMPTS Player, Years JJ. Redick, 2003-06 Jason Williams, 2000-02 Trajan Langdon, 1995-99 Daniel Ewing, 2002-05 DINT FIELD GOAL ATTEMPTS Player, Years JJ. Redick, 2003-06 Jason Williams, 2000-02 Bobby Hurley, 1990-93 Shane Battier, 1998-01 Grayson Allen, 2015-18 DINT FIELD GOAL PCT. Name, Years William Avery, 1998-99 Jeff Capel, 1994-97 Daniel Ewing, 2002-05 Bobby Hurley, 1990-93 Kyle Singler, 2008-11	46 28 47 55 63 128 3F6 20 19 28 42	65 43 75 88 102 213 3FGA 37 38 61 96	.708 .651 .627 .625 .618 .601 3FG. 42 333 36 228 3FG. 111 112 96 .541 .540 .541 .541
Rk 1. 2. 3. 4. 5. 6. 4. 1. 2. 3. 4. 5. 5. 8-PC Rk 1. 2. 3. 4. 5. 5. 8-PC Rk 1. 2. 3. 4. 5. 5. 6. 6. 6. 6. 6. 6. 6. 6. 6. 6. 6. 6. 6.	Name, Years Mason Plumlee, 2010-13 Kenny Dennard, 1978-80 Carlos Boozer, 2000-02 Elton Brand, 1998-99 Alaa Abdelnaby, 1987-90 Christian Laettner, 1989-92 mum 25 field goals made DINT FIELD GOALS MADE Player, Years Bobby Hurley, 1990-93 JJ. Redick, 2003-06 Jason Williams, 2000-02 Trajan Langdon, 1995-99 Daniel Ewing, 2002-05 DINT FIELD GOAL ATTEMPTS Player, Years JJ. Redick, 2003-06 Jason Williams, 2000-02 Trajan Langdon, 1995-99 Daniel Ewing, 2002-05 DINT FIELD GOAL ATTEMPTS Player, Years JJ. Redick, 2003-06 Jason Williams, 2000-02 Bobby Hurley, 1990-93 Shane Battier, 1998-01 Grayson Allen, 2015-18 DINT FIELD GOAL PCT. Name, Years William Avery, 1998-99 Jeff Capel, 1994-97 Daniel Ewing, 2002-05 Bobby Hurley, 1990-93 Kyle Singler, 2008-11	3FG 20 19 28 42 25	65 43 75 88 102 213 3FGA 37 38 61 96 61	.708 .6516 .627 .625 .618 .601 3FGA 118 112 .77 Pct .541 .500 .458 .438 .410
Rk 1. 2. 3. 4. 5. 6. 4. 1. 2. 3. 4. 5. 5. 8-PC Rk 1. 2. 3. 4. 5. 5. 8-PC Rk 1. 2. 3. 4. 5. 5. 6. 6. 6. 6. 6. 6. 6. 6. 6. 6. 6. 6. 6.	Name, Years Mason Plumlee, 2010-13 Kenny Dennard, 1978-80 Carlos Boozer, 2000-02 Elton Brand, 1998-99 Alaa Abdelnaby, 1987-90 Christian Laettner, 1989-92 mum 25 field goals made DINT FIELD GOALS MADE Player, Years Bobby Hurley, 1990-93 J.J. Redick, 2003-06 Jason Williams, 2000-02 Trajan Langdon, 1995-99 Daniel Ewing, 2002-05 DINT FIELD GOAL ATTEMPTS Player, Years J.J. Redick, 2003-06 Jason Williams, 2000-02 Trajan Langdon, 1995-99 Daniel Ewing, 2002-05 DINT FIELD GOAL ATTEMPTS Player, Years J.J. Redick, 2003-06 Jason Williams, 2000-02 Bobby Hurley, 1990-93 Shane Battier, 1998-01 Grayson Allen, 2015-18 DINT FIELD GOAL PCT. Name, Years William Avery, 1998-99 Jeff Capel, 1994-97 Daniel Ewing, 2002-05 Bobby Hurley, 1990-93 Kyle Singler, 2008-11 Chris Collins, 1993-96 Trajan Langdon, 1995-97 Nolan Smith, 2008-11	3FG 20 19 28 42 25 16	65 43 75 88 102 213 3FGA 37 38 61 96 61 40	.708 .6516 .627 .625 .618 .601 3FG/A .228 3FG/A .119 .77 Pct .541 .500 .439 .438
Rk 1. 2. 3. 4. 5. 6. dinini 8-PC Rk 1. 2. 3. 4. 5. 5. 5. F-PC Rk 1. 2. 3. 4. 5. 5. 5. 6. 6. 6. 6. 6. 6. 6. 6. 6. 6. 6. 6. 6.	Name, Years Mason Plumlee, 2010-13 Kenny Dennard, 1978-80 Carlos Boozer, 2000-02 Eltlon Brand, 1998-99 Alaa Abdelnaby, 1987-90 Christian Laettner, 1989-92 mum 25 field goals made DINT FIELD GOALS MADE Player, Years Bobby Hurley, 1990-93 J.J. Redick, 2003-06 Jason Williams, 2000-02 Trajan Langdon, 1995-99 Daniel Ewing, 2002-05 DINT FIELD GOAL ATTEMPTS Player, Years J.J. Redick, 2003-06 Jason Williams, 2000-02 Bobby Hurley, 1990-93 Shane Battier, 1998-01 Grayson Allen, 2015-18 DINT FIELD GOAL ATTEMPTS Player, Years J.J. Redick, 2003-06 Jason Williams, 2000-02 Bobby Hurley, 1990-93 Shane Battier, 1998-01 Grayson Allen, 2015-18 DINT FIELD GOAL 90-05 Bobby Hurley, 1990-93 Syllit Flager, 1994-97 Daniel Ewing, 2002-05 Bobby Hurley, 1990-93 Kyle Singler, 2008-11 Chris Collins, 1993-96 Trajan Langdon, 1995-97	3FG 20 19 28 42 25 16 28	65 43 75 88 102 213 3FGA 37 38 61 96 61 40 70	.708 .6516 .627 .625 .618 .601 3FG/ 44 339 36 222 28 3FG/ 115 112 96 73 7 Pct .541 .500 .459 .438 .4100 .400

	Player, Years			
	Christian Laettner, 1989-92 Shane Battier, 1998-01			- 1
	Shelden Williams, 2003-06			
	Bobby Hurley, 1990-93			
5.				
FDF	E TUDOWE ATTEMPTED			
	E THROWS ATTEMPTED Player, Years			F
	Christian Laettner, 1989-92			1
2.	Shane Battier, 1998-01			
	Shelden Williams, 2003-06			
	Grant Hill, 1991-94 Brian Davis, 1989-92			- 1
	Dilaii Davis, 1707 72			
	E THROW PCT.			_
	Name, Years	FT	FTA	P
	Mark Alarie, 1983-86 Mike Gminski, 1977-80	37 36	43 42	.86
۷.	J.J. Redick, 2003-06	36 42	42 49	.03
4	Christian Laettner, 1989-92	142	167	.85
	Grayson Allen, 2015-18	51	61	.83
	mum 35 free throws made			
	OUNDS (SINCE 1973)			D
	Player, Years Christian Laettner, 1989-92			Re 1
	Shelden Williams, 2003-06			1/
	Shane Battier, 1998-01			1
	Grant Hill, 1991-94			1
5.				1
DED	OUND AVEDACE			
	OUND AVERAGE Name, Years	G	Reb	A
	Jay Buckley, 1962-64	8	95	1
	Shelden Williams, 2003-06	14	144	10
	Elton Brand, 1998-99	10	86	8
	Gene Banks, 1978-81	9	76	8
5.	Mike Gminski, 1977-80	9	75	8
	Mark Alarie, 1983-86	9	75	8
ASS	2721			
	Player, Years			Α
_1.	Bobby Hurley, 1990-93			14
2.	Grant Hill, 1991-94			- 1
_ 3.	Chris Duhon, 2001-04			
4.				(
5.	Jason Williams, 2000-02			(
ASS	ISTS PER GAME			
	Name, Years	G	Ast	A
	Bobby Hurley, 1990-93	20	145	
	Jason Williams, 2000-02	12	66	5
	Quinn Cook, 2012-13	5 12	26 57	- 5
<u>4.</u> 5.		12 17	57 79	- 4
 6.	· · · · · · · · · · · · · · · · · · ·	16	69	- 4
	Grant Hill, 1991-94	20	86	4
חו ה	CVED CHOTC			
	CKED SHOTS Player, Years			В
1.	Shane Battier, 1998-01			
2.				
	Cherokee Parks, 1992-95			
	Grant Hill, 1991-94			
	Casey Sanders, 2000-03			
RI ∩	CKED SHOTS PER GAME			
Rk	Name, Years	G	Blk	A
1.	-	14	41	2
2.		9	22	2
		19	42	2
3.		14	25	1
3. 4.	Officionace Farits, 1772 75			
		10	17	

STE/	u c			
	Player, Years			St
	Grant Hill. 1991-94			39
	Chris Duhon, 2001-04			38
	Tommy Amaker, 1984-87			36
4.				32
	Bobby Hurley, 1990-93			32
	Bobby Halloff 1990 yo			
STE	ALS PER GAME			
Rk	Name, Years	G	StI	Avg
1.	Tommy Amaker, 1984-89	12	36	3.0
2.	Jason Williams, 2000-03	12	31	2.6
	Chris Duhon, 2001-04	17	38	2.2
	Grant Hill, 1991-94	20	39	2.0
5.	Daniel Ewing, 2002-05	14	27	1.9
	ES PLAYED			
	Player, Years			GP
	Christian Laettner, 1989-92			23
2.	Greg Koubek, 1988-91			22
	Brian Davis, 1989-92			22
4.	Thomas Hill, 1990-93			20
	Bobby Hurley, 1990-93			20
	Grant Hill, 1991-94			20
	Antonio Lang, 1991-94			20
CAM	FS STARTED			
•	Player, Years			GS
1.	Christian Laettner, 1989-92			23
	Bobby Hurley, 1990-93			20
	Chris Duhon, 2001-04			17
	Robert Brickey, 1987-90			16
- 5	Grant Hill. 1991-94			15
J.	Chris Carrawell, 1997-00			15
	Shane Battier, 1998-01			15
	Silatie Dalliel, 1770-UI			13

» DUKE NCAA TOURNAMENT FRESHMAN RECORDS | GAME

	DUKE NCAA TOURNAMEN'			
P0I	NTS		THREE-POINT FIELD GOAL PERCENTAGE (MIN. 5 3FGA)	
	Zion Williamson vs UCF, 3/22/2019	32		[4-5] .8
	Kyrie Irving vs. Arizona, 3/24/2011	28		[5-7].
	J.J. Redick vs. Central Michigan, 3/22/2003	26	Tre Jones vs Virginia Tech, 3/29/2019	
				[5-7] .
	Jahlil Okafor vs. San Diego State, 3/22/2015	26		[3-5] .6
	RJ Barrett vs. North Dakota St., 3/22/2019	26		[3-5] .6
	Brandon Ingram vs. Yale, 3/19/2016	25	6. Daniel Ewing vs. Notre Dame, 3/16/2002	[4-7].
	Zion Williamson vs. North Dakota St., 3/22/2019	25	7. Jason Williams vs. Lamar, 3/17/2000	[3-6] .5
	Christian Laettner vs. Georgetown, 3/26/1989	24	Chris Duhon vs. USC, 3/24/2001	[3-6] .5
	Brandon Ingram vs. Oregon, 3/24/2016	24		[3-6] .5
	Zion Williamson vs. Michigan State, 3/31/2019	24		[3-6] .5
_				
l.	Tyus Jones vs. Wisconsin, 4/6/2015 Zion Williamson vs. Virginia Tech, 3/29/2019	23 23		[4-9] . ⁴ [4-9]
	Zion Williamson vs. Virginia Tech, 3/2/2017			[4 /]
	LD GOALS MADE	10	FREE THROWS MADE	
	Jahlil Okafor vs. San Diego State, 3/22/2015	12	1. Rasheed Sulaimon vs. Michigan State, 3/29/2013	
	Zion Williamson vs. North Dakota St., 3/22/2019	12	2. Gene Banks vs. Kentucky, 3/27/1978	
	Zion Williamson vs UCF, 3/24/2019	12	3. Kyrie Irving vs. Michigan, 3/20/2011	
	Zion Williamson vs. Virginia Tech, 3/29/2019	11	Tyus Jones vs. Utah, 3/27/2015	
	Elton Brand vs. Syracuse, 3/20/1998	10	Justise Winslow vs. Michigan State, 4/4/2015	
	Marvin Bagley III vs. Iona, 3/15/2018	10	6. J.J. Redick vs. Colorado State, 3/20/2003	
	Zion Williamson vs Michigan State, 3/31/2019	10	Kyrie Irving vs. Arizona, 3/24/2011	
	Christian Laettner vs. Georgetown, 3/26/1989	9	Rasheed Sulaimon vs. Creighton, 3/24/2013	
	J.J. Redick vs. Central Michigan, 3/22/2003	9	Brandon Ingram vs. Yale, 3/19/2016	
	Kyrie Irving vs. Arizona, 3/24/2011	9	Wendell Carter, Jr. vs. Syracuse, 3/23/2018	
	Jahlil Okafor vs. Robert Morris, 3/20/2015	9	l	
	Brandon Ingram vs. Oregon, 3/24/2016	9	FREE THROWS ATTEMPTED	
	RJ Barrett vs North Dakota St., 3/22/19	9	1. Rasheed Sulaimon vs. Michigan State, 3/29/2013	
			2. Gene Banks vs. Kentucky, 3/27/1978	
ı	LD GOAL ATTEMPTS		3. Justise Winslow vs. Michigan State, 4/4/2015	
	Zion Williamson vs. UCF, 3/24/2019	24	Wendell Carter, Jr. vs. Syracuse, 3/23/2018	
	Jason Williams vs. Florida, 3/24/2000	20	5. Kyrie Irving vs. Michigan, 3/20/2011	
	Brandon Ingram vs. Oregon, 3/24/2016	20	Austin Rivers vs. Lehigh, 3/16/2012	
	Brandon Ingram vs. Yale, 3/19/2016	19	Rasheed Sulaimon vs. Creighton, 3/24/2013	
•	Zion Williamson vs. Michigan State, 3/31/2019	19	Tyus Jones vs. Utah, 3/27/2015	
_				
).	RJ Barrett vs. North Dakota St., 3/22/19	18	Brandon Ingram vs. UNC Wilmington, 3/17/2016	
	Gene Banks vs. Pennsylvania, 3/17/1978	17	Brandon Ingram vs. Yale, 3/19/2016	
	RJ Barrett vs. Virginia Tech, 3/29/2019	17	Jayson Tatum vs. Troy, 3/17/2017	
	RJ Barrett vs. Michigan State, 3/31/2019	17		
n	Jeff Capel vs. Arkansas, 4/4/1994	16	FREE TUROW REDCENTACE (MIN. O. ETA)	
U.			FREE THROW PERCENTAGE (MIN. 8 FTA)	0 101 0
	J.J. Redick vs. Kansas, 3/27/2003	16		9-10] .9
	Jahlil Okafor vs. San Diego State, 3/22/2015	16	Tyus Jones vs. Utah, 3/27/2015 [1	9-10] .9
	Zion Williamson vs North Dakota St., 3/22/2019	16	3. J.J. Redick vs. Colorado State, 3/20/2003	[8-9].
			Kyrie Irving vs. Arizona, 3/24/2011	[8-9].
IF	LD GOAL PERCENTAGE (MIN. 10 FGA)			[7-8].
		[0 10] 000		
	Christian Laettner vs. Georgetown, 3/26/1989	[9-10] .900		12-14] .
	Jahlil Okafor vs. Robert Morris, 3/20/2015	[9-11] .818		10-12] .
	Marvin Bagley III vs. Iona, 3/15/2018	[8-10] .800	8. Justise Winslow vs. Michigan State, 4/4/2015	[9-11]
	Zion Williamson vs. Virginia Tech, 3/29/2019	[11-14] .786	9. Rasheed Sulaimon vs. Creighton, 3/24/2013	8-10] .8
	Jahlil Okafor vs. San Diego St., 3/22/2015	[12-16] .750		[6-8]
	Zion Williamson vs. North Dakota St., 3/22/2019		10. 17, 1036 mai viii bugicy iii va. ayi., a/La/Luiu	. رن ن] .
_		[12-16] .750	DEDOUNDS	
	Elton Brand vs. Syracuse, 3/20/1998	[10-14] .714	REBOUNDS	
	Marvin Bagley III vs. Rhode Island, 3/17/2018	[10-14] .714	1. Elton Brand vs. Syracuse, 3/20/1998	
	J.J. Redick vs. Central Mich., 3/22/2003	[9-13] .692	RJ Barrett vs. North Dakota St., 3/22/2019	
		[8-12] .667	Zion Williamson vs. Michigan State, 3/31/2019	
	Marvin Bagley III vs. Syracuse, 3/23/2018	[8-12] .667	3. Carlos Boozer vs. Kansas, 3/19/2000	
	•		Josh McRoberts vs. George Washington, 3/18/2006	
).	· · · · · ·		5. Gene Banks vs. Notre Dame, 3/25/1978	
).	REE-POINT FIELD GOALS MADE			
). HF		5		
). HF	J.J. Redick vs. Central Michigan, 3/22/2003	5	Shelden Williams vs. Colorado State, 3/20/2003	
). HF	J.J. Redick vs. Central Michigan, 3/22/2003 Tre Jones vs. Virginia Tech, 3/29/2019	5	Shelden Williams vs. Colorado State, 3/20/2003 Luol Deng vs. Connecticut, 4/3/2004	
). HF	J.J. Redick vs. Central Michigan, 3/22/2003 Tre Jones vs. Virginia Tech, 3/29/2019 Daniel Ewing vs. Notre Dame, 3/16/2002	5 4	Shelden Williams vs. Colorado State, 3/20/2003 Luol Deng vs. Connecticut, 4/3/2004 Justise Winslow vs. San Diego State, 3/22/2015	
). HF	J.J. Redick vs. Central Michigan, 3/22/2003 Tre Jones vs. Virginia Tech, 3/29/2019	5	Shelden Williams vs. Colorado State, 3/20/2003 Luol Deng vs. Connecticut, 4/3/2004	
). HF	J.J. Redick vs. Central Michigan, 3/22/2003 Tre Jones vs. Virginia Tech, 3/29/2019 Daniel Ewing vs. Notre Dame, 3/16/2002	5 4	Shelden Williams vs. Colorado State, 3/20/2003 Luol Deng vs. Connecticut, 4/3/2004 Justise Winslow vs. San Diego State, 3/22/2015	
- - -	J.J. Redick vs. Central Michigan, 3/22/2003 Tre Jones vs. Virginia Tech, 3/29/2019 Daniel Ewing vs. Notre Dame, 3/16/2002 Trevon Duval vs. Iona, 3/15/2018 Gary Trent, Jr. vs. Iona, 3/15/2018	5 4 4 4	Shelden Williams vs. Colorado State, 3/20/2003 Luol Deng vs. Connecticut, 4/3/2004 Justise Winslow vs. San Diego State, 3/22/2015 Jayson Tatum vs. Troy, 3/17/2017	
). HF	J.J. Redick vs. Central Michigan, 3/22/2003 Tre Jones vs. Virginia Tech, 3/29/2019 Daniel Ewing vs. Notre Dame, 3/16/2002 Trevon Duval vs. Iona, 3/15/2018 Gary Trent, Jr. vs. Iona, 3/15/2018 Gary Trent, Jr. vs Rhode Island, 3/17/2018	5 4 4 4 4	Shelden Williams vs. Colorado State, 3/20/2003 Luol Deng vs. Connecticut, 4/3/2004 Justise Winslow vs. San Diego State, 3/22/2015 Jayson Tatum vs. Troy, 3/17/2017 Wendell Carter, Jr. vs. Syracuse, 3/23/2018	
). HF	J.J. Redick vs. Central Michigan, 3/22/2003 Tre Jones vs. Virginia Tech, 3/29/2019 Daniel Ewing vs. Notre Dame, 3/16/2002 Trevon Duval vs. Iona, 3/15/2018 Gary Trent, Jr. vs. Iona, 3/15/2018	5 4 4 4 4	Shelden Williams vs. Colorado State, 3/20/2003 Luol Deng vs. Connecticut, 4/3/2004 Justise Winslow vs. San Diego State, 3/22/2015 Jayson Tatum vs. Troy, 3/17/2017 Wendell Carter, Jr. vs. Syracuse, 3/23/2018	
). HF	J.J. Redick vs. Central Michigan, 3/22/2003 Tre Jones vs. Virginia Tech, 3/29/2019 Daniel Ewing vs. Notre Dame, 3/16/2002 Trevon Duval vs. Iona, 3/15/2018 Gary Trent, Jr. vs. Iona, 3/15/2018 Gary Trent, Jr. vs Rhode Island, 3/17/2018	5 4 4 4 4	Shelden Williams vs. Colorado State, 3/20/2003 Luol Deng vs. Connecticut, 4/3/2004 Justise Winslow vs. San Diego State, 3/22/2015 Jayson Tatum vs. Troy, 3/17/2017 Wendell Carter, Jr. vs. Syracuse, 3/23/2018 ASSISTS 1. RJ Barrett vs. Virginia Tech, 3/29/2019	
). HF	J.J. Redick vs. Central Michigan, 3/22/2003 Tre Jones vs. Virginia Tech, 3/29/2019 Daniel Ewing vs. Notre Dame, 3/16/2002 Trevon Duval vs. Iona, 3/15/2018 Gary Trent, Jr. vs. Iona, 3/15/2018 Gary Trent, Jr. vs Rhode Island, 3/17/2018 13x, last Paolo Banchero vs. Texas Tech, 3/24/20	5 4 4 4 4	Shelden Williams vs. Colorado State, 3/20/2003 Luol Deng vs. Connecticut, 4/3/2004 Justise Winslow vs. San Diego State, 3/22/2015 Jayson Tatum vs. Troy, 3/17/2017 Wendell Carter, Jr. vs. Syracuse, 3/23/2018 ASSISTS 1. RJ Barrett vs. Virginia Tech, 3/29/2019	
). HF	J.J. Redick vs. Central Michigan, 3/22/2003 Tre Jones vs. Virginia Tech, 3/29/2019 Daniel Ewing vs. Notre Dame, 3/16/2002 Trevon Duval vs. Iona, 3/15/2018 Gary Trent, Jr. vs. Iona, 3/15/2018 Gary Trent, Jr. vs. Rhode Island, 3/17/2018 13x, last Paolo Banchero vs. Texas Tech, 3/24/20	5 4 4 4 4 4 222 3	Shelden Williams vs. Colorado State, 3/20/2003 Luol Deng vs. Connecticut, 4/3/2004 Justise Winslow vs. San Diego State, 3/22/2015 Jayson Tatum vs. Troy, 3/17/2017 Wendell Carter, Jr. vs. Syracuse, 3/23/2018 ASSISTS 1. RJ Barrett vs. Virginia Tech, 3/29/2019 2. Gene Banks vs. Villanova, 3/19/1978	
). HF	J.J. Redick vs. Central Michigan, 3/22/2003 Tre Jones vs. Virginia Tech, 3/29/2019 Daniel Ewing vs. Notre Dame, 3/16/2002 Trevon Duval vs. Iona, 3/15/2018 Gary Trent, Jr. vs. Iona, 3/15/2018 Gary Trent, Jr. vs Rhode Island, 3/17/2018 13x, last Paolo Banchero vs. Texas Tech, 3/24/20 REE-POINT FIELD GOAL ATTEMPTS Grayson Allen vs Syracuse, 3/23/2018	5 4 4 4 4 4 222 3	Shelden Williams vs. Colorado State, 3/20/2003 Luol Deng vs. Connecticut, 4/3/2004 Justise Winslow vs. San Diego State, 3/22/2015 Jayson Tatum vs. Troy, 3/17/2017 Wendell Carter, Jr. vs. Syracuse, 3/23/2018 ASSISTS 1. RJ Barrett vs. Virginia Tech, 3/29/2019 2. Gene Banks vs. Villanova, 3/19/1978 Tommy Amaker vs. Washington, 3/18/1984	
HIF	J.J. Redick vs. Central Michigan, 3/22/2003 Tre Jones vs. Virginia Tech, 3/29/2019 Daniel Ewing vs. Notre Dame, 3/16/2002 Trevon Duval vs. Iona, 3/15/2018 Gary Trent, Jr. vs. Iona, 3/15/2018 Gary Trent, Jr. vs Rhode Island, 3/17/2018 13x, last Paolo Banchero vs. Texas Tech, 3/24/20 REE-POINT FIELD GOAL ATTEMPTS Grayson Allen vs. Syracuse, 3/23/2018 J.J. Redick vs. Kansas, 3/21/2003	5 4 4 4 4 4 222 3	Shelden Williams vs. Colorado State, 3/20/2003 Luol Deng vs. Connecticut, 4/3/2004 Justise Winslow vs. San Diego State, 3/22/2015 Jayson Tatum vs. Troy, 3/17/2017 Wendell Carter, Jr. vs. Syracuse, 3/23/2018 ASSISTS 1. RJ Barrett vs. Virginia Tech, 3/29/2019 2. Gene Banks vs. Villanova, 3/19/1978 Tommy Amaker vs. Washington, 3/18/1984 Bobby Hurley vs. UCLA, 3/22/1990	
). HF	J.J. Redick vs. Central Michigan, 3/22/2003 Tre Jones vs. Virginia Tech, 3/29/2019 Daniel Ewing vs. Notre Dame, 3/16/2002 Trevon Duval vs. Iona, 3/15/2018 Gary Trent, Jr. vs. Iona, 3/15/2018 Gary Trent, Jr. vs Rhode Island, 3/17/2018 13x, last Paolo Banchero vs. Texas Tech, 3/24/20 REE-POINT FIELD GOAL ATTEMPTS Grayson Allen vs Syracuse, 3/23/2018	5 4 4 4 4 4 222 3	Shelden Williams vs. Colorado State, 3/20/2003 Luol Deng vs. Connecticut, 4/3/2004 Justise Winslow vs. San Diego State, 3/22/2015 Jayson Tatum vs. Troy, 3/17/2017 Wendell Carter, Jr. vs. Syracuse, 3/23/2018 ASSISTS 1. RJ Barrett vs. Virginia Tech, 3/29/2019 2. Gene Banks vs. Villanova, 3/19/1978 Tommy Amaker vs. Washington, 3/18/1984	
). HF	J.J. Redick vs. Central Michigan, 3/22/2003 Tre Jones vs. Virginia Tech, 3/29/2019 Daniel Ewing vs. Notre Dame, 3/16/2002 Trevon Duval vs. Iona, 3/15/2018 Gary Trent, Jr. vs. Iona, 3/15/2018 Gary Trent, Jr. vs. Rhode Island, 3/17/2018 13x, last Paolo Banchero vs. Texas Tech, 3/24/20 REE-POINT FIELD GOAL ATTEMPTS Grayson Allen vs Syracuse, 3/23/2018 J.J. Redick vs. Kansas, 3/27/2003 Jason Williams vs. Florida, 3/24/2000	5 4 4 4 4 4 1022 3	Shelden Williams vs. Colorado State, 3/20/2003 Luol Deng vs. Connecticut, 4/3/2004 Justise Winslow vs. San Diego State, 3/22/2015 Jayson Tatum vs. Troy, 3/17/2017 Wendell Carter, Jr. vs. Syracuse, 3/23/2018 ASSISTS 1. RJ Barrett vs. Virginia Tech, 3/29/2019 2. Gene Banks vs. Villanova, 3/19/1978 Tommy Amaker vs. Washington, 3/18/1984 Bobby Hurley vs. UCLA, 3/22/1990 Chris Duhon vs. Monmouth, 3/15/2001	
). HF	J.J. Redick vs. Central Michigan, 3/22/2003 Tre Jones vs. Virginia Tech, 3/29/2019 Daniel Ewing vs. Notre Dame, 3/16/2002 Trevon Duval vs. Iona, 3/15/2018 Gary Trent, Jr. vs. Iona, 3/15/2018 Gary Trent, Jr. vs Rhode Island, 3/17/2018 13x, last Paolo Banchero vs. Texas Tech, 3/24/20 REE-POINT FIELD GOAL ATTEMPTS Grayson Allen vs Syracuse, 3/23/2018 J.J. Redick vs. Kansas, 3/27/2003 J.J. Redick vs. Kansas, 3/27/2003 Jason Williams vs. Florida, 3/24/2000 Gary Trent, Jr. vs. Iona, 3/15/2018	5 4 4 4 4 4 222 3 11 9 9	Shelden Williams vs. Colorado State, 3/20/2003 Luol Deng vs. Connecticut, 4/3/2004 Justise Winslow vs. San Diego State, 3/22/2015 Jayson Tatum vs. Troy, 3/17/2017 Wendell Carter, Jr. vs. Syracuse, 3/23/2018 ASSISTS 1. RJ Barrett vs. Virginia Tech, 3/29/2019 2. Gene Banks vs. Villanova, 3/19/1978 Tommy Amaker vs. Washington, 3/18/1984 Bobby Hurley vs. UCLA, 3/22/1990 Chris Duhon vs. Monmouth, 3/15/2001 Grayson Allen vs. lona, 3/15/2018	
). HF	J.J. Redick vs. Central Michigan, 3/22/2003 Tre Jones vs. Virginia Tech, 3/29/2019 Daniel Ewing vs. Notre Dame, 3/16/2002 Trevon Duval vs. Iona, 3/15/2018 Gary Trent, Jr. vs. Iona, 3/15/2018 Gary Trent, Jr. vs Rhode Island, 3/17/2018 13x, last Paolo Banchero vs. Texas Tech, 3/24/20 REE-POINT FIELD GOAL ATTEMPTS Grayson Allen vs Syracuse, 3/23/2018 J.J. Redick vs. Kansas, 3/27/2003 Jason Williams vs. Florida, 3/24/2000 Gary Trent, Jr. vs. Iona, 3/15/2018 Gary Trent, Jr. vs Rhode Island, 3/17/2018	5 4 4 4 4 4 4 2022 3 11 11 9 9	Shelden Williams vs. Colorado State, 3/20/2003 Luol Deng vs. Connecticut, 4/3/2004 Justise Winslow vs. San Diego State, 3/22/2015 Jayson Tatum vs. Troy, 3/17/2017 Wendell Carter, Jr. vs. Syracuse, 3/23/2018 ASSISTS 1. RJ Barrett vs. Virginia Tech, 3/29/2019 2. Gene Banks vs. Villanova, 3/19/1978 Tommy Amaker vs. Washington, 3/18/1984 Bobby Hurley vs. UCLA, 3/22/1990 Chris Duhon vs. Monmouth, 3/15/2016 Grayson Allen vs. lona, 3/15/2018 7. Bobby Hurley vs. Connecticut, 3/24/1990	
). HIF	J.J. Redick vs. Central Michigan, 3/22/2003 Tre Jones vs. Virginia Tech, 3/29/2019 Daniel Ewing vs. Notre Dame, 3/16/2002 Trevon Duval vs. Iona, 3/15/2018 Gary Trent, Jr. vs. Iona, 3/15/2018 Gary Trent, Jr. vs. Rhode Island, 3/17/2018 13x, last Paolo Banchero vs. Texas Tech, 3/24/20 REE-POINT FIELD GOAL ATTEMPTS Grayson Allen vs Syracuse, 3/23/2018 J.J. Redick vs. Kansas, 3/27/2003 Jason Williams vs. Florida, 3/24/200 Gary Trent, Jr. vs. Iona, 3/15/2018 Gary Trent, Jr. vs. Rhode Island, 3/17/2018 Gary Trent, Jr. vs. Syracuse, 3/23/2018	5 4 4 4 4 4 1022 3	Shelden Williams vs. Colorado State, 3/20/2003 Luol Deng vs. Connecticut, 4/3/2004 Justise Winslow vs. San Diego State, 3/22/2015 Jayson Tatum vs. Troy, 3/17/2017 Wendell Carter, Jr. vs. Syracuse, 3/23/2018 ASSISTS 1. RJ Barrett vs. Virginia Tech, 3/29/2019 2. Gene Banks vs. Villanova, 3/19/1978 Tommy Amaker vs. Washington, 3/18/1984 Bobby Hurley vs. UCLA, 3/22/1990 Chris Duhon vs. Monmouth, 3/15/2001 Grayson Allen vs. Iona, 3/15/2018 7. Bobby Hurley vs. Connecticut, 3/24/1990 William Avery vs. Radford, 3/13/1998	
). HIF	J.J. Redick vs. Central Michigan, 3/22/2003 Tre Jones vs. Virginia Tech, 3/29/2019 Daniel Ewing vs. Notre Dame, 3/16/2002 Trevon Duval vs. Iona, 3/15/2018 Gary Trent, Jr. vs. Iona, 3/15/2018 Gary Trent, Jr. vs Rhode Island, 3/17/2018 13x, last Paolo Banchero vs. Texas Tech, 3/24/20 REE-POINT FIELD GOAL ATTEMPTS Grayson Allen vs Syracuse, 3/23/2018 J.J. Redick vs. Kansas, 3/27/2003 Jason Williams vs. Florida, 3/24/2000 Gary Trent, Jr. vs. Iona, 3/15/2018 Gary Trent, Jr. vs Rhode Island, 3/17/2018	5 4 4 4 4 4 4 2022 3 11 11 9 9	Shelden Williams vs. Colorado State, 3/20/2003 Luol Deng vs. Connecticut, 4/3/2004 Justise Winslow vs. San Diego State, 3/22/2015 Jayson Tatum vs. Troy, 3/17/2017 Wendell Carter, Jr. vs. Syracuse, 3/23/2018 ASSISTS 1. RJ Barrett vs. Virginia Tech, 3/29/2019 2. Gene Banks vs. Villanova, 3/19/1978 Tommy Amaker vs. Washington, 3/18/1984 Bobby Hurley vs. UCLA, 3/22/1990 Chris Duhon vs. Monmouth, 3/15/2016 Grayson Allen vs. lona, 3/15/2018 7. Bobby Hurley vs. Connecticut, 3/24/1990	
). HF	J.J. Redick vs. Central Michigan, 3/22/2003 Tre Jones vs. Virginia Tech, 3/29/2019 Daniel Ewing vs. Notre Dame, 3/16/2002 Trevon Duval vs. Iona, 3/15/2018 Gary Trent, Jr. vs. Iona, 3/15/2018 Gary Trent, Jr. vs. Rhode Island, 3/17/2018 13x, last Paolo Banchero vs. Texas Tech, 3/24/20 REE-POINT FIELD GOAL ATTEMPTS Grayson Allen vs Syracuse, 3/23/2018 J.J. Redick vs. Kansas, 3/27/2003 Jason Williams vs. Florida, 3/24/200 Gary Trent, Jr. vs. Iona, 3/15/2018 Gary Trent, Jr. vs. Rhode Island, 3/17/2018 Gary Trent, Jr. vs. Syracuse, 3/23/2018	5 4 4 4 4 4 1022 3	Shelden Williams vs. Colorado State, 3/20/2003 Luol Deng vs. Connecticut, 4/3/2004 Justise Winslow vs. San Diego State, 3/22/2015 Jayson Tatum vs. Troy, 3/17/2017 Wendell Carter, Jr. vs. Syracuse, 3/23/2018 ASSISTS 1. RJ Barrett vs. Virginia Tech, 3/29/2019 2. Gene Banks vs. Villanova, 3/19/1978 Tommy Amaker vs. Washington, 3/18/1984 Bobby Hurley vs. UCLA, 3/22/1990 Chris Duhon vs. Monmouth, 3/15/2001 Grayson Allen vs. Iona, 3/15/2018 7. Bobby Hurley vs. Connecticut, 3/24/1990 William Avery vs. Radford, 3/13/1998	

STEALS Grant Hill vs. Iowa, 3/16/1991 Gene Banks vs. Pennsylvania, 3/17/1978 Bobby Hurley vs. Connecticut, 3/24/1990 Jeff Capel vs. Michigan State, 3/20/1994 Jason Williams vs. Kansas, 3/19/2000 Chris Duhon vs. UCLA, 3/22/2001 Greg Paulus vs. Southern, 3/16/2006 Justise Winslow vs. San Diego State, 3/22/2015 Jayson Tatum vs. Troy, 3/17/2017 10. 10x, last Paolo Banchero vs. Texas Tech, 3/24/2022 Josh McRoberts vs. Southern, 3/16/2006 Jayson Tatum vs. Troy, 3/17/2017 Christian Laettner vs. Minnesota, 3/24/1989 Cherokee Parks vs. Iowa, 3/21/1992 Shane Battier vs. Syracuse, 3/20/1998 Shelden Williams vs. Colorado State, 3/20/2003 Jahlil Okafor vs. San Diego State, 3/22/2015 Justise Winslow vs. San Diego State, 3/22/2015 Justise Winslow vs. Wisconsin, 4/6/2015 Zion Williamson vs. Michigan State, 3/31/2019 14x, last Paolo Banchero vs. Cal State Fullerton, 3/18/2022 2 MINUTES PLAYED Bobby Hurley vs. Connecticut, 3/24/1990 Bobby Hurley vs. St. John's, 3/18/1990 Jason Williams vs. Kansas, 3/19/2000 Tyus Jones vs. Utah, 3/27/2015 Brandon Ingram vs. Via. 2/19/2014 43 40 40 40 Brandon Ingram vs. Yale, 3/19/2016 40 Brandon Ingram vs. Oregon, 3/24/2016 40 Grayson Allen vs. Syracuse, 3/23/2018 Gary Trent, Jr. vs. Syracuse, 3/23/2018 Zion Williamson vs. UCF, 3/24/2019 40 40 40 RJ Barrett vs. UCF, 3/24/2019 40 Tre Jones vs. UCF, 3/24/2019 40 Zion Williamson vs. Virginia Tech, 3/29/2019 40 Tre Jones vs. Virginia Tech, 3/29/2019 40

RJ Barrett vs. Michigan State, 3/31/2019

Tre Jones vs. Michigan State, 3/31/2019

40

40

» DUKE NCAA TOURNAMENT FRESHMAN RECORDS | SEASON

ru 1.	INTS Zion Willaimson, 2019	104
2.	Gene Banks, 1978	96
3.	Jahlil Okafor, 2015	90
4.	Luol Deng, 2004	88
5.	Justise Winslow, 2015	86
6.	Marvin Bagley III, 2018	82
DΛ	INTS PER GAME (MIN. TWO GAMES)	
ru 1.	Zion Williamson, 2019	26.0
2.	Brandon Ingram, 2016	23.0
4.	Marvin Bagley III, 2018	20.5
5.	RJ Barrett, 2019	20.3
6.	Paolo Banchero, 2022	19.3
7.	Gene Banks, 1978	19.2
8.	Kyrie Irving, 2011	17.7
9.	Luol Deng, 2004	17.6
FIE	ELD GOALS MADE	
1.	Zion Williamson, 2019	45
2.	Jahlil Okafor, 2015	40
3.	Gene Banks, 1978	35
	Zion Williamson, 2019	35
5.	Luol Deng, 2004	32
6.	Marvin Bagley III, 2018	31
7.	RJ Barrett, 2019	29
8.	Justise Winslow, 2015	28
FIE	ELD GOAL ATTEMPTS	
1.	Zion Williamson, 2019	73
2.		69
3.	RJ Barrett, 2019	67
4.	Jahlil Okafor, 2015	63
5.	Luol Deng, 2004	59
	Tyus Jones, 2015	59
7.	Jeff Capel, 1994	58
FIE	ELD GOAL PERCENTAGE (MIN. 20 FG)	
1.	Christian Laettner, 1989	[26-33] .788
2.	Marvin Bagley III, 2018	[31-45] .689
3.	Jahlil Okafor, 2015	[40-63] .635
4.	Zion Williamson, 2019	[45-73] .616
5.	Grant Hill, 1991	[22-40] .550
	Paolo Banchero, 2022	[22-40] .550
7.	Luol Deng, 2004	[32-59] .542
ТН	REE-POINT FIELD GOALS MADE	
1.	Gary Trent, Jr., 2018	12
2.	Jeff Capel, 1994	8
	Justise Winslow, 2015	8
4.	Chris Duhon, 2001	7
	Daniel Ewing, 2002	7
	Luol Deng, 2004	7
	Trevon Duval, 2018	7
	Zion Williamson, 2019	_
		7
	RJ Barrett, 2019	<i>1</i> 7
	RJ Barrett, 2019	7
TH	RJ Barrett, 2019 Cam Reddish, 2019	7 7
1.	RJ Barrett, 2019 Cam Reddish, 2019 Paolo Banchero, 2022 REE-POINT FIELD GOAL ATTEMPTS Gary Trent, Jr., 2018	7 7 7
1. 2.	RJ Barrett, 2019 Cam Reddish, 2019 Paolo Banchero, 2022 REE-POINT FIELD GOAL ATTEMPTS Gary Trent, Jr., 2018 Jason Williams, 2000	7 7 7 7 7 7 36 22
1. 2. 3.	RJ Barrett, 2019 Cam Reddish, 2019 Paolo Banchero, 2022 REE-POINT FIELD GOAL ATTEMPTS Gary Trent, Jr., 2018 Jason Williams, 2000 J.J. Redick, 2003	7 7 7 7 7 7 36 22 21
1. 2. 3. 4.	RJ Barrett, 2019 Cam Reddish, 2019 Paolo Banchero, 2022 REE-POINT FIELD GOAL ATTEMPTS Gary Trent, Jr., 2018 Jason Williams, 2000 J.J. Redick, 2003 RJ Barrett, 2019	7 7 7 7 7 36 22 21 20
1. 2. 3. 4.	RJ Barrett, 2019 Cam Reddish, 2019 Paolo Banchero, 2022 REE-POINT FIELD GOAL ATTEMPTS Gary Trent, Jr., 2018 Jason Williams, 2000 J.J. Redick, 2003 R.J Barrett, 2019 Jeff Capel, 1994	7 7 7 7 7 7 36 22 21 20 18
1. 2. 3. 4.	RJ Barrett, 2019 Cam Reddish, 2019 Paolo Banchero, 2022 REE-POINT FIELD GOAL ATTEMPTS Gary Trent, Jr., 2018 Jason Williams, 2000 J.J. Redick, 2003 RJ Barrett, 2019 Jeff Capel, 1994 Chris Duhon, 2001	7 7 7 7 7 7 7 7 7 2 36 22 21 20 18 18 18
1. 2. 3. 4.	RJ Barrett, 2019 Cam Reddish, 2019 Paolo Banchero, 2022 REE-POINT FIELD GOAL ATTEMPTS Gary Trent, Jr., 2018 Jason Williams, 2000 J.J. Redick, 2003 RJ Barrett, 2019 Jeff Capel, 1994 Chris Duhon, 2001 Luol Deng, 2004	7 7 7 7 7 7 36 22 21 20 18 18 18 18
1. 2. 3. 4.	RJ Barrett, 2019 Cam Reddish, 2019 Paolo Banchero, 2022 REE-POINT FIELD GOAL ATTEMPTS Gary Trent, Jr., 2018 Jason Williams, 2000 J.J. Redick, 2003 RJ Barrett, 2019 Jeff Capel, 1994 Chris Duhon, 2001 Luol Deng, 2004 Trevon Duval, 2018	7 7 7 7 7 7 7 7 7 2 20 20 18 18 18 18 18 18
1. 2. 3. 4.	RJ Barrett, 2019 Cam Reddish, 2019 Paolo Banchero, 2022 REE-POINT FIELD GOAL ATTEMPTS Gary Trent, Jr., 2018 Jason Williams, 2000 J.J. Redick, 2003 RJ Barrett, 2019 Jeff Capel, 1994 Chris Duhon, 2001 Luol Deng, 2004	7 7 7 7 7 7 36 22 21 20 18 18 18 18
1. 2. 3. 4. 5.	RJ Barrett, 2019 Cam Reddish, 2019 Paolo Banchero, 2022 REE-POINT FIELD GOAL ATTEMPTS Gary Trent, Jr., 2018 Jason Williams, 2000 J.J. Redick, 2003 RJ Barrett, 2019 Jeff Capel, 1994 Chris Duhon, 2001 Luol Deng, 2004 Trevon Duval, 2018	7 7 7 7 7 7 7 36 22 21 200 18 18 18 18 18 18 18
1. 2. 3. 4. 5.	RJ Barrett, 2019 Cam Reddish, 2019 Paolo Banchero, 2022 REE-POINT FIELD GOAL ATTEMPTS Gary Trent, Jr., 2018 Jason Williams, 2000 J.J. Redick, 2003 R.J Barrett, 2019 Jeff Capel, 1994 Chris Duhon, 2001 Luol Deng, 2004 Trevon Duval, 2018 Tre Jones, 2019	7 7 7 7 7 7 7 36 22 21 200 18 18 18 18 18 18 18
1. 2. 3. 4. 5.	RJ Barrett, 2019 Cam Reddish, 2019 Paolo Banchero, 2022 REE-POINT FIELD GOAL ATTEMPTS Gary Trent, Jr., 2018 Jason Williams, 2000 J.J. Redick, 2003 R.J Barrett, 2019 Jeff Capel, 1994 Chris Duhon, 2001 Luol Deng, 2004 Trevon Duval, 2018 Tre Jones, 2019 REE-POINT FIELD GOAL PERCENTAGE (M	7 7 7 7 7 7 7 36 22 21 20 18 18 18 18 18 18 18 18 18
1. 2. 3. 4. 5.	RJ Barrett, 2019 Cam Reddish, 2019 Paolo Banchero, 2022 REE-POINT FIELD GOAL ATTEMPTS Gary Trent, Jr., 2018 Jason Williams, 2000 J.J. Redick, 2003 RJ Barrett, 2019 Jeff Capel, 1994 Chris Duhon, 2001 Luol Deng, 2004 Trevon Duval, 2018 Tre Jones, 2019 REE-POINT FIELD GOAL PERCENTAGE (M William Avery, 1998	7 7 7 7 7 7 7 7 3 6 22 21 20 18 18 18 18 18 18 18 18 18 18 18 18 18
1. 2. 3. 4. 5.	RJ Barrett, 2019 Cam Reddish, 2019 Paolo Banchero, 2022 REE-POINT FIELD GOAL ATTEMPTS Gary Trent, Jr., 2018 Jason Williams, 2000 J.J. Redick, 2003 RJ Barrett, 2019 Jeff Capel, 1994 Chris Duhon, 2001 Luol Deng, 2004 Trevon Duval, 2018 Tre Jones, 2019 REE-POINT FIELD GOAL PERCENTAGE (M William Avery, 1998 Daniel Ewing, 2002	7 7 7 7 7 7 7 7 36 22 21 20 18 18 18 18 18 18 18 18 18 18 18 17 18 18 18 18 18 18 18 18 18 18 18 18 18
1. 2. 3. 4. 5.	RJ Barrett, 2019 Cam Reddish, 2019 Paolo Banchero, 2022 REE-POINT FIELD GOAL ATTEMPTS Gary Trent, Jr., 2018 Jason Williams, 2000 J.J. Redick, 2003 R.J Barrett, 2019 Jeff Capel, 1994 Chris Duhon, 2001 Luol Deng, 2004 Trevon Duval, 2018 Tre Jones, 2019 REE-POINT FIELD GOAL PERCENTAGE (M William Avery, 1998 Daniel Ewing, 2002 Paolo Banchero, 2022	7 7 7 7 7 7 7 7 36 22 21 20 18 18 18 18 18 18 18 18 18 18 18 18 18
1. 2. 3. 4. 5. TH 1. 2.	RJ Barrett, 2019 Cam Reddish, 2019 Paolo Banchero, 2022 REE-POINT FIELD GOAL ATTEMPTS Gary Trent, Jr., 2018 Jason Williams, 2000 J.J. Redick, 2003 R.J Barrett, 2019 Jeff Capel, 1994 Chris Duhon, 2001 Luol Deng, 2004 Trevon Duval, 2018 Tre Jones, 2019 REE-POINT FIELD GOAL PERCENTAGE (M William Avery, 1998 Daniel Ewing, 2002 Paolo Banchero, 2022 Justise Winslow, 2015	7 7 7 7 7 7 7 7 7 7 7 7 7 7 7 8 36 22 21 20 8 18 18 18 18 18 18 18 18 18 18 18 18 1
1. 2. 3. 4. 5. TH 1. 2.	RJ Barrett, 2019 Cam Reddish, 2019 Paolo Banchero, 2022 REE-POINT FIELD GOAL ATTEMPTS Gary Trent, Jr., 2018 Jason Williams, 2000 J.J. Redick, 2003 R.J Barrett, 2019 Jeff Capel, 1994 Chris Duhon, 2001 Luol Deng, 2004 Trevon Duval, 2018 Tre Jones, 2019 REE-POINT FIELD GOAL PERCENTAGE (M William Avery, 1998 Daniel Ewing, 2002 Paolo Banchero, 2022 Justise Winslow, 2015 Jeff Capel, 1994	7 7 7 7 7 7 7 7 7 7 7 7 7 7 7 8 36 22 21 20 20 18 18 18 18 18 18 18 18 18 18 18 18 18
1. 2. 3. 4. 5. TH 1. 2.	RJ Barrett, 2019 Cam Reddish, 2019 Paolo Banchero, 2022 REE-POINT FIELD GOAL ATTEMPTS Gary Trent, Jr., 2018 Jason Williams, 2000 J.J. Redick, 2003 RJ Barrett, 2019 Jeff Capel, 1994 Chris Duhon, 2001 Luol Deng, 2004 Trevon Duval, 2018 Tre Jones, 2019 REE-POINT FIELD GOAL PERCENTAGE (M William Avery, 1998 Daniel Ewing, 2002 Paolo Banchero, 2022 Justise Winslow, 2015 Jeff Capel, 1994 Cam Reddish, 2019	7 7 7 7 7 7 7 7 7 7 7 7 7 7 7 7 8 36 22 21 20 8 18 18 18 18 18 18 18 18 18 18 18 18 1
1. 2. 3. 4. 5. TH 1. 2. 4. 5.	RJ Barrett, 2019 Cam Reddish, 2019 Paolo Banchero, 2022 REE-POINT FIELD GOAL ATTEMPTS Gary Trent, Jr., 2018 Jason Williams, 2000 J.J. Redick, 2003 R.J Barrett, 2019 Jeff Capel, 1994 Chris Duhon, 2001 Luol Deng, 2004 Trevon Duval, 2018 Tre Jones, 2019 REE-POINT FIELD GOAL PERCENTAGE (M William Avery, 1998 Daniel Ewing, 2002 Paolo Banchero, 2022 Justise Winslow, 2015 Jeff Capel, 1994 Cam Reddish, 2019 Zion Williamson, 2019	7 7 7 7 7 7 7 7 7 7 7 7 7 7 7 8 36 22 21 20 8 18 18 18 18 18 18 18 18 18 18 18 18 1

FRE	E THROWS MADE	
1.	Gene Banks, 1978	26
2.	Rasheed Sulaimon, 2013	25
3.	Tyus Jones, 2015	22
٠.	Justise Winslow, 2015	22
5.	Christian Laettner, 1989	21
	Kyrie Irving, 2011	21
CDE	E THROWS ATTEMPTED	
1.	Gene Banks, 1978	32
I.	Rasheed Sulaimon, 2013	32 32
3.	Justise Winslow, 2015	29
-	Grant Hill. 1991	27
4.		26
5.	Christian Laettner, 1989 Brandon Ingram, 2016	26 26
	·	
	E THROW PERCENTAGE (MIN. 15 FT)	[22 24] 017
1	Tyus Jones, 2015	[22-24] .917
2.	Kyrie Irving, 2011	[21-23] .913
3.	Gene Banks, 1978	[26-32] .813
4.	Christian Laettner, 1989	[21-26] .808
5.	Rasheed Sulaimon, 2013	[25-32] .781
REE	BOUNDS	
1.	Justise Winslow, 2015	56
2.	Gene Banks, 1978	50
3.	Luol Deng, 2004	37
4.	Grant Hill, 1991	34
	Jahlil Okafor, 2015	34
_	Zion Williamson, 2019	34
RFF	BOUNDS PER GAME (MIN. TWO GAMES)	
1.	RJ Barrett, 2019	11.0
2.	Gene Banks, 1978	10.0
3.	Justise Winslow, 2015	9.3
4.	Carlos Boozer. 2000	9.0
	Josh McRoberts, 2006	9.0
	RJ Barrett, 2019	9.0
7.	Zion Williamson, 2019	8.5
8.	Marvin Baglev III. 2018	8.3
0.	RJ Barrett, 2019	8.3
	Here	
	SISTS	20
1	Bobby Hurley, 1990	39
2.	Chris Duhon, 2001	29
3.	Tyus Jones, 2015	27
4.	Trevon Duval, 2018	25
5.	RJ Barrett, 2019	24
6.	Jeff Capel, 1994	23

STI	EALS	
1.	Grant Hill. 1991	15
2.	Chris Duhon, 2001	14
3.	Tyus Jones, 2015	10
4.	Bobby Hurley, 1990	9
	Jason Williams, 2000	9
	Justise Winslow, 2015	9
BL	OCKS	
1.	Jahlil Okafor, 2015	10
	Justise Winslow, 2015	10
3.	Josh McRoberts, 2006	7
	Zion Williamson, 2019	7
4.	Christian Laettner, 1989	6
	Cherokee Parks, 1992	6
	Shane Battier, 1998	6
	Shelden Williams, 2003	6
мп	NUTES PLAYED	
1.	Bobby Hurley, 1990	222
2.	Tyus Jones, 2015	220
3.	Chris Duhon, 2001	203
4.	Jeff Capel, 1994	200
5.	Justise Winslow, 2015	188
MII	NUTES PER GAME (MIN. TWO GAMES)	
1.	Brandon Ingram, 2016	39.7
2.	Jason Williams, 2000	38.3
3.	RJ Barrett, 2019	38.2
	Marvin Daglay III, 2010	37.5
4.	Marvin Bagley III, 2018	31.3
4.	Tre Jones, 2019	36.7
_		
4. 6. 7.	Tre Jones, 2019	36.7



WENDELL **MOORE JR.**

Junior | Forward | 6-5 | 213 | Charlotte, N.C. | Cox Mill High School

» CAREER HIGHS				» SEASON HIGHS
vs. Syracuse (3/10/22)	26	Points	26	vs. Syracuse (3/10/22)
vs. Miami (1/8/22)	12	Rebounds	12	vs. Miami (1/8/22)
vs. Army (11/12/21)	10	Assists	10	vs. Army (11/12/21)
2x, last vs. Florida State (2/19/22)	6	Steals	6	2x, last vs. Florida State (2/19/22)
4x, last vs. Syracuse (3/10/22)	9	FG Made	9	2x, last vs. Syracuse (3/10/22)
3x, last vs. Syracuse (3/10/22)	4	3FG Made	4	3x, last vs. Syracuse (3/10/22)
at Wake Forest (2/25/20)	15	FT Made	9	vs. Michigan State (3/20/22)
3x, last vs. Clemson (1/25/22)	40	Minutes	40	vs. Clemson (1/25/22)

» SEASON STATS									
PPG 13.5	RPG 5.3	APG 4.5	FG 51%	3FG 41%	FT 80%				
» LAST	CAME			TEVAC T	ECH (3/34/33)				

Ast

2

Blk

0

0

Rebs

4

Second-team All-ACC selection ... played in his first career NCAA Tournament game Friday vs. Cal State Fullerton ... a 2020 and 2021 All-ACC Academic honoree ... voted by his teammates to serve as a co-captain alongside Joey Baker ... hit the game-winning bucket at the buzzer in overtime at North Carolina in 2019-20 ... his first career double-double came in that UNC win (17-10) ... named to the 2020 NABC Players Coalition

Min

34

Pts

12

» 2021-22 GAME-BY	-GAME													
Opponent	FG	Pct.	3FG	Pct.	FT	Pct.	O-D-T	PF	Pts	Ast	TO	Blk	StI	Min
^ vs. [10] Kentucky	6-10	.600	0-2	.000	0-1	.000	1-3-4	1	12	3	3	0	0	33
^ Army West Point	7-13	.538	2-7	.286	3-4	.750	2-8-10	1	19	10	1	0	2	35
^ Campbell	6-13	.462	2-5	.400	1-2	.500	1-4-5	0	15	5	2	0	3	33
^ Gardner-Webb	6-9	.667	2-3	.667	0-0	.000	0-5-5	1	14	3	3	0	0	24
^ Lafayette	9-14	.643	2-6	.333	3-3	1.000	2-4-6	1	23	4	1	0	2	29
^ The Citadel	8-14	.571	2-7	.286	4-5	.800	3-5-8	2	22	9	0	0	1	34
^ vs. [1] Gonzaga	6-10	.600	1-2	.500	7-10	.700	0-6-6	2	20	6	3	0	6	38
^ at Ohio State	7-15	.467	0-2	.000	3-5	.600	2-6-8	4	17	5	1	0	2	34
^ South Carolina State	4-6	.667	1-2	.500	2-2	1.000	0-2-2	0	11	0	2	0	0	23
^ Appalachian State	8-11	.727	4-4	1.000	1-2	.500	1-4-5	1	21	6	2	0	0	33
^ Elon	5-9	.556	1-4	.250	1-2	.500	0-3-3	1	12	5	0	0	1	25
^ Virginia Tech *	6-9	.667	2-2	1.000	4-4	1.000	2-4-6	2	18	4	3	1	0	39
^ Georgia Tech *	2-11	.182	1-3	.333	3-5	.600	1-1-2	2	8	2	3	0	0	35
^ Miami *	5-12	.417	0-4	.000	2-2	1.000	4-8-12	2	12	7	6	1	1	37
^ at Wake Forest *	2-5	.400	0-0	.000	3-5	.600	1-4-5	0	7	6	0	0	3	39
^ NC State *	6-8	.750	0-0	.000	3-3	1.000	1-3-4	2	15	1	4	0	1	33
^ at Florida State *	5-7	.714	3-3	1.000	0-0	.000	1-3-4	3	13	2	4	0	0	38
^ Syracuse *	6-12	.500	3-7	.429	0-0	.000	3-3-6	2	15	8	1	0	2	36
^ Clemson *	4-10	.400	3-5	.600	2-2	1.000	0-5-5	1	13	1	3	0	2	40
^ at Louisville *	3-9	.333	0-3	.000	4-6	.667	1-3-4	2	10	5	2	0	2	38
^ at Notre Dame *	1-7	.143	0-1	.000	0-0	.000	1-4-5	0	2	3	2	0	3	31
^ at North Carolina *	5-6	.833	0-0	.000	3-3	1.000	1-7-8	3	13	5	0	0	2	33
^ Virginia *	3-8	.375	1-5	.200	2-2	1.000	0-7-7	2	9	1	2	0	0	38
^ at Clemson *	3-9	.333	1-2	.500	1-2	.500	0-4-4	3	8	8	0	0	1	33
^ at Boston College *	4-7	.571	4-5	.800	2-2	1.000	2-3-5	3	14	2	4	0	1	31
^ Wake Forest *	6-13	.462	1-5	.200	3-3	1.000	2-4-6	2	16	5	2	0	2	38
^ Florida State *	5-10	.500	1-3	.333	5-7	.714	0-5-5	0	16	7	2	0	6	36
^ at Virginia *	1-3	.333	0-0	.000	2-3	.667	1-2-3	3	4	3	2	0	0	31
^ at Syracuse *	2-7	.286	1-3	.333	0-0	.000	2-4-6	1	5	6	2	0	1	31
^ at Pittsburgh *	4-6	.667	1-2	.500	4-4	1.000	1-5-6	1	13	5	1	0	1	27
^ North Carolina *	3-8	.375	2-3	.667	0-0	.000	0-5-5	2	8	7	2	0	1	35
^ vs. Syracuse +	9-20	.450	4-10	.400	4-4	1.000	0-3-3	0	26	8	1	1	1	39
^ vs. Miami +	6-12	.500	1-4	.250	4-4	1.000	4-2-6	2	17	2	4	3	1	36
^ vs. Virginia Tech +	4-8	.500	1-3	.333	2-2	1.000	1-5-6	1	11	1	1	2	0	37
^ vs. Cal State Fullerton #	5-8	.625	3-4	.750	0-0	.000	1-5-6	2	13	6	2	0	1	29
^ vs. Michigan State #	3-6	.500	0-0	.000	9-10	.900	0-2-2	2	15	4	1	0	2	36
^ vs. [12] Texas Tech #	4-7	.571	1-3	.333	3-3	1.000	1-3-4	1	12	2	2	0	0	34
vs. [17] Arkansas #														

- ^ Game started
- [] AP ranking
- * ACC game
- + ACC Tournament game
- # NCAA Tournament game

» NOTES
IONORS & AWARDS
Second-Team All-ACC
ACC All-Defensive Team
ACC All-Tournament First Team
2x All-ACC Academic Team (2020, 2021)
ACC Player of the Week (Nov. 29)
Wooden Award midseason top 25 watch list
Julius Erving Award finalist
Naismith Trophy midseason team

MOORE DOES IT ALL

- » Moore earned his first career All-ACC honor, landing a spot on the second team after establishing himself as one of the conference's most complete players during the regular season.
- » He ranks fourth in the league in assists (4.5), 15th in steals (1.38) and fourth in assist/turnover ratio (2.26).
- » Moore is one of only two players nationally -- and the only power conference player -- shooting .500+ from the field, .400+ from three-point range and averaging 5.0+ rebounds and 4.0+ assists.
- » The Charlotte native has 13 games this season with at least 10 points, five rebounds and five assists (10-5-5 games) the fourth-most nationally and most among power conference players.
- » His 13th such stat line came in the NCAA Tournament first round against Cal State Fullerton, when he went 5-of-8 from the field and 3-of-4 from behind the arc for 13 points, six boards and six assists.
- » Moore followed up with 15 points, including a season-high nine free throws, with four assists and two steals to help Duke beat Michigan State in the Round of 32.
- » Over Duke's last six games, he is averaging 15.7 points on .508 from the field, .417 from three-point range and .957 (22-of-23) from the free throw line.
- » In three ACC Tournament games in Brooklyn, Moore registered 18.0 points -- including a career-high 26 vs. Syracuse -- with 5.0 rebounds and 3.7 assists to earn ACC All-Tournament First Team honors.
- » A finalist for the Julius Erving Small Forward of the Year Award, Moore has five games this season with at least five assists and no turnovers -- Duke is 5-0 in those contests.
- » Also a member of the ACC All-Defensive Team, Moore regularly draws the opponent's best offensive match up. This season, opponents are shooting just .356 from the field and .313 from three-point range with Moore as the primary defender.
- » With 19 points, 10 rebounds and a career-high 10 assists vs. Army, he recorded just the fifth triple-double in Duke history and the third under Mike Krzyzewski.
- » Moore's versatility was on full display in the win over No.1 Gonzaga, as he finished with 20 points, six boards, six assists and a careerhigh six steals to earn MVP honors in the Continental Tire Challenge.

MOORE'S STATS BY SEASON

Fb	Min	FG%	3FG%	Reb 42	Ast 19	Pts	
Freshman	24.0	.416	.211	4.2	1.9	7.4	
Sophomore	27.5	.417	.301	4.8	2.7	9.7	
Junior	33.8	.509	.411	5.3	4.5	13.5	

» CAR	EER ST	ATS															
CAREER	STATISTI	CS															
Season	GP-GS	Min	FG-FGA	Pct.	3PT-A	Pct.	FT-FTA	Pct.	Reb	Avg.	PF-DQ	Ast	TO	Blk	StI	Pts	Avg
2019-20	25-11	601	64-154	.416	4-19	.211	54-67	.806	106	4.2	53-1	47	61	6	22	186	7.4
2020-21	24-18	664	86-206	.417	22-73	.301	39-46	.848	114	4.8	57-0	65	48	5	29	233	9.7
2021-22	37-37	1251	179-352	.509	51-124	.411	90-112	.804	197	5.3	58-0	167	74	8	51	499	13.5
Total	86-66	2516	329-712	.462	77-216	.356	183-225	.813	417	4.8	168-1	279	183	19	102	918	10.7
CAREER	ACC REG	ULAR S	EASON STA	TISTICS													
Season	GP-GS	Min	FG-FGA	Pct.	3PT-A	Pct.	FT-FTA	Pct.	Reb	Avg.	PF-DQ	Ast	TO	Blk	StI	Pts	Avg
2019-20	14-6	363	34-81	.420	2-13	.154	42-48	.875	64	4.6	28-1	25	33	5	8	112	8.0
2020-21	18-13	523	74-164	.451	18-58	.310	31-37	.838	94	5.2	44-0	52	31	5	22	197	10.9
2021-22	20-20	702	76-167	.455	24-56	.429	43-53	.811	108	5.4	36-0	88	45	2	29	219	11.0
Total	52-39	1588	184-412	.447	44-127	.346	116-138	.841	266	5.1	108-1	165	109	12	59	528	10.2

PRODUCTION	Season	Career
Double-figure points	29	49
Double-doubles	2	4
20-point games	5	9
Dunks	15	20
5+ rebounds	25	45
3+ assists	29	49
2+ steals	14	25
Three-point plays	12	17
Four-point plays		



TREVOR **KEELS**

Freshman | Guard | 6-5 | 221 | Clinton, Md. | St. Paul VI High School

» CAREER	HIGHS		
Points	27	at Pittsburgh	3/1/22
Rebounds	11	at Clemson	2/10/22
Assists	9	vs. NC State	1/15/22
Steals	6	vs. Army	11/12/21
FG Made	10	2x, last at Pittsburgh	3/1/22
3FG Made	5	at Pittsburgh	3/1/22
FT Made	6	vs. The Citadel	11/22/21
Minutes	38	vs. Gonzaga	11/26/21

» SEAS	ON STAT	rs			
PPG	RPG	APG	FG	3FG	FT
11.3	3.6	2.9	41 %	32%	68%
» LAST	GAME			vs. TEXAS T	ECH (3/24/22)
Min	Pts	Rebs	Ast	BIk	Stl
14				П	

A five-star combo guard ... came to Duke as the No. 20 ranked overall player in the class by ESPN ... played alongside Duke sophomore Jeremy Roach at St. Paul VI High School in Virginia ... 2021 McDonald's All-American and 2021 USA Nike Hoop Summit selection ... committed to Duke on April 4, 2021

» 2021-22 GAME-B	Y-GAME													
Opponent	FG	Pct.	3FG	Pct.	FT	Pct.	O-D-T	PF	Pts	Ast	TO	Blk	StI	Min
^ vs. [10] Kentucky	10-18	.556	1-4	.250	4-6	.667	0-1-1	2	25	3	2	0	3	34
^ Army West Point	4-14	.286	1-6	.167	1-2	.500	1-2-3	0	10	2	0	0	6	30
^ Campbell	2-9	.222	2-5	.400	0-0	.000	2-3-5	2	6	3	0	0	1	36
^ Gardner-Webb	6-9	.667	4-6	.667	2-2	1.000	0-7-7	0	18	4	1	0	0	26
^ Lafayette	4-10	.400	2-6	.333	0-0	.000	2-2-4	1	10	4	1	0	1	25
^ The Citadel	2-9	.222	1-7	.143	6-7	.857	1-1-2	2	11	1	1	0	3	29
^ vs. [1] Gonzaga	2-11	.182	1-5	.200	1-4	.250	0-4-4	3	6	7	3	0	2	38
^ at Ohio State	3-12	.250	1-4	.250	2-3	.667	1-2-3	2	9	3	2	0	2	36
^ South Carolina State	4-8	.500	2-5	.400	4-5	.800	0-3-3	0	14	3	2	0	0	21
^ Appalachian State	4-8	.500	2-5	.400	1-2	.500	0-3-3	1	11	5	2	0	1	33
^ Elon	8-13	.615	1-4	.250	2-2	1.000	1-0-1	0	19	0	0	0	3	25
^ Virginia Tech *	5-8	.625	1-4	.250	2-4	.500	0-4-4	2	13	0	1	0	1	36
^ Georgia Tech *	4-10	.400	2-6	.333	0-0	.000	0-5-5	2	10	0	1	0	1	36
^ Miami *	2-11	.182	1-6	.167	4-4	1.000	3-3-6	1	9	4	0	0	0	36
^ at Wake Forest *	5-9	.556	1-2	.500	0-0	.000	1-2-3	2	11	4	2	0	2	28
^ NC State *	5-13	.385	2-6	.333	0-0	.000	2-3-5	3	12	9	2	0	5	35
^ at Florida State *	3-11	.273	2-8	.250	1-2	.500	0-2-2	2	9	2	3	0	2	29
Syracuse *	dı	np (injure	d)											
Clemson *	dı	np (injure	d)											
at Louisville *	dı	np (injure	d)											
at Notre Dame *	1-8	.125	0-4	.000	1-2	.500	2-0-2	2	3	4	0	0	0	26
at North Carolina *	3-6	.500	3-4	.750	2-2	1.000	0-3-3	1	11	2	1	0	1	20
Virginia *	3-11	.273	1-3	.333	5-6	.833	2-2-4	1	12	2	1	0	0	27
at Clemson *	9-13	.692	3-6	.500	4-6	.667	4-7-11	2	25	1	0	0	0	30
at Boston College *	5-7	.714	1-2	.500	2-4	.500	1-3-4	1	13	2	4	0	0	29
^ Wake Forest *	1-7	.143	1-3	.333	4-6	.667	1-7-8	3	7	3	2	0	3	35
^ Florida State *	5-11	.455	3-8	.375	0-1	.000	0-4-4	0	13	8	2	1	0	34
^ at Virginia *	5-8	.625	1-4	.250	2-5	.400	0-3-3	1	13	1	1	0	2	36
^ at Syracuse *	1-4	.250	1-4	.250	1-2	.500	0-2-2	2	4	4	0	0	0	28
^ at Pittsburgh *	10-15	.667	5-8	.625	2-2	1.000	1-2-3	0	27	2	0	0	1	33
^ North Carolina *	4-12	.333	2-7	.286	2-3	.667	0-3-3	0	12	2	0	0	0	36
^ vs. Syracuse +	6-11	.545	2-6	.333	0-0	.000	1-2-3	2	14	3	0	0	0	36
^ vs. Miami +	1-7	.143	0-4	.000	2-2	1.000	0-1-1	1	4	3	2	0	1	33
^ vs. Virginia Tech +	1-7	.143	0-4	.000	4-6	.667	0-4-4	0	6	4	2	1	0	36
vs. Cal State Fullerton #	3-7	.429	0-2	.000	0-0	.000	1-1-2	0	6	1	4	0	1	21
vs. Michigan State #	4-8	.500	1-2	.500	3-4	.750	2-2-4	1	12	1	1	0	0	25
vs. [12] Texas Tech #	0-3	.000	0-2	.000	0-0	.000	0-0-0	1	0	0	0	0	0	14
vs. [17] Arkansas #	- 0 0	.000	0 L	.000		.000	000	- '			-			

- ^ Game started
- [] AP ranking
- * ACC game
- + ACC Tournament game
- # NCAA Tournament game

м	п	т	Е	G

HONORS & AWARDS

ACC All-Freshman Team ACC Freshman of the Week (Dec. 20, Feb. 14)

KEELS NAMED TO ALL-FRESHMAN TEAM

- » Keels, who ranks third on the team in scoring (11.3) and second in steals (1.2), earned a spot on the ACC All-Freshman Team alongside Paolo Banchero and AJ Griffin.
- » The rookie from Clinton, Md., has scored in double figures 22 times this season, including 10 of his last 16 games. Duke is 20-2 when Keels reaches double digits.
- » He finished with 12 in the second-round win over Michigan State on Sunday -- 10 in the second half. His biggest bucket came with 3:24 left, when he stepped up and drilled a three-pointer from the top of the key to tie the game at 72.
- » He has 3+ steals in six contests, including five in the win over NC State.
 - He dished out a career-high nine assists in 35 minutes against the Wolfpack with 12 points and five rebounds.
- » Keels went four straight games without committing a turnover from Feb. 26-March 10, totaling 133 minutes of play and 11 assists in that span.

SIZZLING AT THE ZOO

- » Keels scored a career-high 27 points on 10-of-15 shooting to help Duke clinch the ACC regular season title last Tuesday at Pittsburgh.
- » The freshman also went a career-best 5-of-8 from three-point range, with three triples and 15 points in the first half.
- » It marked Keels' third 20-point game this season.

#KEELMODE ACTIVATED AT CLEMSON

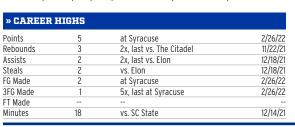
- » Keels went for 25 points and recorded a career-high 11 rebounds with no turnovers in 30 minutes for his first career double-double in the win at Clemson.
- » It marked the sixth time in the Coach K era that a Duke player registered 25+ points and 10+ rebounds with no turnovers -- the first occurrence happening on the road and the first against an ACC opponent since 2010 by Kyle Singler.
- » Twenty three of his points came in the second half, the most in any half by a Blue Devil since Marvin Bagley III had 23 (second half) vs. Notre Dame on March 8, 2018.
- » Keels finished 9-of-13 from the floor, 3-of-6 from three-point range and 4-of-6 at the free throw line -- his second half stats: 8-of-9 from the field, 3-of-4 from three, 4-of-5 free throws, five rebounds and three fouls drawn.
- » After missing three games due to a lower leg injury suffered at Florida State, Keels came off the bench and played 26 minutes at Notre Dame on Jan. 31.

» CAR	EER ST	ATS															
CAREER	STATISTI	CS															
Season	GP-GS	Min	FG-FGA	Pct.	3PT-A	Pct.	FT-FTA	Pct.	Reb	Avg.	PF-DQ	Ast	TO	Blk	StI	Pts	Avg
2021-22	34-26	1033	135-328	.412	51-162	.315	64-94	.681	122	3.6	44-0	97	43	2	42	385	11.3
Total	34-26	1033	135-328	.412	51-162	.315	64-94	.681	122	3.6	44-0	97	43	2	42	385	11.3
CAREER	ACC REG	ULAR S	EASON STA	TISTICS													
Season	GP-GS	Min	FG-FGA	Pct.	3PT-A	Pct.	FT-FTA	Pct.	Reb	Avg.	PF-DQ	Ast	TO	Blk	StI	Pts	Avg
2021-22	17-12	535	71-164	.433	30-85	.353	32-49	.653	72	4.2	26-0	50	20	1	18	204	12.0
Total	17-12	535	71-164	.433	30-85	.353	32-49	.653	72	4.2	26-0	50	20	1	18	204	12.0

PRODUCTION	Season	Career
Double-figure points	22	22
Double-doubles	1	1
20-point games	3	3
Dunks	1	1
5+ rebounds	7	7
3+ assists	18	18
2+ steals	11	11
Three-point plays	2	2
Four-point plays		



Freshman | Guard | 6-2 | 208 | Somerset, N.J. | Blair Academy



» SEAS	ON STAT	rs			
PPG 1.0	<i>RPG</i> □.7	APG 0.5	FG 29%	3FG 29%	FT 0%
» LAST	GAME		vs. CAL	STATE FULLERT	ON (3/18/22)
Min		Rebs			

A four-star combo guard ... ranked No. 89 overall in the class by ESPN and No. 2 in the state of New Jersey ... helped lead Blair Academy to 2018-19 NJISAA Prep "A" state title alongside Duke junior Keenan Worthington ... committed to Duke on April 19, 2021

» 2021-22 GAME-BY	7-GAME													
Opponent	FG	Pct.	3FG	Pct.	FT	Pct.	0-D-T	PF	Pts	Ast	TO	BIk	StI	Min
vs. [10] Kentucky	0-1	.000	0-1	.000	0-0	.000	0-0-0	0	0	0	0	0	0	3
Army West Point	1-4	.250	0-2	.000	0-0	.000	0-0-0	1	2	1	1	0	1	6
Campbell	0-0	.000	0-0	.000	0-0	.000	1-1-2	1	1	0	0	0	0	6
Gardner-Webb	1-3	.333	1-2	.500	0-0	.000	1-0-1	2	3	1	1	0	0	11
Lafayette	0-0	.000	0-0	.000	0-0	.000	0-3-3	0	0	1	2	0	0	7
The Citadel	1-2	.500	1-2	.500	0-0	.000	1-2-3	0	3	0	0	0	0	5
vs. [1] Gonzaga	aga dnp (coach's decision)													
at Ohio State	dnp (coach's decision)													
South Carolina State	1-5	.200	1-2	.500	0-0	.000	0-2-2	1	3	2	3	0	0	18
Appalachian State	1-1	1.000	1-1	1.000	0-0	.000	1-0-1	0	3	0	0	0	0	2
Elon	1-3	.333	0-1	.000	0-0	.000	0-0-0	0	2	2	0	0	2	10
Virginia Tech *	dnp	(coach's d	ecision)											
Georgia Tech *	0-1	.000	0-1	.000	0-0	.000	0-1-1	0	0	0	0	0	0	2
Miami *	dnp	(coach's d	ecision)											
at Wake Forest *	dnp	(coach's d	ecision)											
NC State *	dnp (coach's decision)													
at Florida State *	dnp (coach's decision)													
Syracuse *	0-2	.000	0-2	.000	0-0	.000	0-0-0	1	0	1	1	0	1	5
Clemson *	0-0	.000	0-0	.000	0-0	.000	0-0-0	0	0	0	0	0	0	2
at Louisville *	dnp	(coach's d	ecision)											
at Notre Dame *	0-0	.000	0-0	.000	0-0	.000	0-0-0	1	0	0	0	0	0	2
at North Carolina *	0-1	.000	0-0	.000	0-0	.000	0-0-0	1	0	0	0	0	0	3
Virginia *	dnp	(coach's d	ecision)											
at Clemson *	0-0	.000	0-0	.000	0-0	.000	0-0-0	0	0	0	0	0	0	1
at Boston College *	0-0	.000	0-0	.000	0-1	.000	0-0-0	2	0	0	0	0	0	1
Wake Forest *	dnp	(coach's d	ecision)											
Florida State *	0-0	.000	0-0	.000	0-0	.000	0-1-1	0	0	1	0	0	0	1
at Virginia *	dnp	(coach's d	ecision)											
at Syracuse *	2-3	.667	1-2	.500	0-0	.000	0-0-0	0	5	0	0	0	0	2
at Pittsburgh *	0-1	.000	0-1	.000	0-0	.000	0-1-1	0	0	0	0	0	0	4
North Carolina *	dnp	(coach's d	ecision)											
vs. Syracuse +	dnp	(coach's d	ecision)											
vs. Miami +	dnp	(coach's d	ecision)											
vs. Virginia Tech +	0-0	.000	0-0	.000	0-0	.000	0-0-0	0	0	1	0	0	0	1
vs. Cal State Fullerton #	0-1	.000	0-0	.000	0-0	.000	0-0-0	0	0	0	0	0	0	2
vs. Michigan State #	dnp	(coach's d	ecision)											
vs. [12] Texas Tech #	dnp	(coach's d	ecision)											
vs. [17] Arkansas #														

» NOTES

» CAR	EER STA	ATS															
CAREER	STATISTIC	CS															
Season	GP-GS	Min	FG-FGA	Pct.	3PT-A	Pct.	FT-FTA	Pct.	Reb	Avg.	PF-DQ	Ast	TO	Blk	StI	Pts	Avg
2021-22	21-0	93	8-28	.286	5-17	.294	0-1	.000	15	0.7	10-0	11	8	0	4	21	1.0
Total	21-0	93	8-28	.286	5-17	.294	0-1	.000	15	0.7	10-0	11	8	0	4	21	1.0
CAREER	ACC REGI	JLAR SI	EASON STA	ATISTICS													
Season	GP-GS	Min	FG-FGA	Pct.	3PT-A	Pct.	FT-FTA	Pct.	Reb	Avg.	PF-DQ	Ast	TO	Blk	StI	Pts	Avg
2021-22	10-0	22	2-8	.250	1-6	.167	0-1	.000	3	0.3	5-0	2	1	0	1	5	0.5
Total	10-0	22	2-8	.250	1-6	.167	0-1	.000	3	0.3	5-0	2	1	0	1	5	0.5

PRODUCTION	Season	Career
Double-figure points		
Double-doubles		
20-point games		
Dunks	1	1
5+ rebounds		
3+ assists		
2 + steals	1	1
Three-point plays		
Four-point plays		

^{^ -} Game started [] AP ranking * ACC game + ACC Tournament game # NCAA Tournament game



JEREMY **ROACH**

Sophomore | Guard | 6-2 | 172 | Leesburg, Va. | St. Paul VI High School

» CAREER HIGHS				» SEASON HIGHS
at Virginia Tech (1/12/21)	22	Points	19	vs. Syracuse (3/10/22)
vs. Kentucky (11/9/21)	7	Rebounds	7	vs. Kentucky (11/9/21)
2x, last vs. Clemson (1/25/22)	9	Assists	9	2x, last vs. Clemson (1/25/22)
vs. SC State (12/14/21)	5	Steals	5	vs. SC State (12/14/21)
3x, last vs. Texas Tech (3/24/22)	7	FG Made	7	vs. Texas Tech (3/24/22)
vs. Syracuse (3/10/22)	5	3FG Made	5	vs. Syracuse (3/10/22
at Virginia Tech (1/12/21)	8	FT Made	7	vs. Georgia Tech (1/4/22)
vs. Clemson (1/25/22)	40	Minutes	40	vs. Clemson (1/25/22)

» SEASON STATS											
PPG	RPG	APG	FG	3FG	FT						
8.6	2.4	3.1	42%	34%	75%						
» LAST	GAME			vs. TEXAS TE	CH (3/24/22)						
» LAST Min	GAME Pts	Rebs	Ast	vs. TEXAS TE	CH (3/24/22) St/						

Tapped to Bob Cousy Award preseason watch list (best point guard) ... dished out 66 assists in freshman season, the second-most on the team ... reached double figures in scoring 12 times ... played alongside Duke freshman Trevor Keels at St. Paul VI High School in Virginia ... was Duke's first player in the class of 2020 to announce his commitment, selecting the Blue Devils on May 8, 2019

» 2021-22 GAME-BY	-GAME													
Opponent	FG	Pct.	3FG	Pct.	FT	Pct.	O-D-T	PF	Pts	Ast	TO	Blk	StI	Min
^ vs. [10] Kentucky	3-8	.375	0-0	.000	0-1	.000	1-6-7	2	6	1	2	0	2	37
^ Army West Point	4-8	.500	2-4	.500	4-4	1.000	0-3-3	3	14	4	1	0	2	27
^ Campbell	6-10	.600	1-4	.250	1-2	.500	0-3-3	2	14	4	3	0	1	38
^ Gardner-Webb	4-7	.571	0-1	.000	2-3	.667	0-1-1	2	10	6	2	0	1	27
^ Lafayette	0-6	.000	0-1	.000	0-0	.000	0-0-0	2	0	5	2	0	2	33
^ The Citadel	4-11	.364	2-6	.333	0-0	.000	0-3-3	2	10	2	1	0	1	33
^ vs. [1] Gonzaga	3-13	.231	0-4	.000	3-4	.750	0-2-2	0	9	1	0	0	0	34
^ at Ohio State	4-10	.400	1-4	.250	0-0	.000	1-3-4	4	9	1	0	0	0	35
^ South Carolina State	3-7	.429	3-5	.600	0-0	.000	0-2-2	1	9	2	3	0	5	27
^ Appalachian State	4-8	.500	2-5	.400	0-0	.000	0-3-3	3	10	6	1	0	0	32
^ Elon	4-7	.571	3-4	.750	0-0	.000	0-3-3	0	11	3	2	2	2	27
^ Virginia Tech *	3-8	.375	0-2	.000	0-1	.000	0-3-3	2	6	0	1	0	3	36
^ Georgia Tech *	1-5	.200	0-2	.000	7-9	.778	0-3-3	4	9	3	1	0	0	36
^ Miami *	3-8	.375	1-2	.500	2-2	1.000	0-1-1	3	9	4	3	0	0	32
at Wake Forest *	2-4	.500	1-1	1.000	0-0	.000	0-0-0	2	5	1	0	0	2	19
NC State *	0-1	.000	0-0	.000	2-2	1.000	1-0-1	2	2	4	0	0	0	23
at Florida State *	2-6	.333	1-2	.500	1-2	.500	1-2-3	2	6	6	1	0	0	29
^ Syracuse *	2-10	.200	2-8	.250	0-0	.000	0-3-3	1	6	9	1	0	0	28
^ Clemson *	3-8	.375	1-3	.333	1-2	.500	1-3-4	1	8	9	1	0	0	40
^ at Louisville *	3-9	.333	1-5	.200	2-3	.667	0-4-4	3	9	6	1	0	0	38
^ at Notre Dame *	0-4	.000	0-3	.000	0-0	.000	0-2-2	4	0	3	1	0	0	25
^ at North Carolina *	3-5	.600	1-2	.500	1-2	.500	0-1-1	2	8	4	1	0	1	23
^ Virginia *	2-5	.400	1-2	.500	2-3	.667	0-2-2	1	7	4	3	0	1	29
^ at Clemson *	1-5	.200	0-2	.000	2-2	1.000	1-1-2	2	4	0	0	0	0	25
^ at Boston College *	1-7	.143	0-4	.000	3-4	.750	0-2-2	2	5	1	2	0	2	26
Wake Forest *	4-7	.571	2-3	.667	0-0	.000	0-1-1	1	10	1	1	0	0	18
Florida State *	0-2	.000	0-1	.000	0-0	.000	3-1-4	2	0	5	3	0	0	17
at Virginia *	6-7	.857	3-3	1.000	0-0	.000	0-3-3	3	15	0	1	1	0	32
at Syracuse *	3-7	.429	2-5	.400	2-2	1.000	0-3-3	3	10	3	2	0	0	23
at Pittsburgh *	2-6	.333	0-3	.000	0-0	.000	0-1-1	1	4	3	0	0	0	24
North Carolina *	5-6	.833	1-1	1.000	4-4	1.000	0-0-0	4	15	0	2	0	0	22
vs. Syracuse +	6-12	.500	5-10	.500	2-3	.667	1-1-2	3	19	2	1	0	1	24
vs. Miami +	3-8	.375	0-3	.000	3-4	.750	1-2-3	0	9	0	2	0	0	23
vs. Virginia Tech +	3-5	.600	1-3	.333	2-4	.500	0-1-1	4	9	0	3	0	0	24
^ vs. Cal State Fullerton #	3-8	.375	1-3	.333	5-5	1.000	0-1-1	2	12	5	2	1	1	35
^ vs. Michigan State #	6-10	.600	1-3	.333	2-2	1.000	0-2-2	2	15	3	2	0	1	37
^ vs. [12] Texas Tech #	7-11	.636	0-1	.000	1-2	.500	0-4-4	3	15	5	4	0	1	35
vs. [17] Arkansas #														

- ^ Game started
- [] AP ranking
- * ACC game
- + ACC Tournament game
- # NCAA Tournament game

>	M	О	т	E	S

HONORS & AWARDS

Bob Cousy Award preseason watch list

ROACH SHINING IN BIG MOMENTS

- » Roach has scored 15 points in each of Duke's last two wins, with 24 of those combined 30 points coming in the second half.
- » After falling behind by five to Michigan State with 5:10 remaining in the Round of 32, the sophomore delivered two crucial plays. The first came via a transition bucket that cut the Duke deficit to 70-69, one of multiple drives to the basket that saw him finish through contact.
- » With 1:16 left, Roach got the ball on the wing with the shot clock under five seconds and knocked down a three-pointer to extend the Blue Devils' lead to four.
- » Three of his career-high-tying seven field goals in Thursday's Sweet 16 game vs. Texas Tech came in the final 3:35, including back-to-back pullup jumpers that increased the Duke lead to five.
- » Roach has scored in double figures in eight of his last 12 games after just six double-digit efforts over the first 25 contests.
- » Over the last 10 games, Roach is averaging 12.3 points on .550 from the field and .400 from behind the arc.
- » He also dished out five assists against Texas Tech and is fifth in the ACC in assist/turnover ratio (2.07).

JEREMY ROACH | VERSUS MICHIGAN STATE AND TEXAS TECH

	FG	Pct.	3FG	Pct.	FT	Pct.	Pts.
Game	13/21	.619	1/4	.250	3/4	.750	30
2nd Half	11/14	.786*	1/2	.500	1/2	.500	24*
Last 5 Minutes	5/5	1.000*	1/1	1.000	0/1	.000	11*
* leads team							

CAREER DAY LIFTS DUKE PAST CUSE

- » Roach hit a career-best five three-pointers on 10 attempts and finished with a season-high 19 points in the ACC quarterfinal win over Syracuse.
- » Of his 19 points, 16 came in the second half, including a three with 1:07 left that increased the Duke lead to 85-79.
- » Roach's five treys tied for the fourth-most by a Blue Devil in an ACC Tournament game and the most since Grayson Allen in 2018.
- » He earned his first start in 10 games in the NCAA Tournament opening round vs. Cal State Fullerton, recording 12 points and five assists.

BRINGING THE VERVE AT VIRGINIA

- » Roach provided a much-needed spark off the bench in the Feb. 23 win at Virginia, netting 15 points on 6-of-7 shooting.
- » He hit 3-of-3 from three-point range, the third coming with under seven minutes left and the shot clock winding down to extend Duke's lead to 52-44.
- » A native of Leesburg, Va., Roach has found the hot hand twice in his career when returning to his home state. His career-high 22 points came last season at Virginia Tech, when he also knocked down six field goals with two three-pointers and 8-of-8 at the free throw line.

» CARI	EER ST	ATS															
CAREER STATISTICS																	
Season	GP-GS	Min	FG-FGA	Pct.	3PT-A	Pct.	FT-FTA	Pct.	Reb	Avg.	PF-DQ	Ast	TO	Blk	StI	Pts	Avg
2020-21	24-18	657	78-172	.453	26-84	.310	27-40	.675	52	2.2	65-2	66	47	1	18	209	8.7
2021-22	37-25	1077	113-269	.420	39-115	.339	54-72	.750	87	2.4	80-0	116	56	4	29	319	8.6
Total	61-43	1734	191-441	.433	65-199	.327	81-112	.723	139	2.3	145-2	182	103	5	47	528	8.7
CAREER	ACC REG	ULAR S	EASON STA	TISTICS													
Season	GP-GS	Min	FG-FGA	Pct.	3PT-A	Pct.	FT-FTA	Pct.	Reb	Avg.	PF-DQ	Ast	TO	Blk	StI	Pts	Avg
2020-21	18-15	511	62-137	.453	20-68	.294	19-26	.731	37	2.1	50-1	45	38	0	14	163	9.1
2021-22	20-11	546	46-120	.383	17-54	.315	29-38	.763	43	2.2	45-0	66	25	1	9	138	6.9
Total	38-26	1057	108-257	.420	37-122	.303	48-64	.750	80	2.1	95-1	111	63	1	23	301	7.9

PRODUCTION	Season	Career
Double-figure points	14	26
Double-doubles		
20-point games		1
Dunks	2	2
5+ rebounds	1	3
3+ assists	22	32
2 + steals	8	13
Three-point plays	3	4
Four-point plays		



Freshman | Forward | 6-10 | 250 | Seattle, Wash. | O'Dea High School

» CAREER HIGHS									
Points	28	vs. The Citadel	11/22/21						
Rebounds	15	at Louisville	1/29/22						
Assists	9	at Syracuse	2/26/22						
Steals	5	vs. Syracuse	3/10/22						
FG Made	11	2x, last vs. North Carolina	3/5/22						
3FG Made	4	at Syracuse	2/26/22						
FT Made	9	vs. Georgia Tech	1/4/22						
Minutes	42	at Florida State	1/18/22						

» SEAS	ON STAT	'S			
PPG	RPG	APG	FG	3FG	FT
17.2	7.8	3.2	48%	33%	73 %
» LAST	GAME			vs. TEXAS TEC	CH (3/24/22)
Min	Pts	Rebs	Ast	BIk	StI

4

0

3

4

ACC Freshman of the Year, first-team All-ACC and ACC All-Freshman pick ... Season-opener vs. Kentucky was his first time playing on ESPN ... a five-star power forward ... ranked No. 3 overall in ESPN 100's rankings for the class of 2021 and No. 1 at his position ... named the Washington Gatorade Player of the Year as a junior ... first Duke player from the state of Washington since Quin Snyder (Mercer Island) in 1986-89.

37

22

» 2021-22 GAME-BY	-GAME													
Opponent	FG	Pct.	3FG	Pct.	FT	Pct.	O-D-T	PF	Pts	Ast	TO	Blk	StI	Min
^ vs. [10] Kentucky	7-11	.636	0-3	.000	8-9	.889	0-7-7	2	22	0	1	0	2	31
^ Army West Point	7-9	.778	1-1	1.000	3-3	1.000	3-9-12	2	18	1	4	0	2	27
^ Campbell	7-11	.636	0-3	.000	4-5	.800	0-7-7	1	18	0	5	1	1	33
^ Gardner-Webb	4-9	.444	0-1	.000	2-3	.667	0-8-8	1	10	2	1	1	1	26
^ Lafayette	4-12	.333	2-3	.667	1-2	.500	2-4-6	1	11	3	0	1	1	20
^ The Citadel	10-19	.526	2-5	.400	6-6	1.000	2-6-8	1	28	6	0	1	2	31
^ vs. [1] Gonzaga	8-17	.471	3-8	.375	2-3	.667	1-4-5	2	21	2	1	0	1	30
^ at Ohio State	4-14	.286	1-3	.333	5-6	.833	0-5-5	4	14	1	3	0	1	35
^ South Carolina State	3-7	.429	0-0	.000	6-7	.857	1-6-7	0	12	6	2	1	3	22
^ Appalachian State	6-13	.462	2-5	.400	2-2	1.000	1-5-6	4	16	1	3	0	1	30
^ Elon	4-8	.500	0-0	.000	4-7	.571	2-7-9	3	12	1	2	2	1	24
^ Virginia Tech *	9-20	.450	1-4	.250	4-4	1.000	3-4-7	2	23	3	4	1	1	34
^ Georgia Tech *	4-8	.500	0-1	.000	9-16	.563	3-8-11	2	17	4	3	3	2	36
^ Miami *	6-10	.600	2-4	.500	6-7	.857	1-6-7	1	20	2	3	2	1	35
^ at Wake Forest *	11-23	.478	2-6	.333	0-0	.000	0-5-5	3	24	1	0	1	0	38
^ NC State *	8-11	.727	0-0	.000	5-8	.625	2-6-8	0	21	4	4	1	1	32
^ at Florida State *	6-11	.545	1-3	.333	7-9	.778	2-10-12	2	20	7	4	1	0	42
^ Syracuse *	6-11	.545	1-4	.250	2-4	.500	3-10-13	1	15	4	2	1	1	33
^ Clemson *	8-15	.533	2-5	.400	1-1	1.000	1-6-7	2	19	4	4	1	0	29
^ at Louisville *	5-15	.333	0-2	.000	1-2	.500	6-9-15	1	11	3	1	1	0	37
^ at Notre Dame *	10-22	.455	1-5	.200	0-0	.000	3-6-9	1	21	0	5	1	2	30
^ at North Carolina *	5-14	.357	2-4	.500	1-2	.500	1-9-10	2	13	2	1	0	0	31
^ Virginia *	3-9	.333	1-3	.333	2-2	1.000	3-6-9	1	9	3	4	3	0	38
^ at Clemson *	5-15	.333	1-4	.250	4-5	.800	1-9-10	3	15	3	3	0	2	33
^ at Boston College *	7-14	.500	0-2	.000	2-2	1.000	3-11-14	0	16	3	1	0	1	34
^ Wake Forest *	2-10	.200	1-5	.200	8-9	.889	0-3-3	4	13	6	3	2	2	28
^ Florida State *	6-12	.500	0-3	.000	5-5	1.000	3-5-8	2	17	1	1	1	1	30
^ at Virginia *	2-13	.154	0-3	.000	4-6	.667	2-3-5	0	8	5	3	0	0	36
^ at Syracuse *	7-16	.438	4-7	.571	3-6	.500	0-1-1	3	21	9	1	1	0	34
^ at Pittsburgh *	7-10	.700	3-3	1.000	4-6	.667	0-1-1	3	21	3	3	0	0	34
^ North Carolina *	11-26	.423	1-5	.200	0-1	.000	3-2-5	2	23	5	4	0	0	38
^ vs. Syracuse +	3-9	.333	0-4	.000	4-7	.571	3-7-10	1	10	7	4	1	5	35
^ vs. Miami +	8-10	.800	0-1	.000	2-4	.500	4-7-11	3	18	4	0	1	1	38
^ vs. Virginia Tech +	8-11	.727	0-1	.000	4-7	.571	1-4-5	3	20	1	2	1	0	37
^ vs. Cal State Fullerton #	7-14	.500	2-4	.500	1-1	1.000	3-7-10	3	17	4	2	2	1	33
^ vs. Michigan State #	8-14	.571	2-5	.400	1-3	.333	1-6-7	3	19	4	5	1	0	38
^ vs. [12] Texas Tech #	7-12	.583	3-4	.750	5-6	.833	0-4-4	0	22	4	1	0	3	37
vs. [17] Arkansas #														

- ^ Game started
- [] AP ranking
- * ACC game
- + ACC Tournament game
- # NCAA Tournament game

» NOTES
HONORS & AWARDS
ACC Freshman of the Year
First-Team All-ACC
ACC All-Freshman Team
NABC Second-Team All-American
USBWA Second-Team All-American
Associated Press Third-Team All-American
Sporting News Third-Team All-American
Wooden Award final ballot
Karl Malone Award finalist
Naismith Trophy midseason team
ACC Freshman of the Week (11/15, 11/29, 12/27, 1/17, 1/24, 1/31)

ALL-AMERICAN BANCHERO

- With selections to the AP, NABC, Sporting News and USBWA All-America Teams, Banchero earned consensus second-team All-America status, becoming the 33rd consensus All-American in program history.
- Banchero is the ninth Duke freshman to be named an All-American, joining recent first-year stars Vernon Carey Jr. (2020), RJ Barrett and Zion Williamson in 2019 and Marvin Bagley III (2018).
- Overall, Banchero is the 75th Duke All-American and the 52nd under head coach Mike Krzyzewski.

PAOLO NAMED ACC FRESHMAN OF THE YEAR

- Banchero became the 13th ACC Freshman of the Year in Duke history and eighth in the last 11 seasons.
- The Seattle, Wash., native ranks sixth in the league in scoring (17.2), fifth in rebounding (7.8) and 11th in field goal percentage (.480). He leads all ACC rookies in each category.
- In conference play, he averaged 17.4 points (fifth in the ACC) and 8.0 rebounds (2nd).
- Banchero's 11 double-doubles and 14 games of 20+ points are each tied for the most by a power conference true freshman.
- He has scored 16+ in eight of his last nine games, with three
- straight 20+ point outings to close out the regular season. He also earned a spot on the All-ACC First Team, becoming Duke's 76th first-team selection and the 51st first-team pick under Mike Krzyzewski.
- Banchero, AJ Griffin and Trevor Keels were named to the ACC All-Freshman Team.

ACC FRESHMAN OF THE YEAR UNDER COACH K

Chris Duhon (2001)	Brandon Ingram (2016)
Kyle Singler (2008)	Marvin Bagley III (2018)
Austin Rivers (2012)	Zion Williamson (2019)
Jabari Parker (2014)	Vernon Carey Jr. (2020)
Jahlil Okafor (2015)	Paolo Banchero (2022)

MOST ACC FRESHMAN OF THE YEAR HONORS

Duke	13
Georgia Tech	11
North Carolina	9

» CARI	EER STA	ATS															
CAREER	STATISTIC	cs															
Season	GP-GS	Min	FG-FGA	Pct.	3PT-A	Pct.	FT-FTA	Pct.	Reb	Avg.	PF-DQ	Ast	TO	Blk	StI	Pts	Avg
2021-22	37-37	1211	233-485	.480	41-124	.331	128-176	.727	287	7.8	69-0	119	90	33	40	635	17.2
Total	37-37	1211	233-485	.480	41-124	.331	128-176	.727	287	7.8	69-0	119	90	33	40	635	17.2
CAREER	ACC REGI	ULAR S	EASON STA	TISTICS													
Season	GP-GS	Min	FG-FGA	Pct.	3PT-A	Pct.	FT-FTA	Pct.	Reb	Avg.	PF-DQ	Ast	TO	Blk	StI	Pts	Avg
2021-22	20-20	684	128-285	.449	23-73	.315	68-95	.716	160	8.0	35-0	72	54	20	14	347	17.4
Total	20-20	684	128-285	.449	23-73	.315	68-95	.716	160	8.0	35-0	72	54	20	14	347	17.4

PRODUCTION	Season	Career
Double-figure points	35	35
Double-doubles	11	11
20-point games	14	14
Dunks	38	38
5+ rebounds	33	33
3+ assists	23	23
2+ blocks	6	6
2+ steals	10	10
Three-point plays	16	16

BANCHERO ENJOYING MONSTER SEASON

- » Banchero leads all true freshmen nationally in scoring (17.2), is sixth in rebounding (7.8) and fifth in field goal percentage (.480).
- » The rookie is averaging 19.0 points in his last nine games after scoring 13.0 over his previous seven. He went 7-0f-12 from the field for 22 points, four rebounds, four assists and three steals in Thursday's Sweet 16 win over Texas Tech.
- » Banchero had 19 in the second round against Michigan State, coming through with several key plays to help Duke claw back from a late five-point deficit. He ended a 9-0 Spartans run with a spinning drive and layup, assisted on a Trevor Keels three to tie it at 72, gave Duke the lead with 2:05 left with a finish through contact, before blocking a Joey Hauser attempt on the other end.
- » Against the Red Raiders, Banchero scored nine points during a game-ending 26-17 run that included a pair of clutch threes.
- » He hit a career-high four three-pointers in the first half at Syracuse on Feb. 26 while dishing out a career-high nine assists with just one turnover.
- » Banchero followed that by going 7-of-10 from the field and a perfect 3-of-3 from behind the arc with three assists at Pittsburgh on March 1.
- » The six-time ACC Freshman of the Week had 20+ points in four straight contests in January, capped off at Florida State when he posted a 20-point, 12-rebound double-double while dishing out a career-best seven assists.
- » Banchero is the first Duke player to earn three consecutive ACC Freshman of the week honors since Jahlil Okafor in 2014-15.
- » In the win at Wake Forest on Jan. 12, he hit a career-high 11 field goals with five rebounds for 24 points.
- » He nearly had his first triple-double vs. The Citadel on Nov. 22, with a career-high 28 points, eight rebounds and six assists.

TRUE FRESHMAN SCORING LEADERS | POWER CONFERENCE

Rk	Player (School)	Avg.			
1.	Paolo Banchero (Duke)	17.2			
2.	Jabari Smith (Auburn)	16.9			
3.	Bryce McGowens (Nebraska)	16.8			
thro	through games on March 24, 2022				

TRUE FRESHMAN REBOUNDING LEADERS | POWER CONFERENCE

Rk	Player (School)	Avg.		
1.	Aminu Mohammed (Georgetown)	8.2		
2.	Paolo Banchero (Duke)	7.8		
3.	Jabari Smith (Auburn)	7.4		
through games on March 24, 2022				

MOST DOUBLE-DOUBLES BY TRUE FRESHMAN | POWER CONFERENCE

Rk	Player (School)	No.			
1.	Paolo Banchero (Duke)	11			
	Aminu Mohammed (Georgetown)	11			
3.	Jabari Smith (Auburn)	7			
throu	through games on March 24, 2022				

FRESHMAN LEADING SCORERS | ACC

Rk	Player (School)	Avg.			
1.	Paolo Banchero (Duke)	17.2			
2.	Terquavion Smith (NC State)	16.3			
3.	Blake Wesley (Notre Dame)	14.4			
throu	through games on March 24, 2022				

SCORING LEADERS | ACC-ONLY REGULAR SEASON GAMES

Rk	Player (School)	Avg.		
1.	Buddy Boeheim (Syracuse)	19.0		
2.	Terquavion Smith (NC State)	18.3		
3.	Alondes Williams (Wake Forest)	17.8		
4.	Armando Bacot (North Carolina)	17.40		
5.	Paolo Banchero (Duke)	17.35		
through 2022 regular season				

ACC ALL-TOURNAMENT TEAM

- » Banchero averaged 16.0 points on .633 shooting (19-of-30) with 8.7 rebounds and 4.0 assists over three games to earn ACC All-Tournament First Team honors in Brooklyn last week.
- » He opened with a 10-point, 10-rebound double-double against Syracuse while also recording seven assists to help Duke pull away in the quarterfinals.
- » In the semifinals versus Miami, Paolo went 8-of-10 from the field for 18 points, 11 boards and four dimes in 38 minutes.
- » He capped the weekend with 20 points on 8-of-11 shooting in the championship game against Virginia Tech, marking the seventh consecutive game a freshman has been the Blue Devils' scoring leader vs. the Hokies.
- » Among players who played at least three games in the tournament, Banchero was third in scoring, second in rebounding, second in assists and first in field goal percentage.

SETTING THE TONE IN SIN CITY

- » Banchero was dominant in the first half against top-ranked Gonzaga, going 8-of-13 from the field, including 3-of-6 from threepoint range, for 20 points with four rebounds and two assists.
- » It marked the first 20-point half by a Duke player since Matthew Hurt had 20 in the opening frame vs. Boston College on 12/31/19.
- » In a minute-long stretch from 10:23-9:26 left in the period, Banchero converted a three-point play, grabbed a defensive rebound, found Mark Williams for an alley-oop dunk and hit a transition three to increase Duke's lead from one to nine points.
- » He finished the night with 21 points and five boards to help the Blue Devils come away with an 84-81 win.

BANCHERO, MOORE MAKE HISTORY

- » Banchero and junior Wendell Moore Jr., became the first teammates in the NCAA in at least the last 25 years to each have 20-5-5 with no turnovers in the same game.
- » The duo's history making effort came on 11/22 vs. The Citadel as Banchero had career highs in points (28) and assists (six) with eight rebounds, while Moore scored 22 with eight boards and nine dimes. Neither committed a turnover as the Blue Devils committed three turnovers as a team -- tied for the fewest in school history.
- » At Duke, Moore and Banchero are the first in history to go for 20-5-5 with no turnovers, and the fourth duo to go for 20-5-5.
- » The last occurrence came in 2009 when current staffers Nolan Smith and Jon Scheyer did so vs. Charlotte.

PAOLO SHINES IN GARDEN LIGHTS

- » Banchero scored 22 points on 7-of-11 shooting and 8-of-9 at the free throw line with seven rebounds in 32 minutes vs. Kentucky.
- » His classmate **Trevor Keels** led all scorers with 25 points.
- » The only other time in history multiple Duke freshmen scored 20-points in their debut game was Nov. 6, 2018 vs. Kentucky when three scored 20+ (RJ Barrett had 33, Zion Williamson had 28 and Cam Reddish had 22).

BANCHERO ON SLAM MAGAZINE COVER

- » SLAM Magazine debuted its college basketball preview edition on Nov. 10. putting Banchero on the cover.
- » The ACC Preseason Player of the Year and a preseason watch list member for multiple Player of the Year Awards, Banchero came to Duke as the No. 3 overall player in ESPN's rankings for the 2021 class



Graduate Student | Forward | 6-9 | 242 | Minneapolis, Minn. | Champlin Park High School | Marquette University

» CAREER HIGHS				» SEASON HIGHS
2x, last vs. St. John's (1/31/21)	16	Points	10	vs. NC State (1/15/22)
vs. Green Bay (12/8/20)	12	Rebounds	9	at Notre Dame (1/31/22)
vs. Xavier (3/6/21)	4	Assists	2	2x, last at North Carolina (2/5/22)
vs. Loyola Maryland (11/6/19)	8	Blocks	3	2x, last at Boston College (2/12/22)
12x, last vs. Elon (12/18/21)	2	Steals	2	2x, last vs. Elon (12/18/21)
5x, last vs. Seton Hall (12/17/20)	6	FG Made	4	vs. NC State (1/15/22)
vs. Arkansas-Pine Bluff (11/25/20) 9	FT Made	2	6x, last vs. Miami (3/11/22)
at Butler (1/24/20)	39	Minutes	22	vs. Kentucky (11/9/21)

» SEAS	ON STAT	S			
PPG	RPG	APG	FG	3FG	FT
2.8	2.5	0.4	60%	0%	63%
» LAST	GAME			vs. TEXAS TEC	CH (3/24/22)
Min	Pts	Rebs	Ast	BIk	StI
1Π	2	1	П	2	П

Joined Blue Devils as a graduate transfer after a four-year career at Marquette (2017-21) ... finished Marquette career with 123 games played, averaging 5.5 points and 4.3 rebounds per game on .576 shooting ... 191 blocked shots rank second in program history ... led the Big East and ranked 34th in the nation with 2.1 blocked shots per game in 2018-19 ... Big East All-Academic Team selection in 2019-20.

» 2021-22 GAME-B	7-GAME													
Opponent	FG	Pct.	3FG	Pct.	FT	Pct.	O-D-T	PF	Pts	Ast	TO	Blk	StI	Min
vs. [10] Kentucky	2-4	.500	0-0	.000	1-2	.500	1-1-2	3	5	1	1	2	0	22
Army West Point	0-3	.000	0-0	.000	0-0	.000	1-1-2	2	0	0	1	1	1	15
Campbell	0-0	.000	0-0	.000	0-0	.000	0-2-2	2	0	1	0	1	0	10
Gardner-Webb	2-3	.667	0-0	.000	0-0	.000	2-3-5	2	4	1	2	0	0	15
Lafayette	2-3	.667	0-1	.000	0-0	.000	2-4-6	2	4	1	1	0	2	17
The Citadel	3-3	1.000	0-0	.000	2-2	1.000	2-2-4	1	8	1	0	1	1	16
vs. [1] Gonzaga	2-3	.667	0-0	.000	1-2	.500	1-1-2	3	5	0	0	1	1	11
at Ohio State	2-3	.667	0-0	.000	0-0	.000	1-2-3	5	4	1	0	0	0	15
South Carolina State	d	np (injured	d)											
Appalachian State	2-2	1.000	0-0	.000	2-2	1.000	1-2-3	1	6	1	0	1	1	14
Elon	0-3	.000	0-0	.000	2-2	1.000	0-0-0	4	2	2	0	0	2	11
Virginia Tech *	0-0	.000	0-0	.000	0-0	.000	0-1-1	1	0	0	0	1	0	8
Georgia Tech *	0-2	.000	0-0	.000	0-0	.000	0-1-1	0	0	0	0	1	0	4
Miami *	1-1	1.000	0-0	.000	0-0	.000	0-1-1	0	2	0	1	0	0	3
at Wake Forest *	0-1	.000	0-0	.000	0-0	.000	1-0-1	4	0	0	2	0	0	6
NC State *	4-4	1.000	0-0	.000	2-4	.500	1-1-2	1	10	0	0	1	0	11
at Florida State *	0-2	.000	0-0	.000	2-2	1.000	2-1-3	0	2	0	1	1	0	9
Syracuse *	1-2	.500	0-0	.000	0-0	.000	1-3-4	2	2	1	0	0	0	14
Clemson *	0-1	.000	0-0	.000	0-0	.000	1-0-1	0	0	0	0	0	0	8
at Louisville *	3-3	1.000	0-0	.000	0-4	.000	3-1-4	2	6	1	2	0	0	13
at Notre Dame *	3-4	.750	0-0	.000	0-0	.000	3-6-9	2	6	0	0	2	0	14
at North Carolina *	1-1	1.000	0-0	.000	0-0	.000	1-2-3	2	2	2	1	0	1	13
Virginia *	2-2	1.000	0-0	.000	1-2	.500	2-2-4	1	5	0	2	3	1	14
at Clemson *	1-4	.250	0-1	.000	0-0	.000	1-1-2	3	2	1	1	1	0	11
at Boston College *	1-4	.250	0-0	.000	0-0	.000	1-3-4	3	2	0	0	3	0	16
Wake Forest *	1-1	1.000	0-0	.000	0-0	.000	0-0-0	0	2	0	0	1	0	12
Florida State *	1-1	1.000	0-0	.000	0-0	.000	0-2-2	2	2	0	0	2	1	17
at Virginia *	2-3	.667	0-0	.000	0-0	.000	0-1-1	1	4	0	0	1	0	10
at Syracuse *	2-2	1.000	0-0	.000	0-0	.000	1-3-4	2	4	0	0	1	0	11
at Pittsburgh *	1-2	.500	0-0	.000	0-0	.000	0-3-3	4	2	0	0	1	1	13
North Carolina *	1-1	1.000	0-0	.000	0-0	.000	0-2-2	3	2	1	0	2	1	10
vs. Syracuse +	0-0	.000	0-0	.000	0-0	.000	1-1-2	1	0	0	1	0	2	7
vs. Miami +	0-0	.000	0-0	.000	2-2	1.000	0-0-0	2	2	0	0	1	0	6
vs. Virginia Tech +	0-0	.000	0-0	.000	0-0	.000	0-0-0	3	0	0	1	0	1	4
vs. Cal State Fullerton #	1-1	1.000	0-0	.000	0-0	.000	1-3-4	3	2	0	0	2	1	8
vs. Michigan State #	1-2	.500	0-0	.000	0-0	.000	1-1-2	2	2	0	0	0	0	10
vs. [12] Texas Tech #	1-1	1.000	0-0	.000	0-0	.000	1-0-1	1	2	0	0	2	0	10
vs. [17] Arkansas #														

» NOTES

HONORS & AWARDS

Big East All-Academic Team (2020)

FRONTCOURT DOMINANCE

- Duke's frontcourt trio of ${\bf Paolo\ Banchero},\ {\bf Theo\ John}$ and ${\bf Mark}$ Williams combined for 50 points on 21-of-27 shooting in the win over NC State.
- John notched his first double-figure scoring game as a member of the Blue Devils with 10 points in 11 minutes off the bench.
- It was John's first game in double figures since Feb. 24, 2021, when he went 5-of-7 for 11 points to help Marquette beat North Carolina in Chapel Hill.
- The grad transfer went 4-of-4 from the floor, marking the 12th time in his career that he shot 100 percent with three or more field goal attempts.
- He recorded his 13th such game at Louisville, finishing 3-of-3 for six points and four rebounds
- In 14 minutes at Notre Dame, John grabbed a season-high nine boards, blocked two shots and went 3-of-4 for six points.
- His 223 career blocks rank 14th among active players and fourth among power conference players.

JOHN EFFICIENT VS. THE CITADEL

- John went 3-of-3 from the field and 2-of-2 from the free throw line for eight points against The Citadel.
- The big man added four rebounds, an assist, a block and a steal with no turnovers in 16 minutes.
- He has registered a .500+ field goal percentage in each of his five collegiate seasons and is 43-of-72 (.597) from the floor through 36 games with the Blue Devils.

DUKE ADDS VETERAN PRESENCE

- Coach K added a pair of grad transfers this offseason with forward John from Marquette and forward Bates Jones from Davidson.
- The 6-9, 242-pound John, who played for Steve Wojciechowski at Marquette and for Chris Carrawell while he was an assistant coach, racked up 191 blocks in his career -- the second most in program history.
- Jones, who checks in at 6-8, 222, came to Duke after four years for the legendary Bob McKillop at Davidson. He is the brother of both former Duke and current NY Giants quarterback Daniel Jones and current Duke women's soccer goalkeeper Ruthie Jones.

^ - Game started

[] AP ranking

* ACC game

+ ACC Tournament game

NCAA Tournament game

» CAR	EER ST	ATS															
CAREER	STATISTI	CS															
Season	GP-GS	Min	FG-FGA	Pct.	3PT-A	Pct.	FT-FTA	Pct.	Reb	Avg.	PF-DQ	Ast	TO	Blk	StI	Pts	Avg
2017-18*	33-0	391	55-96	.579	0-0	.000	18-36	.500	73	2.3	83-4	8	37	26	11	128	3.9
2018-19*	34-32	670	71-118	.602	0-0	.000	45-89	.506	165	4.9	124-4	16	39	70	10	187	5.5
2019-20*	30-29	629	56-102	.549	0-0	.000	42-75	.560	156	5.2	81-4	22	27	55	13	154	5.1
2020-21*	27-26	708	79-138	.572	3-4	.750	54-73	.740	136	5.0	76-2	33	50	40	17	215	8.0
2021-22	36-0	406	43-72	.597	0-2	.000	15-24	.625	90	2.5	70-1	15	17	33	17	101	2.8
Total	160-87	2804	304-526	.578	3-6	.500	174-297	.586	623	3.9	434-13	94	170	223	69	785	4.9
*Marquett	e Universi	ty															

Total	160-87	2804	304-526	.578	3-6	.500	174-297	.586	623	3.9	434-13	94	170	223	69	785	4.9
*Marquet	te Universi	ty															
CAREER	ACC REG	ULAR S	EASON STA	TISTICS													
Season	GP-GS	Min	FG-FGA	Pct.	3PT-A	Pct.	FT-FTA	Pct.	Reb	Avg.	PF-DQ	Ast	TO	Blk	StI	Pts	Avg
2021-22	20-0	215	25-41	.610	0-1	.000	5-12	.417	52	2.6	33-0	6	10	21	5	55	2.8
Total	20-0	215	25-41	.610	0-1	.000	5-12	.417	52	2.6	33-0	6	10	21	5	55	2.8

PRODUCTION	Season	Career
Double-figure points	1	23
Double-doubles		6
20-point games		
5+ rebounds	4	59
2+ blocks	8	57



Senior | Forward | 6-6 | 206 | Fayetteville, N.C. | Trinity Christian School

» CAREER HIGHS				» SEASON HIGHS
vs. Wofford (12/19/19)	22	Points	13	vs. SC State (12/14/21)
2x, last vs. SC State (12/14/21)	5	Rebounds	5	2x, last vs. SC State (12/14/21)
3x, last at N. Carolina (2/8/20)	3	Assists	2	2x, last vs. Gardner-Webb (11/16/21)
vs. Michigan State (12/1/20)	4	Steals	3	vs. Gardner-Webb (11/16/21)
2x, last vs. Wofford (12/19/19)	6	FG Made	4	5x, last vs. Florida State (2/19/22)
vs. Wofford (12/19/19)	5	3FG Made	4	vs. Florida State (2/19/22)
vs. The Citadel (11/22/21)	7	FT Made	7	vs. The Citadel (11/22/21)
vs. Campbell (11/13/21)	32	Minutes	32	vs. Campbell (11/13/21)

» SEAS	ON STAT	S			
PPG	RPG	APG	FG	3FG	FT
4.5	1.2	0.4	43%	41 %	78%

» LAST	GAME		vs. CAL S	TATE FULLERTO	N (3/18/22)
Min 5	Pts 3	Rebs	Ast	BIk	St/

The only senior on the roster in 2021-22... voted by his teammates to serve as a co-captain alongside Wendell Moore Jr. ... a career .363 three-point shooter . reclassified from the Class of 2019 to the Class of 2018 to enroll at Duke early ... was on pace to graduate as Trinity Christian's salutatorian before his decision to reclassify ... majoring in Political Science

» 2021-22 GAME-BY	-GAME													
Opponent	FG	Pct.	3FG	Pct.	FT	Pct.	0-D-T	PF	Pts	Ast	TO	Blk	StI	Min
vs. [10] Kentucky	0-2	.000	0-1	.000	2-2	1.000	1-1-2	1	2	0	0	0	0	11
Army West Point	3-7	.429	2-5	.400	0-0	.000	0-1-1	1	8	2	1	0	0	17
Campbell	3-5	.600	3-5	.600	2-2	1.000	2-3-5	3	11	1	0	0	0	32
Gardner-Webb	4-7	.571	1-4	.250	3-4	.750	0-0-0	2	12	2	0	0	3	21
Lafayette	2-8	.250	1-5	.200	0-0	.000	0-2-2	1	5	1	0	0	0	16
The Citadel	1-5	.200	0-1	.000	7-7	1.000	1-3-4	2	9	1	0	0	0	17
vs. [1] Gonzaga	2-3	.667	2-3	.667	0-0	.000	0-1-1	1	6	0	1	0	0	14
at Ohio State	2-4	.500	1-1	1.000	0-0	.000	0-1-1	0	5	0	0	0	1	21
South Carolina State	4-7	.571	3-4	.750	2-2	1.000	0-5-5	3	13	1	3	1	2	20
Appalachian State	2-4	.500	2-4	.500	2-2	1.000	0-0-0	3	8	0	1	0	1	11
Elon	3-9	.333	0-4	.000	0-0	.000	2-1-3	1	6	1	1	0	1	19
Virginia Tech *	1-1	1.000	0-0	.000	1-1	1.000	0-1-1	0	3	0	0	0	1	8
Georgia Tech *	1-1	1.000	1-1	1.000	0-0	.000	0-0-0	3	3	0	0	0	0	7
Miami *	0-0	.000	0-0	.000	0-0	.000	0-1-1	1	0	0	0	0	0	6
at Wake Forest *	0-2	.000	0-1	.000	1-3	.333	0-1-1	1	1	0	1	0	0	12
NC State *	2-5	.400	1-3	.333	1-4	.250	1-1-2	0	6	1	0	0	0	12
at Florida State *	2-5	.400	1-3	.333	0-0	.000	0-1-1	4	5	1	1	0	0	19
Syracuse *	4-8	.500	3-6	.500	0-0	.000	0-0-0	1	11	1	2	0	1	17
Clemson *	4-5	.800	3-4	.750	0-0	.000	0-0-0	4	11	0	0	0	0	18
at Louisville *	1-5	.200	0-3	.000	0-0	.000	0-0-0	0	2	1	0	0	1	12
at Notre Dame *	0-3	.000	0-3	.000	0-0	.000	0-3-3	0	0	0	1	0	0	16
at North Carolina *	1-2	.500	0-1	.000	0-0	.000	0-0-0	2	2	0	3	0	1	9
Virginia *	1-1	1.000	0-0	.000	0-0	.000	0-1-1	1	2	0	0	0	0	2
at Clemson *	0-0	.000	0-0	.000	0-0	.000	0-1-1	1	0	0	0	0	0	10
at Boston College *	1-1	1.000	0-0	.000	0-0	.000	0-0-0	0	2	0	0	0	1	9
Wake Forest *	0-1	.000	0-1	.000	0-0	.000	0-2-2	0	0	0	0	0	0	2
Florida State *	4-7	.571	4-5	.800	0-0	.000	2-1-3	1	12	1	1	0	0	14
at Virginia *	0-0	.000	0-0	.000	0-0	.000	0-0-0	0	0	0	0	0	0	4
at Syracuse *	0-0	.000	0-0	.000	0-0	.000	0-0-0	0	0	0	0	0	0	6
at Pittsburgh *	2-3	.667	1-2	.500	0-0	.000	0-0-0	2	5	0	1	0	0	11
North Carolina *	dnp	(coach's de	ecision)											
vs. Syracuse +	0-1	.000	0-1	.000	0-0	.000	0-0-0	1	0	0	1	0	0	4
vs. Miami +	0-1	.000	0-1	.000	0-0	.000	0-0-0	0	0	0	0	0	0	3
vs. Virginia Tech +	0-2	.000	0-0	.000	0-0	.000	0-0-0	0	0	0	0	0	0	4
vs. Cal State Fullerton #	1-3	.333	1-2	.500	0-0	.000	0-0-0	1	3	0	0	0	0	5
vs. Michigan State #	dnp	(coach's de	ecision)											
vs. [12] Texas Tech #	dnp	(coach's de	ecision)											
vs. [17] Arkansas #														

» NOTES

JOEY BUCKETS

- After an 0-of-8 slump from three-point range over a seven-game stretch, Baker came off the bench and erupted for 12 points on 4-of-5 from deep in the first half vs. Florida State on Feb. 19.
- He hit consecutive triples late in the half to increase the Duke lead from two to nine, igniting a 12-2 run to end the period.
- His four three's were a season high and one short of his career
- The senior netted 11 points in back-to-back games against Syracuse and Clemson, marking the second time this season and third time in his career that he reached double figures in consecutive contests.
- He finished 4-of-8 from the field and 3-of-6 from three-point range with an assist and a steal in 17 minutes against Syracuse.
- Baker came off the bench in the first half versus Clemson and knocked down three straight shots from behind the arc to help Duke keep pace heading into the break.
- His most important bucket came with 2:15 left in the game, when he drove the lane and hit a running hook shot to put the Blue Devils ahead, 67-65.
- He shot a combined 8-of-13 from the floor and 6-of-10 from threepoint range for 22 points in the two wins after going 6-of-14 from the field and 3-of-7 from deep for 18 points over his previous five games.
- Baker has 11 career games with 3+ three-point field goals, the second-most among active Blue Devils. Duke is 10-1 in those contests.

BAKER'S DOZEN

- Baker finished with 13 points on 4-of-7 shooting including 3-of-4 from three-point range in 20 minutes against South Carolina State.
- It marked his highest scoring output since his career-high 22 points versus Wofford on Dec. 19, 2019.
- The senior also tied his career high with five rebounds and added an assist, a block and two steals.

^ - Game started

[] AP ranking

Total

56-2

579

* ACC game | + ACC Tournament game

62-172

.360

39-110

.355

# NCAA To	ournamen	t game																
» CAR	EER ST	ATS																
CAREER	STATIST	ICS																
Season	GP-GS	Min	FG-FGA	Pct.	3PT-A	Pct.	FT-FTA	Pct.	Reb	Avg.	PF-DQ	Ast	TO	Blk	StI	Pts	Avg	1
2018-19	4-0	18	1-4	.250	1-2	.500	0-0	.000	4	1.0	5-0	0	2	1	0	3	0.8	
2019-20	27-3	338	50-122	.410	28-71	.394	11-12	.917	24	0.9	47-0	21	15	6	14	139	5.0	
2020-21	23-1	265	22-71	.310	16-51	.314	6-8	.750	27	1.2	24-1	9	18	6	8	66	2.9	
2021-22	34-0	406	51-118	.432	30-74	.405	21-27	.778	40	1.2	41-0	14	18	1	13	153	4.5	
Total	88-4	1026	124-315	.394	75-198	.379	38-47	.809	95	1.1	117-1	44	53	14	35	361	4.1	
CAREER	ACC REG	ULAR S	EASON STA	TISTICS														
Season	GP-GS	Min	FG-FGA	Pct.	3PT-A	Pct.	FT-FTA	Pct.	Reb	Avg.	PF-DQ	Ast	TO	BIk	StI	Pts	Avg	
2018-19	3-0	11	0-2	.000	0-1	.000	0-0	.000	2	0.7	4-0	0	1	0	0	0	0.0	
2019-20	17-2	191	22-70	.314	12-39	.308	3-4	.750	14	0.8	29-0	16	9	4	10	59	3.5	
2020-21	17-0	185	16-50	.320	13-37	.351	4-5	.800	17	1.0	14-0	6	10	5	3	49	2.9	
2021-22	19-0	192	24-50	.480	14-33	.424	3-8	.375	16	0.8	21-0	5	10	0	5	65	3.4	

10-17

.588

PRODUCTION	Season	Career
Double-figure points	6	12
20-point games		1
3+ 3-point field goals	5	11
5+ rebounds	2	2
3+ assists		3
2+ steals	2	4
Dunks	1	1
Three-point plays	1	3
Four-point plays		

68-0

27 30 9 18 173

3.1

49 0.9



MARK **WILLIAMS**

Sophomore | Center | 7-1 | 242 | Virginia Beach, Va. | IMG Academy [Fla.]

» CAREER HIGHS				» SEASON HIGHS
at Syracuse (2/26/22)	28	Points	28	at Syracuse (2/26/22)
vs. Louisville (3/10/21)	19	Rebounds	16	vs. Syracuse (3/10/22)
vs. Cal State Fullerton (3/18/22)	5	Assists	5	vs. Cal State Fullerton (3/18/22)
vs. NC State (1/15/22)	8	Blocks	8	vs. NC State (1/15/22)
at Georgia Tech (3/2/21)	3	Steals	2	3x, last vs. Mich. State (3/20/22)
at Syracuse (2/26/22)	11	FG Made	11	at Syracuse (2/26/22)
2x, last at Syracuse (2/26/22)	6	FT Made	6	2x, last at Syracuse (2/26/22)
at Georgia Tech (3/2/21)	35	Minutes	34	at Florida State (1/18/22)

» SEAS	ON STAT	'S			
PPG 11.3	RPG 7.4	APG 0.9	FG 71%	3FG 0%	^{FT} 76%
» LAST	GAME			vs. TEXAS TE	ECH (3/24/22)
Min 30	Pts 16	Rebs	Ast	BIk 3	St/

ACC Defensive Player of the Year ... named to the preseason watch list for the Kareem Abdul-Jabbar Center of the Year Award for the second consecutive season ... over final 14 games of 2020-21, led the team in rebounding (6.1), field goal percentage (.684) and blocked shots (28) ... his older sister, Elizabeth, played for Duke from 2011-15 and now plays for the WNBA's Atlanta Dream

Opponent	FG	Pct.	3FG	Pct.	FT	Pct.	O-D-T	PF	Pts	Ast	TO	Blk	StI	Min
^ vs. [10] Kentucky	2-3	.667	0-0	.000	1-2	.500	2-4-6	3	5	0	0	3	2	18
^ Army West Point	3-7	.429	0-0	.000	0-0	.000	1-3-4	1	6	1	1	1	0	22
^ Campbell	0-1	.000	0-0	.000	0-0	.000	0-1-1	0	0	1	0	1	0	6
^ Gardner-Webb	6-9	.667	0-0	.000	1-2	.500	2-1-3	2	13	2	0	6	1	21
^ Lafayette	7-13	.538	0-0	.000	0-2	.000	8-7-15	2	14	0	1	4	1	22
^ The Citadel	6-7	.857	0-0	.000	2-2	1.000	4-3-7	3	14	3	1	2	0	20
^ vs. [1] Gonzaga	8-9	.889	0-1	.000	1-2	.500	4-5-9	4	17	1	0	6	1	29
^ at Ohio State	3-6	.500	0-0	.000	2-2	1.000	3-4-7	4	8	0	1	2	0	22
^ South Carolina State	4-4	1.000	0-0	.000	2-2	1.000	1-4-5	1	10	0	0	3	0	20
^ Appalachian State	3-3	1.000	0-0	.000	0-0	.000	1-3-4	1	6	1	0	3	2	23
^ Elon	2-2	1.000	0-0	.000	4-6	.667	1-2-3	2	8	2	1	2	1	14
^ Virginia Tech *	0-1	.000	0-0	.000	0-0	.000	2-1-3	2	0	2	0	2	1	12
^ Georgia Tech *	4-8	.500	0-0	.000	2-2	1.000	5-9-14	0	10	0	2	3	0	21
^ Miami *	6-8	.750	0-0	.000	0-1	.000	2-5-7	3	12	2	3	6	0	27
^ at Wake Forest *	3-6	.500	0-0	.000	0-0	.000	1-6-7	4	6	0	1	3	0	22
^ NC State *	9-12	.750	0-0	.000	1-3	.333	6-5-11	0	19	2	1	8	1	27
^ at Florida State *	6-8	.750	0-0	.000	3-3	1.000	1-6-7	3	15	0	0	3	0	34
^ Syracuse *	6-7	.857	0-0	.000	3-3	1.000	2-5-7	1	15	0	4	1	0	23
^ Clemson *	3-3	1.000	0-0	.000	4-5	.800	0-10-10	1	10	2	2	3	1	32
^ at Louisville *	7-11	.636	0-0	.000	0-0	.000	5-6-11	3	14	0	1	2	0	23
^ at Notre Dame *	3-4	.750	0-0	.000	1-1	1.000	4-4-8	1	7	1	3	3	0	23
^ at North Carolina *	4-4	1.000	0-0	.000	1-2	.500	2-4-6	2	9	2	0	2	0	26
^ Virginia *	5-7	.714	0-0	.000	6-7	.857	1-3-4	4	16	0	1	3	1	19
^ at Clemson *	8-8	1.000	0-0	.000	0-0	.000	0-6-6	1	16	1	0	2	1	21
^ at Boston College *	3-4	.750	0-0	.000	4-4	1.000	2-1-3	2	10	0	0	2	0	21
^ Wake Forest *	8-11	.727	0-0	.000	0-0	.000	4-6-10	3	16	1	1	1	0	26
^ Florida State *	5-7	.714	0-0	.000	0-0	.000	2-4-6	3	10	0	0	1	0	19
^ at Virginia *	4-5	.800	0-0	.000	0-1	.000	2-8-10	1	8	0	1	4	0	27
^ at Syracuse *	11-14	.786	0-0	.000	6-7	.857	8-4-12	2	28	1	0	3	0	26
^ at Pittsburgh *	1-4	.250	0-0	.000	0-0	.000	0-2-2	1	2	0	0	2	0	21
^ North Carolina *	8-11	.727	0-0	.000	0-0	.000	3-10-13	2	16	0	1	0	0	25
^ vs. Syracuse +	7-11	.636	0-0	.000	1-2	.500	7-9-16	2	15	4	1	3	1	33
^ vs. Miami +	4-8	.500	0-0	.000	1-2	.500	2-8-10	1	9	0	1	3	0	31
^ vs. Virginia Tech +	3-3	1.000	0-0	.000	2-2	1.000	1-2-3	4	8	1	0	1	0	19
^ vs. Cal State Fullerton #	6-7	.857	0-0	.000	3-3	1.000	3-4-7	0	15	5	2	5	1	32
^ vs. Michigan State #	7-9	.778	0-0	.000	1-2	.500	2-6-8	2	15	0	1	5	2	30
^ vs. [12] Texas Tech #	6-9	.667	0-0	.000	4-4	1.000	2-6-8	2	16	0	2	3	0	30

- ^ Game started
- [] AP ranking
- * ACC game
- + ACC Tournament game
- # NCAA Tournament game

BIG MARK COLLECTS ACC DPOY

- » Williams was named the ACC Defensive Player of the Year, becoming the fourth Blue Devil to win the award after Shelden Williams in 2005 and 2006, DeMarcus Nelson in 2008 and Tre Jones in 2020.
- » The 7-foot-1 center with a 7-foot-7 wingspan leads the conference and ranks 11th nationally in blocked shots per game (2.89), while his 107 total rejections are the fifth-most in the NCAA.
- » Williams also had the third-highest rebounding average in conference-only games (79).
- » He was additionally named to the All-ACC Third Team and the ACC All-Defensive Team, alongside Wendell Moore Jr.
- » His older sister, Elizabeth Williams, was a four-time ACC Defensive Player of the Year (2012-15) for the Duke women's basketball team.

DUKE'S ACC DEFENSIVE PLAYERS OF THE YEAR

Mark Williams	2022
Tre Jones	2020
DeMarcus Nelson	2008
Shelden Williams	2006
Shelden Williams	2005

MOST ACC DEFENSIVE PLAYER OF THE YEAR HONORS

Duke	5
Virginia	4
Georgia Tech, North Carolina, Florida State	2

100 BLOCKS FOR WILLIAMS IN 2022

- » Williams is just the second Blue Devil all-time to post 100+ blocks in a single-season at Duke. His 107 rejections this season rank fourth on the Blue Devils' single-season list.
- » Duke great Shelden Williams accomplished it three threes, inckluyding a school-record 137 blocks in 2006.
- » Williams has 13 blocks through three NCAA Tournament games this season, tied for the third most by a Blue Devil in a single NCAA Tournament -- Shane Battier (16 in 2001), Shelden Williams (15 in 2006), Mike Gminski (13 in 1978), Battier (13 in 2000).

SINGLE-SEASON BLOCKED SHOT RECORD | DUKE

Rk	Name, Year	No.
1.	Shelden Williams (Sr.), 2006	137
2.	Shelden Williams (Jr.), 2005	122
3.	Shelden Williams (So.), 2004	111
4.	Mark Williams (So.), 2022	107
5.	Mike Gminski (Sr.), 1980	97

» CARI	EER STA	ATS															
CAREER	STATISTI	CS															
Season	GP-GS	Min	FG-FGA	Pct.	3PT-A	Pct.	FT-FTA	Pct.	Reb	Avg.	PF-DQ	Ast	TO	Blk	StI	Pts	Avç
2020-21	23-15	350	71-107	.664	0-0	.000	22-41	.537	103	4.5	34-1	17	20	32	13	164	7.
2021-22	37-37	864	181-254	.713	0-1	.000	56-74	.757	274	7.4	73-0	35	33	107	17	418	11.3
Total	60-52	1213	252-361	.698	0-1	.000	78-115	.678	377	6.3	107-1	52	53	139	30	582	9.7
CAREER	ACC REG	ULAR S	EASON STA	TISTICS													
Season	GP-GS	Min	FG-FGA	Pct.	3PT-A	Pct.	FT-FTA	Pct.	Reb	Avg.	PF-DQ	Ast	TO	Blk	StI	Pts	Avg
2020-21	17-11	263	52-79	.658	0-0	.000	15-29	.517	72	4.2	26-1	11	16	26	10	119	7.0
2021-22	20-20	473	104-143	.727	0-0	.000	31-39	.795	158	7.9	39-0	14	21	54	5	239	12.0
Total	37-31	736	156-222	.703	0-0	.000	46-68	.676	230	6.2	65-1	25	37	80	15	358	9.7

PRODUCTION	Season	Career
Double-figure points	23	30
Double-doubles	9	11
20-point games	1	3
Dunks	92	125
5+ rebounds	27	37
3+ assists	3	5
2+ blocks	30	40
2+ steals	3	6
Three-point plays	9	14

WILLIAMS: THE NATION'S ONLY 70%/70% PLAYER

- » Williams is the only player in the country shooting better than .700 from the field and better than .700 from the free throw line this season (min. 150 field goals).
- » Since at least the 1992-93 season, only one player in college basketball has finished a season shooting better than .700 from the field and .700 at the free throw line (min. 150 field goals) --Belmont's Evan Bradds -- two-time Ohio Valley Player of the Year -who was .714 from the field and .705 at the line as a junior in 2016.
- » The .713 field goal percentage this season would lead the nation, but Williams falls just short of the minimum five field goals per game to qualify (4.9).
- » Williams is also on pace for one of the best single-season field goal shooting efforts in Duke history, currently ranking second on the list behind only Christian Laettner's .723 in 1989.
- » He has registered 15+ points in each of his first three career NCAA Tournament games, netting 16 on 6-of-9 from the field with eight rebounds and three blocks vs. Texas Tech on Thursday.
- » He also blocked five shots in each of the first two rounds, becoming the first Blue Devil in history to record consecutive NCAA Tournament games with 5+ rejections.
- » Williams' KenPom offensive rating of 139.5 ranks first nationally (min. 15% of possessions used).
- » Williams, whose tip-in dunk was the game-winner against Wake Forest with 0.4 seconds, has four double-doubles in his last 12 games. He is averaging 13.2 points and 8.8 rebounds in that stretch.
- » The sophomore had 17 points on 8-of-9 shooting with nine rebounds and six blocked shots against Gonzaga to help Duke grind out a three-point victory in Las Vegas.

SINGLE-SEASON FIELD GOAL PCT. LEADERS | DUKE

Rk	Name, Year	FG	FGA	Pct				
1.	Christian Laettner (Fr.), 1989	115	159	.723				
2.	Mark Williams (So.), 2022	181	254	.713				
3.	Marshall Plumlee (Gr.), 2016	106	154	.688				
4.	Zion Williamson (Fr.), 2019	296	435	.680				
5.	Carlos Boozer (Jr.), 2002	230	346	.665				
minir	minimum 100 field goals made							

KENPOM OFFENSIVE RATINGS LEADERS | POWER CONF. PLAYERS

Rk	Name, Year	Poss.	ORtg		
1.	Mark Williams (Duke)	18.9	139.5		
2.	Keegan Murray (Iowa)	28.1	131.2		
3.	Ryan Kalkbrenner (Creighton)	20.1	128.8		
4.	AJ Griffin (Duke)	17.2	127.3		
5.	Jesse Edwards (Syracuse)	18.7	126.4		
minimum 15.0 possessions used through games on March 24, 2022					

DOMINANCE IN THE DOME

- » Williams erupted for a career-high 28 points on 11-of-14 shooting and 6-of-7 from the free throw line in the Feb. 26 win at Syracuse.
- » He also brought down 12 rebounds -- eight on the offensive glass -- for his ninth career double-double and seventh this season.
- » The ACC leader in blocked shots (107) recorded three in the Carrier Dome, his 16th game this season with 3+ rejections.
- » Among the nation's most efficient players, Williams is 86-of-118 (.729) from the field over the last 15 games. He led the ACC in field goal percentage in conference-only games (.727, minimum five field goals per game).
- » With four dunks in Thursday's win vs. Texas Tech, Williams now has 92 slams in 2021-22, the second-most by a Duke player in a single season

SINGLE-SEASON DUNKS RECORD | DUKE

Rk	Name, Year	No.
1.	Marvin Bagley III (Fr.), 2018	98
2.	Mark Williams (So.), 2021	92
3.	Mason Plumlee (Sr.), 2013	87
4.	Zion Williamson (Fr.), 2019	72
5.	Jahlil Okafor (Fr.), 2015	64

WILLIAMS' HISTORIC GAME AT CLEMSON

- » Williams' last 14-game stretch includes an 8-of-8 effort from the field for 16 points, six rebounds and two blocks at Clemson on Feb. 10.
- » It marked the 22nd occurrence in Duke history of a player making at least eight field goals in a game without a miss.
- » Williams was also the last Blue Devil to do so, when he went 9-of-9 at Georgia Tech on March 2, 2021.
- » Williams is just the fifth Blue Devil to accomplish it multiple times, joining Mason Plumlee, Carlos Boozer and Alaa Abdelnaby, who each did it twice. The school and ACC record for most made field goals in a game without a miss is Zion Williamson's 13-of-13 vs. Syracuse in the 2019 ACC Tournament guarterfinals.
- » He is the only Blue Devil to do it multiple times on the road, and one of two (Carroll Youngkin, 9-of-9 at Virginia in 1961) to do it on the road in ACC play.
- » He had a streak of 14 consecutive made field goals snapped at Boston College — he was 5-of-7 vs. Virginia and made his last four, was 8-of-8 from the field at Clemson and made his first two field goals at Boston College, before finishing 3-of-4.

MULTIPLE GAMES OF 8+ FG WITHOUT A MISS | DUKE HISTORY

Player	FGM/FGA	Opponent
Alaa Abdelnaby	8/8	vs. The Citadel, 11/26/88
	9/9	vs. East Carolina, 11/30/88
Cherokee Parks	8/8	vs. Clemson, 1/6/93
	9/9	vs. San Francisco, 1/26/93
Carlos Boozer	11/11	vs. Portland, 12/19/00
	8/8	vs. Clemson, 1/7/01
Mason Plumlee	9/9	vs. Lehigh, 3/16/12
	8/8	vs. Cornell, 12/19/12
Mark Williams	9/9	at Georgia Tech, 3/2/21
	8/8	at Clemson, 2/10/22

DOUBLE-DOUBLE IN ACC QUARTERS

- » Williams posted 15 points on 7-of-11 shooting, a season-high 16 rebounds, career-high four assists and three blocked shots in the ACC quarterfinal win over Syracuse.
- » It marked his ninth double-double of the season and fourth in a seven-game stretch.
- » He followed up with another double-digit rebounding effort, bringing down 10 boards with nine points and three blocks in the semifinals against Miami.
- The sophomore averaged 10.7 points on .689 shooting for the week. Among players who appeared in at least three tournament games, he was first in rebounding (9.7) and blocked shots (2.3).

MOST BLOCKED SHOTS PER GAME | POWER CONFERENCE PLAYERS

Rk	Player, Team	Blks/Gm
1.	Walker Kessler, Auburn	4.56
2.	Ike Obiagu, Seton Hall	3.21
3.	Mark Williams, Duke	2.89
4.	Christian Koloko, Arizona	2.76
5.	Ryan Kalkbrenner, Creighton	2.62

PAINT PATROL

through games on March 24, 2022

- » Williams was dominant in the win over NC State on Jan. 15, finishing with 19 points on 9-of-12 shooting with 11 rebounds and a career-high eight blocked shots.
- » The eight blocks were the most by a Duke player since Shelden Williams had eight vs. Virginia on Jan. 28, 2006.



AJ **GRIFFIN**

Freshman | Forward | 6-6 | 222 | Ossining, N.Y. | Archishop Stepinac High School

» CAREER	HIGHS		
Points	27	at North Carolina	2/5/22
Rebounds	9	at Notre Dame	1/31/22
Assists	4	vs. SC State	12/14/21
Steals	4	vs. Virginia Tech	3/12/22
FG Made	11	at North Carolina	2/5/22
3FG Made	6	at Syracuse	2/26/22
FT Made	5	vs. Georgia Tech	1/4/22
Minutes	39	vs. Wake Forest	2/15/22

» SEAS	ON STAT	rs			
PPG 10.3	RPG 3.9	APG 1.0	FG 50%	3FG 45%	ғт 77%
» LAST	GAME			vs. TEXAS TI	ECH (3/24/22)
Min 37	Pts 11	Rebs	Ast 1	BIk 1	St/

One of three Duke rookies named to ACC All-Freshman Team ... All-ACC honorable mention ... a five-star small forward ... ranked No. 9 overall in ESPN 100's rankings for the class of 2021 and No. 1 at his position ... won a gold medal with Team USA at the 2019 FIBA Americas U16 Championship ... committed to Duke on November 4, 2019

» 2021-22 GAME-BY	-GAME													
Opponent	FG	Pct.	3FG	Pct.	FT	Pct.	0-D-T	PF	Pts	Ast	TO	Blk	StI	Min
vs. [10] Kentucky	1-3	.333	0-1	.000	0-0	.000	0-2-2	1	2	0	0	0	0	11
Army West Point	1-4	.250	0-2	.000	0-0	.000	0-2-2	0	2	0	1	1	0	10
Campbell	1-1	1.000	1-1	1.000	0-0	.000	0-0-0	1	3	0	0	1	0	6
Gardner-Webb	2-5	.400	1-3	.333	0-0	.000	1-5-6	0	5	2	1	0	2	16
Lafayette	7-10	.700	4-6	.667	0-0	.000	1-1-2	0	18	0	0	0	2	21
The Citadel	1-4	.250	0-2	.000	0-0	.000	2-1-3	0	2	1	0	1	0	12
vs. [1] Gonzaga	0-1	.000	0-0	.000	0-0	.000	0-0-0	0	0	0	0	0	0	6
at Ohio State	0-1	.000	0-0	.000	0-0	.000	0-0-0	0	0	0	0	0	0	2
South Carolina State	7-8	.875	3-4	.750	2-2	1.000	1-3-4	1	19	4	0	2	0	22
Appalachian State	3-7	.429	2-5	.400	3-3	1.000	1-1-2	0	11	1	0	0	0	19
Elon	2-4	.500	1-2	.500	0-0	.000	4-1-5	1	5	2	0	1	1	20
Virginia Tech *	5-7	.714	1-3	.333	2-2	1.000	0-4-4	4	13	1	1	1	1	24
Georgia Tech *	3-5	.600	1-2	.500	5-8	.625	3-3-6	1	12	2	0	1	0	23
Miami *	4-9	.444	2-5	.400	0-1	.000	1-5-6	3	10	0	1	0	0	24
^ at Wake Forest *	8-11	.727	3-5	.600	3-5	.600	0-4-4	2	22	1	1	1	0	36
^ NC State *	1-6	.167	1-4	.250	0-0	.000	1-1-2	2	3	2	0	0	0	27
^ at Florida State *	3-5	.600	2-4	.500	0-0	.000	0-3-3	3	8	2	1	0	0	23
^ Syracuse *	5-10	.500	5-9	.556	0-0	.000	2-4-6	0	15	0	1	1	1	30
^ Clemson *	1-7	.143	0-1	.000	3-3	1.000	0-3-3	1	5	2	2	0	0	22
^ at Louisville *	8-13	.615	5-5	1.000	1-3	.333	1-3-4	1	22	0	0	0	2	34
^ at Notre Dame *	6-11	.545	1-2	.500	0-0	.000	2-7-9	2	13	0	1	0	1	22
^ at North Carolina *	11-17	.647	3-6	.500	2-2	1.000	0-4-4	1	27	1	3	0	1	31
^ Virginia *	1-7	.143	0-2	.000	0-0	.000	2-2-4	0	2	4	1	0	0	24
^ at Clemson *	4-7	.571	4-5	.800	0-0	.000	0-3-3	2	12	2	2	1	0	28
^ at Boston College *	4-11	.364	2-7	.286	0-0	.000	0-3-3	1	10	0	1	0	0	27
^ Wake Forest *	4-10	.400	3-5	.600	1-1	1.000	3-3-6	0	12	1	1	1	0	39
^ Florida State *	5-10	.500	2-6	.333	3-4	.750	3-2-5	3	15	2	2	1	0	28
^ at Virginia *	4-11	.364	3-7	.429	2-2	1.000	0-6-6	1	13	0	0	1	1	24
^ at Syracuse *	7-11	.636	6-10	.600	0-0	.000	0-2-2	0	20	2	1	0	0	31
^ at Pittsburgh *	5-7	.714	1-3	.333	1-1	1.000	1-6-7	0	12	1	0	1	2	26
^ North Carolina *	2-5	.400	1-3	.333	0-0	.000	0-3-3	1	5	0	0	2	1	34
^ vs. Syracuse +	1-3	.333	0-1	.000	2-2	1.000	0-4-4	2	4	0	0	0	0	22
^ vs. Miami +	7-12	.583	4-6	.667	3-4	.750	0-7-7	3	21	0	0	0	0	30
^ vs. Virginia Tech +	4-12	.333	1-8	.125	1-2	.500	0-3-3	0	10	1	1	1	4	35
^ vs. Cal State Fullerton #	4-9	.444	2-7	.286	0-0	.000	0-6-6	0	10	0	1	0	0	33
^ vs. Michigan State #	3-7	.429	1-3	.333	0-0	.000	1-2-3	0	7	2	0	0	0	23
^ vs. [12] Texas Tech #	3-9	.333	3-7	.429	2-2	1.000	0-7-7	3	11	1	0	1	0	37
vs. [17] Arkansas #														

- ^ Game started
- [] AP ranking
- * ACC game
- + ACC Tournament game
- # NCAA Tournament game

١	N	О	т	ES	

HONORS & AWARDS

ACC All-Freshman Team
All-ACC Honorable Mention
Julius Erving Award preseason watch list
ACC Freshman of the Week (Nov. 22)

GRIFFIN GIVES DUKE ROAD LIFT

- » Griffin, recently named to the ACC All-Freshman Team, averaged 16.1 points and shot 49-of-88 (.557) from the field and 25-of-45 (.556) from three-point range over Duke's last eight ACC road wins.
- » For the season, Griffin is the team's second-leading scorer in road games with 14.5 points on 30-of-54 (.556) from three-point range.
- » The freshman hit a career-high 6-of-10 three-pointers at Syracuse, including four in the first half, for 20 points.
- » His hot shooting carried into the ACC Tournament semifinals against Miami, when he hit 4-of-6 three-pointers for 21 points with seven rebounds.
- » He scored 10 of his 13 points in the final 3:39 of the Feb. 23 win at Virginia, knocking down 3-of-3 field goal attempts with two clutch three-pointers and a pair of late free throws to ice the game.
- » Griffin had one of the greatest debuts in the history of the Duke-North Carolina rivalry, netting a career-high 27 points on 11-of-17 shooting and 3-of-6 from behind the arc in the 87-67 win on Feb. 5.
- » After UNC trimmed a 23-point deficit down to 11 at halftime, Griffin opened the second half by scoring 10 straight points to put the game virtually out of reach. Six of the 10 points came on contested three's from the wing, while he also drove through the lane for a pair of tough buckets.
- » His 27 points tied for the fourth-most by a Blue Devil in their first Duke-UNC game.
- » In the win at Louisville, Griffin scored 22 points, including 5-of-5 from three-point range becoming the first Duke freshman in history to shoot 100% from three-point range on a minimum of five attempts.
- » Of his five triples, two came on consecutive possessions that made the score 65-60 and 68-60 -- part of a 14-5 game-closing run by the Blue Devils after the Cards tied the score at 60-60 with 8:28 remaining.
- » He came through with another impressive shooting display in the win at Clemson, hitting 4-of-5 three-pointers for 12 points.
- » A knee injury in the preseason set Griffin back over the first half of the season. He played just 11 minutes (two points) in the Kentucky win, six minutes (no points) in the Gonzaga win and two minutes (no points) at Ohio State.

BES1	THREE-POINT PCT.	IN A GAME DUKE FRESHMA	N min. 5 3FGA
Rk	Player	Opponent, Date	Pct.
1.	AJ Griffin	at Louisville, 1/29/22	5/5 (1.000)
2.	JJ Redick	at Georgia Tech, 2/26/03	6/7 (.857)
	Jayson Tatum	at Virginia, 2/15/17	6/7 (.857)
	Gary Trent Jr.	vs. Wake Forest, 1/13/18	6/7 (.857)

AJ GRIFFIN | SEASON SPLITS

 Games
 FG (Pct.)
 3FG (Pct.)
 FT (Pct.)
 Pts
 Reb

 First 8
 13/29 (.448)
 6/15 (.400)
 0/0 (.000)
 32 (4.0)
 15 (1.9)

 Last 29
 125/251 (.498)
 63/137 (.460)
 36/47 (.766)
 349 (12.0)
 130 (4.5)

STATISTIC	cs															
GP-GS	Min	FG-FGA	Pct.	3PT-A	Pct.	FT-FTA	Pct.	Reb	Avg.	PF-DQ	Ast	TO	Blk	StI	Pts	Avg
37-23	883	138-280	.493	69-152	.454	36-47	.766	145	3.9	39-0	37	23	19	19	381	10.3
37-23	883	138-280	.493	69-152	.454	36-47	.766	145	3.9	39-0	37	23	19	19	381	10.3
ACC REGI	ULAR S	EASON STA	TISTICS													
GP-GS	Min	FG-FGA	Pct.	3PT-A	Pct.	FT-FTA	Pct.	Reb	Avg.	PF-DQ	Ast	TO	BIk	StI	Pts	Avg
20-17	557	91-180	.506	46-94	.489	23-32	.719	89	4.5	27-0	23	19	11	10	251	12.6
20-17	557	91-180	.506	46-94	.489	23-32	.719	89	4.5	27-0	23	19	11	10	251	12.6
	GP-GS 37-23 37-23 ACC REGI GP-GS 20-17	37-23 883 37-23 883 ACC REGULAR S GP-GS Min 20-17 557	GP-GS Min FG-FGA 37-23 883 138-280 37-23 883 138-280 ICC REGULAR SEASON STA GP-GS Min FG-FGA 20-17 557 91-180	GP-GS Min FG-FGA Pct. 37-23 883 138-280 .493 37-23 883 138-280 .493 ACC REGULAR SEASON STATISTICS GP-GS Min FG-FGA Pct. 20-17 557 91-180 .506	GP-GS Min FG-FGA Pct. 3PT-A 37-23 883 138-280 .493 69-152 37-23 883 138-280 .493 69-152 CC REGULAR SEASON STATISTICS GP-GS Min FG-FGA Pct. 3PT-A 20-17 557 91-180 .506 46-94	GP-GS Min FG-FGA Pct. 3PT-A Pct. 37-23 883 138-280 .493 69-152 .454 37-23 883 138-280 .493 69-152 .454 ICC REGULAR SEASON STATISTICS GP-GS Min FG-FGA Pct. 3PT-A Pct. 20-17 557 91-180 .506 46-94 .489	GP-GS Min FG-FGA Pct. 3PT-A Pct. FT-FTA 37-23 883 138-280 .493 69-152 .454 36-47 37-23 883 138-280 .493 69-152 .454 36-47 ACC REGULAR SEASON STATISTICS GP-GS Min FG-FGA Pct. 3PT-A Pct. FT-FTA 20-17 557 91-180 .506 46-94 .489 23-32	GP-GS Min FG-FGA Pct. 3PT-A Pct. FT-FTA Pct. 37-23 883 138-280 .493 69-152 .454 36-47 .766 37-23 883 138-280 .493 69-152 .454 36-47 .766 ICC REGULAR SEASON STATISTICS GP-GS Min FG-FGA Pct. 3PT-A Pct. FT-FTA Pct. 20-17 557 91-180 .506 46-94 .489 23-32 .719	GP-GS Min FG-FGA Pct. 3PT-A Pct. FT-FTA Pct. Reb 37-23 883 138-280 .493 69-152 .454 36-47 .766 145 37-23 883 138-280 .493 69-152 .454 36-47 .766 145 ICC REGULAR SEASON STATISTICS GP-GS Min FG-FGA Pct. 3PT-A Pct. FT-FTA Pct. Reb 20-17 557 91-180 .506 46-94 .489 23-32 .719 89	GP-GS Min FG-FGA Pct. 3PT-A Pct. FT-FTA Pct. Reb Avg. 37-23 883 138-280 .493 69-152 .454 36-47 .766 145 3.9 37-23 883 138-280 .493 69-152 .454 36-47 .766 145 3.9 ICC REGULAR SEASON STATISTICS GP-GS Min FG-FGA Pct. 3PT-A Pct. FT-FTA Pct. Reb Avg. 20-17 557 91-180 .506 46-94 .489 23-32 .719 89 4.5	GP-GS Min FG-FGA Pct. 3PT-A Pct. FT-FTA Pct. Reb Avg. PF-DO 37-23 883 138-280 .493 69-152 .454 36-47 .766 145 3.9 39-0 ACC REGULAR SEASON STATISTICS GP-GS Min FG-FGA Pct. 3PT-A Pct. FT-FTA Pct. Reb Avg. PF-DO 20-17 557 91-180 .506 46-94 .489 23-32 .719 89 4.5 27-0	GP-GS Min FG-FGA Pct. 3PT-A Pct. FT-FTA Pct. Reb Avg. PF-DQ Ast 37-23 883 138-280 .493 69-152 .454 36-47 .766 145 3.9 39-0 37 ACC REGULAR SEASON STATISTICS GP-GS Min FG-FGA Pct. 3PT-A Pct. FT-FTA Pct. Reb Avg. PF-DQ Ast 20-17 557 91-180 .506 46-94 .489 23-32 .719 89 4.5 27-0 23	GP-GS Min FG-FGA Pct. 3PT-A Pct. FT-FTA Pct. Reb Avg. PF-D0 Ast TO 37-23 883 138-280 .493 69-152 .454 36-47 .766 145 3.9 39-0 37 23 37-23 883 138-280 .493 69-152 .454 36-47 .766 145 3.9 39-0 37 23 CC REGULAR SEASON STATISTICS GP-GS Min FG-FGA Pct. 3PT-A Pct. FT-FTA Pct. Reb Avg. PF-D0 Ast TO 20-17 557 91-180 .506 46-94 .489 23-32 .719 89 4.5 27-0 23 19	GP-GS Min FG-FGA Pct. 3PT-A Pct. FT-FTA Pct. Reb Avg. PF-D0 Ast TO Blk 37-23 883 138-280 .493 69-152 .454 36-47 .766 145 3.9 39-0 37 23 19 37-23 883 138-280 .493 69-152 .454 36-47 .766 145 3.9 39-0 37 23 19 CC REGULAR SEASON STATISTICS GP-GS Min FG-FGA Pct. 3PT-A Pct. FT-FTA Pct. Reb Avg. PF-D0 Ast TO Blk 20-17 557 91-180 .506 46-94 .489 23-32 .719 89 4.5 27-0 23 19 11	GP-GS Min FG-FGA Pct. 3PT-A Pct. FT-FTA Pct. Reb Avg. PF-D0 Ast TO Blk Stl 37-23 883 138-280 .493 69-152 .454 36-47 .766 145 3.9 39-0 37 23 19 19 37-23 883 138-280 .493 69-152 .454 36-47 .766 145 3.9 39-0 37 23 19 19 19 CCC REGULAR SEASON STATISTICS GP-GS Min FG-FGA Pct. 3PT-A Pct. FT-FTA Pct. Reb Avg. PF-D0 Ast TO Blk Stl 20-17 557 91-180 .506 46-94 .489 23-32 .719 89 4.5 27-0 23 19 11 10	GP-GS Min FG-FGA Pct. 3PT-A Pct. FT-FTA Pct. Reb Avg. PF-D0 Ast TO Blk Stl Pts 37-23 883 138-280 493 69-152 454 36-47 .766 145 3.9 39-0 37 23 19 19 381 37-23 883 138-280 493 69-152 454 36-47 .766 145 3.9 39-0 37 23 19 19 381 CC REGULAR SEASON STATISTICS GP-GS Min FG-FGA Pct. 3PT-A Pct. FT-FTA Pct. Reb Avg. PF-D0 Ast TO Blk Stl Pts 20-17 557 91-180 .506 46-94 .489 23-32 .719 89 4.5 27-0 23 19 11 10 251

PRODUCTION	Cassan	Caraar
PRODUCTION	Season	Career
Double-figure points	22	22
Double-doubles		
20-point games	5	5
Dunks	9	9
3+ 3-point field goals	12	12
5+ rebounds	13	13
3+ assists	2	2
2+ steals	5	5
Three-point plays	5	5



AEL **SAVARINO**

Junior | Guard | 6-0 | 182 | Durham, N.C. | Durham Academy

» CAREER HIGHS				» SEASON HIGHS
4x, last vs. Virginia Tech (3/12/22)	3	Points	3	4x, last vs. Virginia Tech (3/12/22)
vs. Elon (12/18/21)	2	Rebounds	2	vs. Elon (12/18/21)
vs. Boston College (3/9/21)	1	Assists		
vs. SC State (12/14/21)	1	Steals	1	vs. SC State (12/14/21)
4x, last vs. Virginia Tech (3/12/22)	1	FG Made	1	4x, last vs. Virginia Tech (3/12/22)
4x, last vs. Virginia Tech (3/12/22)	1	3FG Made	1	4x, last vs. Virginia Tech (3/12/22)
vs. Boston College (3/9/21)	1	FT Made		
3x, last vs. Syracuse (1/22/22)	4	Minutes	4	3x, last vs. Syracuse (1/22/22)

» SEAS	ON STATS	5			
PPG	RPG	APG	FG	3FG	FT
1.1	0.5	0.0	40%	44%	0%
» LAST	GAME		V	s. VIRGINIA TEC	H (3/12/22)
» LAST	GAME Pts	Rebs	v. Ast	s. VIRGINIA TEC <i>BIK</i>	H (3/12/22) St/

Earned a scholarship in August of 2021 after spending first two seasons as a walk-on

Army West Point	Opponent	FG	Pct.	3FG	Pct.	FT	Pct.	O-D-T	PF	Pts	Ast	TO	Blk	StI	Min
Campbell	vs. [10] Kentucky	dnp	(coach's d	ecision)											
Cardiner-Webb	Army West Point	0-1	.000	0-1	.000	0-0	.000	1-0-1	0	0	0	0	0	0	3
Lafayette dnp (coach's decision) The Citadel dnp (coach's decision) vs. [1] Gonzaga dnp (coach's decision) vs. [1] Gonzaga dnp (coach's decision) South Carolina State dnp (coach's decision) South Carolina State 1-4	Campbell	dnp	(coach's d	ecision)											
The Citadel dnp (coach's decision) vs. [1] (bonzaga dnp (coach's decision) dnp (coach's decision) South Carolina State dnp (coach's decision) dnp (coach's decision	Gardner-Webb	dnp	(coach's d	ecision)											
ys. [1] Gonzaga dnp (coach's decision) at Ohio State dnp (coach's decision) at Ohio State dnp (coach's decision) South Carolina State 1-4 2.50 1-3 .333 0-0 .000 0-0-0 0 3 0 0 0 1 Appalachian State 0-0 .000 0-0 .000 0-0 .000 0-0-0 0 0 0	Lafayette	dnp	(coach's d	ecision)											
at Ohio State	The Citadel	dnp	(coach's d	ecision)											
South Carolina State	vs. [1] Gonzaga	dnp	(coach's d	ecision)											
Appalachian State O-0 .000 O-0 .000 O-0 .000 O-0-0 0 0 0 0 0 0 0 0 0 0 0 0 0 0 0	at Ohio State	dnp	(coach's d	ecision)											
Elon 1-2 .500 1-2 .500 0-0 .000 0-2-2 0 3 0 0 0 0 0 Virginia Tech * dnp (coach's decision) Georgia Tech * dnp (coach's decision) Miami * dnp (coach's decision) Miami * dnp (coach's decision) Miami * dnp (coach's decision) NC State * dnp (coach's decision) at Wake Forest * dnp (coach's decision) Syracuse * 0-1 .000 0-1 .000 0-0 .000 0-0-0 1 0 0 0 0 0 0 Clemson * dnp (coach's decision) at Notre Dame * 0-0 .000 0-0 .000 0-0 .000 0-0-1 0 0 0 0 0 0 0 At North Carolina * dnp (coach's decision) at Clemson * dnp (coach's decision) at Clemson * dnp (coach's decision) at Roston College * dnp (coach's decision) at Boston College * dnp (coach's decision) at Syracuse * 1-1 1.000 1-1 1.000 0-0 .000 0-0-0 0 3 0 0 0 0 at Virginia * dnp (coach's decision) at Syracuse * 0-0 .000 0-0 .000 0-0 .000 0-0-0 0 0 3 0 0 0 0 at Virginia * dnp (coach's decision) at Boston College * dnp (coach's decision) at Syracuse * 0-0 .000 0-0 .000 0-0 .000 0-0-0 0 0 0	South Carolina State	1-4	.250	1-3	.333	0-0	.000	0-0-0	0	3	0	0	0	1	4
Virginia Tech * dnp (coach's decision) Georgia Tech * dnp (coach's decision) Miami * dnp (coach's decision) At Wake Forest * dnp (coach's decision) NC State * dnp (coach's decision) Syracuse * 0-1	Appalachian State	0-0	.000	0-0	.000	0-0	.000	0-0-0	0	0	0	0	0	0	1
Georgia Tech * dnp (coach's decision) Miami * dnp (coach's decision) at Wake Forest * dnp (coach's decision) NC State * dnp (coach's decision) Syracuse * O-1	Elon	1-2	.500	1-2	.500	0-0	.000	0-2-2	0	3	0	0	0	0	4
Miami * dnp (coach's decision) at Wake Forest * dnp (coach's decision) NC State * dnp (coach's decision) Syracuse * O-1 0.00 0-1 0.00 0-0 0.00 0-0-0 1 0 0 0 0 0 Clemson * dnp (coach's decision) at North Carolina * dnp (coach's decision) at North Carolina * dnp (coach's decision) at Rorest * dnp (coach's decision) at North Carolina * dnp (coach's decision) at Syracuse * O-0 0.000 0-0 0.000 0-0 0.000 0-1-1 0 0 0 1 0 0 at North Carolina * dnp (coach's decision) at Clemson * dnp (coach's decision) at Boston College * dnp (coach's decision) at Boston College * dnp (coach's decision) at Syracuse * 0-0 0.00 0-0 0.000 0-0 0.000 0-0-0 0 0 0	Virginia Tech *	dnp	(coach's d	ecision)											
at Wake Forest * dnp (coach's decision) NC State * dnp (coach's decision) at Florida State * dnp (coach's decision) Syracuse * 0-1 .000 0-1 .000 0-0 .000 0-0-0 1 0 0 0 0 0 Clemson * dnp (coach's decision) at Louisville * dnp (coach's decision) at Notre Dame * 0-0 .000 0-0 .000 0-0 .000 0-1-1 0 0 0 1 0 0 at North Carolina * 0-0 .000 0-0 .000 0-0 .000 0-0-0 0 0 0	Georgia Tech *	dnp	(coach's d	ecision)											
NC State * dnp (coach's decision) at Florida State * dnp (coach's decision) Syracuse * 0-1 .000 0-1 .000 0-0 .000 0-0-0 1 0 0 0 0 0 Clemson * dnp (coach's decision) at Louisville * dnp (coach's decision) at Notre Dame * 0-0 .000 0-0 .000 0-0 .000 0-1-1 0 0 0 1 0 0 at North Carolina * 0-0 .000 0-0 .000 0-0 .000 0-0-0 0 0 0	Miami *	dnp	(coach's d	ecision)											
at Florida State * dnp (coach's decision) Syracuse * 0-1 .000 0-1 .000 0-0 .000 0-0-0 1 0 0 0 0 0 Clemson * dnp (coach's decision) at Louisville * dnp (coach's decision) at Notre Dame * 0-0 .000 0-0 .000 0-0 .000 0-1-1 0 0 0 1 0 0 at North Carolina * 0-0 .000 0-0 .000 0-0 .000 0-0-0 0 0 0	at Wake Forest *	dnp	(coach's d	ecision)											
Syracuse * 0-1 .000 0-1 .000 0-0 .000 0-0-0 1 0 0 0 0 0 0 0 0 0 0 0 0 0 0	NC State *	dnp	(coach's d	ecision)											
Clemson *	at Florida State *	dnp	(coach's d	ecision)											
at Louisville * dnp (coach's decision) at Notre Dame * 0-0 .000 0-0 .000 0-0 .000 0-1-1 0 0 0 1 0 0 at North Carolina * 0-0 .000 0-0 .000 0-0 .000 0-0-0 0 0 0	Syracuse *	0-1	.000	0-1	.000	0-0	.000	0-0-0	1	0	0	0	0	0	4
at Notre Dame * 0-0 .000 0-0 .000 0-0 .000 0-1-1 0 0 0 1 0 0 0 at North Carolina * 0-0 .000 0-0 .000 0-0 .000 0-0 .000 0-0-0 0 0 0	Clemson *	dnp	(coach's d	ecision)											
at North Carolina * 0-0 .000 0-0 .000 0-0 .000 0-0-0 0 0 0	at Louisville *	dnp	(coach's d	ecision)											
Virginia * dnp (coach's decision) at Clemson * dnp (coach's decision) at Boston College * dnp (coach's decision) Wake Forest * dnp (coach's decision) Florida State * 1-1 1.000 1-1 1.000 0-0 .000 0-0-0 0 3 0 0 0 0 at Virginia * dnp (coach's decision) at Syracuse * 0-0 .000 0-0 .000 0-0 .000 0-0-0 0 0 0	at Notre Dame *	0-0	.000	0-0	.000	0-0	.000	0-1-1	0	0	0	1	0	0	2
at Clemson * dnp (coach's decision) at Boston College * dnp (coach's decision) Wake Forest * 1-1 1.000 1-1 1.000 0-0 .000 0-0-0 0 3 0 0 0 0 at Viriginia * dnp (coach's decision) at Syracuse * 0-0 .000 0-0 .000 0-0 .000 0-0-0 0 0 0	at North Carolina *	0-0	.000	0-0	.000	0-0	.000	0-0-0	0	0	0	0	0	0	1
at Boston College * dnp (coach's decision) Wake Forest * dnp (coach's decision) Florida State * 1-1 1.000 1-1 1.000 0-0 .000 0-0-0 0 3 0 0 0 0 at Virginia * dnp (coach's decision) at Syracuse * 0-0 .000 0-0 .000 0-0 .000 0-0-0 0 0 0	Virginia *	dnp	(coach's d	ecision)											
Wake Forest * dnp (coach's decision) Florida State * 1-1 1.000 1-1 1.000 0-0 .000 0-0-0 0 3 0 0 0 0 at Virginia * dnp (coach's decision) at Syracuse * 0-0 .000 0-0 .000 0-0 .000 0-0-0 0 0 0	at Clemson *	dnp	(coach's d	ecision)											
Florida State * 1-1 1.000 1-1 1.000 0-0 .000 0-0-0 0 3 0 0 0 0 at Virginia * dnp (coach's decision) at Syracuse * 0-0 .000 0-0 .000 0-0 .000 0-0-0 0 0 0	at Boston College *	dnp	(coach's d	ecision)											
at Virginia * dnp (coach's decision) at Syracuse * 0-0 .000 0-0 .000 0-0 .000 0-0-0 0 0 0	Wake Forest *	dnp	(coach's d	ecision)											
at Syracuse * 0-0 .000 0-0 .000 0-0 .000 0-0-0 0 0 0	Florida State *	1-1	1.000	1-1	1.000	0-0	.000	0-0-0	0	3	0	0	0	0	1
at Pittsburgh * 0-0 .000 0-0 .000 0-0 .000 0-1-1 0 0 0 0 0 0 0 0 North Carolina * dnp (coach's decision) vs. Syracuse + dnp (coach's decision) vs. Miami + dnp (coach's decision) vs. Virginia Tech + 1-1 1.000 1-1 1.000 0-0 .000 0-0-0 0 3 0 0 0 0 0 vs. Cal State Fullerton # dnp (coach's decision) vs. Michigan State # dnp (coach's decision)	at Virginia *	dnp	(coach's d	ecision)											
North Carolina * dnp (coach's decision) vs. Syracuse + dnp (coach's decision) vs. Miami + dnp (coach's decision) vs. Virginia Tech + 1-1 1.000 1-1 1.000 0-0 .000 0-0-0 0 3 0 0 0 0 vs. Cal State Fullerton # dnp (coach's decision) vs. Michigan State # dnp (coach's decision)	at Syracuse *	0-0	.000	0-0	.000	0-0	.000	0-0-0	0	0	0	0	0	0	2
vs. Syracuse + dnp (coach's decision) vs. Miami + dnp (coach's decision) vs. Virginia Tech + 1-1 1.000 1-1 1.000 0-0 .000 0-0-0 0 3 0 0 0 vs. Cal State Fullerton # dnp (coach's decision) vs. Michigan State # dnp (coach's decision)	at Pittsburgh *	0-0	.000	0-0	.000	0-0	.000	0-1-1	0	0	0	0	0	0	2
vs. Miami + dnp (coach's decision) vs. Virginia Tech + 1-1 1.000 1-1 1.000 0-0 0.000 0-0-0 0 3 0 0 0 vs. Cal State Fullerton # dnp (coach's decision) vs. Michigan State # dnp (coach's decision)	North Carolina *	dnp	(coach's d	ecision)											
vs. Virginia Tech + 1-1 1.000 1-1 1.000 0-0 .000 0-0-0 0 3 0 0 0 0 vs. Cal State Fullerton # dnp (coach's decision) vs. Michigan State # dnp (coach's decision)	vs. Syracuse +	dnp	(coach's d	ecision)											
vs. Cal State Fullerton # dnp (coach's decision) vs. Michigan State # dnp (coach's decision)	vs. Miami +	dnp	dnp (coach's decision)												
vs. Michigan State # dnp (coach's decision)	vs. Virginia Tech +	1-1	1.000	1-1	1.000	0-0	.000	0-0-0	0	3	0	0	0	0	1
	vs. Cal State Fullerton #	dnp	(coach's d	ecision)											
vs [12] Texas Tech # dnn (coach's decision)	vs. Michigan State #	dnp	(coach's d	ecision)											
ro. [12] ro.do reen ii diip (coden a decision)	vs. [12] Texas Tech #	dnp	(coach's d	ecision)											

» NOTES

- BLOODLINE

 Savarino is the grandson of Duke head coach Mike Krzyzewski -one of 10 grandchildren for the Blue Devils' 41st year head coach.

 Based on available research, it is believed that Coach K is the only
 Division I men's basketball coach to have a grandchild on the roster.

^{^ -} Game started [] AP ranking * ACC game + ACC Tournament game # NCAA Tournament game

» CARI	EER STA	ATS															
CAREER	STATISTIC	cs															
Season	GP-GS	Min	FG-FGA	Pct.	3PT-A	Pct.	FT-FTA	Pct.	Reb	Avg.	PF-DQ	Ast	TO	Blk	StI	Pts	Avg
2019-20	did n	ot see a	ction														
2020-21	2-0	4	0-0	.000	0-0	.000	1-2	.500	1	0.5	1-0	1	0	0	0	1	0.5
2021-22	11-0	25	4-10	.400	4-9	.444	0-0	.000	5	0.5	1-0	0	1	0	1	12	1.7
Total	13-0	29	4-10	.400	4-9	.444	1-2	.500	6	0.5	2-0	1	1	0	1	13	1.0
CAREER	ACC REGI	JLAR SE	ASON STA	ATISTICS													
Season	GP-GS	Min	FG-FGA	Pct.	3PT-A	Pct.	FT-FTA	Pct.	Reb	Avg.	PF-DQ	Ast	TO	Blk	StI	Pts	Avg
2019-20	did n	ot see a	ction														
2020-21	1-0	1	0-0	.000	0-0	.000	0-0	.000	0	0.0	0-0	0	0	0	0	0	0.0
2021-22	6-0	11	1-2	.500	1-2	.500	0-0	.000	2	0.3	1-0	0	1	0	0	3	0.5
Total	7-0	12	1-2	.500	1-2	.500	0-0	.000	2	0.3	1-0	0	1	0	0	3	0.4

PRODUCTION	Season	Career
Double-figure points		
Double-doubles		
20-point games		
Dunks		
5+ rebounds		
2+ blocks		
3+ assists		
Three-point plays		



res **Jones**

Graduate Student | Forward | 6-8 | 222 | Charlotte, N.C. | Charlotte Latin School

» CAREER HIGHS				» SEASON HIGHS
vs. Southern Virginia (2/19/21)	15	Points	7	vs. SC State (12/14/21)
at Rhode Island (12/8/20)	12	Rebounds	4	vs. Elon (12/18/21)
vs. SC State (12/14/21)	5	Assists	5	vs. SC State (12/14/21)
4x, last vs. St. Bonaventure (2/24/21)	2	Steals		
vs. Southern Virginia (2/19/21)	6	FG Made	2	4x, last vs. Virginia (2/7/22)
2x, last vs. George Mason (3/5/21)	3	3FG Made	2	vs. Virginia (2/7/22)
3x, last vs. SC State (12/14/21)	4	FT Made	4	vs. SC State (12/14/21)
at George Washington (1/29/20)	28	Minutes	15	vs. SC State (12/14/21)

» SEAS	ON STAT	rs			
PPG 1.4	RPG 1.1	APG 0.4	FG 38%	3FG 31%	FT 100%
» LAST	GAME			vs. TEXAS 1	TECH (3/24/22)
Min 3	Pts	Rebs	Ast	Blk	St/

Joined Duke as a graduate transfer after a four-year career at Davidson College (2017-21) ... finished Davidson career with 96 games played, averaging 1.7 points and 1.9 rebounds ... made five starts in Davidson career, including two in his senior season

» 2021-22 GAME-BY	Y-GAME													
Opponent	FG	Pct.	3FG	Pct.	FT	Pct.	0-D-T	PF	Pts	Ast	TO	Blk	StI	Min
vs. [10] Kentucky	dnp	(coach's de	ecision)											
Army West Point	1-1	1.000	1-1	1.000	0-0	.000	1-0-1	1	3	0	0	0	0	8
Campbell	dnp	(coach's de	ecision)											
Gardner-Webb	1-2	.500	1-2	.500	0-0	.000	1-1-2	0	3	1	0	0	0	10
Lafayette	1-2	.500	1-2	.500	0-0	.000	0-2-2	0	3	0	0	0	0	6
The Citadel	0-0	.000	0-0	.000	0-0	.000	1-1-2	0	0	1	0	0	0	3
vs. [1] Gonzaga	dnp	(coach's de	ecision)											
at Ohio State	0-0	.000	0-0	.000	0-0	.000	0-0-0	0	0	0	0	0	0	0+
South Carolina State	1-2	.500	1-2	.500	4-4	1.000	1-2-3	1	7	5	0	2	0	15
Appalachian State	0-1	.000	0-1	.000	0-0	.000	0-0-0	0	0	0	0	0	0	1
Elon	2-5	.400	1-4	.250	0-0	.000	3-1-4	0	5	0	1	0	0	14
Virginia Tech *	0-0	.000	0-0	.000	0-0	.000	1-1-2	0	0	0	0	0	0	3
Georgia Tech *	dnp	(coach's de	ecision)											
Miami *	dnp	(coach's de	ecision)											
at Wake Forest *	dnp	(coach's de	ecision)											
NC State *	0-0	.000	0-0	.000	0-0	.000	0-0-0	0	0	0	1	0	0	0+
at Florida State *	0-0	.000	0-0	.000	0-0	.000	0-0-0	0	0	0	0	0	0	2
Syracuse *	0-0	.000	0-0	.000	0-0	.000	0-3-3	2	0	1	1	0	0	7
Clemson *	2-3	.667	1-2	.500	0-0	.000	0-0-0	0	5	0	0	0	1	10
at Louisville *	0-2	.000	0-2	.000	0-0	.000	1-0-1	1	0	0	0	0	0	5
at Notre Dame *	2-3	.667	1-1	1.000	0-0	.000	0-1-1	0	5	0	0	0	1	9
at North Carolina *	1-3	.333	0-2	.000	0-0	.000	1-0-1	1	2	2	1	0	0	10
Virginia *	2-2	1.000	2-2	1.000	0-0	.000	1-0-1	0	6	0	0	0	0	9
at Clemson *	0-2	.000	0-2	.000	0-0	.000	1-1-2	0	0	0	0	1	0	8
at Boston College *	0-1	.000	0-1	.000	0-0	.000	1-1-2	2	0	0	1	0	0	6
Wake Forest *	0-1	.000	0-1	.000	0-0	.000	0-1-1	0	0	0	0	0	0	2
Florida State *	0-1	.000	0-1	.000	0-0	.000	0-0-0	0	0	0	0	0	0	3
at Virginia *	dnp	(coach's de	ecision)											
at Syracuse *	0-1	.000	0-1	.000	0-0	.000	0-1-1	2	0	1	0	0	0	4
at Pittsburgh *	0-0	.000	0-0	.000	0-0	.000	0-0-0	0	0	0	1	0	0	4
North Carolina *	dnp	(coach's de	ecision)											
vs. Syracuse +	dnp	(coach's de	ecision)											
vs. Miami +	dnp	(coach's de	ecision)											
vs. Virginia Tech +	0-0	.000	0-0	.000	0-0	.000	0-0-0	0	0	0	0	0	0	1
vs. Cal State Fullerton #	0-0	.000	0-0	.000	0-0	.000	0-0-0	0	0	0	0	0	0	2
vs. Michigan State #	0-0	.000	0-0	.000	0-0	.000	0-0-0	0	0	0	0	0	0	1
vs. [12] Texas Tech #	0-2	.000	0-2	.000	0-0	.000	0-0-0	1	0	0	0	0	0	3
vs. [17] Arkansas #														

» NOTES

LITTLE BIT OF EVERYTHING

- In a season-high 15 minutes off the bench versus SC State, Jones chipped in seven points, three rebounds, five assists and two blocked shots.
- Each stat marked a Duke career high, while his four dimes and two $\,$ blocks were overall career bests.
- He hit 4-of-4 free throws to tie a career high and nailed a threepointer in four of his first six games with the Blue Devils.
- Jones chipped in five points and four boards in 14 minutes in the Elon win.
- He earned 10 minutes off the bench against Clemson, scoring five points in the first half including a catch-and-shoot three from the
- Jones recorded his ACC season high with six points versus Virginia, knocking down 2-of-2 from behind the arc in nine minutes.

DUKE ADDS VETERAN PRESENCE

- Coach K added a pair of grad transfers this offseason with Jones from Davidson and Theo John from Marquette.
- The 6-9, 242-pound John, who played for Steve Wojciechowski at Marquette and for Chris Carrawell while he was an assistant coach, racked up 191 blocks in his career -- the second most in program history.
- Jones, who checks in at 6-8, 222, came to Duke after four years for the legendary Bob McKillop at Davidson. He is the brother of both former Duke and current NY Giants guarterback Daniel Jones and current Duke women's soccer goalkeeper Ruthie Jones.

^ - Game started

[] AP ranking * ACC game | + ACC Tournament game

NCAA Tournament game

CAREER	STATISTI	CS															
Season	GP-GS	Min	FG-FGA	Pct.	3PT-A	Pct.	FT-FTA	Pct.	Reb	Avg.	PF-DQ	Ast	TO	Blk	StI	Pts	Avg
2017-18*	19-0	46	2-9	.222	0-3	.000	0-0	.000	17	0.9	6-0	8	2	0	0	4	0.2
2018-19*	25-0	177	7-19	.368	1-4	.250	7-10	.700	37	1.5	29-2	13	10	1	0	22	0.9
2019-20*	30-3	460	27-78	.346	15-48	.313	12-18	.667	72	2.4	60-1	30	21	6	11	81	2.7
2020-21*	22-2	278	20-52	.385	12-32	.375	6-6	1.000	58	2.6	34-0	18	5	0	7	58	2.6
2021-22	27-0	144	13-34	.382	9-29	.310	4-4	1.000	29	1.1	11-0	11	6	3	2	39	1.4
Total	123-5	1110	69-192	.359	37-116	.319	29-38	.763	212	1.7	140-2	80	44	10	20	204	1.7

LULILL	LIU	177	10 07	.502) L)	.510	7 7	1.000		1.1	11 0	- 11	0	J		37	17
Total	123-5	1110	69-192	.359	37-116	.319	29-38	.763	212	1.7	140-2	80	44	10	20	204	1.7
*Davidsor	n College																
CAREER	ACC REG	ULAR SI	EASON STA	TISTICS													
Season	GP-GS	Min	FG-FGA	Pct.	3PT-A	Pct.	FT-FTA	Pct.	Reb	Avg.	PF-DQ	Ast	TO	Blk	StI	Pts	Avg
2021-22	15-0	81	7-19	.368	4-15	.267	0-0	.000	15	1.0	8-0	4	5	1	2	18	1.2

PRODUCTION	Season	Career
Double-figure points		3
Double-doubles		
20-point games		
5+ rebounds		6
2+ blocks	1	1



KEENAN WORTHINGTON

Sophomore | Forward | 6-8 | 225 | Chapel Hill, N.C. | Blair Academy [N.J.]

» CAREER HIGHS				» SEASON HIGHS
vs. Boston College (3/9/21)	3	Points	2	vs. SC State (12/14/21)
vs. Elon (12/18/21)	4	Rebounds	4	vs. Elon (12/18/21)
		Assists		
		Steals		
2x, last vs. SC State (12/14/21)	1	FG Made	1	vs. SC State (12/14/21)
		3FG Made		
2x, last vs. Elon (12/18/21)	1	FT Made	1	vs. Elon (12/18/21
vs. SC State (12/14/21)	6	Minutes	6	vs. SC State (12/14/21)

» SEAS	ON STAT	S			
PPG	RPG	APG	FG	3FG	FT
0.3	1.3	0.0	50%	0%	25%
» LAST	GAME			vs. VIRGINIA TE	CH (3/12/22)
Min	Pts	Rebs	Ast	Blk	StI
1	0	0	0	0	0

Earned a scholarship in August of 2021 after spending first two seasons as a walk-on

Opponent	FG	Pct.	3FG	Pct.	FT	Pct.	O-D-T	PF	Pts	Ast	TO	BIk	StI	Min
vs. [10] Kentucky	dnp	(coach's d	ecision)											
Army West Point	dnp	(coach's d	ecision)											
Campbell	dnp	(coach's d	ecision)											
Gardner-Webb	0-0	.000	0-0	.000	0-0	.000	1-2-3	0	0	0	0	0	0	3
Lafayette	0-1	.000	0-0	.000	0-0	.000	1-0-1	0	0	0	0	0	0	2
The Citadel	dnp	(coach's d	ecision)											
vs. [1] Gonzaga	dnp	(coach's d	ecision)											
at Ohio State	dnp	(coach's d	ecision)											
South Carolina State	1-1	1.000	0-0	.000	0-0	.000	1-1-2	1	2	0	0	0	0	6
Appalachian State	0-0	.000	0-0	.000	0-0	.000	0-1-1	0	0	0	0	0	0	1
Elon	0-0	.000	0-0	.000	1-4	.250	1-3-4	1	1	0	0	0	0	4
Virginia Tech *	dnp	(coach's d	ecision)											
Georgia Tech *	dnp	(coach's d	ecision)											
Miami *	dnp	(coach's d	ecision)											
at Wake Forest *	dnp	(coach's d	ecision)											
NC State *	dnp	(coach's d	ecision)											
at Florida State *	dnp	(coach's d	ecision)											
Syracuse *	0-0	.000	0-0	.000	0-0	.000	0-0-0	0	0	0	0	0	0	3
Clemson *	dnp	(coach's d	ecision)											
at Louisville *	dnp	(coach's d	ecision)											
at Notre Dame *	dnp	(coach's d	ecision)											
at North Carolina *	dnp	(coach's d	ecision)											
Virginia *	dnp	(coach's d	ecision)											
at Clemson *	dnp	(coach's d	ecision)											
at Boston College *	dnp	(coach's d	ecision)											
Wake Forest *	dnp	(coach's d	ecision)											
Florida State *	dnp	(coach's d	ecision)											
at Virginia *	dnp	(coach's d	ecision)											
at Syracuse *	0-0	.000	0-0	.000	0-0	.000	0-1-1	0	0	0	0	0	0	2
at Pittsburgh *	0-0	.000	0-0	.000	0-0	.000	0-0-0	0	0	0	0	0	0	1
North Carolina *	dnp	(coach's d	ecision)											
vs. Syracuse +	dnp	(coach's d	ecision)											
vs. Miami +	dnp	(coach's d	ecision)											
vs. Virginia Tech +	0-0	.000	0-0	.000	0-0	.000	0-0-0	0	0	0	0	0	0	1
vs. Cal State Fullerton #	dnp	(coach's d	ecision)											
vs. Michigan State #	dnp	(coach's d	ecision)											
vs. [12] Texas Tech #	dnp	(coach's d	ecision)											
vs. [17] Arkansas #														

» NOTES

^ - Game started [] AP ranking * ACC game + ACC Tournament game # NCAA Tournament game

» CARI	EER STA	ATS															
CAREER	STATISTIC	CS															
Season	GP-GS	Min	FG-FGA	Pct.	3PT-A	Pct.	FT-FTA	Pct.	Reb	Avg.	PF-DQ	Ast	TO	Blk	StI	Pts	Avg
2019-20	did n	ot see a	ction														
2020-21	2-0	4	1-2	.500	0-0	.000	1-2	.500	2	1.0	0-0	0	0	0	0	3	1.5
2021-22	9-0	24	1-2	.500	0-0	.000	1-4	.250	12	1.3	2-0	0	0	0	0	3	0.3
Total	11-0	28	2-4	.500	0-0	.000	2-6	.333	14	1.3	2-0	0	0	0	0	6	0.5
CAREER	ACC REGU	JLAR SE	EASON STA	ATISTICS													
Season	GP-GS	Min	FG-FGA	Pct.	3PT-A	Pct.	FT-FTA	Pct.	Reb	Avg.	PF-DQ	Ast	TO	BIk	StI	Pts	Av
2019-20	did n	ot see a	ction														
2020-21	1-0	1	0-0	.000	0-0	.000	0-0	.000	0	0.0	0-0	0	0	0	0	0	0.0
2021-22	3-0	6	0-0	.000	0-0	.000	0-0	.000	1	0.3	0-0	0	0	0	0	0	0.0
Total	4-0	7	0-0	.000	0-0	.000	0-0	.000	1	0.3	0-0	0	0	0	0	0	0.0

PRODUCTION	Season	Career
Double-figure points		
Double-doubles		
20-point games		
Dunks	1	1
5+ rebounds		
2+ blocks		
3+ assists		
Three-point plays		



NLEY **BORDEN**

Freshman | Center | 7-0 | 240 | Istanbul, Turkey | Istanbul International Community School

» CAREER HIGHS										
Points										
Rebounds	1	vs. Lafayette	11/19/21							
Assists										
Steals										
FG Made										
3FG Made										
FT Made										
Minutes	1	vs. Lafayette	11/19/21							

» SEAS	ON STAT	s			
PPG O.O	RPG 1.0	APG O.O	FG 0%	3FG 0%	FT 0%
» LAST	GAME			vs. LAFAYET	TE (11/19/21

Joined the team as a walk-on ... played for the Portuguese U20 National Team during the FIBA European Group A Challenger in the summer of 2021

» 2021-22 GAME-BY	/-GAME	Ē												
Opponent	FG	Pct.	3FG	Pct.	FT	Pct.	O-D-T	PF	Pts	Ast	ТО	Blk	StI	Min
vs. [10] Kentucky	dnp	(coach's d	lecision)											
Army West Point	dnp	(coach's d	lecision)											
Campbell	dnp	(coach's d	lecision)											
Gardner-Webb	dnp	(coach's d	lecision)											
Lafayette	0-0	.000	0-0	.000	0-0	.000	1-0-1	0	0	0	0	0	0	1
The Citadel	dnp	(coach's d	lecision)											
vs. [1] Gonzaga	dnp	(coach's d	lecision)											
at Ohio State	dnp	(coach's d	lecision)											
South Carolina State	dnp	(coach's d	lecision)											
Appalachian State	dnp	(coach's d	lecision)											
Elon	dnp	(coach's d	lecision)											
Virginia Tech *	dnp	(coach's d	lecision)											
Georgia Tech *	dnp	(coach's d	lecision)											
Miami *	dnp	(coach's d	lecision)											
at Wake Forest *	dnp	(coach's d	lecision)											
NC State *	dnp	(coach's d	lecision)											
at Florida State *	dnp	(coach's d	lecision)											
Syracuse *	dnp	(coach's d	lecision)											
Clemson *	dnp	(coach's d	lecision)											
at Louisville *	dnp	(coach's d	lecision)											
at Notre Dame *	dnp	(coach's d	lecision)											
at North Carolina *	dnp	(coach's d	lecision)											
Virginia *	dnp	(coach's d	lecision)											
at Clemson *	dnp	(coach's d	lecision)											
at Boston College *	dnp	(coach's d	lecision)											
Wake Forest *	dnp	(coach's d	lecision)											
Florida State *	dnp	(coach's d	lecision)											
at Virginia *	dnp	(coach's d	lecision)											
at Syracuse *	dnp	(coach's d	lecision)											
at Pittsburgh *	dnp	(coach's d	lecision)											
North Carolina *	dnp	(coach's d	lecision)											
vs. Syracuse +	dnp	(coach's d	lecision)											
vs. Miami +	dnp	(coach's d	lecision)											
vs. Virginia Tech +		(coach's d												
vs. Cal State Fullerton #		(coach's d												
vs. Michigan State #		(coach's d												
vs. [12] Texas Tech #		(coach's d												
vs. [17] Arkansas #														
13. [II] AIRGII3U3 TI														

» NOTES

^ - Game started [] AP ranking * ACC game + ACC Tournament game # NCAA Tournament game

» CAR	EER STA	ATS															
CAREER	STATISTIC	CS															
Season	GP-GS	Min	FG-FGA	Pct.	3PT-A	Pct.	FT-FTA	Pct.	Reb	Avg.	PF-DQ	Ast	TO	Blk	StI	Pts	Avg
2021-22	1-0	1	0-0	.000	0-0	.000	0-0	.000	1	1.0	0-0	0	0	0	0	0	0.0
Total	1-0	1	0-0	.000	0-0	.000	0-0	.000	1	1.0	0-0	0	0	0	0	0	0.0
CAREER	ACC REGI	JLAR SI	EASON STA	TISTICS													
Season 2021-22	GP-GS	Min	FG-FGA	Pct.	3PT-A	Pct.	FT-FTA	Pct.	Reb	Avg.	PF-DQ	Ast	TO	BIk	StI	Pts	Avç
Total																	

PRODUCTION	Season	Career
Double-figure points		
Double-doubles		
20-point games		
Dunks		
3+ 3-point field goals		
5+ rebounds		
2+ blocks		
Three-point plays		



SPENCER HUBBARD

Sophomore | Guard | 5-8 | 160 | Los Angeles, Calif. | Harvard-Westlake School

» CAREER HIGHS										
Points	1	vs. Elon	12/18/21							
Rebounds	1	vs. SC State	12/14/21							
Assists										
Steals										
FG Made										
3FG Made										
FT Made	1	vs. Elon	12/18/21							
Minutes	3	vs. Elon	12/18/21							

» SEAS	ON STAT	S			
PPG	RPG	APG	FG	3FG	FT
0.3	0.3	0.0	0%	0%	50%
» LAST	GAME			vs. ELC)N (12/18/21)
Min	Pts	Rebs	Ast	Blk	Stl
2	1	П	П	П	П

Was a member of Duke's practice squad his freshman year before earning a walk-on spot as a sophomore

» 2021-22 GAME-BY	Z-GAME	Ē												
Opponent	FG	Pct.	3FG	Pct.	FT	Pct.	0-D-T	PF	Pts	Ast	TO	Blk	StI	Min
vs. [10] Kentucky	dnp	(coach's d	ecision)											
Army West Point	dnp	(coach's d	ecision)											
Campbell		(coach's d												
Gardner-Webb	dnp	(coach's d	ecision)											
Lafayette	0-0	.000	0-0	.000	0-0	.000	0-0-0	0	0	0	0	0	0	1
The Citadel	dnp	(coach's d	ecision)											
vs. [1] Gonzaga	dnp	(coach's d	ecision)											
at Ohio State	dnp	(coach's d	ecision)											
South Carolina State	0-0	.000	0-0	.000	0-0	.000	0-1-1	0	0	0	0	0	0	2
Appalachian State	dnp	(coach's d	ecision)											
Elon	0-0	.000	0-0	.000	1-2	.500	0-0-0	1	1	0	0	0	0	3
Virginia Tech *	dnp	(coach's d	ecision)											
Georgia Tech *	dnp	(coach's d	ecision)											
Miami *	dnp	(coach's d	ecision)											
at Wake Forest *	dnp	(coach's d	ecision)											
NC State *	dnp	(coach's d	ecision)											
at Florida State *	dnp	(coach's d	ecision)											
Syracuse *	dnp	(coach's d	ecision)											
Clemson *	dnp	(coach's d	ecision)											
at Louisville *	dnp	(coach's d	ecision)											
at Notre Dame *	dnp	(coach's d	ecision)											
at North Carolina *	dnp	(coach's d	ecision)											
Virginia *	dnp	(coach's d	ecision)											
at Clemson *	dnp	(coach's d	ecision)											
at Boston College *	dnp	(coach's d	ecision)											
Wake Forest *	dnp	(coach's d	ecision)											
Florida State *	dnp	(coach's d	ecision)											
at Virginia *	dnp	(coach's d	ecision)											
at Syracuse *	dnp	(coach's d	ecision)											
at Pittsburgh *	dnp	(coach's d	ecision)											
North Carolina *	dnp	(coach's d	ecision)											
vs. Syracuse +	dnp	(coach's d	ecision)											
vs. Miami +	dnp	(coach's d	ecision)											
vs. Virginia Tech +	dnp	(coach's d	ecision)											
vs. Cal State Fullerton #	dnp	(coach's d	ecision)											
vs. Michigan State #	dnp	(coach's d	ecision)											
vs. [12] Texas Tech #	dnp	(coach's d	ecision)											
vs. [17] Arkansas #														

» NOTES

^ - Game started

[] AP ranking * ACC game

+ ACC Tournament game # NCAA Tournament game

» CARI	EER STA	ATS															
CAREER	STATISTIC	CS															
Season	GP-GS	Min	FG-FGA	Pct.	3PT-A	Pct.	FT-FTA	Pct.	Reb	Avg.	PF-DQ	Ast	TO	Blk	StI	Pts	Avg
2021-22	3-0	6	0-0	.000	0-0	.000	1-2	.500	1	0.3	1-0	0	0	0	0	1	0.3
Total	3-0	6	0-0	.000	0-0	.000	1-2	.500	1	0.3	1-0	0	0	0	0	1	0.3
CAREER Season 2021-22 Total	ACC REGI GP-GS	JLAR SI Min	EASON STA FG-FGA	ATISTICS Pct.	3PT-A	Pct.	FT-FTA	Pct.	Reb	Avg.	PF-DQ	Ast	ТО	BIk	StI	Pts	Avç

PRODUCTION	Season	Career
Double-figure points		
Double-doubles		
20-point games		
Dunks		
3+ 3-point field goals		
5+ rebounds		
2+ blocks		
Three-point plays		

» DUKE IN THE ASSOCIATED PRESS POLL

» DUKE'S AP POLL HISTORY	
Total Polls Ranked	860 (69%)
Top 10 Rankings	716 (57%)
Top 5 Rankings	433 (35%)
No. 1 Rankings	145 (12%)
Longest Consecutive Polls Ranked	200¹
Current Streak	19
1 Duly 1 200 11- f	1007 07 44 - 44:1

1 - Duke was ranked in 200 consecutive polls from 1997-07, the thirdlongest streak in college basketball history.

Total Years	6
Consecutive Years	39
Current Streak	39

FINAL POLL

I IIIII I OLL	
Total Polls	50 (68%)
Top 10	39 (53%)
Top 5	17 (23%)
High Rank	1 (eight times)

NO. 1 RANKING

Total Weeks	145
Most No. 1 Weeks in Succession	18 (1992)

» DUKE'S TOTAL WEEKS RANKED

Rank	Weeks
No. 1	145
No. 2	89
No. 3	76
No. 4	59
No. 5	64
No. 6	73
No. 7	64
No. 8	58
No. 9	45
No. 10	43
No. 11	18
No. 12	16
No. 13	15
No. 14	15
No. 15	13
No. 16	12
No. 17	17
No. 18	11
No. 19	11
No. 20	9
No. 21	5
No. 22	-
No. 23	1
No. 24	1
No. 25	-
as of 2021-22 final poll	

» DUKE'S RE	CORD WHEN RANKED
D1-	W.I

Rank	W-L	Pct.
1	243-41	.856
2	138-23	.857
3	121-27	.818
4	94-18	.839
5	100-31	.763
6	122-34	.782
7	98-31	.760
8	81-18	.819
9	70-20	.778
10	43-16	.729
11	22-9	.710
12	24-6	.800
13	28-4	.875
14	24-7	.774
15	20-6	.769
16	11-10	.524
17	19-12	.613
18	14-7	.667
19	9-10	.474
20	10-2	.833
21	7-1	.875
22	0-0	_
23	2-0	1.000
24	0-1	.000
25	0-0	
Total	1,302-334	.796

» DUKE'S RECORD VERSUS RANKED

Rank	W-L	Pct.
1	10-21	.323
2	18-28	.391
3	17-24	.415
4	13-20	.394
5	12-22	.353
6	18-10	.643
7	18-16	.529
8	12-21	.364
9	15-15	.500
10	12-7	.632
11	17-14	.548
12	15-6	.714
13	18-10	.643
14	19-8	.704
15	14-9	.609
16	11-6	.647
17	12-9	.571
18	10-10	.500
19	13-6	.684
20	11-12	.478
21	8-2	.800
22	7-3	.700
23	9-2	.818.
24	8-2	.800
25	3-1	.750
Total	320-284	.530

AP POLL MAINSTAY

- Duke owns three of the 10 longest streaks of consecutive weeks ranked in the AP poll in NCAA history.
- The Blue Devils have been in 479 of the last 492 polls.

CONSECUTIVE WEEKS IN AP TOP 25 RANKINGS | ALL-TIME

1.	Kansas	231 (2009-20)
2.	UCLA	221 (1967-80)
3.	Duke	200 (1997-07)
4.	North Carolina	172 (1991-00)
5.	North Carolina	171 (1973-83)
6.	Duke	167 (2008-16)
7.	Marquette	166 (1970-80)
8.	Kentucky	164 (1991-00)
9.	Kansas	145 (1991-99)
10.	Duke	143 (1987-95)
f 2021 22 fil II		

as of 2021-22 final poll

DUKE AT NO. 1

- » Duke has been ranked No. 1 in the AP poll a total of 145 weeks overall, the most in NCAA history.
- » Duke first finished a season at $\stackrel{\cdot}{\text{No. 1}}$ in the AP poll in 1986 and has done so a total of eight times in that span. That total is the highest in the nation and double the next school.

END OF SEASON NO. 1 RANKINGS | SINCE 1986

1.	Duke	8
2.	Kansas	4
3.	Kentucky	3
	North Carolina	3
	Gonzaga	3
5.	Ohio State	2
	UNLV	2
as of	2021-22 final poll	

» Duke has been ranked No. 1 a total of 145 weeks since the inception of the AP poll in 1949, an NCAA record.

WEEKS RANKED NO. 1 | ALL-TIME (SINCE 1949)

1.	Duke	145
2.	UCLA	134
3.	Kentucky	125
4.	North Carolina	110
5.	Kansas	73
6.	Indiana	54
7.	Cincinnati	45
8.	Gonzaga	42
9.	Arizona	37
	Ohio State	37
as of	2021-22 final poll	

» Duke has been ranked No. 1 a total of 114 weeks since 1990, 50 more weeks than the next closest school.

WEEKS RANKED NO. 1 | SINCE 1989-90 SEASON

1.	Duke	114
2.	Kansas	64
3.	North Carolina	52
4.	Kentucky	45
5.	Gonzaga	42
6.	Connecticut	29
7.	Arizona	27
8.	Villanova	19
9.	UNLV	18
10.	Stanford	16
	Syracuse	16
as of	2021-22 final noll	

» Since the 1997-98 season, Duke has been ranked No. 1 in the AP poll 90 weeks, $48\ more\ than\ the\ next-closest\ program.$

WEEKS RANKED NO. 1 | SINCE 1997-98 SEASON

1.	Duke	90
2.	Gonzaga	42
3.	North Carolina	39
4.	Kentucky	38
	Kansas	38
6.	Connecticut	28
7.	Arizona	27
8.	Villanova	19
9.	Stanford	16
10.	Illinois	15
as of a	2021-22 final poll	

Since the inception of the AP poll, Duke has been ranked No. 1 a total of 284 games, the top figure in the nation.

GAMES RANKED NO. 1 | ALL-TIME (SINCE 1949)

1.	Duke	284 (243-41)
2.	UCLA	257 (242-15)
3.	Kentucky	233 (203-30)
4.	North Carolina	216 (185-31)
5.	Kansas	129 (108-21)
6.	Indiana	98 (88-10)
7.	Cincinnati	79 (71-8)
8.	Ohio State	77 (71-6)
9.	Gonzaga	74 (66-8)
10.	UNLV	72 (66-6)
throu	ah aamaa an Marah 24 2022	

through games on March 24, 2022

Since the 1997-98 season, Duke has been ranked No. 1 by AP in a total of 182 games, the top figure in the nation.

GAMES RANKED NO. 1 | SINCE 1998

1.	Duke	182 (153-29)
2.	Kentucky	81 (72-9)
3.	North Carolina	77 (66-11)
4.	Gonzaga	74 (66-8)
5.	Kansas	65 (54-11)
6.	Connecticut	50 (42-8)
7.	Arizona	40 (34-6)
8.	Villanova	34 (28-6)
9.	Florida	32 (26-6)
	Illinois	32 (30-2)

through games on March 24, 2022

There have been 1,242 total AP weekly college basketball polls (including the 2021-22 final poll). Duke has been ranked as the No. 1 team in 12% of the AP polls all-time.

WEEKS RANKED NO. 1 | ALL-TIME (SINCE 1949)

RK	TEAM	PCT. (WEEKS NO. 1)
1.	Duke	11.8% (145)
2.	UCLA	11.0% (134)
3.	Kentucky	10.2% (125)
4.	North Carolina	9.0% (110)
5.	Kansas	6.0% (73)
6.	Indiana	4.4% (54)
7.	Cincinnati	3.7% (45)
8.	Gonzaga	3.1% (42)
9.	Arizona	3.0% (37)
	Ohio State	3.0% (37)
as of	2021-22 final poll	

» DUKE IN THE RANKINGS | 2021-22 Date ΑP Coaches Preseason Week 2 9 Week 3 6 Week 4 Week 5 Week 6 Week 7 Week 8 Week 9 Week 10 8 Week 11 5 Week 12 Week 13 6 Week 14 6 Week 15 Week 16 6 Week 17 Week 18 Final 10 » Duke was ranked No. 1 in the AP poll for seven straight seasons from 1998-04, the second-best streak in NCAA history. The Blue Devils were also ranked No. 1 at least once in four consecutive seasons from 2017 and 2020 -- the fourth-longest all-time.

CONSECUTIVE SEASONS RANKED NO. 1 | NCAA

1.	UCLA	12 (1964-75)
2.	Duke	7 (1998-04)
3.	Kansas	5 (1993-97)
4.	Duke	4 (2017-20)
	Kentucky	4 (2014-17)
6.	Duke	3 (1992-94)
	North Carolina	3 (1957-59)
	North Carolina	3 (1982-84)
	North Carolina	3 (1986-88)
	North Carolina	3 (1993-95)
	North Carolina	3 (2007-09)
	Villanova	3 (2016-18)

» Duke has earned 145 all-time No. 1 rankings, most in ACC history (rankings only since schools joined the ACC). All other ACC schools combined have been ranked No. 1 a total of 149 total weeks in the league's history.

WEEKS RANKED NO. 1 | ACC SCHOOLS

1.	Duke	145
2.	North Carolina	110
3.	Virginia	17
4.	NC State	13
5.	Syracuse*	3
	Wake Forest	3
7.	Louisville*	2
8.	Georgia Tech	1
9.	All others	0
of	2021 22 final nall * as ACC mambar	

as of 2021-22 final poll | * as ACC member

TOP-10 RANKING STREAKS

» Duke was ranked in the top 10 of the AP poll an ACC-record 122 consecutive weeks from Nov. 26, 2007-Jan. 6, 2014. The streak is also the second-longest in NCAA history.

CONSECUTIVE AP TOP-10 RANKINGS | ACC

1.	Duke	122 (11/26/07-1/6/14)
2.	Duke	75 (12/26/61-12/6/66)
3.	Duke	69 (1/22/91-12/26/94)
4.	Maryland	68 (11/25/72-3/2/76)
5.	Duke	67 (12/20/99-3/3/03)

CONSECUTIVE AP TOP-10 RANKINGS | NCAA

1.	UCLA	155 (11/15/66-1/20/76)
2.	Duke	122 (11/26/07-1/6/14)
3.	Kentucky	91 (3/14/94-2/15/99)
4.	Gonzaga	81 (2/12/18-current)
5.	Kansas	76 (11/21/94-12/7/98)
6.	Duke	75 (12/26/61-12/6/66)
6. 7.	Duke Duke	75 (12/26/61-12/6/66) 69 (1/22/91-12/26/94)
7.	Duke	69 (1/22/91-12/26/94)

as of 2021-22 final poll

» COACH K: NO. 1 & WHEN RANKED

- The Blue Devils have played 255 games as the No. 1 ranked team and just 161 as an unranked team under Coach K.
- Duke is 219-36 (.859) as the No. 1 team under Coach K. Both his 255 games and 219 wins rank as the most in NCAA history, leading John Wooden in both categories.

	NO. OF GAMES	
COACH	AS NO. 1 TEAM	RECORD (PCT.)
^ Mike Krzyzewski	255	219-36 (.859)
John Wooden	228	217-11 (.952)
Adolph Rupp	131	117-14 (.893)
Roy Williams	119	101-18 (.849)
Dean Smith	116	98-18 (.845)
through games on March	20, 2022; research by ESP	N; ^ - active coach

» Duke has been ranked No. 1 in 127 weeks under Coach K. which has surpassed John Wooden for the most all-time.

WEEKS RANKED NO. 1 | COACHES, ALL-TIME

1.	^ Mike Krzyzewski	127
2.	John Wooden	121
3.	Adolph Rupp	61
4.	Dean Smith	60
5.	Roy Williams	59

as of 2021-22 final poll: research courtesy ESPN: ^ - active coach

Duke has been ranked No. 1 in the AP in an NCAA-record 21 different seasons under Krzyzewski.

SEASONS RANKED NO. 1 | COACHES, ALL-TIME

1.	^ Mike Krzyzewski	21
2.	John Wooden	12
	Roy Williams	12
4.	Dean Smith	10

^ - active coach

COACH K IN THE AP POLL

- Mike Krzyzewski has spent more weeks ranked No. 1 (127), in the top 10 (575) and in the top 25 (668) than any other active Division
- 1,275 of the 1,436 games (88.8 percent) Krzyzewski has coached at Duke have been as a ranked team. Duke is 1,038-237 (.814) as a ranked team under Coach K.

WEEKS RANKED IN THE TOP 10 | D-I COACHES, ALL-TIME

	1.	^ Mike Krzyzew	rski 575
	2.	Dean Smith	396
	3.	Roy Williams	378
	4.	^ Bill Self	298
	5.	Lute Olson	256
	6.	^ Jim Boeheim	250
	7.	^ John Calipari	237
	8.	Adolph Rupp	231
	9.	John Wooden	214
1	0.	^ Rick Pitino	207
ot	her	active coaches -	Tom Izzo (202), Mark Few (173), Jay Wright (166),

Bob Huggins (128)

as of 2021-22 final poll; ^ - active coach

WEEKS RANKED IN THE TOP 25 | D-I COACHES, ALL-TIME

ı.	^ MIKE Krzyzewski	668
2.	^ Jim Boeheim	532
3.	Roy Williams	518
4.	Dean Smith	503
5.	Lute Olson	428
6.	^ Bill Self	406
7.	^ John Calipari	371
8.	Bob Knight	351
9.	^ Tom Izzo	349
10.	^ Rick Pitino	347
other	active coaches - Bob Huggins (315), Mark Few (311), Jay Wright

(253), Mike Brey (150) as of 2021-22 final poll; ^ - active coach

Overall Record: 31-6 (Home: 15-3; Road: 9-2; Neutral: 7-1) | ACC Record: 16-4 (Home: 7-3; Road: 9-1)

	AF	Rank								
Date	DU	0PP	Opponent	Result	High Points	High Rebounds	High Assists	High Steals	High Blocks	Attendance
N 9	9	10	Kentucky - 1	W, 79-71	Keels (25)	Banchero/Roach (7)	Keels/Moore (3)	Keels (3)	Williams (3)	18,132
N 12	9	-	ARMY - 2	W, 82-56	Moore (19)	Banchero (12)	Moore (10)	Keels (6)	Three players (1)	^ 9,314
N 13	9	-	CAMPBELL - 2	W, 67-56	Banchero (18)	Banchero (7)	Moore (5)	Moore (3)	Four players (1)	^ 9,314
N 16	7	-	GARDNER-WEBB	W, 92-52	Keels (18)	Banchero (8)	Roach (6)	Baker (3)	Williams (6)	^ 9,314
N 19	7	-	LAFAYETTE	W, 88-55	Moore (23)	Williams (15)	Roach (5)	Four players (2)	Williams (4)	^ 9,314
N 22	5	-	THE CITADEL	W, 107-81	Banchero (28)	Banchero/Moore (8)	Moore (9)	Keels (3)	Williams (2)	^ 9,314
N 26	5	1	Gonzaga - 3	W, 84-81	Banchero (21)	Williams (9)	Keels (7)	Moore (6)	Williams (6)	^ 20,389
N 30	1	-	Ohio State - 4	L, 66-71	Moore (17)	Moore (8)	Moore (5)	Keels/Moore (2)	Williams (2)	^ 18,809
D 14	2	-	SOUTH CAROLINA STATE	W, 103-62	Griffin (19)	Banchero (7)	Banchero (6)	Roach (5)	Williams (3)	^ 9,314
D 16	2	-	APPALACHIAN STATE	W, 92-67	Moore (21)	Banchero (6)	Moore/Roach (6)	Williams (2)	Williams (3)	^ 9,314
D 18	2	-	ELON	W, 87-56	Keels (19)	Banchero (9)	Moore (5)	Keels (3)	Three players (2)	^ 9,314
D 22	2	rv	VIRGINIA TECH *	W, 76-65	Banchero (23)	Banchero (7)	Moore (4)	Roach (3)	Williams (2)	^ 9,314
J 4	2	-	GEORGIA TECH *	W, 69-57	Banchero (17)	Banchero (11)	Banchero (4)	Banchero (2)	Banchero/Williams (3)	^ 9,314
J 8	2	-	MIAMI *	L, 74-76	Banchero (20)	Moore (12)	Moore (7)	Banchero/Moore (1)	Williams (6)	^ 9,314
J 12	8	-	Wake Forest *	W, 76-64	Banchero (24)	Williams (7)	Moore (6)	Moore (3)	Williams (3)	14,213
J 15	8	-	NC STATE *	W, 88-73	Banchero (21)	Williams (11)	Keels (9)	Keels (5)	Williams (8)	^ 9,314
J 18	6	-	Florida State * OT	L, 78-79	Banchero (20)	Banchero (12)	Banchero (7)	Keels (2)	Williams (3)	^ 11,500
J 22	6	-	SYRACUSE *	W, 79-59	Four players (15)	Banchero (13)	Roach (9)	Moore (2)	Three players (1)	^ 9,314
J 25	9	-	CLEMSON *	W, 71-69	Banchero (19)	Williams (10)	Roach (9)	Moore (2)	Williams (3)	^ 9,314
J 29	9	-	Louisville *	W, 74-65	Griffin (22)	Banchero (15)	Roach (6)	Griffin/Moore (2)	Williams (2)	18,493
J 31	9	-	Notre Dame *	W, 57-43	Banchero (21)	Three players (9)	Keels (4)	Moore (3)	Williams (3)	^ 9,149
F 5	9	-	North Carolina *	W, 87-67	Griffin (27)	Banchero (10)	Moore (5)	Moore (2)	Williams (2)	^ 21,750
F 7	7	-	VIRGINIA *	L, 68-69	Williams (16)	Banchero (9)	Griffin/Roach (4)	Three players (1)	Three players (3)	^ 9,314
F 10	7	-	Clemson *	W, 82-64	Keels (25)	Keels (11)	Moore (8)	Banchero (2)	Williams (2)	^ 9,000
F 12	7	-	Boston College *	W, 72-61	Banchero (16)	Banchero (14)	Banchero (3)	Roach (2)	Williams (2)	^ 8,606
F 15	9	-	WAKE FOREST *	W, 76-74	Moore/Williams (16)	Williams (10)	Banchero (6)	Keels (3)	Banchero (2)	^ 9,314
F 19	9	-	FLORIDA STATE *	W, 88-70	Banchero (17)	Banchero (8)	Keels (8)	Moore (6)	John (2)	^ 9,314
F 23	7	-	Virginia *	W, 65-61	Roach (15)	Williams (10)	Banchero (5)	Keels (2)	Williams (4)	^ 14,629
F 26	7	-	Syracuse *	W, 97-72	Williams (28)	Williams (12)	Banchero (9)	Moore (1)	Williams (3)	31,803
M 1	4	-	Pittsburgh *	W, 86-56	Keels (27)	Griffin (7)	Moore (5)	Griffin (2)	Williams (2)	12,095
M 5	4	-	NORTH CAROLINA *	L, 81-94	Banchero (23)	Williams (13)	Moore (7)	Three players (1)	Griffin/John (2)	^ 9,314
M 10	7	-	Syracuse - 5	W, 88-79	Moore (26)	Williams (16)	Moore (8)	Banchero (5)	Williams (3)	11,511
M 11	7	-	Miami - 5	W, 80-76	Griffin (21)	Banchero (11)	Banchero (4)	Three players (1)	Moore/Williams (3)	15,994
M 12	7	-	Virginia Tech - 5	L, 67-82	Banchero (20)	Moore (6)	Keels (4)	Griffin (4)	Moore (2)	17,764
M 18	9	-	Cal State Fullerton - 6	W, 78-61	Banchero (17)	Banchero (10)	Moore (6)	Six players (1)	Williams (5)	^ 14,295
M 20	9	-	Michigan State - 6	W, 85-76	Banchero (19)	Williams (8)	Banchero/Moore (4)	Moore/Williams (2)	Williams (5)	^ 14,316
M 24	9	12	Texas Tech - 7	W, 78-73	Banchero (22)	Williams (8)	Roach (5)	Banchero (3)	Williams (3)	^ 17,514
M 26	9	17	Arkansas - 7	8:49 p.m. ET	TBS					

Duke/opponent AP ranking at time of game

Home games in caps | All times ET

* - denotes ACC opponent | ^ - denotes sellout

- 1 State Farm Champions Classic (Madison Square Garden; New York, N.Y.)
- 2 Duke Veterans Day Weekend Showcase presented by Ameritas
- 3 Continental Tire Challenge (T-Mobile Arena; Las Vegas, Nev.)
- 4 Big Ten/ACC Challenge
- 7 New York Life ACC Tournament (Barclays Center; Brooklyn, N.Y.)
 6 NCAA Tournament First & Second Rounds (Bon Secours Wellness Arena; Greenville, S.C.)
 7 NCAA Tournament West Regional (Chase Center; San Francisco, Calif.)

	2021-22 ATTENDANCE FIGURES									
Site	Games	Sellouts	Total	Average						
Home	18	18	167,652	9,314						
Away	11	7	170,047	15,458						
Neutral	8	4	129.915	16,239						
Totals	37	29	467,614	12,638						

» 2021-22 DUKE RECORD WHEN...

Plays at home	15-3
Plays on the road	9-2
Plays at neutral site	7-1
Record vs. the ACC (regular season)	16-4
Record against non-conference	13-1
Wins the game before	24-6
Loses the game before	6-0
Leads at half	26-3
Trails at half	3-2
Tied at half	2-1
Plays an overtime game	
Shoots 50% or better	16-0
Shoots less than 50%	15-6
Opponent shoots 50% or less	29-5
Shoots better than opponent	30-3
Shoots worse than opponent	1-3
Has more FTs made than opponent	25-4
Has equal FTs made	2-0
Has less FTs made than opponent	4-2
Outrebounds opponent	20-2
Is outrebounded	9-4
Has equal rebounds	2-0

Has more TOs than opponent	15-5
Has equal or less TOs than opponent	16-1
Scores more/equal bench points	23-4
Scores less bench points	8-2
Plays a ranked opponent	3-0
Makes 5+ 3-Pt. shots	28-4
No Duke player fouls out	31-5
1+ Duke player fouls out	0-1
Has 20+ assists	12-1
Wears white uniforms	18-3
Wears blue uniforms	3-1
Wears black uniforms	3-1
Wears gray uniforms	1-0
Wears navy blue uniforms	3-0
Wears Cameron Brotherhood uniforms	3-1
Plays in November	7-1
Plays in December	4-0
Plays in January	7-2
Plays in February	7-1
Plays in March	6-2
Plays in April	
Plays during the day (before 6 p.m.)	7-0
Plays at night (after 6 p.m.)	24-6

Plays on Sunday	1-0
Plays on Monday	2-1
Plays on Tuesday	7-2
Plays on Wednesday	3-0
Plays on Thursday	4-0
Plays on Friday	5-0
Plays on Saturday	9-3
Margin is 5 pts. or less	6-4
Margin is between 6-10	4-0
Margin is between 11-20	12-2
Margin is more than 20	9-0
Has a 20-pt. scorer	17-4
Has a 30-pt. scorer	
Scores 59 points or less	1-0
Scores 60-69 points	3-3
Scores 70-79 points	10-2
Scores 80-89 points	12-1
Scores 90-99 points	3-0
Scores 100+ points	2-0
Plays on ESPN	12-5
Plays on ESPN2	3-0
Plays on ESPNU	
Plays on ACC Network/ACCNX	11-1
Plays on ABC	1-0
Plays on CBS	3-0
Plays on Regional Sports Networks	1-0

>>	2	0	2	1.	-2	2	j	i	Ī	G	E	ī	3	8	L	О	V	V	S	П	т	Б	A	Ā	И	

		DUKE	OPPONENT
Points 1st Half	High	60 vs. South Carolina State (12/14/21)	42, three times, last by Virginia Tech (3/12/22)
	Low	27 at Notre Dame (1/31/22)	14 by Notre Dame (1/31/22)
Points 2nd Half	High	55 vs. The Citadel (11/22/21)	55 by North Carolina (3/5/22)
	Low	23 at Ohio State (11/30/21)	25 by Gardner-Webb (11/16/21)
Total Points	High	107 vs. The Citadel (11/22/21)	94 by North Carolina (3/5/22)
	Low	57 at Notre Dame (1/31/22)	43 by Notre Dame (1/31/22)
FG Made	High	36, three times, last vs. The Citadel (11/22/21)	34 by Gonzaga (11/26/21)
	Low	19 vs. Georgia Tech (1/4/22)	17 by Notre Dame (1/31/22)
FG Attempted	High	79 vs. Lafayette (11/19/21)	77, twice, last by South Carolina State (12/14/21)
	Low	49 vs. Virginia Tech (3/12/22)	50 by Elon (12/18/21)
FG Percentage 1st Half	High	.621 [18-29] vs. South Carolina State (12/14/21)	.586 [17-29] by Florida State (2/19/22)
	Low	.310 [9-29] vs. Georgia Tech (1/4/22)	.188 [6-32] by Notre Dame (1/31/22)
FG Percentage 2nd Half	High	.708 [17-24] vs. Texas Tech (3/24/22)	.594 [19-32] by North Carolina (3/5/22)
	Low	.226 [7-31] at Ohio State (11/30/21)	.286 [10-35] by Florida State (1/18/22)
FG Percentage	High	.593 [32-54] at Pittsburgh (3/1/22)	.531 [34-64] by Gonzaga (11/26/21)
	Low	.373 [19-51] vs. Georgia Tech (1/4/22)	.279 [17-61] by Notre Dame (1/31/22)
3-Pt. FG Made	High	15, three times, last at Syracuse (2/26/22)	18 by The Citadel (11/22/21)
	Low	1 vs. Kentucky (11/9/21)	1 by Boston College (2/12/22)
3-Pt. FG Att.	High	37 vs. Syracuse (1/22/22)	34 by The Citadel (11/22/21)
	Low	12 vs. Kentucky (11/9/21)	12, twice, last by Boston College (2/12/22)
3-Pt. FG Pct.	High	.556 [15-27] vs. South Carolina State (12/14/21)	.529 [18-34] by The Citadel (11/22/21)
	Low	.083 [1-12] vs. Kentucky (11/9/21)	.083 [1-12] by Boston College (2/12/22)
FT Made	High	27 vs. The Citadel (11/22/21)	20 by Florida State (1/18/22)
	Low	2 at Notre Dame (1/31/22)	0 by Clemson (1/25/22)
FT Attempted	High	40 vs. Georgia Tech (1/4/22)	25 by Florida State (1/18/22)
	Low	3 at Notre Dame (1/31/22)	1 by Clemson (1/25/22)
FT Percentage	High	1.000 [9-9] vs. Cal State Fullerton (3/18/22)	1.000 [8-8] by Cal State Fullerton (3/18/22)
	Low	.538 [7-13] at Wake Forest (1/12/22)	.000 [0-1] by Clemson (1/25/22)
Off. Rebounds	High	19, twice, last at Louisville (1/29/22)	22 by NC State (1/15/22)
	Low	3 vs. Clemson (1/25/22)	5 by Army (11/12/21)
Def. Rebounds	High	35 at Notre Dame (1/31/22)	34 by Gonzaga (11/26/21)
	Low	21 at Syracuse (2/26/22)	15 by Syracuse (2/26/22)
Total Rebounds	High	51 at Notre Dame (1/31/22)	44 by Kentucky (11/9/21)
	Low	26 vs. Virginia Tech (3/12/22)	23 by Florida State (2/19/22)
Assists	High	26 at Syracuse (2/26/22)	22 by Gonzaga (11/26/21)
	Low	8, twice, last at Boston College (2/12/22)	6 by South Carolina State (12/14/21)
Blocked Shots	High	10, twice, last vs. Cal State Fullerton (3/18/22)	6 by Army (11/12/21)
	Low	2, twice, last at North Carolina (2/5/22)	0, twice, last by Virginia Tech (3/12/22)
Steals	High	14, twice, last vs. Elon (12/18/21)	15 by Miami (1/8/22)
	Low	1 at Syracuse (2/26/22)	1 by The Citadel (11/22/21)
Turnovers	High	17 vs. Miami (1/8/22)	23 by Elon (12/18/21)
	Low	3 vs. The Citadel (11/22/21)	5, four times, last by North Carolina (3/5/22)
Personal Fouls	High	23 at Ohio State (11/30/21)	27 by Georgia Tech (1/4/22)
	Low	9 vs. South Carolina State (12/14/21)	6 by Syracuse (1/22/22)

» 2021-22 GAME HIGHS	INDIVIDUAL

	DUKE	OPPONENT
Total Points	28, twice, last by Mark Williams at Syracuse (2/26/22)	31 by Hunter Cattoor, Virginia Tech (3/12/22)
First Half Points	20 by Paolo Banchero vs. Gonzaga (11/26/21)	18, twice, last by Joseph Girard III, Syracuse (3/10/22)
Second Half Points	23 by Trevor Keels at Clemson (2/10/22)	18, twice, last by Jimmy Boeheim, Syracuse (3/10/22)
FG Made	11, four times, last by Paolo Banchero vs. North Carolina (3/5/22)	11, five times, last by Hunter Cattoor, Virginia Tech (3/12/22)
FG Attempted	26 by Paolo Banchero vs. North Carolina (3/5/22)	21, four times, last by Buddy Boeheim, Syracuse (2/26/22)
3-Pt. FG Made	6 by AJ Griffin at Syracuse (2/26/22)	7 by Hunter Cattoor, Virginia Tech (3/12/22)
3-Pt. FG Attempted	10, three times, last by Moore Jr., and Roach vs. Syracuse (3/10/22)	11, three times, last by Joseph Girard III and Cole Swider, Syracuse (3/10/22)
FT Made	9, twice, last by Wendell Moore Jr., vs. Michigan State (3/20/22)	12 by Caleb Love, North Carolina (3/5/22)
FT Attempted	16 by Paolo Banchero vs. Georgia Tech (1/4/22)	12 by Caleb Love, North Carolina (3/5/22)
Rebounds	16 by Mark Williams vs. Syracuse (3/10/22)	19 by Oscar Tshiebwe, Kentucky (11/9/21)
Offensive Rebounds	8, twice, last by Mark Williams at Syracuse (2/26/22)	12 by Oscar Tshiebwe, Kentucky (11/9/21)
Defensive Rebounds	11 by Paolo Banchero at Boston College (2/12/22)	11 by E.J. Liddell, Ohio State (11/30/21)
Assists	10 by Wendell Moore Jr., vs. Army (11/12/21)	11, twice, last by Symir Torrence, Syracuse (3/10/22)
Turnovers	6 by Wendell Moore Jr., vs. Miami (1/8/22)	7, twice, last by Alondes Williams, Wake Forest (1/12/22)
Blocked Shots	8 by Mark Williams vs. NC State (1/15/22)	3, five times, last by Marcus Bingham Jr., Michigan State (3/20/22)
Steals	6, three times, last by Wendell Moore Jr., vs. Florida State (2/19/22)	7 by Charlie Moore, Miami (1/8/22)
Minutes	42 by Paolo Banchero at Florida State (1/18/22)	40, seven times, last by three players, Syracuse (3/10/22)

» 2021-	55 CO1	MPARIS	SON GA	AME-B	Y-GAME												
	1ST HALF	2ND HALF	FINAL	MARGIN	TOTAL FG	FG PCT.	3PT FG	3FG PCT.	FT	FT PCT.	REBOUNDS		ASST	TURNS	BLKS	STLS	FLS
Kentucky	39-35	40-36	79-71	+8	31-60/29-77	.517/.377	1-12/7-18	.083/.389	16-23/6-7	.696/.857		-9	8/15	9/13	5/3	9/4	15/20
Army	38-25	44-31	82-56	+26	31-71/23-59	.437/.390	9-29/5-22	.310/.227	11-13/5-8	.846/.625		+8	21/11	11/21	3/6	14/7	12/16
Campbell	33-29	34-27	67-56	+11	25-50/22-61	.500/.361	9-23/6-23	.391/.261	8-11/6-9	.727/.667	31/34	-3	16/14	11/9	4/2	6/4	12/14
Gardner-Webb	47-27	45-25	92-52	+40	36-63/21-57	.571/.368	10-22/2-16	.455/.125	10-14/8-12	.714/.667	41/28	+13	24/11	11/17	7/3	8/7	12/16
Lafayette	35-27	53-28	88-55	+33	36-79/23-61	.456/.377	12-30/7-27	.400/.259	4-7/2-6	.571/.333	50/33	+17	19/12	8/17	5/2	11/6	10/12
The Citadel	52-42	55-39	107-81	+26	36-74/31-64	.486/.484	8-30/18-34	.267/.529	27-29/1-5	.931/.200	46/29	+17	25/21	3/13	5/5	8/1	13/20
Gonzaga	45-42	39-39	84-81	+3	31-67/34-64	.463/.531	7-23/6-21	.304/.286	15-25/7-11	.600/.636	31/42	-11	17/22	8/17	7/4	11/5	15/24
Ohio State	43-30	23-41	66-71	-5	25-65/26-54	.385/.481	4-14/8-20	.286/.400	12-16/11-22	.750/.500	36/40	-4	11/13	7/12	2/4	6/2	23/14
SC State	60-27	43-35	103-62	+41	33-59/25-77	.559/.325	15-27/4-20	.556/.200	22-24/8-11	.917/.727	39/42	-3	23/6	16/17	9/3	11/12	9/17
App State	50-37	42-30	92-67	+25	33-58/24-60	.569/.400	15-30/8-26	.500/.308	11-13/11-15	.846/.733	30/31	-1	21/15	9/13	4/0	6/6	14/13
Elon	44-26	43-30	87-56	+31	32-65/22-50	.492/.440	8-25/7-18	.320/.389	15-25/5-9	.600/.556		+7	18/11	8/23	7/3	14/5	14/20
Virginia Tech	32-36	44-29	76-65	+11	29-54/26-61	.537/.426	5-15/5-19	.333/.263	13-16/8-9	.813/.889		+1	10/16	11/10	6/1	8/4	15/18
Georgia Tech	35-23	34-34	69-57	+12	19-51/21-64	.373/.328	5-16/6-20	.313/.300	26-40/9-12	.650/.750	48/35	+13	11/9	10/9	8/7	3/5	14/27
Miami	32-32	42-44	74-76	-2	27-59/32-70	.458/.457	6-21/4-16	.286/.250	14-17/8-11	.824/.727		+14	19/8	17/5	9/4	2/15	14/16
Wake Forest	35-29	41-35	76-64	+12	31-61/24-54	.508/.444	7-15/2-16	.467/.125	7-13/14-20	.538/.700		-7	13/7	7/15	5/3	7/3	18/14
NC State	45-36	43-37	88-73	+15	35-60/31-75	.583/.413	4-13/5-19	.308/.263	14-24/6-10	.583/.600	38/38		23/11	12/11	10/3	8/9	10/17
Florida State	38-33	29-34	78-79 (OT)	-1	27-55/26-73	.491/.356	10-23/7-25	.435/.280	14-18/20-25	.778/.800		-5	20/13	15/5	5/4	2/9	19/18
Syracuse	36-22	43-37	79-59	+20	30-63/24-68	.476/.353	14-37/5-29	.378/.172	5-7/6-12	.714/.500			25/13	15/10	3/2	6/9	12/6
Clemson	36-36	35-33	71-69	+2	25-52/29-71	.481/.408	10-20/11-26	.500/.423	11-13/0-1	.846/.000		-8	18/19	12/10	4/1	4/9	10/13
Louisville	40-35	34-30	74-65	+9	30-67/25-59	.448/.424	6-20/8-22	.300/.364	8-18/7-13	.444/.538	46/34	+12	16/8	7/9	3/4	5/2	13/18
Notre Dame	27-14	30-29	57-43	+14	26-66/17-61	.394/.279	3-19/3-18	.158/.167	2-3/6-9	.667/.667	51/36	+15	11/8	14/12	6/5	7/7	13/8
North Carolina	39-28	48-39	87-67	+20	34-59/24-59	.576/.407	9-19/9-22	.474/.409	10-13/10-15	.769/.667	40/24	+16	20/13	12/8	2/3	7/5	17/14
Virginia	29-34	39-35	68-69	-1	22-52/31-65	.423/.477	6-17/2-12	.353/.167	18-22/5-9	.818/.556		+7	14/16	15/5	9/2	3/10	12/18
Clemson	38-27	44-37	82-64	+18	31-63/22-58	.492/.379	9-22/ 5-18	.409/.278	11-15/15-21	.733/.714	42/33	+9	16/13	7/6	5/3	4/3	18/14
Boston College	37-28	35-33	72-61	+11	26-56/25-62	.464/.403	7-21/1-12	.333/.083	13-17/10-15	.765/.667	41/31	+10	8/12	13/9	5/5	5/11	16/14
Wake Forest	42-33	34-41	76-74	+2	26-61/27-65	.426/.415	8-23/12-31	.348/.387	16-19/8-10	.842/.800		-1	17/20	11/11	5/3	7/6	13/16
Florida State	52-41	36-29	88-70	+18	32-62/28-56	.516/.500	11-28/6-19	.393/.316	13-17/8-13	.765/.615	41/23	+18	25/16	11/11	6/3	8/5	13/15
Virginia	30-25	35-36	65-61	+4	24-50/24-55	.480/.436	7-17/8-20	.412/.400	10-17/5-8	.588/.625		+2	9/16	8/6	7/2	3/5	10/13
Syracuse	51-34	46-38	97-72	+25	35-65/29-59	.538/.492	15-32/5-18	.469/.278	12-17/9-10	.706/.900			26/13	6/7	5/1	1/4	15/14
Pittsburgh	36-19	50-37	86-56	+30	32-54/24-57	.593/.421	11-22/5-18	.500/.278	11-13/3-6	.846/.500			14/12	6/13	4/5	5/4	12/9
North Carolina	41-39	40-55	81-94	-13	34-69/33-68	.493/.485	7-19/9-23	.368/.391	6-8/19-22	.750/.864		-3	15/15	9/5	4/4	3/7	14/14
Syracuse	36-40	52-39	88-79	+9	32-67/27-67	.478/.403	11-32/13-31	.344/.419	13-18/12-15	.722/.800		+4	24/18	9/11	5/4	10/7	12/16
Miami	36-36	44-40	80-76	+4	29-58/31-66	.500/.470	5-19/8-21	.263/.381	17-22/6-12	.773/.500		+9	9/17	10/6	8/2	3/6	12/21
Virginia Tech	39-42	28-40	67-82	-15	24-49/32-64	.490/.500	4-20/10-22	.200/.455	15-23/8-12	.652/.667		-11	9/18	10/9	6/0	5/7	15/18
CSU Fullerton	37-27	41-34	78-61	+17	30-58/24-64	.517/.375	9-22/5-17	.409/.294	9-9/8-8	1.000/1.000		+8	21/10	13/8	10/1	6/8	11/10
Michigan State		46-41	85-76	+9	32-56/27-65	.571/.415	5-13/11-22	.385/.500	16-21/11-12	.762/.917		+4	14/15	10/7	6/5	5/3	12/19
Texas Tech	29-33	49-40	78-73	+5	28-54/31-66	.519/.470	7-19/6-19	.368/.316	15-17/5-9	.882/.556		-4	12/12	10/8	6/3	4/4	12/14
											.,						

» 2021-22 0	NE DV	CAMEC	царт							
» 2021-29 (JAME-BY-	GAME L	HARI							
	JERSEY COLOR	WON TIP	LARGEST DUKE LEAD	LARGEST DUKE DEFICIT	NO. OF TIES	NO. OF LEAD CHANGES	DUKE LED FOR	OPP. LED FOR	GAME TIED FOR	DUKE'S FIRST SUB(S)
Kentucky	White	Duke	15	1	2	8	35:46	2:07	2:07	John
Army	Grav	Duke	29	0	0	0	39:42	0:00	0:18	Baker, Griffin, John
Campbell	White	Duke	13	10	1	6	26:45	11:52	1:23	Baker
Gardner-Webb	White	Duke	42	1	1	10	36:55	1:41	1:24	John
Lafayette	White	Lafayette	35	0	0	0	39:37	0:00	0:23	John
The Citadel	White	Duke	27	0	0	0	39:31	0:00	0:29	John
Gonzaga	White	Duke	9	4	6	9	27:07	10:12	2:41	John
Ohio State	Black	Duke	15	6	5	3	31:09	6:02	2:49	Baker, John
SC State	White	Duke	47	0	1	0	39:00	0:00	1:00	Baker, Griffin
App State	White	Duke	25	4	3	11	35:41	2:47	1:32	Baker, Griffin
Elon	White	Duke	36	0	1	0	38:58	0:00	1:02	John
Virginia Tech	White	Duke	14	8	7	4	25:44	9:41	4:35	Baker, John
Georgia Tech	White	Duke	15	2	1	2	37:23	1:20	1:17	Griffin, John
Miami	White	Duke	8	8	10	15	14:18	18:54	6:48	Griffin, John
Wake Forest	Blue	Duke	20	3	5	6	32:31	5:34	1:55	John
NC State	White	Duke	19	7	4	3	30:21	5:55	3:44	Baker, John, Roach
Florida State	Blue	Duke	6	9	11	19	14:26	25:09	5:25	John, Roach
Syracuse	White	Syracuse	31	0	0	0	39:28	0:00	0:32	Baker, John
Clemson	White	Clemson	7	5	7	17	27:29	8:36	3:55	Baker, John
Louisville	Navv Blue	Duke	16	0	3	0	36:57	0:00	3:03	Baker, John
Notre Dame	Navy Blue	Duke	22	2	1	1	37:09	1:45	1:06	John
North Carolina	Navy Blue	Duke	28	0	0	0	39:49	0:00	0:11	John, Keels
Virginia	White	Duke	3	12	6	6	4:48	31:00	4:12	Keels
Clemson	Blue	Duke	22	0	2	0	36:34	0:00	3:26	John, Keels
Boston College	Black	BC	21	4	1	1	34:15	4:19	1:41	John, Keels
Wake Forest	White	Duke	19	3	4	5	35:38	1:49	2:33	John
Florida State	White	FSU	24	4	5	6	32:32	4:41	2:47	John
Virginia	Blue	Duke	8	5	3	5	25:35	8:43	5:42	John, Roach
Syracuse	Black	Duke	30	0	0	0	39:36	0:00	0:24	John, Roach
Pittsburgh	Black	Duke	33	0	0	0	39:40	0:00	0:20	John, Roach
North Carolina	White	UNC	9	14	8	8	16:07	20:22	3:38	John, Roach
Syracuse	White	Duke	11	7	5	11	25:24	13:02	1:34	Roach
Miami	White	Duke	7	11	7	4	18:36	15:34	5:50	John, Roach
/irginia Tech	White	Duke	4	18	5	7	7:37	30:22	2:01	Roach
CSU Fullerton	White	Duke	20	0	0	0	39:36	0:00	0:24	John, Keels
Michigan State	White	Duke	9	5	6	3	26:06	9:48	4:06	John, Keels
Texas Tech	White	Duke	5	8	11	13	8:32	26:02	5:26	John, Keels

» 2021-22 MISCELLANEOUS STATS

GAMES AS LEADING SCORER Paolo Banchero	19
Wendell Moore Jr.	7
AJ Griffin	
Trevor Keels	5
Mark Williams	4
Jeremy Roach	1
Jeremy Roden	'
GAMES AS LEADING REBOUNDER	
Paolo Banchero	19
Mark Williams	13
Wendell Moore Jr.	4
AJ Griffin	2
Theo John	1
Trevor Keels	1
Jeremy Roach	1
GAMES LEADING IN ASSISTS	
Wendell Moore Jr.	17
Paolo Banchero	9
Jeremy Roach	8
Trevor Keels	6
AJ Griffin	1
DOUBLE-FIGURE SCORING GAMES	
Paolo Banchero	35
Wendell Moore Jr.	29
Mark Williams	23
AJ Griffin	22
Trevor Keels	22
Jeremy Roach	14
Joey Baker	6
Theo John	1
30+ POINT GAMES	
20+ POINT GAMES	
Paolo Banchero	14
	5
Wendell Moore Jr. A.J Griffin	5
Wendell Moore Jr.	3

10+ ASSIST GAMES	
Wendell Moore Jr.	1
wenden moore st.	<u> </u>
10+ REBOUND GAMES	
Paolo Banchero	11
Mark Williams	11
Wendell Moore Jr.	2
Trevor Keels	1
DOUBLE-DOUBLES	
Paolo Banchero	11
Mark Williams	9
Wendell Moore Jr.	2
Trevor Keels	1
DUNKS	
Opponent	102
Duke	175
Mark Williams	92
Paolo Banchero	38
Theo John	15
Wendell Moore Jr.	15
AJ Griffin	9
Jeremy Roach	2
Joey Baker	1
Jaylen Blakes	1
Trevor Keels	1
Keenan Worthington	1
OLIA DOEC DRAWN	
CHARGES DRAWN	20
Opponent Duke	30 15
Build	4
Jeremy Roach Wendell Moore Jr.	3
Paolo Banchero	2
	2
Joey Baker Trevor Keels	2
Jaylen Blakes	1
Mark Williams	1
Maik Millialli?	l l

DUKE'S FIRST SUBSTITUTION	
Theo John	31
Joey Baker	10
Jeremy Roach	9
Trevor Keels	7
AJ Griffin	5
FOUR-POINT PLAYS	
Opponent	
Duke	
THREE-POINT PLAYS	
Opponent	20
Duke	49
Paolo Banchero	16
Wendell Moore Jr.	12
Mark Williams	9
AJ Griffin	5
Jeremy Roach	3
Trevor Keels	2
Joey Baker	1
Theo John	1
TECHNICAL FOULS	
Opponent	5
Duke	4
FORCED FIVE-SECOND CALLS	
Opponent Opponent	0
Duke	1
Duke	I
OPENING TIPS CONTROLLED	
Opponent	6
Duke	31
Mark Williams	31

	102-138	
Joey Baker	4-4	1.000
Wendell Moore Jr.		.900
AJ Griffin	12-14	.857
Paolo Banchero		.714
Trevor Keels	14-20	.700
Jeremy Roach	20-30	.667
Mark Williams	3-5	.600
Spencer Hubbard		.500
Keenan Worthington		.250
Jaylen Blakes	0-1	.000
LARGEST HALFTIME LEAI	D	
33 [60-27] vs. South Caro	_	(12/14/21)
LARGEST DUKE LEAD 47 [84-37] vs. South Caro	lina State	(12/14/21)
LARGEST DUKE DEFICIT		
18 [64-82] vs. Virginia Teo	ch (3/12/22)	
LARGEST DUKE WIN		
41 [103-62] vs. SC State (1	2/14/21)	
LARGEST DUKE DEFEAT		
15 [67-82] vs. Virginia Tec	h (3/12/22)	
.o. [o. oz] +o. +ii giillu lee	(0) 12/22/	
LONGEST WINNING STRE		
7, twice: 11/9/21 - 11/26/21;	2/10/22 - 3/	/1/22
LONGEST LOSING STREAM	K	

LARGEST NEUTRAL CROWD 20,389 vs. Gonzaga (11/26/21)

» 2021-22 SPECIALTY STATS

	POINTS IN	THE PAINT	POINTS OFF T	JRNOVERS	2ND CHANG	CE POINTS	FAST BRE	AK POINTS	BENCH	BENCH POINTS		
	Duke	Орр	Duke	Орр	Duke	Орр	Duke	Орр	Duke	Орр		
Kentucky	48	38	17	7	8	16	13	7	9	11		
Army	38	28	27	9	13	5	19	5	15	7		
Campbell	26	26	16	7	4	16	14	1	14	3		
Gardner-Webb	52	34	16	10	6	4	15	7	27	14		
Lafayette	36	26	22	5	15	7	20	7	30	12		
The Citadel	48	20	16	5	27	11	20	20	22	17		
Gonzaga	42	52	23	2	8	9	15	11	11	7		
Ohio State	38	30	15	8	7	12	11	3	9	15		
SC State	36	34	24	16	10	17	22	18	47	23		
App State	28	28	11	10	12	19	19	9	28	7		
Elon	46	22	31	8	16	4	20	9	25	24		
Virginia Tech	42	36	17	13	11	8	10	4	16	2		
Georgia Tech	26	28	7	7	17	8	14	4	15	9		
Miami	38	52	2	17	14	12	16	8	12	10		
Wake Forest	44	36	22	11	0	11	11	7	6	16		
NC State	58	38	8	16	21	16	16	15	18	16		
Florida State	34	30	7	14	8	12	8	9	13	23		
Syracuse	32	30	20	13	16	14	8	3	13	10		
Clemson	22	28	13	16	4	9	6	15	16	15		
Louisville	42	26	10	5	22	5	0	4	8	28		
Notre Dame	34	24	8	10	11	5	4	8	14	12		
North Carolina	36	26	14	12	9	2	8	8	17	11		
Virginia	28	52	2	20	16	12	1	10	25	18		
Clemson	34	26	6	6	11	5	7	4	27	22		
Boston College	30	34	11	11	14	6	2	3	17	8		
Wake Forest	30	26	5	11	9	7	6	11	12	14		
Florida State	38	44	15	12	12	1	18	13	17	16		
Virginia	28	20	8	9	7	8	7	6	19	2		
Syracuse	40	36	15	7	17	16	10	2	19	29		
Pittsburgh	30	28	21	6	9	6	15	6	11	6		
North Carolina	52	40	2	10	9	6	20	14	17	2		
Syracuse	40	14	16	12	23	11	13	7	19	6		
Miami	44	34	6	11	13	8	11	8	11	5		
Virginia Tech	30	38	5	16	7	15	3	9	12	12		
Cal State Fullerton	40	30	9	16	15	12	12	20	11	23		
Michigan State	44	28	9	10	14	15	15	19	14	20		
Texas Tech	36	42	9	13	2	11	10	10	2	4		
Totals	1390	1184	485	391	437	361	439	324	618	479		
Averages	37.6	32.0	13.1	10.6	11.8	9.8	11.9	8.8	16.7	12.9		

» THE LAST TIME IT HAPPENED ... | TEAM **DUKE WAS RANKED (AP POLL)** MADE 40-49 FIELD GOALS MADE 30-39 FREE THROWS November 29, 2021 40 at Miami (1/4/20) No. 1 By Duke By Duke 31 at Wake Forest (2/25/20) Top 5 (2-5) February 28, 2022 By Opponent 42 by Florida State (2/4/06) By Opponent 37 by Wake Forest (2/25/20) Top 10 (6-10) March 14, 2022 Top 25 (11-25) January 11, 2021 MADE 50+ FIELD GOALS MADE 40+ FREE THROWS By Duke 50 vs. Mercer (12/21/97) By Duke DUKE PLAYED A RANKED OPPONENT (AP POLL) By Opponent Never By Opponent 42 by Wake Forest (12/20/68) No. 1 vs. Gonzaga on Nov. 26, 2021 MADE FEWER THAN 20 FIELD GOALS MADE 5 OR FEWER FREE THROWS Top 5 (2-5) vs. No. 3 Kansas on Nov. 5, 2019 Top 10 (6-10) vs. No. 10 Kentucky on Nov. 9, 2021 19 vs. Georgia Tech (1/4/22) By Duke By Duke Top 25 (11-25) vs. No. 12 Texas Tech on March 24, 2022 By Opponent 17 by Notre Dame (1/31/22) By Opponent HAD 70-79 FIELD GOAL ATTEMPTS HAD 40-49 FREE THROW ATTEMPTS DUKE DEFEATED A RANKED OPPONENT (AP POLL) vs. Gonzaga (84-81) on Nov. 26, 2021 74 vs. The Citadel (11/22/21) No. 1 By Duke By Duke Top 5 (2-5) vs. No. 3 Kansas (68-66) on Nov. 5, 2019 By Opponent 71 by Clemson (1/25/22) By Opponent Top 10 (6-10) vs. No. 10 Kentucky (79-71) on Nov. 9, 2021 Top 25 (11-25) vs. No. 12 Texas Tech (78-73) on March 24, 2022 HAD 80-89 FIELD GOAL ATTEMPTS HAD 50+ FREE THROW ATTEMPTS By Duke 80 at North Carolina (2/8/20) By Duke DUKE LOST TO A RANKED OPPONENT (AP POLL) By Opponent 80 by Syracuse (1/14/19) By Opponent No. 1 vs. North Carolina (68-76) on March 8, 2008 HAD 90-99 FIELD GOAL ATTEMPTS SHOT OVER 90 PERCENT FROM THE FOUL LINE Top 5 vs. No. 5 Michigan State (67-68) on Mar. 31, 2019 vs. No. 6 Illinois (68-83) on Dec. 8, 2020 90 vs. Wake Forest (12/18/70) Top 10 By Duke at No. 20 Virginia Tech (67-74) on Jan. 12, 2021 91 by William & Mary (12/3/73) Top 25 By Opponent By Opponent HAD 100+ FIELD GOAL ATTEMPTS SHOT 100 PERCENT FROM THE FOUL LINE DUKE FACED NO. 1 (AP POLL) vs. Syracuse (W, 66-60) on Feb. 22, 2014 102 vs. NC State (3/5/55) Home By Duke By Duke vs. North Carolina (L, 83-69) on March 7, 1993 By Opponent 100 by NC State (2/20/74) By Opponent Road vs. Gonzaga (W, 84-81) on Nov. 26, 2021 Neutral HAD FEWER THAN 30 FIELD GOAL ATTEMPTS HAD 50-59 REBOUNDS 100 POINTS BY A TEAM By Duke 23 vs. North Carolina (2/24/79) By Duke 103 vs. South Carolina State (12/14/21) 29 by North Carolina (3/8/02) By Duke By Opponent By Opponent 113 by Wake Forest (2/25/20) By Opponent SHOT OVER 60 PERCENT FROM THE FIELD HAD 60+ REBOUNDS 40+ POINT WIN By Duke .619 (39-63) vs. Evansville (12/20/17) By Duke By Duke 103-62 vs. South Carolina State (12/14/21) By Opponent .648 (35-of-54) by Vermont (11/24/13) By Opponent By Opponent 109-66 by Virginia (3/11/83) SHOT OVER 70 PERCENT FROM THE FIELD **FIVE PLAYERS FOULED OUT 30-39 POINT WIN** By Duke .704 (38-of-54) vs. Davidson (11/8/13) By Duke By Duke 86-56 at Pittsburgh (3/1/22) By Opponent .700 (7-of-10) by Wake Forest (2/7/10) By Opponent 103-73 by UNLV (4/2/90) By Opponent SHOT LESS THAN 30 PERCENT FROM THE FIELD HAD 20-29 ASSISTS OVERTIME GAME .299 (23-of-77) vs. Utah (12/19/15) By Duke By Duke Duke Win 98-96 at North Carolina (2/8/20) By Opponent .279 (17-61) by Notre Dame (1/31/22) By Opponent 78-79 at Florida State (1/18/22) **Duke Loss** MADE 10+ THREE-POINT FIELD GOALS HAD 30+ ASSISTS **DOUBLE OVERTIME GAME** By Duke 11 at Pittsburgh (3/1/22) By Duke 66-63 vs. Virginia Tech (12/1/69) Duke Win By Opponent 11 by Michigan State (3/20/22) By Opponent Duke Loss 101-113 at Wake Forest (2/25/20) MADE 15+ THREE-POINT FIELD GOALS HAD 10+ BLOCKED SHOTS TRIPLE OVERTIME GAME 15 at Syracuse (2/26/22) By Duke By Duke 73-72 vs. Clemson (2/24/82) By Opponent 18 by The Citadel (11/22/21)

Duke Win **Duke Loss** 70-68 at Virginia (2/25/58)

WON THE GAME IN THE FINAL SECONDS

Mark Williams, FG at 0.4 seconds By Duke Duke defeated Wake Forest, 76-74 (2/15/22) Reece Beekman, 3FG at 1.1 seconds By Opponent Virginia defeated Duke, 69-68 (2/7/22)

WON THE GAME AT THE BUZZER

Wendell Moore Jr., FG By Duke Duke defeated North Carolina, 98-96 [OT] (2/8/20) By Opponent Nathan Bain, FG Stephen F. Austin defeated Duke, 85-83 [OT] (11/26/19)

5 PLAYERS IN DOUBLE-FIGURE POINTS

(5) vs. Texas Tech (3/24/22) By Duke

6 PLAYERS IN DOUBLE-FIGURE POINTS

(6) vs. Florida State (2/19/22) By Duke

7 PLAYERS IN DOUBLE-FIGURE POINTS

By Duke (7) vs. Georgia Tech (1/4/17)

8 PLAYERS IN DOUBLE-FIGURE POINTS

(8) vs. Clemson (1/27/92)

9+ PLAYERS IN DOUBLE-FIGURE POINTS

By Duke Never

MADE O THREE-POINT FIELD GOALS 0-4 vs. Hawai'i (12/30/89)

By Opponent 0-8 by Tennessee (11/21/11)

HAD 30+ THREE-POINT FIELD GOAL ATTEMPTS

By Duke 32 vs. Syracuse (3/10/22) By Opponent 31 by Syracuse (3/10/22)

SHOT OVER 60 PERCENT FROM THE 3-POINT LINE

.619 (13-21) at Virginia (2/9/19) By Duke By Opponent .667 (10-15) by North Carolina (2/6/21)

SHOT OVER 70 PERCENT FROM THE 3-POINT LINE

By Duke .706 (12-17) vs. Virginia Tech (2/21/13) .727 (8-11) by Georgia Tech (2/4/15) By Opponent

SHOT OVER 80 PERCENT FROM THE 3-POINT LINE

.800 (8-10) vs. Minnesota (11/22/12) By Duke .800 (12-15) by N. Carolina (3/5/83) By Opponent

SHOT LESS THAN 20 PERCENT FROM THE 3-POINT LINE

By Duke .158 (3-19) at Notre Dame (1/31/22) .083 (1-12) by Boston College (2/12/22) By Opponent

40 vs. Southern Illinois (11/20/08)

2 at Notre Dame (1/31/22) 5 by Texas Tech (3/24/22)

40 vs. Georgia Tech (1/4/22) 40 by Florida State (3/1/06)

54 vs. Fairfield (11/14/98) 50 by Wake Forest (2/25/20)

1.000 (9-of-9) vs. Cal State Fullerton (3/18/22) .917 (11-of-12) by Michigan State (3/20/22)

9-of-9 vs. Cal State Fullerton (3/18/22) 8-of-8 by Cal State Fullerton (3/18/22)

51 at Notre Dame (1/31/22) 51 by NC State (2/19/20)

61 vs. Saint Francis (Pa.) (12/5/17) 64 by North Carolina (3/5/16)

vs. Wake Forest (2/17/08) by Portland State (11/24/17)

21 vs. Cal State Fullerton (3/18/22) 20 by Wake Forest (2/15/22)

32 vs. Evansville (12/20/17) 30 by Maryland (2/10/90)

10 vs. Cal State Fullerton (3/18/22) By Opponent 11 by North Carolina (3/6/21)

HAD 15+ STEALS

15 vs. Texas Tech (12/20/18) By Duke By Opponent 15 by Miami (1/8/22)

HAD 20+ TURNOVERS

By Duke 22 vs. Coppin State (11/28/20) 23 by Elon (12/18/21) By Opponent

HAD 30+ TURNOVERS

33 vs. Maryland (2/9/91) By Duke By Opponent 31 by Eastern Kentucky (11/25/07)

COMMITTED 10 OR FEWER TURNOVERS

By Duke 10 vs. Texas Tech (3/24/22) By Opponent 8 by Texas Tech (3/24/22)

» THE LAST TIME IT HAPPENED ... | INDIVIDUAL

30-39 POINTS BY A PLAYER

By Duke 37, Matthew Hurt vs. Louisville (2/27/21) By Opp. 31, Hunter Cattoor, Virginia Tech (3/12/22)

40+ POINTS BY A PLAYER

 By Duke
 40, J.J. Redick vs. Virginia (1/28/06)

 By Opp.
 40, Bootsy Thornton, St. John's (1/24/99)

50+ POINTS BY A PLAYER

By Duke 58, Danny Ferry vs. Miami (12/10/88) By Opp. Never

TWO PLAYERS SCORED 20 OR MORE POINTS

By Duke Trevor Keels (27), Paolo Banchero (21)
at Pittsburgh (3/1/22)
By Opp. Jimmy Boeheim (28), Joseph Girard III (23),

Syracuse (3/10/22)

THREE PLAYERS SCORED 20 OR MORE POINTS

By Duke Mark Williams (28), Paolo Banchero (21),
AJ Griffin (20) at Syracuse (2/26/22)
By Opp. Armando Bacot (23), Caleb Love (22),
RJ Davis (21), Brady Manek (20), North Carolina (3/5/22)

FOUR PLAYERS SCORED 20 OR MORE POINTS

By Duke Jabari Parker (22), Rodney Hood (22), Quinn Cook (21), Rasheed Sulaimon (20) vs. Davidson (11/8/13)

By Opp. Armando Bacot (23), Caleb Love (22), RJ Davis (21), Brady Manek (20), North Carolina (3/5/22)

TWO PLAYERS SCORED 30 OR MORE POINTS

By Duke Gerald Henderson (35), Jon Scheyer (30)
vs. Wake Forest (2/22/09)
By Opp. Brian Oliver (31), Dennis Scott (31)
Georgia Tech (3/10/90)

10+ FIELD GOALS MADE BY A PLAYER

By Duke 11, Paolo Banchero vs. North Carolina (3/5/22) By Opp. 11, Hunter Cattoor, Virginia Tech (3/12/22)

15+ FIELD GOALS MADE BY A PLAYER

By Duke 15, Matthew Hurt vs. Louisville (2/27/21) By Opp. 17, Al Thornton, Florida State (2/4/06)

20-29 FIELD GOAL ATTEMPTS BY A PLAYER

By Duke 20, Wendell Moore Jr., vs. Syracuse (3/10/22) By Opp. 20, Jimmy Boeheim, Syracuse (3/10/22)

30+ FIELD GOAL ATTEMPTS BY A PLAYER

By Duke 30, RJ Barrett vs. Syracuse (1/14/19) By Opp. 32, Al Thornton, Florida State (2/4/06)

PLAYER SHOT 1.000 WITH 5+ FIELD GOAL ATTEMPTS

By Duke 8-8, Mark Williams at Clemson (2/10/22)
By Opp. 8-8, Kadin Shedrick, Virginia (2/7/22)

PLAYER SHOT .800 WITH 10+ FIELD GOAL ATTEMPTS

By Duke 9-11 (.818), Mark Williams vs. Syracuse (2/22/21) By Opp. 8-10 (.800), Elijah Olaniyi, Miami (2/1/21)

PLAYER SHOT .900 WITH 10+ FIELD GOAL ATTEMPTS

By Duke 13-13 (1.000), Zion Williamson vs. Syracuse (3/14/19) By Opp. 10-11 (.909), Armando Bacot, North Carolina (3/5/22)

5+ 3PT FIELD GOALS MADE BY A PLAYER

By Duke 5, Jeremy Roach vs. Syracuse (3/10/22) By Opp. 7, Hunter Cattoor, Virginia Tech (3/12/22)

10+ 3PT FIELD GOAL ATTEMPTS BY A PLAYER

By Duke 10, AJ Griffin at Syracuse (2/26/22) By Opp. 10, Brady Manek, North Carolina (3/5/22)

PLAYER SHOT .800 WITH 5+ 3PT FIELD GOAL ATTEMPTS

By Duke 4-5 (.800), Joey Baker vs. Florida State (2/19/22) By Opp. 5-6 (.833), Brent Davis, 4-5 (.800), Hayden Brown

The Citadel (11/22/21)

10+ FREE THROWS MADE BY A PLAYER

By Duke 10, Tre Jones vs. North Carolina (3/7/20) By Opp. 12, Caleb Love, North Carolina (3/5/22)

15+ FREE THROWS MADE BY A PLAYER

BY Duke 15, Wendell Moore Jr., at Wake Forest (2/25/20) By Opp. 15, Bryant Crawford, Wake Forest (1/28/17)

10+ FREE THROWS ATTEMPTED BY A PLAYER

By Duke 10, Wendell Moore Jr., vs. Michigan State (3/20/22) By Opp. 12, Caleb Love, North Carolina (3/5/22)

15+ FREE THROWS ATTEMPTED BY A PLAYER

By Duke 16, Paolo Banchero vs. Georgia Tech (1/4/22) By Opp. 17, Au'Diese Toney, Pittsburgh (1/19/21)

20+ FREE THROWS ATTEMPTED BY A PLAYER

By Duke 20, Christian Laettner vs. Boston U. (1/21/92) By Opp. 22, Buzzy Wilkinson, Virginia (3/4/54)

PLAYER SHOT 1.000 WITH 10+ FREE THROW ATTEMPTS

By Duke 10-of-10, Tre Jones vs. North Carolina (3/7/20) By Opp. 12-of-12, Caleb Love, North Carolina (3/5/22)

10+ REBOUNDS BY A PLAYER

By Duke 10, Paolo Banchero vs. Cal State Fullerton (3/18/22) By Opp. 10, Kevin Obanor, Texas Tech (3/24/22)

15+ REBOUNDS BY A PLAYER

By Duke 16, Mark Williams vs. Syracuse (3/10/22) By Opp. 19, Oscar Tshiebwe, Kentucky (11/9/21)

20+ REBOUNDS BY A PLAYER

By Duke 21, Marvin Bagley III vs. Florida State (12/30/17) By Opp. 22, Zach Auguste, Notre Dame (3/10/16)

TWO PLAYERS WITH 10 OR MORE REBOUNDS

By Duke Paolo Banchero (11), Mark Williams (10) vs. Miami (3/11/22)

By Opp. Justin Champagnie (14), Au'Diese Toney (11),
Pittsburgh (1/19/21)

5+ OFFENSIVE REBOUNDS BY A PLAYER

By Duke 8, Mark Williams at Syracuse (2/26/22) By Opp. 6, Marcus Bingham Jr., Michigan State (3/20/22)

10+ DEFENSIVE REBOUNDS BY A PLAYER

By Duke 10, Mark Williams vs. North Carolina (3/5/22) By Opp. 10, Brady Manek, North Carolina (3/5/22)

10+ ASSISTS BY A PLAYER

By Duke 10, Wendell Moore Jr., vs. Army (11/12/21)
By Opp. 11, Symir Torrence, Syracuse (3/10/22)

5+ BLOCKED SHOTS BY A PLAYER

By Duke 5, Mark Williams vs. Michigan State (3/20/22) By Opp. 5, Justin Champagnie, Pittsburgh (1/19/21)

10+ BLOCKED SHOTS BY A PLAYER

By Duke 10, Shelden Williams vs. Maryland (1/11/06) By Opp. 10, Jay Huff, Virginia (2/29/20)

5+ STEALS BY A PLAYER

By Duke 5, Paolo Banchero vs. Syracuse (3/10/22) By Opp. 5, Jaeden Zackery, Boston College (2/12/22)

10+ STEALS BY A PLAYER

By Duke 11, Kenny Dennard vs. Maryland (2/3/79) By Opp. Never

40 MINUTES PLAYED IN REGULATION

By Duke 40, Wendell Moore Jr., vs. Clemson (1/25/22)
40, Jeremy Roach vs. Clemson (1/25/22)
By Opp. 40, Jimmy Boeheim, Syracuse (3/10/22)
40, Joseph Girard III, Syracuse (3/10/22)
40, Symir Torrence, Syracuse (3/10/22)

40+ MINUTES PLAYED IN A GAME

By Duke 40, Wendell Moore Jr., vs. Clemson (1/25/22) 40, Jeremy Roach vs. Clemson (1/25/22) By Opp. 40, Jimmy Boeheim, Syracuse (3/10/22) 40, Joseph Girard III, Syracuse (3/10/22) 40, Symir Torrence, Syracuse (3/10/22)

50+ MINUTES PLAYED IN A GAME

By Duke 53, Chip Engelland vs. Clemson (2/24/82)
51, Vince Taylor vs. Clemson (2/24/82)
By Opp. 53, Vince Hamilton, Clemson (2/24/82)
52, Mike Eppley, Clemson (2/24/82)
51, Fred Gillam, Clemson (2/24/82)

DOUBLE-DOUBLE BY A PLAYER*

By Duke 17/10, Paolo Banchero vs. Cal State Fullerton (3/18/22) By Opp. 10/10, Kevin Obanor, Texas Tech (3/24/22)

20-20 GAMES (POINTS - REBOUNDS)

By Duke 32/21, Marvin Bagley III vs. Florida State (12/30/17) By Opp. 26/24, Sean May, North Carolina (3/6/05)

TRIPLE-DOUBLE BY A PLAYER^

By Duke 19/10/10, Wendell Moore Jr., vs. Army (11/12/21) By Opp. 16/15/10 blocks, Tree Rollins, Clemson (2/23/77)

ALL-TIME TRIPLE-DOUBLES BY A DUKE PLAYER (5)

21/18/10 assists, Art Heyman vs. Virginia (2/28/63) 13/12/11 assists, Gene Banks vs. Lehigh (1/9/78) 19/11/10 blocks, Shelden Williams vs. Maryland (1/11/06) 23/11/10 assists, RJ Barrett vs. NC State (2/16/19) 19/10/10 assists, Wendell Moore Jr., vs. Army (11/12/21)

*Double-doubles are points and rebounds unless otherwise indicated ^Triple-doubles are points, rebounds, and assists unless indicated

[10] KENTUCKY [9] DUKE

ATTENDANCE: 18,123

71

• 79

ARMY WEST POINT [9] DUKE

CAMERON INDOOR STADIUM/DURHAM, N.C.

CAMPBELL [9] DUKE

56 · 67

MADISON SOUARE GARDEN/NEW YORK, N.Y.

KENTUCKY		FG	3FG	FT	Rebs	PF	ΤP	Α	TO	В	S	Min
Brooks Jr.	f	4 - 10	1 - 3	0 - 0	1 - 2 - 3	2	9	0	2	0	0	17
Tshiebwe	f	8 - 14	0 - 0	1-1	12- 8-20	3	17	- 1	2	2	-1	29
Wheeler	g	6 - 15	2 - 3	2 - 2	0-3-3	3	16	10	7	0	-1	38
Washington	g	3 - 14	0 - 2	3 - 4	0 - 1 - 1	2	9	3	0	0	-1	28
Grady	g	3 - 8	3 - 7	0 - 0	0-2-2	0	9	0	0	0	-1	31
Toppin		2-6	0 - 0	0 - 0	2-4-6	4	4	1	0	0	0	23
Collins		0 - 0	0 - 0	0 - 0	0-0-0	1	0	0	- 1	0	0	1
Mintz		2 - 7	1-3	0 - 0	0 - 1 - 1	3	5	0	0	0	0	21
Hopkins		0 - 1	0 - 0	0 - 0	0-0-0	0	0	0	0	0	0	3
Ware		1 - 2	0 - 0	0 - 0	1-1-2	2	2	0	- 1	1	0	9
TEAM					3-3-6							
Totals		29-77	7-18	6-7	19-25-44	20	71	15	13	3	4	200
Pct.		37.7	38.9	85.7	DR: 2.1							

FG (1st Half: 13-41 31.7%; 2nd Half: 16-36 44.4%) **3FG** (1st Half: 6-11 54.5%; 2nd Half: 1-7 14.3%) **FT** (1st Half: 3-4 75.0%; 2nd Half: 3-3 100%)

	FG	3FG	FT	Rebs	PΕ	ΤP	Α	TΟ	В	S	Min
f	6 - 10	0 - 2	0 - 1	1 - 3 - 4	- 1	12	3	3	0	0	33
f	7 - 11	0 - 3	8 - 9	0 - 7 - 7	2	22	0	1	0	2	31
С	2 - 3	0 - 0	1 - 2	2-4-6	3	5	0	0	3	2	18
g	10-18	1 - 4	4-6	0 - 1 - 1	2	25	3	2	0	3	34
g	3 - 8	0 - 0	0 - 1	1-6-7	2	6	1	2	0	2	37
	0 - 1	0 - 1	0 - 0	0-0-0	0	0	0	0	0	0	3
	2 - 4	0 - 0	1 - 2	1-1-2	3	5	- 1	- 1	2	0	22
	0 - 2	0 - 1	2 - 2	1-1-2	- 1	2	0	0	0	0	11
	1 - 3	0 - 1	0 - 0	0-2-2	- 1	2	0	0	0	0	11
				2-2-4							
	31-60	1 - 12	16-23	8-27-35	15	79	8	9	5	9	200
	51.7	8.3	69.9	DR: 2,1							
	g	f 6-10 f 7-11 c 2-3 g 10-18 g 3-8 0-1 2-4 0-2 1-3	f 6-10 0-2 f 7-11 0-3 c 2-3 0-0 g 10-18 1-4 g 3-8 0-0 0-1 0-1 2-4 0-0 0-2 0-1 1-3 0-1	f 6-10 0-2 0-1 f 7-11 0-3 8-9 c 2-3 0-0 1-2 g 10-18 1-4 4-6 g 3-8 0-0 0-1 0-1 0-1 0-0 2-4 0-0 1-2 0-2 0-1 2-2 1-3 0-1 0-0	f 6-10 0-2 0-1 1-3-4 f 7-11 0-3 8-9 0-7-7 c 2-3 0-0 1-2 2-4-6 g 10-18 1-4 4-6 0-1-1 g 3-8 0-0 0-1 1-6-7 0-1 0-1 0-0 0-0-0 2-4 0-0 1-2 1-1-2 0-2 0-1 2-2 1-1-2 1-3 0-1 0-0 0-2-2 31-60 1-12 16-23 8-27-35	f 6-10 0-2 0-1 1-3-4 1 f 7-11 0-3 8-9 0-7-7 2 c 2-3 0-0 1-2 2-4-6 3 g 10-18 1-4 4-6 0-1-1 2 g 3-8 0-0 0-1 1-6-7 2 0-1 0-1 0-0 0-0-0 0 2-4 0-0 1-2 1-1-2 3 0-2 0-1 2-2 1-1-2 1 1-3 0-1 0-0 0-2-2 1 31-60 1-12 16-23 8-27-35 15	f 6-10 0-2 0-1 1-3-4 1-12 f 7-11 0-3 8-9 0-7-7 2-8 g 10-18 1-4 4-6 0-1-1 2-2-6 g 3-8 0-0 0-1-1 2-2-6 3-5 5 g 3-8 0-0 0-1-1 2-5 2-6 0-1-2 2-6 0-0 <td>f 6-10 0-2 0-1 1-3-4 12 3 f 7-11 0-3 8-9 0-7-7 2 22 0 g 10-18 1-0 1-2 2-4-6 3 5 0 g 3-8 0-0 0-1 1-6-7 2 6 1 0-1 0-1 0-0 0-0-0 0 0 0 0 2-4 0-0 1-2 1-1-2 3 5 1 0-2 0-1 1-2 1-1-2 3 5 1 0-2 0-1 2-2 1-1-2 3 5 1 1-3 0-1 0-0 0-2-2 1-2 0 2-2-4 0-0 1-2 1-1-2 3 5 1 1-3 0-1 0-0 0-2-2 1-2 0 0 2 2 1 2 0 3-60 1-12 16-23 8-27-35<td>f 6-10 0-2 0-1 1-3-4 1 12 3 3 f 7-11 0-3 8-9 0-7-7 2 22 0 1 c 2-3 0-0 1-12 2-2-4-6 3 5 0 0 g 3-8 0-0 0-1 1-6-7 2 6 1 2 g 3-8 0-0 0-1 1-6-7 2 6 1 2 0-1 0-1 0-0 0-0-0 <td< td=""><td>$\begin{array}{c ccccccccccccccccccccccccccccccccccc$</td><td>$\begin{array}{c ccccccccccccccccccccccccccccccccccc$</td></td<></td></td>	f 6-10 0-2 0-1 1-3-4 12 3 f 7-11 0-3 8-9 0-7-7 2 22 0 g 10-18 1-0 1-2 2-4-6 3 5 0 g 3-8 0-0 0-1 1-6-7 2 6 1 0-1 0-1 0-0 0-0-0 0 0 0 0 2-4 0-0 1-2 1-1-2 3 5 1 0-2 0-1 1-2 1-1-2 3 5 1 0-2 0-1 2-2 1-1-2 3 5 1 1-3 0-1 0-0 0-2-2 1-2 0 2-2-4 0-0 1-2 1-1-2 3 5 1 1-3 0-1 0-0 0-2-2 1-2 0 0 2 2 1 2 0 3-60 1-12 16-23 8-27-35 <td>f 6-10 0-2 0-1 1-3-4 1 12 3 3 f 7-11 0-3 8-9 0-7-7 2 22 0 1 c 2-3 0-0 1-12 2-2-4-6 3 5 0 0 g 3-8 0-0 0-1 1-6-7 2 6 1 2 g 3-8 0-0 0-1 1-6-7 2 6 1 2 0-1 0-1 0-0 0-0-0 <td< td=""><td>$\begin{array}{c ccccccccccccccccccccccccccccccccccc$</td><td>$\begin{array}{c ccccccccccccccccccccccccccccccccccc$</td></td<></td>	f 6-10 0-2 0-1 1-3-4 1 12 3 3 f 7-11 0-3 8-9 0-7-7 2 22 0 1 c 2-3 0-0 1-12 2-2-4-6 3 5 0 0 g 3-8 0-0 0-1 1-6-7 2 6 1 2 g 3-8 0-0 0-1 1-6-7 2 6 1 2 0-1 0-1 0-0 0-0-0 0 <td< td=""><td>$\begin{array}{c ccccccccccccccccccccccccccccccccccc$</td><td>$\begin{array}{c ccccccccccccccccccccccccccccccccccc$</td></td<>	$ \begin{array}{c ccccccccccccccccccccccccccccccccccc$	$ \begin{array}{c ccccccccccccccccccccccccccccccccccc$

FG (1st Half: 13-27 48.1%: 2nd Half: 18-33 54.5%) **3FG** (1st Half: 1-8 12.5%; 2nd Half: 0-4 0.0%) FT (1st Half: 12-17 70.6%; 2nd Half: 4-6 66.7%)

OFFICIALS: Patrick Adams, Keith Kimble, Lee Cassell TECHNICAL FOULS: None

1ST 35 SCORE BY PERIODS 2ND TOTAL Kentucky Duke 39 40 79

ATTENDANCE: 9,314

ARMY		FG	3FG	FT	Dobo	PF	TP	4	TΩ	В	S	Min
	£				Rebs			A	TO	Ď		
Peterson	f	3 - 5	0 - 1	2 - 3	1-5-6	5	8	3	2	Ļ	0	27
Caldwell	g	7 - 18	0 - 5	2 - 4	1-6-7	2	16	3	0	1	2	34
Rucker	g	7 - 17	5 - 9	0 - 0	0-5-5	0	19	1_	6	1	-1	33
Duhart	g	3 - 4	0 - 0	0 - 0	0 - 3 - 3	2	6	4	3	0	-1	25
Cross	g	0 - 1	0 - 1	0 - 0	0 - 1 - 1	4	0	0	2	0	2	28
Thiele		1 - 2	0 - 0	1 - 1	0-0-0	0	3	0	- 1	2	0	3
Mann		1 - 3	0 - 1	0 - 0	0-2-2	- 1	2	0	0	0	0	6
Caldwell		0 - 3	0 - 1	0 - 0	0 - 1 - 1	- 1	0	0	0	-1	-1	14
St. Clair		0 - 0	0 - 0	0 - 0	0-0-0	0	0	0	0	0	0	1
Lezanic		0 - 0	0 - 0	0 - 0	0-0-0	0	0	0	- 1	0	0	2
Davis		0 - 0	0 - 0	0 - 0	0 - 1 - 1	0	0	0	0	0	0	1
Coleman		0 - 0	0 - 0	0 - 0	0-0-0	0	0	0	-1	0	0	1
Kinker		0 - 0	0 - 0	0 - 0	0-0-0	0	0	0	0	0	0	3
Scully		0 - 2	0 - 1	0 - 0	0-0-0	0	0	0	0	0	0	3
Small		0 - 0	0 - 0	0 - 0	0 - 1 - 1	0	0	0	0	0	0	3
Naess		1-3	0 - 2	0 - 0	0-0-0	0	2	0	0	0	0	4
Dove		0 - 1	0 - 1	0 - 0	2-1-3	1	0	0	3	0	0	11
Johnson		0 - 0	0 - 0	0 - 0	0 - 1 - 1	0	0	0	0	0	0	1
TEAM					1 - 2 - 3				2			
Totals		23-59	5-22	5-8	5-29-34	16	56	11	21	6	7	200
Pct.		39.0	22.7	62.5	DR: 3,1							

FG (1st Half: 11-31 35.5%; 2nd Half: 12-28 42.9%) 3FG (1st Half: 2-11 18.2%; 2nd Half: 3-11 27.3%) FT (1st Half: 1-1 100%; 2nd Half: 4-7 57.1%)

DUKE		FG	3FG	FT	Rebs	PF	ΤP	Α	TO	В	S	Min
Moore Jr.	f	7 - 13	2 - 7	3 - 4	2 - 8 - 10	- 1	19	10	- 1	0	2	35
Banchero	f	7 - 9	1 - 1	3 - 3	3 - 9 -12	2	18	1	4	0	2	27
Williams	С	3 - 7	0 - 0	0 - 0	1 - 3 - 4	- 1	6	- 1	- 1	-1	0	22
Keels	g	4 - 14	1 - 6	1 - 2	1 - 2 - 3	0	10	2	0	0	6	30
Roach	g	4 - 8	2 - 4	4 - 4	0 - 3 - 3	3	14	4	- 1	0	2	27
Blakes		1 - 4	0 - 2	0 - 0	0-0-0	- 1	2	- 1	- 1	0	- 1	6
John		0 - 3	0 - 0	0 - 0	1 - 1 - 2	2	0	0	- 1	-1	- 1	15
Baker		3 - 7	2 - 5	0 - 0	0 - 1 - 1	- 1	8	2	- 1	0	0	17
Griffin		1 - 4	0 - 2	0 - 0	0 - 2 - 2	0	2	0	- 1	-1	0	10
Savarino		0 - 1	0 - 1	0 - 0	1 - 0 - 1	0	0	0	0	0	0	3
Jones		1 - 1	1 - 1	0 - 0	1 - 0 - 1	- 1	3	0	0	0	0	8
TEAM					1 - 2 - 3							
Totals		31-71	9-29	11-13	11-31-42	12	82	21	- 11	3	14	200
Pct.		43.7	31.0	84.6	DR: 1							

FG (1st Half: 15-34 44.1%; 2nd Half: 16-37 43.2%) 3FG (1st Half: 5-16 31.3%; 2nd Half: 4-13 30.8%) FT (1st Half: 3-5 60.0%; 2nd Half: 8-8 100%)

OFFICIALS: Jamie Luckie, Les Jones, Ryan Sassano TECHNICAL FOULS: None

SCORE BY PERIODS 1ST 2ND TOTAL Army West Point Duke 31 44 25 38

56

· 82

ATTENDANCE: 9,314

CAMERON INDOOR STADIUM/DURHAM, N.C.

CAMPBELL		FG	3FG	FT	Rebs	PF	ΤP	Α	TO	В	S	Min
Carralero	f	4 - 14	2 - 2	2 - 2	3-5-8	3	12	4	3	2	1	25
Henderson	f	8 - 15	1 - 5	1 - 2	3 - 8 - 11	3	18	2	0	0	0	38
Clemons	g	7 - 10	1-1	3 - 5	2-2-4	0	18	3	0	0	0	35
Whitfield	g	1 - 10	0-6	0 - 0	0 - 1 - 1	2	2	2	0	0	2	39
McCullough	g	1 - 4	1 - 3	0 - 0	2-3-5	3	3	0	-1	0	0	27
Thompson		1 - 8	1 - 6	0 - 0	0-0-0	2	3	2	0	0	0	29
Stajcic		0 - 0	0 - 0	0 - 0	0-0-0	- 1	0	- 1	3	0	-1	7
TEÁM					5 - 0 -5				2			
Totals		22-61	6-23	6-9	15-19-34	14	56	14	9	2	4	200
Pct		361	261	667	DR: 3							

FG (1st Half: 11-31 35.5%: 2nd Half: 11-30 36.7%) 3FG (1st Half: 6-15 40.0%; 2nd Half: 0-8 0.0%) FT (1st Half: 1-2 50.0%; 2nd Half: 5-7 71.4%)

Pct.		50.9	39.1	72.7	DR: 2							
Totals		25-50	9-23	8 - 11	7 - 24-31	12	67	16	11	4	6	200
TEAM					1 - 0 -1				1			
Griffin		1-1	1 - 1	0 - 0	0-0-0	- 1	3	0	0	1	0	6
Baker		3 - 5	3 - 5	2 - 2	2-3-5	3	11	1	0	0	0	32
John		0 - 0	0 - 0	0 - 0	0-2-2	2	0	1	0	1	0	10
Blakes		0 - 0	0 - 0	0 - 0	1 - 1 - 2	- 1	0	- 1	0	0	0	6
Roach	g	6 - 10	1 - 4	1 - 2	0 - 3 - 3	2	14	4	3	0	1	38
Keels	g	2-9	2 - 5	0 - 0	2-3-5	2	6	3	0	0	1	36
Williams	С	0 - 1	0 - 0	0 - 0	0 - 1 - 1	0	0	- 1	0	1	0	6
Banchero	f	7 - 11	0 - 3	4 - 5	0 - 7 - 7	1	18	0	5	1	1	33
Moore Jr.	f	6 - 13	2 - 5	1 - 2	1 - 4 - 5	0	15	5	2	0	3	33
DUKE		FG	3FG	FT	Rebs	PF	ΤP	Α	TO	В	S	Min

FG (1st Half: 12-25 48.0%; 2nd Half: 13-25 52.0%) 3FG (1st Half: 5-11 45.5%; 2nd Half: 4-12 33.3%) FT (1st Half: 4-4 100%; 2nd Half: 4-7 57.1%)

OFFICIALS: Roger Ayers, Raymie Styons, Jerry Heater TECHNICAL FOULS: None

SCORE BY PERIODS 1ST 2ND TOTAL Campbell 29 33 Duke

Nov. 16, 2020

GARDNER-WEBB [7] DUKE

ATTENDANCE: 9.314

Nov. 19, 2021

52

· 92

LAFAYETTE [7] DUKE

ATTENDANCE: 9.314

CAMERON INDOOR STADIUM/DURHAM, N.C.

1 Nov. 22, 2021

55

· 88

THE CITADEL [5] DUKE

ATTENDANCE: 9.314

81 · 107

CAMERON INDOOR STADIUM/DURHAM, N.C.

GARDNER-W	EBB	FG	3FG	FT	Rebs	PF	ΤP	Α	TO	В	S	Min
Reid	f	6 - 14	0 - 0	2 - 2	2-3-5	3	14	1	0	1	2	24
Terry	g	6 - 12	1 - 5	2 - 4	0-2-2	3	15	0	2	0	2	33
Sears	g	1 - 6	0 - 2	3 - 3	0-5-5	3	5	- 1	4	0	-1	32
D. Williams	g	2 - 10	0 - 5	0 - 0	2-2-4	0	4	3	2	0	0	28
Z. Williams	g	0 - 7	0 - 2	0 - 1	1 - 2 - 3	- 1	0	0	0	0	- 1	25
Soumaoro		1-1	1-1	0 - 0	0-0-0	- 1	3	4	3	0	0	17
L. Williams		0 - 0	0 - 0	0 - 0	0-0-0	0	0	0	0	0	0	5
Badmus		1 - 2	0 - 0	0 - 1	1 - 0 - 1	3	2	2	3	0	- 1	15
Selden		4-5	0 - 1	1-1	1-5-6	2	9	0	2	2	0	21
TEAM					0-2-2				- 1			
Totals		21-57	2-16	8-12	7 - 21-28	16	52	11	17	3	7	200
Pct.		36.8	12.5	66.7	DR: 0							

FG (1st Half: 10-28 35.7%; 2nd Half: 11-29 37.9%) **3FG** (1st Half: 1-10 10.0%; 2nd Half: 1-6 16.7%) FT (1st Half: 6-6 100%; 2nd Half: 2-6 33.3%)

DUKE		FG	3FG	FT	Rebs	PF	ΤP	Α	TO	В	S	Min
Moore Jr.	f	6-9	2 - 3	0 - 0	0-5-5	1	14	3	3	0	0	24
Banchero	f	4-9	0 - 1	2 - 3	0-8-8	- 1	10	2	- 1	1	-1	26
Williams	С	6-9	0 - 0	1 - 2	2-1-3	2	13	2	0	6	-1	21
Keels	g	6-9	4-6	2 - 2	0 - 7 - 7	0	18	4	-1	0	0	26
Roach	g	4 - 7	0 - 1	2 - 3	0 - 1 - 1	2	10	6	2	0	-1	27
Blakes		1 - 3	1 - 2	0 - 0	1 - 0 - 1	2	3	- 1	- 1	0	0	11
John		2 - 3	0 - 0	0 - 0	2-3-5	2	4	1	2	0	0	15
Baker		4 - 7	1 - 4	3 - 4	0-0-0	2	12	2	0	0	3	21
Griffin		2 - 5	1 - 3	0 - 0	1-5-6	0	5	2	- 1	0	2	16
Jones		1 - 2	1 - 2	0 - 0	1-1-2	0	3	- 1	0	0	0	10
Worthington		0 - 0	0 - 0	0 - 0	1-2-3	0	0	0	0	0	0	3
TEAM												
Totals		36-63	10-22	10-14	8-33-41	12	92	24	11	7	8	200
Pct.		57.1	45.5	71.4	DR: 2							

52 92

FG (1st Half: 19-31 61.3%; 2nd Half: 17-32 53.1%) **3FG** (1st Half: 4-8 50.0%; 2nd Half: 6-14 42.9%) **FT** (1st Half: 5-8 62.5%; 2nd Half: 5-6 83.3%)

OFFICIALS: Mike Roberts, Tony Henderson, Jemel Spearman **TECHNICAL FOULS:** None

47 45

SCORE BY PERIODS 1ST 2ND TOTAL Gardner-Webb 27 25

Duke

LAFAYETTE		FG	3FG	FT	Rebs	PF	TP	А	TO	R	S	Min
Jenkins	f	7 - 11	4-7	0-0	1 - 3 - 4	2	18	1	3	1	0	31
O'Boyle	f	2 - 9	1 - 6	0 - 0	0-2-2	2	5	0	0	0	1	27
Quinn	f	1 - 6	0 - 0	2 - 6	2-5-7	2	4	4	4	0	-1	28
Perry	g	4 - 11	1 - 6	0 - 0	0 - 4 - 4	0	9	- 1	3	0	- 1	33
Fulton	g	3 - 6	1 - 3	0 - 0	1 - 4 - 5	0	7	- 1	- 1	1	- 1	26
Brantley		1 - 5	0 - 1	0 - 0	1 - 1 - 2	- 1	2	- 1	2	0	0	9
Vaughan		0 - 2	0 - 2	0 - 0	0 - 1 - 1	0	0	0	0	0	- 1	2
Sondberg		1 - 1	0 - 0	0 - 0	0-0-0	- 1	2	2	0	0	0	12
Thompson		1 - 1	0 - 0	0 - 0	0-0-0	0	2	0	0	0	0	- 1
Verbinskis		0 - 1	0 - 1	0 - 0	1 - 1 - 2	0	0	0	0	0	0	9
Hines		3 - 5	0 - 1	0 - 0	1 - 0 - 1	0	6	- 1	0	0	0	9
Rubayo		0 - 3	0 - 0	0 - 0	1 - 2 - 3	4	0	- 1	2	0	1	13
TEAM					0-2-2				2			
Totals		23-61	7-27	2-6	8-25-33	12	55	12	17	2	6	200
Pct.		37.7	25.9	33.3	DR: 3,1							

FG (1st Half: 11-28 39.3%; 2nd Half: 12-33 36.4%) 3FG (1st Half: 4-11 36.4%; 2nd Half: 3-16 18.8%) FT (1st Half: 1-2 50.0%: 2nd Half: 1-4 25.0%)

DUKE		FG	3FG	FT	Rebs	PF	ΤP	Α	TO	В	S	Min
Moore Jr.	f	9 - 14	2 - 6	3 - 3	2-4-6	1	23	4	1	0	2	29
Banchero	f	4 - 12	2 - 3	1 - 2	2-4-6	- 1	- 11	3	0	1	1	20
Williams	С	7 - 13	0 - 0	0 - 2	8 - 7 -15	2	14	0	- 1	4	1	22
Keels	g	4 - 10	2 - 6	0 - 0	2 - 2 - 4	- 1	10	4	- 1	0	1	25
Roach	g	0 - 6	0 - 1	0 - 0	0-0-0	2	0	5	2	0	2	33
Blakes		0 - 0	0 - 0	0 - 0	0-3-3	0	0	- 1	2	0	0	7
John		2 - 3	0 - 1	0 - 0	2-4-6	2	4	- 1	- 1	0	2	17
Baker		2 - 8	1 - 5	0 - 0	0-2-2	- 1	5	- 1	0	0	0	16
Griffin		7 - 10	4-6	0 - 0	1 - 1 - 2	0	18	0	0	0	2	21
Jones		1 - 2	1 - 2	0 - 0	0-2-2	0	3	0	0	0	0	6
Worthington		0 - 1	0 - 0	0 - 0	1 - 0 - 1	0	0	0	0	0	0	2
Borden		0 - 0	0 - 0	0 - 0	1 - 0 - 1	0	0	0	0	0	0	1
Hubbard		0 - 0	0 - 0	0 - 0	0-0-0	0	0	0	0	0	0	1
TEAM					0-2-2							
Totals		36-79	12-30	4-7	19-31-50	10	88	19	8	5	11	200
Pct.		45.6	40.0	57.1	DR: 1							

FG (1st Half: 14-42 33.3%; 2nd Half: 22-37 59.5%) 3FG (1st Half: 4-16 25.0%; 2nd Half: 8-14 57.1%) FT (1st Half: 3-6 50.0%; 2nd Half: 1-1 100%)

OFFICIALS: A.J. Desai, Jeffrey Anderson, Trey Styons TECHNICAL FOULS: None

SCORE BY PERIODS 1ST Lafayette

Duke

2ND TOTAL 27 35 28 53 55 88

CAMERON INDOOR STADIUM/DURHAM, N.C.

THE CITADEL		FG	3FG	FT	Rebs	PF	ΤP	Α	TO	В	S	Min
Clark	f	7 - 10	2 - 2	0 - 0	3 - 1 - 4	5	16	4	-1	2	0	18
Roche	f	1 - 5	1 - 5	0 - 0	1 - 2 - 3	3	3	0	0	1	0	30
Brown	f	7 - 12	4 - 5	1 - 4	2 - 2 - 4	4	19	2	2	0	0	30
Davis	g	7 - 9	5-6	0 - 0	0 - 4 - 4	3	19	- 1	- 1	0	0	27
Moffe	g	3 - 11	1 - 5	0 - 0	0-5-5	1	7	7	3	0	0	36
Price		1 - 10	0 - 6	0 - 1	0-5-5	1	2	3	3	0	0	21
Fitzgibbons	Ш	3 - 4	3 - 3	0 - 0	0-0-0	2	9	2	3	0	0	18
Maynard		2 - 2	2 - 2	0 - 0	0-0-0	0	6	- 1	0	0	0	6
Spence		0 - 1	0 - 0	0 - 0	0-0-0	0	0	0	0	0	0	1
Spencer		0 - 0	0 - 0	0 - 0	1 - 0 - 1	- 1	0	- 1	0	2	- 1	13
TEAM					1 - 2 - 3							
Totals		31-64	18-34	1-5	8 - 21 - 29	20	81	21	13	5	1	200
Pct.		48.8	52.9	20.0	DR: 1							

FG (1st Half: 16-33 48.5%; 2nd Half: 15-31 48.4%) 3FG (1st Half: 10-19 52.6%; 2nd Half: 8-15 53.3%) FT (1st Half: 0-3 0.0%; 2nd Half: 1-2 50.0%)

DUKE		FG	3FG	FT	Rebs	PF	ΤP	Α	TO	В	S	Min
Moore Jr.	f	8 - 14	2 - 7	4-5	3 - 5 - 8	2	22	9	0	0	-1	34
Banchero	f	10-19	2 - 5	6-6	2-6-8	- 1	28	6	0	1	2	31
Williams	С	6 - 7	0 - 0	2 - 2	4-3-7	3	14	3	- 1	2	0	20
Keels	g	2 - 9	1 - 7	6-7	1-1-2	2	11	- 1	- 1	0	3	29
Roach	g	4 - 11	2 - 6	0 - 0	0-3-3	2	10	2	- 1	0	- 1	33
Blakes		1 - 2	1 - 2	0 - 0	1 - 2 - 3	0	3	0	0	0	0	5
John		3 - 3	0 - 0	2 - 2	2 - 2 - 4	- 1	8	- 1	0	1	- 1	16
Baker		1 - 5	0 - 1	7 - 7	1 - 3 - 4	2	9	- 1	0	0	0	17
Griffin		1 - 4	0 - 2	0 - 0	2 - 1 - 3	0	2	- 1	0	1	0	12
Jones		0 - 0	0 - 0	0 - 0	1-1-2	0	0	- 1	0	0	0	3
TEAM					1-1-2							
Totals		36-74	8-30	27-29	18-28-46	13	107	25	3	5	8	200
Pct		48 6	26.7	93 1	DR· 1							

FG (1st Half: 16-37 43.2%; 2nd Half: 20-37 54.1%) 3FG (1st Half: 5-19 26.3%: 2nd Half: 3-11 27.3%) FT (1st Half: 15-16 93.8%; 2nd Half: 12-13 92.3%)

OFFICIALS: Jamie Luckie, Mark Schnur, Justin Porterfield TECHNICAL FOULS: None

SCORE BY PERIODS 2ND TOTAL The Citadel 42 52 39 55 107 Duke

[1] GONZAGA [5] DUKE

ATTENDANCE: 20,389

81

· 84

[1] DUKE **OHIO STATE**

66 • 71

SC STATE [2] DUKE

T-MOBILE ARENA/LAS VEGAS. NEV.

GONZAGA		FG	3FG	FT	Rebs	PF	ΤP	Α	TO	В	S	Min
Timme	f	7 - 13	0 - 1	3 - 4	0-5-5	4	17	5	5	0	0	26
Holmgren	С	8 - 13	0 - 3	0 - 0	3 - 4 - 7	3	16	0	3	3	0	29
Strawther	g	8 - 16	3 - 7	1 - 2	3 - 7 -10	5	20	- 1	0	0	- 1	36
Nembhard	g	2 - 7	0 - 3	2 - 3	1 - 7 - 8	3	6	- 11	6	0	4	38
Bolton	g	6 - 12	3 - 7	0 - 0	0-6-6	3	15	2	- 1	0	0	32
Sallis		0 - 0	0 - 0	0 - 0	0 - 1 - 1	2	0	0	0	0	0	4
Hickman		1-1	0 - 0	0 - 0	0-2-2	0	2	- 1	0	0	0	10
Perry		0 - 0	0 - 0	0 - 0	0-0-0	0	0	0	0	0	0	4
Watson		2 - 2	0 - 0	1 - 2	1-1-2	4	5	2	2	1	0	21
TEAM					0-1-1							
Totals		34-64	6 - 21	7 - 11	8-34-42	24	81	22	17	4	5	200
Pct.		51.3	28.6	63.6	DR: 2							

FG (1st Half: 17-33 51.5%; 2nd Half: 17-31 54.8%) **3FG** (1st Half: 4-13 30.8%; 2nd Half: 2-8 25.0%) FT (1st Half: 4-6 66.7%; 2nd Half: 3-5 60.0%)

DUKE		FG	3FG	FT	Rebs	PF	ΤP	Α	TΟ	В	S	Min
Moore Jr.	f	6 - 10	1 - 2	7 - 10	0-6-6	2	20	6	3	0	4	38
Banchero	f	8 - 17	3 - 8	2 - 3	1 - 4 - 5	2	21	2	- 1	0	- 1	30
Williams	С	8 - 9	0 - 1	1 - 2	3-6-9	4	17	0	0	5	2	28
Keels	g	2 - 11	1 - 5	1 - 4	0-4-4	3	6	6	3	0	- 1	38
Roach	g	3 - 13	0 - 4	3 - 4	1-1-2	0	9	- 1	0	0	0	34
John		2 - 3	0 - 0	1 - 2	1 - 1 - 2	3	5	0	0	0	- 1	12
Baker		2 - 3	2 - 3	0 - 0	0 - 1 - 1	- 1	6	0	- 1	0	2	14
Griffin		0 - 1	0 - 0	0 - 0	0-0-0	0	0	0	0	0	0	6
TEAM					1-1-2							
Totals		31-67	7-23	15-25	7 - 24 - 31	15	84	15	8	5	11	200
Pct.		46.3	30.4	60.0	DR: 5							

FG (1st Half: 18-37 48.6%; 2nd Half: 13-30 43.3%) FT (1st Half: 5-9 55.6%; 2nd Half: 10-16 62.5%)

OFFICIALS: Kipp Kissinger, Bert Smith, Michael Greenstein TECHNICAL FOULS: None

SCORE BY PERIODS 1ST 2ND TOTAL Gonzaga 42 39 Duke 45 39 84

	只
Nov.	30. 2021

ATTENDANCE: 18,809

VALUE CITY ARENA/COLUMBUS, OHIO

DUKE		FG	3FG	FT	Rebs	PF	ΤP	Α	TO	В	S	Min
Moore Jr.	f	7 - 15	0 - 2	3 - 5	2-6-8	4	17	5	1	0	2	34
Banchero	f	4 - 14	1 - 3	5-6	0-5-5	4	14	- 1	3	0	1	35
Williams	С	3 - 6	0 - 0	2 - 2	3 - 4 - 7	4	8	0	1	2	0	22
Keels	g	3 - 12	1 - 4	2 - 3	1 - 2 - 3	2	9	3	2	0	2	36
Roach	g	4 - 10	1 - 4	0 - 0	1 - 3 - 4	4	9	1	0	0	0	35
John		2 - 3	0 - 0	0 - 0	1 - 2 - 3	5	4	- 1	0	0	0	15
Baker		2 - 4	1-1	0 - 0	0 - 1 - 1	0	5	0	0	0	- 1	21
Griffin		0 - 1	0 - 0	0 - 0	0-0-0	0	0	0	0	0	0	2
TEAM					1 - 4 - 5							
Totals		25-65	4-14	12-16	9-27-36	23	66	11	7	2	6	200
Pct.		38.5	28.6	75.0	DR: 2							

FG (1st Half: 18-34 52.9%; 2nd Half: 7-31 22.6%) 3FG (1st Half: 3-6 50.0%: 2nd Half: 1-8 12.5%) FT (1st Half: 4-6 66.7%; 2nd Half: 8-10 80.0%)

OHIO STATE		FG	3FG	FT	Rebs	PF	ΤP	Α	TO	В	S	Min
Ahrens	f	2 - 8	2 - 7	1 - 3	0-6-6	2	7	0	0	1	1	35
Key	f	8 - 15	0 - 0	4-6	1 - 2 - 3	2	20	- 1	0	0	0	27
Liddell	f	5 - 10	1 - 3	3 - 7	3 - 11 -14	2	14	6	4	3	0	36
Branham	g	4-6	0 - 0	0 - 0	0-2-2	3	8	- 1	2	0	0	19
Wheeler	g	3 - 4	1 - 2	0 - 0	0-3-3	3	7	2	5	0	- 1	29
Johnson Jr.		0 - 3	0 - 3	0 - 1	0-2-2	0	0	- 1	- 1	0	0	16
Sotos		0 - 0	0 - 0	0 - 0	0-0-0	0	0	0	0	0	0	2
Russell		3 - 4	3 - 3	3 - 4	0-3-3	0	12	0	0	0	0	15
Young		1 - 4	1 - 2	0 - 1	1 - 4 - 5	2	3	2	0	0	0	20
Brunk		0 - 0	0 - 0	0 - 0	0-0-0	0	0	0	0	0	0	1
TEAM					2 - 0 -2							
Totals		26-54	8-20	11-22	7-33-40	14	71	13	12	4	2	200
Pct.		46.3	30.4	60.0	DR: 5							

FG (1st Half: 12-25 48.0%; 2nd Half: 14-29 48.3%) 3FG (1st Half: 3-10 30.0%: 2nd Half: 5-10 50.0%) FT (1st Half: 3-10 30.0%; 2nd Half: 8-12 66.7%)

OFFICIALS: Bo Boroski, Courtney Green, Rob Riley TECHNICAL FOULS: None

SCORE BY PERIODS 1ST 2ND TOTAL 23 41 Duke Ohio State 43 30 66 71

ATTENDANCE: 9,314

62 · 103

CAMERON INDOOR STADIUM/DURHAM, N.C.

SC STATE		FG	3FG	FT	Rebs	PF	ΤP	Α	T0	В	S	Min
Davis	f	2-9	0 - 0	0 - 0	2-2-4	2	4	0	1	1	3	28
Williams	f	3 - 7	0 - 0	3 - 4	3-5-8	2	9	0	0	1	0	24
Jones	g	5 - 13	0 - 2	0 - 0	2-4-6	3	10	2	3	0	0	30
Edwards	g	3 - 9	1 - 6	0 - 0	1 - 0 - 1	0	7	2	- 1	0	3	27
Madlock	g	4 - 10	1 - 3	0 - 1	1 - 2 - 3	1	9	- 1	1	0	2	34
Lawrence		1 - 6	1 - 3	1 - 2	3 - 4 - 7	4	4	0	- 1	1	0	13
Gary		2 - 9	0 - 4	0 - 0	0-0-0	0	4	- 1	2	0	- 1	14
Croskey		0 - 0	0 - 0	0 - 0	0-0-0	- 1	0	0	2	0	0	4
Oliver-Hamp	ton	5 - 12	1-1	2 - 2	4-0-4	2	13	0	3	0	3	16
Wright		0 - 1	0 - 1	0 - 0	0-0-0	0	0	0	0	0	0	2
James		0 - 0	0 - 0	0 - 0	0 - 1 - 1	- 1	0	0	2	0	0	3
Brown		0 - 1	0 - 0	2 - 2	0-0-0	1	2	0	1	0	0	5
TEAM					5-3-8							
Totals		25-77	4-20	8 - 11	21-21-42	17	62	6	17	3	12	200
Pct.		35.2	20.0	72.7	DR: 1							

FG (1st Half: 12-43 27.9%; 2nd Half: 13-34 38.2%) 3FG (1st Half: 1-11 9.1%; 2nd Half: 3-9 33.3%) FT (1st Half: 2-2 100%; 2nd Half: 6-9 66.7%)

DUKE		FG	3FG	FT	Rebs	PF	ΤP	Α	TO	В	S	Min
Moore Jr.	f	4-6	1 - 2	2 - 2	0-2-2	0	11	0	2	0	0	23
Banchero	f	3 - 7	0 - 0	6-7	1-6-7	0	12	6	2	1	3	22
Williams	С	4 - 4	0 - 0	2 - 2	1-4-5	1	10	0	0	3	0	20
Keels	g	4 - 8	2 - 5	4 - 5	0-3-3	0	14	3	2	0	0	21
Roach	g	3 - 7	3 - 5	0 - 0	0-2-2	- 1	9	2	3	0	5	27
Blakes		1 - 5	1 - 2	0 - 0	0-2-2	1	3	2	3	0	0	18
Baker		4 - 7	3 - 4	2 - 2	0-5-5	3	13	- 1	3	1	2	20
Griffin		7 - 8	3 - 4	2 - 2	1-3-4	-1	19	4	0	2	0	22
Savarino		1 - 4	1 - 3	0 - 0	0-0-0	0	3	0	0	0	- 1	- 4
Jones		1 - 2	1 - 2	4 - 4	1 - 2 - 3	- 1	7	5	0	2	0	15
Worthington		1 - 1	0 - 0	0 - 0	1-1-2	- 1	2	0	0	0	0	6
Hubbard		0 - 0	0 - 0	0 - 0	0 - 1 - 1	0	0	0	0	0	0	2
TEAM					1-2-3				- 1			
Totals		33-59	15-27	22-24	6-33-39	9	103	23	16	9	11	200
Pct.		55.9	55.6	91.7	DR: 1							

FG (1st Half: 18-29 62.1%; 2nd Half: 15-30 50.0%) **3FG** (1st Half: 8-11 72.7%; 2nd Half: 7-16 43.8%) FT (1st Half: 16-17 94.1%; 2nd Half: 6-7 85.7%)

OFFICIALS: Rogers Ayers, Raymie Styons, Leslie Jones TECHNICAL FOULS: None

SCORE BY PERIODS 1ST 2ND TOTAL South Carolina State 27 60 35 43 103 Duke

APPALACHIAN STATE 67 [2] DUKE · 92

ATTENDANCE: 9.314

Dct		40 O	3U 8	727	DD+ 2.1							
Totals		24-60	8-26	11-15	13-18-31	13	67	15	13	0	6	200
TEAM					2-1-3							
Glushkov		0 - 0	0 - 0	0 - 0	0-0-0	0	0	0	0	0	0	1
Harcum		0 - 0	0 - 0	0 - 0	0 - 1 - 1	1	0	1	1	0	0	6
Huntley		1 - 1	0 - 0	0 - 0	1 - 1 - 2	0	2	0	0	0	0	3
Eads		2 - 5	1 - 3	0 - 0	0-0-0	0	5	0	- 1	0	1	12
Duhart		0 - 1	0 - 0	0 - 0	3 - 1 - 4	3	0	0	2	0	0	15
Mantis		0 - 0	0 - 0	0 - 0	0-0-0	0	0	0	0	0	0	1
Delph	g	3 - 12	3 - 8	1 - 2	0 - 4 - 4	0	10	6	2	0	- 1	35
Gregory	g	3 - 8	0 - 0	0 - 0	4-5-9	3	6	3	0	0	2	32
Almonacy	g	7 - 17	3 - 9	0 - 0	0 - 1 - 1	- 1	17	3	4	0	2	36
Forrest	g	3 - 10	1 - 6	9 - 11	0-0-0	3	16	- 1	2	0	0	30
Lewis Jr.	f	5-6	0 - 0	1 - 2	3 - 4 - 7	2	11	- 1	- 1	0	0	29
APP STATE		FG	3FG	FT	Rebs	PF	ΤP	Α	TO	В	S	Min
												_

CAMERON INDOOR STADIUM/DURHAM, N.C.

FG (1st Half: 16-36 44.4%: 2nd Half: 8-24 33.3%) **3FG** (1st Half: 5-13 38.5%; 2nd Half: 3-13 23.1%) FT (1st Half: 0-0 0.0%; 2nd Half: 11-15 73.3%)

										_	_	
DUKE		FG	3FG	FT	Rebs	PΕ	ΤP	Α	TO	В	S	Min
Moore Jr.	f	8 - 11	4 - 4	1 - 2	1 - 4 - 5	1	21	6	2	0	0	33
Banchero	f	6 - 13	2 - 5	2 - 2	1-5-6	4	16	- 1	3	0	- 1	30
Williams	С	3 - 3	0 - 0	0 - 0	1-3-4	1	6	- 1	0	3	2	23
Keels	g	4 - 8	2 - 5	1 - 2	0-3-3	- 1	11	5	2	0	-1	33
Roach	g	4 - 8	2 - 5	0 - 0	0-3-3	3	10	6	1	0	0	32
Blakes		1-1	1-1	0 - 0	1 - 0 - 1	0	3	0	0	0	0	2
John		2 - 2	0 - 0	2 - 2	1-2-3	-1	6	- 1	0	1	-1	14
Baker		2 - 4	2 - 4	2 - 2	0-0-0	3	8	0	- 1	0	- 1	11
Griffin		3 - 7	2 - 5	3 - 3	1-1-2	0	11	- 1	0	0	0	19
Savarino		0 - 0	0 - 0	0 - 0	0-0-0	0	0	0	0	0	0	1
Jones		0 - 1	0 - 1	0 - 0	0-0-0	0	0	0	0	0	0	1
Worthington		0 - 0	0 - 0	0 - 0	0 - 1 - 1	0	0	0	0	0	0	1
TEAM					1-1-2							
Totals		33-58	15-30	11-13	7-23-30	14	92	21	9	4	6	200
Pct.		56.9	50.0	84.6	DR: 1,1							

FG (1st Half: 18-32 56 3%: 2nd Half: 15-26 577%) **3FG** (1st Half: 6-14 42.9%; 2nd Half: 9-16 56.3%) FT (1st Half: 8-9 88.9%; 2nd Half: 3-4 75.0%)

OFFICIALS: Ron Groover, Mike Roberts, Tommy Morrisey TECHNICAL FOULS: App State-Forrest; Duke-Banchero

SCORE BY PERIODS 2ND TOTAL Appalachian State Duke 67 92 50 42

ELON [2] DUKE

ATTENDANCE: 9.314

56 · 87

CAMERON INDOOR STADIUM/DURHAM, N.C.

ELON		FG	3FG	H	Rebs	Ρŀ	IΡ	Α	10	В	S	Mın
Gillens-Butle	r f	5 - 10	1 - 3	3 - 4	1 - 4 - 5	- 1	14	1	5	0	1	19
Graham	С	3 - 4	0 - 0	0 - 0	0 - 1 - 1	4	6	0	- 1	0	0	11
McIntosh	g	2 - 8	1 - 4	1 - 2	0-2-2	3	6	2	3	0	1	27
Watson	g	0 - 3	0 - 2	0 - 0	0-2-2	- 1	0	0	2	0	0	18
Burford	g	3 - 9	0 - 1	0 - 0	0-0-0	2	6	3	3	0	0	33
Hannah		3 - 3	2 - 2	0 - 0	0-5-5	3	8	2	0	1	- 1	22
Sherry		1 - 2	0 - 0	0 - 0	1 - 0 - 1	3	2	0	1	1	0	7
Wooten		0 - 0	0 - 0	0 - 0	0-0-0	0	0	0	0	0	0	3
Noord		0 - 2	0 - 0	0 - 0	0 - 1 - 1	1	0	0	2	0	0	6
Ervin		4 - 7	3 - 6	0 - 1	1-5-6	0	11	2	4	0	0	25
Woods		1-1	0 - 0	1 - 2	0-6-6	2	3	1	1	1	2	29
TEAM					2 - 0 -2				- 1			
Totals		22-49	7-18	5-9	5-26-31	20	56	11	23	3	5	200
Pct.		44.9	38.9	55.6	DR: 1							

FG (1st Half: 10-26 38.5%; 2nd Half: 12-23 52.2%) 3FG (1st Half: 4-11 36.4%; 2nd Half: 3-7 42.9%) FT (1st Half: 2-2 100%; 2nd Half: 3-7 42.9%)

DUKE		FG	3FG	FT	Rebs	PF	ΤP	Α	TO	В	S	Min
Moore Jr.	f	5 - 9	1 - 4	1 - 2	0-3-3	1	12	5	0	0	1	25
Banchero	f	4 - 8	0 - 0	4 - 7	2-7-9	3	12	1	2	2	1	24
Williams	С	2 - 2	0 - 0	4-6	1 - 2 - 3	2	8	2	- 1	2	1	14
Keels	g	8 - 13	1 - 4	2 - 2	1 - 0 - 1	0	19	0	0	0	3	25
Roach	g	4 - 7	3 - 4	0 - 0	0-3-3	0	- 11	3	2	1	2	27
Blakes		1 - 3	0 - 1	0 - 0	0-0-0	0	2	2	0	0	2	10
John		0 - 3	0 - 0	2 - 2	0-0-0	4	2	2	0	0	2	11
Baker		3 - 9	0 - 4	0 - 0	2-1-3	- 1	6	- 1	- 1	0	1	19
Griffin		2 - 4	1 - 2	0 - 0	4-1-5	- 1	5	2	0	-1	- 1	20
Savarino		1 - 2	1 - 2	0 - 0	0-2-2	0	3	0	0	0	0	4
Jones		2 - 5	1 - 4	0 - 0	3-1-4	0	5	0	- 1	0	0	14
Worthington		0 - 0	0 - 0	1 - 4	1 - 3 - 4	- 1	- 1	0	0	0	0	4
Hubbard		0 - 0	0 - 0	1 - 2	0-0-0	- 1	1	0	0	0	0	3
TEAM					0-2-2				- 1			
Totals		32-65	8-25	15-25	14-25-39	14	87	18	8	6	14	200
Pct		49.2	32 N	60.0	DR- 3							

FG (1st Half: 19-35 54.3%: 2nd Half: 13-30 43.3%) **3FG** (1st Half: 4-11 36.4%; 2nd Half: 4-14 28.6%) **FT** (1st Half: 2-5 40.0%; 2nd Half: 13-20 65.0%)

OFFICIALS: Lee Cassell, Mark Schnur, Jeff Pon TECHNICAL FOULS: None

SCORE BY PERIODS 1ST 2ND TOTAL 26 44 30 43 56 87

VIRGINIA TECH [2] DUKE

65 • 76

ATTENDANCE: 9.314

CAMERON INDOOR STADIUM/DURHAM, N.C.

ELON		FG	3FG	FT	Rebs	PF	ΤP	Α	TO	В	S	Min
Aluma	f	11 - 20	1 - 3	2 - 2	5 - 5 -10	2	25	3	2	0	1	38
Mutts	f	7 - 14	0 - 1	6-7	4-5-9	4	20	3	- 1	1	- 1	34
Cattoor	g	4 - 10	2 - 4	0 - 0	1 - 3 - 4	3	10	0	2	0	- 1	35
Alleyne	g	0 - 4	0 - 3	0 - 0	0 - 4 - 4	2	0	2	2	0	0	28
Murphy	g	3 - 8	2 - 5	0 - 0	0-0-0	2	8	4	- 1	0	0	35
N'Guessan		0 - 1	0 - 1	0 - 0	0-0-0	2	0	0	0	0	-1	6
Pedulla		0 - 1	0 - 0	0 - 0	0 - 1 - 1	0	0	2	2	0	0	8
Maddox		1 - 3	0 - 2	0 - 0	0 - 1 - 1	3	2	2	0	0	0	16
TEAM					2-0-2							
Totals		26-61	5-19	8-9	12-19-31	18	65	16	10	1	4	200
Prt		42.6	26.3	88 9	DB- U							

FG (1st Half: 15-34 44.1%; 2nd Half: 11-27 40.7%) **3FG** (1st Half: 4-10 40.0%; 2nd Half: 1-9 11.1%) **FT** (1st Half: 2-2 100%; 2nd Half: 6-7 85.7%)

DUKE		FG	3FG	FT	Rebs	PF	ΤP	Α	TO	В	S	Min
Moore Jr.	f	6-9	2 - 2	4 - 4	1 - 3 - 4	2	18	4	3	1	0	39
Banchero	f	9-20	1 - 4	4 - 4	4-4-8	2	23	3	4	1	- 1	34
Williams	С	0 - 1	0 - 0	0 - 0	2-2-4	2	0	2	0	2	- 1	12
Keels	g	5 - 8	1 - 4	2 - 4	0-4-4	2	13	0	- 1	0	- 1	36
Roach	g	3 - 8	0 - 2	0 - 1	0-3-3	2	6	0	- 1	0	3	36
John		0 - 0	0 - 0	0 - 0	0 - 1 - 1	- 1	0	0	0	1	0	8
Baker		1-1	0 - 0	1-1	0 - 1 - 1	0	3	0	0	0	- 1	8
Griffin		5 - 7	1 - 3	2 - 2	0-4-4	4	13	- 1	- 1	1	- 1	24
Jones		0 - 0	0 - 0	0 - 0	1 - 1 - 2	0	0	0	0	0	0	3
TEAM					0-1-1				- 1			
Totals		29-54	5-15	13-16	8 24-32	15	76	10	11	6	8	200
Pct.		53.7	33.3	81.3	DR: 1							

FG (1st Half: 13-28 46.4%: 2nd Half: 16-26 61.5%) **3FG** (1st Half: 3-10 30.0%; 2nd Half: 2-5 40.0%) FT (1st Half: 3-6 50.0%; 2nd Half: 10-10 100%)

OFFICIALS: Roger Avers. A.J. Desai. John Gaffney TECHNICAL FOULS: None

SCORE BY PERIODS 1ST 2ND TOTAL 36 Virginia Tech Duke 32 44 76

GEORGIA TECH [2] DUKE

ATTENDANCE: 9,314

57

· 69

CAMERON INDOOR STADIUM/DURHAM, N.C.

GEORGIA TE	СН	FG	3FG	FT	Rebs	PF	ΤP	Α	TO	В	S	Min
Usher	f	4-9	0 - 0	3 - 4	2-2-4	3	11	- 1	2	0	-1	33
Moore	f	3 - 9	1 - 2	0 - 0	0-2-2	5	7	0	0	2	0	24
Meka	С	1 - 6	0 - 0	0 - 0	4-4-8	3	2	0	0	3	0	22
Devoe	g	8 - 19	3 - 10	2 - 2	1-6-7	3	21	2	2	1	-1	39
Sturdivant	g	2 - 5	1-1	2 - 2	0-3-3	5	7	2	3	0	0	21
Gigiberia		2 - 6	0 - 0	2 - 4	2-4-6	4	6	1	1	0	0	14
Parham		0 - 5	0 - 5	0 - 0	0-0-0	- 1	0	3	0	0	3	27
Coleman		1 - 5	1 - 2	0 - 0	0 - 1 - 1	3	3	0	0	1	0	20
TEAM					1 - 3 - 4				1			
Totals		21-64	6-20	9-12	10-25-35	27	57	9	9	7	5	200
Pct		32.8	30.0	75.0	DR· 2							

FG (1st Half: 8-32 25.0%; 2nd Half: 13-32 40.6%) 3FG (1st Half: 3-9 33.3%; 2nd Half: 3-11 27.3%) FT (1st Half: 4-4 100%; 2nd Half: 5-8 62.5%)

DUKE		FG.	3FG	FI	Rebs	Ρŀ	IΡ	Α	10	В	S	Mın
Moore Jr.	f	2 - 11	1 - 3	3 - 5	1 - 1 - 2	2	8	2	3	0	0	35
Banchero	f	4 - 8	0 - 1	9 - 16	3 - 8 - 11	2	17	4	3	3	2	36
Williams	С	4 - 8	0 - 0	2 - 2	5 - 9 -14	0	10	0	2	3	0	21
Keels	g	4 - 10	2 - 6	0 - 0	0-5-5	2	10	0	1	0	1	36
Roach	g	1 - 5	0 - 2	7 - 9	0-3-3	4	9	3	- 1	0	0	36
Blakes		0 - 1	0 - 1	0 - 0	0 - 1 - 1	0	0	0	0	0	0	2
John		0 - 2	0 - 0	0 - 0	0 - 1 - 1	0	0	0	0	1	0	4
Baker		1 - 1	1 - 1	0 - 0	0-0-0	3	3	0	0	0	0	7
Griffin		3 - 5	1 - 2	5 - 8	3-3-6	- 1	12	2	0	1	0	23
TEAM					2-3-5							
Totals		19-51	5-16	26-40	14-34-48	14	69	11	10	8	3	200
Pct		37 3	31 3	65.0	DR· 5							

FG (1st Half: 9-29 31.0%; 2nd Half: 10-22 45.5%) 3FG (1st Half: 3-9 33.3%; 2nd Half: 2-7 28.6%) FT (1st Half: 14-19 73.7%: 2nd Half: 12-21 57.1%)

OFFICIALS: Bert Smith, AJ Desai, Jeb Hartness TECHNICAL FOULS: None

SCORE BY PERIODS	1ST	2ND	TOTAL
Georgia Tech	23	34	57
Duke	35	34	69

MIAMI [2] DUKE ATTENDANCE: 9,314

• 76

74

CAMERON INDOOR STADIUM/DURHAM, N.C.

MIAMI		FG	3FG	FT	Rebs	PF	ΤP	Α	TO	В	S	Min
Waardenbui	rg f	1 - 4	0 - 2	0 - 0	1 - 3 - 4	4	2	5	1	3	0	29
Wong	g	6 - 17	2 - 3	1 - 2	0-4-4	2	15	- 1	0	-1	2	31
Moore	g	7 - 13	1 - 4	3 - 4	0 - 3 - 3	4	18	2	- 1	0	7	34
Miller	g	6 - 11	1 - 4	4 - 4	3 - 2 - 5	- 1	17	0	0	0	2	34
McGusty	g	7 - 15	0 - 1	0 - 1	0-2-2	2	14	0	0	0	2	38
Walker		3 - 7	0 - 2	0 - 0	3 - 0 - 3	1	6	0	0	0	0	12
Joseph		0 - 0	0 - 0	0 - 0	0-0-0	- 1	0	0	- 1	0	- 1	6
Gak		0 - 0	0 - 0	0 - 0	0-0-0	0	0	0	- 1	0	0	5
Poplar		2 - 3	0 - 0	0 - 0	2-4-6	1	4	0	- 1	0	1	11
TEAM					1 - 2 - 3							
Totals		32-70	4-16	8 - 11	10-20-30	16	76	8	5	4	15	200
Pct		45.7	25.0	72 7	DR· 1							

FG (1st Half: 13-37 35.1%; 2nd Half: 19-33 57.6%) **3FG** (1st Half: 1-9 11.1%; 2nd Half: 3-7 42.9%) FT (1st Half: 5-5 100%; 2nd Half: 3-6 50.0%)

Pct.		45.8	28.6	82.4	DR: 1							
Totals		27-59	6 - 21	14-17	13-31-44	14	74	19	17	9	2	200
TEAM					2-1-3							
Griffin		4-9	2 - 5	0 - 1	1-5-6	3	10	0	1	0	0	24
Baker		0 - 0	0 - 0	0 - 0	0 - 1 - 1	- 1	0	0	0	0	0	6
John		1-1	0 - 0	0 - 0	0 - 1 - 1	0	2	0	1	0	0	3
Roach	g	3 - 8	1 - 2	2 - 2	0 - 1 - 1	3	9	4	3	0	0	32
Keels	g	2 - 11	1 - 6	4 - 4	3-3-6	- 1	9	4	0	0	0	36
Williams	С	6 - 8	0 - 0	0 - 1	2-5-7	3	12	2	3	6	0	27
Banchero	f	6 - 10	2 - 4	6 - 7	1 - 6 - 7	- 1	20	2	3	2	1	35
Moore Jr.	f	5 - 12	0 - 4	2 - 2	4 - 8 -12	2	12	7	6	1	1	37
DUKE		FG	3FG	FT	Rebs	PF	ΤP	Α	TO	В	S	Min

FG (1st Half: 10-29 34.5%: 2nd Half: 17-30 56.7%) 3FG (1st Half: 4-12 33.3%; 2nd Half: 2-9 22.2%) FT (1st Half: 8-8 100%: 2nd Half: 6-9 66.7%)

OFFICIALS: Clarence Armstrong, Pat Driscoll, Jerry Heater TECHNICAL FOULS: None

SCORE BY PERIODS	1ST	2ND	TOTAL
Miami	32	44	76
Duke	32	42	74

[8] DUKE **WAKE FOREST** ATTENDANCE: 14,213

• 76 64

LJVM COLISEUM/WINSTON-SALEM, N.C.

DUKE		FG	3FG	FT	Rebs	PF	ΤP	Α	TO	В	S	Min
Moore Jr.	f	2 - 5	0 - 0	3 - 5	1 - 4 - 5	0	7	6	0	0	3	39
Banchero	f	11 - 23	2-6	0 - 0	0-5-5	3	24	1	0	1	0	38
Griffin	f	8 - 11	3 - 5	3 - 5	0-4-4	2	22	- 1	- 1	1	0	36
Williams	С	3 - 6	0 - 0	0 - 0	1-6-7	4	6	0	- 1	3	0	22
Keels	g	5-9	1 - 2	0 - 0	1 - 2 - 3	2	11	4	2	0	2	28
Roach		2 - 4	1-1	0 - 0	0-0-0	2	5	- 1	0	0	2	19
John		0 - 1	0 - 0	0 - 0	1 - 0 - 1	4	0	0	2	0	0	6
Baker		0 - 2	0 - 1	1 - 3	0 - 1 - 1	- 1	1	0	- 1	0	0	12
TEAM					1 - 2 - 3							
Totals		31-61	7-15	7 - 13	5-24-29	18	76	13	7	5	7	200
Pct.		50.8	46.7	53.8	DR: 5							

FG (1st Half: 14-33 42.4%; 2nd Half: 17-28 60.7%) 3FG (1st Half: 4-8 50.0%; 2nd Half: 3-7 42.9%) FT (1st Half: 3-6 50.0%; 2nd Half: 4-7 57.1%)

Pct.		44.4	12.5	70.0	DR: 2							
Totals		24-54	2-16	14-20	10-26-36	14	64	7	15	3	3	200
TEAM					1-1-2							
Sy		3 - 6	0 - 2	0 - 0	1 - 2 - 3	3	6	0	- 1	0	0	29
Williamson		0 - 3	0 - 2	6 - 8	0-2-2	0	6	- 1	0	0	0	21
Hildreth		2 - 5	0 - 1	0 - 1	2-6-8	3	4	- 1	2	0	2	23
Williams	g	11 - 21	1 - 4	2 - 3	2-5-7	1	25	4	7	0	0	36
Whitt	g	0 - 0	0 - 0	0 - 0	0-0-0	0	0	0	0	0	0	3
LaRavia	g	4-6	0 - 1	6 - 7	3 - 2 - 5	3	14	- 1	0	2	- 1	28
Walton	С	2 - 7	0 - 2	0 - 1	1 - 7 - 8	2	4	0	3	1	0	36
Mucius	f	2 - 6	1 - 4	0 - 0	0 - 1 - 1	2	5	0	2	0	0	24
WAKE FORES	ST	FG	3FG	FT	Rebs	PF	ΤP	Α	TO	В	S	Min

FG (1st Half: 11-25 44.0%;2nd Half: 13-29 44.8%) 3FG (1st Half: 1-9 11.1%: 2nd Half: 1-7 14.3%) FT (1st Half: 6-10 60.0%; 2nd Half: 8-10 80.0%)

OFFICIALS: Roger Ayers, Lee Cassell, AJ Desai TECHNICAL FOULS: None

SCORE BY PERIODS	1ST	2ND	TOTAL	
Duke	35	41	76	
Wake Forest	29	35	64	



NC STATE

Dowuona Smith Seabron Allen Hayes Pass

Hellems

Gibsor Morsell TFΔM

Totals

DUKE

Moore Jr. Banchero

Williams

Roach

lohn Baker

Totals

SCORE BY PERIODS

NC STATE

3FG

FG (1st Half: 16-34 47.1%; 2nd Half: 15-41 36.6%) 3FG (1st Half: 2-10 20.0%; 2nd Half: 3-9 33.3%)

0-0 0-0 3 - 3 5 - 8 0 - 0 1 - 3

0-0

0-0 0-0

2ND TOTAL

FT (1st Half: 2-2 100%; 2nd Half: 4-8 50.0%)

FG 3FG

[8] DUKE ATTENDANCE: 9.314

2-2 0-2 2-3 2-3 0-0 0-0

0-0

CAMERON INDOOR STADIUM/DURHAM, N.C.

2-5-7 9-0-9 0-2-2 4-6-10

31-75 5-19 6-10 22-16-38 17 73 11 11 3 9 200

DR: 3

Rehs

2-6-8

0-0-0 35-60 4-13 14-24 15-23-38 10 88 23 12 10 8 200 58.3 30.8 58.3 DR: 4

Rebs PF TP A TO B

0 6

0

73

· 88

A TO B S Min 1 4 0 1 33

5

[6] DUKE **FLORIDA STATE** ATTENDANCE: 11.500

78 [OT] · 79

TUCKER CENTER/TALLAHASSEE, FLA.

DUKE		FG	3FG	FT	Rebs	PF	ΤP	Α	TO	В	S	Min
Moore Jr.	f	5 - 7	3 - 3	0 - 0	1 - 3 - 4	3	13	2	4	0	0	38
Banchero	f	6 - 11	1 - 3	7 - 9	2 - 10-12	2	20	7	4	1	0	42
Griffin	f	3 - 5	2 - 4	0 - 0	0-3-3	3	8	2	1	0	0	23
Williams	С	6-8	0 - 0	3 - 3	1-6-7	3	15	0	0	3	0	34
Keels	g	3 - 11	2 - 8	1 - 2	0-2-2	2	9	2	3	0	2	29
Roach		2-6	1 - 2	1 - 2	1-2-3	2	6	6	1	0	0	29
John		0 - 2	0 - 0	2 - 2	2-1-3	0	2	0	1	1	0	9
Baker		2 - 5	1 - 3	0 - 0	0 - 1 - 1	4	5	- 1	1	0	0	19
Jones		0 - 0	0 - 0	0 - 0	0-0-0	0	0	0	0	0	0	2
TEAM					0-2-2							
Totals		27-55	10-23	14-18	7-30-37	19	78	20	15	5	2	225
Pct.		49.1	43.5	77.8	DR: 0.2							

FG (1st Half: 13-22 59.1%; 2nd Half: 10-24 41.7%; OT: 4-9 44.4%) **3FG** (1st Half: 6-12 50.0%; 2nd Half: 3-9 33.3%; OT: 1-2 50.0%) FT (1st Half: 6-8 75.0%; 2nd Half: 6-8 75.0%; 2-2 100%)

FLORIDA ST.		FG	3FG	FT	Rebs	PF	ΤP	Α	TO	В	S	Min
Butler	f	5 - 8	3 - 4	1 - 2	0-2-2	3	14	0	0	2	0	27
McLeod	С	4 - 8	0 - 0	1 - 2	6-1-7	0	9	0	0	0	0	11
Evans	g	2 - 7	0 - 1	2 - 2	0 - 1 - 1	- 1	6	5	- 1	0	3	31
Polite	g	2 - 7	1 - 4	4 - 4	2-3-5	2	9	- 1	- 1	0	1	31
Mills	g	5 - 17	2-6	6-6	1-1-2	- 1	18	- 1	- 1	2	2	34
Warley		0 - 2	0 - 0	2 - 2	0 - 1 - 1	3	2	1	0	0	2	14
Osborne		1 - 7	1 - 6	4 - 4	1-6-7	2	7	3	- 1	0	0	33
Ngom		0 - 0	0 - 0	0 - 0	0 - 1 - 1	0	0	0	0	0	0	1
Fletcher		3 - 6	0 - 2	0 - 0	3 - 1 - 4	2	6	0	0	0	0	16
Wilkes		0 - 1	0 - 1	0 - 0	0-0-0	- 1	0	2	0	0	1	6
Cleveland		4 - 10	0 - 1	0 - 3	3-3-6	3	8	0	- 1	0	0	21
TEAM					3-3-6							
Totals		26-73	7-25	20-25	19-23-42	18	79	13	5	4	9	225
Pct.		35.6	28.0	80.0	DR: 1.2							

FG (1st Half: 12-31 38.7%; 2nd Half: 10-35 28.6%; OT: 4-7 57.1%) 3FG (1st Half: 4-9 44.4%; 2nd Half: 1-12 8.3%; OT: 2-4 50.0%) FT (1st Half: 5-8 62.5%; 2nd Half: 13-14 92.9%; OT: 2-3 66.7%)

OFFICIALS: Doug Shows, Keith Kimble, Kipp Kissinger TECHNICAL FOULS: None

SCORE BY PERIODS	1ST	2ND	OT	TOTAL
Duke	38	29	11	78
Florida Stato	33	34	12	79

SYRACUSE [6] DUKE ATTENDANCE: 9.314

59 • 79

CAMERON INDOOR STADIUM/DURHAM, N.C.

SYRACUSE		FG	3FG	FT	Rebs	PF	ΤP	Α	TO	В	S	Min
J. Boeheim	f	4 - 11	2 - 4	2-6	2-1-3	0	12	2	0	0	0	37
Swider	f	4 - 10	1-6	2 - 2	1-2-3	0	11	0	1	0	0	26
Edwards	С	6 - 8	0 - 0	0 - 1	5 - 4 - 9	3	12	- 1	4	2	4	31
Girard III	g	3 - 13	1 - 9	0 - 1	1 - 4 - 5	0	7	2	3	0	3	30
B. Boeheim	g	2 - 15	1 - 10	2 - 2	2-2-4	0	7	- 1	1	0	2	32
Ajak		0 - 1	0 - 0	0 - 0	0-0-0	0	0	1	0	0	0	3
Anselem		3 - 3	0 - 0	0 - 0	2-1-3	- 1	6	0	1	0	0	8
Torrence		2 - 5	0 - 0	0 - 0	0-2-2	0	4	6	0	0	0	25
Williams		0 - 2	0 - 0	0 - 0	1-1-2	- 1	0	0	0	0	0	7
Sidibe		0 - 0	0 - 0	0 - 0	0 - 1 - 1	- 1	0	0	0	0	0	1
TEAM					1-2-3							
Totals		24-68	5-29	6-12	15-20-35	6	59	13	10	2	9	200
Pct.		35.3	17.2	50.0	DR: 3							

FG (1st Half: 9-34 26.5%; 2nd Half: 15-34 44.1%) 3FG (1st Half: 2-16 12.5%; 2nd Half: 3-13 23.1%) FT (1st Half: 2-2 100%; 2nd Half: 4-10 40.0%)

DUKE		FG	3FG	FT	Rebs	PF	ΤP	Α	T0	В	S	Mir
Moore Jr.	f	6 - 12	3 - 7	0 - 0	3-3-6	2	15	8	1	0	2	36
Banchero	f	6 - 11	1 - 4	2 - 4	3 - 10-13	- 1	15	4	2	1	-1	33
Griffin	f	5 - 10	5-9	0 - 0	2-4-6	0	15	0	1	1	-1	30
Williams	С	6-7	0 - 0	3 - 3	2-5-7	- 1	15	0	4	-1	0	23
Roach	g	2 - 10	2 - 8	0 - 0	0-3-3	- 1	6	9	1	0	0	28
Blakes		0 - 2	0 - 2	0 - 0	0-0-0	- 1	0	1	1	0	- 1	5
John		1 - 2	0 - 0	0 - 0	1-3-4	2	2	1	0	0	0	14
Baker		4 - 8	3 - 6	0 - 0	0-0-0	- 1	- 11	1	2	0	-1	17
Savarino		0 - 1	0 - 1	0 - 0	0-0-0	- 1	0	0	0	0	0	
Jones		0 - 0	0 - 0	0 - 0	0-3-3	2	0	1	1	0	0	7
Worthington		0 - 0	0 - 0	0 - 0	0-0-0	0	0	0	0	0	0	3
TEAM					2-1-3				2			
Totals		30-63	14-37	5-7	13-32-45	12	79	25	15	3	6	200
Pct.		47.6	37.8	71.4	DR: 2							

FG (1st Half: 13-27 48.1%: 2nd Half: 17-36 47.2%) **3FG** (1st Half: 7-15 46.7%; 2nd Half: 7-22 31.8%) **FT** (1st Half: 3-5 60.0%; 2nd Half: 2-2 100%)

OFFICIALS: Ted Valentine, Tony Henderson, Brian O'Connell TECHNICAL FOULS: None

SCORE BY PERIODS	1ST	2ND	TOTAL
Syracuse	22	37	59
Duke	36	43	79

FG (1st Half: 19-33 57.6%; 2nd Half: 16-27 59.3%) 3FG (1st Half: 3-8 37.5%: 2nd Half: 1-5 20.0%) FT (1st Half: 4-8 50.0%; 2nd Half: 10-16 62.5%)

OFFICIALS: Ron Groover, Bert Smith, Jeb Hartness **TECHNICAL FOULS:** None

1ST

CLEMSON [9] DUKE

ATTENDANCE: 9,314

69

• 71

[9] DUKE LOUISVILLE

• 74 65

[9] DUKE **NOTRE DAME** • 57 43

CAMERON INDOOR STADIUM/DURHAM, N.C.

CLEMSON		FG	3FG	FT	Rebs	PF	ΤP	Α	TO	В	S	Min
Tyson	f	6 - 12	1 - 3	0 - 0	4-4-8	3	13	- 1	1	0	-1	28
Hall	f	6 - 21	2 - 7	0 - 0	4 - 6 -10	2	14	3	- 1	1	0	34
Dawes	g	2 - 5	2 - 4	0 - 0	0-0-0	1	6	5	- 1	0	2	24
Hunter	g	5 - 10	2 - 2	0 - 0	2-5-7	2	12	5	- 1	0	0	27
Collins	g	4 - 8	1 - 1	0 - 0	3-6-9	2	9	3	2	0	2	34
Honor		3 - 7	2 - 5	0 - 0	0 - 1 - 1	0	8	2	- 1	0	2	20
Middlebrook	S	0 - 1	0 - 0	0 - 0	0-0-0	2	0	0	0	0	-1	6
Hemenway		2 - 4	1 - 3	0 - 1	1 - 0 - 1	1	5	0	- 1	0	0	15
Bohannon		1 - 3	0 - 1	0 - 0	0 - 1 - 1	0	2	0	0	0	- 1	12
TEAM					0 - 2 - 2				2			
Totals		29-71	11-26	0-1	14-25-39	13	69	19	10	1	9	200
Pct.		40.8	42.3	0.0	DR: 1							

FG (1st Half: 15-35 42.9%; 2nd Half: 14-36 38.9%) 3FG (1st Half: 6-12 50.0%; 2nd Half: 5-14 35.7%) FT (1st Half: 0-0 0.0%; 2nd Half: 0-1 0.0%)

DUKE		FG	3FG	FT	Rebs	PF	ΤP	Α	TO	В	S	Min
Moore Jr.	f	4 - 10	3 - 5	2 - 2	0-5-5	- 1	13	- 1	3	0	2	40
Banchero	f	8 - 15	2 - 5	1-1	1-6-7	2	19	4	4	1	0	29
Griffin	f	1 - 7	0 - 1	3 - 3	0-3-3	1	5	2	2	0	0	22
Williams	С	3 - 3	0 - 0	4 - 5	0 - 10-10	- 1	10	2	2	3	-1	32
Roach	g	3 - 8	1 - 3	1 - 2	1-3-4	- 1	8	9	- 1	0	0	40
Blakes		0 - 0	0 - 0	0 - 0	0-0-0	0	0	0	0	0	0	2
John		0 - 1	0 - 0	0 - 0	1 - 0 - 1	0	0	0	0	0	0	8
Baker		4 - 5	3 - 4	0 - 0	0-0-0	4	11	0	0	0	0	18
Jones		2 - 3	1 - 2	0 - 0	0-0-0	0	5	0	0	0	- 1	9
TEAM					0 - 1 - 1							
Totals		25-52	10-20	11-13	3 - 28 - 31	10	71	18	12	4	4	200
Pct.		48.1	50.0	84.6	DR: 1							

FG (1st Half: 11-24 45.8%; 2nd Half: 14-28 50.0%) 3FG (1st Half: 6-10 60.0%: 2nd Half: 4-10 40.0%) FT (1st Half: 8-10 80.0%; 2nd Half: 3-3 100%)

OFFICIALS: Ron Groover, Mike Roberts, Raymie Styons TECHNICAL FOULS: None

SCORE BY PERIODS 1ST 2ND TOTAL Clemson 36 36 33 35 69 71 Duke

ATTENDANCE: 18,493

KFC YUM! CENTER/LOUISVILLE, KY.

Pct		448	30.0	11 1	DB- 4							
Totals		30-67	6-20	8-18	19- 27-46	13	74	15	7	3	5	200
TEAM					2 - 1 - 3							
Jones		0 - 2	0 - 2	0 - 0	1 - 0 - 1	- 1	0	0	0	0	0	5
Baker		1 - 5	0 - 3	0 - 0	0-0-0	0	2	- 1	0	0	- 1	12
John		3 - 3	0 - 0	0 - 4	3 - 1 - 4	2	6	- 1	2	0	0	13
Roach	g	3 - 9	1 - 5	2 - 3	0 - 4 - 4	3	9	6	- 1	0	0	38
Williams	С	7 - 11	0 - 0	0 - 0	5 - 6 - 11	3	14	0	- 1	2	0	23
Griffin	f	8 - 13	5 - 5	1 - 3	1 - 3 - 4	1	22	0	0	0	2	34
Banchero	f	5 - 15	0 - 2	1 - 2	6 - 9 -15	- 1	11	3	- 1	1	0	37
Moore Jr.	f	3 - 9	0 - 3	4-6	1 - 3 - 4	2	10	5	2	0	2	38
DUKE		FG	3FG	FT	Rebs	PΕ	ΤP	Α	TO	В	S	Min

FG (1st Half: 18-38 47.4%; 2nd Half: 12-29 41.4%) 3FG (1st Half: 3-13 23.1%; 2nd Half: 3-7 42.9%) FT (1st Half: 1-5 20.0%; 2nd Half: 7-13 53.8%)

LOUISVILLE		FG	3FG	FT	Rebs	PF	ΤP	Α	TO	В	S	Min
Williams	f	4-9	1 - 3	1 - 2	3 - 9 - 12	0	10	1	2	1	1	31
Davis	f	7 - 13	2 - 3	0 - 0	2-0-2	4	16	0	0	3	1	23
Curry	f	4-6	0 - 0	0 - 2	1 - 0 - 1	3	8	0	2	0	0	15
Locke	g	1 - 4	1 - 3	0 - 0	0-0-0	- 1	3	0	1	0	0	19
Faulkner	g	0 - 4	0 - 2	0 - 0	0 - 1 - 1	2	0	4	0	0	0	17
Ellis		7 - 16	3 - 6	1 - 3	0 - 1 - 1	- 1	18	2	0	0	0	25
Wheeler		0 - 0	0 - 0	0 - 0	0 - 1 - 1	2	0	0	0	0	0	4
Williamson		0 - 0	0 - 0	3 - 4	0-3-3	0	3	0	1	0	0	13
West		1 - 2	0 - 1	0 - 0	2-2-4	2	2	0	2	0	0	20
Withers		0 - 1	0 - 1	2 - 2	0-3-3	2	2	1	0	0	0	15
Cross		1 - 4	1 - 3	0 - 0	1 - 3 - 4	-1	3	0	1	0	0	18
TEAM					1-1-2							
Totals		25-59	8-22	7 - 13	10-24-34	18	65	8	9	4	2	200
Pct.		42.4	36.4	53.8	DR: 3							

FG (1st Half: 14-26 53.8%: 2nd Half: 11-33 33.3%) **3FG** (1st Half: 3-10 30.0%; 2nd Half: 5-12 41.7%) FT (1st Half: 4-7 57.1%; 2nd Half: 3-6 50.0%)

OFFICIALS: Jeff Anderson, Brent Hampton, Tommy Morrissey TECHNICAL FOULS: None

1**ST** 40 2ND TOTAL 34 74 SCORE BY PERIODS Duke Louisville 35 30 65

ATTENDANCE: 9,149

PURCELL PAVILION/NOTRE DAME, IND.

Dct		30 /	15 Q	667	DD∙ U							
Totals		26-66	3 - 19	2-3	16-35-51	13	57	11	14	6	7	200
TEAM					1-1-2							
Jones		2 - 3	1 - 1	0 - 0	0 - 1 - 1	0	5	0	0	0	- 1	9
Savarino		0 - 0	0 - 0	0 - 0	0 - 1 - 1	0	0	0	- 1	0	0	2
Baker		0 - 3	0 - 3	0 - 0	0 - 3 - 3	0	0	0	- 1	0	0	16
John		3 - 4	0 - 0	0 - 0	3-6-9	2	6	0	0	2	0	14
Blakes		0 - 0	0 - 0	0 - 0	0-0-0	1	0	0	0	0	0	2
Keels		1 - 8	0 - 4	1 - 2	2-0-2	2	3	4	0	0	0	26
Roach	g	0 - 4	0 - 3	0 - 0	0-2-2	4	0	3	1	0	0	25
Williams	С	3 - 4	0 - 0	1-1	4-4-8	1	7	- 1	3	3	0	23
Griffin	f	6 - 11	1 - 2	0 - 0	2-7-9	2	13	0	1	0	1	22
Banchero	f	10-22	1 - 5	0 - 0	3-6-9	1	21	0	5	1	2	30
Moore Jr.	f	1 - 7	0 - 1	0 - 0	1 - 4 - 5	0	2	3	2	0	3	31
DUKE		FG	3FG	FT	Rebs	PΕ	ΤP	Α	TO	В	S	Min

FG (1st Half: 12-32 37.5%; 2nd Half: 14-34 41.2%) 3FG (1st Half: 1-10 10.0%; 2nd Half: 2-9 22.2%) FT (1st Half: 2-3 66.7%; 2nd Half: 0-0 0.0%)

Pct.		27.9	16.7	66.7	DR: 1							
Totals		17-61	3-18	6-9	11-25-36	8	43	8	12	5	7	200
TEAM					2-1-3				- 1			
Morgan		0 - 0	0 - 0	0 - 0	0-0-0	0	0	0	0	0	0	1
Zona		0 - 0	0 - 0	2 - 2	0-0-0	0	2	0	- 1	1	0	3
Sanders Jr.		1-1	1 - 1	0 - 0	0-0-0	0	3	0	0	0	0	3
Ryan		1 - 6	0 - 3	0 - 2	0-6-6	0	2	3	2	0	0	25
Wertz		1 - 2	1-1	0 - 0	0 - 1 - 1	2	3	2	1	0	0	18
Konieczny		1-1	0 - 0	0 - 0	0-0-0	- 1	2	0	- 1	1	-1	5
Goodwin	g	0 - 7	0 - 2	0 - 0	0-4-4	0	0	0	- 1	0	2	32
Hubb	g	2 - 9	1 - 5	2 - 2	0-2-2	0	7	2	1	0	0	30
Wesley	g	3 - 15	0 - 3	0 - 1	2-3-5	- 1	6	- 1	- 1	0	2	24
Atkinson Jr.	f	7 - 15	0 - 0	0 - 0	5-4-9	2	14	0	- 1	2	-1	29
Laszewski	f	1 - 5	0 - 3	2 - 2	2-4-6	2	4	0	2	1	1	30
NOTRE DAME		FG	3FG	FT	Rebs	PΕ	ΤP	Α	TO	В	S	Min

FG (1st Half: 6-32 18.8%; 2nd Half: 11-29 37.9%) 3FG (1st Half: 0-8 0.0%; 2nd Half: 3-10 30.0%) FT (1st Half: 2-4 50.0%; 2nd Half: 4-5 80.0%)

OFFICIALS: Ted Valentine, Lee Cassell, Brian O'Connell **TECHNICAL FOULS:** None

SCORE BY PERIODS 2ND TOTAL Duke 27 30 29 57 Notre Dame 14 43

[9] DUKE **NORTH CAROLINA**

ATTENDANCE: 21.750

DEAN SMITH CENTER/CHAPEL HILL, N.C.

Pct		57.6	Δ7 Δ	76.9	DR· 1							
Totals		34-59	9 - 19	10-13	8-32-40	17	87	20	12	2	7	200
TEAM					2-2-4				1			
Jones		1 - 3	0 - 2	0 - 0	1 - 0 - 1	- 1	2	2	1	0	0	10
Savarino		0 - 0	0 - 0	0 - 0	0-0-0	0	0	0	0	0	0	1
Baker		1 - 2	0 - 1	0 - 0	0-0-0	2	2	0	3	0	-1	9
John		1-1	0 - 0	0 - 0	1-2-3	2	2	2	1	0	-1	13
Blakes		0 - 1	0 - 0	0 - 0	0-0-0	1	0	0	0	0	0	3
Keels		3 - 6	3 - 4	2 - 2	0 - 3 - 3	1	11	2	1	0	1	20
Roach	g	3 - 5	1 - 2	1 - 2	0 - 1 - 1	2	8	4	- 1	0	1	23
Williams	С	4 - 4	0 - 0	1 - 2	2-4-6	2	9	2	0	2	0	26
Griffin	f	11 - 17	3 - 6	2 - 2	0-4-4	- 1	27	- 1	3	0	- 1	31
Banchero	f	5 - 14	2 - 4	1 - 2	1 - 9 -10	2	13	2	1	0	0	31
Moore Jr.	f	5-6	0 - 0	3 - 3	1 - 7 - 8	3	13	5	0	0	2	33
DUKE		FG	3FG	FT	Rebs	PΕ	ΤP	Α	TO	В	S	Min

FG (1st Half: 16-29 55.2%; 2nd Half: 18-30 60.0%) **3FG** (1st Half: 3-9 33.3%; 2nd Half: 6-10 60.0%) FT (1st Half: 4-4 100%; 2nd Half: 6-9 66.7%)

N CAROLIN	Α	FG	3FG	FT	Rebs	PF	ΤP	Α	TO	В	S	Min
Bacot	f	4 - 10	0 - 0	4-5	1 - 4 - 5	3	12	2	1	1	2	30
Manek	f	7 - 16	6 - 10	1 - 2	1-5-6	2	21	0	0	0	0	35
Black	g	2 - 4	0 - 0	0 - 1	1-5-6	2	4	2	1	2	0	37
Love	g	3 - 10	1 - 5	1 - 2	1-1-2	4	8	4	4	0	0	32
Davis	g	4 - 11	0 - 3	3 - 4	1-1-2	2	- 11	2	1	0	2	32
Styles		1-1	0 - 0	1-1	0-0-0	0	3	0	0	0	0	3
Dunn		1-1	1-1	0 - 0	0-0-0	0	3	1	0	0	0	2
Johnson		0 - 1	0 - 1	0 - 0	0-0-0	- 1	0	2	0	0	1	8
McKoy		0 - 1	0 - 0	0 - 0	0-0-0	0	0	0	0	0	0	7
Walton		2 - 4	1 - 2	0 - 0	0 - 1 - 1	0	5	0	1	0	0	14
TEAM					1-1-2							
Totals		24-59	9-22	10-15	6-18-24	14	67	13	8	3	5	200
Pct.		40.7	40.9	66.7	DR: 1							

FG (1st Half: 10-32 31.3%; 2nd Half: 14-27 51.9%) **3FG** (1st Half: 4-14 28.6%; 2nd Half: 5-8 62.5%) **FT** (1st Half: 4-6 66.7%; 2nd Half: 6-9 66.7%)

OFFICIALS: Ron Groover, Bert Smith, Clarence Armstrong TECHNICAL FOLLS: None

SCORE BY PERIODS 1ST 2ND TOTAL 48 39 87 67 North Carolina 28

· 87

67

VIRGINIA [7] DUKE ATTENDANCE: 9,314 · 69 68

CAMERON INDOOR STADIUM/DURHAM, N.C.

VIRGINIA		FG	3FG	FT	Rebs	PF	ΤP	Α	TO	В	S	Min
Gardner	f	8 - 19	0 - 0	1 - 1	4-4-8	2	17	0	2	1	2	35
Caffaro	С	3 - 6	0 - 0	2 - 2	1-5-6	4	8	0	0	0	0	16
Clark	g	4 - 11	0 - 4	0 - 0	0-2-2	2	8	9	2	0	2	38
Beekman	g	3 - 7	1 - 2	0 - 1	0 - 1 - 1	4	7	3	0	0	2	25
Franklin	g	4 - 13	1 - 6	2 - 4	0-3-3	2	11	3	0	0	4	38
Poindexter		0 - 0	0 - 0	0 - 0	0-2-2	1	0	0	1	0	0	14
Shedrick		8 - 8	0 - 0	0 - 0	3-3-6	2	16	0	0	0	0	24
Stattmann		1-1	0 - 0	0 - 1	2-0-2	0	2	- 1	0	-1	0	10
TEAM					1-1-2							
Totals		31-65	2-12	5-9	11-21-32	17	69	16	5	2	10	200
Pct.		47.7	16.7	55.6	DR: 1							

FG (1st Half: 15-32 46.9%; 2nd Half: 16-33 48.5%) 3FG (1st Half: 1-6 16.7%: 2nd Half: 1-6 16.7%) FT (1st Half: 3-5 60.0%; 2nd Half: 2-4 50.0%)

DUKE		16	316	FI	KeDS	Ρŀ	IΡ	Α	10	В	2	МΙΠ
Moore Jr.	f	3 - 8	1 - 5	2 - 2	0-7-7	2	9	- 1	2	0	0	38
Banchero	f	3 - 9	1 - 3	2 - 2	3-6-9	- 1	9	3	4	3	0	38
Griffin	f	1 - 7	0 - 2	0 - 0	2-2-4	0	2	4	- 1	0	0	24
Williams	С	5 - 7	0 - 0	6 - 7	1-3-4	4	16	0	- 1	3	1	19
Roach	g	2 - 5	1 - 2	2 - 3	0-2-2	- 1	7	4	3	0	- 1	29
Keels		3 - 11	1 - 3	5-6	2-2-4	- 1	12	2	- 1	0	0	27
John		2 - 2	0 - 0	1 - 2	2-2-4	- 1	5	0	2	3	1	14
Baker		1-1	0 - 0	0 - 0	0 - 1 - 1	- 1	2	0	0	0	0	2
Jones		2 - 2	2 - 2	0 - 0	1 - 0 - 1	0	6	0	0	0	0	9
TEAM					2-1-3				- 1			
Totals		22-52	6-17	18-22	13-26-39	11	68	14	15	9	3	200
Pct.		43.3	35.3	81.8	DR: 0							

FG (1st Half: 10-27 37.0%; 2nd Half: 12-25 48.0%) **3FG** (1st Half: 4-10 40.0%; 2nd Half: 2-7 28.6%) FT (1st Half: 5-6 83.3%; 2nd Half: 13-16 81.3%)

OFFICIALS: Kipp Kissinger, Keith Kimble, Doug Shows TECHNICAL FOULS: Virginia-TEAM. Duke-TEAM.

SCORE BY PERIODS 1ST 2ND TOTAL Virginia 34 29 35 39 Duke 68

Feb. 10. 2022

[7] DUKE CLEMSON ATTENDANCE: 9,000

· 82 64

LITTLEJOHN COLISEUM/CLEMSON, S.C.

DUKE		FG	3FG	FT	Rebs	PF	ΤP	Α	TΟ	В	S	Min
Moore Jr.	f	3 - 9	1 - 2	1 - 2	0-4-4	3	8	8	0	0	- 1	33
Banchero	f	5 - 15	1 - 4	4 - 5	1 - 9 -10	3	15	3	3	0	2	33
Griffin	f	4 - 7	4 - 5	0 - 0	0 - 3 - 3	2	12	2	2	1	0	28
Williams	С	8 - 8	0 - 0	0 - 0	0-6-6	- 1	16	- 1	0	2	- 1	21
Roach	g	1 - 5	0 - 2	2 - 2	1-1-2	2	4	0	0	0	0	25
Keels		9 - 13	3 - 6	4-6	4 - 7 - 11	2	25	- 1	0	0	0	30
Blakes		0 - 0	0 - 0	0 - 0	0-0-0	0	0	0	0	0	0	- 1
John		1 - 4	0 - 1	0 - 0	1-1-2	3	2	- 1	1	1	0	11
Baker		0 - 0	0 - 0	0 - 0	0 - 1 - 1	- 1	0	0	0	0	0	10
Jones		0 - 2	0 - 2	0 - 0	1 - 1 - 2	0	0	0	0	1	0	8
TEAM					1 - 0 -1				- 1			
Totals		31-63	9-22	11-15	9-33-42	17	82	16	7	5	4	200
Pct.		49.2	40.9	73.3	DR: 1							

FG (1st Half: 16-37 43.2%; 2nd Half: 15-26 57.7%) 3FG (1st Half: 3-11 27.3%; 2nd Half: 6-11 54.5%) FT (1st Half: 3-5 60.0%; 2nd Half: 8-10 80.0%)

CLEMSON		FG	3FG	FT	Rebs	PF	ΤP	Α	TO	В	S	Min
Schieffelin	f	1 - 3	0 - 2	3 - 4	1 - 9 -10	3	5	3	1	1	0	28
Hall	f	6 - 15	1 - 3	4 - 5	2-1-3	2	17	0	2	2	-1	29
Dawes	g	1 - 7	1 - 4	4 - 5	0 - 4 - 4	0	7	4	0	0	0	33
Hunter	g	5 - 8	1 - 2	2 - 2	0-4-4	- 1	13	2	0	0	-1	32
Collins	g	0 - 2	0 - 0	0 - 0	0-3-3	2	0	- 1	2	0	0	14
Honor		1 - 7	0 - 1	0 - 0	0-0-0	2	2	2	0	0	-1	14
Middlebrook	S	2 - 3	0 - 0	0 - 0	1-1-2	0	4	0	0	0	0	3
Fox		0 - 0	0 - 0	0 - 0	0-0-0	0	0	0	0	0	0	1
Hemenway		1 - 5	1 - 4	0 - 1	1-1-2	- 1	3	- 1	0	0	0	20
Foster		0 - 0	0 - 0	0 - 0	0-0-0	0	0	0	0	0	0	1
J. Nauseef		0 - 1	0 - 1	0 - 0	0-0-0	- 1	0	0	0	0	0	
D. Nauseef		0 - 0	0 - 0	0 - 0	0-0-0	0	0	0	0	0	0	
Bohannon		5 - 7	1-1	2 - 4	1 - 3 - 4	- 1	13	0	0	0	0	23
TEAM					1-01				- 1			
Totals		22-58	5-18	15-21	7-2633	13	64	13	6	3	3	200
Pct		37.9	27.8	71.4	DR· 2							

FG (1st Half: 9-25 36.0%; 2nd Half: 13-33 39.4%) **3FG** (1st Half: 3-8 37.5%; 2nd Half: 2-10 20.0%) **FT** (1st Half: 6-9 66.7%; 2nd Half: 9-12 75.0%)

OFFICIALS: Roger Ayers, Bill Covington, Brent Hampton TECHNICAL FOULS: Duke-TEAM. Clemson-TEAM; David Collins.

2ND TOTAL Duke 38 27 44 37 82 64 Clemson

[7] DUKE **BOSTON COLLEGE**

ATTENDANCE: 8,606

61

ATTENDANCE: 9,314

FLORIDA STATE [9] DUKE

70 · 88

CONTE FORUM/CHESTNUT HILL. MASS.

DUKE		FG	3FG	FT	Rebs	PF	ΤP	Α	TO	В	S	Min
Moore Jr.	f	4 - 7	4 - 5	2 - 2	2-3-5	3	14	2	4	0	-1	31
Banchero	f	7 - 14	0 - 2	2 - 2	3 - 11 -14	0	16	3	- 1	0	-1	34
Griffin	f	4 - 11	2 - 7	0 - 0	0-3-3	- 1	10	0	- 1	0	0	27
Williams	С	3 - 4	0 - 0	4 - 4	2-1-3	2	10	0	0	2	0	21
Roach	g	1 - 7	0 - 4	3 - 4	0-2-2	2	5	- 1	2	0	2	26
Keels		5 - 7	1 - 2	2 - 4	1 - 3 - 4	- 1	13	2	4	0	0	29
Blakes		0 - 0	0 - 0	0 - 1	0-0-0	2	0	0	0	0	0	1
John		1 - 4	0 - 0	0 - 0	1 - 3 - 4	3	2	0	0	3	0	16
Baker		1-1	0 - 0	0 - 0	0-0-0	0	2	0	0	0	- 1	9
Jones		0 - 1	0 - 1	0 - 0	1-1-2	2	0	0	- 1	0	0	6
TEAM					3-1-4							
Totals		26-56	7 - 21	13-17	13-28-41	16	72	8	13	5	5	200
Pct		46.4	33.3	76.5	DR· 1							

FG (1st Half: 15-29 51.7%; 2nd Half: 11-27 40.7%) **3FG** (1st Half: 3-7 42.9%; 2nd Half: 4-14 28.6%) **FT** (1st Half: 4-4 100%; 2nd Half: 9-13 69.2%)

BOSTON COLL	FG	3FG	FT	Rebs	PF	ΤP	Α	TO	В	S	Min
Bickerstaff f	0 - 0	0 - 0	0 - 0	1 - 3 - 4	1	0	0	1	1	0	11
Karnik c	9 - 17	0 - 2	3 - 3	7 - 2 - 9	2	21	1	1	1	- 1	31
Zackery g	3 - 8	0 - 2	0 - 0	1 - 1 - 2	- 1	6	5	2	1	5	37
Langford g	6 - 14	0 - 1	4 - 7	0 - 1 - 1	1	16	2	0	2	2	36
Ashton-Langford g	3 - 12	1 - 3	3 - 4	1 - 6 - 7	4	10	4	0	0	2	37
Pemberton	0 - 0	0 - 0	0 - 0	0-0-0	0	0	0	- 1	0	0	1
Jones	0 - 1	0 - 1	0 - 0	0-0-0	1	0	0	0	0	0	7
Kenny	0 - 0	0 - 0	0 - 0	0 - 1 - 1	0	0	0	0	0	0	2
Thompson	0 - 0	0 - 0	0 - 0	0 - 1 - 1	- 1	0	0	0	0	0	6
Vander Baan	1 - 2	0 - 0	0 - 1	0 - 3 - 3	1	2	0	- 1	0	- 1	9
Galloway	3 - 8	0 - 3	0 - 0	0-0-0	2	6	0	1	0	0	23
TEAM				1 - 2 - 3				2			
Totals	25-62	1 - 12	10-15	11-20-31	14	61	12	9	5	11	200
Pct.	40.3	8.3	66.7	DR: 3							

FG (1st Half: 14-30 46.7%: 2nd Half: 11-32 34.4%) **3FG** (1st Half: 0-4 0.0%; 2nd Half: 1-8 12.5%) FT (1st Half: 0-2 0.0%; 2nd Half: 10-13 76.9%)

OFFICIALS: Jamie Luckie, Mark Schnur, Jerry Heater TECHNICAL FOULS: None

SCORE BY PERIODS 1ST 2ND TOTAL 35 33 72 61 Boston College 28

2	6
Feb. 15	SSOS.

• 72

WAKE FOREST [9] DUKE

• 76

CAMERON INDOOR STADIUM/DURHAM, N.C.

WAKE FORES	ST	FG	3FG	FT	Rebs	PF	ΤP	Α	TO	В	S	Min
Mucius	f	2 - 5	1 - 3	0 - 0	0-0-0	2	5	3	2	0	2	27
Walton	С	7 - 15	3 - 7	0 - 0	0-3-3	2	17	3	0	0	0	30
LaRavia	g	7 - 12	4 - 4	1 - 2	2 - 8 -10	2	19	- 1	4	1	1	36
Williamson	g	0 - 5	0 - 3	1 - 2	1 - 2 - 3	- 1	- 1	2	0	0	0	27
Williams	g	7 - 13	2 - 7	2 - 2	0-4-4	4	18	4	4	0	3	26
Hildreth		0 - 3	0 - 0	0 - 0	0 - 1 - 1	0	0	0	0	0	0	5
Whitt		0 - 0	0 - 0	0 - 0	0-0-0	- 1	0	1	0	0	0	2
Sy		1 - 4	0 - 1	4 - 4	4-5-9	3	6	3	- 1	2	0	24
Monsanto		3 - 8	2 - 6	0 - 0	2-4-6	1	8	3	0	0	0	23
TEAM					1-1-2							
Totals		27-65	12-31	8-10	10-28-38	16	74	20	11	3	6	200
Pct.		41.4	38.7	80.0	DR: 3							

FG (1st Half: 12-32 37.5%: 2nd Half: 15-33 45.5%) **3FG** (1st Half: 7-16 43.8%; 2nd Half: 5-15 33.3%) FT (1st Half: 2-2 100%; 2nd Half: 6-8 75.0%)

DUKE		16	316	FI	KeDS	PF	IΡ	Α	10	В	2	МΙΠ
Moore Jr.	f	6 - 13	1 - 5	3 - 3	2-4-6	2	16	5	2	0	2	38
Banchero	f	2 - 10	1 - 5	8-9	0-3-3	4	13	6	3	2	2	28
Griffin	f	4 - 10	3 - 5	1-1	3-3-6	0	12	1	1	1	0	39
Williams	С	8 - 11	0 - 0	0 - 0	4 - 6 -10	3	16	- 1	- 1	1	0	26
Keels	g	1 - 7	1 - 3	4-6	1 - 7 - 8	3	7	3	2	0	3	35
Roach		4 - 7	2 - 3	0 - 0	0 - 1 - 1	1	10	1	1	0	0	18
John		1-1	0 - 0	0 - 0	0-0-0	0	2	0	0	1	0	12
Baker		0 - 1	0 - 1	0 - 0	0-2-2	0	0	0	0	0	0	2
Jones		0 - 1	0 - 1	0 - 0	0 - 1 - 1	0	0	0	0	0	0	2
TEAM									- 1			
Totals		26-61	8-23	16-19	10-27-37	13	76	17	11	5	7	200
Pct.		42.6	34.8	84.2	DR: 0							

FG (1st Half: 16-34 47.1%; 2nd Half: 10-27 37.0%) 3FG (1st Half: 6-15 40.0%: 2nd Half: 2-8 25.0%) FT (1st Half: 4-4 100%; 2nd Half: 12-15 80.0%)

OFFICIALS: John Gaffney, Doug Sirmons, Jeb Hartnes TECHNICAL FOULS: None

SCORE BY PERIODS 1ST 2ND TOTAL Wake Forest Duke 33 42 41 34 74 76

ATTENDANCE: 9,314

CAMERON INDOOR STADIUM/DURHAM, N.C.

FLORIDA ST.		FG	3FG	FT	Rebs	PF	ΤP	Α	TO	В	S	Min
Butler	f	2-6	0 - 2	0 - 0	1 - 0 - 1	3	4	1	0	1	0	15
Wilkes	f	3 - 6	2 - 5	0 - 0	0-0-0	1	8	1	3	0	2	29
Ngom	С	4 - 7	1 - 3	2 - 3	0-3-3	3	11	0	2	1	0	18
Warley	g	6 - 10	2 - 3	1 - 2	0 - 7 - 7	2	15	6	2	0	- 1	35
Cleveland	g	7 - 13	0 - 0	2 - 4	1-1-2	3	16	3	0	1	0	38
Lindner		0 - 1	0 - 1	0 - 0	0 - 1 - 1	0	0	2	- 1	0	0	8
Ballard		2 - 2	0 - 0	0 - 0	0-0-0	0	4	0	0	0	0	8
Fletcher		4-9	1 - 3	3 - 4	3-3-6	2	12	3	- 1	0	2	34
Prieto		0 - 1	0 - 1	0 - 0	0-0-0	- 1	0	0	- 1	0	0	13
Spainhour		0 - 1	0 - 1	0 - 0	0-0-0	0	0	0	0	0	0	- 1
Thorpe		0 - 0	0 - 0	0 - 0	0 - 1 - 1	0	0	0	- 1	0	0	- 1
TEAM					1 - 1 - 2							
Totals		28-56	6-19	8 - 13	6-17-23	15	70	16	11	3	5	200
Pct.		50.0	31.6	61.5	DR: 2							

FG (1st Half: 17-29 58.6%; 2nd Half: 11-27 40.7%) 3FG (1st Half: 3-7 42.9%; 2nd Half: 3-12 25.0%) FT (1st Half: 4-5 80.0%; 2nd Half: 4-8 50.0%)

	FG	3FG	FT	Rebs	PF	ΤP	Α	TO	В	S	Min
f	5 - 10	1 - 3	5 - 7	0-5-5	0	16	7	2	0	6	36
f	6 - 12	0 - 3	5 - 5	3 - 5 - 8	2	17	- 1	- 1	1	-1	30
f	5 - 10	2-6	3 - 4	3 - 2 - 5	3	15	2	2	1	0	28
С	5 - 7	0 - 0	0 - 0	2-4-6	3	10	0	0	1	0	19
g	5 - 11	3 - 8	0 - 1	0-4-4	0	13	8	2	1	0	34
	0 - 0	0 - 0	0 - 0	0 - 1 - 1	0	0	- 1	0	0	0	1
	0 - 2	0 - 1	0 - 0	3-1-4	2	0	5	3	0	0	17
	1 - 1	0 - 0	0 - 0	0-2-2	2	2	0	0	2	-1	17
	4 - 7	4 - 5	0 - 0	2-1-3	- 1	12	- 1	- 1	0	0	14
	1 - 1	1-1	0 - 0	0-0-0	0	3	0	0	0	0	1
	0 - 1	0 - 1	0 - 0	0-0-0	0	0	0	0	0	0	3
				2-1-3							
	32-62	11-28	13-17	15-26-41	13	88	25	11	6	8	200
	51.6	39.3	76.5	DR: 2							
	_	f 5-10 f 6-12 f 5-10 c 5-7 g 5-11 0-0 0-2 1-1 4-7 1-1 0-1	f 5-10 1-3 f 6-12 0-3 f 5-10 2-6 c 5-7 0-0 g 5-11 3-8 0-0 0-0 0-2 0-1 1-1 0-0 4-7 4-5 1-1 1-1 0-1 0-1	f 5-10 1-3 5-7 f 6-12 0-3 5-5 f 5-10 2-6 3-4 c 5-7 0-0 0-0 g 5-11 3-8 0-1 0-0 0-0 0-0 0-2 0-1 0-0 1-1 0-0 0-0 1-1 1-1 0-0 0-1 0-1 0-0	f 5-10 1-3 5-7 0-5-5 f 6-12 0-3 5-5 3-5-8 f 5-10 2-6 3-5-8 3-5-8 f 5-10 2-6 3-4 3-2-5-6 c 5-7 0-0 0-0 2-4-6 g 5-11 3-8 0-1 0-4-4 0-0 0-0 0-0 0-1 0-1 0-2 0-1 0-0 0-0 0-1 4-7 4-5 0-0 0-2-2 4-7 4-5 0-0 0-0 0-1 0-1 0-0 0-0 0-1 0-1 0-0 0-0 0-1 0-1 0-0 0-0 32-62 11-28 13-17 15-26-41	$ \begin{array}{c ccccccccccccccccccccccccccccccccccc$	$ \begin{array}{c ccccccccccccccccccccccccccccccccccc$	f 5-10 1-3 5-7 0-5-5 0 16 7 f 6-12 0-3 5-5 3-5-8 2 17 1 f 5-10 2-6 3-4 3-2-5 3 15 2 c 5-7 0-0 0-0 2-4-6 3 10 0 g 5-11 3-8 0-1 0-4-4 0 13 8 0-0 0-0 0-0 0-1 0-1 0 0 0 0-2 0-1 0-0 0-1 1-0 0 1 0 0 0 1-1 0-0 0-0 0-2-2 2 2 0 5 1-1 0-0 0-0 0-2-2 2 2 0 4-7 4-5 0-0 0-1 12 1 1-1 1-1 0-0 0-0 0-0 0 0 0-1 0-1 0-0 0-0 0 0 0	f 5-10 1-3 5-7 0-5-5 0 16 7 2 f 6-10 0-3 5-5 3-5-8 2 17 1 1 f 5-10 2-6 3-4 3-2-5 3 15 2 c 5-7 0-0 0-0 2-4-6 3 10 0 0 g 5-11 3-8 0-1 0-4-4 0 13 8 2 0-0 0-0 0-1<	f 5-10 1-3 5-7 0-5-5 0 16 7 2 0 f 6-12 0-3 5-5 3-5-8 2 17 1 2 0 0 0 2 4-6 3 10 0 0 0 1 1 3 8 2 1 0 0 0 0 1 1 0	$ \begin{array}{c ccccccccccccccccccccccccccccccccccc$

FG (1st Half: 19-34 55.9%; 2nd Half: 13-28 46.4%) 3FG (1st Half: 8-19 42.1%; 2nd Half: 3-9 33.3%) FT (1st Half: 6-8 75.0%; 2nd Half: 7-9 77.8%)

OFFICIALS: Ron Groover, Jeffrey Armstrong, Clarence Armstrong **TECHNICAL FOULS:** None

2ND TOTAL Florida State 41 29 70 52 36 88

[7] DUKE

VIRGINIA ATTENDANCE: 14.629 · 65 61

[7] DUKE

. 97 72

Jan. 22, 2022 ATTENDANCE: 12,095

[4] DUKE **PITTSBURGH** · 86 56

JPJ ARENA/CHARLOTTESVILLE, VA.

DUKE		FG	3FG	FT	Rebs	PF	ΤP	Α	TO	В	S	Min
Moore Jr.	f	1 - 3	0 - 0	2 - 3	1 - 2 - 3	3	4	3	2	0	0	31
Banchero	f	2 - 13	0 - 3	4-6	2-3-5	0	8	5	3	0	0	36
Griffin	f	4 - 11	3 - 7	2 - 2	0-6-6	- 1	13	0	0	1	1	24
Williams	С	4 - 5	0 - 0	0 - 1	2 - 8 -10	- 1	8	0	1	4	0	27
Keels	g	5 - 8	1 - 4	2 - 5	0-3-3	- 1	13	- 1	1	0	2	36
Roach		6-7	3 - 3	0 - 0	0-3-3	3	15	0	1	1	0	32
John		2 - 3	0 - 0	0 - 0	0 - 1 - 1	- 1	4	0	0	1	0	10
Baker		0 - 0	0 - 0	0 - 0	0-0-0	0	0	0	0	0	0	4
TEAM					1 - 1 - 2							
Totals		24-50	7 - 17	10-17	6-27-33	10	65	9	8	7	3	200
Pct		48 N	A1 2	58.8	DB- 2							

FG (1st Half: 13-28 46.4%: 2nd Half: 11-22 50.0%) **3FG** (1st Half: 3-10 30.0%; 2nd Half: 4-7 57.1%) **FT** (1st Half: 1-4 25.0%; 2nd Half: 9-13 69.2%)

VIRGINIA		FG	3FG	FT	Rebs	PF	ΤP	Α	TO	В	S	Min
Gardner	f	7 - 15	0 - 1	2 - 4	2-2-4	3	16	3	0	0	1	38
Caffaro	С	0 - 5	0 - 0	0 - 0	2-4-6	- 1	0	0	1	0	0	13
Clark	g	9 - 15	6 - 11	1 - 2	2-4-6	0	25	7	2	0	2	38
Beekman	g	4-9	1 - 4	2 - 2	0 - 7 - 7	2	- 11	5	1	0	2	39
Franklin	g	3 - 9	1 - 3	0 - 0	0-2-2	3	7	- 1	0	1	0	35
Poindexter		0 - 1	0 - 1	0 - 0	0-0-0	- 1	0	0	0	0	0	2
Shedrick		1-1	0 - 0	0 - 0	0 - 4 - 4	2	2	0	1	1	0	26
Stattmann		0 - 0	0 - 0	0 - 0	0 - 1 - 1	- 1	0	0	1	0	0	9
TEAM					0-1-1							
Totals		24-55	8-20	5-8	6-25-31	13	61	16	6	2	5	200
Pct.		43.6	40.0	62.5	DR: 1							

FG (1st Half: 9-25 36.0%; 2nd Half: 15-30 50.0%) **3FG** (1st Half: 6-12 50.0%; 2nd Half: 2-8 25.0%) FT (1st Half: 1-2 50.0%; 2nd Half: 4-6 66.7%)

OFFICIALS: Bill Covington, Mike Roberts, Lamar Simpson TECHNICAL FOULS: None

SCORE BY PERIODS 1ST 2ND TOTAL Virginia 61 25 36

SYRACUSE ATTENDANCE: 31,803

CARRIER DOME/SYRACUSE, N.Y.

DUKE		FG	3FG	FT	Rebs	PF	ΤP	Α	TO	В	S	Min
Moore Jr.	f	2 - 7	1 - 3	0 - 0	2-4-6	1	5	6	2	0	1	31
Banchero	f	7 - 16	4 - 7	3 - 6	0 - 1 - 1	3	21	9	- 1	1	0	34
Griffin	f	7 - 11	6 - 10	0 - 0	0 - 2 - 2	0	20	2	- 1	0	0	31
Williams	С	11 - 14	0 - 0	6 - 7	8 - 4 -12	2	28	- 1	0	3	0	26
Keels	g	1 - 4	1 - 4	1 - 2	0-2-2	2	4	4	0	0	0	28
Blakes		2 - 3	1 - 2	0 - 0	0-0-0	0	5	0	0	0	0	2
Roach		3 - 7	2 - 5	2 - 2	0-3-3	3	10	3	2	0	0	23
John		2 - 2	0 - 0	0 - 0	1-3-4	2	4	0	0	1	0	11
Baker		0 - 0	0 - 0	0 - 0	0-0-0	0	0	0	0	0	0	6
Savarino		0 - 0	0 - 0	0 - 0	0-0-0	0	0	0	0	0	0	2
Jones		0 - 1	0 - 1	0 - 0	0 - 1 - 1	2	0	- 1	0	0	0	4
Worthington		0 - 0	0 - 0	0 - 0	0 - 1 - 1	0	0	0	0	0	0	2
TEAM					6-0-6							
Totals		35-65	15-32	12-17	17-21-38	15	97	26	6	5	1	200
Pct.		53.8	46.9	70.6	DR: 3							

FG (1st Half: 18-30 60.0%; 2nd Half: 17-35 48.6%) 3FG (1st Half: 10-17 58.8%; 2nd Half: 5-15 33.3%) FT (1st Half: 5-5 100%; 2nd Half: 7-12 58.3%)

SYRACUSE		FG	3FG	FT	Rebs	PF	ΤP	Α	TO	В	S	Min
J. Boeheim	f	0 - 3	0 - 0	0 - 0	0 - 1 - 1	1	0	1	1	0	0	21
Swider	f	1 - 4	0 - 1	0 - 0	0-0-0	3	2	0	0	0	0	13
Anselem	С	0 - 0	0 - 0	0 - 0	1-1-2	2	0	2	- 1	0	0	12
Girard III	g	7 - 16	2 - 8	2 - 2	0 - 1 - 1	- 1	18	2	4	0	- 1	34
B. Boeheim	g	10- 21	3 - 10	0 - 0	0 - 1 - 1	- 1	23	3	0	0	3	38
Casey		0 - 1	0 - 0	0 - 0	0 - 1 - 1	0	0	- 1	0	0	0	- 1
Bol Ajak		1-1	0 - 0	0 - 0	0-2-2	3	2	- 1	0	0	0	13
Torrence		0 - 1	0 - 0	0 - 0	0-0-0	0	0	0	0	0	0	4
Owens		0 - 0	0 - 0	0 - 0	0-0-0	0	0	0	0	0	0	2
Williams		5 - 7	0 - 0	4 - 5	3-3-6	0	14	0	0	0	0	30
Lavalle		1-1	0 - 0	0 - 0	0-0-0	0	2	0	0	0	0	2
Giancola		0 - 0	0 - 0	0 - 0	0-0-0	0	0	0	0	0	0	2
Cordes		0 - 0	0 - 0	0 - 0	0-0-0	0	0	0	0	0	0	2
Sidibe		4 - 4	0 - 0	3 - 3	2-2-4	3	11	3	- 1	1	0	26
TEAM					4-3-7							
Totals		29-59	5 - 19	9-10	10-15-25	14	72	13	7	1	4	200
Pct.		49.2	26.3	90.0	DR: 0							

FG (1st Half: 15-31 48.4%; 2nd Half: 14-28 50.0%) 3FG (1st Half: 3-9 33.3%; 2nd Half: 2-10 20.0%) FT (1st Half: 1-1 100%; 2nd Half: 8-9 88.9%)

OFFICIALS: Bert Smith, John Gaffney, Tim Clougherty TECHNICAL FOULS: None

SCORE BY PERIODS 2ND TOTAL 1ST 46 38 97 72 51 34 Syracuse

PETERSEN EVENTS CENTER/PITTSBURGH, PA.

DUKE		FG	3FG	H	Rebs	Ρŀ	IΡ	Α	10	В	S	Mın
Moore Jr.	f	4-6	1 - 2	4 - 4	1-5-6	- 1	13	5	- 1	0	1	27
Banchero	f	7 - 10	3 - 3	4-6	0 - 1 - 1	3	21	3	3	0	0	34
Griffin	f	5 - 7	1 - 3	1-1	1-6-7	0	12	- 1	0	1	2	26
Williams	С	1 - 4	0 - 0	0 - 0	0 - 2 - 2	- 1	2	0	0	2	0	21
Keels	g	10-15	5 - 8	2 - 2	1 - 2 - 3	0	27	2	0	0	- 1	33
Blakes		0 - 1	0 - 1	0 - 0	0 - 1 - 1	0	0	0	0	0	0	4
Roach		2 - 6	0 - 3	0 - 0	0 - 1 - 1	- 1	4	3	0	0	0	24
John		1 - 2	0 - 0	0 - 0	0 - 3 - 3	4	2	0	0	1	1	13
Baker		2 - 3	1 - 2	0 - 0	0-0-0	2	5	0	- 1	0	0	11
Savarino		0 - 0	0 - 0	0 - 0	0 - 1 - 1	0	0	0	0	0	0	2
Jones		0 - 0	0 - 0	0 - 0	0-0-0	0	0	0	- 1	0	0	4
Worthington		0 - 0	0 - 0	0 - 0	0-0-0	0	0	0	0	0	0	1
TEAM					2-0-2							
Totals		32-54	11-22	11-13	5-22-27	12	86	14	6	4	5	200
Pct.		59.3	50.0	84.6	DR: 1							

FG (1st Half: 13-27 48.1%; 2nd Half: 19-27 70.4%)
3FG (1st Half: 6-11 54.5%; 2nd Half: 5-11 45.5%)
FT (1st Half: 4-6 66.7%; 2nd Half: 7-7 100%)

PITTSBURG	Н	FG	3FG	FT	Rebs	PF	ΤP	Α	TO	В	S	Mir
Gueye	f	3 - 9	0 - 3	0 - 0	3-6-9	3	6	0	2	3	0	35
Hugley	f	8 - 15	1 - 3	2 - 4	2-4-6	- 1	19	- 1	4	0	0	33
Odukale	g	2 - 5	1 - 3	0 - 0	0-2-2	3	5	4	- 1	1	1	29
Burton	g	6-9	1 - 1	0 - 0	1 - 1 - 2	- 1	13	1	3	0	0	28
Horton	g	3 - 10	1 - 3	0 - 0	1 - 0 - 1	0	7	3	- 1	1	1	33
Payton		0 - 0	0 - 0	0 - 0	0-0-0	0	0	1	0	0	0	3
Collier		1 - 2	0 - 0	0 - 0	2-0-2	0	2	0	- 1	0	0	7
Santos		0 - 1	0 - 1	0 - 0	0-0-0	- 1	0	1	0	0	0	10
Jeffress		0 - 4	0 - 2	0 - 0	1 - 1 - 2	0	0	0	0	0	1	1
Ezeakudo		1 - 2	1 - 2	1 - 2	0 - 1 - 1	0	4	1	0	0	1	1
TEAM					0-2-2				- 1			
Totals		24-57	5-18	3-6	10-17-27	9	56	12	13	5	4	200
Pct.		42.1	27.8	50.0	DR: 2							

FG (1st Half: 8-29 27.6%; 2nd Half: 16-28 57.1%) 3FG (1st Half: 2-11 18.2%; 2nd Half: 3-7 42.9%) FT (1st Half: 1-2 50.0%; 2nd Half: 2-4 50.0%)

OFFICIALS: Ron Groover, Jeffrey Anderson, Jeff Clark

TECHNICAL FOULS: None

SCORE BY PERIODS 1ST TOTAL Duke 36 19 50 37 Pittsburgh

NORTH CAROLINA [4] DUKE

ATTENDANCE: 9,314

· 94 81 **SYRACUSE** [7] DUKE

· 88

[7] DUKE

76 . 80

CAMERON INDOOR STADIUM/DURHAM, N.C.

N CAROLINA		FG	3FG	FT	Rebs	PF	ΤP	Α	TO	В	S	Min
Bacot	f	10- 11	0 - 0	3 - 4	1-6-7	2	23	0	1	2	2	30
Manek	f	7 - 16	5 - 10	1 - 2	1 - 10 - 11	2	20	3	- 1	1	-1	40
Black	g	2-6	0 - 1	2 - 2	3 - 2 - 5	3	6	3	0	0	- 1	38
Love	g	4 - 17	2 - 7	12-12	0-5-5	2	22	5	- 1	0	-1	38
Davis	g	9 - 16	2 - 4	1 - 2	1-4-5	2	21	4	2	1	2	40
Styles		0 - 0	0 - 0	0 - 0	0 - 1 - 1	0	0	0	0	0	0	4
Dunn		0 - 0	0 - 0	0 - 0	0-0-0	0	0	0	0	0	0	- 1
Johnson		1 - 2	0 - 1	0 - 0	0-0-0	3	2	0	0	0	0	5
McKoy		0 - 0	0 - 0	0 - 0	0-0-0	0	0	0	0	0	0	4
TEAM					2-1-3							
Totals		33-68	9-23	19-22	8-29-37	14	94	15	5	4	7	200
Pct.		48.5	39.1	86.4	DR: 3							

FG (1st Half: 14-36 38.9%; 2nd Half: 19-32 59.4%) **3FG** (1st Half: 5-16 31.3%; 2nd Half: 4-7 57.1%) FT (1st Half: 6-6 100%; 2nd Half: 13-16 81.3%)

Pct.		49.3	36.8	75.0	DR: 1							
Totals		34-69	7 - 19	6-8	8-26-34	14	81	15	9	4	3	200
TEAM					2-1-3							
John		1 - 1	0 - 0	0 - 0	0-2-2	3	2	- 1	0	2	- 1	10
Roach		5-6	1-1	4 - 4	0-0-0	4	15	0	2	0	0	22
Keels	g	4 - 12	2 - 7	2 - 3	0-3-3	0	12	2	0	0	0	36
Williams	С	8 - 11	0 - 0	0 - 0	3 - 10-13	2	16	0	- 1	0	0	25
Griffin	f	2 - 5	1 - 3	0 - 0	0 - 3 - 3	1	5	0	0	2	1	34
Banchero	f	11 - 26	1 - 5	0 - 1	3 - 2 - 5	2	23	5	4	0	0	38
Moore Jr.	f	3 - 8	2 - 3	0 - 0	0-5-5	2	8	7	2	0	- 1	35
DUKE		FG	3FG	FT	Rebs	PF	ΤP	Α	T0	В	S	Min

FG (1st Half: 18-31 58.1%; 2nd Half: 16-38 42.1%) 3FG (1st Half: 3-6 50.0%; 2nd Half: 4-13 30.8%) FT (1st Half: 2-4 50.0%; 2nd Half: 4-4 100%)

OFFICIALS: Roger Ayers, Jamie Luckie, Raymie Styons TECHNICAL FOULS: None

SCORE BY PERIODS 1ST 2ND TOTAL 55 40 North Carolina 39 41 Duke

ATTENDANCE: 11,511

BARCLAYS CENTER/BROOKLYN, N.Y.

SYRACUSE		FG	3FG	FT	Rebs	PF	ΤP	Α	TO	В	S	Min
J. Boeheim	f	11 - 20	6-9	0 - 0	2-5-7	2	28	2	2	0	3	40
Swider	f	4 - 15	3 - 11	4 - 5	0-4-4	4	15	3	2	0	-1	38
Sidibe	f	0 - 1	0 - 0	0 - 0	3 - 2 - 5	4	0	0	0	3	0	17
Torrence	g	2-9	0 - 0	3 - 4	4-2-6	0	7	11	2	0	1	40
Girard III	g	7 - 17	4 - 11	5-6	2-4-6	3	23	2	3	0	-1	40
Ajak		0 - 0	0 - 0	0 - 0	0-0-0	- 1	0	0	0	0	0	2
Anselem		3 - 5	0 - 0	0 - 0	2-2-4	2	6	0	2	1	-1	23
TEAM					3 - 4 - 7							
Totals		27-67	13-31	12-15	16-23-39	16	79	18	11	4	7	200
Pct.		40.3	41.9	80.0	DR: 0							

FG (1st Half: 14-31 45.2%: 2nd Half: 13-36 36.1%) 3FG (1st Half: 5-13 38.5%; 2nd Half: 8-18 44.4%) FT (1st Half: 7-8 87.5%; 2nd Half: 5-7 71.4%)

DUKE		FG	3FG	FT	Rebs	PF	ΤP	Α	TO	В	S	Min
Moore Jr.	f	9-20	4 - 10	4 - 4	0 - 3 - 3	0	26	8	1	1	- 1	39
Banchero	f	3 - 9	0 - 4	4 - 7	3 - 7 -10	1	10	7	4	1	5	35
Griffin	f	1 - 3	0 - 1	2 - 2	0-4-4	2	4	0	0	0	0	22
Williams	С	7 - 11	0 - 0	1 - 2	7 - 9 -16	2	15	4	- 1	3	- 1	33
Keels	g	6 - 11	2-6	0 - 0	1 - 2 - 3	2	14	3	0	0	0	36
Roach		6 - 12	5 - 10	2 - 3	1-1-2	3	19	2	- 1	0	- 1	24
John		0 - 0	0 - 0	0 - 0	1 - 1 - 2	1	0	0	- 1	0	2	7
Baker		0 - 1	0 - 1	0 - 0	0-0-0	1	0	0	- 1	0	0	4
TEAM					3 - 0 -3							
Totals		32-67	11-32	13-18	16-27-43	12	88	24	9	5	10	200
Dct		/17 Ω	3/1/	72 2	DD+1							

FG (1st Half: 13-36 36.1%: 2nd Half: 19-31 61.3%) **3FG** (1st Half: 6-22 27.3%; 2nd Half: 5-10 50.0%) FT (1st Half: 4-5 80.0%; 2nd Half: 9-13 69.2%)

OFFICIALS: Ron Groover, Tony Henderson, Tommy Morrissey TECHNICAL FOULS: None

SCORE BY PERIODS 1ST 2ND TOTAL Syracuse 40 39 52 79 36 88

ATTENDANCE: 15,994

BARCLAYS CENTER/BROOKLYN, N.Y.

Totals Pct.		31-66 47.0	8 - 21 38.1	6 - 12 50.0	11-20 31 DR: 2	21	76	17	6	2	6	200
TEAM					2-2-4				1			
Poplar		0 - 0	0 - 0	0 - 0	0-0-0	0	0	0	0	0	0	5
Joseph		0 - 0	0 - 0	0 - 0	0 - 1 - 1	- 1	0	0	0	0	0	8
Walker		2 - 3	1 - 2	0 - 0	0-0-0	1	5	0	0	0	0	10
McGusty	g	11 - 19	2 - 5	0 - 1	1 - 6 - 7	3	24	- 1	2	0	0	38
Miller	g	8 - 15	0 - 0	1 - 2	5 - 8 -13	4	17	- 1	- 1	0	3	37
Moore	g	6 - 12	3 - 6	0 - 0	0 - 1 - 1	3	15	8	1	0	1	39
Wong	g	1 - 11	0 - 3	5 - 7	2-0-2	5	7	0	- 1	0	0	29
Waardenbu	irg f	3 - 6	2 - 5	0 - 2	1 - 2 - 3	4	8	7	0	2	2	34
MIAMI		FG	3FG	FT	Rebs	PF	ΤP	Α	TO	В	S	Min

FG (1st Half: 15-33 45.5%; 2nd Half: 16-33 48.5%) **3FG** (1st Half: 5-11 45.5%; 2nd Half: 3-10 30.0%) FT (1st Half: 1-5 20.0%; 2nd Half: 5-7 71.4%)

Pct.		50.0	26.3	77.3	DR: 2							
Totals		29-58	5-19	17-22	12-28-40	12	80	9	10	8	3	200
TEAM					1-1-2				1			
Baker		0 - 1	0 - 1	0 - 0	0-0-0	0	0	0	0	0	0	3
John		0 - 0	0 - 0	2 - 2	0-0-0	2	2	0	0	1	0	6
Roach		3 - 8	0 - 3	3 - 4	1 - 2 - 3	0	9	0	2	0	0	23
Keels	g	1 - 7	0 - 4	2 - 2	0 - 1 - 1	- 1	4	3	2	0	- 1	33
Williams	С	4 - 8	0 - 0	1 - 2	2 - 8 -10	- 1	9	0	1	3	0	31
Griffin	f	7 - 12	4-6	3 - 4	0 - 7 - 7	3	21	0	0	0	0	30
Banchero	f	8 - 10	0 - 1	2 - 4	4 - 7 - 11	3	18	4	0	1	- 1	38
Moore Jr.	f	6 - 12	1 - 4	4 - 4	4-2-6	2	17	2	4	3	1	36
DUKE		FG	3FG	FT	Rebs	PF	ΤP	Α	TO	В	S	Min

FG (1st Half: 15-31 48.4%; 2nd Half: 14-27 51.9%) 3FG (1st Half: 3-9 33.3%; 2nd Half: 2-10 20.0%) FT (1st Half: 3-3 100%; 2nd Half: 14-19 73.7%)

OFFICIALS: Bert Smith, Jamie Luckie, Tony Henderson TECHNICAL FOULS: None

SCORE BY PERIODS 1ST 2ND TOTAL Miami 36 36 40 44 76 80 Duke

VIRGINIA TECH [7] DUKE

ATTENDANCE: 17,764

· 82 67

61 · 78

MICHIGAN STATE

76 · 85

BARCLAYS CENTER/BROOKLYN, N.Y.

VIRGINIA TE	CH	FG	3FG	ΗI	Rebs	Ρŀ	IΡ	Α	10	В	S	Mın
Aluma	f	6 - 8	1-1	6-9	3 - 7 -10	3	19	7	2	0	1	33
Mutts	f	3 - 4	0 - 0	0 - 1	1-3-4	3	6	4	4	0	- 1	33
Cattoor	g	11 - 16	7 - 9	2 - 2	0-4-4	3	31	1	0	0	3	32
Alleyne	g	2 - 5	1 - 3	0 - 0	0-2-2	- 1	5	0	0	0	- 1	27
Murphy	g	4 - 11	1 - 3	0 - 0	0-2-2	- 1	9	6	2	0	- 1	33
N'Guessan		1 - 3	0 - 0	0 - 0	2-0-2	3	2	0	0	0	0	9
Pedulla		0 - 3	0 - 2	0 - 0	0-2-2	- 1	0	0	0	0	0	6
Johnson		0 - 0	0 - 0	0 - 0	0-0-0	0	0	0	0	0	0	1
Maddox		3 - 10	0 - 3	0 - 0	3 - 2 - 5	3	6	0	0	0	0	23
Varga		0 - 2	0 - 1	0 - 0	0-0-0	0	0	0	0	0	0	1
Kidd		1-1	0 - 0	0 - 0	1-1-2	0	2	0	0	0	0	1
Ojiako		1-1	0 - 0	0 - 0	1 - 0 - 1	0	2	0	0	0	0	1
TEAM					2-1-3				- 1			
Totals		32-64	10-22	8 - 12	13-24-37	18	82	18	9	0	7	200
Pct		50.0	45 5	66.7	DR· 1							

FG (1st Half: 17-30 56.7%; 2nd Half: 15-34 44.1%) 3FG (1st Half: 7-10 70.0%; 2nd Half: 3-12 25.0%) FT (1st Half: 1-3 33.3%: 2nd Half: 7-9 77.8%)

DUIVE		50	250	CT	D-4-	DE	TO		TO			140
DUKE		FG	3FG	FT	Rebs	PΕ	ΤP	Α	TO	В	S	Min
Moore Jr.	f	4 - 8	1 - 3	2 - 2	1-5-6	1	11	1	1	2	0	37
Banchero	f	8 - 11	0 - 1	4 - 7	1 - 4 - 5	3	20	1	2	1	0	37
Griffin	f	4 - 12	1 - 8	1 - 2	0 - 3 - 3	0	10	1	1	1	4	35
Williams	С	3 - 3	0 - 0	2 - 2	1 - 2 - 3	4	8	- 1	0	1	0	19
Keels	g	1 - 7	0 - 4	4-6	0-4-4	0	6	4	2	1	0	36
Blakes		0 - 0	0 - 0	0 - 0	0-0-0	0	0	1	0	0	0	1
Roach		3 - 5	1 - 3	2 - 4	0 - 1 - 1	4	9	0	3	0	0	24
John		0 - 0	0 - 0	0 - 0	0-0-0	3	0	0	1	0	1	4
Baker		0 - 2	0 - 0	0 - 0	0-0-0	0	0	0	0	0	0	4
Savarino		1-1	1-1	0 - 0	0-0-0	0	3	0	0	0	0	- 1
Jones		0 - 0	0 - 0	0 - 0	0-0-0	0	0	0	0	0	0	- 1
Worthington		0 - 0	0 - 0	0 - 0	0-0-0	0	0	0	0	0	0	- 1
TEAM					1-3-4							
Totals		24-49	4-20	15-23	4-22-26	15	67	9	10	6	5	200
Pct.		49.0	20.0	65.2	DR: 5							

FG (1st Half: 15-26 57.7%; 2nd Half: 9-23 39.1%) 3FG (1st Half: 2-8 25.0%; 2nd Half: 2-12 16.7%) FT (1st Half: 7-8 87.5%; 2nd Half: 8-15 53.3%)

OFFICIALS: Roger Ayers, Ron Groover, Clarence Armstrong TECHNICAL FOULS: None

SCORE BY PERIODS 1ST 2ND TOTAL Virginia Tech Duke 42 39 40 28 82 67

[9] DUKE

ATTENDANCE: 14,295

ON SECO	URS V	VELLI	IESS	ARENA/	'GF	REE	ΝV	IL	LE,	, S	.C.
		250		D (25			Τ.	_	_	

CAL ST. FULLERTON

IOLLLINION		10	JIU	11	Nebs	,,,	11		10	D	J	171111
Lee	f	4 - 12	0 - 0	2 - 2	3 - 1 - 4	- 1	10	2	0	1	2	31
Anosike	f	4-9	0 - 0	2 - 2	5 - 5 -10	2	10	0	- 1	0	0	36
Wrightsell J	g	3 - 9	0 - 3	0 - 0	0-2-2	0	6	2	- 1	0	-1	30
Milstead	g	5-9	2 - 3	0 - 0	1-4-5	- 1	12	3	4	0	3	30
San Antonio	g	0 - 4	0 - 1	0 - 0	0-2-2	2	0	0	0	0	0	20
Harris		3 - 10	2 - 4	2 - 2	1 - 0 - 1	2	10	0	0	0	- 1	20
Laku		0 - 1	0 - 0	2 - 2	1 - 0 - 1	0	2	0	0	0	0	2
Maddox Jr.		3 - 7	1 - 5	0 - 0	1-1-2	2	7	3	- 1	0	- 1	22
Doum		0 - 0	0 - 0	0 - 0	0-0-0	0	0	0	0	0	0	3
Maddox Jr.		1 - 2	0 - 1	0 - 0	0 - 1 - 1	0	2	0	- 1	0	0	4
Carper		1 - 1	0 - 0	0 - 0	0-0-0	0	2	0	0	0	0	2
TEAM					0-2-2							
Totals		24-64	5-17	8-8	12-18-30	10	61	10	8	1	8	200
Pct.		37.5	29.4	100.0	DR: 0							

FG (1st Half: 11-35 31.4%; 2nd Half: 13-29 44.8%) 3FG (1st Half: 3-7 42.9%; 2nd Half: 2-10 20.0%) FT (1st Half: 2-2 100%; 2nd Half: 6-6 100%)

DUKE		FG	3FG	FT	Rebs	PF	ΤP	Α	TO	В	S	Min
Moore Jr.	f	5 - 8	3 - 4	0 - 0	1-5-6	2	13	6	2	0	- 1	29
Banchero	f	7 - 14	2 - 4	1-1	3 - 7 -10	3	17	4	2	2	- 1	33
Griffin	f	4-9	2 - 7	0 - 0	0-6-6	0	10	0	- 1	0	0	33
Williams	С	6-7	0 - 0	3 - 3	3 - 4 - 7	0	15	5	2	5	- 1	32
Roach	g	3 - 8	1 - 3	5 - 5	0 - 1 - 1	2	12	5	2	1	- 1	35
Keels		3 - 7	0 - 2	0 - 0	1-1-2	0	6	- 1	4	0	- 1	21
Blakes		0 - 1	0 - 0	0 - 0	0-0-0	0	0	0	0	0	0	2
John		1-1	0 - 0	0 - 0	1 - 3 - 4	3	2	0	0	2	1	8
Baker		1 - 3	1 - 2	0 - 0	0-0-0	-1	3	0	0	0	0	5
Jones		0 - 0	0 - 0	0 - 0	0-0-0	0	0	0	0	0	0	2
TEAM					1-1-2							
Totals		30-58	9-22	9-9	10-28-38	11	78	21	13	10	6	200
Pct.		51.7	40.9	100.0	DR: 0							

FG (1st Half: 15-29 51.7%: 2nd Half: 15-29 51.7%) **3FG** (1st Half: 5-13 38.5%; 2nd Half: 4-9 44.4%) FT (1st Half: 2-2 100%; 2nd Half: 7-7 100%)

OFFICIALS: John Gaffney, Randy Richardson, Greg Evans TECHNICAL FOLLS: None

SCORE BY PERIODS 2ND TOTAL 1ST Cal State Fullerton 34 61 78 37

[9] DUKE ATTENDANCE: 14,316

BON SECOURS WELLNESS ARENA/GREENVILLE, S.C.

MSU		FG	3FG	H	Rebs	Ρŀ	IΡ	Α	10	В	S	Mın
Hauser	f	1 - 5	1 - 4	2 - 2	1-5-6	2	5	3	1	0	0	25
Bingham Jr.	f	5 - 12	2 - 3	4 - 4	6 - 4 -10	4	16	0	0	3	2	27
Brown	f	7 - 11	4-6	0 - 0	1 - 1 - 2	2	18	0	0	1	0	36
Christie	g	4 - 8	1 - 2	0 - 0	2 - 1 - 3	3	9	2	2	0	0	24
Hoggard	g	3 - 8	0 - 0	2 - 2	0 - 3 - 3	4	8	4	2	1	0	19
Brooks		0 - 0	0 - 0	0 - 0	0-0-0	0	0	0	0	0	0	- 1
Walker		4 - 8	2 - 5	3 - 4	0 - 1 - 1	0	13	5	- 1	0	- 1	25
Akins		1-1	1-1	0 - 0	0 - 1 - 1	- 1	3	0	0	0	0	15
Hall		0 - 3	0 - 1	0 - 0	0 - 3 - 3	- 1	0	1	1	0	0	15
Marble		2 - 9	0 - 0	0 - 0	2-0-2	2	4	0	0	0	0	13
TEAM												
Totals		27-65	11-22	11-12	12-19-31	19	76	15	7	5	3	200
Pct.		41.5	50.0	91.7	DR: 2							

FG (1st Half: 13-30 43.3%; 2nd Half: 14-35 40.0%) 3FG (1st Half: 7-10 70.0%; 2nd Half: 4-12 33.3%) FT (1st Half: 2-2 100%; 2nd Half: 9-10 90.0%)

DUKE		FG	3FG	FT	Rebs	PF	ΤP	Α	TO	В	S	Min
Moore Jr.	f	3 - 6	0 - 0	9 - 10	0-2-2	2	15	4	- 1	0	2	36
Banchero	f	8 - 14	2 - 5	1 - 3	1-6-7	3	19	4	5	1	0	38
Griffin	f	3 - 7	1 - 3	0 - 0	1-2-3	0	7	2	0	0	0	23
Williams	С	7 - 9	0 - 0	1 - 2	2-6-8	2	15	0	- 1	5	2	30
Roach	g	6 - 10	1 - 3	2 - 2	0-2-2	2	15	3	2	0	1	37
Keels		4-8	1 - 2	3 - 4	2-2-4	- 1	12	1	- 1	0	0	25
John		1 - 2	0 - 0	0 - 0	1-1-2	2	2	0	0	0	0	10
Jones		0 - 0	0 - 0	0 - 0	0-0-0	0	0	0	0	0	0	- 1
TEAM					3 - 4 - 7							
Totals		32-56	5-13	16-21	10-25-35	12	85	14	10	6	5	200
Pct		571	38.5	76.2	DB- U							

FG (1st Half: 15-28 53.6%; 2nd Half: 17-28 60.7%) **3FG** (1st Half: 3-8 37.5%; 2nd Half: 2-5 40.0%) FT (1st Half: 6-6 100%; 2nd Half: 10-15 66.7%)

OFFICIALS: Bo Boroski, Lee Cassell, AJ Desai TECHNICAL FOULS: None

SCORE BY PERIODS 1ST 2ND TOTAL Michigan State 35 39 41 46 76 85

37Mar. 5, 2022

[12] TEXAS TECH [9] DUKE

ATTENDANCE: 17,514

73 • 78 [17] ARKANSAS [9] DUKE ATTENDANCE:

CHASE CENTER/SAN FRANCISCO, CALIF.

TEXAS TECH		FG	3FG	FT	Rebs	PF	TP	Α	TO	В	S	Min
Obanor	f	4 - 10	2 - 4	0-0	2 - 8 -10	3	10	1	0	1	0	38
Williams	f	8 - 16	2 - 3	3 - 4	4-1-5	2	21	2	1	1	0	34
Shannon, Jr	g	4-9	0 - 1	0 - 0	0-2-2	- 1	8	0	- 1	0	-1	35
McCullar	g	7 - 13	1 - 4	2 - 3	0-3-3	3	17	- 1	2	0	- 1	36
Arms	g	6 - 12	1 - 6	0 - 0	2-5-7	- 1	13	7	2	0	2	36
Warren		0 - 2	0 - 1	0 - 0	1 - 1 - 2	2	0	- 1	2	0	0	10
Nadolny		0 - 0	0 - 0	0 - 0	0-0-0	2	0	0	0	0	0	3
Batcho		0 - 0	0 - 0	0 - 2	0-0-0	0	0	0	0	0	0	0+
Wilson		0 - 0	0 - 0	0 - 0	0-0-0	0	0	0	0	0	0	0+
Santos-Silva		2 - 4	0 - 0	0 - 0	0-0-0	0	4	0	0	1	0	8
TEAM					3 - 1 - 4							
Totals		31-66	6-19	5-9	12-21-33	14	73	12	8	3	4	201
Pct.		47.0	31.6	55.6	DR: 3							

FG (1st Half: 15-33 45.5%; 2nd Half: 16-33 48.5%) 3FG (1st Half: 2-9 22.2%; 2nd Half: 4-10 40.0%) FT (1st Half: 1-4 25.0%; 2nd Half: 4-5 80.0%)

DUKE		FG	3FG	FT	Rebs	PF	ΤP	Α	TO	В	S	Min
Moore Jr.	f	4 - 7	1 - 3	3 - 3	1 - 3 - 4	1	12	2	2	0	0	34
Banchero	f	7 - 12	3 - 4	5-6	0-4-4	0	22	4	- 1	0	3	37
Griffin	f	3 - 9	3 - 7	2 - 2	0 - 7 - 7	3	11	- 1	0	1	0	37
Williams	С	6-9	0 - 0	4 - 4	2-6-8	2	16	0	2	3	0	30
Roach	g	7 - 11	0 - 1	1 - 2	0-4-4	3	15	5	4	0	- 1	35
Keels		0 - 3	0 - 2	0 - 0	0-0-0	- 1	0	0	0	0	0	14
John		1-1	0 - 0	0 - 0	1 - 0 - 1	- 1	2	0	0	2	0	10
Jones		0 - 2	0 - 2	0 - 0	0-0-0	- 1	0	0	0	0	0	3
TEAM					1 - 0 -1				- 1			
Totals		28-54	7 - 19	15- 17	5 - 24-29	12	78	12	10	6	4	200
Pct.		51.9	36.8	88.2	DR: 2							

FG (1st Half: 11-30 36.7%; 2nd Half: 17-24 70.8%) 3FG (1st Half: 3-11 27.3%; 2nd Half: 4-8 50.0%) FT (1st Half: 4-4 100%; 2nd Half: 11-13 84.6%)

OFFICIALS: Gerry Pollard, Bert Smith, Lamar Simpson **TECHNICAL FOULS:** None

 SCORE BY PERIODS
 1ST
 2ND
 TOTAL

 Texas Tech
 33
 40
 73

 Duke
 29
 49
 78

CHASE CENTER/SAN FRANCISCO, CALIF.



2021-22 Duke Men's Basketball Combined Team Statistics All games

Page 1/1 as of Mar 25, 2022

Game Records

Record	Overall	Home	Away	Neutral
ALL GAMES	31-6	15-3	9-2	7-1
CONFERENCE	16-4	7-3	9-1	0-0
NON-CONFERENCE	15-2	8-0	0-1	7-1

Score by Periods				
Team	1st	2nd	ОТ	тот
Duke	1453	1503	11	2967
Opponents	1164	1317	12	2493

Team Box Score

NI.	Player				Total		3-Poir	nt	F-Thr	ow	Rebounds											
NO.	Player	GP-GS	MIN	AVG	FG-FGA	FG%	3FG-3FGA	3FG%	FT-FTA	FT%	OFF	DEF	TOT	AVG	PF	DQ	Α	то	BLK	STL	PTS	AVG
5	BANCHERO, Paolo	37-37	1211:00	32.7	233-485	.480	41-124	.331	128-176	.727	64	223	287	7.8	69	0	119	90	33	40	635	17.2
0	MOORE JR., Wendell	37-37	1251:16	33.8	179-352	.509	51-124	.411	90-112	.804	43	154	197	5.3	58	0	167	74	8	51	499	13.5
1	KEELS, Trevor	34-26	1033:07	30.4	135-328	.412	51-162	.315	64-94	.681	29	93	122	3.6	44	0	97	43	2	42	385	11.3
15	WILLIAMS, Mark	37-37	863:43	23.3	181-254	.713	0-1	.000	56-74	.757	97	177	274	7.4	73	0	35	33	107	17	418	11.3
21	GRIFFIN, AJ	37-23	883:09	23.9	138-280	.493	69-152	.454	36-47	.766	29	116	145	3.9	39	0	37	23	19	19	381	10.3
3	ROACH, Jeremy	37-25	1076:49	29.1	113-269	.420	39-115	.339	54-72	.750	11	76	87	2.4	80	0	116	56	4	29	319	8.6
13	BAKER, Joey	34-0	405:49	11.9	51-118	.432	30-74	.405	21-27	.778	9	31	40	1.2	41	0	14	18	1	13	153	4.5
12	JOHN, Theo	36-0	406:15	11.3	43-72	.597	0-2	.000	15-24	.625	33	57	90	2.5	70	1	15	17	33	17	101	2.8
34	JONES, Bates	27-0	144:08	5.3	13-34	.382	9-29	.310	4-4	1.000	13	16	29	1.1	11	0	11	6	3	2	39	1.4
30	SAVARINO, Michael	11-0	25:16	2.3	4-10	.400	4-9	.444	0-0	.000	1	4	5	0.5	1	0	0	1	0	1	12	1.1
2	BLAKES, Jaylen	21-0	92:57	4.4	8-28	.286	5-17	.294	0-1	.000	4	11	15	0.7	10	0	11	8	0	4	21	1.0
55	HUBBARD, Spencer	3-0	06:16	2.1	0-0	.000	0-0	.000	1-2	.500	0	1	1	0.3	1	0	0	0	0	0	1	0.3
45	WORTHINGTON, Keenan	9-0	23:55	2.7	1-2	.500	0-0	.000	1-4	.250	4	8	12	1.3	2	0	0	0	0	0	3	0.3
52	BORDEN, Stanley	1-0	01:21	1.4	0-0	.000	0-0	.000	0-0	.000	1	0	1	1.0	0	0	0	0	0	0	0	0.0
Tea	im										50	49	99					12				
Tot	tal	37	7425		1099-2232	.492	299-809	.370	470-637	.738	388	1016	1404	37.9	499	1	622	381	210	235	2967	80.2
Op	ponents	37	7425		974-2336	.417	249-780	.319	296-434	.682	411	836	1247	33.7	578	6	499	398	115	227	2493	67.4

Team Statistics

	DUKE	OPF
Scoring	2967	2493
Points per game	80.2	67.4
Scoring margin	+12.8	-
Field goals-att	1099-2232	974-2336
Field goal pct	.492	.417
3 point fg-att	299-809	249-780
3-point FG pct	.370	.319
3-pt FG made per game	8.1	6.7
Free throws-att	470-637	296-434
Free throw pct	.738	.682
F-Throws made per game	12.7	8.0
Rebounds	1404	1247
Rebounds per game	37.9	33.7
Rebounding margin	+4.2	-
Assists	622	499
Assists per game	16.8	13.5
Turnovers	381	398
Turnovers per game	10.3	10.8
Turnover margin	+0.5	-
Assist/turnover ratio	1.6	1.3
Steals	235	227
Steals per game	6.4	6.1
Blocks	210	115
Blocks per game	5.7	3.1
Winning streak	3	-
Home win streak	0	-
Attendance	167652	170047
Home games-Avg/Game	18-9314	11-15459
Neutral site-Avg/Game	-	8-16239

Team Results

Date	Opponent		Score	Att.
11/09/2021	vs Kentucky	W	79-71	18132
11/12/2021	Army West Point	W	82-56	9314
11/13/2021	Campbell	w	67-56	9314
11/16/2021	Gardner-Webb	W	92-52	9314
11/19/2021	Lafayette	W	88-55	9314
11/22/2021	The Citadel	W	107-81	9314
11/26/2021	vs Gonzaga	W	84-81	20389
11/30/2021	at Ohio St.	L	66-71	18809
12/14/2021	South Carolina St.	w	103-62	9314
12/16/2021	Appalachian St.	w	92-67	9314
12/18/2021	Elon	w	87-56	9314
12/22/2021	Virginia Tech	w	76-65	9314
01/04/2022	Georgia Tech	w	69-57	9314
01/08/2022	Miami (FL)	L	74-76	9314
01/12/2022	at Wake Forest	w	76-64	14213
01/15/2022	NC State	w	88-73	9314
01/18/2022	at Florida St.	Lot	78-79	11500
01/22/2022	Syracuse	W	79-59	9314
01/25/2022	Clemson	w	71-69	9314
01/29/2022	at Louisville	W	74-65	18493
01/31/2022	at Notre Dame	w	57-43	9149
02/05/2022	at North Carolina	W	87-67	21750
02/07/2022	Virginia	L	68-69	9314
02/10/2022	at Clemson	W	82-64	9000
02/12/2022	at Boston College	w	72-61	8606
02/15/2022	Wake Forest	W	76-74	9314
02/19/2022	Florida St.	w	88-70	9314
02/23/2022	at Virginia	W	65-61	14629
02/26/2022	at Syracuse	w	97-72	31803
03/01/2022	at Pittsburgh	W	86-56	12095
03/05/2022	North Carolina	L	81-94	9314
03/10/2022	vs Syracuse	W	88-79	11511
03/11/2022	vs Miami (FL)	W	80-76	15994
03/12/2022	vs Virginia Tech	L	67-82	17764
03/18/2022	vs Cal St. Fullerton	W	78-61	14295
03/20/2022	vs Michigan St.	W	85-76	14316
03/24/2022	vs Texas Tech	W	78-73	17514



2021-22 Duke Men's Basketball Combined Team Statistics Specific games

Page 1/1 as of Mar 25, 2022

Game Records

Record	Overall	Home	Away	Neutral
ALL GAMES	5-1	0-0	0-0	5-1
CONFERENCE	0-0	0-0	0-0	0-0
NON-CONFERENCE	5-1	0-0	0-0	5-1

Score by Periods

Team	1st	2nd	ОТ	тот
Duke	216	260	0	476
Opponents	213	234	0	447

Team Box Score

···	III BOX SCORE														-							
N.	Player				Tota	ıl	3-Poi	nt	F-Thi	row		Rebo	ounds	5								
NO.	riayei	GP-GS	MIN	AVG	FG-FGA	FG%	3FG-3FGA	3FG%	FT-FTA	FT%	OFF	DEF	TOT	AVG	PF	DQ	Α	то	BLK	STL	PTS	AVG
5	BANCHERO, Paolo	6-6	218:24	36.4	41-70	.586	7-19	.368	17-28	.607	12	35	47	7.8	13	0	24	14	6	10	106	17.7
0	MOORE JR., Wendell	6-6	209:42	34.9	31-61	.508	10-24	.417	22-23	.957	7	20	27	4.5	8	0	23	11	6	5	94	15.7
3	ROACH, Jeremy	6-3	177:55	29.7	28-54	.519	8-23	.348	15-20	.750	2	11	13	2.2	14	0	15	14	1	4	79	13.2
15	WILLIAMS, Mark	6-6	175:45	29.3	33-47	.702	0-0	.000	12-15	.800	17	35	52	8.7	11	0	10	7	20	4	78	13.0
21	GRIFFIN, AJ	6-6	181:11	30.2	22-52	.423	11-32	.344	8-10	.800	1	29	30	5.0	8	0	4	2	2	4	63	10.5
1	KEELS, Trevor	6-3	164:12	27.4	15-43	.349	3-20	.150	9-12	.750	4	10	14	2.3	5	0	12	9	1	2	42	7.0
30	SAVARINO, Michael	1-0	01:16	1.3	1-1	1.000	1-1	1.000	0-0	.000	0	0	0	0.0	0	0	0	0	0	0	3	3.0
12	JOHN, Theo	6-0	44:16	7.4	3-4	.750	0-0	.000	2-2	1.000	4	5	9	1.5	12	0	0	2	5	4	8	1.3
13	BAKER, Joey	4-0	16:05	4.0	1-7	.143	1-4	.250	0-0	.000	0	0	0	0.0	2	0	0	1	0	0	3	0.8
45	WORTHINGTON, Keenan	1-0	01:16	1.3	0-0	.000	0-0	.000	0-0	.000	0	0	0	0.0	0	0	0	0	0	0	0	0.0
34	JONES, Bates	4-0	07:01	1.8	0-2	.000	0-2	.000	0-0	.000	0	0	0	0.0	1	0	0	0	0	0	0	0.0
2	BLAKES, Jaylen	2-0	02:56	1.5	0-1	.000	0-0	.000	0-0	.000	0	0	0	0.0	0	0	1	0	0	0	0	0.0
Tea	im										10	9	19					2				
Tot	:al	6	1200		175-342	.512	41-125	.328	85-110	.773	57	154	211	35.2	74	0	89	62	41	33	476	79.3
Op	ponents	6	1200		172-392	.439	53-132	.402	50-68	.735	76	125	201	33.5	98	1	90	49	15	35	447	74.5

Team Statistics

	DUKE	OPI
Scoring	476	447
Points per game	79.3	74.5
Scoring margin	+4.8	-
Field goals-att	175-342	172-392
Field goal pct	.512	.439
3 point fg-att	41-125	53-132
3-point FG pct	.328	.402
3-pt FG made per game	6.8	8.8
Free throws-att	85-110	50-68
Free throw pct	.773	.735
F-Throws made per game	14.2	8.3
Rebounds	211	201
Rebounds per game	35.2	33.5
Rebounding margin	+1.7	
Assists	89	90
Assists per game	14.8	15.0
Turnovers	62	49
Turnovers per game	10.3	8.2
Turnover margin	-2.2	
Assist/turnover ratio	1.4	1.8
Steals	33	35
Steals per game	5.5	5.8
Blocks	41	15
Blocks per game	6.8	2.5
Winning streak	3	
Home win streak	0	
Attendance	0	C
Home games-Avg/Game	0-0	0-0
Neutral site-Avg/Game	-	6-15232

Team Results

Date	Opponent		Score	Att.
03/10/2022	vs Syracuse	W	88-79	11511
03/11/2022	vs Miami (FL)	W	80-76	15994
03/12/2022	vs Virginia Tech	L	67-82	17764
03/18/2022	vs Cal St. Fullerton	W	78-61	14295
03/20/2022	vs Michigan St.	W	85-76	14316
03/24/2022	vs Texas Tech	W	78-73	17514



2021-22 Duke Men's Basketball Combined Team Statistics Specific games

Page 1/1 as of Mar 25, 2022

Game Records

Record	Overall	Home	Away	Neutral
ALL GAMES	3-0	0-0	0-0	3-0
CONFERENCE	0-0	0-0	0-0	0-0
NON-CONFERENCE	3-0	0-0	0-0	3-0

Score by Periods

4	Team	1st	2nd	ОТ	тот
ı	Duke	105	136	0	241
١	Opponents	95	115	0	210

Team Box Score

ı ca	edili Box Score																					
N.a	Player				Tota	al	3-Poi	nt	F-Th	row		Reb	ound	s								
IVO.	riayei	GP-GS	MIN	AVG	FG-FGA	FG%	3FG-3FGA	3FG%	FT-FTA	FT%	OFF	DEF	TOT	AVG	PF	DQ	Α	то	BLK	STL	PTS	AVG
5	BANCHERO, Paolo	3-3	108:03	36.0	22-40	.550	7-13	.538	7-10	.700	4	17	21	7.0	6	0	12	8	3	4	58	19.3
15	WILLIAMS, Mark	3-3	92:14	30.7	19-25	.760	0-0	.000	8-9	.889	7	16	23	7.7	4	0	5	5	13	3	46	15.3
3	ROACH, Jeremy	3-3	107:41	35.9	16-29	.552	2-7	.286	8-9	.889	0	7	7	2.3	7	0	13	8	1	3	42	14.0
0	MOORE JR., Wendell	3-3	98:19	32.8	12-21	.571	4-7	.571	12-13	.923	2	10	12	4.0	5	0	12	5	0	3	40	13.3
21	GRIFFIN, AJ	3-3	93:15	31.1	10-25	.400	6-17	.353	2-2	1.000	1	15	16	5.3	3	0	3	1	1	0	28	9.3
1	KEELS, Trevor	3-0	59:58	20.0	7-18	.389	1-6	.167	3-4	.750	3	3	6	2.0	2	0	2	5	0	1	18	6.0
13	BAKER, Joey	1-0	05:24	5.4	1-3	.333	1-2	.500	0-0	.000	0	0	0	0.0	1	0	0	0	0	0	3	3.0
12	JOHN, Theo	3-0	27:41	9.2	3-4	.750	0-0	.000	0-0	.000	3	4	7	2.3	6	0	0	0	4	1	6	2.0
2	BLAKES, Jaylen	1-0	01:40	1.7	0-1	.000	0-0	.000	0-0	.000	0	0	0	0.0	0	0	0	0	0	0	0	0.0
34	JONES, Bates	3-0	05:45	1.9	0-2	.000	0-2	.000	0-0	.000	0	0	0	0.0	1	0	0	0	0	0	0	0.0
Tea	am										5	5	10					1				
Tot	tal	3	600		90-168	.536	21-54	.389	40-47	.851	25	77	102	34.0	35	0	47	33	22	15	241	80.3
Op	ponents	3	600		82-195	.421	22-58	.379	24-29	.828	36	58	94	31.3	43	0	37	23	9	15	210	70.0

Team Statistics

	DUKE	OPI
Scoring	241	210
Points per game	80.3	70.0
Scoring margin	+10.3	-
Field goals-att	90-168	82-195
Field goal pct	.536	.421
3 point fg-att	21-54	22-58
3-point FG pct	.389	.379
3-pt FG made per game	7.0	7.3
Free throws-att	40-47	24-29
Free throw pct	.851	.828
F-Throws made per game	13.3	8.0
Rebounds	102	94
Rebounds per game	34.0	31.3
Rebounding margin	+2.7	-
Assists	47	37
Assists per game	15.7	12.3
Turnovers	33	23
Turnovers per game	11.0	7.7
Turnover margin	-3.3	
Assist/turnover ratio	1.4	1.6
Steals	15	15
Steals per game	5.0	5.0
Blocks	22	9
Blocks per game	7.3	3.0
Winning streak	3	
Home win streak	0	
Attendance	0	C
Home games-Avg/Game	0-0	0-0
Neutral site-Avg/Game	-	3-15375

Team Results

Date	Opponent	Score	Att.	
03/18/2022	vs Cal St. Fullerton	W	78-61	14295
03/20/2022	vs Michigan St.	W	85-76	14316
03/24/2022	vs Texas Tech	W	78-73	17514

» DUKE'S NCAA TEAM STAT RANKINGS

Statistic	National Rank	Conference Rank	Value National Leader	Value	Conference Leader	Value
3-pt Field Goal Attempts (350 ranked)	61	5	809 Furman	1,054	Wake Forest	860
Assist Turnover Ratio (350 ranked)	3	1	1.63 lowa	1.74	Duke	1.63
Assists Per Game (350 ranked)	10	1	16.8 Arizona	19.6	Duke	16.8
Blocked Shots Per Game (350 ranked)	8	1	5.7 Auburn	8.0	Duke	5.7
Defensive Rebounds per Game (350 ranked)	38	3	27.46 Gonzaga	32.19	North Carolina	29.54
Fewest Fouls (350 ranked)	106	5	499 Western Ky.	362	Notre Dame	446
Fewest Turnovers (350 ranked)	107	7	381 New Hampshire	254	NC State	322
Field-Goal Percentage (350 ranked)	4	1	49.2 Gonzaga	52.1	Duke	49.2
Field-Goal Percentage Defense (350 ranked)	94	2	41.7 Houston	37.4	Wake Forest	41.3
Free Throw Attempts (350 ranked)	76	4	637 Abilene Christian	825	Wake Forest	681
Free Throws Made (350 ranked)	63	3	470 Abilene Christian Arkansas	622 622	North Carolina	501
Free-Throw Percentage (350 ranked)	99	5	73.8 Villanova	82.6	North Carolina	77.0
Offensive Rebounds Per Game (350 ranked)	131	6	10.49 South Carolina St.	15.23	NC State	11.78
Personal Fouls Per Game (350 ranked)	9	2	13.5 Western Ky.	11.3	Notre Dame	12.7
Rebound Margin (350 ranked)	55	2	4.2 Kentucky	9.7	North Carolina	8.0
Scoring Defense (350 ranked)	122	4	67.4 North Texas	55.7	Virginia	60.1
Scoring Margin (350 ranked)	9	1	12.8 Gonzaga	21.0	Duke	12.8
Scoring Offense (350 ranked)	8	1	80.2 Gonzaga	87.2	Duke	80.2
Steals Per Game (350 ranked)	197	8	6.4 LSU	11.0	Miami (FL)	8.9
Three Pt FG Defense (350 ranked)	87	2	31.9 UC Irvine	26.2	Georgia Tech	31.5
Three-Point Field Goals Per Game (350 ranked)	108	7	8.1 VMI	12.5	Syracuse	9.1
Three-Point Field-Goal Percentage (350 ranked)	34	4	37.0 South Dakota St.	44.5	Virginia Tech	39.2
Total 3-point FGM (350 ranked)	36	4	299 Furman	401	Virginia Tech	319
Total Assists (350 ranked)	2	1	622 Arizona	726	Duke	622
Total Blocks (350 ranked)	3	1	210 Auburn	272	Duke	210
Total Rebounds (350 ranked)	4	2	1,404 Arizona	1,531	North Carolina	1,411
Total Rebounds Per Game (350 ranked)	46	2	37.95 Buffalo	42.43	North Carolina	40.31
Total Steals (350 ranked)	83	5	235 Abilene Christian	391	Miami (FL)	310
Turnover Margin (347 ranked)	154	8	0.5 Abilene Christian	8.4	Miami (FL)	4.6
Turnovers Forced (350 ranked)	310	12	10.76 Abilene Christian	20.97	Florida St.	14.45
Turnovers Per Game (350 ranked)	22	4	10.3 Wisconsin	8.7	Miami (FL)	9.3
Won-Lost Percentage (350 ranked)	7	1	83.8 Murray St.	91.2	Duke	83.8

» DUKE'S NCAA PLAYER STAT RANKINGS

Olas Marita	DI	National Conference		Value National Loaden		Malan	Conference	Volen	
Statistic	Player	Rank Rank		Value	National Leader	Value	Leader	Value	
3-pt Field Goal Attempts (347 ranked)	Trevor Keels	320	19	162	Darius McGhee, Liberty	364	Terquavion Smith, NC State	26	
Assist Turnover Ratio (350 ranked)	Wendell Moore Jr.	48	4	2.26	CJ Fulton, Lafayette	3.67	Reece Beekman, Virginia	3.6	
	Jeremy Roach	72	5	2.07					
	Paolo Banchero	299	15	1.32					
Assists Per Game (349 ranked)	Wendell Moore Jr.	69	4	4.5	Yuri Collins, Saint Louis	7.9	Reece Beekman, Virginia	5.:	
	Paolo Banchero	276	14	3.2			Alondes Williams, Wake Forest	5.2	
	Jeremy Roach	305	17	3.1					
Blocked Shots Per Game (347 ranked)	Mark Williams	11	1		Jamarion Sharp, Western Ky.	4.62	Mark Williams, Duke	2.89	
	Theo John	244	13	0.92					
	Paolo Banchero	257	15	0.89					
Defensive Rebounds per Game (348 ranked)	Paolo Banchero	52	3		Fardaws Aimaq, Utah Valley	10.59	Armando Bacot, North Carolina	8.7	
	Mark Williams	239	12	4.78					
Double Doubles (295 ranked)	Paolo Banchero	34	3	11	Oscar Tshiebwe, Kentucky	28	Armando Bacot, North Carolina	27	
	Mark Williams	59	4	9					
Field-Goal Percentage (320 ranked)	Paolo Banchero	125	11		Enrique Freeman, Akron	66.5	Armando Bacot, North Carolina	58.8	
Free Throw Attempts (342 ranked)	Paolo Banchero	56	5	176	Scotty Pippen Jr., Vanderbilt	299	John Hugley, Pittsburgh	22	
	Wendell Moore Jr.	331	17	112					
Free Throws Made (347 ranked)	Paolo Banchero	74	3	128	Scotty Pippen Jr., Vanderbilt	224	John Hugley, Pittsburgh	157	
	Wendell Moore Jr.	263	15	90					
Free-Throw Percentage (350 ranked)	Paolo Banchero	307	12	72.7	Foster Loyer, Davidson	93.7	Buddy Boeheim, Syracuse	88.4	
Minutes Per Game (350 ranked)	Wendell Moore Jr.	168	17	33:49	Jacob Gilyard, Richmond	38:36	Buddy Boeheim, Syracuse	38:03	
,	Paolo Banchero	279	24	32:44			, , .,		
Offensive Rebounds Per Game (349 ranked)	Mark Williams	87	4	2.62	Oscar Tshiebwe, Kentucky	5.26	Armando Bacot, North Carolina	3.80	
Points Per Game (350 ranked)	Paolo Banchero	98	6	17.2	Peter Kiss, Bryant	25.2	Buddy Boeheim, Syracuse	19.2	
Rebounds Per Game (349 ranked)	Paolo Banchero	98	5		Oscar Tshiebwe, Kentucky		Armando Bacot, North Carolina	12.5	
riebodilas i el dame (343 fankea)	Mark Williams	125	6	7.4	Oscar Tshiebwe, Rentacky	15.1	Armando Bacot, North Carolina	12.5	
Steals Per Game (347 ranked)	Wendell Moore Jr.	261	15		Nendah Tarke, Coppin St.	2.94	Reece Beekman, Virginia	2.09	
Three-Point Field Goals Per Game (349 ranked		323	15		Darius McGhee, Liberty		Terguavion Smith, NC State	3.00	
Three-Point Field-Goal Percentage (96 ranked)	, to Gillian	OL0		1.00	Kyle Foster, Howard		Joseph Girard III, Syracuse	40.3	
Total 3-point FGM (336 ranked)	AJ Griffin	171	13		Darius McGhee, Liberty		Terguavion Smith, NC State	96	
		_							
Total Assists (346 ranked)	Wendell Moore Jr. Paolo Banchero	27 151	3 12	167	Yuri Collins, Saint Louis	267	Reece Beekman, Virginia Alondes Williams, Wake Forest	181 181	
	Jeremy Roach	173	13	116			Alondes Williams, Wake Forest	10	
	Trevor Keels	301	19	97					
Total Blocks (343 ranked)	Mark Williams	5	1		Walker Kessler, Auburn	155	Mark Williams, Duke	107	
Total Blocks (343 faliked)	Paolo Banchero	170	12	33		155	Iviair Williams, Dure	107	
	Theo John	170	12	33					
Total Field Goal Attempts (348 ranked)	Paolo Banchero	36	2		Darius McGhee, Liberty	605	Buddy Boeheim, Syracuse	524	
Total Floid dod / Morriple (0 to Tarinou)	Wendell Moore Jr.	320	24	352		000	Baday Boonomi, Oyidoobo		
Total Field Goals Made (349 ranked)	Paolo Banchero	23	2	233	Keegan Murray, Iowa	307	Alondes Williams, Wake Forest	242	
Total Field Goals Made (545 Fairked)	Mark Williams	150	13	181	liteegan wanay, lowa	307	Priorides Williams, Wake Forest	2.42	
	Wendell Moore Jr.	160	15	179					
Total Minutes (350 ranked)	Wendell Moore Jr.	7	2	1251:16	Jacob Gilyard, Richmond	1427:54	Kihei Clark, Virginia	1263:05	
(Paolo Banchero	27	5	1211:00					
	Jeremy Roach	181	28	1076:49					
	Trevor Keels	289	35	1033:07					
Total Points (346 ranked)	Paolo Banchero	27	2	635	Keegan Murray, Iowa	822	Alondes Williams, Wake Forest	649	
, ,	Wendell Moore Jr.	164	15	499					
Total Rebounds (350 ranked)	Paolo Banchero	29	2	287	Oscar Tshiebwe, Kentucky	515	Armando Bacot, North Carolina	438	
	Mark Williams	43	3	274			,		
	Wendell Moore Jr.	278	21	197					
Total Steals (350 ranked)	Wendell Moore Jr.	113	8	51	Jacob Gilyard, Richmond	108	Reece Beekman, Virginia	7:	
,,	Trevor Keels	260	17	42			", "		
	Paolo Banchero	319	22	40					
Triple Doubles (2 ranked)	Wendell Moore Jr.	2	1	1	Walker Kessler, Auburn	2	Wendell Moore Jr., Duke	1	
					·		Justyn Mutts, Virginia Tech	1	
	1	1			I		Alondes Williams, Wake Forest		