

### ARKANSAS RAZORBACKS AT 2022 NCAA TOURNAMENT

WEST REGION 1ST & 2ND RDS: MAR. 17 (THUR) & 19 (SAT), 2022 • BUFFALO, N.Y. • KEYBANK CENTER (20,500)

#17/18 (#4 SEED) ARKANSAS RAZORBACKS

RV/RV (#13 SEED) VERMONT

CATAMOUNTS

- GAME COVERAGE -

@RazorbackMBB
@EricPMusselman || @RazorbackMBBRec @ericpmusselman

Eric Musselman (San Diego '87)

13-5 at UA: 70-27 (3rd)

**28-5** John Becker (Catholic '90)

Brad Nessler (PxP) || Brendan Haywood (Analyst) || Evan Washburn (Reporter)

RADIO: LEARFIELD RAZORBACK SPORTS NETWORK

erica East 17-1 at UVM: 257-101 (11th)

Chuck Barrett (PxP) || Matt Zimmerman (Analyst)

Sirius: 136 | XM: 203 | Online Channel: 966

NATIONAL RADIO: WESTWOOD ONE

Scott Graham (PxP) || Jon Crispin (Analyst)

NCAA GAME CENTER: STATS AND STREAM

**SATELLITE RADIO: NATIONAL BROADCAST** 

**TELEVISION: TNT** 

ONI INF:



**SEED HISTORY** 

**2022**, 1999, 1993, 1990, 1983, 1982

Years

1998

1980

1988

2007. 1996

(CURRENT MEMBERS):

Hartford.....(2004)

76.9 | 42nd

68.5 | 161st

+8.4 | 46th

.440 | 188th

.411 | 55th

.307 | 313th

6.4 | 270th

.328 | 142nd

.753 | 51st

+3.6 | 76th

14.1 | 99th

1.12 | 118th

+2.3 | 49th

4.2 | 69th

7.7 | 66th

16.8 | 189th

Maine .....(2001) ....

**NCAA STAT** 

**COMPARISON** 

Scoring Off.

Scorina Def.

FG%

FG% Def.

3PT%

3PT Made/Gm

3PT% Def.

FT%

Reb. Margin

Assists/Gm

A/TO Ratio

TO Margin

Blocks/Gm

Steals/Gm

Fouls/Gm

Scoring Margin +14.6 | 5th

2018. 2001

1995, 1984, 1979

2015, 1989, 1981

2008. 2000. 1985

2021. 1992

10-10

.7-5

RECORD 9-1 7-3

8-6

4-3 1-1

0-2 1-2

2-3

0-1 0-1

2-2

. 1-0

.1-0

60.3 | 10th

.493 | 5th

.410 | 48th

.364 | 49th

8.8 | 55th

.344 | 231st

.747 | 70th

+6.3 | 22nd

15.2 | 40th

1.57 6th

+1.6 | 76th

2.5 | 272nd

5.2 | 306th

13.8 | 13th

AI I-AMFRICAN

First Meeting

....1-0 (at Nev)

W 86-72 CBI semi in Reno

# CELL: 479-236-2090

	0222. 11720	0 2070	
2021		RESULIS	
ARK RAN Date Day AP/COAC	K OPPONENT H Rank AP/Coach	Television	Time (CT)/ Result
Nov. 9 Tues   #16/15	MERCER	SECN+	W 74 61
Nov. 13 Sat   #16/15	GARDNER-WEBB	SECN+	W 86 69
Nov. 17 Wed   #16/15	NORTHERN IOWA	SECN+	W 93 80
Nov. 22 Mon   #13/12	vs. Kansas State +	<b>ESPNEWS</b>	W 72 64
Nov. 23 Tues   #13/12	vs. Cincinnati +	ESPN2	<u>W 73 67</u>
Nov. 28 Sun   #13/12	Penn	SEC Network	W 76 60
Dec. 1 Wed   #10/9	CENTRAL ARKANSAS	SECN Plus	W 97 60
Dec. 4 Sat   #10/9	LITTLE ROCK	SEC Network	W 93 78
Dec. 7 Tues   #12/10	CHARLOTTE	SEC Network	W 86 66
Dec. 11 Sat   #12/10	vs. rv/rv Oklahoma @	ESPN2	L 66 88
Dec. 18 Sat   #24/19	vs. HOFSTRA &		L 81 89
Dec. 21 Tues   RV/RV	ELON	SEC Network	W 81 55
Dec. 29 Wed  /RV	at Mississippi State *	SEC Network	L 68 81
Jan. 4 Tues  -/RV	VANDERBILT *	SEC Network	L 74 75
Jan. 8 Sat  -/RV	at Texas A&M *	SEC Network	L 81 86
Jan. 12 Wed	MISSOURI *	SEC Network	W 87 43
Jan. 15 Sat	at #12/12 LSU *	ESPN2	W 65 58
Jan. 18 Tues	SOUTH CAROLINA *	SEC Network	W 75 59
Jan. 22 Sat	RV/RV TEXAS A&M *	SEC Network	W OT 76 73
Jan. 26 Wed	at Ole Miss *	SEC Network	W 64 55
Jan. 29 Sat	WEST VIRGINIA %	ESPN2	W 77 68
Feb. 2 Wed   RV/RV	at Georgia *	<u>ESPNU</u>	W 99 73
Feb. 5 Sat   RV/RV	MISSISSIPPI STATE *	SEC Network	W 63 55
Feb. 8 Tues   RV/RV	#1/2 AUBURN *	ESPN2	W OT 76 73
Feb. 12 Sat   RV/RV	at RV/RV Alabama *	SEC Network	<u>L 67 68</u>
Feb. 15 Tues   #23/24	at Missouri *	SEC Network	W 76 57
Feb. 19 Sat   #23/24	#16/13 TENNESSEE *	<b>ESPN</b>	W 58 48
Feb. 22 Tues   #18/18	at Florida *	ESPN2	W 82 74
Feb. 26 Sat   #18/18	#6/3 KENTUCKY *	CBS	W 75 73
Mar. 2 Wed   #14/15	RV/ <b>LSU</b> *	ESPN2	W 77 76
Mar. 5 Sat   #14/15	#13/13 at Tennessee *	<b>ESPN</b>	L 74 78
Mar. 11 Fri  #15/16	VS (#5 seed) LSU (Quarter) ^	<u>ESPN</u>	W 79 67
Mar. 12 Sat   #15/16	vs (#8 seed) Texas A&M (Semi) ^	<b>ESPN</b>	L 64 82
Mar. 17 Thur   #17/18	vs RV/RV (#13 seed) Vermont!	<u>TNT</u>	8:20 pm
Mar. 19 Sat	NCAA 2nd Rd!		
Mar. 24-26 Thur-Sa	t NCAA Regional Rounds (San I	rancisco - Chase Co	enter)
Ann O. A. Cal Man	NOAA F' . ( F		

- SEC game || + Hall of Fame Classic (Kansas City, Mo. T-Mobile Center) || @ Tulsa, Okla. (BOK Center) & North Little Rock (Simmons Bank Arena) || % = SEC-Big 12 Challenge SEC Tournament (Tampa, Fla. Amalie Arena) || ! NCAA 1st & 2nd Rds (Buffalo, N.Y. KeyBank Center)







**Defeated West Virginia** (77-68) in the SEC-Big 12 Challenge

# Apr. 2-4 Sat-Mon NCAA Final Four (New Orleans - Mercedez-Benz Superdome)

### 15 Wins of the Last 18 Games....

- Arkansas lost 5-of-6 at one point, including an 0-3 start to SEC play.
- · Starting Jan. 12 vs Mizzou, the Razorbacks reeled off a nine-game win streak, which was snapped with a one-point loss at Alabama (Feb. 12).
- · However, the Hogs won their next five after Bama before falling (by four points) in the regular-season finale at Tennessee.
- The Razorbacks enter the NCAA after beating LSU in the SEC quarterfinal and falling to Texas A&M In the SEC semifinal.

### /RazorbackMBB www.ArkansasRazorbacks.com Overall: ..... 2nd Rd Collegiate: 180-61 (7th) Sweet 16:... Elite 8: Final Four Semifinal Final Four Championship. Consolations (since current seed process in 1979) Career: Same SFFD SiriusXM VS VERMONT: OVFRALL .... Muss vs Vermont..... ^ 03/24/16 ARK VS AMERICA EAST

### At the NCAA Tournament

- Arkansas earns its 35th NCAA bid and 2nd straight. (full history on last page) ^ LAST YEAR: Arkansas advanced to the NCAA Elite 8 before falling to eventual national champion Baylor.
- The Razorbacks own a 45-33 all-time record in NCAA action.
- This is the sixth time in program history Arkansas has earned a No. 4 seed and the 13th time to be among the top-4 seeds since the NCAA began its current seeding process for the 1979 championship.
- ^ The previous #4 seeds came in 1999, 1993, 1990, 1983 and 1982.
- Arkansas is 17-8 in NCAA Tournament first round games (including a loss in a "2nd round game" in 2015 when the "first four" was considered the 1st round)

### **Versus Vermont**

- · This is the first time Arkansas and Vermont have met.
- ^ Eric Musselman is 1-0 all-time versus Vermont, defeating the Catamounts, 86-72, in his first year at Nevada in the semifinal of the 2016 CBI Tournament - which the Wolf Pack went on to win the title after taking 2-of-3 from Morehead State in the final.

### In Buffalo

 Arkansas 0-1 all-time in Buffalo. On Jan. 1, 1944, Arkansas lost to a George Mikan-led DePaul team, 59-30, at Buffalo's Memorial Auditorium.

### **Tournament Tested ... Tough Final Stretch**

- The Razorbacks played arguably the toughest schedule in the country to close the season (in fact, it was THE TOUGHEST RATED for the final five regular-season games according to ESPN BPI).
- Including the SEC Tournament, nine of Arkansas' final 10 opponents are NCAA QUAD 1 opponents, and the Hogs posted a 6-3 record vs those QUAD 1 including wins over then AP #1 Auburn, current NCAA NET #7 Tennessee and current NCAA NET #5 Kentucky. Also during the stretch, the Hogs had a road win at NCAA NET #59 with two wins over NCAA NET #18 LSU (one at home and one in the SEC Tournament quarterfinal).
- ^ Earlier in the season, Arkansas had a road win over then AP #12 LSU.
- · Arkansas is 7-6 versus QUAD 1 teams, 5-1 versus QUAD 2, 6-1 versus QUAD 3 and 7-0 versus QUAD 4 teams.









 SEC ALL-DEFENSIVE TEAM

2x SEC Player of the Week







ELITE EIGHTS

SWEET SIXTEENS 3 AMERICANS

NCAA **BERTHS** 

NBA **DRAFT PICKS** 





I	HE RAZORE	BACKS							Wing	Standing		Max
No.	Name		Pos.	Yr.	Ht.	Wt.	Hometown	High School / Previous School	Span	Reach	Vertical	Vertical
0	Stanley Umude	Uh-Moo-day	G	Gr.Sr.	6-6	210	San Antonio, Texas	Warren HS / South Dakota	6' 10"	8' 6"	35"	42"
1	JD Notae	No-Tay	G	⇔ Sr.	6-2	190	Covington, Ga.	Newton HS / Jacksonville	6' 6.5"	8' 0''	33"	42"
2	Khalen "KK" Robinson	Kay-lin	G	<b>≉</b> So.	6-0	180	Little Rock, Ark.	Oak Hill (Va.) Academy	6' 7"	8' 0"	31"	37"
3	Trey Wade		F	Gr.Sr.	6-6	225	Marietta, Ga.	South Cobb HS / Wichita State	6' 11"	8' 7"	31.5"	38"
4	Davonte "Devo" Davis		G	<b>≉</b> So.	6-4	185	Jacksonville, Ark.	Jacksonville HS	6' 7"	8' 3"	30	35"
5	Au'Diese Toney	Awe-Deece	G	⇔ Sr.	6-6	205	Huntsville, Ala.	Trinity Christian (N.C.) Academy / Pittsburgh	6' 8"	8' 5"	34.5"	40.5"
10	Jaylin Williams		F	<b>♥</b> So.	6-10	240	Fort Smith, Ark.	Fort Smith Northside HS	7' 1.5"	9' 0"	26"	35"
11	Chris Lykes	"Likes"	G	Gr.Sr.	5-7	160	Mitchellville, Md.	Gonzaga College (D.C.) HS / Miami	5' 11"	7' 1"	34"	45"
13	Chance Moore		G	Fr.	6-5	190	Brookhaven, Ga.	McEachern HS	6' 9"	8' 8.5"	29"	37"
14	Jaxson Robinson		G	<b>≉</b> So.	6-6	190	Ada, Okla.	Ada HS / Texas A&M	7' 0"	8' 7"	30"	33.5"
20	Kamani Johnson	Kuh-ma-Nee	F	R-Jr.	6-7	230	Brooklyn, N.Y.	Holy Spirit (Ga.) Prep School / Little Rock	6' 10"	8' 9"	29"	35"
21	Cade Arbogast	Are-Bo-gast	G	So.	6-3	170	Concord, Calif.	De La Salle HS / Lane (Ore.) CC	6' 3"	8' 0"	26"	31"
23	Connor Vanover		F	₩Jr.	7-3	225	Little Rock, Ark.	Findlay (Nev.) Prep / California	7' 5.5"	9' 10"	21"	24.5"
45	Lawson Blake		F	Fr.	6-10	225	Fayetteville, Ark.	Fayetteville HS / Link Year Prep (Mo.)	6' 6"	8' 7''	31.5"	38"

### \* - WILL BE GRANTED AN EXTRA YEAR OF ELIGIBILITY BY THE NCAA DUE TO COVID in 2020-21

Head Coach: Eric Musselman (San Diego, 1987)

Assistant Coach: Clay Moser (Wisconsin-La Crosse, 1987)

Assistant Coach: Gus Argenal (UC Davis, 2004) • pronounced Are-GIN-nall

Assistant Coach: Keith Smart (Indiana, 1995)

Director of Operations: Anthony Ruta (Arizona State, 2012) • pronounced ROO-tah

**Director of Recruiting/Asst. Dir. of Operations:** Michael Musselman (San Diego, 2018)

Head Athletic Trainer: Matt Townsend (Idaho, 2017)

Head Strength Coach: Dave Richardson (Louisiana-Monroe, 1989)

Asst. Director for Basketball Operations: Jon Blake (Arkansas, 2015)

**Director of Scouting and Analytics:** Hays Myers (LSU, 2016)

Director of Internal Operations: Riley Hall (Arkansas, 2016)

Recruiting Coordinator: Ronnie Brewer Jr. (Arkansas, 2015)

Director of Player Development: Mike Ekanem (Texas Lutheran, 2005) • pronounced EE-con-EM

Graduate Assistants: Caleb Cline (South Dakota, 2020) • Raheem Martin (Greensboro College, 2016) • Jake Alburtus (Western Michigan, 2020 • Markus Black (Florida A&M, 2010) Sam Little (Texas, 2020) • Ty McHone (Charlotte, 2019) • Trey Smith (Findlay, 2020) • Camden Taylor (North Carolina A&T, 2019)



0 • Stanley UMUDE South Dakota '21 • General Studies 2nd Undergrad: Arts & Sciences



1 • JD NOTAE **Recreation and Sport Management** 



2 • Khalin "KK" ROBINSON **Recreation and Sport Management** 



3 • Trey WADE Wichita State '21 • General Studies Master's in Adult & Lifelong Learning



4 · Davonte "Devo" DAVIS Recreation and Sport Management



5 • Au'Diese TONEY Communications



10 • Jaylin WILLIAMS Recreation and Sport Management



11 • Chris LYKES Miami '21 · Sport Admin/Marketing 2nd Undergrad: Arts & Sciences



13 • Chance MOORE **Recreation and Sport Management** 



14 • Jaxson ROBINSON Arts and Sciences



20 • Kamani JOHNSON Communications



21 • Cade ARBOGAST Communications



23 • Connor VANOVER Communications



45 • Lawson BLAKE **Exercise Science** 

......Bud Walton Arena (19,200)

# **CLICK NAME** TO LISTEN TO **HOGPODS**

**JD NOTAE** 

**JAYLIN WILLIAMS** 

**STANLEY UMUDE DEVO DAVIS** 

**CHRIS LYKES AU'DIESE TONEY** 



**Eric MUSSELMAN** 

**Head Coach** 

Dire



Clay MOSER Assistant Coach



**Gus Argenal Assistant Coach** 



**Keith SMART Assistant Coach** 



Director of Basketball Operations



**Anthony RUTA** 



Ronnie BREWER Jr. **Recruiting Coordinator** 

### **ABOUT ARKANSAS** Location..... ....Favetteville. Ark. **Fnrollment** 27 559 Founded..... .....1871 Colors.... . Cardinal (PMS 201) and White Nickname.... ......Razorbacks Conference Southeastern (SEC) System President......Dr. Donald R. Bobbitt (Arkansas, 1980) Interim Chancellor ... Dr. Charles F. Robinson (Houston, 1987) Vice Chancellor / AD...... Hunter Yurachek (Guilford, 1990) Faculty Representative .......... Gerald Jordan (Arkansas, 1970)

### HISTORY ..1923-24 First Year of Basketball. Seasons ... Head Coaches..... ....13 Overall Conference Championships. ...24 (2 SEC, 22 SWC) NCAA Tournament Record / App. ...... NIT Record / App....

Hays MYERS	Michael MUSSELMAN
ector of Scouting & Analytics	Dir. of Recruiting/Asst. Dir. Ops



**Riley HALL** Director of Internal Operations



**MIke EKANEM** Dir. of Player Development

Over the 18-games....

- ^ Arkansas held 12 of the 18 opponents to below 40% FG shooting
  - Georgia (45.3%) Alabama (42.9%) \* at Florida (44.8%) Kentucky (45.5%) at Tennessee (46.0%) vs Texas A&M (50.8%)
- ^ Arkansas held 14 of 18 opponents to below 31% 3PT shooting
  - at Georgia was 47.1% for the game ... 63.6% 1st half 16.7% 2nd half
  - at Florida was 32.0% for the game ... 43.8% 1st half 11.1% 2nd half
  - at Tennessee was 66.7% for the game ... 75% (9-of-12) in the 1st half .... 50% (just 3-of-6) 2nd half
- vs Texas A&M was 53.3% (8-of-15) for the game ... 54.5% (6-of-11) in the 1st half
- ^ Arkansas out-rebounded 12 of 18 opponents, including +18 vs West Virginia.

Auburn out-rebounded Arkansas by 18 • Texas A&M @ SEC by 13

Ole Miss out-rebounded Arkansas by two • Tennessee (2/19) by three • Kentucky by seven • LSU (3/2) by nine

### Climbing the NET, 93rd to 20th since Jan. 8

- Arkansas fell to a season-low 93rd in the NCAA NET after losing at Texas A&M on Jan. 8 as the Razorbacks had dropped 5-of-6
  games.
- After beating Missouri at home (and starting its streak of winning 15 of its last 18), Arkansas jumped 14 spots to 84th.
   The Hogs followed that with a win at LSU (Feb. 15) and shot up 30 spots to 54th.
- Arkansas steadily climbed the NET to a current season-best 20th after the SEC Tournament.
- BY COMPARISON, the next best improvement by a current NET top 25 is St. Mary's who went from 43rd on Jan. 8 to currently 19th. Also, of the teams in the NCAA NET 90-100 on Jan.8, the best improvement other than Arkansas is Oregon going from 91st to 76th.

### **Speaking of Rising from the Ashes**

- Arkansas won eight straight SEC games (and added a ninth to the total with a win over West Virginia in the SEC-Big 12 Challenge) prior to falling at Alabama.
- (Per ESPN): Arkansas is FIRST major conference team to win eight consecutive conference games immediately following an 0-3 (or worse) start to league play since UCLA accomplished the feat in 1981-82.

### Arkansas Slips Two to #17/18 in Top 25

- The Razorbacks defeated LSU in the SEC quarterfinal but lost to a red-hot Texas A&M squad in the semifinals.
- ^ With that, the Razorbacks slipped two spots to 17th by the AP and two spots to 18th by the coaches.

### **Most Wins Among SEC Since Muss Arrival**

• Since Eric Musselman's arrival, Arkansas leads the SEC in overall wins (70) and overall home wins (47) while ranking second in SEC home wins (21) and third in SEC regular-season only wins (33). Totals are thru Mar. 13

OVERALL WINS SEC ONLY WINS		OVERALL I	HOME WINS	SEC HOME WINS			
ARK	70	UK	37	ARK	47	LSU	22
AUB	65	AUB	34	LSU	41	ARK	21
LSU	62	ARK	33	AUB	40	UK	21
BAMA	61	BAMA	33	TENN	40	AUB	21
TENN	61	TENN	33	UK	39	BAMA	20
UK	60	LSU	32	MS ST	37	TENN	20
MS ST	56	FLA	29	BAMA	35	MS ST	18
FLA	53	MS ST	27	Ole Miss	32	FLA	17

### Arkansas Has Won 25 Games; Muss Gets 20 Dubs

- This was the 14th time Arkansas posted at least 25 wins and it marks the first time since the 1993-94 and 1994-95 seasons the Razorbacks accomplished the feat in back-to-back seasons.
- Arkansas won at least 20 games for the 35th time and third straight under head coach Eric Musselman.
- ^ In seven years as a collegiate head coach, Musselman has won at least 20 games seven times and won 25-plus five times.

### **Arkansas Wins 13 SEC Games**

Arkansas won 13 SEC games for the second straight year and just the 5th time since joining the SEC for the 1991-92 season.
 Years to win at least 13 SEC games: 1992 (13), 1994 (14), 2015 (13), 2021 (13), 2022 (13)

### **Arkansas (barely) Fails to Meet Preseason Pick**

- Arkansas finished fourth in the SEC. However, the Hogs were in a three-way tie for second going into the last game (facing Tennessee –another team tied for 2nd). Had Arkansas won and Auburn lost on the final day, the Razorbacks would have been the top seed at the 2022 SEC Tournament.
- That being said, Arkansas did finish 4th after being picked to finish 3rd in the SEC's preseason poll.
- ^ Prior to this season, Arkansas had exceeded its preseason predictions in each of the last eight years.

### Preseason Pick Misses

- JD Notae and Jaylin Williams did not get much preseason love.
- ^ Notae was on the SEC coaches, 10-member preseason All-SEC first team but was not on the media's 12-person All-SEC squad.
- ^ Williams was not voted to either team.
- The media came around for the postseason as Notae was a consensus first team All-SEC selection, including a unanimous first team pick by the media. Williams was a first team All-SEC pick by the coaches and second team by the media.

### **Notae Tabbed All-American**

- JD Notae was the National and SEC Sixth Man of the Year last season. However, he was not on any preseason national teams or watch lists. The postseason has been a different story as Notae has earned four All-American honors to date.
- Sporting News / Field of 68 / Dick Vitale / College Hoops Today
- ^ He is the 33rd All-American in Razorback basketball history and the fourth in as many years.

### **Williams Gets National Honor**

- Jaylin Williams was 1 of 6 players named to the All-Glue team by The Athletic (Seth Davis).
- ^ It is the second straight year a Razorback has been honored as Justin Smith was selected last season.

### **ARKANSAS SPURTABILITY**

- Mercer: Went on an 18-3 over an eight-minute span to claim a 74-61 victory.
- Gardner-Webb: Went on a 14-0 run and ultimately outscored GWU 29-5 to put the Hogs up 18 (44-26).
- Northern Iowa: Went on a 21-5 run over the final 4:10 to give Arkansas the 13-point win. Specifically, Arkansas was down one (79-78 with 3:13 left) before going on a 13-0 run for a 90-78 cushion with 50 seconds left.
- Kansas State: Arkansas did not have a double-digit run, but had an 8-0 run and a 7-0 run as part of an **overall 26-9 run** over 10:29.
- Penn: Went on a 22-6 run over 7:14, spanning 3:04 in the first half to 15:50 of the second.
- UCA: Had an 11-0 run in the first half and started the second half with another 11-0 run. Then, midway through the second half, had a 20-2 run (including runs of 8-0 and 12-0) to put the game out of reach.
- Charlotte: In the first half and the game tied 14-14, went on a 17-4 run (including a 9-0 spurt). In the second half, outscored Charlotte 13-2 (including a 10-0 run) to close the game.
- Elon: Down five, Arkansas closed the first half with 17-0 run to lead 38-26. In the second half, went on a 16-2 run (to lead by 30) and had a 13-2 run.
- Mizzou: Arkansas opened the game with a 26-3 run (with a 19-0 run) and closed the first half on a 19-6 run.
- at LSU: The Tigers took its largest lead (56-48 with 9:01 left), before Arkansas closed the game with a 17-2 run. First, the Hogs had a 10-0 run to lead by two. LSU tied the game (58-58) with a dunk at 2:17. Arkansas then scored the final seven points of the game for the win.
- S Car: Down 7 at halftime, Arkansas opened the second half with an 18-1 run (13-0 run on the back-end).
- TX A&M: Opened the game with a 20-4 run including a 10-0 run to cap the spurt.
- at Ole Miss: Up three with 11:51 left, Arkansas went on a 15-2 run (including a 13-0 spurt) to lead by 16 with 4:26 left.
- West Va: Started the game with a 16-5 run. Used 14-4 run early in the second half to take largest lead of 19. Its best run of 8-0 came after WVU turned the 19-pt deficit to 5.
- at Georgia: Arkansas' best scoring run was just 8-0.
   However, down 4 (43-39), Arkansas closed the first half with a 14-4 run to lead 53-47 at the break. The Hogs opened the second half with a 12-2 run. Spanning 13:41 (end of 1st and start of 2nd), Arkansas out-scored the Bulldogs 41-14 to lead by 23.
- Auburn: Down 4 (11-7), Arkansas went on a 20-4 run to lead by 12. From 2:28 in the 2nd through OT, Arkansas outscored Auburn 21-12
- at Alabama: Arkansas was down 10 in the 1st and used a 9-0 run, holding Alabama scoreless for 5:01. Down 13, Arkansas went on a 13-1 run (10 pts by Jaylin Williams) to trail 61-60 with 4 minutes to play.
- at Mizzou: Jumped out to a 19-4 lead (including a 15-0 run). After Mizzou cut a 20-pt deficit to 11 with 6:40 to play, the Hogs put the game away with a 17-7 run to lead by 21 with 47 ticks left.
- Tennessee: In a back-and-forth game, there was no double-double run by either team. However, down one with 8:19 left, the best run of the game was Arkansas' 7-0 run as part of an 11-1 spurt and the Hogs never looked back.
- Kentucky: UK scored the game's first points before Arkansas reeled off 15 straight to lead 15-2.
- at Tennessee: Down 23 (18:33 left), went on a 14-2 run to get to within 11. Down 19 (8:44 left), went on a 24-7 run, ending on an 12-1 spurt) to get to with 2 with 16 ticks left.
- vs LSU (SEC): Down 3 with 22 second left in the first half, Chris Lykes made four straight free throws, got a steal and hit a jumper at the buzzer for 6-straight. The Hogs opened the second half with a 13-0 run. Overall, the Hogs has a 19-0 run to lead 42-26 and never looked back.

2021-22 M						
<b>DOUBLE-FI</b> ( Plaver	GURE S 17-18	18-19	G GAMI 19-20	<b>ES</b> 20-21	21-22	Career
Davis	NA	NA	NA NA	14	13	27
Johnson	NA	5	15	RS	1	21
Lykes Moore	16 NA	27 NA	21 NA	2* NA	12	78 -
Notae	23	24	RS	21	31	99
J. Robinson	NA	NA	NA	0	1	1
K. Robinson	NA	NA	NA	1	-	1
Toney	NA O	9 19	14 28	12 24	18 18	53 89
Umude Vanover	NA	9	RS	7	2	18
Wade	9	JĆ	9	3	3	24
Williams	NA	NA	NA	1	18	19
20+ POINT	SCORII 17-18			20.21	21 22	C
<u>Player</u> Davis	NA	18-19 NA	19-20 NA	<u>20-21</u> 1	21-22 1	<u>Career</u> 2
Johnson	NA	0	3	RS	-	3
Lykes	0	10	6	1*	2	19
Notae	7	8	RS	5	11	31
Toney Umude	N A O	1 8	2 9	3 14	2 5	8 36
Vanover	NA.	1	RS	1	-	2
Wade	1	JC	1	1	-	3
Williams	NA	NA	NA	0	1	1
30+/40+ P(				_	24 22	0
<u>Player</u> Johnson	17-18 NA	18-19 0/0	19-20 2/0	20-21 RS	21-22 0/0	Career 2/0
Notae	1/0	1/1	RS	0/0	3/0	5/1
Umude	0/0	1/0	0/0	5/1	1/0	7/1
			A GAME		<b>.</b>	
<u>Player</u> Davis	17-18 N A	18-19 NA	19-20 NA	20-21 1	21-22 1	Career 2
Lykes	5	10	6	1*	3	25
Notae	7	11	RS	7	10	35
J. Robinson	NA	NA	NA	0	2	2
K. Robinson	NA	NA	NA	1	-	1
Toney Umude	NA O	0 1	1	1 5	8	2 16
Vanover	NA.	1	RS	1	-	2
Wade	1	JC	2	1	-	4
DOUBLE FIG						
Player	17-18	18-19	19-20	20-21	21-22	Career
Johnson Notae	NA 2	1	6 RS	RS 0	1	7 6
_						
Toney	NA	1	1	2	4	8
	0	4	1 5	2	-	8 14
Umude Vanover	O NA	4	1 5 RS	2 5 2	4 - -	8 14 2
Umude Vanover Wade	0 NA 1	4 0 JC	1 5 RS 3	2 5 2 1	4 - - 1	8 14 2 6
Umude Vanover Wade Williams	0 NA 1 NA	4 0 JC NA	1 5 RS 3 NA	2 5 2 1 4	4 - -	8 14 2
Umude Vanover Wade Williams <b>DOUBLE FIG</b>	0 NA 1 NA <b>SURE A</b> 17-18	4 0 JC NA SSIST: 18-19	1 5 RS 3 NA <b>GAME</b> 19-20	2 5 2 1 4 <b>S</b> 20-21	4 - - 1	8 14 2 6 20
Umude Vanover Wade Williams <b>DOUBLE FIG</b> Player Notae	0 NA 1 NA <b>GURE A</b> 17-18	4 0 JC NA SSIST: 18-19	1 5 RS 3 NA <b>S GAME</b>	2 5 2 1 4	4 - - 1 16	8 14 2 6 20
Umude Vanover Wade Williams DOUBLE FIG Player Notae DOUBLE-DO	0 NA 1 NA GURE A 17-18 0 DUBLES	4 0 JC NA SSIST: 18-19 1	1 5 RS 3 NA <b>GAME</b> 19-20 RS	2 5 2 1 4 <b>S</b> 20-21 0	4 - - 1 16 21-22	8 14 2 6 20 Career 1
Umude Vanover Wade Williams <b>DOUBLE FIG</b> Player Notae <b>DOUBLE-DO</b> Player	0 NA 1 NA <b>SURE A</b> 17-18 0 <b>UBLES</b> 17-18	4 0 JC NA SSIST: 18-19 1	1 5 RS 3 NA <b>GAME</b> 19-20	2 5 2 1 4 <b>S</b> 20-21 0	4 - - 1 16	8 14 2 6 20 Career 1
Umude Vanover Wade Williams <b>DOUBLE FIG</b> Player Notae <b>DOUBLE-DO</b> Player Johnson	0 NA 1 NA GURE A 17-18 0 DUBLES	4 0 JC NA SSIST: 18-19 1	1 5 RS 3 NA <b>5 GAME</b> 19-20 RS	2 5 2 1 4 <b>S</b> 20-21 0	4 - - 1 16 21-22	8 14 2 6 20
Umude Vanover Wade Williams DOUBLE FIG Player Notae DOUBLE-DO Player Johnson Notae Toney	0 NA 1 NA GURE A 17-18 0 UBLES 17-18 NA 2 NA	4 0 JC NA SSIST: 18-19 1 3 0	1 5 RS 3 NA <b>5 GAME</b> 19-20 RS 19-20 4 RS 1	2 5 2 1 4 <b>S</b> 20-21 0 20-21 RS 0 2	4 - - 1 16 21-22 - 21-22 - 1 3	8 14 2 6 20 Career 1 Career 4 6
Umude Vanover Wade Williams DOUBLE FIG Player Notube DOUBLE-DO Player Johnson Notae Toney Umude	0 NA 1 NA GURE A 17-18 0 0UBLES 17-18 NA 2 NA 0	4 0 JC NA SSIST: 18-19 1 3 0 3 0 3	1 5 RS 3 NA <b>6 GAME</b> 19-20 RS 19-20 4 RS 1 5	2 5 2 1 4 <b>S</b> 20-21 0 20-21 RS 0 2 5	4 - - 1 16 21-22 - 21-22 - 1 3 -	8 14 2 6 20 Career 1 Career 4 6 6 6
Umude Vanover Wade Williams DOUBLE FIG Player Notae DOUBLE-DO Player Johnson Notae Toney Umude Wade	0 NA 1 NA GURE A 17-18 0 0UBLES 17-18 NA 2 NA 0 1	4 0 JC NA SSIST: 18-19 1 3 0 3 0 3 JC	1 5 RS 3 NA S GAME 19-20 RS 19-20 4 RS 1 5 2	2 5 2 1 4 <b>S</b> 20-21 0 20-21 RS 0 2 5	4 - - 1 16 21-22 - 21-22 - 1 3 - 1	8 14 2 6 20 Career 1 Career 4 6 6 13 4
Umude Vanover Wade Williams DOUBLE FIG Player Notae DOUBLE-DO Player Johnson Notae Toney Umude Wade Williams	0 NA 1 NA GURE A 17-18 0 UBLES 17-18 NA 2 NA 0 1 NA	4 0 JC NA SSIST: 18-19 1 3 0 3 0 3	1 5 RS 3 NA <b>6 GAME</b> 19-20 RS 19-20 4 RS 1 5	2 5 2 1 4 <b>S</b> 20-21 0 20-21 RS 0 2 5	4 - - 1 16 21-22 - 21-22 - 1 3 -	8 14 2 6 20 Career 1 Career 4 6 6 6
Umude Vanover Wade Williams DOUBLE FIG Player Notae DOUBLE-DO Player Johnson Notae Toney Umude Williams TRIPLE-DOI Vanilliams	0 NA 1 NA GURE A 17-18 0 UBLES 17-18 NA 2 NA 0 1 NA	4 0 JC NA SSIST: 18-19 0 3 0 3 JC NA	1 5 RS 3 NA <b>S GAME</b> 19-20 RS 1 5 2 NA 19-20	2 5 2 1 4 <b>S</b> 20-21 0 20-21 RS 0 2 5 0	4 - - 1 16 21-22 - 21-22 - 1 3 - 1	8 14 2 6 20 Career 1 Career 4 6 6 13 4 12
Umude Vanover Wade Williams DOUBLE FIG Player Notae Johnson Notae Toney Umude Wade Williams TRIPLE-DOU Player	0 NA 1 NA GURE A 17-18 0 UBLES 17-18 NA 0 1 NA UBLES 17-18	4 0 JC NA SSISTS 18-19 1 3 0 3 JC NA 18-19 1	1 5 RS 3 NA <b>5 GAME</b> 19-20 RS 19-20 4 RS 1 5 2 NA	2 5 2 1 4 <b>S</b> 20-21 0 20-21 RS 0 2 5 0	4 - - 1 16 21-22 - 21-22 - 1 3 - 1 12	8 14 2 6 20 Career 1 Career 4 6 6 13 4 12
Umude Vanover Wade Williams DOUBLE FIG Player Notae DOUBLE-DO Player Johnson Notae Toney Umude Wade Williams TRIPLE-DOI Player Notae FIRPLE-DOI Notae FIRPLE-DOI Notae STRIPLE-DOI Notae	0 NA 1 NA GURE A 17-18 0 UBLES 17-18 NA 2 NA 0 1 NA UBLES 17-18 O GAMES	4 0 JC NA SSIST: 18-19 0 3 0 3 JC NA 18-19	1 5 RS 3 NA <b>S GAME</b> 19-20 RS 19-20 4 RS 1 5 2 NA 19-20 RS	2 5 2 1 4 <b>S</b> 20-21 0 20-21 RS 0 2 5 0 0	4 - - 1 16 21-22 - 1 3 - 1 12 21-22	8 14 2 6 20 Career 1 Career 4 6 6 13 4 12 Career
Umude Vanover Wade Williams DOUBLE FIG Player Notae DOUBLE-DO Player Johnson Notae Toney Umude Williams TRIPLE-DOI Player Notae 5+ ASSIST	0 NA 1 NA GURE A 17-18 0 NA 2 NA 0 1 NA 0 1 NA 0 1 NA 0 0 1 O 0 0 0 0 0 0 0 0 0 0 0 0 0 0 0 0	4 0 JC NA SSIST: 18-19 1 3 0 3 0 3 JC NA 18-19	1 5 RS 3 NA GAME 19-20 RS 19-20 AS 1 5 2 NA 19-20 RS 19-20 RS 19-20 RS 19-20 RS 19-20 RS 19-20	2 5 2 1 4 <b>S</b> 20-21 0 20-21 RS 0 2 5 0 0 2 0	4 - - 1 16 21-22 - 21-22 - 1 3 - 1 12 21-22 - 21-22	8 14 2 6 20 Career 1 Career 4 6 6 6 13 4 12 Career 1
Umude Vanover Wade Williams DOUBLE FIC Player Notae DOUBLE-DO Player Johnson Notae Toney Umude Wade Wade Villiams TRIPLE-DOI Player Notae 5+ ASSIST Davis	0 NA 1 NA GURE A 17-18 0 UBLES 17-18 NA 2 NA 0 1 NA UBLES 17-18 O GAMES	4 0 JC NA SSIST: 18-19 0 3 0 3 JC NA 18-19	1 5 RS 3 NA <b>S GAME</b> 19-20 RS 19-20 4 RS 1 5 2 NA 19-20 RS	2 5 2 1 4 <b>S</b> 20-21 0 20-21 RS 0 0 2 5 0 0 0 20-21 0	4 - - 1 16 21-22 - 1 3 - 1 12 21-22	8 14 2 6 20 Career 1 Career 4 6 6 13 4 12 Career
Umude Vanover Wade Williams DOUBLE FIG Notae DOUBLE-DO Player Johnson Notae Toney Umude Wade Williams TRIPLE-DOI Player Notae 5+ ASSIST Dohnson Johnson Lykes	0 NA 1 NA 2 NA 0 1 NA 0 1 NA 2 NA 0 1 NA NA NA 6 6	4 0 JC NA SSIST: 18-19 0 3 0 3 JC NA 18-19 1 1 18-19 NA 0 6	1 5 RS 3 NA F GAME 19-20 RS 1 5 2 NA 19-20 RS 1 1 5 2 NA 19-20 RS 11 5 2 NA 19-20 RS 11 5 3 3 3 3 3	2 5 2 1 4 <b>S</b> 20-21 0 20-21 RS 0 2 5 0 0 2 5 0 0 2 5 2 5 0 0 2 2 5 2 2 5 2 2 2 2	4 - - 1 16 21-22 - 1 3 - 1 12 21-22 - 21-22	8 14 2 6 20 Career 1 Career 1 12 Career 8 3 19
Umude Vanover Wade Williams DOUBLE FIG Player Notae DOUBLE-DO Player Johnson Notae Toney Umude Williams TRIPLE-DOI Player Notae Stanson Johnson Notae Notae Williams TRIPLE-DOI Player Notae Notae Notae	0 NA 1 NA 2 NA 0 17-18 NA 2 NA 0 17-18 NA 2 NA 0 17-18 NA 17-18 NA 17-18 NA 17-18 NA NA 6 A MES 17-18 NA NA 6 2	4 0 JC NA SSIST: 18-19 0 3 0 3 JC NA 18-19 1 18-19 NA 0 6 9	1 5 RS 3 NA S GAME 19-20 RS 19-20 RS 1 19-20 RS 1 19-20 RS 1 19-20 RS 19-20 RS 19-20 RS 19-20 RS 19-20 RS	2 5 2 1 4 <b>S</b> 20-21 0 20-21 RS 0 2 5 0 0 2 5 0 0 2 2 5 0 0 2 2 5 0 0 2 2 3 0 0 0 0 0 0 0 0 0 0 0 0 0 0 0	4 - - 1 16 21-22 - 1 3 - 1 12 21-22 - 21-22 -	8 14 2 6 20 Career 1 Career 1 Career 1 Career 1 Career 1 Career 1
Umude Vanover Wade Williams DOUBLE FIG Player Notae Toney Umude Wade Williams TRIPLE-DOI Player Notae Toney Umude Vade SHAPE Davis Johnson Lykes Toney	0 NA 1 1 NA 3 17-18	4 0 JC NA SSIST: 18-19 0 3 0 3 JC NA 18-19 1 18-19 NA 0 6 9	1 5 RS 3 NA F GAME 19-20 RS 1 5 2 NA 19-20 RS 19	2 5 2 1 4 <b>S</b> 20-21 0 20-21 RS 0 2 5 0 0 2 5 0 0 2 5 0 0 2 5 0 0	4 - - 1 16 21-22 - 1 3 - 1 12 21-22 - 21-22	8 14 2 6 20 Career 1 Career 1 Career 1 Career 1 Career 2 3 19 25 2
Jmude Vanover Wade Williams DOUBLE FIG Player Notae DOUBLE-DO Player Johnson Notae Foney Jmude Williams FRIPLE-DOI Player Johnson Ootae 5+ ASSIST Johnson Lykes Notae Johnson Lykes	0 NA 1 NA 2 NA 0 17-18 NA 2 NA 0 17-18 NA 2 NA 0 17-18 NA 17-18 NA 17-18 NA 17-18 NA NA 6 A MES 17-18 NA NA 6 2	4 0 JC NA SSIST: 18-19 0 3 0 3 JC NA 18-19 1 18-19 NA 0 6 9	1 5 RS 3 NA S GAME 19-20 RS 19-20 RS 1 19-20 RS 1 19-20 RS 1 19-20 RS 19-20 RS 19-20 RS 19-20 RS 19-20 RS	2 5 2 1 4 <b>S</b> 20-21 0 20-21 RS 0 2 5 0 0 2 5 0 0 2 2 5 0 0 2 2 5 0 0 2 2 3 0 0 0 0 0 0 0 0 0 0 0 0 0 0 0	4	8 14 2 6 20 Career 1 4 6 6 13 4 12 Career 1 Career 1 Career 1
Umude Vanover Wade Williams DOUBLE FIG Player Notae DOUBLE-DO Player Johnson Notae Toney Umude Wade Williams TRIPLE-DOI Player Dovis Johnson Notae Toney Umude Wade Unude Wade Williams Wade Williams	0 NA 1 NA 17-18 NA 2 NA 0 1 NA UBLES 17-18 O GAMES 17-18 NA 6 NA NA 6 2 NA 0 0 NA	4 0 JC NA SSIST: 18-19 0 3 0 3 JC NA 18-19 1 1 18-19 NA 0 6 9 0	1 5 RS 3 NA S GAME 19-20 RS 1 5 2 NA 19-20 RS 19-20 NA 3 3 RS 0 3	2 5 2 1 4 (\$ 20-21 0 20-21 RS 0 2 5 0 0 2 2-5 0 0 2 2 5 0 0 2 2 5 0 0 0 2 0 0 0 0 0	4	8 14 2 6 20 Career 4 6 6 6 13 4 12 Career 1 Career 8 3 19 25 2 11
Umude Vanover Wade Wade Williams DOUBLE FIG Player Notae DOUBLE-DO Player Johnson Notae Toney Umude Wade Williams TRIPLE-DOI Player Davis Johnson Lykes Toney Umude Wade Williams TRIPLE-DOI Wade Williams TRIPLE-DOI Davis Johnson Lykes Toney Umude Williams TRIPLE-DOI Davis Johnson Lykes Toney Umude Williams TRIPLE-DOI T	0 NA 1 NA 6 17-18 NA 2 NA 0 1 NA UBLES 17-18 O GAMES 17-18 NA 6 2 NA 0 0 NA NA 0 1 NA NA 6 2 NA 0 0 NA 1N A G	4 0 JC NA SSIST: 18-19 0 3 0 3 JC NA 18-19 1 18-19 NA 0 6 9 0 1 JC NA	1 5 RS 3 NA GAME 19-20 RS 1 5 2 NA 19-20 RS 19-20 NA 3 3 RS 0 NA	2 5 2 1 4 <b>S</b> 20-21 0 20-21 RS 0 2 5 0 0 2 5 0 0 2 2 5 0 0 2 7 0 0	4 - 1 1 16 21-22 - 1 1 3 3 - 1 12 21-22 - 2 21-22 6 6 - 2 2 11 - 2 5 5	8 14 2 6 20 Career 1 Career 1 Career 1 Career 1 Career 1 2 19 25 5
Umude Vanover Wade Williams DOUBLE FIG Player Notae DOUBLE-DO Player Johnson Notae Toney Umude Wade Williams TRIPLE-DOI Player Johnson Lykes Notae Johnson Lykes Notae Johnson Lykes Notae Johnson Lykes Williams Jahnson Lykes Notae Johnson Lykes Johnson Ly	0 NA 1 NA G 17-18 NA 1 NA	4 0 JC NA SSIST: 18-19 0 3 0 3 JC NA 18-19 1 18-19 NA 0 6 9 0 1 JC NA	1 5 RS 3 NA S GAME 19-20 RS 1 5 2 NA 19-20 RS 1 9-20 NA 3 3 RS 0 3 0 NA 19-20 NA 19-20	2 5 2 1 4 <b>S</b> 20-21 0 20-21 RS 0 0 2 5 0 0 2 2-5 2 5 0 0 2 2 5 0 0 2 2 5 0 0 0 2 0 0 0 0	4 - 1 1 16 21-22 - 1 3 - 1 12 21-22 - 2 11 1 - 2 5 21-22 2 111 - 5 5 21-22	8 14 2 6 20 Career 4 6 6 6 13 3 4 12 Career 8 3 19 25 2 11 2 5 Career
Umude Vanover Wade Williams DOUBLE FIG Player Notae DOUBLE-DO Player Johnson Notae Toney Umude Wade Williams TRIPLE-DOI Player Davis Notae Toney Umude Wade Williams TRIPLE-DOI Player Notae S+ ASSIST Umude Wade Williams TRIPLE-DOI Player Notae Toney Umude Wade Walliams TRIPLE-DOI Player Davis Doiliams TRIPLE-DOI Player Davis Doiliams TRIPLE-DOI Davis	0 NA 1 NA 0 UBLES 17-18 NA 0 1 NA UBLES 17-18 NA 0 1 NA UBLES 17-18 NA NA 0 0 1 NA 0 0 NA 0 NA 0 0 NA	4 0 JC NA SSIST: 18-19 0 3 0 3 JC NA 18-19 1 18-19 NA 0 6 9 0 1 JC NA AME 18-19	1 5 RS 3 NA FS GAME 19-20 RS 1 5 2 NA 19-20 RS 1 1 5 2 NA 19-20 RS 10-20 NA 3 3 RS 0 3 0 NA 19-20 NA	2 5 2 1 4 <b>S</b> 20-21 0 20-21 RS 0 2 5 0 0 2 2-5 0 0 2 2 5 0 0 2 2 7 2 7 2 7 2 7 2 7 2 7 2 7 2 7 2	4 - 1 1 16 21-22 - 1 1 3 3 - 1 12 21-22 - 2 21-22 6 6 - 2 2 11 - 2 5 5	8 14 2 6 20 Career 1 6 6 6 13 4 12 Career 1 Career 1 25 2 11 2 5
Umude Vanover Wade Wade Williams DOUBLE FIG Player Notae DOUBLE-DO Player Johnson Notae Toney Umude Wade Williams TRIPLE-DOI Player Dovis Johnson Lykes Notae Toney Umude Wade Williams TRIPLE-DOI Player Davis Johnson Lykes Notae Toney Umude Wade Williams Jehneyer Davis Johnson Lykes	0 NA 1 NA G 17-18 NA 1 NA	4 0 JC NA SSIST: 18-19 0 3 0 3 JC NA 18-19 1 18-19 NA 0 6 9 0 1 JC NA	1 5 RS 3 NA S GAME 19-20 RS 1 5 2 NA 19-20 RS 1 9-20 NA 3 3 RS 0 3 0 NA 19-20 NA 19-20	2 5 2 1 4 <b>S</b> 20-21 0 20-21 RS 0 0 2 5 0 0 2 2-5 2 5 0 0 2 2 5 0 0 2 2 5 0 0 0 2 0 0 0 0	4 - 1 1 16 21-22 - 1 3 - 1 12 21-22 - 2 11 - 2 2 1 - 2 2 1 1 5 5 21-22 3	8 14 2 6 20 Career 4 6 6 6 13 4 12 Career 1 Career 1 25 25 21 12 5 Career
Umude Vanover Wade Williams DOUBLE FIG Player Notae DOUBLE-DO Player Johnson Notae Toney Umude Wade Williams TRIPLE-DOI Player Davis Johnson Lykes Notae Toney Umude Wade Williams TRIPLE-DOI Player Davis Johnson Lykes Notae Williams Jelayer Davis Johnson Lykes Notae	0 NA 1 NA GUBLES 17-18 NA 2 NA 0 1 NA UBLES 17-18 NA 6 2 NA 0 0 NA 11 NA 6 17-18 NA NA 6 17-18 NA NA 1 1 11	4 0 JC NA SSIST: 18-19 0 3 0 3 JC NA 18-19 1 1 18-19 NA 0 6 9 0 1 JC NA	1 5 RS 3 NA GAME 19-20 RS 1 5 2 NA 19-20 RS 1 19-20 NA 3 RS 0 NA 19-20 NA 0 2 RS	2 5 2 1 4 <b>S</b> 20-21 0 20-21 8 0 0 2-5 0 0 2-5 0 0 2-21 2 RS 2 5 0 0 2 2 5 0 0 2 2 5 0 0 2 2 7 2 2 7 2 0 2 2 7 2 0 2 7 2 0 0 2 0 2	4	8 14 2 6 20 Career 1 Career 1 12 Career 8 3 19 25 2 5 11 2 5 Career 1 1 2 5 2 5 1 1 2 5 2 5
Umude Vanover Wade Wade Williams DOUBLE FIG Player Notae DOUBLE-DO Player Johnson Notae Toney Umude Wade Williams TRIPLE-DOI Player Davis Johnson Lykes Notae Williams S+ STEALS Player Davis Johnson Lykes Notae Toney Williams TRIPLE-DOI Notae Toney Umude Wade Williams	0 NA 1 NA 0 UBLES 17-18 NA 0 1 NA UBLES 17-18 NA 0 1 NA UBLES 17-18 NA NA 0 0 NA GAMES 17-18 NA NA 1 NA 1 1 1 NA	4 0 JC NA SSIST: 18-19 0 3 JC NA 18-19 1 1 1 1 1 1 1 1 1 1 1 1 1 1 1 1 1 1	1 5 RS 3 NA 5 GAME 19-20 RS 19-20 RS 1 5 2 NA 19-20 RS 10-20 RS 10-20 NA 3 RS 0 NA 19-20 NA 3 RS 0 NA 19-20 NA	2 5 2 1 4 <b>S</b> 20-21 0 20-21 0 20-21 2 RS 2 7 2 0 20-21 2 RS 2 1 2 7 2 0	4	8 14 2 6 20  Career 1  Career 4 6 6 13 4 12  Career 1  Career 8 3 19 25 2 11 2 5  Career 5 1 12 36 7
Umude Vanover Wade Williams DOUBLE FIG Player Notae DOUBLE-DO Player Johnson Notae Vade Williams TRIPLE-DOI Player Notae Johnson Striplayer Notae Johnson Jykes Notae Toney Umude Wade Wade Williams Johnson Jykes Notae Toney Umude Wade Vade Vade Vade Vade Vade Vade Vade V	0 NA 1 17-18 NA 0 17-18 NA 17-18 NA NA 6 2 NA 0 0 NA IN A G 17-18 NA 1 1 11 NA 0 0	4 0 JC NA SSIST: 18-19 0 3 0 3 JC NA 18-19 1 5 18-19 NA 0 6 9 0 1 JC NA	1 5 RS 3 NA F GAME 19-20 RS 19-20 NA 3 3 RS 0 NA 19-20 NA	2 5 2 1 4 <b>S</b> 20-21 0 20-21 RS 0 2 5 0 0 2 5 0 0 2 5 0 0 2 5 0 0 2 2 5 0 0 2 7 2 7 2 7 2 7 2 8 8 7 2 7 2 8 7 2 8 7 2 8 7 2 8 7 2 8 8 8 8	4	8 14 2 6 20 Career 1 Career 1 Career 1 Career 1 2 5 Career 5 1 12 2 5 Career 7 8 3
Umude Vanover Wade Wade Williams DOUBLE FIG Player Notae DOUBLE-DO Player Johnson Notae Toney Umude Wade Williams TRIPLE-DOI Player Johnson Lykes Notae Johnson Lykes Notae Williams Johnson Lykes Notae Vanover	0 NA 1 NA G 17-18 NA 0 1 NA 0 1 NA 0 1 NA 0 1 NA 0 0 NA 1 NA 0 0 NA 0	4 0 JC NA SSIST: 18-19 0 3 0 3 JC NA 18-19 1 1 1 1 0 6 9 0 1 JC NA 0 8 1 1 JC NA 0 8 1 1 1 1 1 1 1 1 1 1 1 1 1 1 1 1 1 1	1 5 RS 3 NA S GAME 19-20 RS 1 19-20 NA 3 3 RS 0 NA 19-20 NA 0 2 RS 4 1 RS	2 5 2 1 4 <b>S</b> 20-21 0 20-21 RS 0 0 20-21 0 20-21 2 RS 2* 3 2 7 2 0 0 20-21 1 0 2 1 1 1 1 2 1 1 1 1 2 1 1 1 1 1 1	4	8 14 2 6 20 Career 4 6 6 6 13 4 12 Career 8 3 19 25 2 11 2 5 Career 1 2 5 1 2 5 1 2 5 1 2 1 2 5 1 2 1 2 1 2
Umude Vanover Wade Wade Williams DOUBLE FIG Player Notae Toney Umude Wade Williams TRIPLE-DOU Player Johnson Notae S+ ASSIST Umude Wade Williams TRIPLE-DOU Player Notae Toney Umude Wade Williams TRIPLE-DOU Player Notae Toney Umude Wade Wade Williams TRIPLE-DOU Player Davis Johnson Lykes Notae Toney Umude Wade Williams TRIPLE-DOU Wade Williams TRIPLE-DOU Votae Toney Umude Vanover Wanover Wade	0 NA 1 17-18 NA 0 17-18 NA 17-18 NA NA 6 2 NA 0 0 NA IN A G 17-18 NA 1 1 11 NA 0 0	4 0 JC NA SSIST: 18-19 0 3 0 3 JC NA 18-19 1 5 18-19 NA 0 6 9 0 1 JC NA	1 5 RS 3 NA F GAME 19-20 RS 19-20 NA 3 3 RS 0 NA 19-20 NA	2 5 2 1 4 <b>S</b> 20-21 0 20-21 RS 0 2 5 0 0 2 5 0 0 2 5 0 0 2 5 0 0 2 2 5 0 0 2 7 2 7 2 7 2 7 2 8 8 7 2 7 2 8 7 2 8 7 2 8 7 2 8 7 2 8 8 8 8	4	8 14 2 6 20 Career 1 2 2 2 3 3 3 3 3 4 3 4 3 4 3 4 3 3 4 3 4
Umude Vanover Wade Wade Williams DOUBLE FIG Player Notae Toney Umude Wade Williams TRIPLE-DOI Player Notae 5+ ASSIST Unnson Notae Toney Umude Wade Williams 3+ STEALS Player Davis Johnson Lykes Notae Toney Umude Wade Wade Wade Wade Wade Wade Wade Wa	0 NA 1 NA 6URE A 17-18 0 UBLES 17-18 NA 2 NA 0 1 NA UBLES 17-18 0 GAMES 17-18 NA 6 2 NA 0 0 NA 1NA 6 17-18 NA 1	4 0 JC NA SSIST: 18-19 0 3 0 3 0 3 JC NA 18-19 1 1 18-19 NA 1 1 JC NA 18-19 NA 1 1 JC NA	1 5 RS 3 NA FAME 19-20 RS 19-20 NA 3 3 RS 0 NA 19-20 NA 1	2 5 2 1 4 4 S 20-21 0 20-21 RS 0 0 2 25 0 0 0 20-21 2 RS 2* 3 2 2 7 2 0 0 20-21 2 RS 1* 6 6 1 1 0 0 0 0 0 0 0 0 0 0 0 0 0 0 0 0	4 - 1 1 16 21-22 - 1 1 3 3 - 1 1 1 1 3 3 - 1 1 3 3	8 14 2 6 20 Career 1 Career 1 Career 1 Career 1 2 5 1 1 2 5 1 1 2 5 1 1 2 5 1 1 2 3 6 6 7 1 7 8 8 8 8 8 9 1 1 1 2 1 2 1 3 8 8 8 8 8 8 1 8 1 8 1 8 1 8 1 8 1 8
Umude Vanover Wade Wade Williams DOUBLE FIG Player Notae DOUBLE-DO Player Johnson Notae Toney Umude Wade Williams TRIPLE-DOI Player Johnson Lykes Notae Johnson Lykes Johnso	0 NA 1 NA G 17-18 NA 1 NA G 17-18 NA 1 NA G 17-18 NA 1 1 NA G 17-18 NA NA 1 1 NA G 17-18 NA NA 1 1 NA G 17-18 NA NA 1 NA G 17-18	4 0 JC NA SSIST: 18-19 0 3 0 3 JC NA 18-19 1 1 18-19 NA 0 6 9 0 1 JC NA 2 1 1 1 2 0 1 1 1 2 0 1 1 1 1 1 1 1 1 1	1 5 RS 3 NA S GAME 19-20 RS 1 19-20 NA 19-20 NA 0 2 RS 4 1 RS 1 RS 1 NA 19-20 NA 0 19-20	2 5 2 1 4 <b>S</b> 20-21 0 20-21 RS 0 2 5 0 0 20-21 2 RS 2* 3 2 7 2 0 0 20-21 2 RS 2 1 1 1 1 2 1 2 1 2 1 2 1 2 1 2 1 2 1	4	8 14 2 6 20  Career 1  Career 4 6 6 13 4 12  Career 8 3 19 25 2 11 2 5  Career 5 1 12 36 7 8 1 4 3  Career
Umude Vanover Wade Wade Williams DOUBLE FIG Player Notae Toney Umude Wade Williams TRIPLE-DOU Player Johnson Notae Toney Umude Wade Williams TRIPLE-DOU Player Davis Johnson Lykes Notae Toney Umude Wade Williams TRIPLE-DOU Wade Wade Williams TRIPLE-DOU Player Davis Johnson Lykes Notae Toney Umude Wade Williams 3+ STEALS Player Davis Johnson Lykes Notae Toney Umude Vanover Wade Williams 3+ BLOCKS Player Johnson	0 NA 1 NA 0 NA 17-18 NA 17-18 NA 11 NA 0 NA 17-18 NA 11 NA 0 NA 1 NA 1 NA 0 NA 1 NA 1 NA	4 0 JC NA SSIST: 18-19 0 3 JC NA 18-19 1 1 1 1 1 1 1 1 1 1 1 1 1 1 1 1 1 1	1 5 RS 3 NA S GAME 19-20 RS 1 5 2 NA 19-20 RS 1 1 5 2 NA 19-20 RS 1 1 5 2 NA 3 3 RS 0 NA 19-20 NA 0 2 RS 4 1 RS 1 NA 19-20 0	2 5 2 1 4 <b>S</b> 20-21 0 20-21 0 20-21 2 RS 2* 3 2 7 2 0 2 2-5 0 0 2 2-5 0 0 2 2-5 0 0 2 2 1 2 1 2 1 2 1 2 1 2 1 2 1 2 1 2	4 - 1 1 16 21-22 - 1 3 - 1 12 21-22 - 2 11 1 - 2 1 - 2 1 1 1 3 - 1 1 3 3 3 - 1 1 3 3 3 - 1 1 3 3 3 - 1 1 3 3 3 - 1 1 3 3 3 - 1 1 3 3 3 -	8 14 2 6 20  Career 1  Career 4 6 6 13 4 12  Career 1  Career 8 3 19 25 2 11 2 5  Career 5 1 12 36 7 8 1 4 3  Career 1
Umude Vanover Wade Walliams DOUBLE FIG Player Notae DOUBLE-DO Player Johnson Notae TRIPLE-DOI Player Notae Williams TRIPLE-DOI Player Notae S+ ASSIST Umude Wade Williams TRIPLE-DOI Player Notae Toney Umude Wade Williams 3+ STEALS Player Davis Johnson Lykes Notae Toney Umude Wade Williams 3+ STEALS Player Davis Johnson Lykes Notae Toney Umude Wade Williams 3+ BLOCKS Player Johnson Notae Worde Williams 3+ BLOCKS Player Johnson Notae	0 NA 1 NA 2 NA 0 NA 17-18 NA 0 NA 17-18 NA 0 NA 17-18 NA 0 NA 1N A 6 2 NA 0 NA 1N A 6 17-18 NA NA 1	4 0 JC NA SSIST: 18-19 0 3 JC NA 18-19 1 1 1 1 1 1 1 1 1 1 1 1 1 1 1 1 1 1	1 5 8 8 8 8 8 8 8 9 8 9 9 9 9 9 9 9 9 9 9	2 5 2 1 4 4 S 20-21 0 20-21 2 RS 2* 3 2 7 2 0 20-21 2 RS 1* 66 1 2 1 1 0 0 20-21 RS 1 1 1 0 0 20-21 RS 1	4 - 1 1 16 21-22 - 1 1 3 - 1 12 21-22 3 3 - 4 11 1 3 3 - 1 1 3 3 - 1 1 3 3 21-22 1 2	8 14 2 6 20  Career 1  Career 4 6 6 13 4 12  Career 1  Career 5 1 12 36 7 8 1 4 3  Career 1 6
Umude Vanover Wade Wade Williams DOUBLE FIG Player Notae Toney Umude Wade Williams TRIPLE-DOU Player Johnson Notae Toney Umude Wade Williams TRIPLE-DOU Player Davis Johnson Lykes Notae Toney Umude Wade Williams TRIPLE-DOU Wade Wade Williams TRIPLE-DOU Player Davis Johnson Lykes Notae Toney Umude Wade Williams 3+ STEALS Player Davis Johnson Lykes Notae Toney Umude Vanover Wade Williams 3+ BLOCKS Player Johnson	0 NA 1 NA 0 NA 17-18 NA 17-18 NA 11 NA 0 NA 17-18 NA 11 NA 0 NA 1 NA 1 NA 0 NA 1 NA 1 NA	4 0 JC NA SSIST: 18-19 0 3 JC NA 18-19 1 1 1 1 1 1 1 1 1 1 1 1 1 1 1 1 1 1	1 5 RS 3 NA S GAME 19-20 RS 1 5 2 NA 19-20 RS 1 1 5 2 NA 19-20 RS 1 1 5 2 NA 3 3 RS 0 NA 19-20 NA 0 2 RS 4 1 RS 1 NA 19-20 0	2 5 2 1 4 <b>S</b> 20-21 0 20-21 0 20-21 2 RS 2* 3 2 7 2 0 2 2-5 0 0 2 2-5 0 0 2 2-5 0 0 2 2 1 2 1 2 1 2 1 2 1 2 1 2 1 2 1 2	4 - 1 1 16 21-22 - 1 3 - 1 12 21-22 - 2 11 1 - 2 1 - 2 1 1 1 3 - 1 1 3 3 3 - 1 1 3 3 3 - 1 1 3 3 3 - 1 1 3 3 3 - 1 1 3 3 3 - 1 1 3 3 3 -	8 14 2 6 20  Career 1  Career 4 6 6 13 4 12  Career 1  Career 8 3 19 25 2 11 2 5  Career 5 1 12 36 7 8 1 4 3  Career 1
Umude Vanover Wade Vanover Wade Williams DOUBLE FIG Notae DOUBLE-DO Player Johnson Notae Toney Umude Wade Williams TRIPLE-DOI Player Dovis Johnson Lykes Notae Toney Umude Wade Williams 3+ STEALS Player Davis Johnson Lykes Notae Toney Umude Wade Wade Wade Wade Wade Wade Wade Wa	0 NA 1 NA G 17-18 NA 0 1 NA 1 NA 1 NA 1 NA 1 1 NA 1 NA 1	4 0 JC NA SSIST: 18-19 0 3 0 3 JC NA 18-19 1 1 1 1 1 1 0 6 9 0 1 JC NA 0 6 9 0 1 JC NA 1 8 1 1 4 8 8 1 1 9 0 1 9 0 1 9 0 1 9 0 1 9 0 1 9 0 1 9 0 1 9 0 1 9 0 1 9 0 1 9 0 1 9 0 1 9 0 1 9 0 1 9 0 0 0 0	1 5 RS 3 NA S GAME 19-20 RS 1 19-20 NA 3 3 RS 0 NA 19-20 NA 0 2 RS 1 NA 19-20 NA 0 0 RS 1 NA 19-20 NA 0 0 RS 1 NA 19-20 NA 0 0 RS 1 NA 19-20 O RS 1 NA 19-20 O RS 6 6	2 5 2 1 4 (\$ 20-21 0 20-21 RS 0 0 20-21 2 RS 2* 3 2 7 2 0 0 20-21 2 RS 2* 3 2 7 2 0 0 0 2 1 1 1 1 1 1 1 1 1 1 1 1 1 1 1	4	8 14 2 6 20  Career 1  Career 4 6 6 6 13 4 12  Career 1  Career 5 1 12 36 7 8 1 4 3  Career 1 6 6 13

### Notae and Williams Named All-SEC

- JD Notae and Jaylin Williams are the first pair of Razorbacks to be selected for the Coaches All-SEC first team since Scotty Thurman and Corliss Williamson accomplished the feat in the 1994 and 1995 seasons.
- ^ Note: Todd Day and Lee Mayberry were named first team All-SEC by the AP in 1992 and both were named the coaches All-SEC team - one team, 11 members.
- Williams added SEC All-Defensive team honors and joins Daniel Gafford (2019) and Lee Mayberry (1992) are the only Razorbacks to be named first team All-SEC and selected to the SEC All-Defensive team.
- With Notae earning 1st team honors and Williams being 2nd team by the media, it marked the first time since 2018 two Razorbacks were honored by both the coaches and media.

### Hogs Come Alive in February and March

- Arkansas has won 15 of its last 18 ...
  ^ Both losses were QUAD 1 games (at NCAA NET #27 Alabama and at NCAA NET #8 Tennessee) by a total of five points.
- ^ The Razorbacks were 7-1 in February, including a 3-0 record versus top 25 teams and 4-1 record vs QUAD 1 games
- ^ The Razorbacks are 2-2 in March, all QUAD 1 games

### LAST YEAR:

- ^ Arkansas was 6-0 in the month of February and the Razorbacks tallied five Quad 1 wins in the month.
- ^ Arkansas was 6-2 in the month of March, with its losses coming in the SEC Tournament semis and in the NCAA Elite 8.

### Long Rest; Hopefully a Quick Turnaround

- · Arkansas will have four days between its SEC Tournament exit and its NCAA first round match-up.
- ^ Coach Musselman is 48-10 as a collegiate head coach 19-3 at Arkansas when having 4+ days of rest between games.
- · However, should Arkansas win its first round game, the Razorbacks will only have one day to prepare for its second round game.
- Arkansas is 11-2 in games this year when having two days or fewer days rest between games.
- ^ The lone losses came at Tennessee in the regular-season finale and versus Texas A&M in the SEC semifinals.
- Arkansas has won a tournament title already this season as the Razorbacks also won the Hall of Fame Classic on back-to-back nights on a neutral court in Kansas City.

### Notae Scores 1,000th Point ... Again • Record Book Watch

- JD Notae scored his 1,000th point in a Razorback uniform versus Texas A&M in the SEC semis.
- ^ He only scored five points, but the 3rd, 4th and 5th points were an old-fashion 3-point play early in the second half to give him exactly 1,000 at Arkansas.
- ^ Scored 410 points last season and has scored 590 this season.
- ^ He becomes the 45th player to score 1,000 points in a Razorback uniform.
- ^ He is the sixth Razorback to accomplish the feat in two seasons joining Mason Jones (1,146), Jaylen Barford (1,087), Daryl Macon (1,070), Bobby Portis (1,047) and Dusty Hannahs (1.047).
- Notae scored 929 points in two seasons at Jacksonville and scored his 1,000th career point six games into last season - at the 5:09 mark of 2nd half versus Central Arkansas.
- ^ Notae has 1,929 career points the 2nd-best total among active SEC players and 32nd among active NCAA players. RECORD BOOK UPDATES
- ^ His 287 field goal attempts in SEC games (despite missing one game) is an Arkansas record.
- The previous mark was 270 field goal attempts in SEC games by Mason Jones.
- ^ His 19.71 scoring average in SEC games ranks **5th** in school history for single-season.
- ^ His 335 points scored in SEC games ties Bobby Portis for 4th. (Notae played 17 games compare to Portis' 18).
- ^ His 590 points scored this season is 43 points shy of the Razorback top 10. At his current scoring pace, Notae would enter the top 10 (633 points by Martin Terry) in 3.5 games.
- ^ His 115 field goals made in SEC games ranks 8th on the school's single-season list.
- ^ His 512 field goal attempts ranks 3rd on the school's single-season list
- ^ His 222 3-point attempts for the season ranks 8th
- ^ His 116 3-point attempts in SEC games ranks 10th.
- ^ His 32 steals in SEC games ties for 9th.

### <u> Williams Record Book Watch; Sets Two Records</u>

- HAD 183 REBOUNDS IN SEC GAMES TO BECOME THE PROGRAM'S LEADER
- Bobby Portis previously held the mark with 168 rebounds in SEC games in 2015.
- ALSO SET THE SCHOOL RECORD FOR REBOUND AVG IN SEC GAMES AT 10.17.
  - The previous record was 9.50 by Derek Hood (1999)
- 317 overall season rebounds ranks **4th** on the Razorback single-season top 10 (1 of 5 with 300+ in a season).
- 9.61 season rebound average ranks 10th and is the best by a Razorback since Michael Washington led the SEC at 9.8 in 2009
- Is tracking for two additional records Best season rebounding average by a sophomore at 9.61 (record is 9.9) and Best total rebounds by a sophomore at 317 (record is 321).

### Déià Vu

· Arkansas' 2021-22 season is similar to last year.

### 2021-22 2020-21 Thru 33 games: 25-8 ... SEC season record: 13-5 32-game record: 25-7 ... SEC season record: 13-4 Started SEC played 2-4, losing 4 of 5 SEC games Started SEC play 0-3 and lost 5 of 6 overall THEN, won 8 straight games (7 SEC) and has won 14 of 16 THEN, won 12 straight vs SEC opponents and won 15 of 17 Re-entered the top 25 at #23/24 on Feb. 15 Entered the top 25 at #24 (AP) on Feb. 16 On Mar. 1, ranked #14/15 On Mar. 1, ranked #12/13

### IN SEC GAMES ONLY, Hogs Had the Best Defense

- · Arkansas has allowed less than 60 points in 7 times in SEC action, including two times holding an opponent below 50 points (Mizzou had 43 and Tennessee had 48) and the Razorbacks RANKED SECOND in scoring defense in SEC games at 67.11 ppg. (Tennessee took overall as the leader over the last two games and had an SEC season average of 66.44)
- Arkansas showed dramatic improvement defending the 3-point shot. The Hogs rank 10th in the SEC in 3PT FG% defense for the season (32.7%). In 18 league games, Arkansas RANKED FOURTH in defending the 3-ball at 301%.
- Arkansas held 11 SEC opponents to less than 40% shooting from the field and RANKED SECOND in the conference in field goal percentage defense for league games at 39.7%. (Auburn leads at 38.0%).

### **Defensive Improvement Since SEC Play Began**

CURRENT: 68.5 (161st NCAA/9th SEC) PRE-SEC: 69.8 (212th NCAA/12th SEC) SEC ONLY: 67.11 (2nd SEC) PRE-SEC: .429 (214th NCAA/10th SEC) CURRENT: .411 (55th NCAA/4th SEC) SEC ONLY: .397 (2nd SEC) CURRENT: .328 (142nd NCAA/11th SEC) SEC ONLY: .301 (4th SEC) 3PT% DEFENSE: PRE-SEC: .364 (303rd NCAA/13th SEC) Opp 3's Made/GM: **PRE-SEC:** 9.3 **CURRENT: 7.4** SEC ONLY: 6.3 (2nd SEC)

### **DEFENSE OVER THE LAST 18 vs PREVIOUS 15**

AS A REMINDER OVER THE LAST 18, ARKANSAS PLAYED 5 SEC TEAMS A TOTAL OF 9x THAT MADE THE NCAA FIELD: 3 wins over LSU • win over Auburn • win over UT • win over UK • losses by combined 5 pts at Bama and at UT LAST 18 (15-3) 407-1053 FG (.387) allowed 64.6 ppg 110-379 3PT (.290) forced 15.2 TO/am Prev. 15 (10-5) 376-854 FG (.440) 135-369 3PT (.366) forced 14.7 TO/am allowed 71.9 ppg

### Some Defensive Domination During Streak

### Mizzou (Jan 12): Arkansas won 87-43

- ^ Held the Tigers to 15 first-half points (T-11th for the fewest points by a Razorback opponent on record since '69-70 season).
- ^ The 43 total points ties for the fewest by an opponent in the Muss era and is the 4th-lowest by an SEC opponent in school history.
- ^ Arkansas held Missouri to 29.2% shooting overall the fourth lowest by an opponent in the Muss era at Arkansas and 12.5% from 3-point range - the fifth-lowest in the Muss era.
- ^ Arkansas won by 44 points. It was the second-largest margin of victory in an SEC game.

### at LSU (Jan. 15): Arkansas won 65-58

- ^ The Hogs held LSU to 58 points the third-lowest point total by LSU in the Will Wade era.
- ^ LSU was up eight (56-48 with 9:01 to play, Arkansas ended the game on a 17-2 run, allowing one field goal with 2:16 left.

### South Carolina (Jan. 18): Arkansas won 75-59

- ^ Arkansas allowed 40 first-half points but only allowed 19 in the second half and held South Carolina to 59 points overall.
- ^ Arkansas opened the second half on an 18-1 run.

### • at Alabama (Feb. 12): Arkansas lost 68-67

- ^ Alabama shot 37.5% 3PT (6-of-16) 1st half .... Just 7.7% (1-of-13) 2nd half. Alabama was just 24.1% from deep for the game (its 5th-worst percentage of the season).
- ^ Arkansas forced 24 turnovers, including six by JD Davison and five each from Jaden Shackelford and Jahvon Quinerly.

### • at Missouri (Feb. 15): Arkansas won 76-57

- ^ Arkansas used a 15-0 run and started the game with a 19-4 lead.
- ^ Arkansas held the Tigers to 57 points, 36.8% FG and 29.4% 3PT.
- ^ The 19-point lead by Arkansas was its largest ever halftime lead in an SEC road game. It was the largest halftime lead in any conference road game since being up 21 (51-30) at Texas A&M on 2/23/1991.

### • Tennessee (Feb. 19): Arkansas won 68-58.

- ^ 1st half, Arkansas held Tennessee to 26.9% FG and 27.3% 3PT ... 2nd half, Arkansas held Tennessee to 30% FG and 7.1% 3PT
- ^ Arkansas held Tennessee to 58 points, the Vols' second-lowest of the season
- ^ Overall, Arkansas held Tennessee to 27.1% FG its worst in an SEC game and second-worst of the season.
- ^ Arkansas only allowed three made field goals in the final 13:47 of the game.
- ^ Arkansas held Tennessee to multiple field-goal droughts of more than four minutes in each half.

### • Kentucky (Feb. 26): Arkansas won 75-73,

^ Kentucky entered as the SEC leader in 3-point shooting at 35.8% but was held to 26.7% (4-of-15) – 0-of-8 int he 1st half. - Kellen Grady was 1st in the SEC (8th NCAA) in 3PT% ... was held to 1-of-3 (all 3's) with his lone make coming with 2:21 left

### • LSU (Mar. 2): Arkansas won 77-76.

- LSU was just 6-of-28 from 3-point range (3-of-14 in both halves) to shoot 21.4% from deep.
- Xavier Pinson (0-7) and Brandon Murray (0-5) were a combined 0-of-12 from 3-point range.

### LSU (Mar. 11): Arkansas won 79-67,

- ^ Arkansas held LSU to 35.3% shooting from the field and 21.1% from 3-point range.
  - The 35.3% shooting is the sixth-lowest by a Razorback opponent at the SEC Tourney and the lowest since 2017.

### Freebies: A Musselman Trademark • 1st NCAA in FT Made/1st in SEC in FT%

- Arkansas leads the SEC and NCAA by making 571 free throws and is second in attempting 758
- Arkansas has made at least 20 free throws in a game 10 times this season.
- ^ Arkansas had season highs in both free throws made (29) and attempted (35) versus Elon.
- ^ Arkansas was 28-of-34 at the line versus West Virginia.
- ^ The Hogs also lived at the line in the wins over South Carolina, going 27-of-33 at the stripe, and Auburn (26-of-32).
- ^ Arkansas won the game at the line vs LSU (3/2) by making an impressive 24of-28 (7-of-8 inside the final 4 minutes) - The hogs were 25-of-31 at the line versus LSU in the SEC guarterfinal/
- ^ The Razorbacks made a combined 42 freebies in two games against the Aggies (21-of-29 at A&M and 21-of-25 versus A&M).
- ^ Arkansas also made at least 20 free throws in both games of Hall of Fame Classic K-State (27-of-34) and Cincy (24-of-34).

### When getting to the line, Arkansas is productive as it LEADS THE SEC in free throw percentage at 74.9%.

- ^ Arkansas has shot over 80% at the line 11 times, including a season-high 94.4% (17-1of-18) in a loss to Oklahoma.
- · In general, Eric Musselman's collegiate teams do a great job getting to the free throw line. In fact, his teams have either ranked 1st or 2nd in their respective leagues and among the NCAA top 25 in each of his first six years.
- · Below are Musselman's teams' ranking in the NCAA (first) and in their respective leagues (second) in the categories:

	2015-16	2016-17	2017-18	2018-19	2019-20	2020-21	2021-22
FT Att (NCAA/Conf)	2/1	13 / 1	16 / 2	16 / 1	8/2	4/1	2/1
FT Made (NCAA/Conf)	1/1	24 / 2	9/1	17 / 1	3/1	2/1	1/1

### INDIVIDUALLY

- · 2016-17 Jordan Caroline: 10th in NCAA in FT Att (251) · Marcus Marshall 33rd in FT made (164)
- 2017-18 Jordan Caroline: 8th in NCAA in FT Att (251) and 26th in FT made (178)
- · 2019-20 Mason Jones led the NCAA in free throws made (233) and attempted (282)
- · 2020-21 Moses Moody ranked 2nd in the NCAA in free throws made (151) and attempted (186)
- 2021-22 Four Razorbacks rank among the SEC top 20 in free throws made.

Four Razorbacks rank among the SEC top 20 in free throw pct, including Chris Lykes at 3rd at 86.7%.

### Streaking at the Stripe

- Au'Diese Toney and Chris Lykes entered the SEC tournament each riding a streak of 19 straight free throw makes.
- ^ Toney extended his streak to 23-straight at the charity stripe ... Streak was snapped after making his first four vs LSU in SEC Tourney ... Went 6-of-6 vs A&M in SEC Semis ... Has made 37 of his last 39 at the line

### 2021-22 MISCELLANEOUS STATS

RECORD BREAKDOWN		
At Bud Walton Arena	<b>2021-22:</b> 17-1	Muss Era: 47-6
On The Road	<b>2021-22:</b> 4-4	Muss Era: 13-16
Neutral Site	<b>2021-22:</b> 3-3	Muss Era: 9-5
White "Razorback" Uni	<b>2021-22:</b> 4-0	Muss Era: 17-0
White '94 "Razorback" Uni	<b>2021-22:</b> 6-2	Muss Era: 20-6
White "Hog" Uni	<b>2021-22:</b> 4-1	Muss Era: 13-3
White "Arkansas" Uni	<b>2021-22:</b> 4-0	Muss Era: 4-0
Cardinal "Arkansas" Uni	<b>2021-22:</b> 1-2	Muss Era: 10-14
Cardinal "Razorback" Uni	<b>2021-22:</b> 1-3	Muss Era: 1-3
Cardinal Camo "Arkansas" Uni	<b>2021-22:</b> 2-0	Muss Era: 2-0
Cardinal "Hog" Uni	<b>2021-22:</b> 2-0 *	Muss Era: 2-0
Anthracite Uni	<b>2021-22:</b> 1-0	Muss Era: 1-1
GENERAL		
When ARK controls tip	<b>2021-22:</b> 18-7	Muss Era: 46-14
When OPP controls tip	<b>2021-22:</b> 7-1	Muss Era: 24-13
When ARK scores first	<b>2021-22:</b> 18-2	Muss Era: 43-10
When OPP scores first	<b>2021-22:</b> 7-6	Muss Era: 27-17

**LEADS AND DEFICITS** Leading at the half 2021-22: 19-1 Muss Era: 53-3 2021-22: home: 13-1 | road: 4-0 | neutral 2-0 Trailing at the half **2021-22:** 4-7 Muss Era: 15-24 2021-22: home: 2-0 | road: 1-3 | neutral: 1-3 Tied at the half **2021-22:** 2-0 Muss Era: 2-0 2021-22: home: 2-0 | road: 0-0 | neutral 0-0 With 5:00 left Leading: 22-0 | Trailing: 2-8 | Tied: 1-0 Leading: 62-3 | Trailing: 6-23 | Tied: 2-1 Muss Era With 2:00 left Leading: 19-1 | Trailing: 4-7 | Tied: 1-0 Leading: 62-5 | Trailing: 6-20 | Tied: 1-2 Muss Era Games decided by 1-to-5 points 4-4 Games decided by 6-to-10 points 8-1 Overtime games 2-0

### **OFFENSE**

Scoring less than 70 points	<b>2021-22:</b> 4-4	Muss Era: 13-10
Scoring 70-79 points	<b>2021-22:</b> 11-2	Muss Era: 25-14
Scoring 80-89 points	<b>2021-22:</b> 6-2	Muss Era: 19-3
Scoring 90-99 points	<b>2021-22:</b> 4-0	Muss Era: 10-0
Scoring 100+ points	<b>2021-22:</b> 0-0	Muss Era: 3-0
1-2 Hogs in Double Figures	<b>2021-22:</b> 1-2	Muss Era: 3-7
3 Hogs in Double Figures	<b>2021-22:</b> 9-5	Muss Era: 26-15
4 Hogs in Double Figures	<b>2021-22:</b> 11-1	Muss Era: 28-3
5-7 Hogs in Double Figures	<b>2021-22:</b> 4-0	Muss Era: 21-2
8+ Hogs in Double Figures	<b>2021-22:</b> 0-0	Muss Era: 1-0
At least 1 Hog Scores 20+	<b>2021-22:</b> 13-7	Muss Era: 32-13
2+ Hogs Score 20+	<b>2021-22:</b> 1-1	Muss Era: 15-7

FG% (Muss Era) at least 50%: 6-0 (17-1) < 50%: 19-8 (53-26) 3FG% (Muss Era) at least 33%: 8-2 (34-8) | < 33%: 17-6 (36-19)

### **REBOUNDING/TURNOVERS**

Out-rebounding opponent	<b>2021-22:</b> 18-3	<b>Muss Era:</b> 39-6
Out-rebounded by opp.	<b>2021-22:</b> 5-5	Muss Era: 26-21
Rebounds are even	<b>2021-22:</b> 2-0	Muss Era: 4-1
Grabbing 10+ off reb	<b>2021-22:</b> 19-4	Muss Era: 39-14
Forcing 15+ turnovers	<b>2021-22:</b> 11-4	Muss Era: 36-15
Committing less than 15 TO	<b>2021-22:</b> 18-1	Muss Era: 52-11
DV MONTU		

DI MUNIII	
In November	6-0
In December	4-3
In January	6-2
In February	7-1
In March	2-2

### LED HIS TEAM IN SCORING (INCLUDES TIES)

Player	17-18	18-19	19-20	20-21	21-22	Career
Davis	NA	NA	NA	3	1	4
Johnson	NA	0	5	RS	-	5
Lykes	3	13	11	1	2	30
Notae	15	16	RS	7	14	52
J. Robinson	NA	NA	NA	0	-	0
Toney	NA	0	3	1	4	8
Umude	0	13	13	14	7	47
Vanover	NA	1	RS	2	2	5
Wade	5	JC	3	1	-	9
Williams	NA	NA	NA	0	3	3

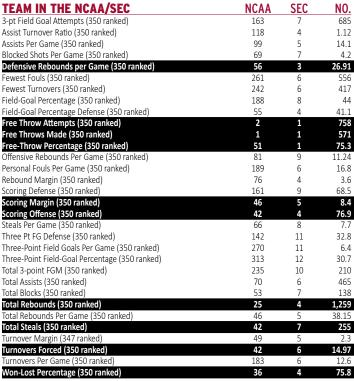
### **LED HIS TEAM IN REBOUNDING (INCLUDES TIES)**

Player	17-18	18-19	19-20	20-21	21-22	Caree
Davis	NA	NA	NA	2	-	2
Johnson	NA	2	8	RS	2	12
Lykes (assist	s) 6	12	10	1	-	28
Notae	3	13	RS	0	4	21
J. Robinson	NA	NA	NA	0	1	1
Toney	NA	12	5	2	3	22
Umude	0	8	13	12	1	34
Vanover	NA	3	RS	5	-	8
Wade	5	JC	7	5	1	18
Williams	NA	NA	NA	7	25	32

# ARKANSAS IN 2021-22 RANKINGS







WOII-LOSt Percentage (330 failked)	30		•	73.0
RAZORBACKS IN THE NCAA/SEC	PLAYER	NCAA	SEC	NO.
3-pt Field Goal Attempts (349 ranked)	JD Notae	55	3	222
Assist Turnover Ratio (350 ranked)	JD Notae	304	12	1.3
Assists Per Game (349 ranked)	JD Notae	187	10	3.7
Blocked Shots Per Game (348 ranked)	Jaylin Williams	133	8	1.21
	Stanley Umude	333	19	0.79
Defensive Rebounds per Game (349 ranked)	Jaylin Williams	7	2	8.09
Double Doubles (287 ranked)	Jaylin Williams	23	2	12
	Au'Diese Toney	287	13	3
Field-Goal Percentage (319 ranked)	JD Notae	287	13	40.8
Free Throw Attempts (345 ranked)	Au'Diese Toney	125	10	143
	JD Notae	153	12	135
	Jaylin Williams	238	15	122
	Chris Lykes	284	18	115
Free Throws Made (346 ranked)	Au'Diese Toney	101	6	115
	JD Notae	148	10	104
	Chris Lykes	178	15	99
	Jaylin Williams	266	19	88
Free-Throw Percentage (350 ranked)	Chris Lykes	46	3	86.1
	Au'Diese Toney	143	9	80.4
	JD Notae	230	15	_ 77
	Jaylin Williams	324	18	72.1
Minutes Per Game (350 ranked)	JD Notae	218	3	33:11
Offensive Rebounds Per Game (346 ranked)	Au'Diese Toney	155	8	2.34
Points Per Game (350 ranked)	JD Notae	57	2	18.4
Rebounds Per Game (341 ranked)	Jaylin Williams	20	2	9.6
Steals Per Game (343 ranked)	JD Notae	21	1	2.16
Thurs Daint Field Cools Day Cours (250 seed)	Jaylin Williams	272 206	20	1.36 2.12
Three-Point Field Goals Per Game (350 ranked)	JD Notae	206	6	2.12
Three-Point Field-Goal Percentage (96 ranked)	ID Natas	150	_	co
Total 3-point FGM (332 ranked)	JD Notae	158	6	68 117
Total Assists (345 ranked)	JD Notae	150	11	
Total Blocks (222 ranked)	Davonte Davis	303	15 6	95 40
Total Blocks (323 ranked)	Jaylin Williams Stanley Umude	108 263	17	26
Total Field Goal Attempts (344 ranked)	JD Notae	203 13	1	512
Total Field Goals Made (347 ranked)	JD Notae	48	2	209
Total Minutes (350 ranked)	JD Notae JD Notae	144	5	1062:01
iotal Miliates (330 failkea)	Jaylin Williams	228	8	1002:01
	Au'Diese Toney	257	-	1016:38
Total Points (350 ranked)	JD Notae	40	2	590
Total Rebounds (350 ranked)	Jaylin Williams	14	2	317
Total Steals (344 ranked)	JD Notae	8	2	69
iotai steais (344 ialikeu)	JD NOLAE	0		05

Jaylin Williams

- Toney has going 6-of-6 at the line in 4x in the last six games and was 8-of-10 at the line vs LSU in the SEC quarters.
- ^ Earlier this season, Lykes had a streak of 21 straight.
- Lykes has **made 27 of his last 29 at the line,** including 12 of his last 14 over the last three games

### **Defensive Firsts During Win Streak**

- Arkansas has held its opponents below 40% shooting from the field each of the first six of the streak, including 29.2% vs Mizzou.
- ^ The last time Arkansas held six-straight opponents to less than 40% shooting was games 7-12 of the 2013-14 season.
- ^ Arkansas is the only school to hold 6-straight, major-conference opponents under 40% shooting this season. (HogStats)
- For the first time in program history versus SEC competition, Arkansas held its opponents below 40% shooing in five straight games.
- ^ Arkansas is the only SEC school in the last 15 years to hold five-straight league opponents shooting under 35% (34.8%) AND force at least 90 turnovers in a five-game span. (Jared Burson, ESPN researcher)
- Alt is also the first time any Musselman-coached college team has held opponents to shooting below 40% in five straight.
- For the first time since Arkansas joined the SEC, the Razorbacks held league opponents below 60 points in back-to-back road games: LSU only scored 58 (Jan. 15) and Ole Miss was held to 55 Wednesday.
- ^ The last time Arkansas held conference opponents below 60 in back-to-back road games was holding TCU (L, 51-45) and Baylor (W, 88-59) in 1989 while members of the Southwest Conference.

### That's a Plus

- For the season, JD Notae leads the Razorbacks with a +315 ... +11.81 per 40 min ... +9.84 per game.
- Jaylin Williams is second on the team at +289 ... +11.24 per 40 min ... +8.76 per game
   No other Razorback is over +200 with Au'Diese Toney (+177) being the closest.
- SOME IMPRESSIVE PLUS-MINUSES THIS YEAR INCLUDE:
  - Toney (+11) and Chris Lykes (+10) in a 1-point loss to Vanderbilt.
  - Notae being +14 in the 3-point, OT win over Texas A&M
  - Williams being +18 in a 9-point win over West Virginia
  - Davis being +15 in the 4-point, OT win over #1 Auburn
  - Wade being +27 in the 19-point win at Missouri. (Wade was the only Hog over +20.)
  - Davis being a team-best +14 in just 18:29 played in the 10-point win over #13 Tennessee
  - Williams (+15) and Davis (+11) as neither committed a turnover in the 8-pt win at Florida
  - Lykes was +10 in a four-point loss at Tennessee  $\dots$  including +18 in the 2nd half as the Hogs outscored the Vols 45-28

### **Alabama Was The Rarest of Losses**

- The recent starting lineup of JD Notae, Au'Diese Toney, Staley Umude, Trey Wade and Jaylin Williams lost for the first time. Also, the Razorbacks lost despite reaching several metrics that have traditionally added up to a win.
- Perhaps the biggest "upset" among the numbers is Arkansas (and Coach Musselman) lost despite holding an opponent to fewer than 70 points. IT WAS THE FIRST LOSS FOR ARKANSAS UNDER MUSS IN SUCH GAMES.
- After that Alabama loss, Coach Muss fell to 42-1 at Arkansas when holding opponents under 70 points (24-1 when holding opponent between 60-69 points) and dropped to 106-8 overall as a collegiate coach (68-7 when holding opponent between 60-69 points).

### Tennessee (at home) Was the Rarest of Wins

 With the 58-48 win over Tennessee, it marked the FIRST TIME AN ERIC MUSSELMAN-COACHED TEAM HAD WON A GAME WHEN SCORING FEWER THAN 60 POINTS. He is now 1-9 all-time and 1-1 as the Razorback head coach.

### Tennessee (on the road) Was Another Rare Loss

- After losing at Tennessee in the regular-season finale, head coach Eric Musselman said:
   "If coming into the game ad someone said 'You are going to have 16 offensive rebonds,
   you are going to out-rebound Tennessee, you are going to have less turnovers than
   Tennessee, you are going to have more steals than Tennessee a high, high steals
   team,' I would have thought, alright, we are going to win the game."
- Arkansas played its worst half since SEC play began, allowing Tennessee to make 9-of-12 3-pointers and the Vols scored 50 first-half points ... the most since Tennessee scored 50 versus Razorbacks in Knoxville two years ago.
- However, down 23 (18:33 left), Arkansas went on a 14-2 run to get to within 11. Later, down 19 (8:44 left), went on a 24-7 run, ending on an 12-1 spurt) to get to with 2 with 16 ticks left. Arkansas came up empty on its final two possessions and Tennessee went 2-of-4 at the line to provide the four-point margin of victory.

### Razorbacks Top 50 Pts for 4th Time

45

184 19

- The Hogs scored 50 second-half points to beat LSU 79-67 in the SEC quarterfinal.
- Arkansas scored a season-high 53 first-half points at Georgia but allowed a season-high 47 first half points.
- ^ With 100 points combined points in the first half, it marked the first time Arkansas had a game with combined 100-plus points in the first half since 2015 versus Auburn with 105

- points (ARK: 58 to AUB: 47).
- The Razorbacks scored 53 second-half points to pull away from Northern Iowa and win 93-80.
- Arkansas dominated the second half vs. Central Arkansas, 56-25, and won by 37 (97-60).
- Arkansas has scored at least 50 points in a half 15 times in the Musselman era (4x in the 1st half 11x in the 2nd half)

### A First For Everything

- At LSU (Jan 15 Game 2 of a season-ending streak wining 15 of 18), Arkansas started JD Notae, Au'Diese Toney, Stanley Umude, Trey Wade and Jaylin Williams.
- ^ Not only was that LSU game the first time that group had started ... IT TOO MARKED THE FIRST TIME THIS SEASON THOSE SAME FIVE HAD EVER BEEN ON THE FLOOR TOGETHER AT THE SAME TIME.
- ^ The above lineup was used in 15 straight game and went 14-1 before Toney missed the season finale at Tennessee. The quintet are the most common group of starters this season (15-2) and just the second starting five this season Arkansas has used multiple times this season.
- The only other lineup two be used more than once was this season was Davonte Davis, JD Notae, Au Diese Toney, Jaylin Williams and Connor Vanover. That group posted an 8-1 record.

### 3-Ball Streak Ends After 33 Years

- Arkansas had made a 3-pointer in 1,092 games prior to going 0-of-11 from deep in the 16-point
  win over South Carolina on Jan 18. The last game Arkansas did not make a 3-pointer was
  when the Razorbacks went 0-for-2 at Texas on Jan. 07, 1989.
- ^ It was the third-longest active streak in the NCAA behind UNLV (1,144 games) and Duke (1,130 games).
- ^ **IRONICALLY,** Arkansas made its 1,000th straight triple (by Mason Jones) versus South Carolina in Columbia in 2019.
- ^ **IRONICALLY,** Vanderbilt had its 3-ponit streak end at of 1,080 games nearly two years ago to the date, going 0-of-25 in a home loss to Tennessee on Jan. 15, 2020. Kentucky is the only other SEC school to have a streak of 3-poniters made go over 1,000 games. The Wildcats drained a triple in 1.047 game before going 0-of-6 in an NCAA first round win over Davidson in 2018
- ^ UNLV and Princeton are the only two teams to make a 3-pointer in every game they have played since the 3-point line was adopted for the 1986-87 season.
- ^ According to @sports\_ref database, Arkansas's 16-ponit win was the largest margin of victory in a game which the winning team did not make a 3-pointer. **IRONICALLY,** the previous record was 10 points by Alabama in a win over South Carolina on Jan. 12, 2011.
- Arkansas only made one 3-pointer 22 times during the 1,092-game streak.
- ^ The last time Arkansas made just one (1-of-9) was in the Hog's 2021 Sweet 16 win over Oral Roberts (by Jalen Tate).
- ^ Prior to that, Arkansas only made one triple on Feb. 9, 2016 versus Mississippi State.
- ^ Five of the 22 times, Lee Mayberry saved the streak by making Arkansas' one and only 3-nointer.
- ^ Arkansas is now 7-0 in games it did not make a 3-pointer since 1986-87. (HogStats.com)

### **New 3-Point Streak Starts**

- After South Carolina, Arkansas started a new streak by making 7 3-pointers vs Texas A&M.
- After A&M (at Ole Miss), Arkansas had its then second-best shooting game from deep, making 44.4% (8-of-18).
- At Georgia, Arkansas made a season-best 15 3-pointers and made a season-best 56.3% from deep (15-of-28).
- Arkansas made an impressive 52.4% of its triples at Missouri (11-of-21)
- SINCE THAT 0-FOR PERFORMANCE VS USC, ARKANSAS IS 103-0F-314 (328%) FROM "3" OVER THE LAST 15 GAMES.
- (After USC, Arkansas was shooting 28.8% from deep & now at 30.7% for the season)

### **Did Anyone Not Watch the Auburn or Kentucky Games?**

- A Bud Walton Arena record crowd of 20,327 was on hand to witness the Razorbacks defeat #1 Auburn. Three weeks later, a capacity crowd of 19,200 saw the Hogs take down #6 Kentucky.
- According to ESPN, the Arkansas-Auburn contest was the most-viewed, regular-season men's college basketball game on ESPN2 since December 2018. The audience peaked at 1.96 million during overtime.
- According to ShowBuzzDaily.com, the Arkansas-Kentucky game on CBS was the fourthmost viewed sporting event on Saturday (Feb. 26) – tops in college hoops – with 2.4 million viewers.

### **JD Degree**

- JD Notae closed the regular-season with a scoring flury. However, he could not catch Scotty Pippen Jr., for the overall and SEC only scoring titles
- ^ OVERALL: Notae is 2nd in the SEC at 18.44 ppg Pippen leads at 20.18.
- ^ SEC ONLY: Notae is 2nd in the SEC at 19.71 ppg Pippen leads at 22.17.
- Notae LEADS in the SEC (21st in the NCAA) in steals at 2.16 while his 69 total steals ranks 8th-best in the NCAA.
- ^ He has a steal in 28 of 32 games.
- ^ Notae has at least two steals 21 times, including five times with four or more.
- AT GEORGIA: Notae had 23 points and added nine rebounds (all defensive), six assists and three steals.



NOTAE IS THE ONLY SEC PLAYER TO RANK AMONG THE LEAGUE'S TOP 15 IN SCORING (2ND), ASSISTS (10TH), STEALS (2ND) AND DEFENSIVE REBOUNDS (15TH). HE IS 1-0F-2 TO RANK AMONG THE SEC TOP 10 IN SCORING - ASSISTS - STEALS.

### Notae Named All-American

- JD Notae has been named to four All-American teams so far.
- ^ He is the 33rd Razorback to be named All-American and the fourth-straight year a Razorback has earned All-America recognition.
- The Sporting News (3rd team) the first Razorback honored by the publication since Bobby Portis (2015).
- · Field of 68 (3rd team)
- · College Hoops Today (honorable mention)
- · Dick Vitale's All-Rolls Royce Team (5th team)
- ^ Became the first Hog to get 23+ points, 9+ rebounds and 6+ assists <u>IN AN SEC GAME</u> since Courtney Fortson in an OT win versus Auburn on 2/6/2010 (24-10-7) (HogStats).
- VS AUBURN: Scored a game-high 28 points, making a career-high 11-of-14 at the line, with a
  career-high four blocked shots, five rebounds, a team-best three assists and three steals.
   ^ Had a Musselman-era, single-game record 17 DEFENSIVE BALL TOUCHES (deflections,
  steals, blocked shots).
- VS KENTUCKY: Scored a game-high 30 points and dished out an SEC career-best eight assists.
- ^ Became the first Razorback to have at least 30 and 8  $\underline{\text{IN ANY GAME}}$  since the Hogs joined the SEC (1991-92).
- ^ Additionally became the first SEC player to have at least 30 and 8 versus an AP top 10 team in the last 25 years,
- Jon Rothstein said: "Arkansas' JD Notae has quietly been as consistent as any guard in the SEC this season."
- Overall, Notae is getting it done on both ends of the floor

In 32 games this season, Notae has led the team in steals led the team in assists led the team in assists led the team in scoring led the team in blocked shots led the team in rebounds led the tea

### Notae Notables

- JD Notae leads the SEC in steals, ranks 2nd in scoring, is 10th in assists and is 15th in defensive rebounding.
- ^ He is the ONLY PLAYER to rank among the SEC top 15 in those four categories.
- ^ He is 1 OF 2 PLAYERS in the league to rank among the top 10 in scoring, assists and steals. (with Scotty Pippen Jr.).

### **BIG GAMES**

- Scored 30 in the season opener versus Mercer. Added a career-high seven steals.
- ^ He was the sixth Razorback to score at least 30 in a season opener.
- ^ It marked the 134th time in Arkansas history a player has scored at least 30 points and Notae was the 50th Razorback to accomplish the feat.
- Scored a game-high 28 in the win over Penn. Added nine rebounds and five assists.
- ^ Was 13-of-24 from the field
- ^ When Penn got to within 10 with 4:11 left, Notae went on a personal 8-0 run to put Arkansas up 18 with 27 seconds left.
- Versus Northern Iowa, JD Notae just missed his second career triple-double with 17 points, 9 assists and 8 rebounds. Oh, by the way, he only committed one turnover in 38:52 minutes played.
- ^ Notae is the first Razorback to get at least 17 points, 8 rebounds and 9 assists in a game since Courtney Fortson's triple-double (20-10-11) against North Carolina Central on 12/10/2008. (HogStats)

### TAKING CHARGE

 According to records available (back to 2016-17), the following is a breakdown of the Razorbacks taking charges.

	nazor zaono taning onargon								
Year	Team Tot	Player Leaders							
2016-17:	24	5 by Dustin Thomas and Anton Beard							
2017-18:	47	8 by 3 players							
2018-19:	71	27 by Isaiah Joe							
		24 by Gabe Osabuohien							
2019-20:	43	18 by Isaiah Joe (missed 5 games to injury)							
2020-21:	60	16 by Jaylin Williams							
2021-22:	76	49 BY JAYLIN WILLIAMS (NCAA 2021-22 LEADER)							
		15 by Chris Lykes							

- Versus Charlotte, recorded his sixth career double-double with 23 points and 10 rebounds.
   He added four steals as well.
- At Texas A&M, scored 31.
- ^ It was his best effort as a Razorback.
- ^ Scored 12 points to start game as Arkansas raced out to a 20-9 lead.
- ^ Scored seven in a 13-3 run to cut Arkansas deficit from 11 to 1 with 1:08 to play.
- Versus South Carolina, had 17 points, 7 rebounds, 5 assists and tied his then career-high with three blocked shots.
- Versus Auburn, scored 28 points thanks to career-high 11-of-14 free throws and a career-high four blocked shots.
- NATIONAL AND SEC POW: Scored a game-high 22 at Florida, including 5 straight points late to seal the win ... Scored a game-high 30 with an SEC career-best 8 assists vs Kentucky adding a blocked shot with 8 seconds left.

### **Notae Earns National and SEC Weekly Honors**

- JD Notae averaged 26.0 points, 5.5 assists and 3.5 rebounds in wins at Florida and against #6/3 Kentucky. For his efforts, Notae was named both the National Player of the Week by both ESPN and Andy Katz/NCAA March Madness as well as being tabbed the SEC Player of the Week
- At Florida, Notae had a team-high 22 points while adding six rebounds, three assists and two blocked shots in helping Arkansas snap a 14-game losing streak to the Gators in Gainesville.
   Notae scored five key points late in the game to secure the win. First, with Arkansas up one with 1:06 left, he drained a 3-pointer to put Arkansas up four. Then, after a defensive stop, Notae sank two free throws with 40 ticks left for a six-point cushion.
- Versus Kentucky, Notae had 30 points and eight assists as the Razorbacks defeated the Wildcats. He became the first Razorback to have at least 30 and 8 in any game since the Hogs joined the SEC (1991-92). He additionally became the first SEC player to have at least 30 and 8 versus an AP top 10 team in the last 25 years. It was the third time Notae has scored at least 30 points this season and his eight assists both tied a seasonhigh and were a career-high in an SEC game.
- Notae led Arkansas to a 15-2 run to start the game versus Kentucky with eight points and two assists. (Notae accounted for 12 of the first 15 points.) While he only scored once inside the final 11:07, four of his eight assists came during the span, including assists on two of Jaylin Williams's three field goals when Williams scored 10 straight for the Hogs (3 FG and 4 FT) inside the final 4:38. His eighth assist of the game came with 1:22 left (to Williams) that put Arkansas up one (71-70), a lead the Hogs would not relinquish. Finally, up four with nine seconds left, Notae blocked a Ty Ty Washington shot to help seal the win.

### If There is a J-Will; There is a Way

- Jaylin Williams is playing phenomenal basketball since SEC play began.
- Over the last the last 20 games, he collected his first (at Texas A&M), second (vs Missouri), third (at LSU), fourth (vs Texas A&M), fifth (vs West Virginia), sixth (Auburn), seventh (at Alabama), eighth (at Missouri), ninth (vs Tennessee), 10th (at Florida), 11th (vs Kentucky) and 12th (vs LSU) career double-doubles.
- TWICE, HE HAS BEEN TABBED SEC CO-PLAYER OF THE WEEK JAN. 24 AND FEB. 21.
- Over the last 21 games (18 SEC games, the SEC-Big 12 Challenge and 2 SEC Tourney games), Williams has:
- ^ Led the team in rebounding 19x with 14 double-digit rebounding efforts and 12 double-doubles.
- ^ Led the team in steals 6x, including a career-high 6 versus Texas A&M (at home).
- DURING THE LAST 18 GAMES, ARKANSAS IS 15-3 AND WILLIAMS HAS:
- ^ Recorded a double-double 11x.
- ^ Scored in double figures 15x including a career-high 22 at Alabama, 19 vs South Carolina, 19 vs LSU. 18 at Ole Miss and 16 vs Kentucky
- ^ Grabbed double-digit rebounds 12x including a career-high 16 vs Tennessee and 15 versus West Virginia (who only had 26 as a team).
- ^ Made 11 of his 14 3-pointers on the season.

### • SINCE SEC PLAY BEGAN:

- ^ In the SEC opener at Mississippi State, he had six assists and three blocked shots
- ^ He tied a then career high with 13 rebounds at LSU.
- ^ Followed that with a **then career-high 19 points** versus South Carolina.
- ^ Had a  ${\bf career\text{-}high}$   ${\bf six}$   ${\bf steals}$  versus with a double-double in the Texas A&M win
- ^ Just missed his career-high with 18 points at Ole Miss, making 2-of-3 from 3-point range.
- ^ Had a then career-high 15 rebounds versus West Virginia.
- ^ Score a career-high 22 points at Alabama.
- ^ Grabbed a career-high 16 rebounds versus Tennessee.

### **20-MINUTE MEN**

• Times a Razorback has played all 20 minutes of a half - all second half unless (noted).

JD Notae 15x Au'Diese Toney 11x Stanley Umude 9x Jaylin Williams 8x Trey Wade 3x Davonte Davis 2x Chris Lykes 1x

Mercer JD Notae, Au'Diese Toney

UNI JD Notae, Au'Diese Toney, Chris Lykes

vs Cincy JD Notae

vs Penn JD Notae, Davonte Davis LR Au'Diese Tonev

vs Okla JD Notae, Au'Diese Toney, Davonte Davis

at Miss St Jaylin Williams

Vandy JD Notae, Stanley Umude
Mizzou JD Notae (1st)
at LSU Jaylin Williams, Au'Diese Toney

USC JD Notae

TX A&M Jaylin Williams, Stanley Umude (+5 in OT), Au'Diese Toney (+5 in OT)

at Ole Miss JD Notae, Au'Dlese Toney, Trey Wade WVU JD Notae, Au'Dlese Toney, Trey Wade

at UGA Stanley Umude (1st)

Auburn JD Notae (+5 in OT), Jaylin Williams (+5 in OT)

at Bama JD Notae, Jaylin Williams

Tennessee Au'Diese Toney (1st), Jaylin Williams, Stanley Umude

at FLA JD Notae, Stanley Umude Kentucky JD Notae, Stanley Umude LSU Stanley Umude, Au'Diese Toney

at Tenn Jaylin Williams

vs LSU JD Notae, Jaylin Williams, Trey Wade

vs TX A&M Au'Diese Toney (1st)

# Why Williams Made the All-Glue Team PASSING

- Jaylin Williams was among the SEC leaders in assists for the first two-thirds of the season.
   In fact, he was one of 4 players 6-10 or taller to average at least 3.0 assists over the span.
   However, with his scoring on the rise, his assists have gone down.
- ^ Led the team in assists 6x
- ^ Posted a then career-highs of 5 assists in each of the first 2 games (Mercer and Garner-Webb)
- ^ Then, had a career-high seven assists (in game 3) versus Northern Iowa.
- ^ He also led the team with:
- four assists versus Cincinnati
- six assists vs Penn
- six assists at Mississippi State
- four assists at Missouri

### **DEFENSIVE DISRUPTION**

 Has drawn NCAA-best 49 charges, has 45 steals and 40 blocked shots for a total of 134 big defensive plays.

### STEALS AND BLOCKED SHOTS

- Jaylin Williams is 2nd on the team and 20th in the SEC in steals with 1.36 avg (45 total).
  - ^ Led the team in steal 7x times.
  - ^ Had a career-high six steals at home vs Texas A&M.
  - ^ Had a then career-high three steals vs Charlotte and at LSU.
- ^ 2ND THE TEAM IN DEFENSIVE BALL TOUCHES (including deflections, steals and blocked shots) with 188 ... trailing only JD Notae's 198.
- · Ranks 8th in the SEC in blocked shots (1.21)
- ^ Tied a career record with four blocked shots in the SEC quarterfinal vs LSU

### REBOUNDING

- Jaylin Williams has pulled down double-digit rebounds 16 times.
- ^ Double-digit rebounds in 14 of the last 20 (had 9 in three of the six single-digit games)
- ^ Has double-doubles in 12 of the last 19
- ^ Ranks 2nd in the SEC (7th NCAA) in defensive rebounds (8.09)
- ^ Ranks 2nd in the SEC (20th NCAA) in overall rebounds (9.61)
- ^ Ranks 2nd in the SEC **(23rd NCAA)** in double-doubles (12)
- ^ Had a career-high 16 rebounds including 15 defensive vs Tennessee
- ^ Pulled down a then career-high 15 rebounds vs West Virginia
- ^ Pulled down a then career-high 13 rebounds twice this season
- 1st had 13 vs UCA, including 9 defensive (8 defensive in the first half alone)
- 2nd had 13 at LSU, including 12 defensive
- ^ Other double-digit rebound games:
  - 11 vs Cincy 11 vs Mizzou 11 vs Texas A&M 10 vs Vandy 10 at LSU 11 vs Auburn
  - 10 at Alabama 11 at Mizzou 10 at Florida 12 vs Kentucky 10 vs LSU 11 vs LSU (SEC)

### TAKING CHARGES

Jaylin William led the team by taking 16 charges last season and leads the NCAA by taking
 49 charges this season. He has taken multiple charges in a game 15x this season.

- ^ Williams took four charges three times:
  - Vs Cincinnati, including one with nine seconds left to help seal the win.
- At LSU, including one with 59 seconds left that helped secure the win.
- Vs Tennessee, three over the final 2:09 in the first half.

- ^ Williams has taken three charges 5x: G-Webb, at TX A&M (1/8), at UGA, at FLA, LSU (3/2).
- ^ Williams has taken two charges 7x: UCA, TX A&M, Ole Miss. WVU, Miss State, AUB, Bama

### Taking Charge - A Fort Smith Northside Calling Card

- Over the last six seasons (only years available), Williams has the most charges with 48. Isaiah Joe previously had the mark for the most charges taken in a season with 27.
- Both Williams and Joe were teammates at Fort Smith Northside High School.
- ^ Joe took 27 charges his freshman season at Arkansas and 24 as a sophomore.

### Williams Named SEC co-Player of the Week Part 1

- Jaylin Williams averaged 16.5 points and 10.0 rebounds to be named SEC co-Player of the Week (Jan. 24). He shared the honor with Auburn's Walker Kessler.
- Overall versus Texas A&M, Williams became the first major conference Division I player to have at least 14 points, 11 rebounds, six steals, three blocked shots and three assists since November 2010, according to Sports Reference.
- vs. South Carolina, only played 26 minutes due to foul trouble but still scored a career-high 19 hitting a career-high 9-of-10 free throws.
- vs. Texas A&M, record his fifth double-double of the season with 14 points and 11 rebounds ... Added a career-high six steals with three assists and three blocked shots.

### Williams Named SEC co-Player of the Week Part 2

- Jaylin Williams averaged 13.0 points and 13.5 rebounds to be named SEC co-Player of the Week (Feb. 21). He shared the honor
  with Vanderbilt's Scotty Pippen Jr.
- At Missouri, Williams had 13 points and 11 rebounds while leading the team in assists (4) and blocked shots (2). He did most of his damage in leading Arkansas to a 46-27 halftime lead with seven points, seven rebounds and four assists.
- In the Tennessee win, Williams posted a career-high 16 rebounds (15 defensive), including 10 first-half boards. He tied for the game-high honors with 13 points. In the second half, Arkansas out-scored the Volunteers by nine as Williams led all players with nine points and six rebounds in the period. Williams additional drew four charges, tying his career high for a third time this season, and moving his school-record total to 41 on the season.

### Zero for 6

- Stanley Umude led the Hogs to the win at Georgia with a season-high 31 points, a season-high four assists and MAKING A
   CAREER-HIGH SIX 3-POINTERS.
- ^ Up 4 (32-28) with 4 minutes left in the 1st half, Umude scored 23 points as part of a 41-14 run that including back-to-back 3's to end the run in the second half for a 23-point lead. **VIDEO:** MUSS ON THE 3's
- ^ Is the only Hog in the last 25 years to get 31+ pts, 4+ rebounds, 4+ assists, 2+ steals and 2+ blocks in a game. (HogStats)
- At Missouri, he also MADE SIX 3-POINTERS and scored a game-high 23 points.

### **Umude Finding Groove in SEC Play**

- Stanley Umude has found his grove once SEC play began, leading the team in scoring five times.
- ^ IN SEC GAMES: Ranked
- 10th in FG% (.460) 12th in the league in scoring (13.94 ppg) 14th in 3-point field goals made (2.0).
- Umude had his best game as a Razorback with 31 points at Georgia.
- Umude scored 19 points in the SEC opener at Miss State and followed that with a season-high 28 points vs Vandy.

### **BIG SEC GAMES**

at Miss State	7-12 FG	2-4 3PT	3-4 FT	3 reb	2 st	19 pts
vs Vandy	11-20 FG	3-7 3PT	3-4 FT	3 reb	3 stl	28 pts
at Georgia	12-20 FG	6-8 3PT	1-2 FT	4 reb	4 ast	31 pts
at Alabama	7-11 FG	3-7 3PT	2-2 FT	9 reb	2 ast	19 pts
at Mizzou	8-13 FG	6-9 3PT	1-4 FT	5 reb	2 blk	23 pt:
LSU	8-16 FG	3-8 3PT	4-4 FT	5 reb	1 ast	23 pts
at Tennessee	5-13 FG	3-9 3PT	2-2 FT	3 reb	0 ast	19 pts

### **UMUDE IN SEC GAMES VS NON-SEC GAMES**

NON-SEC	14 gms	.450 FG	.240 3PT	.667 FT	4.5 rpg	8.6 ppg (5th on the team)
SEC	18 ams	460 FG	396 3PT	673 FT	47 rna	13.9 nng (2nd on the team)



# **2021-22 SEC POSTSEASON HONORS**

### FIRST TEAM ALL-SEC - COACHES

### JD NOTAE, ARKANSAS JAYLIN WILLIAMS, ARKANSAS

Walker Kessler, Auburn Jabari Smith, Auburn Oscar Tshiebwe, Kentucky Tari Eason, LSU Iverson Molinar, Mississippi State Santiago Vescovi, Tennessee

Scotty Pippen Jr., Vanderbilt

### **SECOND TEAM ALL-SEC - COACHES**

Jaden Shackelford, Alabama Colin Castleton, Florida TyTy Washington Jr., Kentucky Sahvir Wheeler, Kentucky Darius Days, LSU Kobe Brown, Missouri Kennedy Chandler, Tennessee Quenton Jackson, Texas A&M

### **SEC ALL-FRESHMAN - COACHES**

Charles Bediako, Alabama JD Davison, Alabama Jabari Smith, Auburn TyTy Washington Jr., Kentucky Brandon Murray, LSU Devin Carter, South Carolina Kennedy Chandler, Tennessee Zakai Zeigler, Tennessee

### **SEC ALL-DEFENSIVE - COACHES**

Keon Ellis, Alabama

**JAYLIN WILLIAMS, ARKANSAS** 

Walker Kessler, Auburn Oscar Tshiebwe, Kentucky Zakai Zeigler, Tennessee

### "OF THE YEAR" HONORS - COACHES

Coach of the Year: Bruce Pearl, Auburn
Player of the Year: Oscar Tshiebwe, Kentucky
Scholar-Athlete of the Year: Jordan Wright, Vanderbilt
Freshman of the Year: Jabari Smith, Auburn
Sixth-Man of the Year: Tari Eason, LSU
Defensive Player of the Year: Walker Kessler, Auburn

### **SEC COMMUNITY SERVICE TEAM**

Keon Ellis, Alabama

### JD NOTAE, ARKANSAS

Dylan Cardwell, Auburn
Anthony Duruji, Florida
Jabri Abdur-Rahim, Georgia
Lance Ware, Kentucky
Efton Reid, LSU
Jarkel Joiner, Ole Miss
Isaac Stansbury, Mississippi State
Javon Pickett, Missouri
Jacobi Wright, South Carolina
John Fulkerson, Tennessee
Everett Vaughn, Texas A&M
Trey Thomas, Vanderbilt

### FIRST TEAM ALL-SEC - AP

u-Scotty Pippen Jr., Vanderbiltu-JD NOTAE, ARKANSASu- Oscar Tshiebwe, Kentucky

Walker Kessler, Auburn Jabari Smith, Auburn

### **SECOND TEAM ALL-SEC - AP**

Kennedy Chandler, Tennessee Iverson Molinar, Mississippi State Colin Castleton, Florida Tari Eason, LSU

### JAYLIN WILLIAMS, ARKANSAS

### "OF THE YEAR" HONORS - AP

SEC Player of the Year: (u) Oscar Tshiebwe Kentucky SEC Coach of the Year: Bruce Pearl, Auburn SEC Newcomer of the Year: Jabari Smith, Auburn

u-Unanimous selection

### RAZORBACKS AT 2021 NCAA (3-1) **DAVONTE DAVIS** 0-0 FT 1-2 FT 2-2 FT 12 pts 6 reb vs Colgate 7-15 FG 7-13 FG 1 AST 2 AST 2 AST 0-1 3PT 0-0 3PT 0-2 3PT vs TX Tech 15 pts 6 reb 0 BLK 0 STL 0 BLK 0 STL vs ORU 16 pts 8 reb vs Baylor TOTALS 14 pts 6 reb 6-13 FG 2-2 FT 0 BLK 1 STL 14.3 ppg 6.5 rpg .500 .000 .833 2.0 avg 0.5 avg 0.8 avg JD NOTAE 3-8 3PT 2-7 3PT 0-2 3PT 2-2 3PT .368 3 AST 0 AST 0-0 FT 3 AST 1-2 FT 0 AST 2-2 FT 0 AST vs Colgate 14 pts 5 reb 4-12 FG 2 BLK 3 STL 2-11 FG 1-6 FG O BLK vs TX Tech 3 reb 0 STL 2 STL 0 STL vs ORU 3 reb vs Baylor TOTALS 14 nts 0 reb 5-6 FG 0-0 FT .667 1 AST 1 BLK 9.8 ppg 2.8 rpg 0.8 avg 0.8 avg 1.3 avo TREY WADE (at Wichita State) 7 reb 2-4 FG 1-1 3PT 0-0 FT 1 AST 2 BLK vs Drake 7.0 rpg .500 1.000 .000 1.0 avg 2.0 avg 1.0 avg JAYLIN WILLIAMS vs Colgate vs TX Tech 0 pts 3 reb 0-1 FG 0-0 3PT 0 BLK 0 STL 0-4 FG 1-3 FG 10 reb 0-1 3PT 1-2 FT 4 AST O BLK 1 pts 0 STL vs ORU 3 reb 0-0 3PT 0-0 FT 0 AST 0 BLK 0 STL 4 reb 4-5 FG 0-0 3PT 0-0 FT 0 AST 1 BLK 0 STL 0.3 avg TOTALS 2.8 ppg 5.0 rpg .385 000 500 1.0 avg

### **2021-22 SEASON AWARDS**

### JD Notae

- ALL-AMERICAN (third team 1 of 15 on full team)
- ALL-AMERICAN (third team 1 of 15 on full team)
- ALL-AMERICAN (honorable mention 1 of 20 on full team)
- ALL-AMERICAN (fifth team 1 of 20 on full team)
- 1st Team All-SEC (Coaches)
- 1st Team All-SEC (Associated Press 1 of 3 unanimous picks)
- 1st Team All-SEC (USA TODAY Network 1 of 2 unanimous picks)
- SEC Community Service Team
- National Player of the Week (Feb. 28)
- SEC Player of the Week (Feb. 28)

ESPN / NCAA.com (Andv Katz)

The Athletic (Seth Davis)

The Field of 68 (Rob Dauster)

All-Rolls Royce (Dick Vitale)

CollegeHoopsToday,com

The Sporting News (Mike DeCourcy)

# **Jaylin Williams**

- ALL-GLUE TEAM (1 of 6 on the team)
- 1st Team All-SEC (Coaches)
- SEC All-Defensive Team (Coaches)
- 2nd Team All-SEC (Associated Press)
- SEC co-Player of the Week (Jan. 24)
- SEC co-Player of the Week (Feb. 21)

### Inside the final 3 minutes of game (and OT), Lykes is 40-of-43 (93%) at the free throw line.

### **BIG GAMES FOR LYKES**

- He l**ed the team in scoring in back-to-back games** with 26 points versus Northern Iowa and 14 versus Kansas State.
  - ^ The 26-point performance versus UNI was two points off his career high and his 17th career 20-point game. It was just the 11th time since Arkansas joined the SEC (1991-92) that a Razorback scored 26+ points off the bench. (HogStats)
  - ^ Versus K-State, scored a game-high 14 pts (tied) and was 10-of-10 from the free throw line inside the final 1:46 to seal the win.
- ^ Versus Cincinnati, Lykes was 8-of-10 from the free throw line, including 4-of-4 inside the final 21 seconds to seal the win.
- He only scored nine points versus UCA but had a season-high five assists.
- Versus Hofstra, Lykes made four 3's to tie a season high and had a season-high three steals. ^ Lykes was 4-of-9 vs Hofstra and he was 4-of-7 versus UNI
- ^ Between those games (7 game span) he was just 4-of-22 from deep.
- Lykes led Arkansas versus **Elon**, scoring 21 points on just eight field goal attempts. He was 12-of-12 at the line.
- At Georgia, Lykes only scored nine points but he had season-highs in assists (7) and steals (4). Three of the steaks came on UGA inbounds passes after a Razorback score.
- **Versus Miss State**: Continued his strong play with 10 points, two rebounds, two assists and two steals ... Also, on the defensive end, the players he guards did not score in his nearly 20 minutes of action. Sealed the win with a 3-pointer with 25 seconds left.
- At Tennessee: Coach Musselman said it was Lykes best game since SEC play began ... Scored 15 points (making 4-of-7 FG and 3-of-5 3 PT) while going 4-of-4 at the line ... Added three assists and three steals ... Was a team-best +10 for the game and +18 in the second half.
- vs LSU (SEC): Pumped in 18 points (including 6 straight to give Arkansas a lead its would not relinquish as the first half ended) ... Was 7-of-8 at the line and added three steals.

### **Davis Had Career Game vs Oklahoma**

- Davonte Davis was the lone bright spot in the loss to Oklahoma.
- Scored a career-high 26 points his 2nd career 20-point game previous career-high was 20 vs Georgia (1/9/21)
- Made and took a career-high 9-of-21 FG
- Made and took a career-high 4-of-8 3PT entered the game with just 6 career 3's made in 39 games
- Played a career-high 38:56 minutes

### Davis Comes Up Big in Big Wins

- Auburn, Davis had a career-high five steals. He was +15 (the only Hog in double digits for Plus-Minus) in the six-point win.
- **Tennessee**, drained 2-of-3 from 3-point range with four rebounds (three offensive)
- At Florida, was 7-of-10 from the field (2-of-3 3PT) and led the team with four assists while adding six rebounds with ZERO TURNOVERS.
- Kentucky: Led the team with a +4, playing 31:23 off the bench ... Was 5-of-7 at the line (3-of-3 in one trip to put the Hogs up two with 5:22 left – and made two FT inside the final 13 seconds to keep it a 2-possession game ... Made a key defensive rebound with five seconds left, saving the ball from going out of bounds after an Au'Diese Toney blocked shot.
- LSU: Yet again led the team in Plus-Minus (+5) in a one-point game in 30:46 played ... Had four assists ... Scored his lone basket with Arkansas down 7 with 6:13 left as he grabbed his own miss and flipped the ball backwards over his head..
- In the Auburn, at Mizzou, Tennessee and at Florida games, Davis was 2-of-3 from 3-point range in each game. It marked the only times Davis made multiple 3's in SEC games for his career.
  - ^ In fact, he has only made at least one 3-pointer in 11 career games.

### Au'Some In KC and at The FT Line

- · Au'Diese Toney was named Hall of Fame Classic MVP as he led the team in both scoring (16.0 avg) and rebounding (9.0 avg).
- ^ Scored 13 vs K-State and 19 vs Cincinnati while grabbing nine rebounds in each game.
- ^ Was a combined 12-of-15 at the free throw line in Kansas City.
- Toney recently made 23 straight FT and has made 37 of his 39, including four games going 6-of-6 at the line and once going 8-of-10

### Toney, Toney, Toney

- · Au'Diese Toney has arguably been Arkansas' best defenders while being a key scorer and the team's second-best rebounder.
- ^ Has locked down the team's "LOCK DOWN DEFENDER" award over the last 18 games.
- ^ Averaging 10.8 points and shooting 84.6% from the FT line (66-78).
- ^ Averaging 5.1 rebounds including three double-doubles
- leading the team with 2.1 offensive boards per game, including 7 games with at least 3
- **Versus Vandy,** Au'Diese Toney had his first 20-point game as a Razorback, scoring 16 of his 20 in the 2nd half (5-of-5 FG)
- ^ Tied a season-high with three assists.
- ^ Was 6-of-7 from the field including 5-of-5 in the 2nd half
- ^ Was 7-of-9 at the free throw line.
- at LSU, Toney played a season 38:40 (including the whole second half).
- ^ Had 12 points (4-of-8 FG 4-of-6 FT) with four rebounds.
- Versus South Carolina, Toney pumped in 13 points with eight rebounds (5 offensive) and a season-high three steals.
- At Ole Miss, Played his stellar defense as he was named the team's defensive player of the game
- Versus West Virginia, Toney turned in his best offensive and defensive game since the Hall of Fame Classic. First, he scored a team-best 19 points (6-of-8 FG and 7-of-8 FT) with seven rebounds and a season-high three assists. On defense, he held WVU's leading scorer Taz Sherman to 4-of-11 shooting and seven of Sherman's 15 points came in the final 2 minutes.
- Versus Auburn, turned in his second double-double as a Razorback with 14 points and 10 rebounds (5 offensive boards).
- Versus Tennessee, was just 1-of-6 from the field, but was 6-of-6 at the line. However, he grabbed 10 rebounds (four offensive) and held UT's leading scorer to 7 points (2-of-13 overall and 1-of-9 from 3-point range).
- Versus LSU, was as efficient as he has been in SEC games, coring 18 points on 6-of-9 shooting and making 6-of-6 at the line. He was once again a standout on defense, helping hold Xavier Pinson to 5-of-21 shooting (0-of-7 3PT).
- Vs LSU (SEC), turned in his third double-double as a Razorback with a season-high 22 points (6-11 FG, 8-10 FT) and 10 rebounds (season-high 7 defensive boards).

### Très Magnifique vs Mizzou (twice) and at Ole Miss

- Trey Wade was a late arrival to summer workouts as they waited for paperwork to clear. Then, he injured his knee and missed another month in the preseason.
- · However, Wade is one of six Razorbacks to play in all 31 games although his production has been inconsistent at best until entering the Razorback starting lineup.
- · At Misouri, Wade recorded his first double-double as a Razorback (4th for his career) with 12 points and 11 rebounds.

### BIG GAMES VS MIZZOU (2x) and AT OLE MISS


GM16 vs MIZ	31:55 min	7-10 FG	1-1 3PT	2-3 FT	5 rebs	3 AST	2 BLK 3 STL	17 pts
GM20 at OM	39:40 min	5-5 FG	2-2 3PT	0-1 FT	5 rebs	4 AST	O BLK O STL	12 pts
GM25 at MIZ	35:36 min	5-7 FG	0-1 3PT	2-2 FT	11 rebs	1 AST	O BLK 1 STL	12 pts

### **Lykes Likes Line (Clutch Inside 3 Minutes)**

 Made 21 straight at the free throw line spanning five games earlier in the year and recently had a streak of 19 straight.


# **SIGNING CLASS OF 2022**

- HIGHEST RATED RECRUITING CLASS IN SCHOOL HISTORY (#2 247SPORTS COMPOSITE #2 ESPN #3 247SPORTS #5 RIVALS)
- Only school with FIVE on the Sports Illustrated All-American SI99. All five are also McDonald's All-American nominees.
- First time to sign two, 5-stars (Nick Smith Jr., and Jordan Walsh) in the same class
- In fact, Arkansas now has only signed six, 5-stars since 2004. Smith and Walsh are the only two Razorback signees to rank among the ESPN top 10 (dating back to 2007).
- Nick Smith Jr., and Jordan Walsh are on the 2022 Jersey Mike's Naismith High School Trophy Watch List and both are 1 of 25 on its All-Midseason Team.
- Arkansas had never had a class with at least four players among the ESPN top 100 until Eric Musselman's arrival and his staff has done so twice (class of 2020 and class of 2022)
- Since 2004, only four recruiting classes have ranked among the top 10 and Musselman's staff owns two of those class of 2020 was #5 ESPN / #9 247Sports and class of 2022 ranks #2 in both ESPN and 247Sports.



Barry Dunning Jr. 6-6, 195, G Mobile, Ala. McGill Toolen Catholic HS

- #78 on the SI99 All-American list
- McDonald's All-American Nominee
- 4-Star 76th overall by ESPN / #20 small forward in the nation
- 4-Star 91st overall by 247Sports Composite / #25 small forward in the nation
- 3-star 125th overall by 247Sports / #32 small forward in the nation
- 3-Star 131st overall by Rivals / #36 small forward in the nation
- Rated #1 player in the state of Alabama by ESPN, 247Composite. 247Sports
- 2021 Gatorade Alabama Player of the Year
- 2021 first team Class 6A All-State selection by the Alabama Sports Writers Association
- 1 of 5 statewide players selected to the ASWA Super All-State Team
- Averaged 21.5 points and 11.3 rebounds per game as a junior for the Yellow Jackets ... Also recorded 3.1 assists, 2.1 steals and 1.8 blocks per game




Derrian Ford 6-4, 210, G Magnolia, Ark. Magnolia HS

- #71 on the SI99 All-American list
  McDonald's All-American Nominee
- 4-Star 55th overall by 247Composite / #10 combo guard in the nation
- 4-Star 58th overall by Rivals / #11 shooting guard in the nation
- 4-Star 59th overall by 247Sports / #11 combo guard in the nation
- 4-Star 68th overall by ESPN / #13 shooting guard in the nation
- 2021 Gatorade Arkansas Player of the Year
- Rated #3 player in the state of Arkansas by ESPN and 247Sports
- 2021 Class 4A Player of the Year by the Arkansas Basketball Coaches Association
- 2021 Arkansas Democrat-Gazette first team All-Arkansas Preps (all divisions)
- Led the Panthers to a 23-1 record and the Class 4A semifinals in 2021
- Averaged 23.2 points, 7.1 rebounds and 3.0 assists as a junior
- Class 4A State Tournament MVP as a freshman and sophomore, leading his team to back-to-back championships (2019 and 2020) ... Had 54-game win streak snapped in the 2021 4A state semifinals, falling to Morrilton
- As a sophomore, tabbed first team Arkansas All-State team by MaxPreps
- Has a 4.0 GPA




Joseph Pinion 6-6, 185, F Morrilton, Ark. Morrilton HS

- #93 on the SI99 All-American list
   McDonald's All-American Nominee
- 4-Star 93rd overall by ESPN / #16 shooting guard in the nation
- 4-star 98th overall by 247Sports Composite / #27 small forward in the nation
- 3-Star 125th overall by Rivals / #34 small forward in the nation
- 3-Star 135th overall by 247Sports / #34 small forward in the nation
- 2021 Arkansas Democrat-Gazette first team All-Arkansas Preps (all divisions)
- Led Morrilton to the 2021 Class 4A title game as a junior
- Averaged 17.2 points, 6.4 rebounds, 3 assists, 2 steals and 1 block per game as a junior ... Shot 58% from two-point range, 40 percent from three and 74 percent at the free throw line
- As a sophomore, averaged 18 points, 7.9 rebounds, 1.3 assists, 1.6 steals and 1.4 steals ... As a freshman, averaged 12.3 points, 4.4 rebounds, 2 assists, 1 steal and 1 block



Nick Smith Jr. 6-5, 185, G North Little Rock, Ark. North Little Rock HS

- 1 of 5 FINALIST FOR THE JERSEY'S MIKE'S NAISMITH HS BOYS PLAYER OF THE YEAR
- McDONALD'S ALL-AMERICAN
   Jersey Mike's Naismith High
- School All-American (1st Tm)
   #3 on the SI99 All-American list
- 5-Star 6th overall by ESPN / #4 shooting guard in the nation
- 5-star 5th overall by 247Sports / #1 combo guard in the nation
- 5-Star 6th overall by 247Composite / #2 combo guard in the nation
- 5-Star 16th overall by Rivals /
- #2 point guard in the nation
   At #6 by ESPN, is the
  third-highest rated player to
  ever sign with Arkansas trailing
  Corliss Williamson (ranked
  either #1 or #2 by all the
  recruiting services) and Al Jefferson (ranked #3 by 247Sports
  and #4 by Rivals in 2004).
- Consensus #1 player from Arkansas by the recruiting websites
- 20221 MaxPreps Arkansas High School Basketball Player of the Year
- 2021 Arkansas Democrat-Gazette All-Arkansas Preps (all divisions) Player of the Year ... Averaged 25 points 5 rehounds and 4 assists
- 2020 Arkansas Democrat-Gazette
   All-Arkansas Preps Underclassman of the Year ... Averaged 21.3 points, 3 rebounds and 3 steals
- Played at Sylvan Hills as a junior and sophomore
- In the summer of 2021, led Brad Beal Elite AAU team to a 6-2 record and the finals of Peach Jam while averaging 18.6 points, 3 rebounds and 3 assists per game ... Scored 31 points (10-of-18 shooting) in the championship game and became the first player since NBA star Michael Porter Jr. to score more than 30 in the finals.



Jordan Walsh 6-7, 200, F Desoto, Texas Link Year (Mo.) Academy

- McDONALD'S ALL-AMERICAN
- Jersey Mike's Naismith High School All-American (HM)
- #32 on the SI99 All-American list
- 5-Star 10th overall by ESPN / #4 small forward in the nation
- 5-Star 18th overall by 247Composite / #5 small forward in the nation
- 5-Star 20th overall by 247Sports / #6 small forward in the nation
- 4-Star 31st overall by Rivals / #11 small forward in the nation
- Rated #1 player from Texas by ESPN and #2 in the state by 247Sports
- 2021 4A All-State as named by the Texas Association of Basketball Coaches
- In the summer of 2021, played for Drive Nation program on the Nike EYBL circuit and averaged 12.3 points, 7.4 points and 3.3 assists while shooting better than 50% inside the arc ... Tallied three double-doubles, including a 17-point, 10-rebound. 4-assist effort
- As a junior at Oak Cliff's Faith and Family Academy, averaged 18 points, 11 rebounds, five assists, 2.4 steals and 2.3 blocks per game for a squad that finished 25-6 and advanced to the Class 4A state semifinals
- Also led the Eagles to the state semifinals as a sophomore before the remainder of the state tournament was canceled due to COVID-19
- As a freshman, led Faith and Family to a 36-6 record and its first Class 4A state title ... In fact, his dunk just before the final buzzer provided the 53-51 victory against Liberty Hill



14. Georgia

### **2021-22 SEC STANDINGS**

Through Mar. 13, 2022

	Till ough Mail 10/ 2022								V.	
	SEC	PCT.	HOME	AWAY	OVERALL	PCT.	HOME	ROAD	NEUTRAL	STRK
Auburn	15-3	.833	9-0	6-3	27-5	.844	16-0	8-3	3-2	L1
Tennessee	14-4	.778	9-0	5-4	26-7	.788	16-0	6-5	4-2	W7
Kentucky	14-4	.778	9-0	5-4	26-7	.788	18-0	6-5	2-2	L1
Arkansas	13-5	.722	8-1	5-4	25-8	.758	17-1	5-4	3-3	L1
LSU	9-9	.500	7-2	2-7	22-11	.667	15-2	2-8	5-1	L1
Alabama	9-9	.500	6-3	3-6	19-13	.594	13-3	3-7	3-3	L3
South Carolina	9-9	.500	5-4	4-5	18-13	.851	12-4	4-7	2-2	L2
Texas A&M	9-9	.500	5-4	4-5	23-12	.657	13-4	5-5	5-3	L1
Florida	9-9	.500	5-4	4-5	19-13	.594	12-5	4-6	3-2	L2
Mississippi State	8-10	.444	7-2	1-8	18-15	.545	14-3	1-9	3-3	L1
Vanderbilt	7-11	.389	4-5	3-6	17-16	.515	9-8	5-7	3-1	L1
Missouri	5-13	.278	3-6	2-7	12-21	.364	8-8	2-10	2-3	L1
Ole Miss	4-14	.222	2-7	2-7	13-19	.406	10-8	2-7	1-4	L5
	Tennessee Kentucky Arkansas LSU Alabama South Carolina Texas A&M Florida Mississippi State Vanderbilt Missouri	Auburn         15-3           Tennessee         14-4           Kentucky         14-4           Arkansas         13-5           LSU         9-9           Alabama         9-9           South Carolina         9-9           Texas A&M         9-9           Florida         9-9           Mississippi State         8-10           Vanderbilt         7-11           Missouri         5-13	SEC         PCT.           Auburn         15-3         .833           Tennessee         14-4         .778           Kentucky         14-4         .778           Arkansas         13-5         .722           LSU         9-9         .500           Alabama         9-9         .500           South Carolina         9-9         .500           Texas A&M         9-9         .500           Florida         9-9         .500           Mississispipi State         8-10         .444           Vanderbilt         7-11         .389           Missouri         5-13         .278	SEC         PCT.         HOME           Auburn         15-3         .833         9-0           Tennessee         14-4         .778         9-0           Kentucky         14-4         .778         9-0           Arkansas         13-5         .722         8-1           LSU         9-9         .500         7-2           Alabama         9-9         .500         6-3           South Carolina         9-9         .500         5-4           Texas A&M         9-9         .500         5-4           Florida         9-9         .500         5-4           Mississispipi State         8-10         .444         7-2           Vanderbilt         7-11         .389         4-5           Missouri         5-13         .278         3-6	SEC         PCT.         HOME         AWAY           Auburn         15-3         .833         9-0         6-3           Tennessee         14-4         .778         9-0         5-4           Kentucky         14-4         .778         9-0         5-4           Arkansas         13-5         .722         8-1         5-4           LSU         9-9         .500         7-2         2-7           Alabama         9-9         .500         6-3         3-6           South Carolina         9-9         .500         5-4         4-5           Texas A&M         9-9         .500         5-4         4-5           Florida         9-9         .500         5-4         4-5           Mississispipi State         8-10         .444         7-2         1-8           Vanderbilt         7-11         .389         4-5         3-6           Missouri         5-13         .278         3-6         2-7	SEC         PCT.         HOME         AWAY         OVERALL           Auburn         15-3         .833         9-0         6-3         27-5           Tennessee         14-4         .778         9-0         5-4         26-7           Kentucky         14-4         .778         9-0         5-4         26-7           Arkansas         13-5         .722         8-1         5-4         25-8           LSU         9-9         .500         7-2         2-7         22-11           Alabama         9-9         .500         6-3         3-6         19-13           South Carolina         9-9         .500         5-4         4-5         18-13           Texas A&M         9-9         .500         5-4         4-5         23-12           Florida         9-9         .500         5-4         4-5         19-13           Mississippi State         8-10         .444         7-2         1-8         18-15           Vanderbilt         7-11         .389         4-5         3-6         17-16           Missouri         5-13         .278         3-6         2-7         12-21	Auburn         15-3         .833         9-0         6-3         27-5         .844           Tennessee         14-4         .778         9-0         5-4         26-7         .788           Kentucky         14-4         .778         9-0         5-4         26-7         .788           Arkansas         13-5         .722         8-1         5-4         25-8         .758           LSU         9-9         .500         7-2         2-7         22-11         .667           Alabama         9-9         .500         6-3         3-6         19-13         .594           South Carolina         9-9         .500         5-4         4-5         18-13         .851           Texas A&M         9-9         .500         5-4         4-5         19-13         .594           Mississispipi State         8-10         .444         7-2         1-8         18-15         .545           Vanderbilt         7-11         .389         4-5         3-6         17-16         .515           Missouri         5-13         .278         3-6         2-7         12-21         .364	Auburn         15-3         .833         9-0         6-3         27-5         .844         16-0           Tennessee         14-4         .778         9-0         5-4         26-7         .788         16-0           Kentucky         14-4         .778         9-0         5-4         26-7         .788         18-0           Arkansas         13-5         .722         8-1         5-4         25-8         .758         17-1           LSU         9-9         .500         7-2         2-7         22-11         .667         15-2           Alabama         9-9         .500         6-3         3-6         19-13         .594         13-3           South Carolina         9-9         .500         5-4         4-5         18-13         .851         12-4           Texas A&M         9-9         .500         5-4         4-5         19-13         .594         12-5           Mississippi State         8-10         .444         7-2         1-8         18-15         .545         14-3           Vanderbilt         7-11         .389         4-5         3-6         17-16         .515         9-8           Missouri         5-13	Auburn         15-3         .833         9-0         6-3         27-5         .844         16-0         8-3           Tennessee         14-4         .778         9-0         5-4         26-7         .788         16-0         6-5           Kentucky         14-4         .778         9-0         5-4         26-7         .788         18-0         6-5           Arkansas         13-5         .722         8-1         5-4         25-8         .758         17-1         5-4           LSU         9-9         .500         7-2         2-7         22-11         .667         15-2         2-8           Alabama         9-9         .500         6-3         3-6         19-13         .594         13-3         3-7           South Carolina         9-9         .500         5-4         4-5         18-13         .851         12-4         4-7           Texas A&M         9-9         .500         5-4         4-5         19-13         .594         12-5         4-6           Mississispipi State         8-10         .444         7-2         1-8         18-15         .545         14-3         1-9           Vanderbilt         7-11 <td< td=""><td>Auburn         15-3         .833         9-0         6-3         27-5         .844         16-0         8-3         3-2           Tennessee         14-4         .778         9-0         5-4         26-7         .788         16-0         6-5         4-2           Kentucky         14-4         .778         9-0         5-4         26-7         .788         18-0         6-5         2-2           Arkansas         13-5         .722         8-1         5-4         25-8         .758         17-1         5-4         3-3           LSU         9-9         .500         7-2         2-7         22-11         .667         15-2         2-8         5-1           Alabama         9-9         .500         6-3         3-6         19-13         .594         13-3         3-7         3-3           South Carolina         9-9         .500         5-4         4-5         18-13         .851         12-4         4-7         2-2           Texas A&amp;M         9-9         .500         5-4         4-5         19-13         .594         12-5         4-6         3-2           Mississippi State         8-10         .444         7-2         1-8</td></td<>	Auburn         15-3         .833         9-0         6-3         27-5         .844         16-0         8-3         3-2           Tennessee         14-4         .778         9-0         5-4         26-7         .788         16-0         6-5         4-2           Kentucky         14-4         .778         9-0         5-4         26-7         .788         18-0         6-5         2-2           Arkansas         13-5         .722         8-1         5-4         25-8         .758         17-1         5-4         3-3           LSU         9-9         .500         7-2         2-7         22-11         .667         15-2         2-8         5-1           Alabama         9-9         .500         6-3         3-6         19-13         .594         13-3         3-7         3-3           South Carolina         9-9         .500         5-4         4-5         18-13         .851         12-4         4-7         2-2           Texas A&M         9-9         .500         5-4         4-5         19-13         .594         12-5         4-6         3-2           Mississippi State         8-10         .444         7-2         1-8

0-9

6-26

.056 1-8

	AP (Ma	ır 14)	
1	Gonzaga (54)	26-3	1,518
2	Arizona (7)	31-3	1,470
3	Kansas	28-6	1,388
4	Baylor	26-6	1,286
5	TENNESSEE	26-7	1,235
6	Villanova	26-7	1,211
7	KENTUCKY	26-7	1,178
8	AUBURN	27-5	1,144
9	Duke	28-6	986
10	Purdue	27-7	958
11	UCLA	25-7	823
12	Texas Tech	25-9	819
13	Providence	25-5	723
14		24-7	685
15		29-5	665
16	Iowa	26-9	661
17	ARKANSAS	25-8	578
18	Saint Mary's	25-7	508
19	Illinois	22-9	457
20	Murray State	30-2	425
21	UConn	23-9	353
22	Southern Cal	26-7	170
23		27-7	165
24	Colorado State	25-5	82
25	Texas	21-11	72

RECEIVING VOTES: Virginia Tech 63, South Dakota State 33, San Diego State 33, LSU 25, Loyola Chicago 18, Memphis 18, North Carolina 16, Michigan State 14, TEXAS A&M 13, ALABAMA 9, Ohio State 7, Creighton 4, VERMONT 3, Indiana 2, San Francisco 2, Davidson 2, Yale 1, Longwood 1, Seton Hall 1.

### CEC DOCTCEACON CCHEDILLE

SEC LASISENSON SCHEDOFF										
NCAA TOURNAMENT										
TV	CT									
CBS	1:45 pm									
CBS	6:10 pm									
TNT	8:20 pm									
TV	СТ									
truTV	11:40 am									
TNT	3:15 pm									
TBS	6:20 pm									
TV	СТ									
ESPN2	6:00 pm									
ESPN2	8:00 pm									
TV	СТ									
ESPN2	6:00 pm									
ESPN2	8:00 pm									
	TV CBS CBS TNT TV truTV TNT TBS  TV ESPN2 ESPN2 TV ESPN2									

	COACHES (Ma	ar 14)	
1	Gonzaga (31)	26-3	799
2	Arizona (1)	31-3	765
3	Kansas	28-6	701
4	Baylor	26-6	649
5	Villanova	26-7	628
6	KENTUCKY	26-7	612
7	AUBURN	27-5	607
8		26-7	597
9	Purdue	27-7	588
10		28-6	552
11		25-9	429
12		25-7	425
13		25-5	385
	Wisconsin	24-7	376
15		29-5	286
	Saint Mary's	25-7	280
	Illinois	22-9	280
	ARKANSAS	25-8	272
19	lowa	26-9	258
20		30-2	230
21	Connecticut	23-9	195
	Southern California	26-7	141
	Boise State	27-7	81
24	,	23-12	59
25	Texas	21-11	49

.188 6-13 0-10 0-3 L12

RECEIVING VOTES: Colorado St. 34; Michigan St 24; North Carolina 22; Seton Hall 13; Creighton 13; TEXAS A&M 8; South Dakota State 6; Loyola-Chicago 6; Davidson 6; Memphis 5; Marquette 4; San Diego State 3: LSU 3: Wake Forest 2: Ohio State 2; ALABAMA 2; VERMONT 1; San Francisco 1; Akron 1.

### **HOGS RANKING BY WEEK**

	<u>we</u> ek	AP	COACH	NET *
CT	Preseason	16	15	No Poll
	Ncv. 15	16	No Poll	No Poll
om	Ncv. 22	12	12	No Poll
om	Ncv. 29	10	9	No Poll
m	Dec. 6	12	10	44
<u>ct</u>	Dec. 13	24	19	67
am	Dec. 20	(31) RV-9	(26) RV-36	91
om	Dec. 27		(26) RV-36	90
om	Jan. 3		(30) RV-15	90
	Jan. 10			92
	Jan. 17			56
СТ	Jan. 24			55
om	Jan. 31	(33) RV-7	(T39) RV-3	46
m	Feb. 7	(27) RV-74	(30) RV-27	37
	Feb. 14	23	24	33
<u>CT</u>	Feb. 14	18	18	23
om	Feb. 28	14	15	23
om	Mar 7	15	16	20
	Mar 14	17	18	20
	Apr. 5			

ARKANSAS IN THE POLLS  Ranking in AP Poll unless " * " indicating only ranked in the Coaches Poll											
As	Overall		Α	N	Last Meeting	Last Win					
As #1	16-4	8-0	6-2	2-2	W, 97-79 vs #14 Georgetown @MEM (11/27/94)	Same					
As #2	38-4	17-1	7-0	14-3	W, 76-72 vs #2 Duke @NCAA (4/4/94)	Same					
As #3	29-5	13-0	10-5	6-0	W, 97-79 vs Tennessee (1/7/95)	Same					
As #4	13-2	8-0	3-2	2-0	W, 94-71 at Missouri (12/3/94)	Same					
As #5	13-8	1-1	2-4	10-3	L (OT), 93-95 vs #3 Kentucky @SEC (3/12/95)	69-58 vs #20 Alabama @SEC (3/11/95)					
As #6	18-3	6-0	5-0	7-3	L, 78-89 vs #1 UCLA @NCAA (4/3/95)	75-68 vs #4 N. Carolina @NCAA (4/1/95)					
As #7	18-1	4-0	7-0	7-1	W, 68-66 vs Auburn (3/4/95)	Same					
As #8	9-10	6-1	1-5	2-4	L, 71-78 vs LSU @SEC (3/13/21)	70-64 vs Missouri @SEC (3/12/21)					
As #9	22-5	5-1	6-1		W, 94-92 vs #5 Kentucky (1/29/95)	Same					
As #10		8-1	2-1	6-2	W, 93-78 vs Little Rock (12/4/21)	Same					
As #11	20-6	10-2	6-4	4-0	W, 89-73 vs South Carolina (2/15/92)	Same					
As #12		11-0	8-5	2-4	L, 88-66 vs Oklahoma (12/11/21)	86-66 vs Charlotte (12/8/21)					
As #13		11-1	3-4	3-0	W, 76-60 vs Penn (11/28/21)	Same					
As #14		13-0	8-2	8-3	L, 78-74 at #13 Tennessee (3/5/22)	77-73 vs LSU (3/2/22)					
As #15		4-1	9-1	3-2	L, 64-82 vs Texas A&M (03/12/22)	90-68 vs Tennessee State (11/17/00)					
As #16		12-1	3-4	2-1	W, 93-80 vs UNI (11/17/21)	Same					
As #17	15-8	5-0			L, 72-82 vs #21 Iowa @NCAA (3/13/99)	94-80 vs Siena @NCAA (3/11/99)					
As #18		*10-4	8-4	2-1		Same					
As #19		8-2	3-3	5-2	L, 82-96 vs Ole Miss (1/17/15)	67-45 vs Wofford (11/9/07)					
As #20		**11-0		***12-4	W, 83-75 vs LSU (2/27/21)	Same					
As #21		3-0	0-1	3-3	L, 78-87 vs #15 N. Carolina @NCAA (3/21/15)	56-53 vs Wofford @NCAA (3/19/15)					
As #22		4-1	2-3	2-1	L, 77-78 at Auburn (1/6/18)	84-79 (OT) vs Miss State @SEC (3/6/99)					
As #23		5-0	2-1	0-0	W, 58-48 vs #16 Tennessee (2/19/22)	Same					
As #24		4-0	3-0	0-1	L, 89-81 vs Hofstra @ NLR (12/18/21)	Same					
As #25	5-2 <b>418-124</b>	5-0 <b>192-17</b>	0-1 <b>110-57</b>	0-1 <b>116-50</b>	W, 94-77 vs Iona (11/30/14	Same					
TOT.	410*124	172-11	110-21		ANCAC VEDGIIC THE B						

	Ranking in AP Poll unless * indicating <u>only ranked</u> in the Coaches Poll											
Vs	Overall	Н	A	N	Last Meeting	Last Win						
Vs #1	2-11	1-2	0-2	1-7	W, 80-76 OT vs Auburn (02/08/22)	Same						
Vs #2	6-8	5-2	0-5	1-1	W, 80-69 vs Florida (2/5/13)	Same						
Vs #3	0-15	0-1	0-3	0-11	L, 72-81 vs Baylor @ NCAA (3/29/21)							
Vs #4	5-12	2-2	1-7	2-3	L, 66-70 at Kentucky (2/26/19)	96-88 vs Oklaho						
Vc #5	4-4	4-1	0-1	0-2	W 74-71 vs Texas A&M (1/27/16)	Same 2						

noma (12/30/08) W, (4-11 VS 18x4S AAM (1/21/10) W, 75-73 vs Kentucky (2/26/22) W, 67-64 vs Texas (1/6/09) L, 65-82 vs Kentucky @SEC (3/12/17) L, 74-79 at Tennessee (2/6/21) 3-3 0-4 Same Vs #7 Vs #8 Vs #9 1-0 0-1 Same 88-61 vs Alabama (1/6/07) 91-82 vs Arizona @NCAA (4/2/94) 3-4 2-5 2-0 0-0 1-3 1-4 0-1 1-1 Vs #10 Vs #11 Vs #12 5-4 5-8 7-9 2-2 2-2 W (OT, 86-81 at Missouri (2/13/21 L (OT), 76-79 vs Auburn (2/4/20) 2-1 2-2 104-93 vs Missouri (12/5/95) 2-2 2-4 \*3-3 W, 65-58 at LSU (1/15/22) Same Vs #13 6-4 3-0 0-2 3-2 L, 74-78 at Tennessee (3/5/22) 87-85 vs Kentucky (1/14/14) 5-7 3-5 Vs #14 L, 64-67 at Texas Tech (1/26/19 91-82 vs Auburn (2/27/18) 0-3 Vs #15 3-0 0-2 L, 78-887 vs N. Carolina @NCAA (3/21/15) 98-88 vs Mississippi State (1/7/12) 2-2 1-2 1-2 Vs #16 0-4 2-1 W, 58-48 vs Tennessee (2/19/22) Same 3-3 5-7 Vs #17 1-0 W (OT), 71-67 at Kentucky (2/27/14) Vs #18 2-3 2-2 L, 67-84 at Ole Miss (1/19/19) 80-73 at Ole Miss (1-31-10) Vs #19 8-3 3-1 3-1 2-1 W, 90-89 at LSU (2/2/19) Vs #20 Vs #21 Vs #22 L, 69-92 at Texas A&M (1/2/16) 10-5 4-2 5-1 66-64 vs Michigan (1/21/12) 5-3 4-2 W, 68-66 vs TX Tech @NCAA (3/21/21) 2-1 1-0 2-2 Same W (07), 77-76 vs Kentucky (2/23/11) W, 80-72 vs Florida @SEC (3/9/18) \*L, 59-90 at Alabama (1/16/21) L, 72-81 vs Florida (12/29/16) L, 72-81 vs #3 Baylor @NCAA (3/29/21) 4-1 0-1 0-0 Same Vs #23 Vs #24 3-7 2-4 1-2 1-2 2-2 \*1-1 Same \*86-72 vs Indiana @NCAA (3/21/08) 0 - 3\*0-1 Vs <u>#25</u> 4-4 82-74 vs Vanderbilt (1/31/16) 68-66 vs #21 TX Tech @NCAA (3/21/21) 16-62 109-157 56-36

### RANKED ARKANSAS VERSUS RANKED OPPONENT

Overall H LAST TIME: #14 ARK v #13 TEN - L, 78-74 (3/5/22) 46-49 176-5 4-15 24-28 LAST W: #18 ARK v #6 UK - W, 75-73 (2/26/22) **LAST W at Home:** #18 ARK v #6 KENTUCKY - W, 75-73 (2/26/22) LAST W on Road: #10 ARK at #18 ALABAMA - W, 86-80 (2/15/95)

	ENOT IT OIL IN	uu. mio min at mio i
LAST TIME H	DGS WON 🎩	STOP 25
• HOME •	• ROAD •	• NEUTRAL •
#1: Miss State 3/5/94	LSU 3/2/94	Georgetown 11/27/94
#2: NW (La) St 12/4/93	Baylor 1/26/91	Duke 4/4/94
#3: Tennessee 1/7/95	Ole Miss 1/4/95	lowa 12/30/94
#4: Jackson St. 11/30/94	Missouri 12/03/94	SMU 3/2/78
#5: Miss State 1/11/95	Tennessee 1/29/94	Alabama 3/11/95
#6: Montevallo 2/5/94	UAB 1/27/90	N. Carolina 4/1/95
#7: Auburn 3/4/95	Florida 2/28/95	Texas 3/24/90
#8 Montevallo 2/25/95	LSU 2/22/95	Missouri 3/12/21
#9: Kentucky 1/29/95	S. Carolina 1/21/95	LaMonroe 12/30/92
#10: Little Rock 12/4/21	Alabama 2/15/95	Oral Roberts 3/27/21
#11: S. Carolina 2/15/92	S. Alabama 11/29/89	Alabama St. 12/2/91
#12: Charlotte 12/7/21	S. Carolina 3/2/21	St. Louis 12/26/97
#13: Penn 11/28/21	S. Carolina 1/9/93	San Diego St. 12/3/81
#14: LSU 3/2/22	Alabama 2/13/93	St. John's 3/20/93
#15: Tenn State 11/27/00	Miss State 1/31/98	LSU 03/11/22
#16: UNI 11/17/21	S. Alabama 12/30/91	Tennessee 3/6/98
#17: SE Mo. State 11/27/82	Florida 2/6/93	Siena 3/11/99
#18: Kentucky 2/26/22	Florida 2/22/22	VCU 11/18/07
#19: Wofford 11/9/07	Wake Forest 12/23/98	N. Mexico St. 11/21/98
#20: LSU 2/27/21	LSU 1/2/99	Texas * 3/12/89
#21: North Texas 12/05/00	(0-1)	Wofford 3/19/15
#22: Providence 1/23/99	Memphis 1/10/98	Miss State 3/6/99
#23: Tennessee 2/19/22	Missouri 2/15/22	(0-1)
#24: Florida 2/16/21	Ole Miss 2/14/15	-

(0-1) --

	I,	AST T	IME H	OGS W	V NO	<b>S</b> TOP	25
		• H0	ME •	• RO	AD •	<ul> <li>NEUTR</li> </ul>	
	#1:	Auburn	2/9/22		(0-2)	N. Carolina	2/12/84
1	#2:	Florida	2/5/13		(0-5)	UCLA	3/16/78
	#3:	-	(0-1)		(0-3)	-	(0-11)
1	#4:	Oklahoma	12/30/08	Kentucky	2/9/94	Tennessee	3/15/08
	#5:	Texas A&M	1/27/16		(0-1)	-	(0-2)
	#6:	Kentucky	2/26/22		(0-5)	Duke	4/4/94
)	#7:	Texas	1/6/09		(0-1)	-	(0-4)
	#8	Alabama	1/6/07	Kentucky	1/25/92		(0-1)
	#9:	-		Arizona	12/6/92	Arizona	4/2/94
	#10:	Florida	2/18/06	Missouri	2/13/21	LSU	3/11/00
	#11:	Missouri	12/5/95	Texas	2/1/79	Missouri	11/28/80
1	#12:	Texas	2/6/82	LSU	(2-4)	Fresno St.	11/29/97
	#13:	Kentucky	1/14/14		(0-1)	Virginia	3/26/95
	#14:	Auburn	2/27/18		(0-3)	Georgetown	11/27/94
	#15:	Miss State	1/7/12		(0-2)	-	(0-3)
1	#16:	Tennessee	2/19/22		(0-4)	Florida	3/10/06
	#17:	Ole Miss	2/5/10	Kentucky	2/27/14	-	(0-1)
1	#18:	Vanderbilt	3/1/08	Ole Miss	1/31/10	Vanderbilt	3/14/08
1	#19:	Auburn	3/5/00	LSU	2/2/19	Alabama	3/21/91
1	#20:	Michigan	1/21/12	Alabama	2/28/01	Marquette	3/16/96
	#21:	Texas A&M	2/17/18	S. Carolina	2/15/17	Texas Tech	3/21/21
)	#22:	Kentucky	2/23/11		(0-1)		
)	#23:	LSU	3/3/92	Texas	3/3/91	Florida	3/9/18
	#24:	UAB	1/2/00		(0-1*)	Indiana *	3/21/08
)	#25:	Vanderbilt	1/31/12		(0-0)	Syracuse	3/19/95

# **VERSUS 2021-22 OPPONENTS**

### NON-CONFERENCE

MON COMI LI	/LII/CI	-				
School	Gms	Series Record	Н	Α	N	Last Meeting
Central Arkansas	7	Arkansas Leads, 7-0	4-0	3-0	0-0	H - W, 100-75 (12/12/20)
Charlotte	2	Arkansas Leads, 2-0	2-0	0-0	0-0	H - W, 86-66 (12/07/21)
Cincinnati	5	Arkansas Trails, 2-3	0-1	0-1	2-1	N - W, 73-67 (11/23/21)
Connecticut	4	Arkansas Trails, 1-4	0-0	0-1	1-2	N - W, 102-67 (11/26/17
Elon	2	Arkansas Leads, 2-0	2-0	0-0	0-0	W - H, 81-55 (12/21/21)
Gardner-Webb	2	Arkansas Leads, 2-0	2-0	0-0	0-0	H - W, 86-69 (11/13/21)
Hofstra	3	Arkansas Leads, 2-1	1-0	0-0	1-1	N - 89-81 @ NLR (12/18/21)
Kansas State	12	Arkansas Trails, 4-8	2-1	1-2	1-5	N - W, 72-64 (11/22/21)
Little Rock	1	Arkansas Leads, 1-0	1-0	0-0	0-0	H - W, 93-78 (12/04/21)
Mercer	6	Arkansas Leads, 5-1	2-0	0-0	3-1	H - W, 74-61 (11/09/21)
New Mexico State	2	Arkansas Leads, 2-0	1-0	0-0	1-0	N - W, 66-60 (11/21/98)
Northern Iowa	1	Arkansas Leads, 1-0	1-0	0-0	0-0	H - W, 93-80 (11/17/21)
Oklahoma	29	Arkansas Leads, 16-13	8-5	3-7	5-1	N - L, 88-66 (12/11/21)
Penn	1	Arkansas Leads, 1-0	1-0	0-0	0-0	H - W, 76-60 (1/28/21)
Vermont		• FIRST MEETING •				
West Virginia	2	Arkansas Leads, 2-0	1-0	0-0	1-0	H - W, 77-68 (01/29/22)

### SOUTHEASTERN CONFERENCE

300 IIIE/IOII	-1111	OIII EILEIIOE				
School	Gms	Series Record	Н	Α	N	Last Meeting
Alabama	66	Arkansas Leads, 36-30	20-6	8-22	8-2	A - L, 68-67 (02/12/22)
<ul> <li>SEC Only</li> </ul>	56	Arkansas Leads, 29-27	20-6	8-20	1-1	
Auburn	57	Arkansas Leads, 37-20	23-5	13-14	1-1	H - W, 80-76 OT (02/08/22)
<ul> <li>SEC Only</li> </ul>	56	Arkansas Leads, 37-19	<i>2</i> 3-5	13-14	1-0	
Florida	40	Arkansas Trails, 14-26	9-7	3-14	2-5	A - W, 82-74 (02/22/22)
• SEC Only	SAME					
Georgia	41	Arkansas Leads, 25-16	12-3	6-10	6-3	A - W, 99-73 (02/02/22)
• SEC Only	SAME					
Kentucky	46	Arkansas Trails, 13-33	8-8	4-15	1-10	H - W, 75-73 (02/26/22)
• SEC Only	41	Arkansas Trails, 13-28	8-8	4-13	1-8	
LSU	75	Arkansas Leads, 41-34	22-8	13-19	6-7	N - W, 79-67 (03/11/22)
<ul> <li>SEC Only</li> </ul>	66	Arkansas Leads, 37-29	22-8	12-18	3-3	
Ole Miss	84	Arkansas Leads, 51-33	17-11	10-20	24-2	A - W, 64-55 (01/26/22)
<ul> <li>SEC Only</li> </ul>	55	Arkansas Leads. 29-27	17-10	10-18	1-0	
Mississippi State	67	Arkansas Leads, 35-32	23-8	7-23	5-1	H - W, 63-55 (02/05/22)
• SEC Only	58	Arkansas Leads, 30-28	22-7	6-21	2-0	
Missouri	58	Arkansas Leads, 32-26	18-10	12-16	2-0	A - W, 76-57 (02/15/22)
<ul> <li>SEC Only</li> </ul>	21	Arkansas Leads. 13-8	8-2	4-6	1-0	
South Carolina	37	Arkansas Leads, 22-15	12-5	7-8	3-2	H - W, 75-59 (01/18/22)
<ul> <li>SEC Only</li> </ul>	SAME					
Tennessee	46	Arkansas Trails, 22-24	12-4	4-15	6-5	A - L, 78-74 (03/05/22)
<ul> <li>SEC Only</li> </ul>	42	Arkansas Trails, 19-23	12-4	4-15	3-4	
Texas A&M	164	Arkansas Leads, 105-59	60-15	38-39	7-5	N - L, 82-64 (03/12/22)
<ul> <li>SEC Only</li> </ul>	18	Arkansas Leads 10-8	8-1	2-6	0-1	
Vanderbilt	42	Arkansas Leads, 29-13	16-4	8-8	5-1	H - L, 75-74 (01/04/21)
<ul> <li>SEC Only</li> </ul>	40	Arkansas Leads 28-12	15-4	8-7	5-1	

### AT THE NCAA TOURNEY

AI IIIL NOAA IOOKILI	
Overall:	. 45-33
1st Rd:	17-8
2nd Rd:	10-10
Sweet 16:	7-5
Elite 8:	
Final Four Semifinal:	
Final Four Championship:	1-1
Regional/Final Consolations:	
riograma, rmar comociatione in initialian	····· — ·

### **RECORD VS OPPONENT**

		KECOKD 13	OI I OILE		
Opponent	Record	Last Meeting	Opponent	Record	Last Meeting
Alabama	1-0	1991, W, 93-70 (Sweet 16)	Notre Dame	1-0	1979, W, 71-69 (Final 4)
Arizona	1-0	1994, W, 91-82 (Final 4)	North Carolina	2-4	2017, L, 72-65 (2nd)
Arizona State	1-0	1991, W, 97-90 (2nd)	N.C. A&T	1-0	1994, W, 94-79 (1st)
Baylor	0-1	2021, L, 81-72 (Elite 8)	Oklahoma State	0-2	1958. L, 65-4 (Sweet 16)
Bucknell	0-1	2006, L, 59-55 (1st)	Oral Roberts	1-0	2021, W, 72-70 (Sweet 16
Butler	0-1	2018, L, 79-62 (1st)	Oregon	1-0	1945, W, 79-76 (Elite 8)
Cal St-Fullerton	1-0	1979, W, 61-58 (Elite 8)	Oregon State	0-1	1949, L, 56-38 (Elite 8)
Cincinnati	0-1	1958, L, 97-62 (Final 4 con)	Penn State	1-0	1996, W, 86-80 (1st)
Colgate	1-0	2021, W, 85-68 (1st)	Princeton	1-0	1990, W, 68-64 (1st)
Dayton	1-0	1990, W, 86-84 (2nd)	Purdue	1-0	1983, W, 78-68 (2nd)
Duke	1-1	1994, W, 76-72 (Final)	St. John's	1-1	1993, W, 80-74 (2nd)
Georgetown	1-1	2001, L, 63-61 (1st)	Seton Hall	1-0	2017, W, 77-71 (1st)
Georgia State	1-0	1991, W, 117-76 (1st)	Siena	1-0	1999, W, 94-80 (1st)
Holy Cross	1-0	1993, W, 94-64 (1st)	Southern Cal	0-1	2007, L, 77-60 (1st)
Indiana	1-0	2008, W, 86-72 (1st)	Syracuse	1-0	1995, W, 96-94 OT (2nd)
Indiana State	0-1	1980, L, 73-1 (Elite 8)	Texas	1-0	1990, W, 88-85 (Elite 8)
lowa	1-1	1999, L, 82-72 (2nd)	Texas Southern	1-0	1995, W, 79-78 (1st)
Kansas	0-1	1991, L, 93-71 (Elite 8)	Texas Tech	1-0	2021, W, 68-66 (2nd)
Kansas State	0-2	1982, L, 65-64 (2nd)	Tulsa	1-0	1994, W, 103-84 (Sweet 1
Kentucky	0-1	1979, L, 64-59 (Final 4)	UCLA	1-1	1995, L, 89-78 (Final)
LSU	0-1	1981, L, 75-56 (Sweet 16)	Utah	0-1	1998, L, 69-65 (2nd)
Louisville	2-2	1989, L, 93-74 (2nd)	Vermont		
Loyola-Marymount	1-0	1989, W, 120-101 (1st)	Villanova	0-1	1988, L, 82-74 (1st)
Marquette	1-0	1996, W, 65-56 (2nd)	Virginia	1-1	1995, W, 68-61 (Elite 8)
UMass	0-1	1996, L, 79-63 (Sweet 16)	Wake Forest	0-1	1977, L, 86-80 (1st)
Memphis	1-1	1995, W, 96-91 OT (Sweet 16)	Washington State		1941. L, 64-53 (Final 4)
Mercer	1-0	1981, W, 73-67 (1st)	Weber State	2-0	1980, W, 74-63 (2nd)
Miami (Fla.)	0-1	2000, L, 75-71 (1st)	Wofford	1-0	2015, W, 56-53 (2nd*)
Michigan	1-0	1994, W, 76-68 (Elite 8)	Wyoming	2-0	1949, W, 61-48 (Reg con)
Murray State	1-0	1992, W, 80-60 (1st)			
Nebraska	1-0	1998. W, 74-65 (1st)			

**Selections** 





### **DANIEL GAFFORD**

All-Defensive Team Honors

• 3rd Year in NBA

2019 - 2nd RD/38th overall



### · 3x NBA All-Defensive Team • 2009 - 2nd RD/42nd overall

**ISAIAH JOE** · 2nd Year in NBA

• 2nd Year in NBA

· Two-Way Contract

10th Year in NBA

· 2020 - 2nd RD/49th overall

**MASON JONES** 



### **JOE JOHNSON**

- 18th Year in NBA
- Signed 10-day on Dec. 22
- 2001 1st RD/10th overall



### **MOSES MOODY**

- 1st Year in NBA
- 1st Hog to be "1 & Done" • 2021 - 1st RD/14th Pick



- 7th Year in NBA
- · 2021 NBA Champion
- 2015 1st RD/22nd overall



First Round **Draft Picks** 


AII-NBA Selections

NBA Champions



### PROHOGS AROUND THE WORLD

1 KOHOOS	AROUND THE HORED
Adrio Bailey	Sopron KC (Hungary)
Jaylen Barford	Astana (Kazakhstan)
Coty Clarke	Nagoya DD (Japan)
Jeantal Cylla	Union SF (Argentina)
Jabril Durham	Fortitudo (Italy)
Courtney Fortson	Bney Herzliya (Israel)
Sergerio Gipson	Triplets (USA BIG3)
Dusty Hannahs	Adelaide 36ers (Australia)
Delvon Johnson	Usti n/Labem (Czech Republic)
Moses Kingsley	Ionikos (Greece)
Daryl Macon	Panathinaikos (Greece)
Rashad Madden	Brno (Czech Republic)
Jannero Pargo	Triplets (USA BIG3)
Michael Qualls	Craiova (Romania)
Justin Smith	Raptors 905 (NBA G League)
Jalen Tate	Giessen 46ers (Germany)
Charles Thomas	Nantes (France)
Dustin Thomas	Ironi Nahariya (Israel)
Sony Weems	Guangdong Southern Tigers (China)
Jimmy Whitt Jr.	Canton Charge (NBA G League)





### ERIC MUSSELMAN ARKANSAS HEAD COACH San Diego, 1987

70-27 • 2rd year as Arkansas head coach 180-61 • 7th year as collegiate head coach 503-291 • 14 seasons as professional head coach

- 1996 USBL Coach of the Year
- 2003 NBA Coach of the Year Runner-Up
- 2012 NBA D-League Coach of the Year
- 2016 Bleacher Report's Mountain West Coach of the Year
- 2017 USBWA District VIII Coach of the Year
- 2018 USBWA District VIII Coach of the Year
- 2018 NABC District 17 Coach of the Year
- 2018 Mountain West Coach of the Year
- 2021 Jim Phelan Coach of the Year Finalist
- 2021 Werner Ladder Naismith Coach of the Year Semifinalist
- 2021 Basketball Times Midlands District Coach of the Year

### **COLLEGIATE HEAD COACHING RECORD**

<u>Year</u>	Overall	Conf	Finish	Conf Tourn	NCAA/CBIPostseason
2015-16	24-14	10-8	MW (T4th)	1-1	5-1 • CBI Champion
2016-17	28-7	14-4	MW (1st)	3-0 *	0-1 • #12 seed NCAA 1st Rd
2017-18	29-8	15-3	MW (1st)	1-1	2-1 • #7 seed NCAA Sweet 16
2018-19	29-5	15-3	MW (1st)	1-1	0-1 • #7 seed NCAA 1st Rd
2019-20	20-12	7-11	SEC (T10th)	1-0 +	Canceled
2020-21	25-7	13-4	SEC (2nd)	1-1	3-1 • #3 seed Elite 8
2021-22	25-8	13-5	SEC (4th)	1-1	
Totals	180-61	87-38	3	9-5	10-5 (5-4 NCAA / 5-1 CBI)

<sup>\* -</sup> Tournament champion / + - SEC Tourney canceled after Rd 1 due to COVID

# **MUSSELMAN'S CAREER AS HEAD COACH**

NOTE: Professional basketball **DOES NOT** count postseason toward season W-L record nor to head coach W-L record

					Reg. Season	
Year	Team	League	Record	Note for the Season	Div,/Conf. Finish	Postseason
1989-90	Rapid City	CBA	42-14	MOST WINS IN CBA	<b>1st</b> National Conf.	Finals (8-8) *
1991-92	Rapid City	CBA	37-19	2nd-most wins in CBA	<b>1st</b> National Conf.	Finals (9-7) *
1992-93	Rapid City	CBA	44-12	MOST WINS IN CBA	<b>1st</b> National Conf.	Conf. Finals (5-3) *
1993-94	Rapid City	CBA	37-19	MOST WINS IN CBA	<b>1st</b> National Conf.	Conf. Finals (5-5) *
1994-95	Rapid City	CBA	31-25	6th-most wins in CBA	5th National Conf.	Conf. 1st Rd (0-2) *
1995-96	Florida	CBA	41-15	MOST WINS IN CBA	<b>1st</b> National Conf.	Conf. Finals (5-3) *
1996-97	Florida	CBA	38-18	2nd-most wins in CBA	<b>1st</b> American Conf.	Finals (7-6) *
1995	Florida	USBL	25-2	MOST WINS IN USBL	<b>1st</b> Overall	Champion (1-0) *
1996	Florida	USBL	28-1	MOST WINS IN USBL	<b>1st</b> Southern Div.	Champion (3-0) *
2002-03	Golden State	NBA	38-44	6th Pacific Division	11th Western Conf.	
2003-04	Golden State	NBA	37-45	T4th Pacific Division	11th Western Conf.	
2006-07	Sacramento	NBA	33-49	5th Pacific Division	11th Western Conf.	
2010-11	Reno	D-League	34-16	2nd-most wins in NBADL	<b>1st</b> Western Conf.	Semifinals (2-3) *
2011-12	Los Angeles	D-League	38-12	MOST WINS IN NBADL	<b>1st</b> Western Conf.	Finals (5-2) *
2015-16	Nevada	NCAA	24-14	Led NCAA in FT Made	T4th Mountain West	CBI Champion (5-1)
2016-17	Nevada	NCAA	28-7	T16th for Most wins NCAA	<b>1st</b> Mountain West	#12 seed - NCAA 1st Rd (0-1)
2017-18	Nevada	NCAA	29-8	2nd in NCAA in A-TO ratio	<b>1st</b> Mountain West	#7 seed - NCAA Sweet 16 (2-1)
2018-19	Nevada	NCAA	29-5	7th in NCAA in W-L%	<b>1st</b> Mountain West	#7 seed - NCAA 1st Rd (0-1)
2019-20	Arkansas	NCAA	20-12	Led NCAA in 3Pt% Def	T10th SEC	Canceled
2020-21	Arkansas	NCAA	25-7	NCAA: 2nd FT/11th Scoring	2nd SEC	#3 seed - NCAA Elite 8 (3-1)
2021-22	Arkansas	NCAA	25-8		4th SEC	
2010	Dominican To	eam	5-1	Silver Medal Centrobasket Ch	ampionship	

5th FIBA Americas Championship

Silver Medal FIBA South American Championship

2011

2012

Venezuelan Team

Venezuelan Team

7-4

### MUSSELMAN COMPOSITE COACHING RECORD Overall Conf Conf Tourn NCAA/CBI ALL POST COLLEGIATE 7th Yr 170-61 87-38 9-5 5-4 / 5-1 19-10 4 yrs 110-34 54-18 6-3 2-3 / 5-1 13-7 Nevada Arkansas 3rd yr 70-27 33-20 3-2 3-1/-- 6-3 PROFESSIONAL 14 Seasons 503-291 (50-39 Postseason \*) 270-122 (39-34 Postseason\*) 7 years (27-25 Postseason \*) Rapid City 191-89 5 years 79-33 Florida 2 years (12-9 Postseason \*) **USBL** 2 years 53-3 (4-0 Postseason \*) Florida 2 years 53-3 (4-0 Postseason \*) NBA 3 years 108-138 --Golden State 2 years 75-89 33-49 Sacramento 1 year 72-28 D-League 2 years (7-5 Postseason \*) 1 year 34-16 (2-3 Postseason \*) 28-12 (5-2 Postseason \*) Los Angeles 1 vear **INTERNATIONAL 3 Years** 24-14 Dominican 5-1 1 years

19-13

Venezuelan 2 years

ML	JSSELM <i>i</i>	AN STOPS BY YEAR
89-90	<b>Head Coach</b>	Rapid City Thrillers

1989-90	Head Coach	Rapid City Thrillers	CBA
1990-91	Asst. Coach	Minnesota Timberwolves	NBA
1991-92	Head Coach	Rapid City Thrillers	CBA
1992-93	Head Coach	Rapid City Thrillers	CBA
1993-94	<b>Head Coach</b>	Rapid City Thrillers	CBA
1994-95	Head Coach	Rapid City Thrillers	CBA
Spring '95	<b>Head Coach</b>	Florida Sharks	USBL
1995-96	Head Coach	Florida Beachdogs	CBA
Spring '96	<b>Head Coach</b>	Florida Sharks	USBL
1996-97	Head Coach	Florida Beachdogs	CBA
1998-99	Asst. Coach	Orlando Magic	NBA
1999-00	Asst. Coach	Orlando Magic	NBA
2000-01	Asst. Coach	Atlanta Hawks	NBA
2001-02	Asst. Coach	Atlanta Hawks	NBA
2002-03	<b>Head Coach</b>	Golden State Warriors	NBA
2003-04	Head Coach	Golden State Warriors	NBA
2004-05	Asst. Coach	Memphis Grizzlies	NBA
2005-06	Asst. Coach	Memphis Grizzlies	NBA
2006-07	Head Coach	Sacramento Kings	NBA
2007-10	• DID N	IOT COACH FOR 3 SEASONS •	
2010-11	Head Coach	Reno Bighorns	NBADL
2011-12	Head Coach	Los Angeles Defenders	NBADL
2012-13	Asst. Coach	Arizona State Sun Devils	NCAA
2013-14	Assoc. HC	Arizona State Sun Devils	NCAA
2014-15	Assoc. HC	LSU Tigers	NCAA
2015-16	Head Coach	Nevada Wolf Pack	NCAA
2016-17	Head Coach	Nevada Wolf Pack	NCAA
2017-18	Head Coach	Nevada Wolf Pack	NCAA
2018-19	Head Coach	Nevada Wolf Pack	NCAA
2019-20	Head Coach	Arkansas Razorbacks	NCAA
2020-21	<b>Head Coach</b>	Arkansas Razorbacks	NCAA
2021-22	Head Coach	Arkansas Razorbacks	NCAA



























<sup>\* -</sup> Note, professional basketball does not include playoff results in W-L record

<sup>^ -</sup> Musselman's pro record including playoffs is 553-330

### **MUSSELMAN AT A GLANCE**

Eric Musselman was named Arkansas' 13th head men's basketball coach on April 7, 2019. He has over 30 years of coaching experience, including his seventh as a collegiate head coach and 14 as a professional head coach.

In his first six years as a collegiate head coach, Musselman has won at least 20 games each season (24, 28, 29, 29, 20 and 20), advanced to all five postseasons played (including four straight NCAA tournaments) and reached two NCAA Sweet 16's, including an Elite 8 appearance with the Razorbacks in 2021.

Prior to entering the collegiate head coaching ranks, Musselman was a head coach for seven professional teams, including two seasons with the Golden State Warriors (2002-04) and one with the Sacramento Kings (2006-07). He won over 550 games as a professional head coach with a combined winning percentage of .626 (553-330).

Musselman played collegiately at the University of San Diego and helped the Toreros to NCAA Tournament berths in 1984 and 1987. He was recipient of the program's Bugelli Leadership Award as a senior.

Musselman is married to Danyelle Sargent Musselman, who has worked at ESPN, Fox Sports and the NFL Network as a broadcaster. Musselman has two sons, Michael and Matthew, and the couple has a daughter, Mariah.

Musselman's father Bill was also an NBA head coach and they were the first father-son combination to become head coaches in the NBA.

### MUSSELMAN DID YOU KNOWS

- Named General Manager of CBA's Rapid City Thrillers at age of 22. The next year, became head coach of the Thrillers at he age of 23, the youngest coach in CBA history.
- From 1990-1997, had 26 players called up to the NBA, the highest number in the league during that span.
- Is the only person in CBA history to coach in five league All-Star Games (1990, 1992, 1993, 1994, 1997)
- The first coach in professional basketball history to win 100 games by the age of 28.
- At the age of 37, named head coach of the Golden State Warriors and was the youngest head coach ever hired by an NBA team at the time.
- He and his father, Bill, were first father-son combination to both become head coaches in NBA history.
- In 2003, was runner-up to Gregg Popovich for NBA Coach of the Year Award voting (231 points, including 26 first-place votes).
- Is the CBA's third all-time winningest coach (270-122 in seven seasons) and the most successful coach (54-3 in two seasons) in the history of the United States Basketball League.
- Led CBA in scoring (116.7 ppg) in 192-93 and was 2nd in NBA in scoring (102.4 ppg) in 2002-03.
- Only needed 130 games to win his 100th game as a collegiate head coach. He was the 27th-fastest coach in NCAA history to reach 100 wins but was the ninth-fastest since 1970.
- In his first season at Arkansas, the Razorbacks led the NCAA in 3-point field goal percentage defense.

MUCCELMA	N VC	ALL ADD	ONENTO
MUSSELMAI	N V3. I	at	at Last
<u>Opponent</u>	Overall		Arkansas Meeting
Abilene Christian	1-0	0-0	1-0 12/20/20
Air Force	7-0	7-0	0-0 03/05/19
Akron	1-0	1-0	0-0 12/22/18
Alabama	2-2	0-0	2-2 02/12/22
Arizona State	1-0	1-0	0-0 12/07/18
Arkansas-Little Rock	1-0	1-0	0-0 11/16/18
Auburn	3-1	<b>0-0</b>	3-1 02/08/22
Austin Peay	1-0 0-1	0-0	1-0 11/12/19 0-1 03/29/21
Baylor Boise State	7-2	7-2	0-0 02/02/19
Bradley	1-0	1-2	0-0 02/02/19
Buffalo	1-0	1-0	0-0 12/03/16
BYU	1-0	1-0	0-0 11/23/16
Cal State Fullerton	0-1	0-1	0-0 11/06/16
California Baptist	1-0	1-0	0-0 11/20/13
Central Arkansas	2-0	0-0	2-0 12/01/21
Charlotte	1-0	0-0	1-0 12/11/21
Cincinnati	2-0	1-0	1-0 11/23/21
Coastal Carolina	1-0	1-0	0-0 11/13/15
Colgate	1-0	0-0	1-0 03/19/21
Colorado State	7-1	7-1	0-0 02/02/19
Davidson	1-0	1-0	0-0 11/21/17
Drake	1-0	1-0	0-0 12/12/15
Eastern Washington	1-0	1-0	0-0 03/21/16
Elon	1-0	0-0	1-0 12/21/21
Florida	2-2	0-1	2-1 02/22/22
Fresno Pacific	1-0	1-0	0-0 12/09/15
Fresno State	6-3	6-3	0-0 02/23/19
Gardner-Webb	1-0	0-0	1-0 11/13/21
Georgia	2-1	0-0	2-1 02/02/22
Georgia Tech	1-0	0-0	1-0 11/25/19
Grand Canyon	1-0	1-0	0-0 12/09/18
Hawai'i	1-1	1-1	0-0 11/24/17
Hofstra	0-1	0-0	0-1 12/18/21
Holy Names	1-0	1-0	0-0 11/30/15
Idaho	1-0	1-0	0-0 11/10/17
Illinois State	1-0	1-0	0-0 11/29/17
Indiana	1-0	0-0	1-0 12/29/19
lona	1-1	1-1	0-0 11/26/16
Iowa State	0-1	0-1	0-0 03/16/17
Kansas State	1-0	0-0	1-0 11/2/21
Kentucky	2-1	0-0	2-1 02/26/22
Little Rock	1-0	0-0	1-0 12/04/21
Lipscomb	1-0	0-0	1-0 12/05/20
LSU	5-3	0-0	5-3 03/11/22
Loyola-Chicago	1-1	1-1	0-0 11/28/18
Loyola Marymount	1-0	1-0	0-0 11/14/16
Ole Miss	2-0	0-0	2-0 01/27/21
Massachusetts	1-0	1-0	0-0 11/23/18
Mercer	1-0	0-0	2-0 11/09/21
Mississippi State	2-3	0-0	2-3 02/05/22
Mississippi Valley	1-0	0-0	1-0 11/25/20
Missouri	5-2	0-0	5-2 02/15/22
Montana	2-0	1-0	1-0 11/16/19
Montana State	1-0	1-0	0-0 11/15/15
Morehead State	2-1	2-1	0-0 04/01/16
New Mexico	5-3	5-3	0-0 02/09/19
North Texas	2-0	0-0	2-0 11/29/20
Northern Iowa	1-0	0-0	1-0 11/17/21

MUSSELMA	AN VS. A	ALL OPF	ONEN	TS
Opponent	Overall	at	at Arkansas	Last
Northern Kentucky	1-0	0-0	1-0	11/30/19
Oakland	1-0	1-0	0-0	11/23/16
Ole Miss	0-3	0-0	3-0	01/27/22
Oklahoma	0-1	0-0	0-1	12/11/21
Oklahoma State	0-1	0-0	0-1	01/30/21
Oral Roberts	2-0	0-0	2-0	03/27/21
Oregon State	1-1	1-1	0-0	11/18/16
Pacific	4-0	4-0	0-0	11/09/18
Penn	1-0	0-0	1-0	11/28/21
Portland State	1-0	1-0	0-0	11/25/15
Radford	1-0	1-0	0-0	12/17/17
Rhode Island	1-0	1-0	0-0	11/13/17
Rice	1-0	0-0	1-0	11/05/19
Saint Mary's	0-1	0-1	0-0	11/11/16
San Diego State	3-7	3-7	0-0	03/0/19
San Francisco	0-1	0-1	0-0	12/23/17
San Jose State	6-0	6-0	0-0	01/09/19
Santa Clara	2-0	2-0	0-0	11/15/17
South Carolina	2-1	0-0	2-1	01/18/22
South Dakota	1-0	0-0	1-0	11/22/19
South Dakota State	1-0	1-0	0-0	12/15/18
Southern	1-0	0-0	1-0	1209/20
Southern Cal	1-0	1-0	0-0	12/01/18
Southern Illinois	1-0	1-0	0-0	12/22/17
Tennessee	2-3	0-0	2-3	03/05/22
Texas	1-0	1-0	0-0	03/16/18
Texas A&M	3-3	0-0	3-3	03/12/22
Texas Tech	1-0	0-0	1-0	03/21/21
TCU	1-1	0-1	1-0	01/25/20
Texas Southern	1-0	0-0	1-0	11/19/19
Texas Tech	0-1	0-1	0-0	12/05/17
Towson	1-0	1-0	0-0	12/21/16
Tulsa	2-0	1-0	1-0	12/14/19
UC Davis	1-0	1-0	0-0	12/19/17
UC Irvine	2-0	2-0	0-0	12/02/17
UC Santa Barbara	1-0	1-0	0-0	12/22/16
UNLV	7-2	7-2	0-0	02/27/19
UT Arlington	1-0	0-0	1-0	12/02/20
Utah	1-0	1-0	0-0	12/29/18
Utah State	7-2	7-2	0-0	03/02/19
Valparaiso	1-0	0-0	1-0	12/21/19
Vanderbilt	3-1	0-0	3-1	01/04/22
Vermont	1-0	1-0	0-0	03/23/16
Washington	1-0	1-0	0-0	12/11/16
West Virginia	1-0	0-0	1-0	01/29/22
Western Kentucky	0-1	0-0	0-1	12/07/19
Wichita State	0-1	0-1	0-0	12/22/15
Wyoming	5-1	5-1	0-0	02/16/19
Totals	180-61	110-34	70-27	
MUSSELMAN VS.	<u>Confer</u>			
American Athletic 4-0 I CA	A	21	Nhia Valla	v 2-1

American Athletic 4-0 | CAA

1-0 | C-USA

1-0

2-0

3-0

0-0 MAAC

3-0

1-0

5-6

Horizon League

Ind./Non D-1

Ivy League

Missouri Valley

Mountain West

6-0 | Mid-American

MEAC

5-2 Northeast

American East

Atlantic Sun

Atlantic 10

Big East

Big Sky

Big Ten

Big 12

Big West

Big South

2-1 Ohio Valley

Patriot League

4-1 Pac-12

2-0

2-0 SEC

1-0 SoCon

1-1 Southland

1-0 SWAC

7-2 Sun Belt

60-21 WCC

0-0 WAC

0-0 Summit League

3-1

5-1

1-0

35-23

1-0

2-0

3-0

4-0

4-0

8-2

2-0

OVERALL:		REAKDOWN 180-61
		70-27
Home:	105-11	47-6 at Arkansas
Awdy: Neutral:	4४-४५ २७-१५	14-16 at Arkansas 9-5 at Arkansas
CONFERENCE		87-38
- AT ARKANSA	S	33-20
Home:	53-11	22-6 at Arkansas
Away:	34-27	11-14 at Arkansas
VS RANKED TEAM	IS: 9-10	AS RANKED TEAM: 62-18
- AT ARKANSAS		AS RANKED TEAM: 62-18 - AT ARKANSAS 24-6 Home: 32-1 / 14-0 at Ark Away: 15-7 / 3-1 at Ark Neutral: 15-10 / 7-5 at Ark
10111e4-3 / Away: 2-4 /	2-3 at Ark	Away: 15-7 / 3-1 at Ark
Neutral:3-3	/ 1-1 at Ark	Neutral:15-10 / 7-5 at Ark
	RECORD BY	MONTH:
		15-0 at Arkansas
		15-4 at Arkansas
		14-11 at Arkansas 15-7 at Arkansas
March:	26-16	10-5 at Arkansas
April:	1-0	0-0 at Arkansas
WHEN LEADI	NG AT HALFT	TME: 137-7
at Arkai	1sas	53-3
NHEN TRAIL	NG AT HALF	TIME: 40-53
at Arka	1sas	<b>2-</b> 0
OUT-REBOUN	DING OPP:	109-16
		39-6
		<b>60-42</b> 27-20
REBOUNDS A	RE EVEN:	11-2
at Arka	1585	4-1
WHEN SCORI	NG FIRST:	109-26
at Arkai	1sas	43-10 S FIRST: 71-35
WITEN UPPUN at Arkai	IEM I OCUKES	S FIKS1: 71-35
ONE-POSSES	SION GAMES	23-14
		: <b>23-14</b>
OVERTIME GA	MES:	10-6
		4-3
GAMES DECIL		TS: 37-25
GAMES DECII	DED BY 6-10	PTS: 32-16
at Arka	1sas	17-8
		PTS: 56-13
at Arkai Dames Decii	1585 NED RV 20-D	23-5 LUS PTS: 45-7
at Arka	1sas	17-3
SHOOTING 50	PERCENT O	R BETTER: 56-2
at Arkai	1sas	18-1
		HAN OPP: 150-11
at Arkai Pa saitooha	ISAS	61-6 HAN OPP: 29-49
at Arkai	)	HAN UPP: 29-49 9-21
SHOOTING PO	T. SAME AS	OPP: 1-1
at Arka	nsas	0-0
DUT-SCORING	OPP BENCH	l: 85-8
at Arkai Olit-Scoden	RV ODD DEN	32-7  CH: 88-43
at ∆rkaı	ารลร	35-19
BENCH SCOR	ING EVEN:	7-1
at Arka	1sas	
<b>MOST POI</b>	NTS BY A	MUSSELMAN TEAM
NOTE: MICCINO	DECILITE EDAM DADIE	CITY (CDA) AND ELODIDA (LICDI)
142 AFKANSAS 138 IAD-Fondore	MISSISSIPPI Valley Frie RavHawks	State 11/25/20 W, 142-62 02/06/12 W, 138-107 11/28/11 W, 135-103 5 02/28/07 W, 135-120 11/16/02 W, 135-92 ks 03/08/03 L, 133-138 (01)
135 LA D-Fenders	Stockton Kinas	11/28/11 W. 135-103
135 Sacramento	Charlotte Bobcat	02/28/07 W, 135-120
12E Coldon Ctate	Orlando Magic	11/16/02 W, 135-92
122 Goldell State	at Milwaukee Buc	KS 03/08/03 L, 133-138 (0T)
133 Golden State		VIDELS 12705/11 W. 132-126
133 Golden State 132 LA D-Fenders 128 Sacramento	Rio Grande Valley	rs 12/29/06   128-132 (OT)
133 Golden State 132 LA D-Fenders 128 Sacramento 128 Golden State	Rio Grande Valley Los Angeles Lake Utah <u>Jazz</u>	rs 12/29/06 L, 128-132 (0T) 04/08/03 W, 128-102
133 Golden State 132 LA D-Fenders 128 Sacramento 128 Golden State 127 LA D-Fenders	Rio Grande Valley Los Angeles Lake Utah Jazz Canton Charge	TS 12/29/06 L, 128-132 (OT) 04/08/03 W, 128-102 01/30/12 W, 127-87
133 Golden State 132 LA D-Fenders 128 Sacramento 128 Golden State 127 LA D-Fenders 127 Reno 126 Reno	Rio Grande Valley Los Angeles Lakel Utah Jazz Canton Charge Idaho Stampede	xs u3/00/20, 1, 135-136 (01) Vipers 12/05/11 W, 132-126 rs 12/29/06 L, 128-132 (01) 04/08/03 W, 128-102 01/30/12 W, 127-87 12/01/10 W, 127-117 Vipers 004/20/11 L, 126-134

	:K	<b>GAME HIGHS:</b>
		MOST POINTS:
t Nevada:	45	Jordan Caroline at New Mexico 01/07/17
	40	Jordan Caroline at Colorado St 02/06/19
	37	D.J. Fenner vs UNLV 02/08/17
	34 33	Marqueze Coleman at Hawai'i 11/16/15 Caleb Martin at Utah 12/29/18
	32	Marcus Marshall at Wyoming 01/14/17
	32	Marcus Marshall at Washington 12/11/16
	32 30	Tyron Criswell vs Eeastern Washington 03/21/16 4x
Arkansas:	41	Mason Jones vs Tulsa 12/14/19
	40	Mason Jones vs Auburn 02/04/20
	38 37	Mason Jones vs Miss State 02/15/20 Mason Jones vs Tennessee 02/26/20
	36	Mason Jones vs LSU 03/04/20
	34	Mason Jones vs South Carolina 01/29/20
	34 33	Isaiah Joe at Ole Miss 01/11/20 Isaiah Joe vs Texas Southern 11/19/19
	32	Mason Jones vs Rice 11/05/19
	31	Stanley Umude at Georgia 02/02/22
	31 30	JD Notae at Texas A&M 01/08/22 5x - Last: JD Notae vs Kentucky 02/26/22
ason Opener:		ason Jones vs Rice 11/05/19
		Joe & Mason Jones vs TX A&M 01/04/20
		Jones vs Auburn 02/04/20 es Moody vs LSU 03/13/20
		stin Smith vs Colgate 03/19/21
ıd Walton: 41 N	Mason	Jones vs Tulsa 12/14/19
		ı Joe at Ole Miss 01/11/20 s Moody vs LSU 03/13/20
inked Opp: 40	Masc	on Jones vs Auburn 02/04/20
		Moody (Bama, USC, TX A&M, LSU)
		t Ole Miss 01/11/20 es vs Tulsa 12/14//19
		ae at TX A&M and Umude at Georgia
	MO	ST FIELD GOALS MADE:
Nevada:	17	Jordan Caroline at New Mexico 01/07/17
	13	Cody Martin vs Utah State 02/17/18
	12 12	Jordan Caroline at UNLV 02/25/17
	12	Cameron Oliver vs Eastern Washington 03/21/16 D.J. Fenner v UNLV 02/08/17
Arkansas:	14	Jimmy Whitt Jr. vs Vanderbilt 01/15/20
	12	Stanley Umude at Georgia 02/02/22
	12 12	Mason Jones vs Auburn 02/04/20 Mason Jones vs Tulsa 12/14/19
	12	Mason Jones vs Rice 11/05/19
	МО	ST 3-POINTERS MADE:
Nevada:	8	Marcus Marshall at UNLV 02/25/17
	7	6x
Arkansas:	8 7	Mason Jones at Texas A&M 03/07/20
		Isaiah Joe at Ole Miss 01/11/20
	6	Stanley Umude at Missouri U2/15/22
	6	Stanley Umude at Missouri 02/15/22 Stanley Umude at Georgia 02/02/22
	<b>6 6</b>	Stanley Umude at Georgia 02/02/22 Isaiah Joe at Texas A&M 03/07/20
	6	Stanley Umude at Georgia 02/02/22 Isaiah Joe at Texas A&M 03/07/20 Isaiah Joe at Indiana 12/29/19
	<b>6 6 6 6</b>	Stanleý Umude at Georgia 02/02/22 Isaiah Joe at Texas A&M 03/07/20 Isaiah Joe at Indiana 12/29/19 Isaiah Joe vs Texas Southern 11/19/19
	6 6 6 6 MOS	Stanleý Umude at Georgia 02/02/22 Isaiah Joe at Texas A&M 03/07/20 Isaiah Joe at Indiana 12/29/19 Isaiah Joe vs Texas Southern 11/19/19
	<b>6 6 6 6</b>	Stanleý Umude at Georgia 02/02/22 Isaiah Joe at Texas A&M 03/07/20 Isaiah Joe at Indiana 12/29/19 Isaiah Joe vs Texas Southern 11/19/19
Nevada:	6 6 6 6 <b>MOS</b> 15 15	Stanleý Umude at Georgia 02/02/22 Isaiah Joe at Texas A&M 03/07/20 Isaiah Joe at Indiana 12/29/19 Isaiah Joe vs Texas Southern 11/19/19  ST FREE THROWS MADE: Marcus Marshall vs Boise State 02/22/17 Marqueze Coleman vs UNLV 01/23/16 Marqueze Coleman at Hawai'i 11/16/15
	6 6 6 6 15 15 15 14	Stanleý Umude at Georgia 02/02/22 Isaiah Joe at Texas A&M 03/07/20 Isaiah Joe at Indiana 12/29/19 Isaiah Joe vs Texas Southern 11/19/19 ST FREE THROWS MADE: Marcus Marshall vs Boise State 02/22/17 Marqueze Coleman vs UNLV 01/23/16 Marqueze Coleman at Hawai'i 11/16/15 Jordan Caroline vs Rhode Island 11/13/17
Nevada:	6 6 6 6 15 15 15 14 14	Stanleý Umude at Georgia 02/02/22 Isaiah Joe at Texas A&M 03/07/20 Isaiah Joe at Indiana 12/29/19 Isaiah Joe vs Texas Southern 11/19/19 ST FREE THROWS MADE:  Marcus Marshall vs Boise State 02/22/17 Marqueze Coleman vs UNLV 01/23/16 Marqueze Coleman at Hawai'i 11/16/15 Jordan Caroline vs Rhode Island 11/13/17 Marcus Marshall at Wyoming 01/14/17
Nevada:	6 6 6 6 15 15 15 14 14 18 16	Stanleý Umude at Georgia 02/02/22 Isaiah Joe at Texas A&M 03/07/20 Isaiah Joe at Indiana 12/29/19 Isaiah Joe vs Texas Southern 11/19/19 ST FREE THROWS MADE: Marcus Marshall vs Boise State 02/22/17 Marqueze Coleman at Hawai'i 11/16/15 Jordan Caroline vs Rhode Island 11/13/17 Marcus Marshall at Wyoming 01/14/17 Mason Jones vs Miss State 02/15/20 Moses Moody vs Alabama 02/24/21
Nevada:	6 6 6 6 15 15 15 14 14 18 16 15	Stanleý Umude at Georgia 02/02/22 Isaiah Joe at Texas A&M 03/07/20 Isaiah Joe at Indiana 12/29/19 Isaiah Joe vs Texas Southern 11/19/19 ST FREE THROWS MADE:  Marcus Marshall vs Boise State 02/22/17 Marqueze Coleman vs UNLV 01/23/16 Marqueze Coleman at Hawai'i 11/16/15 Jordan Caroline vs Rhode Island 11/13/17 Marcus Marshall at Wyoming 01/14/17 Mason Jones vs Miss State 02/15/20 Moses Moody vs Alabama 02/24/21 Mason Jones vs South Carolina 01/29/20
Nevada:	6 6 6 6 15 15 15 14 14 18 16 15 13	Stanleý Umude at Georgia 02/02/22 Isaiah Joe at Texas A&M 03/07/20 Isaiah Joe at Indiana 12/29/19 Isaiah Joe at Indiana 12/29/19 Isaiah Joe vs Texas Southern 11/19/19  ST FREE THROWS MADE:  Marcus Marshall vs Boise State 02/22/17 Marqueze Coleman vs UNLV 01/23/16 Marqueze Coleman at Hawai'i 11/16/15 Jordan Caroline vs Rhode Island 11/13/17 Marcus Marshall at Wyoming 01/14/17 Mason Jones vs Miss State 02/15/20 Moses Moody vs Alabama 02/24/21 Mason Jones vs South Carolina 01/29/20 JD Notae vs Kentucky 02/26/22
Nevada:	6 6 6 6 15 15 15 14 14 18 16 15	Stanleý Umude at Georgia 02/02/22 Isaiah Joe at Texas A&M 03/07/20 Isaiah Joe at Indiana 12/29/19 Isaiah Joe at Indiana 12/29/19 Isaiah Joe vs Texas Southern 11/19/19 ST FREE THROWS MADE:  Marcus Marshall vs Boise State 02/22/17 Marqueze Coleman vs UNLV 01/23/16 Marqueze Coleman at Hawai'i 11/16/15 Jordan Caroline vs Rhode Island 11/13/17 Marcus Marshall at Wyoming 01/14/17 Mason Jones vs Miss State 02/15/20 Moses Moody vs Alabama 02/24/21 Mason Jones vs South Carolina 01/29/20 JD Notae vs Kentucky 02/26/22 4x - Last Chris Lykes vs Elon 12/21/21
Nevada: Arkansas:	6 6 6 6 6 8 15 15 15 14 14 18 16 15 13 12	Stanleý Umude at Georgia 02/02/22 Isaiah Joe at Texas A&M 03/07/20 Isaiah Joe at Indiana 12/29/19 Isaiah Joe at Indiana 12/29/19 Isaiah Joe vs Texas Southern 11/19/19  ST FREE THROWS MADE:  Marcus Marshall vs Boise State 02/22/17 Marqueze Coleman vs UNLV 01/23/16 Marqueze Coleman at Hawai'i 11/16/15 Jordan Caroline vs Rhode Island 11/13/17 Marcus Marshall at Wyoming 01/44/17 Mason Jones vs Miss State 02/15/20 Moses Moody vs Alabama 02/24/21 Mason Jones vs South Carolina 01/29/20 JD Notae vs Kentucky 02/26/22 4x - Last Chris Lykes vs Elon 12/21/21  MOST REBOUNDS:
Nevada: Arkansas:	6 6 6 6 15 15 15 14 14 18 16 15 13	Stanleý Umude at Georgia 02/02/22 Isaiah Joe at Texas A&M 03/07/20 Isaiah Joe at Indiana 12/29/19 Isaiah Joe at Indiana 12/29/19 Isaiah Joe vs Texas Southern 11/19/19 ST FREE THROWS MADE:  Marcus Marshall vs Boise State 02/22/17 Marqueze Coleman at Hawai'i 11/16/15 Jordan Caroline vs Rhode Island 11/13/17 Marcus Marshall at Wyoming 01/14/17 Mason Jones vs Miss State 02/15/20 Moses Moody vs Alabama 02/24/21 Mason Jones vs South Carolina 01/29/20 JD Notae vs Kentucky 02/26/22 4x - Last Chris Lykes vs Elon 12/21/21 MOST REBOUNDS: Cameron Oliver vs Fresno State 02/1/16
Nevada: Arkansas:	6 6 6 6 6 15 15 15 14 14 18 16 15 13 12	Stanleý Umude at Georgia 02/02/22 Isaiah Joe at Texas A&M 03/07/20 Isaiah Joe at Indiana 12/29/19 Isaiah Joe at Indiana 12/29/19 Isaiah Joe vs Texas Southern 11/19/19  ST FREE THROWS MADE:  Marcus Marshall vs Boise State 02/22/17 Marqueze Coleman vs UNLV 01/23/16 Marqueze Coleman at Hawai'i 11/16/15 Jordan Caroline vs Rhode Island 11/13/17 Marcus Marshall at Wyoming 01/44/17 Mason Jones vs Miss State 02/15/20 Moses Moody vs Alabama 02/24/21 Mason Jones vs South Carolina 01/29/20 JD Notae vs Kentucky 02/26/22 4x - Last Chris Lykes vs Elon 12/21/21  MOST REBOUNDS:
Nevada:  Arkansas:  Nevada:	6 6 6 6 6 6 15 15 15 14 14 18 16 15 13 12 24 21 17 16	Stanleý Umude at Georgia 02/02/22 Isaiah Joe at Texas A&M 03/07/20 Isaiah Joe at Indiana 12/29/19 Isaiah Joe at Indiana 12/29/19 Isaiah Joe vs Texas Southern 11/19/19  ST FREE THROWS MADE:  Marcus Marshall vs Boise State 02/22/17 Marqueze Coleman vs UNLV 01/23/16 Marqueze Coleman at Hawai'i 11/16/15 Jordan Caroline vs Rhode Island 11/13/17 Marcus Marshall at Wyoming 01/14/17  Mason Jones vs Miss State 02/15/20 Moses Moody vs Alabama 02/24/21 Mason Jones vs South Carolina 01/29/20 JD Notae vs Kentucky 02/26/22 4x - Last Chris Lykes vs Elon 12/21/21  MOST REBOUNDS: Cameron Oliver vs Fresno State 02/1/16 Cameron Oliver vs Colorado State 03/04/17 6x
Nevada:  Arkansas:  Nevada:	6 6 6 6 6 15 15 15 15 14 14 14 18 16 15 13 12 24 21 17 16	Stanleý Umude at Georgia 02/02/22 Isaiah Joe at Texas A&M 03/07/20 Isaiah Joe at Indiana 12/29/19 Isaiah Joe at Indiana 12/29/19 Isaiah Joe vs Texas Southern 11/19/19 ST FREE THROWS MADE:  Marcus Marshall vs Boise State 02/22/17 Marqueze Coleman vs UNLV 01/23/16 Marqueze Coleman at Hawai'i 11/16/15 Jordan Caroline vs Rhode Island 11/13/17 Marcus Marshall at Wyoming 01/14/17 Mason Jones vs Miss State 02/15/20 Moses Moody vs Alabama 02/24/21 Mason Jones vs South Carolina 01/29/20 JD Notae vs Kentucky 02/26/22 4x - Last Chris Lykes vs Elon 12/21/21  MOST REBOUNDS: Cameron Oliver vs Fresno State 02/1/16 Cameron Oliver at UNLV 02/20/16 Cameron Oliver vs Colorado State 03/04/17 6x Justin Smith vs Oral Roberts 12/20/20
Arkansas:  Nevada:	6 6 6 6 6 6 15 15 15 14 14 18 16 15 13 12 24 21 17 16	Stanleý Umude at Georgia 02/02/22 Isaiah Joe at Texas A&M 03/07/20 Isaiah Joe at Indiana 12/29/19 Isaiah Joe at Indiana 12/29/19 Isaiah Joe vs Texas Southern 11/19/19 ST FREE THROWS MADE:  Marcus Marshall vs Boise State 02/22/17 Marqueze Coleman vs UNLV 01/23/16 Marqueze Coleman at Hawai'i 11/16/15 Jordan Caroline vs Rhode Island 11/13/17 Marcus Marshall at Wyoming 01/14/17 Mason Jones vs Miss State 02/15/20 Moses Moody vs Alabama 02/24/21 Mason Jones vs South Carolina 01/29/20 JD Notae vs Kentucky 02/26/22 4x - Last Chris Lykes vs Elon 12/21/21  MOST REBOUNDS: Cameron Oliver vs Fresno State 02/1/16 Cameron Oliver vs Colorado State 03/04/17 6x Justin Smith vs Oral Roberts 12/20/20 Jaylin Williams vs Tennessee 02/19/22
Arkansas:  Nevada:	66666 667151515151514141418166155133122	Stanleý Umude at Georgia 02/02/22 Isaiah Joe at Texas A&M 03/07/20 Isaiah Joe at Indiana 12/29/19 Isaiah Joe at Indiana 12/29/19 Isaiah Joe vs Texas Southern 11/19/19 ST FREE THROWS MADE:  Marcus Marshall vs Boise State 02/22/17 Marqueze Coleman at Hawai' 11/16/15 Jordan Caroline vs Rhode Island 11/13/17 Marcus Marshall at Wyoming 01/14/17 Mason Jones vs Miss State 02/15/20 Moses Moody vs Alabama 02/24/21 Mason Jones vs South Carolina 01/29/20 JD Notae vs Kentucky 02/26/22 4x - Last Chris Lykes vs Elon 12/21/21  MOST REBOUNDS: Cameron Oliver vs Fresno State 02/11/16 Cameron Oliver at UNLV 02/20/16 Cameron Oliver vs Colorado State 03/04/17 6x  Justin Smith vs Oral Roberts 12/20/20 Jaylin Williams vs Tennessee 02/19/22 Connor Vanover vs North Texas 11/28/20 Jaylin Williams vs West Virginia 01/29/22
Nevada:  Arkansas:  Nevada:	66666 666515515151515141448816615513122	Stanleý Umude at Georgia 02/02/22 Isaiah Joe at Texas A&M 03/07/20 Isaiah Joe at Indiana 12/29/19 Isaiah Joe at Indiana 12/29/19 Isaiah Joe vs Texas Southern 11/19/19 ST FREE THROWS MADE:  Marcus Marshall vs Boise State 02/22/17 Marqueze Coleman vs UNLV 01/23/16 Marqueze Coleman at Hawai'i 11/16/15 Jordan Caroline vs Rhode Island 11/13/17 Marcus Marshall at Wyoming 01/14/17 Mason Jones vs Miss State 02/15/20 Moses Moody vs Alabama 02/24/21 Mason Jones vs South Carolina 01/29/20 JD Notae vs Kentucky 02/26/22 4x - Last Chris Lykes vs Elon 12/21/21  MOST REBOUNDS: Cameron Oliver vs Fresno State 02/1/16 Cameron Oliver vs Colorado State 03/04/17 6x Justin Smith vs Oral Roberts 12/20/20 Jaylin Williams vs Tennessee 02/19/22 Connor Vanover vs North Texas 11/28/20 Jaylin Williams vs West Virginia 01/29/22 Jimmy Whitt Jr. vs LSU 03/04/20
Nevada:  Arkansas:  Nevada:	66666 667151515151514141418166155133122	Stanleý Umude at Georgia 02/02/22 Isaiah Joe at Texas A&M 03/07/20 Isaiah Joe at Indiana 12/29/19 Isaiah Joe at Indiana 12/29/19 Isaiah Joe vs Texas Southern 11/19/19 ST FREE THROWS MADE:  Marcus Marshall vs Boise State 02/22/17 Marqueze Coleman vs UNLV 01/23/16 Marqueze Coleman at Hawai'i 11/16/15 Jordan Caroline vs Rhode Island 11/13/17 Marcus Marshall at Wyoming 01/14/17 Mason Jones vs Miss State 02/15/20 Moses Moody vs Alabama 02/24/21 Mason Jones vs South Carolina 01/29/20 JD Notae vs Kentucky 02/26/22 4x - Last Chris Lykes vs Elon 12/21/21  MOST REBOUNDS: Cameron Oliver vs Fresno State 02/1/16 Cameron Oliver vs Fresno State 02/1/16 Cameron Oliver vs Colorado State 03/04/17 6x Justin Smith vs Oral Roberts 12/20/20 Jaylin Williams vs Tennessee 02/19/22 Connor Vanover vs North Texas 11/28/20 Jaylin Williams vs West Virginia 01/29/22 Jimmy Whitt Jr. vs LSU 03/04/20 Justin Smith vs Oral Roberts 03/27/21
Nevada:  Arkansas:  Nevada:  Arkansas:  ason Opener:	66666666666666666666666666666666666666	Stanleý Umude at Georgia 02/02/22 Isaiah Joe at Texas A&M 03/07/20 Isaiah Joe at Indiana 12/29/19 Isaiah Joe at Indiana 12/29/19 Isaiah Joe vs Texas Southern 11/19/19 ST FREE THROWS MADE:  Marcus Marshall vs Boise State 02/22/17 Marqueze Coleman vs UNLV 01/23/16 Marqueze Coleman at Hawai'i 11/16/15 Jordan Caroline vs Rhode Island 11/13/17 Marcus Marshall at Wyoming 01/14/17 Mason Jones vs Miss State 02/15/20 Moses Moody vs Alabama 02/24/21 Mason Jones vs South Carolina 01/29/20 JD Notae vs Kentucky 02/26/22 4x - Last Chris Lykes vs Elon 12/21/21  MOST REBOUNDS: Cameron Oliver vs Fresno State 02/1/16 Cameron Oliver vs Colorado State 03/04/17 6x Justin Smith vs Oral Roberts 12/20/20 Jaylin Williams vs Tennessee 02/19/22 Connor Vanover vs North Texas 11/28/20 Jaylin Williams vs Tennessee 02/19/22 Jimmy Whitt Jr. vs LSU 03/04/20 Justin Smith vs Oral Roberts 03/27/21 2x - Jaylin Williams st LSU and vs UCA 1*Diese Toney vs Mercer 11/09/21
Nevada:  Arkansas:  Nevada:  Arkansas:  ason Opener: C Opener 6 M	66666666666666666666666666666666666666	Stanleý Umude at Georgia 02/02/22 Isaiah Joe at Texas A&M 03/07/20 Isaiah Joe at Indiana 12/29/19 Isaiah Joe at Indiana 12/29/19 Isaiah Joe vs Texas Southern 11/19/19 ST FREE THROWS MADE:  Marcus Marshall vs Boise State 02/22/17 Marqueze Coleman vs UNLV 01/23/16 Marqueze Coleman at Hawai'i 11/16/15 Jordan Caroline vs Rhode Island 11/13/17 Marcus Marshall at Wyoming 01/14/17 Mason Jones vs Miss State 02/15/20 Moses Moody vs Alabama 02/24/21 Mason Jones vs South Carolina 01/29/20 JD Notae vs Kentucky 02/26/22 4x - Last Chris Lykes vs Elon 12/21/21  MOST REBOUNDS: Cameron Oliver vs Fresno State 02/1/16 Cameron Oliver at UNLV 02/20/16 Cameron Oliver at UNLV 02/20/16 Cameron Oliver vs Colorado State 03/04/17 6x Justin Smith vs Oral Roberts 12/20/20 Jaylin Williams vs Tennessee 02/19/22 Connor Vanover vs North Texas 11/28/20 Jaylin Williams vs West Virginia 01/29/22 Jimmy Whit Jr. vs LSU 03/04/20 Justin Smith vs Oral Roberts 03/27/21 2x - Jaylin Williams at LSU and vs UCA J'Diese Toney vs Mercer 11/09/21 Jones vs Texas A&M 01/04/20
Nevada:  Arkansas:  Nevada:  Arkansas:  ason Opener: C Opener 6 M C Game: 16 J	66666666666666666666666666666666666666	Stanleý Umude at Georgia 02/02/22 Isaiah Joe at Texas A&M 03/07/20 Isaiah Joe at Indiana 12/29/19 Isaiah Joe at Indiana 12/29/19 Isaiah Joe vs Texas Southern 11/19/19 ST FREE THROWS MADE:  Marcus Marshall vs Boise State 02/22/17 Marqueze Coleman vs UNLV 01/23/16 Marqueze Coleman at Hawai'i 11/16/15 Jordan Caroline vs Rhode Island 11/13/17 Marcus Marshall at Wyoming 01/14/17 Mason Jones vs Miss State 02/15/20 Moses Moody vs Alabama 02/24/21 Mason Jones vs South Carolina 01/29/20 JD Notae vs Kentucky 02/26/22 4x - Last Chris Lykes vs Elon 12/21/21  MOST REBOUNDS: Cameron Oliver vs Fresno State 02/11/16 Cameron Oliver at UNLV 02/20/16 Cameron Oliver vs Colorado State 03/04/17 6x  Justin Smith vs Oral Roberts 12/20/20 Jaylin Williams vs Tennessee 02/19/22 Jimmy Whitt Jr. vs LSU 03/04/20 Justin Smith vs Oral Roberts 03/27/21 Zx - Jaylin Williams at LSU and vs UCA 1*Diese Toney vs Mercer 11/09/21 Jones vs Texas A&M 01/04/20 Williams vs Tennessee 02/19/22
Nevada:  Arkansas:  Nevada:  Arkansas:  Arkansas:  C Opener 6 M C Game: 16 J C Tourney: 11 C Tourney: 12 AA Tourney	66666666666666666666666666666666666666	Stanleý Umude at Georgia 02/02/22 Isaiah Joe at Texas A&M 03/07/20 Isaiah Joe at Indiana 12/29/19 Isaiah Joe at Indiana 12/29/19 Isaiah Joe at Indiana 12/29/19 Isaiah Joe vs Texas Southern 11/19/19 ST FREE THROWS MADE:  Marcus Marshall vs Boise State 02/22/17 Marqueze Coleman at Hawai'i 11/6/15 Jordan Caroline vs Rhode Island 11/13/17 Marcus Marshall at Wyoming 01/14/17 Mason Jones vs Miss State 02/15/20 Moses Moody vs Alabama 02/24/21 Mason Jones vs South Carolina 01/29/20 JD Notae vs Kentucky 02/26/22 4x - Last Chris Lykes vs Elon 12/21/21  MOST REBOUNDS: Cameron Oliver vs Fresno State 02/1/16 Cameron Oliver vs Colorado State 03/04/17 6x  Justin Smith vs Oral Roberts 12/20/20 Jaylin Williams vs Tennessee 02/19/22 Connor Vanover vs North Texas 11/28/20 Jaylin Williams vs West Virginia 01/29/22 Jimmy Whitt Jr. vs LSU 03/04/20 Justin Smith vs Oral Roberts 03/27/21 2x - Jaylin Williams at LSU and vs UCA 1*Diese Toney vs Mercer 11/09/21 Jones vs Texas A&M 01/04/20 Williams vs LSU 03/11/22  Williams vs LSU 03/11/22
Nevada:  Arkansas:  Nevada:  Arkansas:  Arkansas:  C Opener 6 M C Game: 16 J C Tourney: 11 AA Tourney: 17 AA Tourney: 17 Ad Walton: 17	66666666666666666666666666666666666666	Stanleý Umude at Georgia 02/02/22 Isaiah Joe at Texas A&M 03/07/20 Isaiah Joe at Indiana 12/29/19 Isaiah Joe at Indiana 12/29/19 Isaiah Joe at Indiana 12/29/19 Isaiah Joe vs Texas Southern 11/19/19 ST FREE THROWS MADE:  Marcus Marshall vs Boise State 02/22/17 Marqueze Coleman at Haw 01/23/16 Marqueze Coleman at Haw 01/13/17 Marcus Marshall at Wyoming 01/14/17 Mason Jones vs Miss State 02/15/20 Moses Moody vs Alabama 02/24/21 Mason Jones vs South Carolina 01/29/20 JD Notae vs Kentucky 02/26/22 4x - Last Chris Lykes vs Elon 12/21/21  MOST REBOUNDS: Cameron Oliver vs Fresno State 02/11/16 Cameron Oliver vs Colorado State 03/04/17 6x  Justin Smith vs Oral Roberts 12/20/20 Jaylin Williams vs Tennessee 02/19/22 Connor Vanover vs North Texas 11/28/20 Jaylin Williams vs West Virginia 01/29/22 Jimmy Whitt Jr. vs LSU 03/04/20 Justin Smith vs Oral Roberts 03/27/21 2x - Jaylin Williams at LSU and vs UCA 1*Diese Toney vs Mercer 11/09/21 Jones vs Texas A&M 01/04/20 Williams vs Tennessee 02/19/22 in Williams vs LSU 03/11/22 tin Smith vs Oral Roberts 03/27/21 Smith vs Oral Roberts 03/27/21 Smith vs Oral Roberts 03/27/21
Nevada:  Arkansas:  Nevada:  Arkansas:  Arkansas:  Copener 6 M Codame: 16 J Courney: 11 CAA Tourney: 11 CAA Tourney: 12 Coda Game: 13	66666666666666666666666666666666666666	Stanleý Umude at Georgia 02/02/22 Isaiah Joe at Texas A&M 03/07/20 Isaiah Joe at Indiana 12/29/19 Isaiah Joe vs Texas Southern 11/19/19 ST FREE THROWS MADE:  Marcus Marshall vs Boise State 02/22/17 Marqueze Coleman vs UNLV 01/23/16 Marqueze Coleman at Hawai'i 11/16/15 Jordan Caroline vs Rhode Island 11/13/17 Marcus Marshall at Wyoming 01/14/17 Mason Jones vs Miss State 02/15/20 Moses Moody vs Alabama 02/24/21 Mason Jones vs South Carolina 01/29/20 JD Notae vs Kentucky 02/26/22 4x - Last Chris Lykes vs Elon 12/21/21  MOST REBOUNDS: Cameron Oliver vs Fresno State 02/1/16 Cameron Oliver vs Colorado State 03/04/17 6x Justin Smith vs Oral Roberts 12/20/20 Jaylin Williams vs Tennessee 02/19/22 Connor Vanover vs North Texas 11/28/20 Jaylin Williams vs Tennessee 02/19/22 Jimmy Whitt Jr. vs LSU 03/04/20 Justin Smith vs Oral Roberts 03/27/21 Zx - Jaylin Williams at LSU and vs UCA 1*Diese Toney vs Mercer 11/09/21 Jones vs Texas A&M 01/04/20 Williams vs Tennessee 02/19/22 tin Smith vs Oral Roberts 03/27/21 Smith vs Oral Roberts 03/27/21 Smith vs Oral Roberts 12/20/20 n Williams at LSU 03/11/22 Smith vs Oral Roberts 03/27/21 Smith vs Oral Roberts 12/20/20
Nevada:  Arkansas:  Nevada:  Arkansas:  Arkansas:  C Opener 6 M C Game: 16 J C Tourney: 11 J C Tourney: 12 J C Tourney: 13 J C Tourney: 13 J C Tourney: 13 J C Tourney: 12 J C Tourney: 13 J C	66666666666666666666666666666666666666	Stanleý Umude at Georgia 02/02/22 Isaiah Joe at Texas A&M 03/07/20 Isaiah Joe at Indiana 12/29/19 Isaiah Joe at Indiana 12/29/19 Isaiah Joe at Indiana 12/29/19 Isaiah Joe vs Texas Southern 11/19/19 ST FREE THROWS MADE:  Marcus Marshall vs Boise State 02/22/17 Marqueze Coleman at Hawai'i 11/6/15 Jordan Caroline vs Rhode Island 11/13/17 Marcus Marshall at Wyoming 01/14/17 Mason Jones vs Miss State 02/15/20 Moses Moody vs Alabama 02/24/21 Mason Jones vs South Carolina 01/29/20 JD Notae vs Kentucky 02/26/22 4x - Last Chris Lykes vs Elon 12/21/21  MOST REBOUNDS: Cameron Oliver vs Fresno State 02/11/6 Cameron Oliver vs Colorado State 03/04/17 6x  Justin Smith vs Oral Roberts 12/20/20 Jaylin Williams vs Tennessee 02/19/22 Jimmy Whitt Jr. vs LSU 03/04/20 Justin Smith vs Oral Roberts 03/27/21 2x - Jaylin Williams at LSU and vs UCA 1'Diese Toney vs Mercer 11/09/21 Jones vs Texas A&M 01/04/20 Williams vs Tennessee 02/19/22 in Williams vs LSU 03/11/22 tin Smith vs Oral Roberts 03/27/21 Smith vs Oral Roberts 12/20/20 n Williams vs LSU 03/11/22 smith vs Oral Roberts 12/20/20 n Williams vs ±16 Tennessee 02/19/22 in Smith vs Oral Roberts 03/27/21
Nevada:  Arkansas:  Nevada:  Arkansas:  Arkansas:  C Opener 6 M C Game: 16 J C Tourney: 11 CAA Tourney: 11 CAA J CAA Game: 13 Subral Site: 12 Insked Opp: 16 Osh: 10 (Sx) la	66666666666666666666666666666666666666	Stanleý Umude at Georgia 02/02/22 Isaiah Joe at Texas A&M 03/07/20 Isaiah Joe at Indiana 12/29/19 Isaiah Joe at Indiana 12/29/19 Isaiah Joe vs Texas Southern 11/19/19 ST FREE THROWS MADE:  Marcus Marshall vs Boise State 02/22/17 Marqueze Coleman vs UNLV 01/23/16 Marqueze Coleman at Hawai'i 11/16/15 Jordan Caroline vs Rhode Island 11/13/17 Marcus Marshall at Wyoming 01/14/17 Mason Jones vs Miss State 02/15/20 Moses Moody vs Alabama 02/24/21 Mason Jones vs South Carolina 01/29/20 JD Notae vs Kentucky 02/26/22 4x - Last Chris Lykes vs Elon 12/21/21  MOST REBOUNDS: Cameron Oliver vs Fresno State 02/1/16 Cameron Oliver vs Colorado State 03/04/17 6x Justin Smith vs Oral Roberts 12/20/20 Jaylin Williams vs Tennessee 02/19/22 Connor Vanover vs North Texas 11/28/20 Jaylin Williams vs West Virginia 01/29/22 Jimmy Whitt Jr. vs LSU 03/04/20 Justin Smith vs Oral Roberts 03/27/21 Zx - Jaylin Williams at LSU and vs UCA 1*Diese Toney vs Mercer 11/09/21 Jones vs Texas A&M 01/04/20 Williams vs Tennessee 02/19/22 tin Smith vs Oral Roberts 03/27/21 Smith vs Oral Roberts 12/20/20 n Williams vs Tennessee 02/19/22 in Smith vs Oral Roberts 03/27/21 Smith vs Oral Roberts 12/20/20 n Williams vs **16 Tennessee 02/19/22 Jaylin Williams vs **16 Tennessee 02/19/22
Nevada:  Arkansas:  Nevada:  Arkansas:  Arka	66666666666666666666666666666666666666	Stanleý Umude at Georgia 02/02/22 Isaiah Joe at Texas A&M 03/07/20 Isaiah Joe at Indiana 12/29/19 Isaiah Joe at Indiana 12/29/19 Isaiah Joe at Indiana 12/29/19 Isaiah Joe vs Texas Southern 11/19/19 ST FREE THROWS MADE:  Marcus Marshall vs Boise State 02/22/17 Marqueze Coleman at Hawai'i 11/6/15 Jordan Caroline vs Rhode Island 11/13/17 Marcus Marshall at Wyoming 01/14/17 Mason Jones vs Miss State 02/15/20 Moses Moody vs Alabama 02/24/21 Mason Jones vs South Carolina 01/29/20 JD Notae vs Kentucky 02/26/22 4x - Last Chris Lykes vs Elon 12/21/21  MOST REBOUNDS: Cameron Oliver vs Fresno State 02/11/6 Cameron Oliver vs Colorado State 03/04/17 6x  Justin Smith vs Oral Roberts 12/20/20 Jaylin Williams vs Tennessee 02/19/22 Jimmy Whitt Jr. vs LSU 03/04/20 Justin Smith vs Oral Roberts 03/27/21 2x - Jaylin Williams at LSU and vs UCA 1'Diese Toney vs Mercer 11/09/21 Jones vs Texas A&M 01/04/20 Williams vs Tennessee 02/19/22 in Williams vs LSU 03/11/22 tin Smith vs Oral Roberts 03/27/21 Smith vs Oral Roberts 12/20/20 n Williams vs LSU 03/11/22 smith vs Oral Roberts 12/20/20 n Williams vs ±16 Tennessee 02/19/22 in Smith vs Oral Roberts 03/27/21

at Nevada:	11	T OFFENSIVE REBOUNDS:  AJ West at Pacific 11/21/15
at Nevaud.	8	Cameron Oliver vs Fresno State 02/1/16
at Arkansas:	11	Justin Smith vs Oral Roberts 03/27/21
	10 <b>6</b>	Justin Smith vs Oral Roberts 12/12/20 <b>Au'Diese Toney vs Cincinnati 11/23/21</b>
	6	Justin Smith vs UT Arlington 12/02/20
	6 <b>5</b>	Reggie Chaney at Missouri 02/08/20  9x - Last: Au'Diese Toney vs AUB 02/08/22
	MOS'	T DEFENSIVE REBOUNDS:
at Nevada:	16	Cameron Oliver vs Fresno State 02/1/16
	14 14	Cameron Oliver vs Colorado State 03/04/17 Cameron Oliver at Wyoming 0/14/17
	13	Cameron Oliver vs Colorado State 03/11/17
at Arkanaaa	13	Cameron Oliver at Air Force 02/15/17
at Arkansas:	15 15	Jaylin Williams vs Tennessee 02/19/22 Jaylin Williams vs West Virginia 01/29/22
	14 14	Connor Vanover vs North Texas 11/28/20 Jimmy Whitt Jr. vs LSU 03/04/20
	13	Jaylin Williams at LSU 01/15/22
	11 11	Jaylin Williams vs Auburn 02/08/22 Jaylin Williams vs UCA 12/01/21
	11	Mason Jones vs South Carolina 01/29/20
	10 10	5x by Jaylin Williams A&M, MIZ, @A&M, UK, LSU JD Notae vs Charlotte 12/07/21
		MOST ASSISTS:
at Nevada:	11	Cody Martin vs BYU 11/06/18
	11 11	Cody Martin vs Colorado State 02/25/18 Margueze Coleman vs Holy Names 11/30/15
	10	Cody Martin vs Little Rock 11/16/18
	10 10	Cody Martin vs Pacific 11/09/18 Marcus Marshall vs Colorado State 03/04/17
at Arkansas:	11	Jalen Tate vs UCA 12/12/12
	10	Jalen Tate vs Georgia 01/09/21
	8	Mason Jones at Ole Miss 01/11/20  JD Notae vs Kentucky 02/26/22
	<b>8</b> 8	Davonte Davis vs Charlotte 12/07/21 Jalen Tate at Vanderbilt 01/23/21
	8	Mason Jones vs Vanderbilt 01/15/20
		iiah Joe vs Rice 11/05/19 Harris vs Texas A&M 01/04/20
SEC Game: 10 J	alen T	ate vs Georgia 01/09/21
		n Jones vs Vanderbilt 03/11/20 en Tate vs Oral Roberts 03/27/21
		Tate vs Central Arkansas 12/12/12
Road Game: 9 N	/lason	Jones at Ole Miss 01/11/20 Tate vs Oral Roberts 03/27/21
Road Game: 9 N Neutral Site: 6 . Ranked Opp: 6 I	Mason Jalen by Jal	Jones at Ole Miss 01/11/20 Tate vs Oral Roberts 03/27/21 len Tate at Tennessee 01/06/21
Road Game: 9 Neutral Site: 6 Neutral Site: 6 Neuked Opp: 6 Prosh: 6 Davont Soph: <b>8 Davon</b>	Mason Jalen by Jal te Dav I <b>te Da</b>	Jones at Ole Miss 01/11/20 Tate vs Oral Roberts 03/27/21 len Tate at Tennessee 01/06/21 is (2x) vs Georgia and vs LSU vis vs Charlotte 12/07/21
Road Game: 9 M Neutral Site: 6 M Ranked Opp: 6 M Frosh: 6 Davont Soph: <b>8 Davon</b> Junior: 9 Mason	Mason Jalen by Jal te Dav te Da n Jone	Jones at Ole Miss 01/11/20 Tate vs Oral Roberts 03/27/21 en Tate at Tennessee 01/06/21 iis (2x) vs Georgia and vs LSU vvis vs Charlotte 12/07/21 es at Ole Miss 01/11/20
Road Game: 9 M Neutral Site: 6 M Ranked Opp: 6 M Frosh: 6 Davont Soph: <b>8 Davon</b> Junior: 9 Mason	Mason Jalen by Jal te Dav te Da n Jone	Jones at Ole Miss 01/11/20 Tate vs Oral Roberts 03/27/21 len Tate at Tennessee 01/06/21 ris (2x) vs Georgia and vs LSU wis vs Charlotte 12/07/21 es at Ole Miss 01/11/20 e vs Central Arkansas 12/12/12
Road Game: 9 M Neutral Site: 6 M Ranked Opp: 6 M Frosh: 6 Davont Soph: <b>8 Davon</b> Junior: 9 Mason Senior+: 11 Jale	Mason Jalen by Jal te Dav te Da n Jone n Tate	Jones at Ole Miss 01/11/20 Tate vs Oral Roberts 03/27/21 en Tate at Tennessee 01/06/21 iis (2x) vs Georgia and vs LSU vvis vs Charlotte 12/07/21 es at Ole Miss 01/11/20
Road Game: 9 M Neutral Site: 6 M Ranked Opp: 6 M Frosh: 6 Davont Soph: <b>8 Davon</b> Junior: 9 Mason Senior+: 11 Jale	Mason Jalen by Jal te Dav te Da n Jone n Tate	Jones at Ole Miss 01/11/20 Tate vs Oral Roberts 03/27/21 en Tate at Tennessee 01/06/21 ris (2x) vs Georgia and vs LSU vis vs Charlotte 12/07/21 es at Ole Miss 01/11/20 evs Central Arkansas 12/12/12  MOST STEALS: Caleb Martin vs California Baptist 11/19/18 Jordan Caroline at San Diego St 02/12/17
Road Game: 9 M Neutral Site: 6 , Ranked Opp: 6   Frosh: 6 Davont Soph: <b>8 Davon</b> Junior: 9 Masor Senior+: 11 Jale	Mason Jalen by Jal te Dav te Da n Jone n Tate	Jones at Ole Miss 01/11/20 Tate vs Oral Roberts 03/27/21 en Tate at Tennessee 01/06/21 ris (2x) vs Georgia and vs LSU vvis vs Charlotte 12/07/21 es at Ole Miss 01/11/20 vs Central Arkansas 12/12/12  MOST STEALS: Caleb Martin vs California Baptist 11/19/18
Road Game: 9 M Neutral Site: 6 · Ranked Opp: 6 · Frosh: 6 Davont Soph: <b>8 Davon</b> Junior: 9 Masor Senior+: 11 Jale at Nevada:	Mason Jalen by Jal te Dav te Dav te Da n Jone n Tate	Jones at Ole Miss 01/11/20 Tate vs Oral Roberts 03/27/21 een Tate at Tennessee 01/06/21 ris (2x) vs Georgia and vs LSU vvis vs Charlotte 12/07/21 ess at Ole Miss 01/11/20 evs Central Arkansas 12/12/12  MOST STEALS: Caleb Martin vs California Baptist 11/19/18 Jordan Caroline at San Diego St 02/12/17 Marqueze Coleman at New Mexico 12/30/15 17x JD Notae vs Mercer 11/09/21
Road Game: 9 M Neutral Site: 6 · Ranked Opp: 6 · Frosh: 6 Davont Soph: <b>8 Davon</b> Junior: 9 Masor Senior+: 11 Jale at Nevada:	Mason Jalen by Jal te Dav te Dav te Da n Jone n Tate	Jones at Ole Miss 01/11/20 Tate vs Oral Roberts 03/27/21 en Tate at Tennessee 01/06/21 ris (2x) vs Georgia and vs LSU vis vs Charlotte 12/07/21 es at Ole Miss 01/11/20 ev Scentral Arkansas 12/12/12  MOST STEALS: Caleb Martin vs California Baptist 11/19/18 Jordan Caroline at San Diego St 02/12/17 Marqueze Coleman at New Mexico 12/30/15 17x
Road Game: 9 N Neutral Site: 6. Ranked Opp: 6 Frosh: 6 Davont Soph: 8 Davon Junior: 9 Masor Senior+: 11 Jale at Nevada: at Arkansas:	Mason Jalen by Jal te Dav te Dav te Da n Jone n Tate	Jones at Ole Miss 01/11/20 Tate vs Oral Roberts 03/27/21 en Tate at Tennessee 01/06/21 ris (2x) vs Georgia and vs LSU vis vs Charlotte 12/07/21 es at Ole Miss 01/11/20 evs Central Arkansas 12/12/12  MOST STEALS: Caleb Martin vs California Baptist 11/19/18 Jordan Caroline at San Diego St 02/12/17 Marqueze Coleman at New Mexico 12/30/15 17x  JD Notae vs Mercer 11/09/21 JD Notae vs Vanderbitt 01/04/22 Jaylin Williams vs Texas A&M 01/22/22 7x: last Davonte Davis vs AUB 02/08/22
Road Game: 9 N Neutral Site: 6. Ranked Opp: 6 Frosh: 6 Davont Soph: 8 Davon Junior: 9 Masor Senior+: 11 Jale at Nevada: at Arkansas: Season Opener SEC Opener 3 N	Mason Jalen by Jalen	Jones at Ole Miss 01/11/20 Tate vs Oral Roberts 03/27/21 en Tate at Tennessee 01/06/21 ris (2x) vs Georgia and vs LSU vis vs Charlotte 12/07/21 es at Ole Miss 01/11/20 evs Central Arkansas 12/12/12  MOST STEALS: Caleb Martin vs California Baptist 11/19/18 Jordan Caroline at San Diego St 02/12/17 Marqueze Coleman at New Mexico 12/30/15 17x  JD Notae vs Mercer 11/09/21 JD Notae vs Vanderbilt 01/04/22 Jaylin Williams vs Texas A&M 01/22/22 7X: last Davonte Davis vs AUB 02/08/22 D Notae vs Mercer 11/09/21 Jones vs Texas A&M 01/04/20
Road Game: 9 Neutral Site: 6. Neutral Site: 6. Frosh: 6 Davont Soph: 8 Davon Junior: 9 Masor Senior+: 11 Jale at Nevada: at Arkansas: Season Opener SEC Opener 3 N SEC Game: 7 Ia	Mason Jalen by Jalen	Jones at Ole Miss 01/11/20 Tate vs Oral Roberts 03/27/21 en Tate at Tennessee 01/06/21 ris (2x) vs Georgia and vs LSU vis vs Charlotte 12/07/21 es at Ole Miss 01/11/20 evs Central Arkansas 12/12/12  MOST STEALS: Caleb Martin vs California Baptist 11/19/18 Jordan Caroline at San Diego St 02/12/17 Marqueze Coleman at New Mexico 12/30/15 17x  JD Notae vs Mercer 11/09/21 JD Notae vs Vanderbilt 01/04/22 Jaylin Williams vs Texas A&M 01/22/22 7x: last Davonte Davis vs AUB 02/08/22 ) Notae vs Mercer 11/09/21 Jones vs Texas A&M 01/04/20 ) Notae vs Vanderbilt 01/04/21
Road Game: 9 Neutral Site: 6. Ranked Opp: 6 Frosh: 6 Davont Soph: 8 Davont Junior: 9 Masor Senior+: 11 Jale at Nevada: at Arkansas:  Season Opener SEC Opener 3 N SEC Game: 7 Ia SEC Game: 7 Ia SEC Game: 7 Ia SEC Game: 7 Ia	Mason Jalen by Jalen by Jalen by Jalen by Jalen by Jalen for Dav te Dav n Jonn n Tate  5 5 5 7 7 6 5 7 7 8 5 5 Nota 5 Jus	Jones at Ole Miss Ol/11/20 Tate vs Oral Roberts 03/27/21 en Tate at Tennessee 01/06/21 ris (2x) vs Georgia and vs LSU wis vs Charlotte 12/07/21 es at Ole Miss Ol/11/20 evs Central Arkansas 12/12/12  MOST STEALS: Caleb Martin vs California Baptist 11/19/18 Jordan Caroline at San Diego St 02/12/17 Marqueze Coleman at New Mexico 12/30/15 17x  JD Notae vs Mercer 11/09/21 JD Notae vs Vanderbilt 01/04/22 Jaylin Williams vs Texas A&M 01/22/22 7x: last Davonte Davis vs AUB 02/08/22 D Notae vs Wercer 11/09/21 J Ones vs Texas A&M 01/04/20 D Notae vs Vanderbilt 01/04/21 ev s LSU 03/11/22 & Davis vs LSU 03/13/20 tin Smith vs Coloate 03/19/91
Road Game: 9 Neutral Site: 6. Roanked Opp: 6 Frosh: 6 Davont Soph: 8 Davont Junior: 9 Masor Senior+: 11 Jale at Nevada: at Arkansas:  Season Opener SEC Opener 3 N SEC Game: 7 Ia SEC Game: 7 Ia SEC Tourney: 4 NCAA Tourney: Bud Walton: 7 .	Mason Jalen by Jalen	Jones at Ole Miss 01/11/20 Tate vs Oral Roberts 03/27/21 en Tate at Tennessee 01/06/21 ris (2x) vs Georgia and vs LSU vis vs Charlotte 12/07/21 es at Ole Miss 01/11/20 vs Central Arkansas 12/12/12  MOST STEALS: Caleb Martin vs California Baptist 11/19/18 Jordan Caroline at San Diego St 02/12/17 Marqueze Coleman at New Mexico 12/30/15 17x  JD Notae vs Mercer 11/09/21 JD Notae vs Vanderbilt 01/04/22 Jayilin Williams vs Texas A&M 01/22/22 7x: last Davonte Davis vs AUB 02/08/22 D Notae vs Mercer 11/09/21 Jones vs Texas A&M 01/04/20 D Notae vs Vanderbilt 01/04/21 le vs LSU 03/11/22 & Davis vs LSU 03/13/20
Road Game: 9 N Neutral Site: 6. Ranked Opp: 6 Frosh: 6 Davont Soph: 8 Davon Junior: 9 Masor Senior+: 11 Jale at Nevada: at Arkansas: Season Opener SEC Opener 3 N SEC Game: 7 Ia SEC Tourney: 4 NCAA Tourney: 9 Bud Walton: 7 • Road Game: 5 ( Neutral Site: 4) Neutral Site: 4	Mason Jalen by Jalen by Jalen by Jalen by Jalen te Dav te	Jones at Ole Miss Ol/11/20 Tate vs Oral Roberts 03/27/21 en Tate at Tennessee 01/06/21 ris (2x) vs Georgia and vs LSU vis vs Charlotte 12/07/21 es at Ole Miss Ol/11/20 evs Central Arkansas 12/12/12  MOST STEALS: Caleb Martin vs California Baptist 11/19/18 Jordan Caroline at San Diego St 02/12/17 Marqueze Coleman at New Mexico 12/30/15 17x  JD Notae vs Mercer 11/09/21 JD Notae vs Vanderbitt 01/04/22 Jaylin Williams vs Texas A&M 01/22/22 7x: last Davonte Davis vs AUB 02/08/22 D Notae vs Wanderbitt 01/04/21 Jones vs Texas A&M 01/04/20 D Notae vs Vanderbitt 01/04/21 te vs LSU 03/11/22 & Davis vs LSU 03/13/20 tin Smith vs Colgate 03/19/921 stae vs Mercer 11/09/21 st JD Notae at South Carolina tle Davis vs LSU 03/13/20
Road Game: 9 Neutral Site: 6. Roanked Opp: 6 Frosh: 6 Davont Soph: 8 Davont Soph: 8 Davont Soph: 9 Masor Senior+: 11 Jale at Nevada: at Arkansas:  Season Opener SEC Opener 3 N SEC Game: 7 Ia SEC Tourney: 4 Road Game: 5 ( Road Game: 5 ( Routral Site: 4   Ranked Opp: 4	Mason Jalen by Jal te Dav Jal te Dav An Jone n Tate 5 5 5 5 4 7 7 6 5 5 5 5 Jus Mota 5 Jus JD Nota 5 Jus Dav Nota Davon Desi S	Jones at Ole Miss 01/11/20 Tate vs Oral Roberts 03/27/21 ene nate at Tennessee 01/06/21 ris (2x) vs Georgia and vs LSU vis vs Charlotte 12/07/21 es at Ole Miss 01/11/20 evs Central Arkansas 12/12/12  MOST STEALS: Caleb Martin vs California Baptist 11/19/18 Jordan Caroline at San Diego St 02/12/17 Marqueze Coleman at New Mexico 12/30/15 17x  JD Notae vs Mercer 11/09/21 JD Notae vs Vanderbilt 01/04/22 Jaylin Williams vs Texas A&M 01/22/22 7x: last Davonte Davis vs AUB 02/08/22 D Notae vs Mercer 11/09/21 Jones vs Texas A&M 01/04/20 D Notae vs Vanderbilt 01/04/21 ee vs LSU 03/11/22 & Davis vs LSU 03/13/20 tin Smith vs Colgate 03/19/21 otae vs Mercer 11/09/21 st JD Notae at South Carolina
Road Game: 9 Neutral Site: 6. Ranked Opp: 6 Frosh: 6 Davont Sooph: 8 Davon Junior: 9 Masor Senior+: 11 Jale at Nevada:  at Arkansas:  Season Opener SEC Opener 3 N SEC Game: 7 la SEC Tourney: 4 N CAA Tourney: 4	Mason Jalen by Jal te Dav te Dav te Da n Jone n Tate  5 5 4 7 7 6 5 : 7 JI dason St JD No 2x) la: Davon Desi S Des Da Willi Will	Jones at Ole Miss 01/11/20 Tate vs Oral Roberts 03/27/21 en Tate at Tennessee 01/06/21 ris (2x) vs Georgia and vs LSU vvis vs Charlotte 12/07/21 es at Ole Miss 01/11/20 evs Central Arkansas 12/12/12  MOST STEALS: Caleb Martin vs California Baptist 11/19/18 Jordan Caroline at San Diego St 02/12/17 Marqueze Coleman at New Mexico 12/30/15 17x  JD Notae vs Mercer 11/09/21 JD Notae vs Vanderbift 01/04/22 Jaylin Williams vs Texas A&M 01/22/22 7x: last Davonte Davis vs AUB 02/08/22 D Notae vs Wanderbift 01/04/21 Jones vs Texas A&M 01/04/20 evs LSU 03/11/22 & Davis vs LSU 03/13/20 etin Smith vs Colgate 03/19/21 stae vs Mercer 11/09/21
Road Game: 9 Neutral Site: 6. Roanked Opp: 6 Frosh: 6 Davont Soph: 8 Davont Junior: 9 Masor Senior+: 11 Jale at Nevada:  at Arkansas:  Season Opener SEC Opener 3 Ne SEC Game: 7 Ia SEC Game: 7 Ia SEC Tourney: 4 Ranked Opp: 4 Frosh: 5 (Neutral Site: 4 Ranked Opp: 4 Frosh: 4 Davont Junior: 5 (4x) la Ju	Mason Jalen by Jal te Dav te Dav te Da n Jone n Tate  5 5 4 7 7 6 5 T JI Mason Desi S Jus Davon Desi S Jus E Davon	Jones at Ole Miss 01/11/20 Tate vs Oral Roberts 03/27/21 en Tate at Tennessee 01/06/21 ris (2x) vs Georgia and vs LSU vis vs Charlotte 12/07/21 es at Ole Miss 01/11/20 evs Central Arkansas 12/12/12  MOST STEALS: Caleb Martin vs California Baptist 11/19/18 Jordan Caroline at San Diego St 02/12/17 Marqueze Coleman at New Mexico 12/30/15 17x  JD Notae vs Mercer 11/09/21 JD Notae vs Vanderbilt 01/04/22 Jaylin Williams vs Texas A&M 01/22/22 7x: last Davonte Davis vs AUB 02/08/22 D Notae vs Mercer 11/09/21 Jones vs Texas A&M 01/04/20 D Notae vs Vanderbilt 01/04/21 lee vs LSU 03/11/22 & Davis vs LSU 03/13/20 tin Smith vs Colgate 03/19/21 st JD Notae at South Carolina the Davis vs LSU 03/13/20 lills vs Auburn 02/04/20 is vs LSU 03/13/20 lills vs Auburn 02/04/20 is vs LSU 03/13/20
Road Game: 9 Neutral Site: 6. Roanked Opp: 6 Frosh: 6 Davont Soph: 8 Davont Junior: 9 Masor Senior+: 11 Jale at Nevada:  at Arkansas:  Season Opener SEC Opener 3 Ne SEC Game: 7 Ia SEC Game: 7 Ia SEC Tourney: 4 Ranked Opp: 4 Frosh: 5 (Neutral Site: 4 Ranked Opp: 4 Frosh: 4 Davont Junior: 5 (4x) la Ju	Alason Jalen	Jones at Ole Miss OI/II/20 Tate vs Oral Roberts 03/27/21 en Tate at Tennessee 01/06/21 ris (2x) vs Georgia and vs LSU vis vs Charlotte 12/07/21 es at Ole Miss OI/II/20 e vs Central Arkansas 12/12/12  MOST STEALS: Caleb Martin vs California Baptist 11/19/18 Jordan Caroline at San Diego St 02/12/17 Marqueze Coleman at New Mexico 12/30/15 17x  JD Notae vs Mercer 11/09/21 JD Notae vs Wanderbilt 01/04/22 Jaylin Williams vs Texas A&M 01/22/22 7x: last Davonte Davis vs AUB 02/08/22 D Notae vs Mercer 11/09/21 Jones vs Texas A&M 01/24/20 D Notae vs Vanderbilt 01/04/21 ev s LSU 03/11/22 & Davis vs LSU 03/13/20 tits Smith vs Colgate 03/19/21 st JD Notae at South Carolina te Davis vs LSU 03/13/20 alms vs Texas A&M 01/22/22 Notae vs Vexas A&M 01/22/22
Road Game: 9 Neutral Site: 6. Roanked Opp: 6 Frosh: 6 Davont Soph: 8 Davont Soph: 8 Davont Soph: 9 Mason Senior+: 11 Jale at Nevada: at Arkansas:  Season Opener SEC Opener 3 N SEC Game: 7 Ia SEC Tourney: 4 Road Game: 5 ( Neutral Site: 4, Ranked Opp: 4 Frosh: 4 Davont Junior: 5 (4x) le Senior+: 7 JD	Mason Jalen Jalen by Jalet Davite Davide Davide Davide Davide Davide Davide Milliam St. J. Davide Davide Davide Davide St. J. Davide Davide Davide Davide St. J. Davide St. J. Davide St. J. Davide St. J. Davide Davide Davide St. J. Davide St	Jones at Ole Miss OI/II/20 Tate vs Oral Roberts 03/27/21 en Tate at Tennessee 01/06/21 ris (2x) vs Georgia and vs LSU vis vs Charlotte 12/07/21 es at Ole Miss OI/II/20 evs Central Arkansas 12/12/12  MOST STEALS: Caleb Martin vs California Baptist 11/19/18 Jordan Caroline at San Diego St 02/12/17 Marqueze Coleman at New Mexico 12/30/15 17x  JD Notae vs Mercer 11/09/21 JD Notae vs Vanderbilt 01/04/22 Jaylin Williams vs Texas A&M 01/22/22 7x: last Davonte Davis vs AUB 02/08/22 D Notae vs Wercer 11/09/21 Jones vs Texas A&M 01/04/20 D Notae vs Vanderbilt 01/04/21 ev s LSU 03/11/22 & Davis vs LSU 03/13/20 tin Smith vs Colgate 03/19/21 vtae vs Mercer 11/09/21 st JD Notae at South Carolina tet Davis vs LSU 03/13/20 dills vs Auburn 02/04/20 ris vs LSU 03/13/20 ams vs Texas A&M 01/22/22 Notae vs Olgate 03/19/21 ev s Mercer 11/09/21 COST BLOCKED SHOTS: Cameron Oliver vs Morehead State 04/01/16
Road Game: 9 Neutral Site: 6. Frosh: 6 Davont Soph: 8 Davont Soph: 8 Davont Soph: 8 Davont Soph: 9 Masor Senior+: 11 Jale at Nevada: at Arkansas: Season Opener SEEC Opener 3 Na SEEC Game: 7 Na SEEC Tourney: 4 VCAA Tourney: Saud Walton: 7 Road Game: 5 ( Neutral Site: 4 Ranked Opp: 41 Frosh: 4 Davont Soph: 6 Jaylin Junior: 5 (4x) la Senior+: 7 JD o	Mason Jalen Jalen Jalen Jalen Jalen Jalen Jalen Jalen Jalen Janen Janen Janen Jalen	Jones at Ole Miss 01/11/20 Tate vs Oral Roberts 03/27/21 en Tate at Tennessee 01/06/21 ris (2x) vs Georgia and vs LSU vvis vs Charlotte 12/07/21 es at Ole Miss 01/11/20 evs Central Arkansas 12/12/12  MOST STEALS: Caleb Martin vs California Baptist 11/19/18 Jordan Caroline at San Diego St 02/12/17 Marqueze Coleman at New Mexico 12/30/15 17x  JD Notae vs Mercer 11/09/21 JD Notae vs Vanderbilt 01/04/22 Jaylin Williams vs Texas A&M 01/22/22 7x: last Davonte Davis vs AUB 02/08/22 ONotae vs Warcer 11/09/21 Jones vs Texas A&M 01/04/20 D Notae vs Vanderbilt 01/04/21 ev s LSU 03/11/22 & Davis vs LSU 03/13/20 tin Smith vs Colgate 03/19/91 obtae vs Mercer 11/09/21 st JD Notae at South Carolina the Davis vs LSU 03/13/20 ills vs Auburn 02/04/20 is vs LSU 03/13/20 ams vs Texas A&M 01/22/22 Notae vs Colgate 03/19/21 evs Mercer 11/09/21  IOST BLOCKED SHOTS: Cameron Oliver vs Morehead State 04/01/16 7x Connor Vanover vs North Texas 11/28/20
Road Game: 9 Neutral Site: 6. Frosh: 6 Davont Soph: 8 Davont Soph: 8 Davont Soph: 8 Davont Soph: 9 Masor Senior+: 11 Jale at Nevada: at Arkansas:  Season Opener 3 Na SEC Game: 7 Na SEC Game: 7 Na SEC Tourney: 4 NCAA Tourney: Bud Walton: 7 To Road Game: 5 ( Neutral Site: 4 Ranked Opp: 4 1 Frosh: 4 Davont Soph: 6 Jaylin Junior: 5 (4x) la Senior+: 7 JD of at Nevada:	Mason Jalen Jalen Jalen n Tate Day Jalen n Tate Tate Tate Tate Tate Tate Tate Tate	Jones at Ole Miss Ol/11/20 Tate vs Oral Roberts 03/27/21 en Tate at Tennessee 01/06/21 ris (2x) vs Georgia and vs LSU vis vs Charlotte 12/07/21 es at Ole Miss Ol/11/20 evs Central Arkansas 12/12/12  MOST STEALS: Caleb Martin vs California Baptist 11/19/18 Jordan Caroline at San Diego St 02/12/17 Marqueze Coleman at New Mexico 12/30/15 17x  JD Notae vs Mercer 11/09/21 JD Notae vs Vanderbiit 01/04/22 Jaylin Williams vs Faxas A&M 01/22/22 7x: last Davonte Davis vs AUB 02/08/22 0 Notae vs Wercer 11/09/21 Jones vs Texas A&M 01/04/20 10 Notae vs Vanderbiit 01/04/21 ev s LSU 03/11/22 & Davis vs LSU 03/13/20 its Smith vs Colgate 03/19/21 st JD Notae vs Wercer 11/09/21 st JD Notae vs Warderbiit 01/04/21 evs LSU 03/13/20 ans vs Texas A&M 01/22/22 Notae vs Mercer 11/09/21 st JD Notae vs Worder 11/09/21 st JD Notae vs Morcer 11/09/21 OST BLOCKED SHOTS: Cameron Oliver vs Morehead State 04/01/16 7x Connor Vanover at Oklahoma St. 01/30/21
Road Game: 9 Neutral Site: 6. Frosh: 6 Davont Soph: 8 Davont Soph: 8 Davont Soph: 8 Davont Soph: 9 Masor Senior+: 11 Jale at Nevada: at Arkansas: Season Opener SEEC Opener 3 Na SEEC Game: 7 Na SEEC Tourney: 4 VCAA Tourney: Saud Walton: 7 Road Game: 5 ( Neutral Site: 4 Ranked Opp: 41 Frosh: 4 Davont Soph: 6 Jaylin Junior: 5 (4x) la Senior+: 7 JD o	Mason Jalen Dalen	Jones at Ole Miss 01/11/20 Tate vs Oral Roberts 03/27/21 en Tate at Tennessee 01/06/21 ris (2x) vs Georgia and vs LSU wis vs Charlotte 12/07/21 es at Ole Miss 01/11/20 evs Central Arkansas 12/12/12  MOST STEALS: Caleb Martin vs California Baptist 11/19/18 Jordan Caroline at San Diego St 02/12/17 Marqueze Coleman at New Mexico 12/30/15 17x  JD Notae vs Mercer 11/09/21 JD Notae vs Vanderbilt 01/04/22 Jaylin Williams vs Texas A&M 01/22/22 7x: last Davonte Davis vs AUB 02/08/22 10 Jones vs Texas A&M 01/22/12 Jones vs Texas A&M 01/04/20 10 Notae vs Wanderbilt 01/04/21 evs LSU 03/11/22 & Davis vs LSU 03/13/20 tin Smith vs Colgate 03/19/91 otae vs Mercer 11/09/21 st JD Notae at South Carolina the Davis vs LSU 03/13/20 ains vs Texas A&M 01/22/22 Notae vs Colgate 03/19/91 evs LSU 03/13/20 ams vs Texas A&M 01/22/22 Notae vs Colgate 03/19/91 evs Mercer 11/09/21 IOST BLOCKED SHOTS: Cameron Oliver vs Morehead State 04/01/16 7x Connor Vanover vs North Texas 11/28/20 Connor Vanover vs Ole Miss 01/27/21 Adrio Bailey vs Valpo 12/21/19
Road Game: 9 Neutral Site: 6. Frosh: 6 Davont Soph: 8 Davont Soph: 8 Davont Soph: 8 Davont Soph: 9 Masor Senior+: 11 Jale at Nevada: at Arkansas:  Season Opener 3 Na SEC Game: 7 Na SEC Game: 7 Na SEC Tourney: 4 NCAA Tourney: Bud Walton: 7 To Road Game: 5 ( Neutral Site: 4 Ranked Opp: 4 1 Frosh: 4 Davont Soph: 6 Jaylin Junior: 5 (4x) la Senior+: 7 JD of at Nevada:	Ason Jalen Jalen by J	Jones at Ole Miss OI/II/20 Tate vs Oral Roberts 03/27/21 en Tate at Tennessee 01/06/21 ris (2x) vs Georgia and vs LSU vis vs Charlotte 12/07/21 es at Ole Miss OI/II/20 evs Central Arkansas 12/12/12  MOST STEALS: Caleb Martin vs California Baptist 11/19/18 Jordan Caroline at San Diego St 02/12/17 Marqueze Coleman at New Mexico 12/30/15 17x  JD Notae vs Mercer 11/09/21 JD Notae vs Vanderbiit 01/04/22 Jaylin Williams vs Faxs A&M 01/22/22 7x: last Davonte Davis vs AUB 02/08/22 0 Notae vs Wercer 11/09/21 Jones vs Texas A&M 01/22/22 7x: last Davonte Davis vs AUB 02/08/22 in smith vs Colgate 03/19/21 evs LSU 03/11/22 & Davis vs LSU 03/13/20 tin Smith vs Colgate 03/19/21 stab DN totae vs Wercer 11/09/21 st JD Notae vs U03/13/20 ams vs Texas A&M 01/22/22 Notae vs Mercer 11/09/21 evs LSU 03/13/20 ams vs Texas A&M 01/22/22 Notae vs Colgate 03/19/21 evs Mercer 11/09/21  OST BLOCKED SHOTS: Cameron Oliver vs Morehead State 04/01/16 7x Connor Vanover vs Ole Miss 01/27/21 Adrio Bailey vs Valpo 12/21/19 Adrio Bailey vs Texas Southern 11/19/19
Road Game: 9 Neutral Site: 6. Ranked Opp: 6 Frosh: 6 Davont Soph: 8 Davont Soph: 8 Davont Soph: 9 Mason Senior+: 11 Jale at Nevada: at Arkansas:  Season Opener SEC Opener 3 N SEC Game: 7 la SEC Tourney: 4 NCAA Tourney: 4 ROAA Tourney: 4 ROAM Game: 5 ( Reutral Site: 4 Ranked Opp: 4 I Frosh: 4 Davont Junior: 5 (4x) la Senior+: 7 JD I at Nevada: at Arkansas:	Asson Jalen by Jalen	Jones at Ole Miss 01/11/20 Tate vs Oral Roberts 03/27/21 en Tate at Tennessee 01/06/21 ris (2x) vs Georgia and vs LSU vis vs Charlotte 12/07/21 es at Ole Miss 01/11/20 evs Central Arkansas 12/12/12  MOST STEALS: Caleb Martin vs California Baptist 11/19/18 Jordan Caroline at San Diego St 02/12/17 Marqueze Coleman at New Mexico 12/30/15 17x  JD Notae vs Mercer 11/09/21 JD Notae vs Vanderbilt 01/04/22 Jaylin Williams vs Texas A&M 01/22/22 7x: last Davonte Davis vs AUB 02/08/22 ONotae vs Warcer 11/09/21 Jones vs Texas A&M 01/04/20 D Notae vs Vanderbilt 01/04/21 ev s LSU 03/11/22 & Davis vs LSU 03/13/20 tin Smith vs Colgate 03/19/91 obtae vs Mercer 11/09/21 st JD Notae at South Carolina the Davis vs LSU 03/13/20 ills vs Auburn 02/04/20 is vs LSU 03/13/20 ams vs Texas A&M 01/22/22 Notae vs Colgate 03/19/21 evs Mercer 11/09/21  OST BLOCKED SHOTS: Cameron Oliver vs Morehead State 04/01/16 7x Connor Vanover vs North Texas 11/28/20 Connor Vanover vs Miss Valley 11/25/20
Road Game: 9 Neutral Site: 6. Neutral Site: 6. Frosh: 6 Davont Soph: 8 Davon Soph: 8 Davon Junior: 9 Masor Senior+: 11 Jale at Nevada: at Arkansas:  Season Opener SEC Opener 3 N SEC Game: 7 Ia SEC Tourney: 4 Road Game: 5 ( Neutral Site: 4 I Ranked Opp: 4 I Frosh: 4 Davont Soph: 6 Jaylin Junior: 5 (4x) Is Senior+: 7 JD I at Nevada: at Arkansas:	Asson Jalen Jalen by Jalen by Jalen by Jalen by Jalen by Jalen Janen n Tate 5 5 5 4 4 7 7 6 5 5 7 JU Notase JD Notas	Jones at Ole Miss Ol/11/20 Tate vs Oral Roberts 03/27/21 en Tate at Tennessee 01/06/21 ris (2x) vs Georgia and vs LSU wis vs Charlotte 12/07/21 es at Ole Miss Ol/11/20 evs Central Arkansas 12/12/12  MOST STEALS: Caleb Martin vs California Baptist 11/19/18 Jordan Caroline at San Diego St 02/12/17 Marqueze Coleman at New Mexico 12/30/15 17x  JD Notae vs Mercer 11/09/21 JD Notae vs Vanderbiit 01/04/22 Jaylin Williams vs Exas A&M 01/22/22 7x: last Davonte Davis vs AUB 02/08/22 O Notae vs Wercer 11/09/21 Jones vs Texas A&M 01/04/20 D Notae vs Vanderbiit 01/04/21 ev s LSU 03/11/22 & Davis vs LSU 03/13/20 it s Sit
Road Game: 9 Neutral Site: 6. Ranked Opp: 6 Frosh: 6 Davont Soph: 8 Davont Soph: 8 Davont Junior: 9 Masor Senior+: 11 Jale at Nevada: at Arkansas:  Season Opener SEC Opener 3 N SEC Game: 7 Ia SEC Tourney: 4 NCAA Tourney: 4 ROAM Game: 5 ( Neutral Site: 4 Davont Junior: 5 (4x) Ia Senior+: 7 JD I  at Nevada: at Arkansas:  Season Opener SEC Opener: 3 SEC Game: 7 Complex SEC Gopener: 3 SEC Game: 5 Complex SEC Gopener: 3 SEC Game: 5 Complex SEC Gome: 5 Complex SEC Game: 5 Complex SEC Gam	Asson Jalen by Jalen	Jones at Ole Miss 01/11/20 Tate vs Oral Roberts 03/27/21 en Tate at Tennessee 01/06/21 ris (2x) vs Georgia and vs LSU vis vs Charlotte 12/07/21 es at Ole Miss 01/11/20 evs Central Arkansas 12/12/12  MOST STEALS: Caleb Martin vs California Baptist 11/19/18 Jordan Caroline at San Diego St 02/12/17 Marqueze Coleman at New Mexico 12/30/15 17x  JD Notae vs Mercer 11/09/21 JD Notae vs Vanderbilt 01/04/22 Jaylin Williams vs Texas A&M 01/22/22 7x: last Davonte Davis vs AUB 02/08/22 ONotae vs Mercer 11/09/21 Jones vs Texas A&M 01/04/20 D Notae vs Vanderbilt 01/04/21 ev s LSU 03/11/22 & Davis vs LSU 03/13/20 tin Smith vs Colgate 03/19/921 obtae vs Mercer 11/09/21 st JD Notae at South Carolina the Davis vs LSU 03/13/20 iills vs Auburn 02/04/20 is vs LSU 03/13/20 ams vs Texas A&M 01/22/22 Notae vs Colgate 03/19/21 ev s Mercer 11/09/21  OST BLOCKED SHOTS: Cameron Oliver vs Morehead State 04/01/16 7x Connor Vanover vs North Texas 11/28/20 connor Vanover
Road Game: 9 Neutral Site: 6. Roadral Site: 6. Frosh: 6 Davont Soph: 8 Davon Soph: 8 Davon Junior: 9 Masot Senior+: 11 Jale at Nevada: at Arkansas:  Season Opener SEC Opener 3 N SEC Game: 7 Ia SEC Tourney: 4 Road Game: 5 ( Neutral Site: 4. Ranked Opp: 4 IFrosh: 4 Davont Junior: 5 (4x) la Senior+: 7 JD I  at Nevada: at Arkansas:  Season Opener SEC Game: 5 (5) Senior+: 7 JD I  Senior+: 7 JD I  Second Game: 5 (2x) la Senior+: 7 JD I  Second Game: 5 (4x) la Senior+: 7 JD I  SEC Game: 5 C4X la SEC Opener: 3 SEC Game: 5 C4X la SEC Opener: 3 SEC Game: 5 C4X la SEC Tourney: 4 NCAA Tourney: 4 NCAA Tourney: 6 NCAA Tourney: 7 NCAA Tourney: 6 NCAA Tourney: 7 NCAA Tourney: 6 NCAA Tourney: 7 NCAAA Tourney: 7 NCAAA Tourney: 7 NCAAA Tourney	Ason Jalen Jalen by Jal te Dav te Dav In Jonn n Tate 5 5 5 4 4 7 7 6 5 5 5 4 4 7 7 6 5 5 5 5 4 4 7 7 6 5 5 5 5 4 4 7 7 6 5 5 5 5 5 5 5 5 5 5 5 5 5 5 5 5 5	Jones at Ole Miss Ol/11/20 Tate vs Oral Roberts O3/27/21 en Tate at Tennessee 01/06/21 ris (2x) vs Georgia and vs LSU wis vs Charlotte 12/07/21 es at Ole Miss Ol/11/20 evs Central Arkansas 12/12/12  MOST STEALS: Caleb Martin vs California Baptist 11/19/18 Jordan Caroline at San Diego St 02/12/17 Marqueze Coleman at New Mexico 12/30/15 17x  JD Notae vs Mercer 11/09/21 JD Notae vs Wanderbilt 01/04/22 Jaylin Williams vs Exas A&M 01/22/22 7x: last Davonte Davis vs AUB 02/08/22 ) Notae vs Mercer 11/09/21 JOnes vs Texas A&M 01/24/20 D Notae vs Wanderbilt 01/04/21 evs LSU 03/11/22 & Davis vs LSU 03/13/20 tin Smith vs Colgate 03/19/21 st JD Notae at South Carolina teb Davis vs LSU 03/13/20 ams vs Texas A&M 01/22/22 Notae vs Colgate 03/19/21 evs LSU 03/13/20 ams vs Texas A&M 01/22/22 Notae vs Colgate 03/19/21 evs Mercer 11/09/21  IOST BLOCKED SHOTS: Cameron Oliver vs Morehead State 04/01/16 7x Connor Vanover at Oklahoma St. 01/30/21 Connor Vanover vs Ole Miss 01/27/21 Adrio Bailey vs Valpo 12/21/19 Adrio Bailey vs Texas Southern 11/19/19 7x - Last Jaylin Williams vs LSU 03/11/22 nnor Vanover vs Miss Valley 11/25/20 n Williams at Mississippi State 12/29/21 Vanover vs Ole Miss 01/27/21 in Williams vs Tennessee 02/19/22 es Moody vs Oral Roberts 03/27/21
Road Game: 9 Neutral Site: 6. Ranked Opp: 6 Frosh: 6 Davont Soph: 8 Davont Soph: 8 Davont Soph: 9 Mason Senior+: 11 Jale at Nevada: at Arkansas:  Season Opener SEC Opener 3 N SEC Game: 7 Ia SEC Tourney: 4 NCAA Tourney: Bud Walton: 7 ( Neutral Site: 4) Senior+: 7 JD 1 at Nevada: at Arkansas:  Season Opener SEC Opener 3 N SEC Game: 7 Ja SEC Tourney: 4 NCAA Tourney: 6 Road Game: 5 C	Asson Jalen by Jalen Jalen had been a Jalen had been seen a Jalen by Jalen been seen a Jalen by Jalen been jalen by Jal	Jones at Ole Miss Ol/11/20 Tate vs Oral Roberts 03/27/21 en Tate at Tennessee 01/06/21 ris (2x) vs Georgia and vs LSU vis vs Charlotte 12/07/21 es at Ole Miss Ol/11/20 evs Central Arkansas 12/12/12  MOST STEALS: Caleb Martin vs California Baptist 11/19/18 Jordan Caroline at San Diego St 02/12/17 Marqueze Coleman at New Mexico 12/30/15 17x  JD Notae vs Mercer 11/09/21 JD Notae vs Vanderbilt 01/04/22 Jaylin Williams vs Texas A&M 01/22/22 7x: last Davonte Davis vs AUB 02/08/22 ONotae vs Wanderbilt 01/04/21 Jones vs Texas A&M 01/04/20 D Notae vs Vanderbilt 01/04/21 evs LSU 03/11/22 & Davis vs LSU 03/13/20 etin Smith vs Colgate 03/19/921 st JD Notae at South Carolina the Davis vs LSU 03/13/20 rills vs Auburn 02/04/20 ris vs LSU 03/13/20 ams vs Texas A&M 01/22/22 Notae vs Colgate 03/19/21 evs Mercer 11/09/21  OST BLOCKED SHOTS: Cameron Oliver vs Morehead State 04/01/16 7x  Connor Vanover vs Ole Miss 01/27/21 Adrio Bailey vs Texas Southern 11/19/19 7x - Last Jaylin Williams vs LSU 03/11/22 nn Williams at Mississippi State 12/29/21 vanover vs Ole Miss 01/27/21 in Williams at Mississippi State 12/29/21 vanover vs Ole Miss 01/27/21 in Williams vs Tennessee 02/19/22 ess Moody vs Oral Roberts 03/27/21 r Vanover vs Ole Miss 01/27/21 in Williams vs Tennessee 02/19/22 ess Moody vs Oral Roberts 03/27/21 r Vanover vs Ole Miss 01/27/21
Road Game: 9 Neutral Site: 6. Neutral Site: 6. Frosh: 6 Davont Soph: 8 Davont Soph: 8 Davont Soph: 9 Mason Senior+: 11 Jale at Nevada: at Arkansas:  Season Opener SEC Opener 3 N SEC Game: 7 Ia SEC Tourney: 4 Ranked Opp: 5 Sec Game: 5 C Season Opener SEC Opener: 3 SEC Game: 5 C SEC Tourney: 4 NCAA Tourney: Bud Walton: 6 SEC Game: 5 C SEC Tourney: 4 NCAA Tourney: Bud Walton: 6 Neutral Site: 5 Neutral Si	Asonn Jalen Notas JD	Jones at Ole Miss Ol/11/20 Tate vs Oral Roberts 03/27/21 en Tate at Tennessee 01/06/21 ris (2x) vs Georgia and vs LSU wis vs Charlotte 12/07/21 es at Ole Miss Ol/11/20 evs Central Arkansas 12/12/12  MOST STEALS: Caleb Martin vs California Baptist 11/19/18 Jordan Caroline at San Diego St 02/12/17 Marqueze Coleman at New Mexico 12/30/15 17x  JD Notae vs Mercer 11/09/21 JD Notae vs Wanderbilt 01/04/22 Jaylin Williams vs Exas A&M 01/22/22 7x: last Davonte Davis vs AUB 02/08/22 ) Notae vs Mercer 11/09/21 JOnes vs Texas A&M 01/24/20 D Notae vs Wanderbilt 01/04/21 evs LSU 03/11/22 & Davis vs LSU 03/13/20 its smith vs Colgate 03/19/21 st JD Notae at South Carolina teb Davis vs LSU 03/13/20 ams vs Texas A&M 01/22/22 Notae vs Colgate 03/19/21 evs LSU 03/13/20 ams vs Texas A&M 01/22/22 Notae vs Colgate 03/19/21 evs Mercer 11/09/21  IOST BLOCKED SHOTS: Cameron Oliver vs Morehead State 04/01/16 7x Connor Vanover at Oklahoma St. 01/30/21 Connor Vanover vs Ole Miss 01/27/21 Adrio Bailey vs Valpo 12/21/19 Adrio Bailey vs Texas Southern 11/19/19 7x - Last Jaylin Williams vs LSU 03/11/22 non Williams at Mississippi State 12/29/21 Vanover vs Ole Miss 01/27/21 in Williams vs Tennessee 02/19/22 es Moody vs Oral Roberts 03/27/21 r Vanover vs North Texas 11/28/20
Road Game: 9 Neutral Site: 6. Neutral Site: 6. Frosh: 6 Davont Soph: 8 Davont Soph: 8 Davont Soph: 8 Davont Senior+: 11 Jale at Nevada: at Arkansas:  Season Opener SEC Opener 3 N SEC Game: 7 Ia SEC Tourney: 4 NCAA Tourney: Bud Walton: 7 . Road Game: 5 ( Neutral Site: 4) Unior: 5 (4x) Ia Senior+: 7 JD I  at Nevada: at Arkansas:  Season Opener SEC Game: 5 Cost (4x) Ia Senior+: 7 JD I  Senior+: 7 JD I  Senior+: 7 JD I  Season Opener SEC Game: 5 Cost (4x) Ia Senior+: 7 JD I  Season Opener SEC Game: 5 Cost (4x) Ia Senior+: 7 JD I  Season Opener SEC Game: 5 Cost (4x) Ia Senior+: 7 JD I  Season Opener SEC Game: 5 Cost (4x) Ia Senior+: 7 JD I  Season Opener SEC Game: 5 Cost (4x) Ia Senior+: 7 JD I  Season Opener SEC Game: 5 Cost (4x) Ia Senior+: 7 JD I  SEC Game: 5 Cost (4x) Ia Senior+: 7 JD I  SEC Game: 5 Cost (4x) Ia Senior-: 8 Cost (4x) Ia Senior-: 9 Cost (4x) Ia	Asson Jalen by Jal by J	Jones at Ole Miss Ol/11/20 Tate vs Oral Roberts 03/27/21 en Tate at Tennessee 01/06/21 ris (2x) vs Georgia and vs LSU vis vs Charlotte 12/07/21 es at Ole Miss Ol/11/20 evs Central Arkansas 12/12/12  MOST STEALS: Caleb Martin vs California Baptist 11/19/18 Jordan Caroline at San Diego St 02/12/17 Marqueze Coleman at New Mexico 12/30/15 17x  JD Notae vs Mercer 11/09/21 JD Notae vs Vanderbilt 01/04/22 Jaylin Williams vs Texas A&M 01/22/22 7x: last Davonte Davis vs AUB 02/08/22 ONotae vs Wanderbilt 01/04/21 Jones vs Texas A&M 01/04/20 D Notae vs Vanderbilt 01/04/21 evs LSU 03/11/22 & Davis vs LSU 03/13/20 etin Smith vs Colgate 03/19/921 st JD Notae at South Carolina the Davis vs LSU 03/13/20 rills vs Auburn 02/04/20 ris vs LSU 03/13/20 ams vs Texas A&M 01/22/22 Notae vs Colgate 03/19/21 evs Mercer 11/09/21  OST BLOCKED SHOTS: Cameron Oliver vs Morehead State 04/01/16 7x  Connor Vanover vs Ole Miss 01/27/21 Adrio Bailey vs Texas Southern 11/19/19 7x - Last Jaylin Williams vs LSU 03/11/22 nn Williams at Mississippi State 12/29/21 vanover vs Ole Miss 01/27/21 in Williams at Mississippi State 12/29/21 vanover vs Ole Miss 01/27/21 in Williams vs Tennessee 02/19/22 ess Moody vs Oral Roberts 03/27/21 r Vanover vs Ole Miss 01/27/21 in Williams vs Tennessee 02/19/22 ess Moody vs Oral Roberts 03/27/21 r Vanover vs Ole Miss 01/27/21
Road Game: 9 Neutral Site: 6. Neutral Site: 6. Frosh: 6 Davont Soph: 8 Davon Soph: 8 Davon Senior+: 11 Jale at Nevada: at Arkansas:  Season Opener SEC Opener 3 N SEC Game: 7 Ia SEC Tourney: 4 Ranked Opp: 4 Trosh: 4 Davont Senior+: 7 JD I  at Nevada:  SEC Tourney: 4 Ranked Opp: 4 Trosh: 7 JD I  SEC Game: 5 (Ax) Ia SEC Tourney: 4 Ranked Opp: 4 Trosh: 6 CR Renked Opp: 4 Frosh: 6 Jaylin Soph: 6 Jaylin Soph: 6 Jaylin Serior 5 CR SEC Tourney: 8 SEC Game: 5 CR SEC Tourney: 9 SEC Tourney:	Ason Jalen Jalen I Jal	Jones at Ole Miss OJ/1J/20 Tate vs Oral Roberts O3/27/21 een Tate at Tennessee 01/06/21 ris (2x) vs Georgia and vs LSU vis vs Charlotte 12/07/21 es at Ole Miss OJ/1J/20 evs Central Arkansas 12/12/12  MOST STEALS: Caleb Martin vs California Baptist 11/19/18 Jordan Caroline at San Diego St 02/12/17 Marqueze Coleman at New Mexico 12/30/15 17x  JD Notae vs Mercer 11/09/21 JD Notae vs Wanderbiit 01/04/22 Jaylin Williams vs Texas A&M 01/22/22 7x: last Davonte Davis vs AUB 02/08/22 O Notae vs Wercer 11/09/21 JOnes vs Texas A&M 01/04/20 10 Notae vs Vanderbiit 01/04/21 ev s LSU 03/11/22 & Davis vs LSU 03/13/20 11 st JD Notae vs Vanderbiit 01/04/21 evs LSU 03/11/22 & Davis vs LSU 03/13/20 11 st JD Notae vs Wercer 11/09/21 st JD Notae vs Wercer 11/09/21 st JD Notae vs Vanderbiit 01/04/21 evs LSU 03/13/20 11 st JD Notae vs Colgate 03/19/21 evs LSU 03/13/20 12 st JD Notae vs Colgate 03/19/21 evs Mercer 11/09/21  OST BLOCKED SHOTS: Cameron Oliver vs Morehead State 04/01/16 7x Connor Vanover vs North Texas 11/28/20 Connor Vanover vs Ole Miss 01/27/21 Adrio Bailey vs Texas Southern 11/19/19 7x - Last Jaylin Williams vs LSU 03/11/22 nnor Vanover vs Miss Valley 11/25/20 nn Williams at Mississippi State 12/29/21 Vanover vs Ole Miss 01/27/21 in Williams vs Tennessee 02/19/22 es Mody vs Oral Roberts 03/27/21 r Vanover vs North Texas 11/28/20 r Vanover vs North Texas 11/28/20 r Vanover vs Oral Roberts 03/27/21 r Vanover vs Oral Roberts 03/27/21 r Tale vs Alabama 02/24/21

<b>TEAM</b>	<b>GAME HIGHS:</b>	at Nevada:	MOST FREE THROWS MADE: 39 vs Morehead State 04/01/16
	MOST POINTS:	at Nevaua.	36 vs Rhode Island 11/13/17
at Nevada:	119 vs Fresno State 12/09/15 W, 119-70	'	35 vs Tulsa 11/22/18 31 at Wyoming 01/14/17
	110 vs UMass 11/23/18 W, 110-87 108 vs Holy Names 11/30/15 W, 108-57	at Arkansas	36 vs LSU 03/04/20
	105 at New Mexico 01/07/17 W, 105-104 (OT)		29 vs Elon 12/21/21 28 vs West Virginia 01/29/22
	104 vs UNLV 02/08/17 W, 104-77 103 at Wyoming 01/24/18 L, 103-104 (20T	)	28 at Missouri 02/08/20
	102 vs Fresno State 01/31/18 W, 102-92		27 vs South Carolina 01/18/22 27 vs Kansas State 11/22/21
	101 at UNLV 02/28/18 W, 101-75 100 vs Colorado State 01/23/19 W, 100-60		27 vs Alabama 02/24/21 27 vs Tennessee 02/26/20
Arkansas:	142 vs Mississippi Valley 11/25/20 W, 142-62	- M	OST FREE THROWS ATTEMPTED:
	101 at South Carolina 03/02/21 W, 101-73 100 vs Central Arkansas 12/12/12 W, 100-75	at Nevada:	45 vs Morehead State 04/01/16
	<b>99 at Georgia 02/02/22 W, 99-73</b> 99 vs Georgia 01/09/21 W, 99-69		44 vs Rhode Island 11/13/17 43 at Pacific 11/21/15
	99 vs LSU 03/04/20 W, 99-90		42 vs Tulsa 11/22/18
	97 vs Central Arkansas 12/01/21 W, 97-60	at Arkansas	54 vs LSU 03/04/20 43 vs Alabama 02/24/21
	97 at Auburn 12/30/20 W, 97-89		40 vs South Carolina 01/29/20 39 at Missouri 02/08/20
Nevada:	MOST FIELD GOALS MADE: 40 vs UMass 11/23/18		36 at Tennessee 02/11/20
nevada.	40 vs Fresno State 12/09/15	В	EST FREE THROW PERCENTAGE:
	40 vs Holy Names 11/30/15 38 vs San Jose State 0/09/19	at Nevada:	.929 (13-14) vs Loyola-Chicago 03/22/18 .929 (13-14) at Cal State Fulerton 11/28/15
	38 vs UNLV 02/08/17	.	.900 (18-20) at Pacific 11/18/17
Arkansas	48 vs Mississippi Valley 11/25/20 40 at Georgia 02/02/22	at Arkanaa-	.889 (16-18) at Fresno State 12/27/17 .944 (17-18) vs Oklahoma 12/11/21
	40 vs Central Arkansas 12/01/21 40 vs Central Arkansas 12/12/20	at Arkansas	.944 (17-18) at LSU 01/08/20
	37 at South Carolina 03/02/21		.929 (13-14) vs Mississippi State 02/02/21 .923 (12-13) at South Carolina 03/02/21
14	37 vs Rice 11/05/19	·	.917 (11-12) vs South Dakota 11/22/19
Mevada:	OST FIELD GOALS ATTEMPTED:  80 at UNLV 02/20/16	at Nava day	MOST REBOUNDS:
	77 vs Colorado State 02/25/18	at Nevada:	61 at Pacific 11/21/15 60 vs Fresno Pacific 12/09/15
	75 at New Mexico 01/07/17 74 3x last vs Wyoming 01/03/18		57 vs Fresno State 02/13/16
Arkansas	86 vs Mississippi Valley 11/25/20	-	53 at UNLV 02/20/16 50 vs San Jose State 12/28/16
	77 vs Oral Roberts 12/20/20 76 at LSU 01/13/21	at Arkansas	58 Oral Roberts 12/20/20 58 vs Mississippi Valley 11/25/20
	76 vs Central Arkansas 12/12/20 73 vs Central Arkansas 12/01/21		54 vs Lipscomb 12/05/20
	71 at Georgia 02/02/22		47 vs Central Arkansas 12/01/21 46 at Alabama 02/12/22
	71 vs Missouri 01/02/21 71 vs Texas Southern 11/19/19		<b>46 at Texas A&amp;M 01/08/22</b> 46 vs Southern 12/09/20
	EST FIELD GOAL PERCENTAGE:		MOST OFFENSIVE REBOUNDS:
Nevada:	.615 (40-65) vs UMass 11/23/18 .597 (40-67) vs Fresno State 12/09/15	at Nevada:	25 at Pacific 11/21/15
	.597 (40-67) vs Holy Names 11/30/15		19 vs Fresno Pacific 12/09/15 19 vs Fresno State 02/13/16
	.593 (32-54) at Utah State 02/17/18 .589 (33-56) vs Fresno State 01/31/18		19 vs Florida 03/21/19
ırkansas:	.571 (36-63) at Vanderbilt 01/23/21	- at Arkansas	24 vs Oral Roberts 12/20/20 21 at Alabama 02/12/22
	<b>.567</b> (34-60) <b>vs Little Rock 12/04/21</b> .567 (34-60) vs Tulsa 12/14/19		20 at Texas A&M 01/08/22 20 vs Mississippi Valley 11/25/20
	<b>.563</b> (40-71) <b>at Georgia 02/02/22</b> .558 (48-86) vs Mississippi Valley 11/25/20		18 vs Cincinnati 11/23/21
	.552 (37-67) at South Carolina 03/02/21		18 vs Oral Roberts 03/27/21
МО	.552 (37-67) vs Rice 11/05/19  ST 3-POINT FIELD GOALS MADE:	at Nevada:	MOST DEFENSIVE REBOUNDS: 43 vs Fresno State 02/13/16
Nevada:	17 at Pacific 11/18/17	'	42 vs San Jose State 12/28/16
	15 vs Pacific 11/09/18 15 at Air Force 01/06/18		41 vs Fresno Pacific 12/09/15 40 vs Little Rock 11/16/18
	15 at Santa Clara 11/15/17	at Arkansas	44 vs Lipscomb 12/05/20 38 vs Mississippi Valley 11/25/20
rkansas	15 at New Mexico 01/07/17 20 vs Mississippi Valley 11/25/20	- [	36 vs LSU 02/27/21
	15 at Georgia 02/02/22		36 vs Valparaiso 12/21/19 35 vs Rice 11/05/19
	15 at South Carolina 03/02/21 14 at Texas A&M 03/07/20		MOST ASSISTS:
	13 vs Gardner-Webb 11/13/21	at Nevada:	29 vs Holy Names 11/30/15
TPOM	3-POINT FIELD GOALS ATTEMPTED:		27 at Santa Clara 11/15/17 25 vs Illinois State 11/29/17
	39 vs South Dakota State 12/15/18 37 at Fesno State 01/12/19		25 at New Mexico 01/07/17
	<ul> <li>39 vs South Dakota State 12/15/18</li> <li>37 at Fesno State 01/12/19</li> <li>37 vs San Jose State 02/21/18</li> </ul>	at Arkansas	25 at New Mexico 01/07/17 24 vs UC Davis 12/19/17 26 vs Central Arkansas 12/12/20
	39 vs South Dakota State 12/15/18 37 at Fesno State 01/12/19 37 vs San Jose State 02/21/18 34 vs San Jose State 01/09/19 34 at Pacific 11/18/17	at Arkansas	25 at New Mexico 01/07/17 24 vs UC Davis 12/19/17 26 vs Central Arkansas 12/12/20 26 vs Mississippi Valley 11/25/20
levada:	39 vs South Dakota State 12/15/18 37 at Fesno State 01/12/19 37 vs San Jose State 02/21/18 34 vs San Jose State 01/09/19 34 at Pacific 11/18/17 40 vs Mississippi Valley 11/25/20	at Arkansas	25 at New Mexico 01/07/17 24 vs UC Davis 12/19/17 26 vs Central Arkansas 12/12/20 26 vs Mississippi Valley 11/25/20 23 at Georgia 02/02/22 23 vs Gardner-Webb 11/13/21
Nevada:	39 vs South Dakota State 12/15/18 37 at Fesno State 01/12/19 37 vs San Jose State 02/21/18 34 vs San Jose State 01/09/19 34 at Pacific 11/18/17 40 vs Mississippi Valley 11/25/20 34 vs Lipscomb 12/05/20 33 at South Carolina 03/02/21	at Arkansas	25 at New Mexico 01/07/17 24 vs UC Davis 12/19/17 26 vs Central Arkansas 12/12/20 26 vs Mississippi Valley 11/25/20 23 at Georgia 02/02/22
Nevada:	39 vs South Dakota State 12/15/18 37 at Fesno State 01/12/19 37 vs San Jose State 02/21/18 34 vs San Jose State 01/09/19 34 at Pacific 11/18/17 40 vs Mississippi Valley 11/25/20 34 vs Lipscomb 12/05/20	at Arkansas	25 at New Mexico 01/07/17 24 vs UC Davis 12/19/17 26 vs Central Arkansas 12/12/20 26 vs Mississippi Valley 11/25/20 23 at Georgia 02/02/22 23 vs Gardner-Webb 11/13/21 22 vs Central Arkansas 12/01/21
Nevada: Arkansas	39 vs South Dakota State 12/15/18 37 at Fesno State 01/12/19 37 vs San Jose State 02/21/18 34 vs San Jose State 01/09/19 34 at Pacific 11/18/17 40 vs Mississippi Valley 11/25/20 34 vs Lipscomb 12/05/20 33 at South Carolina 03/02/21 33 vs Southern 12/09/20	at Arkansas - at Nevada:	25 at New Mexico 01/07/17 24 vs UC Davis 12/19/17 26 vs Central Arkansas 12/12/20 26 vs Mississippi Valley 11/25/20 23 at Georgia 02/02/22 23 vs Gardner-Webb 11/13/21 22 vs Central Arkansas 12/01/21 22 at Vanderbilt 01/23/21  MOST STEALS: 15 vs San Jose State 01/09/19
Nevada:  Arkansas  BEST	39 vs South Dakota State 12/15/18 37 at Fesno State 01/12/19 37 vs San Jose State 02/21/18 34 vs San Jose State 02/21/18 34 vs San Jose State 01/09/19 34 at Pacific 11/18/17 40 vs Mississippi Valley 11/25/20 34 vs Lipscomb 12/05/20 33 at South Carolina 03/02/21 33 vs Southern 12/09/20 34 at Texas A&M 03/07/20  3-POINT FIELD GOAL PERCENTAGE: .600 (6-10) vs Morehead State 03/30/16		25 at New Mexico 01/07/17 24 vs UC Davis 12/19/17 26 vs Central Arkansas 12/12/20 26 vs Mississippi Valley 11/25/20 23 at Georgia 02/02/22 23 vs Gardner-Webb 11/13/21 22 vs Central Arkansas 12/01/21 22 at Vanderbilt 01/23/21  MOST STEALS:
Nevada:  Arkansas  BEST	39 vs South Dakota State 12/15/18 37 at Fesno State 01/12/19 37 vs San Jose State 02/21/18 34 vs San Jose State 01/09/19 34 at Pacific 11/18/17 40 vs Mississippi Valley 11/25/20 34 vs Lipscomb 12/05/20 33 at South Carolina 03/02/21 33 vs Southern 12/09/20 32 at Texas A&M 03/07/20  33-POINT FIELD GOAL PERCENTAGE:		25 at New Mexico 01/07/17 24 vs UC Davis 12/19/17 26 vs Central Arkansas 12/12/20 26 vs Mississippi Valley 11/25/20 23 at Georgia 02/02/22 23 vs Gardner-Webb 11/13/21 22 vs Central Arkansas 12/01/21 22 at Vanderbilt 01/23/21  MOST STEALS: 15 vs San Jose State 01/09/19 15 vs Utah State 01/02/19 12 vs New Mexico 01/28/17 13 at New Mexico 12/30/15
Nevada:  Arkansas  BEST :  Nevada:	39 vs South Dakota State 12/15/18 37 at Fesno State 01/12/19 37 vs San Jose State 02/21/18 34 vs San Jose State 02/21/18 34 vs San Jose State 01/09/19 34 at Pacific 11/18/17 40 vs Mississippi Valley 11/25/20 33 at South Carolina 03/02/21 33 vs Southern 12/09/20 32 at Texas A&M 03/07/20  3-POINT FIELD GOAL PERCENTAGE: 6.00 (6-10) vs Morehead State 03/30/16 5.88 (10-17) at Fresno State 12/27/17 5.79 (11-19) vs Southern Ilinois 12/22/17 5.50 (11/20) vs Oakland 11/23/16		25 at New Mexico 01/07/17 24 vs UC Davis 12/19/17 26 vs Central Arkansas 12/12/20 26 vs Mississippi Valley 11/25/20 23 at Georgia 02/02/22 23 vs Gardner-Webb 11/13/21 22 vs Central Arkansas 12/01/21 22 at Vanderbilt 01/23/21  MOST STEALS: 15 vs San Jose State 01/09/19 15 vs Utah State 01/02/19 12 vs New Mexico 01/28/17
Nevada:  Arkansas  BEST :  Nevada:	39 vs South Dakota State 12/15/18 37 at Fesno State 01/12/19 37 vs San Jose State 02/21/18 34 vs San Jose State 02/21/18 34 vs San Jose State 01/09/19 34 at Pacific 11/18/17 40 vs Mississippi Valley 11/25/20 34 vs Lipscomb 12/05/20 33 at South Carolina 03/02/21 33 vs Southern 12/09/20 32 at Texas A&M 03/07/20 33-POINT FIELD GOAL PERCENTAGE: .600 (6-10) vs Morehead State 03/30/16 .588 (10-17) at Fresno State 12/27/17 .579 (11-19) vs Southern Ilinois 12/22/17	at Nevada:	25 at New Mexico 01/07/17 24 vs UC Davis 12/19/17 26 vs Central Arkansas 12/12/20 26 vs Mississippi Valley 11/25/20 23 at Georgia 02/02/22 23 vs Gardner-Webb 11/13/21 22 vs Central Arkansas 12/01/21 22 at Vanderbilt 01/23/21  MOST STEALS: 15 vs San Jose State 01/09/19 15 vs Utah State 01/02/19 12 vs New Mexico 01/28/17 13 at New Mexico 12/30/15 14 vs Central Arkansas 12/01/21 15 at Georgia Tech 11/25/19
levada:  urkansas  BEST : levada:	39 vs South Dakota State 12/15/18 37 at Fesno State 01/12/19 37 vs San Jose State 02/21/18 34 vs San Jose State 02/21/18 34 vs San Jose State 01/09/19 34 at Pacific 11/18/17 40 vs Mississippi Valley 11/25/20 33 at South Carolina 03/02/21 33 vs Southern 12/09/20 32 at Texas A&M 03/07/20  3-POINT FIELD GOAL PERCENTAGE: .600 (6-10) vs Morehead State 03/30/16 .588 (10-17) at Fresno State 12/27/17 .579 (11-19) vs Southern Ilinois 12/22/17 .550 (11/20) vs Oakland 11/23/16 .667 (6-9) vs TCU 01/25/20 .571 (12-21) vs Georgia 01/09/21 .536 (15-28) at Georgia 02/02/22	at Nevada:	25 at New Mexico 01/07/17 24 vs UC Davis 12/19/17 26 vs Central Arkansas 12/12/20 26 vs Mississippi Valley 11/25/20 23 at Georgia 02/02/22 23 vs Gardner-Webb 11/13/21 22 vs Central Arkansas 12/01/21 23 at Vanderbilt 01/23/21  MOST STEALS: 15 vs San Jose State 01/09/19 15 vs Utah State 01/09/19 12 vs New Mexico 01/28/17 13 at New Mexico 01/28/17 13 at New Mexico 12/30/15 11 4x 16 vs Central Arkansas 12/01/21 15 at Georgia Tech 11/25/19 14 vs Texas A&M 01/22/22 14 vs Auburn 02/04/20
Nevada: Arkansas	39 vs South Dakota State 12/15/18 37 at Fesno State 01/12/19 37 vs San Jose State 02/21/18 34 vs San Jose State 02/21/18 34 vs San Jose State 01/09/19 34 at Pacific 11/18/17 40 vs Mississippi Valley 11/25/20 34 vs Southern 12/09/20 32 at South Carolina 03/02/21 33 vs Southern 12/09/20 32 at Texas A&M 03/07/20 33-POINT FIELD GOAL PERCENTAGE: 600 (6-10) vs Morehead State 03/30/16 658 (10-17) at Fresno State 12/27/17 579 (11-19) vs Southern Ilinois 12/22/17 vs Southern Ilinois 12/22/17 550 (11/20) vs TCU 01/25/20 667 (6-9) vs TCU 01/25/20 571 (12-21) vs Georgia 01/09/21	at Nevada:	25 at New Mexico 01/07/17 24 vs UC Davis 12/19/17 26 vs Central Arkansas 12/12/20 26 vs Mississippi Valley 11/25/20 23 at Georgia 02/02/22 23 vs Gardner-Webb 11/13/21 22 vs Central Arkansas 12/01/21 22 at Vanderbilt 01/23/21  MOST STEALS: 15 vs San Jose State 01/09/19 15 vs Utah State 01/02/19 12 vs New Mexico 01/28/17 13 at New Mexico 01/28/17 13 at New Mexico 12/30/15 11 4x 16 vs Central Arkansas 12/01/21 15 at Georgia Tech 11/25/19 14 vs Texas &&M 01/22/22

MUSS TE	·ΔM	R IN	THE	NCI	A/C	NFFRF	NCF STA	2T
MODULE		5-16			017-18	2018-19	2019-20	2020-21
3-pt FG Att		5/8	37 /		9/2	51/2	115 / 5	26/3
A-Turnover Ratio Assists/Gm		2/9 0/9	13 / 32 /		<u>2/1</u> 7/2	15/1 75/3	140 / 4 226 / 10	103/2 80/4
Blocks/Gm	7	/1	64 /	3 7	4/2	100 / 2	84 / 9	17/4
Def Reb/Gm Fewest Fouls		2/11 2/11	<b>31/</b> 105/		<u>)2 / 6</u> 53 / 9	31/2 184/6	287 / 12 322 / 12	33 / 2 329 / 13
Fewest TO		5/11	59/		24/1	21/1	59/1	320 / 10
FG Pct	25	1/9	146 /		0/3	68 / 4	147 / 6	100 / 4
FG Pct Defense FT Attempts		12	120 /		40 / 4 6 / 2	42 / 3 16 / 1	169 / 12 8 / 2	70 / 5
FT Made	1	/1	24/	2	9/2	17/1	3/1	2/1
FT Pct Off Reb/Gm		1/2	159 <i> </i> 132 <i> </i>		56 / 2 55 / 7	167 / 6 205 / 6	102 / 6 325 / 14	68 / 4 44 / 8
Fouls/Gm		5/8	35 /		)5/1	126 / 3	311 / 11	131 / 3
Reb Margin	4	/2	72		32 / 81	97 / 3	342 / 14	56/3
Scoring Defense Scoring Margin		7 / <u>5</u> 7 / 5	151 / <b>39</b> /		91 / 6 7 / 1	55/1 9/1	185 / 9 70 / 4	189 / 8 24 / 1
Scoring Offense		3/5	37 /		8/2	28/1	56/5	11/2
Steals/Gm		1/3	262		74 / 6	172 / 4	41/1	48 / 4
3 Pt FG Defense 3 PT FG/Game		) / <u>2</u> 3 / 11	18 / 33 /		<b>20/1</b> 31/3	113 / 3 74 / 3	1/1 143 / 4	174 / 9 169 / 5
3 PT FG Pct	314	1/11	42	1 2	6/2	155 / 6	175 / 5	198 / 7
3 PT FGM		1/9	22		5/2	59/2	129 / 4	39 / 4
Total Assists Total Blocks		<u>//2</u> /1	<b>30 /</b> 50 /		<u>10/1</u> 14/1	69 / 2 88 / 2	251 / 10 81 / 7	3/2
Total Rebounds	2	/1	25 /	3 4	4/2	63 / 2	306 / 14	4/3
Total Rebs/Gm Total Steals		1/1 1/3	208		71 / 6 35 / 2	72 / 4 157 / 4	322 / 14 34 / 1	18/2 5/2
Turnover Margin		4/5	169 /		2/2	22/1	9/1	58/2
Turnovers Forced		4/5	306 /		91/6	127 / 3	29/1	52 / 7
Fewest TO/Gm W-L Pct		8/ <u>7</u> 1/3	26 / 17 /	_	<u>4/1</u>  7/1	13/1 7/1	<b>47 / 1</b> 89 / 5	151 / 3 17 / 2
						HOTS:	0,,0	,-
at Nevada:	11				12/05			
	10		yomir			E		
	10 9		NLV 0		11/30/1 18	5		
	9				01/07/1	7		
at Arkansas	11 10		laban <b>Elon 1</b>					
	10	vs T	exas S	South	ern 11/			
	8 8				1115a5 1 /09/20	2/12/20		
	8				11/28/2 3/07/2			
	8				2/21/19			
					NOVI			
at Nevada:	21 21				2/05/17 :ate 03			
	20	vs F	resno	Pacif	ic 12/0	9/15		
at Arkansas	20		an Die lice 11		ate 03	/11/16		
ut Ai kulisus	20	vs N	1issou	ıri 03/	12/21			
	20 20				1/06/2 12/03/			
	19	at I	.SU 0	1/15	22			
	19				2/21/19	_		
at Nevada:	38				DULS e 12/22			
at morada.	30	at N	ew Me	exico	01/07/1	7		
	30 28				12/30/1 3/02/19			
at Arkansas	32	at N	lissou	ri 02/	08/20	<u>,                                      </u>		
	28 28		souri ( exas <i>l</i>		<sup>/</sup> 21  3/07/2	0		
	26						/22 & 02	/11/20
<b>OPPONI</b>	EN	T	GΑ	MI	E H	<b>IGH</b>	S (at <i>l</i>	Ark):
POINTS	99		eorgia				_ quit 1	
	92	at L	SU 01/	13/21				
	90 90		labam SU 03,					
FG MADE	38	at G	eorgia	02/2				
	34 <b>31</b>		SU 01/		02/1	2/22		
	31	at T	exas	A&M	01/08	3/22		
	<b>31</b>		<b>lofst</b> i her tir		/18/21			
FG ATTEMPTS	80				/08/2	2		
	76	vs L	SU 02,	/21/27	_			
	<b>72</b> 72		. <b>SU 0</b> outh (		<b>/22</b> na 02/	03/21		
	72	vs N	ississ	ippi V	alley 1	1/25/20		
FG PCT	72 588	vs V (30-			2/21/19 ssissin	pi State 0	2/15/20	
.0101		(38-	57)	at Ge	orgia (	2/29/20	_	
		4 (31-				&M 01/0		
		9 (28 (34-6			<b>cianon</b> J 01/13	<b>na 12/11/</b> /21	£1	
		(28-5				2/30/20		

3 PT MADE	17 vs Northern Iowa 11/17/21
	15 at Alabama 01/16/21
	15 at Auburn 12/30/20 14 at Kentucky 02/09/21
	13 vs Oklahoma 12/11/21
	13 vs Gardner-Webb 11/13/21
	13 vs Mercer 11/09/21
	13 at Missouri 02/13/21
3 PT ATT	13 vs Mississippi Valley 11/25/20 39 vs Mississippi Valley 11/25/20
STIAII	37 vs Northern Iowa 11/17/21
	33 vs Alabama 02/24/21
	32 vs Auburn 02/08/22
3 PT PCT	32 at Missouri 02/13/21 .667 (12-18) at Tennessee 03/05/22
3 7 1 7 6 1	.591 (13-22) vs Oklahoma 12/11/21
	.538 (14-26) at Kentucky 02/09/21
	.533 (8-15) vs Texas A&M 03/12/22
FTHARE	.533 (8-15) vs Baylor 03/29/21
FT MADE	34 at Missouri 02/08/20 28 vs Missouri 01/02/21
	27 vs LSU 03/11/22
	27 at Mississippi State 01/22/20
	25 at Ole Miss 01/11/20
FT ATTEMPTS	44 at Missouri 02/08/20
	39 vs Missouri 01/02/21 33 vs South Carolina 01/29/20
	31 vs LSU 03/11/22
	31 at Texas A&M 03/07/20
FT DAT	31 at Mississippi State 01/22/20
FT PCT	<b>1.000 (13-13 at Ole Miss 01/26/22</b> 1.000 (14-14) vs Florida 02/16/21
	.962 (25-26) at Ole Miss 01/11/20
	.950 (19-20) vs Texas A&M 101/22/22
	.947 (18-19) vs LSU 03/02/22
REBOUNDS	60 vs Auburn 02/08/22
	53 at LSU 01/08/20 52 at Missouri 02/08/20
	51 vs Missouri 01/02/21
OFF REB	24 vs Auburn 02/08/22
	23 at LSU 01/08/20
	22 vs LSU 03/02/22 16 vs Kentucky 02/26/22
DEF REB	41 vs Missouri 01/02/21
	37 at Georgia Tech 11/25/19
	36 vs Auburn 02/08/22
ACCICTO	35 vs Kentucky 01/18/20
ASSISTS	18 vs Texas A&M 03/12/22 18 vs Oklahoma 12/11/21
	18 at Kentucky 02/09/21
	18 at Alabama 01/16/21
CTEALC	17 8x (5 this year) last at Tennessee 03/05/22
STEALS	<b>12</b> at Mississippi State 12/29/21 12 at Alabama 01/16/21
	11 vs Texas A&M 01/22/22
	10 at Texas A&M 01/08/22
	10 vs LSU 03/13/21
	10 at Oklahoma State 01/30/21 10 at Tennessee 01/06/21
	10 vs Northern Kentucky 11/30/19
BLOCKS	9 at Texas A&M 01/08/22
	9 vs Auburn 01/20/21
	9 at Tennessee 01/06/21 7 at Oklahoma State 01/30/21
	7 at Okianoma State 01/30/21 7 vs Oral Roberts 12/20/20
TURNOVERS	27 vs Rice 11/05/19
	26 vs Mississippi State 02/02/21
	25 vs Central Arkansas 12/01/21
	24 at Georgia Tech 11/25/19 24 vs Texas Southern 11/19/19
FOULS	35 vs LSU 03/04/20
. 0020	33 vs South Carolina 01/29/20
	32 vs Alabama 02/24/21
	29 vs West Virginia 01/29/22
	29 vs Missouri 01/02/21
ADVAN	ICAC TEAM CAME LOWC.

### **ARKANSAS TEAM GAME LOWS:**

AILILAI		15 I LAM GAME LONG.
FEWEST PTS	58	vs Tennessee 02/19/22
	59	at Alabama 01/16/21
	59	at Florida 02/18/20
	61	vs Mississippi State 02/02/21
	61	at Tennessee 02/11/20
FEWEST FG	15	at Tennessee 02/11/20
	18	vs Tennessee 02/19/22
	19	vs Missouri 01/02/21
	19	vs Kentucky 01/18/20
	20	vs North Texas 11/12/19
	20	vs Montana 11/16/19
FEWEST FGA	45	vs North Texas 11/12/19
	46	vs Austin Peay 12/03/19
	49	at Tennessee 02/11/20

LOWEST FG%	.268 (19-71) vs Missouri 01/02/21 .305 (18-59) vs Tennessee 02/19/22
	.306 (15-49) <b>vs Tellifessee 02/19/22</b> at Tennessee 02/11/20
EEWECT OR	.314 (22-70) at Alabama 02/12/22
FEWEST 3PT FG	0 vs South Carolina 01/18/22 1 vs Oral Roberts 03/27/21
	2 vs Mississippi State 02/02/21
	3 vs Texas A&M 03/12/22
	3 vs West Virginia 01/29/22 3 vs Charlotte 12/07/21
	3 vs Penn 11/28/21
	3 vs Cincinnati 11/23/21
	3 vs Kansas State 11/22/21 3 vs Northern Kentucky 11/30/19
	3 at Missouri 02/08/20
FEWERT 2 FOA	3 at Florida 02/18/20
FEWEST 3 FGA	9 vs Oral Roberts 03/27/21 9 vs TCU 01/25/20
	11 vs South Carolina 01/18/22
	11 vs Baylor 03/29/21
LOWEST 3 PT%	13 vs Charlotte 12/07/21 .000 (0-11) vs South Carolina 01/18/22
2011201 01170	.111 (1-9) vs Oral Roberts 03/27/21
	.118 (2-17) vs Mississippi State 02/02/21
	.136 (3-22) vs Kansas State 11/22/21 .167 (3-18) vs LSU 03/12/22
	.167 (4-24) vs Oral Roberts 12/20/20
FEWERT FT	.167 (3-18) vs Northern Kentucky 11/30/19
FEWEST FT	4 at Georgia 02/02/22 4 at Oklahoma State 01/30/21
	6 at Mississippi State 01/22/20
EFWEAT ETA	7 vs Rice 11/05/19
FEWEST FTA	7 at Georgia 02/02/22 7 at Oklahoma State 01/30/21
	8 at Ole Miss 01/26/22
LOWEST STO	8 vs Central Arkansas 12/12/20
LOWEST FT%	.471 (8-17) vs Southern 12/09/20 .500 (13-26) vs Central Arkansas 12/01/21
	.533 (8-15) vs Vanderbilt 01/15/20
	.545 (6-11) at Mississippi State 01/22/20
FEWEST REBS	.563 (9-16) vs Penn 11/28/21 23 vs Missouri 02/22/20
I LWEST KEDS	24 vs North Texas 11/12/19
	24 at LSU 01/08/20
FEWEST OFF REB	25 at Texas A&M 03/07/20 2 vs Missouri 02/22/20
TEWEST OFF RED	3 at LSU 01/08/20
	3 at Georgia Tech 11/25/19
	4 at Ole Miss 01/26/22 4 vs North Texas 11/12/19
FEWEST DEF REB	15 at Florida 02/18/20
	18 at Tennessee 02/11/20
	18 vs TCU 01/25/20 19 vs Mississippi State 02/15/20
FEWEST ASSISTS	6 at Tennessee 02/11/20
	7 vs Kansas State 11/22/21
	7 vs Missouri 01/02/21 7 at Alabama 02/01/20
	8 8x - last vs South Carolina 01/18/22
FEWEST STEALS	0 vs Texas Tech 03/21/21
	2 at Tennessee 01/06/21 4 vs West Virginia 01/29/22
	4 vs West Virginia 01/29/22 4 at Western Kentucky 12/07/19
	4 vs Mississippi State 02/15/20
FEWEST BLOCKS	4 vs LSU 03/04/20 <b>0 at Alabama 02/12/22</b>
I FME31 BF0C42	1 vs Texas Tech 03/21/21
	1 vs Georgia 01/09/21
	1 vs Northern Kentucky 11/30/19 1 vs South Carolina 01/29/20
	1 vs Mississippi State 02/15/20
	1 at Florida 02/18/20
FEWEST TO	5 vs Northern Iowa 11/17/21
	5 vs LSU 03/04/20 6 at Florida 02/22/22
	6 vs Mississippi State 02/05/22
	6 at Kentucky 02/09/21
FOULS	6 at Georgia 02/29/20 6 <b>vs Mercer 11/09/21</b>
LOOLO	10 vs Southern 12/09.20
	12 vs Mississippi Valley 11/25/20 14 6x: Last: at Ole Miss 01/26/22

<u> </u>	<u> </u>	I OMINE EO II O (at Airty)
FEWEST PTS	43	vs Missouri 01/12/22
	43	vs Rice 11/05/19
	43	vs North Texas 11/12/19
	44	vs Southern 12/09/20
	45	vs Mississippi State 02/02/21
FEWEST FG	14	vs Missouri 01/12/22
	15	vs Mississippi State 02/02/21
	15	vs Lipscomb 12/05/20
	16	vs Tennessee 02/19/22
	16	vs Rice 11/05/19
FEWEST FGA	45	vs Texas A&M 01/04/20
	46	at Florida 02/18/20
	48	vs Vanderbilt 01/15/20
	48	ve Miccouri 01/12/22

LOWEST FG%		(15-59) vs Lipscomb 12/05/20
	. <b>27</b> 1	(16-59) <b>vs Tennessee 02/19/22</b> (18-63) vs Southern 12/09/20
	.286	(16-56) vs Rice 11/05/19
FFWFST 3PT FG	. <b>29</b> 2	2 (14-48) vs Missouri 01/12/22 vs Ole Miss 01/27/21
LEMESI SLI LO	i	vs Southern 12/09/20
	<b>2</b>	<b>vs Missouri 01/12/22</b> vs North Texas 11/28/20
	-	vs Rice 11/05/19
	2	vs North Texas 11/12/19 vs Montana 11/16/19
	2	vs Texas Southern 11/19/19
FEWEST 3 FGA	7	at Georgia Tech 11/25/19 vs Mississippi State 02/15/20
TEMESTOTON	11	vs Texas Southern 11/19/19
	<b>12</b> 12	vs Mississippi State 02/05/22 vs South Dakota 11/22/19
LOWEST & BTO	12	at Georgia Tech 11/25/19
LOWEST 3 PT%		(1-116) vs Ole Miss 01/27/21 (1-13) vs Southern 12/09/20
	.080	(2-25) vs Rice 11/05/19
		(2-17) vs North Texas 11/12/19 5 (2-16) <b>vs Missouri 01/12/22</b>
FEWEST FT	.125	(2-16) vs Montana 11/16/19 vs Alabama 02/24/21
ILWESTIT	3	vs Mississippi Valley 11/25/20
	<b>5</b>	vs Elon 12/21/21 vs LSU 02/27/21
FEWEST FTA	3	vs Alabama 02/24/21
	6 <b>9</b>	vs Mississippi Valley 11/25/20 vs Elon 12/21/21
	10	vs Texas A&M 03/06/21
LOWEST FT%	.375	vs Southern 12/09/20 (3-8) vs Alabama 02/24/21
	.46	7 (7-15) vs Central Arkansas 12/01/21
		I (8-17) vs Auburn 02/08/22 O (12-24) vs South Carolina 01/18/22
		) (6-12) vs LSU 02/27/21 ) (9-18) at Indiana 12/29/19
FEWEST REBS	21	vs Charlotte 12/01/21
	22	vs Mercer 11/09/21 vs West Virginia 01/29/22
	27	vs Elon 12/21/21
	27 <b>28</b>	vs Rice 11/05/19 4x - last vs Penn 11/28/21
FEWEST OFF REBS	4	vs Charlotte 12/01/21
	<b>4</b> 4	vs Mercer 11/09/21 vs Mississippi State 02/15/20
	4 <b>5</b>	vs Vanderbilt 01/15/20 vs Oklahoma 12/11/21
	5	vs Central Arkansas 12/01/21
	<b>5</b> 5	vs Gardner-Webb 11/13/21 vs Missouri 03/12/21
	5	vs South Carolina 01/29/20
FEWEST DEF REBS	5 <b>17</b>	vs Northern Kentucky 11/30/19 vs Charlotte 12/01/21
	<b>18</b> 18	vs Mercer 11/09/21
	19	vs Baylor 03/29/21 vs West Virginia 01/29/22
FEWEST ASSISTS	<b>19</b>	vs Elon 12/21/21 vs Southern 12/09/20
TEWEST ASSISTS	6	vs Florida 02/16/21
	6	at Ole Miss 01/11/20
	6	
	6 <b>7</b>	at Missouri 02/08/20 <b>4x - Last vs Kansas State 11/22/21</b>
FEWEST STEALS		at Missouri 02/08/20 <b>4x - Last vs Kansas State 11/22/21</b> vs Vanderbilt 01/15/20
FEWEST STEALS	7 0 1	at Missouri 02/08/20 <b>4x - Last vs Kansas State 11/22/21</b> vs Vanderbilt 01/15/20 <b>vs Cincinnati 11/23/21</b> at Kentucky 02/09/21
FEWEST STEALS	7 0 1	at Missouri 02/08/20 <b>4x - Last vs Kansas State 11/22/21</b> vs Vanderbilt 01/15/20 <b>vs Cincinnati 11/23/21</b>
FEWEST STEALS	7 0 1 1 1 2 2	at Missouri 02/08/20 4x - Last vs Kansas State 11/22/21 vs Vanderbilt 01/15/20 vs Cincinnati 11/23/21 at Kentucky 02/09/21 at LSU 01/08/20 vs Mississippi State 02/05/22 vs LSU 02/27/21
FEWEST STEALS  FEWEST BLOCKS	7 0 1 1 1 2	at Missouri 02/08/20 4x - Last vs Kansas State 11/22/21 vs Vanderbilt 01/15/20 vs Cincinnati 11/23/21 at Kentucky 02/09/21 at LSU 01/08/20 vs Mississippi State 02/05/22 vs LSU 02/27/21 at Georgia 02/29/20 vs Hofstra 12/18/21
	7 0 1 1 1 2 2 2 0	at Missouri 02/08/20 4x - Last vs Kansas State 11/22/21 vs Vanderbilt 01/15/20 vs Cincinnati 11/23/21 at Kentucky 02/09/21 at LSU 01/08/20 vs Mississippi State 02/05/22 vs LSU 02/27/21 at Georgia 02/29/20 vs Hofstra 12/18/21 vs Georgia 01/09/21
	7 0 1 1 1 2 2 2 0 0 0	at Missouri 02/08/20 4x - Last vs Kansas State 11/22/21 vs Vanderbilt 01/15/20 vs Cincinnati 11/23/21 at Kentucky 02/09/21 at LSU 01/08/20 vs Mississippi State 02/05/22 vs LSU 02/27/21 at Georgia 02/29/20 vs Hofstra 12/18/21 vs Georgia 01/09/21 Southern 12/09/20 vs North Texas 11/12/19
	7 0 1 1 1 2 2 2 2 0 0	at Missouri 02/08/20 4x - Last vs Kansas State 11/22/21 vs Vanderbilt 01/15/20 vs Cincinnati 11/23/21 at Kentucky 02/09/21 at LSU 01/08/20 vs Mississippi State 02/05/22 vs LSU 02/21/21 at Georgia 02/29/20 vs Hofstra 12/18/21 vs Georgia 01/09/21 Southern 12/09/20
	7 0 1 1 1 1 2 2 2 2 2 0 0 0 0 0 0 1 5	at Missouri 02/08/20 4x - Last vs Kansas State 11/22/21 vs Vanderbilt 01/15/20 vs Cincinnati 11/23/21 at Kentucky 02/09/21 at LSU 01/08/20 vs Mississippi State 02/05/22 vs LSU 02/21/21 at Georgia 02/29/20 vs Hofstra 12/18/21 vs Georgia 01/09/21 Southern 12/09/20 vs North Texas 11/12/19 vs Austin Peay 12/03/19 13x - Last: vs Vanderbilt 01/04/21 at Tennessee 01/06/21
FEWEST BLOCKS	7 0 1 1 1 2 2 2 2 0 0 0 0 0 1	at Missouri 02/08/20 4x - Last vs Kansas State 11/22/21 vs Vanderbilt 01/15/20 vs Cincinnati 11/23/21 at Kentucky 02/09/21 at LSU 01/08/20 vs Mississippi State 02/05/22 vs LSU 02/27/21 at Georgia 02/29/20 vs Hofstra 12/18/21 vs Georgia 01/09/21 Southern 12/09/20 vs North Texas 11/12/19 vs Austin Peay 12/03/19 13x - Last: vs Vanderbilt 01/04/21
FEWEST BLOCKS FEWEST TO	7 0 1 1 1 2 2 2 2 2 0 0 0 0 0 0 0 1 1 7 7 8 8 9 9 9 9 9 9 9 9 9 9 9 9 9 9 9 9	at Missouri 02/08/20 4x - Last vs Kansas State 11/22/21 vs Vanderbilt 01/15/20 vs Cincinnati 11/23/21 at Kentucky 02/09/21 at LSU 01/08/20 vs Mississippi State 02/05/22 vs Mississippi State 02/05/22 vs Mossissippi State 02/05/22 vs Hofstra 12/18/21 vs Georgia 02/29/20 vs Hofstra 12/18/21 vs Georgia 01/09/21 Southern 12/09/20 vs North Texas 11/12/19 vs Austin Peay 12/03/19 13x - Last: vs Vanderbilt 01/04/21 at Tennessee 01/06/21 vs Lipscomb 12/05/20 vs LSU 02/27/21 5x - Last: at Florida 02/22/22
FEWEST BLOCKS	7 0 1 1 1 1 2 2 2 2 0 0 0 0 0 0 0 1 1 5 7 8 8 8 8 8 8 9 9 9 0 0 1 1 8 8 8 8 8 8 8 8 8 8 8 8 8 8 8 8	at Missouri 02/08/20 4x - Last vs Kansas State 11/22/21 vs Vanderbilt 01/15/20 vs Cincinnati 11/23/21 at Kentucky 02/09/21 at LSU 01/08/20 vs Mississippi State 02/05/22 vs LSU 02/27/21 at Georgia 02/29/20 vs Hofstra 12/18/21 vs Georgia 01/09/21 Southern 12/09/20 vs North Texas 11/12/19 vs Austin Peay 12/03/19 13x - Last: vs Vanderbilt 01/04/21 at Tennessee 01/06/21 vs Lipscomb 12/05/20 vs LSU 02/27/21
FEWEST BLOCKS FEWEST TO	7 0 1 1 1 1 2 2 2 2 0 0 0 0 0 0 1 1 5 7 8 9 9 9 1 1 1 1 1 1 1 1 1 1 1 1 1 1 1 1	at Missouri 02/08/20 4x - Last vs Kansas State 11/22/21 vs Vanderbilt 01/15/20 vs Cincinnati 11/23/21 at Kentucky 02/09/21 at LSU 01/08/20 vs Mississippi State 02/05/22 vs LSU 02/27/21 at Georgia 02/29/20 vs Hofstra 12/18/21 vs Georgia 01/09/21 Southern 12/09/20 vs North Texas 11/12/19 vs Austin Peay 12/03/19 13x - Last: vs Vanderbilt 01/04/21 at Tennessee 01/06/21 vs Lipscomb 12/05/20 vs LSU 02/27/21 5x - Last: at Florida 02/22/22 at Tennessee 01/06/21 vs Central Arkansas 12/12/20 at Georgia 02/02/22
FEWEST BLOCKS FEWEST TO	7 0 1 1 1 2 2 2 2 2 0 0 0 0 0 0 1 1 5 7 8 9 9 1 1 1 1 1 1 1 1 1 1 1 1 1 1 1 1 1	at Missouri 02/08/20 4x - Last vs Kansas State 11/22/21 vs Vanderbilt 01/15/20 vs Cincinnati 11/23/21 at Kentucky 02/09/21 at LSU 01/08/20 vs Mississippi State 02/05/22 vs LSU 02/27/21 at Georgia 02/29/20 vs Hofstra 12/18/21 vs Georgia 01/09/21 Southern 12/09/20 vs North Texas 11/12/19 vs Austin Peay 12/03/19 13x - Last: vs Vanderbilt 01/04/21 at Tennessee 01/06/21 vs Lipscomb 12/05/20 vs LSU 02/27/21 5x - Last: at Florida 02/22/22 at Tennessee 01/06/21 vs Central Arkansas 12/12/20 at Georgia 02/02/22 vs Penn 11/28/21 vs Northern lowa 11/17/21
FEWEST BLOCKS FEWEST TO	7 0 1 1 1 2 2 2 2 2 0 0 0 0 0 0 1 1 5 7 8 9 1 1 1 1 1 1 1 1 1 1 1 1 1 1 1 1 1 1	at Missouri 02/08/20 4x - Last vs Kansas State 11/22/21 vs Vanderbilt 01/15/20 vs Cincinnati 11/23/21 at Kentucky 02/09/21 at LSU 01/08/20 vs Mississippi State 02/05/22 vs LSU 02/27/21 at Georgia 02/29/20 vs Hofstra 12/18/21 vs Georgia 01/09/21 Southern 12/09/20 vs North Texas 11/12/19 vs Austin Peay 12/03/19 13x - Last: vs Vanderbilt 01/04/21 at Tennessee 01/06/21 vs Lipscomb 12/05/20 vs LSU 02/27/21 5x - Last: at Florida 02/22/22 at Tennessee 01/06/21 vs Central Arkansas 12/12/20 at Georgia 02/02/22 vs Penn 11/28/21 vs Northern lowa 11/17/21 vs LSU 03/13/21
FEWEST BLOCKS FEWEST TO	7 0 1 1 1 2 2 2 2 2 0 0 0 0 0 0 1 1 5 7 8 9 9 1 1 1 1 1 1 1 1 1 1 1 1 1 1 1 1 1	at Missouri 02/08/20 4x - Last vs Kansas State 11/22/21 vs Vanderbilt 01/15/20 vs Cincinnati 11/23/21 at Kentucky 02/09/21 at LSU 01/08/20 vs Mississippi State 02/05/22 vs LSU 02/27/21 at Georgia 02/29/20 vs Hofstra 12/18/21 vs Georgia 01/09/21 Southern 12/09/20 vs North Texas 11/12/19 vs Austin Peay 12/03/19 13x - Last: vs Vanderbilt 01/04/21 at Tennessee 01/06/21 vs Lipscomb 12/05/20 vs LSU 02/27/21 5x - Last: at Florida 02/22/22 at Tennessee 01/06/21 vs Central Arkansas 12/12/20 at Georgia 02/02/22 vs Penn 11/28/21 vs Northern lowa 11/17/21

### IN HIS FIRST SIX YEARS AS A COLLEGIATE HEAD COACH

- » Led the NCAA in 3-pt FG Pct Defense (2020)
- » Led the NCAA in Free Throws Made (2016)
- » Ranked 1st (3x) or 2nd (3x) six times in the league in FT Made
- » Ranked 1st (4x) or 2nd (2x) six times in the league in FT Attempts
- » 6x Ranked among NCAA top 25 in FT Made **AND FT Attempts**
- 4x Led the league in Scoring Margin (2017, '18, '19, '21)
- » 4x Led the league in Fewest Turnovers (2017, '18, '19, '20)
- » 3x Led the league in Overall W-L Percentage (2017, '18, '19)
- » 3x Led the league in Assist-To-TO Ratio (2017, '18, '19)
- » 3x In NCAA top 20 in 3PTFG% Defense (2017, '18, '20)

### OTHER TEAM HIGHLIGHTS

- » 2nd in the NCAA in Assist-To-TO Ratio (2018)
- » 2nd in the NCAA in Total Rebounds (2016)
- » 2nd in the NCAA in Free Throws Made (2021)
- » 3rd in the NCAA in Total Blocked Shots (2016)
- » 4th in the NCAA in Rebound Margin (2016)
- » 4th in the NCAA in Fewest TO Per Gm (2018)
- » 7th in the NCAA in Blocks Per Game (2016)
- » 9th in the NCAA in Scoring Margin (2019)
- » 9th in the NCAA in Turnover Margin (2020)
- » 10th in the NCAA in Total Assists (2018)

### **PLAYER HIGHLIGHTS**

- » 6 Players in the NBA over past three years
- » 4x Players led his league in 3-PT FG Made AND 3-PT FG Attempts
- » 3x Player led his league in points scored
- » 4 All-American Honors
  - (Caleb Martin 2x, Mason Jones. Moses Moody, JD Notae)
- » 18 All-Conference Honors
- » 6 All-Defensive Team Honors
- 3 Conference Newcomers of the Year **>>**
- 3 Conference 6th Man Award
- **>>** 2 Conference Players of the Year
- 2 Conference Freshman of the Year **>>**
- 1 Conference Defensive Player of the Year

### MUSSELMAN MILESTONE WINS

### OVERALL

1 11/1	3/15 vs	Coastal Carolina (Honolulu, Hawaii)	73-56
100 01/3	24/19 Col	orado State (Reno, Nev.)	100-60
150 03/	02/21 at \$	South Carolina (Columbia, S.C.)	101-73

AT ARKANSAS 1 11/05/19 Rice (Fayetteville, Ark.) 91-43 50 11/23/21 vs Cincinnati (Kansas City, Mo.) 73-67

**NEVADA** 

**NEVADA** 

**NEVADA** 

0-0

.0-0

### **MUSSELMAN PLAYERS OF NOTE**

### **CODY MARTIN**

- · Charlotte Hornets (Free Agent) · 2019-pres.
- 2x All-Mountain West (2018 and 2019)
- · 2018 Mountain West Defensive Player of the Year

### **CALEB MARTIN**

- Hornets (2019 2nd Rd / 36th pick)
   Heat 2021-pres.
- 2x First Team All-America (2018 and 2019)
- · 2018 Mountain West Player & Newcomer of the Year

### JORDAN CAROLINE

3x First Team All-Mountain West (2018 and 2019)

### CAM OLIVER

**NEVADA** • Rockets (2021 Free Agent) • South Bay Lakers 2021-pres.

### · Led Australian NBL in rebounding in 2020; named All-NBA **JALEN HARRIS** NEVADA

Toronto Raptors (2nd Rd / 59th pick) • 2020

### ISAIAH JOE

ARKANSAS • Philadelphia 76ers (2nd Rd • 49th pick) • 2020-pres

### MASON JONES

**ARKANSAS** • Rockets & 76ers (2020 Free Agent) • South Bay Lakers 2021

· 2020 All-American • 2020 SEC Player of the Year

Scoring Below 50 Points:

- At Arkansas ......

### MOSES MOODY

**ARKANSAS** • Golden State Warriors (1st Rd •14th pick) • 2021

- 1st "one-and-done" in Arkansas history
- 2021 All-American
- 2021 SEC Freshman & Newcomer of the Year

### JD NOTAF

Awav.

Neutral:

Home:.

Away: Neutral:

Home:

Away:

Neutral:

Scoring 90-99 Points:

- At Arkansas ..

- At Arkansas ....

**ARKANSAS** · 2021 Bleacher Report's National & SEC 6th Man of the Year · 2022 All-American and consensus 1st team All-SEC

### MUSSELMAN RECORD • POINTS SCORED

### Home:.. 0-0 at Arkansas .0-0. 0-0 at Arkansas Away: 0-0 at Arkansas Neutral: .0-0.Scoring 50-59 Points: 1-9 - At Arkansas: ..... ...1-1 0-0 at Arkansas Home:. Away: 0-6 .0-1 at Arkansas Neutral: . 0-2. 0-0 at Arkansas Scoring 60-69 Points: 20-19 - At Arkansas ...... ..12-8 Home:... .8-2 at Arkansas Awav: .5-10 3-4 at Arkansas 4-5. .1-2 at Arkansas Scoring 70-79 Points: 62-23 At Arkansas ..... .24-12 17-3 at Arkansas Home:... .15-13 3-7 at Arkansas Away: .11-5. 7-2 at Arkansas Neutral: Scoring 80-89 Points: 61-5 - At Arkansas ..... .19-3 Home. 13-0 at Arkansas

16-3 9-2

### .10-0.7-0 at Arkansas 9-1 .3-0 at Arkansas .1-0. 0-0 at Arkansas Scoring 100 or More Points: 11-1 3-0 2-0 at Arkansas .1-0 at Arkansas . 3-1. .1-0. 0-0 at Arkansas Neutral:.....0-0.....

4-2 at Arkansas

.2-1 at Arkansas

25-1

# **BEST WINNING PERCENTAGE**

### among active NCAA Division I head coaches

(min 5 yrs • Division I wins)

(https://stats.NCAA.org/head coaches • Thru Mar. 13)

1	Mark Few, Gonzaga	.837	656-128	23rd yr
2	Bill Self, Kansas	.768	757-229	29th yr
3	Chris Jans, New Mexico State	.768	142-43	6th yr
4	Mike Krzyzewski, Duke	.765	1198-367	47th yr
5	John Calipari, Kentucky	.763	768-238	30th yr
6	Brian Dutcher, San Diego St.	.753	119-39	5th yr
7	ERIC MUSSELMAN, ARKANSAS	.747	180-61	7th yr
8	Bruce Pearl, Auburn	.722	627-242	26th yr
9	Tony Bennett, Virginia	.720	383-149	15th yr

.714 665-266 27th vr

10 Tom Izzo, Michigan State



### MIISSELMAN RECORD • POINTS ALLOWED

Opponent Scores Below 50 Points:         9-0           - At Arkansas         .7-0 at Arkansas           Away:         .1-0         .0-0 at Arkansas           Neutral:         .0-0         .0-0 at Arkansas           Opponent Scores 50-59 Points:         .31-1           - At Arkansas         .13-0           Home:         .21-1         .10-0 at Arkansas           Away:         .9-0         .3-0 at Arkansas           Neutral:         .1-0         .0-0 at Arkansas           Opponent Scores 60-69 Points:         .69-7           - At Arkansas         .25-1           Home:         .42-0         .17-0 at Arkansas           Neutral:         .15-4         .7-0 at Arkansas           Neutral:         .7-3         .2-1 at Arkansas           Neutral:         .7-3         .2-1 at Arkansas           Opponent Scores 80-89 Points:         .1-2 at Arkansas           N	MAG	<u>ELMAN KECUKU • PC</u>	JIN 19 ALLUWED
- At Arkansas	Opponent S	cores Below 50 Points	: 9-0
Home:			
Away: 1-0 0-0 at Arkansas Neutral: 0-0 0-0 at Arkansas Neutral: 0-0 0-0 at Arkansas Opponent Scores 50-59 Points: 31-1  - At Arkansas 3-13-0  Home: 21-1 10-0 at Arkansas Away: 9-0 3-0 at Arkansas Neutral: 1-0 0-1 at Arkansas Neutral: 1-1 0-1 0-1 at Arkansas Neutral: 1-1 0-1 0-1 at Arkansas Neutral: 1-1 at Arkansas 1-1 at Arkansas 1-1 at Arkansas Neutral: 15-4 17-0 at Arkansas Neutral: 15-4 17-0 at Arkansas Neutral: 15-4 17-0 at Arkansas Neutral: 15-4 16-5 at Arkansas Neutral: 15-4 16-5 at Arkansas Neutral: 1-1 at Arkansas Neutral: 1-2 1-3 at Arkansas Neutral: 1-3 1-3 1-3 at Arkansas Neutral: 1-3 1-3 1-3 at Arkansas Neutral: 1-3 1-3 1-3 1-3 at Arkansas Neutral: 1-3 1-3 1-3 1-3 1-3 1-3 1-3 1-3 1-3 1-3	Home:	8-0	7-0 at Arkansas
At Arkansas	Away:	1-0	0-0 at Arkansas
- At Arkansas	Neutral:	0-0	0-0 at Arkansas
- At Arkansas	Opponent S	cores 50-59 Points:	31-1
Away: 9-0. 3-0 at Arkansas Neutral: 1-0 0-0 at Arkansas Neutral: 1-0 0-0 at Arkansas Opponent Scores 60-69 Points: 69-7 - At Arkansas 25-1 Home: 42-0. 17-0 at Arkansas Away: 12-3 1-1 at Arkansas Neutral: 15-4 7-0 at Arkansas Opponent Scores 70-79 Points: 51-21 - At Arkansas 19-11 Home: 28-6 11-5 at Arkansas Neutral: 7-3 2-1 at Arkansas Neutral: 7-3 2-1 at Arkansas Opponent Scores 80-89 Points: 18-21 - At Arkansas 5-11 Home: 7-3 2-1 at Arkansas Neutral: 3-5 0-4 at Arkansas Neutral: 3-5 0-4 at Arkansas Opponent Scores 90-99 Points: 2-6 - At Arkansas 1-3 Home: 2-2 1-0 at Arkansas Neutral: 0-3 0-3 at Arkansas Neutral: 0-1 0-0 at Arkansas Opponent Scores 100 or More Points: 1-2 - At Arkansas	- At Arkansas		13-0
Away: 9-0. 3-0 at Arkansas Neutral: 1-0 0-0 at Arkansas Neutral: 1-0 0-0 at Arkansas Opponent Scores 60-69 Points: 69-7 - At Arkansas 25-1 Home: 42-0. 17-0 at Arkansas Away: 12-3 1-1 at Arkansas Neutral: 15-4 7-0 at Arkansas Opponent Scores 70-79 Points: 51-21 - At Arkansas 19-11 Home: 28-6 11-5 at Arkansas Neutral: 7-3 2-1 at Arkansas Neutral: 7-3 2-1 at Arkansas Opponent Scores 80-89 Points: 18-21 - At Arkansas 5-11 Home: 7-3 2-1 at Arkansas Neutral: 3-5 0-4 at Arkansas Neutral: 3-5 0-4 at Arkansas Opponent Scores 90-99 Points: 2-6 - At Arkansas 1-3 Home: 2-2 1-0 at Arkansas Neutral: 0-3 0-3 at Arkansas Neutral: 0-1 0-0 at Arkansas Opponent Scores 100 or More Points: 1-2 - At Arkansas	Home:	21-1	10-0 at Arkansas
Opponent Scores 60-69 Points: 69-7	Away:	9-0	3-0 at Arkansas
Opponent Scores 60-69 Points: 69-7	Neutral:	1-0	0-0 at Arkansas
Home:   42-0	Opponent S	cores 60-69 Points:	69-7
Home:   42-0	- At Arkansas		25-1
Away: 12-3	Home.	42-()	17-0 at Arkansas
Neutral:   15-4	Awav:	12-3	1-1 at Arkansas
Away:       16-12.       6-5 at Arkansas         Neutral:       7-3.       2-1 at Arkansas         Opponent Scores 80-89 Points:       18-21         - At Arkansas       .5-11         Home:       7-3.       2-1 at Arkansas         Away:       8-13.       3-6 at Arkansas         Neutral:       3-5.       0-4 at Arkansas         Opponent Scores 90-99 Points:       2-6       -At Arkansas         Home:       2-2.       1-0 at Arkansas         Neutral:       0-3.       0-3 at Arkansas         Neutral:       0-1.       0-0 at Arkansas         Opponent Scores 100 or More Points:       1-2         - At Arkansas       0-0         Home:       0-0.       0-0 at Arkansas         Away:       1-2.       0-0 at Arkansas	Neutral:	15-4	(-() at ∆rkansas
Away:       16-12       6-5 at Arkansas         Neutral:       7-3       2-1 at Arkansas         Opponent Scores 80-89 Points:       18-21         - At Arkansas       5-11         Home:       7-3       2-1 at Arkansas         Away:       8-13       3-6 at Arkansas         Neutral:       3-5       0-4 at Arkansas         Opponent Scores 90-99 Points:       2-6         - At Arkansas       1-3         Home:       2-2       1-0 at Arkansas         Neutral:       0-3       0-3 at Arkansas         Neutral:       0-1       0-0 at Arkansas         Opponent Scores 100 or More Points:       1-2         - At Arkansas       0-0         Home:       0-0       0-0 at Arkansas         Away:       1-2       0-0 at Arkansas	Opponent S	cores 70-79 Points:	51-21
Away:       16-12       6-5 at Arkansas         Neutral:       7-3       2-1 at Arkansas         Opponent Scores 80-89 Points:       18-21         - At Arkansas       5-11         Home:       7-3       2-1 at Arkansas         Away:       8-13       3-6 at Arkansas         Neutral:       3-5       0-4 at Arkansas         Opponent Scores 90-99 Points:       2-6         - At Arkansas       1-3         Home:       2-2       1-0 at Arkansas         Neutral:       0-3       0-3 at Arkansas         Neutral:       0-1       0-0 at Arkansas         Opponent Scores 100 or More Points:       1-2         - At Arkansas       0-0         Home:       0-0       0-0 at Arkansas         Away:       1-2       0-0 at Arkansas	- At Arkansas		19-11
Away:       16-12       6-5 at Arkansas         Neutral:       7-3       2-1 at Arkansas         Opponent Scores 80-89 Points:       18-21         - At Arkansas       5-11         Home:       7-3       2-1 at Arkansas         Away:       8-13       3-6 at Arkansas         Neutral:       3-5       0-4 at Arkansas         Opponent Scores 90-99 Points:       2-6         - At Arkansas       1-3         Home:       2-2       1-0 at Arkansas         Neutral:       0-3       0-3 at Arkansas         Neutral:       0-1       0-0 at Arkansas         Opponent Scores 100 or More Points:       1-2         - At Arkansas       0-0         Home:       0-0       0-0 at Arkansas         Away:       1-2       0-0 at Arkansas	Home:	28-6	11-5 at Arkansas
Opponent Scores 80-89 Points:         18-21           - At Arkansas         5-11           Home:         .7-3         .2-1 at Arkansas           Away:         .8-13         .3-6 at Arkansas           Neutral:         .3-5         .0-4 at Arkansas           Opponent Scores 90-99 Points:         .2-6           - At Arkansas         .1-3           Home:         .2-2         .1-0 at Arkansas           Neutral:         .0-1         .0-0 at Arkansas           Opponent Scores 100 or More Points:         .1-2           - At Arkansas         .0-0         .0-0 at Arkansas           Home:         .0-0         .0-0 at Arkansas           Away:         .1-2         .0-0 at Arkansas	Away:	16-12	6-5 at Arkansas
Home: 7-3	Neutral:	7-3	2-1 at Arkansas
Home: 7-3	Opponent S	cores 80-89 Points:	18-21
Home: 7-3	- At Arkansas		5-11
Away:       8-13       3-6 at Arkansas         Neutral:       3-5       0-4 at Arkansas         Opponent Scores 90-99 Points:       2-6         - At Arkansas       1-3         Home:       2-2       1-0 at Arkansas         Away:       0-3       0-3 at Arkansas         Neutral:       0-1       0-0 at Arkansas         Opponent Scores 100 or More Points:       1-2         - At Arkansas       0-0         Home:       0-0 at Arkansas         Away:       1-2       0-0 at Arkansas	Home:	7-3	2-1 at Arkansas
Neutral:         3-5         0-4 at Arkansas           Opponent Scores 90-99 Points:         2-6           - At Arkansas         1-3           Home:         2-2         1-0 at Arkansas           Away:         0-3         0-3 at Arkansas           Neutral:         0-1         0-0 at Arkansas           Opponent Scores 100 or More Points:         1-2           - At Arkansas         0-0           Home:         0-0         0-0 at Arkansas           Away:         1-2         0-0 at Arkansas	Away:	8-13	3-6 at Arkansas
- At Arkansas	Neutral:	3-5	0-4 at Arkansas
- At Arkansas	Opponent S	cores 90-99 Points:	2-6
Home: 2-2	<ul> <li>At Arkansas</li> </ul>	;	1-3
Away:       0-3       0-3 at Arkansas         Neutral:       0-1       0-0 at Arkansas         Opponent Scores 100 or More Points:       1-2         - At Arkansas       0-0         Home:       0-0 at Arkansas         Away:       1-2         0-0 at Arkansas	Home:	2-2	1-0 at Arkansas
Opponent Scores 100 or More Points:         1-2           - At Arkansas         0-0           Home:         0-0         0-0 at Arkansas           Away:         1-2         0-0 at Arkansas	Awav:	0-3	0-3 at Arkansas
Opponent Scores 100 or More Points:         1-2           - At Arkansas         0-0           Home:         0-0         0-0 at Arkansas           Away:         1-2         0-0 at Arkansas	Neutral:	0-1	0-0 at Arkansas
- At Arkansas	Opponent S	cores 100 or More Poir	nts: 1-2
Home: 0-0 at Arkansas Away: 0-0 at Arkansas	- At Arkansas	· · · · · · · · · · · · · · · · · · ·	0-0
Away:0-0 at Arkansas	Home:	0-0	0-0 at Arkansas

# The Sporting News ALL-AMERICAN (3rd)



ALL-AMERICAN (3rd)

# COLLEGE HO聯PS TODAY ALL-AMERICAN (HM)

- 2nd team All-ASUN in 2019 and ASUN Freshman of the Year in 2018. Named the 2021 BLEACHER REPORT NATIONAL SIXTH MAN OF THE YEAR and the 2021 SEC COACHES SIXTH MAN OF THE YEAR.
- 2021-22 ALL-AMERICAN
- 2021-22 Consensus 1st team All-SEC (unanimous media) ... Was preseason All-SEC by the coaches but was not on the media preseason team
- 2021-22 SEC Community Service Team ... Volunteered at the Samaritan Community Center, a Northwest Arkansas nonprofit providing food and other resources to families living in need ... Also volunteered at the Potter's House Community Engagement Event, has written "Grateful Razorbacks" letters to donors and participated in RazorCall with Seguovah Elementary in (Russellville) ... Volunteered at the Springdale community center.
- Scored his 1,000th point as a Razorback, converting an old-fashion 3-point play early in the second half versus Texas A&M in the SEC semifinal ... He became the 45th player to score 1,000 points in a Razorback uniform ... He is the sixth Razorback to accomplish the feat in two seasons joining Mason Jones (1,146), Jaylen Barford (1.087), Darvl Macon (1.070), Bobby Portis (1.047) and Dusty Hannahs (1.047).
- Scored 1,929 career points (2nd-most among active SEC players and 32nd among active NCAA players) Has 216 career steals (most among active SEC players and 27th among active NCAA players)

### 2021-22 HIGHLIGHTS:

- Mercer: Scored a game-high 30 with a career-high seven steals ... 6 steals came in the 2nd half to spur the come-from-behind win ... His seven steals ties for 8th on the school's single-game list ... Just the 6th Razorback to score at least 30 in a season opener.
- UNI: Just missed his second career triple-double with 17 pts 9 assists 8 rebounds ... Only committed one turnover ... Led the team in assists. was second on the
- HOF Classic: Struggled shooting, but still scored double-digits in both games ... However, had five assists and three steals vs K-State and added two steals vs Cincy. including one with 1:40 left that set-up the Hogs' game-winning run.
- Penn: Scored a game-high 28 and tied for team lead with nine rebonds ... Added five assists (four in the second half) ... Scored 14 of Arkansas' final 18 points, including 10 straight for the Hogs from 5:28 to 27 seconds left.
- LR: Tied for team lead in points with 18 ... Scored 16 of those in the second half ... Leading by 9 with seven minutes to play, scored nine straight for the Hogs to secure the win, with two steals.
- Hofstra: Came off the bench for the first time in 2021-22 and scored a team-best 20 points, making 4-of-9 3-pointers ... Added six rebounds.
- Vandy: Scored 16 points and led the team, while tying an SEC career high with five steals ... Added five assists and had 13 defensive ball touches (7 deflections, 5 steals 1 blocked shot)
- @ A&M: Led the team and had an SEC career-best with 31 points (also his best as Hog)... Scored 12 points to start game as Arkansas raced out to a 20-9 lead ... Scored seven in a 13-3 run to cut Arkansas deficit from 11 to 1 with 1:08 to play .. Scored 17 in the first half and 14 in the second half with two of his three assists and both
- Mizzou: Scored 9 of Arkansas' first 18 points as the Hogs led 18-3 early ... Finished with a game-high 19 points.
- @ LSU: Had a game-high 19 points, including a 3-pointer to cap a 10-0 Arkansas run ... Only played 27 minutes due to foul trouble ... Team was +18 in his 27 minutes played —the only Hog in double-digits for Plus-Minus.
- South Carolina: Led the team in assists (5) and tied then career high in blocked shots (3) ... Added 17 points (making 7-of-8 FT) and an SEC career-best seven rebounds ... Had a team-best +31 (+24 in the second half) ... Only played 9:24 in the first half due to foul trouble .... Played all 20 minutes of the 2nd half with 14 pts, 5 rebs, 4
- Texas A&M: Led the team in both points (17) and assists (4) while adding six rebounds and three steals.
- @ Ole Miss: For the third straight game, led the team in both points (25) and assists (5).
- West Virginia: Only played the first 3:26 of the first half before picking up two fouls and sitting the rest of the half ... However, scored five points (a 3-pointer to start the game and a layup) with an assist ... Finished with 15 points.
- @ Georgia: Scored 23 points and posted SEC career-bests with nine rebounds and six assists ... Helped Arkansas out-score UGA 46-26 in the second half with 11 points, five rebounds and four assists.
- Auburn: Led Arkansas to just the program's 2nd win over AP #1 team with a game-high 28 points ... Had career highs in FT made (11), FT attempts (14), blocked shots (4) and minutes played (41:24) ... Had 9 early points as Arkansas jumped out to a 27-15 lead ... Made back-to-back defensive stops, blocking a shot and getting a steal ... The steal led two FT to tie the game with 54 seconds left ... Sealed the win with a FT with 12 seconds left ... Added a career-high 17 defensive ball touches (deflections, blocked shots, steals),
- @ Alabama: Only played 3:44 in the first half due to foul trouble but had three assists ... Led the team at +7 ... Finished with 12 points (all in the second half) including a 3-pointer with 2:36 to play to give Arkansas a 65-64 lead .. Added three second-half steals (had four for the game) and finished with 11 defensive ball touches.
- Tennessee: Tied for the team lead with 13 points (3-of-6 3PT)
- NATIONAL & SEC PLAYER OF THE WEEK (2/28): Averaged 26.0 points, 5.5 assists and 3.5 rebounds in wins at Florida and against #6/3 Kentucky. For his efforts, named both the National Player of the Week by ESPN.com and Andy Katz/NCAA March Madness as well as being tabbed the SEC Player of the Week ... @ Florida: Had a team-high 22 points while adding six rebounds, three assists and two blocked shots in helping Arkansas snap a 14-game losing streak to the Gators in Gainesville ... Notae scored five key points late in the game to secure the win .. First, with Arkansas up one with 1:06 left, he drained a "dagger" 3-pointer to put Arkansas up four ... Then, after a defensive stop, Notae sank two free throws with 40 ticks left for a six-point cushion ... Kentucky: Had 30 points and eight assists to become the first Razorback to have at least 30 and 8 in any game since the Hogs joined the SEC (1991-92) ... Additionally became the first SEC player to have at least 30 and 8 versus an AP top 10 team in the last 25 years ... Eight assists both tied a season-high and were a career-high in an SEC game ... Led Arkansas to a 15-2 run to start the game versus Kentucky with eight points and two assists ... His eighth assist of the game came with 1:22 left (to Jaylin Williams) that put Arkansas up one (71-70), a lead the Hogs would not relinquish ... Up four with nine seconds left. Notae blocked a Tv Tv Washington shot to help seal the win.
- LSU: Made two free throws with eight seconds left to put Arkansas up 77-76 ... Made his first 3-poiner, but did not have his best scoring game ... Finished with 12 points (3-of-12 FG; 2-6 3PT) ... However, grabbed seven rebounds and had a team-best five assists ... Inside the final 2:47, had three assists and three defensive rebounds.
- @ Tennessee: Led the Hogs with 20 points, adding a team-best four assists, team-best three steals and team best one blocked shot ... 15 of his 20 (as well as three assists and two steals) came in the second half as Arkansas turned a 21-point halftime deficit to two inside the final minute ... Was +17 in the second half ... Scored nine points in a 14-3 run from 4:23 to 16 seconds to turn an 11-ponit deficit (73-62) to 2 (76-74) ... Was 6-of-6 at the free throw line during the span.
- vs LSU (SEC): Scored 19 points with four steals, six rebounds and three assists ... Made 10-of-13 at the line.
- vs Texas A&M (SEC): Only scored five points, but that 5th point gave him 1,000 points in a Razorback uniform ... Added a team-best five assist.





\* - Will be granted an extra year of eligibility due to COVID-19 in 2020-21



	P	3	R	S	0	N	A	ь	В	Ε	S	T	ε
AINTE													

Season:		at Texas A&M (01/08/22)
Career:	40	vs Florida Memorial (11/21/18)
SEC:	31	at Texas A&M (01/08/22)

### FG MADE

last vs Kentucky (02/26/22 vs Florida Memorial (11/21/18) vs Kentucky (02/26/22)

### **FG ATTEMPTED**

Season:	26	vs Mercer (11/09/21)
Career:	26	vs Mercer (11/09/21)
SEC:	23 (2x)	last at Ole Miss (01/26/22)

### 3-POINT FG MADE

Season:	5 (2x)	last at lexas A&M (UI/U8/22)
Career:	5 (7x)	last vs Mercer (11/09/21)
SEC:	5 (4x)	last at Texas A&M (01/08/22)

### **3-PT FG ATTEMPTS**

Season:	14	VS Mercer (11/U9/Z1)
Career:	14 (2x)	last vs Mercer (11/09/21)
SEC:	10 (2x)	last vs Mercer (11/09/21) last at Ole Miss (01/26/22)
020.	10 (=//)	last at old miss (ol/ Ed/ EE/

SEC:	11	vs Auburn (02/08/22)
Career:	11	vs Auburn (02/08/22)
season.	Ш	VS AUDUITI (UZ/UO/ZZ)

n (02/00/22)

### FT ATTEMPTED

SEC:	14	vs Auburn (02/08/22)
Career:	14	vs Auburn (02/08/22) vs Auburn (02/08/22)
Juggeri.	17	13 AUDUIII (0L/00/LL/

Season:	10	vs Charlotte (12/0//21)
Career:	14	vs Stetson (01/30/19)
SEC:	9	at Georgia (02/02/2

### **ASSISTS**

Season:		last vs Kentucky (02/26/22) at Kennesaw State (01/09/19)
Career:	10	at Kennesaw State (01/09/19)
SEC:	8	vs Kentucky (02/26/22)

areer:	7	last vs Mercer (11/09/21)
EC:	5 (2x)	last vs Vanderbilt (01/04/22)

BLU	KEU	3NU 13
Season:	4	vs Auburn (02/08/22)
Career:	4	vs Auburn (02/08/22)
SFC.	Λ	vs Auhurn (02/08/22)

Season:		vs Auburn (02/08/22)
Career:	46	vs Gardner-Webb (11/26/17)
SEC:	41:24	vs Auburn (02/08/22)

### JD **NOTAE**



2020

1995

2022

2015





### **ARKANSAS POINTS SCORED**

SEC SEASON

348

333

1. 2. 3. 4.

SEAS	ON			
1.	786	Todd Day	1991	
9.	647	Ron Brewer	1978	
10.	633	Martin Terry	1972	
	590	JD NOTAE	2022	

Mason Jones

Todd Day Corliss Williamson

JD NOTAE

**Bobby Portis** 

Corliss Williamson 1994 - missed the opener due to illness

# ARKANSAS SCORING AVERAGE

EC S	EASON			
1.	23.55	Mason Jones	2020	
2.	23.00	Todd Day	1992	
3.	21.75	Corliss Williamson	1995	
4.	20.81	Corliss Williamson	1994	
5.	19.71	JD NOTAE	2022	

### ARKANSAS FIELD GOALS MADE

SEASO	N		
1.	294	Joe Kleine	1985
9.	250	Bobby Portis	2015
10.	245	Mrvin Delph	1977
	209	JD NOTAÉ	2022
SEC SI	EASON		
1.	136	Bobby Portis	2015
2.	129	Corliss Williamson	1994
3.	128	Todd Day	1992
4.	121	Daniel Gafford	2019
5.	119	Corliss Williamson	1995
6.	118	Mason Jones	2020
7.	117	Jaylin Barford	2018
8.	115	JD NOTAE	2022

### Jeff Borzello, ESPN.com on JD Notae after being named National Player of the Week

"Notae had 22 points and six rebounds in a solid road win at Florida on Tuesday, then followed it up with one of the best offensive performances we've seen in the league this season. Against Kentucky, Notae was mostly unguardable. He carried the Razorbacks on his back in the first half, scoring 18 points, and then used the added defensive attention in the second half to his advantage, dishing out five assists. He finished with 30 points and eight assists in another huge win for Arkansas."

### Andy Katz, NCAA.com on JD Notae after being named National Player of the Week

Arkansas senior guard J.D. Notae is the National Player of the week for his 30 points and eight assists in the win over Kentucky after scoring 22 in a win over Florida. The Hogs are rolling right now behind his leadership.

### Jon Rothstein, CollegeHoopsToday.com

"Arkansas' JD Notae has quietly been as consistent as any guard in the SEC this season."

					JD				021-2	22 G	AM	E ST	ATS										
Opponent	Date	GS	Min	FG	FGA	Pct	3FG	3A	Pct	FT	FTA	Pct	0	D 1	Tot Avg	PF	F0	A	T0	Blk	StI	Pts	Avg
MERCER	11/09/21	*	39	11	26	.423	5	14	.357	3	4	.750	0	2	2 2.0	1	0	2	2	0	7	30	30.0
GARDNER-WEBB	11/13/21	*	26	7	13	.538	4	7	.571	0	0	.000	0	1	1 1.5	1	0	0	0	0	2	18	24.0
NORTHERN IOWA	11/17/21	*	39	7	14	.500	1	7	.143	2	2	1.000	1	7	8 3.7	1	0	9	- 1	0	2	17	21.7
vs Kansas State	11/22/21	*	38	4	17	.235	2	10	.200	1	2	.500	0	4	4 3.8	4	0	5	5	0	3	11	19.0
vs Cincinnati	11/23/21	*	39	4	17	.235	2	7	.286	3	4	.750	1	3	4 3.8	2	0	1	2	1	2	13	17.8
PENN	11/28/21	*	36	13	24	.542	0	6	.000	2	4	.500	0	9	9 4.7	3	0	5	3	1	2	28	19.5
CENTRAL ARKANSAS	12/01/21	*	26	4	10	.400	1	4	.250	1	2	.500	0	4	4 4.6	2	0	6	3	0	3	10	18.1
LITTLE ROCK	12/04/21	*	29	7	13	.538	2	6	.333	2	2	1.000	1	0	1 4.1	0	0	2	3	0	2	18	18.1
CHARLOTTE	12/07/21	*	37	9	18	.500	1	6	.167	4	5	.800	0 1	0	10 4.8	1	0	1	2	0	4	23	18.7
vs Oklahoma	12/11/21	*	39	3	14	.214	2	7	.286	5	5	1.000	0	3	3 4.6	4	0	3	1	1	2	13	18.1
vs Hofstra	12/18/21		33	8	16	.500	4	9	.444	0	0	.000	0	6	6 4.7	5	1	2	6	0	2	20	18.3
ELON	12/21/21	*	32	5	13	.385	3	9	.333	2	2	1.000	2	5	7 4.9	4	0	2	1	1	1	15	18.0
at Mississippi State	12/29/21	DNP.	-Illness																				
VANDERBILT	01/04/22	*	37	6	17	.353	1	7	.143	3	6	.500	0	2	2 4.7	3	0	5	2	1	5	16	17.8
at Texas A&M	01/08/22	*	38	11	23	.478	5	8	.625	4	7	.571	2	3	5 4.7	2	0	3	5	0	2	31	18.8
MISSOURI	01/12/22	*	27	6	14	.429	2	7	.286	5	6	.833	1	1	2 4.5	2	0	2	0	0	1	19	18.8
at LSU	01/15/22	*	27	7	13	.538	2	6	.333	3	4	.750	1	2	3 4.4	4	0	4	3	0	1	19	18.8
SOUTH CAROLINA	01/18/22	*	30	5	12	.417	0	3	.000	7	8	.875	1	6	7 4.6	4	0	5	4	3	1	17	18.7
TEXAS A&M	01/22/22	*	31	6	21	.286	2	10	.200	3	3	1.000	1	5	6 4.7	5	1	4	5	1	3	17	18.6
at Ole Miss	01/26/22	*	37	10	23	.435	4	10	.400	1	2	.500	0	3	3 4.6	2		5	5	0	1	25	18.9
WEST VIRGINIA	01/29/22	*	23	6	8	.750	1	2	.500	2	2	1.000	0	0	0 4.4	3	0	2	0	0	1	15	18.8
at Georgia	02/02/22	*	32	9	14	.643	4	7	.571	1	2	.500	0	9	9 4.6	3	0	6	5	1	3	23	19.0
MISSISSIPPI STATE	02/05/22	*	38	4	16	.250	0	6	.000	6	9	.667	0	6	6 4.6	1	0	4	- 1	1	2	14	18.7
AUBURN	02/08/22	*	41	7	20	.350	3	9	.333	11	14	.786	2	3	5 4.7	2	0	3	- 1	4	3	28	19.1
at Alabama	02/12/22	*	24	4	11	.364	2	5	.400	2	3	.667	0	1	1 4.5	3	0	3	3	0	4	12	18.8
at Missouri	02/15/22	*	35	6	16	.375	3	5	.600	2	2	1.000	0	5	5 4.5	2	0	4	5	0	2	17	18.8
TENNESSEE	02/19/22	*	24	5	11	.455	3	6	.500	0	0	.000	0	1	1 4.4	5	1	1	2	0	0	13	18.5
at Florida	02/22/22	*	39	7	18	.389	2	5	.400	6	7	.857	1	5	6 4.4	0	0	3	1	2	0	22	18.7
KENTUCKY	02/26/22	*	37	13	26	.500	2	8	.250	2	2	1.000	0	1	1 4.3	2	0	8	5	1	1	30	19.1
LSU	03/02/22	*	39	3	12	.250	2	6	.333	4	4	1.000	0	7	7 4.4	2	0	5	4	1	0	12	18.8
at Tennessee	03/05/22	*	34	6	20	.300	2	8	.250	6	8	.750	1	4	5 4.4	0	0	4	2	1	3	20	18.9
vs LSU (SEC)	03/11/22	*	32	4	14	.286	1	7	.143	10	13	.769	2	4	6 4.5	2	0	3	4	0	4	19	18.9
vs Texas A&M (SEC)	03/12/22	*	27	2	8	.250	0	5	.000	1	1	1.000	0	4	4 4.5	3	0	5	3	1	0	5	18.4
Totals		31	1065	209	512	.408	68	222	.306	104	135	.770	17 12	6 1	43 4.5	78	3	117	89	21	69	590	18.4
																		•					

Total FG Att	512	1st SEC	13th NCAA
Steals/Gm	2.16	1st SEC	21st NCAA
Total Steals	69	2nd SEC	8th NCAA
Points/Gm	18.4	2nd SEC	57th NCAA
Total FG Made	209	2nd SEC	48th NCAA
3PT FG ATT	222	3rd SEC	55th NCAA
Minutes/Gm	33:11	3rd SEC	218th NCAA
3PT FG/Gm	2.12	6th SEC	206th NCAA
FG%	.408	13th SEC	287th NCAA
Assists/Gm	3.7	10th SEC	187th NCAA
Assist-TO Ratio	1.30	12th SEC	304th NCAA
FT ATT	135	12th SEC	153rd NCAA
FT Made	104	10th SEC	148th NCAA
FT%	.770	15th SEC	230th NCAA

I KIPLE-DUUDL	E9 (	
SOPH @ Jacksonville	Pts-Re	b-Asst
01/09/19 • at Kennesaw State	15-1	0-10
DOUBLE-DOUBI	ES (	
FROSH @ Jacksonville		(2)
11/26/17 • Gardner-Webb	17 pts	10 reb
12/09/17 • Florida National	14 pts	10 reb
SOPH @ Jacksonville		(3)
01/05/19 • Lipscomb ^	12 pts	13 reb
01/09/19 • at Kennesaw State * ^	15 pts	10 reb
01/30/19 • Stetson	16 pts	14 reb
SENIOR @ ARKANSAS		(1)
12/11/21 • Charlotte	23 pts	10 reb
^ - back-to-back games * - part	of a trip	le double

<ul><li>Led his</li></ul>	team/ARK	in Pts:	54	/ 23
<ul><li>Led his</li></ul>	team/ARK	in Rebs:	2	1/4
<ul><li>Led his</li></ul>	team/ARK	in Assists:	38	/ 19
<ul> <li>CAREE</li> </ul>	R: Double-fi	aure Pts:	99	<i>j</i> 52
		1S:		
		ıs – 40-pt		
		a 3PT FG		
		3+ 3PT F		
		3+ Steals		
		3+ Assist		
		5+ Rebs:		



	JD NOTAE CAREER STATISTICS																								
Year	GP	GS	Min	Avg	FG	FGA	Pct	3FG	3FGA	Pct	FT	FTA	Pct	0ff	Def	Tot	Avg	PF I	0	Ast	TO	Blk	Stl	Pts	Avg
2017-18 (JAX)	28	28	879	31.4	159	388	.410	49	121	.405	65	93	.699	28	103	131	4.7	60	2	54	72	14	49	432	15.4
2018-19 (JAX)	32	23	932	29.1	177	415	.427	62	194	.320	81	111	.730	29	168	197	6.2	76	4	109	106	14	52	497	15.5
2020-21 (ARK)	32	1	719	22.5	131	343	.382	56	167	.335	92	121	.760	16	84	100	3.1	47	2	61	66	11	46	410	12.8
2021-22 (ARK)	32	31	1065	33.3	209	512	.408	68	222	.306	104	135	.770	17	126	143	4.5	78	3	117	89	21	69	590	18.4
TOTAL	124	83	3595	29.0	676	1658	.408	235	704	.334	342	460	.743	90	481	571	4.6	261	11	341	333	60	216	1929	15.6

### The Athletic ALL-Glue Team (3rd)

### HAS TAKEN A NCAA-BEST 49 CHARGES THIS YEAR

### 2021-22 HIGHLIGHTS:

- Mercer: Led the team with five assists ... His overall play led Arkansas to an 18-3 run in the second half.
- GWU: Dished out 5 assists for the second straight game ... Led the team with eight rebounds and drew three charges.
- UNI: Only played 23:49 as he battled an ankle injury ... Finished with 11 points, a career-high 7 assists, 6 rebounds, 3 blocked shots and a steal ... Is the only Razorback on record (going back 25 years) to get 11+ points, 6+ rebounds, 7+ assists, 3+ blocks and no turnovers in a game (HogStats) ... WINNING PLAYS DOWN THE **STRETCH**: 3:52 left & Gm tied 75-75: Blocked Shot • 3:43 left & Gm tied 75-75: Blocked Shot • 2:42 left & Down 78-77: Off Reb & put-back for a 79-78 lead • 1:27 left & Up 82-78: Layup to go up 6 • 1:17 left & Up 84-78: Steal
- HOF Classic: Had eight rebounds and sank a key 3-pointer versus K-State ... Versus Cincy, had a then career-high 11 rebounds while drawing a career-high four charges ... WINNING PLAYS DOWN THE STRETCH VS CINCY: 1:10 left & Up 68-67: Def Reb • 0:47 left & Up 68-67: Off Reb • 0:09 left & Up 70-67: Drew 4th charge of the game • 0:01 left & Up 72-67: Def Reb • 0:01 left & Up 72-67: Made 1-of-2 free throws for the 73-67 final
- Penn: Led the team in both rebounds (9) and assists (6).
- UCA: Had nine first-half rebounds (8 defensive) ... Finished with a then career-high 13 boards (11 defensive) ... added two assists, two steals and two blocked shots, while taking the team's only charge of the game.
- Charlotte: Scored a then career-high 15 points (7-of-9 FG) with a then career-high three steals.
- @ Miss State: Led the team in rebounds (7), assists (6) and blocked shots (3).
- @ A&M: Recorded his first career double-double with 10 points and 11 rebounds and the 11 boards were a then SFC career high ... Had 10 defensive rebounds ... Took three charges
- Mizzou: Posted second-straight double-double with 13 points and 10 rebounds (nine defensive) ... Had then career high in free throws made (7) and attempts (8) ... Dished out three assists and added two steals.
- @ LSU: Tied then career highs with 13 rebounds and drawing four charges while tying season-high with 3 steals... Had his third straight double-double (11 pts / 13 rebs) and fourth-straight double-digit rebound game ... Career-high 12 defensive boards ... Even though Arkansas had a season-high 19 turnovers. Williams had zero ... Down 8 with 9:01 left, Williams helped Arkansas finish the game on a 17-2 with two steals, two charges taken, a 3-pointer and five rebounds ... BIG PLAYS DOWN THE STRETCH: 1:25 left & Tied 58-58: Def Reb (and falling down, threw ball off LSU player to keep possession) • 1:10 left & Tied 58-58: Made 3-pointer • 0:59 left & Up 61-58: Drew his 4th charge of the game
- SEC PLAYER OF THE WEEK (1/24): Averaged 16.5 points and 10.0 rebounds ... South Carolina: For the first time in his career, led the Razorbacks in scoring with a then career-high 19 as he was a career-best 9-of-10 at the line ... Also led the team in rebounds (9) ... Only played 7:22 in the first half due to foul trouble ... Was +24 in the second half as he scored 10 pts with 8 rebs and 2 assists ... Texas A&M: Had a career-high six steals ... Became the first major conference Division I player to have at least 14 points, 11 rebounds, six steals, three blocked shots and three assists since November 2010 (Sports Reference) ... Scored 4 of the Hog's 10 OT points, including a jumper with 13 seconds left (2 seconds on shot clock) for a 3-point lead.
- @ Ole Miss: Continued strong play with 18 points ... Scored seven straight points (layup, 3-pointer, layup) during the decisive 13-0 run ... Added three assists, two steals and tied his season-high with three blocked shots.
- West Virginia: Tallied his fifth double-double thanks to a then career-high 15 rebounds (14 defensive) and 12 points ... Only player with Plus-Minus in double-digits (+16)
- @ Georgia: Only played 19:26 due to foul trouble but finished with 14 points, eight rebounds and two blocked shots.
- Miss State: Led the Hogs with +12 thanks to 10 points, 9 rebounds, two blocked shots, one steal and two charges taken ... Set-up Arkansas' 10-3 run to end the game ... Up one with 2:00 to play. Williams sank a 3-pointer ... With the game tied at 42-42, scored five points in an 11-2 run for a lead the Hogs would not relinquish.
- Auburn: Tallied his sixth double-double (13 pts & 11 rebs) ... Didn't get credit for an offensive rebound in OT, but created a jump ball to keep possession off a Razorback FT miss with 16 seconds left that led to a Notae FT and 4-point lead with 12 ticks left ... Had a dunk and a 4-point play to spur a 20-4 run and a 27-15 lead ... Scored a layup with 23 seconds left to tie the game and force overtime ... Was 5-of-6 at the line in OT, including two to give Arkansas a lead it would not relinquish and three to put the Hogs up six with 37 ticks left.
- @ Alabama: Posted his second double-double of the week and seventh of the season ... Scored a career-high 22 points with 10 rebounds ... Scored the Hogs' first 5 points for a 5-0 lead ... Down 13 (57-44), Williams scored 10 points in a 13-4 run.
- SEC PLAYER OF THE WEEK (2/21): Averaged 13.0 points, 13.5 rebounds and 3.0 assists ... @ Mizzou: Recorded his third-straight double-double with 13 points and 11 rebounds ... Led the team in assists (4) and blocked shots (2) .. Tennessee: Ran his double-double streak to four thanks to 13 points and a career-high 16 rebounds (15 defensive) .. Had 10 boards at halftime ... Drew four charges, including three inside the final 2:09 of the first half.
- @ Florida: Had his fifth-straight double-double (and 10th in 14 games) with 15 points and 10 rebounds ... Drew three charges and had a game-clinching steal with 23 seconds left .. Is the only Hog over the last 25 years to have at least 15 pts, 10 rebs and 3 assists and zero turnovers.
- Kentucky: Recorded his sixth-straight double-double with 16 points and 12 rebounds, adding two assists, two steals and a blocked shot ... Had nine of his 12 rebounds in the first half and 12 of his 16 points in the second ... Specifically, scored 10 straight for the Hogs in crunch time (4:38 mark to 36 seconds) ... Down one, hit a jumper on the block with 1:22 left to give Arkansas a lead it would not relinquish ... Added two free throws for 3-point lead with 36 ticks left.
- LSU: Made it seven straight double-doubles with 19 points and 10 rebounds before fouling out with 4:27 to play ... Drew three charges and had two steals.
- @ Tennessee: Only played 9:33 in the first half due to foul trouble and was -16 (0-1 FG, 1 reb) ... Second half, was +17 with 9 points and 5 rebounds while playing all 20 minutes ... Started a 14-2 run with the Hogs down 23, with a 3-pointer and capped the run with two free throws.
- vs LSU (SEC): Had a season high (and tied a career-high) with four blocked shots ... Added a team-high 11 rebounds.



\* - Will be granted an extra year of eligibility due to COVID-19 in 2020-21



Season: 22	at Alabama (02/12/22)
Career: 22	at Alabama (02/12/22)
SEC: 22	at Alabama (02/12/22)

### **FG MADE**

Career: SEC:	<b>7</b> 4	<b>vs Charlotte (12/07/21</b> vs Alabama (02/24/21)
Season:	- 1	vs charlotte (12/01/21)

### **FG ATTEMPTED**

Season:	15	at Alabama (02/12/22)
Career:	15	at Alabama (02/12/22)
SEC:	15	at Alabama (02/12/22)

### 3-POINT FG MADE

Season:	2	at Ole Miss (01/26/22)
Career:	2 (2x)	last at Ole Miss (01/26/22)
SEC:	2	at Ole Miss (01/26/22)

### 3-DT EG ATTEMDTS

Season:	5	at Alabama (02/12/22)
Career:	5	at Alabama (02/12/22)
SEC:	5	at Alabama (02/12/22)

### **FT MADE**

Career: 9 vs South Carolina (01/18	0/221
	0/44)
SEC: 9 vs South Carolina (01/1	18/22)

ama (02/12/22)

### FT ATTEMPTED

Career:	13	at Alabama (02/12/22)
		dt Alabama (02/12/22)
SEC:	13	at Alabama (02/12/22)

### **REBOUNDS**

Season:		vs Tennessee (02/19/22)
	16	vs Tennessee (02/19/22)
SEC:	16	vs Tennessee (02/19/22)

### **ASSISTS**

Season:	7	vs UNI (11/17/21)
Career:	7	vs UNI (11/17/21)
SEC:	6	at Mississippi State (12/29/21)

Tayon ACM (01/22/22

### **STEALS**

SEGSUII. D	٧5	IEXAS ARIVI (U	1/44/44)
Career: 6	VS	Texas A&M (	01/22/22)
SEC: 6	VS	Texas A&M	(01/22/22)

### **BLOCKED SHOTS**

Season:	4	vs LSU (03/11/22)
Career:	4 (2x)	last vs LSU (03/11/22)
SEC:	4	vs LSU (02/27/21)

### **MINUTES**

Season:	42:23	vs lexas A&M (01/22/22)
Career:	42:23	vs Texas A&M (01/22/22)
SEC:	42:23	vs Texas A&M (01/22/22)

# **JAYLIN WILLIAMS**





### **ARKANSAS REBOUNDS**

SEC SEASON

152

148

2. 3. 4. 5. 168

SEAS	ON		
1.	349	Derek Hood	1999
2.	322	Nick Davis	1998
3.	321	Bobby Portis	2015
4.	317	JAYLIN WILLIAMS	2022
5.	310	Dean Tolson	1973

### ARKANSAS REBOUND AVERAGE

SEA	SON		
1.	13.24	Dean Tolson 197	4
5.	9.80	Michael Washington 20	09
6.	9.76	Nick Davis 199	8
7.	9.71	Ronnie Garner 196	60
	9.71	Manuel Whitley 195	6
9.	9.63	Sidney Moncrief 197	9
10.	9.61	<b>JAYLIN WILLIAMS 20</b>	22

SEC S	EASON		
1.	10.35	<b>JAYLIN WILLIAMS</b>	2022
2.	9.50	Derek Hood	1999
3.	9.33	Bobby Portis	2015

### **ARKANSAS DOUBLE-DOUBLE LEADERS**

MOST	CONSECUTIVE DOUBLE-DOUBL	ES (On Record)
9	Dean Tolson (Feb. 2 - Mar	: 2, 1974)
7	JAYLIN WILLIAMS (Feb. 8	8 - Mar. 2, 2022)
MOST	DOUBLE-DOUBLES IN A SEASO	N (On Record)
18	Derk Hood	1998-99
16	Moses Kingsley	2015-16
16	Dean Tolson	1973-74
15	Joe Kleine	1983-84
15	Dean Tolson	1972-73
14	Bobby Portis	2014-15
13	Nick Ďavis	1997-98
12	JAYLIN WILLIAMS	2021-22
12	Michael Washington	2008-09

# **DOUBLE-DOUBLES (12)**

317 9.61

12

121 .721

88 1.36

Def Reb/Gm

Blocks/Gm

FT Att. FT % FT Made

Steals/Gm

Tot. Rebounds Reb/Gm Double-Doubles

2nd SEC 2nd SEC 2nd SEC 2nd SEC

15th SEC

14th NCAA 20th NCAA

23rd NCAA

238th NCAA 324th NCAA

19th SEC 266th NCAA

		- ,	
2021-22 (SOPH)			(12)
01/08/22 • at Texas A&M	٨	10 pts	11 rebs
01/12/22 • MISSOURI	٨	13 pts	10 rebs
01/15/22 • at LSU	٨	11 pts	12 rebs
01/22/22 • TEXAS A&M		14 pts	11 rebs
01/29/22 • WEST VIRGINIA		12 pts	15 rebs
02/08/22 • AUBURN	٨	13 pts	11 rebs
02/12/22 • at Alabama	٨	22 pts	10 rebs
02/15/22 • at Missouri	٨	13 pts	11 rebs
02/19/22 • TENNESSEE	٨	13 pts	16 rebs
02/22/22 • at Florida	٨	15 pts	10 rebs
02/26/22 • KENTUCKY	٨	16 pts	12 rebs
03/02/22 • LSU	٨	19 pts	10 rebs
^ - Consecutive ga	mes		

<ul> <li>Led Razorbacks in Pts:</li> </ul>	3
<ul> <li>Led Razorbacks in Rebs:</li> </ul>	28
<ul> <li>Led Razorbacks in Blk Shots:</li> </ul>	21
<ul> <li>Led Razorbacks in Assists:</li> </ul>	7
<ul> <li>CAREER: Double-figure Pts:</li> </ul>	19
Double-figure Rebs:	
20-pt qms:	
Gms with a 3PT Made:	
Gms with 3+ Assists:	
Gms with 5+ Rebs:	
Charges Taken 2020-21team	



### Jon Rothstein, CollegeHoopsToday

JAYLIN WILLIAMS 2022 Bobby Portis 2015

Michael Washington 2009

1999

1998

**Bobby Portis** 

Derek Hood

**Nick Davis** 

"Players at ALL levels should watch extensive tape on Jaylin Williams: Makes as many non-scoring big plays as anyone in college basketball."

### **Aaron Torres, Fox Sports Radio**

"There is no player in college basketball, who brings more energy to his team, on both ends of the court, than Jaylin Williams does for Arkansas."

### **Associated Press**

"There's no other big man in the Southeastern Conference like Jaylin Williams. The 6-foot-10 Arkansas forward scores, rebounds, passes and makes 3-pointers. He is also one of the best post defenders in the league."

				JA	YLII	ı Wi	44/4	MY	5 20	21-2	2 GAMI	STAT	'S								
Opponent	Dateth	GS	Min	FG	FGA	Pct	3FG	3A	Pct	FT	FTA Pct	0	D Tot	Avg	PF FO	A	T0	Blk	Stl	Pts	Avg
MERCER	11/09/21		30	1	4	.250	0	2	.000	2	4 .500	3	5 8	8.0	2 0	5	4	2	1	4	4.0
GARDNER-WEBB	11/13/21	*	24	1	2	.500	0	1	.000	1	2 .500	0	8 8	8.0	1 0	5	1	0	1	3	3.5
NORTHERN IOWA	11/17/21	*	23	5	8	.625	1	1	1.000	0	2 .000	3	3 6	7.3	2 0	7	0	3	1	11	6.0
vs Kansas State	11/22/21	*	32	1	3	.333	1	1	1.000	3	4 .750	1	7 8	7.5	3 0	1	1	1	0	6	6.0
vs Cincinnati	11/23/21	*	35	1	3	.333	0	2	.000	3	6 .500	3	8 11	8.2	3 0	4	3	0	2	5	5.8
PENN	11/28/21	*	29	1	2	.500	0	0	.000	1	2 .500	1	8 9	8.3	2 0	6	4	0	1	3	5.3
CENTRAL ARKANSAS	12/01/21	*	28	4	6	.667	0	1	.000	0	0 .000	2 1	1 13	9.0	3 0	2	1	2	2	8	5.7
LITTLE ROCK	12/04/21	*	29	4	5	.800	0	0	.000	1	2 .500	1	6 7	8.8	3 0	4	0	1	1	9	6.1
CHARLOTTE	12/07/21	*	32	7	9	.778	0	1	.000	1	1 1.000	2	6 8	8.7	3 0	2	2	0	3	15	7.1
vs Oklahoma	12/11/21	*	27	2	6	.333	1	2	.500	2	3 .667	3	4 7	8.5	3 0	1	4	1	0	7	7.1
vs Hofstra	12/18/21	*	26	3	5	.600	0	0	.000	0	1 .000	1	78	8.5	1 0	3	2	2	0	6	7.0
ELON	12/21/21		19	1	3	.333	0	0	.000	1	1 1.000	1	5 6	8.3	2 0	1	1	0	1	3	6.7
at Mississippi State	12/29/21	*	36	4	10	.400	0	3	.000	1	2 .500	2	5 7	8.2	2 0	6	2	3	0	9	6.8
VANDERBILT	01/04/22	*	31	1	2	.500	0	0	.000	4	7 .571	2	8 10	8.3	3 0	2	2	1	2	6	6.8
at Texas A&M	01/08/22	*	30	5	8	.625	0	1	.000	0	0 .000	1 1	0 11	8.5	2 0	2	4	2	1	10	7.0
MISSOURI	01/12/22	*	24	3	7	.429	0	1	.000	7	8 .875	1 1	9 10	8.6	1 0	3	1	0	2	13	7.4
at LSU	01/15/22	*	34	4	7	.571	1	2	.500	2	2 1.000	1 1	2 13	8.8	3 0	1	0	1	3	11	7.6
SOUTH CAROLINA	01/18/22	*	26	5	11	.455	0	1	.000	9	10 .900	3	6 9	8.8	4 0	2	0	0	1	19	8.2
TEXAS A&M	01/22/22	*	43	5	10	.500	1	2	.500	3	3 1.000	1 1	D 11	8.9	2 0	3	3	3	6	14	8.5
at Ole Miss	01/26/22	*	36	6	10	.600	2	3	.667	4	5 .800	1	78	8.9	1 0	3	4	3	2	18	9.0
WEST VIRGINIA	01/29/22	*	36	3	13	.231	1	4	.250	5	7 .714	1 1	4 15	9.2	4 0	1	4	2	2	12	9.1
at Georgia	02/02/22	*	20	6	9	.667	1	2	.500	1	2 .500	0	8 8	9.1	2 0	1	0	2	1	14	9.4
MISSISSIPPI STATE	02/05/22	*	33	4	9	.444	1	2	.500	1	1 1.000	0 '	99	9.1	5 1	0	- 1	2	1	10	9.4
AUBURN	02/08/22	*	37	3	9	.333	1	3	.333	6	7 .857	1 1	0 11	9.2	4 0	2	2	0	2	13	9.5
at Alabama	02/12/22	*	39	6	15	.400	1	5	.200	9	13 .692	2	B 10	9.2	1 0	1	- 1	0	0	22	10.0
at Missouri	02/15/22	*	37	4	10	.400	0	3	.000	5	6 .833	3	B 11	9.3	3 0	4	2	2	1	13	10.2
TENNESSEE	02/19/22	*	40	6	13	.462	0	2	.000	1	3 .333	1 1	5 16	9.6	3 0	2	- 1	- 1	1	13	10.3
at Florida	02/22/22	*	33	7	13	.538	1	3	.333	0	0 .000	3	7 10	9.6	4 0	3	0	0	1	15	10.4
KENTUCKY	02/26/22	*	32	5	13	.385	0	4	.000	6	7 .857	2 1	0 12	9.7	3 0	2	2	1	2	16	10.6
LSU	03/02/22	*	35	6	11	.545	0	2	.000	7	8 .875	0 1	0 10	9.7	5 1	1	3	1	2	19	10.9
at Tennessee	03/05/22	*	30	3	8	.375	1	3	.333	2	2 1.000	1 (	6 7	9.6	4 0	1	1	0	0	9	10.8
vs LSU (SEC)	03/11/22	*	37	3	10	.300	0	1	.000	0	0 .000	2	9 11	9.6	2 0	2	1	4	1	6	10.7
vs Texas A&M (SEC)	03/12/22	*	25	2	5	.400	0	1	.000	0	1 .000	1 8		9.6	3 0	2	5	0	1		10.5
Totals		31	1028	122	259	.471	14	59	.237	88	122 .721	50 26	7 317	9.6	89 2	85	62	40	45	346	10.5

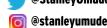
	JAYLIN WILLIAMS CAREER STATISTICS																								
Year	GP	GS	Min	Avg	FG	FGA	Pct	3FG	3FGA	Pct	FT	FTA	Pct	0ff	Def	Tot	Avg	PF I	FO	Ast	TO	Blk	Stl	Pts	Avg
2020-21	26	5	400	15.4	33	69	.478	7	23	.304	23	31	.742	29	92	121	4.7	50	1	21	24	18	12	96	3.7
2021-22	33	31	1028	31.2	122	259	.471	14	59	.237	88	122	.721	50	267	317	9.6	89	2	85	62	40	45	346	10.5
TOTAL	59	36	1428	24.2	155	328	.473	21	82	.256	111	153	.725	79	359	438	7.4	139	3	106	86	58	57	442	7.5

12/29/18 • at North Dakota State

01/23/21 • at Western Illinois

02/13/21 • at North Dakota

02/07/10 • OMAHA





# STANLEY UMUDE Pronounced: UH-Moo-day Gr.Sr. | G | 6-6 | 210 | San Antonio, Texas | Warren HS | Univ. of South Dakota

- Made the Department's Honor Roll (3.0-3.49 GPA) for Fall 2021.
- Member of the Southeastern Conference Men's and Women's Basketball Leadership Council.
- Played four seasons at South Dakota ... 2x 1st team All-Summit League (2021 & 2019) and 2nd team all-league once (2020) ... 9th in the NCAA in scoring (21.6) in 2020-21 ... Graduated from South Dakota in the spring of 2021 with a Bachelor of General Studies degree ... Scored 1,520 points at USC to rank 11th on the Coyotes' all-time list.
- 16-24 FT (.667) 4.5 rpg 23 ast 10 blk 9 stl 8.6 ppg 33-49 FT (.673) 4.7 rpg 18 ast 14 blk 25 stl 13.9 ppg • NON SEC (13 gms) 45-100 FG (.450) 6-25 3PT (.240) SEC ONLY (18 gms) 91-198 FG (.460) 36-91 3PT (.396)
- Scored 1,910 career points (3rd-most among active SEC players and 35th among active NCAA players)

- Penn: Had 19 points and seven rebonds in the win ... Made 7-of-10 FG / 2-of-3 3PT.
- UCA: Game-high 19 points and added eight rebounds, two steals and two blocked shots ... Was a bright spot with 14 first-half points, including nine over the final 8 minutes (Arkansas was down 2 then led by six at the half).
- @ Miss State: Had a team-best 19 points (7-of-12 FG and 2-of-4 3PT).
- Vandy: Pumped in 28 points ... Scored 18 first-half points including 16 of the team's first 21 points.
   @ LSU: Pulled down six rebounds ... Sealed the win with an offensive rebound and put-back with 22 seconds (it was his lone offensive board, getting Au'Diese Toney's tip off a missed JD Notae free throw).
- Texas A&M: Had his best overall game with 15 points, SEC-best seven rebounds and tying a career high with three steals ... Did so while playing a career-high 43:41 ... Had a highlight reel dunk with 1.2 seconds left to put the Hogs up three (76-73).
- West Virginia: With JD Notae battling foul trouble, Umude carried the offense in the first half with nine points and five rebounds (two offensive) ... Finished with 12 points and eight boards (four offensive) and two blocked shots ... Only played 7:39 in the second half and, after the game, Coach Muss said, "I thought Stan was awesome. Quite frankly,
- it will gnaw on me that he didn't get more of an opportunity the last 11 minutes because he certainly deserved it."

   @ Georgia: Led the Hogs to the win with a season-high 31 points, a season-high four assists and making a career-high six 3-pointers made ... Added two steals and two blocked shots ... Hit a layup with 3:26 left in the first half to give Arkansas a 1-point lead (44-43) —a lead the Hogs would not relinquish.. Also, up 4 (32-28) with 4 minutes left in the 1st half, Umude scored 23 points — including back-to-back 3's to end the run for a 23-point lead — as part of a 41-14 run that went to the 10-minue mark of the 2nd half ... Hear Muss talk about the back-t0-back 3's
- @ Alabama: Had 19 points and 9 rebounds before fouling out with 3:32 to play.
   @ Missouri: Led the team with 23 points ... Tied his career-high with six 3-pointers made and attempted a career-high nine triples ... Made 3 triples during an 18-5 run to put the Hogs up 22-9 ... In the second half after Mizzou
- got to within 11 with 5:2 left, scored seven points in a 10-2 run to put the game out of reach.

  Tennessee: For the second time this season and seventh time in his career, tied a career high with three steals
- @ Florida: Once again tied his career-high with three steals while adding six rebounds (three on each end) ... Added 11 points ... Down one, hit a 3-pointer with 4:46 left to give Arkansas a lead it wold not relinquish.
- Kentucky: Scored 13 points thanks to making 3-of-5 from 3-point range ... Added six rebounds ... Twice with Arkansas down one inside the final 8:30, made 3-pointers.
- LSU: Led the team with 23 points and added five rebounds, an assist, a steal and a blocked shot ... Made two 3-pointers late in the second half, one two cut the Razorback deficit to two with 4:03 left and another to get the Hogs to within one (71-70) with 2:10 left.
- @ Tennessee: Lone offensive bright spot in the first half with 8 points (3-6 FG, 1-3 3PT) ... Hit a triple as part of a 14-2 to start 2nd half and made another in a 12-1 run inside the
- vs Texas A&M (SEC): Led the team with 20 points (7-of-13 FG, 3-5 3PT, 3-3 FT) ... Hit back-to-back 3's to get Arkansas to within three (47-44) then hit three free throws to make it a five-point game (52-47).

				ST	ANL	EY L	JMU	DE'	<b>S 20</b>	21-2	22 G	AME	STA	<b>ITS</b>								
Opponent	Date	GS	Min	FG	FGA	Pct	∣ 3FG	3A	Pct	∣ FT	FTA	Pct	0	D	Tot Avg	PF FO	A	T0	Blk	Stl	Pts	Avg
MERCER	11/09/21	*	17	3	7	.429	0	1	.000	0	0	.000	1	2	3 3.0	0 0	1	- 1	0	0	6	6.0
GARDNER-WEBB	11/13/21		27	4	7	.571	1	1	1.000	0	0	.000	1	3	4 3.5	2 0	3	2	0	0	9	7.5
NORTHERN IOWA	11/17/21		29	4	10	.400	1	2	.500	1	2	.500	1	8	9 5.3	2 0	1	- 1	1	1	10	8.3
vs Kansas State	11/22/21		21	5	9	.556	0	2	.000	0	0	.000	1	3	4 5.0	3 0	0	2	- 1	2	10	8.8
vs Cincinnati	11/23/21		8	2	5	.400	0	1	.000	0	0	.000	0	1	1 4.2	0 0	0	1	0	1	4	7.8
PENN	11/28/21		34	7	10	.700	2	3	.667	3	5	.600	0	7	7 4.7	2 0	0	2	1	1	19	9.7
CENTRAL ARKANSAS	12/01/21		24	7	15	.467	1	3	.333	2	6	.333	5	3	8 5.1	2 0	1	3	2	2	17	10.7
LITTLE ROCK	12/04/21		19	2	5	.400	0	1	.000	5	6	.833	2	1	3 4.9	2 0	1	2	0	1	9	10.5
CHARLOTTE	12/07/21		10	0	6	.000	0	1	.000	0	0	.000	2	1	3 4.7	2 0	0	0	0	0	0	9.3
vs Oklahoma	12/11/21		26	3	7	.429	0	3	.000	2	2	1.000	3	1	4 4.6	4 0	0	3	0	1	8	9.2
vs Hofstra	12/18/21	*	29	3	9	.333	0	4	.000	0	0	.000	0	5	5 4.6	0 0	3	2	2	0	6	8.9
ELON	12/21/21		5	1	1	1.000	0	0	.000	0	0	.000	0	0	0 4.3	2 0	1	2	1	0	2	8.3
at Mississippi State	12/29/21		26	7	12	.583	2	4	.500	3	4	.750	1	2	3 4.2	3 0	0	1	1	2	19	9.2
VANDERBILT	01/04/22	*	34	11	20	.550	3	7	.429	3	4	.750	2	1	3 4.1	4 0	0	4	0	2	28	10.5
at Texas A&M	01/08/22	*	23	4	8	.500	1	3	.333	1	2	.500	1	2	3 4.0	5 1	1	1	1	0	10	10.5
MISSOURI	01/12/22		22	2	6	.333	1	3	.333	0	0	.000	1	4	5 4.1	3 0	2	1	3	1	5	10.1
at LSU	01/15/22	*	24	2	4	.500	1	2	.500	3	4	.750	1	5	6 4.2	2 0	0	3	0	0	8	10.0
SOUTH CAROLINA	01/18/22	*	30	4	8	.500	0	2	.000	4	6	.667	1	5	6 4.3	3 0	0	1	2	2	12	10.1
TEXAS A&M	01/22/22	*	44	5	14	.357	1	5	.200	4	4	1.000	1	6	7 4.4	2 0	3	0	- 1	3	15	10.4
at Ole Miss	01/26/22	*	19	0	4	.000	0	1	.000	0	0	.000	0	2	2 4.3	2 0	0	0	0	2	0	9.9
WEST VIRGINIA	01/29/22	*	24	4	9	.444	1	3	.333	3	3	1.000	4	4	8 4.5	2 0	1	3	2	0	12	10.0
at Georgia	02/02/22	*	37	12	20	.600	6	8	.750	1	2	.500	0	4	4 4.5	1 0	4	2	2	2	31	10.9
MISSISSIPPI STATE	02/05/22	*	19	2	8	.250	0	2	.000	1	1	1.000	1	2	3 4.4	1 0	0	- 1	0	0	5	10.7
AUBURN	02/08/22	*	39	3	9	.333	2	7	.286	1	2	.500	1	3	4 4.4	2 0	2	2	0	1	9	10.6
at Alabama	02/12/22	*	25	7	11	.636	3	7	.429	2	2	1.000	3	6	9 4.6	5 1	2	2	0	1	19	10.9
at Missouri	02/15/22	*	37	8	13	.615	6	9	.667	1	4	.250	0	5	5 4.6	2 0	1	1	2	0	23	11.4
TENNESSEE	02/19/22	*	39	2	12	.167	0	6	.000	1	3	.333	1	3	4 4.6	1 0	1	1	1	3	5	11.1
at Florida	02/22/22	*	38	4	10	.400	1	3	.333	2	3	.667	3	3	6 4.6	4 0	1	1	0	3	11	11.1
KENTUCKY	02/26/22	*	35	5	10	.500	3	5	.600	0	0	.000	1	5	6 4.7	0 0	0	1	0	1	13	11.2
LSU	03/02/22	*	39	8	16	.500	3	8	.375	4	4	1.000	1	4	5 4.7	1 0	1	1	1	1	23	11.6
at Tennessee	03/05/22	*	36	5	13	.385	3	9	.333	2	4	.500	0	3	3 4.6	3 0	0	2	0	1	15	11.7
vs LSU (SEC)	03/11/22	*	20	3	7	.429	1	3	.333	0	0	.000	2	3	5 4.6	4 0	2	2	0	0	7	11.6
vs Texas A&M (SEC)	03/12/22	*	35	7	13	.538	3	5	.600	3	3	1.000	0	3	3 4.6	0 0	0	2	2	1	20	11.8
Totals		21	894	146	318	.459	46	124	.371	52	76	.684	41	110	151 4.6	71 2	32	53	26	35	390	11.8

### **DOUBLE-DOUBLES (13)** SOPHOMORE @ South Dakota

02/20/19 • DENVER	18 pts	10 reb	
JUNIOR @ South Dakota		(5)	
11/30/19 • at Northern Arizona ^	18 pts	14 reb	
12/02/19 • at Washington ^	17 pts	13 reb	
12/06/19 • MOUNT MARTY ^	19 pts	14 reb	
01/19/20 • at South Dakota State	11 pts	10 reb	
01/30/20 • at Denver	23 pts	13 reb	
SENIOR @ South Dakota		(5)	
12/01/20 • at Nebraska	25 pts	12 reb	
12/12/20 • vs South Dakota State	41 pts	11 reb	
01/03/21 • DENVER	27 pts	11 reb	

^ - Consecutive a

14 pts 11 reb

26 pts 13 reb

47 / 7
34 / 1
.8/0
13 / 0
19 / 18
14 / 0
36 / 5
6 - 1
9 / 19
15 / 7
33 / 3
/4 / 13

RAZDRBACKS
PERSONAL BESTS

### POINTS

at Georgia (02/02/22)
vs South Dakota State (12/12/20) Career: 41 at Georgia (02/02/22)

### FG MADE

at Georgia (02/02/22) Season: Career: 17 SEC: 12 vs South Dakota State (12/12/20) at Georgia (02/02/22)

SedSON: 20 (2x)

Career: 26

SEC: 20 (2x) last at Georgia (02/02/22)
vs South Dakota State (12/12/20) last at Georgia (02/02/22)

### **3-PT FG MADE**

last at Missouri (02/15/22 Season: **Career: 6 (2x)** SEC: 6 (2x) last at Missouri (02/15/22) last at Missouri (02/15/22)

### 3-PT FG ATT

Last at Tennessee (03/05/22) last at Tennessee (03/05/22) Last at Tennessee (03/05/22 Season: **Career:** 9 (2x) SEC: 9 (2x) SFC:

### **FT MADE**

vs Little Rock (12/04/21) at Oral Roberts (02/15/20) last vs LSU (03/02/22) Career: 14 4 (3x)

### **FT ATTEMPTED**

Season: 6 (2x)
Career: 20 last vs Little Rock (12/04/21) at Oral Roberts (02/15/20) vs South Carolina (01/18/22)

### **REBOUNDS**

vs UNI (11/17/21) last vs Mt. Morty (12/06/19) vs Texas A&M (01/22/22) Career: 14 (2x)

### **ASSISTS** Season:

at Georgia (02/02/22) Career: 7 North Dakota State (02/19/20) SEC: at Georgia (02/02/22)

### STEALS

Season: 3 (3x)

Career: 3 (8x) last at Florida (02/22/22) 3 (3x) last at Florida (02/22/22)

### **BLOCKED** SHOTS

vs Missouri (01/12/22) Season: last vs Denver (02/20/19) vs Missouri (01/12/22) Career: 4 (2x) SFC:

### **MINUTES**

Jedson: 43:41 Career: 43:41 SEC: 12:41 vs Texas A&M (01/22/22) vs Texas A&M (01/22/22) vs Texas A&M (01/22/22)

	STANLEY UMUDE CAREER STATISTICS																								
Year	GP	GS	Min	Avg	FG	FGA	Pct	3FG	3FGA	Pct	FT	FTA	Pct	Off	Def	Tot	Avg	PF	FO	Ast	TO	Blk	Stl	Pts	Avg
2017-18 (USD)	14	0	47	3.4	4	14	.286	0	3	.000	7	10	.700	0	7	7	0.5	3	0	2	6	2	1	15	1.1
2018-19 (USD)	30	18	797	28.6	156	318	.491	26	74	.351	94	134	.701	32	133	165	5.5	89	2	41	51	37	22	432	14.4
2019-20 (USD)	32	32	977	30.5	190	414	.459	36	108	.333	117	157	.745	22	179	201	6.3	76	1	66	64	43	21	533	16.7
2020-21 (USD)	25	25	807	32.3	193	410	.471	39	110	.355	115	144	.797	14	162	176	7.0	53	0	74	63	9	11	540	21.6
2021-22 (ARK)	33	21	894	27.1	146	318	.459	46	124	.371	52	76	.684	41	110	151	4.6	71	2	32	53	26	35	390	11.8
TOTAL	134	96	3522	26.3	689	1474	.467	147	419	.351	385	521	.739	109	591	700	5.2	292	5	215	237	117	90	1910	14.3

### GENERAL:

 Named the SEC First-Year Academic Honor Roll ... Made the Department's Honor Roll (3.0-3.49 GPA) for Fall 2020 and Spring 2021 ... Was ranked 39th-best HS prospect by 247Sports.com after his senior season which was one spot higher than Moses Moody in the publication.

### 2021-22 HIGHLIGHTS:

- Mercer: Started the season opener.
- GWU: Handed out a season-high three assists.
- UCA: Scored a season-high six points.
- HOfstra: Started and had four assists with zero turnovers while making a 3-pointer.
- Mizzou: Had a career-high two steals in 4:04 played
- @ Tennessee: Had two rebounds and two assists ... Only other SEC game he had two boards was last year at Tennessee, which was the last game he played that season due to a foot injury.
- vs LSU (SEC): Was a career-best 3-of-4 at the free throw line with five points and added a steal in 3:23 played

<ul> <li>Led his team in Pts:</li> </ul>	
<ul> <li>Led his team in Rebs:</li> </ul>	
<ul><li>Led his team in Assists:</li></ul>	1
CAREER: Double-figure Pts:	1
20-pt gms:	
Gms with a 3PT FG:	9
Gms with 3+ 3PT FG:	1
Gms with 3+ Steals:	
Gms with 3+ Assists:	

				(HA	LEN	RO	BINS	ON	'S 2(	D21-	22	GAM	E S'	$\Lambda$	'S									
Opponent	Date	GS	Min	FG	FGA	Pct	3FG	3A	Pct	FT	FTA	Pct	0	D	Tot A	vg ı	PF	F0	A	TO	Blk	Stl	Pts	Avg
MERCER	11/09/21	*	9	0		000	0	2	.000	0	0	.000	0	2		.0	1	0	0	0	0	0	0	0.0
GARDNER-WEBB	11/13/21		10	1	3 .	333	1	2	.500	0	0	.000	0	0	0 1	.0	2	0	3	1	0	1	3	1.5
NORTHERN IOWA	11/17/21		DNP																					
vs Kansas State	11/22/21		2	0	0 .0	000	0	0	.000	0	0	.000	0	0	0 0	.7	1	0	0	0	0	0	0	1.0
vs Cincinnati	11/23/21		DNP																					
PENN	11/28/21		7	0	1 .0	000	0	0	.000	0	0	.000	0	0	0 0	.5	2	0	0	0	0	0	0	0.8
CENTRAL ARKANSAS	12/01/21		9	2		333	1	3	.333	1	2	.500	1	1		.8	2	0	1	1	0	1	6	1.8
LITTLE ROCK	12/04/21		3	0	0 .0	000	0	0	.000	0	0	.000	0	0	0 0	.7	1	0	0	0	0	0	0	1.5
CHARLOTTE	12/07/21		1	1	1 1.0	000	1	1	1.000	0	0	.000	0	0	0 0	.6	0	0	0	0	0	0	3	1.7
vs Oklahoma	12/11/21		0	0		000	0	0	.000	0	0	.000	0	0		.5	0	0	0	0	0	0	0	1.5
vs Hofstra	12/18/21	*	3	1		333	1	3	.333	0	0	.000	0	0		.4	2	0	4	0	0	0	3	1.7
ELON	12/21/21		11	1		333	1	2	.500	0	0	.000	0	0		.4		0	1	2	0	1	3	1.8
at Mississippi State	12/29/21		11	0	3 .	000	0	3	.000	0	0	.000	1	0	1 0	.5	2	0	1	1	0	0	0	1.6
VANDERBILT	01/04/22		DNP																					
at Texas A&M	01/08/22		1	0		000	0	0	.000	0	0	.000	0	0		.4	1	0	0	0	0	0	0	1.5
MISSOURI	01/12/22		4	0		000	0	0	.000	0	1	.000	0	0		.4	1	0	1	1	0	2	0	1.4
at LSU	01/15/22		1	0	0 .0	000	0	0	.000	0	0	.000	0	0	0 0	.4	0	0	0	1	0	0	0	1.3
SOUTH CAROLINA	01/18/22		DNP																					
TEXAS A&M	01/22/22		DNP																					
at Ole Miss	01/26/22		DNP																					
WEST VIRGINIA	01/29/22		DNP																					
at Georgia	02/02/22		4	1	2 .	500	1	1	1.000	0	0	.000	0	- 1	1 0	.4	0	0	0	1	0	0	3	1.4
MISSISSIPPI STATE	02/05/22		DNP																					
AUBURN	02/08/22		DNP																					
at Alabama	02/12/22		DNP																					
at Missouri	02/15/22		DNP																					
TENNESSEE	02/19/22		3	0	1 .0	000	0	0	.000	0	0	.000	0	0	0 0	.4	0	0	0	0	0	0	0	1.3
at Florida	02/22/22		DNP																					
KENTUCKY	02/26/22		DNP																					
LSU	03/02/22		DNP																					
at Tennessee	03/05/22		9	1	2 .	500	0	0	.000	0	0	.000	0	2	2 0	.5	4	0	2	3	0	0	2	1.4
vs LSU (SEC)	03/11/22		DNP																					
vs Texas A&M (SEC)	03/12/22		3	1	1 1.0		0	0	.000	3	4	.750	0	0		.4		0	0	0	0	1	5	1.6
Totals		2	91	9	28 .	.321	6	17	.353	4	7	.571	2	6	8 0	.4	22	0	13	11	0	6	28	1.6



Will be granted an extra year of eligibility due to COVID-19 in 2020-21



### POINTS

vs Central Arkansas (12/01/21) vs Miss Valley State (11/25/20) at Georgia (02/02/22) Season: Career: 15

### FG MADE

Season: 2 Career: 5 vs Central Arkansas (12/01/21) vs Miss Valley State (11/25/20) last at Tennessee (03/05/22) 1 (2x)

### FG ATTEMPTED

vs Central Arkansas (12/01/2 Season: vs Miss Valley State (11/25/20) at Mississippi State (12/29/21) Career: 8 SEC:

### 3-POINT FG MADE

last at Georgia (02/02/22) vs Miss Valley State (11/25/20) at Georgia (02/02/22) Season: 1(6x) Career: 3

### 3-PT FG ATTEMPTS

vs Central Arkansas (12/01/21) vs Miss Valley State (11/25/20) at Mississippi State (12/29/21) Career: 5 SEC: 3

### **FT MADE**

vs Texas A&M (03/12/22) vs Texas A&M (03/12/22) Season: 3 Career: 3 SEC:

### FT ATTEMPTED

Career: 4 SEC: 1 vs Texas A&M (03/12/22) vs Texas A&M (03/12/22) vs Missouri (01/12/22)

### **REBOUNDS**

Season: 2 (2x)

Career: 3

SEC: 2 (2x) last vs Central Arkansas (12/01/21) vs Miss Valley State (11/25/20) last at Tennessee (03/05/22)

### **ASSISTS** Season:

vs Hofstra (12/18/21) last vs Hofstra (12/18/21) Career: 4 (2x) SEC: 2 at Tennessee (03/05/22)

### **STEALS** Season:

vs Missouri (01/12/22) Career: 2 SEC: 2 vs Missouri (01/12/22) vs Missouri (01/12/22)

### **BLOCKED SHOTS**

Career: 1 SEC: -vs Oral Roberts (12/20/20)

### **MINUTES**

Season: 11:01 vs Elon (12/21/21) vs Miss Valley State (11/25/20) at Mississippi State (12/29/21) Career: 20:36

	KHALEN ROBINSON CAREER STATISTICS																							
Year	GP	GS	Min	Avg	FG	FGA	Pct	3FG	3FGA	Pct	FT	FTA	Pct	0ff	Def	Tot	Avg	PF F0	Ast	TO	Blk	Stl	Pts	Avg
2020-21	11	0	92	8.4	9	21	.429	5	12	.417	6	8	.750	0	10	10	0.9	16 1	11	6	1	3	29	2.6
2021-22	17	2	88	5.2	8	27	.296	6	17	.353	1	3	.333	2	6	8	0.5	22 0	13	11	0	5	23	1.4
TOTAL	28	2	180	6.4	17	48	35⊿	11	29	379	7	11	636	2	16	18	0.6	38 1	24	17	1	Я	52	19

# TREY WADE Gr.Sr. | G | 6-6 | 220 | Marietta, Ga. | South Cobb HS | Wichita State Univ.

TREY WADE'S 2021-22 GAME STATS Pct .000 .500

.000 .000

.000

.000

.000

.000

.000

.000

0 .000 1 1.000

0 .000

1 1.000

2 1.000

2 1.000

.000

.000

.250

.000

.000

.000

.000

.000

.333

.000

0 .000

.000

.000

Pct .000

.000

.000

.000

.000

.500 .000

.000 .000 .667

.000 1.000

1.000

.000 1.000

.000

.000

.000

2 1.000

1 1.000

0 .000

1.000

.000

.000

.000

.000 **.800** 







• Was a two-year starter at Wichita State ... Played his freshman season-each at UTEP and his sophomore year South Plains (Texas) Junior College ... Appeared in 52 games with 47 starts in two seasons for the Shockers and helped team to 2021 NCAA Tournament berth ... Graduated from Wichita State in the spring of 2021 with a degree in general studies (sociology) ... He is pursuing his Master's in adult and lifelong learning at Arkansas.

1.6 rpg 11 ast 6 blk 5 stl 2.8 ppg 4-7 FT (.571) 19-35 FG (.543) 3-6 3PT (.500) • GMS 1-16 (11-5) 5-15 3PT (.333) GMS 17-31 (13-2) 21-46 FG (.457) 12-13 FT (.923) 3.3 rpg 10 ast 6 blk 2 stl 3.9 ppg BIG GAMES: Game 16 (vs Mizzou): 17 points Game 20 (at Ole Miss): 12 points

Game 26 (at Mizzou): 12 with 11 rebounds for his 1st double-double and a Razorback

### • IN 18 SEC GAMES: 7-of-16 (43.8%) from 3-PT

Opponent MERCER

GARDNER-WEBB

NORTHERN IOWA

vs Kansas State

CENTRAL ARKANSAS

at Mississippi State VANDERBILT

vs Cincinnati

LITTLE ROCK

vs Oklahoma

CHARLOTTE

vs Hofstra

at Texas A&M MISSOURI

TEXAS A&M

at Georgia

AUBURN

at Alahama

at Missouri

at Florida

KENTUCKY

at Tennessee

vs LSU (SEC)

vs Texas A&M (SEC)
Totals

LSU

at Ole Miss WEST VIRGINIA

MISSISSIPPI STATE

at LSU South Carolina

ELON

PENN

- . GWU: Had a season-highs with three assists and five points.
- UCA: In just 8 minutes, scored four points and grabbed four rebounds with a steal.
- Elon: Earned his first start as a Razorback ... Produced season-high in blocked shots (3) and rebounds (5).
- Mizzou: Had his best game as a Razorback ... Scored a season-high 17 points (7-10 FG; 1-1 3PT) and tied a career-high with three steals ... Also tied season-highs in assists (3) and steals (3) while tying his season highs in rebounds (5) and added two blocked shots ... Had a 12 defensive ball touches with seven deflections, three blocked shots and two steals — the second-best, single-game total by a Razorback this season.
- Texas A&M: Drained both 3-pointers he attempted ... Even though his overall stat line was not great, Coach Musselman praised him postgame for his outstanding defense both individually and for the team.
- @ Ole Miss: Played a career-high 39:40 and did not commit a turnover ... Was 5-of-5 from the field (2-of-2 FG) while tying season highs with five rebounds and four assists.
- West Virginia: Teamed with Stanley Umude to hold sharp-shooting Sean McNeil to just 3-of-11 shooting (1-of-6 from 3-point). • @ Mizzou: Recorded his first double-double as a Razorback with 12 points (5-of-7 FG) and 11 rebounds (four offen-
- sive) ... Was a team-best +27 ( only Hog over 20 in the 19-point win).
- Kentucky: Helped Arkansas race out to a 15-2 start with two baskets both dunks and a free throw to complete an old-fashion 3-point play.

FGA 0 Pct .000

.500

.667 .000

.000

.667 .000 .000

.600 .500

.000 .000 .700

.500 .500

.667

1.000 .500 .000

.333

.000

.714

.200 .000

.000

.000

.500 .000

2 1.000

32

20 31

40

38 21

6 12

36

14

19

37

3FG 0

• vs LSU (SEC): Had seven points and seven rebounds with an assist and a blocked shot.

Date 11/09/21 11/13/21

11/17/2

11/22/21 11/23/21

11/28/21

12/01/21 12/04/21

12/07/21 12/11/21

12/18/21

12/21/21 12/29/21

01/04/22

01/08/22 01/12/22

01/15/22 01/18/22

01/22/2

01/26/22 01/29/22 02/02/22

02/05/22

02/08/22

02/15/22

02/19/22 02/22/22

02/26/22

03/02/22

03/05/22

03/11/22 03/12/22

DOUB	LE-DOL	<b>JBLES</b>	(4)
UMAN & IIIITED			

LVESUMAN 🧥 🦍 🧱		(1)
03/07/18 • vs UTSA	10 pts	10 reb
JUNIOR @ Wichita State		(2)
11/05/19 • OMAHA	19 pts	11 reb
12/14/19 • OKLAHOMA	11 pts	15 reb
GR SENIOR @ ARKANSAS		(1)
02/15/21 • at Missouri	12 pts	11 reb

<ul> <li>Led his team/ARK in Pts:9 / 0</li> </ul>
<ul> <li>Led his team/ARK in Reb:18 / 1</li> </ul>
<ul> <li>Led his team/ARK Assists:3 / 0</li> </ul>
<ul> <li>Led his team/ARK in PT•REB same gm:3 / 0</li> </ul>
<ul><li>CAREER: Double-figure Pts:24 / 3</li></ul>
Double-figure Rebs: 5 / 1
20-pt gms:3 / 0
Gms with a 3PT FG: 48 / 6
Gms with 3+ Steals: 4 / 1
Gms with 3+ Assists: 14 / 3
Gms with 5+ Rebs:55 / 7

PF 0

4 0

0 0

1 0

0 0

0

0

0

0

3 0

Avg 0.0

1.2 0 0

1.0

1.3

1.4

1.9 4 0

1.9 0 0

1 2.0 1

11 2.3

2.4 2.3 2.4 1 0 0 0 3 0

7 2.5

4				
	RAZ	ORBA	CKS	
	5	>		
1		N°		1
	PER	SONAL	BESTS	

POIN	ITS	
Season:	17	vs Missouri (01/12/22)
Career:	23	at Tulane (03/03/21)
SEC.	17	ve Miccouri (01/12/22)

FG M	ADE	
Season:	7	vs Missouri (01/12/22)
Career:	9	at Tulane (03/03/21)
SEC:	7	vs Missouri (01/12/22)

JLU.		V3 1111330411 (01/1L/LL)
FG /	ATTE	MPTED
Seasor	. 10	vs Missouri (01/12/22)
269201	I. IU	VS MISSOUTT (01/12/22)

Avg 0.0

1.7 2.0 2.3

2.0

0

0

Career:	1 <b>5</b>	at UAB (01/25/18)
SEC:	10	vs Missouri (01/12/22)
3-PT		

Career:		at UAB (01/25/18)
Season:	2 (3x)	last at Ole Miss (01/26/22)
3-PT	FG	ATT
SEC:	2 (2x)	last at Ole Miss (01/26/22)
	4 (2x)	last at Tulane (03/03/21)
Juggeri.	L (LN)	iust ut ole miss (ol/Lo/LL)

Career:	8	at UAB (01/25/18)
SEC:	2 (2x)	last at Ole Miss (01/26/22)
FT M	ADE	
Season:	4	vs West Virginia (01/29/22)
Career:	4 (2x)	vs West Virginia (01/29/22) last at South Florida (12/22/20)

Career: SEC:	<b>4 (2x)</b> 2 (3x)	last at South Florida (12/22/ last at Missouri (02/15/22)
Season:	TTEN 4	APTED vs West Virginia (01/29/22)
Career: SEC:	<b>7</b> 3	vs Omaha (11/05/19) vs Missouri (01/12/22)

REBO	DU	NDS
Season:	11	at Missouri (02/15/22)
Career:	15	vs Oklahoma (12/14/19)
SEC:	11	at Missouri (02/15/22)

ASSI	STS	
Season:	4	at Ole Miss (01/26/22)
Career:	5 (2x)	vs UCF (01/30/21)
SEC.	4	at Ole Miss (01/26/22)

STE	\LS	
Season:	3	vs Missouri (01/12/22)
Career:	3 (4x)	vs Missouri (01/12/22)
SEC:	3	vs Missouri (01/12/22)

BLO	CKED	SHOTS
Season:	3	vs Elon (12/21/21)
Career:	4	vs FIU (01/13/18)
SEC:	2	vs Missouri (01/12/22)

MINU	JTES	
Season:	39:40	at Ole Miss (01/26/22)
Career:	39:40	at Ole Miss (01/26/22)
SEC.	39-40	at Ole Miss (01/26/22)

																		SE	<b>reer:</b> C:	39:40	at	Ole Miss	s (01/26/2	22)	
								1	REY	WADE	CARE	ER S	TATIST	ICS											
Year	GP	GS	Min	Avg	FG	FGA	Pct	3FG	3FGA	Pct	FT	FTA	Pct	0ff	Def	Tot	Avg	PF	FO	Ast	TO	Blk	Stl	Pts	Avg
2017-18 (UTEP)	25	6	444	17.8	77	160	.481	18	52	.346	8	24	.333	29	75	104	4.2	40	1	9	18	23	10	180	7.2
2019-20 (wsu)	31	27	730	23.5	86	200	.430	22	68	.324	35	60	.583	62	106	168	5.4	46	0	41	30	13	21	229	7.4
2020-21 (wsu)	22	21	573	26.0	56	139	.403	19	61	.311	16	29	.552	42	82	124	5.6	37	0	34	18	15	11	147	6.7
2021-22 (ARK)	33	20	547	16.6	43	88	.489	9	24	.375	16	20	.800	35	49	84	2.5	34	0	22	20	13	7	111	3.4
TOTAL	111	74	2294	20.7	262	587	.446	68	205	.332	75	133	.564	168	312	480	4.3	157	1	106	86	64	49	667	6.0

### GENERAL:

- Named the SEC First-Year Academic Honor Roll ... Made the Department's Honor Roll (3.0-3.49 GPA) for Fall 2020, Spring 2021 and Fall of 2021 ... 2-Year Member of Arkansas' SAAC.
- PRESEASON: 2nd Tm All-SEC (Coaches and Media) ... 1 of 20 Break-Out Players (Jon Rothstein- College Hoops Today)

### 2021-22 HIGHLIGHTS:

- Mercer: Did not take a shot Mercer but led the team with a +19 as he held Mercer's top scorer to just 4-of-13 FG / 0-of-6 3PT
- GWU: Tied his then career-high with 6 assists as Arkansas handed out 23 for the game ... Scored 10 points, making 2 3-pointers (only made 2 trey as a frosh) ... Added two steals
- Cincy: Struggled shooting, but was the only Razorback in double-digits for Plus-Minus (+10) thanks to his defensive
  effort ... Added five rebounds and three assists ... One of his boards was on the offensive end with 23 seconds left that led to two Chris Lykes free throws (21 seconds left) and a 3-point lead ... Had back-to-back assists with a defensive rebound in between as Arkansas went from down four to up one with just over 5 minutes to play.

  • Penn: Dished out five assists, one shy of his career high, with five rebounds and two steals.
- UCA: Played his best game in the win ... Scored 16 points (6-9 FG and 4-7 FT) with six rebounds, three assists and two steals ... Team-best +30 in 27:27 minutes played.
- LR: Had a then career-high seven assists (all in the first half) ... Battled foul trouble in the second half, but scored 10 of his 16 in the period.
   Charlotte: May have played his best game as a Razorback ... Scored season-high 18 points (two shy of career high) with a career-high eight assists and four rebounds ... Also, held Charlotte's leading scorer (entered at 19.6 ppg) to just 10 points on 4-of-14 shooting (0-of-5 3PT)
- Okla: Scored a career-high 26 points while making a career-high four 3-pointers (entered the game with just 6 career 3's made)... Was a perfect 4-of-4 at the line while adding five rebounds and three assists.
- Elon: Did not attempt a shot but had a team-best six assists and was second on the team with six rebounds ... Per @sports\_ref, became the only Power 6 player since a least 2010-11 to have a game with 6+ assists, 6+ rebounds and no field goal attempts.
- @ Miss State: Battled foul trouble but was productive in his 26 minutes played with 15 points (7-of-12 FG), five rebounds, four assists and two steals.
- @ A&M: Posted career highs in both free throws made (9) and attempted (10) ... Scored 13 points, 11 in the second half as Arkansas trimmed a 17-point deficit to 1 ... Added seven  ${\it assists-an SEC \ career \ high-and \ seven \ rebounds, including \ four \ offensive \ boards.}$
- Mizzou: Was excellent off the bench, playing o with 15 points, 6 rebounds, 4 assists and 3 steals ... Capped a 26-3 start by the Hogs with a dunk
- @ LSU: Played the final minute and second half despite losing his front tooth (face hit the floor when fouled on a breakaway dunk attempt) ... Had a season-high and tied his career high with eight rebounds (four offensive) ... Sank a key 3-pointer during Arkansas' 10- run late in the second half.
- Texas A&M: Only scored four points but all four came in overtime as well as his lone steal ... Converted an old-fashion, 3-point play with 2:31 left to give Arkansas a lead it would not relinguish.
- West Virginia: Tied for the team lead with three assists while adding six rebounds.
- Miss State: Second on the team in Plus-Minus at +11 (Jaylin Williams led at +12) ... Made a key jumper at the top of the key as the shot clock was expiring for a 4-point lead (58-54)
- Auburn: Was +15 (and the only Hog in double figures) in a four-point win over #1 Auburn ... Had a career-high five steals ... Scored 10 points to snap a streak of seven games in single digits ... Was 2-of-3 from 3-point range, marking the first time in an SEC game he made multiple triples.
- @ Mizzou: Scored 11 points (2-of-3 from 3-point range and 3-of-3 at the line)
- Tennessee: Led the team with +14, playing 18:29 in a 10-pt win ... With the game tied, Davis spurred an 11-1 run to give the Hogs a lead its would not relinquish .. Started run with a 3-pointer ... Later, had another triple and an assist to cap the run ... Had four rebounds (three offensive including one of his lone missed 3-pointer)
- @ Florida: Pumped in 19 points (7-of-10 FG 2-of-3 3PT) with six rebounds and a team-best four assists with zero turnovers ... Scored Arkansas' final five points to seal the win, including a break-away dunk with 19 seconds left to go up seven.
- Kentucky: Led the team with a +4, playing 31:23 off the bench ... Was 5-of-7 at the line (3-of-3 in one trip to put the Hogs up two with 5:22 left was 2-of-4 inside the final 13 seconds to keep it a 2-possession game ... Made a key defensive rebound with five seconds left, saving the ball from going out of bounds after an Au'Diese Toney blocked shot.
- LSU: Yet again led the team in Plus-Minus (+5) in a one-point game in 30:46 played ... Had four assists ... Scored his lone basket with Arkansas down 7 with 6:13 left as he grabbed his own miss and flipped the ball backwards over his head.

DAVONTE DAVIS! 2021-22 GAME STATS

vs Texas A&M: Had 11 points with four assists.

						NIE	17:A		202	1-22	GAME :	SIAL	<b>S</b>					
Opponent	Date	GS	Min	FG	FGA	Pct	3FG	3A	Pct	FT	FTA Pct	0	D Tot Avg	PF FO	A TO B	ilk Sti	Pts	Avg
MERCER	11/09/21	*	34	0	0	.000	0	0	.000	0	0 .000	0	4 4 4.0	1 0	1 5	0 3	0	0.0
GARDNER-WEBB	11/13/21	*	29	4	10	.400	2	3	.667	0	0 .000	1	2 3 3.5	2 0	6 2	0 2	10	5.0
NORTHERN IOWA	11/17/21	*	23	4	8	.500	2	4	.500	0	0 .000	1	3 4 3.7	3 0	1 0	0 1	10	6.7
vs Kansas State	11/22/21	*	25	2	5	.400	0	2	.000	0	2 .000	0	4 4 3.8	3 0	1 2	0 1	4	6.0
vs Cincinnati	11/23/21	*	25	3	12	.250	0	2	.000	2	2 1.000	2	3 5 4.0	3 0	3 3	0 0	8	6.4
PENN	11/28/21	*	36	3	7	.429	0	2	.000	0	0 .000	3	2 5 4.2	1 0	5 2	0 2	6	6.3
CENTRAL ARKANSAS	12/01/21	*	26	6	9	.667	0	0	.000	4	7 .571	1	5 6 4.4	3 0	3 2	0 2	16	7.7
LITTLE ROCK	12/04/21	*	28	8	11	.727	0	2	.000	0	0 .000	1	3 4 4.4	4 0	7 0	0 1	16	8.8
CHARLOTTE	12/07/21	*	35	7	12	.583	0	0	.000	4	7 .571	2	2 4 4.3	4 0	8 5	0 1	18	9.8
vs Oklahoma	12/11/21	*	39	9	21	.429	4	8	.500	4	4 1.000	0	5 5 4.4	3 0	3 1	0 0	26	11.4
vs Hofstra	12/18/21	*	30	3	11	.273	0	1	.000	3	3 1.000	1	3 4 4.4	5 1	4 1	0 1	9	11.2
ELON	12/21/21		35	0	0	.000	0	0	.000	1	2 .500	2	4 6 4.5	1 0	6 1	0 0	1	10.3
at Mississippi State	12/29/21	*	26	7	12	.583	1	4	.250	0	1 .000	0	5 5 4.5	4 0	4 2	0 2	15	10.7
VANDERBILT	01/04/22	*	8	0	0	.000	0	0	.000	0	0 .000	0	0 0 4.2	2 0	0 3	0 0	0	9.9
at Texas A&M	01/08/22		37	2	10	.200	0	4	.000	9	10 .900	4	3 7 4.4	3 0	7 4	0 1	13	10.1
MISSOURI	01/12/22		28	5	9	.556	0	2	.000	5	6 .833	2	4 6 4.5	1 0	4 1	0 3	15	10.4
at LSU	01/15/22		33	3	9	.333	1	3	.333	0	0 .000	4	4 8 4.7	3 0	3 5	0 1	7	10.2
SOUTH CAROLINA	01/18/22		32	3	8	.375	0	2	.000	1	2 .500	1	4 5 4.7	4 0	0 1	0 0	7	10.1
TEXAS A&M	01/22/22		19	1	5	.200	0	0	.000	2	3 .667	3	2 5 4.7	4 0	2 2	0 1	4	9.7
at Ole Miss	01/26/22		23	0	2	.000	0	1	.000	0	0 .000	0	1 1 4.6	3 0	3 2	0 0	0	9.3
WEST VIRGINIA	01/29/22		28	2	9	.222	0	2	.000	3	6 .500	2	4 6 4.6	1 0	3 2	0 1	7	9.1
at Georgia	02/02/22		17	1	3	.333	0	1	.000	0	0 .000	0	1 1 4.5	3 0	1 0	0 0	2	8.8
MISSISSIPPI STATE	02/05/22		22	3	5	.600	0	1	.000	0	0 .000	0	1 1 4.3	2 0	1 0	0 1	6	8.7
AUBURN	02/08/22		32	4	8	.500	2	3	.667	0	0 .000	1	3 4 4.3	3 0	0 2	0 5	10	8.8
at Alabama	02/12/22		30	2	8	.250	0	3	.000	0	0 .000	2	4 6 4.4	2 0	2 3	0 0	4	8.6
at Missouri	02/15/22		33	3	5	.600	2	3	.667	3	3 1.000	0	1 1 4.2	3 0	2 1	0 1	11	8.7
TENNESSEE	02/19/22		18	2	5	.400	2	3	.667	1	2 .500	3	1 4 4.2	2 0	1 1	0 0	7	8.6
at Florida	02/22/22		28	7	10	.700	2	3	.667	3	4 .750	1	5 6 4.3	4 0	4 0	0 0	19	9.0
KENTUCKY	02/26/22		31	Ô	1	.000	0	0	.000	5	7 .714	Ö	2 2 4.2	1 0	2 0	0 0	5	8.8
LSU	03/02/22		30	1	4	.250	Ō	3	.000	2	4 .500	Ō	1 1 4.1	3 0	4 3	0 0	4	8.7
at Tennessee	03/05/22	*	20	2	5	.400	Ō	1	.000	0	1 .000	1	0 1 4.0	4 0	0 3	0 0	4	8.5
vs LSU (SEC)	03/11/22		5	0	Ō	.000	0	0	.000	Ō	0 .000	Ö	0 0 3.9	1 0	0 2	0 0	0	8.3
vs Texas A&M (SEC)	03/12/22		32	5	12	.417	Ö	4	.000	1	1 1.000	1	1 2 3.8	1 0	4 1	0 1	11	8.3
Totals		14	897	102	236	.432	18	67	.269	53	77 .688	39 8	7 126 3.8	87 1	95 62	0 31	275	8.3
													,					



### @MrDevoBuckets



16

ıR

24

21

Led the Razorbacks in Pts:...
Led the Razorbacks in Rebs:.

Led the Razorbacks in Assists:..

Led the Razorbacks in Steals:.

CAREER: Double-figure Pts: ..

20-pt gms:..... Gms with a 3PT FG:.

Gms with 3+ 3PT FG:. Gms with 3+ Assists:.

Gms with 3+ Steals: ..

Gms with 5+ Rebs: .

@devofor3

- Will be granted an extra year of eligibility due to COVID-19 in 2020-21



POIN	TS
Season:	26

vs Oklahoma (12/11/21) **vs Oklahoma (12/11/21)** vs Georgia (01/09/21)

### Career: 26 SEC: 20 **FG MADE**

vs Oklahoma (12/11/21) vs Oklahoma (12/11/21) Career: 9 (2x) SEC: vs Georgia (01/09/21)

### FG ATTEMPTED

vs Oklahoma (12/11/21) vs Oklahoma (12/11/21) Career: 21 14 (2x) last vs Florida (02/16/21)

### **3-POINT FG MADE**

vs Oklahoma (12/11/21) vs Oklahoma (12/11/21) last at Florida (02/22/22) Season: Career: 4 2 (4x) SEC:

### **3-PT FG ATTEMPTS**

vs Oklahoma (12/11/21) vs Oklahoma (12/11/21) Career: 8 at Mississippi State (12/29/21)

### **FT MADE** Season:

at Texas A&M (01/08/21) at Texas A&M (01/08/22) at Texas A&M (01/08/22) Career: 9

### **FT ATTEMPTED**

season: 10 Career: 10 SEC: at Texas A&M (01/08/21) at Texas A&M (01/08/22) at Texas A&M (01/08/22)

### REBOUNDS

at LSU (01/15/22) last at LSU (01/15/22) last at LSU (01/15/22) Season: Career: 8 (5x) SEC: 8 (3x)

### **ASSISTS**

vs Charlotte (12/07/21) vs Charlotte (12/07/21) at Texas A&M (01/08/22) Career: 8

### **STEALS**

vs Auburn (02/08/22) Season vs Auburn (02/08/22) vs Auburn (02/08/22) Career:

### **BLOCKED SHOTS**

Career: 2 vs Colgate (03/19/21) last at Missouri (02/13/21) 1(3x)

### **MINUTES**

vs Oklahoma (12/11/21) **vs Oklahoma (12/11/21)** vs Texas A&M (03/06/21) Season: Career: SEC: 38:56

								DA	VONT	E DAV	IS CA	REER	STATI	STICS	5										
Year	GP	GS	Min	Avg	FG	FGA	Pct	3FG	3FGA	Pct	FT	FTA	Pct	0ff	Def	Tot	Avg	PF F	0	Ast	TO	Blk	Stl	Pts	Avg
2020-21	30	17	716	23.9	109	229	.476	2	13	.154	34	45	.756	36	98	134	4.5	70	0	64	48	5	35	254	8.5
2021-22	33	14	897	27.2	102	236	.432	18	67	.269	53	77	.688	39	87	126	3.8	87	1	95	62	0	31	275	8.3
TOTAL	63	31	1613	25.6	211	465	.454	20	80	.250	87	122	.713	75	185	260	4.1	157	1	159	110	5	66	529	8.4

FT Pct.

FT Att

02/02/20 • MIAMI

01/06/21 • at Syracuse

**SENIOR @ ARKANSAS** 

11/09/21 • MERCER

02/08/22 • AUBURN

Led his team/ARK in Pts: . Led his team/ARK in Reb:....
Led his team/ARK Assists:...

CAREER: Double-figure Pts: ...

Double-figure Rebs:.

20-pt gms:..... Gms with a 3PT FG:..

Gms with 2+ Steals:.

Gms with 5+ Rebs: .

Gms with 3+ Assists:

03/11/22 • av LSU

JUNIOR @ Pitt

01/19/21 • DUKE

# **@thefuturetoney**



### @at.loading

.795

127

**DOUBLE-DOUBLES (6)** 

- Played three seasons with the Pitt Panthers ... Scored 763 points (9.78 avg.) in his three years at Pitt and averaged 5.42 rebounds (423 total) ... Had three career double-doubles.
- Made 23-straight at the charity stripe, streak was snapped after making his first four vs LSU in SEC Tourney ... Went 6-of-6 vs A&M in SEC Semis ... Has made 37 of his last 39 at the line.

### 2021-22 HIGHLIGHTS:

- Mercer: Registered a double-double in the season opener with 18 pts and 11 rebs ... Made 7-of-9 shots ... Added two assists ... Had five offensive boards ... Coach Muss "he really saved us with his unselfish play"
- UNI: Scored eight of his 13 points during a 5:44 stretch in the second half.
   HOF Classic: Named Tournament MVP ... Scored 13 vs K-State and a game-high 19 vs Cincy ... Had nine rebounds in both games, including six offensive in both contests ... His final offensive board came with Arkansas clinging to a 1-point lead with 43 seconds left ... Also held Cincy's top scorer to zero points (0-of-4 shooting) ... Was 12-of-15 at the FT line (7-of-8 vs Cincy).
- UCA: Led Arkansas' second-half explosion, going 6-of-6 FG and scoring a game-best 14 (of his 16 points) in the period Added three assists.
- LR: Led Arkansas in both points (tied with 18) and rebounds (8) ... Was 6-of-7 from the field ... Scored 16 of his 18 in the first half
- Vandy: Scored 20 points, his first 20-point game as a Razorback ... Drained 7-of-9 at the free throw line and had three assists, all season highs ... Scored 16 of his 20 in the second half (5-of-5 FG)... Tied for the team lead with a Plus-Minus of +10 ... Tallied 500th career rebound and 100th career assist.
- @ LSU: Had 12 points in a season-high 38:40 played ... Didn't get credit for a rebound, but his effort kept the ball alive on a missed JD Notae free throw that led to a Stanley Umude layup and five-point lead with 22 seconds left
- South Carolina: Scored 13 points with an SEC-best eight rebounds (five on the offensive end) ... Added a season-best three steals.
- @ Ole Miss: Offensive numbers were OK (7 pts, 5 rebs), but led the team with +12 (only player in double digits) as he was singled out for his excellent defense of Matthew Murrell
- West Virginia: Led the team with 19 points (6-of-8 FG and 7-of-8 FT) and tied for the team lead with three assists Added seven rebounds ... Had his second-straight strong defensive performance, holding Taz Sherman to 4-of-11 shooting. After WVII cut a 19-pont lead to five Toney had a a 5-0 run of his own as part of an 8-0 run
- @ Georgia: Scored 10 points, all in the first half, including his 1,000th career point at the 8:32 mark in the first half with a fast-break layup.
- @ Miss State: Named the team's Defensive Player of the Game and was singled out by MSU head coach Ben Howland for Toney's defense on Iverson Molinar.
- Auburn: Recorded his second double-double with 14 points and 10 rebounds ... Had five offensive boards (all in the
- second half). • Tennessee: Was just 1-of-6 shooting from the field, but was 6-of-6 at the line ... Added 10 rebounds (four offensive) and was +11 ... Held UT's leading scorer Santiago Vescovi to 2-of-13 FG, 1-of-9 3PT.
- @ Florida: Scored 12 points on the strength on making 6-of-6 at the line .. Up 2 with 3:18 left, cut to the basket for a layup to put the Hogs up four.
- Kentucky: Only scored four points with two rebounds, but was praised for his defensive effort, including two blocked shots ... Held hot-shooting Kellen Grady to just 1-of-3 shooting with the lone FG (a 3-pointer) coming with 2:21 left in the game ... Blocked a Grady 3-pointer with five seconds left to seal the win.
- LSU: Had his second-game game vs SEC opposition with 18 points (6-of-9 FG) thanks to going 6-of-6 at the line ... Added four rebounds ... Scored four straight points late —2 FT at and a layup at 1:13 to tie the game at 74.

**AU'DIESE TONEY'S 2021-22 GAME STATS** 

- vs LSU (SEC): Led the Hogs with a season-high 22 points (6-of-11 FG; 8-of-10 FT) while adding his third double-double of the season with 10 rebounds (season-high 7 defensive).
- vs Texas A&M (SEC): Had 18 points thanks to his fourth 6-of-6 outing at the line in the last six games ... Tied a career high with two blocked shots.

											7.11	CIL.									
Opponent	Date	GS N	Min ı	FG	FGA	Pct	3FG	3A	Pct	ı FT	FTA Pct	0	D	Tot Avg	PF FO	A	T0	Blk	StI	Pts	Avg
MERCER	11/09/21	*	37	7	9	.778	0	- 1	.000	4	6 .667	5	6	11 11.0	0 0	2	- 1	0	1	18	18.0
GARDNER-WEBB	11/13/21	*	14	1	4	.250	0	0	.000	1	2 .500	2	3	5 8.0	3 0	1	1	0	0	3	10.5
NORTHERN IOWA	11/17/21	*	38	4	6	.667	1	1	1.000	4	4 1.000	0	6	6 7.3	2 0	0	0	1	1	13	11.3
vs Kansas State	11/22/21	*	27	4	8	.500	0	0	.000	5	7 .714	6	3	9 7.8	3 0	0	0	0	1	13	11.8
vs Cincinnati	11/23/21	*	37	6	9	.667	0	0	.000	7	8 .875	6	3	9 8.0	2 0	1	1	0	1	19	13.2
PENN	11/28/21	*	19	5	7	.714	1	2	.500	1	1 1.000	2	2	4 7.3	2 0	0	1	0	1	12	13.0
CENTRAL ARKANSAS	12/01/21	*	20	7	8	.875	0	0	.000	2	3 .667	0	2	2 6.6	1 0	3	0	1	1	16	13.4
LITTLE ROCK	12/04/21	*	38	6	7	.857	1	1	1.000	5	9 .556	2	6	8 6.8	1 0	2	1	1	0	18	14.0
CHARLOTTE	12/07/21	*	37	1	11	.000	0	0	.000	4	4 1.000	3	4	7 6.8	1 0	0	3	1	0	6	13.1
vs Oklahoma	12/11/21	*	35	2	4	.500	0	0	.000	2	2 1.000	2	3	5 6.6	1 0	1	2	0	2	6	12.4
vs Hofstra	12/18/21	*	37	3	6	.500	0	1	.000	3	4 .750	3	4	7 6.6	2 0	0	2	1	1	9	12.1
ELON	12/21/21		8	0	1	.000	0	0	.000	0	0 .000	0	1	1 6.2	0 0	0	0	1	0	0	11.1
at Mississippi State	12/29/21		18	1	3	.333	1	1	1.000	3	4 .750	1	0	1 5.8	2 0	0	2	0	0	6	10.7
VANDERBILT	01/04/22		36	6	7	.857	1	2	.500	7	9 .778	1	2	3 5.6	2 0	3	1	1	1	20	11.4
at Texas A&M	01/08/22	*	29	4	11	.364	0	0	.000	1	2 .500	4	2	6 5.6	4 0	0	1	0	0	9	11.2
MISSOURI	01/12/22	*	20	1	3	.333	0	0	.000	0	0 .000	1	1	2 5.4	2 0	0	0	0	0	2	10.6
at LSU	01/15/22	*	39	4	8	.500	0	1	.000	4	6 .667	2	2	4 5.3	1 0	0	4	1	1	12	10.7
SOUTH CAROLINA	01/18/22	*	33	5	12	.417	0	1	.000	3	4 .750	5	3	8 5.4	2 0	1	1	0	3	13	10.8
TEXAS A&M	01/22/22	*	42	4	8	.500	0	0	.000	4	4 1.000	3	3	6 5.5	0 0	1	1	0	1	12	10.9
at Ole Miss	01/26/22	*	37	2	5	.400	0	1	.000	3	4 .750	0	5	5 5.5	0 0	1	2	0	1	7	10.7
WEST VIRGINIA	01/29/22	*	39	6	8	.750	0	2	.000	7	8 .875	2	5	7 5.5	3 0	3	2	0	0	19	11.1
at Georgia	02/02/22	*	34	4	6	.667	1	1	1.000	1	1 1.000	1	0	1 5.3	3 0	1	2	0	1	10	11.0
MISSISSIPPI STATE	02/05/22	*	36	1	4	.250	0	1	.000	4	6 .667	2	2	4 5.3	2 0	2	0	0	2	6	10.8
AUBURN	02/08/22	*	41	5	11	.455	0	2	.000	4	5 .800	5	5	10 5.5	3 0	0	3	0	0	14	11.0
at Alabama	02/12/22	*	39	1	11	.091	0	0	.000	4	6 .667	3	4	7 5.5	3 0	0	2	0	0	6	10.8
at Missouri	02/15/22	*	6	0	0	.000	0	0	.000	0	0 .000	0	0	0 5.3	4 0	0	1	0	0	0	10.3
TENNESSEE	02/19/22	*	37	1	6	.167	0	0	.000	6	6 1.000	4	6	10 5.5	0 0	0	1	2	0	8	10.3
at Florida	02/22/22	*	34	3	9	.333	0	2	.000	6	6 1.000	2	2	4 5.4	1 0	1	2	0	0	12	10.3
KENTUCKY	02/26/22	*	37	2	5	.400	0	1	.000	0	0 .000	0	2	2 5.3	2 0	0	1	2	0	4	10.1
LSU	03/02/22	*	39	6	9	.667	0	1	.000	6	6 1.000	4	0	4 5.3	2 0	1	1	0	0	18	10.4
at Tennessee	03/05/22	DNP-	-Ini																		
vs LSU (SEC)	03/11/22		37	6	11	.545	2	3	.667	8	10 .800	3	7	10 5.4	4 0	2	1	0	0	22	10.7
vs Texas A&M (SEC)	03/12/22	*	39	6	9	.667	0	1	.000	6	6 1.000	1	2	3 5.3	4 0	1	2	2	1	18	11.0
Totals	,,	29 10		114	216	.528	8	26	.308	115	143 .804	75	96	171 5.3	62 0	27	42	14	20	351	11.0
																			_,		

- Will be granted an extra year of eligibility due to COVID-19 in 2020-21 8th SEC 144th NCAA 9th SEC 155th NCAA Off Reb/Gm 2 37 10th SEC 159th NCAA

11th SEC 180th NCAA

15 pts 10 reb

12 nts

22 pts 11 reb

18 pts

14 pts

22 pts 10 reb

14 reb

11 reb

10 reb

.24 / 3

8/4

21/2

60 / 16

15

. 50 / 15



### POINTS

Season:	22	vs LSU (03/11/22)
Career:	27	at Duke (01/28/20)
SEC:	20	vs Vanderbilt (01/04/22

### **FG MADE**

Season:	7 (2x)	last vs Central Arkansas (12/01/21)
Career:	11	at Duke (01/28/20)
SEC:	6	vs Vanderbilt (01/04/22)

### **FG ATTEMPTED**

Season:	9 (ZX)	iast vs cincinnati (11/23/21)
Career:	19	at Duke (01/28/20)
SEC:	12	vs South Carolina (01/18/22)

### 3-PT FG MADE

3-PT	FG	ATT
SEC:	1 (2x)	last vs Vanderbilt (01/04/22)
Career:	4	vs Saint Francis (PA) (11/25/20)
36q2011.	I (4X)	idst vs vdiluerblit (UI/U4/22)

### vs Penn (11/28/21)

FT M	ADE	ve I CII (02/t1/22)
SEC:	2	vs Vanderbilt (01/04/22)
Career:	6	vs Saint Francis (PA) (11/25/20)

Career:		vs Duke (01/19/21)
SEC:	7	vs Vanderbilt (01/04/22

### 

Career:	<b>17</b>	vs Duke (01/19/21)
SEC:	9	vs Vanderbilt (01/04/22)
REBO	UNDS	

seasuii.	II	VS MELCEL (11/07/21)
Career:	14	at Syracuse (01/06/21) vs Tennessee (02/19/22)
SEC:	10 (2x)	vs Tennessee (02/19/22)

### ASSISTS

eason:	3 (3X)	last vs west virginia (UI/29/22)
areer:	6	vs Drexel (11/28/20)
CFC.	3	vs Vanderhilf (01/04/22)

3 I Er	LLS	
Season:	3	vs South Carolina (01/18/22)
Career:	4 (4x)	last vs Wake Forest (03/10/20)
SFC:	3	vs South Carolina (01/18/22)

### RI OCKED SHOTS

Season:	2 (3x)	vs Texas A&M (03/13/22)
Career:	2 (4x)	vs Texas A&M (03/13/22)
SFC:	1 (2x)	last at LSU (01/15/22)

### MINUTES

Season:	42:40	vs Texas A&M (01/22/22)
Career:	42:40	vs Texas A&Ma (01/22/22)
SFC:	42:40	vs Texas A&M (01/22/22)

	AU'DIESE TONEY CAREER STATISTICS																								
Year	GP	GS	Min	Avg	FG	FGA	Pct	3FG	3FGA	Pct	FT	FTA	Pct	Off	Def	Tot	Avg	PF	F0	Ast	TO	Blk	Stl	Pts	Avg
2018-19 (PITT)	32	28	809	25.3	80	222	.360	17	69	.246	63	95	.663	62	117	179	5.6	62	1	15	34	4	22	240	7.5
2019-20 (PITT)	31	25	934	30.1	107	232	.461	22	67	.328	57	87	.655	63	86	149	4.8	60	2	36	35	3	38	293	9.5
2020-21 (PITT)	16	16	559	34.9	77	166	.464	18	53	.340	58	87	.667	37	58	95	5.9	33	0	37	38	2	20	230	14.4
2021-22 (ARK)	32	29	1019	31.8	114	216	.528	8	26	.308	115	143	.804	75	96	171	5.3	62	0	27	42	14	20	351	11.0
TOTAL	111	98	3321	29.9	378	836	.452	65	215	.302	293	412	.711	237	357	594	5.4	217	3 l	115	149	23	100	1114	10.0

# CHRIS LYKES Gr.Sr. | G | 5-7 | 160 | Mitchellville, Md. | Gonzaga College (D.C.) HS | Univ. of Miami



3rd SEC 42nd NCAA

14th SEC 200th NCAA

20th SEC 337th NCAA

91

105

Led his tm/ARK in Assists:..... Led his tm/ARK Pts•Asts Same Gm:

CAREER: Double-figure Pts: ......
Double-figure Assists:

20-pt gms:.

Gms with a 3PT FG:.. Gms with 3+ 3PT FG:

Gms with 3+ Steals: . Gms with 3+ Assists.

Gms with 5+ Assists:..

FT Made

Led his tm/ARK in Pts:

FT Att

### @IAm\_Lykesdat @IAm\_lykesdat

111

15

19 / 2



- Made the Department's Honor Roll (3.0-3.49 GPA) for Fall 2021
- · Spent four seasons with the Miami Hurricanes but only played two games his senior year (2020-21) after injuring his ankle on Dec. 4 ... Graduated from Miami (Spring, '21- sport administration/marketing) ... Pursuing a second undergraduate degree at Arkansas in arts and sciences ... Preseason 1st team All-ACC prior to 2020-21 season ... 2020 All-ACC HM ... 2019 and 2018 ACC All-Academic Team ... Led the team – and ranked among the ACC top 10 – in scoring in both 2019-20 and 2018-19.
- INSIDE THE FINAL 3 MINUTES (AND OT), IS 40-OF-43 (93.0%) AT THE FREE THROW LINE ... Is the first Razorback since Joe Kleine in 1983-84 to have multiple games in a season shooting 10-10 or better at the free throw line (12-12 vs Elon and 10-10 vs. Kansas State).
- Made 21 straight at the line spanning five games (Hofstra-Vandy) before missing his final attempt vs Vandy. Made 19 straight (made his last FT vs A&M; 4-4 vs WVU; 4-4 vs AUB, 6-6 vs UT; 4-4 at UT)

### 2021-22 HIGHLIGHTS:

Mercer: Scored 16 off the bench thanks to making 7-of-8 FT ... 10 of his points came during Arkansas' decisive 18-3 run to turn a 54-53 deficit into a 71-57 lead.

UNI: Led the team with 26 points ... CLICK TO WATCH: his acrobatic layup that was the top play on ESPN's SportsCenter ... Scored 12 straight points on his own, including a 7-0 Razorback run, in the first half ... Arkansas was down 3 (75-72 with 4:25 left) before Lykes ignited a 21-5 run with nine points — including 6-of-6 FT —over the final 4:10 to secure the win

• HOF Classic: Named to the Hall of Fame Classic All-Tournament Team ... Made a huge impact by making 18-of-20 free throws, including 10-of-10 inside the final 1:46 versus K-State and 4-of-4 inside the final 21 seconds vs Cincinnati ... Scored 14 vs KSU and 15 vs Cincy ... Only made one 3-pointer, but it came with Arkansas down 4 with 5:49 to play.

- UCA: Posted season-highs with five assists and two steals.
   LR: Tied season-high with two steals ... Was 6-of-7 at the line, including 4-of-4 inside the final 2:33 to seal the win.
   Charlotte: Played his best defensive game according to Coach Muss ... Added 13 points and three assists.
- Hofstra: Scored 19, making a season-high 4-of-9 3-pointers, and was 5-of-5 at the line ... Added a season-high three steals
- Elon: In his first start of the season ... Led the team with 21 points on 4-of-8 FG (1-4 3PT) ... Was 12-of-12 at the free throw line
- Vandy: Only had 1 point, 1 steal and 3 rebounds in 10:27 played ... However, the point, steal and two boards came inside the final 20 seconds to give Arkansas a chance to tie/win Also, in 10:27 minutes played, tied for the team lead in Plus-Minus at +10.
- Missouri: Recorded his 11th career blocked shot and first as a Razorback, which made SEC Now's Patric (Young's) Poster segment
- Texas A&M: Only had two assists, but both came in overtime and both baskets put the Hogs up three ... Also drew a charge and snapped am 0-for-9 dry spell from 3-point range
- @ Georgia: Was praised by Coach Musselman for his preparation and responded accordingly ... Only had nine assists and one steal in the first eight SEC games then, in game nine, dished out season-highs of seven assists and had four steals
- Miss State: Followed that with another outstanding performance at both ends ... Had 10 points and did not get score on the defensive end ... Drained two 3-pointers, including one with 25 seconds left to give Arkansas a 7-point lead and secure the win.
- Auburn: Was 4-of-4 at the free throw line and scored six points ... Sank two FT with 27 seconds left to put the Hogs up five
- Tennessee: Was 6-of-6 at the line and tied for the team lead with two assists ... Was 4-of-4 at the line inside the final 58 seconds.
   @ Tennessee: Led the Hogs at +10 in a four-point loss, including +18 in the second half ... Scored 15 points —10 in the second half (3-5 G; 2-3 3PT) ... Dow 19, scored 8 in a 12-4 including back-to-back 3-pointers to make it an 11-point game with 5:09 left.
- vs LSU (SEC): had 18 points off the bench, making 5-of-9 from the field and 7-of-8 at the line ... Added three steals ... Scored 6 straight to end the first half (4 free throws and a jumper at the buzzer after a steal).

					CHR		<b>7</b> ( =		2021-	-22 (	BAME ST	ATS						
Opponent	Date	GS	Min ı	FG	FGA	Pct	3FG	3A	Pct	FT	FTA Pct	0	D Tot Avg		A TO	Blk	Stl	Pts Avg
MERCER	11/09/21		26	4	7	.571	1		1.000	7	8 .875		2 2 2.0		1 1	0	0	16 16.0
GARDNER-WEBB	11/13/21		16	2	5	.400	1	2	.500	0	2 .000	0	0 1.0	1 0	0 0	0	0	5 10.5
NORTHERN IOWA	11/17/21		31	8	16	.500	4	7	.571	6	7 .857	0	1 1 1.0		2 2	0	1	26 15.7
vs Kansas State	11/22/21		28	2	7	.286	0	3	.000	10	10 1.000	0	3 3 1.5		2 2	0	0	14 15.3
vs Cincinnati	11/23/21		31	3	12	.250	1	4	.250	8	10 .800	1	0 1 1.4		3 0	0	0	15 15.2
PENN	11/28/21		17	0	7	.000	0	2	.000	0	0 .000	1			1 0	0	1	0 12.7
CENTRAL ARKANSAS	12/01/21		21	3	7	.429	0	4	.000	3	4 .750		0 0 1.1		5 0	0	2	9 12.1
LITTLE ROCK	12/04/21		27	3	8	.375	2	4	.500	6	7 .857		2 3 1.4		1 1	0	2	14 12.4
CHARLOTTE	12/07/21		29	5	8	.625	1	2	.500	2	3 .667	0	2 2 1.4	0 0	3 1	0	1	13 12.4
vs Oklahoma	12/11/21		30	2	8	.250	0	3	.000	2	2 1.000	0	1 1 1.4		2 1	0	1	6 11.8
vs Hofstra	12/18/21		25	5	11	.455	4	9	.444	5	5 1.000	0	0 1.3	5 1	0 2	0	3	19 12.5
ELON	12/21/21	*	26	4	8	.500	1	4	.250	12	12 1.000	0	2 2 1.3		1 2	0	1	21 13.2
at Mississippi State	12/29/21	*	24	3	9	.333	1	4	.250	3	3 1.000	0	0 1.2		2 4	0	1	10 12.9
VANDERBILT	01/04/22		11	0	3	.000	0	1	.000	1	2 .500	2	1 3 1.4	2 0	1 1	0	1	1 12.1
at Texas A&M	01/08/22		10	0	3	.000	0	2	.000	1	2 .500	0	0 1.3	2 0	2 1	0	0	1 11.3
MISSOURI	01/12/22		21	4	7	.571	0	2	.000	0	0 .000	0 (	, <u>, ,.</u> -		2 1	1	0	8 11.1
at LSU	01/15/22		21	2	11	.182	0	3	.000	2	2 1.000	0	1 1 1.2	4 0	0 1	0	0	6 10.8
SOUTH CAROLINA	01/18/22		12	0	2	.000	0	_ 1	.000	2	2 1.000	0	1 1 1.2		0 1	0	0	2 10.3
TEXAS A&M	01/22/22		11	1	3	.333	1	1	1.000	3	6 .500	0	1 1 1.2	1 0	2 3	0	0	6 10.1
at Ole Miss	01/26/22		1	0	0	.000	0	0	.000	0	0 .000	0 (	0 1.1		0 1	0	0	0 9.6
WEST VIRGINIA	01/29/22		8	1	2	.500	0	0	.000	4	4 1.000	0 :	2 2 1.1	2 0	0 1	0	0	6 9.4
at Georgia	02/02/22		18	4	8	.500	1	4	.250	0	0 .000	1 (			7 1	0	4	9 9.4
MISSISSIPPI STATE	02/05/22		20	4	8	.500	2	3	.667	0	0 .000	0 :			2 0	0	2	10 9.4
AUBURN	02/08/22		17	1	7	.143	0	3	.000	4	4 1.000	0 4	4 4 1.3		2 0	0	0	6 9.3
at Alabama	02/12/22		18	1	8	.125	0	1	.000	0	0 .000	1 (		2 0	3 0	0	2	2 9.0
at Missouri	02/15/22		9	0	2	.000	0	0	.000	0	0 .000	0	1 1 1.3	1 0	1 1	0	1	0 8.7
TENNESSEE	02/19/22		18	1	6	.167	0	3	.000	6	6 1.000	0	1 1 1.3	3 0	2 4	0	2	8 8.6
at Florida	02/22/22		9	1	2	.500	1	1	1.000	0	0 .000	0 (			1 0	0	1	3 8.4
KENTUCKY	02/26/22		6	0	0	.000	0	0	.000	0	0 .000	0 (			1 0	0	0	0 8.1
LSU	03/02/22		3	0	1	.000	0	1	.000	0	0 .000	0	1 1 1.2		0 0	0	0	0 7.9
at Tennessee	03/05/22		25	4	7	.571	3	5	.600	4	4 1.000	0 (		5 1	3 2	0	3	15 8.1
vs LSU (SEC)	03/11/22		29	5	9	.556	1	4	.250	7	8 .875	0	1 1 1.1	4 0	2 1	0	3	18 8.4
vs Texas A&M (SEC)	03/12/22		18	0	4	.000	0	2	.000	1	2 .500	0 (		2 0	1 2	0	1	1 8.2
Totals		2	616	73	206	.354	25	86	.291	99	115 .861	7 2	9 <b>36 1</b> .1	62 2	55 37	1	33	270 8.2



POIN	TS	
Season:	26	vs UNI (11/17/21)
Career:	28 (2x)	last at Illinois (12/02/19)
SEC:	10	at Mississippi State (12/29/21

ru madi	
Season: 8	vs UNI (11/17/21)
Career: 11	at Illinois (12/02/19)
SEC: 3	at Mississippi State (12/29/21)

EG ATTEMPTED

**FT MADE** 

**ASSISTS** 

Season:	16	vs UNI (11/17/21)	
Career:	23	at North Carolina (02/09/19)	
SEC:	9	at Mississippi State (12/29/21)	

3-PT	' FG	MADE
Season:	4 (2x)	last vs Hofstra (12/18/21)
Career:	6 (2x)	vs Florida State (01/18/20)
SEC:	1 (3x)	last at Georgia (02/02/22)

3-PT	FG	
Season:	9	vs Hofstra (12/18/21)
Career:	11 (2x)	vs Clemson (03/11/20)
SEC:	4	at Mississippi State (12/29/21)

Season:	12	vs Elon (12/21/21)
Career:	14	vs Wake Forest (01/12/19)
SEC:	4	vs Auburn (02/08/22)
FT A	ΤT	EMPTED

Season:		vs Elon (12/21/21)
Career:	14	vs Wake Forest (01/12/19)
SEC:	6	vs Texas A&M (01/22/22))

REB	DUND	S
Season:	3 (4x)	last vs Vanderbilt (01/04/22)
Career:	6	vs Loyola-Chicago (03/15/18) vs Vanderbilt (01/04/22)
SEC:	3	vs Vanderbilt (01/04/22)

Season:	1	at Georgia (UZ/UZ/ZZ)
Career:	9	at Virginia Tech (03/08/19)
SEC:	7	at Virginia Tech (03/08/19) at Georgia (02/02/22)
STE	\LS	
Season:	4	at Georgia (02/02/22) <b>vs Temple (12/17/19)</b> at Georgia (02/02/22)
Career:	5	vs Temple (12/17/19)
SEC:	4	at Georgia (02/02/22)
BLOG	:KEI	SHOTS
Season:	1	vs Missouri (01/12/22)
Career:	2	vs Florida State (01/18/20)

ZFC:	1	vs Missouri (01/12/22)
MINU	JTES	
Season:	31:13	vs Cincinnati (11/23/21)
Career:	40:55	vs Florida State (01/18/20)
SEC:	23:56	at Mississippi State (12/29/21)

	CHRIS LYKES CAREER STATISTICS																								
Year	GP	GS	Min	Avg	FG	FGA	Pct	3FG	3FGA	Pct	FT	FTA	Pct	Off	Def	Tot	Avg	PF	F0	Ast	TO	Blk	Stl	Pts	Avg
2017-18 (MIA)	32	10	690	21.6	100	249	.402	48	139	.345	59	82	.720	3	36	39	1.2	70	0	75	58	1	25	307	9.6
2018-19 (MIA)	32	32	1082	33.8	171	421	.406	61	192	.318	114	146	.781	14	72	86	2.7	72	0	103	93	1	43	517	16.2
2019-20 (MIA)	26	24	780	30.0	140	324	.432	51	134	.381	70	86	.814	10	45	55	2.1	68	1	62	54	7	28	401	15.4
2020-21 (MIA)*	2	2	57	28.5	8	22	.364	5	11	.455	10	11	.909	0	8	8	4.0	4	0	11	3	1	4	31	15.5
2021-22 (ARK)	33	2	616	18.7	73	206	.354	25	86	.291	99	115	.861	7	29	36	1.1	62	2	55	37	1	33	270	8.2
TOTAL	125	70	3225	25.8	492	1222	.403	190	562	.338	352	440	.800	34	190	224	1.8	276	3	306	245	11	133	1526	12.2

- Made the Department's Honor Roll (3.0-3.49 GPA) for Fall 2021
   A four-star recruit ... Rated 84th nationally by ESPN and 93rd by 247Sports Composite ... Averaged 19 pts and 9 rebounds his senior season

- **2021-22 HIGHLIGHTS: Mizzou:** Scored his first career points and added two rebounds.
- @ Georgia: Made his first career 3-pointer and added a rebound in 1:26 action.

			CH	AN(	CE M	OOR	E'S	202	21-2	2 G	AME	STA	TS										
Opponent	Date	GS Min	FG	FGA	Pct	3FG	3A	Pct	ı FT	FTA	Pct	0	D	Tot	Avq	PF	F0	A	T0	Blk	Stl	Pts	Avq
MERCER	11/09/21	DNP																					
GARDNER-WEBB	11/13/21	2	0	0	.000	0	0	.000	0	0	.000	0	0	0	0.0	2	0	0	0	0	0	0	0.0
NORTHERN IOWA	11/17/21	DNP																					
vs Kansas State	11/22/21	DNP																					
vs Cincinnati	11/23/21	DNP																					
vs Penn	11/28/21	DNP																					
CENTRAL ARKANSAS	12/01/21	2	0	1	.000	0	0	.000	0	0	.000	0	0	0	0.0	0	0	0	0	0	0	0	0.0
LITTLE ROCK	12/04/21	DNP																					
CHARLOTTE	12/07/21	DNP																					
vs Oklahoma	12/11/21	DNP																					
vs Hofstra	12/18/21	DNP																					
ELON	12/21/21	DNP																					
at Mississippi State	12/29/21	DNP-Illness																					
VANDERBILT	01/04/22	DNP																					
at Texas A&M	01/08/22	DNP																					
MISSOURI	01/12/22	3	1	1	1.000	0	0	.000	0	0	.000	0	2	2	0.7	0	0	0	0	0	0	2	0.7
at LSU	01/15/22	DNP																					
SOUTH CAROLINA	01/18/22	DNP-IIIness																					
TEXAS A&M	01/22/22	DNP																					
WEST VIRGINIA	01/29/22	DNP																					
at Georgia	02/02/22	1	1	2	.500	1	2	.500	0	0	.000	1	0	_1_	0.8	0	0	0	0	0	0	3	1.3
MISSISSIPPI STATE	02/05/22	DNP																					
AUBURN	02/08/22	DNP																					
<u>at Alabama</u>	02/12/22	DNP																					
at Missouri	02/15/22	DNP																					
TENNESSEE	02/19/22	DNP																					
at Florida	02/22/22	DNP																					
KENTUCKY	02/26/22	DNP																					
LSU	03/02/22	DNP																					
at Tennessee	03/05/22	DNP																					
vs LSU (SEC)	03/11/22	DNP																					
vs Texas A&M (SEC)	38/12/22	DNP																					
Totals		0 8	2	4	.500	1	2	.500	0	0	.000	1	2	3	0.8	2	0	0	0	0	0	5	1.3





		ISUNAL DESIS
POIN Season: SEC:	1 <b>TS</b> 3 3	at Georgia (02/02/22) <b>at Georgia (02/02/22)</b>
FG M Season: SEC:	1 (2x) 1 (2x)	last at Georgia (02/02/22) last at Georgia (02/02/22)
FG A' Season: SEC:	<b>TTEM</b> 2 2	<b>PTED</b> at Georgia (02/02/22) at <b>Georgia (02/02/22)</b>
3-PO Season: SEC:	INT F	G MADE at Georgia (02/02/22) at Georgia (02/02/22)
3-PT Season: SEC:	FG A	TTEMPTS at Georgia (02/02/22) at Georgia (02/02/22)
FT M Season: SEC:	ADE	,
	TTEM 	PTED
REBO Season: SEC:	DUND:	s vs Missouri (01/12/22) <b>Missouri (01/12/22)</b>
ASSI	STS	

BLO	CKED	SHOTS	
SEC:			
Season:			
STE/	ALS		
SEC:			
Season:			

Season:			
Career:			
MINU	JTES		
Season:	2:35	vs Missouri (01/12/22)	
SEC:	2:35	vs Missouri (01/12/22)	
			٠

								CH	ANCE	MOOI	RE CA	REER	STATI	STICS	5									
Year	GP	GS	Min	Avg	FG	FGA	Pct	3FG	3FGA	Pct	FT	FTA	Pct	0ff	Def	Tot	Avg	PF F0	Ast	TO	Blk	Stl	Pts	Avg
2021-22	4	0	8	2.0	2	4	.500	1	2	.500	0	0	.000	1	2	3	0.8	2 0	0	0	0	0	5	1.3

- Made the Department's Honor Roll (3.0-3.49 GPA) for Fall 2021
- Played one season (2020-21) at Texas A&M ... Was a four-star prospect by 247Sports, ESPN and Rivals ... Ranked 62nd nationally and 16th at his position by 247Sports ... Previously was a top 50 recruit of 2021 class but reclassified to the 2020 signing class.

### 2021-22 HIGHLIGHTS:

- GWU: Tied career highs with six points and making two 3-pointers .. Recorded his second career blocked shot.
- UCA: Played a then season-high15:15 and scored a career-high seven points (3-6 FG / 1-3 3PT).
- LR: Played a season-high15:27 ... Scored 5 points and added a career-high two assists while recording his fourth
- Hofstra: Pumped in a then career-high nine points all inside the final 1:02 on making a then career-high 3-of-4 shooting from 3-point range.
- Elon: Earned his first start as a Razorback and responded by scoring a career-high 14 points ... Made his first three 3's - to tie a career high- and was a career-best 3-of-3 at the free throw line.
- @ Miss State: Tied his career-high with seven rebonds, tying for the team lead and played a career-high 31:42.

163

• Vandy: Dished out a career-high three assists.

<ul> <li>Led his team/ARK in Pts:</li> <li>Led his team/ARK in Rebs:</li> </ul>	
• CAREER: Double-figure Pts:	
20-pt gms:	0 / 0
Gms with a 3PT FG:	11 / 7
Gms with 3+ 3PT FG:	2 / 2
Gms with 3+ Steals:	0 / 0
Gms with 3+ Assists	1/1
Gms with 3+ Rebs	3 / 2



JAXSON ROBINSON'S 2021-22 GAME STATS Date 11/09/21 | FG FGA Pct | 3FG 3A Pct Opponent MERCER FT FTA Pct 0 D Tot Avg | PF FO A TO BIK StI | Pts Avg DNP GARDNER-WEBB 11/13/21 11 0 .000 NORTHERN IOWA 11/17/21 11/22/21 DNP vs Kansas State vs Cincinnati 11/23/21 DNP 11/28/21 12/01/21 12/04/21 12/07/21 .000 .500 .333 0+ .000 .333 0 0.5 1 0.7 0 0 CENTRAL ARKANSAS 4.3 .000 LITTLE ROCK 15 .200 .000 1 0 0 .500 CHARLOTTE .000 4.0 5 Dnp .000 12/11/21 vs Oklahoma vs Hofstra 12/18/21 .750 .750 0 .000 0.8 0 0 0 4.8 12/21/21 12/29/21 1 0 3 0 3 0 ELON 20 31 .571 .286 .500 .286 1.1 1.9 1.000 0 at Mississippi State .000 VANDERBILT 01/04/22 .200 .200 .000 at Texas A&M MISSOURI 01/08/22 01/12/22 01/15/22 .000 .000 1.9 0 0 .000 at LSU DNP TEXAS A&M 01/22/22 DNP SOUTH CAROLINA 01/18/22 01/26/22 0.000 0 0 .000 0 .000 1 1.7 0 0 0 0 0 0 4.3 DNP at Ole Miss WEST VIRGINIA 01/29/22 DNP at Georgia 02/02/22 1 .000 1 .000 0 .000 1 0 0 4.0 MISSISSIPPI STATE 02/05/22 DNP AUBURN at Alabama 02/08/22 02/12/22 DNP DNP 02/15/22 02/19/22 02/22/22 at Missouri 0 .000 0 .000 0 .000 0 1.4 0 0 0 3.7 TENNESSEE DNP DNP at Florida 02/26/22 KENTUCKY DNP 03/02/22 03/05/22 0 0 0 3 3.7 at Tennessee .500 2 .500 0 .000 0 0 0 1.3 0 0 0 DNP vs LSU (SEC) 03/11/22 vs Texas A&M (SE) 03/12/22 .000 .**380** .000 .000 .**000** 0 0



Will be granted an extra year of eligibility due to COVID-19 in 2020-21



# POINTS

vs Elon (12/21/21) Season: Career: 14 SEC: 6 ( vs Elon (12/21/21) last at Miss State (12/29/21) 6 (4x)

### FG MADE

Season: 4 Career: 4 SEC: 2 vs Elon (12/21/21) vs Elon (12/21/21) last at Miss State (12/29/21) 2 (5x)

FG ATTEMPTED last vs Elon (12/21/21) last vs Elon (12/21/21) at LSU (12/29/20) Season:

# **Career: 7 (2x)** SEC: 6

3-PT FG MADE vs Elon (12/21/21) vs Elon (12/21/21) Season: 3 (2x) Career: 3 (2x)

### last at Miss State (12/29/21) 2 (4x) 3-PT FG ATT

last at Mississippi State (12/29/21) last at Miss State (12/29/21) last at Miss State (12/29/21) Season: Season: 7 (2x)
Career: 7 (2x)
SEC: 7 (2x)

### **FT MADE**

SEC:

vs Elon (12/21/21) vs Elon (12/21/21) Season: Career: 3 SEC:

### **FT ATTEMPTED**

Season: 3 Career: 3 vs Elon (12/21/21) vs Tennessee (01/09/21)

### **REBOUNDS**

at Mississippi State (12/29/21) last at Miss State (12/29/21) last at Miss State (12/29/21) Season: 7 Career: 7 (2x) SEC: 7 (2x)

### **ASSISTS**

vs Vanderbilt (01/04/22) vs Vanderbilt (01/04/22) vs Vanderbilt (01/04/22) Season: Career:

### **STEALS**

vs Little Rock (12/04/21) Season: last vs Little Rock (12/04/21)
last at Ole Miss (01/23/21) Career: 1 (4x) SEC: 1 (2x)

### **BLOCKED SHOTS**

vs Vanderbilt (01/04/22) vs Vanderbilt (01/04/22) vs Vanderbilt (01/04/22) Season: 1(3x) Career: 1(4x) SEC:

### MINUTES

at Mississippi State (12/29/21) at Mississippi State (12/29/21) at Mississippi State (12/29/21) Season: Career: 31:42 SEC: 31:42

								JAX:	SON R	ROBIN:	SON C	ARE	ER STAT	risti	CS										
Year	GP	GS	Min	Avg	FG	FGA	Pct	3FG	3FGA	Pct	FT	FTA	Pct	0ff	Def	Tot	Avg	PF	F0	Ast	TO	Blk	Stl	Pts	Avg
2020-21 (TXAM)	14	4	137	9.7	11	31	.355	8	28	.268	0	1	.000	4	11	15	1.1	10	0	4	5	1	3	30	2.1
2021-22 (ARK)	16	4	163	10.2	19	50	.380	14	43	.326	3	3	1.000	5	15	20	1.3	11	0	7	6	4	1	55	3.4
TOTAL	30	8	300	10.0	30	81	.370	22	71	.310	3	4	.750	9	26	35	1.2	21	0	11	11	5	4	85	2.8

# R-Jr. | F | 6-7 | 235 | Brooklyn, N.Y. | Holy Spirit (Ga.) Prep School | Little Rock

 Played two seasons at Little Rock ... Sat out 2020-21 att Arkansas per NCAA transfer rules ... Signed with Arkansas on Oct. 26, 2020, and joined the team on Dec. 19, 2020 ... Third team All-Sun Belt selection at Little Rock ... His 144 free throws made in 2019-20 ranked sixth in UALR history for a single season ... In the NCAA, ranked 26th in free throw attempts with a Sun Belt-best 198 and ranked 49th nationally in free throws made (144).

### 2021-22 HIGHLIGHTS

- GWU: Had six rebounds in eight minutes.
- Cincy: Turned in four solid minutes in the firs half with two rebounds and a blocked shot.
- Elon: Led the team with a season-high seven rebounds ... Blocked a career-high three shots ... Attempted 13 free throws in just 16:32 minutes played ... Scored a season-high 15 points, his best as a Razorback ... Became the fourth Razorback player since 1996-97 to get 15+ points, 7+ rebounds and 3+ blocks off the bench, along with Connor Vanover, Daniel Gafford (2x) and Darian Townes (2x) (HogStats).
- @ A&M: Had his best overall game as a Razorback and provided a spark as the Hogs trimmed a 17-point deficit to a  $minute\ to\ play\ ...\ Led\ the\ team\ with\ a\ Plus-Minus\ of\ 7\ in\ 18:30\ played\ ...\ Grabbed\ eight\ rebounds\ -- four\ offensive\ and$ four defensive — and made 5-of-6 at the line ... Added an assist, steal and blocked shot while taking his first charge of
- Mizzou: Earned his first start as a Razorback and played well in his 8:45 before leaving the game with an ankle injury .. In his short time, was 2-of-3 from the field with four rebounds and carried a +18.
- @ Ole Miss: Was productive in his seven minutes with three rebounds, including an offensive tip-in, and a blocked
- @ Georgia: Helped Arkansas take control of the game with Jaylin Williams out with foul trouble in the first half ... Was 2-of-2 from the field with four rebounds, an assist and drew a charge as Arkansas went from down one (36-35) to up
- Miss State: Once again, played valuable minutes when Jaylin Williams was battling foul trouble ... Had seven points with six rebounds (four offensive) and two assists.
- @ Alabama: Grabbed four rebounds (all offensive)
- Kentucky: Only played 7:51, but had some big plays in his short time ... First, down one with 8:24 left, Kentucky got a rebound but Johnson stole the ball and found Stanley Umude for a 3-pointer ... Later, down one again with 7:14 left, Johnson got an offensive rebound that led to another Umude triple.
- LSU: Only had one rebound but it was one of the biggest plays of the game ... Grabbed an offensive board with 46 seconds left and was fouled ... Made 1-of-2 free throws to get the Hogs to within one (76-75).

• @ Tennessee: Led	the tean	and tie	d his season and	SEC highs with ei	ght rebounds,	including five offensiv	e Also drew ei	ght fouls (in 24:25	played) and w	as 4-of-8 at	the free
throw line Adde	d two ste	als Ove	erall, had a seaso	n-high eight defen	sive ball touch	nes.					

			MAR	IANI .	JOH	WE	ON	'S 2(	<u> 1212</u>	22 (	5 A M	E 51	L	5									
Opponent	Date	GS Min	FG			3FG	3A	Pct	FT	FTA	Pct	ı 0	D	Tot	Avg	PF	F0	A	T0	Blk	Stl	Pts	Avg
MERCER	11/09/21	1	0	0.0		0	0	.000	0	0	.000	1	0	- 1	1.0	0	0	1	1	0	0	0	0.0
GARDNER-WEBB	11/13/21	8	1	1 1.0	00	0	0	.000	3	5	.600	2	4	6	3.5	0	0	0	2	0	0	5	2.5
NORTHERN IOWA	11/17/21	DNP																					
vs Kansas State	11/22/21	DNP																					
vs Cincinnati	11/23/21	4	0	0.0	00	0	0	.000	0	0	.000	2	0	2		1	0	0	- 1	1	0	0	1.7
PENN	11/28/21	5	1	1 1.0		0	0	.000	0	2	.000	2	1	3	3.0		0	0	2	1	0	2	1.8
CENTRAL ARKANSAS	12/01/21	9	1	1 1.0	00	0	0	.000	0	0	.000	0	2	2	2.8	2	0	0	0	0	1	2	1.8
LITTLE ROCK	12/04/21	DNP																					
CHARLOTTE	12/07/21	3	0	0.0	00	0	0	.000	0	0	.000	0	0	0	2.3	0	0	0	0	0	0	0	1.5
vs Oklahoma	12/11/21	DNP																					
vs Hofstra	12/18/21	DNP																					
ELON	12/21/21	16	3	4 .7	50	0	0	.000	9	13	.692	1	6	7	3.0	2	0	0	2	3	0	15	3.4
at Mississippi State	12/29/21	DNP																					
VANDERBILT	01/04/22	7	0	0 .0		0	0	.000	0	0	.000	0	1	1	2.8	1	0	0	0	0	0	0	3.0
at Texas A&M	01/08/22	19	1	1 1.0		0	0	.000	5	6	.833	4	4	8	3.3		0	1	0	- 1	1	7	3.4
MISSOURI	01/12/22	* 9	2	3 .6	67	0	0	.000	0	2	.000	1	3	4	3.4	2	0	0	1	0	0	4	3.5
at LSU	01/15/22	DNP-Inj																					
SOUTH CAROLINA	01/18/22	DNP-Inj																					
TEXAS A&M	01/22/22	1	0	0 .0		0	0	.000	0	0	.000	0	0	0	3.1	0		0	0	0	0	0	3.2
at Ole Miss	01/26/22	7	1	1 1.0	00	0	0	.000	0	0	.000	1	2	3	3.1		0	0	0	1	0	2	3.1
WEST VIRGINIA	01/29/22	4	0	0 .0	00	0	0	.000	0	0	.000	0	1	1	2.9		0	0	1	0	0	0	2.8
at Georgia	02/02/22	11	2	2 1.0		0	0	.000	0	0	.000	2	2	4	3.0		0	1	1	0	0	4	2.9
MISSISSIPPI STATE	02/05/22	13	3	5 .6		0	0	.000	1	5	.200	4	2	6	3.2	2	0	2	1	0	0	7	3.2
AUBURN	02/08/22	12	0	1 .0	00	0	0	.000	0	0	.000	0	2	2	3.1	1	0	1	1	- 1	0	0	3.0
at Missouri	02/15/22	6	0	0 .0	00	0	0	.000	0	0	.000	0	1	1	3.1	0	0	0	0	0	0	0	2.8
TENNESSEE	02/19/22	DNP																					
at Florida	02/22/22	DNP																					
KENTUCKY	02/26/22	8	1	1 1.0	00	0	0	.000	0	0	.000	2	1	3	2.9		0	- 1	1	0	1	2	2.6
LSU	03/02/22	6	0	0 .0		0	0	.000	1	2	.500	1	0	1	2.8		0	0	0	1	0	1	2.5
at Tennessee	03/05/22	24	1	3 .3		0	0	.000	4	8	.500	5	3	8	3.0	2	0	0	0	1	2	6	2.7
vs LSU (SEC)	03/11/22	3	0	0 .0		0	0	.000	0	0	.000	2	0	2	3.0	1	0	0	0	0	1	0	2.6
vs Texas A&M (SEC)	03/12/22	7	0	0 .0		0	0	.000	0	0	.000	0	0	0	2.9	0	0	0	0	0	0	0	2.5
Totals		1 199	18	28 .6	43	0	0	.000	23	43	.535	34	35	69	2.9	34	0	7	16	10	6	59	2.5

### @KamaniJohnson20



17 pts 12 reb

0/0

15 pts 10 reb

30 pts 13 reb

32 pts 16 reb

**DOUBLE-DOUBLES (4)** 

SOPH (4) @ LITTLE ROCK 11/27/19 • ALCORN STATE

01/02/20 • TEXAS STATE

01/04/20 • UT ARLINGTON

02/22/20 • at Arkansas St.

Led his team/ARK in Pts:

Led his team/ARK in Rebs: Led his team/ARK in Assists:

Led his tm/ARK in PTS•REB Same Gm:.

Led his tm/ARK in P•R•A Same Gm: CAREER: Double-figure Pts:.

^ - Back-to-Back games

Double-figure Rebs

20-pt gms - 30-pt gms:... Gms with a 3PT Made:....

Gms with 3+ Assists:.

Gms with 5+ Rebs:

@Kamani\_Johnson



1	M	T	
	RAZON	BACK	T
			V
1			
		AP.	1
POINT	PERSONA S	L BESTS	

POIN	ITS	
Season:		vs Elon (12/21/21)
	32	at Arkansas State (02/22/20)
Career:		at Arkansas State (UZ/ZZ/ZU)
SEC:	7 (2x)	last vs Mississippi State (02/05/22)

### **FG MADE**

Season:	3 (2x)	last vs Mississippi State (02/05/22)
Career:	9	at Arkansas State (02/22/20)
SEC:	3	vs Mississippi State (02/05/22)

FG	ATT	EM	Pī	Έ	D

Season:	5	vs Mississippi State (02/05/22)
Career:	13	at Memphis (11/20/19)
SEC:	5	vs Mississippi State (02/05/22))

### **3-PT FG MADE**

Jugoti.	
Career:	
SEC:	

### 3-PT FG ATT

Season:			
Career:	1 (2x)	last at Memphis (11/20/19)	
SEC.		,	

### **FT MADE**

Career:		at Arkansas State (02/22/20)
SEC:	5	at Texas A&M (01/08/22)

uc Flor (12/21/21)

### **FT ATTEMPTED**

36920II.	13	VS E1011 (12/21/21)
Career:	16	at Arkansas State (02/22/20)
SEC:	8	at Tennessee (03/05/22)

### REBOUNDS

Season:	8 (2x)	last at Tennessee (03/05/22)
Career:	20	at Arkansas State (02/22/20)
SEC:	8 (2x)	last at Tennessee (03/05/22)

### **ASSISTS**

Season:		vs Mississinni State (02/05/22)
Career:	6	vs Appalachian State (02/01/20) vs Mississippi State (02/05/22)
SEC:	2	vs Miśsissippi State (02/05/22)

### STEALS

Season:	1 (3x)	last vs Kentcuky (02/26/22)	
Career:	3	vs Arkansas State (02/02/19)	
SEC:	1 (2x)	last vs Kentcuky (02/26/22)	

### **BLOCKED SHOTS**

Season:	3	VS EION (IZ/ZI/ZI)
Career:	3	vs Elon (12/21/21)
SEC:	1	at Texas A&M (01/08/22)

### **MINUTES**

SedSOII.	10.30	dl Iexds A&M (UI/U0/22)
Career:	38:42	vs UT Arlington (01/04/20) at Texas A&M (01/08/22)
SEC:	18:30	at Texas A&M (01/08/22)

KAMANI JOHNSON CAREER STATISTICS																								
Year	GP	GS	Min	Avg	FG	FGA	Pct	3FG	3FGA	Pct	FT	FTA	Pct	Off	Def	Tot	Avg	PF F0	Ast	TO	Blk	Stl	Pts	Avg
2018-19 (UALR)	27	15	519	19.2	53	96	.552	0	1	.000	33	65	.508	51	79	130	4.8	85 5	37	41	13	14	139	5.1
2019-20 (UALR)	31	28	860	27.7	98	191	.513	0	1	.000	144	198	.727	94	113	207	6.7	99 5	68	67	15	23	340	11.0
2021-22 (ARK)	24	1	199	8.3	18	28	.643	0	0	.000	23	43	.535	34	35	69	2.9	34 0	7	16	10	6	59	2.5
TOTAL	82	44	1578	19.2	169	315	.537	0	2	.000	200	306	.654	179	227	406	5.0	218 10	112	124	38	43	538	6.6

**CONNOR VANOVER'S 2021-22 GAME STATS** 

.500 .000

.000

.000

.000

.000

.000

.000

Pct | 3FG 3A

.250

.429 .500 .667

1 1.000 2 .000

FT FTA Pct |

0 .000

.889

1.000

Opponent

GARDNER-WEBB

NORTHERN IOWA

vs Kansas State

CENTRAL ARKANSAS

at Mississippi State VANDERBILT

vs Cincinnati PENN

LITTLE ROCK

CHARLOTTE vs Oklahoma

vs Hofstra

at Texas A&M

SOUTH CAROLINA TEXAS A&M

MISSOURI

at Ole Miss

AUBURN

at Alabama at Missouri

TENNESSEE

at Florida KENTUCKY

at Tennessee vs LSU (SEC)

vs Texas A&M (SEC)

LSU

WEST VIRGINIA

at Georgia MISSISSIPPI STATE

ELON

MERCER

Date

11/09/2 11/13/21

11/17/21

11/22/21

11/28/21

12/01/21 12/04/2 12/07/21

12/11/21 12/18/21

12/21/21

01/04/22 01/08/22

01/12/22

01/18/22

01/26/22

01/29/22

02/02/22 02/05/22

02/08/22

02/12/22 02/15/22

02/19/22 02/22/22

02/26/22

03/02/22 03/05/22 03/11/22

38/12/22

DNP

12

DNP

DNP

DNP

DNP DNP-Illness

DNP

NNP

DNP DNP

DNP

DNP

DNP

DNP-Illness

• Named the SEC Winter Academic Honor Roll ... Played his freshman season at Cal, Sat out 2019-20 season at Arkansas ... In 2020-19, was 1 of 3 players in the NCAA to have at least 50 blocked shots and 20 3-pointers made ... In fact, Vanover is the first Arkansas player with 50+ blocks and 20+ 3's made in a season and only nine other Hogs have reached those levels in an entire career (HogStats.com).

### 2021-22 HIGHLIGHTS:

- GWU: Set the tone early and produced one of his best overall games with a team-best 19 points, seven rebounds, three blocked shots and two assists in just 17 minutes ... Down six with 6:30 left in the first half, keyed a 29-5 run to put the Hogs up 18 with eight points, three rebounds and two blocked shots during the run.
- HOF Classic: Helped Arkansas to an 18-point halftime lead vs K-State by scoring 10 of his 14 points in the period Sank a career-high 9-of-9 from the free throw line, including 8-of-8 in the first half ... Was productive in his 17 minutes vs Cincy with 8 points, 6 rebounds and a blocked shot.
- Penn: Only scored six points, but it was the first six points of the second half to push the 11-point halftime lead to 17.

Blocks/Gm	0.82	20th SEC	344th NCAA
• Led his tean			
<ul> <li>Led his team</li> <li>CAREER: Do</li> </ul>			
Do		ıre rebs:	2/2
			2 / 1 30 / 18
Gr Gr	ns with a ns with 3	3 PT FG:. 3+ 3PT FG:	2 / 1 30 / 18 2 / 1 13 / 9

Connor Vanover, ARK	51 blocks	24 3's
Hayden Koval, UNCG	65 blocks	26 3's
Jay Huff, UVa	62 blocks	28 3's

Vanover the first Arkansas player with 50+ blocks and 20+ 3's made in a season. Only 10 Hogs, incuding Vanover, have reached those levels in an entire career:

Carl Baker (54 BLK • 29 3's) Todd Day (102 BLK • 226 3's) Ron Huery (70 BLK • 94 3's) Vincent Hunter (79 BLK • 32 3's) Bobby Portis (104 BLK • 23 3's) Michael Qualls (55 BLK • 103 3's) Darnell Robinson (62 BLK • 28 3's) Mike Washington (107 BLK • 22 3's) Connor Vanover (95 BLK • 52 3's)

D Tot Avg | PF FO |

5 4.3

4.6

0 0

0 0

0 0

0

0 0

0

Blocks/Gm	0.82	20th SEC	344th NCAA
Led his tean Led his tean			
CAREER: Do	uble-figu	ıre Pts:	
20	-pt gms:		2 / 1 2 / 1
Gn	is with 3	+ 3PT FG:	2/1

### **PLAYERS IN THE NCAA** IN 2020-21

### WITH 50+ BLOCKS AND 20+ 3'S MADE

(HogStats.com)

Marshawn Powell (96 BLK • 42 3's)

A TO BIK Stl | Pts Avg

0

2 10.5

14 11.7 8 10.8

9.8

5.7

### @Vanover\_Connor



@cv\_23

Will be granted an extra year of eligibility due to COVID-19 in 2020-21



eason:	19	vs Gardner-Webb (11/13/21)
areer:	24	at Stanford (03/07/19)
EC:	17	at Auburn (12/30/20)

### **FG MADE**

Season:	7	vs Gardner-Webb (11/13/21)
Career:	9	at Stanford (03/07/19)
SFC:	6	vs Mississinni State (02/02/21)

### FG ATTEMPTED

Season:	12	vs Gardner-Webb (11/13/21)
Career:	15	vs Washington (02/28/19)
SEC:	11 (3x)	last vs Mississippi State (02/02/21)

### 3-DOINT EG MADE

Season:	1	vs Gardner-Webb (11/13/21)
Career:	5	at Stanford (03/07/19)
SEC.	2 (2)v	last at Missouri (02/13/21)

### 3-DT EG ATTEMDTS

Season:	3	vs Kansas State (11/22/21)
Career:	8	vs Lipscomb (12/05/20) at Auburn (12/30/20)
SEC:	6	at Aúburn (12/30/20)

### FT MADE

Season:	8	vs Kansas State (11/22/21)
Career:	8	vs Kansas State (11/22/21)
SFC:	6	at Auburn (12/30/20)

### FT ATTEMPTED

Season:	9	vs Kansas State (11/22/21)
Career:	9	vs Kansas State (11/22/21)
SEC:	6	at Auburn (12/30/20)

REBO	DUNDS	5
Season:	7	vs Gardner-Webb (11/13/21)
220021	16	us North Toxas (11/20/20)

vs Mississippi State (02/02/21)

ASSI	STS	
Season:	2	vs Gardner-Webb (11/13/21)
Career:	2 (7x)	last at Missouri (02/13/21)
SEC:	2 (2x)	last at Missouri (02/13/21)

STEA	LS	
Season:	1 (2x)	last vs Missouri (01/12/22)
Career:	3	vs Southern (12/19/20)
SEC:	2 (2x)	last vs Mississinni State (02/02/21

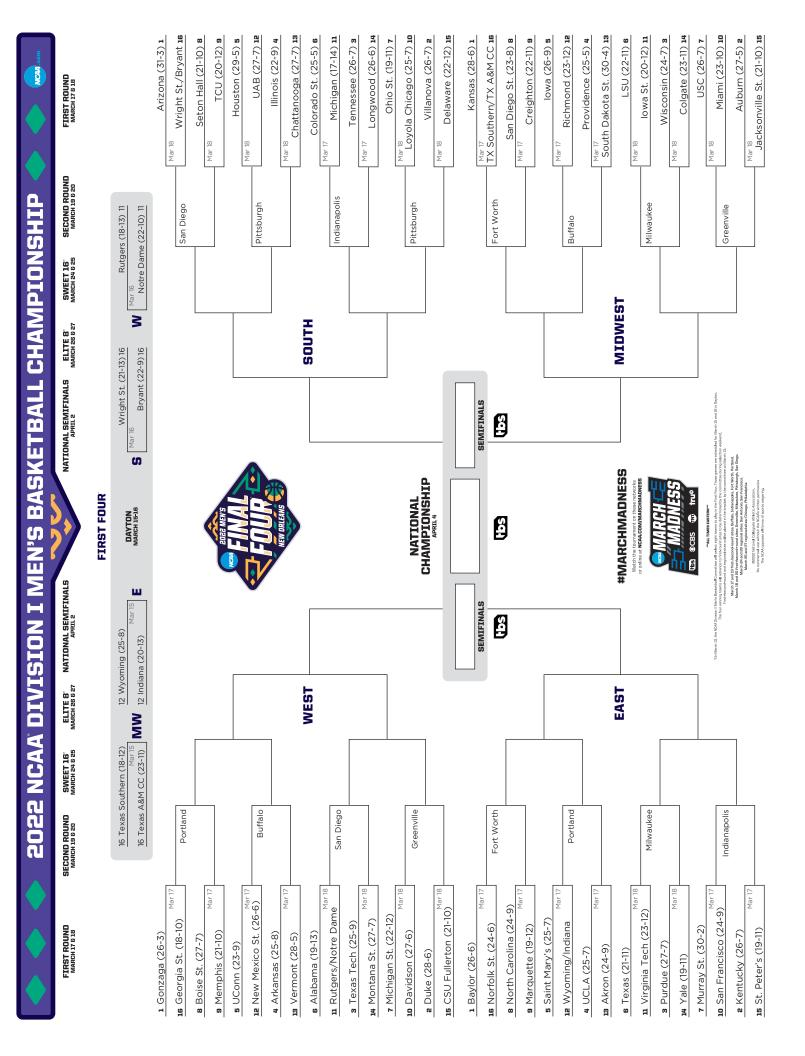
### BLOCKED SHOTS

Season:	3	vs Gardner-Webb (11/13/21)
Career:	6 (2x)	last vs North Texas (11/28/20)
SEC:	5	vs Ole Miss (01/27/21)

### **MINUTES**

Season:	20:02	vs Kansas State (II/22/2I)
Career:	34:05	vs North Texas (11/28/20)
SEC:	28:45	at Auburn (12/30/20)

	CONNOR VANOVER CAREER STATISTICS																								
Year	GP	GS	Min	Avg	FG	FGA	Pct	3FG	3FGA	Pct	FT	FTA	Pct	Off	Def	Tot	Avg	PF	F0	Ast	TO	Blk	Stl	Pts	Avg
2018-19 (CAL)	28	15	491	17.5	83	177	.469	27	76	.355	16	24	.667	21	62	83	3.0	38	2	5	18	35	7	209	7.5
2020-21 (ARK)	29	27	483	16.7	70	155	.452	24	74	.324	20	21	.952	27	104	131	4.5	37	0	14	21	51	13	184	6.3
2021-22 (ARK)	15	10	115	7.7	22	51	.431	1	13	.077	14	17	.824	12	19	31	2.1	4	0	4	3	9	2	59	3.9
TOTAL	72	52	1089	15.1	175	383	.457	52	163	.319	50	62	.806	60	185	245	3.4	79	2	23	42	95	22	452	6.3



### **ARKANSAS RAZORBACKS**

### **2021-22 SEASON RESULTS & LEADERS**

HOME AWAY NEUTRAL

OVERALL

RECORD:

ALL GAME	S		25		17-1	5-4	3-3							
CONFEREN	ICE		13-		8-1	5-4	0-0							
NON-CONF	ERENCE		12	-3	9-0	0-0	3-3							
DATE	TIME (CT)	R A	N K	OPPON	IENT		TV		RESULT	ATTEND	RECORD	(SEC)	HIGH POINTS	HIGH REBOUNDS
11/19/21	7:00 pm	16/15	-	MERCE	ER .		SEC Network Pl	us W	74-61	19200	1-0		(30) JD Notae	(11) Au'Diese Toney
11/13/21	2:00 pm	16/15	-	GARDN	NER-WEB	3	SEC Network Pl	us W	86-69	19200	2-0		(19) Connor Vanover	(8) Jaylin Williams
11/17/21	7:00 pm	16/15		NORTH	IERN IOW	Ά	SEC Network Pl	us W	93-80	19200	3-0		(26) Chris Lykes	(9) Stanley Umude
11/22/21	8:00 pm +	13/12		vs Kan	sas State	<u> </u>	ESPNews	W	72-64	9409	4-0		(14) Chris Lykes (14) Connor Vanover	(9) Au'Diese Toney
11/23/21	8:30 pm +	13/12		vs Cin	cinnati		ESPN2	W	73-67	7255	5-0		(19)Au'Diese Toney	(11) Jaylin Williams
11/28/21	3:00 pm	13/12		PENN			SEC Network	W	76-60	19200	6-0		(28)JD Notae	(9)JD Notae (9)Jaylin Williams
12/01/21	7:00 pm	10/9		CENTR	AL ARKA	NSAS	SEC Network Pl	us W	97-60	19200	7-0		(17)Stanley Umude	(13)Jaylin Williams
12/04/21	3:00 pm	10/9		LITTLE	ROCK		SEC Network	W	93-78	19200	8-0		(18)Au'Diese Toney (18)JD Notae	(8)Au'Diese Toney
12/07/21	8:00 pm	12/10		CHARL	.OTTE		SEC Network	W	86-66	19200	9-0		(23)JD Notae	(10)JD Notae
12/11/21	12:30 pm @		RV/RV	vs Okla	ahoma		ESPN2		66-88		9-1		(26)Davonte Davis	(7)Jaylin Williams
12/18/21	7:00 pm &	24/19		vs Hof	stra		-		81-89	L 14685	9-2		(20)JD Notae	(8)Jaylin Williams
12/21/21	6:00 pm	RV/RV		ELON			SEC Network	W	81-55	19200	10-2		(21)Chris Lykes	(7)Kamani Johnson (7)JD Notae
12/29/21	4:00 pm *	/RV		at Miss	sissippi S	tate	SEC Network		68-81	L 6629	10-3	0-1	(19)Stanley Umude	(7)Jaxson Robinson (7)Jaylin Williams
01/04/22	7:30 pm *	/RV		VANDE	RBILT		SEC Network		74-75	L 19200	10-4	0-2	(28)Stanley Umude	(10)Jaylin Williams
01/08/22	12:00 pm *	/RV		at Texa	as A&M		SEC Network		81-86	L 7967	10-5	0-3	(31)JD Notae	(11)Jaylin Williams
01/12/22				MISSO	URI		SEC Network	W	87-43	19200	11-5	1-3	(19)JD Notae	(10)Jaylin Williams
	1:00 pm *		12/12	at LSU			ESPN2	W		12734	12-5	2-3	(19)JD Notae	(13)Jaylin Williams
	6:00 pm *				I CAROLII	NA	SEC Network	W		19200	13-5	3-3	(19) Jaylin Williams	(9)Jaylin Williams
	7:30 pm *		RV/RV	TEXAS	A&M		SEC Network	(OT) W	76-73	19200	14-5	4-3	(17)JD Notae	(11)Jaylin Williams
	6:00 pm *			at Ole			SEC Network	W	64-55	6642	15-5	5-3	(25)JD Notae	(8)Jaylin Williams
	1:00 pm %			WEST \	VIRGINIA		ESP2	W		19200	16-5		(19)Au'Diese Toney	(15)Jaylin Williams
02/02/22		RV/RV		at Geo			ESPNU	W		6448	17-5	6-3	(31)Stanley Umude	(9)JD Notae
02/05/22	•	RV/RV			SIPPI ST	ATE	SEC Network	W		19200	18-5	7-3	(14)JD Notae	(9)Jaylin Williams
02/08/22	6:00 pm *	RV/RV	1/2	AUBUF	RN		ESPN2	(OT) W	80-76	20327 BUD WALTON REC	19-5 DRD	8-3	(28)JD Notae	(11)Jaylin Williams
	11:00 am *	RV/RV	RV/RV	at Alal	bama		SEC Network		67-68		19-6	8-4	(22)Jaylin Williams	(10)Jaylin Williams
				at Miss			SEC Network	W	76-57	7448	20-6	9-4	(23)Stanley Umude	(11)Trey Wade
02/19/22	3:00 pm *	23/24	16/13	TENNE	SSEE		ESPN	W	58-48	19200	21-6	10-4	(13)Jaylin Williams (13)JD Notae	(16)Jaylin Williams
02/22/22		,		at Flor			ESPN2	W		9023	22-6	11-4	(22)JD Notae	(10)Jaylin Williams
02/26/22	,	,		KENTU	ICKY		CBS	W	75-73	19200	23-6	12-4	(30)JD Notae	(12)Jaylin Williams
03/02/22	8:00 pm *	14/15	RV/-	LSU			ESPN2	W	77-76	19200	24-6	13-4	(23)Stanley Umude	(10)Jaylin Williams
	12:00 pm *		13/13	at Ten	nessee		ESPN		74-78	L 21678	24-7	13-5	(20)JD Notae	(8)Kamani Johnson
03/11/22	2:40 pm ^	15/16		<b>vs</b> (5 se	ed) LSU		ESPN	W	79-67	16094	25-7		(22)Au'Diese Toney	(11)Jaylin Williams
03/12/22	1:00 pm ^	15/16		<b>VS</b> (8 se	ed) Texas	A&M	ESPN		64-82	L 20670	25-8		(20)Stanley Umude	(9)Jaylin Williams

Home Games in CAPS | \* - Southeastern Conference game | + Hall of Fame Classic (Kansas City, Mo. - T-Mobile Center) | % - Big 12/SEC Challenge @ - played in Tulsa, Okla. (BOK Center) | & - played in North Little Rock (Simmons Bank Arena) | ^ - SEC Tournament (Tampa, Fla. - Amalie Arena) | . NCAA 1st & 2nd Rds (Buffalo, N.Y. - KeyBank Center)

ATTENDANCE SUMMARY	GAMES	TOTALS	AVG/GAME
HOME	18	346727	19263
AWAY	9	88922	9880
NEUTRAL	6	80859	13476
TOTAL	33	516508	15652

# THE GRADES ARE IN

• Arkansas basketball fared well in the classroom in the fall of 2021.

• AD's Honor Roll (3.50-3.99) Lawson Blake

• Department Honor Roll (3.00-3.49)

Cade Arbogast Davonte Davis Chance Moore Jaxson Robinson Chris Lykes Stanley Umude

# **ARKANSAS RAZORBACKS**

# **2021-22 COMBINED REPORT**

RECORD:	OVERALL	HOME	AWAY	NEUTRAL
ALL GAMES	25-8	17-1	5-4	3-3
CONFERENCE	13-5	8-1	5-4	0-0
NON-CONFERENCE	12-3	9-0	0-0	3-3

				• T	OTA	L •	•	3-P	TS •				• R	EB0	UND	5 •								
## Player	GP GS	Min	Avg	FG	FGA	Pct	3FG	FGA	Pct	FT	FTA	Pct	Off	Def	Tot	Avg	PF	F0	Α	TO	Blk	Stl	Pts	Avg
1 JD Notae	32 31	1065	33.3	209	512	.408	68	222	.306	104	135	.770	17	126	143	4.5	78	3	117	89	21	69	590	18.4
0 Stanley Umude	33 21	894	27.1	146	318	.459	46	124	.371	52	76	.684	41	110	151	4.6	71	2	32	53	26	35	390	11.8
5 Au'Diese Toney	32 29	1019	31.8	114	216	.528	8	26	.308	115	143	.804	75	96	171	5.3	62	0	27	42	14	20	351	11.0
10 Jaylin Williams	33 31	1028	31.2	122	259	.471	14	59	.237	88	122	.721	50	267	317	9.6	89	2	85	62	40	45	346	10.5
4 Davonte Davis	33 14	897	27.2	102	236	.432	18	67	.269	53	77	.688	39	87	126	3.8	87	1	95	62	0	31	275	8.3
11 Chris Lykes	33 2	616	18.7	73	206	.354	25	86	.291	99	115	.861	7	29	36	1.1	62	2	55	37	1	33	270	8.2
23 Connor Vanover	15 10	115	7.7	22	51	.431	1	13	.077	14	17	.824	12	19	31	2.1	4	0	4	3	9	2	59	3.9
14 Jaxson Robinson	16 4	163	10.2	19	50	.380	14	43	.326	3	3	1.000	5	15	20	1.3	11	0	7	6	4	1	55	3.4
3 Trey Wade	33 20	547	16.6	43	88	.489	9	24	.375	16	20	.800	35	49	84	2.5	34	0	22	20	13	7	111	3.4
20 Kamani Johnson	24 1	199	8.3	18	28	.643	0	0	.000	23	43	.535	34	35	69	2.9	34	0	7	16	10	6	59	2.5
2 Khalen Robinson	18 2	91	5.1	9	28	.321	6	17	.353	4	7	.571	2	6	8	0.4	22	0	13	11	0	6	28	1.6
13 Chance Moore	4 0	8	2.0	2	4	.500	1	2	.500	0	0	.000	1	2	3	0.8	2	0	0	0	0	0	5	1.3
45 Lawson Blake	4 0	5	1.3	0	0	.000	0	0	.000	0	0	.000	0	0	0	0.0	0	0	0	0	0	0	0	0.0
21 Cade Arbogast	3 0	3	1.0	0	4	.000	0	2	.000	0	0	.000	2	1	3	1.0	0	0	1	0	0	0	0	0.0
TEAM													51	46	97	2.9	0			15			0	
Razorbacks	33			879	2000	.440	210	685	.307	571	<b>758</b>	.753	371	888	1259	38.2	556	10	465	416	138	255	2539	76.9
Opponents	33			783	1907	.411	245	748	.328	451	616	.732	309	830	1139	34.5	653	18	426	494	115	227	2262	68.5

Ark.

Team Statistics		ARK	OPP
SCORING		2539	2262
Points per game		76.9	68.5
Scoring margin		+8.4	-
FIELD GOALS-ATT		879-2000	783-1907
Field goal pct		.440	.411
3 POINT FG-ATT		210-685	245-748
3-point FG pct		.307	.328
3-pt FG made per game		6.4	7.4
FREE THROWS-ATT		571-758	451-616
Free throw pct		.753	.732
F-Throws made per game		17.3	13.7
REBOUNDS		1259	1139
Rebounds per game		38.2	34.5
Rebounding margin		+3.6	-
ASSISTS		465	426
Assists per game		14.1	12.9
TURNOVERS		416	494
Turnovers per game		12.6	15.0
Turnover margin		+2.4	-
Assist/turnover ratio		1.1	0.9
STEALS		255	227
Steals per game		7.7	6.9
BLOCKS		138	115
Blocks per game		4.2	3.5
ATTENDANCE		346727	149111
Home games-Avg/Game		18-19263	9-9880
Neutral site-Avg/Game		-	6-13476
SCORE BY PERIODS:	1st	2nd	OT Tota

1165

1052

1348

1191

26

19

**Arkansas** 

**Opponents** 

2539

2262

		Ark.					
	Date	Rank	Opponent		Result	Score	Attend
	11/09/21	16/15	MERCER		W	74-61	19200
	11/13/21	16/15	GARDNER-WEBB		W	86-69	19200
	11/17/21	16/15	NORTHERN IOWA		W	93-80	19200
+	11/22/21	13/12	vs Kansas State		W	72-64	9409
+	11/23/21	13/12	vs Cincinnati		W	73-67	7255
	11/28/21	13/12	PENN		W	76-60	19200
	12/01/21	10/9	<b>CENTRAL ARKANSAS</b>		W	97-60	19200
	12/04/21	10/9	LITTLE ROCK		W	93-78	19200
	12/07/21	12/10	CHARLOTTE		W	86-66	19200
@	12/11/21	12/10	vs RV/RV Oklahoma		L	66-88	12746
&	12/18/21	24/19	vs Hofstra		L	81-89	14685
	12/21/21	RV/RV	ELON		W	81-55	19200
*	12/29/21	/RV	at Mississippi State		L	68-81	6629
*	01/04/22	/RV	VANDERBILT		L	74-75	19200
*	01/08/22	/RV	at Texas A&M		L	81-86	7967
*	01/12/22		MISSOURI		W	87-43	19200
*	01/15/22		at #12/12 LSU		W	65-58	12734
*	01/18/22	-	SOUTH CAROLINA		W	75-59	19200
*	01/22/22		RV/RV TEXAS A&M	(OT)	W	76-73	19200
*	01/26/22	-	at Ole Miss		W	64-55	6642
%	01/29/22		WEST VIRGINIA		W	77-68	19200
*	02/02/22	RV/RV	at Georgia		W	99-73	6448
*	02/05/22	RV/RV	MISSISŠIPPI STATE		W	63-55	19200
*	02/08/22	RV/RV	#1/2 AUBURN	(OT)	W	80-76	>20327
*	02/12/22	RV/RV	at RV/RV Alabama		L	67-68	10353
*	02/15/22	23/24	at Missouri		W	76-57	7448
*	02/19/22	23/24	#16/13 TENNESSEE		W	58-48	19200
*	02/22/22	18/18	at Florida		W	82-74	9023
*	02/26/22	18/18	#6/3 KENTUCKY		W	75-73	19200
*	03/02/22	14/15	RV/ LSU		W	77-76	19200
*	03/05/22	14/15	#13/13 at Tennessee		L	74-78	21678
٨	03/11/22	15/16	vs LSU		W	79-67	16094
٨	03/12/22	15/16	vs Texas A&M		L	64-82	20670

<sup>\* =</sup> SEC game || + Hall of Fame Classic (Kansas City, Mo. - T-Mobile Center) || @ - Tulsa, Okla. (BOK Center) & - North Little Rock (Simmons Bank Arena) || % = SEC-Big 12 Challenge || ^ - SEC Tourney (Tampa, Fla. - Amalie Arena) > BUD WALTON ARENA RECORD

# ARKANSAS RAZORBACKS 2021-22 SEASON STATISTICS • ALL GAMES



 RECORD:
 OVERALL HOME
 AWAY NEUTRAL

 ALL GAMES
 25-8
 17-1
 5-4
 3-3

 CONFERENCE
 13-5
 8-1
 5-4
 0-0

 NON-CONFERENCE
 12-3
 9-0
 0-0
 3-3

				• T	OTAL	. •	• 3	3 - P T	S •				• R	EBC	UND	S •								
## Player	GP GS	Min	Avg	FG	FGA	Pct	3FG	FGA	Pct	FT	FTA	Pct	Off	Def	Tot	Avg	PF	FO	Α	TO	Blk	St	Pts	Avg
1 JD Notae	32 31	1065	33.3	209	512	.408	68	222	.306	104	135	.770	17	126	143	4.5	78	3	117	89	21	69	590	18.4
0 Stanley Umude	33 21	894	27.1	146	318	.459	46	124	.371	52	76	.684	41	110	151	4.6	71	2	32	53	26	35	390	11.8
5 Au'Diese Toney	32 29	1019	31.8	114	216	.528	8	26	.308	115	143	.804	75	96	171	5.3	62	0	27	42	14	20	351	11.0
10 Jaylin Williams	33 31	1028	31.2	122	259	.471	14	59	.237	88	122	.721	50	267	317	9.6	89	2	85	62	40	45	346	10.5
4 Davonte Davis	33 14	897	27.2	102	236	.432	18	67	.269	53	77	.688	39	87	126	3.8	87	1	95	62	0	31	275	8.3
11 Chris Lykes	33 2	616	18.7	73	206	.354	25	86	.291	99	115	.861	7	29	36	1.1	62	2	55	37	1	33	270	8.2
23 Connor Vanover	15 10	115	7.7	22	51	.431	1	13	.077	14	17	.824	12	19	31	2.1	4	0	4	3	9	2	59	3.9
14 Jaxson Robinson	16 4	163	10.2	19	50	.380	14	43	.326	3	3	1.000	5	15	20	1.3	11	0	7	6	4	1	55	3.4
3 Trey Wade	33 20	547	16.6	43	88	.489	9	24	.375	16	20	.800	35	49	84	2.5	34	0	22	20	13	7	111	3.4
20 Kamani Johnson	24 1	199	8.3	18	28	.643	0	0	.000	23	43	.535	34	35	69	2.9	34	0	7	16	10	6	59	2.5
2 Khalen Robinson	18 2	91	5.1	9	28	.321	6	17	.353	4	7	.571	2	6	8	0.4	22	0	13	11	0	6	28	1.6
13 Chance Moore	4 0	8	2.0	2	4	.500	1	2	.500	0	0	.000	1	2	3	0.8	2	0	0	0	0	0	5	1.3
45 Lawson Blake	4 0	5	1.3	0	0	.000	0	0	.000	0	0	.000	0	0	0	0.0	0	0	0	0	0	0	0	0.0
21 Cade Arbogast	3 0	3	1.0	0	4	.000	0	2	.000	0	0	.000	2	1	3	1.0	0	0	1	0	0	0	0	0.0
TEAM													51	46	97	2.9	0			15			0	
Arkansas	33			879	2000	.440	210	685	.307	571	758	.753	371	888	1259	38.2	556	10	465	416	138	255	2539	76.9
Opponents	33			783	1907	.411	245	748	.328	451	616	.732	309	830	1139	34.5	653	18	426	494	115	227	2262	68.5

 SCORE BY PERIODS:
 1st
 2nd
 OT
 Total

 Arkansas
 1165
 1348
 26
 2539

 Opponents
 1052
 1191
 19
 2262

OVERALL HOME AWAY

DEADBALL REBOUNDS: OFF DEF TOTAL Arkansas 95 17 112 Opponents 75 12 87

RECORD:

# **ARKANSAS RAZORBACKS**

2021-22 STATISTICS • SEC GAMES ONLY



SEC ONLY	13-5	8-1 5-4																					
			•	ГОТАІ	. •	• 3	3 - P T	S •				• R	EB0	UND	S •								
## Player	GP GS	Min Avg	FG	FGA	Pct	3FG	FGA	Pct	FT	FTA	Pct	Off	Def	Tot	Avg	PF	FO	Α	TO	Blk	St	Pts	Avg
1 JD Notae	17 17	570 33.5	115	287	.401	39	116	.336	66	87	.759	10	64	74	4.4	42	2	69	53	16	32	335	19.7
0 Stanley Umude	18 16	566 31.4	91	198	.460	36	91	.396	33	49	.673	19	65	84	4.7	44	2	18	25	14	25	251	13.9
10 Jaylin Williams	18 18	596 33.1	83	175	.474	10	42	.238	68	86	.791	25	158	183	10.2	52	2	39	29	22	28	244	13.6
5 Au'Diese Toney	17 15	557 32.8	50	118	.424	3	14	.214	56	69	.812	38	39	77	4.5	33	0	11	25	6	10	159	9.4
4 Davonte Davis	18 3	467 25.9	46	109	.422	10	37	.270	31	43	.721	22	42	64	3.6	51	0	40	33	0	15	133	7.4
11 Chris Lykes	18 1	254 14.1	26	87	.299	9	35	.257	26	31	.839	4	13	17	0.9	34	1	31	21	1	17	87	4.8
3 Trey Wade	18 16	361 20.1	28	56	.500	7	16	.438	10	12	.833	24	31	55	3.1	21	0	13	13	7	5	73	4.1
13 Chance Moore	2 0	4 2.0	2	3	.667	1	2	.500	0	0	.000	1	2	3	1.5	0	0	0	0	0	0	5	2.5
20 Kamani Johnson	14 1	139 9.9	12	21	.571	0	0	.000	11	23	.478	24	21	45	3.2	25	0	6	7	5	4	35	2.5
14 Jaxson Robinson	8 3	87 10.9	4	18	.222	4	17	.235	0	0	.000	2	10	12	1.5	7	0	4	4	2	0	12	1.5
2 Khalen Robinson	7 0	33 4.7	2	8	.250	1	4	.250	0	1	.000	1	3	4	0.6	8	0	4	7	0	2	5	0.7
23 Connor Vanover	5 0	12 2.4	1	6	.167	0	1	.000	0	0	.000	2	0	2	0.4	0	0	1	2	0	1	2	0.4
21 Cade Arbogast	2 0	2 1.0	0	3	.000	0	1	.000	0	0	.000	2	1	3	1.5	0	0	1	0	0	0	0	0.0
45 Lawson Blake	2 0	2 1.0	0	0	.000	0	0	.000	0	0	.000	0	0	0	0.0	0	0	0	0	0	0	0	0.0
TEAM												35	24	59	3.3	0			10			0	
The Hogs	18		460	1089	.422	120	376	.319	301	401	.751	209	473	682	37.9	317	7	237	229	73	139	1341	74.5
Opponents	18		416	1047	.397	114	380	.300	262	364	.720	207	464	671	37.3	367	12	219	282	78	132	1208	67.1

 SCORE BY PERIODS:
 1st
 2nd
 OT
 Total

 Arkansas
 625
 690
 26
 1341

 Opponents
 576
 613
 19
 1208

DEADBALL REBOUNDS: OFF DEF TOTAL Arkansas 49 10 59 Opponents 43 7 50

# **ARKANSAS RAZORBACKS**

# **2022 SEC TOURNAMENT ONLY**

RECORD: OVERALL SEC TOURNAMENT ONLY 1-1

			• T	OTAL	•	• 3	- P T	S •				• R	EB0	UND	5 •								
## Player	GP GS	Min Avg	FG	FGA I	ct	3FG I	FGA	Pct	FT	FTA	Pct	Off	Def	Tot	Avg	PF F	FO	Α	TO	Blk	St	Pts	Avg
5 Au'Diese Toney	2 2	76 38.0	12	20 .6	00	2	4	.500	14	16	.875	4	9	13	6.5	8	0	3	3	2	1	40	20.0
0 Stanley Umude	2 2	55 27.5	10	20 .5	00	4	8	.500	3	3	1.000	2	6	8	4.0	4	0	2	4	2	1	27	13.5
1 JD Notae	2 2	59 29.5	6	22 .2	73	1	12	.083	11	14	.786	2	8	10	5.0	5	0	8	7	1	4	24	12.0
11 Chris Lykes	2 0	47 23.5	5	13 .3	85	1	6	.167	8	10	.800	0	1	1	0.5	6	0	3	3	0	4	19	9.5
4 Davonte Davis	2 0	37 18.5	5	12 .4	17	0	4	.000	1	1	1.000	1	1	2	1.0	2	0	4	3	0	1	11	5.5
10 Jaylin Williams	2 2	62 31.0	5	15 .3	33	0	2	.000	0	1	.000	3	17	20	10.0	5	0	4	6	4	2	10	5.0
3 Trey Wade	2 2	49 24.5	3	7 .4	29	1	3	.333	0	0	.000	4	6	10	5.0	4	0	1	2	1	0	7	3.5
2 Khalen Robinson	1 0	3 3.0	1	1 1.0	00	0	0	.000	3	4	.750	0	0	0	0.0	0	0	0	0	0	1	5	5.0
20 Kamani Johnson	2 0	10 5.0	0	0.0	00	0	0	.000	0	0	.000	2	0	2	1.0	1	0	0	0	0	1	0	0.0
14 Jaxson Robinson	1 0	2 2.0	0	0.0	00	0	0	.000	0	0	.000	0	0	0	0.0	0	0	0	0	0	0	0	0.0
TEAM												0	1	1	0.5	0			2			0	
Arkansas	2		47	110 .4	27	9	39	.231	40	49	.816	18	49	67	33.5	35	0	25	30	10	15	143	71.5
Opponents	2		49	112 .4	38	12	34	.353	39	46	.848	15	51	66	33.0	36	0	30	25	6	20	149	74.5

 SCORE BY PERIODS:
 1st
 2nd
 OT
 Total

 Arkansas
 53
 90
 143

 Opponents
 62
 87
 149

 Opponents
 62
 87
 149

 DEADBALL REBOUNDS:
 OFF
 DEF
 TOTAL

 Arkansas
 3
 0
 3

 Opponents
 6
 0
 6

# **2021-22 ARKANSAS RAZORBACKS GAME HIGHS**

Opponent MERCER	<b>DATE</b> 11/09/21	SCORE 74-61	RESULT W	POINTS 30-JD Notae	REBOUNDS 11-Au'Diese Toney	ASSISTS 5-Jaylin Williams	STEALS 7-JD Notae	BLOCKED SHOTS 2-Jaylin Williams
GARDNER-WEBB	11/13/21	86-69	W	19-Connor Vanover	8-Jaylin Williams	6-Davonte Davis	2-JD Notae Davonte Davis	3-Connor Vanover
NORTHERN IOWA	11/17/21	93-80	W	26-Chris Lykes	9-Stanley Umude	9-JD Notae	2-JD Notae	3-Jaylin Williams
vs Kansas State	11/22/21	72-64	W	14-Connor Vanover Chris Lykes	9-Au'Diese Toney	5-JD Notae	3-JD Notae	1-Jaylin Williams Stanley Umude Connor Vanover
vs Cincinnati	11/23/21	73-67	W	19-Au'Diese Toney	11-Jaylin Williams	4-Jaylin Williams	2-JD Notae Jaylin Williams	1-Connor Vanover JD Notae Kamani Johnson
PENN	11/28/21	76-60	W	28-JD Notae	9-Jaylin Williams JD Notae	6-Jaylin Williams	2-JD Notae Davonte Davis	1-JD Notae Stanley Umude Kamani Johnson
CENTRAL ARKANSAS	12/01/21	97-60	W	17-Stanley Umude	13-Jaylin Williams	6-JD Notae	3-JD Notae	2-Stanley Umude Jaylin Williams
LITTLE ROCK	12/04/21	93-78	W	18-JD Notae Au'Diese Toney	8-Au'Diese Toney	7-Davonte Davis	2-JD Notae Chris Lykes	1-Au'Diese Toney Jaylin Williams
CHARLOTTE	12/07/21	86-66	W	23-JD Notae	10-JD Notae	8-Davonte Davis	4-JD Notae	2-Connor Vanover
vs Oklahoma	12/11/21	66-88	L	26-Davonte Davis	7-Jaylin Williams	3-Davonte Davis JD Notae	2-JD Notae Au'Diese Toney	1-Jaylin Williams Connor Vanover JD Notae
vs Hofstra	12/18/21	81-89	L	20-JD Notae	8-Jaylin Williams	4-Davonte Davis Khalen Robinson	3-Chris Lykes	2-Jaylin Williams Stanley Umude
ELON	12/21/21	81-55	W	21-Chris Lykes	7-JD Notae Kamani Johnson	6-Davonte Davis	1-Khalen Robinson Jaylin Williams JD Notae Chris Lykes Trey Wade	3-Trey Wade Kamani Johnson
at Mississippi State	12/29/21	68-81	L	19-Stanley Umude	7-Jaylin Williams Jaxson Robinson	6-Jaylin Williams	2-Davonte Davis Stanley Umude	3-Jaylin Williams
VANDERBILT	01/04/22	? 74-75	L	28-Stanley Umude	10-Jaylin Williams	5-JD Notae	5-JD Notae	1-Jaylin Williams JD Notae Jaxson Robinson Au'Diese Toney
at Texas A&M	01/08/22	81-86	L	31-JD Notae	11-Jaylin Williams	7-Davonte Davis	2-JD Notae	2-Jaylin Williams
MISSOURI	01/12/22	87-43	W	19-JD Notae	10-Jaylin Williams	4-Davonte Davis	3-Trey Wade Davonte Davis	3-Stanley Umude
at LSU	01/15/22	65-58	W	19-JD Notae	13-Jaylin Williams	4-JD Notae	3-Jaylin Williams	1-Au'Diese Toney Jaylin Williams
SOUTH CAROLINA	01/18/22		W	19-Jaylin Williams	9-Jaylin Williams	5-JD Notae	3-Au'Diese Toney	3-JD Notae
TEXAS A&M	01/22/22		WOT	17-JD Notae	11-Jaylin Williams	4-JD Notae	6-Jaylin Williams	3-Jaylin Williams
at Ole Miss	01/26/22		W	25-JD Notae	8-Jaylin Williams	5-JD Notae	2-Stanley Umude Jaylin Williams	3-Jaylin Williams
WEST VIRGINIA	01/29/22		W	19-Au'Diese Toney	15-Jaylin Williams	3-Davonte Davis Au'Diese Toney	2-Jaylin Williams	2-Jaylin Williams Stanley Umude
at Georgia	02/02/22		W	31-Stanley Umude	9-JD Notae	7-Chris Lykes	4-Chris Lykes	2-Stanley Umude Jaylin Williams
MISSISSIPPI STATE	02/05/22		W	14-JD Notae	9-Jaylin Williams	4-JD Notae	2-Chris Lykes Au'Diese Toney JD Notae	2-Jaylin Williams
AUBURN	02/08/27		WOT	28-JD Notae	11-Jaylin Williams	3-JD Notae	5-Davonte Davis	4-JD Notae
at Alabama	02/12/22		L	22-Jaylin Williams	10-Jaylin Williams	3-Chris Lykes JD Notae	4-JD Notae	
at Missouri	02/15/22		W	23-Stanley Umude	11-Jaylin Williams Trey Wade	4-Jaylin Williams JD Notae	2-JD Notae	2-Stanley Umude Jaylin Williams
TENNESSEE	02/19/22		W	13-JD Notae Jaylin Williams	16-Jaylin Williams	2-Chris Lykes Jaylin Williams	3-Stanley Umude	2-Au'Diese Toney
at Florida	02/22/22		W	22-JD Notae	10-Jaylin Williams	4-Davonte Davis	3-Stanley Umude	2-JD Notae
KENTUCKY	02/26/22		W	30-JD Notae	12-Jaylin Williams	8-JD Notae	2-Jaylin Williams	2-Au'Diese Toney
LSU	03/02/27		W	23-Stanley Umude	10-Jaylin Williams	5-JD Notae	2-Jaylin Williams	1-JD Notae Kamani Johnson Stanley Umude Jaylin Williams
at Tennessee	03/05/22		L	20-JD Notae	8-Kamani Johnson	4-JD Notae	3-Chris Lykes JD Notae	1-Kamani Johnson JD Notae
vs LSU	03/11/22		W	22-Au'Diese Toney	11-Jaylin Williams	3-JD Notae	4-JD Notae	4-Jaylin Williams
vs Texas A&M	03/12/22	64-82	L	20-Stanley Umude	9-Jaylin Williams	5-JD Notae	1-Toney, Lykes, Davis Williams, Umude K. Robinson	2-Stanley Umude Au'Diese Toney

LED TEAM IN (including	
Notae	16
Umude	7
Toney	4
Williams	3
Lykes	3
Vanover	2
Davis	1

Toney Johnson Umude	4
J. Robinson	1

LED TEAM IN AS	
<u>(including t</u>	
Notae	17
Davis	10
Williams	6
Lykes	3
K. Robinson	1
Toney	- 1

LED TEAM IN S		LED TEAM
(including	ties)	(includir
Notae	17	Williams
Williams	8	Notae
Lykes	7	Umude
Davis	6	Vanover
Umude	5	Toney
Toney	4	Johnson
Wade	2	Wade
K. Robinson	2	J. Robinson

# **2021-22 RAZORBACK GAME-BY-GAME STATISTICS**

Deponent   Date   Score WIL   FG FGA   Pct   3FG FGA   Pct   FT FA   Pct   Off   Def   Tot   Avg   Pc   A   TO   Bik   Stl   Pts   Avg						OTAL •			TRS	•	ı				REBO	DUNDS	•	ı	ı				ı	
GARDNER-WEBB 11/13/121 86-69 W 32 68 4/71 13 27 4/81 9 15 600 12 27 39 37.0 17 23 9 5 6 86 80.0 NORTHERN IOWA 11/17/121 93-80 W 32 69 507 10 24 4/17 13 17 .765 7 32 39 37.0 17 12 12 5 6 7 93 34.3 VS Kansas State 11/12/2121 72-64 W 21 58 .362 3 22 136 27 34 794 13 28 41 38.5 20 9 12 3 7 72 81.2 VS Cincinnati 11/12/121 73-67 W 23 66 3.48 3 17 .176 24 32 .750 18 28 44 38.5 20 9 12 3 7 72 81.2 VS Cincinnati 11/12/121 97-60 W 32 63 .508 3 17 .176 24 32 .750 18 28 44 34 .85 20 15 12 11 3 6 73 79.6 PENN 11/12/121 97-60 W 40 73 .548 4 18 .222 13 26 .500 13 34 47 41.6 17 22 12 5 16 97 81.6 LITTLE ROCK 12/14/12 93-78 W 34 60 .567 6 20 .300 19 26 .731 8 23 31 40.2 16 20 8 2 8 93 83.0 CHARLOTTE 12/07/121 86-86 W 34 64 .531 3 13 .231 15 20 .750 15 26 41 40.3 13 14 13 3 9 86 83.3 VS OKIAhoma 12/11/121 66-88 L 21 61 .344 7 24 .292 17 18 .944 9 20 29 39.2 18 10 14 3 6 66 81.6 VS Hofstra 12/18/121 81-89 L 29 65 .446 12 31 .387 11 13 .846 6 27 .33 38.6 20 17 15 5 7 81 81.5 ELON 12/12/121 81-85 W 22 48 .458 8 27 .296 17 14 .714 10 23 13 8.2 20 15 17 14 13 10 5 8 81 81.5 ELON 12/12/121 81-85 W 22 48 .463 6 22 .296 14 .473 11 20 31 8.2 20 15 14 14 14 13 10 5 8 81 81.5 ELON 12/14/12 66-88 L 27 66 .409 6 19 .316 21 29 .724 20 26 46 38.1 23 16 18 5 5 8 18 80.5  ELON 11/14/122 67-58 W 23 5 .486 5 22 .548 8 27 .296 11 4 .714 12 0 .31 83.2 20 15 17 14 5 16 80.5  SOUTH CAROLINA 01/18/122 67-58 W 23 5 .486 5 12 .27 66 .409 6 19 .316 21 29 .724 20 26 .46 38.1 23 16 18 5 5 5 81 80.1  MISSOURI 01/18/122 67-58 W 23 5 .486 5 12 .29 .504 48 8 12 .567 4 77 8 3 3 8.6 10 14 14 14 17 4 80 80 80 80 80 80 80 80 80 80 80 80 80				W/L	FG			3FG			FT										Blk		Pts	
NORTHERN IOWA  11/17/21 93-80 W 35 69 .507 10 24 .417 13 17 .765 7 32 39 37.7 14 21 5 6 7 93 84.3 vs Kansas State  11/22/21 72-64 W 23 66 .348 3 17 .167 24 32 .750 18 28 .41 80.7 20 9 12 3 7 72 81.2 vs Cincinnati  11/28/21 73-67 W 23 66 .348 3 17 .176 24 32 .750 18 28 .46 40.0 15 12 11 3 .8 6 73 79.6 PENN  11/28/21 76-60 W 32 63 .508 3 17 .176 9 16 .563 11 33 .44 40.7 14 17 15 3 .8 76 79.0 CENTRAL ARKANSAS 12/01/21 97-60 W 40 73 .548 4 18 .222 13 26 .500 13 34 47 41.0 17 15 3 .8 76 79.0 CENTRAL ARKANSAS 12/01/21 86-66 W 34 64 .531 3 13 .231 15 20 .750 15 26 41 40.3 13 14 13 3 .9 86 83.3 vs Oktahoma  12/11/21 86-66 W 34 64 .531 3 13 .231 15 20 .750 15 26 41 40.3 13 14 13 3 .9 86 83.3 vs Oktahoma  12/11/21 86-68 L 29 65 .446 12 33 .87 87 11 13 .846 6 20 .27 33 .86. 20 17 15 .5 7 81 81.5 ELON  12/21/21 81-85 W 22 48 .458 8 22 .364 29 .35 .829 10 31 48 .83 .80 6 14 13 .0 5 81 81.5 ELON  12/21/21 81-85 W 22 48 .458 8 .22 .364 29 .35 .829 10 31 44 .83.8 16 14 13 .0 5 81 81.5 ELON  12/21/21 81-55 W 22 48 .458 8 .22 .364 .29 .27 .20 .10 .14 .714 11 20 .31 .32 .20 15 15 .7 7 .5 81 81.5 ELON  12/21/21 81-55 W 22 .48 .458 8 .22 .364 .29 .27 .30 .8 .20 .10 .31 .48 .33 .8 16 .14 .31 .0 5 81 81.5 ELON  12/21/21 81-55 W 22 .48 .458 8 .22 .364 .29 .27 .30 .8 .20 .10 .31 .48 .33 .16 .8 .4 11 .4 1 .4 1 .7 4 .80.0 at Texas A&M  10/108/22 81-86 L .25 .59 .424 8 .7 .296 10 .14 .714 11 .20 .31 .38.2 20 .15 .17 .4 .5 68 .05.5 WADERBILT  10/108/22 81-86 L .25 .59 .407 0 .11 .00 .27 .35 .818 14 .29 .32 .34 .40 .3 .1 15 .8 .8 .6 .13 .87 .80.0 .40 .40 .40 .40 .40 .40 .40 .40 .40	-						-	_						1						-	_			
vs Kansas State         11/22/21         72-64         W         21         58         362         3         22         136         27         34         794         13         28         41         38.5         20         9         12         3         7         72         81.2           VS Cincinnati         11/23/21         73-67         W         32         66         348         3         17         176         9         16         60         73         79.6           CENTRAL ARKANSAS         12/01/21         97-60         W         40         73         548         4         18         222         13         26         500         11         33         4         41         11         <	-									-	-										-	-		
VS Cincinnati 11/23/21 73-67 W 23 66 .348 3 17 .176 24 32 .750 18 28 46 40.0 15 12 11 3 6 73 79.6 PENN 11/28/21 75-60 W 32 63 .508 3 17 .176 9 16 .563 11 33 44 407 14 17 15 3 8 76 79.0 CENTRALARKANSAS 12/01/21 97-60 W 40 73 .548 4 18 .222 13 26 .500 13 31 33 44 407 14 17 12 21 25 5 16 97 81.6 LITTLE ROCK 12/04/21 93-78 W 34 60 .567 6 20 .300 19 .26 .731 8 23 31 40.2 16 20 8 2 8 93 83.0 CHARLOTTE 12/07/21 86-66 W 34 64 .531 3 13 .231 15 20 .750 15 .26 41 40.3 13 14 13 3 9 86 83.3 VS Oklahoma 12/11/21 68-88 L 2/2 66 .546 12 31 .387 11 13 .846 6 2 2 3 30 8.6 20 17 15 5 7 81 81.5 ELOM 12/21/21 81-89 L 29 65 .446 12 31 .387 11 13 .846 6 20 2 3 32 .82 18 10 14 3 3 6 66 81.6 L 27 66 .409 6 19 .316 27 .34 8 23 .34 41 12 0 3 13 .82 20 17 15 5 7 81 81.5 ELOM 12/21/21 81-89 L 25 59 .424 8 27 .296 10 14 .714 11 20 31 8 .82 20 15 17 4 5 68 80.5 AMDISTRIBLE 101/04/22 74-75 L 25 59 .424 8 27 .296 10 .47714 11 20 31 8 .82 20 15 17 4 5 5 8 81 81.5 AMDISTRIBLE 21/29/21 68-81 L 25 59 .424 8 27 .296 10 .47714 11 20 31 38.2 20 15 17 4 5 5 88 80.1 MISSOURI 011/32/2 87-88 W 23 55 448 5 6 .20 .273 18 8 26 .463 8 20 28 87.5 20 14 14 4 11 74 80.0 ATTEXAS A&M 01/08/22 81-86 L 27 66 .409 6 19 .316 21 29 .724 20 .26 46 .81.1 23 16 18 5 5 5 81 80.1 MISSOURI 011/32/2 87-88 W 23 55 .485 14 55 17 .294 14 18 .778 13 .28 41 38.3 18 8 19 2 7 65 79.6 SOUTH CAROLINA 01/18/22 75-59 W 24 64 .375 7 20 .350 21 25 .840 13 .83 14 38.4 17 12 16 16 6 14 76 79.3 TEXAS A&M 01/29/22 77-68 W 23 51 .451 3 .44 .214 28 34 .824 11 33 .44 38.6 16 11 11 5 5 4 77 78 .3 AUBURN 01/29/22 77-68 W 23 51 .451 3 .44 .44 18 .27 .667 4 .27 .37 .38 .44 .47 .18 .48 .48 .48 .48 .48 .48 .48 .48 .48 .4	NORTHERN IOWA							1						1 -						-	-	-		
PENN 11/28/21 76-60 W 32 63 .508 3 17 .176 9 16 .563 11 33 44 40.7 14 17 15 3 8 76 79.0 CENTRAL ARKANSAS 12/01/21 97-60 W 40 73 .548 4 18 .222 13 26 .500 13 34 47 41.6 17 22 12 5 16 97 81.6 CENTRAL ARKANSAS 12/01/21 97-60 W 34 60 .567 6 20 .300 19 26 .731 8 23 31 40.2 16 20 8 2 8 93 83.0 CHARLOTTE 12/07/21 88-66 W 34 64 .531 3 13 .231 15 20 .750 15 26 41 40.3 13 14 13 3 9 86 83.3 vs Oklahoma 12/11/21 66-88 L 21 61 .344 7 24 .292 17 18 .944 9 20 .29 39.2 18 10 14 3 3 6 66 81 8.4 vs Hofstra 12/18/21 81-89 L 29 65 .446 12 31 .387 11 13 .846 6 2 7 .33 38.6 20 17 15 5 7 81 81.5 ELON 12/21/21 81-55 W 22 48 .458 8 22 .364 29 35 .829 10 31 41 38.8 16 14 13 10 5 8 18 15.5 ELON 12/21/21 81-55 W 22 48 .458 8 22 .364 29 35 .829 10 31 41 38.8 16 14 13 10 5 8 18 15.5 ELON 12/21/21 81-85 W 22 48 .458 8 22 .364 29 35 .829 10 31 41 38.8 16 14 13 10 5 8 18 15.5 ELON 12/29/21 68-81 L 25 59 .424 8 27 .296 10 14 .714 11 20 31 38.2 20 15 17 4 5 5 68 80.5 VANDERBILT 01/04/22 74-75 L 25 54 .463 6 22 .273 18 28 .443 8 20 .28 37.5 20 14 14 4 11 74 80.0 MISSOURI 01/12/22 87-43 W 32 64 .500 4 19 .211 19 26 .731 11 28 39 38.1 15 18 8 6 13 87 80.5 SOUTH CAROLINA 01/18/22 65-58 W 23 .55 .418 5 17 .294 14 18 .778 13 28 41 38.3 18 8 19 2 7 7 65 79.3 TEXAS A&M 01/29/22 77-68 W 23 51 .451 3 14 .214 28 34 .824 11 33 34 38.6 19 8 11 5 7 7 75 9.3 MISSISSIPPI STATE 02/05/22 63-55 W 24 50 .480 8 18 .444 8 12 .667 4 27 31 38.3 14 16 14 5 6 6 4 78.4 WEST VIRGINIA 01/29/22 77-68 W 23 51 .451 3 14 .214 28 34 .824 11 33 34 38.9 16 17 10 11 5 11 80 78.6 AUBURN 02/08/22 87-78 W 24 50 .480 67 18 .399 17 20 .850 12 .25 13 13 14 16 14 5 6 6 64 78.4  AUBURN 02/08/22 77-78 W 24 54 .444 5 5 21 .238 24 28 .857 10 .24 33 38.9 16 17 10 15 5 1 80 77.7  AT FINNESSEE 02/19/22 75-73 W 24 54 .444 5 5 21 .238 24 28 .857 10 .24 33 38.9 16 17 10 15 5 6 6 58 77.3  AT FINNESSEE 03/19/22 75-73 W 24 54 .444 5 5 21 .238 24 28 .857 10 .24 33 38.9 16 17 10 15 5 1 5 5 77.7  AT TENNESSEE 03/19/22 75-73 W 24 54 .444 5 5 21 .238 27 .426 82 31 .806 14 28 42 38.6 21 11 15 5 5 6 6 46 76.			-									-	-		-				-		-			
CENTRAL ARKANSAS 12/01/21 97-60 W 40 73 .548 d 4 18 .222 13 .26 .500 13 .34 .47 .41.6 17 .22 12 .5 16 .97 .81.6 LITTLE ROCK 12/04/21 93-78 W 34 .60 .567 6 .20 .300 19 .26 .731 8 .23 .31 .40.2 16 .20 .8 .2 .8 .93 .83.0 CHARLOTTE 12/07/12 66-88 L 21 .61 .344 7 .24 .292 17 18 .944 9 .20 .20 .25 .91.2 13 .4 .13 .3 .9 .86 .83.3 VS OKIAhoma 12/11/21 66-88 L 21 .61 .344 7 .24 .292 17 18 .944 9 .20 .20 .25 .90.2 18 .10 .14 .3 .6 .6 .6 .81.6 VS Hofstra 12/18/21 81-85 W 22 .48 .458 8 .22 .364 .29 .31 .87 .11 .13 .846 .6 .27 .33 .38.6 .20 .17 .15 .5 .7 .81 .81.5 ELON 12/21/21 81-55 W 22 .48 .458 8 .22 .364 .29 .35 .829 .10 .31 .41 .38.8 16 .14 .13 .10 .5 .81 .81.5 ELON 12/21/21 81-55 .25 .59 .424 8 .27 .296 .10 .4 .714 .714 .11 .20 .31 .38.2 .20 .15 .17 .4 .5 .5 .6 .80.5 VANDERBILT 01/04/22 74-75 L .25 .54 .463 .6 .22 .273 .18 .28 .643 .8 .20 .28 .7520 .14 .14 .4 .11 .74 .80.0 at LSU				• • •	-						24	-		18	-			-			-	6	-	
LITTLE ROCK   12/04/21   93-78   W   34   60   567   6   20   300   19   26   731   8   23   31   40.2   16   20   8   2   8   93   83.0								3									-				3	-	-	
CHARLOTTE  12/07/21 86-66 W 34 64 .531 3 13 .231 15 20 .750 15 26 41 40.3 13 14 13 3 9 86 83.3   vs Oklahoma  12/11/21 66-88 L 21 61 .344 7 24 .292 17 18 .944 9 20 29 39.2 18 10 14 3 6 66 81.6   vs Hofstra  12/18/21 81-89 L 29 65 .446 12 31 .387 11 13 .846 6 27 .33 .38.6 20 17 15 5 7 81 81.5   ELON  12/21/21 81-85 W 22 48 .458 8 22 .364 29 35 .829 10 .31 41 38.8 16 14 13 .10 5 81 81.5   at Mississippi State  12/19/21 68-81 L 25 59 .424 8 27 .296 10 14 .714 11 20 .31 .38.2 20 .15 17 4 5 68 80.5   VANDERBILT  01/04/22 74-75 L 25 54 .463 6 22 .273 18 .28 .643 8 20 .28 .37.5 20 .14 14 4 11 17 4 80.0   at Texas A&M 01/08/22 81-86 L 27 .66 .469 6 19 .316 21 .29 .724 20 .26 .46 .38.1 23 .16 18 .5 at LSU  01/15/22 65-58 W 23 .55 .418 5 17 .294 14 18 .778 13 .28 41 .38.3 18 8 19 .2 7 .65 79.6   SOUTH CAROLINA  01/18/22 76-73 Wot 24 64 .375 7 20 .350 21 .25 .840 13 .8 41 .38.7 17 .16 16 .6 14 .76 79.2   TEXAS A&M 01/22/22 77-88 W 24 .59 .407 0 .11 .000 .27 .33 .818 14 .29 .43 .38.6 19 .8 11 .5 7 .75 .79.3   TEXAS A&M 01/22/22 76-73 Wot 24 .64 .375 7 20 .350 .21 .25 .840 13 .8 31 .3 .3 .4 .38 .6 19 .8 11 .5 7 .75 .79.3   TEXAS A&M 01/22/22 76-78 W 24 .50 .480 8 18 .444 8 12 .667 4 .77 .1 .3 .3 .4 .38 .6 19 .8 11 .5 .7 .75 .79.3   TEXAS A&M 01/22/22 76-78 W 24 .50 .480 8 18 .444 8 12 .667 4 .77 .71 .3 .8 .4 .38 .1 .1 .5 .5 .4 .77 .8 .3   at Georgia  02/12/22 76-78 W 23 .51 .451 .3 .4 .214 .28 .34 .824 11 .33 .44 .38.6 18 .1 1 .5 .5 .4 .77 .8 .3   at Georgia  02/12/22 76-78 W 23 .51 .451 .3 .424 .2 .2 .56 .4 .7 .571 .7 .2 .8 .35 .38.4 .17 .2 .3 .13 .5 .11 .99 .73.3   INSSISSIPPI STATE  02/10/22 77-68 W 23 .51 .451 .3 .42 .14 .28 .43 .824 .11 .3 .3 .4 .38.6 .17 .1 .1 .1 .5 .4 .5 .6 .7 .8 .4 .4 .4 .4 .1 .1 .5 .5 .4 .7 .7 .7 .3 .4 .4 .4 .4 .1 .1 .5 .5 .4 .7 .7 .7 .3 .4 .4 .1 .2 .2 .5 .4 .4 .4 .2 .2 .4 .3 .4 .3 .4 .4 .4 .5 .2 .4 .4 .4 .4 .2 .4 .4 .4 .4 .4 .1 .5 .5 .4 .7 .7 .7 .4 .5 .4 .4 .4 .4 .4 .4 .4 .4 .5 .2 .2 .7 .3 .4 .4 .4 .4 .4 .4 .4 .4 .4 .4 .4 .4 .4	•							4			1 -			13							-			
VS Oklahoma  12/11/21 66-88 L 21 61 .344 7 24 .292 17 18 .944 9 20 29 39.2 18 10 14 3 6 66 81.6 VS Hofstra  12/18/21 81-89 L 29 65 .446 12 31 .387 11 13 .846 6 27 33 .38.6 20 17 15 5 7 81 81.5 ELON  12/21/21 81-55 W 22 48 .458 8 22 .364 29 35 .829 10 31 .41 38.8 16 14 13 10 5 81 81.5 VANDERBILT  12/29/21 68-81 L 25 59 .424 8 27 .296 10 14 .714 11 20 .31 41 .38.2 20 15 17 4 5 68 .80.5 VANDERBILT  10/104/22 74-75 L 25 54 .463 6 22 .273 18 28 .643 8 20 .28 37.5 20 14 14 4 11 17 880.0 at Texas A&M  01/08/22 81-86 L 27 66 .409 6 19 .316 21 29 .724 20 .26 .46 38.1 23 .16 18 .5 5 81 80.1 MISSOURI  01/15/22 87-43 W 32 64 .500 4 19 .211 19 .26 .731 11 .28 .39 .38.1 15 18 .8 6 13 .87 80.5 at LSU  01/15/22 65-58 W 23 .55 .486 .5 19 .407 0 11 .000 .27 33 .818 14 .29 43 .38.6 19 .8 11 .5 7 .75 79.3 TEXAS A&M  01/128/22 76-73 Wot 24 64 .375 7 20 .350 21 .25 .840 13 .28 41 .38.7 17 .16 16 .6 14 .76 79.2 at Ole Miss  01/126/22 77-68 W 23 .55 .480 .8 18 .444 .8 12 .667 4 .27 .31 .38.3 14 .16 .14 .5 6 .44 .78 .4 WEST VIRGINIA  01/129/22 77-68 W 23 .55 .480 .8 18 .444 .8 12 .667 4 .27 .31 .38.3 14 .16 .14 .5 6 .44 .78 .4 WEST VIRGINIA  01/129/22 77-68 W 23 .51 .451 .3 14 .214 .28 .34 .824 .11 .33 .44 .38.6 18 .11 .15 .5 4 .77 .78 .3 at Georgia  02/02/22 99-73 W 40 .71 .563 .15 .3 14 .214 .28 .34 .824 .11 .33 .44 .38.6 18 .11 .15 .5 4 .77 .78 .3 at Georgia  02/02/22 67-68 L .2 .2 .70 .314 .6 .21 .286 .17 .24 .708 .21 .25 .46 .38,9 .17 .11 .16 .0 .7 .67 .78 .2 at Missouri  02/15/22 67-68 W 23 .61 .377 .4 19 .211 .3 22 .591 .1 12 .8 .39 .38,1 .1 .1 .1 .6 .0 .7 .67 .78 .2 at Missouri  02/15/22 76-77 W 26 .53 .480 .7 .14 .9 .211 .22 .77 .7 .1 .2 .24 .24 .24 .24 .24 .24 .24 .24 .24				W	-	60		6	-		-	-		8	-	31	-		-			8		
VS Hofstra  12/18/21 81-89 L  29 65 .446 12 31 .387 11 13 .846 6 27 33 38.6 20 17 15 5 7 81 81.5  ELON  12/21/21 81-55 W  22 48 .458 8 22 .364 29 35 .829 10 31 41 38.8 16 14 13 10 5 81 81.5  at Mississippi State  12/29/21 68-81 L  25 54 .463 6 22 .273 18 28 .643 8 20 .28 .453 8 20 .28 .45 8 .8 .20 .28 .45 8 .				W	-			3	-	-								-			-	•		
ELON 12/21/21 81-55 W 22 48 .458 8 22 .364 29 35 .829 10 31 41 38.8 16 14 13 10 5 81 81.5 at Mississippi State 12/29/21 68-81 L 25 59 .424 8 27 .296 10 14 .714 11 20 31 38.2 20 15 17 4 5 68 80.5 WANDERBILT 01/04/22 74-75 L 25 54 .463 6 22 .273 18 28 .643 8 20 28 37.5 20 14 14 4 11 74 80.0 at Texas A&M 01/08/22 81-86 L 27 66 .409 6 19 .316 21 29 .724 20 26 .46 38.1 23 16 18 5 5 81 80.1 Missouri 01/12/22 87-43 W 32 64 .500 4 19 .211 19 26 .731 11 28 39 38.1 15 18 8 6 13 87 80.5 at LSU 01/15/22 65-58 W 23 55 .418 5 17 .294 14 18 .778 13 28 41 38.3 18 8 19 2 7 65 79.6 SOUTH CAROLINA 01/18/22 75-59 W 24 59 .407 0 11 .000 27 33 .818 14 29 43 38.6 19 8 11 5 7 7 .75 79.3 TEXAS A&M 01/22/22 76-73 Wot 24 64 .375 7 20 .350 21 25 .840 13 28 41 38.7 17 16 16 6 14 76 79.2 at Ole Miss 01/26/22 64-55 W 24 50 .480 8 18 .444 8 12 .667 4 27 31 38.3 14 16 14 5 6 64 78.4 WEST VIRGINIA 01/29/22 77-68 W 23 51 .451 3 14 .214 28 34 .824 11 33 .44 38.6 18 11 15 5 6 6 .478.4 WEST VIRGINIA 01/29/22 76-68 W 23 51 .451 3 14 .214 28 34 .824 11 33 44 38.6 18 11 15 5 6 4 .77 78.3 at Georgia 02/02/22 99-73 W 40 71 .563 15 28 .536 4 7 .571 7 .28 35 38.4 17 23 13 5 11 99 79.3 MISSISSIPPI STATE 02/05/22 63-55 W 23 61 .377 4 19 .211 13 22 .591 11 28 39 38.4 17 12 6 4 8 63 78.6 AUBURN 02/26/22 76-768 W 25 70 .344 6 21 .286 17 .247 .708 21 .25 46 .38.9 17 11 16 0 7 67 .78.2 at Missouri 02/15/22 67-68 L 22 .70 .314 6 21 .286 17 .247 .708 21 .25 46 .38.9 17 11 16 0 7 6 7 .78.2 at Missouri 02/15/22 76-77 W 26 53 .491 11 21 .524 13 17 .765 7 28 .35 38.7 16 13 11 4 6 .76 .78.1 TENNESSEE 02/19/22 58-84 W 18 59 .305 5 22 .227 17 22 .773 12 21 43 38.5 15 12 12 4 3 .77 .74.4 at Tennessee 03/16/22 77-76 W 24 57 .421 6 21 .286 17 .58 .75 .77 .88 17 .24 18 .38 .9 16 7 .10 5 6 6 58 .77.3 at Florida 03/12/22 64-82 L 23 53 .444 5 .10 .28 .57 .77 .58 .75 .77 .88 .75 .77 .48 .77 .78 .78 .78 .77 .77 .48 .78 .77 .77 .48 .78 .78 .78 .78 .78 .78 .78 .78 .78 .7				L		-		7			17			9	-	-						-		
At Mississippi State  VANDERBILT  01/04/22  74-75  L  25  59  424  8  27  296  10  11  4  714  71  71  71  71  72  73  74  75  75  75  75  75  75  75  75  75				L				12						-							_	-	-	
VANDERBILT  01/04/22  74-75  L  25  54  463  6  22  273  18  28  643  8  20  28  37.5  20  14  14  4  11  74  80.0  at Texas A&M  01/08/22  81-86  L  27  66  409  6  19  316  21  29  724  20  26  46  38.1  23  16  18  5  5  81  80.1  MISSOURI  01/15/22  65-58  W  23  55  418  517  294  14  18  77  78  80.5  at LSU  01/15/22  65-58  W  23  55  418  70  11  11  28  39  38.1  15  18  8  6  13  87  80.5  80.5  81  80.1  MISSOURI  01/15/22  65-58  W  23  55  418  70  11  11  28  39  38.1  15  18  8  6  13  87  80.5  80.5  81  80.1  MISSOURI  01/15/22  65-58  W  24  59  407  01  11  000  27  33  818  14  29  43  38.6  19  81  11  57  75  70  30  30  81  81  81  81  92  76  77  70  70  70  70  70  70  81  81  81  81  81  81  81  81  81  8				W		-		8							-			-			10	-	-	
at Texas A&M  O1/08/22  81-86  L  27  66  409  61  93.16  21  29  .724  20  26  46  38.1  23  16  18  55  81  80.1  MISSOURI  O1/12/22  87-43  W  32  64  .500  41  92.11  19  26  .731  11  28  39  38.1  15  18  86  13  87  80.5  30.1  31  80.1  80.1  MISSOURI  O1/15/22  65-58  W  23  55  418  517  .294  14  18  .778  13  28  41  38.3  18  81  92  76  75  75  75  76  76  79.3  TEXAS A&M  O1/22/22  76-73  Wot  24  64  37  70  01  11  000  27  33  3818  14  29  43  38.6  19  81  11  57  75  75  79.3  TEXAS A&M  O1/22/22  76-73  Wot  24  64  37  70  03  11  03  18  81  14  29  43  38.6  19  81  11  57  75  75  79.3  TEXAS A&M  O1/26/22  40-55  W  24  59  407  01  11  000  27  33  818  14  29  43  38.6  19  81  11  57  75  75  79.3  TEXAS A&M  O1/26/22  40-55  W  24  59  407  70  11  1000  27  38  81  84  81  42  43  83  81  41  42  81  83  81  81  81  81  81  80  11  57  75  75  79.3  TEXAS A&M  O1/26/22  76-73  Wot  24  64  43  77  70  20  35  35  41  81  41  81  81  81  81  81  81  81		12/29/21	68-81	L				8			1 1			11		-		-	-	17	4	-	68	
MISSOURI 01/12/22 87-43 W 32 64 .500 4 19 .211 19 26 .731 11 28 39 38.1 15 18 8 6 13 87 80.5 at LSU 01/15/22 65-58 W 23 55 .418 5 17 .294 14 18 .778 13 28 41 38.3 18 8 19 2 7 65 79.6 SOUTH CAROLINA 01/18/22 75-59 W 24 59 .407 0 11 .000 27 33 .818 14 29 43 38.6 19 8 11 5 7 75 79.3 TEXAS A&M 01/22/22 76-73 Wot 24 64 .375 7 20 .350 21 25 .840 13 28 41 38.7 17 16 16 6 14 76 79.2 at Ole Miss 01/26/22 64-55 W 24 50 .480 8 18 .444 8 12 .667 4 27 31 38.3 14 16 14 5 6 64 78.4 WEST VIRGINIA 01/29/22 77-68 W 23 51 .451 3 14 .214 28 34 .824 11 33 44 38.6 18 11 15 5 4 77 78.3 at Georgia 02/02/22 99-73 W 40 71 .563 15 28 .536 4 7 .571 7 28 35 38.4 17 23 13 5 11 99 79.3 MISSISSIPPI STATE 02/05/22 63-55 W 23 61 .377 4 19 .211 13 22 .591 11 28 39 38.4 17 12 6 4 8 63 78.6 AUBURN 02/08/22 80-76 Wot 23 67 .343 8 27 .296 26 32 .813 11 31 42 38.6 17 10 11 5 11 80 78.6 at Alabama 02/12/22 67-68 L 22 70 .314 6 21 .286 17 24 .708 21 25 46 38.9 17 11 16 0 7 67 78.2 at Missouri 02/15/22 76-57 W 26 53 .491 11 21 .524 13 17 .765 7 28 35 38.7 16 13 11 4 6 76 78.1 TENNESSEE 02/19/22 58-48 W 18 59 .305 5 22 .227 17 22 .773 12 31 43 38.9 16 7 10 5 6 58 77.3 at Florida 02/22/22 82-74 W 29 63 .460 7 18 .389 17 20 .850 12 27 39 38.9 18 13 6 2 5 5 82 77.5 KENTUCKY 02/26/22 75-73 W 28 58 .483 5 18 .278 14 17 .824 8 24 32 .857 10 21 21 2 4 3 77 77.4 LSU 03/02/22 77-76 W 24 57 .444 5 21 .238 24 28 .857 10 24 34 38.5 15 12 12 4 3 77 77.4 LSU 03/02/22 77-76 W 24 57 .444 5 21 .238 24 28 .857 10 24 34 38.5 15 12 12 4 3 77 77.4 st Tennessee 03/05/22 74-78 L 23 62 .371 10 28 .357 18 .27 .667 16 21 .37 38.5 25 11 15 2 9 74 77.3 vs LSU 03/11/22 79-67 W 24 57 .421 6 21 .286 .307 571 .758 .753 .371 888 1259 .382 556 465 416 138 .255 2539 76.9				L		-		6				-		-	-	-					-			
at LSU 01/15/22 65-58 W 23 55 .418 5 17 .294 14 18 .778 13 28 41 38.3 18 8 19 2 7 65 79.6 SOUTH CAROLINA 01/18/22 75-59 W 24 59 .407 0 11 .000 27 33 .818 14 29 43 38.6 19 8 11 5 7 75 79.3 TEXAS A&M 01/22/22 76-73 Wot 24 64 .375 7 20 .350 21 25 .840 13 28 41 38.7 17 16 16 6 14 76 79.2 at Ole Miss 01/26/22 64-55 W 24 50 .480 8 18 .444 8 12 .667 4 27 31 38.3 14 16 14 5 6 64 78.4 WEST VIRGINIA 01/29/22 77-68 W 23 51 .451 3 14 .214 28 34 .824 11 33 44 38.6 18 11 15 5 4 77 78.3 at Georgia 02/02/22 99-73 W 40 71 .563 15 28 .536 4 7 .571 7 28 35 38.4 17 23 13 5 11 99 79.3 MISSISSIPPI STATE 02/05/22 63-55 W 23 61 .377 4 19 .211 13 22 .591 11 28 39 38.4 17 12 6 4 8 63 78.6 AUBURN 02/08/22 80-76 Wot 23 67 .343 8 27 .296 26 32 .813 11 31 42 38.6 17 10 11 5 11 80 78.6 at Alabama 02/12/22 67-68 L 22 70 .314 6 21 .286 17 24 .708 21 25 .46 38.9 17 11 16 0 7 67 78.2 at Missouri 02/15/22 76-57 W 26 53 .491 11 21 .524 13 17 .765 7 28 .35 38.7 16 13 11 4 6 76 78.1 TENNESSEE 02/19/22 58-48 W 18 59 .305 5 22 .227 17 22 .773 12 31 43 38.9 16 7 10 5 6 5 77.4 LSU 03/02/22 77-76 W 24 57 .421 6 21 .286 17 20 .850 12 .27 39 38.9 18 13 6 2 5 82 77.5 LSU 03/03/22 77-78 L 23 62 .371 10 28 .357 18 .278 667 16 21 .37 38.5 25 11 15 2 9 74 77.3 vs LSU 03/11/22 79-67 W 24 57 .421 6 21 .286 25 31 .806 14 28 42 38.6 21 12 15 5 9 79 77.3 vs Texas A&M 03/12/2 64-82 L 23 53 .434 3 18 .167 15 18 .833 4 21 25 38.2 14 13 15 5 6 64 76.9 Arkansas 2539 879 2000 .440 210 685 .307 571 758 .753 371 888 1259 38.2 556 465 416 138 255 2539 76.9		01/08/22	81-86	L		66		6				-		1 -				1 -	-	-	-	-	-	
SOUTH CAROLINA  O1/18/22  75-59 W  24 59 .407  O  11 .000  27 33 .818  14 29 43 38.6 19 8 11 5 7 75 79.3  TEXAS A&M  O1/22/22  76-73 Wot  24 64 .375  7 20 .350  21 25 .840  13 28 41 38.7 17 16 16 6 14 76 79.2  at Ole Miss  O1/26/22  64-55 W  24 50 .480  8 18 .444  8 12 .667  4 27 31 38.3  14 16 14 5 6 64 78.4  WEST VIRGINIA  O1/29/22  77-68 W  23 51 .451  3 14 .214  28 34 .824  11 33 44 38.6 18 11 15 5 4 77 78.3  at Georgia  O2/02/22  99-73 W  40 71 .563  15 28 .536  4 7 .571  7 28 35 38.4 17 23 13 5 11 99 79.3  MISSISSIPPI STATE  O2/05/22  63-55 W  23 61 .377  4 19 .211  13 22 .591  11 28 39 38.4 17 12 6 4 8 63 78.6  AUBURN  O2/08/22  80-76 Wot  23 67 .343  8 27 .296  26 32 .813  11 31 42 38.6 17  10 11 5 11 80 78.6  at Alabama  O2/12/22  67-68 L  22 70 .314  6 21 .286  17 24 .708  21 25 .46  38.9 17  11 16 0 7 67 78.2  at Missouri  O2/15/22  76-77 W  26 53 .491  11 21 .524  13 17 .765  7 28 .35  38.7 16  13 11 4 6 76 78.1  TENNESSEE  O2/19/22  82-74 W  29 63 .460  7 18 .389  7 20 .850  17 22 .773  18 .389  17 20 .850  18 .389  17 21 .31  18 .41  18 .42  18 .444  18 .42  48 .42  48 .42  48 .824  48 .8		*		W	-				-		-	-	-		-			-	-	-	-	-	-	
TEXAS A&M  O1/22/22  76-73  Wot  24  64  375  7  20  350  21  25  840  13  28  41  38.7  17  16  16  614  76  79.2  at Ole Miss  O1/26/22  64-55  W  24  50  480  8  8  18  444  8  12  667  4  27  31  38.3  14  16  14  5  6  64  78.4  WEST VIRGINIA  O1/29/22  77-68  W  23  51  451  31  421  28  34  824  11  33  44  38.6  18  11  15  5  4  77  78.3  at Georgia  O2/02/22  99-73  W  40  71  563  15  28  536  4  7  7  7  7  80  80  80  81  81  81  81  81  81  81								5				-	-	1 -	-				-	-	_	-		
at Ole Miss								0							-	-		-	-		5	-	-	
WEST VIRGINIA  01/29/22  77-68 W  23 51 .451 3 14 .214 28 34 .824 11 33 44 38.6 18 11 15 5 4 77 78.3  at Georgia  02/02/22  99-73 W  40 71 .563 15 28 .536 4 7 .571 7 28 35 38.4 17 23 13 5 11 99 79.3  MISSISSIPPI STATE  02/05/22 63-55 W  23 61 .377 4 19 .211 13 22 .591 11 28 39 38.4 17 12 6 4 8 63 78.6  AUBURN  02/08/22 80-76 Wot  23 67 .343 8 27 .296 26 32 .813 11 31 42 38.6 17 10 11 5 11 80 78.6  at Alabama  02/12/22 67-68 L  22 70 .314 6 21 .286 17 24 .708 21 25 46 38.9 17 10 11 5 11 80 78.2  at Missouri  02/15/22 76-57 W  26 53 .491 11 21 .524 13 17 .765 7 28 35 38.7 16 13 11 4 6 76 78.1  TENNESSEE  02/19/22 58-48 W  18 59 .305 5 22 .227 17 22 .773 12 31 43 38.9 16 7 10 5 6 58 77.3  at Florida  02/22/22 82-74 W  29 63 .460 7 18 .389 17 20 .850 12 27 39 38.9 18 13 6 2 5 82 77.5  KENTUCKY  02/26/22 75-73 W  28 58 .483 5 18 .278 14 17 .824 8 24 32 38.7 13 14 12 5 5 75 77.4  LSU  03/02/22 77-76 W  24 54 .444 5 21 .238 24 28 .857 10 24 34 38.5 15 12 12 4 3 77 77.4  at Tennessee  03/05/22 74-78 L  23 62 .371 10 28 .357 18 27 .667 16 21 37 38.5 25 11 15 2 9 74 77.3  vs LSU  03/11/22 79-67 W  24 57 .421 6 21 .286 25 31 .806 14 28 42 38.6 21 12 15 5 9 79 77.3  vs Texas A&M  03/12/22 64-82 L  23 53 .434 3 18 .167 15 18 .833 4 21 25 38.2 14 13 15 5 6 64 76.9  Arkansas  2539 879 2000 .440 210 685 .307 571 758 .753 371 888 1259 38.2 556 465 416 138 255 2539 76.9	TEXAS A&M			Wot				7			21	-		13				I			-	14	1 -	-
at Georgia  02/02/22  99-73  W  40  71  .563  15  28 .536  4  7  .571  7  28  35  38.4  17  23  13  5  11  99  79.3  MISSISSIPPI STATE  02/05/22  63-55  W  23  61  .377  4  19  .211  13  22  .591  11  28  39  38.4  17  12  6  4  8  63  78.6  AUBURN  02/08/22  80-76  Wot  23  67  .343  8  27  .296  26  26  32  .813  11  31  42  38.6  17  10  11  5  11  80  78.6  AUBURN  at Alabama  02/12/22  67-68  L  22  70  .314  6  21  .286  17  24  .708  21  25  46  38.9  17  11  16  0  7  67  78.2  at Missouri  02/15/22  76-57  W  26  53  .491  11  21  .524  13  17  .765  7  28  35  38.4  17  10  11  5  11  80  78.6								8			-										-	6		-
MISSISŠIPPI STATE 02/05/22 63-55 W 23 61 .377 4 19 .211 13 22 .591 11 28 39 38.4 17 12 6 4 8 63 78.6 AUBURN 02/08/22 80-76 Wot 23 67 .343 8 27 .296 26 32 .813 11 31 42 38.6 17 10 11 5 11 80 78.6 at Alabama 02/12/22 67-68 L 22 70 .314 6 21 .286 17 24 .708 21 25 46 38.9 17 11 16 0 7 67 78.2 at Missouri 02/15/22 76-57 W 26 53 .491 11 21 .524 13 17 .765 7 28 35 38.7 16 13 11 4 6 76 78.1 TENNESSEE 02/19/22 58-48 W 18 59 .305 5 22 .227 17 22 .773 12 31 43 38.9 16 7 10 5 6 58 77.3 at Florida 02/22/22 82-74 W 29 63 .460 7 18 .389 17 20 .850 12 27 39 38.9 18 13 6 2 5 82 77.5 KENTUCKY 02/26/22 75-73 W 28 58 .483 5 18 .278 14 17 .824 8 24 32 38.7 13 14 12 5 5 75 77.4 LSU 03/02/22 77-76 W 24 54 .444 5 21 .238 24 28 .857 10 24 34 38.5 15 12 12 4 3 77 77.4 at Tennessee 03/05/22 74-78 L 23 62 .371 10 28 .357 18 27 .667 16 21 37 38.5 25 11 15 2 9 74 77.3 vs LSU 03/11/22 79-67 W 24 57 .421 6 21 .286 25 31 .806 14 28 42 38.6 21 12 15 5 9 79 77.3 vs Texas A&M 03/12/22 64-82 L 23 53 .434 3 18 .167 15 18 .833 4 21 25 38.2 14 13 15 5 6 64 76.9 Arkansas 2539 879 2000 .440 210 685 .307 571 758 .753 371 888 1259 38.2 556 465 416 138 255 2539 76.9							-	_			28	34	-	1				1 -		-	-	-		
AUBURN 02/08/22 80-76 Wot 23 67 .343 8 27 .296 26 32 .813 11 31 42 38.6 17 10 11 5 11 80 78.6 at Alabama 02/12/22 67-68 L 22 70 .314 6 21 .286 17 24 .708 21 25 46 38.9 17 11 16 0 7 67 78.2 at Missouri 02/15/22 76-57 W 26 53 .491 11 21 .524 13 17 .765 7 28 35 38.7 16 13 11 4 6 76 78.1 TENNESSEE 02/19/22 58-48 W 18 59 .305 5 22 .227 17 22 .773 12 31 43 38.9 16 7 10 5 6 58 77.3 at Florida 02/22/22 82-74 W 29 63 .460 7 18 .389 17 20 .850 12 27 39 38.9 18 13 6 2 5 82 77.5 KENTUCKY 02/26/22 75-73 W 28 58 .483 5 18 .278 14 17 .824 8 24 32 38.7 13 14 12 5 5 75 77.4 LSU 03/02/22 77-76 W 24 54 .444 5 21 .238 24 28 .857 10 24 34 38.5 15 12 12 4 3 77 77.4 at Tennessee 03/05/22 74-78 L 23 62 .371 10 28 .357 18 27 .667 16 21 37 38.5 25 11 15 2 9 74 77.3 vs LSU 03/11/22 79-67 W 24 57 .421 6 21 .286 25 31 .806 14 28 42 38.6 21 12 15 5 9 79 77.3 vs Texas A&M 03/12/22 64-82 L 23 53 .434 3 18 .167 15 18 .833 4 21 25 38.2 14 13 15 5 6 64 76.9 Arkansas 2539 879 2000 .440 210 685 .307 571 758 .753 371 888 1259 38.2 556 465 416 138 255 2539 76.9					-			15	-			-	-	-					-	-	-			
at Alabama 02/12/22 67-68 L 22 70 .314 6 21 .286 17 24 .708 21 25 46 38.9 17 11 16 0 7 67 78.2 at Missouri 02/15/22 76-57 W 26 53 .491 11 21 .524 13 17 .765 7 28 35 38.7 16 13 11 4 6 76 78.1 TENNESSEE 02/19/22 58-48 W 18 59 .305 5 22 .227 17 22 .773 12 31 43 38.9 16 7 10 5 6 58 77.3 at Florida 02/22/22 82-74 W 29 63 .460 7 18 .389 17 20 .850 12 27 39 38.9 18 13 6 2 5 82 77.5 KENTUCKY 02/26/22 75-73 W 28 58 .483 5 18 .278 14 17 .824 8 24 32 38.7 13 14 12 5 5 75 77.4 LSU 03/02/22 77-76 W 24 54 .444 5 21 .238 24 28 .857 10 24 34 38.5 15 12 12 4 3 77 77.4 at Tennessee 03/05/22 74-78 L 23 62 .371 10 28 .357 18 27 .667 16 21 37 38.5 25 11 15 2 9 74 77.3 vs LSU 03/11/22 79-67 W 24 57 .421 6 21 .286 25 31 .806 14 28 42 38.6 21 12 15 5 9 79 77.3 vs Texas A&M 03/12/22 64-82 L 23 53 .434 3 18 .167 15 18 .833 4 21 25 38.2 14 13 15 5 6 64 76.9 Arkansas 2539 879 2000 .440 210 685 .307 571 758 .753 371 888 1259 38.2 556 465 416 138 255 2539 76.9							-	4	-					1				I			•	-		
at Missouri 02/15/22 76-57 W 26 53 .491 11 21 .524 13 17 .765 7 28 35 38.7 16 13 11 4 6 76 78.1 TENNESSEE 02/19/22 58-48 W 18 59 .305 5 22 .227 17 22 .773 12 31 43 38.9 16 7 10 5 6 58 77.3 at Florida 02/22/22 82-74 W 29 63 .460 7 18 .389 17 20 .850 12 27 39 38.9 18 13 6 2 5 82 77.5 KENTUCKY 02/26/22 75-73 W 28 58 .483 5 18 .278 14 17 .824 8 24 32 38.7 13 14 12 5 5 75 77.4 LSU 03/02/22 77-76 W 24 54 .444 5 21 .238 24 28 .857 10 24 34 38.5 15 12 12 4 3 77 77.4 at Tennessee 03/05/22 74-78 L 23 62 .371 10 28 .357 18 27 .667 16 21 37 38.5 25 11 15 2 9 74 77.3 vs LSU 03/11/22 79-67 W 24 57 .421 6 21 .286 25 31 .806 14 28 42 38.6 21 12 15 5 9 79 77.3 vs Texas A&M 03/12/22 64-82 L 23 53 .434 3 18 .167 15 18 .833 4 21 25 38.2 14 13 15 5 6 64 76.9 Arkansas 2539 879 2000 .440 210 685 .307 571 758 .753 371 888 1259 38.2 556 465 416 138 255 2539 76.9				Wot	-	-		8				-			-						5	11	80	
TENNESSEE  02/19/22 58-48 W 18 59 .305 5 22 .227 17 22 .773 12 31 43 38.9 16 7 10 5 6 58 77.3 at Florida  02/22/22 82-74 W 29 63 .460 7 18 .389 17 20 .850 12 27 39 38.9 18 13 6 2 5 82 77.5 KENTUCKY  02/26/22 75-73 W 28 58 .483 5 18 .278 14 17 .824 8 24 32 38.7 13 14 12 5 5 75 77.4 LSU  03/02/22 77-76 W 24 54 .444 5 21 .238 24 28 .857 10 24 34 38.5 15 12 12 4 3 77 77.4 at Tennessee  03/05/22 74-78 L 23 62 .371 10 28 .357 18 27 .667 16 21 37 38.5 25 11 15 2 9 74 77.3 vs LSU  03/11/22 79-67 W 24 57 .421 6 21 .286 25 31 .806 14 28 42 38.6 21 12 15 5 9 79 77.3 vs Texas A&M  03/12/22 64-82 L 23 53 .434 3 18 .167 15 18 .833 4 21 25 38.2 14 13 15 5 6 64 76.9 Arkansas  2539 879 2000 .440 210 685 .307 571 758 .753 371 888 1259 38.2 556 465 416 138 255 2539 76.9				L			-	1 -										I			•	-		-
at Florida 02/22/22 82-74 W 29 63 .460 7 18 .389 17 20 .850 12 27 39 38.9 18 13 6 2 5 82 77.5 KENTUCKY 02/26/22 75-73 W 28 58 .483 5 18 .278 14 17 .824 8 24 32 38.7 13 14 12 5 5 75 77.4 LSU 03/02/22 77-76 W 24 54 .444 5 21 .238 24 28 .857 10 24 34 38.5 15 12 12 4 3 77 77.4 at Tennessee 03/05/22 74-78 L 23 62 .371 10 28 .357 18 27 .667 16 21 37 38.5 25 11 15 2 9 74 77.3 vs LSU 03/11/22 79-67 W 24 57 .421 6 21 .286 25 31 .806 14 28 42 38.6 21 12 15 5 9 79 77.3 vs Texas A&M 03/12/22 64-82 L 23 53 .434 3 18 .167 15 18 .833 4 21 25 38.2 14 13 15 5 6 64 76.9 Arkansas 2539 879 2000 .440 210 685 .307 571 758 .753 371 888 1259 38.2 556 465 416 138 255 2539 76.9					-					-					-			-				-	-	-
KENTUCKY 02/26/22 75-73 W 28 58 .483 5 18 .278 14 17 .824 8 24 32 38.7 13 14 12 5 5 75 77.4 LSU 03/02/22 77-76 W 24 54 .444 5 21 .238 24 28 .857 10 24 34 38.5 15 12 12 4 3 77 77.4 at Tennessee 03/05/22 74-78 L 23 62 .371 10 28 .357 18 27 .667 16 21 37 38.5 25 11 15 2 9 74 77.3 vs LSU 03/11/22 79-67 W 24 57 .421 6 21 .286 25 31 .806 14 28 42 38.6 21 12 15 5 9 79 77.3 vs Texas A&M 03/12/22 64-82 L 23 53 .434 3 18 .167 15 18 .833 4 21 25 38.2 14 13 15 5 6 64 76.9 Arkansas 2539 879 2000 .440 210 685 .307 571 758 .753 371 888 1259 38.2 556 465 416 138 255 2539 76.9	TENNESSEE							-					-	1	-	-		1 -			-			
LSU 03/02/22 77-76 W 24 54 .444 5 21 .238 24 28 .857 10 24 34 38.5 15 12 12 4 3 77 77.4 at Tennessee 03/05/22 74-78 L 23 62 .371 10 28 .357 18 27 .667 16 21 37 38.5 25 11 15 2 9 74 77.3 vs LSU 03/11/22 79-67 W 24 57 .421 6 21 .286 25 31 .806 14 28 42 38.6 21 12 15 5 9 79 77.3 vs Texas A&M 03/12/22 64-82 L 23 53 .434 3 18 .167 15 18 .833 4 21 25 38.2 14 13 15 5 6 64 76.9 Arkansas 2539 879 2000 .440 210 685 .307 571 758 .753 371 888 1259 38.2 556 465 416 138 255 2539 76.9				W				7	-			-								-				-
at Tennessee 03/05/22 74-78 L 23 62 .371 10 28 .357 18 27 .667 16 21 37 38.5 25 11 15 2 9 74 77.3 vs LSU 03/11/22 79-67 W 24 57 .421 6 21 .286 25 31 .806 14 28 42 38.6 21 12 15 5 9 79 77.3 vs Texas A&M 03/12/22 64-82 L 23 53 .434 3 18 .167 15 18 .833 4 21 25 38.2 14 13 15 5 6 64 76.9 Arkansas 2539 879 2000 .440 210 685 .307 571 758 .753 371 888 1259 38.2 556 465 416 138 255 2539 76.9				W				1					-	_							_	-	1 -	
vs LSU 03/11/22 79-67 W 24 57 .421 6 21 .286 25 31 .806 14 28 42 38.6 21 12 15 5 9 79 77.3 vs Texas A&M 03/12/22 64-82 L 23 53 .434 3 18 .167 15 18 .833 4 21 25 38.2 14 13 15 5 6 64 76.9 Arkansas 2539 879 2000 .440 210 685 .307 571 758 .753 371 888 1259 38.2 556 465 416 138 255 2539 76.9	=		-	W		-						-		-		-						3	77	
vs Texas A&M 03/12/22 64-82 L 23 53 .434 3 18 .167 15 18 .833 4 21 25 38.2 14 13 15 5 6 64 76.9  Arkansas 2539 879 2000 .440 210 685 .307 571 758 .753 371 888 1259 38.2 556 465 416 138 255 2539 76.9			-	L			-	1	-					1 -		-		-	1			•		-
Arkansas 2539 879 2000 .440 210 685 .307 571 758 .753 371 888 1259 38.2 556 465 416 138 255 2539 76.9				W		-								14								-		
		03/12/22		L				_			_													
Opponents 2262   783   1907   .411   245   748   .328   451   616   .732   309   830   1139   34.5   653   426   494   115   227   2262   68.5	Arkansas										571			1					1					
	Opponents		2262		783	1907	.411	245	748	.328	451	616	.732	309	830	1139	34.5	653	426	494	115	227	2262	68.5

Games played: 33 Points/game: 76.9 FG Pct: 44.0 3FG Pct: 30.7 FT Pct: 75.3

Rebounds/game: 38.2 Assists/game: 14.1 Turnovers/game: 12.6 Assist/turnover ratio: 1.1 Steals/game: 7.7 Blocks/game: 4.2

# **2021-22 OPPONENT GAME-BY-GAME STATISTICS**

					OTAL •			TRS							OUNDS	•							
<u>Opponent</u>	Date	Score		FG	FGA	Pct	_	FGA	Pct	FT	FTA	Pct	Off	Def	Tot	Avg	PF	Α	TO	Blk	Stl	Pts	Avg
MERCER	11/09/21	74-61	W	23	51	.451	13	31	.419	2	6	.333	4	18	22	22.0	16	17	18	2	7	61	61.0
GARDNER-WEBB	11/13/21	86-69	W	24	53	.453	13	31	.419	8	11	.727	5	24	29	25.5	18	17	15	2	4	69	65.0
NORTHERN IOWA	11/17/21	93-80	W	27	67	.403	17	37	.459	9	13	.692	9	29	38	29.7	14	17	12	2	3	80	70.0
vs Kansas State	11/22/21	72-64	W	22	59	.373	3	22	.136	17	23	.739	12	29	41	32.5	25	7	15	3	7	64	68.5
vs Cincinnati	11/23/21	73-67	W	24	59	.407	8	24	.333	11	13	.846	6	26	32	32.4	28	8	14	5	1	67	68.2
PENN	11/28/21	76-60	W	21	57	.368	7		.259	11	16	.688	6	22	28	31.7	14	11	15	1	9	60	66.8
CENTRAL ARKANSAS	12/01/21	97-60	W	22	55	.400	9	21	.429	7	15	.467	5	26	31	31.6	19	13	25	1	6	60	65.9
LITTLE ROCK	12/04/21	93-78	W	27	56	.482	8	21	.381	16	23	.696	8	23	31	31.5	19	16	14	3	3	78	67.4
CHARLOTTE	12/07/21	86-66	W	25	56	.446	6	24	.250	10	11	.909	4	17	21	30.3	17	15	12	3	5	66	67.2
vs Oklahoma	12/11/21	66-88	L	28	51	.549	13		.591	19	22	.864	5	31	36	30.9	19	18	16	1	7	88	69.3
vs Hofstra	12/18/21	81-89	L	31	65	.477	7		.318	20	23	.870	8	32	40	31.7	9	17	11	0	9	89	71.1
ELON	12/21/21	81-55	W	21	59	.356	8	26	.308	5	9	.556	8	19	27	31.3	23	12	11	4	6	55	69.8
at Mississippi State	12/29/21	68-81	L	27	59	.458	5	17	.294	22	28	.786	15	24	39	31.9	12	15	12	3	12	81	70.6
VANDERBILT	01/04/22	74-75	L	23	52	.442	10		.400	19	26	.731	8	27	35	32.1	26	13	17	1	7	75	70.9
at Texas A&M	01/08/22	81-86	L	31	55	.564	8	19	.421	16	30	.533	6	26	32	32.1	28	16	13	9	10	86	71.9
MISSOURI	01/12/22	87-43	W	14	48	.292	2		.125	13	14	.929	6	25	31	32.1	19	8	23	3	5	43	70.1
at LSU	01/15/22	65-58	W	21	55	.382	5	19	.263	11	17	.647	11	20	31	32.0	21	11	16	4	14	58	69.4
SOUTH CAROLINA	01/18/22	75-59	W	20	59	.339	7	23	.304	12	24	.500	15	21	36	32.2	22	11	18	3	7	59	68.8
TEXAS A&M	01/22/22	76-73	Wot	23	62	.371	8	26	.308	19	20	.950	12	28	40	32.6	23	10	19	9	11	73	69.1
at Ole Miss	01/26/22	64-55	W	19	55	.345	4	18	.222	13	13	1.000	9	24	33	32.7	15	9	14	1	8	55	68.3
WEST VIRGINIA	01/29/22	77-68	W	23	60	.383	7	26	.269	15	21	.714	7	19	26	32.3	29	9	9	4	8	68	68.3
at Georgia	02/02/22	99-73	W	24	53	.453	8	17	.471	17	26	.654	6	26	32	32.3	14	16	19	3	8	73	68.5
MISSISSIPPI STATE	02/05/22	63-55	W	18	51	.353	3	12	.250	16	22	.727	8	30	38	32.6	17	11	12	3	2	55	68.0
AUBURN	02/08/22	80-76	Wot	30	80	.375	8	32	.250	8	17	.471	24	36	60	33.7	28	8	19	9	5	76	68.3
at Alabama	02/12/22	67-68	L	24	56	.429	7	29	.241	13	17	.765	11	29	40	34.0	22	13	24	7	4	68	68.3
at Missouri	02/15/22	76-57	W	21	57	.368	5	17	.294	10	12	.833	10	22	32	33.9	15	12	13	3	7	57	67.8
TENNESSEE	02/19/22	58-48	W	16	59	.271	4	24	.167	12	18	.667	14	32	46	34.3	24	5	15	4	6	48	67.1
at Florida	02/22/22	82-74	W	26	58	.448	8	25	.320	14	18	.778	8	23	31	34.2	14	15	9	5	3	74	67.4
KENTUCKY	02/26/22	75-73	W	30	66	.455	4	15	.267	9	13	.692	16	23	39	34.4	17	16	12	3	7	73	67.6
LSU	03/02/22	77-76	W	26	72	.361	6	28	.214	18	19	.947	22	21	43	34.7	25	13	10	3	9	76	67.8
at Tennessee	03/05/22	74-78	L	23	50	.460	12	18	.667	20	30	.667	6	27	33	34.6	25	17	17	5	7	78	68.2
vs LSU	03/11/22	79-67	W	18	51	.353	4	19	.211	27	31	.871	6	22	28	34.4	20	12	12	5	11	67	68.1
vs Texas A&M	03/12/22	64-82	L	31	61	.508	8	15	.533	12	15	.800	9	29	38	34.5	16	18	13	1	9	82	68.5
Opponents		2262		783	1907	.411	245	748	.328	451	616	.732	309	830	1139	34.5	653	426	494	115	227	2262	68.5
Arkansas		2539		879	2000	.440	210	685	.307	571	758	.753	371	888	1259	38.2	556	465	416	138	255	2539	76.9
				1			1			1								1				'	

Games played: 33 Points/game: 68.5 FG Pct: 41.1 3FG Pct: 32.8 FT Pct: 73.2

Rebounds/game: 34.5 Assists/game: 12.9 Turnovers/game: 15.0 Assist/turnover ratio: 0.9 Steals/game: 6.9 Blocks/game: 3.5

# **ARKANSAS RAZORBACKS**

## **2021-22 GAME-BY-GAME POINTS-ASSISTS-REBOUNDS**

				0	1	2	3	4	5	10	11	13	14	20	21	23	45
Opponent	Date	Score	WL	Umude	Notae	K. Robinson	Wade	Davis	Toney	Williams	Lykes	Moore	J. Robinson	Johnson	Arbogast	Vanover	Blake
MERCER	11/09/21	74-61	W	6-3-1	30-2-2	0-2-0	0-0-0	0-4-1	18-11-2	4-8-5	16-2-1	DNP	DNP	0-1-1	-	DNP	DNP
GWU	11/13/21	86-69	W	9-4-3	18-1-0	3-0-3	5-2-3	10-3-6	3-5-1	3-8-5	5-0-0	0-0-0	6-1-0	5-6-0	-	19-7-2	DNP
UNI	11/17/21	93-80	W	10-9-1	17-8-9	DNP	4-0-1	10-4-1	13-6-0	11-6-7	26-1-2	DNP	DNP	DNP	-	2-1-0	DNP
vs KSTATE	11/22/21	72-64	W	10-4-0	11-4-5	0-0-0	0-1-0	4-4-1	13-9-0	6-8-1	14-3-2	DNP	DNP	DNP	-	14-5-0	DNP
vs CINCY	11/23/21	73-67	W	4-1-0	13-4-1	DNP	1-3-0	8-5-3	19-9-1	5-11-4	15-1-3	DNP	DNP	0-2-0	-	8-6-0	DNP
PENN	11/28/21	76-60	W	19-7-0	28-9-5	0-0-0	0-0-0	6-5-5	12-4-0	3-9-6	0-1-1	DNP	0-0-0	2-3-0		6-4-0	DNP
UCA	12/01/21	97-60	W	17-8-1	10-4-6	6-2-1	4-4-0	16-6-3	16-2-3	8-13-2	9-0-5	0-0-0	7-1-0	2-2-0		2-3-1	0-0-0
LR	12/04/21	93-78	W	9-3-1	18-1-2	0-0-0	4-0-1	16-4-7	18-8-2	9-7-4	14-3-1	DNP	5-3-2	DNP		0-0-0	DNP
CLT	12/07/21	86-66	W	0-3-0	23-10-1	3-0-0	0-1-0	18-4-8	6-7-0	15-8-2	13-2-3	DNP	2-0-0	0-0-0		6-1-0	DNP
vs OU	12/11/21	66-88	L	8-4-0	13-3-3	0-0-0	0-0-0	26-5-3	6-5-1	7-7-1	6-1-2	DNP	DNP	DNP		0-1-0	DNP
vs HOF	12/18/21	81-89	L	6-5-3	20-6-2	3-0-4	0-1-0	9-4-4	9-7-0	6-8-3	19-0-0	DNP	9-0-1	DNP		DNP	DNP
ELON	12/21/21	81-55	W	2-0-1	15-7-2	3-0-1	7-5-2	1-6-6	0-1-0	3-6-1	21-2-1	DNP	14-3-0	15-7-0	0-0-0	0-1-0	0-0-0
at MSU	12/29/21	68-81	L	19-3-0	DNP	0-1-1	3-0-1	15-5-4	6-1-0	9-7-6	10-0-2	DNP	6-7-1	DNP	DNP	0-1-0	DNP
VANDY	01/04/22	74-75	L	28-3-0	16-2-5	DNP	0-2-0	0-0-0	20-3-3	6-10-2	1-3-1	DNP	3-3-3	0-1-0	DNP	0-0-0	DNP
at TA&M	01/08/22	81-86	L	10-3-1	31-5-3	0-0-0	0-1-0	13-7-7	9-6-0	10-11-2	1-0-2	DNP	0-1-0	7-8-1	DNP	DNP	DNP
MIZZOU	01/12/22	87-43	W	5-5-2	19-2-2	0-0-1	17-5-3	15-6-4	2-2-0	13-10-3	8-0-2	2-2-0	0-0-0	4-4-0	0-0-0	2-1-1	0-0-0
at LSU	01/15/22	65-58	W	8-6-0	19-3-4	0-0-0	2-2-0	7-8-3	12-4-0	11-13-1	6-1-0	DNP	DNP	DNP	DNP	0-0-0	DNP
USC	01/18/22	75-59	W	12-6-0	17-7-5	DNP	5-4-0	7-5-0	13-8-1	19-9-2	2-1-0	DNP	0-1-0	DNP	DNP	0-0-0	DNP
TA&M	01/22/22	76-73	WOT	15-7-3	17-6-4	DNP	8-1-1	4-5-2	12-6-1	14-11-3	6-1-2	DNP	DNP	0-0-0	DNP	DNP	DNP
at OM	01/26/22	64-55	W	0-2-0	25-3-5	DNP	12-5-4	0-1-3	7-5-1	18-8-3	0-0-0	DNP	DNP	2-3-0	DNP	DNP	DNP
WVU	01/29/22	77-68	W	12-8-1	15-0-2	DNP	6-2-1	7-6-3	19-7-3	12-15-1	6-2-0	DNP	DNP	0-1-0	DNP	DNP	DNP
at UGA	02/02/22	99-73	W	31-4-4	23-9-6	3-1-0	0-2-1	2-1-1	10-1-1	14-8-1	9-1-7	3-1-0	0-0-0	4-4-1	0-3-1	DNP	0-0-0
MSU	02/05/22	63-55	W	5-3-0	14-6-4	DNP	5-5-1	6-1-1	6-4-2	10-9-0	10-2-2	DNP	DNP	7-6-2	DNP	DNP	DNP
AUB	02/08/22	80-76	WOT	9-4-2	28-5-3	DNP	0-1-0	10-4-0	14-10-0	13-11-2	6-4-2	DNP	DNP	0-2-1	DNP	DNP	DNP
at BAMA	02/12/22	67-68	L	19-9-2	12-1-3	DNP	0-1-0	4-6-2	6-7-0	22-10-1	2-1-3	DNP	DNP	2-4-0	DNP	DNP	DNP
at MIZZOU	02/15/22	76-57	W	23-5-1	17-5-4	DNP	12-11-1	11-1-2	0-0-0	13-11-4	0-1-1	DNP	0-0-0	0-1-0	DNP	DNP	DNP
UT	02/19/22	58-48	W	5-4-1	13-1-1	0-0-0	4-6-0	7-4-1	8-10-0	13-16-2	8-1-2	DNP	DNP	DNP	DNP	DNP	DNP
at UF	02/22/22	82-74	W	11-6-1	22-6-3	DNP	0-1-0	19-6-4	12-4-1	15-10-3	3-0-1	DNP	DNP	0-0-0	DNP	DNP	DNP
UK	02/26/22	75-73	W	13-6-0	30-1-8	DNP	5-3-0	5-2-2	4-2-0	16-12-2	0-0-1	DNP	DNP	2-3-1	DNP	DNP	DNP
LSU	03/02/22	77-76	W	23-5-1	12-7-5	DNP	0-0-0	4-1-4	18-4-1	19-10-1	0-1-0	DNP	DNP	1-1-0	DNP	DNP	DNP
at UT	03/05/22	74-78	L	15-3-0	20-5-4	2-2-2	0-5-1	4-1-0	DNP	9-7-1	15-0-3	DNP	3-0-0	6-8-0	DNP	DNP	DNP
vs LSU	03/11/22	79-67	W	7-5-2	19-6-3	DNP	7-7-1	0-0-0	22-10-2	6-11-2	18-1-2	DNP	DNP	0-2-0	DNP	DNP	DNP
vs TA&M	03/12/22	64-82	L	20-3-0	5-4-5	5-0-0	0-3-0	11-2-4	18-3-1	4-9-2	1-0-1	DNP	0-0-0	0-0-0	DNP	DNP	DNP

# **ARKANSAS RAZORBACKS**

## **2021-22 STARTING LINEUPS**

Date	Opponent						1st SUB(S)	Outcome
Nov. 9	MER	Davis	Notae	Toney	K. Robinson	Umude	Williams	W, 74-61
Nov. 13	GWU	Davis	Notae	Toney	Williams	Vanover	Lykes	W, 86-69
Nov. 17	UNI	Davis	Notae	Toney	Williams	Vanover	Umude	W, 93-80
Nov. 22	vs K-State	Davis	Notae	Toney	Williams	Vanover	Umude	W, 72-64
Nov. 23	vs Cincy	Davis	Notae	Toney	Williams	Vanover	Lykes/Umude	W, 73-67
Nov. 28	PENN	Davis	Notae	Toney	Williams	Vanover	Umude	W, 76-60
Dec. 1	UCA	Davis	Notae	Toney	Williams	Vanover	Lykes	W, 97-60
Dec. 4	LR	Davis	Notae	Toney	Williams	Vanover	Umude	W, 93-78
Dec. 7	CLT	Davis	Notae	Toney	Williams	Vanover	Lykes	W, 86-66
Dec. 11	vs OU	Davis	Notae	Toney	Williams	Vanover	Lykes	L, 66-88
Dec. 18	vs HOF	Davis	K. Robinson	Toney	Williams	Umude	Notae	L, 81-89
Dec. 21	ELON	Lykes	Notae	Wade	J. Robinson	Vanover	JWill/Toney/Davis	W, 81-55
	at MSU	Davis	Lykes	Wade	Williams	J. Robinson	Toney	L, 68-81
Jan. 4	VANDY	Davis	Notae	Umude	Williams	J. Robinson	Toney	L, 74-75
Jan. 8	at TX A&M	J. Robinson	Notae	Toney	Williams	Umude	Davis	L, 81-86
	MIZZOU	Wade	Notae	Toney	Williams	Johnson	Umude/Lykes	W, 87-43
	at LSU	Wade	Notae	Toney	Williams	Umude	Davis	W, 65-58
Jan. 18	S CAR	Wade	Notae	Toney	Williams	Umude	Davis	W, 75-59
	TX A&M	Wade	Notae	Toney	Williams	Umude	Davis (o	t) W, 76-73
Jan. 26	at OM	Wade	Notae	Toney	Williams	Umude	Davis	W, 64-55
Jan. 29		Wade	Notae	Toney	Williams	Umude	Davis	W, 77-68
Feb. 2	at UGA	Wade	Notae	Toney	Williams	Umude	Davis	W, 99-73
Feb. 5	MSU	Wade	Notae	Toney	Williams	Umude	Davis	W, 63-55
Feb. 8	AUB	Wade	Notae	Toney	Williams	Umude	Johnson/Lykes (of	:) W, 80-76
Feb. 12	at Bama	Wade	Notae	Toney	Williams	Umude	Davis	L, 67-68
Feb. 15	at Mizzou	Wade	Notae	Toney	Williams	Umude	Davis	W, 76-57
Feb. 19	TENN	Wade	Notae	Toney	Williams	Umude	Davis	W, 58-48
Feb. 22		Wade	Notae	Toney	Williams	Umude	Davis	W, 82-74
Feb. 26		Wade	Notae	Toney	Williams	Umude	Davis	W, 75-73
Mar. 2	LSU	Wade	Notae	Toney	Williams	Umude	Davis	W, 77-76
Mar. 5	at TENN	Davis	Notae	Wade	Williams	Umude	Lykes	L, 7478
Mar. 11	vs LSU	Wade	Notae	Toney	Williams	Umude	Davis	W, 79-67
Mar. 12	vs TX A&M	Wade	Notae	Toney	Williams	Umude	Lykes	L, 64-82

RECORD BY	RECORD BY	STAF	₹TER_					
K. Robinson	Notae	Davis	Toney	Umude	1-0	Notae	31	25-6
Davis	Notae	Toney	Williams	Vanover	8-1	Williams	31	23-8
K. Robinson	Davis	Toney	Umude	Williams	0-1	Toney	29	24-5
Lykes	Notae	J. Robinson	Wade	Vanover	1-0	Umude	21	15-6
Lykes	Davis	J. Robinson	Wade	Williams	0-1	Wade	20	16-4
Notae	Davis	J. Robinson	Umude	Williams	0-1	Davis	14	9-5
Notae	J. Robinson	Toney	Umude	Williams	0-1	Vanover	10	9-1
Notae	Toney	Wade	Johnson	Williams	1-0	J. Robinson	4	1-3
Notae	Toney	Umude	Wade	Williams	14-2	Lykes	2	1-1
Notae	Davis	Umude	Wade	Williams	0-1	K. Robinson	2	1-1
						Johnson	1	1-0

JUIIISUII	'	10								
RECORD BY 1ST SUB (including ties)										
Davis	14	12-2								
Lykes	9	6-3								
Umude	6	6-0								
Toney	2	0-2								
Johnson	1	1-0								
Williams	1	1-0								
Notae	1	0-1								

## **ARKANSAS RAZORBACKS**

#### 2020-21 SPECIALTY STATS (ARKANSAS/OPPONENT)

Opponent	Pts Off TO	Pts In Paint	2nd Chance	Fast Break	Bench	Ties	Lead Chng	Ark I	argest Lea	ad .	Best Ark Run	Onni	aroest Le	he	Best Opp Run	Ark Led	Opp Led	Gm Tied
MERCER	21 / 10	36 / 8	15/3	14 / 0	20 / 12	4	10	15	0:19	2nd	11-0	10	2:57	1st	7-0	24:21	13:26	2:13
GARDNER-WEBB	15/8	34 / 20	15/3	12/3	33 / 25	2	2	31	7:42	2nd	14-0	6	6:46	1st	8-0	31:08	5:15	3:37
NORTHERN IOWA	20/8	42 / 16	11 / 16	20 / 12	40 / 20	10	18	13	0:18	2nd	13-0	6	5:49	1st	9-0	23:52	10:38	5:43
vs Kansas State	13 / 17	30 / 34	16/8	9/8	24 / 28	1	0	18	HALF	ГІМЕ	8-0	-			7-0	39:18	••	0:42
vs Cincinnati	14 / 13	28 / 28	14/4	8/6	20 / 27	11	14	6	0:01	2nd	8-0	4	5:57	2nd	6-0	18:18	16:51	4:51
PENN	16 / 14	48 / 22	16 / 7	13 / 4	21 / 22	2	2	22	15:50	2nd	9-0	3	18:49	1st	9-0	36:25	2:12	1:23
CENTRAL ARK	29 / 13	60 / 16	9/2	32 / 22	45 / 17	3	4	37	0:49	2nd	12-0	2	8:19	1st	5-0	37:27	0:42	1:51
LITTLE ROCK	23 / 12	48 / 16	9/6	21 / 5	32 / 35	0	2	17	17:32	2nd	7-0	1	19:27	1st	8-0	38:43	1:00	0:17
CHARLOTTE	14 / 10	50 / 38	18 / 6	17 / 9	18 / 22	2	5	20	0:36	2nd	10-0	3	18:49	1st	6-0	34:24	3:53	1:43
vs Oklahoma	24 / 17	22 / 24	2/6	6 / 12	14 / 14	0	0		-		9-0	26	1:09	2nd	17-0	-	39:16	0:44
vs Hofstra	10 / 22	26 / 44	6/8	27 / 11	48 / 9	4	4	3	13:42	1st	11-0	14	8:26	2nd	10-0	0:43	35:46	3:31
ELON	19 / 12	26 / 22	15/8	19/1	24 / 18	5	6	30	7:08	2nd	17-0	5	6:11	1st	13-0	32:07	4:08	3:53
at Miss State	12 / 25	28 / 32	6 / 14	9 / 13	25 / 20	7	6	5	12:12	1st	5-0	16	4:57	2nd	7-0	27:59	6:09	5:53
VANDERBILT	23 / 20	30 / 24	5/9	14 / 13	21 / 22	8	16	9	0:56	1st	7-0	6	1:50	2nd	10-0	19:04	17:05	3:52
at Texas A&M	16 / 28	32 / 34	20/9	5 / 15	21 / 34	3	3	11	13:33	1st	10-0	17	11:01	2nd	160	13:23	25:35	1:02
MISSOURI	26 / 4	44 / 22	20 / 6	17 / 8	32 / 2	0	0	44	2:00	2nd	19-0				4-0	39:43		0:17
at LSU	20 / 13	30 / 28	13 / 10	10 / 5	13 / 30	9	7	7	0:11	2nd	10-0	8	9:01	2nd	7-0	28:32	6:48	4:40
SOUTH CAROLINA	19 / 10	42 / 22	18 / 12	10 / 7	9 / 20	6	10	17	1:42	2nd	13-0	7	0:03	1st	7-0	27:24	10:41	1:55
TEXAS A&M	17 / 21	26 / 24	19 / 9	3 / 16	10 / 47	4	2	16	11:32	1st	10-0	2	4:16	OT	9-0	41:28	1:24	2:08
at Ole Miss	12 / 12	20 / 28	5/9	5/6	2 / 12	2	2	16	4:26	2nd	13-0	1	7:14	1st	6-0	38:03	1:12	0:45
WEST VIRGINIA	36 / 14	36 / 26	18 / 13	23 / 15	13 / 22	0	0	19	16:08	2nd	8-0				12-0	39:48		0:12
at Georgia	26 / 20	48 / 30	11 / 6	18 / 19	21 / 26	3	7	28	1:51	2nd	9-0	8	12:15	1st	10-0	24:50	12:33	2:37
MISS STATE	8/7	32 / 24	15 / 10	18 / 8	23 / 6	9	1	9	6:03	2nd	8-0	2	19:44	1st	8-0	29:18	2:13	9:05
AUBURN	24 / 10	28 / 34	12 / 22	16 / 2	16 / 13	15	17	12	4:13	1st	9-0	5	2:40	2nd	7-0	24:09	13:30	7:21
at Alabama	22/ 28	20 / 30	10 / 8	6 / 14	8 / 29	2	5	5	19:36	1st	11-0	13	9:01	2nd	8-0	4:49	34:11	1:00
at Missouri	17 / 8	20 / 32	12/9	7   7	11 / 15	2	0	21	19:44	2nd	15-0				9-0	38:08		1:52
TENNESSEE	13 / 2	18 / 14	8 / 12	9/7	15 / 19	3	12	10	0:06	2nd	7-0	3	15:22	1st	6-0	36:45	9:14	4:01
at Florida	8/9	38 / 32	16/ 8	7    7	22/9	8	7	8	0:07	2nd	8-0	8	16:19	1st	6-0	19:11	18:18	3:06
KENTUCKY	20 / 15	36 / 42	7 / 13	9 / 16	7 / 24	5	17	13	13:10	1st	15-0	4	9:35	2nd	9-0	29:56	7:20	2:44
LSU	16 / 13	32 / 28	11 / 21	11 / 7	5 / 34	6	8	5	19:10	1st	6-0	7	6:31	2nd	7-0	20:09	17:59	2:09
at Tennessee	19 / 15	18 / 14	14 / 10	16 / 8	26 / 23	0	0		-	-	10-0	24	4:18	1st	10-0	-	39:48	0:12
vs LSU (SEC)	6 / 16	28 / 24	7/9	14 / 10	18 / 24	2	2	17	14:23	2nd	19-0	4	4:04	1st	7-0	31:14	6:25	2:21
vs Texas A&M (SEC)	12 / 18	30 / 36	4 / 13	10 / 13	17 / 29	0	0	-			8-0	23	1:21	2nd	10-0		37:34	2:26

BLACK INDICATES LARGEST UA LEAD IN A LOSS RED INDICATES
UA LARGEST DEFICITS/
COMEBACKS IN A WIN

## **DEFENSIVE TOUCHES** (Thru Game 33)

(Deflections • Blocks • Steals – ARK career Only unless noted\*)

Player	17-18	18-19	19-20	20-21	21-22	Career
Davis	-	-	-	160	125	285
Johnson	-	NA	NA	RS	35	35
Lykes	NA	NA	NA	NA	113	113
Moore	-	-	-	-	0	0
Notae	NA	NA	RS	133	208	341
J. Robinson	-	-	-	NA	16	16
K. Robinson	-	-	-	4	20	24
Toney	-	NA	NA	NA	110	110
Umude	NA	NA	NA	NA	131	131
Vanover	-	NA	RS	104	21	125
Wade	NA	JC	NA	NA	84	84
Williams	-	-	-	81	204	285

#### MOST IN A GAME 2021-22:

- 17 Notae (AUB)
- 15 Williams (A&M)
- 13 Notae (Vandy) Williams (OM)
- 12 Wade (MIZ) Williams (UK)
- 11 Notae (K-ST) Notae (@Bama)
- 10 Notae (CLT) Williams (CLT) Williams (@MSU)
  Umude (USC) Toney (A&M) Williams (vs LSU)

#### **CHARGES DRAWN** (Thru Game 33)

(ARK career Only unless noted\*)

Player	17-18	18-19	19-20	20-21	21-22	Career
Davis	-	-	-	2	0	2
Johnson	-	NA	NA	RS	4	4
Lykes	NA	NA	NA	NA	16	16
Moore	-	-	-	-	0	0
Notae	NA	NA	RS	6	3	9
J. Robinson	-	-	-	0	0	0
K. Robinson	-	-	-	2	1	3
Toney	-	3*	4*	4*	1	12*
Umude	NA	NA	NA	NA	3	3
Vanover	-	NA	RS	0	0	0
Wade	NA	JC	NA	NA	0	0
Williams	-	-	-	16#	49	62

#### MOST IN A GAME 2021-22:

- 4 Williams (Cincy) Williams (@LSU) Williams (TEN) 3 Williams (GWU) • Lykes (OU) • Williams (@A&M)
- Williams (@UGA) Williams (MS ST) Williams (AUB)
  Williams (@FLA) Williams (LSU)
- # team leader

#### **DUNKS** (Thru Game 33)

(ARK career Only unless noted\*)

Player	17-18	18-19	19-20	20-21	21-22	Career
Davis	-	-	-	5	6	11
Johnson	-	NA	NA	RS	2	2
Lykes	NA	NA	NA	NA	0	0
Moore	-	-	-	-	0	0
Notae	NA	1*	RS	3	2	6
J. Robinson	-	-	-	0	1	1
K. Robinson	-	-	-	0	0	0
Toney	NA	7*	9*	6*	22	44*
Umude	NA	NA	NA	NA	27	27
Vanover	-	NA	RS	20	5	25
Wade	NA	JC	23*	12*	16	50*
Williams	-	-	-	3	11	14

#### MOST IN A GAME 2021-22:

3 Umude (K-State)

#### AST TIME AN ARKANSAS PLAYER...

#### • SCORING •

Scored 30 Points: 31 Stanley Umude at Georgia (02/02/22)

Scored 40 Points: 40 Mason Jones vs Auburn (02/04/20) Scored 50 Points: 51 Rotnei Clarke vs. Alcorn State (11/13/09) RECORD: 51 Rotnei Clarke vs. Alcorn State (11/13/09)

#### • FIELD GOALS MADE •

Made 15 Field Goals: 15 (15-21) Rotnei Clarke vs. Alcorn State (11/13/09) Made 20 Field Goals: 20 (2-30) Dean Tolson vs. Texas A&M (03/02/74) RECORD: 20 (20-30) Dean Tolson vs. Texas A&M (03/02/74)

#### FIELD GOALS ATTEMPTED •

Attempted 20 Field Goals: 20 (7-20) JD Notae Auburn (02/08/22) Attempted 25 Field Goals: 26 (11-26) JD Notae vs Mercer (11/09/21) RECORD: 30 (20-30) Dean Tolson vs. Texas A&M (03/02/74)

#### • FIELD GOAL PERCENTAGE •

Shot 100% FG (Min. 7 att): Daniel Gafford (7-7) at Texas Tech (01/26/19) RECORD (min 8 att): 100% 8x - Best: Daryll Saulsberry (10-10) 1975

#### • 3-POINTERS MADE •

Made 7 3-pointers: 8 (8-11) Mason JOnes at Texas A&M (03/07/20) Made 10 3-pointers: 10 (10-13) by Isaiah Joe vs. FIU (12/01/18) Made 11-Plus 3-pointers: 13 (13-17) by Rotnei Clarke vs. Alcorn State (11/13/09) RECORD: 13 (13-17) by Rotnei Clarke vs. Alcorn State (11/13/09) (SEC record)

#### 3-POINTERS ATTEMPTED •

Attempted 15 3-Pointers: 15 (6-15) Isaiah Joe at Texas A&M (03/07/20) Attempted 20 3-Pointers: 24 (10-24) Pat Bradley vs. North Texas (12/30/98) RECORD: 24 (10-24) Pat Bradley vs. North Texas (12/30/98) (SEC record)

#### • FREE THROWS MADE •

Made 10 Free Throws: 10 JD Notae (10-13) vs LSU (03/11/22)

Made 15 Free Throws: 16 (16-19) Moses Moody vs Alabama (02/24/21) Made 20 Plus Free Throws: 22 (22-24) Martin Terry vs. Texas A&M (01/22/72) RECORD: 22 (22-24) by Martin Terry vs. Texas A&M (01/22/72)

#### • FREE THROWS ATTEMPTED •

Attempted 15 Free Throws: 19 (16-19) Mason Jones vs Tennessee (02/26/20) Attempted 20 Free Throws: 21 (18-21) Moses Moody vs Alabama (02/24/21) Attempted 24 Plus Free Throws: 24 (22-24) Martin Terry vs. Texas A&M (01/22/72) RECORD: 24 (22-24) Martin Terry vs. Texas A&M (01/22/72)

#### • FREE THROW PERCENTAGE •

Shot 100% FT (min 10 att): Chris Lykes (12-12) vs Elon (12/21/21) RECORD (min. 11 att): 9x - Best: Tommy Boyer (18-18) in 1963

#### REBOUNDS •

**Grabbed 15-19 Rebounds: 16 Jaylin Williams vs Tennessee (02/19/22)**Grabbed 20-Plus Rebounds: 23 Nick Davis vs. Jackson State (11/21/97)

RECORD: 23 by Nick Davis vs. Jackson State (11/21/97)

- Grabbed 10 Offensive Rebounds: 111 Justin Smith vs Oral Roberts (03/27/21)
- Grabbed 10 Defensive Rebounds: 12 Jaylin Williams vs Kentucky (02/26/22)

#### • ASSISTS •

Had 10 Assists: 10 by Jalen Tate vs Georgia (01/09/21) Had 15 Assists: 15 by Dontell Jefferson vs. Portland State (11/18/05) RECORD: 15 by Dontell Jefferson vs. Portland State (11/18/05)

#### • STEALS •

Had 5 Steals: 5 Davonte Davis vs Auburn (02/08/22) Had 6-7 Steals: 6 Jaylin Williams vs Texas A&M (01/22/22) Had 8-9 Steals: 9 Robert Shepard at Arizona (12/06/92)

RECORD: 9 by Robert Shepard at Arizona (12/06/92)

#### BLOCKED SHOTS •

Had 5 Blocks: 5 Connor Vanover at Oklahoma State (01/30/21) Had 6-9 Blocks: 6 Connor Vanover vs North Texas (11/28/20) Had 10 Blocks: 10 Steven Hill vs. Texas State (12/06/05)

RECORD: 10 Steven Hill vs. Texas St. (12/06/05) & Oliver Miller vs. Texas (02/04/90)

#### • TURNOVERS •

Committed 5-9 Turnovers: 5 Jaylin Williams vs Texas A&M (03/11/22) Committed 10 Plus Turnovers: 10 Courtney Fortson at South Carolina (02/21/09)

#### MINUTES PLAYED •

**39 Minutes (Regulation): 39:40 Trey Wade at Ole Miss (01/26/22)** 40 Minutes (Regulation): 40:00 Justin Smith vs Colgate (03/19/21)

40 Minutes (OT): 3 vs Auburn (02/08/22)

JD Notae (41:24) - Au'Diese Toney (40:38)

45 Plus Minutes: 47 by BJ Young vs. Auburn (01/16/13)

#### MISCELLANEOUS

#### 2 Players Scored 20+ Pts In Same Game: Stanley Umude (31) & JD Notae (23) at Georgia (02/02/22)

3 Players Scored 20+ Pts in Same Game: at South Carolina (03/02/20) Moses Moody (28), Justin Smith (22) and JD Notae (21)

2 Players Scored 20+ Pts In Back-To-Back Gms: Mason Jones (37/26) & Isaiah Joe (22/26) vs Tennessee (02/26/20) and at Georgia (02/29/20)

2 Players Scored 20+ Pts In 3 Straight: Mason Jones (41/20/21) & Isaiah Joe (20/21/24) vs Tulsa (12/14/19), Valpo (12/21/19) and Indiana (12/29/19)

8 Players Scored in Double Digits: Mississippi Valley State (11/25/20) Connor Vanover (25), Desi Sills (19), Moses Moody (16), Vance Jackson (15) Khalen Robinson (15), Justin Smith (13), JD Notae (13), Jalen Tate 12)

Scored 20 or More Points in Five-Plus Consecutive Games: (5) by Mason Jones 37, 26, 36, 30, 22 (02/26/20 to 03/11/20)

Scored 20 or More Points in 10-Plus Consecutive Games: (11) by Todd Day

Scored 20 or More Points in 10-Plus Consecutive Games: (11) by Todd Day 20, 23, 26, 26, 22, 31, 23, 21, 27, 21, 20 (12/01/0) to 01/12/91)

Scored 30 or More Points in 3 Straight Games: Mason Jones (only Razorback) 34 vs. S. Carolina (01/29/20), 30 at Alabama (02/01/20), 40 vs Auburn (02/04/20)

Most Points in Back-To-Back Games: 82 by Martin Terry 35 at TCU (02/20/73) and 47 vs. SMU (02/24/73)

Consecutive Free Throws Made: 48 by Ricky Medlock (20 gms; 12/21/74 to 03/04/75)

Double-Double: Pts/Rebs: Jaylin Williams (19 pts & 10 rebs) vs LSU 03/02/22

Double-Double: Pts/Rebs: Jalen Tate (15 & 10) vs Georgia (01/09/21)

Two Players with Double-Double in Same Game: at Missouri (02/15/22)

The Place of the Double of Same Game: at Missouri (UZ/15/ZZ)
Jaylin Williams (13 pts & 11 rebs) and Trey Wade (12 pts & 11 rebs)

5 Straight Double-Doubles: (7) Jaylin Williams 13 & 11 vs AUB); 22 & 10 at BAMA;

13 & 11 at MIZ; 13 & 16 vs TENN; 15 & 10 at FLA; 16 & 12 vs UK; 19 & 10 vs LSU

3+ Straight Double-Doubles in SEC: (5) Jaylin Williams (AUB/@Bama/@MIZ/TEN/@FLA/UK/LSU)

Most Consecutive Double-Doubles: 9 by Dean Tolson (1973-74) and 6 by Derek Hood (1998-99)

The Players with Double-Double in Same Game; vs Alabama (2016-10) - Marchane Double.

Three Players with Double-Double in Same Game: vs Alabama (01/16/10) – Marshawn Powell 18 pts, 10 rebs), Mike Washington (17 pts, 13 rebs) and Courtney Fortson (12 pts, 10 assists) Had 5-Plus Assists in 5-Plus Consecutive Games: (6) by Jalen Harris 11, 6, 10, 12, 7, 10 (11/21/81 thru 12/15/18)

10 or More Assists in Back-to-Back Games: Jalen Harris 10 vs. FIU (12/01/18) and 12 at Colorado State (12/05/18)

Three-Plus Players with 5-Plus Assists in a Game: vs. Montana State (11/21/18)

Jalen Harris (11), Isaiah Joe (5) and Desi Sills (5) Had 5 or More Steals in Back-to-Back Games: Ronnie Brewer

5 vs. Western Illinois (01/01/06) and 5 vs. Mississippi State (01/07/06)

### LAST TIME AN OPPONENT PLAYER...

#### • SCORING •

Scored 30 Points: 31 Oscar Tshiebwe vs Kentucky (02/26/22)

Scored 40 Points: 45 Jodie Meeks vs. Kentucky (02/14/09)

Scored 50 Points: 56 Oscar Robertson vs. Cincinnati (03/15/58) (most on record)

#### FIELD GOALS MADE

Made 15 Field Goals: 17 (17-24) Jodie Meeks vs. Kentucky (02/14/09) Made 20 Field Goals: 21 Oscar Robertson vs. Cincinnati (03/15/58) (most on record)

## FIELD GOALS ATTEMPTED •

Attempted 20 Field Goals: 21 (13-21) Oscar Tshiebwe vs Kentucky (02/26/22) Attempted 25 Field Goals: 28 (11-28) Devan Downey vs. South Carolina (02/17/10)

#### • FIELD GOAL PERCENTAGE •

Shot 100% FG (Min. 7 att): Adam Wing (8-8) vs. Evansville (12/08/15)

#### 3-POINTERS MADE

Made 7 3-pointers: 7 (7-15) Tyler Hall vs. Montana State (11/21/18) Made 10 3-pointers: 10 (10-19) Lance Weems at Auburn (01/06/96)

#### 3-POINTERS ATTEMPTED •

Attempted 15 3-pointers: 15 (7-15) Tyler Hall vs. Montana State (11/21/18) Attempted 20 3-pointers: 22 (5-22) Jeff Fryer vs. Loyola Marymount (03/16/89)

#### FREE THROWS MADE

Made 10 Free Throws: 12 (12-15) Xavier Pinson (01/02/21)

Made 15 Free Throws: 15 (15-17) Keyontae Johnson at Florida (02/18/20)

#### FREE THROWS ATTEMPTED •

Attempted 15 Free Throws: 15 (12-15) Xavier Pinson (01/02/21) Attempted 20 Free Throws: 24 (18-24) Frank Williams vs. Illinois (12/08/01)

#### FREE THROW PERCENTAGE

Shot 100% FT (min 10 att): 14-14 Grant Williams at Tennessee (01/15/19)

#### REBOUNDS •

Grabbed 15-19 Rebounds: 18 Oscar Tshiebwe vs Kentucky (02/26/22)

Grabbed 20 Rebounds: 20 Antonio McDyess vs. Alabama (03/11/95)

• Grabbed 10 Offensive Rebounds: 11 Tyler Davis at Texas A&M (01/30/18)

Grabbed 10 Defensive Rebounds: 10 Oscar Tshiebwe vs Kentucky (02/26/22)

Had 10 Assists: 11 Tremont Waters vs. LSU (01/12/19) Had 13 Assists: 13 Chuck Evans at Mississippi State (01/27/93) (on record)

Had 5 Steals: 6 Alpha Diallo at Providence (03/19/19) Had 8 Steals: 8 Terry Conerway vs. Texas State (12/21/02)

#### BLOCKED SHOTS •

Had 6-9 Blocks: 7 Walker Kessler vs Auburn (02/08/22) Had 10 Plus Blocks: 10 P.J. Roberson vs. Grambling State (11/26/11)

Committed 7-9 Turnovers: 7 Wendell Green Jr vs Auburn (02/08/22)

Committed 10 Plus Turnovers: 12 Devin Gibson vs. UTSA (12/12/07)

#### .AST TIME ARKANSAS HIGHS...

#### • SCORING •

Scored 100-119 Points: 101 at South Carolina (103/02/21)

Scored 120-Plus Points: 142 vs. Mississippi Valley State (11/25/20) Scored 50 Points in 1st Half: 53 at Georgia (02/02/22)

Scored 50 Points in 2nd Half: 56 vs Central Arkansas (12/01/21)

Scored 60 or More Points in a Half: 61 (1st) vs. Miss Valley State (11/25/20)

Scored 70 or More Points in a Half: 71 (1st) vs. Alcorn (11/13/09)

Scored 80 or More Points in a Half: 81 (2nd) vs. Miss Valley State (11/2520) Most Points in a Half: 88 (2nd) vs. U.S. International (12/09/89)

# FIELD GOALS MADE

Made 40 Field Goals: 40 (40-71) at Georgia (02/02/22)

Made 50 Field Goals: 57 (57-99) vs. Troy (12/10/96)

RECORD: 68 (68-101) vs. U.S. International (12/09/89)

#### • FIELD GOALS ATTEMPTED •

Attempted 80 Field Goals: 86 (48-86) vs Miss Valley State (11/25/20) Attempted 90 Field Goals: 99 (57-99) vs. Troy (12/10/96)

Attempted 100 Field Goals: 101 (68-101) vs. US International (12/09/89)

RECORD: 101 (68-101) vs. U.S. International (12/09/89)

#### • FIELD GOAL PERCENTAGE •

Shot 60% FG: 60.9 (42-69) vs. FIU (12/01/18)

Shot 70% or Better FG: 72.7 (32-44) vs. Alabama State (12/21/83)

RECORD: 79.4 (27-34) vs. Texas Tech (1979)

#### • 3-POINTERS MADE •

Made 15 3-pointers: 15 (15-28) at Georgia (02/02/22)

Made 20 3-pointers: 20 (20-40) vs Miss Valley State (11/25/20)

RECORD: 21 (21-37) vs. Troy (12/10/96)

#### 3-POINTERS ATTEMPTED •

Attempted 30 3-pointers: 33 (15-33) at South Carolina (02/03/21)

Attempted 40 3-pointers: 40 (20-40) vs Miss Valley State (11/25/20)

RECORD: 54 (19-54) vs. North Texas (12/30/98)

#### • 3-POINT PERCENTAGE •

Shot 50% 3PT FG (min. 15 att): 53.6 (15-28) at Georgia (02/02/22)

Shot 60% or Better 3PT FG (min. 15 att): 61.1 (11-18) at Vanderbilt (03/06/19) RECORD (min. 15 att): 66.7 (16-24) vs. Mississippi State (01/09/16)

#### FREE THROWS MADE

Made 20 Free Throws: 25 (25-31) vs LSU (03/11/22)

Made 30 Free Throws: 36 (36-54) vs LSU (03/04/20)

Made 40 Free Throws: 41 (41-49) at Kentucky (01/25/92)

RECORD: 48 (48-53) vs. Ole Miss (01/17/04)

#### FREE THROW ATTEMPTS

Attempted 40 Free Throws: 43 (27-43) vs Alabama (02/24/21)

Attempted 50 Free Throws: 54 (36-54) vs LSU (03/04/20)

Attempted 60 Free Throws: 65 vs. TCU (1955)

RECORD: 65 vs. TCU (1955)

#### FREE THROW PERCENTAGE

Shot 80% FT (min. 10 att): 80.6 (25-31) vs LSU (03/11/22)

Shot 90% or Better FT (min. 10 att): 94.4 (17-18) vs. Oklahoma (12/11/21)

RECORD (min 10 att): 100 3x - Best 16-16 at Kentucky (02/27/14)

#### REBOUNDS •

Grabbed 40 Rebounds: 44 vs Auburn (02/08/22)

Grabbed 50 Rebounds: 54 vs Lipscomb (12/05/20)

Grabbed 55-Plus Rebounds: 58 vs Oral Roberts (12/20/20)

RECORD: 77 vs. Jackson State (01/22/02)

#### ASSISTS •

Had 25 Assists: 26 vs Central Arkansas (12/12/20)

Had 30 Assists: 32 vs. Jackson State (11/22/96)

Had 40 Assists: 40 vs. Troy (12/10/96)

RECORD: 47 vs. U.S. International (12/09/89)

Had 15 Steals: 16 vs Central Arkansas (12/01/21)

Had 20 Steals: 24 vs. Maryland-Eastern Shore (01/02/01) Had 25 Steals: 26 vs. Louisiana-Monroe (11/25/00)

RECORD: 26 vs. Louisiana-Monroe (11/25/00)

#### BLOCKED SHOTS

Had 10 Blocks: 10 vs Elon (12/21/21)

Had 13 Blocks: 14 vs. Georgia (01/29/19) Had 15 Blocks: 15 vs. South Alabama (12/30/91)

RECORD: 18 vs. Missouri (12/05/95)

#### MOST TURNOVERS

Had 25 Turnovers: 25 at South Carolina (02/21/09)

Had 30 Turnovers: 32 vs. Providence (11/16/07)

RECORD: 32 vs. Providence (11/16/07)

Committed 25 Fouls: 28 vs Missouri (01/02/21)

Committed 30 Fouls: 32 at Missouri (02/08/20)

RECORD: 38 vs. Missouri (12/04/61)

#### AST TIME ARKANSAS LOWS...

#### • SCORING •

Held to 40-45 Points: 43 at Florida (01/22/11)

Held to 46-49 Points: 46 at Mississippi State (02/09/16)

Held to 50-55 Points: 50 vs. Florida (03/14/19)

Held to 56-59 Points: 58 vs Tennessee (02/19/22) Held to 19 Points or Less in a Half: 19 (1st half) at Alabama (01/16/21)

## FIELD GOALS

Held to Below 20 Field Goals Made: 18 (18-59) vs Tennessee (02/19/22)

#### • FIELD GOAL PERCENTAGE •

Held to 20-29% FG: 26.8 (19-71) vs Missouri (01/02/21)

Held to 30-35% FG: .305 (18-59) vs Tennessee (02/19/22)

#### 3-POINTERS

Did not Make a 3-pointer: 0 (0-1) vs South Carolina (01/18/22)

Held to 1-2 3-PT FG Made: 1 (1-9) vs Oral Roberts (03/27/21)

Attempted Single-Digit 3-pointers: 9 (6-9) vs TCU (01//25/20)

#### • 3-POINT PERCENTAGE •

Shot 10% or Worse 3PT FG: 0.0 (0-11) vs South Carolina (01/18/22)

Shot 11-19% 3PT FG: 16.7 (3-18) vs Texas A&M (3/12/22)

#### FREE THROWS

Made Single Digit Free Throws: 4 (4-7) at Georgia (02/02/22)

Attempted Single Digit Free Throws: 7 (4-7) at Georgia (02/02/22)

#### • FREE THROW PERCENTAGE •

Shot 40-49% FT: 47.1 (8-17) vs Southern (12/09/20)

Shot Below 40% FT: 26.7 (4-15) at Texas A&M (01/09/13)

#### • REBOUNDING •

Had 19 or Fewer Rebounds: 19 at Missouri (03/05/13) Had 20-25 Rebounds: 25 at Texas A&M (03/07/20)

#### ASSISTS

Held to 6 Assists or less: 6 at Tennessee (02/11/20)

Had O Steals: vs Texas Tech (03/21/21) (only time on record)

Had 1 Steal: 1 vs Florida (03/09/18)

Had 2-3 Steals: 2 at Tennessee (01/06/21)

#### BLOCKED SHOTS

Had No Blocked Shots: 0 vs Missouri (1/23/19)

#### FEWEST TURNOVERS

Had 1-4 Turnovers: 4 vs Georgia (01/29/19)

Had 5-9 Turnovers: 6 vs Mississippi State (02/05/22)

#### • FOULS •

Had Single Digit Fouls: 6 vs Mercer (11/09/21)

### ARKANSAS MISCELLANEOUS...

Played in an OT game: 02/08/22 vs Auburn W, 80-76 (OT) Played in a 20T game: 01/23/18 at Georgia W, 80-77 (2 OT) Played in a 30T game: 02/09/80 vs Houston L, 90-84 (3 OT)

#### LAST TIME AN OPPONENT HIGHS...

#### • SCORING •

Scored 100 Points: 106 at Tennessee (01/15/19) Scored 110 Points: 117 at Ole Miss (12/10/73)

Scored 50 Points in 1st Half: 55 at Tennessee (01/15/19)

Scored 50 Points in 2nd Half: 56 vs LSU (03/04/20)

Scored 60 or More Points in a Half: 60 (1st half) vs. Alabama (0228/96)

#### • FIELD GOALS MADE •

Made 30 Field Goals: 31 (31-61) vs Texas A&M (03/12/22)

Made 40 Field Goals: 40 (40-68) by Texas (01/05/10) Made 45 Field Goals: 45 (45-80) vs. Pittsburgh (12/29/86)

#### • FIELD GOALS ATTEMPTED •

Attempted 70 Field Goals: 72 (27-72) at South Carolina (03/027/20) Attempted 80 Field Goals: 80 (30-80) by Auburn (02/08/22)

#### • FIELD GOAL PERCENTAGE •

Shot 60% FG: 61.1 (15-23) vs. Auburn (02/17/16) Shot 65% FG: 67.7 (4-65) vs. North Carolina (03/23/08) Shot 69% FG: 69.8 (37-53) at Auburn (01/14/95)

#### • 3-POINTERS MADE •

Made 15 3-pointers: 15 (15-36) at Alabama (01/16/21)

Made 17 3-pointers: 17 (17-37) vs UNI (11/17/21) - TIES RECORD BY OPP (3x)

#### • 3-POINTERS ATTEMPTED •

Attempted 30 3-pointers: 32 (8-32) vs Auburn (02/08/22) Attempted 35 3-pointers: 37 (17-7) vs UNI (11/17/21)

#### • 3-POINT PERCENTAGE •

Shot 50% 3PT FG (min 15 att): 53.3 (8-15) vs Texas A&M (03/12/22) Shot 60% or Better 3PT FG (min 15 att): 66.7 (12-18) at Tennessee (03/05/22)

#### • FREE THROWS •

Made 20 Free Throws: 20 (20-30) at Tennessee (03/05/22)

Made 30 Free Throws: 34 (34-44) at Missouri (02/08/19) Made 40 Free Throws: 40 (40-50) vs. UMass (11/25/94)

#### • FREE THROW ATTEMPTS •

Attempted 35 Free Throws: 39 (26-39) vs Missouri (01/02/21) Attempted 40 Free Throws: 44 (34-44) at Missouri (02/08/18) Attempted 50 Free Throws: 50 (39-50) vs. South Carolina (03/11/04)

#### • FREE THROW PERCENTAGE •

Shot 80% FT (min. 10 att): .886 (19-22) vs Oklahoma (02/18/20)

Shot 90% or Better FT (min. 10 att): .950 (19-20) vs Texas A&M (01/22/22)

Shot 100% (min. 10 att): 1.000 (14-14) vs Florida (02/16/21)

#### REBOUNDING

Grabbed 45 Rebounds: 48 at LSU (01/13/21) Grabbed 50 Rebounds: 51 vs Missouri (01/02/21)

Grabbed 55-Plus Rebounds: 60 vs Auburn (02/08/22)

• Grabbed 20 Offensive Rebounds: 24 vs Auburn (02/08/22)

#### ASSISTS •

Had 25 Assists: 25 vs. Louisville (11/17/09)

Had 30 Assists: 30 at UAB (01/27/90)

#### STEALS •

Had 15 Steals: 15 at LSU (02/24/10)

Had 18 Steals: 18 vs. Alcorn State (12/02/95)

#### BLOCKED SHOTS •

Had 10 Blocks: 10 at Tennessee (01/22/14)

Had 13 Blocks: 13 at Mississippi State (01/14/10)

#### MOST TURNOVERS

Had 20 Turnovers: 22 vs Colgate (03/19/21)

Had 25 Turnovers: 25 vs Central Arkansas (12/01/21) Had 30 Turnovers: 30 vs. Louisiana-Monroe (12/31/04)

#### • FOULS •

Committed 30-plus Fouls: 32 vs Alabama (02/24/21)

RECORD: 36 vs. Centenary (12/04/82)

## LAST TIME AN OPPONENT LOWS

#### SCORING •

Held to 30-39 Points: 33 vs. Vanderbilt (01/12/13) Held to 40-45 Points: 43 vs Missouri (01/12/22)

Held to 46-49 Points: 48 vs Tennessee (02/19/22)

Held to 50-55 Points: 50 vs Lipscomb (12/05/20)

Held to 56-59 Points: 59 vs South Carolina (01/18/22)

Held to 15 Points or Less in 1st Half: 15 vs Missouri (01/12/22) Held to 18 Points or Less in 2nd Half: 18 vs Savannah State (12/12/13)

#### FIELD GOAL PERCENTAGE

Held to 21% or Worse FG: .2097 (13-62) vs. Jackson State (11/22/02) Held to 20-29% FG: .292 (14-48) vs Missouri (01/12/22)

Held to 30-35% FG: .339 (20-59) vs South Carolina (01/18/22)

#### • 3-POINTERS •

Did not Make a 3-pointer: 0 (0-10) by Mississippi State (02/07/15) Held to 1 3-PT FG Made: 1 (1-13) vs Southern (12/09/20)

Held to 2-3 3-PT FG Made: 2 (2-16) vs Missouri (01/12/22)

#### • 3-POINT PERCENTAGE •

Shot 10% or Worse 3PT FG: 6.3 (1-16) vs Ole Miss (01/27/21) Shot 11-16% 3PT FG: 16.7 (4-24) vs Tennessee (02/19/22)

Shot 17-19% 3PT FG: 19.0 (4-21) vs Florida (02/16/21)

#### FREE THROWS

Made 1-5 Free Throws: 3 (3-8) vs Alabama (02/24/21)

Made 6-9 Free Throws: 8 (8-17) vs Auburn (02/08/22)

#### FREE THROW ATTEMPTS

Attempted Single Digit Free Throws: 8 (3-8) vs Alabama (02/24/21)

#### • FREE THROW PERCENTAGE •

Shot Below 40% FT: 38.1 (8-21) vs. Texas State (12/22/18)

Shot 40-49% FT: 47.1 (8-17) vs Auburn (02/08/22)

#### REBOUNDING

Had 19 or Fewer Rebounds: 19 vs, Missouri-Kansas City (12/02/06)

Had 20-25 Rebounds: 21 vs Charlotte (12/07/21)

#### • ASSISTS •

Held 5 Assists or Fewer: 5 vs Southern (12/09/20)

#### STEALS •

Had No Steals: 0 vs Vanderbilt (01/15/20)

Had 1 Steal: 1 vs Cincinnati (11/23/21)

Had 2-4 Steals: 2 vs Mississippi State (02/05/22)

#### • BLOCKED SHOTS •

Had No Blocked Shots: 0 (3x in 2020-21) vs Lipscomb / Southern U. / Georgia

#### FEWEST TURNOVERS

Had 0-5 Turnovers: 5 at Tennessee (01/06/21)

Had 6-9 Turnovers: 9 vs West Virginia (01/29/22)

Had Single Digit Fouls: 8 at Michigan (12/08/12) Committed 10-14 Fouls: 14 vs UNI (11/17/21)







36 25 74 28 46

Nov. 9, 2021 • Fayetteville, Ark. • Bud Walton Arena





69 Gardner-Webb

26 43

86



#### Mercer 61 • 0-1

			Total	3-Ptr		Re	bound	ds							
##	Player		FG-FGA	FG-FGA	FT-FTA	Off	Def	Tot	PF	TP	Α	TO	Blk	Stl	Min
22	Felipe Haase	f	4-7	2-4	0-0	1	2	3	4	10	3	2	0	1	38
23	James Glisson III	f	4-5	4-5	0-0	1	3	4	1	12	2	3	2	2	31
02	Neftali Alvarez	g	4-13	0-6	0-3	0	3	3	4	8	6	3	0	1	32
20	Jalen Johnson	g	3-8	3-6	0-0	0	2	2	2	9	3	4	0	2	24
25	Shawn Walker Jr.	g	3-9	2-6	2-3	0	4	4	2	10	2	3	0	0	36
01	Kamar Robertson		5-7	2-4	0-0	0	1	1	3	12	0	1	0	0	24
03	Shannon Grant		0-1	0-0	0-0	0	0	0	0	0	0	1	0	0	3
11	Jovan Tucker		0-1	0-0	0-0	1	1	2	0	0	1	0	0	1	12
	Team					1	2	3				1			
	Totals		23-51	13-31	2-6	4	18	22	16	61	17	18	2	7	200
	FG % 1st Half: 13-27	48.1% 2	nd half: 10	0-24 41.	.7% Ga	me:	23-51	4	15.1%						Deadball
	3FG % 1st Half: 8-17					me:	13-31		1.9%					F	Rebounds
	FT % 1st Half: 2-5	40.0% 21	nd half: (	0-1 0.	.0% Ga	me:	2-6	3	33.3%						2,1

#### Arkansas 74 • 1-0

		Total	3-Ptr		. Re	boun	ds							
##	Player	FG-FGA	FG-FGA	FT-FTA	Off	Def	Tot	PF	TP	Α	TO	Blk	Stl	Min
00	Stanley Umude g	3-7	0-1	0-0	1	2	3	0	6	1	1	0	0	17
01	JD Notae g	11-26	5-14	3-4	0	2	2	1	30	2	2	0	7	39
02	Khalen Robinson g	0-2	0-2	0-0	0	2	2	1	0	0	0	0	0	9
04	Davonte Davis g	0-0	0-0	0-0	0	4	4	1	0	1	5	0	3	34
05	Au'Diese Toney g	7-9	0-1	4-6	5	6	11	0	18	2	1	0	1	37
03	Trey Wade	0-0	0-0	0-0	0	0	0	0	0	0	0	0	0	7
10	Jaylin Williams	1-4	0-2	2-4	3	5	8	2	4	5	4	2	1	30
11	Chris Lykes	4-7	1-1	7-8	0	2	2	1	16	1	1	0	0	26
20	Kamani Johnson	0-0	0-0	0-0	1	0	1	0	0	1	1	0	0	1
	Team				1	1	2							
	Totals	26-55	6-21	16-22	11	24	35	6	74	13	15	2	12	200

33.3%

84.6%

Officials: Michael Swoboda, Todd Austin, Mike Nance Technical fouls: Mercer-None. Arkansas-None.
Attendance: 19200

FG % 1st Half: 10-26

3FG % 1st Half: 3-12 FT % 1st Half: 5-9

Score by periods	1st	2nd	Total
Mercer	36	25	61
Arkansas	28	46	74

25.0%

2nd half: 3-9

55.6% 2nd half: 11-13

Last FG - MERCER 2nd-00:11. ARK 2nd-01:43. Largest lead - MERCER by 10 1st-02:57, ARK by 15 2nd-00:19.
MERCER led for 13:26. ARK led for 24:21. Game was tied for 02:13.

Points MERCER	In Paint 8	Off T/O 10	2nd Chance 3	Fast Break 0	Bench 12
ARK	36	21	13	14	20



2nd half: 6-7

9-17 3-6



38 42 40 53

Game: 26-55

16-22

Game: Game: 6-21 28.6%

80 **93** Nov. 17, 2021 • Fayetteville, Ark. • Bud Walton Arena







Deadball Rebounds 5,2



**GAME 4** 



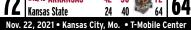


2nd half: 0-7

2nd half: 12-17 70.6%

#12/13 ARKANSAS

72 42 30 24 40 64





			rotai	3-Ptr		. ĸe	boun	us .							
uu	Player		FG-FGA	FG-FGA	FT-FTA	Off	Def	Tot	PF	TP	Α	TO	Blk	Stl	Min
50	Austin Phyfe	f	0-3	0-1	0-0	0	3	3	0	0	2	2	1	0	18
00	Nate Heise	g	5-8	2-4	4-6	0	6	6	1	16	3	0	1	1	33
03	Tywhon Pickford	g	2-4	1-1	0-2	2	3	5	3	5	4	2	0	0	22
04	AJ Green	g	6-21	4-13	0-0	0	4	4	1	16	1	2	0	0	37
11	Trae Berhow	g	7-13	7-11	2-2	0	6	6	5	23	1	0	0	2	40
01	Cole Henry		2-4	0-0	0-0	2	3	5	0	4	4	2	0	0	12
13	Bowen Born		2-4	1-3	1-1	0	1	1	3	6	1	2	0	0	18
22	Antwan Kimmons		1-4	0-0	0-0	0	0	0	1	2	0	1	0	0	10
23	Derek Krogmann		0-0	0-0	0-0	0	0	0	0	0	0	0	0	0	0+
32	Tytan Anderson		0-0	0-0	0-0	0	0	0	0	0	0	0	0	0	0+
33	Drew Daniel		0-0	0-0	0-0	0	0	0	0	0	0	0	0	0	0+
34	James Betz		0-1	0-1	0-0	0	0	0	0	0	0	0	0	0	0+
35	Noah Carter		2-5	2-3	2-2	2	1	3	0	8	1	1	0	0	10
	Team					3	2	5							
	Totals		27-67	17-37	9-13	9	29	38	14	80	17	12	2	3	200
	FG % 1st Half: 13-32 40.6% 3FG % 1st Half: 9-17 52.9%						27-67 17-37		0.3%	·					Deadball Rebounds

#### 3FG % 1st Half: FT % 1st Half: Arkansas 93 • 3-0

			Total	Total 3-Ptr Rebounds											
nn	Player		FG-FGA	FG-FGA	FT-FTA	Off	Def	Tot	PF	TP	Α	TO	Blk	Stl	Min
10	Jaylin Williams	f	5-8	1-1	0-2	3	3	6	2	11	7	0	3	1	23
23	Connor Vanover	f	1-4	0-2	0-0	0	1	1	0	2	0	0	1	0	5
01	JD Notae	g	7-14	1-7	2-2	1	7	8	1	17	9	1	0	2	39
04	Davonte Davis	g	4-8	2-4	0-0	1	3	4	3	10	1	0	0	1	23
05	Au'Diese Toney	g	4-6	1-1	4-4	0	6	6	2	13	0	0	1	1	38
00	Stanley Umude		4-10	1-2	1-2	1	8	9	2	10	1	1	1	1	29
03	Trey Wade		2-3	0-0	0-0	0	0	0	4	4	1	1	0	0	12
11	Chris Lykes		8-16	4-7	6-7	0	1	1	0	26	2	2	0	1	31
	Team					1	3	4							
	Totals		35-69	10-24	13-17	7	32	39	14	93	21	5	6	7	200
	FG % 1st Half: 17-38 3FG % 1st Half: 6-16 FT % 1st Half: 0-3	37.5% 2	nd half: 4	l-8 50.	.0% Ga	me:	35-69 10-24 13-17	4	60.7% 11.7% 76.5%						Deadball tebounds 2,1

40.0% 85.7%

9-13

Officials: Wil Howard, Rob Rorke, Terry Wymer Technical fouls: Northern Iowa-None. Arkansas-None Attendance: 19200

Score by periods	1st	2nd	Total
Northern Iowa	38	42	80
Arkansas	40	53	93

Last FG - UNI 2nd-03:13, ARK 2nd-01:27. Largest lead - UNI by 6 1st-05:49, ARK by 13 2nd-00:18. UNI led for 11:06. ARK led for 23:08. Game was tied for 05:43.

2nd Fast Chance Break 16 17 11 Off T/O 8 22 20 40

Score tied - 10 times. Lead changed - 18 times.





#15/16 ARKANSAS

42 44

Nov. 13, 2021 • Fayetteville, Ark. • Bud Walton Arena



#### Gardner-Webb 69 • 0-2

			Total	3-Ptr		Re	bound	ds							
нп	Player		FG-FGA	FG-FGA	FT-FTA	Off	Def	Tot	PF	TP	Α	TO	Blk	Stl	Min
14	Kareem Reid	f	7-10	0-0	2-3	0	5	5	2	16	1	2	1	0	24
00	Lance Terry	g	6-11	4-9	0-0	0	1	1	2	16	2	0	0	0	27
02	Jordan Sears	g	2-7	1-6	1-2	1	4	5	4	6	3	3	0	0	32
04	D'Maurian Williams	g	2-9	2-5	0-0	0	3	3	1	6	1	5	0	0	33
15	Zion Williams	g	0-3	0-1	0-0	1	2	3	3	0	2	2	0	1	18
01	Julien Soumaoro		5-7	5-7	5-5	0	2	2	1	20	3	2	0	1	23
11	Leon Williams		0-0	0-0	0-0	0	0	0	1	0	0	0	0	0	1
13	Ademide Badmus		1-1	0-0	0-0	1	1	2	1	2	2	0	0	1	16
23	Anthony Selden		1-5	1-3	0-1	0	4	4	3	3	3	1	1	1	26
	Team					2	2	4							
	Totals		24-53	13-31	8-11	5	24	29	18	69	17	15	2	4	200
	FG % 1st Half: 10-28	35.7% 2	nd half: 14	1-25 56	.0% Ga	me:	24-53	4	5.3%						Deadball
	3FG % 1st Half: 3-13				.6% Ga	me:	13-31		1.9%					R	ebounds
	FT % 1st Half: 3-4	75.0% 2	nd half:	5-7 71	.4% Ga	me:	8-11	7	2.7%						0,1

#### Arkansas 86 • 2-0

		Total	3-Ptr		Re	boun	ds							
uu	Player	FG-FGA	FG-FGA	FT-FTA	Off	Def	Tot	PF	TP	Α	TO	Blk	Stl	Min
10	Jaylin Williams	1-2	0-1	1-2	0	8	8	1	3	5	1	0	1	24
23	Connor Vanover	7-12	1-2	4-4	3	4	7	1	19	2	0	3	0	17
01	JD Notae	7-13	4-7	0-0	0	1	1	1	18	0	0	0	2	26
04	Davonte Davis	4-10	2-3	0-0	1	2	3	2	10	6	2	0	2	29
05	Au'Diese Toney	1-4	0-0	1-2	2	3	5	3	3	1	1	0	0	14
00	Stanley Umude	4-7	1-1	0-0	1	3	4	2	9	3	2	0	0	27
02	Khalen Robinson	1-3	1-2	0-0	0	0	0	2	3	3	1	0	1	10
03	Trey Wade	2-4	1-2	0-0	1	1	2	1	5	3	0	1	0	16
11	Chris Lykes	2-5	1-2	0-2	0	0	0	1	5	0	0	0	0	16
13	Chance Moore	0-0	0-0	0-0	0	0	0	2	0	0	0	0	0	2
14	Jaxson Robinson	2-7	2-7	0-0	1	0	1	1	6	0	0	1	0	11
20	Kamani Johnson	1-1	0-0	3-5	2	4	6	0	5	0	2	0	0	8
	Team				1	1	2							
	Totals	32-68	13-27	9-15	12	27	39	17	86	23	9	5	6	200
	FG % 1st Half: 17-34 50.0%	2nd half: 1	5-34 44	1% Ga	me:	32-68	4	7.1%						Deadball

Officials: Gerald Williams, Garrick Shannon, Pat Adams Technical fouls: Gardner-Webb-None. Arkansas-None. Attendance: 19200

3FG % 1st Half: 4-10 FT % 1st Half: 4-6

Score by periods	1st	2nd	Total
Gardner-Webb	26	43	69
Arkansas	42	44	86

Last FG - GW 2nd-00:19. ARK 2nd-00:29. Largest lead - GW by 6 1st-06:46, ARK by 31 2nd-07:42. GW led for 05:15. ARK led for 31:08. Game was tied for 03:37. Score tied - 2 times Lead changed - 2 times.



2nd Fast Chance Break 3 3 15 12

#### Arkansas 72 • 4-0

			Total	3-Ptr		Re	boun	ds							
##	Player		FG-FGA	FG-FGA	FT-FTA	Off	Def	Tot	PF	TP	Α	TO	Blk	Stl	Min
10	Jaylin Williams	f	1-3	1-1	3-4	1	7	8	3	6	1	1	1	0	32
23	Connor Vanover	f	3-7	0-3	8-9	3	2	5	1	14	0	0	1	0	21
01	JD Notae	g	4-17	2-10	1-2	0	4	4	4	11	5	5	0	3	38
04	Davonte Davis	g	2-5	0-2	0-2	0	4	4	3	4	1	2	0	1	25
05	Au'Diese Toney	g	4-8	0-0	5-7	6	3	9	3	13	0	0	0	1	27
00	Stanley Umude		5-9	0-2	0-0	1	3	4	3	10	0	2	1	2	21
02	Khalen Robinson		0-0	0-0	0-0	0	0	0	1	0	0	0	0	0	2
03	Trey Wade		0-2	0-1	0-0	0	1	1	0	0	0	0	0	0	6
11	Chris Lykes		2-7	0-3	10-10	0	3	3	2	14	2	2	0	0	28
	Team					2	1	3							
	Totals		21-58	3-22	27-34	13	28	41	20	72	9	12	3	7	200
	FG % 1st Half: 12-33	36.4% 2r	nd half: 9	-25 36.	.0% Ga	me:	21-58	3	6.2%						Deadball

0.0%

Game: 3-22

Game: 27-34

## 3FG % 1st Half: 3-15 FT % 1st Half: 15-17 Kansas State 64 • 2-1

			Total	3-Ptr		Re	boun	ds							
nn	Player		FG-FGA	FG-FGA	FT-FTA	Off	Def	Tot	PF	TP	Α	TO	Blk	Stl	Min
03	Selton Miguel	f	5-11	0-2	4-6	3	6	9	2	14	1	0	1	1	28
20	Kaosi Ezeagu	f	2-3	0-0	0-0	3	1	4	2	4	0	0	0	0	8
25	Ismael Massoud	f	0-8	0-5	0-0	0	3	3	3	0	0	1	1	0	31
13	Mark Smith	g	2-5	0-1	0-0	2	6	8	3	4	0	2	0	2	20
24	Nijel Pack	g	5-12	1-6	3-3	1	1	2	3	14	2	5	0	2	28
00	Mike McGuirl		3-8	0-3	3-4	0	3	3	4	9	4	1	0	0	31
01	Markquis Nowell		3-7	1-3	3-4	0	3	3	5	10	0	2	0	2	18
21	Davion Bradford		0-1	0-0	1-2	2	2	4	1	1	0	3	1	0	15
22	Luke Kasubke		2-4	1-2	0-0	0	1	1	1	5	0	0	0	0	16
33	Logan Landers		0-0	0-0	3-4	0	1	1	1	3	0	0	0	0	5
	Team					1	2	3				1			
	Totals		22-59	3-22	17-23	12	29	41	25	64	7	15	3	7	200
	FG % 1st Half: 7-27 25.9%	21	nd half: 15	-32 46.	9% Ga	me:	22-59	3	7.3%						Deadball

3FG % 1st Half: 0-10 Game: 3-22 0.0% 2nd half: 3-12 25.0% FT % 1st Half: 10-14 71.4% 2nd half: 77.8% Game: 17-23

Officials: Tony Padilla, Gerry Pollard, Doug Sirmons Technical fouls: Arkansas-Au'Diese Toney. Kansas State-None. Attendance: . Played at Sprint C

Score by periods	1st	2nd	Total
Arkansas	42	30	72
Kansas State	24	40	64

Last FG - ARK 2nd-04:08, KSTATE 2nd-00:08. Largest lead - ARK by 18 1st-02:36, KSTATE None. ARK led for 39:18. KSTATE led for 00:00. Game was tied for 00:42.

Score tied - 1 time. Lead changed - 0 times.





Cincinnati 6 #12/13 ARKANSAS

37 67 47 72 26







26 34

#### Cincinnati 67 • 5-1

		Total	3-Ptr		Re	boun	ds							
nn	Player	FG-FGA	FG-FGA	FT-FTA	Off	Def	Tot	PF	TP	Α	TO	Blk	Stl	Min
00	Abdul Ado f	1-3	0-0	2-2	1	3	4	2	4	0	0	2	0	13
05	David DeJulius	8-16	2-8	6-6	0	0	0	2	24	1	3	0	1	31
15	John Newman III	2-7	2-4	1-3	0	5	5	3	7	1	0	0	0	30
23	Mika Adams-Woods	2-8	1-4	0-0	0	3	3	3	5	1	0	0	0	17
24	Jeremiah Davenport	0-4	0-2	0-0	0	1	1	3	0	0	2	0	0	22
03	Mike Saunders Jr.	3-7	1-2	2-2	0	1	1	3	9	5	4	0	0	28
25	Hayden Koval	2-5	2-4	0-0	0	2	2	3	6	0	0	1	0	13
30	Viktor Lakhin	2-3	0-0	0-0	0	4	4	4	4	0	5	2	0	15
32	Jarrett Hensley	1-1	0-0	0-0	1	1	2	0	2	0	0	0	0	4
33	Ody Oguama	2-4	0-0	0-0	4	6	10	4	4	0	0	0	0	17
45	Mason Madsen	1-1	0-0	0-0	0	0	0	1	2	0	0	0	0	10
	Team				0	0	0							
	Totals	24-59	8-24	11-13	6	26	32	28	67	8	14	5	1	200

FG % 1st Half: 11-32 3FG % 1st Half: 4-14 FT % 1st Half: 4-4 34.4% 28.6% 100.0% 2nd half: 13-27 2nd half: 4-10 Game: 24-59 Game: 8-24 Game: 11-13 40.7% 33.3% 84.6% 4-10 7-9 40.0% 77.8% 2nd half:

#### Arkansas 73 • 5-0

			Total	3-Ptr		Re	bound	ds							
##	Player		FG-FGA	FG-FGA	FT-FTA	Off	Def	Tot	PF	TP	Α	TO	Blk	Stl	Min
10	Jaylin Williams	f	1-3	0-2	3-6	3	8	11	3	5	4	3	0	2	35
23	Connor Vanover	f	4-8	0-1	0-0	1	5	6	1	8	0	0	1	0	17
01	JD Notae	g	4-17	2-7	3-4	1	3	4	2	13	1	2	1	2	39
04	Davonte Davis	g	3-12	0-2	2-2	2	3	5	3	8	3	3	0	0	25
05	Au'Diese Toney	g	6-9	0-0	7-8	6	3	9	2	19	1	1	0	1	37
00	Stanley Umude		2-5	0-1	0-0	0	1	1	0	4	0	1	0	1	8
03	Trey Wade		0-0	0-0	1-2	1	2	3	0	1	0	0	0	0	4
11	Chris Lykes		3-12	1-4	8-10	1	0	1	3	15	3	0	0	0	31
20	Kamani Johnson		0-0	0-0	0-0	2	0	2	1	0	0	1	1	0	4
	Team					1	3	4							
	Totals		23-66	3-17	24-32	18	28	46	15	73	12	11	3	6	200
	FG % 1st Half: 10-34 3FG % 1st Half: 0-10 FT % 1st Half: 6-9	0.0% 2	nd half:	3-7 42.	9% Ga	me:	23-66 3-17 24-32	1	34.8% 17.6% 75.0%						Deadball tebounds 6,1

 
 FG % 1st Half:
 10-34
 29.4%
 2nd half:
 13-32

 3FG % 1st Half:
 0-10
 0.0%
 2nd half:
 3-7

 FT % 1st Half:
 6-9
 66.7%
 2nd half:
 18-23
 Officials: . Scelz, Pollard, Sirmons Technical fouls: Cincinnati-None. Arkansas-None. Attendance: 7255

Score by periods	1st	2nd	Total
Cincinnati	30	37	67
Arkansas	26	47	73

Last FG - UC 2nd-03:08, ARK 2nd-02:51. Largest lead - UC by 4 1st-01:20, ARK by 6 1st-14:43. UC led for 16:41. ARK led for 18:28. Game was tied for 04:51.

	In	Off	2nd	Fast	
Points	Paint	T/O	Chance	Break	Bench
UC	28	13	4	6	27
ARK	28	16	14	8	20





60 Central Arkansas

35 25 41 56









49 44 Dec. 4, 2021 • Bud Walton Arena • Fayetteville, Ark



#### Central Arkansas 60 • 1-7

			Total	3-Ptr		Re	bound	ds							
##	Player		FG-FGA	FG-FGA	FT-FTA	Off	Def	Tot	PF	TP	Α	TO	Blk	Stl	Min
04	Darious Hall	f	5-9	2-2	0-1	0	3	3	1	12	3	4	0	0	28
24	Jared Chatham	f	1-2	0-0	0-0	0	4	4	3	2	2	2	0	0	20
14	Collin Cooper	g	5-9	3-5	0-0	0	3	3	5	13	2	6	0	1	25
23	Camren Hunter	g	4-12	2-4	2-5	1	4	5	2	12	2	7	0	4	29
34	Jaxson Baker	g	1-6	1-4	1-2	0	0	0	1	4	0	0	0	0	23
00	SK Shittu		1-2	0-1	0-0	0	2	2	1	2	0	0	0	1	10
01	Ibbe Klintman		1-2	0-1	2-3	0	2	2	0	4	0	2	0	0	8
11	Vincent Reeves		3-4	0-1	0-0	1	1	2	2	6	0	1	0	0	11
13	Eddy Kayouloud		1-7	1-2	1-2	0	5	5	1	4	4	2	0	0	28
20	Brendan Simmons		0-0	0-0	0-0	0	0	0	0	0	0	0	0	0	2
21	Jonas Munson		0-0	0-0	0-0	0	0	0	0	0	0	0	0	0	2
25	Elias Cato		0-2	0-1	1-2	0	1	1	3	1	0	0	1	0	14
	Team					3	1	4				1			
	Totals		22-55	9-21	7-15	5	26	31	19	60	13	25	1	6	200
	FG % 1st Half: 13-28	46.4% 2	nd half: 9	-27 33	3% Ga	me:	22-55	4	0.0%						Deadball
	3FG % 1st Half: 7-10	70.0% 2	nd half: 2	-11 18	2% Ga	me:	9-21	4	2.9%					F	tebounds
	FT % 1st Half: 2-4	50.0% 2	nd half: 5	-11 45	.5% Ga	me:	7-15	4	6.7%						2

#### Arkansas 97 • 7-0

			Total	3-Ptr		Re	boun	ds							
##	Player		FG-FGA	FG-FGA	FT-FTA	Off	Def	Tot	PF	TP	Α	TO	Blk	Stl	Min
10	Jaylin Williams	f	4-6	0-1	0-0	2	11	13	3	8	2	1	2	2	28
23	Connor Vanover	f	1-1	0-0	0-2	1	2	3	0	2	1	1	0	1	9
01	JD Notae	g	4-10	1-4	1-2	0	4	4	2	10	6	3	0	3	26
04	Davonte Davis	g	6-9	0-0	4-7	1	5	6	3	16	3	2	0	2	26
05	Au'Diese Toney	g	7-8	0-0	2-3	0	2	2	1	16	3	0	1	1	20
00	Stanley Umude		7-15	1-3	2-6	5	3	8	2	17	1	3	2	2	24
02	Khalen Robinson		2-6	1-3	1-2	1	1	2	2	6	1	1	0	1	9
03	Trey Wade		2-3	0-0	0-0	1	3	4	0	4	0	1	0	1	8
11	Chris Lykes		3-7	0-4	3-4	0	0	0	1	9	5	0	0	2	21
13	Chance Moore		0-1	0-0	0-0	0	0	0	0	0	0	0	0	0	2
14	Jaxson Robinson		3-6	1-3	0-0	1	0	1	1	7	0	0	0	0	16
20	Kamani Johnson		1-1	0-0	0-0	0	2	2	2	2	0	0	0	1	9
45	Lawson Blake		0-0	0-0	0-0	0	0	0	0	0	0	0	0	0	2
	Team					1	1	2							
	Totals		40-73	4-18	13-26	13	34	47	17	97	22	12	5	16	200
	FG % 1st Half: 15-29					me:	40-73		4.8%						Deadball
	3FG % 1st Half: 3-8					me:	4-18		2.2%					F	Rebounds
	FT % 1st Half: 8-20	40.0% 2	nd half: 5	6-6 83	.3% Ga	me:	13-26	5	0.0%						7

Officials: Nathan Bemis, Vladimir Voyard-Tadal, Anthony Jordan Technical fouls: Central Arkansas-None. Arkansas-None. Attendance: 19200

Score by periods	1st	2nd	Total
Central Arkansas	35	25	60
Arkansas	41	56	97

Last FG - UCA 2nd-00:57, ARK 2nd-00:02. Largest lead - UCA by 2 1st-08:19, ARK by 37 2nd-00:49. UCA led for 00:42. ARK led for 37:27. Game was tied for 01:51.

Score tied - 3 times. Lead changed - 4 times.





60 Penn #12/13 ARKANSAS

37 39

76 Nov. 28, 2021 • Bud Walton Arena • Fayetteville, Ark.



Penn	60	٠	3-6

			Total	3-Ptr		Re	bound	ds .							
ш	Player		FG-FGA	FG-FGA	FT-FTA	Off	Def	Tot	PF	TP	Α	TO	Blk	Stl	Min
13	Nick Spinoso	f	0-0	0-0	0-0	0	0	0	0	0	1	0	0	1	3
14	Max Martz	f	2-10	0-5	0-0	1	12	13	3	4	1	1	0	0	36
00	Clark Slajchert	g	9-15	3-8	4-5	0	0	0	3	25	0	3	0	2	33
02	Jonah Charles	g	2-9	2-7	0-0	0	0	0	2	6	1	3	0	1	33
05	Jelani Williams	g	1-5	1-2	0-1	0	3	3	1	3	1	2	0	0	17
11	Michael Moshkovitz		0-5	0-1	1-2	1	3	4	3	1	5	3	1	4	32
12	Gus Larson		0-0	0-0	0-0	0	0	0	0	0	0	0	0	0	0+
15	Andrew Laczkowski		1-1	0-0	0-0	0	0	0	0	2	0	0	0	0	0+
21	Bryce Washington		1-3	0-2	0-0	1	1	2	0	2	1	0	0	0	11
22	Lucas Monroe		4-6	0-0	6-8	1	3	4	2	14	0	2	0	1	27
40	George Smith		1-3	1-2	0-0	0	0	0	0	3	1	0	0	0	8
	Team					2	0	2				1			
	Totals		21-57	7-27	11-16	6	22	28	14	60	11	15	1	9	200
	FG % 1st Half: 11-29				.7% Ga	me:	21-57		86.8%						Deadba
	3FG % 1st Half: 4-14					me:	7-27		25.9%					F	tebound
	FT % 1st Half: 0-1	0.0% 2	nd half: 1:	1-15 73	.3% Ga	me:	11-16	6	8.8%						2,2

#### Arkansas 76 • 6-0

			Total	3-Ptr		Re	bound	ds							
uu	Player		FG-FGA	FG-FGA	FT-FTA	Off	Def	Tot	PF	TP	Α	то	Blk	Stl	Min
10	Jaylin Williams	f	1-2	0-0	1-2	1	8	9	2	3	6	4	0	1	29
23	Connor Vanover	f	2-3	0-1	2-2	1	3	4	0	6	0	0	0	0	12
01	JD Notae	g	13-24	0-6	2-4	0	9	9	3	28	5	3	1	2	36
04	Davonte Davis	g	3-7	0-2	0-0	3	2	5	1	6	5	2	0	2	36
05	Au'Diese Toney	g	5-7	1-2	1-1	2	2	4	2	12	0	1	0	1	19
00	Stanley Umude		7-10	2-3	3-5	0	7	7	2	19	0	2	1	1	34
02	Khalen Robinson		0-1	0-0	0-0	0	0	0	2	0	0	0	0	0	7
03	Trey Wade		0-1	0-1	0-0	0	0	0	0	0	0	1	0	0	5
11	Chris Lykes		0-7	0-2	0-0	1	0	1	1	0	1	0	0	1	17
14	Jaxson Robinson		0-0	0-0	0-0	0	0	0	0	0	0	0	0	0	0+
20	Kamani Johnson		1-1	0-0	0-2	2	1	3	1	2	0	2	1	0	5
	Team					1	1	2							
	Totals		32-63	3-17	9-16	11	33	44	14	76	17	15	3	8	200
	FG % 1st Half: 15-31 3FG % 1st Half: 1-8 FT % 1st Half: 6-8	12.5% 2	nd half: 2	-9 22.	2% Ga	me: me: me:	32-63 3-17 9-16	1	0.8% 7.6% 6.3%						Deadball Rebounds 3

Officials: Lee Cassell, Patrick Evans, Terry Ogelsby Technical fouls: Penn-Jonah Charles. Arkansas-Au'Diese Toney. Attendance: 19200

Score by periods	1st	2nd	Total
Penn	26	34	60
Arkansas	37	39	76

Last FG - PENN 2nd-00:05, ARK 2nd-00:13. Largest lead - PENN by 3 1st-18:49, ARK by 22 2nd-15:50. PENN led for 02:12. ARK led for 36:25. Game was tied for 01:23.

Off T/O 14 16 Score tied - 2 times. Lead changed - 2 times.

# **GAME 8**

Little Rock #9/10 ARKANSAS

34

93 78 93



#### Little Rock 78 • 4-5

			Total	3-Ptr		Re	boun	ds							
##	Player		FG-FGA	FG-FGA	FT-FTA	Off	Def	Tot	PF	TP	Α	TO	Blk	Stl	Min
20	Kevin Osawe	f	4-10	2-6	0-0	3	4	7	4	10	0	1	0	0	24
52	Admir Besovic	С	3-4	0-0	1-2	1	1	2	1	7	1	2	0	0	19
03	Isaiah Palermo	g	5-9	0-1	7-9	2	8	10	2	17	6	4	1	0	34
13	D.J. Smith	g	1-5	1-1	2-2	0	1	1	5	5	2	3	0	2	25
33	Jovan Stulic	g	2-6	0-3	0-1	1	1	2	3	4	0	1	1	0	32
10	Marko Lukic		8-16	3-7	4-5	1	4	5	0	23	1	1	1	1	34
11	Marko Andric		4-6	2-3	2-4	0	3	3	4	12	6	1	0	0	32
	Team					0	1	1				1			
	Totals		27-56	8-21	16-23	8	23	31	19	78	16	14	3	3	200
	FG % 1st Half: 13-32	40.6% 2	nd half: 14	1-24 58.	3% Ga	me:	27-56	4	18.2%						Deadball
	3FG % 1st Half: 1-11	9.1% 2	nd half: 7	-10 70.	.0% Ga	me:	8-21	3	88.1%					F	Rebounds
	ET % 1ct Half: 7-0	77.9% 2	nd half- 0.	-14 64	3% Ga	mo.	16-23	-	30.6%						5

#### Arkansas 93 • 8-0

			lotal	3-Ptr		. Re	boun	ds .							
##	Player		FG-FGA	FG-FGA	FT-FTA	Off	Def	Tot	PF	TP	Α	TO	Blk	Stl	Min
10	Jaylin Williams	f	4-5	0-0	1-2	1	6	7	3	9	4	0	1	1	29
23	Connor Vanover	f	0-2	0-1	0-0	0	0	0	0	0	0	0	0	0	6
01	JD Notae	g	7-13	2-6	2-2	1	0	1	0	18	2	3	0	2	29
04	Davonte Davis	g	8-11	0-2	0-0	1	3	4	4	16	7	0	0	1	28
05	Au'Diese Toney	g	6-7	1-1	5-9	2	6	8	1	18	2	1	1	0	38
00	Stanley Umude		2-5	0-1	5-6	2	1	3	2	9	1	2	0	1	19
02	Khalen Robinson		0-0	0-0	0-0	0	0	0	1	0	0	0	0	0	3
03	Trey Wade		2-3	0-0	0-0	0	0	0	1	4	1	1	0	0	6
11	Chris Lykes		3-8	2-4	6-7	1	2	3	3	14	1	1	0	2	27
14	Jaxson Robinson		2-6	1-5	0-0	0	3	3	1	5	2	0	0	1	15
	Team					0	2	2							
	Totals		34-60	6-20	19-26	8	23	31	16	93	20	8	2	8	200
	FG % 1st Half: 19-31 61.3%	21	nd half: 15	-29 51	.7% Ga	me:	34-60	5	6.7%						Deadball

27.3% 73.3%

Game: 6-20

Game: 19-26

FG % 1st Half: 19-31 61.3% BFG % 1st Half: 3-9 33.3% FT % 1st Half: 8-11 72.7% 3FG % 1st Half: 3-9 FT % 1st Half: 8-11 2nd half: 3-11 2nd half: 11-15 Officials: John Hampton. Owen Shortt. Pat Adams Technical fouls: Little Rock-None. Arkansas-None Attendance: 19200

1st 2nd Total 34 44 78 Score by periods Little Rock 49 44 Arkansas

T/O 12 23 LR ARK

30.0% 73.1%

Last FG - LR 2nd-00:38, ARK 2nd-00:11. Largest lead - LR by 1 1st-19:27, ARK by 17 2nd-17:32. LR led for 01:00. ARK led for 38:43. Game was tied for 00:17.

Score tied - 0 times. Lead changed - 2 times





66 Charlotte #10/12 ARKANSAS 31 35 41 45





33 33

Charlotte 66 • 4-4

			Total	3-Ptr		Re	boun	ds							
uu	Player		FG-FGA	FG-FGA	FT-FTA	Off	Def	Tot	PF	TP	Α	TO	Blk	Stl	Min
20	Robert Braswell	f	3-7	1-5	0-0	0	2	2	3	7	0	0	0	1	22
15	Aly Khalifa	с	3-8	1-3	2-2	1	2	3	3	9	2	1	2	0	28
00	Clyde Trapp	g	2-2	0-0	0-0	0	4	4	1	4	4	3	0	2	31
01	Jahmir Young	g	4-14	0-5	2-2	0	4	4	0	10	5	3	0	1	35
02	Austin Butler	g	5-10	2-4	2-2	2	4	6	4	14	1	3	0	1	35
05	Marvin Cannon		2-3	0-1	0-0	1	0	1	2	4	0	0	0	0	7
12	Jackson Threadgill		2-4	0-1	0-0	0	0	0	3	4	0	0	0	0	16
24	Isaiah Folkes		0-1	0-1	2-2	0	1	1	0	2	0	1	0	0	5
25	Jared Garcia		3-5	1-2	2-3	0	0	0	0	9	2	0	0	0	11
35	Luka Vasic		1-2	1-2	0-0	0	0	0	1	3	1	1	1	0	10
	Team					0	0	0							
	Totals		25-56	6-24	10-11	4	17	21	17	66	15	12	3	5	200

FG % 1st Half: 12-25 48.0% 2nd half: 13-31 41.9% 28.6% Game: 25-56 44.6% 3FG % 1st Half: 2-10 20.0% 2nd half: 4-14 6-24 FT % 1st Half: 5-5 2nd half: 83.3% 10-11

Arkansas 86 • 9-0

		Total	3-Ptr		Re	boun	ds							
uu	Player	FG-FGA	FG-FGA	FT-FTA	Off	Def	Tot	PF	TP	Α	TO	Blk	Stl	Min
10	Jaylin Williams f	7-9	0-1	1-1	2	6	8	3	15	2	2	0	3	32
23	Connor Vanover f	3-5	0-1	0-0	1	0	1	1	6	0	0	2	0	8
01	JD Notae g	9-18	1-6	4-5	0	10	10	1	23	1	2	0	4	37
04	Davonte Davis g	7-12	0-0	4-7	2	2	4	4	18	8	5	0	1	35
05	Au'Diese Toney g	1-1	0-0	4-4	3	4	7	1	6	0	3	1	0	37
00	Stanley Umude	0-6	0-1	0-0	2	1	3	2	0	0	0	0	0	10
02	Khalen Robinson	1-1	1-1	0-0	0	0	0	0	3	0	0	0	0	1
03	Trey Wade	0-2	0-0	0-0	1	0	1	1	0	0	0	0	0	3
11	Chris Lykes	5-8	1-2	2-3	0	2	2	0	13	3	1	0	1	29
14	Jaxson Robinson	1-2	0-1	0-0	0	0	0	0	2	0	0	0	0	5
20	Kamani Johnson	0-0	0-0	0-0	0	0	0	0	0	0	0	0	0	3
	Team				4	1	5							
	Totals	34-64	3-13	15-20	15	26	41	13	86	14	13	3	9	200

FG % 1st Half: 17-38 44.7% 2nd half: 17-26 3FG % 1st Half: 2-7 28.6% 2nd half: 1-6 FT % 1st Half: 5-8 62.5% 2nd half: 10-12 65.4% 16.7% 83.3% Game: 34-64 Game: 3-13 Game: 15-20 Deadball Rebounds 3,2

Officials: Robert Felder Olandis Poole Ine Lindsey Technical fouls: Charlotte-None. Arkansas-None Attendance: 19200

Score by periods	1st	2nd	Total
Charlotte	31	35	66
Arkansas	41	45	86

Last FG - CLT 2nd-00:51, ARK 2nd-00:36. Largest lead - CLT by 3 1st-18:48, ARK by 20 2nd-00:36. CLT led for 04:05. ARK led for 34:12. Game was tied for 01:43.

Points	In Paint	Off T/O	2nd Chance	Fast Break	Bench
CLT	38	10	6	9	22
ARK	50	14	16	17	18

Score tied - 2 times. Lead changed - 5 times.

**GAME 11** NO TV



89 Hofstra #19/24 A

40 49 #19/24 ARKANSAS 32

89 81

49











55 Elon RV/RV ARKANSAS

3-Ptr Total

26 29 38 43 Dec. 21, 2021 • Bud Walton Arena • Fayetteville, Ark

Rebounds

Points ARK OU

Hofstra 89 • 7-5

			Total	3-Ptr		Re	bound	ds							
##	Player		FG-FGA	FG-FGA	FT-FTA	Off	Def	Tot	PF	TP	Α	TO	Blk	Stl	Min
35	Abayomi Iyiola	f	7-11	0-0	4-6	4	10	14	3	18	1	2	0	1	29
00	Darlinstone Dubar	g	5-13	1-4	0-0	0	5	5	0	11	2	1	0	5	40
04	Aaron Estrada	g	7-12	0-2	8-8	3	7	10	1	22	8	2	0	0	34
15	Omar Silverio	g	2-9	1-5	2-3	0	5	5	2	7	2	1	0	1	33
20	Jalen Ray	g	7-13	4-8	4-4	0	1	1	2	22	2	1	0	1	31
01	Caleb Burgess		1-1	1-1	0-0	0	0	0	0	3	0	1	0	1	5
11	Jaquan Carlos		1-4	0-2	2-2	0	3	3	0	4	2	3	0	0	17
23	Kvonn Cramer		1-2	0-0	0-0	0	1	1	1	2	0	0	0	0	11
	Team					1	0	1							
	Totals		31-65	7-22	20-23	8	32	40	9	89	17	11	0	9	200
	FG % 1st Half: 14-33	42.4% 2	nd half: 1	7-32 53.	1% Ga	me:	31-65	4	17.7%						Deadball
	3FG % 1st Half: 5-14	35.7% 2	nd half:	2-8 25.	.0% Ga	me:	7-22	3	31.8%					F	Rebounds
	FT % 1st Half: 7-8	87.5% 2	nd half: 1	3-15 86.	7% Ga	me:	20-23	8	37.0%						2

Arkansas 81 • 9-2

			Total	3-Ptr		Re	bound	ds							
##	Player		FG-FGA	FG-FGA	FT-FTA	Off	Def	Tot	PF	TP	Α	TO	Blk	Stl	Min
10	Jaylin Williams	f	3-5	0-0	0-1	1	7	8	1	6	3	2	2	0	26
00	Stanley Umude	g	3-9	0-4	0-0	0	5	5	0	6	3	2	2	0	29
02	Khalen Robinson	g	1-3	1-3	0-0	0	0	0	2	3	4	0	0	0	3
04	Davonte Davis	g	3-11	0-1	3-3	1	3	4	5	9	4	1	0	1	30
05	Au'Diese Toney	g	3-6	0-1	3-4	3	4	7	2	9	0	2	1	1	37
01	JD Notae		8-16	4-9	0-0	0	6	6	5	20	2	6	0	2	33
03	Trey Wade		0-0	0-0	0-0	0	1	1	0	0	0	0	0	0	10
11	Chris Lykes		5-11	4-9	5-5	0	0	0	5	19	0	2	0	3	25
14	Jaxson Robinson		3-4	3-4	0-0	0	0	0	0	9	1	0	0	0	7
	Team					1	1	2							
	Totals		29-65	12-31	11-13	6	27	33	20	81	17	15	5	7	200
	FG % 1st Half: 11-31	35.5% 2	nd half: 18	3-34 52.	9% Ga	me:	29-65	4	14.6%						Deadball
	3FG % 1st Half: 3-14						12-31		88.7%						Rebounds
	FT % 1st Half: 7-9	77.8% 2	nd half:	1-4 100.	.0% Ga	me:	11-13	8	84.6%						0

Officials: Robert Fellder, John Hampton, Rob Rorke Technical fouls: Hofstra-None. Arkansas-None Attendance: 14685

Score by periods	1st	2nd	Total
Hofstra	40	49	89
Arkansas	32	49	81

Last FG - HOF 2nd-00:32, ARK 2nd-00:08. Largest lead - HOF by 14 2nd-08:26, ARK by 3 1st-13:42. HOF led for 35:46. ARK led for 00:43. Game was tied for 03:31.

Points HOF ARK

T/O 22 10 Chance 8 6

Score tied - 4 times. Lead changed - 4 times.

- 30	b
- (6)	6
.4	•

66 #10/12 ARKANSAS RV/RV Oklahoma Dec. 11, 2021 • Tulsa, Okla. • BOK Center

39 49

66 88 **88** 

Arkansas	66	•	9-1

			Total	3-Ptr		Re	bound	ds							
nn	Player		FG-FGA	FG-FGA	FT-FTA	Off	Def	Tot	PF	TP	Α	TO	Blk	Stl	Min
10	Jaylin Williams	f	2-6	1-2	2-3	3	4	7	3	7	1	4	1	0	27
23	Connor Vanover	f	0-1	0-1	0-0	0	1	1	0	0	0	0	1	0	4
01	JD Notae	g	3-14	2-7	5-5	0	3	3	4	13	3	1	1	2	39
04	Davonte Davis	g	9-21	4-8	4-4	0	5	5	3	26	3	1	0	0	39
05	Au'Diese Toney	g	2-4	0-0	2-2	2	3	5	1	6	1	2	0	2	35
00	Stanley Umude		3-7	0-3	2-2	3	1	4	4	8	0	3	0	1	26
02	Khalen Robinson		0-0	0-0	0-0	0	0	0	0	0	0	0	0	0	0+
03	Trey Wade		0-0	0-0	0-0	0	0	0	0	0	0	0	0	0	0+
11	Chris Lykes		2-8	0-3	2-2	0	1	1	3	6	2	1	0	1	30
	Team					1	2	3				2			
	Totals		21-61	7-24	17-18	9	20	29	18	66	10	14	3	6	200
	FG % 1st Half: 12-28					me:	21-61		84.4%						Deadba
	3FG % 1st Half: 4-11					me:	7-24		9.2%					F	tebound
	FT % 1st Half: 5-5	100.0% 2	nd half: 12	2-13 92	.3% Ga	me:	17-18	9	94.4%						1

			Total	3-Ptr		Re	boun	ds							
##	Player		FG-FGA	FG-FGA	FT-FTA	Off	Def	Tot	PF	TP	Α	TO	Blk	Stl	Min
01	Jalen Hill	f	4-5	1-1	2-2	1	7	8	2	11	1	2	0	1	35
35	Tanner Groves	f	5-8	3-5	3-4	0	3	3	3	16	2	0	1	0	31
00	Jordan Goldwire	g	4-7	2-2	4-4	1	1	2	2	14	6	3	0	3	31
02	Umoja Gibson	g	4-9	4-7	0-0	0	4	4	1	12	1	1	0	1	32
55	Elijah Harkless	g	6-11	2-4	7-8	1	10	11	3	21	4	4	0	0	27
03	Alston Mason		0-0	0-0	2-2	0	0	0	0	2	0	0	0	0	1
14	Bijan Cortes		0-1	0-0	0-0	0	2	2	0	0	2	0	0	0	12
15	Ethan Chargois		2-4	0-1	1-2	0	1	1	2	5	2	0	0	1	9
22	CJ Noland		1-2	1-1	0-0	0	2	2	2	3	0	5	0	0	14
34	Jacob Groves		2-4	0-1	0-0	2	0	2	4	4	0	0	0	1	8
	Team					0	1	1				1			
	Totals		28-51	13-22	19-22	5	31	36	19	88	18	16	1	7	200
	FG % 1st Half: 15-30						28-51		4.9%						Deadball
	3FG % 1st Half: 8-13						13-22		9.1%					F	Rebounds

Officials: Owen Shortt, Darron George, Gerry Pollard Technical fouls: Arkansas-TEAM 2. Oklahoma-None. Attendance: 12746

Score by periods	1st	2nd	Total
Arkansas	33	33	66
Oklahoma	39	49	88

Last FG - ARK 2nd-00:02, OU 2nd-01:29. Largest lead - ARK None, OU by 26 2nd-01:09.
ARK led for 00:00. OU led for 39:16. Game was tied for 00:44.

Score tied - 0 times Lead changed - 0 times

Off T/O 24 19

55 81



#### Elon 55 • 3-10

**GAME 12** 

##	Player		FG-FGA	FG-FGA	FT-FTA	Off	Def	Tot	PF	TP	Α	TO	Blk	Stl	Min
01	Chuck Hannah	f	1-4	1-2	0-0	1	2	3	2	3	0	0	2	0	19
13	Jerald Gillens-Butle	f	1-6	0-1	1-4	0	1	1	3	3	1	1	0	1	13
21	Michael Graham	c	7-9	0-0	0-0	3	3	6	3	14	2	1	0	1	27
00	Hunter McIntosh	g	2-7	1-3	0-0	1	2	3	3	5	3	3	0	0	25
12	Darius Burford	g	5-12	2-4	0-1	0	4	4	3	12	1	1	0	3	33
03	Charlie Mendys		0-0	0-0	0-0	0	0	0	0	0	0	0	0	0	1
04	Sam Sherry		0-1	0-0	0-0	0	0	0	0	0	0	0	0	0	2
05	Torrence Watson		1-7	1-5	2-2	0	1	1	0	5	2	2	0	0	29
10	Kris Wooten		1-3	1-3	2-2	0	0	0	2	5	0	1	0	0	13
11	RJ Noord		0-0	0-0	0-0	0	1	1	0	0	0	0	0	0	1
14	Zac Ervin		1-4	1-4	0-0	0	0	0	1	3	0	0	0	0	10
23	Ben Daugherty		0-0	0-0	0-0	0	0	0	1	0	0	0	0	0	1
25	Hunter Woods		2-6	1-4	0-0	3	4	7	5	5	3	1	2	1	26
	Team					0	1	1				1			
	Totals		21-59	8-26	5-9	8	19	27	23	55	12	11	4	6	200
	FG % 1st Half: 11-29	37.9% 2	nd half: 10	)-30 33	.3% Ga	me:	21-59	3	85.6%						Deadball
	3FG % 1st Half: 4-11	36.4% 21			.7% Ga	me:	8-26	3	80.8%					F	Rebounds
	ET % 1ct Half: 0.0	0.0% 2	nd half-	2.0 55	6% Go	ma:	5.0		5 6%						3

#### Arkansas 81 • 10-2

			Total	3-Ptr		Re	bound	ds .							
##	Player		FG-FGA	FG-FGA	FT-FTA	Off	Def	Tot	PF	TP	Α	то	Blk	Stl	Min
03	Trey Wade	f	3-5	0-0	1-2	2	3	5	1	7	2	0	3	1	22
23	Connor Vanover	f	0-2	0-0	0-0	0	1	1	0	0	0	0	0	0	4
01	JD Notae	g	5-13	3-9	2-2	2	5	7	4	15	2	1	1	1	32
11	Chris Lykes	g	4-8	1-4	12-12	0	2	2	0	21	1	2	0	1	26
14	Jaxson Robinson	g	4-7	3-6	3-3	1	2	3	1	14	0	2	1	0	20
00	Stanley Umude		1-1	0-0	0-0	0	0	0	2	2	1	2	1	0	5
02	Khalen Robinson		1-3	1-2	0-0	0	0	0	3	3	1	2	0	1	11
04	Davonte Davis		0-0	0-0	1-2	2	4	6	1	1	6	1	0	0	35
05	Au'Diese Toney		0-1	0-0	0-0	0	1	1	0	0	0	0	1	0	8
10	Jaylin Williams		1-3	0-0	1-1	1	5	6	2	3	1	1	0	1	19
20	Kamani Johnson		3-4	0-0	9-13	1	6	7	2	15	0	2	3	0	16
21	Cade Arbogast		0-1	0-1	0-0	0	0	0	0	0	0	0	0	0	1
45	Lawson Blake		0-0	0-0	0-0	0	0	0	0	0	0	0	0	0	1
	Team					1	2	3							
	Totals		22-48	8-22	29-35	10	31	41	16	81	14	13	10	5	200
	FG % 1st Half: 12-21	57.1% 2r	nd half: 10	)-27 37.	.0% Ga	me:	22-48	4	5.8%					-	Deadball
	3FG % 1st Half: 6-10	60.0% 2r	nd half: 2	-12 16.	.7% Ga	me:	8-22	3	6.4%					F	tebounds
	FT % 1st Half: 8-9	88.9% 2r	nd half: 21	-26 80.	.8% Ga	me:	29-35	8	2.9%						3

Officials: Hunter Allen, Josue Nieves, Anthony Jordan Technical fouls: Elon-None. Arkansas-None. Attendance: 19200

Score by periods	1st	2nd	Total
Elon	26	29	55
Arkansas	38	43	81

Last FG - ELON 2nd-03:29, ARK 2nd-01:44. Largest lead - ELON by 5 1st-06:11, ARK by 30 2nd-07:08. ELON led for 04:08. ARK led for 31:59. Game was tied for 03:53.

Score tied - 5 times. Lead changed - 6 times.

Chance 6 13





# 68 --/RV ARKANSAS Mississippi State

68 81 **81** 31 37 33 48





Arkansas 68 • 10-3,0-1 SEC

			Total	3-Ptr		Re	boun	ds							
##	Player		FG-FGA	FG-FGA	FT-FTA	Off	Def	Tot	PF	TP	Α	TO	Blk	Stl	Min
03	Trey Wade	f	1-2	1-1	0-0	0	0	0	2	3	1	1	0	0	22
10	Jaylin Williams	f	4-10	0-3	1-2	2	5	7	2	9	6	2	3	0	36
04	Davonte Davis	g	7-12	1-4	0-1	0	5	5	4	15	4	2	0	2	26
11	Chris Lykes	g	3-9	1-4	3-3	0	0	0	2	10	2	4	0	1	24
14	Jaxson Robinson	g	2-7	2-7	0-0	1	6	7	3	6	1	2	0	0	31
00	Stanley Umude		7-12	2-4	3-4	1	2	3	3	19	0	1	1	2	26
02	Khalen Robinson		0-3	0-3	0-0	1	0	1	2	0	1	1	0	0	11
05	Au'Diese Toney		1-3	1-1	3-4	1	0	1	2	6	0	2	0	0	18
23	Connor Vanover		0-1	0-0	0-0	1	0	1	0	0	0	1	0	0	6
	Team					4	2	6				1			
	Totals		25-59	8-27	10-14	11	20	31	20	68	15	17	4	5	200
	FG % 1st Half: 11-28	39.3% 2	nd half: 1	4-31 45	.2% Ga	me:	25-59	4	12.4%						Deadball
	3FG % 1st Half: 5-13					me:	8-27		9.6%					F	Rebounds
	FT % 1st Half: 4-5	80.0% 2	nd half:	5-9 66	.7% Ga	me:	10-14	7	71.4%						3

Mississippi State 81 • 10-3.1-0 SEC

			Total	3-Ptr		Re	bound	ds							
##	Player		FG-FGA	FG-FGA	FT-FTA	Off	Def	Tot	PF	TP	Α	TO	Blk	Stl	Min
10	Garrison Brooks	f	0-6	0-2	2-2	3	7	10	1	2	1	0	0	1	28
13	D.J. Jeffries	f	4-12	1-5	1-3	0	3	3	1	10	2	0	1	0	29
35	Tolu Smith	f	5-8	0-0	8-10	4	2	6	1	18	0	2	0	5	26
01	Iverson Molinar	g	5-10	0-2	6-8	1	3	4	3	16	5	4	1	0	33
03	Shakeel Moore	g	5-8	3-4	2-2	0	2	2	3	15	5	2	0	4	34
00	Rocket Watts		3-4	0-1	1-1	0	0	0	1	7	0	0	0	0	8
02	Javian Davis		2-5	0-0	2-2	5	3	8	1	6	0	1	0	0	14
04	Cameron Matthews		0-0	0-0	0-0	0	1	1	1	0	1	0	0	0	12
05	Cam Carter		0-3	0-2	0-0	0	1	1	0	0	1	1	0	1	5
11	Andersson Garcia		3-3	1-1	0-0	1	0	1	0	7	0	1	1	1	11
	Team					1	2	3				1			
	Totals		27-59	5-17	22-28	15	24	39	12	81	15	12	3	12	200
	FG % 1st Half: 12-29	41.4%	2nd half: 15	5-30 50.	.0% Ga	me:	27-59	4	5.8%						Deadball
	3FG % 1st Half: 2-9					me:	5-17		9.4%					F	tebounds
	FT % 1st Half: 7-9	77.8%	2nd half: 15	5-19 78.	.9% Ga	me:	22-28	7	8.6%						3

Officials: Rob Rorke,Tony Greene,Doug Shows Technical fouls: Arkansas-None. Mississippi State-None. Attendance: 6629

Score by periods	1st	2nd	Total
Arkansas	31	37	68
Mississippi State	33	48	81

Last FG - ARK 2nd-00:18, MSU 2nd-03:14. Largest lead - ARK by 5 1st-12:12, MSU by 16 2nd-04:57. ARK led for 05:52. MSU led for 28:15. Game was tied for 05:53.

	In	Off	2nd	Fast	
Points	Paint	T/O	Chance	Break	Bench
ARK	28	12	6	9	25
MSU	32	25	14	13	20

Score tied - 7 times Lead changed - 6 times.









35

86









46

Arkansas 81 • 10-5,0-3 SEC

			Total	3-Ptr		Re	bound	ds							
**	Player		FG-FGA	FG-FGA	FT-FTA	Off	Def	Tot	PF	TP	Α	TO	Blk	Stl	Min
10	Jaylin Williams	f	5-8	0-1	0-0	1	10	11	2	10	2	4	2	1	30
00	Stanley Umude	g	4-8	1-3	1-2	1	2	3	5	10	1	1	1	0	23
01	JD Notae	g	11-23	5-8	4-7	2	3	5	2	31	3	5	0	2	38
05	Au'Diese Toney	g	4-11	0-0	1-2	4	2	6	4	9	0	1	0	0	29
14	Jaxson Robinson	g	0-2	0-1	0-0	1	0	1	0	0	0	1	1	0	9
02	Khalen Robinson		0-0	0-0	0-0	0	0	0	1	0	0	0	0	0	1
03	Trey Wade		0-0	0-0	0-0	1	0	1	0	0	0	1	0	0	4
04	Davonte Davis		2-10	0-4	9-10	4	3	7	3	13	7	4	0	1	37
11	Chris Lykes		0-3	0-2	1-2	0	0	0	2	1	2	1	0	0	10
20	Kamani Johnson		1-1	0-0	5-6	4	4	8	4	7	1	0	1	1	19
	Team					2	2	4							
	Totals		27-66	6-19	21-29	20	26	46	23	81	16	18	5	5	200
	FG % 1st Half: 14-33 3FG % 1st Half: 3-12					me: me:	27-66 6-19		0.9%						Deadball tebounds
	FT % 1st Half: 4-8	50.0% 2	nd half: 17	7-21 81.	.0% Ga	me:	21-29	7	2.4%						0

Texas A&M 86 • 13-2,2-0 SEC

			Total	3-Ptr		Re	boun	ds							
nn	Player		FG-FGA	FG-FGA	FT-FTA	Off	Def	Tot	PF	TP	Α	TO	Blk	Stl	Min
10	Ethan Henderson	f	2-4	0-0	0-0	1	1	2	5	4	0	0	1	0	17
15	Henry Coleman III	f	5-6	0-0	4-6	2	7	9	2	14	1	1	1	1	26
01	Marcus Williams	g	2-11	1-5	4-6	0	3	3	4	9	3	4	1	2	32
20	Andre Gordon	g	5-5	2-2	1-2	0	1	1	2	13	4	2	2	1	31
23	Tyrece Radford	g	5-7	2-4	0-1	1	4	5	5	12	2	3	1	1	32
00	Aaron Cash		0-0	0-0	0-0	0	0	0	3	0	0	0	0	0	3
03	Quenton Jackson		6-10	1-4	3-4	1	4	5	4	16	3	2	0	2	23
04	Wade Taylor IV		4-10	2-4	1-4	0	3	3	1	11	2	0	1	3	19
05	Hassan Diarra		1-1	0-0	2-2	0	0	0	1	4	0	1	0	0	4
31	Javonte Brown		1-1	0-0	1-5	0	3	3	1	3	1	0	1	0	10
35	Manny Obaseki		0-0	0-0	0-0	0	0	0	0	0	0	0	1	0	3
	Team					1	0	1							
	Totals		31-55	8-19	16-30	6	26	32	28	86	16	13	9	10	200
	FG % 1st Half: 14-27					me:	31-55		6.4%						Deadball
	3FG % 1st Half: 3-9					me:	8-19		2.1%					F	tebounds 6.1
	FT % 1st Half: 6-14	42.9% 21	nd half: 10	)-16 62	.5% Ga	me:	16-30	5	3.3%						6,1

Officials: Vladimir Voyard-Tadal, Chuck Jones, Terry Wymer Technical fouls: Arkansas-None. Texas A&M-None. Attendance: 7967

Score by periods	1st	2nd	Total
Arkansas	35	46	81
Texas A&M	37	49	86

Last FG - ARK 2nd-01:08, TA&M 2nd-00:34. Largest lead - ARK by 11 1st-13:33, TA&M by 17 2nd-11:01. ARK led for 13:23. TA&M led for 25:35. Game was tied for 01:02.

2nd Fast Chance Break 19 5 7 15 Points ARK TA&M 21 34

Score tied - 3 times. Lead changed - 3 times.





75 Vanderbilt --/RV ARKANSAS

35 40 40 34

Jan. 4, 2022 • Bud Walton Arena • Fayetteville, Ark

75

Vanderbilt 75 • 9-4,1-0 SEC

			Total	3-Ptr		Re	boun	ds							
##	Player		FG-FGA	FG-FGA	FT-FTA	Off	Def	Tot	PF	TP	Α	TO	Blk	Stl	Min
10	Myles Stute	f	3-9	2-8	0-0	2	4	6	4	8	0	1	1	1	31
42	Quentin Millora-Brow	f	0-0	0-0	0-0	1	5	6	2	0	1	0	0	2	25
02	Scotty Pippen Jr.	g	6-11	1-2	9-12	1	2	3	5	22	3	7	0	0	34
03	Rodney Chatman	g	3-5	2-3	3-4	1	2	3	4	11	2	2	0	2	25
04	Jordan Wright	g	3-11	0-3	6-6	2	4	6	5	12	4	3	0	2	28
00	Tyrin Lawrence		2-5	0-1	1-4	0	5	5	2	5	2	0	0	0	15
12	Trey Thomas		5-9	5-7	0-0	0	1	1	2	15	1	2	0	0	25
15	Terren Frank		1-2	0-1	0-0	0	2	2	2	2	0	2	0	0	17
	Team					1	2	3							
	Totals		23-52	10-25	19-26	8	27	35	26	75	13	17	1	7	200
	FG % 1st Half: 12-27 44. 3FG % 1st Half: 5-12 41. FT % 1st Half: 6-8 75.	7% 2	nd half: 5		5% Ga	me:	23-52 10-25 19-26	4	4.2% 0.0% 3.1%						Deadball Rebounds 5,1

Arkansas 74 • 10-4.0-2 SEC

			Total	3-Ptr		Re	boun	ds							
##	Player		FG-FGA	FG-FGA	FT-FTA	Off	Def	Tot	PF	TP	Α	TO	Blk	StI	Min
10	Jaylin Williams	f	1-2	0-0	4-7	2	8	10	3	6	2	2	1	2	31
00	Stanley Umude	g	11-20	3-7	3-4	2	1	3	4	28	0	4	0	2	34
01	JD Notae	g	6-17	1-7	3-6	0	2	2	3	16	5	2	1	5	37
04	Davonte Davis	g	0-0	0-0	0-0	0	0	0	2	0	0	3	0	0	8
14	Jaxson Robinson	g	1-5	1-5	0-0	0	3	3	3	3	3	1	1	0	31
03	Trey Wade		0-0	0-0	0-0	0	2	2	0	0	0	0	0	0	5
05	Au'Diese Toney		6-7	1-2	7-9	1	2	3	2	20	3	1	1	1	36
11	Chris Lykes		0-3	0-1	1-2	2	1	3	2	1	1	1	0	1	11
20	Kamani Johnson		0-0	0-0	0-0	0	1	1	1	0	0	0	0	0	7
23	Connor Vanover		0-0	0-0	0-0	0	0	0	0	0	0	0	0	0	0+
	Team					1	0	1							
	Totals		25-54	6-22	18-28	8	20	28	20	74	14	14	4	11	200
	FG % 1st Half: 15-24	62.5% 2	nd half: 10	0-30 33	.3% Ga	me:	25-54	4	16.3%						Deadball
	3FG % 1st Half: 4-10					me:	6-22		27.3%					F	Rebounds
	FT % 1st Half: 6-10	60.0% 2	nd half: 1	2-18 66	.7% Ga	me:	18-28	- 6	54.3%						3,3

Officials: Owen Shortt.Steven Anderson.Pst Adams Technical fouls: Vanderbilt-None. Arkansas-TEAM Attendance: 19200

Score by periods	1st	2nd	Total
Vanderbilt	35	40	75
Arkansas	40	34	74

Last FG - VANDY 2nd-00:45, ARK 2nd-00:20. Largest lead - VANDY by 6 2nd-01:50, ARK by 9 1st-00:56. VANDY led for 16:54. ARK led for 19:04. Game was tied for 04:02.

T/O 20 23 Chance 9 5 Break 13 14

Score tied - 8 times. Lead changed - 16 times.

**GAME 16** 




43 Missouri ARKANSAS

15 28 49 38 43 **87** 



Bench



Missouri 43 • 7-8,1-2 SEC

IVII	330uii 43 • 7-6,	1-2 JL	·														
					Total	3-Ptr		Re	eboun	ds							
##	Player				FG-FGA	FG-FGA	FT-FTA	Off	Def	Tot	PF	TP	Α	TO	Blk	Stl	Min
23	Trevon Brazile			f	1-3	1-2	0-0	2	6	8	1	3	0	1	2	0	21
24	Kobe Brown			f	3-11	0-4	0-0	3	3	6	2	6	0	3	0	0	32
04	Javon Pickett			g	4-9	0-0	4-4	0	2	2	3	12	1	1	0	0	33
05	Jarron Colema	n		g	5-12	1-5	0-0	0	1	1	0	11	3	2	0	0	28
12	DaJuan Gordo	n		g	1-4	0-2	7-8	0	3	3	4	9	1	2	0	0	17
00	Anton Brooksh	nire			0-0	0-0	2-2	0	0	0	1	2	0	4	0	2	6
01	Amari Davis				0-3	0-0	0-0	0	1	1	3	0	1	4	0	2	22
02	Sean Durugoro	don			0-1	0-1	0-0	0	0	0	0	0	0	1	0	0	6
13	Kaleb Brown				0-2	0-0	0-0	0	1	1	2	0	0	3	0	0	8
21	Ronnie DeGra	y III			0-3	0-2	0-0	0	3	3	2	0	1	2	1	1	21
32	Jordan Wilmon	re			0-0	0-0	0-0	0	2	2	1	0	1	0	0	0	6
	Team							1	3	4							
	Totals				14-48	2-16	13-14	6	25	31	19	43	8	23	3	5	200
	FG % 1st Half:	3-25	12.0%	21	nd half: 1:	1-23 4	7.8%	ame:	14-48	. 2	9.2%						Deadball
	3FG % 1st Half:	1-11	9.1%					ame:	2-16		12.5%					F	Rebounds
	FT % 1st Half:	8-8	100.0%	21	nd half:	5-6 8	3.3%	ame:	13-14	. 9	92.9%						1

Arkansas 87 • 11-5,1-3 SEC

		Total	3-Ptr		Rel	boun	ds							
##	Player	FG-FGA	FG-FGA	FT-FTA	Off	Def	Tot	PF	TP	Α	TO	Blk	Stl	Min
03	Trey Wade	f 7-10	1-1	2-3	3	2	5	0	17	3	1	2	3	32
10	Jaylin Williams	f 3-7	0-1	7-8	1	9	10	1	13	3	1	0	2	24
20	Kamani Johnson	f 2-3	0-0	0-2	1	3	4	2	4	0	1	0	0	9
01	JD Notae	6-14	2-7	5-6	1	1	2	2	19	2	0	0	1	27
05	Au'Diese Toney	1-3	0-0	0-0	1	1	2	2	2	0	0	0	0	20
00	Stanley Umude	2-6	1-3	0-0	1	4	5	3	5	2	1	3	1	22
02	Khalen Robinson	0-0	0-0	0-1	0	0	0	1	0	1	1	0	2	4
04	Davonte Davis	5-9	0-2	5-6	2	4	6	1	15	4	1	0	3	28
11	Chris Lykes	4-7	0-2	0-0	0	0	0	3	8	2	1	1	0	21
13	Chance Moore	1-1	0-0	0-0	0	2	2	0	2	0	0	0	0	3
14	Jaxson Robinson	0-1	0-1	0-0	0	0	0	0	0	0	0	0	0	5
21	Cade Arbogast	0-1	0-1	0-0	0	0	0	0	0	0	0	0	0	1
23	Connor Vanover	1-2	0-1	0-0	1	0	1	0	2	1	1	0	1	3
45	Lawson Blake	0-0	0-0	0-0	0	0	0	0	0	0	0	0	0	1
	Team				0	2	2							
	Totals	32-64	4-19	19-26	11	28	39	15	87	18	8	6	13	200
	FG % 1st Half: 17-33 51.5%	2nd half: 1	5-31 48	.4% Ga	me:	32-64	5	60.0%						Deadball

20.0% 66.7%

Game: 4-19 Game: 19-26

Officials: Steven Anderson, Anthony Jordan, Joe Lindsay Technical fouls: Missouri-None. Arkansas-None. Attendance: 19200

3FG % 1st Half: 2-9 FT % 1st Half: 13-17

Score by periods	1st	2nd	Total
Missouri	15	28	43
Arkansas	49	38	87

22.2% 2nd half: 76.5% 2nd half:

2-10 6-9

Last FG - MIZZOU 2nd-05:47, ARK 2nd-02:00. Largest lead - MIZZOU None, ARK by 44 2nd-02:00. MIZZOU led for 00:00. ARK led for 39:43. Game was tied for 00:17.

Score tied - 0 times. Lead changed - 0 times.

#### Arkansas 65 • 12-5.2-3 SEC

			Total	3-Ptr											
##	Player		FG-FGA	FG-FGA	FT-FTA	Off	Def	Tot	PF	TP	Α	TO	Blk	Stl	Min
03	Trey Wade	f	1-2	0-0	0-0	2	0	2	1	2	0	0	0	1	20
10	Jaylin Williams	f	4-7	1-2	2-2	1	12	13	3	11	1	0	1	3	34
00	Stanley Umude	g	2-4	1-2	3-4	1	5	6	2	8	0	3	0	0	24
01	JD Notae	g	7-13	2-6	3-4	1	2	3	4	19	4	3	0	1	27
05	Au'Diese Toney	g	4-8	0-1	4-6	2	2	4	1	12	0	4	1	1	39
02	Khalen Robinson		0-0	0-0	0-0	0	0	0	0	0	0	1	0	0	1
04	Davonte Davis		3-9	1-3	0-0	4	4	8	3	7	3	5	0	1	33
11	Chris Lykes		2-11	0-3	2-2	0	1	1	4	6	0	1	0	0	21
23	Connor Vanover		0-1	0-0	0-0	0	0	0	0	0	0	0	0	0	1
	Team					2	2	4				2			
	Totals		23-55	5-17	14-18	13	28	41	18	65	8	19	2	7	200

2nd half: 12-28 42.9% FG % 1st Half: 11-27 40.7% Game: 23-55 41.8% 5-9 5-8 Game: 5-17 Game: 14-18 3FG % 1st Half: 2nd half: 55.6% Rebounds FT % 1st Half: 9-10 2nd half:

#### ISU 58 • 15-2.3-2 SEC

			Total	3-Ptr		Re	boun	ds							
##	Player		FG-FGA	FG-FGA	FT-FTA	Off	Def	Tot	PF	TP	Α	TO	Blk	Stl	Min
04	Darius Days	f	1-8	0-3	1-2	1	3	4	5	3	2	2	1	3	30
05	Mwani Wilkinson	f	0-1	0-0	2-2	0	1	1	1	2	0	1	2	1	25
15	Efton Reid	С	3-6	1-2	0-0	0	2	2	2	7	0	2	0	0	15
00	Brandon Murray	g	1-5	0-3	0-0	0	1	1	5	2	2	3	0	0	20
02	Eric Gaines	g	6-14	1-4	1-4	3	3	6	3	14	4	4	0	4	36
03	Alex Fudge		5-6	2-2	1-2	1	3	4	1	13	0	0	1	2	23
11	Justice Williams		1-5	0-1	2-2	0	2	2	2	4	1	0	0	1	17
13	Tari Eason		4-8	1-3	4-5	2	2	4	2	13	2	3	0	3	26
24	Shareef O'Neal		0-2	0-1	0-0	0	3	3	0	0	0	1	0	0	8
	Team					4	0	4							
	Totals		21-55	5-19	11-17	11	20	31	21	58	11	16	4	14	200
	FG % 1st Half: 13-30			-25 32		me:	21-55		8.2%						Deadball

Officials: Rob Rorke,Mike Nance,Tony Greene Technical fouls: Arkansas-None. LSU-None. Attendance: 12734

Score by periods	1st	2nd	Total
Arkansas	31	34	65
ISII	33	25	58

Last FG - ARK 2nd-00:22, LSU 2nd-02:16. Largest lead - ARK by 7 2nd-00:11, LSU by 8 2nd-09:01. ARK led for 06:48. LSU led for 28:32. Game was tied for 04:40.

2nd Chance 13 10 Fast Break 10 5







2nd half: 7-11

29 35 9 73 33 31 12 76







1.1

#### Texas A&M 73 • 15-4.4-2 SEC

			Total	3-Ptr											
nn	Player		FG-FGA	FG-FGA	FT-FTA	Off	Def	Tot	PF	TP	Α	TO	Blk	Stl	Min
10	Ethan Henderson	f	1-2	0-0	0-0	2	3	5	3	2	1	0	1	0	18
15	Henry Coleman III	f	2-5	0-0	2-2	1	4	5	3	6	0	0	1	1	19
01	Marcus Williams	g	3-10	1-5	2-2	1	4	5	4	9	3	8	1	1	30
20	Andre Gordon	g	0-2	0-1	0-0	0	1	1	0	0	0	1	0	0	14
23	Tyrece Radford	g	3-11	1-6	2-2	4	7	11	1	9	2	0	2	2	37
00	Aaron Cash		1-3	0-0	2-2	0	1	1	1	4	0	0	0	3	21
02	Hayden Hefner		0-0	0-0	0-0	0	0	0	0	0	0	0	0	0	8
03	Quenton Jackson		3-9	0-3	7-7	0	1	1	5	13	1	2	4	1	28
04	Wade Taylor IV		8-14	5-8	4-5	0	1	1	2	25	2	4	0	2	27
05	Hassan Diarra		2-4	1-1	0-0	0	2	2	4	5	0	4	0	1	14
31	Javonte Brown		0-0	0-0	0-0	0	0	0	0	0	1	0	0	0	2
35	Manny Obaseki		0-2	0-2	0-0	0	1	1	0	0	0	0	0	0	7
	Team					4	3	7							
	Totals		23-62	8-26	19-20	12	28	40	23	73	10	19	9	11	225
					3% OT:	3-7		42.99		Game:	23-6		37.19		Deadball
					3% OT:	1-3		33.39		Game:	8-2		30.89		Rebounds 0.1
	FT % 1st Half: 8-9 8	8.9% 2	nd half: 9	9-9 100	.0% OT:	2-2	- 3	100.09	6	Game:	19-2	20	95.09	%	0,1

#### Arkansas 76 • 14-5,4-3 SEC

			rotai	3-Ptr		. ĸe	boun	as .							
uu	Player		FG-FGA	FG-FGA	FT-FTA	Off	Def	Tot	PF	TP	Α	TO	Blk	Stl	Min
03	Trey Wade	f	2-3	2-2	2-2	0	1	1	3	8	1	1	1	0	34
10	Jaylin Williams	f	5-10	1-2	3-3	1	10	11	2	14	3	3	3	6	43
00	Stanley Umude	g	5-14	1-5	4-4	1	6	7	2	15	3	0	1	3	44
01	JD Notae	g	6-21	2-10	3-3	1	5	6	5	17	4	5	1	3	31
05	Au'Diese Toney	g	4-8	0-0	4-4	3	3	6	0	12	1	1	0	1	42
04	Davonte Davis		1-5	0-0	2-3	3	2	5	4	4	2	2	0	1	19
11	Chris Lykes		1-3	1-1	3-6	0	1	1	1	6	2	3	0	0	11
20	Kamani Johnson		0-0	0-0	0-0	0	0	0	0	0	0	0	0	0	1
	Team					4	0	4				1			
	Totals		24-64	7-20	21-25	13	28	41	17	76	16	16	6	14	225
	FG % 1st Half: 12-30				.6% OT:	4-5		80.09	6	Game:	24-6		37.59		Deadball
	3FG % 1st Half: 6-12	50.0% 2	nd half:	1-8 12.	.5% OT:	0-0		0.09	6	Game:	7-2	0	35.09	6 1	Rebounds

Officials: Jason Baker, Wil Howard, Anthony Jordan Technical fouls: Texas A&M-None. Arkansas-None. Attendance: 19200

Score by periods	1st	2nd	ОТ	Total
Texas A&M	29	35	9	73
Arkansas	33	31	12	76

Last FG - TA&M OT-00:42, ARK OT-00:01. Largest lead - TA&M by 2 OT-04:16, ARK by 16 1st-11:32. TA&M led for 01:24. ARK led for 41:25. Game was tied for 02:07.

Chance 9 19 T/O 21 17

Score tied - 4 times. Lead changed - 2 times.





59 South Carolina ARKANSAS ARKANSAS

40 33 42

Jan. 18, 2022 • Bud Walton Arena • Fayetteville, Ark

75



#### South Carolina 59 • 10-7,1-4 SEC

			Total	3-Ptr	r Rebounds		ds								
##	Player		FG-FGA	FG-FGA	FT-FTA	Off	Def	Tot	PF	TP	Α	TO	Blk	Stl	Min
15	Wildens Leveque	f	0-2	0-0	1-2	2	1	3	3	1	0	1	0	0	11
24	Keyshawn Bryant	f	2-5	0-1	1-1	1	1	2	2	5	1	1	0	1	21
00	James Reese V	g	3-9	3-7	1-2	0	3	3	3	10	3	0	1	1	33
10	Erik Stevenson	g	1-12	1-7	0-0	0	0	0	3	3	1	3	0	1	26
23	Devin Carter	g	6-14	3-5	5-10	3	3	6	1	20	1	6	1	2	31
01	Jacobi Wright		0-1	0-1	0-0	0	3	3	1	0	3	2	0	0	21
02	Chico Carter, Jr.		0-3	0-1	3-4	0	1	1	1	3	1	2	0	2	13
14	Brandon Martin		3-5	0-1	1-1	1	3	4	3	7	0	0	0	0	13
33	Josh Gray		4-6	0-0	0-4	5	6	11	2	8	1	0	0	0	19
55	Ta'Quan Woodley		1-2	0-0	0-0	1	0	1	3	2	0	2	1	0	12
	Team					2	0	2				1			
	Totals		20-59	7-23	12-24	15	21	36	22	59	11	18	3	7	200
	FG % 1st Half: 14-32	43.8% 2	nd half: 6	-27 22	.2% Ga	me:	20-59	3	3.9%						Deadball
	3FG % 1st Half: 6-13					me:	7-23		0.4%					F	tebounds
	FT % 1st Half: 6-10	60.0% 2	nd half: 6	-14 42	.9% Ga	me:	12-24	5	0.0%						6,2

#### Arkansas 75 • 13-5.3-3 SEC

			Total	3-Ptr		Re	bound	ds							
##	Player		FG-FGA	FG-FGA	FT-FTA	Off	Def	Tot	PF	TP	Α	TO	Blk	StI	Min
03	Trey Wade	1	2-4	0-1	1-1	3	1	4	1	5	0	2	0	0	31
10	Jaylin Williams	1	5-11	0-1	9-10	3	6	9	4	19	2	0	0	1	26
00	Stanley Umude		4-8	0-2	4-6	1	5	6	3	12	0	1	2	2	30
01	JD Notae		5-12	0-3	7-8	1	6	7	4	17	5	4	3	1	30
05	Au'Diese Toney		5-12	0-1	3-4	5	3	8	2	13	1	1	0	3	33
04	Davonte Davis		3-8	0-2	1-2	1	4	5	4	7	0	1	0	0	32
11	Chris Lykes		0-2	0-1	2-2	0	1	1	1	2	0	1	0	0	12
14	Jaxson Robinson		0-0	0-0	0-0	0	1	1	0	0	0	0	0	0	4
23	Connor Vanover		0-2	0-0	0-0	0	0	0	0	0	0	0	0	0	2
	Team					0	2	2				1			
	Totals		24-59	0-11	27-33	14	29	43	19	75	8	11	5	7	200
	FG % 1st Half: 9-29	31.0%	2nd half: 1	5-30 50	.0% Ga	me:	24-59	4	10.7%						Deadball
	3FG % 1st Half: 0-7	0.0%	2nd half:	0-4 0	.0% Ga	me:	0-11		0.0%					F	Rebounds
	FT % 1st Half: 15-17	88.2%	2nd half: 1	2-16 75	.0% Ga	me:	27-33	8	31.8%						4,1

Officials: Jeffrey Anderson, Patrick Evans, Don Daily Technical fouls: South Carolina-None. Arkansas-None. Attendance: 19200

Score by periods	1st	2nd	Total
South Carolina	40	19	59
A-I	22	42	70

Last FG - USC 2nd-00:48, ARK 2nd-00:19. Largest lead - USC by 7 1st-00:03, ARK by 17 2nd-01:42. USC led for 10:41. ARK led for 27:24. Game was tied for 01:55. Paint 22 42 T/O 12 19 Chance 11 18 Break 10 7

Score tied - 6 times. Lead changed - 10 times.






64 ARKANSAS Ole Miss

30 34 23 32 65 55

55



#### Arkansas 64 • 15-5,5-3 SEC

			Total	3-Ptr		Rebounds									
##	Player		FG-FGA	FG-FGA	FT-FTA	Off	Def	Tot	PF	TP	Α	TO	Blk	Stl	Min
03	Trey Wade	f	5-5	2-2	0-1	1	4	5	4	12	4	0	1	0	40
10	Jaylin Williams	f	6-10	2-3	4-5	1	7	8	1	18	3	4	3	2	36
00	Stanley Umude	g	0-4	0-1	0-0	0	2	2	2	0	0	0	0	2	19
01	JD Notae	g	10-23	4-10	1-2	0	3	3	2	25	5	5	0	1	37
05	Au'Diese Toney	g	2-5	0-1	3-4	0	5	5	0	7	1	2	0	1	37
04	Davonte Davis		0-2	0-1	0-0	0	1	1	3	0	3	2	0	0	23
11	Chris Lykes		0-0	0-0	0-0	0	0	0	0	0	0	1	0	0	1
20	Kamani Johnson		1-1	0-0	0-0	1	2	3	2	2	0	0	1	0	7
	Team					1	3	4							
	Totals		24-50	8-18	8-12	4	27	31	14	64	16	14	5	6	200

FG % 1st Half: 13-25 3FG % 1st Half: 4-11 FT % 1st Half: 0-0 52.0% 36.4% 0.0% 2nd half: 11-25 2nd half: 4-7 2nd half: 8-12 44.0% 57.1% 66.7% Game: 24-50 Game: 8-18 Game: 8-12 48.0% 44.4% 66.7%

#### Ole Miss 55 • 10-10,2-6 SEC

			Total	3-Ptr		Re	boun	ds							
##	Player		FG-FGA	FG-FGA	FT-FTA	Off	Def	Tot	PF	TP	Α	TO	Blk	Stl	Min
04	Jaemyn Brakefield	f	2-6	1-2	0-0	0	3	3	2	5	0	2	0	2	27
03	Nysier Brooks	С	5-10	0-0	0-0	4	2	6	1	10	0	2	0	0	30
02	Daeshun Ruffin	g	2-11	1-7	5-5	1	1	2	1	10	0	3	0	1	25
11	Matthew Murrell	g	5-13	2-5	2-2	2	4	6	0	14	3	1	0	2	39
15	Luis Rodriguez	g	2-5	0-2	0-0	1	6	7	2	4	2	1	0	1	31
00	Eric Van Der Heijden		0-0	0-0	0-0	0	0	0	0	0	0	0	0	0	1
01	Austin Crowley		1-3	0-0	0-0	0	3	3	2	2	2	3	1	0	15
05	James White		0-2	0-1	0-0	1	0	1	1	0	0	0	0	0	2
14	Tye Fagan		2-4	0-1	6-6	0	3	3	2	10	2	1	0	2	21
23	Sammy Hunter		0-1	0-0	0-0	0	1	1	4	0	0	1	0	0	9
	Team					0	1	1							
	Totals		19-55	4-18	13-13	9	24	33	15	55	9	14	1	8	200
	FG % 1st Half: 10-28 35.7%	21	nd half: 9	-27 33.	3% Ga	me:	19-55	3	4.5%						Deadbal

3FG % 1st Half: 1-8 FT % 1st Half: 2-2 12.5% 100.0% 2nd half: 3-10 30.0% 2nd half: 11-11 100.0% Officials: Lamar Simpson, Chuck Jones, Doug Shows Technical fouls: Arkansas-None, Ole Miss-None,

Attendance: 6642 Scc

Score by periods	1st	2nd	Total		In	Off	2nd
Arkansas	30	34	64	Points	Paint	T/O	Chance
Ole Miss	23	32	55	ARK OM	20 28	12 12	5 9

Last FG - ARK 2nd-03:41, OM 2nd-00:43. Largest lead - ARK by 16 2nd-04:26, OM by 1 1st-07:14. ARK led for 38:03. OM led for 01:12. Game was tied for 00:45.

Score tied - 2 times Lead changed - 2 times.













10

13

21



99 RV/RV ARKANSAS Georgia

FG-FGA

1-2

4-7

1-1

1-1

0-1

1-2

0-1

0-0

0-0

15-28

18-34

FT-FTA

0-0

1-2 0

1-2 0

1-1

0-0

0-0

0-0 0 0 0

0-0 2

0-0

4-7

FG-FGA

6-9

9-14

4-6 1-2

1-3

1-2

0-1

2-2 0-2

40-71

2nd half:

2nd half: 2nd half:

42.9% 75.0%

53 46 47 53

Feb. 2, 2022 • Athens, Ga. • Stegeman Coliseum

Off Def Tot

0

0

28 35 17

15-28 4-7

0

0 0

31 1

10

73

1 1 1 0

0 0

0 0

0 0

0

1

0

99 23 13

20

34 4

17

11

11 200

Deadball Rebounds 1

1

0

0

0

0

West Virginia 68 • 13-7

•••															
			Total	3-Ptr		Re	boun	ds							
uu	Player		FG-FGA	FG-FGA	FT-FTA	Off	Def	Tot	PF	TP	Α	TO	Blk	Stl	Min
11	Jalen Bridges	f	2-7	0-4	2-2	2	4	6	4	6	0	1	0	1	25
13	Isaiah Cottrell	f	0-4	0-2	0-0	0	2	2	4	0	0	0	0	0	13
00	Kedrian Johnson	g	5-9	4-5	4-4	0	0	0	3	18	1	2	0	1	24
12	Taz Sherman	g	4-11	2-5	5-5	2	2	4	1	15	2	1	0	3	33
22	Sean McNeil	g	3-11	1-6	0-0	0	3	3	0	7	4	1	0	1	32
01	Pauly Paulicap		0-0	0-0	1-2	0	0	0	4	1	0	1	0	0	5
02	Kobe Johnson		0-0	0-0	0-0	0	1	1	0	0	1	0	0	0	6
03	Gabe Osabuohien		3-5	0-0	1-3	1	2	3	5	7	1	1	1	1	13
04	Jamel King		0-1	0-1	0-0	0	1	1	2	0	0	0	0	0	3
05	Dimon Carrigan		0-0	0-0	1-2	2	1	3	4	1	0	1	3	0	22
10	Malik Curry		5-9	0-2	1-3	0	3	3	2	11	0	1	0	0	18
45	Seth Wilson		1-3	0-1	0-0	0	0	0	0	2	0	0	0	1	6
	Team					0	0	0							
	Totals		23-60	7-26	15-21	7	19	26	29	68	9	9	4	8	200
	FG % 1st Half: 11-32					ame:	23-60		8.3%						Deadball
	3FG % 1st Half: 2-12					ame:	7-26		6.9%					F	Rebounds 2
	FT % 1st Half: 5-9	55.6% 2	nd half: 1	0-12 8	3.3% G	ame:	15-21	7	1.4%						2

Arkansas 77 • 16-5 Player

Jaylin Williams

JD Notae

Stanley Umude

Au'Diese Toney

Davonte Davis

Kamani Johnson

FG % 1st Half: 10-22 3FG % 1st Half: 2-7 FT % 1st Half: 16-18

Officials: Steven Anderson, Don Daily, Terrry Oglesby

Technical fouls: West Virginia-None, Arkansas-None

Chris Lykes

Team

Totals

Attendance: 19200

Score by periods

West Virginia

03 Trey Wade

10

3-Ptr

FG-FGA

0-1

1-4

1-3

1-2

0-2

0-2

0-0

3-14

44.8% 14.3%

75.0%

FT-FTA

4-4

5-7

3-3

2-2 0 0 0 3 15 2 0 0

7-8

3-6 2

4-4 0

28-34

Total

FG-FGA

1-2

3-13

6-8

6-8

2-9

1-2

23-51

2nd half: 13-29

2nd half: 1-7 2nd half: 12-16

29 | 39 |

38 39

Rebounds

Off Def Tot

1

1 14 15

2 2

23-51

Points WVU ARK

0

11 33

Game: 28-34

6 1

44 18

82.4%

PF TP

1

4

6 12

12

19

1 1 1

1

3 2 0

0

77 11 15

38

36

23

39

28

8 4

4 200

22 13

A TO BIk Stl Min

> 1 0

1 0

3FG % 1st Half: 6-14 FT % 1st Half: 3-4 rgia 73 • 6-16,1-8 SEC

FG % 1st Half: 22-37

Arkansas 99 • 17-5,6-3 SEC

Trey Wade

Javlin Williams

Stanley Umude JD Notae

Au'Diese Toney

Davonte Davis

Chance Moore

Jaxson Robinson

Kamani Johnson

Cade Arbogast

Lawson Blake

Team Totals

Chris Lykes

Khalen Robinson

			Total	3-Ptr		Rebounds									
	Player		FG-FGA	FG-FGA	FT-FTA	Off	Def	Tot	PF	TP	Α	TO	Blk	Stl	Mir
3	Braelen Bridges	f	3-5	0-0	3-5	0	5	5	3	9	1	3	0	2	22
0	Aaron Cook	g	4-11	1-3	3-4	0	3	3	1	12	6	2	1	2	30
0	Noah Baumann	g	2-7	2-4	2-2	0	7	7	0	8	0	0	0	1	29
3	Kario Oquendo		5-10	1-3	6-9	2	2	4	2	17	2	4	0	0	29
1	Jaxon Etter		0-1	0-1	1-2	1	3	4	3	1	0	3	0	1	15
1	Jabri Abdur-Rahim		3-6	2-3	0-2	0	0	0	2	8	1	1	1	1	25
2	Cam McDowell		1-2	0-0	0-0	0	0	0	0	2	1	0	0	0	6
4	Tyron McMillan		1-3	0-0	0-0	0	2	2	1	2	0	0	0	0	8
5	Christian Wright		2-4	0-0	2-2	1	2	3	1	6	5	5	0	0	21
2	Josh Taylor		0-0	0-0	0-0	0	0	0	0	0	0	0	0	0	1
5	Dalen Ridgnal		3-4	2-3	0-0	0	1	1	1	8	0	1	1	1	14
	Team					2	1	3							
	Totals		24-53	8-17	17-26	6	26	32	14	73	16	19	3	8	200
	FG % 1st Half: 14-24 58	.3% 2r	nd half: 10	-29 34.	5% Ga	me:	24-53	4	5.3%						Deadba

16.7%

Game: 8-17 17-26

Officials: Owen Shortt,Rob Rorke,Mike Nance Technical fouls: Arkansas-None. Georgia-None Attendance: 6448

3FG % 1st Half: 7-11 FT % 1st Half: 12-15

Score by periods	1st	2nd	Total
Arkansas	53	46	99
Georgia	47	26	73

63.6%

80.0%

2nd half:

2nd half: 5-11 45.5%

2nd Chance 11 6

Last FG - ARK 2nd-00:08, UGA 2nd-00:03. Largest lead - ARK by 28 2nd-01:51, UGA by 8 1st-12:15. ARK led for 24:50. UGA led for 12:33. Game was tied for

47.1%

Last FG - WVU 2nd-00:27, ARK 2nd-02:23. Largest lead - WVU None, ARK by 19 2nd-16:08. WVU led for 00:00. ARK led for 39:48. Game was tied for 00:12 **GAME 23** 



45.5% 28.6% 88.9%

Feb. 5, 2022 • Bud Walton Arena • Fayetteville, Ark.

68

77

Mississippi State 25 30 RV/RV ARKANSAS 25 38 55 63

Score tied - 0 times. Lead changed - 0 times.



11 15



Fast Break 15 23



16

3-Ptr

Total

#1/2 Auburn 25 ARKANSAS 28 38

Rebounds

41 10 76 14 80

80 Feb. 8, 2022 • Bud Walton Arena • Fayetteville, Ark



Rebounds 4

Mississippi State 55 • 14-8,5-4 SEC

		Total	3-Ptr		Rebounds									
##	Player	FG-FGA	FG-FGA	FT-FTA	Off	Def	Tot	PF	TP	Α	TO	Blk	Stl	Min
10	Garrison Brooks f	5-9	2-4	0-2	3	8	11	3	12	0	2	2	0	34
13	D.J. Jeffries f	1-4	0-2	3-4	0	6	6	0	5	3	0	0	1	35
35	Tolu Smith f	2-8	0-0	7-9	3	3	6	4	11	3	2	1	0	27
01	Iverson Molinar g	7-18	0-1	5-5	0	1	1	1	19	1	3	0	0	34
03	Shakeel Moore g	1-4	0-2	0-0	0	2	2	3	2	0	1	0	0	21
00	Rocket Watts	0-2	0-0	0-0	0	1	1	1	0	0	1	0	0	6
02	Javian Davis	1-2	0-0	1-2	0	2	2	0	3	0	0	0	0	11
04	Cameron Matthews	0-2	0-1	0-0	0	2	2	3	0	2	1	0	1	18
11	Andersson Garcia	1-2	1-2	0-0	0	2	2	2	3	2	2	0	0	14
	Team				2	3	5							
	Totals	18-51	3-12	16-22	8	30	38	17	55	11	12	3	2	200

FG % 1st Half: 8-23 3FG % 1st Half: 1-6 34.8% 10-28 35.7% 16.7% 2nd half: 33.3% 3-12 25.0% Game: FT % 1st Half: 8-11 72.7% 2nd half: 8-11 72.7% Game: 16-22 72.7%

Arkansas 63 • 18-5,7-3 SEC

			lotal	3-Ptr		Rebounds									
##	Player		FG-FGA	FG-FGA	FT-FTA	Off	Def	Tot	PF	TP	Α	TO	Blk	Stl	Min
03	Trey Wade	f	2-6	1-4	0-0	2	3	5	2	5	1	1	1	0	19
10	Jaylin Williams	f	4-9	1-2	1-1	0	9	9	5	10	0	1	2	1	33
00	Stanley Umude	g	2-8	0-2	1-1	1	2	3	1	5	0	1	0	0	19
01	JD Notae	g	4-16	0-6	6-9	0	6	6	1	14	4	1	1	2	38
05	Au'Diese Toney	g	1-4	0-1	4-6	2	2	4	2	6	2	0	0	2	36
04	Davonte Davis		3-5	0-1	0-0	0	1	1	2	6	1	0	0	1	22
11	Chris Lykes		4-8	2-3	0-0	0	2	2	2	10	2	0	0	2	20
20	Kamani Johnson		3-5	0-0	1-5	4	2	6	2	7	2	1	0	0	13
	Team					2	1	3				1			
	Totals		23-61	4-19	13-22	11	28	39	17	63	12	6	4	8	200

26.7% Deadball Rebounds 21.1% 3FG % 1st Half: 1-13 2nd half: 3-6 5-6 50.0% 83.3% Game: 4-19 13-22 FT % 1st Half: 8-16 50.0% 2nd half: Game: 59.1%

Officials: Todd Austin Jason Baker Anthony Jordan Technical fouls: Mississippi State-None. Arkansas-None Attendance: 19200

Score by periods	1st	2nd	Total
Mississippi State	25	30	55
Arkansas	25	38	63

Last FG - MSU 2nd-02:07, ARK 2nd-00:25. Largest lead - MSU by 2 1st-19:44, ARK by 9 2nd-06:03. MSU led for 02:13. ARK led for 28:42. Game was tied for 09:05.

Points MSU ARK Chance 10 15

Score tied - 9 times. Lead changed - 1 time

#### Auburn 76 • 22-2,10-1 SEC

##	Player		FG-FGA	FG-FGA	FT-FTA	Off	Def	Tot	PF	TP	Α	TO	Blk	Stl	Min
10	Jabari Smith	f	6-16	3-8	5-5	0	9	9	4	20	0	2	0	1	33
13	Walker Kessler	f	6-11	2-5	2-6	8	11	19	5	16	0	2	7	0	33
00	K.D. Johnson	g	1-7	0-1	0-2	0	2	2	4	2	1	3	0	2	33
01	Wendell Green Jr.	g	9-21	1-7	0-1	1	3	4	4	19	5	7	0	2	39
22	Allen Flanigan	g	2-5	1-3	1-2	1	3	4	4	6	0	3	0	0	28
02	Jaylin Williams		1-7	0-2	0-0	1	1	2	1	2	1	0	0	0	13
05	Chris Moore		0-1	0-0	0-0	2	0	2	2	0	1	1	0	0	8
35	Devan Cambridge		2-8	1-5	0-1	5	4	9	3	5	0	1	1	0	27
44	Dylan Cardwell		3-4	0-1	0-0	3	1	4	1	6	0	0	1	0	11
	Team					3	2	5							
	Totals		30-80	8-32	8-17	24	36	60	28	76	8	19	9	5	225
	FG % 1st Half: 9-34	26.5% 2	nd half: 1	7-36 47	.2% OT:	4-1	0	40.09	6	Game:	30-8	30	37.5%		Deadball
	3FG % 1st Half: 2-12	16.7% 2	nd half: 4	1-16 25	.0% OT:	2-4		50.09	6	Game:	8-3	2	25.0%		Rebound:
	FT % 1st Half: 5-7	71.4% 2	nd half:	3-7 42	.9% OT:	0-3		0.09	6	Game:	8-1	7	47.1%		4

#### Arkansas 80 • 19-5.8-3 SEC

			Total	3-Ptr		Rebounds									
##	Player		FG-FGA	FG-FGA	FT-FTA	Off	Def	Tot	PF	TP	Α	TO	Blk	Stl	Min
03	Trey Wade	f	0-2	0-0	0-0	0	1	1	1	0	0	0	0	0	6
10	Jaylin Williams	f	3-9	1-3	6-7	1	10	11	4	13	2	2	0	2	37
00	Stanley Umude	g	3-9	2-7	1-2	1	3	4	2	9	2	2	0	1	39
01	JD Notae	g	7-20	3-9	11-14	2	3	5	2	28	3	1	4	3	41
05	Au'Diese Toney	g	5-11	0-2	4-5	5	5	10	3	14	0	3	0	0	41
04	Davonte Davis		4-8	2-3	0-0	1	3	4	3	10	0	2	0	5	32
11	Chris Lykes		1-7	0-3	4-4	0	4	4	1	6	2	0	0	0	17
20	Kamani Johnson		0-1	0-0	0-0	0	2	2	1	0	1	1	1	0	12
	Team					1	0	1							
	Totals		23-67	8-27	26-32	11	31	42	17	80	10	11	5	11	225
	EG W 1ct Half: 0.20 21.09	2.	ad balf: 13	24 20	20/ OT-	1.1		25.00	,	Gamo:	22.6	-7	24 2	2/	Doodbal

27.3% 81.8%

11-14

Points AUB

Officials: Ted Valentine, K.B, Burdett Jr, Joe Lindsay Technical fouls: Auburn-None. Arkansas-None Attendance: 20327

FT % 1st Half:

Score by periods	1st	2nd	ОТ	Total
Auburn	25	41	10	76
Arkansas	28	38	14	80

85.7%

2nd half: 9-11

Last FG - AUB OT-00:19, ARK OT-03:06. Largest lead - AUB by 5 1st-18:16, ARK by 12 1st-04:13. AUB led for 13:30. ARK led for 24:09. Game was tied for 07:21.

T/O 10 24 Score tied - 15 times. Lead changed - 17 times

Chance 22 13





#### 67 RV/RV ARKANSA RV/RV ARKANSAS

37 31





30

Feb. 15, 2022 • Columbia, Mo. • Mizzou Arena

57

#### Arkansas 67 • 19-6,8-4 SEC

	•														
			Total	3-Ptr		Re	boun	ds .							
##	Player		FG-FGA	FG-FGA	FT-FTA	Off	Def	Tot	PF	TP	Α	TO	Blk	Stl	Min
03	Trey Wade	f	0-2	0-0	0-0	1	0	1	0	0	0	1	0	0	12
10	Jaylin Williams	f	6-15	1-5	9-13	2	8	10	1	22	1	1	0	0	39
00	Stanley Umude	g	7-11	3-7	2-2	3	6	9	5	19	2	2	0	1	25
01	JD Notae	g	4-11	2-5	2-3	0	1	1	3	12	3	3	0	4	24
05	Au'Diese Toney	g	1-11	0-0	4-6	3	4	7	3	6	0	2	0	0	39
04	Davonte Davis		2-8	0-3	0-0	2	4	6	2	4	2	3	0	0	30
11	Chris Lykes		1-8	0-1	0-0	1	0	1	2	2	3	0	0	2	18
20	Kamani Johnson		1-4	0-0	0-0	4	0	4	1	2	0	2	0	0	13
	Team					5	2	7				2			
	Totals		22-70	6-21	17-24	21	25	46	17	67	11	16	0	7	200
	FG % 1st Half: 11-35 3FG % 1st Half: 1-7 FT % 1st Half: 9-12	14.3% 2	nd half: 5	-14 35	7% Ga	me:	22-70 6-21 17-24	2	1.4% 8.6% 0.8%						Deadball tebounds 5

#### Alabama 68 • 16-9,6-6 SEC

			Total	3-Ptr	1 1 1										
##	Player		FG-FGA	FG-FGA	FT-FTA	Off	Def	Tot	PF	TP	Α	TO	Blk	Stl	Min
00	Noah Gurley	f	4-10	1-6	0-0	2	2	4	4	9	1	4	1	1	18
04	Juwan Gary	f	1-3	0-1	0-0	0	1	1	2	2	0	0	0	0	6
03	JD Davison	g	4-9	1-3	2-3	2	2	4	3	11	4	6	1	1	30
05	Jaden Shackelford	g	4-12	1-6	1-2	2	3	5	2	10	0	5	0	1	33
14	Keon Ellis	g	2-4	1-3	2-2	1	4	5	2	7	2	0	3	0	33
01	Jusaun Holt		1-2	1-2	0-0	0	3	3	0	3	0	2	0	0	9
02	Darius Miles		1-4	1-4	0-0	0	7	7	2	3	1	0	0	0	20
10	Charles Bediako		3-4	0-0	3-4	1	2	3	3	9	0	2	2	1	14
13	Jahvon Quinerly		2-6	0-3	2-3	0	0	0	0	6	4	5	0	0	28
33	James Rojas		2-2	1-1	3-3	1	3	4	4	8	1	0	0	0	9
	Team					2	2	4							
	Totals		24-56	7-29	13-17	11	29	40	22	68	13	24	7	4	200
	FG % 1st Half: 12-26 3FG % 1st Half: 6-16			!-30 40. -13 7.		me: me:	24-56 7-29		2.9% 4.1%						Deadball tebounds
	FT % 1st Half: 7-8	87.5% 2	nd half: 6	i-9 66.	7% Ga	me:	13-17	7	6.5%						0

Officials: Wil Howard, Patrick Evans, Don Daily Technical fouls: Arkansas-Au'Diese Toney. Alabama-None. Attendance: 10353

Score by periods	1st	2nd	Total
Arkansas	32	35	67
Alabama	37	31	68

Last FG - ARK 2nd-02:36, BAMA 2nd-00:27. Largest lead - ARK by 5 1st-18:36, BAMA by 13 2nd-14:53. ARK led for 04:50. BAMA led for 34:10. Game was tied for 01:00.

Points	In Paint	Off T/O	2nd Chance	Fast Break	Bench
ARK	20	22	12	6	8
BAMA	30	28	8	14	29

Score tied - 2 times. Lead changed - 5 times



48 #16/13 Tennessee #23/24 ARKANSA #23/24 ARKANSAS

23 25 24 34 48 **58** 

Feb. 19, 2022 • Bud Walton Arena • Fayetteville, Ark.





#### Tennessee 48 • 19-7.10-4 SEC

**GAME 27** 

			Total	3-Ptr	r Rebounds										
##	Player		FG-FGA	FG-FGA	FT-FTA	Off	Def	Tot	PF	TP	Α	TO	Blk	Stl	Min
02	Brandon Huntley-Hati		0-1	0-0	1-2	1	2	3	0	1	0	0	0	0	9
33	Uros Plavsic		1-2	0-0	0-4	3	3	6	3	2	1	1	0	0	16
01	Kennedy Chandler		5-15	1-5	0-0	0	3	3	4	11	2	2	2	1	28
25	Santiago Vescovi		2-13	1-9	2-2	0	11	11	4	7	1	3	1	0	32
30	Josiah-Jordan James		4-13	0-6	0-0	2	2	4	5	8	1	3	0	0	31
00	Jonas Aidoo		2-3	0-0	0-0	3	3	6	1	4	0	2	0	0	17
05	Zakai Zeigler		2-8	2-3	6-6	0	2	2	2	12	0	2	0	3	33
10	John Fulkerson		0-2	0-0	2-2	0	3	3	0	2	0	0	1	2	19
12	Victor Bailey Jr.		0-1	0-0	0-0	0	2	2	2	0	0	1	0	0	6
15	Jahmai Mashack		0-0	0-0	1-2	0	0	0	1	1	0	0	0	0	3
24	Justin Powell		0-1	0-1	0-0	1	0	1	2	0	0	0	0	0	6
	Team					4	1	5				1			
	Totals		16-59	4-24	12-18	14	32	46	24	48	5	15	4	6	200
	FG % 1st Half: 7-26						16-59		7.1%						Deadball
	3FG % 1st Half: 3-10 FT % 1st Half: 6-8	30.0% 75.0%				me:	4-24 12-18		6.7%					F	Rebounds
	F1 70 151 HdlT: 0-8	/5.0%	znu nalt: t	0-10 00	.u% Ga	me:	12-18	t	0.7%						-

#### Arkansas 58 • 21-6,10-4 SEC

			Total	3-Ptr	1 1 1										
nn	Player		FG-FGA	FG-FGA	FT-FTA	Off	Def	Tot	PF	TP	Α	TO	Blk	Stl	Min
03	Trey Wade	f	1-5	0-2	2-2	2	4	6	2	4	0	0	1	0	21
10	Jaylin Williams	f	6-13	0-2	1-3	1	15	16	3	13	2	1	1	1	40
00	Stanley Umude	g	2-12	0-6	1-3	1	3	4	1	5	1	1	1	3	39
01	JD Notae	g	5-11	3-6	0-0	0	1	1	5	13	1	2	0	0	24
05	Au'Diese Toney	g	1-6	0-0	6-6	4	6	10	0	8	0	1	2	0	37
02	Khalen Robinson		0-1	0-0	0-0	0	0	0	0	0	0	0	0	0	3
04	Davonte Davis		2-5	2-3	1-2	3	1	4	2	7	1	1	0	0	18
11	Chris Lykes		1-6	0-3	6-6	0	1	1	3	8	2	4	0	2	18
	Team					1	0	1							
	Totals		18-59	5-22	17-22	12	31	43	16	58	7	10	5	6	200
	FG % 1st Half: 8-32 3FG % 1st Half: 2-9 FT % 1st Half: 6-7	22.2% 2	nd half: 3	-13 23.	1% Ga	me:	18-59 5-22 17-22	2	30.5% 22.7% 77.3%						Deadball tebounds 2

Officials: Vladimir Vovard-Tadal, K.B. Burdett Jr., Tony Greene Technical fouls: Tennessee-None. Arkansas-None. Attendance: 19200

Score by periods	1st	2nd	Total
Tennessee	23	25	48
Arkansas	24	34	58

Score tied - 3 times. Lead changed - 12 times



#23/24 ARKANSAS 76 Missouri

27 30

#### Arkansas 76 • 20-6,9-4 SEC

			Total	3-Ptr	tr Rebounds										
##	Player		FG-FGA	FG-FGA	FT-FTA	Off	Def	Tot	PF	TP	Α	TO	Blk	Stl	Min
03	Trey Wade	f	5-7	0-1	2-2	4	7	11	1	12	1	0	0	1	36
10	Jaylin Williams	f	4-10	0-3	5-6	3	8	11	3	13	4	2	2	1	37
00	Stanley Umude	g	8-13	6-9	1-4	0	5	5	2	23	1	1	2	0	37
01	JD Notae	g	6-16	3-5	2-2	0	5	5	2	17	4	5	0	2	35
05	Au'Diese Toney	g	0-0	0-0	0-0	0	0	0	4	0	0	1	0	0	6
04	Davonte Davis		3-5	2-3	3-3	0	1	1	3	11	2	1	0	1	33
11	Chris Lykes		0-2	0-0	0-0	0	1	1	1	0	1	1	0	1	9
14	Jaxson Robinson		0-0	0-0	0-0	0	0	0	0	0	0	0	0	0	1
20	Kamani Johnson		0-0	0-0	0-0	0	1	1	0	0	0	0	0	0	6
	Team					0	0	0							
	Totals		26-53	11-21	13-17	7	28	35	16	76	13	11	4	6	200
	FG % 1st Half: 16-32	50.0% 2	nd half: 10	)-21 47.	.6% Ga	me:	26-53	4	9.1%						Deadball
	3FG % 1st Half: 7-14						11-21		2.4%					F	lebounds
	FT % 1st Half: 7-9	77.8% 2	nd half: 6	i-8 75.	.0% Ga	me:	13-17	7	6.5%						2

#### Missouri 57 • 10-15,4-8 SEC

			Total	3-Ptr		Re	boun	ds							
##	Player		FG-FGA	FG-FGA	FT-FTA	Off	Def	Tot	PF	TP	Α	TO	Blk	Stl	Min
23	Trevon Brazile	f	4-8	0-3	0-0	1	7	8	3	8	2	1	1	0	27
24	Kobe Brown	f	3-10	0-2	0-0	1	4	5	1	6	2	1	0	1	30
04	Javon Pickett	g	5-12	1-2	2-2	1	1	2	2	13	1	3	0	1	35
05	Jarron Coleman	g	1-7	0-1	2-2	1	2	3	2	4	3	2	0	0	27
12	DaJuan Gordon	g	3-6	3-4	2-2	0	3	3	1	11	0	3	0	1	20
01	Amari Davis		0-4	0-1	4-4	0	1	1	1	4	1	0	0	2	23
13	Kaleb Brown		1-4	1-3	0-0	0	1	1	2	3	3	3	0	0	12
21	Ronnie DeGray III		4-6	0-1	0-2	3	1	4	3	8	0	0	2	2	26
	Team					3	2	5							
	Totals		21-57	5-17	10-12	10	22	32	15	57	12	13	3	7	200
	FG % 1st Half: 10-28	35.7% 2	nd half: 11	L-29 37	.9% Ga	me:	21-57	3	6.8%						Deadball
	3FG % 1st Half: 3-10					me:	5-17		9.4%					F	Rebounds
	FT % 1st Half: 4-4	100.0% 2	nd half: 6	5-8 75	.0% Ga	me:	10-12	8	3.3%						0

Officials: Owen Shortt,Rob Rorke,Chuck Jones Technical fouls: Arkansas-Jaylin Williams. Missouri-None. Attendance: 7448

Score by periods	1st	2nd	Total
Arkansas	46	30	76
Missouri	27	30	57

2nd Chance 12 9 Off T/O 17 11 Points ARK MIZZOU Last FG - ARK 2nd-00:47, MIZZOU 2nd-00:25.

Largest lead - ARK by 21 2nd-19:44, MIZZOU None. ARK led for 38:08. MIZZOU led for 00:00. Game was tied for 01:52. **82** #18/18 ARKANSAS Florida Score tied - 2 times Lead changed - 0 times. 82

74

37

34 40

45



#### Arkansas 82 • 22-6.11-4 SEC

**GAME 26** 

			Total	3-Ptr		Re	boun	ds							
##	Player		FG-FGA	FG-FGA	FT-FTA	Off	Def	Tot	PF	TP	Α	TO	Blk	Stl	Min
03	Trey Wade	f	0-1	0-1	0-0	1	0	1	0	0	0	1	0	0	16
10	Jaylin Williams	f	7-13	1-3	0-0	3	7	10	4	15	3	0	0	1	33
00	Stanley Umude	g	4-10	1-3	2-3	3	3	6	4	11	1	1	0	3	38
01	JD Notae	g	7-18	2-5	6-7	1	5	6	0	22	3	1	2	0	39
05	Au'Diese Toney	g	3-9	0-2	6-6	2	2	4	1	12	1	2	0	0	34
04	Davonte Davis		7-10	2-3	3-4	1	5	6	4	19	4	0	0	0	28
11	Chris Lykes		1-2	1-1	0-0	0	0	0	3	3	1	0	0	1	9
20	Kamani Johnson		0-0	0-0	0-0	0	0	0	2	0	0	0	0	0	3
	Team					1	5	6				1			
	Totals		29-63	7-18	17-20	12	27	39	18	82	13	6	2	5	200
	FG % 1st Half: 14-30 3FG % 1st Half: 4-9 FT % 1st Half: 5-6	44.4% 2	nd half:	3-9 33	.3% Ga	me:	29-63 7-18 17-20	3	16.0% 18.9% 15.0%						Deadball Rebounds 2,1

#### Florida 74 • 17-11,7-8 SEC

			Total	3-Ptr	r Rebounds										
##	Player		FG-FGA	FG-FGA	FT-FTA	Off	Def	Tot	PF	TP	Α	TO	Blk	Stl	Min
04	Anthony Duruji	f	3-4	2-3	0-0	1	4	5	2	8	0	1	1	0	24
12	Colin Castleton	f	10-16	0-0	9-10	2	4	6	3	29	1	2	1	0	35
00	Myreon Jones	g	0-4	0-3	0-0	0	2	2	2	0	5	1	0	1	30
22	Tyree Appleby	g	6-14	3-9	4-5	0	1	1	2	19	4	2	0	1	34
24	Phlandrous Fleming J	g	3-10	2-4	1-2	3	5	8	1	9	3	1	0	1	32
01	CJ Felder		0-1	0-1	0-0	1	2	3	1	0	1	1	2	0	14
14	Kowacie Reeves		0-2	0-2	0-0	0	0	0	1	0	0	0	0	0	8
23	Brandon McKissic		3-6	1-3	0-1	0	3	3	2	7	0	1	1	0	17
44	Niels Lane		1-1	0-0	0-0	0	0	0	0	2	1	0	0	0	6
	Team					1	2	3							
	Totals		26-58	8-25	14-18	8	23	31	14	74	15	9	5	3	200
	FG % 1st Half: 13-30 43.3%	21	nd half: 13	-28 46.	4% Ga	me:	26-58	4	4.8%						Deadball

FG % 1st Half: 13-30 43.3% 3FG % 1st Half: 7-16 43.8% Game: 26-58 Game: 8-25 2nd half: FT % 1st Half: 1-1 100.0% 2nd half: 13-17 76.5% Game: 14-18 77.8%

Officials: Michael Roberts. Olandis Poole, Mike Nance Technical fouls: Arkansas-Davonte Davis. Florida-None Attendance: 9023

Score by periods	1st	2nd	Total
Arkansas	37	45	82
Florida	34	40	74

Last FG - ARK 2nd-00:19, UF 2nd-00:33. Largest lead - ARK by 8 2nd-00:07, UF by 8 1st-16:19. ARK led for 19:06. UF led for 17:43. Game was tied for 03:06.

Score tied - 8 times. Lead changed - 7 times.

Chance 16 8

Last FG - UT 2nd-00:28, ARK 2nd-05:17. Largest lead - UT by 3 1st-15:22, ARK by 10 2nd-00:06. UT led for 09:14. ARK led for 26:45. Game was tied for 04:01.





0.0% 66.7%

2nd half:

3-4 2nd half:



73 **75** 28 45 41

34





<del>76</del> #RV/-- LSU #14/15 ARKANSAS

2nd half: 12-38

2nd half: 3-14 35 35

Mar. 2, 2022 • Bud Walton Arena • Fayetteville, Ark

Game: 26-72

36.1%

77

Deadball

Rebounds 0

#### Kentucky 73 • 23-6,12-4 SEC

			Total	3-Ptr											
##	Player		FG-FGA	FG-FGA	FT-FTA	Off	Def	Tot	PF	TP	Α	TO	Blk	Stl	Min
00	Jacob Toppin	f	1-2	0-1	0-0	0	0	0	2	2	2	1	0	0	12
12	Keion Brooks Jr.	f	7-13	0-1	0-0	1	4	5	2	14	1	3	0	2	31
34	Oscar Tshiebwe	f	13-21	0-0	4-7	8	10	18	3	30	2	0	3	1	39
10	Davion Mintz	g	0-2	0-2	0-0	0	1	1	2	0	2	2	0	1	20
31	Kellan Grady	g	1-3	1-3	0-0	1	2	3	4	3	1	2	0	1	30
02	Sahvir Wheeler		5-13	2-4	2-2	2	1	3	2	14	5	3	0	0	29
03	TyTy Washington Jr.		3-12	1-4	3-4	1	0	1	2	10	3	0	0	2	35
04	Daimion Collins		0-0	0-0	0-0	0	0	0	0	0	0	0	0	0	0+
23	Bryce Hopkins		0-0	0-0	0-0	0	0	0	0	0	0	0	0	0	3
55	Lance Ware		0-0	0-0	0-0	0	1	1	0	0	0	0	0	0	1
	Team					3	4	7				1			
	Totals		30-66	4-15	9-13	16	23	39	17	73	16	12	3	7	200
	FG % 1st Half: 11-33	33.3% 2	nd half: 19	-33 57.	.6% Ga	me:	30-66	4	15.5%						Deadball

57.1%

75.0%

Game: 4-15 Game: 9-13

26.7% 69.2%

## BFG % 1st Half: 0-8 FT % 1st Half: 6-9 Arkansas 75 • 23-6,12-4 SEC

3FG % 1st Half:

			Total 3-Ptr Rebounds												
##	Player		FG-FGA	FG-FGA	FT-FTA	Off	Def	Tot	PF	TP	Α	TO	Blk	Stl	Min
03	Trey Wade	f	2-2	0-0	1-1	1	2	3	1	5	0	2	1	0	14
10	Jaylin Williams	f	5-13	0-4	6-7	2	10	12	3	16	2	2	1	2	32
00	Stanley Umude	g	5-10	3-5	0-0	1	5	6	0	13	0	1	0	1	35
01	JD Notae	g	13-26	2-8	2-2	0	1	1	2	30	8	5	1	1	37
05	Au'Diese Toney	g	2-5	0-1	0-0	0	2	2	2	4	0	1	2	0	37
04	Davonte Davis		0-1	0-0	5-7	0	2	2	1	5	2	0	0	0	31
11	Chris Lykes		0-0	0-0	0-0	0	0	0	2	0	1	0	0	0	6
20	Kamani Johnson		1-1	0-0	0-0	2	1	3	2	2	1	1	0	1	8
	Team					2	1	3							
	Totals		28-58	5-18	14-17	8	24	32	13	75	14	12	5	5	200
	FG % 1st Half: 14-30 3FG % 1st Half: 3-10 FT % 1st Half: 3-3	30.0% 2	nd half: 2	2-8 25.	.0% Ga	me:	28-58 5-18 14-17	2	18.3% 17.8% 32.4%						Deadball Rebounds 2

Officials: Rob Rorke, Chuck Jones, Doug Shows Technical fouls: Kentucky-None. Arkansas-None. Attendance: 19200

Score by periods	1st	2nd	Total
Kentucky	28	45	73
Δrkansas	34	41	75

Last FG - UK 2nd-00:00, ARK 2nd-01:22. Largest lead - UK by 4 2nd-09:35, ARK by 13 1st-13:10.
UK led for 07:30. ARK led for 29:46. Game was tied for 02:44.

Points Pa	In Off aint T/O 12 15 36 20	2nd Chance 13 7	Fast Break 16 9	Bench 24 7
-----------	--------------------------------------	--------------------------	--------------------------	------------------

Score tied - 5 times Lead changed - 17 times








14/15 ARKANSAS 13/13 Tennessee 14/15 ARKANSAS 29 45 50 28 74 78









#### Arkansas 74 • 24-7.13-5 SEC

			Total	3-Ptr		Re	boun	ds							
nn	Player		FG-FGA	FG-FGA	FT-FTA	Off	Def	Tot	PF	TP	Α	TO	Blk	Stl	Min
03	Trey Wade	f	0-2	0-0	0-0	3	2	5	3	0	1	1	0	0	19
10	Jaylin Williams	f	3-8	1-3	2-2	1	6	7	4	9	1	1	0	0	30
00	Stanley Umude	g	5-13	3-9	2-4	0	3	3	3	15	0	2	0	1	36
01	JD Notae	g	6-20	2-8	6-8	1	4	5	0	20	4	2	1	3	34
04	Davonte Davis	g	2-5	0-1	0-1	1	0	1	4	4	0	3	0	0	20
02	Khalen Robinson		1-2	0-0	0-0	0	2	2	4	2	2	3	0	0	9
11	Chris Lykes		4-7	3-5	4-4	0	0	0	5	15	3	2	0	3	25
14	Jaxson Robinson		1-2	1-2	0-0	0	0	0	0	3	0	0	0	0	3
20	Kamani Johnson		1-3	0-0	4-8	5	3	8	2	6	0	0	1	2	24
	Team					5	1	6				1			
	Totals		23-62	10-28	18-27	16	21	37	25	74	11	15	2	9	200
	FG % 1st Half: 9-25 3FG % 1st Half: 4-9 FT % 1st Half: 7-15	44.4% 2	nd half: 6	-19 31.	6% Ga	me:	23-62 10-28 18-27	3	17.1% 15.7% 16.7%						Deadball tebounds 5.4
	L1 /0 T2f LIGHT: \-12	40.770 2	nu nani: 11	1-12 91.	.7/0 Gd	me:	10-2/		10.776						-,,

#### Tennessee 78 • 23-7,14-4 SEC

		Total	3-Ptr		Re	boun	ds							
Player		FG-FGA	FG-FGA	FT-FTA	Off	Def	Tot	PF	TP	Α	TO	Blk	Stl	Min
Brandon Huntley-Hatf	f	2-6	0-0	3-5	1	3	4	2	7	0	2	0	0	17
Uros Plavsic	f	2-2	0-0	2-2	1	2	3	4	6	0	1	0	0	11
Kennedy Chandler	g	5-6	5-6	0-3	0	2	2	4	15	3	2	0	0	25
Santiago Vescovi	g	4-9	3-4	4-4	0	4	4	1	15	4	4	1	2	37
Josiah-Jordan James	g	4-8	2-3	2-2	0	7	7	5	12	2	2	1	3	37
Jonas Aidoo		0-3	0-0	3-4	3	2	5	3	3	0	1	3	1	19
Zakai Zeigler		4-12	2-5	3-6	0	5	5	1	13	6	4	0	1	30
John Fulkerson		1-3	0-0	3-4	1	0	1	4	5	2	0	0	0	14
Victor Bailey Jr.		0-0	0-0	0-0	0	1	1	0	0	0	0	0	0	1
Jahmai Mashack		0-0	0-0	0-0	0	0	0	0	0	0	0	0	0	1
Justin Powell		1-1	0-0	0-0	0	0	0	1	2	0	1	0	0	8
Team					0	1	1							
Totals		23-50	12-18	20-30	6	27	33	25	78	17	17	5	7	200
FG % 1st Half: 14-28 50.0% 3FG % 1st Half: 9-12 75.0% FT % 1st Half: 13-18 72.2%	2	nd half: 3	-6 50	.0% Ga	me:	12-18	6	6.7%						Deadball Rebounds 6
	Brandon Huntley-Hatf Uros Plavsic Kennedy Chandler Santiago Vescovi Josiah-Jordan James Jonas Aidoo Zakai Zeigler John Fulkerson Victor Bailey Jr. Jahmai Mashack Justin Powell Team Totals 76% 1st Half: 14-28 50.0% 376% 1st Half: 9-12 75.0%	Brandon Huntley-Hatf f Uros Plavsic f Kennedy Chandler g Santiago Vescovi g Josiah-Jordan James g Jonas Aidoo Zakai Zeigler John Fulkerson Victor Bailey Jr. Jahmai Mashack Justin Powell Team Totals F6 % 1st Half: 14-28 50.0% 22 376 % 1st Half: 9-12 75.0% 2	Player											

Officials: Wil Howard,Bart Lenox,Joe Lindsay Technical fouls: Arkansas-TEAM. Tennessee-None Attendance: 21678

Score by periods	1st	2nd	Total
Arkansas	29	45	74
Tennessee	50	28	78

Last FG - ARK 2nd-03:05, UT 2nd-06:04. Largest lead - ARK None, UT by 24 1st-04:18. ARK led for 00:00. UT led for 39:48. Game was tied for 00:12.

Fast Break 16 8 Chance 14 9

Score tied - 0 times. Lead changed - 0 times.

#### LSU 76 • 20-10,8-9 SEC

			Total	3-Ptr		Re	boun	ds							
##	Player		FG-FGA	FG-FGA	FT-FTA	Off	Def	Tot	PF	TP	Α	TO	Blk	Stl	Min
04	Darius Days	f	7-12	3-5	2-2	2	4	6	3	19	1	2	0	3	34
05	Mwani Wilkinson	f	1-2	1-2	0-0	1	3	4	5	3	3	0	0	1	37
15	Efton Reid	С	1-3	0-1	0-0	3	5	8	4	2	0	2	1	0	17
00	Brandon Murray	g	2-11	0-5	2-3	2	1	3	0	6	1	0	0	2	36
01	Xavier Pinson	g	5-21	0-7	2-2	3	2	5	4	12	5	3	0	1	32
02	Eric Gaines		3-6	0-1	0-0	1	0	1	2	6	2	0	0	0	20
11	Justice Williams		0-0	0-0	0-0	0	0	0	1	0	0	0	0	0	0+
13	Tari Eason		6-14	2-6	10-10	4	3	7	5	24	1	2	1	2	17
24	Shareef O'Neal		1-3	0-1	2-2	0	2	2	1	4	0	0	1	0	7
	Team					6	1	7				1			
	Totals		26-72	6-28	18-19	22	21	43	25	76	13	10	3	9	200

31.6%

21 4%

## 3FG % 1st Half: 3-14 FT % 1st Half: 4-4 Arkansas 77 • 24-6,13-4 SEC

FG % 1st Half: 14-34 41.2%

21 4%

			Total	3-Ptr		Re	boun	ds							
##	Player		FG-FGA	FG-FGA	FT-FTA	Off	Def	Tot	PF	TP	Α	TO	Blk	Stl	Min
03	Trey Wade	f	0-1	0-0	0-0	0	0	0	0	0	0	0	0	0	9
10	Jaylin Williams	f	6-11	0-2	7-8	0	10	10	5	19	1	3	1	2	35
00	Stanley Umude	g	8-16	3-8	4-4	1	4	5	1	23	1	1	1	1	39
01	JD Notae	g	3-12	2-6	4-4	0	7	7	2	12	5	4	1	0	39
05	Au'Diese Toney	g	6-9	0-1	6-6	4	0	4	2	18	1	1	0	0	39
04	Davonte Davis		1-4	0-3	2-4	0	1	1	3	4	4	3	0	0	30
11	Chris Lykes		0-1	0-1	0-0	0	1	1	0	0	0	0	0	0	3
20	Kamani Johnson		0-0	0-0	1-2	1	0	1	2	1	0	0	1	0	6
	Team					4	1	5							
	Totals		24-54	5-21	24-28	10	24	34	15	77	12	12	4	3	200
	FG % 1st Half: 12-31 3FG % 1st Half: 2-14	14.3% 2	nd half:	3-7 42.	.9% Ga	me:	24-54 5-21	2	14.4%						Deadball Rebounds 3,1
	FT % 1st Half: 9-11	81.8% 2	nd half: 15	5-17 88.	.2% Ga	me:	24-28		35.7%						3,1

Officials: Owen Shortt Terry Wymer Pat Adams Technical fouls: LSU-None. Arkansas-None. Attendance: 19200

Score by periods	1st	2nd	Total
LSU	35	41	76
Arkansas	35	42	77

Last FG - LSU 2nd-00:52, ARK 2nd-01:13. Largest lead - LSU by 7 2nd-18:31, ARK by 5 1st-19:10. LSU led for 17:43. ARK led for 20:08. Game was tied for 02:09.

2nd Chance 21 11

Score tied - 6 times. Lead changed - 8 times

**GAME 32** 



LSU 26 #15/16 ARKANSAS

41 29 50

67 79 SEC Quarter: Mar. 11, 2022 • Amalie Arena • Tampa, Fla



#### ISU 67 • 22-11

			Total	3-Ptr		Re	boun	ds							
##	Player		FG-FGA	FG-FGA	FT-FTA	Off	Def	Tot	PF	TP	Α	TO	Blk	Stl	Min
04	Darius Days	f	3-7	0-3	8-10	3	7	10	4	14	0	1	1	1	29
05	Mwani Wilkinson	f	3-6	2-5	0-0	0	2	2	1	8	0	1	1	1	28
15	Efton Reid	С	2-6	0-0	0-0	0	2	2	4	4	0	0	0	2	21
00	Brandon Murray	g	4-9	2-4	3-4	0	3	3	3	13	4	0	0	0	32
01	Xavier Pinson	g	1-6	0-4	2-2	0	1	1	2	4	3	3	0	1	28
02	Eric Gaines		1-7	0-1	7-8	1	4	5	3	9	2	3	1	3	30
03	Alex Fudge		0-0	0-0	0-0	0	1	1	0	0	0	1	1	0	4
13	Tari Eason		4-10	0-2	7-7	0	1	1	3	15	3	2	1	3	28
	Team					2	1	3				1			
	Totals		18-51	4-19	27-31	6	22	28	20	67	12	12	5	11	200
	EC % 1c+ Unif- 7.24 20.2%	2.	d balf- 11	27 40	70/ Ga	mo:	10 E1		E 20/						Doodhal

3-11 16-19

#### Arkansas 79 • 25-7

3FG % 1st Half: 1-8 FT % 1st Half: 11-12

			Total	3-Ptr		Re	bound	ds							
##	Player		FG-FGA	FG-FGA	FT-FTA	Off	Def	Tot	PF	TP	Α	TO	Blk	Stl	Min
03	Trey Wade	f	3-6	1-3	0-0	3	4	7	3	7	1	2	1	0	37
10	Jaylin Williams	f	3-10	0-1	0-0	2	9	11	2	6	2	1	4	1	37
00	Stanley Umude	g	3-7	1-3	0-0	2	3	5	4	7	2	2	0	0	20
01	JD Notae	g	4-14	1-7	10-13	2	4	6	2	19	3	4	0	4	32
05	Au'Diese Toney	g	6-11	2-3	8-10	3	7	10	4	22	2	1	0	0	37
04	Davonte Davis		0-0	0-0	0-0	0	0	0	1	0	0	2	0	0	5
11	Chris Lykes		5-9	1-4	7-8	0	1	1	4	18	2	1	0	3	29
20	Kamani Johnson		0-0	0-0	0-0	2	0	2	1	0	0	0	0	1	3
	Team					0	0	0				2			
	Totals		24-57	6-21	25-31	14	28	42	21	79	12	15	5	9	200
	FG % 1st Half: 7-29 3FG % 1st Half: 2-12 FT % 1st Half: 13-17	16.7% 2	nd half: 4	'-28 60. I-9 44. I-14 85.	4% Ga	me:	24-57 6-21 25-31	2	12.1% 18.6% 10.6%						Deadball tebounds

Officials: Patrick Evans, Mike Nance, Joe Lindsay Technical fouls: LSU-TEAM. Arkansas-None.

Attendance: 16094

Score by periods	1st	2nd	Total
LSU	26	41	67
Arkansas	29	50	79

Last FG - LSU 2nd-00:23, ARK 2nd-00:02. Largest lead - LSU by 4 1st-04:04, ARK by 17 2nd-14:23. LSU led for 06:26. ARK led for 31:13. Game was tied for 02:21.

Score tied - 2 times. Lead changed - 2 times.

T/O 16

Chance 9 7 Break 10 14

Paint 24 28

Points LSU ARK



T	 02 -	22 44	
Texas			

		Total	3-Ptr		Rebounds									
##	Player	FG-FGA	FG-FGA	FT-FTA	Off	Def	Tot	PF	TP	Α	TO	Blk	Stl	Min
15	Henry Coleman III f	4-8	0-0	2-2	3	1	4	1	10	2	1	0	0	24
03	Quenton Jackson g	7-16	1-3	5-8	1	4	5	2	20	6	4	0	4	33
04	Wade Taylor IV	3-9	1-3	2-2	0	1	1	1	9	1	1	0	1	21
23	Tyrece Radford g	4-5	2-2	1-1	0	5	5	1	11	3	1	0	1	34
35	Manny Obaseki g	1-4	1-1	0-0	0	0	0	2	3	1	1	0	1	16
00	Aaron Cash	4-4	0-0	0-0	1	2	3	4	8	1	0	0	0	13
02	Hayden Hefner	4-8	1-3	0-0	0	3	3	1	9	2	0	0	1	16
05	Hassan Diarra	4-6	2-2	2-2	0	1	1	2	12	0	1	0	0	18
10	Ethan Henderson	0-0	0-0	0-0	1	3	4	1	0	1	0	0	1	8
20	Andre Gordon	0-1	0-1	0-0	0	3	3	1	0	1	2	1	0	14
24	Zach Walker	0-0	0-0	0-0	0	1	1	0	0	0	2	0	0	1
31	Javonte Brown	0-0	0-0	0-0	0	0	0	0	0	0	0	0	0	1
32	Ashton Smith	0-0	0-0	0-0	0	0	0	0	0	0	0	0	0	1
	Team				3	5	8							
	Totals	31-61	8-15	12-15	9	29	38	16	82	18	13	1	9	200
	EC % 1ct Halfr 12.20 42.2% 2nd halfr 19.21 59.1% Came: 21.61 50.9% Deadhall													

FG% 1st Half: 13-30 43.3% 2nd half: 18-31 58.1% Game: 31-61 50.8% Deadt 3FG % 1st Half: 6-11 54.5% 2nd half: 2-4 50.0% Game: 3-15 53.3% Reboom FT% 1st Half: 4-4 100.0% 2nd half: 8-11 72.7% Game: 12-15 80.0% 3

#### Arkansas 64 • 25-8

			TOLAT	3-PU		Rebounds									
##	Player		FG-FGA	FG-FGA	FT-FTA	Off	Def	Tot	PF	TP	Α	TO	Blk	Stl	Min
03	Trey Wade	f	0-1	0-0	0-0	1	2	3	1	0	0	0	0	0	12
10	Jaylin Williams	f	2-5	0-1	0-1	1	8	9	3	4	2	5	0	1	25
00	Stanley Umude	g	7-13	3-5	3-3	0	3	3	0	20	0	2	2	1	35
01	JD Notae	g	2-8	0-5	1-1	0	4	4	3	5	5	3	1	0	27
05	Au'Diese Toney	g	6-9	0-1	6-6	1	2	3	4	18	1	2	2	1	39
02	Khalen Robinson		1-1	0-0	3-4	0	0	0	0	5	0	0	0	1	3
04	Davonte Davis		5-12	0-4	1-1	1	1	2	1	11	4	1	0	1	32
11	Chris Lykes		0-4	0-2	1-2	0	0	0	2	1	1	2	0	1	18
14	Jaxson Robinson		0-0	0-0	0-0	0	0	0	0	0	0	0	0	0	2
20	Kamani Johnson		0-0	0-0	0-0	0	0	0	0	0	0	0	0	0	7
	Team					0	1	1							
	Totals		23-53	3-18	15-18	4	21	25	14	64	13	15	5	6	200

 FG %1st Half:
 11-28
 39.3%
 2nd half:
 12-25
 48.0%
 Game:
 23-53
 43.4%
 Deadba

 3FG %1st Half:
 1-9
 11.1%
 2nd half:
 2-9
 22.2%
 Game:
 3-18
 16.7%
 Reboun


 FT %1st Half:
 1-2
 50.0%
 2nd half:
 14-16
 87.5%
 Game:
 15-18
 83.3%
 0

Officials: Bart Lenox, Terry Wymer, Don Daily Technical fouls: Texas A&M-None. Arkansas-None. Attendance: 20670

Score by periods	1st	2nd	Total
Texas A&M	36	46	82
Arkansas	24	40	64

Last FG - TA&M 2nd-01:21, ARK 2nd-00:25. Largest lead - TA&M by 23 2nd-01:21, ARK None. TA&M led for 37:34. ARK led for 00:00. Game was tied for 02:26.

Score tied - 0 times. Lead changed - 0 times.



#### NCAA Tournament Results (45-33, .577)

35 NCAA Tournament Bids [34 appearances\*]

\* - The 1944 team earned an NCAA bid but was unable to participate due to an automobile accident prior to the tournament
# next to team indicates NCAA tournament seed - (# in parenthesis indicate team's AP ranking)

		# пех	at to t	eam i	indic	ates NCAA tol	ırnament seed – (#	in parenti	hesis i	ndica	ite team's AP	ranking)	
2022 WEST	REGIONAL	#4 s	seed (	(#17)		1994 MIDW	EST REGIONAL	#1 seed	(#2)		1980 MIDV	EST REGIONA	L
1st RD:	#13 Vermont					1st RD:	#16 North Carolina				1st RD:	#7 Kansas Stat	te
						2nd RD:	#9 Georgetown	٧			40=0 141511		
	H REGIONAL	#3 9	seed (			Sweet 16:		V				EST REGIONAL	
1st RD: 2nd RD:	#14 Colgate #4 seed (#21) Texas	Took	W	85 68	68 66	1	#3 (#11) Michigan	1 V	76	68		#7 Weber State	
	#15 Oral Roberts	recii	W	72	70		#2 (#9) Arizona	V	J 01	82		: #3 (#13) Lou # <b>1 (#1) India</b>	
	#1 (#3) Baylor			. 72		Final:	#2 (#6) Duke	V		72	* earned 1st rd		lid 3
LLIIL O.	#1 (#3) Baylol			. 12	01		DNAL CHA			12		ranked #7 for the V	Weber
<b>2018 EAST</b>	REGIONAL	#7 s	seed								1070 WEST	regional	
1st RD:	#10 Butler		L	. 62	79	1993 EAST	REGIONAL	#4 seed	(#14	)		l REGIONAL I-team regions had 4	auto
						1st RD:	#13 Holy Cross	٧				at-large sel	
	H REGIONAL	#8 s				2nd RD:	#5 St. John's	V			1st RD:	#4Q Weber Sta	
1st RD:	#9 Seton Hall		W.	77	71	Sweet 16:	#1 (#4) North Car	rolina	L 74	80		#1Q (#2) UCL	
2nd RD:	#1 (#6) North Caroli	ina	L	. 65	72	1002 MIDW	FCT DECIONAL	#2d	/# <b>0</b> \			#4L Cal State  L FOUR	e ru
2015 WEST	DECIONAL	#5.	seed (	#21\		1st RD:	#14 Murray State	#3 seed				: #2Q (#1) Kent	tuck
*2nd RD:	#12 Wofford	#3 8	seeu ( W	56	53	2nd RD:	#14 Murray State #6 Memphis	V	v 80 L 80			: #2U (#1) Neill :: #2L (#6) Notr	
*3rd RD:	#4 (#15) North Caro	lina		. 78		ZIIU ND.	но метірінз		L 00	02		NAL <b>3RD</b> =	
	considered First Round ga			. 10	01	1991 SOUT	HEAST REGIONAL	#1 seed	(#2)			ranked #7 for the V	
						1st RD:	#16 Georgia State	WI Secu		76			
<b>2008 EAST</b>	REGIONAL	#9 s	seed			2nd RD:	#8 Arizona State	V				EST REGIONAL	L
1st RD:	#8 (#24 coaches) In		W	86	72		#4 (#19) Alabama				1st RD:	Wake Forest	
2nd RD:	#1 (#1) North Carolin	na	L	. 77	108		#3 (#12) Kansas		L 81	93	40=0 1415		
												EST REGIONA	
2007 EAST			seed			1990 MIDW	EST REGIONAL	#4 seed	(#7)			(#18) Oklahoi	
1st RD:	#5 Southern Califor	nıa	L	. 60	77	1st RD:	#13 Princeton	V	V 68	64	Consolation	: (#3) Cincinnati	1
2006 OAVI	AND REGIONAL	#8 9	4			2nd RD:	#12 Dayton	V			10.40 WEST	TERN REGIONA	
1st RD:	#9 Bucknell	#0 3	seeu L	. 55	59	1	#8 North Carolina					Oregon State	
ISUND.	#7 DUCKITETI			. 33	Jý		#10 Texas	V	V 88	85		: Wyoming	
2001 WEST	REGIONAL	#7 s	seed				L FOUR			07	Consolation	n y onning	
1st RD:	#10 (#21) Georgetow		L	. 61	63	Semininai:	#3 (#15) Duke		L 83	91	1945 WES1	TERN REGIONA	\L
	, , , , , , , , , , , , , , , , , , , ,					1989 MINW	EST REGIONAL	#5 seed	1		ELITE 8:	Oregon	
2000 SOU1	TH REGIONAL	#11 :	seed			1st RD:	#12 Loyola-Marymo			101	FINA	L FOUR	
1st RD:	#6 (#23) Miami (Fla.	.)	L	. 71	75	2nd RD:	#4 (#12) Louisville	u 1	L 74			Oklahoma Stat	te +
											+ known as Oki	ahoma A&M then	
1999 WEST		#4 s	seed (			1988 SOUT	HEAST REGIONAL	#11 seed	1			194	44
1st RD:	#13 Siena		W.		80	1st RD:	#6 Villanova		L 74	82	Team	earned an NCAA Be	
2nd RD:	#5 (#21) Iowa		L	. 72	82							due to automo	
1998 WEST	REGIONAL	#6 s	seed (	/±17\			REGIONAL	#9 seed					
1st RD:	#11 Nebraska	mu s	W		65	1st RD:	#8 lowa	V			1941 WEST	ERN REGIONAL	L
2nd RD:	#3 (#7) Utah		<sub>L</sub>		69	2nd RD:	#1 (#3) St. John's		L 65	68		Wyoming	
	,				•	1984 EAST	REGIONAL	#2 seed	(#8)			L FOUR	
1996 EAST	REGIONAL	#12	seed				#7 Virginia	(OT)			Semifinal	: Washington St	:ate+
1st RD:	#5 (#18) Penn State		W	86	80	* earned 1st rd		(01)	L	55			
2nd RD:	#4 (#20) Marquette		W	65	56								
Sweet 16:	#1 (#1) Massachus	setts	L	. 63	79		AST REGIONAL	#4 seed				_ <b></b>	
							#5 Purdue	V			<b>FINAL</b>	<b>11</b> Ell	ITE
	EST REGIONAL		seed (				#1 (#2) Louisville		L 63	65	<b>O</b> FOUR	S 10 ELI	HE
1st RD:	#15 Texas Southern		W	79	78	* earned 1st rd	oye .				0		
2nd RD:	#7 (#25) Syracuse		T) W	96	95	1982 MINW	EST REGIONAL	#4 seed	(世12	)		1 400	
	#6 Memphis		T) W	96	91		#5 Kansas State	3000	L 64	-	NCAA	<b>199</b>	1
	#4 (#13) Virginia L <b>FOUR</b>		W	68	61	* earned 1st rd			_ 07	55		R	
	#2 (#4) North Card	nlina	W	75	68						FIXALIA	1 CH	$^{\prime}\Lambda$
Final:	#1 (#1) UCLA	MIIII		. 78			EST REGIONAL	#5 seed			CHARLOTT		نزر
	NAL RUNNER	·U»		. 10	09	1st RD:	#12 Mercer	V		67			
-46/10						2nd DD.	#4 (#12) Lauiavilla	VA.	1 7/	72			/

2nd RD:

#4 (#12) Louisville

Sweet 16: #1 (#4) LSU

#10 seed L 53 71 #2 seed (#5^) W 74 63 W 73 62 ille State L 71 73 er State game #2L seed (#5^) tomatic qualifiers (Q) and 4 ons (L) 73 52 W 74 70 ullerton W 61 58 L 59 64 ky W 71 69 )ame LACE er State game (#8) L 80 86 L 40 65 State L 62 97 (#20) L 38 56 W 61 48 79 76

L 41 68

but did not participate e accident.

52 40 L 53 64

1995 NCAA

W

74 73

L 56 72

