ARKANSAS RAZORBACKS

• ArkansasRazorbacks.com • @RazorbackSoccer • Communications Contact: Fuller Birch (fdbirch@uark.edu) •

2022 SCHEDULE

AUGUST

| 10 | at Kansas (Exh) | W, 6-0 |
|----|-----------------|----------|
| 18 | at Saint Louis | L, 1-0 |
| 21 | DePaul | Canceled |
| 25 | at Oklahoma | W, 6-1 |
| 28 | Arkansas State | W, 4-1 |

SEPTEMBER

| <u>SFL</u> | IEMBER | |
|------------|-----------------------|----------|
| 1 | Western Michigan | W, 3-0 |
| 4 | Michigan State | W, 1-0 |
| 8 | at BYU | T, 3-3 |
| 11 | at Grand Canyon | 8:00 PM |
| 16 | at Mississippi State* | 6:30 PM |
| 22 | Auburn* | 6:00 PM |
| 25 | at South Carolina* | 1:00 PM |
| 30 | Texas A&M* | 6:00 PM |
| ост | OBER | |
| 6 | at Florida* | 5:00 PM |
| 9 | Vanderbilt* | 2:00 PM |
| 14 | at Alabama* | 11:00 AM |
| 20 | LSU* | 6:30 PM |
| 23 | at Ole Miss* | 1:00 PM |
| 27 | Kentucky* | 6:30 PM |
| 30 | SEC Tournament | TBD |
| NOV | 'EMBER | |
| 1-6 | SEC Tournament | TBD |

All times Central; Home game in BOLD * - SEC Game

RAZOR NUMBERS



...consecutive SEC regular season championships.

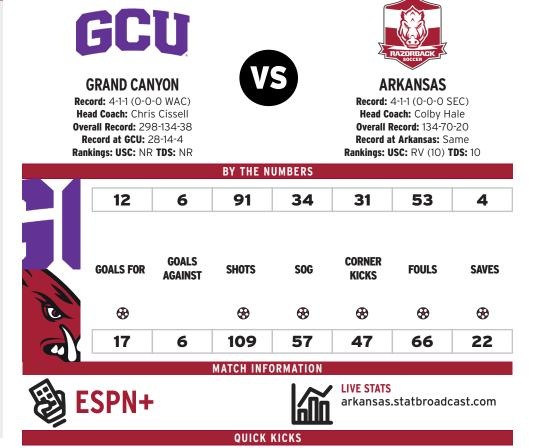
...trips to the NCAA tourna-

ment in the last nine years.



...SEC wins in the last three seasons, more than any other SEC program in the same time span.

SUNDAY, SEPT. 11 | 9 PM CT | PHOENIZ, ARIZ.



- >> This is the first meeting between Arkansas and Grand Canyon on the pitch.
- >> This season, the Hogs are 1-1-1 on the road this season.

>> The Razorbacks own a 51-9-2 home record dating back to 2016. Eight of those 51 victories are over ranked teams.

>> The Razorbacks currently lead the conference in shot accuracy (.523), and corner kicks per game (7.83).

>> Anna Podojil, Bea Franklin, Jessica De Filippo, Ellie Podojil and Bryana Hunter were named to the SEC Preseason Watch List

>> Anna Podojil was named to United Soccer Coaches Forwards to Watch List, put on TopDrawerSoccer's preseason Best XI First Team and ranked No. 2 on TDS' Preseason Top 100 Players list. Bryana Hunter appeared on the list as well, sitting at 94th.

>> The Razorbacks started the season ranked No. 8 in the United Soccer Coaches Poll and No. 9 in TopDrawerSoccer's preseason poll.

>> The Hogs made their first NCAA Elite 8 appearance last season, falling to Rutgers in penalties.

>> Two members of last year's squad, Parker Goins and Taylor Malham, joined former Hog goalie Katie Lund with Racing Louisville FC.

1

>> Arkansas clinched the SEC regular season title after defeating Auburn, 2-0, on Oct. 21, 2021

>> The program earned its 100th SEC win after defeating Alabama on Oct. 7, 2021.

QUICK FACTS

GENERAL INFORMATION

TEAM INFORMATION

| Starters Returning/Lost | 6/5 |
|-------------------------------|-----------|
| 2021 Overall Record | 19-4-1 |
| 2021 Conference Record/Finish | 9-1-0/1st |

PROGRAM HISTORY

| All-Time Record | |
|-----------------------------|-----------------------|
| All-Time SEC Record | |
| NCAA Tournament Appearances | 8 ('13, '14, '16-'21) |
| NCAA Tournament Record | 10-5-3 |
| SEC Tournament Appearances | |
| SEC Tournament Record | |

COACHING STAFF

| Head Coach | Colby Hale (Oral Roberts, '97) |
|------------------------|--------------------------------|
| Career Record | |
| | Same |
| Assistant Coach | Sammy Scofield (Notre Dame) |
| Assistant Coach | Jon Harvey (North Georgia) |
| Volunteer Assistant | Sandy Davison (Ashford) |
| Director of Operations | Tree Barnett (Harding) |

COMMUNICATIONS

| Communications Asst./Soco | er:Fuller Birch |
|---------------------------|---|
| Cell Phone: | |
| Office Phone: | |
| Office Fax: | |
| Office E-mail: | fdbirch@uark.edu |
| Athletics Website: | ArkansasRazorbacks.com |
| Mailing Address: | P.O. Box 7777, Fayetteville, AR 72702 |
| | 350 N. Razorback Rd., Favetteville, AR, 72701 |

Historic 2021

>> Arkansas is looking to continue its success from the 2021 season, a campaign in which the Razorbacks won a program record 19 matches, earned their first trip to the NCAA Elite 8, their third straight SEC Regular Season Championship and advanced to their sixth straight SEC Tournament Championship match.

>> Former Hog Parker Goins earned First Team All-America honors.

>> Defender Bryana Hunter was named a CoSIDA Academic All-American.

A Win Would Mean...

>> Extending the Razorbacks' unbeated streak to 6.

Series History

>> Arkansas and GCU have never met on the pitch.

Last Time Out

>> Arkansas tied with No. 13 BYU, 3-3.

>> Jessica De Filippo and Anna and Ellie Podojil provided Arkansas' three goals.

>> E. Podojil's goal game with seven minutes to play.

>> A. Podojil's goal was scored with her back. D Shana Flynn fired a shot that hit Podojil in the back and sent the ball over BYU's keeper.

Heads Up

>> Senior midfielder Bea Franklin has scored all three of her goals at Arkansas via the header.

>> She has scored the Hogs' two most

2022 SEC STANDINGS

| | Confer | ence | | | Overa | I . | | | | |
|-------------------|--------|------|-------|-------|-------|------|-------|-------|--------|-------|
| | W-L-T | Pts | Home | Away | W-L-T | Pct. | Home | Away | Neutra | l Str |
| Ole Miss | 0-0-0 | 0 | 0-0-0 | 0-0-0 | 6-0-1 | .929 | 4-0-0 | 2-0-1 | 0-0-0 | W3 |
| Vanderbilt | 0-0-0 | 0 | 0-0-0 | 0-0-0 | 5-0-1 | 917 | 3-0-1 | 2-0-0 | 0-0-0 | T1 |
| Kentucky | 0-0-0 | 0 | 0-0-0 | 0-0-0 | 6-1-0 | .857 | 5-0-0 | 1-1-0 | 0-0-0 | W2 |
| LSU | 0-0-0 | 0 | 0-0-0 | 0-0-0 | 5-0-2 | .857 | 2-0-1 | 3-0-1 | 0-0-0 | W4 |
| Mississippi State | 0-0-0 | 0 | 0-0-0 | 0-0-0 | 5-0-2 | .857 | 3-0-1 | 2-0-1 | 0-0-0 | W2 |
| South Carolina | 0-0-0 | 0 | 0-0-0 | 0-0-0 | 5-0-2 | .857 | 2-0-2 | 3-0-0 | 0-0-0 | W2 |
| Arkansas | 0-0-0 | 0 | 0-0-0 | 0-0-0 | 4-1-1 | .750 | 2-0-0 | 2-1-1 | 0-0-0 | T1 |
| Alabama | 0-0-0 | 0 | 0-0-0 | 0-0-0 | 5-1-1 | .786 | 2-0-0 | 3-1-1 | 0-0-0 | W1 |
| Auburn | 0-0-0 | 0 | 0-0-0 | 0-0-0 | 4-0-3 | .786 | 4-0-1 | 0-0-2 | 0-0-0 | W2 |
| Georgia | 0-0-0 | 0 | 0-0-0 | 0-0-0 | 5-2-0 | .714 | 3-1-0 | 2-1-0 | 0-0-0 | W4 |
| Texas A&M | 0-0-0 | 0 | 0-0-0 | 0-0-0 | 4-1-2 | .714 | 3-1-0 | 1-0-2 | 0-0-0 | L1 |
| Tennessee | 0-0-0 | 0 | 0-0-0 | 0-0-0 | 3-2-1 | .583 | 2-1-1 | 0-1-0 | 0-0-0 | W2 |
| 1 Missouri | 0-0-0 | 0 | 0-0-0 | 0-0-0 | 3-3-1 | .500 | 3-2-0 | 0-1-1 | 0-0-0 | L1 |
| Florida | 0-0-0 | 0 | 0-0-0 | 0-0-0 | 2-4-0 | .333 | 2-1-0 | 1-1-0 | 0-2-0 | L1 |

recent goals, against Western Michigan and Michigan State.

Hauser Named to TDS Team of the Week

>> Hauser led Arkansas' defensive effort in the shutout victories over Western Michigan and Michigan State and played every minute of the Razorbacks' two matches this week.

>> Against the Broncos, she assisted in two of the Hogs' three goals. On Sunday versus the Spartans, she made several key plays to stifle Michigan State's chances of scoring

Home Turf

RAZORBACK NOTES

>> Arkansas has not lost at Razorback Field since 2020, leading to 14 straight wins at home.

>> Since 2016, the Hogs have garnered a 51-9-2 record in Fayetteville.

>> Of the 51 wins, eight were against ranked teams, including:
#2 Duke (2016)
#4 Florida (2016)
#2 Texas A&M (2018)
#1 North Carolina (2019)
#5 Texas A&M (2020)
#15 Auburn (2020)
#15 Auburn (2020)
#24 BYU (2021)
#13 Tennessee (2021)

Leading the SEC

>> The Razorbacks currently lead the conference in shot accuracy (.523), and corner kicks per game (7.83).

Three In a Row

>> The Razorbacks clinched a share of the SEC regular season title after shutting out Auburn, 2-0, their thirdstraight conference title.

| W-L-T | Pts | Remain |
|----------------|---|---|
| 0-0-0 | 0 | 6 |
| 0-0-0 | 0 | 6 |
| 0-0-0 | 0 | 6 |
| 0-0-0 | 0 | 6 |
| 0-0-0 | 0 | 6 |
| 0-0-0 | 0 | 6 |
| 0-0-0 | 0 | 6 |
| W-L-T | Pts | Remain |
| 0-0-0 | 0 | 6 |
| 0-0-0 | 0 | 6 |
| | | |
| 0-0-0 | 0 | 6 |
| 0-0-0 0-0-0 | 0 0 | 6 6 |
| | 0 | |
| 0-0-0 | 0 | 6 |
| | 0-0-0 0-0-0 0-0-0 0-0-0 0-0-0 0-0-0 0-0-0 W-L-T 0-0-0 0-0-0 | 0-0-0 0 0-0-0 0 0-0-0 0 0-0-0 0 0-0-0 0 0-0-0 0 0-0-0 0 0-0-0 0 0-0-0 0 0-0-0 0 0-0-0 0 0-0-0 0 0-0-0 0 0-0-0 0 0-0-0 0 |

RAZORBACK NOTES

>> The Hogs claimed the outright title after defeating Mississippi State, also 2-0, on Oct. 24.

National Reach

>> Arkansas will have four of its matches in 2022 televised nationally by the ESPN family of networks.

>> Three of the Razorbacks' nine home matches (Arkansas State, Auburn and Texas A&M) will air on SEC Network.

>> The Hogs' match versus Alabama on Oct. 16 will be the only road match televised, also on SEC Network.

Preseason Honors

>> Five Hogs were named to the 2022 SEC Preseason Watch List, announced Wednesday by the league office. Anna Podojil and Bryana Hunter earned preseason all-league honors for the fourth straight year. Jessica De Filippo makes her second appearance on the list. Senior Bea Franklin and junior Ellie Podojil joined it for the first time in their careers.

>> The Razorbacks were picked to finish second in the SEC preseason coaches poll.

>> Forward Anna Podojil was named to the United Soccer Coaches NCAA DI Players to Watch and also Top Drawer Soccer's Preseason Best XI first team.

Record Breakers

>> The Hogs set 18 new team, individual and postseason records in the 2021 season.

>> Notably, former Hog Parker Goins became the all-time assists (37) and points (107) leader.

>> Former Razorback Kayla McKeon set the new games played record with 109

and former player Taylor Malham became the all-time starts leader with 106.

>> The squad also set the program's new records for most goals (71), points (215) and assists (73) in a season.

>> Lastly, the team set a new home wins record after going a perfect 11-0 at Razorback Field in 2021, including regular season wins over #24 BYU and #13 Tennessee. The home turf also hosted the first three rounds of the NCAA Tournament, a first for the program.

Hogs Ace Kansas in Lone Exhibition

>> No. 8 Arkansas soccer defeated the Kansas Jayhawks, 6-0, in the squad's only preseason tune-up

>> Forward Anna Podojil found the net in the seventh minute, and the Razorbacks didn't let up for the remainder of the match.

>> Juniors Ellie Podojil and Ava Tankersley, sophomore Van Fitch, and freshmen Ella Riley and Zoe Shepherd rounded out the rest of Arkansas' scoring contingent.

>> Tankersley led the team with six shots.

New Faces

>> Arkansas' 2022 roster contains 15 newcomers: 12 freshmen and 3 transfers.

>> The transfers include GK Grace Barbara (Princeton), GK Sierra Cota-Yarde (Prairie View A&M) and D Shana Flynn (UCLA).

GCU Added to Schedule

>> Arkansas and 2021 WAC champion Grand Canyon will face off on Sept. 11 at 8 p.m. CT in Phoenix, Arizona.

>> Both teams won their conference's

A CLOSER LOOK

| | | | 2 |
|------------------------------|-------------------|--------------------|----------------------|
| GCU Value (20 | 22 WAC/NCAA Rank) | Arkansas Value | (2022 SEC/NCAA Rank) |
| Total Goals | 12 (3/67) | Total Goals | 17 (7/26) |
| Total Assists | 11 (3/61) | Total Assists | 13 (10/43) |
| Total Points | 35 (3/68) | Total Points | 47 (10/31) |
| Scoring Offense | 2.00 (4/69) | Scoring Offense | 2.83 (6/24) |
| Assists Per Game | 1.83 (4/62) | Assists Per Game | 2.17 (9/45) |
| Shots Per Game | 15.17 (4/66) | Shots Per Game | 18.17 (5/30) |
| SOG Per Game | 5.67 (4/150) | SOG Per Game | 9.50 (2/15) |
| Saves Per Game | .67 (10/337) | Saves Per Game | 3.67 (3/199) |
| Save Percentage 0.400 (10/33 | | Save Percentage | 0.786 (9/131) |
| Team GAA | 1.000 (2/107) | Team GAA | 1.036 (11/134) |
| Shutout Percentage | 0.333 (5/133) | Shutout Percentage | 0333 (11/133) |

2022 GOAL LISTING

| No. | Date | Player | Орр. | Minute |
|-----|------|--------------------|------|--------|
| 1 | 8/25 | Jessica De Filippo | OU | 10′ |
| 2 | 8/25 | Makenzie Malham | 00 | 15′ |
| 3 | 8/25 | Own Goal | 00 | 31' |
| 4 | 8/25 | McKenna Saul | 00 | 42' |
| 5 | 8/25 | Ellie Podojil | 00 | 48′ |
| 6 | 8/25 | Ainsley Erzen | 00 | 63' |
| 7 | 8/28 | Anna Podojil | ARST | 24' |
| 8 | 8/28 | Shana Flynn | ARST | 44' |
| 9 | 8/28 | Ava Tankersley | ARST | 57' |
| 10 | 8/28 | Own Goal | ARST | 68' |
| 11 | 9/1 | Ainsley Erzen | WMU | 1′ |
| 12 | 9/1 | Jessica De Filippo | WMU | 15′ |
| 13 | 9/1 | Bea Franklin | WMU | 36' |
| 14 | 9/4 | Bea Franklin | MST | 77' |
| 15 | 9/8 | Jessica De Filippo | BYU | 11′ |
| 16 | 9/8 | Anna Podojil | BYU | 18′ |
| 17 | 9/8 | Ellie Podojil | BYU | 83' |

TEAM BREAKDOWN

BY ELIGIBILITY YEAR

GRADUATES (2) Bryana Hunter, Grace Barbara

SENIORS (6)

Bea Franklin, Jessica De Filippo, Anna Podojil, Reagan Swindall, McKenna Saul

JUNIORS (7)

Ainsley Jeffrey, Ava Tankersley, Ellie Podojil, Emilee Hauser, Kiley Dulaney, Margot Reemtsen, Mia Wehby

REDSHIRT JUNIORS (1)

Shana Flynn

SOPHOMORES (7)

Greer Maguire, Keller Matise, Lauren Tanner, Peyton Whipple, Sophia Aragon, Van Fitch, Sierra Cota-Yarde

FRESHMEN (12)

Ava Furrow, Merrin Lien, Makenzie Malham, Ella Riley, Ainsley Erzen, Maddy Koelsch, Kacie Laurie, Zoe Shepherd, Taylor Berman, Taylor Tommack, Izzy Luebbert, Zoe Susi

ACADEMIC MAJORS

| 00 | Peyton Whipple | Pre-Nursing |
|----|--------------------|-----------------------------|
| 0 | Grace Barbara | Biology |
| 2 | Ainsley Jeffrey | Exercise Science |
| 3 | Kiley Dulaney | Psychology |
| 6 | Mia WehbyHuman | Development/Family Sciences |
| 7 | Greer Maguire | Exercise Science |
| 8 | Bea Franklin | Finance |
| 9 | Keller Matise | Pre-Business |
| 10 | Ellie Podojil | Nursing |
| 11 | Jessica De Filippo | Marketing/Intl. Business |
| 12 | Ava Furrow | Sports Management |
| 13 | Merrin Lien | Marketing |
| 14 | Makenzie Malham | Exercise Science |
| 16 | Anna Podojil | Pre-Nursing |
| 17 | Shana Flynn | Operations Management |
| 18 | Reagan Swindall | Nursing |
| 19 | Margot Reemtsen | Communication |
| 20 | Emilee Hauser | Public Health |
| 21 | Ava Tankersley | Public Health |
| 22 | Ainsley Erzen | Political Science |
| 23 | Ella Riley | General Studies |
| 24 | Van Fitch | Communications |
| 25 | Maddy Koelsch | Pre -Physical Therapy |
| 26 | Bryana Hunter | Chemistry |
| 27 | Kacie Laurie | Sociology and Criminology |
| 28 | Lauren Tanner | Business Economics |
| 30 | Zoe Shepherd | Exercise Science |
| 33 | Sophia Aragon | Journalism Ad/PR |
| 36 | Taylor Berman | Exercise Science |
| 42 | Taylor Tommack | Exercise Science |
| 66 | Izzy Luebbert | Data Sciences |
| 88 | McKenna Saul | Physical Education K-12 |
| 99 | Zoe Susi | Pre-Business |
| | | |

regular season titles.

>> The Antelopes were picked to finish second in the WAC preseason poll.

ProHogs

>> Katie Lund (2019) - Racing Louisville FC

>> Parker Goins (2017-2021) - Racing Louisville FC

>> Taylor Malham (2017-2021) - Racing Louisville FC

>> Taylor Beitz (2017-2020) - FC Nantes Féminines

RAZORBACK NOTES

| | | | 2022 | RAZORBA | CK SOCCER ROSTER | |
|-----|--------------------|------|------|---------|--|------------------------------------|
| No. | Player | Pos. | Ht. | Year | Hometown/Previous School | Club Team |
| 0 | Grace Barbara | GK | 5-10 | Gr. | Delray Beach, Fla. / Princeton | PDA ECNL |
| 00 | Peyton Whipple | GK | 5-7 | So. | Flower Mound, Texas / Flower Mound HS | Dallas Texans ECNL |
| 1 | Sierra Cota-Yarde | GK | 5-11 | S0. | Toronto, Ontario, Canada / Prairie View A&M | North Toronto SC |
| 2 | Ainsley Jeffrey | F | 5-3 | Jr. | Heath, Texas / Rockwall-Heath HS | Dallas Sting |
| 3 | Kiley Dulaney | F | 5-9 | Jr. | Jacksonville, Ark. / Jacksonville HS | Real Arkansas |
| 6 | Mia Wehby | F | 5-9 | Jr. | Kingwood, Texas / Kingwood Park HS | Houston Dash DA |
| 7 | Greer Maguire | MF/D | 5-7 | So. | Centennial, Colo. / Arapahoe HS | Real Colorado ECNL |
| 9 | Keller Matise | MF/D | 5-8 | So. | Dallas, Texas / Highland Park HS | Dallas Sting |
| 8 | Bea Franklin | MF | 5-10 | Sr. | Seattle, Wash. / Notre Dame | Crossfire ECNL |
| 10 | Ellie Podojil | MF | 5-5 | Jr. | Cincinnati, Ohio / Indian Hill HS | Ohio Elite SA ECNL |
| 11 | Jessica De Filippo | MF | 5-9 | Sr. | St-Lazare, Quebec, Canada / Louisville | Lakeshore SC |
| 12 | Ava Furrow | MF | 5-8 | Fr. | Fort Collins, Colo. / Fossil Ridge HS | Real Colorado ECNL |
| 13 | Merrin Lien | D | 5-8 | Fr. | Parker, Colo. / Legend HS | Real Colorado ECNL |
| 14 | Makenzie Malham | MF | 5-9 | Fr. | Broken Arrow, Okla. / Union HS | Tulsa SC ECNL |
| 16 | Anna Podojil | F | 5-5 | Sr. | Cincinnati, Ohio / Indian Hill HS | Ohio Elite SA ECNL |
| 17 | Shana Flynn | D | 5-4 | R-Jr. | Brampton, Ont., Canada / Mayfield Secondary So | chool / UCLA Unionville Miliken SC |
| 18 | Reagan Swindall | D | 5-6 | Sr. | Rockwall, Texas / Rockwall HS | Dallas Sting ECNL |
| 19 | Margot Reemtsen | D | 5-5 | Jr. | Little Rock, Ark. / Pulaski Academy | Real Arkansas |
| 20 | Emilee Hauser | D | 5-7 | Jr. | Cape Coral, Fla. / North Fort Myers HS | TBU ECNL |
| 21 | Ava Tankersley | F | 5-11 | Jr. | Saint Peters, MO. / Ft. Zumwalt South HS | St. Louis Scott Gallagher ECNL |
| 22 | Ainsley Erzen | MF | 5-6 | Fr, | Des Moines, Iowa / Carlisle HS | Sporting Iowa ECNL |
| 23 | Ella Riley | D | 5-8 | Fr. | Murfreesboro, Tenn. / Oakland HS | Tennessee SC ECNL |
| 24 | Van Fitch | D/MF | 5-9 | So. | Jenks, Okla. / Jenks HS | Tulsa SC ECNL |
| 25 | Madeleine Koelsch | D | 5-6 | Fr. | Marietta, Ga. / Blessed Trinity HS | Concorde Fire Platinum ECNL |
| 26 | Bryana Hunter | D | 5-10 | Sr. | Pflugerville, Texas / Hendrickson HS | Lonestar FC |
| 27 | Kacie Laurie | MF | 5-6 | Fr. | Littleton, Colo. / Columbine HS | Colorado Rush GA |
| 28 | Lauren Tanner | F/MF | 5-7 | So. | Truckee, Calif. / Tahoe Truckee HS | Players North NPL 02 |
| 30 | Zoe Shepherd | F | 5-6 | Fr. | Novato, Calif. / Marin Catholic HS | Santa Rosa United ECNL |
| 33 | Sophia Aragon | F | 5-8 | So. | Escondido, Calif. / Cathedral Catholic HS | SoCal Blues ECNL |
| 36 | Taylor Berman | F | 5-9 | Fr. | Overland Park, Kan. / Blue Valley West HS | KC Athletics ECNL |
| 42 | Taylor Tommack | D | 5-7 | Fr. | San Antonio, Texas / Tom C. Clark HS | Classics Elite ECNL |
| 66 | Izzy Luebbert | D | 5-6 | Fr. | Jefferson City, Mo. / Capital City HS | St. Louis Scott Gallagher ECNL |
| 88 | McKenna Saul | F | 5-9 | Sr. | Burleson, Texas / Burleson HS / TCU | Dallas Sting |
| 99 | Zoe Susi | MF | 5-2 | Fr. | Wilkesboro, N.C. / Wilkes Central HS | Charlotte Independent ECNL |

Coaches and Support Staff

Head Coach: Assistant Coach: Assistant Coach: Volunteer Assistant Coach: Director of Operations: Athletic Trainer: Colby Hale, 11th Season (Oral Roberts, '97) Jon Harvey, 2nd Season (North Georgia) Sammy Scofield, 5th Season (Notre Dame, '15) Sandy Davison, 1st Season (Ashford) Tree Barnett, 2nd Season (Harding) Dawn Didier, 20th Season (LSU, '02)

Pronunciation Guide

Sophia Aragon Emilee Hauser Keller Matise Anna Podojil Ellie Podojil Margot Reemtsen Mia Wehby Bea Franklin Izzy Luebbert Jessica De Filippo

How-zer Ma-teese PA-duh-jill PA-duh-jill Mar-go Ream-sen Web-ee Bee Lew-bert De Philip-o

Air-a-gone

Zoe Susi Taylor Tommack Kacie Laurie Merrin Lien Ainsley Erzen Makenzie Malham Shana Flynn Suh-see Toe-mack Lorie Mare-in Lynn Err-zen Mal-umm Shane-uh

HEAD COACH COLBY HALE



PERSONAL Born: Aug. 8, 1976 Alma Mater: Oral Roberts (1997) Wife: Brittany Children: Callen, Charlee, and Samantha Named Head Coach at Arkansas: Dec. 21, 2011

Colby Hale recently completed his 10th season as head soccer. coach at the University of Arkansas after being named to the position on Dec. 21, 2011. Hale has compiled a record of 130-69-19 with the Razorbacks. He has led the Razorbacks to three SEC Championships (2019, 2020, 2021) and has been named SEC Coach of the Year twice (2019, 2020). Arkansas has reached the SEC Tournament final in six-consecutive seasons (2016-21).

Since taking over the program. Hale and the Razorbacks have reached the NCAA Tournament eight times, the only times the program has ever reached the postseason. He's also overseen 18 all-region players, 25 all-conference selections, five All-Americans, two Academic All-American, one scholar All-American, and 139 Fall SEC Academic Honor Roll selections.

The Razorbacks repeated in 2021 to win their third-straight SEC regular-season title. Arkansas won a program record 19 matches and earned a two-seed in the NCAA Tournament where Hale led the Razorbacks to their first Elite Eight appearance, finishing as No. 7 in the final rankings. The squad led the SEC in goals, goals per game, points, assists, assists per game, and shots. Bryana Hunter was named the program's 13th SEC Scholar-Athlete of the Year, she also garnered Academic All-American honors. Parker Goins was awarded the program's first SEC Midfielder of the Year, along with a First Team All-American selection. The record-setting team saw six Hogs earn All-SEC honors, and they advanced to their sixth-straight SEC Tournament championship game. For the first time, Razorback Field hosted the first three rounds of the NCAA Tournament and finished No. 5 in the country in attendance.

Hale's teams have shown a postseason prowess as the Razorbacks have been a force in November, especially over the last five seasons. Including reaching the SEC Tournament in nine of the last 10 seasons, Arkansas has reached the SEC Tournament final the last six seasons under Hale in 2016, 2017, 2018, 2019, 2020, and 2021,

During a challenging season that was split between Fall 2020 and Spring 2021. Hale and the Razorbacks repeated as SEC regular season champions, going 7-1 against conference opponents in the fall. Arkansas was ranked at an all-time high of No. 3 in back-to-back weeks (Oct. 6 -13) and reached its fifth-straight SEC Tournament title game. In the spring, the Razorbacks advanced to just the second Sweet 16 appearance in school history at the NCAA Tournament. Hale also repeated as SEC Coach of the Year while Anna Podojil was named SEC Forward of the Year.

During the 2019 season Hale led the Razorbacks to the program's first conference title, tying a program record with

| | HALE'S CAREER NUMBERS | | | | | | | | | | | |
|---------|-----------------------|-----------|------|---------|-------------|---------------|-------------------|--|--|--|--|--|
| Year | School | Record | Pct. | Conf. | Place | SEC Tourr | n. NCAA | | | | | |
| 2012 | Arkansas | 9-10-1 | .475 | 6-6-1 | 3rd in West | 0-1-0 | DNQ | | | | | |
| 2013 | Arkansas | 15-8-1 | .646 | 5-6-0 | 4th in West | 1-1-0 | 2-0-1 (Sweet 16) | | | | | |
| 2014 | Arkansas | 9-7-6 | .545 | 4-4-3 | 4th in West | 0-0-1 | 1-1 (2nd Round) | | | | | |
| 2015 | Arkansas | 6-11-1 | .361 | 2-8-1 | 13th | DNQ | DNQ | | | | | |
| 2016 | Arkansas | 18-5-1 | .771 | 8-3-0 | 3rd | 2-1-0 (Final) | 1-0-1 (2nd Round) | | | | | |
| 2017 | Arkansas | 11-11-2 | .500 | 4-5-1 | 8th | 2-1-1 (Final) | 0-1-0 (1st Round) | | | | | |
| 2018 | Arkansas | 14-5-4 | .696 | 6-3-1 | T-3rd | 2-0-1 (Final) | 1-1-0 (2nd Round) | | | | | |
| 2019 | Arkansas | 17-4-2 | .783 | 8-1-1 | 1st | 2-1-0 (Final) | 1-1-0 (2nd Round) | | | | | |
| 2020-21 | Arkansas | 12-4 | .750 | 7-1-0 | T-1st | 2-1-0 (Final) | 1-1-0 (2nd Round) | | | | | |
| 2021 | Arkansas | 19-4-1 | .813 | 9-1-0 | 1st | 2-1-0 (Final) | 3-0-1 (Elite 8) | | | | | |
| 2022 | Arkansas | 4-1-1 | .750 | 0-0-0 | | | | | | | | |
| | Totals | 134-70-20 | .643 | 59-38-8 | | 13-7-3 | 10-5-3 | | | | | |

eight SEC wins. Arkansas reached as high as No. 6 in the USC poll, ultimately securing a top-10 finish at the end of the season. In a campaign that saw the Razorbacks knock off top-ranked North Carolina. Hale became the first Arkansas coach to be named SEC Coach of the Year.

In 2018 the Razorbacks recorded their third-straight 10+ win season, going undefeated at Razorback Field with wins over No. 2 Texas A&M and No. 21 Auburn.

The 2017 tournament run might have been the most improbable as the Razorbacks entered the conference tournament as the eight seed, but rolled off wins over nine seed Ole Miss (1-0), oneseed South Carolina (1-0), and four seed Vanderbilt (1-1, 4-2 on PK's) before bowing out against two-seed Texas A&M (2-1).

Attendance at Razorback Field has also seen an uptick since Hale's arrival n Fayetteville. During the 2017 season, Arkansas finished 10th in the nation in total attendance (13,538), fourthbest in the SEC and 10th in average attendance (1,354).

After a historic 18-5-1 season marked by several program milestones, Hale and Razorback Soccer concluded its 2016 season ranked No. 19 on the National Soccer Coaches Association of America (NSCAA) top 25 poll after peaking at No. 11 following a school-record eight-straight wins from Sept. 9, 2016 to Oct. 9, 2016.

Hale guided the team to their first win against a top-10 opponent against then-No.2-ranked Duke on Aug. 26 in front of a recordbreaking crowd at Razorback Field. Arkansas would also upset then-No. 4-ranked Florida 2-1 on Sept. 16 at home for the program's first victory against the Gators.

These two wins against top-five programs and other guality opponents would catapult Arkansas to its highest NCAA RPI ranking in school history, topping out at No. 9 on Sept. 28. Hale would also gain the unique honor of being Arkansas' winningest soccer coach after earning his 46th career win as a Razorback following a 1-0 victory over North Texas on Sept. 11.

The Razorbacks were 4-14-0 and 2-9-0 in the Southeastern Conference the year before Hale arrived on campus (2011). In 2012, with a senior class of just two - Andrea Carlson and Allie Chandler - Hale led the Razorbacks to a 9-10-1 overall record and 6-6-1 finish in the SEC.

Hale became just the third of eight Arkansas soccer head coaches to win his first game as coach, topping Austin Peay 2-1 at home on Aug. 17 2012. Two days later, the Razorbacks secured their first big win of the season by beating Texas 1-0 for the first time in program history in Fayetteville.

Prior to landing the top spot at Arkansas. Hale helped guide multiple programs to success on the field and in the classroom. He moved to Arkansas after nine seasons at the University of Central Florida (UCF), helping the Knights to 130 wins (130-50-22) with six conference championships, seven NCAA Tournament bids and eight wins in the postseason. In seven years at Conference USA, UCF was 5611-9 with four league titles.

| HALE AGAIN | IST AL | | ONENT | S |
|--------------------------------|----------------|----------------|----------------|-----------|
| Abilene Christian | 2-0-0 | Home 2-0-0 | Away | Neutral |
| Alabama | 7-1-1 | 2-0-0 4-1-0 | 3-0-1 | |
| Arkansas State | 2-0-0 | 1-0-0 | 1-0-0 | |
| Auburn | 9-3-0 | 3-1-0 | 3-2-0 | 4-0-0 |
| Austin Peay | 1-0-0 | 1-0-0 | | |
| Baylor | 2-0-0 | 1-0-0 | 1-0-0 | |
| BYU | 1-0-1 | 1-0-0 | 0-0-1 | 0-0-0 |
| Clemson Duke | 0-0-1 1-2-1 | 1-0-0 | 0-0-1 0-2-1 | |
| Duquesne | 1-2-1 | 1-0-0 | 0-2-1 | 1-0-0 |
| Eastern Washington | 1-0-0 | | | 1-0-0 |
| Florida | 3-6-0 | 1-1-0 | 0-3-0 | 2-2-0 |
| Florida Atlantic | 1-0-0 | 1-0-0 | | |
| Florida State | 0-1-0 | 0-1-0 | | |
| George Washington | 0-1-0 | | 0-1-0 | |
| Georgia | 3-3-2 | 1-1-1 | 2-2-0 | 0-0-1 |
| James Madison | 3-0-0 | 2-0-0 | 1-0-0 | |
| Kansas Kennesaw State | 1-1-0 0-1-0 | 1-1-0 0-1-0 | | |
| Kentucky | 6-2-0 | 3-1-0 | 3-1-0 | |
| Lamar | 2-0-0 | 1-0-0 | | 1-0-0 |
| Lipscomb | 1-0-0 | 1-0-0 | | |
| Little Rock | 1-0-0 | 1-0-0 | | |
| LSU | 6-4-2 | 2-2-0 | 3-2-1 | 2-0-1 |
| McNeese State | 1-1-0 | 1-0-0 | 0-1-0 | |
| Memphis | 1-0-0 | 1-0-0 | | |
| Michigan State | 1-0-0 | 1-0-0 | | |
| Minnesota Mississippi State | 0-0-1 8-1-1 | 4-1-0 | 4-0-1 | 0-0-1 |
| Mississippi Valley St. | 1-0-0 | 1-0-0 | | |
| Missouri | 6-1-0 | 4-0-0 | 1-1-0 | 1-0-0 |
| Missouri State | 4-0-0 | 3-0-0 | 1-0-0 | |
| NC State | 0-2-0 | | 0-1-0 | 0-1-0 |
| Nebraska | 1-0-0 | 1-0-0 | | |
| Nebraska-Omaha | 1-0-0 | 1-0-0 | | |
| North Carolina | 1-2-0 | 1-0-0 | 0-1-0 | 0-1-0 |
| Northern Iowa North Texas | 1-0-0 4-0-0 | 1-0-0 2-0-0 | 2-0-0 | |
| Northwestern St. | 1-0-0 | 1-0-0 | 2-0-0 | |
| Notre Dame | 1-0-0 | 1-0-0 | | |
| Oklahoma | 2-1-0 | 0-1-0 | 2-0-0 | |
| Oklahoma State | 2-0-0 | 1-0-0 | 1-0-0 | |
| Ole Miss | 7-5-1 | 3-3-0 | 1-2-1 | 3-0-0 |
| Oral Roberts | 1-0-0 | 1-0-0 | | |
| Penn State | 0-3-0 | 0-2-0 | 0-1-0 | |
| Providence Rice | 0-1-1 0-1-1 | 0-0-1 0-0-1 | 0-1-0 0-1-0 | |
| Rutgers | 0-1-0 | | 0-1-0 | |
| Santa Clara | 0-1-0 | 0-0-0 | 0-0-0 | 0-1-0 |
| Saint Louis | 1-2-0 | 1-1-0 | 0-1-0 | |
| SMU | 1-3-0 | 1-0-0 | 0-3-0 | |
| South Carolina | 2-7-2 | 0-2-2 | 0-3-0 | 2-2-0 |
| Southeast Missouri State | 1-0-0 | | | 1-0-0 |
| St. John's Stanford | 1-0-0 | | | 1-0-0 |
| Stanford Stephen F. Austin | 0-1-0 3-0-0 | 2-0-0 | 0-1-0 | 1-0-0 |
| TCU | 3-0-0 1-1-0 | 1-0-0 | 0-1-0 | 1-0-0 |
| Tennessee | 5-4-0 | 2-3-0 | 3-0-0 | 0-1-1 |
| Texas | 1-0-1 | 1-0-0 | 0-0-1 | |
| Texas A&M | 4-6-0 | 2-2-0 | 2-3-0 | 0-1-0 |
| Tulsa | 1-0-0 | 1-0-0 | | |
| UConn | 1-1-0 | 1-0-0 | 0-1-0 | |
| UMKC | 2-0-0 | 2-0-0 | | |
| UNC-Greensboro Utah State | 1-0-0 2-0-0 | 0-0-0 1-0-0 | 1-0-0 1-0-0 | |
| Utah State Utah Valley | 2-0-0 | 1-0-0 | 1-0-0 | 1-0-0 |
| UT Martin | 1-0-0 | 1-0-0 | | 1-0-0 |
| Vanderbilt | 6-3-2 | 2-1-0 | 3-1-1 | 1-1-1 |
| VCU | 1-0-0 | | | 1-0-0 |
| Virginia Tech | 1-1-0 | 1-0-0 | | 0-0-1 |
| West Virginia | 0-0-1 | | | 0-0-1 |
| Western Michigan | 1-0-0 | 1-0-0 | | |
| Yale | 1-0-0 | | 1-0-0 | |

HOGS IN THE POLLS/AWARDS

Arkansas Week by Week in the Polls (2022)

| | USC | TDS | RPI |
|-----------|---------|-----|-----|
| Preseason | 8 | 9 | |
| Week 1 | RV (10) | 12 | |
| Week 2 | RV (4) | 11 | |
| Week 3 | RV (10) | 10 | |
| Week 4 | | | |
| Week 5 | | | |
| Week 6 | | | |
| Week 7 | | | |
| Week 8 | | | |
| Week 9 | | | |
| Week 10 | | | |
| Week 11 | | | |

PRESEASON

UNITED SOCCER COACHES

>> Anna Podojil - Forwards to Watch

MAC HERMANN WATCH LIST

>> Anna Podojil

TOP DRAWER SOCCER

>> Anna Podojil - Preseason Best XI First Team
>> Anna Podojil - No. 2 on Preseason Top 100
>> Bryana Hunter - No. 94 on Preseason Top 100

SEC

>> Anna Podojil - Preseason Watch List

>> Bea Franklin - Preseason Watch List
 >> Jessica De Filippo - Preseason Watch List

» Ellie Podojil - Preseason Watch List

» Bryana Hunter - Preseason Watch List

REGULAR SEASON

PLAYERS OF THE WEEK

TEAM OF THE WEEK

>> Emilee Hauser - Week 3

2022 RECORD RUNDOWN

| Overall | |
|---|--|
| Home | |
| Away | |
| Neutral | |
| SEC | 0-0-0 |
| Home | 0-0-0 |
| Away | 0-0-0 |
| Non-Conference | |
| Home | 3-0-0 |
| Away | |
| Neutral | |
| | |
| In overtime | 0-0-0 |
| vs. ranked opponents | |
| vs. unranked opponents | |
| | |
| Shutouts | 2-1-0 |
| One-goal games | |
| Two-goal games | |
| Three-plus goal games | |
| Scoring first | |
| Opponent scores first | 0-1-0 |
| Leading at the half | |
| Trailing at the half | |
| Tied at half | |
| | 1-0-0 |
| Outshooting opponent | 100 |
| | |
| Outshot by opponent | |
| Same number of shots | |
| Taking more corner kicks | |
| Allowing more corner kicks | |
| | |
| Same number of corner kicks | 1-0-0 |
| Same number of corner kicks Making more saves | 1-0-0 0-0-1 |
| Same number of corner kicks Making more saves Allowing more saves | 1-0-0 0-0-1 4-0-0 |
| Same number of corner kicks Making more saves Allowing more saves Same number of saves | 1-0-0 0-0-1 4-0-0 0-1-0 |
| Same number of corner kicks Making more saves Allowing more saves Same number of saves Committing more fouls | 1-0-0 0-0-1 4-0-0 0-1-0 4-0-1 |
| Same number of corner kicks Making more saves Allowing more saves Same number of saves Committing more fouls Drawing more fouls | 1-0-0 0-0-1 4-0-0 0-1-0 4-0-1 0-1-0 |
| Same number of corner kicks Making more saves Allowing more saves Same number of saves Committing more fouls | 1-0-0 0-0-1 4-0-0 0-1-0 4-0-1 0-1-0 |
| Same number of corner kicks Making more saves Allowing more saves Same number of saves Committing more fouls Drawing more fouls Same number of fouls | 1-0-0 0-0-1 4-0-0 0-1-0 4-0-1 0-1-0 0-0-0 |
| Same number of corner kicks Making more saves Allowing more saves Same number of saves Committing more fouls Drawing more fouls Same number of fouls Televised games | 1-0-0 0-0-1 4-0-0 0-1-0 4-0-1 0-1-0 0-0-0 |
| Same number of corner kicks Making more saves Allowing more saves Same number of saves Committing more fouls Drawing more fouls Same number of fouls | 1-0-0 0-0-1 4-0-0 0-1-0 4-0-1 0-1-0 0-0-0 |
| Same number of corner kicks Making more saves Allowing more saves Same number of saves Committing more fouls Drawing more fouls Same number of fouls Televised games Non-televised games | 1-0-0 0-0-1 4-0-0 0-1-0 0-1-0 0-0-0 1-0-1 3-1-0 |
| Same number of corner kicks Making more saves Allowing more saves Same number of saves Committing more fouls Drawing more fouls Same number of fouls Televised games Non-televised games Wearing white kits | 1-0-0 0-0-1 4-0-0 0-1-0 0-1-0 0-1-0 0-0-0 1-0-1 3-1-0 |
| Same number of corner kicks Making more saves Allowing more saves Same number of saves Committing more fouls Drawing more fouls Same number of fouls Televised games Non-televised games Wearing white kits Wearing red kits | 1-0-0 0-0-1 4-0-0 0-1-0 0-1-0 0-0-0 1-0-1 3-1-0 1-1-0 1-0-1 |
| Same number of corner kicks Making more saves Allowing more saves Same number of saves Committing more fouls Drawing more fouls Same number of fouls Televised games Non-televised games Wearing white kits Wearing red kits Wearing striped kits | 1-0-0 0-0-1 4-0-0 0-1-0 4-0-1 0-1-0 0-0-0 1-0-1 3-1-0 1-1-0 1-0-1 2-0-0 |
| Same number of corner kicks Making more saves Allowing more saves Same number of saves Committing more fouls Drawing more fouls Same number of fouls Televised games Non-televised games Wearing white kits Wearing red kits | 1-0-0 0-0-1 4-0-0 0-1-0 4-0-1 0-1-0 0-0-0 1-0-1 3-1-0 1-1-0 1-0-1 2-0-0 |
| Same number of corner kicks Making more saves. Allowing more saves. Same number of saves. Committing more fouls Drawing more fouls Same number of fouls Televised games Non-televised games Wearing white kits Wearing red kits Wearing striped kits Wearing anthracite/pink kits | 1-0-0 0-0-1 4-0-0 0-1-0 0-1-0 0-0-0 1-0-1 3-1-0 1-1-0 1-0-1 2-0-0 0-0-0 |
| Same number of corner kicks Making more saves. Allowing more saves. Same number of saves. Committing more fouls Drawing more fouls Same number of fouls Televised games Non-televised games Wearing white kits Wearing red kits Wearing striped kits Wearing anthracite/pink kits Sunday | 1-0-0 0-0-1 4-0-0 0-1-0 0-1-0 0-0-0 1-0-1 3-1-0 1-1-0 1-0-1 2-0-0 0-0-0 |
| Same number of corner kicks Making more saves. Allowing more saves. Same number of saves. Committing more fouls Drawing more fouls Same number of fouls Televised games Non-televised games Wearing white kits Wearing red kits Wearing striped kits Wearing anthracite/pink kits Sunday Monday | 1-0-0 0-0-1 4-0-0 0-1-0 4-0-1 0-1-0 0-0-0 1-0-1 1-1-0 1-1-0 2-0-0 0-0-0 |
| Same number of corner kicks Making more saves. Allowing more saves. Same number of saves. Committing more fouls Drawing more fouls Same number of fouls Televised games Non-televised games Wearing white kits Wearing red kits Wearing striped kits Wearing anthracite/pink kits Sunday Monday Tuesday | 1-0-0 0-0-1 4-0-0 0-1-0 0-1-0 0-0-0 1-0-1 1-0-1 2-0-0 0-0-0 0-0-0 0-0-0 |
| Same number of corner kicks Making more saves. Allowing more saves. Same number of saves. Committing more fouls Drawing more fouls Same number of fouls Televised games Non-televised games Wearing white kits Wearing red kits Wearing striped kits Wearing anthracite/pink kits Sunday Monday Tuesday Wednesday | 1-0-0 0-0-1 4-0-0 0-1-0 0-1-0 0-0-0 1-0-1 1-0-1 2-0-0 0-0-0 0-0-0 0-0-0 0-0-0 |
| Same number of corner kicks Making more saves. Allowing more saves. Same number of saves. Committing more fouls Drawing more fouls Same number of fouls Televised games Non-televised games Wearing white kits Wearing red kits Wearing striped kits Wearing anthracite/pink kits Sunday Monday Tuesday Wednesday Thursday | 1-0-0 0-0-1 4-0-0 0-1-0 0-1-0 0-0-0 1-0-1 3-1-0 1-1-0 1-0-1 2-0-0 0-0-0 0-0-0 0-0-0 2-1-1 |
| Same number of corner kicks Making more saves. Allowing more saves. Same number of saves. Committing more fouls Drawing more fouls Same number of fouls Televised games Non-televised games Wearing white kits Wearing red kits Wearing striped kits Wearing anthracite/pink kits Sunday Monday Tuesday Wednesday | 1-0-0 0-0-1 4-0-0 0-1-0 0-1-0 0-0-0 1-0-1 3-1-0 1-1-0 1-0-1 2-0-0 0-0-0 0-0-0 0-0-0 2-1-1 |
| Same number of corner kicks Making more saves. Allowing more saves. Same number of saves. Committing more fouls Drawing more fouls Same number of fouls Televised games Non-televised games Wearing white kits Wearing red kits Wearing striped kits Wearing anthracite/pink kits Sunday Monday Tuesday Wednesday Thursday | 1-0-0 0-0-1 4-0-0 4-0-1 0-1-0 0-0-0 1-0-1 3-1-0 1-0-1 2-0-0 0-0-0 0-0-0 0-0-0 2-1-1 0-0-0 |
| Same number of corner kicks Making more saves. Allowing more saves. Same number of saves. Committing more fouls Drawing more fouls Same number of fouls Televised games Non-televised games Wearing white kits Wearing white kits Wearing red kits Wearing striped kits Wearing anthracite/pink kits Sunday Monday Tuesday Wednesday Friday | 1-0-0 0-0-1 4-0-0 4-0-1 0-1-0 0-0-0 1-0-1 3-1-0 1-0-1 2-0-0 0-0-0 0-0-0 0-0-0 2-1-1 0-0-0 |
| Same number of corner kicks Making more saves. Allowing more saves. Same number of saves. Committing more fouls Drawing more fouls. Same number of fouls Televised games Non-televised games Wearing white kits Wearing white kits Wearing red kits Wearing striped kits Wearing anthracite/pink kits Sunday Monday. Tuesday Wednesday Friday | 1-0-0 0-0-1 4-0-0 4-0-1 0-1-0 0-0-0 1-0-1 3-1-0 1-0-1 2-0-0 0-0-0 0-0-0 2-1-1 0-0-0 0-0-0 |
| Same number of corner kicks Making more saves. Allowing more saves. Same number of saves. Committing more fouls Drawing more fouls Same number of fouls Televised games Non-televised games Wearing white kits Wearing white kits Wearing red kits Wearing striped kits Wearing anthracite/pink kits Sunday Monday Tuesday Friday Friday Saturday | 1-0-0 0-0-1 4-0-0 0-1-0 0-1-0 0-0-0 1-0-1 3-1-0 1-0-1 2-0-0 0-0-0 0-0-0 0-0-0 2-1-1 0-0-0 2-1-0 |
| Same number of corner kicks Making more saves. Allowing more saves. Same number of saves. Committing more fouls Drawing more fouls. Same number of fouls Televised games Non-televised games Wearing white kits Wearing white kits Wearing red kits Wearing striped kits Wearing anthracite/pink kits Sunday Monday. Tuesday. Wednesday. Thursday Friday Saturday | 1-0-0 0-0-1 4-0-0 0-1-0 0-1-0 0-0-0 1-0-1 3-1-0 1-0-1 2-0-0 0-0-0 0-0-0 2-1-1 0-0-0 2-1-0 2-1-0 |
| Same number of corner kicks Making more saves. Allowing more saves. Same number of saves. Committing more fouls Drawing more fouls Same number of fouls Televised games Non-televised games Wearing white kits Wearing white kits Wearing red kits Wearing striped kits Wearing anthracite/pink kits Sunday Monday. Tuesday. Wednesday. Thursday Friday Saturday August September | 1-0-0 0-0-1 4-0-0 0-1-0 0-1-0 0-0-0 |

THE LAST TIME...

| TEAM | |
|---|--|
| | |
| | |
| | |
| , | |
| | vs. Rutgers (NCAA Elite 8) (11/26/21) |
| | |
| , | at Saint Louis (8/18/22) |
| | |
| | at #21 NC State (NCAA Tournament 1st Round) (11/11/17) |
| | at #13 BYU (9/8/22) |
| | |
| · · ·) · · · · · · · · · · · · · · · · | vs Arkansas State (8/28/22) |
| | |
| | |
| Attempted 30-plus shots | |
| Attempted 20-29 shots | |
| Attempted 10-19 shots | |
| Allowed 20-plus shots | |
| Allowed 15-19 shots | |
| Allowed 10-14 shots | |
| Allowed 5-9 shots | 6 vs Arkansas State (8/28/22) |
| | 4 vs. Western Michigan (9/1/22) |
| | vs. Duquesne (Penn State Invitational) (8/17/18) |
| | at Vanderbilt (10/10/21) |
| | vs. #3 North Carolina (8/22/21) |
| | |
| | |
| | |
| | vs. Vanderbilt (SECT Semifinals) (11/2/17) |
| Lost a penalty kick shootout | vs. Rutgers (NCAA Elite 8) (11/26/21) |
| | |

INDIVIDUAL

| Scored 3 goals in a half | Julie Williford vs. LSU (11/2/01) |
|--|---|
| Scored 2 goals in a half | Kayla McKeon vs. Auburn (SECT) (11/17/20) |
| Scored 4 goals in a match | Parker Goins vs. Abilene Christian (8/27/17) |
| Scored 3 goals in a match | Anna Podojil vs. Mississippi State (10/13/19) |
| Scored a goal in the first minute of a match | Ainsley Erzen (39 seconds) vs. Western Michigan (9/1/22) |
| Had 4 assists in a match | N/A |
| Had 3 assists in a match | Ava Tankersley at Oklahoma (8/25/22) |
| Took 10+ shots in a match | |
| Had 16-20 saves in a match | |
| Had 10-15 saves in a match | |
| Recorded a shutout | Grace Barbara vs. Michigan State (9/4/22) |
| Had consecutive shutouts | Grace Barbara vs. Western Michigan (9/1/22) and Michigan State (9/4/22) |
| | |

STARTERS MATCH-BY-MATCH

2022 RECORD: 4-1-1 • HOME: 3-0-0 • AWAY: 1-1-1 • NEUTRAL: 0-0-0 • SEC: 0-0-0

| Date | Opponent | GK | | | | | | | | |
|------|--------------|---------|--------|-------------------|--------|-------------------|----------|------------|------------|------------|
| 8/18 | Saint Louis | Barbara | Hunter | Swindall Luebbert | Fitch | Malham E. Podojil | Franklin | De Filippo | A. Podojil | Tankersley |
| 8/25 | Oklahoma | Barbara | Riley | Swindall Luebbert | Hauser | Malham E. Podojil | Franklin | De Filippo | A. Podojil | Tankersley |
| 8/28 | Arkansas St. | Barbara | Riley | Swindall Berman | Hauser | Malham E. Podojil | Franklin | De Filippo | A. Podojil | Tankersley |
| 9/1 | W. Michigan | Barbara | Riley | Swindall Berman | Hauser | Malham Erzen | Franklin | De Filippo | A. Podojil | Tankersley |
| 9/4 | Michigan St. | Barbara | Riley | Swindall Aragon | Hauser | Malham E. Podojil | Franklin | De Filippo | A. Podojil | Tankersley |
| 9/8 | #13 BYU | Barbara | Riley | Swindall Flynn | Hauser | Malham E. Podojil | Franklin | De Filippo | A. Podojil | Tankersley |

2022 OVERALL STATS

| | | | | _ | | | | |
|-----------------|-------------------------|-------|------|------|-------|--|--|--|
| Date | Opponent | | Scol | _ | | | | |
| 08/18/2022 | at Saint Louis | L | 0-1 | | 3102 | | | |
| 08/25/2022 | W 6-1 | | 1429 | | | | | |
| 08/28/2022 | 08/28/2022 Arkansas St. | | | | 1578 | | | |
| 09/01/2022 | Western Mich. | W | 3-0 |) | 2251 | | | |
| 09/04/2022 | Michigan St. | W 1-0 | | | 1568 | | | |
| 09/08/2022 | at BYU | T | 3-3 | ; | 2813 | | | |
| Feam statistics | | | | | | | | |
| | | | ARK | | OPP | | | |
| SHOT STATIS | TICS | | | | | | | |
| Goals-Shot | attempts | 17- | 109 | | 6-67 | | | |
| Goals score | ed per game | | 2.83 | | 1 | | | |
| Shot pct. | | | 156 | | .090 | | | |
| Shots on go | oal-Attempts | 57- | 109 | | 28-67 | | | |
| SOG pct. | | | .523 | | .418 | | | |
| Shots/Gam | e | 18.2 | | 11.2 | | | | |
| Assists | | | 13 | | 8 | | | |
| GOAL BREAK | DOWN | | | | | | | |
| Total Goals | | | 17 | | 6 | | | |
| Penalty | | | 1 | | 0 | | | |
| Unassisted | | | - | | - | | | |
| Overtime | | | 0 | | 0 | | | |
| Goals score | ed average | | 2.83 | | 1 | | | |
| CORNER KICK | S | | 47 | | 24 | | | |
| Goals off co | orners | | - | | - | | | |
| PENALTY KICK | (S | | 1-1 | | 0-0 | | | |
| OFFSIDES | | | 17 | | 12 | | | |
| PENALTIES | | | | | | | | |
| Fouls | | | 66 | | 48 | | | |
| Yellow card | ls | | 9 | | 11 | | | |
| Red cards | | | 0 | | 0 | | | |
| | | | | _ | | | | |

5397

0/0

3/1799 3/2448

7344

Red cards

Dates/Avg Per Date

Neutral Site #/Avg

Total

| Record | | | vera | - | - | ome | _ | way | , | N | eutral |
|--|----------------|-------------------------|--|---|--|---|--|--|--|----------|--|
| All Games | | | 4-1-3 | | | 0-0 | | 1-1-1 | | | 0-0-0 |
| Conference | | | 0-0-0 | 0 | 0- | 0-0 | (| 0-0-0 | | | 0-0-0 |
| Non-Conference | | | 4-1-: | 1 | 3- | 0-0 | | 1-1-1 | | | 0-0-0 |
| # Dlawar | GP | - | | DTC | C 17 | CLI0/ | 600 | 604 | -0/ | -14/4 | G PK-AT |
| # Player 11 De Filippo, Jessica | 6 | G | A 2 | PTS 8 | SH 15 | .200 | 10 | | 3% (67 | 3000 | _ |
| | | - | | | | | | - | | | |
| 21 Tankersley, Ava | 6 | 1 | 5 | 7 | 12 | .083 | 7 | - | 83 | (| |
| 16 Podojil, Anna | 6 | | 2 | 6 | 16 | .125 | 9 | + | 63 | (| |
| 22 Erzen, Ainsley | 6 | 2 | 1 | 5 | 6 | .333 | 3 | 1 | 00 | 1 | |
| 8 Franklin, Bea | 6 | 2 | 0 | 4 | 9 | .222 | 2 | - | 22 | 1 | |
| 10 Podojil, Ellie | 5 | 2 | 0 | 4 | 4 | .500 | 4 | | | (| |
| 17 Flynn, Shana | 6 | 1 | 1 | 3 | 8 | .125 | 5 | | 25 | 1 | |
| 14 Malham, Makenzie | 6 | 1 | 0 | 2 | 5 | .200 | 5 | 1.0 | | | L 0-0 |
| 88 Saul, McKenna | 6 | 1 | 0 | 2 | 3 | .333 | 2 | - | 67 | (| |
| 20 Hauser, Emilee | 6 | 0 | 2 | 2 | 1 | .000 | 1 | 1.0 | | (| |
| 36 Berman, Taylor | 6 | 0 | 0 | 0 | 8 | .000 | 1 | | 25 | (| |
| 30 Shepherd, Zoe | 6 | 0 | 0 | 0 | 6 | .000 | 4 | 1 | 67 | (| |
| 7 Maguire, Greer | 6 | 0 | 0 | 0 | 3 | .000 | 0 | - | 00 | 0 | |
| 33 Aragon, Sophia | 4 | 0 | 0 | 0 | 3 | .000 | 2 | 1 | 67 | (| |
| 23 Riley, Ella | 6 | 0 | 0 | 0 | 3 | .000 | 0 | | 00 | C | |
| 99 Susi, Zoe | 2 | 0 | 0 | 0 | 2 | .000 | 0 | - | 00 | (| |
| 9 Matise, Keller | 5 | 0 | 0 | 0 | 2 | .000 | 1 | - | 00 | 0 | |
| 66 Luebbert, Izzy | 5 | 0 | 0 | 0 | 2 | .000 | 1 | .5 | 00 | (| |
| 6 Wehby, Mia | 3 | 0 | 0 | 0 | 1 | .000 | 0 | .0 | 00 | 0 | |
| 42 Tommack, Taylor | 3 | 0 | 0 | 0 | 0 | .000 | 0 | .0 | 00 | (| 0-0 |
| 2 Jeffrey, Ainsley | 3 | 0 | 0 | 0 | 0 | .000 | 0 | .0 | 00 | (| 0-0 |
| 26 Hunter, Bryana | 1 | 0 | 0 | 0 | 0 | .000 | 0 | .0 | 00 | (| 0-0 |
| 1 Cota-Yarde, Sierra | 1 | 0 | 0 | 0 | 0 | .000 | 0 | .0 | 00 | (| 0-0 |
| 0 Barbara, Grace | 6 | 0 | 0 | 0 | 0 | .000 | 0 | .0 | 00 | (| 0-0 |
| 19 Reemtsen, Margot | 4 | 0 | 0 | 0 | 0 | .000 | 0 | .0 | 00 | (|) 0-0 |
| 28 Tanner, Lauren | 4 | 0 | 0 | 0 | 0 | .000 | 0 | - | 00 | (| |
| 18 Swindall, Reagan | 6 | 0 | 0 | 0 | 0 | .000 | 0 | 1 | 00 | (| - |
| 24 Fitch, Van | 1 | 0 | 0 | 0 | 0 | .000 | 0 | | 00 | (| |
| 27 Laurie, Kacie | 3 | 0 | 0 | 0 | 0 | .000 | 0 | - | 00 | (| |
| Total | 6 | 17 | 13 | 47 | 109 | .156 | 57 | | 23 | | - 1-1 |
| Opponents | 6 | 6 | 8 | 20 | 67 | .090 | 28 | 1 | 18 | | 0-0 |
| | | | | | | | | | | | |
| ## Goalie 1 Cota-Yarde, Sierra | GP 1 | | 1IN. 8:34 | GA 1 | GAAV 6.63 | _ | | РСТ .000 | W-L 0-0 | | SHO/CBO |
| 1 Cota-Yarde, Sierra | | 1.2 | .54 | 1 | 0.0. | 5 | U : | | 0-0 | -0 | 0/0 |
| O Barbara Craca | | | | | | | | | 1 1 | 1 | |
| 0 Barbara, Grace | 6 | 507 | :44 | 5 | 0.8 | | 22 | .815 | 4-1 | | 2/0 |
| TM TEAM | 6 - | 507 00 | 00:00 | 0 | 0.89 0.0 | 0 | 22 0 | .815 .000 | 0-0 | -0 | 0/0 |
| TM TEAM Total | 6 - 6 | 507 00 521 | :00 :18 | 0 6 | 0.89 0.00 1.0 4 | 0 4 | 22 0 22 . | .815 .000 786 | 0-0 4-1 | -0 -1 | 0/0 |
| TM TEAM | 6 - | 507 00 | :00 :18 | 0 | 0.89 0.0 | 0 4 | 22 0 22 . | .815 .000 | 0-0 | -0 -1 | 0/0 |
| TM TEAM Total Opponents Goals by Periods | 6 - 6 | 507 00 521 |):00 :18 :18 | 0 6 17 | 0.89 0.00 1.04 2.9 3 | 0 4 3 | 22 0 22. 42. | .815 .000 786 712 | 0-0 4-1 1-4 | -0 -1 | 0/0 |
| TM TEAM Total Opponents Goals by Periods Team | 6 - 6 | 507 00 521 |):00 :18 :18 | 0 6 17 | 0.89 0.00 1.04 2.9 2n | D 4 3 d | 22 0 22 . 42. | .815 .000 786 712 | 0-0 4-1 1-4 | -0 -1 | 0/0 2 1 1 1 1 |
| TM TEAM Total Opponents Goals by Periods Team Ark | 6 - 6 | 507 00 521 |):00 :18 :18 | 0 6 17 Lst 11 | 0.89 0.00 1.04 2.93 | 0 4 3 d | 22 0 22 . 42. 0T1 | .815 .000 786 712 | 0-0 4-1 1-4 0T2 | -0 -1 | 0/0 2 1 1 TOTA |
| TM TEAM Total Opponents Goals by Periods Team | 6 - 6 | 507 00 521 |):00 :18 :18 | 0 6 17 | 0.89 0.00 1.04 2.93 | D 4 3 d | 22 0 22 . 42. | .815 .000 786 712 | 0-0 4-1 1-4 | -0 -1 | 0/0 2 1 1 1 1 |
| TM TEAM Total Opponents Goals by Periods Team Ark Opponents | 6 - 6 | 507 00 521 |):00 :18 :18 | 0 6 17 Lst 11 | 0.89 0.00 1.04 2.93 | 0 4 3 d | 22 0 22 . 42. 0T1 | .815 .000 786 712 | 0-0 4-1 1-4 0T2 0 | -0 -1 | 0/0 2 1 1 TOTA |
| TM TEAM Total Opponents Goals by Periods Team Ark Opponents Shots by Periods | 6 - 6 | 507 00 521 |):00 :18 :18 | 0 6 17 Lst 11 | 0.89 0.00 1.04 2.93 | 0 4 3 3 2 | 22 0 22 . 42. 0T1 | .815 .000 786 712 | 0-0 4-1 1-4 0T2 0 | -0 -1 | 0/0 2 1 1 TOTA |
| TM TEAM Total Opponents Goals by Periods Team Ark Opponents Shots by Periods | 6 - 6 | 507 00 521 |):00 :18 :18] | 0 6 17 11 4 st | 0.89 0.00 1.04 2.93 2nd (2) | 0 4 3 2 2 4 | 22 0 22 . 42. 0 0 0 | .815 .000 786 712 | 0-0 4-1 1-4 0T2 0 | -0 -1 | 0/0 2 3 3 TOTA 17 6 |
| TM TEAM Total Opponents Goals by Periods Team Ark Opponents Shots by Periods Team | 6 - 6 | 507 00 521 |):00 :18 :18] | 0 6 17 11 4 | 0.89 0.00 1.04 2.93 2nd (c) 2 nd (c) 2 nd | 0 1 3 | 22 0 22 . 42. 0 0 0 0 0 | .815 .000 786 712 | 0-0 4-1 1-4 0T2 0 0 | -0 -1 | 0/(2 3 TOTA 17 6 TOTA |
| TM TEAM Total Opponents Goals by Periods Team Ark Opponents Shots by Periods Team Ark Opponents | 6 - 6 | 507 00 521 |):00 :18 :18] | 0 6 17 11 4 st 50 | 0.89 0.00 1.04 2.93 2nd (c) 2nd (c) 2nd (c) 2nd (c) 2nd (c) 2nd (c) 2nd (c) (c) (c) (c) (c) (c) (c) (c) (c) (c) | 0 1 3 | 22 0 22 . 42 . 0 0 1 0 0 0 | .815 .000 786 712 | 0-0 4-1 1-4 0 0 0 0 0 | -0 -1 | 0/(2 1 TOTA 17 6 TOTA |
| TM TEAM Total Opponents Goals by Periods Team Ark Opponents Shots by Periods Team Ark Opponents Shots by Periods State Shots by Periods State Shots by Periods State Shots by Periods | 6 - 6 | 507 00 521 | 10:00 118 18 11 1 5 4 | 0 6 17 11 4 5 5 6 0 11 | 0.88 0.00 1.04 2.93 2nd 6 2 2 2 2 2 2 2 2 2 2 | 0 | 22 0 22 . 42 . 0 0 1 0 0 0 | .815 .000 786 712 | 0-0 4-1 1-4 0 0 0 0 0 | -0 -1 | 0/(2 1 17 6 7 7 7 7 7 7 7 7 7 7 7 7 7 7 7 7 |
| TM TEAM Total Opponents Goals by Periods Team Ark Opponents Shots by Periods Team Ark Opponents State | 6 - 6 | 507 00 521 | 1 0:00 18 18 13 1 5 4 | 0 6 17 11 4 5 5 6 0 11 5 5 6 0 11 5 5 8 5 8 5 8 5 8 5 8 5 8 10 7 10 10 10 10 10 10 10 10 10 10 10 10 10 | 0.88 0.00 1.04 2.93 2nd 6 2 2nd 59 26 20 | D 4 3 4 4 4 4 4 4 4 4 4 4 4 4 4 4 4 4 4 | 22 0 22 42 0 0 0 0 0 0 0 0 0 0 0 | .815 .000 786 712 | 0-0 4-1 1-4 0 0 0 0 0 0 0 0 0 | -0 -1 | 0/(2 1 1 TOTA 17 6 TOTA 109 67 7 TOTA |
| TM TEAM Total Opponents Goals by Periods Team Ark Opponents Shots by Periods Team Ark Opponents State | 6 - 6 | 507 00 521 | 10:00 118 118 11 1 1 1 1 1 1 1 1 1 1 1 1 | 0 6 17 11 4 5 5 6 0 11 5 10 | 0.88 0.00 1.04 2.93 2nd 2nd 55 26 2nd 55 26 | D 4 5 5 5 5 5 5 5 5 5 5 5 5 5 5 5 5 5 5 | 22 0 22 42 0 0 1 0 0 0 0 0 0 0 0 0 0 0 0 0 0 0 0 | .815 .000 786 712 | 0-0 4-1 1-4 0 0 0 0 0 0 0 0 0 0 0 0 0 0 0 0 | -0 -1 | 0/(2 1 17 17 6 17 6 17 6 10 6 7 10 9 6 7 10 9 6 7 22 |
| TM TEAM Total Opponents Goals by Periods Team Ark Opponents Shots by Periods Team Ark Opponents State | 6 - 6 | 507 00 521 | 10:00 118 118 11 1 1 1 1 1 1 1 1 1 1 1 1 | 0 6 17 11 4 5 5 6 0 11 5 5 6 0 11 5 5 8 5 8 5 8 5 8 5 8 5 8 10 7 10 10 10 10 10 10 10 10 10 10 10 10 10 | 0.88 0.00 1.04 2.93 2nd 6 2 2nd 59 26 20 | D 4 5 5 5 5 5 5 5 5 5 5 5 5 5 5 5 5 5 5 | 22 0 22 42 0 0 0 0 0 0 0 0 0 0 0 | .815 .000 786 712 | 0-0 4-1 1-4 0 0 0 0 0 0 0 0 0 | -0 -1 | 0/(2 1 1 TOTA 17 6 TOTA 109 67 7 TOTA |
| TM TEAM Total Opponents Goals by Periods Team Ark Opponents Shots by Periods Team Ark Opponents Saves by Periods Team Ark Opponents Saves by Periods Team Ark Opponents | 6 - 6 | 507 00 521 | 10:00 118 118 11 1 1 1 1 1 1 1 1 1 1 1 1 | 0 6 17 11 4 5 5 6 0 11 5 10 | 0.88 0.00 1.04 2.93 2nd 2nd 55 26 2nd 55 26 | D 4 5 5 5 5 5 5 5 5 5 5 5 5 5 5 5 5 5 5 | 22 0 22 42 0 0 1 0 0 0 0 0 0 0 0 0 0 0 0 0 0 0 0 | .815 .000 786 712 | 0-0 4-1 1-4 0 0 0 0 0 0 0 0 0 0 0 0 0 0 0 0 | -0 -1 | 0/(2 1 17 17 6 17 6 17 6 10 6 7 10 9 6 7 10 9 6 7 22 |
| TM TEAM Total Opponents Goals by Periods Team Ark Opponents Shots by Periods Team Ark Opponents Saves by Periods Team Ark Opponents Corners by Periods Corners by Periods | 6 - 6 | 507 00 521 | 0:00 :18 :18]]]]]]]]]]]]]]]]]]] | 0 6 17 11 4 5 5 6 0 11 5 10 | 0.88 0.00 1.04 2.93 2nd 2nd 55 26 2nd 55 26 | D 4 5 2 9 9 | 22 0 22 42 0 0 1 0 0 0 0 0 0 0 0 0 0 0 0 0 0 0 0 | .815 .000 786 712 | 0-0 4-1 1-4 0 0 0 0 0 0 0 0 0 0 0 0 0 0 0 0 | -0 -1 | 0/(2 1 17 17 6 17 6 17 6 10 6 7 10 9 6 7 10 9 6 7 22 |
| TM TEAM Total Opponents Goals by Periods Team Ark Opponents Shots by Periods Team Ark Opponents Saves by Periods Team Ark Opponents Corners by Periods Corners by Periods | 6 - 6 | 507 00 521 | 0:00 :18 :18 1 1 : 1 : 1 : 1 : 1 : 1 : 1 : 1 : : 1 : : : : : : : : : : : : : | 0 6 17 11 11 4 50 50 11 10 23 | 0.88 0.00 2.93 2nn 6 2 2 2 2 2 2 2 2 2 2 2 2 2 2 2 2 2 | D 0 4 4 4 4 4 4 4 4 4 4 4 4 4 4 4 4 4 4 | 22 0 22 . 42 . 0 0 0 0 0 0 0 0 0 0 0 0 0 | .815 .000 786 712 | 0-0 4-1 1-4 0 0 0 0 0 0 0 0 0 0 0 | -0 -1 | 0/(2 1 TOTA 17 67 TOTA 22 42 |
| TM TEAM Total Opponents Goals by Periods Team Ark Opponents Shots by Periods Team Ark Opponents Saves by Periods Team Ark Opponents Corners by Periods Team | 6 - 6 | 507 00 521 | 0:00 :18 :18 1 | 0 6 17 11 4 5 5 5 5 5 5 5 5 5 5 5 5 5 5 5 5 5 | 0.88 0.00 2.93 2nn 6 2 2 2 2 2 2 2 2 2 2 2 2 2 2 2 2 2 | 0 4 3 6 10 10 10 10 10 10 10 10 10 10 11 12 13 14 15 15 16 17 18 19 10 10 10 10 10 10 10 10 10 10 11 12 13 14 15 16 16 17 18 19 10 10 10 10 10 10< | 22 0 22 . 42 . 0 0 0 0 0 0 0 0 0 0 0 0 0 | .815 .000 786 712 | 0-0 4-1 1-4 0 0 0 0 0 0 0 0 0 0 0 0 0 0 0 0 0 0 0 | -0 -1 | 0/(2 1 17 17 6 7 7 7 7 7 7 7 7 7 7 7 7 7 7 7 |
| TM TEAM Total Opponents Goals by Periods Team Ark Opponents Shots by Periods Team Ark Opponents Saves by Periods Team Ark Opponents Corners by Periods Corners by Per | 6 - 6 | 507 00 521 | 0:00 :18 :18 1 | 0 6 17 11 4 5 5 5 5 5 5 5 5 5 5 5 5 5 5 5 5 5 | 0.88 0.00 2.93 2nn 6 2 2 2n 2 2 2 2 2 2 2 2 2 2 2 2 2 | 0 4 3 6 10 10 10 10 10 10 10 10 10 10 11 12 13 14 15 15 16 17 18 19 10 10 10 10 10 10 10 10 10 10 11 12 13 14 15 16 16 17 18 19 10 10 10 10 10 10< | 22 0 22 . 42 . 0 0 0 0 0 0 0 0 0 0 0 0 0 | .815 .000 786 712 | 0-0 4-1 1-4 0 0 0 0 0 0 0 0 0 0 0 0 0 0 0 0 0 0 0 | -0 -1 | 0/(2 1 17 17 17 6 7 7 7 7 7 7 7 7 7 7 7 7 7 |
| TM TEAM Total Opponents Goals by Periods Team Ark Opponents Shots by Periods Team Ark Opponents Saves by Periods Team Ark Opponents Corners by Periods Team Ark Opponents Corners by Periods Team Ark Opponents Fouls by Periods | 6 - 6 | 507 00 521 | 0:00 :18 :18 1 1 :1 :1 :1 :1 :1 :1 :1 :1 | 0 6 17 11 4 50 11 10 10 23 5 11 5 11 | 0.88 0.00 2.93 2nn 6 2 2 2 2 2 2 2 2 2 2 2 2 2 2 2 2 2 | D J <t< td=""><td>22 0 22 . 42 . 42 . 0 0 0 0 0 0 0 0 0 0 0 0 0</td><td>.815 .000 786 712</td><td>0-0 4-1 1-4 0 0 0 0 0 0 0 0 0 0 0 0 0 0 0 0 0 0 0</td><td>-0 -1</td><td>0/(2 1 1 17 17 6 7 7 7 7 7 7 7 7 7 7 7 7 7 7</td></t<> | 22 0 22 . 42 . 42 . 0 0 0 0 0 0 0 0 0 0 0 0 0 | .815 .000 786 712 | 0-0 4-1 1-4 0 0 0 0 0 0 0 0 0 0 0 0 0 0 0 0 0 0 0 | -0 -1 | 0/(2 1 1 17 17 6 7 7 7 7 7 7 7 7 7 7 7 7 7 7 |
| TM TEAM Total Opponents Goals by Periods Team Ark Opponents Shots by Periods Team Ark Opponents Saves by Periods Team Ark Opponents Corners by Periods Team Ark | 6 - 6 | 507 00 521 | 0:00 :18 :18 1 1 : : : : : : : : : : : : : : | 0 6 17 11 4 5 5 5 5 5 5 5 5 5 5 5 5 5 5 5 5 5 | 0.88 0.00 2.93 2nn 6 2 2 2n 2 2 2 2 2 2 2 2 2 2 2 2 2 | D J <t< td=""><td>22 0 22 . 42 . 0 0 0 0 0 0 0 0 0 0 0 0 0</td><td>.815 .000 786 712</td><td>0-0 4-1 1-4 0 0 0 0 0 0 0 0 0 0 0 0 0 0 0 0 0 0 0</td><td>-0 -1</td><td>0/(2 1 17 17 17 6 7 7 7 7 7 7 7 7 7 7 7 7 7</td></t<> | 22 0 22 . 42 . 0 0 0 0 0 0 0 0 0 0 0 0 0 | .815 .000 786 712 | 0-0 4-1 1-4 0 0 0 0 0 0 0 0 0 0 0 0 0 0 0 0 0 0 0 | -0 -1 | 0/(2 1 17 17 17 6 7 7 7 7 7 7 7 7 7 7 7 7 7 |



2022 CATEGORY LEADERS

| ## | Points | GP | G | A | Pts | Shots |
|----|---------------------|----|---|---|-----|-------|
| 11 | De Filippo, Jessica | 6 | 3 | 2 | 8 | 15 |
| 21 | Tankersley, Ava | 6 | 1 | 5 | 7 | 12 |
| 16 | Podojil, Anna | 6 | 2 | 2 | 6 | 16 |
| 22 | Erzen, Ainsley | 6 | 2 | 1 | 5 | 6 |
| 10 | Podojil, Ellie | 5 | 2 | 0 | 4 | 4 |
| 8 | Franklin, Bea | 6 | 2 | 0 | 4 | 9 |
| 17 | Flynn, Shana | 6 | 1 | 1 | 3 | 8 |
| 88 | Saul, McKenna | 6 | 1 | 0 | 2 | 3 |
| 14 | Malham, Makenzie | 6 | 1 | 0 | 2 | 5 |

| ## | Shots | GP | G | A | Shots | Shot% |
|----|---------------------|----|---|---|-------|-------|
| 16 | Podojil, Anna | 6 | 2 | 2 | 16 | .125 |
| 11 | De Filippo, Jessica | 6 | 3 | 2 | 15 | .200 |
| 21 | Tankersley, Ava | 6 | 1 | 5 | 12 | .083 |
| 8 | Franklin, Bea | 6 | 2 | 0 | 9 | .222 |
| 17 | Flynn, Shana | 6 | 1 | 1 | 8 | .125 |
| 36 | Berman, Taylor | 6 | 0 | 0 | 8 | .000 |
| 22 | Erzen, Ainsley | 6 | 2 | 1 | 6 | .333 |
| 30 | Shepherd, Zoe | 6 | 0 | 0 | 6 | .000 |
| 14 | Malham, Makenzie | 6 | 1 | 0 | 5 | .200 |
| 10 | Podojil, Ellie | 5 | 2 | 0 | 4 | .500 |

| ## | Goals | GP | G | A | Pts | Shots |
|----|---------------------|----|---|---|-----|-------|
| 11 | De Filippo, Jessica | 6 | 3 | 2 | 8 | 15 |
| 8 | Franklin, Bea | 6 | 2 | 0 | 4 | 9 |
| 16 | Podojil, Anna | 6 | 2 | 2 | 6 | 16 |
| 22 | Erzen, Ainsley | 6 | 2 | 1 | 5 | 6 |
| 10 | Podojil, Ellie | 5 | 2 | 0 | 4 | 4 |
| 17 | Flynn, Shana | 6 | 1 | 1 | 3 | 8 |
| 14 | Malham, Makenzie | 6 | 1 | 0 | 2 | 5 |
| 21 | Tankersley, Ava | 6 | 1 | 5 | 7 | 12 |
| 88 | Saul, McKenna | 6 | 1 | 0 | 2 | 3 |

| ## | Shots On Goal | GP | G | A | Shots | Sog | Sog% |
|----|---------------------|----|---|---|-------|-----|-------|
| 11 | De Filippo, Jessica | 6 | 3 | 2 | 15 | 10 | .667 |
| 16 | Podojil, Anna | 6 | 2 | 2 | 16 | 9 | .563 |
| 21 | Tankersley, Ava | 6 | 1 | 5 | 12 | 7 | .583 |
| 17 | Flynn, Shana | 6 | 1 | 1 | 8 | 5 | .625 |
| 14 | Malham, Makenzie | 6 | 1 | 0 | 5 | 5 | 1.000 |
| 10 | Podojil, Ellie | 5 | 2 | 0 | 4 | 4 | 1.000 |
| 30 | Shepherd, Zoe | 6 | 0 | 0 | 6 | 4 | .667 |
| 22 | Erzen, Ainsley | 6 | 2 | 1 | 6 | 3 | .500 |
| 8 | Franklin, Bea | 6 | 2 | 0 | 9 | 2 | .222 |
| 33 | Aragon, Sophia | 4 | 0 | 0 | 3 | 2 | .667 |
| 88 | Saul, McKenna | 6 | 1 | 0 | 3 | 2 | .667 |

| ## | Assists | GP | G | Α | Pts | Shots |
|----|---------------------|----|---|---|-----|-------|
| 21 | Tankersley, Ava | 6 | 1 | 5 | 7 | 12 |
| 16 | Podojil, Anna | 6 | 2 | 2 | 6 | 16 |
| 20 | Hauser, Emilee | 6 | 0 | 2 | 2 | 1 |
| 11 | De Filippo, Jessica | 6 | 3 | 2 | 8 | 15 |
| 17 | Flynn, Shana | 6 | 1 | 1 | 3 | 8 |
| 22 | Erzen, Ainsley | 6 | 2 | 1 | 5 | 6 |



| | | | | | | 20 |)22 IN | IDIVID | UAL S | STATS | | | | | | | | | |
|-----|---------------------|-------|-----|---------|-----|-----|--------|--------|-----------|-------|----|----|-----------|--------|------|----|-------|------|------|
| Gan | ne Records | | | | | | | | | | | | | | | | | | |
| | Overall | | Con | ferer | nce | | | | Home | | | | Away | / | | | Neu | tral | |
| | 4 - 1 - 1 | | 0 | - 0 - (|) | | | | 3 - 0 - (|) | | | 1 - 1 - 1 | | | | 0 - 0 | - 0 | |
| Теа | m Box Score | | | | | | | | | | | | | | | | | | |
| No. | Player | GP-GS | MIN | G | A | PTS | SH | SH% | SOG | SOG% | YC | RC | GWG | PK-ATT | FG | ОТ | HAT | GTG | FOUL |
| 11 | De Filippo, Jessica | 6-6 | 290 | 3 | 2 | 8 | 15 | .200 | 10 | .667 | 0 | 0 | 0 | 0-0 | 2 | 0 | 0 | 0 | 3 |
| 21 | Tankersley, Ava | 6-6 | 347 | 1 | 5 | 7 | 12 | .083 | 7 | .583 | 1 | 0 | 0 | 0-0 | 0 | 0 | 0 | 0 | 3 |
| 16 | Podojil, Anna | 6-6 | 388 | 2 | 2 | 6 | 16 | .125 | 9 | .563 | 0 | 0 | 0 | 1-1 | 1 | 0 | 0 | 0 | 7 |
| 22 | Erzen, Ainsley | 6-1 | 216 | 2 | 1 | 5 | 6 | .333 | 3 | .500 | 0 | 0 | 1 | 0-0 | 1 | 0 | 0 | 0 | 3 |
| 8 | Franklin, Bea | 6-6 | 408 | 2 | 0 | 4 | 9 | .222 | 2 | .222 | 2 | 0 | 1 | 0-0 | 1 | 0 | 0 | 0 | 11 |
| 10 | Podojil, Ellie | 5-5 | 351 | 2 | 0 | 4 | 4 | .500 | 4 | 1.000 | 1 | 0 | 0 | 0-0 | 0 | 0 | 0 | 1 | 3 |
| 17 | Flynn, Shana | 6-1 | 213 | 1 | 1 | 3 | 8 | .125 | 5 | .625 | 0 | 0 | 1 | 0-0 | 0 | 0 | 0 | 0 | 2 |
| 14 | Malham, Makenzie | 6-6 | 342 | 1 | 0 | 2 | 5 | .200 | 5 | 1.000 | 0 | 0 | 1 | 0-0 | 0 | 0 | 0 | 0 | 5 |
| 88 | Saul, McKenna | 6-0 | 111 | 1 | 0 | 2 | 3 | .333 | 2 | .667 | 1 | 0 | 0 | 0-0 | 0 | 0 | 0 | 0 | 2 |
| 20 | Hauser, Emilee | 6-5 | 459 | 0 | 2 | 2 | 1 | .000 | 1 | 1.000 | 0 | 0 | 0 | 0-0 | 0 | 0 | 0 | 0 | 1 |
| 36 | Berman, Taylor | 6-2 | 194 | 0 | 0 | 0 | 8 | .000 | 1 | .125 | 0 | 0 | 0 | 0-0 | 0 | 0 | 0 | 0 | 2 |
| 30 | Shepherd, Zoe | 6-0 | 143 | 0 | 0 | 0 | 6 | .000 | 4 | .667 | 0 | 0 | 0 | 0-0 | 0 | 0 | 0 | 0 | 2 |
| 7 | Maguire, Greer | 6-0 | 163 | 0 | 0 | 0 | 3 | .000 | 0 | .000 | 1 | 0 | 0 | 0-0 | 0 | 0 | 0 | 0 | 0 |
| 33 | Aragon, Sophia | 4-1 | 114 | 0 | 0 | 0 | 3 | .000 | 2 | .667 | 0 | 0 | 0 | 0-0 | 0 | 0 | 0 | 0 | 1 |
| 23 | Riley, Ella | 6-5 | 450 | 0 | 0 | 0 | 3 | .000 | 0 | .000 | 0 | 0 | 0 | 0-0 | 0 | 0 | 0 | 0 | 4 |
| 99 | Susi, Zoe | 2-0 | 65 | 0 | 0 | 0 | 2 | .000 | 0 | .000 | 0 | 0 | 0 | 0-0 | 0 | 0 | 0 | 0 | 0 |
| 9 | Matise, Keller | 5-0 | 80 | 0 | 0 | 0 | 2 | .000 | 1 | .500 | 1 | 0 | 0 | 0-0 | 0 | 0 | 0 | 0 | 2 |
| 66 | Luebbert, Izzy | 5-2 | 147 | 0 | 0 | 0 | 2 | .000 | 1 | .500 | 1 | 0 | 0 | 0-0 | 0 | 0 | 0 | 0 | 5 |
| 6 | Wehby, Mia | 3-0 | 20 | 0 | 0 | 0 | 1 | .000 | 0 | .000 | 0 | 0 | 0 | 0-0 | 0 | 0 | 0 | 0 | 0 |
| 42 | Tommack, Taylor | 3-0 | 28 | 0 | 0 | 0 | 0 | .000 | 0 | .000 | 0 | 0 | 0 | 0-0 | 0 | 0 | 0 | 0 | 0 |
| 2 | Jeffrey, Ainsley | 3-0 | 36 | 0 | 0 | 0 | 0 | .000 | 0 | .000 | 0 | 0 | 0 | 0-0 | 0 | 0 | 0 | 0 | 0 |
| 26 | Hunter, Bryana | 1-1 | 14 | 0 | 0 | 0 | 0 | .000 | 0 | .000 | 0 | 0 | 0 | 0-0 | 0 | 0 | 0 | 0 | 1 |
| 1 | Cota-Yarde, Sierra | 1-0 | 14 | 0 | 0 | 0 | 0 | .000 | 0 | .000 | 0 | 0 | 0 | 0-0 | 0 | 0 | 0 | 0 | 0 |
| 0 | Barbara, Grace | 6-6 | 508 | 0 | 0 | 0 | 0 | .000 | 0 | .000 | 0 | 0 | 0 | 0-0 | 0 | 0 | 0 | 0 | 0 |
| 19 | Reemtsen, Margot | 4-0 | 50 | 0 | 0 | 0 | 0 | .000 | 0 | .000 | 0 | 0 | 0 | 0-0 | 0 | 0 | 0 | 0 | 2 |
| 28 | Tanner, Lauren | 4-0 | 41 | 0 | 0 | 0 | 0 | .000 | 0 | .000 | 0 | 0 | 0 | 0-0 | 0 | 0 | 0 | 0 | 0 |
| 18 | Swindall, Reagan | 6-6 | 442 | 0 | 0 | 0 | 0 | .000 | 0 | .000 | 0 | 0 | 0 | 0-0 | 0 | 0 | 0 | 0 | 6 |
| 24 | Fitch, Van | 1-1 | 77 | 0 | 0 | 0 | 0 | .000 | 0 | .000 | 0 | 0 | 0 | 0-0 | 0 | 0 | 0 | 0 | 1 |
| 27 | Laurie, Kacie | 3-0 | 23 | 0 | 0 | 0 | 0 | .000 | 0 | .000 | 0 | 0 | 0 | 0-0 | 0 | 0 | 0 | 0 | 0 |
| Tot | • | 6 | - | 17 | 13 | 47 | 109 | .156 | 57 | .523 | 9 | 0 | - | 1-1 | 5 | 0 | 0 | - | 66 |
| Op | ponents | 6 | - | 6 | 8 | 20 | 67 | .090 | 28 | .418 | 11 | 0 | - | 0-0 | 1 | 0 | 0 | - | 48 |
| | | - | | | | | | | | | | - | | | : -: | - | | | |

| | | Goal | Avera | ge | Sav | Record | | | | | | |
|----------------------|---------|--------|-------|-------|-------|--------|---|---|---|---------|--|--|
| No. Goali | e GP-GS | MINS | GA | GAAVG | SAVES | РСТ | W | L | Т | SHO/CBO | | |
| 1 Cota-Yarde, Sierra | 1-0 | 13:34 | 1 | 6.63 | 0 | .000 | 0 | 0 | 0 | 0/0 | | |
| 0 Barbara, Grace | 6-6 | 507:44 | 5 | 0.89 | 22 | .815 | 4 | 1 | 1 | 2/0 | | |
| TM TEAM | - | 00:00 | 0 | 0.00 | 0 | .000 | 0 | 0 | 0 | 0/0 | | |
| Total | 6 | 521:18 | 6 | 1.04 | 22 | .786 | 4 | 1 | 1 | 2 | | |
| Opponents | 6 | 521:18 | 17 | 2.93 | 42 | .712 | 1 | 4 | 1 | 1 | | |

| Goals by Periods | | | | | | Corners by Periods | | | | | | | | |
|------------------|-----|-----|-----|-----|-------|--------------------|-----|-----|-----|-----|-------|--|--|--|
| Team | 1st | 2nd | 0T1 | 0Т2 | TOTAL | Team | 1st | 2nd | 0T1 | 0Т2 | TOTAL | | | |
| Ark | 11 | 6 | 0 | 0 | 17 | Ark | 15 | 32 | 0 | 0 | 47 | | | |
| Opponents | 4 | 2 | 0 | 0 | 6 | Opponents | 11 | 13 | 0 | 0 | 24 | | | |

| Shots by Periods | | | | | | Fouls by Periods | | | | | |
|------------------|-----|-----|-----|-----|-------|------------------|-----|-----|-----|-----|-------|
| Team | 1st | 2nd | 0T1 | 0Т2 | TOTAL | Team | 1st | 2nd | 0T1 | 0Т2 | TOTAL |
| Ark | 50 | 59 | 0 | 0 | 109 | Ark | 38 | 28 | 0 | 0 | 66 |
| Opponents | 41 | 26 | 0 | 0 | 67 | Opponents | 28 | 20 | 0 | 0 | 48 |

Saves by Periods

| Team | 1st | 2nd | 0T1 | 0Т2 | TOTAL |
|-----------|-----|-----|-----|-----|-------|
| Ark | 10 | 12 | 0 | 0 | 22 |
| Opponents | 23 | 19 | 0 | 0 | 42 |

Attendance Summary

| Attenuance Summary | | |
|--------------------|----------|-----------|
| | ARK | Opponents |
| Total | 5397 | 7344 |
| Dates/Avg Per Date | 3 / 1799 | 3 / 2448 |
| Neutral Site #/Avg | 0 / 0 | |

2022 GAME RESULTS

| Te | eam Results | | | | | | | |
|----|-------------|----------------|---|-------|---------|-------|------|--|
| | Date | Opponent | | Score | Overall | Conf | Att. | Goals Scored |
| | 08/18/2022 | at Saint Louis | L | 0-1 | 0-1-0 | 0-0-0 | 3102 | - |
| | 08/25/2022 | at Oklahoma | W | 6-1 | 1-1-0 | 0-0-0 | 1429 | Saul, Mckenna Malham, Makenzie Podojil, Ellie De filippo, Jessica Erzen, Ainsley |
| | 08/28/2022 | Arkansas St. | W | 4-1 | 2-1-0 | 0-0-0 | 1578 | Podojil, Anna Flynn, Shana Tankersley, Ava |
| | 09/01/2022 | Western Mich. | W | 3-0 | 3-1-0 | 0-0-0 | 2251 | De filippo, Jessica Erzen, Ainsley Franklin, Bea |
| | 09/04/2022 | Michigan St. | W | 1-0 | 4-1-0 | 0-0-0 | 1568 | Franklin, Bea |
| | 09/08/2022 | at BYU | Т | 3-3 | 4-1-1 | 0-0-0 | 2813 | Podojil, Ellie Podojil, Anna De filippo, Jessica |

| Team Record | W-L-T | Attendance | Dates | Total | Avg. |
|-------------|-------|------------|-------|-------|------|
| Overall: | 4-1-1 | Total: | 6 | 12741 | 2124 |
| Conference: | 0-0-0 | Home: | 3 | 5397 | 1799 |
| Home: | 3-0-0 | Away: | 3 | 7344 | 2448 |
| Away: | 1-1-1 | Neutral: | 0 | 0 | 0 |
| Neutral: | 0-0-0 | | | | |
| Overtime: | 0-0-0 | | | | |



O GRACE BARBARA GR | GK | DELRAY BEACH, FLA. | PRINCETON

GAME-BY-GAME STATS

| Date | Opponent | SCORE | GP | GS | Minutes | GA | GAAVG | Saves | Save% | W | L | Т | SHO/CBO |
|------------|----------------|-------|----|----|---------|----|-------|-------|-------|---|---|---|---------|
| 08/18/2022 | at Saint Louis | 0-1 | * | * | 90:00 | 1 | 1.00 | 2 | .667 | 0 | 1 | 0 | 0/0 |
| 08/25/2022 | at Oklahoma | 6-1 | * | * | 90:00 | 1 | 1.00 | 7 | .875 | 1 | 1 | 0 | 0/0 |
| 08/28/2022 | Arkansas St. | 4-1 | * | * | 76:26 | 0 | 0.00 | 4 | 1.000 | 2 | 1 | 0 | 0/0 |
| 09/01/2022 | Western Mich. | 3-0 | * | * | 71:18 | 0 | 0.00 | 2 | 1.000 | 3 | 1 | 0 | 1/0 |
| 09/04/2022 | Michigan St. | 1-0 | * | * | 90:00 | 0 | 0.00 | 3 | 1.000 | 4 | 1 | 0 | 1/0 |
| 09/08/2022 | at BYU | 3-3 | * | * | 90:00 | 3 | 3.00 | 4 | .571 | 4 | 1 | 1 | 0/0 |
| Totals | | | 6 | 6 | 507:44 | 5 | 0.89 | 22 | .815 | 4 | 1 | 1 | 2/0 |

> Minutes: 90, 6 times

> Saves: 7 at Oklahoma (8/25)

> Goals Allowed: 3 at BYU (9/8)

> Shots Faced: 19 at BYU (9/8)

CAREER HIGHS

> Minutes: 110 at Georgetown (9/5/21)
 > Saves: 9 vs. Columbia (10/16/21)

> Goals Allowed: 3 vs. TCU (11/19/21)

> Shots Faced: 23 at Harvard (10/23/21)

| | | | | | CAREER | STATS | | | | | |
|------------|----|---------|----|--------|--------|--------|----|---|---|-----|--|
| Year | GP | Minutes | GA | Ga Avg | Saves | Save % | W | L | T | SHO | |
| 2018 (PU) | 2 | 90:00 | 0 | 0.00 | 4 | 1.000 | 1 | 0 | 0 | 0 | |
| 2019 (PU) | 2 | 135:00 | 0 | 0.00 | 6 | 1.000 | 2 | 0 | 0 | 1 | |
| 2021 (PU) | 16 | 1395:00 | 14 | 0.91 | 58 | .806 | 11 | 3 | 1 | 7 | |
| 2022 (ARK) | 6 | 507:44 | 5 | 0.89 | 22 | .815 | 4 | 1 | 1 | 2 | |
| Total | 26 | 2128:34 | 19 | 0.81 | 90 | .826 | 18 | 4 | 2 | 10 | |
| | | | | | | | | | | | |



DOD PEYTON WHIPPLESO | GK | FLOWER MOUND, TEXAS | FLOWER MOUND GAME-BY-GAME STATS

| V | inu | too | |
|-----|-----|-------|--|
| IV. | Inu | iles. | |

> Saves:

> Goals Allowed:

> Shots Faced:

CAREER HIGHS

> Minutes:

> Saves:

> Goals Allowed:
> Shots Faced:

| · JIIULS LACCU. | | | | | | | | | | |
|-----------------|----|---------|----|--------|--------|--------|---|---|---|-----|
| | | | | | CAREER | STATS | | | | |
| Year | GP | Minutes | GA | Ga Avg | Saves | Save % | W | L | T | SHO |
| 2021 | 0 | 0:00 | 0 | 0.00 | 0 | 0.000 | 0 | 0 | 0 | 0 |
| 2022 | 0 | 0:00 | 0 | 0.00 | 0 | 0.000 | 0 | 0 | 0 | 0 |
| Total | 0 | 0:00 | 0 | 0.00 | 0 | 0.000 | 0 | 0 | 0 | 0 |



SIERRA COTA-YARDE SO | GK | TORONTO, ONTARIO | PRAIRIE VIEW A&M

| | | | | JAME-BY-GAN | IF 211 | A12 | | | | |
|------------|--------------|-------|-------|-------------|--------|-------|-------|-------|-------|---------|
| Date | Opponent | SCORE | GP GS | Minutes | GA | GAAVG | Saves | Save% | WLT | SHO/CBO |
| 08/28/2022 | Arkansas St. | 4-1 | * | 13:34 | 1 | 6.63 | 0 | .000 | 0 0 0 | 0/0 |
| Totals | | | 1 0 | 13:34 | 1 | 6.63 | 0 | .000 | 000 | 0/0 |

SEASON HIGHS
> Minutes: 13:34 vs Arkansas State (8/28)
> Saves:

04100.

> Goals Allowed: 1 vs Arkansas State (8/28)
 > Shots Faced: 1 vs Arkansas State (8/28)

CAREER HIGHS

> Minutes: 110 vs. McNeese (9/5/21)

> Saves: 12 at TCU (11/12/21)

> Goals Allowed: 8 at TCU (11/12/21)

> Shots Faced: 46 at TCU (11/12/21)

| | | | | | CAREER | STATS | | | | | |
|-------------|----|---------|----|--------|--------|--------|---|---|---|-----|--|
| Year | GP | Minutes | GA | Ga Avg | Saves | Save % | W | L | T | SHO | |
| 2021 (PVAM) | 7 | 476:08 | 8 | 1.52 | 31 | .795 | 2 | 1 | 2 | 2 | |
| 2022 (ARK) | 1 | 13:34 | 1 | 6.64 | 0 | 0.000 | 0 | 0 | 0 | 0 | |
| Total | 8 | 489:42 | 9 | 1.66 | 31 | .775 | 2 | 1 | 2 | 2 | |
| IVIAI | U | 407.42 | 1 | 1.00 | JI | .115 | 2 | | 2 | 2 | |



2

AINSLEY JEFFREY JR | F | HEATH, TEXAS | ROCKWALL-HEATH

| | GAME-BY-GAME STATS | | | | | | | | | | | | | | | |
|------------|--------------------|-------|----|----|---|---|-----|----|------|-----|------|----|--------|----|----|-----|
| Date | Opponent | SCORE | GP | GS | G | A | PTS | SH | SH% | SOG | SOG% | GW | PK-ATT | YC | RC | MIN |
| 08/25/2022 | at Oklahoma | 6-1 | * | | 0 | 0 | 0 | 0 | .000 | 0 | .000 | 0 | 0-0 | 0 | 0 | 19 |
| 08/28/2022 | Arkansas St. | 4-1 | * | | 0 | 0 | 0 | 0 | .000 | 0 | .000 | 0 | 0-0 | 0 | 0 | 10 |
| 09/01/2022 | Western Mich. | 3-0 | * | | 0 | 0 | 0 | 0 | .000 | 0 | .000 | 0 | 0-0 | 0 | 0 | 8 |
| Totals | | 13-2 | 3 | 0 | 0 | 0 | 0 | 0 | .000 | 0 | .000 | 0 | 0-0 | 0 | 0 | 36 |

> Minutes: 19 at Oklahoma (8/25)

> Minutes: 19 at (> Goals:

> Assists:

> Shots:

> SOG:

CAREER HIGHS

> Minutes: 20 vs. Northwestern State (11/12/21)
> Goals: 1 vs. Missouri State (2/23/21)

> Assists: 1 vs. Missouri State (2/23/21)
 > Shots: 2 vs. Utah Valley (5/1/21)

> SOG: 1 vs. Missouri State (2/23/21)

| | | | | CAREER S | TATS | | | | | |
|----|---------------------------|-----------------------------------|---|--|--|---|--|--|--|---|
| GP | G | A | Points | Shots | Shot% | SOG | SOG% | GWG | PK-ATT | |
| 12 | 1 | 1 | 3 | 4 | .250 | 1 | .250 | 0 | 0-0 | |
| 6 | 0 | 0 | 0 | 2 | 0.000 | 0 | 0.000 | 0 | 0-0 | |
| 3 | 0 | 0 | 0 | 0 | 0.000 | 0 | 0.000 | 0 | 0-0 | |
| 21 | 1 | 1 | 3 | 6 | .167 | 1 | .167 | 0 | 0-0 | |
| | GP 12 6 3 | GP G 12 1 6 0 3 0 | GP G A 12 1 1 6 0 0 3 0 0 | GP G A Points 12 1 1 3 6 0 0 0 3 0 0 0 | GP G A Points Shots 12 1 1 3 4 6 0 0 0 2 3 0 0 0 0 | GP G A Points Shots Shot% 12 1 1 3 4 .250 6 0 0 0 2 0.000 3 0 0 0 0 0.000 | CAREER STATS GP G A Points Shots Shot% SOG 12 1 1 3 4 .250 1 6 0 0 0 2 0.000 0 3 0 0 0 0 0.000 0 | CAREER STATS GP G A Points Shots Shot% SOG SOG% 12 1 1 3 4 .250 1 .250 6 0 0 0 2 0.000 0 0.000 3 0 0 0 0 0.000 0 0.000 | CAREER STATS GP G A Points Shots Shot% SOG SOG% GWG 12 1 1 3 4 .250 1 .250 0 6 0 0 0 2 0.000 0 0.000 0 3 0 0 0 0.000 0 0.000 0 | CAREER STATS GP G A Points Shots Shot% SOG SOG% GWG PK-ATT 12 1 1 3 4 .250 1 .250 0 0-0 6 0 0 0 2 0.000 0 0.000 0 0-0 3 0 0 0 0.000 0 0.000 0 0-0 |



5

6



GAME-BY-GAME STATS

| SEASON HIGHS | |
|---|--|
| > Minutes: | |
| > Goals: | |
| > Assists: | |
| > Shots: | |
| > SOG: | |
| CAREER HIGHS | |
| > Minutes: 90 vs. Notre Dame (11/21/21) | |
| > Goals: 1, 3 times (2021) | |
| > Assists: 2 vs. Missouri State (3/23/21) | |

Shots: 4, 2 times (2021)

> SOG: 2 vs. Alabama (10/7/21)

| | | | | | CAREER S | TATS | | | | |
|-------|----|---|---|--------|----------|-------|-----|------|-----|--------|
| Year | GP | G | A | Points | Shots | Shot% | SOG | SOG% | GWG | PK-ATT |
| 2020 | 12 | 0 | 2 | 2 | 9 | 0.000 | 2 | .222 | 0 | 0-0 |
| 2021 | 24 | 3 | 4 | 10 | 30 | .100 | 12 | .400 | 1 | 0-0 |
| 2022 | | | | | | | | | | |
| Total | 36 | 3 | 6 | 12 | 39 | .077 | 14 | .359 | 1 | 0-0 |
| | | | | | | | | | | |



JR | F | KINGWOOD, TEXAS | KINGWOOD PARK

| | | | | GA | M C. | DI | GAME | 214 | 3 | | | | | | | |
|------------|---------------|-------|----|----|------|----|------|-----|------|-----|------|----|--------|----|----|-----|
| Date | Opponent | SCORE | GP | GS | G | A | PTS | SH | SH% | SOG | SOG% | GW | PK-ATT | YC | RC | MIN |
| 08/25/2022 | at Oklahoma | 6-1 | * | | 0 | 0 | 0 | 0 | .000 | 0 | .000 | 0 | 0-0 | 0 | 0 | 11 |
| 08/28/2022 | Arkansas St. | 4-1 | * | | 0 | 0 | 0 | 1 | .000 | 0 | .000 | 0 | 0-0 | 0 | 0 | 7 |
| 09/01/2022 | Western Mich. | 3-0 | * | | 0 | 0 | 0 | 0 | .000 | 0 | .000 | 0 | 0-0 | 0 | 0 | 2 |
| Totals | | 13-2 | 3 | 0 | 0 | 0 | 0 | 1 | .000 | 0 | .000 | 0 | 0-0 | 0 | 0 | 20 |

> Minutes: 11 at Oklahoma (8/25) > Goals: > Assists:

> Shots: 1 vs. Arkansas State (8/28)

> SOG:

CAREER HIGHS

> Minutes: 11 vs. SFA (9/6/21)

> Goals:

> Assists:

> Shots: 1 vs. Arkansas State (8/28)

| / 300. | | | | | | | | | | |
|--------|------------------------------------|---|---|---|--|--|---|---|--|--|
| | | | | | CAREER S | TATS | | | | |
| Year | GP | G | A | Points | Shots | Shot% | SOG | SOG% | GWG | PK-ATT |
| 2021 | 2 | 0 | 0 | 0 | 0 | 0.000 | 0 | 0.000 | 0 | 0-0 |
| 2022 | 3 | 0 | 0 | 0 | 1 | 0.000 | 0 | 0.000 | 0 | 0-0 |
| Total | 5 | 0 | 0 | 0 | 1 | 0.000 | 0 | 0.000 | 0 | 0-0 |
| | Year 2021 2022 | Year GP 2021 2 2022 3 | Year GP G 2021 2 0 2022 3 0 | Year GP G A 2021 2 0 0 2022 3 0 0 | Year GP G A Points 2021 2 0 0 0 2022 3 0 0 0 | Year GP G A Points Shots 2021 2 0 0 0 0 2022 3 0 0 0 1 | CAREER STATS Year GP G A Points Shots Shot% 2021 2 0 0 0 0.000 0 0.000 2022 3 0 0 0 1 0.000 0 0.000 0 0 0.000 0 0.000 0 0.000 0 0 0.000 0 0 0.000 0 0 0.000 0 <td< th=""><th>CAREER STATS Year GP G A Points Shots Shot% SOG 2021 2 0 0 0 0.000 0 2022 3 0 0 0 1 0.000 0</th><th>CAREER STATS Year GP G A Points Shots Shot% SOG SOG% 2021 2 0 0 0 0 0.000 0 0.000 2022 3 0 0 0 1 0.000 0 0.000</th><th>CAREER STATS Year GP G A Points Shots Shot% SOG SOG% GWG 2021 2 0 0 0 0.000 0 0.000 0 2022 3 0 0 0 1 0.000 0 0.000 0</th></td<> | CAREER STATS Year GP G A Points Shots Shot% SOG 2021 2 0 0 0 0.000 0 2022 3 0 0 0 1 0.000 0 | CAREER STATS Year GP G A Points Shots Shot% SOG SOG% 2021 2 0 0 0 0 0.000 0 0.000 2022 3 0 0 0 1 0.000 0 0.000 | CAREER STATS Year GP G A Points Shots Shot% SOG SOG% GWG 2021 2 0 0 0 0.000 0 0.000 0 2022 3 0 0 0 1 0.000 0 0.000 0 |



HR EER MAGU SO | MF/D | CENTENNIAL, COLO. | ARAPAHOE CAME DV CAME STATE

| | | | | GA | MF. | ·RJ. | GAME | : SIA | 12 | | | | | | | <u>. </u> |
|------------|----------------|-------|----|----|-----|------|------|---------|------|-----------|------|----|--------|----|----|--|
| Date | Opponent | SCORE | GP | GS | G | A | PTS | SH | SH% | SOG | SOG% | GW | PK-ATT | YC | RC | MIN |
| 08/18/2022 | at Saint Louis | 0-1 | * | | 0 | 0 | 0 | 0 | .000 | 0 | .000 | 0 | 0-0 | 0 | 0 | 4 |
| 08/25/2022 | at Oklahoma | 6-1 | * | | 0 | 0 | 0 | 0 | .000 | 0 | .000 | 0 | 0-0 | 0 | 0 | 22 |
| 08/28/2022 | Arkansas St. | 4-1 | * | | 0 | 0 | 0 | 2 | .000 | 0 | .000 | 0 | 0-0 | 0 | 0 | 67 |
| 09/01/2022 | Western Mich. | 3-0 | * | | 0 | 0 | 0 | 1 | .000 | 0 | .000 | 0 | 0-0 | 0 | 0 | 29 |
| 09/04/2022 | Michigan St. | 1-0 | * | | 0 | 0 | 0 | 0 | .000 | 0 | .000 | 0 | 0-0 | 1 | 0 | 31 |
| 09/08/2022 | at BYU | 3-3 | * | | 0 | 0 | 0 | 0 | .000 | 0 | .000 | 0 | 0-0 | 0 | 0 | 10 |
| Totals | | 17-6 | 6 | 0 | 0 | 0 | 0 | 3 | .000 | 0 | .000 | 0 | 0-0 | 1 | 0 | 163 |
| | | | | | | | | · · · · | | · · · · · | | | | ·· | | |

> Minutes: 67 vs Arkansas State (8/28) > Goals: > Assists: > Shots: 2 vs. Arkansas State (8/28) > SOG:

CAREER HIGHS

> Minutes: 67 vs Arkansas State (8/28/22)

> Goals:

> Assists:

> Shots: 2 vs. Arkansas State (8/28/22)

> SOG:

| | | | | | CAREER S | TATS | | | | | |
|-------|----|---|---|--------|----------|-------|-----|-------|-----|--------|--|
| Year | GP | G | A | Points | Shots | Shot% | SOG | SOG% | GWG | PK-ATT | |
| 2021 | 0 | 0 | 0 | 0 | 0 | 0.000 | 0 | 0.000 | 0 | 0-0 | |
| 2022 | 6 | 0 | 0 | 0 | 3 | 0.000 | 0 | 0.000 | 0 | 0-0 | |
| Total | 6 | 0 | 0 | 0 | 3 | 0.000 | 0 | 0.000 | 0 | 0-0 | |
| | | | | | | | | | | | |



•

SEASON HIGHS > Minutes: 83 vs. Michigan St. (9/4) > Goals: 1, 2 times > Assists: > Shots: 2, 4 times > SOG: 1 vs. WMU (9/1) **CAREER HIGHS**

> Minutes: vs. Michigan St. (9/4/22) > Goals: 1, 4 times (2019, 21, 22) > Assists: 1, 2 times (2021) > Shots: 3 at Auburn (10/21/21) SOC-1 0 times (2010 21 22)

| | BEA | FRA | N | | N |
|----|-----------|----------|----------|-------|------|
| SR | MF/D SE | ATTLE, W | ASH. I | NOTRE | DAME |

| | | | | GA | WF- | -BÅ | GAME | : SIA | 18 | | | | | | | |
|------------|----------------|-------|----|----|-----|-----|------|-------|------|-----|------|----|--------|----|----|-----|
| Date | Opponent | SCORE | GP | GS | G | A | PTS | SH | SH% | SOG | SOG% | GW | PK-ATT | YC | RC | MIN |
| 08/18/2022 | at Saint Louis | 0-1 | * | * | 0 | 0 | 0 | 2 | .000 | 0 | .000 | 0 | 0-0 | 0 | 0 | 53 |
| 08/25/2022 | at Oklahoma | 6-1 | * | * | 0 | 0 | 0 | 2 | .000 | 0 | .000 | 0 | 0-0 | 0 | 0 | 79 |
| 08/28/2022 | Arkansas St. | 4-1 | * | * | 0 | 0 | 0 | 2 | .000 | 0 | .000 | 0 | 0-0 | 0 | 0 | 67 |
| 09/01/2022 | Western Mich. | 3-0 | * | * | 1 | 0 | 2 | 1 | .143 | 1 | .143 | 0 | 0-0 | 0 | 0 | 63 |
| 09/04/2022 | Michigan St. | 1-0 | * | * | 1 | 0 | 2 | 2 | .222 | 1 | .222 | 1 | 0-0 | 1 | 0 | 83 |
| 09/08/2022 | at BYU | 3-3 | * | * | 0 | 0 | 0 | 0 | .222 | 0 | .222 | 0 | 0-0 | 1 | 0 | 64 |
| Totals | | 17-6 | 6 | 6 | 2 | 0 | 4 | 9 | .222 | 2 | .222 | 1 | 0-0 | 2 | 0 | 408 |

| > 506: 1, 9 times (2019, 21, 22) | | | | | | | | | | |
|----------------------------------|----|---|---|--------|----------|-------|-----|-------|-----|--------|
| | | | | | CAREER S | TATS | | | | |
| Year | GP | G | A | Points | Shots | Shot% | SOG | SOG% | GWG | PK-ATT |
| 2019 (ND) | 15 | 1 | 0 | 2 | 10 | .100 | 3 | .333 | 0 | 0-0 |
| 2020 (ND) | 4 | 0 | 0 | 0 | 1 | 0.000 | 0 | 0.000 | 0 | 0-0 |
| 2021 (ARK) | 18 | 1 | 2 | 4 | 9 | .111 | 5 | .556 | 0 | 0-0 |
| 2022 (ARK) | 6 | 2 | 0 | 4 | 9 | .222 | 2 | .222 | 1 | 0-0 |
| Total | 43 | 4 | 2 | 10 | 29 | .138 | 9 | .310 | 1 | 0-0 |



KELLER MATISE SO | MF/D | DALLAS, TEXAS | HIGHLAND PARK

| | | | | UA | | וע | UAML | SIA | 3 | | | | | | | |
|------------|---------------|-------|----|----|---|----|------|-----|------|-----|-------|----|--------|----|----|-----|
| Date | Opponent | SCORE | GP | GS | G | A | PTS | SH | SH% | SOG | SOG% | GW | PK-ATT | YC | RC | MIN |
| 08/25/2022 | at Oklahoma | 6-1 | * | | 0 | 0 | 0 | 0 | .000 | 0 | .000 | 0 | 0-0 | 1 | 0 | 21 |
| 08/28/2022 | Arkansas St. | 4-1 | * | | 0 | 0 | 0 | 1 | .000 | 1 | 1.000 | 0 | 0-0 | 0 | 0 | 23 |
| 09/01/2022 | Western Mich. | 3-0 | * | | 0 | 0 | 0 | 1 | .000 | 0 | .500 | 0 | 0-0 | 0 | 0 | 24 |
| 09/04/2022 | Michigan St. | 1-0 | * | | 0 | 0 | 0 | 0 | .000 | 0 | .500 | 0 | 0-0 | 0 | 0 | 5 |
| 09/08/2022 | at BYU | 3-3 | * | | 0 | 0 | 0 | 0 | .000 | 0 | .500 | 0 | 0-0 | 0 | 0 | 8 |
| Totals | | 17-5 | 5 | 0 | 0 | 0 | 0 | 2 | .000 | 1 | .500 | 0 | 0-0 | 1 | 0 | 80 |

| SEASON HIGHS |
|---------------------------------------|
| > Minutes: 24 vs. WMU (9/1) |
| > Goals: |
| > Assists: |
| > Shots: 1, 2 times |
| > SOG: 1 vs. Arkansas State (8/28) |
| CAREER HIGHS |
| > Minutes: 39 vs. Lamar (9/12/21) |
| > Goals: |
| > Assists: |
| > Shots: 1, 6 times (2021, 2022) |
| > SOG: 1 vs. Arkansas State (8/28/22) |

| | | | | | CAREER S | TATS | | | | |
|-------|----|---|---|--------|----------|-------|-----|-------|-----|--------|
| Year | GP | G | A | Points | Shots | Shot% | SOG | SOG% | GWG | PK-ATT |
| 2021 | 11 | 0 | 0 | 0 | 4 | 0.000 | 0 | 0.000 | 0 | 0-0 |
| 2022 | 5 | 0 | 0 | 0 | 2 | 0.000 | 1 | .500 | 0 | 0-0 |
| Total | 16 | 0 | 0 | 0 | 6 | 0.000 | 1 | .167 | 0 | 0-0 |
| | | | | | | | | | | |



10 ELLE PODOJIL JR | MF | CINCINNATI, OHIO | INDIAN HILL

| | | | | b | AME | -BJ | '-GAM | F 21 | A12 | | | | | | | |
|------------|----------------|-------|----|----|-----|-----|-------|------|------|-----|-------|----|--------|----|----|-----|
| Date | Opponent | SCORE | GP | GS | G | A | PTS | SH | SH% | SOG | SOG% | GW | PK-ATT | YC | RC | MIN |
| 08/18/2022 | at Saint Louis | 0-1 | * | * | 0 | 0 | 0 | 0 | .000 | 0 | .000 | 0 | 0-0 | 0 | 0 | 82 |
| 08/25/2022 | at Oklahoma | 6-1 | * | * | 1 | 0 | 2 | 2 | .500 | 2 | 1.000 | 0 | 0-0 | 1 | 0 | 62 |
| 08/28/2022 | Arkansas St. | 4-1 | * | * | 0 | 0 | 0 | 1 | .333 | 1 | 1.000 | 0 | 0-0 | 0 | 0 | 45 |
| 09/04/2022 | Michigan St. | 1-0 | * | * | 0 | 0 | 0 | 0 | .333 | 0 | 1.000 | 0 | 0-0 | 0 | 0 | 72 |
| 09/08/2022 | at BYU | 3-3 | * | * | 1 | 0 | 2 | 1 | .500 | 1 | 1.000 | 0 | 0-0 | 0 | 0 | 90 |
| Totals | | 14-6 | 5 | 5 | 2 | 0 | 4 | 4 | .500 | 4 | 1.000 | 0 | 0-0 | 1 | 0 | 351 |

| SEASON HIGHS |
|--------------------------------|
| > Minutes: 90 at BYU (9/8) |
| > Goals: 1, 2 times |
| > Assists: |
| > Shots: 2 at Oklahoma (8/25) |
| > SOG: 2 at Oklahoma (8/25) |
| CAREER HIGHS |
| > Minutes: 90, 11 times (2020) |
| > Goals: 1, 2 times |
| > Assists: |
| 01.1.0 |

> Shots: 3 vs Auburn (11/17/20)

| > SOG: | 2 at Oklah | oma (8/25/22) | |
|--------|------------|---------------|--|
| | | | |

| | | | | | CAREER S | TATS | | | | | ľ |
|-------|----|---|---|--------|----------|-------|-----|-------|-----|--------|---|
| Year | GP | G | A | Points | Shots | Shot% | SOG | SOG% | GWG | PK-ATT | |
| 2020 | 16 | 0 | 0 | 0 | 9 | 0.000 | 3 | .333 | 0 | 0-0 | |
| 2021 | 0 | 0 | 0 | 0 | 0 | 0.000 | 0 | 0.000 | 0 | 0-0 | |
| 2022 | 5 | 2 | 0 | 4 | 4 | .500 | 4 | 1.000 | 0 | 0-0 | |
| Total | 21 | 2 | 0 | 4 | 13 | .0154 | 7 | .538 | 0 | 0-0 | |



11 JESSICA DE FILIPPO SR | F | ST-LAZARE, QUEBEC | LOUISVILLE

| | | | 01 | | וש | UNINI | . 31A | 3 | | | | | | <u> </u> | <u> </u> |
|----------------|--|--|--|---|--|--|--|--|---|---|--|--|--|--|--|
| Opponent | SCORE | GP | GS | G | A | PTS | SH | SH% | SOG | SOG% | GW | PK-ATT | YC | RC | MIN |
| at Saint Louis | 0-1 | * | * | 0 | 0 | 0 | 1 | .000 | 0 | .000 | 0 | 0-0 | 0 | 0 | 69 |
| at Oklahoma | 6-1 | * | * | 1 | 1 | 3 | 3 | .250 | 3 | .750 | 0 | 0-0 | 0 | 0 | 46 |
| Arkansas St. | 4-1 | * | * | 0 | 0 | 0 | 3 | .143 | 2 | .714 | 0 | 0-0 | 0 | 0 | 32 |
| Western Mich. | 3-0 | * | * | 1 | 1 | 3 | 3 | .200 | 3 | .800 | 0 | 0-0 | 0 | 0 | 37 |
| Michigan St. | 1-0 | * | * | 0 | 0 | 0 | 3 | .154 | 1 | .692 | 0 | 0-0 | 0 | 0 | 48 |
| at BYU | 3-3 | * | * | 1 | 0 | 2 | 2 | .200 | 1 | .667 | 0 | 0-0 | 0 | 0 | 59 |
| | 17-6 | 6 | 6 | 3 | 2 | 8 | 15 | .200 | 10 | .667 | 0 | 0-0 | 0 | 0 | 290 |
| | at Saint Louis at Oklahoma Arkansas St. Western Mich. Michigan St. | at Saint Louis 0-1 at Oklahoma 6-1 Arkansas St. 4-1 Western Mich. 3-0 Michigan St. 1-0 at BYU 3-3 | at Saint Louis0-1*at Oklahoma6-1*Arkansas St.4-1*Western Mich.3-0*Michigan St.1-0*at BYU3-3* | OpponentSCOREGPGSat Saint Louis0-1**at Oklahoma6-1**Arkansas St.4-1**Western Mich.3-0**Michigan St.1-0**at BYU3-3** | Opponent SCORE GP GS G at Saint Louis 0-1 * * 0 at Oklahoma 6-1 * * 1 Arkansas St. 4-1 * * 0 Western Mich. 3-0 * * 1 Michigan St. 1-0 * * 0 at BYU 3-3 * * 1 | Opponent SCORE GP GS G A at Saint Louis 0-1 * * 0 0 at Oklahoma 6-1 * * 1 1 Arkansas St. 4-1 * * 0 0 Western Mich. 3-0 * * 1 1 Michigan St. 1-0 * * 0 0 at BYU 3-3 * * 1 0 | Opponent SCORE GP GS G A PTS at Saint Louis 0-1 * * 0 0 0 at Oklahoma 6-1 * * 1 1 3 Arkansas St. 4-1 * * 0 0 0 Western Mich. 3-0 * * 1 1 3 Michigan St. 1-0 * * 0 0 0 at BYU 3-3 * * 1 0 2 | Opponent SCORE GP GS G A PTS SH at Saint Louis 0-1 * * 0 0 0 1 at Saint Louis 0-1 * * 0 0 0 1 at Oklahoma 6-1 * * 1 1 3 3 Arkansas St. 4-1 * * 0 0 0 3 Western Mich. 3-0 * * 1 1 3 3 Michigan St. 1-0 * * 0 0 0 3 at BYU 3-3 * * 1 0 2 2 | at Saint Louis 0-1 * * 0 0 0 1 .000 at Oklahoma 6-1 * * 1 1 3 3 .250 Arkansas St. 4-1 * * 0 0 0 3 .143 Western Mich. 3-0 * * 1 1 3 3 .200 Michigan St. 1-0 * * 0 0 0 3 .154 at BYU 3-3 * * 1 0 2 .200 | Opponent SCORE GP GS G A PTS SH SH% SOG at Saint Louis 0-1 * * 0 0 0 1 .000 0 at Oklahoma 6-1 * * 1 1 3 3 .250 .3 Arkansas St. 4-1 * * 0 0 0 0 .143 .250 .3 Western Mich. 3-0 * * 1 1 3 .3 .200 .3 Michigan St. 1-0 * * 0 0 0 .3 .154 1 at BYU 3-3 * * 1 0 2 .200 1 | Opponent SCORE GP GS G A PTS SH SH% SOG SGG% at Saint Louis 0-1 * * 0 0 0 1 .000 0 .000 at Oklahoma 6-1 * * 1 1 3 3 .250 3 .750 Arkansas St. 4-1 * * 0 0 0 3 .143 2 .714 Western Mich. 3-0 * * 1 1 3 3 .200 3 .800 Michigan St. 1-0 * * 0 0 0 3 .154 1 .692 at BYU 3-3 * * 1 0 2 .200 1 .667 | Opponent SCORE GP GS G A PTS SH SH% SOG SOG% GW at Saint Louis 0-1 * * 0 0 0 1 .000 0 0 0 at Saint Louis 0-1 * * 0 0 0 1 .000 0 .000 0 at Oklahoma 6-1 * * 1 1 3 3 .250 3 .750 0 Arkansas St. 4-1 * * 0 0 0 3 .143 2 .714 0 Western Mich. 3-0 * * 1 1 3 3 .200 3 .800 0 Michigan St. 1-0 * * 0 0 0 3 .154 1 .667 0 | Opponent SCORE GP GS G A PTS SH SH% SOG SOG% GW PK-ATT at Saint Louis 0-1 * * 0 0 0 1 .000 0 .000 0 0-0 at Oklahoma 6-1 * * 1 1 3 3 .250 3 .750 0 0-0 Arkansas St. 4-1 * * 0 0 0 3 .143 2 .714 0 0-0 Western Mich. 3-0 * * 1 1 3 3 .200 3 .800 0 0-0 Michigan St. 1-0 * * 0 0 0 3 .154 1 .667 0 0-0 at BYU 3-3 * 1 0 2 .200 1 .667 0 0-0 | Opponent SCORE GP GS A PTS SH SH% SOG GUM PK-ATT YC at Saint Louis 0-1 * * 0 0 0 1 .000 0 .000 0 0.00 0 <td< td=""><td>Opponent SCORE GP GS G A PTS SH SH% SOG GW PK-ATT YC RC at Saint Louis 0-1 * * 0 0 0 1 .000 0 0.00 0 0.00 0 0.00 0 0.00 0 0.00 0 0.00 0 0.00 0 0.00 0 0.00 0 0.00 0 0.00 0 0.00 0 0.00 0 0.00 0 0.00 0 0.00 0 0.00 0 0.00 0 0.00 0</td></td<> | Opponent SCORE GP GS G A PTS SH SH% SOG GW PK-ATT YC RC at Saint Louis 0-1 * * 0 0 0 1 .000 0 0.00 0 0.00 0 0.00 0 0.00 0 0.00 0 0.00 0 0.00 0 0.00 0 0.00 0 0.00 0 0.00 0 0.00 0 0.00 0 0.00 0 0.00 0 0.00 0 0.00 0 0.00 0 0.00 0 |


| 1 - |
|-------------------------------------|
| SEASON HIGHS |
| > Minutes: 69 at Saint Louis (8/18) |
| > Goals: 1, 3 times |
| > Assists: 1, 2 times |
| > Shots: 3, 4 times |
| > SOG: 3, 2 times |
| CAREER HIGHS |
| Minutoe: 70 at Duko (0/10/21) |

utes: 78 at Duke (8/19/21)

Goals: 1, 7 times (2019-22)
 Assists: 1, 5 times (2021-22)
 Shots: 5 vs. Syracuse (10/1/20)

> SOG: 3, 2 times (2022)

| | | | | CAREER S | TATS | | | | |
|----|-------------------|---------------------------|--|--|---|---|--|--|--|
| GP | G | A | Points | Shots | Shot% | SOG | SOG% | GWG | PK-ATT |
| 18 | 1 | 0 | 2 | 13 | .077 | 6 | .462 | 0 | 0-0 |
| 3 | 1 | 0 | 2 | 9 | .111 | 0 | 0.000 | 1 | 0-0 |
| 9 | 2 | 3 | 7 | 18 | .111 | 5 | .278 | 1 | 0-0 |
| 6 | 3 | 2 | 8 | 15 | .200 | 10 | .667 | 0 | 0-0 |
| 36 | 7 | 5 | 19 | 55 | .127 | 21 | .382 | 2 | 0-0 |
| | 18 3 9 6 | 18 1 3 1 9 2 6 3 | 18 1 0 3 1 0 9 2 3 6 3 2 | 18 1 0 2 3 1 0 2 9 2 3 7 6 3 2 8 | GP G A Points Shots 18 1 0 2 13 3 1 0 2 9 9 2 3 7 18 6 3 2 8 15 | 18 1 0 2 13 .077 3 1 0 2 9 .111 9 2 3 7 18 .111 6 3 2 8 15 .200 | GP G A Points Shots Shot% SOG 18 1 0 2 13 .077 6 3 1 0 2 9 .111 0 9 2 3 7 18 .111 5 6 3 2 8 15 .200 10 | GP G A Points Shots Shot% SOG SOG% 18 1 0 2 13 .077 6 .462 3 1 0 2 9 .111 0 0.000 9 2 3 7 18 .111 5 .278 6 3 2 8 15 .200 10 .667 | GP G A Points Shots Shot% SOG SOG% GWG 18 1 0 2 13 .077 6 .462 0 3 1 0 2 9 .111 0 0.000 1 9 2 3 7 18 .111 5 .278 1 6 3 2 8 15 .200 10 .667 0 |



| > Minutes: > Goals: > Stassist: > Solo: CAREER HIGHS > Minutes: > Solo: | | 1 | 3 | | F | | PAR IE-BY-GAN | | 0LO. | LEGEND | |
|---|-----------|---|----------|---------|-------------------|--------|------------------|------|------|--------|-------|
| > SOG: | | | | | CADEED C | | | | | | _ |
| Year | GP | G | A | Points | CAREER S Shots | Shot% | SOG | SOG% | GWG | PK-ATT | |
| 2022 Total | <u>ur</u> | 0 | <u> </u> | rullits | 30015 | 300190 | 300 | 300% | 0110 | | |



14 MAKENZIE MALHAN FR | MF | BROKEN ARROW, OKLA. | UNION

| | GAME-BY-GAME STATS | | | | | | | | | | | | | | | |
|------------|--|------|---|---|---|---|---|---|-------|---|-------|---|-----|---|---|-----|
| Date | ate Opponent SCORE GP GS G A PTS SH SH% SOG SOG% GW PK-ATT YC RC MIN | | | | | | | | | | | | | | | MIN |
| 08/18/2022 | at Saint Louis | 0-1 | * | * | 0 | 0 | 0 | 0 | .000 | 0 | .000 | 0 | 0-0 | 0 | 0 | 72 |
| 08/25/2022 | at Oklahoma | 6-1 | * | * | 1 | 0 | 2 | 1 | 1.000 | 1 | 1.000 | 1 | 0-0 | 0 | 0 | 64 |
| 08/28/2022 | Arkansas St. | 4-1 | * | * | 0 | 0 | 0 | 1 | .500 | 1 | 1.000 | 0 | 0-0 | 0 | 0 | 52 |
| 09/01/2022 | Western Mich. | 3-0 | * | * | 0 | 0 | 0 | 3 | .200 | 3 | 1.000 | 0 | 0-0 | 0 | 0 | 46 |
| 09/04/2022 | Michigan St. | 1-0 | * | * | 0 | 0 | 0 | 0 | .200 | 0 | 1.000 | 0 | 0-0 | 0 | 0 | 47 |
| 09/08/2022 | at BYU | 3-3 | * | * | 0 | 0 | 0 | 0 | .200 | 0 | 1.000 | 0 | 0-0 | 0 | 0 | 61 |
| Totals | | 17-6 | 6 | 6 | 1 | 0 | 2 | 5 | .200 | 5 | 1.000 | 1 | 0-0 | 0 | 0 | 342 |

> Shots: 3 vs. WMU (9/1)
> SOG: 3 vs. WMU (9/1)
CAREER HIGHS
> Minutes: 72 at Saint Louis (8/18/22)
> Goals: 1 at Oklahoma (8/25/22)
> Assists:
> Shots: 3 vs. WMU (9/1/22)
> SOC: 3 vs. WMU (9/1/22)

> Goals: 1 at Oklahoma (8/25)

> Assists:

| 200. 3 VS. WMU (7/1/LL) | | | | | | | | | | | |
|-------------------------|----|---|---|--------|----------|-------|-----|-------|-----|--------|--|
| | | | | | CAREER S | TATS | | | | | |
| Year | GP | G | A | Points | Shots | Shot% | SOG | SOG% | GWG | PK-ATT | |
| 2022 | 6 | 1 | 0 | 2 | 5 | .200 | 5 | 1.000 | 1 | 0-0 | |
| Total | 6 | 1 | 0 | 2 | 5 | .200 | 5 | 1.000 | 1 | 0-0 | |



16 SR | F | CINCINNATI, OHIO | INDIAN HILL

| GAME-BY-GAME STATS | | | | | | | | | | | | | | | | |
|--------------------|----------------|-------|----|----|---|---|-----|----|------|-----|------|----|--------|----|----|-----|
| Date | Opponent | SCORE | GP | GS | G | A | PTS | SH | SH% | SOG | SOG% | GW | PK-ATT | YC | RC | MIN |
| 08/18/2022 | at Saint Louis | 0-1 | * | * | 0 | 0 | 0 | 1 | .000 | 0 | .000 | 0 | 0-0 | 0 | 0 | 80 |
| 08/25/2022 | at Oklahoma | 6-1 | * | * | 0 | 0 | 0 | 3 | .000 | 2 | .500 | 0 | 0-0 | 0 | 0 | 57 |
| 08/28/2022 | Arkansas St. | 4-1 | * | * | 1 | 1 | 3 | 4 | .125 | 2 | .500 | 0 | 1-1 | 0 | 0 | 48 |
| 09/01/2022 | Western Mich. | 3-0 | * | * | 0 | 0 | 0 | 1 | .111 | 1 | .556 | 0 | 0-0 | 0 | 0 | 43 |
| 09/04/2022 | Michigan St. | 1-0 | * | * | 0 | 0 | 0 | 3 | .083 | 2 | .583 | 0 | 0-0 | 0 | 0 | 75 |
| 09/08/2022 | at BYU | 3-3 | * | * | 1 | 1 | 3 | 4 | .125 | 2 | .563 | 0 | 0-0 | 0 | 0 | 86 |
| Totals | | 17-6 | 6 | 6 | 2 | 2 | 6 | 16 | .125 | 9 | .563 | 0 | 1-1 | 0 | 0 | 388 |
| | | | - | - | | - | • | | | - | | - | | - | • | |

SEASUN > Minutes: 86 at BYU (9/8) > Goals: 1, 2 times > Assists: 1, 2 times > Shots: 4, 2 times > S06: 2, 3 times

CAREER HIGHS

> Minutes: 110 at Rutgers (11/26/21)
 > Goals: 3 vs. Mississippi State (10/13/19)
 > Assists: 2, 4 times
 > Shots: 6 at Texas A&M (10/18/19)

> SOG: 5, 2 times (2020)

| | | | | CAREER S | TATS | | | | | |
|----|---------------------|-------------------------------|--|--|--|--|--|--|--|---|
| GP | G | A | Points | Shots | Shot% | SOG | SOG% | GWG | PK-ATT | |
| 23 | 14 | 7 | 35 | 52 | .269 | 25 | .481 | 5 | 0-0 | |
| 16 | 7 | 19 | 24 | 47 | .149 | 32 | .681 | 1 | 0-1 | |
| 21 | 16 | 6 | 38 | 55 | .291 | 35 | .636 | 6 | 1-1 | |
| 6 | 2 | 1 | 5 | 16 | .125 | 9 | .563 | 0 | 1-1 | |
| 66 | 39 | 25 | 103 | 170 | .229 | 101 | .594 | 12 | 2-3 | |
| | 23 16 21 6 | 23 14 16 7 21 16 6 2 | 23 14 7 16 7 19 21 16 6 6 2 1 | 23 14 7 35 16 7 19 24 21 16 6 38 6 2 1 5 | GP G A Points Shots 23 14 7 35 52 16 7 19 24 47 21 16 6 38 55 6 2 1 5 16 | 23 14 7 35 52 .269 16 7 19 24 47 .149 21 16 6 38 55 .291 6 2 1 5 16 .125 | GP G A Points Shots Shot% SOG 23 14 7 35 52 269 25 16 7 19 24 47 .149 32 21 16 6 38 55 .291 35 6 2 1 5 16 .125 9 | GP G A Points Shots Shot% SOG SOG% 23 14 7 35 52 .269 25 .481 16 7 19 24 47 .149 32 .681 21 16 6 38 55 .291 35 .636 6 2 1 5 16 .125 9 .563 | GP G A Points Shots Shot% SOG SOG% GWG 23 14 7 35 52 .269 25 .481 5 16 7 19 24 47 .149 32 .681 1 21 16 6 38 55 .291 35 .636 6 6 2 1 5 16 .125 9 .563 0 | GP G A Points Shots Shot% SOG SOG% GWG PK-ATT 23 14 7 35 52 .269 25 .481 5 0-0 16 7 19 24 47 .149 32 .681 1 0-1 21 16 6 38 55 .291 35 .636 6 1-1 6 2 1 5 16 .125 9 .563 0 1-1 |

SEASON HIGHS

> Minutes: 48 at BYU (9/8) > Goals: 1 vs. Arkansas State (8/28) > Assists: 1 at BYU (9/8) > Shots: 3, 2 times > SOG: 2, 2 times

CAREER HIGHS

> Minutes: 43 at Saint Louis (8/25/22)
 > Goals: 1 vs. Arkansas State (8/28/22)
 > Assists: 1 at BYU (9/8/22)
 > Shots: 3, 2 times (2022)
 > S0G: 2, 2 times (2022)

| SHANA FLYNN |
|-------------------------------------|
| R-JR D BRAMPTON, ONTARIO UCLA |

ME DV CAME CTATC

| GAME-BY-GAME STATS | | | | | | | | | | | | | | | | |
|--------------------|----------------|-------|----|----|---|---|-----|----|------|-----|------|----|--------|----|----|-----|
| Date | Opponent | SCORE | GP | GS | G | A | PTS | SH | SH% | SOG | SOG% | GW | PK-ATT | YC | RC | MIN |
| 08/18/2022 | at Saint Louis | 0-1 | * | | 0 | 0 | 0 | 0 | .000 | 0 | .000 | 0 | 0-0 | 0 | 0 | 43 |
| 08/25/2022 | at Oklahoma | 6-1 | * | | 0 | 0 | 0 | 0 | .000 | 0 | .000 | 0 | 0-0 | 0 | 0 | 13 |
| 08/28/2022 | Arkansas St. | 4-1 | * | | 1 | 0 | 2 | 3 | .333 | 2 | .667 | 1 | 0-0 | 0 | 0 | 42 |
| 09/01/2022 | Western Mich. | 3-0 | * | | 0 | 0 | 0 | 3 | .167 | 1 | .500 | 0 | 0-0 | 0 | 0 | 34 |
| 09/04/2022 | Michigan St. | 1-0 | * | | 0 | 0 | 0 | 2 | .125 | 2 | .625 | 0 | 0-0 | 0 | 0 | 33 |
| 09/08/2022 | at BYU | 3-3 | * | * | 0 | 1 | 1 | 0 | .125 | 0 | .625 | 0 | 0-0 | 0 | 0 | 48 |
| Totals | | 17-6 | 6 | 1 | 1 | 1 | 3 | 8 | .125 | 5 | .625 | 1 | 0-0 | 0 | 0 | 213 |

| > SOG: 2, 2 times (2022) | | | | | | | | | | | |
|--------------------------|----|---|---|--------|----------|-------|-----|-------|-----|--------|--|
| | | | | | CAREER S | TATS | | | | | |
| Year | GP | G | A | Points | Shots | Shot% | SOG | SOG% | GWG | PK-ATT | |
| 2019 (UCLA) | 8 | 0 | 0 | 0 | 0 | 0.000 | 0 | 0.000 | 0 | 0-0 | |
| 2020 (UCLA) | 3 | 0 | 0 | 0 | 1 | 0.000 | 0 | 0.000 | 0 | 0-0 | |
| 2021 (UCLA) | 4 | 0 | 0 | 0 | 1 | 0.000 | 1 | 1.000 | 0 | 0-0 | |
| 2022 (ARK) | 6 | 1 | 1 | 3 | 8 | .125 | 5 | .625 | 1 | 0-0 | |
| Total | 21 | 1 | 1 | 3 | 10 | .100 | 6 | .600 | 1 | 0-0 | |



18 REAGAN SWINDALL SR | D | ROCKWALL, TEXAS | ROCKWALL

| GAME-BY-GAME STATS | | | | | | | | | | | | | | | | |
|--------------------|----------------|-------|----|----|---|---|-----|----|------|-----|------|----|--------|----|----|-----|
| Date | Opponent | SCORE | GP | GS | G | A | PTS | SH | SH% | SOG | SOG% | GW | PK-ATT | YC | RC | MIN |
| 08/18/2022 | at Saint Louis | 0-1 | * | * | 0 | 0 | 0 | 0 | .000 | 0 | .000 | 0 | 0-0 | 0 | 0 | 90 |
| 08/25/2022 | at Oklahoma | 6-1 | * | * | 0 | 0 | 0 | 0 | .000 | 0 | .000 | 0 | 0-0 | 0 | 0 | 76 |
| 08/28/2022 | Arkansas St. | 4-1 | * | * | 0 | 0 | 0 | 0 | .000 | 0 | .000 | 0 | 0-0 | 0 | 0 | 59 |
| 09/01/2022 | Western Mich. | 3-0 | * | * | 0 | 0 | 0 | 0 | .000 | 0 | .000 | 0 | 0-0 | 0 | 0 | 52 |
| 09/04/2022 | Michigan St. | 1-0 | * | * | 0 | 0 | 0 | 0 | .000 | 0 | .000 | 0 | 0-0 | 0 | 0 | 75 |
| 09/08/2022 | at BYU | 3-3 | * | * | 0 | 0 | 0 | 0 | .000 | 0 | .000 | 0 | 0-0 | 0 | 0 | 90 |
| Totals | | 17-6 | 6 | 6 | 0 | 0 | 0 | 0 | .000 | 0 | .000 | 0 | 0-0 | 0 | 0 | 442 |

| | | <u> </u> |
|---|----------------|----------|
| > | Minutes: 90, 2 | times |
| > | Goals: | |
| > | Assists: | |
| > | Shots: | |
| | | |

> SOG: CAREER HIGHS

> Minutes: 101 at Rutgers (11/26/21)

- > Goals: 1, 9 times
- > Assists: 2 vs LSU (11/2/22)
- > Shots: 3 vs.. Northwestern State (11/12/21)

> SOG: 2, 2 times

| Shot% .250 | SOG 7 | SOG% .583 | GWG 0 | PK-ATT 0-0 |
|----------------------|-----------------|---------------------|-------------------------------|-----------------------------------|
| .250 | 7 | 583 | ٥ | 0-0 |
| | | | 0 | 0-0 |
| .333 | 6 | .667 | 2 | 0-0 |
| .125 | 10 | .417 | 0 | 0-0 |
| 0.000 | 0 | 0.000 | 0 | 0-0 |
| .200 | 23 | .511 | 2 | 0-0 |
| | .125 0.000 | .125 10 0.000 0 | .125 10 .417 0.000 0 0.000 | .125 10 .417 0 0.000 0 0.000 0 |



19 **MARGOT REEMTSEN** JR | D/MF | LITTLE ROCK, ARK. | PULASKI ACADEMY

| | GAME-BY-GAME STATS | | | | | | | | | | | | | | | |
|------------|--------------------|-------|----|----|---|---|-----|----|------|-----|------|----|--------|----|----|-----|
| Date | Opponent | SCORE | GP | GS | G | A | PTS | SH | SH% | SOG | SOG% | GW | PK-ATT | YC | RC | MIN |
| 08/25/2022 | at Oklahoma | 6-1 | * | | 0 | 0 | 0 | 0 | .000 | 0 | .000 | 0 | 0-0 | 0 | 0 | 26 |
| 08/28/2022 | Arkansas St. | 4-1 | * | | 0 | 0 | 0 | 0 | .000 | 0 | .000 | 0 | 0-0 | 0 | 0 | 16 |
| 09/01/2022 | Western Mich. | 3-0 | * | | 0 | 0 | 0 | 0 | .000 | 0 | .000 | 0 | 0-0 | 0 | 0 | 8 |
| 09/08/2022 | at BYU | 3-3 | * | | 0 | 0 | 0 | 0 | .000 | 0 | .000 | 0 | 0-0 | 0 | 0 | 0 |
| Totals | | 16-5 | 4 | 0 | 0 | 0 | 0 | 0 | .000 | 0 | .000 | 0 | 0-0 | 0 | 0 | 50 |

> Minutes: 26 at Oklahoma (8/25)

- > Goals:
- > Assists:
- > Shots:
- > SOG:

CAREER HIGHS

- > Minutes: 41 vs. Lamar (9/12/21)
- > Goals:
- > Assists: > Shots:
- > SOG.

| | | | | | CAREER S | TATS | | | | |
|-------|----|---|---|--------|----------|-------|-----|-------|-----|--------|
| Year | GP | G | A | Points | Shots | Shot% | SOG | SOG% | GWG | PK-ATT |
| 2020 | 1 | 0 | 0 | 0 | 0 | 0.000 | 0 | 0.000 | 0 | 0-0 |
| 2021 | 7 | 0 | 0 | 0 | 0 | 0.000 | 0 | 0.000 | 0 | 0-0 |
| 2022 | 4 | 0 | 0 | 0 | 0 | 0.000 | 0 | 0.000 | 0 | 0-0 |
| Total | 12 | 0 | 0 | 0 | 0 | 0.000 | 0 | 0.000 | 0 | 0-0 |



20 EMILEE HAUSER JR | MF | CAPE CORAL, FLA. | NORTH FORT MYERS

| | | | GAME-BY-GAME STATS Date Opponent SCORE GP GS G A PTS SH SH% SOG SOG% GW PK-ATT YC RC MI | | | | | | | | | | | | | | |
|------------|----------------|-------|--|----|---|---|-----|----|------|-----|-------|----|--------|----|----|-----|--|
| Date | Opponent | SCORE | GP | GS | G | A | PTS | SH | SH% | SOG | SOG% | GW | PK-ATT | YC | RC | MIN | |
| 08/18/2022 | at Saint Louis | 0-1 | * | | 0 | 0 | 0 | 0 | .000 | 0 | .000 | 0 | 0-0 | 0 | 0 | 27 | |
| 08/25/2022 | at Oklahoma | 6-1 | * | * | 0 | 0 | 0 | 0 | .000 | 0 | .000 | 0 | 0-0 | 0 | 0 | 90 | |
| 08/28/2022 | Arkansas St. | 4-1 | * | * | 0 | 0 | 0 | 1 | .000 | 1 | 1.000 | 0 | 0-0 | 0 | 0 | 90 | |
| 09/01/2022 | Western Mich. | 3-0 | * | * | 0 | 2 | 2 | 0 | .000 | 0 | 1.000 | 0 | 0-0 | 0 | 0 | 71 | |
| 09/04/2022 | Michigan St. | 1-0 | * | * | 0 | 0 | 0 | 0 | .000 | 0 | 1.000 | 0 | 0-0 | 0 | 0 | 90 | |
| 09/08/2022 | at BYU | 3-3 | * | * | 0 | 0 | 0 | 0 | .000 | 0 | 1.000 | 0 | 0-0 | 0 | 0 | 90 | |
| Totals | | 17-6 | 6 | 5 | 0 | 2 | 2 | 1 | .000 | 1 | 1.000 | 0 | 0-0 | 0 | 0 | 459 | |

| SEASON HIGHS |
|--------------------------------------|
| > Minutes: 90, 4 times |
| > Goals: |
| > Assists: 2 vs. WMU (9/1) |
| > Shots: 1 vs. Arkansas State (8/28) |
| > SOG: 1 vs. Arkansas State (8/28) |
| CAREER HIGHS |
| > Minutes: 90, 6 times |
| > Goals: 1, 2 times |
| > Assists: 2 vs. WMU (9/1/22) |
| |

> Shots: 3, times (2021)

> SOG: 3 vs. Northwestern State (11/12/21)

| | CAREER STATS | | | | | | | | | | | | | | |
|-------|--------------|---|---|--------|-------|-------|-----|-------|-----|--------|--|--|--|--|--|
| Year | GP | G | A | Points | Shots | Shot% | SOG | SOG% | GWG | PK-ATT | | | | | |
| 2020 | 12 | 1 | 0 | 2 | 2 | .500 | 2 | 1.000 | 1 | 0-0 | | | | | |
| 2021 | 24 | 1 | 3 | 5 | 14 | .071 | 5 | .357 | 1 | 0-0 | | | | | |
| 2022 | 6 | 0 | 2 | 2 | 1 | 0.000 | 1 | 1.000 | 0 | 0-0 | | | | | |
| Total | 42 | 2 | 5 | 8\9 | 17 | .118 | 8 | .471 | 2 | 0-0 | | | | | |
| | | | | | | | | | | | | | | | |



SEASON HIGHS

> Minutes: 80 at Saint Louis > Goals: 1 vs. Arkansas State (8/28) > Assists: 3 at Oklahoma (8/25) > Shots: 4 vs. Oklahoma (8/250 > SOG: 3 vs. Oklahoma (8/25)

CAREER HIGHS

> Minutes: 90 vs. Santa Clara (5/5/21)
 > Goals: 1, 10 times
 > Assists: 3, 2 times (2021, 2022)
 > Shots: 6 vs. SFA (9/6/21)
 > SOG: 3, 5 times (2020, 2021, 2022)

21 AVA TANKERSLEY JR | F | SAINT PETERS, MO. | FT. ZUMWALT

| | GAME-BY-GAME STATS | | | | | | | | | | | | | | | |
|------------|--------------------|-------|----|----|---|---|-----|----|------|-----|------|----|--------|----|----|-----|
| Date | Opponent | SCORE | GP | GS | G | A | PTS | SH | SH% | SOG | SOG% | GW | PK-ATT | YC | RC | MIN |
| 08/18/2022 | at Saint Louis | 0-1 | * | * | 0 | 0 | 0 | 1 | .000 | 0 | .000 | 0 | 0-0 | 0 | 0 | 80 |
| 08/25/2022 | at Oklahoma | 6-1 | * | * | 0 | 3 | 3 | 4 | .000 | 3 | .600 | 0 | 0-0 | 1 | 0 | 55 |
| 08/28/2022 | Arkansas St. | 4-1 | * | * | 1 | 0 | 2 | 3 | .125 | 1 | .500 | 0 | 0-0 | 0 | 0 | 39 |
| 09/01/2022 | Western Mich. | 3-0 | * | * | 0 | 1 | 1 | 1 | .111 | 0 | .444 | 0 | 0-0 | 0 | 0 | 40 |
| 09/04/2022 | Michigan St. | 1-0 | * | * | 0 | 1 | 1 | 2 | .091 | 2 | .545 | 0 | 0-0 | 0 | 0 | 72 |
| 09/08/2022 | at BYU | 3-3 | * | * | 0 | 0 | 0 | 1 | .083 | 1 | .583 | 0 | 0-0 | 0 | 0 | 61 |
| Totals | | 17-6 | 6 | 6 | 1 | 5 | 7 | 12 | .083 | 7 | .583 | 0 | 0-0 | 1 | 0 | 347 |

| · 300. 3, 3 times (LULU, LULI, LU | LL) | | | | | | | | | | |
|-----------------------------------|-----|----|----|--------|----------|-------|-----|------|-----|--------|--|
| | | | | | CAREER S | TATS | | | | | |
| Year | GP | G | A | Points | Shots | Shot% | SOG | SOG% | GWG | PK-ATT | |
| 2020 | 16 | 4 | 3 | 11 | 35 | .114 | 16 | .457 | 2 | 0-0 | |
| 2021 | 21 | 5 | 5 | 16 | 32 | .156 | 17 | .531 | 0 | 0-0 | |
| 2022 | 6 | 1 | 5 | 7 | 12 | .083 | 7 | .583 | 0 | 0-0 | |
| Total | 43 | 10 | 14 | 34 | 79 | .127 | 40 | .506 | 2 | 0-0 | |



22 AINSLEY ERZEN FR | F | DES MOINES, IOWA | CARLISLE

| GAME-BY-GAME STATS | | | | | | | | | | | | | | | | |
|--------------------|----------------|------|---|---|---|---|---|---|------|---|------|---|-----|---|---|-----|
| Date | | | | | | | | | | | | | | | | MIN |
| 08/18/2022 | at Saint Louis | 0-1 | * | | 0 | 0 | 0 | 1 | .000 | 0 | .000 | 0 | 0-0 | 0 | 0 | 14 |
| 08/25/2022 | at Oklahoma | 6-1 | * | | 1 | 1 | 3 | 1 | .500 | 1 | .500 | 0 | 0-0 | 0 | 0 | 40 |
| 08/28/2022 | Arkansas St. | 4-1 | * | | 0 | 0 | 0 | 0 | .500 | 0 | .500 | 0 | 0-0 | 0 | 0 | 52 |
| 09/01/2022 | Western Mich. | 3-0 | * | * | 1 | 0 | 2 | 4 | .333 | 2 | .500 | 1 | 0-0 | 0 | 0 | 37 |
| 09/04/2022 | Michigan St. | 1-0 | * | | 0 | 0 | 0 | 0 | .333 | 0 | .500 | 0 | 0-0 | 0 | 0 | 47 |
| 09/08/2022 | at BYU | 3-3 | * | | 0 | 0 | 0 | 0 | .333 | 0 | .500 | 0 | 0-0 | 0 | 0 | 26 |
| Totals | | 17-6 | 6 | 1 | 2 | 1 | 5 | 6 | .333 | 3 | .500 | 1 | 0-0 | 0 | 0 | 216 |

FR | D | MURFREESBORO, TENN. | OAKLAND

SCORE GP GS G A PTS SH SH% SOG SOG% GW PK-ATT YC RC

.000

.000

0

0

0

0

0

0

0

.000 0

.000 0

.000 0

.000 0

.000 0

.000

.000

0 0-0

0 0-0

0-0

0-0

0-0

0-0

0-0

0 0 76

0 0

0 0

0 0

0 0 450

0 0 85

0 0 83

GAME-BY-GAME STATS

0 1 .000

0 0 .000

0

0 0 .000

0 1 .000

0 3 .000

0 0

1

0 0

0 0

0 0

6 5 0 0

| > Minutes: 52 vs. Arkansas State (8/28) |
|--|
| > Goals: 1, 2 times |
| > Assists: 1 at Oklahoma (8/25) |
| > Shots: 4 vs. WMU (9/1) |
| > SOG: 2 vs. WMU (9/1) |
| CAREER HIGHS |
| > Minutes: 52 vs. Arkansas State (8/28/22) |
| > Goals: 1, 2 times |
| > Assists: 1 at Oklahoma (8/2522) |
| > Shots: 4 vs. WMU (9/1/22) |
| > SOG: 2 vs. WMU (9/1/22) |

| | | | | | CAREER S | TATS | | | | |
|-------|----|---|---|--------|----------|-------|-----|------|-----|--------|
| Year | GP | G | A | Points | Shots | Shot% | SOG | SOG% | GWG | PK-ATT |
| 2022 | 6 | 2 | 1 | 5 | 6 | .333 | 3 | .500 | 1 | 0-0 |
| Total | 6 | 2 | 1 | 5 | 6 | .333 | 3 | .500 | 1 | 0-0 |



Date

08/18/2022

08/28/2022

09/01/2022

09/04/2022

09/08/2022

Totals

Opponent

08/25/2022 at Oklahoma

at Saint Louis

Arkansas St.

Michigan St.

at BYU

Western Mich.

SEASON HIGHS

- > Minutes: 90 at Oklahoma (8/25) > Goals: > Assists:
- > Shots: 1, 3 times
- > SOG:

CAREER HIGHS

- > Minutes: 90 at Oklahoma (8/25/22)
- > Goals:
- > Assists:
- > Shots: 1, 3 times (2022)

| > 200: | | | | | | | | | | | |
|--------|----|---|---|--------|----------|-------|-----|-------|-----|--------|--|
| | | | | | CAREER S | STATS | | | | | |
| Year | GP | G | A | Points | Shots | Shot% | SOG | SOG% | GWG | PK-ATT | |
| 2022 | 6 | 0 | 0 | 0 | 3 | 0.000 | 0 | 0.000 | 0 | 0-0 | |
| Total | 6 | 0 | 0 | 0 | 3 | 0.000 | 0 | 0.000 | 0 | 0-0 | |
| | | | | | | | | | | | |

0-1

6-1

4-1

3-0

1-0

3-3

17-6

*

*

* * 0 0

* * 0 0

* * 0 0

* *

*

| _ | 25 |
|---|----|
| | LO |

MIN

90

55



| 24 | VAN FITCH |
|----|----------------------------------|
| | SO D/MF JENKS, OKLA. JENKS |
| | GAME-BY-GAME STATS |

| | | | | U | AIVIL | . D I | -UAIVI | LJIF | 110 | | | | | | | |
|------------|----------------|-------|----|----|-------|-------|--------|------|------|-----|------|----|--------|----|----|-----|
| Date | Opponent | SCORE | GP | GS | G | A | PTS | SH | SH% | SOG | SOG% | GW | PK-ATT | YC | RC | MIN |
| 08/18/2022 | at Saint Louis | 0-1 | * | * | 0 | 0 | 0 | 0 | .000 | 0 | .000 | 0 | 0-0 | 0 | 0 | 77 |
| Totals | | 0-1 | 1 | 1 | 0 | 0 | 0 | 0 | .000 | 0 | .000 | 0 | 0-0 | 0 | 0 | 77 |

SEASON HIGHS


| > Minutes: 77 at Saint Louis (8/18) |
|-------------------------------------|
| > Goals: |
| > Assists: |
| > Shots: |
| > SOG: |

CAREER HIGHS

> Minutes: 77 at Saint Louis (8/18/22)

- > Goals: 2 vs. Lamar (9/12/21) > Assists: 2 vs. Auburn (11/4/21)
- > Shots: 5 vs. Lamar (9/12/21)
- > SOG: 4 vs. Lamar (9/12/21)

| | | | | | CAREER S | TATS | | | | |
|-------|----|---|---|--------|----------|-------|-----|-------|-----|--------|
| Year | GP | G | A | Points | Shots | Shot% | SOG | SOG% | GWG | PK-ATT |
| 2021 | 18 | 4 | 2 | 10 | 12 | .333 | 7 | .583 | 0 | 0-0 |
| 2022 | 1 | 0 | 0 | 0 | 0 | 0.000 | 0 | 0.000 | 0 | 0-0 |
| Total | 1 | 4 | 2 | 10 | 12 | .333 | 7 | .583 | 0 | 0-0 |
| | | | | | | | | | | |





26 BRYANA HUNTER GR | D | PFLUGERVILLE, TEXAS | HENDRICKSON

| | | | | U | AIVIL | - D I | -GAM | <u>e sia</u> | 19 | | | | | | | |
|------------|----------------|-------|----|----|-------|-------|------|--------------|------|-----|------|----|--------|----|----|-----|
| Date | Opponent | SCORE | GP | GS | G | A | PTS | SH | SH% | SOG | SOG% | GW | PK-ATT | YC | RC | MIN |
| 08/18/2022 | at Saint Louis | 0-1 | * | * | 0 | 0 | 0 | 0 | .000 | 0 | .000 | 0 | 0-0 | 0 | 0 | 77 |
| Totals | | 0-1 | 1 | 1 | 0 | 0 | 0 | 0 | .000 | 0 | .000 | 0 | 0-0 | 0 | 0 | 77 |

SEASON HIGHS

| > | Minutes: 77 at Saint Louis (8/18) |
|---|-----------------------------------|
| > | Goals: |
| > | Assists: |
| > | Shots: |
| > | \$0G. |

CAREER HIGHS

> Minutes: 110, 2 times (2018, 2021) > Goals: 1, 7 times

- Assists: 1, 3 times
- > Shots: 5 at LSU (11/2/21)
- > SOG: 2, 3 times

| | | | | | CAREER S | STATS | | | | | |
|-------|----|---|---|--------|----------|-------|-----|-------|-----|--------|--|
| Year | GP | G | A | Points | Shots | Shot% | SOG | SOG% | GWG | PK-ATT | |
| 2018 | 14 | 1 | 0 | 2 | 7 | .143 | 3 | .429 | 1 | 0-0 | |
| 2019 | 23 | 3 | 1 | 7 | 13 | .231 | 7 | .538 | 0 | 0-0 | |
| 2020 | 16 | 1 | 1 | 3 | 6 | .167 | 2 | .333 | 0 | 0-0 | |
| 2021 | 24 | 2 | 1 | 5 | 20 | .100 | 9 | .450 | 1 | 0-0 | |
| 2022 | 2 | 0 | 0 | 0 | 0 | 0.000 | 0 | 0.000 | 0 | 0-0 | |
| Total | 78 | 7 | 3 | 17 | 46 | .152 | 21 | .457 | 2 | 0-0 | |

.



27 KACIE LAURIE FR | MF | LITTLETON, COLO. | COLUMBINE

| | | | | GA | MF- | BA- | GAME | SIA | 12 | | | | | | | |
|------------|---------------|-------|----|----|-----|-----|------|-----|------|-----|------|----|--------|----|----|-----|
| Date | Opponent | SCORE | GP | GS | G | A | PTS | SH | SH% | SOG | SOG% | GW | PK-ATT | YC | RC | MIN |
| 08/25/2022 | at Oklahoma | 6-1 | * | | 0 | 0 | 0 | 0 | .000 | 0 | .000 | 0 | 0-0 | 0 | 0 | 11 |
| 08/28/2022 | Arkansas St. | 4-1 | * | | 0 | 0 | 0 | 0 | .000 | 0 | .000 | 0 | 0-0 | 0 | 0 | 7 |
| 09/01/2022 | Western Mich. | 3-0 | * | | 0 | 0 | 0 | 0 | .000 | 0 | .000 | 0 | 0-0 | 0 | 0 | 5 |
| Totals | | 13-2 | 3 | 0 | 0 | 0 | 0 | 0 | .000 | 0 | .000 | 0 | 0-0 | 0 | 0 | 23 |

> Minutes: 11 at Oklahoma (8/25) > Goals: > Assists:

> Shots:

> 311012.

> SOG:

CAREER HIGHS

> Minutes: 11 at Oklahoma (8/25/22)

- > Goals:
- > Assists: > Shots:
- > SOG.

| , 300. | | | | | | | | | | | |
|--------|----|---|----------|--------|----------|----------|-----|-------|------|--------|--|
| | | | | | CAREER S | ZATS | | | | | |
| Year | CP | C | ٨ | Points | Shots | Shot% | SOG | SOG% | GWG | PK-ATT | |
| | 01 | 0 | <u> </u> | runita | 311013 | JIIUL 70 | 300 | 30070 | 0110 | | |
| 2022 | 3 | 0 | 0 | 0 | 0 | 0.000 | 0 | 0.000 | 0 | 0-0 | |
| | 9 | 0 | 0 | 0 | 0 | 0.000 | 0 | | 0 | | |
| Total | 3 | U | U | U | U | 0.000 | U | 0.000 | U | 0-0 | |
| | | | | | | | | | | | |

.



28 SO | F/MF | TRUCKEE, CALIF. | TAHOE TRUCKEE AME DV CAME STAT

| | | | | GA | MF- | BJ- | GAME | : STA | 12 | | | | | | | |
|------------|---------------|-------|----|----|-----|-----|------|-------|------|-----|------|----|--------|----|----|-----|
| Date | Opponent | SCORE | GP | GS | G | A | PTS | SH | SH% | SOG | SOG% | GW | PK-ATT | YC | RC | MIN |
| 08/25/2022 | at Oklahoma | 6-1 | * | | 0 | 0 | 0 | 0 | .000 | 0 | .000 | 0 | 0-0 | 0 | 0 | 7 |
| 08/28/2022 | Arkansas St. | 4-1 | * | | 0 | 0 | 0 | 0 | .000 | 0 | .000 | 0 | 0-0 | 0 | 0 | 7 |
| 09/01/2022 | Western Mich. | 3-0 | * | | 0 | 0 | 0 | 0 | .000 | 0 | .000 | 0 | 0-0 | 0 | 0 | 27 |
| 09/08/2022 | at BYU | 3-3 | * | | 0 | 0 | 0 | 0 | .000 | 0 | .000 | 0 | 0-0 | 0 | 0 | 0 |
| Totals | | 16-5 | 4 | 0 | 0 | 0 | 0 | 0 | .000 | 0 | .000 | 0 | 0-0 | 0 | 0 | 41 |

| SEASON HIGHS |
|---|
| > Minutes: 27 vs. WMU (9/1) |
| > Goals: |
| > Assists: |
| > Shots: |
| > SOG: |
| CAREER HIGHS |
| > Minutes: 36 at North Carolina (8/22/21) |
| |

> Goals:

> Assists:

> Shots: 1, 4 times (2021)

> SOG: 1, 2 times (2021)

| | | | | | CAREER S | TATS | | | | |
|-------|----|---|---|--------|----------|-------|-----|-------|-----|--------|
| Year | GP | G | A | Points | Shots | Shot% | SOG | SOG% | GWG | PK-ATT |
| 2021 | 14 | 0 | 0 | 0 | 4 | 0.000 | 2 | .500 | 0 | 0-0 |
| 2022 | 4 | 0 | 0 | 0 | 0 | 0.000 | 0 | 0.000 | 0 | 0-0 |
| Total | 18 | 0 | 0 | 0 | 4 | 0.000 | 2 | .500 | 0 | 0-0 |



SEASON HIGHS

> Minutes: 35 vs. Michigan St. (9/4) > Goals: > Assists: > Shots: 3 vs. Arkansas State (8/28) > SOG: 2 vs. Arkansas State (8/28)

CAREER HIGHS

> Minutes: 35 vs. Michigan St. (9/4/22) > Goals:

> Assists:

> Shots: 3 vs. Arkansas State (8/28/22) SOC- 2 ve Arkanese State (9/29/2

| > 506: 2 vs. Arkansas State (8) | (28/22) | | | | | | | | | | |
|---------------------------------|---------|---|---|--------|----------|-------|-----|------|-----|--------|--|
| | | | | | CAREER S | TATS | | | | | |
| Year | GP | G | A | Points | Shots | Shot% | SOG | SOG% | GWG | PK-ATT | |
| 2022 | 6 | 0 | 0 | 0 | 6 | 0.000 | 4 | .667 | 0 | 0-0 | |
| Total | 6 | 0 | 0 | 0 | 6 | 0.000 | 4 | .667 | 0 | 0-0 | |

HEPH FR | F | NOVATO, CALIF. | MARIN CATHOLIC

| | | | | GA | ME | -BY | GAME | E STA | TS | | | | | | | |
|------------|----------------|-------|----|----|----|-----|------|-------|------|-----|-------|----|--------|----|----|-----|
| Date | Opponent | SCORE | GP | GS | G | A | PTS | SH | SH% | SOG | SOG% | GW | PK-ATT | YC | RC | MIN |
| 08/18/2022 | at Saint Louis | 0-1 | * | | 0 | 0 | 0 | 0 | .000 | 0 | .000 | 0 | 0-0 | 0 | 0 | 13 |
| 08/25/2022 | at Oklahoma | 6-1 | * | | 0 | 0 | 0 | 1 | .000 | 1 | 1.000 | 0 | 0-0 | 0 | 0 | 16 |
| 08/28/2022 | Arkansas St. | 4-1 | * | | 0 | 0 | 0 | 3 | .000 | 2 | .750 | 0 | 0-0 | 0 | 0 | 33 |
| 09/01/2022 | Western Mich. | 3-0 | * | | 0 | 0 | 0 | 1 | .000 | 0 | .600 | 0 | 0-0 | 0 | 0 | 33 |
| 09/04/2022 | Michigan St. | 1-0 | * | | 0 | 0 | 0 | 1 | .000 | 1 | .667 | 0 | 0-0 | 0 | 0 | 35 |
| 09/08/2022 | at BYU | 3-3 | * | | 0 | 0 | 0 | 0 | .000 | 0 | .667 | 0 | 0-0 | 0 | 0 | 13 |
| Totals | | 17-6 | 6 | 0 | 0 | 0 | 0 | 6 | .000 | 4 | .667 | 0 | 0-0 | 0 | 0 | 143 |



3 SOPHIA ARAGONSO | F | ESCONDIDO, CALIF. | CATHEDRAL CATHOLIC

| | | | | - GA | MF | -RJ | -GAMI | E STA | 12 | | | | | | | |
|------------|---------------|-------|----|------|----|-----|-------|-------|------|-----|-------|----|--------|----|----|-----|
| Date | Opponent | SCORE | GP | GS | G | A | PTS | SH | SH% | SOG | SOG% | GW | PK-ATT | YC | RC | MIN |
| 08/28/2022 | Arkansas St. | 4-1 | * | | 0 | 0 | 0 | 2 | .000 | 2 | 1.000 | 0 | 0-0 | 0 | 0 | 26 |
| 09/01/2022 | Western Mich. | 3-0 | * | | 0 | 0 | 0 | 0 | .000 | 0 | 1.000 | 0 | 0-0 | 0 | 0 | 24 |
| 09/04/2022 | Michigan St. | 1-0 | * | * | 0 | 0 | 0 | 1 | .000 | 0 | .667 | 0 | 0-0 | 0 | 0 | 34 |
| 09/08/2022 | at BYU | 3-3 | * | | 0 | 0 | 0 | 0 | .000 | 0 | .667 | 0 | 0-0 | 0 | 0 | 30 |
| Totals | | 11-4 | 4 | 1 | 0 | 0 | 0 | 3 | .000 | 2 | .667 | 0 | 0-0 | 0 | 0 | 114 |

| SEASON HIGHS |
|--|
| > Minutes: 34 vs. Michigan St. (9/4) |
| > Goals: |
| > Assists: |
| > Shots: 2 vs. Arkansas State (8/28) |
| > SOG: 2 vs. Arkansas State (8/28) |
| CAREER HIGHS |
| > Minutes: 76 vs. Alabama (10/7/21) |
| > Goals: 1 vs. Lamar (9/12/21) |
| > Assists: 2 vs. Notre Dame (11/21/21) |
| > Shots: 6 vs. Ole Miss (9/26/21) |

> SIGCES: 0 VS: 010 MISS (9/20/21) > SOG: 3 vs. Tennessee (9/17/21)

| Year GP G A Points Shots Shot% SOG SOG% GWG PK-A 2021 24 1 7 9 44 .023 14 .318 0 0-0 | K-ATT |
|--|-------|
| 2021 24 1 7 9 44 023 14 318 0 0-1 | |
| | 0-0 |
| 2022 4 0 0 0 3 0.000 2 | 0-0 |
| Total 28 1 7 9 47 .021 16 .340 0 0-1 | 0-0 |



SEASON HIGHS

> Minutes: 55 vs. Arkansas State (8/28) > Goals: > Assists: 1 at Saint Louis (8/18) > Shots: 2, 2 times

SOG: 1 at Saint Louis (8/18)

CAREER HIGHS

> Minutes: 55 vs. Arkansas State (8/28/22)

> Goals:

> Assists: 1 at Saint Louis (8/18/22)

> Shots: 2, 2 times

| | | | | CAREER S | TATS | | | | | |
|----|----------------------------|----------------------------------|--|---|-------|-----------------|---|---|---|--|
| GP | G | A | Points | Shots | Shot% | SOG | SOG% | GWG | PK-ATT | |
| 6 | 0 | 0 | 0 | 8 | 0.000 | 1 | .125 | 0 | 0-0 | |
| 6 | 0 | 0 | 0 | 8 | 0.000 | 1 | .125 | 0 | 0-0 | |
| | GP 6 6 | GP G 6 0 6 0 | GP G A 6 0 0 6 0 0 | GP G A Points 6 0 0 0 6 0 0 0 | | 6 0 0 0 8 0.000 | GP G A Points Shots Shot% SOG 6 0 0 0 8 0.000 1 | GP G A Points Shots Shot% SOG SOG% 6 0 0 0 8 0.000 1 .125 | GP G A Points Shots Shot% SOG SOG% GWG 6 0 0 0 8 0.000 1 .125 0 | GP G A Points Shots Shot% SOG SOG% GWG PK-ATT 6 0 0 0 8 0.000 1 .125 0 0-0 |

36 TAYLOR BERMAN FR | F | OVERLAND PARK, KAN. | BLUE VALLEY WEST

| | | | | GA | ME | BY | GAME | E STA | TS | | | | | | | |
|------------|----------------|-------|----|----|----|----|------|-------|------|-----|------|----|--------|----|----|-----|
| Date | Opponent | SCORE | GP | GS | G | Α | PTS | SH | SH% | SOG | SOG% | GW | PK-ATT | YC | RC | MIN |
| 08/18/2022 | at Saint Louis | 0-1 | * | | 0 | 0 | 0 | 2 | .000 | 1 | .500 | 0 | 0-0 | 0 | 0 | 39 |
| 08/25/2022 | at Oklahoma | 6-1 | * | | 0 | 0 | 0 | 2 | .000 | 0 | .250 | 0 | 0-0 | 0 | 0 | 24 |
| 08/28/2022 | Arkansas St. | 4-1 | * | * | 0 | 0 | 0 | 1 | .000 | 0 | .200 | 0 | 0-0 | 0 | 0 | 55 |
| 09/01/2022 | Western Mich. | 3-0 | * | * | 0 | 0 | 0 | 0 | .000 | 0 | .200 | 0 | 0-0 | 0 | 0 | 25 |
| 09/04/2022 | Michigan St. | 1-0 | * | | 0 | 0 | 0 | 3 | .000 | 0 | .125 | 0 | 0-0 | 0 | 0 | 18 |
| 09/08/2022 | at BYU | 3-3 | * | | 0 | 0 | 0 | 0 | .000 | 0 | .125 | 0 | 0-0 | 0 | 0 | 31 |
| Totals | | 17-6 | 6 | 2 | 0 | 0 | 0 | 8 | .000 | 1 | .125 | 0 | 0-0 | 0 | 0 | 194 |



42 FR | D | SAN ANTONIO, TEXAS | TOM C CLARK

| | _ | | | GA | WF | ·BÅ- | GAME | <u>. SIA</u> | IS | | | | | | | |
|------------|---------------|-------|----|----|----|------|------|--------------|------|-----|------|----|--------|----|----|-----|
| Date | Opponent | SCORE | GP | GS | G | A | PTS | SH | SH% | SOG | SOG% | GW | PK-ATT | YC | RC | MIN |
| 08/25/2022 | at Oklahoma | 6-1 | * | | 0 | 0 | 0 | 0 | .000 | 0 | .000 | 0 | 0-0 | 0 | 0 | 11 |
| 08/28/2022 | Arkansas St. | 4-1 | * | | 0 | 0 | 0 | 0 | .000 | 0 | .000 | 0 | 0-0 | 0 | 0 | 7 |
| 09/01/2022 | Western Mich. | 3-0 | * | | 0 | 0 | 0 | 0 | .000 | 0 | .000 | 0 | 0-0 | 0 | 0 | 10 |
| Totals | | 13-2 | 3 | 0 | 0 | 0 | 0 | 0 | .000 | 0 | .000 | 0 | 0-0 | 0 | 0 | 28 |

| | TAX ITAL |
|--------------------------|------------|
| SE/ | ASON HIGHS |
| > Minutes: 11 at Oklahon | na (8/25) |
| > Goals: | |
| > Assists: | |
| > Shots: | |
| > SOG: | |
| CAI | REER HIGHS |
| > Minutes: 11 at Oklahon | na (8/25) |
| > Goals: | |
| > Assists: | |
| > Shots: | |
| > \$06. | |

| | | | | | CAREER S | TATS | | | | |
|-------|----|---|---|--------|----------|-------|-----|-------|-----|--------|
| Year | GP | G | A | Points | Shots | Shot% | SOG | SOG% | GWG | PK-ATT |
| 2022 | 3 | 0 | 0 | 0 | 0 | 0.000 | 0 | 0.000 | 0 | 0-0 |
| Total | 3 | 0 | 0 | 0 | 0 | 0.000 | 0 | 0.000 | 0 | 0-0 |



CAREER HIGHS

66 **IZZY LUEBBERT** FR | D | JEFFERSON CITY, MO. | CAPITAL CITY

| | | | | UP | IN C | DI | GAMI | : 21A | 19 | | | | | | | |
|------------|----------------|-------|----|----|------|----|------|-------|------|-----|------|----|--------|----|----|-----|
| Date | Opponent | SCORE | GP | GS | G | A | PTS | SH | SH% | SOG | SOG% | GW | PK-ATT | YC | RC | MIN |
| 08/18/2022 | at Saint Louis | 0-1 | * | * | 0 | 0 | 0 | 0 | .000 | 0 | .000 | 0 | 0-0 | 0 | 0 | 57 |
| 08/25/2022 | at Oklahoma | 6-1 | * | * | 0 | 0 | 0 | 0 | .000 | 0 | .000 | 0 | 0-0 | 0 | 0 | 36 |
| 08/28/2022 | Arkansas St. | 4-1 | * | | 0 | 0 | 0 | 1 | .000 | 0 | .000 | 0 | 0-0 | 1 | 0 | 40 |
| 09/01/2022 | Western Mich. | 3-0 | * | | 0 | 0 | 0 | 1 | .000 | 1 | .500 | 0 | 0-0 | 0 | 0 | 10 |
| 09/08/2022 | at BYU | 3-3 | * | | 0 | 0 | 0 | 0 | .000 | 0 | .500 | 0 | 0-0 | 0 | 0 | 5 |
| Totals | | 16-6 | 5 | 2 | 0 | 0 | 0 | 2 | .000 | 1 | .500 | 0 | 0-0 | 1 | 0 | 147 |

| > SUG: 1 vs. Western Michigan (9/1/22) | | | | | | | | | | | | |
|--|----|---|---|--------|-------|-------|-----|-------|-----|--------|--|--|
| CAREER STATS | | | | | | | | | | | | |
| Year | GP | G | A | Points | Shots | Shot% | SOG | SOG% | GWG | PK-ATT | | |
| 2022 | 5 | 0 | 0 | 0 | 2 | 0.000 | 1 | 0.000 | 0 | 0-0 | | |
| Total | 5 | 0 | 0 | 0 | 2 | 0.000 | 1 | .500 | 0 | 0-0 | | |

٢

> Goals: > Assists: > Shots: 1, 2 times

> Goals: > Assists:

> SOG: 1 vs. Western Michigan (9/1)

> Minutes: 57 at Saint Louis (8/18)

> Shots: 1, 2 times (2022)



SR | F | BURLESON, TEXAS | TCU

GAME-BY-GAME STATS

| Date | Opponent | SCORE | GP C | SS | G | Α | PTS | SH | SH% | SOG | SOG% | GW | PK-ATT | YC | RC | MIN |
|------------|----------------|-------|------|----|---|---|-----|----|------|-----|-------|----|--------|----|----|-----|
| 08/18/2022 | at Saint Louis | 0-1 | * | | 0 | 0 | 0 | 1 | .000 | 1 | 1.000 | 0 | 0-0 | 0 | 0 | 10 |
| 08/25/2022 | at Oklahoma | 6-1 | * | | 1 | 0 | 2 | 1 | .500 | 1 | 1.000 | 0 | 0-0 | 0 | 0 | 24 |
| 08/28/2022 | Arkansas St. | 4-1 | * | | 0 | 0 | 0 | 0 | .500 | 0 | 1.000 | 0 | 0-0 | 0 | 0 | 22 |
| 09/01/2022 | Western Mich. | 3-0 | * | | 0 | 0 | 0 | 1 | .333 | 0 | .667 | 0 | 0-0 | 0 | 0 | 23 |
| 09/04/2022 | Michigan St. | 1-0 | * | | 0 | 0 | 0 | 0 | .333 | 0 | .667 | 0 | 0-0 | 1 | 0 | 18 |
| 09/08/2022 | at BYU | 3-3 | * | | 0 | 0 | 0 | 0 | .333 | 0 | .667 | 0 | 0-0 | 0 | 0 | 13 |
| Totals | | 17-6 | 6 | 0 | 1 | 0 | 2 | 3 | .333 | 2 | .667 | 0 | 0-0 | 1 | 0 | 111 |

> Minutes: 24 at Oklahoma (8/25) > Goals: 1 at Oklahoma (8/25) > Assists: > Shots: 1, 2 times > SOG: 1 at Oklahoma (8/25) CAREER HIGHS

> Minutes: 55 at Houston Baptist (9/12/21) > Goals: 1 at Oklahoma (8/25/22)

> Assists: 2 vs. Missouri State (2/23/21)

> Shots: 2, 3 times (2019)

> SOG: 1, 3 times

| | | | | | CAREER S | TATS | | | | |
|-------|----|---|---|--------|----------|-------|-----|------|-----|--------|
| Year | GP | G | A | Points | Shots | Shot% | SOG | SOG% | GWG | PK-ATT |
| 2019 | 19 | 0 | 1 | 1 | 8 | 0.000 | 1 | .125 | 0 | 0-0 |
| 2020 | 13 | 0 | 2 | 2 | 3 | 0.000 | 1 | .333 | 0 | 0-0 |
| 2021 | 15 | 0 | 0 | 0 | 2 | 0.000 | 1 | .500 | 0 | 0-0 |
| 2022 | 6 | 1 | 0 | 2 | 3 | .333 | 2 | .667 | 0 | 0-0 |
| Total | 53 | 1 | 3 | 5 | 15 | .067 | 4 | .267 | 0 | 0-0 |
| | | | | | | | | | | |



99

ZOE SUS FR | MF | WILKESBORO, N.C. | WILKES CENTRAL

| | | | | . (| JAM | E-B | Y-GAM | E ST | ATS | | | | | | | |
|------------|--------------|-------|----|-----|-----|-----|-------|------|------|-----|------|----|--------|----|----|-----|
| Date | Opponent | SCORE | GP | GS | G | A | PTS | SH | SH% | SOG | SOG% | GW | PK-ATT | YC | RC | MIN |
| 09/04/2022 | Michigan St. | 1-0 | * | | 0 | 0 | 0 | 2 | .000 | 0 | .000 | 0 | 0-0 | 0 | 0 | 35 |
| 09/08/2022 | at BYU | 3-3 | * | | 0 | 0 | 0 | 0 | .000 | 0 | .000 | 0 | 0-0 | 0 | 0 | 30 |
| Totals | | 4-3 | 2 | 0 | 0 | 0 | 0 | 2 | .000 | 0 | .000 | 0 | 0-0 | 0 | 0 | 65 |

SEASUN HIGH > Minutes: 35 vs. Michigan St. (9/4) > Goals:

> Assists:

> Shots: 2 vs. Michigan St. (9/4) > SOG:

CAREER HIGHS

> Minutes: 35 vs. Michigan St. (9/4/22)

> Goals:

> Assists:> Shots: 2 vs. Michigan St. (9/4/22)

> SOG:

| CAREER STATS | | | | | | | | | | | | |
|--------------|----------------------------|----------------------------------|--|---|--|----------------|--|--|--|---|--|--|
| GP | G | A | Points | | | SOG | SOG% | GWG | PK-ATT | | | |
| 2 | 0 | 0 | 0 | 2 | | 0 | | 0 | | | | |
| 2 | ů Ú | Ô | ů. | 2 | | 0 0 | | Ô | 0-0 | | | |
| | GP 2 2 | GP G 2 0 2 0 | GP G A 2 0 0 2 0 0 | GP G A Points 2 0 0 0 2 0 0 0 | | 2 0 0 0 2 .000 | GP G A Points Shots Shot% SOG 2 0 0 0 2 .000 0 | GP G A Points Shots Shot% SOG SOG% 2 0 0 0 2 .000 0 .000 | GP G A Points Shots Shot% SOG SOG% GWG | GP G A Points Shots Shot% SOG SOG% GWG PK-ATT 2 0 0 0 2 .000 0 .000 0 0-0 | | |

0

Grace Barbara GR | GK | 5-10



Greer Maguire SO | MF/D | 5-7



Merrin Lien FR | D | 5-8



Emilee Hauser JR | MF | 5-7



Bryana Hunter GR | D | 5-5



Peyton Whipple SO | GK | 5-7



Bea Franklin SR | MF | 5-10



Makenzie Malham FR | MF | 5-9



Ava Tankersley JR | F | 5-11



Kacie Laurie FR | MF | 5-6



Taylor Tommack FR | D | 5-7



Sierra Cota-Yarde SO | GK | 5-11



Keller Matise SO | MF/D | 5-6



Anna Podojil SR | F | 5-5



Ainsley Erzen FR | MF | 5-6



Lauren Tanner SO | F/MF | 5-7



Izzy Luebbert FR | D | 5-6



RADIO/TV ROSTER

JR | F | 5-3



Ellie Podojil JR | MF | 5-5



Shana Flynn R-JR | D | 5-4



Ella Riley FR | D | 5-8



Zoe Shepherd FR | F | 5-6



McKenna Saul JR | F | 5-9



Kiley Dulaney JR | F | 5-9



Jessica De Filippo SR | MF | 5-9



Reagan Swindall SR | D | 5-6



Van Fitch SO | D/MF | 5-9



Sophia Aragon SO | F | 5-8



Zoe Susi FR | MF | 5-2



Mia Wehby JR | F | 5-9



Ava Furrow FR | MF | 5-8



Margot Reemtsen JR | D/MF | 5-5



Madeleine Koelsch FR | D | 5-6



Taylor Berman FR | F | 5-9

