ARKANSAS RAZORBACKS

• ArkansasRazorbacks.com • @RazorbackSoccer • Communications Contact: Fuller Birch (fdbirch@uark.edu) •

2022 SCHEDULE

THURSDAY, OCT. 6 | 5:00 PM CT | GAINESVILLE, FLA.

| | | JLE |
|------------------|--|----------|
| AUG | UST | |
| 10 | at Kansas (Exh) | W, 6-0 |
| 18 | at Saint Louis | L, 1-0 |
| 21 | DePaul | Canceled |
| 25 | at Oklahoma | W, 6-1 |
| 28 | Arkansas State | W, 4-1 |
| SEP [.] | TEMBER | |
| 1 | Western Michigan | W, 3-0 |
| 4 | Michigan State | W, 1-0 |
| 8 | at #13 BYU | T, 3-3 |
| 11 | at Grand Canyon | W, 3-0 |
| 16 | at Mississippi State* | L, 2-0 |
| 22 | Auburn* | W, 1-0 |
| 25 | at #8 South Carolina* | W, 1-0 |
| 30 | Texas A&M* | W, 1-0 |
| OCT | OBER | |
| 6 | at Florida* | 5:00 PM |
| 9 | Vanderbilt* | 2:00 PM |
| 14 | at Alabama* | 11:00 AM |
| 20 | LSU* | 6:30 PM |
| 23 | at Ole Miss* | 1:00 PM |
| 27 | Kentucky* | 6:30 PM |
| 30 | SEC Tournament | TBD |
| NOV | EMBER | |
| 1-6 | SEC Tournament | TBD |
| | All times Central; Home game * - SEC Game | in BOLD |

RAZOR NUMBERS

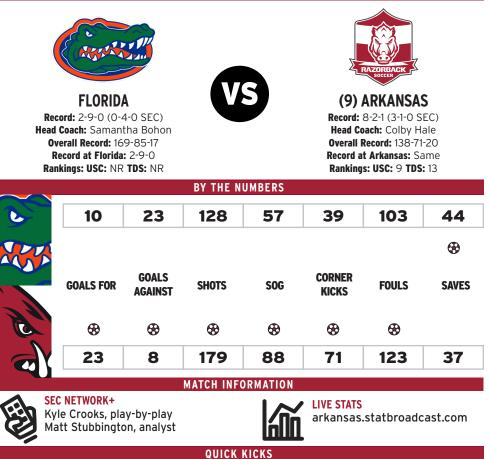


...consecutive SEC regular season championships.



...trips to the NCAA tournament in the last nine years.





» Arkansas trails in the series with Florida, 3-22-0 and has never defeated the Gators in Gainesville.

>> The Razorbacks own a 52-9-2 home record dating back to 2016. Eight of those 52 victories came against ranked teams.

>> Ava Tankersley ranks third in the SEC in shot accuracy (.625) and ranks second in the conference (fifth in the nation) in assists per game (.82). Her nine assists rank second in the nation and the lea

>> Anna Podojil's 42 career goals and 111 career points rank fifth and fourth, respectively, nationally among active DI women's college soccer players.

>> Podojil was named to the United Soccer Coaches NCAA DI Players to Watch and also Top Drawer Soccer's Preseason Best XI first team.

>> Podojil, Bea Franklin, Jessica De Filippo, Ellie Podojil and Bryana Hunter were named to the SEC Preseason Watch List

>> The Razorbacks started the season ranked No. 8 in the United Soccer Coaches Poll and No. 9 in TopDrawerSoccer's preseason poll.

>> The Hogs made their first NCAA Elite 8 appearance last season, falling to Rutgers in penalties.

QUICK FACTS

GENERAL INFORMATION

| Location | Fayetteville, Arkansas |
|------------------------------|---------------------------------|
| Founded | |
| Enrollment | |
| Nickname | Razorbacks |
| School Colors | .Cardinal (PMS 202) and White |
| Conference | Southeastern |
| Stadium (Capacity) | Razorback Field (1,500) |
| System PresidentDr. Dona | ald R. Bobbitt (Arkansas, 1980) |
| Interim ChancellorD | r. Charles Robinson (Houston) |
| Athletic Director Hunter Yur | achek (Guilford College, 1990) |
| SWADe | rita Dawkins (James Madison) |
| Faculty Athletic Rep | Dr. Paul Adams (LSU) |
| Sport AdministratorK | at Devenport (Arkansas, 2010) |
| Athletics Website | ArkansasRazorbacks.com |
| Ticket Office Phone | 1-800-982-HOGS |
| Athletic Department Phone | (479) 575-6533 |

TEAM INFORMATION

| Starters Returning/Lost | 6/5 |
|-------------------------------|-----------|
| 2021 Overall Record | 19-4-1 |
| 2021 Conference Record/Finish | 9-1-0/1st |

PROGRAM HISTORY

| All-Time Record | |
|-----------------------------|-----------------------|
| All-Time SEC Record | 107-186-21 |
| NCAA Tournament Appearances | 8 ('13, '14, '16-'21) |
| NCAA Tournament Record | |
| SEC Tournament Appearances | |
| SEC Tournament Record | |

COACHING STAFF

| Head Coach | Colby Hale (Oral Roberts, '97) |
|------------------------|--------------------------------|
| Career Record | |
| Record at Arkansas | Same |
| Assoc. Head Coach | Sammy Scofield (Notre Dame) |
| Assoc. Head Coach | Jon Harvey (North Georgia) |
| Volunteer Assistant | Sandy Davison (Ashford) |
| Director of Operations | Tree Barnett (Harding) |

COMMUNICATIONS

| Communications Asst./Soc | cer:Fuller Birch |
|--------------------------|---|
| Cell Phone: | |
| Office Phone: | |
| Office Fax: | |
| Office E-mail: | fdbirch@uark.edu |
| Athletics Website: | ArkansasRazorbacks.com |
| Mailing Address: | P.O. Box 7777, Fayetteville, AR 72702 |
| Shipping Address: | 350 N. Razorback Rd., Favetteville, AR, 72701 |

Historic 2021

>> Arkansas is looking to continue its success from the 2021 season, a campaign in which the Razorbacks won a program record 19 matches, earned their first trip to the NCAA Elite 8, their third straight SEC Regular Season Championship and advanced to their sixth straight SEC Tournament Championship match.

>> Former Hog Parker Goins earned First Team All-America honors.

>> Defender Bryana Hunter was named a CoSIDA Academic All-American.

A Win Would Mean...

>> Arkansas' ninth win and the fourthconference win of the season.

>> The program's first win over Florida in Gainesville.

Series History

>> Arkansas trails in the series with Florida, 3-22-0.

>> The last two meetings have occured at the SEC Tournament. Arkansas won both matches, including an OT winner in 2018. The squads last faced off in 2019 when the Hogs earned a 3-1 victory over the Gators.

Last Time Out

>> Arkansas defeated Texas A&M for the fourth straight time.

>> Anna Podojil netted the game-winner with 18 seconds remaining in the first half. Podojil is now tied with former Hog Kayla McKeon with the most game-winning goals in program history (14).

RAZORBACK NOTES

>> The goal was the 42nd of her career and puts her three away from becoming the program's all-time leader.

TriPod(ojil)

» Anna Podojil earned three awards for her performances against #13 BYU and Grand Canyon.

>> She was named the United Soccer Coaches National Player of the Week, Top Drawer Soccer's Team of the Week and SEC Offensive Player of the Week.

Home Turf

>> Arkansas has not lost at Razorback Field since 2020, leading to 17 straight wins at home.

>> Since 2016, the Hogs have garnered a 53-9-2 record in Fayetteville.

>> Of the 53 wins, eight came against ranked teams, including: #2 Duke (2016) #4 Florida (2016) #2 Texas A&M (2018) #1 North Carolina (2019) #5 Texas A&M (2020) #15 Auburn (2020) #15 Auburn (2021) #13 Tennessee (2021)

On the Road

>> The Razorbacks own a 18-6-2 away record dating back to 2019. 13 of those wins have come in league play.

Where They Rank

>> Ava Tankersley ranks third in the SEC in shot accuracy (.625) and ranks second in the conference (fifth in the nation) in assists per game (.82).

>> Her nine assists rank second in the

| | Confer | ence | | | Overa | 1 | | | | |
|-------------------|--------|------|-------|-------|--------|------|-------|-------|--------|-----|
| | W-L-T | Pts | Home | Away | W-L-T | Pct. | Home | Away | Neutra | Str |
| Alabama | 4-0-0 | 12 | 2-0-0 | 2-0-0 | 11-1-1 | .958 | 6-0-0 | 5-1-1 | 0-0-0 | W7 |
| Mississippi State | 3-0-1 | 10 | 2-0-0 | 1-0-1 | 9-0-3 | .875 | 6-0-1 | 3-0-2 | 0-0-0 | Τ1 |
| Arkansas | 3-1-0 | 9 | 2-0-0 | 1-1-0 | 8-2-1 | .773 | 5-0-0 | 3-2-1 | 0-0-0 | W3 |
| LSU | 3-1-0 | 9 | 2-0-0 | 1-1-0 | 8-2-2 | .750 | 4-0-1 | 4-2-1 | 0-0-0 | W1 |
| Ole Miss | 3-1-0 | 9 | 1-1-0 | 2-0-0 | 9-1-2 | .833 | 5-1-1 | 4-0-1 | 0-0-0 | L1 |
| Tennessee | 3-1-0 | 9 | 0-1-0 | 3-0-0 | 7-3-1 | .682 | 4-2-1 | 3-1-0 | 0-0-0 | W2 |
| Vanderbilt | 2-1-1 | 7 | 1-1-0 | 1-0-1 | 8-1-2 | .818 | 4-1-1 | 4-0-1 | 0-0-0 | T1 |
| Georgia | 2-2-0 | 6 | 0-2-0 | 2-0-0 | 8-4-0 | .667 | 4-3-0 | 4-1-0 | 0-0-0 | L1 |
| South Carolina | 2-2-0 | 6 | 1-1-0 | 1-1-0 | 7-2-3 | .708 | 3-1-3 | 4-1-0 | 0-0-0 | W1 |
| Missouri | 1-2-1 | 4 | 1-1-1 | 0-1-0 | 4-5-2 | .455 | 4-3-1 | 0-2-1 | 0-0-0 | Τ1 |
| Auburn | 0-3-1 | 1 | 0-1-1 | 0-2-0 | 4-3-5 | .542 | 4-1-2 | 0-2-3 | 0-0-0 | T1 |
| Florida | 0-4-0 | 0 | 0-2-0 | 0-2-0 | 2-9-0 | .182 | 1-3-0 | 1-5-0 | 0-1-0 | L6 |
| Kentucky | 0-4-0 | 0 | 0-2-0 | 0-2-0 | 7-5-0 | .583 | 6-2-0 | 1-3-0 | 0-0-0 | L4 |
| Texas A&M | 0-4-0 | 0 | 0-2-0 | 0-2-0 | 6-5-2 | .539 | 5-3-0 | 1-2-2 | 0-0-0 | W1 |

2022 SEC STANDINGS

| Western Division | W-L-T | Pts | Remain |
|--|----------------------------------|------------------|------------------|
| Mississippi State | 3-0-0 | 9 | 3 |
| Arkansas | 2-1-0 | 6 | 3 |
| Alabama | 1-0-0 | 3 | 5 |
| Ole Miss | 1-0-0 | 3 | 5 |
| Auburn | 0-2-0 | 0 | 4 |
| LSU | 0-1-0 | 0 | 5 |
| Texas A&M | 0-3-0 | 0 | 3 |
| Eastern Division | W-L-T | Pts | Remain |
| LUSICI II DIVISION | AA-P-I | 115 | Nemani |
| South Carolina | 2-0-0 | 6 | 4 |
| | | | |
| South Carolina | 2-0-0 | 6 | 4 |
| South Carolina Tennessee | 2-0-0 2-0-0 | 6 6 | 4 4 |
| South Carolina Tennessee Vanderbilt | 2-0-0 2-0-0 2-0-0 | 6 6 6 | 4 4 4 |
| South Carolina Tennessee Vanderbilt Georgia | 2-0-0 2-0-0 2-0-0 1-2-0 | 6 6 6 3 | 4 4 4 3 |

RAZORBACK NOTES

nation and the SEC.

Record Watch

>> Senior forward Anna Podojil broke the school's points record on Sept. 22 against Auburn when she assisted in Jessica De Filippo's goal. Her 109 points put her in sole possession of the record.

>> Podojil has 42 career goals, two away from tying the schools record set by Julie Williford in 2003.

>> Her 111 points rank fourth among all active DI women's college soccer players. Her 42 goals rank fifth.

>> Podojil has also tied the program's all-time game-winning goal record, set at 14 by Kayla McKeon in 2021.

Heads Up

>> Senior midfielder Bea Franklin has scored all three of her goals at Arkansas via the header.

Three In a Row

>> The Razorbacks clinched a share of the SEC regular season title after shutting out Auburn, 2-0, their thirdstraight conference title.

>> The Hogs claimed the outright title after defeating Mississippi State, also 2-0, on Oct. 24.

National Reach

>> Arkansas will have four of its matches in 2022 televised nationally by the ESPN family of networks.

>> Two of the Razorbacks' nine home matches (Arkansas State & Auburn) will air on SEC Network. The home match versus Texas A&M will air on ESPNU.

>> The Hogs' match versus Alabama on Oct. 16 will be the only road match tele-

vised, also on SEC Network.

Preseason Honors

>> Five Hogs were named to the 2022 SEC Preseason Watch List, announced Wednesday by the league office. Anna Podojil and Bryana Hunter earned preseason all-league honors for the fourth straight year. Jessica De Filippo makes her second appearance on the list. Senior Bea Franklin and junior Ellie Podojil joined it for the first time in their careers.

>> The Razorbacks were picked to finish second in the SEC preseason coaches poll.

>> Forward Anna Podojil was named to the United Soccer Coaches NCAA DI Players to Watch and also Top Drawer Soccer's Preseason Best XI first team.

Record Breakers

>> The Hogs set 18 new team, individual and postseason records in the 2021 season.

>> Notably, former Hog Parker Goins became the all-time assists (37) and points (107) leader.

>> Former Razorback Kayla McKeon set the new games played record with 109 and former player Taylor Malham became the all-time starts leader with 106.

>> The squad also set the program's new records for most goals (71), points (215) and assists (73) in a season.

>> Lastly, the team set a new home wins record after going a perfect 11-0 at Razorback Field in 2021, including regular season wins over #24 BYU and #13 Tennessee. The home turf also hosted the first three rounds of the NCAA Tournament, a first for the program.

A CLOSER LOOK

| Florida | /alue (2022 SEC/NCAA Rank) | <u>Arkansas</u> V | /alue (2022 SEC/NCAA Rank) |
|------------------|----------------------------|-------------------|----------------------------|
| Total Goals | 10 (14/255) | Total Goals | 23 (9/60) |
| Total Assists | 5 (14/303) | Total Assists | 21 (9/55) |
| Total Points | 25 (14/279) | Total Points | 67 (9/61) |
| Scoring Offense | 0.91 (14/253) | Scoring Offense | 2.09 (7/50) |
| Assists Per Game | 0.45 (14/306) | Assists Per Game | 1.91 (9/50) |
| Shots Per Game | 11.64 (14/176) | Shots Per Game | 16.27 (4/43) |
| SOG Per Game | 5.18 (14/191) | SOG Per Game | 8.00 (3/32) |
| Saves Per Game | 4.00 (2/168) | Saves Per Game | 3.36 (6/243) |
| Save Percentage | .657 (14/320) | Save Percentage | 0.822 (6/56) |
| Team GAA | 2.091 (14/312) | Team GAA | .751 (8/55) |
| Shutout Percenta | ge .091 (14/298) | Shutout Percenta | ge .545 (6/36) |

2022 GOAL LISTING

| No. | Date | Player | Орр. | Minute |
|-----|------|--------------------|------|--------|
| 1 | 8/25 | Jessica De Filippo | 00 | 10' |
| 2 | 8/25 | Makenzie Malham | 00 | 15′ |
| 3 | 8/25 | Own Goal | 00 | 31' |
| 4 | 8/25 | McKenna Saul | 00 | 42' |
| 5 | 8/25 | Ellie Podojil | 00 | 48′ |
| 6 | 8/25 | Ainsley Erzen | 00 | 63' |
| 7 | 8/28 | Anna Podojil | ARST | 24' |
| 8 | 8/28 | Shana Flynn | ARST | 44' |
| 9 | 8/28 | Ava Tankersley | ARST | 57' |
| 10 | 8/28 | Own Goal | ARST | 68' |
| 11 | 9/1 | Ainsley Erzen | WMU | 1′ |
| 12 | 9/1 | Jessica De Filippo | WMU | 15′ |
| 13 | 9/1 | Bea Franklin | WMU | 36' |
| 14 | 9/4 | Bea Franklin | MST | 77' |
| 15 | 9/8 | Jessica De Filippo | BYU | 11′ |
| 16 | 9/8 | Anna Podojil | BYU | 18′ |
| 17 | 9/8 | Ellie Podojil | BYU | 83' |
| 18 | 9/11 | Anna Podojil | GCU | 27' |
| 19 | 9/11 | Anna Podojil | GCU | 72' |
| 20 | 9/11 | Ava Tankersley | GCU | 74' |
| 21 | 9/22 | Jessica De Filippo | AUB | 55' |
| 22 | 9/25 | Ava Tankersley | SC | 32' |
| 23 | 9/29 | Anna Podojil | A&M | 45' |

TEAM BREAKDOWN

BY ELIGIBILITY YEAR

GRADUATES (2) Bryana Hunter, Grace Barbara

SENIORS (6)

Bea Franklin, Jessica De Filippo, Anna Podojil, Reagan Swindall, McKenna Saul

JUNIORS (7)

Ainsley Jeffrey, Ava Tankersley, Ellie Podojil, Emilee Hauser, Kiley Dulaney, Margot Reemtsen, Mia Wehby

REDSHIRT JUNIORS (1)

Shana Flynn

SOPHOMORES (7)

Greer Maguire, Keller Matise, Lauren Tanner, Peyton Whipple, Sophia Aragon, Van Fitch, Sierra Cota-Yarde

FRESHMEN (12)

Ava Furrow, Merrin Lien, Makenzie Malham, Ella Riley, Ainsley Erzen, Maddy Koelsch, Kacie Laurie, Zoe Shepherd, Taylor Berman, Taylor Tommack, Izzy Luebbert, Zoe Susi

ACADEMIC MAJORS

| 00 | Peyton WhipplePre-Nursing |
|----|---|
| 0 | Grace BarbaraBiology |
| 2 | Ainsley JeffreyExercise Science |
| 3 | Kiley DulaneyPsychology |
| 6 | Mia WehbyHuman Development/Family Sciences |
| 7 | Greer MaguireExercise Science |
| 8 | Bea FranklinFinance |
| 9 | Keller Matise Pre-Business |
| 10 | Ellie PodojilNursing |
| 11 | Jessica De Filippo Marketing/Intl. Business |
| 12 | Ava Furrow Sports Management |
| 13 | Merrin LienMarketing |
| 14 | Makenzie MalhamExercise Science |
| 16 | Anna PodojilPre-Nursing |
| 17 | Shana FlynnOperations Management |
| 18 | Reagan SwindallNursing |
| 19 | Margot ReemtsenCommunication |
| 20 | Emilee HauserPublic Health |
| 21 | Ava TankersleyPublic Health |
| 22 | Ainsley ErzenPolitical Science |
| 23 | Ella Riley General Studies |
| 24 | Van Fitch Communications |
| 25 | Maddy KoelschPre -Physical Therapy |
| 26 | Bryana HunterChemistry |
| 27 | Kacie LaurieSociology and Criminology |
| 28 | Lauren TannerBusiness Economics |
| 30 | Zoe ShepherdExercise Science |
| 33 | Sophia AragonJournalism Ad/PR |
| 36 | Taylor BermanExercise Science |
| 42 | Taylor Tommack Exercise Science |
| 66 | Izzy LuebbertData Sciences |
| 88 | McKenna Saul Physical Education K-12 |
| 99 | Zoe Susi Pre-Business |
| | |

New Faces

>> Arkansas' 2022 roster contains 15 newcomers: 12 freshmen and 3 transfers.

>> The transfers include GK Grace Barbara (Princeton), GK Sierra Cota-Yarde (Prairie View A&M) and D Shana Flynn (UCLA).

ProHogs

>> Katie Lund (2019) - Racing Louisville FC

>> Parker Goins (2017-2021) - Racing Louisville FC

>> Taylor Malham (2017-2021) - Racing Louisville FC

>> Taylor Beitz (2017-2020) - FC Nantes Féminines

RAZORBACK NOTES

| | | | 2022 | RAZOR <u>B</u> A | CK SOCCER ROSTER | |
|-----|--------------------|------|------|------------------|--|------------------------------------|
| No. | Player | Pos. | Ht. | Year | Hometown/Previous School | Club Team |
| 0 | Grace Barbara | GK | 5-10 | Gr. | Delray Beach, Fla. / Princeton | PDA ECNL |
| 00 | Peyton Whipple | GK | 5-7 | So. | Flower Mound, Texas / Flower Mound HS | Dallas Texans ECNL |
| 1 | Sierra Cota-Yarde | GK | 5-11 | S0. | Toronto, Ontario, Canada / Prairie View A&M | North Toronto SC |
| 2 | Ainsley Jeffrey | F | 5-3 | Jr. | Heath, Texas / Rockwall-Heath HS | Dallas Sting |
| 3 | Kiley Dulaney | F | 5-9 | Jr. | Jacksonville, Ark. / Jacksonville HS | Real Arkansas |
| 6 | Mia Wehby | F | 5-9 | Jr. | Kingwood, Texas / Kingwood Park HS | Houston Dash DA |
| 7 | Greer Maguire | MF/D | 5-7 | So. | Centennial, Colo. / Arapahoe HS | Real Colorado ECNL |
| 9 | Keller Matise | MF/D | 5-8 | So. | Dallas, Texas / Highland Park HS | Dallas Sting |
| 8 | Bea Franklin | MF | 5-10 | Sr. | Seattle, Wash. / Notre Dame | Crossfire ECNL |
| 10 | Ellie Podojil | MF | 5-5 | Jr. | Cincinnati, Ohio / Indian Hill HS | Ohio Elite SA ECNL |
| 11 | Jessica De Filippo | MF | 5-9 | Sr. | St-Lazare, Quebec, Canada / Louisville | Lakeshore SC |
| 12 | Ava Furrow | MF | 5-8 | Fr. | Fort Collins, Colo. / Fossil Ridge HS | Real Colorado ECNL |
| 13 | Merrin Lien | D | 5-8 | Fr. | Parker, Colo. / Legend HS | Real Colorado ECNL |
| 14 | Makenzie Malham | MF | 5-9 | Fr. | Broken Arrow, Okla. / Union HS | Tulsa SC ECNL |
| 16 | Anna Podojil | F | 5-5 | Sr. | Cincinnati, Ohio / Indian Hill HS | Ohio Elite SA ECNL |
| 17 | Shana Flynn | D | 5-4 | R-Jr. | Brampton, Ont., Canada / Mayfield Secondary So | chool / UCLA Unionville Miliken SC |
| 18 | Reagan Swindall | D | 5-6 | Sr. | Rockwall, Texas / Rockwall HS | Dallas Sting ECNL |
| 19 | Margot Reemtsen | D | 5-5 | Jr. | Little Rock, Ark. / Pulaski Academy | Real Arkansas |
| 20 | Emilee Hauser | D | 5-7 | Jr. | Cape Coral, Fla. / North Fort Myers HS | TBU ECNL |
| 21 | Ava Tankersley | F | 5-11 | Jr. | Saint Peters, MO. / Ft. Zumwalt South HS | St. Louis Scott Gallagher ECNL |
| 22 | Ainsley Erzen | MF | 5-6 | Fr, | Des Moines, Iowa / Carlisle HS | Sporting Iowa ECNL |
| 23 | Ella Riley | D | 5-8 | Fr. | Murfreesboro, Tenn. / Oakland HS | Tennessee SC ECNL |
| 24 | Van Fitch | D/MF | 5-9 | So. | Jenks, Okla. / Jenks HS | Tulsa SC ECNL |
| 25 | Madeleine Koelsch | D | 5-6 | Fr. | Marietta, Ga. / Blessed Trinity HS | Concorde Fire Platinum ECNL |
| 26 | Bryana Hunter | D | 5-10 | Sr. | Pflugerville, Texas / Hendrickson HS | Lonestar FC |
| 27 | Kacie Laurie | MF | 5-6 | Fr. | Littleton, Colo. / Columbine HS | Colorado Rush GA |
| 28 | Lauren Tanner | F/MF | 5-7 | So. | Truckee, Calif. / Tahoe Truckee HS | Players North NPL 02 |
| 30 | Zoe Shepherd | F | 5-6 | Fr. | Novato, Calif. / Marin Catholic HS | Santa Rosa United ECNL |
| 33 | Sophia Aragon | F | 5-8 | So. | Escondido, Calif. / Cathedral Catholic HS | SoCal Blues ECNL |
| 36 | Taylor Berman | F | 5-9 | Fr. | Overland Park, Kan. / Blue Valley West HS | KC Athletics ECNL |
| 42 | Taylor Tommack | D | 5-7 | Fr. | San Antonio, Texas / Tom C. Clark HS | Classics Elite ECNL |
| 66 | Izzy Luebbert | D | 5-6 | Fr. | Jefferson City, Mo. / Capital City HS | St. Louis Scott Gallagher ECNL |
| 88 | McKenna Saul | F | 5-9 | Sr. | Burleson, Texas / Burleson HS / TCU | Dallas Sting |
| 99 | Zoe Susi | MF | 5-2 | Fr. | Wilkesboro, N.C. / Wilkes Central HS | Charlotte Independent ECNL |

Coaches and Support Staff

Head Coach: Assistant Coach: Assistant Coach: Volunteer Assistant Coach: Director of Operations: Athletic Trainer: Colby Hale, 11th Season (Oral Roberts, '97) Jon Harvey, 2nd Season (North Georgia) Sammy Scofield, 5th Season (Notre Dame, '15) Sandy Davison, 1st Season (Ashford) Tree Barnett, 2nd Season (Harding) Dawn Didier, 20th Season (LSU, '02)

Pronunciation Guide

| Sophia Aragon |
|--------------------|
| Emilee Hauser |
| Keller Matise |
| Anna Podojil |
| Ellie Podojil |
| Margot Reemtsen |
| Mia Wehby |
| Bea Franklin |
| Izzy Luebbert |
| Jessica De Filippo |
| |

How-zer Ma-teese Pod-o-jill Pod-o-jill Mar-go Ream-sen Web-ee Bee Lew-bert De Phil-ip-o

Air-a-gone

Zoe Susi Taylor Tommack Kacie Laurie Merrin Lien Ainsley Erzen Makenzie Malham Shana Flynn Sierra Cota-Yarde Grace Barbara Suh-see Toe-mack Lorie Mare-in Lynn Err-zen Mal-umm Shane-uh Co-ta Yard Bar-bruh

HEAD COACH COLBY HALE



PERSONAL Born: Aug. 8, 1976 Alma Mater: Oral Roberts (1997) Wife: Brittany Children: Callen, Charlee, and Samantha Named Head Coach at Arkansas: Dec. 21, 2011

Colby Hale recently completed his 10th season as head soccer. coach at the University of Arkansas after being named to the position on Dec. 21, 2011. Hale has compiled a record of 130-69-19 with the Razorbacks. He has led the Razorbacks to three SEC Championships (2019, 2020, 2021) and has been named SEC Coach of the Year twice (2019, 2020). Arkansas has reached the SEC Tournament final in six-consecutive seasons (2016-21).

Since taking over the program. Hale and the Razorbacks have reached the NCAA Tournament eight times, the only times the program has ever reached the postseason. He's also overseen 18 all-region players, 25 all-conference selections, five All-Americans, two Academic All-American, one scholar All-American, and 139 Fall SEC Academic Honor Roll selections.

The Razorbacks repeated in 2021 to win their third-straight SEC regular-season title. Arkansas won a program record 19 matches and earned a two-seed in the NCAA Tournament where Hale led the Razorbacks to their first Elite Eight appearance, finishing as No. 7 in the final rankings. The squad led the SEC in goals, goals per game, points, assists, assists per game, and shots. Bryana Hunter was named the program's 13th SEC Scholar-Athlete of the Year, she also garnered Academic All-American honors. Parker Goins was awarded the program's first SEC Midfielder of the Year, along with a First Team All-American selection. The record-setting team saw six Hogs earn All-SEC honors, and they advanced to their sixth-straight SEC Tournament championship game. For the first time, Razorback Field hosted the first three rounds of the NCAA Tournament and finished No. 5 in the country in attendance.

Hale's teams have shown a postseason prowess as the Razorbacks have been a force in November, especially over the last five seasons. Including reaching the SEC Tournament in nine of the last 10 seasons, Arkansas has reached the SEC Tournament final the last six seasons under Hale in 2016, 2017, 2018, 2019, 2020, and 2021.

During a challenging season that was split between Fall 2020 and Spring 2021, Hale and the Razorbacks repeated as SEC regular season champions, going 7-1 against conference opponents in the fall. Arkansas was ranked at an all-time high of No. 3 in back-to-back weeks (Oct. 6 -13) and reached its fifth-straight SEC Tournament title game. In the spring, the Razorbacks advanced to just the second Sweet 16 appearance in school history at the NCAA Tournament. Hale also repeated as SEC Coach of the Year while Anna Podoiil was named SEC Forward of the Year.

During the 2019 season Hale led the Razorbacks to the program's first conference title, tying a program record with

| | HALE'S CAREER NUMBERS | | | | | | | | | | |
|---------|-----------------------|-----------|------|---------|-------------|---------------|-------------------|--|--|--|--|
| Year | School | Record | Pct. | Conf. | Place | SEC Tourr | NCAA | | | | |
| 2012 | Arkansas | 9-10-1 | .475 | 6-6-1 | 3rd in West | 0-1-0 | DNQ | | | | |
| 2013 | Arkansas | 15-8-1 | .646 | 5-6-0 | 4th in West | 1-1-0 | 2-0-1 (Sweet 16) | | | | |
| 2014 | Arkansas | 9-7-6 | .545 | 4-4-3 | 4th in West | 0-0-1 | 1-1 (2nd Round) | | | | |
| 2015 | Arkansas | 6-11-1 | .361 | 2-8-1 | 13th | DNQ | DNQ | | | | |
| 2016 | Arkansas | 18-5-1 | .771 | 8-3-0 | 3rd | 2-1-0 (Final) | 1-0-1 (2nd Round) | | | | |
| 2017 | Arkansas | 11-11-2 | .500 | 4-5-1 | 8th | 2-1-1 (Final) | 0-1-0 (1st Round) | | | | |
| 2018 | Arkansas | 14-5-4 | .696 | 6-3-1 | T-3rd | 2-0-1 (Final) | 1-1-0 (2nd Round) | | | | |
| 2019 | Arkansas | 17-4-2 | .783 | 8-1-1 | 1st | 2-1-0 (Final) | 1-1-0 (2nd Round) | | | | |
| 2020-21 | Arkansas | 12-4 | .750 | 7-1-0 | T-1st | 2-1-0 (Final) | 1-1-0 (2nd Round) | | | | |
| 2021 | Arkansas | 19-4-1 | .813 | 9-1-0 | 1st | 2-1-0 (Final) | 3-0-1 (Elite 8) | | | | |
| 2022 | Arkansas | 8-2-1 | .773 | 3-1-0 | | | | | | | |
| | Totals | 138-71-20 | .646 | 62-39-8 | | 13-7-3 | 10-5-3 | | | | |

eight SEC wins. Arkansas reached as high as No. 6 in the USC poll, ultimately securing a top-10 finish at the end of the season. In a campaign that saw the Razorbacks knock off top-ranked North Carolina. Hale became the first Arkansas coach to be named SEC Coach of the Year.

In 2018 the Razorbacks recorded their third-straight 10+ win season, going undefeated at Razorback Field with wins over No. 2 Texas A&M and No. 21 Auburn.

The 2017 tournament run might have been the most improbable as the Razorbacks entered the conference tournament as the eight seed, but rolled off wins over nine seed Ole Miss (1-0), oneseed South Carolina (1-0), and four seed Vanderbilt (1-1, 4-2 on PK's) before bowing out against two-seed Texas A&M (2-1).

Attendance at Razorback Field has also seen an uptick since Hale's arrival n Fayetteville. During the 2017 season, Arkansas finished 10th in the nation in total attendance (13,538), fourthbest in the SEC and 10th in average attendance (1.354).

After a historic 18-5-1 season marked by several program milestones, Hale and Razorback Soccer concluded its 2016 season ranked No. 19 on the National Soccer Coaches Association of America (NSCAA) top 25 poll after peaking at No. 11 following a school-record eight-straight wins from Sept. 9, 2016 to Oct. 9, 2016.

Hale guided the team to their first win against a top-10 opponent against then-No.2-ranked Duke on Aug. 26 in front of a recordbreaking crowd at Razorback Field. Arkansas would also upset then-No. 4-ranked Florida 2-1 on Sept. 16 at home for the program's first victory against the Gators.

These two wins against top-five programs and other guality opponents would catapult Arkansas to its highest NCAA RPI ranking in school history, topping out at No. 9 on Sept. 28. Hale would also gain the unique honor of being Arkansas' winningest soccer coach after earning his 46th career win as a Razorback following a 1-0 victory over North Texas on Sept. 11.

The Razorbacks were 4-14-0 and 2-9-0 in the Southeastern Conference the year before Hale arrived on campus (2011). In 2012, with a senior class of just two - Andrea Carlson and Allie Chandler - Hale led the Razorbacks to a 9-10-1 overall record and 6-6-1 finish in the SEC.

Hale became just the third of eight Arkansas soccer head coaches to win his first game as coach, topping Austin Peay 2-1 at home on Aug. 17 2012. Two days later, the Razorbacks secured their first big win of the season by beating Texas 1-0 for the first time in program history in Fayetteville.

Prior to landing the top spot at Arkansas. Hale helped guide multiple programs to success on the field and in the classroom. He moved to Arkansas after nine seasons at the University of Central Florida (UCF), helping the Knights to 130 wins (130-50-22) with six conference championships, seven NCAA Tournament bids and eight wins in the postseason. In seven years at Conference USA, UCF was 5611-9 with four league titles.

| HALE AGAII | NST AL | L OPP | ONEN | rs _{Neutral} |
|------------------------------------|----------------|----------------|----------------|--------------------------|
| Abilene Christian | 2-0-0 | 2-0-0 | | |
| Alabama | 7-1-1 | 4-1-0 | 3-0-1 | |
| Arkansas State | 2-0-0 | 1-0-0 | 1-0-0 | |
| Auburn | 10-3-0 | 4-1-0 | 3-2-0 | 4-0-0 |
| Austin Peay | 1-0-0 | 1-0-0 | | |
| Baylor | 2-0-0 | 1-0-0 | 1-0-0 | |
| BYU | 1-0-1 | 1-0-0 | 0-0-1 | 0-0-0 |
| Clemson | 0-0-1 | | 0-0-1 | |
| Duke | 1-2-1 1-0-0 | 1-0-0 | 0-2-1 | 1-0-0 |
| Duquesne Eastern Washington | 1-0-0 | | | 1-0-0 |
| Florida | 3-6-0 | 1-1-0 | 0-3-0 | 2-2-0 |
| Florida Atlantic | 1-0-0 | 1-0-0 | | |
| Florida State | 0-1-0 | 0-1-0 | | |
| George Washington | 0-1-0 | | 0-1-0 | |
| Georgia | 3-3-2 | 1-1-1 | 2-2-0 | 0-0-1 |
| Grand Canyon | 1-0-0 | | 1-0-0 | |
| James Madison | 3-0-0 | 2-0-0 | 1-0-0 | |
| Kansas | 1-1-0 | 1-1-0 | | |
| Kennesaw State Kentucky | 0-1-0 6-2-0 | 0-1-0 3-1-0 | 3-1-0 | |
| Lamar | 2-0-0 | 1-0-0 | | 1-0-0 |
| Lipscomb | 1-0-0 | 1-0-0 | | |
| Little Rock | 1-0-0 | 1-0-0 | | |
| LSU | 6-4-2 | 2-2-0 | 3-2-1 | 2-0-1 |
| McNeese State | 1-1-0 | 1-0-0 | 0-1-0 | |
| Memphis | 1-0-0 | 1-0-0 | | |
| Michigan State | 1-0-0 | 1-0-0 | | |
| Minnesota | 0-0-1 | | | 0-0-1 |
| Mississippi State | 8-2-1 | 4-1-0 | 4-1-1 | |
| Mississippi Valley St. Missouri | 1-0-0 6-1-0 | 1-0-0 4-0-0 | 1-1-0 | 1-0-0 |
| Missouri State | 4-0-0 | 3-0-0 | 1-0-0 | 1-0-0 |
| NC State | 0-2-0 | | 0-1-0 | 0-1-0 |
| Nebraska | 1-0-0 | 1-0-0 | | |
| Nebraska-Omaha | 1-0-0 | 1-0-0 | | |
| North Carolina | 1-2-0 | 1-0-0 | 0-1-0 | 0-1-0 |
| Northern Iowa | 1-0-0 | 1-0-0 | | |
| North Texas | 4-0-0 1-0-0 | 2-0-0 1-0-0 | 2-0-0 | |
| Northwestern St. Notre Dame | 1-0-0 | 1-0-0 | | |
| Oklahoma | 2-1-0 | 0-1-0 | 2-0-0 | |
| Oklahoma State | 2-0-0 | 1-0-0 | 1-0-0 | |
| Ole Miss | 7-5-1 | 3-3-0 | 1-2-1 | 3-0-0 |
| Oral Roberts | 1-0-0 | 1-0-0 | | |
| Penn State | 0-3-0 | 0-2-0 | 0-1-0 | |
| Providence | 0-1-1 | 0-0-1 | 0-1-0 | |
| Rice | 0-1-1 0-1-0 | 0-0-1 | 0-1-0 0-1-0 | |
| Rutgers Santa Clara | 0-1-0 | 0-0-0 | 0-0-0 | 0-1-0 |
| Saint Louis | 1-2-0 | 1-1-0 | 0-1-0 | |
| SMU | 1-3-0 | 1-0-0 | 0-3-0 | |
| South Carolina | 3-7-2 | 0-2-2 | 1-3-0 | 2-2-0 |
| Southeast Missouri State | 1-0-0 | | | 1-0-0 |
| St. John's | 1-0-0 | | | 1-0-0 |
| Stanford | 0-1-0 | | 0-1-0 | |
| Stephen F. Austin | 3-0-0 | 2-0-0 | | 1-0-0 |
| TCU | 1-1-0 5-4-0 | 1-0-0 | 0-1-0 | |
| Tennessee Texas | 5-4-0 1-0-1 | 2-3-0 1-0-0 | 3-0-0 0-0-1 | 0-1-1 |
| Texas A&M | 5-6-0 | 3-2-0 | 2-3-0 | 0-1-0 |
| Tulsa | 1-0-0 | 1-0-0 | | |
| UConn | 1-1-0 | 1-0-0 | 0-1-0 | |
| UMKC | 2-0-0 | 2-0-0 | | |
| UNC-Greensboro | 1-0-0 | 0-0-0 | 1-0-0 | |
| Utah State | 2-0-0 | 1-0-0 | 1-0-0 | |
| Utah Valley | 1-0-0 | | | 1-0-0 |
| UT Martin Vanderbilt | 1-0-0 6-3-2 | 1-0-0 2-1-0 | 3-1-1 | 1-1-1 |
| Vanderbilt VCU | 6-3-2 1-0-0 | 2-1-0 | 3-1-1 | 1-1-1 |
| Virginia Tech | 1-0-0 | 1-0-0 | | 0-0-1 |
| West Virginia | 0-0-1 | | | 0-0-1 |
| Western Michigan | 1-0-0 | 1-0-0 | | |
| Yale | 1-0-0 | | 1-0-0 | |

HALE ACAINST ALL ODDONENTS

HOGS IN THE POLLS/AWARDS

Arkansas Week by Week in the Polls (2022)

| | USC | TDS | RPI | |
|---------|---------|-----|-----|--|
| | | | NFI | |
| Week 1 | 8 | 9 | | |
| Week 2 | RV (10) | 12 | | |
| Week 3 | RV (4) | 11 | | |
| Week 4 | RV (10) | 10 | | |
| Week 5 | 14 | 9 | | |
| Week 6 | 20 | 22 | 16 | |
| Week 7 | 12 | 16 | 5 | |
| Week 8 | 9 | 13 | 6 | |
| Week 9 | | | | |
| Week 10 | | | | |
| Week 11 | | | | |

PRESEASON

UNITED SOCCER COACHES

>> Anna Podojil - Forwards to Watch

MAC HERMANN WATCH LIST

>> Anna Podojil

TOP DRAWER SOCCER

>> Anna Podojil - Preseason Best XI First Team
>> Anna Podojil - No. 2 on Preseason Top 100
>> Bryana Hunter - No. 94 on Preseason Top 100

SEC

>> Anna Podojil - Preseason Watch List

>> Bea Franklin - Preseason Watch List

>> Jessica De Filippo - Preseason Watch List

>> Ellie Podojil - Preseason Watch List >> Bryana Hunter - Preseason Watch List

REGULAR SEASON

SEC PLAYERS OF THE WEEK

>> Anna Podojil - Offensive - Week 4 >> Ava Tankersley - Offensive - Week 6

TDS TEAM OF THE WEEK

>> Emilee Hauser - Week 3 >> Anna Podojil - Week 4

USC PLAYER OF THE WEEK

>> Anna Podojil - Week 4

2022 RECORD RUNDOWN

| Overall 8-2-1 Home 5-0-0 Away 3-2-1 Neutral 0-0-0 SEC 3-1-0 Home 2-0-0 Away 1-10 Non-Conference 5-1-1 Home 3-0-0 Away 2-11 Neutral 0-0-0 In overtime 0-0-0 vs. ranked opponents 1-0-1 vs. unranked opponents 7-2-0 Shutouts 6-2-0 One-goal games 4-1-0 Two-goal games 4-1-0 Two-goal games 4-1-0 Copring first 8-01 Opponent scores first 0-2-0 Leading at the half 0-2-1 Tied at half 0-2-1 Outshooting opponent 7-1-0 Outshot by opponent 1-11 Same number of shots 0-1-0 Allowing more saves 1-0-1 Aking more saves 1-0-10 Allowing more fouls 1-2-0 Sam | о. "И | 0.0.1 |
|---|------------------------------|-------|
| Away | | |
| Neutral 0-0-0 SEC. 3-1-0 Home 2-0-0 Away. 1-1-0 Non-Conference 5-1-1 Home 3-0-0 Away. 2-1-1 Neutral 0-0-0 In overtime 0-0-0 In overtime 0-0-0 Vs. ranked opponents. 1-0-1 vs. unranked opponents 7-2-0 Shutouts 6-2-0 One-goal games 4-1-0 Two-goal games 4-1-0 Two-goal games 4-0-0 Scoring first 8-0-1 Opponent scores first 0-2-0 Leading at the half 6-2-0 Outshooting opponent 7-0-0 Outshooting opponent 7-0-0 Usthooting opponent 1-11 Same number of shots 0-1-0 Taking more corner kicks 7-0-0 Allowing more saves 1-1-1 Same number of sous 0-1-0 Aking more fouls 7-0-1 Same number of fouls | | |
| SEC | | |
| Home2-0-0Away.1-1-0Non-Conference5-1-1Home3-0-0Away.2-1-1Neutral0-0-0In overtime0-0-0vs. ranked opponents1-0-1vs. unranked opponents7-2-0Shutouts6-2-0One-goal games4-1-0Three-plus goal games4-1-0Scoring first8-0-1Opponent scores first0-2-0Leading at the half6-0-0Trailing at the half0-2-1Tied at half0-2-1Tied at half0-2-1Same number of shots0-1-0Aking more corner kicks0-2-1Same number of corner kicks0-2-1Same number of corner kicks0-2-1Same number of corner kicks1-0-1Allowing more saves1-0-1Allowing more saves7-1-0Same number of fouls7-0-1Drawing more fouls7-0-1Drawing more fouls7-0-1Drawing more fouls7-0-1Drawing more fouls7-0-1Drawing more fouls7-0-1Non-televised games5-2-0Wearing white kits2-2-0Wearing white kits2-0-0Sunday4-0-0Monday0-0-0Non-televised yames5-2-0Wearing anthracite/pink kits0-0-0Sunday0-0-0Non-televised yames5-2-0Sunday0-0-0Sunday0-0-0Sunday0-0-0< | | |
| Away | SEC | 3-1-0 |
| Non-Conference5-1-1Home3-0-0Away | Home | 2-0-0 |
| Non-Conference5-1-1Home3-0-0Away | Away | 1-1-0 |
| Home3-0-0Away.2-1-1Neutral0-0-0In overtime0-0-0vs. ranked opponents1-0-1vs. unranked opponents7-2-0Shutouts6-2-0One-goal games4-1-0Two-goal games4-0-0Scoring first0-2-0Leading at the half6-0-0Trailing at the half0-2-1Tied at half0-2-0Outshooting opponent7-0-0Outshooting opponent7-0-0Outshooting opponent7-0-0Allowing more corner kicks7-0-0Allowing more corner kicks1-0-1Same number of shots1-0-1Allowing more saves1-0-1Allowing more fouls7-0-1Drawing more fouls7-0-1Drawing more fouls7-0-1Drawing more fouls7-0-1Same number of fouls7-0-1Committing more fouls7-0-1Drawing more fouls7-0-1Drawing more fouls7-0-1Same number of fouls0-0-0Televised games5-2-0Wearing white kits2-2-0Wearing anthracite/pink kits0-0-0Sunday0-0-0Tursday0-1-0Saturday0-0-0Non-televised0-0-0Nonday0-0-0Nonday0-0-0Nonday0-0-0Sunday0-0-0Cober0-0-0Cober0-0-0September6-1-1October0-0-0 | | |
| Away | | |
| Neutral0-0-0In overtime0-0-0vs. ranked opponents1-0-1vs. unranked opponents7-2-0Shutouts6-2-0One-goal games0-1-0Three-plus goal games0-1-0Three-plus goal games0-2-0Leading at the half6-0-0Trailing at the half0-2-1Tied at half0-2-1Tied at half0-2-0Outshooting opponent7-0-0Outshooting opponent0-1-0Taking more corner kicks7-0-0Allowing more corner kicks7-0-0Allowing more saves1-0-1Allowing more saves1-0-1Allowing more fouls7-0-1Committing more fouls7-0-1Drawing more fouls7-0-1Drawing more fouls7-0-1Drawing more fouls7-0-1Committing more fouls7-0-1Drawing more fouls1-2-0Same number of fouls0-0-0Televised games3-0-1Non-televised games5-2-0Wearing red kits2-2-0Wearing red kits2-0-1Wearing anthracite/pink kits0-0-0Sunday0-0-0Huesday0-0-0August2-1-0September6-1-1October0-0-0 | | |
| In overtime0-0-0vs. ranked opponents1-0-1vs. unranked opponents7-2-0Shutouts6-2-0One-goal games0-1-0Three-plus goal games4-0-0Scoring first8-0-1Opponent scores first0-2-0Leading at the half6-2-0Trieling at the half0-2-1Tied at half0-2-1Tied at half2-0-0Outshooting opponent7-0-0Outshot by opponent1-1-1Same number of shots0-1-0Taking more corner kicks7-0-0Allowing more corner kicks1-0-0Making more saves7-1-0Allowing more saves7-1-0Same number of sols0-1-0Committing more fouls7-0-1Drawing more fouls7-0-1Drawing more fouls7-0-1Same number of fouls0-0-0Televised games5-2-0Wearing white kits2-2-0Wearing triped kits4-0-0Wearing anthracite/pink kits0-0-0Sunday4-0-0Wearing anthracite/pink kits0-0-0August2-1-0September6-11October0-1-0Outsday0-1-0 | | |
| vs. ranked opponents1-0-1vs. unranked opponents7-2-0Shutouts6-2-0One-goal games4-1-0Two-goal games0-1-0Three-plus goal games4-0-0Scoring first8-0-1Opponent scores first0-2-0Leading at the half6-0-0Trailing at the half0-2-1Tied at half2-0-0Outshooting opponent7-0-0Outshot by opponent1-1-1Same number of shots0-1-0Taking more corner kicks7-0-0Allowing more corner kicks1-0-1Allowing more saves1-0-1Allowing more saves7-1-0Same number of fouls7-0-1Drawing more fouls7-0-1Drawing more fouls7-0-1Drawing more fouls7-0-1Drawing more fouls7-0-10Vearing white kits2-2-0Wearing white kits2-2-0Wearing striped kits4-0-0Wearing anthracite/pink kits0-0-0Sunday4-0-0Monday0-0-0Tuesday0-0-0August2-1-0September6-1-1October0-0-0 | | |
| vs. ranked opponents1-0-1vs. unranked opponents7-2-0Shutouts6-2-0One-goal games4-1-0Two-goal games0-1-0Three-plus goal games4-0-0Scoring first8-0-1Opponent scores first0-2-0Leading at the half6-0-0Trailing at the half0-2-1Tied at half2-0-0Outshooting opponent7-0-0Outshot by opponent1-1-1Same number of shots0-1-0Taking more corner kicks7-0-0Allowing more corner kicks1-0-1Allowing more saves1-0-1Allowing more saves7-1-0Same number of fouls7-0-1Drawing more fouls7-0-1Drawing more fouls7-0-1Drawing more fouls7-0-1Drawing more fouls7-0-10Vearing white kits2-2-0Wearing white kits2-2-0Wearing striped kits4-0-0Wearing anthracite/pink kits0-0-0Sunday4-0-0Monday0-0-0Tuesday0-0-0August2-1-0September6-1-1October0-0-0 | In overtime | 0-0-0 |
| vs. unranked opponents | | |
| Shutouts6-2-0One-goal games4-1-0Two-goal games0-1-0Three-plus goal games4-0-0Scoring first8-0-1Opponent scores first0-2-0Leading at the half6-0-0Trailing at the half0-2-1Tied at half2-0-0Outshooting opponent7-0-0Outshot by opponent1-1-1Same number of shots0-1-0Taking more corner kicks7-0-0Allowing more corner kicks0-2-1Same number of corner kicks1-0-1Allowing more saves1-0-1Allowing more saves7-1-0Same number of sols0-1-0Committing more fouls7-0-1Drawing more fouls7-0-1Drawing more fouls7-0-1Drawing more fouls7-0-1Non-televised games5-2-0Wearing white kits2-2-0Wearing anthracite/pink kits0-0-0Sunday4-0-0Monday0-0-0Tursday0-0-0Aluday0-0-0Aluday0-0-0Cober0-0-0 | | |
| One-goal games4-1-0Two-goal games0-1-0Three-plus goal games.4-0-0Scoring first8-0-1Opponent scores first0-2-0Leading at the half6-0-0Trailing at the half0-2-1Tied at half2-0-0Outshooting opponent7-0-0Outshot by opponent1-1-1Same number of shots0-1-0Taking more corner kicks7-0-0Allowing more corner kicks0-2-1Same number of corner kicks1-0-1Allowing more saves1-0-1Allowing more saves7-1-0Same number of fouls7-0-1Drawing more fouls7-0-1Committing more fouls7-0-1Drawing more fouls7-0-1Drawing more fouls7-0-1Drawing more fouls2-2-0Wearing white kits2-2-0Wearing red kits2-0-0Wearing striped kits4-0-0Wonday0-0-0Tursday0-0-0Tursday0-0-0August2-1-0September6-1-1October0-0-0 | vs. unrunned opportents | |
| One-goal games4-1-0Two-goal games0-1-0Three-plus goal games.4-0-0Scoring first8-0-1Opponent scores first0-2-0Leading at the half6-0-0Trailing at the half0-2-1Tied at half2-0-0Outshooting opponent7-0-0Outshot by opponent1-1-1Same number of shots0-1-0Taking more corner kicks7-0-0Allowing more corner kicks0-2-1Same number of corner kicks1-0-1Allowing more saves1-0-1Allowing more saves7-1-0Same number of fouls7-0-1Drawing more fouls7-0-1Committing more fouls7-0-1Drawing more fouls7-0-1Drawing more fouls7-0-1Drawing more fouls2-2-0Wearing white kits2-2-0Wearing red kits2-0-0Wearing striped kits4-0-0Wonday0-0-0Tursday0-0-0Tursday0-0-0August2-1-0September6-1-1October0-0-0 | Shutouts | 6-2-0 |
| Two-goal games0-1-0Three-plus goal games.4-0-0Scoring first.8-0-1Opponent scores first.0-2-0Leading at the half.0-2-1Tied at half.0-2-1Tied at half.2-0-0Outshooting opponent.7-0-0Outshot by opponent.1-1-1Same number of shots.0-1-0Taking more corner kicks.7-0-0Allowing more corner kicks.0-2-1Same number of corner kicks.1-0-0Making more saves.1-0-1Allowing more saves.1-0-1Allowing more fouls.7-0-0Committing more fouls.7-0-0Drawing more fouls.7-0-0Same number of fouls.0-0-0Televised games.3-0-1Non-televised games.3-0-1Non-televised games.5-2-0Wearing white kits.2-2-0Wearing striped kits.4-0-0Wonday.0-0-0Tuesday.0-0-0Tuesday.0-0-0August.2-1-0September6-1-1October0-0-0 | | |
| Three-plus goal games.4-0-0Scoring first.8-0-1Opponent scores first.0-2-0Leading at the half.0-2-1Tied at half.0-2-1Tied at half.2-0-0Outshooting opponent.7-0-0Outshot by opponent.1-1-1Same number of shots.0-1-0Taking more corner kicks.0-2-1Same number of corner kicks.0-2-1Same number of corner kicks.0-2-1Same number of corner kicks.1-0-0Making more saves.1-0-1Allowing more saves.7-1-0Same number of saves.0-1-0Committing more fouls.7-0-1Drawing more fouls.7-0-1Drawing more fouls.1-2-0Same number of fouls.0-0-0Televised games.3-0-1Non-televised games.3-0-1Non-televised games.2-0-1Wearing white kits.2-2-0Wearing striped kits.4-0-0Wearing anthracite/pink kits.0-0-0Sunday.0-0-0Tuesday.0-0-0August.2-1-0September6-1-1October0-0-0 | | |
| Scoring first8-0-1Opponent scores first0-2-0Leading at the half6-0-0Trailing at the half0-2-1Tied at half2-0-0Outshooting opponent7-0-0Outshot by opponent1-1-1Same number of shots0-1-0Taking more corner kicks0-2-1Same number of corner kicks0-2-1Same number of corner kicks1-0-0Making more saves1-0-1Allowing more saves7-1-0Same number of saves0-1-0Committing more fouls7-0-1Drawing more fouls7-0-1Drawing more fouls7-0-1Drawing more fouls7-0-1Drawing more fouls0-0-0Televised games3-0-1Non-televised games5-2-0Wearing white kits2-2-0Wearing striped kits4-0-0Wearing anthracite/pink kits0-0-0Sunday4-0-0Monday0-0-0Tursday0-0-0August2-1-0September6-11October0-0-0 | | |
| Opponent scores first0-2-0Leading at the half6-0-0Trailing at the half0-2-1Tied at half2-0-0Outshooting opponent1-1-1Same number of shots0-1-0Taking more corner kicks7-0-0Allowing more corner kicks0-2-1Same number of corner kicks1-0-0Making more saves1-0-1Allowing more saves1-0-1Allowing more saves7-1-0Same number of saves0-1-0Committing more fouls7-0-1Drawing more fouls7-0-1Drawing more fouls7-0-1Drawing more fouls0-0-0Televised games3-0-1Non-televised games3-0-1Non-televised games5-2-0Wearing white kits2-2-0-1Wearing striped kits4-0-0Wearing anthracite/pink kits0-0-0Sunday4-0-0Monday0-0-0Tursday0-1-0Saturday0-10Saturday0-0-0August2-1-0September6-1-1October0-0-0 | | |
| Leading at the half6-0-0Trailing at the half0-2-1Tied at half2-0-0Outshooting opponent1-1-1Same number of shots0-1-0Taking more corner kicks7-0-0Allowing more corner kicks0-2-1Same number of corner kicks1-0-1Allowing more saves1-0-1Allowing more saves1-0-1Allowing more saves1-0-1Committing more fouls7-0-1Drawing more fouls7-0-1Drawing more fouls7-0-1Drawing more fouls7-0-1Drawing more fouls0-0-0Televised games3-0-1Non-televised games5-2-0Wearing white kits2-2-0Wearing striped kits4-0-0Wearing anthracite/pink kits0-0-0Sunday4-0-0Monday0-0-0Tursday0-1-0Saturday0-1-0Saturday0-0-0August2-1-0September6-11October0-0-0 | | |
| Trailing at the half0-2-1Tied at half.2-0-0Outshooting opponent.7-0-0Outshot by opponent.1-1-1Same number of shots.0-1-0Taking more corner kicks.0-2-1Same number of corner kicks.0-2-1Same number of corner kicks.1-0-0Aking more saves.1-0-1Allowing more saves.7-1-0Same number of saves.0-1-0Committing more fouls.7-0-1Drawing more fouls.1-2-0Same number of fouls.0-0-0Televised games.3-0-1Non-televised games.5-2-0Wearing white kits.2-2-0Wearing striped kits.4-0-0Wearing anthracite/pink kits.0-0-0Sunday.4-0-0Monday.0-0-0Tursday.4-1-1Friday.0-1-0Saturday.0-1-0August.2-1-0September6-1-1October0-0-0 | | |
| Tied at half.2-0-0Outshooting opponent.7-0-0Outshot by opponent.1-1-1Same number of shots.0-1-0Taking more corner kicks.7-0-0Allowing more corner kicks.0-2-1Same number of corner kicks.1-0-0Making more saves.1-0-1Allowing more saves.7-1-0Same number of saves.7-1-0Same number of saves.7-0-1Drawing more fouls.7-0-1Drawing more fouls.1-2-0Same number of fouls.0-0-0Televised games.3-0-1Non-televised games.5-2-0Wearing white kits.2-2-0Wearing striped kits.4-0-0Wearing anthracite/pink kits.0-0-0Sunday.4-0-0Monday.0-0-0Tuesday.0-0-0Alugust.2-1-0September6-1-1October0-0-0 | | |
| Outshooting opponent7-0-0Outshot by opponent1-1-1Same number of shots0-1-0Taking more corner kicks7-0-0Allowing more corner kicks0-2-1Same number of corner kicks1-0-0Making more saves1-0-1Allowing more saves7-1-0Same number of saves0-1-0Committing more fouls7-0-1Drawing more fouls7-0-1Drawing more fouls1-2-0Same number of fouls0-0-0Televised games3-0-1Non-televised games5-2-0Wearing white kits2-2-0Wearing striped kits4-0-0Wearing anthracite/pink kits0-0-0Sunday4-0-0Monday0-0-0Tursday4-1-1Friday0-1-0Saturday0-0-0August2-1-0September6-1-1October0-0-0 | | |
| Outshot by opponent1-1-1Same number of shots0-1-0Taking more corner kicks7-0-0Allowing more corner kicks0-2-1Same number of corner kicks1-0-0Making more saves1-0-1Allowing more saves7-1-0Same number of saves0-1-0Committing more fouls7-0-1Drawing more fouls1-2-0Same number of fouls0-0-0Televised games3-0-1Non-televised games5-2-0Wearing white kits2-2-0Wearing striped kits4-0-0Wearing anthracite/pink kits0-0-0Sunday0-0-0Triday0-0-0Sunday0-0-0Allowing0-0-0Sunday0-0-0Sunday0-0-0Comparison0-1-0Sunday0-0-0Sunday0-1-0Saturday0-1-0Saturday0-0-0August2-1-0September6-1-1October0-0-0 | lied at half | 2-0-0 |
| Outshot by opponent1-1-1Same number of shots0-1-0Taking more corner kicks7-0-0Allowing more corner kicks0-2-1Same number of corner kicks1-0-0Making more saves1-0-1Allowing more saves7-1-0Same number of saves0-1-0Committing more fouls7-0-1Drawing more fouls1-2-0Same number of fouls0-0-0Televised games3-0-1Non-televised games5-2-0Wearing white kits2-2-0Wearing striped kits4-0-0Wearing anthracite/pink kits0-0-0Sunday0-0-0Triday0-0-0Sunday0-0-0Allowing0-0-0Sunday0-0-0Sunday0-0-0Comparison0-1-0Sunday0-0-0Sunday0-1-0Saturday0-1-0Saturday0-0-0August2-1-0September6-1-1October0-0-0 | Outobe atting and and | 700 |
| Same number of shots0-1-0Taking more corner kicks7-0-0Allowing more corner kicks0-2-1Same number of corner kicks1-0-0Making more saves1-0-1Allowing more saves7-1-0Same number of saves0-1-0Committing more fouls7-0-1Drawing more fouls1-2-0Same number of fouls0-0-0Televised games3-0-1Non-televised games3-0-1Non-televised games2-2-0Wearing white kits2-2-0Wearing striped kits4-0-0Wearing anthracite/pink kits0-0-0Sunday0-0-0Tuesday0-0-0Thursday4-1-1Friday0-1-0Saturday0-0-0August2-1-0September6-1-1October0-0-0 | | |
| Taking more corner kicks7-0-0Allowing more corner kicks0-2-1Same number of corner kicks1-0-0Making more saves.1-0-1Allowing more saves.7-1-0Same number of saves.0-1-0Committing more fouls7-0-1Drawing more fouls.1-2-0Same number of fouls.0-0-0Televised games.3-0-1Non-televised games.3-0-1Non-televised games.2-2-0Wearing white kits.2-2-0Wearing striped kits.4-0-0Wearing anthracite/pink kits.0-0-0Sunday.4-0-0Monday.0-0-0Trideday.0-1-0Saturday.0-1-0August2-1-0September6-1-1October0-0-0 | | |
| Allowing more corner kicks0-2-1Same number of corner kicks1-0-0Making more saves.1-0-1Allowing more saves.7-1-0Same number of saves.0-1-0Committing more fouls.7-0-1Drawing more fouls.1-2-0Same number of fouls.0-0-0Televised games.3-0-1Non-televised games.5-2-0Wearing white kits.2-2-0Wearing red kits.2-0-1Wearing striped kits.4-0-0Wearing anthracite/pink kits.0-0-0Sunday.4-0-0Monday.0-0-0Tuesday.0-0-0Triday.0-1-0Saturday.0-1-0August.2-1-0September6-1-1October0-0-0 | | |
| Same number of corner kicks1-0-0Making more saves.1-0-1Allowing more saves.7-1-0Same number of saves.0-1-0Committing more fouls.7-0-1Drawing more fouls.1-2-0Same number of fouls.0-0-0Televised games.3-0-1Non-televised games.5-2-0Wearing white kits.2-2-0Wearing red kits.2-0-1Wearing striped kits.4-0-0Wearing anthracite/pink kits.0-0-0Sunday.4-0-0Monday.0-0-0Tuesday.0-0-0August.2-1-0Saturday0-10-0August.2-1-0September6-1-1October0-0-0 | | |
| Making more saves.1-0-1Allowing more saves.7-1-0Same number of saves.0-1-0Committing more fouls.7-0-1Drawing more fouls.1-2-0Same number of fouls.0-0-0Televised games.3-0-1Non-televised games.3-0-1Non-televised games.2-2-0Wearing white kits.2-0-1Wearing striped kits.2-0-1Wearing anthracite/pink kits.0-0-0Sunday.4-0-0Monday.0-0-0Tuesday.0-0-0Thursday.4-1-1Friday.0-1-0Saturday0-0-0August.2-1-0September6-1-1October0-0-0 | | |
| Allowing more saves 7-1-0 Same number of saves 0-1-0 Committing more fouls 7-0-1 Drawing more fouls 1-2-0 Same number of fouls 0-0-0 Televised games 3-0-1 Non-televised games 3-0-1 Non-televised games 2-2-0 Wearing white kits 2-2-0 Wearing red kits 2-0-1 Wearing striped kits 4-0-0 Wearing anthracite/pink kits 0-0-0 Sunday 4-0-0 Monday 0-0-0 Tridesday 0-0-0 August 2-1-0 September 6-1-1 October 0-0-0 | | |
| Same number of saves0-1-0Committing more fouls7-0-1Drawing more fouls1-2-0Same number of fouls0-0-0Televised games3-0-1Non-televised games5-2-0Wearing white kits2-2-0Wearing red kits2-0-1Wearing striped kits4-0-0Wearing anthracite/pink kits0-0-0Sunday4-0-0Monday0-0-0Tuesday0-0-0Thursday4-1-1Friday0-1-0Saturday0-0-0August2-1-0September6-1-1October0-0-0 | | |
| Committing more fouls7-0-1Drawing more fouls1-2-0Same number of fouls0-0-0Televised games3-0-1Non-televised games5-2-0Wearing white kits2-2-0Wearing red kits2-0-1Wearing striped kits4-0-0Wearing anthracite/pink kits0-0-0Sunday4-0-0Monday0-0-0Tuesday0-0-0Thursday4-1-1Friday0-1-0Saturday0-0-0August2-1-0September6-1-1October0-0-0 | | |
| Drawing more fouls 1-2-0 Same number of fouls 0-0-0 Televised games 3-0-1 Non-televised games 5-2-0 Wearing white kits 2-2-0 Wearing red kits 2-0-1 Wearing striped kits 4-0-0 Wearing anthracite/pink kits 0-0-0 Sunday 0-0-0 Monday 0-0-0 Trideday 0-0-0 August 2-10 September 6-11 October 0-0-0 | | |
| Same number of fouls0-0-0Televised games3-0-1Non-televised games5-2-0Wearing white kits2-2-0Wearing red kits2-0-1Wearing striped kits4-0-0Wearing anthracite/pink kits0-0-0Sunday4-0-0Monday0-0-0Tuesday0-0-0Thursday4-1-1Friday0-1-0Saturday0-0-0August2-1-0September6-1-1October0-0-0 | Committing more fouls | 7-0-1 |
| Televised games .3-0-1 Non-televised games .5-2-0 Wearing white kits .2-2-0 Wearing red kits .2-0-1 Wearing striped kits .4-0-0 Wearing anthracite/pink kits .0-0-0 Sunday | Drawing more fouls | 1-2-0 |
| Non-televised games 5-2-0 Wearing white kits 2-2-0 Wearing red kits 2-0-1 Wearing striped kits 4-0-0 Wearing anthracite/pink kits 0-0-0 Sunday 4-0-0 Monday 0-0-0 Tuesday 0-0-0 Thursday 4-11 Friday 0-1-0 Saturday 0-0-0 August 2-1-0 September 6-1-1 October 0-0-0 | Same number of fouls | 0-0-0 |
| Non-televised games 5-2-0 Wearing white kits 2-2-0 Wearing red kits 2-0-1 Wearing striped kits 4-0-0 Wearing anthracite/pink kits 0-0-0 Sunday 4-0-0 Monday 0-0-0 Tuesday 0-0-0 Thursday 4-11 Friday 0-1-0 Saturday 0-0-0 August 2-1-0 September 6-1-1 October 0-0-0 | | |
| Wearing white kits2-2-0Wearing red kits2-0-1Wearing striped kits4-0-0Wearing anthracite/pink kits0-0-0Sunday4-0-0Monday0-0-0Tuesday0-0-0Wednesday0-0-0Thursday4-1-1Friday0-1-0Saturday0-0-0August2-1-0September6-1-1October0-0-0 | | |
| Wearing red kits 2-0-1 Wearing striped kits 4-0-0 Wearing anthracite/pink kits 0-0-0 Sunday 4-0-0 Monday 0-0-0 Tuesday 0-0-0 Wearing anthracite/pink kits 0-0-0 Monday 0-0-0 Tuesday 0-0-0 Thursday 4-1-1 Friday 0-1-0 Saturday 0-0-0 August 2-1-0 September 6-1-1 October 0-0-0 | Non-televised games | 5-2-0 |
| Wearing red kits 2-0-1 Wearing striped kits 4-0-0 Wearing anthracite/pink kits 0-0-0 Sunday 4-0-0 Monday 0-0-0 Tuesday 0-0-0 Wearing anthracite/pink kits 0-0-0 Monday 0-0-0 Tuesday 0-0-0 Thursday 4-1-1 Friday 0-1-0 Saturday 0-0-0 August 2-1-0 September 6-1-1 October 0-0-0 | | |
| Wearing striped kits 4-0-0 Wearing anthracite/pink kits 0-0-0 Sunday 4-0-0 Monday 0-0-0 Tuesday 0-0-0 Wednesday 0-0-0 Thursday 4-1-1 Friday 0-1-0 Saturday 0-0-0 August 2-1-0 September 6-1-1 October 0-0-0 | | |
| Wearing anthracite/pink kits 0-0-0 Sunday 4-0-0 Monday 0-0-0 Tuesday 0-0-0 Wednesday 0-0-0 Thursday 4-1-1 Friday 0-1-0 Saturday 0-0-0 August 2-1-0 September 6-1-1 October 0-0-0 | | |
| Sunday 4-0-0 Monday 0-0-0 Tuesday 0-0-0 Wednesday 0-0-0 Thursday 4-1-1 Friday 0-1-0 Saturday 0-0-0 August 2-1-0 September 6-1-1 October 0-0-0 | | |
| Monday 0-0-0 Tuesday. 0-0-0 Wednesday. 0-0-0 Thursday. 4-1-1 Friday. 0-1-0 Saturday 0-0-0 August 2-1-0 September 6-1-1 October 0-0-0 | Wearing anthracite/pink kits | 0-0-0 |
| Monday 0-0-0 Tuesday. 0-0-0 Wednesday. 0-0-0 Thursday. 4-1-1 Friday. 0-1-0 Saturday 0-0-0 August 2-1-0 September 6-1-1 October 0-0-0 | Currenterie | 4.0.0 |
| Tuesday | | |
| Wednesday | | |
| Thursday | | |
| Friday | | |
| Saturday0-0-0 August2-1-0 September6-1-1 October0-0-0 | | |
| August | | |
| September6-1-1 October0-0-0 | Saturday | 0-0-0 |
| September6-1-1 October0-0-0 | August | 210 |
| October0-0-0 | | |
| | | |
| November0-0-0 | | |
| | November | 0-0-0 |

THE LAST TIME...

| TEAM | |
|---------------------------------------|---|
| | |
| Scored 5 goals | vs. Northwestern State (NCAA Tournament 1st Round) (11/12/21) |
| | vs. Northwestern state (Nexa Yournament ist Nound) (1)/2/21) |
| | |
| | |
| · · · · · · · · · · · · · · · · · · · | |
| | at Mississippi State (9/16/22) |
| | |
| | at #21 NC State (NCAA Tournament 1st Round) (11/11/17) |
| | at #13 BYU (9/8/22) |
| | at Mississippi State (9/16/22) |
| , | |
| | vs. Texas A&M (9/29/22) |
| · · · · · · · · · · · · · · · · · · · | |
| · · · | |
| | |
| | |
| Allowed 20-plus shots | |
| | |
| Allowed 10-14 shots | |
| Allowed 5-9 shots | |
| Allowed 1-4 shots | |
| Allowed 0 shots | vs. Duquesne (Penn State Invitational) (8/17/18) |
| Won in overtime | at Vanderbilt (10/10/21) |
| Lost in overtime | vs. #3 North Carolina (8/22/21) |
| | vs. Georgia (10/27/19) |
| | |
| | |
| | vs. Vanderbilt (SECT Semifinals) (11/2/17) |
| Lost a penalty kick shootout | vs. Rutgers (NCAA Elite 8) (11/26/21) |
| | |

INDIVIDUAL

| Scored 3 goals in a half | Julie Williford vs. LSU (11/2/01) |
|--|--|
| Scored 2 goals in a half | |
| Scored 4 goals in a match | Parker Goins vs. Abilene Christian (8/27/17) |
| Scored 3 goals in a match | Anna Podojil vs. Mississippi State (10/13/19) |
| Scored a goal in the first minute of a match | Ainsley Erzen (39 seconds) vs. Western Michigan (9/1/22) |
| Had 4 assists in a match | N/A |
| Had 3 assists in a match | Ava Tankersley at Oklahoma (8/25/22) |
| Took 10+ shots in a match | |
| | |
| Had 10-15 saves in a match | 11 by Taylor Beitz at Mississippi State (10/18/18 |
| Recorded a shutout | |
| Had consecutive shutouts | . Grace Barbara at #8 South Carolina (9/25/22) and vs. Texas A&M (9/29/22) |
| | |

STARTERS MATCH-BY-MATCH

2022 RECORD: 8-2-1 • HOME: 5-0-0 • AWAY: 3-2-1 • NEUTRAL: 0-0-0 • SEC: 3-1-0

| Date | Opponent | GK | | | | | | | | | | |
|------|-----------------|---------|--------|-------------|---------|--------|--------|------------|----------|------------|------------|------------|
| 8/18 | Saint Louis | Barbara | Hunter | Swindall Lu | uebbert | Fitch | Malham | E. Podojil | Franklin | De Filippo | A. Podojil | Tankersley |
| 8/25 | Oklahoma | Barbara | Riley | Swindall Lu | uebbert | Hauser | Malham | E. Podojil | Franklin | De Filippo | A. Podojil | Tankersley |
| 8/28 | Arkansas St. | Barbara | Riley | Swindall B | Berman | Hauser | Malham | E. Podojil | Franklin | De Filippo | A. Podojil | Tankersley |
| 9/1 | W. Michigan | Barbara | Riley | Swindall B | Berman | Hauser | Malham | Erzen | Franklin | De Filippo | A. Podojil | Tankersley |
| 9/4 | Michigan St. | Barbara | Riley | Swindall A | Aragon | Hauser | Malham | E. Podojil | Franklin | De Filippo | A. Podojil | Tankersley |
| 9/8 | #13 BYU | Barbara | Riley | Swindall | Flynn | Hauser | Malham | E. Podojil | Franklin | De Filippo | A. Podojil | Tankersley |
| 9/11 | GCU | Barbara | Riley | Swindall | Flynn | Hauser | Malham | E. Podojil | Franklin | De Filippo | A. Podojil | Tankersley |
| 9/16 | Mississippi St. | Barbara | Riley | Swindall | Susi | Hauser | Malham | E. Podojil | Franklin | De Filippo | A. Podojil | Tankersley |
| 9/22 | Auburn | Barbara | Riley | Swindall A | Aragon | Hauser | Malham | E. Podojil | Franklin | De Filippo | A. Podojil | Tankersley |
| 9/25 | #8 S. Carolina | Barbara | Riley | Reemtsen | Flynn | Hauser | Erzen | E. Podojil | Franklin | De Filippo | A. Podojil | Tankersley |
| 9/29 | Texas A&M | Barbara | Riley | Reemtsen | Flynn | Hauser | Malham | E. Podojil | Franklin | De Filippo | A. Podojil | Tankersley |

2022 OVERALL STATS

| | Date | Opponent | | Score | Att. |
|---|------------|--------------------|---|-------|------|
| | 08/18/2022 | at Saint Louis | L | 0-1 | 3102 |
| | 08/25/2022 | at Oklahoma | W | 6-1 | 1429 |
| | 08/28/2022 | Arkansas St. | w | 4-1 | 1578 |
| | 09/01/2022 | Western Mich. | W | 3-0 | 2251 |
| | 09/04/2022 | Michigan St. | w | 1-0 | 1568 |
| | 09/08/2022 | at BYU | Т | 3-3 | 3813 |
| | 09/11/2022 | at Grand Canyon | w | 3-0 | 635 |
| * | 09/16/2022 | at Mississippi St. | L | 0-2 | 547 |
| * | 09/22/2022 | Auburn | w | 1-0 | 1458 |
| * | 09/25/2022 | at South Carolina | w | 1-0 | 2200 |
| * | 09/29/2022 | Texas A&M | W | 1-0 | 1688 |

Team statistics

| | ARK | OPP |
|------------------------|--------|--------|
| SHOT STATISTICS | | |
| Goals-Shot attempts | 23-179 | 8-104 |
| Goals scored per game | 2.09 | 0.73 |
| Shot pct. | .128 | .077 |
| Shots on goal-Attempts | 88-179 | 45-104 |
| SOG pct. | .492 | .433 |
| Shots/Game | 16.3 | 9.5 |
| Assists | 21 | 10 |
| GOAL BREAKDOWN | | |
| Total Goals | 23 | 8 |
| Penalty | 1 | 0 |
| Unassisted | - | - |
| Overtime | 0 | 0 |
| Goals scored average | 2.09 | 0.73 |
| CORNER KICKS | 71 | 38 |
| PENALTY KICKS | 1-1 | 0-0 |
| OFFSIDES | 34 | 22 |
| PENALTIES | | |
| Fouls | 123 | 96 |
| Yellow cards | 17 | 17 |
| Red cards | 0 | 0 |
| ATTENDANCE | | |
| Total | 8543 | 11726 |
| Dates/Avg Per Date | 5/1709 | 6/1954 |
| Neutral Site #/Avg | 0/0 | - |

| Record | | | Overall | | | Home | | - | Away | | Neutral | |
|--|--|---------------------------------------|-----------------------------------|---|--|--|--|---|---|--|--|--|
| | Games | 8-2-1 | | | | 5-0-0 | | 3-2-1 | | 0-0-0 | | |
| Conference | | | | 3-1-0 | | | 2-0-0 | | 1-1-0 | | 0-0-0 | |
| Nor | -Conference | | | 5-1-1 | _ | 3-0 | 0-0 | 2 | 2-1-1 | | 0-0-0 | |
| # | Player | GP | G | A | PTS | SH | SH% | SOG | SOG | % GW | G PK-ATT | |
| 21 | Tankersley, Ava | 11 | 3 | 9 | 15 | 24 | .125 | 15 | .62 | | 1 0-0 | |
| 16 | | 11 | 5 | 4 | 14 | 29 | .172 | 15 | .51 | _ | 2 1-1 | |
| 11 | De Filippo, Jessica | 11 | 4 | 3 | 11 | 32 | .125 | 17 | .53 | | 1 0-0 | |
| | Franklin, Bea | 11 | 2 | 1 | 5 | 14 | .143 | 5 | .35 | | 1 0-0 | |
| 22 | | 11 | 2 | 1 | 5 | 8 | .250 | 5 | .62 | | 1 0-0 | |
| 10 | | 10 | 2 | 0 | 4 | 6 | .333 | 5 | .83 | _ | 0 0-0 | |
| 17 14 | Flynn, Shana | 10 11 | 1 | 1 0 | 3 | 13 8 | .077 | 6 5 | .46 .62 | | 1 0-0 1 0-0 | |
| 14 88 | Malham, Makenzie Saul, McKenna | 11 | 1 | 0 | 2 | 0 4 | .125 | 3 | .62 | | 0-0 | |
| 20 | | 11 | 0 | 2 | 2 | 3 | .000 | 1 | | | 0 0-0 | |
| 36 | | 11 | 0 | 0 | 0 | 9 | .000 | 2 | .22 | _ | 0 0-0 | |
| 30 | | 10 | 0 | 0 | 0 | 6 | .000 | 4 | | | 0 0-0 | |
| 7 | | 10 | 0 | 0 | 0 | 4 | .000 | 0 | .00 | | 0 0-0 | |
| 33 | Aragon, Sophia | 8 | 0 | 0 | 0 | 4 | .000 | 2 | .50 | | 0 0-0 | |
| 23 | | 11 | 0 | 0 | 0 | 4 | .000 | 0 | .00 | _ | 0 0-0 | |
| 99 | - , , | 7 | 0 | 0 | 0 | 3 | .000 | 0 | .00 | | 0 0-0 | |
| 9 | Matise, Keller | 7 | 0 | 0 | 0 | 2 | .000 | 1 | .50 | _ | 0 0-0 | |
| 18 | Swindall, Reagan | 11 | 0 | 0 | 0 | 2 | .000 | 1 | .50 | 0 | 0-0 | |
| 66 | Luebbert, Izzy | 7 | 0 | 0 | 0 | 2 | .000 | 1 | .50 | 0 | 0 0-0 | |
| 6 | Wehby, Mia | 3 | 0 | 0 | 0 | 1 | .000 | 0 | .00 | 0 | 0-0 | |
| 19 | Reemtsen, Margot | 7 | 0 | 0 | 0 | 1 | .000 | 0 | .00 | 0 | 0-0 | |
| 42 | Tommack, Taylor | 3 | 0 | 0 | 0 | 0 | .000 | 0 | .00 | 0 | 0-0 | |
| 2 | Jeffrey, Ainsley | 3 | 0 | 0 | 0 | 0 | .000 | 0 | .00 | 0 | 0-0 | |
| | Hunter, Bryana | 1 | 0 | 0 | 0 | 0 | .000 | 0 | .00 | _ | 0 0-0 | |
| 1 | Cota-Yarde, Sierra | 1 | 0 | 0 | 0 | 0 | .000 | 0 | .00 | | 0 0-0 | |
| 0 | | 11 | 0 | 0 | 0 | 0 | .000 | 0 | | | 0 0-0 | |
| 28 | Tanner, Lauren | 4 | 0 | 0 | 0 | 0 | .000 | 0 | | | 0 0-0 | |
| 24 | Fitch, Van | 1 | 0 | 0 | 0 | 0 | .000 | 0 | .00 | | 0 0-0 | |
| 27 | Laurie, Kacie | 3 | 0 | 0 | 0 | 0 | .000 | 0 | .00 | | 0 0-0 | |
| | | - | | | | | | | | _ | | |
| Tot | al | 11 | 23 | 21 | 67 | 179 | .128 | 88 | .49 | 2 | - 1-1 | |
| Tot | | - | | 21 | | 179 | | | | 2 | | |
| Tot | al ponents Goalie | 11 11 GP | 23 8 | 21 10 1IN. | 67 26 GA | 179 104 GAAV(| .128 .077 G SAV | 88 45 /ES | .49 .43 PCT \ | 2 3 V-L-T | - 1-1 | |
| Tot Op ## | al ponents Goalie Cota-Yarde, Sierra | 11 11 GP | 23 8 N | 21 10 11N. 3:34 | 67 26 GA | 179 104 GAAV(6.63 | .128 .077 G SAV | 88 45 /ES 0. | .49 .43 PCT \ 000 | 2 3 W-L-T 0-0-0 | - 1-1 - 0-0 SHO/CBO 0/0 | |
| Tot Op ## 1 0 | al ponents Goalie Cota-Yarde, Sierra Barbara, Grace | 11 11 GP | 23 8 13 945 | 21 10 MIN. 3:34 5:05 | 67 26 GA 1 7 | 179 104 GAAVO 6.63 0.67 | .128 .077 G SAV | 88 45 /ES 0 . 37 . | .49 .43 PCT \ 000 841 | 2 3 V-L-T 0-0-0 8-2-1 | - 1-1 - 0-0 SHO/CBO 0/0 6/0 | |
| Tot Op ## 1 0 TM | al ponents Goalie Cota-Yarde, Sierra Barbara, Grace TEAM | 11 11 GP 1 11 - | 23 8 13 945 00 | 21 10 11 10 11 10 10 11 10 11 10 10 | 67 26 GA 1 7 0 | 179 104 GAAVO 6.63 0.67 0.00 | .128 .077 G SAV | 88 45 /ES 0 . 37 . 0 . | .49 .43 PCT \ 000 841 000 | 2 3 W-L-T 0-0-0 8-2-1 0-0-0 | - 1-1 - 0-0 SHO/CBO 0/0 6/0 0/0 | |
| Tot Op ## 1 0 TM Tot | al ponents Goalie Cota-Yarde, Sierra Barbara, Grace TEAM al | 11 11 11 11 11 - 11 | 23 8 13 945 00 958 | 21 10 11 10 11 10 10 11 10 10 | 67 26 1 7 0 8 | 179 104 GAAV(6.63 0.67 0.00 0.75 | .128 .077 G SAV | 88 45 0 . 37 . 0 . 37 . | .49 .43 PCT \ 000 841 000 822 1 | 2 3 W-L-T 0-0-0 8-2-1 0-0-0 8-2-1 | - 1-1 - 0-0 SHO/CBO 0/0 6/0 0/0 6 | |
| Tot Op ## 1 0 TM Tot | al ponents Goalie Cota-Yarde, Sierra Barbara, Grace TEAM | 11 11 GP 1 11 - | 23 8 13 945 00 | 21 10 11 10 11 10 10 11 10 10 | 67 26 GA 1 7 0 | 179 104 GAAVO 6.63 0.67 0.00 | .128 .077 G SAV | 88 45 0 . 37 . 0 . 37 . | .49 .43 PCT \ 000 841 000 822 1 | 2 3 W-L-T 0-0-0 8-2-1 0-0-0 | - 1-1 - 0-0 SHO/CBO 0/0 6/0 0/0 | |
| Tot Op ## 1 0 TM Tot Op | al ponents Goalie Cota-Yarde, Sierra Barbara, Grace TEAM al | 11 11 11 11 11 - 11 | 23 8 13 945 00 958 | 21 10 11 10 11 10 10 11 10 10 | 67 26 1 7 0 8 | 179 104 GAAV(6.63 0.67 0.00 0.75 | .128 .077 G SAV | 88 45 0 . 37 . 0 . 37 . | .49 .43 PCT \ 000 841 000 822 1 | 2 3 W-L-T 0-0-0 8-2-1 0-0-0 8-2-1 | - 1-1 - 0-0 SHO/CBO 0/0 6/0 0/0 6 | |
| Tot Op ## 1 0 TM Tot Op | al ponents Goalie Cota-Yarde, Sierra Barbara, Grace TEAM al ponents Is by Periods | 11 11 11 11 11 - 11 | 23 8 13 945 00 958 | 21 10 110 3:34 5:05 5:00 3:39 3:39 | 67 26 1 7 0 8 | 179 104 GAAV(6.63 0.67 0.00 0.75 | .128 .077 G SAV | 88 45 0 . 37 . 0 . 37 . | .49 .43 PCT \ 000 841 000 822 744 | 2 3 W-L-T 0-0-0 8-2-1 0-0-0 8-2-1 | - 1-1 - 0-0 SHO/CBO 0/0 6/0 0/0 6 | |
| Tot Op ## 1 0 TM Tot Op | al ponents Cota-Yarde, Sierra Barbara, Grace TEAM al ponents Is by Periods m | 11 11 11 11 11 - 11 | 23 8 13 945 00 958 | 21 10 110 3:34 3:05 0:00 39 39 39 | 67 26 GA 1 7 0 8 23 | 179 104 GAAVG 6.63 0.67 0.00 0.75 2.16 | .128 .077 G SAV 3 7 5 5 | 88 45 /ES 0 . 37 . 37 . 67 . | .49 .43 PCT \ 000 841 000 822 744 | 2 3 W-L-T 0-0-0 8-2-1 0-0-0 8-2-1 2-8-1 | - 1-1 - 0-0 SHO/CBO 0/0 6/0 0/0 6 2 | |
| Tot Op ## 1 0 TM Tot Op Goa Tea Ark | al ponents Cota-Yarde, Sierra Barbara, Grace TEAM al ponents Is by Periods m | 11 11 11 11 11 - 11 | 23 8 13 945 00 958 | 21 10 110 3:34 3:05 0:00 39 39 39 | 67 26 1 7 0 8 23 .st | 179 104 GAAV(6.63 0.67 0.00 0.75 2.16 2.16 | .128 .077 G SAV 3 7 0 5 | 88 45 /ES 37 37 37 67 | .49 .43 PCT \ 000 841 000 822 744 | 2 3 V-L-T 0-0-0 8-2-1 0-0-0 8-2-1 2-8-1 2-8-1 | - 1-1 - 0-0 SHO/CBO 0/0 6/0 0/0 6 2 TOTAL | |
| Tot Op ## 1 0 TM Tot Op Goa Ark Opp | al ponents Goalie Cota-Yarde, Sierra Barbara, Grace TEAM al ponents Is by Periods m ponents | 11 11 11 11 11 - 11 | 23 8 13 945 00 958 | 21 10 110 3:34 3:05 0:00 39 39 39 | 67 26 1 1 7 0 8 23 .st 14 | 179 104 GAAVG 6.63 0.67 0.00 0.75 2.16 2.16 9 | .128 .077 G SAV 3 7 0 5 | 88 45 /ES 0 37 37 67 0 7 0 7 0 7 0 7 0 7 0 0 0 0 0 | .49 .43 PCT \ 000 841 000 822 744 | 2 3 V-L-T 0-0-0 8 -2-1 0-0-0 8-2-1 2-8-1 72 0 | - 1-1 - 0-0 SHO/CBO 0/0 6/0 0/0 6 2 TOTAL 23 | |
| Tot Op ## 1 0 TM Tot Op Goa Ark Opp | al ponents Goalie Cota-Yarde, Sierra Barbara, Grace TEAM al ponents Is by Periods m ponents ts by Periods | 11 11 11 11 11 - 11 | 23 8 13 945 00 958 | 21 10 4IN. 3:34 5:05 5:00 :39 :39 1 | 67 26 1 1 7 0 8 23 .st 14 | 179 104 GAAVG 6.63 0.67 0.00 0.75 2.16 2.16 9 | .128 .077 | 88 45 /ES 0 37 37 67 0 7 0 7 0 7 0 7 0 7 0 0 0 0 0 | .49 .43 PCT \ 000 841 000 822 744 | 2 3 V-L-T 0-0-0 8-2-1 0-0-0 8-2-1 2-8-1 0-0-0 8-2-1 2-8-1 0-0-0 8-2-1 2-8-1 0-0 0-0-0 8-2-1 0-0 0-0-0-0-0-0-0-0-0-0-0-0-0-0-0-0-0 | - 1-1 - 0-0 SHO/CBO 0/0 6/0 0/0 6 2 TOTAL 23 | |
| Tot Op ## 1 0 TM Tot Op Goa Ark Opp Sho | al ponents Goalie Cota-Yarde, Sierra Barbara, Grace TEAM al ponents Is by Periods m connents ts by Periods m | 11 11 11 11 11 - 11 | 23 8 13 945 00 958 | 21 10 4IN. 3:34 5:05 5:00 :39 :39 1 | 67 26 GA 1 7 0 8 23 5 5 | 179 104 GAAV(6.63 0.00 0.75 2.16 2nd 9 3 | 128 .077 5 SAV 3 7 7 5 5 5 | 88 45 0 . 37 . 37 . 37 . 0 . 0 . 0 . 0 . 0 . 0 . 0 . 0 . 0 . | .49 .43 000 841 744 744 000 | 2 3 V-L-T 0-0-0 8-2-1 0-0-0 8-2-1 2-8-1 0-0-0 8-2-1 2-8-1 0-0-0 8-2-1 2-8-1 0-0 0-0-0 8-2-1 0-0 0-0-0-0-0-0-0-0-0-0-0-0-0-0-0-0-0 | - 1-1 - 0-0 SHO/CBO 0/0 6/0 0/0 6 2 TOTAL 23 8 | |
| Tot Op 1 0 TM Tot Op Goa Tea Ark Opp Sho Tea Ark | al ponents Goalie Cota-Yarde, Sierra Barbara, Grace TEAM al ponents Is by Periods m connents ts by Periods m | 11 11 11 11 11 - 11 | 23 8 13 945 00 958 | 21 10 4IN. 3:34 5:05 5:00 :39 :39 1 :39 | 67 26 GA 1 7 0 8 23 St 14 5 5 | 179 104 GAAV(6.63 0.67 0.00 0.75 2.16 2.16 2.16 9 3 2.16 | 128 .077 5 SAV 5 SAV 5 5 1 1 4 | 88 45 (ES 0 . 37 . 37 . 37 . 67 . 0 0 0 0 | .49 .43 PCT \ 000 841 744 2 00 0 | 2 3 V-L-T 0-0-0 8-2-1 0-0-0 8-2-1 2-8-1 72 0 0 0 | - 1-1 - 0-0 SHO/CBO 0/0 6/0 0/0 6 2 TOTAL 23 8 TOTAL | |
| Tot Op ## 1 0 TM Tot Op Goa Ark Opp Sho Tea Ark Opp | al ponents Goalie Cota-Yarde, Sierra Barbara, Grace TEAM al ponents Is by Periods m ponents ts by Periods m ponents ts by Periods m | 11 11 11 11 11 - 11 | 23 8 13 945 00 958 | 21 10 4IN. 3:34 5:05 5:00 :39 :39 1 :39 | 67 26 GA 1 7 0 8 23 5 5 5 5 | 179 104 GAAV(6.63 0.67 0.00 0.75 2.16 2.16 9 3 2.16 9 3 2.16 | 128 .077 5 SAV 5 SAV 5 5 1 1 4 | 88 45 (ES 0 . 37 . . 37 . . 37 . . 67 . . 0 . . 0 . . 0 . . 0 . . 0 . . | .49 .43 PCT \ 000 841 744 2 00 0 | 2 3 3 N-L-T 0-0-0 8-2-1 0-0-0 8-2-1 2-8-1 72 0 0 0 1 1 1 1 1 1 1 1 1 1 1 1 1 | - 1-1 - 0-0 SHO/CBO 0/0 6/0 0/0 6 2 TOTAL 23 8 ********************************** | |
| Tot Op ## 1 0 TM Tot Op Goa Ark Opp Sho Tea Ark Opp | al ponents Goalie Cota-Yarde, Sierra Barbara, Grace TEAM al ponents Is by Periods m ponents ts by Periods m ponents es by Periods | 11 11 11 11 11 - 11 | 23 8 13 945 00 958 | 21 10 41N. 3:34 5:05 5:00 :39 :39 1 1 : 7 6 | 67 26 GA 1 7 0 8 23 5 5 5 5 | 179 104 GAAV(6.63 0.67 0.00 0.75 2.16 2.16 9 3 2.16 9 3 2.16 | .128 .077 5 SAV 3 7 7 9 5 5 5 | 88 45 (ES 0 . 37 . . 37 . . 37 . . 67 . . 0 . . 0 . . 0 . . 0 . . 0 . . | .49 .43 PCT \ 000 841 000 822 1 744 2 00 | 2 3 3 N-L-T 0-0-0 8-2-1 0-0-0 8-2-1 2-8-1 72 0 0 0 1 1 1 1 1 1 1 1 1 1 1 1 1 | - 1-1 - 0-0 SHO/CBO 0/0 6/0 0/0 6 2 TOTAL 23 8 ********************************** | |
| Tot Op ### 1 0 TM Tot Op Goa Ark Opp Sho Tea Ark Opp Sho Sho | al ponents Goalie Cota-Yarde, Sierra Barbara, Grace TEAM al ponents Is by Periods m ponents ts by Periods m ponents es by Periods m | 11 11 11 11 11 - 11 | 23 8 13 945 00 958 | 21 10 11N. 3:34 5:05 5:00 :39 :39 1 1 :39 1 : 39 1 : 1 : 5 : 5 : 1 : 5 : 1 : 1 : 5 : 5 : | 67 26 3 3 3 3 3 3 3 3 3 3 3 3 3 3 3 3 3 3 | 179 104 GAAVQ 6.63 0.67 2.16 9 3 2nd 102 42 | 128 .077 5 SAV 7 0 5 5 5 0 1 | 88 45 0 . 37 . 67 . 001 . 001 . 001 . 001 . | .49 .43 PCT \ 000 841 000 822 1 744 2 00 | 2 3 V-L-T 0-0-0 8-2-1 0-0-0 B-2-1 2-8-1 72 0 0 0 0 0 0 0 0 0 0 0 0 0 | - 1-1 - 0-0 SHO/CBO 0/0 6/0 0/0 6 2 TOTAL 23 8 TOTAL 179 104 | |
| Tot Op ### 1 0 TM Tot Op Goa Tea Ark Opp Sho Tea Ark Opp Sav Tea Ark | al ponents Goalie Cota-Yarde, Sierra Barbara, Grace TEAM al ponents Is by Periods m ponents ts by Periods m ponents es by Periods m | 11 11 11 11 11 - 11 | 23 8 13 945 00 958 | 21 10 11 3:34 3:34 3:05 3:00 3:39 11 1: 7 6 11 | 67 26 1 7 0 8 23 5 5 5 5 5 5 5 5 5 5 5 5 5 5 5 5 5 5 | 179 104 GAAVC 6.63 0.67 0.00 0.75 2.16 2nd 9 3 3 2nd 102 2nd 102 2nd | 128 .077 5 SAV 7 0 0 5 5 5 1 0 1 0 1 0 1 0 1 0 1 0 1 0 1 0 1 0 1 0 | 88 45 0 . 37 . 37 . 67 . 0011 0 0011 0 0011 0 0011 0 | .49 .43 PCT \ 000 841 000 822 1 744 2 00 | 2 3 N-L-T 0-0-0 8-2-1 0-0-0 B-2-1 2-8-1 72 0 0 0 0 72 0 0 72 0 0 72 72 72 72 72 72 72 72 72 72 | - 1-1 - 0-0 SHO/CBO 0/0 6/0 0/0 6 2 TOTAL 23 8 TOTAL 179 104 TOTAL | |
| Tot Op TM Tot Op Goa Ark Opp Sho Tea Ark Opp Sho Tea Ark Opp Tea Ark Opp | al Goalie Cota-Yarde, Sierra Barbara, Grace TEAM al ponents Is by Periods m bonents ts by Periods m bonents es by Periods m bonents bonents bonents bonents bonents bonents | 11 11 11 11 11 - 11 | 23 8 13 945 00 958 | 21 10 11 3:34 3:34 3:05 3:00 3:39 11 1: 7 6 11 | 67 26 1 1 7 0 8 23 5 5 5 5 5 5 5 7 2 2 5 7 7 2 | 179 104 GAAV(6.63 0.67 0.00 0.75 2.16 2nd 9 3 3 2nd 102 2nd 102 2nd 2nd 2nd 2nd 2nd 2nd 2nd 2nd 2nd 2n | 128 .077 5 SAV 7 0 0 5 5 5 1 0 1 0 1 0 1 0 1 0 1 0 1 0 1 0 1 0 1 0 | 88 45 0 . 37 . 0 . 0 . 0 . 0 . 0 . 0 . 0 . 0 . 0 . 0 . | .49 .43 PCT \ 000 841 000 822 1 744 2 00 | 2 3 N-L-T 0-0-0 8-2-1 0-0-0 8-2-1 2-8-1 72 0 0 0 72 0 0 72 0 0 0 0 0 0 0 0 0 0 0 0 0 | - 1-1 - 0-0 SHO/CBO 0/0 6/0 0/0 6 2 TOTAL 23 8 TOTAL 179 104 TOTAL 37 | |
| Tot Op TM Tot Op Goa Ark Opp Sho Tea Ark Opp Sho Tea Ark Opp Cor | al ponents Goalie Cota-Yarde, Sierra Barbara, Grace TEAM al ponents Is by Periods m bonents ts by Periods m bonents es by Periods m bonents es by Periods m bonents es by Periods m | 11 11 11 11 11 - 11 | 23 8 13 945 00 958 | 21 10 4IN. 3:34 5:05 5:00 1:39 1 1 1 7 6 1 1 3 | 67 26 1 7 0 8 23 5 5 5 5 5 5 5 5 5 5 7 2 2 5 5 7 2 2 | 179 104 GAAV(6.63 0.67 0.00 0.75 2.16 2 2nd 9 3 3 2nd 102 42 42 2nd 2 2nd 2 2nd 2 2 2 2 2 2 2 2 2 2 2 | 128 .077 5 5 5 6 1 1 1 1 1 1 1 1 1 1 1 1 1 | 88 45 0 . 37 . 37 . 37 . 37 . 0 . 0 . 0 . 0 . 0 . 0 . 0 . 0 . 0 . 0 . 0 . 0 . 0 . 0 . | .49 .43 PCT \ 000 841 000 841 822 1 744 2 00 01 | 2 3 N-L-T 0-0-0 8-2-1 0-0-0 3-2-1 2-8-1 72 0 0 0 72 0 0 0 0 0 0 0 0 0 0 0 0 0 | - 1-1 - 0-0 SHO/CBO 0/0 6/0 0/0 6 2 TOTAL 23 8 TOTAL 179 104 TOTAL 37 67 | |
| Tot Op TM Tot Op Goa Ark Opp Sho Tea Ark Opp Sho Tea Ark Opp Tea Ark Opp | al ponents Goalie Cota-Yarde, Sierra Barbara, Grace TEAM al ponents Is by Periods m bonents ts by Periods m bonents es by Periods m bonents es by Periods m bonents m | 11 11 11 11 11 - 11 | 23 8 13 945 00 958 | 21 10 4IN. 3:34 5:05 5:00 1:39 1 1 1 1 3 3 1 1 3 | 67 26 1 1 7 0 8 23 5 5 5 5 5 5 5 7 2 2 5 7 7 2 | 179 104 GAAV(6.63 0.67 0.00 0.75 2.16 2nd 9 3 3 2nd 102 2nd 102 2nd 2nd 2nd 2nd 2nd 2nd 2nd 2nd 2nd 2n | 128 .077 5 5 5 5 1 1 1 1 1 1 1 1 1 1 1 1 1 | 88 45 0 . 37 . 37 . 37 . 37 . 37 . 37 . 37 . 37 . 37 . 37 . 37 . 37 . 37 . 37 . 37 . 37 . 0 . 0 . 0 . 0 . 0 . 0 . 0 . 0 . 0 . | .49 .43 PCT \ 000 841 000 841 822 1 744 2 00 01 | 2 3 N-L-T 0-0-0 8-2-1 0-0-0 8-2-1 2-8-1 72 0 0 0 72 0 0 72 0 0 0 0 0 0 0 0 0 0 0 0 0 | - 1-1 - 0-0 SHO/CBO 0/0 6/0 0/0 6 2 TOTAL 23 8 TOTAL 179 104 TOTAL 37 | |
| Tot Op ## 1 0 TM Tot Op Goa Ark Opp Sho Tea Ark Opp Sho Tea Ark Opp Corr Tea Ark | al ponents Goalie Cota-Yarde, Sierra Barbara, Grace TEAM al ponents Is by Periods m bonents ts by Periods m bonents es by Periods m bonents es by Periods m bonents m | 11 11 11 11 11 - 11 | 23 8 13 945 00 958 | 21 10 10 3:34 5:05 5:00 139 11 7 6 11 11 3 3 | 67 26 1 7 0 8 23 5 14 5 5 14 5 5 14 14 5 5 14 14 5 5 12 14 14 5 5 12 14 14 5 5 12 14 12 1 1 7 12 1 1 7 1 | 179 104 GAAVU 6.633 0.67 0.00 0.75 2.16 2nd 102 42 2nd 2nd 2nd 2nd 2nd 2nd 2nd 2nd 2nd 2n | .128 .077 5 SAV 3 5 5 5 1 1 5 5 5 1 1 1 1 1 1 1 5 5 5 1 1 1 5 5 5 1 1 1 5 5 5 1 7 1 5 5 5 1 7 1 9 | 88 45 (ES 0 37 37 67 0 0 | .49 .43 PCT \ 000 841 000 841 822 1 744 2 00 01 | 2 3 N-L-T 0-0-0 8-2-1 0-0-0 3-2-1 2-8-1 72 0 0 0 72 0 0 0 72 0 0 0 72 0 0 0 72 0 0 72 0 0 72 72 72 72 72 72 72 72 73 74 75 75 75 75 75 75 75 75 75 75 | - 1-1 - 0-0 SHO/CBO 0/0 6/0 0/0 6 2 TOTAL 23 8 TOTAL 179 104 TOTAL 37 67 TOTAL | |
| Tot Op ## 1 0 TM Tot Op Goa Ark Opp Sho Tea Ark Opp Sav Tea Ark Opp Corr Tea Ark | al ponents Goalie Cota-Yarde, Sierra Barbara, Grace TEAM al ponents Is by Periods m bonents ts by Periods m bonents es by Periods m bonents hers by Periods m bonents | 11 11 11 11 11 - 11 | 23 8 13 945 00 958 | 21 10 10 3:34 5:05 5:00 139 11 7 6 11 11 3 3 | 67 26 1 7 0 8 23 5 5 14 5 5 14 5 5 5 14 7 7 2 2 5 5 1 7 7 2 2 5 5 1 7 7 2 2 3 1 3 | 179 104 GAAVU 6.63 0.67 0.00 0.75 2.16 2nd 102 42 2nd 2nd 2nd 2nd 2nd 42 42 42 42 44 8 48 | .128 .077 5 SAV 3 5 5 5 1 1 5 5 5 1 1 1 1 1 1 1 5 5 5 1 1 1 5 5 5 1 1 1 5 5 5 1 7 1 5 5 5 1 7 1 9 | 88 45 0 . 37 . 37 . 37 . 37 . 0 . | .49 .43 PCT \ 000 841 000 841 822 1 744 2 00 01 | 2 3 N-L-T 0-0-0 8-2-1 0-0-0 3-2-1 2-8-1 72 0 0 0 72 0 0 0 72 0 0 0 72 0 0 0 0 0 0 0 0 0 0 0 0 0 | - 1-1 - 0-0 SHO/CBO 0/0 6/0 0/0 6 2 TOTAL 23 8 TOTAL 179 104 TOTAL 37 67 TOTAL 37 71 | |
| Tot Op ## 1 0 TM Tot Op Goa Ark Opp Sho Tea Ark Opp Sav Tea Ark Opp Corr Tea Ark | al ponents Goalie Cota-Yarde, Sierra Barbara, Grace TEAM al ponents Is by Periods m bonents es by Periods m bonents es by Periods m bonents hers by Periods m bonents hers by Periods m bonents hers by Periods m | 11 11 11 11 11 - 11 | 23 8 13 945 00 958 | 21 10 11N. 3:34 5:05 5:00 139 139 14 7 6 6 11 1 1 3 3 11 2 1 | 67 26 1 7 0 8 23 5 5 14 5 5 14 5 5 5 14 7 7 2 2 5 5 1 7 7 2 2 5 5 1 7 7 2 2 3 1 3 | 179 104 GAAVU 6.63 0.67 0.00 0.75 2.16 2nd 102 42 2nd 2nd 2nd 2nd 2nd 42 42 42 42 44 8 48 | 128 .077 5 5 5 5 1 1 4 4 4 5 5 5 5 5 5 5 5 5 5 5 5 5 | 88 45 0 . 37 . 37 . 37 . 37 . 0 . | .49 .43 PCT \ 000 841 000 841 822 1 744 2 00 01 | 2 3 N-L-T 0-0-0 8-2-1 0-0-0 3-2-1 2-8-1 72 0 0 0 72 0 0 0 72 0 0 0 72 0 0 0 72 0 0 0 0 72 0 0 0 0 0 0 0 0 0 0 0 0 0 | - 1-1 - 0-0 SHO/CBO 0/0 6/0 0/0 6 2 TOTAL 23 8 TOTAL 179 104 TOTAL 37 67 TOTAL 37 71 | |
| Tot Op TM Tot Op Goa Ark Opp Sho Tea Ark Opp Tea Ark Opp Tea Ark Opp Tea Ark Opp Tea Ark | al ponents Goalie Cota-Yarde, Sierra Barbara, Grace TEAM al ponents Is by Periods m bonents es by Periods m bonents es by Periods m bonents by Periods m bonents by Periods m bonents by Periods m bonents by Periods m bonents m bonents m bonents m bonents m bonents m bonents m bonents m bonents m bonents m by Periods m bonents m by Periods m bonents m by Periods m by Periods m bonents m by Periods m bonents m bonents m by Periods m | 11 11 11 11 11 - 11 | 23 8 13 945 00 958 | 21 10 11N. 3:34 5:05 5:00 139 139 14 7 6 6 11 1 1 1 2 1 1 2 1 | 67 26 1 1 7 0 8 23 23 5 5 5 7 2 2 5 5 5 7 2 2 5 5 5 7 2 2 5 7 3 2 6 5 7 7 2 5 7 7 2 5 7 7 2 6 7 7 7 7 7 7 7 7 7 7 8 8 8 8 8 8 8 8 8 | 179 104 GAAVU 6.63 0.67 0.00 0.75 2.16 2nd 9 3 2nd 2nd 2nd 2nd 2nd 2nd 2nd 2nd | 128 .077 5 SAV 7 0 5 5 5 1 1 4 4 4 5 5 5 5 5 5 5 5 5 5 5 5 5 | 88 45 0 . 37 . <tr td=""></tr> | .49 .43 PCT \ 000 841 000 841 744 2 0 0 0 0 | 2 3 N-L-T 0-0-0 8-2-1 0-0-0 3-2-1 2-8-1 72 0 0 0 72 0 0 0 72 0 0 0 72 0 0 0 72 0 0 0 0 72 0 0 0 0 0 0 0 0 0 0 0 0 0 | - 1-1 - 0-0 SHO/CBO 0/0 6/0 0/0 6 2 TOTAL 23 8 TOTAL 179 104 TOTAL 37 67 TOTAL 37 67 TOTAL 38 | |
| | | | | | | | | | | | | |
| Tot Op TM Tot Op Goa Ark Opp Sho Tea Ark Opp Tea Ark Opp Tea Ark Opp Tea Ark | al ponents Goalie Cota-Yarde, Sierra Barbara, Grace TEAM al ponents Is by Periods m bonents es by Periods m bonents es by Periods m bonents by Periods m bonents by Periods m bonents by Periods m bonents by Periods m bonents m bonents m bonents m bonents m bonents m bonents m bonents m bonents m bonents m by Periods m bonents m by Periods m bonents m by Periods m by Periods m bonents m by Periods m bonents m bonents m by Periods m | 11 11 11 11 11 - 11 | 23 8 13 945 00 958 | 21 10 11N. 3:34 5:05 5:00 139 139 14 7 7 6 6 11 1 1 1 2 2 1 1 1 7 7 | 67 26 1 7 0 8 23 5 5 5 5 5 5 5 5 5 5 5 5 5 | 179 104 GAAVU 6.63 0.67 0.00 0.75 2.16 2nd 9 3 2nd 2nd 2nd 2nd 2nd 2nd 2nd 2nd | 128 .077 5 5 5 5 1 | 88 45 0 . 37 . 37 . 37 . 37 . 67 . 0 . . . <td>.49 .43 PCT \ 000 841 000 841 744 2 0 0 0 0</td> <td>2 3 N-L-T 0-0-0 8-2-1 0-0-0 3-2-1 2-8-1 72 0 0 0 72 0 0 0 72 0 0 0 72 0 0 0 72 0 0 0 72 0 0 72 0 0 72 72 72 72 70 70 70 70 70 70 70 70 70 70</td> <td>- 1-1 - 0-0 SHO/CBO 0/0 6/0 0/0 6 2 TOTAL 23 8 TOTAL 179 104 TOTAL 37 67 TOTAL 37 67 TOTAL 38</td> | .49 .43 PCT \ 000 841 000 841 744 2 0 0 0 0 | 2 3 N-L-T 0-0-0 8-2-1 0-0-0 3-2-1 2-8-1 72 0 0 0 72 0 0 0 72 0 0 0 72 0 0 0 72 0 0 0 72 0 0 72 0 0 72 72 72 72 70 70 70 70 70 70 70 70 70 70 | - 1-1 - 0-0 SHO/CBO 0/0 6/0 0/0 6 2 TOTAL 23 8 TOTAL 179 104 TOTAL 37 67 TOTAL 37 67 TOTAL 38 | |



2022 CATEGORY LEADERS

| ## | Points | GP | G | Α | Pts | Shots |
|----|---------------------|----|---|---|-----|-------|
| 21 | Tankersley, Ava | 11 | 3 | 9 | 15 | 24 |
| 16 | Podojil, Anna | 11 | 5 | 4 | 14 | 29 |
| 11 | De Filippo, Jessica | 11 | 4 | 3 | 11 | 32 |
| 8 | Franklin, Bea | 11 | 2 | 1 | 5 | 14 |
| 22 | Erzen, Ainsley | 11 | 2 | 1 | 5 | 8 |
| 10 | Podojil, Ellie | 10 | 2 | 0 | 4 | 6 |
| 17 | Flynn, Shana | 10 | 1 | 1 | 3 | 13 |
| 88 | Saul, McKenna | 11 | 1 | 0 | 2 | 4 |
| 14 | Malham, Makenzie | 11 | 1 | 0 | 2 | 8 |

| ## | Shots | GP | G | A | Shots | Shot% |
|----|---------------------|----|---|---|-------|-------|
| 11 | De Filippo, Jessica | 11 | 4 | 3 | 32 | .125 |
| 16 | Podojil, Anna | 11 | 5 | 4 | 29 | .172 |
| 21 | Tankersley, Ava | 11 | 3 | 9 | 24 | .125 |
| 8 | Franklin, Bea | 11 | 2 | 1 | 14 | .143 |
| 17 | Flynn, Shana | 10 | 1 | 1 | 13 | .077 |
| 36 | Berman, Taylor | 11 | 0 | 0 | 9 | .000 |
| 14 | Malham, Makenzie | 11 | 1 | 0 | 8 | .125 |
| 22 | Erzen, Ainsley | 11 | 2 | 1 | 8 | .250 |
| 10 | Podojil, Ellie | 10 | 2 | 0 | 6 | .333 |
| 30 | Shepherd, Zoe | 10 | 0 | 0 | 6 | .000 |

| ## | Goals | GP | G | A | Pts | Shots |
|----|---------------------|----|---|---|-----|-------|
| 16 | Podojil, Anna | 11 | 5 | 4 | 14 | 29 |
| 11 | De Filippo, Jessica | 11 | 4 | 3 | 11 | 32 |
| 21 | Tankersley, Ava | 11 | 3 | 9 | 15 | 24 |
| 8 | Franklin, Bea | 11 | 2 | 1 | 5 | 14 |
| 22 | Erzen, Ainsley | 11 | 2 | 1 | 5 | 8 |
| 10 | Podojil, Ellie | 10 | 2 | 0 | 4 | 6 |
| 17 | Flynn, Shana | 10 | 1 | 1 | 3 | 13 |
| 14 | Malham, Makenzie | 11 | 1 | 0 | 2 | 8 |
| 88 | Saul, McKenna | 11 | 1 | 0 | 2 | 4 |

| ## | Shots On Goal | GP | G | A | Shots | Sog | Sog% |
|----|---------------------|----|---|---|-------|-----|------|
| 11 | De Filippo, Jessica | 11 | 4 | 3 | 32 | 17 | .531 |
| 16 | Podojil, Anna | 11 | 5 | 4 | 29 | 15 | .517 |
| 21 | Tankersley, Ava | 11 | 3 | 9 | 24 | 15 | .625 |
| 17 | Flynn, Shana | 10 | 1 | 1 | 13 | 6 | .462 |
| 8 | Franklin, Bea | 11 | 2 | 1 | 14 | 5 | .357 |
| 14 | Malham, Makenzie | 11 | 1 | 0 | 8 | 5 | .625 |
| 22 | Erzen, Ainsley | 11 | 2 | 1 | 8 | 5 | .625 |
| 10 | Podojil, Ellie | 10 | 2 | 0 | 6 | 5 | .833 |
| 30 | Shepherd, Zoe | 10 | 0 | 0 | 6 | 4 | .667 |
| 88 | Saul, McKenna | 11 | 1 | 0 | 4 | 3 | .750 |

| ## | Assists | GP | G | Α | Pts | Shots |
|----|---------------------|----|---|---|-----|-------|
| 21 | Tankersley, Ava | 11 | 3 | 9 | 15 | 24 |
| 16 | Podojil, Anna | 11 | 5 | 4 | 14 | 29 |
| 11 | De Filippo, Jessica | 11 | 4 | 3 | 11 | 32 |
| 20 | Hauser, Emilee | 11 | 0 | 2 | 2 | 3 |
| 8 | Franklin, Bea | 11 | 2 | 1 | 5 | 14 |
| 17 | Flynn, Shana | 10 | 1 | 1 | 3 | 13 |
| 22 | Erzen, Ainsley | 11 | 2 | 1 | 5 | 8 |



| Jore Conference Home Away Image: Conference Solution 8 - 2 - 1 3 - 1 - 0 5 - 0 - 0 3 - 2 - 1 5 Team Box Score Team Box Score GP-GS MIN G A PTS SH SH SCOC VC C C GVGC PK-ATT FCO 11 12 707 3 9 15 24 1.25 15 6.25 1 0 1 0-0 1 12 13 11 77 5 4 14 29 1.72 15 5.17 1 0 2 1 - 1 3 12 12.23 12 12 12 12 12 12 1 3 13 0.77 6 4.62 0 1 0-0 0 12 Podojil, Ellie 10-10 768 2 3 1.00 1 0.00< | | | | | | | 20 |)22 IN | IDIVID | UAL S | STATS | | | | | | | | | |
|--|-----|---------------------|-------|-----|---------|----|-----|--------|--------|-----------|-------|----|----|---------|--------|----|---------|-------|-----|------|
| 8 - 2 - 1 3 - 1 - 0 5 - 0 - 0 3 - 2 - 1 Team Box Score No. Player GP-GS MIN G A PTS SH SH% SOG SOG YC RC GWG PK-ATT FG 21 Tankersley, Ava 11-11 707 3 9 15 24 .125 15 .625 1 0 1 0-0 1 11 De Flippo, Jessica 11-11 58 4 3 11 32 17 15 .517 1 0 2 1-1 3 3 Porelippo, Jessica 11-11 829 2 1 5 8 .250 .5 .625 1 0 1 0-0 1 10 Podojil, Ellie 10-10 768 2 0 4 6 .333 5 .833 1 0 0 0 0 0 0 0 0 0 0 0 0 | Gan | ne Records | | | | | | | | | | | | | | | | | | |
| Team Box Score No. Player GP-GS MIN G A PTS SH SH% SOG SOG% YC RC GWG PK-ATT FG 0 21 Tankersley, Ava 11-11 707 3 9 15 24 .125 15 .625 1 0 1 0-0 1 16 Podojil, Anna 11-11 797 5 4 14 29 .172 15 .517 1 0 2 1-1 3 11 De Filippo, Jessica 11-11 829 2 1 5 8 .250 5 .625 1 0 1 0-0 1 10 Podojil, Ellie 10-10 717 1 0 2 4 .250 5 .625 0 0 1 0-0 0 14 Malam, Makenzie 11-10 717 1 0 2 4 .250 3 .750 1 0 <t< th=""><th></th><th></th><th></th><th></th><th></th><th></th><th></th><th></th><th></th><th></th><th></th><th></th><th></th><th></th><th>•</th><th></th><th colspan="4">Neutral</th></t<> | | | | | | | | | | | | | | | • | | Neutral | | | |
| No. Player GP-GS MIN G A PTS SH SMG SOG SOG% YC RC GWG PK-ATT FG 21 Tankersley, Ava 11-11 707 3 9 15 24 .125 15 .625 1 0 1 0-0 1 16 Podojil, Anna 11-11 757 5 4 14 29 .172 15 .517 1 0 2 1-1 3 10 De Filippo, Jessica 11-11 81 21 5 14 .143 5 .357 2 0 1 0-0 1 22 Erzen, Ainsley 11-2 361 2 1 3 3 .077 6 .462 0 0 1 0-0 1 0 0 0 0 0 0 0 0 0 0 0 0 0 0 0 0 0< | | 8 - 2 - 1 | | 3 | - 1 - (|) | | | | 5 - 0 - (|) | | | 3 - 2 - | 1 | | | 0 - 0 | - 0 | |
| 21 Tankersley, Ava 11-11 707 3 9 15 24 .125 15 .625 1 0 1 0.0 1 16 Podojil, Anna 11-11 797 5 4 14 29 1.72 15 .517 1 0 2 1-1 3 11 De Filippo, Jessica 11-11 558 4 3 11 32 .125 17 .531 2 0 1 0-0 1 22 Erzen, Ainsley 11-2 361 2 1 5 8 .250 5 .625 1 0 0 1 0-0 1 10 Podojil, Ellie 10-10 768 2 0 4 .6333 5 .625 0 0 1 0-0 | Геа | m Box Score | | | | | | | | | | | | | | | | | | |
| 16 Podojil, Anna 11-11 797 5 4 14 29 1.72 15 5.17 1 0 2 1-11 3 11 De Filippo, Jessica 11-11 558 4 3 11 32 125 17 .531 2 0 1 0-0 3 8 Franklin, Bea 11-11 829 2 1 5 14 .143 5 .357 2 0 1 0-0 1 10 Podojil, Ellie 10-10 768 2 0 4 6 .333 5 .833 1 0 0 0 0 0 0 0 1 0.00 1 0.00 0 1 0 0 0 0 1 0 0 0 0 0 0 0 0 0 0 0 0 0 0 0 0 0 0 1 0 0 0 0 0 0 0 0 0 0 0 | No. | Player | GP-GS | MIN | G | A | PTS | SH | SH% | SOG | SOG% | YC | RC | GWG | РК-АТТ | FG | ОТ | HAT | GTG | FOUL |
| 11 De Filippo, Jessica 11-11 558 4 3 11 32 .125 17 .531 2 0 1 0-0 3 8 Franklin, Bea 11-11 829 2 1 5 14 .143 5 .357 2 0 1 0-0 1 12 Erzen, Ainsley 11-2 361 2 1 5 8 .250 5 .625 1 0 1 0-0 1 10 Podojil, Ellie 10-10 768 2 0 4 6 .333 5 .833 1 0 0 0 0 0 0 0 0 10 0 0 0 0 1 0 0 1 0 0 1 0 0 1 0 0 0 0 1 333 1 0 0 0 0 1 0 0 0 0 1 0 0 0 0 0 0 0 0 0 </th <td>21</td> <td>Tankersley, Ava</td> <td>11-11</td> <td>707</td> <td>3</td> <td>9</td> <td>15</td> <td>24</td> <td>.125</td> <td>15</td> <td>.625</td> <td>1</td> <td>0</td> <td>1</td> <td>0-0</td> <td>1</td> <td>0</td> <td>0</td> <td>0</td> <td>5</td> | 21 | Tankersley, Ava | 11-11 | 707 | 3 | 9 | 15 | 24 | .125 | 15 | .625 | 1 | 0 | 1 | 0-0 | 1 | 0 | 0 | 0 | 5 |
| 8 Franklin, Bea 11-11 829 2 1 5 14 143 5 .357 2 0 1 0-0 1 22 Erzen, Ainsley 11-2 361 2 1 5 8 .250 5 .625 1 0 1 0-0 1 10 Podojil, Ellie 10-10 768 2 0 4 6 .333 5 .833 1 0 | 16 | Podojil, Anna | 11-11 | 797 | 5 | 4 | 14 | 29 | .172 | 15 | .517 | 1 | 0 | 2 | 1-1 | 3 | 0 | 0 | 0 | 13 |
| 22 Erzen, Ainsley 11-2 361 2 1 5 8 .250 5 .625 1 0 1 0-0 1 10 Podojil, Ellie 10-10 768 2 0 4 6 .333 5 .833 1 0 <td>11</td> <td>De Filippo, Jessica</td> <td>11-11</td> <td>558</td> <td>4</td> <td>3</td> <td>11</td> <td>32</td> <td>.125</td> <td>17</td> <td>.531</td> <td>2</td> <td>0</td> <td>1</td> <td>0-0</td> <td>3</td> <td>0</td> <td>0</td> <td>0</td> <td>10</td> | 11 | De Filippo, Jessica | 11-11 | 558 | 4 | 3 | 11 | 32 | .125 | 17 | .531 | 2 | 0 | 1 | 0-0 | 3 | 0 | 0 | 0 | 10 |
| 10 Podojil, Ellie 10-10 768 2 0 4 6 .333 5 .833 1 0 0 0 0 17 Flynn, Shana 10-4 432 1 1 3 13 .077 6 .462 0 0 1 0-0 0 14 Malham, Makenzie 11-10 717 1 0 2 8 .125 5 .625 0 0 1 0-0 0 20 Hauser, Emilee 11-10 896 0 2 2 3 .000 1 .333 2 0 0 0 0 0 3 .55 .625 0 | 8 | Franklin, Bea | 11-11 | 829 | 2 | 1 | 5 | 14 | .143 | 5 | .357 | 2 | 0 | 1 | 0-0 | 1 | 0 | 0 | 0 | 18 |
| 17 Flyn, Shana 10-4 432 1 1 13 1077 6 .462 0 0 1 0-0 0 14 Malham, Makenzie 11-10 717 1 0 2 8 .125 5 .625 0 0 1 0-0 0 88 Saul, McKenna 11-0 161 1 0 2 4 .250 3 .750 1 0 | 22 | Erzen, Ainsley | 11-2 | 361 | 2 | 1 | 5 | 8 | .250 | 5 | .625 | 1 | 0 | 1 | 0-0 | 1 | 0 | 0 | 0 | 5 |
| 14 Malham, Makenzie 11-10 717 1 0 2 8 .125 5 .625 0 0 1 0-0 0 88 Saul, McKenna 11-0 161 1 0 2 4 .250 3 .750 1 0 <td>10</td> <td>Podojil, Ellie</td> <td>10-10</td> <td>768</td> <td>2</td> <td>0</td> <td>4</td> <td>6</td> <td>.333</td> <td>5</td> <td>.833</td> <td>1</td> <td>0</td> <td>0</td> <td>0-0</td> <td>0</td> <td>0</td> <td>0</td> <td>1</td> <td>3</td> | 10 | Podojil, Ellie | 10-10 | 768 | 2 | 0 | 4 | 6 | .333 | 5 | .833 | 1 | 0 | 0 | 0-0 | 0 | 0 | 0 | 1 | 3 |
| 88 Saul, McKenna 11-0 161 1 0 2 4 .250 33 .750 1 0 0 0 0 20 Hauser, Emilee 11-10 896 0 2 2 3 .000 11 .333 2 0 0 0 0 0 36 Berman, Taylor 11-2 351 0 0 0 4 .000 2 .222 0 | 17 | Flynn, Shana | 10-4 | 432 | 1 | 1 | 3 | 13 | .077 | 6 | .462 | 0 | 0 | 1 | 0-0 | 0 | 0 | 0 | 0 | 2 |
| 20 Hauser, Emilee 11-10 896 0 2 2 3 .000 1 .333 2 0 0 0 0 0 36 Berman, Taylor 11-2 351 0 0 9 .000 2 .222 0 | 14 | Malham, Makenzie | 11-10 | 717 | 1 | 0 | 2 | 8 | .125 | 5 | .625 | 0 | 0 | 1 | 0-0 | 0 | 0 | 0 | 0 | 9 |
| 36 Berman, Taylor 11-2 351 0 0 0 9 .000 2 .222 0 0 0 0 0 30 Shepherd, Zoe 10-0 167 0 0 0 4 .667 0 | 88 | Saul, McKenna | 11-0 | 161 | 1 | 0 | 2 | 4 | .250 | 3 | .750 | 1 | 0 | 0 | 0-0 | 0 | 0 | 0 | 0 | 3 |
| 30 Shepherd, Zoe 10-0 167 0 0 6 .000 4 .667 0 0 0 0 0 7 Maguire, Greer 10-0 261 0 0 0 4 .000 2 .500 1 0 0 0-0 0 33 Aragon, Sophia 8-2 236 0 0 0 4 .000 2 .500 0 0 0-0 0 23 Riley, Ella 11-10 888 0 0 0 3 .000 0 .000 1 0 0 0-0 0 9 Susi, Zoe 7-1 144 0 0 0 2 .000 1 .500 1 0 0 0-0 0 9 Matise, Keller 7-0 90 0 0 2 .000 1 .500 1 0 0 0 0 0 0 0 0 0 0 0 0 0 0 0 0 | 20 | Hauser, Emilee | 11-10 | 896 | 0 | 2 | 2 | 3 | .000 | 1 | .333 | 2 | 0 | 0 | 0-0 | 0 | 0 | 0 | 0 | 4 |
| 7 Maguire, Greer 10-0 261 0 0 4 .000 0 .000 1 0 0 0-0 0 33 Aragon, Sophia 8-2 236 0 0 0 4 .000 2 .500 0 0 0 0-0 0 23 Riley, Ella 11-10 888 0 0 0 4 .000 0 .000 1 0 0 0-0 0 99 Susi, Zoe 7-1 144 0 0 0 2 .000 1 5.00 1 0 0 0-0 0 9 Matise, Keller 7-0 90 0 0 0 2 .000 1 .500 1 0 0 0-0 0 18 Swindall, Reagan 11-9 689 0 0 0 1 .500 1 0 0 0 0 0 0 0 0 0 0 0 0 0 0 0 0 | 36 | Berman, Taylor | 11-2 | 351 | 0 | 0 | 0 | 9 | .000 | 2 | .222 | 0 | 0 | 0 | 0-0 | 0 | 0 | 0 | 0 | 4 |
| 33 Aragon, Sophia 8-2 236 0 0 4 .000 2 .500 0 0 0 0 0 23 Riley, Ella 11-10 888 0 0 0 4 .000 0 .000 1 0 | 30 | Shepherd, Zoe | 10-0 | 167 | 0 | 0 | 0 | 6 | .000 | 4 | .667 | 0 | 0 | 0 | 0-0 | 0 | 0 | 0 | 0 | 5 |
| 23 Riley, Ella 11-10 888 0 0 4 .000 0 .000 1 0 0 0.00 0 99 Susi, Zoe 7-1 144 0 0 0 3 .000 0 .000 | 7 | Maguire, Greer | 10-0 | 261 | 0 | 0 | 0 | 4 | .000 | 0 | .000 | 1 | 0 | 0 | 0-0 | 0 | 0 | 0 | 0 | 0 |
| 99 Susi, Zoe 7-1 144 0 0 0 3 .000 0 .000 | 33 | Aragon, Sophia | 8-2 | 236 | 0 | 0 | 0 | 4 | .000 | 2 | .500 | 0 | 0 | 0 | 0-0 | 0 | 0 | 0 | 0 | 2 |
| 9 Matise, Keller 7-0 90 0 0 0 2 .000 1 .500 1 0 0 0-0 0 18 Swindall, Reagan 11-9 689 0 0 0 2 .000 1 .500 0 0 0 0-0 0 66 Luebbert, Izzy 7-2 171 0 0 0 0 1 .500 1 0 0 0-0 0 6 Wehby, Mia 3-0 21 0 0 0 1 .000 0 .000 0 0 0 0-0 0 19 Reemtsen, Margot 7-2 129 0 </th <td>23</td> <td>Riley, Ella</td> <td>11-10</td> <td>888</td> <td>0</td> <td>0</td> <td>0</td> <td>4</td> <td>.000</td> <td>0</td> <td>.000</td> <td>1</td> <td>0</td> <td>0</td> <td>0-0</td> <td>0</td> <td>0</td> <td>0</td> <td>0</td> <td>8</td> | 23 | Riley, Ella | 11-10 | 888 | 0 | 0 | 0 | 4 | .000 | 0 | .000 | 1 | 0 | 0 | 0-0 | 0 | 0 | 0 | 0 | 8 |
| 18 Swindall, Reagan 11-9 689 0 0 0 2 .000 1 .500 0 <th< th=""><td>99</td><td>Susi, Zoe</td><td>7-1</td><td>144</td><td>0</td><td>0</td><td>0</td><td>3</td><td>.000</td><td>0</td><td>.000</td><td>0</td><td>0</td><td>0</td><td>0-0</td><td>0</td><td>0</td><td>0</td><td>0</td><td>5</td></th<> | 99 | Susi, Zoe | 7-1 | 144 | 0 | 0 | 0 | 3 | .000 | 0 | .000 | 0 | 0 | 0 | 0-0 | 0 | 0 | 0 | 0 | 5 |
| 66 Luebbert, Izzy 7-2 171 0 0 0 2 .000 1 .500 1 0 0 0-0 0 6 Wehby, Mia 3-0 21 0 0 0 1 .000 0 .000 < | 9 | Matise, Keller | 7-0 | 90 | 0 | 0 | 0 | 2 | .000 | 1 | .500 | 1 | 0 | 0 | 0-0 | 0 | 0 | 0 | 0 | 3 |
| 6 Wehby, Mia 3-0 21 0 0 1 .000 0 .000 | 18 | Swindall, Reagan | 11-9 | 689 | 0 | 0 | 0 | 2 | .000 | 1 | .500 | 0 | 0 | 0 | 0-0 | 0 | 0 | 0 | 0 | 12 |
| 19 Reemtsen, Margot 7-2 129 0 0 1 .000 0 .000 | 66 | Luebbert, Izzy | 7-2 | 171 | 0 | 0 | 0 | 2 | .000 | 1 | .500 | 1 | 0 | 0 | 0-0 | 0 | 0 | 0 | 0 | 6 |
| 42 Tommack, Taylor 3-0 29 0 0 0 0.000 0 .000 | 6 | Wehby, Mia | 3-0 | 21 | 0 | 0 | 0 | 1 | .000 | 0 | .000 | 0 | 0 | 0 | 0-0 | 0 | 0 | 0 | 0 | 0 |
| 2 Jeffrey, Ainsley 3-0 37 0 0 0 0.000 0 .000 | 19 | Reemtsen, Margot | 7-2 | 129 | 0 | 0 | 0 | 1 | .000 | 0 | .000 | 0 | 0 | 0 | 0-0 | 0 | 0 | 0 | 0 | 4 |
| 26 Hunter, Bryana 1-1 14 0 0 0 0.000 0 .000 0< | 42 | Tommack, Taylor | 3-0 | 29 | 0 | 0 | 0 | 0 | .000 | 0 | .000 | 0 | 0 | 0 | 0-0 | 0 | 0 | 0 | 0 | 0 |
| 1 Cota-Yarde, Sierra 1-0 14 0 0 0 0.000 0 .000 0 <td< th=""><td>2</td><td>Jeffrey, Ainsley</td><td>3-0</td><td>37</td><td>0</td><td>0</td><td>0</td><td>0</td><td>.000</td><td>0</td><td>.000</td><td>0</td><td>0</td><td>0</td><td>0-0</td><td>0</td><td>0</td><td>0</td><td>0</td><td>0</td></td<> | 2 | Jeffrey, Ainsley | 3-0 | 37 | 0 | 0 | 0 | 0 | .000 | 0 | .000 | 0 | 0 | 0 | 0-0 | 0 | 0 | 0 | 0 | 0 |
| 0 Barbara, Grace 11-11 946 0 0 0 0.000 0 .000 | 26 | Hunter, Bryana | 1-1 | 14 | 0 | 0 | 0 | 0 | .000 | 0 | .000 | 0 | 0 | 0 | 0-0 | 0 | 0 | 0 | 0 | 1 |
| 28 Tanner, Lauren 4-0 42 0 0 0 0.000 0 .000 0< | 1 | Cota-Yarde, Sierra | 1-0 | 14 | 0 | 0 | 0 | 0 | .000 | 0 | .000 | 0 | 0 | 0 | 0-0 | 0 | 0 | 0 | 0 | 0 |
| 24 Fitch, Van 1-1 78 0 0 0 0.000 0 .000 0 0 0 0 0 27 Laurie, Kacie 3-0 24 0 <td>0</td> <td>Barbara, Grace</td> <td>11-11</td> <td>946</td> <td>0</td> <td>0</td> <td>0</td> <td>0</td> <td>.000</td> <td>0</td> <td>.000</td> <td>0</td> <td>0</td> <td>0</td> <td>0-0</td> <td>0</td> <td>0</td> <td>0</td> <td>0</td> <td>0</td> | 0 | Barbara, Grace | 11-11 | 946 | 0 | 0 | 0 | 0 | .000 | 0 | .000 | 0 | 0 | 0 | 0-0 | 0 | 0 | 0 | 0 | 0 |
| 27 Laurie, Kacie 3-0 24 0 0 0 0.000 0 0.000 0< | 28 | Tanner, Lauren | 4-0 | 42 | 0 | 0 | 0 | 0 | .000 | 0 | .000 | 0 | 0 | 0 | 0-0 | 0 | 0 | 0 | 0 | 0 |
| Total 11 - 23 21 67 179 .128 88 .492 17 0 - 1-1 9 | 24 | Fitch, Van | 1-1 | 78 | 0 | 0 | 0 | 0 | .000 | 0 | .000 | 0 | 0 | 0 | 0-0 | 0 | 0 | 0 | 0 | 1 |
| Total 11 - 23 21 67 179 .128 88 .492 17 0 - 1-1 9 | 27 | Laurie, Kacie | 3-0 | 24 | 0 | 0 | 0 | 0 | .000 | 0 | .000 | 0 | 0 | 0 | 0-0 | 0 | 0 | 0 | 0 | 0 |
| | | • | 11 | - | 23 | 21 | 67 | 179 | .128 | 88 | .492 | 17 | 0 | - | 1-1 | 9 | 0 | 0 | - | 123 |
| Opponents 11 - 8 10 26 104 .077 45 .433 17 0 - 0-0 2 | Op | ponents | 11 | - | 8 | 10 | 26 | 104 | .077 | 45 | .433 | 17 | 0 | - | 0-0 | 2 | 0 | 0 | - | 96 |

| | | | Goal Average | | | Sav | /es | Record | | | | |
|-------|--------------------|-------|---------------|----|------|-------|-----------|--------|---|---|---------|--|
| No. | Goalie | GP-GS | MINS GA GAAVG | | | SAVES | SAVES PCT | | L | Т | SHO/CBO | |
| 1 | Cota-Yarde, Sierra | 1-0 | 13:34 | 1 | 6.63 | 0 | .000 | 0 | 0 | 0 | 0/0 | |
| 0 | Barbara, Grace | 11-11 | 945:05 | 7 | 0.67 | 37 | .841 | 8 | 2 | 1 | 6/0 | |
| TM | TEAM | - | 00:00 | 0 | 0.00 | 0 | .000 | 0 | 0 | 0 | 0/0 | |
| Total | | 11 | 958:39 | 8 | 0.75 | 37 | .822 | 8 | 2 | 1 | 6 | |
| Орро | nents | 11 | 958:39 | 23 | 2.16 | 67 | .744 | 2 | 8 | 1 | 2 | |

| Goals by Periods | | | | | | Corners by Periods | | | | | |
|------------------|-----|-----|-----|-----|-------|---------------------------|-----|-----|-----|-----|-------|
| Team | 1st | 2nd | 0T1 | 0Т2 | TOTAL | Team | 1st | 2nd | 0Т1 | OT2 | TOTAL |
| Ark | 14 | 9 | 0 | 0 | 23 | Ark | 23 | 48 | 0 | 0 | 71 |
| Opponents | 5 | 3 | 0 | 0 | 8 | Opponents | 16 | 22 | 0 | 0 | 38 |

| Shots by Periods | | | | Fouls by Periods | | |
|------------------|-----|-----|-----|------------------|-------|-----------|
| Team | 1st | 2nd | 0T1 | 0Т2 | TOTAL | Team |
| Ark | 77 | 102 | 0 | 0 | 179 | Ark |
| Opponents | 62 | 42 | 0 | 0 | 104 | Opponents |

Saves by Periods

| Team | 1st | 2nd | 0Т1 | ОТ2 | TOTAL |
|-----------|-----|-----|-----|-----|-------|
| Ark | 17 | 20 | 0 | 0 | 37 |
| Opponents | 32 | 35 | 0 | 0 | 67 |

Attendance Summ

| Attendance Summary | | Attendance Summary | | | | | | | | | | | |
|--------------------|----------|--------------------|--|--|--|--|--|--|--|--|--|--|--|
| | ARK | Opponents | | | | | | | | | | | |
| Total | 8543 | 11726 | | | | | | | | | | | |
| Dates/Avg Per Date | 5 / 1709 | 6 / 1954 | | | | | | | | | | | |
| Neutral Site #/Avg | 0 / 0 | | | | | | | | | | | | |

70 50

53 46

1st 2nd OT1 OT2 TOTAL

0 0

123

96

2022 GAME RESULTS

| Теа | Feam Results | | | | | | | | | | | | | |
|-----|--------------|--------------------|---|-------|---------|-------|------|---------------------|--|--|--|--|--|--|
| | Date | Opponent | | Score | Overall | Conf | Att. | Goals Scored | | | | | | |
| | 08/18/2022 | at Saint Louis | L | 0-1 | 0-1-0 | 0-0-0 | 3102 | - | | | | | | |
| | 08/25/2022 | at Oklahoma | W | 6-1 | 1-1-0 | 0-0-0 | 1429 | Saul, Mckenna | | | | | | |
| | | | | | | | | Malham, Makenzie | | | | | | |
| | | | | | | | | Podojil, Ellie | | | | | | |
| | | | | | | | | De filippo, Jessica | | | | | | |
| | | | | | | | | Erzen, Ainsley | | | | | | |
| | 08/28/2022 | Arkansas St. | W | 4-1 | 2-1-0 | 0-0-0 | 1578 | ··· , , ··· | | | | | | |
| | | | | | | | | Flynn, Shana | | | | | | |
| | | | | | | | | Tankersley, Ava | | | | | | |
| | 09/01/2022 | Western Mich. | W | 3-0 | 3-1-0 | 0-0-0 | 2251 | 11 72 | | | | | | |
| | | | | | | | | Erzen, Ainsley | | | | | | |
| | | | | | | | | Franklin, Bea | | | | | | |
| | 09/04/2022 | Michigan St. | W | 1-0 | 4-1-0 | 0-0-0 | 1568 | , | | | | | | |
| | 09/08/2022 | at BYU | T | 3-3 | 4-1-1 | 0-0-0 | 3813 | ··· , , ··· | | | | | | |
| | | | | | | | | Podojil, Anna | | | | | | |
| | | | | | | | | De filippo, Jessica | | | | | | |
| | 09/11/2022 | at Grand Canyon | W | 3-0 | 5-1-1 | 0-0-0 | 635 | Podojil, Anna | | | | | | |
| | | | | | | | | Podojil, Anna | | | | | | |
| | | | | | | | | Tankersley, Ava | | | | | | |
| * | 09/16/2022 | at Mississippi St. | L | 0-2 | 5-2-1 | 0-1-0 | 547 | - | | | | | | |
| * | 09/22/2022 | Auburn | W | 1-0 | 6-2-1 | 1-1-0 | 1458 | 11 . 2 | | | | | | |
| * | 09/25/2022 | at South Carolina | W | 1-0 | 7-2-1 | 2-1-0 | 2200 | Tankersley, Ava | | | | | | |
| * | 09/29/2022 | Texas A&M | W | 1-0 | 8-2-1 | 3-1-0 | 1688 | Podojil, Anna | | | | | | |

| Team Record | W-L-T | Attendance | Dates | Total | Avg. |
|-------------|-------|------------|-------|-------|------|
| Overall: | 8-2-1 | Total: | 11 | 20269 | 1843 |
| Conference: | 3-1-0 | Home: | 5 | 8543 | 1709 |
| Home: | 5-0-0 | Away: | 6 | 11726 | 1954 |
| Away: | 3-2-1 | Neutral: | 0 | 0 | 0 |
| Neutral: | 0-0-0 | | | | |
| Overtime: | 0-0-0 | | | | |

2022 CONFERENCE STATS

| | Date | Opponent | | Score | Att. |
|---|------------|--------------------|---|-------|------|
| * | | at Mississippi St. | L | 0-2 | 547 |
| * | 09/22/2022 | Auburn | W | 1-0 | 1458 |
| * | 09/25/2022 | at South Carolina | W | 1-0 | 2200 |
| * | 09/29/2022 | Texas A&M | W | 1-0 | 1688 |

Team statistics

| | ARK | OPP |
|------------------------|--------|--------|
| SHOT STATISTICS | | |
| Goals-Shot attempts | 3-52 | 2-27 |
| Goals scored per game | 0.75 | 0.5 |
| Shot pct. | .058 | .074 |
| Shots on goal-Attempts | 19-52 | 12-27 |
| SOG pct. | .365 | .444 |
| Shots/Game | 13 | 6.8 |
| Assists | 5 | 2 |
| GOAL BREAKDOWN | | |
| Total Goals | 3 | 2 |
| Penalty | 0 | 0 |
| Unassisted | - | - |
| Overtime | 0 | 0 |
| Goals scored average | 0.75 | 0.5 |
| CORNER KICKS | 17 | 10 |
| PENALTY KICKS | 0-0 | 0-0 |
| OFFSIDES | 16 | 10 |
| PENALTIES | | |
| Fouls | 46 | 36 |
| Yellow cards | 7 | 5 |
| Red cards | 0 | 0 |
| ATTENDANCE | | |
| Total | 3146 | 2747 |
| Dates/Avg Per Date | 2/1573 | 2/1374 |
| Neutral Site #/Avg | 0/0 | - |

| Record | | 0 | ve | rall | | Home | | Away | N | eutral |
|------------------------|----|---------|-----|------|-----|-------|-----|-------|--------|----------|
| All Games | | (· ·) | 3-1 | -0 | | 2-0-0 | | 1-1-0 | | 0-0-0 |
| Conference | | 3-1-0 | | | | 2-0-0 | | 1-1-0 | | 0-0-0 |
| Non-Conference | | (|)-0 | -0 | | 0-0-0 | | 0-0-0 | | 0-0-0 |
| , | | | | | | | | | | |
| # Player | GP | G | | PTS | SH | SH% | SOG | SOG% | GWG | i PK-ATT |
| 16 Podojil, Anna | 4 | 1 | 2 | 4 | 9 | .111 | 3 | .333 | 1 | 0-0 |
| 21 Tankersley, Ava | 4 | 1 | 2 | 4 | 6 | .167 | 2 | .333 | 1 | 0-0 |
| 11 De Filippo, Jessica | 4 | 1 | 0 | 2 | 14 | .071 | 7 | .500 | 1 | 0-0 |
| 8 Franklin, Bea | 4 | 0 | 1 | 1 | 4 | .000 | 2 | .500 | 0 | 0-0 |
| 17 Flynn, Shana | 3 | 0 | 0 | 0 | 5 | .000 | 1 | .200 | 0 | 0-0 |
| 14 Malham, Makenzie | 4 | 0 | 0 | 0 | 3 | .000 | 0 | .000 | 0 | 0-0 |
| 22 Erzen, Ainsley | 4 | 0 | 0 | 0 | 2 | .000 | 2 | 1.000 | 0 | 0-0 |
| 20 Hauser, Emilee | 4 | 0 | 0 | 0 | 2 | .000 | 0 | .000 | 0 | 0-0 |
| 23 Riley, Ella | 4 | 0 | 0 | 0 | 1 | .000 | 0 | .000 | 0 | 0-0 |
| 18 Swindall, Reagan | 4 | 0 | 0 | 0 | 1 | .000 | 1 | 1.000 | 0 | 0-0 |
| 10 Podojil, Ellie | 4 | 0 | 0 | 0 | 1 | .000 | 0 | .000 | 0 | 0-0 |
| 36 Berman, Taylor | 4 | 0 | 0 | 0 | 1 | .000 | 1 | 1.000 | 0 | 0-0 |
| 7 Maguire, Greer | 3 | 0 | 0 | 0 | 1 | .000 | 0 | .000 | 0 | 0-0 |
| 19 Reemtsen, Margot | 3 | 0 | 0 | 0 | 1 | .000 | 0 | .000 | 0 | 0-0 |
| 33 Aragon, Sophia | 3 | 0 | 0 | 0 | 1 | .000 | 0 | .000 | 0 | 0-0 |
| 0 Barbara, Grace | 4 | 0 | 0 | 0 | 0 | .000 | 0 | .000 | 0 | 0-0 |
| 88 Saul, McKenna | 4 | 0 | 0 | 0 | 0 | .000 | 0 | .000 | 0 | 0-0 |
| 9 Matise, Keller | 1 | 0 | 0 | 0 | 0 | .000 | 0 | .000 | 0 | 0-0 |
| 30 Shepherd, Zoe | 3 | 0 | 0 | 0 | 0 | .000 | 0 | .000 | 0 | 0-0 |
| 66 Luebbert, Izzy | 2 | 0 | 0 | 0 | 0 | .000 | 0 | .000 | 0 | 0-0 |
| 99 Susi, Zoe | 4 | 0 | 0 | 0 | 0 | .000 | 0 | .000 | 0 | 0-0 |
| Total | 4 | 3 | 5 | 11 | 52 | .058 | 19 | .365 | - | 0-0 |
| Opponents | 4 | 2 | 2 | 6 | 27 | .074 | 12 | .444 | - | 0-0 |
| | | | | | | | | | | |
| ## Goalie GP | | MII | Ν. | GA G | AAV | G SAV | /ES | PCTW | ·L-T S | бно/сво |

| ## Goalie | GP | MIN. | GA | GAAVG | SAVES | РСТ | W-L-T | SHO/CBO |
|------------------|----|--------|----|-------|-------|------|-------|---------|
| 0 Barbara, Grace | 4 | 360:00 | 2 | 0.50 | 10 | .833 | 3-1-0 | 3/0 |
| TM TEAM | - | 00:00 | 0 | 0.00 | 0 | .000 | 0-0-0 | 0/0 |
| Total | 4 | 360:00 | 2 | 0.50 | 10 | .833 | 3-1-0 | 3 |
| Opponents | 4 | 360:00 | 3 | 0.75 | 16 | .842 | 1-3-0 | 1 |

Goals by Periods

| Team | 1st | 2nd | OT1 | ОТ2 | TOTAL |
|-----------|-----|-----|-----|-----|-------|
| Ark | 2 | 1 | 0 | 0 | 3 |
| Opponents | 1 | 1 | 0 | 0 | 2 |

Shots by Periods

| Team | 1st | 2nd | OT1 | ОТ2 | TOTAL |
|-----------|-----|-----|-----|-----|-------|
| Ark | 17 | 35 | 0 | 0 | 52 |
| Opponents | 13 | 14 | 0 | 0 | 27 |

Saves by Periods

| Team | 1st | 2nd | OT1 | ОТ2 | TOTAL |
|-----------|-----|-----|-----|-----|-------|
| Ark | 4 | 6 | 0 | 0 | 10 |
| Opponents | 5 | 11 | 0 | 0 | 16 |

Corners by Periods

| Team | 1st | 2nd | OT1 | OT2 | TOTAL |
|-----------|-----|-----|-----|-----|-------|
| Ark | 6 | 11 | 0 | 0 | 17 |
| Opponents | 4 | 6 | 0 | 0 | 10 |

Fouls by Periods

| Team | 1st | 2nd | ОТ1 | ОТ2 | TOTAL | |
|---------------|-----|-----|-----|-----|-------|--|
| Ark | 27 | 19 | 0 | 0 | 46 | |
| Opponents | 16 | 20 | 0 | 0 | 36 | |



| | 2022 CONFE | RENCE INDIVIDUAL ST | AIS | |
|--------------|------------|---------------------|-----------|-----------|
| Game Records | | | | |
| Overall | Conference | Home | Away | Neutral |
| 3 - 1 - 0 | 3 - 1 - 0 | 2 - 0 - 0 | 1 - 1 - 0 | 0 - 0 - 0 |

Team Box Score

| | No. Player GP-GS MIN G A PTS SH SH% SOG SOG% YC RC GWG PK-ATT FG OT HAT GTG FOUL | | | | | | | | | | | | | | | | | | |
|-----|--|-------|-----|---|---|-----|----|------|-----|-------|----|----|-----|--------|----|----|-----|-----|------|
| No. | Player | GP-GS | MIN | G | Α | PTS | SH | SH% | SOG | SOG% | YC | RC | GWG | PK-ATT | FG | ОТ | HAT | GTG | FOUL |
| 16 | Podojil, Anna | 4-4 | 342 | 1 | 2 | 4 | 9 | .111 | 3 | .333 | 1 | 0 | 1 | 0-0 | 1 | 0 | 0 | 0 | 5 |
| 21 | Tankersley, Ava | 4-4 | 294 | 1 | 2 | 4 | 6 | .167 | 2 | .333 | 0 | 0 | 1 | 0-0 | 1 | 0 | 0 | 0 | 2 |
| 11 | De Filippo, Jessica | 4-4 | 225 | 1 | 0 | 2 | 14 | .071 | 7 | .500 | 2 | 0 | 1 | 0-0 | 1 | 0 | 0 | 0 | 6 |
| 8 | Franklin, Bea | 4-4 | 346 | 0 | 1 | 1 | 4 | .000 | 2 | .500 | 0 | 0 | 0 | 0-0 | 0 | 0 | 0 | 0 | 5 |
| 17 | Flynn, Shana | 3-2 | 198 | 0 | 0 | 0 | 5 | .000 | 1 | .200 | 0 | 0 | 0 | 0-0 | 0 | 0 | 0 | 0 | 0 |
| 14 | Malham, Makenzie | 4-3 | 297 | 0 | 0 | 0 | 3 | .000 | 0 | .000 | 0 | 0 | 0 | 0-0 | 0 | 0 | 0 | 0 | 4 |
| 22 | Erzen, Ainsley | 4-1 | 134 | 0 | 0 | 0 | 2 | .000 | 2 | 1.000 | 0 | 0 | 0 | 0-0 | 0 | 0 | 0 | 0 | 2 |
| 20 | Hauser, Emilee | 4-4 | 360 | 0 | 0 | 0 | 2 | .000 | 0 | .000 | 2 | 0 | 0 | 0-0 | 0 | 0 | 0 | 0 | 2 |
| 23 | Riley, Ella | 4-4 | 360 | 0 | 0 | 0 | 1 | .000 | 0 | .000 | 1 | 0 | 0 | 0-0 | 0 | 0 | 0 | 0 | 2 |
| 18 | Swindall, Reagan | 4-2 | 205 | 0 | 0 | 0 | 1 | .000 | 1 | 1.000 | 0 | 0 | 0 | 0-0 | 0 | 0 | 0 | 0 | 5 |
| 10 | Podojil, Ellie | 4-4 | 345 | 0 | 0 | 0 | 1 | .000 | 0 | .000 | 0 | 0 | 0 | 0-0 | 0 | 0 | 0 | 0 | 0 |
| 36 | Berman, Taylor | 4-0 | 127 | 0 | 0 | 0 | 1 | .000 | 1 | 1.000 | 0 | 0 | 0 | 0-0 | 0 | 0 | 0 | 0 | 2 |
| 7 | Maguire, Greer | 3-0 | 55 | 0 | 0 | 0 | 1 | .000 | 0 | .000 | 0 | 0 | 0 | 0-0 | 0 | 0 | 0 | 0 | 0 |
| 19 | Reemtsen, Margot | 3-2 | 79 | 0 | 0 | 0 | 1 | .000 | 0 | .000 | 0 | 0 | 0 | 0-0 | 0 | 0 | 0 | 0 | 2 |
| 33 | Aragon, Sophia | 3-1 | 100 | 0 | 0 | 0 | 1 | .000 | 0 | .000 | 0 | 0 | 0 | 0-0 | 0 | 0 | 0 | 0 | 1 |
| 0 | Barbara, Grace | 4-4 | 360 | 0 | 0 | 0 | 0 | .000 | 0 | .000 | 0 | 0 | 0 | 0-0 | 0 | 0 | 0 | 0 | 0 |
| 88 | Saul, McKenna | 4-0 | 40 | 0 | 0 | 0 | 0 | .000 | 0 | .000 | 0 | 0 | 0 | 0-0 | 0 | 0 | 0 | 0 | 1 |
| 9 | Matise, Keller | 1-0 | 6 | 0 | 0 | 0 | 0 | .000 | 0 | .000 | 0 | 0 | 0 | 0-0 | 0 | 0 | 0 | 0 | 0 |
| 30 | Shepherd, Zoe | 3-0 | 18 | 0 | 0 | 0 | 0 | .000 | 0 | .000 | 0 | 0 | 0 | 0-0 | 0 | 0 | 0 | 0 | 3 |
| 66 | Luebbert, lzzy | 2-0 | 23 | 0 | 0 | 0 | 0 | .000 | 0 | .000 | 0 | 0 | 0 | 0-0 | 0 | 0 | 0 | 0 | 1 |
| 99 | Susi, Zoe | 4-1 | 53 | 0 | 0 | 0 | 0 | .000 | 0 | .000 | 0 | 0 | 0 | 0-0 | 0 | 0 | 0 | 0 | 3 |
| Tot | al | 4 | - | 3 | 5 | 11 | 52 | .058 | 19 | .365 | 7 | 0 | - | 0-0 | 3 | 0 | 0 | - | 46 |
| Орј | ponents | 4 | - | 2 | 2 | 6 | 27 | .074 | 12 | .444 | 5 | 0 | - | 0-0 | 1 | 0 | 0 | - | 36 |

| | | Goal | Avera | age | Sav | Record | | | | | | |
|------------------|---------|--------|-------|-------|-------|--------|---|---|---|---------|--|--|
| No. Goali | e GP-GS | MINS | GA | GAAVG | SAVES | РСТ | W | L | Т | SHO/CBO | | |
| 0 Barbara, Grace | 4-4 | 360:00 | 2 | 0.50 | 10 | .833 | 3 | 1 | 0 | 3/0 | | |
| TM TEAM | - | 00:00 | 0 | 0.00 | 0 | .000 | 0 | 0 | 0 | 0/0 | | |
| Total | 4 | 360:00 | 2 | 0.50 | 10 | .833 | 3 | 1 | 0 | 3 | | |
| Opponents | 4 | 360:00 | 3 | 0.75 | 16 | .842 | 1 | 3 | 0 | 1 | | |

| Goals by Periods | | | | | | Corners by Periods | | | | | |
|------------------|-----|-----|------------|-----|-------|---------------------------|-----|-----|------------|-----|-------|
| Team | 1st | 2nd | OT1 | OT2 | TOTAL | Team | 1st | 2nd | OT1 | OT2 | TOTAL |
| Ark | 2 | 1 | 0 | 0 | 3 | Ark | 6 | 11 | 0 | 0 | 17 |
| Opponents | 1 | 1 | 0 | 0 | 2 | Opponents | 4 | 6 | 0 | 0 | 10 |

Shots by Periods

| Team | 1st | 2nd | OT1 | OT2 | TOTAL |
|-----------|-----|-----|------------|-----|-------|
| Ark | 17 | 35 | 0 | 0 | 52 |
| Opponents | 13 | 14 | 0 | 0 | 27 |

| Fouls by Periods | | | | | |
|------------------|-----|-----|------------|-----|-------|
| Team | 1st | 2nd | OT1 | OT2 | TOTAL |
| Ark | 27 | 19 | 0 | 0 | 46 |
| Opponents | 16 | 20 | 0 | 0 | 36 |

| Team | 1st | 2nd | 0Т1 | OT2 | TOTAL |
|-----------|-----|-----|-----|-----|-------|
| Ark | 4 | 6 | 0 | 0 | 10 |
| Opponents | 5 | 11 | 0 | 0 | 16 |

Saves by Periods Attendance Summary

| | ARK | Opponents |
|--------------------|----------|-----------|
| Total | 3146 | 2747 |
| Dates/Avg Per Date | 2 / 1573 | 2 / 1374 |
| Neutral Site #/Avg | 0 / 0 | |



CE BAR H 4 GR | GK | DELRAY BEACH, FLA. | PRINCETON

| | | | G | AME- | BY-GAME S | IATS | | | | | | | |
|------------|--------------------|-------|----|------|-----------|------|-------|-------|-------|---|---|---|---------|
| Date | Opponent | SCORE | GP | GS | Minutes | GA | GAAVG | Saves | Save% | W | L | Т | SHO/CBO |
| 08/18/2022 | at Saint Louis | 0-1 | * | * | 90:00 | 1 | 1.00 | 2 | .667 | 0 | 1 | 0 | 0/0 |
| 08/25/2022 | at Oklahoma | 6-1 | * | * | 90:00 | 1 | 1.00 | 7 | .875 | 1 | 1 | 0 | 0/0 |
| 08/28/2022 | Arkansas St. | 4-1 | * | * | 76:26 | 0 | 0.00 | 4 | 1.000 | 2 | 1 | 0 | 0/0 |
| 09/01/2022 | Western Mich. | 3-0 | * | * | 71:18 | 0 | 0.00 | 2 | 1.000 | 3 | 1 | 0 | 1/0 |
| 09/04/2022 | Michigan St. | 1-0 | * | * | 90:00 | 0 | 0.00 | 3 | 1.000 | 4 | 1 | 0 | 1/0 |
| 09/08/2022 | at BYU | 3-3 | * | * | 90:00 | 3 | 3.00 | 4 | .571 | 4 | 1 | 1 | 0/0 |
| 09/11/2022 | at Grand Canyon | 3-0 | * | * | 77:21 | 0 | 0.00 | 5 | 1.000 | 5 | 1 | 1 | 1/0 |
| 09/16/2022 | at Mississippi St. | 0-2 | * | * | 90:00 | 2 | 2.00 | 0 | .000 | 5 | 2 | 1 | 0/0 |
| 09/22/2022 | Auburn | 1-0 | * | * | 90:00 | 0 | 0.00 | 4 | 1.000 | 6 | 2 | 1 | 1/0 |
| 09/25/2022 | at South Carolina | 1-0 | * | * | 90:00 | 0 | 0.00 | 5 | 1.000 | 7 | 2 | 1 | 1/0 |
| 09/29/2022 | Texas A&M | 1-0 | * | * | 90:00 | 0 | 0.00 | 1 | 1.000 | 8 | 2 | 1 | 1/0 |
| Totals | | | 11 | 11 | 945:05 | 7 | 0.67 | 37 | .841 | 8 | 2 | 1 | 6/0 |

> Saves: 7 at Oklahoma (8/25) > Goals Allowed: 3 at BYU (9/8)

> Shots Faced: 19 at BYU (9/8)

CAREER HIGHS > Minutes: 110 at Georgetown (9/5/21)

> Saves: 9 vs. Columbia (10/16/21)

> Goals Allowed: 3 vs. TCU (11/19/21)

> Shots Faced: 23 at Harvard (10/23/21)

| | | | | | CAREER | STATS | | | | | |
|------------|----|---------|----|--------|--------|--------|----------------------|--------------------|--------------------|--------------|--|
| Year | GP | Minutes | GA | Ga Avg | Saves | Save % | W | L | T | SHO | |
| 2018 (PU) | 2 | 90:00 | 0 | 0.00 | 4 | 1.000 | 1 | 0 | 0 | 0 | |
| 2019 (PU) | 2 | 135:00 | 0 | 0.00 | 6 | 1.000 | 2 | 0 | 0 | 1 | |
| 2021 (PU) | 16 | 1395:00 | 14 | 0.91 | 58 | .806 | 11 | 3 | 1 | 7 | |
| 2022 (ARK) | 11 | 945:05 | 7 | 0.67 | 37 | .841 | 8 | 2 | 1 | 6 | |
| Total | 31 | 2565:55 | 21 | 0.74 | 105 | .833 | 22 | 5 | 2 | 14 | |
| 2022 (ARK) | 11 | 945:05 | 7 | 0.67 | 37 | .841 | 11 8 22 | 3 2 5 | 1 1 2 | 7 6 14 | |



$\mathbf{00}$ SO | GK | FLOWER MOUND, TEXAS | FLOWER MOUND GAME-BY-GAME STATS

> Minutes:

> Saves:

> Goals Allowed:

> Shots Faced:

CAREER HIGHS

> Minutes: > Saves:

> Goals Allowed: > Shots Faced:

| · JIIOLJ I UCCU. | | | | | | | | | | | |
|------------------|----|---------|----|--------|--------|--------|---|---|---|-----|--|
| | | | | | CAREER | STATS | | | | | |
| Year | GP | Minutes | GA | Ga Avg | Saves | Save % | W | L | T | SHO | |
| 2021 | 0 | 0:00 | 0 | 0.00 | 0 | 0.000 | 0 | 0 | 0 | 0 | |
| 2022 | 0 | 0:00 | 0 | 0.00 | 0 | 0.000 | 0 | 0 | 0 | 0 | |
| Total | 0 | 0:00 | 0 | 0.00 | 0 | 0.000 | 0 | 0 | 0 | 0 | |



SIERRA COTA-YARDE SO | GK | TORONTO, ONTARIO | PRAIRIE VIEW A&M

| | | | | JAME-BY-GAN | IF 211 | A12 | | | | |
|------------|--------------|-------|-------|-------------|--------|-------|-------|-------|-------|---------|
| Date | Opponent | SCORE | GP GS | Minutes | GA | GAAVG | Saves | Save% | WLT | SHO/CBO |
| 08/28/2022 | Arkansas St. | 4-1 | * | 13:34 | 1 | 6.63 | 0 | .000 | 0 0 0 | 0/0 |
| Totals | | | 1 0 | 13:34 | 1 | 6.63 | 0 | .000 | 000 | 0/0 |

SEASON HIGHS
> Minutes: 13:34 vs Arkansas State (8/28)
> Saves:

04100.

> Goals Allowed: 1 vs Arkansas State (8/28)
 > Shots Faced: 1 vs Arkansas State (8/28)

CAREER HIGHS

> Minutes: 110 vs. McNeese (9/5/21)

> Saves: 12 at TCU (11/12/21)

> Goals Allowed: 8 at TCU (11/12/21)

> Shots Faced: 46 at TCU (11/12/21)

| | | | | | CAREER | STATS | | | | | |
|-------------|----|---------|----|--------|--------|--------|---|---|---|-----|--|
| Year | GP | Minutes | GA | Ga Avg | Saves | Save % | W | L | T | SHO | |
| 2021 (PVAM) | 7 | 476:08 | 8 | 1.52 | 31 | .795 | 2 | 1 | 2 | 2 | |
| 2022 (ARK) | 1 | 13:34 | 1 | 6.64 | 0 | 0.000 | 0 | 0 | 0 | 0 | |
| Total | 8 | 489:42 | 9 | 1.66 | 31 | .775 | 2 | 1 | 2 | 2 | |
| IVIAI | U | 407.42 | 1 | 1.00 | JI | .115 | 2 | | 2 | 2 | |



2

AINSLEY JEFFREY JR | F | HEATH, TEXAS | ROCKWALL-HEATH

| | | | | GA | MF- | BJ- | GAME | SIA . | 12 | | | | | | | |
|------------|---------------|-------|----|----|-----|-----|------|-------|------|-----|------|----|--------|----|----|-----|
| Date | Opponent | SCORE | GP | GS | G | A | PTS | SH | SH% | SOG | SOG% | GW | PK-ATT | YC | RC | MIN |
| 08/25/2022 | at Oklahoma | 6-1 | * | | 0 | 0 | 0 | 0 | .000 | 0 | .000 | 0 | 0-0 | 0 | 0 | 19 |
| 08/28/2022 | Arkansas St. | 4-1 | * | | 0 | 0 | 0 | 0 | .000 | 0 | .000 | 0 | 0-0 | 0 | 0 | 10 |
| 09/01/2022 | Western Mich. | 3-0 | * | | 0 | 0 | 0 | 0 | .000 | 0 | .000 | 0 | 0-0 | 0 | 0 | 8 |
| Totals | | 13-2 | 3 | 0 | 0 | 0 | 0 | 0 | .000 | 0 | .000 | 0 | 0-0 | 0 | 0 | 36 |

> Minutes: 19 at Oklahoma (8/25)

> Minutes: 19 at (> Goals:

> Assists:

> Shots:

> SOG:

CAREER HIGHS

> Minutes: 20 vs. Northwestern State (11/12/21)
> Goals: 1 vs. Missouri State (2/23/21)

> Assists: 1 vs. Missouri State (2/23/21)
 > Shots: 2 vs. Utah Valley (5/1/21)

> SOG: 1 vs. Missouri State (2/23/21)

| | | | | CAREER S | TATS | | | | | |
|----|---------------------------|-----------------------------------|---|--|--|---|--|--|--|---|
| GP | G | A | Points | Shots | Shot% | SOG | SOG% | GWG | PK-ATT | |
| 12 | 1 | 1 | 3 | 4 | .250 | 1 | .250 | 0 | 0-0 | |
| 6 | 0 | 0 | 0 | 2 | 0.000 | 0 | 0.000 | 0 | 0-0 | |
| 3 | 0 | 0 | 0 | 0 | 0.000 | 0 | 0.000 | 0 | 0-0 | |
| 21 | 1 | 1 | 3 | 6 | .167 | 1 | .167 | 0 | 0-0 | |
| | GP 12 6 3 | GP G 12 1 6 0 3 0 | GP G A 12 1 1 6 0 0 3 0 0 | GP G A Points 12 1 1 3 6 0 0 0 3 0 0 0 | GP G A Points Shots 12 1 1 3 4 6 0 0 0 2 3 0 0 0 0 | GP G A Points Shots Shot% 12 1 1 3 4 .250 6 0 0 0 2 0.000 3 0 0 0 0 0.000 | CAREER STATS GP G A Points Shots Shot% SOG 12 1 1 3 4 .250 1 6 0 0 0 2 0.000 0 3 0 0 0 0 0.000 0 | CAREER STATS GP G A Points Shots Shot% SOG SOG% 12 1 1 3 4 .250 1 .250 6 0 0 0 2 0.000 0 0.000 3 0 0 0 0 0.000 0 0.000 | CAREER STATS GP G A Points Shots Shot% SOG SOG% GWG 12 1 1 3 4 .250 1 .250 0 6 0 0 0 2 0.000 0 0.000 0 3 0 0 0 0.000 0 0.000 0 | CAREER STATS GP G A Points Shots Shot% SOG SOG% GWG PK-ATT 12 1 1 3 4 .250 1 .250 0 0-0 6 0 0 0 2 0.000 0 0.000 0 0-0 3 0 0 0 0.000 0 0.000 0 0-0 |



5

6



GAME-BY-GAME STATS

| SEASON HIGHS | |
|---|--|
| > Minutes: | |
| > Goals: | |
| > Assists: | |
| > Shots: | |
| > SOG: | |
| CAREER HIGHS | |
| > Minutes: 90 vs. Notre Dame (11/21/21) | |
| > Goals: 1, 3 times (2021) | |
| > Assists: 2 vs. Missouri State (3/23/21) | |

Shots: 4, 2 times (2021)

> SOG: 2 vs. Alabama (10/7/21)

| | | | | | CAREER S | TATS | | | | |
|-------|----|---|---|--------|----------|-------|-----|------|-----|--------|
| Year | GP | G | A | Points | Shots | Shot% | SOG | SOG% | GWG | PK-ATT |
| 2020 | 12 | 0 | 2 | 2 | 9 | 0.000 | 2 | .222 | 0 | 0-0 |
| 2021 | 24 | 3 | 4 | 10 | 30 | .100 | 12 | .400 | 1 | 0-0 |
| 2022 | | | | | | | | | | |
| Total | 36 | 3 | 6 | 12 | 39 | .077 | 14 | .359 | 1 | 0-0 |
| | | | | | | | | | | |



JR | F | KINGWOOD, TEXAS | KINGWOOD PARK

| | | | | GA | M C. | DI | GAME | 214 | 3 | | | | | | | |
|------------|---------------|-------|----|----|------|----|------|-----|------|-----|------|----|--------|----|----|-----|
| Date | Opponent | SCORE | GP | GS | G | A | PTS | SH | SH% | SOG | SOG% | GW | PK-ATT | YC | RC | MIN |
| 08/25/2022 | at Oklahoma | 6-1 | * | | 0 | 0 | 0 | 0 | .000 | 0 | .000 | 0 | 0-0 | 0 | 0 | 11 |
| 08/28/2022 | Arkansas St. | 4-1 | * | | 0 | 0 | 0 | 1 | .000 | 0 | .000 | 0 | 0-0 | 0 | 0 | 7 |
| 09/01/2022 | Western Mich. | 3-0 | * | | 0 | 0 | 0 | 0 | .000 | 0 | .000 | 0 | 0-0 | 0 | 0 | 2 |
| Totals | | 13-2 | 3 | 0 | 0 | 0 | 0 | 1 | .000 | 0 | .000 | 0 | 0-0 | 0 | 0 | 20 |

> Minutes: 11 at Oklahoma (8/25) > Goals: > Assists:

> Shots: 1 vs. Arkansas State (8/28)

> SOG:

CAREER HIGHS

> Minutes: 11 vs. SFA (9/6/21)

> Goals:

> Assists:

> Shots: 1 vs. Arkansas State (8/28)

| × 300. | | | | | | | | | | |
|--------|------------------------------------|---|---|---|--|--|---|---|--|--|
| | | | | | CAREER S | TATS | | | | |
| Year | GP | G | A | Points | Shots | Shot% | SOG | SOG% | GWG | PK-ATT |
| 2021 | 2 | 0 | 0 | 0 | 0 | 0.000 | 0 | 0.000 | 0 | 0-0 |
| 2022 | 3 | 0 | 0 | 0 | 1 | 0.000 | 0 | 0.000 | 0 | 0-0 |
| Total | 5 | 0 | 0 | 0 | 1 | 0.000 | 0 | 0.000 | 0 | 0-0 |
| | Year 2021 2022 | Year GP 2021 2 2022 3 | Year GP G 2021 2 0 2022 3 0 | Year GP G A 2021 2 0 0 2022 3 0 0 | Year GP G A Points 2021 2 0 0 0 2022 3 0 0 0 | Year GP G A Points Shots 2021 2 0 0 0 0 2022 3 0 0 0 1 | CAREER STATS Year GP G A Points Shots Shot% 2021 2 0 0 0 0.000 0 0.000 2022 3 0 0 0 0.000 1 0.000 0 0.000 0 0 0.000 0 0.000 0 0.000 0 0.000 0 0 0.000 0 0 0 0.000 0 | CAREER STATS Year GP G A Points Shots Shot% SOG 2021 2 0 0 0 0.000 0 2022 3 0 0 0 1 0.000 0 | CAREER STATS Year GP G A Points Shots Shot% SOG SOG% 2021 2 0 0 0 0 0.000 0 0.000 2022 3 0 0 0 1 0.000 0 0.000 | CAREER STATS Year GP G A Points Shots Shot% SOG SOG% GWG 2021 2 0 0 0 0.000 0 0.000 0 2022 3 0 0 0 1 0.000 0 0.000 0 |



GREER MAGUIRE SO | MF/D | CENTENNIAL, COLO. | ARAPAHOE

| | | | | 01111 | | | | - | | | | | | | | |
|------------|--------------------|-------|----|-------|---|---|-----|----|------|-----|------|----|--------|----|----|-----|
| Date | Opponent | SCORE | GP | GS | G | A | PTS | SH | SH% | SOG | SOG% | GW | PK-ATT | YC | RC | MIN |
| 08/18/2022 | at Saint Louis | 0-1 | * | | 0 | 0 | 0 | 0 | .000 | 0 | .000 | 0 | 0-0 | 0 | 0 | 5 |
| 08/25/2022 | at Oklahoma | 6-1 | * | | 0 | 0 | 0 | 0 | .000 | 0 | .000 | 0 | 0-0 | 0 | 0 | 23 |
| 08/28/2022 | Arkansas St. | 4-1 | * | | 0 | 0 | 0 | 2 | .000 | 0 | .000 | 0 | 0-0 | 0 | 0 | 67 |
| 09/01/2022 | Western Mich. | 3-0 | * | | 0 | 0 | 0 | 1 | .000 | 0 | .000 | 0 | 0-0 | 0 | 0 | 30 |
| 09/04/2022 | Michigan St. | 1-0 | * | | 0 | 0 | 0 | 0 | .000 | 0 | .000 | 0 | 0-0 | 1 | 0 | 31 |
| 09/08/2022 | at BYU | 3-3 | * | | 0 | 0 | 0 | 0 | .000 | 0 | .000 | 0 | 0-0 | 0 | 0 | 11 |
| 09/11/2022 | at Grand Canyon | 3-0 | * | | 0 | 0 | 0 | 0 | .000 | 0 | .000 | 0 | 0-0 | 0 | 0 | 43 |
| 09/16/2022 | at Mississippi St. | 0-2 | * | | 0 | 0 | 0 | 1 | .000 | 0 | .000 | 0 | 0-0 | 0 | 0 | 45 |
| 09/22/2022 | Auburn | 1-0 | * | | 0 | 0 | 0 | 0 | .000 | 0 | .000 | 0 | 0-0 | 0 | 0 | 4 |
| 09/25/2022 | at South Carolina | 1-0 | * | | 0 | 0 | 0 | 0 | .000 | 0 | .000 | 0 | 0-0 | 0 | 0 | 6 |
| Totals | | 22-8 | 10 | 0 | 0 | 0 | 0 | 4 | .000 | 0 | .000 | 0 | 0-0 | 1 | 0 | 261 |

> Minutes: 67 vs Arkansas State (8/28/22)

CAREER HIGHS

> Minutes: 67 vs Arkansas State (8/28)

> Shots: 2 vs. Arkansas State (8/28)

> Goals:

> Goals: > Assists:

> SOG:

> Assists:

> Shots: 2 vs. Arkansas State (8/28/22)

> SOG:

| | | | | | CAREER S | TATS | | | | |
|-------|----|---|---|--------|----------|-------|-----|-------|-----|--------|
| Year | GP | G | A | Points | Shots | Shot% | SOG | SOG% | GWG | PK-ATT |
| 2021 | 0 | 0 | 0 | 0 | 0 | 0.000 | 0 | 0.000 | 0 | 0-0 |
| 2022 | 10 | 0 | 0 | 0 | 4 | 0.000 | 0 | 0.000 | 0 | 0-0 |
| Total | 10 | 0 | 0 | 0 | 4 | 0.000 | 0 | 0.000 | 0 | 0-0 |
| | | | | | | | | | | |



BEAFRANKLIN SR | MF/D | SEATTLE, WASH. | NOTRE DAME

| | | | | GAM | F-R, | Y-G | AME S | STATS | 1 | | | | | | | |
|------------|--------------------|-------|----|-----|------|-----|-------|-------|------|-----|------|----|--------|----|----|-----|
| Date | Opponent | SCORE | GP | GS | G | A | PTS | SH | SH% | SOG | SOG% | GW | PK-ATT | YC | RC | MIN |
| 08/18/2022 | at Saint Louis | 0-1 | * | * | 0 | 0 | 0 | 2 | .000 | 0 | .000 | 0 | 0-0 | 0 | 0 | 53 |
| 08/25/2022 | at Oklahoma | 6-1 | * | * | 0 | 0 | 0 | 2 | .000 | 0 | .000 | 0 | 0-0 | 0 | 0 | 80 |
| 08/28/2022 | Arkansas St. | 4-1 | * | * | 0 | 0 | 0 | 2 | .000 | 0 | .000 | 0 | 0-0 | 0 | 0 | 67 |
| 09/01/2022 | Western Mich. | 3-0 | * | * | 1 | 0 | 2 | 1 | .143 | 1 | .143 | 0 | 0-0 | 0 | 0 | 63 |
| 09/04/2022 | Michigan St. | 1-0 | * | * | 1 | 0 | 2 | 2 | .222 | 1 | .222 | 1 | 0-0 | 1 | 0 | 83 |
| 09/08/2022 | at BYU | 3-3 | * | * | 0 | 0 | 0 | 0 | .222 | 0 | .222 | 0 | 0-0 | 1 | 0 | 65 |
| 09/11/2022 | at Grand Canyon | 3-0 | * | * | 0 | 0 | 0 | 1 | .200 | 1 | .300 | 0 | 0-0 | 0 | 0 | 75 |
| 09/16/2022 | at Mississippi St. | 0-2 | * | * | 0 | 0 | 0 | 1 | .182 | 0 | .273 | 0 | 0-0 | 0 | 0 | 88 |
| 09/22/2022 | Auburn | 1-0 | * | * | 0 | 0 | 0 | 0 | .182 | 0 | .273 | 0 | 0-0 | 0 | 0 | 85 |
| 09/25/2022 | at South Carolina | 1-0 | * | * | 0 | 0 | 0 | 0 | .182 | 0 | .273 | 0 | 0-0 | 0 | 0 | 84 |
| 09/29/2022 | Texas A&M | 1-0 | * | * | 0 | 1 | 1 | 3 | .143 | 2 | .357 | 0 | 0-0 | 0 | 0 | 90 |
| Totals | | 23-8 | 11 | 11 | 2 | 1 | 5 | 14 | .143 | 5 | .357 | 1 | 0-0 | 2 | 0 | 829 |

CAREER HIGHS > Minutes: 90 vs. Texas A&M (9/29/22) > Goals: 1, 4 times (2019, 21, 22) > Assists: 1, 3 times (2021, 22) > Shots: 3, 2 times (2021, 22) > SoG: 2 vs. Texas A&M (9/29/22)

> Minutes: 90 vs. Texas A&M (9/29)

> Goals: 1, 2 times
 > Assists: 1 vs. Texas A&M (9/29)
 > Shots: 3 vs. Texas A&M (9/29)
 > SOG: 2 vs. Texas A&M (9/29)

| | | | | | CAREER S | TATS | | | | |
|------------|----|---|---|--------|----------|-------|-----|-------|-----|--------|
| Year | GP | G | A | Points | Shots | Shot% | SOG | SOG% | GWG | PK-ATT |
| 2019 (ND) | 15 | 1 | 0 | 2 | 10 | .100 | 3 | .333 | 0 | 0-0 |
| 2020 (ND) | 4 | 0 | 0 | 0 | 1 | 0.000 | 0 | 0.000 | 0 | 0-0 |
| 2021 (ARK) | 18 | 1 | 2 | 4 | 9 | .111 | 5 | .556 | 0 | 0-0 |
| 2022 (ARK) | 11 | 2 | 1 | 5 | 14 | .143 | 5 | .357 | 1 | 0-0 |
| Total | 48 | 4 | 3 | 11 | 34 | .118 | 13 | .382 | 1 | 0-0 |



KELLER MATISE SO | MF/D | DALLAS, TEXAS | HIGHLAND PARK

| | | | | GAM | E-R | 1-6 | AMES | DIALS |) | | | | | | | |
|------------|-----------------|-------|----|-----|-----|-----|------|-------|------|-----|-------|----|--------|----|----|-----|
| Date | Opponent | SCORE | GP | GS | G | A | PTS | SH | SH% | SOG | SOG% | GW | PK-ATT | YC | RC | MIN |
| 08/25/2022 | at Oklahoma | 6-1 | * | | 0 | 0 | 0 | 0 | .000 | 0 | .000 | 0 | 0-0 | 1 | 0 | 21 |
| 08/28/2022 | Arkansas St. | 4-1 | * | | 0 | 0 | 0 | 1 | .000 | 1 | 1.000 | 0 | 0-0 | 0 | 0 | 23 |
| 09/01/2022 | Western Mich. | 3-0 | * | | 0 | 0 | 0 | 1 | .000 | 0 | .500 | 0 | 0-0 | 0 | 0 | 24 |
| 09/04/2022 | Michigan St. | 1-0 | * | | 0 | 0 | 0 | 0 | .000 | 0 | .500 | 0 | 0-0 | 0 | 0 | 5 |
| 09/08/2022 | at BYU | 3-3 | * | | 0 | 0 | 0 | 0 | .000 | 0 | .500 | 0 | 0-0 | 0 | 0 | 9 |
| 09/11/2022 | at Grand Canyon | 3-0 | * | | 0 | 0 | 0 | 0 | .000 | 0 | .500 | 0 | 0-0 | 0 | 0 | 5 |
| 09/22/2022 | Auburn | 1-0 | * | | 0 | 0 | 0 | 0 | .000 | 0 | .500 | 0 | 0-0 | 0 | 0 | 6 |
| Totals | | 21-5 | 7 | 0 | 0 | 0 | 0 | 2 | .000 | 1 | .500 | 0 | 0-0 | 1 | 0 | 90 |
| | Aubum | | 7 | 0 | - | - | 0 | - | | 1 | | - | | | | |

SEASON HIGHS > Minutes: 24 vs. WMU (9/1) > Goals: > Assists: > Shots: 1, 2 times > SOG: 1 vs. Arkansas State (8/28) CAREER HIGHS > Minutes: 39 vs. Lamar (9/12/21) > Goals: > Assists:

> Shots: 1, 6 times (2021, 2022)

| - 1 | > SOG: 1 vs. Arkansas State (8/28/22) | | | | | | | | | | | | | |
|-----|---------------------------------------|----|---|---|--------|-------|-------|-----|-------|-----|--------|--|--|--|
| | CAREER STATS | | | | | | | | | | | | | |
| | Year | GP | G | A | Points | Shots | Shot% | SOG | SOG% | GWG | PK-ATT | | | |
| | 2021 | 11 | 0 | 0 | 0 | 4 | 0.000 | 0 | 0.000 | 0 | 0-0 | | | |
| | 2022 | 7 | 0 | 0 | 0 | 2 | 0.000 | 1 | .500 | 0 | 0-0 | | | |
| | Total | 18 | 0 | 0 | 0 | 6 | 0.000 | 1 | .167 | 0 | 0-0 | | | |
| | | | | | | | | | | | | | | |



10

ELLIE PODOJIL JR | MF | CINCINNATI, OHIO | INDIAN HILL

| | | | | GAMI | :-RJ | -61 | AME S | IAIS | 1 | | | | | | | |
|------------|--------------------|-------|----|------|------|-----|-------|------|------|-----|-------|----|--------|----|----|-----|
| Date | Opponent | SCORE | GP | GS | G | A | PTS | SH | SH% | SOG | SOG% | GW | PK-ATT | YC | RC | MIN |
| 08/18/2022 | at Saint Louis | 0-1 | * | * | 0 | 0 | 0 | 0 | .000 | 0 | .000 | 0 | 0-0 | 0 | 0 | 83 |
| 08/25/2022 | at Oklahoma | 6-1 | * | * | 1 | 0 | 2 | 2 | .500 | 2 | 1.000 | 0 | 0-0 | 1 | 0 | 63 |
| 08/28/2022 | Arkansas St. | 4-1 | * | * | 0 | 0 | 0 | 1 | .333 | 1 | 1.000 | 0 | 0-0 | 0 | 0 | 45 |
| 09/04/2022 | Michigan St. | 1-0 | * | * | 0 | 0 | 0 | 0 | .333 | 0 | 1.000 | 0 | 0-0 | 0 | 0 | 73 |
| 09/08/2022 | at BYU | 3-3 | * | * | 1 | 0 | 2 | 1 | .500 | 1 | 1.000 | 0 | 0-0 | 0 | 0 | 90 |
| 09/11/2022 | at Grand Canyon | 3-0 | * | * | 0 | 0 | 0 | 1 | .400 | 1 | 1.000 | 0 | 0-0 | 0 | 0 | 73 |
| 09/16/2022 | at Mississippi St. | 0-2 | * | * | 0 | 0 | 0 | 0 | .400 | 0 | 1.000 | 0 | 0-0 | 0 | 0 | 86 |
| 09/22/2022 | Auburn | 1-0 | * | * | 0 | 0 | 0 | 0 | .400 | 0 | 1.000 | 0 | 0-0 | 0 | 0 | 80 |
| 09/25/2022 | at South Carolina | 1-0 | * | * | 0 | 0 | 0 | 1 | .333 | 0 | .833 | 0 | 0-0 | 0 | 0 | 90 |
| 09/29/2022 | Texas A&M | 1-0 | * | * | 0 | 0 | 0 | 0 | .333 | 0 | .833 | 0 | 0-0 | 0 | 0 | 90 |
| Totals | | 20-8 | 10 | 10 | 2 | 0 | 4 | 6 | .333 | 5 | .833 | 0 | 0-0 | 1 | 0 | 768 |

| CAREER HIGHS |
|------------------------------------|
| > Minutes: 90, 13 times (2020, 22) |
| > Goals: 1, 2 times |
| > Acciete. |

Shots: 3 vs Auburn (11/17/20)

Minutes: 90, 3 times
Goals: 1, 2 times
Assists:

> Shots: 2 at Oklahoma (8/25)> SOG: 2 at Oklahoma (8/25)

> SOG: 2 at Oklahoma (8/25/22)

| | | | | | CAREER S | TATS | | | | | |
|-------|----|---|---|--------|----------|-------|-----|-------|-----|--------|--|
| Year | GP | G | A | Points | Shots | Shot% | SOG | SOG% | GWG | PK-ATT | |
| 2020 | 16 | 0 | 0 | 0 | 9 | 0.000 | 3 | .333 | 0 | 0-0 | |
| 2021 | 0 | 0 | 0 | 0 | 0 | 0.000 | 0 | 0.000 | 0 | 0-0 | |
| 2022 | 10 | 2 | 0 | 4 | 6 | .333 | 5 | .833 | 0 | 0-0 | |
| Total | 26 | 2 | 0 | 4 | 15 | .133 | 8 | .533 | 0 | 0-0 | |

| 6-5- |
|------|
| 25 2 |
| |
| |
| |


SEASON HIGHS

Minutes: 69, 2 times
Goals: 1, 4 times
Assists: 1, 3 times

11 JESSICA DE FILIPPO SR | F | ST-LAZARE, QUEBEC | LOUISVILLE

| | | | | GAM | F-R, | Y-6, | AME S | STATS | | | | | | | | |
|------------|--------------------|-------|----|-----|------|------|-------|-------|------|-----|------|----|--------|----|----|-----|
| Date | Opponent | SCORE | GP | GS | G | A | PTS | SH | SH% | SOG | SOG% | GW | PK-ATT | YC | RC | MIN |
| 08/18/2022 | at Saint Louis | 0-1 | * | * | 0 | 0 | 0 | 1 | .000 | 0 | .000 | 0 | 0-0 | 0 | 0 | 69 |
| 08/25/2022 | at Oklahoma | 6-1 | * | * | 1 | 1 | 3 | 3 | .250 | 3 | .750 | 0 | 0-0 | 0 | 0 | 46 |
| 08/28/2022 | Arkansas St. | 4-1 | * | * | 0 | 0 | 0 | 3 | .143 | 2 | .714 | 0 | 0-0 | 0 | 0 | 32 |
| 09/01/2022 | Western Mich. | 3-0 | * | * | 1 | 1 | 3 | 3 | .200 | 3 | .800 | 0 | 0-0 | 0 | 0 | 38 |
| 09/04/2022 | Michigan St. | 1-0 | * | * | 0 | 0 | 0 | 3 | .154 | 1 | .692 | 0 | 0-0 | 0 | 0 | 48 |
| 09/08/2022 | at BYU | 3-3 | * | * | 1 | 0 | 2 | 2 | .200 | 1 | .667 | 0 | 0-0 | 0 | 0 | 59 |
| 09/11/2022 | at Grand Canyon | 3-0 | * | * | 0 | 1 | 1 | 3 | .167 | 0 | .556 | 0 | 0-0 | 0 | 0 | 44 |
| 09/16/2022 | at Mississippi St. | 0-2 | * | * | 0 | 0 | 0 | 1 | .158 | 1 | .579 | 0 | 0-0 | 1 | 0 | 36 |
| 09/22/2022 | Auburn | 1-0 | * | * | 1 | 0 | 2 | 8 | .148 | 2 | .481 | 1 | 0-0 | 0 | 0 | 65 |
| 09/25/2022 | at South Carolina | 1-0 | * | * | 0 | 0 | 0 | 2 | .138 | 2 | .517 | 0 | 0-0 | 1 | 0 | 56 |
| 09/29/2022 | Texas A&M | 1-0 | * | * | 0 | 0 | 0 | 3 | .125 | 2 | .531 | 0 | 0-0 | 0 | 0 | 69 |
| Totals | | 23-8 | 11 | 11 | 4 | 3 | 11 | 32 | .125 | 17 | .531 | 1 | 0-0 | 2 | 0 | 558 |

| nooroco. I, o cimoo | | | 09/10/2022 | at Mississippi St. | 0-2 | 1 1 1 | | 1011 | 0 0 | 1 - | .130 | L 1 | .579 | | 0-0 | 1 1 : | | 30 | |
|--|----|---|------------|--------------------|-----------|-------|----|------|------|------------|------|-----|------|-------|-----|-------|-----|-----|--|
| > Shots: 8 vs. Auburn (9/22) | | | 09/22/2022 | Auburn | 1-0 | * | * | 1 | 0 2 | 8 | .148 | 2 | .481 | 1 | 0-0 | 0 | 0 | 65 | |
| > SOG: 3, 2 times | | | 09/25/2022 | at South Carolina | 1-0 | * | * | 0 | o o | 2 | .138 | 2 | .517 | 0 | 0-0 | 1 | 0 | 56 | |
| CAREER HIGHS | | | 09/29/2022 | Texas A&M | 1-0 | * | * | 0 | o o | 3 | .125 | 2 | .531 | 0 | 0-0 | 0 | 0 | 69 | |
| > Minutes: 78 at Duke (8/19/21) | | | Totals | | 23-8 | 11 | 11 | 4 3 | 3 11 | 32 | .125 | 17 | .531 | 1 | 0-0 | 2 | 0 ! | 558 | |
| > Goals: 1, 8 times (2019-22) > Assists: 1, 6 times (2021-22) > Shots: 8 vs. Auburn (9/22) > SOG: 3, 2 times (2022) | | | | | | | | | | | | | | | | | | | |
| | | | | CAF | REER STAT | S | | | | | | | | | | | | | |
| Year | GP | G | Α | Points St | ots | Shot% | 6 | SOG | ; | SOG | % | GWG | P | K-ATT | | | | | |
| 2019 (LU) | 18 | 1 | 0 | 2 | 13 | .077 | | 6 | | .462 | 2 | 0 | | 0-0 | | | | | |
| 2020 (LU) | 3 | 1 | 0 | 2 | 9 | .111 | | 0 | | 0.00 | 0 | 1 | | 0-0 | | | | | |
| 2021 (ARK) | 9 | 2 | 3 | 7 | 18 | .111 | | 5 | | .278 | } | 1 | | 0-0 | | | | | |
| 2022 (ARK) | 11 | 4 | 3 | 11 | 32 | .125 | | 17 | | .53 | 1 | 1 | | 0-0 | | | | | |
| Total | 41 | 8 | 6 | 22 | 62 | .129 | | 26 | | .419 |) | 3 | | 0-0 | | | | | |
| | | | | | | | | | | | | | | | | | | | |



| SEASON HIGHS Minutes: Sodals: Shots: Sof: CAREER HIGHS Minutes: Sof: | | 1 | 3 | | | GAI | PAR ME-BY-GAN | | 0L0. | LEGEND | |
|---|----|---|---|---------------|--------------|-------|-------------------------|----------|------|--------|--|
| | | | | | CAREER S | | | | | | |
| Year 2022 Total | GP | G | A | <u>Points</u> | <u>Shots</u> | Shot% | SOG | <u> </u> | GWG | PK-ATT | |



14 MAKENZIE MALHAM FR | MF | BROKEN ARROW, OKLA. | UNION

| | GAME-BY-GAME STATS | | | | | | | | | | | | | | | |
|------------|--------------------|-------|----|----|---|---|-----|----|-------|-----|-------|----|--------|----|----|-----|
| Date | Opponent | SCORE | GP | GS | G | A | PTS | SH | SH% | SOG | SOG% | GW | PK-ATT | YC | RC | MIN |
| 08/18/2022 | at Saint Louis | 0-1 | * | * | 0 | 0 | 0 | 0 | .000 | 0 | .000 | 0 | 0-0 | 0 | 0 | 72 |
| 08/25/2022 | at Oklahoma | 6-1 | * | * | 1 | 0 | 2 | 1 | 1.000 | 1 | 1.000 | 1 | 0-0 | 0 | 0 | 65 |
| 08/28/2022 | Arkansas St. | 4-1 | * | * | 0 | 0 | 0 | 1 | .500 | 1 | 1.000 | 0 | 0-0 | 0 | 0 | 52 |
| 09/01/2022 | Western Mich. | 3-0 | * | * | 0 | 0 | 0 | 3 | .200 | 3 | 1.000 | 0 | 0-0 | 0 | 0 | 46 |
| 09/04/2022 | Michigan St. | 1-0 | * | * | 0 | 0 | 0 | 0 | .200 | 0 | 1.000 | 0 | 0-0 | 0 | 0 | 48 |
| 09/08/2022 | at BYU | 3-3 | * | * | 0 | 0 | 0 | 0 | .200 | 0 | 1.000 | 0 | 0-0 | 0 | 0 | 62 |
| 09/11/2022 | at Grand Canyon | 3-0 | * | * | 0 | 0 | 0 | 0 | .200 | 0 | 1.000 | 0 | 0-0 | 0 | 0 | 78 |
| 09/16/2022 | at Mississippi St. | 0-2 | * | * | 0 | 0 | 0 | 1 | .167 | 0 | .833 | 0 | 0-0 | 0 | 0 | 84 |
| 09/22/2022 | Auburn | 1-0 | * | * | 0 | 0 | 0 | 1 | .143 | 0 | .714 | 0 | 0-0 | 0 | 0 | 88 |
| 09/25/2022 | at South Carolina | 1-0 | * | | 0 | 0 | 0 | 0 | .143 | 0 | .714 | 0 | 0-0 | 0 | 0 | 50 |
| 09/29/2022 | Texas A&M | 1-0 | * | * | 0 | 0 | 0 | 1 | .125 | 0 | .625 | 0 | 0-0 | 0 | 0 | 76 |
| Totals | | 23-8 | 11 | 10 | 1 | 0 | 2 | 8 | .125 | 5 | .625 | 1 | 0-0 | 0 | 0 | 717 |

| > 311012. 3 A2. MMID (2/1) |
|------------------------------------|
| > SOG: 3 vs. WMU (9/1) |
| CAREER HIGHS |
| > Minutes: 88 vs. Auburn (9/22/22) |
| > Goals: 1 at Oklahoma (8/25/22) |
| > Assists: |
| > Shots: 3 vs. WMU (9/1/22) |
| > SOG: 3 vs. WMU (9/1/22) |
| |

> Goals: 1 at Oklahoma (8/25)

> Assists: > Shots: 3 vs. WMU (9/1)

| | | | | | CAREER S | TATS | | | | | |
|-------|----|---|---|--------|----------|-------|-----|------|-----|--------|--|
| Year | GP | G | A | Points | Shots | Shot% | SOG | SOG% | GWG | PK-ATT | |
| 2022 | 11 | 1 | 0 | 2 | 8 | .125 | 5 | .625 | 1 | 0-0 | |
| Total | 11 | 1 | 0 | 2 | 8 | .125 | 5 | .625 | 1 | 0-0 | |



CAREER HIGHS

> Minutes: 90 vs. Texas A&M (9/29)
 > Goals: 2 at Grand Canyon (9/11)
 > Assists: 1, 4 times
 > Shots: 4, 4 times
 > SOG: 3 at Grand Canyon (9/11)

> Minutes: 110 at Rutgers (11/26/21)
 > Goals: 3 vs. Mississippi State (10/13/19)

Assists: 2, 4 times
 Shots: 6 at Texas A&M (10/18/19)

16 ANNA PODOJIL SR | F | CINCINNATI, OHIO | INDIAN HILL

| | | | | GAMI | T-R | 1-61 | AME S | DIAL2 | | | | | | | | |
|------------|--------------------|-------|----|------|-----|------|-------|-------|------|-----|------|----|--------|----|----|-----|
| Date | Opponent | SCORE | GP | GS | G | A | PTS | SH | SH% | SOG | SOG% | GW | PK-ATT | YC | RC | MIN |
| 08/18/2022 | at Saint Louis | 0-1 | * | * | 0 | 0 | 0 | 1 | .000 | 0 | .000 | 0 | 0-0 | 0 | 0 | 80 |
| 08/25/2022 | at Oklahoma | 6-1 | * | * | 0 | 0 | 0 | 3 | .000 | 2 | .500 | 0 | 0-0 | 0 | 0 | 57 |
| 08/28/2022 | Arkansas St. | 4-1 | * | * | 1 | 1 | 3 | 4 | .125 | 2 | .500 | 0 | 1-1 | 0 | 0 | 48 |
| 09/01/2022 | Western Mich. | 3-0 | * | * | 0 | 0 | 0 | 1 | .111 | 1 | .556 | 0 | 0-0 | 0 | 0 | 44 |
| 09/04/2022 | Michigan St. | 1-0 | * | * | 0 | 0 | 0 | 3 | .083 | 2 | .583 | 0 | 0-0 | 0 | 0 | 75 |
| 09/08/2022 | at BYU | 3-3 | * | * | 1 | 1 | 3 | 4 | .125 | 2 | .563 | 0 | 0-0 | 0 | 0 | 86 |
| 09/11/2022 | at Grand Canyon | 3-0 | * | * | 2 | 0 | 4 | 4 | .200 | 3 | .600 | 1 | 0-0 | 0 | 0 | 68 |
| 09/16/2022 | at Mississippi St. | 0-2 | * | * | 0 | 0 | 0 | 2 | .182 | 1 | .591 | 0 | 0-0 | 0 | 0 | 84 |
| 09/22/2022 | Auburn | 1-0 | * | * | 0 | 1 | 1 | 4 | .154 | 1 | .538 | 0 | 0-0 | 0 | 0 | 87 |
| 09/25/2022 | at South Carolina | 1-0 | * | * | 0 | 1 | 1 | 0 | .154 | 0 | .538 | 0 | 0-0 | 1 | 0 | 82 |
| 09/29/2022 | Texas A&M | 1-0 | * | * | 1 | 0 | 2 | 3 | .172 | 1 | .517 | 1 | 0-0 | 0 | 0 | 90 |
| Totals | | 23-8 | 11 | 11 | 5 | 4 | 14 | 29 | .172 | 15 | .517 | 2 | 1-1 | 1 | 0 | 797 |

| > SOG: 5, 2 times (2020) | | | | | | | | | | |
|--------------------------|----|----|----|--------|----------|-------|-----|------|-----|--------|
| | | | | | CAREER S | TATS | | | | |
| Year | GP | G | A | Points | Shots | Shot% | SOG | SOG% | GWG | PK-ATT |
| 2019 | 23 | 14 | 7 | 35 | 52 | .269 | 25 | .481 | 5 | 0-0 |
| 2020 | 16 | 7 | 19 | 24 | 47 | .149 | 32 | .681 | 1 | 0-1 |
| 2021 | 21 | 16 | 6 | 38 | 55 | .291 | 35 | .636 | 6 | 1-1 |
| 2022 | 11 | 5 | 4 | 14 | 29 | .172 | 15 | .517 | 2 | 1-1 |
| Total | 71 | 42 | 27 | 111 | 183 | .230 | 107 | .585 | 14 | 2-3 |



17

> Minutes: 76 vs. Texas A&M (9/29)
 > Goals: 1 vs. Arkansas State (8/28)
 > Assists: 1 at BYU (9/8)
 > Shots: 3, 3 times
 > SOG: 2, 2 times
 CAREER HIGHS

> Minutes: 76 vs. Texas A&M (9/29/22)
 > Goals: 1 vs. Arkansas State (8/28/22)
 > Assists: 1 at BYU (9/8/22)
 > Shots: 3, 3 times (2022)
 > SOG: 2, 2 times (2022)

| SH | ANA | FLYNN | | | | | | | | | |
|--------------------|----------|-------------------|--|--|--|--|--|--|--|--|--|
| R-JR D | BRAMPTON | I, ONTARIO UCLA | | | | | | | | | |
| GAMF-BY-GAMF STATS | | | | | | | | | | | |

| | | | | UNIN | יי | 1 0 | | JINIS | | | | | | | | |
|------------|-------------------|-------|----|------|----|-----|-----|-------|------|-----|------|----|--------|----|----|-----|
| Date | Opponent | SCORE | GP | GS | G | A | PTS | SH | SH% | SOG | SOG% | GW | PK-ATT | YC | RC | MIN |
| 08/18/2022 | at Saint Louis | 0-1 | * | | 0 | 0 | 0 | 0 | .000 | 0 | .000 | 0 | 0-0 | 0 | 0 | 44 |
| 08/25/2022 | at Oklahoma | 6-1 | * | | 0 | 0 | 0 | 0 | .000 | 0 | .000 | 0 | 0-0 | 0 | 0 | 13 |
| 08/28/2022 | Arkansas St. | 4-1 | * | | 1 | 0 | 2 | 3 | .333 | 2 | .667 | 1 | 0-0 | 0 | 0 | 42 |
| 09/01/2022 | Western Mich. | 3-0 | * | | 0 | 0 | 0 | 3 | .167 | 1 | .500 | 0 | 0-0 | 0 | 0 | 34 |
| 09/04/2022 | Michigan St. | 1-0 | * | | 0 | 0 | 0 | 2 | .125 | 2 | .625 | 0 | 0-0 | 0 | 0 | 34 |
| 09/08/2022 | at BYU | 3-3 | * | * | 0 | 1 | 1 | 0 | .125 | 0 | .625 | 0 | 0-0 | 0 | 0 | 49 |
| 09/11/2022 | at Grand Canyon | 3-0 | * | * | 0 | 0 | 0 | 0 | .125 | 0 | .625 | 0 | 0-0 | 0 | 0 | 21 |
| 09/22/2022 | Auburn | 1-0 | * | | 0 | 0 | 0 | 3 | .091 | 1 | .545 | 0 | 0-0 | 0 | 0 | 58 |
| 09/25/2022 | at South Carolina | 1-0 | * | * | 0 | 0 | 0 | 0 | .091 | 0 | .545 | 0 | 0-0 | 0 | 0 | 66 |
| 09/29/2022 | Texas A&M | 1-0 | * | * | 0 | 0 | 0 | 2 | .077 | 0 | .462 | 0 | 0-0 | 0 | 0 | 76 |
| Totals | | 23-6 | 10 | 4 | 1 | 1 | 3 | 13 | .077 | 6 | .462 | 1 | 0-0 | 0 | 0 | 432 |

| | | | | | CAREER S | STATS | | | | |
|-------------|----|---|---|--------|----------|-------|-----|-------|-----|--------|
| Year | GP | G | A | Points | Shots | Shot% | SOG | SOG% | GWG | PK-ATT |
| 2019 (UCLA) | 8 | 0 | 0 | 0 | 0 | 0.000 | 0 | 0.000 | 0 | 0-0 |
| 2020 (UCLA) | 3 | 0 | 0 | 0 | 1 | 0.000 | 0 | 0.000 | 0 | 0-0 |
| 2021 (UCLA) | 4 | 0 | 0 | 0 | 1 | 0.000 | 1 | 1.000 | 0 | 0-0 |
| 2022 (ARK) | 10 | 1 | 1 | 3 | 13 | .077 | 6 | .462 | 1 | 0-0 |
| Total | 25 | 1 | 1 | 3 | 15 | .067 | 7 | .467 | 1 | 0-0 |



18 SR | D | ROCKWALL, TEXAS | ROCKWALL

| | | | | GAMI | E-B' | Y-G | AME S | STATS | 5 | | | | | | | |
|------------|--------------------|-------|----|------|------|-----|-------|-------|------|-----|------|----|--------|----|----|-----|
| Date | Opponent | SCORE | GP | GS | G | A | PTS | SH | SH% | SOG | SOG% | GW | PK-ATT | YC | RC | MIN |
| 08/18/2022 | at Saint Louis | 0-1 | * | * | 0 | 0 | 0 | 0 | .000 | 0 | .000 | 0 | 0-0 | 0 | 0 | 90 |
| 08/25/2022 | at Oklahoma | 6-1 | * | * | 0 | 0 | 0 | 0 | .000 | 0 | .000 | 0 | 0-0 | 0 | 0 | 77 |
| 08/28/2022 | Arkansas St. | 4-1 | * | * | 0 | 0 | 0 | 0 | .000 | 0 | .000 | 0 | 0-0 | 0 | 0 | 59 |
| 09/01/2022 | Western Mich. | 3-0 | * | * | 0 | 0 | 0 | 0 | .000 | 0 | .000 | 0 | 0-0 | 0 | 0 | 53 |
| 09/04/2022 | Michigan St. | 1-0 | * | * | 0 | 0 | 0 | 0 | .000 | 0 | .000 | 0 | 0-0 | 0 | 0 | 75 |
| 09/08/2022 | at BYU | 3-3 | * | * | 0 | 0 | 0 | 0 | .000 | 0 | .000 | 0 | 0-0 | 0 | 0 | 90 |
| 09/11/2022 | at Grand Canyon | 3-0 | * | * | 0 | 0 | 0 | 1 | .000 | 0 | .000 | 0 | 0-0 | 0 | 0 | 43 |
| 09/16/2022 | at Mississippi St. | 0-2 | * | * | 0 | 0 | 0 | 0 | .000 | 0 | .000 | 0 | 0-0 | 0 | 0 | 75 |
| 09/22/2022 | Auburn | 1-0 | * | * | 0 | 0 | 0 | 1 | .000 | 1 | .500 | 0 | 0-0 | 0 | 0 | 49 |
| 09/25/2022 | at South Carolina | 1-0 | * | | 0 | 0 | 0 | 0 | .000 | 0 | .500 | 0 | 0-0 | 0 | 0 | 37 |
| 09/29/2022 | Texas A&M | 1-0 | * | | 0 | 0 | 0 | 0 | .000 | 0 | .500 | 0 | 0-0 | 0 | 0 | 46 |
| Totals | | 23-8 | 11 | 9 | 0 | 0 | 0 | 2 | .000 | 1 | .500 | 0 | 0-0 | 0 | 0 | 689 |

| > Minutes: 90, 2 times |
|--|
| > Goals: |
| > Assists: |
| > Shots: 1, 2 times |
| > SOG: 1 vs. Auburn (9/22) |
| CAREER HIGHS |
| > Minutes: 101 at Rutgers (11/26/21) |
| |
| > Goals: 1, 9 times |
| > Goals: 1, 9 times > Assists: 2 vs LSU (11/2/22) |
| |

> SOG: 2, 2 times

| | | | | | CAREER S | TATS | | | | |
|-------|----|---|---|--------|----------|-------|-----|------|-----|--------|
| Year | GP | G | A | Points | Shots | Shot% | SOG | SOG% | GWG | PK-ATT |
| 2019 | 23 | 3 | 1 | 7 | 12 | .250 | 7 | .583 | 0 | 0-0 |
| 2020 | 16 | 3 | 0 | 6 | 9 | .333 | 6 | .667 | 2 | 0-0 |
| 2021 | 21 | 3 | 3 | 9 | 24 | .125 | 10 | .417 | 0 | 0-0 |
| 2022 | 11 | 0 | 0 | 0 | 2 | 0.000 | 1 | .500 | 0 | 0-0 |
| Total | 71 | 9 | 4 | 22 | 47 | .191 | 24 | .511 | 2 | 0-0 |
| | | | | | | | | | | |



SEASON HIGHS

> Minutes: 51 at South Carolina (9/25) > Goals:

> Assists:

> Shots: 1 vs. Texas A&M (9/29) > SOG:

CAREER HIGHS

> Minutes: 51 at South Carolina (9/25/22)

> Goals:

> Assists:

> Shots: 1 vs. Texas A&M (9/29/22)

| > | 20 | G: | |
|---|----|----|--|
| | | | |

| / 300. | | | | | | | | | | |
|--------|------------------------------|--|--|--|---|--|---|--|---|---|
| | | | | | CAREER S | TATS | | | | |
| Year | GP | G | A | Points | Shots | Shot% | SOG | SOG% | GWG | PK-ATT |
| 2020 | 1 | 0 | 0 | 0 | 0 | 0.000 | 0 | 0.000 | 0 | 0-0 |
| 2021 | 7 | 0 | 0 | 0 | 0 | 0.000 | 0 | 0.000 | 0 | 0-0 |
| 2022 | 7 | 0 | 0 | 0 | 1 | 0.000 | 0 | 0.000 | 0 | 0-0 |
| Total | 15 | 0 | 0 | 0 | 1 | 0.000 | 0 | 0.000 | 0 | 0-0 |
| | Year 2020 2021 2022 | Year GP 2020 1 2021 7 2022 7 | Year GP G 2020 1 0 2021 7 0 2022 7 0 | Year GP G A 2020 1 0 0 2021 7 0 0 2022 7 0 0 | Year GP G A Points 2020 1 0 0 0 2021 7 0 0 0 2022 7 0 0 0 | CAREER S Year GP G A Points Shots 2020 1 0 0 0 0 2021 7 0 0 0 0 2022 7 0 0 0 1 | CAREER STATS Year GP G A Points Shots Shot% 2020 1 0 0 0 0.000 2021 2020 0 0 0 0.000 2021 7 0 0 0 0.000 2022 7 0 0 0 0.000 2020 1 0.000 2020 1 0.000 2020 1 0.000 2020 1 0.000 2020 1 0.000 2020 1 0.000 2020 1 0.000 2020 1 0.000 2020 1 0.000 2020 1 0.000 2020 1 0.000 2020 1 0.000 2020 1 0.000 2020 1 0.000 2020 1 0.000 2020 1 0.000 2020 2 2 2 2 2 2 2 2 2 2 2 2 2 2 | CAREER STATS Year GP G A Points Shots Shot% SOG 2020 1 0 0 0 0.000 0 2021 7 0 0 0 0.000 0 2022 7 0 0 0 1 0.000 0 | CAREER STATS Year GP G A Points Shots Shot% SOG SOG% 2020 1 0 0 0 0.000 0 0.000 0 0.000 0 0.000 0 0.000 0 0.000 2021 7 0 0 0 0 0.000 0 0.000 2020 7 0 0 0 1 0.000 0 0 0 0 0 0 0 0 0 0 0 0 | CAREER STATS Year GP G A Points Shots Shot% SOG SOG% GWG 2020 1 0 0 0 0.000 0 0.000 0 2021 7 0 0 0 0.000 0 0.000 0 2022 7 0 0 0 1 0.000 0 0.000 0 |

REEM H()19 JR | D/MF | LITTLE ROCK, ARK. | PULASKI ACADEMY

| | | | | GAM | E-B | Y-G | AME S | STAT: | S | | | | | | | |
|------------|--------------------|-------|----|-----|-----|-----|-------|-------|------|-----|------|----|--------|----|----|-----|
| Date | Opponent | SCORE | GP | GS | G | A | PTS | SH | SH% | SOG | SOG% | GW | PK-ATT | YC | RC | MIN |
| 08/25/2022 | at Oklahoma | 6-1 | * | | 0 | 0 | 0 | 0 | .000 | 0 | .000 | 0 | 0-0 | 0 | 0 | 26 |
| 08/28/2022 | Arkansas St. | 4-1 | * | | 0 | 0 | 0 | 0 | .000 | 0 | .000 | 0 | 0-0 | 0 | 0 | 16 |
| 09/01/2022 | Western Mich. | 3-0 | * | | 0 | 0 | 0 | 0 | .000 | 0 | .000 | 0 | 0-0 | 0 | 0 | 9 |
| 09/08/2022 | at BYU | 3-3 | * | | 0 | 0 | 0 | 0 | .000 | 0 | .000 | 0 | 0-0 | 0 | 0 | 1 |
| 09/16/2022 | at Mississippi St. | 0-2 | * | | 0 | 0 | 0 | 0 | .000 | 0 | .000 | 0 | 0-0 | 0 | 0 | 7 |
| 09/25/2022 | at South Carolina | 1-0 | * | * | 0 | 0 | 0 | 0 | .000 | 0 | .000 | 0 | 0-0 | 0 | 0 | 51 |
| 09/29/2022 | Texas A&M | 1-0 | * | * | 0 | 0 | 0 | 1 | .000 | 0 | .000 | 0 | 0-0 | 0 | 0 | 22 |
| Totals | | 18-7 | 7 | 2 | 0 | 0 | 0 | 1 | .000 | 0 | .000 | 0 | 0-0 | 0 | 0 | 129 |



20 EMILEE HAUSER JR | MF | CAPE CORAL, FLA. | NORTH FORT MYERS

| | · · · · · · · · · · · · · · · · · · · | 1 | r | | | _ | | | | | | | | | _ | |
|------------|---------------------------------------|-------|----|----|---|---|-----|----|------|-----|-------|----|--------|----|----|-----|
| Date | Opponent | SCORE | GP | GS | G | Α | PTS | SH | SH% | SOG | SOG% | GW | PK-ATT | YC | RC | MIN |
| 08/18/2022 | at Saint Louis | 0-1 | * | | 0 | 0 | 0 | 0 | .000 | 0 | .000 | 0 | 0-0 | 0 | 0 | 28 |
| 08/25/2022 | at Oklahoma | 6-1 | * | * | 0 | 0 | 0 | 0 | .000 | 0 | .000 | 0 | 0-0 | 0 | 0 | 90 |
| 08/28/2022 | Arkansas St. | 4-1 | * | * | 0 | 0 | 0 | 1 | .000 | 1 | 1.000 | 0 | 0-0 | 0 | 0 | 90 |
| 09/01/2022 | Western Mich. | 3-0 | * | * | 0 | 2 | 2 | 0 | .000 | 0 | 1.000 | 0 | 0-0 | 0 | 0 | 72 |
| 09/04/2022 | Michigan St. | 1-0 | * | * | 0 | 0 | 0 | 0 | .000 | 0 | 1.000 | 0 | 0-0 | 0 | 0 | 90 |
| 09/08/2022 | at BYU | 3-3 | * | * | 0 | 0 | 0 | 0 | .000 | 0 | 1.000 | 0 | 0-0 | 0 | 0 | 90 |
| 09/11/2022 | at Grand Canyon | 3-0 | * | * | 0 | 0 | 0 | 0 | .000 | 0 | 1.000 | 0 | 0-0 | 0 | 0 | 78 |
| 09/16/2022 | at Mississippi St. | 0-2 | * | * | 0 | 0 | 0 | 1 | .000 | 0 | .500 | 0 | 0-0 | 1 | 0 | 90 |
| 09/22/2022 | Auburn | 1-0 | * | * | 0 | 0 | 0 | 1 | .000 | 0 | .333 | 0 | 0-0 | 0 | 0 | 90 |
| 09/25/2022 | at South Carolina | 1-0 | * | * | 0 | 0 | 0 | 0 | .000 | 0 | .333 | 0 | 0-0 | 1 | 0 | 90 |
| 09/29/2022 | Texas A&M | 1-0 | * | * | 0 | 0 | 0 | 0 | .000 | 0 | .333 | 0 | 0-0 | 0 | 0 | 90 |
| Totals | | 23-8 | 11 | 10 | 0 | 2 | 2 | 3 | .000 | 1 | .333 | 0 | 0-0 | 2 | 0 | 896 |

| SEASON HIGHS |
|--|
| > Minutes: 90, 8 times |
| > Goals: |
| > Assists: 2 vs. WMU (9/1) |
| > Shots: 1, 3 times |
| > SOG: 1 vs. Arkansas State (8/28) |
| CAREER HIGHS |
| > Minutes: 90, 9 times |
| > Goals: 1, 2 times |
| > Assists: 2 vs. WMU (9/1/22) |
| > Shots: 3, 2 times (2021) |
| > SOG: 3 vs. Northwestern State (11/12/21) |

| | | | | | CAREER S | TATS | | | | |
|-------|----|---|---|--------|----------|-------|-----|-------|-----|--------|
| Year | GP | G | A | Points | Shots | Shot% | SOG | SOG% | GWG | PK-ATT |
| 2020 | 12 | 1 | 0 | 2 | 2 | .500 | 2 | 1.000 | 1 | 0-0 |
| 2021 | 24 | 1 | 3 | 5 | 14 | .071 | 5 | .357 | 1 | 0-0 |
| 2022 | 11 | 0 | 2 | 2 | 3 | .000 | 1 | .333 | 0 | 0-0 |
| Total | 47 | 2 | 5 | 9 | 19 | .105 | 8 | .421 | 2 | 0-0 |



21

JR | F | SAINT PETERS, MO. | FT. ZUMWALT

| | | | | GAM | F-R. | Y-6, | AME S | DIALS | | | | | | | | |
|------------|--------------------|-------|----|-----|------|------|-------|-------|------|-----|------|----|--------|----|----|-----|
| Date | Opponent | SCORE | GP | GS | G | A | PTS | SH | SH% | SOG | SOG% | GW | PK-ATT | YC | RC | MIN |
| 08/18/2022 | at Saint Louis | 0-1 | * | * | 0 | 0 | 0 | 1 | .000 | 0 | .000 | 0 | 0-0 | 0 | 0 | 80 |
| 08/25/2022 | at Oklahoma | 6-1 | * | * | 0 | 3 | 3 | 4 | .000 | 3 | .600 | 0 | 0-0 | 1 | 0 | 55 |
| 08/28/2022 | Arkansas St. | 4-1 | * | * | 1 | 0 | 2 | 3 | .125 | 1 | .500 | 0 | 0-0 | 0 | 0 | 40 |
| 09/01/2022 | Western Mich. | 3-0 | * | * | 0 | 1 | 1 | 1 | .111 | 0 | .444 | 0 | 0-0 | 0 | 0 | 41 |
| 09/04/2022 | Michigan St. | 1-0 | * | * | 0 | 1 | 1 | 2 | .091 | 2 | .545 | 0 | 0-0 | 0 | 0 | 73 |
| 09/08/2022 | at BYU | 3-3 | * | * | 0 | 0 | 0 | 1 | .083 | 1 | .583 | 0 | 0-0 | 0 | 0 | 62 |
| 09/11/2022 | at Grand Canyon | 3-0 | * | * | 1 | 2 | 4 | 6 | .111 | 6 | .722 | 0 | 0-0 | 0 | 0 | 67 |
| 09/16/2022 | at Mississippi St. | 0-2 | * | * | 0 | 0 | 0 | 0 | .111 | 0 | .722 | 0 | 0-0 | 0 | 0 | 40 |
| 09/22/2022 | Auburn | 1-0 | * | * | 0 | 1 | 1 | 1 | .105 | 0 | .684 | 0 | 0-0 | 0 | 0 | 78 |
| 09/25/2022 | at South Carolina | 1-0 | * | * | 1 | 0 | 2 | 1 | .150 | 1 | .700 | 1 | 0-0 | 0 | 0 | 86 |
| 09/29/2022 | Texas A&M | 1-0 | * | * | 0 | 1 | 1 | 4 | .125 | 1 | .625 | 0 | 0-0 | 0 | 0 | 90 |
| Totals | | 23-8 | 11 | 11 | 3 | 9 | 15 | 24 | .125 | 15 | .625 | 1 | 0-0 | 1 | 0 | 707 |

> SOG: 6 at Grand Canyon (9/11) CAREER HIGHS

> Minutes: 90 vs. Texas A&M (9/29)

> Goals: 1, 3 times
 > Assists: 3 at Oklahoma (8/25)
 > Shots: 6 at Grand Canyon (9/11)

> Minutes: 90, 2 times (2021, 22)
 > Goals: 1, 12 times
 > Assists: 3, 2 times (2021, 2022)
 > Shots: 6, 2 times
 > SOG: 6 at Grand Canyon (9/11/22)

| ooo. o at orana oanjon (7/11/2 | / | | | | | | | | | | |
|--------------------------------|----|----|----|--------|----------|-------|-----|------|-----|--------|--|
| | | | | | CAREER S | TATS | | | | | |
| Year | GP | G | A | Points | Shots | Shot% | SOG | SOG% | GWG | PK-ATT | |
| 2020 | 16 | 4 | 3 | 11 | 35 | .114 | 16 | .457 | 2 | 0-0 | |
| 2021 | 21 | 5 | 5 | 16 | 32 | .156 | 17 | .531 | 0 | 0-0 | |
| 2022 | 11 | 3 | 9 | 15 | 24 | .125 | 15 | .625 | 1 | 0-0 | |
| Total | 48 | 12 | 18 | 42 | 91 | .133 | 48 | .527 | 3 | 0-0 | |

| SEASON HIGHS |
|--------------|

CAREER HIGHS

> Minutes: 53 vs. Arkansas State (8/28)

> Minutes: 53 vs. Arkansas State (8/28/22)

> Assists: 1 at Oklahoma (8/2522)

> Goals: 1, 2 times > Assists: 1 at Oklahoma (8/25) > Shots: 4 vs. WMU (9/1) > SOG: 2 vs. WMU (9/1)

> Goals: 1, 2 times

22 FR | F | DES MOINES, IOWA | CARLISLE

| | | | | GAM | E-B' | Y-G | AME S | TATS | 5 | | | | | | | |
|------------|--------------------|-------|----|-----|------|-----|-------|------|------|-----|------|----|--------|----|----|-----|
| Date | Opponent | SCORE | GP | GS | G | A | PTS | SH | SH% | SOG | SOG% | GW | PK-ATT | YC | RC | MIN |
| 08/18/2022 | at Saint Louis | 0-1 | * | | 0 | 0 | 0 | 1 | .000 | 0 | .000 | 0 | 0-0 | 0 | 0 | 14 |
| 08/25/2022 | at Oklahoma | 6-1 | * | | 1 | 1 | 3 | 1 | .500 | 1 | .500 | 0 | 0-0 | 0 | 0 | 40 |
| 08/28/2022 | Arkansas St. | 4-1 | * | | 0 | 0 | 0 | 0 | .500 | 0 | .500 | 0 | 0-0 | 0 | 0 | 53 |
| 09/01/2022 | Western Mich. | 3-0 | * | * | 1 | 0 | 2 | 4 | .333 | 2 | .500 | 1 | 0-0 | 0 | 0 | 38 |
| 09/04/2022 | Michigan St. | 1-0 | * | | 0 | 0 | 0 | 0 | .333 | 0 | .500 | 0 | 0-0 | 0 | 0 | 47 |
| 09/08/2022 | at BYU | 3-3 | * | | 0 | 0 | 0 | 0 | .333 | 0 | .500 | 0 | 0-0 | 0 | 0 | 27 |
| 09/11/2022 | at Grand Canyon | 3-0 | * | | 0 | 0 | 0 | 0 | .333 | 0 | .500 | 0 | 0-0 | 1 | 0 | 11 |
| 09/16/2022 | at Mississippi St. | 0-2 | * | | 0 | 0 | 0 | 1 | .286 | 1 | .571 | 0 | 0-0 | 0 | 0 | 51 |
| 09/22/2022 | Auburn | 1-0 | * | | 0 | 0 | 0 | 1 | .250 | 1 | .625 | 0 | 0-0 | 0 | 0 | 28 |
| 09/25/2022 | at South Carolina | 1-0 | * | * | 0 | 0 | 0 | 0 | .250 | 0 | .625 | 0 | 0-0 | 0 | 0 | 37 |
| 09/29/2022 | Texas A&M | 1-0 | * | | 0 | 0 | 0 | 0 | .250 | 0 | .625 | 0 | 0-0 | 0 | 0 | 20 |
| Totals | | 23-8 | 11 | 2 | 2 | 1 | 5 | 8 | .250 | 5 | .625 | 1 | 0-0 | 1 | 0 | 361 |

| > Shots: 4 vs. WMU (9/1/22) > SOG: 2 vs. WMU (9/1/22) | | | | | | | | | | | |
|--|----|---|---|--------|----------|-------|-----|------|-----|--------|--|
| | | | | | CAREER S | TATS | | | | | |
| Year | GP | G | A | Points | Shots | Shot% | SOG | SOG% | GWG | PK-ATT | |
| 2022 | 11 | 2 | 1 | 5 | 8 | .250 | 5 | .625 | 1 | 0-0 | |
| Total | 11 | 2 | 1 | 5 | 8 | .250 | 5 | .625 | 1 | 0-0 | |



23

FR | D | MURFREESBORO, TENN. | OAKLAND

| | | | | GAMI | :-RJ | 1-6 | AME S | IAIS | 5 | | | | | | | |
|------------|--------------------|-------|----|------|------|-----|-------|------|------|-----|------|----|--------|----|----|-----|
| Date | Opponent | SCORE | GP | GS | G | A | PTS | SH | SH% | SOG | SOG% | GW | PK-ATT | YC | RC | MIN |
| 08/18/2022 | at Saint Louis | 0-1 | * | | 0 | 0 | 0 | 1 | .000 | 0 | .000 | 0 | 0-0 | 0 | 0 | 77 |
| 08/25/2022 | at Oklahoma | 6-1 | * | * | 0 | 0 | 0 | 0 | .000 | 0 | .000 | 0 | 0-0 | 0 | 0 | 90 |
| 08/28/2022 | Arkansas St. | 4-1 | * | * | 0 | 0 | 0 | 0 | .000 | 0 | .000 | 0 | 0-0 | 0 | 0 | 55 |
| 09/01/2022 | Western Mich. | 3-0 | * | * | 0 | 0 | 0 | 1 | .000 | 0 | .000 | 0 | 0-0 | 0 | 0 | 62 |
| 09/04/2022 | Michigan St. | 1-0 | * | * | 0 | 0 | 0 | 0 | .000 | 0 | .000 | 0 | 0-0 | 0 | 0 | 85 |
| 09/08/2022 | at BYU | 3-3 | * | * | 0 | 0 | 0 | 1 | .000 | 0 | .000 | 0 | 0-0 | 0 | 0 | 83 |
| 09/11/2022 | at Grand Canyon | 3-0 | * | * | 0 | 0 | 0 | 0 | .000 | 0 | .000 | 0 | 0-0 | 0 | 0 | 78 |
| 09/16/2022 | at Mississippi St. | 0-2 | * | * | 0 | 0 | 0 | 1 | .000 | 0 | .000 | 0 | 0-0 | 0 | 0 | 90 |
| 09/22/2022 | Auburn | 1-0 | * | * | 0 | 0 | 0 | 0 | .000 | 0 | .000 | 0 | 0-0 | 0 | 0 | 90 |
| 09/25/2022 | at South Carolina | 1-0 | * | * | 0 | 0 | 0 | 0 | .000 | 0 | .000 | 0 | 0-0 | 0 | 0 | 90 |
| 09/29/2022 | Texas A&M | 1-0 | * | * | 0 | 0 | 0 | 0 | .000 | 0 | .000 | 0 | 0-0 | 1 | 0 | 90 |
| Totals | | 23-8 | 11 | 10 | 0 | 0 | 0 | 4 | .000 | 0 | .000 | 0 | 0-0 | 1 | 0 | 888 |

CAREER HIGHS > Minutes: 90, 5 times

> Goals:

> Assists:

> Goals: > Assists: > Shots: 1, 4 times > SOG:

> Shots: 1, 4 times (2022)

> SOG:

| | | | | | | TATO | | | | | (|
|-------|----|---|---|--------|----------|-------|-----|-------|-----|--------|---|
| | | | | | CAREER S | DIAI2 | | | | | |
| Year | GP | G | A | Points | Shots | Shot% | SOG | SOG% | GWG | PK-ATT | |
| 2022 | 11 | 0 | 0 | 0 | 4 | 0.000 | 0 | 0.000 | 0 | 0-0 | |
| Total | 11 | 0 | 0 | 0 | 4 | 0.000 | 0 | 0.000 | 0 | 0-0 | |



24 SO | D/MF | JENKS, OKLA. | JENKS GAME-BY-GAME STATS

| | | | | 0 | AIVIL | . DI | -UAIVI | C SIA | 10 | | | | | | | |
|------------|----------------|-------|----|----|-------|------|--------|-------|------|-----|------|----|--------|----|----|-----|
| Date | Opponent | SCORE | GP | GS | G | A | PTS | SH | SH% | SOG | SOG% | GW | PK-ATT | YC | RC | MIN |
| 08/18/2022 | at Saint Louis | 0-1 | * | * | 0 | 0 | 0 | 0 | .000 | 0 | .000 | 0 | 0-0 | 0 | 0 | 77 |
| Totals | | 0-1 | 1 | 1 | 0 | 0 | 0 | 0 | .000 | 0 | .000 | 0 | 0-0 | 0 | 0 | 77 |

SEASON HIGHS


| > Minutes: 77 at Saint Louis (8/18 |) |
|------------------------------------|---|
| > Goals: | |
| > Assists: | |
| > Shots: | |
| | |

> SOG:

CAREER HIGHS > Minutes: 77 at Saint Louis (8/18/22)

- > Goals: 2 vs. Lamar (9/12/21)
- > Assists: 2 vs. Auburn (11/4/21)
- > Shots: 5 vs. Lamar (9/12/21) > SOG: 4 vs. Lamar (9/12/21)

| Year GP G A Points Shots Shot% SOG SOG% GWG PH | | | | | | |
|--|-------------------------------------|-----------------------------------|----------|---|---|----|
| 10ai 01 0 A 10iii.5 3ii0.5 3ii0.70 300 30070 0110 11 | G A Points Shots Shot% SOG SOG% GWG | A Points Shots Shot% SOG SOG% GWG | A Points | A | G | GP |
| 2021 18 4 2 10 12 .333 7 .583 0 0 | 4 2 10 12 .333 7 .583 0 | 2 10 12 .333 7 .583 0 | 2 10 | 2 | 4 | 18 |
| 2022 1 0 0 0 0.000 0 0.000 0 0 | 0 0 0 0 0.000 0 0.000 0 | 0 0 0 0.000 0 0.000 0 | 0 0 | 0 | 0 | 1 |
| Total 1 4 2 10 12 .333 7 .583 0 0 | 4 2 10 12 .333 7 .583 0 | 2 10 12 .333 7 .583 0 | 2 10 | 2 | 4 | 1 |





26 BRYANA HUNTER GR | D | PFLUGERVILLE, TEXAS | HENDRICKSON

| | | | | U | AIVIL | - D I | -GAM | E 214 | 19 | | | | | | | |
|------------|----------------|-------|----|----|-------|-------|------|-------|------|-----|------|----|--------|----|----|-----|
| Date | Opponent | SCORE | GP | GS | G | A | PTS | SH | SH% | SOG | SOG% | GW | PK-ATT | YC | RC | MIN |
| 08/18/2022 | at Saint Louis | 0-1 | * | * | 0 | 0 | 0 | 0 | .000 | 0 | .000 | 0 | 0-0 | 0 | 0 | 77 |
| Totals | | 0-1 | 1 | 1 | 0 | 0 | 0 | 0 | .000 | 0 | .000 | 0 | 0-0 | 0 | 0 | 77 |

SEASON HIGHS

| > | Minutes: 77 at Saint Louis (8/18) |
|---|-----------------------------------|
| > | Goals: |
| > | Assists: |
| > | Shots: |
| > | \$0G. |

CAREER HIGHS

> Minutes: 110, 2 times (2018, 2021) > Goals: 1, 7 times

- > Assists: 1, 3 times
- > Shots: 5 at LSU (11/2/21)
- > SOG: 2, 3 times

| | | | | | CAREER S | STATS | | | | | |
|-------|----|---|---|--------|----------|-------|-----|-------|-----|--------|--|
| Year | GP | G | A | Points | Shots | Shot% | SOG | SOG% | GWG | PK-ATT | |
| 2018 | 14 | 1 | 0 | 2 | 7 | .143 | 3 | .429 | 1 | 0-0 | |
| 2019 | 23 | 3 | 1 | 7 | 13 | .231 | 7 | .538 | 0 | 0-0 | |
| 2020 | 16 | 1 | 1 | 3 | 6 | .167 | 2 | .333 | 0 | 0-0 | |
| 2021 | 24 | 2 | 1 | 5 | 20 | .100 | 9 | .450 | 1 | 0-0 | |
| 2022 | 2 | 0 | 0 | 0 | 0 | 0.000 | 0 | 0.000 | 0 | 0-0 | |
| Total | 78 | 7 | 3 | 17 | 46 | .152 | 21 | .457 | 2 | 0-0 | |

.



27 KACIE LAURIE FR | MF | LITTLETON, COLO. | COLUMBINE

| | | | | GA | ME- | BY- | GAME | STA | ſS | | | | | | | |
|------------|---------------|-------|----|----|-----|-----|------|-----|------|-----|------|----|--------|----|----|-----|
| Date | Opponent | SCORE | GP | GS | G | A | PTS | SH | SH% | SOG | SOG% | GW | PK-ATT | YC | RC | MIN |
| 08/25/2022 | at Oklahoma | 6-1 | * | | 0 | 0 | 0 | 0 | .000 | 0 | .000 | 0 | 0-0 | 0 | 0 | 11 |
| 08/28/2022 | Arkansas St. | 4-1 | * | | 0 | 0 | 0 | 0 | .000 | 0 | .000 | 0 | 0-0 | 0 | 0 | 7 |
| 09/01/2022 | Western Mich. | 3-0 | * | | 0 | 0 | 0 | 0 | .000 | 0 | .000 | 0 | 0-0 | 0 | 0 | 5 |
| Totals | | 13-2 | 3 | 0 | 0 | 0 | 0 | 0 | .000 | 0 | .000 | 0 | 0-0 | 0 | 0 | 23 |

> Minutes: 11 at Oklahoma (8/25) > Goals: > Assists:

> Shots:

> SOG:

JG:

CAREER HIGHS

- > Minutes: 11 at Oklahoma (8/25/22)
- > Goals: > Assists:
- > Shots:
- > SOG:

| / 300. | | | | | | | | | | | | | | | |
|--------|--------------|---|---|--------|-------|-------|-----|-------|-----|--------|--|--|--|--|--|
| | CAREER STATS | | | | | | | | | | | | | | |
| Year | GP | G | A | Points | Shots | Shot% | SOG | SOG% | GWG | PK-ATT | | | | | |
| 2022 | 3 | 0 | 0 | 0 | 0 | 0.000 | 0 | 0.000 | 0 | 0-0 | | | | | |
| Total | 3 | 0 | 0 | 0 | 0 | 0.000 | 0 | 0.000 | 0 | 0-0 | | | | | |

.



28 SO | F/MF | TRUCKEE, CALIF. | TAHOE TRUCKEE AME DV CAME CTAT

| | | | | GA | MF- | BJ- | GAME | : STA | 12 | | | | | | | |
|------------|---------------|-------|----|----|-----|-----|------|-------|------|-----|------|----|--------|----|----|-----|
| Date | Opponent | SCORE | GP | GS | G | A | PTS | SH | SH% | SOG | SOG% | GW | PK-ATT | YC | RC | MIN |
| 08/25/2022 | at Oklahoma | 6-1 | * | | 0 | 0 | 0 | 0 | .000 | 0 | .000 | 0 | 0-0 | 0 | 0 | 7 |
| 08/28/2022 | Arkansas St. | 4-1 | * | | 0 | 0 | 0 | 0 | .000 | 0 | .000 | 0 | 0-0 | 0 | 0 | 7 |
| 09/01/2022 | Western Mich. | 3-0 | * | | 0 | 0 | 0 | 0 | .000 | 0 | .000 | 0 | 0-0 | 0 | 0 | 27 |
| 09/08/2022 | at BYU | 3-3 | * | | 0 | 0 | 0 | 0 | .000 | 0 | .000 | 0 | 0-0 | 0 | 0 | 0 |
| Totals | | 16-5 | 4 | 0 | 0 | 0 | 0 | 0 | .000 | 0 | .000 | 0 | 0-0 | 0 | 0 | 41 |

| SEASON HIGHS | |
|---|--|
| > Minutes: 27 vs. WMU (9/1) | |
| > Goals: | |
| > Assists: | |
| > Shots: | |
| > SOG: | |
| CAREER HIGHS | |
| > Minutes: 36 at North Carolina (8/22/21) | |
| | |

> Goals:

> Assists:

> Shots: 1, 4 times (2021)

> SOG: 1, 2 times (2021)

| | CAREER STATS | | | | | | | | | | | | | | |
|-------|--------------|---|---|--------|-------|-------|-----|-------|-----|--------|--|--|--|--|--|
| Year | GP | G | A | Points | Shots | Shot% | SOG | SOG% | GWG | PK-ATT | | | | | |
| 2021 | 14 | 0 | 0 | 0 | 4 | 0.000 | 2 | .500 | 0 | 0-0 | | | | | |
| 2022 | 4 | 0 | 0 | 0 | 0 | 0.000 | 0 | 0.000 | 0 | 0-0 | | | | | |
| Total | 18 | 0 | 0 | 0 | 4 | 0.000 | 2 | .500 | 0 | 0-0 | | | | | |



H P FR | F | NOVATO, CALIF. | MARIN CATHOLIC

| | GAME-BY-GAME STATS | | | | | | | | | | | | | | | |
|------------|--------------------|-------|----|----|---|---|-----|----|------|-----|-------|----|--------|----|----|-----|
| Date | Opponent | SCORE | GP | GS | G | A | PTS | SH | SH% | SOG | SOG% | GW | PK-ATT | YC | RC | MIN |
| 08/18/2022 | at Saint Louis | 0-1 | * | | 0 | 0 | 0 | 0 | .000 | 0 | .000 | 0 | 0-0 | 0 | 0 | 14 |
| 08/25/2022 | at Oklahoma | 6-1 | * | | 0 | 0 | 0 | 1 | .000 | 1 | 1.000 | 0 | 0-0 | 0 | 0 | 17 |
| 08/28/2022 | Arkansas St. | 4-1 | * | | 0 | 0 | 0 | 3 | .000 | 2 | .750 | 0 | 0-0 | 0 | 0 | 33 |
| 09/01/2022 | Western Mich. | 3-0 | * | | 0 | 0 | 0 | 1 | .000 | 0 | .600 | 0 | 0-0 | 0 | 0 | 33 |
| 09/04/2022 | Michigan St. | 1-0 | * | | 0 | 0 | 0 | 1 | .000 | 1 | .667 | 0 | 0-0 | 0 | 0 | 35 |
| 09/08/2022 | at BYU | 3-3 | * | | 0 | 0 | 0 | 0 | .000 | 0 | .667 | 0 | 0-0 | 0 | 0 | 13 |
| 09/11/2022 | at Grand Canyon | 3-0 | * | | 0 | 0 | 0 | 0 | .000 | 0 | .667 | 0 | 0-0 | 0 | 0 | 7 |
| 09/16/2022 | at Mississippi St. | 0-2 | * | | 0 | 0 | 0 | 0 | .000 | 0 | .667 | 0 | 0-0 | 0 | 0 | 3 |
| 09/22/2022 | Auburn | 1-0 | * | | 0 | 0 | 0 | 0 | .000 | 0 | .667 | 0 | 0-0 | 0 | 0 | 4 |
| 09/29/2022 | Texas A&M | 1-0 | * | | 0 | 0 | 0 | 0 | .000 | 0 | .667 | 0 | 0-0 | 0 | 0 | 12 |
| Totals | | 22-8 | 10 | 0 | 0 | 0 | 0 | 6 | .000 | 4 | .667 | 0 | 0-0 | 0 | 0 | 167 |

> SOG: 2 vs. Arkansas State (8/28) CAREER HIGHS > Minutes: 35 vs. Michigan St. (9/4/22)

> Shots: 3 vs. Arkansas State (8/28)

> Goals: > Assists:

> Goals: > Assists:

> Shots: 3 vs. Arkansas State (8/28/22) > SOG: 2 vs. Arkansas State (8/28/22)

| | CAREER STATS | | | | | | | | | | | | | | |
|-------|--------------|---|---|--------|-------|-------|-----|------|-----|--------|--|--|--|--|--|
| Year | GP | G | A | Points | Shots | Shot% | SOG | SOG% | GWG | PK-ATT | | | | | |
| 2022 | 10 | 0 | 0 | 0 | 6 | 0.000 | 4 | .667 | 0 | 0-0 | | | | | |
| Total | 10 | 0 | 0 | 0 | 6 | 0.000 | 4 | .667 | 0 | 0-0 | | | | | |



3 SO | F | ESCONDIDO, CALIF. | CATHEDRAL CATHOLIC

| GAME-BI-GAME STATS | | | | | | | | | | | | | | | | |
|--------------------|--------------------|-------|----|----|---|---|-----|----|------|-----|-------|----|--------|----|----|-----|
| Date | Opponent | SCORE | GP | GS | G | A | PTS | SH | SH% | SOG | SOG% | GW | PK-ATT | YC | RC | MIN |
| 08/28/2022 | Arkansas St. | 4-1 | * | | 0 | 0 | 0 | 2 | .000 | 2 | 1.000 | 0 | 0-0 | 0 | 0 | 27 |
| 09/01/2022 | Western Mich. | 3-0 | * | | 0 | 0 | 0 | 0 | .000 | 0 | 1.000 | 0 | 0-0 | 0 | 0 | 24 |
| 09/04/2022 | Michigan St. | 1-0 | * | * | 0 | 0 | 0 | 1 | .000 | 0 | .667 | 0 | 0-0 | 0 | 0 | 34 |
| 09/08/2022 | at BYU | 3-3 | * | | 0 | 0 | 0 | 0 | .000 | 0 | .667 | 0 | 0-0 | 0 | 0 | 31 |
| 09/11/2022 | at Grand Canyon | 3-0 | * | | 0 | 0 | 0 | 0 | .000 | 0 | .667 | 0 | 0-0 | 0 | 0 | 23 |
| 09/16/2022 | at Mississippi St. | 0-2 | * | | 0 | 0 | 0 | 0 | .000 | 0 | .667 | 0 | 0-0 | 0 | 0 | 44 |
| 09/22/2022 | Auburn | 1-0 | * | * | 0 | 0 | 0 | 1 | .000 | 0 | .500 | 0 | 0-0 | 0 | 0 | 51 |
| 09/25/2022 | at South Carolina | 1-0 | * | | 0 | 0 | 0 | 0 | .000 | 0 | .500 | 0 | 0-0 | 0 | 0 | 6 |
| Totals | | 16-6 | 8 | 2 | 0 | 0 | 0 | 4 | .000 | 2 | .500 | 0 | 0-0 | 0 | 0 | 236 |

| SEASON HIGHS |
|--|
| > Minutes: 51 vs. Auburn (9/22) |
| > Goals: |
| > Assists: |
| > Shots: 2 vs. Arkansas State (8/28) |
| > SOG: 2 vs. Arkansas State (8/28) |
| CAREER HIGHS |
| > Minutes: 76 vs. Alabama (10/7/21) |
| > Goals: 1 vs. Lamar (9/12/21) |
| > Assists: 2 vs. Notre Dame (11/21/21) |
| > Shots: 6 vs. Ole Miss (9/26/21) |
| > SOG: 3 vs. Tennessee (9/17/21) |

| Year GP G A Points Shots Shot% SOG SOG% GWG PK-ATT 2021 24 1 7 9 44 .023 14 .318 0 0-0 2022 8 0 0 0 4 .000 2 .667 0 0-0 Total 32 1 7 9 48 .021 16 .333 0 0-0 | | | | | | CAREER S | TATS | | | | |
|--|-------|----|---|---|--------|----------|-------|-----|------|-----|--------|
| 2022 8 0 0 0 4 .000 2 .667 0 0-0 | Year | GP | G | A | Points | Shots | Shot% | SOG | SOG% | GWG | PK-ATT |
| | 2021 | 24 | 1 | 7 | 9 | 44 | .023 | 14 | .318 | 0 | 0-0 |
| Total 32 1 7 9 48 .021 16 .333 0 0-0 | 2022 | 8 | 0 | 0 | 0 | 4 | .000 | 2 | .667 | 0 | 0-0 |
| | Total | 32 | 1 | 7 | 9 | 48 | .021 | 16 | .333 | 0 | 0-0 |



36 TAYLOR BERMAN FR | F | OVERLAND PARK, KAN. | BLUE VALLEY WEST

| | GAME-BY-GAME STATS | | | | | | | | | | | | | | | |
|------------|--------------------|-------|----|----|---|---|-----|----|------|-----|------|----|--------|----|----|-----|
| Date | Opponent | SCORE | GP | GS | G | A | PTS | SH | SH% | SOG | SOG% | GW | PK-ATT | YC | RC | MIN |
| 08/18/2022 | at Saint Louis | 0-1 | * | | 0 | 0 | 0 | 2 | .000 | 1 | .500 | 0 | 0-0 | 0 | 0 | 40 |
| 08/25/2022 | at Oklahoma | 6-1 | * | | 0 | 0 | 0 | 2 | .000 | 0 | .250 | 0 | 0-0 | 0 | 0 | 25 |
| 08/28/2022 | Arkansas St. | 4-1 | * | * | 0 | 0 | 0 | 1 | .000 | 0 | .200 | 0 | 0-0 | 0 | 0 | 56 |
| 09/01/2022 | Western Mich. | 3-0 | * | * | 0 | 0 | 0 | 0 | .000 | 0 | .200 | 0 | 0-0 | 0 | 0 | 26 |
| 09/04/2022 | Michigan St. | 1-0 | * | | 0 | 0 | 0 | 3 | .000 | 0 | .125 | 0 | 0-0 | 0 | 0 | 18 |
| 09/08/2022 | at BYU | 3-3 | * | | 0 | 0 | 0 | 0 | .000 | 0 | .125 | 0 | 0-0 | 0 | 0 | 32 |
| 09/11/2022 | at Grand Canyon | 3-0 | * | | 0 | 0 | 0 | 0 | .000 | 0 | .125 | 0 | 0-0 | 0 | 0 | 31 |
| 09/16/2022 | at Mississippi St. | 0-2 | * | | 0 | 0 | 0 | 0 | .000 | 0 | .125 | 0 | 0-0 | 0 | 0 | 43 |
| 09/22/2022 | Auburn | 1-0 | * | | 0 | 0 | 0 | 0 | .000 | 0 | .125 | 0 | 0-0 | 0 | 0 | 26 |
| 09/25/2022 | at South Carolina | 1-0 | * | | 0 | 0 | 0 | 1 | .000 | 1 | .222 | 0 | 0-0 | 0 | 0 | 38 |
| 09/29/2022 | Texas A&M | 1-0 | * | | 0 | 0 | 0 | 0 | .000 | 0 | .222 | 0 | 0-0 | 0 | 0 | 22 |
| Totals | | 23-8 | 11 | 2 | 0 | 0 | 0 | 9 | .000 | 2 | .222 | 0 | 0-0 | 0 | 0 | 351 |

CAREER HIGHS > Minutes: 56 vs. Arkansas State (8/28/22)

> Assists: 1 at Saint Louis (8/18) > Shots: 2, 2 times > SOG: 1, 2 times

> Goals:
> Assists: 1 at Saint Louis (8/18/22)
> Shots: 2, 2 times

> SOG: 1 2 times

> Goals:

| , 300. I, L UIIIC3 | | | | | | | | | | | |
|--------------------|----|---|---|--------|----------|-------|-----|------|-----|--------|--|
| | | | | | CAREER S | TATS | | | | | |
| Year | GP | G | Α | Points | Shots | Shot% | SOG | SOG% | GWG | PK-ATT | |
| 2022 | 11 | 0 | 0 | 0 | 9 | 0.000 | 2 | .222 | 0 | 0-0 | |
| Total | 11 | 0 | 0 | 0 | 0 | 0.000 | 2 | .222 | 0 | 0-0 | |
| IVLAI | | U | U | U | 1 | 0.000 | 2 | | U | 00 | |



FR | D | SAN ANTONIO, TEXAS | TOM C CLARK

| | GAME-BY-GAME STATS | | | | | | | | | | | | | | | <u> </u> |
|------------|--------------------|-------|----|----|---|---|-----|----|------|-----|------|----|--------|----|----|----------|
| Date | Opponent | SCORE | GP | GS | G | A | PTS | SH | SH% | SOG | SOG% | GW | PK-ATT | YC | RC | MIN |
| 08/25/2022 | at Oklahoma | 6-1 | * | | 0 | 0 | 0 | 0 | .000 | 0 | .000 | 0 | 0-0 | 0 | 0 | 11 |
| 08/28/2022 | Arkansas St. | 4-1 | * | | 0 | 0 | 0 | 0 | .000 | 0 | .000 | 0 | 0-0 | 0 | 0 | 7 |
| 09/01/2022 | Western Mich. | 3-0 | * | | 0 | 0 | 0 | 0 | .000 | 0 | .000 | 0 | 0-0 | 0 | 0 | 10 |
| Totals | | 13-2 | 3 | 0 | 0 | 0 | 0 | 0 | .000 | 0 | .000 | 0 | 0-0 | 0 | 0 | 28 |

| SEASON HIGHS |
|----------------------------------|
| > Minutes: 11 at Oklahoma (8/25) |
| > Goals: |
| > Assists: |
| > Shots: |
| > SOG: |
| CAREER HIGHS |
| > Minutes: 11 at Oklahoma (8/25) |
| > Goals: |
| > Assists: |
| > Shots: |
| > SOG: |

| | | | | | CAREER S | TATS | | | | |
|-------|----|---|---|--------|----------|-------|-----|-------|-----|--------|
| Year | GP | G | A | Points | Shots | Shot% | SOG | SOG% | GWG | PK-ATT |
| 2022 | 3 | 0 | 0 | 0 | 0 | 0.000 | 0 | 0.000 | 0 | 0-0 |
| Total | 3 | 0 | 0 | 0 | 0 | 0.000 | 0 | 0.000 | 0 | 0-0 |



CAREER HIGHS

66 FR | D | JEFFERSON CITY, MO. | CAPITAL CITY

| | | | | GAM | E-B | Y-G | AMES | STAT | S | | | | | | | |
|------------|--------------------|------|---|-----|-----|-----|------|------|------|---|------|---|-----|---|---|-----|
| Date | | | | | | | | | | | | | | | | MIN |
| 08/18/2022 | at Saint Louis | 0-1 | * | * | 0 | 0 | 0 | 0 | .000 | 0 | .000 | 0 | 0-0 | 0 | 0 | 57 |
| 08/25/2022 | at Oklahoma | 6-1 | * | * | 0 | 0 | 0 | 0 | .000 | 0 | .000 | 0 | 0-0 | 0 | 0 | 36 |
| 08/28/2022 | Arkansas St. | 4-1 | * | | 0 | 0 | 0 | 1 | .000 | 0 | .000 | 0 | 0-0 | 1 | 0 | 40 |
| 09/01/2022 | Western Mich. | 3-0 | * | | 0 | 0 | 0 | 1 | .000 | 1 | .500 | 0 | 0-0 | 0 | 0 | 10 |
| 09/08/2022 | at BYU | 3-3 | * | | 0 | 0 | 0 | 0 | .000 | 0 | .500 | 0 | 0-0 | 0 | 0 | 6 |
| 09/16/2022 | at Mississippi St. | 0-2 | * | | 0 | 0 | 0 | 0 | .000 | 0 | .500 | 0 | 0-0 | 0 | 0 | 8 |
| 09/25/2022 | at South Carolina | 1-0 | * | | 0 | 0 | 0 | 0 | .000 | 0 | .500 | 0 | 0-0 | 0 | 0 | 16 |
| Totals | | 17-8 | 7 | 2 | 0 | 0 | 0 | 2 | .000 | 1 | .500 | 0 | 0-0 | 1 | 0 | 171 |

| > Shots: 1, 2 times (2022) > SOG: 1 vs. Western Michigan (9/1/22) | | | | | | | | | | | |
|--|----|---|---|--------|----------|-------|-----|------|-----|--------|--|
| | | | | | CAREER S | TATS | | | | | |
| Year | GP | G | A | Points | Shots | Shot% | SOG | SOG% | GWG | PK-ATT | |
| 2022 | 7 | 0 | 0 | 0 | 2 | 0.000 | 1 | .500 | 0 | 0-0 | |
| Total | 7 | 0 | 0 | 0 | 2 | 0.000 | 1 | .500 | 0 | 0-0 | |

> Goals: > Assists: > Shots: 1, 2 times

> Goals: > Assists:

> SOG: 1 vs. Western Michigan (9/1)

> Minutes: 57 at Saint Louis (8/18)



SR | F | BURLESON, TEXAS | TCU

| | GAME-DI-GAME STATS | | | | | | | | | | | | | | | |
|------------|--------------------|-------|----|----|---|---|-----|----|------|-----|-------|----|--------|----|----|-----|
| Date | Opponent | SCORE | GP | GS | G | A | PTS | SH | SH% | SOG | SOG% | GW | PK-ATT | YC | RC | MIN |
| 08/18/2022 | at Saint Louis | 0-1 | * | | 0 | 0 | 0 | 1 | .000 | 1 | 1.000 | 0 | 0-0 | 0 | 0 | 11 |
| 08/25/2022 | at Oklahoma | 6-1 | * | | 1 | 0 | 2 | 1 | .500 | 1 | 1.000 | 0 | 0-0 | 0 | 0 | 25 |
| 08/28/2022 | Arkansas St. | 4-1 | * | | 0 | 0 | 0 | 0 | .500 | 0 | 1.000 | 0 | 0-0 | 0 | 0 | 23 |
| 09/01/2022 | Western Mich. | 3-0 | * | | 0 | 0 | 0 | 1 | .333 | 0 | .667 | 0 | 0-0 | 0 | 0 | 24 |
| 09/04/2022 | Michigan St. | 1-0 | * | | 0 | 0 | 0 | 0 | .333 | 0 | .667 | 0 | 0-0 | 1 | 0 | 18 |
| 09/08/2022 | at BYU | 3-3 | * | | 0 | 0 | 0 | 0 | .333 | 0 | .667 | 0 | 0-0 | 0 | 0 | 13 |
| 09/11/2022 | at Grand Canyon | 3-0 | * | | 0 | 0 | 0 | 1 | .250 | 1 | .750 | 0 | 0-0 | 0 | 0 | 11 |
| 09/16/2022 | at Mississippi St. | 0-2 | * | | 0 | 0 | 0 | 0 | .250 | 0 | .750 | 0 | 0-0 | 0 | 0 | 9 |
| 09/22/2022 | Auburn | 1-0 | * | | 0 | 0 | 0 | 0 | .250 | 0 | .750 | 0 | 0-0 | 0 | 0 | 12 |
| 09/25/2022 | at South Carolina | 1-0 | * | | 0 | 0 | 0 | 0 | .250 | 0 | .750 | 0 | 0-0 | 0 | 0 | 14 |
| 09/29/2022 | Texas A&M | 1-0 | * | | 0 | 0 | 0 | 0 | .250 | 0 | .750 | 0 | 0-0 | 0 | 0 | 6 |
| Totals | | 23-8 | 11 | 0 | 1 | 0 | 2 | 4 | .250 | 3 | .750 | 0 | 0-0 | 1 | 0 | 161 |

CAME-RV-CAME STATS

> Minutes: 24 at Oklahoma (8/25) > Goals: 1 at Oklahoma (8/25) > Assists: > Shots: 1, 4 times > SOG: 1, 2 times

CAREER HIGHS

> Minutes: 55 at Houston Baptist (9/12/21)
 > Goals: 1 at Oklahoma (8/25/22)

> Assists: 2 vs. Missouri State (2/23/21)

> Shots: 2, 3 times (2019) > SOG: 1, 3 times

| | | | | | CAREER S | TATS | | | | |
|-------|----|---|---|--------|----------|-------|-----|------|-----|--------|
| Year | GP | G | A | Points | Shots | Shot% | SOG | SOG% | GWG | PK-ATT |
| 2019 | 19 | 0 | 1 | 1 | 8 | 0.000 | 1 | .125 | 0 | 0-0 |
| 2020 | 13 | 0 | 2 | 2 | 3 | 0.000 | 1 | .333 | 0 | 0-0 |
| 2021 | 15 | 0 | 0 | 0 | 2 | 0.000 | 1 | .500 | 0 | 0-0 |
| 2022 | 11 | 1 | 0 | 2 | 4 | .250 | 3 | .750 | 0 | 0-0 |
| Total | 58 | 1 | 3 | 5 | 17 | .059 | 6 | .352 | 0 | 0-0 |
| | | | | | | | | | | |



> Minutes: 35 vs. Michigan St. (9/4) > Goals: > Assists: > Shots: 2 vs. Michigan St. (9/4)

> SOG:

CAREER HIGHS

> Minutes: 35 vs. Michigan St. (9/4/22)

> Goals: > Assists:

Shots: 2 vs. Michigan St. (9/4/22)

> SOG:

| CAREER STATS | | | | | | | | | | | | | | |
|--------------|----------------------------|----------------------------------|--|---|-------|--|--|--|--|--|--|--|--|--|
| GP | G | A | Points | Shots | Shot% | SOG | SOG% | GWG | PK-ATT | | | | | |
| 7 | 0 | 0 | 0 | 3 | .000 | 0 | .000 | 0 | 0-0 | | | | | |
| 7 | 0 | 0 | 0 | 3 | .000 | 0 | .000 | 0 | 0-0 | | | | | |
| | GP 7 7 | GP G 7 0 7 0 | GP G A 7 0 0 7 0 0 | GP G A Points 7 0 0 0 7 0 0 0 7 0 0 0 | | GP G A Points Shots Shot% 7 0 0 0 3 .000 | GP G A Points Shots Shot% SOG 7 0 0 0 3 .000 0 | GP G A Points Shots Shot% SOG SOG% 7 0 0 0 3 .000 0 .000 | GP G A Points Shots Shot% SOG SOG% GWG 7 0 0 0 3 .000 0 .000 0 | GP G A Points Shots Shot% SOG SOG% GWG PK-ATT 7 0 0 0 3 .000 0 0.000 0 0-0 | | | | |

FR | MF | WILKESBORO, N.C. | WILKES CENTRAL

| | GAME-BT-GAME STATS | | | | | | | | | | | | | | | |
|------------|--------------------|-------|----|----|---|---|-----|----|------|-----|------|----|--------|----|----|-----|
| Date | Opponent | SCORE | GP | GS | G | A | PTS | SH | SH% | SOG | SOG% | GW | PK-ATT | YC | RC | MIN |
| 09/04/2022 | Michigan St. | 1-0 | * | | 0 | 0 | 0 | 2 | .000 | 0 | .000 | 0 | 0-0 | 0 | 0 | 35 |
| 09/08/2022 | at BYU | 3-3 | * | | 0 | 0 | 0 | 0 | .000 | 0 | .000 | 0 | 0-0 | 0 | 0 | 30 |
| 09/11/2022 | at Grand Canyon | 3-0 | * | | 0 | 0 | 0 | 1 | .000 | 0 | .000 | 0 | 0-0 | 0 | 0 | 27 |
| 09/16/2022 | at Mississippi St. | 0-2 | * | * | 0 | 0 | 0 | 0 | .000 | 0 | .000 | 0 | 0-0 | 0 | 0 | 23 |
| 09/22/2022 | Auburn | 1-0 | * | | 0 | 0 | 0 | 0 | .000 | 0 | .000 | 0 | 0-0 | 0 | 0 | 9 |
| 09/25/2022 | at South Carolina | 1-0 | * | | 0 | 0 | 0 | 0 | .000 | 0 | .000 | 0 | 0-0 | 0 | 0 | 7 |
| 09/29/2022 | Texas A&M | 1-0 | * | | 0 | 0 | 0 | 0 | .000 | 0 | .000 | 0 | 0-0 | 0 | 0 | 15 |
| Totals | | 10-5 | 7 | 1 | 0 | 0 | 0 | 3 | .000 | 0 | .000 | 0 | 0-0 | 0 | 0 | 144 |

0

Grace Barbara GR | GK | 5-10



Greer Maguire SO | MF/D | 5-7



Merrin Lien FR | D | 5-8



Emilee Hauser JR | MF | 5-7



Bryana Hunter GR | D | 5-5



Peyton Whipple SO | GK | 5-7



Bea Franklin SR | MF | 5-10



Makenzie Malham FR | MF | 5-9



Ava Tankersley JR | F | 5-11



Kacie Laurie FR | MF | 5-6



Taylor Tommack FR | D | 5-7



Sierra Cota-Yarde SO | GK | 5-11



Keller Matise SO | MF/D | 5-6



Anna Podojil SR | F | 5-5



Ainsley Erzen FR | MF | 5-6



Lauren Tanner SO | F/MF | 5-7



Izzy Luebbert FR | D | 5-6



RADIO/TV ROSTER

JR | F | 5-3



Ellie Podojil JR | MF | 5-5



Shana Flynn R-JR | D | 5-4



Ella Riley FR | D | 5-8



Zoe Shepherd FR | F | 5-6



McKenna Saul JR | F | 5-9



Kiley Dulaney JR | F | 5-9



Jessica De Filippo SR | MF | 5-9



Reagan Swindall SR | D | 5-6



Van Fitch SO | D/MF | 5-9



Sophia Aragon SO | F | 5-8



Zoe Susi FR | MF | 5-2



Mia Wehby JR | F | 5-9



Ava Furrow FR | MF | 5-8



Margot Reemtsen JR | D/MF | 5-5



Madeleine Koelsch FR | D | 5-6



Taylor Berman FR | F | 5-9



