2022-2		RESU		
10 / 10 11/07 Mon	-/- NORTH DAKOTA STATE	SEC+	W 76 58	
10/10 <b>11/11 Fri</b>	Bud Walton Arena - Nolan Richardson -   - FORDHAM	SEC+	W 74 48	SEASONS NOV.
Fayetteville, Ark. 9/10 11/16 Wed	Bud Walton Arena - Nolan Richardson   SOUTH DAKOTA STATE	SEC+	7:00 pm	
Fayetteville, Ark.	Bud Walton Arena - Nolan Richardson MAUI JIM MAUI INVITATION Lahaina, Hawai'i    Lahaina Civic Ce	Court		#9/
11/21 Mon	Lahaina, Hawai'i    Lahaina Civic Ce. VS Louisville	ESPN2	4:00 pm	#7 B
11/23 Tues	vs Texas Tech or Creighton	ESPN (7pm) / E	SPN2 (1:30 pm)	OVERALL 2-0 Eric
11/23 Wed 11/28 Mon	VS TBD Troy	ESPN/2/U SEC	7:00 pm	SEC 0-0 at UA
	Bud Walton Arena - Nolan Richardson SAN JOSE STATE		3:00 pm	S0 🔊
Fayetteville, Ark.	Bud Walton Arena - Nolan Richardson	Court	- 1	OVERALL 1.1
12/06 lues Fayetteville, Ark.	UNC GREENSBORO    Bud Walton Arena - Nolan Richardson   CRIMSON & CARDINAL CLAS	Court	6:00 pm	OVERALL 1-1 Eric I Summit 0-0 at SD
12/10 Sat	vs Oklahoma	ESPN2	Noon	
Tulsa, Okla.    BO 12/17 Sat	vs Bradley		7:00 pm	TV: SEC NETWORK PLUS Brett Dolan (PxP)    Manuale Wa
12/21 Wed	Ark.    Simmons Bank Arena UNC ASHEVILLE	SEC	8:00 pm	RADIO: LEARFIELD RAZ
Fayetteville, Ark.	Bud Walton Arena - Nolan Richardson   at LSU *	ESPN2/U	8:00 pm	Chuck Barrett (PxP)    Matt Zimi SATELLITE RADIO:
Baton Rouge, La. 01/04 Wed	Pete Maravich Assembly Center   MISSOURI *	SEC	7:30 pm	SiriusXM Channel: 81 (Sirius) or
	Bud Walton Arena - Nolan Richardson at Auburn *		7:30 pm	ONLINE: LIVE STATS: <u>Arkansas.StatBroad</u>
	ville Arena			STREAMING VIDEO: Watch ESPN
Fayetteville, Ark.	ALABAMA *    Bud Walton Arena - Nolan Richardson		6:00 pm	Season 100 for
	at Vanderbilt *  Memorial Gymnasium	ESPN2/U	1:00 pm	<ul> <li>Arkansas will play it under head coach Eri</li> </ul>
O1/18 Wed Columbia, Mo.    N	at Missouri * fizzou Arena	SEC	8:00 pm	Arkansas' Overall Rec
01/21 Sat Fayetteville, Ark.	OLE MISS *    Bud Walton Arena - Nolan Richardson	ESPN2 Court	11:00 am	Season 30; Gai
<b>01/24 Tues</b>	LSU *    Bud Walton Arena - Nolan Richardson	ESPN/2/U	6:00 pm	<ul> <li>Arkansas is celebrating of playing in Bud Wall</li> </ul>
01/28 Sat	SEC-BIG 12 CHALLENGE at Baylor	ESPN/2/U	3 or 5 pm	• Also, Wednesday's o
Waco, Texas.    Fer	rrell Center TEXAS A&M *	ESPN/2/U	6:00 pm	men's basketball ga • Bud Walton Arena All-
	Bud Walton Arena - Nolan Richardson at South Carolina *		2:30 pm	<ul> <li>Arkansas has ranked 29 years at Bud Walto</li> </ul>
Columbia, S.C.    C	Colonial Life Arena  at Kentucky *	ESPN/2	•	led the nation in tot  With the win over For
00/44 0 1	upp Arena at Central Bank Center - Caw	ood's Court	8:00 pm	^ 11 straight overall in
UZ/II Sat Fayetteville, Ark.	MISSISSIPPI STATE *    Bud Walton Arena - Nolan Richardson	ESPN2/U Court	5:00 pm	^ 30 straight non-con
	at Texas A&M *  tion, Texas    Reed Arena	ESPN2/U	8:00 pm	Vs. South Dako
<b>02/18 Sat</b> Fayetteville, Ark.	FLORIDA *    Bud Walton Arena - Nolan Richardson	ESPN/2 Court	1:00 pm	<ul> <li>This will be the first m</li> <li>Last year, the Jackra</li> </ul>
<b>02/21 Tues</b> Fayetteville, Ark.	GEORGIA *    Bud Walton Arena - Nolan Richardson	SEC Court	8:00 pm	Summit League cham Tournament.
02/25 Sat	at Alabama * Coleman Coliseum	ESPN/2	1 or 3 pm	<ul> <li>Ironically, the NCAA g</li> </ul>
02/28 Tues	at Tennessee * Thompson-Boling Arena - The Summitt	ESPN/2/U	8:00 pm	<ul><li>and New Mexico State</li><li>Last year, South Daok</li></ul>
03/04 Sat	KENTUCKY *    Bud Walton Arena - Nolan Richardson	CBS	1:00 pm	the nation in overal F
rayetteville, Ark.	SEC TOURNAMENT Nashville, Tenn.    Bridgestone Are	ena		Razorbacks Ra
03/08-12	TBD NCAA 1st & 2nd ROUNDS		TBD	<ul> <li>With two convincing v</li> </ul>
03/16-19	TBD		TBD	spot to ninth in the Al ^ The last time Arka
	rmingham • Des Moines • Orlando • Sac bany • Columbus • Denver • Greensbord NCAA REGIONAL			year's final Coaches F ^ Arkansas has not pl
03/23-26 March 23 & 25 at: W	TBD	_	TBD	in the AP poll since th
	EST: Las Vegas • EAST: New York City IDWEST: Kansas City • SOUTH: Louisvill NCAA FINAL FOUR	le		defeated Auburn, 68- ^ Arkansas did play
04/01-03 Houston, Texas	TBD		TBD	season, defeating C
ilousion, rexas	MAUI JIM MAUI	ΙΝΥΙΤΔΤΙ	ONAL	<ul> <li>After Arkansas host Razorbacks will play</li> </ul>
Mari gim	Lahaina Civic Center	– Lahaina, Hav		in the field are repr Creighton, #14 Arizor
INVITATIONAL	Nov. 21-2:	ə, ∠ULL Č	7	which is receiving vo
	ARIZONA ARKANSAS	CINCINNATI CREIG	SHTON	(Nov. 21) versus Louis in round two.
			TECH	



# RKANSAS RAZORBAC

# GAME 3: ARKANSAS RAZORBACKS VS SOUTH DAKOTA STATE JACKRABBITS

NOV. 16. 2022 • WEDNESDAY • 7:00 PM (CT) • FAYETTEVILLE, ARK. • BUD WALTON ARENA (19.200) / NOLAN RICHARDSON COURT







/RazorbackMBB www.ArkansasRazorbacks.com

# #9/10 ARKANSAS RAZORBACKS

Eric Musselman (San Diego '87) 0-0 at UA: 75-28 (4th yr)

Collegiate: 185-62 (8th yr)



\* - SDSII hosts St. Bonaventure on Tues (Nov. 15)

Career: Same

# - GAME COVERAGE -

Dolan (PxP) || Manuale Watkins (Analyst)

IO: LEARFIELD RAZORBACK SPORTS NETWORK k Barrett (PxP) || Matt Zimmerman (Analyst) Arkansas Gameday App

ELLITE RADIO: XM Channel: 81 (Sirius) or 81 (XM) || SXM App: Channel 81

STATS: <u>Arkansas.StatBroadcast.com</u> AMING VIDEO: Watch ESPN

# Z SiriusXM

# ason 100 for Razorback Basketball

kansas will play its 100th season of basketball in 2022-23 and the fourth der head coach Eric Musselman.

kansas' Overall Record 1,763-983 (.642)

# ason 30: Game 500 at Bud Walton Arena

- kansas is celebrating another milestone in 2022-23 as it marks the 30th year playing in Bud Walton Arena.
- so, Wednesday's game versus South Dakota State will mark the 500th en's basketball game to be played in Bud Walton Arena.
- d Walton Arena All-Time Record 408-91 (818)
- kansas has ranked among the NCAA top 30 in attendance in each of the first years at Bud Walton Arena. In each of the last two seasons, Arkansas has I the nation in total attendance.
- th the win over Fordham. Arkansas has won
- I straight overall in Bud Walton Arena.
- 80 straight non-conference game in Bud Walton Arena.

# **South Dakota State**

- is will be the first meeting between Arkansas and South Dakota State..
- st year, the Jackrabbits posted a 30-5, beath North Dakota State for the mmit League championship and lost, 66-57, to #4 seed Providence in the NCAA urnament
- nically, the NCAA game was played in Buffalo, where Arkansas beat Vermont d New Mexico State to advance to the Sweet 16.
- st year, South Daokta State ranked #1 in the NCAA in 3PT FG% (.445) and #2 in e nation in overal FG% (.521) and #2 in scoring offence (85.9 ppg).

# zorbacks Ranked

- th two convincing wins to open the 2022-23 season, Arkansas moved up one ot to ninth in the AP poll and remained at #10 in the USA TODAY Coaches Poll. The last time Arkansas had a single-digit ranking was a #8 ranking in last ar's final Coaches Poll.
- Arkansas has not played in Bud Walton Arena as a team ranked #9 or higher the AP poll since the 1994-95 home finale – Mar. 4, 1995 – when #7 Arkansas feated Auburn, 68-66.
- Arkansas did play two games as the #9 team in the Coaches poll last ason, defeating Central Arkansas and Little Rock in December of 2021. ter Arkansas hosts South Dakota State on Wednesday (Nov. 16), the
- zorbacks will play in the Maui Jim Maui Invitational. Six of the eight teams the field are represented in this week's poll including #9 Arkansas, #10 eighton, #14 Arizona, #17 San Diego State, #23 Texas Tech and Ohio State, nich is receiving votes. Arkansas will open the Maui Invitational on Monday ov. 21) versus Louisville and will face either #10 Creighton or #23 Texas Tech in round two.

VS SDSU: OVFRALL FIRST MEETING

ARK VS CURENT SUMMIT LEAGUE: Denver **UM Kansas City** 1-0 North Dakota State 2-0 **Oral Roberts** 12-2 South Dakota 2-0 Western Ilinois 3-0

#### 2022-23 NCAA STAT COMPARISON 75.0 | 175th | Scoring Off. 74.0 | 189th 53.0 | 29th Scoring Def. 73.5 | 249th +22.0 | 66th | Scoring Margin +0.5 | 240th .475 | 114th FG% .505 | 63rd .356 | 54th FG% Def. .447 | 249th .231 | 323rd .333 | 174th **3PT%** 3.0 | 344th 3PT Made/Gm 5.5 | 282nc .237 | 48th 3PT% Def. .300 | 144th .683 | 193rd FT% .714 | 130th +7.0 | 102nd Reb. Margin -1.0 | 241st 13.5 | 183rd Assists/Gm | 10.5 | 295th 1.12 | 159th A/TO Ratio 0.66 | 313th +10.0 | 11th TO Margin --| --4.0 | 126th Blocks/Gm 4.0 | 126th 12.0 | 25th Steals/Gm 4.5 | 307th 19.0 | 226th Fouls/Gm 15.0 | 82nd

# **Year 1 / 100 Trivia**

- · 2 teams Arkansas played in year one; the Hogs are playing during the regular season in year 100.
- at Baylor 2/18 (L) & 2/19 (W) - at Texas A&M - 2/20 (L) & 2/21 (L)
- 1st GM: Dec. 19, 1923 at Northeastern St Won, 19-13 (Tahleguah, Okla.)
- 1st Home GM: Jan. 4, 1924 vs Northeastern St Won 43-22 - Jan. 4, 2023 ... Is ARK's SEC home opener vs Mizzou
- 1st Conference GM: Jan. 25, 1924 vs SMU Lost 17-11 \* - UA-record fewest combined pts
- Jan. 25, 2023 .... ARK vs LSU 1st Conference W: Jan. 26, 1924
- Other matching date:

UM2 2V

- Jan.. 11 ... Home vs Bama in 2023 is same date UA 1st played UCA. UA scored season-high pts (62) thanks to Elbert Pickel's 27 pts matching UCA's total.

W. 21-15







ELITE **EIGHTS** 

**SWEET** 13 SIXTEENS

ALL 33 ALL AMERICANS

NCAA 35 BERTHS

**DRAFT PICKS** 





T	<b>HE RAZOF</b>	RBACK	S						Wing	Standing	MAX
No.	Name		Pos.	Yr.	Ht.	Wt.	Hometown	High School / Previous School	Span	Reach	Vertical
0	Anthony Black		G	Fr. (4)	6-7	198	Duncanville, Texas	Duncanville HS	6' 8'	8′ 6″	42.5"
1	Ricky Council IV		G	Jr. (3)	6-6	205	Durham, N.C.	Southern Durham HS / Wichita State	6' 9"	8' 6"	46"
2	Trevon Brazile Tr	ev-In "Brazil"	F	So. (3)	6-10	212	Springfield, Mo.	Kickapoo HS / Missouri	7' 2.5"	9' 0"	42.5"
3	Nick Smith Jr.		G	Fr. (4)	6-5	185	Jacksonville, Ark.	North Little Rock HS	6' 9"	8′ 3″	40.5"
4	Davonte "Devo" Davis	S	G	Jr. (3)	6-4	185	Jacksonville, Ark.	Jacksonville HS	6' 7''	8′ 2″	36"
5	Joseph Pinion		F	Fr. (4)	6-5	190	Morrilton, Ark.	Morrilton HS	6' 6.5"	8' 2.5"	40.5"
11	Jalen Graham		F	Sr. (2)	6-9	225	Phoenix, Ariz.	Mountain Pointe HS / Arizona State	7' 2.5"	8′ 11″	36"
12	Barry Dunning Jr.		G	Fr. (4)	6-6	195	Mobile, Ala.	McGill-Toolen Catholic HS	7′ 0″	8' 4.5"	47"
13	Jordan Walsh		G/F	Fr. (4)	6-7	205	Desoto, Texas	Link (Mo.) Academy	7′ 2″	8' 7.5"	46"
15	Makhi Mitchell	Ma-ki	F/C	Sr. (2)	6-9	230	Washington, D.C.	Woodrow Wilson HS / Rhode Island	7' 4"	9' 0"	38.5"
20	Kamani Johnson		F	Sr. (1)	6-7	230	Brooklyn, N.Y.	Holy Spirit (Ga.) Prep School / Little Rock	6' 9.5"	8' 10"	35"
21	Cade Arbogast		G	Jr. (3)	6-3	180	Concord, Calif.	De La Salle HS / Lane (Ore.) CC	6' 2.5"	7′ 11′′	31"
22	Makhel Mitchell	Ma-kelle	F/C	Sr. (2)	6-10	240	Washington, D.C.	Woodrow Wilson HS / Rhode Island	7' 4.5"	9′ 1″	34"
23	Derrian Ford		G	Fr. (4)	6-3	205	Magnolia, Ark.	Magnolia HS	6' 3.5"	8′ 1.5′′	40.5"
45	Lawson Blake		F	So. (3)	6-10	235	Fayetteville, Ark.	Fayetteville HS / Link Year (Mo.) Prep	6' 6.5"	8′ 7′′	32"

# ( ) - Number in parenthesis indicates total years of eligibilty remaining including this season

Head Coach: Eric Musselman (San Diego, 1987)

Assistant Coach: Anthony Ruta (Arizona State, 2012) • pronounced ROO-tah Assistant Coach: Gus Argenal (UC Davis, 2004) • pronounced Are-GIN-nall

Assistant Coach: Keith Smart (Indiana, 1995)

Director of Operations: Michael Musselman (San Diego, 2018) Director of Internal Operations: Riley Hall (Arkansas, 2016)

**Head Athletic Trainer:** Matt Townsend (Idaho, 2017)

GAs: Jake Alburtus • Markus Black • Ty McHone • Dominic Samangy • Trey Smith • Camden Taylor • Reuben Williams



0 • Anthony BLACK TBA (Arts & Sciences)



1 • Ricky COUNCIL IV **Recreation & Sport Mgmt** 



2 • Trevon BRAZILE **Communications** 



3 • Nick SMITH Jr. Recreation & Sport Mgmt Recreation & Sport Mgmt



Dir. of Scouting/Assistant to Head Coach: Todd Lee (South Dakota, 1986)

Asst. Dir. of Recruiting & Scouting: Blake Wetherington (Murray State, 2017)

Asst. Director for Basketball Operations: Caleb Cline (South Dakota, 2020)

Special Assistant to the Head Coach: Matt Lopez (Grand Canyon, 2018)

Recruiting Coordinator: Ronnie Brewer Jr. (Arkansas, 2015)

Head Strength Coach: Dave Richardson (Louisiana-Monroe, 1989)

4 · Davonte "Devo" DAVIS



5 • Joseph PINION TBA (Arts & Sciences)



11 • Jalen GRAHAM Sociology



12 • Barry DUNNING Jr. TBA (Education)



13 • Jordan WALSH TBA (Arts & Sciences)



15 • Makhi MITCHELL Food, Nutrition & Health



20 • Kamani JOHNSON **Communications** 



21 • Cade ARBOGAST **Communications** 



22 • Makhel MITCHELL Food, Nutrition & Health



23 • Derrian FORD TBA (Education)



45 • Lawson BLAKE **Exercise Science** 



**Eric MUSSELMAN Head Coach** 



**Gus ARGENAL Assistant Coach** 



**Keith SMART Assistant Coach** 



**Anthony RUTA Assistant Coach** 



Michael MUSSELMAN Dir. of Operations



**Caleb CLINE** 

ABOUT ARKANSAS	\$
Location	Fayetteville, Ark.
Enrollment	30,936
Founded	1871
Colors	. Cardinal (PMS 201) and White
Nickname	Razorbacks
	Southeastern (SEC)
System PresidentDr. Don	ald R. Bobbitt (Arkansas, 1980)
Interim Chancellor Dr. Charl	es F. Robinson (Houston, 1987)
	ınter Yurachek (Guilford, 1990)
Faculty Representative	Paul Adams (LSU, 1992)
Deputy AD/MBB Admin Clay	rton Hamilton (Arkansas, 1994)
Arona (Canacitu)	Dud Walton Arona (10 200)



**Riley HALL** Dir. of Internal Ops



**Todd LEE** Dir. of Scouting/Asst to HC



Ronnie BREWER Jr. **Recruiting Coord.** 



**Matt LOPEZ** Special Asst to HC



**Blake WETHERINGTON** Asst Dir. Scouting/Recruiting

		6	
-		ľ	
-	e.	A.	
	1	6	

Asst Dir. of Ops

Arena (capacity)bud	waiton Arena (19,200
HISTORY	
First Year of Basketball	1923-2
Seasons	100t
Head Coaches	1
30-WIn / 20-Win Seasons:	5/3
13-plus Conference-Win Seasons:	1
Overall Conference Championships	24 (2 SEC, 22 SWC
NCAA Tournament Record / App	48-34 (.585) / 3
NIT Record / App	6-5 /
SEC Tournament Record	29-2

# **Most Wins Among SEC Since Muss Arrival**

• Since Eric Musselman's arrival, Arkansas leads the SEC in overall wins (74) and overall home wins (48) while ranking second in SEC home wins (21) and third in SEC regular-season only wins (33). Totals are thru Nov 14, 2022.

OVERAL	L WINS	SEC ONL	Y WINS	OVERALL	<b>HOME WINS</b>	SEC HOM	IE WINS
ARK	75	UK	37	ARK	49	LSU	22
AUB	68	AUB	34	LSU	43	ARK	21
LSU	64	ARK	33	AUB	42	UK	21
TENN	63	BAMA	33	TENN	41	AUB	21
BAMA	63	TENN	33	UK	41	BAMA	20
UK	62	LSU	32	MS ST	39	TENN	20
MS ST	59	FLA	29	BAMA	37	MS ST	18
FLA	56	MS ST	27	TX A&M	35	FLA	17

# **Defensive Clamps**

• Arkansas has built its reputation under Eric Musselman on its toughness and defense. Those two attributes have shown up in the Razorbacks' first two games.

^ Points Alllowed	58 - NDSU	48 - Fordham	SEASON: 53.0 ppg - #24 NCAA
^ FG% Defense	.339 - NDSU	.378 - Fordham	SEASON: .356 - #46 NCAA
^ 3PT% Defense	.238 - NDU	.235 - Fordham	SEASON: .237 - #43 NCAA
^ Turnover Margin	+3 - NDSU	+17 - Fordham	SEASON: +10 - #9 NCAA
rarnover margin	· 5 ND50	· II Torunum	SEASON. 10 H7 NOAA

#### OTHER NOTES:

- The 30 turnovers Arknasas forced versus Fordham were the most by an opponent since Dec. 2004.
- The 45 shot attempts by Fordham were the fewest by an opponent in the Musselman era.

# **November to Remember**

- For the second time in program history, Arkansas will play seven games in the month of November. The other time came in 2019-20 Coach Muss' first year.
- Nov. 7 was the second-earliest season opener in school hisotry. The earlierst opener came in 2019-20 versus Rice on Nov. 5 in Coach Muss' first year.
- Arkansas has played as many as six times in the month on 10 occasions.
- Arkansas is 136-40 (.773) all-time in the month of November, including a 17-0 mark under Mussleman.
- Arkansas did not play in the month of November until the 1969-70 season and only played seven total games in the month over the next 10 years. Arkansas has played at least once in November dating back to the 1993-94 championship season when they beat Murray State, 93-62, on Nov. 29.

# **Fourth Leads Twice**

- Ricky Counil IV led all scorers with 22 points in the season-opening win over North Daklota State. While his 22 points were not a career high, it marked just the fifth time in 50 career games he reached the 20-point plateau.
- Council also led Arkansas in the win over Fordham with a game-high 15 points. In the game, he ran the point guard spot for the first time in his career and responded with a **career-ihah seven assists.**
- ^ Amazingly, his first six asssists went to six different players. (Davis, Khi Mitchell, Black, Walsh, Brazile and Graham)

# Brazile Posts Career Highs in The Opner; +32 in Game 2

- Trevon Brazile began his Razorback career with several career marks in the win over North Dakota State.
- ^ Posted his first career double-double (21 pts and 12 rebs)
- ^ Scored a career-high 21 points
- ^ Grabbed a career-high 12 rebounds, including a career-high 11 on the defensive end. In fact, his 11 defensive boards were the most my a Razorback in a season opener under Coach Musselman.
- ^ Had career highs in both 3-pointers made (3) and attempted (6).

# Smith Misses Games 1 & 2

 Arkansas guard Nick Smith Jr., missed the 2022-23 season opener versus North Dakota State. The freshman is going through right knee management and is being withheld for precautionary measures. There is no timetable on his return.

# Razorbacks Picked 10th in Preseason AP Poll

- For the first time since 1994-95, the Arkansas men's basketball program will enter the season among the nation's top 10, coming in at #10 in the 2022-23 AP preseason top 25.
- Overall, it marks the seventh time the Razorbacks were among the nation's top 10 in the AP preseason poll, including being
  the top-ranked team in the nation for that 1994-95 season. Since the 1977-78 season, Arkansas has landed inside the AP
  preseason top 25 on 17 occasions, including last year's preseason ranking of #16.
- Six Razorback regular-season opponents appear in the AP preseason top 25 including #4 Kentucky, #5 Baylor, #11 Tennessee,
   #15 Auburn, #20 Alabama and second-round Maui Jim Maui Invitational opponents #5 Creighton or #25 Texas Tech.
- Also in the top 25 is #12 Texas, who Arkansas will face in a preseason charity exhibition game in Austin on Oct. 29, as well
  as other possible Maui Invitational opponents #17 Arizona and #19 San Diego State. Three teams on the Razorback schedule
  were listed among those receiving votes including Texas A&M (#26), possible Maui Invitational opponent Ohio State (#35) and
  Florida (#39).

# Razorbacks Picked 2nd in SEC Preseason Poll; Smith Honored

- The Arkansas men's basketball team was picked to finish second for the 2022-23 season and freshman guard Nick Smith Jr., was selected first team preseason All-SEC by a select panel of both SEC and national media members.
- The #2 SEC preseason rank is the highest for the Razorbacks since being picked to win the Western Division prior to the 2007-08 season
- Smith is the first Razorback freshman to earn preseason All-SEC (first or second team) and becomes the 11th Razorback
  to earn first team preseason All-SEC honors joining Todd Day (1991-92), Scotty Thurman (1993-94 and 1994-95, Corliss
  Williamson (1993-94 and 1994-95), Joe Johnson (2000-01), Ronnie Brewer (2005-06), Patrick Beverley (2007-080), BJ Young
  (2012-13), Bobby Portis (2014-15), Moses Kingsley (2016-17) and Daniel Gafford (2018-19).

# **2023 NBA MOCK DRAFT BOARDS**

One mock draft (NBADraftRoom.com) has Nick Smith Jr., Anthony Black and Jordan Walsh all projected as lottery picks. See below for a breakdown of various 2023 NBA Mock Drafts.

# Nick Smith Jr.

#3 overall • #1 college player NBADraftRoom com #3 overall • #1 college player ESPN.com #3 overall • #1 college player TankAthon.com #3 overall • #1 college player SportingNews.com #4 overall • #1 college player NBCsports.com #4 overall • #1 college player BleacherReport.com #4 overall • #2 college player Yahoo.com #5 overall • #2 college player SI com NBADraft.net #5 overall • #3 college player #6 overall • #2 college player Babcock Hoops

# **Anthony Black**

#4 overall • #3 college player #9 overall • #7 college player #13 overall • #9 college player #14 overall • #10 college player #15 overall • #11 college player #16 overall • #11 college player #16 overall • #11 college player #17 overall • #13 college player #18 overall • #14 college player NBADraftRoom.com NBADraft.net Yahoo.com Sl.com Babcock Hoops ESPN.com SportingNews.com TankAthon.com NBCsports.com BleacherReport.com

# **Jordan Walsh**

#12 overall • #10 college player #20 overall • #15 college player #21 overall • #15 college player #24 overall • #18 college player #26 overall • #18 college player #29 overall • #22 college player

Babcock Hoops TankAthon.com SI.com ESPN.com SportingNews.com

NBADraftRoom.com

# **Trevon Brazille**

#34 overall • #26 college player

# Ricky Council IV

#58 overall • #48 college player

BleacherReport.com
BleacherReport.com



2022-					STA	ITS
Player	18-19	19-20	20-21	21-22	22-23	Career
Black Brazile				4	1	1 5
Council IV			5 14	17 14	2	24 29
Davis Dunning Jr.			14	14	0	0
Graham Johnson	5	1 15	9 RS	15	1	26 21
Kel Mitchell	5	0	13	1 18	0	21
Khi Mitchell Smith Jr.		1	1	19	0	22
Walsh					1	1
<b>20+ POINT</b> Player	<b>SCOR</b> 18-19	NG GA 19-20	MES 20-21	21-22	22-23	Career
Black	10-19	19-20	20-21	21-22	0	0
Brazile Davis				0 1	1	1 0 2
Council IV			1	3	i	5
Graham Johnson	0	0	0 RS	0	0	0
Kel Mitchell	U	0	1	2	0	3
Khi Mitchell Smith Jr.		0	0	0	0	0
Walsh					0	0
30+/40+ P						
<u>Player</u> Council IV	18-19	19-20	20-21 0/0	21-22 1/0	22-23	1 / 0
Johnson	0/0	2/0	ŔS	0/0	-	2/0
<b>3+ THREE-</b> Player	18-19	19-20	A GAM 20-21	21-22	22-23	Career
Black		., .,			0	0
Brazile Council IV			0	0	1	1
Davis			1	1	0	2
Pinion Smith Jr.					0	0
<b>DOUBLE FI</b>						
Player Black	18-19	19-20	20-21	21-22	22-23 0	Career 0
Brazile				1	1	2
Council IV		0	0	2	0	2 4
Graham Johnson	1	0 6	3 RS	1 0	0	4 7
Kel Mitchell		0	1	2	0	3
Khi Mitchell DOUBLE FI	GURE_	O ISSIST	0 S GAMI	0 <b>=</b> \$	0	0
Player	18-19	19-20	20-21	21-22	22-23	Career
Black					0	0
Davis		0	0	0	0	0
DOUBLE-DO		5				
<b>DOUBLE-D</b> ( Player	DUBLE 18-19		0 20-21	0 21-22	0 22-23 0	Career
<b>DOUBLE-D</b> ( Player Black Brazile		5	20-21	21-22	22-23 0 1	Career 0 1
<b>DOUBLE-D</b> ( Player Black Brazile Council IV		19-20	20-21	21-22	22-23 0 1 0	Career 0 1 2
DOUBLE-DO Player Black Brazile Council IV Graham Johnson		19-20 0 4	20-21 0 3 RS	21-22 2 1 0	22-23 0 1 0 0 0	Career 0 1 2 4 4
DOUBLE-D( Player Black Brazile Council IV Graham Johnson Kel Mitchell	18-19	19-20 0 4 0	20-21 0 3 RS 2	21-22 2 1 0	22-23 0 1 0 0 0 0	Career 0 1 2 4 4 3
Davis DOUBLE-DO Player Black Brazile Council IV Graham Johnson Kel Mitchell Khi Mitchell	0 UBLES	19-20 0 4 0	20-21 0 3 RS 2 1	21-22 2 1 0 1 7	22-23 0 1 0 0 0 0	Career 0 1 2 4 4 3 8
DOUBLE-DO Player Black Brazile Council IV Graham Johnson Kel Mitchell Khi Mitchell	0	19-20 0 4 0	20-21 0 3 RS 2	21-22 2 1 0	22-23 0 1 0 0 0 0	Career 0 1 2 4 4 3 8
DOUBLE-DO Player Black Brazile Council IV Graham Johnson Kel Mitchell Khi Mitchell TRIPLE-DO Player 5+ ASSIST	0 UBLES 18-19	0 4 0 0	20-21 0 3 RS 2 1	21-22 2 1 0 1 7	22-23 0 1 0 0 0 0 0 0	Career 0 1 2 4 4 3 8
DOUBLE-DO Player Black Brazile Council IV Graham Johnson Kel Mitchell TRIPLE-DO Player	0 UBLES 18-19	0 4 0 0	20-21 0 3 RS 2 1	21-22 2 1 0 1 7	22-23 0 1 0 0 0 0 0 22-23	Career 0 1 2 4 4 3 8 Career
DOUBLE-DO Player Black Brazile Council IV Graham Johnson Kel Mitchell Khi Mitchell TRIPLE-DO Player FASSIST Player Black Council IV	0 UBLES 18-19	0 4 0 0	20-21 0 3 RS 2 1 20-21 20-21	21-22 2 1 0 1 7 21-22 21-22	22-23 0 1 0 0 0 0 0 0 22-23	Career 0 1 2 4 4 3 8 Career 0 2
DOUBLE-DO Player Black Brazile Council IV Graham Johnson Kel Mitchell TRIPLE-DO Player 5+ ASSIST Player Black Council IV Davis	0 UBLES 18-19	0 4 0 0 19-20	20-21 0 3 RS 2 1 20-21 20-21	21-22 2 1 0 1 7 21-22 21-22	22-23 0 1 0 0 0 0 0 0 22-23 0 1 1	Career  Career  Career  Career
DOUBLE-DO Player Black Brazile Council IV Graham Johnson Kel Mitchell TRIPLE-DO Player 5+ ASSIST Player Black Council IV Davis Graham Johnson	0 UBLES 18-19	19-20 0 4 0 0 19-20	20-21 0 3 RS 2 1 20-21 0 2 0 RS	21-22 2 1 0 1 7 21-22 21-22 1 6 2 0	22-23 0 1 0 0 0 0 0 22-23 0 1 1 0 0	Career 0 1 2 4 4 3 8 Career 0 2 9 2 3
DOUBLE-DO Player Black Brazile Council IV Graham Johnson Kel Mitchell Khi Mitchell TRIPLE-DO Player Player Black Council IV Davis Graham Johnson Kel Mitchell	0 UBLES 18-19 GAMES 18-19	19-20 0 4 0 0 19-20 S 19-20	20-21 0 3 RS 2 1 20-21 0 2 0 RS 0 RS	21-22 2 1 0 1 7 21-22 21-22 1 6 2 0 1	22-23 0 1 0 0 0 0 0 22-23 0 1 1 0 0 0	Career 0 1 2 4 4 3 8 Career 0 2 9 2 3 2
DOUBLE-DO Player Black Brazile Council IV Graham Johnson Kel Mitchell TRIPLE-DO Player Black Council IV Davis Graham Johnson Kel Mitchell Witchell Smitchell Smitchell Smith Jr.	0 UBLES 18-19 GAMES 18-19	19-20 0 4 0 0 19-20	20-21 0 3 RS 2 1 20-21 0 2 0 RS	21-22 2 1 0 1 7 21-22 21-22 1 6 2 0	22-23 0 1 0 0 0 0 0 0 22-23 0 1 1 0 0 0	Career 0 1 2 4 4 3 8 Career 0 2 9 2 3 2 2 -
DOUBLE-DO Player Black Brazile Council IV Graham Johnson Kel Mitchell TRIPLE-DO Player 5+ ASSIST Player Black Council IV Davis Graham Johnson Kel Mitchell Khi Mitchell Khi Mitchell Smith Jr. Walsh	0 UBLES 18-19 GAMES 18-19	0 4 0 0 19-20 S 19-20	20-21 0 3 RS 2 1 20-21 0 2 0 RS 0 RS	21-22 2 1 0 1 7 21-22 21-22 1 6 2 0 1	22-23 0 1 0 0 0 0 0 22-23 0 1 1 0 0 0	Career 0 1 2 4 4 3 8 Career 0 2 9 2 3 2 2
DOUBLE-DO Player Black Brazile Council IV Graham Johnson Kel Mitchell Khi Mitchell TRIPLE-DO Player 5+ ASSIST Player Black Council IV Davis Graham Johnson Kel Mitchell Khi Mitchell Khi Mitchell Khi Mitchell Smith Jr. Walsh 3+ STEALS	0 UBLES 18-19 GAMES 18-19	0 4 0 0 19-20 S 19-20	20-21 0 3 RS 2 1 20-21 0 2 0 RS 0 RS	21-22 2 1 0 1 7 21-22 21-22 1 6 2 0 1	22-23 0 0 0 0 0 0 0 0 22-23 0 1 1 0 0 0 0 22-23	Career 0 1 2 4 4 3 8 Career 0 2 9 2 2 3 2 2 0
DOUBLE-DO Player Black Brazile Council IV Graham Johnson Kel Mitchell TRIPLE-DO Player S+ ASSIST Player Black Council IV Davis Graham Johnson Kel Mitchell Khi Mitchell Smith Jr. Walsh 3+ STEALS Player Black	0 UBLES 18-19 GAMES 18-19	0 4 0 0 19-20 S 19-20	20-21 0 3 RS 2 1 20-21 0 2 0 RS 0 0	21-22 2 1 0 1 7 21-22 1 6 2 0 1 2	22-23 0 1 0 0 0 0 0 22-23 1 1 0 0 0 0 22-23 0 1 0 0 0 0 0 0 0 0 0 0 0 0 0	Career  Career  Career  Career  Career  Career  Career  Career
DOUBLE-DO Player Black Brazile Council IV Graham Johnson Kel Mitchell Khi Mitchell TRIPLE-DO Player Black Council IV Davis Graham Johnson Kel Mitchell Khi Mitchell Khi Mitchell Khi Mitchell Smith Jr. Walsh 3+ STEALS Player Black Council IV Davis Council IV Davis	0 UBLES 18-19 GAMES 18-19	0 4 0 0 19-20 S 19-20	20-21 0 3 RS 2 1 20-21 0 2 0 RS 0 0 0	21-22 2 1 0 1 7 21-22 21-22 1 6 2 0 1 2	22-23 0 0 0 0 0 0 0 0 0 22-23 0 1 1 0 0 0 0 0 22-23	Career  Career  Career  Career  Career  Career  Career  Career
DOUBLE-DO Player Black Brazile Council IV Graham Johnson Kel Mitchell TRIPLE-DO Player 5+ ASSIST Player Black Council IV Davis Graham Johnson Kel Mitchell Smith Jr. Walsh 3+ STEALS Player Black Council IV Davis Graham Johnson Kel Mitchell Smith Jr. Walsh Johnson Black Council IV Davis Graham Johnson Cel Mitchell Smith Jr. Walsh Johnson Johnson Cel Mitchell Smith Jr. Walsh Johnson Johnson Council IV Davis Graham	0 UBLES 18-19 GAME 18-19 0	0 4 0 0 19-20 5 19-20	20-21 0 3 RS 2 1 20-21 0 2 0 RS 0 0 0 20-21	21-22 2 1 0 1 7 21-22 1 6 2 0 1 2 2 21-22	22-23 0 1 0 0 0 0 0 22-23 0 1 1 0 0 0 22-23 1 0 0 0 22-23 0 1 1 0 0 0 0 0 1 0 0 0 0 0 0 0 0 0 0 0 0 0	Career  A  A  A  A  A  A  A  A  A  A  A  A  A
DOUBLE-DO Player Black Brazile Council IV Graham Johnson Kel Mitchell TRIPLE-DO Player 5+ ASSIST Player Black Council IV Davis Graham Johnson Kel Mitchell Khi Mitchell Kouncil IV Davis Graham Johnson Johnson	0 UBLES 18-19 GAMES 18-19	0 4 0 0 19-20 5 19-20 0 3 0 0	20-21 0 3 RS 2 1 20-21 0 2 0 RS 0 0 0	21-22 2 1 0 1 7 21-22 21-22 1 6 2 0 1 2	22-23 0 0 0 0 0 0 0 0 0 22-23 0 1 1 0 0 0 0 0 22-23	Career
DOUBLE-DO Player Black Brazile Council IV Graham Johnson Kel Mitchell Khi Mitchell TRIPLE-DO Player Black Council IV Davis Graham Johnson Kel Mitchell Khi Mitchell Smith Jr. Walsh 3* STEALS Player Black Council IV Davis Graham Johnson Kel Mitchell Kel Mitchell Khi Mitchell Khi Mitchell Khi Mitchell Khi Mitchell Khi Mitchell	0 UBLES 18-19 GAME 18-19 0	0 4 0 0 19-20 S 19-20 0 3 0 0 0	20-21 0 3 RS 2 1 20-21 0 2 0 0 RS 0 0	21-22 1 0 1 7 21-22 1 6 2 0 1 2 21-22 5 3 2 0	22-23 0 0 0 0 0 0 0 0 22-23 0 1 1 0 0 0 0 22-23 1 0 0 0 1 1 0 0 0 1 0 0 0 0 0 0 0 0 0 0 0 0 0	Career  Career  Career  Career  Career  Career  Career  1 5 6 3 1 1 4
DOUBLE-DO Player Black Brazile Council IV Graham Johnson Kel Mitchell TRIPLE-DO Player 5+ ASSIST Player Black Council IV Davis Graham Johnson Kel Mitchell Smith Jr. Walsh 3+ STEALS Player Black Council IV Davis Graham Johnson Kel Mitchell Smith Jr. Walsh SHEALS Flayer Black Council IV Davis Graham Johnson Kel Mitchell Khi Mitchell Smith Jr.	0 UBLES 18-19 GAME 18-19 0	0 4 0 0 19-20 5 19-20 0 3 0 0 0	20-21 0 3 RS 2 1 20-21 0 2 0 RS 0 0 0	21-22 2 1 0 1 7 21-22 1 6 2 0 1 2 21-22 5 3 2 0 1	22-23 0 1 0 0 0 0 0 22-23 1 0 0 0 0 22-23 1 0 0 0 0 0 22-23 1 0 0 0 0 0 0 0 1 0 0 0 0 0 0 0 0 0 0 0 0 0	Career  Career  Career  Career  Career  Career  Career  Career  Career  1 5 6 3 1 1 4 -
DOUBLE-DO Player Black Brazile Council IV Graham Johnson Kel Mitchell Khi Mitchell TRIPLE-DO Player Black Council IV Davis Graham Johnson Kel Mitchell Khi Mitchell Smith Jr. Walsh 3* STEALS Player Black Council IV Davis Graham Johnson Kel Mitchell Smith Jr. Walsh S* STEALS Smith Jr. Walsh Walsh Johnson Kel Mitchell Smith Jr. Walsh Walsh Johnson Kel Mitchell Khi Mitchell Smith Jr. Walsh Walsh JR. Walsh Walsh Walsh Walsh Walsh	0 UBLES 18-19  GAME 18-19  0  IN A G 18-19	0 4 0 0 19-20 S 19-20 0 3 0 0 0 4 19-20	20-21  0 3 RS 2 1 20-21  0 2 0 RS 0 0  20-21  0 2 0 RS 0 0	21-22 2 1 0 1 7 21-22 21-22 1 6 2 0 1 2 21-22	22-23 0 0 0 0 0 0 0 22-23 0 1 1 0 0 0 0 0 22-23 1 1 0 0 0 0 0 0 0 0 0 0 0 0 0	Career
DOUBLE-DO Player Black Brazile Council IV Graham Johnson Kel Mitchell Khi Mitchell TRIPLE-DO Player Black Council IV Davis Graham Johnson Kel Mitchell Khi Mitchell Khi Mitchell Smith Jr. Walsh 3* STEALS Player Black Council IV Davis Graham Johnson Kel Mitchell Smith Jr. Walsh 3* STEALS Player Black Council IV Davis Graham Johnson Kel Mitchell Smith Jr. Walsh 3* STEALS Player Black Council IV Davis Graham Johnson Kel Mitchell Smith Jr. Walsh	0 UBLES 18-19  GAME 18-19  0 IN A G 18-19	0 4 0 0 19-20 S 19-20 0 3 0 0 0 4 19-20	20-21 0 3 RS 2 1 20-21 0 2 0 RS 0 0 0	21-22 2 1 0 1 7 21-22 21-22 1 6 2 0 1 2 21-22	22-23 0 0 0 0 0 0 0 22-23 0 1 1 0 0 0 0 22-23 1 0 0 0 1 1 0 0 0 1 0 0 0 0 1 0 0 0 0 0 0 0 0 0 0 0 0 0	Career
DOUBLE-DO Player Black Brazile Council IV Graham Johnson Kel Mitchell TRIPLE-DO Player Black Council IV Davis Graham Johnson Kel Mitchell Khi Mitchell Khi Mitchell Khi Mitchell Khi Mitchell Smith Jr. Walsh 3+ STEALS Player Black Council IV Davis Graham Johnson Kel Mitchell Khi Mitchell Khi Mitchell Smith Jr. Walsh 3+ STEALS Player Black Council IV Davis Graham Johnson Kel Mitchell Smith Jr. Walsh 3+ BLOCKS Player Black Black Black Brazile	0 UBLES 18-19  GAME 18-19  0  IN A G 18-19	0 4 0 0 19-20 S 19-20 0 3 0 0 0 2 19-20	20-21  0 3 RS 2 1 20-21  0 2 0 RS 0 0 20-21  0 2 0 RS 0 0 20-21	21-22 1 0 1 7 21-22 1 6 2 2 21-22 5 3 2 0 1 2	22-23 0 0 0 0 0 0 0 22-23 1 1 0 0 0 0 0 0 0 0 0 0 0 0 0	Career
DOUBLE-DO Player Black Brazile Council IV Graham Johnson Kel Mitchell Khi Mitchell TRIPLE-DO Player Black Council IV Davis Graham Johnson Kel Mitchell Khi Mitchell Khi Mitchell Smith Jr. Walsh 3* STEALS Player Black Council IV Davis Graham Johnson Kel Mitchell Smith Jr. Walsh 3* STEALS Player Black	0 UBLES 18-19  GAME 18-19  0 IN A G 18-19	0 4 0 0 19-20 19-20 0 3 0 0 0 19-20	20-21  0 3 RS 2 1 20-21  0 2 0 RS 0 0  20-21  0 2 0 2 0 2 0 2 0 2 0 2 0 2 4	21-22 2 1 0 1 7 21-22 1 6 2 0 1 2 21-22 5 3 2 0 1 2	22-23 0 0 0 0 0 0 0 22-23 0 1 1 0 0 0 0 0 22-23 1 1 0 0 0 0 0 0 1 1 0 0 0 0 0 0 0 0 0 0 0 0 0	Career  Salan  Career  Career  Salan  Career  O  Career  Career  O  Caree
DOUBLE-DO Player Black Brazile Council IV Graham Johnson Kel Mitchell TRIPLE-DO Player Black Council IV Davis Graham Johnson Kel Mitchell Smith Jr. Walsh 3 STEALS Player Black Council IV Davis Graham Johnson Kel Mitchell Smith Jr. Walsh 3 STEALS Player Black Council IV Davis Graham Johnson Kel Mitchell Smith Jr. Walsh 3 STEALS Player Black Council IV Davis Graham Johnson Kel Mitchell Smith Jr. Walsh 3 STEALS Player Black Brazile Graham Johnson Kel Mitchell Smith Jr. Walsh Council IV Davis Graham Johnson Kel Mitchell Smith Jr. Walsh Council IV Davis Council IV D	0 UBLES 18-19  GAME 18-19  0  IN A G 18-19	0 4 0 0 19-20 5 19-20 0 3 0 0 0 2 19-20 1 1 0 0 0 0 0 0 19-20	20-21  0 3 RS 2 1 20-21  0 20-21  0 20 RS 0 0  20-21  4 RS 6	21-22 2 1 0 1 7 21-22 1 6 2 0 1 2 2 21-22 5 3 2 0 1 2	22-23 0 0 0 0 0 0 0 22-23 1 1 0 0 0 0 0 22-23 1 0 0 0 0 0 1 1 0 0 0 0 0 0 0 0 0 0 0 0 0	Career  0 1 2 4 3 8 Career  0 2 9 2 3 2 2 0 Career 1 5 6 3 1 1 4 - 0 Career 0 5 8 1 1 18
DOUBLE-DO Player Black Brazile Council IV Graham Johnson Kel Mitchell Khi Mitchell TRIPLE-DO Player Black Council IV Davis Graham Johnson Kel Mitchell Khi Mitchell Smith Jr. Walsh 3* STEALS Player Black Council IV Davis Graham Johnson Kel Mitchell Kel Mitchell Khi Mitchell Khi Mitchell Khi Mitchell Khi Mitchell Khi Mitchell	0 UBLES 18-19  GAME 18-19  0 IN A G 18-19	0 4 0 0 19-20 5 19-20 0 3 0 0 0 2 19-20	20-21  0 3 RS 2 1 20-21  20-21  0 2 0 RS 0 0  20-21  4 RS	21-22 2 1 0 1 7 21-22 1 6 2 0 1 2 2 2 21-22 5 3 2 0 1 2	22-23 0 1 0 0 0 0 0 22-23 1 0 0 0 0 22-23 1 0 0 0 22-23 0 0 0 0 0 0 0 0 0 0 0 0 0	Career  1 5 6 3 1 1 4 - 0 Career  Career

# Smith Racks Up Numerous Preseason Honors

- Nick Smith Jr., was honored three times by CBSsports.com as he was named preseason National Freshman of the Year, preseason All-American (second team) and the SEC preseason Freshman of the Year.
- Other big-time honors for the Razoback freshman include being on the John Wooden Award Preseason Watch List, NABC Division I Player of the Year Watch List, the #1 Impact Newcomer for 2022-23 by ESPN, on the Jerry West Award Watch List and National Newcomer of the Year by Blue Ribbon Magazine.

# **SMITH'S PRESEASON HONORS**

- John R. Wooden Award Preseason Top 50 Watch List
- NABC Division I Player of the Year Watch List
- Jerry West Award Watch List
- All-American second team (CBSsports.com)
- All-America third team (The Sporting News)
- All-Amrica fourth team (Blue Ribbon Magazine)
- National Newcomer of the Year (Blue Ribbon Magazine)
- National Freshman of the Year (CBSSports.com)
- •#1 on ESPN.com national Impact Newcomer list
- •#2 on Andy Katz/NCAA.com national Impact Freshmen list
- •#2 on CBSsports.com national Impact Freshmen list
- SEC Freshman of the Year (CBSsports.com)
- SEC Freshman of the Year (Blue Ribbon Magazine)
- First Team All-SEC (media)
- First Team All-SEC (coaches)
- First Team All-SEC (Blue Ribbon Magazine)

# **Smith and Walsh on Preseason Watch Lists**

- A pair of Razorbacks were recognized by the Naismith Hall of Fame as Nick Smith Jr., was named to the Jerry West Award Watch List and Jordan Walsh was named to the Julius Erving Watch List.
- The Jerry West Award goes to the nation's top shooting guard and the Julius Erving Award goes to the nation's top small forward.

# **Block Party**

• What Arkansas lost in Jaylin Williams protecting the pain, the five trasfers should make up for in protecting the rim.

Players	BLK SHOTS	NCAA/CONF RANI
<ul> <li>Mahkel Mitchell</li> </ul>	2.39 (74)	25 / 3
<ul> <li>Trevon Brazile</li> </ul>	1.92 (46)	47 / 3
<ul> <li>Mahki Mitchell</li> </ul>	1.39 (43)	94 / 10
<ul> <li>Jalen Graham</li> </ul>	0.93 (27)	237 / 12
^ 4 Player Totals	6.63 (190)	* 2nd NCAA
2021-22 HOGS	4.1 (153)	71 / 8
* NCAA leader was A	Auburn at 8.0, UC	onn 2nd at 6.4

# Wing Span

- Helping the Razorbacks case for being elite rim protectors....
- · Last Year: Arkansas had three players with wing spans over seven feet.
- ^ Team wing span average last year was 6-6
- THIS YEAR: Arkansas has six players with wing spans over seven feet.
- ^ Team wing span average this year is 6-9

# **Stats Lost**

- Arkansas lost all five starters and nine of its top 11 players. Davonte Davis, who started 14 games and averaged 27.6 minutes
  while ranking seoond on the team in assists, is the only player back that played over 600 minutes.
- · Gone is
- ^ All-American JD Notae: SEC #2 scorer (18.3) & NCAA #14 steals (2.25)
- ^ NBA Draft pick Jaylin Williams: SEC #2 rebounder (9.8) and NCAA #6 in defensive rebounds (8.32)
- Overall, Arkansas
- ^ Lost top four scorers
- ^ Lost top four rebounders
- ^ Lost six of the top seven assist leaders
- ^ Lost top five shot blockers
- ^ Lost five of the top six steals leaders
- Overall, Arkansas lost (10 players):

^ 2,445 Points	87.0% of scoring
^ 213 3's Made	91.4% of 3's made
^ 552 FT Made	87.2% of FT made
^ 1,082 Rebounds	77.3% of Rebounds
^ 402 Assists	78.5% of Assists
^ 240 Steals	85.4% of Steals

HOWEVER, if you add the TWO RAZORBACK RETURNING PLAYERS – Davonte Davis and Kamani Johnson – with the FIVE TRANSFERS – Jalen Graham, Trevon Brazile, Ricky Council IV, Makhi Mitchell and Mahkel Mitchell – THOSE SEVEN combine to bring the following totals from last year....

^ 1,779 Points	lost 2,445 from the 10
^ 64 3's Made	lost 213 from the 10
^ 357 FT Made	lost 552 from the 10
^ 1,080 Rebounds	lost 1,082 from the 10
^ 310 Assists	lost 402 from the 10
^ 159 Steals	lost 240 from the 10

# Razorbacks Draw Baylor Big 12/SEC Challenge

- In a rematch of the 2021 NCAA Elite 8 meeting, Arkansas will face Baylor as part of the 2023 SEC/Big 12 Challenge. The contest will be played on Jan. 28, 2023, in Waco, Texas.
- Overall, the 10th annual SEC/Big 12 Challenge will feature 10 games played on the same day (Saturday, Jan. 28, 2023) in a
  matchup of two premier college basketball conferences. ESPN, ESPN2 and ESPNU will once again televise the Challenge.
- Arkansas will play in its ninth consecutive Challenge. The Razorbacks are 4-4 in such games.
- Arkansas helped the SEC win last year's Challenge, 6-4, with a 77-68 home victory over West Virginia. It was the second year in
  a row the SEC won the Challenge. The SEC has lost the Challenge just one time in the last six years.

### **RAZORBACKS AND BEARS**

• The Arkansas and Baylor rivalry dates back to the Razorbacks' first season of basketball (1924-24) when both schools were members of the Southwest Conference. The teams have met on 144 previous occasions, making the Bears fourth (tied) among Arkansas' most common opponents behind Texas A&M (161), Texas (155) and SMU (155) while being tied with Rice (144). Arkansas owns a 96-48 advantage in the series, including a 37-32 mark in games played in Waco. However, the teams have only played three times since 1990-91 after Arkansas left the SWC for the SEC and all three were on neutral courts - Jan. 5, 2008, in Dallas; Dec. 20, 2009, in North Little Rock; and Mar. 29, 2021, in Indianapolis.

200. 20, 200	-,	ב	aaa.	/ /		
- 12/04/14	at	#20 Iowa State		L	77	95
- 01/30/16		Texas Tech	(ot)	W	75	68
- 01/28/17	at	Oklahoma State		L	71	99
- 01/27/18		Oklahoma State		W	66	65
- 01/26/19	at	#13 Texas Tech		L	64	67
- 01/25/20		TCU		W	78	67
- 01/30/21	at	Oklahoma State		L	77	81
- 01/29/22		West Virginia		W	77	68

# **Razorbacks Return to Tulsa**

- · Arkansas will play the second game of the neutral-site series with Oklahoma on Dec. 10 at the BOK Center in Tulsa, Okla.
- The Sooners won last year's meeting, 88-66.
- The Arkansas and Oklahoma series includes 29 games dating back to the 1938-39 season. Arkansas owns a 16-13 advantage in the series, including a 5-frecord when the teams play on a neutral court. The teams have only met in Tulsa once.

#### ARKANSAS IN TULSA

- · Arkansas is 0-1 in Tulsa's BOK Center with last year's loss to Oklahoma.
- · OTHER TIMES ARKANSAS HAS PLAYED I TULSA:
- ^ Is 9-15 all-time at the University of Tulsa.
- ^ Is 1-2 all-time at Oral Roberts.
- ^ Is 1-0 vs Oklahoma State at Tulsa's Mabee Center.

# **Back-to-Back Attendance Leaders**

• For the second straight year, Arkansas led the NCAA in men's basketball attendance.

#### 2021-22:

- ^ Had an NCAA-best 361,412 cumulative
  - UK 2nd at 248,082 / 'Cuse 3rd at 320,279
- ^ Ranked 3rd in the NCAA with 19,022 season avg.
  - 'Cuse 1st at 20,017 / UK 3rd at 19,388

### 2020-21:

- ^ Averaged an NCAA-best 4,284
  - Tenn., 2nd at 4,191 / TX Tech 2nd at 3,916
- ^ Had an NCAA-best 72,822 cumulative
- Tenn. 2nd at 67,056 / TX Tech 3rd at 58,734

# Overall, The Best Incoming Class in the Nation

 Arkansas not only signed the consensus #2 recruiting in the nation with two players ranked #1 at their postion but the Razorbacks have the best transfer class in the nation too, according to BustingBrackets.

### SIGNING CLASS

- Highest-rated recruiting class in school history (Consensus #2 nationally and #1 SEC)
- Only school with **SIX** on the ESPN Top 100 AND Sports Illustrated All-American SI99.
- First time to sign two much less three 5-stars (Nick Smith Jr., Jordan Walsh and Anthony Black) in the same class.
- In fact, Arkansas now has only signed seven, 5-stars since 2004. Smith, Walsh and Black are the only Razorback signees to rank among the ESPN top 15 (dating back to 2007).
- Nick Smith Jr., Jordan Walsh and Anthony Black were McDonald's All-Americans ... SMITH and WALSH played in the Jordan Brand Game and BLACK was played in the Iverson Classic.
- Arkansas had never had a class with at least four players among the ESPN top 100 until Eric Musselman's arrival and his staff
  has now done so twice (class of 2020 and class of 2022).
- Since 2004, only four Arkansas recruiting classes have ranked among the top 10 and Musselman's staff owns two of those class of 2020 was #5 ESPN / #9 247Sports and class of 2022 ranks #2 in ESPN, 247Sports and Rivals.

# Nick Smith Jr.

- ^ #1 player in the nation by 247Sports; Consensus top 3
- ^ #1 combo guard by 247Sports
- ^ #1 point guard by Rivals
- ^ #1 shooting guard by ESPN

# Anthony Black

^ #1 point guard by 247Sports

# Getting to The Charity Stripe, A Muss Must

- Arkansas LED THE NCAA by making 633 free throws and attempting 833.
- · When getting to the line, Arkansas was productive as it LED THE SEC (32nd in the NCAA) in free throw percentage at 76.0%.
- In general, Eric Musselman's c-ollegiate teams do a great job getting to the free throw line. In fact, his teams have either ranked 1st or 2nd in their respective leagues and among the NCAA top 25 in each of his first seven years.

## 2022-23 MISCELLANEOUS STATS

FOLE ED MIDDELLIMIT		
RECORD BREAKDOWN		
At Bud Walton Arena	<b>2022-23:</b> 2-0	Muss Era: 49-6
On The Road	<b>2022-23:</b> 0-0	Muss Era: 13-16
Neutral Site	<b>2022-23:</b> 0-0	Muss Era: 12-6
White "Razorback" Uni	<b>2022-23:</b> 0-0	Muss Era: 17-0
White '94 "Razorback" Uni	<b>2022-23:</b> 1-0	Muss Era: 21-6
White "Hog" Uni	<b>2022-23:</b> 0-0	Muss Era: 13-3
White "Arkansas" Uni	<b>2022-23:</b> 0-0	Muss Era: 6-0
Cardinal "Arkansas" Uni	<b>2022-23:</b> 0-0	Muss Era: 10-14
Cardinal "Razorback" Uni	<b>2022-23:</b> 0-0	Muss Era: 1-3
Cardinal Camo "Arkansas" Uni	<b>2022-23:</b> 1-0 *	Muss Era: 3-0 ^
Cardinal "Hog" Uni	<b>2022-23:</b> 0-0	Muss Era: 3-1 +
Anthracite Uni ^- wore cardinal at home vs Fordhar	2022-23: 0-0	Muss Era: 1-1
wore cardinal at nome vs rorunal	ii 22	i at nome vs lenn zi

GENERAL		
When ARK controls tip	<b>2022-23:</b> 1-0	Muss Era: 49-14
When OPP controls tip	<b>2022-23:</b> 1-0	Muss Era: 26-14
When ARK scores first	<b>2022-23:</b> 1-0	Muss Era: 44-11
When OPP scores first	<b>2022-23:</b> 1-0	Muss Era: 31-17

 LEADS AND DEFICITS

 Leading at the half
 2022-23: 2-0
 Muss Era: 57-3

 2022-23: home: 2-0 | road: 0-0 | neutral 0-0

 Trailing at the half
 2022-23: 0-0
 Muss Era: 15-25

 2022-23: home: 0-0 | road: 0-0 | neutral: 0-0

Tied at the half 2022-23: nome: 0-0 | road: 0-0 | neutral: 0-0 | 2022-23: nome: 0-0 | road: 0-0 | neutral: 0-0

 \*\*22-23 W/ 5:00 left
 Leading: 2-0 | Trailing: 0-0 | Tied: 0-0 | Leading: 67-3 | Trailing: 6-24 | Tied: 2-1 | Leading: 2-0 | Trailing: 0-0 | Tied: 0-0 | Leading: 67-5 | Trailing: 0-2 | Tied: 0-0 | Leading: 67-5 | Trailing: 6-21 | Tied: 1-2 | T

GMS decided by 1-to-5 pts GMS decided by 6-to-10 pts GMS decided by 6-to-10 pts GMS decided by 11 + pts Overtime games 2022-23: 0-0 Muss Era: 15-11 Muss Era: 18-9 Muss Era: 42-8 Muss Era: 4-3

**OFFENSE** Scoring less than 70 points 2022-23: 0-0 Muss Era: 14-11 Scoring 70-79 points 2022-23: 2-0 Muss Era: 29-14 Scoring 80-89 points 2022-23: 0-0 **Muss Era: 19-3** Scoring 90-99 points 2022-23: 0-0 Muss Era: 10-0 Scoring 100+ points **2022-23:** 0-0 Muss Era: 3-0 1-2 Hogs in Double Figures 2022-23: 0-0 Muss Era: 4-7 3 Hogs in Double Figures 2022-23: 1-0 Muss Era: 28-16

5-7 Hógs in Double Figures 2022-23: 0-0 Muss Era: 21-2 8+ Hogs in Double Figures 2022-23: 0-0 Muss Era: 1-0 At least 1 Hog Scores 20+ 2022-23: 1-0 Muss Era: 35-13 2+ Hogs Score 20+ 2022-23: 1-0 Muss Era: 16-7 FG% (Muss Era) 50%+: 0-0 (17-1) | 499-40%: 2-0 (46-18) | 40%: 0-0 (11-9)

2022-23: 1-0

Muss Era: 30-3

3FG% (Muss Era) 40%+: 1-0 (17-3) | 39.9-30%: 0-0 (24-11) | <30%: 1-0 (34-14) REBOUNDING/TURNOVERS

4 Hoas in Double Figures

Out-rebounding opponent **2022-23:** 2-0 Muss Era: 42-6 Out-rebounded by opp. 2022-23: 0-0 Muss Era: 28-22 Rebounds are even 2022-23: 0-0 Muss Era: 4-1 **2022-23:** 1-0 Muss Era: 41-14 Grabbing 10+ off reb Forcing 15+ turnovers 2022-23: 1-0 Muss Era: 39-16 Committing less than 15 TO **2022-23:** 2-0 Muss Era: 57-12 BY MONTH **2022-23:** 2-0 Muss Era: 17-0 In November

 In November
 2022-23: 2-0
 Muss Era: 17-0

 In December
 2022-23: 0-0
 Muss Era: 15-4

 In January
 2022-23: 0-0
 Muss Era: 15-9

 In February
 2022-23: 0-0
 Muss Era: 16-7

 In March
 2022-23: 0-0
 Muss Era: 12-6

LED HIS TEAM IN SCORING ( 19-20 20-21 21-22 22-23 Career Player 18-19 Brazile 0 Council IV 15 10 Davis 0 Graham 0 0 3 Johnson RS 0 Kel Mitchell Khi Mitchell 0 0 13

LED HIS TE	AM IN	REBOU	INDING	(INCLU	DES TIE	S)
Player	18-19	19-20	20-21	21-22	22-23	Career
Brazile				7	2	9
Council IV			4	3	0	7
Davis			2	0	0	2
Graham		0	6	8	0	14
Johnson	2	8	RS	2	0	12
Kel Mitchell		0	5	8	0	13
Khi Mitchell		0	2	15	0	17

# 2022-23 MEDIA PRESEASON ALL-SEC / POLL

### First Team All-SEC

# NICK SMITH, JR. - ARKANSAS

Colin Castleton - Florida Oscar Tshiebwe - Kentucky Sahvir Wheeler - Kentucky

Santiago Vescovi - Tennessee

# **Second Team All-SEC**

Brandon Miller - Alabama Jahvon Quinerly - Alabama KJ Williams - LSU Josiah Jordan-James - Tennessee Zakai Zeigler - Tennessee

# **SEC Player of the Year**

Oscar Tshiebwe - Kentucky

# **PRESEASON POLL**

- 1. Kentucky
- 2. Arkansas
- 3. Tennessee
- 4. Auburn
- 5. Alabama
- 6. Texas A&M
- 7. Florida
- 8. LSU
- 9. Ole Miss
- 10. Mississippi State
- 11. Missouri
- 12. Vanderbilt
- 13. Georgia
- 14. South Carolina

# 2022-23 COACHES PRESEASON ALL-SEC

# First Team All-SEC

Jahvon Quinerly - Alabama

# NICK SMITH, JR. - ARKANSAS

Colin Castleton - Florida

Oscar Tshiebwe - Kentucky

Sahvir Wheeler - Kentucky

Tolu Smith - Mississippi State

Kobe Brown - Missouri

Santiago Vescovi - Tennessee

Zakai Zeigler - Tennessee

# **Second Team All-SEC**

Brandon Miller - Alabama

Wendell Green Jr. - Auburn

K.D. Johnson - Auburn

Kario Oquendo - Georgia

KJ Williams - LSU

Matthew Murrell - Ole Miss

Josiah-Jordan James - Tennessee

Henry Coleman III - Texas A&M

• Below are Musselman's teams' ranking in the NCAA (first) and in their respective leagues (second) in the categories:

# '15-16 '16-17 '17-18 '18-19 '19-20 '20-21 '21-22

FT Attempts	2	/1	13	1	16	2	16	<u> 1</u>	8	2	5	1	-1,	1	
FT Made	- 1	1	24	2	9	2	17	1	3	1	2	1	-1	1	

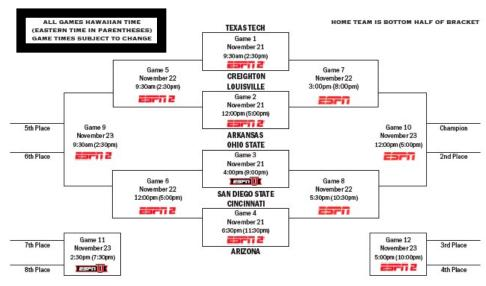
# INDIVIDUALLY

- 2016-17 Jordan Caroline: 10th in NCAA in FT Att (251)
- 2017-18 Jordan Caroline: 8th in NCAA in FT Att (251)
- · 2019-20 Mason Jones led the NCAA in free throws made (233) and attempted (282)
- · 2020-21 Moses Moody ranked 2nd in the NCAA in free throws made (151) and attempted (186)
- 2021-22 Four Razorbacks ranked among the SEC top 15 in free throws made.

# **SEC Tourney Returns to Nashville**

- After a year in Tampa, the SEC Basketball Tournament returns Nashville's Bridgestone Arena for 2023.
- The SEC Tournament will remain in Nashville through 2030.
- Arkansas is 7-8 all-time at Bridgestone Arena.
- Arkansas has reached the final of two SEC Tournaments played at Bridgestone Arena (2015 and 2017).
- In 30 previous SEC Tournaments, Arkansas:
- ^ has a record of 29-29.
- ^ Won the 2000 SEC Tournament Championship,
- ^ Reached **seven finals** (1995, 1999, 2000, 2007, 2008, 2015 and 2017) and **16 semifinals** (1992, 1993, 1994, 1995, 1006, 1998, 2000, 2001, 2007, 2008, 2015, 2017, 2018, 2021 and 2022.).





# Monday, November 21

GM 1 • 9:30 am (1:30 pm CT) - Texas Tech vs. Creighton - ESPN2 - Dan Shulman, Jay Bilas

# GM 2 • 12:00 pm (4 pm CT) - Louisville vs. Arkansas - ESPN 2 - Dan Shulman, Jay Bilas

GM 3 • 4:00 pm (8 pn CT) - Ohio State vs. San Diego State - ESPNU - John Schriffen, Daymeon Fishback

GM 4 • 6:30 pm (10:30 pm CT) - Cincinnati vs. Arizona - ESPN2 - John Schriffen, Daymeon Fishback

### Tuesday, November 22

GM 5 • 9:30 am (1:30 om CT) - GM 1 Loser vs GM 2 Loser - ESPN2 - John Schriffen, Daymeon Fishback GM 6 • 12:00 pm (4 pm CT) - GM 3 Loser vs GM 4 Loser - ESPN2 - John Schriffen, Daymeon Fishback GM 7 2:00 pm (7 pm CT) - GM 1 Wings and GM 2 Wings - FSPN - Day Shylpson | 10:00 pm (7 pm CT) | 10:00 pm (7 p

GM 7 • 3:00 p.m. (7 pm CT) - GM1 Winner vs GM 2 Winner - ESPN - Dan Shulman, Jay Bilas GM 8 • 5:30 pm (9:30 pm CT) - GM 3 Winner vs GM 4 Winner - ESPN - Dan Shulman, Jay Bilas

# Wednesday, November 23

GM 9 (5th-6th place) • 9:30 am (1:30 pm CT) - GM 5 Loser vs GM 6 Loser - ESPN2 - Dan Shulman, Jay Bilas GM 10 (CHAMPIONSHIP) • 12:00 pm (4 pm CT) - GM 7 Winner vs GM 8 Winner - ESPN - Dan Shulman, Jay Bilas GM 11 (7th-8th place) • 2:30 pm (6:30 pm CT) - GM 5 Winner vs GM 6 Winner - ESPNU - John Schriffen, Daymeon Fishback GM 12 (3rd-4th place) • 5:00 pm (9 pm CT) - GM 7 Loser vs GM 8 Loser - ESPN2 - John Schriffen, Daymeon Fishback





# ERIC MUSSELMAN LIVE RADIO SHOW

Once again, there will be 12 Arkansas basketball radio shows, all starting at 7 pm, at Sassy's Red House (Shows 1-2) Sassy;s BBQ and Grille (Shows 3-12).

<del>Tuesday, Nov. 8</del>
Monday, Nov. 14
Monday, Dec. 5
Monday, Dec. 12
Monday, Dec. 18
Monday, Jan. 2

Monday, Jan. 9 Monday, Jan. 16 Monday, Jan. 23 Monday, Jan. 30 Monday, Feb. 13 Monday, Feb. 20

# COURTSIDE WITH ERIC MUSSELMAN

There will be 10, 30-minute television shows featuring head coach Eric Musselman and co-host Chuck Barrett. Each show will air on Sunday, Please check local listings for times and channels in your area.

Sunday, Jan. 8 Sunday, Jan. 15	Sunday, Feb. 5 Sunday, Feb. 12 Sunday, Feb 219 Sunday, Feb 26
Sunday, Jan. 22	Sunday, Feb 26
Sunday, Jan. 29	Sunday, Mar 5

# **Arkansas Signs 5-Star**

# Layden Blocker

6-2, 180, G

Little Rock, Ark. | Sunrise (Kansas) Christian Academy

Publication	Rating	National Rank	Position Rank	State Rank
247Sports Composite	5-Star	#25	#4 PG	#2 - Kansas
ESPN	4-Star	#22	#6 PG	#1 - Arkansas
On3 Consensus	4-Star	#28	#5 PG	#2 - Kansas
247Sports	4-Star	#29	#6 PG	#3 - Kansas
Rivals	4-Star	#29	#9 PG	-
On3	4-Star	#46	#6 PG	#3 - Kansas

- Projected by NBADraft.net to be the 20th pick in the 2024 NBA Draft
- Participated in the National Basketball Players Association Top 100 camp and was named to its 10-man All-Star team
- Participated in the USA Basketball junior National Team minicamp



# **ARKANSAS IN 2022-23RANKINGS**





TEAM IN THE NCAA/SEC	NCAA	SEC	NO.
Assist/Turnover Ratio (352 ranked)	159	6	1.12
Assists Per Game (352 ranked)	183	6	13.5
Bench Points per game (351 ranked)	117	6	29.5
Blocks Per Game (349 ranked)	126	9	4
Effective FG pct (352 ranked)	184	7	0.523
Fastbreak Points (352 ranked)	178	5	11.5
Field Goal Percentage (352 ranked)	114	5	47.5
Field Goal Percentage Defense (352 ranked)	54	5	35.6
Fouls Per Game (351 ranked)	226	10	19
Free Throw Attempts Per Game (352 ranked)	139	10	20.5
Free Throw Percentage (351 ranked)	193	7	68.3
Free Throws Made Per Game (352 ranked)	140	9	14
Rebound Margin (352 ranked)	102	8	7
Rebounds (Defensive) Per Game (352 ranked)	115	8	28
Rebounds (Offensive) Per Game (351 ranked)	161	9	11
Rebounds Per Game (351 ranked)	143	10	39
Scoring Defense (352 ranked)	29	2	53
Scoring Margin (352 ranked)	66	6	22
Scoring Offense (352 ranked)	175	7	75
Steals Per Game (350 ranked)	25	3	12
Three Point Attempts Per Game (352 ranked)	347	14	13
Three Point Percentage (352 ranked)	323	13	23.1
Three Point Percentage Defense (352 ranked)	48	3	23.7
Three Pointers Per Game (352 ranked)	344	14	3
Turnover Margin (212 ranked)	11	1	10
Turnovers Forced Per Game (352 ranked)	18	1	22
Turnovers Per Game (352 ranked)	108	2	12
Winning Percentage (302 ranked)	1	1	100

RAZORBACKS IN THE NCAA/SEC	PLAYER	NCAA	SEC	NO.
Assist/Turnover Ratio (340 ranked)	Ricky Council IV	124	5	3
Assists (342 ranked)	Ricky Council IV	194	8	9
Assists Per Game (346 ranked)	Ricky Council IV	136	4	4.5
Blocks (329 ranked)	Anthony Black	329	15	2
	Trevon Brazile	329	15	2
	Makhi Mitchell	329	15	2
Blocks Per Game (265 ranked)	Anthony Black	265	15	1
	Trevon Brazile	265	15	1
	Makhi Mitchell	265	15	1
Double Doubles (23 ranked)	Trevon Brazile	23	1	1
Field Goal Attempts (347 ranked)	Ricky Council IV	301	11	26
	Davonte Davis	301	11	26
Field Goal Percentage (346 ranked)	Ricky Council IV	253	9	53.8
Field Goals (314 ranked)	Ricky Council IV	171	6	14
Free Throw Attempts (308 ranked)	Ricky Council IV	308	17	10
	Davonte Davis	308	17	10
Free Throw Percentage (340 ranked)				
Free Throws (328 ranked)	Ricky Council IV	328	17	7
	Davonte Davis	328	17	7
Minutes Per Game (344 ranked)	Ricky Council IV	39	1	36:51
	Davonte Davis	119	5	34:15
	Trevon Brazile	269	8	32:08
Points (318 ranked)	Ricky Council IV	220	8	37
Points Per Game (338 ranked)	Ricky Council IV	109	5	18.5
Rebounds (321 ranked)	Trevon Brazile	98	4	20
Rebounds (Defensive) Per Game (279 ranked)	Trevon Brazile	38	2	7.5
	Anthony Black	204	9	5.5
Rebounds (Offensive) Per Game (350 ranked)	Trevon Brazile	232	11	2.5
Rebounds Per Game (336 ranked)	Trevon Brazile	44	2	10
Steals (256 ranked)	Makhi Mitchell	57	3	6
	Anthony Black	128	6	5
	Davonte Davis	128	6	5
Steals Per Game (187 ranked)	Makhi Mitchell	36	2	3
	Anthony Black	99	5	2.5
	Davonte Davis	99	5	2.5
Three Point Attempts (311 ranked)				
Three Point Percentage (265 ranked)				

Three Pointers Per Game (300 ranked) Total 3-point FGM (230 ranked) Triple Doubles (1 ranked)



# **2022-23 SEC STANDINGS**

Through Tues - Nov 14

	SEC	PCT.	HOME	AWAY	OVERALL PCT.	HOME	ROAD	NEUTRAL	STRK
Alabama	0-0		0-0	0-0	2-0 1.000	2-0	0-0	0-0	W2
Arkansas	0-0		0-0	0-0	2-0 1.000	2-0	0-0	0-0	W2
Auburn	0-0		0-0	0-0	2-0 1.000	2-0	0-0	0-0	W2
Kentucky	0-0		0-0	0-0	2-0 1.000	2-0	0-0	0-0	W2
LSU	0-0		0-0	0-0	2-0 1.000	2-0	0-0	0-0	W2
Ole Miss	0-0		0-0	0-0	2-0 1.000	2-0	0-0	0-0	W2
Mississippi State	0-0		0-0	0-0	3-0 1.000	2-0	0-0	1-0	W3
Missouri	0-0		0-0	0-0	3-0 1.000	3-0	0-0	0-0	W3
South Carolina	0-0		0-0	0-0	2-0 1.000	2-0	0-0	0-0	W2
Texas A&M	0-0		0-0	0-0	2-0 1.000	2-0	0-0	0-0	W2
Florida	0-0		0-0	0-0	2-1 .667	2-1	0-0	0-0	L1
Georgia	0-0		0-0	0-0	2-1 .667	2-0	0-1	0-0	W1
Tennessee	0-0		0-0	0-0	1-1 .500	1-0	0-0	0-1	L1
Vanderbilt	0-0		0-0	0-0	0-2 .000	0-2	0-0	0-0	L3

AP (Nov 14)								
1	North Carolina (44)	2-0	1543					
2	Gonzaga (14)	2-0	1497					
3	Houston (2)	2-0	1439					
4	KENTUCKY (3)	2-0	1394					
5	BAYLOR	2-0	1253					
6	Kansas	2-0	1218					
7	Duke	2-0	1216					
8	UCLA	2-0	1138					
9	ARKANSAS	2-0	1059					
10	CREIGHTON	2-0	1036					
11	Texas	2-0	932					
12		2-0	867					
13		2-0	724					
14	ARIZONA	2-0	694					
15	TCU	2-0	630					
16	Virginia	2-0	590					
	SAN DIEGO STATE	2-0	524					
	ALABAMA	2-0	436					
19	Illinois	2-0	316					
20	Michigan	2-0	308					
21	Dayton	2-0	280					
22	Tennessee	1-1	264					
	TEXAS TECH	2-0	190					
	TEXAS A&M	2-0	131					
25	UConn	2-0	124					

**RECEIVING VOTES:** Michigan St 119, Purdue 104, Villanova 96, Miami (FL) 61, Saint Louis 47, Xavier 44, OHIO STATE 36, Oregon 36, Iowa 36, Memphis 20, Virginia Tech 13, Colorado 11, Arizona State 9, Toledo 8, Rutgers 8, Saint Mary's 7, FLORIDA 5, UC Irvine 4, Grambling State 4, Seton Hall 3, Penn State 1

SEC SCHEDULE								
	Wednesday, November 16	TV	СТ	WEEK				
	South Dakota St. at #9 Arkansas	SECN+	7:00 pm	<u>Preseas</u>				
	FGCU at #22 Tennessee	SECN+	7:00 pm	Nov. 14				
	Thursday, November 17	TV	СТ	Nov. 21				
	#24 TX A&M vs Murray St. (Conway, SC)	ESPN2	3:00 pm	Nov. 28				
	S. Carolina vs. Colo St.(Charleston, SC)	ESPNU	4:00 pm	Dec. 5				
	SC State at #4 Kentucky	SEC	6:00 pm	Dec. 12				
	New Orleans at LSU	SECN+	7:00 pm	Dec. 19				
	South Dakota at Mississippi St.	SEC	8:00 pm	Dec. 26				
	Friday, November 18	TV	СТ	Jan. 2				
	Bucknell at Georgia	SEC	6:00 pm	Jan. 9				
	Morehead St. at Vanderbilt	SECN+	6:00 pm					
	UT Martin at Ole Miss	SECN+	6:30 pm	Jan. 16				
	Texas Southern at #13 Auburn	SECN+	7:00 pm	<u>Jan. 23</u>				
	Florida at Florida St.	ACC	7:00 pm	<u>Jan. 30</u>				
	Jacksonville St. at #18 Alabama	SEC	8:00 pm	<u>Feb. 6</u>				
	S Caro vs. CofC/Davidson (Charleston, SC)	ESPN2/U	4/6:30 pm	<u>Feb. 13</u>				
	#24 TX A&M vs. Colo/UMass (Conway, SC)			Feb. 20				
	Sunday, November 20	TV	CT	Feb. 27				
	#4 Ky vs. #2 Gonzaga (Spokane, WA)	ESPN	6:30 pm	Mar 6				
	Mississippi Valley St. at Missouri S. Carolina vs. TBD (Charlestonm, SC)	SECN+	6:30 pm TBD	Mar 13				
	#24 Texas A&M vs. TBD (Conway, SC)		TBD	Apr. 4				
	TLT ICAUS AUIII VS. IDD (COIIWUY, SC)	100	טטו					

	COACHES (No	v 14)	
1	North Carolina (22)	2-0	775
2	Gonzaga (7)	2-0	747
3	Houston (2)	2-0	723
4	KENTUCKY (1)	2-0	707
5	Kansas	2-0	662
6	BAYLOR	2-0	643
7	UCLA	2-0	575
8	Duke	2-0	567
9	CREIGHTON	2-0	534
10	ARKANSAS	2-0	492
11	Texas	2-0	483
12	ARIZONA	2-0	379
13	Indiana	2-0	376
14	Virginia	2-0	323
15	AUBURN	2-0	304
16	ALABAMA	2-0	265
17	TENNESSEE	1-1	249
18	Texas Christian	2-0	231
19	SAN DIEGO ST.	2-0	222
20		2-0	167
21	Michigan	2-0	155
22	TEXAS TECH	2-0	149
23	Dayton	2-0	139
24	Purdue	2-0	93
25	Michigan St.	1-1	62

RECEIVING VOTES: OHIO STATE 60; Iowa 52; Connecticut 46; Villanova 44; Oregon 43; TEXAS A&M 25; Virginia Tech 20; Wisconsin 19; Miami-Florida 18; Saint Mary's 14; Xavier 10; Toledo 10; Saint Louis 10; Rutgers 4; Drake 2; FLORIDA 1.

# **HOGS RANKING BY WEEK**

-	WEEK	AP	COACH	NET
1	Preseason	10	10	No Poll
1	Nov. 14	9	10	No Poll
Ī	Nov. 21			
1	Nov. 28			
1	Dec. 5			
1	Dec. 12			
1	Dec. 19			
!	Dec. 26			
	Jan. 2			
1	Jan. 9			
1	Jan. 16			
1	Jan. 23			
1	Jan. 30			
1	Feb. 6			
1	Feb. 13			
)	Feb. 20			
Ī	Feb. 27			
1	Mar 6			
)	Mar 13			
,	Apr 4			_

		ARKANSAS IN THE POLLS Ranking in AP Poll unless " * " indicating only ranked in the Coaches Poll								
	As	Overall	Н	Α	N	Last Meeting	Last Win			
_	As #1	16-4	8-0	6-2	2-2	W, 97-79 vs #14 Georgetown @MEM (11/27/94)				
	As #2	38-4	17-1	7-0	14-3	W, 76-72 vs #2 Duké @NCAA (4/4/94)	Same			
ı	As #3	29-5	13-0	10-5	6-0	W, 97-79 vs Tennessee (1/7/95)	Same			
	As #4	13-2	8-0	3-2	2-0	W, 94-71 at Missouri (12/3/94)	Same			
ı	As #5	13-8	1-1	2-4	10-3	L (OT), 93-95 vs #3 Kentucky @SEC (3/12/95)				
ı	As #6	18-3	6-0	5-0	7-3	L, 78-89 vs #1 UCLA @ŅÇAA (4/3/95)	75-68 vs #4 N. Carolina @NCAA (4/1/95)			
	As #7	18-1	4-0	7-0	7-1	W, 68-66 vs Auburn (3/4/95)	Same			
ı	As #8	9-10	6-1	1-5	2-4	L, 71-78 vs LSU @SEC (3/13/21)	70-64 vs Missouri @SEC (3/12/21)			
ı	As #9	22-5	5-1	6-1	11-3	W, 94-92 vs #5 Kentucky (1/29/95)	Same			
ı			10-1	2-1	6-2		Same			
ı	As #11	20-6	10-2	6-4	4-0	W, 89-73 vs South Carolina (2/15/92)	Same			
ı	As #12		11-0	8-5	2-4	L, 88-66 vs Oklahoma (12/11/21)	86-66 vs Charlotte (12/8/21)			
ı			11-1	3-4		W, 76-60 vs Penn (11/28/21)	Same			
ı	As #14		13-0	8-2	8-3	L, 78-74 at #13 Tennessee (3/5/22)	77-73 vs LSU (3/2/22)			
ı	As #15 As #16		4-1 12-1	9-1 3-4	3-2 2-1	L, 64-82 vs Texas A&M (03/12/22)	90-68 vs Tennessee State (11/17/00)			
ı	AS #10 AS #17	18-9	5-0		****8-7		Same 74-68 vs #1 Gonzaga @NCAA (3/24/22)			
ı	AS #11		*10-4	8-4	2-1	W, 75-73 vs #6 Kentucky (2/26/22)	Same			
ı	AS #19		8-2	3-3	5-2		67-45 vs Wofford (11/9/07)			
ı	As #20		**11-0		····12-4	W, 83-75 vs LSU (2/27/21)	Same			
L	As #21		3-0	0-1	3-3	L, 78-87 vs #15 N. Carolina @NCAA (3/21/15)				
ı	As #22		4-1	2-3	2-1	L, 77-78 at Auburn (1/6/18)	84-79 (OT) vs Miss State @SEC (3/6/99)			
	As #23		5-0	2-1		W, 58-48 vs #16 Tennessee (2/19/22)	Same			
	As #24		4-0	3-0	0-1	L, 89-81 vs Hofstra @ NLR (12/18/21)	Same			
	As #25		5-0	0-1	0-1	W, 94-77 vs Iona (11/30/14	Same			
	TOT.	423-125				W, 74-48 vs Fordham (11/11/22)	Same			
						ANSAS VERSUS THE P	OLLS			
						Poll unless * indicating only ranked in th				
		Overall	H	A	N_	Last Meeting	<u>Last Win</u>			
	Vs #1	3-11	1-2	0-2	2-7	W, 74-68 vs Gonzaga @NCAA (03/24/22)	Same			
	Vs #2	6-8	5-2	0-5	1-1	W, 80-69 vs Florida (2/5/13)	Same			
	Vs #3	0-15	0-1	0-3		L, 72-81 vs Baylor @ NCAA (3/29/21)	04.00 01.1-1 (10/20/00)			
	Vs #4	5-12	2-2	1-7	2-3	L, 66-70 at Kentucky (2/26/19)	96-88 vs Oklahoma (12/30/08)			
	Vs #5	4-4	4-1	0-1	0-2	W, 74-71 vs Texas A&M (1/27/16)	Same			
	Vs #6	7-11	4-3	0-5	3-3	W, 75-73 vs Kentucky (2/26/22)	Same			
	Vs #7 Vs #8	1-5 3-4	1-0 2-0	0-1	0-4	W, 67-64 vs Texas (1/6/09)	Same			
	VS #0 Vs #9	3-4 2-6	0-0	1-3 1-4	0-1 1-2	L, 65-82 vs Kentucky @SEC (3/12/17) L, 69-78 vs Duke @NCAA (3/26/22)	88-61 vs Alabama (1/6/07) 91-82 vs Arizona @NCAA (4/2/94)			
	VS #9 Vs #10	5-4	2-2	2-1	1-1	W (OT, 86-81 at Missouri (2/13/21	Same			
	VS #10 Vs #11	5-8	2-2	1-4	2-2	L (OT), 76-79 vs Auburn (2/4/20)	104-93 vs Missouri (12/5/95)			
	VS #11	7-9	2-2	2-4	*3-3	W, 65-58 at LSU (1/15/22)	Same			
	Vs #13	6-4	3-0	0-2	3-2	L, 74-78 at Tennessee (3/5/22)	87-85 vs Kentucky (1/14/14)			

ADVANCAS IN THE DOLLS

# L, 72-81 vs Florida (12/29/16) L, 69-78 vs #9 Duke @NCAA (3/26/22) RANKED ARKANSAS VERSUS RANKED OPPONENT

W, 58-48 vs Tennessee (2/19/22)

L, 67-84 at Ole Miss (1/19/19)

L, 69-92 at Texas A&M (1/2/16)

W, 90-89 at LSU (2/2/19)

W (OT), 71-67 at Kentucky (2/27/14)

W, 68-66 vs TX Tech @NCAA (3/21/21)

W (0T), 77-76 vs Kentucky (2/23/11) W, 80-72 vs Florida @SEC (3/9/18) \*L, 59-90 at Alabama (1/16/21)

3-0 2-2 1-2 1-2 0-2 0-3

3-1 3-1 2-1

2-1

4-1 1-2 1-2

\*3-2 **56-36** 

1-0 2-3

1-2 5-1

1-0 2-2

0-1 0-0

0-3 \*0-1 2-2 \*1-1

2-1

2-2

Vs #16

Vs #18

Vs #20

Vs #21

Vs #22 Vs #23 Vs #24

Vs <u>#25</u>

3-3 5-7 Vs #17

8-3 Vs #19

10-5 5-3 4-2 3-7 2-4

110-158

Overall H A N 46-49 17-5 4-15 25-29 LAST VIME: #17 ARK v #9 DUKE @NCAA - L, 69-78(3/26/22) LAST W: #17 ARK v #1 ZAGS @ NCAAA - W, 74-68 (3/24/22) LAST W at Home: #18 ARK v #6 KY - W, 75-73 (2/26/22) LAST W on Road: #10 ARK at #18 BAMA - W, 86-80 (2/15/95) LAST W vs Neutral: #17 ARK vs #1 ZAGS - W, 74-68 (3/24/22)

L, 74-87 vs N. Carolina @NCAA (3/21/15) 98-88 vs Mississippi State (1/7/12)

Same

Same

Same

91-82 vs Auburn (2/27/18)

80-73 at Ole Miss (1-31-10)

66-64 vs Michigan (1/21/12)

Same \*86-72 vs Indiana @NCAA (3/21/08)

82-74 vs Vanderbilt (1/31/16) 74-68 vs #1 Gonzaga @NCAA (3/24/22)

(0-2) (0-5) (0-3)

2/9/94 (0-1) (0-5) (0-1) 1/25/92 12/6/92

2/13/21 2/1/79 (2-4) (0-1) (0-3) (0-2) (0-4) 2/27/14 1/31/10

(0-1) 3/3/91

	LAST W VS NEULIGI. #17 ARR VS #1 ZAOS W, 14 00 (3/24/22)									
L	AST TI	ME HO	DGS W	ON /	S TOF	25		AST T	IME H	OGS W
	• HON		• ROA		• NEUTR				ME •	• ROA
#1:	Miss State	3/5/94	LSU	3/2/94	Georgetown		#1:	Auburn	2/9/22	
#2:	NW (La) St	12/4/93	Baylor	1/26/91	Duke	4/4/94	#2:	Florida	2/5/13	
#3:	Tennessee	1/7/95	Ole Miss	1/4/95	lowa	12/30/94	#3:		(0-1)	
#4:	Jackson St.	11/30/94	Missouri	12/03/94	SMU	3/2/78	#4:	Oklahoma	12/30/08	Kentucky
	Miss State	1/11/95	Tennessee	1/29/94	Alabama	3/11/95	#5:	Texas A&M	1/27/16	- "
#6:	Montevallo	2/5/94	UAB	1/27/90	N. Carolina	4/1/95	#6:	Kentucky	2/26/22	
#7:	Auburn	3/4/95	Florida	2/28/95	Texas	3/24/90	#7:		1/6/09	
#8	Montevallo	2/25/95	LSU	2/22/95	Missouri	3/12/21	#8	Alabama	1/6/07	Kentucky
#9:	Kentucky	1/29/95	S. Carolina	1/21/95	LaMonroe	12/30/92	#9:			Arizona '
#10:	Fordham	11/11/22	Alabama	2/15/95	<b>Oral Robert</b>	s 3/27/21	#10	: Florida	2/18/06	Missouri
#11:	S. Carolina	2/15/92	S. Alabama	11/29/89	Alabama St.	12/2/91	#11:	Missouri	12/5/95	Texas
#12:	Charlotte	12/7/21	S. Carolina	3/2/21	St. Louis	12/26/97	#12	: Texas	2/6/82	LSU
#13:	Penn	11/28/21	S. Carolina	1/9/93	San Diego S	t. 12/3/81	#13	: Kentucky	1/14/14	-
#14:	LSU	3/2/22	Alabama	2/13/93	St. John's	3/20/93	#14	: Auburn	2/27/18	-
#15:	Tenn State	11/27/00	Miss State	1/31/98	LSU	03/11/22	#15	: Miss State	1/7/12	-
#16:	UNI	11/17/21	S. Alabama	12/30/91	Tennessee	3/6/98	#16	: Tennessee	2/19/22	-
#17:	SE Mo. State	11/27/82	Florida	2/6/93	Gonzaga	3/24/22	#17	: Ole Miss	2/5/10	Kentucky
#18:	Kentucky	2/26/22	Florida	2/22/22	VCU	11/18/07	#18	: Vanderbilt	3/1/08	Ole Miss
#19:	Wofford	11/9/07	<b>Wake Forest</b>	12/23/98	N. Mexico St	. 11/21/98	#19	: Auburn	3/5/00	LSU
#20:	LSU	2/27/21	LSU	1/2/99	Texas *	3/12/89	#20	: Michigan	1/21/12	Alabama
#21:	<b>North Texas</b>	12/05/00	-	(0-1)	Wofford	3/19/15	#21	: Texas A&M	2/17/18	S. Carolina
#22:	Providence	1/23/99	Memphis	1/10/98	Miss State	3/6/99	#22	: Kentucky	2/23/11	
#23:	Tennessee	2/19/22	Missouri	2/15/22	-	(0-1)	#23	: LSU	3/3/92	Texas
#24:	Florida	2/16/21	Ole Miss	2/14/15	-		12/	: UAB	1/2/00	
#25:	lona	11/30/14		(0-1)	-	(0-1)	#25	: Vanderbilt	1/31/12	

# **VERSUS 2022-23 OPPONENTS**

# NON-CONFERENCE

School	Gms	Series Record	Н	Α	N	Last Meeting
Bradley		• FIRST MEETING •				
Creighton	2	Series Tied, 1-1	0-0	0-1	1-0	N - W, 73-61 (12/29/62)
Fordham	3	Arkansas Leads, 2-1	1-0	0-0	1-1	H - W, 64-48 (11/11/22)
Louisville	7	Arkansas Trails, 3-4	0-1	1-0	2-3	N - L, 96-66 (11/17/09)
North Dakota Sta	te 2	Arkansas Leads, 2-0	2-0	0-0	0-0	H - W, 76-58 (11/07/22)
Oklahoma	29	Arkansas Leads, 16-13	8-5	3-7	5-1	N - L, 88-66 (12/11/21)
San Jose State		• FIRST MEETING •				
South Dakota Stat	е	• FIRST MEETING •				
Texas Tech	80	Series Tied, 40-40	24-10	11-24	5-6	N - W, 68-66 (03/21/21)
Troy	5	Arkansas Leads, 4-1	2-1	0-0	2-0	N - W, 88-63 (12/16/17 - NLR)
UNC Asheville		• FIRST MEETING •				
UNC Greensboro	1	Arkansas Leads, 1-0	1-0	0-0	0-0	H - W, 89-74 (12/10/01)

# SOUTHEASTERN CONFERENCE

School	Gms	Series Record	Н	Α	N	Last Meeting
Alabama	66	Arkansas Leads, 36-30	20-6	8-22	8-2	A - L, 68-67 (02/12/22)
<ul> <li>SEC Only</li> </ul>	56	Arkansas Leads, 29-27	20-6	8-20	1-1	
Auburn	57	Arkansas Leads, 37-20	23-5	13-14	1-1	H - W, 80-76 OT (02/08/22)
• SEC Only	56	Arkansas Leads, 37-19	23-5	13-14	1-0	
Florida	40	Arkansas Trails, 14-26	9-7	3-14	2-5	A - W, 82-74 (02/22/22)
• SEC Only	SAME					
Georgia	41	Arkansas Leads, 25-16	12-3	6-10	6-3	A - W, 99-73 (02/02/22)
• SEC Only	SAME					
Kentucky	46	Arkansas Trails, 13-33	8-8	4-15	1-10	H - W, 75-73 (02/26/22)
• SEC Only	41	Arkansas Trails, 13-28	8-8	4-13	1-8	
LSU	75	Arkansas Leads, 41-34	22-8	13-19	6-7	N - W, 79-67 (03/11/22)
• SEC Only	66	Arkansas Leads, 37-29	22-8	12-18	3-3	
Ole Miss	84	Arkansas Leads, 51-33	17-11	10-20	24-2	A - W, 64-55 (01/26/22)
• SEC Only	55	Arkansas Leads. 29-27	17-10	10-18	1-0	
Mississippi State	67	Arkansas Leads, 35-32	23-8	7-23	5-1	H - W, 63-55 (02/05/22)
• SEC Only	58	Arkansas Leads, 30-28	22-7	6-21	2-0	
Missouri	58	Arkansas Leads, 32-26	18-10	12-16	2-0	A - W, 76-57 (02/15/22)
• SEC Only	21	Arkansas Leads. 13-8	8-2	4-6	1-0	
South Carolina	37	Arkansas Leads, 22-15	12-5	7-8	3-2	H - W, 75-59 (01/18/22)
• SEC Only	SAME					
Tennessee	46	Arkansas Trails, 22-24	12-4	4-15	6-5	A - L, 78-74 (03/05/22)
<ul> <li>SEC Only</li> </ul>	42	Arkansas Trails, 19-23	12-4	4-15	3-4	
Texas A&M	164	Arkansas Leads, 105-59	60-15	38-39	7-5	N - L, 82-64 (03/12/22)
• SEC Only	18	Arkansas Leads 10-8	8-1	2-6	0-1	
Vanderbilt	42	Arkansas Leads, 29-13	16-4	8-8	5-1	H - L, 75-74 (01/04/21)
<ul> <li>SEC Only</li> </ul>	40	Arkansas Leads 28-12	15-4	8-7	5-1	

# AT THE SEC TOURNEY

Overall:	29-29
1st Rd:	4-10
2nd Rd:	1-2
Quarterfinal:	16-2
Semifinal:	7-9
Final:	1-6

# RECORD BY OPPONENT

Opponent	Record	Last Meeting
Alabama	1-1	1995, W, 69-58 (Semis)
Auburn	1-0	2000, W, 75-67 (Final)
Florida	2-5	2019, L, 66-50 (2nd)
Georgia	6-3	2015, W, 60-49 (Semis)
Kentucky	1-9	2017, L, 82-65 (Final)
LSU	3-3	2022, W, 79-67 (Quart)
Ole Miss	1-0	2017, W, 73-72 (Quart)
Mississippi State	2-0	2007, W, 81-72 (Semis)
Missouri	1-0	2021, W, 70-64 (Quart)
South Carolina	3-2	2018, W, 69-64 (2nd)
Tennessee	3-4	2018, L, 84-66 (Semis)
Texas A&M	0-1	2022, L, 82-64 (Semis)
Vanderbilt	5-1	2020, W. 86-73 (1st)





# AT THE NCAA TOURNEY

Overall:	.48-34
1st Rd:	19-8
2nd Rd:	11-10
Sweet 16:	8-5
Elite 8:	6-5
Final Four:	2-4
Championship:	1-1
Regional/Final Consolations:	2-1

		RECORD BY			
pponent		Last Meeting			Last Meeting
llabama	1-0	1991, W, 93-70 (Sweet 16)	Nebraska	1-0	1998. W, 74-65 (1st)
rizona	1-0	1994, W, 91-82 (Final 4)		1-0	2022, W, 53-48 (2nd)
rizona State	1-0	1991, W, 97-90 (2nd)	Notre Dame	1-0	1979, W, 71-69 (Final 4)
laylor	0-1	2021, L, 81-72 (Elite 8)	North Carolina	2-4	2017, L, 72-65 (2nd)
lucknell	0-1	2006, L, 59-55 (1st)	N.C. A&T	1-0	1994, W, 94-79 (1st)
lutler	0-1	2018, L, 79-62 (1st)	Oklahoma State	0-2	1958. L, 65-4 (Sweet 16)
al St-Fullerton	1-0	1979, W, 61-58 (Elite 8)	Oral Roberts	1-0	2021, W, 72-70 (Sweet 16)
incinnati	0-1	1958, L, 97-62 (Final 4 con)	Oregon	1-0	1945, W, 79-76 (Elite 8)
olgate	1-0	2021, W, 85-68 (1st)	Oregon State	0-1	1949, L, 56-38 (Elite 8)
ayton	1-0	1990, W, 86-84 (2nd)	Penn State	1-0	1996, W, 86-80 (1st)
luke	1-2	2022, L, 78-69 (Elite 8)	Princeton	1-0	1990, W, 68-64 (1st)
ieorgetown	1-1	2001, L, 63-61 (1st)	Purdue	1-0	1983, W, 78-68 (2nd)
eorgia State	1-0	1991, W, 117-76 (1st)	St. John's	1-1	1993, W, 80-74 (2nd)
ionzaga	1-0	2022, W, 74-68 (Sweet 16)	Seton Hall	1-0	2017, W, 77-71 (1st)
loly Cross	1-0	1993, W, 94-64 (1st)	Siena	1-0	1999, W, 94-80 (1st)
ndiana	1-0	2008, W, 86-72 (1st)	Southern Cal	0-1	2007, L, 77-60 (1st)
ndiana State	0-1	1979, L, 73-71 (Elite 8)	Syracuse	1-0	1995, W, 96-94 OT (2nd)
owa	1-1	1999, L, 82-72 (2nd)	Texas	1-0	1990, W, 88-85 (Elite 8)
lansas	0-1	1991, L, 93-71 (Elite 8)	Texas Southern	1-0	1995, W, 79-78 (1st)
lansas State	0-2	1982, L, 65-64 (2nd)	Texas Tech	1-0	2021, W, 68-66 (2nd)
entucky	0-1	1979, L, 64-59 (Final 4)	Tulsa	1-0	1994, W, 103-84 (Sweet 16
SU	0-1	1981, L, 75-56 (Sweet 16)	UCLA	1-1	1995, L, 89-78 (Final)
ouisville	2-2	1989, L, 93-74 (2nd)	Utah	0-1	1998, L, 69-65 (2nd)
oyola-Marymou	nt 1-0	1989, W, 120-101 (1st)	Vermont	1-0	2022, W, 75-71 (1st)
larquette	1-0	1996, W, 65-56 (2nd)	Villanova	0-1	1988, L, 82-74 (1st)
lMass	0-1	1996, L, 79-63 (Sweet 16)	Virginia	1-1	1995, W, 68-61 (Elite 8)
lemphis	1-1	1995, W, 96-91 OT (Sweet 16)	Wake Forest	0-1	1977, L, 86-80 (1st)
lercer .	1-0	1981, W, 73-67 (1st)	Washington State	0-1	1941. L, 64-53 (Final 4)
liami (Fla.)	0-1	2000, L, 75-71 (1st)	Weber State	2-0	1980, W, 74-63 (2nd)
lichigan	1-0	1994, W, 76-68 (Elite 8)	Wofford	1-0	2015, W, 56-53 (2nd*)
Aurray State	1-0	1992, W, 80-60 (1st)	Wyoming	2-0	1949, W, 61-48 (Reg con)



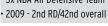




# **All-Defensive** Team Honors



- 11th Year in NBA
- 3x NBA All-Defensive Team



# **ISAIAH JOE**

- · 3rd Year in NBA
- · 2020 2nd RD/49th overall



# **BOBBY PORTIS**

- 8th Year in NBA • 2021 NBA Champion
- 2015 1st RD/22nd overall



# **DANIEL GAFFORD**

- 4th Year in NBA
- 2019 2nd RD/38th overall



# **MOSES MOODY**

- 2nd Year in NBA
- 1st Hog to be "1 & Done" 2021 1st RD/14th Pick
- 2022 NBA Champion



# **JAYLIN WILLIAMS**


1st Year in NBA

· 2022 - 2nd RD/34th overall

First Round **Draft Picks** 

AII-NBA **Selections** 

NBA Champions



# DROUGE AROUND THE WORLD

PROHOGS A	AROUND THE WORLD
Adrio Bailey	Frankston Blues (Australia)
Jaylen Barford	Lokomotiv (Russia)
Coty Clarke	Nagoya DD (Japan)
Jeantal Cylla	Union SF (Argentina)
Jabril Durham	Szolnok (Hungary)
Olumuyiwa Famutimi	Scarborough (Canada)
Courtney Fortson	PGE Spojnia Stargard (Poland)
Dusty Hannahs	Santa Cruz Warriors (G League)
Delvon Johnson	Usti n/Labem (Czech Republic)
Joe Johnson	Triplets (USA BIG3)
Mason Jones	Mexico City (G League)
Chris Lykes	Horsens IC (Denmark)
Daryl Macon	Unics (Russia)
JD Notae	Aris (Greece)
Emeka Obukwelu	Skrljevo (Croatia)
Michael Qualls	Al Riyadi (Lebanon)
Jalen Tate	Peja (Kosovo)
Dustin Thomas	Prishtina (Kosovo)
Charles Thomas	Penarol (Uraguay)
Justin Smith	Delaware Blue Coats (G League)
Au'Diese Toney	Lakeland Magic (G League)
Stanley Umude	Motro City Cruise (G League)
Trey Wade	Arka Gdynia (Poland)
Sonny Weems	Shanxi Loongs (China)





2012

Venezuelan Team

# ERIC MUSSELMAN ARKANSAS HEAD COACH San Diego, 1987

75-28 • 4th year as Arkansas head coach 185-62 • 8th year as collegiate head coach 503-291 • 14 seasons as professional head coach

- 1996 USBL Coach of the Year
- 2003 NBA Coach of the Year Runner-Up
- 2012 NBA D-League Coach of the Year
- 2016 Bleacher Report's Mountain West Coach of the Year
- 2017 USBWA District VIII Coach of the Year
- 2018 USBWA District VIII Coach of the Year
- 2018 NABC District 17 Coach of the Year
- 2018 Mountain West Coach of the Year
- 2021 Jim Phelan Coach of the Year Finalist
- 2021 Werner Ladder Naismith Coach of the Year Semifinalist
- 2021 Basketball Times Midlands District Coach of the Year

# **COLLEGIATE HEAD COACHING RECORD**

Year	Overall	Conf	Finish	Conf Tourn	NCAA/CBI Postseason
2015-16	24-14	10-8	MW (T4th)	1-1	5-1 • CBI Champion
2016-17	28-7	14-4	MW (1st)	3-0 *	0-1 • #12 seed NCAA 1st Rd
2017-18	29-8	15-3	MW (1st)	1-1	2-1 • #7 seed NCAA Sweet 16
2018-19	29-5	15-3	MW (1st)	1-1	0-1 • #7 seed NCAA 1st Rd
2019-20	20-12	7-11	SEC (T10th)	1-0+	Canceled
2020-21	25-7	13-4	SEC (2nd)	1-1	3-1 • #3 seed Elite 8
2021-22	28-9	13-5	SEC (4th)	1-1	3-1 • #4 seed Elite 8
2022-23	2-0	0-0			
Totals	185-62	87-38		9-5	13-6 (8-5 NCAA / 5-1 CBI)

<sup>\* -</sup> Tournament champion / + - SEC Tourney canceled after Rd 1 due to COVID

# **MUSSELMAN'S CAREER AS HEAD COACH**

NOTE: Professional basketball **DOES NOT** count postseason toward season W-L record nor to head coach W-L record

					Keg. Season	
Year	Team	League	Record	Note for the Season	Div,/Conf. Finish	Postseason
1989-90	Rapid City	CBA	42-14	MOST WINS IN CBA	<b>1st</b> National Conf.	Finals (8-8) *
1991-92	Rapid City	CBA	37-19	2nd-most wins in CBA	<b>1st</b> National Conf.	Finals (9-7) *
1992-93	Rapid City	CBA	44-12	MOST WINS IN CBA	<b>1st</b> National Conf.	Conf. Finals (5-3) *
1993-94	Rapid City	CBA	37-19	MOST WINS IN CBA	<b>1st</b> National Conf.	Conf. Finals (5-5) *
1994-95	Rapid City	CBA	31-25	6th-most wins in CBA	5th National Conf.	Conf. 1st Rd (0-2) *
1995-96	Florida	CBA	41-15	MOST WINS IN CBA	<b>1st</b> National Conf.	Conf. Finals (5-3) *
1996-97	Florida	CBA	38-18	2nd-most wins in CBA	<b>1st</b> American Conf.	Finals (7-6) *
1995	Florida	USBL	25-2	MOST WINS IN USBL	1st Overall	Champion (1-0) *
1996	Florida	USBL	28-1	MOST WINS IN USBL	<b>1st</b> Southern Div.	Champion (3-0) *
2002-03	Golden State	NBA	38-44	6th Pacific Division	11th Western Conf.	
2003-04	Golden State	NBA	37-45	T4th Pacific Division	11th Western Conf.	
2006-07	Sacramento	NBA	33-49	5th Pacific Division	11th Western Conf.	
2010-11	Reno	D-League	34-16	2nd-most wins in NBADL	<b>1st</b> Western Conf.	Semifinals (2-3) *
2011-12	Los Angeles	D-League	38-12	MOST WINS IN NBADL	<b>1st</b> Western Conf.	Finals (5-2) *
2015-16	Nevada	NCAA	24-14	Led NCAA in FT Made	T4th Mountain West	CBI Champion (5-1)
2016-17	Nevada	NCAA	28-7	T16th for Most wins NCAA	<b>1st</b> Mountain West	#12 seed - NCAA 1st Rd (0-1)
2017-18	Nevada	NCAA	29-8	2nd in NCAA in A-TO ratio	<b>1st</b> Mountain West	#7 seed - NCAA Sweet 16 (2-1)
2018-19	Nevada	NCAA	29-5	7th in NCAA in W-L%	<b>1st</b> Mountain West	#7 seed - NCAA 1st Rd (0-1)
2019-20	Arkansas	NCAA	20-12	Led NCAA in 3Pt% Def	T10th SEC	Canceled
2020-21	Arkansas	NCAA	25-7	NCAA: 2nd FT/11th Scoring	2nd SEC	#3 seed - NCAA Elite 8 (3-1)
2021-22	Arkansas	NCAA	28-9	Led NCAA in FTM/FTA	4th SEC	#4 seed - NCAA Elite 8 (3-1)
2022-23	Arkansas	NCAA	2-0			
2010	Dominican Te	eam	5-1	Silver Medal Centrobasket Ch	ampionship	
2011	Venezuelan T	eam	12-9	5th FIBA Americas Champions	ship	

Silver Medal FIBA South American Championship

MUSSEL	MAN	COMPO	DSITE	COA	CHING RI	CORD
		Overall	Conf	Conf To	urn NCAA/CB	ALL POST
COLLEGIATE	7th Yr	185-62	87-38	9-5	8-5/5-	1 22-11
Nevada	4 yrs	110-34	54-18	6-3	2-3 / 5-	1 13-7
Arkansas	4 yrs	75-28	33-20	3-2	6-2 /	9-4
<b>PROFESSION</b>	IAL 14	Season	s 503	3-291	(50-39 Post	season *)
CBA		7 years	27	0-122	(39-34 Post	season*)
Rapid (	City	5 years	19	1-89	(27-25 Posts	eason *)
Florida		2 years	7	9-33	(12-9 Postse	ason *)
USBL		2 years	5	3-3	(4-0 Postse	ason *)
Florida		2 years	Ę	3-3	(4-0 Postsea	ison *)
NBA		3 years	10	B-138		
Golden	State	2 years	7	5-89		
Sacram	nento	1 year	3	3-49		
D-Lea	gue	2 years	77	2-28	(7-5 Postse	ason *)
Reno	_	1 year	3	4-16	(2-3 Postsea	son *)
Los An	geles	1 year	2	8-12	(5-2 Postsea	son *)
INTERNATIO	NAL 3	Years	2/	1-14		
Domini	can	1 years		5-1		
Venezu	ıelan	2 years	1	9-13		

<sup>\* -</sup> Note, professional basketball does not include playoff results in W-L record

<sup>^ -</sup> Musselman's pro record including playoffs is 553-330

1989-90	<b>Head Coach</b>	Rapid City Thrillers	CBA
1990-91	Asst. Coach	Minnesota Timberwolves	NBA
1991-92	<b>Head Coach</b>	Rapid City Thrillers	CBA
1992-93	<b>Head Coach</b>	Rapid City Thrillers	CBA
1993-94	<b>Head Coach</b>	Rapid City Thrillers	CBA
1994-95	<b>Head Coach</b>	Rapid City Thrillers	CBA
Spring '95	<b>Head Coach</b>	Florida Sharks	USBL
1995-96	<b>Head Coach</b>	Florida Beachdogs	CBA
Spring '96	<b>Head Coach</b>	Florida Sharks	USBL
1996-97	<b>Head Coach</b>	Florida Beachdogs	CBA
1998-99	Asst. Coach	Orlando Magic	NBA
1999-00	Asst. Coach	Orlando Magic	NBA
2000-01	Asst. Coach	Atlanta Hawks	NBA
2001-02	Asst. Coach	Atlanta Hawks	NBA
2002-03	<b>Head Coach</b>	Golden State Warriors	NBA
2003-04	<b>Head Coach</b>	Golden State Warriors	NBA
2004-05	Asst. Coach	Memphis Grizzlies	NBA
2005-06	Asst. Coach	Memphis Grizzlies	NBA
2006-07	<b>Head Coach</b>	Sacramento Kings	NBA
2007-10	• DID	NOT COACH FOR 3 SEASONS •	
2010-11	<b>Head Coach</b>	Reno Bighorns	NBADL
2011-12	<b>Head Coach</b>	Los Angeles Defenders	NBADL
2012-13	Asst. Coach	Arizona State Sun Devils	NCAA
	ASSE. COUCH	All Izolia otate ouli perilis	

**LSU Tigers** 

Nevada Wolf Pack

Nevada Wolf Pack

Nevada Wolf Pack

Nevada Wolf Pack

Arkansas Razorbacks Arkansas Razorbacks

**Arkansas Razorbacks** 

Arkansas Razorbacks



2014-15

2015-16

2016-17

2017-18

2018-19

2019-20

2020-21

2021-22

2022-23

Assoc. HC

**Head Coach** 







NCAA

NCAA

NCAA

NCAA

NCAA NCAA

NCAA

NCAA



















# MUSSELMAN AT A GLANCE

- Eric Musselman was named Arkansas' 13th head men's basketball coach on April 7, 2019. He has over 30 years of coaching experience, including his seven as a collegiate head coach and 14 as a professional head coach.
- In his first seven years as a collegiate head coach, Musselman has won at least 20 games each season (24, 28, 29, 29, 20, 25 and 28), advanced to all six postseasons played (including five straight NCAA tournaments) and reached three NCAA Sweet 16's, including an Elite 8 appearances with the Hogs in 2021 and '22.
- Prior to entering the collegiate head coaching ranks, Musselman was a head coach for seven professional teams, including two seasons with the Golden State Warriors (2002-04) and one with the Sacramento Kings (2006-07). He won over 550 games as a professional head coach with a combined pro winning percentage of .626 (553-330).
- Musselman played collegiately at the University of San Diego and helped the Toreros to NCAA Tournament berths in 1984 and 1987. He was recipient of the program's Bugelli Leadership Award as a senior.
- Musselman is married to Danyelle Sargent Musselman, who has worked at ESPN, Fox Sports and the NFL Network as a broadcaster. Musselman has two sons, Michael and Matthew, and the couple has a daughter. Mariah.
- Musselman's father Bill was also an NBA head coach and they were the first father-son combination to become head coaches in the NBA.

# MUSSELMAN DID YOU KNOWS

- Named General Manager of CBA's Rapid City Thrillers at age of 22. The next year, became head coach of the Thrillers at he age of 23, the youngest coach in CBA history.
- From 1990-1997, had 26 players called up to the NBA, the highest number in the league during that span.
- Is the only person in CBA history to coach in five league All-Star Games (1990, 1992, 1993, 1994, 1997)
- The first coach in professional basketball history to win 100 games by the age of 28.
- At the age of 37, named head coach of the Golden State Warriors and was the youngest head coach ever hired by an NBA team at the time.
- He and his father, Bill, were first father-son combination to both become head coaches in NBA history.
- In 2003, was runner-up to Gregg Popovich for NBA Coach of the Year Award voting (231 points, including 26 first-place votes).
- Is the CBA's third all-time winningest coach (270-122 in seven seasons) and the most successful coach (54-3 in two seasons) in the history of the United States Basketball League.
- Led CBA in scoring (116.7 ppg) in 192-93 and was 2nd in NBA in scoring (102.4 ppg) in 2002-03.
- Only needed 130 games to win his 100th game as a collegiate head coach. He was the 27th-fastest coach in NCAA history to reach 100 wins but was the ninth-fastest since 1970.
- In his first season at Arkansas, the Razorbacks led the NCAA in 3-point field goal percentage defense while Arkansas led the NCAA in both free throws made and attempted in 2022.

MUSSELMAI	1 VC_1	וו חחו	ONEN	TC
		at	at	Last
Opponent Abilene Christian	<b>Overall</b> 1-0	Nevada O-O	Arkansas 1-0	<u>Meeting</u> 12/20/20
Air Force	7-0	7-0	0-0	03/05/19
Akron	1-0	1-0	0-0	12/22/18
Alabama	2-2	0-0	2-2	02/12/22
Arizona State	1-0	1-0	0-0	12/07/18
Auburn	3-1	0-0	3-1	02/08/22
Austin Peay	1-0 <b>0-1</b>	0-0 <b>0-0</b>	1-0 <b>0-1</b>	11/12/19
Boise State	7-2	7-2	0-0	03/29/21 02/02/19
Bradley	1-0	1-0	0-0	12/03/16
Buffalo	1-0	1-0	0-0	11/25/16
BYU	1-0	1-0	0-0	11/06/18
Cal State Fullerton	0-1	0-1	0-0	11/28/15
California Baptist	1-0	1-0	0-0	11/19/18
Central Arkansas Charlotte	2-0 1-0	0-0	2-0 1-0	12/01/21 12/11/21
Cincinnati	2-0	1-0	1-0	11/23/21
Coastal Carolina	1-0	1-0	0-0	11/13/15
Colgate	1-0	0-0	1-0	03/19/21
Colorado State	7-1	7-1	0-0	02/02/19
Davidson	1-0	1-0	0-0	11/21/17
Drake	1-0	1-0	0-0	12/12/15
Duke	0-1	0-0	0-1	03/26/22
Eastern Washington Elon	1-0	1-0	0-0	03/21/16
Florida	1-0 2-2	0-0 <b>0-1</b>	1-0 <b>2-1</b>	12/21/21 02/22/22
Fordham	1-0	0-0	1-0	11/11/22
Fresno Pacific	1-0	1-0	0-0	12/09/15
Fresno State	6-3	6-3	0-0	02/23/19
Gardner-Webb	1-0	0-0	1-0	11/13/21
Georgia	2-1	0-0	2-1	02/02/22
Georgia Tech	1-0	0-0	1-0	11/25/19
Grand Canyon	1-0 1-0	1-0 0-0	0-0 1-0	12/09/18
Gonzaga Hawai'i	1-1	1-1	0-0	03/24/22 11/24/17
Hofstra	0-1	0-0	0-1	12/18/21
Holy Names	1-0	1-0	0-0	11/30/15
Idaho	1-0	1-0	0-0	11/10/17
Illinois State	1-0	1-0	0-0	11/29/17
Indiana	1-0	0-0	1-0	12/29/19
lona	1-1	1-1	0-0	11/26/16
lowa State	0-1	0-1	0-0	03/16/17
Kansas State Kentucky	1-0 <b>2-1</b>	0-0 <b>0-0</b>	1-0 <b>2-1</b>	11/2/21 02/26/22
Little Rock	1-0	0-0	1-0	12/04/21
Lipscomb	1-0	0-0	1-0	12/05/20
Little Rock	1-0	1-0	0-0	11/16/18
LSU	5-3	0-0	5-3	03/11/22
Louisville		RST MEE		
Loyola-Chicago	1-1	1-1	0-0	11/28/18
Loyola Marymount	1-0	1-0	0-0	11/14/16
Ole Miss Massachusetts	<b>3-0</b> 1-0	<b>0-0</b> 1-0	<b>3-0</b> 0-0	<b>01/26/22</b> 11/23/18
Mercer	1-0	0-0	2-0	11/09/21
Mississippi State	2-3	0-0	2-3	02/05/22
Mississippi Valley	1-0	0-0	1-0	11/25/20
Missouri	5-2	0-0	5-2	02/15/22
Montana	2-0	1-0	1-0	11/16/19
Montana State	1-0	1-0	0-0	11/15/15
Morehead State	2-1	2-1	0-0	04/01/16
New Mexico	5-3	5-3	0-0	02/09/19
New Mexico State North Dakota State	1-0 1-0	0-0 <b>0-0</b>	1-0 1-0	03/19/22 <b>11/07/22</b>
North Texas	2-0	0-0	2-0	11/29/20
Northern Iowa	1-0	0-0	1-0	11/17/21
	-			

MUSSELMA	N VS. A	LL OPP	ONEN	TS
Opponent	Overall	at Nevada	at Arkansas	Last Meeting
Northern Kentucky	1-0	0-0	1-0	11/30/19
Oakland	1-0	1-0	0-0	11/23/16
Oklahoma	0-1	0-0	0-1	12/11/21
Oklahoma State	0-1	0-0	0-1	01/30/21
Oral Roberts	2-0	0-0	2-0	03/27/21
Oregon State	1-1	1-1	0-0	11/18/16
Pacific	4-0	4-0	0-0	11/09/18
Penn	1-0	0-0	1-0	11/28/21
Portland State	1-0	1-0	0-0	11/25/15
Radford	1-0	1-0	0-0	12/17/17
Rhode Island	1-0	1-0	0-0	11/13/17
Rice	1-0	0-0	1-0	11/05/19
Saint Mary's	0-1	0-1	0-0	11/11/16
San Diego State	3-7	3-7	0-0	03/0/19
San Francisco	0-1	0-1	0-0	12/23/17
San Jose State	6-0	6-0	0-0	01/09/19
Santa Clara	2-0	2-0	0-0	11/15/17
South Carolina	2-1	0-0	2-1	01/18/22
South Dakota	1-0	0-0	1-0	11/22/19
South Dakota State	1-0	1-0	0-0	12/15/18
Southern	1-0	0-0	1-0	1209/20
Southern Cal	1-0	1-0	0-0	12/01/18
Southern Illinois	1-0	1-0	0-0	12/22/17
Tennessee	2-3	0-0	2-3	03/05/22
Texas	1-0	1-0	0-0	03/16/18
Texas A&M	3-3	0-0	3-3	03/12/22
Texas Tech	1-0	0-0	1-0	03/21/21
TCU	1-1	0-1	1-0	01/25/20
Texas Southern	1-0	0-0	1-0	11/19/19
Texas Tech	0-1	0-1	0-0	12/05/17
Towson	1-0	1-0	0-0	12/21/16
Troy			TING •	12/21/10
Tulsa	2-0	1-0	1-0	12/14/19
UC Davis	1-0	1-0	0-0	12/14/19
UC Irvine	2-0	2-0	0-0	12/02/17
UC Santa Barbara	1-0	1-0	0-0	12/22/16
UNC Greensboro		RST MEE		12/22/10
UNC Asheville		RST MEE		
UNLV	7-2	7-2	0-0	02/27/19
UT Arlington	1-0	0-0	1-0	12/02/20
Utah Utah State	1-0 7-2	1-0 7-2	0-0	12/29/18 03/02/19
Valparaiso	1-0	0-0	1-0	12/21/19
Vanderbilt	3-1	0-0	3-1	01/04/22
Vermont	2-0	1-0	1-0	03/17/16
Washington	1-0	1-0	0-0	12/11/16
West Virginia	1-0	0-0	1-0	01/29/22
Western Kentucky	0-1	0-0	0-1	12/07/19
Wichita State	0-1	0-1	0-0	12/22/15
Wyoming	5-1	5-1	0-0	02/16/19
Totals	185-62	110-34	75-28	

MUSSELMA	N V	S. CONFERE	NCES	3	
American Athletic	4-0	CAA	2-1	Ohio Valley	3-1
American East	2-0	C-USA	4-1	Pac-12	5-1
ACC	2-0	Horizon League	2-0	Patriot League	1-0
Atlantic Sun	2-0	Ind./Non D-1	2-0	SEC	35-23
Atlantic 10	4-0	Ivy League	1-0	SoCon	1-0
Big East	0-0	MAAC	1-1	Southland	2-0
Big Sky	6-0	Mid-American	1-0	SWAC	3-0
Big South	3-0	MEAC	0-0	Summit League	5-0
Big Ten	1-0	Missouri Valley	7-2	Sun Belt	4-0
Big 12	5-6	Mountain West	60-21	WCC	9-2
Big West	5-2	Northeast	0-0	WAC	3-0

MUSSELMAN RECORD OVERALL:	BREAKDOWN 185-62
- AT ARKANSAS	75-28
Home:107-11	49-6 at Arkansas
	14-16 at Arkansas 12-6 at Arkansas
CONFERENCE GAMES:	87-38
- AT ARKANSAS	33-20
Away: 24-27	22-6 at Arkansas 11-14 at Arkansas
VS RANKED TEAMS:10-11	AS RANKED TEAM:67-19
- AT ARKANSAS8-8	- AT ARKANSAS29-7
Home:4-3 / 4-3 at Ark Awav: 2-4 / 2-3 at Ark	Home:34-1 / 15-0 at Ark
Neutral:4-3 / 2-1 at Ark	AS RANKED TEAM:67-19 - AT ARKANSAS29-7 Home:34-1 / 15-0 at Ark Away:15-7 / 3-1 at Ark Neutral:18-10 / 10-5 at Ark
RECORD	BY MONTH:
	17-0 at Arkansas 15-4 at Arkansas
January:38-17	14-11 at Arkansas
February:37-13	SE
April: 1-0	0-0 at Arkansas SE
WHEN LEADING AT HAL	.FTIME: 142-7
at Arkansas	58-3   Ro LFTIME: 40-54   Ne
at Arkansas	15-25 Ra
WHEN TIED AT HALFTIN	ME: 4-1   <sub>So</sub>
OUT-REBOUNDING OPP	2-0 112-16
at Arkansas	: 112-16 Se
BEING OUT-REBOUNDE at Arkansas	<b>D: 62-43</b> at29-21
<b>REBOUNDS ARE EVEN:</b>	11-2
at ArkansasWHEN SCORING FIRST:	4-1 110-27
at Arkansas	44-11
WHEN OPPONENT SCOP	RES FIRST: 75-35
ONE-POSSESSION GAM	ES: 23-14
OVERTIME GAMES:	8-6 at
at Arkansas GAMES DECIDED BY 1-5	5 PTS: 39-25
at Arkansas	15-11
at Arkansas	10 PTS: 33-17 at
GAMES DECIDED BY 11- at Arkansas	24-5
at Arkansas	-PLUS PTS: 46-7
SHOOTING 50 PERCENT	T OR BETTER: 56-2
at Arkansas SHOOTING PCT. BETTEI	18-1 R THAN OPP: 153-11
at Arkansas	64-6
at Arkansas	THAN OPP: 31-50 at11-22
SHOOTING PCT. SAME A	0-0
OUT-SCORING OPP BEN	ICH: 90-9
OUT-SCORED BY OPP B	ENCH: 88-43
at ArkansasBENCH SCORING EVEN:	35-19 : <b>7-1</b>
at Arkansas	A MUSSELMAN TEAM
MATE MINARIA DESILITA EDAM D	ADID OUTVI (ODI) AND FLODIDA (NODI)
142 Arkansas Mississippi Va	alley State 11/25/20 W, 142-62 Bu
138 LA D-Fenders Erie BayHawk 135 LA D-Fenders Stockton King	s 02/06/12 W, 138-107 Ro ls 11/28/11 W, 135-103 Ne
135 Sacramento Charlotte Bob	cats 02/28/07 W, 135-120 Ra
135 Golden State Orlando Magio 133 Golden State at Milwaukee	ACPUCITY (CBA) AND FLORIDA (USBL)  alley State 11/25/20 W, 142-62 B  s 02/06/12 W, 138-107 B  roats 02/28/07 W, 135-103 R  roats 02/28/07 W, 135-120 C  c 11/16/02 W, 135-92 S  Bucks 03/08/03 L, 133-138 (0T) Ju  alley Vipers 12/05/11 W, 132-126 See
132 LA D-Fenders Rio Grande Va	alley Vipers 12/05/11 W, 132-126
128 Sacramento Los Angeles L 128 Golden State Utah Jazz	akers 12/29/06 L, 128-132 (01) 04/08/03 W, 128-102 e 01/30/12 W, 127-87 de 12/01/10 W, 127-117
127 LA D-Fenders Canton Charg	e 01/30/12 W, 127-87
127 Reno Idaho Stampe 126 Reno Rio Grande Va	40/04/10 111 105 115

<b>PLAYE</b>	R	<b>GAME HIGHS:</b>
		MOST POINTS:
at Nevada:	45	Jordan Caroline at New Mexico 01/07/17
	40	Jordan Caroline at Colorado St 02/06/19
	37	D.J. Fenner vs UNLV 02/08/17
	34	Marqueze Coleman at Hawai'i 11/16/15
	33	Caleb Martin at Utah 12/29/18
	32	Marcus Marshall at Wyoming 01/14/17
	32	Marcus Marshall at Washington 12/11/16
	32	Tyron Criswell vs Eeastern Washington 03/21/16
	30	4x
at Arkansas:	41	Mason Jones vs Tulsa 12/14/19
	40	Mason Jones vs Auburn 02/04/20
	38	Mason Jones vs Miss State 02/15/20
	37	Mason Jones vs Tennessee 02/26/20
	36	Mason Jones vs LSU 03/04/20
	34	Mason Jones vs South Carolina 01/29/20
	34	Isaiah Joe at Ole Miss 01/11/20
	33	Isaiah Joe vs Texas Southern 11/19/19
	32	Mason Jones vs Rice 11/05/19
	31	Stanley Umude at Georgia 02/02/22
	31	JD Notae at Texas A&M 01/08/22
	30	5x - Last: JD Notae vs Kentucky 02/26/22
		son Jones vs Rice 11/05/19
		Joe & Mason Jones vs TX A&M 01/04/20
		Jones vs Auburn 02/04/20 s Moody vs LSU 03/13/20
		tin Smith vs Colgate 03/19/21
		Jones vs Tulsa 12/14/19
		Joe at Ole Miss 01/11/20
		Moody vs LSU 03/13/20
		n Jones vs Auburn 02/04/20
		Moody (Bama, USC, TX A&M, LSU)
		: Ole Miss 01/11/20
		es vs Tulsa 12/14//19
		at TX A&M and Umude at Georgia

	MO	ST FIELD GOALS MADE:
at Nevada:	17	Jordan Caroline at New Mexico 01/07/17
	13	Cody Martin vs Utah State 02/17/18
	12	Jordan Caroline at UNLV 02/25/17
	12	Cameron Oliver vs Eastern Washington 03/21/16
	12	D.J. Fenner v UNLV 02/08/17
at Arkansas:	14	Jimmy Whitt Jr. vs Vanderbilt 01/15/20
	12	Stanley Umude at Georgia 02/02/22
	12	Mason Jones vs Auburn 02/04/20
	12	Mason Jones vs Tulsa 12/14/19
	12	Mason Jones vs Rice 11/05/19
	MC	OST 3-POINTERS MADE:
at Nevada:	8	Marcus Marshall at UNLV 02/25/17
	7	6x

		OX.
at Arkansas:	8	Mason Jones at Texas A&M 03/07/20
	7	Isaiah Joe at Ole Miss 01/11/20
	6	5x - LAST: Stanley Umude at Missouri 02/15/22
	MOS	T FREE THROWS MADE:
at Nevada:	15	Marcus Marshall vs Boise State 02/22/17
	15	Marqueze Coleman vs UNLV 01/23/16
	15	Marqueze Coleman at Hawai'i 11/16/15
	14	Jordan Caroline vs Rhode Island 11/13/17
	14	Marcus Marshall at Wyoming 01/14/17
at Arkansas:	18	Mason Jones vs Miss State 02/15/20
	16	Moses Moody vs Alabama 02/24/21
	15	Mason Jones vs South Carolina 01/29/20
	13	JD Notae vs Kentucky 02/26/22
	12	4x - Last Chris Lykes vs Elon 12/21/21

		MOST REBOUNDS:
da:	24	Cameron Oliver vs Fresno State 02/1/16
	21	Cameron Oliver at UNLV 02/20/16
	17	Cameron Oliver vs Colorado State 03/04/17
	16	6v

Arkansas:	17	Justin Smith vs Oral Roberts 12/20/20
	16	Jaylin Williams vs Tennessee 02/19/22
	16	Connor Vanover vs North Texas 11/28/20
	15	Jaylin Williams vs New Mexico St 03/19/22
	15	Jaylin Williams vs West Virginia 01/29/22

15 Jaylin Williams vs West Virginia 01/29/22 15 Jimmy Whitt Jr. vs LSU 03/04/20 14 Justin Smith vs Oral Roberts 03/27/21 Season Opener: 12 Trevon Brazile vs North Dakota State 11/07/22 SEC Opener 6 Mason Jones vs Texas A&M 01/04/20 SEC Game: 16 Jaylin Williams vs Tennessee 02/19/22 SEC Tourney: 11 Jaylin Williams vs LSU 03/11/22 NCAA Tourney: 15 Jaylin Williams vs Now Mayico St 02/19/22 SEC Tourney: 11 Jaylin Williams vs LSU 03/11/22
NCAA Tourney: 15 Jaylin Williams vs New Mexico St 03/19/22
Bud Walton: 17 Justin Smith vs Oral Roberts 12/20/20
Road Game: 13 Jaylin Williams at LSU 01/15/22
Neutral Site: 15 Jaylin Williams vs New Mexico St 03/19/22
Ranked Opp: 16 Jaylin Williams vs #16 Tennessee 02/19/22
Frosh: 10 (5x) last by Jaylin Williams vs Texas Tech 03/21/21
Soph: 16 (2x) last Jaylin Williams vs Tennessee 02/19/22
Junior: 12 Mason Jones vs South Carolina 01/29/20
Senior+: 17 Justin Smith vs Oral Roberts 12/20/20

N	10S	T OFFENSIVE REBOUNDS:
at Nevada:	11	AJ West at Pacific 11/21/15
	8	Cameron Oliver vs Fresno State 02/1/16
at Arkansas:	11	Justin Smith vs Oral Roberts 03/27/21
	10	Justin Smith vs Oral Roberts 12/12/20
	6	Au'Diese Toney vs Cincinnati 11/23/21
	6	Justin Smith vs UT Arlington 12/02/20
	6	Reggie Chaney at Missouri 02/08/20
	5	9x - Last: Au'Diese Toney vs AUB 02/08/22
N	10S	T DEFENSIVE REBOUNDS:
at Nevada:	16	Cameron Oliver vs Fresno State 02/1/16
at morada.	14	Cameron Oliver vs Colorado State 03/04/17
	14	Cameron Oliver at Wyoming 0/14/17
	13	Cameron Oliver vs Colorado State 03/11/17
	13	Cameron Oliver at Air Force 02/15/17
at Arkansas:	15	Jaylin Williams vs Tennessee 02/19/22
	15	Jaylin Williams vs West Virginia 01/29/22
	14	Connor Vanover vs North Texas 11/28/20
	14	Jimmy Whitt Jr. vs LSU 03/04/20
	13	Jaylin Williams vs New Mexico St 03/19/22
	13	Jaylin Williams at LSU 01/15/22
	11	5x - LAST: Trevon Brazile vs N Dakota St 11/07/22
		MOST ASSISTS:
at Nevada:	- 11	Cody Martin vs BYU 11/06/18
	11	Cody Martin vs Colorado State 02/25/18
	11	Marqueze Coleman vs Holy Names 11/30/15
	10	Cody Martin vs Little Rock 11/16/18
	10	Cody Martin vs Pacific 11/09/18
	10	Marcus Marshall vs Colorado State 03/04/17
at Arkansas:	11	Jalen Tate vs UCA 12/12/12
	10	Jalen Tate vs Georgia 01/09/21
	9	Mason Jones at Ole Miss 01/11/20
	8 8	JD Notae vs Kentucky 02/26/22 Dayonte Davis vs Charlotte 12/07/21
	8	Jalen Tate at Vanderbilt 01/23/21
	8	Mason Jones vs Vanderbilt 01/15/20
Season Onener		iah Joe vs Rice 11/05/19
		Harris vs Texas A&M 01/04/20
SEC Game: 10 Ja	alen T	ate vs Georgia 01/09/21
SEC Tourney: 6	Masoi	n Jones vs Vanderbilt 03/11/20
NCAA Tourney:	2 (2x)	last JD Notae vs Gonzaga 03//24/22
		Tate vs Central Arkansas 12/12/12
		Jones at Ole Miss 01/11/20
		Tate vs Oral Roberts 03/27/21
		st JD Notae vs Gonzaga 03//24/22 is (2x) vs Georgia and vs LSU
		is (2X) vs deolyla and vs 230 is vs Charlotte 12/07/21
		es at Ole Miss 01/11/20
		vs Central Arkansas 12/12/12
		MOST STEALS:
at Nevada:	5	Caleb Martin vs California Baptist 11/19/18
	5	Jordan Caroline at San Diego St 02/12/17
	5	Marqueze Coleman at New Mexico 12/30/15
	4	17x
at Arkansas:	8	JD Notae vs New Mexico St 03/19/22
	7	JD Notae vs Mercer 11/09/21

at Nevaua.	J	caleb martin vs cambrilla baptist 11/17/10
	5	Jordan Caroline at San Diego St 02/12/17
	5	Marqueze Coleman at New Mexico 12/30/15
	4	17x
at Arkansas:	8	JD Notae vs New Mexico St 03/19/22
	7	JD Notae vs Mercer 11/09/21
	7	JD Notae vs Vanderbilt 01/04/22
	6	Jaylin Williams vs Texas A&M 01/22/22
	5	7x: last Davonte Davis vs AUB 02/08/22
Season Opener	:7 JD	Notae vs Mercer 11/09/21
SEC Opener 3 M	lason	Jones vs Texas A&M 01/04/20
		e vs Vanderbilt 01/04/21
		e vs LSU 03/11/22 & Davis vs LSU 03/13/20
		Notae vs New Mexico St 03/019/22
Bud Walton: 7 J	D Not	ae vs Mercer 11/09/21
		st JD Notae at South Carolina
		tae vs New Mexico St 03/019/22
		ills vs Auburn 02/04/20
		ris vs LSU 03/13/20
		ns vs Texas A&M 01/22/22
		Notae vs Colgate 03/19/21
Senior+: 8 JD N	otae	vs New Mexico St 03/019/22

Junior: 5 (4x) last JD Notae vs Colgate 03/19/21 Senior+: 8 JD Notae vs New Mexico St 03/019/22			
MOST BLOCKED SHOTS:			
at Nevada:	6	Cameron Oliver vs Morehead State 04/01/16	
	5	7x	
at Arkansas:	6	Connor Vanover vs North Texas 11/28/20	
	5	Connor Vanover at Oklahoma St. 01/30/21	
	5	Connor Vanover vs Ole Miss 01/27/21	
	5	Adrio Bailey vs Valpo 12/21/19	
	5	Adrio Bailey vs Texas Southern 11/19/19	
	4	7x - Last Jaylin Williams vs LSU 03/11/22	
Season Opener	: 3 Coi	nnor Vanover vs Miss Valley 11/25/20	
SEC Opener: 3	Jaylin	Williams at Mississippi State 12/29/21	
SEC Game: 5 Co	nnor '	Vanover vs Ole Miss 01/27/21	
SEC Tourney: 4	Jaylin	Williams vs Tennessee 02/19/22	

SEC Tourney: 4 Jaylin Williams vs Tennessee 02/19/22
NCAA Tourney: 3 Moses Moody vs Oral Roberts 03/27/21
Bud Walton: 6 Connor Vanover vs North Texas 11/28/20
Road Game: 5 Connor Vanover at 0klahoma State 01/30/21
Neutral Site: 5 Adrio Bailey vs Valpo 12/21/19
Ranked Opp: 4 Jalen Tate vs Alabama 02/24/21
Frosh: 4 Jaylin Williams vs LSU 02/27/21
Soph: 6 Connor Vanover vs North Texas 11/28/20
Junior: 3 (2x) last Ethan Henderson vs LSU 03/13/21
Senior+: 5 Adrio Bailey 2x

	GAME HIGHS:
at Nevada:	MOST POINTS: 119 vs Fresno State 12/09/15 W, 119-70
	110 vs UMass 11/23/18 W, 110-87
	108 vs Holy Names 11/30/15 W, 108-57 105 at New Mexico 01/07/17 W, 105-104 (OT
	104 vs UNLV 02/08/17 W, 104-77
	103 at Wyoming 01/24/18 L, 103-104 (201 102 vs Fresno State 01/31/18 W, 102-92
	101 at UNLV 02/28/18 W, 101-75
nt Arkansas:	100 vs Colorado State 01/23/19 W, 100-60 142 vs Mississippi Valley 11/25/20 W, 142-62
it Arkansus.	101 at South Carolina 03/02/21 W, 101-73
	100 vs Central Arkansas 12/12/12 W, 100-75 99 at Georgia 02/02/22 W, 99-73
	99 vs Georgia 01/09/21 W, 99-69
	99 vs LSU 03/04/20 W, 99-90 98 vs Tulsa 12/14/19 W, 98-79
	97 vs Central Arkansas 12/01/21 W, 97-60
	97 at Auburn 12/30/20 W, 97-89 MOST FIELD GOALS MADE:
at Nevada:	40 vs UMass 11/23/18
	40 vs Fresno State 12/09/15 40 vs Holy Names 11/30/15
	38 vs San Jose State 0/09/19
4 A-I	38 vs UNLV 02/08/17
nt Arkansas	48 vs Mississippi Valley 11/25/20 40 at Georgia 02/02/22
	40 vs Central Arkansas 12/01/21 40 vs Central Arkansas 12/12/20
M	OST FIELD GOALS ATTEMPTED:
at Nevada:	80 at UNLV 02/20/16
	77 vs Colorado State 02/25/18 75 at New Mexico 01/07/17
	74 3x last vs Wyoming 01/03/18
nt Arkansas	86 vs Mississippi Valley 11/25/20 77 vs Oral Roberts 12/20/20
	76 at LSU 01/13/21
	76 vs Central Arkansas 12/12/20 73 vs Central Arkansas 12/01/21
BI	EST FIELD GOAL PERCENTAGE:
at Nevada:	.615 (40-65) vs UMass 11/23/18
	.597 (40-67) vs Fresno State 12/09/15 .597 (40-67) vs Holy Names 11/30/15
	.593 (32-54) at Utah State 02/17/18
at Arkansas:	.589 (33-56) vs Fresno State 01/31/18 .571 (36-63) at Vanderbilt 01/23/21
it minansus.	.567 (34-60) vs Little Rock 12/04/21
	.567 (34-60) vs Tulsa 12/14/19 .563 (40-71) at Georgia 02/02/22
	.558 (48-86) vs Mississippi Valley 11/25/20
MO: at Nevada:	ST 3-POINT FIELD GOALS MADE: 17 at Pacific 11/18/17
it Nevaua.	15 vs Pacific 11/09/18
	15 at Air Force 01/06/18
	15 at Santa Clara 11/15/17
nt Arkansas	15 at Santa Clara 11/15/17 15 at New Mexico 01/07/17 20 vs Mississippi Valley 11/25/20
at Arkansas	15 at Santa Clara 11/15/17 15 at New Mexico 01/07/17 20 vs Mississippi Valley 11/25/20 15 at Georgia 02/02/22
at Arkansas	15 at Santa Clara 11/15/17 15 at New Mexico 01/07/17 20 vs Mississippi Valley 11/25/20 15 at Georgia 02/02/22 15 at South Carolina 03/02/21 14 at Texas A&M 03/07/20
	15 at Santa Clara 11/15/17 15 at New Mexico 01/07/17 20 vs Mississippi Valley 11/25/20 15 at Georgia 02/02/22 15 at South Carolina 03/02/21 14 at Texas A&M 03/07/20 13 vs Gardner-Webb 11/13/21
	15 at Santa Clara 11/15/17 15 at New Mexico 01/07/17 20 vs Mississippi Valley 11/25/20 15 at Georgia 02/02/22 15 at South Carolina 03/02/21 14 at Texas A&M 03/07/20
MOST	15 at Santa Clara 11/15/17 15 at New Mexico 01/07/17 20 vs Mississippi Valley 11/25/20 15 at Georgia 02/02/22 15 at South Carolina 03/02/21 14 at Texas A&M 03/07/20 13 vs Gardner-Webb 11/13/21  3-POINT FIELD GOALS ATTEMPTED: 39 vs South Dakota State 12/15/18 37 at Fesno State 01/12/19
MOST	15 at Santa Clara 11/15/17 15 at New Mexico 01/07/17 20 vs Mississippi Valley 11/25/20 15 at Georgia 02/02/22 15 at South Carolina 03/02/21 14 at Texas A&M 03/07/20 13 vs Gardner-Webb 11/13/21 3-POINT FIELD GOALS ATTEMPTED: 39 vs South Dakota State 12/15/18 37 at Tesno State 01/12/19 37 vs San Jose State 02/21/18
MOST	15 at Santa Clara 11/15/17 15 at New Mexico 01/07/17 20 vs Mississippi Valley 11/25/20 15 at Georgia 02/02/22 15 at South Carolina 03/02/21 14 at Texas A&M 03/07/20 13 vs Gardner-Webb 11/13/21  3-POINT FIELD GOALS ATTEMPTED: 39 vs South Dakota State 12/15/18 37 at Fesno State 01/12/19 37 vs San Jose State 02/21/18 34 vs San Jose State 01/09/19 34 at Pacific 11/18/17
MOST : at Nevada:	15 at Santa Clara 11/15/17 15 at New Mexico 01/07/17 20 vs Mississispi Valley 11/25/20 15 at Georgia 02/02/22 15 at South Carolina 03/02/21 14 at Texas A&M 03/07/20 13 vs Gardner-Webb 11/13/21  3-POINT FIELD GOALS ATTEMPTED: 39 vs South Dakota State 12/15/18 37 at Fesno State 01/12/19 37 vs San Jose State 02/21/18 34 vs San Jose State 01/09/19 34 at Pacific 11/18/17 40 vs Mississippi Valley 11/25/20
MOST : at Nevada:	15 at Santa Clara 11/15/17 15 at New Mexico 01/07/17 20 vs Mississippi Valley 11/25/20 15 at Georgia 02/02/22 15 at South Carolina 03/02/21 14 at Texas A&M 03/07/20 13 vs Gardner-Webb 11/13/21  3-POINT FIELD GOALS ATTEMPTED: 39 vs South Dakota State 12/15/18 37 vs San Jose State 01/12/19 37 vs San Jose State 01/09/19 34 at Pacific 11/18/17 40 vs Mississippi Valley 11/25/20 34 vs Lipscomb 12/05/20 35 at South Carolina 03/02/21
MOST : at Nevada:	15 at Santa Clara 11/15/17 15 at New Mexico 01/07/17 20 vs Mississippi Valley 11/25/20 15 at Georgia 02/02/22 15 at South Carolina 03/02/21 14 at Texas A&M 03/07/20 13 vs Gardner-Webb 11/13/21  3-POINT FIELD GOALS ATTEMPTED: 39 vs South Dakota State 12/15/18 37 at Fesno State 01/12/19 37 vs San Jose State 02/21/18 34 vs San Jose State 02/9/19 34 at Pacific 11/18/17 40 vs Mississippi Valley 11/25/20 34 vs Lipscomb 12/05/20 35 at South Carolina 03/02/21 36 vs Southern 12/09/20
MOST : at Nevada:	15 at Santa Clara 11/15/17 15 at New Mexico 01/07/17 20 vs Mississippi Valley 11/25/20 15 at Georgia 02/02/22 15 at South Carolina 03/02/21 14 at Texas A&M 03/07/20 13 vs Gardner-Webb 11/13/21  3-POINT FIELD GOALS ATTEMPTED: 39 vs South Dakota State 12/15/18 37 at Fesno State 01/12/19 37 vs San Jose State 02/21/18 34 vs San Jose State 02/21/18 35 vs South Carolina 03/09/19 46 vs Mississippi Valley 11/25/20 47 vs Lipscomb 12/05/20 48 at South Carolina 03/02/21 49 vs South Carolina 03/02/21 40 vs Southern 12/09/20 40 at Texas A&M 03/07/20
MOST : at Nevada:	15 at Santa Clara 11/15/17 15 at New Mexico 01/07/17 20 vs Mississippi Valley 11/25/20 15 at Georgia 02/02/22 15 at South Carolina 03/02/21 14 at Texas A&M 03/07/20 13 vs Gardner-Webb 11/13/21  3-POINT FIELD GOALS ATTEMPTED: 39 vs South Dakota State 12/15/18 37 at Fesno State 01/12/19 37 vs San Jose State 02/21/18 34 vs San Jose State 02/9/19 34 at Pacific 11/18/17 40 vs Mississippi Valley 11/25/20 34 vs Lipscomb 12/05/20 35 at South Carolina 03/02/21 36 vs Southern 12/09/20
MOST : at Nevada: at Arkansas	15 at Santa Clara 11/15/17 15 at New Mexico 01/07/17 20 vs Mississippi Valley 11/25/20 15 at Georgia 02/02/22 15 at South Carolina 03/02/21 14 at Texas A&M 03/07/20 13 vs Gardner-Webb 11/13/21  3-POINT FIELD GOALS ATTEMPTED: 39 vs South Dakota State 12/15/18 37 vs San Jose State 01/12/19 38 vs San Jose State 01/09/19 34 at Pacific 11/18/17 40 vs Mississippi Valley 11/25/20 34 vs San Jose State 01/09/20 35 at Texas A&M 03/07/20 37 vs Southern 12/09/20 38 at Texas A&M 03/07/20 38-POINT FIELD GOAL PERCENTAGE: 600 (6-10) vs Morehead State 03/30/16 588 (10-17) at Fresno State 12/27/17
MOST : at Nevada: at Arkansas	15 at Santa Clara 11/15/17 15 at New Mexico 01/07/17 20 vs Mississippi Valley 11/25/20 15 at Georgia 02/02/22 15 at South Carolina 03/02/21 14 at Texas A&M 03/07/20 13 vs Gardner-Webb 11/13/21  3-POINT FIELD GOALS ATTEMPTED: 39 vs South Dakota State 12/15/18 37 at Fesno State 01/12/19 37 vs San Jose State 02/21/18 34 vs San Jose State 01/09/19 34 at Pacific 11/18/17 40 vs Mississippi Valley 11/25/20 34 vs Lipscomb 12/05/20 35 at Southern 12/09/20 36 at Texas A&M 03/07/20 37-POINT FIELD GOAL PERCENTAGE: 600 (6-10) vs Morehead State 03/30/16
MOST : at Nevada: at Arkansas	15 at Santa Clara 11/15/17 15 at New Mexico 01/07/17 20 vs Mississippi Valley 11/25/20 15 at Georgia 02/02/22 15 at South Carolina 03/02/21 14 at Texas A&M 03/07/20 13 vs Gardner-Webb 11/13/21  3-POINT FIELD GOALS ATTEMPTED: 39 vs South Dakota State 12/15/18 37 vs San Jose State 01/12/19 38 vs San Jose State 01/09/19 34 at Pacific 11/18/17 40 vs Mississippi Valley 11/25/20 34 vs Lipscomb 12/05/20 33 at South Carolina 03/02/21 33 vs Southern 12/09/20 34 at Texas A&M 03/07/20  3-POINT FIELD GOAL PERCENTAGE: 600 (6-10) vs Morehead State 03/30/16 588 (10-17) at Fresno State 12/27/17 579 (11-19) vs Southern Ilinois 12/22/17 550 (11/20) vs Oakland 11/23/16 667 (6-9) vs TCU 01/25/20
MOST : at Nevada: at Arkansas  BEST : at Nevada:	15 at Santa Clara 11/15/17 15 at New Mexico 01/07/17 20 vs Mississippi Valley 11/25/20 15 at Georgia 02/02/22 15 at South Carolina 03/02/21 14 at Texas A&M 03/07/20 13 vs Gardner-Webb 11/13/21  3-POINT FIELD GOALS ATTEMPTED: 39 vs South Dakota State 12/15/18 37 at Fesno State 01/12/19 37 vs San Jose State 02/21/18 34 vs San Jose State 02/21/18 34 vs San Jose State 01/09/19 35 vs Souther 12/05/20 36 at South Carolina 03/02/21 37 vs Southern 12/09/20 38 at South Carolina 03/02/21 39 vs Southern 12/09/20 30 at Texas A&M 03/07/20  3-POINT FIELD GOAL PERCENTAGE: 600 (6-10) vs Morehead State 03/30/16 588 (10-17) at Fresno State 12/27/17 579 (11-19) vs Southern Ilinois 12/22/17 550 (11/20) vs Oakland 11/23/16
MOST : at Nevada: at Arkansas  BEST : at Nevada:	15 at Santa Clara 11/15/17 15 at New Mexico 01/07/17 20 vs Mississippi Valley 11/25/20 15 at Georgia 02/02/22 15 at South Carolina 03/02/21 14 at Texas A&M 03/07/20 13 vs Gardner-Webb 11/13/21  3-POINT FIELD GOALS ATTEMPTED: 39 vs South Dakota State 12/15/18 37 vs San Jose State 01/12/19 38 vs San Jose State 01/09/19 34 at Pacific 11/18/17 40 vs Mississippi Valley 11/25/20 34 vs Lipscomb 12/05/20 33 at South Carolina 03/02/21 33 vs Southern 12/09/20 32 at Texas A&M 03/07/20  3-POINT FIELD GOAL PERCENTAGE: 600 (6-10) vs Morehead State 03/30/16 588 (10-17) at Fresno State 12/27/17 579 (11-19) vs Southern Ilinois 12/22/17 550 (11/20) vs Oakland 11/23/16 667 (6-9) vs TCU 01/25/20 571 (12-21) vs Georgia 01/09/21 536 (15-28) st Georgia 02/02/22 524 (11-21) at Missouri 02/15/22
MOST : at Nevada: at Arkansas  BEST : at Nevada:	15 at Santa Clara 11/15/17 15 at New Mexico 01/07/17 20 vs Mississippi Valley 11/25/20 15 at Georgia 02/02/22 15 at South Carolina 03/02/21 14 at Texas A&M 03/07/20 13 vs Gardner-Webb 11/13/21  3-POINT FIELD GOALS ATTEMPTED: 39 vs South Dakota State 12/15/18 37 vs San Jose State 01/12/19 38 vs San Jose State 01/09/19 39 vs San Jose State 01/09/19 30 vs San Jose State 01/09/19 31 at Pacific 11/18/17 40 vs Mississippi Valley 11/25/20 32 vs Southern 12/09/20 33 at South Carolina 03/02/21 33 vs Southern 12/09/20 34 vs Lipscomb 12/05/20 35 POINT FIELD GOAL PERCENTAGE: 600 (6-10) vs Morehead State 03/30/16 588 (10-17) at Fresno State 12/27/17 579 (11-19) vs Southern Ilinois 12/22/17 550 (11/20) vs Oakland 11/23/16 667 (6-9) vs TCU 01/25/20 571 (12-21) vs Georgia 01/09/21 536 (15-2) s Georgia 01/09/21 536 (15-2) s deorgia 02/02/22 524 (11-21) at Missouri 02/15/22 550 (20-40) vs Mississispipi Valley 11/25/20
MOST : at Nevada: at Arkansas  BEST : at Nevada:	15 at Santa Clara 11/15/17 15 at New Mexico 01/07/17 20 vs Mississippi Valley 11/25/20 15 at Georgia 02/02/22 15 at South Carolina 03/02/21 14 at Texas A&M 03/07/20 13 vs Gardner-Webb 11/13/21  3-POINT FIELD GOALS ATTEMPTED: 39 vs South Dakota State 12/15/18 37 vs San Jose State 01/12/19 38 vs San Jose State 01/09/19 34 at Pacific 11/18/17 40 vs Mississippi Valley 11/25/20 34 vs Lipscomb 12/05/20 33 at South Carolina 03/02/21 33 vs Southern 12/09/20 32 at Texas A&M 03/07/20  3-POINT FIELD GOAL PERCENTAGE: 600 (6-10) vs Morehead State 03/30/16 588 (10-17) at Fresno State 12/27/17 579 (11-19) vs Southern Ilinois 12/22/17 550 (11/20) vs Oakland 11/23/16 667 (6-9) vs TCU 01/25/20 571 (12-21) vs Georgia 01/09/21 536 (15-28) st Georgia 02/02/22 524 (11-21) at Missouri 02/15/22
MOST : at Nevada: at Arkansas  BEST : at Nevada:	15 at Santa Clara 11/15/17 15 at New Mexico 01/07/17 20 vs Mississippi Valley 11/25/20 15 at Georgia 02/02/22 15 at South Carolina 03/02/21 14 at Texas A&M 03/07/20 13 vs Gardner-Webb 11/13/21  3-POINT FIELD GOALS ATTEMPTED: 39 vs South Dakota State 12/15/18 37 at Fesno State 01/12/19 37 vs San Jose State 02/21/18 34 vs San Jose State 02/21/18 34 vs San Jose State 01/09/19 34 at Pacific 11/18/17 40 vs Mississippi Valley 11/25/20 34 vs Lipscomb 12/05/20 33 at South Carolina 03/02/21 33 vs Southern 12/09/20 32 at Texas A&M 03/07/20 3-POINT FIELD GOAL PERCENTAGE: 600 (6-10) vs Morehead State 03/30/16 588 (10-17) at Fresno State 12/27/17 579 (11-19) vs Southern Ilinois 12/22/17 550 (11/20) vs Oakland 11/23/16 667 (6-9) vs TCU 01/25/20 571 (12-21) vs Georgia 01/09/21 536 (15-28) at Mississippi Valley 11/25/20  MOST FREE THROWS MADE: 39 vs Morehead State 04/01/16 36 vs Rhode Island 11/13/17
MOST : at Nevada: at Arkansas  BEST : at Nevada:	15 at Santa Clara 11/15/17 15 at New Mexico 01/07/17 20 vs Mississippi Valley 11/25/20 15 at Georgia 02/02/22 15 at South Carolina 03/02/21 14 at Texas A&M 03/07/20 13 vs Gardner-Webb 11/13/21  3-POINT FIELD GOALS ATTEMPTED: 39 vs South Dakota State 12/15/18 37 vs San Jose State 01/12/19 38 vs San Jose State 01/09/19 39 vs San Jose State 01/09/19 30 vs San Jose State 01/09/19 31 at Pacific 11/18/17 40 vs Mississippi Valley 11/25/20 32 vs Southern 12/09/20 33 at South Carolina 03/02/21 33 vs Southern 12/09/20 34 vs Lipscomb 12/05/20 35 POINT FIELD GOAL PERCENTAGE: 600 (6-10) vs Morehead State 03/30/16 588 (10-17) at Fresno State 12/27/17 579 (11-19) vs Southern Ilinois 12/22/17 550 (1/20) vs Oakland 11/23/16 667 (6-9) vs TCU 01/25/20 571 (12-21) vs Georgia 01/09/21 536 (15-2) vs Georgia 01/09/21 536 (15-2) vs Georgia 01/09/21 536 (15-2) vs Morehead State 04/01/16 36 vs Rhode Island 11/13/17 35 vs Tulsa 11/22/18
MOST : at Nevada: at Arkansas  BEST : at Nevada:	15 at Santa Clara 11/15/17 15 at New Mexico 01/07/17 20 vs Mississippi Valley 11/25/20 15 at Georgia 02/02/22 15 at South Carolina 03/02/21 14 at Texas A&M 03/07/20 13 vs Gardner-Webb 11/13/21  3-POINT FIELD GOALS ATTEMPTED: 39 vs South Dakota State 12/15/18 37 at Fesno State 01/12/19 37 vs San Jose State 02/21/18 34 vs San Jose State 02/21/18 34 vs San Jose State 01/09/19 34 at Pacific 11/18/17 40 vs Mississippi Valley 11/25/20 33 at South Carolina 03/02/21 33 vs Southern 12/09/20 32 at Texas A&M 03/07/20 33-POINT FIELD GOAL PERCENTAGE: 600 (6-10) vs Morehead State 03/30/16 588 (10-17) at Fresno State 12/27/17 579 (11-19) vs Southern Ilinois 12/22/17 vs Oakland 11/23/16 667 (6-9) vs TCU 01/25/20 571 (12-21) vs Georgia 02/09/21 536 (15-28) at Georgia 02/09/21 537 (10-21) vs Mississispipi Valley 11/25/20  MOST FREE THROWS MADE: 39 vs Morehead State 04/01/16 36 vs Rhode Island 11/13/17 35 vs Tulsa 11/22/18 31 at Wyoming 01/14/17 36 vs LSU 03/04/20
MOST : at Nevada:  BEST : at Nevada: at Arkansas	15 at Santa Clara 11/15/17 15 at New Mexico 01/07/17 20 vs Mississippi Valley 11/25/20 15 at Georgia 02/02/22 15 at South Carolina 03/02/21 14 at Texas A&M 03/07/20 13 vs Gardner-Webb 11/13/21  3-POINT FIELD GOALS ATTEMPTED: 39 vs South Dakota State 12/15/18 37 vs San Jose State 02/21/18 34 vs San Jose State 02/21/18 34 vs San Jose State 01/09/19 34 at Pacific 11/18/17 40 vs Mississippi Valley 11/25/20 34 vs Southern 12/09/20 32 at Texas A&M 03/07/20 33 at South Carolina 03/02/21 33 vs Southern 12/09/20 32 at Texas A&M 03/07/20 33-POINT FIELD GOAL PERCENTAGE: 600 (6-10) vs Morehead State 03/30/16 658 (10-17) at Fresno State 12/27/17 579 (11-19) vs Southern Ilinois 12/22/17 550 (11/20) vs Oakland 11/23/16 667 (6-9) vs TCU 01/25/20 571 (12-21) vs Georgia 01/09/21 at Georgia 02/02/22 at Missouri 02/15/22 500 (20-40) vs Mississippi Valley 11/25/20  MOST FREE THROWS MADE: 39 vs Morehead State 04/01/16 36 vs Rhode Island 11/13/17 37 vs Tulsa 11/22/18 31 at Wyoming 01/14/17

МС	OST FREE THROWS ATTEMPTED:
at Nevada:	45 vs Morehead State 04/01/16 44 vs Rhode Island 11/13/17
	43 at Pacific 11/21/15
	42 vs Tulsa 11/22/18
at Arkansas	54 vs LSU 03/04/20 43 vs Alabama 02/24/21
	40 vs South Carolina 01/29/20
	39 at Missouri 02/08/20
RF	36 at Tennessee 02/11/20 EST FREE THROW PERCENTAGE:
at Nevada:	.929 (13-14) vs Loyola-Chicago 03/22/18
	.929 (13-14) at Cal State Fulerton 11/28/15 .900 (18-20) at Pacific 11/18/17
at Arkansas	1.000 (11-11) vs Duke 03/26/22
	.944 (17-18) vs Oklahoma 12/11/21
	.944 (17-18) at LSU 01/08/20 .929 (13-14) vs Mississippi State 02/02/21
	.923 (12-13) at South Carolina 03/02/21
	.917 (11-12) vs South Dakota 11/22/19
at Nevada:	MOST REBOUNDS: 61 at Pacific 11/21/15
	60 vs Fresno Pacific 12/09/15
	57 vs Fresno State 02/13/16 53 at UNLV 02/20/16
	50 vs San Jose State 12/28/16
at Arkansas	58 Oral Roberts 12/20/20
	58 vs Mississippi Valley 11/25/20 54 vs Lipscomb 12/05/20
	54 vs Lipscomb 12/05/20 47 vs Central Arkansas 12/01/21
	46 3x - LAST at Alabama 02/12/22
	MOST OFFENSIVE REBOUNDS: 25 at Pacific 11/21/15
at Nevada:	19 vs Fresno Pacific 12/09/15
	19 vs Fresno State 02/13/16
-	19 vs Florida 03/21/19
at Arkansas	24 vs Oral Roberts 12/20/20 21 at Alabama 02/12/22
	20 at Texas A&M 01/08/22
	20 vs Mississippi Valley 11/25/20 18 vs Cincinnati 11/23/21
	18 vs Oral Roberts 03/27/21
	MOST DEFENSIVE REBOUNDS:
at Nevada:	43 vs Fresno State 02/13/16
	42 vs San Jose State 12/28/16 41 vs Fresno Pacific 12/09/15
	40 vs Little Rock 11/16/18
at Arkansas	44 vs Lipscomb 12/05/20
	38 vs Mississippi Valley 11/25/20 36 vs LSU 02/27/21
	36 vs Valparaiso 12/21/19
	35 vs Rice 11/05/19
at Nevada:	MOST ASSISTS: 29 vs Holy Names 11/30/15
at Herada.	27 at Santa Clara 11/15/17
	25 vs Illinois State 11/29/17
	25 at New Mexico 01/07/17 24 vs UC Davis 12/19/17
at Arkansas	24 VS OC DAVIS 12/19/17 26 VS Central Arkansas 12/12/20
	26 vs Mississippi Valley 11/25/20
	23 at Georgia 02/02/22 23 vs Gardner-Webb 11/13/21
	22 vs Central Arkansas 12/01/21
	22 at Vanderbilt 01/23/21
at Novada	MOST STEALS:
at Nevada:	15 vs San Jose State 01/09/19 15 vs Utah State 01/02/19
	13 at New Mexico 12/30/15
	12 vs New Mexico 01/28/17
at Arkansas	11 4x 16 vs Central Arkansas 12/01/21
ar Hi kali2d2	16 vs Central Arkansas 12/01/21 15 at Georgia Tech 11/25/19
	14 vs Texas A&M 01/22/22
	14 vs Auburn 02/04/20 14 vs Rice 11/05/19
	13 5x - LAST: vs Fordham 11/11/22
	13 5x - LAST: vs Fordham 11/11/22 MOST BLOCKED SHOTS:
at Nevada:	13 5x - LAST: vs Fordham 11/11/22  MOST BLOCKED SHOTS: 11 at Oregon State 12/05/15
at Nevada:	13 5x - LAST: vs Fordham 11/11/22  MOST BLOCKED SHOTS:  11 at Oregon State 12/05/15 10 at Wyoming 01/20/16
at Nevada:	13 5x - LAST: vs Fordham 11/11/22  MOST BLOCKED SHOTS: 11 at Oregon State 12/05/15
	13 5x - LAST: vs Fordham 11/11/22  MOST BLOCKED SHOTS:  11 at Oregon State 12/05/15 10 at Wyoming 01/20/16 10 vs Holy Names 11/30/15 9 vs UNLV 03/08/18 9 at New Mexico 01/07/17
at Nevada: at Arkansas	13 5x - LAST: vs Fordham 11/11/22  MOST BLOCKED SHOTS:  11 at Oregon State 12/05/15 10 at Wyoming 01/20/16 10 vs Holy Names 11/30/15 9 vs UNLV 03/08/18 9 at New Mexico 01/07/17 11 vs Alabama 02/24/21
	13 5x - LAST: vs Fordham 11/11/22  MOST BLOCKED SHOTS:  11 at Oregon State 12/05/15 10 at Wyoming 01/20/16 10 vs Holy Names 11/30/15 9 vs UNLV 03/08/18 9 at New Mexico 01/07/17
	13 5x - LAST: vs Fordham 11/11/22  MOST BLOCKED SHOTS:  11 at Oregon State 12/05/15 10 at Wyoming 01/20/16 10 vs Holy Names 11/30/15 9 vs UNLV 03/08/18 9 at New Mexico 01/07/17 11 vs Alabama 02/24/21 10 vs Elon 12/21/21 10 vs Texas Southern 11/19/19 8 5x - LAST: vs Central Arkansas 12/12/20
at Arkansas	13 5x - LAST: vs Fordham 11/11/22  MOST BLOCKED SHOTS:  11 at Oregon State 12/05/15 10 at Wyoming 01/20/16 10 vs Holy Names 11/30/15 9 vs UNLV 03/08/18 9 at New Mexico 01/07/17 11 vs Alabama 02/24/21 10 vs Texas Southern 11/19/19 8 5x - LAST: vs Central Arkansas 12/12/20  MOST TURNOVERS:
at Arkansas	13 5x - LAST: vs Fordham 11/11/22  MOST BLOCKED SHOTS:  11 at Oregon State 12/05/15 10 at Wyoming 01/20/16 10 vs Holy Names 11/30/15 9 vs UNLV 03/08/18 9 at New Mexico 01/07/17 11 vs Alabama 02/24/21 10 vs Elon 12/21/21 10 vs Texas Southern 11/19/19 8 5x - LAST: vs Central Arkansas 12/12/20  MOST TURNOVERS: 21 at Texas Tech 12/05/17
	13 5x - LAST: vs Fordham 11/11/22  MOST BLOCKED SHOTS:  11 at Oregon State 12/05/15 10 at Wyoming 01/20/16 10 vs Holy Names 11/30/15 9 vs UNLV 03/08/18 9 at New Mexico 01/07/17 11 vs Alabama 02/24/21 10 vs Texas Southern 11/19/19 8 5x - LAST: vs Central Arkansas 12/12/20  MOST TURNOVERS:

MUSS		IS IN TH					
3 nt EU 111	2015-16			2018-19	<b>2019-20</b> 115 / 5	2020-21	
3-pt FG Att A-Turnover Ratio	176 / 8 232 / 9		29 / 2 2 / 1	51/2 15/1	140 / 4	26 / 3 103 / 2	105 / 7 110 / 4
Assists/Gm	220 / 9	32/1	27/2	75 / 3	226 / 10	80/4	116/7
Blocks/Gm	7/1	64/3	74 / 2	100 / 2	84/9	17/4	71 / 8
Def Reb/Gm	19/1	31/2	92/6	31/2	287 / 12	33/2	52/3
Fewest Fouls Fewest TO	342 / 1 335 / 1		253 / 9 24 / 1	184 / 6 21 / 1	322 / 12 <b>59 / 1</b>	329 / 13 320 / 10	323 / 10 291 / 7
FG Pct	251 / 9		60/3	68 / 4	147 / 6	100 / 4	218 / 10
FG Pct Defense	28/2	120 / 7	140 / 4	42/3	169 / 12	70/5	58 / 4
FT Attempts	2/1	13 / 1	16 / 2	16 / 1	8 / 2	5/1	1/1
FT Made FT Pct	43/2	<b>24 / 2</b> 159 / 6	9 / 2 66 / 2	17 / 1 167 / 6	<b>3/1</b> 102/6	2/1 68/4	1/1 32/1
Off Reb/Gm	76/2	132 / 3	255 / 7	205 / 6	325 / 14	44/8	107 /11
Fouls/Gm	275 / 8		95/1	126 / 3	311 / 11	131 / 3	189 / 6
Reb Margin	4/2	72/1	232 / 81	97/3	342 / 14	56/3	89/6
Scoring Defense Scoring Margin	177 / 5 117 / 5	151 / 6 39 / 1	191 / 6 27 / 1	55/1 9/1	185 / 9 70 / 4	189 / 8 24 / 1	145 / 9 53 / 5
Scoring Offense	113 / 5	37/1	18/2	28/1	56/5	11/2	50 / 4
Steals/Gm	98/3	262 / 8	174 / 6	172 / 4	41/1	48 / 4	72 / 8
3 Pt FG Defense	59 / 2	18/2	20/1	113 / 3	1/1	174 / 9	125 / 11
3 PT FG/Game 3 PT FG Pct	323 / 11 314 / 11		31/3 26/2	74 / 3 155 / 6	143 / 4 175 / 5	169 / 5 198 / 7	279 / 11 320 / 11
3 PT FGM	251 / 9		15/2	59/2	129 / 4	39 / 4	182 / 7
Total Assists	112 / 2	30/2	10/1	69/2	251 / 10	12/1	40 / 4
Total Blocks	3/1	50/3	44/1	88 / 2	81/7	3/2	37 / 5
Total Rebounds	2/1 18/1	25/3	44 / 2 171 / 6	63 / 2 72 / 4	306 / 14 322 / 14	4/3 18/2	<b>8/2</b> 50/5
Total Rebs/Gm Total Steals	40 / 3	41/1 208/9	85 / 2	157 / 4	34/1	5/2	25/6
Turnover Margin	184 / 5	169 / 7	22/2	22/1	9/1	58/2	40 / 4
Turnovers Forced	154 / 5		191 / 6	127 / 3	29/1	52/7	42 / 5
Fewest TO/Gm W-L Pct	208 / 7 93 / 3	26/2 17/1	4/1 17/1	13/1 7/1	<b>47 / 1</b> 89 / 5	151 / 3 17 / 2	133 / 4 36 / 4
				- 1/1	07   3	11/6	70 / 7
at Arkansas	21 20	vs Rice	11/05/19 ouri 03/1	2/21			
	20		essee 01				
	20 19	vs Austi	n Peay 1	2/03/19			
	19	at LSU 0 vs Valpa		/21/19			
			ST FO				
at Nevada:	38	at Wichi					
	30	at New N					
	30 28	at New Mat Utah					
at Arkansas	32		ouri 02/0				
	28	Missour	i 01/02/2	21			
	28 26		A&M 03		/05/22 &	02/11/20	
	20	ZX 1031 0	it lellile	3366 03/	03/22 α	02/11/20	
		<b>T A</b>			2116		
<u>oppon</u>	<u>ILN</u>				<u>6HS</u>	<u>(at A</u>	<u>(rk):</u>
POINTS	99	at Georg	jia 02/29	/20			
	92 90	at LSU 0 at Alaba		3/21			
	90	vs LSU 0		)/LI			
FG MADE	38	at Georg		/20			
	34	at LSU Ó	1/13/21				
	31	vs Texas					
	31 31	at Texas vs Hofst					
	31	5 other					
				7			_

POINTS	99 at Georgia 02/29/20
	92 at LSU 01/13/21
	90 at Alabama 01/16/21
	90 vs LSU 03/04/20
FG MADE	38 at Georgia 02/29/20
	34 at LSU 01/13/21
	31 vs Texas A&M 02/12/22
	31 at Texas A&M 01/08/22
	31 vs Hofstra 12/18/21
	31 5 other times
FG ATTEMPTS	80 vs Auburn 02/08/22
	76 vs LSU 02/21/27
	72 vs LSU 03/02/22
	72 at South Carolina 02/03/21
	72 vs Mississippi Valley 11/25/20
	72 vs Valparaiso 12/21/19
FG PCT	.588 (30-51) vs Mississippi State 02/15/20
	.567 (38-67) at Georgia 02/29/20
	.564 (31-55) at Texas A&M 01/09/22
	.549 (28-51) vs Oklahoma 12/11/21
	.547 (29-53) vs Duke 03/26/22
3 PT MADE	17 vs Northern Iowa 11/17/21
	15 at Alabama 01/16/21
	15 at Auburn 12/30/20
	14 at Kentucky 02/09/21
	13 5x: LAST vs Oklahoma 12/11/21
3 PT ATT	39 vs Mississippi Valley 11/25/20
	37 vs Northern Iowa 11/17/21
	33 vs Alabama 02/24/21
	32 vs Auburn 02/08/22
	32 at Missouri 02/13/21
3 PT PCT	.667 (12-18) at Tennessee 03/05/22
	.591 (13-22) vs Oklahoma 12/11/21
	.538 (14-26) at Kentucky 02/09/21
	.533 (8-15) vs Texas A&M 03/12/22
	.533 (8-15) vs Baylor 03/29/21

FT MADE	34 at Missouri 02/08/20
	28 vs Missouri 01/02/21
	27 vs LSU 03/11/22
	27 at Mississippi State 01/22/20
	25 at Ole Miss 01/11/20
FT ATTEMPTS	44 at Missouri 02/08/20
	39 vs Missouri 01/02/21
	33 vs South Carolina 01/29/20
	31 vs LSU 03/11/22
	31 at Texas A&M 03/07/20
FT PCT	31 at Mississippi State 01/22/20
FIPUI	1.000 (13-13 at 0le Miss 01/26/22 1.000 (14-14) vs Florida 02/16/21
	.962 (25-26) at Ole Miss 01/11/20
	.950 (19-20) vs Texas A&M 101/22/22
	.947 (18-19) vs LSU 03/02/22
REBOUNDS	60 vs Auburn 02/08/22
KEDUUNDS	53 at LSU 01/08/20
	52 at Missouri 02/08/20
	51 vs Missouri 01/02/21
OFF REB	24 vs Auburn 02/08/22
OTT NED	23 at LSU 01/08/20
	22 vs LSU 03/02/22
	16 vs Kentucky 02/26/22
DEF REB	41 vs Missouri 01/02/21
J 2. 1125	37 at Georgia Tech 11/25/19
	36 vs Auburn 02/08/22
	35 vs Kentucky 01/18/20
ASSISTS	18 vs Texas A&M 03/12/22
	18 vs Oklahoma 12/11/21
	18 at Kentucky 02/09/21
	18 at Alabama 01/16/21
	17 8x (5 this year) last at Tennessee 03/05/22
STEALS	12 at Mississippi State 12/29/21
	12 at Alabama 01/16/21
	11 vs Texas A&M 01/22/22
	10 5x - LAST: at Texas A&M 01/08/22
BLOCKS	9 at Texas A&M 01/08/22
	9 vs Auburn 01/20/21
	9 at Tennessee 01/06/21
	7 at Oklahoma State 01/30/21
	7 vs Oral Roberts 12/20/20
TURNOVERS	30 vs Fordham 11/11/22
	27 vs Rice 11/05/19
	26 vs Mississippi State 02/02/21
	25 vs Central Arkansas 12/01/21
	24 at Georgia Tech 11/25/19
	24 vs Texas Southern 11/19/19
FOULS	35 vs LSU 03/04/20
	33 vs South Carolina 01/29/20
	32 vs Alabama 02/24/21
	29 vs West Virginia 01/29/22
	29 vs Missouri 01/02/21

# **ARKANSAS TEAM GAME LOWS:**

ANNAN	JAJ I	EAM GAME LUWS.
FEWEST PTS		Mexico State 03/19/22
		essee 02/19/22
		ama 01/16/21
		da 02/18/20
		ssippi State 02/02/21
		essee 02/11/20
FEWEST FG		Mexico State 03/19/22
		essee 02/11/20
		essee 02/19/22
		ouri 01/02/21
		ucky 01/18/20
FEWEST FGA		h Texas 11/12/19
		in Peay 12/03/19
LOWEST FOR		essee 02/11/20
LOWEST FG%	.275 (14-51)	
	.268 (19-71)	
	.305 (18-59)	
	.306 (15-49)	at Tennessee 02/11/20 at Alabama 02/12/22
FEWERT ORT FO	.314 (22-70)	
FEWEST 3PT FG		h Carolina 01/18/22 Roberts 03/27/21
		ham 11/11/22
	2 vs Micci	ssippi State 02/02/21
	2 vs Ford 2 vs Missi 3 11x - LAS	ST vs New Mexico State 03/19/22
FEWEST 3 FGA		Roberts 03/27/21
TEWESTSTON		01/25/20
		h Carolina 01/18/22
		or 03/29/21
		lotte 12/07/21
LOWEST 3 PT%	.000 (0-11)	vs South Carolina 01/18/22
	.111 (1-9)	vs Oral Roberts 03/27/21
	.125 (2-16)	vs Fordham 11/11/22
	.118 (2-17)	vs Mississippi State 02/02/21
	.136 (3-22)	vs Kansas State 11/22/21
	.167 (3-18)	vs LSU 03/12/22
	.167 (4-24)	vs Oral Roberts 12/20/20
	.167 (3-18)	vs Northern Kentucky 11/30/19

FEWEST FT	4	at Georgia 02/02/22
	4	at Oklahoma State 01/30/21
	6	at Mississippi State 01/22/20
FEWEST FTA	7	vs Rice 11/05/19
FEMESI FIA	7	at Georgia 02/02/22 at Oklahoma State 01/30/21
	8	at Ole Miss 01/26/22
	8	vs Central Arkansas 12/12/20
LOWEST FT%		(8-17) vs Southern 12/09/20
		(13-26) vs Central Arkansas 12/01/21
		(8-15) vs Vanderbilt 01/15/20 (6-11) at Mississippi State 01/22/20
		(9-16) vs Penn 11/28/21
FEWEST REBS	23	vs Missouri 02/22/20
	24	vs North Texas 11/12/19
	24	at LSU 01/08/20
	25 25	vs Duke 03/26/22 at Texas A&M 03/07/20
FEWEST OFF REB	2	vs Missouri 02/22/20
TEWEST OFF RED	3	vs New Mexico State 03/19/22
	3	at LSU 01/08/20
	3	at Georgia Tech 11/25/19
	4	at Ole Miss 01/26/22 vs North Texas 11/12/19
FEWEST DEF REB	15	at Florida 02/18/20
TEWEST DET KED	17	vs Duke 03/26/22
	18	at Tennessee 02/11/20
	18	vs TCU 01/25/20
FFWFST ASSISTS	19	vs Mississippi State 02/15/20
LEME21 Y221212	6 7	at Tennessee 02/11/20 vs Kansas State 11/22/21
	7	vs Missouri 01/02/21
	7	at Alabama 02/01/20
	8	8x - last vs South Carolina 01/18/22
FEWEST STEALS	0	vs Texas Tech 03/21/21
	2	vs New Mexico State 03/19/22 at Tennessee 01/06/21
	4	4x - LAST: vs West Virginia 01/29/22
FEWEST BLOCKS	0	at Alabama 02/12/22
	1	vs New Mexico State 03/19/22
	1	vs Texas Tech 03/21/21
	1	vs Georgia 01/09/21 vs Northern Kentucky 11/30/19
	i	vs South Carolina 01/29/20
	i	vs Mississippi State 02/15/20
	1	at Florida 02/18/20
FEWEST TO	5	vs New Mexico State 03/19/22
	5 5	vs Northern Iowa 11/17/21 vs LSU 03/04/20
	5 6	at Florida 02/22/22
	6	vs Mississippi State 02/05/22
	6	at Kentucky 02/09/21
	6	at Georgia 02/29/20
FOULS	6	vs Mercer 11/09/21
	10 12	vs Southern 12/09.20 vs Mississippi Valley 11/25/20
	14	6x: Last: at Ole Miss 01/26/22
	_	

# **OPPONENT GAME LOWS (at Ark):**

UPPUN	ENT GAME LUWS (at AFK).
FEWEST PTS	43 vs Missouri 01/12/22
	43 vs Rice 11/05/19
	43 vs North Texas 11/12/19
	44 vs Southern 12/09/20
	45 vs Mississippi State 02/02/21
FEWEST FG	14 vs Missouri 01/12/22
	15 vs Mississippi State 02/02/21
	15 vs Lipscomb 12/05/20
	16 vs Tennessee 02/19/22
	16 vs Rice 11/05/19
FEWEST FGA	45 vs Fordham 11/11/22
	45 vs Texas A&M 01/04/20
	46 at Florida 02/18/20
	48 vs Vanderbilt 01/15/20
	48 vs Missouri 01/12/22
LOWEST FG%	.254 (15-59) vs Lipscomb 12/05/20
	.271 (16-59) vs Tennessee 02/19/22
	.286 (18-63) vs Southern 12/09/20
	.286 (16-56) vs Rice 11/05/19
	.292 (14-48) vs Missouri 01/12/22
FEWEST 3PT FG	1 vs Ole Miss 01/27/21
	1 vs Southern 12/09/20
	2 7x - LAST: vs Missouri 01/12/22
FEWEST 3 FGA	7 vs Mississippi State 02/15/20
	10 vs Duke 03/26/22
	11 vs Texas Southern 11/19/19
	12 vs Mississippi State 02/05/22
	12 vs South Dakota 11/22/19
	12 at Georgia Tech 11/25/19
LOWEST 3 PT%	.063 (1-116) vs Ole Miss 01/27/21
	.077 (1-13) vs Southern 12/09/20
	.080 (2-25) vs Rice 11/05/19
	.118 (2-17) vs North Texas 11/12/19
	.125 (2-16) vs Missouri 01/12/22
	.125 (2-16) vs Montana 11/16/19

I FEWEST FT	3	vs Alabama 02/24/21
1	3	vs Mississippi Valley 11/25/20
	5	vs Elon 12/21/21
1	6	vs New Mexico State 03/19/22
	6	vs LSU 02/27/21
FEWEST FTA	3	vs Alabama 02/24/21
ILWESTTIA	6	vs Mississippi Valley 11/25/20
1	9	vs Elon 12/21/21
1	10	vs New Mexico State 03/19/22
1	10	vs Texas A&M 03/06/21
1	10	vs Southern 12/09/20
LOWEST FT%	_	(3-8) vs Alabama 02/24/21
LOWESTITA		(7-15) vs Central Arkansas 12/01/21
1		(8-17) vs Auburn 02/08/22
		(12-24) vs South Carolina 01/18/22
1		(6-12) vs LSU 02/27/21
		(9-18) at Indiana 12/29/19
FEWEST REBS	21	vs Charlotte 12/01/21
I LWEST KEDS	22	vs Mercer 11/09/21
	26	vs West Virginia 01/29/22
	27	vs Elon 12/21/21
	27	vs Rice 11/05/19
	28	4x - last vs Penn 11/28/21
FEWEST OFF REBS	4	vs Charlotte 12/01/21
TEMEST OF REDS	4	vs Mercer 11/09/21
	4	vs Mississippi State 02/15/20
	4	vs Vanderbilt 01/15/20
	5	7x - LAST: vs New Mexico State 03/19/22
FEWEST DEF REBS	17	vs Charlotte 12/01/21
TEMEST SET NESS	18	vs Mercer 11/09/21
	18	vs Baylor 03/29/21
	19	vs West Virginia 01/29/22
	19	vs Elon 12/21/21
FEWEST ASSISTS	5	vs Southern 12/09/20
	6	vs Florida 02/16/21
	6	at Ole Miss 01/11/20
	6	at Missouri 02/08/20
	7	5x - LAST vs Fordham 11/11/22
FEWEST STEALS	0	vs Vanderbilt 01/15/20
	1	vs Vermont 03/19/22
	1	vs Cincinnati 11/23/21
	1	at Kentucky 02/09/21
	1	at LSU 01/08/20
	2	vs Mississippi State 02/05/22
	2	vs LSU 02/27/21
	2	at Georgia 02/29/20
FEWEST BLKS	0	vs Fordham 11/11/22
	0	vs Hofstra 12/18/21
	0	vs Georgia 01/09/21
	0	Southern 12/09/20
	0	vs North Texas 11/12/19
	0 1	vs Austin Peay 12/03/19
FEWECT TO		13x - LAST: vs Vanderbilt 01/04/21
FEWEST TO	5	at Tennessee 01/06/21
	6	vs Vermont 03/19/22
	7 8	vs Lipscomb 12/05/20
FEWEST FOULS	12	vs LSU 02/27/21
LEMEST LOOPS	12 12	at Tennessee 01/06/21
	12 14	vs Central Arkansas 12/12/20
	14	6x - LAST: at Georgia 02/02/22

# IN HIS FIRST SEVEN YEARS AS A COLLEGIATE HEAD COACH

- » Twice led the NCAA in Free Throws Made (2016 and 2022).
- » Led the NCAA in Free Throw Attempts (2022)
- » Led the NCAA in 3-pt FG Pct Defense (2020)
- » Ranked 1st (4x) or 2nd (3x) seven times in the league in FT Made
- » Ranked 1st (5x) or 2nd (2x) seven times in the league in FT Attempts
- » 7x Ranked among NCAA top 25 in FT Made AND FT Attempts
- » 4x Led the league in Scoring Margin (2017, '18, '19, '21)
- » 4x Led the league in Fewest Turnovers (2017, '18, '19, '20)
- » 3x Led the league in Overall W-L Percentage (2017, '18, '19)
- » 3x Led the league in Assist-To-TO Ratio (2017, '18, '19)
- » 3x In NCAA top 20 in 3PTFG% Defense (2017, '18, '20)

# OTHER TEAM HIGHLIGHTS

- » 2nd in the NCAA in Assist-To-TO Ratio (2018)
- » 2nd in the NCAA in Total Rebounds (2016)
- » 2nd in the NCAA in Free Throws Made (2021)
- » 3rd in the NCAA in Total Blocked Shots (2016)
- » 4th in the NCAA in Rebound Margin (2016)
- » 4th in the NCAA in Fewest TO Per Gm (2018)
- » 7th in the NCAA in Blocks Per Game (2016)
- » 8th in the NCAA in Total Rebounds (2022)
- » 9th in the NCAA in Scoring Margin (2019)
- » 9th in the NCAA in Turnover Margin (2020)
- » 10th in the NCAA in Total Assists (2018)

# PLAYER HIGHLIGHTS

- » 6 Players in the NBA over past three years
- » 4x Players led his league in 3-PT FG Made AND 3-PT FG Attempts
- » 3x Player led his league in points scored
- » 4 All-Americans
- (Caleb Martin 2x, Mason Jones. Moses Moody, JD Notae)
- » 19 All-Conference Honors
- » 6 All-Defensive Team Honors
- 3 Conference Newcomers of the Year **>>**
- 3 Conference 6th Man Award
- » 2 Conference Players of the Year
- 2 Conference Freshman of the Year
- 1 Conference Defensive Player of the Year

# **MUSSELMAN MILESTONE WINS**

### OVERALL

1	11/13/15	vs Coastal Carolina (Honolulu, Hawaii)	73-56
100	01/24/19	Colorado State (Reno, Nev.)	100-60
150	03/02/21	at South Carolina (Columbia, S.C.)	101-73
AT.	A DIV A NIC	A.C.	

AT ARKANSAS 1 11/05/19 Rice (Fayetteville, Ark.)

91-43 50 11/23/21 vs Cincinnati (Kansas City, Mo.) 73-67

# **MUSSELMAN PLAYERS OF NOTE**

# **CODY MARTIN**

• Charlotte Hornets (Free Agent) • 2019-pres.

2x All-Mountain West (2018 and 2019)

# **CALEB MARTIN**

- · Hornets (2019 2nd Rd / 36th pick) · Heat 2021-pres.
- 2x First Team All-America (2018 and 2019)

# JORDAN CAROLINE

3x First Team All-Mountain West (2018 and 2019)

# **CAM OLIVER**

- Rockets (2021 Free Agent)
- · Led Australian NBL in rebounding in 2020

## **JALEN HARRIS**

• Toronto Raptors (2nd Rd / 59th pick) • 2020

#### **ISAIAH JOE**

**ARKANSAS** • 76ers (2nd Rd • 49th pick) 2020-22; Thunder 2022-pres. **MASON JONES ARKANSAS** 

• Rockets & 76ers (2021 Free Agent) • G League 2022-pres

· 2020 All-American & 2020 SEC Player of the Year

#### **MOSES MOODY ARKANSAS** Golden State Warriors (1st Rd •14th pick) • 2021

- 1st "one-and-done" in Arkansas history
- · 2021 All-American & 2021 SEC Freshman of the Year

- 2021 Bleacher Report's National & SEC 6th Man of the Year
- 2022 All-American and consensus 1st team All-SEC

## **JAYLIN WILLIAMS**

Away:

**ARKANSAS** 

.1-0 at Arkansas

0-0 at Arkansas

**NEVADA** 

**NEVADA** 

**NEVADA** 

**NEVADA** 

**NEVADA** 

• OKC Thunder (2nd Rd • 34th pick) 1st team All-SEC / Defensive All-SEC

# **MUSSELMAN RECORD • POINTS SCORED**

Scoring Belo	w 50 Points:	0-0
- At Arkansas	•••••	0-0
		0-0 at Arkansas
		0-0 at Arkansas
		0-0 at Arkansas
Scoring 50-5	9 Points:	2-9
		0-0 at Arkansas
		0-1 at Arkansas
		1-0 at Arkansas
	69 Points:	20-20
- At Arkansas	•••••	8-2 at Arkansas
Home:	11-4	8-2 at Arkansas
Away:	5-10	3-4 at Arkansas
		1-3 at Arkansas
Scoring 70-7		66-23
- At Arkansas	•••••	28-12 19-3 at Arkansas
Home:	38-5	19-3 at Arkansas
Away:	15-13	3-7 at Arkansas
Neutral:	13-5	9-2 at Arkansas
Scoring 80-8	39 Points:	61-5
- At Arkansas	•••••	19-3
		13-0 at Arkansas
Away:	16-3	4-2 at Arkansas
		2-1 at Arkansas
Scoring 90-9		25-1
- At Arkansas	•••••	10-0
		7-0 at Arkansas
		3-0 at Arkansas
Neutral:	1-0	0-0 at Arkansas
Scoring 100	or More Points:	11-1
	•••••	
Home:	7-0	2-0 at Arkansas

1-0..

# **BEST WINNING PERCENTAGE**

active NCAA Division I head coaches (min 5 yrs • Division I wins - Thru Nov. 14)

1	Mark Few, Gonzaga	.837	660-129	24 yrs
2	Bill Self, Kansas	.770	765-229	30 yrs
3	Chris Jans, Mississippi State	.768	146-44	7 yrs
4	John Calipari, Kentucky	.763	770-239	31 yrs
5	Brian Dutcher, San Diego St.	.752	121-40	6 yrs
6	ERIC MUSSELMAN, ARKANSAS	.749	185-62	8 yrs
7	Thad Matta, Butler	.739	440-155	18 yrs
8	Sean Miller, Xavier	.731	424-156	18 yrs
9	Tony Bennett, Virginia	.721	387-150	17 yrs
10	Bruce Pearl, Auburn	.717	616-243	28 yrs



# **MUSSELMAN RECORD • POINTS ALLOWED**

	es Below 50 Points:	11-0
- At Arkansas		9-0
Home:	9-0	8-0 at Arkansas
Awdy:	1-01-01-0	U-U at Arkansas
Neutral:	1-U	I-U at Arkansas
Opponent Scor	res 50-59 Points:	32-1
- At Arkansas		14-0
Home:	22-1	11-0 at Arkansas
	9-0	
Neutral:	1-0	0-0 at Arkansas
Opponent Scor	es 60-69 Points:	70-7
- At Arkansas		26-1
	42-0	
Away:	12-3	1-1 at Arkansas
Neutral:	16-4	8-0 at Arkansas
Opponent Scor	es 70-79 Points:	52-22
<ul> <li>At Arkansas</li> </ul>	28-6	20-12
Home:	28-6	11-5 at Arkansas
Away:	16-12	6-5 at Arkansas
Neutral:	8-4	3-2 at Arkansas
Opponent Scor	es 80-89 Points:	18-21
<ul> <li>At Arkansas</li> </ul>		5-11
Home:	7-3	2-1 at Arkansas
Away:	8-13	3-6 at Arkansas
	3-5	0-4 at Arkansas
Opponent Scor	es 90-99 Points:	2-6
- At Arkansas		1-3
Home:	2-2	1-0 at Arkansas
Away:	0-3	0-3 at Arkansas
Neutral:	0-1	0-0 at Arkansas
Opponent Scor	es 100 or More Points	s: 1-2
- At Arkansas		0-0
Home:	0-0	0-0 at Arkansas
	1-2	
	0-0	

# ANTHONY BLACK G | Fr. | 6-7 | 198 | Duncanville, Texas | Duncanville HS



Including 2022-23, has FOUR years of collegiate eligibility Major: TBA (Arts & Sciences) Born on Jan. 20, 2004 in Las Colinas, Texas The son of Terry and Jennifer Black



- Was listed as the #1 high school point guard in the nation by 247Sports
- · Member of gold-medal-winning USA Basketball Men's U18 National Team for the 2022 FIBA Americas U18 Championship (Tijuana, Mexico) and member of USA Basketball's 2022 USA Nike Hoop Summit Team
- Played in the McDonald's All-American and Iverson Classic games ... MaxPreps All-American (HM)

#### 2022-23 HIGHLIGHTS:

• Grabbed seven rebounds with three assists and three steals in his collegiate debut (vs North Dakota State).

ANTHONY BLACK 2022-23 GAME STATS																								
Opponent	Date	GS	Min	FG	FGA	Pct	3FG	3A	Pct	FT	FT/	A Pct	0	D	Tot	Avg	PF	F0	A	T0	Blk	Stl	Pts	Avg
NORTH DAKOTA ST.	11/07/22	*	30	1	7	.143	0	0	.000	1	2	2 .500	0	7	7	7.0	3	0	3	2	1	3	3	3.0
FORDHAM	11/11/22	*	24	3	8	.375	1	6	.167	3		4 .750	2	4	6	6.5	2	0	0	4	1	2	10	6.5
Totals		2	54	4	15	.267	1	6	.167	4	- (	.667	2	11	13	6.5	5	0	3	6	2	5	13	6.5



	Led ARK in Pts:0
•	Led ARK in Rebs:0
•	Led ARK in Assists:1
•	Led ARK in Blocked Shots:1
•	Double-figure Pts:1
•	Double-figure Rebs:0
•	20-pt gms - 30-pt gms:0 - 0
•	Gms with a 3PT Made:1
•	Gms with 3+ Assists:1
•	Gms with 3+ Steals:1
•	Gms with 3+ Blks:
	Gms with 5+ Rebs:2

BLAC	KS' P	ERSON	AL BE	STS

vs Fordham (11/11/22) Season: 10 SEC:

# **FG MADE**

vs Fordham (11/11/22) Season: 3 SEC:

# **FG ATTEMPTED**

vs Fordham (11/11/22) Season: 8

# 3-POINT FG MADE

vs Fordham (11/11/22)

## SEC: 3-PT FG ATTEMPTS

Season: 6

# SEC:

FT MADE

Season: 3 vs Fordham (11/11/22) SEC:

# FT ATTEMPTED

Season: 4 vs Fordham (11/11/22)

# SEC:

REBOUNDS

# Season: 7

SEC:

vs North Dakota State (11/07/22)

# ASSISTS Season: 3

vs North Dakota State (11/07/22)

# STEALS Season: 3

vs North Dakota State (11/07/22)

# SEC: **BLOCKED SHOTS**

Season: 1 (2x) last - vs Fordham (11/11/22)

**MINUTES** 

Season: 30:14 vs North Dakota State (11/07/22)

	ANTHONY BLACK CAREER STATISTICS																									
Year	GP	GS	Min	Avg	FG	FGA	Pct	3FG	3FGA	Pct		FT	FTA	Pct	Off	Def	Tot	Avg	PF	F0	Ast	TO	Blk	Stl	Pts	Avg
2022-23	2	2	54	27.0	4	15	.267	1	6	.167		4	6	.667	2	11	13	6.5	5	0	3	6	2	5	13	6.5

# RICKY COUNCIL IV G | Jr. | 6-6 | 205 | Durham, N.C. | Southern Durham HS / Wichita State



Including 2022-23, has THREE years of collegiate eligibility Major: Recreation & Sport Management Born on Aug. 3, 2001 in Durham, N.C. The son of Rick and Ruth Council – has 2 older brothers, Ricky II & Ricky III

Was the 2022 American Athletic Conference Sixth Man of the Year, played two seasons at Wichita State and will have three years of eligibility remaining ... Was teammates with former Razorback Trey Wade at Wichita State in 2020-21 and the duo helped the Shockers win the AAC regular-season title and earn an NCAA Tournament berth.

# **DOUBLE-DOUBLES (2)**

SOPHOMORE (at WSU)		(2)
02/02/22 • TULANE	12 pts	15 reb
02/20/22 • HOUSTON	17 Pts	10 reb

# 2022-23 HIGHLIGHTS:

- Scored a game-high 22 points (9--of-14 FG) and was +20 in the season opener vs North Dakota State.
- · Led the team in scoroing for the second staright game (vs Fordham) with 15 pts ... For the first time in his career, saw action at point guard and responded with a career-high seven assists.

				RIC	:KY	COU	INC		V 202	22-2	3 G	AME	ST	$\Pi$										
Opponent	Date	GS	Min	FG	FGA	Pct	3FG	3A	Pct	FT	FTA	Pct	0	D	Tot	Avg	PF	F0	A	T0	Blk	Stl	Pts	Avg
NORTH DAKOTA ST.	11/07/22	*	36	9	14	.643	1	2	.500	3	6	.500	1	2	3	3.0	1	0	2	- 1	1	1	22	22.0
FORDHAM	11/11/22	*	37	5	12	.417	1	3	.333	4	4	1.000	1	3	4	3.5	2	0	7	2	0	2	15	18.5
Totals		2	73	14	26	.538	2	5	.400	7	10	.700	2	5	7	3.5	3	0	9	3	1	3	37	18.5



<ul><li>Led his team in Pts (ARK):</li></ul>	15 (2)
<ul> <li>Led his team in Rebs (ARK):</li> </ul>	7 (0)
<ul> <li>Led his team in Assists (ARK):</li> </ul>	3 (1)
<ul> <li>Double-figure Pts (ARK):</li> </ul>	24 (2)
<ul> <li>Double-figure Rebs (ARK):</li> </ul>	
Double-Doubles (ARK)	
• 20-pt gms (ARK):	
• 30-pt or more gms (ARK):	
<ul> <li>Gms with a 3PT Made (ARK):</li> </ul>	
<ul> <li>Gms with 3+ 3PT Made (ARK):</li> </ul>	
<ul><li>Gms with 3+ Assists (ARK):</li></ul>	
• Gms with 3+ Blks (ARK):	
Gms with 3+ Steals (ARK):	
• Gms with 5+ Rebs (ARK):	
	,0,

# ICIL'S PERSONAL BESTS

# POINTS

vs North Dakota State (11/07/22) vs UCF (01/26/22) Season: 22 Career: 31

FG MADE Season: 9 Season: 9 vs North Dakota State (11/07/22)
Career: 8 (2x) last vs East Carolina (03/05/22)

## **FG ATTEMPTED**

vs North Dakota State (11/07/22) vs East Carolina (03/05/22) Season: Career: 15

# 3-POINT FG MADE

Season: 1 vs North Dakota State (11/07/22)

Career: 3 (3x) last vs UCF (01/26/22)

# **3-PT FG ATTEMPTS**

Season: 2 vs North Dakota State (11/07/22)
Career: 7 (2x) last vs Memphis (01/01/22) SEC:

# **FT MADE**

vs Fordham (11/11/22) vs UCF (01/26/22) Season: 4 Career: 16

# **FT ATTEMPTED**

vs North Dakota State (11/07/22) vs UCF (01/26/22) Season: 6
Career: 20

# **REBOUNDS**

vs Fordham (11/11/22) vs Tulane (01/12/22) Season: Career: 15

# **ASSISTS**

vs Fordham (11/11/22) vs Fordham (11/11/22) Season: Career: 7

### STEALS

vs Fordham (11/11/22) at Cincinnati (02/17/22) Season:

BLOCKED SHOTS Season: 1 vs North Dakota State (11/07/22) Career: 2 (2x) last at Tulane (01/29/22)

# **MINUTES**

Season: 37:24 vs Fordham (11/11/22)
Career: 48:16 Houston (02/20/22)
SEC:

																			_		_	_	_		
,								RICK	Y CO	IUNCI	L IV C	AREE	R STAT	TISTI(	CS										
Year	GP	GS	Min	Avg	FG	FGA	Pct	3FG	3FGA	Pct	FT	FTA	Pct	Off	Def	Tot	Avg	PF	FO	Ast	TO	Blk	Stl	Pts	Avg
2020-21 (WSU)	21	1	327	15.6	51	121	.422	12	27	.444	35	55	.636	16	56	72	3.4	18	0	20	23	3	6	149	7.1
2021-22 (WSU)	28	8	744	26.6	110	252	.437	26	85	.306	90	106	.849	36	115	151	5.4	38	2	45	60	14	32	336	12.0
2022-23 (ARK)	2	2	73	36.5	14	26	.538	2	5	.400	7	10	.700	2	5	7	3.5	3	0	9	3	1	3	37	18.5
CAREER	51	11	1144	22.4	175	399	.439	40	117	.342	132	171	.772	54	176	230	4.5	59	2	74	86	18	41	522	10.2

# TREVON BRAZILE F | So. (3) | 6-10 | 212 | Springfield, Mo. | Kickapoo HS / Missouri



Including 2022-23, has THREE years of collegiate eligibility Major: Communications Born on Jan. 7, 2002 in Springfield, Mo. The son of Phillip Brazile and Melissa Baldwin



Trevon Brazile (pronounced Trev-In Brazil) played his freshman season (2021-22) with the Missouri Tigers and he will have three remaining years of eligibility remaining ... Ranked third in the SEC (47th in the NCAA) in blocked shots (1.92 avg) ... Among NCAA Division I freshmen, ranked sixth in blocked shots average.

# **DOUBLE-DOUBLES (1)**

11/07/22 • NORTH DAKOTA STATE

### 2022-23 HIGHLIGHTS:

- In the seaosn opener vs North Dakota State, recorded his first career double-double with a career-high 21 points and a career-high 12 rebounds ... Was 7-of-14 FG and made a career-high 3-of-6 3PT ... Was also 4-of-5 FT.
- For the second straight game, led the team in rebounding with eight vs Fordham ... Despite scoring just eight points, led Arkansas with a +32 in 31:57 minutes played.

				TR	REV	DN B	RAZ	1 2	202	2-2:	3 G/	AME	STA	TS							
Opponent	Date	GS	Min	FG	FGA	Pct	3FG	3A	Pct	FT	FTA	Pct	0	D	Tot Avg	PF FO	A 1	0 BI	k Stl	Pts	Avg
NORTH DAKOTA ST.	11/07/22		32	7	14	.500	3	6	.500	4	5	.800	1	11	12 12.0	20	1	2	10	21	21.0
FORDHAM	11/11/22		32	3	7	.429	0	2	.000	2	3	.667	4	4	8 10.0	3 0	1	2	1 1	8	14.5
Totals		0	64	10	21	.476	3	8	.375	6	8	.750	5	15	20 10.0	5 0	2	4	21	29	14.5



<ul> <li>Led his team in I</li> </ul>	Pts (ARK):	0 (0)
<ul> <li>Led his team/AR</li> </ul>	K in Rebs:	9 (2)
<ul> <li>Led his team/AR</li> </ul>	K in Blk Shots:	21 (1)
<ul> <li>Double-figure Pt</li> </ul>	s (ARK):	6 (1)
<ul> <li>Double-figure Re</li> </ul>	bs (ARK):	2 (1)
	-pt gms:	
	Made (ARK):	
	T Made (ARK):	
	s (ARK):	
	os (ARK):	

# **BRAZILE'S PERSONAL BESTS**

#### POINTS

vs North Dakota State (11/07/22) Season: 21 vs North Dakota State (11/07/22) at LSU (02/26/22) Career: 21 SEC: 11

# FG MADE

vs North Dakota State (11/07/22) Season: 7 vs North Dakota State (11/07/22) at LSU (02/26/22) Career: 7 SEC: 5

# **FG ATTEMPTED**

Career: 14 SEC: vs North Dakota State (11/07/22) vs North Dakota State (11/07/22) at LSU (02/26/22)

# **3-POINT FG MADE**

vs North Dakota State (11/07/22) vs North Dakota State (11/07/22) Season: 3
Career: 3 1 (7x) vs Georgia (03/05/22)

## **3-PT FG ATTEMPTS**

vs North Dakota State (11/07/22) **vs North Dakota State (11/07/22)** at Georgia (02/02/22) Season: 6 Career: 6 SEC: 2

# FT MADE

vs North Dakota State (11/07/22) vs Ole Miss (03/09/22) Season: Career: 5 vs Tennessee (02/22/22)

# FT ATTEMPTED

vs North Dakota State (11/07/22) vs Alabama (01/08/22) Season: SEC: Career: vs Ole Miss (03/09/22)

# **REBOUNDS**

Season: 12 vs North Dakota State (11/07/22) vs North Dakota State (11/07/22) vs Georgia (03/05/22) Career: SEC:

# **ASSISTS**

LAST - vs Fordham (11/11/22) **vs Alabama (01/08/22)** vs Alabama (01/08/22) Season: Career: 3 SEC: 3

Season: 1 vs Fordham (11/11/22) Career: 2 (3x) last vs LSU )03/10/22) vs Texas A&M (01/15/22

# **BLOCKED SHOTS**

 Season:
 1 (2x)
 LAST - vs Fordham (11/11/22)

 Career:
 6
 vs Illinois (12/22/21)

 SEC:
 4 (2x)
 vs Georgia (03/05/22)

### MINUTES

 Season:
 32:20
 vs North Dakota State (11/07/22)

 Career:
 32:20
 vs North Dakota State (11/07/22)

 SEC:
 28:23
 at LSU (02/26/22)

								TRE	VON	BRAZ	ILE C	AREER	STAT	ISTIC	S										
Year	GP	GS	Min	Avg	FG	FGA	Pct	3FG	3FGA	Pct	FT	FTA	Pct	0ff	Def	Tot	Avg	PF	FO	Ast	TO	Blk	Stl	Pts	Avg
2021-22 (MIZZOU	24	22	507	21.1	57	105	.543	10	31	.323	27	46	.587	28	92	120	5.0	30	0	18	27	46	10	151	6.3
2022-23 (ARK)	2	0	64	32.0	10	21	.476	3	8	.375	6	8	.750	5	15	20	10.0	5	0	2	4	2	1	29	14.5
CAREER	26	22	571	22.0	67	126	.532	13	39	.333	33	54	.611	33	107	140	5.4	35	0	20	31	48	2	180	6.9

# NICK SMITH JR. G | Fr. | 6-5 | 185 | Jacksonville, Ark. | North Little Rock HS



Including 2022-23, has FOUR years of collegiate eligibility Major: Recreation a& Sport Management Born on April 18, 2004 in Jacksonville, Ark. The son of Nicholas Sr. and Candace Smith






- · John Wooden Award Preseason Watch List
- · NABC Division I Player of the Year Watch List
- · Jerry West Award Watch List
- · All-American second team (CBSsports.com)
- All-American third team (The Sporting News)
- All-America fourth team (Blue Ribbon Magazine)
- National Newcomer of the Year (Blue Ribbon Magazine)
- National Freshman of the Year (CBSSports.com)
- •#1 on ESPN.com national Impact Newcomer list
- •#2 on Andy Katz/NCAA.com national Impact Freshmen list
- •#2 on CBSsports.com national Impact Freshmen list
- SEC Freshman of the Year (CBSsports.com)
- SEC Freshman of the Year (Blue Ribbon Magazine)
- First Team All-SEC (media)
- First Team All-SEC (coaches)
- First Team All-SEC (Blue Ribbon Magazine)
- · 2022 USA TODAY National High School Boy's Basketball Player of the Year
- The overall top rated high school prospect by 247Sports and consensus top-3 player in the country
- Top rated combo guard in the nation by 247Sports
- Top rated point quard in the nation by Rivals
- Top rated shooting guard in the nation by ESPN
- · Member of USA Basketball's 2022 USA Nike Hoop Summit Team
- 1 of 5 finalist for the Jersey's Mike's Naismith HS Boys Player of the Year
- Played in the McDonald's All-American and was co-MVP at the Jordan Brand Classic 27 points (5-of-7 3PT)
- 2022 Consensus 1st Team All-American (Jersey Mike's Naismith MaxPreps Sports Illustrated)
- 1 of the top 3-highest rated players to ever sign with Arkansas trailing Corliss Williamson (ranked #1 or #2 by all the recruiting services) and Al Jefferson (ranked #3 by 247Sports and #4 by Rivals in 2004).

# 2022-23 HIGHLIGHTS:

			NICK	SMI	TH .	JR.	2022	2-23	GA	ME S	31/1	S									
Opponent	Date	GS Min	FG FGA	Pct	3FG	3A	Pct	FT	FTA	Pct	0	D	Tot A	vg	PF FO	A	T0	Blk	StI	Pts	Avg
NORTH DAKOTA ST.	11/07/22	DNP-Inj																			
FORDHAM	11/11/22	DNP-Inj																			
Totals																					



THE BASKETBALL HALL OF FAME







@MrDevoBuckets
@devofor3

Including 2022-23, has THREE years of collegiate eligibility
Major: Recreation & Sport Management
Born on Sept. 24, 2001, in Jacksonville, Ark.
The son Terrie Davis and grandson of Yvette Davis



Named the SEC First-Year Academic Honor Roll (2020-21) and the 2021-22 SEC Winter Academic Honor Roll ... Made the Department's Honor Roll (3.0-3.49 GPA) for Fall 2020, Spring 2021 and Fall of 2021.

The only Razorback play in each of Arkansas' back-to-back Elite 8 runs.

### 2022-23 HIGHLIGHTS:

• Scored 18 in the season opener vs North Dakota State and was +20 ... Added five assists and three steals in the Fordham win

				D	AVO	NTE	DAV	/IS	202	2-2	3 6	AM	E S	37.1	S										
Opponent	Date	GS	Min	FG	FGA	Pct	3FG	3A	Pct	FI	F	TA I	Pct	0	D	Tot	Avg	PF	FO	A	T0	Blk	StI	Pts	Avg
NORTH DAKOTA ST.	11/07/22	*	39	6	14	.429	0	2	.000	(	;	8 .7	750	0	6	6	6.0	1	0	0	5	1	2	18	18.0
FORDHAM	11/11/22	*	29	3	12	.250	0	3	.000		ı	2 .5	500	0	3	3	4.5	1	0	5	1	0	3	7	12.5
Totals		2	68	9	26	346	0	5	000	1	7	10 7	700	0	9	9	45	2	0	5	6	1	5	25	12 5



38:52 vs Texas A&M (03/06/21)

								DA	VONT	E DAV	IS CA	REER	STATI	STICS	5										
Year	GP	GS	Min	Avg	FG	FGA	Pct	3FG	3FGA	Pct	FT	FTA	Pct	0ff	Def	Tot	Avg	PF	F0	Ast	T0	Blk	StI	Pts	Avg
2020-21	30	17	716	23.9	109	229	.476	2	13	.154	34	45	.756	36	98	134	4.5	70	0	64	48	5	35	254	8.5
2021-22	37	14	1021	27.6	114	266	.429	20	74	.270	58	82	.707	42	96	138	3.7	95	1	102	67	0	35	306	8.3
2022-23	2	2	68	34.0	9	26	.346	0	5	.000	7	10	.700	0	9	9	4.5	2	0	5	6	1	5	25	12.5
CAREER	69	33	1805	26.2	232	521	.445	22	92	.239	99	137	.723	78	203	281	4.1	167	1	171	121	6	75	585	8.5



Including 2022-23, has FOUR years of collegiate eligibility Major: TBA (Arts & Sciences) Born on Nov. 17, 2003 in Russellville, Ark. The son of Craig and Gail Pinion



- · McDonald's All-American Nominee
- Two-time (2021 and 2022) Arkansas Democrat-Gazette first team All-Arkansas Preps (all divisions)

# 2022-23 HIGHLIGHTS:

• Scored his first collegiate points versus Fordham and added his first collegiate steal.

				J	OSE	PH	PINI	ON	2022	2-23	GA	ME S	3//	S										
Opponent	Date	GS	Min	FG	FGA	Pct	3FG	3A	Pct	FT	FTA	Pct	0	D	Tot	Avg	PF	F0	A	T0	Blk	Stl	Pts	Avg
NORTH DAKOTA ST.	11/07/22		3	0	0	.000	0	0	.000	0	0	.000	0	0	0	0.0	1	0	0	0	0	0	0	0.0
FORDHAM	11/11/22		4	1	1	1.000	0	0	.000	0	0	.000	0	0	0	0.0	1	0	0	0	0	1	2	1.0
Totals		0	7	1	1	1 000	0	0	000	0	0	000	0	0	0	0.0	2	0	0	0	0	1	2	10



# NATIONAL RECRUITING RANKINGS

• #95 on the SI99 All-American list • 247Composite \*\*\* #94 nation

#23 SF \*\*\* #89 nation • ESPN #17 SG \*\*\* #131 nation #33 SF Rivals • 247Sports \*\*\* #142 nation #32 SF

# PINION'S PERSONAL BESTS

POINTS

Season: 2 vs Fordham (11/11/22)

FG MADE

Season: 1 vs Fordham (11/11/22)

FG ATTEMPTED

Season: 1 vs Fordham (11/11/22)

3-POINT FG MADE

Season: --SEC:

**3-PT FG ATTEMPTS** 

Season: --SEC:

FT MADE

Season: --SEC:

FT ATTEMPTED

Season: --

REBOUNDS

Season: --

**ASSISTS** 

Season: SEC:

**STEALS** 

Season: 1 vs Fordham (11/11/22)

**BLOCKED SHOTS** 

Season: --

SEC:

**MINUTES** 

Season: 3:32 SEC: vs Fordham (11/11/22)

								JO	SEPH	PINIC	DN CA	REER	STATI	STICS	3									
Year	GP	GS	Min	Avg	FG	FGA	Pct	3FG	3FGA	Pct	FT	FTA	Pct	Off	Def	Tot	Avg	PF F0	Ast	TO	Blk	Stl	Pts	Avg
2022-23	2	0	7	3.5	1	1	1.000	0	0	.000	0	0	.000	0	0	0	0.0	2 0	0	0	0	1	2	1.0



Including 2022-23, has TWO years of collegiate eligibility Major: Sociology Born on Born on April 4, 2001 in Le Grand, Calif. The son Susie Graham



Joined the Razorback program after playing three seasons at Arizona State. Graham has two years of eligibility remaining ... Played in 73 career games at Arizona State, including 43 starts, and tallied 546 career points (7.0 avg.) with 315 career rebounds (4.4 avg.). He additionally recorded 90 blocked shots (1.2 per game).

## 2022-23 HIGHLIGHTS):

• Did not play in the opener and did not check into the Fordham game until the 11:29 mark of the second half ... Finished with 10 points (5-of-7 FG) with four rebounds and an assist in 11:21 minutes played.

<b>DOUBLE-DOUBLES (4)</b>	

SOPHOMORE (at ASU) 01/25/21 • at Arizona State 14 pts 11 reb 14 pts 02/14/21 • at Oregon State 11 reb 02/27/21 • WASHINGTON STATE 11 pts 12 reb

JUNIOR (at ASU)		(1)
02/05/22 • UCLA	16 pts	10 reb



1		
	Led his team in Pts (ARK): 3	
•	Led his team in Rebs (ARK):14	(0)
•	Led his team in Assists (ARK): 3	(0)
0	Double-figure Pts (ARK):25	(0)
•	Double-figure Rebs (ARK): 4	(0)
•	20-pt gms - 30-pt gms (ARK):0 - 0	(0)
•	Gms with a 3PT Made (ARK):1	(0)
•	Gms with 3+ Assists (ARK):10	(0)
•	Gms with 3+ Blks (ARK): 7	(0)
•	Gms with 5+ Rebs (ARK):27	(0)

### **PERSONAL BESTS**

POINTS

vs Fordham (11/11/22) vs Southern Cal (02/03/22)

Season: 10 Career: 19 SEC:

**FG MADE** 

vs Fordham (11/11/22) vs Southern Cal (02/03/22) Season: Career: SEC:

**FG ATTEMPTED** 

Season: 7 vs Fordham (11/11/22)

Career: 14 (2x)last vs Southern Cal (02/03/22)

3-POINT FG MADE

Season: -- Career: 1 vs Oregon (02/17/22)

**3-PT FG ATTEMPTS** 

Season: -- 2 (2x) last vs Oregon (02/17/22)

FT MADE

Career: 6 (2x) last vs Stanford (03/05/22) SEC:

FT ATTEMPTED

Season: -Career: 8 (2x) last vs Stanford (03/05/22)
SEC:

**REBOUNDS** 

Season: 4 Career: 12 vs Fordham (11/11/22) vs Washington State (02/27/21)

**ASSISTS** 

vs Fordham (11/11/22) Season:

Career: 6 vs UCLA (02/05/22)

**STEALS** 

Season:

Career: 3 (3x) last at Southern Cal (01/24/22)
SEC:

**BLOCKED SHOTS** 

Season Career: 5 vs Colorado (11/08/19) SFC:

**MINUTES** 

Season: 11:21 vs Fordham (11/11/22

Career: 39:36 vs UCLA (02051/22) SEC:

Opponent	Date	GS	Min	FG	FGA	Pct	3FG	3A	Pct	11	ΗIA	Pct	0	U	lot	Avg	PF	FO	A	10	BIK	Sti	Pts	Avg
NORTH DAKOTA ST.	11/07/22		DNP																					
FORDHAM	11/11/22		11	5	7	.714	0	0	.000	0	0	.000	3	1	4	4.0	3	0	1	1	0	0	10	10.0
Totals		0	11	5	7	.714	0	0	.000	0	0	.000	3	1	4	4.0	3	0	1	1	0	0	10	10.0

**JALEN GRAHAM 2022-23 GAME STATS** 

								JA	LEN (	RAHA	M CA	REER	STATI	STICS	5										
Year	GP	GS	Min	Avg	FG	FGA	Pct	3FG	3FGA	Pct	FT	FTA	Pct	0ff	Def	Tot	Avg	PF	F0	Ast	TO	Blk	Stl	Pts	Avg
2019-20 (ASU)	28	2	304	10.9	42	61	.689	0	0	.000	5	14	.357	34	43	77	2.8	49	0	11	21	29	6	89	3.2
2020-21 (ASU)	21	19	512	24.4	72	131	.550	0	1	.000	26	45	.578	37	69	106	5.0	68	4	9	27	34	9	170	8.1
2021-22 (ASU)	29	22	682	23.5	124	255	.486	1	18	.056	38	72	.528	35	97	132	4.6	85	2	50	52	27	23	287	9.9
2022-23 (ARK)	1	0	11	11.0	5	7	.714	0	0	.000	0	0	.000	3	1_	4	4.0	3	0	1	1	0	0	10	10.0
CAREER	79	43	1509	19.1	198	454	.436	1	119	.008	69	131	.527	109	210	319	4.0	205	6	71	101	90	38	466	5.9



Including 2022-23, has FOUR years of collegiate eligibility Major: TBA (Education) Born on Oct. 26, 2003 in Mobile, Ala. The son of Barry Sr. and Heather Dunning





- Two-time Gatorade Alabama Player of the Year (2021 & '22)
- 2022 MaxPreps Alabama Player of the Year
- Rated #1 player in the state of Alabama by ESPN, 247Composite, 247Sports
- 2022 Alabama Mr. Basketball and 1st team All-State by the Alabama Sports Writers Association

# 2022-23 HIGHLIGHTS:



				AR	RY	DUN	NIN	G J	R. 20	)22-	23	GAM	E S	Δ	S									
Opponent	Date	GS	Min	FG	FGA	Pct	3FG	3A	Pct	FT	FTA	Pct	0	D	Tot	Avg	PF	F0	A	T0	Blk	Stl	Pts	Avg
NORTH DAKOTA ST.	11/07/22		9	0	1	.000	0	0	.000	0	0	.000	0	0	0	0.0	0	0	0	0	0	1	0	0.0
FORDHAM	11/11/22		3	0	0	.000	0	0	.000	0	0	.000	0	0	0	0.0	1	0	0	0	0	0	0	0.0
Totals		0	12	0	1	.000	0	0	.000	0	0	.000	0	0	0	0.0	1	0	0	0	0	1	0	0.0

PINION'S PERSONAL BESTS
POINTS
Season:
SEC:
FG MADE
Season:
SEC:
Season: 1 vs North Dakota State (11/07/22)
3-POINT FG MADE
Season:
SEC:
3-PT FG ATTEMPTS
Season:
SEC:
FT MADE
Season:
SEC:
FT ATTEMPTED
Season:
SEC:
REBOUNDS
Season:
SEC:
·-··
ASSISTS
Season: SEC:
·-··
STEALS
Season: 1 vs North Dakota State (11/07/22)
SEC:
BLOCKED SHOTS
Season:
SEC:
MINUTES

vs North Dakota State (11/07/22)

								BARK	RY DU	NNING	) JR. (	CARE	ER ST/	ATIST	ICS									
Year	GP	GS	Min	Avg	FG	FGA	Pct	3FG	3FGA	Pct	FT	FTA	Pct	0ff	Def	Tot	Avg	PF F0	Ast	TO	Blk	Stl	Pts	Avg
2022-23	2	0	12	6.0	0	1	.000	0	0	.000	0	0	.000	0	0	0	0.0	1 0	0	0	0	1	0	0.0



Including 2022-23, has FOUR years of collegiate eligibility
Major: TBA (Arts & Sciences)
Born on Mar. 3, 2004 in Dallas, Texas.
The son of John and Sandra Walsh



• On the 2022-23 Julius Erving Award Watch List, which goes to the nation's top small forward

- Consensus top 25 player overall, top-7 small forward and 5-Star
- Played in the McDonald's All-American and Jordan Brand Classic games
- All-American: MaxPreps (3rd team) Sports Illustrated (3rd team) Jersey Mike's Naismith (HM)

# JULIUS ERVING AWARD

# 2022-23 HIGHLIGHTS

• Only played 18:20 due to foul trouble (and fouling out) in his collegiate debut (North Dakota State) ... However, tuied for hie team lead with three aassists ... Was 1-of-1 FG and 2-of-2 FT.



• Led ARK in Pts:0
• Led ARK in Rebs:0
• Led ARK in Assists:1
<ul><li>Led ARK in Blocked Shots:</li></ul>
• Double-figure Pts:1
Double-figure Rebs:
• 20-pt gms – 30-pt gms:0 - 0
• Gms with a 3PT Made:0
• Gms with 3+ Assists:1
• Gms with 3+ Steals:0
• Gms with 3+ Blks:0
• Gms with 5+ Rebs:0

IALGUIS DEDSONAL DESTS

				J	ORL	)AN	WAL	SH	202	2-23	GA	ME S	31/.\	ľS										
Opponent	Date	GS	Min	FG	FGA	Pct	3FG	3A	Pct	FT	FTA	Pct	0	D	Tot	Avg	PF F	)	A	TO	Blk	Stl	Pts	Avg
NORTH DAKOTA ST.	11/07/22		9	0	1	.000	0	0	.000	0	0	.000	0	0	0	0.0	0 0		0	0	0	1	0	0.0
Totals		0	9	0	1	.000	0	0	.000	0	0	.000	0	0	0	0.0	0 0		0	0	0	1	0	0.0

WAL	SH'S PERSONAL BESTS
POINTS Season: 12 SEC:	vs Fordham (11/11/22)
Season: 5	vs Fordham (11/11/22)
Season: 7	empted vs Fordham (11/11/22)
Season: SEC:	F FG MADE
Season: 2 SEC:	vs Fordham (11/11/22)
SEC:	2x) LAST - vs Fordham (11/11/22)
Season: 3 SEC:	vs Fordham (11/11/22)
REBOUN Season: 4 SEC:	vs Fordham (11/11/22)
ASSIST: Season: 3 SEC:	vs North Dakota State (11/07/22)
STEALS Season: SEC:	
Season: SEC:	D SHOTS
MINUTE Season: 20 SEC:	

								JO	RDAN	WALS	SH CA	REER	STATI	STICS	5									
Year	GP	GS	Min	Avg	FG	FGA	Pct	3FG	3FGA	Pct	FT	FTA	Pct	Off	Def	Tot	Avg	PF F0	Ast	TO	Blk	Stl	Pts	Avg
2022-23	2	1 I	39	19.5	6	8	.750	0	2	.000	4	5	.800	1	5	6	3.0	8 1	4	1	0	0	16	8.0

MAHKI MITCHELL 2022-23 GAME STATS

FT FTA

Pct 0 D Tot Avg

.000

3A Pct



Including 2022-23, has TWO years of collegiate eligibility Major: Food, Nutrition & Health Born on Jan. 31, 2000 in Washington, D.C. The son of Maria Mitchell



Makhi (Ma-KAI) Mitchell joined the Razorback squad with his twin Makhel for 2022-23 after playing two seasons at Rhode Island and one at Maryland ... Has two seasons of eligibility remaining ... Is the older of the twins by two minutes.

# 2022-23 HIGHLIGHTS:

NORTH DAKOTA ST. FORDHAM

11/07/22 11/11/22

• Made 4-of-5 FG and tied his career high with three steals in the season opener vs North Dakota State.

FG FGA

Pct | 3FG

.800 .571

SOPHOMORE (at URI)		(1)
12/02/20 • SETON HALL	11 pts	11 reb
	·	
JUNIOR (at URI)		(7)
11/12/21 • BRYANT	11 pts	18 reb
11/27//21 • GEORGIA STATE	10 pts	12 reb
12/13/21 • at Milwaukee	16 pts	10 reb
01/28/2 • at Dayton	12 pts	11 reb
02/05/22 • UMÁSS	13 pts	13 reb
02/12/22 • DAVIDSON	16 pts	11 reb
02/19/2 • at George Washington	13 pts	10 reb



• Led his team in Pts (ARK): 4 (0)
• Led his team in Rebs (ARK):17 (0)
Led his team in Assists (ARK): 4 (0)
Led his team in Blk Shots (ARK):15 (1)
Double-figure Pts (ARK):19 (0)
Double-figure Rebs (ARK):11 (0)
20-pt gms - 30-pt gms (ARK):0 - 0
Gms with a 3PT Made (ARK): 7 (0)
• Gms with 3+ Assists (ARK): 6 (0)
• Gms with 3+ Blks (ARK):
• Gms with 3+ Steals (ARK): 4 (2)
• Gms with 5+ Rebs (ARK):27 (0)
Onis with or hoss (Mill)

# **MAKHI'S PERSONAL BESTS**

Season: 8 (2x) LAST - vs Fordham (11/11/22)
Career: 19 vs vs American Int'l (01/02/22)

# FG MADE

Season: 4 (2x) LAST - vs Fordham (11/11/22)
Career: 7 (2x) last American Int" (01/02/22)
SEC:

### **FG ATTEMPTED**

Season: 7
Career: 12 vs Fordham (11/11/22) at VCU (02/08/22)

# 3-POINT FG MADE

Career: 1 (7x) last vs Duquesne (03/09/22)

# 3-PT FG ATTEMPTS

Career: 3 at Saint Joseph's (03/05/22)

# FT MADE

Season: -- Career: 8

vs George Mason (11/22/19)

# FT ATTEMPTED

Career: 12 (2x)last vs G. Washington (01/22/22)

# **REBOUNDS**

Season: 4 (2x) LAST - vs Fordham (11/11/22)

Career: 18 vs Bryant (11/21/21)

# **ASSISTS**

vs Fordham (11/11/22) at UMass (01/15/22) Season: 2 Career: 8

# STEALS

Season: 3 (2x) LAST - vs Fordham (11/11/22)
Career: 3 (4x) LAST - vs Fordham (11/11/22)

# **BLOCKED SHOTS**

vs Fordham (11/11/22) vs Saint Louis (03/03/22) Season: Career: 6

# **MINUTES**

Season: 25:21 vs Fordham (11/11/22)
Career: 30:39 at Geo Washington (02/19/22)
SEC:

								MA	KHI M	IITCHI	LL CA	<b>IREE</b>	R STAT	ISTIC	S										
Year	GP	GS	Min	Avg	FG	FGA	Pct	3FG	3FGA	Pct	FT	FTA	Pct	0ff	Def	Tot	Avg	PF	F0	Ast	TO	Blk	StI	Pts	Avg
2019-20 (MD)	12	6	111	9.2	12	34	.353	0	0	.000	12	22	.545	10	29	39	3.3	19	0	2	8	8	2	36	3.0
2020-21 (URI)	7	2	112	16.1	12	26	.462	0	0	.000	17	28	.607	6	28	34	4.9	22	1	2	10	4	4	41	5.9
2021-22 (URI)	31	27	749	24.1	121	232	.522	7	23	.304	59	113	.522	50	175	225	7.3	91	2	48	87	43	30	308	9.9
2022-23 (ARK)	2	2	46	23.0	8	12	.667	0	0	.000	0	0	.000	3	5	8	4.0	7	0	3	0	2	6	16	8.0
CAREER	52	37	1018	19.6	153	304	.503	7	23	.304	88	163	.540	69	237	306	5.9	139	3	55	105	57	42	401	7.7

**KAMANI JOHNSON**F | Sr. | 6-7 | 230 | Brooklyn, N.Y. | Holy Spirit (Ga.) Prep School / Little Rock

KAMANI JOHNSON 2022-23 GAME STATS Pct .000 .000

3A

Pct .000 .000

0 D Tot

FT FTA



Including 2022-23, has ONE year of collegiate eligibility Major: Communications Born on Mar. 10, 2000 in Brooklyn, N.Y. The son of Makini Campbell



Played his first two seasons at Little Rock ... Sat out 2020-21 at Arkansas as a transfer ... Played 26 games with one start for the Razorbacks in 2021-22 ... Was third team All-Sun Belt in 2020 ... Among the Sun Belt and NCAA leaders in rebounding and free throws attempted.

Min | FG FGA

Pct | 3FG

.000

#### 2022-23 HIGHLIGHTS:

**Opponent** 

NORTH DAKOTA ST.

Date

11/07/22

11/11/22

# **DOUBLE-DOUBLES (4)**

SOPH (4) @ LITTLE ROCK

11/27/19 • ALCORN STATE 17 pts 12 reb 01/02/20 • TEXAS STATE 15 pts 10 reb 01/04/20 • UT ARLINGTON 30 pts 13 reb 02/22/20 • at Arkansas St. 32 pts 16 reb

^ - Back-to-Back games



• Led his team in Pts (ARK): 5	(0)
<ul> <li>Led his team in Rebs (ARK):12</li> </ul>	
<ul><li>Led his team in Assists (ARK): 7</li></ul>	(0)
<ul> <li>Led his tm in PT•REB Same Gm (ARK): 3</li> </ul>	(0)
<ul> <li>Led his tm in P•R•A Same Gm (ARK): 2</li> </ul>	(0)
• Double-figure Pts (ARK):20	(0)
<ul> <li>Double-figure Rebs (ARK):7</li> </ul>	(0)
• 20-pt gms (ARK): 3	(0)
• 30-pt gms (ARK): 2	(0)
• Gms with a 3PT Made (ARK): 0	(0)
<ul> <li>Gms with 3+ Assists (ARK):17</li> </ul>	(0)
• Gms with 5+ Rebs (ARK):41	(0)

### JOHNSON'S PERSONAL BESTS

# POINTS

Season: **Career: 32** SEC: 7 (2 at Arkansas State (02/22/20) 7 (2x) last vs Miss State (02/05/22)

## FG MADE

seasuii.		
Career:	9	at Arkansas State (02/22/20)
SEC.	3	vs Mississinni State (02/05/22)

# FG ATTEMPTED

vs Fordham (11/11/22) **at Memphis (11/20/19)** vs Mississippi State (02/05/22)) Season: Career: 13

# 3-PT FG ATT

Career: 1 (2x) last at Memphis (11/20/19)

### FT MADE

Season Career: 14 at Arkansas State (02/22/20) at Texas A&M (01/08/22)

### FT ATTEMPTED

vs Fordham (11/11/22) Season: Career: 16 at Arkansas State (02/22/20) at Tennessee (03/05/22)

# REBOUNDS

vs Fordham (11/11/22) Season: **Career: 20** SEC: 8 (2 at Arkansas State (02/22/20) 8 (2x) last at Tennessee (03/05/22)

### ASSISTS Season:

vs App State (02/01/20) Career: 6 SEC: vs Mississippi State (02/05/22)

# STEALS

vs North Daokta State (011/07/22) **vs Arkansas State (02/02/19)** last vs Kentcuky (02/26/22) Season: Career: 3 SEC: 1(2x)

# BLOCKED SHOTS

Season Career: 3 vs Elon (12/21/21) at Texas A&M (01/08/22) SEC:

# MINUTES

vs North Daokta State (011/07/22) Season: Career: 38:42 vs UT Arlington (01/04/20)
SEC: 18:30 at Texas A&M (01/08/22)

								KAM	ANI .	JOHNS	ON C	AREE	R STAT	ISTIC	:S										
Year	GP	GS	Min	Avg	FG	FGA	Pct	3FG	3FGA	Pct	FT	FTA	Pct	Off	Def	Tot	Avg	PF	F0	Ast	TO	Blk	Stl	Pts	Avg
2018-19 (UALR)	27	15	519	19.2	53	96	.552	0	1	.000	33	65	.508	51	79	130	4.8	85	5	37	41	13	14	139	5.1
2019-20 (UALR)	31	28	860	27.7	98	191	.513	0	1	.000	144	198	.727	94	113	207	6.7	99	5	68	67	15	23	340	11.0
2021-22 (ARK)	26	1	203	7.8	18	29	.621	0	0	.000	23	43	.535	34	35	69	2.7	37	0	7	16	10	6	59	2.3
2022-23 (ARK)	2	1	13	6.5	0	1_	.000	0	0	.000	0	2	.000	1	0	1	0.5	2	0	0	1_	0	1	0	0.0
CAREER	86	45	1595	18.5	169	317	.533	0	2	.000	200	308	.649	180	227	407	4.7	223	10	112	125	38	44	538	6.3



Including 2022-23, has TWO years of collegiate eligibility Major: Food, Nutrition & Health Born on Jan. 31, 2000 in Washington, D.C. The son of Maria Mitchell



Makhel (Ma-Kale) Mitchell joined the Razorback squad with his twin Makhi for 2022-23 after playing two seasons at Rhode Island and one at Maryland ... Has two seasons of eligibility remaining ... Is the younger of the twins by two minutes.

# 2022-23 HIGHLIGHTS:

DOUBLE-DOUBI	ļ	<b>S (4</b>	
SOPHOMORE (at URI)			(3)
01/16/21 • GEORGE MASON	٨	14 pts	10 reb
01/20/21 • at Duquesne 02/16/21 • DAYTON	٨	16 pts	11 reb
02/16/21 • DAYTÓN		16 pts	12 reb
JUNIOR (at URI)			(1)
02/08/22 • at VCU		12 pts	10 reb
^ - Consecutive gar	ıes		

				MA	HKC	L M	ITCH	E	L 20	22-2	23 (	AME	ST	М	5									
Opponent	Date	GS	Min	FG	FGA	Pct	3FG	3A	Pct	FT	FTA	Pct	0	D	Tot	Avg	PF	F0	A	T0	Blk	StI	Pts	Avg
NORTH DAKOTA ST.	11/07/22		DNP																					
FORDHAM	11/11/22		4	0	1	.000	0	0	.000	0	0	.000	0	0	0	0.0	0	0	0	1	0	1	0	0.0
Totals		0	4	0	1	.000	0	0	.000	0	0	.000	0	0	0	0.0	0	0	0	1	0	1	0	0.0



• Led his team in Pts:	13
<ul> <li>Led his team in Rebs:</li> </ul>	13
<ul> <li>Led his team in Assists:</li> </ul>	
<ul> <li>Led his team in Blocked Shots:</li> </ul>	
• CAREER: Double-figure Pts:	
Double-figure Rebs:	
20-pt qms - 30-pt qms:	
Gms with a 3PT Made:	
Gms with 3+ Assists:	
Gms with 3+ Blks:	18
Gms with 5+ Rebs:	33

# MAKHEL'S PERSONAL BESTS POINTS

Season:

Career: 19 vs American Int'l (01/02/22)

FG MADE

Season: -Career: 7 (2x) last vs American Int"l (01/02/22)
SEC:

**FG ATTEMPTED** 

vs Fordham (11/11/12) at VCU (02/08/22) Career: 12

**3-POINT FG MADE** 

Season: -Career: 1 (7x) last vs Duguesne (03/09/22)
SEC:

**3-PT FG ATTEMPTS** 

Season: -- Career: 3 at Saint Joseph's (03/05/22)

FT MADE

Career: 8 vs George Mason (11/22/19)

FT ATTEMPTED

Career: 12 (2x)last vs G. Washington (01/22/22)

REBOUNDS

Season: --Career: 18 SEC: vs Bryant (11/21/21)

**ASSISTS** 

Season:

at UMass (01/15/22) Career: 8 SEC:

**STEALS** 

Season: 1 vs Fordham (11/11/12)

Career: 3 (2x) last at VCU (02/08/22)

SEC:

**BLOCKED SHOTS** 

Season: -- Career: 6 vs Saint Louis (03/03/22)

MINUTES

Season: 4:31 vs Fordham (11/11/12)
Career: 30:39 at Geo Washington (02/19/22)

								MAK	HELI	MITCH	ELL C	AREE	R STAT	<b>IISTI</b>	CS										
Year	GP	GS	Min	Avg	FG	FGA	Pct	3FG	3FGA	Pct	FT	FTA	Pct	Off	Def	Tot	Avg	PF	F0	Ast	TO	Blk	Stl	Pts	Avg
2019-20 (MD)	10	0	67	6.7	4	8	.500	0	0	.000	2	4	.500	8	15	23	2.3	9	0	2	3	4	2	10	1.0
2020-21 (URI)	25	23	558	22.3	97	186	.522	0	2	.000	45	96	.469	47	92	139	5.6	87	7	22	49	42	10	239	9.6
2021-22 (URI)	31	27	821	26.5	135	269	.502	0	7	.000	62	118	.525	34	139	173	5.6	86	3	40	59	74	23	332	10.7
2022-23 (ARK)	1	0	4	4.0	0	1	.000	0	0	.000	0	0	.000	0	0	0	0.0	0	0	0	1	0	1	0	0.0
CAREER	36	23	629	17.5	101	195	.518	0	2	.000	47	100	.470	55	107	162	4.5	96	7	24	53	46	13	249	6.9



Including 2022-23, has FOUR years of collegiate eligibility
Major: TBA (Education)
Born on Nov. 14, 2003 in Magnolia, Ark.
The son of Darnell and Tiffani Ford



- Two-time Gatorade Arkansas Player of the Year (2021 & '22)
- McDonald's All-American Nominee
- Two-time (2021 and 2022) Class 4A Player of the Year by the Arkansas Basketball Coaches Association

2022-23 HIGHLIGHTS:



				D	ERR	RIAN	FO	RD 2	2022	2-23	GA	ME S	TA I	S										
Opponent	Date	GS	Min	FG	FGA	Pct	3FG	3A	Pct	FT	FTA	Pct	0	D	Tot	Avg	PF	F0	A	T0	Blk	Stl	Pts	Avg
NORTH DAKOTA ST.	11/07/22		3	0	1	.000	0	0	.000	0	0	.000	1	0	1	1.0	0	0	0	0	0	0	0	0.0
FORDHAM	11/11/22		5	1	2	.500	0	0	.000	0	0	.000	0	0	0	0.5	0	0	0	0	0	0	2	1.0
Totals		0	8	1	3	.333	0	0	.000	0	0	.000	1	0	1	0.5	0	0	0	0	0	0	2	1.0

PINION'S	S PERSONAL BESTS
POINTS Season: 2 v SEC:	s Fordham (11/11/22)
FG MADE Season: 1 v SEC:	s Fordham (11/11/22)
SEC:	s Fordham (11/11/22)
3-POINT FG Season: SEC:	
3-PT FG AT' Season: SEC:	TEMPTS
FT MADE Season: SEC:	
FT ATTEMP' Season: SEC:	TED
SEC:	s North Dakota State (11/07/22)
ASSISTS Season: SEC:	
STEALS Season: SEC:	
SEC:	HOTS
MINUTES Season: 4:38 v SEC:	s North Dakota State (11/07/22)

								DE	RRIA	N FOR	D CAI	REER	STATIS	STICS										
Year	GP	GS	Min	Avg	FG	FGA	Pct	3FG	3FGA	Pct	FT	FTA	Pct	Off	Def	Tot	Avg	PF F0	Ast	TO	Blk	Stl	Pts	Avg
2022-23	2	0	8	4.0	1	3	.333	0	0	.000	0	0	.000	1	0	1	0.5	0 0	0	0	0	0	2	1.0



Including 2022-23, has THREE years of collegiate eligibility Major: Communications Born on Aug. 23, 2000 in Walnut Creek, Calif. The son of Peter and Carol Arbogast



# 2022-23 (So.):

Saw aciton int he Fordham win.

# 2021-22 (So. at Arkansas):

Came to Arkansas as a walkon but earned a scholarship on Jan. 21 (watch) ... Played in four games, including the NCAA second-round win over New Mexico State ... Grabbed three rebounds and added an assist in the win at Georgia.



								CAI	DE AR	BOGA	ST CA	REER	R STAT	ISTIC:	S									
Year	GP	GS	Min	Avg	FG	FGA	Pct	3FG	3FGA	Pct	FT	FTA	Pct	Off	Def	Tot	Avg	PF F0	Ast	TO	Blk	Stl	Pts	Avg
2021-22	4	0	3	0.8	0	4	.000	0	2	.000	0	0	.000	2	1	3	0.8	0 0	1	0	0	0	0	0.0
2022-23	1	0	0	0.0	0	0	.000	0	0	.000	0	0	.000	0	0	0	0.0	0 0	0	0	0	0	0	0.0
TOTAL	5	0	3	0.6	0	4	.000	0	2	.000	0	0	.000	2	1	3	0.6	0 0	1	0	0	0	0	0.0





Including 2022-23, has THREE years of collegiate eligibility Major: Exercise Science Born on an. 3, 2002 in San Antonio, Texas The son of Larry and Allison Blake



# 2022-23 (So.):

Grabbed his first career rebound in the win over Fordham.

Made the team as a walkon ... Played in five games, including Arkansas' second-round NCAA Tournament win over New Mexico State.



	LASWSON BLAKET CAREER STATISTICS																								
Year	GP	GS	Min	Avg	FG	FGA	Pct	3FG	3FGA	Pct	FT	FTA	Pct	0ff	Def	Tot	Avg	PF	F0	Ast	TO	Blk	Stl	Pts	Avg
2021-22	5	0	5	1.0	0	0	.000	0	0	.000	0	0	.000	0	0	0	0.0	0	0	0	0	0	0	0	0.0
2022-23	1	0	1	1.0	0	0	.000	0	0	.000	0	0	.000	0	1	1	1.0	0	0	0	0	0	0	0	0.0
TOTAL	6	0	6	1.0	0	0	.000	0	0	.000	0	0	.000	0	1	1	0.2	0	0	0	0	0	0	0	0.0

# **ARKANSAS RAZORBACKS**

# **2022-23 SEASON RESULTS & LEADERS**

RECORD:	OVERALL	HOME	AWAY	NEUTRAL
ALL GAMES	2-0	2-0	0-0	0-0
CONFERENCE	0-0	0-0	0-0	0-0
NON-CONFERENCE	2-0	2-0	0-0	0-0

11/07/22   7:00 pm   10/10  /-   NORTH DAKOTA STATE   SEC Network Plus   W 78-56   19,200   1-0     (22)Ricky Council IV (12)Trevon Brazile   11/11/12   7:00 pm   10/10   -/-   FORDHAM   SEC Network Plus   W 74-48   19.200   2-0     (15)Ricky Council IV (8)Trevon Brazile   11/16/22   7:00 pm   SUUTH DAKOTA STATE   SEC Network Plus   W 74-48   19.200   2-0     (15)Ricky Council IV (8)Trevon Brazile   11/16/22   7:00 pm   SUUTH DAKOTA STATE   SEC Network Plus   W 74-48   19.200   2-0     (15)Ricky Council IV (8)Trevon Brazile   11/16/22   7:00 pm   SUUTH DAKOTA STATE   SEC Network Plus   W 74-48   19.200   2-0     (15)Ricky Council IV (8)Trevon Brazile   11/16/22   7:00 pm   SUUTH DAKOTA STATE   SEC Network   SEPN/2   SEPN	DATE	TIME (CT)	RANK	OPPONENT	TV		RE	ESULT	ATTEND	RECORD	(SEC)	HIGH POINTS	HIGH REBOUNDS
11/11/22   7:00 pm	11/07/22		10/10/	NORTH DAKOTA STATE	SEC Network Plus	W	1 78	78-56	19,200	1-0		(22)Ricky Council IV	(12)Trevon Brazile
11/16/22   7:00 pm	11/11/22		10/10/	FORDHAM		W	1 74	74-48	19.200	2-0		<u> </u>	(8)Trevon Brazile
11/21/22         4:00 pm         +         Louisville         ESPN2           11/22/22         TBD         +         Texas Tech/Creighton         ESPN/2           11/23/22         TBD         +         TBD         ESPN/2/U           11/28/22         7:00 pm         TROY         SEC Network           12/03/22         3:00 pm         SAN JOSE STATE         SEC Network           12/05/22         6:00 pm         UNC GREENSBORO         SEC Network           12/17/22         3:00 pm         SO S No S Radley            12/17/22         3:00 pm         UNC ASHEVILLE         SEC Network           12/17/22         8:00 pm         UNC ASHEVILLE         SEC Network           12/17/23         3:00 pm         at LSU         ESPN2/U           10/104/23         7:30 pm         at Auburn         SEC Network           01/10/23         7:30 pm         at Auburn         SEC Network           01/11/23         6:00 pm         at Aubarderbit         ESPN2/U           01/12/23         10:00 pm         at Missouri         SEC Network           01/24/23         6:00 pm         at Missouri         SESPN/2/U           01/24/23         3:00 pm         at Baylor         ESPN<				SOUTH DAKOTA STATE	SEC Network Plus							,	
11/23/22         TBD         +         TBD         ESPN/2/U           11/28/22         7:00 pm         TROY         SEC Network           12/03/22         3:00 pm         SAN JOSE STATE         SEC Network           12/06/22         6:00 pm         UNC GREENSBORO         SEC Network           12/10/22         Non         ©         v.S. Oklahoma         ESPN2           12/17/22         3:00 pm         \$         v.S. Bradley            12/28/22         8:00 pm         UNC ASHEVILLE         SEC Network           12/28/22         8:00 pm         4         at LSU         ESPN2/U           01/04/23         7:30 pm         *         at Auburn         SEC Network           01/07/23         7:30 pm         *         at Auburn         SEC Network           01/07/23         7:30 pm         *         at Auburn         SEC Network           01/11/23         6:00 pm         *         at Vanderbilt         ESPN2/U           01/18/23         1:00 pm         *         at Wissouri         SEC Network           01/21/23         1:00 pm         *         at Baylor         ESPN           01/24/23         3:00 pm         *         at Baylor			+	Louisville	ESPN2								
11/28/22         7:00 pm         TROY         SEC Network           12/03/22         3:00 pm         SAN JOSE STATE         SEC Network           12/05/22         6:00 pm         UNC GREENSBORO         SEC Network           12/10/22         3:00 pm         Ws. Oklahoma         ESPN2           12/17/22         3:00 pm         Secondary         Ws. Bradley           12/28/22         8:00 pm         UNC ASHEVILLE         SEC Network           12/28/22         8:00 pm         At LSU         ESPN2/U           01/04/23         7:30 pm         MISSOURI         SEC Network           01/07/23         7:30 pm         ALABAMA         ESPN2/U           01/14/23         1:00 pm         ALABAMA         ESPN2/U           01/18/23         8:00 pm         At Missouri         SEC Network           01/21/23         1:00 pm         At Missouri         SEC Network           01/21/23         1:00 pm         At Missouri         SEC Network           01/21/23         1:00 pm         At Missouri         SEC Network           01/24/23         6:00 pm         At Missouri         SEC Network           01/24/23         6:00 pm         At Baylor         ESPN/2/U           01/24/23	11/22/22	TBD	+	Texas Tech/Creighton	ESPN/2								
12/03/22   3:00 pm	11/23/22	TBD	+	TBD	ESPN/2/U								
12/06/22         6:00 pm         UNC GREENSBORO         SEC Network           12/10/22         Noon         ®         vs. Oklahoma         ESPN2           12/17/22         3:00 pm         &         vs. Bradley            12/28/22         8:00 pm         UNC ASHEVILLE         SEC Network           12/28/22         8:00 pm         *         at LSU         ESPN2/U           01/04/23         7:30 pm         *         MISSOURI         SEC Network           01/07/23         7:30 pm         *         at Auburn         SEC Network           01/11/23         6:00 pm         *         ALABAMA         ESPN2/U           01/14/23         1:00 pm         *         at Missouri         SEC Network           01/14/23         1:00 pm         *         at Missouri         SEC Network           01/21/23         11:00 am         *         OLE MISS         ESPN2           01/24/23         6:00 pm         *         LSU         ESPN/Z/U           01/31/23         6:00 pm         *         At Baylor         ESPN           01/31/23         6:00 pm         *         At South Carolina         SEC Network           02/204/23         3:00 pm         *	11/28/22	7:00 pm		TROY	SEC Network								
12/10/22   Noon	12/03/22	3:00 pm		SAN JOSE STATE	SEC Network								
12/17/22         3:00 pm         & vs. Bradley            12/21/22         8:00 pm         UNC ASHEVILLE         SEC Network           12/28/22         8:00 pm         at LSU         ESPN2/U           01/04/23         7:30 pm         MISSOURI         SEC Network           01/07/23         7:30 pm         at Auburn         SEC Network           01/11/23         6:00 pm         ALABAMA         ESPN2/U           01/14/23         1:00 pm         at Vanderbilt         ESPN2/U           01/18/23         8:00 pm         at Missouri         SEC Network           01/21/23         11:00 am         OLE MISS         ESPN2           01/24/23         6:00 pm         LSU         ESPN2/U           01/28/23         3 or 5 pm         at Baylor         ESPN           01/28/23         3 or 5 pm         at Baylor         ESPN           01/28/23         2:30 pm         at South Carolina         SEC Network           02/21/23         8:00 pm         at Kentucky         ESPN/2           02/15/23         8:00 pm         at Kentucky         ESPN/2           02/15/23         8:00 pm         at Texas A&M         ESPN2/U           02/18/23         1:00 pm	12/06/22	6:00 pm		UNC GREENSBORO	SEC Network								
12/21/22         8:00 pm         UNC ASHEVILLE         SEC Network           12/28/22         8:00 pm         at LSU         ESPN2/U           01/04/23         7:30 pm         MISSOURI         SEC Network           01/07/23         7:30 pm         at Auburn         SEC Network           01/11/23         6:00 pm         ALABAMA         ESPN2/U           01/14/23         1:00 pm         at Vanderbilt         ESPN2/U           01/18/23         8:00 pm         at Missouri         SEC Network           01/21/23         11:00 am         OLE MISS         ESPN2           01/24/23         6:00 pm         LSU         ESPN/2/U           01/28/23         3 or 5 pm         at Baylor         ESPN           01/31/23         6:00 pm         TEXAS A&M         ESPN/2/U           02/04/23         2:30 pm         at South Carolina         SEC Network           02/27/23         8:00 pm         MISSISSIPPI STATE         ESPN/2           02/15/23         8:00 pm         MISSISSIPPI STATE         ESPN2/U           02/18/23         1:00 pm         At Texas A&M         ESPN2/U	12/10/22	Noon	@	vs. Oklahoma	ESPN2								
12/28/22       8:00 pm       *       at LSU       ESPN2/U         01/04/23       7:30 pm       *       MISSOURI       SEC Network         01/07/23       7:30 pm       *       at Auburn       SEC Network         01/11/23       6:00 pm       *       ALABAMA       ESPN2/U         01/18/23       1:00 pm       *       at Vanderbilt       ESPN2/U         01/18/23       8:00 pm       *       at Missouri       SEC Network         01/21/23       11:00 am       *       OLE MISS       ESPN2         01/24/23       6:00 pm       *       LSU       ESPN/2/U         01/28/23       3 or 5 pm       at Baylor       ESPN         01/31/23       6:00 pm       *       TEXAS A&M       ESPN/2/U         02/04/23       2:30 pm       at South Carolina       SEC Network         02/27/23       8:00 pm       at Kentucky       ESPN/2         02/15/23       8:00 pm       *       at Texas A&M       ESPN2/U         02/18/23       1:00 pm       *       FLORIDA       ESPN/2	12/17/22	3:00 pm	&	vs. Bradley									
01/04/23       7:30 pm       *       MISSOURI       SEC Network         01/07/23       7:30 pm       *       at Auburn       SEC Network         01/14/23       6:00 pm       *       ALABAMA       ESPN2/U         01/18/23       8:00 pm       *       at Vanderbilt       ESPN2/U         01/21/23       11:00 pm       *       at Missouri       SEC Network         01/21/23       11:00 am       *       OLE MISS       ESPN2         01/24/23       6:00 pm       *       LSU       ESPN/2/U         01/28/23       3 or 5 pm       %       at Baylor       ESPN         01/31/23       6:00 pm       *       TEXAS A&M       ESPN/2/U         02/04/23       2:30 pm       *       at South Carolina       SEC Network         02/27/23       8:00 pm       *       at Kentucky       ESPN/2         02/15/23       8:00 pm       *       at Texas A&M       ESPN2/U         02/18/23       1:00 pm       *       FLORIDA       ESPN/2	12/21/22	8:00 pm		UNC ASHEVILLE	SEC Network								
01/07/23       7:30 pm *       at Auburn       SEC Network         01/11/23       6:00 pm *       ALABAMA       ESPN2/U         01/14/23       1:00 pm *       at Vanderbilt       ESPN2/U         01/18/23       8:00 pm *       at Missouri       SEC Network         01/21/23       11:00 am *       OLE MISS       ESPN2         01/24/23       6:00 pm *       LSU       ESPN/2/U         01/28/23       3 or 5 pm %       at Baylor       ESPN         01/31/23       6:00 pm *       TEXAS A&M       ESPN/2/U         02/04/23       2:30 pm *       at South Carolina       SEC Network         02/27/23       8:00 pm *       at Kentucky       ESPN/2         02/11/23       5:00 pm *       MISSISSIPPI STATE       ESPN2/U         02/15/23       8:00 pm *       at Texas A&M       ESPN2/U         02/18/23       1:00 pm *       FLORIDA       ESPN/2	12/28/22	8:00 pm	*	at LSU	ESPN2/U								
01/11/23       6:00 pm       *       ALABAMA       ESPN2/U         01/14/23       1:00 pm       *       at Vanderbilt       ESPN2/U         01/18/23       8:00 pm       *       at Missouri       SEC Network         01/21/23       11:00 am       *       OLE MISS       ESPN2         01/24/23       6:00 pm       *       LSU       ESPN/2/U         01/28/23       3 or 5 pm       %       at Baylor       ESPN         01/31/23       6:00 pm       *       TEXAS A&M       ESPN/2/U         02/04/23       2:30 pm       *       at South Carolina       SEC Network         02/27/23       8:00 pm       *       at Kentucky       ESPN/2         02/11/23       5:00 pm       *       MISSISSIPPI STATE       ESPN2/U         02/15/23       8:00 pm       *       at Texas A&M       ESPN2/U         02/18/23       1:00 pm       *       FLORIDA       ESPN/2	01/04/23	7:30 pm	*	MISSOURI	SEC Network								
01/14/23       1:00 pm *       at Vanderbilt       ESPN2/U         01/18/23       8:00 pm *       at Missouri       SEC Network         01/21/23       11:00 am *       OLE MISS       ESPN2         01/24/23       6:00 pm *       LSU       ESPN/2/U         01/28/23       3 or 5 pm %       at Baylor       ESPN         01/31/23       6:00 pm *       TEXAS A&M       ESPN/2/U         02/04/23       2:30 pm *       at South Carolina       SEC Network         02/27/23       8:00 pm *       at Kentucky       ESPN/2         02/11/23       5:00 pm *       MISSISSIPPI STATE       ESPN2/U         02/15/23       8:00 pm *       at Texas A&M       ESPN2/U         02/18/23       1:00 pm *       FLORIDA       ESPN/2	01/07/23	7:30 pm	*	at Auburn	SEC Network								
01/18/23       8:00 pm       *       at Missouri       SEC Network         01/21/23       11:00 am       *       OLE MISS       ESPN2         01/24/23       6:00 pm       *       LSU       ESPN/2/U         01/28/23       3 or 5 pm       %       at Baylor       ESPN         01/31/23       6:00 pm       *       TEXAS A&M       ESPN/2/U         02/04/23       2:30 pm       *       at South Carolina       SEC Network         02/27/23       8:00 pm       *       at Kentucky       ESPN/2         02/11/23       5:00 pm       *       MISSISSIPPI STATE       ESPN2/U         02/15/23       8:00 pm       *       at Texas A&M       ESPN2/U         02/18/23       1:00 pm       *       FLORIDA       ESPN/2	01/11/23	6:00 pm	*	ALABAMA	ESPN2/U								
01/21/23       11:00 am *       OLE MISS       ESPN2         01/24/23       6:00 pm *       LSU       ESPN/2/U         01/28/23       3 or 5 pm %       at Baylor       ESPN         01/31/23       6:00 pm *       TEXAS A&M       ESPN/2/U         02/04/23       2:30 pm *       at South Carolina       SEC Network         02/27/23       8:00 pm *       at Kentucky       ESPN/2         02/11/23       5:00 pm *       MISSISSIPPI STATE       ESPN2/U         02/15/23       8:00 pm *       at Texas A&M       ESPN2/U         02/18/23       1:00 pm *       FLORIDA       ESPN/2	01/14/23	1:00 pm	*	at Vanderbilt	ESPN2/U								
01/24/23       6:00 pm *       LSU       ESPN/2/U         01/28/23       3 or 5 pm %       at Baylor       ESPN         01/31/23       6:00 pm *       TEXAS A&M       ESPN/2/U         02/04/23       2:30 pm *       at South Carolina       SEC Network         02/27/23       8:00 pm *       at Kentucky       ESPN/2         02/11/23       5:00 pm *       MISSISSIPPI STATE       ESPN2/U         02/15/23       8:00 pm *       at Texas A&M       ESPN2/U         02/18/23       1:00 pm *       FLORIDA       ESPN/2		8:00 pm	*	at Missouri	SEC Network								
01/28/23       3 or 5 pm %       at Baylor       ESPN         01/31/23       6:00 pm *       TEXAS A&M       ESPN/2/U         02/04/23       2:30 pm *       at South Carolina       SEC Network         02/27/23       8:00 pm *       at Kentucky       ESPN/2         02/11/23       5:00 pm *       MISSISSIPPI STATE       ESPN2/U         02/15/23       8:00 pm *       at Texas A&M       ESPN2/U         02/18/23       1:00 pm *       FLORIDA       ESPN/2	01/21/23	11:00 am	*	OLE MISS	ESPN2								
01/31/23       6:00 pm       *       TEXAS A&M       ESPN/2/U         02/04/23       2:30 pm       *       at South Carolina       SEC Network         02/27/23       8:00 pm       *       at Kentucky       ESPN/2         02/11/23       5:00 pm       *       MISSISSIPPI STATE       ESPN2/U         02/15/23       8:00 pm       *       at Texas A&M       ESPN2/U         02/18/23       1:00 pm       *       FLORIDA       ESPN/2		6:00 pm	*	LSU									
02/04/23       2:30 pm       *       at South Carolina       SEC Network         02/27/23       8:00 pm       *       at Kentucky       ESPN/2         02/11/23       5:00 pm       *       MISSISSIPPI STATE       ESPN2/U         02/15/23       8:00 pm       *       at Texas A&M       ESPN2/U         02/18/23       1:00 pm       *       FLORIDA       ESPN/2	01/28/23	3 or 5 pm	%	at Baylor									
02/27/23       8:00 pm       *       at Kentucky       ESPN/2         02/11/23       5:00 pm       *       MISSISSIPPI STATE       ESPN2/U         02/15/23       8:00 pm       *       at Texas A&M       ESPN2/U         02/18/23       1:00 pm       *       FLORIDA       ESPN/2	01/31/23	6:00 pm	*	TEXAS A&M	ESPN/2/U								
02/11/23         5:00 pm         *         MISSISSIPPI STATE         ESPN2/U           02/15/23         8:00 pm         *         at Texas A&M         ESPN2/U           02/18/23         1:00 pm         *         FLORIDA         ESPN/2				at South Carolina	SEC Network								
02/15/23 8:00 pm * at Texas A&M ESPN2/U 02/18/23 1:00 pm * FLORIDA ESPN/2				· · · · · · · · · · · · · · · · · · ·									
02/18/23 1:00 pm * FLORIDA ESPN/2	02/11/23	5:00 pm	*	MISSISSIPPI STATE	ESPN2/U								
<u> </u>					<u> </u>								
				FLORIDA	ESPN/2								
02/21/23 8:00 pm * GEORGIA SEC Network				GEORGIA	SEC Network								
02/25/23 1 or 3 pm * at Alabama ESPN/2				at Alabama	•								
02/28/23 8:00 pm * at Tennessee ESPN/2/U			*	at Tennessee	ESPN/2/U								
03/04/23 1:00 pm * KENTUCKY CBS		1:00 pm	*	KENTUCKY	CBS								
Mar. 8-12 ^ SEC Tournament	Mar. 8-12		٨	SEC Tournament									

Home Games in CAPS | \* - Southeastern Conference game | + Maui Jim Maui Invitational (Lahaina, Hawai'i (Lahaina Civic Center) |

@ - played in Tulsa, Okla. (BOK Center) | & - played in North Little Rock (Simmons Bank Arena) |

% - Big 12/SEC Challenge | ^ - SEC Tournament (Nashville, Tenn. - Bridgestone Arena)

ATTENDANCE SUMMARY	GAMES	TOTALS	AVG/GAME
HOME	2	38400	19200
AWAY	0	0	0
NEUTRAL	0	0	0
TOTAL	2	38400	19200

# **ARKANSAS RAZORBACKS**

# 2022-23 COMBINED REPORT

RECORD:	OVERALL	HOME	AWAY	NEUTRAL
ALL GAMES	2-0	2-0	0-0	0-0
CONFERENCE	0-0	0-0	0-0	0-0
NON-CONFERENCE	2-0	2-0	0-0	0-0

			• T	OTAI	•	• :	3-P	rs •				• R	EB0	UND	S •								
## Player	GP GS	Min Avg	FG	FGA	Pct	3FG	FGA	Pct	FT	FTA	Pct	Off	Def	Tot	Avg	PF F	:0	Α	TO	Blk	Stl	Pts	Avg
1 Ricky Council IV	2 2	73 36.5	14	26	.538	2	5	.400	7	10	.700	2	5	7	3.5	3	0	9	3	1	3	37	18.5
2 Trevon Brazile	2 0	64 32.0	10	21	.476	3	8	.375	6	8	.750	5	15	20	10.0	5	0	2	4	2	1	29	14.5
4 Davonte Davis	2 2	68 34.0	9	26	.346	0	5	.000	7	10	.700	0	9	9	4.5	2	0	5	6	1	5	25	12.5
11 Jalen Graham	1 0	11 11.0	5	7	.714	0	0	.000	0	0	.000	3	1	4	4.0	3	0	1	1	0	0	10	10.0
15 Makhi Mitchell	2 2	46 23.0	8	12	.667	0	0	.000	0	0	.000	3	5	8	4.0	7	0	3	0	2	6	16	8.0
13 Jordan Walsh	2 1	39 19.5	6	8	.750	0	2	.000	4	5	.800	1	5	6	3.0	8	1	4	1	0	0	16	8.0
0 Anthony Black	2 2	54 27.0	4	15	.267	1	6	.167	4	6	.667	2	11	13	6.5	5	0	3	6	2	5	13	6.5
5 Joseph Pinion	2 0	7 3.5	1	1 '	1.000	0	0	.000	0	0	.000	0	0	0	0.0	2	0	0	0	0	1	2	1.0
23 Derrian Ford	2 0	8 4.0	1	3	.333	0	0	.000	0	0	.000	1	0	1	0.5	0	0	0	0	0	0	2	1.0
45 Lawson Blake	1 0	1 1.0	0	0	.000	0	0	.000	0	0	.000	0	1	1	1.0	0	0	0	0	0	0	0	0.0
21 Cade Arbogast	1 0	0.0	0	0	.000	0	0	.000	0	0	.000	0	0	0	0.0	0	0	0	0	0	0	0	0.0
22 Makhel Mitchell	1 0	4 4.0	0	1	.000	0	0	.000	0	0	.000	0	0	0	0.0	0	0	0	1	0	1	0	0.0
20 Kamani Johnson	2 1	13 6.5	0	1	.000	0	0	.000	0	2	.000	1	0	1	0.5	2	0	0	1	0	1	0	0.0
12 Barry Dunning Jr.	2 0	12 6.0	0	1	.000	0	0	.000	0	0	.000	0	0	0	0.0	1	0	0	0	0	1	0	0.0
TEAM												4	4	8	4.0	0			1			0	
ARKANSAS	2		58	122	.475	6	26	.231	28	41	.683	22	56	78	39.0	38	1	27	24	8	24	150	75.0
Opponents	2		36	101	.356	9	38	.237	25	40	.625	16	48	64	32.0	33	•	14	44	2	9	106	53.0

Team Statistics		ARK	OPP
SCORING		150	106
Points per game		75.0	53.0
Scoring margin		+22.0	-
FIELD GOALS-ATT		58-122	36-101
Field goal pct		.475	.356
3 POINT FG-ATT		6-26	9-38
3-point FG pct		.231	.237
3-pt FG made per game		3.0	4.5
FREE THROWS-ATT		28-41	25-40
Free throw pct		.683	.625
F-Throws made per game		14.0	12.5
REBOUNDS		78	64
Rebounds per game		39.0	32.0
Rebounding margin		+7.0	-
ASSISTS		27	14
Assists per game		13.5	7.0
TURNOVERS		24	44
Turnovers per game		12.0	22.0
Turnover margin		+10.0	-
Assist/turnover ratio		1.1	0.3
STEALS		24	9
Steals per game		12.0	4.5
BLOCKS		8	2
Blocks per game		4.0	1.0
ATTENDANCE		38400	0
Home games-Avg/Game		2-19200	0-0
Neutral site-Avg/Game		-	0-0
SCORE BY PERIODS:	1st	2nd	OT Total
Arkansas	66	84	150

47

**Opponents** 

59

106

	Ark.				
Date	Rank	Opponent	Result	Score	Attend
11/07/22	10/10	NORTH DAKOTA STATE	W	76-58	19200
11/11/22	10/10	FORDHAM	W	74-48	19200

\* = SEC game || + Maui Jim Maui Invitational (Lahaina, Hawai'i (Lahaina Civic Center) ||

@ - played in Tulsa, Okla. (BOK Center) || & - played in North Little Rock (Simmons Bank Arena) ||

% - Big 12/SEC Challenge | ^ - SEC Tournament (Nashville, Tenn. - Bridgestone Arena)

# ARKANSAS RAZORBACKS 2022-23 SEASON STATISTICS • ALL GAMES



RECORD:	OVERALL	HOME	AWAY	NEUTRAI
ALL GAMES	2-0	2-0	0-0	0-0
CONFERENCE	0-0	0-0	0-0	0-0
NON-CONFERENCE	2-0	2-0	0-0	0-0

			• T	OTAL 4		• 3-	·PT	S •				• R	EB0	UND	)S •								
## Player	GP GS	Min Avg	FG			3FG F	GA	Pct	FT	FTA	Pct	Off	Def	Tot	Avg	PF F	FO	Α	то	Blk	St	Pts	Avg
1 Ricky Council IV	2 2	73 36.5	14	26 .5	38	2	5	.400	7	10	.700	2	5	7	3.5	3	0	9	3	1	3	37	18.5
2 Trevon Brazile	2 0	64 32.0	10	21 .4	76	3	8	.375	6	8	.750	5	15	20	10.0	5	0	2	4	2	1	29	14.5
4 Davonte Davis	2 2	68 34.0	9	26 .3	46	0	5	.000	7	10	.700	0	9	9	4.5	2	0	5	6	1	5	25	12.5
11 Jalen Graham	1 0	11 11.0	5	7 .7	14	0	0	.000	0	0	.000	3	1	4	4.0	3	0	1	1	0	0	10	10.0
15 Makhi Mitchell	2 2	46 23.0	8	12 .6	67	0	0	.000	0	0	.000	3	5	8	4.0	7	0	3	0	2	6	16	8.0
13 Jordan Walsh	2 1	39 19.5	6	8 .7	50	0	2	.000	4	5	.800	1	5	6	3.0	8	1	4	1	0	0	16	8.0
0 Anthony Black	2 2	54 27.0	4	15 .2	67	1	6	.167	4	6	.667	2	11	13	6.5	5	0	3	6	2	5	13	6.5
5 Joseph Pinion	2 0	7 3.5	1	1 1.0	00	0	0	.000	0	0	.000	0	0	0	0.0	2	0	0	0	0	1	2	1.0
23 Derrian Ford	2 0	8 4.0	1	3 .3	33	0	0	.000	0	0	.000	1	0	1	0.5	0	0	0	0	0	0	2	1.0
45 Lawson Blake	1 0	1 1.0	0	0.0	00	0	0	.000	0	0	.000	0	1	1	1.0	0	0	0	0	0	0	0	0.0
21 Cade Arbogast	1 0	0.0	0	0.0	00	0	0	.000	0	0	.000	0	0	0	0.0	0	0	0	0	0	0	0	0.0
22 Makhel Mitchell	1 0	4 4.0	0	1 .0	00	0	0	.000	0	0	.000	0	0	0	0.0	0	0	0	1	0	1	0	0.0
20 Kamani Johnson	2 1	13 6.5	0	1 .0	00	0	0	.000	0	2	.000	1	0	1	0.5	2	0	0	1	0	1	0	0.0
12 Barry Dunning Jr.	2 0	12 6.0	0	1 .0	00	0	0	.000	0	0	.000	0	0	0	0.0	1	0	0	0	0	1	0	0.0
TEAM												4	4	8	4.0	0			1			0	
ARKANSAS	2		58	122 .4	75	6	26	.231	28	41	.683	22	56	78	39.0	38	1	27	24	8	24	150	<b>75.0</b>
Opponents	2		36	101 .3	56	9	38	.237	25	40	.625	16	48	64	32.0	33	•	14	44	2	9	1065	53.00

 SCORE BY PERIODS:
 1st
 2nd
 0T
 Total

 Arkansas
 66
 84
 150

 Opponents
 47
 59
 106

DEADBALL REBOUNDS: OFF DEF TOTAL Arkansas 5 0 5 0 5 Opponents 8 2 10

# **2022-23 ARKANSAS RAZORBACKS GAME HIGHS**

Opponent	DATE	SCORE	RESULT	POINTS	REBOUNDS	ASSISTS	STEALS	BLOCKED SHOTS
NORTH DAKOTA ST.	11/07/22	76-58	W	22-Ricky Council IV	12-Trevon Brazile	3-Jordan Walsh	3-Makhi Mitchell	1-Ricky Council IV
						Anthony Black	Anthony Black	Davonte Davis
								Trevon Brazile
								Anthony Black
FORDHAM	11/11/22	74-48	W	15-Ricky Council IV	8-Trevon Brazile	7-Ricky Council IV	3-Makhi Mitchell	2-Makhi Mitchell
						•	Davonte Davis	

LED TEAM IN POINTS (including ties) Council 2 Brazile				LED TEAM IN BLKS (including ties) Black 1 Brazile 1 Council 1 Davis 1 Khi Mitchell 1
---	--	--	--	--

# 2022-23 RAZORBACK GAME-BY-GAME STATISTICS

				, • TC	)TAL•		₁• 3-P1	۲RS۰	)	ı			•	<b>REBO</b>	unds	•					1		
Opponent	Date	Score	W/L	FG	FGA	Pct	3FG	FGA	Pct	FT	FTA	Pct	Off	Def	Tot	Avg	PF	Α	TO	Blk	Stl	Pts	Avg
NORTH DAKOTA ST.	11/07/22	76-58	W	28	57	.491	4	10	.400	16	23	.696	6	34	40	40.0	19	10	11	4	11	76	76.Õ
FORDHAM	11/11/22	74-48	W	30	65	.462	2	16	.125	12	18	.667	16	22	38	39.0	19	17	13	4	13	74	75.0
Arkansas		150		58	122	.475	6	26	.231	28	41	.683	22	56	78	39.0	38	27	24	8	24	150	75.0
Opponents		106		36	101	.356	9	38	.237	25	40	.625	16	48	64	32.0	33	14	44	2	9	106	53.0

Games played: 2 Points/game: 75.0 FG Pct: 47.5 3FG Pct: 23.1 FT Pct: 68.3

Rebounds/game: 39.0 Assists/game: 13.5 Turnovers/game: 12.0 Assist/turnover ratio: 1.1 Steals/game: 12.0 Blocks/game: 4.0

# **2022-23 OPPONENT GAME-BY-GAME STATISTICS**

				, • TC	)TAL•		<sub>-</sub> • 3-P	۲RS ۰	)	ı			•	<b>REBO</b>	unds	•					1		
Opponent	Date	Score	W/L	FG	FGA	Pct	3FG	FGA	Pct	FT	FTA	Pct	Off	Def	Tot	Avg	PF	Α	TO	Blk	Stl	Pts	Avg
NORTH DAKOTA ST.	11/07/22	76-58	W	19	56	.339	5	21	.238	15	23	.652	7	28	35	35.0	16	7	14	2	5	58	58.0
FORDHAM	11/11/22	74-48	W	17	45	.378	4	17	.235	10	17	.588	9	20	29	32.0	17	7	30	0	4	48	53.0
Opponents		106		36	101	.356	9	38	.237	25	40	.625	16	48	64	32.0	33	14	44	2	9	106	53.0
Arkansas		150		58	122	.475	6	26	.231	28	41	.683	22	56	78	39.0	38	27	24	8	24	150	75.0

Games played: 2 Points/game: 53.0 FG Pct: 35.6 3FG Pct: 23.7 FT Pct: 62.5

Rebounds/game: 32.0 Assists/game: 7.0 Turnovers/game: 22.0 Assist/turnover ratio: 0.3 Steals/game: 4.5

Steals/game: 4.5 Blocks/game: 1.0

# **ARKANSAS RAZORBACKS**

# **2021-22 GAME-BY-GAME POINTS-ASSISTS-REBOUNDS**

				0	1	2	3	4	5	11	12	13	15	20	21	22	23	45
Opponent	Date	Score	WL	Black	Council	Brazile	Smith	Davis	Pinion	Graham	Dunning	Walsh	Mitchell	Johnson	Arbogast	Mitchell	Ford	Blake
NDSU	11/07/22	74-61	W	3-7-3	22-3-2	21-12-1	DNP-inj	18-6-0	0-0-0	DNP	0-0-0	4-2-3	8-4-1	0-0-0	DNP	DNP	0-1-0	DNP
FU	11/11/22	74-48	W	10-6-0	15-4-7	8-8-1	DNP-Inj	7-3-5	2-0-0	10-4-1	0-0-0	12-4-1	8-4-2	0-1-0	0-0-0	0-0-0	2-0-0	0-1-0

# **ARKANSAS RAZORBACKS**

# **2022-23 STARTING LINEUPS**

Date	Opponent	t					1st SUB(S)	Outcome
Nov. 7	NDSU	Black	Davis	Council	Johnson	Khi Mitchell	Brazile	W, 76-58
Nov. 11	Fordham	Black	Davis	Council	Walsh	Khi Mitchell	Brazile	W, 74-48

CORD B	BY LINEUP:					RECORD BY	STAR	TER	
ick ick	Davis Davis	Council Council	Johnson Walsh	Khi Mitchell Khi Mitchell	1-0 1-0	Black Davis Council Ki Mitchell Walsh Johnson	2 2 2 2 1 1	2-0 2-0 2-0 2-0 1-0 1-0	
						RECORD BY (includi Brazile			

ALLEY-OOP NDSU Fordham	DUNKS Brazile from Brazile from (			TIP DUNKS	
<u>DUNKS</u> Brazile	2	ASSISTS Black Council	1		

# **ARKANSAS RAZORBACKS**

# **2020-21 SPECIALTY STATS (ARKANSAS/OPPONENT)**

Opponent	Pts Off TO	Pts In Paint	2nd Chance	Fast Break	Bench	Ties	Lead Chng	Ark I am	gest Lead	Best Ark Run	Opp Largest Lead	Best Opp Run	Ark Led	Opp Led	Gm Tied
MERCER	20 / 11	44 / 24	8/9	9 / 10	25 / 12	3	0	21	11:35 2nd	11-0	·· ·· ··	10-0	38:10	0:00	1:50
FORDHMAN	30 / 15	54 / 20	13 / 2	11 / 2	22 / 17	1	1	26	4:11 2nd	12-0	5 19:03 1st	7-0	33:43	4:55	1:22

BLACK INDICATES LARGEST UA LEAD IN A LOSS RED INDICATES
UA LARGEST DEFICITS/
COMEBACKS IN A WIN

# **DEFENSIVE TOUCHES**

(Deflections • Blocks • Steals)

Player	18-19	19-20	20-21	21-22	22-23	Career
Black					13	
Brazile					14	
Council					12	
Davis			160	139	14	313
Dunning					2	
Ford					0	
Graham					2	
Johnson	NA	NA	RS	37	2	37
Kel Mitchell					3	
Khi Mitchell					13	
Pinion					3	
Smith					-	
Walsh					3	

MOST IN A GAME 2022-23:

9 Khi Mitchell (FORD)

# **CHARGES DRAWN**

(Deflections • Blocks • Steals)

Player	18-19	19-20	20-21	21-22	22-23	Career
Black					0	
Brazile					0	
Council					0	
Davis			2	0	0	2
Dunning					0	
Ford					0	
Graham					0	
Johnson	NA	NA	RS	4	0	4
Kel Mitchell					0	
Khi Mitchell					0	
Pinion					0	
Smith					0	
Walsh					1	1

MOST IN A GAME 2022-232:

# **DUNKS**

(Deflections • Blocks • Steals)

Player	18-19	19-20	20-21	21-22	22-23	Career
Black					1	1
Brazile					4	
Council					1	
Davis			5	6	2	13
Dunning					0	
Ford					0	
Graham					1	1
Johnson	NA	NA	RS	2	0	2
Kel Mitchell					0	
Khi Mitchell					0	
Pinion					0	
Smith					0	
Walsh					0	

MOST IN A GAME 2022-23:

# AST TIME AN ARKANSAS PLAYER...

# • SCORING •

Scored 30 Points: 31 Stanley Umude at Georgia (02/02/22) Scored 40 Points: 40 Mason Jones vs Auburn (02/04/20) Scored 50 Points: 51 Rotnei Clarke vs. Alcorn State (11/13/09) RECORD: 51 Rotnei Clarke vs. Alcorn State (11/13/09)

# • FIELD GOALS MADE •

Made 15 Field Goals: 15 (15-21) Rotnei Clarke vs. Alcorn State (11/13/09) Made 20 Field Goals: 20 (2-30) Dean Tolson vs. Texas A&M (03/02/74) RECORD: 20 (20-30) Dean Tolson vs. Texas A&M (03/02/74)

# FIELD GOALS ATTEMPTED •

Attempted 20 Field Goals: 20 (7-20) JD Notae Auburn (02/08/22) Attempted 25 Field Goals: 26 (11-26) JD Notae vs Mercer (11/09/21) RECORD: 30 (20-30) Dean Tolson vs. Texas A&M (03/02/74)

# FIELD GOAL PERCENTAGE

Shot 100% FG (Min. 7 att): Daniel Gafford (7-7) at Texas Tech (01/26/19) RECORD (min 8 att): 100% 8x - Best: Daryll Saulsberry (10-10) 1975

# • 3-POINTERS MADE •

Made 7 3-pointers: 8 (8-11) Mason JOnes at Texas A&M (03/07/20) Made 10 3-pointers: 10 (10-13) by Isaiah Joe vs. FIU (12/01/18) Made 11-Plus 3-pointers: 13 (13-17) by Rotnei Clarke vs. Alcorn State (11/13/09) RECORD: 13 (13-17) by Rotnei Clarke vs. Alcorn State (11/13/09) (SEC record)

# 3-POINTERS ATTEMPTED •

Attempted 15 3-Pointers: 15 (6-15) Isaiah Joe at Texas A&M (03/07/20) Attempted 20 3-Pointers: 24 (10-24) Pat Bradley vs. North Texas (12/30/98) RECORD: 24 (10-24) Pat Bradley vs. North Texas (12/30/98) (SEC record)

# • FREE THROWS MADE •

Made 10 Free Throws: 10 JD Notae (10-13) vs LSU (03/11/22) Made 15 Free Throws: 16 (16-19) Moses Moody vs Alabama (02/24/21) Made 20 Plus Free Throws: 22 (22-24) Martin Terry vs. Texas A&M (01/22/72) RECORD: 22 (22-24) by Martin Terry vs. Texas A&M (01/22/72)

# • FREE THROWS ATTEMPTED •

Attempted 15 Free Throws: 19 (16-19) Mason Jones vs Tennessee (02/26/20) Attempted 20 Free Throws: 21 (18-21) Moses Moody vs Alabama (02/24/21) Attempted 24 Plus Free Throws: 24 (22-24) Martin Terry vs. Texas A&M (01/22/72) RECORD: 24 (22-24) Martin Terry vs. Texas A&M (01/22/72)

# • FREE THROW PERCENTAGE •

Shot 100% FT (min 10 att): Chris Lykes (12-12) vs Elon (12/21/21) RECORD (min. 11 att): 9x - Best: Tommy Boyer (18-18) in 1963

# REBOUNDS •

Grabbed 15-19 Rebounds: 15 Jaylin Williams vs New Mexico State (03/19/22) Grabbed 20-Plus Rebounds: 23 Nick Davis vs. Jackson State (11/21/97)

RECORD: 23 by Nick Davis vs. Jackson State (11/21/97)

- Grabbed 10 Offensive Rebounds: 111 Justin Smith vs Oral Roberts (03/27/21)
- Grabbed 10 Defensive Rebounds: 11 Trevon Brazile vs North Dakota St (11/07/22)

# • ASSISTS •

Had 10 Assists: 10 by Jalen Tate vs Georgia (01/09/21) Had 15 Assists: 15 by Dontell Jefferson vs. Portland State (11/18/05) RECORD: 15 by Dontell Jefferson vs. Portland State (11/18/05)

# • STEALS •

Had 5 Steals: 5 Davonte Davis vs Auburn (02/08/22) Had 6-7 Steals: 6 Jaylin Williams vs Texas A&M (01/22/22) Had 8-9 Steals: 8 JD Notae vs New Mexico State (03/19/22) RECORD: 9 by Robert Shepard at Arizona (12/06/92)

# BLOCKED SHOTS

Had 5 Blocks: 5 Connor Vanover at Oklahoma State (01/30/21) Had 6-9 Blocks: 6 Connor Vanover vs North Texas (11/28/20) Had 10 Blocks: 10 Steven Hill vs. Texas State (12/06/05)

RECORD: 10 Steven Hill vs. Texas St. (12/06/05) & Oliver Miller vs. Texas (02/04/90)

# • TURNOVERS •

Committed 5-9 Turnovers: 6 JD Notae vs New Mexico State (03/19/22) Committed 10 Plus Turnovers: 10 Courtney Fortson at South Carolina (02/21/09)

# MINUTES PLAYED •

39 Minutes (Regulation): 39:04 Davonte Davis vs North Dalkota State (11/07/22) 40 Minutes (Regulation): 40:00 2x Stanley Umude vs Vermont & NM State (03/17&19/22)

40 Minutes (OT): 2 vs Auburn (02/08/22) - JD Notae (41:24) - Au'Diese Toney (40:38)

45 Plus Minutes: 47 by BJ Young vs. Auburn (01/16/13)

# MISCELLANEOUS •

### 2 Players Scored 20+ Pts In Same Game: Ricky Council (22) & Trevon Brazile (21) vs North Daokta State (11/07/22)

3 Players Scored 20+ Pts in Same Game: at South Carolina (03/02/20) Moses Moody (28), Justin Smith (22) and JD Notae (21)

2 Players Scored 20+ Pts In Back-To-Back Gms: Mason Jones (37/26) & Isaiah Joe (22/26) vs Tennessee (02/26/20) and at Georgia (02/29/20)

2 Players Scored 20+ Pts In 3 Straight: Mason Jones (41/20/21) & Isaiah Joe (20/21/24) vs Tulsa (12/14/19), Valpo (12/21/19) and Indiana (12/29/19)

8 Players Scored in Double Digits: Mississippi Valley State (11/25/20) Connor Vanover (25), Desi Sills (19), Moses Moody (16), Vance Jackson (15) Khalen Robinson (15), Justin Smith (13), JD Notae (13), Jalen Tate 12)

Scored 20 or More Points in Five-Plus Consecutive Games: (5) by Mason Jones 37, 26, 36, 30, 22 (02/26/20 to 03/11/20)

Scored 20 or More Points in 10-Plus Consecutive Games: (11) by Todd Day

Scored 20 or More Points in 10-Plus Consecutive Games: (11) by Todd Day 20, 23, 26, 26, 22, 31, 23, 21, 27, 21, 20 (12/01/90 to 01/12/91)
Scored 30 or More Points in 3 Straight Games: Mason Jones (only Razorback) 34 vs. S. Carolina (01/29/20), 30 at Alabama (02/01/20), 40 vs Auburn (02/04/20)
Most Points in Back-To-Back Games: 82 by Martin Terry 35 at TCU (02/20/73) and 47 vs. SMU (02/24/73)
Consecutive Free Throws Made: 48 by Ricky Medlock (20 gms; 12/21/74 to 03/04/75)
Double-Double: Pts/Rebs: Trevon Brazile (21 pts & 12 rebs) vs ND State 11/07/22
Double-Double: Pts/Assists: Jalen Tate (15 & 10) vs Georgia (01/09/21)
Two Players with Double-Double in Same Game: at Missouri (02/15/22)
Jaylin Williams (13 pts & 11 rebs) and Trey Wade (12 pts & 11 rebs)
5 Straight Double-Doubles: (7) Jaylin Williams 13 & 11 vs AUB); 22 & 10 at BAMA; 13 & 11 at MIZ; 13 & 16 vs TENN; 15 & 10 at FLA; 16 & 12 vs UK; 19 & 10 vs LSU
3+ Straight Double-Doubles in SEC: (5) Jaylin Williams (AUB/@Bama/@MIZ/TEN/@FLA/UK/LSU)
Most Consecutive Double-Doubles: 9 by Dean Tolson (1973-74) and 6 by Derek Hood (1998-99)
Three Players with Double-Double in Same Game: vs Alabama (01/16/10) – Marshawn Powell Three Players with Double-Double in Same Game: vs Alabama (01/16/10) – Marshawn Powell

18 pts, 10 rebs), Mike Washington (17 pts, 13 rebs) and Courtney Fortson (12 pts, 10 assists) Had 5-Plus Assists in 5-Plus Consecutive Games: (6) by Jalen Harris 11, 6, 10, 12, 7, 10 (11/21/81 thru 12/15/18)

Had 10 or More Assists in Back-to-Back Games: Jalen Harris

10 vs. FIU (12/01/18) and 12 at Colorado State (12/05/18)

Three-Plus Players with 5-Plus Assists in a Game: vs. Montana State (11/21/18)

Jalen Harris (11), Isaiah Joe (5) and Desi Sills (5) Had 5 or More Steals in Back-to-Back Games: Ronnie Brewer

5 vs. Western Illinois (01/01/06) and 5 vs. Mississippi State (01/07/06)

# LAST TIME AN OPPONENT PLAYER...

# • SCORING •

Scored 30 Points: 31 Oscar Tshiebwe vs Kentucky (02/26/22) Scored 40 Points: 45 Jodie Meeks vs. Kentucky (02/14/09)

Scored 50 Points: 56 Oscar Robertson vs. Cincinnati (03/15/58) (most on record)

# FIELD GOALS MADE

Made 15 Field Goals: 17 (17-24) Jodie Meeks vs. Kentucky (02/14/09) Made 20 Field Goals: 21 Oscar Robertson vs. Cincinnati (03/15/58) (most on record)

# FIELD GOALS ATTEMPTED •

Attempted 20 Field Goals: 21 (13-21) Oscar Tshiebwe vs Kentucky (02/26/22) Attempted 25 Field Goals: 28 (11-28) Devan Downey vs. South Carolina (02/17/10)

# • FIELD GOAL PERCENTAGE •

Shot 100% FG (Min. 7 att): Adam Wing (8-8) vs. Evansville (12/08/15)

# 3-POINTERS MADE

Made 7 3-pointers: 7 (7-15) Tyler Hall vs. Montana State (11/21/18) Made 10 3-pointers: 10 (10-19) Lance Weems at Auburn (01/06/96)

# 3-POINTERS ATTEMPTED •

Attempted 15 3-pointers: 15 (7-15) Tyler Hall vs. Montana State (11/21/18) Attempted 20 3-pointers: 22 (5-22) Jeff Fryer vs. Loyola Marymount (03/16/89)

# FREE THROWS MADE

Made 10 Free Throws: 12 (12-15) Xavier Pinson (01/02/21)

Made 15 Free Throws: 15 (15-17) Keyontae Johnson at Florida (02/18/20)

# FREE THROWS ATTEMPTED •

Attempted 15 Free Throws: 15 (12-15) Xavier Pinson (01/02/21) Attempted 20 Free Throws: 24 (18-24) Frank Williams vs. Illinois (12/08/01)

# FREE THROW PERCENTAGE

Shot 100% FT (min 10 att): 14-14 Grant Williams at Tennessee (01/15/19)

# REBOUNDS •

Grabbed 15-19 Rebounds: 18 Oscar Tshiebwe vs Kentucky (02/26/22) Grabbed 20 Rebounds: 20 Antonio McDyess vs. Alabama (03/11/95)

• Grabbed 10 Offensive Rebounds: 11 Tyler Davis at Texas A&M (01/30/18)

• Grabbed 10 Defensive Rebounds: 10 Oscar Tshiebwe vs Kentucky (02/26/22)

Had 10 Assists: 11 Tremont Waters vs. LSU (01/12/19) Had 13 Assists: 13 Chuck Evans at Mississippi State (01/27/93) (on record)

Had 5 Steals: 6 Alpha Diallo at Providence (03/19/19) Had 8 Steals: 8 Terry Conerway vs. Texas State (12/21/02)

### BLOCKED SHOTS •

Had 6-9 Blocks: 7 Walker Kessler vs Auburn (02/08/22)

Had 10 Plus Blocks: 10 P.J. Roberson vs. Grambling State (11/26/11)

Committed 7-9 Turnovers: 7 Wendell Green Jr vs Auburn (02/08/22) Committed 10 Plus Turnovers: 12 Devin Gibson vs. UTSA (12/12/07)

# .AST TIME ARKANSAS HIGHS...

# • SCORING •

Scored 100-119 Points: 101 at South Carolina (103/02/21) Scored 120-Plus Points: 142 vs. Mississippi Valley State (11/25/20)

Scored 50 Points in 1st Half: 53 at Georgia (02/02/22)

Scored 50 Points in 2nd Half: 56 vs Central Arkansas (12/01/21)

Scored 60 or More Points in a Half: 61 (1st) vs. Miss Valley State (11/25/20)

Scored 70 or More Points in a Half: 71 (1st) vs. Alcorn (11/13/09)

Scored 80 or More Points in a Half: 81 (2nd) vs. Miss Valley State (11/2520)

Most Points in a Half: 88 (2nd) vs. U.S. International (12/09/89)

# • FIELD GOALS MADE •

Made 40 Field Goals: 40 (40-71) at Georgia (02/02/22)

Made 50 Field Goals: 57 (57-99) vs. Troy (12/10/96)

RECORD: 68 (68-101) vs. U.S. International (12/09/89)

# • FIELD GOALS ATTEMPTED •

Attempted 80 Field Goals: 86 (48-86) vs Miss Valley State (11/25/20)

Attempted 90 Field Goals: 99 (57-99) vs. Troy (12/10/96)

Attempted 100 Field Goals: 101 (68-101) vs. US International (12/09/89)

RECORD: 101 (68-101) vs. U.S. International (12/09/89)

# • FIELD GOAL PERCENTAGE •

Shot 60% FG: 60.9 (42-69) vs. FIU (12/01/18)

Shot 70% or Better FG: 72.7 (32-44) vs. Alabama State (12/21/83)

RECORD: 79.4 (27-34) vs. Texas Tech (1979)

# • 3-POINTERS MADE •

Made 15 3-pointers: 15 (15-28) at Georgia (02/02/22)

Made 20 3-pointers: 20 (20-40) vs Miss Valley State (11/25/20)

RECORD: 21 (21-37) vs. Troy (12/10/96)

# 3-POINTERS ATTEMPTED •

Attempted 30 3-pointers: 33 (15-33) at South Carolina (02/03/21)

Attempted 40 3-pointers: 40 (20-40) vs Miss Valley State (11/25/20)

RECORD: 54 (19-54) vs. North Texas (12/30/98)

# 3-POINT PERCENTAGE

Shot 50% 3PT FG (min. 15 att): 53.6 (15-28) at Georgia (02/02/22)

Shot 60% or Better 3PT FG (min. 15 att): 61.1 (11-18) at Vanderbilt (03/06/19)

RECORD (min. 15 att): 66.7 (16-24) vs. Mississippi State (01/09/16)

# FREE THROWS MADE

Made 20 Free Throws: 25 (25-31) vs LSU (03/11/22)

Made 30 Free Throws: 36 (36-54) vs LSU (03/04/20)

Made 40 Free Throws: 41 (41-49) at Kentucky (01/25/92)

RECORD: 48 (48-53) vs. Ole Miss (01/17/04)

# FREE THROW ATTEMPTS

Attempted 40 Free Throws: 43 (27-43) vs Alabama (02/24/21)

Attempted 50 Free Throws: 54 (36-54) vs LSU (03/04/20)

Attempted 60 Free Throws: 65 vs. TCU (1955)

RECORD: 65 vs. TCU (1955)

# FREE THROW PERCENTAGE

Shot 80% FT (min. 10 att): 88.0 (22-25) vs New Mexico State (03/19/22)

Shot 90% or Better FT (min. 10 att): 94.4 (17-18) vs. Oklahoma (12/11/21)

RECORD (min 10 att): 100 3x - Best 16-16 at Kentucky (02/27/14)

# REBOUNDS •

Grabbed 40 Rebounds: 44 vs Auburn (02/08/22)

Grabbed 50 Rebounds: 54 vs Lipscomb (12/05/20)

Grabbed 55-Plus Rebounds: 58 vs Oral Roberts (12/20/20)

RECORD: 77 vs. Jackson State (01/22/02)

# ASSISTS •

Had 25 Assists: 26 vs Central Arkansas (12/12/20)

Had 30 Assists: 32 vs. Jackson State (11/22/96)

Had 40 Assists: 40 vs. Troy (12/10/96)

# RECORD: 47 vs. U.S. International (12/09/89)

Had 15 Steals: 16 vs Central Arkansas (12/01/21)

Had 20 Steals: 24 vs. Maryland-Eastern Shore (01/02/01)

Had 25 Steals: 26 vs. Louisiana-Monroe (11/25/00)

RECORD: 26 vs. Louisiana-Monroe (11/25/00)

# BLOCKED SHOTS

Had 10 Blocks: 10 vs Elon (12/21/21)

Had 13 Blocks: 14 vs. Georgia (01/29/19)

Had 15 Blocks: 15 vs. South Alabama (12/30/91)

RECORD: 18 vs. Missouri (12/05/95)

# MOST TURNOVERS

Had 25 Turnovers: 25 at South Carolina (02/21/09)

Had 30 Turnovers: 32 vs. Providence (11/16/07)

RECORD: 32 vs. Providence (11/16/07)

Committed 25 Fouls: 28 vs Missouri (01/02/21)

Committed 30 Fouls: 32 at Missouri (02/08/20)

RECORD: 38 vs. Missouri (12/04/61)

# AST TIME ARKANSAS LOWS...

# • SCORING •

Held to 40-45 Points: 43 at Florida (01/22/11)

Held to 46-49 Points: 46 at Mississippi State (02/09/16)

Held to 50-55 Points: 53 vs. New Mexico State (03/19/19)

Held to 56-59 Points: 58 vs Tennessee (02/19/22)

Held to 19 Points or Less in a Half: 19 (1st half) at Alabama (01/16/21)

# • FIELD GOALS •

Held to Below 20 Field Goals Made: 14 (14-51) vs New Mexico State (03/19/22)

# • FIELD GOAL PERCENTAGE •

Held to 20-29% FG: 27.5 (14-51) vs New Mexico State (03/19/22) Held to 30-35% FG: .305 (18-59) vs Tennessee (02/19/22)

# 3-POINTERS

Did not Make a 3-pointer: 0 (0-1) vs South Carolina (01/18/22)

Held to 1-2 3-PT FG Made: 2 (2-16) vs Fordham (11/11/22)

Attempted Single-Digit 3-pointers: 9 (6-9) vs TCU (01//25/20)

# • 3-POINT PERCENTAGE •

Shot 10% or Worse 3PT FG: 0.0 (0-11) vs South Carolina (01/18/22) Shot 11-19% 3PT FG: 12.5 (2-16) vs Fordham (11/11/22)

# FREE THROWS

Made Single Digit Free Throws: 4 (4-7) at Georgia (02/02/22)

Attempted Single Digit Free Throws: 7 (4-7) at Georgia (02/02/22)

# • FREE THROW PERCENTAGE •

Shot 40-49% FT: 47.1 (8-17) vs Southern (12/09/20)

Shot Below 40% FT: 26.7 (4-15) at Texas A&M (01/09/13)

# • REBOUNDING •

Had 19 or Fewer Rebounds: 19 at Missouri (03/05/13) Had 20-25 Rebounds: 25 at Texas A&M (03/07/20)

# ASSISTS Held to 6 Assists or less: 6 at Tennessee (02/11/20)

Had O Steals: vs Texas Tech (03/21/21) (only time on record)

Had 1 Steal: 1 vs Florida (03/09/18)

Had 2-3 Steals: 2 vs New Mexico State (3/19/22)

# BLOCKED SHOTS

Had No Blocked Shots: 0 vs Missouri (1/23/19)

# FEWEST TURNOVERS

Had 1-4 Turnovers: 4 vs Georgia (01/29/19)

Had 5-9 Turnovers: 5 vs New Mexico State (3/19/22)

# FOULS •

Had Single Digit Fouls: 6 vs Mercer (11/09/21)

# ARKANSAS MISCELLANEOUS...

Played in an OT game: 02/08/22 vs Auburn W, 80-76 (OT) W, 80-77 (2 OT) Played in a 20T game: 01/23/18 at Georgia Played in a 30T game: 02/09/80 vs Houston L, 90-84 (3 OT)

# LAST TIME AN OPPONENT HIGHS...

# • SCORING •

Scored 100 Points: 106 at Tennessee (01/15/19) Scored 110 Points: 117 at Ole Miss (12/10/73)

Scored 50 Points in 1st Half: 55 at Tennessee (01/15/19)

Scored 50 Points in 2nd Half: 56 vs LSU (03/04/20)

Scored 60 or More Points in a Half: 60 (1st half) vs. Alabama (0228/96)

# • FIELD GOALS MADE •

Made 30 Field Goals: 31 (31-61) vs Texas A&M (03/12/22) Made 40 Field Goals: 40 (40-68) by Texas (01/05/10) Made 45 Field Goals: 45 (45-80) vs. Pittsburgh (12/29/86)

# • FIELD GOALS ATTEMPTED •

Attempted 70 Field Goals: 72 (27-72) at South Carolina (03/027/20) Attempted 80 Field Goals: 80 (30-80) by Auburn (02/08/22)

# • FIELD GOAL PERCENTAGE •

Shot 60% FG: 61.1 (15-23) vs. Auburn (02/17/16) Shot 65% FG: 67.7 (4-65) vs. North Carolina (03/23/08) Shot 69% FG: 69.8 (37-53) at Auburn (01/14/95)

# • 3-POINTERS MADE •

Made 15 3-pointers: 15 (15-36) at Alabama (01/16/21)

Made 17 3-pointers: 17 (17-37) vs UNI (11/17/21) - TIES RECORD BY OPP (3x)

# • 3-POINTERS ATTEMPTED •

Attempted 30 3-pointers: 32 (8-32) vs Auburn (02/08/22) Attempted 35 3-pointers: 37 (17-7) vs UNI (11/17/21)

# • 3-POINT PERCENTAGE •

• FREE THROWS •

Shot 50% 3PT FG (min 15 att): 53.3 (8-15) vs Texas A&M (03/12/22) Shot 60% or Retter 3PT FG (min 15 att): 66.7 (12-18) at Tennessee (03/12/23)

# Shot 60% or Better 3PT FG (min 15 att): 66.7 (12-18) at Tennessee (03/05/22)

Made 20 Free Throws: 20 (20-30) at Tennessee (03/05/22) Made 30 Free Throws: 34 (34-44) at Missouri (02/08/19) Made 40 Free Throws: 40 (40-50) vs. UMass (11/25/94)

# • FREE THROW ATTEMPTS •

Attempted 35 Free Throws: 39 (26-39) vs Missouri (01/02/21) Attempted 40 Free Throws: 44 (34-44) at Missouri (02/08/18) Attempted 50 Free Throws: 50 (39-50) vs. South Carolina (03/11/04)

# • FREE THROW PERCENTAGE •

Shot 80% FT (min. 10 att): .886 (19-22) vs Oklahoma (02/18/20) Shot 90% or Better FT (min. 10 att): .950 (19-20) vs Texas A&M (01/22/22) Shot 100% (min. 10 att): 1.000 (14-14) vs Florida (02/16/21)

# • REBOUNDING •

Grabbed 45 Rebounds: 48 at LSU (01/13/21) Grabbed 50 Rebounds: 51 vs Missouri (01/02/21) Grabbed 55-Plus Rebounds: 60 vs Auburn (02/08/22) • Grabbed 20 Offensive Rebounds: 24 vs Auburn (02/08/22)

# • ASSISTS •

Had 25 Assists: 25 vs. Louisville (11/17/09) Had 30 Assists: 30 at UAB (01/27/90)

# • STEALS •

Had 15 Steals: 15 at LSU (02/24/10) Had 18 Steals: 18 vs. Alcorn State (12/02/95)

# BLOCKED SHOTS

Had 10 Blocks: 10 at Tennessee (01/22/14) Had 13 Blocks: 13 at Mississippi State (01/14/10)

# MOST TURNOVERS

Had 20 Turnovers: 22 vs Colgate (03/19/21) Had 25 Turnovers: 25 vs Central Arkansas (12/01/21) Had 30 Turnovers: 30 vs. Fordham (11/11/22)

MOST ON RECORD: 42 vs. Grambling (12/31/00) and Bethune-Cookman (12/02/97)

# • FOULS •

Committed 30-plus Fouls: 32 vs Alabama (02/24/21) RECORD: 36 vs. Centenary (12/04/82)

# **LAST TIME AN OPPONENT LOWS**

# • SCORING •

Held to 30-39 Points: 33 vs. Vanderbilt (01/12/13) Held to 40-45 Points: 43 vs Missouri (01/12/22) Held to 46-49 Points: 48 vs New Mexico State (03/19/22)

Held to 50-55 Points: 50 vs Lipscomb (12/05/20)
Held to 56-59 Points: 58 vs North Dakota State (11/07/22)

Held to 15 Points or Less in 1st Half: 15 vs Missouri (01/12/22)

Held to 18 Points or Less in 2nd Half: 18 vs Savannah State (12/12/13)

# FIELD GOAL PERCENTAGE

Held to 21% or Worse FG: .2097 (13-62) vs. Jackson State (11/22/02) Held to 20-29% FG: .292 (14-48) vs Missouri (01/12/22) Held to 30-35% FG: .339 (20-59) vs South Carolina (01/18/22)

# • 3-POINTERS •

Did not Make a 3-pointer: 0 (0-10) by Mississippi State (02/07/15) Held to 1 3-PT FG Made: 1 (1-13) vs Southern (12/09/20) Held to 2-3 3-PT FG Made: 2 (2-16) vs Missouri (01/12/22)

# • 3-POINT PERCENTAGE •

Shot 10% or Worse 3PT FG: 6.3 (1-16) vs Ole Miss (01/27/21) Shot 11-16% 3PT FG: 16.7 (4-24) vs Tennessee (02/19/22) Shot 17-19% 3PT FG: 19.0 (4-21) vs Florida (02/16/21)

# • FREE THROWS •

Made 1-5 Free Throws: 3 (3-8) vs Alabama (02/24/21) Made 6-9 Free Throws: 6 (6-10) vs New Mexico State (3/19/22)

# • FREE THROW ATTEMPTS •

Attempted Single Digit Free Throws: 8 (3-8) vs Alabama (02/24/21)

## FREE THROW PERCENTAGE

Shot Below 40% FT: 38.1 (8-21) vs. Texas State (12/22/18) Shot 40-49% FT: 47.1 (8-17) vs Auburn (02/08/22)

### • REBOUNDING •

Had 19 or Fewer Rebounds: 19 vs, Missouri-Kansas City (12/02/06) Had 20-25 Rebounds: 21 vs Charlotte (12/07/21)

### • ASSISTS •

Held 5 Assists or Fewer: 5 vs Southern (12/09/20)

# • STEALS •

Had No Steals: 0 vs Vanderbilt (01/15/20) Had 1 Steal: 1 vs Cincinnati (11/23/21) Had 2-3 Steals: 2 vs Mississippi State (02/05/22)

# BLOCKED SHOTS •

Had No Blocked Shots: 0 vs Fordhman (11/11/22)

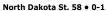
# FEWEST TURNOVERS

Had 0-5 Turnovers: 5 at Tennessee (01/06/21) Had 6-9 Turnovers: 6 vs New Mexico State (3/19/22)

### • FOULS •

Had Single Digit Fouls: 8 at Michigan (12/08/12) Committed 10-14 Fouls: 14 vs UNI (11/17/21)





			Total	3-Ptr		Re	oour	ds							
##	Player		FG-FGA	FG-FGA	FT-FTA	Off	Def	Tot	PF	TP	Α	TO	Blk	Stl	Min
04	Grant Nelson	f	5-9	1-2	6-8	0	6	6	4	17	0	4	1	0	21
23	Andrew Morgan	f	3-8	0-1	1-4	3	4	7	2	7	0	3	1	2	25
05	Luke Yoder	g	1-3	0-1	0-0	0	4	4	0	2	4	2	0	0	30
12	Lance Waddles	g	1-9	1-7	0-0	0	4	4	1	3	2	0	0	0	22
14	Boden Skunberg	g	5-13	1-4	6-8	0	1	1	4	17	1	4	0	0	35
02	Tajavis Miller		1-6	1-3	0-0	0	3	3	2	3	0	1	0	1	19
11	Jacari White		2-6	0-1	2-3	1	1	2	0	6	0	0	0	2	15
22	Joshua Streit		0-0	0-0	0-0	3	1	4	3	0	0	0	0	0	15
33	Sam Hastreiter		1-2	1-2	0-0	0	1	1	0	3	0	0	0	0	18
	Team					0	3	3							
	Totals		19-56	5-21	15-23	7	28	35	16	58	7	14	2	5	200

FG % 1st Half: 8-26 30.8% 2nd half: 11-30 36.7% Game: 19-56 33.9% 3FG % 1st Half: 2-12 16.7% 2nd half: 3-9 33.3% Game: 5-21 23.8% FT % 1st Half: 8-12 66.7% 2nd half: 7-11 63.6% Game: 15-23 65.2% Deadball Rebounds 4

#### Arkansas 76 • 1-0

AI	Kalisas / U • 1-U														
			Total	3-Ptr		Rel	ooun	ds							
##	Player		FG-FGA	FG-FGA	FT-FTA	Off	Def	Tot	PF	TP	Α	TO	Blk	Stl	Min
15	Makhi Mitchell	f	4-5	0-0	0-0	1	3	4	4	8	1	0	0	3	20
20	Kamani Johnson	f	0-0	0-0	0-0	0	0	0	2	0	0	1	0	1	10
00	Anthony Black	g	1-7	0-0	1-2	0	7	7	3	3	3	2	1	3	30
01	Ricky Council IV	g	9-14	1-2	3-6	1	2	3	1	22	2	1	1	1	36
04	Davonte Davis	g	6-14	0-2	6-8	0	6	6	1	18	0	5	1	2	39
02	Trevon Brazile		7-14	3-6	4-5	1	11	12	2	21	1	2	1	0	32
05	Joseph Pinion		0-0	0-0	0-0	0	0	0	1	0	0	0	0	0	3
12	Barry Dunning Jr.		0-1	0-0	0-0	0	0	0	0	0	0	0	0	1	9
13	Jordan Walsh		1-1	0-0	2-2	0	2	2	5	4	3	0	0	0	18
23	Derrian Ford		0-1	0-0	0-0	1	0	1	0	0	0	0	0	0	3
	Team					2	3	5							
	Totals		28-57	4-10	16-23	6	34	40	19	76	10	11	4	11	200

Officials: Hunter Allen, Josue Nieves, Steven Anderson Technical fouls: North Dakota St.-None. Arkansas-Kamani Johnson. Attendance: 19200

Score by periods	1st	2nd	Total
North Dakota St.	26	32	58
Arkansas	34	42	76

Last FG - NDSU 2nd-00:03, ARK 2nd-00:09. Largest lead - NDSU None, ARK by 21 2nd-11:35.

NDSU led for 00:00. ARK led for 38:10. Game was tied for 01:50. | In Off | 2nd | Fast | Points | Points | Points | T/O | Chance | Break | Bench | NDSU | 24 | 11 | 8 | 10 | 12 | ARK | 44 | 22 | 8 | 9 | 25 | Score tied - 3 times.

Lead changed - 0 times.

Deadball

Rebounds 2





48 Fordham #10/10 ARKANSAS Nov. 11, 2022 • Fayetteville, Ark. • Bud Walton Arer

21 27 32 42 74

# Fordham 48 • 1-1

			Total	3-Ptr		Reb	oun	ds							
##	Player		FG-FGA	FG-FGA	FT-FTA	Off	Def	Tot	PF	TP	Α	TO	Blk	Stl	Min
02	Khalid Moore	f	3-7	0-2	1-2	0	1	1	2	7	2	1	0	0	27
30	Abdou Tsimbila	f	1-2	0-0	0-0	0	6	6	2	2	0	2	0	3	21
03	Darius Quisenberry	g	2-8	1-4	5-6	0	1	1	1	10	1	3	0	1	30
10	Kyle Rose	g	2-3	2-3	0-2	3	1	4	0	6	0	4	0	0	21
24	Antrell Charlton	g	3-10	0-2	0-0	0	1	1	3	6	2	9	0	0	30
01	Will Richardson		0-2	0-0	0-0	0	2	2	1	0	1	1	0	0	17
11	Romad Dean		2-4	0-1	1-1	1	1	2	0	5	0	2	0	0	21
12	Elijah Gray		4-5	1-2	1-4	0	2	2	4	10	0	1	0	0	11
13	Zach Riley		0-0	0-0	0-0	1	0	1	0	0	1	0	0	0	6
14	Albe Evans		0-0	0-0	0-0	0	0	0	0	0	0	0	0	0	0+
15	Rostyslav Novitskyi		0-0	0-0	2-2	1	3	4	3	2	0	4	0	0	9
23	Patrick Kelly		0-4	0-3	0-0	2	0	2	1	0	0	0	0	0	7
	Team					1	2	3				3			
	Totals		17-45	4-17	10-17	9	20	29	17	48	7	30	0	4	200

FG % 1st Half: 8-21 88.1% 2nd half: 9-24 37.5% Game: 17-45 37.8% 3FG % 1st Half: 2-9 22.2% 2nd half: 2-8 25.0% Game: 4-17 23.5% FT % 1st Half: 3-6 50.0% 2nd half: 7-11 63.6% Game: 10-17 58.8%

13 15	Player Jordan Walsh Makhi Mitchell	f		3-Ptr FG-FGA	FT-FTA		oun	ds							
13 15	Jordan Walsh	f		FG-FGA	CT CTA										
15		f			FI-FIA	Off	Def	Tot	PF	TP	Α	TO	Blk	Stl	Min
	Makhi Mitchell		5-7	0-2	2-3	1	3	4	3	12	1	1	0	0	21
		f	4-7	0-0	0-0	2	2	4	3	8	2	0	2	3	26
00	Anthony Black	g	3-8	1-6	3-4	2	4	6	2	10	0	4	1	2	24
01	Ricky Council IV	g	5-12	1-3	4-4	1	3	4	2	15	7	2	0	2	37
04	Davonte Davis	g	3-12	0-3	1-2	0	3	3	1	7	5	1	0	3	29
02	Trevon Brazile		3-7	0-2	2-3	4	4	8	3	8	1	2	1	1	32
	Joseph Pinion		1-1	0-0	0-0	0	0	0	1	2	0	0	0	1	4
11	Jalen Graham		5-7	0-0	0-0	3	1	4	3	10	1	1	0	0	11
	Barry Dunning Jr.		0-0	0-0	0-0	0	0	0	1	0	0	0	0	0	3
20	Kamani Johnson		0-1	0-0	0-2	1	0	1	0	0	0	0	0	0	3
	Cade Arbogast		0-0	0-0	0-0	0	0	0	0	0	0	0	0	0	0+
22	Makhel Mitchell		0-1	0-0	0-0	0	0	0	0	0	0	1	0	1	4
23	Derrian Ford		1-2	0-0	0-0	0	0	0	0	2	0	0	0	0	5
45	Lawson Blake		0-0	0-0	0-0	0	1	1	0	0	0	0	0	0	1
	Team					2	1	3				1			
	Totals		30-65	2-16	12-18	16	22	38	19	74	17	13	4	13	200

FG % 1st Half: 14-36 38.9% 2nd half: 16-29 55.2% Game: 30-55 46.2% 3FG % 1st Half: 2-12 16.7% 2nd half: 0-14 0.0% Game: 2-16 12.5% FT % 1st Half: 2-5 40.0% 2nd half: 10-13 76.9% Game: 12-18 66.7% Deadball Rebounds 3

Officials: Bharat Ramnanan, Chris Ford, Chuck Jones Technical fouls: Fordham-None. Arkansas-Trevon Brazile. Attendance: 19200

Score by periods	1st	2nd	Total
Fordham	21	27	48
Arkansas	32	42	74

Last FG - FU 2nd-00:36, ARK 2nd-00:01. Largest lead - FU by 5 1st-19:03, ARK by 26 2nd-04:11. FU led for 04:55. ARK led for 33:43. Game was tied for 01:22.

 
 Off
 2nd
 Fast

 T/O
 Chance
 Break
 Bench

 15
 2
 2
 17

 30
 13
 11
 22
 Points Paint FU 20 ARK 54

Score tied - 1 time. Lead changed - 1 time.