

| LOUISVILLE | OHIO STATE | SAN DIEGO STATE | TEXAS TECH | | V |
|--|--|---|--|--|---|
| | ULE | RES | ULTS | | 25 |
| | TA STATE | V SEC+ | | | 736 |
| Valton Arena - Nola | | Court | | | OVERALL |
| | n Richardson | | W | <u>74 48</u> | SEC |
| SOUTH DAKO | TA STATE | SEC+ | W | 71 56 | -7 |
| AUI JIM MAUI I | NVITATIOI | VAL | | | 72 |
| | aina civic ce | | W | BO 54 | OVERALL |
| | | ESPN | | | MWC |
| HD AW | State | ESPN2 | _ | _ | |
| | n Richardson | | 7: | 00 pm | TV: ESPN2 John Schriffen |
| SAN JOSE ST | ATE | SEC | 3: | 00 pm | RADIO: LEA |
| UNC GREENS | BORO | SEC | 6: | 00 pm | Chuck Barrett (|
| Valton Arena - Nola IMSON & CARD | n Richardson | Court | | | SATELLITE R SiriusXM Chann |
| vs Oklahoma | | ESPN2 | No | on | ONLINE: |
| vs Bradlev | | | 7: | 00 pm | LIVE STATS: <u>Ark</u> Streaming vid |
| | | CEU | | | Season |
| Valton Arena - Nola | n Richardson | Court | | | Arkansas |
| | Center | ESPN2/U | J 8: | 00 pm | under hea |
| MISSOURI * | | SEC | 7: | 30 pm | Arkansas' |
| at Auburn * | n Kicharasor | SEC | 7: | 30 pm | <u>Vs. San</u> |
| AI ADAMA * | | ECDN2/I | | | This will b won the fi |
| Valton Arena - Nola | | Court | | | Arkansas. |
| | . * | ESPNZ/(| J 1:(| JU pm | '85 encou |
| at Missouri * | ŧ | SEC | 8: | 00 pm | While the 1980's, Sar |
| OLE MISS * | | ESPN2 | 11: | 00 am | Not only d |
| | n Richardson | FSPN/2 | /II 6· | 00 nm | Diego but coach of t |
| Valton Arena - Nola | n Richardson | Court | 0 0. | oo piii | ^ Musseli |
| at Baylor | 1615551105 | | /U 3 (| or 5 pm | those sev Nevada, i |
| | ; | FSPN/2/ | /II 6: | 00 nm | |
| Valton Arena - Nola | n Richardson | Court | | | More Ti |
| LIfe Arena | | | | | Not only of |
| at Kentucky | * Center - Cas | | 8: | 00 pm | as ties ^ Musseln |
| MISSISSIPPI | STATE * | ESPN2/I | J 5: | 00 pm | Dutcher's |
| at Texas A&N | n Richardson * | ESPN2/I | J 8: | 00 pm | ^ Dutcher Division I |
| exas Reed Arena | - | | | | Division I |
| Valton Arena - Nola | n Richardson | Court | | | has a .748 |
| | n Richardson | | 8: | 00 pm | Top 25 |
| at Alabama * | | ESPN/2 | 10 | r 3 pm | Overall in |
| | * | ESPN/2/ | /U 8: | 00 pm | ranked op |
| | The Summit | t | | | <u>Inside t</u> |
| Valton Arena - Nola | n Richardson | | 1.1 | o piii | Arkansas points. Arl |
| ashville, Tenn. Br | idgestone Ar | ena | _ | _ | • Arkansas |
| | d ROUNDS | | TI | SD | ArkansasArkansas |
| TBD | | | TI | BD | bench. Mo |
| Columbus • Denver | Greensbor | cramento o | | | Arkansas Dtc of TO: |
| 11.7.14.11.15 | UNAL | | TI | n n | Pts of TO: |
| TBD | | | TI | עכ | Fastbreak |
| TBD s Vegas • EAST: Ne f: Kansas City • SO | UTH: Louisvi | lle | | עפ | • Arkansas |
| TBD s Vegas • EAST: Ne | UTH: Louisvi | lle | | 3D us | |
| | SCHED OPPONENT NORTH DAKO Valton Arena - Noia FORDHAM Valton Arena - Noia SOUTH DAKO Valton Arena - Noia VALTON - NOIA V | SCHEDULE OPPONENT NORTH DAKOTA STATE lalton Arena - Nolan Richardson FORDHAM Jatton Arena - Nolan Richardson SOUTH DAKOTA STATE lalton Arena - Nolan Richardson JOSE STATE Lalton Arena - Nolan Richardson Lalton Arena - Nolan Richardson LISOUTE GARDINAL GLES SON SOKIAHOMA VS Bradley Simmons Bank Arena UNC ASEEVILLE lalton Arena - Nolan Richardson LISOUTE GARDINAL GLES VS Oklahoma VS Bradley Simmons Bank Arena UNC ASEEVILLE lalton Arena - Nolan Richardson ALSU SU * Maravich Assembly Center MISSOURI * lalton Arena - Nolan Richardson At LSU * lalton Arena - Nolan Richardson At Vanderbilt * lalton Arena - Nolan Richardson At Vanderbilt * lalton Arena - Nolan Richardson SIC-BIG TECHALLINGS AT SOUTH Carolina * Life Arena Life Arena - Nolan Richardson AT SOUTH Carolina * Life Arena - Nolan Richardson AT SOUTH CAROLINA * Life Arena - Nolan Richardson AT SOUTH CAROLINA * Life Arena - Nolan | SCHEDULE RES OPPONENT TV NORTH DAKOTA STATE SEC+ Idalton Arena - Nolan Richardson Court SOUTH DAKOTA STATE SEC+ Idalton Arena - Nolan Richardson Court SOUTH DAKOTA STATE SEC+ Idalton Arena - Nolan Richardson Court SOUTH DAKOTA STATE SEC+ Idalton Arena - Nolan Richardson Court SOUTH DAKOTA STATE SEC+ Idalton Arena - Nolan Richardson Court SOUTH DAKOTA STATE SEC+ Idalton Arena - Nolan Richardson Court SEC STATE SEC Idalton Arena - Nolan Richardson Court UNC GREENSBORO SEC Idalton Arena - Nolan Richardson Court UNC GREENSBORO SEC Idalton Arena - Nolan Richardson Court UNC GREENSBORO SEC Idalton Arena - Nolan Richardson Court UNC GREENSBORO SEC Idalton Arena - Nolan Richardson Court UNC GREENSBORO SEC Idalton Arena - Nolan Richardson Court SEC STOUR SEC Idalton Arena - Nolan Richardson Court ALSU * SEC Idalton Arena - Nolan Richardson Court ALSU * SEC Idalton Arena - Nolan Richardson Court ALSU * SEC Idalton Arena - Nolan Richardson Court ALSU * SEC Idalton Arena - Nolan Richardson Court SEC-BIG TEZCITALLENG ALBAMA * SEC Idalton Arena - Nolan Richardson Court SEC-BIG TEZCITALLENG ALBAMA * SEC Idalton Arena - Nolan Richardson Court SEC-BIG TEZCITALLENG ALBAMA * SEC Idalton Arena - Nolan Richardson Court SEC-BIG TEZCITALLENG ALBAMA * SEC Idalton Arena - Nolan Richardson Court SEC-BIG TEZCITALLENG ALBAMA * SEC Idalton Arena - Nolan Richardson Court SEC-BIG TEZCITALLENG ALBAMA * SEC Idalton Arena - Nolan Richardson Court SEC-BIG TEZCITALLENG ALBAMA * SEC Idalton Arena - Nolan Richardson Court SEC-BIG TEZCITALLENG ALBAMA * SEC Idalton Arena - Nolan Richardson Court SEC-BIG TEZCITALLENG ALBAMA * SEC Idalton Arena - Nolan Richardson Court SEC-BIG TEZCITALLENG ALBAMA * SEC Idalton Arena - Nolan Richardson Court SEC-BIG TEZCITALLENG ALBAMA * SEC Idalton Arena - Nolan Richardson Court SEC-BIG TEZCITALLENG ALBAMA * SEC Idalton Arena - Nolan Richardson Court SEC-BIG TEZCITALLENG ALBAMA * SEC Idalton Arena - Nolan Richardson Court SEC-BIG TEZCITALLENG ALBAMA * SEC Idalton Arena - Nolan Richardson Court SEC-BIG TEZCITALLENG ALBA | SCHEDULE RESULTS OPPONENT TV REMECT NORTH DAKOTA STATE SEC+ VAINT DAKOTA STATE SEC VAINT DAKOTA STATE SEC VAINT DAKOTA STATE SEC VAINT DAKOTA STATE VAINT D | SCHEDULE RESULTS OPPONENT TV HIMES (SEC) FORDHAM SEC W 76 58 Valuo Arena - Nolan Richardson Court SOUTH DANOTA STATE SEC W 71 56 VALUO JIMES (JEN) VALUO JIMES (JEN) OPPONENT STATE SEC W 71 56 VALUO JIMES (JEN) VALUO JIMES JIMES (JEN) VALUO JIMES |



RKANSAS RAZORBA

GAME 6: ARKANSAS RAZORBACKS VS SAN DIEGO STATE AZTECS

NOV. 23. 2022 • WEDNESDAY • 5:00 PM (HT) / 9:00 PM (CT) • LAHAINA. HAWAII • LAHAINA CIVIC CENTER (2.400)

@RazorbackMBB @EricPMusselman





/RazorbackMBB www.ArkansasRazorbacks.com

#9/9 ARKANSAS RAZORBACKS

Eric Musselman (San Diego '87) 0-0 at UA: 77-29 (4th yr)

Collegiate: 187-63 (8th yr)



#17/19 SAN DIEGO STATE AZTECS

Brian Dutcher (Minnesota '82) 0-0 at SDSU: 123-41 (6th)

Career: Same

- GAME COVERAGE -

lohn Schriffen (PxP) || Daymeon Fishback (Analyst)

RADIO: LEARFIELD RAZORBACK SPORTS NETWORK

Chuck Barrett (PxP) || Matt Zimmerman (Analyst) Arkansas Gameday Ann SATELLITE RADIO:

SiriusXM Channel: TBA || SXM App: Channel TBA

NI INF. IVE STATS: Arkansas.StatBroadcast.com TREAMING VIDEO: Watch ESPN

SiriusXM

Season 100 for Razorback Basketball

Arkansas is playing its 100th season of basketball in 2022-23 and the fourth under head coach Eric Musselman.

Arkansas' Overall Record 1.765-984 (.642)

/s. San Diego State; Familiar Foe to Muss

- This will be the third meeting between Arkansas and San Diego State. Arkansas won the first two meetings - both on neutral courts but played in the state of Arkansas. The Dec. '81 encounter came in Pine Bluff, Ark., and meeting the Dec. '85 encounter came in Little Rock.
- While the Razorbacks and Aztecs have only met twice ... both coming in the 1980's, San Deigo State is a familiar foe to Razorback head coach Eric Musselman. Not only did Musselman grow up in San Diego and attended the University of San Diego but San Diego State was Nevada's chief rival while Musselman was head coach of the Wolf Pack.
- ^ Musselman was just 3-7 versus San Diego State while at Nevada. To put those seven losses into perspective, Muss was only lost 34 total games at Nevada, including 21 versus Mountain West foes.

∕lore Ties

- Not only do Eric Musselman and Brian Dutcher have playing against each other
- ^ Musselman's dad (Bill) was head coach at the University of Minnesota and Dutcher's dad (Jim) followed Musselman as Gophers head coach.
- ^ Dutcher and Musselman rank five and six, respectively, among active NCAA Division I head coaches in winning percentage (with at least five years with Division I wins). Dutcher has a .750 win percentage in 6 years and Musselman has a .748 win percentage in 8 years.

op 25 Match-Up

Overall in top 25 matchups, a ranked Arkansas team is 46-50 when facing a ranked opponent, including a 25-30 record on neutral courts.

nside the Numbers

- Arkansas lost for just the fourth time under Musselman when scoring 80-89 points. Arkansas is 20-4 in such games and 33-4 when scoring 80 points or more.
- Arkansas fell to 17-4 under Muss when shooting between 40-49% from the field. Arkansas fell to 51-13 under Muss when committing less than 15 turnovers.
- Arkansas fell to 38-8 under Muss when its bench out-scores the opponent bench. Moreover, Musselman is 91-9 as a collegiate head coach in sich games.
- Arkansas won (or tied) every specialty stat in the loss to Creighton: Pts of T0: 21 to 3 Pts in Paint: 42 to 42 2nd Chance Pts: 15 to 5 Fastbreak Pts: 16 to 13 Bench Pts: 21 to 3 Turnovers: 9 to 17
- Arkansas had 15 dunkes through the firs three games and have tallied 17 in two games in Maui incuding 11 vs Louisville and 6 vs Creigton.

ARKANSAS IN MAUI

IOO1 MAIII OI ACCIO (UOCC DANVED #2)

| 1771 MAUI | CLUSSIC (HODS MAN) | VED 447 | • | | |
|------------|--------------------|---------|----|----|--|
| 11/25/1991 | vs Minnesota | W | 92 | 83 | |
| 11/26/1991 | vs Chaminade | W | 99 | 84 | |
| 11/27/1991 | vs Michigan State | - 1 | 71 | 86 | |

2005 MAUI INVITATIONAL

| 11/21/2005 | vs #3 UConn | | L | 68 | 77 |
|------------|-----------------|---|---|----|----|
| 11/22/2005 | vs Kansas | W | | 65 | 64 |
| 11/23/2005 | vs #23 Maryland | | L | 62 | 75 |

2013 EA SPORTS MAUI INVITATIONAL

| 11/25/2013 | vs Cal | L | 77 | 85 |
|------------|----------------|---|----|----|
| 11/26/2013 | vs Minnesota | W | 87 | 73 |
| 11/27/2013 | vs #11 Gonzaga | L | 81 | 91 |

2023 MAUI JIM MAUI INVIT. (HOGS RANKED #9)

11/21/2023 vs Louisville W 80 54 11/22/2023 vs #10 Creighton L 87 90

VS SAN DIEGO STATE:

| | (ARK-OPP) | 2-0 |
|----------|-----------|-----|
| Home: | (ARK-OPP) | |
| Away: | (ARK-OPP) | 2-0 |
| Neutral: | (ARK-OPP) | 2-0 |
| | | |

ALL-TIME MEETINGS:

| 12/03/81 | W | 85-68 | N (PB) |
|----------|---|-------|--------|
| 12/03/85 | W | 76-64 | N (LR) |

VC ADIZONA.

| VS AKIZUNA. | |
|---------------------|-----|
| OVERALL (ARK-OPP) . | 6-2 |
| Home: (ARK-OPP) | 2-1 |
| Away: (ARK-OPP) | 1-0 |
| Neutral: (ARK-OPP) | 3-1 |

VS CINCINNATI.

| 1 42 0114 | | |
|-----------|-----------|-----|
| OVERALL | (ARK-OPP) | 2-3 |
| l Home: | (ARK-OPP) | 0-1 |
| Awav: | (ARK-OPP) | 0-1 |
| Neutral: | (ARK-OPP) | 2-1 |

VS CDEIGHTON.

| V3 CKLIC | milion. | |
|----------|------------|------------|
| OVERALL | (ARK-OPP). | 1-2 |
| Home: | (ARK-OPP) | |
| Awav: | (ARK-OPP) | 0-1 |
| Neutral: | (ARK-OPP) | 0-1 1-1 |

VS LOUISVILLE:

Home:

Away: ..

| I OVERALL (ARK-OPP) | 4-4 |
|---------------------|-----|
| Home: (ARK-OPP) | 0-1 |
| Awav: (ARK-OPP) | 1-0 |
| Neutral: (ARK-OPP) | 3-3 |
| VS OHIO STATE: | |
| OVERALL (ARK-OPP) | 2-1 |

(ARK-OPP)

(ARK-OPP)

| Medital (ARR-UFF) | |
|--|-------|
| VS TEXAS TECH: OVERALL (ARK-OPP) Home: (ARK-OPP) | |
| OVERALL (ARK-OPP) | 40-40 |
| Home: (ARK-OPP) | 24-10 |

0-1

| ı | l overall | (ARK-OPP) | 40-40 |
|---|-----------|--|-------|
| | Home: | (ARK-OPP) | 24-10 |
| | Awav: | (ARK-OPP) | 11-24 |
| | Neutral:. | (ARK-OPP) (ARK-OPP) (ARK-OPP) (ARK-OPP) | 5-6 |
| ı | | | |

MAUI INVITATONAL SCHEDULE all times are Hawaiian (CT is 4 hours ahead)

Monday, November 21

GM 1 • 9:30 am - TTU vs. CU - ESPN2 GM 2 • Noon - UL vs. ARK - ESPN 2

GM 3 · 4:00 pm - OSU vs. SDSU - ESPNU GM 4 • 6:30 pm - UC vs. AZ - ESPN2

Tuesday, November 22

GM 5 • 9:30 am - TTU vs UL - ESPN2 GM 6 • Noon - OSU vs UC - ESPN2 GM 7 • 3 pm - CU vs ARK - ESPN

GM 8 • 5:30 pm - SDSU vs AZ - ESPN

Wednesday, November 23

GM 9 (5th place) • 9:30 am TTU vs OSU - ESPN2 GM 10 (CHAMP) • 12:00 pm - CU vs AZ - ESPN GM 11 (7th place) • 2:30 pm - UL vs UC - ESPNU GM 12 (3rd place) • 5:00 pm - ARK vs SDSU - ESPN2







ELITE

SWEET 3 SIXTEENS 33 AMERICANS

NCAA 35 BERTHS **DRAFT PICKS**





| | HE RAZO | RBACK | S | | | | | | Wing | Standing | MAX |
|-----|--------------------|-----------------|------|---------|------|-----|--------------------|---|----------|----------|----------|
| No. | Name | | Pos. | Yr. | Ht. | Wt. | Hometown | High School / Previous School | Span | Reach | Vertical |
| 0 | Anthony Black | | G | Fr. (4) | 6-7 | 198 | Duncanville, Texas | Duncanville HS | 6' 8' | 8' 6" | 42.5" |
| 1 | Ricky Council IV | | G | Jr. (3) | 6-6 | 205 | Durham, N.C. | Southern Durham HS / Wichita State | 6' 9" | 8′ 6″ | 46" |
| 2 | Trevon Brazile T | rev-In "Brazil" | F | So. (3) | 6-10 | 212 | Springfield, Mo. | Kickapoo HS / Missouri | 7' 2.5" | 9' 0" | 42.5" |
| 3 | Nick Smith Jr. | | G | Fr. (4) | 6-5 | 185 | Jacksonville, Ark. | North Little Rock HS | 6' 9" | 8′ 3″ | 40.5" |
| 4 | Davonte "Devo" Dav | is | G | Jr. (3) | 6-4 | 185 | Jacksonville, Ark. | Jacksonville HS | 6' 7'' | 8′ 2″ | 36" |
| 5 | Joseph Pinion | | F | Fr. (4) | 6-5 | 190 | Morrilton, Ark. | Morrilton HS | 6' 6.5" | 8' 2.5" | 40.5" |
| 11 | Jalen Graham | | F | Sr. (2) | 6-9 | 225 | Phoenix, Ariz. | Mountain Pointe HS / Arizona State | 7' 2.5" | 8' 11" | 36" |
| 12 | Barry Dunning Jr. | | G | Fr. (4) | 6-6 | 195 | Mobile, Ala. | McGill-Toolen Catholic HS | 7′ 0″ | 8' 4.5" | 47" |
| 13 | Jordan Walsh | | G/F | Fr. (4) | 6-7 | 205 | Desoto, Texas | Link (Mo.) Academy | 7′ 2″ | 8' 7.5" | 46" |
| 15 | Makhi Mitchell | Ma-ki | F/C | Sr. (2) | 6-9 | 230 | Washington, D.C. | Woodrow Wilson HS / Rhode Island | 7' 4" | 9' 0" | 38.5" |
| 20 | Kamani Johnson | | F | Sr. (1) | 6-7 | 230 | Brooklyn, N.Y. | Holy Spirit (Ga.) Prep School / Little Rock | 6' 9.5" | 8′ 10″ | 35'' |
| 21 | Cade Arbogast | | G | Jr. (3) | 6-3 | 180 | Concord, Calif. | De La Salle HS / Lane (Ore.) CC | 6' 2.5" | 7' 11" | 31" |
| 22 | Makhel Mitchell | Ma-kelle | F/C | Sr. (2) | 6-10 | 240 | Washington, D.C. | Woodrow Wilson HS / Rhode Island | 7' 4.5" | 9' 1" | 34" |
| 23 | Derrian Ford | | G | Fr. (4) | 6-3 | 205 | Magnolia, Ark. | Magnolia HS | 6' 3.5" | 8′ 1.5″ | 40.5" |
| 45 | Lawson Blake | | F | So. (3) | 6-10 | 235 | Fayetteville, Ark. | Fayetteville HS / Link Year (Mo.) Prep | 6′ 6.5′′ | 8′ 7″ | 32" |

() - Number in parenthesis indicates total years of eligibilty remaining including this season

Head Coach: Eric Musselman (San Diego, 1987)

Assistant Coach: Anthony Ruta (Arizona State, 2012) • pronounced ROO-tah Assistant Coach: Gus Argenal (UC Davis, 2004) • pronounced Are-GIN-nall

Assistant Coach: Keith Smart (Indiana, 1995)

Director of Operations: Michael Musselman (San Diego, 2018) Director of Internal Operations: Riley Hall (Arkansas, 2016)

Head Athletic Trainer: Matt Townsend (Idaho, 2017)

GAs: Jake Alburtus • Markus Black • Ty McHone • Dominic Samangy • Trey Smith • Camden Taylor • Reuben Williams



0 • Anthony BLACK TBA (Arts & Sciences)



1 • Ricky COUNCIL IV **Recreation & Sport Mgmt**



2 • Trevon BRAZILE **Communications**



3 • Nick SMITH Jr. Recreation & Sport Mgmt Recreation & Sport Mgmt



Dir. of Scouting/Assistant to Head Coach: Todd Lee (South Dakota, 1986)

Asst. Dir. of Recruiting & Scouting: Blake Wetherington (Murray State, 2017) Asst. Director for Basketball Operations: Caleb Cline (South Dakota, 2020)

Special Assistant to the Head Coach: Matt Lopez (Grand Canyon, 2018)

Recruiting Coordinator: Ronnie Brewer Jr. (Arkansas, 2015)

Head Strength Coach: Dave Richardson (Louisiana-Monroe, 1989)

4 · Davonte "Devo" DAVIS



5 • Joseph PINION TBA (Arts & Sciences)



11 • Jalen GRAHAM Sociology



12 • Barry DUNNING Jr. TBA (Education)



13 • Jordan WALSH TBA (Arts & Sciences)



15 • Makhi MITCHELL Food, Nutrition & Health



20 • Kamani JOHNSON **Communications**



21 • Cade ARBOGAST **Communications**



22 • Makhel MITCHELL Food, Nutrition & Health

ABOUT ARKANSAS



23 • Derrian FORD TBA (Education)



45 • Lawson BLAKE **Exercise Science**



Eric MUSSELMAN Head Coach



Gus Argenal Assistant Coach




Keith SMART Assistant Coach



Anthony RUTA Assistant Coach



Michael MUSSELMAN **Dir. of Operations**





Riley HALL Dir. of Internal Ops



Todd LEE Dir. of Scouting/Asst to HC



Ronnie BREWER Jr. **Recruiting Coord.**



Matt LOPEZ Special Asst to HC



Blake WETHERINGTON Asst Dir. Scouting/Recruiting



Caleb CLINE Asst Dir. of Ops

| | Archa (oupacity)baa | Hulton Archu (17,200 |
|---|----------------------------------|----------------------|
| | HISTORY | |
| | First Year of Basketball | 1923-2 |
| | Seasons | 100t |
| | Head Coaches | 1 |
| | 30-WIn / 20-Win Seasons: | 5/3 |
| | 13-plus Conference-Win Seasons: | 1 |
| | Overall Conference Championships | 24 (2 SEC, 22 SWC |
| ı | NCAA Tournament Record / App | 48-34 (.585) / 3 |
| | NIT Record / App | 6-5 / |
| | SEC Tournament Record | 29-2 |
| | | |



2022-23 SEC STANDINGS

Through Tues- Nov 22

| | SEC | PCT. | HOME | AWAY | OVERALL PCT. | HOME | ROAD | NEUTRAL | STRK |
|-------------------|-----|------|------|------|--------------|------|------|---------|------|
| Alabama | 0-0 | - | 0-0 | 0-0 | 4-0 1.000 | 3-0 | 1-0 | 0-0 | W4 |
| Auburn | 0-0 | - | 0-0 | 0-0 | 5-0 1.000 | 4-0 | 0-0 | 1-0 | W5 |
| LSU | 0-0 | - | 0-0 | 0-0 | 5-0 1.000 | 3-0 | 0-0 | 2-0 | W5 |
| Ole Miss | 0-0 | - | 0-0 | 0-0 | 4-0 1.000 | 4-0 | 0-0 | 0-0 | W4 |
| Mississippi State | 0-0 | - | 0-0 | 0-0 | 5-0 1.000 | 3-0 | 0-0 | 2-0 | W5 |
| Missouri | 0-0 | - | 0-0 | 0-0 | 5-0 1.000 | 5-0 | 0-0 | 0-0 | W5 |
| Arkansas | 0-0 | | 0-0 | 0-0 | 4-1 .800 | 3-0 | 0-0 | 1-1 | LI |
| Florida | 0-0 | - | 0-0 | 0-0 | 3-1 .750 | 2-1 | 1-0 | 0-0 | W1 |
| Georgia | 0-0 | | 0-0 | 0-0 | 4-2 .667 | 3-0 | 0-1 | 0-1 | L1 |
| Tennessee | 0-0 | - | 0-0 | 0-0 | 2-1 .667 | 2-0 | 0-0 | 0-1 | W1 |
| Kentucky | 0-0 | - | 0-0 | 0-0 | 3-2 .600 | 3-0 | 0-1 | 0-1 | L1 |
| Texas A&M | 0-0 | - | 0-0 | 0-0 | 3-2 .600 | 2-0 | 0-0 | 1-2 | W1 |
| South Carolina | 0-0 | - | 0-0 | 0-0 | 2-3 .400 | 2-0 | 0-0 | 0-3 | L3 |
| Vanderbilt | 0-0 | | 0-0 | 0-0 | 2-2 .500 | 1-2 | 1-0 | 0-0 | W2 |

| | AP (Nov 2 | 21) | |
|----|---------------------|-----|------|
| 1 | North Carolina (47) | 4-0 | 1541 |
| 2 | Houston (9) | 4-0 | 1499 |
| 3 | Kansas (1) | 4-0 | 1396 |
| 4 | Texas (5) | 3-0 | 1377 |
| 5 | Virginia (1) | 4-0 | 1279 |
| 6 | Gonzaga | 3-1 | 1273 |
| 7 | BAYLOR | 4-1 | 1102 |
| 8 | | 3-1 | 1057 |
| 9 | ARKANSAS | 3-0 | 1038 |
| 10 | | 4-0 | 1004 |
| 11 | | 4-0 | 932 |
| 12 | | 3-1 | 825 |
| 13 | | 4-0 | 737 |
| 14 | ARIZONA | 3-0 | 725 |
| 15 | | 3-2 | 685 |
| 16 | Illinois | 4-1 | 673 |
| 17 | | 3-0 | 601 |
| 18 | | 4-0 | 510 |
| 19 | UCLA | 3-2 | 506 |
| 20 | UConn | 5-0 | 298 |
| 21 | | 3-0 | 275 |
| | TENNESSEE | 2-1 | 238 |
| 23 | , | 5-0 | 223 |
| 24 | Purdue | 3-0 | 215 |
| 25 | lowa | 3-0 | 132 |

RECEIVING VOTES: TCU 82, Saint Mary's 59, OHIO STATE 56, Michigan 24, Xavier 22, Charleston 17, Toledo 16, Miami (FL) 10, Dayton 9, Villanova 7, Arizona St 5, Virginia Tech 5, St Louis 5, UNLV 5, Oregon 4, West Virginia 3, TEXAS A&M 2, Utah State 1, Penn State 1, MISS STATE 1.

| SEC SCHEDUL | E | |
|--|----------|------------|
| Wednesday, November 23 | TV | СТ |
| Vandy vs. Saint Mary's (Anaheim) | ESPN2 | 11:00 am |
| North Florida at Kentucky | SECN+ | 3:00 pm |
| Coastal Carolina at Missouri | SECN+ | 6:00 pm |
| Tennessee vs. Butler (Bahamas) | ESPN2 | 6:30 pm |
| LSU vs. Kansas St (Cayman Islands) | FloHoops | 6:30 pm |
| Miss St. vs. Utah (Ft. Meyers, FL) | FS1 | 7:30 pm |
| Auburn vs. Northwestern (Cancun) | CBSSN | 7:30 pm |
| Arkansas vs. San Diego St | ESPN2 | 9:00 pm |
| Thursday, November 24 | TV | СТ |
| Ole Miss vs. Stanford (Orlando) | ESPNU | 12:30 pm |
| Alabama vs. Michigan St. (Portland) | ESPN | 9:30 pm |
| Florida vs. Xavier (Portland) | ESPN2 | 4:30 pm |
| Tennessee vs. BYU/USC (Bahamas) | ESPN2 | 11:30/5:30 |
| Vandy vs. Fresno St./Wash (Anaheim) | ESPN2/I | J 8/10:00 |
| Friday, November 25 | TV | СТ |
| Texas A&M at DePaul | FS1 | 12:00 pm |
| USC Upstate at South Carolina | SECN+ | 3:00 pm |
| Florida vs. Duke/Oregon St. (Portland) | ESPN/2 | 2/4:30 pm |
| Alabama vs. Oregon/UConn (Portland) | ESPN2 | TBD |
| Ole Miss vs. Fla St./Siena (Orland) | TBD | TBD |
| Tennessee vs. TBD (Bahamas) | TBD | TBD |
| | | |

| | COACHES (N | ov 14) | |
|----|----------------|--------|------------|
| 1 | North Carolina | 4-0 | 759 |
| 2 | Houston | 5-0 | 729 |
| 3 | Kansas | 4-0 | 696 |
| 4 | Texas | 3-0 | 646 |
| 5 | Gonzaga | 3-1 | 635 |
| 6 | Virginia | 4-0 | 589 |
| 7 | BAYLOR | 4-1 | 543 |
| 8 | CREIGHTON | 4-0 | 506 |
| 9 | ARKANSAS | 3-0 | 502 |
| 10 | Duke | 3-1 | 480 |
| 11 | Indiana | 4-0 | 428 |
| 12 | ARIZONA | 3-0 | 397 |
| 13 | KENTUCKY | 3-2 | 360 |
| 14 | Illinois | 4-1 | 312 |
| 15 | Michigan St. | 3-1 | 307 |
| 16 | AUBURN | 4-0 | 301 |
| 17 | UCLA | 3-2 | 296 |
| 18 | ALABAMA | 4-0 | 268 |
| 19 | SAN DIEGO ST. | 3-0 | 267 |
| 20 | TEXAS TECH | 3-0 | 161 |
| 21 | TENNESSEE | 2-1 | 157 |
| 22 | Connecticut | 5-0 | 126 |
| 23 | | 3-0 | 125 |
| 24 | lowa | 3-0 | 115 |
| 25 | Maryland | 5-0 | 76 |

RECEIVING VOTES: OHIO STATE 56; Michigan 52; Saint Mary's 42; TCU 33; Dayton 20; Wisconsin 16; Toledo 12; Virginia Tech 10; Miami (FL) 9; Villanova 8; TEXAS A&M 6; Memphis 6; Xavier 4; St Louis 4; St. John's 3; Drake 3; Charleston 3; Iowa State 2; Arizona State 2; West Virginia 1; Tulane 1; Marquette 1.

HOGS RANKING BY WEEK

| WEEK | AP | COACH | NET |
|---------------|----|-------|---------|
| Preseason | 10 | 10 | No Poll |
| Nov. 14 | 9 | 10 | No Poll |
| Nov. 21 | 9 | 9 | No Poll |
| Nov. 28 | | | |
| Dec. 5 | | | |
| Dec. 12 | | | |
| Dec. 19 | | | |
| Dec. 26 | | | |
| Jan. 2 | | | |
| Jan. 9 | | | |
| Jan. 16 | | | |
| Jan. 23 | | | |
| Jan. 30 | | | |
| Feb. 6 | | | |
| Feb. 13 | | | |
| Feb. 20 | | | |
| Feb. 27 | | | |
| Mar 6 | | | |
| Mar 13 | | | |
| <u>Apr. 4</u> | | | |

| | | | Dankin | | ARKANSAS IN THE POLL Poll unless " * " indicating only ranked in | |
|------------------------|---------|-------------------|-------------------|-----------------|---|---|
| Ac | Overall | | | y III AF I N | Last Meeting | Last Win |
| As As #1 | 16-4 | 8-0 | <u>A</u> 6-2 | <u>2-2</u> | W, 97-79 vs #14 Georgetown @MEM (11/27/94) | Same |
| As #2 | 38-4 | 17-1 | 7-0 | 14-3 | W. 76-72 vs #2 Duke @NCAA (4/4/94) | Same |
| As #2 | 29-5 | 13-0 | 10-5 | 6-0 | | Same |
| AS #4 | 13-2 | 8-0 | 3-2 | | W, 94-71 at Missouri (12/3/94) | Same |
| | 13-8 | 0-0 1-1 | 2-4 | 10-3 | | |
| As #5 As #6 | 18-3 | 6-0 | 5-0 | 7-3 | L (OT), 93-95 vs #3 Kentucky @SEC (3/12/95) L. 78-89 vs #1 UCLA @NCAA (4/3/95) | 69-58 vs #20 Alabama @SEC (3/11/95) 75-68 vs #4 N. Carolina @NCAA (4/1/95) |
| AS #0 As #7 | 18-1 | 4-0 | 7-0 | | | Same |
| | 9-10 | | 1-5 | 7-1 | W, 68-66 vs Auburn (3/4/95) | |
| As #8 | | 6-1 6-1 | | 2-4 | L, 71-78 vs LSU @SEC (3/13/21) | 70-64 vs Missouri @SEC (3/12/21) |
| As #9 As #10 | | 10-1 | 6-1 2-1 | | L, 90-87 vs #10 Creighton (11/22/22) | W, 80-54 vs Louisville (11/21/22) |
| | | | | | W, 74-48 vs Fordham (11/11/22) | Same |
| As #11 | | 10-2 | 6-4 | 4-0 | | Same |
| As #12 | | 11-0 | 8-5 | 2-4 | L, 88-66 vs Oklahoma (12/11/21) | 86-66 vs Charlotte (12/8/21) |
| As #13 | | 11-1 | 3-4 | 3-0 | | Same |
| As #14 | | 13-0 | 8-2 | 8-3 | L, 78-74 at #13 Tennessee (3/5/22) | 77-73 vs LSU (3/2/22) |
| As #15 | | 4-1 | 9-1 | 3-2 | L, 64-82 vs Texas A&M (03/12/22) | 90-68 vs Tennessee State (11/17/00) |
| As #16 | | 12-1 | 3-4 | 2-1 | | Same |
| As #17 | | 5-0 | | ****8-7 | | 74-68 vs #1 Gonzaga @NCAA (3/24/22) |
| | 20-9 | *10-4 | 8-4 | 2-1 | W, 75-73 vs #6 Kentucky (2/26/22) | Same |
| As #19 | | 8-2 | 3-3 | 5-2 | | 67-45 vs Wofford (11/9/07) |
| As #20 | | **11-0 | | ****12-4 | W, 83-75 vs LSU (2/27/21) | Same |
| As #21 | | 3-0 | 0-1 | 3-3 | L, 78-87 vs #15 N. Carolina @NCAA (3/21/15) | 56-53 vs Wofford @NCAA (3/19/15) |
| As #22 | | 4-1 | 2-3 | 2-1 | L, 77-78 at Auburn (1/6/18) | 84-79 (OT) vs Miss State @SEC (3/6/99) |
| As #23 | | 5-0 | 2-1 | | W, 58-48 vs #16 Tennessee (2/19/22) | Same |
| As #24 | | 4-0 | 3-0 | 0-1 | L, 89-81 vs Hofstra @ NLR (12/18/21) | Same |
| As #25 | | 5-0 | 0-1 | 0-1 | W, 94-77 vs Iona (11/30/14 | Same |
| TOT. | 425-126 | 195-17 | 110-57 | 120-52 | L, 90-87 vs #10 Creighton (11/22/22) | W, 80-54 vs Louisville (11/21/22) |
| | | | | | ANSAS VERSUS THE P | |
| | | | Ranki | ing in Al | P Poll unless * indicating <u>only ranked</u> in th | ne Coaches Poll |
| Vs | Overall | Н | A | N | Last Meeting | Last Win |
| Vs #1 | 3-11 | 1-2 | 0-2 | 2-7 | W, 74-68 vs Gonzaga @NCAA (03/24/22) | Same |
| Vs #2 | 6-8 | 5-2 | 0-5 | 1-1 | W, 80-69 vs Florida (2/5/13) | Same |
| Vs #3 | 0-15 | 0-1 | 0-3 | | L, 72-81 vs Baylor @ NCAA (3/29/21) | - |
| Vs #4 | 5-12 | 2-2 | 1-7 | 2-3 | L, 66-70 at Kentucky (2/26/19) | 96-88 vs Oklahoma (12/30/08) |
| Vs #5 | 4-4 | 4-1 | 0-1 | 0-2 | W, 74-71 vs Texas A&M (1/27/16) | Same |
| Vs #6 | 7-11 | 4-3 | 0-5 | 3-3 | W, 75-73 vs Kentucky (2/26/22) | Same |
| Vs #7 | 1-5 | 1-0 | 0-1 | 0-4 | W, 67-64 vs Texas (1/6/09) | Same |

| 1 | OT. | 110-159 | 56-36 | 16-62 | 38-61 | L, 90-87 vs #10 Creighton (11/22/22) | 74-68 vs #1 Gonzaga @NCAA (3/24/22) |
|---|--------------|---------|-------|-------|-------|--|-------------------------------------|
| | s <u>#25</u> | | *3-2 | 0-0 | | L, 72-81 vs Florida (12/29/16) | 82-74 vs Vanderbilt (1/31/16) |
| ١ | s #24 | 2-4 | 1-2 | *0-1 | *1-1 | *L, 59-90 at Alabama (1/16/21) | *86-72 vs Indiana @NCAA (3/21/08) |
| ١ | s #23 | 3-7 | 1-2 | 0-3 | 2-2 | W, 80-72 vs Florida @SEC (3/9/18) | Same |
| ١ | s #22 | 4-2 | 4-1 | 0-1 | 0-0 | W (OT), 77-76 vs Kentucky (2/23/11) | Same |
| ١ | s #21 | 5-3 | 2-1 | 1-0 | 2-2 | W, 68-66 vs TX Tech @NCAA (3/21/21) | Same |
| ١ | s #20 | 10-5 | 4-2 | 1-2 | 5-1 | L, 69-92 at Texas A&M (1/2/16) | 66-64 vs Michigan (1/21/12) |
| ١ | s #19 | 8-3 | 3-1 | 3-1 | 2-1 | W, 90-89 at LSU (2/2/19) | Same |
| ١ | s #18 | 5-7 | 1-2 | 2-3 | 2-2 | L, 67-84 at Ole Miss (1/19/19) | 80-73 at Ole Miss (1-31-10) |
| ١ | s #17 | 3-3 | 1-2 | 1-0 | 1-1 | W (0T), 71-67 at Kentucky (2/27/14) | Same |
| ١ | s #16 | 4-7 | 2-2 | 0-4 | 2-1 | W, 58-48 vs Tennessee (2/19/22) | Same |
| ١ | s #15 | 3-5 | 3-0 | 0-2 | 0-3 | L, 78-887 vs N. Carolina @NCAA (3/21/15) | 98-88 vs Mississippi State (1/7/12) |
| ١ | s #14 | 5-7 | 3-2 | 0-3 | 2-2 | L, 64-67 at Texas Tech (1/26/19 | 91-82 vs Auburn (2/27/18) |
| ١ | s #13 | 6-4 | 3-0 | 0-2 | 3-2 | L, 74-78 at Tennessee (3/5/22) | 87-85 vs Kentucky (1/14/14) |
| ١ | s #12 | 7-9 | 2-2 | 2-4 | *3-3 | W, 65-58 at LSU (1/15/22) | Same |
| ١ | s #11 | 5-8 | 2-2 | 1-4 | 2-2 | L (OT), 76-79 vs Auburn (2/4/20) | 104-93 vs Missouri (12/5/95) |
| ١ | s #10 | 5-5 | 2-2 | 2-1 | 1-2 | L, 90-87 vs Creighton (11/22/22) | (OT), 86-81 at Missouri (2/13/21) |
| ١ | s #9 | 2-6 | 0-0 | 1-4 | 1-2 | L, 69-78 vs Duke @NCAA (3/26/22) | 91-82 vs Arizona @NCAA (4/2/94) |
| ١ | s #8 | 3-4 | 2-0 | 1-3 | 0-1 | L, 65-82 vs Kentucky @SEC (3/12/17) | 88-61 vs Alabama (1/6/07) |
| ١ | s #7 | 1-5 | 1-0 | 0-1 | 0-4 | W, 67-64 vs Texas (1/6/09) | Same |
| ١ | s #6 | 7-11 | 4-3 | 0-5 | 3-3 | W, 75-73 vs Kentucky (2/26/22) | Same |

RANKED ARKANSAS VERSUS RANKED OPPONENT

 Overall
 H
 A
 N

 46-50
 17-5
 4-15
 25-30
 LAST TIME: #9 ARK v #10 Creighton - L, 90-87 (1/1/22/22)
 LAST W: #17 ARK v #1 ZAGS @ NCAAA - W, 74-68 (3/24/22)

 LAST W at Home: #18 ARK v #6 KY - W, 75-73 (2/26/22)
 LAST W on Road: #10 ARK at #18 BAMA - W, 86-80 (2/15/95)
 LAST W vs Neutral: #17 ARK vs #1 ZAGS - W, 74-68 (3/24/22)

| | LAST W VS Ne | eutral: #1/ ARK vs # |
|---------------------------|-------------------------|------------------------|
| LAST TIME | IOGS WON 🗵 | S TOP 25 |
| • HOME • | • ROAD • | • NEUTRAL • |
| #1: Miss State 3/5/9 | | Georgetown 11/27/94 |
| #2: NW (La) St 12/4/9 | | Duke 4/4/94 |
| #3: Tennessee 1/7/9 | 5 Ole Miss 1/4/95 | lowa 12/30/94 |
| #4: Jackson St. 11/30/9 | | |
| #5: Miss State 1/11/9 | 5 Tennessee 1/29/94 | Alabama 3/11/95 |
| #6: Montevallo 2/5/9 | 4 UAB 1/27/90 | N. Carolina 4/1/95 |
| #7: Auburn 3/4/9 | | Texas 3/24/90 |
| #8 Montevallo 2/25/9 | 5 LSU 2/22/95 | Missouri 3/12/21 |
| #9: SD State 11/16/2 | | Louisville 11/21/22 |
| #10: Fordham 11/11/2 | 2 Alabama 2/15/95 | Oral Roberts 3/27/21 |
| #11: S. Carolina 2/15/9 | 2 S. Alabama 11/29/89 | Alabama St. 12/2/91 |
| #12: Charlotte 12/7/2 | | |
| #13: Penn 11/28/2 | 1 S. Carolina 1/9/93 | San Diego St. 12/3/81 |
| #14: LSU 3/2/2 | | St. John's 3/20/93 |
| #15: Tenn State 11/27/0 | | LSU 03/11/22 |
| #16: UNI 11/17/2 | | Tennessee 3/6/98 |
| #17: SE Mo. State 11/27/8 | | Gonzaga 3/24/22 |
| #18: Kentucky 2/26/2 | | VCU 11/18/07 |
| #19: Wofford 11/9/0 | | N. Mexico St. 11/21/98 |
| #20: LSU 2/27/2 | | Texas * 3/12/89 |
| #21: North Texas 12/05/0 | | Wofford 3/19/15 |
| #22: Providence 1/23/9 | | Miss State 3/6/99 |
| #23: Tennessee 2/19/2 | | (0-1) |
| #24: Florida 2/16/2 | | - |
| #25: Iona 11/30/1 | 4 (0-1) | (0-1) |

| πι | | | וןדבונו) סט | • | | | |
|----|------|------------|-------------|-------------|---------|---------------------------|----------|
| | Π, | AST T | IME I | OGS W | V NO | 🙈 TOP | 25 |
| | | | ME • | • RO/ | | NEUTR | |
| | #1: | Auburn | 2/9/22 | - | (0-2) | Gonzaga | 3/124/22 |
| | #2: | Florida | 2/5/13 | | (0-5) | UCLA | 3/16/78 |
| | #3: | - | (0-1) | | (0-3) | | (0-11) |
| | #4: | Oklahoma | 12/30/08 | Kentucky | 2/9/94 | Tennessee | 3/15/08 |
| | #5: | Texas A&M | 1/27/16 | - ' | (0-1) | | (0-2) |
| | #6: | Kentucky | 2/26/22 | - | (0-5) | Duke | 4/4/94 |
| | #7: | Texas | 1/6/09 | - | (0-1) | | (0-4) |
| | #8 | Alabama | 1/6/07 | Kentucky | 1/25/92 | | (0-1) |
| | #9: | - | | Arizona | 12/6/92 | Arizona | 4/2/94 |
| | #10: | Florida | 2/18/06 | Missouri | 2/13/21 | LSU | 3/11/00 |
| | #11: | Missouri | 12/5/95 | Texas | 2/1/79 | Missouri | 11/28/80 |
| 1 | | Texas | 2/6/82 | LSU | (2-4) | Fresno St. | 11/29/97 |
| | #13: | Kentucky | | | (0-1) | Virginia | 3/26/95 |
| | #14: | Auburn | 2/27/18 | | (0-3) | Georgetown | 11/27/94 |
| | #15: | Miss State | 1/7/12 | - | (0-2) | - | (0-3) |
| | #16: | Tennessee | | - | (0-4) | Florida | 3/10/06 |
| | | Ole Miss | 2/5/10 | Kentucky | 2/27/14 | - | (0-1) |
| 1 | #18: | Vanderbilt | | Ole Miss | 1/31/10 | Vanderbilt | 3/14/08 |
| | | Auburn | 3/5/00 | LSU | 2/2/19 | Alabama | 3/21/91 |
| | #20: | Michigan | 1/21/12 | Alabama | 2/28/01 | Marquette | |
| | #21: | Texas A&M | 2/17/18 | S. Carolina | 2/15/17 | Texas Tech | 3/21/21 |
| | | Kentucky | | | (0-1) | | |
| | #23: | LSU | 3/3/92 | Texas | 3/3/91 | Florida | 3/9/18 |
| | #24: | UAB | 1/2/00 | | (0-1*) | Indiana * | 3/21/08 |
| | #25: | Vanderbilt | 1/31/12 | | (0-0) | Syracuse | 3/19/95 |

VERSUS 2022-23 OPPONENTS

NON-CONFERENCE

| School | Gms | Series Record | Н | Α | N | Last Meeting |
|--------------------|-----|-------------------------------------|-------|-------|-----|-------------------------------|
| Bradley | | • FIRST MEETING • | | | | • |
| Creighton | 3 | Creighton Leads, 2-1 | 0-0 | 0-1 | 2-0 | N - L, 90-87 (11/22/22) |
| Fordham | 3 | Arkansas Leads, 2-1 | 1-0 | 0-0 | 1-1 | H - W, 64-48 (11/11/22) |
| Louisville | 8 | Series Tied 4-4 | 0-1 | 1-0 | 3-3 | N - W, 80-54 (11/21/22) |
| North Dakota State | e 2 | Arkansas Leads, 2-0 | 2-0 | 0-0 | 0-0 | H - W, 76-58 (11/07/22) |
| Oklahoma | 29 | Arkansas Leads, 16-13 | 8-5 | 3-7 | 5-1 | N - L, 88-66 (12/11/21) |
| San Diego State | 2 | Arkansas Leads, 2-0 | 0-0 | 0-0 | 2-9 | N - W, 76-64 (12/03/85) |
| San Jose State | | FIRST MEETING • | | | | |
| South Dakota State | e 1 | Arkansas Leads, 1-0 | 1-0 | 0-0 | 0-0 | H - W, 71-56 (11/16/22) |
| Texas Tech | 80 | Series Tied, 40-40 | 24-10 | 11-24 | 5-6 | N - W, 68-66 (03/21/21) |
| Troy | 5 | Arkansas Leads, 4-1 | 2-1 | 0-0 | 2-0 | N - W, 88-63 (12/16/17 - NLR) |
| UNC Asheville | | • FIRST MEETING • | | | | |
| UNC Greensboro | 1 | Arkansas Leads, 1-0 | 1-0 | 0-0 | 0-0 | H - W, 89-74 (12/10/01) |

SOUTHEASTERN CONFERENCE

| School | Gms | Series Record | Н | Α | N | Last Meeting |
|------------------------------|------|------------------------|-------|-------|------|----------------------------|
| Alabama | 66 | Arkansas Leads, 36-30 | 20-6 | 8-22 | 8-2 | A - L, 68-67 (02/12/22) |
| SEC Only | 56 | Arkansas Leads, 29-27 | 20-6 | 8-20 | 1-1 | |
| Auburn | 57 | Arkansas Leads, 37-20 | 23-5 | 13-14 | 1-1 | H - W, 80-76 OT (02/08/22) |
| • SEC Only | 56 | Arkansas Leads, 37-19 | 23-5 | 13-14 | 1-0 | |
| Florida | 40 | Arkansas Trails, 14-26 | 9-7 | 3-14 | 2-5 | A - W, 82-74 (02/22/22) |
| • SEC Only | SAME | | | | | |
| Georgia | 41 | Arkansas Leads, 25-16 | 12-3 | 6-10 | 6-3 | A - W, 99-73 (02/02/22) |
| • SEC Only | SAME | | | | | |
| Kentucky | 46 | Arkansas Trails, 13-33 | 8-8 | 4-15 | 1-10 | H - W, 75-73 (02/26/22) |
| • SEC Only | 41 | Arkansas Trails, 13-28 | 8-8 | 4-13 | 1-8 | |
| LSU | 75 | Arkansas Leads, 41-34 | 22-8 | 13-19 | 6-7 | N - W, 79-67 (03/11/22) |
| • SEC Only | 66 | Arkansas Leads, 37-29 | 22-8 | 12-18 | 3-3 | |
| Ole Miss | 84 | Arkansas Leads, 51-33 | 17-11 | 10-20 | | A - W, 64-55 (01/26/22) |
| • SEC Only | 55 | Arkansas Leads. 29-27 | 17-10 | 10-18 | 1-0 | |
| Mississippi State | 67 | Arkansas Leads, 35-32 | 23-8 | 7-23 | 5-1 | H - W, 63-55 (02/05/22) |
| • SEC Only | 58 | Arkansas Leads, 30-28 | 22-7 | 6-21 | 2-0 | |
| Missouri | 58 | Arkansas Leads, 32-26 | 18-10 | 12-16 | 2-0 | A - W, 76-57 (02/15/22) |
| • SEC Only | 21 | Arkansas Leads. 13-8 | 8-2 | 4-6 | 1-0 | |
| South Carolina | 37 | Arkansas Leads, 22-15 | 12-5 | 7-8 | 3-2 | H - W, 75-59 (01/18/22) |
| • SEC Only | SAME | | | | | |
| Tennessee | 46 | Arkansas Trails, 22-24 | 12-4 | 4-15 | 6-5 | A - L, 78-74 (03/05/22) |
| SEC Only | 42 | Arkansas Trails, 19-23 | 12-4 | 4-15 | 3-4 | |
| Texas A&M | 164 | Arkansas Leads, 105-59 | 60-15 | 38-39 | 7-5 | N - L, 82-64 (03/12/22) |
| • SEC Only | 18 | Arkansas Leads 10-8 | 8-1 | 2-6 | 0-1 | |
| Vanderbilt | 42 | Arkansas Leads, 29-13 | 16-4 | 8-8 | 5-1 | H - L, 75-74 (01/04/21) |
| SEC Only | 40 | Arkansas Leads 28-12 | 15-4 | 8-7 | 5-1 | |

AT THE SEC TOURNEY

| overall: | |
|---------------|------|
| 1st Rd: | 4-10 |
| 2nd Rd: | 1-2 |
| Quarterfinal: | 16-2 |
| Semifinal: | 7-9 |
| Final: | 1-6 |
| | |

RECORD BY OPPONENT

| Opponent | Record | Last Meeting |
|-------------------|--------|------------------------|
| Alabama | 1-1 | 1995, W, 69-58 (Semis) |
| Auburn | 1-0 | 2000, W, 75-67 (Final) |
| Florida | 2-5 | 2019, L, 66-50 (2nd) |
| Georgia | 6-3 | 2015, W, 60-49 (Semis) |
| Kentucky | 1-9 | 2017, L, 82-65 (Final) |
| LSU | 3-3 | 2022, W, 79-67 (Quart) |
| Ole Miss | 1-0 | 2017, W, 73-72 (Quart) |
| Mississippi State | 2-0 | 2007, W, 81-72 (Semis) |
| Missouri | 1-0 | 2021, W, 70-64 (Quart) |
| South Carolina | 3-2 | 2018, W, 69-64 (2nd) |
| Tennessee | 3-4 | 2018, L, 84-66 (Semis) |
| Texas A&M | 0-1 | 2022, L, 82-64 (Semis) |
| Vanderhilt | 5-1 | 2020 W 86-73 (1st) |





AT THE NCAA TOURNEY

| Overall: | .48-34 |
|------------------------------|--------|
| 1st Rd: | 19-8 |
| 2nd Rd: | 11-10 |
| Sweet 16: | 8-5 |
| Elite 8: | 6-5 |
| Final Four: | 2-4 |
| Championship: | 1-1 |
| Regional/Final Consolations: | 2-1 |
| | |

| RECORD BY OPPONENT | | | | | | | | |
|--------------------|--------|------------------------------|------------------|--------|---------------------------|--|--|--|
| pponent | Record | Last Meeting | Opponent I | Record | Last Meeting | | | |
| labama | 1-0 | 1991, W, 93-70 (Sweet 16) | Nebraska | 1-0 | 1998. W, 74-65 (1st) | | | |
| rizona | 1-0 | 1994, W, 91-82 (Final 4) | New Mexico State | 1-0 | 2022, W, 53-48 (2nd) | | | |
| rizona State | 1-0 | 1991, W, 97-90 (2nd) | Notre Dame | 1-0 | 1979, W, 71-69 (Final 4) | | | |
| aylor | 0-1 | 2021, L, 81-72 (Elite 8) | North Carolina | 2-4 | 2017, L, 72-65 (2nd) | | | |
| ucknell | 0-1 | 2006, L, 59-55 (1st) | N.C. A&T | 1-0 | 1994, W, 94-79 (1st) | | | |
| utler | 0-1 | 2018, L, 79-62 (1st) | Oklahoma State | 0-2 | 1958. L, 65-4 (Sweet 16) | | | |
| al St-Fullerton | 1-0 | 1979, W, 61-58 (Elite 8) | Oral Roberts | 1-0 | 2021, W, 72-70 (Sweet 16) | | | |
| incinnati | 0-1 | 1958, L, 97-62 (Final 4 con) | Oregon | 1-0 | 1945, W, 79-76 (Elite 8) | | | |
| olgate | 1-0 | 2021, W, 85-68 (1st) | Oregon State | 0-1 | 1949, L, 56-38 (Elite 8) | | | |
| ayton | 1-0 | 1990, W, 86-84 (2nd) | Penn State | 1-0 | 1996, W, 86-80 (1st) | | | |
| uke | 1-2 | 2022, L, 78-69 (Elite 8) | Princeton | 1-0 | 1990, W, 68-64 (1st) | | | |
| eorgetown | 1-1 | 2001, L, 63-61 (1st) | Purdue | 1-0 | 1983, W, 78-68 (2nd) | | | |
| eorgia State | 1-0 | 1991, W, 117-76 (1st) | St. John's | 1-1 | 1993, W, 80-74 (2nd) | | | |
| onzaga | 1-0 | 2022, W, 74-68 (Sweet 16) | Seton Hall | 1-0 | 2017, W, 77-71 (1st) | | | |
| oly Cross | 1-0 | 1993, W, 94-64 (1st) | Siena | 1-0 | 1999, W, 94-80 (1st) | | | |
| ndiana | 1-0 | 2008, W, 86-72 (1st) | Southern Cal | 0-1 | 2007, L, 77-60 (1st) | | | |
| ndiana State | 0-1 | 1979, L, 73-71 (Elite 8) | Syracuse | 1-0 | 1995, W, 96-94 OT (2nd) | | | |
| owa | 1-1 | 1999, L, 82-72 (2nd) | Texas | 1-0 | 1990, W, 88-85 (Elite 8) | | | |
| ansas | 0-1 | 1991, L, 93-71 (Elite 8) | Texas Southern | 1-0 | 1995, W, 79-78 (1st) | | | |
| ansas State | 0-2 | 1982, L, 65-64 (2nd) | Texas Tech | 1-0 | 2021, W, 68-66 (2nd) | | | |
| entucky | 0-1 | 1979, L, 64-59 (Final 4) | Tulsa | 1-0 | 1994, W, 103-84 (Sweet 16 | | | |
| SU | 0-1 | 1981, L, 75-56 (Sweet 16) | UCLA | 1-1 | 1995, L, 89-78 (Final) | | | |
| ouisville | 2-2 | 1989, L, 93-74 (2nd) | Utah | 0-1 | 1998, L, 69-65 (2nd) | | | |
| oyola-Marymou | nt 1-0 | 1989, W, 120-101 (1st) | Vermont | 1-0 | 2022, W, 75-71 (1st) | | | |
| larquette | 1-0 | 1996, W, 65-56 (2nd) | Villanova | 0-1 | 1988, L, 82-74 (1st) | | | |
| Mass | 0-1 | 1996, L, 79-63 (Sweet 16) | Virginia | 1-1 | 1995, W, 68-61 (Elite 8) | | | |
| lemphis | 1-1 | 1995, W, 96-91 OT (Sweet 16) | Wake Forest | 0-1 | 1977, L, 86-80 (1st) | | | |
| lercer | 1-0 | 1981, W, 73-67 (1st) | Washington State | 0-1 | 1941. L, 64-53 (Final 4) | | | |
| liami (Fla.) | 0-1 | 2000, L, 75-71 (1st) | Weber State | 2-0 | 1980, W, 74-63 (2nd) | | | |
| lichigan | 1-0 | 1994, W, 76-68 (Elite 8) | Wofford | 1-0 | 2015, W, 56-53 (2nd*) | | | |
| Iurray State | 1-0 | 1992, W, 80-60 (1st) | Wyoming | 2-0 | 1949, W, 61-48 (Reg con) | | | |
| | | | | | | | | |





All-Defensive Team Honors



- 11th Year in NBA
- 3x NBA All-Defensive Team
- 2009 2nd RD/42nd overall

ISAIAH JOE

- · 3rd Year in NBA
- · 2020 2nd RD/49th overall



BOBBY PORTIS

8th Year in NBA

First Round

Draft Picks

- 2021 NBA Champion
- 2015 1st RD/22nd overall



DANIEL GAFFORD

- 4th Year in NBA
- 2019 2nd RD/38th overall



MOSES MOODY

- · 2nd Year in NBA
- 1st Hog to be "1 & Done" 2021 1st RD/14th Pick
- 2022 NBA Champion



JAYLIN WILLIAMS

1st Year in NBA

· 2022 - 2nd RD/34th overall



AII-NBA **Selections**

NBA Champions



| PROHOGS A | AROUND THE WORLD |
|--------------------|--------------------------------|
| Adrio Bailey | Frankston Blues (Australia) |
| Jaylen Barford | Lokomotiv (Russia) |
| Coty Clarke | Nagoya DD (Japan) |
| Jeantal Cylla | Union SF (Argentina) |
| Jabril Durham | Szolnok (Hungary) |
| Olumuyiwa Famutimi | Scarborough (Canada) |
| Courtney Fortson | PGE Spojnia Stargard (Poland) |
| Dusty Hannahs | Santa Cruz Warriors (G League) |
| Delvon Johnson | Usti n/Labem (Czech Republic) |
| Joe Johnson | Triplets (USA BIG3) |
| Mason Jones | Mexico City (G League) |
| Chris Lykes | Horsens IC (Denmark) |
| Daryl Macon | Unics (Russia) |
| JD Notae | Aris (Greece) |
| Emeka Obukwelu | Skrljevo (Croatia) |
| Michael Qualls | Al Riyadi (Lebanon) |
| Jalen Tate | Peja (Kosovo) |
| Dustin Thomas | Prishtina (Kosovo) |
| Charles Thomas | Penarol (Uraguay) |
| Justin Smith | Delaware Blue Coats (G League) |
| Au'Diese Toney | Lakeland Magic (G League) |
| Stanley Umude | Motro City Cruise (G League) |
| Trey Wade | Arka Gdynia (Poland) |
| Sonny Weems | Shanxi Loongs (China) |
| | |





2012

Venezuelan Team

IC MUSSELMAN **ARKANSAS HEAD COACH** San Diego, 1987

77-29 • 4th year as Arkansas head coach 187-63 • 8th year as collegiate head coach 503-291 • 14 seasons as professional head coach

- 1996 USBL Coach of the Year
- 2003 NBA Coach of the Year Runner-Up
- 2012 NBA D-League Coach of the Year
- 2016 Bleacher Report's Mountain West Coach of the Year
- 2017 USBWA District VIII Coach of the Year
- 2018 USBWA District VIII Coach of the Year
- 2018 NABC District 17 Coach of the Year
- 2018 Mountain West Coach of the Year
- 2021 Jim Phelan Coach of the Year Finalist
- 2021 Werner Ladder Naismith Coach of the Year Semifinalist
- 2021 Basketball Times Midlands District Coach of the Year

COLLEGIATE HEAD COACHING RECORD

| Year | Overall | Conf | Finish | Conf Tourn | NCAA/CBI Postseason |
|---------|---------|-------|-------------|------------|-----------------------------|
| 2015-16 | 24-14 | 10-8 | MW (T4th) | 1-1 | 5-1 • CBI Champion |
| 2016-17 | 28-7 | 14-4 | MW (1st) | 3-0 * | 0-1 • #12 seed NCAA 1st Rd |
| 2017-18 | 29-8 | 15-3 | MW (1st) | 1-1 | 2-1 • #7 seed NCAA Sweet 16 |
| 2018-19 | 29-5 | 15-3 | MW (1st) | 1-1 | 0-1 • #7 seed NCAA 1st Rd |
| 2019-20 | 20-12 | 7-11 | SEC (T10th) | 1-0+ | Canceled |
| 2020-21 | 25-7 | 13-4 | SEC (2nd) | 1-1 | 3-1 • #3 seed Elite 8 |
| 2021-22 | 28-9 | 13-5 | SEC (4th) | 1-1 | 3-1 • #4 seed Elite 8 |
| 2022-23 | 4-1 | 0-0 | | | |
| Totals | 187-63 | 87-38 | | 9-5 | 13-6 (8-5 NCAA / 5-1 CBI) |

| | | | | | Keg. Season | |
|---------|--------------|----------|--------|------------------------------|---------------------------|-------------------------------|
| Year | Team | League | Record | Note for the Season | Div,/Conf. Finish | Postseason |
| 1989-90 | Rapid City | CBA | 42-14 | MOST WINS IN CBA | 1st National Conf. | Finals (8-8) * |
| 1991-92 | Rapid City | CBA | 37-19 | 2nd-most wins in CBA | 1st National Conf. | Finals (9-7) * |
| 1992-93 | Rapid City | CBA | 44-12 | MOST WINS IN CBA | 1st National Conf. | Conf. Finals (5-3) * |
| 1993-94 | Rapid City | CBA | 37-19 | MOST WINS IN CBA | 1st National Conf. | Conf. Finals (5-5) * |
| 1994-95 | Rapid City | CBA | 31-25 | 6th-most wins in CBA | 5th National Conf. | Conf. 1st Rd (0-2) * |
| 1995-96 | Florida | CBA | 41-15 | MOST WINS IN CBA | 1st National Conf. | Conf. Finals (5-3) * |
| 1996-97 | Florida | CBA | 38-18 | 2nd-most wins in CBA | 1st American Conf. | Finals (7-6) * |
| 1995 | Florida | USBL | 25-2 | MOST WINS IN USBL | 1st Overall | Champion (1-0) * |
| 1996 | Florida | USBL | 28-1 | MOST WINS IN USBL | 1st Southern Div. | Champion (3-0) * |
| 2002-03 | Golden State | NBA | 38-44 | 6th Pacific Division | 11th Western Conf. | |
| 2003-04 | Golden State | NBA | 37-45 | T4th Pacific Division | 11th Western Conf. | |
| 2006-07 | Sacramento | NBA | 33-49 | 5th Pacific Division | 11th Western Conf. | |
| 2010-11 | Reno | D-League | 34-16 | 2nd-most wins in NBADL | 1st Western Conf. | Semifinals (2-3) * |
| 2011-12 | Los Angeles | D-League | 38-12 | MOST WINS IN NBADL | 1st Western Conf. | Finals (5-2) * |
| 2015-16 | Nevada | NCAA | 24-14 | Led NCAA in FT Made | T4th Mountain West | CBI Champion (5-1) |
| 2016-17 | Nevada | NCAA | 28-7 | T16th for Most wins NCAA | 1st Mountain West | #12 seed - NCAA 1st Rd (0-1) |
| 2017-18 | Nevada | NCAA | 29-8 | 2nd in NCAA in A-TO ratio | 1st Mountain West | #7 seed - NCAA Sweet 16 (2-1) |
| 2018-19 | Nevada | NCAA | 29-5 | 7th in NCAA in W-L% | 1st Mountain West | #7 seed - NCAA 1st Rd (0-1) |
| 2019-20 | Arkansas | NCAA | 20-12 | Led NCAA in 3Pt% Def | T10th SEC | Canceled |
| 2020-21 | Arkansas | NCAA | 25-7 | NCAA: 2nd FT/11th Scoring | 2nd SEC | #3 seed - NCAA Elite 8 (3-1) |
| 2021-22 | Arkansas | NCAA | 28-9 | Led NCAA in FTM/FTA | 4th SEC | #4 seed - NCAA Elite 8 (3-1) |
| 2022-23 | Arkansas | NCAA | 4-1 | | | |
| 2010 | Dominican Te | eam | 5-1 | Silver Medal Centrobasket Ch | nampionship | |
| 2011 | Venezuelan T | eam | 12-9 | 5th FIBA Americas Champion | ship | |
| | | | | | | |

Silver Medal FIBA South American Championship

| MUSSELMAN | COMPO | DSITE | COA | CHING RE | CORD |
|---------------------|-----------|-------|---------|---------------|-----------------|
| | Overall | Conf | Conf To | ourn NCAA/CBI | ALL POST |
| COLLEGIATE 7th Y | r 187-63 | 87-38 | 9-! | 5 8-5 / 5-1 | 22-11 |
| Nevada 4 yrs | 110-34 | 54-18 | 6-3 | 3 2-3 / 5-1 | 13-7 |
| Arkansas 4 yrs | 77-29 | 33-20 | 3-2 | 2 6-2 / | 9-4 |
| PROFESSIONAL | 14 Season | s 503 | 3-291 | (50-39 Posts | season *) |
| CBA | 7 years | 27 | 0-122 | (39-34 Posts | season*) |
| Rapid City | 5 years | 19 | 1-89 | (27-25 Postse | ason *) |
| Florida | 2 years | 7 | 9-33 | (12-9 Postsea | son *) |
| USBL | 2 years | 5 | 3-3 | (4-0 Postsea | rson *) |
| Florida | 2 years | Ę | 3-3 | (4-0 Postseas | son *) |
| NBA | 3 years | 10 | B-138 | | |
| Golden State | 2 years | 7 | 5-89 | | |
| Sacramento | 1 year | 3 | 3-49 | | |
| D-League | 2 years | 77 | 2-28 | (7-5 Postsea | ISON *) |
| Reno | 1 year | 3 | 4-16 | (2-3 Postseas | son *) |
| Los Angeles | 1 year | 2 | 8-12 | (5-2 Postseas | son *) |
| INTERNATIONAL | 3 Years | 2/ | 1-14 | | |
| Dominican | 1 vears | | 5-1 | | |

^{* -} Note, professional basketball does not include playoff results in W-L record

19-13

Venezuelan

| 1989-90 | Head Coach | Rapid City Thrillers | CBA |
|------------|-------------------|------------------------------|------|
| 1990-91 | Asst. Coach | Minnesota Timberwolves | NBA |
| 1991-92 | Head Coach | Rapid City Thrillers | CBA |
| 1992-93 | Head Coach | Rapid City Thrillers | CBA |
| 1993-94 | Head Coach | Rapid City Thrillers | CBA |
| 1994-95 | Head Coach | Rapid City Thrillers | CBA |
| Spring '95 | Head Coach | Florida Sharks | USBL |
| 1995-96 | Head Coach | Florida Beachdogs | CBA |
| Spring '96 | Head Coach | Florida Sharks | USBL |
| 1996-97 | Head Coach | Florida Beachdogs | CBA |
| 1998-99 | Asst. Coach | Orlando Magic | NBA |
| 1999-00 | Asst. Coach | Orlando Magic | NBA |
| 2000-01 | Asst. Coach | Atlanta Hawks | NBA |
| 2001-02 | Asst. Coach | Atlanta Hawks | NBA |
| 2002-03 | Head Coach | Golden State Warriors | NBA |
| | | | |

| 1996-97 | Head Coach | Florida Beachdogs | CBA |
|---------|-------------------|---------------------------|-------|
| 1998-99 | Asst. Coach | Orlando Magic | NBA |
| 1999-00 | Asst. Coach | Orlando Magic | NBA |
| 2000-01 | Asst. Coach | Atlanta Hawks | NBA |
| 2001-02 | Asst. Coach | Atlanta Hawks | NBA |
| 2002-03 | Head Coach | Golden State Warriors | NBA |
| 2003-04 | Head Coach | Golden State Warriors | NBA |
| 2004-05 | Asst. Coach | Memphis Grizzlies | NBA |
| 2005-06 | Asst. Coach | Memphis Grizzlies | NBA |
| 2006-07 | Head Coach | Sacramento Kings | NBA |
| 2007-10 | • DID N | IOT COACH FOR 3 SEASONS • | |
| 2010-11 | Head Coach | Reno Bighorns | NBADL |
| 2011-12 | Head Coach | Los Angeles Defenders | NBADL |
| 2012-13 | Asst. Coach | Arizona State Sun Devils | NCAA |
| 2013-14 | Assoc. HC | Arizona State Sun Devils | NCAA |
| 2014-15 | Assoc. HC | LSU Tigers | NCAA |
| 2015-16 | Head Coach | Nevada Wolf Pack | NCAA |
| 2016-17 | Head Coach | Nevada Wolf Pack | NCAA |
| 2017-18 | Head Coach | Nevada Wolf Pack | NCAA |
| 2018-19 | Head Coach | Nevada Wolf Pack | NCAA |
| 2019-20 | Head Coach | Arkansas Razorbacks | NCAA |
| 2020-21 | Head Coach | Arkansas Razorbacks | NCAA |
| 2021-22 | Head Coach | Arkansas Razorbacks | NCAA |



2022-23 Head Coach





Arkansas Razorbacks



NCAA



















² years ^ - Musselman's pro record including playoffs is 553-330

MUSSELMAN AT A GLANCE

- Eric Musselman was named Arkansas' 13th head men's basketball coach on April 7, 2019. He has over 30 years of coaching experience, including his seven as a collegiate head coach and 14 as a professional head coach.
- In his first seven years as a collegiate head coach, Musselman has won at least 20 games each season (24, 28, 29, 29, 20, 25 and 28), advanced to all six postseasons played (including five straight NCAA tournaments) and reached three NCAA Sweet 16's, including an Elite 8 appearances with the Hogs in 2021 and '22.
- Prior to entering the collegiate head coaching ranks, Musselman was a head coach for seven professional teams, including two seasons with the Golden State Warriors (2002-04) and one with the Sacramento Kings (2006-07). He won over 550 games as a professional head coach with a combined pro winning percentage of .626 (553-330).
- Musselman played collegiately at the University of San Diego and helped the Toreros to NCAA Tournament berths in 1984 and 1987. He was recipient of the program's Bugelli Leadership Award as a senior.
- Musselman is married to Danyelle Sargent Musselman, who has worked at ESPN, Fox Sports and the NFL Network as a broadcaster. Musselman has two sons, Michael and Matthew, and the couple has a daughter. Mariah.
- Musselman's father Bill was also an NBA head coach and they were the first father-son combination to become head coaches in the NBA.

MUSSELMAN DID YOU KNOWS

- Named General Manager of CBA's Rapid City Thrillers at age of 22. The next year, became head coach of the Thrillers at he age of 23, the youngest coach in CBA history.
- From 1990-1997, had 26 players called up to the NBA, the highest number in the league during that span.
- Is the only person in CBA history to coach in five league All-Star Games (1990, 1992, 1993, 1994, 1997)
- The first coach in professional basketball history to win 100 games by the age of 28.
- At the age of 37, named head coach of the Golden State Warriors and was the youngest head coach ever hired by an NBA team at the time.
- He and his father, Bill, were first father-son combination to both become head coaches in NBA history.
- In 2003, was runner-up to Gregg Popovich for NBA Coach of the Year Award voting (231 points, including 26 first-place votes).
- Is the CBA's third all-time winningest coach (270-122 in seven seasons) and the most successful coach (54-3 in two seasons) in the history of the United States Basketball League.
- Led CBA in scoring (116.7 ppg) in 192-93 and was 2nd in NBA in scoring (102.4 ppg) in 2002-03.
- Only needed 130 games to win his 100th game as a collegiate head coach. He was the 27th-fastest coach in NCAA history to reach 100 wins but was the ninth-fastest since 1970.
- In his first season at Arkansas, the Razorbacks led the NCAA in 3-point field goal percentage defense while Arkansas led the NCAA in both free throws made and attempted in 2022.

| MUSSELMA | L 2V N | II NPE | ONEN | 2T |
|-------------------------------|-----------------------|-------------------|-------------------|----------------------|
| | | at | at | Last |
| Opponent Abilene Christian | Overall 1-0 | Nevada ()-() | Arkansas 1-() | Meeting 12/20/20 |
| Air Force | 7-0 | 7-0 | 0-0 | 03/05/19 |
| Akron | 1-0 | 1-0 | 0-0 | 12/22/18 |
| Alabama | 2-2 | 0-0 | 2-2 | 02/12/22 |
| Arizona State | 1-0 | 1-0 | 0-0 | 12/07/18 |
| Austin Door | 3-1 1-0 | 0-0 0-0 | 3-1 1-0 | 02/08/22 |
| Austin Peay Baylor | 0-1 | 0-0 | 0-1 | 11/12/19 03/29/21 |
| Boise State | 7-2 | 7-2 | 0-0 | 02/02/19 |
| Bradley | 1-0 | 1-0 | 0-0 | 12/03/16 |
| Buffalo | 1-0 | 1-0 | 0-0 | 11/25/16 |
| BYU | 1-0 | 1-0 | 0-0 | 11/06/18 |
| Cal State Fullerton | 0-1 | 0-1 | 0-0 | 11/28/15 |
| California Baptist | 1-0 | 1-0 | 0-0 | 11/19/18 |
| Central Arkansas Charlotte | 2-0 1-0 | 0-0 | 2-0 1-0 | 12/01/21 12/11/21 |
| Cincinnati | 2-0 | 1-0 | 1-0 | 11/23/21 |
| Coastal Carolina | 1-0 | 1-0 | 0-0 | 11/13/15 |
| Colgate | 1-0 | 0-0 | 1-0 | 03/19/21 |
| Colorado State | 7-1 | 7-1 | 0-0 | 02/02/19 |
| Creighton | 0-1 | 0-0 | 0-1 | 11/22/22 |
| Davidson | 1-0 | 1-0 | 0-0 | 11/21/17 |
| Drake | 1-0 | 1-0 | 0-0 | 12/12/15 |
| Duke | 0-1 | 0-0 | 0-1 | 03/26/22 |
| Eastern Washington | 1-0 | 1-0 | 0-0 | 03/21/16 |
| Elon | 1-0 2-2 | 0-0 0-1 | 1-0 | 12/21/21 |
| Florida Fordham | 1-0 | 0-0 | 2-1 1-0 | 02/22/22 |
| Fresno Pacific | 1-0 | 1-0 | 0-0 | 12/09/15 |
| Fresno State | 6-3 | 6-3 | 0-0 | 02/23/19 |
| Gardner-Webb | 1-0 | 0-0 | 1-0 | 11/13/21 |
| Georgia | 2-1 | 0-0 | 2-1 | 02/02/22 |
| Georgia Tech | 1-0 | 0-0 | 1-0 | 11/25/19 |
| Grand Canyon | 1-0 | 1-0 | 0-0 | 12/09/18 |
| Gonzaga | 1-0 | 0-0 | 1-0 | 03/24/22 |
| Hawai'i | 1-1 | 1-1 | 0-0 | 11/24/17 |
| Hofstra Holy Names | 0-1 1-0 | 0-0 1-0 | 0-1 | 12/18/21 11/30/15 |
| Idaho | 1-0 | 1-0 | 0-0 | 11/10/17 |
| Illinois State | 1-0 | 1-0 | 0-0 | 11/29/17 |
| Indiana | 1-0 | 0-0 | 1-0 | 12/29/19 |
| lona | 1-1 | 1-1 | 0-0 | 11/26/16 |
| Iowa State | 0-1 | 0-1 | 0-0 | 03/16/17 |
| Kansas State | 1-0 | 0-0 | 1-0 | 11/2/21 |
| Kentucky | 2-1 | 0-0 | 2-1 | 02/26/22 |
| Little Rock | 1-0 | 0-0 | 1-0 | 12/04/21 |
| Lipscomb | 1-0 | 0-0 | 1-0 | 12/05/20 |
| Little Rock LSU | 1-0 5-3 | 1-0 0-0 | 0-0 5-3 | 11/16/18 03/11/22 |
| Louisville | 1-0 | 0-0 | 1-0 | 11/21/22 |
| Loyola-Chicago | 1-1 | 1-1 | 0-0 | 11/28/18 |
| Loyola Marymount | 1-0 | 1-0 | 0-0 | 11/14/16 |
| Ole Miss | 3-0 | 0-0 | 3-0 | 01/26/22 |
| Massachusetts | 1-0 | 1-0 | 0-0 | 11/23/18 |
| Mercer | 1-0 | 0-0 | 2-0 | 11/09/21 |
| Mississippi State | 2-3 | 0-0 | 2-3 | 02/05/22 |
| Mississippi Valley | 1-0 | 0-0 | 1-0 | 11/25/20 |
| Missouri | 5-2 | 0-0 | 5-2 | 02/15/22 |
| Montana Mantana Stata | 2-0 | 1-0 | 1-0 | 11/16/19 |
| Montana State | 1-0 2-1 | 1-0 2-1 | 0-0 | 11/15/15 |
| Morehead State New Mexico | 2-1 5-3 | 5-3 | 0-0 | 04/01/16 02/09/19 |
| New Mexico State | 1-0 | 0-0 | 1-0 | 03/19/22 |
| North Dakota State | 1-0 | 0-0 | 1-0 | 11/07/22 |
| North Texas | 2-0 | 0-0 | 2-0 | 11/29/20 |
| 1 | - | - | - | |

| MUSSELMA | N VS. A | LL OPP | ONEN | TS |
|--------------------|---------|----------------|----------------|----------|
| Opponent | Overall | at | at Arkansas | Last |
| Northern Iowa | 1-0 | 0-0 | 1-0 | 11/17/21 |
| Northern Kentucky | 1-0 | 0-0 | 1-0 | 11/30/19 |
| Oakland | 1-0 | 1-0 | 0-0 | 11/23/16 |
| Oklahoma | 0-1 | 0-0 | 0-1 | 12/11/21 |
| Oklahoma State | 0-1 | 0-0 | 0-1 | 01/30/21 |
| Oral Roberts | 2-0 | 0-0 | 2-0 | 03/27/21 |
| Oregon State | 1-1 | 1-1 | 0-0 | 11/18/16 |
| Pacific | 4-0 | 4-0 | 0-0 | 11/09/18 |
| Penn | 1-0 | 0-0 | 1-0 | 11/28/21 |
| Portland State | 1-0 | 1-0 | 0-0 | 11/25/15 |
| Radford | 1-0 | 1-0 | 0-0 | 12/17/17 |
| Rhode Island | 1-0 | 1-0 | 0-0 | 11/13/17 |
| Rice | 1-0 | 0-0 | 1-0 | 11/05/19 |
| Saint Mary's | 0-1 | 0-1 | 0-0 | 11/11/16 |
| San Diego State | 3-7 | 3-7 | 0-0 | 03/0/19 |
| San Francisco | 0-1 | 0-1 | 0-0 | 12/23/17 |
| San Jose State | 6-0 | 6-0 | 0-0 | 01/09/19 |
| Santa Clara | 2-0 | 2-0 | 0-0 | 11/15/17 |
| South Carolina | 2-1 | 0-0 | 2-1 | 01/18/22 |
| South Dakota | 1-0 | 0-0 | 1-0 | 11/22/19 |
| South Dakota State | 2-0 | 1-0 | 1-0 | 11/16/22 |
| Southern | 1-0 | 0-0 | 1-0 | 1209/20 |
| Southern Cal | 1-0 | 1-0 | 0-0 | 12/01/18 |
| Southern Illinois | 1-0 | 1-0 | 0-0 | 12/22/17 |
| Tennessee | 2-3 | 0-0 | 2-3 | 03/05/22 |
| Texas | 1-0 | 1-0 | 0-0 | 03/16/18 |
| Texas A&M | 3-3 | 0-0 | 3-3 | 03/12/22 |
| Texas Tech | 1-0 | 0-0 | 1-0 | 03/21/21 |
| TCU | 1-1 | 0-1 | 1-0 | 01/25/20 |
| Texas Southern | 1-0 | 0-0 | 1-0 | 11/19/19 |
| Texas Tech | 0-1 | 0-1 | 0-0 | 12/05/17 |
| Towson | 1-0 | 1-0 | 0-0 | 12/21/16 |
| Trulon | 2-0 | RST MEE 1-0 | 1-0 | 12/14/19 |
| Tulsa UC Davis | 1-0 | 1-0 | 0-0 | 12/14/19 |
| UC Irvine | 2-0 | 2-0 | 0-0 | 12/02/17 |
| UC Santa Barbara | 1-0 | 1-0 | 0-0 | 12/22/16 |
| UNC Greensboro | | RST MEE | | 12/22/10 |
| UNC Asheville | | RST MEE | | |
| UNLV | 7-2 | 7-2 | 0-0 | 02/27/19 |
| UT Arlington | 1-0 | 0-0 | 1-0 | 12/02/20 |
| Utah | 1-0 | 1-0 | 0-0 | 12/29/18 |
| Utah State | 7-2 | 7-2 | 0-0 | 03/02/19 |
| Valparaiso | 1-0 | 0-0 | 1-0 | 12/21/19 |
| Vanderbilt | 3-1 | 0-0 | 3-1 | 01/04/22 |
| Vermont | 2-0 | 1-0 | 1-0 | 03/17/16 |
| Washington | 1-0 | 1-0 | 0-0 | 12/11/16 |
| West Virginia | 1-0 | 0-0 | 1-0 | 01/29/22 |
| Western Kentucky | 0-1 | 0-0 | 0-1 | 12/07/19 |
| Wichita State | 0-1 | 0-1 | 0-0 | 12/22/15 |
| Wyoming | 5-1 | 5-1 | 0-0 | 02/16/19 |
| Totals | 187-63 | 110-34 | 77-29 | . , -, |
| | | | | |

| MUSSELMA | N V | S. CONFERE | NCES | 5 | |
|-------------------|-----|-----------------|-------------|----------------|-------|
| American Athletic | 4-0 | CAA | 2-1 | Ohio Valley | 3-1 |
| American East | 2-0 | C-USA | 4-1 | Pac-12 | 5-1 |
| ACC | 3-0 | Horizon League | 2-0 | Patriot League | 1-0 |
| Atlantic Sun | 2-0 | Ind./Non D-1 | 2-0 | SEC | 35-23 |
| Atlantic 10 | 4-0 | lvy League | 1-0 | SoCon | 1-0 |
| Big East | 0-1 | MAAC | 1-1 | Southland | 2-0 |
| Big Sky | 6-0 | Mid-American | 1-0 | SWAC | 3-0 |
| Big South | 3-0 | MEAC | 0-0 | Summit League | 6-0 |
| Big Ten | 1-0 | Missouri Valley | 7-2 | Sun Belt | 4-0 |
| Big 12 | 5-6 | Mountain West | 60-21 | WCC | 9-2 |
| Bin West | 5-2 | Northeast | 0-0 | WAC | 3-0 |

| OVERALL: | BREAKDOWN 187-63 | LAIL | R GAME HIGHS: |
|---|--|---------------------------------------|---|
| - AT ARKANSAS | 77-29 | at Nevada: | MOST POINTS: 45 Jordan Caroline at New Mexico 01/07/17 |
| | 50-6 at Arkansas | | 40 Jordan Caroline at Colorado St 02/06/1 |
| \Way:48-35 Jautral: 31-17 | 14-16 at Arkansas | | 37 D.J. Fenner vs UNLV 02/08/17 34 Margueze Coleman at Hawai'i 11/16/15 |
| CONFERENCE GAMES. | 13-7 at Arkansas 87-38 | | 33 Caleb Martin at Utah 12/29/18 |
| · AT ARKANSAS | 33-20 | | 32 Marcus Marshall at Wyoming 01/14/17 32 Marcus Marshall at Washington 12/11/16 |
| Home:53-11 | 22-6 at Arkansas | | 32 Tyron Criswell vs Eeastern Washington |
| Away:34-2734 | 11-14 at Arkansas | at Arkansas: | 30 4x 41 Mason Jones vs Tulsa 12/14/19 |
| /S RANKED TEAMS:.10-12 | AS RANKED TEAM:69-20 | dl Al Kalisas. | 40 Mason Jones vs Auburn 02/04/20 |
| · AT ARKANSAS8-9 | - AT ARKANSAS31-8 | | 38 Mason Jones vs Miss State 02/15/20 37 Mason Jones vs Tennessee 02/26/20 |
| Away:2-4 / 2-3 at Ark | Home:35-1 / 17-0 at Ark Away:15-7 / 3-1 at Ark | | 36 Mason Jones vs LSU 03/04/20 |
| Neutral:4-5 / 2-3 at Ark | Neutral:19-11 / 11-7 at Ark | | 34 Mason Jones vs South Carolina 01/29/3 34 Isaiah Joe at Ole Miss 01/11/20 |
| RECORD E | BY MONTH: | | 33 Isaiah Joe vs Texas Southern 11/19/19 |
| November:44-544 | 19-1 at Arkansas | | 32 Mason Jones vs Rice 11/05/19 31 Stanley Umude at Georgia 02/02/22 |
| December:36-11 | 15-4 at Arkansas | | 31 JD Notae at Texas A&M 01/08/22 |
| January:38-1/ | 14-11 at Arkansas 15-7 at Arkansas | Season Opener: | 30 5x - Last: JD Notae vs Kentucky 02/26/ 32 Mason Jones vs Rice 11/05/19 |
| evi udi y | 13-7 at Arkansas 13-6 at Arkansas | SEC Opener 17 Is | saiah Joe & Mason Jones vs TX A&M 01/04/20 |
| | 0-0 at Arkansas | SEC Tourney: 28 | lason Jones vs Auburn 02/04/20 Moses Moody vs LSU 03/13/20 |
| WHEN LEADING AT HALF | FTIME: 144-7 60-3 | NCAA Tourney: 2 | 27, Justin Smith vs Colgate 03/19/21 Mason Jones vs Tulsa 12/14/19 |
| at Arkansas | 60-3 | Road Game: 34 | Isaiah Joe at Ole Miss 01/11/20 |
| WHEN TRAILING AT HAL | FTIME: 40-55 | Neutral Site: 28 | Moses Moody vs LSU 03/13/20 Mason Jones vs Auburn 02/04/20 |
| | 15-26 | Frosh: 28 (4x) M | oses Moody (Bama, USC, TX A&M, LSU) |
| at Arkansas | E: 4-1 2-0 | | Joe at Ole Miss 01/11/20 n Jones vs Tulsa 12/14//19 |
| OUT-REBOUNDING OPP: | 2-0 114-16 | Senior+: 31 (2x) | Notae at TX A&M and Umude at Georgia |
| at Arkansas | 44-6 🛮 | | MOST FIELD GOALS MADE: |
| BEING OUT-REBOUNDED | : 62-44 29-22 | at Nevada: | 17 Jordan Caroline at New Mexico 01/07/17 |
| at Arkansas REBOUNDS ARE EVEN: | 29-22 | | 13 Cody Martin vs Utah State 02/17/18 12 Jordan Caroline at UNLV 02/25/17 |
| | 11-2 4-1 | | 12 Cameron Oliver vs Eastern Washington |
| WHEN SCORING FIRST: | 112-27 | at Arkansas: | D.J. Fenner v UNLV 02/08/17 Jimmy Whitt Jr. vs Vanderbilt 01/15/20 |
| at Arkansas | 46-11 🛚 | de Arriansas. | 12 Stanley Umude at Georgia 02/02/22 |
| | ES FIRST: 75-36 | | 12 Mason Jones vs Auburn 02/04/20 12 Mason Jones vs Tulsa 12/14/19 |
| at Arkansas | 31-18 | | 12 Mason Jones vs Rice 11/05/19 |
| ONE-POSSESSION GAME | S: 23-14 8-6 | | MOST 3-POINTERS MADE: |
| OVERTIME GAMES: | 10-6 | at Nevada: | 8 Marcus Marshall at UNLV 02/25/17 7 6x |
| at Arkansas | PTS: 39-26 | at Arkansas: | 8 Mason Jones at Texas A&M 03/07/20 |
| GAMES DECIDED BY 1-5 | PTS: 39-26 | | 7 Isaiah Joe at Ole Miss 01/11/20 6 5x - LAST: Stanley Umude at Missouri (|
| at Arkansas | 15-12 | | MOST FREE THROWS MADE: |
| DAMES DECIDED BY 6-10 | D PTS: 33-17 | at Nevada: | 15 Marcus Marshall vs Boise State 02/22/1 |
| GAMES DECIDED BY 11-19 | 9 PTS: 58-13 | | 15 Marqueze Coleman vs UNLV 01/23/1615 Marqueze Coleman at Hawai'i 11/16/15 |
| at Arkansas | 25-5 | | 14 Jordan Caroline vs Rhode Island 11/13/1 |
| GAMES DECIDED BY 20- | PLUS PTS: 47-7 | at Arkansas: | 14 Marcus Marshall at Wyoming 01/14/17 18 Mason Jones vs Miss State 02/15/20 |
| CHOOTING TO DEDOCATE | OR BETTER: 57-2 | ac.ananaus. | 16 Moses Moody vs Alabama 02/24/21 |
| at Arkansas | OR BETTER: 57-2 | | 15 Mason Jones vs South Carolina 01/29/313 JD Notae vs Kentucky 02/26/22 |
| SHOOTING PCT. BETTER | THAN OPP: 155-11 | | 12 4x - Last Chris Lykes vs Elon 12/21/21 |
| at Arkansas | 66-6 | | MOST REBOUNDS: |
| SHOOTING PCT. WORSE | THAN OPP: 31-51 | at Nevada: | 24 Cameron Oliver vs Fresno State 02/1/16 21 Cameron Oliver at UNLV 02/20/16 |
| at Arkansas SHOOTING PCT. SAME A | 11-23 S OPP: 1-1 | | 17 Cameron Oliver vs Colorado State 03/0 |
| at Arkansas | 0-0 | ot Astron | 16 6x |
| OUT-SCORING OPP BENC | CH: 91-9 | at Arkansas: | Justin Smith vs Oral Roberts 12/20/20Jaylin Williams vs Tennessee 02/19/22 |
| at Arkansas | 38-8 | | 16 Connor Vanover vs North Texas 11/28/2 |
| OUT-SCORED BY OPP BE | NCH: 90-43 | | 15 Jaylin Williams vs West Virginia 01/29/ |
| at Arkansas | 37-19 | | 15 Jimmy Whitt Jr. vs LSU 03/04/20 14 Justin Smith vs Oral Roberts 03/27/21 |
| BENCH SCORING EVEN: | 7-1 3-1 | | r: 12 Trevon Brazile vs North Dakota State |
| | | | ason Jones vs Texas A&M 01/04/20 Lylin Williams vs Tennessee 02/19/22 |
| MUST PUINTS BY A | MUSSELMAN TEAM PID CITY (CBA) AND FLORIDA (USBL) | SEC Tourney: 11 | Jaylin Williams vs LSU 03/11/22 |
| 142 Arkansas Mississippi Vall | ey State 11/25/20 W, 142-62 | | 15 Jaylin Williams vs New Mexico St 03/19/22 Justin Smith vs Oral Roberts 12/20/20 |
| 138 LA D-Fenders Erie BayHawks | 02/06/12 W, 138-107 | Road Game: 13 J | Jaylin Williams at LSU 01/15/22 |
| | | | Jaylin Williams vs New Mexico St 03/19/22 Jaylin Williams vs #16 Tennessee 02/19/22 |
| 135 LA D-Fenders Stockton Kings | | | st by Jaylin Williams vs Texas Tech 03/21/21 |
| 135 LA D-Fenders Stockton Kings 135 Sacramento Charlotte Bobci | | | |
| 135 LA D-Fenders Stockton Kings 135 Sacramento Charlotte Bobci 135 Golden State Orlando Magic | 11/16/02 W, 135-92 | Soph: 16 (2x) las | t Jaylin Williams vs Tennessee 02/19/22 |
| 135 LA D-Fenders Stockton Kings 135 Sacramento Charlotte Bobci 135 Golden State Orlando Magic 133 Golden State at Milwaukee Bi | 11/16/02 W, 135-92 ucks 03/08/03 L, 133-138 (0T) | Soph: 16 (2x) las Junior: 12 Masor | |
| 135 LA D-Fenders Stocktón Kings 135 Sacramento Charlotte Bobc 135 Golden State Orlando Magic 133 Golden State at Milwaukee B 132 LA D-Fenders Rio Grande Vall 128 Sacramento Los Angeles Lal | 11/16/02 W, 135-92 ucks 03/08/03 L, 133-138 (0T) ey Vipers 12/05/11 W, 132-126 kers 12/29/06 L, 128-132 (0T) | Soph: 16 (2x) las Junior: 12 Masor | st Jaylin Williams vs Tennessee 02/19/22 n Jones vs South Carolina 01/29/20 |
| 35 LA D-Fenders Stocktón Kings 35 Sacramento Charlotte Bobci 35 Golden State at Milwaudes 33 LA D-Fenders Rio Grandee Vall 28 Sacramento Los Angeles Lai 28 Golden State Utah Jazz | 11/16/02 W, 135-92 ucks 03/08/03 L, 133-138 (0T) ey Vipers 12/05/11 W, 132-126 kers 12/29/06 L, 128-132 (0T) 04/08/03 W, 128-102 | Soph: 16 (2x) las Junior: 12 Masor | st Jaylin Williams vs Tennessee 02/19/22 n Jones vs South Carolina 01/29/20 |
| 135 LA D-Fenders Stockton Kings 135 Sacramento Charlotte Bobci 135 Golden State Orlando Magic 133 Golden State at Milwaukee B 132 LA D-Fenders Rio Grande Vall | 11/16/02 W, 135-92 ucks 03/08/03 L, 133-138 (01) ey Vipers 12/05/11 W, 132-126 kers 12/29/06 L, 128-132 (01) 04/08/03 W, 128-102 01/30/12 W, 127-87 | Soph: 16 (2x) las Junior: 12 Masor | st Jaylin Williams vs Tennessee 02/19/22 n Jones vs South Carolina 01/29/20 |

PLAYER GAME HIGHS: MOST POINTS: Jordan Caroline at New Mexico 01/07/17 t Nevada Jordan Caroline at Colorado St 02/06/19 37 D.J. Fenner vs UNLV 02/08/17 Marqueze Coleman at Hawai'i 11/16/15 34 33 Caleb Martin at Utah 12/29/18 Marcus Marshall at Wyoming 01/14/17 Marcus Marshall at Washington 12/11/16 Tyron Criswell vs Eeastern Washington 03/21/16 at Arkansas Mason Jones vs Tulsa 12/14/19 Mason Jones vs Auburn 02/04/20 40 Mason Jones vs Miss State 02/15/20 Mason Jones vs Tennessee 02/26/20 Mason Jones vs LSU 03/04/20 Mason Jones vs South Carolina 01/29/20 Isaiah Joe at Ole Miss 01/11/20 33 Isaiah Joe vs Texas Southern 11/19/19 Mason Jones vs Rice 11/05/19 Stanley Umude at Georgia 02/02/22 JD Notae at Texas A&M 01/08/22 5x - Last: JD Notae vs Kentucky 02/26/22 Season Opener: 32 Mason Jones vs Rice 11/05/19 SEC Opener 17 Isaiah Joe & Mason Jones vs TX A&M 01/04/20 SEC Game: 40 Mason Jones vs Auburn 02/04/20 SEC Tourney: 28 Moses Moody vs LSU 03/13/20 NCAA Tourney: 27, Justin Smith vs Colgate 03/19/21 Bud Walton: 41 Mason Jones vs Tulsa 12/14/19 Road Game: 34 Isaiah Joe at Ole Miss 01/11/20 leutral Site: 28 Moses Moody vs LSU 03/13/20 Ranked Opp: 40 Mason Jones vs Auburn 02/04/20 Frosh: 28 (4x) Moses Moody (Bama, USC, TX A&M, LSU) Soph: 34 Isaiah Joe at Ole Miss 01/11/20 Junior: 41 Mason Jones vs Tulsa 12/14//19 Senior+: 31 (2x) Notae at TX A&M and Umude at Georgia **MOST FIELD GOALS MADE:** t Nevada: Jordan Caroline at New Mexico 01/07/17 13 Cody Martin vs Utah State 02/17/18 Jordan Caroline at UNLV 02/25/17 Cameron Oliver vs Fastern Washington 03/21/16 D.J. Fenner v UNI V 02/08/17 Jimmv Whitt Jr. vs Vanderbilt 0 at Arkansas: Stanley Umude at Georgia 02/02/22 Mason Jones vs Auburn 02/04/20 Mason Jones vs Tulsa 12/14/19 Mason Jones vs Rice 11/05/19 **MOST 3-POINTERS MADE:** t Nevada Marcus Marshall at UNLV 02/25/17 Mason Jones at Texas A&M 03/07/20 at Arkansas: Isaiah Joe at Ole Miss 01/11/20 5x - LAST: Stanley Umude at Missouri 02/15/22 **MOST FREE THROWS MADE:** at Nevada: Marcus Marshall vs Boise State 02/22/17 Marqueze Coleman vs UNLV 01/23/16 Marqueze Coleman at Hawai'i 11/16/15 Jordan Caroline vs Rhode Island 11/13/17 Marcus Marshall at Wyoming 01/14/17 at Arkansas Mason Jones vs Miss State 02/15/20 Moses Moody vs Alabama 02/24/21 Mason Jones vs South Carolina 01/29/20 13 JD Notae vs Kentucky 02/26/22 4x - Last Chris Lykes vs Elon 12/21/21 **MOST REBOUNDS:** t Nevada: Cameron Oliver vs Fresno State 02/1/16 Cameron Oliver at UNLV 02/20/16 21 Cameron Oliver vs Colorado State 03/04/17 17 6x Justin Smith vs Oral Roberts 12/20/20 Jaylin Williams vs Tennessee 02/19/22 at Arkansas: Connor Vanover vs North Texas 11/28/20 Jaylin Williams vs New Mexico St 03/19/22 Jaylin Williams vs West Virginia 01/29/22 Jimmy Whitt Jr. vs LSU 03/04/20 Justin Smith vs Oral Roberts 03/27/ 15 eason Opener: 12 Trevon Brazile vs North Dakota State 11/07/22

at Nevada AJ West at Pacific 11/21/15 Cameron Oliver vs Fresno State 02/1/16 at Arkansas Justin Smith vs Oral Roberts 03/27/21 Justin Smith vs Oral Roberts 12/12/20 Au'Diese Toney vs Cincinnati 11/23/21 Justin Smith vs UT Arlington 12/02/20 Reggie Chaney at Missouri 02/08/20 9x - Last: Au'Diese Toney vs AUB 02/08/22 **MOST DEFENSIVE REBOUNDS:** at Nevada Cameron Oliver vs Fresno State 02/1/16 Cameron Oliver vs Colorado State 03/04/17 Cameron Oliver at Wyoming 0/14/17 Cameron Oliver vs Colorado State 03/11/17 13 Cameron Oliver at Air Force 02/15/17 at Arkansas Jaylin Williams vs Tennessee 02/19/22 Jaylin Williams vs West Virginia 01/29/22 Connor Vanover vs North Texas 11/28/20 Jimmy Whitt Jr. vs LSU 03/04/20 Jaylin Williams vs New Mexico St 03/19/22 Jaylin Williams at LSU 01/15/22 5x - LAST: Trevon Brazile vs N Dakota St 11/07/22 11 **MOST ASSISTS:** Cody Martin vs BYU 11/06/18 Cody Martin vs Colorado State 02/25/18 at Nevada Marqueze Coleman vs Holy Names 11/30/15 Cody Martin vs Little Rock 11/16/18 Cody Martin vs Pacific 11/09/18 Marcus Marshall vs Colorado State 03/04/17 10 Jalen Tate vs UCA 12/12/12 Jalen Tate vs Georgia 01/09/21 at Arkansas 10 Mason Jones at Ole Miss 01/11/20 JD Notae vs Kentucky 02/26/22 Davonte Davis vs Charlotte 12/07/21 Jalen Tate at Vanderbilt 01/23/2 Mason Jones vs Vanderbilt 01/15/20 Season Opener: 7 Isaiah Joe vs Rice 11/05/19 SEC Opener 5 Jalen Harris vs Texas A&M 01/04/20 SEC Game: 10 Jalen Tate vs Georgia 01/09/21 SEC Tourney: 6 Mason Jones vs Vanderbilt 03/11/20 NCAA Tourney: 2 (2x) last JD Notae vs Gonzago 03/[24/22] Bud Walton: 11 Jalen Tate vs Central Arkansas 12/12/12 Road Game: 9 Mason Jones at Ole Miss 01/11/20 Neutral Site: 6 Jalen Tate vs Oral Roberts 03/27/21 Ranked Opp: 6 (2x) last JD Notae vs Gonzaga 03//24/22 Frosh: 6 Davonte Davis (2x) vs Georgia and vs LSU Soph: 8 Davonte Davis vs Charlotte 12/07/21 Junior: 9 Mason Jones at Ole Miss 01/11/20 Senior+: 11 Jalen Tate vs Central Arkansas 12/12/12 **MOST STEALS:** Caleb Martin vs California Baptist 11/19/18 at Nevada 5 Jordan Caroline at San Diego St 02/12/17 Margueze Coleman at New Mexico 12/30/15 JD Notae vs New Mexico St 03/19/22 JD Notae vs Mercer 11/09/21 at Arkansas: JD Notae vs Vanderbilt 01/04/22 Jaylin Williams vs Texas A&M 01/22/22 7x: last Davonte Davis vs AUB 02/08/22 Season Opener: 7 JD Notae vs Mercer 11/09/21 SEC Opener 3 Mason Jones vs Texas A&M 01/04/20 SEC Game: 7 JD Notae vs Vanderbilt 01/04/21 SEC Tourney: 4 Notae vs LSU 03/11/22 & Davis vs LSU 03/13/20 NCAA Tourney: 8 JD Notae vs New Mexico St 03/019/22 Bud Walton: 7 JD Notae vs Mercer 11/09/21 Road Game: 5 (2x) last JD Notae at South Carolina Neutral Site: 8 JD Notae vs New Mexico St 03/019/22 Ranked Opp: 4 Desi Sills vs Auburn 02/04/20 Frosh: 4 Davonte Davis vs LSU 03/13/20 Soph: 6 Jaylin Williams vs Texas A&M 01/22/22 Junior: 5 (4x) last JD Notae vs Colgate 03/19/21 Senior+: 8 JD Notae vs New Mexico St 03/019/2 **MOST BLOCKED SHOTS:** at Nevada: Cameron Oliver vs Morehead State 04/01/16 at Arkansas: Connor Vanover vs North Texas 11/28/20 Connor Vanover at Oklahoma St. 01/30/21 Connor Vanover vs Ole Miss 01/27/21 Adrio Bailey vs Valpo 12/21/19 5 Adrio Bailey vs Texas Southern 11/19/19 4 7x - Last Jaylin Williams vs LSU 03/11/22 Season Opener: 3 Connor Vanover vs Miss Valley 11/25/20 SEC Opener: 3 Jaylin Williams at Mississippi State 12/29/21 SEC Game: 5 Connor Vanover vs Ole Miss 01/27/21 SEC Tourney: 4 Jaylin Williams vs Tennessee 02/19/22 NCAA Tourney: 3 Moses Moody vs Oral Roberts 03/27/21 Bud Walton: 6 Connor Vanover vs North Texas 11/28/20 Road Game: 5 Connor Vanover at Oklahoma State 01/30/21 Neutral Site: 5 Adrio Bailey vs Valpo 12/21/19 Ranked Opp: 4 Jalen Tate vs Alabama 02/24/21 Frosh: 4 Jaylin Williams vs LSU 02/27/21 Soph: 6 Connor Vanover vs North Texas 11/28/20 Junior: 3 (2x) last Ethan Henderson vs LSU 03/13/21 Senior+: 5 Adrio Bailey 2x

MOST OFFENSIVE REBOUNDS:

| TEAM | GAME HIG | HS: | at Nevada: | OST FREE 1 45 vs More |
|--------------|---|--------------------------------------|--------------|---|
| | MOST POIN | 'S: | di Nevada. | 44 vs Rho |
| at Nevada: | 119 vs Fresno State 12/0 110 vs UMass 11/23/18 | 9/15 W, 119-70 W, 110-87 | | 43 at Paci 42 vs Tuls |
| | 108 vs Holy Names 11/30 | 15 W, 108-57 | at Arkansas | 54 vs LSU 43 vs Alat |
| | 105 at New Mexico 01/07 104 vs UNLV 02/08/17 | /17 W, 105-104 W, 104-77 | (OT) | 40 vs Sou |
| | 103 at Wyoming 01/24/18 | L, 103-104 | (20T) | 39 at Miss 36 at Teni |
| | 102 vs Fresno State 01/3 101 at UNLV 02/28/18 | /18 W, 102-92 W, 101-75 | В | EST FREE 1 |
| at Arkansas: | 100 vs Colorado State 0 142 vs Mississippi Valley | | at Nevada: | .929 (13-14) .929 (13-14) |
| at Arkansas. | 101 at South Carolina 0 | 3/02/21 W, 101-73 | | .900 (18-20) |
| | 100 vs Central Arkansas 99 at Georgia 02/02/22 | 12/12/12 W, 100-75 W, 99-73 | at Arkansas | 1.000 (11-11) .944 (17-18) |
| | 99 vs Georgia 01/09/21 99 vs LSU 03/04/20 | W, 99-69 W. 99-90 | | .944 (17-18) .929 (13-14) |
| | 98 vs Tulsa 12/14/19 97 vs Central Arkansas | W, 98-79 | | .923 (12-13) |
| | 97 at Auburn 12/30/20 | W, 97-89 | | .917 (11-12) MOS' |
| at Nevada: | MOST FIELD GOAL 40 vs UMass 11/23/18 | S MADE: | at Nevada: | 61 at Paci |
| at Nevaua. | 40 vs Fresno State 12/0 | | | 60 vs Fres 57 vs Fres |
| | 40 vs Holy Names 11/30 38 vs San Jose State 0 | | | 53 at UNL |
| | 38 vs UNLV 02/08/17 | | at Arkansas | 50 vs San 58 Oral Ro |
| at Arkansas | 48 vs Mississippi Valley 40 at Georgia 02/02/22 | | | 58 vs Miss 54 vs Lips |
| | 40 vs Central Arkansas 40 vs Central Arkansas | 12/01/21 | | 47 vs Cen |
| | OST FIELD GOALS A | | | 46 3x - LA |
| at Nevada: | 80 at UNLV 02/20/16 77 vs Colorado State 02 | 1/25/18 | at Nevada: | 25 at Paci |
| | 75 at New Mexico 01/07 | 17 | | 19 vs Fres 19 vs Fres |
| at Arkansas | 74 3x last vs Wyoming 86 vs Mississippi Valley | | — I | 19 vs Flor |
| | 77 vs Oral Roberts 12/2 76 at LSU 01/13/21 | 0/20 | at Arkansas | 24 vs Oral 21 at Alab |
| | 76 vs Central Arkansas | 12/12/20 | | 20 at Texa 20 vs Miss |
| | ST FIELD GOAL PE | | | 18 vs Cinc |
| at Nevada: | .615 (40-65) vs UMass 1 .597 (40-67) vs Fresno | 1/23/10 State 12/09/15 | | 18 vs Oral |
| | | mes 11/30/15 ate 02/17/18 | at Nevada: | 43 vs Fres |
| | .589 (33-56) vs Fresno | State 01/31/18 | | 42 vs San 41 vs Fres |
| at Arkansas: | | ilt 01/23/21 Ile 11/21/22 | | 40 vs Littl |
| | | ock 12/04/21 | at Arkansas | 44 vs Lips 38 vs Miss |
| | .563 (40-71) at Georgia | 02/02/22 | | 36 vs LSU 36 vs Valg |
| MO | .558 (48-86) vs Mississi ST 3-POINT FIELD (| ppi Valley 11/25/20 | | 35 vs Rice |
| at Nevada: | 17 at Pacific 11/18/17 | OALS MADE. | at Nevada: | MO: 29 vs Holy |
| | 15 vs Pacific 11/09/18 15 at Air Force 01/06/18 | | di Nevada. | 27 at Sant |
| | 15 at Santa Clara 11/15/ | 7 | | 25 vs Illino 25 at New |
| at Arkansas | 15 at New Mexico 01/07 20 vs Mississippi Valley | | — I | 24 vs UC [|
| | 15 at Georgia 02/02/22 15 at South Carolina 0 | 3/02/21 | at Arkansas | 26 vs Cen 26 vs Miss |
| | 14 at Texas A&M 03/07/ | 20 | | 23 at George |
| MOST | 13 vs Gardner-Webb 11/ B-POINT FIELD GOA | | | 22 vs Cen |
| at Nevada: | 39 vs South Dakota Sta | te 12/15/18 | | 22 at Van |
| | 37 at Fesno State 01/12, 37 vs San Jose State 02 | | at Nevada: | 15 vs San |
| | 34 vs San Jose State 0 | | | 15 vs Utah 13 at New |
| at Arkansas | 34 at Pacific 11/18/17 40 vs Mississippi Valley | 11/25/20 | | 12 vs New |
| | 34 vs Lipscomb 12/05/2 33 at South Carolina 0 | | at Arkansas | 11 4x 16 vs Cen |
| | 33 vs Southern 12/09/2 | 0 | | 15 at Geo 14 vs Sou |
| DECT : | 32 at Texas A&M 03/07/ | | _ | 14 vs Texa |
| at Nevada: | B-POINT FIELD GOA .600 (6-10) vs Morehe | ad State 03/30/16 | | 14 vs Aub 14 vs Rice |
| | | itate 12/27/17 n Ilinois 12/22/17 | | 13 5x - L |
| | .550 (11/20) vs Oakland | 11/23/16 | at Nevada: | MOST B 11 at Oreg |
| at Arkansas | .667 (6-9) vs TCU 01/ .571 (12-21) vs Georgia | | | 10 at Wyor 10 vs Holy |
| | .536 (15-28) at Georgia .524 (11-21) at Missour | 02/02/22 | | 9 vs UNL |
| | .JLT (II LI) GL WII33UUI | ppi Valley 11/25/20 | at Arkansas | 9 at New 11 vs Alab |
| | .500 (20-40) vs Mississi | | ar vivalisas | |
| | MOST FREE THROV | | | 10 vs Elor |
| at Nevada: | MOST FREE THROV 39 vs Morehead State (| 4/01/16 | | 10 vs Elor 10 vs Texa 8 5x - LA |
| at Nevada: | 39 vs Morehead State 0 36 vs Rhode Island 11/13 35 vs Tulsa 11/22/18 | 4/01/16 | | 10 vs Texa |
| at Nevada: | MOST FREE THROV 39 vs Morehead State (36 vs Rhode Island 11/13 | 4/01/16 | at Nevada: | 10 vs Texa 8 5x - LA MOST 21 at Texa |
| | MOST FREE THROV 39 vs Morehead State (36 vs Rhode Island 11/13 35 vs Tulsa 11/22/18 31 at Wyoming 01/14/17 | 4/01/16 /17 | at Nevada: | 10 vs Texa 8 5x - LA MOST |

| MO | CT I | DEE TUDOWE ATTEMPTED. | |
|---|--|---|-----|
| at Nevada: | ST F 45 | FREE THROWS ATTEMPTED: vs Morehead State 04/01/16 | |
| | 44 | vs Rhode Island 11/13/17 | |
| | 43 42 | at Pacific 11/21/15 vs Tulsa 11/22/18 | |
| at Arkansas | 54 | vs LSU 03/04/20 | - |
| | 43 40 | vs Alabama 02/24/21 vs South Carolina 01/29/20 | |
| | 39 | at Missouri 02/08/20 | |
| DE | 36 ST E | at Tennessee 02/11/20 • REE THROW PERCENTAGE: | - 1 |
| at Nevada: | | 0 (13-14) vs Loyola-Chicago 03/22/18 | |
| | | 9 (13-14) at Cal State Fulerton 11/28/15 0 (18-20) at Pacific 11/18/17 | |
| at Arkansas | 1.00 | 0 (11-11) vs Duke 03/26/22 | - |
| | | 4 (17-18) vs Oklahoma 12/11/21 4 (17-18) at LSU 01/08/20 | |
| | .929 | 9 (13-14) vs Mississippi State 02/02/21 | |
| | | 3 (12-13) at South Carolina 03/02/21 (11-12) vs South Dakota 11/22/19 | |
| | | MOST REBOUNDS: | |
| at Nevada: | 61 60 | at Pacific 11/21/15 vs Fresno Pacific 12/09/15 | |
| | 57 | vs Fresno State 02/13/16 | |
| | 53 50 | at UNLV 02/20/16 vs San Jose State 12/28/16 | |
| at Arkansas | 58 | Oral Roberts 12/20/20 | - |
| | 58 54 | vs Mississippi Valley 11/25/20 vs Lipscomb 12/05/20 | |
| | 47 46 | vs Central Arkansas 12/01/21 3x - LAST at Alabama 02/12/22 | |
| N | | T OFFENSIVE REBOUNDS: | |
| at Nevada: | 25 | at Pacific 11/21/15 | |
| | 19 19 | vs Fresno Pacific 12/09/15 vs Fresno State 02/13/16 | |
| 7.1.1 | 19 | vs Florida 03/21/19 | _ |
| at Arkansas | 24 21 | vs Oral Roberts 12/20/20 at Alabama 02/12/22 | |
| | 20 20 | at Texas A&M 01/08/22 vs Mississippi Valley 11/25/20 | |
| | 18 | vs Cincinnati 11/23/21 | |
| | 18 4061 | vs Oral Roberts 03/27/21 | |
| at Nevada: | 43 | T DEFENSIVE REBOUNDS: vs Fresno State 02/13/16 | |
| | 42 | vs San Jose State 12/28/16 | |
| | 41 40 | vs Fresno Pacific 12/09/15 vs Little Rock 11/16/18 | |
| | | | |
| at Arkansas | 44 | vs Lipscomb 12/05/20 vs Mississippi Valley 11/25/20 | |
| at Arkansas | 44 38 36 | vs Mississippi Valley 11/25/20 vs LSU 02/27/21 | |
| at Arkansas | 44 38 | vs Mississippi Valley 11/25/20 | |
| | 44 38 36 36 35 | vs Mississippi Valley 11/25/20 vs LSU 02/27/21 vs Valparaiso 12/21/19 vs Rice 11/05/19 MOST ASSISTS: | |
| at Arkansas at Nevada: | 44 38 36 36 35 | vs Mississippi Valley 11/25/20 vs LSU 02/27/21 vs Valparaiso 12/21/19 vs Rice 11/05/19 MOST ASSISTS: vs Holy Names 11/30/15 | |
| | 44 38 36 36 35 29 27 25 | vs Mississippi Valley 11/25/20 vs LSU 02/27/21 vs Valparaiso 12/21/19 vs Rice 11/05/19 MOST ASSISTS: vs Holy Names 11/30/15 at Santa Clara 11/15/17 vs Illinois State 11/29/17 | |
| | 44 38 36 36 35 29 27 | vs Mississippi Valley 11/25/20 vs LSU 02/27/21 vs Valparaiso 12/21/19 vs Rice 11/05/19 MOST ASSISTS: vs Holy Names 11/30/15 at Santa Clara 11/15/17 | |
| | 44 38 36 36 35 29 27 25 25 24 26 | vs Mississippi Valley 11/25/20 vs LSU 02/27/21 vs Valparaiso 12/21/19 vs Rice 11/05/19 MOST ASSISTS: vs Holy Names 11/30/15 at Santa Clara 11/15/17 vs Illinois State 11/29/17 at New Mexico 01/07/17 vs UC Davis 12/19/17 vs Central Arkansas 12/12/20 | |
| at Nevada: | 44 38 36 36 35 29 27 25 25 24 26 26 23 | vs Mississippi Valley 11/25/20 vs LSU 02/27/21 vs Valparaiso 12/21/19 vs Rice 11/05/19 MOST ASSISTS: vs Holy Names 11/30/15 at Santa Clara 11/15/17 vs Illinois State 11/29/17 at New Mexico 01/07/17 vs UC Davis 12/19/17 vs Central Arkansas 12/12/20 vs Mississippi Valley 11/25/20 at Georgia 02/02/22 | |
| at Nevada: | 44 38 36 36 35 29 27 25 25 24 26 26 | vs Mississippi Valley 11/25/20 vs LSU 02/27/21 vs Valparaiso 12/21/19 vs Rice 11/05/19 MOST ASSISTS: vs Holy Names 11/30/15 at Santa Clara 11/15/17 vs Illinois State 11/29/17 at New Mexico 01/07/17 vs UC Davis 12/19/17 vs Central Arkansas 12/12/20 vs Mississippi Valley 11/25/20 | |
| at Nevada: | 44 38 36 36 35 29 27 25 25 24 26 26 23 23 | vs Mississippi Valley 11/25/20 vs LSU 02/27/21 vs Valparaiso 12/21/19 vs Rice 11/05/19 MOST ASSISTS: vs Holy Names 11/30/15 at Santa Clara 11/5/17 vs Illinois State 11/29/17 at New Mexico 01/07/17 vs UC Davis 12/19/17 vs Central Arkansas 12/12/20 vs Mississippi Valley 11/25/20 at Georgia 02/02/22 vs Gardner-Webb 11/13/21 | |
| at Nevada: at Arkansas | 29 27 25 25 24 26 26 23 23 22 22 | vs Mississippi Valley 11/25/20 vs LSU 02/27/21 vs Valparaiso 12/21/19 vs Rice 11/05/19 MOST ASSISTS: vs Holy Names 11/30/15 at Santa Clara 11/15/17 vs Illinois State 11/29/17 at New Mexico 01/07/17 vs UC Davis 12/19/17 vs Central Arkansas 12/12/20 vs Mississippi Valley 11/25/20 at Georgia 02/02/22 vs Gardner-Webb 11/3/21 vs Central Arkansas 12/01/21 at Vanderbilt 01/23/21 MOST STEALS: | |
| at Nevada: | 29 27 25 25 24 26 26 23 22 22 25 15 | vs Mississippi Valley 11/25/20 vs LSU 02/27/21 vs Valparaiso 12/21/19 vs Rice 11/05/19 MOST ASSISTS: vs Holy Names 11/30/15 at Santa Clara 11/15/17 vs Illinois State 11/29/17 at New Mexico 01/07/17 vs UC Davis 12/19/17 vs Central Arkansas 12/12/20 vs Mississippi Valley 11/25/20 at Georgia 02/02/22 vs Gardner-Webb 11/13/21 vs Central Arkansas 12/01/21 at Vanderbit 01/23/21 MOST STEALS: vs San Jose State 01/09/19 vs Utah State 01/02/19 | |
| at Nevada: at Arkansas | 29 27 25 25 24 26 26 23 23 22 22 25 15 15 | vs Mississippi Valley 11/25/20 vs LSU 02/27/21 vs Valparaiso 12/21/19 vs Rice 11/05/19 MOST ASSISTS: vs Holy Names 11/30/15 at Santa Clara 11/15/17 vs Illinois State 11/29/17 at New Mexico 01/07/17 vs UC Davis 12/19/17 vs Central Arkansas 12/12/20 vs Mississippi Valley 11/25/20 at Georgia 02/02/22 vs Gardner-Webb 11/3/21 vs Central Arkansas 12/01/21 at Vanderbilt 01/23/21 MOST STEALS: vs San Jose State 01/09/19 vs Utah State 01/02/19 at New Mexico 12/30/15 | |
| at Nevada: at Arkansas at Nevada: | 29 27 25 25 24 26 26 23 22 22 21 15 13 12 11 | vs Mississippi Valley 11/25/20 vs LSU 02/27/21 vs Valparaiso 12/21/19 vs Rice 11/05/19 MOST ASSISTS: vs Holy Names 11/30/15 at Santa Clara 11/15/17 vs Illinois State 11/29/17 at New Mexico 01/07/17 vs UC Davis 12/19/17 vs Central Arkansas 12/12/20 vs Mississippi Valley 11/25/20 at Georgia 02/02/22 vs Gardner-Webb 11/13/21 vs Central Arkansas 12/01/21 at Vanderbilt 01/23/21 MOST STEALS: vs San Jose State 01/09/19 vs Utah State 01/02/19 at New Mexico 12/30/15 vs New Mexico 01/28/17 4x | |
| at Nevada: at Arkansas | 29 27 25 25 24 26 26 23 22 22 25 15 13 12 | vs Mississippi Valley 11/25/20 vs LSU 02/27/21 vs Valparaiso 12/21/19 vs Rice 11/05/19 MOST ASSISTS: vs Holy Names 11/30/15 at Santa Clara 11/15/17 vs Illinois State 11/29/17 at New Mexico 01/07/17 vs UC Davis 12/19/17 vs Central Arkansas 12/12/20 vs Mississippi Valley 11/25/20 at Georgia 02/02/22 vs Gardner-Webb 11/3/21 vs Central Arkansas 12/01/21 at Vanderbilt 01/23/21 MOST STEALS: vs San Jose State 01/09/19 vs Utah State 01/02/19 at New Mexico 12/30/15 vs New Mexico 01/28/17 | |
| at Nevada: at Arkansas at Nevada: | 29 27 25 25 24 26 26 23 22 22 21 15 15 15 11 16 16 15 | vs Mississippi Valley 11/25/20 vs LSU 02/27/21 vs Valparaiso 12/21/19 vs Rice 11/05/19 MOST ASSISTS: vs Holy Names 11/30/15 at Santa Clara 11/15/17 vs Illinois State 11/29/17 at New Mexico 01/07/17 vs UC Davis 12/19/17 vs Central Arkansas 12/12/20 vs Mississippi Valley 11/25/20 at Georgia 02/02/22 vs Gardner-Webb 11/13/21 vs Central Arkansas 12/01/21 at Vanderbilt 01/23/21 MOST STEALS: vs San Jose State 01/09/19 vs Utah State 01/02/19 at New Mexico 12/30/15 vs New Mexico 12/30/15 vs New Mexico 12/30/15 vs New Mexico 12/30/15 vs Central Arkansas 12/01/21 at Georgia Tech 11/25/19 vs South Dakota State 11/16/22 | |
| at Nevada: at Arkansas at Nevada: | 29 27 25 25 24 26 23 23 22 22 11 16 15 14 14 14 | vs Mississippi Valley 11/25/20 vs LSU 02/27/21 vs Valparaiso 12/21/19 vs Rice 11/05/19 MOST ASSISTS: vs Holy Names 11/30/15 at Santa Clara 11/15/17 vs Illinois State 11/29/17 at New Mexico 01/07/17 vs UC Davis 12/19/17 vs Central Arkansas 12/12/20 vs Mississippi Valley 11/25/20 at Georgia 02/02/22 vs Gardner-Webb 11/3/21 vs Central Arkansas 12/01/21 at Vanderbilt 01/23/21 MOST STEALS: vs San Jose State 01/09/19 vs Utah State 01/02/19 at New Mexico 01/28/17 4x vs Central Arkansas 12/01/21 at Georgia Tech 11/25/19 vs South Dakota State 11/16/22 vs Texas A&M 01/22/22 vs Auburn 02/04/20 | |
| at Nevada: at Arkansas at Nevada: | 29 27 25 25 24 26 23 23 22 22 21 15 15 15 11 16 15 14 14 | vs Mississippi Valley 11/25/20 vs LSU 02/27/21 vs Valparaiso 12/21/19 vs Rice 11/05/19 MOST ASSISTS: vs Holy Names 11/30/15 at Santa Clara 11/15/17 vs Illinois State 11/29/17 at New Mexico 01/07/17 vs UC Davis 12/19/17 vs Central Arkansas 12/12/20 vs Mississippi Valley 11/25/20 at Georgia 02/02/22 vs Gardner-Webb 11/3/21 vs Central Arkansas 12/01/21 at Vanderbilt 01/23/21 MOST STEALS: vs San Jose State 01/09/19 vs Utah State 01/02/19 at New Mexico 01/28/17 4x vs Central Arkansas 12/01/21 at Georgia 72/01/5 vs New Mexico 01/28/17 4x vs Central Arkansas 12/01/21 at Georgia Tech 11/25/19 vs Central Arkansas 12/01/21 at Georgia Tech 11/25/19 vs South Dakota State 11/16/22 vs Texas A&M 01/22/22 | |
| at Nevada: at Arkansas at Nevada: | 29 27 25 25 25 24 26 26 23 23 22 22 22 15 15 15 11 16 15 14 14 14 14 14 13 | vs Mississippi Valley 11/25/20 vs LSU 02/27/21 vs Valparaiso 12/21/19 vs Rice 11/05/19 MOST ASSISTS: vs Holy Names 11/30/15 at Santa Clara 11/15/17 vs Illinois State 11/29/17 at New Mexico 01/07/17 vs UC Davis 12/19/17 vs Central Arkansas 12/12/20 vs Mississippi Valley 11/25/20 at Georgia 02/02/22 vs Gardner-Webb 11/13/21 vs Central Arkansas 12/01/21 at Vanderbilt 01/23/21 MOST STEALS: vs San Jose State 01/09/19 vs Utah State 01/02/19 at New Mexico 01/28/17 4x vs Central Arkansas 12/01/21 at Georgia Tech 11/25/19 vs Central Arkansas 12/01/21 at Georgia Tech 11/25/19 vs South Dakota State 11/16/22 vs Texas A&M 01/22/22 vs Auburn 02/04/20 vs Rice 11/05/19 | |
| at Nevada: at Arkansas at Nevada: | 29 27 25 25 25 24 26 23 23 22 22 21 15 16 15 14 14 14 14 11 | vs Mississippi Valley 11/25/20 vs LSU 02/27/21 vs Valparaiso 12/21/19 vs Rice 11/05/19 MOST ASSISTS: vs Holy Names 11/30/15 at Santa Clara 11/15/17 vs Illinois State 11/29/17 at New Mexico 01/07/17 vs UC Davis 12/19/17 vs Central Arkansas 12/12/20 vs Mississippi Valley 11/25/20 at Georgia 02/02/22 vs Gardner-Webb 11/3/21 vs Central Arkansas 12/01/21 at Vanderbilt 01/23/21 MOST STEALS: vs San Jose State 01/09/19 vs Utah State 01/02/19 at New Mexico 01/28/17 4x vs Central Arkansas 12/01/21 at Georgia 01/02/19 vs New Mexico 01/28/17 4x vs Central Arkansas 12/01/21 at Georgia Tech 11/25/19 vs South Dakota State 11/16/22 vs Rexas A&M 01/22/22 vs Auburn 02/04/20 vs Rice 11/05/19 st OST BLOCKED SHOTS: at Oregon State 12/05/15 | |
| at Nevada: at Arkansas at Nevada: at Arkansas | 29 27 25 25 24 26 23 23 22 22 22 15 15 11 16 15 14 14 14 14 11 10 10 | vs Mississippi Valley 11/25/20 vs LSU 02/27/21 vs Valparaiso 12/21/19 vs Rice 11/05/19 MOST ASSISTS: vs Holy Names 11/30/15 at Santa Clara 11/15/17 vs Illinois State 11/29/17 at New Mexico 01/07/17 vs UC Davis 12/19/17 vs Central Arkansas 12/12/20 vs Mississippi Valley 11/25/20 at Georgia 02/02/22 vs Gardner-Webb 11/13/21 vs Central Arkansas 12/01/21 at Vanderbilt 01/23/21 MOST STEALS: vs San Jose State 01/09/19 vs Utah State 01/02/19 at New Mexico 01/28/17 4x vs Central Arkansas 12/01/21 at Georgia Tech 11/25/19 vs South Dakota State 11/16/22 vs Texas A&M 01/22/22 vs Auburn 02/04/20 vs Rice 11/05/19 5x - LAST: vs Fordham 11/11/22 OST BLOCKED SHOTS: at Oregon State 12/05/15 at Wyoming 01/20/16 vs Holy Names 11/30/15 | |
| at Nevada: at Arkansas at Nevada: at Arkansas | 29 27 25 25 24 26 23 23 22 22 22 15 15 16 16 16 11 10 10 9 | vs Mississippi Valley 11/25/20 vs LSU 02/27/21 vs Valparaiso 12/21/19 vs Rice 11/05/19 MOST ASSISTS: vs Holy Names 11/30/15 at Santa Clara 11/15/17 vs Illinois State 11/29/17 at New Mexico 01/07/17 vs UC Davis 12/19/17 vs Central Arkansas 12/12/20 vs Mississippi Valley 11/25/20 at Georgia 02/02/22 vs Gardner-Webb 11/3/21 vs Central Arkansas 12/01/21 at Vanderbilt 01/23/21 MOST STEALS: vs San Jose State 01/09/19 vs Utah State 01/02/19 at New Mexico 01/28/17 4x vs Central Arkansas 12/01/21 at Georgia 01/02/19 vs New Mexico 01/28/17 4x vs Central Arkansas 12/01/21 at Georgia Tech 11/25/19 vs South Dakota State 11/16/22 vs Auburn 02/04/20 vs Texas A&M 01/22/22 vs Auburn 02/04/20 vs Rice 11/05/19 5x - LAST: vs Fordham 11/11/22 OST BLOCKED SHOTS: at Oregon State 12/05/15 at Wyoming 01/120/16 vs Holy Names 11/30/15 vs UNLV 03/08/18 | |
| at Nevada: at Arkansas at Nevada: at Arkansas | 44 38 36 36 36 35 29 27 25 26 26 23 22 22 22 15 15 11 16 16 15 14 14 14 14 19 10 10 10 10 10 10 10 10 10 10 | vs Mississippi Valley 11/25/20 vs LSU 02/27/21 vs Valparaiso 12/21/19 vs Rice 11/05/19 MOST ASSISTS: vs Holy Names 11/30/15 at Santa Clara 11/15/17 vs Illinois State 11/29/17 at New Mexico 01/07/17 vs UC Davis 12/19/17 vs Central Arkansas 12/12/20 vs Mississippi Valley 11/25/20 at Georgia 02/02/22 vs Gardner-Webb 11/3/21 vs Central Arkansas 12/01/21 at Vanderbilt 01/23/21 MOST STEALS: vs San Jose State 01/09/19 vs Utah State 01/02/19 at New Mexico 01/28/17 4x vs Central Arkansas 12/01/21 at Georgia Tech 11/25/19 vs South Dakota State 11/16/22 vs Texas A&M 01/22/22 vs Auburn 02/04/20 vs Rice 11/05/19 5x - LAST: vs Fordham 11/11/22 OST BLOCKED SHOTS: at Oregon State 12/05/15 at Wyoming 01/20/16 vs Holy Names 11/30/15 vs UNLV 03/08/18 at New Mexico 01/07/17 vs Alabama 02/24/21 | |
| at Nevada: at Arkansas at Nevada: at Arkansas | 29 27 25 25 25 25 25 25 15 13 12 11 16 15 14 14 14 14 11 11 10 10 9 9 9 11 10 | vs Mississippi Valley 11/25/20 vs LSU 02/27/21 vs Valparaiso 12/21/19 vs Rice 11/05/19 MOST ASSISTS: vs Holy Names 11/30/15 at Santa Clara 11/15/17 vs Illinois State 11/29/17 at New Mexico 01/07/17 vs UC Davis 12/19/17 vs Central Arkansas 12/12/20 vs Mississippi Valley 11/25/20 at Georgia 02/02/22 vs Gardner-Webb 11/13/21 vs Central Arkansas 12/01/21 at Vanderbilt 01/23/21 MOST STEALS: vs San Jose State 01/09/19 vs Utah State 01/02/19 at New Mexico 12/30/15 vs New Mexico 01/28/17 4x vs Central Arkansas 12/01/21 at Georgia Tech 11/25/19 vs South Dakota State 11/16/22 vs Texas A&M 01/22/22 vs Auburn 02/04/20 vs Rice 11/05/19 5x - LAST: vs Fordham 11/11/22 OST BLOCKED SHOTS: at Oregon State 12/05/15 at Uyoming 01/20/16 vs Holy Names 11/30/15 vs UNLV 03/08/18 at New Mexico 01/07/17 vs Alabama 02/24/21 vs Elon 12/21/21 | - |
| at Nevada: at Arkansas at Nevada: at Arkansas | 44 38 36 36 36 35 29 27 25 26 26 23 22 22 22 15 15 11 16 16 15 14 14 14 14 19 10 10 10 10 10 10 10 10 10 10 | vs Mississippi Valley 11/25/20 vs LSU 02/27/21 vs Valparaiso 12/21/19 vs Rice 11/05/19 MOST ASSISTS: vs Holy Names 11/30/15 at Santa Clara 11/15/17 vs Illinois State 11/29/17 at New Mexico 01/07/17 vs UC Davis 12/19/17 vs Central Arkansas 12/12/20 vs Mississippi Valley 11/25/20 at Georgia 02/02/22 vs Gardner-Webb 11/3/21 vs Central Arkansas 12/01/21 at Vanderbilt 01/23/21 MOST STEALS: vs San Jose State 01/09/19 vs Utah State 01/02/19 at New Mexico 01/28/17 4x vs Central Arkansas 12/01/21 at Georgia Tech 11/25/19 vs South Dakota State 11/16/22 vs Texas A&M 01/22/22 vs Auburn 02/04/20 vs Rice 11/05/19 5x - LAST: vs Fordham 11/11/22 OST BLOCKED SHOTS: at Oregon State 12/05/15 at Wyoming 01/20/16 vs Holy Names 11/30/15 vs UNLV 03/08/18 at New Mexico 01/07/17 vs Alabama 02/24/21 | |
| at Nevada: at Arkansas at Arkansas at Nevada: at Arkansas | 44 38 36 36 36 35 29 27 25 26 26 26 26 23 22 22 22 15 13 12 11 16 15 14 14 14 14 14 19 10 10 10 10 10 10 10 10 10 10 | vs Mississippi Valley 11/25/20 vs LSU 02/27/21 vs Valparaiso 12/21/19 vs Rice 11/05/19 MOST ASSISTS: vs Holy Names 11/30/15 at Santa Clara 11/15/17 vs Illinois State 11/29/17 at New Mexico 01/07/17 vs UC Davis 12/19/17 vs Central Arkansas 12/12/20 vs Mississippi Valley 11/25/20 at Georgia 02/02/22 vs Gardner-Webb 11/3/21 vs Central Arkansas 12/10/21 at Vanderbilt 01/23/21 MOST STEALS: vs San Jose State 01/09/19 vs Utah State 01/02/19 at New Mexico 12/30/15 vs New Mexico 12/30/15 vs New Mexico 12/30/15 vs Central Arkansas 12/01/21 at Georgia Tech 11/25/19 vs South Dakota State 11/16/22 vs Texas A&M 01/22/22 vs Auburn 02/04/20 vs Rice 11/05/19 st - LAST: vs Fordham 11/11/22 OST BLOCKED SHOTS: at Oregon State 12/05/15 at Wyoming 01/20/16 vs Holy Names 11/30/15 vs UNLV 03/08/18 at New Mexico 01/07/17 vs Alabama 02/24/21 vs Elon 12/21/21 vs Elon 12/21/21 vs Texas Southern 11/19/19 5x - LAST: vs Central Arkansas 12/12/20 MOST TURNOVERS: | |
| at Nevada: at Arkansas at Nevada: at Arkansas | 44 38 36 36 36 36 37 27 25 25 26 26 26 26 23 22 22 22 22 21 15 15 15 16 15 16 16 17 19 10 10 10 10 10 10 10 10 10 10 | vs Mississippi Valley 11/25/20 vs LSU 02/27/21 vs Valparaiso 12/21/19 vs Rice 11/05/19 MOST ASSISTS: vs Holy Names 11/30/15 at Santa Clara 11/15/17 vs Illinois State 11/29/17 at New Mexico 01/07/17 vs UC Davis 12/19/17 vs Central Arkansas 12/12/20 vs Mississippi Valley 11/25/20 at Georgia 02/02/22 vs Gardner-Webb 11/3/21 vs Central Arkansas 12/01/21 at Vanderbilt 01/23/21 MOST STEALS: vs San Jose State 01/09/19 vs Utah State 01/02/19 at New Mexico 01/28/17 4x vs Central Arkansas 12/01/21 at Georgia 01/02/19 vs New Mexico 01/28/17 4x vs Central Arkansas 12/01/21 at Georgia Tech 11/25/19 vs South Dakota State 11/16/22 vs Texas A&M 01/22/22 vs Auburn 02/04/20 vs Rice 11/05/19 at Oregon State 12/05/15 at Wyoming 01/20/16 vs Holy Names 11/30/15 vs LAST: vs Central Arkansas 12/12/20 | |
| at Nevada: at Arkansas at Arkansas at Nevada: at Arkansas | 44 38 36 36 36 35 29 27 25 26 26 23 22 22 22 15 15 11 16 16 15 14 14 14 14 11 10 10 10 10 10 10 10 10 10 | vs Mississippi Valley 11/25/20 vs LSU 02/27/21 vs Valparaiso 12/21/19 vs Rice 11/05/19 MOST ASSISTS: vs Holy Names 11/30/15 at Santa Clara 11/15/17 vs Illinois State 11/29/17 at New Mexico 01/07/17 vs UC Davis 12/19/17 vs Central Arkansas 12/12/20 vs Mississippi Valley 11/25/20 at Georgia 02/02/22 vs Gardner-Webb 11/3/21 vs Central Arkansas 12/01/21 at Vanderbilt 01/23/21 MOST STEALS: vs San Jose State 01/09/19 vs Utah State 01/02/19 at New Mexico 12/30/15 vs New Mexico 12/30/15 vs New Mexico 01/28/17 4x vs Central Arkansas 12/01/21 at Georgia Tech 11/25/19 vs South Dakota State 11/16/22 vs Texas A&M 01/22/22 vs Auburn 02/04/20 vs Rice 11/05/19 5x - LAST: vs Fordham 11/11/22 OST BLOCKED SHOTS: at Oregon State 12/05/15 at Wyoming 01/20/16 vs Holy Names 11/30/15 vs UNLV 03/08/18 at New Mexico 01/07/17 vs Alabama 02/24/21 vs Elon 12/21/21 vs Texas Southern 11/19/19 5x - LAST: vs Central Arkansas 12/12/20 MOST TURNOVERS: at Texas Tech 12/05/17 | |

| MUS | S TEAM: | S IN TH | E NCA! | /CONE | ERENCI | STATS | |
|-------------------------------------|--------------------|----------------------|------------------------------|---------------------------|-------------------------------|-------------------------|----------------------|
| | 2015-16 | 2016-17 | 2017-18 | 2018-19 | 2019-20 | 2020-21 | 2021-22 |
| 3-pt FG Att A-Turnover Ratio | 176 / 8 232 / 9 | 37 / 2 13 / 1 | 29/2 2/1 | 51/2 15/1 | 115 / 5 140 / 4 | 26/3 103/2 | 105 / 7 110 / 4 |
| Assists/Gm | 220 / 9 | 32/1 | 27/2 | 75/3 | 226 / 10 | 80 / 4 | 116/7 |
| Blocks/Gm | 7/1 | 64/3 | 74/2 | 100/2 | 84/9 | 17 / 4 | 71/8 |
| Def Reb/Gm Fewest Fouls | 19 / 1 342 / 11 | 31/2 105/3 | 92 / 6 253 / 9 | 31/2 184/6 | 287 / 12 322 / 12 | 33 / 2 329 / 13 | 52 / 3 323 / 10 |
| Fewest TO | 335 / 11 | 59/1 | 24/1 | 21/1 | 59/1 | 320 / 10 | 291/7 |
| FG Pct | 251 / 9 28 / 2 | 146 / 5 | 60/3 | 68 / 4 | 147 / 6 | 100 / 4 | 218 / 10 |
| FG Pct Defense FT Attempts | 28/2 | 120 / 7 13 / 1 | 140 / 4 | 42 / 3 16 / 1 | 169 / 12 8 / 2 | 70/5 5/1 | 58 / 4 |
| FT Made | 1/1 | 24 2 | 9 / 2 | 17/1 | 3/1 | 2/1 | 1/1 |
| FT Pct | 43 / 2 | 159 / 6 | 66 / 2 | 167 / 6 | 102 / 6 | 68 / 4 | 32 / 1 |
| Off Reb/Gm Fouls/Gm | 76 / 2 275 / 8 | 132 / 3 35 / 1 | 255 / 7 95 / 1 | 205 / 6 126 / 3 | 325 / 14 311 / 11 | 44 / 8 131 / 3 | 107 /11 189 / 6 |
| Reb Margin | 4/2 | 72/1 | 232 / 81 | 97/3 | 342 / 14 | 56/3 | 89/6 |
| Scoring Defense | 177 / 5 117 / 5 | 151 / 6 39 / 1 | 191 / 6 | 55/1 9/1 | 185 / 9 70 / 4 | 189 / 8 24 / 1 | 145 / 9 53 / 5 |
| Scoring Margin Scoring Offense | 113 / 5 | 37/1 | 27 / 1 18 / 2 | 28/1 | 56/5 | 11/2 | 50 / 4 |
| Steals/Gm | 98/3 | 262 / 8 | 174 / 6 | 172 / 4 | 41/1 | 48 / 4 | 72 / 8 |
| 3 Pt FG Defense 3 PT FG/Game | 59 / 2 323 / 11 | 18 / 2 33 / 2 | 20/1 31/3 | 113 / 3 74 / 3 | 1/1 143 / 4 | 174 / 9 169 / 5 | 125 / 11 279 / 11 |
| 3 PT FG Pct | 314 / 11 | 42/1 | 26/2 | 155 / 6 | 175 / 5 | 198 / 7 | 320 / 11 |
| 3 PT FGM | 251 / 9 | 22 2 | 15/2 | 59/2 | 129 / 4 | 39 / 4 | 182 / 7 |
| Total Assists | 112 / 2 | 30/2 | 10/1 | 69/2 | 251 / 10 | 12/1 | 40 / 4 |
| Total Blocks Total Rebounds | 3/1 2/1 | 50/3 25/3 | 44/1 44/2 | 88 / 2 63 / 2 | 81 / 7 306 / 14 | 3/2 4/3 | 37 / 5 8 / 2 |
| Total Rebs/Gm | 18/1 | 41/1 | 171 / 6 | 72 / 4 | 322 / 14 | 18/2 | 50/5 |
| Total Steals | 40 / 3 | 208/9 | 85 / 2 | 157 / 4 | 34/1 | 5/2 | 25/6 |
| Turnover Margin Turnovers Forced | 184 / 5 154 / 5 | 169 / 7 306 / 10 | 22 2 191 6 | 22 / 1 127 / 3 | 9/1 29/1 | 58 / 2 52 / 7 | 40 / 4 42 / 5 |
| Fewest TO/Gm | 208 / 7 | 26/2 | 4/1 | 13/1 | 47/1 | 151/3 | 133 / 4 |
| W-L Pct | 93/3 | 17/1 | 17/1 | 7/1 | 89 / 5 | 17/2 | 36 / 4 |
| at Arkansas | | vs Rice | | - C1-1 | 44 /4 6 /9 | | |
| | | | n שמאסו 1/10 ouri | | 11/16/2 | .2 | |
| | 20 | at Tenne | essee 01, | /06/21 | | | |
| | | vs Austi at LSU (| n Peay 1 11/15/22 | 2/03/19 | | | |
| | | | raiso 12, | /21/19 | | | |
| | | MO | ST FO | ULS: | | | |
| at Nevada: | | | ta State | | | | |
| | | | Mexico 0 Mexico 12 | | | | |
| | 28 a | | State 03 | | | | |
| at Arkansas | | | ouri 02/0 i 01/02/2 | | | | |
| | 28 | at Texas | A&M 03 | /07/20 | | | |
| | 26 | 2x last a | at Tenne | ssee 03, | /05/22 & | 02/11/20 | |
| OPPON | IEN' | r c/ | ME | ш | CHC | 4-4 A | -1-10 |
| POINTS | | | | | UNIO | (at A | IFK)• |
| POIN15 | | at Georg at LSU 0 | jia 02/29 1/13/21 | /20 | | | |
| | 90 v | rs Creig | hton 11, | | | | |
| | | | ma 01/16 3/04/20 | 5/21 | | | |
| FG MADE | | | ia 02/29 | /20 | | | |
| | 34 a | at LSU Ó | 1/13/21 | | | | |
| | | | 11, hton 11 A&M 02 | | | | |
| | 31 a | at Texas | A&M 01/ | 08/22 | | | |
| | | | ra 12/18/. | 21 | | | |
| FG ATTEMPTS | | other t s Aubu | times rn 02/08 | /22 | | | |
| | 76 v | s LSU 0 | 2/21/27 | , | | | |
| | | s LSU 0 | 3/02/22 Carolin | a 02/02 | /21 | | |
| | | | ssippi Va | | | | |
| | 72 v | rs Valpa | raiso 12/ | 21/19 | | | |
| FG PCT | | 30-51) | | | State 02/ 11/22/2 2 | | |
| | | (31-53) 38-67) | | ignton rgia 02/ | | - | |
| | .564 (| 31-55) | at Texa | s A&M (| 01/09/22 | | |
| 3 PT MADE | | | vs Okla ern low | | | | |
| JIIWMUE | | | ma 01/16 | | | | |
| | 15 a | at Aubur | n 12/30/ | 20 | | | |
| | | | cky 02/0 vs 0klal | | /11/21 | | |
| 3 PT ATT | | | ssippi Va | | | | |
| | 37 v | s North | ern low | a 11/17/21 | | | |
| | | | ma 02/2 rn 02/08 | .* | | | |
| | | | uri 02/06 uri 02/13 | | | | |
| 3 PT PCT | .667 (| 12-18) | at Tenr | nessee (| 03/05/22 | | |
| | .591 (1 538 (| 3-22) 14-26) | | ihoma 1 tucky 02 | | | |
| | .533 (| | | | 03/12/22 | | |
| | .533 (| | | or 03/2 | | | |
| | .000 (| 0 107 | / | | | | |

| FT MADE | 34 at Missouri 02/08/20 |
|-------------|--|
| | 28 vs Missouri 01/02/21 |
| | 27 vs LSU 03/11/22 |
| | 27 at Mississippi State 01/22/20 |
| | 25 at Ole Miss 01/11/20 |
| FT ATTEMPTS | 44 at Missouri 02/08/20 |
| | 39 vs Missouri 01/02/21 |
| | 33 vs South Carolina 01/29/20 |
| | 31 vs LSU 03/11/22 |
| | 31 at Texas A&M 03/07/20 |
| | 31 at Mississippi State 01/22/20 |
| FT PCT | 1.000 (13-13 at Ole Miss 01/26/22 |
| | 1.000 (14-14) vs Florida 02/16/21 |
| | .962 (25-26) at Ole Miss 01/11/20 |
| | .950 (19-20) vs Texas A&M 101/22/22 |
| 2550111120 | .947 (18-19) vs LSU 03/02/22 |
| REBOUNDS | 60 vs Auburn 02/08/22 |
| | 53 at LSU 01/08/20 53 at Missouri 02/08/20 |
| | 52 at Missouri 02/08/20 51 vs Missouri 01/02/21 |
| OFF REB | 24 vs Auburn 02/08/22 |
| OFF KEB | 23 at LSU 01/08/20 |
| | 22 vs LSU 03/02/22 |
| | 16 vs Kentucky 02/26/22 |
| DEF REB | 41 vs Missouri 01/02/21 |
| DEL KED | 37 at Georgia Tech 11/25/19 |
| | 36 vs Auburn 02/08/22 |
| | 35 vs Kentucky 01/18/20 |
| ASSISTS | 18 vs Texas A&M 03/12/22 |
| MUSISIS | 18 vs Oklahoma 12/11/21 |
| | 18 at Kentucky 02/09/21 |
| | 18 at Alabama 01/16/21 |
| | 17 9x LAST vs Creighton 11/22/22 |
| STEALS | 12 at Mississippi State 12/29/21 |
| | 12 at Alabama 01/16/21 |
| | 11 vs Texas A&M 01/22/22 |
| | 10 5x - LAST: at Texas A&M 01/08/22 |
| BLOCKS | 9 at Texas A&M 01/08/22 |
| | 9 vs Auburn 01/20/21 |
| | 9 at Tennessee 01/06/21 |
| | 7 at Oklahoma State 01/30/21 |
| | 7 vs Oral Roberts 12/20/20 |
| TURNOVERS | 30 vs Fordham 11/11/22 |
| | 27 vs Rice 11/05/19 |
| | 26 vs Mississippi State 02/02/21 |
| | 25 vs Central Arkansas 12/01/21 |
| | 24 at Georgia Tech 11/25/19 |
| | 24 vs Texas Southern 11/19/19 |
| FOULS | 35 vs LSU 03/04/20 |
| | 33 vs South Carolina 01/29/20 |
| | 32 vs Alabama 02/24/21 |
| | 29 vs West Virginia 01/29/22 |
| | 29 vs Missouri 01/02/21 |

ARKANSAS TEAM GAME LOWS:

| ARRAN | JAJ II | EAM GAME LUWS. |
|----------------|--------------|---|
| FEWEST PTS | | Mexico State 03/19/22 |
| | 58 vs Tenn | essee 02/19/22 |
| | | ama 01/16/21 |
| | | da 02/18/20 |
| | | ssippi State 02/02/21 |
| | | essee 02/11/20 |
| FEWEST FG | | Mexico State 03/19/22 |
| | | essee 02/11/20 |
| | | essee 02/19/22 |
| | | ouri 01/02/21 |
| | | ucky 01/18/20 |
| FEWEST FGA | | h Texas 11/12/19 |
| | | in Peay 12/03/19 |
| | | essee 02/11/20 |
| LOWEST FG% | .275 (14-51) | vs New Mexico State 03/19/22 |
| | .268 (19-71) | |
| | | vs Tennessee 02/19/22 |
| | .306 (15-49) | |
| FEWERT ORT TO | .314 (22-70) | at Alabama 02/12/22 |
| FEWEST 3PT FG | | h Carolina 01/18/22 Roberts 03/27/21 |
| | | ham 11/11/22 |
| | 2 vs roiu | ssippi State 02/02/21 |
| | | ST vs New Mexico State 03/19/22 |
| FEWEST 3 FGA | | Roberts 03/27/21 |
| I LWL3I 3 I OA | | 01/25/20 |
| | | h Carolina 01/18/22 |
| | | or 03/29/21 |
| | | lotte 12/07/21 |
| LOWEST 3 PT% | .000 (0-11) | vs South Carolina 01/18/22 |
| 2011201 01170 | .111 (1-9) | vs Oral Roberts 03/27/21 |
| | .125 (2-16) | vs Fordham 11/11/22 |
| | .118 (2-17) | vs Mississippi State 02/02/21 |
| | .136 (3-22) | vs Kansas State 11/22/21 |
| | .167 (3-18) | vs LSU 03/12/22 |
| | .167 (4-24) | vs Oral Roberts 12/20/20 |
| | .167 (3-18) | vs Northern Kentucky 11/30/19 |
| | | |

| FEWEST FT | 4 | at Georgia 02/02/22 |
|----------------|----------|---|
| | 4 | at Oklahoma State 01/30/21 |
| | 6 7 | at Mississippi State 01/22/20 |
| FEWEST FTA | 7 | vs Rice 11/05/19 at Georgia 02/02/22 |
| LEMESILIA | 7 | at Oklahoma State 01/30/21 |
| | 8 | at Ole Miss 01/26/22 |
| | 8 | vs Central Arkansas 12/12/20 |
| LOWEST FT% | | (8-17) vs Southern 12/09/20 |
| | | (13-26) vs Central Arkansas 12/01/21 |
| | | 8 (8-15) vs South Dakota State 11/16/22 |
| | | (8-15) vs Vanderbilt 01/15/20 (6-11) at Mississippi State 01/22/20 |
| FEWEST REBS | 23 | vs Missouri 02/22/20 |
| I LWEST KEDS | 24 | vs North Texas 11/12/19 |
| | 24 | at LSU 01/08/20 |
| | 25 | vs Duke 03/26/22 |
| | 25 | at Texas A&M 03/07/20 |
| FEWEST OFF REB | 2 | vs Missouri 02/22/20 |
| | 3 | vs New Mexico State 03/19/22 at LSU 01/08/20 |
| | 3 | at Georgia Tech 11/25/19 |
| | 4 | at Ole Miss 01/26/22 |
| | 4 | vs North Texas 11/12/19 |
| FEWEST DEF REB | 15 | at Florida 02/18/20 |
| | 17 | vs Duke 03/26/22 |
| | 18 18 | at Tennessee 02/11/20 vs TCU 01/25/20 |
| | 19 | vs Mississippi State 02/15/20 |
| FEWEST ASSISTS | 6 | at Tennessee 02/11/20 |
| | 7 | vs Kansas State 11/22/21 |
| | 7 | vs Missouri 01/02/21 |
| | 7 | at Alabama 02/01/20 |
| FEWEST STEALS | 8 | 8x - last vs South Carolina 01/18/22 |
| LEMESI SIEATS | 2 | vs Texas Tech 03/21/21 vs New Mexico State 03/19/22 |
| | 2 | at Tennessee 01/06/21 |
| | 4 | 4x - LAST: vs West Virginia 01/29/22 |
| FEWEST BLOCKS | 0 | at Alabama 02/12/22 |
| | 1 | vs New Mexico State 03/19/22 |
| | 1 | vs Texas Tech 03/21/21 |
| | 1 | vs Georgia 01/09/21 vs Northern Kentucky 11/30/19 |
| | i | vs South Carolina 01/29/20 |
| | i | vs Mississippi State 02/15/20 |
| | 1 | at Florida 02/18/20 |
| FEWEST TO | 5 | vs New Mexico State 03/19/22 |
| | 5 5 | vs Northern Iowa 11/17/21 |
| | 5 | vs LSU 03/04/20 at Florida 02/22/22 |
| | 6 | vs Mississippi State 02/05/22 |
| | 6 | at Kentucky 02/09/21 |
| | 6 | at Georgia 02/29/20 |
| FOULS | 6 | vs Mercer 11/09/21 |
| | 10 12 | vs Southern 12/09.20 |
| | 12 14 | vs Mississippi Valley 11/25/20 6x: Last: at Ole Miss 01/26/22 |
| | 17 | OA. LUST. UT OIC MISS VIJEVILL |

| <u>OPPON</u> | ENT GAME LOWS (at Ark): |
|---------------|---|
| FEWEST PTS | 43 vs Missouri 01/12/22 |
| | 43 vs Rice 11/05/19 |
| | 43 vs North Texas 11/12/19 |
| | 44 vs Southern 12/09/20 |
| | 45 vs Mississippi State 02/02/21 |
| FEWEST FG | 14 vs Missouri 01/12/22 |
| | 15 vs Mississippi State 02/02/21 |
| | 15 vs Lipscomb 12/05/20 |
| | 16 vs Tennessee 02/19/22 |
| | 16 vs Rice 11/05/19 |
| FEWEST FGA | 45 vs Fordham 11/11/22 |
| | 45 vs Texas A&M 01/04/20 |
| | 46 at Florida 02/18/20 |
| | 48 vs Vanderbilt 01/15/20 |
| | 48 vs Missouri 01/12/22 |
| LOWEST FG% | .254 (15-59) vs Lipscomb 12/05/20 |
| | .271 (16-59) vs Tennessee 02/19/22 |
| | .286 (18-63) vs Southern 12/09/20 |
| | |
| | .292 (14-48) vs Missouri 01/12/22 |
| FEWEST 3PT FG | 1 vs Ole Miss 01/27/21 |
| | 1 vs Southern 12/09/20 |
| | 2 7x - LAST: vs Missouri 01/12/22 |
| FEWEST 3 FGA | 7 vs Mississippi State 02/15/20 |
| | 10 vs Duke 03/26/22 |
| | 11 vs Texas Southern 11/19/19 |
| | 12 vs Mississippi State 02/05/22 12 vs South Dakota 11/22/19 |
| | 12 vs South Dakota 11/25/19 12 at Georgia Tech 11/25/19 |
| LOWEST 3 PT% | .063 (1-116) vs Ole Miss 01/27/21 |
| LUWEST 3 F1%0 | .077 (1-13) vs Southern 12/09/20 |
| | .080 (2-25) vs Rice 11/05/19 |
| | .118 (2-17) vs North Texas 11/12/19 |
| | .125 (2-16) vs Missouri 01/12/22 |
| | .125 (2-16) vs Montana 11/16/19 |
| | neo (e 10) To montana ny 10/17 |

| FEWEST FT | 3 | vs Alabama 02/24/21 |
|-----------------|----------|---|
| | 3 | vs Mississippi Valley 11/25/20 |
| | 5 | vs Elon 12/21/21 |
| | 6 | vs New Mexico State 03/19/22 |
| FEWENT STA | 6 | vs LSU 02/27/21 |
| FEWEST FTA | 3 | vs Alabama 02/24/21 |
| | 6 | vs Mississippi Valley 11/25/20 |
| | 9 10 | vs Elon 12/21/21 vs New Mexico State 03/19/22 |
| | 10 | vs Texas A&M 03/06/21 |
| | 10 | vs Southern 12/09/20 |
| LOWEST FT% | | (3-8) vs Alabama 02/24/21 |
| LOWLOTTTA | | (7-15) vs Central Arkansas 12/01/21 |
| | | (8-17) vs Auburn 02/08/22 |
| | .500 |) (12-24) vs South Carolina 01/18/22 |
| | .500 |) (6-12) vs LSU 02/27/21 |
| | |) (9-18) at Indiana 12/29/19 |
| FEWEST REBS | 21 | vs Charlotte 12/01/21 |
| | 22 | vs Mercer 11/09/21 |
| | 26 | vs West Virginia 01/29/22 |
| | 27 | vs Elon 12/21/21 |
| | 27 28 | vs Rice 11/05/19 |
| FEWEST OFF REBS | 4 | 4x - last vs Penn 11/28/21 vs Charlotte 12/01/21 |
| LEMEST OLL KERS | 4 | vs Mercer 11/09/21 |
| | 4 | vs Mississippi State 02/15/20 |
| | 4 | vs Vanderbilt 01/15/20 |
| | 5 | 7x - LAST: vs New Mexico State 03/19/22 |
| FEWEST DEF REBS | 17 | vs Charlotte 12/01/21 |
| TEMEST DEL MESS | 18 | vs Mercer 11/09/21 |
| | 18 | vs Baylor 03/29/21 |
| | 19 | vs West Virginia 01/29/22 |
| | 19 | vs Elon 12/21/21 |
| FEWEST ASSISTS | 4 | vs Louisville 11/21/22 |
| | 5 | vs Southern 12/09/20 |
| | 6 | vs Florida 02/16/21 |
| | 6 | at Ole Miss 01/11/20 |
| | 6 | at Missouri 02/08/20 |
| FEWERT CTEALC | 7 | 5x - LAST vs Fordham 11/11/22 |
| FEWEST STEALS | 0 | vs Vanderbilt 01/15/20 vs Vermont 03/19/22 |
| | 1 | vs Cincinnati 11/23/21 |
| | i | at Kentucky 02/09/21 |
| | i | at LSU 01/08/20 |
| | 2 | vs Mississippi State 02/05/22 |
| | 2 | vs LSU 02/27/21 |
| | 2 | at Georgia 02/29/20 |
| FEWEST BLKS | 0 | vs Fordham 11/11/22 |
| | 0 | vs Hofstra 12/18/21 |
| | 0 | vs Georgia 01/09/21 |
| | 0 | Southern 12/09/20 |
| | 0 | vs North Texas 11/12/19 |
| | 0 | vs Austin Peay 12/03/19 |
| FEWEST TO | 5 | 13x - LAST: vs Vanderbilt 01/04/21 |
| FEWEST TO | - | at Tennessee 01/06/21 |
| | 6 7 | vs Vermont 03/19/22 vs Lipscomb 12/05/20 |
| | 8 | vs LSU 02/27/21 |
| FEWEST FOULS | 12 | at Tennessee 01/06/21 |
| | 12 | vs Central Arkansas 12/12/20 |
| | 14 | 6x - LAST: at Georgia 02/02/22 |
| | | |

IN HIS FIRST SEVEN YEARS AS A COLLEGIATE HEAD COACH

- » Twice led the NCAA in Free Throws Made (2016 and 2022).
- » Led the NCAA in Free Throw Attempts (2022)
- » Led the NCAA in 3-pt FG Pct Defense (2020) » Ranked 1st (4x) or 2nd (3x) seven times in
- the league in FT Made
- » Ranked 1st (5x) or 2nd (2x) seven times in the league in FT Attempts
- » 7x Ranked among NCAA top 25 in FT Made AND FT Attempts
- » 4x Led the league in Scoring Margin (2017, '18, '19, '21)
- » 4x Led the league in Fewest Turnovers (2017, '18, '19, '20)
- » 3x Led the league in Overall W-L Percentage (2017, '18, '19)
- » 3x Led the league in Assist-To-TO Ratio (2017, '18, '19)
- » 3x In NCAA top 20 in 3PTFG% Defense (2017, '18, '20)

OTHER TEAM HIGHLIGHTS

- » 2nd in the NCAA in Assist-To-TO Ratio (2018)
- » 2nd in the NCAA in Total Rebounds (2016)
- » 2nd in the NCAA in Free Throws Made (2021)
- » 3rd in the NCAA in Total Blocked Shots (2016)
- » 4th in the NCAA in Rebound Margin (2016)
- » 4th in the NCAA in Fewest TO Per Gm (2018)
- » 7th in the NCAA in Blocks Per Game (2016)
- » 8th in the NCAA in Total Rebounds (2022)
- » 9th in the NCAA in Scoring Margin (2019)
- » 9th in the NCAA in Turnover Margin (2020)
- » 10th in the NCAA in Total Assists (2018)

PLAYER HIGHLIGHTS

- » 6 Players in the NBA over past three years
- » 4x Players led his league in 3-PT FG Made AND 3-PT FG Attempts
- » 3x Player led his league in points scored
- » 4 All-Americans
 - (Caleb Martin 2x, Mason Jones. Moses Moody, JD Notae)
- » 19 All-Conference Honors
- » 6 All-Defensive Team Honors
- 3 Conference Newcomers of the Year **>>**
- 3 Conference 6th Man Award
- » 2 Conference Players of the Year
- 2 Conference Freshman of the Year
- 1 Conference Defensive Player of the Year

MUSSELMAN MILESTONE WINS

OVERALL

| 1 | 11/13/15 | vs Coastal Carolina (Honolulu, Hawaii) | 73-56 |
|------|----------|--|--------|
| 100 | 01/24/19 | Colorado State (Reno, Nev.) | 100-60 |
| 150 | 03/02/21 | at South Carolina (Columbia, S.C.) | 101-73 |
| AT / | ARKANS | AS | |

1 11/05/19 Rice (Fayetteville, Ark.) 91-43 50 11/23/21 vs Cincinnati (Kansas City, Mo.) 73-67

MUSSELMAN PLAYERS OF NOTE

CODY MARTIN

• Charlotte Hornets (Free Agent) • 2019-pres.

2x All-Mountain West (2018 and 2019)

CALEB MARTIN

- · Hornets (2019 2nd Rd / 36th pick) · Heat 2021-pres.
- 2x First Team All-America (2018 and 2019)

JORDAN CAROLINE

3x First Team All-Mountain West (2018 and 2019)

CAM OLIVER

- Rockets (2021 Free Agent)
- · Led Australian NBL in rebounding in 2020

JALEN HARRIS

• Toronto Raptors (2nd Rd / 59th pick) • 2020

ISAIAH JOE

• 76ers (2nd Rd • 49th pick) 2020-22; Thunder 2022-pres. **MASON JONES ARKANSAS**

- Rockets & 76ers (2021 Free Agent) G League 2022-pres
- · 2020 All-American & 2020 SEC Player of the Year
- **MOSES MOODY ARKANSAS** Golden State Warriors (1st Rd •14th pick) • 2021
- 1st "one-and-done" in Arkansas history
- · 2021 All-American & 2021 SEC Freshman of the Year

Away

- 2021 Bleacher Report's National & SEC 6th Man of the Year
- 2022 All-American and consensus 1st team All-SEC

JAYLIN WILLIAMS

ARKANSAS

0-0 at Arkansas

NEVADA

NEVADA

NEVADA

NEVADA

NEVADA

ARKANSAS

- OKC Thunder (2nd Rd 34th pick)
- 1st team All-SEC / Defensive All-SEC

_ _

MUSSELMAN RECORD • POINTS SCORED

| Scoring Belov | w 50 Points: | 0-0 |
|-----------------|---|------------------------------------|
| - At Arkansas. | | 0-0 |
| Home: | 0-0 | 0-0 at Arkansas |
| Away: | 0-0 | 0-0 at Arkansas |
| | | 0-0 at Arkansas |
| Scoring 50-5 | 9 Points: | 2-9 |
| - At Arkansas: | *************************************** | 2-1 |
| Home: | 0-1 | 0-0 at Arkansas |
| Awav: | 0-6 | 0-1 at Arkansas |
| Neuṫral: | 1-2 | 1-0 at Arkansas |
| Scoring 60-6 | 9 Points: | 20-20 |
| - At Arkansas. | | 8-2 at Arkansas |
| | | |
| Away: | 5-10 | 3-4 at Arkansas |
| Neutral: | 4-6 | 1-3 at Arkansas |
| Scoring 70-7 | 9 Points: | 67-23 |
| - At Arkansas. | | 29-12 |
| Home: | 39-5 | 20-3 at Arkansas |
| Away: | 15-13 | 3-7 at Arkansas |
| Neutral: | 13-5 | 9-2 at Arkansas |
| Scoring 80-8 | 9 Points: | 62-6 |
| - At Arkansas . | | 20-4 |
| Home: | 36-0 | 13-0 at Arkansas |
| Away: | 16-3 | 4-2 at Arkansas |
| Neuṫral: | 10-3 | 4-2 at Arkansas 3-2 at Arkansas |
| Scoring 90-9 | | 25-1 |
| - At Arkansas. | | 10-0 |
| Home: | 15-0 | 7-0 at Arkansas |
| Away: | 9-1 | 3-0 at Arkansas |
| Neutral: | 1-0 | 0-0 at Arkansas |
| | or More Points: | 11-1 |
| | | 3-0 |
| Home: | 7-0 | 2-0 at Arkansas |
| | 0.4 | 4.0 1.4.1 |

BEST WINNING PERCENTAGE

active NCAA Division I head coaches (min 5 yrs • Division I wins - Thru Nov. 22)

| 1 | Mark Few, Gonzaga | .836 | 661-130 | 24 yrs |
|----|-------------------------------|------|---------|--------|
| 2 | Chris Jans, Mississippi State | .771 | 148-44 | 7 yrs |
| 3 | Bill Self, Kansas | .770 | 767-229 | 30 yrs |
| 4 | John Calipari, Kentucky | .762 | 771-241 | 31 yrs |
| 5 | Brian Dutcher, San Diego St. | .750 | 123-41 | 6 yrs |
| 6 | ERIC MUSSELMAN, ARKANSAS | .748 | 187-63 | 8 yrs |
| 7 | Thad Matta, Butler | .740 | 442-155 | 18 yrs |
| 8 | Sean Miller, Xavier | .730 | 425-157 | 18 yrs |
| 9 | Tony Bennett, Virginia | .722 | 389-150 | 17 yrs |
| 10 | Bruce Pearl, Auburn | .718 | 619-243 | 28 yrs |



MUSSELMAN RECORD • POINTS ALLOWED

| Opponent Score | es Below 50 Points: | 11-0 |
|-------------------------------|--|------------------|
| At Arkansas | ••••• | 9-0 |
| | 9-0 | |
| Away: | 1-0 | 0-0 at Arkansas |
| Neutral: | 1-0 | 1-0 at Arkansas |
| Opponent Score | 1-0 es 50-59 Points: 23-1 | 34-1 |
| - At Arkansas | ••••• | 16-0 |
| Home: | 23-1 | 12-0 at Arkansas |
| Away: | 9-0 | 3-0 at Arkansas |
| | 2-0 | |
| Opponent Score | es 60-69 Points: | 70-7 |
| - At Arkansas | | 26-1 |
| Home: | 42-0 | 17-0 at Arkansas |
| Away: | 12-3 | 1-1 at Arkansas |
| Neutral: | 16-4 | 8-0 at Arkansas |
| Opponent Score | es 70-79 Points: | 52-22 |
| - At Arkansas | | 20-12 |
| Home: | 28-6 | 11-5 at Arkansas |
| Awav: | 16-12 | 6-5 at Arkansas |
| Neutral: | 8-4 | 3-2 at Arkansas |
| Opponent Score | es 80-89 Points: | 18-21 |
| - At Arkansas | | 5-11 |
| Home: | 7-3 | 2-1 at Arkansas |
| Away: | 8-13 | 3-6 at Arkansas |
| Neutral: | 3-5 | 0-4 at Arkansas |
| Opponent Score | es 90-99 Points: | 2-7 |
| | | 1-4 |
| Home: | 2-2 | 1-0 at Arkansas |
| Awav: | 0-3 | 0-3 at Arkansas |
| Neutral: | 0-2 | 0-1 at Arkansas |
| | es 100 or More Point | |
| - At Arkansas | | 0-0 |
| Home: | 0-0 | 0-0 at Arkansas |
| | 1-2 | |
| Neutral: | 0-0 | 0-0 at Arkansas |

ANTHONY BLACK G | Fr. | 6-7 | 198 | Duncanville, Texas | Duncanville HS



Including 2022-23, has FOUR years of collegiate eligibility Major: TBA (Arts & Sciences) Born on Jan. 20, 2004 in Las Colinas, Texas The son of Terry and Jennifer Black



- Was listed as the #1 high school point guard in the nation by 247Sports
- · Member of gold-medal-winning USA Basketball Men's U18 National Team for the 2022 FIBA Americas U18 Championship (Tijuana, Mexico) and member of USA Basketball's 2022 USA Nike Hoop Summit Team
- Played in the McDonald's All-American and Iverson Classic games ... MaxPreps All-American (HM)

2022-23 HIGHLIGHTS:

- Grabbed seven rebounds with three assists and three steals in his collegiate debut (vs North Dakota State).
- Stuffed the stat sheet in the win over South Dakota State with 5 pts 5 rebs 5 assists 4 steals.
- Versus Louisville, scored a season-high 26 points (9-of-11 FG; 3-5 3PT and 5-of-5 FT) with a season-high six assists.
- · Versus Creightone, matched his season-high with 26 points (10-of-18 FG; 1-3 3PT and 5-of-6 FT) while tying his season-high with six assists and leading the team with six rebounds

| | | | | Al | HTI | DNY | BLA | ICK | 202 | 2-23 | 6 G/ | AME | STA | TS | | | | | | | | | | |
|------------------|----------|----|-----|----|-----|------|-----|------------|------|------|------|-------|-----|----|-----|-----|----|----|----|----|-----|-----|-----|------|
| Opponent | Date | GS | Min | FG | FGA | Pct | 3FG | 3A | Pct | FT | FTA | Pct | 0 | D | Tot | Avg | PF | F0 | A | T0 | Blk | Stl | Pts | Avg |
| NORTH DAKOTA ST. | 11/07/22 | * | 30 | 1 | 7 | .143 | 0 | 0 | .000 | 1 | 2 | .500 | 0 | 7 | 7 | 7.0 | 3 | 0 | 3 | 2 | 1 | 3 | 3 | 3.0 |
| FORDHAM | 11/11/22 | * | 24 | 3 | 8 | .375 | 1 | 6 | .167 | 3 | 4 | .750 | 2 | 4 | 6 | 6.5 | 2 | 0 | 0 | 4 | 1 | 2 | 10 | 6.5 |
| SOUTH DAKOTA ST. | 11/16/22 | * | 30 | 2 | 3 | .667 | 1 | 2 | .500 | 0 | 0 | .000 | 1 | 4 | 5 | 6.0 | 1 | 0 | 5 | 2 | 0 | 4 | 5 | 6.0 |
| vs Louisville | 11/21/22 | * | 35 | 9 | 11 | .818 | 3 | 5 | .600 | 5 | 5 | 1.000 | 1 | 2 | 3 | 5.3 | 3 | 0 | 6 | 4 | 0 | 2 | 26 | 11.0 |
| vs Creighton | 11/22/22 | * | 38 | 10 | 18 | .556 | 1 | 3 | .333 | 5 | 7 | .714 | 3 | 3 | 6 | 5.4 | 3 | 0 | 6 | 3 | 0 | 2 | 26 | 14.0 |
| Totals | | 5 | 157 | 25 | 47 | .532 | 6 | 16 | .375 | 14 | 18 | .778 | 7 | 20 | 27 | 5.4 | 12 | 0 | 20 | 15 | 2 | 13 | 70 | 14.0 |



SEC: **MINUTES** Season: 38:20

vs Creighton (11/22/22)

RICKY COUNCIL IV G | Jr. | 6-6 | 205 | Durham, N.C. | Southern Durham HS / Wichita State



Including 2022-23, has THREE years of collegiate eligibility Major: Recreation & Sport Management Born on Aug. 3, 2001 in Durham, N.C.

The son of Rick and Ruth Council – has 2 older brothers, Ricky II & Ricky III



Was the 2022 American Athletic Conference Sixth Man of the Year and made the 2021 AAC All-Freshman Team ... Played two seasons at Wichita State and will have three years of eligibility remaining ... Was teammates with former Razorback Trey Wade at Wichita State in 2020-21 and the duo helped the Shockers win the AAC regular-season title and earn an NCAA Tournament berth.

DOUBLE-DOUBLES (2) SOPHOMORE (at WSU) (2) 15 reb

02/02/22 • TULANE 12 pts 17 Pts 02/20/22 • HOUSTON 10 reb

• Led Arkansas in scoring in the first three games and is the only Razorback to score double digitds in all five games

- Scored a game-high 22 points (9--of-14 FG) and was +20 in the season opener vs North Dakota State.
- · Led the team in scoroing for the second staright game (vs Fordham) with 15 pts ... For the first time in his career, saw action at point guard and responded with a career-high seven assists.
- Had 15 points versus Louisville while tying his career high with four steals and making 3 3-pointers.
- Against Creighton, scored a season-high 24 points, attempting a career-high 19 shots, while playing all 40 minutes ... Had a dunk and 3-pointer to lead a secon-half surge ... the triple gave Arkansas its first lead (46-45).

| | | | | MU | 777 | GUU | 1116 | ьц | ZU 4 | 22-2 | 3 GAMI | : 3 1 | ALR | • | | | | | | | | |
|------------------|----------|----|-----|----|-----|------|------|----|-------------|------|---------|--------------|-----|-----|-----|-------|----|----|-----|-----|-----|------|
| Opponent | Date | GS | Min | FG | FGA | Pct | 3FG | 3A | Pct | FT | FTA Pct | 0 | D | Tot | Avg | PF FO | A | T0 | Blk | Stl | Pts | Avg |
| NORTH DAKOTA ST. | 11/07/22 | * | 36 | 9 | 14 | .643 | 1 | 2 | .500 | 3 | 6 .500 | 1 | 2 | 3 | 3.0 | 1 0 | 2 | 1 | - 1 | 1 | 22 | 22.0 |
| FORDHAM | 11/11/22 | * | 37 | 5 | 12 | .417 | 1 | 3 | .333 | 4 | 4 1.000 | 1 | 3 | 4 | 3.5 | 2 0 | 7 | 2 | 0 | 2 | 15 | 18.5 |
| SOUTH DAKOTA ST. | 11/16/22 | * | 30 | 8 | 12 | .667 | 1 | 4 | .250 | 2 | 3 .667 | 0 | 2 | 2 | 3.0 | 2 0 | 2 | 3 | - 1 | 1 | 19 | 18.7 |
| vs Louisville | 11/21/22 | * | 35 | 6 | 13 | .462 | 3 | 7 | .429 | 0 | 0 .000 | 1 | 2 | 3 | 3.0 | 1 0 | 3 | 4 | 0 | 4 | 15 | 17.8 |
| vs Creighton | 11/22/22 | * | 40 | 9 | 19 | .474 | 2 | 6 | .333 | 4 | 4 1.000 | 1 | 2 | 3 | 3.0 | 3 0 | 3 | 1 | 0 | 2 | 24 | 19.0 |
| Totals | | 5 | 178 | 37 | 70 | .529 | 8 | 22 | .364 | 13 | 17 .765 | 4 | 11 | 15 | 3.0 | 90 | 17 | 11 | 2 | 10 | 95 | 19.0 |

DIGUV COUNCIL IV 2022-22 CAME STATS



| Led his team in Pts (ARK): | 16 (3) |
|--|--------------|
| Led his team in Rebs (ARK): | 7 (0) |
| Led his team in Assists (ARK): | 3 (1) |
| Double-figure Pts (ARK): | 27 (5) |
| Double-figure Rebs (ARK): | |
| Double-Doubles (ARK) | 2 (0) |
| • 20-pt gms (ARK): | |
| • 30-pt or more gms (ARK): | |
| Gms with a 3PT Made (ARK): | |
| Gms with 3+ 3PT Made (ARK): | |
| • Gms with 3+ Assists (ARK): | |
| • Gms with 3+ Blks (ARK): | |
| Gms with 3+ Steals (ARK): | |
| • Gms with 5+ Rebs (ARK): | |
| One men or need (Attit/ | <u>-</u> 40/ |

COUNCIL'S PERSONAL BESTS

POINTS

vs North Dakota State (11/07/22) vs UCF (01/26/22) Season: Career: 31

FG MADE Season: 9

Season: 9 vs North Dakota State (11/07/22)
Career: 8 (2x) last vs East Carolina (03/05/22)

FG ATTEMPTED

vs Creighton (11/22/22) vs Creighton (11/22/22) Season: 19 Career: 19 SEC

3-POINT FG MADE

Season: 3 vs Louisville (11/21/22) **Career: 3 (4x) LAST vs Louisville (11/21/22)**

3-PT FG ATTEMPTS

Season: 7 vs Louisville (11/21/22)

Career: 7 (3x) LAST vs Louisville (11/21/22) SEC:

FT MADE

vs Fordham (11/11/22) Season: vs UCF (01/26/22) Career: 16

FT ATTEMPTED

vs North Dakota State (11/07/22) vs UCF (01/26/22) Season: 6 Career: 20

REBOUNDS

vs Fordham (11/11/22) Season: Career: 15 vs Tulane (01/12/22)

ASSISTS

vs Fordham (11/11/22) Season: Career: vs Fordham (11/11/22)

STEALS

vs Louisville (11/21/22) Season: Career: 4 (2x) LAST vs Louisville (11/21/22)

BLOCKED SHOTS

Season: 1 vs North Dakota State (11/07/22)
Career: 2 (2x) last at Tulane (01/29/22)

MINUTES

Season: 40:00 vs Creighton (11/22/22)
Career: 48:16 Houston (02/20/22)

| | | | | | | | | DIAK | W 00 | HIII V AVI | | | B 654 | 110111 | 0.0 | | | | | | | | | |
|---------------|----|----|------|------|-----|-----|------|------|------|------------|--------|------|-------|--------|-----|-----|-----|-------|-----|----|-----|-----|-----|------|
| | | | | | | | | KUL | Y GU | iunci | L IV C | AKEE | R STA | ПЭШ | 55 | | | | | | | | | |
| Year | GP | GS | Min | Avg | FG | FGA | Pct | 3FG | 3FGA | Pct | FT | FTA | Pct | Off | Def | Tot | Avg | PF F0 | Ast | TO | Blk | Stl | Pts | Avg |
| 2020-21 (WSU) | 21 | 1 | 327 | 15.6 | 51 | 121 | .422 | 12 | 27 | .444 | 35 | 55 | .636 | 16 | 56 | 72 | 3.4 | 18 0 | 20 | 23 | 3 | 6 | 149 | 7.1 |
| 2021-22 (WSU) | 28 | 8 | 744 | 26.6 | 110 | 252 | .437 | 26 | 85 | .306 | 90 | 106 | .849 | 36 | 115 | 151 | 5.4 | 38 2 | 45 | 60 | 14 | 32 | 336 | 12.0 |
| 2022-23 (ARK) | 5 | 5 | 178 | 35.6 | 37 | 70 | .529 | 8 | 22 | .364 | 13 | 17 | .765 | 4 | 11 | 15 | 3.0 | 9 0 | 17 | 11 | 2 | 10 | 95 | 19.0 |
| CAREER | 54 | 14 | 1249 | 23.1 | 198 | 443 | .447 | 46 | 134 | .343 | 138 | 178 | .775 | 56 | 182 | 238 | 4.4 | 65 2 | 82 | 94 | 19 | 48 | 580 | 10.7 |



Including 2022-23, has THREE years of collegiate eligibility Major: Communications

Born on Jan. 7, 2002 in Springfield, Mo. The son of Phillip Brazile and Melissa Baldwin

Trevon Brazile (pronounced Trev-In "Brazil") played his freshman season (2021-22) at Missouri and has three remaining years of eligibility ... Ranked third in the SEC (47th in the NCAA) in blocked shots (1.92 avg).

DOUBLE-DOUBLES (2) SOPHOMORE (at ARK) 11/07/22 • NORTH DAKOTA STATE 21 pts 12 reb 11/16/22 • SOUTH DAKOTA STATE 13 pts 10 reb

Has led Arkansas in rebounding in four of five games while posting his first two career double-doubles.

2022-23 HIGHLIGHTS:

- In the seaosn opener vs North Dakota State, recorded his first career double-double with a career-high 21 points and a career-high 12 rebounds ... Was 7-of-14 FG and made a career-high 3-of-6 3PT ... Was also 4-of-5 FT.
- For the second straight game, led the team in rebounding with eight vs Fordham ... Despite scoring just eight points, led Arkansas with a +32 in 31:57 minutes played.
- Posted his second career double-double vs South Dakota State with 13 points (5-9 FG 1-1 3PT 2-2 FT) and 10 renbounds ... Addes two assists, a steal and two blocked shots.
- Scored 17 vs Crieghton tying career highs for FG made and attempted (7-of-14) and 3PT FG made (3) with a season-high three blocked shots ... Made a triple to give Arkansas a 64-63 lead and hit another to tie the game at 79.

| | | | | - 114 | 1 F | JN B | RVAYZ | 1193 | 202 | 2-2: | 5 6 | AME | <u> 214</u> | ПЭ | | | | | | | | | |
|------------------|----------|----|-----|-------|-----|------|-------|------|-------|------|-----|-------|-------------|----|---------|----|----|-----|----|-----|-----|-----|------|
| Opponent | Date | GS | Min | FG | FGA | Pct | 3FG | 3A | Pct | FT | FTA | Pct | 0 | D | Tot Avg | PF | F0 | A | T0 | Blk | Stl | Pts | Avg |
| NORTH DAKOTA ST. | 11/07/22 | | 32 | 7 | 14 | .500 | 3 | 6 | .500 | 4 | 5 | .800 | 1 | 11 | 12 12.0 | 2 | 0 | - 1 | 2 | 1 | 0 | 21 | 21.0 |
| FORDHAM | 11/11/22 | | 32 | 3 | 7 | .429 | 0 | 2 | .000 | 2 | 3 | .667 | 4 | 4 | 8 10.0 | 3 | 0 | 1 | 2 | 1 | 1 | 8 | 14.5 |
| SOUTH DAKOTA ST. | 11/16/22 | | 29 | 5 | 9 | .556 | 1 | 1 | 1.000 | 2 | 2 | 1.000 | 2 | 8 | 10 10.0 | 3 | 0 | 2 | 4 | 2 | 1 | 13 | 14.0 |
| vs Louisville | 11/21/22 | | 14 | 0 | 2 | .000 | 0 | 2 | .000 | 1 | 2 | .500 | 0 | 2 | 2 8.0 | 3 | 0 | 0 | 2 | 0 | 1 | 1 | 10.8 |
| vs Creighton | 11/22/22 | | 32 | 7 | 14 | .500 | 3 | 5 | .600 | 0 | 1 | .000 | 1 | 5 | 6 7.6 | 5 | 1 | 2 | 1 | 3 | 1 | 17 | 12.0 |
| Totals | | 0 | 139 | 22 | 46 | .478 | 7 | 16 | .438 | 9 | 13 | .692 | 8 | 30 | 38 7.6 | 16 | 1 | 6 | 11 | 7 | 4 | 60 | 12.0 |

TREVAN BRAZILE 2022-22 CAME CTATO



| • Led his team in Pts (ARK): | 0 (0) |
|--|--------|
| Led his team/ARK in Rebs: | 11 (4) |
| Led his team/ARK in Blk Shots: | 23 (3) |
| Double-figure Pts (ARK): | 8 (3) |
| Double-figure Rebs (ARK): | 3 (2) |
| • 20-pt gms – 30-pt gms: | 1 - 0 |
| • Gms with a 3PT Made (ARK): | 13 (3) |
| Gms with 3+ 3PT Made (ARK): | 2 (2) |
| • Gms with 3+ Blks (ARK): | 6 (1) |
| • Gms with 5+ Rebs (ARK): | 18 (4) |
| | |

BRAZILE'S PERSONAL BESTS

POINTS

vs North Dakota State (11/07/22) Season: 21 Career: 21 SEC: 11 vs North Dakota State (11/07/22) at LSU (02/26/22)

FG MADE

 Season:
 7 (2x)
 LAST vs Creighton (11/22/22)

 Career:
 7 (2x)
 LAST vs Creighton (11/22/22)

 SEC:
 5
 at LSU (02/26/22)

FG ATTEMPTED

 Season:
 14 (2x)
 LAST vs Creighton (11/22/22)

 Career:
 14 (2x)
 LAST vs Creighton (11/22/22)

 SEC:
 9
 at LSU (02/26/22)

3-POINT FG MADE

Season: 3 (2x) LAST vs Creighton (11/22/22)

Career: 3 (2x) LAST vs Creighton (11/22/22)

SEC: 1(7x) vs Georgia (03/05/22)

3-PT FG ATTEMPTS

vs North Dakota State (11/07/22) Season: 6 vs North Dakota State (11/07/22) at Georgia (02/02/22) Career: 6 SEC:

FT MADE

vs North Dakota State (11/07/22) Season: Career: 5 vs Ole Miss (03/09/22) SEC: vs Tennessee (02/22/22)

FT ATTEMPTED

vs North Dakota State (11/07/22) vs Alabama (01/08/22) vs Ole Miss (03/09/22) Season: 5 SEC: 5 Career: 7 REBOUNDS

Season: 12

vs North Dakota State (11/07/22) vs North Dakota State (11/07/22) Career: 12 SEC: 10 vs Georgia (03/05/22)

ASSISTS Season: 1(2x)

LAST - vs Fordham (11/11/22) vs Alabama (01/08/22) Career: 3 vs Alabama (01/08/22) SEC: **STEALS**

vs Fordham (11/11/22) Season: 1 Career: 2 (3x) last vs LSU)03/10/22) vs Texas A&M (01/15/22)

BLOCKED SHOTS

vs Creighton (11/22/22) vs Illinois (12/22/21) Season: 3 Career: 4 (2x) vs Georgia (03/05/22)

MINUTES

vs North Dakota State (11/07/22) Season: 32:20 Career: 32:20 vs North Dakota State (11/07/22)
SEC: 28:23 at LSU (02/26/22)

| | | | | | | | | TRE | VON | BRAZ | ILE C | AREER | STAT | ISTIC | S | | | | | | | | | | |
|-----------------|----|----|-----|------|----|-----|------|-----|------|------|-------|-------|------|-------|-----|-----|-----|------|---|-----|----|-----|-----|-----|------|
| Year | GP | GS | Min | Avg | FG | FGA | Pct | 3FG | 3FGA | Pct | FT | FTA | Pct | Off | Def | Tot | Avg | PF F | 0 | Ast | TO | Blk | Stl | Pts | Avg |
| 2021-22 (MIZZOU | 24 | 22 | 507 | 21.1 | 57 | 105 | .543 | 10 | 31 | .323 | 27 | 46 | .587 | 28 | 92 | 120 | 5.0 | 30 | 0 | 18 | 27 | 46 | 10 | 151 | 6.3 |
| 2022-23 (ARK) | 5 | 0 | 139 | 27.8 | 22 | 46 | .478 | 7 | 16 | .438 | 9 | 13 | .692 | 8 | 30 | 38 | 7.6 | 16 | 1 | 6 | 11 | 7 | 4 | 60 | 12.0 |
| CAREER | 29 | 22 | 646 | 22.3 | 79 | 151 | .523 | 17 | 47 | .362 | 36 | 59 | .610 | 36 | 122 | 158 | 5.4 | 46 | 1 | 24 | 38 | 53 | 5 | 211 | 7.3 |

NICK SMITH JR. G | Fr. | 6-5 | 185 | Jacksonville, Ark. | North Little Rock HS



Including 2022-23, has FOUR years of collegiate eligibility Major: Recreation a& Sport Management Born on April 18, 2004 in Jacksonville, Ark. The son of Nicholas Sr. and Candace Smith




SMITH'S PRESEASON HONORS

- John R. Wooden Award Preseason Watch List
- · NABC Division I Player of the Year Watch List
- Jersey Mike's Naismith Trophy Men's Player of the Year Preseason Watch List
- Jerry West Award Watch List
- All-American second team (CBSsports.com)
- · All-American third team (The Sporting News)
- · All-America fourth team (Blue Ribbon Magazine)
- National Newcomer of the Year (Blue Ribbon Magazine) · National Freshman of the Year (CBSSports.com)
- Jay Bilas Preseason Freshman All-America Team (ESPN.com)
- •#1 on ESPN.com national Impact Newcomer list
- •#2 on Andy Katz/NCAA.com national Impact Freshmen list
- •#2 on CBSsports.com national Impact Freshmen list
- SEC Freshman of the Year (CBSsports.com)
- SEC Freshman of the Year (Blue Ribbon Magazine)
- First Team All-SEC (media)
- · First Team All-SEC (coaches)
- First Team All-SEC (Blue Ribbon Magazine)
- · 2022 USA TODAY National High School Boy's Basketball Player of the Year
- The overall top rated high school prospect by 247Sports and consensus top-3 player in the country
- Top rated combo guard in the nation by 247Sports
- Top rated point quard in the nation by Rivals
- Top rated shooting guard in the nation by ESPN
- · Member of USA Basketball's 2022 USA Nike Hoop Summit Team
- 1 of 5 finalist for the Jersey's Mike's Naismith HS Boys Player of the Year
- Played in the McDonald's All-American and was co-MVP at the Jordan Brand Classic 27 points (5-of-7 3PT)
- 2022 Consensus 1st Team All-American (Jersey Mike's Naismith MaxPreps Sports Illustrated)
- 1 of the top 3-highest rated players to ever sign with Arkansas trailing Corliss Williamson (ranked #1 or #2 by all the recruiting services) and Al Jefferson (ranked #3 by 247Sports and #4 by Rivals in 2004).

2022-23 HIGHLIGHTS:

| | | | N N | CK | SMI | TH & | JR. | 2022 | 2-23 | GA | ME S | STA | TS | | | | | | | | | | |
|------------------|----------|---------|-----|-----|-----|------|-----|------|------|-----|------|-----|----|-----|-----|----|----|---|----|-----|-----|-----|-----|
| Opponent | Date | GS Min | FG | FGA | Pct | 3FG | 3A | Pct | FT | FTA | Pct | 0 | D | Tot | Avg | PF | F0 | A | T0 | Blk | StI | Pts | Avg |
| NORTH DAKOTA ST. | 11/07/22 | DNP-Inj | | | | | | | | | | | | | | | | | | | | | |
| FORDHAM | 11/11/22 | DNP-Inj | | | | | | | | | | | | | | | | | | | | | |
| SOUTH DAKOTA ST. | 11/16/22 | DNP-Inj | | | | | | | | | | | | | | | | | | | | | |
| vs Louisville | 11/21/22 | DNP-Inj | | | | | | | | | | | | | | | | | | | | | |
| vs Creighton | 11/22/22 | DNP-Inj | | | | | | | | | | | | | | | | | | | | 1 | |
| Totals | | | | | | | | | | | | | | | | | | | | | | | |



THE BASKETBALL HALL OF FAME









Including 2022-23, has THREE years of collegiate eligibility Major: Recreation & Sport Management Born on Sept. 24, 2001, in Jacksonville, Ark. The son Terrie Davis and grandson of Yvette Davis



Named the SEC First-Year Academic Honor Roll (2020-21) and the 2021-22 SEC Winter Academic Honor Roll ... Made the Department's Honor Roll (3.0-3.49 GPA) for Fall 2020, Spring 2021 and Fall of 2021.

The only current Razorback play in each of Arkansas' back-to-back Elite 8 runs.

2022-23 HIGHLIGHTS:

- Scored 18 in the season opener vs North Dakota State and was +20 ... Added five assists and three steals in the Fordham win.
- For the eighth time in his career, made multiple 3-pointers in the South Dakota State win (7x with 2 and once with 4)
- Played a key riole in holding Louisville's El Ellis to 11 points on 4-of-16 shooting

| | | | | ע | 11/1 | <u> </u> | <i>U</i> :A | ΤЫ | ZUZ | 2-63 | U. | IVI-R | <u> SUA</u> | ы | | | | | | | | | | |
|------------------|----------|----|-----|----|------|----------|-------------|----|------|------|-----|-------|-------------|----|-----|-----|-----|----|----|-----|-----|-----|-----|------|
| Opponent | Date | GS | Min | FG | FGA | Pct | 3FG | 3A | Pct | FT | FTA | Pct | 0 | D | Tot | Avg | PF | F0 | A | T0 | Blk | Stl | Pts | Avg |
| NORTH DAKOTA ST. | 11/07/22 | * | 39 | 6 | 14 | .429 | 0 | 2 | .000 | 6 | 8 | .750 | 0 | 6 | 6 | 6.0 | - 1 | 0 | 0 | 5 | - 1 | 2 | 18 | 18.0 |
| FORDHAM | 11/11/22 | * | 29 | 3 | 12 | .250 | 0 | 3 | .000 | 1 | 2 | .500 | 0 | 3 | 3 | 4.5 | 1 | 0 | 5 | 1 | 0 | 3 | 7 | 12.5 |
| SOUTH DAKOTA ST. | 11/16/22 | * | 33 | 5 | 10 | .500 | 2 | 5 | .400 | 1 | 2 | .500 | 0 | 2 | 2 | 3.7 | - 1 | 0 | 3 | 1 | 0 | 1 | 13 | 12.7 |
| vs Louisville | 11/21/22 | * | 31 | 1 | 4 | .250 | 0 | 3 | .000 | 0 | 0 | .000 | 0 | 0 | 0 | 2.8 | 4 | 0 | 5 | - 1 | 0 | 0 | 2 | 10.0 |
| vs Creighton | 11/22/22 | * | 39 | 3 | 9 | .333 | 1 | 4 | .250 | 2 | 2 | 1.000 | 0 | 3 | 3 | 2.8 | 4 | 0 | 2 | 0 | 0 | 1 | 9 | 9.8 |
| Totals | | 5 | 171 | 18 | 49 | .367 | 3 | 17 | .176 | 10 | 14 | .714 | 0 | 14 | 14 | 2.8 | 11 | 0 | 15 | 8 | 1 | 7 | 49 | 9.8 |

DAVANTE DAVIC 2022-22 CAME STATS



1 (3x)

 Season:
 39:04
 vs North Dakota State (11/07/22)

 Career:
 38:56
 vs Oklahoma (12/11/21)

 SEC:
 38:52
 vs Texas A&M (03/06/21)

SEC: **MINUTES**

| | | | | | | | | DA | VONT | E DAV | IS CA | REER | STATI | STICS | 5 | | | | | | | | | | |
|---------|----|----|------|------|-----|-----|------|-----|------|-------|-------|------|-------|-------|-----|-----|-----|------|---|-----|-----|-----|-----|-----|-----|
| Year | GP | GS | Min | Avg | FG | FGA | Pct | 3FG | 3FGA | Pct | FT | FTA | Pct | Off | Def | Tot | Avg | PF F | 0 | Ast | TO | Blk | Stl | Pts | Avg |
| 2020-21 | 30 | 17 | 716 | 23.9 | 109 | 229 | .476 | 2 | 13 | .154 | 34 | 45 | .756 | 36 | 98 | 134 | 4.5 | 70 | 0 | 64 | 48 | 5 | 35 | 254 | 8.5 |
| 2021-22 | 37 | 14 | 1021 | 27.6 | 114 | 266 | .429 | 20 | 74 | .270 | 58 | 82 | .707 | 42 | 96 | 138 | 3.7 | 95 | 1 | 102 | 67 | 0 | 35 | 306 | 8.3 |
| 2022-23 | 5 | 5 | 171 | 34.2 | 18 | 49 | .367 | 3 | 17 | .176 | 10 | 14 | .714 | 0 | 14 | 14 | 2.8 | 11 | 0 | 15 | 8 | 1 | 7 | 49 | 9.8 |
| TOTAL | 72 | 36 | 1908 | 26.5 | 241 | 544 | .443 | 25 | 104 | .240 | 102 | 141 | .723 | 78 | 208 | 286 | 4.0 | 176 | 1 | 181 | 123 | 6 | 77 | 609 | 8.5 |



Including 2022-23, has FOUR years of collegiate eligibility Major: TBA (Arts & Sciences) Born on Nov. 17, 2003 in Russellville, Ark. The son of Craig and Gail Pinion



- · McDonald's All-American Nominee
- Two-time (2021 and 2022) Arkansas Democrat-Gazette first team All-Arkansas Preps (all divisions)

2022-23 HIGHLIGHTS:

• Scored his first collegiate points versus Fordham and added his first collegiate steal.

| | | | | J | OSEP | H P | INI | ON | 2022 | 2-23 | GA | ME | 31/1 | S | | | | | | | | | | |
|------------------|----------|----|-----|----|-------|-----|-----|----|------|------|-----|-------|------|---|-----|-----|----|----|---|----|-----|-----|-----|-----|
| Opponent | Date | GS | Min | FG | FGA | Pct | 3FG | 3A | Pct | FT | FTA | Pct | 0 | D | Tot | Avg | PF | F0 | A | T0 | Blk | Stl | Pts | Avg |
| NORTH DAKOTA ST. | 11/07/22 | | 3 | 0 | 0.0 | 000 | 0 | 0 | .000 | 0 | 0 | .000 | 0 | 0 | 0 | 0.0 | 1 | 0 | 0 | 0 | 0 | 0 | 0 | 0.0 |
| FORDHAM | 11/11/22 | | 4 | 1 | 1 1.0 | 000 | 0 | 0 | .000 | 0 | 0 | .000 | 0 | 0 | 0 | 0.0 | 1 | 0 | 0 | 0 | 0 | 1 | 2 | 1.0 |
| SOUTH DAKOTA ST. | 11/16/22 | | 5 | 0 | 4 .0 | 000 | 0 | 3 | .000 | 2 | 2 | 1.000 | 0 | 0 | 0 | 0.0 | 1 | 0 | 0 | 0 | 0 | 0 | 2 | 1.3 |
| vs Louisville | 11/21/22 | | 4 | 0 | 1 .0 | 000 | 0 | 0 | .000 | 2 | 2 | 1.000 | 0 | 2 | 2 | 0.5 | 2 | 0 | 0 | 0 | 0 | 0 | 2 | 1.5 |
| vs Creighton | 11/22/22 | | 0 | 0 | 0 .0 | 000 | 0 | 0 | .000 | 0 | 0 | .000 | 0 | 0 | 0 | 0.4 | 0 | 0 | 0 | 0 | 0 | 0 | 0 | 1.2 |
| Totals | | 0 | 16 | 1 | 6 .1 | 167 | 0 | 3 | .000 | 4 | 4 | 1.000 | 0 | 2 | 2 | 0.4 | 5 | 0 | 0 | 0 | 0 | 1 | 6 | 1.2 |



NATIONAL RECRUITING RANKINGS

• #95 on the SI99 All-American list

• 247Composite *** #94 nation #23 SF *** #89 nation • ESPN #17 SG *** #131 nation Rivals #33 SF 247Sports *** #142 nation #32 SF

PINION'S PERSONAL BESTS

POINTS

Season: 2 (2x) LAST: vs South Dakota St (11/16/22) SEC:

FG MADE

Season: 1 vs Fordham (11/11/22)

FG ATTEMPTED

Season: 4 vs South Dakota State (11/16/22)

3-POINT FG MADE

Season: --

3-PT FG ATTEMPTS

vs South Dakota State (11/16/22) Season: 3

SEC:

FT MADE

Season: 2 (2x) LAST vs Louisville (11/21/22) SEC:

FT ATTEMPTED

Season: 2 (2x) LAST vs Louisville (11/21/22)) SEC:

REBOUNDS

Season: --

ASSISTS

Season: SEC:

STEALS

Season: 1 vs Fordham (11/11/22)

SEC:

BLOCKED SHOTS

Season: --SEC:

MINUTES

Season: 3:32 vs Fordham (11/11/22)

SEC:

JALEN GRAHAM 2022-23 GAME STATS

0 .000

.000

FT FTA Pct | 0

.000

Min | FG FGA Pct | 3FG 3A Pct

250



Including 2022-23, has TWO years of collegiate eligibility Major: Sociology Born on Born on April 4, 2001 in Le Grand, Calif.

The son Susie Graham

02/05/22 • UCLA

D Tot Avg | PF FO

6 5.0

3 0



16 pts 10 reb

A TO BIK StI | Pts Avg

Joined the Razorback program after playing three seasons at Arizona State. Graham has two years of eligibility remaining ... Played in 73 career games at Arizona State, including 43 starts, and tallied 546 career points (7.0 avg.) with 315 career rebounds (4.4 avg.). He additionally recorded 90 blocked shots (1.2 per game).

2022-23 HIGHLIGHTS):

Opponent NORTH DAKOTA ST.

FORDHAM South Dakota St.

vs Louisville vs Creighton **Totals**

Date

11/07/22

11/11/22 11/16/22 11/21/22 11/22/22

GS

DNP

- Did not play in the opener and did not check into the Fordham game until the 11:29 mark of the second half ... Finished with 10 points (5-of-7 FG) with four rebounds and an assist in 11:21 minutes played.
- Only played eight minutes verrsus South Dakota State but pulled down six rebounds five defensive.

| DOORIF-DOORI | .£5 (4 |) |
|-----------------------------|--------|--------|
| SOPHOMORE (at ASU) | | (3) |
| 01/25/21 • at Arizona State | 14 pts | 11 reb |
| 02/14/21 • at Oregon State | 14 pts | 11 reb |
| 02/27/21 • WASHINGTON STATE | 11 pts | 12 reb |
| | | |



| • Led his team in Pts (ARK): | 3 (0) |
|--|----------|
| Led his team in Rebs (ARK): | 14 (0) |
| Led his team in Assists (ARK): | 3 (0) |
| Double-figure Pts (ARK): | . 25 (0) |
| Double-figure Rebs (ARK): | 4 (0) |
| 20-pt gms – 30-pt gms (ARK):0 | - 0 (0) |
| Gms with a 3PT Made (ARK): | 1 (0) |
| Gms with 3+ Assists (ARK): | 10 (0) |
| Gms with 3+ Blks (ARK): | 7 (0) |
| Gms with 5+ Rebs (ARK): | 28 (1) |

PERSONAL BESTS

| POINTS | |
|------------|----------------------------|
| Season: 10 | |
| Career: 19 | vs Southern Cal (02/03/22) |
| SEC: | |

FG MADE

| Season: | 5 vs | Fordham (| 11/11/22) |
|---------|------|-----------|----------------|
| Career: | 9 vs | Southern | Cal (02/03/22) |
| CEC. | | | |

FG ATTEMPTED

| 2692011. | 1 | | 1dIII (11/11/2 | | |
|----------|---------|---------|----------------|-----|------------|
| Career: | 14 (2x) | LAST vs | Southern | Cal | (02/03/22) |

3-POINT FG MADE

| Career: | 1 | vs Oregon (02/17/22) |
|---------|---|---|
| SEC: | | • |

3-PT FG ATTEMPTS

| Career: SEC: | 2 (2x) | last vs | Oregon | (02/17/22) |
|-----------------|--------|---------|--------|------------|
| JEU. | | | | |

FT MADE

Career: 6 (2x) last vs Stanford (03/05/22) SEC:

FT ATTEMPTED

Career: 8 (2x) last vs Stanford (03/05/22) SEC:

REBOUNDS

| Season: | 6 | vs South Dakota State (11/16/22) |
|---------|----|----------------------------------|
| Career: | 12 | vs Washington State (02/27/21) |
| SEC: | | • |

| MJJIJ I J | |
|-----------|-----------------------|
| Season: 1 | vs Fordham (11/11/22) |
| Career: 6 | vs UCLA (02/05/22) |
| SEC: | |

STEALS

Season:

Career: 3 (3x) last at Southern Cal (01/24/22)

BLOCKED SHOTS

| Season: | | |
|---------|---|------------------------|
| Career: | 5 | vs Colorado (11/08/19) |
| CEU. | | |

MINUTES

| Season: | | vs Foranam (II/II/22) |
|---------|-------|-----------------------|
| Career: | 39:36 | vs UCLA (02051/22) |
| CEU. | | |

| | | | | | | | | | | | | | | | | | | 21 | :C: | | | | | | |
|---------------|----|----|------|------|-----|-----|------|-----|-------|------|------|------|-------|-------|-----|-----|-----|-----|-----|-----|-----|-----|-----|-----|-----|
| | | | | | | | | JA | LEN (| RAHA | M CA | REER | STATI | STICS | 5 | | | | | | | | | | |
| Year | GP | GS | Min | Avg | FG | FGA | Pct | 3FG | 3FGA | Pct | FT | FTA | Pct | Off | Def | Tot | Avg | PF | F0 | Ast | TO | Blk | Stl | Pts | Avg |
| 2019-20 (ASU) | 28 | 2 | 304 | 10.9 | 42 | 61 | .689 | 0 | 0 | .000 | 5 | 14 | .357 | 34 | 43 | 77 | 2.8 | 49 | 0 | 11 | 21 | 29 | 6 | 89 | 3.2 |
| 2020-21 (ASU) | 21 | 19 | 512 | 24.4 | 72 | 131 | .550 | 0 | 1 | .000 | 26 | 45 | .578 | 37 | 69 | 106 | 5.0 | 68 | 4 | 9 | 27 | 34 | 9 | 170 | 8.1 |
| 2021-22 (ASU) | 29 | 22 | 682 | 23.5 | 124 | 255 | .486 | 1 | 18 | .056 | 38 | 72 | .528 | 35 | 97 | 132 | 4.6 | 85 | 2 | 50 | 52 | 27 | 23 | 287 | 9.9 |
| 2022-23 (ARK) | 3 | 0 | 25 | 8.3 | 10 | 16 | .625 | 0 | - 1 | .000 | 0 | 2 | .000 | 5 | 6 | 11 | 3.7 | 5 | 0 | 1 | 4 | 0 | 0 | 20 | 6.7 |
| CAREER | 81 | 43 | 1523 | 18.8 | 203 | 463 | .438 | 1 | 120 | .008 | 69 | 133 | .519 | 111 | 215 | 326 | 4.0 | 207 | 6 | 71 | 104 | 90 | 38 | 476 | 5.9 |




Including 2022-23, has FOUR years of collegiate eligibility Major: TBA (Education) Born on Oct. 26, 2003 in Mobile, Ala. The son of Barry Sr. and Heather Dunning





- Two-time Gatorade Alabama Player of the Year (2021 & '22)
- 2022 MaxPreps Alabama Player of the Year
- Rated #1 player in the state of Alabama by ESPN, 247Composite, 247Sports
- 2022 Alabama Mr. Basketball and 1st team All-State by the Alabama Sports Writers Association

2022-23 HIGHLIGHTS:



#134 nation

#36 SF

Rivals

| | | | - 3 | AR | RY | DUN | NIN | G J | R. 20 |)22- | 23 | GAM | E SI | Δ | rs | | | | | | | | | |
|------------------|----------|------|-----|-----------|-----|------|-----|-----|-------|------|-----|------|------|---|-----|-----|----|----|-----|----|-----|-----|-----|-----|
| Opponent | Date | GS M | in | FG | FGA | Pct | 3FG | 3A | Pct | FT | FTA | Pct | 0 | D | Tot | Avg | PF | F0 | l A | T0 | Blk | Stl | Pts | Avg |
| NORTH DAKOTA ST. | 11/07/22 | | 9 | 0 | 1 | .000 | 0 | 0 | .000 | 0 | 0 | .000 | 0 | 0 | 0 | 0.0 | 0 | 0 | 0 | 0 | 0 | 1 | 0 | 0.0 |
| FORDHAM | 11/11/22 | | 3 | 0 | 0 | .000 | 0 | 0 | .000 | 0 | 0 | .000 | 0 | 0 | 0 | 0.0 | 1 | 0 | 0 | 0 | 0 | 0 | 0 | 0.0 |
| SOUTH DAKOTA ST. | 11/16/22 | | 6 | 0 | 1 | .000 | 0 | 1 | .000 | 0 | 0 | .000 | 0 | 0 | 0 | 0.0 | 1 | 0 | 0 | 0 | 0 | 0 | 0 | 0.0 |
| vs Louisville | 11/21/22 | | 3 | 0 | 0 | .000 | 0 | 0 | .000 | 0 | 0 | .000 | 0 | 0 | 0 | 0.0 | 0 | 0 | 0 | 0 | 0 | 0 | 0 | 0.0 |
| vs Creighton | 11/22/22 | DN | IP | | | | | | | | | | | | | | | | | | | | | |
| Totals | | 0 2 | 21 | 0 | 2 | .000 | 0 | - 1 | .000 | 0 | 0 | .000 | 0 | 0 | 0 | 0.0 | 2 | 0 | 0 | 0 | 0 | - 1 | 0 | 0.0 |

| DUNNI POINTS | NG'S PERSONAL BESTS |
|---------------------------------|----------------------------------|
| Season: SEC: | |
| FG MADE Season: SEC: | |
| FG ATTE Season: 1(2) SEC: | |
| 3-POINT Season: SEC: | FG MADE |
| Season: 1 | vs South Dakota State (11/16/22) |
| FT MADE Season: SEC: | I . |
| FT ATTE Season: SEC: | MPTED |
| REBOUN Season: SEC: | DS |
| ASSISTS Season: SEC: | |
| STEALS Season: 1 SEC: | vs North Dakota State (11/07/22) |
| BLOCKEI Season: SEC: | D SHOTS |
| MINUTES Season: 8:31 SEC: | vs North Dakota State (11/07/22) |

| | BARRY DUNNING JR. CAREER STATISTICS | | | | | | | | | | | | | | | | | | | | | | | |
|---------|-------------------------------------|----|-----|-----|----|-----|-----|-----|------|-----|----|-----|-----|-----|-----|-----|-----|-------|----|-----|------|-------|-----|-----|
| Year | GP | GS | Min | Avg | FG | FGA | Pct | 3FG | 3FGA | Pct | FT | FTA | Pct | 0ff | Def | Tot | Avg | PF F0 | As | t T | O BI | k Stl | Pts | Avg |
| 2022-23 | 1 | Λ | 21 | 5.3 | Λ | 2 | በበበ | 0 | 1 | በበበ | Λ | | በበበ | Λ | Λ | Λ | 0.0 | 2 0 | | 1 | n 1 | 1 | Τ Λ | 00 |



Including 2022-23, has FOUR years of collegiate eligibility
Major: TBA (Arts & Sciences)
Born on Mar. 3, 2004 in Dallas, Texas.
The son of John and Sandra Walsh



• On the 2022-23 Julius Erving Award Watch List, which goes to the nation's top small forward

- Consensus top 25 player overall, top-7 small forward and 5-Star
- Played in the McDonald's All-American and Jordan Brand Classic games
- All-American: MaxPreps (3rd team) Sports Illustrated (3rd team) Jersey Mike's Naismith (HM)

JULIUS ERVING AWARD

2022-23 HIGHLIGHTS

- Only played 18:20 due to foul trouble (and fouling out) in his collegiate debut (North Dakota State) ... However, tuied for hie team lead with three aassists ... Was 1-of-1 FG and 2-of-2 FT.
- · Was poised for a break-oout game vs South Dakota State, but left the game early in the secondhalf with an ankle injury.



| NATIONAL RECRUIT | TING RANKI | NGS |
|-----------------------|--------------|-------|
| #25 on the SI99 All-A | merican list | |
| ESPN **** | #11 nation | #4 S |
| 247Composite **** | #18 nation | #7 S |
| 247Sports **** | #19 nation | #7 SI |
| Divelo 11111 | #24 nation | 47 C |

| • Led ARK in Pts:0 |
|--|
| • Led ARK in Rebs:0 |
| • Led ARK in Assists:1 |
| Led ARK in Blocked Shots:0 |
| • Double-figure Pts:2 |
| • Double-figure Rebs:0 |
| • 20-pt gms - 30-pt gms:0 - 0 |
| • Gms with a 3PT Made:3 |
| • Gms with 3+ Assists:1 |
| • Gms with 3+ Steals:1 |
| • Gms with 3+ Blks:0 |
| • Gms with 5+ Rebs:0 |

| | | | | J | ORD | AN | WAL | SH | 202 | 2-23 | GA | ME S | 37/1 | S | | | | | | | | | | |
|------------------|----------|----|-----|----|-----|-------|-----|----|------|------|-----|-------|------|-----|-----|-----|----|----|---|-----|-----|-----|-----|-----|
| Opponent | Date | GS | Min | FG | FGA | Pct | 3FG | 3A | Pct | FT | FTA | Pct | 0 | D | Tot | Avg | PF | F0 | A | T0 | Blk | StI | Pts | Avg |
| NORTH DAKOTA ST. | 11/07/22 | | 18 | 1 | 1 | 1.000 | 0 | 0 | .000 | 2 | 2 | 1.000 | 0 | 2 | 2 | 2.0 | 5 | 1 | 3 | 0 | 0 | 0 | 4 | 4.0 |
| FORDHAM | 11/11/22 | * | 21 | 5 | 7 | .714 | 0 | 2 | .000 | 2 | 3 | .667 | 1 | 3 | 4 | 3.0 | 3 | 0 | 1 | - 1 | 0 | 0 | 12 | 8.0 |
| SOUTH DAKOTA ST. | 11/16/22 | * | 16 | 4 | 7 | .571 | 2 | 4 | .500 | 0 | 1 | .000 | 0 | - 1 | - 1 | 2.3 | 0 | 0 | 1 | 1 | 1 | 3 | 10 | 8.7 |
| vs Louisville | 11/21/22 | * | 28 | 2 | 6 | .333 | 2 | 5 | .400 | 1 | 2 | .500 | 0 | 2 | 2 | 2.3 | 3 | 0 | 2 | 2 | 0 | 1 | 7 | 8.3 |
| vs Creighton | 11/22/22 | * | 36 | 1 | 5 | .200 | 1 | 2 | .500 | 2 | 2 | 1.000 | 0 | 3 | 3 | 2.4 | 3 | 0 | 2 | 2 | 0 | 1 | 5 | 7.6 |
| Totals | | 4 | 119 | 13 | 26 | .500 | 5 | 13 | .385 | 7 | 10 | .700 | 1 | 11 | 12 | 2.4 | 14 | 1 | 9 | 6 | 1 | 5 | 38 | 7.6 |

| W | | 'S PERSONAL BESTS |
|---|------------------|---|
| POIN' Season: SEC: | 12 | vs Fordham (11/11/22) |
| FG M. Season: SEC: | ADE 5 | vs Fordham (11/11/22) |
| FG AT Season: SEC: | 7 (2x) | PTED LAST: vs South Dakota St (11/16/22) |
| 3-PO I Season: SEC: | 2 (2x) | G MADE LAST vs Louisville (11/21/22) |
| 3-PT Season: SEC: | FG A | rtempts vs Louisville (11/21/22) |
| FT MA Season: SEC: | | LAST - vs Fordham (11/11/22) |
| FT AT Season: SEC: | TEM 1 | PTED vs Fordham (11/11/22) |
| REBO Season: SEC: | UNDS 4 | vs Fordham (11/11/22) |
| ASSIS Season: SEC: | 3 3 | vs North Dakota State (11/07/22) |
| STEA Season: SEC: | LS 3 | vs South Dakota State (11/16/22) |
| BLOC Season: SEC: | KED ! | SHOTS vs South Dakota State (11/16/22) |
| MINU Season: | TES 36:04 | vs Vreighton (11/22/22)) |

SEC:

| | | | | | | | | JO | RDAN | WALS | SH CA | REER | STATI | STICS | 3 | | | | | | | | | |
|---------|----|----|-----|------|----|-----|-----|-----|------|------|-------|------|-------|-------|-----|-----|-----|-------|-----|-----|-----|-----|-----|-----|
| Year | GP | GS | Min | Avg | FG | FGA | Pct | 3FG | 3FGA | Pct | FT | FTA | Pct | Off | Def | Tot | Avg | PF F0 | Ast | TO | Blk | Stl | Pts | Avg |
| 2022-23 | 5 | 1 | 110 | 23 B | 12 | 26 | 500 | 5 | 12 | 202 | 7 | 10 | 700 | 1 | 11 | 12 | 2 / | 1/1 1 | ٥ | - 6 | 1 | - 5 | 38 | 76 |

Date

11/07/22 11/11/22

11/22/22

NORTH DAKOTA ST. FORDHAM

SOUTH DAKOTA ST.

vs Creighton

Min

FG FGA Pct | 3FG

.800 .571

.667 .500

MAKHI MITCHELL 2022-23 GAME STATS

.000 .000 .000 .000

FT FTA Pct

.000

.000

D Tot Avg

3A Pct



Including 2022-23, has TWO years of collegiate eligibility Major: Food, Nutrition & Health Born on Jan. 31, 2000 in Washington, D.C. The son of Maria Mitchell



Makhi (Ma-KAI) Mitchell joined the Razorback squad with his twin Makhel for 2022-23 after playing two seasons at Rhode Island and one at Maryland ... Has two seasons of eligibility remaining ... Is the older of the twins by two minutes.

2022-23 HIGHLIGHTS:

- Made 4-of-5 FG and tied his career high with three steals in the season opener vs North Dakota State.
- Tied his brother for the team lead with a season-high six rebounds versus Louisville.

| SOPHOMORE (at URI) | | (1) |
|--------------------------------|--------|--------|
| 12/02/20 • SETON HALL | 11 pts | 11 reb |
| | | |
| JUNIOR (at URI) | | (7) |
| 11/12/21 • BRYANT | 11 pts | 18 reb |
| 11/27//21 • GEORGIA STATE | 10 pts | 12 reb |
| 12/13/21 • at Milwaukee | 16 pts | 10 reb |
| 01/28/2 • at Dayton | 12 pts | 11 reb |
| 02/05/22 • UMÁSS | 13 pts | 13 reb |
| 02/12/22 • DAVIDSON | 16 pts | 11 reb |
| 02/19/2 • at George Washington | 13 nts | 10 reh |

DOUBLE-DOUBLES (8)



| • Led his team in Pts (ARK): 4 (0) |
|--|
| • Led his team in Rebs (ARK):18 (1) |
| Led his team in Assists (ARK): 4 (0) |
| Led his team in Blk Shots (ARK):15 (1) |
| • Double-figure Pts (ARK):19 (0) |
| • Double-figure Rebs (ARK):11 (0) |
| • 20-pt gms – 30-pt gms (ARK):0 - 0 |
| • Gms with a 3PT Made (ARK): 7 (0) |
| • Gms with 3+ Assists (ARK): 6 (0) |
| • Gms with 3+ Blks (ARK): 6 (0) |
| • Gms with 3+ Steals (ARK): 4 (2) |
| • Gms with 5+ Rebs (ARK): 28 (1) |

MAKHI'S PERSONAL BESTS

LAST - vs Fordham (11/11/22) vs vs American Int'l (01/02/22) Season: 8 (2x)
Career: 19

FG MADE

Season: 4 (2x) LAST - vs Fordham (11/11/22)
Career: 7 (2x) last American Int" (01/02/22)
SEC:

FG ATTEMPTED

vs Fordham (11/11/22) at VCU (02/08/22) Career: 12

3-POINT FG MADE

Career: 1 (7x) last vs Duquesne (03/09/22)

3-PT FG ATTEMPTS

Career: 3 SEC: at Saint Joseph's (03/05/22)

FT MADE

Career: 8 vs George Mason (11/22/19)

FT ATTEMPTED

Career: 12 (2x) last vs G. Washington (01/22/22)

REBOUNDS

vs Louisville (11/21/22) vs Bryant (11/21/21) Season: 6 Career: 18

ASSISTS

vs South Dakota State (11/16/22) at UMass (01/15/22) Season: 2 Career: 8

STEALS

Season: 3 (2x) LAST - vs Fordham (11/11/22) Career: 3 (4x) LAST - vs Fordham (11/11/22)

BLOCKED SHOTS

vs Fordham (11/11/22) Season: vs Saint Louis (03/03/22) Career: 6

MINUTES

Season: 25.21 vs Fordham (11/11/22)
Career: 30:39 at Geo Washington (02/19/22)
SEC:

| | | | | | | | | MA | KHI N | HITCHE | LL CA | REER | STAT | ISTIC | S | | | | | | | | | | |
|---------------|----|----|------|------|-----|-----|------|-----|-------|--------|-------|------|------|-------|-----|-----|-----|-----|----|-----|-----|-----|-----|-----|-----|
| Year | GP | GS | Min | Avg | FG | FGA | Pct | 3FG | 3FGA | Pct | FT | FTA | Pct | 0ff | Def | Tot | Avg | PF | F0 | Ast | TO | Blk | Stl | Pts | Avg |
| 2019-20 (MD) | 12 | 6 | 111 | 9.2 | 12 | 34 | .353 | 0 | 0 | .000 | 12 | 22 | .545 | 10 | 29 | 39 | 3.3 | 19 | 0 | 2 | 8 | 8 | 2 | 36 | 3.0 |
| 2020-21 (URI) | 7 | 2 | 112 | 16.1 | 12 | 26 | .462 | 0 | 0 | .000 | 17 | 28 | .607 | 6 | 28 | 34 | 4.9 | 22 | 1 | 2 | 10 | 4 | 4 | 41 | 5.9 |
| 2021-22 (URI) | 31 | 27 | 749 | 24.1 | 121 | 232 | .522 | 7 | 23 | .304 | 59 | 113 | .522 | 50 | 175 | 225 | 7.3 | 91 | 2 | 48 | 87 | 43 | 30 | 308 | 9.9 |
| 2022-23 (ARK) | 5 | 5 | 87 | 17.4 | 13 | 22 | .591 | 0 | 0 | .000 | 2 | 5 | .400 | 8 | 11 | 19 | 3.8 | 16 | 0 | 7 | 6 | 3 | 8 | 28 | 5.6 |
| CAREER | 55 | 40 | 1059 | 19.3 | 158 | 314 | .503 | 7 | 23 | .304 | 90 | 168 | .536 | 74 | 243 | 317 | 5.8 | 148 | 3 | 59 | 111 | 58 | 44 | 413 | 7.5 |

KAMANI JOHNSON 2022-23 GAME STATS

FT FTA

Pct | 0

.000

Pct .000 .000 .000

Pct | 3FG 3A

.000

.333



Including 2022-23, has ONE year of collegiate eligibility Major: Communications Born on Mar. 10, 2000 in Brooklyn, N.Y. The son of Makini Campbell



Played his first two seasons at Little Rock ... Sat out 2020-21 at Arkansas as a transfer ... Played 26 games with one start for the Razorbacks in 2021-22 ... Was third team All-Sun Belt in 2020 ... Among the Sun Belt and NCAA leaders in rebounding and free throws attempted.

Min | FG FGA

10 3

DNP DNP

22

Date

11/07/2

11/11/22

11/16/22 11/21/22 11/22/22

Opponent NORTH DAKOTA ST.

SOUTH DAKOTA ST.

vs Louisville

vs Creighton

Totals

2022-23 HIGHLIGHTS:

DOUBLE-DOUBLES (4)

SOPH (4) @ LITTLE ROCK

11/27/19 • ALCORN STATE 17 pts 12 reb 01/02/20 • TEXAS STATE 15 pts 10 reb 01/04/20 • UT ARLINGTON 30 pts 13 reb 02/22/20 • at Arkansas St. 32 pts 16 reb

| VL | | LU | uı | ווח | lulia | us . |
|----|-----|-------|-----|-----|-------|------|
| Λ. | Rac | k-tn- | Rac | ·kı | тат | ρς |

D Tot Avg 0 0 0.0

PF FO

0



| II M |
|---|
| • Led his team in Pts (ARK): 5 (0) |
| • Led his team in Rebs (ARK):12 (2) |
| Led his team in Assists (ARK): 7 (0) |
| Led his tm in PT•REB Same Gm (ARK): 3 (0) |
| • Led his tm in P•R•A Same Gm (ARK): 2 (0) |
| Double-figure Pts (ARK): 20 (0) |
| Double-figure Rebs (ARK): 7 (0) |
| • 20-pt gms (ARK): 3 (0) |
| • 30-pt gms (ARK): 2 (0) |
| • Gms with a 3PT Made (ARK): 0 (0) |
| • Gms with 3+ Assists (ARK):17 (0) |
| • Gms with 5+ Rebs (ARK):41 (0) |

JOHNSON'S PERSONAL BESTS

POINTS

Season: at Arkansas State (02/22/20) last vs Miss State (02/05/22) **Career: 32** SEC: 7 (2 7 (2x)

FG MADE

| 2692011 | | |
|---------|---|---------------------------------|
| Career: | 9 | at Arkansas State (02/22/20) |
| SEC: | 3 | vs Mississinni State (02/05/22) |

FG ATTEMPTED

vs Fordham (11/11/22) **at Memphis (11/20/19)** vs Mississippi State (02/05/22)) Season: Career: 13

3-PT FG ATT

Season: Career: 1 (2x) last at Memphis (11/20/19)

FT MADE

Season: Career: 14 at Arkansas State (02/22/20) at Texas A&M (01/08/22)

FT ATTEMPTED

Season: 2 vs Fordham (11/11/22) at Arkansas State (02/22/20) Career: 16 at Tennessee (03/05/22)

REBOUNDS

vs South Dakota State (11/16/22 Season: at Arkansas State (02/22/20) last at Tennessee (03/05/22) **Career: 20** SEC: 8 (2 8 (2x)

ASSISTS

Season: vs App State (02/01/20) Career: 6 vs Mississippi State (02/05/22) SEC:

STEALS

vs North Daokta State (011/07/22) vs Arkansas State (02/02/19) last vs Kentcuky (02/26/22) Season: 1 **Career: 3** SEC: 1 (2x)

BLOCKED SHOTS

Season: **vs Elon (12/21/21)** at Texas A&M (01/08/22) Career: 3 SEC:

MINUTES

vs North Daokta State (011/07/22) Season: Career: 38:42 vs UT Arlington (01/04/20)
SEC: 18:30 at Texas A&M (01/08/22)

| | | | | | | | | KAM | ANI . | JOHNS | SON C | AREE | R STAT | ISTIC | CS | | | | | | | | | | |
|----------------|----|----|------|------|-----|-----|------|-----|-------|-------|-------|------|--------|-------|-----|-----|-----|-----|----|-----|-----|-----|-----|-----|------|
| Year | GP | GS | Min | Avg | FG | FGA | Pct | 3FG | 3FGA | Pct | FT | FTA | Pct | Off | Def | Tot | Avg | PF | F0 | Ast | TO | Blk | StI | Pts | Avg |
| 2018-19 (UALR) | 27 | 15 | 519 | 19.2 | 53 | 96 | .552 | 0 | 1 | .000 | 33 | 65 | .508 | 51 | 79 | 130 | 4.8 | 85 | 5 | 37 | 41 | 13 | 14 | 139 | 5.1 |
| 2019-20 (UALR) | 31 | 28 | 860 | 27.7 | 98 | 191 | .513 | 0 | 1 | .000 | 144 | 198 | .727 | 94 | 113 | 207 | 6.7 | 99 | 5 | 68 | 67 | 15 | 23 | 340 | 11.0 |
| 2021-22 (ARK) | 26 | 1 | 203 | 7.8 | 18 | 29 | .621 | 0 | 0 | .000 | 23 | 43 | .535 | 34 | 35 | 69 | 2.7 | 37 | 0 | 7 | 16 | 10 | 6 | 59 | 2.3 |
| 2022-23 (ARK) | 3 | 1 | 22 | 7.3 | 1 | 4 | .250 | 0 | 0 | .000 | 0 | 2 | .000 | 4 | 1 | 5 | 1.7 | 5 | 0 | 0 | 4 | 0 | 2 | 2 | 0.7 |
| CAREER | 87 | 45 | 1604 | 18.4 | 170 | 320 | .531 | 0 | 2 | .000 | 200 | 308 | .649 | 183 | 228 | 411 | 4.7 | 226 | 10 | 112 | 128 | 38 | 45 | 540 | 6.2 |



Including 2022-23, has TWO years of collegiate eligibility Major: Food, Nutrition & Health Born on Jan. 31, 2000 in Washington, D.C. The son of Maria Mitchell



Makhel (Ma-Kale) Mitchell joined the Razorback squad with his twin Makhi for 2022-23 after playing two seasons at Rhode Island and one at Maryland ... Has two seasons of eligibility remaining ... Is the younger of the twins by two minutes.

2022-23 HIGHLIGHTS:

• Tied his brother with a game and season-high six rebounds ... Also scored a season-high 12 points, making 4-of-5 FG - all four on dubks -and making 4-of-6 at the line.

| DOU | IRI F | -DA | IIRI | FS (| /Δ1 |
|-----|-------|-----|------|------|-----|
| DUU | JULL | -vv | UDL | LJI | ~ |

| SOPHOMORE (at URI) | | | (3) |
|-------------------------|------|-------|--------|
| 01/16/21 • GEORGE MASON | ^ 14 | 1 pts | 10 reb |
| 01/20/21 • at Duquesne | ^ 16 | ó pts | 11 reb |
| 02/16/21 • DAYTON | 16 | ó pts | 12 reb |
| | | • | |

02/08/22 • at VCU 12 pts 10 reb ^ - Consecutive games

| ELI IE | |
|-----------------------------|----------------|
| | |
| | |
| | |
| 1.0 | |
| - 6 | RAZORDACKS |
| | |
| | |
| | |
| | 1 |
| Led his | team in Pts:13 |

| The second secon | |
|--|---|
| • Led his team in Pts: • Led his team in Rebs: | |
| • Led his team in Assists: | 8 |
| Led his team in Blocked Shots: CAREER: Double-figure Pts: | |
| Double-figure Rebs: | 4 |
| 20-pt gms - 30-pt gms: Gms with a 3PT Made: | |
| Gms with 3+ Assists: | 4 |
| Gms with 3+ Blks:Gms with 5+ Rebs: | |
| One-intil C- Resolution | |

MAKHEL'S PERSONAL BESTS

POINTS Season: 12

vs Louisville (11/21/22)

Career: 19 vs American Int'l (01/02/22)

FG MADE

Season: 4 vs Louisville (11/21/22)
Career: 7 (2x) last vs American Int"I (01/02/22)
SEC:

FG ATTEMPTED

vs Louisville (11/21/22) at VCU (02/08/22) Career: 12

3-POINT FG MADE

Career: 1 (7x) last vs Duquesne (03/09/22) SEC:

3-PT FG ATTEMPTS

Season: Career: 3 SEC: at Saint Joseph's (03/05/22)

FT MADE

Season

Career: 8 vs George Mason (11/22/19)

FT ATTEMPTED

Season: 4 vs Louisville (11/21/22)
Career: 12 (2x) last vs G. Washington (01/22/22)
SEC:

REBOUNDS

vs Louisville (11/21/22) vs Bryant (11/21/21) Season: Career: 18 SEC:

ASSISTS

vs Louisville (11/21/22) at UMass (01/15/22) Season: Career: 8

SEC: **STEALS**

Season: 2 vs Louisville (11/21/22)
Career: 3 (2x) last at VCU (02/08/22)
SEC:

BLOCKED SHOTS

Season: 2 (2x) LAST vs Creighton (11/22/22)
Career: 6 vs Saint Louis (03/03/22)

MINUTES

Season: 20:10 vs Louisville (11/21/22)
Career: 30:39 at Geo Washington (02/19/22)
SEC:

| Opponent | Date | GS | Min | FG | FGA | Pct | 3FG | 3A | Pct | FT | FTA | Pct | 0 | D | Tot | Avg | PF | FO | A | T0 | Blk | StI | Pts | Avg |
|------------------|----------|----|-----|----|--------------|------|-----|----|------|--------|-------------|------|--------|--------------|--------------|-----|--------|----|-------------|----|-----|-------------|---------------|-----|
| NORTH DAKOTA ST. | 11/07/22 | | DNP | | | | | | | | | | | | | | | | | | | | | |
| FORDHAM | 11/11/22 | | 4 | 0 | 1 | .000 | 0 | 0 | .000 | 0 | 0 | .000 | 0 | 0 | 0 | 0.0 | 0 | 0 | 0 | 1 | 0 | 1 | 0 | 0.0 |
| SOUTH DAKOTA ST. | 11/16/22 | | 6 | 0 | 1 | .000 | 0 | 0 | .000 | 0 | 0 | .000 | 0 | 3 | 3 | 1.5 | 2 | 0 | 1 | 1 | 0 | 1 | 0 | 0.0 |
| vs Louisville | 11/21/22 | | 20 | 4 | 5 | .800 | 0 | 0 | .000 | 4 | 6 | .667 | 0 | 6 | 6 | 3.0 | 2 | 0 | 3 | 0 | 2 | 2 | 12 | 4.0 |
| vs Creighton | 11/22/22 | | 7 | 2 | 3 | .667 | 0 | 0 | .000 | 0 | 1 | .000 | 1 | 2 | 3 | 3.0 | 0 | 0 | 0 | 0 | 2 | 0 | 4 | 4.0 |
| Totals | | 0 | 37 | 6 | 10 | .600 | 0 | 0 | .000 | 4 | 7 | .571 | 1 | 11 | 12 | 3.0 | 4 | 0 | 4 | 2 | 4 | 4 | 16 | 4.0 |
| | | 0 | 7 | 2 | 5 3 10 | .667 | 0 | 0 | .000 | 0 4 | 6 1 7 | .000 | 1 1 | 6 2 11 | 6 3 12 | | 0 4 | 0 | 3 0 4 | 0 | 2 4 | 2 0 4 | 12 4 16 | 4 |

MAHKEL MITCHELL 2022-23 GAME STATS

| | | | | | | | | MAK | HEL | MITCH | ELL C | AREE | R STAT | TISTI | S | | | | | | | | | | |
|---------------|----|----|-----|------|-----|-----|------|-----|------|-------|-------|------|--------|--------------|-----|-----|-----|-----|----|-----|----|-----|-----|-----|------|
| Year | GP | GS | Min | Avg | FG | FGA | Pct | 3FG | 3FGA | Pct | FT | FTA | Pct | Off | Def | Tot | Avg | PF | FO | Ast | TO | Blk | Stl | Pts | Avg |
| 2019-20 (MD) | 10 | 0 | 67 | 6.7 | 4 | 8 | .500 | 0 | 0 | .000 | 2 | 4 | .500 | 8 | 15 | 23 | 2.3 | 9 | 0 | 2 | 3 | 4 | 2 | 10 | 1.0 |
| 2020-21 (URI) | 25 | 23 | 558 | 22.3 | 97 | 186 | .522 | 0 | 2 | .000 | 45 | 96 | .469 | 47 | 92 | 139 | 5.6 | 87 | 7 | 22 | 49 | 42 | 10 | 239 | 9.6 |
| 2021-22 (URI) | 31 | 27 | 821 | 26.5 | 135 | 269 | .502 | 0 | 7 | .000 | 62 | 118 | .525 | 34 | 139 | 173 | 5.6 | 86 | 3 | 40 | 59 | 74 | 23 | 332 | 10.7 |
| 2022-23 (ARK) | 4 | 0 | 37 | 9.3 | 6 | 10 | .600 | 0 | 0 | .000 | 4 | 7 | .571 | 1 | 11 | 12 | 3.0 | 4 | 0 | 4 | 2 | 4 | 4 | 16 | 4.0 |
| CARRER | 39 | 23 | 662 | 17.0 | 107 | 204 | .525 | 0 | 2 | .000 | 51 | 107 | .477 | 56 | 118 | 174 | 4.5 | 100 | 7 | 28 | 54 | 50 | 16 | 265 | 6.8 |




Including 2022-23, has FOUR years of collegiate eligibility
Major: TBA (Education)
Born on Nov. 14, 2003 in Magnolia, Ark.
The son of Darnell and Tiffani Ford



- Two-time Gatorade Arkansas Player of the Year (2021 & '22)
- McDonald's All-American Nominee
- Two-time (2021 and 2022) Class 4A Player of the Year by the Arkansas Basketball Coaches Association

2022-23 HIGHLIGHTS:



| | DERRIAN FORD 2022-23 GAME STATS | | | | | | | | | | | | | | | | | | | | | | |
|------------------|---------------------------------|--------|----|-----|-------|-----|----|------|----|-----|------|---|---|-----|-----|----|----|---|-----|-----|-----|-----|-----|
| Opponent | Date | GS Min | FG | FGA | Pct | 3FG | 3A | Pct | FT | FTA | Pct | 0 | D | Tot | Avg | PF | F0 | A | T0 | Blk | Stl | Pts | Avg |
| NORTH DAKOTA ST. | 11/07/22 | 3 | 0 | 1 | .000 | 0 | 0 | .000 | 0 | 0 | .000 | 1 | 0 | 1 | 1.0 | 0 | 0 | 0 | 0 | 0 | 0 | 0 | 0.0 |
| FORDHAM | 11/11/22 | 5 | 1 | 2 | .500 | 0 | 0 | .000 | 0 | 0 | .000 | 0 | 0 | 0 | 0.5 | 0 | 0 | 0 | 0 | 0 | 0 | 2 | 1.0 |
| SOUTH DAKOTA ST. | 11/16/22 | 9 | 0 | 0 | .000 | 0 | 0 | .000 | 0 | 0 | .000 | 0 | 3 | 3 | 1.3 | 1 | 0 | 0 | - 1 | 0 | 1 | 0 | 0.7 |
| vs Louisville | 11/21/22 | 4 | 1 | 1 | 1.000 | 0 | 0 | .000 | 0 | 0 | .000 | 0 | 0 | 0 | 1.0 | 1 | 0 | 0 | 0 | 0 | 0 | 2 | 1.0 |
| vs Creighton | 11/22/22 | DNP | | | | | | | | | | | | | | | | | | | | | |
| Totals | | 0 21 | 2 | 4 | 500 | 0 | 0 | 000 | 0 | 0 | .000 | 1 | 3 | 4 | 10 | 2 | 0 | 0 | 1 | 0 | 1 | 4 | 10 |

| PINION | 'S PERSONAL BESTS |
|---|---|
| POINTS Season: 2 (2x) SEC: | LAST vs Louisville (11/21/22) |
| FG MADE Season: 1 SEC: | LAST vs Louisville (11/21/22) |
| FG ATTEMISeason: 2 SEC: | vs Fordham (11/11/22) |
| 3-POINT F Season: SEC: | |
| Season: SEC: | TTEMPTS |
| FT MADE Season: SEC: | |
| | |
| FT ATTEMI Season: SEC: | |
| Season: SEC: REBOUNDS Season: 3 SEC: | |
| Season: SEC: REBOUNDS Season: 3 SEC: ASSISTS Season: SEC: | |
| Season: SEC: REBOUNDS Season: 3 SEC: ASSISTS Season: SEC: SC: SC: SC: SC: SC: SC: SC: SC: SC: S | vs South Dakota State (11/16/22) vs South Dakota State (11/16/22) |
| Season: SEC: REBOUNDS Season: 3 SEC: ASSISTS Season: SEC: STEALS Season: 1 | vs South Dakota State (11/16/22) vs South Dakota State (11/16/22) |

| | | | | | | | | DE | RRIA | N FOR | D CAI | REER | STATI | STICS | | | | | | | | | | | |
|---------|----|----|-----|-----|----|-----|-----|-----|------|-------|-------|------|-------|-------|-----|-----|-----|-------|---|-----|----|-----|-----|-----|-----|
| Year | GP | GS | Min | Avg | FG | FGA | Pct | 3FG | 3FGA | Pct | FT | FTA | Pct | 0ff | Def | Tot | Avg | PF F0 |) | Ast | TO | Blk | Stl | Pts | Avg |
| 2022-23 | 1 | Λ | 21 | 5.3 | 2 | 1 | 500 | ٥ | | በበበ | 0 | | በበበ | 1 | 2 | 1 | 10 | 2 (| П | | 1 | | 1 | 1 | 10 |



Including 2022-23, has THREE years of collegiate eligibility Major: Communications Born on Aug. 23, 2000 in Walnut Creek, Calif. The son of Peter and Carol Arbogast



2022-23 (So.):

Saw aciton int he Fordham win.

2021-22 (So. at Arkansas):

Came to Arkansas as a walkon but earned a scholarship on Jan. 21 (watch) ... Played in four games, including the NCAA second-round win over New Mexico State ... Grabbed three rebounds and added an assist in the win at Georgia.



| | | | | | | | | CAL | DE AR | BOGA | ST CA | Reer | STAT | ISTIC | S | | | | | | | | | | |
|---------|----|----|-----|-----|----|-----|------|-----|-------|------|-------|------|------|-------|-----|-----|-----|----|----|-----|----|-----|-----|-----|-----|
| Year | GP | GS | Min | Avg | FG | FGA | Pct | 3FG | 3FGA | Pct | FT | FTA | Pct | 0ff | Def | Tot | Avg | PF | F0 | Ast | TO | Blk | Stl | Pts | Avg |
| 2021-22 | 4 | 0 | 3 | 0.8 | 0 | 4 | .000 | 0 | 2 | .000 | 0 | 0 | .000 | 2 | 1 | 3 | 0.8 | 0 | 0 | 1 | 0 | 0 | 0 | 0 | 0.0 |
| 2022-23 | 3 | 0 | 3 | 1.0 | 0 | 1 | .000 | 0 | 1 | .000 | 0 | 0 | .000 | 0 | 0 | 0 | 0.0 | 0 | 0 | 0 | 0 | 0 | 0 | 0 | 0.0 |
| CAREER | 7 | 0 | 6 | 0.9 | 0 | 5 | .000 | 0 | 3 | .000 | 0 | 0 | .000 | 2 | 1 | 3 | 0.4 | 0 | 0 | 1 | 0 | 0 | 0 | 0 | 0.0 |





Including 2022-23, has THREE years of collegiate eligibility Major: Exercise Science Born on an. 3, 2002 in San Antonio, Texas The son of Larry and Allison Blake



2022-23 (So.):

Grabbed his first career rebound in the win over Fordham.

Made the team as a walkon ... Played in five games, including Arkansas' second-round NCAA Tournament win over New Mexico State.



| | | | | | | | | LAV | vson | BLAK | ET CA | REER | STAT | ISTIC | S | | | | | | | | | | |
|---------|----|----|-----|-----|----|-----|------|-----|------|------|-------|------|------|-------|-----|-----|-----|----|----|-----|----|-----|-----|-----|-----|
| Year | GP | GS | Min | Avg | FG | FGA | Pct | 3FG | 3FGA | Pct | FT | FTA | Pct | 0ff | Def | Tot | Avg | PF | F0 | Ast | T0 | Blk | Stl | Pts | Avg |
| 2021-22 | 5 | 0 | 5 | 1.0 | 0 | 0 | .000 | 0 | 0 | .000 | 0 | 0 | .000 | 0 | 0 | 0 | 0.0 | 0 | 0 | 0 | 0 | 0 | 0 | 0 | 0.0 |
| 2022-23 | 3 | 0 | 4 | 1.3 | 0 | 1 | .000 | 0 | 0 | .000 | 0 | 0 | .000 | 1 | 1 | 2 | 0.7 | 0 | 0 | 0 | 0 | 0 | 0 | 0 | 0.0 |
| CAREER | 8 | 0 | 9 | 1.1 | 0 | 1 | .000 | 0 | 0 | .000 | 0 | 0 | .000 | 1 | 1 | 2 | 0.3 | 0 | 0 | 0 | 0 | 0 | 0 | 0 | 0.0 |

ARKANSAS RAZORBACKS

2022-23 SEASON RESULTS & LEADERS

| RECORD: | | | 0\ | ERALL | HOM | | AWAY | NEUTRAL | | | | | | | | |
|---------------------|-----------|------|-------|------------|------------|-------|------------|------------------|---|--------|----|-------|--------|-------|----------------------|--|
| ALL GAMI CONFERE | | | | 4-1 0-0 | 3-0 0-0 | | 0-0 0-0 | 1-1 0-0 | | | | | | | | |
| NON-CON | | | | u-u 4-1 | 3-0 | | 0-0 | 0-0 1-1 | | | | | | | | |
| | | | | | | | | | | | | | | | | |
| DATE | TIME (CT) | R | ANK | 0PP | ONENT | | | TV | | RESULT | AT | TTEND | RECORD | (SEC) | HIGH POINTS | HIGH REBOUNDS |
| 11/07/22 | 7:00 pm | 10/ | 10/ | - NOR | TH DAK(|)TA S | TATE | SEC Network Plus | W | 78-56 | 1 | 9,200 | 1-0 | | (22)Ricky Council IV | (12)Trevon Brazile |
| 11/11/22 | 7:00 pm | 10/ | | - FOR | | | | SEC Network Plus | W | 74-48 | 1 | 9,200 | 2-0 | | (15)Ricky Council IV | (8)Trevon Brazile |
| 11/16/22 | 7:00 pm | 9/1 | 0/ | - SOU | TH DAKC |)TA S | TATE | SEC Network Plus | W | 71-56 | 1 | 9,200 | 3-0 | | (19)Ricky Council IV | (10)Trevon Brazile |
| 11/21/22 | 4:00 pm | + 9/ | 9/ | - vs L | ouisville | | | ESPN2 | W | 80-54 | i | 2,400 | 4-0 | | (26)Anthony Black | (6)Makhi Mitchell (6) Makhel Mitchell |
| 11/22/22 | 7:00 pm | + 9/ | 9 10, | 3 vs C | reightor | 1 | | ESPN | | 87-90 | L | 2400 | 4-1 | | (26)Anthony Black | (6)Anthony Black (6)Trevon Brazile |
| 11/23/22 | 9:00 pm | + 9/ | 9 17/ | 9 vs S | an Diego | Sta | te | ESPN2 | | | | | | | | |
| 11/28/22 | 7:00 pm | | | TRO' | Y | | | SEC Network | | | | | | | | |
| | 3:00 pm | | | SAN | JOSE ST | ATE | | SEC Network | | | | | | | | |
| | 6:00 pm | | | UNC | GREENS | BOR | 0 | SEC Network | | | | | | | | |
| 12/10/22 | Noon | @ | | vs. C |)klahom | a | | ESPN2 | | | | | | | | |
| 12/17/22 | 3:00 pm | & | | vs. E | Bradley | | | | | | | | | | | |
| 12/21/22 | 8:00 pm | | | UNC | ASHEVI | LLE | | SEC Network | | | | | | | | |
| 12/28/22 | 8:00 pm | | | at L | SU | | | ESPN2/U | | | | | | | | |
| | 7:30 pm | * | | MISS | SOURI | | | SEC Network | | | | | | | | |
| 01/07/23 | 7:30 pm | * | | at A | uburn | | | SEC Network | | | | | | | | |
| 01/11/23 | 6:00 pm | * | | ALA | BAMA | | | ESPN2/U | | | | | | | | |
| 01/14/23 | 1:00 pm | * | | at Va | anderbil | t | | ESPN2/U | | | | | | | | |
| 01/18/23 | 8:00 pm | | | at M | issouri | | | SEC Network | | | | | | | | |
| 01/21/23 | 11:00 am | | | 0LE | MISS | | | ESPN2 | | | | | | | | |
| 01/24/23 | 6:00 pm | * | | LSU | | | | ESPN/2/U | | | | | | | | |
| 01/28/23 | | | | at B | aylor | | | ESPN | | | | | | | | |
| 01/31/23 | 6:00 pm | | | TEX | AS A&M | | | ESPN/2/U | | | | | | | | |
| | 2:30 pm | | | at S | outh Car | olina | 3 | SEC Network | | | | | | | | |
| 02/27/23 | | | | | entucky | | | ESPN/2 | | | | | | | | |
| 02/11/23 | 5:00 pm | | | | SISSIPPI | | Έ | ESPN2/U | | | | | | | | |
| | 8:00 pm | * | | | exas A&I | M | | ESPN2/U | | | | | | | | |
| | 1:00 pm | * | | FLO | RIDA | | | ESPN/2 | | | | | | | | |
| 02/21/23 | 8:00 pm | * | | GE0 | RGIA | | | SEC Network | | | | | | | | |
| | 1 or 3 pm | | | at A | labama | | | ESPN/2 | | | | | | | | |
| | 8:00 pm | * | | | ennesse | е | | ESPN/2/U | | | | | | | | |
| 03/04/23 | 1:00 pm | * | | KEN | TUCKY | | | CBS | | | | | | | | |
| Mar. 8-12 | | ٨ | | SEC | Tournan | nent | | | | | | | | | | |

Home Games in CAPS | * - Southeastern Conference game | + Maui Jim Maui Invitational (Lahaina, Hawai'i (Lahaina Civic Center) |

@ - played in Tulsa, Okla. (BOK Center) | & - played in North Little Rock (Simmons Bank Arena) |

% - Big 12/SEC Challenge | ^ - SEC Tournament (Nashville, Tenn. - Bridgestone Arena)

| ATTENDANCE SUMMARY | GAMES | TOTALS | AVG/GAME |
|--------------------|-------|--------|----------|
| HOME | 3 | 57600 | 19200 |
| AWAY | 0 | 0 | 0 |
| NEUTRAL | 2 | 4800 | 2400 |
| TOTAL | 5 | 62400 | 12480 |

ARKANSAS RAZORBACKS

2022-23 COMBINED REPORT

| RECORD: | OVERALL | HOME | AWAY | NEUTRAL |
|----------------|---------|------|------|---------|
| ALL GAMES | 4-1 | 3-0 | 0-0 | 1-1 |
| CONFERENCE | 0-0 | 0-0 | 0-0 | 0-0 |
| NON-CONFERENCE | 4-1 | 3-0 | 0-0 | 1-1 |

| | | | | | | • T | OTA | | • | 3-P. | TS • | | | | • R | EB0 | UND | 5 • | | | | | | | | |
|-----|-------------------|------|----|-----|------|-----|-----|------|-----|------|------|----|-----|-------|-----|-----|-----|------|-----|----|-----------|-----|-----|-----|-----|------|
| _## | Player | GP (| GS | Min | Avg | FG | FGA | Pct | 3FG | FGA | Pct | FT | FTA | Pct | Off | Def | Tot | Avg | PF | F0 | Α | TO | Blk | Stl | Pts | Avg |
| 1 | Ricky Council IV | 5 | 5 | 178 | 35.6 | 37 | 70 | .529 | 8 | 22 | .364 | 13 | 17 | .765 | 4 | 11 | 15 | 3.0 | 9 | 0 | 17 | 11 | 2 | 10 | 95 | 19.0 |
| 0 | Anthony Black | 5 | 5 | 157 | 31.4 | 25 | 47 | .532 | 6 | 16 | .375 | 14 | 18 | .778 | 7 | 20 | 27 | 5.4 | 12 | 0 | 20 | 15 | 2 | 13 | 70 | 14.0 |
| 2 | Trevon Brazile | 5 | 0 | 139 | 27.8 | 22 | 46 | .478 | 7 | 16 | .438 | 9 | 13 | .692 | 8 | 30 | 38 | 7.6 | 16 | 1 | 6 | 11 | 7 | 4 | 60 | 12.0 |
| 4 | Davonte Davis | 5 | 5 | 171 | 34.2 | 18 | 49 | .367 | 3 | 17 | .176 | 10 | 14 | .714 | 0 | 14 | 14 | 2.8 | 11 | 0 | 15 | 8 | 1 | 7 | 49 | 9.8 |
| 13 | Jordan Walsh | 5 | 4 | 119 | 23.8 | 13 | 26 | .500 | 5 | 13 | .385 | 7 | 10 | .700 | 1 | 11 | 12 | 2.4 | 14 | 1 | 9 | 6 | 1 | 5 | 38 | 7.6 |
| 11 | Jalen Graham | 3 | 0 | 25 | 8.3 | 10 | 16 | .625 | 0 | 1 | .000 | 0 | 2 | .000 | 5 | 6 | 11 | 3.7 | 5 | 0 | 1 | 4 | 0 | 0 | 20 | 6.7 |
| 15 | Makhi Mitchell | 5 | 5 | 87 | 17.4 | 13 | 22 | .591 | 0 | 0 | .000 | 2 | 5 | .400 | 8 | 11 | 19 | 3.8 | 16 | 0 | 7 | 6 | 3 | 8 | 28 | 5.6 |
| 22 | Makhel Mitchell | 4 | 0 | 37 | 9.3 | 6 | 10 | .600 | 0 | 0 | .000 | 4 | 7 | .571 | 1 | 11 | 12 | 3.0 | 4 | 0 | 4 | 2 | 4 | 4 | 16 | 4.0 |
| 5 | Joseph Pinion | 5 | 0 | 16 | 3.2 | 1 | 6 | .167 | 0 | 3 | .000 | 4 | 4 | 1.000 | 0 | 2 | 2 | 0.4 | 5 | 0 | 0 | 0 | 0 | 1 | 6 | 1.2 |
| 23 | Derrian Ford | 4 | 0 | 21 | 5.3 | 2 | 4 | .500 | 0 | 0 | .000 | 0 | 0 | .000 | 1 | 3 | 4 | 1.0 | 2 | 0 | 0 | 1 | 0 | 1 | 4 | 1.0 |
| 20 | Kamani Johnson | 3 | 1 | 22 | 7.3 | 1 | 4 | .250 | 0 | 0 | .000 | 0 | 2 | .000 | 4 | 1 | 5 | 1.7 | 5 | 0 | 0 | 4 | 0 | 2 | 2 | 0.7 |
| 12 | Barry Dunning Jr. | 4 | 0 | 21 | 5.3 | 0 | 2 | .000 | 0 | 1 | .000 | 0 | 0 | .000 | 0 | 0 | 0 | 0.0 | 2 | 0 | 0 | 0 | 0 | 1 | 0 | 0.0 |
| 45 | Lawson Blake | 3 | 0 | 4 | 1.3 | 0 | 1 | .000 | 0 | 0 | .000 | 0 | 0 | .000 | 1 | 1 | 2 | 0.7 | 0 | 0 | 0 | 0 | 0 | 0 | 0 | 0.0 |
| 21 | Cade Arbogast | 3 | 0 | 3 | 1.0 | 0 | 1 | .000 | 0 | 1 | .000 | 0 | 0 | .000 | 0 | 0 | 0 | 0.0 | 0 | 0 | 0 | 0 | 0 | 0 | 0 | 0.0 |
| | TEAM | | | | | | | | | | | | | | 7 | 11_ | 18 | 3.6 | 0 | | | 1 | | | 0 | |
| | RAZORBACKS | 5 | | | | 148 | 304 | .487 | 29 | 90 | .322 | 63 | 92 | .685 | 47 | 132 | 179 | 35.8 | 101 | 2 | 79 | 69 | 20 | 56 | 388 | 77.6 |
| | Opponents | 5 | | | | 101 | 254 | .398 | 23 | 80 | .288 | 81 | 114 | .711 | 34 | 121 | 155 | 31.0 | 79 | - | 44 | 103 | 8 | 26 | 306 | 61.2 |

| Team Statistics | | ARK | OPP |
|------------------------|-----|---------|----------|
| SCORING | | 388 | 306 |
| Points per game | | 77.6 | 61.2 |
| Scoring margin | | +16.4 | - |
| FIELD GOALS-ATT | | 148-304 | 101-254 |
| Field goal pct | | .487 | .398 |
| 3 POINT FG-ATT | | 29-90 | 23-80 |
| 3-point FG pct | | .322 | .288 |
| 3-pt FG made per game | | 5.8 | 4.6 |
| FREE THROWS-ATT | | 63-92 | 81-114 |
| Free throw pct | | .685 | .711 |
| F-Throws made per game | | 12.6 | 16.2 |
| REBOUNDS | | 179 | 155 |
| Rebounds per game | | 35.8 | 31.0 |
| Rebounding margin | | +4.8 | - |
| ASSISTS | | 79 | 44 |
| Assists per game | | 15.8 | 8.8 |
| TURNOVERS | | 69 | 103 |
| Turnovers per game | | 13.8 | 20.6 |
| Turnover margin | | +6.8 | - |
| Assist/turnover ratio | | 1.1 | 0.4 |
| STEALS | | 56 | 26 |
| Steals per game | | 11.2 | 5.2 |
| BLOCKS | | 20 | 8 |
| Blocks per game | | 4.0 | 1.6 |
| ATTENDANCE | | 57600 | 4800 |
| Home games-Avg/Game | | 3-19200 | 0-0 |
| Neutral site-Avg/Game | | - | 2-2400 |
| SCORE BY PERIODS: | 1st | 2nd | OT Total |
| Arkansas | 177 | 211 | 388 |
| Opponents | 144 | 162 | 306 |

| | | Ark. | | | | |
|---|----------|-------|--------------------|--------|-------|--------|
| | Date | Rank | Opponent | Result | Score | Attend |
| | 11/07/22 | 10/10 | NORTH DAKOTA ST. | W | 76-58 | 19200 |
| | 11/11/22 | 10/10 | FORDHAM | W | 74-48 | 19200 |
| | 11/16/22 | 9/10 | SOUTH DAKOTA ST. | W | 71-56 | 19200 |
| + | 11/21/22 | 9/9 | vs Louisville | W | 80-54 | 2400 |
| + | 11/22/22 | 9/9 | #10/8 vs Creighton | L | 87=90 | 2400 |

* = SEC game || + Maui Jim Maui Invitational (Lahaina, Hawai'i (Lahaina Civic Center) ||

@ - played in Tulsa, Okla. (BOK Center) || & - played in North Little Rock (Simmons Bank Arena) ||

% - Big 12/SEC Challenge | ^ - SEC Tournament (Nashville, Tenn. - Bridgestone Arena)

ARKANSAS RAZORBACKS 2022-23 SEASON STATISTICS • ALL GAMES



 RECORD:
 OVERALL ALL GAMES
 HOME 3-0
 WAY NEUTRAL 0-0

 CONFERENCE NON-CONFERENCE
 0-0
 0-0
 0-0
 0-0

 NON-CONFERENCE
 4-1
 3-0
 0-0
 1-1

| | | | | • T | OTAL • | • 3 | 3 - P T | `S • | | | | • R | EB0 | UND | 5 • | | | | | | | | |
|----|-------------------|-------|----------|-----|----------|-----|---------|------|----|-----|-------|-----|-----|-----|------|-----|----|----|-----|-----|----|-----|------|
| ## | Player | GP GS | Min Avg | FG | FGA Pc | 3FG | FGA | Pct | FT | FTA | Pct | Off | Def | Tot | Avg | PFI | FO | Α | TO | Blk | St | Pts | Avg |
| 1 | Ricky Council IV | 5 5 | 178 35.6 | 37 | 70 .529 | 8 | 22 | .364 | 13 | 17 | .765 | 4 | 11 | 15 | 3.0 | 9 | 0 | 17 | 11 | 2 | 10 | 95 | 19.0 |
| 0 | Anthony Black | 5 5 | 157 31.4 | 25 | 47 .532 | 6 | 16 | .375 | 14 | 18 | .778 | 7 | 20 | 27 | 5.4 | 12 | 0 | 20 | 15 | 2 | 13 | 70 | 14.0 |
| 2 | Trevon Brazile | 5 0 | 139 27.8 | 22 | 46 .478 | 7 | 16 | .438 | 9 | 13 | .692 | 8 | 30 | 38 | 7.6 | 16 | 1 | 6 | 11 | 7 | 4 | 60 | 12.0 |
| 4 | Davonte Davis | 5 5 | 171 34.2 | 18 | 49 .367 | 3 | 17 | .176 | 10 | 14 | .714 | 0 | 14 | 14 | 2.8 | 11 | 0 | 15 | 8 | 1 | 7 | 49 | 9.8 |
| 13 | Jordan Walsh | 5 4 | 119 23.8 | 13 | 26 .500 | 5 | 13 | .385 | 7 | 10 | .700 | 1 | 11 | 12 | 2.4 | 14 | 1 | 9 | 6 | 1 | 5 | 38 | 7.6 |
| 11 | Jalen Graham | 3 0 | 25 8.3 | 10 | 16 .625 | 0 | 1 | .000 | 0 | 2 | .000 | 5 | 6 | 11 | 3.7 | 5 | 0 | 1 | 4 | 0 | 0 | 20 | 6.7 |
| 15 | Makhi Mitchell | 5 5 | 87 17.4 | 13 | 22 .591 | 0 | 0 | .000 | 2 | 5 | .400 | 8 | 11 | 19 | 3.8 | 16 | 0 | 7 | 6 | 3 | 8 | 28 | 5.6 |
| 22 | Makhel Mitchell | 4 0 | 37 9.3 | 6 | 10 .600 | | 0 | .000 | 4 | 7 | .571 | 1 | 11 | 12 | 3.0 | 4 | 0 | 4 | 2 | 4 | 4 | 16 | 4.0 |
| 5 | Joseph Pinion | 5 0 | 16 3.2 | 1 | 6 .167 | 0 | 3 | .000 | 4 | 4 | 1.000 | 0 | 2 | 2 | 0.4 | 5 | 0 | 0 | 0 | 0 | 1 | 6 | 1.2 |
| 23 | Derrian Ford | 4 0 | 21 5.3 | 2 | 4 .500 | 0 | 0 | .000 | 0 | 0 | .000 | 1 | 3 | 4 | 1.0 | 2 | 0 | 0 | 1 | 0 | 1 | 4 | 1.0 |
| 20 | Kamani Johnson | 3 1 | 22 7.3 | 1 | 4 .250 | 0 | 0 | .000 | 0 | 2 | .000 | 4 | 1 | 5 | 1.7 | 5 | 0 | 0 | 4 | 0 | 2 | 2 | 0.7 |
| 12 | Barry Dunning Jr. | 4 0 | 21 5.3 | 0 | 2 .000 | 0 | 1 | .000 | 0 | 0 | .000 | 0 | 0 | 0 | 0.0 | 2 | 0 | 0 | 0 | 0 | 1 | 0 | 0.0 |
| 45 | Lawson Blake | 3 0 | 4 1.3 | 0 | 1 .000 | 0 | 0 | .000 | 0 | 0 | .000 | 1 | 1 | 2 | 0.7 | 0 | 0 | 0 | 0 | 0 | 0 | 0 | 0.0 |
| 21 | Cade Arbogast | 3 0 | 3 1.0 | 0 | 1 .000 | 0 | 1 | .000 | 0 | 0 | .000 | 0 | 0 | 0 | 0.0 | 0 | 0 | 0 | 0 | 0 | 0 | 0 | 0.0 |
| | TEAM | | | | | | | | | | | 7 | 11 | 18 | 3.6 | 0 | | | 1 | | | 0 | |
| | ARKANSAS | 5 | | 148 | 304 .487 | 29 | 90 | .322 | 63 | 92 | .685 | 47 | 132 | 179 | 35.8 | 101 | 2 | 79 | 69 | 20 | 56 | 388 | 77.6 |
| | Opponents | 5 | | 101 | 254 .398 | 23 | 80 | .288 | 81 | 114 | .711 | 34 | 121 | 155 | 31.0 | 79 | - | 44 | 103 | 8 | 26 | 306 | 61.2 |

 SCORE BY PERIODS:
 1st
 2nd
 0T
 Total

 Arkansas
 177
 211
 388

 Opponents
 144
 162
 306

DEADBALL REBOUNDS: OFF DEF TOTAL Arkansas 14 1 15 Opponents 19 3 22

ARKANSAS RAZORBACKS IN MAUI

| N.a | Diavor | | | | Tota | al | 3-Poir | nt | F-Th | row | | Rebo | ound | S | | | | | | | | |
|-----|--------------------|-------|-------|------|--------|-------|----------|------|--------|-------|-----|------|------|------|----|----|----|----|-----|-----|-----|------|
| NO. | Player | GP-GS | MIN | AVG | FG-FGA | FG% | 3FG-3FGA | 3FG% | FT-FTA | FT% | OFF | DEF | тот | AVG | PF | DQ | Α | то | BLK | STL | PTS | AVG |
| 0 | BLACK, Anthony | 2-2 | 72:55 | 36.5 | 19-29 | .655 | 4-8 | .500 | 10-12 | .833 | 4 | 5 | 9 | 4.5 | 6 | 0 | 12 | 7 | 0 | 4 | 52 | 26.0 |
| 1 | COUNCIL IV, Ricky | 2-2 | 75:00 | 37.5 | 15-32 | .469 | 5-13 | .385 | 4-4 | 1.000 | 2 | 4 | 6 | 3.0 | 4 | 0 | 6 | 5 | 0 | 6 | 39 | 19.5 |
| 2 | BRAZILE, Trevon | 2-0 | 45:48 | 22.9 | 7-16 | .438 | 3-7 | .429 | 1-3 | .333 | 1 | 7 | 8 | 4.0 | 8 | 1 | 2 | 3 | 3 | 2 | 18 | 9.0 |
| 11 | GRAHAM, Jalen | 1-0 | 05:52 | 5.9 | 4-5 | .800 | 0-0 | .000 | 0-0 | .000 | 1 | 0 | 1 | 1.0 | 1 | 0 | 0 | 1 | 0 | 0 | 8 | 8.0 |
| 22 | MITCHELL, Makhel | 2-0 | 27:23 | 13.7 | 6-8 | .750 | 0-0 | .000 | 4-7 | .571 | 1 | 8 | 9 | 4.5 | 2 | 0 | 3 | 0 | 4 | 2 | 16 | 8.0 |
| 13 | WALSH, Jordan | 2-2 | 63:52 | 31.9 | 3-11 | .273 | 3-7 | .429 | 3-4 | .750 | 0 | 5 | 5 | 2.5 | 6 | 0 | 4 | 4 | 0 | 2 | 12 | 6.0 |
| 4 | DAVIS, Davonte | 2-2 | 70:15 | 35.1 | 4-13 | .308 | 1-7 | .143 | 2-2 | 1.000 | 0 | 3 | 3 | 1.5 | 8 | 0 | 7 | 1 | 0 | 1 | 11 | 5.5 |
| 15 | MITCHELL, Makhi | 2-2 | 26:20 | 13.2 | 3-5 | .600 | 0-0 | .000 | 1-2 | .500 | 4 | 3 | 7 | 3.5 | 6 | 0 | 1 | 4 | 1 | 1 | 7 | 3.5 |
| 23 | FORD, Derrian | 1-0 | 03:58 | 4.0 | 1-1 | 1.000 | 0-0 | .000 | 0-0 | .000 | 0 | 0 | 0 | 0.0 | 1 | 0 | 0 | 0 | 0 | 0 | 2 | 2.0 |
| 5 | PINION, Joseph | 2-0 | 04:06 | 2.0 | 0-1 | .000 | 0-0 | .000 | 2-2 | 1.000 | 0 | 2 | 2 | 1.0 | 2 | 0 | 0 | 0 | 0 | 0 | 2 | 1.0 |
| 45 | BLAKE, Lawson | 1-0 | 00:54 | 0.9 | 0-0 | .000 | 0-0 | .000 | 0-0 | .000 | 0 | 0 | 0 | 0.0 | 0 | 0 | 0 | 0 | 0 | 0 | 0 | 0.0 |
| 12 | DUNNING JR., Barry | 1-0 | 02:43 | 2.7 | 0-0 | .000 | 0-0 | .000 | 0-0 | .000 | 0 | 0 | 0 | 0.0 | 0 | 0 | 0 | 0 | 0 | 0 | 0 | 0.0 |
| 21 | ARBOGAST, Cade | 1-0 | 00:54 | 0.9 | 0-0 | .000 | 0-0 | .000 | 0-0 | .000 | 0 | 0 | 0 | 0.0 | 0 | 0 | 0 | 0 | 0 | 0 | 0 | 0.0 |
| Tea | ım | | | | | | | | | | 3 | 6 | 9 | | | | | | | | | |
| Tot | tal | 2 | 400 | | 62-121 | .512 | 16-42 | .381 | 27-36 | .750 | 16 | 43 | 59 | 29.5 | 44 | 1 | 35 | 25 | 8 | 18 | 167 | 83.5 |
| Op | ponents | 2 | 400 | | 47-97 | .485 | 11-26 | .423 | 39-54 | .722 | 12 | 47 | 59 | 29.5 | 32 | 0 | 21 | 39 | 4 | 9 | 144 | 72.0 |

Score by Periods

| Team | 1st | 2nd | ОТ | ТОТ |
|-----------|-----|-----|----|-----|
| Arkansas | 70 | 97 | 0 | 167 |
| Opponents | 68 | 76 | 0 | 144 |

2022-23 ARKANSAS RAZORBACKS GAME HIGHS

| Opponent | DATE | SCORE | | POINTS | REBOUNDS | ASSISTS | STEALS | BLOCKED SHOTS |
|------------------|----------|-------|---|---------------------|-------------------------------------|---------------------------------|-------------------------------------|--|
| NORTH DAKOTA ST. | 11/07/22 | 76-58 | W | 22-Ricky Council IV | 12-Trevon Brazile | 3-Jordan Walsh Anthony Black | 3-Makhi Mitchell Anthony Black | 1-Ricky Council IV Davonte Davis Trevon Brazile Anthony Black |
| FORDHAM | 11/11/22 | 74-48 | W | 15-Ricky Council IV | 8-Trevon Brazile | 7-Ricky Council IV | 3-Makhi Mitchell Davonte Davis | 2-Makhi Mitchell |
| SOUTH DAKOTA ST. | 11/16/22 | 71-56 | W | 19-Ricky Council IV | 10-Trevon Brazile | 5-Anthony Black | 4-Anthony Black | 2-Trevon Brazile |
| vs Louisville | 11/21/22 | 80-54 | W | 26-Anthony Black | 6-Makhi Mitchell Makhel Mitchell | 6-Anthony Black | 4-Ricky Council IV | 2-Makhel Mitchell |
| vs Creighton | 11/22/22 | 87-90 | L | 26-Anthony Black | 6-Trevon Brazile Anthony Black | 6-Anthony Black | 2-Anthony Black Ricky Council IV | 3-Trevon Brazile |

LED TEAM IN POINTS (including ties) Council 3 Black 2 LED TEAM IN REBS (including ties) Brazile 4 Black 1 Khi Mitchell 1 Khel Mitchell 1 LED TEAM IN ASSISTS
(including ties)
Black 4
Council 1
Walsh 1

LED TEAM IN STEALS
(including ties)
Black 3
Council 2
Khi Mitchell 2
Davis 1

LED TEAM IN BLKS
(including ties)
Brazile 3
Black 1
Council 1
Davis 1
Khi Mitchell 1
Khel Mitchell 1

2022-23 RAZORBACK GAME-BY-GAME STATISTICS

| | | | | • TC | TAL• | | • 3-P1 | ۲RS۰ | • | I | | | • | REBO | UNDS | • | | | | | | | |
|------------------|----------|-------|-----|------|------|------|--------|------|------|----|-----|------|-----|-------------|------|------|-----|----|-----|-----|-----|-----|------|
| Opponent | Date | Score | W/L | FG | FGA | Pct | 3FG I | FGA | Pct | FT | FTA | Pct | Off | Def | Tot | Avg | PF | Α | TO | Blk | Stl | Pts | Avg |
| NORTH DAKOTA ST. | 11/07/22 | 76-58 | W | 28 | 57 | .491 | 4 | 10 | .400 | 16 | 23 | .696 | 6 | 34 | 40 | 40.0 | 19 | 10 | 11 | 4 | 11 | 76 | 76.0 |
| FORDHAM | 11/11/22 | 74-48 | W | 30 | 65 | .462 | 2 | 16 | .125 | 12 | 18 | .667 | 16 | 22 | 38 | 39.0 | 19 | 17 | 13 | 4 | 13 | 74 | 75.0 |
| SOUTH DAKOTA ST. | 11/16/22 | 71-56 | W | 28 | 61 | .459 | 7 | 22 | .318 | 8 | 15 | .533 | 9 | 33 | 42 | 40.0 | 19 | 17 | 20 | 4 | 14 | 71 | 73.7 |
| vs Louisville | 11/21/22 | 80-54 | W | 29 | 51 | .569 | 8 | 22 | .364 | 14 | 19 | .737 | 6 | 22 | 28 | 37.0 | 23 | 20 | 16 | 3 | 10 | 80 | 75.2 |
| vs Creighton | 11/22/22 | 87-90 | L | 33 | 70 | .471 | 8 | 20 | .400 | 13 | 17 | .765 | 10 | 21 | 31 | 35.8 | 21 | 15 | 9 | 5 | 8 | 87 | 77.6 |
| Arkansas | | 388 | | 148 | 304 | .487 | 29 | 90 | .322 | 63 | 92 | .685 | 47 | 132 | 179 | 35.8 | 101 | 79 | 69 | 20 | 56 | 388 | 77.6 |
| Opponents | | 306 | | 101 | 254 | .398 | 23 | 80 | .288 | 81 | 114 | .711 | 34 | 121 | 155 | 31.0 | 79 | 44 | 103 | 8 | 26 | 306 | 61.2 |

Games played: 5 Points/game: 77.6 FG Pct: 48.7 3FG Pct: 32.2 FT Pct: 68.5

Rebounds/game: 35.8 Assists/game: 15.8 Turnovers/game: 13.8 Assist/turnover ratio: 1.1 Steals/game: 11.2 Blocks/game: 4.0

2022-23 OPPONENT GAME-BY-GAME STATISTICS

| | | | | • TC | TAL• | | • 3-P | rrs • | • | ı | | | • | REBO | UNDS | • | I I | | | | ı | | |
|------------------|----------|-------|-----|------|------|------|-------|-------|------|----|-----|------|-----|-------------|------|------|-----|----|-----|-----|-----|-----|------|
| Opponent | Date | Score | W/L | FG | FGA | Pct | 3FG | FGA | Pct | FT | FTA | Pct | Off | Def | Tot | Avg | PF | Α | TO | Blk | Stl | Pts | Avg |
| NORTH DAKOTA ST. | 11/07/22 | 76-58 | W | 19 | 56 | .339 | 5 | 21 | .238 | 15 | 23 | .652 | 7 | 28 | 35 | 35.0 | 16 | 7 | 14 | 2 | 5 | 58 | 58.0 |
| FORDHAM | 11/11/22 | 74-48 | W | 17 | 45 | .378 | 4 | 17 | .235 | 10 | 17 | .588 | 9 | 20 | 29 | 32.0 | 17 | 7 | 30 | 0 | 4 | 48 | 53.0 |
| SOUTH DAKOTA ST. | 11/16/22 | 71-56 | W | 18 | 56 | .321 | 3 | 16 | .188 | 17 | 20 | .850 | 6 | 26 | 32 | 32.0 | 14 | 9 | 20 | 2 | 8 | 56 | 54.0 |
| vs Louisville | 11/21/22 | 80-54 | W | 16 | 44 | .364 | 4 | 12 | .333 | 18 | 25 | .720 | 7 | 17 | 24 | 30.0 | 16 | 4 | 22 | 1 | 4 | 54 | 54.0 |
| vs Creighton | 11/22/22 | 87-90 | L | 31 | 53 | .585 | 7 | 14 | .500 | 21 | 29 | .724 | 5 | 30 | 35 | 31.0 | 16 | 17 | 17 | 3 | 5 | 90 | 61.2 |
| Opponents | | 306 | | 101 | 254 | .398 | 23 | 80 | .288 | 81 | 114 | .711 | 34 | 121 | 155 | 31.0 | 79 | 44 | 103 | 8 | 26 | 306 | 61.2 |
| Arkansas | | 388 | | 148 | 304 | .487 | 29 | 90 | .322 | 63 | 92 | .685 | 47 | 132 | 179 | 35.8 | 101 | 79 | 69 | 20 | 56 | 388 | 77.6 |

Games played: 5 Points/game: 61.2 FG Pct: 39.8 3FG Pct: 28.8 FT Pct: 71.1

Rebounds/game: 31.0 Assists/game: 8.8 Turnovers/game: 20.6 Assist/turnover ratio: 0.4 Steals/game: 5.2 Blocks/game: 1.6

ARKANSAS RAZORBACKS

2021-22 GAME-BY-GAME POINTS-ASSISTS-REBOUNDS

| | | | | 0 | 1 | 2 | 3 | 4 | 5 | 11 | 12 | 13 | 15 | 20 | 21 | 22 | 23 | 45 |
|-----------|----------|-------|----|--------|---------|---------|---------|--------|--------|--------|---------|--------|----------|---------|----------|----------|-------|-------|
| Opponent | Date | Score | WL | Black | Council | Brazile | Smith | Davis | Pinion | Graham | Dunning | Walsh | Mitchell | Johnson | Arbogast | Mitchell | Ford | Blake |
| N. DAK ST | 11/07/22 | 74-61 | W | 3-7-3 | 22-3-2 | 21-12-1 | DNP-inj | 18-6-0 | 0-0-0 | DNP | 0-0-0 | 4-2-3 | 8-4-1 | 0-0-0 | DNP | DNP | 0-1-0 | DNP |
| FORD | 11/11/22 | 74-48 | W | 10-6-0 | 15-4-7 | 8-8-1 | DNP-Inj | 7-3-5 | 2-0-0 | 10-4-1 | 0-0-0 | 12-4-1 | 8-4-2 | 0-1-0 | 0-0-0 | 0-0-0 | 2-0-0 | 0-1-0 |
| S. DAK ST | 11/16/22 | 71-56 | W | 5-5-5 | 19-2-2 | 13-10-2 | DNP-Inj | 13-2-3 | 2-0-0 | 2-6-0 | 0-0-0 | 10-1-1 | 5-4-3 | 2-4-0 | 0-0-0 | 0-3-1 | 0-3-0 | 0-1-0 |
| vs LOU | 11/21/22 | 80-54 | W | 26-3-6 | 15-3-3 | 1-2-0 | DNP-Inj | 2-0-5 | 2-2-0 | 8-1-0 | 0-0-0 | 7-2-2 | 5-6-1 | DNP | 0-0-0 | 12-6-3 | 2-0-0 | 0-0-0 |
| vs CU | 11/22/22 | 87-90 | L | 26-6-6 | 24-3-3 | 17-6-2 | DNP-INj | 9-3-2 | 0-0-0 | DNP | DNP | 5-3-2 | 2-1-0 | DNP | DNP | 4-3-0 | DNP | DNP |

ARKANSAS RAZORBACKS

2022-23 STARTING LINEUPS

| Date | Opponent | | | | | | 1st SUB(S) | Outcome |
|---------|-----------|-------|-------|---------|---------|--------------|------------|----------|
| Nov. 7 | N. DAK ST | Black | Davis | Council | Johnson | Khi Mitchell | Brazile | W, 76-58 |
| Nov. 11 | Fordham | Black | Davis | Council | Walsh | Khi Mitchell | Brazile | W, 74-48 |
| Nov. 16 | S, DAK ST | Black | Davis | Council | Walsh | Khi Mitchell | Brazile | W, 71-56 |
| Nov. 21 | vs LOU | Black | Davis | Council | Walsh | Khi Mitchell | Brazile | W, 80-54 |
| Nov. 22 | vs CU | Black | Davis | Council | Walsh | Khi Mitchell | Brazile | L, 90-87 |

| | | | | | | DECODE DV | CT. D | |
|---------|------------|---------|---------|--------------|-----|-------------|-------|------|
| ECORD I | BY LINEUP: | | | | | RECORD BY | SIAR | IEK_ |
| lack | Davis | Council | Johnson | Khi Mitchell | 1-0 | Black | 4 | 4-1 |
| lack | Davis | Council | Walsh | Khi Mitchell | 3-0 | Davis | 4 | 4-1 |
| | | | | | | Council | 4 | 4-1 |
| | | | | | | Ki Mitchell | 4 | 4-1 |
| | | | | | | Walsh | 4 | 3-1 |
| | | | | | | Johnson | 1 | 1-0 |
| | | | | | | | | |

RECORD BY 1ST SUB
(including ties)
Brazile 5 4-1

| ALLEY-OOP I | DUNKS | | | | | | | | | | | | |
|---------------|-----------|--|---|--|--|--|--|--|--|--|--|--|--|
| NDSU | Brazile f | rom Black | | | | | | | | | | | |
| Fordham | Brazile f | rom Council | | | | | | | | | | | |
| Louisville | Council | from Davis | | | | | | | | | | | |
| | Khel Mit | nel Mitchell from Black | | | | | | | | | | | |
| Creighton | Brazile f | rom Black | | | | | | | | | | | |
| , | Brazile f | razile from Black razile from Walsh | | | | | | | | | | | |
| | | | | | | | | | | | | | |
| | | | | | | | | | | | | | |
| DUNKS | | ASSISTS | | | | | | | | | | | |
| Brazile | 4 | Black | 3 | | | | | | | | | | |
| Council | 1 | Council | 1 | | | | | | | | | | |
| Khel Mitchell | 1 | Davis | 1 | | | | | | | | | | |
| | | Walsh | 1 | | | | | | | | | | |

ARKANSAS RAZORBACKS

2020-21 SPECIALTY STATS (ARKANSAS/OPPONENT)

| | Pts Off | Pts In | 2nd | Fast | | | Lead | | Best Ark | | Best Opp | Ark | Орр | |
|-----------------|---------|--------------|--------|---------|---------|------|------|------------------|----------|------------------|----------|-------|-------|----------------|
| Opponent | TO | Paint | Chance | Break | Bench | Ties | Chng | Ark Largest Lead | Run | Opp Largest Lead | Run | Led | Led | Gm Tied |
| NORTH DAKOTA ST | 20 / 11 | 44 / 24 | 8/9 | 9 / 10 | 25 / 12 | 3 | 0 | 21 11:35 2nd | 11-0 | | 10-0 | 38:10 | | 1:50 |
| FORDHMAN | 30 / 15 | 54 / 20 | 13 / 2 | 11 / 2 | 22 / 17 | 1 | 1 | 26 4:11 2nd | 12-0 | 5 19:03 1st | 7-0 | 33:43 | 4:55 | 1:22 |
| SOUTH DAKOTA ST | 23 / 11 | 32 / 30 | 4/7 | 12 / 12 | 19 / 31 | 1 | 2 | 27 8:39 2nd | 11-0 | 1 16:08 1st | 7-0 | 27:54 | 0:17 | 1:49 |
| vs Lousiville | 29 / 19 | 38 / 16 | 3/2 | 15/9 | 25 / 29 | 0 | 0 | 27 4:29 2nd | 17-0 | | 7-0 | 39:47 | | 0:13 |
| vs Creighton | 21/3 | 42 / 42 | 15 / 5 | 16 / 13 | 21/3 | 10 | 10 | 2 14:25 2nd | 6-0 | 12 1:43 1st | 7-0 | 2:08 | 33:45 | 4:07 |

BLACK INDICATES LARGEST UA LEAD IN A LOSS RED INDICATES
UA LARGEST DEFICITS/
COMEBACKS IN A WIN

CHARGES DRAWN

(Deflections • Blocks • Steals)

| Player | 18-19 | 19-20 | 20-21 | 21-22 | 22-23 | Career |
|--------------|-------|-------|-------|-------|-------|--------|
| Black | | | | | 0 | |
| Brazile | | | | | 0 | |
| Council | | | | | 0 | |
| Davis | | | 2 | 0 | 2 | 4 |
| Dunning | | | | | 0 | |
| Ford | | | | | 0 | |
| Graham | | | | | 0 | |
| Johnson | | | RS | 4 | 0 | 4 |
| Kel Mitchell | | | | | 0 | |
| Khi Mitchell | | | | | 0 | |
| Pinion | | | | | 0 | |
| Smith | | | | | 0 | |
| Walsh | | | | | 1 | 1 |

MOST IN A GAME 2022-232:

DUNKS

(Deflections • Blocks • Steals)

| Player | 18-19 | 19-20 | 20-21 | 21-22 | 22-23 | Career |
|--------------|-------|-------|-------|-------|-------|--------|
| Black | | | | | 3 | 3 |
| Brazile | | | | | 9 | |
| Council | | | | | 4 | |
| Davis | | | 5 | 6 | 2 | 13 |
| Dunning | | | | | 0 | |
| Ford | | | | | 0 | |
| Graham | | | | | 1 | 1 |
| Johnson | | | RS | 2 | 0 | 2 |
| Kel Mitchell | | | | | 5 | |
| Khi Mitchell | | | | | 0 | |
| Pinion | | | | | 0 | |
| Smith | | | | | 0 | |
| Walsh | | | | | 0 | |

MOST IN A GAME 2022-23:

4 Khel Mitchell (LOU) 11 vs Louisville 3 Brazile (SDSU); Graham LOU) 6 vs Creighton

AST TIME AN ARKANSAS PLAYER...

• SCORING •

Scored 30 Points: 31 Stanley Umude at Georgia (02/02/22) Scored 40 Points: 40 Mason Jones vs Auburn (02/04/20) Scored 50 Points: 51 Rotnei Clarke vs. Alcorn State (11/13/09) RECORD: 51 Rotnei Clarke vs. Alcorn State (11/13/09)

• FIELD GOALS MADE •

Made 15 Field Goals: 15 (15-21) Rotnei Clarke vs. Alcorn State (11/13/09) Made 20 Field Goals: 20 (2-30) Dean Tolson vs. Texas A&M (03/02/74) RECORD: 20 (20-30) Dean Tolson vs. Texas A&M (03/02/74)

FIELD GOALS ATTEMPTED •

Attempted 20 Field Goals: 20 (7-20) JD Notae Auburn (02/08/22) Attempted 25 Field Goals: 26 (11-26) JD Notae vs Mercer (11/09/21) RECORD: 30 (20-30) Dean Tolson vs. Texas A&M (03/02/74)

FIELD GOAL PERCENTAGE

Shot 100% FG (Min. 7 att): Daniel Gafford (7-7) at Texas Tech (01/26/19) RECORD (min 8 att): 100% 8x - Best: Daryll Saulsberry (10-10) 1975

• 3-POINTERS MADE •

Made 7 3-pointers: 8 (8-11) Mason JOnes at Texas A&M (03/07/20) Made 10 3-pointers: 10 (10-13) by Isaiah Joe vs. FIU (12/01/18) Made 11-Plus 3-pointers: 13 (13-17) by Rotnei Clarke vs. Alcorn State (11/13/09) RECORD: 13 (13-17) by Rotnei Clarke vs. Alcorn State (11/13/09) (SEC record)

3-POINTERS ATTEMPTED •

Attempted 15 3-Pointers: 15 (6-15) Isaiah Joe at Texas A&M (03/07/20) Attempted 20 3-Pointers: 24 (10-24) Pat Bradley vs. North Texas (12/30/98) RECORD: 24 (10-24) Pat Bradley vs. North Texas (12/30/98) (SEC record)

• FREE THROWS MADE •

Made 10 Free Throws: 10 JD Notae (10-13) vs LSU (03/11/22) Made 15 Free Throws: 16 (16-19) Moses Moody vs Alabama (02/24/21) Made 20 Plus Free Throws: 22 (22-24) Martin Terry vs. Texas A&M (01/22/72) RECORD: 22 (22-24) by Martin Terry vs. Texas A&M (01/22/72)

• FREE THROWS ATTEMPTED •

Attempted 15 Free Throws: 19 (16-19) Mason Jones vs Tennessee (02/26/20) Attempted 20 Free Throws: 21 (18-21) Moses Moody vs Alabama (02/24/21) Attempted 24 Plus Free Throws: 24 (22-24) Martin Terry vs. Texas A&M (01/22/72) RECORD: 24 (22-24) Martin Terry vs. Texas A&M (01/22/72)

• FREE THROW PERCENTAGE •

Shot 100% FT (min 10 att): Chris Lykes (12-12) vs Elon (12/21/21) RECORD (min. 11 att): 9x - Best: Tommy Boyer (18-18) in 1963

REBOUNDS •

Grabbed 15-19 Rebounds: 15 Jaylin Williams vs New Mexico State (03/19/22) Grabbed 20-Plus Rebounds: 23 Nick Davis vs. Jackson State (11/21/97) RECORD: 23 by Nick Davis vs. Jackson State (11/21/97)

• Grabbed 10 Offensive Rebounds: 111 Justin Smith vs Oral Roberts (03/27/21)

- Grabbed 10 Defensive Rebounds: 11 Trevon Brazile vs North Dakota St (11/07/22)

• ASSISTS •

Had 10 Assists: 10 by Jalen Tate vs Georgia (01/09/21) Had 15 Assists: 15 by Dontell Jefferson vs. Portland State (11/18/05) RECORD: 15 by Dontell Jefferson vs. Portland State (11/18/05)

• STEALS •

Had 5 Steals: 5 Davonte Davis vs Auburn (02/08/22) Had 6-7 Steals: 6 Jaylin Williams vs Texas A&M (01/22/22) Had 8-9 Steals: 8 JD Notae vs New Mexico State (03/19/22) RECORD: 9 by Robert Shepard at Arizona (12/06/92)

BLOCKED SHOTS

Had 5 Blocks: 5 Connor Vanover at Oklahoma State (01/30/21) Had 6-9 Blocks: 6 Connor Vanover vs North Texas (11/28/20) Had 10 Blocks: 10 Steven Hill vs. Texas State (12/06/05)

RECORD: 10 Steven Hill vs. Texas St. (12/06/05) & Oliver Miller vs. Texas (02/04/90)

• TURNOVERS •

Committed 5-9 Turnovers: 6 JD Notae vs New Mexico State (03/19/22) Committed 10 Plus Turnovers: 10 Courtney Fortson at South Carolina (02/21/09)

MINUTES PLAYED •

39 Minutes (Regulation): 39:04 Davonte Davis vs North Dalkota State (11/07/22) 40 Minutes (Regulation): 40:00 2x Stanley Umude vs Vermont & NM State (03/17&19/22) 40 Minutes (OT): 2 vs Auburn (02/08/22) - JD Notae (41:24) - Au'Diese Toney (40:38)

45 Plus Minutes: 47 by BJ Young vs. Auburn (01/16/13)

MISCELLANEOUS

2 Players Scored 20+ Pts In Same Game: Anthony Black (26) & Ricky Council IV (24) vs Creighton (11/22/22)

3 Players Scored 20+ Pts in Same Game: at South Carolina (03/02/20) Moses Moody (28), Justin Smith (22) and JD Notae (21) 2 Players Scored 20+ Pts In Back-To-Back Gms: Mason Jones (37/26) & Isaiah Joe (22/26) vs Tennessee (02/26/20) and at Georgia (02/29/20)

2 Players Scored 20+ Pts In 3 Straight: Mason Jones (41/20/21) & Isaiah Joe (20/21/24)

vs Tulsa (12/14/19), Valpo (12/21/19) and Indiana (12/29/19)

8 Players Scored in Double Digits: Mississippi Valley State (11/25/20) Connor Vanover (25), Desi Sills (19), Moses Moody (16), Vance Jackson (15) Khalen Robinson (15), Justin Smith (13), JD Notae (13), Jalen Tate 12)

Scored 20 or More Points in Five-Plus Consecutive Games: (5) by Mason Jones 37, 26, 36, 30, 22 (02/26/20 to 03/11/20)

Scored 20 or More Points in 10-Plus Consecutive Games: (11) by Todd Day

20, 23, 26, 26, 22, 31, 23, 21, 27, 21, 20 (12/01/90 to 01/12/91)

Scored 30 or More Points in 3 Straight Games: Mason Jones (only Razorback)
34 vs. S. Carolina (01/29/20), 30 at Alabama (02/01/20), 40 vs Auburn (02/04/20)

Most Points in Back-To-Back Games: 82 by Martin Terry
35 at TCU (02/20/73) and 47 vs. SMU (02/24/73)

35 at TCU (02/20/73) and 47 vs. SMU (02/24/73)

Consecutive Free Throws Made: 48 by Ricky Medlock (20 gms; 12/21/74 to 03/04/75)

Double-Double: Pts/Rebs: Trevon Brazile (13 pts & 10 rebs) vs SD State 11/16/22

Double-Double: Pts/Assists: Jalen Tate (15 & 10) vs Georgia (01/09/21)

Two Players with Double-Double in Same Game: at Missouri (02/15/22)

Jaylin Williams (13 pts & 11 rebs) and Trey Wade (12 pts & 11 rebs)

5 Straight Double-Doubles: (7) Jaylin Williams 13 & 11 vs AUB); 22 & 10 at BAMA;

13 & 11 at MIZ; 13 & 16 vs TENN; 15 & 10 at FLA; 16 & 12 vs UK; 19 & 10 vs LSU

3+ Straight Double-Doubles in SEC: (5) Jaylin Williams (AUB/@Bama/@MIZ/TEN/@FLA/UK/LSU)

Most Consecutive Double-Doubles: 9 by Dean Tolson (1973-74) and 6 by Derek Hood (1998-99)

Three Players with Double-Double in Same Game: vs Alabama (01/16/10) – Marshawn Powell Three Players with Double-Double in Same Game: vs Alabama (01/16/10) – Marshawn Powell

18 pts, 10 rebs), Mike Washington (17 pts, 13 rebs) and Courtney Fortson (12 pts, 10 assists) Had 5-Plus Assists in 5-Plus Consecutive Games: (6) by Jalen Harris 11, 6, 10, 12, 7, 10 (11/21/81 thru 12/15/18)

Had 10 or More Assists in Back-to-Back Games: Jalen Harris

10 vs. FIU (12/01/18) and 12 at Colorado State (12/05/18)

Three-Plus Players with 5-Plus Assists in a Game: vs. Montana State (11/21/18)

Jalen Harris (11), Isaiah Joe (5) and Desi Sills (5) Had 5 or More Steals in Back-to-Back Games: Ronnie Brewer

5 vs. Western Illinois (01/01/06) and 5 vs. Mississippi State (01/07/06)

LAST TIME AN OPPONENT PLAYER...

• SCORING •

Scored 30 Points: 31 Oscar Tshiebwe vs Kentucky (02/26/22) Scored 40 Points: 45 Jodie Meeks vs. Kentucky (02/14/09)

Scored 50 Points: 56 Oscar Robertson vs. Cincinnati (03/15/58) (most on record)

FIELD GOALS MADE

Made 15 Field Goals: 17 (17-24) Jodie Meeks vs. Kentucky (02/14/09) Made 20 Field Goals: 21 Oscar Robertson vs. Cincinnati (03/15/58) (most on record)

FIELD GOALS ATTEMPTED •

Attempted 20 Field Goals: 21 (13-21) Oscar Tshiebwe vs Kentucky (02/26/22) Attempted 25 Field Goals: 28 (11-28) Devan Downey vs. South Carolina (02/17/10)

• FIELD GOAL PERCENTAGE •

Shot 100% FG (Min. 7 att): Adam Wing (8-8) vs. Evansville (12/08/15)

3-POINTERS MADE

Made 7 3-pointers: 7 (7-15) Tyler Hall vs. Montana State (11/21/18) Made 10 3-pointers: 10 (10-19) Lance Weems at Auburn (01/06/96)

3-POINTERS ATTEMPTED •

Attempted 15 3-pointers: 15 (7-15) Tyler Hall vs. Montana State (11/21/18) Attempted 20 3-pointers: 22 (5-22) Jeff Fryer vs. Loyola Marymount (03/16/89)

FREE THROWS MADE

Made 10 Free Throws: 10 (10-12) Ryan Nembhard (11/22/22)

Made 15 Free Throws: 15 (15-17) Keyontae Johnson at Florida (02/18/20)

FREE THROWS ATTEMPTED •

Attempted 15 Free Throws: 15 (12-15) Xavier Pinson (01/02/21) Attempted 20 Free Throws: 24 (18-24) Frank Williams vs. Illinois (12/08/01)

FREE THROW PERCENTAGE

Shot 100% FT (min 10 att): 14-14 Grant Williams at Tennessee (01/15/19)

REBOUNDS •

Grabbed 15-19 Rebounds: 18 Oscar Tshiebwe vs Kentucky (02/26/22) Grabbed 20 Rebounds: 20 Antonio McDyess vs. Alabama (03/11/95)

• Grabbed 10 Offensive Rebounds: 11 Tyler Davis at Texas A&M (01/30/18)

• Grabbed 10 Defensive Rebounds: 10 Oscar Tshiebwe vs Kentucky (02/26/22)

Had 10 Assists: 11 Tremont Waters vs. LSU (01/12/19) Had 13 Assists: 13 Chuck Evans at Mississippi State (01/27/93) (on record)

Had 5 Steals: 6 Alpha Diallo at Providence (03/19/19) Had 8 Steals: 8 Terry Conerway vs. Texas State (12/21/02)

BLOCKED SHOTS •

Had 6-9 Blocks: 7 Walker Kessler vs Auburn (02/08/22)

Had 10 Plus Blocks: 10 P.J. Roberson vs. Grambling State (11/26/11)

Committed 7-9 Turnovers: 7 Wendell Green Jr vs Auburn (02/08/22) Committed 10 Plus Turnovers: 12 Devin Gibson vs. UTSA (12/12/07)

.AST TIME ARKANSAS HIGHS...

• SCORING •

Scored 100-119 Points: 101 at South Carolina (103/02/21) Scored 120-Plus Points: 142 vs. Mississippi Valley State (11/25/20)

Scored 50 Points in 1st Half: 53 at Georgia (02/02/22)

Scored 50 Points in 2nd Half: 56 vs Central Arkansas (12/01/21)

Scored 60 or More Points in a Half: 61 (1st) vs. Miss Valley State (11/25/20)

Scored 70 or More Points in a Half: 71 (1st) vs. Alcorn (11/13/09)

Scored 80 or More Points in a Half: 81 (2nd) vs. Miss Valley State (11/2520)

Most Points in a Half: 88 (2nd) vs. U.S. International (12/09/89)

• FIELD GOALS MADE •

Made 40 Field Goals: 40 (40-71) at Georgia (02/02/22)

Made 50 Field Goals: 57 (57-99) vs. Troy (12/10/96)

RECORD: 68 (68-101) vs. U.S. International (12/09/89)

• FIELD GOALS ATTEMPTED •

Attempted 80 Field Goals: 86 (48-86) vs Miss Valley State (11/25/20)

Attempted 90 Field Goals: 99 (57-99) vs. Troy (12/10/96)

Attempted 100 Field Goals: 101 (68-101) vs. US International (12/09/89)

RECORD: 101 (68-101) vs. U.S. International (12/09/89)

• FIELD GOAL PERCENTAGE •

Shot 60% FG: 60.9 (42-69) vs. FIU (12/01/18)

Shot 70% or Better FG: 72.7 (32-44) vs. Alabama State (12/21/83)

RECORD: 79.4 (27-34) vs. Texas Tech (1979)

• 3-POINTERS MADE •

Made 15 3-pointers: 15 (15-28) at Georgia (02/02/22)

Made 20 3-pointers: 20 (20-40) vs Miss Valley State (11/25/20)

RECORD: 21 (21-37) vs. Troy (12/10/96)

3-POINTERS ATTEMPTED •

Attempted 30 3-pointers: 33 (15-33) at South Carolina (02/03/21)

Attempted 40 3-pointers: 40 (20-40) vs Miss Valley State (11/25/20)

RECORD: 54 (19-54) vs. North Texas (12/30/98)

3-POINT PERCENTAGE

Shot 50% 3PT FG (min. 15 att): 53.6 (15-28) at Georgia (02/02/22)

Shot 60% or Better 3PT FG (min. 15 att): 61.1 (11-18) at Vanderbilt (03/06/19)

RECORD (min. 15 att): 66.7 (16-24) vs. Mississippi State (01/09/16)

FREE THROWS MADE

Made 20 Free Throws: 25 (25-31) vs LSU (03/11/22)

Made 30 Free Throws: 36 (36-54) vs LSU (03/04/20)

Made 40 Free Throws: 41 (41-49) at Kentucky (01/25/92)

RECORD: 48 (48-53) vs. Ole Miss (01/17/04)

FREE THROW ATTEMPTS

Attempted 40 Free Throws: 43 (27-43) vs Alabama (02/24/21)

Attempted 50 Free Throws: 54 (36-54) vs LSU (03/04/20)

Attempted 60 Free Throws: 65 vs. TCU (1955)

RECORD: 65 vs. TCU (1955)

FREE THROW PERCENTAGE

Shot 80% FT (min. 10 att): 88.0 (22-25) vs New Mexico State (03/19/22)

Shot 90% or Better FT (min. 10 att): 94.4 (17-18) vs. Oklahoma (12/11/21)

RECORD (min 10 att): 100 3x - Best 16-16 at Kentucky (02/27/14)

REBOUNDS •

Grabbed 40 Rebounds: 44 vs Auburn (02/08/22)

Grabbed 50 Rebounds: 54 vs Lipscomb (12/05/20)

Grabbed 55-Plus Rebounds: 58 vs Oral Roberts (12/20/20)

RECORD: 77 vs. Jackson State (01/22/02)

ASSISTS •

Had 25 Assists: 26 vs Central Arkansas (12/12/20)

Had 30 Assists: 32 vs. Jackson State (11/22/96)

Had 40 Assists: 40 vs. Troy (12/10/96)

RECORD: 47 vs. U.S. International (12/09/89)

Had 15 Steals: 16 vs Central Arkansas (12/01/21)

Had 20 Steals: 24 vs. Maryland-Eastern Shore (01/02/01)

Had 25 Steals: 26 vs. Louisiana-Monroe (11/25/00)

RECORD: 26 vs. Louisiana-Monroe (11/25/00)

BLOCKED SHOTS

Had 10 Blocks: 10 vs Elon (12/21/21)

Had 13 Blocks: 14 vs. Georgia (01/29/19) Had 15 Blocks: 15 vs. South Alabama (12/30/91)

RECORD: 18 vs. Missouri (12/05/95)

MOST TURNOVERS

Had 25 Turnovers: 25 at South Carolina (02/21/09)

Had 30 Turnovers: 32 vs. Providence (11/16/07)

RECORD: 32 vs. Providence (11/16/07)

Committed 25 Fouls: 28 vs Missouri (01/02/21)

Committed 30 Fouls: 32 at Missouri (02/08/20)

RECORD: 38 vs. Missouri (12/04/61)

AST TIME ARKANSAS LOWS...

• SCORING •

Held to 40-45 Points: 43 at Florida (01/22/11)

Held to 46-49 Points: 46 at Mississippi State (02/09/16)

Held to 50-55 Points: 53 vs. New Mexico State (03/19/19)

Held to 56-59 Points: 58 vs Tennessee (02/19/22)

Held to 19 Points or Less in a Half: 19 (1st half) at Alabama (01/16/21)

• FIELD GOALS • Held to Below 20 Field Goals Made: 14 (14-51) vs New Mexico State (03/19/22)

• FIELD GOAL PERCENTAGE •

Held to 20-29% FG: 27.5 (14-51) vs New Mexico State (03/19/22) Held to 30-35% FG: .305 (18-59) vs Tennessee (02/19/22)

3-POINTERS

Did not Make a 3-pointer: 0 (0-1) vs South Carolina (01/18/22)

Held to 1-2 3-PT FG Made: 2 (2-16) vs Fordham (11/11/22)

Attempted Single-Digit 3-pointers: 9 (6-9) vs TCU (01//25/20)

• 3-POINT PERCENTAGE •

Shot 10% or Worse 3PT FG: 0.0 (0-11) vs South Carolina (01/18/22) Shot 11-19% 3PT FG: 12.5 (2-16) vs Fordham (11/11/22)

FREE THROWS

Made Single Digit Free Throws: 4 (4-7) at Georgia (02/02/22) Attempted Single Digit Free Throws: 7 (4-7) at Georgia (02/02/22)

• FREE THROW PERCENTAGE •

Shot 40-49% FT: 47.1 (8-17) vs Southern (12/09/20)

Shot Below 40% FT: 26.7 (4-15) at Texas A&M (01/09/13)

• REBOUNDING •

Had 19 or Fewer Rebounds: 19 at Missouri (03/05/13) Had 20-25 Rebounds: 25 at Texas A&M (03/07/20)

ASSISTS

Held to 6 Assists or less: 6 at Tennessee (02/11/20)

Had O Steals: vs Texas Tech (03/21/21) (only time on record)

Had 1 Steal: 1 vs Florida (03/09/18)

Had 2-3 Steals: 2 vs New Mexico State (3/19/22)

BLOCKED SHOTS

Had No Blocked Shots: 0 vs Missouri (1/23/19)

FEWEST TURNOVERS

Had 1-4 Turnovers: 4 vs Georgia (01/29/19)

Had 5-9 Turnovers: 5 vs New Mexico State (3/19/22)

FOULS •

Had Single Digit Fouls: 6 vs Mercer (11/09/21)

ARKANSAS MISCELLANEOUS...

Played in an OT game: 02/08/22 vs Auburn W, 80-76 (OT) W, 80-77 (2 OT) Played in a 20T game: 01/23/18 at Georgia Played in a 30T game: 02/09/80 vs Houston L, 90-84 (3 OT)

LAST TIME AN OPPONENT HIGHS...

• SCORING •

Scored 100 Points: 106 at Tennessee (01/15/19) Scored 110 Points: 117 at Ole Miss (12/10/73)

Scored 50 Points in 1st Half: 55 at Tennessee (01/15/19)

Scored 50 Points in 2nd Half: 56 vs LSU (03/04/20)

Scored 60 or More Points in a Half: 60 (1st half) vs. Alabama (0228/96)

• FIELD GOALS MADE •

Made 30 Field Goals: 31 (31-61) vs Texas A&M (03/12/22) Made 40 Field Goals: 40 (40-68) by Texas (01/05/10) Made 45 Field Goals: 45 (45-80) vs. Pittsburgh (12/29/86)

• FIELD GOALS ATTEMPTED •

Attempted 70 Field Goals: 72 (27-72) at South Carolina (03/027/20) Attempted 80 Field Goals: 80 (30-80) by Auburn (02/08/22)

• FIELD GOAL PERCENTAGE •

Shot 60% FG: 61.1 (15-23) vs. Auburn (02/17/16) Shot 65% FG: 67.7 (4-65) vs. North Carolina (03/23/08) Shot 69% FG: 69.8 (37-53) at Auburn (01/14/95)

• 3-POINTERS MADE •

Made 15 3-pointers: 15 (15-36) at Alabama (01/16/21)

Made 17 3-pointers: 17 (17-37) vs UNI (11/17/21) - TIES RECORD BY OPP (3x)

• 3-POINTERS ATTEMPTED •

Attempted 30 3-pointers: 32 (8-32) vs Auburn (02/08/22) Attempted 35 3-pointers: 37 (17-7) vs UNI (11/17/21)

• 3-POINT PERCENTAGE •

Shot 50% 3PT FG (min 15 att): 53.3 (8-15) vs Texas A&M (03/12/22) Shot 60% or Better 3PT FG (min 15 att): 66.7 (12-18) at Tennessee (03/05/22)

• FREE THROWS •

Made 20 Free Throws: 20 (20-30) at Tennessee (03/05/22) Made 30 Free Throws: 34 (34-44) at Missouri (02/08/19) Made 40 Free Throws: 40 (40-50) vs. UMass (11/25/94)

• FREE THROW ATTEMPTS •

Attempted 35 Free Throws: 39 (26-39) vs Missouri (01/02/21) Attempted 40 Free Throws: 44 (34-44) at Missouri (02/08/18) Attempted 50 Free Throws: 50 (39-50) vs. South Carolina (03/11/04)

• FREE THROW PERCENTAGE •

Shot 80% FT (min. 10 att): .886 (19-22) vs Oklahoma (02/18/20) Shot 90% or Better FT (min. 10 att): .950 (19-20) vs Texas A&M (01/22/22) Shot 100% (min. 10 att): 1.000 (14-14) vs Florida (02/16/21)

• REBOUNDING •

Grabbed 45 Rebounds: 48 at LSU (01/13/21) Grabbed 50 Rebounds: 51 vs Missouri (01/02/21) Grabbed 55-Plus Rebounds: 60 vs Auburn (02/08/22) • Grabbed 20 Offensive Rebounds: 24 vs Auburn (02/08/22)

• ASSISTS •

Had 25 Assists: 25 vs. Louisville (11/17/09) Had 30 Assists: 30 at UAB (01/27/90)

• STEALS •

Had 15 Steals: 15 at LSU (02/24/10) Had 18 Steals: 18 vs. Alcorn State (12/02/95)

• BLOCKED SHOTS •

Had 10 Blocks: 10 at Tennessee (01/22/14) Had 13 Blocks: 13 at Mississippi State (01/14/10)

MOST TURNOVERS

Had 20 Turnovers: 22 vs Colgate (03/19/21) Had 25 Turnovers: 25 vs Central Arkansas (12/01/21) Had 30 Turnovers: 30 vs. Fordham (11/11/22)

MOST ON RECORD: 42 vs. Grambling (12/31/00) and Bethune-Cookman (12/02/97)

• FOULS •

Committed 30-plus Fouls: 32 vs Alabama (02/24/21) RECORD: 36 vs. Centenary (12/04/82)

LAST TIME AN OPPONENT LOWS

• SCORING •

Held to 30-39 Points: 33 vs. Vanderbilt (01/12/13) Held to 40-45 Points: 43 vs Missouri (01/12/22) Held to 46-49 Points: 48 vs New Mexico State (03/19/22) Held to 50-55 Points: 50 vs Lipscomb (12/05/20)

Held to 56-59 Points: 56 vs South Dakota State (11/16/22)

Held to 15 Points or Less in 1st Half: 15 vs Missouri (01/12/22)

Held to 18 Points or Less in 2nd Half: 18 vs Savannah State (12/12/13)

• FIELD GOAL PERCENTAGE •

Held to 21% or Worse FG: .2097 (13-62) vs. Jackson State (11/22/02) Held to 20-29% FG: .292 (14-48) vs Missouri (01/12/22) Held to 30-35% FG: .339 (20-59) vs South Carolina (01/18/22)

• 3-POINTERS •

Did not Make a 3-pointer: 0 (0-10) by Mississippi State (02/07/15) Held to 13-PT FG Made: 1 (1-13) vs Southern (12/09/20) Held to 2-3 3-PT FG Made: 2 (2-16) vs Missouri (01/12/22)

• 3-POINT PERCENTAGE •

Shot 10% or Worse 3PT FG: 6.3 (1-16) vs Ole Miss (01/27/21) Shot 11-16% 3PT FG: 16.7 (4-24) vs Tennessee (02/19/22)

Shot 17-19% 3PT FG: 18.8 (3-16) vs South Dakota State (11/16/22)

• FREE THROWS •

Made 1-5 Free Throws: 3 (3-8) vs Alabama (02/24/21) Made 6-9 Free Throws: 6 (6-10) vs New Mexico State (3/19/22)

• FREE THROW ATTEMPTS •

Attempted Single Digit Free Throws: 8 (3-8) vs Alabama (02/24/21)

FREE THROW PERCENTAGE

Shot Below 40% FT: 38.1 (8-21) vs. Texas State (12/22/18) Shot 40-49% FT: 47.1 (8-17) vs Auburn (02/08/22)

• REBOUNDING •

Had 19 or Fewer Rebounds: 19 vs, Missouri-Kansas City (12/02/06) Had 20-25 Rebounds: 21 vs Charlotte (12/07/21)

• ASSISTS •

Held 5 Assists or Fewer: 5 vs Southern (12/09/20)

• STEALS •

Had No Steals: 0 vs Vanderbilt (01/15/20) Had 1 Steal: 1 vs Cincinnati (11/23/21) Had 2-3 Steals: 2 vs Mississippi State (02/05/22)

BLOCKED SHOTS •

Had No Blocked Shots: 0 vs Fordhman (11/11/22)

FEWEST TURNOVERS

Had 0-5 Turnovers: 5 at Tennessee (01/06/21) Had 6-9 Turnovers: 6 vs New Mexico State (3/19/22)

• FOULS •

Had Single Digit Fouls: 8 at Michigan (12/08/12) Committed 10-14 Fouls: 14 vs UNI (11/17/21)





North Dakota State #10/10 ARKANSAS

26 32 34 42 Nov. 7, 2022 • Fayetteville, Ark. • Bud Walton Arena





48 Fordham #10/10 AF #10/10 ARKANSAS 21 27 32 42

North Dakota St. 58 • 0-1

| | | Total | 3-Ptr | 1 1 1 | | | ds | | | | | | | |
|----|----------------|--------|--------|--------|-----|-----|-----|----|----|---|----|-----|-----|-----|
| ## | Player | FG-FGA | FG-FGA | FT-FTA | Off | Def | Tot | PF | TP | Α | TO | Blk | Stl | Min |
| 04 | Grant Nelson | 5-9 | 1-2 | 6-8 | 0 | 6 | 6 | 4 | 17 | 0 | 4 | 1 | 0 | 21 |
| 23 | Andrew Morgan | 3-8 | 0-1 | 1-4 | 3 | 4 | 7 | 2 | 7 | 0 | 3 | 1 | 2 | 25 |
| 05 | Luke Yoder | 1-3 | 0-1 | 0-0 | 0 | 4 | 4 | 0 | 2 | 4 | 2 | 0 | 0 | 30 |
| 12 | Lance Waddles | 1-9 | 1-7 | 0-0 | 0 | 4 | 4 | 1 | 3 | 2 | 0 | 0 | 0 | 22 |
| 14 | Boden Skunberg | 5-13 | 1-4 | 6-8 | 0 | 1 | 1 | 4 | 17 | 1 | 4 | 0 | 0 | 35 |
| 02 | Tajavis Miller | 1-6 | 1-3 | 0-0 | 0 | 3 | 3 | 2 | 3 | 0 | 1 | 0 | 1 | 19 |
| 11 | Jacari White | 2-6 | 0-1 | 2-3 | 1 | 1 | 2 | 0 | 6 | 0 | 0 | 0 | 2 | 15 |
| 22 | Joshua Streit | 0-0 | 0-0 | 0-0 | 3 | 1 | 4 | 3 | 0 | 0 | 0 | 0 | 0 | 15 |
| 33 | Sam Hastreiter | 1-2 | 1-2 | 0-0 | 0 | 1 | 1 | 0 | 3 | 0 | 0 | 0 | 0 | 18 |
| | Team | | | | 0 | 3 | 3 | | | | | | | |
| | Totals | 19-56 | 5-21 | 15-23 | 7 | 28 | 35 | 16 | 58 | 7 | 14 | 2 | 5 | 200 |

FG % 1st Half: 8-26 30.8% 2nd half: 11-30 36.7% Game: 19-56 33.9% 3FG % 1st Half: 2-12 16.7% 2nd half: 3-9 33.3% Game: 5-21 23.8% FT % 1st Half: 8-12 66.7% 2nd half: 7-11 63.6% Game: 15-23 65.2%

Arkansas 76 • 1-0

| | | Total | 3-Ptr | | Re | oour | ıds | | | | | | | |
|----|-------------------|--------|--------|--------|-----|------|-----|----|----|----|----|-----|-----|-----|
| ## | Player | FG-FGA | FG-FGA | FT-FTA | Off | Def | Tot | PF | TP | Α | TO | Blk | Stl | Min |
| 15 | Makhi Mitchell | 4-5 | 0-0 | 0-0 | 1 | 3 | 4 | 4 | 8 | 1 | 0 | 0 | 3 | 20 |
| 20 | Kamani Johnson | 0-0 | 0-0 | 0-0 | 0 | 0 | 0 | 2 | 0 | 0 | 1 | 0 | 1 | 10 |
| 00 | Anthony Black | 1-7 | 0-0 | 1-2 | 0 | 7 | 7 | 3 | 3 | 3 | 2 | 1 | 3 | 30 |
| 01 | Ricky Council IV | 9-14 | 1-2 | 3-6 | 1 | 2 | 3 | 1 | 22 | 2 | 1 | 1 | 1 | 36 |
| 04 | Davonte Davis | 6-14 | 0-2 | 6-8 | 0 | 6 | 6 | 1 | 18 | 0 | 5 | 1 | 2 | 39 |
| 02 | Trevon Brazile | 7-14 | 3-6 | 4-5 | 1 | 11 | 12 | 2 | 21 | 1 | 2 | 1 | 0 | 32 |
| 05 | Joseph Pinion | 0-0 | 0-0 | 0-0 | 0 | 0 | 0 | 1 | 0 | 0 | 0 | 0 | 0 | 3 |
| 12 | Barry Dunning Jr. | 0-1 | 0-0 | 0-0 | 0 | 0 | 0 | 0 | 0 | 0 | 0 | 0 | 1 | 9 |
| 13 | Jordan Walsh | 1-1 | 0-0 | 2-2 | 0 | 2 | 2 | 5 | 4 | 3 | 0 | 0 | 0 | 18 |
| 23 | Derrian Ford | 0-1 | 0-0 | 0-0 | 1 | 0 | 1 | 0 | 0 | 0 | 0 | 0 | 0 | 3 |
| | Team | | | | 2 | 3 | 5 | | | | | | | |
| | Totals | 28-57 | 4-10 | 16-23 | 6 | 34 | 40 | 19 | 76 | 10 | 11 | 4 | 11 | 200 |

FG % 1st Half: 12-30 40.0% 2nd half: 16-27 59.3% Game: 28-57 49.1% 3FG % 1st Half: 1-4 25.0% 2nd half: 3-6 50.0% Game: 4-10 40.0% FT % 1st Half: 9-14 64.3% 2nd half: 7-9 77.8% Game: 16-23 69.6%

Officials: Hunter Allen, Josue Nieves, Steven Anderson Omiciais. numer Allen, Josue Nieves, Steven Anderson Technical fouls: North Dakota St.-None. Arkansas-Kamani Johnson. Attendance: 19200

| Score by periods | 1st | 2nd | Total |
|------------------|-----|-----|-------|
| North Dakota St. | 26 | 32 | 58 |
| Arkansas | 34 | 42 | 76 |

Last FG - NDSU 2nd-00:03, ARK 2nd-00:09. Largest lead - NDSU None, ARK by 21 2nd-11:35. NDSU led for 00:00. ARK led for 38:10. Game was tied for 01:50.

In Paint 24 44 Off 2nd Fast T/O Chance Break Bench 11 8 10 12 22 8 9 25 ARK

Score tied - 3 times Lead changed - 0 times.





56 South Dakota State

29 27 41 30 56 **71**





Deadball

Rebounds 2



28 26 36 44 Nov. 21, 2022 • Lahaina, Hawaii • Lahaina Civic Center

54 **80** 80

Off 2nd Fast T/O Chance Break 15 2 2 30 13 11



South Dakota St. 56 • 2-2

| | | Total | 3-Ptr | | Rel | oun | ıds | | | | | | | |
|----|--------------------|--------|--------|--------|-----|-----|-----|----|----|---|----|-----|-----|-----|
| ## | Player | FG-FGA | FG-FGA | FT-FTA | Off | Def | Tot | PF | TP | Α | TO | Blk | Stl | Min |
| 32 | Matt Dentlinger f | 0-2 | 0-1 | 3-4 | 0 | 1 | 1 | 3 | 3 | 2 | 4 | 0 | 1 | 22 |
| 42 | William Kyle III f | 3-5 | 0-0 | 2-2 | 1 | 1 | 2 | 4 | 8 | 0 | 3 | 1 | 0 | 16 |
| 02 | Zeke Mayo g | 4-8 | 1-3 | 0-0 | 0 | 8 | 8 | 0 | 9 | 1 | 2 | 0 | 2 | 30 |
| 30 | Charlie Easley g | 1-6 | 0-2 | 0-0 | 1 | 0 | 1 | 1 | 2 | 1 | 2 | 0 | 0 | 27 |
| 34 | Alex Arians g | 1-3 | 0-1 | 1-2 | 0 | 7 | 7 | 1 | 3 | 2 | 2 | 0 | 0 | 20 |
| 01 | Matt Mims | 0-6 | 0-2 | 8-8 | 0 | 1 | 1 | 0 | 8 | 1 | 0 | 0 | 1 | 19 |
| 11 | Matthew Mors | 1-8 | 0-2 | 0-0 | 2 | 1 | 3 | 1 | 2 | 0 | 1 | 1 | 0 | 20 |
| 13 | Luke Appel | 4-7 | 0-0 | 1-1 | 1 | 2 | 3 | 2 | 9 | 1 | 1 | 0 | 1 | 11 |
| 15 | Tanner Te Slaa | 2-6 | 1-2 | 2-2 | 0 | 2 | 2 | 1 | 7 | 1 | 3 | 0 | 3 | 22 |
| 22 | Aaron Fiegen | 0-0 | 0-0 | 0-0 | 0 | 0 | 0 | 0 | 0 | 0 | 0 | 0 | 0 | 2 |
| 33 | Broden Lien | 2-5 | 1-3 | 0-1 | 1 | 2 | 3 | 1 | 5 | 0 | 1 | 0 | 0 | 11 |
| | Team | | | | 0 | 1 | 1 | | | | 1 | | | |
| | Totals | 18-56 | 3-16 | 17-20 | 6 | 26 | 32 | 14 | 56 | 9 | 20 | 2 | 8 | 200 |

FG % 1st Half: 11-28 39.3% 2nd half: 7-28 25.0% Game: 18-56 32.1% 3FG % 1st Half: 2-7 28.6% 2nd half: 1-9 11.1% Game: 3-16 18.8% FT % 1st Half: 5-6 83.3% 2nd half: 12-14 85.5% Game: 17-20 85.0% Deadball Rebounds 1

Arkansas 71 • 3-0

| | | Total | 3-Ptr | Rebounds | | | | | | | | | | |
|----|-------------------|--------|--------|----------|-----|-----|-----|----|----|----|----|-----|-----|-----|
| ## | Player | FG-FGA | FG-FGA | FT-FTA | Off | Def | Tot | PF | TP | Α | TO | Blk | Stl | Min |
| 13 | Jordan Walsh | 4-7 | 2-4 | 0-1 | 0 | 1 | 1 | 0 | 10 | 1 | 1 | 1 | 3 | 16 |
| 15 | Makhi Mitchell | 2-5 | 0-0 | 1-3 | 1 | 3 | 4 | 3 | 5 | 3 | 2 | 0 | 1 | 15 |
| 00 | Anthony Black | 2-3 | 1-2 | 0-0 | 1 | 4 | 5 | 1 | 5 | 5 | 2 | 0 | 4 | 30 |
| 01 | Ricky Council IV | 8-12 | 1-4 | 2-3 | 0 | 2 | 2 | 2 | 19 | 2 | 3 | 1 | 1 | 30 |
| 04 | Davonte Davis | 5-10 | 2-5 | 1-2 | 0 | 2 | 2 | 1 | 13 | 3 | 1 | 0 | 1 | 33 |
| 02 | Trevon Brazile | 5-9 | 1-1 | 2-2 | 2 | 8 | 10 | 3 | 13 | 2 | 4 | 2 | 1 | 29 |
| 05 | Joseph Pinion | 0-4 | 0-3 | 2-2 | 0 | 0 | 0 | 1 | 2 | 0 | 0 | 0 | 0 | 5 |
| 11 | Jalen Graham | 1-4 | 0-1 | 0-2 | 1 | 5 | 6 | 1 | 2 | 0 | 2 | 0 | 0 | 8 |
| 12 | Barry Dunning Jr. | 0-1 | 0-1 | 0-0 | 0 | 0 | 0 | 1 | 0 | 0 | 0 | 0 | 0 | 6 |
| 20 | Kamani Johnson | 1-3 | 0-0 | 0-0 | 3 | 1 | 4 | 3 | 2 | 0 | 3 | 0 | 1 | 9 |
| 21 | Cade Arbogast | 0-1 | 0-1 | 0-0 | 0 | 0 | 0 | 0 | 0 | 0 | 0 | 0 | 0 | 2 |
| 22 | Makhel Mitchell | 0-1 | 0-0 | 0-0 | 0 | 3 | 3 | 2 | 0 | 1 | 1 | 0 | 1 | 6 |
| 23 | Derrian Ford | 0-0 | 0-0 | 0-0 | 0 | 3 | 3 | 1 | 0 | 0 | 1 | 0 | 1 | 9 |
| 45 | Lawson Blake | 0-1 | 0-0 | 0-0 | 1 | 0 | 1 | 0 | 0 | 0 | 0 | 0 | 0 | 2 |
| | Team | | | | 0 | 1 | 1 | | | | | | | |
| | Totals | 28-61 | 7-22 | 8-15 | 9 | 33 | 42 | 19 | 71 | 17 | 20 | 4 | 14 | 200 |

FG % 1st Half: 18-33 54.5% 2nd half: 10-28 35.7% Game: 28-61 45.9% 3FG % 1st Half: 4-10 40.0% 2nd half: 3-12 25.0% Game: 7-22 31.8% FT% 1st Half: 1-5 20.0% 2nd half: 7-10 70.0% Game: 8-15 53.8% Rebounds 5,1

Officials: Jerry Heater, Marques Pettigrew, Jason Baker Technical fouls: South Dakota St.-Charlie Easley. Arkansas-Kamani Johnson. Attendance: 19200

| Score by periods | 1st | 2nd | Total |
|------------------|-----|-----|-------|
| South Dakota St. | 29 | 27 | 56 |
| Arkansas | 41 | 30 | 71 |

Last FG - SDSU 2nd-00:02, ARK 2nd-01:54. Largest lead - SDSU by 1 1st-16:08, ARK by 27 2nd-08:39. SDSU led for 00:17. ARK led for 37:54. Game was tied for 01:49.

Score tied - 1 time. Lead changed - 2 times.





Nov. 11, 2022 • Fayetteville, Ark. • Bud Walton Are

74



Fordham 48 • 1-1

| | | | Total | 3-Ptr | | Reb | ooun | ds | | | | | | | |
|----|---------------------|---|--------|--------|--------|-----|------|-----|----|----|---|----|-----|-----|-----|
| ## | Player | | FG-FGA | FG-FGA | FT-FTA | Off | Def | Tot | PF | TP | Α | TO | Blk | Stl | Min |
| 02 | Khalid Moore | f | 3-7 | 0-2 | 1-2 | 0 | 1 | 1 | 2 | 7 | 2 | 1 | 0 | 0 | 27 |
| 30 | Abdou Tsimbila | f | 1-2 | 0-0 | 0-0 | 0 | 6 | 6 | 2 | 2 | 0 | 2 | 0 | 3 | 21 |
| 03 | Darius Quisenberry | g | 2-8 | 1-4 | 5-6 | 0 | 1 | 1 | 1 | 10 | 1 | 3 | 0 | 1 | 30 |
| 10 | Kyle Rose | g | 2-3 | 2-3 | 0-2 | 3 | 1 | 4 | 0 | 6 | 0 | 4 | 0 | 0 | 21 |
| 24 | Antrell Charlton | g | 3-10 | 0-2 | 0-0 | 0 | 1 | 1 | 3 | 6 | 2 | 9 | 0 | 0 | 30 |
| 01 | Will Richardson | | 0-2 | 0-0 | 0-0 | 0 | 2 | 2 | 1 | 0 | 1 | 1 | 0 | 0 | 17 |
| 11 | Romad Dean | | 2-4 | 0-1 | 1-1 | 1 | 1 | 2 | 0 | 5 | 0 | 2 | 0 | 0 | 21 |
| 12 | Elijah Gray | | 4-5 | 1-2 | 1-4 | 0 | 2 | 2 | 4 | 10 | 0 | 1 | 0 | 0 | 11 |
| 13 | Zach Riley | | 0-0 | 0-0 | 0-0 | 1 | 0 | 1 | 0 | 0 | 1 | 0 | 0 | 0 | 6 |
| 14 | Albe Evans | | 0-0 | 0-0 | 0-0 | 0 | 0 | 0 | 0 | 0 | 0 | 0 | 0 | 0 | 0+ |
| 15 | Rostyslav Novitskyi | | 0-0 | 0-0 | 2-2 | 1 | 3 | 4 | 3 | 2 | 0 | 4 | 0 | 0 | 9 |
| 23 | Patrick Kelly | | 0-4 | 0-3 | 0-0 | 2 | 0 | 2 | 1 | 0 | 0 | 0 | 0 | 0 | 7 |
| | Team | | | | | 1 | 2 | 3 | | | | 3 | | | |
| | Totals | | 17-45 | 4-17 | 10-17 | 9 | 20 | 29 | 17 | 48 | 7 | 30 | 0 | 4 | 200 |

FG % 1st Half: 8-21 38.1% 2nd half: 9-24 37.5% Game: 17-45 37.8% 3FG % 1st Half: 2-9 22.2% 2nd half: 2-8 25.0% Game: 4-17 23.5% FT % 1st Half: 3-6 5.0% 2nd half: 7-11 63.6% Game: 10-17 58.8%

| | | Total | 3-Ptr | | Ret | oun | ds | | | | | | | |
|----|--------------------|--------|--------|--------|-----|-----|-----|----|----|----|----|-----|-----|-----|
| ## | Player | FG-FGA | FG-FGA | FT-FTA | Off | Def | Tot | PF | TP | Α | TO | Blk | Stl | Min |
| 13 | Jordan Walsh f | 5-7 | 0-2 | 2-3 | 1 | 3 | 4 | 3 | 12 | 1 | 1 | 0 | 0 | 21 |
| 15 | Makhi Mitchell f | 4-7 | 0-0 | 0-0 | 2 | 2 | 4 | 3 | 8 | 2 | 0 | 2 | 3 | 26 |
| 00 | Anthony Black g | 3-8 | 1-6 | 3-4 | 2 | 4 | 6 | 2 | 10 | 0 | 4 | 1 | 2 | 24 |
| 01 | Ricky Council IV g | 5-12 | 1-3 | 4-4 | 1 | 3 | 4 | 2 | 15 | 7 | 2 | 0 | 2 | 37 |
| 04 | Davonte Davis g | 3-12 | 0-3 | 1-2 | 0 | 3 | 3 | 1 | 7 | 5 | 1 | 0 | 3 | 29 |
| 02 | Trevon Brazile | 3-7 | 0-2 | 2-3 | 4 | 4 | 8 | 3 | 8 | 1 | 2 | 1 | 1 | 32 |
| 05 | Joseph Pinion | 1-1 | 0-0 | 0-0 | 0 | 0 | 0 | 1 | 2 | 0 | 0 | 0 | 1 | 4 |
| 11 | Jalen Graham | 5-7 | 0-0 | 0-0 | 3 | 1 | 4 | 3 | 10 | 1 | 1 | 0 | 0 | 11 |
| 12 | Barry Dunning Jr. | 0-0 | 0-0 | 0-0 | 0 | 0 | 0 | 1 | 0 | 0 | 0 | 0 | 0 | 3 |
| 20 | Kamani Johnson | 0-1 | 0-0 | 0-2 | 1 | 0 | 1 | 0 | 0 | 0 | 0 | 0 | 0 | 3 |
| 21 | Cade Arbogast | 0-0 | 0-0 | 0-0 | 0 | 0 | 0 | 0 | 0 | 0 | 0 | 0 | 0 | 0+ |
| 22 | Makhel Mitchell | 0-1 | 0-0 | 0-0 | 0 | 0 | 0 | 0 | 0 | 0 | 1 | 0 | 1 | 4 |
| 23 | Derrian Ford | 1-2 | 0-0 | 0-0 | 0 | 0 | 0 | 0 | 2 | 0 | 0 | 0 | 0 | 5 |
| 45 | Lawson Blake | 0-0 | 0-0 | 0-0 | 0 | 1 | 1 | 0 | 0 | 0 | 0 | 0 | 0 | 1 |
| | Team | | | | 2 | 1 | 3 | | | | 1 | | | |
| | Totals | 30-65 | 2-16 | 12-18 | 16 | 22 | 38 | 19 | 74 | 17 | 13 | 4 | 13 | 200 |

Game: 30-65 46.2% Game: 2-16 12.5% Game: 12-18 66.7% FG % 1st Half: 14-36 38.9% 2nd half: 16-29 55.2% 3FG % 1st Half: 2-12 16.7% 2nd half: 0-4 0.0% FT % 1st Half: 2-5 40.0% 2nd half: 10-13 76.9%

Officials: Bharat Ramnanan, Chris Ford, Chuck Jones Technical fouls: Fordham-None. Arkansas-Trevon Brazile. Attendance: 19200

| Score by periods | 1st | 2nd | Total |
|------------------|-----|-----|-------|
| Fordham | 21 | 27 | 48 |
| Arkansas | 32 | 42 | 74 |

Last FG - FU 2nd-00:36, ARK 2nd-00:01. Largest lead - FU by 5 1st-19:03, ARK by 26 2nd-04:11. FU led for 04:55. ARK led for 33:43. Game was tied for 01:22.

Score tied - 1 time. Lead changed - 1 time.



Louisville
#9/9 ARKANSAS

Points FU ARK



Louisville 54 • 0-4

| | | lotai | 3-Ptr | | . Ket | ooun | ias į | | | | | | | |
|----|------------------------|--------|--------|--------|-------|------|-------|----|----|---|----|-----|-----|-----|
| ## | Player | FG-FGA | FG-FGA | FT-FTA | Off | Def | Tot | PF | TP | Α | TO | Blk | Stl | Min |
| 01 | Mike James f | 0-2 | 0-1 | 3-4 | 1 | 0 | 1 | 1 | 3 | 1 | 2 | 1 | 1 | 34 |
| 05 | Brandon Huntley-Hatf f | 0-2 | 0-1 | 1-2 | 0 | 2 | 2 | 3 | 1 | 0 | 3 | 0 | 1 | 23 |
| 21 | Sydney Curry f | 1-2 | 0-0 | 1-2 | 0 | 1 | 1 | 1 | 3 | 0 | 1 | 0 | 1 | 18 |
| 24 | Jae'Lyn Withers f | 1-4 | 0-2 | 5-6 | 0 | 5 | 5 | 4 | 7 | 1 | 3 | 0 | 1 | 25 |
| 03 | El Ellis g | 4-16 | 2-5 | 1-2 | 0 | 3 | 3 | 0 | 11 | 2 | 7 | 0 | 0 | 31 |
| 00 | Devin Ree | 0-0 | 0-0 | 0-0 | 0 | 0 | 0 | 1 | 0 | 0 | 1 | 0 | 0 | 3 |
| 04 | Roosevelt Wheeler | 1-2 | 0-0 | 0-1 | 2 | 2 | 4 | 1 | 2 | 0 | 1 | 0 | 0 | 13 |
| 11 | Fabio Basili | 1-4 | 0-0 | 0-0 | 0 | 0 | 0 | 1 | 2 | 0 | 0 | 0 | 0 | 3 |
| 12 | JJ Traynor | 4-5 | 1-1 | 0-0 | 1 | 0 | 1 | 3 | 9 | 0 | 3 | 0 | 0 | 18 |
| 15 | Hercy Miller | 1-2 | 0-0 | 1-2 | 0 | 1 | 1 | 1 | 3 | 0 | 0 | 0 | 0 | 6 |
| 22 | Kamari Lands | 3-5 | 1-2 | 6-6 | 0 | 2 | 2 | 0 | 13 | 0 | 1 | 0 | 0 | 21 |
| 23 | Alexander Payne | 0-0 | 0-0 | 0-0 | 0 | 0 | 0 | 0 | 0 | 0 | 0 | 0 | 0 | 3 |
| 30 | Ashton Myles-Devore | 0-0 | 0-0 | 0-0 | 0 | 0 | 0 | 0 | 0 | 0 | 0 | 0 | 0 | 1 |
| 33 | Aidan McCool | 0-0 | 0-0 | 0-0 | 0 | 0 | 0 | 0 | 0 | 0 | 0 | 0 | 0 | 1 |
| | Team | | | | 3 | 1 | 4 | | | | | | | |
| | Totals | 16-44 | 4-12 | 18-25 | 7 | 17 | 24 | 16 | 54 | 4 | 22 | 1 | 4 | 200 |
| | | | | | | | | | | | | | | |

FG % 1st Half: 8-25 32.0% 2nd half: 8-19 42.1% Game: 16-44 36.4% 3FG % 1st Half: 2-8 25.0% 2nd half: 2-4 50.0% Game: 4-12 33.3% FT % 1st Half: 10-15 66.7% 2nd half: 8-10 80.0% Game: 18-25 72.0%

Arkansas 80 • 4-0

| ~ | Alkalisas 00 v 4-0 | | | | | | | | | | | | | | |
|----|--------------------|---|--------|--------|--------|-----|------|-----|----|----|----|----|-----|-----|-----|
| | | | Total | 3-Ptr | | Rel | ooun | ds | | | | | | | |
| ## | Player | | FG-FGA | FG-FGA | FT-FTA | Off | Def | Tot | PF | TP | Α | TO | Blk | Stl | Min |
| 13 | Jordan Walsh | f | 2-6 | 2-5 | 1-2 | 0 | 2 | 2 | 3 | 7 | 2 | 2 | 0 | 1 | 28 |
| 15 | Makhi Mitchell | f | 2-3 | 0-0 | 1-2 | 3 | 3 | 6 | 3 | 5 | 1 | 2 | 1 | 0 | 18 |
| 00 | Anthony Black | g | 9-11 | 3-5 | 5-5 | 1 | 2 | 3 | 3 | 26 | 6 | 4 | 0 | 2 | 35 |
| 01 | Ricky Council IV | g | 6-13 | 3-7 | 0-0 | 1 | 2 | 3 | 1 | 15 | 3 | 4 | 0 | 4 | 35 |
| 04 | Davonte Davis | g | 1-4 | 0-3 | 0-0 | 0 | 0 | 0 | 4 | 2 | 5 | 1 | 0 | 0 | 31 |
| 02 | Trevon Brazile | | 0-2 | 0-2 | 1-2 | 0 | 2 | 2 | 3 | 1 | 0 | 2 | 0 | 1 | 14 |
| 05 | Joseph Pinion | | 0-1 | 0-0 | 2-2 | 0 | 2 | 2 | 2 | 2 | 0 | 0 | 0 | 0 | 4 |
| 11 | Jalen Graham | | 4-5 | 0-0 | 0-0 | 1 | 0 | 1 | 1 | 8 | 0 | 1 | 0 | 0 | 6 |
| 12 | Barry Dunning Jr. | | 0-0 | 0-0 | 0-0 | 0 | 0 | 0 | 0 | 0 | 0 | 0 | 0 | 0 | 3 |
| 21 | Cade Arbogast | | 0-0 | 0-0 | 0-0 | 0 | 0 | 0 | 0 | 0 | 0 | 0 | 0 | 0 | 1 |
| 22 | Makhel Mitchell | | 4-5 | 0-0 | 4-6 | 0 | 6 | 6 | 2 | 12 | 3 | 0 | 2 | 2 | 20 |
| 23 | Derrian Ford | | 1-1 | 0-0 | 0-0 | 0 | 0 | 0 | 1 | 2 | 0 | 0 | 0 | 0 | 4 |
| 45 | Lawson Blake | | 0-0 | 0-0 | 0-0 | 0 | 0 | 0 | 0 | 0 | 0 | 0 | 0 | 0 | 1 |
| | Team | | | | | 0 | 3 | 3 | | | | | | | |
| | Totals | ٦ | 29-51 | 8-22 | 14-19 | 6 | 22 | 28 | 23 | 80 | 20 | 16 | 3 | 10 | 200 |

FG % 1st Half: 12-26 46.2% 2nd half: 17-25 68.0% Game: 29-51 56.9% 3FG % 1st Half: 5-14 35.7% 2nd half: 3-8 37.5% Game: 8-22 66.4% FT % 1st Half: 7-10 70.0% 2nd half: 7-9 77.8% Game: 8-12 19 73.7%

Officials: Jeb Hartness,Rob Riley,Verne Harris Technical fouls: Louisville-None. Arkansas-None. Attendance: 2400

 1st
 2nd
 Total

 28
 26
 54

 36
 44
 80
 Score by periods Louisville

Off 2nd Fast T/O Chance Break Bench 19 2 9 29 29 3 15 25

Last FG - LOU 2nd-01:44, ARK 2nd-00:36. Largest lead - LOU None, ARK by 27 2nd-04:29. LOU led for 00:00. ARK led for 39:47. Game was tied for 00:13.

Score tied - 0 times. Lead changed - 0 times.

Deadball Rebounds















Creighton 90 • 6-0

| Cit | creighton 50 v 0 0 | | | | | | | | | | | | | | |
|-----|---------------------|---|--------|--------|--------|-----|------|-----|----|----|----|----|-----|-----|-----|
| | | | Total | 3-Ptr | | Re | bour | nds | | | | | | | |
| ## | Player | | FG-FGA | FG-FGA | FT-FTA | Off | Def | Tot | PF | TP | Α | TO | Blk | Stl | Min |
| 24 | Arthur Kaluma | f | 4-8 | 0-1 | 1-2 | 2 | 4 | 6 | 2 | 9 | 2 | 6 | 1 | 2 | 30 |
| 11 | Ryan Kalkbrenner | c | 9-12 | 0-0 | 3-6 | 3 | 4 | 7 | 4 | 21 | 1 | 2 | 2 | 1 | 38 |
| 02 | Ryan Nembhard | g | 6-12 | 3-4 | 10-12 | 0 | 6 | 6 | 1 | 25 | 5 | 2 | 0 | 0 | 36 |
| 23 | Trey Alexander | g | 4-6 | 0-0 | 4-5 | 0 | 5 | 5 | 3 | 12 | 6 | 2 | 0 | 2 | 32 |
| 55 | Baylor Scheierman | g | 7-10 | 3-5 | 3-4 | 0 | 7 | 7 | 4 | 20 | 3 | 2 | 0 | 0 | 39 |
| 04 | Shereef Mitchell | | 0-1 | 0-1 | 0-0 | 0 | 1 | 1 | 1 | 0 | 0 | 1 | 0 | 0 | 4 |
| 05 | Francisco Farabello | | 1-3 | 1-3 | 0-0 | 0 | 0 | 0 | 0 | 3 | 0 | 1 | 0 | 0 | 13 |
| 13 | Mason Miller | | 0-0 | 0-0 | 0-0 | 0 | 0 | 0 | 0 | 0 | 0 | 0 | 0 | 0 | 6 |
| 33 | Fredrick King | | 0-1 | 0-0 | 0-0 | 0 | 1 | 1 | 1 | 0 | 0 | 0 | 0 | 0 | 2 |
| | Team | | | | | 0 | 2 | 2 | | | | 1 | | | |
| | Totals | | 31-53 | 7-14 | 21-29 | 5 | 30 | 35 | 16 | 90 | 17 | 17 | 3 | 5 | 200 |

FG % 1st Half: 17-31 54.8% 2nd half: 14-22 63.6% Game: 31-53 58.5% 3FG % 1st Half: 5-10 50.0% 2nd half: 2-4 50.0% Game: 7-14 50.0% FT % 1st Half: 1-1 100.0 2nd half: 20-28 71.4% Game: 21-29 72.4%

Deadball Rebounds 4

Arkansas 87 • 4-1

| AI | Kalisas 0/ • 4-1 | | | | | | | | | | | | | | |
|----|------------------|---|--------|--------|--------|-----|------|-----|----|----|----|----|-----|-----|-----|
| | | | Total | 3-Ptr | | Rel | ooun | ds | | | | | | | |
| ## | Player | | FG-FGA | FG-FGA | FT-FTA | Off | Def | Tot | PF | TP | Α | TO | Blk | Stl | Min |
| 13 | Jordan Walsh | f | 1-5 | 1-2 | 2-2 | 0 | 3 | 3 | 3 | 5 | 2 | 2 | 0 | 1 | 36 |
| 15 | Makhi Mitchell | f | 1-2 | 0-0 | 0-0 | 1 | 0 | 1 | 3 | 2 | 0 | 2 | 0 | 1 | 8 |
| 00 | Anthony Black | g | 10-18 | 1-3 | 5-7 | 3 | 3 | 6 | 3 | 26 | 6 | 3 | 0 | 2 | 38 |
| 01 | Ricky Council IV | g | 9-19 | 2-6 | 4-4 | 1 | 2 | 3 | 3 | 24 | 3 | 1 | 0 | 2 | 40 |
| 04 | Davonte Davis | g | 3-9 | 1-4 | 2-2 | 0 | 3 | 3 | 4 | 9 | 2 | 0 | 0 | 1 | 39 |
| 02 | Trevon Brazile | | 7-14 | 3-5 | 0-1 | 1 | 5 | 6 | 5 | 17 | 2 | 1 | 3 | 1 | 32 |
| 05 | Joseph Pinion | | 0-0 | 0-0 | 0-0 | 0 | 0 | 0 | 0 | 0 | 0 | 0 | 0 | 0 | 0+ |
| 22 | Makhel Mitchell | | 2-3 | 0-0 | 0-1 | 1 | 2 | 3 | 0 | 4 | 0 | 0 | 2 | 0 | 7 |
| | Team | | | | | 3 | 3 | 6 | | | | | | | |
| | Totals | | 33-70 | 8-20 | 13-17 | 10 | 21 | 31 | 21 | 87 | 15 | 9 | 5 | 8 | 200 |

FG % 1st Half: 15-34 44.1% 2nd half: 18-36 50.0% Game: 33-70 47.1% 3FG % 1st Half: 0-5 0.0% 2nd half: 8-15 53.3% Game: 8-20 40.0% FT % 1st Half: 4-6 66.7% 2nd half: 9-11 81.8% Game: 13-17 76.5%

Deadball Rebounds 1

Officials: Randy Richardson,Lee Cassell,Paul Szelc Technical fouls: Creighton-None. Arkansas-TEAM. Attendance: 2400

| Score by periods | 1st | 2nd | Total |
|------------------|-----|-----|-------|
| Creighton | 40 | 50 | 90 |
| Arkansas | 34 | 53 | 87 |

Last FG - CU 2nd-01:12, ARK 2nd-00:03. Largest lead - CU by 12 1st-01:43, ARK by 2 2nd-14:25. CU led for 33:45. ARK led for 02:08. Game was tied for 04:07.

Score tied - 10 times. Lead changed - 10 times.