

# RAZORBACKS

2022-23 Women's Basketball Game Notes

Kylie Magar | Assistant Director, Communications E: kmagar@uark.edu | ArkansasRazorbacks.com

#### 2022-23 SCHEDULE

	22 23 3CHED	<u> </u>	
Date	Opponent	Time	TV/RESULT
Nov. 2	vs. UAFS (exhibition)	7 PM	W, 92-62
Nov. 7	at UAPB	6 PM	W, 70-50
Nov. 11	Central Arkansas	10:30 AM	W, 72-34
Nov. 14	Tulsa	7 PM	W, 79-70
Nov. 17	Kent State	7 PM	W. 80-59
Nov. 20	at Little Rock	1 PM	W, 93-49
Nov. 24	Northern Arizona\$	5:45 PM	W, 82-73
Nov. 25	Clemson\$	8 PM	W, 76-62
Nov. 26	No. 25 Kansas State\$	8 PM	W, 69-53
Dec. 1	Troy	7 PM	W, 87-70
Dec. 4	Oral Roberts	2 PM	W, 92-58
Dec. 8	Lamar	7 PM	SECN+
Dec. 11	Arkansas State	3 PM	SECN
Dec. 17	at Creighton	1 PM	FloHoops
Dec. 20	Oregon+	3 PM	FloHoops
Dec. 21	Ohio State or USF+	3/5:30 PM	FloHoops
Dec. 29	LSU*	6 PM	ESPN2/SECN
Jan. 1	at Kentucky*	1 PM	SECN+
Jan. 5	Florida*	7 PM	SECN+
Jan. 8	at Missouri*	2 PM	SECN+
Jan. 16	Vanderbilt*	6 PM	SECN
Jan. 19	at LSU*	8 PM	SECN
Jan. 22	at South Carolina*	2 PM	ESPN2/SECN
Jan. 26	Alabama*	6 PM	SECN
Jan. 29	Ole Miss*	4 PM	SECN
Feb. 5	at Auburn*	2 PM	SECN
Feb. 9	at Vanderbilt*	8 PM	SECN
Feb. 12	Missouri*	2 PM	SECN+
Feb. 16	Tennessee*	6 PM	SECN
Feb. 19	at Georgia*	11 AM	ESPN2/SECN
Feb. 23	at Mississippi State*	8 PM	SECN
Feb. 26	Texas A&M*	11 AM	ESPN2/SECN

- \*-SEC Contest
- $\mbox{\$-Paradise}$  Jam (St. Thomas, U.S. Virgin Islands)
- +-San Diego Invitational (San Diego, Calif.)

#### FOLLOW, WATCH & LISTEN







@RAZORBACKWBB

TV: SFCN+

On the Call: Brett Dolan and Matt Zimmerman

Razorback Sports Network from Learfield (Radio)

Phil Elson – http://143.223.155.160/audio Fayetteville – KQSM-FM-92.1 /// KYNG-AM – 1590\* Fort Smith – KFPW-AM-1230 /// KHGG-AM-1580

#### 11 ARKANSAS VS. LAMAR | BUD WALTON ARENA | DEC. 8 | SECN+

#### Arkansas Razorbacks







Lamar Cardinals

Conference RecordAP Poll	
	0-0

#### LAST STARTING 5



# **#2 SAMARA SPENCER** So. | G | 5-7 | Fort Lauderdale, Fla.

PPG RPG APG MPG 15.3 4.5 4.5 30.3



#### #24 JERSEY WOLFENBARGER

 So. | G | 6-5 | Fort Smith, Ark.

 PPG
 RPG
 APG
 MPG

 4.8
 4.4
 0.3
 17.2



#### #O SAYLOR POFFENBARGER

R-FR. | F | 6-2 | Middletown, Md. PPG RPG APG MPG 8.6 7.6 2.7 30.0



#### #34 CHRISSY CARR

R-Sr. | G | 6-1 | Edern Prairie, Minn. PPG RPG APG MPG 12.8 4.6 0.3 26.5



#### **#4 ERYNN BARNUM**

R-Sr. | F | 6-2 | Little Rock, Ark.

PPG RPG APG MPG
15.8 7.6 1.5 23.6

#### **SNAPSHOT:**

- → Coming off career-high 32 points vs. Oral Roberts
- ightarrow Has logged double digits in seven games with three 20+-point games
- → No. 4 in assists and 8 in scoring in SEC
- → Tabbed the 2022 SEC Freshman of the Year

#### **SNAPSHOT:**

- → Coming off first start of the season vs. ORU and stuffed the stat sheet with 9 pts, 12 rbs and 4 blks
- → Logged 11 points vs. Troy
- → Finding groove back in her position at wing
- → 2022 SEC All-Freshman Team recipient

#### **SNAPSHOT:**

- → Earned first career double-double with 14 points and a career-high 13 rebounds vs. Oral Roberts
- → Back-to-back SEC Freshman of the Week honoree
- → Has tallied 5+ assists in last three games
- → No. 2 in def. RPG & No. 9 in rebounding in the SEC

#### **SNAPSHOT:**

- → Registered 15 points and five boards vs. ORU
- → Second in SEC w/ 3-pointers/game (2.40)
- ightarrow Averaged 14.7 PPG and 5.0 RPG at the Paradise Jam where she was an All-Tournament choice
- → Leads team with 24 3-pointers

#### **SNAPSHOT:**

- → Logged 18 points (8-of-9) & eight rebounds vs. Troy
- → Katrina McClain Preseason Watch List
- → Leads SEC in FG% (.674), seventh in scoring and ninth in rebounds per game
- → Seventh in FG% and 17th FT attempts (59) in NCAA











#### NEIGHBORHOOD WATCH

- → Arkansas women's basketball came in at No. 21 in the week five AP Poll and No. 22 in the WBCA Coaches Poll, which is the first time the program has been ranked since the 2020–21 season
- → The Razorbacks are 10–0, which is the best start in the **Mike Neighbors** era at Arkansas and best for the program since 2013 (when that team started the year 13-0)
- → Arkansas is one of 15 remaining undefeated teams in the country
- → The team's 10 wins is tied with Stanford and Virginia as the most in the country (these notes were ready before Virginia played William & Mary on Wednesday, Dec. 7)
- → For just the fourth time in program history, the Razorbacks have started a season 10–0
- $\rightarrow$  Arkansas is coming off two wins at home last week after beating Troy, 87–70, and taking down Oral Roberts, 92–58
- → The team has continued to show how any player one through five on the court can get hot at any minute, as four players are averaging double-digits in scoring
- → **Erynn Barnum** leads the team with 15.8 points and her 7.6 rebounds per game is tied for the most on the team with **Saylor Poffenbarger**, who also leads the team in blocks (11)
- → **Samara Spencer** has racked up 45 assists to lead the team, while averaging 15.3 points per game. Her assists per game is fourth in the SEC and 45 total assists is 27th in the NCAA
- → Makayla Daniels has the most steals on the team with 19. She is third on the team in scoring with 13.3 points per game
- → Carr is the fourth Razorback in double digits in scoring with 12.8 points per game, while leading the team with 24 3-pointers
- → **Barnum's** field goal percentage continues to lead the SEC at .674. She gets to the line as
- many times as anyone in the country, sitting second in the SEC and 20th in the NCAA (59)

  → The team is leading the SEC in 3-point attempts per game (26.8), defensive rebounds per game (34.4) and 3-pointers per game (8.4)
- $\rightarrow$  Arkansas leads the league in defensive rebounding percentage, which is probably the most impressive stat the team leads the SEC in, holding a .773 percentage
- → **Neighbors'** teams in the past few years have not been known for rebounding the ball effectively, but that has changed, as the Razorbacks have outrebounded opponents in nine of 10 games. The team's 34.4 defensive rebounds per game is the second most in the country
- $\stackrel{ o}{ o}$  The Razorbacks won the Paradise Jam Reef Tournament in November after going 3´-0 in St. Thomas, USVI. **Daniels** was named Tournament MVP after averaging 17.3 PPG, 5.7 RPG, 2.7 APG and 2.0 SPG. Carr also made a spot on the All-Tournament Team after averaging 14.7 PPG and 5.0 RPG, as well as tallying eight 3-pointers
- → **Neighbors** earned his 200th win in late November in the Virgin Islands versus Northern Arizona (W, 82-73) and surpassed 100 wins at Arkansas following the team's 80-59 win over Kent State
- → With **Neighbors** in charge, the Hogs are coming off back-to-back NCAA Tournament appearances (should be back-to-back-to-back had the COVID-19 pandemic have not cancelled the 2020 tournament) and four consecutive winning seasons. **Neighbors** also has the most wins of any collegiate coach with 10 years of experience
- → The Razorbacks were projected to finish fourth in the SEC Preseason Media Poll and tied for fifth in the SEC Preseason Coaches Poll. **Daniels** represents Arkansas on the Preseason Second Team (Coaches poll)

#### **HEADLINERS**

- → Arkansas is still one of the few undefeated teams in the country, one of 15
- → The team's 10 wins is tied for the most in the country (with Virginia and Stanford, as of 12/6)
- → Thursday's game against Lamar is the third of four straight home games for the Razorbacks
- → With a win, Arkansas will start the year 11-0 for the first time since 2013 and fourth time in program history
- $\rightarrow$  The Razorbacks are playing a game as a ranked team for the first time since winter 2021
- → **Samara Spencer** is coming off the first 30-point game of her career, becoming one of 66 in program history to log a 30-point game

#### **SCOUTING LAMAR ABOUT THE CARDINALS**

- ightarrow The Cardinals are 4–3 coming into Thursday's game in Fayetteville, as head coach **Aqua** Franklin is in her fourth season as the head coach
- → Lamar began the season at Baylor (L, 88–50) and has since won four of their last six games
- → **Sabria Dean** leads Lamar with 16.1 points per game and 18 steals
- → **Emma Imevbore** pulls down the most rebounds per game with a 7.7 average
- → **Portia Adams** leads the Cardinals with 26 assists
- → Lamar was picked as No. 4 in the Southland Conference Preseason Poll out of 10 teams
- → Last season, the Cardinals finished with a 14-15 record, 8-10 in the Western Athletic Conference
- → Akasha Davis represents Lamar on the Southland Conference Preseason Second Team. Last season, Davis paced the Cardinals with 12.5 points and 6.8 rebounds per game and was named WAC Freshman of the Year

#### BENCHMARK PERFORMANCES

19-20	20-21	21-22	22-23	TOT
12	19	19	6	56
4	9	6	7	26
-	-	20	6	26
-	-	12	1	13
-	-	-	6	6
-	-	-	4	4
-	0	1	1	2
-	-	-	2	2
-	-	11	00	1_
19-20	20-21	21-22	22-23	тот
2	1	5	1	9
-	-	3	2	5
0	0	0	2	2
19-20	20-21	21-22	22-23	тот
			0	2
-	-		1	1
19-20	20-21	21-22	22-23	TOT
1	00	1	00	2
-	-	-	1	1
-	00	_1	00	1
-	-	11	0	1
19-20	20-21	21-22	22-23	тот
4	3	10	3	20
3	6	3	5	17
-	-	8	3	11
-	-			6
-	-	-		1
-	0	1		1
-	-	-	1	1
19-20	20-21	21-22	22-23	тот
				4
-	-	2	1	
0	Λ.			31
0	0	1	0	1_
-	0	1	0	1 1
-	0	1 -	0 0 1	1 1 1
-	0	1	0	1 1
-	0	1 -	0 0 1	1 1 1
19-20	20-21	21-22	0 0 1 22-23 22-23	1 1 1
19-20 19-20	0 - 20-21 20-21	1 1 - 21-22 21-22	0 0 1 22-23 22-23	1 1 1 TOT
19-20 19-20 3	20-21 20-21	1 1 - 21-22 21-22	0 0 1 22-23 22-23	1 1 1 TOT TOT
19-20 19-20 3	20-21 20-21 20-21	1 1 - 21-22 21-22	0 0 1 22-23 22-23	1 1 1 <b>TOT</b> 12 8
19-20 19-20 3 -	0 - 20-21 20-21 2 - - -	1 1 - 21-22 6 5 - 21-22	0 0 1 22-23 22-23 1 3 3 22-23	1 1 1 TOT TOT 12 8 3
19-20 19-20 3	20-21 20-21 20-21	1 1 - 21-22 6 5 - 21-22 0	0 0 1 22-23 22-23 1 3 3 3	1 1 1 <b>TOT</b> 12 8 3
19-20 19-20 3 - - 19-20 3	0 - 20-21 20-21 2 - - -	1 1 - 21-22 6 5 - 21-22 0 2	0 0 1 22-23 1 3 3 22-23 1 0	1 1 1 TOT 12 8 3 TOT 5
19-20 19-20 3 -	0 - 20-21 20-21 - - - 20-21	1 1 - 21-22 6 5 - 21-22 0	0 0 1 22-23 22-23 1 3 3 3	1 1 1 TOT TOT 12 8 3 TOT 5
19-20 19-20 3 - - 19-20 3 -	0 - 20-21 20-21 - - - 20-21 1 - -	21-22 21-22 21-22 6 5 - 21-22 0 2	22-23 22-23 1 3 3 22-23 1 0	1 1 1 TOT 12 8 3 3 TOT 5 2 3
19-20 19-20 3 - - 19-20 3 - -	20-21 20-21 20-21 2 - - - 20-21 1 - -	21-22 21-22 6 5 - 21-22 0 2 2 2	22-23 22-23 1 3 3 22-23 1 0 1 1	1 1 1 TOT 12 8 3 3 TOT 5 2 3 1
19-20 19-20 3 - - 19-20 3 - - 19-20 4	0 - 20-21 20-21 1	21-22 21-22 6 5 - 21-22 0 2 2 2 -	22-23 1 3 3 22-23 1 0 1 1 1 1 22-23	1 1 1 1 TOT TOT 12 8 3 3 TOT 5 2 3 1 TOT 6
19-20 19-20 3 - - 19-20 3 - -	20-21 20-21 2	1 1 21-22 21-22 6 5 5 - 21-22 0 2 2 2 2 2 1-22	22-23 1 3 3 3 22-23 1 0 1 1 22-23	1 1 1 TOT 12 8 3 TOT 5 2 3 1 TOT 6 3
19-20 19-20 3 - - 19-20 3 - - 19-20 4	0 - 20-21 20-21 1	21-22 21-22 6 5 5 - 21-22 0 2 2 2 2 2 1 2	22-23 1 3 3 22-23 1 0 1 1 1 22-23	1 1 1 TOT 12 8 3 TOT 5 5 2 3 1 TOT 6
19-20 19-20 3 - - 19-20 3 - - 19-20 4	20-21 20-21 2	1 1 21-22 21-22 6 5 5 - 21-22 0 2 2 2 2 2 1-22	22-23 1 3 3 3 22-23 1 0 1 1 22-23	1 1 1 TOT 12 8 3 TOT 5 2 3 1 TOT 6 3
19-20 19-20 3 - - 19-20 3 - - - 19-20	0 - 20-21 2	21-22 21-22 6 5 5 - 21-22 0 2 2 2 - 21-22 1 2 1 1	22-23 1 3 3 22-23 1 0 1 1 0 0 1 1 1 0 0 0 0 22-23	1 1 1 1 1 1 10T 12 8 3 3 10T 5 5 2 3 1 1 10T 6 6 3 1 1
	20-21 20-21 2 20-21 1 20-21 1 0 0	1 1 1 2 1-22 2 1-22 6 5 5 5 5 7 2 1-22 1 1 2 1 1 1 1 1 1 1 1 2 1-22 0 0	0 0 1 22-23 1 3 3 22-23 1 0 1 1 1 22-23 0 1 0 0	1 1 1 1 1 1 10T 12 8 8 3 3 1 5 2 2 3 3 1 1 1 1 1 1 1 1 1 1 1 1 1 1 1 1
19-20 19-20 3 - - 19-20 3 - - - 19-20	0 - 20-21 2	21-22 21-22 6 5 5 - 21-22 0 2 2 2 - 21-22 1 2 1 1	22-23 1 3 3 22-23 1 0 1 1 0 0 1 1 1 0 0 0 0 22-23	1 1 1 1 1 1 10T 12 8 3 3 10T 5 5 2 3 1 1 10T 6 6 3 1 1
			-	-

	<b>Stat Comparison</b>	
<u>UA</u>		<u>LU</u>
80.0	Scoring	65.6
57.8	Opp. Scoring	62.0
.429	FG %	429
.331	Def. FG%	389
.313	3-pt. %	350
8.4	3-pt./gm	5.9
.631	FT%	706
46.2	Reb./gm	36.1
13.8	Assists/gm	13.3
14.1	TO/gm	20.0
+3.6	TO Margin	2.4
7.6	Steals/gm	7.9
3.8	Blocks/gm	2.7

Saylor Poffenbarger -



#### 2022-23 SOUTHEASTERN CONFERENCE STANDINGS

				CON	IFERE	NCE ST	AND	INGS	;					
	CONFERENCE				OVERALL				AP COACHES			ACHES		
	W-L	Pct.	Н	Α	W-L	Pct.	Н	Α	N	Streak	vs T10	vs T25	vs T10	vs T25
Arkansas	0-0	.000	0-0	0-0	9-0	1.000	4-0	2-0	3-0	W9	1-0	0-0	0-0	0-0
LSU	0-0	.000	0-0	0-0	8-0	1.000	6-0	0-0	2-0	W8	0-0	0-0	0-0	0-0
South Carolina	0-0	.000	0-0	0-0	7-0	1.000	3-0	4-0	0-0	W7	1-0	3-0	1-0	3-0
Georgia	0-0	.000	0-0	0-0	8-1	.889	5-0	1-0	2-1	W1	0-0	0-0	0-0	0-0
Florida	0-0	.000	0-0	0-0	7-1	.875	5-0	0-1	2-0	W5	0-0	0-0	0-0	0-0
Ole Miss	0-0	.000	0-0	0-0	7-1	.875	5-0	1-0	1-1	W2	0-0	0-1	0-0	0-1
Missouri	0-0	.000	0-0	0-0	7-1	.875	5-0	1-0	1-1	W1	0-0	0-1	0-1	0-1
Kentucky	0-0	.000	0-0	0-0	5-1	.833	4-0	0-0	1-1	W1	0-0	0-1	0-0	0-1
Mississippi State	0-0	.000	0-0	0-0	6-2	.750	5-0	0-1	1-1	W1	0-0	0-0	0-0	0-1
Alabama	0-0	.000	0-0	0-0	5-2	.714	3-0	1-1	1-1	W3	0-0	0-1	0-0	0-1
Auburn	0-0	.000	0-0	0-0	5-2	.714	4-0	0-1	1-1	W2	0-1	0-1	0-1	0-1
Vanderbilt	0-0	.000	0-0	0-0	6-4	.600	4-1	2-1	0-2	L1	0-0	0-1	0-0	0-1
Texas A&M	0-0	.000	0-0	0-0	4-3	.571	4-2	0-2	0-0	L2	0-0	0-0	0-0	0-0
Tennessee	0-0	.000	0-0	0-0	4-4	.500	3-1	0-1	1-2	W2	0-0	0-2	0-0	0-2

202	2-23 SEC Preseason	2022–23 SEC Preseason			
Media	a Poll	Coaches' Poll			
1.	South Carolina	1.	South Carolina		
2.	Tennessee	2.	Tennessee		
3.	LSU	3.	LSU		
4.	Arkansas	4.	Alabama		
5.	Ole Miss	T5.	Arkansas		
6.	Florida	T5.	Mississippi State		
7.	Kentucky	7.	Florida		
8.	Mississippi State	8.	Ole Miss		
9.	Georgia	9.	Georgia		
10.	Alabama	10.	Kentucky		
11.	Texas A&M	11.	Texas A&M		
12.	Missouri	12.	Missouri		
13.	Auburn	13.	Auburn		
14.	Vanderbilt	14.	Vanderbilt		

#### ABOUT THE HEAD COACH

- → **Aqua Franklin** is in year No. 4 in her first head coaching job
- → Franklin has coached two consecutive Conference Freshman of the Year winners
- → Before Lamar, Franklin was the associate head coach at Kansas, as well as an assistant at Mississippi State and Stephen F. Austin
- → She had a phenomenal playing career for Coach Gary Blair at Texas A&M and was inducted into the 2018 Texas A&M Hall of Fame **NEIGHBORS' TWEET WHEN THE MATCHUP WAS SCHEDULED**

→ "It won't take our knowledgeable fans long to recognize Coach Franklin from her playing days with Coach Blair at Texas A&M. Her teams have adopted her tough-minded approach to defense and great tactical mind on offense. Assistant Bianca Smith is a former recruit of mine."

#### SERIÉS HISTORY OF LAMAR VS. ARKANSAS

- → Thursday's game marks the sixth contest of the series
- → Lamar has the 3-2 advantage over Arkansas, but the Razorbacks have won the last two out of three
- → Arkansas is 1–0 in Favetteville against the Cardinals
- ightarrow In the last meeting between the two teams, Arkansas beat Lamar in the first round of the 2011 WNIT, 91–65

#### LAST TIME OUT

- → Arkansas took down Oral Roberts 92–58 after outscoring the Golden Eagles 51–21 in the second half
- → Samara Spencer went off on her 20th birthday to lead the Razorbacks with a career-high 32 points off 10-of-17 shooting from the field and a career-high six 3-pointers. She also drew six fouls and had three assists and three steals
- → Chrissy Carr followed with 15 points with three of those shots coming from beyond the arc and five rebounds
- → Saylor Poffenbarger earned the first double-double of her career after tallying 14 points and a career-high 13 rebounds with five assists
- → Maryam Dauda logged 10 points off the bench with a career-high eight rebounds and two blocks
- → Jersey Wolfenbarger finished just shy of a double-double with nine points and a career-high 12 rebounds and four blocks
- → **Erynn Barnum** matched a career—high four assists
- → Arkansas pulled down a season-high 57 rebounds

#### AN ARKANSAS WIN MEANS...

- → The team will have the most wins among SEC teams
- → With an 11-0 record, the Razorbacks will continue on its best start since 2013
- → The Razorbacks will start the year with 11 consecutive wins for just the fourth time in program history
- → Wins in six straight home games for the team
- → Mike Neighbors will continue to improve on his win total for his best start to a season at Arkansas and in his head coaching career
- → **Neighbors** extends his win total to 205

#### SAY-LING AWAY TO ANOTHER FOW TITLE

- → Saylor Poffenbarger won her second SEC Freshman of the Week honor in consecutive weeks after averaging a near double-double of 11.5 points and 8.0 rebounds per game across the team's wins over Troy (87–70) and Oral Roberts (92–58)
- → Earned her first career double-double against Oral Roberts after logging 14 points and a career-high 13 rebounds, as well as five assists and a block
- → One of two players in the SEC through four weeks that has earned SEC Freshman of the Week

#### DO THEY GIVE OUT SEC SOPHOMORE OF THE YEAR?

- → Samara Spencer has been showing people exactly why she was voted SEC Freshman of the Year last season, while not displaying any signs of a sophomore slump
- → Dominates the paint with her speed to the basket and can shoot the 3-pointer with great accuracy
- → Led the Razorbacks with a career-high 32 points against Oral Roberts. Shot 10-of-17 from the field and had a career-high six 3-pointers, while also adding three assists and three stelas
- → In last week's games versus Troy and ORU, **Spencer** averaged 25.5 points and 4.5 assists per game





→ Has registered three 20+-point games this season with 22 against Kent State, 27 against Northern Arizona and now 32 against ORU

→ SEC statistical rankings: second in field goal attempts (128), fourth in assists (4.5), eighth in scoring (15.3), 13th in assist/turnover ratio (1.45) and 14th in field goal percentage (.422) → NCAA statistical rankings: 20th in free throw

attempts (56), 30th in total assists (45) and

44th in field goal attempts

→ **Spencer** averaged 12.2 points, 3.7 rebounds, 3.1 assists, 1.2 steals and 30.1 minutes per game last season

→ Led team with 96 total assists last season

#### **OFF TO A GREAT START**

→ **Erynn Barnum** continues to shine bright for the Razorbacks, leading the way in scoring (15.3 PPG) and rebounding (7.6 RPG)

→ Was productive in other ways than scoring against Oral Roberts, matching a career-high four assists

→ Came up big in the team's win over Troy, making 8-of-9 shots from the field (just missing a 3-pointer) to finish with 18 points and eight rebounds

→ SEC statistical rankings: first in field goal percentage (.674), second in free throw attempts (59), seventh in scoring, ninth in rebounding and 14th in steals per game (1.8)

→ NCAA statistical rankings: seventh in FG percentage, 20th in free throw attempts, 39th in total points and 51st in total rebounds

→ Has delivered double digits in scoring and 6+

rebounds in eight of 10 games

→ Before the game against Tulsa, she never had a 20-point game, but is coming off backto-back 20-point games with a career-high 27 points and eight rebounds vs. Tulsa and 20 points with six boards against Kent State

→ Registered 15 points and 11 rebounds for her third career double-double versus UAPB

→ Longest tenured Razorback, approaching her fifth year on the team (redshirted in 2018–19)

→ Last season averaged 7.6 points and 4.8

→ Last season averaged 7.6 points and 4.8 rebounds per game. She started in 10 of 22 games, missing a large chunk due to injury

#### **WATCH LIST SZN**

→ **Erynn Barnum** was named to the Katrina McClain Award Preseason Watch List as one of the 20 best power forwards in the country

→ She is the first Arkansas player to be a candidate for this particular award and the first Razorback on a preseason watch list since prior to the 2020–21 season

#### **MAK ATTACK**

→ **Makayla Daniels** is one of the most underrated players in the country

→ Won Paradise Jam Reef Tournament MVP, averaging 17.3 points, 5.7 rebounds, 2.7 assists and 2.0 steals per game

→ Delivered season-high 21 points with five rebounds against Clemson in the Virgin Islands

→ Ranked No. 25 on the all-time scoring list with 1,134 points. The next stop is No. 24, which is held by **Amanda Holley** who had 1,154 career points

→ Sits at No. 20 on the all–time assist list (245) and is seven away to tie **Shea Henderson** 

(252) at No. 19

→ Has fourth most steals (155), fifth most points, sixth most assists and 19th most

4 - Social | @RazorbackWBB

WHAT'S HE SAYIN'?

Trying to figure out what Coach Neighbors is saying on the bench? Don't worry – he has a language all his own.

Coach Neighbors plays Positionless Basketball. Instead of having guards, forwards and centers, he has Rabbits, Rackers, Locks and Dragons.



Rabbits run the floor and look to score quickly with a layup.



Rackers bring the ball up the floor, and are trying to get to the rack.



Locks, generally good threepoint shooters, are trying to win the race to the corners.



The Dragon is the last player down the court, dragging behind the others.

rebounds among active SEC players

→ SEC statistical rankings: sixth in steals (2.11), seventh in free throw percentage (.750), 12th in assists (3.23), 13th in 3-pointers per game (1.78). 14th in assist/turnover ratio and 18th in scoring (13.33)

Team, her first recognition by the league since she was SEC Freshman of the Week in 2019–20

→ She became the 31st member of the 1,000-point club in the Razorbacks' final game last season in the NCAA Tournament versus Utah

→ Last season averaged 14.0 points and a

→ Last season averaged 14.0 points and a team-leading 5.3 rebounds per game in the guard spot. **Daniels** also averaged 2.9 assists and 1.8 steals per game

#### **POFFEN OFF!**

→ **Saylor Poffenbarger** is the textbook definition of a big guard. If you need her to play any position one through five, she can handle it

→ Earned her first career double-double following 14 points and a career-high 13 rebounds against Oral Roberts. She also had five assists and a block in that game, while being named SEC Freshman of the Week for the second consecutive week

→ Played her best ball at Arkansas while at the Paradise Jam, where she averaged 12.3 points, 6.7 rebounds, 3.0 assists and 1.0 block and steal per game throughout those three games and was named SEC Freshman of the Week

→ Logged a career-high 15 points and nine rebounds vs. Clemson and delivered a career-high six assists against Kansas State

→ SEC statistical rankings: second in defensive rebounds (6.8), seventh in minutes (29.97) and ninth in rebounding (7.6)

→ No. 51 in total rebounds in NCAA

→ Joined the team midway through last year after transferring from UConn. She was the No. 30th-ranked recruit in the 2021 class

#### OUR RECORD WHEN

Overall         10-0           Home / Away / Neutral         5-0/2-0/3-0           SEC         0-0           Home / Away         0-0/0-0           White Uniforms         7-0           Cardinal Uniforms         3-0           Anthracite Uniforms         0-0
LEADS/QUARTERS/HALFTIME/OT Leading after the 1st quarter 9-0 Leading after the 2nd quarter/Half 9-0 Leading after the 3rd quarter 9-0 Leading at the half, home 5-0 Leading at the half, road/neutral 4-0 Tied at the half, nome 0-0 Tied at the half, road/neutral 1-0 Games decided by 5 points or fewer 0-0 Games decided by 10 points or fewer 2-0 Leading with 5:00 left 10-0 Overtime games 0-0
OFFENSE           Scoring less than 70 points         1-0           Scoring 70-79 points         4-0           Scoring 80-89 points         3-0           Scoring 90-99 points         2-0           Scoring 100+ points         0-0           2 Players Or Less in Double Figures         0-0           3 Players in Double Figures         4-0           4 Players in Double Figures         5-0           5 Players in Double Figures         1-0           5+ Players in Double Figures         0-0           When shooting 50 percent or higher         1-0           When shooting less than 50 percent         9-0
REBOUNDING/TURNOVERS  When outrebounding opponent 9-0 When outrebounded 1-0 When rebounds are even 0-0 When grabbing 10+ offensive reb 6-0 When forcing 15+ turnovers 7-0 When committing less than 15 turnovers 3-0 When committing 15+ turnovers 3-0
Top Scorers (Includes Ties) Barnum@UAPB, UCA, TU Carr@LR, K-ST Daniels
Top Rebounders (Includes Ties) Barnum
Months         8-0           December         2-0

# ONE /

#### TRANSFER PORTAL JACKPOT

- → Chrissy Carr has started in all but two collegiate games she has appeared in during her fifth collegiate season with 100+ starts
- → Finished Oral Roberts game with 15 points off three triples with five rebounds
- → Named to the Paradise Jam All-Tournament Team, averaging 14.7 points and 5.0 rebounds per game
- → Knocked down eight 3-pointers during the tournament, including matching a careerhigh five against Clemson
- → Delivered a season-high 22 points off 7-of-10 shooting and four 3-pointers at Little Rock
- → SEC statistical rankings: first in 3-point attempts (72) and tied for second in 3-pointers made per game (2.40)
- → NCAA statistical rankings: ninth in 3-point attempts and 33rd in 3-pointers (25)
- → An overall well-rounded player, **Carr** can shoot, attack the basket to get to her midrange, rebound and defend. She also brings a great deal of veteran leadership
- → Averaged double digits, or near to it, all four years thus far with 9.8 PPG as a freshman and sophomore at Kansas State and a careerhigh 15.2 points and 4.9 rebounds per game as a junior. In her one year at Syracuse, averaged 11.7 points and 4.6 boards per game, while leading the team in 3-pointers (60) and shooting 36.3 percent from deep

#### TAKING ONE FOR THE TEAM

- → Usually the sixth-man but is coming off her first start of the season against Oral Roberts, where she did not disappoint with nine points, a career-high 12 rebounds and four blocks
- → Being told to play in a position you have never played before is quite tough, especially as a freshman in college, but **Jersey Wolfenbarger** handled that task with ease
- → **Wolfenbarger** played down low in just about every start last season, setting her up to play against some of the best bigs in the country, including Aliyah Boston (South Carolina), Jenna Staiti (Georgia) and Tamari Key (Tennessee), but that didn't stop her production
- → Starting to feel a groove back at wing, logging a season-high 11 points off 3-of-5 3-pointers vs. Troy
- → Last season, averaged 7.6 points, 4.3 rebounds and 0.9 blocks per game, while being named to the All-SEC Freshman Team
- → Double-doubled twice last season with 12 points and 11 rebounds at Missouri and 12 points and 10 boards at Texas A&M

LSU

LSU

Kentucky

Florida

Missouri

Ole Miss

Auburn Vanderbilt

Missouri

Georgia

Tennessee

Mississippi State Texas A&M

Vanderbilt

South Carolina Alabama

→ High school accolades: McDonald's All– American, two-time Arkansas Gatorade Player of the Year, No. 7 overall recruit in the country and No. 1 wing player in ESPN HoopGurlz, Naismith HS Player of the Year and FIBA U19 World Cup medalist

#### THE GLUE

- → **Rylee Langerman** is a hustler and team player. She is willing to do the dirty work or anything her team needs to win
- → Often called "the glue girl" and a player everyone needs on a team to be successful

- $\rightarrow\,$  Was +20 and pulled down five rebounds against Troy and also tallied five boards vs. Oral Roberts
- → Logged her second career double-digit scoring contest with 10 points, five boards and four steals against Tulsa
- → Diving for a loose ball is now called a "Langerman"
- → Has easily become a fan favorite
- → Langerman was named to the 2022 SEC Community Service Team. She is a role model in the NWA community and beyond, as well as a positive light to those also affected by Alopecia
- → Her stats don't always show up on the box score, but if there's a loose ball, a ball going out of bounds or a tie-up, you can bet she's involved
- → Averaged 3.2 points and 3.7 rebounds across 19.2 minutes per game last season

#### NICE, YET INTIMIDATING

- → Maryam Dauda is primed to be one of the top bigs in the SEC in the near future. The scariest thing about her is she can not only take care of business down low, but she can shoot 3-pointers and make them too
- → Tallied her second double-digit scoring game of her freshman season with 10 points, eight rebounds and two blocks against Oral Roberts
- → Recovered from an ACL injury she suffered from in high school last season
- → Was a top player out of high school, as the No. 13 player in the country according to ESPN HoopGurlz. She was also a McDonalds All-American

#### SE OKLAHOMA'S BEST KEPT SECRET

- → Last year's freshmen class featured **Emrie Ellis** (Vanoss), who is capable of putting up triple-double type numbers
- → A part of the rotation, playing 8.9 minutes per game and coming off two points against Oral Roberts
- → Her best game this season was her five points off 2-of-3 shooting and two boards at Little Rock
- → Ellis saw a lot of time on the court as a rookie, appearing

#### BY THE NUMBERS

Makayla Daniels is now No. 25 on the all-time scoring list with 1,134 points. She is

20 points away from the next spot on the list

Arkansas is 28-11 all-time against in-state opponents and 18-3 against Division I Arkansas opponents. A 42-year ban was put in place from

Arkansas schools playing against one another, but that ban broke in 2019

The Razorbacks have cracked the AP Top 25 Poll for the first time this season, as well as first since the 2020–21 season. Arkansas came in at No. 21

Arkansas has started the season 10-0, which is the best start for the program since 2013 when the Razorbacks began the year 13-0. It's also tied for the No. 1 most wins in the NCAA (as of 12/5)

## GAME-BY-GAME STARTERS IN 2022-23 (ALPHABETICAL)

OPPONENT UAPB Central Arkansas Tulsa Kent State Little Rock Northern Arizona Clemson Kansas State Troy Oral Roberts Lamar Arkansas State Creighton Oregon	Barnum	Carr Carr Carr Carr Carr Carr Carr Carr	Daniels Poffenbarger	Poffenbarger Poffenbarger Poffenbarger Poffenbarger Poffenbarger Poffenbarger Poffenbarger Poffenbarger Poffenbarger	Spencer Spencer Spencer Spencer Spencer Spencer Spencer Spencer Spencer Wolfenbarger
Oregon Ohio State/USF					



off the bench in 27 games to average 2.9 points, 2.1 rebounds, 0.8 blocks and 10.8 minutes per game

→ Her career-best game came when the team needed her the most against Auburn last season, tallying 11 points and five boards in the thrilling win

#### THE FRESHIES

- → The Razorbacks welcome two true freshmen to the mix
- → **Karley Johnson** was the lone member of the fall signing class and has appeared in six games, logging her first collegiate point off a free throw shot at Little Rock
- → **Johnson** is McDonald's All-American nominee and four-time Oklahoman's Super 5 Honorable Mention choice
- → **Loren Lindsey** is a 5–11 local product by way of Fayetteville High School. She joins the team as a walk–on
- → **Lindsey** has appeared in five games this season

#### **VETERAN PRESENCE**

- → The team has three players who have been on the team for 4+ years
- → Those three student-athletes are Erynn Barnum, Makayla Daniels and Avery Hughes
- → Expect to see more minutes from **Hughes** this season. A former walk-on, she earned a scholarship ahead of last season. She became the first walk-on for **Coach Neighbors** and staff at Arkansas
- → **Hughes** logged a season-high four points against Troy and has appeared in the past three games
- → **Hughés** appeared in 14 games last season, 37 overall in her career. She is known for being one of the hardest workers on the team

#### **WE LOVE SASHA**

- → **Sasha Goforth** has made the decision to sit out from the game of basketball this season. She is redshirting during the 2022–23 season and is still on scholarship, engages in team activities and supports the players and coaches in many ways
- → Last season after transferring from Oregon State, Goforth was the only Hog to start in all 32 games. She logged 11.5 points, 4.8 rebounds and 2.1 blocks per game last season

#### **BACKCOURT MATES**

- → Samara Spencer and Makayla Daniels can be categorized as one of the top point guard duos in the country
- → Together, the two are averaging a combined 28.6 PPG, 9.2 RPG and 7.4 APG
- → This year, the two have combined for 14 double digit scoring games and four 20+-point contests
- → Last season, they combined for 39 double digit scoring games and eight 20+ point contests

#### YOU JUST GOT OUTREBOUNDED

→ Arkansas teams in the past few years have

not been known to be efficient at rebounding, but this year's team has flipped the script

- → Leads the SEC in defensive rebound percentage at .773
- → The Razorbacks have outrebounded opponents in nine of their 10 games with a rebounding margin of +8.0
- → Arkansas leads the SEC in defensive rebounds per game (34.4), No. 3 in rebounds per game (46.2) and No. 6 in rebounding margin
- → Arkansas' defensive rebounds per game is No. 2 in the NCAA, while its rebounds per game is No. 11 and rebounding margin at 45 → Had its best rebounding performance against Oral Roberts with a season-high 57

#### **GETTING TO THE LINE**

- → Arkansas is No. 1 at free throw attempts (17.8) and No. 2 at free throw makes (17.8) per game in the SEC
- → The Razorbacks are one of the best teams in the country at getting to the line, sitting at No. 2 in the country in attempts
- → Arkansas had its best performance at the line at Little Rock, shooting 23-of-30 for 76.7 percent from the charity stripe

#### 3333333333333333333

- → One thing about Arkansas women's basketball that hasn't changed is the team's ability to shoot from the outside
- → Arkansas is No. 1 in the SEC in 3-point attempts per game (26.8), 19th in the country → Leads the league in 3-pointers per game at 8.4
- → The Razorbacks have launched 10+ 3-pointers in four games this year with a season-high 11 against Tulsa

#### **CLEAN GAME**

- → The team has been limiting turnovers to 14.1 per game, which is fourth in the SEC
- → Arkansas has committed less than 15 turnovers in seven of 10 games

#### **DEFENSE! CLAP! CLAP!**

- → Arkansas has improved remarkably on defense from last season
- → The team holds opponents to 57.8 points per game and a defensive field goal percentage of 33.1 (fourth in the SEC and 11th in the NCAA)
- → Arkansas' best defensive performance this season was its showing against No. 25 Kansas State, as the team held the Wildcats to a season-low 53 points and a field goal percentage of 27.3
- → Last season, Arkansas' defense held opponents to 66.5 points per game (11th in the SEC, 242nd in NCAA) and a 39.6 field goal percentage (seventh in SEC, 160th in NCAA)

#### **WE ARE TALL**

- → Six of the 12 Razorback players are above 6 feet
- → Arkansas fans can see a lineup consist of four players above 6–0 on the roster

#### **CLASS OF 2023 SIGNEES**

- → The Razorbacks added two talented players on National Signing Day and three more papers came through on Wednesday, Nov. 16
- → This class was ranked No. 14 prior to Signing Day, according to ESPN
- → Maryn Archer is from Derby, Kansas and is ranked by Prep Girls as the 29th-ranked player in the nation. She is a sharpshooter and will add depth to the Razorbacks' backcourt
- → **Jenna Lawrence** will stay in Northwest Arkansas with this 6–3 forward getting ready to eclipse 2,000 points in her high school career. She is a four-star recruit and currently ranked No. 61 in the 2023 HoopGurlz Recruiting Rankings
- → **Taliah Scott** is listed as the No. 11 player in the country, according to the 2023 HoopGurlz Recruiting Rankings and is a consensus 5-star guard out of North Florida. She just surpassed 2,000 points in her high school career early this week (12/5)
- → Carly Keats is a junior college product from Jones College and averaged 14.2 points and 4.0 assists per game as a senior in high school
- → **Cristina Sanchez** is just the seventh ever international signee in Arkansas women's basketball history. She is a member of the Spanish National Team

#### **ARKANSAS CAREER MILESTONES**


#### MAKAYLA DANIELS

Points: No. 25 - 1,134 Assists: No. 19 - 245 FT Perc.: No. 9 - .787 3-Point Perc.: No. 9 - .355

#### ERYNN BARNUM

FG Perc.: No. 8 - .536

Rebounds: 416 - 84 away from 500



2022 Paradise Jam Reef Champions





# **HOMEGROWN HOGS**

ERYNN BARNUM R-SR. | F | LITTLE ROCK, ARKANSAS

LOREN LINDSEY
FR. | G | FAYETTEVILLE, ARKANSAS

AVERY HUGHES
SR. | G | BENTONVILLE, ARKANSAS

JERSEY WOLFENBARGER SO. | G/F | FORT SMITH, ARKANSAS

MARYAM DAUDA R-FR. | F | BENTONVILLE, ARKANSAS

- → The Hogs' roster is Arkansas heavy, and that starts from the top down, as Head Coach Mike Neighbors, a University of Arkansas Alum, was born and raised in Greenwood, Arkansas
- → Erynn Barnum, now in her redshirt senior season, is the oldest of the Arkansas clan. Barnum was playing the best basketball of her career last season during the non-conference slate until an injury sidelined her for a large portion of the SEC slate. In her nine appearances during non-conference play, Barnum averaged 11.2 points and 5.9 rebounds per game
- → Loren Lindsey is a true freshman out of Fayetteville High School. She has joined the team as a walk-on after a successful career with the Bulldogs
- → Senior Avery Hughes of Bentonville was the first walk—on of the Neighbors era at Arkansas and was put on scholarship prior to last season. She played in 14 games off the bench
- → Jersey Wolfenbarger is one of the highest recruited players in the program's history. The 6–5 wing ranked No. 7 in the 2021 Hoopgurlz rankings was the Arkansas Gatorade Player of the Year twice in a row. She was named to the SEC All–Freshman Team and started in 23 contests
- → After having to sit out last season with an ACL injury, Maryam Dauda is destined for a great year. She was a McDonald's All-American and Jordan Brand Classic Invitee and was ranked as the top-ranked post player in the ESPN Hoopgurlz rankings
- → Not pictured: Sasha Goforth (redshirting) started all 32 games, averaging 11.5 points, 4.8 rebounds and 2.1 blocks per game last year



# DKLAHOMIES

RYLEE LANGERMAN JR. | G | NORMAN, OKLAHOMA

KARLEY JOHNSON FR. | G | MUSTANG, OKLAHOMA

EMRIE ELLIS SO. | F | VANOSS, OKLAHOMA

- → On the Arkansas women's basketball roster, 75 percent are either from Arkansas or its bordering state of Oklahoma
- → Rylee Langerman out of Norman, Oklahoma is the eldest of the Oklahoma bunch, going into her junior year. She played in all 32 games with seven starts, averaging 3.2 points and 3.7 rebounds per game
- → Emrie Ellis appeared in 27 games last season to tally 2.9 points and 2.1 boards per game along with 22 blocks. Ellis is from Vanoss, a small town in the southeastern part of the state
- → Karley Johnson is a true freshman and product of Mustang, just southwest of Oklahoma City. She was a McDonald's All-American nominee
- → Not pictured: Ashlyn Sage (redshirting), who played in 15 games as a freshman last season and comes to Arkansas from Weatherford, Oklahoma



# **MARYLAND MAGIC**

MAKAYLA DANIELS SR. | G | FREDERICK, MARYLAND

SAYLOR POFFENBARGER R-FR. | G | MIDDLETOWN, MARYLAND

- → Makayla Daniels was the first ever Maryland signee in Arkansas women's basketball history
- ightarrow Now, the Razorbacks have two from Little America with the addition of Saylor Poffenbarger in winter 2022
- → Daniels has started in all 88 collegiate games she has appeared in, coming off last year as the leading returner in scoring and rebounding
- → Poffenbarger, a UConn transfer, brings along a great deal of versatility. She was the No. 30 player in the ESPN Hoopgurlz rankings



#### 2022-23 ROSTER @RAZORBACKWBB

#### **NUMERICAL**

NO.	NAME	POS	HT	CL	HOMETOWN/PREVIOUS SCHOOL	TWITTER
0	Saylor Poffenbarger	G	6-2	R-Fr.	Middletown, Md./UConn	@saylorpoff
2	Samara Spencer	G	5-7	So.	Fort Lauderdale, Fla./St. Thomas Aquinas	@samaraaspencer
4	Erynn Barnum	F	6-2	R-Sr.	Little Rock, Ark./Little Rock Central	@erynnbee_
11	Rylee Langerman	G	5-9	Jr.	Norman, Okla./Christian Heritage	@rylang2
13	Sasha Goforth*	G	6-1	Jr.	Fayetteville, Ark./Oregon State	@goforthsasha
15	Ashlyn Sage*	G	6-2	So.	Weatherford, Okla./Weatherford	@ashlynsage15
20	Karley Johnson	G	5-9	Fr.	Mustang, Okla./Mustang	@karleyjohnson0K
21	Loren Lindsey	G	5-11	Fr.	Fayetteville, Ark./Fayetteville	@lorenbailey7766
22	Avery Hughes	G	5-7	Sr.	Bentonville, Ark./Bentonville	@averyhughes00
24	Jersey Wolfenbarger	G	6-5	So.	Fort Smith, Ark./Northside	@jerseywolf4
30	Maryam Dauda	F	6-4	R-Fr.	Bentonville, Ark./Bentonville	@maryamdauda30
34	Chrissy Carr	G	6-1	R-Sr.	Eden Prairie, Minn./Syracuse	@chrissycarr4
43	Makayla Daniels	G	5-8	Sr.	Frederick, Md./Frederick	@makayladaniels5
55	Emrie Ellis	F	6-3	So.	Vanoss, Okla./Vanoss	@ellisemrie
* Redshi	rting 2022–23 season					

#### **COACHING STAFF**

<u>Title</u>	Name	Year	Alma Mater
Head Coach	Mike Neighbors	6th Season	Arkansas, 1993
Associate Head Coach	Todd Schaefer	6th Season	Thomas More College, 1995
Assistant Coach	Pauline Love	6th Season	Southern Miss, 2010
Assistant Coach	Lacey Goldwire	4th Season	Oklahoma State, 2010
Director of Operations	Amber Shirey	35th Season	Arkansas, 1992
Special Assistant to the HC	Jeff Brazil	16th Season	Arkansas, 2010
Dir. of Student-Athlete Devel.	Jayci Stone	1st Season	Kansas State, 2008

#### **ELIGIBILITY**

Seniors (4) Erynn Barnum Chrissy Carr Makayla Daniels **Avery Hughes** 

<u>Juniors (1)</u> Rylee Langerman

Sophomores (4) Emrie Ellis Sasha Goforth (RS) Samara Spencer Jersey Wolfenbarger

Freshman (5)
Maryam Dauda (RS) Karley Johnson Loren Lindsey Saylor Poffenbarger (RS) Ashlyn Sage (RS)

#### **ALPHABETICAL**

	.,,,,,,,,,,,,,,,,,,,,,,,,,,,,,,,,,,,,,,				
NO.	NAME	POS	HT	CL	HOMETOWN/PREVIOUS SCHOOL
4	Erynn Barnum	F	6-2	R-Sr.	Little Rock, Ark./LR Central HS
34	Chrissy Carr	G	6-1	R-Sr.	Eden Prairie, Minn./Syracuse
43	Makayla Daniels	G	5-8	Sr.	Frederick, Md./Frederick HS
30	Maryam Dauda	F	6-4	R-Fr.	Bentonville, Ark./Bentonville HS
55	Emrie Ellis	F	6-3	So.	Vanoss, Okla./Vanoss HS
13	Sasha Goforth*	G	6-1	Jr.	Fayetteville, Ark./Oregon State
22	Avery Hughes	G	5-7	Sr.	Bentonville, Ark./Bentonville HS
20	Karley Johnson	G	5-9	Fr.	Mustang, Okla./Mustang
11	Rylee Langerman	G	5-9	Jr.	Norman, Okla./Chirstian Heritage HS
0	Saylor Poffenbarger	G	6-2	R-Fr.	Middletown, Md./Middletown HS/UConn
15	Ashlyn Sage*	G	6-2	So.	Weatherford, Okla./Weatherford
2	Samara Spencer	G	5-7	So.	Fort Lauderdale, Fla./St. Thomas Aquinas HS
24	Jersey Wolfenbarger	G	6-5	So.	Forth Smith, Ark./Northside HS











#### **BY STATE**

ARKANSAS (6)	
Erynn Barnum	Little Rock
Maryam Dauda	Bentonville
Sasha Goforth	Fayetteville
Avery Hughes	Bentonville
Loren Lindsey	Fayetteville
Jersey Wolfenbarger	Fort Smith

## FLORIDA (1)

amara Spencer	Fort Lauderdale

#### MARYLAND (2)

Makayla Daniels	Frederick
Saylor Poffenbarger	Middletown

#### MINNESOTA (1)

#### OKLAHOMA (4)

Emrie Ellis	Vanoss
Rylee Langerman	Norman
Karley Johnson	Mustang
Ashlyn Sage	Weatherford

# **FA-NETIK PRONUNCIATIONS**

Suh-MARE-uh

30 DOW-duh

55 em-REE



OFFENSE		OTHER
Scored 110+	110, vs. Providence (11–16–98)	Won an overtime game61-52, vs. Missouri (3-3-22)
Scored 100+ points at home	105, vs. UCA (12-13-20)	Lost an overtime game
Scored 100+ points on the road	108, at Ole Miss (2-16-20)   108, Baylor (3-6-91)	Won a double overtime game73-72, vs. Florida (1-29-12)
Scored 90-99 points	92, vs. Oral Roberts (12-4-22)	Lost a double overtime game N/A
Scored 90+ points at home	92, vs. Oral Roberts (12-4-22)	Won a triple overtime game 91-80 Win in 30T, 2-10-13, at Alabama
	93, at Little Rock (11-20-22)	Played consecutive OT games 1-24-16 at Auburn (lost); 1-28-16 vs. Florida (lost)
	87, vs. Troy (12-1-22)	Won regular season tournamentParadise Jam (St. Thomas, U.S. Virgin Islands, Nov. 24–26, 2022)
	87, vs. Troy (12-1-22)	Defeated ranked team69-53, vs. No. 25 Kansas State (11-26-22)
	87, at Mississippi State (2–27–22)	Defeated a ranked team on the road 69–53 vs. No. 25 K–State (St. Thomas, U.S.V.I)
	54, vs. No. 1 South Carolina (3-4-22)	All-time SEC win streak8 games (1-15-12: Auburn through 2-15-12: at Auburn)
	42 at No. 9 South Carolina (1–25–18)	All-time SEC home win streak 5 games (1–15–12: Auburn 2–9–12: South Carolina)
	34, at LSU, 2-7-19	5 games (1-14-21: Florida 2-28-21: Alabama)
	N/A	
	40, vs. UCA (12-13-20)	A RAZORBACK PLAYER
	19, vs. Alabama (2-28-21)	Scored 20–24 points 21, Makayla Daniels, vs. Clemson (11–25–22)
	10, vs. Oral Roberts (12-4-22)	Scored 25–29 points27, Samara Spencer, vs. Northern Arizona (11–24–22)
	0-10, at LSU, (2-7-19)	Scored 30+ points32, Samara Spencer, vs. Oral Roberts (12-4-22)
	30 (30-39), vs. No. 4 Baylor (12-6-20)	Scored 40+ points41, Chelsea Dungee vs. Auburn (2–10–19)
	29 (29-32), vs. Cal (12-5-21)	Scored 20+ points 10 times in a season Chelsea Dungee (20x   2018–19)
	50.0, vs. No. 12 LSU (1-27-22)	Chelsea Dungee(11x   2019-20)
	625 (30–48), vs. Little Rock (11–20–22)	Chelsea Dungee (17x   2020-21)
	273 (18-66), vs. Missouri (3-3-22)	Double figures in 15 consecutive games (season)Jessica Jackson, 11/11/16, LSU 1-8-17
•	182 (10-55), vs. No. 6 Tennessee (1-8-12; L, 38-69)	Chelsea Dungee, 26 games, (2018-19 & 2019-20)
Had 20 or more assists in a game	20, vs. Troy (12-1-22)	Chelsea Dungee, 31 games, (2019–20 & 2020–21)
		Amber Ramirez, 16 games (2021–22)
DEFENSE		Five players scored double figures in 1 game vs. Troy (12–1–22)
	104, at No. 4 South Carolina (1-18-21)	Spencer (19), Barnum (18), Carr (14), Wolfenbarger (11), Daniels (10)
	92, vs. Utah (3-18-22)	Five starters in double figuresat Mississippi State (2–27–22)
	49, at Little Rock (11–20–22)	Goforth 20, Ramirez 15, Daniels 14, Wolfenbarger 13, Spencer 12
• •	34, vs. UCA (11-11-22)	Seven players scored in double figures in 1 game vs. Northwestern State (11–9–18)
	es 47, vs. Auburn (1–29–15; W, 52–47),	(Tolefree 19, Gaulden 16, Monk 12, Doumbia 11, Dungee 11, Thomas 11, Williams 10)
	-1-15; W, 53-42), #24/21 Georgia (2-9-15; W, 54-48)	Made 10+ field goals in a game10, Samara Spencer, vs. Oral Roberts (12-4-22)
	23, vs. Binghamton, 11–30–13	Attempted 20+ field goals in a game21, Samara Spencer, vs. Northern Arizona (11–4–22)
	14, vs. UCA (11-11-22)	Made 10 free throws in a game
	12, vs. UCA (12-13-20)	Attempted 10 or more 3-pt FG in a game
	29.6 (21–71), vs. Oral Roberts (12–4–22)	Had 10-14 rebounds
	19.7 (13-66), vs. Northwestern State (12-15-19)	
	13.7 (13-66), vs. Northwestern state (12-13-19)	Had 15–19 rebounds
	0, vs. Tulsa (12-11-19)	Had 20+ rebounds21, Taylah Thomas, vs. New Orleans, 11-8-19
	74, vs. Mississippi Valley State (11–24–89)	Had 10 offensive reb – Records go back to 05–06 – – – – – – – – – – – 11, Melissa Wolff
	64, vs. Prairie View A&M (12–16–18)	vs. New Orleans (1-30-15)
	57, vs. Oral Roberts (12–4–22)	Had 10+ defensive reb – Records go back to 05–06–––– 13, Saylor Poffenbarger, vs. Oral Roberts (12–4–22)
	11, vs. No. 1 South Carolina (3-4-22)	Had 10+ assists 10, Destiny Slocum, at Missouri (2-4-21)
	20, vs. ORU (11-13-13)	Had 10+ assists in consecutive gamesJailyn Mason (11 vs. HBU, 12–28–16 and 10 at Ole
		Miss, 1–1–17), Calli Berna (11 vs. No. 10/8 Kentucky, 2/7/13 and 11 at Alabama, 2/10/13)
	28, vs. Northern Arizona (11–24–22)	Had 5+ blocks in a game
20 Carrier of Surface Grant	20, 10	Had 9+ blocks in a game9, Robyn Irwin vs. SMSU, 12-19-88 (school record)
		Had 5 or more steals in a game5, Erynn Barnum, vs. Clemson (11–25–22)
		Had a double-double 14 points, 13 rebounds, Saylor Poffenbarger, vs. Oral Roberts (12-4-22)
		Had a double-double in two consecutive gamesJersey Wolfenbarger, at Texas A&M, at Missouri (2022)
		Had two players record a double-double Kiara Williams (12 pts/16 reb) &
		Malica Monk (10 pts/10 reb), vs. Grambling State (12–28–17)
		Had seven double doubles in a season



#### MORE ABOUT MIKE

Hometown: Greenwood, Ark. (Greenwood HS) Family: Daughter Abby; Sons Alec, Bowen and Barrett

Alma Mater: Arkansas, 1993

194	Wins (194–105, 9 seasons)
5	Players drafted in the WNBA (HC)
14	Signed McDonalds' All-Americans
10	Years as a head coach
8	Postseason appearances
1	Final Four appearance



#### **LEARN MORE**

Sign up for Mike Neighbors' newsletter and listen to his podcasts at CoachNeighbors.com

#### TOP 10 MOVIES

- 1. A Few Good Men
- 2. The Hunt For Red October
- 3. The Silence Of The Lambs
- 4. Hoosiers
- 5. Moneyball
- 6. Pretty Woman
- 7. Top Gun
- 8. JFK
- 9. The Lion King
- 10. Purple Rain

See the entire list here: http://imdb. to/2royaE0

#### TOP 10 SONGS

- 1. Sweet Child O' Mine (Guns N' Roses)
- 2. You Shook Me All Night Long (AC/DC)
- 3. Man In The Mirror (Michael Jackson)
- 4. Amarillo By Morning (George Strait)
- 5. Jessie's Girl (Rick Springfield)
- 6. Hysteria (Def Leppard)
- 7. Fishin' In The Dark (Nitty Gritty Dirt Band)
- 8. The Ballad of Curtis Loew (Lynyrd Skynyrd)
- 9. Wanted Dead Or Alive (Bon Jovi)
- 10. Let's Go Crazy (Prince)

#### TOP 10 TV SHOWS

- 1. West Wing (first three seasons)
- 2. Ted Lasso
- 3. The Wire
- 4. Breaking Bad
- 5. Seinfeld
- The Newsroom 6.
- 7. Prison Break
- 8. Arrested Development
- 9. Game of Thrones
- The Goldbergs

# MIKE NEIGHB

THE MOST INTERESTING COACH IN COLLEGE BASKETBALL Sixth Season | Career Record: 204-105 (10) | Arkansas Record: 106-64 (6)

Arkansas women's basketball has been transformed into a nationally recognized program in just five short vears thanks to head coach Mike Neighbors. During his time back home at his alma mater, Neighbors has guided his Hogs to the best five-year period of sustained success in program history. The proof of his success, and the success of his system, lies in the numbers -Neighbors has accumulated 194 wins during his nine seasons as a head coach, which is the most of any Division I head coach who has been a head coach for nine years.

Entering his sixth season on the bench for Arkansas, the program is coming off its fourth consecutive winning season and second straight NCAA Tournament appearance (would be three had the 2020 NCAA Tournament not have been cancelled due to the COVID-19 pandemic). The Hogs' NCAA Tournament appearance in 2022 marked the first time since 2003 the program had played in back-to-back NCAA Tournaments (2002 and 2003). Arkansas finished yet another season with one of the most prolific offenses in the Southeastern Conference, leading the league in 3-pointers per game (8.1) and 3-point attempts (810), while finishing second in scoring offense (73.6 PPG). Neighbors' 2021-22 team was efficient at taking care of the basketball, leading the league in assist/turnover ratio (1.12) and fewest turnovers per game (11.1), which was fourth in the country. The Hogs were just one of six teams in the nation to commit two turnovers in a game (vs. Missouri on Jan. 9, 2022), which led the country.

Under Neighbors' leadership, Samara Spencer became the first Hog to win SEC Freshman of the Year since 2009, while Amber Ramirez was named an All-SEC Second Team choice and Jersey Wolfenbarger was tabbed to the SEC All-Freshman Team. Ramirez, who played three stellar seasons on the court as a Hog, finished the season second in 3-pointers per game (2.6) and 3-point percentage (40.2), as well as ninth in points per game (15.4) in the SEC. The Hogs were also just one of four SEC schools with 4+ players who averaged double digits (Ramirez [15.4], Makayla Daniels [14.0], Spencer [12.2] and Sasha Goforth [11.5]).

#### TIMFI INF

$\rightarrow$	Cabot HS Head Coach	1998-99
$\rightarrow$	Arkansas Director of Ops	1999-01
$\rightarrow$	Tulsa Univ. Assistant Coach	2001-05
$\rightarrow$	Univ. of Colorado Assistant Coach	2005-06
$\rightarrow$	Univ. of Arkansas Assistant Coach	2006-07
$\rightarrow$	Xavier Assistant Coach	2007-2011
$\rightarrow$	Univ. of Washington Assistant Coach	2011-13
$\rightarrow$	Univ. of Washington Head Coach	2013-17

Bentonville HS Head Coach

→ Univ. of Arkansas Head Coach

#### COACHING DEVELOPMENT

Coach	w/Nabes	Now
Chantel Osahor	'20, '21	AC Oklahoma
Fred Castro	'14, '15, '16	HC Eastern Michigan
Adia Barnes	'14, '15	HC Arizona
Adam Call	'14	AC George Washington
Morgan Valley	'16	AC UConn
Todd Schaefer	'16-Pres.	AHC Arkansas

COAC			
Year 2013-14 2014-15 2015-16 2016-17	of Washington Overall 20-14 (.588) 23-10 (.697) 26-11 (.703) 29-6 (.829) 98-41 (.705)		5
University	of Arkansas		
2018-19 2019-20 2020-21 2021-22	Overall 13-18 (.419) 22-15 (.611) 24-8 (.750) 19-9 (.679) 18-14 (.563) 10-0 (1.000) 105-64 (.621)	10-6 (.625) 9-6 (.600) 7-9 (.438)	10 T3

#### PLAYER DEVELOPMENT

LAI	LIV DE VELOT	IVILLIAI			
YEAR	UNIVERSITY	PLAYER	ROUND	OVERAL	L TEAM NOTE
2021	Arkansas	Chelsea Dungee	1	5	Dallas Wings!@
2021	Arkansas	Destiny Slocum	2	14	Las Vegas Aces!@
2021	Arizona	Aari McDonald	1	3	Atlanta Dream @
2017	Washington	Kelsey Plum	1	1	San Antonio Stars!@
					Las Vegas Aces
	Washington	Chantel Osahor	2	21	Chicago Sky!@
2016	Washington	Talia Walton	3	29	Los Angeles Sparks!@
2011	Xavier	Amber Harris	1	4	Minnesota Lynx !#
	Xavier	Ta'Shia Phillips	1	8	Atlanta Dream !#
	TAMU/UAFS	Tanisha Smith	2	22	Seattle Storm #
	Colorado	Brittany Spears	2	19	Phoenix Mercury *
2009	Arkansas	Shameka Christo	n 1	5	New York Liberty \$
2008	Arkansas	Lauren Ervin	3	37	Connecticut Sun !#
2006	Tulsa	Megan Moody	-	-	Houston Comets
					Free Agent #
2003	Tulsa	Allison Curtin	1	12	Houston Comets!#
					Traded to Detroit Shock
	Arkansas	Dana Cherry	2	23	Charlotte Sting \$

\*- Signed but did not coach

1994-98

2017-present

- !- At the school when player was drafted
- @- Worked with player as a head coach
- #- Worked with player as an assistant coach

#### \$- Worked with player as other (GA, etc)

NABES VS. ARKANSAS HISTORY

Category	NABES	All Others In Program History
Winning Record In SEC Play	2 Seasons	2 Seasons
SEC Tourney Finals	1	0
Top 5 Wins	2	2
Weeks Ranked in AP Top 25	35	63
Top 15 WBNA Draft Picks	2	1
McDonald's AAs Signed	5	1
WBCA AAs	1	1




#### THE MOST INTERESTING MAN IN COLLEGE BASKETBALL

- → Movies: His expansive movie collection includes digital, disk and VHS copies. Did you know he used to work at BlockBuster? On a related note, he also collects books that have been turned into movies.
- ightarrow Baseballs autographed by movie starts: Ask him about this collection – talk about some good stories.
- → Lunch Boxes: Coach collects tin lunch boxes that he carried to school and has them displayed in his home. His first lunch box had KISS on it.
- → Hamilton: Nabes is a huge Hamilton fan, and routinely quotes the broadway musical to players, fans and media alike.
- → Athens City Champion: Coach stumbled upon a dart tournament while on a trip to Athens, Georgia. He joined in and was one of the two-man winning team.
- → Ask him about shoes, music, movies, guitars, basketball nostalgia just about anything!







TCU






NEIGHBORS VERSUS .		
Abilene Christian	2	0
Alabama	5	1
Arizona State	2	6
Arizona	6	0
Arkansas State	1	0
Auburn	6	1
Baylor	1	0
Belmont	2	0
Boise State	1	0
BYU	1	0
California	5	4
Central Arkansas	3	0
Central Florida	0	1
Charlotte	1	0
Clemson	1	0
Colorado State	1	0
Colorado	9	0
Connecticut	1	1
Creighton	0	1
CSUN	1	0
DePaul	0	1
Eastern Washington	1	0
Florida State	1	0
Florida	3	3
FGCU	1	0
<u>Fordham</u>	1	0

Fresno State	2	0
Furman	1	0
Georgia	1	6
Grambling State	2	0
Grand Canyon	1	0
Hartford	1	0
Hawai'i	1	0
Houston	2	0
ldaho	1	0
Iowa State	0	1
Jackson State	2	0
Kansas	0	1
Kansas State	2	0
Kent State	1	0
Kentucky	2	5
Little Rock	4	0
Louisiana-Monroe	2	0
LSU	3	2
McNeese State	1	0
Maryland	1	_1
Miami	0	_1
Mississippi State	3	5
Missouri	8	4
Montana State	2	0
Nebraska	1	1
New Mexico State	1	0
New Orleans	1	0

Northern Arizona	1	0
Northwestern State	2	0
Notre Dame	0	_1
<u>Oklahoma</u>	1	1 2 2 0
Ole Miss	5	2
Oral Roberts	5	0
Oregon State	1	6
Oregon	5	3
Pennsylvania	1	0
Pittsburgh	1	_1
Portland	3	1
Prairie View A&M	1	0
Saint Mary's	0	1
Sam Houston	2	0
Samford	1	Ω
San Diego State	2	0
San Diego	1	0
Santa Clara	1	0
Savannah State	1	0
Seattle	4	0
SMU	2	0
South Carolina	1	8
South Dakota	2	0
Stanford	3	5
Stony Brook	1	0
Syracuse	0	5 0 2
<u>Tarleton State</u>	1	0

ennessee	2	4
ennessee Martin	11	0
ennessee State	1	0
ennessee Tech	1	0
exas A&M	3	8
exas Tech	1	0
roy	1	0
ulsa	4	0
JAB	11	0
JAPB	3	0
JC Irvine	1	0
JC Riverside	2	0
JCLA	4	<u>0</u> 2
JSC	6	0
Jtah	7	4
JT-Arlington	2	0
JTEP	0	2
/anderbilt	3	2
Vake Forest	1	0
Vashington State	5	3
Veber State	1	0
Visconsin	3	0
Vright State	0	1
/ale	1	0
OTALS	204	105

0 1







#### 2022-23 Arkansas Women's Basketball Combined Team Statistics All games

Page 1/1 **as of Dec 05, 2022** 

Game Records				9
Record	Overall	Home	Away	Neutral
ALL GAMES	10-0	5-0	2-0	3-0
CONFERENCE	0-0	0-0	0-0	0-0
NON-CONFERENCE	10-0	5-0	2-0	3-0

	Score by Periods						
	Team	1st	2nd	3rd	4th	ОТ	TOT
l	Arkansas	198	195	219	188	0	800
l	Opponents	140	113	141	184	0	578

#### **Team Box Score**

NI.	Diagram				Tota	I	3-Poi	nt	F-Thre	w		Rebo	ounds	;								
NO.	Player	GP-GS	MIN	AVG	FG-FGA	FG%	3FG-3FGA	3FG%	FT-FTA	FT%	OFF	DEF	TOT	AVG	PF	DQ	Α	то	BLK	STL	PTS	AVG
4	BARNUM, Erynn	10-10	235:60	23.6	60-89	.674	1-5	.200	37-59	.627	27	49	76	7.6	19	0	15	18	10	18	158	15.8
2	SPENCER, Samara	10-10	303:01	30.3	54-128	.422	19-61	.311	26-56	.464	2	43	45	4.5	20	0	45	31	1	12	153	15.3
43	DANIELS, Makayla	9-9	258:18	28.7	34-85	.400	16-40	.400	36-48	.750	8	34	42	4.7	19	0	29	23	1	19	120	13.3
34	CARR, Chrissy	10-10	264:47	26.5	43-106	.406	24-72	.333	18-20	.900	11	35	46	4.6	15	0	3	12	1	3	128	12.8
0	POFFENBARGER, Saylor	10-10	299:40	30.0	27-79	.342	10-39	.256	22-32	.688	8	68	76	7.6	21	0	27	21	11	5	86	8.6
30	DAUDA, Maryam	10-0	160:02	16.0	19-45	.422	3-9	.333	9-15	.600	19	27	46	4.6	25	0	6	14	8	3	50	5.0
24	WOLFENBARGER, Jersey	10-1	172:09	17.2	16-48	.333	5-21	.238	11-19	.579	13	31	44	4.4	13	0	3	6	6	3	48	4.8
11	LANGERMAN, Rylee	10-0	186:38	18.7	12-29	.414	5-17	.294	12-23	.522	11	22	33	3.3	21	0	8	7	0	10	41	4.1
22	HUGHES, Avery	5-0	16:22	3.3	1-4	.250	0-0	.000	5-6	.833	0	0	0	0.0	3	0	1	2	0	0	7	1.4
55	ELLIS, Emrie	8-0	71:12	8.9	3-13	.231	1-4	.250	1-2	.500	1	9	10	1.3	8	0	0	5	0	1	8	1.0
20	JOHNSON, Karley	6-0	20:37	3.4	0-1	.000	0-0	.000	1-2	.500	1	1	2	0.3	0	0	1	0	0	2	1	0.2
21	LINDSEY, Loren	5-0	11:13	2.2	0-0	.000	0-0	.000	0-0	.000	0	0	0	0.0	0	0	0	0	0	0	0	0.0
Tea	m										17	25	42					2				
Tot	al	10	2000		269-627	.429	84-268	.313	178-282	.631	118	344	462	46.2	164	0	138	141	38	76	800	80.0
Op	ponents	10	2000		207-626	.331	58-215	.270	106-172	.616	101	281	382	38.2	237	8	87	177	25	57	578	57.8

#### Team Statistics

	ARK	OPF
Scoring	800	578
Points per game	80.0	57.8
Scoring margin	+22.2	-
Field goals-att	269-627	207-626
Field goal pct	.429	.331
3 point fg-att	84-268	58-215
3-point FG pct	.313	.270
3-pt FG made per game	8.4	5.8
Free throws-att	178-282	106-172
Free throw pct	.631	.616
F-Throws made per game	17.8	10.6
Rebounds	462	382
Rebounds per game	46.2	38.2
Rebounding margin	+8.0	-
Assists	138	87
Assists per game	13.8	8.7
Turnovers	141	177
Turnovers per game	14.1	17.7
Turnover margin	+3.6	-
Assist/turnover ratio	1.0	0.5
Steals	76	57
Steals per game	7.6	5.7
Blocks	38	25
Blocks per game	3.8	2.5
Winning streak	10	
Home win streak	5	-
Attendance	18152	6007
Home games-Avg/Game	5-3630	2-3004
Neutral site-Avg/Game	-	3-1249

#### **Team Results**

ream negates				
Date	Opponent	Score	Att.	
11/07/2022	at ArkPine Bluff	W	70-50	3128
11/11/2022	Central Ark.	W	72-34	7410
11/14/2022	Tulsa	w	79-70	2511
11/17/2022	Kent St.	w	80-59	2265
11/20/2022	at Little Rock	w	93-49	2879
11/24/2022	vs Northern Ariz.	W	82-73	0
11/25/2022	vs Clemson	w	76-62	1724
11/26/2022	vs Kansas St.	W	69-53	2024
12/01/2022	Troy	w	87-70	3019
12/04/2022	Oral Roberts	W	92-58	2947







## 2022-23 Arkansas Women's Basketball Team High/Low Analysis All games

Page 1/4 as of Dec 05, 2022

**Arkansas - Game Highs** 

POINTS  93	Arkansas - Game Highs			
87	POINTS	1		at Little Rock (11/20/2022)
82    vs Northern Ariz. (N) (11/24/2022)		92		Oral Roberts (12/04/2022)
September   Sept		87		Troy (12/01/2022)
FIELD GOALS MADE		82		vs Northern Ariz. (N) (11/24/2022)
STEALS   S		80		Kent St. (11/17/2022)
FIELD GOAL ATTEMPTS	FIELD GOALS MADE	33		Oral Roberts (12/04/2022)
Tulsa (11/14/2022)   Tulsa (		31		Troy (12/01/2022)
FIELD GOAL PERCENTAGE	FIELD GOAL ATTEMPTS	74		Oral Roberts (12/04/2022)
3 PT FG MADE		72		Tulsa (11/14/2022)
3 PT FG MADE  11 Troy (12/01/2022) Tulsa (11/14/2022) 3 PT FG ATTEMPTS 39 Tulsa (11/14/2022) 3 PT FG PERCENTAGE 5.50 (10-19) 391 (9-23) 3 PT FG PERCENTAGE (10-19) 391 (9-23) 391 (9-23) 391 (9-23) 391 (9-23) 391 (11/14/2022) 391 (11/14/2022) 391 (11/14/2022) 391 (11/14/2022) 392 At Little Rock (11/20/2022) 393 Central Ark. (11/11/2022) 394 At ArkPine Bluff (11/07/2022) 395 Central Ark. (11/11/2022) 396 At Little Rock (11/20/2022) 397 Central Ark. (11/11/2022) 398 At Little Rock (11/20/2022) 399 At Little Rock (11/20/2022) 390 At Little Rock (11/20/2022) 391 At Little Rock (11/20/2022) 392 At Little Rock (11/20/2022) 393 At Little Rock (11/20/2022) 394 At ArkPine Bluff (11/07/2022) 395 At ArkPine Bluff (11/07/2022) 396 At ArkPine Bluff (11/07/2022) 397 At ArkPine Bluff (11/07/2022) 398 At ArkPine Bluff (11/07/2022) 399 At ArkPine Bluff (11/07/2022) 399 At ArkPine Bluff (11/07/2022) 399 At ArkPine Bluff (11/07/2022) 390 At ArkPine Bluff (11/07/2022) 391 At ArkPine Bluff (11/07/2022) 392 At ArkPine Bluff (11/07/2022) 393 At ArkPine Bluff (11/07/2022) 394 At ArkPine Bluff (11/07/2022) 395 At ArkPine Bluff (11/07/2022) 395 At ArkPine Bluff (11/07/2022) 395 At ArkPine Bluff (11/07/2022) 396 At ArkPine Bluff (11/07/2022) 391 At ArkPine Bluff (11/07/2022) 392 At ArkPine Bluff (11/07/2022) 393 At ArkPine Bluff (11/07/2022) 394 At ArkPine Bluff (11/07/2022) 395 At ArkPine Bluff (11/07/2022) 396 At ArkPine Bluff (11/07/2022) 397 At ArkPine Bluff (11/07/2022) 399 At ArkPine Bluff (11/07/2022) 391 At ArkPine Bluff (11/07/2022) 392 At ArkPine Bluff (11/07/2022) 393 At ArkPine Bluff (11/07/2022) 394 At ArkPine Bluff (11/07/2022) 395 At ArkPine Bluff (11/07/2022) 396 At ArkPine Bluff (11/07/2022) 399 At ArkPine Bluff (11/07/2022) 399 At ArkPine Bluf	FIELD GOAL PERCENTAGE	.625	(30-48)	at Little Rock (11/20/2022)
11		.479	(23-48)	vs Clemson (N) (11/25/2022)
3	3 PT FG MADE	11		Troy (12/01/2022)
37   Troy (12/01/2022)		11		Tulsa (11/14/2022)
3 PT FG PERCENTAGE	3 PT FG ATTEMPTS	39		Tulsa (11/14/2022)
391   (9-23)   vs Clemson (N) (11/25/2022)		37		Troy (12/01/2022)
The transmission of	3 PT FG PERCENTAGE	.526	(10-19)	at Little Rock (11/20/2022)
Central Ark. (11/11/2022)   FREE THROW ATTEMPTS		.391	(9-23)	vs Clemson (N) (11/25/2022)
### TROW ATTEMPTS  ### AFK:-Pine Bluff (11/07/2022) ### Vs Clemson (N) (11/25/2022) ### Central Ark. (11/11/2022) ### Central Ark. (11/11/2022) ### Central Ark. (11/11/2022) ### AFK:-Pine Bluff (11/07/2022) ### Central Ark. (11/11/2022) ### At Little Rock (11/20/2022) ### Vs Northern Ariz. (N) (11/24/2022) ### Vs Northern Ariz. (N) (11/24/2022) ### AFK:-Pine Bluff (11/07/2022) ### AFK:-Pine Bluff (11/07/2022) ### AFK:-Pine Bluff (11/07/2022) ### AFK:-Pine Bluff (11/07/2022) ### Vs Kansas St. (N) (11/26/2022) ### Vs Kansas St. (N) (11/26/2022) ### Vs Northern Ariz. (N) (11/25/2022) ### Vs Northern Ariz. (N) (11/24/2022) ### BLOCKED SHOTS ### BUCKED SHOTS ### AFK:-Pine Bluff (11/07/2022) ### Vs Clemson (N) (11/25/2022) ### Vs Clemson (N) (11/25/2022) ### Central Ark. (11/11/2022) ### Vs Clemson (N) (11/25/2022) ### TURNOVERS ### AFK:-Pine Bluff (11/07/2022) ### Vs Clemson (N) (11/26/2022) ### Vs Clemson (N) (11/25/2022) ### TURNOVERS ### AFK:-Pine Bluff (11/07/2022) ### AFK:-Pine Bluff (11/07/2022) ### Vs Clemson (N) (11/26/2022) ### Vs Clemson (N) (11/25/2022) ### AFK:-Pine Bluff (11/07/2022) ### Vs Clemson (N) (11/26/2022) ### Central Ark. (11/11/2022) ### AFK:-Pine Bluff (11/07/2022) ### AFK:-Pine Bluff (11/07/2022) ### Vs Clemson (N) (11/26/2022) ### AFK:-Pine Bluff (11/07/2022) ### AFK:-Pine Bluff (11/07/2022) ### AFK:-Pine Bluff (11/07/2022) ### AFK:-Pine Bluff (11/07/2022) ### Vs Clemson (N) (11/26/2022) ### AFK:-Pine Bluff (11/07/2022) ### AFK:-Pine Bluff	FREE THROWS MADE	23		at Little Rock (11/20/2022)
35		22		Central Ark. (11/11/2022)
Second   S	FREE THROW ATTEMPTS	46		at ArkPine Bluff (11/07/2022)
Troy   (23-30)   at Little Rock (11/20/2022)   vs Northern Ariz. (N) (11/24/2022)   vs Northern Ariz. (N) (11/24/2022)   vs Northern Ariz. (N) (11/24/2022)   at ArkPine Bluff (11/07/2022)   at ArkPine Bluff (11/07/2022)   vs Kent St. (11/17/2022)   vs Kent St. (11/17/2022)   vs Kent St. (11/17/2022)   vs Kent St. (N) (11/26/2022)   vs Kensas St. (N) (11/26/2022)   vs Kensas St. (N) (11/25/2022)   vs Northern Ariz. (N) (11/24/2022)   vs Northern Ariz. (N) (11/24/2022)   vs Northern Ariz. (N) (11/24/2022)   vs Clemson (N) (11/25/2022)   at Little Rock (11/20/2022)   at Little Rock (11/20/2022)   at Little Rock (11/20/2022)   Troy (12/01/2022)   Troy (12/		35		vs Clemson (N) (11/25/2022)
Note		35		Central Ark. (11/11/2022)
STEALS   S	FREE THROW PERCENTAGE	.767	(23-30)	at Little Rock (11/20/2022)
Second		.700	(21-30)	vs Northern Ariz. (N) (11/24/2022)
Troy (12/01/2022)   Kent St. (11/17/2022)   STEALS	REBOUNDS	57		Oral Roberts (12/04/2022)
19   Kent St. (11/17/2022)   STEALS		56		at ArkPine Bluff (11/07/2022)
STEALS	ASSISTS	20		
9 vs Kansas St. (N) (11/26/2022) 9 vs Clemson (N) (11/25/2022) 9 vs Northern Ariz. (N) (11/24/2022)  BLOCKED SHOTS 9 Oral Roberts (12/04/2022) Central Ark. (11/11/2022)  TURNOVERS 23 vs Clemson (N) (11/25/2022) 24 at Little Rock (11/20/2022) FOULS 25 at Little Rock (11/20/2022) Troy (12/01/2022) Troy (12/01/2022)		19		Kent St. (11/17/2022)
9   vs Clemson (N) (11/25/2022)   vs Northern Ariz. (N) (11/24/2022)	STEALS	12		
9   vs Northern Ariz. (N) (11/24/2022)   BLOCKED SHOTS		9		vs Kansas St. (N) (11/26/2022)
BLOCKED SHOTS         9         Oral Roberts (12/04/2022)           Central Ark. (11/11/2022)         Central Ark. (11/11/2022)           TURNOVERS         23         vs Clemson (N) (11/25/2022)           at Little Rock (11/20/2022)         at Little Rock (11/20/2022)           FOULS         22         at Little Rock (11/20/2022)           Troy (12/01/2022)         Troy (12/01/2022)		9		vs Clemson (N) (11/25/2022)
TURNOVERS         23         vs Clemson (N) (11/25/2022)           22         at Little Rock (11/20/2022)           FOULS         22         at Little Rock (11/20/2022)           Troy (12/01/2022)         Troy (12/01/2022)				vs Northern Ariz. (N) (11/24/2022)
TURNOVERS         23         vs Clemson (N) (11/25/2022)           at Little Rock (11/20/2022)         at Little Rock (11/20/2022)           FOULS         22         at Little Rock (11/20/2022)           Troy (12/01/2022)         Troy (12/01/2022)	BLOCKED SHOTS	:		
22     at Little Rock (11/20/2022)       FOULS     22     at Little Rock (11/20/2022)       19     Troy (12/01/2022)		<del>                                     </del>		
FOULS         22         at Little Rock (11/20/2022)           19         Troy (12/01/2022)	TURNOVERS	1		:
19 Troy (12/01/2022)		22		;
	FOULS	22		at Little Rock (11/20/2022)
19 vs Clemson (N) (11/25/2022)		19		
		19		vs Clemson (N) (11/25/2022)





#### 2022-23 Arkansas Women's Basketball Category Leaders All games

Page 1/3 as of Dec 05, 2022

**Points** 

##	Player	G	Pts	Pts/G
4	Barnum, Erynn	10	158	15.8
2	Spencer, Samara	10	153	15.3
34	Carr, Chrissy	10	128	12.8
43	Daniels, Makayla	9	120	13.3
0	Poffenbarger, Saylor	10	86	8.6
30	Dauda, Maryam	10	50	5.0
24	Wolfenbarger, Jersey	10	48	4.8
11	Langerman, Rylee	10	41	4.1
55	Ellis, Emrie	8	8	1.0
22	Hughes, Avery	5	7	1.4
20	Johnson, Karley	6	1	0.2

**Field Goal Percentage** 

##	Player	FG	Att	Pct
4	Barnum, Erynn	60	89	.674
30	Dauda, Maryam	19	45	.422
2	Spencer, Samara	54	128	.422
11	Langerman, Rylee	12	29	.414
34	Carr, Chrissy	43	106	.406
43	Daniels, Makayla	34	85	.400
0	Poffenbarger, Saylor	27	79	.342
24	Wolfenbarger, Jersey	16	48	.333
22	Hughes, Avery	1	4	.250
55	Ellis, Emrie	3	13	.231

**3-Point FG Percentage** 

##	Player	3FG	Att	Pct
43	Daniels, Makayla	16	40	.400
34	Carr, Chrissy	24	72	.333
30	Dauda, Maryam	3	9	.333
2	Spencer, Samara	19	61	.311
11	Langerman, Rylee	5	17	.294
0	Poffenbarger, Saylor	10	39	.256
55	Ellis, Emrie	1	4	.250
24	Wolfenbarger, Jersey	5	21	.238
4	Barnum, Erynn	1	5	.200

**Scoring Average** 

##	Player	G	Pts	Pts/G
4	Barnum, Erynn	10	158	15.8
2	Spencer, Samara	10	153	15.3
43	Daniels, Makayla	9	120	13.3
34	Carr, Chrissy	10	128	12.8
0	Poffenbarger, Saylor	10	86	8.6
30	Dauda, Maryam	10	50	5.0
24	Wolfenbarger, Jersey	10	48	4.8
11	Langerman, Rylee	10	41	4.1
22	Hughes, Avery	5	7	1.4
55	Ellis, Emrie	8	8	1.0
20	Johnson, Karley	6	1	0.2

**Field Goal Attempts** 

##	Player	G	Att	Att/G
2	Spencer, Samara	10	128	12.8
34	Carr, Chrissy	10	106	10.6
4	Barnum, Erynn	10	89	8.9
43	Daniels, Makayla	9	85	9.4
0	Poffenbarger, Saylor	10	79	7.9

#### **Field Goals Made**

##	Player	G	Made	Made/G
4	Barnum, Erynn	10	60	6.0
2	Spencer, Samara	10	54	5.4
34	Carr, Chrissy	10	43	4.3
43	Daniels, Makayla	9	34	3.8
0	Poffenbarger, Saylor	10	27	2.7

**3-Point FG Attempts** 

##	Player	G	Att	Att/G
34	Carr, Chrissy	10	72	7.2
2	Spencer, Samara	10	61	6.1
43	Daniels, Makayla	9	40	4.4
0	Poffenbarger, Saylor	10	39	3.9
24	Wolfenbarger, Jersey	10	21	2.1

#### 3-Point FG Made

##	Player	G	Made	Made/G
34	Carr, Chrissy	10	24	2.4
2	Spencer, Samara	10	19	1.9
43	Daniels, Makayla	9	16	1.8
0	Poffenbarger, Saylor	10	10	1.0
24	Wolfenbarger, Jersey	10	5	0.5



Free Throw Percentage

##	Player	Made	Att	Pct
34	Carr, Chrissy	18	20	.900
22	Hughes, Avery	5	6	.833
43	Daniels, Makayla	36	48	.750
0	Poffenbarger, Saylor	22	32	.688
4	Barnum, Erynn	37	59	.627
30	Dauda, Maryam	9	15	.600
24	Wolfenbarger, Jersey	11	19	.579
11	Langerman, Rylee	12	23	.522
55	Ellis, Emrie	1	2	.500
20	Johnson, Karley	1	2	.500
2	Spencer, Samara	26	56	.464

Rebounds

##	Player	G	Reb	Reb/G
4	Barnum, Erynn	10	76	7.6
0	Poffenbarger, Saylor	10	76	7.6
34	Carr, Chrissy	10	46	4.6
30	Dauda, Maryam	10	46	4.6
2	Spencer, Samara	10	45	4.5

Rebounds Average

##	Player	G	Reb	Reb/G
4	Barnum, Erynn	10	76	7.6
0	Poffenbarger, Saylor	10	76	7.6
43	Daniels, Makayla	9	42	4.7
34	Carr, Chrissy	10	46	4.6
30	Dauda, Maryam	10	46	4.6

Offensive Rebounds

##	Player	G	OReb	OReb/G
4	Barnum, Erynn	10	27	2.7
30	Dauda, Maryam	10	19	1.9
24	Wolfenbarger, Jersey	10	13	1.3
34	Carr, Chrissy	10	11	1.1
11	Langerman, Rylee	10	11	1.1

**Defensive Rebounds** 

##	Player	G	DReb	DReb/G		
0	Poffenbarger, Saylor	10	68	6.8		
4	Barnum, Erynn	10	49	4.9		
2	Spencer, Samara	10	43	4.3		
34	Carr, Chrissy	10	35	3.5		
43	Daniels, Makavla	9	34	3.8		

**Fouls** 

	13			
##	Player	G	PF	PF/G
30	Dauda, Maryam	10	25	2.5
0	Poffenbarger, Saylor	10	21	2.1
11	Langerman, Rylee	10	21	2.1
2	Spencer, Samara	10	20	2.0
4	Barnum, Erynn	10	19	1.9

**Foul Outs** 

i oui outs		
## Player	G	FO

Free Throw Attempts

##	Player	G	Att	Att/G
4	Barnum, Erynn	10	59	5.9
2	Spencer, Samara	10	56	5.6
43	Daniels, Makayla	9	48	5.3
0	Poffenbarger, Saylor	10	32	3.2
11	Langerman, Rylee	10	23	2.3

Free Throws Made

##	Player	G	Made	Made/G
4	Barnum, Erynn	10	37	3.7
43	Daniels, Makayla	9	36	4.0
2	Spencer, Samara	10	26	2.6
0	Poffenbarger, Saylor	10	22	2.2
34	Carr, Chrissy	10	18	1.8

Assists

##	Player	G	Ast	Ast/G
2	Spencer, Samara	10	45	4.5
43	Daniels, Makayla	9	29	3.2
0	Poffenbarger, Saylor	10	27	2.7
4	Barnum, Erynn	10	15	1.5
11	Langerman, Rylee	10	8	0.8

Steals

0.00	410			
##	Player	G	Stl	StI/G
43	Daniels, Makayla	9	19	2.1
4	Barnum, Erynn	10	18	1.8
2	Spencer, Samara	10	12	1.2
11	Langerman, Rylee	10	10	1.0
0	Poffenbarger, Saylor	10	5	0.5

**Blocked Shots** 

##	Player	G	Blk	Blk/G
0	Poffenbarger, Saylor	10	11	1.1
4	Barnum, Erynn	10	10	1.0
30	Dauda, Maryam	10	8	0.8
24	Wolfenbarger, Jersey	10	6	0.6
2	Spencer, Samara	10	1	0.1

Minutes

141111	utes			
##	Player	G	Min	Min/G
2	Spencer, Samara	10	303	30:18
0	Poffenbarger, Saylor	10	300	29:58
34	Carr, Chrissy	10	265	26:29
43	Daniels, Makayla	9	258	28:42
4	Barnum, Erynn	10	236	23:36

**Turnovers** 

	101013			
##	Player	G	то	TO/G
2	Spencer, Samara	10	31	3.1
43	Daniels, Makayla	9	23	2.6
0	Poffenbarger, Saylor	10	21	2.1
4	Barnum, Erynn	10	18	1.8
30	Dauda, Maryam	10	14	1.4







#### 2022-23 Arkansas Women's Basketball Points-rebounds-assists All games

Page 1/1 as of Dec 05, 2022

O	Data	S		0	2	4	11	20	21	22	24	30	34	43
Opponent	Date	Score		POFFENBARG	SPENCER,SA	BARNUM,ERY	LANGERMAN,	JOHNSON,KA	LINDSEY,LO	<b>HUGHES,AVE</b>	WOLFENBARG	DAUDA,MARY	CARR,CHRIS	DANIELS,MA
at ArkPine Bluff	11/07/2022	70-50	W	11-8-2	15-4-4	15-11-1	4-6-0	DNP	DNP	DNP	7-7-0	4-3-1	10-3-0	4-6-1
Central Ark.	11/11/2022	72-34	W	2-7-1	5-2-3	19-9-2	9-4-0	0-0-0	0-0-0	DNP	5-1-0	10-5-0	8-8-0	14-2-4
Tulsa	11/14/2022	79-70	W	2-10-3	13-3-4	27-8-0	10-5-1	DNP	DNP	DNP	2-0-0	3-3-0	3-6-0	19-9-3
Kent St.	11/17/2022	80-59	W	2-6-1	22-7-7	20-6-1	5-2-2	0-1-0	DNP	0-0-1	4-6-0	6-5-1	12-4-1	9-2-5
at Little Rock	11/20/2022	93-49	W	9-9-1	11-7-6	15-9-1	3-0-0	1-0-1	0-0-0	2-0-0	6-5-1	7-4-2	22-2-0	12-3-4
vs Northern Ariz.	11/24/2022	82-73	W	13-5-2	27-4-2	7-7-2	3-2-1	DNP	DNP	DNP	2-4-0	5-4-1	7-7-0	18-6-4
vs Clemson	11/25/2022	76-62	W	15-9-1	3-5-6	14-9-1	3-0-0	DNP	DNP	DNP	1-4-1	0-3-0	19-4-1	21-5-2
vs Kansas St.	11/26/2022	69-53	W	9-6-6	6-8-4	17-4-1	0-4-0	0-0-0	0-0-0	0-0-0	1-2-0	5-4-0	18-4-0	13-6-2
Troy	12/01/2022	87-70	W	9-3-5	19-3-6	18-8-2	1-5-3	0-1-0	0-0-0	4-0-0	11-3-0	0-7-0	14-3-0	10-3-4
Oral Roberts	12/04/2022	92-58	W	14-13-5	32-2-3	6-5-4	3-5-1	0-0-0	0-0-0	1-0-0	9-12-1	10-8-1	15-5-1	DNP
				55										

Opponent	Date	Score		55
				ELLIS,EMRI
at ArkPine Bluff	11/07/2022	70-50	W	0-2-0
Central Ark.	11/11/2022	72-34	W	0-4-0
Tulsa	11/14/2022	79-70	W	DNP
Kent St.	11/17/2022	80-59	W	0-1-0
at Little Rock	11/20/2022	93-49	W	5-2-0
vs Northern Ariz.	11/24/2022	82-73	W	0-0-0
vs Clemson	11/25/2022	76-62	W	DNP
vs Kansas St.	11/26/2022	69-53	W	0-0-0
Troy	12/01/2022	87-70	W	1-0-0
Oral Roberts	12/04/2022	92-58	W	2-1-0





#### 2022-23 Arkansas Women's Basketball Player Highs Analysis All games

Page 1/4 as of Dec 05, 2022

Arkansas -	Individual	Game	Highs
------------	------------	------	-------

Arkansas - Individual Game Highs			
POINTS	32		Samara Spencer vs Oral Roberts (12/04/2022)
	27		Samara Spencer vs Northern Ariz. (N) (11/24/2022)
	27		Erynn Barnum vs Tulsa (11/14/2022)
	22		Chrissy Carr at Little Rock (11/20/2022)
	22		Samara Spencer vs Kent St. (11/17/2022)
FIELD GOALS MADE	10		Samara Spencer vs Oral Roberts (12/04/2022)
	10		Samara Spencer vs Northern Ariz. (N) (11/24/2022)
	10		Erynn Barnum vs Tulsa (11/14/2022)
FIELD GOAL ATTEMPTS	21		Samara Spencer vs Northern Ariz. (N) (11/24/2022)
	19		Makayla Daniels vs Tulsa (11/14/2022)
FIELD GOAL PERCENTAGE (min 5 made)	1.000	(5-5)	Erynn Barnum at Little Rock (11/20/2022)
TIELD GOAL FERGERTAGE (IIIII 3 IIIdde)	.889	(8-9)	Erynn Barnum vs Troy (12/01/2022)
3 PT FG MADE	6	(0-3)	Samara Spencer vs Oral Roberts (12/04/2022)
3 FT TO MADE			
2 DT FC ATTEMPTS	5		Chrissy Carr vs Clemson (N) (11/25/2022)
3 PT FG ATTEMPTS	12		Chrissy Carr vs Oral Roberts (12/04/2022)
	11		Samara Spencer vs Tulsa (11/14/2022)
3 PT FG PERCENTAGE (min 2 made)	.750	(6-8)	Samara Spencer vs Oral Roberts (12/04/2022)
	.750	(3-4)	Makayla Daniels at Little Rock (11/20/2022)
FREE THROWS MADE	9		Erynn Barnum vs Central Ark. (11/11/2022)
	8		Makayla Daniels vs Northern Ariz. (N) (11/24/2022)
FREE THROW ATTEMPTS	13		Erynn Barnum at ArkPine Bluff (11/07/2022)
	12		Samara Spencer vs Oral Roberts (12/04/2022)
	12		Erynn Barnum vs Tulsa (11/14/2022)
FREE THROW PERCENTAGE (min 3 made)	1.000	(9-9)	Erynn Barnum vs Central Ark. (11/11/2022)
	1.000	(5-5)	Jersey Wolfenbarger vs Oral Roberts (12/04/2022)
	1.000	(4-4)	Makayla Daniels vs Troy (12/01/2022)
	1.000	(4-4)	Chrissy Carr at Little Rock (11/20/2022)
	1.000	(3-3)	Makayla Daniels vs Kansas St. (N) (11/26/2022)
REBOUNDS	13	(3 3)	Saylor Poffenbarger vs Oral Roberts (12/04/2022)
REBOUNDS	12		Jersey Wolfenbarger vs Oral Roberts (12/04/2022)
ASSISTS	7		Samara Spencer vs Kent St. (11/17/2022)
A331313	6		Samara Spencer vs Troy (12/01/2022)
			Saylor Poffenbarger vs Kansas St. (N) (11/26/2022)
	6		
	6		Samara Spencer vs Clemson (N) (11/25/2022)
	6		Samara Spencer at Little Rock (11/20/2022)
STEALS	5		Erynn Barnum vs Clemson (N) (11/25/2022)
	4		Samara Spencer vs Northern Ariz. (N) (11/24/2022)
	4		Makayla Daniels vs Kent St. (11/17/2022)
	4		Rylee Langerman vs Tulsa (11/14/2022)
	4		Makayla Daniels vs Central Ark. (11/11/2022)
			Makayla Daniels vs Central Ark. (11/11/2022) Erynn Barnum at ArkPine Bluff (11/07/2022)
	4		Makayla Daniels vs Central Ark. (11/11/2022)
BLOCKED SHOTS	4		Makayla Daniels vs Central Ark. (11/11/2022) Erynn Barnum at ArkPine Bluff (11/07/2022) Rylee Langerman at ArkPine Bluff (11/07/2022) Jersey Wolfenbarger vs Oral Roberts (12/04/2022)
BLOCKED SHOTS	4 4 4		Makayla Daniels vs Central Ark. (11/11/2022) Erynn Barnum at ArkPine Bluff (11/07/2022) Rylee Langerman at ArkPine Bluff (11/07/2022) Jersey Wolfenbarger vs Oral Roberts (12/04/2022) Maryam Dauda vs Northern Ariz. (N) (11/24/2022)
BLOCKED SHOTS	4 4 4 4		Makayla Daniels vs Central Ark. (11/11/2022) Erynn Barnum at ArkPine Bluff (11/07/2022) Rylee Langerman at ArkPine Bluff (11/07/2022) Jersey Wolfenbarger vs Oral Roberts (12/04/2022)
BLOCKED SHOTS	4 4 4 4 3		Makayla Daniels vs Central Ark. (11/11/2022) Erynn Barnum at ArkPine Bluff (11/07/2022) Rylee Langerman at ArkPine Bluff (11/07/2022) Jersey Wolfenbarger vs Oral Roberts (12/04/2022) Maryam Dauda vs Northern Ariz. (N) (11/24/2022)
BLOCKED SHOTS TURNOVERS	4 4 4 4 3 3		Makayla Daniels vs Central Ark. (11/11/2022) Erynn Barnum at ArkPine Bluff (11/07/2022) Rylee Langerman at ArkPine Bluff (11/07/2022) Jersey Wolfenbarger vs Oral Roberts (12/04/2022) Maryam Dauda vs Northern Ariz. (N) (11/24/2022) Saylor Poffenbarger vs Kent St. (11/17/2022)
	4 4 4 3 3 3		Makayla Daniels vs Central Ark. (11/11/2022) Erynn Barnum at ArkPine Bluff (11/07/2022) Rylee Langerman at ArkPine Bluff (11/07/2022) Jersey Wolfenbarger vs Oral Roberts (12/04/2022) Maryam Dauda vs Northern Ariz. (N) (11/24/2022) Saylor Poffenbarger vs Kent St. (11/17/2022) Erynn Barnum vs Central Ark. (11/11/2022)
	4 4 4 3 3 3 8		Makayla Daniels vs Central Ark. (11/11/2022) Erynn Barnum at ArkPine Bluff (11/07/2022) Rylee Langerman at ArkPine Bluff (11/07/2022) Jersey Wolfenbarger vs Oral Roberts (12/04/2022) Maryam Dauda vs Northern Ariz. (N) (11/24/2022) Saylor Poffenbarger vs Kent St. (11/17/2022) Erynn Barnum vs Central Ark. (11/11/2022) Samara Spencer vs Clemson (N) (11/25/2022)
	4 4 4 3 3 3 8 6		Makayla Daniels vs Central Ark. (11/11/2022) Erynn Barnum at ArkPine Bluff (11/07/2022) Rylee Langerman at ArkPine Bluff (11/07/2022) Jersey Wolfenbarger vs Oral Roberts (12/04/2022) Maryam Dauda vs Northern Ariz. (N) (11/24/2022) Saylor Poffenbarger vs Kent St. (11/17/2022) Erynn Barnum vs Central Ark. (11/11/2022) Samara Spencer vs Clemson (N) (11/25/2022) Makayla Daniels vs Clemson (N) (11/25/2022)
TURNOVERS	4 4 4 3 3 3 8 6 6		Makayla Daniels vs Central Ark. (11/11/2022) Erynn Barnum at ArkPine Bluff (11/07/2022) Rylee Langerman at ArkPine Bluff (11/07/2022)  Jersey Wolfenbarger vs Oral Roberts (12/04/2022) Maryam Dauda vs Northern Ariz. (N) (11/24/2022) Saylor Poffenbarger vs Kent St. (11/17/2022) Erynn Barnum vs Central Ark. (11/11/2022) Samara Spencer vs Clemson (N) (11/25/2022) Makayla Daniels vs Clemson (N) (11/25/2022) Samara Spencer at Little Rock (11/20/2022) Saylor Poffenbarger vs Oral Roberts (12/04/2022)
TURNOVERS	4 4 4 3 3 3 8 6 6		Makayla Daniels vs Central Ark. (11/11/2022) Erynn Barnum at ArkPine Bluff (11/07/2022) Rylee Langerman at ArkPine Bluff (11/07/2022)  Jersey Wolfenbarger vs Oral Roberts (12/04/2022) Maryam Dauda vs Northern Ariz. (N) (11/24/2022) Saylor Poffenbarger vs Kent St. (11/17/2022) Erynn Barnum vs Central Ark. (11/11/2022) Samara Spencer vs Clemson (N) (11/25/2022) Makayla Daniels vs Clemson (N) (11/25/2022) Samara Spencer at Little Rock (11/20/2022) Saylor Poffenbarger vs Oral Roberts (12/04/2022) Makayla Daniels vs Troy (12/01/2022)
TURNOVERS	4 4 4 3 3 3 8 6 6		Makayla Daniels vs Central Ark. (11/11/2022) Erynn Barnum at ArkPine Bluff (11/07/2022) Rylee Langerman at ArkPine Bluff (11/07/2022)  Jersey Wolfenbarger vs Oral Roberts (12/04/2022) Maryam Dauda vs Northern Ariz. (N) (11/24/2022) Saylor Poffenbarger vs Kent St. (11/17/2022) Erynn Barnum vs Central Ark. (11/11/2022) Samara Spencer vs Clemson (N) (11/25/2022) Makayla Daniels vs Clemson (N) (11/25/2022) Samara Spencer at Little Rock (11/20/2022) Saylor Poffenbarger vs Oral Roberts (12/04/2022) Makayla Daniels vs Troy (12/01/2022) Maryam Dauda vs Troy (12/01/2022)
TURNOVERS	4 4 4 3 3 3 8 6 6 4 4 4		Makayla Daniels vs Central Ark. (11/11/2022) Erynn Barnum at ArkPine Bluff (11/07/2022) Rylee Langerman at ArkPine Bluff (11/07/2022) Jersey Wolfenbarger vs Oral Roberts (12/04/2022) Maryam Dauda vs Northern Ariz. (N) (11/24/2022) Saylor Poffenbarger vs Kent St. (11/17/2022) Erynn Barnum vs Central Ark. (11/11/2022) Samara Spencer vs Clemson (N) (11/25/2022) Makayla Daniels vs Clemson (N) (11/25/2022) Samara Spencer at Little Rock (11/20/2022) Saylor Poffenbarger vs Oral Roberts (12/04/2022) Makayla Daniels vs Troy (12/01/2022) Maryam Dauda vs Troy (12/01/2022) Makayla Daniels vs Clemson (N) (11/25/2022)
TURNOVERS	4 4 4 3 3 3 8 6 6 4 4 4 4		Makayla Daniels vs Central Ark. (11/11/2022) Erynn Barnum at ArkPine Bluff (11/07/2022) Rylee Langerman at ArkPine Bluff (11/07/2022) Jersey Wolfenbarger vs Oral Roberts (12/04/2022) Maryam Dauda vs Northern Ariz. (N) (11/24/2022) Saylor Poffenbarger vs Kent St. (11/17/2022) Erynn Barnum vs Central Ark. (11/11/2022) Samara Spencer vs Clemson (N) (11/25/2022) Makayla Daniels vs Clemson (N) (11/25/2022) Samara Spencer at Little Rock (11/20/2022) Saylor Poffenbarger vs Oral Roberts (12/04/2022) Makayla Daniels vs Troy (12/01/2022) Maryam Dauda vs Troy (12/01/2022) Makayla Daniels vs Clemson (N) (11/25/2022) Rylee Langerman vs Clemson (N) (11/25/2022)
TURNOVERS	4 4 4 3 3 3 8 6 6 4 4 4 4 4		Makayla Daniels vs Central Ark. (11/11/2022) Erynn Barnum at ArkPine Bluff (11/07/2022) Rylee Langerman at ArkPine Bluff (11/07/2022) Jersey Wolfenbarger vs Oral Roberts (12/04/2022) Maryam Dauda vs Northern Ariz. (N) (11/24/2022) Saylor Poffenbarger vs Kent St. (11/17/2022) Erynn Barnum vs Central Ark. (11/11/2022) Samara Spencer vs Clemson (N) (11/25/2022) Makayla Daniels vs Clemson (N) (11/25/2022) Samara Spencer at Little Rock (11/20/2022) Saylor Poffenbarger vs Oral Roberts (12/04/2022) Makayla Daniels vs Troy (12/01/2022) Maryam Dauda vs Troy (12/01/2022) Makayla Daniels vs Clemson (N) (11/25/2022) Rylee Langerman vs Clemson (N) (11/25/2022) Makayla Daniels vs Northern Ariz. (N) (11/24/2022)
TURNOVERS	4 4 4 3 3 3 8 6 6 4 4 4 4 4 4		Makayla Daniels vs Central Ark. (11/11/2022) Erynn Barnum at ArkPine Bluff (11/07/2022) Rylee Langerman at ArkPine Bluff (11/07/2022) Jersey Wolfenbarger vs Oral Roberts (12/04/2022) Maryam Dauda vs Northern Ariz. (N) (11/24/2022) Saylor Poffenbarger vs Kent St. (11/17/2022) Erynn Barnum vs Central Ark. (11/11/2022) Samara Spencer vs Clemson (N) (11/25/2022) Makayla Daniels vs Clemson (N) (11/25/2022) Samara Spencer at Little Rock (11/20/2022) Saylor Poffenbarger vs Oral Roberts (12/04/2022) Makayla Daniels vs Troy (12/01/2022) Maryam Dauda vs Troy (12/01/2022) Makayla Daniels vs Clemson (N) (11/25/2022) Rylee Langerman vs Clemson (N) (11/25/2022) Makayla Daniels vs Northern Ariz. (N) (11/24/2022) Maryam Dauda at Little Rock (11/20/2022)
TURNOVERS	4 4 4 3 3 3 8 6 6 4 4 4 4 4 4 4		Makayla Daniels vs Central Ark. (11/11/2022) Erynn Barnum at ArkPine Bluff (11/07/2022) Rylee Langerman at ArkPine Bluff (11/07/2022) Jersey Wolfenbarger vs Oral Roberts (12/04/2022) Maryam Dauda vs Northern Ariz. (N) (11/24/2022) Saylor Poffenbarger vs Kent St. (11/17/2022) Erynn Barnum vs Central Ark. (11/11/2022) Samara Spencer vs Clemson (N) (11/25/2022) Makayla Daniels vs Clemson (N) (11/25/2022) Samara Spencer at Little Rock (11/20/2022) Saylor Poffenbarger vs Oral Roberts (12/04/2022) Makayla Daniels vs Troy (12/01/2022) Maryam Dauda vs Troy (12/01/2022) Makayla Daniels vs Clemson (N) (11/25/2022) Rylee Langerman vs Clemson (N) (11/25/2022) Makayla Daniels vs Northern Ariz. (N) (11/24/2022) Maryam Dauda at Little Rock (11/20/2022) Saylor Poffenbarger vs Tulsa (11/14/2022)
TURNOVERS	4 4 4 3 3 3 8 6 6 4 4 4 4 4 4		Makayla Daniels vs Central Ark. (11/11/2022) Erynn Barnum at ArkPine Bluff (11/07/2022) Rylee Langerman at ArkPine Bluff (11/07/2022) Jersey Wolfenbarger vs Oral Roberts (12/04/2022) Maryam Dauda vs Northern Ariz. (N) (11/24/2022) Saylor Poffenbarger vs Kent St. (11/17/2022) Erynn Barnum vs Central Ark. (11/11/2022) Samara Spencer vs Clemson (N) (11/25/2022) Makayla Daniels vs Clemson (N) (11/25/2022) Samara Spencer at Little Rock (11/20/2022) Saylor Poffenbarger vs Oral Roberts (12/04/2022) Makayla Daniels vs Troy (12/01/2022) Maryam Dauda vs Troy (12/01/2022) Makayla Daniels vs Clemson (N) (11/25/2022) Rylee Langerman vs Clemson (N) (11/25/2022) Makayla Daniels vs Northern Ariz. (N) (11/24/2022) Maryam Dauda at Little Rock (11/20/2022)





# Saylor Poffenbarger | R-Fr. | 6-2 | G | Middletown, Conn. (Middletown HS) | UConn

#### **POFFENBARGER BENCHMARK STATS**

Points	15	vs. Clemson	11-25-22
FG Made	5	vs. Oral Roberts	12-4-22*
FG Att.	14	at UAPB	11-7-22
3FG Made	2	vs. #25 K-State	11-26-22*
3FG Att.	9	at UAPB	11-7-22
FT Made	3	vs. Oral Roberts	12-4-22*
FT Att.	6	at UAPB	11-7-22
Off. Reb.	2	vs. NAU	11-24-22*
Def. Reb.	13	vs. Oral Roberts	12-4-22
Rebounds	13	vs. Oral Roberts	12-14-22
Assists	6	vs. #25 K-State	11-26-22
Blocks	3	vs. Kent State	11-17-22
Steals	1	vs. #25 K-State	11-26-22*
Minutes	38	vs. #25 K-State	11-26-22

Points	15	vs. Clemson	11-25-22
FG Made	5	vs. Oral Roberts	12-4-22*
FG Att.	14	at UAPB	11-7-22
3FG Made	2	vs. #25 K-State	11-26-22*
3FG Att.	9	at UAPB	11-7-22
FT Made	3	vs. Oral Roberts	12-4-22*
FT Att.	6	at UAPB	11-7-22
Off. Reb.	2	vs. NAU	11-24-22*
Def. Reb.	13	vs. Oral Roberts	12-4-22
Rebounds	13	vs. Oral Roberts	12-14-22
Assists	6	vs. #25 K-State	11-26-22
Blocks	3	vs. Kent State	
Steals	1	vs. #25 K-State	11-26-22*
Minutes	38	vs. #25 K-State	11-26-22

N/A

**2022-23 SEASON HIGHS** 

CAREER HIGHS

**2021-22 SEC HIGHS** 

#### **GAME NOTES**

- Back-to-back SEC Freshman of the Week
- Coming off first career double-double with 14 points and a career-high 13 boards vs. ORU
- Produced career-high 15 points vs. Clemson and career best six assists against #25 K-State
- A versatile player who could play positions one through five if she needed to
- Ranks second in defensive rebounds/game (6.8), seventh in minutes (29.97) and ninth in rebounds in SEC
- Believed to be one of two three-year freshmen in the country (Ellie Foster from UNI the other one) Enrolled early at UConn in Jan. 2021
- Won gold at the 2019 FIBI Americas U16 Championship

#### WHO IS SAYLOR POFFENBARGER?

- → Majoring in recreation and sport management
- Plays for her little brother that passed away
- → Comes from an athletic family: mother, Amy, played basketball at Missouri and was a huge influence on Saylor's basketball journey, and three of her brothers play quarterback: Reese (21) starting quarterback for Albany, Brittin (15) – freshman in HS football and Higgins (10) – fourth grade football player
- → Played against teammate Makayla Daniels a few times and was on the same AAU team as her at one point
- → Favorite movie: Legally Blonde

#0 POFFENBARGER, Saylor

				Tota	al	3-Point	ers	Free tl	nrows	-	Rebo	und	5							
Opponent	Date	GS	MIN	FG-FGA	PCT	3FG-3FGA	PCT	FT-FTA	PCT	OFF	DEF	тот	AVG	PF	Α	то	BLK	STL	PTS	AVG
at ArkPine Bluff	11/07/2022	*	27:35	3-14	.214	2-9	.222	3-6	.500	2	6	8	8.0	1	2	2	1	0	11	11.0
Central Ark.	11/11/2022	*	30:24	0-5	.000	0-3	.000	2-4	.500	0	7	7	7.5	1	1	2	2	0	2	6.5
Tulsa	11/14/2022	*	28:35	1-4	.250	0-2	.000	0-0	.000	2	8	10	8.3	4	3	0	0	1	2	5.0
Kent St.	11/17/2022	*	29:51	0-7	.000	0-3	.000	2-2	1.000	1	5	6	7.8	0	1	1	3	1	2	4.3
at Little Rock	11/20/2022	*	27:53	3-4	.750	0-1	.000	3-4	.750	0	9	9	8.0	3	1	3	0	0	9	5.2
vs Northern Ariz.	11/24/2022	*	31:41	4-10	.400	2-6	.333	3-4	.750	2	3	5	7.5	3	2	4	1	1	13	6.5
vs Clemson	11/25/2022	*	37:48	5-8	.625	2-4	.500	3-4	.750	0	9	9	7.7	2	1	4	0	1	15	7.7
vs Kansas St.	11/26/2022	*	35:26	3-8	.375	2-4	.500	1-2	.500	1	5	6	7.5	2	6	2	2	1	9	7.9
Troy	12/01/2022	*	24:18	3-8	.375	1-4	.250	2-2	1.000	0	3	3	7.0	1	5	3	1	0	9	8.0
Oral Roberts	12/04/2022	*	26:09	5-11	.455	1-3	.333	3-4	.750	0	13	13	7.6	4	5	0	1	0	14	8.6
Totals		10	299:40	27-79	.342	10-39	.256	22-32	.688	8	68	76	7.6	21	27	21	11	5	86	8.6

**Player Averages** 

Games Played	Minutes/ game	Points/ game	FG Pct	3FG Pct	FT Pct	Rebounds/ game	Assists/ game	Turnovers/ game	Assist/Turnover ratio	Steals/ game	Blocks/ game	
10	30.0	8.6	34.2	25.6	68.8	7.6	2.7	2.1	1.3	0.5	1.1	l

#### Double Figure Pts Double Figure Rebs Double Doubles 5+ Assists 5+ Blocks 5+ Steals Led Team in Pts Led Team in Reb 20+ Points 30+ Points

				Field G	ioals	3-Poir	nt	F-Thr	ows	-	Rebo	und	5						Sco	ring
SEASON	TEAM	GP-GS	MIN/AVG	FG-FGA	FG%	3FG-3FGA	3FG%	FT-FTA	FT%	OFF	DEF	тот	AVG	PF-FO	Α	то	BLK	STL	PTS	AVG
2020-21	UConn	12-0	33/2.7	2-15	.133	1-11	.091	1-1	1.000	1	3	4	0.3	2-0	0	0	1	0	6	0.5
2022-23	Ark	10-10	300/30.0	27-79	.342	10-39	.256	22-32	.688	8	68	76	7.6	21-0	27	21	11	5	86	8.6
TOTAL F	OR Ark	10-10	300/30.0	27-79	.342	10-39	.256	22-32	.688	8	68	76	7.6	21-0	27	21	11	5	86	8.6
тот	AL	22-10	333/15.1	29-94	.309	11-50	.220	23-33	.697	9	71	80	3.6	23-0	27	21	12	5	92	4.2

<sup>\*</sup> Most Recent





**2021-22 SEC HIGHS** 

NOTABLES



#### Samara Spencer | So. | 5-7 | G | Fort Lauderdale, Fla. (St. Thomas Aquinas HS)

#### **SPENCER BENCHMARK STATS**

Points	32	vs. Oral Roberts	12-4-22
FG Made	10	vs. Oral Roberts	12-4-22*
FG Att.	21	vs. NAU	11-24-22
3FG Made	6	vs. Oral Roberts	12-4-22
3FG Att.	11	vs. Tulsa	11-14-22
FT Made	6	vs. Oral Roberts	12-4-22
FT Att.	12	vs. Oral Roberts	12-4-22
Off. Reb.	1	vs. Oral Roberts	12-4-22*
Def. Reb.	7	vs. #25 K-State	11-26-22*
Rebounds	8	vs. #25 K-State	11-26-22
Assists	7	vs. Kent State	11-17-22
Blocks	_1	vs. Oral Roberts	12-4-22
Steals	4	vs. NAU	11-24-22
Minutes	39	vs. NAU	11-24-22*

Points	32	vs. Oral Roberts	12-4-22
FG Made	10	vs. Oral Roberts	12-4-22*
FG Att.	21	vs. NAU	11-24-22*
3FG Made	6	vs. Oral Roberts	12-4-22
3FG Att.	11	vs. Tulsa	11-14-22
FT Made	6	vs. Oral Roberts	12-4-22*
FT Att.	12	vs. Oral Roberts	12-4-22
Off. Reb.	2	vs. #1 SC	3-4-22*
Def. Reb.	7	vs. #25 K-State	11-26-22*
Rebounds	8	vs. #25 K-State	11-26-22*
Assists	7	vs. Kent State	11-17-22
Blocks	1	vs. Oral Roberts	12-4-22*
Steals	4	vs. NAU	11-24-22*
Minutes	43	at #7 Tennessee	1-31-22

Points	22	at Missouri	2-13-22
FG Made	9	at Florida	2-17-22*
FG Att.	21	at Missouri	2-13-22*
3FG Made	5	vs. Miss. State	1-23-22
3FG Att.	88	at #7 Tennessee	1-31-22*
FT Made	6	at Miss. State	2-27-22*
FT Att.	8	at Miss. State	2-27-22*
Off. Reb.	2	vs. #1 SC	3-4-22*
Def. Reb.	7	at Missouri	2-13-22*
Rebounds	8	vs. #1 SC	3-4-22
Assists	6	at Miss. State	2-27-22*
Blocks	1	at Missouri	2-13-22*
Steals	2	at Ole Miss	2-22-22*
Minutes	43	at #7 Tennessee	1-31-22

Stat		22-23	Career
Double Figure Pts Double Figure Rebs Double-Doubles	20	7	27
Double Figure Rebs	-	-	-
Double-Doubles	-	-	-
5+ Assists	5	4	9
5+ Blocks	-	-	-
5+ Steals	-	-	-
Led Team in Pts	5	5	10
Led Team in Reb	1	5 2	3
20+ Points	3	3	6
30+ Points	-	1	1

<sup>\*</sup> Most Recent

#### **GAME NOTES**

- → Went off on her 20th birthday vs. Oral Roberts with a career-high 32 points off 17 shots, including a 3/4 court shot that did not count
- Also had 19 points vs. Troy last week
- No. 2 in field goal attempts (128), 4 in assists (4.5), 8 in scoring (15.3) and 14 in FG percentage (.422) In the NCAA, 21st in free throw attempts, 27th in total assists (45) and 40th in field goal attempts
- Named 2022 SEC Freshman of the Year, first Arkansas player since 2009 (C'eria Ricketts)
- Won SEC Freshman of the Week four times last season, the most in the league
- Has registered six career 20-point games, including three this season (one of those 30+)
- Finished third on the team in scoring and led the way in assists (96) as a freshman
- Led St. Thomas Aquinas to a state title during her senior season

#### WHO IS SAMARA SPENCER?

- Majoring in recreation and sport management
- First Floridan to make up an Arkansas WBB roster since 2010
- Favorite foods: Steak or lasagna
- Favorite place to eat in Fayetteville: Tacos 4 Life
- Proudest accomplishment in basketball: winning SEC Freshman of the year last year

#### #2 SPENCER, Samara

				Tota	al	3-Pointe	ers	Free th	rows	1	Rebo	und	5							
Opponent	Date	GS	MIN	FG-FGA	PCT	3FG-3FGA	PCT	FT-FTA	PCT	OFF	DEF	тот	AVG	PF	Α	TO	BLK	STL	PTS	AVG
at ArkPine Bluff	11/07/2022	*	31:00	6-16	.375	1-7	.143	2-8	.250	0	4	4	4.0	4	4	1	0	0	15	15.0
Central Ark.	11/11/2022	*	18:51	1-5	.200	0-2	.000	3-7	.429	0	2	2	3.0	3	3	2	0	0	5	10.0
Tulsa	11/14/2022	*	39:04	3-16	.188	3-11	.273	4-6	.667	0	3	3	3.0	2	4	2	0	0	13	11.0
Kent St.	11/17/2022	*	28:15	8-13	.615	3-6	.500	3-4	.750	0	7	7	4.0	1	7	2	0	1	22	13.8
at Little Rock	11/20/2022	*	30:08	4-9	.444	0-4	.000	3-4	.750	0	7	7	4.6	1	6	6	0	0	11	13.2
vs Northern Ariz.	11/24/2022	*	39:29	10-21	.476	3-7	.429	4-6	.667	0	4	4	4.5	1	2	2	0	4	27	15.5
vs Clemson	11/25/2022	*	27:30	1-5	.200	0-2	.000	1-6	.167	0	5	5	4.6	3	6	8	0	0	3	13.7
vs Kansas St.	11/26/2022	*	30:17	3-11	.273	0-6	.000	0-0	.000	1	7	8	5.0	3	4	3	0	3	6	12.8
Troy	12/01/2022	*	27:47	8-15	.533	3-8	.375	0-3	.000	0	3	3	4.8	1	6	3	0	1	19	13.4
Oral Roberts	12/04/2022	*	30:40	10-17	.588	6-8	.750	6-12	.500	1	1	2	4.5	1	3	2	1	3	32	15.3
Totals		10	303:01	54-128	.422	19-61	.311	26-56	.464	2	43	45	4.5	20	45	31	1	12	153	15.3

i layer r	weiuges										
Games Played	Minutes/ game	Points/ game	FG Pct	3FG Pct	FT Pct	Rebounds/ game	Assists/ game	Turnovers/ game	Assist/Turnover ratio	Steals/ game	Blocks/ game
10	30.3	15.3	42.2	31.1	46.4	4.5	4.5	3.1	1.5	1.2	0.1

		Field Goals					nt	F-Thre	ows		Rebo	unds							Sco	ring
SEASON	I TEAM	GP-GS	MIN/AVG	FG-FGA	FG%	3FG-3FGA	3FG%	FT-FTA	FT%	OFF	DEF	TOT	AVG	PF-FO	Α	то	BLK	STL	PTS	AVG
2021-22	Ark	31-27	930/30.0	138-325	.425	44-128	.344	59-98	.602	18	96	114	3.7	49-0	96	82	8	36	379	12.2
2022-23	Ark	10-10	303/30.3	54-128	.422	19-61	.311	26-56	.464	2	43	45	4.5	20-0	45	31	1	12	153	15.3
тот	AL	41-37	1233/30.1	192-453	.424	63-189	.333	85-154	.552	20	139	159	3.9	69-0	141	113	9	48	532	13.0



CAREER HIGHS

**2021-22 SEC HIGHS** 

NOTABLES





# Erynn Barnum | R-Sr. | 6-2 | F | Little Rock, Ark. (Little Rock Central HS)

#### **BARNUM BENCHMARK STATS**

Points	27	vs. Tulsa	11-14-22
FG Made	10	vs. Tulsa	11-14-22
FG Att.	14	at UAPB	11-7-22
3FG Made	1	vs. Kent State	11-17-22
3FG Att.	2	vs. Kent State	11-17-22
FT Made	9	vs. UCA	11-11-22
FT Att.	13	UAPB	11-7-22
Off. Reb.	6	at UAPB	11-7-22
Def. Reb.	9	at Little Rock	11-20-22
Rebounds	11	at UAPB	11-7-22
Assists	4	vs. Oral Roberts	12-4-22
Blocks	3	vs. UCA	11-11-22
Steals	5	vs. Clemson	11-25-22
Minutes	31	vs. Tulsa	11-14-22

Points	27	vs. Tulsa	11-14-22
FG Made	10	vs. Tulsa	11-14-22
FG Att.	16	vs. SMU	11-22-21
3FG Made	1	vs. Kent State	11-17-22*
3FG Att.	4	at #2 UConn	11-14-21
FT Made	9	vs. UCA	11-11-22
FT Att.	13	at UAPB	11-7-22*
Off. Reb.	6	at UAPB	11-7-22*
Def. Reb.	9	at Little Rock	11-20-22
Rebounds	12	vs. Utah	3-18-22*
Assists	4	vs. Oral Roberts	12-4-22*
Blocks	4	vs. Little Rock	12-21-19*
Steals	5	vs. Clemson	11-25-22
Minutes	31	vs. Tulsa	11-14-22*

Points	15	at Georgia	1-25-21
FG Made	7	at Georgia	1-25-21
FG Att.	12	vs. Georgia	1-23-20
3FG Made	_1	at Tennessee	1-31-22*
3FG Att.	2	at Tennessee	1-31-22*
FT Made	4	at Miss. State	2-27-22*
FT Att.	6	at Texas A&M	2-3-22
Off. Reb.	4	vs. Missouri	1-3-21
Def. Reb.	6	vs. Auburn	2-10-22*
Rebounds	9	vs. Auburn	2-10-22
Assists	2	vs. 1/1 SC	3-4-22*
Blocks	3	vs. Florida	1-26-20
Steals	3	at Texas A&M	2-7-21
Minutes	26	vs. Missouri	1-3-21

19-20 4 1 1 - - - 1 4 -	9 1 1 - - - 7	21-22 5 1 - - - 3 7 -	8 1 1 - - 1 3 6 2	Career 26 5 3 - 1 7 24 2
-	-	-	-	-
	19-20 4 1 1 - - - 1 4 -	19-20 20-21 4 9 1 1 1 1   1 - 4 7    1 - 	19-20 20-21 21-22 4 9 5 1 1 1 1 1 -   1 - 3 4 7 7  	19-20 20-21 21-22 22-23 4

<sup>\*</sup> Most Recent

#### **GAME NOTES**

- Named to Katrina McClain Preseason Watchlist, given to the best power forward in the country
- Matched a career-high four assists in the Oral Roberts game and had six points
- Registered 18 points and eight boards against Troy, her seventh time scoring 15+ points this year Had career—high 27 points with eight rebounds versus Tulsa

- → Double-doubled in the season opener at Pine Bluff with 15 points and 11 rebounds
  → Leads the SEC in FG percentage (.674) and free throw attempts (59), as well as seventh in scoring (15.8), ninth in rebounding and 14th in steals per game (1.8)
- → In NCAA, sits seventh in FG percentage, 17th free throw attempts, 34th in total points and 44th in rebounds
- → Ended 2021–22 season by matching a career–high 12 rebounds vs. Utah at the NCAA Tournament
- → Averaged 7.6 points, 4.8 rebounds and 17.5 minutes per game last season

#### WHO IS ERYNN BARNUM?

- Majoring in recreation and sport management Played volleyball and was player of the year in high school
- Does her hair before every game
- One of eight siblings
- Born in Pasadena, Calif. and moved to Little Rock when she was 6
- Favorite food: shrimp alfredo

#### #4 BARNUM, Erynn

						3-Pointe	3-Pointers		Free throws		Rebounds									
Opponent	Date	GS	MIN	FG-FGA	PCT	3FG-3FGA	PCT	FT-FTA	PCT	OFF	DEF	тот	AVG	PF	Α	то	BLK	STL	PTS	AVG
at ArkPine Bluff	11/07/2022	*	25:04	6-14	.429	0-0	.000	3-13	.231	6	5	11	11.0	2	1	2	0	4	15	15.0
Central Ark.	11/11/2022	*	22:29	5-8	.625	0-1	.000	9-9	1.000	4	5	9	10.0	2	2	1	3	0	19	17.0
Tulsa	11/14/2022	*	30:32	10-12	.833	0-0	.000	7-12	.583	3	5	8	9.3	3	0	1	1	2	27	20.3
Kent St.	11/17/2022	*	21:02	9-13	.692	1-2	.500	1-1	1.000	2	4	6	8.5	0	1	1	1	0	20	20.3
at Little Rock	11/20/2022	*	20:40	5-5	1.000	0-0	.000	5-6	.833	0	9	9	8.6	3	1	5	1	0	15	19.2
vs Northern Ariz.	11/24/2022	*	23:03	3-9	.333	0-1	.000	1-2	.500	3	4	7	8.3	3	2	2	0	2	7	17.2
vs Clemson	11/25/2022	*	25:33	4-5	.800	0-0	.000	6-9	.667	2	7	9	8.4	1	1	1	1	5	14	16.7
vs Kansas St.	11/26/2022	*	28:44	7-9	.778	0-0	.000	3-5	.600	2	2	4	7.9	1	1	3	2	3	17	16.8
Troy	12/01/2022	*	19:10	8-9	.889	0-1	.000	2-2	1.000	3	5	8	7.9	1	2	1	0	2	18	16.9
Oral Roberts	12/04/2022	*	19:43	3-5	.600	0-0	.000	0-0	.000	2	3	5	7.6	3	4	1	1	0	6	15.8
Totals		10	235:60	60-89	.674	1-5	.200	37-59	.627	27	49	76	7.6	19	15	18	10	18	158	15.8

#### **Player Averages**

Games Played	Minutes/ game	Points/ game	FG Pct	3FG Pct	FT Pct	Rebounds/ game	Assists/ game	Turnovers/ game	Assist/Turnover ratio	Steals/ game	Blocks/ game
10	23.6	15.8	67.4	20.0	62.7	7.6	1.5	1.8	0.8	1.8	1.0

Field Goals 3-Point F-Throws Rebounds														ring						
SEASON	TEAM	GP-GS	MIN/AVG	FG-FGA	FG%	3FG-3FGA	3FG%	FT-FTA	FT%	OFF	DEF	TOT	AVG	PF-FO	Α	то	BLK	STL	PTS	AVG
2019-20	Ark	27-0	306/11.3	50-98	.510	3-7	.429	31-52	.596	31	76	107	4.0	26-0	5	11	28	15	134	5.0
2020-21	Ark	28-0	455/16.3	85-145	.586	1-7	.143	44-87	.506	34	94	128	4.6	56-0	11	30	23	21	215	7.7
2021-22	Ark	22-10	385/17.5	55-134	.410	3-16	.188	55-80	.688	35	70	105	4.8	32-0	18	26	12	20	168	7.6
2022-23	Ark	10-10	236/23.6	60-89	.674	1-5	.200	37-59	.627	27	49	76	7.6	19-0	15	18	10	18	158	15.8
TOT	AL	87-20	1383/15.9	250-466	.536	8-35	.229	167-278	.601	127	289	416	4.8	133-0	49	85	73	74	675	7.8





CAREER HIGHS

**2021-22 SEC HIGHS** 

NOTABLES



# Rylee Langerman | Jr. | 5-9 | G | Norman, Okla. (Christian Heritage HS)

#### **LANGERMAN BENCHMARK STATS**

Points	10	vs. Tulsa	11-14-22
FG Made	3	vs. UCA	11-11-22
FG Att.	7	vs. Tulsa	11-14-22
3FG Made	2	vs. Tulsa	11-14-22*
3FG Att.	5	vs. Tulsa	11-14-22
FT Made	4	vs. Tulsa	11-14-22
FT Att.	6	vs. Tulsa	11-14-22
Off. Reb.	4	at UAPB	11-7-22
Def. Reb.	4	vs. Trov	12-1-22*
Rebounds	6	at UAPB	11-7-22
Assists	3	vs. Trov	12-1-22
Blocks	N/A	,	
Steals	4	vs. Tulsa	11-14-22*
Minutes	25	vs. UCA	11-11-22
Doints	17	ve Miccouri	1_0_22

Points	17	vs. Missouri	1-9-22
FG Made	6	vs. Missouri	1-9-22
FG Att.	10	vs. Missouri	1-9-22
3FG Made	_5	vs. Missouri	1-9-22
3FG Att.	6	vs. Missouri	1-9-22
FT Made	4	vs. Tulsa	11-14-22*
FT Att.	6	vs. Tulsa	11-14-22
Off. Reb.	5	vs. Auburn	2-10-22
Def. Reb.	7	at Texas A&M	2-3-22*
Rebounds	11	at Texas A&M	2-3-22
Assists	4	vs. UCA	12-13-20
Blocks	2	vs. Missouri	3-3-22
Steals	4	vs. Tulsa	11-14-22*
Minutes	34	at Florida	2-17-22

Points	17	vs. Missouri	1-9-22
FG Made	6	vs. Missouri	1-9-22
FG Att.	10	vs. Missouri	1-9-22
3FG Made	5	vs. Missouri	1-9-22
3FG Att.	6	vs. Missouri	1-9-22
FT Made	2	at Missouri	2-13-22
FT Att.	2	at Missouri	2-13-22*
Off. Reb.	5	vs. Auburn	2-10-22
Def. Reb.	7	at Texas A&M	2-3-22
Rebounds	11	at Texas A&M	2-3-22
Assists	3	vs. 12/11 LSU	1-27-2
Blocks	2	vs. Missouri	3-3-22
Steals	4	at Missouri	2-13-22
Minutes	34	at Florida	2-17-22

Stat	20-21	21-22	22-23	Career
Double Figure Pts	-	1	1	2
Double Figure Rebs	-	1	-	1
Double Figure Pts Double Figure Rebs Double-Doubles	-	-	-	-
5 + Assists	-	-	-	-
5 + Blocks	-	-	-	-
5 + Steals	-	-	-	-
Led Team in Pts	-	-	-	-
Led Team in Reb	-	2	-	2
20 + Points	-	-	-	-
30+ Points	_	_	_	_

<sup>\*</sup> Most Recent

#### **GAME NOTES**

- Glue girl on the team, known for being the player that holds everything together
- Diving for a loose ball the way Rylee does is called a "Langerman"
- Was +20 and pulled down five rebounds against Troy and is coming off five boards vs. Oral Roberts
- → Logged 10 points, five rebounds and four steals against Tulsa
   → Involved in at least four tie ups at UAPB, ending the night with four points, six rebounds and four steals off the bench
- → Lit up Mizzou, going for a career-best 17 points off 5-for-6 shooting from 3-point off the bench
- Started in four consecutive games during the middle of SEC play, ticking a career-high 34 minutes during that stretch at Florida
- Averaged 3.2 points and 3.7 rebounds across 19.2 minutes played per game last season

#### WHO IS RYLEE LANGERMAN?

- Majoring in biology
- Easily a fan favorite for the work she has done in the community, serving as an inspiration
- Has a twin brother named Ryan who played basketball and golf
- Chose Arkansas because of the atmosphere and culture
- Can play the guitar
- Favorite place to eat in Fayetteville: Sassy's BBQ

#### #11 LANGERMAN, Rylee

				Tot	al	3-Pointe	Free th	s Rebounds												
Opponent	Date	GS	MIN	FG-FGA	PCT	3FG-3FGA	PCT	FT-FTA	PCT	OFF	DEF	тот	AVG	PF	Α	то	BLK	STL	PTS	AVG
at ArkPine Bluff	11/07/2022		22:50	1-1	1.000	0-0	.000	2-4	.500	4	2	6	6.0	3	0	2	0	4	4	4.0
Central Ark.	11/11/2022		24:26	3-5	.600	2-4	.500	1-3	.333	0	4	4	5.0	2	0	1	0	0	9	6.5
Tulsa	11/14/2022		22:35	2-7	.286	2-5	.400	4-6	.667	2	3	5	5.0	3	1	0	0	4	10	7.7
Kent St.	11/17/2022		19:11	2-5	.400	1-3	.333	0-0	.000	1	1	2	4.3	1	2	1	0	0	5	7.0
at Little Rock	11/20/2022		13:45	1-1	1.000	0-0	.000	1-2	.500	0	0	0	3.4	1	0	0	0	0	3	6.2
vs Northern Ariz.	11/24/2022		20:56	1-3	.333	0-1	.000	1-2	.500	0	2	2	3.2	1	1	1	0	0	3	5.7
vs Clemson	11/25/2022		18:49	1-1	1.000	0-0	.000	1-2	.500	0	0	0	2.7	4	0	0	0	0	3	5.3
vs Kansas St.	11/26/2022		11:39	0-0	.000	0-0	.000	0-0	.000	0	4	4	2.9	2	0	0	0	0	0	4.6
Troy	12/01/2022		15:55	0-2	.000	0-2	.000	1-2	.500	1	4	5	3.1	2	3	2	0	0	1	4.2
Oral Roberts	12/04/2022		16:32	1-4	.250	0-2	.000	1-2	.500	3	2	5	3.3	2	1	0	0	2	3	4.1
Totals		0	186:38	12-29	.414	5-17	.294	12-23	.522	11	22	33	3.3	21	8	7	0	10	41	4.1

#### **Player Averages**

Games Played	Minutes/ game	Points/ game	FG Pct	3FG Pct	FT Pct	Rebounds/ game	Assists/ game	Turnovers/ game	Assist/Turnover ratio	Steals/ game	Blocks/ game
10	18.7	4.1	41.4	29.4	52.2	3.3	0.8	0.7	1.1	1.0	0.0

				Field G	ioals	3-Poi	F-Thr	ows		Rebo	unds							Scoring		
SEASON	I TEAM	GP-GS	MIN/AVG	FG-FGA	FG%	3FG-3FGA	3FG%	FT-FTA	FT%	OFF	DEF	TOT	AVG	PF-FO	Α	то	BLK	STL	PTS	AVG
2020-21	. Ark	13-0	91/7.0	5-16	.313	4-10	.400	2-4	.500	2	12	14	1.1	10-0	7	9	1	1	16	1.2
2021-22	. Ark	32-7	613/19.2	36-97	.371	16-50	.320	13-23	.565	41	78	119	3.7	83-2	30	31	11	28	101	3.2
2022-23	Ark	10-0	187/18.7	12-29	.414	5-17	.294	12-23	.522	11	22	33	3.3	21-0	8	7	0	10	41	4.1
TOT	TOTAL 55-7 891/16.2		891/16.2	53-142	.373	25-77	.325	27-50	.540	54	112	166	3.0	114-2	45	47	12	39	158	2.9



# 20 Karley Johnson | Fr. | 5-9 | G | Mustang, Okla. (Mustang HS)

#### **JOHNSON BENCHMARK STATS**

Points	1	at Little Rock	11-20-22
FG Made	N/A		
FG Att.	1	vs. Oral Roberts	12-4-22
3FG Made	N/A		
3FG Att.	N/A		
FT Made	1	at Little Rock	11-20-22
FT Att.	1	at Little Rock	11-20-22
Off. Reb.	1	vs. Trov	12-1-22
Def. Reb.	1	vs. Kent State	11-17-22
Rebounds	1	vs. Trov	12-1-22*
Assists	1	at Little Rock	11-20-22
Blocks	N/A		
Steals	1	at Little Rock	11-20-22*
Minutes	6	vs. Trov	12-1-22*
		*	

Points	_1	at Little Rock	11-20-22
FG Made	N/A		
FG Att.	_1	vs. Oral Roberts	12-4-22
3FG Made	N/A		
3FG Att.	N/A		
FT Made	_1	at Little Rock	11-20-22
FT Att.	_1	at Little Rock	11-20-22
Off. Reb.	1	vs. Troy	12-1-22
Def. Reb.	_1	vs. Kent State	11-17-22
Rebounds	_1	vs. Troy	12-1-22*
Assists	1	at Little Rock	11-20-22
Blocks	N/A		
Steals	_1	at Little Rock	11-20-22*
Minutes	6	vs. Troy	12-1-22*

N/A

2022-23 SEASON HIGHS

CAREER HIGHS

#### **GAME NOTES**

- Scored first collegiate point at Little Rock where she had a free throw in six minutes played

- → Scored first collegiate point at Little Rock where she had a free throw in six minutes play

  → Has appeared in six of 10 games as a true freshman

  → Lone member of the fall 2021 signing class

  → Recognized as a 2022 McDonald's All–American nominee

  → Tabbed a four–time Oklahoman's Super 5 Honorable Mention choice

  → As a senior at Mustang, averaged 12.3 points, 4.3 rebounds and 3.1 assists per game

  → Only needed two years to eclipse 1,000 points, doing so as a sophomore

#### WHO IS KARLEY JOHNSON?

- One of eight children
- → Hidden talent: can juggle
- Favorite TV show: Criminal Minds
- → Pregame ritual: puts everything on left to right
   → Has English bulldogs named Roxie and Gus and a cat named Toast

#20 JOHNSON, Karley

				Tota	al	3-Point	ers	Free th	rows		Rebo	unds	5							
Opponent	Date	GS	MIN	FG-FGA	PCT	3FG-3FGA	PCT	FT-FTA	PCT	OFF	DEF	тот	AVG	PF	Α	то	BLK	STL	PTS	AVG
Central Ark.	11/11/2022		02:37	0-0	.000	0-0	.000	0-0	.000	0	0	0	0.0	0	0	0	0	1	0	0.0
Kent St.	11/17/2022		02:33	0-0	.000	0-0	.000	0-0	.000	0	1	1	0.5	0	0	0	0	0	0	0.0
at Little Rock	11/20/2022		06:19	0-0	.000	0-0	.000	1-2	.500	0	0	0	0.3	0	1	0	0	1	1	0.3
vs Kansas St.	11/26/2022		00:47	0-0	.000	0-0	.000	0-0	.000	0	0	0	0.3	0	0	0	0	0	0	0.3
Troy	12/01/2022		05:38	0-0	.000	0-0	.000	0-0	.000	1	0	1	0.4	0	0	0	0	0	0	0.2
Oral Roberts	12/04/2022		02:43	0-1	.000	0-0	.000	0-0	.000	0	0	0	0.3	0	0	0	0	0	0	0.2
Totals		0	20:37	0-1	.000	0-0	.000	1-2	.500	1	1	2	0.3	0	1	0	0	2	1	0.2

**Player Averages** 

Games Played	Minutes/ game	Points/ game	FG Pct	3FG Pct	FT Pct	Rebounds/ game	Assists/ game	Turnovers/ game	Assist/Turnover ratio	Steals/ game	Blocks/ game
6	3.4	0.2	0.0	0.0	50.0	0.3	0.2	0.0	1.0	0.3	0.0

# **2021-22 SEC HIGHS**

NOTABLES

Stat	22-23	Career
Double Figure Pts	-	-
Double Figure Pts Double Figure Rebs	-	-
Double-Doubles	-	-
5 + Assists	-	-
5 + Blocks	-	-
5 + Steals	-	-
Led Team in Pts	-	-
Led Team in Reb	-	-
20 + Points	-	-
30+ Points	-	-

				Field G	ioals	3-Point		F-Thr	I	Rebo	1100000000									
<b>SEASON T</b>	EAM	GP-GS	MIN/AVG	FG-FGA	FG%	3FG-3FGA	3FG%	FT-FTA	FT%	OFF	DEF	тот	AVG	PF-FO	A TO	) BLK	STL	PTS	AVG	
2022-23	Ark	6-0	21/3.4	0-1	.000	0-0	.000	1-2	.500	1	1	2	0.3	0-0	1 0	0	2	1	0.2	
TOTAI	L	6-0	21/3.4	0-1	.000	0-0	.000	1-2	.500	1	1	2	0.3	0-0	1 0	0	2	1	0.2	







# 21 Loren Lindsey | Fr. | 5-11 | G | Fayetteville, Ark. (Fayetteville HS)

#### **LINDSEY BENCHMARK STATS**

Points	N/A		
FG Made	N/A		
FG Att.	N/A		
3FG Made	N/A		
3FG Att.	N/A		
FT Made	N/A		
FT Att.	N/A		
Off. Reb.	N/A		
Def. Reb.	N/A		
Rebounds	N/A		
Assists	N/A		
Blocks	N/A		
Steals	N/A		
Minutes	5	at Little Rock	11-20-22
		OC EICCIO IIOOII	

Points	N/A		
FG Made	N/A		
FG Att.	N/A		
3FG Made	N/A		
3FG Att.	N/A		
FT Made	N/A		
FT Att.	N/A		
Off. Reb.	N/A		
Def. Reb.	N/A		
Rebounds	N/A		
Assists	N/A		
Blocks	N/A		
Steals	N/A		
Minutes	5	at Little Rock	11-20-22

N/A

#### **GAME NOTES**

- Played season—high five minutes at Little Rock Made first collegiate appearance versus UCA and has appeared in five games this season
- One of two freshmen on the team
- Talented player out of Fayetteville High School, coming to Arkansas as a walk-on
- Tabbed to All-Conference 6A West All-Defensive Team
- → Northwest Arkansas Democrat Gazette Player of the Week (Feb. 2, 2022)

#### WHO IS LOREN LINDSEY?

- → Finance major
- → Grew up in Northwest Arkansas so it was always a dream to play for the Razorbacks, especially with her grandad, dad, uncle and cousins all playing football here
- Favorite pair of shoes she owns is her Jordans
- Favorite food is hibachi and best restaurant in Fayetteville is Kobe
- → Favorite movie: Hoosiers

#### #21 LINDSEY, Loren

				Tota	al	3-Point	ers	Free th	rows		Reboun	ds							
Opponent	Date	GS	MIN	FG-FGA	PCT	3FG-3FGA	PCT	FT-FTA	PCT	OFF	DEF TO	TAVG	PF	Α	то	BLK	STL	PTS .	AVG
Central Ark.	11/11/2022		01:11	0-0	.000	0-0	.000	0-0	.000	0	0	0.0	0	0	0	0	0	0	0.0
at Little Rock	11/20/2022		04:56	0-0	.000	0-0	.000	0-0	.000	0	0	0.0	0	0	0	0	0	0	0.0
vs Kansas St.	11/26/2022		00:47	0-0	.000	0-0	.000	0-0	.000	0	0	0.0	0	0	0	0	0	0	0.0
Troy	12/01/2022		02:13	0-0	.000	0-0	.000	0-0	.000	0	0	0.0	0	0	0	0	0	0	0.0
Oral Roberts	12/04/2022		02:06	0-0	.000	0-0	.000	0-0	.000	0	0	0.0	0	0	0	0	0	0	0.0
Totals		0	11:13	0-0	.000	0-0	.000	0-0	.000	0	0	0.0	0	0	0	0	0	0	0.0

Player Averages

Games Played	Minutes/ game	Points/ game	FG Pct	3FG Pct		Rebounds/ game	Assists/ game	Turnovers/ game	Assist/Turnover ratio	Steals/ game	Blocks/ game
5	2.2	0.0	0.0	0.0	0.0	0.0	0.0	0.0	0.0	0.0	0.0

# **2021-22 SEC HIGHS**

2022-23 SEASON HIGHS

CAREER HIGHS

NOTABLES

Stat	22-23	Career
Double Figure Pts	-	-
Double Figure Rebs	-	-
Double Figure Rebs Double-Doubles	-	-
5 + Assists	-	-
5 + Blocks	-	-
5 + Steals	-	-
Led Team in Pts	-	-
Led Team in Reb	-	-
20 + Points	-	-
30+ Points	-	-

				Field (	Goals	3-Poi	nt	F-Thr	ows	R	lebo	unds						Scor	ing
SEASON	TEAM	GP-GS	MIN/AVG	FG-FGA	FG%	3FG-3FGA	3FG%	FT-FTA	FT%	OFF	DEF	TOT AVO	PF-FO	Α	то	BLK	STL	PTS /	AVG
2022-23	Ark	5-0	11/2.2	0-0	.000	0-0	.000	0-0	.000	0	0	0 0.0	0-0	0	0	0	0	0	0.0
TOT	AL	5-0	11/2.2	0-0	.000	0-0	.000	0-0	.000	0	0	0 0.0	0-0	0	0	0	0	0	0.0



CAREER HIGHS

2021-22 SEC HIGHS

NOTABLES





# 🖊 Avery Hughes | Sr. | 5-7 | G | Bentonville, Ark. (Bentonville HS)

#### **HUGHES BENCHMARK STATS**

Points	4	vs. Troy	12-1-22
FG Made	1	vs. Troy	12-1-22
FG Att.	2	vs. Kent State	11-17-22
3FG Made	N/A		
3FG Att.	N/A		
FT Made	2	vs. Troy	12-1-22*
FT Att.	2	vs. Oral Roberts	12-4-22*
Off. Reb.	N/A		
Def. Reb.	N/A		
Rebounds	N/A		
Assists	1	vs. Kent State	11-17-22
Blocks	N/A		
Steals	N/A		
Minutes	5	at Little Rock	11-20-22
Points	6	vs. UAPB	12-21-20*

Points	6	vs. UAPB	12-21-20*
FG Made	2	vs. UAPB	12-21-20*
FG Att.	4	vs. Tulsa	12-11-19
3FG Made	2	vs. UAPB	12-21-20*
3FG Att.	3	vs. Tulsa	12-11-19
FT Made	2	vs. Trov	12-1-22*
FT Att.	2	vs. Oral Roberts	12-4-22*
Off. Reb.	N/A		
Def. Reb.	1	vs. Kentucky	2-20-22*
Del. Neb.			
Rebounds	1	vs. Kentucky	2-20-22*
	1 2	vs. Kentucky vs. UAPB	2-20-22* 12-21-20*
Rebounds	1 2 N/A		
Rebounds Assists	1 2 N/A 1		
Rebounds Assists Blocks	1 2 N/A 1 10	vs. UAPB	12-21-20*
Rebounds Assists Blocks Steals	1	vs. UAPB	12-21-20*

Points	3	vs. Alabama	2-28-21
FG Made	1	at Ole Miss	2-16-20
FG Att.	1	vs. LSU	1-27-22*
3FG Made	N/A		
3FG Att.	1	vs. LSU	1-27-22*
FT Made	3	vs. Alabama	2-28-21
FT Att.	3	vs. Alabama	2-28-21
Off. Reb.	N/A		
Def. Reb.	1	vs. Kentucky	2-20-22
Rebounds	1	vs. Kentucky	2-20-22
Assists	N/A		
Blocks	N/A		
Steals	N/A		
Minutes	4	at Vanderbilt	1-19-20

Stat	19-20	20-21	21-22	22-23	Career
Double Figure Pts	-	-	-	-	-
Double Figure Rebs	-	-	-	-	-
Double Figure Pts Double Figure Rebs Double-Doubles	-	-	-	-	-
5 + Assists	-	-	-	-	-
5 + Blocks	-	-	-	-	-
5 + Steals	-	-	-	-	-
Led Team in Pts	-	-	-	-	-
Led Team in Reb	-	-	-	-	-
20 + Points	-	-	-	-	-
30+ Points	-	-	-	_	-

<sup>\*</sup> Most Recent

#### **GAME NOTES**

- → Tallied four points in three minutes against Troy
- Has seven points in five game appearances this year
- → Former walk-on who earned a scholarship prior to the 2021–22 season
  → Appeared in 14 games last season
- Dropped a career-best six points on UAPB, hitting two threes in 2020-21
- → Finished her career as Bentonville's second leading scorer and set single game records for points (34) and free throws (20-for-22)
- → Honors include All-Arkansas Second-Team, All-Northwest Arkansas First-Team, Gatorade Player of the Week, two KURM Dream Team selections and team captain honors as a senior

#### WHO IS AVERY HUGHES?

- → Nursing major
- → Her proudest accomplishment is earning a scholarship as a walk-on
- → Mother played basketball at Arkansas State and she always looked up to her
- → Ran track and was a two-time state champion
- → Calls the Arkansas faithful the best fans in the world
- → Loves playing for Coach Neighbors because he lets the team make decisions for themselves, which helps her grow into the person she wants to be

#### #22 HUGHES, Avery

				Tot	al	3-Pointe	ers	Free th	irows	Re	bound	S							
Opponent	Date	GS	MIN	FG-FGA	PCT	3FG-3FGA	PCT	FT-FTA	PCT	OFF D	EF TOT	AVG	PF	Α	то	BLK S	STL F	'TS	AVG
Kent St.	11/17/2022		03:17	0-2	.000	0-0	.000	0-0	.000	0	0 0	0.0	0	1	1	0	0	0	0.0
at Little Rock	11/20/2022		05:04	0-1	.000	0-0	.000	2-2	1.000	0	0 0	0.0	2	0	0	0	0	2	1.0
vs Kansas St.	11/26/2022		00:47	0-0	.000	0-0	.000	0-0	.000	0	0 0	0.0	1	0	0	0	0	0	0.7
Troy	12/01/2022		03:22	1-1	1.000	0-0	.000	2-2	1.000	0	0 0	0.0	0	0	0	0	0	4	1.5
Oral Roberts	12/04/2022		03:52	0-0	.000	0-0	.000	1-2	.500	0	0 0	0.0	0	0	1	0	0	1	1.4
Totals		0	16:22	1-4	.250	0-0	.000	5-6	.833	0	0 0	0.0	3	1	2	0	0	7	1.4

riayei F	layer Averages										
Games Played	Minutes/ game	Points/ game	FG Pct	3FG Pct	FT Pct	Rebounds/ game	Assists/ game	Turnovers/ game	Assist/Turnover ratio	Steals/ game	Blocks/ game
5	3.3	1.4	25.0	0.0	83.3	0.0	0.2	0.4	0.5	0.0	0.0

				Field G	ioals	3-Poir	nt	F-Thi	ows		Rebo	unds	6						Sco	ring
SEASO	N TEAM	I GP-GS	MIN/AVG	FG-FGA	FG%	3FG-3FGA	3FG%	FT-FTA	FT%	OFF	DEF	тот	AVG	PF-FO	Α	то	BLK	STL	PTS	AVG
2019-2	0 Ark	14-0	50/3.6	8-16	.500	3-9	.333	1-1	1.000	0	0	0	0.0	8-0	2	8	0	0	20	1.4
2020-2	1 Ark	7-0	45/6.4	3-7	.429	3-6	.500	3-3	1.000	0	2	2	0.3	2-0	5	3	0	2	12	1.7
2021-2	2 Ark	14-0	38/2.7	0-4	.000	0-2	.000	1-2	.500	0	2	2	0.1	3-0	2	2	0	1	1	0.1
2022-2	3 Ark	5-0	16/3.3	1-4	.250	0-0	.000	5-6	.833	0	0	0	0.0	3-0	1	2	0	0	7	1.4
то	TAL	40-0	150/3.7	12-31	.387	6-17	.353	10-12	.833	0	4	4	0.1	16-0	10	15	0	3	40	1.0





CAREER HIGHS

**2021-22 SEC HIGHS** 



#### 24 Jersey Wolfenbarger | So. 6-5 G/F Fort Smith, Ark. (Northside HS)

#### **WOLFENBARGER BENCHMARK STATS**

Points	11	vs. Troy	12-1-22
FG Made	4	vs. Troy	12-1-22
FG Att.	7	vs. Troy	12-1-22*
3FG Made	3	vs. Troy	12-1-22
3FG Att.	_5	vs. Troy	12-1-22
FT Made	5	vs. Oral Roberts	12-5-22
FT Att.	_5	vs. Oral Roberts	12-5-22
Off. Reb.	4	at UAPB	11-7-22
Def. Reb.	9	vs. Oral Roberts	12-4-22
Rebounds	12	vs. Oral Roberts	12-4-22
Assists	_1	vs. Oral Roberts	12-4-22*
Blocks	4	vs. Oral Roberts	12-4-22
Steals	1	vs. Troy	12-1-22*
Minutes	33	vs. Oral Roberts	12-4-22

Points	_16	vs. UCA	12-18-21*
FG Made	7	vs. UCA	12-18-21
FG Att.	14	vs. #25 Georgia	2-24-22
3FG Made	3	vs. Trov	12-1-22*
3FG Att.	11	at #7 Tennessee	1-31-22
FT Made	5	vs. Oral Roberts	12-4-22
FT Att.	6	at Florida	2-17-22*
Off. Reb.	4	at UAPB	11-7-22*
Def. Reb.	9	vs. Oral Roberts	12-4-22
Rebounds	12	vs. Oral Roberts	12-4-22
Assists	4	vs. #12 LSU	1-27-22
Blocks	4	vs. Oral Roberts	12-4-22
Steals	3	vs. Missouri	3-3-22*
Minutes	34	vs. Creighton	12-21-21

Points	13	at Miss. State	2-27-22
FG Made	6	at Miss. State	2-27-22*
FG Att.	14	vs. #25 Georgia	2-24-22
3FG Made	3	at #7 Tennessee	1-31-22*
3FG Att.	11	at #7 Tennessee	1-31-22
FT Made	3	vs. Missouri	3-3-22*
FT Att.	6	at Florida	2-17-22
Off. Reb.	3	at Texas A&M	2-3-22
Def. Reb.	8	at Missouri	2-13-22
Rebounds	11	at Missouri	2-13-22
Assists	4	vs. #12 LSU	1-27-22
Blocks	3	vs. #1 SC	3-4-22
Steals	3	vs. Missouri	3-3-22*
Minutes	30	at Missouri	2-13-22

30+ Points	-
* Most Recent	

Double Figure Pts Double Figure Rebs Double Doubles

5 + Assists 5 + Blocks 5 + Steals Led Team in Pts Led Team in Reb 20 + Points

#### **GAME NOTES**

- Playing back at her normal position and coming off first start of the season vs. Oral Roberts, where she logged nine points, a career–high 12 rebounds and four blocks

  → Registered a season–high 11 points off 3–of–5 from 3–point with two blocks vs. Troy
- Tabbed to the SEC All-Freshman team
- Registered back-to-back double-doubles (at Missouri, 12p-11r and at Texas A&M, 12p-10r)
- → Averaged 7.5 points, 4.3 rebounds, 1.1 assists and 0.9 blocks per game in her first season
  → No. 7 overall recruit and No. 1 wing player in the ESPN HoopGurlz 2021 recruiting rankings at the time of her signing and a consensus five-star player out of Northside High School
  → Arkansas' first McDonald's All-American signee since 2016
- One of five finalists for the Jersey Mike's Naismith High School Player of the Year Award
- Arkansas' Gatorade Player of the year in 2020 and 2021

#### WHO IS JERSEY WOLFENBARGER?

- Started playing when she was 5 at a local rec team in Missouri and her parents coached her
- Most proud accomplishments in basketball are playing for Team USA at the Fiba World Championship and being a Razorback
- → Her favorite thing about last season was Coach Todd saying his favorite thing about freshmen is they become sophomores
- Chose Arkansas because of the genuine coaching staff and to play for one of the best fanbases in the SEC
- → Loves all thing natural like hiking, swimming and anything outdoors

#### #24 WOLFENBARGER, Jersey

				Tota	otal 3-Pointers Free throws		- 1	Rebo	unds	5										
Opponent	Date	GS	MIN	FG-FGA	PCT	3FG-3FGA	PCT	FT-FTA	PCT	OFF	DEF	тот	AVG	PF	Α	то	BLK	STL	PTS	AVG
at ArkPine Bluff	11/07/2022		20:37	2-7	.286	0-0	.000	3-4	.750	4	3	7	7.0	1	0	2	0	1	7	7.0
Central Ark.	11/11/2022		20:20	2-6	.333	1-3	.333	0-1	.000	0	1	1	4.0	2	0	0	0	0	5	6.0
Tulsa	11/14/2022		10:31	1-3	.333	0-2	.000	0-0	.000	0	0	0	2.7	2	0	0	0	0	2	4.7
Kent St.	11/17/2022		18:13	2-6	.333	0-2	.000	0-0	.000	1	5	6	3.5	1	0	0	0	1	4	4.5
at Little Rock	11/20/2022		17:05	2-6	.333	1-2	.500	1-2	.500	1	4	5	3.8	1	1	0	0	0	6	4.8
vs Northern Ariz.	11/24/2022		10:44	1-4	.250	0-2	.000	0-1	.000	1	3	4	3.8	1	0	0	0	0	2	4.3
vs Clemson	11/25/2022		10:51	0-2	.000	0-2	.000	1-2	.500	1	3	4	3.9	1	1	2	0	0	1	3.9
vs Kansas St.	11/26/2022		10:33	0-2	.000	0-1	.000	1-2	.500	0	2	2	3.6	2	0	0	0	0	1	3.5
Troy	12/01/2022		20:46	4-7	.571	3-5	.600	0-2	.000	2	1	3	3.6	1	0	0	2	1	11	4.3
Oral Roberts	12/04/2022	*	32:30	2-5	.400	0-2	.000	5-5	1.000	3	9	12	4.4	1	1	2	4	0	9	4.8
Totals		1	172:09	16-48	.333	5-21	.238	11-19	.579	13	31	44	4.4	13	3	6	6	3	48	4.8

#### **Player Averages**

Games Played	Minutes/ game	Points/ game	FG Pct	3FG Pct	FT Pct	Rebounds/ game	Assists/ game	Turnovers/ game	Assist/Turnover ratio	Steals/ game	Blocks/ game
10	17.2	4.8	33.3	23.8	57.9	4.4	0.3	0.6	0.5	0.3	0.6

				Field G	oals	3-Poir	nt	F-Thr	ows		Rebo	unds							Sco	ring
SEASON	I TEAM	GP-GS	MIN/AVG	FG-FGA	FG%	3FG-3FGA	3FG%	FT-FTA	FT%	OFF	DEF	TOT	AVG	PF-FO	Α	то	BLK	STL	PTS	AVG
2021-22	Ark	30-23	666/22.2	87-215	.405	17-70	.243	34-71	.479	37	93	130	4.3	76-2	32	37	27	21	225	7.5
2022-23	Ark	10-1	172/17.2	16-48	.333	5-21	.238	11-19	.579	13	31	44	4.4	13-0	3	6	6	3	48	4.8
тот	AL	40-24	839/21.0	103-263	.392	22-91	.242	45-90	.500	50	124	174	4.4	89-2	35	43	33	24	273	6.8

CAREER HIGHS

**2021-22 SEC HIGHS** 





# 30 Maryam Dauda | R-Fr. | 6-4 | F | Bentonville, Ark. (Bentonville HS)

#### **DAUDA BENCHMARK STATS**

Points	10	vs. Oral Roberts	12-4-22*
FG Made	5	vs. Oral Roberts	12-4-22
FG Att.	11	vs. Oral Roberts	12-4-22
3FG Made	1	vs. #25 K-State	11-26-22*
3FG Att.	3	vs. Oral Roberts	12-4-22
FT Made	2	vs. #25 K-State	11-26-22*
FT Att.	4	vs. Kent State	11-17-22*
Off. Reb.	3	vs. Oral Roberts	12-4-22*
Def. Reb.	7	vs. Troy	12-1-22
Rebounds	8	vs. Oral Roberts	12-4-22
Assists	2	at Little Rock	11-20-22
Blocks	2	vs. Oral Roberts	12-4-22
Steals	1	at Little Rock	11-20-22*
Minutes	22	vs. Oral Roberts	12-4-22

Points	10	vs. Oral Roberts	12-4-22*
FG Made	5	vs. Oral Roberts	12-4-22
FG Att.	11	vs. Oral Roberts	12-4-22
3FG Made	1	vs. #25 K-State	11-26-22*
3FG Att.	3	vs. Oral Roberts	12-4-22
FT Made	2	vs. #25 K-State	11-26-22*
FT Att.	4	vs. Kent State	11-17-22*
Off. Reb.	3	vs. Oral Roberts	12-4-22*
Def. Reb.	7	vs. Troy	12-1-22
Rebounds	8	vs. Oral Roberts	12-4-22
Assists	2	at Little Rock	11-20-22
Blocks	2	vs. Oral Roberts	12-4-22
Steals	1	at Little Rock	11-20-22*
Minutes	22	vs. Oral Roberts	12-4-22

N/A

#### **GAME NOTES**

- → Registered her second double-digit scoring game with 10 points and a career-high eight boards against Oral Roberts
- Earned 10 points, five rebounds and a block and steal versus UCA
- Sat out during the 2021–22 season, recovering from ACL injury
- The 13th ranked player and top ranked post player in the ESPN HoopGurlz 2021 recruiting rankings at the time of her signing
- Consensus five star recruit out of Bentonville High School
- McDonald's All-American in 2021
- ightarrow Naismith High School Player of the Year Semifinalist following her senior season
- → Four-time All-Conference selection and three-time All-State selection

#### **WHO IS MARYAM DAUDA?**

- Majoring in international business
- Born in Nigeria and moved to the U.S. when she was 12
- Father played professional basketball in Belgium Favorite pair of shoes: Air Jordan 11 'Cool Grey'
- Favorite TV show: Gilmore Girls

#### #30 DAUDA, Maryam

	nament   Data   CS   MII			Tota	al	3-Point	ers	Free th	irows	1	Rebo	unds	5							
Opponent	Date	GS	MIN	FG-FGA	PCT	3FG-3FGA	PCT	FT-FTA	PCT	OFF	DEF	тот	AVG	PF	Α	то	BLK	STL	PTS	AVG
at ArkPine Bluff	11/07/2022		14:30	1-3	.333	0-0	.000	2-4	.500	2	1	3	3.0	4	1	1	1	1	4	4.0
Central Ark.	11/11/2022		17:06	4-6	.667	0-0	.000	2-3	.667	3	2	5	4.0	3	0	2	1	1	10	7.0
Tulsa	11/14/2022		09:28	1-2	.500	1-2	.500	0-0	.000	2	1	3	3.7	1	0	2	0	0	3	5.7
Kent St.	11/17/2022		18:58	2-5	.400	0-0	.000	2-4	.500	2	3	5	4.0	3	1	2	0	0	6	5.8
at Little Rock	11/20/2022		14:55	3-5	.600	1-1	1.000	0-0	.000	1	3	4	4.0	4	2	2	1	1	7	6.0
vs Northern Ariz.	11/24/2022		16:23	2-3	.667	0-1	.000	1-2	.500	2	2	4	4.0	1	1	2	3	0	5	5.8
vs Clemson	11/25/2022		14:27	0-2	.000	0-0	.000	0-0	.000	2	1	3	3.9	0	0	0	0	0	0	5.0
vs Kansas St.	11/26/2022		11:16	1-2	.500	1-1	1.000	2-2	1.000	2	2	4	3.9	2	0	2	0	0	5	5.0
Troy	12/01/2022		20:50	0-6	.000	0-1	.000	0-0	.000	0	7	7	4.2	4	0	1	0	0	0	4.4
Oral Roberts	12/04/2022		22:08	5-11	.455	0-3	.000	0-0	.000	3	5	8	4.6	3	1	0	2	0	10	5.0
Totals		0	160:02	19-45	.422	3-9	.333	9-15	.600	19	27	46	4.6	25	6	14	8	3	50	5.0

**Player Averages** 

Games Played	Minutes/ game	Points/ game	FG Pct	3FG Pct	FT Pct	Rebounds/ game	Assists/ game	Turnovers/ game	Assist/Turnover ratio	Steals/ game	Blocks/ game
10	16.0	5.0	42.2	33.3	60.0	4.6	0.6	1.4	0.4	0.3	0.8

# Double Figure Pts Double Figure Rebs Double-Doubles 5 + Assists 5 + Blocks 5 + Steals Led Team in Pts Led Team in Reb 20 + Points

#### **CAREER STATISTICS**

30+ Points

				Field G	ioals	3-Poi	nt	F-Thr	ows	ı	Rebo	unds	6						Sco	ring
<b>SEASON</b>	TEAM	GP-GS	MIN/AVG	FG-FGA	FG%	3FG-3FGA	3FG%	FT-FTA	FT%	OFF	DEF	тот	AVG	PF-FO	Α	то	BLK	STL	PTS	AVG
2022-23	Ark	10-0	160/16.0	19-45	.422	3-9	.333	9-15	.600	19	27	46	4.6	25-0	6	14	8	3	50	5.0
TOT	AL	10-0	160/16.0	19-45	.422	3-9	.333	9-15	.600	19	27	46	4.6	25-0	6	14	8	3	50	5.0





## 34 Chrissy Carr | R-Sr. | 6-1 | G | Eden Prairie, Minn. (Manhattan [Kan.]) | Syracuse

#### **CARR BENCHMARK STATS**

Points	22	at Little Rock	11-20-22
FG Made	7	vs. #25 K-State	11-26-22*
FG Att.	17	vs. Oral Roberts	12-4-22
3FG Made	5	vs. #25 K-State	11-26-22
3FG Att.	12	vs. Oral Roberts	12-4-22
FT Made	4	at Little Rock	11-20-22
FT Att.	4	vs. NAU	11-24-22*
Off, Reb.	3	vs. NAU	11-24-22
Def. Reb.	8	vs. UCA	11-11-22
Rebounds	8	vs. UCA	11-11-22
Assists	1	vs. Oral Roberts	12-4-22*
Blocks	1	vs. Tulsa	11-14-22
Steals	1	vs. Trov	12-1-22*
Minutes	35	vs. Oral Roberts	12-4-22

Points	31	vs. TCU^	3-1-21
FG Made	9	at Kansas^	1-23-21
FG Att.	20	at West Virginia^	3-3-21*
3FG Made	5	vs. Clemson	11-25-22*
3FG Att.	13	at TCU^	2-2-20
FT Made	11	vs. TCU^	3-1-21
FT Att.	12	vs. TCU^	3-1-21
Off. Reb.	4	at Kansas^	1-23-21
Def. Reb.	10	vs. Texas Tech^	2-24-21
Rebounds	15	vs. Morgan St.#	11-17-21
Assists	_5	vs. Iowa State^	1-28-21
Blocks	3	vs. Louisville#	2-6-22*
Steals	4	vs. Morgan St.#	11-17-21*
Minutes	43	vs. UTRGV^	12-28-19
^ at Kansas S	itate	# at Syracuse	

N/A

2022-23 SEASON HIGHS

CAREER HIGHS

**2021-22 SEC HIGHS** 

NOTABLES

#### **GAME NOTES**

- Coming off four consecutive double—digit scoring games, including 15 points and five boards vs. ORU Tabbed to Paradise Jam Reef All—Tournament Team, averaging 14.7 points and 5.0 rebounds per game
- Delivered 19 points off matching a career-high five triples vs. Clemson and led the K-State game with 18 points against her former team
- Logged season-high 22 points off 4-of-6 shooting from beyond the arc at Little Rock
- Tied for second in 3-pointers made per game (2.4) in the SEC
- Across five seasons, has started in 123 of 125 career games
- Was third on the team in scoring at Syracuse (11.7 PPG)
- Her best season came in her junior year at Kansas State, averaging 15.2 points, 4.9 rebounds and 1.8 assists per game
- → Career-high of 31 points against TCU (3-1-21) marked one of 14 games she has launched 20+ points

#### **WHO IS CHRISSY CARR?**

- → Wears #34 because it's #43 flipped and it was her dad's (Chris Carr) number in the NBA
- If she feels like she isn't playing well, she'll change her hair at halftime
- Chose Arkansas for family atmosphere and coaches and loved Fayetteville
- Favorite pair of shoes: Nike Dunks
- Favorite TV show: How to Get Away with Murder

#### #34 CARR, Chrissy

				Tota	ıl	3-Point	ers	Free th	irows		Rebo	unds	5							
Opponent	Date	GS	MIN	FG-FGA	PCT	3FG-3FGA	PCT	FT-FTA	PCT	OFF	DEF	тот	AVG	PF	Α	то	BLK	STL	PTS	AVG
at ArkPine Bluff	11/07/2022	*	19:49	3-8	.375	2-5	.400	2-2	1.000	2	1	3	3.0	0	0	0	0	0	10	10.0
Central Ark.	11/11/2022	*	25:25	2-8	.250	2-6	.333	2-2	1.000	0	8	8	5.5	1	0	3	0	1	8	9.0
Tulsa	11/14/2022	*	22:32	1-9	.111	1-8	.125	0-0	.000	2	4	6	5.7	0	0	2	1	0	3	7.0
Kent St.	11/17/2022	*	25:55	4-7	.571	2-4	.500	2-2	1.000	0	4	4	5.3	2	1	0	0	0	12	8.3
at Little Rock	11/20/2022	*	23:57	7-10	.700	4-6	.667	4-4	1.000	1	1	2	4.6	2	0	2	0	0	22	11.0
vs Northern Ariz.	11/24/2022	*	25:46	2-8	.250	0-4	.000	3-4	.750	3	4	7	5.0	3	0	2	0	0	7	10.3
vs Clemson	11/25/2022	*	30:43	6-13	.462	5-10	.500	2-2	1.000	1	3	4	4.9	3	1	1	0	1	19	11.6
vs Kansas St.	11/26/2022	*	29:54	7-12	.583	3-8	.375	1-2	.500	0	4	4	4.8	0	0	0	0	0	18	12.4
Troy	12/01/2022	*	25:43	5-14	.357	2-9	.222	2-2	1.000	1	2	3	4.6	2	0	0	0	1	14	12.6
Oral Roberts	12/04/2022	*	35:04	6-17	.353	3-12	.250	0-0	.000	1	4	5	4.6	2	1	2	0	0	15	12.8
Totals		10	264:47	43-106	.406	24-72	.333	18-20	.900	11	35	46	4.6	15	3	12	1	3	128	12.8

#### Player Averages

,											
Games Played	Minutes/ game	Points/ game	FG Pct	3FG Pct	FT Pct	Rebounds/ game	Assists/ game	Turnovers/ game	Assist/Turnover ratio	Steals/ game	Blocks/ game
10	26.5	12.8	40.6	33.3	90.0	4.6	0.3	1.2	0.3	0.3	0.1

7191	18-19	19-20	20-21	21-22	22-23	Lareer
Double Figure Pts Double Figure Rebs	13	13	20	18	7	71
Double Figure Rebs	; –	-	2	1	-	3
Double-Doubles	-	-	2	1	-	3
5 + Assists	-	-	3	-	-	3
5 + Blocks	-	-	-	-	-	-
5 + Steals	-	-	-	-	-	-
Led Team in Pts	3	5	9	9	2	28
Led Team in Reb	2	-	6	4	1	13
20 + Points	4	4	5	-	1	14
30+ Points	-	-	1	-	-	1

\* Most Recent

				Field Go	als	3-Poir	nt	F-Thro	ws		Rebo	unds							Sco	ring
SEASON	TEAM	GP-GS	MIN/AVG	FG-FGA	FG%	3FG-3FGA	3FG%	FT-FTA	FT%	OFF	DEF	TOT	AVG	PF-FO	Α	то	BLK	STL	PTS	AVG
2018-19	KState	33-31	967/29.3	109-339	.322	56-194	.289	51-71	.718	22	69	91	2.8	81-1	24	68	14	30	325	9.8
2019-20	KState	29-29	796/27.5	94-316	.297	55-195	.282	40-56	.714	12	69	81	2.8	57-0	50	66	9	16	283	9.8
2020-21	KState	24-24	776/32.3	127-327	.388	55-157	.350	55-71	.775	18	100	118	4.9	50-0	43	71	9	12	364	15.2
2021-22	SU	29-29	877/30.2	117-322	.363	60-175	.343	44-48	.917	27	107	134	4.6	80-1	39	58	18	30	338	11.7
2022-23	Ark	10-10	265/26.5	43-106	.406	24-72	.333	18-20	.900	11	35	46	4.6	15-0	3	12	1	3	128	12.8
TOTAL F	OR Ark	10-10	265/26.5	43-106	.406	24-72	.333	18-20	.900	11	35	46	4.6	15-0	3	12	1	3	128	12.8
TOT	AL	125-123	3681/29.4	490-1410	.348	250-793	.315	208-266	.782	90	380	470	3.8	283-2	159	275	51	91	1438	11.5



CAREER HIGHS

**2021-22 SEC HIGHS** 

NOTABLES





#### 43 Makayla Daniels | Sr. | 5-8 | G | Frederick, Md. (Frederick HS)

#### **DANIELS BENCHMARK STATS**

Points	21	vs. Clemson	11-25-22
FG Made	6	vs. Clemson	11-25-22*
FG Att.	19	vs. Tulsa	11-14-22
3FG Made	4	vs. Tulsa	11-14-22
3FG Att.	10	vs. #25 K-State	11-26-22
FT Made	8	vs. NAU	11-24-22
FT Att.	10	vs. Clemson	11-25-22
Off. Reb.	4	vs. Tulsa	11-14-22
Def. Reb.	6	vs. #25 K-State	11-26-22
Rebounds	9	vs. Tulsa	11-14-22
Assists	5	vs. Kent State	11-17-22
Blocks	1	vs. Kent State	11-17-22
Steals	4	vs. Kent State	11-17-22*
Minutes	38	vs. #25 K-State	11-26-22

Points	34	vs. Creighton	12-21-21
FG Made	11	vs. Creighton	12-21-21*
FG Att.	19	vs. Tulsá	11-14-22
3FG Made	6	vs. Oral Roberts	11-14-19
3FG Att.	10	vs. #25 K-State	11-26-22
FT Made	8	vs. Belmont	11-20-19
FT Att.	10	vs. Clemson	11-25-22*
Off. Reb.	_5	at Vanderbilt	1-6-22
Def. Reb.	11	vs. Missouri	3-3-22
Rebounds	14	vs. Missouri	3-3-22
Assists	7	at SMU	12-9-20
Blocks	1	vs. Kent State	11-17-22*
Steals	6	vs. UCA	12-18-21
Minutes	43	vs. Missouri	3-3-22

Points	21	vs. Georgia	2-24-22
FG Made	8	vs. Florida	1-26-20
FG Att.	17	vs. Missouri	3-3-22
3FG Made	3	vs. LSU	1-27-22*
3FG Att.	9	at Tennessee	1-7-21
FT Made	7	vs. LSU	1-27-22
FT Att.	8	vs. LSU	1-27-22
Off. Reb.	5	at Vanderbilt	1-6-22
Def. Reb.	11	vs. Missouri	3-3-22
Rebounds	14	vs. Missouri	3-3-22
Assists	5	vs. Auburn	3-5-20*
Blocks	1	at Auburn	2-25-21*
Steals	4	vs. Texas A&M	1-10-21*
Minutes	43	vs. Missouri	3-3-22

Stat	19-20	20-21	21-22	22-23	Career
Double Figure Pts Double Figure Rebs Double-Doubles	10	18	17	7	51
Double Figure Rebs	-	-	1	-	1
Double-Doubles	-	-	1	-	1
5 + Assists	3	2	6	1	12
5 + Blocks	-	-	-	-	-
5 + Steals	1	-	1	-	2
Led Team in Pts	3	1	8	1	13
Led Team in Reb	-	1	7	-	8
20 + Points	2	1	5	1	9
30+ Points	-	-	2	-	2
* Most Recent					

#### **GAME NOTES**

- Sat out versus ORU last Sunday
- Registered 10 points, all coming in the first quarter, vs. Troy with four assists
- Named Paradise Jam Reef Tournament MVP, averaging 17.3 points, 5.7 rebounds, 2.7 assists and 2.0 steals per game across those three contests
- Logged season-high 21 points off 6-of-12 shooting from the field with five rebounds vs. Clemson Sits at No. 25 on the all-time scoring list (1,134) and 20 in assists (245)
- $\rightarrow$  No. 6 in steals (2.11), 7 in FT percentage (.750), 12 in assists (3.23), 14 in ast/to ratio and 17 in scoring (13.33) in the SEC
- → Earned a spot on the SEC Preseason Second Team
- Leading returning scorer (14.0 PPG) and rebounder (5.3 RPG) from the 2021–22 team
- Became the 31st member of the 1,000-point club last season at the NCAA Tournament vs. Utah
- Registered her first career double-double against Mizzou in the SECT (13 points, 14 rebounds)
- Dropped a career-best 34 points against Creighton, her second 30+ point game of 2021-22

#### WHO IS MAKAYLA DANIELS?

- Graduated college in three years
- Lived in Japan for seven years, as well as Arizona, North Carolina and Maryland
- Played with Saylor Poffenbarger's brother in AAU for a stint
- Wears #43 because 4+3=7 and 7 is her favorite number
- One of the most interesting things about her is she loves piercings
- Favorite part about playing in Bud Walton Arena: the Hog Call

#### #43 DANIELS, Makayla

				Tota	al	3-Pointe	3-Pointers		Free throws		Rebounds									
Opponent	Date	GS	MIN	FG-FGA	PCT	3FG-3FGA	PCT	FT-FTA	PCT	OFF	DEF	тот	AVG	PF	Α	то	BLK	STL	PTS	AVG
at ArkPine Bluff	11/07/2022	*	23:11	0-5	.000	0-0	.000	4-5	.800	1	5	6	6.0	1	1	2	0	1	4	4.0
Central Ark.	11/11/2022	*	24:18	5-8	.625	1-2	.500	3-6	.500	0	2	2	4.0	0	4	0	0	4	14	9.0
Tulsa	11/14/2022	*	36:43	6-19	.316	4-9	.444	3-4	.750	4	5	9	5.7	1	3	2	0	0	19	12.3
Kent St.	11/17/2022	*	24:02	3-6	.500	2-3	.667	1-3	.333	1	1	2	4.8	3	5	2	1	4	9	11.5
at Little Rock	11/20/2022	*	22:29	3-4	.750	3-4	.750	3-4	.750	1	2	3	4.4	2	4	1	0	1	12	11.6
vs Northern Ariz.	11/24/2022	*	30:01	5-10	.500	0-1	.000	8-9	.889	1	5	6	4.7	4	4	4	0	2	18	12.7
vs Clemson	11/25/2022	*	34:19	6-12	.500	2-5	.400	7-10	.700	0	5	5	4.7	4	2	6	0	2	21	13.9
vs Kansas St.	11/26/2022	*	37:39	4-15	.267	2-10	.200	3-3	1.000	0	6	6	4.9	0	2	3	0	2	13	13.8
Troy	12/01/2022	*	25:36	2-6	.333	2-6	.333	4-4	1.000	0	3	3	4.7	4	4	3	0	3	10	13.3
Totals		9	258:18	34-85	.400	16-40	.400	36-48	.750	8	34	42	4.7	19	29	23	1	19	120	13.3

#### **Player Averages**

Games Played	Minutes/ game	Points/ game	FG Pct	3FG Pct	FT Pct	Rebounds/ game	Assists/ game	Turnovers/ game	Assist/Turnover ratio	Steals/ game	Blocks/ game
9	28.7	13.3	40.0	40.0	75.0	4.7	3.2	2.6	1.3	2.1	0.1

				Field G	oals	3-Point		F-Throws		Rebounds							Scoring			
SEASON	TEAM	GP-GS	MIN/AVG	FG-FGA	FG%	3FG-3FGA	3FG%	FT-FTA	FT%	OFF	DEF	TOT	AVG	PF-FO	Α	то	BLK	STL	PTS	AVG
2019-20	Ark	32-32	720/22.5	107-216	.495	25-56	.446	60-77	.779	7	48	55	1.7	67-1	77	44	2	45	299	9.3
2020-21	Ark	28-28	801/28.6	101-256	.395	44-120	.367	78-97	.804	9	74	83	3.0	75-2	61	43	4	41	324	11.6
2021-22	Ark	28-28	845/30.2	126-307	.410	40-136	.294	99-125	.792	51	98	149	5.3	74-1	78	42	4	50	391	14.0
2022-23	Ark	9-9	258/28.7	34-85	.400	16-40	.400	36-48	.750	8	34	42	4.7	19-0	29	23	1	19	120	13.3
TOTA	AL	97-97	2624/27.1	368-864	.426	125-352	.355	273-347	.787	75	254	329	3.4	235-4	245	152	11	155	1134	11.7





CAREER HIGHS

**2021-22 SEC HIGHS** 

NOTABLES



# 55 Emrie Ellis | So. | 6-3 | F | Vanoss, Okla. | Vanoss HS

#### **ELLIS BENCHMARK STATS**

Points	5	at Little Rock	11-20-22
FG Made	2	at Little Rock	11-20-22
FG Att.	3	vs. Oral Roberts	12-4-22*
3FG Made	1	at Little Rock	11-20-22
3FG Att.	1	at Little Rock	11-20-22*
FT Made	1	vs. Trov	12-1-22
FT Att.	2	vs. Troy	12-1-22
Off. Reb.	1	vs. UCA	11-11-22
Def. Reb.	3	vs. UCA	11-11-22
Rebounds	4	vs. UCA	11-11-22
Assists	N/A		
Blocks	N/A		
Steals	1	at UAPB	11-7-22
Minutes	15	at UAPB	11-7-22

Points	11	vs. Auburn	2-10-22
FG Made	4	vs. Auburn	2-10-22
FG Att.	7	vs. Auburn	2-10-22*
3FG Made	1	at Little Rock	11-20-22*
3FG Att.	3	vs. 1/1 SC	1-17-22*
FT Made	3	vs. Auburn	2-10-22
FT Att.	4	vs. Auburn	2-10-22
Off. Reb.	3	at Missouri	2-13-22
Def. Reb.	5	at Missouri	2-13-22
Rebounds	8	at Missouri	2-13-22
Assists	2	at Vanderbilt	1-6-22*
Blocks	5	vs. UAPB	11-12-21
Steals	1	at UAPB	11-7-22*
Minutes	27	vs. Auburn	2-10-22

Points	11	vs. Auburn	2-10-22
FG Made	4	vs. Auburn	2-10-22
FG Att.	7	vs. Auburn	2-10-22*
3FG Made	_1	vs. 1/1 SC	1-17-22
3FG Att.	3	vs. 1/1 SC	1-17-22
FT Made	3	vs. Auburn	2-10-22
FT Att.	4	vs. Auburn	2-10-22
Off. Reb.	3	at Missouri	2-13-22
Def. Reb.	5	at Missouri	2-13-22
Rebounds	88	at Missouri	2-13-22
Assists	2	vs. Vanderbilt	1-6-22*
Blocks	2	vs. Auburn	2-10-22
Steals	1	at Alabama	1-20-22
Minutes	27	vs. Auburn	2-10-22

Jiai	L1 LL	LL LJ	Career
Double Figure Pts	1	-	1
Double Figure Rebs	-	-	-
Double-Doubles	-	-	-
5 + Assists	-	-	-
5 + Blocks	1	-	1
5 + Steals	-	-	-
Led Team in Pts	-	-	-
Led Team in Reb	-	-	-
20 + Points	-	-	-
30+ Points	-	-	-

<sup>\*</sup> Most Recent

#### **GAME NOTES**

- Played nearly nine minutes versus Oral Roberts, logging a field goal
- Registered a season-high five points at Little Rock after going 2-of-3 from the field
- Has played 8+ minutes six of her eight game appearances this season
- Blocked five shots against UAPB, the most by a freshman Hog since 2014 Played in 27 games off the bench in her debut season
- Best performance came against Auburn, tallying 11 points and five boards in 27 minutes VYPE Top 100 in all four of her high school seasons
- Led the state of Oklahoma in rebounds & blocks in 2018

- WHO IS EMRIE ELLIS?

  → Majoring in recreation and sport management

  → Wears #55 because it was her dad's number

  → Favorite thing to do in Fayetteville: swim or go to the lake
- Favorite game from last season: the team's win over Auburn
- Would tell people she wanted to be a nurse when she grew up

#### #55 ELLIS, Emrie

				Tota	al	3-Point	ers	Free th	irows		Rebo	unds	5							
Opponent	Date	GS	MIN	FG-FGA	PCT	3FG-3FGA	PCT	FT-FTA	PCT	OFF	DEF	тот	AVG	PF	Α	то	BLK	STL	PTS	AVG
at ArkPine Bluff	11/07/2022		15:24	0-2	.000	0-0	.000	0-0	.000	0	2	2	2.0	2	0	0	0	1	0	0.0
Central Ark.	11/11/2022		12:53	0-1	.000	0-1	.000	0-0	.000	1	3	4	3.0	0	0	0	0	0	0	0.0
Kent St.	11/17/2022		08:43	0-2	.000	0-1	.000	0-0	.000	0	1	1	2.3	1	0	0	0	0	0	0.0
at Little Rock	11/20/2022		12:49	2-3	.667	1-1	1.000	0-0	.000	0	2	2	2.3	3	0	3	0	0	5	1.3
vs Northern Ariz.	11/24/2022		01:57	0-0	.000	0-0	.000	0-0	.000	0	0	0	1.8	0	0	1	0	0	0	1.0
vs Kansas St.	11/26/2022		02:11	0-0	.000	0-0	.000	0-0	.000	0	0	0	1.5	1	0	1	0	0	0	0.8
Troy	12/01/2022		08:42	0-2	.000	0-1	.000	1-2	.500	0	0	0	1.3	1	0	0	0	0	1	0.9
Oral Roberts	12/04/2022		08:33	1-3	.333	0-0	.000	0-0	.000	0	1	1	1.3	0	0	0	0	0	2	1.0
Totals		0	71:12	3-13	.231	1-4	.250	1-2	.500	1	9	10	1.3	8	0	5	0	1	8	1.0

#### Player Averages

8         8.9         1.0         23.1         25.0         50.0         1.3         0.0         0.6         0.0         0.1         0.0	Played	game	game	FG Pct	Pct	FT Pct	game	game	game	ratio	game	game
	8	8.9	1.0	23.1		50.0	1.3	0.0	0.6	0.0	0.1	0.0

				Field G	ioals	3-Poi	nt	F-Thr	ows		Rebo	unds	5						Sco	ring
SEASOI	I TEAM	GP-GS	MIN/AVG	FG-FGA	FG%	3FG-3FGA	3FG%	FT-FTA	FT%	OFF	DEF	тот	AVG	PF-FO	Α	то	BLK	STL	PTS	AVG
2021-22	2 Ark	27-0	293/10.9	33-85	.388	3-24	.125	9-13	.692	19	37	56	2.1	40-1	15	22	22	2	78	2.9
2022-23	3 Ark	8-0	71/8.9	3-13	.231	1-4	.250	1-2	.500	1	9	10	1.3	8-0	0	5	0	1	8	1.0
тот	ΓAL	35-0	364/10.4	36-98	.367	4-28	.143	10-15	.667	20	46	66	1.9	48-1	15	27	22	3	86	2.5





Official Basketball Box Score - Final **Arkansas at Ark.-Pine Bluff** 11/07/22 H.O. Clemmons Arena, Pine Bluff 2022-23 Women's Basketball

Officials: Eric Baker, LaShonda Kidd, Randy Rol

Arkar	isas - 70	_	Re	cord: 2-	0																
				FG	3P	FT	Re	bou	nds	Fo	uls	TP	AS	Τ0	CT.	Blo	cks	+/-	Shooti	ng By P	eriod
NO.	Name		Min	M-A	M-A	M-A	OR	DR	TOT	PF	FD	IP	AS	10	31	BS	BA	+/-	1st FG%	6-16	37.5%
4	Erynn Barnum	F	25:04	6-14	0-0	3-13	6	5	11	2	9	15	1	2	4	0	2	18	3PT%	2-8	25.0%
0	Saylor Poffenbarger	G	27:35	3-14	2-9	3-6	2	6	8	1	4	11	2	2	0	1	1	23	FT%	1-6	16.7%
2	Samara Spencer	G	31:00	6-16	1-7	2-8	0	4	4	4	4	15	4	1	0	0	0	18	2 <sup>nd</sup> FG%	9-24	37.5%
34	Chrissy Carr	G	19:49	3-8	2-5	2-2	2	1	3	0	1	10	0	0	0	0	0	23	3PT%	3-5	60.0%
43	Makayla Daniels	G	23:11	0-5	0-0	4-5	1	5	6	1	6	4	1	2	1	0	1	29	FT%	6-15	40%
11	Rylee Langerman		22:50	1-1	0-0	2-4	4	2	6	3	3	4	0	2	4	0	0	0	3rd FG%	5-13	38.5%
24	Jersey Wolfenbarger		20:37	2-7	0-0	3-4	4	3	7	1	2	7	0	2	1	0	0	-2	3PT%	0-2	0.0%
30	Maryam Dauda		14:30	1-3	0-0	2-4	2	1	3	4	2	4	1	1	1	1	0	1	FT%	9-17	52.9%
55	Emrie Ellis		15:24	0-2	0-0	0-0	0	2	2	2	0	0	0	0	1	0	1	-10	4th FG%	2-17	11.8%
Tear	n						3	3	6			0		0					3PT%	0-6	0.0%
Tota	ls			22-70	5-21	21-46	24	32	56	18	31	70	9	12	12	2	5	20	FT%	5-8	62.5%
					•								Te	echn	ical	Fou	ls::N	ONE	GM FG%	22-70	31.4%
																			3PT%	5-21	23.8%

FT% 21-46 45.7%

rkI	Pine Bluff - 50		Re	cord: 0-	2														Dear	Dall Neur	ourius. 13,0
				FG	3P	FT	Re	bou	nds	Fo	uls	TP	40	то	СТ	Blo	cks	+/-	Shoo	ting By F	Period
١٥.	Name		Min	M-A	M-A	M-A	OR	DR	TOT	PF	FD	IP	AS	10	31	BS	ВА	+/-	1st FG%	3-14	21.4%
23	Maori Davenport	С	27:57	3-10	0-1	9-13	6	8	14	3	7	15	2	4	3	2	1	2	3PT9	6 1-4	25.0%
2	Shayla Bouie	G	18:12	2-2	0-0	1-4	1	1	2	4	3	5	0	3	0	0	0	1	FT%	3-4	75%
5	Jelissa Reese	G	17:06	1-4	0-1	2-2	0	3	3	4	2	4	0	0	0	0	0	-23	2 <sup>nd</sup> FG%	2-13	15.4%
15	Coriah Beck	G	30:06	3-12	1-5	1-2	0	2	2	3	1	8	0	3	0	0	0	-13	3PT9	6 0-7	0.0%
24	Raziya Potter	G	25:38	3-10	0-1	0-2	2	2	4	4	1	6	2	4	0	1	1	-11	FT%	3-8	37.5%
21	Takaylyn Busby		12:53	0-1	0-1	0-0	1	3	4	1	0	0	0	1	0	0	0	-12	3rd FG%	5-13	38.5%
54	Maya Peat		14:53	0-4	0-2	0-2	1	3	4	3	1	0	0	4	0	1	0	-19	3PT9	6 1-3	33.3%
3	Demetria Shephard		12:07	1-6	1-3	0-0	0	2	2	3	0	3	0	0	0	0	0	-14	FT%	7-13	53.8%
11	Tia Morgan		17:08	1-4	1-2	0-0	1	1	2	3	2	3	0	2	0	0	0	2	4th FG%	7-18	38.9%
10	Azaria Robinson		02:35	0-0	0-0	0-0	0	0	0	0	0	0	0	0	0	0	0	-1	3PT		33.3%
33	Breazia Robinson		01:01	0-0	0-0	0-0	0	0	0	0	0	0	0	0	0	0	0	0	FT%	0-0	0%
4	Kourtney Rittenberry		11:58	2-4	0-1	0-0	0	6	6	2	0	4	0	1	1	1	0	-6	GM FG%		29.3%
1	Markisha Body		06:46	1-1	0-0	0-0	0	1	1	2	0	2	0	0	0	0	0	-3	3PT9		17.6%
32	Stephanie Okowi		01:40	0-0	0-0	0-0	0	0	0	0	1	0	0	0	0	0	0	-3	FT%	13-25	52.0%
ear	n					2	3	5			0		0					Dea	ad Ball Ret	ounds: 7. 1	
ota	ils			17-58	3-17	13-25	14	35	49	32	18	50	4	22	4	5	2	-20			

Technical Fouls: Reese 3rd 8:36

	ARK	UAPB	Points from	ADV	UAPB			_		_	
Biggest lead	a cond a cas	et	Points from	AUV	UAPB	Perio	d by	/Per	iod :	Sco	ring
	34 (3 <sup>rd</sup> 2:48)	\ ' /	Turnovers	18	7		1st	2nd	3rd	4th	TOT
Best Scoring Run	17(2 <sup>nd</sup> 6:19)	12(4 <sup>th</sup> 7:28)	Paint	32	24						
Lead Changes	2	2	Second Chance	15	11	ARK	15	27	19	9	70
Times Tied	(	)	Fast Breaks	16	8	UAPB	10	7	10	15	50
Time with Lead	37:44	01:20	Bench	15	12	UAPB	10	/	18	15	50
	•							•	•	•	





Official Basketball Box Score - Final **Central Ark. at Arkansas** 11/11/22 Bud Walton Arena, Fayetteville 2022-23 Women's Basketball

Officials: Brian Hall, Kristen Bell, Kaz Beverley

FT% 5-16 2-8 4-7 31.3% 25.0% 57.1%

3PT% FT% 6-13 2-6 5-9 46.2% 33.3% 55.6%

d FG% 3PT% FT% h FG%

3PT% FT% M FG% 3PT% FT%

4-12 1-6 8-9 7-11 1-2 5-10 22-52 6-22 22-35 33.3% 16.7% 88.9% 63.6% 50.0% 50% 42.3% 27.3% 62.9%

			FG	3P	FT	Re	bou	nds	Fo	uls	TD	40	Τ0	СТ	Blo	cks		Shooti	ng By Pe	eriod
Name		Min	M-A	M-A	M-A	OR	DR	TOT	PF	FD	IP	AS	10	31	BS	BA	+/-	1st FG%	2-10	20.0%
Kyjai Miles	F	20:24	2-7	0-0	0-2	2	3	5	3	2	4	0	1	0	0	1	-24	3PT%	0-3	0.0%
Kinley Fisher	G	24:15	3-9	1-5	0-0	0	3	3	0	0	7	0	2	1	0	0	-22	FT%	5-9	55.6%
Gloria Fornah	G	25:35	0-4	0-0	2-4	2	4	6	5	2	2	0	2	0	0	4	-21	2 <sup>nd</sup> FG%	2-17	11.8%
Siera Carter	G	09:57	0-2	0-1	2-3	0	1	1	2	2	2	0	2	1	0	0	-14	3PT%	0-7	0.0%
Kayla Mitchell	G	19:34	2-3	1-2	0-0	0	2	2	5	1	5	1	4	0	0	0	-14	FT%	1-2	50%
Randrea Wright		19:37	0-5	0-3	1-2	0	1	1	2	2	1	1	3	0	0	0	-24	3rd FG%	4-15	26.7%
Parris Atkins		31:39	3-16	0-5	1-4	1	4	5	2	3	7	1	1	1	0	1	-30	3PT%	0-5	0.09
Jenny Peake		11:05	0-5	0-3	0-0	3	1	4	1	0	0	0	0	1	0	0	-7	FT%	2-6	33.3%
Kierra Prim		27:48	2-3	0-0	2-4	4	5	9	4	2	6	0	2	1	1	0	-22	4th FG%	4-13	30.8%
Lashiyah Fowler		06:33	0-1	0-0	0-0	0	0	0	2	0	0	0	0	0	0	0	-8	3PT%	2-4	50.0%
		01:41	0-0	0-0	0-0	0	0	0	0	0	0	0	0	0	0	0	-4	FT%	0-2	09
Jada Wilmington		01:52	0-0	0-0	0-0	0	1	1	0	0	0	0	0	0	0	0	0	GM FG%	12-55	21.89
						2	2	4			0		1					3PT%	2-19	10.5%
s			12-55	2-19	8-19	14	27	41	26	14	34	3	18	5	1	6	-38	FT%	8-19	42.1%
	Name Kyjai Miles Kylai Miles Kylai Miles Kinley Fisher Gloria Fornah Slera Carter Kayla Mitchell Randrea Wright Parris Atkins Jenny Peake Kierra Prim Lashiyah Fowler Leah Perry Jada Wilmington	Kyjai Miles F Kinley Fisher G Gloria Formah G Silera Carter Kayla Mitchell G Randrea Wright Parris Alkins Jenny Peake Klerra Prim Lashiyah Fowler Leah Perry Jada Wilmington	Kyjai Miles         F         20:24           Kirlley Fisher         G         24:15           Gloria Formah         G         25:35           Siera Carler         G         09:57           Kayla Mitchell         G         19:37           Bandrea Wright         19:37         Parris Alkins           Jenny Peake         11:05         Klerra Prim           Lashiyah Fowler         06:33         Leah Perry           Jada Wilmington         01:52	Name         Min         Ms.           Kyjal Miles         F 20:24         2.7           Krilley Fisher         G 24:15         3.9           Gloria Formah         G 25:35         0.4           Siera Carter         G 95:7         0.2           Kayla Mitchell         G 19:34         2.3           Randrea Wright         19:37         0.5           Parris Alkins         31:39         3-16           Leinny Peake         11:05         0.5           Kierra Prim         27:48         2.3           Leath Parry         01:41         0.0           Jada Wilmington         01:32         0.0	Name         Min         Ms.A         Ms.A           Kyipia Mises         F 20:24         2.7         0.0           Krinley Fisher         G 24:15         3.9         1:5           Gloria Formah         G 25:35         0.2         0:1           Siera Carter         G 95:57         0.2         0:1           Kayla Mitchell         G 19:34         2:3         1:2           Randrea Wright         19:37         0.5         0:3           Parris Aklins         31:39         3:16         0.5           Leinny Peake         11:10         0.5         0.5         0.3           Kierra Prim         27:48         2.3         0.0         1.0           Leah Perry         01:41         0.0         0.0           Jada Wilmington         01:52         0.0         0.0	Name         Min         M-A         M-A <td>Name         Min         Ms.         Lea         Lea           Kyjal Mies         F         20:24         2.7         0-0         0.2         2           Kriley Fisher         G         24:15         3-9         1:5         0-0         2         4         23         0         0         0         2         4         23         0         0         2         4         23         0         0         1         23         0         0         1         23         0         0         1         2         0         0         0         1         2         0         0         1         2         0         0         1         2         0         0         1         2         0         0         2         4         4         4         3         0         1         3         0         1         3         0         1         3         0         1         3         0         1</td> <td>Name         Min         Ms         Ms         Ms         0s De         DR         &lt;</td> <td>Name         Min         Ms         Ms         Ms         0 × 0 × 0 × 0 × 0 × 0 × 0 × 0 × 0 × 0 ×</td> <td>Name         Min         Ms. A         Ms. A         OB - R T OF         PR MS         OB - T OF         O</td> <td>  Name</td> <td>  Name</td> <td>  Name</td> <td>  Name</td> <td>  Name</td> <td>  Mane</td> <td>  Name</td> <td>  Name</td> <td>  Name</td> <td>  Name</td>	Name         Min         Ms.         Lea         Lea           Kyjal Mies         F         20:24         2.7         0-0         0.2         2           Kriley Fisher         G         24:15         3-9         1:5         0-0         2         4         23         0         0         0         2         4         23         0         0         2         4         23         0         0         1         23         0         0         1         23         0         0         1         2         0         0         0         1         2         0         0         1         2         0         0         1         2         0         0         1         2         0         0         2         4         4         4         3         0         1         3         0         1         3         0         1         3         0         1         3         0         1	Name         Min         Ms         Ms         Ms         0s De         DR         <	Name         Min         Ms         Ms         Ms         0 × 0 × 0 × 0 × 0 × 0 × 0 × 0 × 0 × 0 ×	Name         Min         Ms. A         Ms. A         OB - R T OF         PR MS         OB - T OF         O	Name	Name	Name	Name	Name	Mane	Name	Name	Name	Name

lrkan	nsas - 72		Rec	cord: 2-1	ð													
				FG	3P	FT	Re	bou	nds	Fo	uls	TP	40	то	СТ	Blo	cks	. ,
NO.	Name		Min	M-A	M-A	M-A	OR	DR	TOT	PF	FD	IP	AS	10	51	BS	ВА	+/-
4	Erynn Barnum	F	22:29	5-8	0-1	9-9	4	5	9	2	5	19	2	1	0	3	0	22
0	Saylor Poffenbarger	G	30:24	0-5	0-3	2-4	0	7	7	1	2	2	1	2	0	2	0	31
2	Samara Spencer	G	18:51	1-5	0-2	3-7	0	2	2	3	5	5	3	2	0	0	1	20
34	Chrissy Carr	G	25:25	2-8	2-6	2-2	0	8	8	1	1	8	0	3	1	0	0	20
43	Makayla Daniels	G	24:18	5-8	1-2	3-6	0	2	2	0	6	14	4	0	4	0	0	23
11	Rylee Langerman		24:26	3-5	2-4	1-3	0	4	4	2	2	9	0	1	0	0	0	19
24	Jersey Wolfenbarger		20:20	2-6	1-3	0-1	0	1	1	2	2	5	0	0	0	0	0	18
30	Maryam Dauda		17:06	4-6	0-0	2-3	3	2	5	3	3	10	0	2	1	1	0	17
55	Emrie Ellis		12:53	0-1	0-1	0-0	1	3	4	0	0	0	0	0	0	0	0	17
20	Karley Johnson		02:37	0-0	0-0	0-0	0	0	0	0	0	0	0	0	1	0	0	3
21	Loren Lindsey		01:11	0-0	0-0	0-0	0	0	0	0	0	0	0	0	0	0	0	0
Tean	n					1	1	2			0		0				П	
Tota	ls		22-52	6-22	22-35	9	35	44	14	26	72	10	11	7	6	1	3	

Technical Fouls::NONE

	,											
	UCA	ARK	Points from	IIC A	ARK	т.	_		_		_	
Biggest lead	2 (1 <sup>st</sup> 8:51)	40 (4 <sup>th</sup> 0:56)	Turnovers	2	16	4	Perio					TOT
Best Scoring Run	3(3 <sup>rd</sup> 8:17)	15(4 <sup>th</sup> 0:56)	Paint	14	32	H						
Lead Changes		1	Second Chance	3	5	ľ	JCA	9	5	10	10	34
Times Tied		2	Fast Breaks	3	7	1	ARK	10	10	17	00	72
Time with Lead	01:06	37:29	Bench	14	24	ľ	Ann	10	19	17	20	12





Tulsa at Arkansas
11/14/22 Bud Walton Arena, Fayettevile
2022-23 Women's Basketball

Game Time: 7:00 PM Game Duration: 2:04 Attendance: 2,511

Tulsa	ı - 70	• /	Re	cord: 2-	1																	
				FG	3P	FT	Re	eboι	nds	Fo	uls	TD	AS	то	СТ	Blo	cks	+/-		Shooti	ng By Pe	riod
NO.	Name		Min	M-A	M-A	M-A	OR	DR	TOT	PF	FD	IP	AS	10	31	BS	ВА	+/-	1 <sup>st</sup>	FG%	6-17	35.3%
2	Temira Poindexter	F	36:10	9-18	2-7	1-2	0	3	3	1	4	21	3	2	0	0	1	-3		3PT%	2-7	28.6%
20	Katelyn Levings	F	27:38	5-10	1-4	0-0	3	4	7	5	2	11	1	1	0	4	0	1		FT%	1-2	50%
0	Katia Gallegos	G	11:55	0-0	0-0	0-0	0	2	2	1	1	0	4	1	0	0	0	0	2 <sup>nd</sup>	FG%	7-14	50.0%
10	Maya Mayberry	G	34:06	6-11	4-6	1-4	0	4	4	3	5	17	2	3	2	0	0	-3		3PT%	4-7	57.1%
11	Maddie Bittle	G	28:50	3-10	2-4	0-0	1	4	5	4	1	8	3	6	0	0	0	-2		FT%	1-6	16.7%
5	Delanie Crawford		24:47	2-5	2-4	1-2	0	3	3	4	1	7	3	0	0	0	0	-10	3 <sup>rd</sup>	FG%	4-13	30.8%
35	Ahrray Young		23:21	1-6	0-3	1-4	0	2	2	1	2	3	1	1	2	0	1	-10	ľ	3PT%	4-8	50.0%
13	Jessika Evans		09:51	1-1	1-1	0-0	0	2	2	4	0	3	0	2	0	0	0	-9		FT%	2-4	50%
30	Caroline Lyles		02:37	0-0	0-0	0-0	0	1	1	1	0	0	0	1	0	0	0	-6	4th	FG%	10-17	58.8%
-1	Cam Mathews		00:10	0-0	0-0	0-0	0	0	0	0	0	0	0	0	0	0	0	-1		3PT%	2-7	28.6%
21	Hadley Periman		00:35	0-0	0-0	0-0	0	0	0	1	0	0	0	0	0	0	0	-2		FT%	0-0	0%
Tea	n						0	6	6			0		0					GM	FG%	27-61	44.3%
Tota	ıls			27-61	12-29	4-12	4	31	35	25	16	70	17	17	4	4	2	-9		3PT%	12-29	41.4%
							•			•			Te	echn	ical	Fou	ls::N	ONE		FT%	4-12	33.3%
																			_			1.0.4

FG M-A 10-12 1-4 3-16 TP AS TO ST Blocks Min 3 5 8 3 7 2 8 10 4 2 0 3 3 2 9 2 4 6 0 1 4 5 9 1 3 2 3 5 3 3 2 1 3 1 0 0 0 0 0 2 0 4 Erynn Barnum 0 Saylor Poffenbarger F 30:32 G 28:35 0-0 0-2 3-11 1-8 4-9 2-5 1-2 7-12 0-0 4-6 0-0 3-4 4-6 0-0 G 39:04 Samara Spencer G 39:04 3-16 G 22:32 1-9 G 36:43 6-19 22:35 2-7 09:28 1-2 10:31 1-3 34 Chrissy Carr 43 Makayla Daniels 11 Rylee Langerman 30 Maryam Dauda 24 Jersey Wolfenbarger 0-0

0 0 0 25 79 11 9 7 2 4 9

Shoot	ing By Pe	riod
1 <sup>st</sup> FG%	8-19	42.1%
3PT%	4-10	40.0%
FT%	4-6	66.7%
2 <sup>nd</sup> FG%	6-20	30.0%
3PT%	3-11	27.3%
FT%	2-2	100%
3 <sup>rd</sup> FG%	4-20	20.0%
3PT%	2-14	14.3%
FT%	3-4	75%
4th FG%	7-13	53.8%
3PT%	2-4	50.0%
FT%	9-16	56.3%
GM FG%	25-72	34.7%
3PT%	11-39	28.2%
FT%	18-28	64.3%

nts from	TU	ARK	Perio	od b	y Pe	riod	Scc	ring
novers	7	19		1st	2nd	3rd	4th	TOT
nt	28	26	TU	4.				70
ond Chance	0	9	10	15	19	14	22	70
t Breaks	5	21	ARK	04	17	10	OF.	70
nch	13	15	Ann	24	17	13	25	79





Kent St. at Arkansas 11/17/22 Bud Walton Arena, Fayetteville 2022-23 Women's Basketball

ent	St 59		nei	FG	3P	FT	Re	bou	nds	Fo	uls					Blo	cks		Shooti	ng By Pe	eriod
NO.	Name		Min	M-A	M-A	M-A			тот		FD	TP	AS	то	ST	BS	ВА	+/-	1 <sup>st</sup> FG%	7-16	43.8%
44	Lindsey Thall	F	22:19	2-10	2-7	0-0	0	5	5	2	1	6	0	2	1	1	1	-11	3PT%	1-7	14.3%
0	Casey Santoro	G	16:04	3-5	1-1	0-0	0	1	1	2	1	7	0	3	0	0	1	-10	FT%	2-2	100%
14	Katie Shumate	G	24:08	5-9	2-3	0-0	0	2	2	0	0	12	1	1	1	2	1	-20	2 <sup>nd</sup> FG%	5-12	41.7%
20	Clare Kelly	G	27:04	1-2	1-2	0-0	0	2	2	2	0	3	1	1	2	0	0	-24	3PT%	2-6	33.3%
32															-9	FT%	0-2	0%			
3	Corynne Hauser		20:13	4-8	0-1	2-2	0	4	4	1	3	10	3	1	0	0	0	-15	3rd FG%	6-16	37.5%
15	Bridget Dunn		17:20	0-4	0-2	0-0	0	6	6	2	0	0	1	1	0	1	1	-12	3PT%	3-5	60.0%
22	Abby Ogle		13:39	2-3	0-1	0-0	0	1	1	2	0	4	0	1	1	0	0	4	FT%	2-2	100%
2	Annie Pavlansky		14:46	2-4	1-2	4-4	1	1	2	0	3	9	2	0	0	0	0	1	4th FG%	4-16	25.0%
12	Jenna Batsch		20:57	1-5	0-0	1-2	1	4	5	1	2	3	1	1	0	0	1	-9	3PT%	2-8	25.0%
21	Dionna Gray		05:25	0-2	0-1	0-2	1	1	2	1	1	0	1	1	0	0	0	0	FT%	3-4	75%
Tear	n	,					1	2	3			0		0					GM FG%	22-60	36.7%
Tota	ls			22-60	8-26	7-10	4	31	35	13	12	59	11	12	5	4	5	-21	3PT%	8-26	30.8%
													т	echr	ical	Fou	leN	ONE	FT%	7-10	70.0%

Arkan	isas - 80		Re	cord: 4-	0																
				FG	3P	FT	Re	bou	nds	Fo	uls	тв	AS	то	ет	Blo	cks	+/-	Shooti	ng By Pe	eriod
NO.	Name		Min	M-A	M-A	M-A	OR	DR	TOT	PF	FD	IP	AS	10	31	BS	ВА	+/-	1st FG%	9-18	50.09
4	Erynn Barnum	Т	21:02	9-13	1-2	1-1	2	4	6	0	1	20	1	1	0	1	1	21	3PT%	3-8	37.59
0	Saylor Poffenbarger	G	29:51	0-7	0-3	2-2	1	5	6	0	1	2	1	1	1	3	2	29	FT%	3-6	509
2	Samara Spencer	G	28:15	8-13	3-6	3-4	0	7	7	1	5	22	7	2	1	0	0	25	2 <sup>nd</sup> FG%	10-17	58.89
34	Chrissy Carr	G	25:55	4-7	2-4	2-2	0	4	4	2	2	12	1	0	0	0	1	15	3PT%	2-6	33.39
43	Makayla Daniels	G	24:02	3-6	2-3	1-3	1	1	2	3	2	9	5	2	4	1	0	14	FT%	0-0	09
11	Rylee Langerman		19:11	2-5	1-3	0-0	1	1	2	1	0	5	2	1	0	0	0	1	3rd FG%	6-16	37.59
30	Maryam Dauda		18:58	2-5	0-0	2-4	2	3	5	3	2	6	1	2	0	0	0	0	3PT%	1-4	25.09
24	Jersey Wolfenbarger		18:13	2-6	0-2	0-0	1	5	6	1	0	4	0	0	1	0	0	6	FT%	5-6	83.39
55	Emrie Ellis		08:43	0-2	0-1	0-0	0	1	1	1	0	0	0	0	0	0	0	-6	4th FG%	5-15	33.39
22	Avery Hughes		03:17	0-2	0-0	0-0	0	0	0	0	0	0	1	1	0	0	0	0	3PT%	3-6	50.09
20	Karley Johnson		02:33	0-0	0-0	0-0	0	1	1	0	0	0	0	0	0	0	0	0	FT%	3-4	759
Tear	n						2	3	5			0		0					GM FG%	30-66	45.59
Tota	ls			30-66	9-24	11-16	10	35	45	12	13	80	19	10	7	5	4	21	3PT%	9-24	37.59
													Te	chn	ical	Foul	s::N	ONE	FT%	11-16	68.89
																			Dead	Rall Rehr	unde: 0

	KSU	ARK	Points from	VCII	ARK	_		_		_	
Biggest lead	3 (1 <sup>St</sup> 6-50)	27 (4 <sup>th</sup> 8:03)		-	Ank	1 6116					
	, ,	, ,	Turriovers	/	11		1st	2nd	3rd	4th	TOT
Best Scoring Run	5(3 <sup>ra</sup> 6:36)	14(2 <sup>nd</sup> 7:02)	Paint	28	38			,	į	1	
Lead Changes		3	Second Chance	2	12	KSU	17	12	17	13	59
Times Tied		2	Fast Breaks	10	13	ARK	04	2	10	10	00
Time with Lead	01:27	37:51	Bench	26	15	Ann	24	22	10	10	80

TU ARK

2 (1st 9:36) 15 (1st 1:38) lest Scoring Run 9(2<sup>nd</sup> 9:53) 9(1<sup>st</sup> 1:38) Lead Changes
Times Tied
Time with Lead 01:11

Biggest lead

Min

G 27:53 G 30:08 G 23:57

G 22:29 13:45

17:05 14:55 12:49 05:04 06:19

04:56 0-0



NO. Name

4 Erynn Barnum 0 Saylor Poffenbarger 2 Samara Spencer 34 Chrissy Carr

34 Chrissy Carr
43 Makayla Daniels
11 Rylee Langerman
24 Jersey Wolfenbarge
30 Maryam Dauda
55 Emrie Ellis
22 Avery Hughes
20 Karley Johnson

21 Loren Lindsey



Arkansas at Little Rock

72.79 3PT% FT% 2-3 2-4 66.7% 50% 0 1 0 0 0 0 0 0 0 0 0 0 1 0 0 0 0 0 1 1 0 0 0 0 1 1 0 0 0 0 1 1 0 0 0 0 0 0 0 32 39 33 34 15 20 13 9 -4 7-12 2-5 8-10 8-13 4-9 5-6 58.3% 3PT% FT% 40.0% 80 9rd FG% 3PT% FT% 4<sup>th</sup> FG% 3PT% FT% GM FG% 61.5% 44.4% 83.3% 7-12 58.3% 2-2 8-10 100.0% 62.59

30-48	10-19	23-30	5	40	45	22	23	93	16	22	3	2	0	44	
									Te	chni	cal l	Foul	s::N	ONE	

30-48 10-19 3PT% FT% 52.6% 76.7%

Shooting By Period

Little	Rock - 49		Re	cord: 1-	2													
				FG	3P	FT	Re	eboι	ınds	Fo	uls	TP	•	то	<b>0</b> T	Blo	cks	,
NO.	Name		Min	M-A	M-A	M-A	OR	DR	TOT	PF	FD	IP	AS	10	51	BS	BA	+/-
11	Faith Lee	F	23:32	1-9	0-0	3-4	0	0	0	4	3	5	0	3	0	0	0	-35
32	Nikki Metcalfe	F	31:37	6-11	0-0	0-0	0	4	4	2	2	12	1	3	0	0	1	-37
3	Jayla Brooks	G	17:58	0-2	0-0	1-2	0	0	0	4	1	1	0	0	1	0	0	-21
10	Jaiyah Harris-Smith	G	36:41	2-4	0-0	3-3	2	3	5	4	3	7	6	4	1	0	0	-37
12	Tia Harvey	G	25:55	6-22	0-1	2-2	0	0	0	2	3	14	1	3	2	0	0	-35
34	Angelique Francis		16:18	1-2	0-0	0-2	1	1	2	3	5	2	0	1	0	0	0	-2
0	Toyosi Abiola		21:05	2-9	1-6	1-2	1	0	1	2	4	6	1	0	0	0	0	-25
22	Mesi Triplett		10:16	0-2	0-0	0-2	1	1	2	1	1	0	0	0	0	0	0	-11
4	Sha'nequa Henry		13:18	1-2	0-0	0-0	1	2	3	1	0	2	0	1	1	0	1	-12
1	Mira Hanna		03:20	0-0	0-0	0-0	0	1	1	0	0	0	0	0	0	0	0	-5
Tear	n				•		1	4	5			0		1				
Tota	ls			19-63	1-7	10-17	7	16	23	23	22	49	9	16	5	0	2	-44
													Т	echr	nical	Fou	ls::N	ONE

0-0 0-1 0-4 4-6 3-4 0-0 1-2 1-1 1-1 0-0 0-0

3-4 4-9 7-10 3-4 1-1 2-6 3-5 2-3 0-1 0-0

3-4 3-4 4-4 3-4 1-2 1-2 0-0 0-0 2-2 1-2

0-0

3	BA	+/-	1	st FG%	4-12	33.3%
	0	-35		3PT%	0-0	0.0%
	1	-37		FT%	2-3	66.7%
	0	-21	2	nd FG%	4-20	20.0%
	0	-37		3PT%	1-3	33.3%
	0	-35		FT%	0-0	0%
	0	-2	3	rd FG%	2-14	14.3%
	0	-25		3PT%	0-2	0.0%
	0	-11		FT%	3-4	75%
	1	-12	4	th FG%	9-17	52.9%
	0	-5	Ш	3PT%	0-2	0.0%
			Ш	FT%	5-10	50%
	2	-44	G	M FG%	19-63	30.2%
u	ls::N	ONE		3PT%	1-7	14.3%
				FT%	10-17	58.8%

Dead Ball Rebounds: 4, 0

	ARK	LR	Points from	ARK	1B	F		_		_	-
Biggest lead	45 (4 <sup>th</sup> 9:05)	0 (4St 0.4.4)				Perio	od b	y Pe	riod	Sco	ring
			Turnovers	19	16		1st	2nd	3rd	4th	TOT
Best Scoring Run	11(3 <sup>rd</sup> 2:43)	4(4 <sup>th</sup> 7:19)	Paint	38	16					Ė	
Lead Changes	1		Second Chance	10	3	ARK	20	24	25	24	93
Times Tied	1		Fast Breaks	9	8	LR	10	0	-	23	49
Time with Lead	37:22	00:20	Bench	24	10	Ln	10	9	/	23	49
-											



NC44



Official Basketball Box Score - Final Northern Ariz. at Arkansas IVI Sports and Fitness Center, Charlotte Au aradise Jam Women's Basketball REEF DI

ONE /

FG M-A 6-12 0-5 1-9 3-8 6-13 6-9 3-3 1-2 0-1 42.99 NO. Name
2 Nyah Moran
12 Sophie Glancey
25 Montana Oltrogge
1 Regan Schenck
21 Emily Rodabaugh
22 Olivia Moran
45 Fatoumata Jaiteh
5 Taylor Feldman
4 Mary McMorris
Team 3PT% FT% 1-5 5-5 20.0% 2-4 1 0 1 0-0 2 3 5 0-0 1 10 5 5 0-0 0 6 6 2-2 2 0 2 2-2 1 2 3 0-0 0 0 0 1-2 1 0 1 5 3 1 0 3 0 0 1 5 0 0 2 7 1 0 1 2 3 0 0 3 0 0 0 1 1 1 0 0 1 1 0 0 F 20:20 F 23:06 F 31:03 G 35:44 G 38:11 20:35 16:54 10:05 04:02 0-1 0-4 1-3 4-8 3-3 0-0 0-0 33.3% 3PT% FT% 2-4 1-2 50.0% 50% FT% 3PT% FT% 6-15 3-7 2-4 40.0% 42.9% h FG% 10-21 47.6% 3PT% 4-9 FT% 3-3 iM FG% 26-62 3PT% 10-25 FT% 11-14 44.4% 100% 41.9%

40.0% 78.6%

Arkar	nsas - 82		Re	cord: 6-	-0																	
				FG	3P	FT	Re	bou	ınds	Fo	uls	TD	AS	то.	СТ	Blo	ocks	+/-		Shootin	ng By Pe	eriod
NO.	. Name		Min	M-A	M-A	M-A	OR	DR	TOT	PF	FD	1-1	AJ	10	31	BS	BA	+/-	1 <sup>st</sup>	FG%	8-23	34.8%
4	Erynn Barnum	F	23:03	3-9	0-1	1-2	3	4	7	3	3	7	2	2	2	0	1	-12		3PT%	2-11	18.2%
0	Saylor Poffenbarger	G	31:41	4-10	2-6	3-4	2	3	5	3	3	13	2	4	1	1	0	-1		FT%	2-4	50%
2	Samara Spencer	G	39:29	10-21	3-7	4-6	0	4	4	1	10	27	2	2	4	0	0	7	2 <sup>nc</sup>	FG%	5-14	35.7%
34	Chrissy Carr	G	25:46	2-8	0-4	3-4	3	4	7	3	4	7	0	2	0	0	1	-9		3PT%	2-6	33.3%
43	Makayla Daniels	G	30:01	5-10	0-1	8-9	1	5	6	4	8	18	4	4	2	0	0	9		FT%	6-8	75%
11	Rylee Langerman		20:56	1-3	0-1	1-2	0	2	2	1	1	3	1	1	0	0	0	17	3 <sup>rd</sup>	FG%	8-16	50.0%
24	Jersey Wolfenbarger		10:44	1-4	0-2	0-1	1	3	4	1	1	2	0	0	0	0	0	11	П	3PT%	0-2	0.0%
30	Maryam Dauda		16:23	2-3	0-1	1-2	2	2	4	1	2	5	1	2	0	3	0	23		FT%	7-10	70%
55	Emrie Ellis		01:57	0-0	0-0	0-0	0	0	0	0	0	0	0	1	0	0	0	0	₄th	FG%	7-15	46.7%
Tear	n						0	3	3			0		0					11	3PT%	1-4	25.0%
Tota	ıls			28-68	5-23	21-30	12	30	42	18	32	82	12	18	9	4	2	9		FT%	6-8	75%
		_					_	_		_	_	Tec	hnic	al Fr	ouls.	Cna	ch 3 <sup>r</sup>	d3:22	GN	IFG%	28-68	41.2%
															,u.o.	oou	00	0.22	•	3PT%	5-23	21.7%
																				ET0/	21 20	70.00/

									ARK	UAN	
oring	Sco	riod	y Pe	od b	Perio	ARK	NAU	Points from			D'
TO	4th	3rd	2nd	1st		29	19	Turnovers	8 (3 <sup>rd</sup> 0:18)	4 (1 <sup>st</sup> 4:09)	Biggest lead
1	1	-	_			44	30	Paint	2(2 <sup>nd</sup> 0:01)	6(2 <sup>nd</sup> 8:58)	Best Scoring Run
73	2/	1/	11	18	NAU	10	5	Second Chance			Lead Changes
00	01	00	10	20	A DIV	9	20	Fast Breaks			Times Tied
02	21	23	10	20	Ann	10	28	Bench	28:08	10:10	Time with Lead
	21	23	18	20	ARK	_			28:08	10:10	





Arkansas at Clemson orts and Fitness Center, Charlotte Amalie, USVI 2022-23 Women's Basketball

3PT%

Arkar	isas - 76	Re	cord: 7-	0														
			FG	3P	FT	Re	ebou	nds	Fo	uls	TP	AS	то	ет	Blo	cks	+/-	Shoot
NO.	Name	Min	M-A	M-A	M-A	OR	DR	TOT	PF	FD	IP	AS	10	31	BS	BA	+/-	1st FG%
4	Erynn Barnum F	25:33	4-5	0-0	6-9	2	7	9	1	6	14	1	1	5	1	0	28	3PT%
0	Saylor Poffenbarger G	37:48	5-8	2-4	3-4	0	9	9	2	2	15	1	4	1	0	0	14	FT%
2	Samara Spencer G	27:30	1-5	0-2	1-6	0	5	5	3	5	3	6	8	0	0	1	14	2 <sup>nd</sup> FG%
34	Chrissy Carr G	30:43	6-13	5-10	2-2	1	3	4	3	2	19	1	1	1	0	0	14	3PT%
43	Makayla Daniels G	34:19	6-12	2-5	7-10	0	5	5	4	8	21	2	6	2	0	0	18	FT%
11	Rylee Langerman	18:49	1-1	0-0	1-2	0	0	0	4	1	3	0	0	0	0	0	4	3rd FG%
24	Jersey Wolfenbarger	10:51	0-2	0-2	1-2	1	3	4	1	1	1	1	2	0	0	0	-8	3PT%
30	Maryam Dauda	14:27	0-2	0-0	0-0	2	1	3	0	1	0	0	0	0	0	0	-14	FT%
Tear	n					3	2	5			0		1					4th FG%
Tota	ıls		23-48	9-23	21-35	9	35	44	19	26	76	12	23	9	1	1	14	3PT%
						_			_		•			_			_	ETO/

Technical Fouls: Daniels 4th4:04Daniels 4th4:04Coach 4th4:04

otii	ng By Pe	riod
	4-12	33.3%
6	2-5	40.0%
	5-6	83.3%
	3-12	25.0%
6	1-8	12.5%
	2-7	28.6%
	10-16	62.5%
6	2-5	40.0%
	3-4	75%
	6-8	75.0%
6	4-5	80.0%
	11-18	61.1%
	23-48	47.9%
6	9-23	39.1%
	21-35	60.0%

M FG% 3PT% FT% Dead Ball Rebounds: 5.0

lem	son - 62	Re	cord: 3-0	3															Deau	Jan Nebu	Julius. J, U
			FG	3P	FT	Re	bou	nds	Fo	uls	TD	AS	то	СТ	Blo	cks	. 1		Shootii	ng By Pe	eriod
NO.	Name	Min	M-A	M-A	M-A	OR	DR	тот	PF	FD	IP	AS	10	51	BS	ВА	+/-	15	FG%	7-16	43.8%
5	Amari Robinson F	25:09	3-11	1-3	0-0	2	3	5	4	1	7	1	4	1	0	0	-5		3PT%	1-6	16.7%
12	Hannah Hank C	31:25	2-4	2-3	3-4	1	8	9	4	4	9	0	1	1	0	1	-13		FT%	0-2	0%
2	Daisha Bradford G	20:32	3-10	0-3	1-2	0	0	0	5	3	7	3	1	0	0	0	-8	2 <sup>n</sup>	FG%	4-15	26.7%
22	Ruby Whitehorn G	27:32	4-11	0-1	2-3	1	4	5	4	3	10	2	4	0	0	0	-12		3PT%	0-4	0.0%
24	Ale'Jah Douglas G	19:55	5-11	2-4	1-4	1	2	3	5	2	13	0	5	3	0	0	2		FT%	1-2	50%
0	Brie Perpignan	24:44	1-6	0-2	2-2	1	1	2	1	2	4	4	0	3	0	0	-16	3 <sup>rc</sup>	FG%	5-13	38.5%
3	MaKayla Elmore	17:15	1-1	1-1	0-0	1	2	3	1	0	3	1	0	1	1	0	-10		3PT%	1-3	33.3%
15	Kionna Gaines	12:28	2-5	0-0	0-0	1	2	3	1	1	4	0	1	0	0	0	-1		FT%	2-2	100%
30	Madi Ott	14:49	1-4	1-4	0-0	0	0	0	1	0	3	1	0	0	0	0	-7	4th	FG%	7-20	35.0%
21	Eno Inyang	06:11	1-1	0-0	0-0	0	1	1	1	0	2	0	1	0	0	0	0	1	3PT%	5-8	62.5%
Tear	n					1	2	3			0		0						FT%	6-9	66.7%
Tota	ls		23-64	7-21	9-15	9	25	34	27	16	62	12	17	9	1	1	-14	GI	IFG%	23-64	35.9%
										Т	ech	nical	Fou	ls:B	radfo	ord 4 <sup>t</sup>	h4:04		3PT%	7-21	33.3%
										-									FT%	9-15	60.0%
																			Dead	Ball Rebo	nunds: 3 0

	ARK	CLEM	Poin
Biggest lead	21 (4 <sup>th</sup> 6:58)	2 (2 <sup>nd</sup> 1:14)	Turn
Best Scoring Run	12(4 <sup>th</sup> 9:15)	10(4 <sup>th</sup> 3:31)	Pain
Lead Changes	2		Seco
Times Tied	7	,	Fast
Time with Lead	31-20	02:18	Reno

oints from	ARK	CLEM	Perio	d by	Per	iod :	Sco	ring
ırnovers	16	14		1st	2nd	3rd	4th	TOT
aint	28	28	ARK	15	•	OF.	07	70
econd Chance	7	6	Ann	15	9	25	21	76
st Breaks	21	0	CLEM	15	٠	10	OF.	2
ench	4	16	CLEW	15	9	13	25	62





Kansas St. at Arkansas 11/26/22 UVI Sports and Fitness Center, Charlotte Amalie, USVI 2022-23 Women's Basketball

25.0% 1009 27.3% 16.7% 100%

27.8% 37.5% 100% 27.3% 20.0% 83.3%

(ans	as St 53		Re	cord: 7-	1															
				FG	3P	FT	Re	bou	nds	Fo	uls	TD		то	СТ	Blo	cks	+/-	Shooti	ng By P
NO.	Name		Min	M-A	M-A	M-A	OR	DR	TOT	PF	FD	IP	AS	10	31	BS	BA	+/-	1st FG%	4-15
1	Sarah Shematsi	F	16:19	0-4	0-1	0-0	1	5	6	3	0	0	0	0	0	0	0	-2	3PT%	1-4
3	Jaelyn Glenn	G	38:36	5-17	3-9	1-2	1	3	4	2	1	14	2	2	0	0	0	-15	FT%	4-4
4	Serena Sundell	G	39:09	3-7	1-2	6-6	1	4	5	1	7	13	1	2	1	0	1	-16	2 <sup>nd</sup> FG%	3-11
5	Brylee Glenn	G	30:24	4-13	1-5	2-2	0	3	3	1	4	11	0	2	1	0	1	-9	3PT%	1-6
12	Gabby Gregory	G	19:31	1-10	1-6	2-2	1	2	3	1	1	5	0	1	1	0	2	-12	FT%	6-6
24	Emilee Ebert		30:32	2-2	0-0	4-4	0	6	6	1	1	8	2	3	0	0	0	-9	3rd FG%	5-18
15	Heavenly Greer		14:49	0-1	0-0	0-0	0	3	3	4	0	0	0	2	2	0	0	-6	3PT%	3-8
21	Eliza Maupin		07:41	0-0	0-0	2-2	0	1	1	1	0	2	0	1	0	0	0	-4	FT%	2-2
41	Taylor Lauterbach		02:59	0-1	0-0	0-0	0	0	0	2	0	0	0	0	0	0	0	-7	4th FG%	3-11
Tear	n						1	1	2			0		0		•			3PT%	1-5
Tota	ls			15-55	6-23	17-18	5	28	33	16	14	53	5	13	5	0	4	-16	FT%	5-6
													Te	echn	ical	Fou	ls::N	ONE	GM FG%	15-55

rkar	ısas - 69	_	Re	cord: 8-	_					_		_									
				FG	3P	FT	Re	bou	nds	Fo	uls	TP	AS	то	ςт	Blo	cks	+/-		ng By Pe	eriod
NO.	Name		Min	M-A	M-A	M-A	OR	DR	TOT	PF	FD	:	2	2	5.	BS	BA	<b>T</b> /-	1st FG%	5-16	31.3%
4	Erynn Barnum	F	28:44	7-9	0-0	3-5	2	2	4	1	6	17	1	3	3	2	0	12	3PT%	1-6	16.7%
0	Saylor Poffenbarger	G	35:26	3-8	2-4	1-2	1	5	6	2	1	9	6	2	1	2	0	18	FT%	4-6	66.7%
2	Samara Spencer	G	30:17	3-11	0-6	0-0	1	7	8	3	2	6	4	3	3	0	0	13	2 <sup>nd</sup> FG%	8-17	47.1%
34	Chrissy Carr	G	29:54	7-12	3-8	1-2	0	4	4	0	1	18	0	0	0	0	0	15	3PT%	1-7	14.3%
43	Makayla Daniels	G	37:39	4-15	2-10	3-3	0	6	6	0	3	13	2	3	2	0	0	21	FT%	6-8	75%
11	Rylee Langerman		11:38	0-0	0-0	0-0	0	4	4	2	0	0	0	0	0	0	0	4	3rd FG%	9-16	56.3%
24	Jersey Wolfenbarger		10:33	0-2	0-1	1-2	0	2	2	2	0	1	0	0	0	0	0	4	3PT%	6-11	54.5%
30	Maryam Dauda		11:16	1-2	1-1	2-2	2	2	4	2	3	5	0	2	0	0	0	4	FT%	0-0	0%
55	Emrie Ellis		02:12	0-0	0-0	0-0	0	0	0	1	0	0	0	1	0	0	0	-5	4th FG%	3-10	30.0%
20	Karley Johnson		00:47	0-0	0-0	0-0	0	0	0	0	0	0	0	0	0	0	0	-2	3PT%	0-6	0.0%
21	Loren Lindsey		00:47	0-0	0-0	0-0	0	0	0	0	0	0	0	0	0	0	0	-2	FT%	1-2	50%
22	Avery Hughes		00:47	0-0	0-0	0-0	0	0	0	1	0	0	0	0	0	0	0	-2	GM FG%	25-59	42.4%
Tear	n						1	2	3			0		0					3PT%	8-30	26.7%
Tota	ls			25-59	8-30	11-16	7	34	41	14	16	69	13	14	9	4	0	16	FT%	11-16	68.8%
						-				_	_		_	_	_	Eaul	s::N	_			ounds: 3. 2

		Points from	KSTATE	ARK	Period	bv	Perio	nd S	cori	na
(1 <sup>st</sup> 8:00)	24 (3 <sup>rd</sup> 1:02)	Turnovers	4	10						
2 <sup>nd</sup> 4:59)	9(2 <sup>nd</sup> 2:48)	Paint	14	30			_		Ė	
	1	Second Chance	6	7	KSIAIE	13	13	15	12	53
	3	Fast Breaks	7	6	ADV	15	00	04	7	69
04:40	31:40	Bench	10	6	Ann	15	23	24	/	69
(	2 <sup>nd</sup> 4:59)	1st 8:00) 24 (3 <sup>rd</sup> 1:02) 2 <sup>nd</sup> 4:59) 9(2 <sup>nd</sup> 2:48) 1 3	Side   Side	St   St   St   St   St   St   St   St	State   Stat	1 <sup>st</sup>   8:00  24 (3 <sup>rd</sup>   1:02)   Period   Period	15 8:00  24 (3rd 1.02)   10   10   10   10   10   10   10   1	15 8:00  24 (375 1:02)   Points from KSTATE ARK   Point 54 (375 1:02)   Point 54 (375	15 8:00  24 (37d 1:02)   Points from   KSTATE ARK   Period by Period SV   Pe	15 <sup>1</sup> 8:00  24 (3 <sup>rd</sup> 1:02)   Points from KSTATE   ARK   Period by Period Score   150 (3 <sup>rd</sup> 1:02)   Points from KSTATE   ARK   Period by Period Score   151 (2 <sup>rd</sup> 3 <sup>rd</sup> 4 <sup>rd</sup> 1:02   Paint   14   30   Second Chance   6   7   3   Fast Breaks   7   6   ARK   15   23   24   7     ARK   15   23   24   7

tes:2022 U.S. Virgin Islands Paradise Jam Women's Basketball Tournament. PRESENTED BY BASKETBALL TRAVELERS ◆







| Biggest lead | 0 (1st 10:00) | 27 (3rd 4:18) | Best Scoring Run | 6(4th 5:38) | 9(2nd 2:54) | 0 (1st 10:00) 27 (3rd 4:18)

Lead Changes
Times Tied
Time with Lead 00:00

Official Basketball Box Score - Final **Troy at Arkansas** 12/01/22 Bud Walton Arena, Fayetteville 2022-23 Women's Basketball

Troy -	· 70	_	Re	cord: 3-	4																	
				FG	3P	FT	Re	bou	ınds	Fo	uls	TP	۸.	то	ст	Blo	cks	+/-		Shootii	ng By Pe	riod
NO.	Name		Min	M-A	M-A	M-A	OR	DR	TOT	PF	FD	11-	AS	10	31	BS	BA	+/-	1 <sup>st</sup>	FG%	6-14	42.9%
10	Tai'Sheka Porchia	F	24:52	3-10	0-0	4-5	1	4	5	1	3	10	1	3	1	1	1	-1		3PT%	4-7	57.1%
11	Ja'Mia Hollings	F	24:28	4-9	0-1	0-0	3	5	8	2	0	8	1	3	1	0	0	-24		FT%	1-3	33.3%
3	Makayia Hallmon	G	25:13	9-23	4-7	3-4	0	1	1	3	2	25	1	1	1	0	0	-17	2 <sup>nd</sup>	FG%	3-23	13.0%
5	Jada Walton	G	21:37	4-13	2-5	0-1	4	0	4	1	2	10	2	1	0	0	0	-16		3PT%	0-4	0.0%
22	Sharonica Hartsfield	G	15:32	0-2	0-2	4-6	2	0	2	5	4	4	1	2	0	0	0	-11		FT%	1-2	50%
12	Nia Daniel		13:55	1-4	0-2	0-0	2	2	4	0	0	2	0	1	0	1	0	2	3 <sup>rd</sup>	FG%	7-19	36.8%
20	Janeen Camp		15:47	1-5	0-0	1-2	3	7	10	4	2	3	0	5	1	2	1	-9	ľ	3PT%	1-4	25.0%
4	Jashanti Simmons		08:13	0-1	0-0	0-0	1	2	3	2	0	0	1	0	0	0	0	1		FT%	5-9	55.6%
0	Gabbi Cartagena		14:26	1-4	0-3	1-1	1	1	2	1	2	3	0	0	0	0	0	5	4th	FG%	9-21	42.9%
1	Mary Delgado		13:33	2-3	1-1	0-0	0	1	1	3	1	5	3	2	1	0	0	-2	-	3PT%	2-7	28.6%
21	Ke'Ajia Williams		10:44	0-0	0-0	0-0	1	3	4	2	0	0	0	0	0	1	0	1		FT%	6-7	85.7%
23	Shaniah Nunn		06:52	0-2	0-1	0-2	1	2	3	0	1	0	0	2	0	0	1	-6	GM	FG%	25-77	32.5%
31	Jamila Nansikombi-Gunt	er	04:48	0-1	0-0	0-0	1	0	1	0	0	0	0	0	0	0	0	-8		3PT%	7-22	31.8%
Tean	n						4	1	5			0		1					1	FT%	13-21	61.9%
Tota	ls			25-77	7-22	13-21	24	29	53	25	17	70	10	21	5	5	3	-17	_	Dead	Ball Rebo	unds: 4, 3

Taabalaal	Faula-Casala	2 <sup>nd</sup> 3·25Hallmon	4tho.os

		cord: 9	_	_	_	_				_	_								
		FG	3P	FT	Re	bou	ınds	Fo	uls	TP	48	то	ст	Blo	cks	+/-	Shooti	ng By Pe	riod
Name	Min	M-A	M-A	M-A	OR	DR	TOT	PF	FD	١	70		٥.	BS	BA	<b>-</b> /-	1st FG%	9-15	60.0%
rynn Barnum F	19:10	8-9	0-1	2-2	3	5	8	1	2	18	2	1	2	0	0	12	3PT%	3-9	33.3%
Saylor Poffenbarger G	24:18	3-8	1-4	2-2	0	3	3	1	3	9	5	3	0	1	0	1	FT%	6-7	85.7%
Samara Spencer G	27:47	8-15	3-8	0-3	0	3	3	1	4	19	6	3	1	0	2	26	2 <sup>nd</sup> FG%	5-16	31.3%
Chrissy Carr G	25:43	5-14	2-9	2-2	1	2	3	2	1	14	0	0	1	0	0	23	3PT%	3-12	25.0%
Makayla Daniels G	25:36	2-6	2-6	4-4	0	3	3	4	7	10	4	3	3	0	0	10	FT%	4-4	100%
Rylee Langerman	15:55	0-2	0-2	1-2	1	4	5	2	2	1	3	2	0	0	0	20	3rd FG%	9-19	47.4%
ersey Wolfenbarger	20:46	4-7	3-5	0-2	2	1	3	1	1	11	0	0	1	2	0	9	3PT%	4-10	40.0%
Maryam Dauda	20:50	0-6	0-1	0-0	0	7	7	4	1	0	0	1	0	0	2	5	FT%	1-4	25%
mrie Ellis	08:42	0-2	0-1	1-2	0	0	0	1	1	1	0	0	0	0	1	-10	₄th FG%	8-20	40.0%
Carley Johnson	05:38	0-0	0-0	0-0	1	0	1	0	0	0	0	0	0	0	0	-4	3PT%	1-6	16.7%
lvery Hughes	03:22	1-1	0-0	2-2	0	0	0	0	1	4	0	0	0	0	0	-6	FT%	3-6	50%
oren Lindsey	02:13	0-0	0-0	0-0	0	0	0	0	0	0	0	0	0	0	0	-1	GM FG%	31-70	44.3%
					2	3	5			0		1					3PT%	11-37	29.7%
3		31-70	11-37	14-21	10	31	41	19	23	87	20	14	8	3	5	17	FT%	14-21	66.7%
					_	7.			F	.10		- ord	1.40	C	ala at	10.01	Dead	Rall Rahr	unde: 4
TROY	ARK		11-37	14-21	10	-	41 echn						-	-	_	_		14-21 Ball Reb	

Technical	Foule:Coach	3rd 1-43C 020	-b ∕thn·n1

			Tec	hnical	11	Fouls:C	oac	h 3ºº	1:43	Coa	ch 4
′	ARK	Points from	TROY	ARK	ı	Perio	d h	, Dor	hoi	Sco	rina
(00	27 (3 <sup>rd</sup> 4:18)	Turnovers	13	25							TOT
38)	9(2 <sup>nd</sup> 2:54)	Paint	20	40				_		Ė	
(	)	Second Chance	14	9		TROY	17	/	20	26	70
	3	Fast Breaks	17	20		ARK	07	17	00	00	87
1	38:50	Bench	13	17		ARK	21	17	2	20	0/





# Official Basketball Box Score - Final Oral Roberts at Arkansas 12/04/22 Bud Walton Arena, Fayettevile 2022-23 Women's Basketball

Officials: Katie Lukanich, Saif Esho, Eric Baker

				FG	3P	FT	Re	hou	nds	Fo	ule					Rin	cks		Shoot	ing By P	eriod
NO.	Name		Min	M-A	M-A	M-A			тот	-	FD	TP	AS	то	ST	BS	BA	+/-	1st FG%	6-23	26.1%
22	Ruthie Udoumoh	F	32:26	0-8	0-2	4-6	2	3	5	4	3	4	0	3	0	0	2	-34	3PT%	0-7	0.09
32	Tirzah Moore	F	32:17	7-12	0-0	2-2	5	6	11	3	3	16	0	1	0	2	3	-40	FT%	4-6	66.79
2	Hannah Cooper	G	38:07	7-19	0-1	1-3	0	3	3	4	3	15	4	4	4	0	4	-36	2 <sup>nd</sup> FG%	7-15	46.79
11	Ariel Walker	G	24:06	4-11	1-5	4-6	3	2	5	2	4	13	0	1	2	0	0	-20	3PT%	1-5	20.09
14	Delaney Nix	G	25:41	1-8	0-7	0-0	0	3	3	1	0	2	1	0	0	0	0	-21	FT%	6-8	759
20	Lauren Ramey		16:29	1-6	0-5	0-0	0	3	3	0	0	2	0	0	0	1	0	-9	3rd FG%	4-20	20.09
30	Sara Rodrigues		19:51	1-4	1-3	3-4	0	4	4	3	3	6	1	1	0	0	0	0	3PT%	0-9	0.09
23	Talia Pogi		09:10	0-3	0-3	0-0	0	1	1	1	0	0	0	1	0	0	0	-12	FT%	2-5	409
1	Maggie Sockey		01:53	0-0	0-0	0-0	0	0	0	1	0	0	0	1	0	0	0	2	4th FG%	4-13	30.89
Tear	n						2	4	6			0		1					3PT%	1-5	20.09
Tota	ls			21-71	2-26	14-21	12	29	41	19	16	58	6	13	6	3	9	-34	FT%	2-2	1009
													Te	echn	ical	Fou	ls::N	ONE	GM FG%	21-71	29.69
																			3PT%	2-26	7.79
																			FT%	14-21	66.79

Arkar	nsas - 92		Re	cord: 10	)-O																	
				FG	3P	FT	Re	bou	nds	Fo	uls	Ŧ	AS	τ0	СТ	Blo	cks	+/-	Г	Shooti	ng By Pe	eriod
NO.	Name		Min	M-A	M-A	M-A	OR	DR	тот	PF	FD	IP	AS	10	31	BS	ВА	+/-	1	st FG%	6-16	37.59
4	Erynn Barnum	F	19:43	3-5	0-0	0-0	2	3	5	3	0	6	4	1	0	1	0	14		3PT%	3-9	33.39
0	Saylor Poffenbarger	G	26:09	5-11	1-3	3-4	0	13	13	4	5	14	5	0	0	1	0	35		FT%	7-10	709
2	Samara Spencer	G	30:40	10-17	6-8	6-12	1	1	2	1	6	32	3	2	3	1	0	36	2	nd FG%	7-23	30.49
24	Jersey Wolfenbarger	G	32:30	2-5	0-2	5-5	3	9	12	1	3	9	1	2	0	4	0	29		3PT%	1-8	12.59
34	Chrissy Carr	G	35:04	6-17	3-12	0-0	1	4	5	2	1	15	1	2	0	0	0	33		FT%	4-6	66.79
11	Rylee Langerman		16:32	1-4	0-2	1-2	3	2	5	2	1	3	1	0	2	0	0	5	3	rd FG%	13-17	76.59
30	Maryam Dauda		22:08	5-11	0-3	0-0	3	5	8	3	0	10	1	0	0	2	1	14	Т	3PT%	4-6	66.79
55	Emrie Ellis		08:33	1-3	0-0	0-0	0	1	1	0	1	2	0	0	0	0	1	4		FT%	2-4	509
22	Avery Hughes		03:52	0-0	0-0	1-2	0	0	0	0	1	1	0	1	0	0	0	1	4	th FG%	7-18	38.99
20	Karley Johnson		02:43	0-1	0-0	0-0	0	0	0	0	1	0	0	0	0	0	1	1	-	3PT%	2-7	28.69
21	Loren Lindsey		02:06	0-0	0-0	0-0	0	0	0	0	0	0	0	0	0	0	0	-2		FT%	3-5	609
Tear	n						2	4	6			0		0					d	M FG%	33-74	44.69
Tota	ıls			33-74	10-30	16-25	15	42	57	16	19	92	16	8	5	9	3	34	Т	3PT%	10-30	33.39
													Te	chni	ical	Foul	s::N	ONE		FT%	16-25	64.09

	ORU	ARK									
D'			Points from	ORU	ARK	Perio	od b	y Pe	riod	Sco	ring
Biggest lead	2 (1 <sup>st</sup> 9:14)	36 (4 <sup>th</sup> 2:06)	Turnovers	7	15		1st	2nd	3rd	4th	TOT
Best Scoring Run	6(2 <sup>nd</sup> 3:18)	14(4 <sup>th</sup> 8:21)	Paint	36	42						
Lead Changes		3	Second Chance	10	10	ORU	16	21	10	11	58
Times Tied		1	Fast Breaks	13	20	ARK		19	32	19	92
Time with Lead	01:14	37:53	Bench	8	16	AHK	22	19	32	19	92

32 - Social | @RazorbackWBB

#### TV/RADIO CHART





# Saylor Poffenbarger

R-Fr. | G | TR | 6-2 Middletown, Md. | UConn Major: Recreation & Sport Management

Samara Spencer

	GP-GS	PPG	RPG	APG	MPG
Season	10-10	8.6	7.6	2.7	30.0
Career	22-10	4.2	3.6	1.2	15.1

MPG

Back-to-back SEC Freshman of the Week

Had first career double-double vs. ORU with 14p, 13r Logged career-high 15 points vs. Clemson & six assists vs. K-State Transferred to Arkansas in the winter of 2022

ONE

No. 2 in def. rebounds/gm (6.8) and 9 in rebounds in SEC Enrolled early at UConn in Jan. 2021 Won gold at the 2019 FIBI Americas U16 Championship

Logged career-high 32 points w/ 6 3-pointers on her b-day vs. ORU Had 12.0 PPG, 5.7 RPG, 4.0 APG & 2.3 SPG at Paradise Jam No. 2 in FG attempts, 4 in assists/gm, 8 in scoring and 14 in FG percentage in the SEC, and 27th in total assists in the NCAA Named SEC Freshman of the Year, first for Arkansas since 2009 Won SEC Freshman of the Week four times last season Led St. Thomas to state title as a senior



# So. | G | 1L | 5-7 Fort Lauderdale, Fla. | St. Thomas Aquinas Major: Recreation & Sport Management Erynn Barnum

R-Sr. | F | 3L | 6-2 Little Rock, Ark. | Little Rock Central Major: Recreation & Sport Management

	GP-GS	PPG	RPG	APG	MPG
Season	10-10	15.8	7.6	1.5	23.6
Career	87-20	7.8	4.8	0.6	15.9

15.3

13.0

4.5 4.5 30.3

3.9 3.4 30.1

10-10

41-37

Season

Career

Logged 18 points & eight boards vs. Troy and four assists vs. ORU Katrina McClain Preseason Watch List choice Averaged 12.7 PPG and 6.7 RPG w/ 10 steals at Paradise Jam Had career-high 27 points w/ 8 boards vs. Tulsa Leading SEC in FG percentage (674), seventh in scoring, ninth in rebounds and 14th in steals, while No. 7 in FG percentage nationally Longest tenured Razorback



# Rylee Langerman

Jr. | G | 2L | 5-9 Norman, Okla. | Christian Heritage Major: Biology

		GP-GS	PPG	RPG	APG	MPG
S	eason	10-0	4.1	3.0	0.8	18.7
С	areer	55-7	2.9	3.0	0.8	16.2

Pulled down five rebounds vs. Troy and ORU

Foliate down live rebounds s. Troy and o RO Logged 10 points, five rebounds and four steals vs. Tulsa Finding her shot with five 3-pointers this season Has been involved in several tie ups that have been big in games Appeared in all 32 games last season Dominated vs. Mizzou for career-high 17 points (5-for-6 from 3-point) Averaged 3.2 points and 3.7 rebounds per game last season



# Sasha Goforth

R-So. | G | 1L | 6-1 Fayetteville, Ark. | Oregon State Major: Human Development and Family Sciences

		GP-GS	PPG	RPG	APG	MPG
	Season	N/A	N/A	N/A	N/A	N/A
Γ	Career	52-52	11.5	4.3	1.5	29.5

Won't see the floor this season, as she will be redshirting Only Hog to start all 32 games last season

One of four players who averaged double digits in scoring, logging 11.5 points and 4.8 boards per game Led the team with 66 blocks, third most in program history

Highly recruited player out of Fayetteville HS, No. 7 nationally



# Ashlyn Sage

R-Fr. | G | 1L | 6-2 Weatherford, Okla. | Weatherford Major: Psychology

	GP-GS	PPG	RPG	APG	MPG
Season	N/A	N/A	N/A	N/A	N/A
Career	15-0	1.2	0.8	0.1	5.2

Won't play in 2022-23

Started out collegiate career with a bang, going 2-of-2 from beyond the arc for six points vs. Tarleton State

Played 15 games off the bench, seven of those SEC games

No. 84 overall recruit in Premier Basketball's 2021 rankings



# Karley Johnson

Fr. | G | FR | 5-9 Mustang, Okla. | Mustang Major: Undecided

	GP-GS	PPG	RPG	APG	MPG
Season	6-0	0.2	0.3	0.2	3.4
Career	6-0	0.2	0.3	0.2	3.4

Only signee in fall class

Scored first collegiate point off FT at Little Rock Made collegiate debut vs. UCA and has appeared in six games

Tabbed a 2022 McDonald's All-American nominee

As a senior at Mustang HS, averaged 12.3 points, 4.3 rebounds and 3.1 assists per game



# Loren Lindsey

Fr. | G | FR | 5-11 Fayetteville, Ark. | Fayetteville Major: Finance

	GP-GS	PPG	RPG	APG	MPG
Season	5-0	0.0	0.0	0.0	2.2
Career	5-0	0.0	0.0	0.0	2.2

Local standout player out of Fayetteville HS

Made collegiate debut versus UCA and has played in five games Tabbed to the All-Conference 6A West All-Defensive Team

Named Northwest Arkansas Democrat Gazette Player of the Week

Led team to state semifinals in 2020 with 55-53 win, and the championship game was not played due to Covid-19



# Avery Hughes

Sr. | G | 3L | 5-7 Bentonville, Ark. | Bentonville Major: Nursing

	GP-GS	PPG	RPG	APG	MPG
Season	5-0	1.4	0.0	0.2	3.3
Career	40-0	1.0	0.1	0.3	3.7

Scored in her third game this year with a free throw vs. ORU Logged season-high four points in three minutes against Troy Former walk-on, earned a scholarship prior to 2021-22 season

Expect more minutes played by Hughes this season Appeared in 12 games last season

Bentonville HS's second leading scorer



# Jersey Wolfenbarger

So. | F | 1L | 6-5 Fort Smith, Ark. | Northside Major: Psychology

	GP-GS	PPG	RPG	APG	MPG
Season	10-1	4.8	4.4	0.3	17.2
Career	40-24	6.8	4.4	0.9	21.0

Earned first start vs. ORU w/ 9 points, 12 boards and 4 blocks Had season-high 11 points (3-of-5 from 3-point) w/ two blocks vs. Troy Logged seven points and seven boards in opener at UAPB Named to SEC All-Freshman Team

Recorded two double-doubles as a freshman, started in all SEC games No. 7 overall recruit and No. 1 wing player in the ESPN HoopGurlz 2021 recruiting rankings at the time of her signing



# Maryam Dauda

R-Fr. | F | FR | 6-4 Bentonville, Ark. | Bentonville Major: International Business

	GP-GS	PPG	RPG	APG	MPG	
Season	10-0	5.0	4.6	0.6	16.0	
Career	1909	5.0	4.6	0.6	16.0	

Sat out during 2021-22 season recovering from ACL injury Logged double-digits for second time of her young career with 10 points and a career-high eight boards vs. ORU Logged 10 points and five rebounds off the bench vs. UCA

13th-ranked player and top post player in the ESPN HoopGurlz 2021 recruiting class at her time of signing

Consensus five-star recruit and McDonald's All-American



# Chrissy Carr

R-Sr. | G | TR | 6-1 Eden Prairie, Minn. | Syracuse Major: Operations Management

Season         10-10         12.8         4.6         0.3         26.5           Career         125-123         11.5         3.8         1.3         29.4	•		GP-G5	PPG	KPG	APG	MPG
Career 125-123 11.5 3.8 1.3 29.4		Season	10-10	12.8	4.6	0.3	26.5
		Career	125-123	11.5	3.8	1.3	29.4

Coming off four double-digit scoring games, 15 points vs. ORU
 Named to Paradise Jam All-Tournament Team with 14.7 points and 5.0 rebounds per game

Racked five 3's vs. Clemson & led w/ 18 vs. K-State (former team)
 Logged season-high 22 points at Little Rock
 Tied for second in 3-pointers per game (2.4) in SEC
 Across five seasons, has started in all but two games in her career

# Makayla Daniels

Sr. | G | 3L | 5-8 Frederick, Md. | Frederick Major: Recreation & Sport Management

	GP-GS	PPG	RPG	APG	MPG
Season	9-9	13.3	4.7	3.2	27.1
Career	97-97	11.7	3.4	2.5	27.1

•	Sat out vs. Troy
•	No. 6 in steals, 7 in free throw percentage (.750) & 12 in assists in SEC

No. 6 in steals, 7 in free throw percentage (7.50) & 12 in assists in sec.
 All-SEC Preseason Second Team choice
 Tabbed Paradise Jam Reef Tournament MVP after tallying 17.3 points, 5.7 rebounds, 2.7 assists and 2.0 steals per game
 Leading returning scorer (14.0) and rebounder (5.3) from 2021-22 team
 No. 25 all-time career scorer at Arkansas (1,134)
 Only player on roster to start in all collegiate game appearances



# **Emrie Ellis**

So. | F | 1L | 6-3 Vanoss, Okla. | Vanoss Major: Exercise Science

	GP-GS	PPG	RPG	APG	MPG
Season	8-0	1.0	1.3	0.0	8.9
Career	35-0	2.5	1.9	0.4	10.4

	orny player orrioster to start in an coneglate game appearances
•	A part of the rotation, logging season-high five points at Little Rock

Coming off 8+ minutes and a field goal vs. ORU Played in 27 games during her freshman season Her five blocks vs. UAPB in 2021 was most by a freshman Hog Had 11 points and five boards in 27 minutes vs. Auburn last year

No. 48 overall recruit in ASGR's 2021 recruiting rankings





Sixth season, 10th overall Alma Mater: Arkansas '93

Career: 204-105 (10th)
AR: 106-64 (6)
Off to the best start in his collegiate coaching career
Passed 100 wins at Arkansas

and 200 in his career · Proud Arkansas native







Social | @RazorbackWBB - 33





Saylor Poffenbarger R-Fr. | 6-2 | G Middletown, Md.



Samara Spencer So. | 5-7 | G Fort Lauderdale, Fla.



**Erynn Barnum** R-Sr. | 6-2 | F Little Rock, Ark.



Rylee Langerman Jr. | 5-9 | G Norman, Okla.



Sasha Goforth Jr. | 6-1 | G Fayetteville, Ark.



Ashlyn Sage So. | 6-2 | G Weatherford, Okla.



**Karley Johnson**Fr. | 5-9 | G
Mustang, Okla.



Fr. | 5-11 | G Fayetteville, Ark.



Avery Hughes
Sr. | 5-7 | G
Bentonville, Ark.



**Jersey Wolfenbarger** So. | 6-5 | G/F Fort Smith, Ark.



Maryam Dauda R-Fr. | 6-4 | F Bentonville, Ark.



Chrissy Carr R-Sr. | 6-1 | G Eden Prairie, Minn.



**Makayla Daniels** Sr. | 5-9 | G Frederick, Md.



Emrie Ellis So. | 6-3 | F Vanoss, Okla.



**Mike Neighbors** Head Coach Sixth Season



**Todd Schaefer** Associate Head Coach Sixth Season



Pauline Love
Assistant Coach
Sixth Season



**Lacey Goldwire**Assistant Coach
Fourth Season



**Amber Shirey**Director of Operations



**Jayci Stone**Director of SA Development



**Jeff Brazil**Special Assistant to the HC



Simone Rush Head Athletic Trainer