

RAZORBACKS

2022-23 Women's Basketball Game Notes

Kylie Magar | Assistant Director, Communications E: kmagar@uark.edu | ArkansasRazorbacks.com

2022-23 SCHEDULE

Date	Opponent	Time	TV/RESULT
Nov. 2	vs. UAFS (exhibition)	7 PM	W. 92-62
Nov. 7	at UAPB	6 PM	W. 70-50
Nov. 11	Central Arkansas	10:30 AM	W. 72-34
Nov. 14	Tulsa	7 PM	W, 79-70
Nov. 17	Kent State	7 PM	W. 80-59
Nov. 20	at Little Rock	1 PM	W. 93-49
Nov. 24	Northern Arizona\$	5:45 PM	W, 82-73
Nov. 25	Clemson\$	8 PM	W, 76-62
Nov. 26	No. 25 Kansas State\$	8 PM	W, 69-53
Dec. 1	Troy	7 PM	W, 87-70
Dec. 4	Oral Roberts	2 PM	W, 92-58
Dec. 8	Lamar	7 PM	W, 63-50
Dec. 11	Arkansas State	3 PM	SECN
Dec. 17	at Creighton	1 PM	FloHoops
Dec. 20	Oregon+	3 PM	FloHoops
Dec. 21	Ohio State or USF+	3/5:30 PM	FloHoops
Dec. 29	LSU*	6 PM	ESPN2/SECN
Jan. 1	at Kentucky*	1 PM	SECN+
<u>Jan. 5</u>	Florida*	7 PM	SECN+
<u>Jan. 8</u>	at Missouri*	2 PM	SECN+
Jan. 16	Vanderbilt*	6 PM	SECN
Jan. 19	at LSU*	8 PM	SECN
Jan. 22	at South Carolina*	2 PM	ESPN2/SECN
Jan. 26	Alabama*	6 PM	SECN
Jan. 29	Ole Miss*	4 PM	SECN
Feb. 5	at Auburn*	2 PM	SECN
Feb. 9	at Vanderbilt*	8 PM	SECN
Feb. 12	Missouri*	2 PM	SECN+
Feb. 16	Tennessee*	6 PM	SECN
Feb. 19	at Georgia*	11 AM	ESPN2/SECN
Feb. 23	at Mississippi State*	8 PM	SECN
Feb. 26	Texas A&M*	11 AM	ESPN2/SECN

- *-SEC Contest
- $\mbox{\$-Paradise}$ Jam (St. Thomas, U.S. Virgin Islands)
- +-San Diego Invitational (San Diego, Calif.)

FOLLOW, WATCH & LISTEN







@RAZORBACKWBB

TV· SFCN

On the Call: Tyler Denning and Holly Warlick

Razorback Sports Network from Learfield (Radio)

Phil Elson – http://143.223.155.160/audio Fayetteville – KOSM-FM-92.1 /// KYNG-AM – 1590* Fort Smith – KFPW-AM-1230 /// KHGG-AM-1580

12 ARKANSAS VS. ARKANSAS STATE | BUD WALTON ARENA | DEC. 11 | SECN

Arkansas Razorbacks







Arkansas State Red Wolves

Record	
Rogers' Record vs. UofA	0-0

LAST STARTING 5



#2 SAMARA SPENCER So. | G | 5-7 | Fort Lauderdale, Fla. PPG RPG APG MPG 15.5 4.1 4.5 30.6



#24 JERSEY WOLFENBARGER

 So. | G | 6-5 | Fort Smith, Ark.

 PPG
 RPG
 APG
 MPG

 4.7
 4.5
 0.3
 18.6



#O SAYLOR POFFENBARGER

R-FR. | F | 6-2 | Middletown, Md. PPG RPG APG MPG 9.4 8.0 2.7 30.7



#34 CHRISSY CARR

R-Sr. | G | 6-1 | Edern Prairie, Minn. PPG RPG APG MPG 13.3 4.4 0.3 27.3



#4 ERYNN BARNUM

R-Sr. | F | 6-2 | Little Rock, Ark.

PPG RPG APG MPG
14.8 8.0 1.6 24.5

SNAPSHOT:

- → Logged eighth double-digit scoring game with 17 points vs. Lamar
- → Registered career-high 32 points vs. Oral Roberts
- ightarrow No. 5 in assists and 8 in scoring in SEC, and No. 3 in FT attempts in NCAA
- → Tabbed the 2022 SEC Freshman of the Year

SNAPSHOT:

- → Coming off 4 pts, 6 rbds and 3 blks vs. Lamar
- → Stuffed the stat sheet vs. ORU with 9 pts, 12 rbds and 4 blks
- → Earned back-to-back starts
- → 2022 SEC All-Freshman Team recipient

SNAPSHOT:

- → Coming off back-to-back double-doubles, logging 17 points and 12 boards vs. Lamar
- → Back-to-back SEC Freshman of the Week honoree
- → Has tallied 5+ assists in three of last four games
- → No. 2 in def. RPG & No. 7 in rebounding in the SEC

SNAPSHOT:

- → Led game with 18 points vs. Lamar
- → Second in 3-ptrs/gm (2.55) and 3-pt.% (.346) in SEC
- ightarrow Averaged 14.7 PPG and 5.0 RPG at the Paradise Jam where she was an All-Tournament choice
- → Leads team with 28 triples

SNAPSHOT:

- → Tallied eight rebounds vs. Lamar
- → Katrina McClain Preseason Watch List
- → Leads SEC in FG% (.667), 10th in scoring and ninth in rebounds per game
- → Seventh in FG% and 17th FT attempts in NCAA











NEIGHBORHOOD WATCH

- → Arkansas women's basketball is a nationally ranked team, coming in at No. 21in the week five AP Poll and No. 22 in the WBCA Coaches Poll, which is the first time the program has been ranked since the 2020-21 season
- → The Razorbacks are 11-0, which continues to be the best start in the Mike Neighbors era at Arkansas and best for the program since 2013 (when that team started the year 13-0) → Following a few upsets on Thursday, Arkansas is now one of 13 remaining undefeated teams in the country
- → The team's 11 wins is tied with Virginia for the most in the country
- → Arkansas is one of three unbeaten teams in the SEC (South Carolina and LSU the other two)
- → For just the fourth time in program history, the Razorbacks have started a season 11–0 (2007: 15–0 start, 2010: 11–0 start, 2013: 13–0 start)
- → Arkansas scored a season-low 63 points in their 63–50 win over Lamar, but was locked in on defense to hold the Cardinals to just 17 points on 17.2 percent shooting from the field in the second half
- → The team has continued to show how any player one through five on the court can get hot at any minute, as four players are averaging double-digits in scoring
- → **Samara Spencer** is the team's leading scorer with 15.5 points per game. She has also racked up 49 assists, with her 4.5 assists per game being the fifth most in the SEC
- → Saylor Poffenbarger attacks the glass like nobody's business, leading the team with 8.0 rebounds per game with three 10+ rebound games. She also leads the team in blocks (14) → Erynn Barnum and Makayla Daniels tie for the most steals on the team with 19. Both
- are averaging double digits in scoring with 14.8 points and 13.3 points per game, respectively

 Carr is the fourth Razorback in double digits in scoring with 13.3 points per game, while leading the team with 28.3—pointers. She is one of the best outside shooters in the SEC, second in both 3—pointers per game (2.55) and 3—point percentage (3.346)
- → Barnum's field goal percentage continues to lead the SEC at .667
- → Arkansas leads the SEC in defensive rebounding percentage, which is probably the most impressive stat the team leads the league in, holding a .766 percentage

 → The team is also leading the SEC in 3-pointers per game (8.3), 3-point attempts per game (26.5) and free throw attempts per game (28.45)
- → Nobody in the country gets to the free throw line like the Razorbacks, as the team is leading the country in free throw attempts per game
- → **Neighbors'** teams in the past few years have not been known for rebounding the ball effectively, but that has changed, as the Razorbacks have outrebounded opponents in 10 of 11 games. The team's 33.5 defensive rebounds per game is the third most in the country → Head coach **Neighbors** earned his 200th win in late November at the Paradise Jam in the
- Virgin Islands versus Northern Arizona (W, 82-73) and surpassed 100 wins at Arkansas following the team's 80-59 win over Kent State
- → With **Neighbors** in charge, the Hogs are coming off back—to—back NCAA Tournament appearances (should be back—to—back—to—back had the COVID—19 pandemic have not cancelled the 2020 tournament) and four consecutive winning seasons. **Neighbors** also has the most wins of any collegiate coach with 10 years of experience
- → The Razorbacks were projected to finish fourth in the SEC Preseason Media Poll and tied for fifth in the SEC Preseason Coaches Poll. **Daniels** represents Arkansas on the Preseason Second Team (Coaches poll)

HEADLINERS

- → Arkansas is now down to being one of 13 undefeated teams in the country
- ightarrow Nobody among NCAA Division I teams has more wins than Arkansas and Virginia with 11
- → Sunday's game against Arkansas State wraps up the Razorbacks' four-game homestand. Arkansas is currently on a six-game winning streak at home
- → With a win, Arkansas will begin the year 12-0 for the first time since 2013 and third time in program history
- \rightarrow Árkansas is looking to improve to 11-0 against in-state schools since the 40+-year ban was lifted in 2020
- → The two in-state schools will play each other inside of Bud Walton Arena for the first time ever
- → The Razorbacks are playing a game as a ranked team for the first time since winter 2021

SCOUTING ARKANSAS STATE ABOUT THE RED WOLVES

- → The Red Wolves are an even 4–4 coming into Sunday's game in Fayetteville
- → Arkansas State has won four of their last six games, highlighted by dropping 100 points at McNeese State (W, 102–83) and taking down Utah State (W, 63–57)
- → Mizzou transfer Izzy Higginbottom leads the Red Wolves with 15.4 points per game, along with 37 assists and 18 steals

 → Leilani Augmon pulls down 8.0 rebounds per game to lead the team

 → Arkansas State was projected to finish ninth in the Sun Belt among 14 teams

 → Manager Botton was picked to the Processon All-Sun Belt First Toam, while Lauryn

- → **Keya Patton** was picked to the Preseason All-Sun Belt First Team, while **Lauryn Pendleton** was chosen to the Third Team. Last season, **Patton** led the team with 14.3 points per game and **Pendleton** tallied 11.3 points per game along with 37 assists and 31 stelas → The Red Wolves finished last season 12–16, 5–9 in the Sun Belt. Arkansas State lost to

BENCHMARK PERFORMANCES

10+ POINTS	19-20	20-21	21-22	22-23	тот
Makayla Daniels	12	19	19	6	56
Samara Spencer	-	-	20	7	27
Erynn Barnum	4	9	6	7	26
Jersey Wolfenbarger	-	-	12	1	13
Chrissy Carr	-	-	-	7	7
Saylor Poffenbarger	-	-	-	5	5
Rylee Langerman	-	0	1	1	2
Maryam Dauda	-	-	-	2	2
Emrie Ellis	-	-	11	0	11
20+ POINTS	19-20	20-21	21-22	22-23	тот
Makayla Daniels	2	1	5	1	9
Samara Spencer	-	-	3	2	5
Erynn Barnum	0	0	00	2	2
30+ POINTS	19-20	20-21	21-22	22-23	тот
Makayla Daniels	0	0	2	0	2
Samara Spencer	-	-	0	1	1
·				•	
5+ 3-POINTERS	19-20	20-21	21-22	22-23	TOT
	1	0	_1	0	2
Chrissy Carr	-	-	-	_1	1
Rylee Langerman	-	0	_1	0	1
Samara Spencer	-	-	_1	0	1
50% FG (8 ATT.)	19-20	20-21	21-22	22-23	тот
Makayla Daniels	4	3	10	3	20
Ervnn Barnum	3	6	3	5	17
	-	-	8	4	12
Jersey Wolfenbarger	-	-	6	0	6
Saylor Poffenbarger	-	-	-	2	2
Chrissy Carr	-	-	-	1	1
	-	0	1	0	1
10+ REBOUNDS	19-20	20-21	21-22	22-23	тот
	1	1	1	1	4
Saylor Poffenbarger	-	-	-	2	2
Jersey Wolfenbarger	-	-	2	1	3
Makayla Daniels	0	0	1	0	1
Rylee Langerman	-	0	1	0	1
Nyice Earliger man					
15+ REBOUNDS	19-20	20-21	21-22	22-23	тот
	19-20 19-20	20-21	21-22	22-23	тот
5+ ASSISTS				22-23	
5+ ASSISTS Makayla Daniels	19-20	20-21	21-22	22-23	тот
5+ ASSISTS Makayla Daniels Samara Spencer	19-20 3	20-21	21-22	22-23	TOT
5+ ASSISTS Makayla Daniels Samara Spencer Saylor Poffenbarger	19-20 3 -	20-21 2 -	21-22 6 5	22-23 1 3	TOT 12 8
5+ ASSISTS Makayla Daniels Samara Spencer Saylor Poffenbarger 3+ BLOCKS	19-20 3 - - - 19-20	20-21 2 - - - 20-21	21-22 6 5 -	22-23 1 3 3 22-23	12 8 3
15+ REBOUNDS 5+ ASSISTS Makayla Daniels Samara Spencer Saylor Poffenbarger 3+ BLOCKS Erynn Barnum Lersey Wolfenbarger	19-20 3 - - 19-20 3	20-21 2 -	21-22 6 5 - 21-22 0	22-23 1 3 3 22-23	12 8 3
5+ ASSISTS Makayla Daniels Samara Spencer Saylor Poffenbarger 3+ BLOCKS Erynn Barnum Jersey Wolfenbarger	19-20 3 - - 19-20 3	20-21 2 - - - 20-21	21-22 6 5 - 21-22 0 2	22-23 1 3 3 22-23	12 8 3 TOT 5
5+ ASSISTS Makayla Daniels Samara Spencer Saylor Poffenbarger 3+ BLOCKS Erynn Barnum Jersey Wolfenbarger Emrie Ellis	19-20 3 - - 19-20 3 -	20-21 2 - - 20-21	21-22 6 5 - 21-22 0	22-23 1 3 3 22-23	12 8 3 TOT
5+ ASSISTS Makayla Daniels Samara Spencer Saylor Poffenbarger 3+ BLOCKS Erynn Barnum Jersey Wolfenbarger Emrie Ellis Saylor Poffenbarger	19-20 3 - - 19-20 3 - -	20-21 - - 20-21 1 - -	21-22 6 5 - 21-22 0 2 2	22-23 1 3 3 22-23 1 2 0	12 8 3 TOT 5 4 2 2 2
5+ ASSISTS Makayla Daniels Samara Spencer Saylor Poffenbarger 3+ BLOCKS Frynn Barnum Jersey Wolfenbarger Emrie Ellis Saylor Poffenbarger 5+ STEALS	19-20 3 - - 19-20 3 - - -	20-21 2 - - 20-21 1 - - - - -	21-22 6 5 - 21-22 0 2 2 -	22-23 1 3 3 22-23 1 2 0 2	TOT 12 8 3 TOT 5 4 2 2 2 TOT
5+ ASSISTS Makayla Daniels Samara Spencer Saylor Poffenbarger 3+ BLOCKS Erynn Barnum Jersey Wolfenbarger Ermie Efliis Saylor Poffenbarger 5+ STEALS Makayla Daniels	19-20 3 - - 19-20 3 - - - 19-20 4	20-21 2 - 20-21 1 - - - 20-21 1	21-22 6 5 - 21-22 0 2 2 - 2 2 1	22-23 1 3 3 22-23 1 2 0 2 22-23 0	TOT 12 8 3 TOT 5 4 2 2 TOT 6
5+ ASSISTS Makayla Daniels Samara Spencer Saylor Poffenbarger 3+ BLOCKS Erynn Barnum Jersey Wolfenbarger Emrie Ellis Saylor Poffenbarger 5+ STEALS Makayla Daniels Erynn Barnum	19-20 3 - - 19-20 3 - - -	20-21 2 - - - 20-21 1 - - - - - 1 0	21-22 6 5 - 21-22 0 2 2 - 2 2 -	22-23 1 3 3 22-23 1 2 0 2 22-23 0 1	TOT 12 8 3 3 TOT 5 4 2 2 TOT 6 3
5+ ASSISTS Makayla Daniels Samara Spencer Saylor Poffenbarger 3+ BLOCKS Erynn Barnum Jersey Wolfenbarger Emrie Ellis Saylor Poffenbarger 5+ STEALS Makayla Daniels Erynn Barnum Rylee Langerman	19-20 3 - - 19-20 3 - - - 19-20 4	20-21 2 - 20-21 1 - - - 20-21 1	21-22 6 5 - 21-22 0 2 2 2 - 2 1 2	22-23 1 3 3 22-23 1 2 0 2 2 2 2 2 0 1 0	TOT 12 8 3 3 TOT 5 4 4 2 2 TOT 6 6 3 1 1
5+ ASSISTS Makayla Daniels Samara Spencer Saylor Poffenbarger 3+ BLOCKS Erynn Barnum Lersey Wolfenbarger Emrie Ellis Saylor Poffenbarger 5+ STEALS Makayla Daniels Erynn Barnum Rylee Langerman	19-20 3 - - 19-20 3 - - - 19-20 4	20-21 2 - - - 20-21 1 - - - - - 1 0	21-22 6 5 - 21-22 0 2 2 - 2 2 -	22-23 1 3 3 22-23 1 2 0 2 22-23 0 1	TOT 12 8 3 3 TOT 5 4 2 2 TOT 6 3
5+ ASSISTS Makayla Daniels Samara Spencer Saylor Poffenbarger 3+ BLOCKS Erynn Barnum Lersey Wolfenbarger Emrie Ellis Saylor Poffenbarger 5+ STEALS Makayla Daniels Erynn Barnum Rylee Langerman Samara Spencer	19-20 3 	20-21 2 - - 20-21 1 - - 20-21 1 0 0	21-22 6 5 - 21-22 0 2 2 2 - 21-22 1 2 1	22-23 1 3 3 3 22-23 1 2 2 22-23 0 1 0 0 2	TOT 12 8 3 3 TOT 5 4 2 2 2 TOT 6 3 3 1 1 1 TOT
5+ ASSISTS Makayla Daniels Samara Spencer Saylor Poffenbarger 3+ BLOCKS Erynn Barnum Jersey Wolfenbarger Emrie Ellis Saylor Poffenbarger 5+ STEALS Makayla Daniels Erynn Barnum Rylee Langerman Samara Spencer DOUBLE-DOUBLES	19-20 3 	20-21 2	21-22 6 5 - 21-22 0 2 2 - 2 2 1 2 1	22-23 1 3 3 22-23 1 2 0 2 22-23 0 1 0 0 1	TOT 12 8 3 3 TOT 5 4 2 2 2 TOT 6 3 3 1 1 TOT 3
5+ ASSISTS Makayla Daniels Samara Spencer Saylor Poffenbarger 3+ BLOCKS Erynn Barnum Jersey Wolfenbarger Emrie Ellis Saylor Poffenbarger 5+ STEALS Makayla Daniels Erynn Barnum	19-20 3 	20-21 2 - - 20-21 1 - - 20-21 1 0 0	21-22 6 5 - 21-22 0 2 2 2 - 21-22 1 2 1	22-23 1 3 3 3 22-23 1 2 2 22-23 0 1 0 0 2	TOT 12 8 3 3 TOT 5 4 2 2 2 TOT 6 3 3 1 1 1 TOT

	Stat Compariso	า
<u>UA</u>		A-STATE
78.5	Scoring	73.4
57.1	Opp. Scoring	70.9
.430	FG %	411
.330	Def. FG%	411
.313	3-pt. %	291
8.3	3-pt./gm	6.4
.613	FT%	661
45.4	Reb./gm	42.6
13.5	Assists/gm	15.4
14.6	TO/gm	14.9
+3.3	TO Margin	+1.1
7.6	Steals/gm	8.8
4.3	Blocks/gm	3.1

Makayla Daniels



2022-23 SOUTHEASTERN CONFERENCE STANDINGS

				CON	NFERE	NCE ST	AND	INGS	,					
	CC	NFEREN	CE		_	C	OVERALI	•			-	AΡ	CO	ACHES
	W-L	Pct.	Н	Α	W-L	Pct.	Н	Α	N	Streak	vs T10	vs T25	vs T10	vs T25
Arkansas	0-0	.000	0-0	0-0	11-0	1.000	6-0	2-0	3-0	W11	1-0	0-0	0-0	0-0
LSU	0-0	.000	0-0	0-0	9-0	1.000	7-0	0-0	2-0	W9	0-0	0-0	0-0	0-0
South Carolina	0-0	.000	0-0	0-0	8-0	1.000	4-0	4-0	0-0	W7	1-0	3-0	1-0	3-0
Florida	0-0	.000	0-0	0-0	9-1	.900	6-0	1-1	2-0	W7	0-0	0-0	0-0	0-0
Missouri	0-0	.000	0-0	0-0	9-1	.900	5-0	2-0	2-1	W3	0-0	0-1	0-1	0-1
Kentucky	0-0	.000	0-0	0-0	7-1	.875	5-0	1-0	1-1	W3	0-0	0-1	0-0	0-1
Georgia	0-0	.000	0-0	0-0	9-2	.818	6-1	1-0	2-1	W1	0-1	0-1	0-0	0-1
Ole Miss	0-0	.000	0-0	0-0	7-2	.778	5-0	1-1	1-1	L1	0-0	0-1	0-0	0-1
Mississippi State	0-0	.000	0-0	0-0	7-2	.778	6-0	0-1	1-1	W2	0-0	0-0	0-0	0-1
Alabama	0-0	.000	0-0	0-0	6-2	.750	4-0	1-1	1-1	W4	0-0	0-1	0-0	0-1
Auburn	0-0	.000	0-0	0-0	6-2	.750	5-0	0-1	1-1	W3	0-1	0-1	0-1	0-1
Vanderbilt	0-0	.000	0-0	0-0	7-5	.583	4-2	3-1	0-2	W1	0-0	0-1	0-0	0-1
Tennessee	0-0	.000	0-0	0-0	5-5	.500	4-2	0-1	1-2	W1	0-1	0-3	0-1	0-3
Texas A&M	0-0	.000	0-0	0-0	4-4	.500	4-2	0-3	0-0	L3	0-0	0-0	0-0	0-0

2022–23 SEC Preseason									
Media	Poll								
1.	South Carolina								
2.	Tennessee	202	2–23 SEC Preseason						
3.	LSU	Coacl	hes' Poll						
4.	Arkansas	1.	South Carolina						
5.	Ole Miss	2.	Tennessee						
6.	Florida	3.	LSU						
7.	Kentucky	4.	Alabama						
8.	Mississippi State	T5.	Arkansas						
9.	Georgia	T5.	Mississippi State						
10.	Alabama	7.	Florida						
11.	Texas A&M	8.	Ole Miss						
12.	Missouri	9.	Georgia						
13.	Auburn	10.	Kentucky						
14.	Vanderbilt	11.	Texas A&M						
		12.	Missouri						
		13.	Auburn						
		14.	Vanderbilt						

Coastal Carolina in the first round of the Sun Belt Tournament, 91-76

ABOUT THE HEAD COACH

- → Destinee Rogers assumed head coaching duties midway through the year last season, serving as interim coach in December before officially taking over at the helm in the final eight games of the 2021–22 season
- → **Rogers** became the first African—American female head coach to win a game in school history
- → Before getting into coaching, Rogers was a three—year starter at Central Arkansas. Her first coaching gig was at her alma mater as an assistant before ioining the A-State staff

NEIGHBORS' TWEET WHEN THE MATCHUP WAS SCHEDULED

→ "Our home schedule wraps with a final in-state opponent. Coach Rogers will lead her Red Wolves into Bud for the first time ever. Taking over as head coach mid-year, her team rallied to a strong finish and built momentum over summer. We are hoping for a record crowd for this one!!" **SERIES HISTORY OF ARKANSAS STATE VS. ARKANSAS**

- → Sunday's game will be the 10th of the series
- → Arkansas has the slight edge in the series at 6–3 → The Razorbacks are 3–0 against the Red Wolves inside Barnhill Arena
- → In last year's game, Arkansas won in Jonesboro, 94–71. Makayla Daniels led the team with 22 points, eight rebounds and four assists, while Samara Spencer had 16 points off the bench
- → Prior to last year's meeting, the two teams met in the WNIT in 2005, and Arkansas lost in Jonesboro, 98–84. The game that year was the first time the two teams played since 1983

LAST TIME OUT

- → Arkansas faced its toughest task thus far on Thursday, as the team defeated Lamar, 63-50, behind a season-low number in points
- → The Razorbacks trailed 33–31 at halftime, the first time the team was behind at halftime this year, but was locked in on defense in the second half to hold the Cardinals to 17 points on 17.2 percent shooting in the second half
- → The newcomers, **Chrissy Carr** and **Saylor Poffenbarger**, made big shots down the stretch for the Razorbacks
- → Carr led the game with 18 points off four 3-pointers
- → Poffenbargér earned her second consecutive double-double with a career-high 17 points and 12 rebounds along with five assists, three blocks and two steals
- → Samara Spencer tallied 17 points and shot 16 free throws. She also added four assists
- \rightarrow Arkansas outrebounded its opponent for the 10th time this season with the slight edge, 37-36

AN ARKANSAS WIN MEANS...

- → The Razorbacks will improve to 11–0 against in-state schools since the ban was lifted, 19–3 against other DI opponents in the state
- → With a 12-0 record, the Razorbacks will continue on its best start since 2013
- → Twelve wins will be the most in the NCAA for Division I teams
- The team will continue to have the most wins among SEC teams
- → The Razorbacks will start the year with 12 consecutive wins for just the third time in program history
- → Wins in seven straight home games for the team
- → Mike Neighbors will continue to improve on his win total for his best start to a season at Arkansas and in his head coaching career

SAY-LING AWAY TO ANOTHER FOW TITLE

- → Saylor Poffenbarger won her second SEC Freshman of the Week honor in consecutive weeks after averaging a near double-double of 11.5 points and 8.0 rebounds per game across the team's wins over Troy (87-70) and Oral Roberts (92-58)
- → Earned her first career double-double against Oral Roberts after logging 14 points and a career-high 13 rebounds, as well as five assists and a block
- ightarrow One of two players in the SEC through four weeks that has earned SEC Freshman of the Week

DO THEY GIVE OUT SEC SOPHOMORE OF THE YEAR?

- → Samara Spencer has been showing people exactly why she was voted SEC Freshman of the Year last season, while not displaying any signs of a sophomore slump
- → Dominates the paint with her speed to the basket, can get to the free throw line and can shoot the 3-pointer with great accuracy
- → Tallied her eighth double-digit scoring game of the season against Lamar with 17 points. She shot 16 free throws in that game after drawing 11



fouls

→ Logged a career-high 32 points against Oral Roberts, shooting 10-of-17 from the field with a career-high six 3-pointers, while also adding three assists and three steals

→ In last week's games versus Troy and ORU, **Spencer** averaged 25.5 points and 4.5 assists

per game

→ Has registered three 20+-point games this season with 22 against Kent State, 27 against Northern Arizona and 32 against ORU

→ SEC statistical rankings: first in free throw attempts (72), fifth in assists (4.45), sixth in minutes (30.62), eighth in scoring (15.45), 12th in 3-pointers per game (1.82), 13th in assist/turnover ratio (1.36) and 15th in field goal percentage (.428)

→ NCAA statistical rankings: third in free throw attempts, 29th in total assists (49), 36th in total points (170) and 37th in field goal attempts

(138)

→ **Spencer** averaged 12.2 points, 3.7 rebounds, 3.1 assists, 1.2 steals and 30.1 minutes per game last season

→ Led team with 96 total assists last season

OFF TO A GREAT START

→ **Erynn Barnum** is a constant threat to the competition down low

→ Logged eight rebounds and two blocks, and contributed three assists versus Lamar

→ No. 10 among active SEC players in career blocks (75)

→ SEC statistical rankings: first in field goal percentage (.667), eighth in defensive rebounds (4.91), ninth in rebounding (7.64) and 10th in scoring (14.82)

→ NCÁA statistical rankings: eighth in FG percentage, 18th in free throw attempts (63), 42nd in total rebounds (84) and 49th in total points (163)

→ Has delivered double digits in scoring in all but three games and 6+ rebounds all but two contests

→ Before the game against Tulsa, she never had a 20-point game, but is coming off backto-back 20-point games with a career-high 27 points and eight rebounds vs. Tulsa and 20 points with six boards against Kent State

→ Registered 15 points and 11 rebounds for her third career double-double versus UAPB

→ Longest tenured Razorback, approaching her fifth year on the team (redshirted in 2018–19) → Last season averaged 7.6 points and 4.8 rebounds per game. She started in 10 of 22 games, missing a large chunk due to injury

WATCH LIST SZN

→ **Erynn Barnum** was named to the Katrina McClain Award Preseason Watch List as one of the 20 best power forwards in the country

→ She is the first Arkansas player to be a candidate for this particular award and the first Razorback on a preseason watch list since prior to the 2020–21 season

MAK ATTACK

→ Makayla Daniels is one of the most underrated players in the country

→ Won Paradise Jam Reef Tournament MVP, averaging 17.3 points, 5.7 rebounds, 2.7 assists and 2.0 steals per game

→ Delivered season-high 21 points with five rebounds against Clemson in the Virgin Islands

→ Ranked No. 25 on the all-time scoring list with 1,134 points. The next stop is No. 24, which is held by **Amanda Holley** who had

WHAT'S HE SAYIN'?

Trying to figure out what Coach Neighbors is saying on the bench? Don't worry – he has a language all his own.

Coach Neighbors plays Positionless Basketball. Instead of having guards, forwards and centers, he has Rabbits, Rackers, Locks and Dragons.



Rabbits run the floor and look to score quickly with a layup.



Rackers bring the ball up the floor, and are trying to get to the rack.



Locks, generally good threepoint shooters, are trying to win the race to the corners.



The Dragon is the last player down the court, dragging behind the others.

1,154 career points

→ Sits at No. 20 on the all–time assist list (245) and is seven away to tie **Shea Henderson** (252) at No. 19

→ Has fourth most steals (155), sixth most points, sixth most assists and 19th most rebounds among active SEC players

→ SEC statistical rankings: sixth in steals (2.11), eighth in free throw percentage (.750), 13th in assists (3.22), 13th in 3-pointers per game (1.78), 15th in assist/turnover ratio (1.26) and 19th in scoring (1.3.33)

(1.26) and 19th in scoring (13.33)

→ Earned a spot on the SEC Preseason Second Team, her first recognition by the league since she was SEC Freshman of the Week in 2019-20

→ Became the 31st member of the 1,000-point club in the Razorbacks' final game last season in the NCAA Tournament versus Utah

→ Last season averaged 14.0 points and a team-leading 5.3 rebounds per game in the guard spot. **Daniels** also averaged 2.9 assists and 1.8 steals per game

POFFEN OFF!

→ **Saylor Poffenbarger** is the textbook definition of a big guard. If you need her to play any position one through five, she can handle it → Coming off two consecutive double-doubles after logging a career-high 17 points and 12 rebounds versus Lamar. That came after registering her first double-double against Oral Roberts, where she had 14 points and a career-high 13 rebounds

→ Has been named SEC Freshman of the Week for two straight weeks, being one of two freshmen in the league through the first four weeks of the

season to receive the award

→ Played well at the Paradise Jam, where she averaged 12.3 points, 6.7 rebounds, 3.0 assists and 1.0 block and steal per game throughout those three games and was named SEC Freshman of the Week

→ SEC statistical rankings: second in defensive rebounding (7.09), fifth in minutes (30.66), seventh in rebounding (8.0) and 11th in blocks

OUR RECORD WHEN

Overall 11-0 Home / Away / Neutral 6-0/2-0/3-0 SEC 0-0 Home / Away 0-0/0-0 White Uniforms 8-0 Cardinal Uniforms 3-0 Anthracite Uniforms 0-0
LEADS/QUARTERS/HALFTIME/OT Leading after the 1st quarter
OFFENSE 2-0 Scoring less than 70 points 2-0 Scoring 70-79 points 4-0 Scoring 80-89 points 3-0 Scoring 90-99 points 2-0 Scoring 100+ points 0-0 2 Players Or Less in Double Figures 0-0 3 Players in Double Figures 5-0 4 Players in Double Figures 5-0 5 Players in Double Figures 1-0 5+ Players in Double Figures 0-0 When shooting 50 percent or higher 1-0 When shooting less than 50 percent 10-0
REBOUNDING/TURNOVERS When outrebounding opponent
Top Scorers (Includes Ties) Barnum
Top Rebounders (Includes Ties) Barnum
Months November 8-0 December 3-0



→ NCAA statistical rankings: No. 28 in total rebounds (88) and No. 46 in total blocks (14) → Joined the team midway through last year after transferring from UConn. She was the No. 30th-ranked recruit in the 2021 class

TRANSFER PORTAL JACKPOT

→ Chrissy Carr has started in all but two collegiate games she has appeared in during her fifth collegiate season with 100+ starts → Led the Lamar game with 18 points,

nailing down four big 3-pointers

→ Named to the Paradise Tournament Team, averaging 14.7 points and 5.0 rebounds per game

→ Delivered a season-high 22 points off 7-of-10 shooting and four 3-pointers at Little Rock

→ SEC statistical rankings: second in 3-pointers per game (2.55) and 3-point field goal percentage (.346)

→ NCAA statistical rankings: sixth in 3-point attempts (81), 17th in total 3-pointers (28) and 69th in 3-pointers per game (2.55)

→ An overall well-rounded player, Carr can shoot, attack the basket to get to her midrange, rebound and defend. She also brings a great deal of veteran leadership

→ Averaged double digits, or near to it, all four years thus far with 9.8 PPG as a freshman and sophomore at Kansas State and a career-high 15.2 points and 4.9 rebounds per game as a junior. In her one year at Syracuse, averaged 11.7 points and 4.6 boards per game, while leading the team in 3-pointers (60) and shooting 36.3 percent from deep

TAKING ONE FOR THE TEAM

→ Being told to play in a position you have never played before is quite tough, especially as a freshman in college, but Jersey Wolfenbarger handled that task with ease → Coming off her second start of the season

versus Lamar, where she had four points, six rebounds, three blocks and two steals

→ Usually the sixth-man but is coming off her first start of the season against Oral Roberts, where she did not disappoint with nine points, a career-high 12 rebounds and four blocks

→ Wolfenbarger played down low in just about every start last season, setting her up to play against some of the best bigs in the country, including Aliyah Boston (South Carolina), Jenna Staiti (Georgia) and Tamari Key (Tennessee), but that didn't stop her production

Starting to feel a groove back at wing, logging a season-high 11 points off 3-of-5

3-pointers vs. Troy

→ Last season, averaged 7.6 points, 4.3 rebounds and 0.9 blocks per game and named to the All-SEC Freshman Team

→ Double-doubled twice last season with 12 points/11 rebounds at Missouri and 12 points/10 boards at Texas A&M

→ High school accolades: McDonald's All-American, two-time Arkansas Gatorade Player of the Year, No. 7 overall recruit in the country and No. 1 wing player in ESPN HoopGurlz, Naismith HS Player of the Year and FIBA U19 World Cup medalist

THE GLUE

→ **Rylee Langerman** is a hustler and team player. She is willing to do the dirty work or anything her team needs to win
→ Often called "the glue girl" and a player everyone needs on a team to be successful

→ Played the most minutes among bench players against Lamar, tallying 18 minutes, while pulling down six rebounds → Logged her second career double-digit scoring contest

with 10 points, five boards and four steals against Tulsa → Diving for a loose ball is now called a "Langerman"

Has easily become a fan favorite

Langerman was named to the 2022 SEC Community Service Team. She is a role model in the NWA community and beyond, as well as a positive light to those also affected by Alopecia

→ Her stats don't always show up on the box score, but if there's a loose ball, a ball going out of bounds or a tie-up, you

can bet she's involved

→ Averaged 3.2 points and 3.7 rebounds across 19.2 minutes per game last season

NICE, YET INTIMIDATING

→ Maryam Dauda is primed to be one of the top bigs in the SEC in the near future. The scariest thing about her is she can not only take care of business down low, but she can shoot 3-pointers and make them too

→ With how matchups looked, only played six minutes

against Lamar

LSU Kentucky

Florida

Missouri

Vanderbilt

Alabama

Ole Miss

Auburn Vanderbilt

Missouri Tennessee Georgia Mississippi State Texas A&M

South Carolina

→ Tallied her second double-digit scoring game of her freshman season with 10 points, eight rebounds and two blocks against Oral Roberts

→ Recovered from an ACL injury she suffered from in high

school last season

→ Was a top player out of high school, as the No. 13 player in the country according to ESPN HoopGurlz. She was also a McDonalds All-American

SE OKLAHOMA'S BEST KEPT SECRET

→ Last year's freshmen class featured Emrie Ellis (Vanoss), who is capable of putting up triple-double type numbers

BY THE NUMBERS

Makayla Daniels is now No. 25 on the all-time scoring list with 1,134 points. She is

20 points away from the next spot on the list

28

Arkansas is 28-11 all-time against in-state opponents and 18-3 against Division I Arkansas opponents. A 42year ban was put in place from

Arkansas schools playing against one another, but that ban broke in 2019

The Razorbacks have cracked the 21 AP Top 25 Poll for the first time this season, as well as first since the 2020-21 season. Arkansas came in at No. 21

Arkansas has started the season 11 11-0, which is the best start for the program since 2013 when the Razorbacks began the year 13-0.

It's also tied for the No. 1 most wins in the NCAA (with Stanford and Virginia)

GAME-BY-GAME STARTERS IN 2022-23 (ALPHABETICAL)

OPPONENT	1	2	3	4	5
UAPB	Barnum	Carr	Daniels	Poffenbarger	Spencer
Central Arkansas	Barnum	Carr	Daniels	Poffenbarger	Spencer
Tulsa	Barnum	Carr	Daniels	Poffenbarger	Spencer
Kent State	Barnum	Carr	Daniels	Poffenbarger	Spencer
Little Rock	Barnum	Carr	Daniels	Poffenbarger	Spencer
Northern Arizona	Barnum	Carr	Daniels	Poffenbarger	Spencer
Clemson	Barnum	Carr	Daniels	Poffenbarger	Spencer
Kansas State	Barnum	Carr	Daniels	Poffenbarger	Spencer
Troy	Barnum	Carr	Daniels	Poffenbarger	Spencer
Oral Roberts	Barnum	Carr	Poffenbarger	Spencer	Wolfenbarger
Lamar	Barnum	Carr	Poffenbarger	Spencer	Wolfenbarger
Arkansas State					
Creighton					
Oregon					
Ohio State/USF					



→ A part of the rotation, playing 8.2 minutes per game, but with how matchups looked against Lamar on Thursday, logged two minutes and some change

→ Her best game this season was her five points off 2-of-3 shooting and two boards at

Little Rock

→ Ellis saw a lot of time on the court as a rookie, appearing off the bench in 27 games to average 2.9 points, 2.1 rebounds, 0.8 blocks and 10.8 minutes per game

→ Her career-best game came when the team needed her the most against Auburn last season, tallying 11 points and five boards in the thrilling win

THE FRESHIES

- → The Razorbacks welcome two true freshmen to the mix
- → Karley Johnson was the lone member of the fall signing class and has appeared in six games, logging her first collegiate point off a free throw shot at Little Rock
- → **Johnson** is McDonald's All-American nominee and four-time Oklahoman's Super 5 Honorable Mention choice
- → Loren Lindsey is a 5-11 local product by way of Fayetteville High School. She joins the team as a walk-on
- → **Lindsey** has appeared in five games this season

VETERAN PRESENCE

→ The team has three players who have been on the team for 4+ years

→ Those three student-athletes are Erynn Barnum, Makayla Daniels and Avery Hughes

- → Expect to see more minutes from Hughes this season. A former walk-on, she earned a scholarship ahead of last season. She became the first walk-on for Coach Neighbors and staff at Arkansas
- → **Hughes** logged a season-high four points against Troy and has appeared in five games this year
- → **Hughes** appeared in 14 games last season, 37 overall in her career. She is known for being one of the hardest workers on the team

WE LOVE SASHA

→ Sasha Goforth has made the decision to sit out from the game of basketball this season. She is redshirting during the 2022-23 season and is still on scholarship, engages in team activities and supports the players and coaches in many ways

→ Last season after transferring from Oregon State, Goforth was the only Hog to start in all 32 games. She logged 11.5 points, 4.8 rebounds and 2.1 blocks per game last season

BACKCOURT MATES

→ Samara Spencer and Makayla Daniels can be categorized as one of the

top point guard duos in the country

→ Together this year, the two are averaging a combined 28.8 PPG, 8.8 RPG and 6.5 APG

→ The two have combined for 15 double digit

scoring games and four 20+-point contests → Last season, they combined for 39 double digit scoring games and eight 20+ point contests

YOU JUST GOT OUTREBOUNDED

→ Arkansas teams in the past few years have not been known to be efficient at rebounding,

but this year's team has flipped the script

→ Leads the SEC in defensive rebound percentage at .766

→ The ´Razorbacks have outrebounded opponents in 10 of their 11 games with a rebounding margin of +7.36

→ Arkansas is No. 2 in defensive rebounds

(33.5), No. 3 in rebounds per game (45.36) and sixth in rebounding margin in the SEC

→ Arkansas' defensive rebounds per game is No. 3 in the NCAA, while its rebounds per game is No. 15 and rebounding margin at 52 → Had its best rebounding performance against Oral Roberts with a season-high 57

GETTING TO THE LINE

→ Arkansas is No. 1 at free throw attempts (28.45) and No. 2 at free throw makes (17.45) per game in the SEC

→ The Razorbacks are the best in the country at getting to the free throw line, leading the NCAA in attempts, while 11th in makes

→ Arkansas had its best performance at the

line at Little Rock, shooting 23-of-30 for 76.7 percent from the charity stripe

→ The Razorbacks got to the line 31 times against Lamar

3333333333333333333

→ One thing about Arkansas women's basketball that hasn't changed is the team's ability to shoot from the outside

→ Arkansas is No. 1 in the SEC in 3-pointers per game (8.3), which is 37th in the NCAA

→ The team also leads the league in attempts per game (26.5), 21st in the country

→ The Razorbacks have launched 10+ 3-pointers in four games this year with a season-high 11 against Tulsa

CLEAN GAME

→ The team has been limiting turnovers to 14.6 per game, which is a little more than **Mike Neighbors** teams in the past, but still No. 5 in the SEC

→ Arkansas has committed less than 15 turnovers in seven of 11 games

DEFENSE! CLAP! CLAP!

→ Arkansas has improved remarkably on defense from last season

→ The team holds opponents to 57.1 points per game and a defensive field goal percentage of 33.0 (fourth in the SEC and 13th in the NCAA)

→ The Razorbacks held Lamar to just 17 second—half points off 17.2 percent shooting to hold the Cardinals to 50 points, a season low for Arkansas on defense

→ Arkansas' best defensive performance this season was its showing against No. 25 Kansas State, as the team held the Wildcats to 53 points and a field goal percentage of 27.3

→ Last season, Arkansas' defense held opponents to 66.5 points per game (11th in the SEC, 242nd in NCAA) and a 39.6 field goal percentage (seventh in SEC, 160th in NCAÁ)

WE ARE TALL

→ Six of the 12 Razorback players are above

6 feet

→ Arkansas fans can see a lineup consist of four players above 6-0 on the roster

CLASS OF 2023 SIGNEES

→ The Razorbacks added two talented players on National Signing Day and three more papers came through on Wednesday, Nov. 16

→ This class was ranked No. 14 prior to

Signing Day, according to ESPN

→ Maryn Archer is from Derby, Kansas and is ranked by Prep Girls as the 29th—ranked player in the nation. She is a sharpshooter and will add depth to the Razorbacks' backcourt

Lawrence will stay in → Jenna Northwest Arkansas with this 6–3 forward getting ready to eclipse 2,000 points in her high school career. She is a four-star recruit and currently ranked No. 61 in the 2023 HoopGurlz Recruiting Rankings

→ Taliah Scott is listed as the No. 11 player in the country, according to the 2023 HoopGurlz Recruiting Rankings and is a consensus 5-star guard out of North Florida. She just surpassed 2,000 points in her high school career early this week (12/5)

→ Carly Keats is a junior college product from Jones College and averaged 14.2 points and 4.0 assists per game as a senior in high

school

→ Cristina Sanchez is just the seventh ever international signee in Arkansas women's basketball history. She is a member of the Spanish National Team

ARKANSAS CAREER MILESTONES

MAKAYLA DANIELS

Points: No. 25 - 1,134 Assists: No. 19 - 245 FT Perc.: No. 9 - .787 3-Point Perc.: No. 9 - .355

ERYNN BARNUM

FG Perc.: No. 8 - .536

Rebounds: 424 - 76 away from 500



2022 Paradise Jam Reef Champions





HOMEGROWN HOGS

ERYNN BARNUM R-SR. | F | LITTLE ROCK, ARKANSAS

LOREN LINDSEY
FR. | G | FAYETTEVILLE, ARKANSAS

AVERY HUGHES
SR. | G | BENTONVILLE, ARKANSAS

JERSEY WOLFENBARGER SO. | G/F | FORT SMITH, ARKANSAS

MARYAM DAUDA R-FR. | F | BENTONVILLE, ARKANSAS

- → The Hogs' roster is Arkansas heavy, and that starts from the top down, as Head Coach Mike Neighbors, a University of Arkansas Alum, was born and raised in Greenwood, Arkansas
- → Erynn Barnum, now in her redshirt senior season, is the oldest of the Arkansas clan. Barnum was playing the best basketball of her career last season during the non-conference slate until an injury sidelined her for a large portion of the SEC slate. In her nine appearances during non-conference play, Barnum averaged 11.2 points and 5.9 rebounds per game
- → Loren Lindsey is a true freshman out of Fayetteville High School. She has joined the team as a walk-on after a successful career with the Bulldogs
- → Senior Avery Hughes of Bentonville was the first walk—on of the Neighbors era at Arkansas and was put on scholarship prior to last season. She played in 14 games off the bench
- → Jersey Wolfenbarger is one of the highest recruited players in the program's history. The 6–5 wing ranked No. 7 in the 2021 Hoopgurlz rankings was the Arkansas Gatorade Player of the Year twice in a row. She was named to the SEC All–Freshman Team and started in 23 contests
- → After having to sit out last season with an ACL injury, Maryam Dauda is destined for a great year. She was a McDonald's All-American and Jordan Brand Classic Invitee and was ranked as the top-ranked post player in the ESPN Hoopgurlz rankings
- → Not pictured: Sasha Goforth (redshirting) started all 32 games, averaging 11.5 points, 4.8 rebounds and 2.1 blocks per game last year



DKLAHOMIES

RYLEE LANGERMAN JR. | G | NORMAN, OKLAHOMA

KARLEY JOHNSON FR. | G | MUSTANG, OKLAHOMA

EMRIE ELLIS SO. | F | VANOSS, OKLAHOMA

- → On the Arkansas women's basketball roster, 75 percent are either from Arkansas or its bordering state of Oklahoma
- → Rylee Langerman out of Norman, Oklahoma is the eldest of the Oklahoma bunch, going into her junior year. She played in all 32 games with seven starts, averaging 3.2 points and 3.7 rebounds per game
- → Emrie Ellis appeared in 27 games last season to tally 2.9 points and 2.1 boards per game along with 22 blocks. Ellis is from Vanoss, a small town in the southeastern part of the state
- → Karley Johnson is a true freshman and product of Mustang, just southwest of Oklahoma City. She was a McDonald's All-American nominee
- → Not pictured: Ashlyn Sage (redshirting), who played in 15 games as a freshman last season and comes to Arkansas from Weatherford, Oklahoma



MARYLAND MAGIC

MAKAYLA DANIELS SR. | G | FREDERICK, MARYLAND

SAYLOR POFFENBARGER R-FR. | G | MIDDLETOWN, MARYLAND

- → Makayla Daniels was the first ever Maryland signee in Arkansas women's basketball history
- ightarrow Now, the Razorbacks have two from Little America with the addition of Saylor Poffenbarger in winter 2022
- → Daniels has started in all 88 collegiate games she has appeared in, coming off last year as the leading returner in scoring and rebounding
- → Poffenbarger, a UConn transfer, brings along a great deal of versatility. She was the No. 30 player in the ESPN Hoopgurlz rankings



2022-23 ROSTER @RAZORBACKWBB

NUMERICAL

NO.	NAME	POS	HT	CL	HOMETOWN/PREVIOUS SCHOOL	TWITTER
0	Saylor Poffenbarger	G	6-2	R-Fr.	Middletown, Md./UConn	@saylorpoff
2	Samara Spencer	G	5-7	So.	Fort Lauderdale, Fla./St. Thomas Aquinas	@samaraaspencer
4	Erynn Barnum	F	6-2	R-Sr.	Little Rock, Ark./Little Rock Central	@erynnbee_
11	Rylee Langerman	G	5-9	Jr.	Norman, Okla./Christian Heritage	@rylang2
13	Sasha Goforth*	G	6-1	Jr.	Fayetteville, Ark./Oregon State	@goforthsasha
15	Ashlyn Sage*	G	6-2	So.	Weatherford, Okla./Weatherford	@ashlynsage15
20	Karley Johnson	G	5-9	Fr.	Mustang, Okla./Mustang	@karleyjohnson0K
21	Loren Lindsey	G	5-11	Fr.	Fayetteville, Ark./Fayetteville	@lorenbailey7766
22	Avery Hughes	G	5-7	Sr.	Bentonville, Ark./Bentonville	@averyhughes00
24	Jersey Wolfenbarger	G	6-5	So.	Fort Smith, Ark./Northside	@jerseywolf4
30	Maryam Dauda	F	6-4	R-Fr.	Bentonville, Ark./Bentonville	@maryamdauda30
34	Chrissy Carr	G	6-1	R-Sr.	Eden Prairie, Minn./Syracuse	@chrissycarr4
43	Makayla Daniels	G	5-8	Sr.	Frederick, Md./Frederick	@makayladaniels5
55	Emrie Ellis	F	6-3	So.	Vanoss, Okla./Vanoss	@ellisemrie
* Redshi	rting 2022–23 season					

COACHING STAFF

<u>Title</u>	Name	Year	Alma Mater
Head Coach	Mike Neighbors	6th Season	Arkansas, 1993
Associate Head Coach	Todd Schaefer	6th Season	Thomas More College, 1995
Assistant Coach	Pauline Love	6th Season	Southern Miss, 2010
Assistant Coach	Lacey Goldwire	4th Season	Oklahoma State, 2010
Director of Operations	Amber Shirey	35th Season	Arkansas, 1992
Special Assistant to the HC	Jeff Brazil	16th Season	Arkansas, 2010
Dir. of Student-Athlete Devel.	Jayci Stone	1st Season	Kansas State, 2008

ELIGIBILITY

Seniors (4) Erynn Barnum Chrissy Carr Makayla Daniels **Avery Hughes**

<u>Juniors (1)</u> Rylee Langerman

Sophomores (4) Emrie Ellis Sasha Goforth (RS) Samara Spencer Jersey Wolfenbarger

Freshman (5)
Maryam Dauda (RS) Karley Johnson Loren Lindsey Saylor Poffenbarger (RS) Ashlyn Sage (RS)

ALPHABETICAL

	.,,,,,,,,,,,,,,,,,,,,,,,,,,,,,,,,,,,,,,				
NO.	NAME	POS	HT	CL	HOMETOWN/PREVIOUS SCHOOL
4	Erynn Barnum	F	6-2	R-Sr.	Little Rock, Ark./LR Central HS
34	Chrissy Carr	G	6-1	R-Sr.	Eden Prairie, Minn./Syracuse
43	Makayla Daniels	G	5-8	Sr.	Frederick, Md./Frederick HS
30	Maryam Dauda	F	6-4	R-Fr.	Bentonville, Ark./Bentonville HS
55	Emrie Ellis	F	6-3	So.	Vanoss, Okla./Vanoss HS
13	Sasha Goforth*	G	6-1	Jr.	Fayetteville, Ark./Oregon State
22	Avery Hughes	G	5-7	Sr.	Bentonville, Ark./Bentonville HS
20	Karley Johnson	G	5-9	Fr.	Mustang, Okla./Mustang
11	Rylee Langerman	G	5-9	Jr.	Norman, Okla./Chirstian Heritage HS
0	Saylor Poffenbarger	G	6-2	R-Fr.	Middletown, Md./Middletown HS/UConn
15	Ashlyn Sage*	G	6-2	So.	Weatherford, Okla./Weatherford
2	Samara Spencer	G	5-7	So.	Fort Lauderdale, Fla./St. Thomas Aquinas HS
24	Jersey Wolfenbarger	G	6-5	So.	Forth Smith, Ark./Northside HS











BY STATE

ARKANSAS (6)	
Erynn Barnum	Little Rock
Maryam Dauda	Bentonville
Sasha Goforth	Fayetteville
Avery Hughes	Bentonville
Loren Lindsey	Fayetteville
Jersey Wolfenbarger	Fort Smith

FLORIDA (1)

amara Spencer	Fort Lauderdale

MARYLAND (2)

Makayla Daniels	Frederick
Saylor Poffenbarger	Middletown

MINNESOTA (1)

OKLAHOMA (4)

Emrie Ellis	Vanoss
Rylee Langerman	Norman
Karley Johnson	Mustang
Ashlyn Sage	Weatherford

FA-NETIK PRONUNCIATIONS

Suh-MARE-uh

30 DOW-duh

55 em-REE



OFFENSE		OTHER
Scored 110+	110, vs. Providence (11–16–98)	Won an overtime game61-52, vs. Missouri (3-3-22)
Scored 100+ points at home	105, vs. UCA (12-13-20)	Lost an overtime game
Scored 100+ points on the road	108, at Ole Miss (2-16-20) 108, Baylor (3-6-91)	Won a double overtime game73-72, vs. Florida (1-29-12)
Scored 90–99 points	92, vs. Oral Roberts (12-4-22)	Lost a double overtime game N/A
Scored 90+ points at home	92, vs. Oral Roberts (12-4-22)	Won a triple overtime game 91-80 Win in 30T, 2-10-13, at Alabama
Scored 90+ points on the road	93, at Little Rock (11–20–22)	Played consecutive OT games 1–24–16 at Auburn (lost); 1–28–16 vs. Florida (lost)
	87, vs. Troy (12-1-22)	Won regular season tournamentParadise Jam (St. Thomas, U.S. Virgin Islands, Nov. 24–26, 2022)
	87, vs. Troy (12-1-22)	Defeated ranked team69–53, vs. No. 25 Kansas State (11–26–22)
	87, at Mississippi State (2–27–22)	Defeated a ranked team on the road 69–53 vs. No. 25 K–State (St. Thomas, U.S.V.I)
	54, vs. No. 1 South Carolina (3-4-22)	All-time SEC win streak8 games (1–15–12: Auburn through 2–15–12: at Auburn)
	42 at No. 9 South Carolina (1–25–18)	All-time SEC home win streak 5 games (1-15-12: Auburn 2-9-12: South Carolina)
	34, at LSU, 2-7-19	5 games (1–14–21: Florida 2–28–21: Alabama)
	N/A	
	40, vs. UCA (12-13-20)	A RAZORBACK PLAYER
	19, vs. Alabama (2-28-21)	Scored 20-24 points 21, Makayla Daniels, vs. Clemson (11-25-22)
	10, vs. Oral Roberts (12-4-22)	Scored 25–29 points27, Samara Spencer, vs. Northern Arizona (11–24–22)
	0-10, at LSU, (2-7-19)	Scored 30+ points 32, Samara Spencer, vs. Oral Roberts (12–4–22)
	30 (30-39), vs. No. 4 Baylor (12-6-20)	Scored 40+ points41, Chelsea Dungee vs. Auburn (2–10–19)
	29 (29–32), vs. Cal (12–5–21)	Scored 20+ points 10 times in a season Chelsea Dungee (20x 2018–19)
	50.0, vs. No. 12 LSU (1-27-22)	Chelsea Dungee(11x 2019–20)
	625 (30-48), vs. Little Rock (11-20-22)	Chelsea Dungee (17x 2020–21)
·	273 (18-66), vs. Missouri (3-3-22)	Double figures in 15 consecutive games (season)Jessica Jackson, 11/11/16, LSU 1-8-17
Held to less than 20 percent	182 (10-55), vs. No. 6 Tennessee (1-8-12; L, 38-69)	Chelsea Dungee, 26 games, (2018–19 $\&$ 2019–20)
Had 20 or more assists in a game	20, vs. Troy (12-1-22)	Chelsea Dungee, 31 games, (2019–20 & 2020–21)
		Amber Ramirez, 16 games (2021–22)
DEFENSE		Five players scored double figures in 1 game vs. Troy (12–1–22)
•	104, at No. 4 South Carolina (1–18–21)	Spencer (19), Barnum (18), Carr (14), Wolfenbarger (11), Daniels (10)
•	92, vs. Utah (3-18-22)	Five starters in double figures at Mississippi State (2–27–22)
	49, at Little Rock (11–20–22)	Goforth 20, Ramirez 15, Daniels 14, Wolfenbarger 13, Spencer 12
• •	34, vs. UCA (11-11-22)	Seven players scored in double figures in 1 game vs. Northwestern State (11–9–18)
	es 47, vs. Auburn (1-29-15; W, 52-47),	(Tolefree 19, Gaulden 16, Monk 12, Doumbia 11, Dungee 11, Thomas 11, Williams 10)
	-1–15; W, 53–42), #24/21 Georgia (2–9–15; W, 54–48)	Made 10+ field goals in a game10, Samara Spencer, vs. Oral Roberts (12-4-22)
	23, vs. Binghamton, 11–30–13	Attempted 20+ field goals in a game21, Samara Spencer, vs. Northern Arizona (11–4–22)
	14, vs. UCA (11-11-22)	Made 10 free throws in a game
	2, vs. UCA (12-13-20)	Made 7 or more 3-pt FG in a game
**	12, vs. UCA (11-11-22)	Attempted 10 or more 3-pt FG in a game
	29.6 (21–71), vs. Oral Roberts (12–4–22)	Had 10–14 rebounds
	19.7 (13–66), vs. Northwestern State (12–15–19)	Had 15–19 rebounds21, Taylah Thomas, vs. New Orleans, 11–8–19
	7.7 (2–26), vs. Oral Roberts (12–4–22)	Had 20+ rebounds 21, Taylah Thomas, vs. New Orleans, 11-8-19
	0, vs. Tulsa (12-11-19)	Had 10 offensive reb – Records go back to 05–0611, Melissa Wolff
	74, vs. Mississippi Valley State (11–24–89)	
	64, vs. Prairie View A&M (12–16–18)	Had 10+ defensive reb – Records go back to 05–0613, Saylor Poffenbarger, vs. Oral Roberts (12–4–22)
		Had 10+ assists 10, Destiny Slocum, at Missouri (2-4-21)
*	11, vs. No. 1 South Carolina (3-4-22)	Had 10+ assists in consecutive gamesJailyn Mason (11 vs. HBU, 12–28–16 and 10 at 0le
	20, vs. ORU (11-13-13)	Miss, 1–1–17), Calli Berna (11 vs. No. 10/8 Kentucky, 2/7/13 and 11 at Alabama, 2/10/13)
	18, vs. UT Martin (12-29-19)	Had 5+ blocks in a game5, Sasha Goforth, vs. Missouri (3-3-22)
Forced 25+ turnovers in a game	28, vs. Northern Arizona (11–24–22)	Had 9+ blocks in a game9, Robyn Irwin vs. SMSU, 12-19-88 (school record)
		Had 5 or more steals in a game5, Erynn Barnum, vs. Clemson (11–25–22)
		Had a double–double
		Had two players record a double—double————————————————————————————————————
		Had seven double-doubles in a season Mainta Morik (10 pts/10 Teb), vs. Granibinity State (12-20-17)
		Had 10 Lidauble doubles in a coscen

Had 10+ double-doubles in a season ------ 2006-07, Lauren Ervin (14) Had a triple-double ------ 14 pts, 13 reb, 12 asts, C'eira Ricketts vs. Auburn (1-18-09)



MORE ABOUT MIKE

Hometown: Greenwood, Ark. (Greenwood HS) Family: Daughter Abby; Sons Alec, Bowen and Barrett

Alma Mater: Arkansas, 1993

194	Wins (194-105, 9 seasons)
5	Players drafted in the WNBA (HC)
14	Signed McDonalds' All-Americans
10	Years as a head coach
8	Postseason appearances
1	Final Four appearance



LEARN MORE

Sign up for Mike Neighbors' newsletter and listen to his podcasts at CoachNeighbors.com

TOP 10 MOVIES

- 1. A Few Good Men
- 2. The Hunt For Red October
- 3. The Silence Of The Lambs
- 4. Hoosiers
- 5. Moneyball
- 6. **Pretty Woman**
- 7. Top Gun
- 8. JFK
- 9. The Lion King
- 10. Purple Rain

See the entire list here: http://imdb. to/2royaE0

TOP 10 SONGS

- 1. Sweet Child O' Mine (Guns N' Roses)
- 2. You Shook Me All Night Long (AC/DC)
- 3. Man In The Mirror (Michael Jackson)
- 4. Amarillo By Morning (George Strait)
- 5. Jessie's Girl (Rick Springfield)
- 6. Hysteria (Def Leppard)
- 7. Fishin' In The Dark (Nitty Gritty Dirt Band)
- 8. The Ballad of Curtis Loew (Lynyrd Skynyrd)
- 9. Wanted Dead Or Alive (Bon Jovi)
- 10. Let's Go Crazy (Prince)

TOP 10 TV SHOWS

- 1. West Wing (first three seasons)
- 2. Ted Lasso
- 3. The Wire
- 4. Breaking Bad
- 5. Seinfeld
- The Newsroom 6.
- 7. Prison Break
- 8. Arrested Development
- 9. Game of Thrones
- The Goldbergs 10.



MIKE NEIGHB

THE MOST INTERESTING COACH IN COLLEGE BASKETBALL Sixth Season | Career Record: 205-105 (10) | Arkansas Record: 107-64 (6)

Arkansas women's basketball has been transformed into a nationally recognized program in just five short vears thanks to head coach Mike Neighbors. During his time back home at his alma mater, Neighbors has guided his Hogs to the best five-year period of sustained success in program history. The proof of his success, and the success of his system, lies in the numbers -Neighbors has accumulated 194 wins during his nine seasons as a head coach, which is the most of any Division I head coach who has been a head coach for nine years.

Entering his sixth season on the bench for Arkansas, the program is coming off its fourth consecutive winning season and second straight NCAA Tournament appearance (would be three had the 2020 NCAA Tournament not have been cancelled due to the COVID-19 pandemic). The Hogs' NCAA Tournament appearance in 2022 marked the first time since 2003 the program had played in back-to-back NCAA Tournaments (2002 and 2003). Arkansas finished yet another season with one of the most prolific offenses in the Southeastern Conference, leading the league in 3-pointers per game (8.1) and 3-point attempts (810), while finishing second in scoring offense (73.6 PPG). Neighbors' 2021-22 team was efficient at taking care of the basketball, leading the league in assist/turnover ratio (1.12) and fewest turnovers per game (11.1), which was fourth in the country. The Hogs were just one of six teams in the nation to commit two turnovers in a game (vs. Missouri on Jan. 9, 2022), which led the country.

Under Neighbors' leadership, Samara Spencer became the first Hog to win SEC Freshman of the Year since 2009, while Amber Ramirez was named an All-SEC Second Team choice and Jersey Wolfenbarger was tabbed to the SEC All-Freshman Team. Ramirez, who played three stellar seasons on the court as a Hog, finished the season second in 3-pointers per game (2.6) and 3-point percentage (40.2), as well as ninth in points per game (15.4) in the SEC. The Hogs were also just one of four SEC schools with 4+ players who averaged double digits (Ramirez [15.4], Makayla Daniels [14.0], Spencer [12.2] and Sasha Goforth [11.5]).

TIMFI INF

\rightarrow	Arkansas Director of Ops	1999-01
\rightarrow	Tulsa Univ. Assistant Coach	2001-05
\rightarrow	Univ. of Colorado Assistant Coach	2005-06
\rightarrow	Univ. of Arkansas Assistant Coach	2006-07
\rightarrow	Xavier Assistant Coach	2007-2011
\rightarrow	Univ. of Washington Assistant Coach	2011-13
\rightarrow	Univ. of Washington Head Coach	2013-17

Bentonville HS Head Coach

Cabot HS Head Coach

COACHING DEVELOPMENT

Coach	w/Nabes	Now
Chantel Osahor	'20, '21	AC Oklahoma
Fred Castro	'14, '15, '16	HC Eastern Michigan
Adia Barnes	'14, '15	HC Arizona
Adam Call	'14	AC George Washington
Morgan Valley	'16	AC UConn
Todd Schaefer	'16-Pres.	AHC Arkansas

COACI			
University	of Washington		
Year	Overall	Pac-12	Finish
2013-14	20-14 (.588)	10-8 (.556)	6
2014-15	23-10 (.697)	11-7 (.611)	5
2015-16	26-11 (.703)	11-7 (.611)	5
2016-17	29-6 (.829)	15-3 (.833)	T-2
UW	98-41 (.705)	47-25 (.662)	
University	of Arkansas		
2018-19 2019-20 2020-21 2021-22	13-18 (.419) 22-15 (.611) 24-8 (.750) 19-9 (.679) 18-14 (.563) 10-0 (1.000)	6-10 (.375) 10-6 (.625) 9-6 (.600) 7-9 (.438)	T3
2017-18 2018-19 2019-20 2020-21 2021-22 2022-23	13-18 (.419) 22-15 (.611) 24-8 (.750) 19-9 (.679) 18-14 (.563) 10-0 (1.000) 106-64 (.624)	3-13 (.188) 6-10 (.375) 10-6 (.625) 9-6 (.600) 7-9 (.438)	T-11 10 T3 T5 T8

PLAYER DEVELOPMENT

LLAI	LIV DE VELOT	MILIAI			
YEAR	UNIVERSITY	PLAYER	ROUND	OVERAL	L TEAM NOTE
2021	Arkansas	Chelsea Dungee	1	5	Dallas Wings!@
2021	Arkansas	Destiny Slocum	2	14	Las Vegas Aces!@
2021	Arizona	Aari McDonald	1	3	Atlanta Dream @
2017	Washington	Kelsey Plum	1	1	San Antonio Stars!@
					Las Vegas Aces
	Washington	Chantel Osahor	2	21	Chicago Sky!@
2016	Washington	Talia Walton	3	29	Los Angeles Sparks!@
2011	Xavier	Amber Harris	1	4	Minnesota Lynx !#
	Xavier	Ta'Shia Phillips	1	8	Atlanta Dream !#
	TAMU/UAFS	Tanisha Smith	2	22	Seattle Storm #
	Colorado	Brittany Spears	2	19	Phoenix Mercury *
2009	Arkansas	Shameka Christo	n 1	5	New York Liberty \$
2008	Arkansas	Lauren Ervin	3	37	Connecticut Sun !#
2006	Tulsa	Megan Moody	-	-	Houston Comets
					Free Agent #
2003	Tulsa	Allison Curtin	1	12	Houston Comets!#
					Traded to Detroit Shock
	Arkansas	Dana Cherry	2	23	Charlotte Sting \$

*- Signed but did not coach

1994-98

1998-99

- !- At the school when player was drafted
- @- Worked with player as a head coach
- #- Worked with player as an assistant coach \$- Worked with player as other (GA, etc)

NABES VS. ARKANSAS HISTORY

Category	NABES	All Others In Program History
Winning Record In SEC Play	2 Seasons	2 Seasons
SEC Tourney Finals	1	0
Top 5 Wins	2	2
Weeks Ranked in AP Top 25	35	63
Top 15 WBNA Draft Picks	2	1
McDonald's AAs Signed	5	1
WBCA AAs	1	1




THE MOST INTERESTING MAN IN COLLEGE BASKETBALL

- → Movies: His expansive movie collection includes digital, disk and VHS copies. Did you know he used to work at BlockBuster? On a related note, he also collects books that have been turned into movies.
- → Baseballs autographed by movie starts: Ask him about this collection – talk about some good stories.
- → Lunch Boxes: Coach collects tin lunch boxes that he carried to school and has them displayed in his home. His first lunch box had KISS on it.
- → Hamilton: Nabes is a huge Hamilton fan, and routinely quotes the broadway musical to players, fans and media alike.
- → Athens City Champion: Coach stumbled upon a dart tournament while on a trip to Athens, Georgia. He joined in and was one of the two-man winning team.
- → Ask him about shoes, music, movies, guitars, basketball nostalgia just about anything!











NEIGHBORS VERSUS		
Abilene Christian		0
Alabama	5	1
Arizona State	2	6
Arizona	6	0
Arkansas State	1	0
Auburn	6	1
Baylor	1	0
Belmont	2	0
Boise State	1	0
BYU	1	0
California	5	4
Central Arkansas	3	0
Central Florida	0	1
Charlotte	1	0
Clemson	1	0
Colorado State	1	0
Colorado	9	0
Connecticut	1	1
Creighton	0	1
CSUN	1	0
DePaul	0	1
Eastern Washington	1	0
Florida State	1	0
Florida	3	3
FGCU	1	0
- "	-	

0

Fordham

Fresno State	2	0
Furman	1	0
Georgia	1	6
Grambling State	2	0
Grand Canyon	1	0
Hartford	1	0
<u>Hawai'i</u>	1	0
Houston	2	0
Idaho	1	0
Iowa State	0	_1
Jackson State	2	0
Kansas	0	_1
Kansas State	2	0
Kent State	1	0
Kentucky	2	5
Lamar	1	
Little Rock	4	0
Louisiana-Monroe	2	0 0 0
LSU	3	2
McNeese State	1	0
Maryland	1	1
Miami	0	1
Mississippi State	3	5
Missouri	8	4
Montana State	2	0
Nebraska	1	1
New Mexico State	1	0

New Orleans	1	0
Northern Arizona	1	0
Northwestern State	2	0
Notre Dame	0	_1
<u>Oklahoma</u>	1	_ <u>1</u> _2
Ole Miss	5	2
Oral Roberts	5	<u>2</u> 0
Oregon State	1	6
<u>Oregon</u>	5	3
Pennsylvania	1	0
Pittsburgh	1	1
Portland	3	
Prairie View A&M	1	<u>1</u>
Saint Mary's	0	
Sam Houston	2	1 0 0
Samford	1	0
San Diego State	2	0 0 0
San Diego	1	0
Santa Clara	1	0
Savannah State	1	0
Seattle	4	0
SMU	2	0
South Carolina	1	8
South Dakota	2	0
Stanford	3	5


Stony Brook

Syracuse

TCU	0	1
Tennessee	2	4
Tennessee Martin	1	0
Tennessee State	1	0
Tennessee Tech	1	0
Texas A&M	3	8
Texas Tech	1	0
Troy	1	0
Tulsa	4	0
UAB	1	0
UAPB	3	0
UC Irvine	2	0
UC Riverside	2	0
UCLA	4	<u>2</u> 0
USC	6	0
Utah	7	4
UT-Arlington	2	0
UTEP	0	2
Vanderbilt	3	0 2 2 0
Wake Forest	1	0
Washington State	5	3
Weber State	1	0
Wisconsin	3	0
Wright State	0	_1
Yale	1	0
TOTALS	205	105

Tarleton State

0







2022-23 Arkansas Women's Basketball **Combined Team Statistics All games**

Page 1/1 **as of Dec 09, 2022**

Game Records 6-0 0-0 6-0 Record ALL GAMES CONFERENCE Neutral Overall Away 11-0 0-0 11-0 2-0 0-0 2-0 3-0 0-0 3-0 NON-CONFERENCE

	score by Perious						
4	Team	1st	2nd	3rd	4th	ОТ	TOT
l	Arkansas	211	213	235	204	0	863
l	Opponents	156	130	151	191	0	628

Team Box Score

N.a	Diaver				Tota	I	3-Poir	nt	F-Thre	ow		Rebo	unds									
NO.	Player	GP-GS	MIN	AVG	FG-FGA	FG%	3FG-3FGA	3FG%	FT-FTA	FT%	OFF	DEF	тот	AVG	PF	DQ	Α	то	BLK	STL	PTS	AVG
2	SPENCER, Samara	11-11	336:46	30.6	59-138	.428	20-64	.313	32-72	.444	2	43	45	4.1	24	0	49	36	1	12	170	15.5
4	BARNUM, Erynn	11-11	269:51	24.5	62-93	.667	1-6	.167	38-63	.603	30	54	84	7.6	21	0	18	23	12	19	163	14.8
43	DANIELS, Makayla	9-9	258:18	28.7	34-85	.400	16-40	.400	36-48	.750	8	34	42	4.7	19	0	29	23	1	19	120	13.3
34	CARR, Chrissy	11-11	300:29	27.3	47-115	.409	28-81	.346	24-28	.857	12	36	48	4.4	17	0	3	13	1	3	146	13.3
0	POFFENBARGER, Saylor	11-11	337:17	30.7	34-92	.370	12-44	.273	23-35	.657	10	78	88	8.0	24	0	30	26	14	7	103	9.4
24	WOLFENBARGER, Jersey	11-2	204:29	18.6	18-57	.316	5-24	.208	11-19	.579	16	34	50	4.5	14	0	3	7	9	5	52	4.7
30	DAUDA, Maryam	11-0	166:11	15.1	20-46	.435	3-9	.333	9-15	.600	19	27	46	4.2	26	0	6	16	8	5	52	4.7
11	LANGERMAN, Rylee	11-0	204:51	18.6	12-31	.387	5-19	.263	12-23	.522	12	27	39	3.5	21	0	8	8	1	11	41	3.7
22	HUGHES, Avery	5-0	16:22	3.3	1-4	.250	0-0	.000	5-6	.833	0	0	0	0.0	3	0	1	2	0	0	7	1.4
55	ELLIS, Emrie	9-0	73:35	8.2	3-13	.231	1-4	.250	1-2	.500	1	9	10	1.1	8	0	0	5	0	1	8	0.9
20	JOHNSON, Karley	6-0	20:37	3.4	0-1	.000	0-0	.000	1-2	.500	1	1	2	0.3	0	0	1	0	0	2	1	0.2
21	LINDSEY, Loren	5-0	11:13	2.2	0-0	.000	0-0	.000	0-0	.000	0	0	0	0.0	0	0	0	0	0	0	0	0.0
Tea	ım										19	26	45					2				
Tot	tal	11	2200		290-675	.430	91-291	.313	192-313	.613	130	369	499	45.4	177	0	148	161	47	84	863	78.5
Ор	ponents	11	2200		225-681	.330	64-228	.281	114-182	.626	113	305	418	38.0	263	8	93	197	27	66	628	57.1

	ARK	OPP
Scoring	863	628
Points per game	78.5	57.1
Scoring margin	+21.4	-
Field goals-att	290-675	225-681
Field goal pct	.430	.330
3 point fg-att	91-291	64-228
3-point FG pct	.313	.281
3-pt FG made per game	8.3	5.8
Free throws-att	192-313	114-182
Free throw pct	.613	.626
F-Throws made per game	17.5	10.4
Rebounds	499	418
Rebounds per game	45.4	38.0
Rebounding margin	+7.4	-
Assists	148	93
Assists per game	13.5	8.5
Turnovers	161	197
Turnovers per game	14.6	17.9
Turnover margin	+3.3	-
Assist/turnover ratio	0.9	0.5
Steals	84	66
Steals per game	7.6	6.0
Blocks	47	27
Blocks per game	4.3	2.5
Winning streak	11	-
Home win streak	6	-
Attendance	20420	6007
Home games-Avg/Game	6-3403	2-3004
Neutral site-Avg/Game	-	3-1249

Team Results

Date	Opponent		Score	Att.
11/07/2022	at ArkPine Bluff	W	70-50	3128
11/11/2022	Central Ark.	W	72-34	7410
11/14/2022	Tulsa	W	79-70	2511
11/17/2022	Kent St.	W	80-59	2265
11/20/2022	at Little Rock	W	93-49	2879
11/24/2022	vs Northern Ariz.	W	82-73	0
11/25/2022	vs Clemson	W	76-62	1724
11/26/2022	vs Kansas St.	W	69-53	2024
12/01/2022	Troy	W	87-70	3019
12/04/2022	Oral Roberts	W	92-58	2947
12/08/2022	Lamar University	W	63-50	2268







2022-23 Arkansas Women's Basketball Team High/Low Analysis All games

Page 1/4 as of Dec 09, 2022

Arkansas - Game Highs

92	Arkansas - Game Highs			
87	POINTS	93		at Little Rock (11/20/2022)
S2		92		Oral Roberts (12/04/2022)
September Sept		87		Troy (12/01/2022)
FIELD GOALS MADE		82		vs Northern Ariz. (N) (11/24/2022)
STEALS 1		80		Kent St. (11/17/2022)
FIELD GOAL ATTEMPTS	FIELD GOALS MADE	33		Oral Roberts (12/04/2022)
Tulsa (11/14/2022) Tulsa (31		Troy (12/01/2022)
Section Sect	FIELD GOAL ATTEMPTS	74		Oral Roberts (12/04/2022)
3 PT FG MADE		72		Tulsa (11/14/2022)
3 PT FG MADE	FIELD GOAL PERCENTAGE	.625	(30-48)	at Little Rock (11/20/2022)
Tulsa (11/14/2022) 3 PT FG ATTEMPTS 39 Tulsa (11/14/2022) Troy (12/01/2022) Troy (12/01/2022)		.479	(23-48)	vs Clemson (N) (11/25/2022)
39 Tulsa (11/14/2022) Troy (12/01/2022) 37 Troy (12/01/2022) 37 Troy (12/01/2022) 37 Troy (12/01/2022) 38 Little Rock (11/20/2022) 391 Little Rock (11/20/2022) 391 vs Clemson (N) (11/25/2022) 391 Little Rock (11/20/2022) 391 Little Rock (11/20/2022) 392 Central Ark. (11/11/2022) 393 At ArkPine Bluff (11/07/2022) 395 Central Ark. (11/11/2022) 396 Central Ark. (11/11/2022) 397 Central Ar	3 PT FG MADE	11		Troy (12/01/2022)
37 Troy (12/01/2022) 3 PT FG PERCENTAGE .526 (10-19) at Little Rock (11/20/2022) vs Clemson (N) (11/25/2022) vs Clemson (N) (11/25/2022) vs Clemson (N) (11/25/2022) 22 22 23 24 Little Rock (11/20/2022) 22 24 Little Rock (11/20/2022) 23 24 Little Rock (11/20/2022) 24 Little Rock (11/20/2022) 25 25 26 26 27 27 27 27 27 27		11		Tulsa (11/14/2022)
3 PT FG PERCENTAGE .526 .391	3 PT FG ATTEMPTS	39		Tulsa (11/14/2022)
391 (9-23) vs Clemson (N) (11/25/2022)		37		Troy (12/01/2022)
### TROWS MADE 23	3 PT FG PERCENTAGE	.526	(10-19)	at Little Rock (11/20/2022)
Central Ark. (11/11/2022) FREE THROW ATTEMPTS		.391	(9-23)	vs Clemson (N) (11/25/2022)
### TROW ATTEMPTS ### AFKPine Bluff (11/07/2022) ### VS Clemson (N) (11/25/2022) ### Central Ark. (11/11/2022) ### ArkPine Bluff (11/20/2022) ### VS Northern Ariz. (N) (11/24/2022) ### VS Northern Ariz. (N) (11/24/2022) ### ArkPine Bluff (11/07/2022) ### STEALS ### Central Ark. (11/11/20/2022) ### VS Northern Ariz. (N) (11/24/2022) ### VS Clemson (N) (11/25/2022) ### VS Clemson (N) (11/25/2022) ### Central Ark. (11/11/20/2022) ### Cent	FREE THROWS MADE	23		at Little Rock (11/20/2022)
35		22		Central Ark. (11/11/2022)
SECONTAGE 1.767 (23-30) at Little Rock (11/20/2022) 1.700 (21-30) vs Northern Ariz. (N) (11/24/2022) (21-30) vs Northern Ariz. (N) (11/20/2022) (21-30) (21-30) vs Northern Ariz. (N) (11/20/2022) (21-30)	FREE THROW ATTEMPTS	46		at ArkPine Bluff (11/07/2022)
Troy (12/01/2022) Troy		35		vs Clemson (N) (11/25/2022)
1.700 (21-30) vs Northern Ariz. (N) (11/24/2022)		35		Central Ark. (11/11/2022)
STEALS S	FREE THROW PERCENTAGE	.767	(23-30)	at Little Rock (11/20/2022)
Second		.700	(21-30)	vs Northern Ariz. (N) (11/24/2022)
ASSISTS 20	REBOUNDS	57		Oral Roberts (12/04/2022)
19 Kent St. (11/17/2022) STEALS 12 at ArkPine Bluff (11/07/2022) vs Kansas St. (N) (11/26/2022) vs Kansas St. (N) (11/25/2022) vs Clemson (N) (11/25/2022) vs Northern Ariz. (N) (11/24/2022)		56		at ArkPine Bluff (11/07/2022)
STEALS 12 at ArkPine Bluff (11/07/2022) vs Kansas St. (N) (11/26/2022) vs Kansas St. (N) (11/25/2022) vs Clemson (N) (11/25/2022) vs Northern Ariz. (N) (11/24/2022) ELAMAR University (12/08/2022) Oral Roberts (12/04/2022) Oral Roberts (12/04/2022) vs Clemson (N) (11/25/2022) vs Clemson (N) (11/25/2022) oral Little Rock (11/20/2022) at Little Rock (11/20/2022) at Little Rock (11/20/2022) Troy (12/01/2022) Tr	ASSISTS	20		Troy (12/01/2022)
9 vs Kansas St. (N) (11/26/2022) 9 vs Clemson (N) (11/25/2022) 9 vs Northern Ariz. (N) (11/24/2022) BLOCKED SHOTS 9 Lamar University (12/08/2022) Oral Roberts (12/04/2022) TURNOVERS 23 vs Clemson (N) (11/25/2022) 24 Little Rock (11/20/2022) FOULS 25 at Little Rock (11/20/2022) Troy (12/01/2022)		19		
9 vs Clemson (N) (11/25/2022) vs Northern Ariz. (N) (11/24/2022) BLOCKED SHOTS 9 Lamar University (12/08/2022) Oral Roberts (12/04/2022) TURNOVERS 23 vs Clemson (N) (11/25/2022) 22 at Little Rock (11/20/2022) FOULS 22 at Little Rock (11/20/2022) Troy (12/01/2022)	STEALS	12		1
9 vs Northern Ariz. (N) (11/24/2022) BLOCKED SHOTS 9 Lamar University (12/08/2022) 9 Oral Roberts (12/04/2022) TURNOVERS 23 vs Clemson (N) (11/25/2022) 22 at Little Rock (11/20/2022) FOULS 22 at Little Rock (11/20/2022) Troy (12/01/2022)		9		vs Kansas St. (N) (11/26/2022)
BLOCKED SHOTS 9 Lamar University (12/08/2022) 9 Oral Roberts (12/04/2022) TURNOVERS 23 vs Clemson (N) (11/25/2022) 22 at Little Rock (11/20/2022) FOULS 22 at Little Rock (11/20/2022) Troy (12/01/2022) Troy (12/01/2022)		9		:
FOULS 9 Oral Roberts (12/04/2022) 23 vs Clemson (N) (11/25/2022) at Little Rock (11/20/2022) at Little Rock (11/20/2022) Troy (12/01/2022) Troy (12/01/2022)				
TURNOVERS 23 vs Clemson (N) (11/25/2022) 22 at Little Rock (11/20/2022) FOULS 22 at Little Rock (11/20/2022) Troy (12/01/2022) Troy (12/01/2022)	BLOCKED SHOTS	1		
22 at Little Rock (11/20/2022) FOULS 22 at Little Rock (11/20/2022) Troy (12/01/2022) Troy (12/01/2022)		-		
FOULS 22 at Little Rock (11/20/2022) 19 Troy (12/01/2022)	TURNOVERS			:
19 Troy (12/01/2022)		 		, , , , ,
	FOULS	:		at Little Rock (11/20/2022)
19 vs Clemson (N) (11/25/2022)		19		
		19		vs Clemson (N) (11/25/2022)





2022-23 Arkansas Women's Basketball Team High/Low Analysis All games

Page 3/4 **as of Dec 09, 2022**

Arkansas - Game Lows

Arkansas - Game Lows			
POINTS	63		Lamar University (12/08/2022)
	69		vs Kansas St. (N) (11/26/2022)
	70		at ArkPine Bluff (11/07/2022)
	72		Central Ark. (11/11/2022)
	76		vs Clemson (N) (11/25/2022)
FIELD GOALS MADE	21		Lamar University (12/08/2022)
	22		Central Ark. (11/11/2022)
	22		at ArkPine Bluff (11/07/2022)
FIELD GOAL ATTEMPTS	48		Lamar University (12/08/2022)
	48		vs Clemson (N) (11/25/2022)
	48		at Little Rock (11/20/2022)
FIELD GOAL PERCENTAGE	.314	(22-70)	at ArkPine Bluff (11/07/2022)
	.347	(25-72)	Tulsa (11/14/2022)
3 PT FG MADE	5		vs Northern Ariz. (N) (11/24/2022)
	5		at ArkPine Bluff (11/07/2022)
3 PT FG ATTEMPTS	19		at Little Rock (11/20/2022)
	21		at ArkPine Bluff (11/07/2022)
3 PT FG PERCENTAGE	.217	(5-23)	vs Northern Ariz. (N) (11/24/2022)
	.238	(5-21)	at ArkPine Bluff (11/07/2022)
FREE THROWS MADE	11		vs Kansas St. (N) (11/26/2022)
	11		Kent St. (11/17/2022)
FREE THROW ATTEMPTS	16		vs Kansas St. (N) (11/26/2022)
	16		Kent St. (11/17/2022)
FREE THROW PERCENTAGE	.452	(14-31)	Lamar University (12/08/2022)
	.457	(21-46)	at ArkPine Bluff (11/07/2022)
REBOUNDS	37		Lamar University (12/08/2022)
	41		Troy (12/01/2022)
	41		vs Kansas St. (N) (11/26/2022)
ASSISTS	9		at ArkPine Bluff (11/07/2022)
	10		Lamar University (12/08/2022)
	10		Central Ark. (11/11/2022)
STEALS	3		at Little Rock (11/20/2022)
	5		Oral Roberts (12/04/2022)
BLOCKED SHOTS	1		vs Clemson (N) (11/25/2022)
	2		at Little Rock (11/20/2022)
	2		Tulsa (11/14/2022)
	2		at ArkPine Bluff (11/07/2022)
TURNOVERS	8		Oral Roberts (12/04/2022)
	9		Tulsa (11/14/2022)
FOULS	12		Kent St. (11/17/2022)
	13		Lamar University (12/08/2022)





2022-23 Arkansas Women's Basketball Category Leaders All games

Page 1/3 as of Dec 09, 2022

Points

##	Player	G	Pts	Pts/G
2	Spencer, Samara	11	170	15.5
4	Barnum, Erynn	11	163	14.8
34	Carr, Chrissy	11	146	13.3
43	Daniels, Makayla	9	120	13.3
0	Poffenbarger, Saylor	11	103	9.4
24	Wolfenbarger, Jersey	11	52	4.7
30	Dauda, Maryam	11	52	4.7
11	Langerman, Rylee	11	41	3.7
55	Ellis, Emrie	9	8	0.9
22	Hughes, Avery	5	7	1.4
20	Johnson, Karley	6	1	0.2

Field Goal Percentage

##	Player	FG	Att	Pct
4	Barnum, Erynn	62	93	.667
30	Dauda, Maryam	20	46	.435
2	Spencer, Samara	59	138	.428
34	Carr, Chrissy	47	115	.409
43	Daniels, Makayla	34	85	.400
11	Langerman, Rylee	12	31	.387
0	Poffenbarger, Saylor	34	92	.370
24	Wolfenbarger, Jersey	18	57	.316
22	Hughes, Avery	1	4	.250
55	Ellis, Emrie	3	13	.231

3-Point FG Percentage

##	Player	3FG	Att	Pct
43	Daniels, Makayla	16	40	.400
34	Carr, Chrissy	28	81	.346
30	Dauda, Maryam	3	9	.333
2	Spencer, Samara	20	64	.313
0	Poffenbarger, Saylor	12	44	.273
11	Langerman, Rylee	5	19	.263
55	Ellis, Emrie	1	4	.250
24	Wolfenbarger, Jersey	5	24	.208
4	Barnum, Erynn	1	6	.167

Scoring Average

##	Player	G	Pts	Pts/G
2	Spencer, Samara	11	170	15.5
4	Barnum, Erynn	11	163	14.8
43	Daniels, Makayla	9	120	13.3
34	Carr, Chrissy	11	146	13.3
0	Poffenbarger, Saylor	11	103	9.4
24	Wolfenbarger, Jersey	11	52	4.7
30	Dauda, Maryam	11	52	4.7
11	Langerman, Rylee	11	41	3.7
22	Hughes, Avery	5	7	1.4
55	Ellis, Emrie	9	8	0.9
20	Johnson, Karley	6	1	0.2

Field Goal Attempts

##	Player	G	Att	Att/G
2	Spencer, Samara	11	138	12.5
34	Carr, Chrissy	11	115	10.5
4	Barnum, Erynn	11	93	8.5
0	Poffenbarger, Saylor	11	92	8.4
43	Daniels, Makayla	9	85	9.4

Field Goals Made

##	Player	G	Made	Made/G
4	Barnum, Erynn	11	62	5.6
2	Spencer, Samara	11	59	5.4
34	Carr, Chrissy	11	47	4.3
43	Daniels, Makayla	9	34	3.8
0	Poffenbarger, Saylor	11	34	3.1

3-Point FG Attempts

##	Player	G	Att	Att/G
34	Carr, Chrissy	11	81	7.4
2	Spencer, Samara	11	64	5.8
0	Poffenbarger, Saylor	11	44	4.0
43	Daniels, Makayla	9	40	4.4
24	Wolfenbarger, Jersey	11	24	2.2

3-Point FG Made

##	Player	G	Made	Made/G
34	Carr, Chrissy	11	28	2.5
2	Spencer, Samara	11	20	1.8
43	Daniels, Makayla	9	16	1.8
0	Poffenbarger, Saylor	11	12	1.1
24	Wolfenbarger, Jersey	11	5	0.5





Free Throw Percentage

##	Player	Made	Att	Pct
34	Carr, Chrissy	24	28	.857
22	Hughes, Avery	5	6	.833
43	Daniels, Makayla	36	48	.750
0	Poffenbarger, Saylor	23	35	.657
4	Barnum, Erynn	38	63	.603
30	Dauda, Maryam	9	15	.600
24	Wolfenbarger, Jersey	11	19	.579
11	Langerman, Rylee	12	23	.522
55	Ellis, Emrie	1	2	.500
20	Johnson, Karley	1	2	.500
2	Spencer, Samara	32	72	.444

Rebounds

##	Player	G	Reb	Reb/G
0	Poffenbarger, Saylor	11	88	8.0
4	Barnum, Erynn	11	84	7.6
24	Wolfenbarger, Jersey	11	50	4.5
34	Carr, Chrissy	11	48	4.4
30	Dauda, Maryam	11	46	4.2

Rebounds Average

##	Player	G	Reb	Reb/G
0	Poffenbarger, Saylor	11	88	8.0
4	Barnum, Erynn	11	84	7.6
43	Daniels, Makayla	9	42	4.7
24	Wolfenbarger, Jersey	11	50	4.5
34	Carr, Chrissy	11	48	4.4

Offensive Rebounds

##	Player	G	OReb	OReb/G
4	Barnum, Erynn	11	30	2.7
30	Dauda, Maryam	11	19	1.7
24	Wolfenbarger, Jersey	11	16	1.5
34	Carr, Chrissy	11	12	1.1
11	Langerman, Rylee	11	12	1.1

Defensive Rebounds

	ciisive itesouilus			
##	Player	G	DReb	DReb/G
0	Poffenbarger, Saylor	11	78	7.1
4	Barnum, Erynn	11	54	4.9
2	Spencer, Samara	11	43	3.9
34	Carr, Chrissy	11	36	3.3
43	Daniels, Makayla	9	34	3.8

Fouls

	13			
##	Player	G	PF	PF/G
30	Dauda, Maryam	11	26	2.4
2	Spencer, Samara	11	24	2.2
0	Poffenbarger, Saylor	11	24	2.2
4	Barnum, Erynn	11	21	1.9
11	Langerman, Rylee	11	21	1.9

Foul Outs

i oui outs						
## Player	G	FO				

Free Throw Attempts

##	Player	G	Att	Att/G
2	Spencer, Samara	11	72	6.5
4	Barnum, Erynn	11	63	5.7
43	Daniels, Makayla	9	48	5.3
0	Poffenbarger, Saylor	11	35	3.2
34	Carr, Chrissy	11	28	2.5

Free Throws Made

##	Player	G	Made	Made/G
4	Barnum, Erynn	11	38	3.5
43	Daniels, Makayla	9	36	4.0
2	Spencer, Samara	11	32	2.9
34	Carr, Chrissy	11	24	2.2
0	Poffenbarger, Saylor	11	23	2.1

Assists

##	Player	G	Ast	Ast/G
2	Spencer, Samara	11	49	4.5
0	Poffenbarger, Saylor	11	30	2.7
43	Daniels, Makayla	9	29	3.2
4	Barnum, Erynn	11	18	1.6
11	Langerman, Rylee	11	8	0.7

Steals

0.00	410			
##	Player	G	Stl	StI/G
4	Barnum, Erynn	11	19	1.7
43	Daniels, Makayla	9	19	2.1
2	Spencer, Samara	11	12	1.1
11	Langerman, Rylee	11	11	1.0
0	Poffenbarger, Saylor	11	7	0.6

Blocked Shots

##	Player	G	Blk	Blk/G
0	Poffenbarger, Saylor	11	14	1.3
4	Barnum, Erynn	11	12	1.1
24	Wolfenbarger, Jersey	11	9	0.8
30	Dauda, Maryam	11	8	0.7
2	Spencer, Samara	11	1	0.1

Minutes

	utcs			
##	Player	G	Min	Min/G
0	Poffenbarger, Saylor	11	337	30:40
2	Spencer, Samara	11	337	30:37
34	Carr, Chrissy	11	300	27:19
4	Barnum, Erynn	11	270	24:32
43	Daniels, Makayla	9	258	28:42

Turnovers

##	Player	G	TO	TO/G
2	Spencer, Samara	11	36	3.3
0	Poffenbarger, Saylor	11	26	2.4
4	Barnum, Erynn	11	23	2.1
43	Daniels, Makayla	9	23	2.6
30	Dauda, Maryam	11	16	1.5





2022-23 Arkansas Women's Basketball Points-rebounds-assists All games

Page 1/1 as of Dec 09, 2022

Onnonet	Date	Score		0	2	4	11	20	21	22	24	30	34	43
Opponent	Date	Score		POFFENBARG	SPENCER,SA	BARNUM,ERY	LANGERMAN,	JOHNSON,KA	LINDSEY,LO	HUGHES,AVE	WOLFENBARG	DAUDA,MARY	CARR,CHRIS	DANIELS,MA
at ArkPine Bluff	11/07/2022	70-50	W	11-8-2	15-4-4	15-11-1	4-6-0	DNP	DNP	DNP	7-7-0	4-3-1	10-3-0	4-6-1
Central Ark.	11/11/2022	72-34	W	2-7-1	5-2-3	19-9-2	9-4-0	0-0-0	0-0-0	DNP	5-1-0	10-5-0	8-8-0	14-2-4
Tulsa	11/14/2022	79-70	W	2-10-3	13-3-4	27-8-0	10-5-1	DNP	DNP	DNP	2-0-0	3-3-0	3-6-0	19-9-3
Kent St.	11/17/2022	80-59	W	2-6-1	22-7-7	20-6-1	5-2-2	0-1-0	DNP	0-0-1	4-6-0	6-5-1	12-4-1	9-2-5
at Little Rock	11/20/2022	93-49	W	9-9-1	11-7-6	15-9-1	3-0-0	1-0-1	0-0-0	2-0-0	6-5-1	7-4-2	22-2-0	12-3-4
vs Northern Ariz.	11/24/2022	82-73	W	13-5-2	27-4-2	7-7-2	3-2-1	DNP	DNP	DNP	2-4-0	5-4-1	7-7-0	18-6-4
vs Clemson	11/25/2022	76-62	W	15-9-1	3-5-6	14-9-1	3-0-0	DNP	DNP	DNP	1-4-1	0-3-0	19-4-1	21-5-2
vs Kansas St.	11/26/2022	69-53	W	9-6-6	6-8-4	17-4-1	0-4-0	0-0-0	0-0-0	0-0-0	1-2-0	5-4-0	18-4-0	13-6-2
Troy	12/01/2022	87-70	W	9-3-5	19-3-6	18-8-2	1-5-3	0-1-0	0-0-0	4-0-0	11-3-0	0-7-0	14-3-0	10-3-4
Oral Roberts	12/04/2022	92-58	W	14-13-5	32-2-3	6-5-4	3-5-1	0-0-0	0-0-0	1-0-0	9-12-1	10-8-1	15-5-1	DNP
Lamar University	12/08/2022	63-50	W	17-12-3	17-0-4	5-8-3	0-6-0	DNP	DNP	DNP	4-6-0	2-0-0	18-2-0	DNP

Opponent	Date	Score		55
Opponent	Date	Score		ELLIS,EMRI
at ArkPine Bluff	11/07/2022	70-50	W	0-2-0
Central Ark.	11/11/2022	72-34	W	0-4-0
Tulsa	11/14/2022	79-70	W	DNP
Kent St.	11/17/2022	80-59	W	0-1-0
at Little Rock	11/20/2022	93-49	W	5-2-0
vs Northern Ariz.	11/24/2022	82-73	W	0-0-0
vs Clemson	11/25/2022	76-62	W	DNP
vs Kansas St.	11/26/2022	69-53	W	0-0-0
Troy	12/01/2022	87-70	W	1-0-0
Oral Roberts	12/04/2022	92-58	W	2-1-0
Lamar University	12/08/2022	63-50	W	0-0-0





2022-23 Arkansas Women's Basketball Player Highs Analysis All games

Page 1/4 as of Dec 09, 2022

Arkansas - Individual Game Highs			
POINTS	32		Samara Spencer vs Oral Roberts (12/04/2022)
	27		Samara Spencer vs Northern Ariz. (N) (11/24/2022)
	27		Erynn Barnum vs Tulsa (11/14/2022)
	22		Chrissy Carr at Little Rock (11/20/2022)
	22		Samara Spencer vs Kent St. (11/17/2022)
FIELD GOALS MADE	10		Samara Spencer vs Oral Roberts (12/04/2022)
	10		Samara Spencer vs Northern Ariz. (N) (11/24/2022)
	10		Erynn Barnum vs Tulsa (11/14/2022)
FIELD GOAL ATTEMPTS	21		Samara Spencer vs Northern Ariz. (N) (11/24/2022)
FIELD GOAL ATTEMPTS	19		
FIFE D. COAL DEDCENTAGE (with E and de)		/F F)	Makayla Daniels vs Tulsa (11/14/2022)
FIELD GOAL PERCENTAGE (min 5 made)	1.000	(5-5)	Erynn Barnum at Little Rock (11/20/2022)
	.889	(8-9)	Erynn Barnum vs Troy (12/01/2022)
3 PT FG MADE	6		Samara Spencer vs Oral Roberts (12/04/2022)
	5		Chrissy Carr vs Clemson (N) (11/25/2022)
3 PT FG ATTEMPTS	12		Chrissy Carr vs Oral Roberts (12/04/2022)
	11		Samara Spencer vs Tulsa (11/14/2022)
3 PT FG PERCENTAGE (min 2 made)	.750	(6-8)	Samara Spencer vs Oral Roberts (12/04/2022)
	.750	(3-4)	Makayla Daniels at Little Rock (11/20/2022)
FREE THROWS MADE	9		Erynn Barnum vs Central Ark. (11/11/2022)
	8		Makayla Daniels vs Northern Ariz. (N) (11/24/2022)
FREE THROW ATTEMPTS	16		Samara Spencer vs Lamar University (12/08/2022)
	13		Erynn Barnum at ArkPine Bluff (11/07/2022)
FREE THROW PERCENTAGE (min 3 made)	1.000	(9-9)	Erynn Barnum vs Central Ark. (11/11/2022)
FREE THROW PERCENTAGE (IIIII 3 IIIade)	1.000	, ,	
		(5-5)	Jersey Wolfenbarger vs Oral Roberts (12/04/2022)
	1.000	(4-4)	Makayla Daniels vs Troy (12/01/2022)
	1.000	(4-4)	Chrissy Carr at Little Rock (11/20/2022)
	1.000	(3-3)	Makayla Daniels vs Kansas St. (N) (11/26/2022)
REBOUNDS	13		Saylor Poffenbarger vs Oral Roberts (12/04/2022)
	12		Saylor Poffenbarger vs Lamar University (12/08/2022)
	12		Jersey Wolfenbarger vs Oral Roberts (12/04/2022)
ASSISTS	7		Samara Spencer vs Kent St. (11/17/2022)
	6		Samara Spencer vs Troy (12/01/2022)
	6		Saylor Poffenbarger vs Kansas St. (N) (11/26/2022)
	6		Samara Spencer vs Clemson (N) (11/25/2022)
	6		Samara Spencer at Little Rock (11/20/2022)
STEALS	5		Erynn Barnum vs Clemson (N) (11/25/2022)
	4		Samara Spencer vs Northern Ariz. (N) (11/24/2022)
	4		Makayla Daniels vs Kent St. (11/17/2022)
	4		Rylee Langerman vs Tulsa (11/14/2022)
	4		Makayla Daniels vs Central Ark. (11/11/2022)
	4		
			Rylee Langerman at ArkPine Bluff (11/07/2022)
	4		Erynn Barnum at ArkPine Bluff (11/07/2022)
BLOCKED SHOTS	4		Jersey Wolfenbarger vs Oral Roberts (12/04/2022)
	3		Jersey Wolfenbarger vs Lamar University (12/08/2022)
	3		Saylor Poffenbarger vs Lamar University (12/08/2022)
	3		Maryam Dauda vs Northern Ariz. (N) (11/24/2022)
	3		Saylor Poffenbarger vs Kent St. (11/17/2022)
	3		Erynn Barnum vs Central Ark. (11/11/2022)
TURNOVERS	8		Samara Spencer vs Clemson (N) (11/25/2022)
	6		Makayla Daniels vs Clemson (N) (11/25/2022)
	6		Samara Spencer at Little Rock (11/20/2022)
FOULS	4		Samara Spencer vs Lamar University (12/08/2022)
	4		Saylor Poffenbarger vs Oral Roberts (12/04/2022)
	4		Makayla Daniels vs Troy (12/01/2022)
	1		Maryam Dauda vs Troy (12/01/2022)
	4		
	4		Makayla Daniels vs Clemson (N) (11/25/2022)
	4		Rylee Langerman vs Clemson (N) (11/25/2022)
	4		Makayla Daniels vs Northern Ariz. (N) (11/24/2022)
	4		Maryam Dauda at Little Rock (11/20/2022)
	4		Saylor Poffenbarger vs Tulsa (11/14/2022)
	4		Samara Spencer at ArkPine Bluff (11/07/2022)
	4		Maryam Dauda at ArkPine Bluff (11/07/2022)





Saylor Poffenbarger | R-Fr. | 6-2 | G | Middletown, Conn. (Middletown HS) | UConn

POFFENBARGER BENCHMARK STATS

Points	17	vs. Lamar	12-8-22
FG Made	7	vs. Lamar	12-8-22
FG Att.	14	at UAPB	11-7-22
3FG Made	2	vs. Lamar	12-8-22*
3FG Att.	9	at UAPB	11-7-22
FT Made	3	vs. Oral Roberts	12-4-22*
FT Att.	6	at UAPB	11-7-22
Off. Reb.	2	vs. Lamar	12-8-22*
Def. Reb.	13	vs. Oral Roberts	12-4-22
Rebounds	13	vs. Oral Roberts	12-14-22
Assists	6	vs. #25 K-State	11-26-22
Blocks	3	vs. Lamar	12-8-22*
Steals	2	vs. Lamar	12-8-22
Minutes	38	vs. Lamar	12-8-22*

Points	17	vs. Lamar	12-8-22
FG Made	7	vs. Lamar	12-8-22
FG Att.	14	at UAPB	11-7-22
3FG Made	2	vs. Lamar	12-8-22*
3FG Att.	9	at UAPB	11-7-22
FT Made	3	vs. Oral Roberts	12-4-22*
FT Att.	6	at UAPB	11-7-22
Off. Reb.	2	vs. Lamar	12-8-22*
Def. Reb.	13	vs. Oral Roberts	12-4-22
Rebounds	13	vs. Oral Roberts	12-14-22
Assists	6	vs. #25 K-State	11-26-22
Blocks	3	vs. Lamar	12-8-22*
Steals	2	vs. Lamar	12-8-22
Minutes	38	vs. Lamar	12-8-22*

N/A

GAME NOTES

- Back-to-back SEC Freshman of the Week
- Tallied back-to-back double-doubles, logging a career-high 17 points and 12 rebounds
- Produced 14 points and a career-high 13 boards vs. ORU and career best six assists vs. #25 K-State
- A versatile player who could play positions one through five if she needed to
- Ranks second in defensive rebounds/game (7.1), fifth in minutes (30.7) and seventh in rebounds in SEC
- Believed to be one of two three-year freshmen in the country (Ellie Foster from UNI the other one) Enrolled early at UConn in Jan. 2021
- Won gold at the 2019 FIBI Americas U16 Championship

WHO IS SAYLOR POFFENBARGER?

- → Majoring in recreation and sport management
 → Plays for her little brother that passed away
- → Comes from an athletic family: mother, Amy, played basketball at Missouri and was a huge influence on Saylor's basketball journey, and three of her brothers play quarterback: Reese (21) starting quarterback for Albany, Brittin (15) – freshman in HS football and Higgins (10) – fourth grade football player
- → Played against teammate Makayla Daniels a few times and was on the same AAU team as her at one point
- Favorite movie: Legally Blonde

#0 POFFENBARGER, Saylor

				Tota	al	3-Pointe	ers	Free t	nrows		Rebo	unds	5							
Opponent	Date	GS	MIN	FG-FGA	PCT	3FG-3FGA	PCT	FT-FTA	PCT	OFF	DEF	тот	AVG	PF	Α	то	BLK	STL	PTS	AVG
at ArkPine Bluff	11/07/2022	*	27:35	3-14	.214	2-9	.222	3-6	.500	2	6	8	8.0	1	2	2	1	0	11	11.0
Central Ark.	11/11/2022	*	30:24	0-5	.000	0-3	.000	2-4	.500	0	7	7	7.5	1	1	2	2	0	2	6.5
Tulsa	11/14/2022	*	28:35	1-4	.250	0-2	.000	0-0	.000	2	8	10	8.3	4	3	0	0	1	2	5.0
Kent St.	11/17/2022	*	29:51	0-7	.000	0-3	.000	2-2	1.000	1	5	6	7.8	0	1	1	3	1	2	4.3
at Little Rock	11/20/2022	*	27:53	3-4	.750	0-1	.000	3-4	.750	0	9	9	8.0	3	1	3	0	0	9	5.2
vs Northern Ariz.	11/24/2022	*	31:41	4-10	.400	2-6	.333	3-4	.750	2	3	5	7.5	3	2	4	1	1	13	6.5
vs Clemson	11/25/2022	*	37:48	5-8	.625	2-4	.500	3-4	.750	0	9	9	7.7	2	1	4	0	1	15	7.7
vs Kansas St.	11/26/2022	*	35:26	3-8	.375	2-4	.500	1-2	.500	1	5	6	7.5	2	6	2	2	1	9	7.9
Troy	12/01/2022	*	24:18	3-8	.375	1-4	.250	2-2	1.000	0	3	3	7.0	1	5	3	1	0	9	8.0
Oral Roberts	12/04/2022	*	26:09	5-11	.455	1-3	.333	3-4	.750	0	13	13	7.6	4	5	0	1	0	14	8.6
Lamar University	12/08/2022	*	37:37	7-13	.538	2-5	.400	1-3	.333	2	10	12	8.0	3	3	5	3	2	17	9.4
Totals		11	337:17	34-92	.370	12-44	.273	23-35	.657	10	78	88	8.0	24	30	26	14	7	103	9.4

Player Averages

Games	Minutes/	Points/	FG Pct	3FG	FT Pct	Rebounds/	Assists/	Turnovers/	Assist/Turnover	Steals/	Blocks/	ı
Played	game	game		Pct		game	game	game	ratio	game	game	П
11	30.7	9.4	37.0	27.3	65.7	8.0	2.7	2.4	1.2	0.6	1.3	1

2021-22 SEC HIGHS

2022-23 SEASON HIGHS

CAREER HIGHS

NOTABLES

Stat	22-23	Career
Double Figure Pts Double Figure Rebs Double-Doubles	5	5 3 2 3
Double Figure Rebs	3 2 3	3
Double-Doubles	2	2
5+ Assists	3	3
5+ Blocks	-	-
5+ Steals	-	-
Led Team in Pts	_	_
Led Team in Reb	5	5
20+ Points	-	-
30+ Points	-	-

^{*} Most Recent

				ioals						Rebo	unds	5						Scoring		
SEASON	TEAM	GP-GS	MIN/AVG	FG-FGA	FG%	3FG-3FGA	3FG%	FT-FTA	FT%	OFF	DEF	тот	AVG	PF-FO	Α	то	BLK	STL	PTS	AVG
2020-21	UConn	12-0	33/2.7	2-15	.133	1-11	.091	1-1	1.000	1	3	4	0.3	2-0	0	0	1	0	6	0.5
2022-23	Ark	11-11	337/30.7	34-92	.370	12-44	.273	23-35	.657	10	78	88	8.0	24-0	30	26	14	7	103	9.4
TOTAL F	OR Ark	11-11	337/30.7	34-92	.370	12-44	.273	23-35	.657	10	78	88	8.0	24-0	30	26	14	7	103	9.4
тот	AL	23-11	370/16.1	36-107	.336	13-55	.236	24-36	.667	11	81	92	4.0	26-0	30	26	15	7	109	4.7



CAREER HIGHS

2021-22 SEC HIGHS

NOTABLES





Samara Spencer | So. | 5-7 | G | Fort Lauderdale, Fla. (St. Thomas Aquinas HS)

SPENCER BENCHMARK STATS

Points	32	vs. Oral Roberts	12-4-22
FG Made	10	vs. Oral Roberts	12-4-22*
FG Att.	21	vs. NAU	11-24-22
3FG Made	6	vs. Oral Roberts	12-4-22
3FG Att.	11	vs. Tulsa	11-14-22
FT Made	6	vs. Lamar	12-8-22
FT Att.	16	vs. Lamar	12-8-22
Off. Reb.	1	vs. Oral Roberts	12-4-22*
Def. Reb.	7	vs. #25 K-State	11-26-22*
Rebounds	8	vs. #25 K-State	11-26-22
Assists	7	vs. Kent State	11-17-22
Blocks	1	vs. Oral Roberts	12-4-22
Steals	4	vs. NAU	11-24-22
Minutes	39	vs. NAU	11-24-22*

Points	32	vs. Oral Roberts 12-4-22
FG Made	10	vs. Oral Roberts 12-4-22*
FG Att.	21	vs. NAU 11-24-22*
3FG Made	6	vs. Oral Roberts 12-4-22
3FG Att.	11	vs. Tulsa 11-14-22
FT Made	6	vs. Lamar 12-8-22*
FT Att.	16	vs. Lamar 12-8-22
Off. Reb.	2	vs. #1 SC 3-4-22*
Def. Reb.	7	vs. #25 K-State 11-26-22*
Rebounds	8	vs. #25 K-State 11-26-22*
Assists	7	vs. Kent State 11-17-22
Blocks	_1	vs. Oral Roberts 12-4-22*
Steals	4	vs. NAU 11-24-22*
Minutes	43	at #7 Tennessee 1-31-22

Points	22	at Missouri	2-13-22
FG Made	9	at Florida	2-17-22*
FG Att.	21	at Missouri	2-13-22*
3FG Made	5	vs. Miss. State	1-23-22
3FG Att.	8	at #7 Tennessee	1-31-22*
FT Made	6	at Miss. State	2-27-22*
FT Att.	8	at Miss. State	2-27-22*
Off. Reb.	2	vs. #1 SC	3-4-22*
Def. Reb.	7	at Missouri	2-13-22*
Rebounds	8	vs. #1 SC	3-4-22
Assists	6	at Miss. State	2-27-22*
Blocks	1	at Missouri	2-13-22*
Steals	2	at Ole Miss	2-22-22*
Minutes	43	at #7 Tennessee	1-31-22

Stat	21-22	22-23	Career
Double Figure Pts Double Figure Rebs	20	8	27
Double Figure Rebs	-	-	-
Double-Doubles	-	-	-
5+ Assists	5	4	9
5+ Blocks	-	-	-
5+ Steals	-	-	-
Led Team in Pts	5	5	10
Led Team in Reb	1	5 2	3
20+ Points	3	3	6
30+ Points	-	1	1

^{*} Most Recent

GAME NOTES

- → Logged eighth double digit scoring game with 17 points and drawing 11 fouls vs. Lamar
- Went off on her 20th birthday vs. Oral Roberts with a career-high 32 points off 17 shots, including a 3/4 court shot that did not count
- → First in free throw attempts (72), fifth in assists (4.5), sixth in minutes (30.6), eighth in scoring (15.5), 12th in 3-pointers (1.83) and 13th in assist/turnover ratio (1.4) in the SEC
- In the NCAA, third in FT attempts, 29th in total assists (49) and 36th in total points (170)
- Named 2022 SEC Freshman of the Year, first Arkansas player since 2009 (C'eria Ricketts)
- Won SEC Freshman of the Week four times last season, the most in the league
- Has registered six career 20-point games, including three this season (one of those 30+) Finished third on the team in scoring and led the way in assists (96) as a freshman

- Led St. Thomas Aquinas to a state title during her senior season

WHO IS SAMARA SPENCER?

- Majoring in recreation and sport management
- First Floridan to make up an Arkansas WBB roster since 2010
- Favorite foods: Steak or lasagna
- Favorite place to eat in Fayetteville: Tacos 4 Life
- Proudest accomplishment in basketball: winning SEC Freshman of the year last year

#2 SPENCER, Samara

				Tota	ıl	3-Pointe	ers	Free th	rows	ı	Rebo	und	s							
Opponent	Date	GS	MIN	FG-FGA	PCT	3FG-3FGA	PCT	FT-FTA	PCT	OFF	DEF	тот	AVG	PF	Α	то	BLK	STL	PTS	AVG
at ArkPine Bluff	11/07/2022	*	31:00	6-16	.375	1-7	.143	2-8	.250	0	4	4	4.0	4	4	1	0	0	15	15.0
Central Ark.	11/11/2022	*	18:51	1-5	.200	0-2	.000	3-7	.429	0	2	2	3.0	3	3	2	0	0	5	10.0
Tulsa	11/14/2022	*	39:04	3-16	.188	3-11	.273	4-6	.667	0	3	3	3.0	2	4	2	0	0	13	11.0
Kent St.	11/17/2022	*	28:15	8-13	.615	3-6	.500	3-4	.750	0	7	7	4.0	1	7	2	0	1	22	13.8
at Little Rock	11/20/2022	*	30:08	4-9	.444	0-4	.000	3-4	.750	0	7	7	4.6	1	6	6	0	0	11	13.2
vs Northern Ariz.	11/24/2022	*	39:29	10-21	.476	3-7	.429	4-6	.667	0	4	4	4.5	1	2	2	0	4	27	15.5
vs Clemson	11/25/2022	*	27:30	1-5	.200	0-2	.000	1-6	.167	0	5	5	4.6	3	6	8	0	0	3	13.7
vs Kansas St.	11/26/2022	*	30:17	3-11	.273	0-6	.000	0-0	.000	1	7	8	5.0	3	4	3	0	3	6	12.8
Troy	12/01/2022	*	27:47	8-15	.533	3-8	.375	0-3	.000	0	3	3	4.8	1	6	3	0	1	19	13.4
Oral Roberts	12/04/2022	*	30:40	10-17	.588	6-8	.750	6-12	.500	1	1	2	4.5	1	3	2	1	3	32	15.3
Lamar University	12/08/2022	*	33:45	5-10	.500	1-3	.333	6-16	.375	0	0	0	4.1	4	4	5	0	0	17	15.5
Totals		11	336:46	59-138	.428	20-64	.313	32-72	.444	2	43	45	4.1	24	49	36	1	12	170	15.5

Player Averages

ames ayed	Minutes/ game	Points/ game	FG Pct	3FG Pct	FT Pct	Rebounds/ game	game	Turnovers/ game	Assist/Turnover ratio	Steals/ game	game
11	30.6	15.5	42.8	31.3	44.4	4.1	4.5	3.3	1.4	1.1	0.1

				oals	3-Point F-Throws					Rebo	unds							Sco	ring	
SEASO	N TEAM	GP-GS	MIN/AVG	FG-FGA	FG%	3FG-3FGA	3FG%	FT-FTA	FT%	OFF	DEF	TOT	AVG	PF-FO	Α	то	BLK	STL	PTS	AVG
2021-22	2 Ark	31-27	930/30.0	138-325	.425	44-128	.344	59-98	.602	18	96	114	3.7	49-0	96	82	8	36	379	12.2
2022-23	3 Ark	11-11	337/30.6	59-138	.428	20-64	.313	32-72	.444	2	43	45	4.1	24-0	49	36	1	12	170	15.5
TO	ΓAL	42-38	1267/30.2	197-463	.425	64-192	.333	91-170	.535	20	139	159	3.8	73-0	145	118	9	48	549	13.1





CAREER HIGHS

2021-22 SEC HIGHS

NOTABLES



Erynn Barnum | R-Sr. | 6-2 | F | Little Rock, Ark. (Little Rock Central HS)

BARNUM BENCHMARK STATS

Points	27	vs. Tulsa	11-14-22
FG Made	10	vs. Tulsa	11-14-22
FG Att.	14	at UAPB	11-7-22
3FG Made	1	vs. Kent State	11-17-22
3FG Att.	2	vs. Kent State	11-17-22
FT Made	9	vs. UCA	11-11-22
FT Att.	13	UAPB	11-7-22
Off. Reb.	6	at UAPB	11-7-22
Def. Reb.	9	at Little Rock	11-20-22
Rebounds	11	at UAPB	11-7-22
Assists	4	vs. Oral Roberts	12-4-22
Blocks	3	vs. UCA	11-11-22
Steals	5	vs. Clemson	11-25-22
Minutes	34	vs. Lamar	12-8-22

Points	27	vs. Tulsa	11-14-22
FG Made	10	vs. Tulsa	11-14-22
FG Att.	16	vs. SMU	11-22-21
3FG Made	1	vs. Kent State	11-17-22*
3FG Att.	4	at #2 UConn	11-14-21
FT Made	9	vs. UCA	11-11-22
FT Att.	13	at UAPB	11-7-22*
Off. Reb.	6	at UAPB	11-7-22*
Def. Reb.	9	at Little Rock	11-20-22
Rebounds	12	vs. Utah	3-18-22*
Assists	4	vs. Oral Roberts	12-4-22*
Blocks	4	vs. Little Rock	12-21-19*
Steals	5	vs. Clemson	11-25-22
Minutes	34	vs. Lamar	12-8-22

Points	15	at Georgia	1-25-21
FG Made	7	at Georgia	1-25-21
FG Att.	12	vs. Georgia	1-23-20
3FG Made	1	at Tennessee	1-31-22*
3FG Att.	2	at Tennessee	1-31-22*
FT Made	4	at Miss. State	2-27-22*
FT Att.	6	at Texas A&M	2-3-22
Off. Reb.	4	vs. Missouri	1-3-21
Def. Reb.	6	vs. Auburn	2-10-22*
Rebounds	9	vs. Auburn	2-10-22
Assists	2	vs. 1/1 SC	3-4-22*
Blocks	3	vs. Florida	1-26-20
Steals	3	at Texas A&M	2-7-21
Minutes	26	vs. Missouri	1-3-21

Double Figure Pts	4	9	5	8	26
Double Figure Pts Double Figure Rebs	1	1	1	1	5
Double-Doubles	1	1	-	1	3
5+ Assists	-	-	-	-	-
5+ Blocks	-	-	-	-	-
5+ Steals	-	-	-	1	1
Led Team in Pts	1	-	3	3	7
Led Team in Reb	4	7	7	6	24
20+ Points	-	-	-	2	2
30+ Points	-	-	-	-	-

^{*} Most Recent

GAME NOTES

- Named to Katrina McClain Preseason Watchlist, given to the best power forward in the country
- Logged eight rebounds, three assists and two blocks against Lamar
- Registered 18 points and eight boards against Troy, her seventh time scoring 15+ points this year Had career–high 27 points with eight rebounds versus Tulsa
- Double-doubled in the season opener at Pine Bluff with 15 points and 11 rebounds No. 10 in career blocks (75) among active SEC players
- Leads the SEC in FG percentage (.667), as well as eighth in defensive rebounds (4.9), ninth in rebounding (7.6) and 10th in scoring (14.8)
- In NCAA, sits eighth in FG percentage, 18th free throw attempts, 42nd in total rebounds and 49th in points
- Ended 2021–22 season by matching a career–high 12 rebounds vs. Utah at the NCAA Tournament Averaged 7.6 points, 4.8 rebounds and 17.5 minutes per game last season

WHO IS ERYNN BARNUM?

- Majoring in recreation and sport management
- Played volleyball and was player of the year in high school
- Does her hair before every game
- One of eight siblings
- Born in Pasadena, Calif. and moved to Little Rock when she was 6
- Favorite food: shrimp alfredo

#4 BARNUM, Erynn

				Tot	al	3-Pointe	ers	Free ti	nrows		Rebo	und	s							
Opponent	Date	GS	MIN	FG-FGA	PCT	3FG-3FGA	PCT	FT-FTA	PCT	OFF	DEF	тот	AVG	PF	Α	то	BLK	STL	PTS	AVG
at ArkPine Bluff	11/07/2022	*	25:04	6-14	.429	0-0	.000	3-13	.231	6	5	11	11.0	2	1	2	0	4	15	15.0
Central Ark.	11/11/2022	*	22:29	5-8	.625	0-1	.000	9-9	1.000	4	5	9	10.0	2	2	1	3	0	19	17.0
Tulsa	11/14/2022	*	30:32	10-12	.833	0-0	.000	7-12	.583	3	5	8	9.3	3	0	1	1	2	27	20.3
Kent St.	11/17/2022	*	21:02	9-13	.692	1-2	.500	1-1	1.000	2	4	6	8.5	0	1	1	1	0	20	20.3
at Little Rock	11/20/2022	*	20:40	5-5	1.000	0-0	.000	5-6	.833	0	9	9	8.6	3	1	5	1	0	15	19.2
vs Northern Ariz.	11/24/2022	*	23:03	3-9	.333	0-1	.000	1-2	.500	3	4	7	8.3	3	2	2	0	2	7	17.2
vs Clemson	11/25/2022	*	25:33	4-5	.800	0-0	.000	6-9	.667	2	7	9	8.4	1	1	1	1	5	14	16.7
vs Kansas St.	11/26/2022	*	28:44	7-9	.778	0-0	.000	3-5	.600	2	2	4	7.9	1	1	3	2	3	17	16.8
Troy	12/01/2022	*	19:10	8-9	.889	0-1	.000	2-2	1.000	3	5	8	7.9	1	2	1	0	2	18	16.9
Oral Roberts	12/04/2022	*	19:43	3-5	.600	0-0	.000	0-0	.000	2	3	5	7.6	3	4	1	1	0	6	15.8
Lamar University	12/08/2022	*	33:51	2-4	.500	0-1	.000	1-4	.250	3	5	8	7.6	2	3	5	2	1	5	14.8
Totals		11	269:51	62-93	.667	1-6	.167	38-63	.603	30	54	84	7.6	21	18	23	12	19	163	14.8

Player Averages

Games Played	Minutes/ game	Points/ game	FG Pct	3FG Pct	FT Pct	Rebounds/ game	Assists/ game	Turnovers/ game	Assist/Turnover ratio	Steals/ game	Blocks/ game
11	24.5	14.8	66.7	16.7	60.3	7.6	1.6	2.1	0.8	1.7	1.1

CAREER STATISTICS

19-20 20-21 21-22 22-23 Career

				Field G	oals	3-Point F-Throws			Rebounds									Sco	ring	
SEASON	TEAM	GP-GS	MIN/AVG	FG-FGA	FG%	3FG-3FGA	3FG%	FT-FTA	FT%	OFF	DEF	TOT	AVG	PF-FO	Α	то	BLK	STL	PTS	AVG
2019-20	Ark	27-0	306/11.3	50-98	.510	3-7	.429	31-52	.596	31	76	107	4.0	26-0	5	11	28	15	134	5.0
2020-21	Ark	28-0	455/16.3	85-145	.586	1-7	.143	44-87	.506	34	94	128	4.6	56-0	11	30	23	21	215	7.7
2021-22	Ark	22-10	385/17.5	55-134	.410	3-16	.188	55-80	.688	35	70	105	4.8	32-0	18	26	12	20	168	7.6
2022-23	Ark	11-11	270/24.5	62-93	.667	1-6	.167	38-63	.603	30	54	84	7.6	21-0	18	23	12	19	163	14.8
тот	AL	88-21	1417/16.1	252-470	.536	8-36	.222	168-282	.596	130	294	424	4.8	135-0	52	90	75	75	680	7.7



CAREER HIGHS

2021-22 SEC HIGHS

NOTABLES





Rylee Langerman | Jr. | 5-9 | G | Norman, Okla. (Christian Heritage HS)

LANGERMAN BENCHMARK STATS

Points	10	vs. Tulsa	11-14-22
FG Made	3	vs. UCA	11-11-22
FG Att.	7	vs. Tulsa	11-14-22
3FG Made	2	vs. Tulsa	11-14-22*
3FG Att.	5	vs. Tulsa	11-14-22
FT Made	4	vs. Tulsa	11-14-22
FT Att.	6	vs. Tulsa	11-14-22
Off. Reb.	4	at UAPB	11-7-22
Def. Reb.	5	vs. Lamar	12-8-22
Rebounds	6	vs. Lamar	12-8-22*
Assists	3	vs. Trov	12-1-22
Blocks	N/A	<u>'</u>	
Steals	4	vs. Tulsa	11-14-22*
Minutes	25	vs. UCA	11-11-22
Points	17	vs Missouri	1-9-22

Points	17	vs. Missouri	1-9-22
FG Made	6	vs. Missouri	1-9-22
FG Att.	10	vs. Missouri	1-9-22
3FG Made	5	vs. Missouri	1-9-22
3FG Att.	6	vs. Missouri	1-9-22
FT Made	4	vs. Tulsa	11-14-22*
FT Att.	6	vs. Tulsa	11-14-22
Off. Reb.	5	vs. Auburn	2-10-22
Def. Reb.	7	at Texas A&M	2-3-22*
Rebounds	11	at Texas A&M	2-3-22
Assists	4	vs. UCA	12-13-20
Blocks	2	vs. Missouri	3-3-22
Steals	4	vs. Tulsa	11-14-22*
Minutes	34	at Florida	2-17-22

Points	17	vs. Missouri	1-9-22
FG Made	6	vs. Missouri	1-9-22
FG Att.	10	vs. Missouri	1-9-22
3FG Made	5	vs. Missouri	1-9-22
3FG Att.	6	vs. Missouri	1-9-22
FT Made	2	at Missouri	2-13-22
FT Att.	2	at Missouri	2-13-22*
Off. Reb.	5	vs. Auburn	2-10-22
Def. Reb.	7	at Texas A&M	2-3-22
Rebounds	11	at Texas A&M	2-3-22
Assists	3	vs. 12/11 LSU	1-27-2
Blocks	2	vs. Missouri	3-3-22
Steals	4	at Missouri	2-13-22
Minutes	34	at Florida	2-17-22

Stat	20-21	21-22	22-23	Career
Double Figure Pts	-	1	1	2
Double Figure Rebs	-	1	-	1
Double Figure Pts Double Figure Rebs Double-Doubles	-	-	-	-
5 + Assists	-	-	-	-
5 + Blocks	-	-	-	-
5 + Steals	-	-	-	-
Led Team in Pts	-	-	-	-
Led Team in Reb	-	2	-	2
20 + Points	-	_	-	_
30+ Points	_	_	-	_

^{*} Most Recent

GAME NOTES

- Glue girl on the team, known for being the player that holds everything together Diving for a loose ball the way Rylee does is called a "Langerman"
- Played the most minutes among bench players vs. Lamar, tallying six rebounds
- Logged 10 points, five rebounds and four steals against Tulsa Involved in at least four tie ups at UAPB, ending the night with four points, six rebounds and four steals off the bench
- → Lit up Mizzou, going for a career-best 17 points off 5-for-6 shooting from 3-point off the bench
- → Started in four consecutive games during the middle of SEC play, ticking a career-high 34 minutes during that stretch at Florida
- Averaged 3.2 points and 3.7 rebounds across 19.2 minutes played per game last season

WHO IS RYLEE LANGERMAN?

- Majoring in biology
- Easily a fan favorite for the work she has done in the community, serving as an inspiration
- Has a twin brother named Ryan who played basketball and golf
- Chose Arkansas because of the atmosphere and culture
- Can play the guitar
- Favorite place to eat in Fayetteville: Sassy's BBQ

#11 LANGERMAN, Rylee

				Tot	al	3-Point	ers	Free th	Free throws			unds	6							
Opponent	Date	GS	MIN	FG-FGA	PCT	3FG-3FGA	PCT	FT-FTA	PCT	OFF	DEF	тот	AVG	PF	Α	то	BLK	STL	PTS	AVG
at ArkPine Bluff	11/07/2022		22:50	1-1	1.000	0-0	.000	2-4	.500	4	2	6	6.0	3	0	2	0	4	4	4.0
Central Ark.	11/11/2022		24:26	3-5	.600	2-4	.500	1-3	.333	0	4	4	5.0	2	0	1	0	0	9	6.5
Tulsa	11/14/2022		22:35	2-7	.286	2-5	.400	4-6	.667	2	3	5	5.0	3	1	0	0	4	10	7.7
Kent St.	11/17/2022		19:11	2-5	.400	1-3	.333	0-0	.000	1	1	2	4.3	1	2	1	0	0	5	7.0
at Little Rock	11/20/2022		13:45	1-1	1.000	0-0	.000	1-2	.500	0	0	0	3.4	1	0	0	0	0	3	6.2
vs Northern Ariz.	11/24/2022		20:56	1-3	.333	0-1	.000	1-2	.500	0	2	2	3.2	1	1	1	0	0	3	5.7
vs Clemson	11/25/2022		18:49	1-1	1.000	0-0	.000	1-2	.500	0	0	0	2.7	4	0	0	0	0	3	5.3
vs Kansas St.	11/26/2022		11:39	0-0	.000	0-0	.000	0-0	.000	0	4	4	2.9	2	0	0	0	0	0	4.6
Troy	12/01/2022		15:55	0-2	.000	0-2	.000	1-2	.500	1	4	5	3.1	2	3	2	0	0	1	4.2
Oral Roberts	12/04/2022		16:32	1-4	.250	0-2	.000	1-2	.500	3	2	5	3.3	2	1	0	0	2	3	4.1
Lamar University	12/08/2022		18:13	0-2	.000	0-2	.000	0-0	.000	1	5	6	3.5	0	0	1	1	1	0	3.7
Totals		0	204:51	12-31	.387	5-19	.263	12-23	.522	12	27	39	3.5	21	8	8	1	11	41	3.7

Player Averages

. ,											
Games Played	Minutes/ game	Points/ game	FG Pct	3FG Pct	FT Pct	Rebounds/ game	Assists/ game	Turnovers/ game	Assist/Turnover ratio	Steals/ game	Blocks/ game
11	18.6	3.7	38.7	26.3	52.2	3.5	0.7	0.7	1.0	1.0	0.1

				Field G	ioals	3-Point		F-Throws											Scoring		
SEASON	TEAM	GP-GS	MIN/AVG	FG-FGA	FG%	3FG-3FGA	3FG%	FT-FTA	FT%	OFF	DEF	TOT	AVG	PF-FO	Α	то	BLK	STL	PTS	AVG	
2020-21	Ark	13-0	91/7.0	5-16	.313	4-10	.400	2-4	.500	2	12	14	1.1	10-0	7	9	1	1	16	1.2	
2021-22	Ark	32-7	613/19.2	36-97	.371	16-50	.320	13-23	.565	41	78	119	3.7	83-2	30	31	11	28	101	3.2	
2022-23	Ark	11-0	205/18.6	12-31	.387	5-19	.263	12-23	.522	12	27	39	3.5	21-0	8	8	1	11	41	3.7	
TOT	AL	56-7	909/16.2	53-144	.368	25-79	.316	27-50	.540	55	117	172	3.1	114-2	45	48	13	40	158	2.8	





20 Karley Johnson | Fr. | 5-9 | G | Mustang, Okla. (Mustang HS)

JOHNSON BENCHMARK STATS

Points	1	at Little Rock	11-20-22
FG Made	N/A		
FG Att.	1	vs. Oral Roberts	12-4-22
3FG Made	N/A		
3FG Att.	N/A		
FT Made	1	at Little Rock	11-20-22
FT Att.	1	at Little Rock	11-20-22
Off. Reb.	1	vs. Troy	12-1-22
Def. Reb.	1	vs. Kent State	11-17-22
Rebounds	1	vs. Trov	12-1-22*
Assists	1	at Little Rock	11-20-22
Blocks	N/A		
Steals	1	at Little Rock	11-20-22*
Minutes	6	vs. Troy	12-1-22*
		,	

Points	1	at Little Rock	11-20-22
FG Made	N/A		
FG Att.	1	vs. Oral Roberts	12-4-22
3FG Made	N/A		
3FG Att.	N/A		
FT Made	1	at Little Rock	11-20-22
FT Att.	1	at Little Rock	11-20-22
Off. Reb.	1	vs. Troy	12-1-22
Def. Reb.	1	vs. Kent State	11-17-22
Rebounds	_1	vs. Troy	12-1-22*
Assists	1	at Little Rock	11-20-22
Blocks	N/A		
Steals	_1	at Little Rock	11-20-22*
Minutes	6	vs. Troy	12-1-22*

N/A

GAME NOTES

- Scored first collegiate point at Little Rock where she had a free throw in six minutes played

- Has appeared in six of 10 games as a true freshman
 Lone member of the fall 2021 signing class
 Recognized as a 2022 McDonald's All-American nominee
 Tabbed a four-time Oklahoman's Super 5 Honorable Mention choice
- → As a senior at Mustang, averaged 12.3 points, 4.3 rebounds and 3.1 assists per game
 → Only needed two years to eclipse 1,000 points, doing so as a sophomore

WHO IS KARLEY JOHNSON?

- One of eight children
- → Hidden talent: can juggle
- Favorite TV show: Criminal Minds
- → Pregame ritual: puts everything on left to right
 → Has English bulldogs named Roxie and Gus and a cat named Toast

#20 JOHNSON, Karley

				Tota	al	3-Point	ers	Free th	rows		Rebo	unds	5							
Opponent	Date	GS	MIN	FG-FGA	PCT	3FG-3FGA	PCT	FT-FTA	PCT	OFF	DEF	тот	AVG	PF	Α	то	BLK	STL	PTS	AVG
Central Ark.	11/11/2022		02:37	0-0	.000	0-0	.000	0-0	.000	0	0	0	0.0	0	0	0	0	1	0	0.0
Kent St.	11/17/2022		02:33	0-0	.000	0-0	.000	0-0	.000	0	1	1	0.5	0	0	0	0	0	0	0.0
at Little Rock	11/20/2022		06:19	0-0	.000	0-0	.000	1-2	.500	0	0	0	0.3	0	1	0	0	1	1	0.3
vs Kansas St.	11/26/2022		00:47	0-0	.000	0-0	.000	0-0	.000	0	0	0	0.3	0	0	0	0	0	0	0.3
Troy	12/01/2022		05:38	0-0	.000	0-0	.000	0-0	.000	1	0	1	0.4	0	0	0	0	0	0	0.2
Oral Roberts	12/04/2022		02:43	0-1	.000	0-0	.000	0-0	.000	0	0	0	0.3	0	0	0	0	0	0	0.2
Totals		0	20:37	0-1	.000	0-0	.000	1-2	.500	1	1	2	0.3	0	1	0	0	2	1	0.2

Player Averages

Games Played	Minutes/ game	Points/ game	FG Pct	3FG Pct	FT Pct	Rebounds/ game	Assists/ game	Turnovers/ game	Assist/Turnover ratio	Steals/ game	Blocks/ game
6	3.4	0.2	0.0	0.0	50.0	0.3	0.2	0.0	1.0	0.3	0.0

2021-22 SEC HIGHS

2022-23 SEASON HIGHS

CAREER HIGHS

NOTABLES

Stat	22-23	Career
Double Figure Pts	-	-
Double Figure Rebs	-	-
Double Figure Pts Double Figure Rebs Double-Doubles	-	-
5 + Assists	-	-
5 + Blocks	-	-
5 + Steals	-	-
Led Team in Pts	-	-
Led Team in Reb	-	-
20 + Points	-	-
30+ Points	-	-

				Field G	ioals	3-Poir	nt	F-Thr	ows	R	lebo	unds	5						Scoring
SEASON	TEAM	GP-GS	MIN/AVG	FG-FGA	FG%	3FG-3FGA	3FG%	FT-FTA	FT%	OFF I	DEF	тот	AVG	PF-FO	Α	то	BLK	STL	PTS AVG
2022-23	Ark	6-0	21/3.4	0-1	.000	0-0	.000	1-2	.500	1	1	2	0.3	0-0	1	0	0	2	1 0.2
TOTA	٩L	6-0	21/3.4	0-1	.000	0-0	.000	1-2	.500	1	1	2	0.3	0-0	1	0	0	2	1 0.2







21 Loren Lindsey | Fr. | 5-11 | G | Fayetteville, Ark. (Fayetteville HS)

LINDSEY BENCHMARK STATS

Points	N/A		
FG Made	N/A		
FG Att.	N/A		
3FG Made	N/A		
3FG Att.	N/A		
FT Made	N/A		
FT Att.	N/A		
Off. Reb.	N/A		
Def. Reb.	N/A		
Rebounds	N/A		
Assists	N/A		
Blocks	N/A		
Steals	N/A		
Minutes	5	at Little Rock	11-20-22

Points	N/A		
FG Made	N/A		
FG Att.	N/A		
3FG Made	N/A		
3FG Att.	N/A		
FT Made	N/A		
FT Att.	N/A		
Off. Reb.	N/A		
Def. Reb.	N/A		
Rebounds	N/A		
Assists	N/A		
Blocks	N/A		
Steals	N/A		
Minutes	5	at Little Rock	11-20-22

N/A

GAME NOTES

- Played season—high five minutes at Little Rock Made first collegiate appearance versus UCA and has appeared in five games this season
- One of two freshmen on the team
- Talented player out of Fayetteville High School, coming to Arkansas as a walk-on
- Tabbed to All-Conference 6A West All-Defensive Team
- → Northwest Arkansas Democrat Gazette Player of the Week (Feb. 2, 2022)

WHO IS LOREN LINDSEY?

- → Finance major
- → Grew up in Northwest Arkansas so it was always a dream to play for the Razorbacks, especially with her grandad, dad, uncle and cousins all playing football here
- Favorite pair of shoes she owns is her Jordans
- Favorite food is hibachi and best restaurant in Fayetteville is Kobe
- → Favorite movie: Hoosiers

#21 LINDSEY, Loren

				Tota	al	3-Point	ers	Free th	rows		Reboun	ds							
Opponent	Date	GS	MIN	FG-FGA	PCT	3FG-3FGA	PCT	FT-FTA	PCT	OFF	DEF TO	TAVG	PF	Α	то	BLK	STL	PTS .	AVG
Central Ark.	11/11/2022		01:11	0-0	.000	0-0	.000	0-0	.000	0	0	0.0	0	0	0	0	0	0	0.0
at Little Rock	11/20/2022		04:56	0-0	.000	0-0	.000	0-0	.000	0	0	0.0	0	0	0	0	0	0	0.0
vs Kansas St.	11/26/2022		00:47	0-0	.000	0-0	.000	0-0	.000	0	0	0.0	0	0	0	0	0	0	0.0
Troy	12/01/2022		02:13	0-0	.000	0-0	.000	0-0	.000	0	0	0.0	0	0	0	0	0	0	0.0
Oral Roberts	12/04/2022		02:06	0-0	.000	0-0	.000	0-0	.000	0	0	0.0	0	0	0	0	0	0	0.0
Totals		0	11:13	0-0	.000	0-0	.000	0-0	.000	0	0	0.0	0	0	0	0	0	0	0.0

Player Averages

Games Played	Minutes/ game	Points/ game	FG Pct	3FG Pct	FT Pct	Rebounds/ game	Assists/ game	Turnovers/ game	Assist/Turnover ratio	Steals/ game	Blocks/ game
5	2.2	0.0	0.0	0.0	0.0	0.0	0.0	0.0	0.0	0.0	0.0

2021-22 SEC HIGHS

2022-23 SEASON HIGHS

CAREER HIGHS

NOTABLES

Stat	22-23	Career
Double Figure Pts	-	-
Double Figure Rebs Double-Doubles	-	-
Double-Doubles	-	-
5 + Assists	-	-
5 + Blocks	-	-
5 + Steals	-	-
Led Team in Pts	-	-
Led Team in Reb	-	-
20 + Points	-	-
30+ Points	-	-

			Field Goals		3-Point		F-Throws		Rebounds								Scoring		
SEASON T	ГЕАМ	GP-GS	MIN/AVG	FG-FGA	FG%	3FG-3FGA	3FG%	FT-FTA	FT%	OFF [DEF	TOT A	۷G	PF-FO	Α	то	BLK	STL	PTS AVG
2022-23	Ark	5-0	11/2.2	0-0	.000	0-0	.000	0-0	.000	0	0	0	0.0	0-0	0	0	0	0	0 0.0
TOTAL	L	5-0	11/2.2	0-0	.000	0-0	.000	0-0	.000	0	0	0 (0.0	0-0	0	0	0	0	0.0







22 Avery Hughes | Sr. | 5-7 | G | Bentonville, Ark. (Bentonville HS)

12-1-22 **Points** vs. Troy FG Made vs. Troy 12-1-22 FG Att. vs. Kent State 11-17-22 3FG Made N/A 3FG Att. N/A FT Made vs. Troy 12-1-22* FT Att. vs. Oral Roberts 12-4-22* Off. Reb N/A Def. Reb. N/A

HUGHES BENCHMARK STATS

Rebounds N/A Assists 1 vs. Kent State 11-17-22 Blocks N/A Steals N/A Minutes 5 at Little Rock 11-20-22

Points	6	vs. UAPB	12-21-20*
FG Made	2	vs. UAPB	12-21-20*
FG Att.	4	vs. Tulsa	12-11-19
3FG Made	2	vs. UAPB	12-21-20*
3FG Att.	3	vs. Tulsa	12-11-19
FT Made	2	vs. Trov	12-1-22*
FT Att.	2	vs. Oral Roberts	12-4-22*
Off. Reb.	N/A		
Def. Reb.	1	vs. Kentucky	2-20-22*
Rebounds	1	vs. Kentucký	2-20-22*
Assists	2	vs. UAPB	12-21-20*
Blocks	N/A		
Steals	1	vs. ULM	12-3-20*
Minutes	10	vs. UAPB	12-21-20*

Points	3	vs. Alabama	2-28-21
FG Made	_1	at Ole Miss	2-16-20
FG Att.	1	vs. LSU	1-27-22*
3FG Made	N/A		
3FG Att.	1	vs. LSU	1-27-22*
FT Made	3	vs. Alabama	2-28-21
FT Att.	3	vs. Alabama	2-28-21
Off. Reb.	N/A		
Def. Reb.	1	vs. Kentuckv	2-20-22
Rebounds	1	vs. Kentucký	2-20-22
Assists	N/A	<u> </u>	
Blocks	N/A		
Steals	N/A		
Minutes	4	at Vanderbilt	1-19-20

Stat	19-20	20-21	21-22	22-23	Career
Double Figure Pts	-	-	-	-	-
Double Figure Rebs	-	-	-	-	-
Double Figure Pts Double Figure Rebs Double-Doubles	-	-	-	-	-
5 + Assists	-	-	-	-	-
5 + Blocks	-	-	-	-	-
5 + Steals	-	-	-	-	-
Led Team in Pts	-	-	-	-	-
Led Team in Reb	-	-	-	-	-
20 + Points	-	-	-	-	-
30+ Points	-	-	-	-	-

^{*} Most Recent

CAREER HIGHS

2021-22 SEC HIGHS

NOTABLES

GAME NOTES

- → Tallied four points in three minutes against Troy
- → Has seven points in five game appearances this year
- → Former walk-on who earned a scholarship prior to the 2021-22 season
- → Appeared in 14 games last season
- → Dropped a career-best six points on UAPB, hitting two threes in 2020-21
- → Finished her career as Bentonville's second leading scorer and set single game records for points (34) and free throws (20-for-22)
- → Honors include All-Arkansas Second-Team, All-Northwest Arkansas First-Team, Gatorade Player of the Week, two KURM Dream Team selections and team captain honors as a senior

WHO IS AVERY HUGHES?

- → Nursing major
- → Her proudest accomplishment is earning a scholarship as a walk-on
- → Mother played basketball at Arkansas State and she always looked up to her
- → Ran track and was a two-time state champion
- → Calls the Arkansas faithful the best fans in the world
- ightarrow Loves playing for Coach Neighbors because he lets the team make decisions for themselves, which helps her grow into the person she wants to be

#22 HUGHES, Avery

	Total 3-Pointers Free throws						Total 3-Pointers			Free throws Rebounds									
Opponent	Date	GS	MIN	FG-FGA	PCT	3FG-3FGA	PCT	FT-FTA	PCT	OFF	DEF TO	T AVG	PF	Α	то	BLK	STL F	'TS	AVG
Kent St.	11/17/2022		03:17	0-2	.000	0-0	.000	0-0	.000	0	0	0.0	0	1	1	0	0	0	0.0
at Little Rock	11/20/2022		05:04	0-1	.000	0-0	.000	2-2	1.000	0	0	0.0	2	0	0	0	0	2	1.0
vs Kansas St.	11/26/2022		00:47	0-0	.000	0-0	.000	0-0	.000	0	0	0.0	1	0	0	0	0	0	0.7
Troy	12/01/2022		03:22	1-1	1.000	0-0	.000	2-2	1.000	0	0	0.0	0	0	0	0	0	4	1.5
Oral Roberts	12/04/2022		03:52	0-0	.000	0-0	.000	1-2	.500	0	0	0.0	0	0	1	0	0	1	1.4
Totals		0	16:22	1-4	.250	0-0	.000	5-6	.833	0	0	0.0	3	1	2	0	0	7	1.4

layer A	verages								
Games	Minutes/	Points/	FG Pct	3FG	FT Pct	Rebounds/	Assists/	Turnovers/	Assist/Turr

25.0 0.0

CAREER STATISTICS

				Field G	ioals	3-Poir	nt	F-Thi	ows		Rebo	unds	5				Scoring			
SEASON	TEAM	GP-GS	MIN/AVG	FG-FGA	FG%	3FG-3FGA	3FG%	FT-FTA	FT%	OFF	DEF	тот	AVG	PF-FO	Α	то	BLK	STL	PTS	AVG
2019-20	Ark	14-0	50/3.6	8-16	.500	3-9	.333	1-1	1.000	0	0	0	0.0	8-0	2	8	0	0	20	1.4
2020-21	Ark	7-0	45/6.4	3-7	.429	3-6	.500	3-3	1.000	0	2	2	0.3	2-0	5	3	0	2	12	1.7
2021-22	Ark	14-0	38/2.7	0-4	.000	0-2	.000	1-2	.500	0	2	2	0.1	3-0	2	2	0	1	1	0.1
2022-23	Ark	5-0	16/3.3	1-4	.250	0-0	.000	5-6	.833	0	0	0	0.0	3-0	1	2	0	0	7	1.4
тот	AL	40-0	150/3.7	12-31	.387	6-17	.353	10-12	.833	0	4	4	0.1	16-0	10	15		3		1.0

game

game



CAREER HIGHS

2021-22 SEC HIGHS

NOTABLES





24 Jersey Wolfenbarger | So. 6-5 l G/F | Fort Smith, Ark. (Northside HS)

WOLFENBARGER BENCHMARK STATS

Points	11	vs. Trov	12-1-22
FG Made	4	vs. Troy	12-1-22
FG Att.	9	vs. Lamar	12-8-22
3FG Made	3	vs. Trov	12-1-22
3FG Att.	5	vs. Trov	12-1-22
FT Made	5	vs. Oral Roberts	12-5-22
FT Att.	5	vs. Oral Roberts	12-5-22
Off. Reb.	4	at UAPB	11-7-22
Def. Reb.	9	vs. Oral Roberts	12-4-22
Rebounds	12	vs. Oral Roberts	12-4-22
Assists	1	vs. Oral Roberts	12-4-22*
Blocks	4	vs. Oral Roberts	12-4-22
Steals	2	vs. Lamar	12-8-22
Minutes	33	vs. Lamar	12-8-22*

Points	16	vs. UCA	12-18-21*
FG Made	7	vs. UCA	12-18-21
FG Att.	14	vs. #25 Georgia	2-24-22
3FG Made	3	vs. Troy	12-1-22*
3FG Att.	11	at #7 Tennessee	1-31-22
FT Made	5	vs. Oral Roberts	12-4-22
FT Att.	6	at Florida	2-17-22*
Off. Reb.	4	at UAPB	11-7-22*
Def. Reb.	9	vs. Oral Roberts	12-4-22
Rebounds	12	vs. Oral Roberts	12-4-22
Assists	4	vs. #12 LSU	1-27-22
Blocks	4	vs. Oral Roberts	12-4-22
Steals	3	vs. Missouri	3-3-22*
Minutes	34	vs. Creighton	12-21-21
		•	

Points	13_	at Miss. State	2-27-22
FG Made	6	at Miss. State	2-27-22*
FG Att.	14	vs. #25 Georgia	2-24-22
3FG Made	3	at #7 Tennessée	1-31-22*
3FG Att.	11	at #7 Tennessee	1-31-22
FT Made	3	vs. Missouri	3-3-22*
FT Att.	6	at Florida	2-17-22
Off. Reb.	3	at Texas A&M	2-3-22
Def. Reb.	8	at Missouri	2-13-22
Rebounds	11	at Missouri	2-13-22
Assists	4	vs. #12 LSU	1-27-22
Blocks	3	vs. #1 SC	3-4-22
Steals	3	vs. Missouri	3-3-22*
Minutes	30	at Missouri	2-13-22

Stat	21-22	22-23	Caree
Double Figure Pts	12	1	13
Double Figure Rebs	2	1	3
Double Figure Rebs Double-Doubles	2	-	2
5 + Assists	-	-	-
5 + Blocks	-	-	-
5 + Steals	-	-	-
Led Team in Pts	-	-	-
Led Team in Reb	4	-	4
20 + Points	-	-	-
30+ Points	-	-	-

^{*} Most Recent

GAME NOTES

- Playing back at her normal position and had her vs. Oral Roberts, where she logged nine points, a career-high 12 rebounds and four blocks
- Was all over vs. Lamar with four points, six boards, three blocks and two steals
- Registered a season-high 11 points off 3-of-5 from 3-point with two blocks vs. Troy
- Tabbed to the SEC All-Freshman team

- Registered back-to-back double-doubles (at Missouri, 12p-11r and at Texas A&M, 12p-10r)
 Averaged 7.5 points, 4.3 rebounds, 1.1 assists and 0.9 blocks per game in her first season
 No. 7 overall recruit and No. 1 wing player in the ESPN HoopGurlz 2021 recruiting rankings at the time of her signing and a consensus five—star player out of Northside High School
- Arkansas' first McDonald's All-American signee since 2016
- One of five finalists for the Jersey Mike's Naismith High School Player of the Year Award
- Arkansas' Gatorade Player of the year in 2020 and 2021

WHO IS JERSEY WOLFENBARGER?

- Started playing when she was 5 at a local rec team in Missouri and her parents coached her
- Most proud accomplishments in basketball are playing for Team USA at the Fiba World Championship and being a Razorback
- → Her favorite thing about last season was Coach Todd saying his favorite thing about freshmen is they become sophomores
- Chose Arkansas because of the genuine coaching staff and to play for one of the best fanbases in the SEC
- Loves all thing natural like hiking, swimming and anything outdoors

#24 WOLFENBARGER, Jersey

				Tota	al	3-Pointe	ers	Free ti	irows		Rebo	und	5							
Opponent	Date	GS	MIN	FG-FGA	PCT	3FG-3FGA	PCT	FT-FTA	PCT	OFF	DEF	тот	AVG	PF	Α	то	BLK	STL	PTS	AVG
at ArkPine Bluff	11/07/2022		20:37	2-7	.286	0-0	.000	3-4	.750	4	3	7	7.0	1	0	2	0	1	7	7.0
Central Ark.	11/11/2022		20:20	2-6	.333	1-3	.333	0-1	.000	0	1	1	4.0	2	0	0	0	0	5	6.0
Tulsa	11/14/2022		10:31	1-3	.333	0-2	.000	0-0	.000	0	0	0	2.7	2	0	0	0	0	2	4.7
Kent St.	11/17/2022		18:13	2-6	.333	0-2	.000	0-0	.000	1	5	6	3.5	1	0	0	0	1	4	4.5
at Little Rock	11/20/2022		17:05	2-6	.333	1-2	.500	1-2	.500	1	4	5	3.8	1	1	0	0	0	6	4.8
vs Northern Ariz.	11/24/2022		10:44	1-4	.250	0-2	.000	0-1	.000	1	3	4	3.8	1	0	0	0	0	2	4.3
vs Clemson	11/25/2022		10:51	0-2	.000	0-2	.000	1-2	.500	1	3	4	3.9	1	1	2	0	0	1	3.9
vs Kansas St.	11/26/2022		10:33	0-2	.000	0-1	.000	1-2	.500	0	2	2	3.6	2	0	0	0	0	1	3.5
Troy	12/01/2022		20:46	4-7	.571	3-5	.600	0-2	.000	2	1	3	3.6	1	0	0	2	1	11	4.3
Oral Roberts	12/04/2022	*	32:30	2-5	.400	0-2	.000	5-5	1.000	3	9	12	4.4	1	1	2	4	0	9	4.8
Lamar University	12/08/2022	*	32:20	2-9	.222	0-3	.000	0-0	.000	3	3	6	4.5	1	0	1	3	2	4	4.7
Totals		2	204:29	18-57	.316	5-24	.208	11-19	.579	16	34	50	4.5	14	3	7	9	5	52	4.7

Player Averages

Games Played	Minutes/ game	Points/ game	FG Pct	3FG Pct	FT Pct	Rebounds/ game	Assists/ game	Turnovers/ game	Assist/Turnover ratio	Steals/ game	Blocks/ game
11	18.6	4.7	31.6	20.8	57.9	4.5	0.3	0.6	0.4	0.5	0.8

				Field G	oals	3-Poi	nt	F-Thr	ows		Rebo	unds							Sco	ring
SEASON	TEAM	GP-GS	MIN/AVG	FG-FGA	FG%	3FG-3FGA	3FG%	FT-FTA	FT%	OFF	DEF	TOT	AVG	PF-FO	Α	то	BLK	STL	PTS	AVG
2021-22	Ark	30-23	666/22.2	87-215	.405	17-70	.243	34-71	.479	37	93	130	4.3	76-2	32	37	27	21	225	7.5
2022-23	Ark	11-2	204/18.6	18-57	.316	5-24	.208	11-19	.579	16	34	50	4.5	14-0	3	7	9	5	52	4.7
тот	AL	41-25	871/21.2	105-272	.386	22-94	.234	45-90	.500	53	127	180	4.4	90-2	35	44	36	26	277	6.8







30 Maryam Dauda | R-Fr. | 6-4 | F | Bentonville, Ark. (Bentonville HS)

DAUDA BENCHMARK STATS

D : 1	- 10	0 10 1	10 1 00*
Points	_10_	vs. Oral Roberts	12-4-22*
FG Made	_5	vs. Oral Roberts	12-4-22
FG Att.	11	vs. Oral Roberts	12-4-22
3FG Made	1	vs. #25 K-State	11-26-22*
3FG Att.	3	vs. Oral Roberts	12-4-22
FT Made	2	vs. #25 K-State	11-26-22*
FT Att.	4	vs. Kent State	11-17-22*
Off. Reb.	3	vs. Oral Roberts	12-4-22*
Def. Reb.	7	vs. Troy	12-1-22
Rebounds	8	vs. Oral Roberts	12-4-22
Assists	2	at Little Rock	11-20-22
Blocks	2	vs. Oral Roberts	12-4-22
Steals	2	vs. Lamar	12-8-22
Minutes	22	vs. Oral Roberts	12-4-22

Points	10	vs. Oral Roberts	12-4-22*
FG Made	5	vs. Oral Roberts	12-4-22
FG Att.	11	vs. Oral Roberts	12-4-22
3FG Made	1	vs. #25 K-State	11-26-22*
3FG Att.	3	vs. Oral Roberts	12-4-22
FT Made	2	vs. #25 K-State	11-26-22*
FT Att.	4	vs. Kent State	11-17-22*
Off. Reb.	3	vs. Oral Roberts	12-4-22*
Def. Reb.	7	vs. Troy	12-1-22
Rebounds	8	vs. Oral Roberts	12-4-22
Assists	2	at Little Rock	11-20-22
Blocks	2	vs. Oral Roberts	12-4-22
Steals	2	vs. Lamar	12-8-22
Minutes	22	vs. Oral Roberts	12-4-22

N/A

GAME NOTES

- Played just six minutes against Lamar
- Registered her second double-digit scoring game with 10 points and a career-high eight boards against Oral Roberts
- → Earned 10 points, five rebounds and a block and steal versus UCA
 → Sat out during the 2021–22 season, recovering from ACL injury
- The 13th ranked player and top ranked post player in the ESPN HoopGurlz 2021 recruiting rankings at the time of her signing
- Consensus five star recruit out of Bentonville High School
- → McDonald's All-American in 2021 → Naismith High School Player of the Year Semifinalist following her senior season
- → Four-time All-Conference selection and three-time All-State selection

WHO IS MARYAM DAUDA? → Majoring in international business

- Born in Nigeria and moved to the U.S. when she was 12
- Father played professional basketball in Belgium
- Favorite pair of shoes: Air Jordan 11 'Cool Grey'
- → Favorite TV show: Gilmore Girls

#30 DAUDA, Maryam

				Tot	al	3-Point	ers	Free tl	hrows	1	Rebo	unds	;							
Opponent	Date	GS	MIN	FG-FGA	PCT	3FG-3FGA	PCT	FT-FTA	PCT	OFF	DEF	тот	AVG	PF	Α	то	BLK	STL	PTS	AVG
at ArkPine Bluff	11/07/2022		14:30	1-3	.333	0-0	.000	2-4	.500	2	1	3	3.0	4	1	1	1	1	4	4.0
Central Ark.	11/11/2022		17:06	4-6	.667	0-0	.000	2-3	.667	3	2	5	4.0	3	0	2	1	1	10	7.0
Tulsa	11/14/2022		09:28	1-2	.500	1-2	.500	0-0	.000	2	1	3	3.7	1	0	2	0	0	3	5.7
Kent St.	11/17/2022		18:58	2-5	.400	0-0	.000	2-4	.500	2	3	5	4.0	3	1	2	0	0	6	5.8
at Little Rock	11/20/2022		14:55	3-5	.600	1-1	1.000	0-0	.000	1	3	4	4.0	4	2	2	1	1	7	6.0
vs Northern Ariz.	11/24/2022		16:23	2-3	.667	0-1	.000	1-2	.500	2	2	4	4.0	1	1	2	3	0	5	5.8
vs Clemson	11/25/2022		14:27	0-2	.000	0-0	.000	0-0	.000	2	1	3	3.9	0	0	0	0	0	0	5.0
vs Kansas St.	11/26/2022		11:16	1-2	.500	1-1	1.000	2-2	1.000	2	2	4	3.9	2	0	2	0	0	5	5.0
Troy	12/01/2022		20:50	0-6	.000	0-1	.000	0-0	.000	0	7	7	4.2	4	0	1	0	0	0	4.4
Oral Roberts	12/04/2022		22:08	5-11	.455	0-3	.000	0-0	.000	3	5	8	4.6	3	1	0	2	0	10	5.0
Lamar University	12/08/2022		06:09	1-1	1.000	0-0	.000	0-0	.000	0	0	0	4.2	1	0	2	0	2	2	4.7
Totals		0	166:11	20-46	.435	3-9	.333	9-15	.600	19	27	46	4.2	26	6	16	8	5	52	4.7

Player Averages

Games Played	Minutes/ game	Points/ game	FG Pct	3FG Pct	FT Pct	Rebounds/ game	Assists/ game	Turnovers/ game	Assist/Turnover ratio	Steals/ game	Blocks/ game
11	15.1	4.7	43.5	33.3	60.0	4.2	0.5	1.5	0.4	0.5	0.7

2021-22 SEC HIGHS

2021-22 SEASON HIGHS

CAREER HIGHS

Stat	21-22	22-23	Career
Double Figure Pts	-	2	2
Double Figure Rebs	-	-	-
Double Figure Pts Double Figure Rebs Double-Doubles	-	-	-
5 + Assists	-	-	-
5 + Blocks	-	-	-
5 + Steals	-	-	-
Led Team in Pts	-	-	-
Led Team in Reb	-	-	-
20 + Points	-	-	-
30+ Points	-	-	-

				Field G	ioals	3-Poir	nt	F-Thr	ows	I	Rebo	unds							Sco	ring
SEASON	TEAM	GP-GS	MIN/AVG	FG-FGA	FG%	3FG-3FGA	3FG%	FT-FTA	FT%	OFF	DEF	TOT	AVG	PF-FO	Α	то	BLK	STL	PTS	AVG
2022-23	Ark	11-0	166/15.1	20-46	.435	3-9	.333	9-15	.600	19	27	46	4.2	26-0	6	16	8	5	52	4.7
ТОТ	AL	11-0	166/15.1	20-46	.435	3-9	.333	9-15	.600	19	27	46	4.2	26-0	6	16	8	5	52	4.7





34 Chrissy Carr | R-Sr. | 6-1 | G | Eden Prairie, Minn. (Manhattan [Kan.]) | Syracuse

CARR BENCHMARK STATS

Points	22	at Little Rock	11-20-22
FG Made	7	vs. #25 K-State	11-26-22*
FG Att.	17	vs. Oral Roberts	12-4-22
3FG Made	5	vs. #25 K-State	11-26-22
3FG Att.	12	vs. Oral Roberts	12-4-22
FT Made	6	vs. Lamar	12-8-22
FT Att.	8	vs. Lamar	12-8-22
Off. Reb.	3	vs. NAU	11-24-22
Def. Reb.	8	vs. UCA	11-11-22
Rebounds	8	vs. UCA	11-11-22
Assists	_1	vs. Oral Roberts	12-4-22*
Blocks	_1	vs. Tulsa	11-14-22
Steals	1	vs. Troy	12-1-22*
Minutes	36	vs. Lamar	12-8-22

Points	31	vs. TCU^	3-1-21
FG Made	9	at Kansas^	1-23-21
FG Att.	20	at West Virginia^	3-3-21*
3FG Made	5	vs. Clemson	11-25-22*
3FG Att.	13	at TCU^	2-2-20
FT Made	11	vs. TCU^	3-1-21
FT Att.	12	vs. TCU^	3-1-21
Off. Reb.	4	at Kansas^	1-23-21
Def. Reb.	10	vs. Texas Tech^	2-24-21
Rebounds	15	vs. Morgan St.#	11-17-21
Assists	5	vs. Iowa State^	1-28-21
Blocks	3	vs. Louisville#	2-6-22*
Steals	4	vs. Morgan St.#	11-17-21*
Minutes	43	vs. UTRGV^	12-28-19
^ at Kansas S	State	# at Syracuse	

N/A

2022-23 SEASON HIGHS

CAREER HIGHS

2021-22 SEC HIGHS

NOTABLES

GAME NOTES

- Coming off five straight double-digit scoring games, most recently a game-leading 18 points vs. Lamar Tabbed to Paradise Jam Reef All-Tournament Team, averaging 14.7 points and 5.0 rebounds per game
- Delivered 19 points off matching a career-high five triples vs. Clemson and led the K-State game with 18 points against her former team
- Logged season-high 22 points off 4-of-6 shooting from beyond the arc at Little Rock
- No. 2 in the SEC in 3-pointers per game (2.6) and 3-point percentage (.346) Across five seasons, has started in 124 of 126 career games
- Was third on the team in scoring at Syracuse (11.7 PPG)
- Her best season came in her junior year at Kansas State, averaging 15.2 points, 4.9 rebounds and 1.8 assists per game
- → Career-high of 31 points against TCU (3-1-21) marked one of 14 games she has launched 20+ points

WHO IS CHRISSY CARR?

- → Wears #34 because it's #43 flipped and it was her dad's (Chris Carr) number in the NBA
- If she feels like she isn't playing well, she'll change her hair at halftime
- Chose Arkansas for family atmosphere and coaches and loved Fayetteville
- Favorite pair of shoes: Nike Dunks
- Favorite TV show: How to Get Away with Murder

#34 CARR, Chrissy

				Tota	al	3-Pointe	ers	Free th	irows		Rebo	unds	5							
Opponent	Date	GS	MIN	FG-FGA	PCT	3FG-3FGA	PCT	FT-FTA	PCT	OFF	DEF	тот	AVG	PF	Α	то	BLK	STL	PTS	AVG
at ArkPine Bluff	11/07/2022	*	19:49	3-8	.375	2-5	.400	2-2	1.000	2	1	3	3.0	0	0	0	0	0	10	10.0
Central Ark.	11/11/2022	*	25:25	2-8	.250	2-6	.333	2-2	1.000	0	8	8	5.5	1	0	3	0	1	8	9.0
Tulsa	11/14/2022	*	22:32	1-9	.111	1-8	.125	0-0	.000	2	4	6	5.7	0	0	2	1	0	3	7.0
Kent St.	11/17/2022	*	25:55	4-7	.571	2-4	.500	2-2	1.000	0	4	4	5.3	2	1	0	0	0	12	8.3
at Little Rock	11/20/2022	*	23:57	7-10	.700	4-6	.667	4-4	1.000	1	1	2	4.6	2	0	2	0	0	22	11.0
vs Northern Ariz.	11/24/2022	*	25:46	2-8	.250	0-4	.000	3-4	.750	3	4	7	5.0	3	0	2	0	0	7	10.3
vs Clemson	11/25/2022	*	30:43	6-13	.462	5-10	.500	2-2	1.000	1	3	4	4.9	3	1	1	0	1	19	11.6
vs Kansas St.	11/26/2022	*	29:54	7-12	.583	3-8	.375	1-2	.500	0	4	4	4.8	0	0	0	0	0	18	12.4
Troy	12/01/2022	*	25:43	5-14	.357	2-9	.222	2-2	1.000	1	2	3	4.6	2	0	0	0	1	14	12.6
Oral Roberts	12/04/2022	*	35:04	6-17	.353	3-12	.250	0-0	.000	1	4	5	4.6	2	1	2	0	0	15	12.8
Lamar University	12/08/2022	*	35:42	4-9	.444	4-9	.444	6-8	.750	1	1	2	4.4	2	0	1	0	0	18	13.3
Totals		11	300:29	47-115	.409	28-81	.346	24-28	.857	12	36	48	4.4	17	3	13	1	3	146	13.3

Player Averages

Games Played	Minutes/ game	Points/ game	FG Pct	3FG Pct	FT Pct	Rebounds/ game	Assists/ game	Turnovers/ game	Assist/Turnover ratio	Steals/ game	Blocks/ game
11	27.3	13.3	40.9	34.6	85.7	4.4	0.3	1.2	0.2	0.3	0.1

7191	18-19	19-20	20-21	21-22	22-23	Lareer
Double Figure Pts Double Figure Rebs	13	13	20	18	8	72
Double Figure Rebs	; –	-	2	1	-	3
Double-Doubles	-	-	2	1	-	3
5 + Assists	-	-	3	-	-	3
5 + Blocks	-	-	-	-	-	-
5 + Steals	-	-	-	-	-	-
Led Team in Pts	3	5	9	9	3	29
Led Team in Reb	2	-	6	4	1	13
20 + Points	4	4	5	-	1	14
30+ Points	-	-	1	-	-	1

^{*} Most Recent

				Field Go	als	3-Poir	nt	F-Thro	ws		Rebo	unds							Sco	ring
SEASON	TEAM	GP-GS	MIN/AVG	FG-FGA	FG%	3FG-3FGA	3FG%	FT-FTA	FT%	OFF	DEF	TOT	AVG	PF-FO	Α	то	BLK	STL	PTS	AVG
2018-19	KState	33-31	967/29.3	109-339	.322	56-194	.289	51-71	.718	22	69	91	2.8	81-1	24	68	14	30	325	9.8
2019-20	KState	29-29	796/27.5	94-316	.297	55-195	.282	40-56	.714	12	69	81	2.8	57-0	50	66	9	16	283	9.8
2020-21	KState	24-24	776/32.3	127-327	.388	55-157	.350	55-71	.775	18	100	118	4.9	50-0	43	71	9	12	364	15.2
2021-22	SU	29-29	877/30.2	117-322	.363	60-175	.343	44-48	.917	27	107	134	4.6	80-1	39	58	18	30	338	11.7
2022-23	Ark	11-11	300/27.3	47-115	.409	28-81	.346	24-28	.857	12	36	48	4.4	17-0	3	13	1	3	146	13.3
TOTAL F	OR Ark	11-11	300/27.3	47-115	.409	28-81	.346	24-28	.857	12	36	48	4.4	17-0	3	13	1	3	146	13.3
тот	AL	126-124	3717/29.5	494-1419	.348	254-802	.317	214-274	.781	91	381	472	3.7	285-2	159	276	51	91	1456	11.6





CAREER HIGHS

2021-22 SEC HIGHS

NOTABLES



43 Makayla Daniels | Sr. | 5-8 | G | Frederick, Md. (Frederick HS)

DANIELS BENCHMARK STATS

Points	21	vs. Clemson	11-25-22
FG Made	6	vs. Clemson	11-25-22*
FG Att.	19	vs. Tulsa	11-14-22
3FG Made	4	vs. Tulsa	11-14-22
3FG Att.	10	vs. #25 K-State	11-26-22
FT Made	8	vs. NAU	11-24-22
FT Att.	10	vs. Clemson	11-25-22
Off, Reb.	4	vs. Tulsa	11-14-22
Def. Reb.	6	vs. #25 K-State	11-26-22
Rebounds	9	vs. Tulsa	11-14-22
Assists	5	vs. Kent State	11-17-22
Blocks	1	vs. Kent State	11-17-22
Steals	4	vs. Kent State	11-17-22*
Minutes	38	vs. #25 K-State	11-26-22

Points	34	vs. Creighton	12-21-21
FG Made	11	vs. Creighton	12-21-21*
FG Att.	19	vs. Tulsá	11-14-22
3FG Made	6	vs. Oral Roberts	11-14-19
3FG Att.	10	vs. #25 K-State	11-26-22
FT Made	8	vs. Belmont	11-20-19
FT Att.	10	vs. Clemson	11-25-22*
Off. Reb.	_5	at Vanderbilt	1-6-22
Def. Reb.	11	vs. Missouri	3-3-22
Rebounds	14	vs. Missouri	3-3-22
Assists	7	at SMU	12-9-20
Blocks	1	vs. Kent State	11-17-22*
Steals	6	vs. UCA	12-18-21
Minutes	43	vs. Missouri	3-3-22

Points	21	vs. Georgia	2-24-22
FG Made	8	vs. Florida	1-26-20
FG Att.	17	vs. Missouri	3-3-22
3FG Made	3	vs. LSU	1-27-22*
3FG Att.	9	at Tennessee	1-7-21
FT Made	7	vs. LSU	1-27-22
FT Att.	8	vs. LSU	1-27-22
Off. Reb.	5	at Vanderbilt	1-6-22
Def. Reb.	11	vs. Missouri	3-3-22
Rebounds	14	vs. Missouri	3-3-22
Assists	5	vs. Auburn	3-5-20*
Blocks	1	at Auburn	2-25-21*
Steals	4	vs. Texas A&M	1-10-21*
Minutes	43	vs. Missouri	3-3-22

Stat	19-20	20-21	21-22	22-23	Career
Double Figure Pts Double Figure Rebs Double-Doubles	10	18	17	7	51
Double Figure Rebs	-	-	1	-	1
Double-Doubles	-	-	1	-	1
5 + Assists	3	2	6	1	12
5 + Blocks	-	-	-	-	-
5 + Steals	1	-	1	-	2
Led Team in Pts	3	1	8	1	13
Led Team in Reb	-	1	7	-	8
20 + Points	2	1	5	1	9
30+ Points	-	-	2	-	2
* Most Recent					

GAME NOTES

- Sat out last two games
- Registered 10 points, all coming in the first quarter, vs. Troy with four assists
- Named Paradise Jam Reef Tournament MVP, averaging 17.3 points, 5.7 rebounds, 2.7 assists and 2.0 steals per game across those three contests

 → Logged season-high 21 points off 6-of-12 shooting from the field with five rebounds vs. Clemson
- Sits at No. 25 on the all–time scoring list (1,134) and 20 in assists (245)
- \rightarrow No. 6 in steals (2.1), 8 in FT percentage (.750), 13 in assists (3.2), 15 in ast/to ratio (1.3) and 19 in scoring (13.3) in the SEC
- → Earned a spot on the SEC Preseason Second Team
- Leading returning scorer (14.0 PPG) and rebounder (5.3 RPG) from the 2021–22 team
- Became the 31st member of the 1,000-point club last season at the NCAA Tournament vs. Utah
- Registered her first career double-double against Mizzou in the SECT (13 points, 14 rebounds)
- Dropped a career-best 34 points against Creighton, her second 30+ point game of 2021–22

WHO IS MAKAYLA DANIELS?

- Graduated college in three years
- Lived in Japan for seven years, as well as Arizona, North Carolina and Maryland
- Played with Saylor Poffenbarger's brother in AAU for a stint
- Wears #43 because 4+3=7 and 7 is her favorite number
- One of the most interesting things about her is she loves piercings
- Favorite part about playing in Bud Walton Arena: the Hog Call

#43 DANIELS, Makayla

						Total 3-Pointers		Free throws Reb		Rebounds										
Opponent	Date	GS	MIN	FG-FGA	PCT	3FG-3FGA	PCT	FT-FTA	PCT	OFF	DEF	тот	AVG	PF	Α	то	BLK	STL	PTS	AVG
at ArkPine Bluff	11/07/2022	*	23:11	0-5	.000	0-0	.000	4-5	.800	1	5	6	6.0	1	1	2	0	1	4	4.0
Central Ark.	11/11/2022	*	24:18	5-8	.625	1-2	.500	3-6	.500	0	2	2	4.0	0	4	0	0	4	14	9.0
Tulsa	11/14/2022	*	36:43	6-19	.316	4-9	.444	3-4	.750	4	5	9	5.7	1	3	2	0	0	19	12.3
Kent St.	11/17/2022	*	24:02	3-6	.500	2-3	.667	1-3	.333	1	1	2	4.8	3	5	2	1	4	9	11.5
at Little Rock	11/20/2022	*	22:29	3-4	.750	3-4	.750	3-4	.750	1	2	3	4.4	2	4	1	0	1	12	11.6
vs Northern Ariz.	11/24/2022	*	30:01	5-10	.500	0-1	.000	8-9	.889	1	5	6	4.7	4	4	4	0	2	18	12.7
vs Clemson	11/25/2022	*	34:19	6-12	.500	2-5	.400	7-10	.700	0	5	5	4.7	4	2	6	0	2	21	13.9
vs Kansas St.	11/26/2022	*	37:39	4-15	.267	2-10	.200	3-3	1.000	0	6	6	4.9	0	2	3	0	2	13	13.8
Troy	12/01/2022	*	25:36	2-6	.333	2-6	.333	4-4	1.000	0	3	3	4.7	4	4	3	0	3	10	13.3
Totals		9	258:18	34-85	.400	16-40	.400	36-48	.750	8	34	42	4.7	19	29	23	1	19	120	13.3

Player Averages

Games Played	Minutes/ game	Points/ game	FG Pct	3FG Pct	FT Pct	Rebounds/ game	Assists/ game	Turnovers/ game	Assist/Turnover ratio	Steals/ game	Blocks/ game
9	28.7	13.3	40.0	40.0	75.0	4.7	3.2	2.6	1.3	2.1	0.1

				Field G	oals	3-Point		F-Throws		Rebounds							Scoring			
SEASON	TEAM	GP-GS	MIN/AVG	FG-FGA	FG%	3FG-3FGA	3FG%	FT-FTA	FT%	OFF	DEF	TOT	AVG	PF-FO	Α	то	BLK	STL	PTS	AVG
2019-20	Ark	32-32	720/22.5	107-216	.495	25-56	.446	60-77	.779	7	48	55	1.7	67-1	77	44	2	45	299	9.3
2020-21	Ark	28-28	801/28.6	101-256	.395	44-120	.367	78-97	.804	9	74	83	3.0	75-2	61	43	4	41	324	11.6
2021-22	Ark	28-28	845/30.2	126-307	.410	40-136	.294	99-125	.792	51	98	149	5.3	74-1	78	42	4	50	391	14.0
2022-23	Ark	9-9	258/28.7	34-85	.400	16-40	.400	36-48	.750	8	34	42	4.7	19-0	29	23	1	19	120	13.3
TOT	AL	97-97	2624/27.1	368-864	.426	125-352	.355	273-347	.787	75	254	329	3.4	235-4	245	152	11	155	1134	11.7



CAREER HIGHS

2021-22 SEC HIGHS





55 Emrie Ellis | So. | 6-3 | F | Vanoss, Okla. | Vanoss HS

ELLIS BENCHMARK STATS

Points	5	at Little Rock	11-20-22
FG Made	2	at Little Rock	11-20-22
FG Att.	3	vs. Oral Roberts	12-4-22*
3FG Made	1	at Little Rock	11-20-22
3FG Att.	1	at Little Rock	11-20-22*
FT Made	1	vs. Trov	12-1-22
FT Att.	2	vs. Troy	12-1-22
Off. Reb.	1	vs. UCA	11-11-22
Def. Reb.	3	vs. UCA	11-11-22
Rebounds	4	vs. UCA	11-11-22
Assists	N/A		
Blocks	N/A		
Steals	1	at UAPB	11-7-22
Minutes	15	at UAPB	11-7-22

Points	11	vs. Auburn	2-10-22
FG Made	4	vs. Auburn	2-10-22
FG Att.	7	vs. Auburn	2-10-22*
3FG Made	1	at Little Rock	11-20-22*
3FG Att.	3	vs. 1/1 SC	1-17-22*
FT Made	3	vs. Auburn	2-10-22
FT Att.	4	vs. Auburn	2-10-22
Off. Reb.	3	at Missouri	2-13-22
Def. Reb.	5	at Missouri	2-13-22
Rebounds	8	at Missouri	2-13-22
Assists	2	at Vanderbilt	1-6-22*
Blocks	5	vs. UAPB	11-12-21
Steals	1	at UAPB	11-7-22*
Minutes	27	vs. Auburn	2-10-22

Points	11	vs. Auburn	2-10-22
FG Made	4	vs. Auburn	2-10-22
FG Att.	7	vs. Auburn	2-10-22*
3FG Made	_1	vs. 1/1 SC	1-17-22
3FG Att.	3	vs. 1/1 SC	1-17-22
FT Made	3	vs. Auburn	2-10-22
FT Att.	4	vs. Auburn	2-10-22
Off. Reb.	3	at Missouri	2-13-22
Def. Reb.	5	at Missouri	2-13-22
Rebounds	88	at Missouri	2-13-22
Assists	2	vs. Vanderbilt	1-6-22*
Blocks	2	vs. Auburn	2-10-22
Steals	1	at Alabama	1-20-22
Minutes	27	vs. Auburn	2-10-22

21-22	22-23	Career
1	-	1
-	-	-
-	-	-
-	-	-
1	-	1
-	-	-
-	-	-
-	-	-
-	-	-
-	-	-
	21-22 1 - - 1 - - - -	21-22 22-23 1

^{*} Most Recent

GAME NOTES

- Logged two minutes against Lamar
- Played nearly nine minutes versus Oral Roberts, logging a field goal Registered a season-high five points at Little Rock after going 2-of-3 from the field
- Has played 8+ minutes six of her eight game appearances this season Blocked five shots against UAPB, the most by a freshman Hog since 2014
- Played in 27 games off the bench in her debut season
- Best performance came against Auburn, tallying 11 points and five boards in 27 minutes
- VYPE Top 100 in all four of her high school seasons
- → Led the state of Oklahoma in rebounds & blocks in 2018

WHO IS EMRIE ELLIS?

- Majoring in recreation and sport management Wears #55 because it was her dad's number
- Favorite thing to do in Fayetteville: swim or go to the lake
- Favorite game from last season: the team's win over Auburn
- Would tell people she wanted to be a nurse when she grew up

#55 ELLIS, Emrie

				Tota	al	3-Point	ers	Free th	rows	F	Rebo	unds	;							
Opponent	Date	GS	MIN	FG-FGA	PCT	3FG-3FGA	PCT	FT-FTA	PCT	OFF	DEF	тот	AVG	PF	Α	то	BLK	STL	PTS	AVG
at ArkPine Bluff	11/07/2022		15:24	0-2	.000	0-0	.000	0-0	.000	0	2	2	2.0	2	0	0	0	1	0	0.0
Central Ark.	11/11/2022		12:53	0-1	.000	0-1	.000	0-0	.000	1	3	4	3.0	0	0	0	0	0	0	0.0
Kent St.	11/17/2022		08:43	0-2	.000	0-1	.000	0-0	.000	0	1	1	2.3	1	0	0	0	0	0	0.0
at Little Rock	11/20/2022		12:49	2-3	.667	1-1	1.000	0-0	.000	0	2	2	2.3	3	0	3	0	0	5	1.3
vs Northern Ariz.	11/24/2022		01:57	0-0	.000	0-0	.000	0-0	.000	0	0	0	1.8	0	0	1	0	0	0	1.0
vs Kansas St.	11/26/2022		02:11	0-0	.000	0-0	.000	0-0	.000	0	0	0	1.5	1	0	1	0	0	0	0.8
Troy	12/01/2022		08:42	0-2	.000	0-1	.000	1-2	.500	0	0	0	1.3	1	0	0	0	0	1	0.9
Oral Roberts	12/04/2022		08:33	1-3	.333	0-0	.000	0-0	.000	0	1	1	1.3	0	0	0	0	0	2	1.0
Lamar University	12/08/2022		02:23	0-0	.000	0-0	.000	0-0	.000	0	0	0	1.1	0	0	0	0	0	0	0.9
Totals		0	73:35	3-13	.231	1-4	.250	1-2	.500	1	9	10	1.1	8	0	5	0	1	8	0.9

Player Averages

Played	game	game	FG Pct	Pct	FT Pct	game	game	game	ratio	game	game
9	8.2	0.9	23.1	25.0	50.0	1.1	0.0	0.6	0.0	0.1	0.0

					Field G	ioals	3-Poi	nt	F-Thr	ows		Rebo	unds	5						Sco	ring
SEASO	N T	ГЕАМ	GP-GS	MIN/AVG	FG-FGA	FG%	3FG-3FGA	3FG%	FT-FTA	FT%	OFF	DEF	тот	AVG	PF-FO	Α	то	BLK	STL	PTS	AVG
2021-2	22	Ark	27-0	293/10.9	33-85	.388	3-24	.125	9-13	.692	19	37	56	2.1	40-1	15	22	22	2	78	2.9
2022-2	23	Ark	9-0	74/8.2	3-13	.231	1-4	.250	1-2	.500	1	9	10	1.1	8-0	0	5	0	1	8	0.9
TC	OTA	L	36-0	367/10.2	36-98	.367	4-28	.143	10-15	.667	20	46	66	1.8	48-1	15	27	22	3	86	2.4

FG M-A

| Min | MA | MA | E | 25:04 | 6-14 | 2-9 | 32:35 | 3-14 | 2-9 | 31:00 | 6-16 | 1-7 | 19:49 | 3-8 | 2-5 | 22:50 | 1-1 | 0-0 | 20:37 | 2-7 | 0-0 | 14:30 | 1-3 | 0-0 | 15:24 | 0-2 | 0-0 |

G 27:35 G 31:00 G 19:49 G 23:11 22:50



NO. Name

NO. Name

4 Erynn Barnum

O Saylor Poffenbarger

2 Samara Spencer

34 Chrissy Carr

43 Makayla Daniels

11 Rylee Langerman

24 Jersey Wolfenbarger

30 Maryam Dauda

55 Emrie Ellis

Team



Official Basketball Box Score - Final **Arkansas at Ark.-Pine Bluff** 11/07/22 H.O. Clemmons Arena, Pine Bluff 2022-23 Women's Basketball

22-70 5-21 21-46 24 32 56 18 31 70 9 12 12

Officials: Eric Baker, LaShonda Kidd, Randy Rol

													,	-		,
	Re	bou	nds	Fo	uls	TP	۸c	то	ет	Blo	cks	+/-	Sh	ootir	g By Pe	eriod
	OR	DR	TOT	PF	FD	11	AS	10	31	BS	BA	+/-	1 st FG	%	6-16	37.5%
	6	5	11	2	9	15	1	2	4	0	2	18	3P	T%	2-8	25.0%
	2	6	8	1	4	11	2	2	0	1	1	23	FT	%	1-6	16.7%
	0	4	4	4	4	15	4	1	0	0	0	18	2 nd FG	i%	9-24	37.5%
	2	1	3	0	1	10	0	0	0	0	0	23	3P	T%	3-5	60.0%
	1	5	6	1	6	4	1	2	1	0	1	29	FT	%	6-15	40%
	4	2	6	3	3	4	0	2	4	0	0	0	3rd FG	i%	5-13	38.5%
	4	3	7	1	2	7	0	2	1	0	0	-2	3P	T%	0-2	0.0%
	2	1	3	4	2	4	1	1	1	1	0	1	FT	%	9-17	52.9%
	0	2	2	2	0	0	0	0	1	0	1	-10	4 th FG	1%	2-17	11.8%
	3	3	6			0		0					3P	T%	0-6	0.0%
6	24	32	56	18	31	70	9	12	12	2	5	20	FT	%	5-8	62.5%
							To	echn	ical	Fou	ls::N	ONE	GM FG	i%	22-70	31.4%
													0.00	T 0/	- 04	00.00/

3PT% 5-21 23.8% **FT**% 21-46 45.7%

3-14 1-4 3-4 21.4%

> 0.0% 37.5% 38.5% 33.3% 53.8%

> 38.9% 33.3% 0% 29.3%

3PT% FT% 2-13 0-7 3-8

3PT% FT%

rd FG%
3PT%
FT%
sh FG%
3PT%
FT%
GM FG%
3PT%
FT%
FT% 5-13 1-3 7-13 7-18 1-3 0-0 17-58 3-17 13-25

ArkF	Pine Bluff - 50		Re	cord: 0-	2													
				FG	3P	FT	Re	bou	nds	Fo	uls	TP	AS	то	СТ	Blo	cks	+/-
NO.	Name		Min	M-A	M-A	M-A	OR	DR	TOT	PF	FD	11-	AS	10	31	BS	BA	+/-
23	Maori Davenport	С	27:57	3-10	0-1	9-13	6	8	14	3	7	15	2	4	3	2	1	2
2	Shayla Bouie	G	18:12	2-2	0-0	1-4	1	1	2	4	3	5	0	3	0	0	0	1
5	Jelissa Reese	G	17:06	1-4	0-1	2-2	0	3	3	4	2	4	0	0	0	0	0	-23
15	Coriah Beck	G	30:06	3-12	1-5	1-2	0	2	2	3	1	8	0	3	0	0	0	-13
24	Raziya Potter	G	25:38	3-10	0-1	0-2	2	2	4	4	1	6	2	4	0	1	1	-11
21	Takaylyn Busby		12:53	0-1	0-1	0-0	1	3	4	1	0	0	0	1	0	0	0	-12
54	Maya Peat		14:53	0-4	0-2	0-2	1	3	4	3	1	0	0	4	0	1	0	-19
3	Demetria Shephard		12:07	1-6	1-3	0-0	0	2	2	3	0	3	0	0	0	0	0	-14
11	Tia Morgan		17:08	1-4	1-2	0-0	1	1	2	3	2	3	0	2	0	0	0	2
10	Azaria Robinson		02:35	0-0	0-0	0-0	0	0	0	0	0	0	0	0	0	0	0	-1
33	Breazia Robinson		01:01	0-0	0-0	0-0	0	0	0	0	0	0	0	0	0	0	0	0
4	Kourtney Rittenberry		11:58	2-4	0-1	0-0	0	6	6	2	0	4	0	1	1	1	0	-6
1	Markisha Body		06:46	1-1	0-0	0-0	0	1	1	2	0	2	0	0	0	0	0	-3
32	Stephanie Okowi		01:40	0-0	0-0	0-0	0	0	0	0	1	0	0	0	0	0	0	-3
Tear	n						2	3	5			0		0				
Tota	ls			17-58	3-17	13-25	14	35	49	32	18	50	4	22	4	5	2	-20

3-6 2-8 2-2 4-5 2-4 3-4 2-4 0-0

Technical Fouls: Reese 3rd 8:36

	ARK	UAPB
Biggest lead	34 (3 rd 2:48)	1 (1st 6:41)
Best Scoring Run	17(2 nd 6:19)	12(4 th 7:28)
Lead Changes	2	
Times Tied	C)
Time with Lead	37:44	01:20

Points from	ARK	UAPB	Perio	d by	Per	iod :	Sco	ring
urnovers	18	7		1st	2nd	3rd	4th	TOT
Paint	32	24	ARK	,	-		•	7
Second Chance	15	11	AHK	15	2/	19	9	70
ast Breaks	16	8	UAPB	10	7	18	45	50
Bench	15	12	UAPB	10	/	10	15	50





Central Ark. at Arkansas

Officials: Brian Hall, Kristen Bell, Kaz Beverley

FT% 5-16 2-8 4-7 31.3% 25.0% 57.1%

3PT% FT% 6-13 2-6 5-9 46.2% 33.3% 55.6%

33.3% 16.7% 88.9% 63.6% 50.0% 50% 42.3% 27.3% 62.9%

				FG	3P	FT	Re	bou	nds	Fo	uls	ΤP	AS	Τ0	CT	Blo	cks	+/-	Shooti	ng By P	eriod
NO.	Name		Min	M-A	M-A	M-A	OR	DR	тот	PF	FD	IP	AS	10	31	BS	BA	+/-	1st FG%	2-10	20.09
11	Kyjai Miles	F	20:24	2-7	0-0	0-2	2	3	5	3	2	4	0	1	0	0	1	-24	3PT%	0-3	0.09
1	Kinley Fisher	G	24:15	3-9	1-5	0-0	0	3	3	0	0	7	0	2	1	0	0	-22	FT%	5-9	55.69
10	Gloria Fornah	G	25:35	0-4	0-0	2-4	2	4	6	5	2	2	0	2	0	0	4	-21	2 nd FG%	2-17	11.89
12	Siera Carter	G	09:57	0-2	0-1	2-3	0	1	1	2	2	2	0	2	1	0	0	-14	3PT%	0-7	0.09
20	Kayla Mitchell	G	19:34	2-3	1-2	0-0	0	2	2	5	1	5	1	4	0	0	0	-14	FT%	1-2	50
3	Randrea Wright		19:37	0-5	0-3	1-2	0	1	1	2	2	1	1	3	0	0	0	-24	3rd FG%	4-15	26.7
15	Parris Atkins		31:39	3-16	0-5	1-4	1	4	5	2	3	7	1	1	1	0	1	-30	3PT%	0-5	0.0
13	Jenny Peake		11:05	0-5	0-3	0-0	3	1	4	1	0	0	0	0	1	0	0	-7	FT%	2-6	33.3
30	Kierra Prim		27:48	2-3	0-0	2-4	4	5	9	4	2	6	0	2	1	1	0	-22	₄th FG%	4-13	30.8
5	Lashiyah Fowler		06:33	0-1	0-0	0-0	0	0	0	2	0	0	0	0	0	0	0	-8	3PT%	2-4	50.09
2	Leah Perry		01:41	0-0	0-0	0-0	0	0	0	0	0	0	0	0	0	0	0	-4	FT%	0-2	09
4	Jada Wilmington		01:52	0-0	0-0	0-0	0	1	1	0	0	0	0	0	0	0	0	0	GM FG%	12-55	21.89
Tear	n						2	2	4			0		1					3PT%	2-19	10.59
Tota	ls			12-55	2-19	8-19	14	27	41	26	14	34	3	18	5	1	6	-38	FT%	8-19	42.19
													Т	echr	nical	Fou	ls::N	ONE	Dead	Ball Rebo	ounds: 5

Arkan	isas - 72		Re	cord: 2-	0													
				FG	3P	FT	Re	bou	nds	Fo	uls	Ŧ	AS	Τ0	СТ	Blo	cks	+/-
NO.	Name		Min	M-A	M-A	M-A	OR	DR	TOT	PF	FD	IP	AS	10	31	BS	BA	+/-
4	Erynn Barnum	F	22:29	5-8	0-1	9-9	4	5	9	2	5	19	2	1	0	3	0	22
0	Saylor Poffenbarger	G	30:24	0-5	0-3	2-4	0	7	7	1	2	2	1	2	0	2	0	31
2	Samara Spencer	G	18:51	1-5	0-2	3-7	0	2	2	3	5	5	3	2	0	0	1	20
34	Chrissy Carr	G	25:25	2-8	2-6	2-2	0	8	8	1	1	8	0	3	1	0	0	20
43	Makayla Daniels	G	24:18	5-8	1-2	3-6	0	2	2	0	6	14	4	0	4	0	0	23
11	Rylee Langerman		24:26	3-5	2-4	1-3	0	4	4	2	2	9	0	1	0	0	0	19
24	Jersey Wolfenbarger		20:20	2-6	1-3	0-1	0	1	1	2	2	5	0	0	0	0	0	18
30	Maryam Dauda		17:06	4-6	0-0	2-3	3	2	5	3	3	10	0	2	1	1	0	17
55	Emrie Ellis		12:53	0-1	0-1	0-0	1	3	4	0	0	0	0	0	0	0	0	17
20	Karley Johnson		02:37	0-0	0-0	0-0	0	0	0	0	0	0	0	0	1	0	0	3
21	Loren Lindsey		01:11	0-0	0-0	0-0	0	0	0	0	0	0	0	0	0	0	0	0
Tear	n						1	1	2			0		0				
Tota	ls			22-52	6-22	22-35	9	35	44	14	26	72	10	11	7	6	1	38
													T	ohn	iool	Eaul	oN/	ONII

Bench

FI% 5-9
rd FG% 4-12
3PT% 1-6
FT% 8-9
th FG% 7-11
3PT% 1-2
FT% 5-10
tM FG% 22-52
3PT% 6-22
FT% 6-22
FT% 5-235

Points from	UCA	ARK	Perio	od b	v Pe	riod	Sco	orina
Turnovers	2	16			2nd			
Paint	14	32						Ī.,
Second Chance	3	5	UCA	9	5	10	10	34
Fast Breaks	3	7	ARK	10	10	17	20	70
Danah	1.4	04	AHK	10	19	1/	20	/2



Tulsa at Arkansas
11/14/22 Bud Walton Arena, Fayettevile
2022-23 Women's Basketball

Tulsa	- 70	Re	cord: 2-	1														
			FG	3P	FT	Re	bοι	nds	Fo	uls	TP	AS	Τ0	СТ	Blo	cks	+/-	Shoo
NO.	Name	Min	M-A	M-A	M-A	OR	DR	TOT	PF	FD	IP	AS	10	31	BS	ВА	+/-	1 st FG%
2	Temira Poindexter F	36:10	9-18	2-7	1-2	0	3	3	1	4	21	3	2	0	0	1	-3	3PT%
20	Katelyn Levings F	27:38	5-10	1-4	0-0	3	4	7	5	2	11	1	1	0	4	0	1	FT%
0	Katia Gallegos G	11:55	0-0	0-0	0-0	0	2	2	1	1	0	4	1	0	0	0	0	2 nd FG%
10	Maya Mayberry G	34:06	6-11	4-6	1-4	0	4	4	3	5	17	2	3	2	0	0	-3	3PT%
11	Maddie Bittle G	28:50	3-10	2-4	0-0	1	4	5	4	1	8	3	6	0	0	0	-2	FT%
5	Delanie Crawford	24:47	2-5	2-4	1-2	0	3	3	4	1	7	3	0	0	0	0	-10	3rd FG%
35	Ahrray Young	23:21	1-6	0-3	1-4	0	2	2	1	2	3	1	1	2	0	1	-10	3PT%
13	Jessika Evans	09:51	1-1	1-1	0-0	0	2	2	4	0	3	0	2	0	0	0	-9	FT%
30	Caroline Lyles	02:37	0-0	0-0	0-0	0	1	1	1	0	0	0	1	0	0	0	-6	4th FG%
1	Cam Mathews	00:10	0-0	0-0	0-0	0	0	0	0	0	0	0	0	0	0	0	-1	3PT%
21	Hadley Periman	00:35	0-0	0-0	0-0	0	0	0	1	0	0	0	0	0	0	0	-2	FT%
Tear	n					0	6	6			0		0					GM FG%
Tota	ls		27-61	12-29	4-12	4	31	35	25	16	70	17	17	4	4	2	-9	3PT%
						•			•			Te	echn	ical	Fou	ls::N	ONE	FT%

ooting By Pe 1% 6-17 T% 2-7

	FT%	1-2	50%
2 nd	FG%	7-14	50.0%
	3PT%	4-7	57.1%
	FT%	1-6	16.7%
3 rd	FG%	4-13	30.8%
	3PT%	4-8	50.0%
	FT%	2-4	50%
4 th	FG%	10-17	58.8%
	3PT%	2-7	28.6%
	FT%	0-0	0%
GM	FG%	27-61	44.3%
	3PT%	12-29	41.4%
	FT%	4-12	33.3%

				FG	3P	FT	Re	bou	ınds	Fo	uls					Blo	cks	
NO.	Name		Min	M-A	M-A	M-A	OR	DR	тот	PF	FD	TP	AS	то	ST	BS	ВА	+/-
4	Erynn Barnum	F	30:32	10-12	0-0	7-12	3	5	8	3	7	27	0	1	2	1	1	3
0	Saylor Poffenbarger	G	28:35	1-4	0-2	0-0	2	8	10	4	2	2	3	0	1	0	0	13
2	Samara Spencer	G	39:04	3-16	3-11	4-6	0	3	3	2	9	13	4	2	0	0	2	7
34	Chrissy Carr	G	22:32	1-9	1-8	0-0	2	4	6	0	1	3	0	2	0	1	0	7
43	Makayla Daniels	G	36:43	6-19	4-9	3-4	4	5	9	1	3	19	3	2	0	0	1	5
11	Rylee Langerman		22:35	2-7	2-5	4-6	2	3	5	3	3	10	1	0	4	0	0	1
30	Maryam Dauda		09:28	1-2	1-2	0-0	2	1	3	1	0	3	0	2	0	0	0	6
24	Jersey Wolfenbarger		10:31	1-3	0-2	0-0	0	0	0	2	0	2	0	0	0	0	0	3
Tear	n						2	1	3			0		0				
Tota	ls			25-72	11-39	18-28	17	30	47	16	25	79	11	9	7	2	4	9

	Shooti	ng By Pe	riod
1 st	FG%	8-19	42.1%
	3PT%	4-10	40.0%
	FT%	4-6	66.7%
2 nd	FG%	6-20	30.0%
	3PT%	3-11	27.3%
	FT%	2-2	100%
3 rd	FG%	4-20	20.0%
	3PT%	2-14	14.3%
	FT%	3-4	75%
4 th	FG%	7-13	53.8%
	3PT%	2-4	50.0%
	FT%	9-16	56.3%
GM	FG%	25-72	34.7%
	3РТ%	11-39	28.2%
	FT%	18-28	64.3%
		18-28 Ball Rebo	

UCA ARK

2 (1st 8:51) 40 (4th 0:56)

Best Scoring Run 3(3rd 8:17) 15(4th 0:56)

Biggest lead

Lead Changes Times Tied Time with Lead 01:06

Kent St. at Arkansas 11/17/22 Bud Walton Arena, Fayetteville 2022-23 Women's Basketball

43.8% 14.3% 100%

(ent	St 59	Re	cord: 1-2	2														
			FG	3P	FT	Re	bou	ınds	Fo	uls	TP	AS	то	ет	Blo	cks	+/-	S
NO.	Name	Min	M-A	M-A	M-A	OR	DR	TOT	PF	FD	11-	AS	10	31	BS	BA	+/-	1 st F
44	Lindsey Thall F	22:19	2-10	2-7	0-0	0	5	5	2	1	6	0	2	1	1	1	-11	3
0	Casey Santoro G	16:04	3-5	1-1	0-0	0	1	1	2	1	7	0	3	0	0	1	-10	F
14	Katie Shumate C	24:08	5-9	2-3	0-0	0	2	2	0	0	12	1	1	1	2	1	-20	2 nd F
20	Clare Kelly C	27:04	1-2	1-2	0-0	0	2	2	2	0	3	1	1	2	0	0	-24	3
32	Hannah Young G	18:05	2-8	1-6	0-0	0	2	2	0	1	5	1	0	0	0	0	-9	F
3	Corynne Hauser	20:13	4-8	0-1	2-2	0	4	4	1	3	10	3	1	0	0	0	-15	3rd F
15	Bridget Dunn	17:20	0-4	0-2	0-0	0	6	6	2	0	0	1	1	0	1	1	-12	3
22	Abby Ogle	13:39	2-3	0-1	0-0	0	1	1	2	0	4	0	1	1	0	0	4	F
2	Annie Pavlansky	14:46	2-4	1-2	4-4	1	1	2	0	3	9	2	0	0	0	0	1	4 th F
12	Jenna Batsch	20:57	1-5	0-0	1-2	1	4	5	1	2	3	1	1	0	0	1	-9	3
21	Dionna Gray	05:25	0-2	0-1	0-2	1	1	2	1	1	0	1	1	0	0	0	0	F
Tear	n					1	2	3			0		0					GM F
Tota	ls		22-60	8-26	7-10	4	31	35	13	12	59	11	12	5	4	5	-21	31
						_			_			т	echr	nical	Fou	leN	ONE	F

41.7% 33.3% 0% 37.5% 60.0% 100% 25.0% 75% 36.7% 30.8% 70.0%

Dead Ball Rebounds: 2, 0

50.0% 37.5% 50% 58.8% 33.3% 0% 37.5% 25.0% 83.3% 50.0% 75% 45.5% 37.5% 68.8%

		Re	cord: 4-	0																
			FG	3P	FT	Re	bou	nds	Fo	uls	Ŧ	AS	Τ0	CT.	Blo	cks		Shoot	ing By Pe	eriod
		Min	M-A	M-A	M-A	OR	DR	TOT	PF	FD	IP	AS	10	31	BS	ВА	+/-	1st FG%	9-18	50.09
ım	F	21:02	9-13	1-2	1-1	2	4	6	0	1	20	1	1	0	1	1	21	3PT%	3-8	37.59
nbarger	G	29:51	0-7	0-3	2-2	1	5	6	0	1	2	1	1	1	3	2	29	FT%	3-6	509
ncer	G	28:15	8-13	3-6	3-4	0	7	7	1	5	22	7	2	1	0	0	25	2 nd FG%	10-17	58.89
r	G	25:55	4-7	2-4	2-2	0	4	4	2	2	12	1	0	0	0	1	15	3PT%	2-6	33.39
niels	G	24:02	3-6	2-3	1-3	1	1	2	3	2	9	5	2	4	1	0	14	FT%	0-0	09
rman		19:11	2-5	1-3	0-0	1	1	2	1	0	5	2	1	0	0	0	1	3rd FG%	6-16	37.59
uda		18:58	2-5	0-0	2-4	2	3	5	3	2	6	1	2	0	0	0	0	3PT%	1-4	25.09
enbarger		18:13	2-6	0-2	0-0	1	5	6	1	0	4	0	0	1	0	0	6	FT%	5-6	83.39
		08:43	0-2	0-1	0-0	0	1	1	1	0	0	0	0	0	0	0	-6	4th FG%	5-15	33.39
es		03:17	0-2	0-0	0-0	0	0	0	0	0	0	1	1	0	0	0	0	3PT%	3-6	50.09
son		02:33	0-0	0-0	0-0	0	1	1	0	0	0	0	0	0	0	0	0	FT%	3-4	759
				•		2	3	5			0		0					GM FG%	30-66	45.59
			30-66	9-24	11-16	10	35	45	12	13	80	19	10	7	5	4	21	3PT%	9-24	37.59
												Te	chni	ical	Foul	s::N	ONE	FT%	11-16	68.89
				30-66	30-66 9-24	30-66 9-24 11-16	30-66 9-24 11-16 10	30-66 9-24 11-16 10 35	30-66 9-24 11-16 10 35 45	30-66 9-24 11-16 10 35 45 12	30-66 9-24 11-16 10 35 45 12 13	30-66 9-24 11-16 10 35 45 12 13 80						30-66 9-24 11-16 10 35 45 12 13 80 19 10 7 5 4 21 Technical Fouls::NONE	30-66 9-24 11-16 10 35 45 12 13 80 19 10 7 5 4 21 3PT% Technical Fouls::NONE FT%	30-66 9-24 11-16 10 35 45 12 13 80 19 10 7 5 4 21 3PT% 9-24

	KSU	ARK	D. ! t t	1/011	ARK	_					
Biggest lead	0 (4St C.FO)	27 (4 th 8:03)		KSU	AHK	Perio	od b	y Pe	riod	Sco	ring
	- (/	(,	Turriovers	7	11		1st	2nd	3rd	4th	TOT
Best Scoring Run	5(3 rd 6:36)	14(2 nd 7:02)	Paint	28	38			40		40	
Lead Changes		3	Second Chance	2	12	KSU	17	12	17	13	59
Times Tied		2	Fast Breaks	10	13	ARK	04	20	10	10	00
Time with Lead	01:27	37:51	Bench	26	15	AHK	24	22	18	16	00

	TU	ARK	
Biggest lead	2 (1 st 9:36)	15 (1 st 1:38)	
Best Scoring Run	9(2 nd 9:53)	9(1st 1:38)	
Lead Changes		3	
Times Tied		2	
Time with Lead	01:11	37:07	

Points from	TU	ARK	Perio	od b	y Pe	riod	Scc	ring
Turnovers	7	19		1st	2nd	3rd	4th	TOT
Paint	28	26	T. .	4.5	19			70
Second Chance	0	9	TU	15	19	14	22	70
Fast Breaks	5	21	ARK	04	17	10	O.E.	70
Bench	13	15	Ank	24	17	13	25	79



NO. Name

4 Erynn Barnum 0 Saylor Poffenbarger 2 Samara Spencer 34 Chrissy Carr

34 Chrissy Carr
43 Makayla Daniels
11 Rylee Langerman
24 Jersey Wolfenbarger
30 Maryam Dauda
55 Emrie Ellis
22 Avery Hughes
20 Karley Johnson
21 Loren Lindsey
Team



FG M-A 5-5

M-A M-A
0-0 5-6
0-1 3-4
4-6 4-4
3-4 3-4
0-0 1-2
1-2 1-2
1-1 0-0
1-1 0-0
0-0 2-2
0-0 0-0

F 20:40 5-6 27:53 3-6 30:08 4-4 6 22:29 3-4 13:45 1-1 17:05 2-6 14:55 3-5 12:49 2-3 06:04 0-1 06:19 0-0 04:56 0-0

Official Basketball Box Score - Final **Arkansas at Little Rock** 11/20/22 Jack Stephens Center, Little Rock 2022-23 Women's Basketball

				Offi	cials:	Ty Bills, Na	idi Carey,	Daniel Drak
0	ST	Blo	cks	+/-		Shooti	ng By P	eriod
•	31	BS	BA	+/-	15	t FG%	8-11	72.7%
	0	1	0	23		3PT%	2-3	66.7%
	0	0	0	32		FT%	2-4	50%
	0	0	0	39	2r	nd FG%	7-12	58.3%
	0	0	0	33		3PT%	2-5	40.0%
	1	0	0	34		FT%	8-10	80%
	0	0	0	15	3r	d FG%	8-13	61.5%
	0	0	0	20	П	3PT%	4-9	44.4%
	1	1	0	13		FT%	5-6	83.3%
	0	0	0	9	4 ^t	h FG%	7-12	58.3%
	0	0	0	-4	П	3PT%	2-2	100.0%
	1	0	0	1		FT%	8-10	80%
	0	0	0	5	G	M FG%	30-48	62.5%
					П	3PT%	10-19	52.6%
,	0	2	Λ	44		ET9/	22.20	70 70/

		110	DUL	iiius		uio	TP	AC	TO	CT	סוט	CRO	+/-		000	.g 2,	
	M-A	OR	DR	TOT	PF	FD	11-	AS	10	31	BS	BA	+/-	1 st	FG%	8-11	72
	5-6	0	9	9	3	4	15	1	5	0	1	0	23		3PT%	2-3	6
	3-4	0	9	9	3	4	9	1	3	0	0	0	32		FT%	2-4	
	3-4	0	7	7	1	4	11	6	6	0	0	0	39	2 nd	FG%	7-12	51
	4-4	1	1	2	2	2	22	0	2	0	0	0	33		3PT%	2-5	40
	3-4	1	2	3	2	5	12	4	1	1	0	0	34		FT%	8-10	
	1-2	0	0	0	1	1	3	0	0	0	0	0	15	3 rd	FG%	8-13	6
	1-2	1	4	5	1	1	6	1	0	0	0	0	20	ľ	3PT%	4-9	4
	0-0	1	3	4	4	0	7	2	2	1	1	0	13		FT%	5-6	83
	0-0	0	2	2	3	0	5	0	3	0	0	0	9	4 th	FG%	7-12	51
	2-2	0	0	0	2	1	2	0	0	0	0	0	-4	1	3PT%	2-2	10
	1-2	0	0	0	0	1	1	1	0	1	0	0	1		FT%	8-10	
	0-0	0	0	0	0	0	0	0	0	0	0	0	5	GN	IFG%	30-48	6
	•	1	3	4			0		0				•	1	3PT%	10-19	5
9	23-30	5	40	45	22	23	93	16	22	3	2	0	44		FT%	23-30	7
								Te	chni	ical I	Foul	s::N	ONE		Dead	Ball Reb	ound

		ock - 49 Record: 1-2														rou	151	OIVE	Dea	J Dali Nebi	ouiius. 4, 0
Little	Rock - 49		Red	cord: 1-2	2																
				FG	3P	FT	Re	bou	nds	Fo	uls	ΤP	46	то	СТ	Blo	cks		Shoo	ting By P	eriod
NO.	Name		Min	M-A	M-A	M-A	OR	DR	TOT	PF	FD	IP	AS	10	31	BS	BA	+/-	1st FG%	4-12	33.3%
11	Faith Lee	F	23:32	1-9	0-0	3-4	0	0	0	4	3	5	0	3	0	0	0	-35	3PT%	0-0	0.0%
32	Nikki Metcalfe	F	31:37	6-11	0-0	0-0	0	4	4	2	2	12	1	3	0	0	1	-37	FT%	2-3	66.7%
3	Jayla Brooks	G	17:58	0-2	0-0	1-2	0	0	0	4	1	1	0	0	1	0	0	-21	2 nd FG%	4-20	20.0%
10	Jaiyah Harris-Smith	G	36:41	2-4	0-0	3-3	2	3	5	4	3	7	6	4	1	0	0	-37	3PT%	1-3	33.3%
12	Tia Harvey	G	25:55	6-22	0-1	2-2	0	0	0	2	3	14	1	3	2	0	0	-35	FT%	0-0	0%
34	Angelique Francis		16:18	1-2	0-0	0-2	1	1	2	3	5	2	0	1	0	0	0	-2	3rd FG%	2-14	14.3%
0	Toyosi Abiola		21:05	2-9	1-6	1-2	1	0	1	2	4	6	1	0	0	0	0	-25	3PT%	0-2	0.0%
22	Mesi Triplett		10:16	0-2	0-0	0-2	1	1	2	1	1	0	0	0	0	0	0	-11	FT%	3-4	75%
4	Sha'nequa Henry		13:18	1-2	0-0	0-0	1	2	3	1	0	2	0	1	1	0	1	-12	4th FG%	9-17	52.9%
1	Mira Hanna		03:20	0-0	0-0	0-0	0	1	1	0	0	0	0	0	0	0	0	-5	3PT%	0-2	0.0%
Tear	n						1	4	5			0		1					FT%	5-10	50%
Tota	ls			19-63	1-7	10-17	7	16	23	23	22	49	9	16	5	0	2	-44	GM FG%	19-63	30.2%
										•			Т	echr	ical	Fou	ls::N	ONE	3PT%	1-7	14.3%
																			FT%	10-17	58.8%
																			Dea	d Ball Reb	ounds: 4, 0

30-48 10-19 23-30 5 40 45 22 23 93 16

Po	oints from	ARK	LR	Perio	od b	y Pe	riod	Sco	ring
•	Turnovers	19	16		1st	2nd	3rd	4th	TOT
þ	Paint	38	16						
ŀ	Second Chance	10	3	ARK	20	24	25	24	93
Ī	Fast Breaks	9	8		40	9	-	-00	40
Ī	Bench	24	10	LR	10	9	/	23	49

NC44

NAL

Officials: Tim Resch, Tommi Paris, Sarah Williams

				FG	3P	FT	D.		nds	F-						DIa	cks		Chaotic	ng By Pe	ani and
				-								TP	AS	TO	ST			+/-			
NO.	Name		Min	M-A	M-A	M-A	OR	DR	TOT	PF	FD				٠.	BS	BA		1st FG%	6-14	42.99
2	Nyah Moran	F	20:20	6-12	2-6	2-4	1	0	1	4	5	16	2	5	3	1	0	-5	3PT%	1-5	20.09
12	Sophie Glancey	F	23:06	0-5	0-1	0-0	2	3	5	5	1	0	0	3	0	0	1	-10	FT%	5-5	100%
25	Montana Oltrogge	F	31:03	1-9	0-4	0-0	1	10	11	3	0	2	1	5	0	0	2	-10	2 nd FG%	4-12	33.3%
1	Regan Schenck	G	35:44	3-8	1-3	4-4	0	5	5	4	2	11	5	7	1	0	1	-4	3PT%	2-4	50.0%
21	Emily Rodabaugh	G	38:11	6-13	4-8	0-0	0	6	6	3	1	16	0	2	3	0	0	-2	FT%	1-2	50%
22	Olivia Moran		20:35	6-9	3-3	2-2	2	0	2	5	3	17	0	3	0	0	0	-4	3rd FG%	6-15	40.0%
45	Fatoumata Jaiteh		16:54	3-3	0-0	2-2	1	2	3	3	4	8	1	1	1	1	0	1	3PT%	3-7	42.99
5	Taylor Feldman		10:05	1-2	0-0	0-0	0	0	0	3	0	2	1	1	0	0	0	-7	FT%	2-4	50%
4	Mary McMorris		04:02	0-1	0-0	1-2	1	0	1	2	1	1	0	1	1	0	0	-4	4th FG%	10-21	47.69
Tean	n						0	4	4			0		0					3PT%	4-9	44.49
Tota	ils			26-62	10-25	11-14	8	30	38	32	17	73	10	28	9	2	4	-9	FT%	3-3	100%
													Te	echn	ical	Fou	ls::N	ONE	GM FG%	26-62	41.99
																			3PT%	10-25	40.09
																			FT%	11-14	78.69

																			Dead	ball nebb	unus. I, I
ırkar	nsas - 82	R	ecord: 6-	0																	
			FG	3P	FT	Re	bou	ınds	For	uls	ΤP	40	то	СТ	Blo	ocks	+/-		Shootin	ng By Pe	riod
NO.	. Name	Min	M-A	M-A	M-A	OR	DR	TOT	PF	FD	15	AS	10	3.	BS	BA	+/-	18	t FG%	8-23	34.8%
4	Erynn Barnum 1	F 23:03	3-9	0-1	1-2	3	4	7	3	3	7	2	2	2	0	1	-12		3PT%	2-11	18.2%
0	Saylor Poffenbarger C	31:41	4-10	2-6	3-4	2	3	5	3	3	13	2	4	1	1	0	-1		FT%	2-4	50%
2	Samara Spencer C	39:29	10-21	3-7	4-6	0	4	4	1	10	27	2	2	4	0	0	7	2 ^r	nd FG%	5-14	35.7%
34	Chrissy Carr C	25:46	2-8	0-4	3-4	3	4	7	3	4	7	0	2	0	0	1	-9		3PT%	2-6	33.3%
43	Makayla Daniels C	30:01	5-10	0-1	8-9	1	5	6	4	8	18	4	4	2	0	0	9		FT%	6-8	75%
11	Rylee Langerman	20:56	1-3	0-1	1-2	0	2	2	1	1	3	1	1	0	0	0	17	3r	d FG%	8-16	50.0%
24	Jersey Wolfenbarger	10:44	1-4	0-2	0-1	1	3	4	1	1	2	0	0	0	0	0	11	Γ	3PT%	0-2	0.0%
	Maryam Dauda	16:23	2-3	0-1	1-2	2	2	4	1	2	5	1	2	0	3	0	23		FT%	7-10	70%
55	Emrie Ellis	01:57	0-0	0-0	0-0	0	0	0	0	0	0	0	1	0	0	0	0	4t	h FG%	7-15	46.7%
Tear	n					0	3	3			0		0					ľ	3PT%	1-4	25.0%
Tota	ils		28-68	5-23	21-30	12	30	42	18	32	82	12	18	9	4	2	9		FT%	6-8	75%
											Tec	hnic	al Fc	uls:	Coa	ch 3 ^{rr}	d3:22	G	M FG%	28-68	41.2%
															00	J	0		3PT%	5-23	21.7%
																		1	ETO/	21 20	70.00/

	NAU	ARK									
	_		Points from	NAU	ARK	Peri	nd h	v Pe	rind	Sco	rina
Biggest lead	4 (1st 4:09)	18 (3 rd 0:18)	Turnovers	19	29						TOT
Best Scoring Run	6(2 nd 8:58)	12(2 nd 0:01)	Paint	30	44			_	-	-	
Lead Changes		9	Second Chance	5	10	NAU	18	11	17	2/	73
Times Tied		2	Fast Breaks	20	9	ARK	200	10	00	01	00
Time with Lead	10:10	28:08	Bench	28	10	Ann	20	10	23	اعا	02



Biggest lead

Lead Changes Times Tied Time with Lead



ARK LR

45 (4th 9:05) 2 (1st 9:14) Best Scoring Run 11(3rd 2:43) 4(4th 7:19)

Arkansas at Clemson

11/25/22 UVI Sports and Fitness Center, Charlotte Amalie, USVI
2022-23 Women's Basketball

Arkan	sas - 76	He	cord: 7-	0															
			FG	3P	FT	Re	bou	nds	Fo	uls	ΤP	۸۵	то	ет	Blo	cks	+/-	ıſ	
NO.	Name	Min	M-A	M-A	M-A	OR	DR	TOT	PF	FD	11-	AS	10	31	BS	BA	+/-	ıŀ	1 st
4	Erynn Barnum	F 25:33	4-5	0-0	6-9	2	7	9	1	6	14	1	1	5	1	0	28	ıl	
0	Saylor Poffenbarger	37:48	5-8	2-4	3-4	0	9	9	2	2	15	1	4	1	0	0	14	П	
2	Samara Spencer	3 27:30	1-5	0-2	1-6	0	5	5	3	5	3	6	8	0	0	1	14	ı	2 nd
34	Chrissy Carr	30:43	6-13	5-10	2-2	1	3	4	3	2	19	1	1	1	0	0	14	Н	
43	Makayla Daniels	34:19	6-12	2-5	7-10	0	5	5	4	8	21	2	6	2	0	0	18	Н	
11	Rylee Langerman	18:49	1-1	0-0	1-2	0	0	0	4	1	3	0	0	0	0	0	4	ıl	3rd
24	Jersey Wolfenbarger	10:51	0-2	0-2	1-2	1	3	4	1	1	1	1	2	0	0	0	-8	ıľ	-
30	Maryam Dauda	14:27	0-2	0-0	0-0	2	1	3	0	1	0	0	0	0	0	0	-14	ıl	
Tear	n		•			3	2	5			0		1					ı İ.	4th
Tota	ls		23-48	9-23	21-35	9	35	44	19	26	76	12	23	9	1	1	14	Н	
				To	echnica	al Fo	ouls	:Dani	els -	4 th 4	:04D	aniel	s 4 th	4:04	Coa	ch 4 ^t	h4:04	П	

Tec	hnical	Fouls:	aniels 4	1 th 4:()4Da	niels	4 th .	4:04	Coach-	4 th 4:04

		ng By Pe	riod
1 st	FG%	4-12	33.3%
	3PT%	2-5	40.0%
	FT%	5-6	83.3%
2 nd	FG%	3-12	25.0%
	3PT%	1-8	12.5%
	FT%	2-7	28.6%
3 rd	FG%	10-16	62.5%
	3PT%	2-5	40.0%
	FT%	3-4	75%
4 th	FG%	6-8	75.0%
	3PT%	4-5	80.0%
	FT%	11-18	61.1%
GM	FG%	23-48	47.9%
1	3PT%	9-23	39.1%

FT%	21-35	60.0%

Dead Ball Rebounds: 3. (

Clom	son - 62	Po.	cord: 3-3	2															Dead	sali Rebot	Jnas: 5, U
Jenna	3011 - 62	1100	FG	3P	FT	Re	bou	ınds	Fo	uls			70	0.7	Blo	ocks			Shootin	ng By Per	riod
NO.	Name	Min	M-A	M-A	M-A	OR	DR	тот	PF	FD	TP	AS	то	SI	BS	BA	+/-	151	FG%	7-16	43.8%
5	Amari Robinson F	25:09	3-11	1-3	0-0	2	3	5	4	1	7	1	4	1	0	0	-5		3PT%	1-6	16.7%
12	Hannah Hank C	31:25	2-4	2-3	3-4	1	8	9	4	4	9	0	1	1	0	1	-13		FT%	0-2	0%
2	Daisha Bradford G	20:32	3-10	0-3	1-2	0	0	0	5	3	7	3	1	0	0	0	-8	2 ⁿ	d FG%	4-15	26.7%
22	Ruby Whitehorn G	27:32	4-11	0-1	2-3	1	4	5	4	3	10	2	4	0	0	0	-12		3PT%	0-4	0.0%
24	Ale'Jah Douglas G	19:55	5-11	2-4	1-4	1	2	3	5	2	13	0	5	3	0	0	2		FT%	1-2	50%
0	Brie Perpignan	24:44	1-6	0-2	2-2	1	1	2	1	2	4	4	0	3	0	0	-16	3rc	FG%	5-13	38.5%
3	MaKayla Elmore	17:15	1-1	1-1	0-0	1	2	3	1	0	3	1	0	1	1	0	-10	Г	3PT%	1-3	33.3%
15	Kionna Gaines	12:28	2-5	0-0	0-0	1	2	3	1	1	4	0	1	0	0	0	-1		FT%	2-2	100%
30	Madi Ott	14:49	1-4	1-4	0-0	0	0	0	1	0	3	1	0	0	0	0	-7	4th	FG%	7-20	35.0%
21	Eno Inyang	06:11	1-1	0-0	0-0	0	1	1	1	0	2	0	1	0	0	0	0	1	3PT%	5-8	62.5%
Tean	n					1	2	3			0		0						FT%	6-9	66.7%
Tota	ls		23-64	7-21	9-15	9	25	34	27	16	62	12	17	9	1	1	-14	GP	II FG%	23-64	35.9%
						_			_	_	ach	nical	For	ıle-B	radfr	ard 4 [†]	th4:04		3PT%	7-21	33.3%
											CCIII	iicai	1 00	13.0	iadio	11 T	7.07		FT%	9-15	60.0%

	ARK	CLEM	Points from	VBK	CLEM	D	44.			^	
Biggest lead	or (4th o co)	2 (2 nd 1:14)		AIII.	OLLIN	Perio	a by	/ Per	ioa :	SCO	ring
	, ,	, ,	I di liovei 3	16	14		1st	2nd	3rd	4th	TOT
Best Scoring Run	12(4 th 9:15)	10(4 th 3:31)	Paint	28	28	ARK	45	_	05	07	76
Lead Changes	2	2	Second Chance	7	6	AHK	15	9	25	2/	/6
Times Tied	7	7	Fast Breaks	21	0	CLEM	15	0	13	OF.	62
Time with Lead	31:29	02:18	Bench	4	16	CLEW	15	9	13	25	02





Kansas St. at Arkansas 11/26/22 UVI Sports and Fitness Center, Charlotte Amalie, USVI 2022-23 Women's Basketbal

				FG	3P	FT	Re	bou	nds	Fo	uls					Blo	cks		Shoo	ting By P	eriod
NO.	Name		Min	M-A	M-A	M-A	OR	DR	тот	PF	FD	TP	AS	то	ST	BS	ВА	+/-	1 st FG%	4-15	26.7%
1	Sarah Shematsi	F	16:19	0-4	0-1	0-0	1	5	6	3	0	0	0	0	0	0	0	-2	3PT%	1-4	25.09
3	Jaelyn Glenn	G	38:36	5-17	3-9	1-2	1	3	4	2	1	14	2	2	0	0	0	-15	FT%	4-4	100%
4	Serena Sundell	G	39:09	3-7	1-2	6-6	1	4	5	1	7	13	1	2	1	0	1	-16	2 nd FG%	3-11	27.3%
5	Brylee Glenn	G	30:24	4-13	1-5	2-2	0	3	3	1	4	11	0	2	1	0	1	-9	3PT%	1-6	16.7%
12	Gabby Gregory	G	19:31	1-10	1-6	2-2	1	2	3	1	1	5	0	1	1	0	2	-12	FT%	6-6	1009
24	Emilee Ebert		30:32	2-2	0-0	4-4	0	6	6	1	1	8	2	3	0	0	0	-9	3rd FG%	5-18	27.89
15	Heavenly Greer		14:49	0-1	0-0	0-0	0	3	3	4	0	0	0	2	2	0	0	-6	3PT%	3-8	37.5%
21	Eliza Maupin		07:41	0-0	0-0	2-2	0	1	1	1	0	2	0	1	0	0	0	-4	FT%	2-2	100%
41	Taylor Lauterbach		02:59	0-1	0-0	0-0	0	0	0	2	0	0	0	0	0	0	0	-7	4 th FG%	3-11	27.3%
Tear	n				•		1	1	2			0		0					3PT%		20.0%
Tota	ls			15-55	6-23	17-18	5	28	33	16	14	53	5	13	5	0	4	-16	FT%	5-6	83.3%
													Te	echn	ical	Fou	ls::N	ONE	GM FG%	15-55	27.3%
																			3PT%	6-23	26.1%
																			FT%	17-18	94.4%

Ankon	ısas - 69			Da.	cord																Dea	d Ball Reb	ounds: 0, 1
Arkar	1545 - 09			ne	F		3P	FT	Re	bou	nds	Fo	uls					Blo	cks	Ε.	Shoo	ting By P	eriod
NO.	Name			Min	M-	Α	M-A	M-A	OR	DR	тот	PF	FD	TP	AS	то	SI	BS	ВА	+/-	1 st FG%	5-16	31.3%
4	Erynn Barnum	n	F	28:44	7-	9	0-0	3-5	2	2	4	1	6	17	1	3	3	2	0	12	3PT%	1-6	16.7%
0	Saylor Poffent	barger	G	35:26	3-	8	2-4	1-2	1	5	6	2	1	9	6	2	1	2	0	18	FT%	4-6	66.7%
2	Samara Spen	cer	G	30:17	3-	11	0-6	0-0	1	7	8	3	2	6	4	3	3	0	0	13	2nd FG%	8-17	47.1%
34	Chrissy Carr		G	29:54	7-	12	3-8	1-2	0	4	4	0	1	18	0	0	0	0	0	15	3PT%	1-7	14.3%
43	Makayla Dani	iels	G	37:39	4-	15	2-10	3-3	0	6	6	0	3	13	2	3	2	0	0	21	FT%	6-8	75%
11	Rylee Langerr	man		11:38	0-	0	0-0	0-0	0	4	4	2	0	0	0	0	0	0	0	4	3rd FG%	9-16	56.3%
24	Jersey Wolfer	nbarger		10:33	0-	2	0-1	1-2	0	2	2	2	0	1	0	0	0	0	0	4	3PT%	6-11	54.5%
30	Maryam Dauc	da		11:16	1-	2	1-1	2-2	2	2	4	2	3	5	0	2	0	0	0	4	FT%	0-0	0%
55	Emrie Ellis			02:12	0-	0	0-0	0-0	0	0	0	1	0	0	0	1	0	0	0	-5	4th FG%	3-10	30.0%
20	Karley Johnson	on		00:47	0-	0	0-0	0-0	0	0	0	0	0	0	0	0	0	0	0	-2	3PT%	0-6	0.0%
21	Loren Lindsey	,		00:47	0-	0	0-0	0-0	0	0	0	0	0	0	0	0	0	0	0	-2	FT%	1-2	50%
22	Avery Hughes	3		00:47	0-	0	0-0	0-0	0	0	0	1	0	0	0	0	0	0	0	-2	GM FG%	25-59	42 4%
Tear	n								1	2	3			0		0					3PT%		26.7%
Tota	ıls				25-	59	8-30	11-16	7	34	41	14	16	69	13	14	9	4	0	16	FT%	11-16	68.8%
									_						Te	chni	ical	Foul	s::N	ONE	Dea	d Ball Reb	ounds: 3, 2
		KSTATE	Т	ARK		_							a -										
Rigg	jest lead	4 (1 st 8:00)	2	/ord 1-0	20)	_	oints f		K	-	TE /		L	Pe					corin				
٥.9٤	joot iouu	4 (1.0.00)	124	(3 . 1.0	رعد	ĮΤι	urnov	ers		4		10				1 ot	nd	344	4th	TOT			

4 10 14 30

d by Period Scoring

KSTATE 13 13 15 12 53

ARK 15 23 24 7 69

Best Scoring Run 5(2nd 4:59) 9(2nd 2:48)

Lead Changes

Second Chance





Official Basketball Box Score - Final **Troy at Arkansas** 12/01/22 Bud Walton Arena, Fayetteville 2022-23 Women's Basketball

40.0% 16.7% 50%

44.3% 29.7% 66.7%

Troy	- 70	•	Re	cord: 3-	4																
				FG	3P	FT	Re	bou	nds	Fo	uls	тр	AS	то	ет	Blo	cks	+/-	Shoot	ing By Pe	riod
NO.	Name		Min	M-A	M-A	M-A	OR	DR	тот	PF	FD	IP	AS	10	31	BS	ВА	+/-	1st FG%	6-14	42.9%
10	Tai'Sheka Porchia	F	24:52	3-10	0-0	4-5	1	4	5	1	3	10	1	3	1	1	1	-1	3PT%	4-7	57.1%
11	Ja'Mia Hollings	F	24:28	4-9	0-1	0-0	3	5	8	2	0	8	1	3	1	0	0	-24	FT%	1-3	33.3%
3	Makayia Hallmon	G	25:13	9-23	4-7	3-4	0	1	1	3	2	25	1	1	1	0	0	-17	2 nd FG%	3-23	13.0%
5	Jada Walton	G	21:37	4-13	2-5	0-1	4	0	4	1	2	10	2	1	0	0	0	-16	3PT%	0-4	0.0%
22	Sharonica Hartsfield	G	15:32	0-2	0-2	4-6	2	0	2	5	4	4	1	2	0	0	0	-11	FT%	1-2	50%
12	Nia Daniel		13:55	1-4	0-2	0-0	2	2	4	0	0	2	0	1	0	1	0	2	3rd FG%	7-19	36.8%
20	Janeen Camp		15:47	1-5	0-0	1-2	3	7	10	4	2	3	0	5	1	2	1	-9	3PT%	1-4	25.0%
4	Jashanti Simmons		08:13	0-1	0-0	0-0	1	2	3	2	0	0	1	0	0	0	0	1	FT%	5-9	55.6%
0	Gabbi Cartagena		14:26	1-4	0-3	1-1	1	1	2	1	2	3	0	0	0	0	0	5	4th FG%	9-21	42.9%
1	Mary Delgado		13:33	2-3	1-1	0-0	0	1	1	3	1	5	3	2	1	0	0	-2	3PT%	2-7	28.6%
21	Ke'Ajia Williams		10:44	0-0	0-0	0-0	1	3	4	2	0	0	0	0	0	1	0	1	FT%	6-7	85.7%
23	Shaniah Nunn		06:52	0-2	0-1	0-2	1	2	3	0	1	0	0	2	0	0	1	-6	GM FG%	25-77	32.5%
31	Jamila Nansikombi-Gun	iter	04:48	0-1	0-0	0-0	1	0	1	0	0	0	0	0	0	0	0	-8	3PT%	7-22	31.8%
Tear	n						4	1	5			0		1					FT%	13-21	61.9%
Tota	ls			25-77	7-22	13-21	24	29	53	25	17	70	10	21	5	5	3	-17	Dead	Rall Rahr	nunde: 4

Taabalaal	FaulasCanals	anda.as Hallman	4tho.os

Arka	nsas - 87		Re	cord: 9	-0																	
				FG	3P	FT	Re	bou	ınds	Fo	uls	TP	AS	τ0	СТ	Blo	cks	+/-		Shootii	ng By Pe	riod
NO.	. Name		Min	M-A	M-A	M-A	OR	DR	тот	PF	FD	IP	AS	10	31	BS	BA	+/-	1 st	FG%	9-15	60.09
4	Erynn Barnum	F	19:10	8-9	0-1	2-2	3	5	8	1	2	18	2	1	2	0	0	12		3PT%	3-9	33.39
0	Saylor Poffenbarger	G	24:18	3-8	1-4	2-2	0	3	3	1	3	9	5	3	0	1	0	1		FT%	6-7	85.79
2	Samara Spencer	G	27:47	8-15	3-8	0-3	0	3	3	1	4	19	6	3	1	0	2	26	2 nd	FG%	5-16	31.39
34	Chrissy Carr	G	25:43	5-14	2-9	2-2	1	2	3	2	1	14	0	0	1	0	0	23		3PT%	3-12	25.09
43	Makayla Daniels	G	25:36	2-6	2-6	4-4	0	3	3	4	7	10	4	3	3	0	0	10		FT%	4-4	1009
11	Rylee Langerman		15:55	0-2	0-2	1-2	1	4	5	2	2	1	3	2	0	0	0	20	3 rd	FG%	9-19	47.49
24	Jersey Wolfenbarger		20:46	4-7	3-5	0-2	2	1	3	1	1	11	0	0	1	2	0	9	Г	3PT%	4-10	40.09
30	Maryam Dauda		20:50	0-6	0-1	0-0	0	7	7	4	1	0	0	1	0	0	2	5		FT%	1-4	259
55	Emrie Ellis		08:42	0-2	0-1	1-2	0	0	0	1	1	1	0	0	0	0	1	-10	⊿th	FG%	8-20	40.09
20	Karley Johnson		05:38	0-0	0-0	0-0	1	0	1	0	0	0	0	0	0	0	0	-4	-	3PT%	1-6	16.79
22	Avery Hughes		03:22	1-1	0-0	2-2	0	0	0	0	1	4	0	0	0	0	0	-6		FT%	3-6	509
21	Loren Lindsey		02:13	0-0	0-0	0-0	0	0	0	0	0	0	0	0	0	0	0	-1	GM	FG%	31-70	44.39
Tea	m						2	3	5			0		1						3PT%	11-37	29.79
Tota	als			31-70	11-37	14-21	10	31	41	19	23	87	20	14	8	3	5	17		FT%	14-21	66.79
								Т	echn	ical	Fou	ıls:(Coac	h 3 rd	1:43	Coa	ch 4 ^t	^h 0:01	_	Dead	Ball Rebo	unds:4,

Technical	Foule:Coach	3rd 1-43C 020	h Athnin

				160	iiiiicai	rouis.c	Juac	113	1.40	CUa	CII 4	
	TROY	ARK	Points from	TROY	ADV			_		_		
	0 (48140-00)	27 (3 rd 4:18)				. 00						
	,	(/	Turnovers	13	25		1st	2nd	3rd	4th	TOT	
un	6(4 th 5:38)	9(2 nd 2:54)	Paint	20	40						70	
		Ö	Second Chance	14	9	TROY	17	/	20	26	70	
		3	Fast Breaks	17	20	ARK	07	47	00	00	87	
	00:00	38:50	Bench	13	17	Ann	21	17	23	20	0/	





Official Basketball Box Score - Final Oral Roberts at Arkansas 12/04/22 Bud Walton Arena, Fayettevile 2022-23 Women's Basketball

37.5% 33.3% 70% 30.4% 12.5% 66.7%

Oral !	Roberts - 58		Re	cord: 2-	7																
				FG	3P	FT	Re	bou	nds	Fo	uls	TD	AS	то.	СТ	Blo	cks	+/-	Shoot	ing By P	eriod
NO.	. Name		Min	M-A	M-A	M-A	OR	DR	TOT	PF	FD	IP,	AS	10	31	BS	BA	+/-	1st FG%	6-23	26.1%
22	Ruthie Udoumoh	F	32:26	0-8	0-2	4-6	2	3	5	4	3	4	0	3	0	0	2	-34	3PT%	0-7	0.0%
32	Tirzah Moore	F	32:17	7-12	0-0	2-2	5	6	11	3	3	16	0	1	0	2	3	-40	FT%	4-6	66.7%
2	Hannah Cooper	G	38:07	7-19	0-1	1-3	0	3	3	4	3	15	4	4	4	0	4	-36	2 nd FG%	7-15	46.7%
11	Ariel Walker	G	24:06	4-11	1-5	4-6	3	2	5	2	4	13	0	1	2	0	0	-20	3PT%	1-5	20.0%
14	Delaney Nix	G	25:41	1-8	0-7	0-0	0	3	3	1	0	2	1	0	0	0	0	-21	FT%	6-8	75%
20	Lauren Ramey		16:29	1-6	0-5	0-0	0	3	3	0	0	2	0	0	0	1	0	-9	3rd FG%	4-20	20.0%
30	Sara Rodrigues		19:51	1-4	1-3	3-4	0	4	4	3	3	6	1	1	0	0	0	0	3PT%	0-9	0.0%
23	Talia Pogi		09:10	0-3	0-3	0-0	0	1	1	1	0	0	0	1	0	0	0	-12	FT%	2-5	40%
1	Maggie Sockey		01:53	0-0	0-0	0-0	0	0	0	1	0	0	0	1	0	0	0	2	4th FG%	4-13	30.8%
Tear	n						2	4	6			0		1					3PT%	1-5	20.0%
Tota	ıls			21-71	2-26	14-21	12	29	41	19	16	58	6	13	6	3	9	-34	FT%	2-2	100%
													Te	echn	ical	Fou	ls::N	ONE	GM FG%	21-71	29.6%
																			3PT%	2-26	7.7%
																			FT%	14-21	66.7%

| Rebounds | Fouls | TP | AS TO | ST | Blocks | Es Ba | AS TO | ST | ST | Blocks | Es Ba | AS TO | ST | Blocks | Es Ba | AS TO | ST | Es Ba | AS TO | Arkansas - 92 February 10 Pepularian Programme 1 Pepularian 3P M-A 0-0 FT M-A 0-0 3-4 6-12 5-5 0-0 1-2 0-0 0-0 1-2 0-0 NO. Name NO. Name

4 Erynn Barnum
0 Saylor Poffenbarger
2 Samara Spencer
24 Jersey Wolfenbarger
34 Chrissy Carr
11 Rylee Langerman
30 Maryam Dauda
55 Emrie Ellis
22 Avery Hughes
20 Karley Johnson
21 Loren Lindsey
Team 3PT% 3-9 FT% 7-10 Id FG% 7-23 3PT% 1-8 FT% 4-6 1-3 6-8 0-2 3-12 0-2 0-3 0-0 0-0 0-0 prd FG% 3PT% FT% Sth FG% 3PT% FT% GM FG% 13-17 4-6 2-4 08:33 1-3 03:52 0-0 02:43 0-1 02:06 0-0 FT% 2-4 h FG% 7-18 3PT% 2-7 FT% 3-5 M FG% 33-74 3PT% 10-30 FT% 16-25 0-0

76.5% 66.7% 50% 38.9% 28.6% 60% 44.6% 33.3% 64.0%

	ORU	ARK	Po
Biggest lead	2 (1st 9:14)	36 (4 th 2:06)	Tu
Best Scoring Run	6(2 nd 3:18)	14(4 th 8:21)	Pa
Lead Changes		3	Se
Times Tied		1	Fa
Time with Lead	01:14	37:53	Вє

oints from	ORU	ARK	Perio	d b	y Pe	riod	Sco	ring
ırnovers	7	15		1st	2nd	3rd	4th	TOT
aint	36	42	ORU		~	40		
econd Chance	10	10	OHU	16	21	10	11	58
st Breaks	13	20	ARK	00	10	20	10	00
ench	8	16	AHK	22	19	32	19	92
		•						

33-74 10-30 16-25 15 42 57 16 19 92 16 8 5 9 3 34

Biggest lead

Lead Changes

Time with Lead

Times Tied



38:50

Best Scoring Run 6(4th 5:38) 9(2nd 2:54

Lamar University at Arkansas 12/08/22 Bud Walton Arena, Fayettevile 2022-23 Women's Basketball

Lama	ar University - 50		Re	cord: 4-4	1														
				FG	3P	FT	Re	bou	nds	Fo	uls	TP	40	то	СТ	Blo	cks		ıſ
NO.	. Name		Min	M-A	M-A	M-A	OR	DR	тот	PF	FD	IP	AS	10	31	BS	BA	+/-	П
14	Emma Imevbore	F	07:08	1-2	0-0	0-0	2	2	4	4	0	2	0	1	0	1	0	-4	П
22	NJ Weems	F	14:32	0-1	0-1	2-3	0	1	1	3	1	2	0	4	0	0	0	1	П
3	Sabria Dean	G	37:53	3-11	3-6	2-2	3	4	7	3	3	11	1	5	3	0	2	-10	П
11	Portia Adams	G	30:57	5-12	2-3	0-0	1	4	5	4	3	12	0	1	1	0	2	-12	П
30	R'Mani Taylor	G	35:49	4-12	1-2	0-0	0	1	1	1	2	9	5	3	2	0	3	-11	ı
2	Alyiah Craft		15:21	1-3	0-1	0-0	0	1	1	2	0	2	0	2	0	0	0	-6	
41	Akasha Davis		24:01	3-10	0-0	2-3	3	2	5	2	2	8	0	2	1	1	0	-5	П
13	Taliah Hill		08:51	1-2	0-0	2-2	1	1	2	4	1	4	0	0	0	0	1	-4	П
33	Anaya Bernard		25:28	0-2	0-0	0-0	1	6	7	3	1	0	0	0	2	0	1	-14	П
Tear	m						1	2	3			0		2					П
Tota	als			18-55	6-13	8-10	12	24	36	26	13	50	6	20	9	2	9	-13	П

Name		IVIIII	M-A	M-A	M-A	UH	DH	101	PF	FD					B5	DA	
Emma Imevbore	F	07:08	1-2	0-0	0-0	2	2	4	4	0	2	0	1	0	1	0	-4
NJ Weems	F	14:32	0-1	0-1	2-3	0	1	1	3	1	2	0	4	0	0	0	1
Sabria Dean	G	37:53	3-11	3-6	2-2	3	4	7	3	3	11	1	5	3	0	2	-10
Portia Adams	G	30:57	5-12	2-3	0-0	1	4	5	4	3	12	0	1	1	0	2	-12
R'Mani Taylor	G	35:49	4-12	1-2	0-0	0	1	1	1	2	9	5	3	2	0	3	-11
Alyiah Craft		15:21	1-3	0-1	0-0	0	1	1	2	0	2	0	2	0	0	0	-6
Akasha Davis		24:01	3-10	0-0	2-3	3	2	5	2	2	8	0	2	1	1	0	-5
Taliah Hill		08:51	1-2	0-0	2-2	1	1	2	4	1	4	0	0	0	0	1	-4
Anaya Bernard		25:28	0-2	0-0	0-0	1	6	7	3	1	0	0	0	2	0	1	-14
1						1	2	3			0		2				
s			18-55	6-13	8-10	12	24	36	26	13	50	6	20	9	2	9	-13
												Т	echr	nical	Fou	ls::N	IONE

	Shooti	ng By Pe	erioa
1 st	FG%	7-12	58.3%
	3PT%	2-4	50.0%
	FT%	0-0	0%
2 nd	FG%	6-14	42.9%
	3PT%	2-3	66.7%
	FT%	3-3	100%
3 rd	FG%	3-16	18.8%
	3PT%	1-3	33.3%
	FT%	3-5	60%
4 th	FG%	2-13	15.4%
	3PT%	1-3	33.3%
	FT%	2-2	100%
GM	FG%	18-55	32.7%
	3PT%	6-13	46.2%
	FT%	8-10	80.0%

3P1%	6-13
FT%	8-10

Arkar	ısas - 63		Re	cord: 11	-0								_						
				FG	3P	FT	Re	bou	nds	Fo	uls	ΤP	40	то	ст	Blo	cks	+/-	ı
NO.	Name		Min	M-A	M-A	M-A	OR	DR	TOT	PF	FD	11	AS	10	31	BS	BA	+/-	П
4	Erynn Barnum	F	33:51	2-4	0-1	1-4	3	5	8	2	5	5	3	5	1	2	0	15	ı
0	Saylor Poffenbarger	G	37:37	7-13	2-5	1-3	2	10	12	3	4	17	3	5	2	3	2	19	П
2	Samara Spencer	G	33:45	5-10	1-3	6-16	0	0	0	4	11	17	4	5	0	0	0	7	П
24	Jersey Wolfenbarger	G	32:20	2-9	0-3	0-0	3	3	6	1	0	4	0	1	2	3	0	11	П
34	Chrissy Carr	G	35:42	4-9	4-9	6-8	1	1	2	2	4	18	0	1	0	0	0	13	ı
11	Rylee Langerman		18:13	0-2	0-2	0-0	1	5	6	0	2	0	0	1	1	1	0	8	ı
30	Maryam Dauda		06:09	1-1	0-0	0-0	0	0	0	1	0	2	0	2	2	0	0	-2	П
55	Emrie Ellis		02:23	0-0	0-0	0-0	0	0	0	0	0	0	0	0	0	0	0	-6	ı
Tear	n				•		2	1	3			0		0					ı
Tota	ls			21-48	7-23	14-31	12	25	37	13	26	63	10	20	8	9	2	13	ı

Technical Fouls::NONE

SI	nooti	ng By Pe	eriod
1 st FC	3%	5-12	41.7%
3F	т%	1-7	14.3%
FT	%	2-5	40%
2 nd F	3%	6-12	50.0%
3F	PT%	1-3	33.3%
F1	Г%	5-7	71.4%
3 rd F0	3%	4-12	33.3%
3F	т%	3-8	37.5%
FI	Г%	5-15	33.3%
4 th F0	3%	6-12	50.0%
3F	т%	2-5	40.0%
FI	Г%	2-4	50%
GM F	3%	21-48	43.8%
3F	T%	7-23	30.4%
FT	Г%	14-31	45.2%

	LU	ARK	Poi
Biggest lead	4 (2 nd 6:27)	13 (4 th 0:13)	Tur
Best Scoring Run	5(2 nd 0:16)	9(3 rd 0:46)	Pai
Lead Changes		7	Sec
Times Tied		7	Fas
Time with Lead	10:24	24:04	Ber

ints from	LU	ARK	Period by Period Scoring					ring
irnovers	9	12		1st	2nd	3rd	4th	TOT
int	20	26		40	17		-	
cond Chance	10	8	LU	16	17	10	/	50
st Breaks	4	11	ARK		40			-00
ench	14	2	AHK	13	18	16	16	63



TV/RADIO CHART





Saylor Poffenbarger

R-Fr. | G | TR | 6-2 Middletown, Md. | UConn Major: Recreation & Sport Management

	GP-GS	PPG	RPG	APG	MPG
Season	11-11	9.4	8.0	2.7	30.7
Career	23-11	4.7	4.0	1.3	16.1

Back-to-back SEC Freshman of the Week

Tallied back-to-back double-doubles with career-high 17 points/12 rebounds vs. Lamar

rebounds vs. Lamar - Transferred to Arkansas in the winter of 2022 - No. 2 in def. rebounds/gm (7.1) and 7 in rebounds in SEC - Enrolled early at Uconn in Jan. 2021 - Won gold at the 2019 FIBI Americas U16 Championship



Samara Spencer

So. | G | 1L | 5-7 Fort Lauderdale, Fla. | St. Thomas Aquinas Major: Recreation & Sport Management

Erynn Barnum

R-Sr. | F | 3L | 6-2 Little Rock, Ark. | Little Rock Central Major: Recreation & Sport Management

	GP-GS	PPG	RPG	APG	MPG	
Season	11-11	15.5	4.1	4.5	30.2	1
Career	42-38	13.1	3.8	3.5	30.2	l

APG

MPG

PPG

14.8

7.7

7.6 1.6 24.5

48 0.6 16.1

11-11

88-21

Career

Tallied eighth double-digit scoring game, 17 points vs. Lamar Logged career-high 32 points w/ 6 3-pointers on her b-day vs. ORU No. 1 in FT attempts (72), 5 in assists/gm, 8 in scoring and 12 in 3-pointers in the SEC, and third in FT attempts in the NCAA Named SEC Freshman of the Year, first for Arkansas since 2009 Won SEC Freshman of the Week four times last season Led St. Thomas to state title as a senior

Logged 18 points & eight boards vs. Troy and eight rebounds vs. Lamar Katrina McClain Preseason Watch List choice Averaged 12.7 PPG and 6.7 RPG w/ 10 steals at Paradise Jam Had career-high 27 points w/ 8 boards vs. Tulsa Leading SEC in FG percentage (.667), ninth in rebounding and 10th in scoring, while No. 8 in FG percentage nationally Longest tenured Razorback



Rylee Langerman

Jr. | G | 2L | 5-9 Norman, Okla. | Christian Heritage Major: Biology

	GP-GS	PPG	RPG	APG	MPG
Season	11-0	3.7	3.5	0.7	18.6
Career	56-7	2.8	3.1	0.8	16.2

Matched season-high six rebounds against Lama

Natched Seasoring in Six Poburios against Larinal Logged 10 points, five rebounds and four steals vs. Tulsa Finding her shot with five 3-pointers this season Has been involved in several tie ups that have been big in games Appeared in all 32 games last season Dominated vs. Mizzou for career-high 17 points (5-for-6 from 3-point) Averaged 3.2 points and 3.7 rebounds per game last season



Sasha Goforth

R-So. | G | 1L | 6-1 Fayetteville, Ark. | Oregon State Major: Human Development and Family Sciences

	GP-GS	PPG	RPG	APG	MPG
Season	N/A	N/A	N/A	N/A	N/A
Career	52-52	11.5	4.3	1.5	29.5

Won't see the floor this season, as she will be redshirting Only Hog to start all 32 games last season

Only flog to staff call 32 games last season
One of four players who averaged double digits in scoring, logging
11.5 points and 4.8 boards per game
Led the team with 66 blocks, third most in program history

Highly recruited player out of Fayetteville HS, No. 7 nationally



Ashlyn Sage

R-Fr. | G | 1L | 6-2 Weatherford, Okla. | Weatherford Major: Psychology

	GP-GS	PPG	RPG	APG	MPG
Season	N/A	N/A	N/A	N/A	N/A
Career	15-0	1.2	0.8	0.1	5.2

Won't play in 2022-23

Started out collegiate career with a bang, going 2-of-2 from beyond the arc for six points vs. Tarleton State

Played 15 games off the bench, seven of those SEC games

No. 84 overall recruit in Premier Basketball's 2021 rankings



Karley Johnson

Fr. | G | FR | 5-9 Mustang, Okla. | Mustang Major: Undecided

	GP-GS	PPG	RPG	APG	MPG
Season	6-0	0.2	0.3	0.2	3.4
Career	6-0	0.2	0.3	0.2	3.4

Only signee in fall class

Scored first collegiate point off FT at Little Rock Made collegiate debut vs. UCA and has appeared in six games

Tabbed a 2022 McDonald's All-American nominee

As a senior at Mustang HS, averaged 12.3 points, 4.3 rebounds

and 3.1 assists per game

Local standout player out of Fayetteville HS



Loren Lindsey

Fr. | G | FR | 5-11 Fayetteville, Ark. | Fayetteville Major: Finance

	GP-GS	PPG	RPG	APG	MPG
Season	5-0	0.0	0.0	0.0	2.2
Career	5-0	0.0	0.0	0.0	2.2

Made collegiate debut versus UCA and has played in five games Tabbed to the All-Conference 6A West All-Defensive Team

Named Northwest Arkansas Democrat Gazette Player of the Week Led team to state semifinals in 2020 with 55-53 win, and the

championship game was not played due to Covid-19



Avery Hughes

Sr. | G | 3L | 5-7 Bentonville, Ark. | Bentonville Major: Nursing

	GP-GS	PPG	RPG	APG	MPG
Season	5-0	1.4	0.0	0.2	3.3
Career	40-0	1.0	0.1	0.3	3.7

Scored in her third game this year with a free throw vs. ORU Logged season-high four points in three minutes against Troy Former walk-on, earned a scholarship prior to 2021-22 season

Expect more minutes played by Hughes this season Appeared in 12 games last season

Bentonville HS's second leading scorer



Jersey Wolfenbarger

So. | F | 1L | 6-5 Fort Smith, Ark. | Northside Major: Psychology

	GP-GS	PPG	RPG	APG	MPG	
Season	11-2	4.7	4.5	0.3	18.6	
Career	41-25	6.8	4.4	0.9	21.2	

Coming off back-to-back starts, tallying 6 boards & 3 blocks vs. Lamar Had season-high 11 points (3-of-5 from 3-point) w/ two blocks vs. Troy Logged seven points and seven boards in opener at UAPB Named to SEC All-Freshman Team

Recorded two double-doubles as a freshman, started in all SEC games No. 7 overall recruit and No. 1 wing player in the ESPN HoopGurlz 2021 recruiting rankings at the time of her signing



Maryam Dauda

R-Fr. | F | FR | 6-4 Bentonville, Ark. | Bentonville Major: International Business

	GP-GS	PPG	RPG	APG	MPG
Season	11-0	4.7	4.2	0.5	15.1
Career	11-0	4.7	4.2	0.5	15.1

Sat out during 2021-22 season recovering from ACL injury Logged double-digits for second time of her young career with 10 points and a career-high eight boards vs. ORU Logged 10 points and five rebounds off the bench vs. UCA 13th-ranked player and top post player in the ESPN HoopGurlz

2021 recruiting class at her time of signing Consensus five-star recruit and McDonald's All-American



Chrissy Carr

R-Sr. | G | TR | 6-1 Eden Prairie, Minn. | Syracuse Major: Operations Management

	GP-GS	PPG	RPG	APG	MPG
Season	11-11	13.3	4.4	0.3	27.3
Career	126-124	11.6	3.7	1.3	29.5

Coming off five straight double-digit scoring games with a game-leading 18 with four 3-pointers vs. Lamar Named to Paradise Jam All-Tournament Team

Racked five 3's vs. Clemson & led w/ 18 vs. K-State (former team)
 Logged season-high 22 points at Little Rock
 Second in 3-pointers per game (2.6) and 3-point% (.346) in SEC
 Across five seasons, has started in all but two games in her career



Makayla Daniels

Sr. | G | 3L | 5-8 Frederick, Md. | Frederick Major: Recreation & Sport Management

	GP-GS	PPG	RPG	APG	MPG
Season	9-9	13.3	4.7	3.2	27.1
Career	97-97	11.7	3.4	2.5	27.1

•	Sat	out	VS.	Oral	Ro	ber	ts a	and	Lamar	

Sat out vs. Oral Roberts and Lamar
No. 6 in steals, 8 in free throw percentage (.750) & 13 in assists in SEC
All-SEC Preseason Second Team choice
Tabbed Paradise Jam Reef Tournament MVP after tallying 17.3
points, 5.7 rebounds, 2.7 assists and 2.0 steals per game
Leading returning scorer (14.0) and rebounder (5.3) from 2021-22 team
No. 25 all-time career scorer at Arkansas (1,134)
Only player on roster to start in all collegiate game appearances

A part of the rotation, logging season-high five points at Little Rock Appeared in 8+ minutes and had a field goal vs. ORU Played in 27 games during her freshman season Her five blocks vs. UAPB in 221 was most by a freshman Hog since

2014 Had 11 points and five boards in 27 minutes vs. Auburn last year No. 48 overall recruit in ASGR's 2021 recruiting rankings



Emrie Ellis

So. | F | 1L | 6-3 Vanoss, Okla. | Vanoss Major: Exercise Science

Mike Neighbors

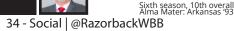
	GP-GS	PPG	RPG	APG	MPG
Season	9-0	0.9	1.1	0.0	8.2
Career	36-0	2.4	1.8	0.4	10.2

Career: 205-105 (10th) AR: 107-64 (6) Off to the best start in his collegiate coaching career Passed 100 wins at Arkansas















Saylor Poffenbarger R-Fr. | 6-2 | G Middletown, Md.



Samara Spencer So. | 5-7 | G Fort Lauderdale, Fla.



Erynn Barnum R-Sr. | 6-2 | F Little Rock, Ark.



Rylee Langerman Jr. | 5-9 | G Norman, Okla.



Sasha Goforth Jr. | 6-1 | G Fayetteville, Ark.



Ashlyn Sage So. | 6-2 | G Weatherford, Okla.



Karley JohnsonFr. | 5-9 | G
Mustang, Okla.



Fr. | 5-11 | G Fayetteville, Ark.



Avery Hughes
Sr. | 5-7 | G
Bentonville, Ark.



Jersey Wolfenbarger So. | 6-5 | G/F Fort Smith, Ark.



Maryam Dauda R-Fr. | 6-4 | F Bentonville, Ark.



Chrissy Carr R-Sr. | 6-1 | G Eden Prairie, Minn.



Makayla Daniels Sr. | 5-9 | G Frederick, Md.



Emrie Ellis So. | 6-3 | F Vanoss, Okla.



Mike Neighbors Head Coach Sixth Season



Todd Schaefer Associate Head Coach Sixth Season



Pauline Love
Assistant Coach
Sixth Season



Lacey GoldwireAssistant Coach
Fourth Season



Amber ShireyDirector of Operations



Jayci StoneDirector of SA Development



Jeff BrazilSpecial Assistant to the HC



Simone Rush Head Athletic Trainer