Kylie Magar | Assistant Director, Communications 2022-23 Women's Basketball Game Notes E: kmagar@uark.edu | ArkansasRazorbacks.com

2022-23 SCHEDULE

201			
Date	Opponent	Time	TV/RESULT
Nov. 2	vs. UAFS (exhibition)	7 PM	W, 92-62
Nov. 7	at UAPB	6 PM	W, 70-50
Nov. 11	Central Arkansas	10:30 AM	W, 72-34
Nov. 14	Tulsa	7 PM	W, 79-70
Nov. 17	Kent State	7 PM	W. 80-59
Nov. 20	at Little Rock	1 PM	W, 93-49
Nov. 24	Northern Arizona\$	5:45 PM	W, 82-73
Nov. 25	Clemson\$	8 PM	W, 76-62
Nov. 26	No. 25 Kansas State\$	8 PM	W, 69-53
Dec.1	Troy	7 PM	W, 87-70
Dec. 4	Oral Roberts	2 PM	W, 92-58
Dec.8	Lamar	7 PM	W, 63-50
Dec. 11	Arkansas State	3 PM	W, 77-63
Dec. 17	at Creighton	1 PM	FloHoops
Dec. 20	Oregon+	3 PM	FloHoops
Dec. 21	Ohio State or USF+	3/5:30 PM	FloHoops
Dec. 29	LSU*	6 PM	ESPN2/SECN
<u>Jan. 1</u>	at Kentucky*	1 PM	SECN+
<u>Jan. 5</u>	Florida*	7 PM	SECN+
Jan. 8	at Missouri*	2 PM	SECN+
<u>Jan. 16</u>	Vanderbilt*	6 PM	SECN
<u>Jan. 19</u>	at LSU*	8 PM	SECN
Jan. 22	at South Carolina*	2 PM	ESPN2/SECN
Jan. 26	Alabama*	6 PM	SECN
Jan. 29	Ole Miss*	4 PM	SECN
Feb. 5	at Auburn*	2 PM	SECN
Feb. 9	at Vanderbilt*	8 PM	SECN
Feb. 12	Missouri*	2 PM	SECN+
Feb. 16	Tennessee*	6 PM	SECN
Feb. 19	at Georgia*	11 AM	ESPN2/SECN
Feb. 23	at Mississippi State*	8 PM	SECN
Feb. 26	Texas A&M*	11 AM	ESPN2/SECN

*-SEC Contest

\$-Paradise Jam (St. Thomas, U.S. Virgin Islands)

+-San Diego Invitational (San Diego, Calif.)

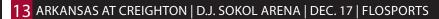
FOLLOW, WATCH & LISTEN



@RAZORBACKWBB TV: FloHoops

On the Call: Jake Eisenberg and Rob Simms

Razorback Sports Network from Learfield (Radio) Phil Elson – http://143.223.155.160/audio Fayetteville – KQSM-FM-92.1 /// KYNG-AM – 1590* Fort Smith – KFPW-AM-1230 /// KHGG-AM-1580





Record Conference Record	
AP Poll	No. 21
USA Today Coaches Poll	No. 22
Head Coach	
HC Record at UofA (Yrs)	
HC Career Record (Yrs)	
Neighbors' Record vs. Creight	on0-1

LAST STARTING 5

			A SPEN rt Lauderda	
	PPG	RPG	APG	MPG
KANSA	15.8	4.1	4.4	31.4

#24 JERSEY WOLFENBARGER

So. G G-5 Fort Smith, Ark. PPG RPG APG MPG 0.3 20.0 5.6 4.7

#0 SAYLOR POFFENBARGER

R-FF	R. F 6−2	Middletowi	n, Md.
PPG	RPG	APG	MPG
8.7	8.1	2.9	31.2

#34 CHRISSY CARR

R-Sr. | G | 6-1 | Edern Prairie, Minn. PPG RPG APG MPG 13.0 27.4 4.5 0.3

#4 ERYNN BARNUM

R-Sr. F 6-2 Little Rock, Ark.								
PPG	RPG	APG	MPG					
14.9	7.1	1.5	24.0					

SNAPSHOT:

- \rightarrow Led team in scoring for sixth time this year after
- 19 points and four assists vs. Arkansas State

Record Conference Record......0-0 AP PollNo. 16 USA Today Coaches Poll.....No. 16 Head CoachJim Flanery HC Record at Creighton (Yrs) ... 387-254 (21st season) HC Career Record (Yrs).....Same Flanery's Record vs. UofA 1–0

- → Registered career-high 32 points vs. Oral Roberts \rightarrow No. 4 in assists and 7 in scoring in SEC, and No. 3 in FT attempts in NCAA
- → Tabbed the 2022 SEC Freshman of the Year

SNAPSHOT:

 \rightarrow Recorded season-high 15 points with six rebounds against Arkansas State

- → Pulled down career-high 12 rbds and 4 blks vs. ORU
- \rightarrow Has started in past three games
- → 2022 SEC All-Freshman Team recipient

SNAPSHOT:

- → Delivered nine rebounds and five assists vs. A-State
- → Logged back-to-back double-doubles vs. ORU
- (14 pts/13 rbds) and Lamar (17 pts/12 rbds)
- → Back-to-back SEC Freshman of the Week honoree
- → No. 2 in def. RPG & No. 7 in rebounding in the SEC

SNAPSHOT:

- → Registered double digits in past six games and coming off 10 points vs. Arkansas State
- \rightarrow Leads team with 30 triples
- \rightarrow Has started in 125 career games
- → Second in 3-ptrs/gm (2.5) and 3-pt.% (.330) in SEC

SNAPSHOT:

- → Logged 16 points (8-for-8) vs. Arkansas State
- → Katrina McClain Preseason Watch List

 \rightarrow Leads SEC in FG% (.693), 10th in scoring and 12th in rebounds per game

→ Fourth in FG% and 26th in FT attempts in NCAA











NEIGHBORHOOD WATCH

→ Arkansas women's basketball stays put in the national rankings, coming in at No. 21 in the AP Poll for the past two weeks. The Razorbacks were tabbed to No. 22 in the WBCA Coaches Poll for the second consecutive week as well

→ The Razorbacks are 12–0, which continues to be the best start in the Mike Neighbors

era at Arkansas and best for the program since 2013 (when that team started the year 13-0) → Arkansas' 12 wins is the most among any NCAA DI women's basketball program and now the program is one of 12 undefeated teams in the country

→ Arkansas is also one of three unbeaten teams in the SEC (South Carolina and LSU the other two) → The Arkansas athletic department is just one of seven in the country to have their men's and women's basketball programs in the top 25 and their football team bowl eligible

 \rightarrow For just the third time in program history, the Razorbacks have started a season 12–0 (2007: 15-0 start and 2013: 13-0 start)

→ Arkansas beat all four in-state opponents for the second straight season following a 77-63 victory over Arkansas State last Sunday to extend the Razorbacks' home-game winning streak to seven games

→ The team has four players who average double digits in scoring

→ Samara Spencer leads Arkansas with 15.8 points per game and 53 total assists. She is third in free throw attempts in the NCAA

→ Saylor Poffenbarger attacks the glass like nobody's business, leading the team with 8.1 rebounds per game. She also leads the team in blocks (15)

→ Erynn Barnum and Makayla Daniels tie for the most steals on the team with 19. Both are averaging double digits in scoring with 14.9 points and 13.3 points per game, respectively

→ Chrissy Carr is the fourth Razorback in double digits in scoring with 13.0 points per game, while leading the team with 30 3-pointers

 \rightarrow **Barnum's** field goal percentage continues to lead the SEC at .693, as well as No. 4 in the country

 \rightarrow Arkansas leads the SEC in defensive rebounding percentage, which is probably the most impressive stat the team leads the league in, holding a .768 percentage

 \rightarrow In the SEC, Arkansas also leads the league in defensive rebounds per game (33.17) and is second in 3-pointers per game (8.08)

 \rightarrow Nobody in the country gets to the free throw line like the Razorbacks, as the team is leading the country in free throw attempts per game (28.25)

→ Neighbors' teams in the past few years have not been known for rebounding the ball effectively, but that has changed, as the Razorbacks have outrebounded opponents in 11 of 12 games. The team's 33.2 defensive rebounds per game is the fourth most in the country

→ Head coach **Neighbors** earned his 200th win in late November at the Paradise Jam in the Virgin Islands versus Northern Arizona (W, 82–73) and surpassed 100 wins at Arkansas following the team's 80–59 win over Kent State

 \rightarrow With **Neighbors** in charge, the Hogs are coming off back-to-back NCAA Tournament appearances (should be back-to-back-to-back had the COVID-19 pandemic have not cancelled the 2020 tournament) and four consecutive winning seasons. Neighbors also has the most wins of any collegiate coach with 10 years of experience

→ The Razorbacks were projected to finish fourth in the SEC Preseason Media Poll and tied for fifth in the SEC Preseason Coaches Poll. Daniels represents Arkansas on the Preseason Second Team (Coaches poll)

HEADLINERS

program history

→ Arkansas is one of 12 undefeated teams in the country

→ Nobody among NCAA Division I teams has more wins than Arkansas with 12

→ Saturday's game is Arkansas' first top 25 matchup of the year. The last time Arkansas was ranked and played another top 25 team was against Texas A&M on Feb. 7, 2021 (loss, 69–67) \rightarrow With a win, Arkansas will begin the year 13–0 for the first time since 2013 and third time in

SCOUTING CREIGHTON

ABOUT THE BLUEJAYS

→ Creighton is No. 16 in the country, coming into this weekend 8–1

→ The Bluejays have defeated three ranked opponents (W, 78-69 vs. No. 23 South Dakota State;

W, 77–51 vs. No. 22 Nebraska; and W, 67–46 vs. No. 25 Villanova) \rightarrow Lauren Jensen leads the Bluejays with 17.2 points per game, being one of four players averaging double digits in scoring on the team

→ Morgan Maly pulls down a team's most 6.1 rebounds per game, while also averaging 17.0 points per game and leading the team with 12 total steals

→ Molly Morgensen has a team's most 34 assists and averages 10.4 PPG

→ Emma Ronsiek also averages double digits in scoring with 12.1 points per game

→ Creighton came in at No. 2 in the Big East Preseason Coaches Poll, returning 84 percent of players from its 21–10 season that ended in an Elite 8 appearance last year


 \rightarrow The Bluejays had three players honored by the Big East this preseason. **Jensen** and

BENCHMARK PERFORMANCES

10+ POINTS	19-20	20-21	21-22	22-23	тот
Makayla Daniels	12	19	19	6	56
Samara Spencer	-	-	20	8	28
Erynn Barnum	4	9	6	8	27
Jersey Wolfenbarger	-	-	12	2	14
Chrissy Carr	-	-	-	8	8
Saylor Poffenbarger	-	-	-	5	5
Marvam Dauda	-	-	-	3	3
Rylee Langerman	-	0	1	1	2
Emrie Ellis	-	-	1	00	11
20+ POINTS	19-20	20-21	21-22	22-23	тот
Makayla Daniels	2	1	5	1	9
Samara Spencer	-	-	3	2	5
Erynn Barnum	0	0	0	2	2
30+ POINTS	19-20	20-21	21-22	22-23	TOT
Makayla Daniels	0	0	2	0	2
Samara Spencer	-	-	0	1	1
5+ 3-POINTERS	19-20	20-21	21-22	22-23	TOT
Makayla Daniels	1	0	1	0	2
Chrissy Carr	-	-	-	1	1
Rylee Langerman	-	0	1	0	1
Samara Spencer	-	-	1	0	1
50% FG (8 ATT.)		20-21	21-22	22-23	TOT
Makayla Daniels	4	3	10	3	20
Erynn Barnum	3	6	3	6	18
Samara Spencer	-	-	8	4	12
Jersey Wolfenbarger	-	-	6	1	7
Saylor Poffenbarger	-	-	-	2	2
Chrissy Carr	-	-	-	1	1
Rylee Langerman	-	0	1	0	1
10+ REBOUNDS	19-20	20-21	21-22	22-23	тот
Erynn Barnum	1	1	1	1	4
Saylor Poffenbarger	-	-	-	2	2
Jersey Wolfenbarger	-	-	2	1	3
Makayla Daniels	0	0	1	0	1
Rylee Langerman	-	0	1	0	1
15+ REBOUNDS	10-20	20-21	21-22	22-23	тот
15+ REBOUNDS	19-20	20-21	21-22	22-23	101
5+ ASSISTS	19-20	20-21	21-22	22-23	TOT
Makayla Daniels	3	2	6	1	12
Samara Spencer	-	-	5	3	8
Saylor Poffenbarger	-	-	-	4	4
3+ BLOCKS	19-20	20-21	21-22	22-23	тот
Erynn Barnum	3	1	0	1	5
Jersey Wolfenbarger		-	2	2	4
Emrie Ellis	-	-	2	0	2
Saylor Poffenbarger	-		-	2	2
5+ STEALS	19-20	20-21	21-22	22-23	тот
Makayla Daniels	4	1	1	0	6
Erynn Barnum	0	0	2	1	3
Rylee Langerman	-	0	1	0	1
Samara Spencer	-	-	1	0	1
banara openeel					
DOUBLE-DOUBLES				22-23	
Erynn Barnum	1	1	0	1	3
Saylor Poffenbarger		-	-	2	2
Jersey Wolfenbarger		-	2	0	2
Makavla Daniels	0	0	1	-	1

Stat Comparison
UA Creighton
78.3
57.6 Opp. Scoring
.425
.335
.304
8.18.4
.622FT%768
45.1
13.3 Assists/gm 16.3
14.3 TO/gm 12.1
+3.6+1.7
7.47.1
4.3Blocks/gm3.0

Makavla Daniels



CONFERENCE STANDINGS						202	22–23 SEC Preseason												
	со	NFEREN	CE			c	OVERALL	-			1	٨P	co	ACHES	Mec	lia Poll	202	2–23 SEC Preseason	
	W-L	Pct.	н	Α	W-L	Pct.	н	Α	Ν	Streak	vs T10	vs T25	vs T10	vs T25	1.	South Carolina	Coac	hes' Poll	
Arkansas	0-0	.000	0-0	0-0	12-0	1.000	7-0	2-0	3-0	W12	1-0	0-0	0-0	0-0	2.	Tennessee	1.	South Carolina	
LSU	0-0	.000	0-0	0-0	10-0	1.000	8-0	0-0	2-0	W10	0-0	0-0	0-0	0-0	3. LSU			2.	Tennessee
South Carolina	0-0	.000	0-0	0-0	9-0	1.000	5-0	4-0	0-0	W9	1-0	3-0	1-0	3-0	4.	Arkansas Ole Miss		LSU Alabama	
Missouri	0-0	.000	0-0	0-0	11-1	.917	7-0	2-0	2-1	W5	0-0	0-1	0-1	0-1	6.	Florida	ч. T5.	Arkansas	
Florida	0-0	.000	0-0	0-0	10-1	.909	6-0	2-1	2-0	W8	0-0	0-0	0-0	0-0	7.	Kentucky Mississippi State Georgia	T5.	T5.	Mississippi State
Georgia	0-0	.000	0-0	0-0	9-2	.818	6-1	1-0	2-1	W1	0-1	0-1	0-0	0-1	8.		7.	7. Florida	
Ole Miss	0-0	.000	0-0	0-0	9-2	.818	7-0	1-1	1-1	W2	0-0	0-1	0-0	0-1	9.		8. 9.	Ole Miss Georgia	
Mississippi State	0-0	.000	0-0	0-0	8-2	.800	7-0	0-1	1-1	W3	0-0	0-0	0-0	0-1	11	Texas A&M	9. 10.	Kentucky	
Alabama	0-0	.000	0-0	0-0	7-2	.778	4-0	2-1	1-1	W5	0-0	0-1	0-0	0-1	12			Texas A&M	
Auburn	0-0	.000	0-0	0-0	7-2	.778	6-0	0-1	1-1	W4	0-1	0-1	0-1	0-1	13.	Auburn	12.	Missouri	
Kentucky	0-0	.000	0-0	0-0	7-2	.778	5-1	1-0	1-1	L1	0-0	0-1	0-0	0-2	14.	Vanderbilt	13.	Auburn	
Vanderbilt	0-0	.000	0-0	0-0	7-5	.583	4-2	3-1	0-2	W1	0-0	0-1	0-0	0-1			14.	Vanderbilt	
Tennessee	0-0	.000	0-0	0-0	7-5	.583	6-2	0-1	1-2	W3	0-1	0-3	0-1	0-3					
Texas A&M	0-0	.000	0-0	0-0	4-4	.500	4-2	0-3	0-0	L3	0-0	0-0	0-0	0-0					

Ronsiek (unanimous choice) were picked to the Preseason All–Big East Team, while **Maly** was selected as an honorable mention choice **ABOUT THE HEAD COACH**

→ **Jim Flanery** is Creighton's all-time wins leader with 387, as he is in his 21st year at the helm of the Bluejays

→ Flanery is the only women's basketball coach to guide Creighton to five NCAA Tournaments, including that historic Elite Eight finish last season in the NCAA Tournament after defeating Colorado, No. 8 Iowa and No. 10 Iowa State

→ The program has reached 20-wins or more 10 times and has been to the postseason 16 times under direction of **Flanery** who is a 1987 Creighton graduate

NEIGHBORS' TWEET WHEN THE MATCHUP WAS SCHEDULED

 \rightarrow "The Bluejays' run to the Elite 8 was no surprise to anyone who saw them in [Bud] Walton Arena last year. Coach Flanery returns majority of that squad and will be ranked in every preseason poll that is released. This is [the] start of [an] extended road trip to finish our non-con."

SERIES HISTORY OF CREIGHTON VS. ARKANSAS

 \rightarrow This will mark the third game of the series between these two teams, as the series is tied 1–1

 \rightarrow The first game of this series was Feb. 25, 1985, where Arkansas won, 84–56 in Fayetteville

→ Last season, Arkansas dropped the game, 81–72. Makayla Daniels led the team with a career-high 34 points, while Sasha Goforth and Samara Spencer logged 11 and 10 points, respectively

LAST TIME OUT

 \rightarrow Arkansas improved to 12–0 on the season, its best start since 2013, following a 77–63 victory over Arkansas State

→ With the win, the Razorbacks were able to come out victorious in all seven of its home non-conference matchups this season

→ Five Razorbacks reached double digits in scoring for the second time this season, led by **Samara Spencer's** 19 points, four assists and four rebounds

- \rightarrow **Erynn Barnum** was a perfect 8-of-8 from the field to tally 16 points
- → Jersey Wolfenbarger tallied 15 points and six rebounds, while leading the way in +/- with 15
- → Maryam Dauda logged a career-high 11 points and eight rebounds off the bench, while Chrissy Carr registered 10 points
- → Arkansas outrebounded Arkansas State, 42–34

AN ARKANSAS WIN MEANS...

- → The program would tie for the second best start in school history (matching the 13–0 start in 2013)
- → Most wins among NCAA DI programs would continue to belong to the Razorbacks
- → The team will continue to have the most wins among SEC teams
- → The Razorbacks will be on a four-game road winning streak (dating back to last season)
- → The advantage in the Creighton vs. Arkansas series will belong to the Razorbacks
- → Mike Neighbors will continue to improve on his win total for his best start to a season at Arkansas and in his head coaching career

DO THEY GIVE OUT SEC SOPHOMORE OF THE YEAR?

- → Samara Spencer has been leading the Razorbacks as the reigning SEC Freshman of the Year and coming up big in Makayla Daniels' absence
- → Dominates the paint with her speed to the basket, can get to the free throw line and can shoot the 3-pointer with great accuracy

 \rightarrow Reached double digits in scoring for the fourth consecutive game, ninth time this year, against Arkansas State, logging 19 points, four rebounds and four assists. She made a career-high seven free throws while improving greatly from the line, making 7 of 10 shots

 \rightarrow Logged a career-high 32 points against Oral Roberts, shooting 10-of-17 from the field with a career-high six 3-pointers, while also adding three assists and three steals

- → In week four's games versus Troy and ORU, Spencer averaged 25.5 points and 4.5 assists per game
- → Has registered three 20+-point games this season with 22 against Kent State, 27 against Northern Arizona and 32 against ORU
- \rightarrow SEC statistical rankings: first in free throw attempts (82), second in field goal attempts (150), fourth in minutes per game (31.40), fourth in assists (4.42), seventh in scoring (15.75), 13th in 3-pointers per game (1.83) and 14th in assist/turnover ratio (1.33)
- \rightarrow NCAA statistical rankings: third in free throw attempts, 30th in total assists (53), 35th in total points (189) and 49th in 3-point attempts (69)
- → Spencer averaged 12.2 points, 3.7 rebounds, 3.1 assists, 1.2 steals and 30.1 minutes per game last season, and led team with 96 assists



OFF TO A GREAT START

→ Erynn Barnum is a constant threat to the competition down low

→ Was a perfect 8-of-8 from the field to finish with 16 points against Arkansas State, only player in SEC this season to go 100 percent from the field with eight or more shot attempts this season

 \rightarrow No. 10 among active SEC players in career blocks (76)

→ SEC statistical rankings: first in field goal percentage (.693), fourth in free throw attempts (63), 10th in scoring (14.92), 10th in defensive rebounds (4.58), 12th in rebounding (7.08) and 15th in offensive rebounds (2.50)

 \rightarrow NCAA statistical rankings: fourth in field goal percentage, 29th in free throw attempts and 51st in total points (179)

→ Before the game against Tulsa, she never had a 20-point game, but delivered back-to-back 20-point games with a career-high 27 points and eight rebounds vs. Tulsa and 20 points with six boards against Kent State

 \rightarrow Registered 15 points and 11 rebounds for her third career double-double versus UAPB

 \rightarrow Longest tenured Razorback, with this being her fifth year (redshirted in 2018–19)

 \rightarrow Last season averaged 7.6 points and 4.8 rebounds per game. She started in 10 of 22 games, missing a large chunk due to injury

WATCH LIST SZN

 \rightarrow **Erynn Barnum** was named to the Katrina McClain Award Preseason Watch List as one of the 20 best power forwards in the country

 \rightarrow She is the first Arkansas player to be a candidate for this particular award and the first Razorback on a preseason watch list since prior to the 2020–21 season

MAK ATTACK

→ Makayla Daniels is one of the most underrated players in the country

 \rightarrow Won Paradise Jam Reef Tournament MVP, averaging 17.3 points, 5.7 rebounds, 2.7 assists and 2.0 steals per game

 \rightarrow Delivered season-high 21 points with five rebounds against Clemson in the Virgin Islands \rightarrow Ranked No. 25 on the all-time scoring list

with 1,134 points. The next stop is No. 24, which is held by **Amanda Holley** who had 1,154 career points. One of 31 Razorbacks in the 1,000 point club

→ Sits No. 20 on the all-time assist list (245) and is seven away to tie **Shea Henderson** (252) at No. 19

→ Has fourth most steals (155), fifth most points, sixth most assists and 20th most rebounds among active SEC players (329) → SEC statistical rankings: fifth in steals (2.11),

→ SEC statistical rankings: fifth in steals (2.11), ninth in free throw percentage (.750), 13th in assists (3.22), 14th in 3-pointers (1.78) and 15th in minutes (28.70)

→ Earned a spot on the SEC Preseason Second Team, her first recognition by the league since she was SEC Freshman of the Week in 2019–20 → Last season averaged 14.0 points and a team-leading 5.3 rebounds. **Daniels** also averaged 2.9 assists and 1.8 steals per game

POFFEN OFF!

 \rightarrow Saylor Poffenbarger is the textbook definition of a big guard. If you need her to play

4 - Social | @RazorbackWBB

WHAT'S HE SAYIN

Trying to figure out what Coach Neighbors is saying on the bench? Don't worry – he has a language all his own.

Coach Neighbors plays Positionless Basketball. Instead of having guards, forwards and centers, he has Rabbits, Rackers, Locks and Dragons.



Rabbits run the floor and look to score quickly with a layup.

Rackers bring the ball up the floor, and are trying to get to the rack.

Locks, generally good threepoint shooters, are trying to win the race to the corners.

The Dragon is the last player down the court, dragging behind the others.

any position one through five, she can handle it \rightarrow Was still effective in the Razorbacks' win over Arkansas State, pulling down nine rebounds, as well as tallying five assists

→ Logged two consecutive double-doubles after logging a career-high 17 points and 12 rebounds versus Lamar. That performance came after registering her first double-double against Oral Roberts, where she had 14 points and a career-high 13 rebounds

 \rightarrow Named SEC Freshman of the Week for two straight weeks, being one of three freshmen in the league through the first five weeks of the season to receive the award

→ SEC statistical rankings: second in defensive rebounds (7.25), fifth in minutes (31.18), seventh in rebounding (8.08) and 13th in blocks (1.25)

 \rightarrow NCAA statistical rankings: 24th in defensive rebounds, 33rd in total rebounds (97) and 57th in blocks (15)

→ Joined the team midway through last year after transferring from UConn. She was the No. 30th-ranked recruit in the 2021 class

TRANSFER PORTAL JACKPOT

→ Chrissy Carr has started in all but two collegiate games she has appeared in during her fifth collegiate season with 125 starts

→ Coming off sixth consecutive game in double figures after tallying 10 points and six rebounds against Arkansas State

 \rightarrow Led the Lamar game with 18 points, nailing down four big 3-pointers

 \rightarrow Named to the Paradise Jam All-Tournament Team, averaging 14.7 points and 5.0 rebounds per game

→ Delivered a season-high 22 points off 7-of-

10 shooting and four 3-pointers at Little Rock → SEC statistical rankings: second in 3-pointers per game (2.50) and 3-point field

goal percentage (.330)

→ NCAA statistical rankings: sixth in 3-point

#SIDEBYSIDE

OUR RECORD WHEN ...

Overall	
Home / Away / Neutral	.7-0/2-0/3-0
SEC	
Home ∕ Away	0-0/0-0
White Uniforms	
Cardinal Uniforms	
Anthracite Uniforms	0-0

LEADS/QUARTERS/HALFTIME/OT

-0
-0
-0
-0
-0
-0
-0
-0
-0
-0
-0
-0

<u>OFFENSE</u>

OTTEROE	
Scoring less than 70 points	2-0
Scoring 70–79 points	5-0
Scoring 80–89 points	3-0
Scoring 90–99 points	2-0
Scoring 100+ points	
2 Players Or Less in Double Figures	
3 Players in Double Figures	5-0
4 Players in Double Figures	
5 Players in Double Figures	
5+ Players in Double Figures	
When shooting 50 percent or higher	
When shooting less than 50 percent	

REBOUNDING/TURNOVERS

When outrebounding opponent	11-0
When outrebounded	
When rebounds are even	0-0
When grabbing 10+ offensive reb	8-0
When forcing 15+ turnovers	9-0
When committing less than 15 turnovers	
When committing 15+ turnovers	

Top Scorers (Includes Ties)

Barnum	@UAPB, UCA, TU
	@LR, K-ST, LU
Daniels	CLEM
	P, Kent, NAU, Troy, ORU, A–St.

Top Rebounders (Includes Ties)

Barnum	@UAPB, UCA, @LR, NAU, CLEM, Troy	
Carr	NAÚ	
Poffenbarger	TU, @LR, CLEM, ORU, LU, A-St.	
Spencer	Kent, K-ST	

<u>Months</u>

November	8-0
December	4-0

attempts (91) and 18th in total 3-pointers (30)

 \rightarrow An overall well-rounded player, **Carr** can shoot, attack the basket to get to her midrange, rebound, defend and lead as a veteran player

→ Averaged double digits, or near to it, all four years thus far with 9.8 PPG as a freshman and sophomore at Kansas State and a careerhigh 15.2 points and 4.9 rebounds per game as a junior. In her one year at Syracuse, averaged 11.7 points and 4.6 boards per game, while leading the team in 3-pointers (60) and shooting 36.3 percent from deep

TAKING ONE FOR THE TEAM

→ Being told to play in a position you have never played before is quite tough, especially as a freshman in college, but **Jersey Wolfenbarger** handled that task with ease → **Wolfenbarger** played down low in just about every start last season, setting her up to play against some of the best bigs in the country, including Aliyah Boston (South Carolina), Jenna Staiti (Georgia) and Tamari Key (Tennessee), but that didn't stop her production

→ Coming off third consecutive start this season, and really starting to be a force, coming off a season-high 15 points off 4-of-8 shooting with six rebounds against A-State → Has averaged 9.8 points, 6.8 rebounds and 2.5 blocks per game in the last four contests (playing wing again)

 \rightarrow Last season, averaged 7.6 points, 4.3 rebounds and 0.9 blocks per game and named to the AII-SEC Freshman Team

→ Double-doubled twice last season with 12 points/11 rebounds at Missouri and 12 points/10 boards at Texas A&M

→ High school accolades: McDonald's All-American, two-time Arkansas Gatorade Player of the Year, No. 7 overall recruit in the country and No. 1 wing player in ESPN HoopGurlz, Naismith HS Player of the Year and FIBA U19 World Cup medalist

THE GLUE

→ **Rylee Langerman** is a hustler and team player. She is willing to do the dirty work or anything her team needs to win

 → Often called "the glue girl" and a player everyone needs on a team to be successful
 → Coming off five points and five rebounds

off the bench against Arkansas State \rightarrow Logged her second career double-digit scoring contest with 10 points, five boards and four steals against Tulsa

→ Hustle-type plays are called "Rylees"

 \rightarrow Langerman was named to the 2022 SEC Community Service Team. She is a role model in the NWA community and beyond, as well as a positive light to those also affected by Alopecia

 \rightarrow Her stats don't always show up on the box score, but if there's a loose ball, a ball going out of bounds or a tie-up, you can bet she's involved

 \rightarrow Averaged 3.2 points and 3.7 rebounds across 19.2 minutes per game last season

NICE, YET INTIMIDATING

→ Maryam Dauda is primed to be one of the top bigs in the SEC in the near future. The scariest thing about her is she can not only take care of business down low, but she can shoot 3-pointers and make them too

 \rightarrow Logged a career-high 11 points (all in first half), while matching a career-high eight rebounds off the bench against Arkansas State

 \rightarrow Recovered from an ACL injury she suffered from in high school last season

 \rightarrow Was a top player out of high school, as the No. 13 player in the country according to ESPN HoopGurlz. She was also a McDonalds All-American

SE OKLAHOMA'S BEST KEPT SECRET

 \rightarrow Last year's freshmen class featured **Emrie Ellis** (Vanoss), who is capable of putting up triple-double type numbers

 $\rightarrow\,$ A part of the rotation, playing 8.2 minutes per game with nine game appearances

 \rightarrow Her best game this season was her five points off 2-of-3 shooting and two boards at Little Rock

→ **Ellis** saw a lot of time on the court as a rookie, appearing off the bench in 27 games to average 2.9 points, 2.1 rebounds, 0.8 blocks and 10.8 minutes per game

 \rightarrow Her career-best game came when the team needed her the most against Auburn last season, tallying 11 points and five boards in the thrilling win

THE FRESHIES

→ The Razorbacks welcome two true freshmen to the mix → **Karley Johnson** was the lone member of the fall signing class and has appeared in six games, logging her first collegiate point off a free throw shot at Little Rock

→ **Johnson** is McDonald's All-American nominee and four-time Oklahoman's Super 5 Honorable Mention choice

 \rightarrow Loren Lindsey is a 5–11 local product by way of Fayetteville High School. She joins the team as a walk-on

→ Lindsey has appeared in five games this season

BY THE NUMBERS

Makayla Daniels is now No. 25 on the all-time scoring

list with 1,134 points. She is 20 points away from the next spot on the list



Arkansas is 29–11 all-time against in-state opponents and 19–3 against Division I Arkansas opponents. A 42– year ban was put in place from

Arkansas schools playing against one another, but that ban broke in 2019

21 The Razorbacks stay steady at No. 21 in the AP Top 25 Poll for the second straight week. Arkansas made its' first appearance in the poll this season last week

12 Arkansas has started the season 12-0, which is the best start for the program since 2013 when the Razorbacks began the year 13-0. Twelve wins also leads the country among NCAA DI teams

GAME-BY-GAME STARTERS IN 2022-23 (ALPHABETICAL)

t s t s s t s s t s s	OPPONENT UAPB Central Arkansas Tulsa Kent State Little Rock Northern Arizona Clemson Kansas State Troy Oral Roberts Lamar Arkansas State Creighton Oregon Ohio State/USF LSU Kentucky Florida Missouri Vanderbilt LSU South Carolina Alabama Ole Miss Auburn Vanderbilt Missouri Tennessee	1 Barnum Barnum Barnum Barnum Barnum Barnum Barnum Barnum Barnum	2 Carr Carr Carr Carr Carr Carr Carr Car	3 Daniels Daniels Daniels Daniels Daniels Daniels Daniels Poffenbarger Poffenbarger Poffenbarger	4 Poffenbarger Poffenbarger Poffenbarger Poffenbarger Poffenbarger Poffenbarger Poffenbarger Spencer Spencer Spencer	5 Spencer Spencer Spencer Spencer Spencer Spencer Wolfenbarger Wolfenbarger
5	Missouri					





VETERAN PRESENCE

 $\rightarrow\,$ The team has three players who have been on the team for 4+ years

→ Those three student-athletes are Erynn Barnum, Makayla Daniels and Avery Hughes

 \rightarrow Expect to see more minutes from **Hughes** this season. A former walk-on, she earned a scholarship ahead of last season. She became the first walk-on for **Coach Neighbors** and staff at Arkansas

 \rightarrow Hughes logged a season-high four points against Troy and has appeared in five games this year

 \rightarrow She also appeared in 14 games last year, 37 overall in her career. She is known for being one of the hardest workers on the team

WE LOVE SASHA

→ Sasha Goforth has made the decision to sit out from the game of basketball this season. She is redshirting during the 2022– 23 season and is still on scholarship, engages in team activities and supports the players and coaches in many ways

 \rightarrow Last season after transferring from Oregon State, Goforth was the only Hog to start in all 32 games. She logged 11.5 points, 4.8 rebounds and 2.1 blocks per game last season

SEC SAYLOR

→ Saylor Poffenbarger has won SEC Freshman of the Week twice this season, on back-to-back occasions

→ The first time, she won the award following an impressive showing at the Paradise Jam, averaging 12.3 points, 6.7 rebounds, 3.0 assists and 1.0 steal per game, while being instrumental to the team's Paradise Jam Reef Tournament Championship

→ Her second honor came after averaging a near double-double of 11.5 points and 8.0 rebounds per game across the team's wins over Troy (87-70) and Oral Roberts (92-58)
 → Earned her first career double-double against Oral Roberts after logging 14 points and a career-high 13 rebounds, as well as five assists and a block

 \rightarrow One of three players in the SEC that has earned SEC Freshman of the Week this year

BACKCOURT MATES

→ Samara Spencer and Makayla Daniels can be categorized as one of the top point guard duos in the country

→ Together this year, the two are averaging a combined 29.1 PPG, 8.8 RPG and 6.8 APG → The two have combined for 16 double digit scoring games and four 20+-point contests → Last season, they combined for 39 double digit scoring games and eight 20+ point contests

YOU JUST GOT OUTREBOUNDED

→ Arkansas teams in the past few years have not been known to be efficient at rebounding, but this year's team has flipped the script → Leads the SEC in defensive rebound percentage at .768

→ The Razorbacks have outrebounded

opponents in 11 of their 12 games with a rebounding margin of +7.42

 \rightarrow Arkansas is leading the SEC in defensive rebounds (33.17), as well as No. 3 in rebounds per game (45.08) and sixth in rebounding margin in the SEC

→ Árkansas' defensive rebounds per game is No. 3 in the NCAA, while its rebounds per game is No. 17 and rebounding margin at 55 → Had its best rebounding performance against Oral Roberts with a season-high 57

GETTING TO THE LINE

 \rightarrow Arkansas leads the country in free throw attempts (28.25) and is No. 10 in free throw makes per game (17.58)

→ The Razorbacks are also leading the way in the SEC in attempts and is second in makes → Arkansas had its best performance at the line at Little Rock, shooting 23-of-30 for 76.7 percent from the charity stripe

 \rightarrow The Razorbacks got to the line 31 times against Lamar

3333333333333333333333333

 \rightarrow One thing about Arkansas women's basketball that hasn't changed is the team's ability to shoot from the outside

→ Arkansas is No. 2 in the SEC in 3-pointers per game (8.08), which is 49th in the NCAA

→ The team also leads the league in attempts per game (26.5), 19th in the country

→ The Razorbacks have launched 10+ 3-pointers in four games this year with a season-high 11 against Tulsa

CLEAN GAME

 \rightarrow The team has been limiting turnovers to 14.3 per game, which is a little more than **Mike Neighbors** teams in the past, but still No. 5 in the SEC

 \rightarrow Arkansas has committed less than 15 turnovers in eight of 12 games

DEFENSE! CLAP! CLAP!

 \rightarrow Arkansas has improved remarkably on defense from last season

 \rightarrow The team holds opponents to 57.6 points per game and a defensive field goal percentage of 33.5 (fourth in the SEC and 14th in the NCAA)

→ The Razorbacks held Lamar to just 17 second-half points off 17.2 percent shooting to hold the Cardinals to 50 points, a season low for Arkansas on defense

 \rightarrow Another key defensive performance this season from Arkansas was its showing against No. 25 Kansas State, as the team held the Wildcats to 53 points and a field goal percentage of 27.3

 \rightarrow Last season, Arkansas' defense held opponents to 66.5 points per game (11th in the SEC, 242nd in NCAA) and a 39.6 field goal percentage (seventh in SEC, 160th in NCAA)

WE ARE TALL

 \rightarrow Six of the 12 Razorback players are above 6 feet

 \rightarrow Arkansas fans can see a lineup consist of four players above 6–0 on the roster

CLASS OF 2023 SIGNEES

→ The Razorbacks added two talented players on National Signing Day and three more papers came through on Wednesday, Nov. 16

 \rightarrow This class was ranked No. 14 prior to Signing Day, according to ESPN

→ Maryn Archer is from Derby, Kansas and is ranked by Prep Girls as the 29th-ranked player in the nation. She is a sharpshooter and will add depth to the Razorbacks' backcourt

→ Jenna Lawrence will stay in Northwest Arkansas with this 6–3 forward getting ready to eclipse 2,000 points in her high school career. She is a four-star recruit and currently ranked No. 61 in the 2023 HoopGurlz Recruiting Rankings

→ Taliah Scott is listed as the No. 11 player in the country, according to the 2023 HoopGurlz Recruiting Rankings and is a consensus 5-star guard out of North Florida. She just surpassed 2,000 points in her high school career early this week (12/5)

→ Carly Keats is a junior college product from Jones College and averaged 14.2 points and 4.0 assists per game as a senior in high school

 \rightarrow **Cristina Sanchez** is just the seventh ever international signee in Arkansas women's basketball history. She is a member of the Spanish National Team

ARKANSAS CAREER MILESTONES

MAKAYLA DANIELS

Points: No. 25 - 1,134 Assists: No. 19 - 245 FT Perc.: No. 9 - .787 3-Point Perc.: No. 9 - .355


ERYNN BARNUM

FG Perc.: No. 8 – .544 Rebounds: 425 – 75 away from 500



2022 Paradise Jam Reef Champions





→ The Hogs' roster is Arkansas heavy, and that starts from the top down, as Head Coach Mike Neighbors, a University of Arkansas Alum, was born and raised in Greenwood, Arkansas → Erynn Barnum, now in her redshirt senior season, is the oldest of the Arkansas clan. Barnum was playing the best basketball of her career last season during the non-conference slate until an injury sidelined her for a large portion of the SEC slate. In her nine appearances during non-conference play, Barnum averaged 11.2 points and 5.9 rebounds per game → Loren Lindsey is a true freshman out of Fayetteville High School. She has joined the team as a walk-on after a successful career with the Bulldogs

→ Senior Avery Hughes of Bentonville was the first walk-on of the Neighbors era at Arkansas and was put on scholarship prior to last season. She played in 14 games off the bench
 → Jersey Wolfenbarger is one of the highest recruited players in the program's history. The 6-5 wing ranked No. 7 in the 2021 Hoopgurlz rankings was the Arkansas Gatorade Player of the Year twice in a row. She was named to the SEC All-Freshman Team and started in 23 contests

→ After having to sit out last season with an ACL injury, Maryam Dauda is destined for a great year. She was a McDonald's All-American and Jordan Brand Classic Invitee and was ranked as the top-ranked post player in the ESPN Hoopgurlz rankings

→ Not pictured: Sasha Goforth (redshirting) started all 32 games, averaging 11.5 points, 4.8 rebounds and 2.1 blocks per game last year





RYLEE LANGERMAN JR. | G | NORMAN, OKLAHOMA

KARLEY JOHNSON FR. | G | MUSTANG, OKLAHOMA

EMRIE ELLIS SO. | F | VANOSS, OKLAHOMA

 \rightarrow On the Arkansas women's basketball roster, 75 percent are either from Arkansas or its bordering state of Oklahoma

 \rightarrow Rylee Langerman out of Norman, Oklahoma is the eldest of the Oklahoma bunch, going into her junior year. She played in all 32 games with seven starts, averaging 3.2 points and 3.7 rebounds per game

→ Emrie Ellis appeared in 27 games last season to tally 2.9 points and 2.1 boards per game along with 22 blocks. Ellis is from Vanoss, a small town in the southeastern part of the state

- → Karley Johnson is a true freshman and product of Mustang, just southwest of Oklahoma City. She was a McDonald's All-American nominee
- → Not pictured: Ashlyn Sage (redshirting), who played in 15 games as a freshman last season and comes to Arkansas from Weatherford, Oklahoma



MARYLAND MAGIC

MAKAYLA DANIELS SR. | G | FREDERICK, MARYLAND

SAYLOR POFFENBARGER R-FR. | G | MIDDLETOWN, MARYLAND

 $\rightarrow\,$ Makayla Daniels was the first ever Maryland signee in Arkansas women's basketball history

 $\rightarrow\,$ Now, the Razorbacks have two from Little America with the addition of Saylor Poffenbarger in winter 2022

 \rightarrow Daniels has started in all 88 collegiate games she has appeared in, coming off last year as the leading returner in scoring and rebounding

 \rightarrow Poffenbarger, a UConn transfer, brings along a great deal of versatility. She was the No. 30 player in the ESPN Hoopgurlz rankings

2022-23 ROSTER @RAZORBACKWBB

NUMERICAL

NO.	NAME	POS	HT	CL
0	Saylor Poffenbarger	G	6-2	R-Fr.
2	Samara Spencer	G	5-7	So.
4	Erynn Barnum	F	6-2	R-Sr.
11	Rylee Langerman	G	5-9	Jr.
13	Sasha Goforth*	G	6-1	Jr.
15	Ashlyn Sage*	G	6-2	So.
20	Karley Johnson	G	5-9	Fr.
21	Loren Lindsey	G	5-11	Fr.
22	Avery Hughes	G	5-7	Sr.
24	Jersey Wolfenbarger	G	6-5	So.
30	Maryam Dauda	F	6-4	R-Fr.
34	Chrissy Carr	G	6-1	R-Sr.
43	Makayla Daniels	G	5-8	Sr.
55	Emrie Ellis	F	6-3	So.

HOMETOWN/PREVIOUS SCHOOL

Middletown, Md./UConn Fort Lauderdale, Fla./St. Thomas Aquinas Little Rock, Ark./Little Rock Central Norman, Okla./Christian Heritage Fayetteville, Ark./Oregon State Weatherford, Okla./Weatherford Mustang, Okla./Mustang Fayetteville, Ark./Fayetteville Bentonville, Ark./Bentonville Fort Smith, Ark./Northside Bentonville, Ark./Bentonville Eden Prairie, Minn./Syracuse Frederick, Md./Frederick Vanoss, Okla./Vanoss

Freshman (5)

Karley Johnson

Ashlyn Sage (RS)

Loren Lindsev

Maryam Dauda (RS)

Savlor Poffenbarger (RS)

TWITTER

@saylorpoff @samaraaspencer @erynnbee @rylang2 @goforthsasha @ashlynsage15 @karleyjohnsonOK @lorenbailey7766 @averyhughes00 @jerseywolf4 @maryamdauda30 @chrissycarr4 @makayladaniels5 @ellisemrie

* Redshirting 2022-23 season

COACHING STAFF

Title	Name	Year	Alma Mater
Head Coach	Mike Neighbors	6th Season	Arkansas, 1993
Associate Head Coach	Todd Schaefer	6th Season	Thomas More College, 1995
Assistant Coach	Pauline Love	6th Season	Southern Miss, 2010
Assistant Coach	Lacey Goldwire	4th Season	Oklahoma State, 2010
Director of Operations	Amber Shirey	35th Season	Arkansas, 1992
Special Assistant to the HC	Jeff Brazil	16th Season	Arkansas, 2010
Dir. of Student–Athlete Devel.	Jayci Stone	1st Season	Kansas State, 2008

Sophomores (4)

Sasha Goforth (RS)

Jersey Wolfenbarger

HOMETOWN/PREVIOUS SCHOOL

Bentonville, Ark./Bentonville HS Vanoss, Okla./Vanoss HS

Fayetteville, Ark./Oregon State Bentonville, Ark./Bentonville HS Mustang, Okla./Mustang

Forth Smith, Ark./Northside HS

Norman, Okla./Chirstian Heritage HS

Middletown, Md./Middletown HS/UConn Weatherford, Okla./Weatherford

Fort Lauderdale, Fla./St. Thomas Aquinas HS

Little Rock, Ark./LR Central HS

Eden Prairie, Minn./Syracuse

Frederick, Md./Frederick HS

Samara Spencer

Emrie Ellis

ELIGIBILITY

Seniors (4) Erynn Barnum Chrissy Carr Makayla Daniels Avery Hughes

ALPHABETICAL

8 - Social | @RazorbackWBB

NO.	NAME	POS	HT	CL
4	Erynn Barnum	F	6-2	R-Sr.
34	Chrissy Carr	G	6-1	R-Sr.
43	Makayla Daniels	G	5-8	Sr.
30	Maryam Dauda	F	6-4	R-Fr.
55	Emrie Ellis	F	6-3	So.
13	Sasha Goforth*	G	6-1	Jr.
22	Avery Hughes	G	5-7	Sr.
20	Karley Johnson	G	5-9	Fr.
11	Rylee Langerman	G	5-9	Jr.
0	Saylor Poffenbarger	G	6-2	R-Fr.
15	Ashlyn Sage*	G	6-2	So.
2	Samara Spencer	G	5-7	So.
24	Jersey Wolfenbarger	G	6-5	So.

Juniors (1)

Rylee Langerman





BY STATE ARKANSAS (6)

AKKANJAJ (U)
Erynn Barnum
Maryam Dauda
Sasha Goforth
Avery Hughes
Loren Lindsey
Jersey Wolfenbarger
FLORIDA (1)

FLORIDA (1) Samara Spencer

Fort Lauderdale

MARYLAND (2) Makayla Daniels Saylor Poffenbarger

Frederick

Vanoss

Norman

Mustang

Weatherford

Little Rock Bentonville

Fayetteville

Bentonville

Fayetteville

Fort Smith

MINNESOTA (1) Chrissy Carr

Emrie Ellis Rvlee Langerman Karley Johnson Ashlyn Sage

FA-NETIK PRONUNCIATIONS

Suh-MARE-uh 2 30 DOW-duh 55 em-REE

Middletown Manhattan (Kan.)

OKLAHOMA (4)



OFFENSE

Scored 110+	110, vs. Providence (11-16-98)
Scored 100+ points at home	105, vs. UCA (12-13-20)
Scored 100+ points on the road	108, at Ole Miss (2-16-20) 108, Baylor (3-6-91)
Scored 90-99 points	92, vs. Oral Roberts (12-4-22)
	92, vs. Oral Roberts (12-4-22)
Scored 90+ points on the road	93, at Little Rock (11–20–22)
Scored 80-89 points	87, vs. Troy (12-1-22)
Scored 80-89 points at home	87, vs. Troy (12-1-22)
Scored 80-89 points on the road	87, at Mississippi State (2-27-22)
Was held to 50–59–––––	54, vs. No. 1 South Carolina (3-4-22)
Was held to 49-40	42 at No. 9 South Carolina (1-25-18)
Was held to 39-20	34, at LSU, 2-7-19
Was held to 20 or less	N/A
Made 40+ field goals	40, vs. UCA (12-13-20)
Made 17+ three-point field goals	19, vs. Alabama (2-28-21)
Made 10+ three-point field goals	10, vs. Oral Roberts (12-4-22)
Did not make 3-pointer (since 1986)	0-10, at LSU, (2-7-19)
Made 30 free throws	30 (30-39), vs. No. 4 Baylor (12-6-20)
	29 (29-32), vs. Cal (12-5-21)
Shot 50-59 or better	50.0, vs. No. 12 LSU (1-27-22)
Shot 60 percent or better	625 (30–48), vs. Little Rock (11–20–22)
Held to less than 30 percent	273 (18-66), vs. Missouri (3-3-22)
Held to less than 20 percent	.182 (10–55), vs. No. 6 Tennessee (1–8–12; L, 38–69)
Had 20 or more assists in a game	20, vs. Troy (12-1-22)

DEFENSE

Allowed 100 points Allowed 80-99 points Held opponent to 40-49 points Held opponent to 39-30	92, vs. Utah (3-18-22) 49, at Little Rock (11-20-22)
Held an SEC opponent under 50 points in 3 cons. games Alabama (2-1-15; W, 53-4	
Held opponent to 29 points or less	
Held an opponent under 15 points in a half	
Held an opponent to 2 points in a quarter	
Held opponent under 15 field goals	12, vs. UCA (11-11-22)
Held opponent to less than 30 percent shooting	
Held opponent to less than 20 percent shooting19.7 (13)	
Held opponent under 15 percent from 3-point	
Opponent did not make a 3-pointer	
Had 70+ rebounds	
Had 60–69 rebounds	
Had 50–59 rebounds	
Had 10 or more blocked shots in a game	
Had 20 or more steals in a game	20, vs. ORU (11-13-13)
Had 15 or more steals in a game	18, vs. UT Martin (12-29-19)
Forced 25+ turnovers in a game	28, vs. Northern Arizona (11-24-22)

OTHER

Won an overtime game 61-52, vs. Missouri (3-3-22)
Lost an overtime game 86-83, at No. 7 Tennessee (1-31-22)
Won a double overtime game73-72, vs. Florida (1-29-12)
Lost a double overtime game N/A
Won a triple overtime game13, at Alabama
Played consecutive OT games 1-24-16 at Auburn (lost); 1-28-16 vs. Florida (lost)
Won regular season tournamentParadise Jam (St. Thomas, U.S. Virgin Islands, Nov. 24–26, 2022)
Defeated ranked team 69–53, vs. No. 25 Kansas State (11–26–22)
Defeated a ranked team on the road 69–53 vs. No. 25 K–State (St. Thomas, U.S.V.I)
All-time SEC win streak 8 games (1–15–12: Auburn through 2–15–12: at Auburn)
All-time SEC home win streak 5 games (1-15-12: Auburn 2-9-12: South Carolina)
5 games (1-14-21: Florida 2-28-21: Alabama)

A RAZORBACK PLAYER ..

A RAZORBACK PLAYER	
	21, Makayla Daniels, vs. Clemson (11-25-22)
	27, Samara Spencer, vs. Northern Arizona (11-24-22)
	32, Samara Spencer, vs. Oral Roberts (12-4-22)
	41, Chelsea Dungee vs. Auburn (2-10-19)
Scored 20+ points 10 times in a season	Chelsea Dungee (20x 2018-19)
	Chelsea Dungee(11x 2019-20)
	Chelsea Dungee (17x 2020-21)
Double figures in 15 consecutive games (season)	Jessica Jackson, 11/11/16, LSU 1-8-17
	Chelsea Dungee, 26 games, (2018–19 & 2019–20)
	Chelsea Dungee, 31 games, (2019–20 & 2020–21)
	Amber Ramirez, 16 games (2021–22)
	vs. Arkansas State (12–11–22)
Sper	ncer (19), Barnum (16), Wolfenbarger (15), Dauda (11), Carr (10)
	at Mississippi State (2–27–22)
G	Goforth 20, Ramirez 15, Daniels 14, Wolfenbarger 13, Spencer 12
Seven players scored in double figures in 1 game	vs. Northwestern State (11-9-18)
(Tolefree 19, Gaulden	16, Monk 12, Doumbia 11, Dungee 11, Thomas 11, Williams 10)
	10, Samara Spencer, vs. Oral Roberts (12-4-22)
Attempted 20+ field goals in a game	21, Samara Spencer, vs. Northern Arizona (11-4-22)
	11, Amber Ramirez, vs. Missouri (1–9–22)
	8, Amber Ramirez, Alabama (2-28-21)
	12, Chrissy Carr, vs. Oral Roberts (12-4-22)
Had 10-14 rebounds	12, Saylor Poffenbarger, vs. Lamar (12–8–22)
	21, Taylah Thomas, vs. New Orleans, 11-8-19
	21, Taylah Thomas, vs. New Orleans, 11-8-19
Had 10 offensive reb – Records go back to 05–0	0611, Melissa Wolff
	vs. New Orleans (1-30-15)
	-06 13, Saylor Poffenbarger, vs. Oral Roberts (12-4-22)
	10, Destiny Slocum, at Missouri (2-4-21)
	Jailyn Mason (11 vs. HBU, 12–28–16 and 10 at Ole
	vs. No. 10/8 Kentucky, 2/7/13 and 11 at Alabama, 2/10/13)
	5, Sasha Goforth, vs. Missouri (3-3-22)
	9, Robyn Irwin vs. SMSU, 12-19-88 (school record)
	5, Erynn Barnum, vs. Clemson (11-25-22)
	7 points, 12 rebounds, Saylor Poffenbarger, vs. Lamar (12–8–22)
Had a double-double in two consecutive games -	Saylor Poffenbarger, vs. Oral Roberts, vs. Lamar (2022)
	14 & 13 vs. ORU/17 & 12 vs. Lamar
Had two players record a double-double	Kiara Williams (12 pts/16 reb) &
	- Malica Monk (10 pts/10 reb), vs. Grambling State (12-28-17)
Had seven double-doubles in a season	Devin Cosper, 2017-18
	(SHSU, ORU, NMSU, Char., Tulsa, OM, AL)
	2006-07, Lauren Ervin (14)
Had a triple-double	14 pts, 13 reb, 12 asts, C'eira Ricketts vs. Auburn (1-18-09)

MORE ABOUT MIKE

Hometown: Greenwood, Ark. (Greenwood HS) Family: Daughter Abby; Sons Alec, Bowen and Barrett

Alma Mater: Arkansas, 1993

NEIGHBORS BY THE NUMBERS

- Wins (194-105, 9 seasons) 194
- 5 Players drafted in the WNBA (HC)
- 14 Signed McDonalds' All-Americans
- 10 Years as a head coach
- 8 Postseason appearances
- 1 **Final Four appearance**

Sign up for Mike Neighbors' newsletter and listen to his podcasts at CoachNeighbors.com

TOP 10 MOVIES

- 1. A Few Good Men
- 2. The Hunt For Red October
- 3. The Silence Of The Lambs
- 4. Hoosiers
- 5. Moneyball
- 6. Pretty Woman
- 7. Top Gun
- 8. JFK
- 9. The Lion King
- 10. Purple Rain

See the entire list here: http://imdb. to/2royaE0

TOP 10 SONGS

- 1. Sweet Child O' Mine (Guns N' Roses)
- 2. You Shook Me All Night Long (AC/DC)
- 3. Man In The Mirror (Michael Jackson)
- 4. Amarillo By Morning (George Strait)
- 5. Jessie's Girl (Rick Springfield)
- 6. Hysteria (Def Leppard)
- 7. Fishin' In The Dark (Nitty Gritty Dirt Band)
- 8. The Ballad of Curtis Loew (Lynyrd Skynyrd)
- 9. Wanted Dead Or Alive (Bon Jovi)
- 10. Let's Go Crazy (Prince)

TOP 10 TV SHOWS

- 1. West Wing (first three seasons)
- 2. Ted Lasso
- 3. The Wire
- 4. **Breaking Bad**
- 5. Seinfeld
- The Newsroom 6.
- 7. **Prison Break**
- 8. Arrested Development
- 9. Game of Thrones
- The Goldbergs 10.



THE MOST INTERESTING COACH IN COLLEGE BASKETBALL Sixth Season | Career Record: 206-105 (10) | Arkansas Record: 108-64 (6)

MIKE NEIGHB

Arkansas women's basketball has been transformed into a nationally recognized program in just five short vears thanks to head coach Mike Neighbors. During his time back home at his alma mater, Neighbors has guided his Hogs to the best five-year period of sustained success in program history. The proof of his success, and the success of his system, lies in the numbers -Neighbors has accumulated 194 wins during his nine seasons as a head coach, which is the most of any Division I head coach who has been a head coach for nine years.

Entering his sixth season on the bench for Arkansas, the program is coming off its fourth consecutive winning season and second straight NCAA Tournament appearance (would be three had the 2020 NCAA Tournament not have been cancelled due to the COVID-19 pandemic). The Hogs' NCAA Tournament appearance in 2022 marked the first time since 2003 the program had played in back-to-back NCAA Tournaments (2002 and 2003). Arkansas finished yet another season with one of the most prolific offenses in the Southeastern Conference, leading the league in 3-pointers per game (8.1) and 3-point attempts (810), while finishing second in scoring offense (73.6 PPG). Neighbors' 2021-22 team was efficient at taking care of the basketball, leading the league in assist/turnover ratio (1.12) and fewest turnovers per game (11.1), which was fourth in the country. The Hogs were just one of six teams in the nation to commit two turnovers in a game (vs. Missouri on Jan. 9, 2022), which led the country.

Under Neighbors' leadership, Samara Spencer became the first Hog to win SEC Freshman of the Year since 2009, while Amber Ramirez was named an All-SEC Second Team choice and Jersey Wolfenbarger was tabbed to the SEC All-Freshman Team. Ramirez, who played three stellar seasons on the court as a Hog, finished the season second in 3-pointers per game (2.6) and 3-point percentage (40.2), as well as ninth in points per game (15.4) in the SEC. The Hogs were also just one of four SEC schools with 4+ players who averaged double digits (Ramirez [15.4], Makayla Daniels [14.0], Spencer [12.2] and Sasha Goforth [11.5]).

TIMFI INF

- \rightarrow Bentonville HS Head Coach
- Cabot HS Head Coach -
 - **→** Arkansas Director of Ops
 - **→** Tulsa Univ. Assistant Coach
 - Univ. of Colorado Assistant Coach -
 - \rightarrow Univ. of Arkansas Assistant Coach 2006-07 2007-2011
 - -Xavier Assistant Coach
 - Univ. of Washington Assistant Coach 2011–13 **→** 2013-17
 - **→** Univ. of Washington Head Coach
 - **→** Univ. of Arkansas Head Coach 2017-present

COACHING DEVELOPMENT

Coach	w/Nabes	Now
Chantel Osahor	'20, '21	AC Oklahoma
Fred Castro	'14, '15, '16	HC Eastern Michigan
Adia Barnes	'14, '15	HC Arizona
Adam Call	'14	AC George Washington
Morgan Valley	'16	AC UConn
Todd Schaefer	'16-Pres.	AHC Arkansas

COACHING HISTOR			
		ппст	

University	of Washington		
Year	Overall	Pac-12	Finish
2013-14	20-14 (.588)	10-8 (.556)	6
2014-15	23-10 (.697)	11-7 (.611)	5
2015-16	26-11 (.703)	11-7 (.611)	5
2016-17	29-6 (.829)	15-3 (.833)	T-2
UW	98-41 (.705)	47-25 (.662)	

#SIDEBYSIDE

University of Arkansas

Year	Overall	SEC	Finish
2017-18	13-18 (.419)	3-13 (.188)	T-11
2018-19	22-15 (.611)	6-10 (.375)	10
2019-20	24-8 (.750)	10-6 (.625)	T3
2020-21	19-9 (.679)	9-6 (.600)	T5
2021-22	18-14 (.563)	7-9 (.438)	T8
2022-23	10-0 (1.000)	-	-
Ark	108-64 (.628)	35-44 (.443)	
Totals	206-105 (662	82-69 (543)	10 vrs

PLAYER DEVELOPMENT

YEAR	UNIVERSITY	PLAYER	ROUND	OVERAL	L TEAM NOTE
2021	Arkansas	Chelsea Dungee	1	5	Dallas Wings ! @
2021	Arkansas	Destiny Slocum	2	14	Las Vegas Aces ! @
2021	Arizona	Aari McDonald	1	3	Atlanta Dream @
2017	Washington	Kelsey Plum	1	1	San Antonio Stars ! @
					Las Vegas Aces
	Washington	Chantel Osahor	2	21	Chicago Sky ! @
2016	Washington	Talia Walton	3	29	Los Angeles Sparks ! @
2011	Xavier	Amber Harris	1	4	Minnesota Lynx !#
	Xavier	Ta'Shia Phillips	1	8	Atlanta Dream !#
	TAMU/UAFS	Tanisha Smith	2	22	Seattle Storm #
	Colorado	Brittany Spears	2	19	Phoenix Mercury *
2009	Arkansas	Shameka Christo	n 1	5	New York Liberty \$
2008	Arkansas	Lauren Ervin	3	37	Connecticut Sun !#
2006	Tulsa	Megan Moody	-	-	Houston Comets
					Free Agent #
2003	Tulsa	Allison Curtin	1	12	Houston Comets ! #
					Traded to Detroit Shock
	Arkansas	Dana Cherry	2	23	Charlotte Sting \$

*- Signed but did not coach

1994-98

1998-99

1999-01

2001-05

2005-06

- !- At the school when player was drafted
- @- Worked with player as a head coach
- #- Worked with player as an assistant coach
- \$- Worked with player as other (GA, etc)

NABES VS. ARKANSAS HISTORY

Category	NABES	All Others In Program History
Winning Record In SEC Play	2 Seasons	2 Seasons
SEC Tourney Finals	1	0
Top 5 Wins	2	2
Weeks Ranked in AP Top 25	36	63
Top 15 WBNA Draft Picks	2	1
McDonald's AAs Signed	5	1
WBCA AAs	1	1

10 - Social | @RazorbackWBB

THE MOST INTERESTING MAN IN COLLEGE BASKETBALL

 \rightarrow Movies: His expansive movie collection includes digital, disk and VHS copies. Did you know he used to work at BlockBuster? On a related note, he also collects books that have been turned into movies.

 \rightarrow Baseballs autographed by movie starts: Ask him about this collection – talk about some good stories.

→ Lunch Boxes: Coach collects tin lunch boxes that he carried to school and has them displayed in his home. His first lunch box had KISS on it.

 $\rightarrow\,$ Hamilton: Nabes is a huge Hamilton fan, and routinely quotes the broadway musical to players, fans and media alike.

 $\rightarrow\,$ Athens City Champion: Coach stumbled upon a dart tournament while on a trip to Athens, Georgia. He joined in and was one of the two-man winning team.


→ Ask him about shoes, music, movies, guitars, basketball nostalgia – just about anything!



NEIGHBORS VERSUS .		
Abilene Christian	2	0
Alabama	5	1
Arizona State	2	6
Arizona	6	0
Arkansas State	2	0
Auburn	6	1
Baylor	1	0
Belmont	2	0
Boise State	1	0
BYU	1	0
<u>California</u>	5	4
Central Arkansas	3	0
Central Florida	0	1
<u>Charlotte</u>	1	0
Clemson	1	0
Colorado State	1	0
<u>Colorado</u>	9	0
<u>Connecticut</u>	1	1
<u>Creighton</u>	0	1
CSUN	1	0
DePaul	0	1
Eastern Washington	1	0
Florida State	1	0
Florida	3	3
FGCU	1	0
Fordham	1	0

Fresno State	2	0
Furman	1	0
Georgia	1	6
Grambling State	2	0
Grand Canyon	1	0
Hartford	1	0
Hawai'i	1	0
Houston	2	0
Idaho	1	0
Iowa State	0	1
Jackson State	2	0
Kansas	0	1
Kansas State	2	0
Kent State	1	0
Kentucky	2	5
Lamar	1	5 0
Little Rock	4	0
Louisiana-Monroe	2	0
LSU	3	2
McNeese State	1	0
Maryland	1	1
Miami	0	1
Mississippi State	3	5
Missouri	8	4
Montana State	2	0
Nebraska	1	1
New Mexico State	1	0






New Orleans	1	0
Northern Arizona	1	0
Northwestern State	2	0
Notre Dame	0	1
Oklahoma	1	2
<u>Ole Miss</u>	5	2 2 0
Oral Roberts	5	0
Oregon State	1	<u>6</u> 3
Oregon	5	3
Pennsylvania	1	0
Pittsburgh	1	1
Portland	3	1
Prairie View A&M	1	0
Saint Mary's	0	1
Sam Houston	2	0
Samford	1	0
San Diego State	2	0
San Diego	1	0
Santa Clara	1	0
Savannah State	1	0
Seattle	4	0
SMU	2	0
South Carolina	1	8
South Dakota	2	0
Stanford	3	5
Stony Brook	1	0
Syracuse	0	2

Tarleton State	1	0
TCU	0	1
Tennessee	2	4
Tennessee Martin	1	0
Tennessee State	1	0
Tennessee Tech	1	0
Texas A&M	3	8
Texas Tech	1	0
Troy	1	0
Tulsa	4	0
UAB	1	0
UAPB	3	0
UC Irvine	1	0
UC Riverside	2	0
UCLA	4	2 0
USC	6	0
Utah	7	4
UT-Arlington	2	0
UTEP	0	2
Vanderbilt	3	4 0 2 2 0
Wake Forest	1	0
Washington State	5	3
Weber State	1	0
Wisconsin	3	0
Wright State	0	1
Yale	1	0
TOTALS	206	105







NCAA

2022-23 Arkansas Women's Basketball Combined Team Statistics All games

Page 1/1 as of Dec 11, 2022

#SIDEBYSIDE

Game Records					Score by Periods						
Record	Overall	Home	Away	Neutral	Team	1st	2nd	3rd	4th	ОТ	тот
ALL GAMES	12-0	7-0	2-0	3-0	Arkancac	235	232	252	221	0	940
CONFERENCE	0-0	0-0	0-0	0-0	Arkansas			-	221	0	
NON-CONFERENCE	12-0	7-0	2-0	3-0	Opponents	179	142	167	203	0	691

	Diaman				Tota		3-Poi	nt	F-Thr	ow		Rebo	ounds									
NO.	Player	GP-GS	MIN	AVG	FG-FGA	FG%	3FG-3FGA	3FG%	FT-FTA	FT%	OFF	DEF	тот	AVG	PF	DQ	Α	то	BLK	STL	PTS	AVG
2	SPENCER, Samara	12-12	376:46	31.4	64-150	.427	22-69	.319	39-82	.476	2	47	49	4.1	24	0	53	40	2	14	189	15.8
4	BARNUM, Erynn	12-12	288:16	24.0	70-101	.693	1-6	.167	38-63	.603	30	55	85	7.1	24	0	18	25	13	19	179	14.9
43	DANIELS, Makayla	9-9	258:18	28.7	34-85	.400	16-40	.400	36-48	.750	8	34	42	4.7	19	0	29	23	1	19	120	13.3
34	CARR, Chrissy	12-12	328:49	27.4	50-129	.388	30-91	.330	26-30	.867	12	42	54	4.5	19	0	3	13	1	4	156	13.0
0	POFFENBARGER, Saylor	12-12	374:12	31.2	34-103	.330	12-52	.231	24-37	.649	10	87	97	8.1	25	0	35	27	15	8	104	8.7
24	WOLFENBARGER, Jersey	12-3	240:18	20.0	22-65	.338	7-27	.259	16-25	.640	18	38	56	4.7	16	0	3	8	10	5	67	5.6
30	DAUDA, Maryam	12-0	187:46	15.6	24-56	.429	3-9	.333	12-19	.632	25	29	54	4.5	27	0	7	18	8	6	63	5.3
11	LANGERMAN, Rylee	12-0	223:47	18.6	14-36	.389	5-21	.238	13-25	.520	15	29	44	3.7	23	0	9	9	1	11	46	3.8
22	HUGHES, Avery	5-0	16:22	3.3	1-4	.250	0-0	.000	5-6	.833	0	0	0	0.0	3	0	1	2	0	0	7	1.4
55	ELLIS, Emrie	9-0	73:35	8.2	3-13	.231	1-4	.250	1-2	.500	1	9	10	1.1	8	0	0	5	0	1	8	0.9
20	JOHNSON, Karley	6-0	20:37	3.4	0-1	.000	0-0	.000	1-2	.500	1	1	2	0.3	0	0	1	0	0	2	1	0.2
21	LINDSEY, Loren	5-0	11:13	2.2	0-0	.000	0-0	.000	0-0	.000	0	0	0	0.0	0	0	0	0	0	0	0	0.0
Теа	m										21	27	48					2				
Tot	al	12	2400		316-743	.425	97-319	.304	211-339	.622	143	398	541	45.1	188	0	159	172	51	89	940	78.3
Opp	oonents	12	2400		247-738	.335	73-252	.290	124-194	.639	120	332	452	37.7	284	9	103	215	28	73	691	57.6

	ARK	OPF
Scoring	940	691
Points per game	78.3	57.6
Scoring margin	+20.8	-
Field goals-att	316-743	247-738
Field goal pct	.425	.335
3 point fg-att	97-319	73-252
3-point FG pct	.304	.290
3-pt FG made per game	8.1	6.1
Free throws-att	211-339	124-194
Free throw pct	.622	.639
F-Throws made per game	17.6	10.3
Rebounds	541	452
Rebounds per game	45.1	37.7
Rebounding margin	+7.4	-
Assists	159	103
Assists per game	13.3	8.6
Turnovers	172	215
Turnovers per game	14.3	17.9
Turnover margin	+3.6	-
Assist/turnover ratio	0.9	0.5
Steals	89	73
Steals per game	7.4	6.1
Blocks	51	28
Blocks per game	4.3	2.3
Winning streak	12	-
Home win streak	7	-
Attendance	24246	6007
Home games-Avg/Game	7-3464	2-3004
Neutral site-Avg/Game	-	3-1249

Team Results					
Date	Opponent		Score	Att.	
11/07/2022	at ArkPine Bluff	W	70-50	3128	
11/11/2022	Central Ark.	W	72-34	7410	
11/14/2022	Tulsa	w	79-70	2511	
11/17/2022	Kent St.	W	80-59	2265	
11/20/2022	at Little Rock	w	93-49	2879	
11/24/2022	vs Northern Ariz.	W	82-73	0	
11/25/2022	vs Clemson	w	76-62	1724	
11/26/2022	vs Kansas St.	W	69-53	2024	
12/01/2022	Troy	w	87-70	3019	
12/04/2022	Oral Roberts	W	92-58	2947	
12/08/2022	Lamar University	W	63-50	2268	
12/11/2022	Arkansas St.	W	77-63	3826	





2022-23 Arkansas Women's Basketball Team High/Low Analysis All games

ONE /

Arkansas - Game Highs

POINTS93at Little Rock (11/20/2022)92Oral Roberts (12/04/2022)87Troy (12/01/2022)88vs Northern Ariz. (N) (11/24/2022)80Kent St. (11/17/2022)81Troy (12/01/2022)82Oral Roberts (12/04/2022)83Oral Roberts (12/04/2022)84Troy (12/01/2022)85Troy (12/01/2022)86Troy (12/01/2022)87Tusa (11/14/2022)88Sclemson (N) (11/25/2022)89Sclemson (N) (11/25/2022)80Tusa (11/14/2022)81Troy (12/01/2022)81Troy (12/01/2022)81Troy (12/01/2022)83St Sclemson (N) (11/25/2022)84Sclemson (N) (11/25/2022)85Troy (12/01/2022)87St Sclemson (N) (11/25/2022)88Sclemson (N) (11/25/2022)89Sclemson (N) (11/25/2022)80Sclemson (N) (11/25/2022)81Sclemson (N) (11/25/2022)81Sclemson (N) (11/25/2022)81Sclemson (N) (11/25/2022)81Sclemson (N) (11/25/2022)81Sclemson (N) (11/25/2022)81Sclemson (N) (11/25/2022)82Central Ark. (11/11/2022)82Sclemson (N) (11/25/2022)84Sclemson (N) (11/25/2022)85Central Ark. Sclemson (N) (11/25/2022)85Central Ark. Sclemson (N) (11/25/2022)85Central Ark. Sclemson (N) (11/25/2022)86Sclemson (N) (11/2022)87
87 Troy (12/01/2022) 82 vs Northern Ariz. (N) (11/24/2022) 80 Kent St. (11/17/2022) 80 Gral Roberts (12/04/2022) 81 Troy (12/01/2022) FIELD GOAL ATTEMPTS 74 91 Oral Roberts (12/04/2022) 72 Tulsa (11/14/2022) FIELD GOAL PERCENTAGE .625 .72 Tulsa (11/14/2022) FIELD GOAL PERCENTAGE .625 .72 Tulsa (11/14/2022) .72 Tulsa (11/14/2022) .73 Troy (12/01/2022) .74 Troy (12/01/2022) .75 .72 .72 Tulsa (11/14/2022) .73 Troy (12/01/2022) .73 Troy (12/01/2022) .73 Troy (12/01/2022) .73 Troy (12/01/2022) .74 .75 .75 (10-19) .74 Ittlte Rock (11/20/2022) .75 .75 .75 .75 .75 .75 .75 .75<
82 vs Northern Ariz. (N) (11/24/2022) 80 Kent St. (11/17/2022) FIELD GOALS MADE 33 74 Oral Roberts (12/04/2022) 72 Tulsa (11/14/2022) FIELD GOAL ATTEMPTS 74 72 Tulsa (11/14/2022) FIELD GOAL PERCENTAGE 625 625 (30-48) 74 Oral Roberts (12/04/2022) FIELD GOAL PERCENTAGE 625 625 (30-48) 74 Oral Roberts (12/02/2022) 75 Tulsa (11/14/2022) 76 (23-48) 77 Troy (12/01/2022) 78 79 79 Tulsa (11/14/2022) 70 Troy (12/01/2022) 71 Tulsa (11/14/2022) 72 Tulsa (11/14/2022) 73 Troy (12/01/2022) 74 Oral Roberts (11/20/2022) 75 (10-19) at Little Rock (11/20/2022) 75 Central Ark. (11/11/2022) 76 FREE THROW MADE 23 at Little Rock (11/20/2022)
80 Kent St. (11/17/2022) FIELD GOALS MADE 33 Oral Roberts (12/04/2022) 31 Troy (12/01/2022) FIELD GOAL ATTEMPTS 74 Oral Roberts (12/04/2022) FIELD GOAL PERCENTAGE 72 Tulsa (11/14/2022) FIELD GOAL PERCENTAGE .625 (30-48) at Little Rock (11/20/2022) ATTEMPTS .72 Tulsa (11/14/2022) 3 PT FG MADE 11 Troy (12/01/2022) 3 PT FG ATTEMPTS 39 Tulsa (11/14/2022) 3 PT FG PERCENTAGE .526 (10-19) at Little Rock (11/20/2022) 3 PT FG PERCENTAGE .526 (10-19) at Little Rock (11/20/2022) 3 PT FG PERCENTAGE .526 (10-19) at Little Rock (11/20/2022) FREE THROWS MADE .23 at Little Rock (11/20/2022) Central Ark. (11/11/2022) FREE THROW ATTEMPTS 46 at ArkPine Bluff (11/07/2022) Central Ark. (11/11/2022) FREE THROW PERCENTAGE .767 (23-30) at Little Rock (11/20/2022) .731 (19-26) Arkansas St. (12/11/2022) REBOUNDS S7 </th
FIELD GOALS MADE 33 Oral Roberts (12/04/2022) Troy (12/01/2022) Troy (12/01/2022) FIELD GOAL ATTEMPTS 74 Oral Roberts (12/04/2022) FIELD GOAL PERCENTAGE .625 (30-48) at Little Rock (11/20/2022) FIELD GOAL PERCENTAGE .625 (30-48) at Little Rock (11/20/2022) S PT FG MADE 11 Troy (12/01/2022) Tulsa (11/14/2022) 3 PT FG ATTEMPTS 39 Tulsa (11/14/2022) Tulsa (11/14/2022) 3 PT FG ATTEMPTS 39 Tulsa (11/14/2022) Troy (12/01/2022) 3 PT FG PERCENTAGE .526 (10-19) at Little Rock (11/20/2022) 3 PT FG PERCENTAGE .526 (10-19) at Little Rock (11/20/2022) 3 PT FG PERCENTAGE .526 (10-19) at Little Rock (11/20/2022) FREE THROWS MADE 23 at Little Rock (11/20/2022) Scentral Ark. (11/11/2022) FREE THROW ATTEMPTS 46 at ArkPine Bluff (11/07/2022) Scentral Ark. (11/11/2022) FREE THROW PERCENTAGE .767 (23-30) at Little Rock (11/20/2022) Gentral Ark. (11/11/2022) .751<
31 Troy (12/01/2022) FIELD GOAL ATTEMPTS 74 Oral Roberts (12/04/2022) 72 Tulsa (11/14/2022) FIELD GOAL PERCENTAGE .625 (30-48) at Little Rock (11/20/2022) 3 PT FG MADE .11 Troy (12/01/2022)
FIELD GOAL ATTEMPTS 74 Oral Roberts (12/04/2022) TUIsa (11/14/2022) Tuisa (11/14/2022) FIELD GOAL PERCENTAGE .625 (30-48) at Little Rock (11/20/2022) 3 PT FG MADE 11 Troy (12/01/2022) 3 PT FG ATTEMPTS 39 Tulsa (11/14/2022) 3 PT FG PERCENTAGE .526 (10-19) 4 Little Rock (11/20/2022) xs Clemson (N) (11/25/2022) 5 Central Ark. (11/11/2022) 2 Central Ark. (11/11/2022) 5 Vs Clemson (N) (11/25/2022) .53 Vs Clemson (N) (11/25/2022) 6 Central Ark. (11/11/2022) .53 Vs Clemson (N) (11/25/2022) 7 Central Ark. (11/11/2022) .53 .54 7 Contal Ark. (11/11/2022)
Tulsa (11/14/2022) FIELD GOAL PERCENTAGE .625 (30-48) at Little Rock (11/20/2022) 3 PT FG MADE 11 Troy (12/01/2022) 3 PT FG ATTEMPTS 39 Tulsa (11/14/2022) 3 PT FG PERCENTAGE .526 (10-19) at Little Rock (11/20/2022) 3 PT FG PERCENTAGE .526 (10-19) at Little Rock (11/20/2022) 3 PT FG PERCENTAGE .526 (10-19) at Little Rock (11/20/2022) 3 PT FG PERCENTAGE .526 (10-19) at Little Rock (11/20/2022) 5 PT FG PERCENTAGE .526 (10-19) at Little Rock (11/20/2022) 5 Central Ark. (11/12/2022) vs Clemson (N) (11/25/2022) vs Clemson (N) (11/25/2022) 5 Central Ark. (11/11/2022) Central Ark. (11/11/2022) Central Ark. (11/11/2022) 5 Vs Clemson (N) (11/25/2022) .556 vs Clemson (N) (11/25/2022) 6 Central Ark. (11/11/2022) .556 .556 7 Clemson (N) (11/25/2022) .556 .556 7 Clemson (N) (11/25/2022) .556 .556 7 Clemson (N) (11/25/2022) .556 .556 7 Cl
FIELD GOAL PERCENTAGE .625 (30-48) at Little Rock (11/20/2022) 3 PT FG MADE 11 Troy (12/01/2022) 3 PT FG ATTEMPTS 39 Tulsa (11/14/2022) 3 PT FG PERCENTAGE .526 (10-19) at Little Rock (11/20/2022) 3 PT FG PERCENTAGE .526 (10-19) at Little Rock (11/20/2022) FREE THROWS MADE 23 at Little Rock (11/20/2022) FREE THROW ATTEMPTS 46 at ArkPine Bluff (11/07/2022) S PT FG PERCENTAGE .767 (23-30) at Little Rock (11/20/2022) Central Ark. (11/11/2022) S FREE THROW PERCENTAGE .767 (23-30) FREE THROW PERCENTAGE .767 (23-30) at Little Rock (11/20/2022) Central Ark. (11/11/2022) FREE THROW PERCENTAGE .767 (23-30) at Little Rock (11/20/2022) Central Ark. (11/11/2022) FREE THROW PERCENTAGE .767 (23-30) at Little Rock (11/20/2022) Central Ark. (11/20/2022) Gentral Ark. .731 (19-26) Arkansas St. (12/11/2022) Central Ark. (11/20/2022)
.479 (23-48) vs Clemson (N) (11/25/2022) 3 PT FG MADE 11 Troy (12/01/2022) 3 PT FG ATTEMPTS 39 Tulsa (11/14/2022) 3 PT FG PERCENTAGE .526 (10-19) at Little Rock (11/20/2022) 3 PT FG PERCENTAGE .526 (10-19) at Little Rock (11/20/2022) FREE THROWS MADE 23 at Little Rock (11/20/2022) FREE THROW ATTEMPTS 46 at ArkPine Bluff (11/07/2022) FREE THROW PERCENTAGE .767 (23-30) at Little Rock (11/20/2022) FREE THROW PERCENTAGE .767 (23-30) at Little Rock (11/20/2022) FREE THROW PERCENTAGE .767 (23-30) at Little Rock (11/20/2022) REBOUNDS 57 Oral Roberts (12/04/2022) 0
3 PT FG MADE 11 Troy (12/01/2022) 3 PT FG ATTEMPTS 39 Tulsa (11/14/2022) 3 PT FG ATTEMPTS 39 Trulsa (11/14/2022) 3 PT FG PERCENTAGE .526 (10-19) 4 E UTUL .391 (9-23) vs Clemson (N) (11/25/2022) 5 Central Ark. (11/10/2022) Central Ark. (11/11/2022) Central Ark. (11/11/2022) 5 Central Ark. (11/11/2022) 35 Central Ark. (11/11/2022) 5 FREE THROW PERCENTAGE .767 (23-30) at Little Rock (11/20/2022) 6 FREE THROW PERCENTAGE .767 (23-30) at Little Rock (11/20/2022) 7 Central Ark. (11/11/2022) Central Ark. (11/11/2022) Central Ark. (11/20/2022) 7 Central Ark. (11/20/2022) .731 (19-26) Arkansas St. (12/11/2022) 7 REBOUNDS 57 Oral Roberts (12/04/2022) Central Ark. (12/04/2022)
11 Tulsa (11/14/2022) 3 PT FG ATTEMPTS 39 37 Troy (12/01/2022) 3 PT FG PERCENTAGE .526 .391 (9-23) result (11/14/2022) roy (12/01/2022) vs Clemson (N) (11/25/2022) result 23 result 24 result 25 result 26 result 27 result 28 result 29 result 21 result 22 result 23 result at Ark. Pine Bluff (11/07/2022) result 35 result 35 result 767 result 767 result 767 result 7767
3 PT FG ATTEMPTS 39 Tulsa (11/14/2022) 37 Troy (12/01/2022) 3 PT FG PERCENTAGE .526 (10-19) at Little Rock (11/20/2022) .391 (9-23) FREE THROWS MADE 23 at Little Rock (11/20/2022) FREE THROW ATTEMPTS 46 at ArkPine Bluff (11/07/2022) FREE THROW PERCENTAGE .767 (23-30) at Little Rock (11/20/2022) Central Ark. (11/11/2022) 35 Vs Clemson (N) (11/25/2022) FREE THROW PERCENTAGE .767 (23-30) at Little Rock (11/20/2022) REBOUNDS 57 Oral Roberts (12/04/2022)
37 Troy (12/01/2022) 3 PT FG PERCENTAGE .526 (10-19) at Little Rock (11/20/2022) .391 (9-23) vs Clemson (N) (11/25/2022) FREE THROWS MADE 23 at Little Rock (11/20/2022) FREE THROW ATTEMPTS 46 at ArkPine Bluff (11/07/2022) Vs Clemson (N) (11/25/2022) vs Clemson (N) (11/25/2022) FREE THROW PERCENTAGE .767 (23-30) 7761 (23-30) at Little Rock (11/20/2022) REBOUNDS 57 Oral Roberts (12/04/2022)
3 PT FG PERCENTAGE .526 (10-19) at Little Rock (11/20/2022) .391 (9-23) vs Clemson (N) (11/25/2022) FREE THROWS MADE 23 at Little Rock (11/20/2022) Central Ark. (11/11/2022) Central Ark. (11/11/2022) FREE THROW ATTEMPTS 46 at ArkPine Bluff (11/07/2022) Vs Clemson (N) (11/25/2022) vs Clemson (N) (11/25/2022) FREE THROW PERCENTAGE .767 (23-30) At Little Rock (11/20/2022) at Little Rock (11/20/2022) FREE THROW PERCENTAGE .767 (23-30) REBOUNDS 57 Oral Roberts (12/04/2022)
.391 (9-23) vs Clemson (N) (11/25/2022) FREE THROWS MADE 23 at Little Rock (11/20/2022) 22 Central Ark. (11/11/2022) FREE THROW ATTEMPTS 46 at ArkPine Bluff (11/07/2022) 5 vs Clemson (N) (11/25/2022) 6 central Ark. (11/11/2022) 75 Central Ark. (11/11/2022) 767 (23-30) at Little Rock (11/20/2022) 731 (19-26) Arkansas St. (12/11/2022) REBOUNDS 57 Oral Roberts (12/04/2022)
FREE THROWS MADE 23 at Little Rock (11/20/2022) 22 Central Ark. (11/11/2022) FREE THROW ATTEMPTS 46 at ArkPine Bluff (11/07/2022) 35 vs Clemson (N) (11/25/2022) Central Ark. (11/11/2022) 75 Central Ark. (11/11/2022) FREE THROW PERCENTAGE .767 (23-30) .731 (19-26) Arkansas St. (12/11/2022) REBOUNDS 57 Oral Roberts (12/04/2022)
22 Central Ark. (11/11/2022) FREE THROW ATTEMPTS 46 at ArkPine Bluff (11/07/2022) 35 vs Clemson (N) (11/25/2022) 35 Central Ark. (11/11/2022) FREE THROW PERCENTAGE .767 (23-30) 731 (19-26) Arkansas St. (12/11/2022) REBOUNDS 57 Oral Roberts (12/04/2022)
FREE THROW ATTEMPTS 46 at ArkPine Bluff (11/07/2022) 35 vs Clemson (N) (11/25/2022) 35 Central Ark. (11/11/2022) FREE THROW PERCENTAGE .767 (23-30) at Little Rock (11/20/2022) Arkansas St. (12/11/2022) Arkansas St. (12/11/2022) Arkansas St. (12/11/2022) REBOUNDS 57 Oral Roberts (12/04/2022)
35 vs Clemson (N) (11/25/2022) Gentral Ark. (11/11/2022) Central Ark. (11/11/2022) FREE THROW PERCENTAGE .767 (23-30) at Little Rock (11/20/2022) .731 (19-26) Arkansas St. (12/11/2022) REBOUNDS 57 Oral Roberts (12/04/2022)
35 Central Ark. (11/11/2022) FREE THROW PERCENTAGE .767 (23-30) at Little Rock (11/20/2022) .731 (19-26) Arkansas St. (12/11/2022) REBOUNDS 57 Oral Roberts (12/04/2022)
FREE THROW PERCENTAGE .767 (23-30) at Little Rock (11/20/2022) .731 (19-26) Arkansas St. (12/11/2022) REBOUNDS 57 Oral Roberts (12/04/2022)
.731 (19-26) Arkansas St. (12/11/2022) REBOUNDS 57 Oral Roberts (12/04/2022)
REBOUNDS 57 Oral Roberts (12/04/2022)
56 at ArkPine Bluff (11/07/2022)
ASSISTS 20 Troy (12/01/2022)
19 Kent St. (11/17/2022)
STEALS 12 at ArkPine Bluff (11/07/2022)
9 vs Kansas St. (N) (11/26/2022)
9 vs Clemson (N) (11/25/2022)
9 vs Northern Ariz. (N) (11/24/2022)
BLOCKED SHOTS 9 Lamar University (12/08/2022)
9 Oral Roberts (12/04/2022)
TURNOVERS 23 vs Clemson (N) (11/25/2022)
22 at Little Rock (11/20/2022)
FOULS 22 at Little Rock (11/20/2022)
19 Troy (12/01/2022)
19 vs Clemson (N) (11/25/2022)



NAZORBACK

2022-23 Arkansas Women's Basketball Team High/Low Analysis All games

Page 3/4 as of Dec 12, 2022

POINTS			
	63		Lamar University (12/08/2022)
	69		vs Kansas St. (N) (11/26/2022)
	70		at ArkPine Bluff (11/07/2022)
	72		Central Ark. (11/11/2022)
	76		vs Clemson (N) (11/25/2022)
FIELD GOALS MADE	21		Lamar University (12/08/2022)
	22		Central Ark. (11/11/2022)
	22		at ArkPine Bluff (11/07/2022)
FIELD GOAL ATTEMPTS	48		Lamar University (12/08/2022)
	48		vs Clemson (N) (11/25/2022)
	48		at Little Rock (11/20/2022)
FIELD GOAL PERCENTAGE	.314	(22-70)	at ArkPine Bluff (11/07/2022)
	.347	(25-72)	Tulsa (11/14/2022)
3 PT FG MADE	5		vs Northern Ariz. (N) (11/24/2022)
	5		at ArkPine Bluff (11/07/2022)
3 PT FG ATTEMPTS	19		at Little Rock (11/20/2022)
	21		at ArkPine Bluff (11/07/2022)
3 PT FG PERCENTAGE	.214	(6-28)	Arkansas St. (12/11/2022)
	.217	(5-23)	vs Northern Ariz. (N) (11/24/2022)
FREE THROWS MADE	11		vs Kansas St. (N) (11/26/2022)
	11		Kent St. (11/17/2022)
FREE THROW ATTEMPTS	16		vs Kansas St. (N) (11/26/2022)
	16		Kent St. (11/17/2022)
FREE THROW PERCENTAGE	.452	(14-31)	Lamar University (12/08/2022)
	.457	(21-46)	at ArkPine Bluff (11/07/2022)
REBOUNDS	37		Lamar University (12/08/2022)
	41		Troy (12/01/2022)
	41		vs Kansas St. (N) (11/26/2022)
ASSISTS	9		at ArkPine Bluff (11/07/2022)
	10		Lamar University (12/08/2022)
	10		Central Ark. (11/11/2022)
STEALS	3		at Little Rock (11/20/2022)
	5		Arkansas St. (12/11/2022)
	5		Oral Roberts (12/04/2022)
BLOCKED SHOTS	1		vs Clemson (N) (11/25/2022)
	2		at Little Rock (11/20/2022)
	2		Tulsa (11/14/2022)
	2		at ArkPine Bluff (11/07/2022)
TURNOVERS	8		Oral Roberts (12/04/2022)
	9		Tulsa (11/14/2022)
FOULS	11		Arkansas St. (12/11/2022)
	12		Kent St. (11/17/2022)



2022-23 Arkansas Women's Basketball Category Leaders All games

Page 1/3 as of Dec 12, 2022

Poir	Points					
##	Player	G	Pts	Pts/G		
2	Spencer, Samara	12	189	15.8		
4	Barnum, Erynn	12	179	14.9		
34	Carr, Chrissy	12	156	13.0		
43	Daniels, Makayla	9	120	13.3		
0	Poffenbarger, Saylor	12	104	8.7		
24	Wolfenbarger, Jersey	12	67	5.6		
30	Dauda, Maryam	12	63	5.3		
11	Langerman, Rylee	12	46	3.8		
55	Ellis, Emrie	9	8	0.9		
22	Hughes, Avery	5	7	1.4		
20	Johnson, Karley	6	1	0.2		

Field Goal Percentage

##	Player	FG	Att	Pct
4	Barnum, Erynn	70	101	.693
30	Dauda, Maryam	24	56	.429
2	Spencer, Samara	64	150	.427
43	Daniels, Makayla	34	85	.400
11	Langerman, Rylee	14	36	.389
34	Carr, Chrissy	50	129	.388
24	Wolfenbarger, Jersey	22	65	.338
0	Poffenbarger, Saylor	34	103	.330
22	Hughes, Avery	1	4	.250
55	Ellis, Emrie	3	13	.231

3-Point FG Percentage

##	Player	3FG	Att	Pct
43	Daniels, Makayla	16	40	.400
30	Dauda, Maryam	3	9	.333
34	Carr, Chrissy	30	91	.330
2	Spencer, Samara	22	69	.319
24	Wolfenbarger, Jersey	7	27	.259
55	Ellis, Emrie	1	4	.250
11	Langerman, Rylee	5	21	.238
0	Poffenbarger, Saylor	12	52	.231
4	Barnum, Erynn	1	6	.167

Scoring Average ## Player G Pts Pts/G 2 Spencer, Samara 12 189 15.8 4 Barnum, Erynn 12 179 14.9 43 Daniels, Makayla 9 120 13.3 34 Carr, Chrissy 12 156 13.0 0 Poffenbarger, Saylor 12 104 8.7 24 Wolfenbarger, Jersey 12 67 5.6 30 Dauda, Maryam 12 63 5.3 11 | Langerman, Rylee 12 46 3.8 22 Hughes, Avery 5 7 1.4 55 Ellis, Emrie 9 8 0.9 20 Johnson, Karley 6 1 0.2

Field Goal Attempts

##	Player	G	Att	Att/G
2	Spencer, Samara	12	150	12.5
34	Carr, Chrissy	12	129	10.8
0	Poffenbarger, Saylor	12	103	8.6
4	Barnum, Erynn	12	101	8.4
43	Daniels, Makayla	9	85	9.4

Field Goals Made

##	Player	G	Made	Made/G
4	Barnum, Erynn	12	70	5.8
2	Spencer, Samara	12	64	5.3
34	Carr, Chrissy	12	50	4.2
43	Daniels, Makayla	9	34	3.8
0	Poffenbarger, Saylor	12	34	2.8

3-Point FG Attempts

##	Player	G	Att	Att/G
34	Carr, Chrissy	12	91	7.6
2	Spencer, Samara	12	69	5.8
0	Poffenbarger, Saylor	12	52	4.3
43	Daniels, Makayla	9	40	4.4
24	Wolfenbarger, Jersey	12	27	2.3

3-Point FG Made

##	Player	G	Made	Made/G
34	Carr, Chrissy	12	30	2.5
2	Spencer, Samara	12	22	1.8
43	Daniels, Makayla	9	16	1.8
0	Poffenbarger, Saylor	12	12	1.0
24	Wolfenbarger, Jersey	12	7	0.6



Free	Free Throw Percentage						
##	Player	Made	Att	Pct			
34	Carr, Chrissy	26	30	.867			
22	Hughes, Avery	5	6	.833			
43	Daniels, Makayla	36	48	.750			
0	Poffenbarger, Saylor	24	37	.649			
24	Wolfenbarger, Jersey	16	25	.640			
30	Dauda, Maryam	12	19	.632			
4	Barnum, Erynn	38	63	.603			
11	Langerman, Rylee	13	25	.520			
55	Ellis, Emrie	1	2	.500			
20	Johnson, Karley	1	2	.500			
2	Spencer, Samara	39	82	.476			

Rebounds

##	Player	G	Reb	Reb/G	
0	Poffenbarger, Saylor	12	97	8.1	
4	Barnum, Erynn	12	85	7.1	
24	Wolfenbarger, Jersey	12	56	4.7	
34	Carr, Chrissy	12	54	4.5	
30	Dauda, Maryam	12	54	4.5	

Rebounds Average

##	Player	G	Reb	Reb/G
0	Poffenbarger, Saylor	12	97	8.1
4	Barnum, Erynn	12	85	7.1
43	Daniels, Makayla	9	42	4.7
24	Wolfenbarger, Jersey	12	56	4.7
34	Carr, Chrissy	12	54	4.5

Offensive Rebounds

##	Player	G	OReb	OReb/G
4	Barnum, Erynn	12	30	2.5
30	Dauda, Maryam	12	25	2.1
24	Wolfenbarger, Jersey	12	18	1.5
11	Langerman, Rylee	12	15	1.3
34	Carr, Chrissy	12	12	1.0

Defensive Rebounds

##	Player	G	DReb	DReb/G
0	Poffenbarger, Saylor	12	87	7.3
4	Barnum, Erynn	12	55	4.6
2	Spencer, Samara	12	47	3.9
34	Carr, Chrissy	12	42	3.5
24	Wolfenbarger, Jersey	12	38	3.2

Free Throw Attempts

##	Player	G	Att	Att/G
2	Spencer, Samara	12	82	6.8
4	Barnum, Erynn	12	63	5.3
43	Daniels, Makayla	9	48	5.3
0	Poffenbarger, Saylor	12	37	3.1
34	Carr, Chrissy	12	30	2.5

Free Throws Made

##	Player	G	Made	Made/G
2	Spencer, Samara	12	39	3.3
4	Barnum, Erynn	12	38	3.2
43	Daniels, Makayla	9	36	4.0
34	Carr, Chrissy	12	26	2.2
0	Poffenbarger, Saylor	12	24	2.0

Assists

##	Player	G	Ast	Ast/G
2	Spencer, Samara	12	53	4.4
0	Poffenbarger, Saylor	12	35	2.9
43	Daniels, Makayla	9	29	3.2
4	Barnum, Erynn	12	18	1.5
11	Langerman, Rylee	12	9	0.8

Steals

##	Player	G	Stl	Stl/G
4	Barnum, Erynn	12	19	1.6
43	Daniels, Makayla	9	19	2.1
2	Spencer, Samara	12	14	1.2
11	Langerman, Rylee	12	11	0.9
0	Poffenbarger, Saylor	12	8	0.7

Blocked Shots

##	Player	G	Blk	Blk/G
0	Poffenbarger, Saylor	12	15	1.3
4	Barnum, Erynn	12	13	1.1
24	Wolfenbarger, Jersey	12	10	0.8
30	Dauda, Maryam	12	8	0.7
2	Spencer, Samara	12	2	0.2

Minutes

##	Player	G	Min	Min/G
2	Spencer, Samara	12	377	31:24
0	Poffenbarger, Saylor	12	374	31:11
34	Carr, Chrissy	12	329	27:24
4	Barnum, Erynn	12	288	24:01
43	Daniels, Makayla	9	258	28:42

Fouls ## Player

##	Player	G	PF	PF/G
30	Dauda, Maryam	12	27	2.3
0	Poffenbarger, Saylor	12	25	2.1
2	Spencer, Samara	12	24	2.0
4	Barnum, Erynn	12	24	2.0
11	Langerman, Rylee	12	23	1.9

Foul Outs ## Player

	G	FO	

Turnovers

##	Player	G	то	TO/G
2	Spencer, Samara	12	40	3.3
0	Poffenbarger, Saylor	12	27	2.3
4	Barnum, Erynn	12	25	2.1
43	Daniels, Makayla	9	23	2.6
30	Dauda, Maryam	12	18	1.5



2022-23 Arkansas Women's Basketball Points-rebounds-assists All games

Page 1/1 as of Dec 12, 2022

ONE /

Onnonont	Date	Score		0	2	4	11	20	21	22	24	30	34	43
Opponent	Date	score		POFFENBARG	SPENCER, SA	BARNUM, ERY	LANGERMAN,	JOHNSON,KA	LINDSEY,LO	HUGHES,AVE	WOLFENBARG	DAUDA,MARY	CARR,CHRIS	DANIELS,MA
at ArkPine Bluff	11/07/2022	70-50	W	11-8-2	15-4-4	15-11-1	4-6-0	DNP	DNP	DNP	7-7-0	4-3-1	10-3-0	4-6-1
Central Ark.	11/11/2022	72-34	W	2-7-1	5-2-3	19-9-2	9-4-0	0-0-0	0-0-0	DNP	5-1-0	10-5-0	8-8-0	14-2-4
Tulsa	11/14/2022	79-70	W	2-10-3	13-3-4	27-8-0	10-5-1	DNP	DNP	DNP	2-0-0	3-3-0	3-6-0	19-9-3
Kent St.	11/17/2022	80-59	W	2-6-1	22-7-7	20-6-1	5-2-2	0-1-0	DNP	0-0-1	4-6-0	6-5-1	12-4-1	9-2-5
at Little Rock	11/20/2022	93-49	W	9-9-1	11-7-6	15-9-1	3-0-0	1-0-1	0-0-0	2-0-0	6-5-1	7-4-2	22-2-0	12-3-4
vs Northern Ariz.	11/24/2022	82-73	W	13-5-2	27-4-2	7-7-2	3-2-1	DNP	DNP	DNP	2-4-0	5-4-1	7-7-0	18-6-4
vs Clemson	11/25/2022	76-62	W	15-9-1	3-5-6	14-9-1	3-0-0	DNP	DNP	DNP	1-4-1	0-3-0	19-4-1	21-5-2
vs Kansas St.	11/26/2022	69-53	W	9-6-6	6-8-4	17-4-1	0-4-0	0-0-0	0-0-0	0-0-0	1-2-0	5-4-0	18-4-0	13-6-2
Troy	12/01/2022	87-70	W	9-3-5	19-3-6	18-8-2	1-5-3	0-1-0	0-0-0	4-0-0	11-3-0	0-7-0	14-3-0	10-3-4
Oral Roberts	12/04/2022	92-58	W	14-13-5	32-2-3	6-5-4	3-5-1	0-0-0	0-0-0	1-0-0	9-12-1	10-8-1	15-5-1	DNP
Lamar University	12/08/2022	63-50	W	17-12-3	17-0-4	5-8-3	0-6-0	DNP	DNP	DNP	4-6-0	2-0-0	18-2-0	DNP
Arkansas St.	12/11/2022	77-63	W	1-9-5	19-4-4	16-1-0	5-5-1	DNP	DNP	DNP	15-6-0	11-8-1	10-6-0	DNP
Onnonont	Data	6		55										

AIRdiisas St.	12/11/2022	11-05	vv	1-9-5
Opponent	Date	Score		55 ELLIS,EMRI
at ArkPine Bluff	11/07/2022	70-50	W	0-2-0
Central Ark.	11/11/2022	72-34	W	0-4-0
Tulsa	11/14/2022	79-70	W	DNP
Kent St.	11/17/2022	80-59	W	0-1-0
at Little Rock	11/20/2022	93-49	W	5-2-0
vs Northern Ariz.	11/24/2022	82-73	W	0-0-0
vs Clemson	11/25/2022	76-62	W	DNP
vs Kansas St.	11/26/2022	69-53	W	0-0-0
Troy	12/01/2022	87-70	W	1-0-0
Oral Roberts	12/04/2022	92-58	W	2-1-0
Lamar University	12/08/2022	63-50	W	0-0-0
Arkansas St.	12/11/2022	77-63	W	DNP



2022-23 Arkansas Women's Basketball Player Highs Analysis All games

Page 1/4 as of Dec 12, 2022

Arkansas - Individual Game Highs			
POINTS	32		Samara Spencer vs Oral Roberts (12/04/2022)
	27		Samara Spencer vs Northern Ariz. (N) (11/24/2022)
	27		Erynn Barnum vs Tulsa (11/14/2022)
	22		Chrissy Carr at Little Rock (11/20/2022)
	22		Samara Spencer vs Kent St. (11/17/2022)
FIELD GOALS MADE	10		Samara Spencer vs Oral Roberts (12/04/2022)
	10		Samara Spencer vs Northern Ariz. (N) (11/24/2022)
	10		Erynn Barnum vs Tulsa (11/14/2022)
FIELD GOAL ATTEMPTS	21		Samara Spencer vs Northern Ariz. (N) (11/24/2022)
	19		Makayla Daniels vs Tulsa (11/14/2022)
FIELD GOAL PERCENTAGE (min 5 made)	1.000	(8-8)	Erynn Barnum vs Arkansas St. (12/11/2022)
	1.000	(5-5)	Erynn Barnum at Little Rock (11/20/2022)
3 PT FG MADE	6		Samara Spencer vs Oral Roberts (12/04/2022)
	5		Chrissy Carr vs Clemson (N) (11/25/2022)
3 PT FG ATTEMPTS	12		Chrissy Carr vs Oral Roberts (12/04/2022)
	11		Samara Spencer vs Tulsa (11/14/2022)
3 PT FG PERCENTAGE (min 2 made)	.750	(6-8)	Samara Spencer vs Oral Roberts (12/04/2022)
	.750	(3-4)	Makayla Daniels at Little Rock (11/20/2022)
FREE THROWS MADE	9		Erynn Barnum vs Central Ark. (11/11/2022)
	8		Makayla Daniels vs Northern Ariz. (N) (11/24/2022)
FREE THROW ATTEMPTS	16		Samara Spencer vs Lamar University (12/08/2022)
	13		Erynn Barnum at ArkPine Bluff (11/07/2022)
FREE THROW PERCENTAGE (min 3 made)	1.000	(9-9)	Erynn Barnum vs Central Ark. (11/11/2022)
	1.000	(5-5)	Jersey Wolfenbarger vs Oral Roberts (12/04/2022)
	1.000	(4-4)	Makayla Daniels vs Troy (12/01/2022)
	1.000	(4-4)	Chrissy Carr at Little Rock (11/20/2022)
	1.000	(3-3)	Makayla Daniels vs Kansas St. (N) (11/26/2022)
REBOUNDS	13		Saylor Poffenbarger vs Oral Roberts (12/04/2022)
	12		Saylor Poffenbarger vs Lamar University (12/08/2022)
	12		Jersey Wolfenbarger vs Oral Roberts (12/04/2022)
ASSISTS	7		Samara Spencer vs Kent St. (11/17/2022)
	6		Samara Spencer vs Troy (12/01/2022)
	6		Saylor Poffenbarger vs Kansas St. (N) (11/26/2022)
	6		Samara Spencer vs Clemson (N) (11/25/2022)
	6		Samara Spencer at Little Rock (11/20/2022)
STEALS	5		Erynn Barnum vs Clemson (N) (11/25/2022)
	4		Samara Spencer vs Northern Ariz. (N) (11/24/2022)
	4		Makayla Daniels vs Kent St. (11/17/2022)
	4		Rylee Langerman vs Tulsa (11/14/2022)
	4		Makayla Daniels vs Central Ark. (11/11/2022)
	4		Rylee Langerman at ArkPine Bluff (11/07/2022)
	4		Erynn Barnum at ArkPine Bluff (11/07/2022)
BLOCKED SHOTS	4		Jersey Wolfenbarger vs Oral Roberts (12/04/2022)
	3		Jersey Wolfenbarger vs Lamar University (12/08/2022)
	3		Saylor Poffenbarger vs Lamar University (12/08/2022)
	3		Maryam Dauda vs Northern Ariz. (N) (11/24/2022)
	3		Saylor Poffenbarger vs Kent St. (11/17/2022)
	3		Erynn Barnum vs Central Ark. (11/11/2022)
TURNOVERS	8		Samara Spencer vs Clemson (N) (11/25/2022)
	6		Makayla Daniels vs Clemson (N) (11/25/2022)
			Samara Engeneer at Little Back (11/20/2022)
	6		Samara Spencer at Little Rock (11/20/2022)
FOULS	6		Samara Spencer vs Lamar University (12/08/2022)
FOULS	6 4 4		Samara Spencer vs Lamar University (12/08/2022) Saylor Poffenbarger vs Oral Roberts (12/04/2022)
FOULS	6 4 4 4		Samara Spencer vs Lamar University (12/08/2022) Saylor Poffenbarger vs Oral Roberts (12/04/2022) Makayla Daniels vs Troy (12/01/2022)
FOULS	6 4 4 4 4		Samara Spencer vs Lamar University (12/08/2022) Saylor Poffenbarger vs Oral Roberts (12/04/2022) Makayla Daniels vs Troy (12/01/2022) Maryam Dauda vs Troy (12/01/2022)
FOULS	6 4 4 4		Samara Spencer vs Lamar University (12/08/2022) Saylor Poffenbarger vs Oral Roberts (12/04/2022) Makayla Daniels vs Troy (12/01/2022) Maryam Dauda vs Troy (12/01/2022) Makayla Daniels vs Clemson (N) (11/25/2022)
FOULS	6 4 4 4 4		Samara Spencer vs Lamar University (12/08/2022) Saylor Poffenbarger vs Oral Roberts (12/04/2022) Makayla Daniels vs Troy (12/01/2022) Maryam Dauda vs Troy (12/01/2022) Makayla Daniels vs Clemson (N) (11/25/2022) Rylee Langerman vs Clemson (N) (11/25/2022)
FOULS	6 4 4 4 4 4 4 4 4		Samara Spencer vs Lamar University (12/08/2022) Saylor Poffenbarger vs Oral Roberts (12/04/2022) Makayla Daniels vs Troy (12/01/2022) Maryam Dauda vs Troy (12/01/2022) Makayla Daniels vs Clemson (N) (11/25/2022) Rylee Langerman vs Clemson (N) (11/25/2022) Makayla Daniels vs Northern Ariz. (N) (11/24/2022)
FOULS	6 4 4 4 4 4 4 4		Samara Spencer vs Lamar University (12/08/2022) Saylor Poffenbarger vs Oral Roberts (12/04/2022) Makayla Daniels vs Troy (12/01/2022) Maryam Dauda vs Troy (12/01/2022) Makayla Daniels vs Clemson (N) (11/25/2022) Rylee Langerman vs Clemson (N) (11/25/2022)
FOULS	6 4 4 4 4 4 4 4 4		Samara Spencer vs Lamar University (12/08/2022) Saylor Poffenbarger vs Oral Roberts (12/04/2022) Makayla Daniels vs Troy (12/01/2022) Maryam Dauda vs Troy (12/01/2022) Makayla Daniels vs Clemson (N) (11/25/2022) Rylee Langerman vs Clemson (N) (11/25/2022) Makayla Daniels vs Northern Ariz. (N) (11/24/2022)
FOULS	6 4 4 4 4 4 4 4 4 4		Samara Spencer vs Lamar University (12/08/2022) Saylor Poffenbarger vs Oral Roberts (12/04/2022) Makayla Daniels vs Troy (12/01/2022) Maryam Dauda vs Troy (12/01/2022) Makayla Daniels vs Clemson (N) (11/25/2022) Rylee Langerman vs Clemson (N) (11/25/2022) Makayla Daniels vs Northern Ariz. (N) (11/24/2022) Maryam Dauda at Little Rock (11/20/2022)





2022-23 SEASON HIGHS

CAREER HIGHS

Off. Reb

Def. Reb

Assists

Blocks

Steals

N/A

Minutes

Rebounds

13

13

6

3

2

38



Saylor Poffenbarger | R-Fr. | 6-2 | G | Middletown, Conn. (Middletown HS) | UConn 0

POFFENBARGER BENCHMARK STATS

Points	17	vs. Lamar	12-8-22
FG Made	7	vs. Lamar	12-8-22
FG Att.	14	at UAPB	11-7-22
3FG Made	2	vs. Lamar	12-8-22*
3FG Att.	9	at UAPB	11-7-22
FT Made	3	vs. Oral Roberts	12-4-22*
FT Att.	6	at UAPB	11-7-22
Off. Reb.	2	vs. Lamar	12-8-22*
Def. Reb.	13	vs. Oral Roberts	12-4-22
Rebounds	13	vs. Oral Roberts	12-14-22
Assists	6	vs. #25 K-State	11-26-22
Blocks	3	vs. Lamar	12-8-22*
Steals	2	vs. Lamar	12-8-22
Minutes	38	vs. Lamar	12-8-22*
Points	17	vs. Lamar	12-8-22
FG Made	7	vs. Lamar	12-8-22
FG Att.	14	at UAPB	11-7-22
3FG Made	2	vs. Lamar	12-8-22*
3FG Att.	9	at UAPB	11-7-22
FT Made	3	vs. Oral Roberts	12-4-22*
ET Att.	6	at UAPB	11-7-22

vs. Lamar

vs. Lamar

vs. Lamar

vs. Lamar

vs. Oral Roberts

vs. Oral Roberts

vs. #25 K-State

12-8-22*

12-4-22 12-14-22

11-26-22

12-8-22*

12-8-22 12-8-22*

GAME NOTES

- Averaged 9.0 points, 10.5 rebounds and 4.0 assists per game in last week's two games \rightarrow
 - Back-to-back SEC Freshman of the Week in weeks three and four of the season **→**
 - Tallied back-to-back double-doubles, logging a career-high 17 points and 12 rebounds vs. Lamar **→** A versatile player who can be put in positions one through five during a game \rightarrow
- Ranks second in defensive rebounds/game (7.3), fifth in minutes (31.2) & seventh in rebounds (8.1 in SEC **→**
- Believed to be one of two three-year freshmen in the country (Ellie Foster from UNI the other one) Enrolled early at UConn in Jan. 2021 **→**
- **→**
- Won gold at the 2019 FIBA Americas U16 Championship →

WHO IS SAYLOR POFFENBARGER?

- Majoring in recreation and sport management \rightarrow
- **→** Plays for her little brother that passed away

→ Comes from an athletic family: mother, Amy, played basketball at Missouri and was a huge influence on Saylor's basketball journey, and three of her brothers play quarterback: Reese (21) – starting quarterback for Albany, Brittin (15) – freshman in HS football and Higgins (10) – fourth grade football player

→ Played against teammate Makayla Daniels a few times and was on the same AAU team as her at one point **→** Favorite movie: Legally Blonde

#0 POFFENBARGER, Saylor

				Tota	al	3-Point	ers	Free t	hrows	1	Rebo	unds	5							
Opponent	Date	GS	MIN	FG-FGA	PCT	3FG-3FGA	PCT	FT-FTA	PCT	OFF	DEF	тот	AVG	PF	Α	то	BLK	STL	PTS	AVG
at ArkPine Bluff	11/07/2022	*	27:35	3-14	.214	2-9	.222	3-6	.500	2	6	8	8.0	1	2	2	1	0	11	11.0
Central Ark.	11/11/2022	*	30:24	0-5	.000	0-3	.000	2-4	.500	0	7	7	7.5	1	1	2	2	0	2	6.5
Tulsa	11/14/2022	*	28:35	1-4	.250	0-2	.000	0-0	.000	2	8	10	8.3	4	3	0	0	1	2	5.0
Kent St.	11/17/2022	*	29:51	0-7	.000	0-3	.000	2-2	1.000	1	5	6	7.8	0	1	1	3	1	2	4.3
at Little Rock	11/20/2022	*	27:53	3-4	.750	0-1	.000	3-4	.750	0	9	9	8.0	3	1	3	0	0	9	5.2
vs Northern Ariz.	11/24/2022	*	31:41	4-10	.400	2-6	.333	3-4	.750	2	3	5	7.5	3	2	4	1	1	13	6.5
vs Clemson	11/25/2022	*	37:48	5-8	.625	2-4	.500	3-4	.750	0	9	9	7.7	2	1	4	0	1	15	7.7
vs Kansas St.	11/26/2022	*	35:26	3-8	.375	2-4	.500	1-2	.500	1	5	6	7.5	2	6	2	2	1	9	7.9
Troy	12/01/2022	*	24:18	3-8	.375	1-4	.250	2-2	1.000	0	3	3	7.0	1	5	3	1	0	9	8.0
Oral Roberts	12/04/2022	*	26:09	5-11	.455	1-3	.333	3-4	.750	0	13	13	7.6	4	5	0	1	0	14	8.6
Lamar University	12/08/2022	*	37:37	7-13	.538	2-5	.400	1-3	.333	2	10	12	8.0	3	3	5	3	2	17	9.4
Arkansas St.	12/11/2022	*	36:55	0-11	.000	0-8	.000	1-2	.500	0	9	9	8.1	1	5	1	1	1	1	8.7
Totals		12	374:12	34-103	.330	12-52	.231	24-37	.649	10	87	97	8.1	25	35	27	15	8	104	8.7

Player Averages

Games Played	Minutes/ game	Points/ game	FG Pct	3FG Pct	FT Pct	Rebounds/ game	Assists/ game	Turnovers/ game	Assist/Turnover ratio	Steals/ game	Blocks/ game
12	31.2	8.7	33.0	23.1	64.9	8.1	2.9	2.3	1.3	0.7	1.3

t	22-23	
ible Figure Pts ible Figure Rebs	5	5 3 2 4
ible Figure Rebs ible-Doubles	3 2 4	Ž
Assists Blocks	4	4
Steals	-	-
Team in Pts	-	-
Team in Reb	6	6
+ Points	-	-
+ Points	-	-

* Most Recent

			-	Field G	ioals	3-Poi	nt	F-Th	ows		Rebo	ound	5						Sco	ring
SEASON	TEAM	GP-GS	MIN/AVG	FG-FGA	FG%	3FG-3FGA	3FG%	FT-FTA	FT%	OFF	DEF	тот	AVG	PF-FO	Α	то	BLK	STL	PTS	AVG
2020-21	UConn	12-0	33/2.7	2-15	.133	1-11	.091	1-1	1.000	1	3	4	0.3	2-0	0	0	1	0	6	0.5
2022-23	Ark	12-12	374/31.2	34-103	.330	12-52	.231	24-37	.649	10	87	97	8.1	25-0	35	27	15	8	104	8.7
TOTAL F	OR Ark	12-12	374/31.2	34-103	.330	12-52	.231	24-37	.649	10	87	97	8.1	25-0	35	27	15	8	104	8.7
тот	AL	24-12	407/17.0	36-118	.305	13-63	.206	25-38	.658	11	90	101	4.2	27-0	35	27	16	8	110	4.6



ONE

2022-23 SEASON HIGHS

CAREER HIGHS

2021-22 SEC HIGHS

NOTABLES



2 Samara Spencer | So. | 5-7 | G | Fort Lauderdale, Fla. (St. Thomas Aquinas HS)

SPENCER BENCHMARK STATS

Points	32	vs. Oral Roberts	12-4-22
FG Made	10	vs. Oral Roberts	12-4-22*
FG Att.	21	vs. NAU	11-24-22
3FG Made	6	vs. Oral Roberts	12-4-22
3FG Att.	11	vs. Tulsa	11-14-22
FT Made	7	vs. A-State	12-11-22
FT Att.	16	vs. Lamar	12-8-22
Off. Reb.	1	vs. Oral Roberts	12-4-22*
Def. Reb.	7	vs. #25 K-State	11-26-22*
Rebounds	8	vs. #25 K-State	11-26-22
Assists	7	vs. Kent State	11-17-22
Blocks	1	vs. A-State	12-11-22*
Steals	4	vs. NAU	11-24-22
Minutes	40	vs. A-State	12-11-22

Points	32	vs. Oral Roberts	12-4-22
FG Made	10	vs. Oral Roberts	12-4-22*
FG Att.	21	vs. NAU	11-24-22*
3FG Made	6	vs. Oral Roberts	12-4-22
3FG Att.	11	vs. Tulsa	11-14-22
FT Made	7	vs. A-State	12-11-22
FT Att.	16	vs. Lamar	12-8-22
Off. Reb.	2	vs. #1 SC	3-4-22*
Def. Reb.	7	vs. #25 K-State	11-26-22*
Rebounds	8	vs. #25 K-State	11-26-22*
Assists	7	vs. Kent State	11-17-22
Blocks	1	vs. A-State	12-11-22*
Steals	4	vs. NAU	11-24-22*
Minutes	43	at #7 Tennessee	1-31-22

Points	22	at Missouri	2-13-22
FG Made	9	at Florida	2-17-22*
FG Att.	21	at Missouri	2-13-22*
3FG Made	5	vs. Miss. State	1-23-22
3FG Att.	8	at #7 Tennessee	1-31-22*
FT Made	6	at Miss. State	2-27-22*
FT Att.	8	at Miss. State	2-27-22*
Off. Reb.	2	vs. #1 SC	3-4-22*
Def. Reb.	7	at Missouri	2-13-22*
Rebounds	8	vs. #1 SC	3-4-22
Assists	6	at Miss. State	2-27-22*
Blocks	1	at Missouri	2-13-22*
Steals	2	at Ole Miss	2-22-22*
Minutes	43	at #7 Tennessee	1-31-22

Stat		22-23	Career
Double Figure Pts Double Figure Rebs	20	9	29
Double Figure Rebs	-	-	-
Double-Doubles	-	-	-
5+ Assists	5	4	9
5+ Blocks	-	-	-
5+ Steals	-	-	-
Led Team in Pts	5	6	11
Led Team in Reb	1	2	3
20+ Points	3	3	6
30+ Points	-	1	1

* Most Recent

CAREER STATISTICS

				Field G	oals	3-Poir	nt	F-Thre	ows		Rebo	unds							Sco	ring
SEASON	I TEAM	GP-GS	MIN/AVG	FG-FGA	FG%	3FG-3FGA	3FG%	FT-FTA	FT%	OFF	DEF	тот	AVG	PF-FO	Α	то	BLK	STL	PTS	AVG
2021-22	Ark	31-27	930/30.0	138-325	.425	44-128	.344	59-98	.602	18	96	114	3.7	49-0	96	82	8	36	379	12.2
2022-23	Ark	12-12	377/31.4	64-150	.427	22-69	.319	39-82	.476	2	47	49	4.1	24-0	53	40	2	14	189	15.8
тот	AL	43-39	1307/30.4	202-475	.425	66-197	.335	98-180	.544	20	143	163	3.8	73-0	149	122	10	50	568	13.2

GAME NOTES

→ Logged ninth double-digit scoring game with 19 points and four assists vs. Arkansas State Went off on her 20th birthday vs. Oral Roberts with a career-high 32 points off 17 shots, including a \rightarrow 3/4 court shot that did not count

- → First in free throw attempts (82), second field goal attempts (150), fourth in assists (4.4), fourth in minutes (31.4), seventh in scoring (15.8) and 13th in 3-pointers (1.8) in the SEC
 → In the NCAA, third in FT attempts, 30th in total assists (53) and 35th in total points (189)
 → Named 2022 SEC Freshman of the Year, first Arkansas player since 2009 (C'eria Ricketts)

- \rightarrow Won SEC Freshman of the Week four times last season, the most in the league
- \rightarrow
- Has registered six career 20-point games, including three this season (one of those 30+) Finished third on the team in scoring and led the way in assists (96) as a freshman \rightarrow
- Led St. Thomas Aquinas to a state title during her senior season \rightarrow

WHO IS SAMARA SPENCER?

- Majoring in recreation and sport management \rightarrow
- → First Floridan to make up an Arkansas WBB roster since 2010
- \rightarrow
- Favorite foods: Steak or lasagna Favorite place to eat in Fayetteville: Tacos 4 Life **→**
- Proudest accomplishment in basketball: winning SEC Freshman of the year last year →

#2 SPENCER, Samara

					Tota	al	3-Pointe	ers	Free th	rows	F	۱ebo	unds	;							
-	Opponent	Date	GS	MIN	FG-FGA	PCT	3FG-3FGA	PCT	FT-FTA	PCT	OFF	DEF	тот	AVG	PF	Α	то	BLK	STL	PTS	AVG
-	at ArkPine Bluff	11/07/2022	*	31:00	6-16	.375	1-7	.143	2-8	.250	0	4	4	4.0	4	4	1	0	0	15	15.0
	Central Ark.	11/11/2022	*	18:51	1-5	.200	0-2	.000	3-7	.429	0	2	2	3.0	3	3	2	0	0	5	10.0
	Tulsa	11/14/2022	*	39:04	3-16	.188	3-11	.273	4-6	.667	0	3	3	3.0	2	4	2	0	0	13	11.0
-	Kent St.	11/17/2022	*	28:15	8-13	.615	3-6	.500	3-4	.750	0	7	7	4.0	1	7	2	0	1	22	13.8
	at Little Rock	11/20/2022	*	30:08	4-9	.444	0-4	.000	3-4	.750	0	7	7	4.6	1	6	6	0	0	11	13.2
	vs Northern Ariz.	11/24/2022	*	39:29	10-21	.476	3-7	.429	4-6	.667	0	4	4	4.5	1	2	2	0	4	27	15.5
	vs Clemson	11/25/2022	*	27:30	1-5	.200	0-2	.000	1-6	.167	0	5	5	4.6	3	6	8	0	0	3	13.7
	vs Kansas St.	11/26/2022	*	30:17	3-11	.273	0-6	.000	0-0	.000	1	7	8	5.0	3	4	3	0	3	6	12.8
	Troy	12/01/2022	*	27:47	8-15	.533	3-8	.375	0-3	.000	0	3	3	4.8	1	6	3	0	1	19	13.4
-	Oral Roberts	12/04/2022	*	30:40	10-17	.588	6-8	.750	6-12	.500	1	1	2	4.5	1	3	2	1	3	32	15.3
-	Lamar University	12/08/2022	*	33:45	5-10	.500	1-3	.333	6-16	.375	0	0	0	4.1	4	4	5	0	0	17	15.5
-	Arkansas St.	12/11/2022	*	40:00	5-12	.417	2-5	.400	7-10	.700	0	4	4	4.1	0	4	4	1	2	19	15.8
	Totals		12	376:46	64-150	.427	22-69	.319	39-82	.476	2	47	49	4.1	24	53	40	2	14	189	15.8

Player Averages

Games Played	Minutes/ game	Points/ game	FG Pct	3FG Pct	FT Pct	Rebounds/ game	Assists/ game	Turnovers/ game	Assist/Turnover ratio	Steals/ game	Blocks/ game
12	31.4	15.8	42.7	31.9	47.6	4.1	4.4	3.3	1.3	1.2	0.2
	Played	Played game	Played game game	Played game game FG PCC	Played game game FG Pct Pct	Played game game FG Pct Pct FT Pct	Played game game FG Pct Pct FT Pct game	Played game game FG Pct Pct FT Pct game game	Played game game FG Pct Pct FT Pct game game game	Played game game FG Pct Pct FT Pct game game game ratio	Played game game FG Pct Pct FT Pct game game game ratio game





Erynn Barnum | R-Sr. | 6-2 | F | Little Rock, Ark. (Little Rock Central HS) 4

BARNUM BENCHMARK STATS

	BARNUN	1 BEL	CHMAI	KN SI	IAIS	
	Points	27	vs. Tulsa		11-	14-22
N	FG Made	10	vs. Tulsa			14-22
	FG Att.		at UAPB			-7-22
Ĕ	3FG Made	1	vs. Kent S			17-22
	3FG Att.		vs. Kent S			
Z		9				
9	FT Made		VS. UCA			11-22
	FT Att.		UAPB			-7-22
	Off. Reb.	6	at UAPB			
S	Def. Reb.		at Little F			
m I	Rebounds					-7-22
N.	Assists		vs. Oral R			
N	Blocks	3	vs. UCA			11-22
8	Steals		vs. Clems			
N	Minutes	34	vs. Lamai	r	12	-8-22
	Points	27	vs. Tulsa		11-	14-22
	FG Made		vs. Tulsa			14-22
5	FG Att.	16	vs. SMU			
CAREER HIGHS	3FG Made	1	vs. Kent S	itate		7-22*
Ð	3FG Att.	4	at #2 UCo	onn	11-	14-21
	FT Made	9	vs. UCA		11-	11-22
-	FT Att.		at UAPB		11-	7-22*
2	Off. Reb.	6	at UAPB		11-	7-22*
п	Def. Reb.					
-	Rebounds	12	vs. Utah	UCK		8-22*
-	Assists		vs. Oral R			
	Blocks		vs. Little			1-19*
	Steals	_4	vs. Clems		11_	25-22
	Minutes	24	vs. Lamar		12	-0-22
	Minutes	34	VS. Ldilidi		12	-0-22
	Points	15	at Georgia	а	1-3	25-21
<i>u</i>	FG Made	7	at Georgia	a	1-	25-21
	FG Att.	12	vs. Georg	ia	1-	23-20
<u> </u>	3FG Made					
	3FG Att.	2		See	1-3	1-22*
3	FT Made	4	at Miss S	tate	2-2	7-22*
п	FT Att.	6	at Texas A	۶M	2	-3-22
21-22 SEC HIGHS	Off. Reb.	4	vs. Missor	ıri	1	-3-21
N	Def. Reb.		vs. Aubur			0-22*
N.	Rebounds					
Û	Assists	2	vs. 1/1 S	н С	2	1_22*
N	Blocks		vs. Florid			26-20
0						
N	<u>Steals</u> Minutes	3		\ <u>&IYI</u>		$\frac{-7-21}{2}$
	Minutes	26	VS. MISSO	111	T.	-3-21
	Stat	19-	20 20-21	21-22 2	2-23	Career
	Double Figure P	ts 4	. 9	5 1	9 1 1	27
5	Double Figure R	ebs 1	. 1	1	1	5
TÎ	Double-Doubles	; 1	. 1	-	1	3
	5+ Assists	_	_	-	-	-
m	5+ Blocks	-	_	-	-	-
4	5+ Steals	-	9 1 1 - - - 7	- 3 7	1	1
	Led Team in Pts	1	_	3	ż	7
NOTABLES	Led Team in Reb		7	7	6	24
<u> </u>	20+ Points	4	_	-	- 1 3 6 2	2
	30+ Points	_	_	_	<u>د</u>	27 5 3 - 1 7 24 2
	JUT FUIIIIS	-	_	-	-	-
	* Moct Decar	.+				
	* Most Recer	11				

GAME NOTES

- → Named to Katrina McClain Preseason Watchlist, given to the best power forward in the country
 → Was a perfect 8-of-8 from the field to deliver 16 points vs. Arkansas State
 → Had career-high 27 points with eight rebounds versus Tulsa
 → Double-doubled in the season opener at Pine Bluff with 15 points and 11 rebounds
- → No. 10 in career blocks (76) among active SEC players
 → Leads the SEC in FG percentage (.693), as well as fourth in free throw attempts (63), 10th in scoring (14.9), 10th in defensive rebounds (4.6) and 12th in rebounding (7.1)
 → In NCAA, sits fourth in FG percentage, 29th free throw attempts and 51st in points
- → Ended 2021–22 season by matching a career-high 12 rebounds vs. Utah at the NCAA Tournament → Averaged 7.6 points, 4.8 rebounds and 17.5 minutes per game last season

WHO IS ERYNN BARNUM?

- \rightarrow Majoring in recreation and sport management
- Played volleyball and was player of the year in high school \rightarrow
- → Does her hair before every game
- One of eight siblings \rightarrow
- Born in Pasadena, Calif. and moved to Little Rock when she was 6 →
- Favorite food: shrimp alfredo **→**

#4 BARNUM, Erynn

				Tot	al	3-Pointe	ers	Free th	nrows	1	Rebo	ound	s							
Opponent	Date	GS	MIN	FG-FGA	PCT	3FG-3FGA	РСТ	FT-FTA	PCT	OFF	DEF	тот	AVG	PF	Α	то	BLK	STL	PTS	AVG
at ArkPine Bluff	11/07/2022	*	25:04	6-14	.429	0-0	.000	3-13	.231	6	5	11	11.0	2	1	2	0	4	15	15.0
Central Ark.	11/11/2022	*	22:29	5-8	.625	0-1	.000	9-9	1.000	4	5	9	10.0	2	2	1	3	0	19	17.0
Tulsa	11/14/2022	*	30:32	10-12	.833	0-0	.000	7-12	.583	3	5	8	9.3	3	0	1	1	2	27	20.3
Kent St.	11/17/2022	*	21:02	9-13	.692	1-2	.500	1-1	1.000	2	4	6	8.5	0	1	1	1	0	20	20.3
at Little Rock	11/20/2022	*	20:40	5-5	1.000	0-0	.000	5-6	.833	0	9	9	8.6	3	1	5	1	0	15	19.2
vs Northern Ariz.	11/24/2022	*	23:03	3-9	.333	0-1	.000	1-2	.500	3	4	7	8.3	3	2	2	0	2	7	17.2
vs Clemson	11/25/2022	*	25:33	4-5	.800	0-0	.000	6-9	.667	2	7	9	8.4	1	1	1	1	5	14	16.7
vs Kansas St.	11/26/2022	*	28:44	7-9	.778	0-0	.000	3-5	.600	2	2	4	7.9	1	1	3	2	3	17	16.8
Troy	12/01/2022	*	19:10	8-9	.889	0-1	.000	2-2	1.000	3	5	8	7.9	1	2	1	0	2	18	16.9
Oral Roberts	12/04/2022	*	19:43	3-5	.600	0-0	.000	0-0	.000	2	3	5	7.6	3	4	1	1	0	6	15.8
Lamar University	12/08/2022	*	33:51	2-4	.500	0-1	.000	1-4	.250	3	5	8	7.6	2	3	5	2	1	5	14.8
Arkansas St.	12/11/2022	*	18:25	8-8	1.000	0-0	.000	0-0	.000	0	1	1	7.1	3	0	2	1	0	16	14.9
Totals		12	288:16	70-101	.693	1-6	.167	38-63	.603	30	55	85	7.1	24	18	25	13	19	179	14.9

Player Averages

i luyer z	weruges										
Games Played	Minutes/ game	Points/ game	FG Pct	3FG Pct	FT Pct	Rebounds/ game	Assists/ game	Turnovers/ game	Assist/Turnover ratio	Steals/ game	Blocks/ game
12	24.0	14.9	69.3	16.7	60.3	7.1	1.5	2.1	0.7	1.6	1.1

				Field G	oals	3-Poir	nt	F-Thro	ws		Rebo	unds							Sco	ring
SEASON	TEAM	GP-GS	MIN/AVG	FG-FGA	FG%	3FG-3FGA	3FG%	FT-FTA	FT%	OFF	DEF	тот	AVG	PF-FO	Α	то	BLK	STL	PTS	AVG
2019-20	Ark	27-0	306/11.3	50-98	.510	3-7	.429	31-52	.596	31	76	107	4.0	26-0	5	11	28	15	134	5.0
2020-21	Ark	28-0	455/16.3	85-145	.586	1-7	.143	44-87	.506	34	94	128	4.6	56-0	11	30	23	21	215	7.7
2021-22	Ark	22-10	385/17.5	55-134	.410	3-16	.188	55-80	.688	35	70	105	4.8	32-0	18	26	12	20	168	7.6
2022-23	Ark	12-12	288/24.0	70-101	.693	1-6	.167	38-63	.603	30	55	85	7.1	24-0	18	25	13	19	179	14.9
тот	AL	89-22	1435/16.1	260-478	.544	8-36	.222	168-282	.596	130	295	425	4.8	138-0	52	92	76	75	696	7.8

Most Recent





ONE

Rylee Langerman | Jr. | 5-9 | G | Norman, Okla. (Christian Heritage HS)

LANGERMAN BENCHMARK STATS

	LANCEN		BENGINAN	
-	Points	10	vs. Tulsa	11-14-22
<u>n</u>	FG Made	3	vs. UCA	11-11-22
ZUZZ-Z3 SEASON HIGHS	FG Att.	7		
Ĕ.	3FG Made	2	vs. Tulsa	11-14-22*
	3FG Att.	5	vs. Tulsa	11-14-22
<u> </u>	FT Made	4	vs. Tulsa	11-14-22
2	FT Att.	6	vs. Tulsa	11-14-22
4	Off. Reb.	4	at UAPB	11-7-22
4	Def. Reb.	5	vs. Lamar	12-8-22
2	Rebounds	6	vs. Lamar	
2	Assists	3	vs. Trov	
	Blocks	 N/A	vs. 110y	
		A	vs. Tulsa	11-14-22*
5	Steals	25		
V	Minutes	25	vs. UCA	11-11-22
	Deinte	17	va Missouri	1 0 22
	Points		vs. Missouri	
_	FG Made	6		
4	FG Att.	10	vs. Missouri	
5	3FG Made	_5	vs. Missouri	
2	<u>3FG Att.</u>	6		
-	FT Made	4		
	FT Att.	_6		11-14-22
	Off. Reb.	5	vs. Auburn	2-10-22
	Def. Reb.	7	at Texas A&M	
2	Rebounds	11	at Texas A&M	
	Assists	4	vs. UCA	12-13-20
	Blocks	2		3-3-22
	Steals	4		
	Minutes	34	at Florida	2-17-22
	Points	17	vs. Missouri	1-9-22
2	FG Made	6		
	FG Att.	10		
2	3FG Made	5	vs. Missouri	
	3FG Att.	6	vs. Missouri	
	FT Made	2		
	FT Att.	2	at Missouri	2-13-22*
7		5	vs. Auburn	2-10-22
	Off. Reb. Def. Reb.	 7	at Texas A&M	2-3-22
	Rebounds	11		2-3-22
	Assists	3		1-27-2
	Blocks	2	vs. 12/11150 vs. Missouri	
כחטוח טשכ אביוצטא	Steals	4	at Missouri	
N				2-13-22
	Minutes	34	at Florida	2-11-22
	Stat	20-	-21 21-22 22-23 (areer
	Double Figure F	Pts -		
	Double Figure F	Rehs -	- 1 1 - 1 -	2 1
0	Double-Double	(CD5 -		-

Double Figure Rebs Double-Doubles	-	1	-	1
Double-Doubles	-	-	-	-
5 + Assists	-	-	-	-
5 + Blocks	-	-	-	-
5 + Steals	-	-	-	-
Led Team in Pts	-	-	-	-
Led Team in Reb	-	2	-	2
20 + Points	-	-	-	-
30+ Points	-	-	-	-

* Most Recent

NOTABLE

CAREER STATISTICS

				Field G	ioals	3-Poir	nt	F-Thr	ows		Rebo	ounds							Sco	ring
SEASON	TEAM	GP-GS	MIN/AVG	FG-FGA	FG%	3FG-3FGA	3FG%	FT-FTA	FT%	OFF	DEF	тот	AVG	PF-FO	Α	то	BLK	STL	PTS	AVG
2020-21	Ark	13-0	91/7.0	5-16	.313	4-10	.400	2-4	.500	2	12	14	1.1	10-0	7	9	1	1	16	1.2
2021-22	Ark	32-7	613/19.2	36-97	.371	16-50	.320	13-23	.565	41	78	119	3.7	83-2	30	31	11	28	101	3.2
2022-23	Ark	12-0	224/18.6	14-36	.389	5-21	.238	13-25	.520	15	29	44	3.7	23-0	9	9	1	11	46	3.8
тот	AL	57-7	928/16.3	55-149	.369	25-81	.309	28-52	.538	58	119	177	3.1	116-2	46	49	13	40	163	2.9

GAME NOTES

- → Glue girl on the team, known for being the player that holds everything together → Diving for a loose ball the way Rylee does is called a "Langerman"
- Registered five points and five rebounds off the bench against Arkansas State **→**

RAZORBACKS

- → Logged 10 points, five rebounds and four steals against Tulsa
 → Leads the bench with minutes logged per game, averaging 18.6 per game
 → Lit up Mizzou, going for a career-best 17 points off 5-for-6 shooting from 3-point off the bench last season

→ Started in four consecutive games during the middle of SEC play, ticking a career-high 34 minutes during that stretch at Florida \rightarrow Averaged 3.2 points and 3.7 rebounds across 19.2 minutes played per game last season

WHO IS RYLEE LANGERMAN?

- Majoring in biology **→**
- Easily a fan favorite for the work she has done in the community, serving as an inspiration →
- Has a twin brother named Ryan who played basketball and golf →
- **→** Chose Arkansas because of the atmosphere and culture
- Can play the guitar →
- Favorite place to eat in Fayetteville: Sassy's BBQ →

#11 LANGERMAN, Rylee

				Tot	al	3-Point	ers	Free th	nrows		Rebo	und	5							
Opponent	Date	GS	MIN	FG-FGA	РСТ	3FG-3FGA	РСТ	FT-FTA	PCT	OFF	DEF	тот	AVG	PF	Α	то	BLK	STL	PTS	AVG
at ArkPine Bluff	11/07/2022		22:50	1-1	1.000	0-0	.000	2-4	.500	4	2	6	6.0	3	0	2	0	4	4	4.0
Central Ark.	11/11/2022		24:26	3-5	.600	2-4	.500	1-3	.333	0	4	4	5.0	2	0	1	0	0	9	6.5
Tulsa	11/14/2022		22:35	2-7	.286	2-5	.400	4-6	.667	2	3	5	5.0	3	1	0	0	4	10	7.7
Kent St.	11/17/2022		19:11	2-5	.400	1-3	.333	0-0	.000	1	1	2	4.3	1	2	1	0	0	5	7.0
at Little Rock	11/20/2022		13:45	1-1	1.000	0-0	.000	1-2	.500	0	0	0	3.4	1	0	0	0	0	3	6.2
vs Northern Ariz.	11/24/2022		20:56	1-3	.333	0-1	.000	1-2	.500	0	2	2	3.2	1	1	1	0	0	3	5.7
vs Clemson	11/25/2022		18:49	1-1	1.000	0-0	.000	1-2	.500	0	0	0	2.7	4	0	0	0	0	3	5.3
vs Kansas St.	11/26/2022		11:39	0-0	.000	0-0	.000	0-0	.000	0	4	4	2.9	2	0	0	0	0	0	4.6
Troy	12/01/2022		15:55	0-2	.000	0-2	.000	1-2	.500	1	4	5	3.1	2	3	2	0	0	1	4.2
Oral Roberts	12/04/2022		16:32	1-4	.250	0-2	.000	1-2	.500	3	2	5	3.3	2	1	0	0	2	3	4.1
Lamar University	12/08/2022		18:13	0-2	.000	0-2	.000	0-0	.000	1	5	6	3.5	0	0	1	1	1	0	3.7
Arkansas St.	12/11/2022		18:56	2-5	.400	0-2	.000	1-2	.500	3	2	5	3.7	2	1	1	0	0	5	3.8
Totals		0	223:47	14-36	.389	5-21	.238	13-25	.520	15	29	44	3.7	23	9	9	1	11	46	3.8

Player Averages

Games Played	Minutes/ game	Points/ game	FG Pct	3FG Pct	FT Pct	Rebounds/ game	Assists/ game	Turnovers/ game	Assist/Turnover ratio	Steals/ game	Blocks/ game
12	18.6	3.8	38.9	23.8	52.0	3.7	0.8	0.8	1.0	0.9	0.1





G | Mustang, Okla. (Mustang HS) 20 Karley Johnson | Fr. | 5-9 |

JOHNSON BENCHMARK STATS

S	Points FG Made	1N/A	at Little Rock	11-20-22
HIGHS	FG Att.	A	vs. Oral Roberts	12-1-22
Ĕ	3FG Made	N/A		
	3FG Att.	N/A		
SEASON	FT Made	1	at Little Rock	11-20-22
Š.	FT Att.	1	at Little Rock	11-20-22
	Off. Reb.	1	vs. Troy	12-1-22
⁵	Def. Reb.	1	vs. Kent State	11-17-22
m	Rebounds	1	vs. Troy	12-1-22*
2022-23	Assists	1	at Little Rock	11-20-22
Ň	Blocks	N/A		
N	Steals	1	at Little Rock	11-20-22*
Ň	Minutes	6	vs. Troy	12-1-22*
1.1				
	Points	1	at Little Rock	11-20-22
	FG Made	N/A		
S	FG Att.	1	vs. Oral Roberts	12-4-22
	3FG Made	N/A		
6	3FG Att.	N/A		
HIGHS	FT Made	1	at Little Rock	11-20-22
2	FT Att.	1	at Little Rock	11-20-22
iii.	Off. Reb.	1	vs. Troy	12-1-22
	Def. Reb.	1	vs. Kent State	
2	Rebounds	1	vs. Troy	12-1-22*
CAR	Assists	1	at Little Rock	11-20-22
U	Blocks	N/A		

vs. Troy

at Little Rock

GAME NOTES

- Scored first collegiate point at Little Rock where she had a free throw in six minutes played → Has appeared in six of 12 games as a true freshman Lone member of the fall 2021 signing class Recognized as a 2022 McDonald's All-American nominee **→**
- \rightarrow
- →
- Tabbed a four-time Oklahoman's Super 5 Honorable Mention choice →
- → As a senior at Mustang, averaged 12.3 points, 4.3 rebounds and 3.1 assists per game → Only needed two years to eclipse 1,000 points, doing so as a sophomore

WHO IS KARLEY JOHNSON?

- \rightarrow One of eight children
- → Hidden talent: can juggle
- Favorite TV show: Criminal Minds →
- →
- Pregame ritual: puts everything on left to right Has English bulldogs named Roxie and Gus and a cat named Toast →

#20 JOHNSON, Karley

				Tota	al	3-Point	ers	Free th	rows		Rebou	inds	5							
Opponent	Date	GS	MIN	FG-FGA	PCT	3FG-3FGA	PCT	FT-FTA	РСТ	OFF	DEF 1	ΌТ	AVG	PF	Α	то	BLK	STL	PTS	AVG
Central Ark.	11/11/2022		02:37	0-0	.000	0-0	.000	0-0	.000	0	0	0	0.0	0	0	0	0	1	0	0.0
Kent St.	11/17/2022		02:33	0-0	.000	0-0	.000	0-0	.000	0	1	1	0.5	0	0	0	0	0	0	0.0
at Little Rock	11/20/2022		06:19	0-0	.000	0-0	.000	1-2	.500	0	0	0	0.3	0	1	0	0	1	1	0.3
vs Kansas St.	11/26/2022		00:47	0-0	.000	0-0	.000	0-0	.000	0	0	0	0.3	0	0	0	0	0	0	0.3
Troy	12/01/2022		05:38	0-0	.000	0-0	.000	0-0	.000	1	0	1	0.4	0	0	0	0	0	0	0.2
Oral Roberts	12/04/2022		02:43	0-1	.000	0-0	.000	0-0	.000	0	0	0	0.3	0	0	0	0	0	0	0.2
Totals		0	20:37	0-1	.000	0-0	.000	1-2	.500	1	1	2	0.3	0	1	0	0	2	1	0.2

Player Averages

11-20-22*

12-1-22*

Games Played	Minutes/ game	Points/ game	FG Pct	3FG Pct	FT Pct	Rebounds/ game	Assists/ game	Turnovers/ game	Assist/Turnover ratio	Steals/ game	Blocks/ game
6	3.4	0.2	0.0	0.0	50.0	0.3	0.2	0.0	1.0	0.3	0.0

Steals Minutes

N⁄A

Stat	22-23	Career
Double Figure Pts	-	-
Double Figure Pts Double Figure Rebs Double–Doubles	-	-
Double-Doubles	-	-
5 + Assists	-	-
5 + Blocks	-	-
5 + Steals	-	-
Led Team in Pts	-	-
Led Team in Reb	-	-
20 + Points	-	-
30+ Points	-	-

				Field G	ioals	3-Point		F-Throws		I	Rebo	unds	5			Scoring				
SEASON	TEAM	GP-GS	MIN/AVG	FG-FGA	FG%	3FG-3FGA	3FG%	FT-FTA	FT%	OFF	DEF	тот	AVG	PF-FO	A	то	BLK	STL	PTS	AVG
2022-23	Ark	6-0	21/3.4	0-1	.000	0-0	.000	1-2	.500	1	1	2	0.3	0-0	1	0	0	2	1	0.2
TOTA	AL	6-0	21/3.4	0-1	.000	0-0	.000	1-2	.500	1	1	2	0.3	0-0	1	0	0	2	1	0.2





AZORBACH

21 Loren Lindsey | Fr. | 5-11 | G | Fayetteville, Ark. (Fayetteville HS)

LINDSEY BENCHMARK STATS

	Deinte	N/A		
5	Points	10/11		
Ť	FG Made	N/A		
D	FG Att.	N/A		
HIGHS	3FG Made	N/A		
	3FG Att.	N/A		
ō	FT Made	N/A		
N	FT Att.	N/A		
SEASON	Off. Reb.	N/A		
S	Def. Reb.	N/A		
m	Rebounds	N/A		
Ň	Assists	N/A		
Ň	Blocks	N/A		
N	Steals	N/A		
2022-23	Minutes	5	at Little Rock	11-20-22

Points	N/A		
FG Made	N/A		
FG Att.	N/A		
3FG Made	N/A		
3FG Att.	N/A		
FT Made	N⁄A		
FT Att.	N/A		
Off. Reb.	N/A		
Def. Reb.	N/A		
Rebounds	N/A		
Assists	N/A		
Blocks	N/A		
Steals	N/A		
Minutes	5	at Little Rock	11-20-22

GAME NOTES

- → Played season-high five minutes at Little Rock
 → Made first collegiate appearance versus UCA and has appeared in five games this season
- One of two freshmen on the team →
- Talented player out of Fayetteville High School, coming to Arkansas as a walk-on **→**
- Tabbed to All-Conference 6A West All-Defensive Team **→**
- → Northwest Arkansas Democrat Gazette Player of the Week (Feb. 2, 2022)

WHO IS LOREN LINDSEY?

- → Finance major
- \rightarrow Grew up in Northwest Arkansas so it was always a dream to play for the Razorbacks, especially with
- her grandad, dad, uncle and cousins all playing football here
- Favorite pair of shoes she owns is her Jordans **→**
- Favorite food is hibachi and best restaurant in Fayetteville is Kobe **→**
- → Favorite movie: Hoosiers

#21 LINDSEY, Loren

				Tota	al	3-Pointe	ers	Free th	rows	I	Rebo	und	5							
Opponent	Date	GS	MIN	FG-FGA	PCT	3FG-3FGA	PCT	FT-FTA	PCT	OFF	DEF	гот	AVG	PF	Α	то	BLK	STL	PTS	AVG
Central Ark.	11/11/2022		01:11	0-0	.000	0-0	.000	0-0	.000	0	0	0	0.0	0	0	0	0	0	0	0.0
at Little Rock	11/20/2022		04:56	0-0	.000	0-0	.000	0-0	.000	0	0	0	0.0	0	0	0	0	0	0	0.0
vs Kansas St.	11/26/2022		00:47	0-0	.000	0-0	.000	0-0	.000	0	0	0	0.0	0	0	0	0	0	0	0.0
Troy	12/01/2022		02:13	0-0	.000	0-0	.000	0-0	.000	0	0	0	0.0	0	0	0	0	0	0	0.0
Oral Roberts	12/04/2022		02:06	0-0	.000	0-0	.000	0-0	.000	0	0	0	0.0	0	0	0	0	0	0	0.0
Totals		0	11:13	0-0	.000	0-0	.000	0-0	.000	0	0	0	0.0	0	0	0	0	0	0	0.0

Player Averages

Games	Minutes/	Points/	FG	3FG	FT	Rebounds/	Assists/	Turnovers/	Assist/Turnover	Steals/	Blocks/
Played	game	game	Pct	Pct	Pct	game	game	game	ratio	game	game
5	2.2	0.0	0.0	0.0	0.0	0.0	0.0	0.0	0.0	0.0	

2021-22 SEC HIGHS

CAREER HIGHS

N/A

NOTABLES

Stat	22-23	Career
Double Figure Pts	-	-
Double Figure Rebs	-	-
Double-Doubles	-	-
5 + Assists	-	-
5 + Blocks	-	-
5 + Steals	-	-
Led Team in Pts	-	-
Led Team in Reb	-	-
20 + Points	-	-
30+ Points	-	-

			Field G	ioals	3-Point		F-Throws		F	Rebou	unds			Scoring			
SEASON TEA	M GP-GS	MIN/AVG	FG-FGA	FG%	3FG-3FGA	3FG%	FT-FTA	FT%	OFF	DEF 1	FOT AVG	PF-FO	A 1	O BL	K STL	PTS	AVG
2022-23 Ark	5-0	11/2.2	0-0	.000	0-0	.000	0-0	.000	0	0	0 0.0	0-0	0	0 () 0	0	0.0
TOTAL	5-0	11/2.2	0-0	.000	0-0	.000	0-0	.000	0	0	0.0	0-0	0	0 () 0	0	0.0





2 Avery Hughes | Sr. | 5-7 | G | Bentonville, Ark. (Bentonville HS)

HUGHES BENCHMARK STATS

	Points	4	VS.	Trov		12	2-1-22
$\boldsymbol{\omega}$	FG Made	1	VS	Trov		12	2-1-22
.	FG Att.	2	VS	Kent	State	11-	-17-22
H	3FG Made	N/A		mann	otute		
	3FG Att.	N/A					
2	FT Made			Trov		12	-1-22*
8	FT Att.	2					-4-22*
				UIdi	Roberts	12	-4-22
•	Off. Reb.	N/A					
S	Def. Reb.	N/A					
(M)	Rebounds				01.1		17.00
P	Assists	1		Kent	State	11-	-17-22
022-23 SEASON HIGH	Blocks	N/A					
R	Steals	N/A					
2	Minutes	5	at	ittle	Rock	11-	-20-22
	Detete	_				10	21 20*
	Points					12-4	21-20*
	FG Made	2					21-20*
CAREER HIGHS	FG Att.		VS.			12-	11-19
1	3FG Made		VS.			12-2	21-20*
6	3FG Att.		VS.	Tulsa		12-	11-19
	FT Made	2	VS.				-1-22*
~	FT Att.	2	VS.	Oral I	Roberts	12-	-4-22*
14	Off. Reb.	N/A					
	Def. Reb.	1	VS.	Kentu	icky	2-2	20-22*
~	Rebounds	1	VS.	Kentu	JCKV	2-2	20-22*
	Assists	2					21-20*
3	Blocks	N/A					
	Steals		VS.	ULM		12-	-3-20*
	Minutes					12-2	21-20*
				0/11 0			
	Points	3	vs	Alaba	ima	2-	28-21
ທ	FG Made	1	at (cc	2-	16-20
	FG Att.		VS.				27-22*
6	3FG Made	_		200		í	
	3FG Att.		VS.	1 5 1 1		1_1	27-22*
	FT Made	3					28-21
9	FT Att.						28-21
	Off. Reb.	N/A		Alduc	iiiid	2-	20-21
				V a m k		2	20.22
N	Def. Reb.	+	VS.	Kentt	іску		20-22
Ņ	Rebounds	1		Kenti	ІСКУ		20-22
2021-22 SEC HIGHS	Assists						
N	Blocks	N/A					
	Steals	N/A					
N.	Minutes	4	at \	/ande	rbilt	1-	19-20
	Stat	1	0_20 2	0_21	21_22 2	02_00	Caroor
	<u>Stat</u> Double Figure Pt		<u>7-20 2</u>	-	21-22 2	. <u>2-23</u> -	
	Double Figure Re		_	_	_	_	_
10	Double-Doubles	n2	_	_	_	_	_
H			_	_	_	_	_
	5 + Assists		-	-	-	-	-
-	5 + Blocks		-	-	-	-	-
4	5 + Steals		-	-	-	-	-
F	Led Team in Pts		-	-	-	-	-
0	Led Team in Reb		-	-	-	-	-
2	20 + Points		-	-	-	-	-
	30+ Points		-	-	-	-	-
	* Most Rocon	t					

* Most Recent

CAREER STATISTICS

				Field G	ioals	3-Poir	nt	F-Th	ows		Rebo	und	5						Sco	ring
SEASON	TEAM	GP-GS	MIN/AVG	FG-FGA	FG%	3FG-3FGA	3FG%	FT-FTA	FT%	OFF	DEF	тот	AVG	PF-FO	Α	то	BLK	STL	PTS	AVG
2019-20	Ark	14-0	50/3.6	8-16	.500	3-9	.333	1-1	1.000	0	0	0	0.0	8-0	2	8	0	0	20	1.4
2020-21	Ark	7-0	45/6.4	3-7	.429	3-6	.500	3-3	1.000	0	2	2	0.3	2-0	5	3	0	2	12	1.7
2021-22	Ark	14-0	38/2.7	0-4	.000	0-2	.000	1-2	.500	0	2	2	0.1	3-0	2	2	0	1	1	0.1
2022-23	Ark	5-0	16/3.3	1-4	.250	0-0	.000	5-6	.833	0	0	0	0.0	3-0	1	2	0	0	7	1.4
тот/	4L	40-0	150/3.7	12-31	.387	6-17	.353	10-12	.833	0	4	4	0.1	16-0	10	15	0	3	40	1.0

GAME NOTES

- → Tallied four points in three minutes against Troy
- \rightarrow Has seven points in five game appearances this year
- → Former walk-on who earned a scholarship prior to the 2021-22 season → Appeared in 14 games last season
- → Dropped a career-best six points on UAPB, hitting two threes in 2020-21
- → Finished her career as Bentonville's second leading scorer and set single game records for points (34) and free throws (20-for-22)

ZORBACKS - -

→ Honors include All-Arkansas Second-Team, All-Northwest Arkansas First-Team, Gatorade Player of the Week, two KURM Dream Team selections and team captain honors as a senior

WHO IS AVERY HUGHES?

→ Nursing major

- → Her proudest accomplishment is earning a scholarship as a walk-on
- → Mother played basketball at Arkansas State
- → Ran track and was a two-time state champion
- → Calls the Arkansas faithful the best fans in the world

→ Loves playing for Coach Neighbors because he lets the team make decisions for themselves, which helps her grow into the person she wants to be

#22 HUGHES, Avery

				Tot	al	3-Point	ers	Free t	hrows		Rebo	und	5							
Opponent	Date	GS	MIN	FG-FGA	PCT	3FG-3FGA	PCT	FT-FTA	PCT	OFF	DEF	тот	AVG	PF	Α	то	BLK	STL F	PTS	AVG
Kent St.	11/17/2022		03:17	0-2	.000	0-0	.000	0-0	.000	0	0	0	0.0	0	1	1	0	0	0	0.0
at Little Rock	11/20/2022		05:04	0-1	.000	0-0	.000	2-2	1.000	0	0	0	0.0	2	0	0	0	0	2	1.0
vs Kansas St.	11/26/2022		00:47	0-0	.000	0-0	.000	0-0	.000	0	0	0	0.0	1	0	0	0	0	0	0.7
Troy	12/01/2022		03:22	1-1	1.000	0-0	.000	2-2	1.000	0	0	0	0.0	0	0	0	0	0	4	1.5
Oral Roberts	12/04/2022		03:52	0-0	.000	0-0	.000	1-2	.500	0	0	0	0.0	0	0	1	0	0	1	1.4
Totals		0	16:22	1-4	.250	0-0	.000	5-6	.833	0	0	0	0.0	3	1	2	0	0	7	1.4

Player Averages

Games Played	Minutes/ game	Points/ game	FG Pct	3FG Pct	FT Pct	Rebounds/ game	Assists/ game	Turnovers/ game	Assist/Turnover ratio	Steals/ game	Blocks/ game
5	3.3	1.4	25.0	0.0	83.3	0.0	0.2	0.4	0.5	0.0	0.0



ONE

2022-23 SEASON HIGHS

CAREER HIGHS

2021-22 SEC HIGHS

NOTABLES



Fort Smith, Ark. (Northside HS) 24 Jersey Wolfenbarger | So. 6-5 G/F

WOLFENBARGER BENCHMARK STATS

WOLFEN	JAKO		
Points	15		12-11-22
FG Made	4	vs. A-State	12-11-22*
FG Att.	9	vs. Lamar	12-8-22
3FG Made	3	vs. Troy	12-1-22
3FG Att.	5	vs. Trov	12-1-22
FT Made	5	vs. A-State	12-11-22*
FT Att.	6	vs. A-State	12-11-22
Off. Reb.	4	at UAPB	11-7-22
Def. Reb.	9	vs. Oral Roberts	12-4-22
Rebounds	12	vs. Oral Roberts	12-4-22
Assists	1	vs. Oral Roberts	12-4-22*
Blocks	4	vs. Oral Roberts	12-4-22
Steals	2	vs. Lamar	12-8-22
Minutes	36	vs. A–State	12-11-22
Minutes		V3. A State	
Points	16	vs. UCA	12-18-21*
FG Made	7	vs. UCA	12-18-21
FG Att.	14	vs. #25 Georgia	
3FG Made	3	vs. Trov	
3FG Att.	11	at #7 Tennessee	
FT Made	5		
FT Att.	6		12-11-22*
Off. Reb.	4	at UAPB	11-7-22*
Def. Reb.	9	vs. Oral Roberts	12-4-22
Rebounds	12	vs. Oral Roberts	12-4-22
Assists	4	vs. #12 LSU	1-27-22
Blocks	4	vs. Oral Roberts	12-4-22
Steals	3	vs. Missouri	3-3-22*
Minutes	36	vs. A-State	12-11-21
Minutes		VS. A State	
Points	13	at Miss. State	2-27-22
FG Made	6	at Miss. State	2-27-22*
FG Att.	14	vs. #25 Georgia	2-24-22
3FG Made	3	at #7 Tennessee	1-31-22*
3FG Att.	11	at #7 Tennessee	1-31-22
FT Made	3	vs. Missouri	3-3-22*
FT Att.	6	at Florida	2-17-22
Off. Reb.	3	at Texas A&M	2-3-22
Def. Reb.	8	at Missouri	2-13-22
Rebounds	11	at Missouri	2-13-22
Assists	4	vs. #12 LSU	1-27-22
Blocks	3	vs. #1 SC	3-4-22
Steals	3	vs. Missouri	3-3-22*
	30	at Missouri	2-13-22
Minutes			

Stat	21-22	22-23	Career
Double Figure Pts	12	2	14
Double Figure Rebs	2	1	3
Double Figure Pts Double Figure Rebs Double-Doubles	2	-	2
5 + Assists	-	-	-
5 + Blocks	-	-	-
5 + Steals	-	-	-
Led Team in Pts	-	-	-
Led Team in Reb	4	-	4
20 + Points	-	-	-
30+ Points	-	-	-

* Most Recent

CAREER STATISTICS

				Field G	oals	3-Poir	nt	F-Thr	ows		Rebo	ounds							Sco	ring
SEASON	TEAM	GP-GS	MIN/AVG	FG-FGA	FG%	3FG-3FGA	3FG%	FT-FTA	FT%	OFF	DEF	тот	AVG	PF-FO	Α	то	BLK	STL	PTS	AVG
2021-22	Ark	30-23	666/22.2	87-215	.405	17-70	.243	34-71	.479	37	93	130	4.3	76-2	32	37	27	21	225	7.5
2022-23	Ark	12-3	240/20.0	22-65	.338	7-27	.259	16-25	.640	18	38	56	4.7	16-0	3	8	10	5	67	5.6
тот	AL	42-26	907/21.6	109-280	.389	24-97	.247	50-96	.521	55	131	186	4.4	92-2	35	45	37	26	292	7.0

GAME NOTES

- Playing back at her normal position this season after playing post all year as a freshman Coming off her third consecutive start this season, logging a season-high 15 points with six re-**→** bounds and a block across a career-high 36 minutes played
- In the last four games, has averaged 9.8 points, 6.8 rebounds and 2.5 blocks per game →
- **→** Tabbed to the SEC All-Freshman team
- **→**
- **→**
- Registered back-to-back double-doubles (at Missouri, 12p-11r and at Texas A&M, 12p-10r) Averaged 7.5 points, 4.3 rebounds, 1.1 assists and 0.9 blocks per game in her first season No. 7 overall recruit and No. 1 wing player in the ESPN HoopGurlz 2021 recruiting rankings at the **→** time of her signing and a consensus five-star player out of Northside High School
- Arkansas' first McDonald's All-American signee since 2016 →
- **→** One of five finalists for the Jersey Mike's Naismith High School Player of the Year Award
- Arkansas' Gatorade Player of the year in 2020 and 2021 **→**

WHO IS JERSEY WOLFENBARGER?

- Started playing when she was 5 at a local rec team in Missouri and her parents coached her
- Most proud accomplishments in basketball are playing for Team USA at the Fiba World Championship and being a Razorback
- → Her favorite thing about last season was Coach Todd saying his favorite thing about freshmen is they become sophomores
- Chose Arkansas because of the genuine coaching staff and to play for one of the best fanbases in the SEC
- Loves all thing natural like hiking, swimming and anything outdoors →

#24 WOLFENBARGER, Jersey

				Tota	al	3-Point	ers	Free t	hrows	1	Rebo	unds	5							
Opponent	Date	GS	MIN	FG-FGA	РСТ	3FG-3FGA	РСТ	FT-FTA	РСТ	OFF	DEF	тот	AVG	PF	Α	то	BLK	STL	PTS	AVG
at ArkPine Bluff	11/07/2022		20:37	2-7	.286	0-0	.000	3-4	.750	4	3	7	7.0	1	0	2	0	1	7	7.0
Central Ark.	11/11/2022		20:20	2-6	.333	1-3	.333	0-1	.000	0	1	1	4.0	2	0	0	0	0	5	6.0
Tulsa	11/14/2022		10:31	1-3	.333	0-2	.000	0-0	.000	0	0	0	2.7	2	0	0	0	0	2	4.7
Kent St.	11/17/2022		18:13	2-6	.333	0-2	.000	0-0	.000	1	5	6	3.5	1	0	0	0	1	4	4.5
at Little Rock	11/20/2022		17:05	2-6	.333	1-2	.500	1-2	.500	1	4	5	3.8	1	1	0	0	0	6	4.8
vs Northern Ariz.	11/24/2022		10:44	1-4	.250	0-2	.000	0-1	.000	1	3	4	3.8	1	0	0	0	0	2	4.3
vs Clemson	11/25/2022		10:51	0-2	.000	0-2	.000	1-2	.500	1	3	4	3.9	1	1	2	0	0	1	3.9
vs Kansas St.	11/26/2022		10:33	0-2	.000	0-1	.000	1-2	.500	0	2	2	3.6	2	0	0	0	0	1	3.5
Troy	12/01/2022		20:46	4-7	.571	3-5	.600	0-2	.000	2	1	3	3.6	1	0	0	2	1	11	4.3
Oral Roberts	12/04/2022	*	32:30	2-5	.400	0-2	.000	5-5	1.000	3	9	12	4.4	1	1	2	4	0	9	4.8
Lamar University	12/08/2022	*	32:20	2-9	.222	0-3	.000	0-0	.000	3	3	6	4.5	1	0	1	3	2	4	4.7
Arkansas St.	12/11/2022	*	35:49	4-8	.500	2-3	.667	5-6	.833	2	4	6	4.7	2	0	1	1	0	15	5.6
Totals		3	240:18	22-65	.338	7-27	.259	16-25	.640	18	38	56	4.7	16	3	8	10	5	67	5.6

Player Averages

- 5	iuyei z	weruges										
	Games Played	Minutes/ game	Points/ game	FG Pct	3FG Pct	FT Pct	Rebounds/ game	Assists/ game	Turnovers/ game	Assist/Turnover ratio	Steals/ game	Blocks/ game
	12	20.0	5.6	33.8	25.9	64.0	4.7	0.3	0.7	0.4	0.4	0.8





3 Maryam Dauda | R-Fr. | 6-4 | F | Bentonville, Ark. (Bentonville HS)

DAUDA BENCHMARK STATS

Points	11	vs. A-State	12-11-22
FG Made	5	vs. Oral Roberts	12-4-22
FG Att.	11	vs. Oral Roberts	12-4-22
3FG Made	1	vs. #25 K-State	11-26-22*
3FG Att.	3	vs. Oral Roberts	12-4-22
FT Made	3	vs. A-State	12-11-22
FT Att.	4	vs. A-State	12-11-22*
Off. Reb.	6	vs. A-State	12-11-22
Def. Reb.	7	vs. Troy	12-1-22
Rebounds	8	vs. A-State	12-11-22*
Assists	2	at Little Rock	11-20-22
Blocks	2	vs. Oral Roberts	12-4-22
Steals	2	vs. Lamar	12-8-22
Minutes	22	vs. A-State	12-11-22*

2021-22 SEASON HIGHS

CAREER HIGHS

2021-22 SEC HIGHS

NOTABLES

N⁄A

11	vs. A-State	12-11-22
5	vs. Oral Roberts	12-4-22
11	vs. Oral Roberts	12-4-22
1	vs. #25 K–State	11-26-22*
3	vs. Oral Roberts	12-4-22
3	vs. A-State	12-11-22
4	vs. A-State	12-11-22*
6	vs. A-State	12-11-22
7	vs. Troy	12-1-22
8	vs. A-State	12-11-22*
2	at Little Rock	11-20-22
2	vs. Oral Roberts	12-4-22
2	vs. Lamar	12-8-22
22	vs. A-State	12-11-22*
	5 11 1 3 4 6 7 8 2 2 2 2	5vs. Oral Roberts11vs. Oral Roberts1vs. Ural Roberts3vs. Oral Roberts3vs. A-State4vs. A-State6vs. A-State7vs. Troy8vs. A-State2at Little Rock2vs. Iamar

GAME NOTES

- Coming off a career-high 11 points and eight rebounds off the bench against Arkansas State **→**
- Has registered three double digit scoring games and has had five games with 5+ rebounds **→**
- Earned 10 points, five rebounds and a block and steal versus UCA \rightarrow
- **→**
- Sat out during the 2021–22 season, recovering from ACL injury The 13th ranked player and top ranked post player in the ESPN HoopGurlz 2021 recruiting rankings **→** at the time of her signing
- Consensus five star recruit out of Bentonville High School →
- McDonald's All-American in 2021 **→**
- **→** Naismith High School Player of the Year Semifinalist following her senior season
- Four-time All-Conference selection and three-time All-State selection **→**

WHO IS MARYAM DAUDA?

- Majoring in international business →
- → Born in Nigeria and moved to the U.S. when she was 12
- Father played professional basketball in Belgium \rightarrow
- Favorite pair of shoes: Air Jordan 11 'Cool Grey' →
- Favorite TV show: Gilmore Girls \rightarrow

#30 DAUDA, Maryam

				Tot	al	3-Point	ers	Free th	rows		Rebo	unds	5							
Opponent	Date	GS	MIN	FG-FGA	PCT	3FG-3FGA	PCT	FT-FTA	PCT	OFF	DEF	тот	AVG	PF	Α	то	BLK	STL	PTS	AVG
at ArkPine Bluff	11/07/2022		14:30	1-3	.333	0-0	.000	2-4	.500	2	1	3	3.0	4	1	1	1	1	4	4.0
Central Ark.	11/11/2022		17:06	4-6	.667	0-0	.000	2-3	.667	3	2	5	4.0	3	0	2	1	1	10	7.0
Tulsa	11/14/2022		09:28	1-2	.500	1-2	.500	0-0	.000	2	1	3	3.7	1	0	2	0	0	3	5.7
Kent St.	11/17/2022		18:58	2-5	.400	0-0	.000	2-4	.500	2	3	5	4.0	3	1	2	0	0	6	5.8
at Little Rock	11/20/2022		14:55	3-5	.600	1-1	1.000	0-0	.000	1	3	4	4.0	4	2	2	1	1	7	6.0
vs Northern Ariz.	11/24/2022		16:23	2-3	.667	0-1	.000	1-2	.500	2	2	4	4.0	1	1	2	3	0	5	5.8
vs Clemson	11/25/2022		14:27	0-2	.000	0-0	.000	0-0	.000	2	1	3	3.9	0	0	0	0	0	0	5.0
vs Kansas St.	11/26/2022		11:16	1-2	.500	1-1	1.000	2-2	1.000	2	2	4	3.9	2	0	2	0	0	5	5.0
Troy	12/01/2022		20:50	0-6	.000	0-1	.000	0-0	.000	0	7	7	4.2	4	0	1	0	0	0	4.4
Oral Roberts	12/04/2022		22:08	5-11	.455	0-3	.000	0-0	.000	3	5	8	4.6	3	1	0	2	0	10	5.0
Lamar University	12/08/2022		06:09	1-1	1.000	0-0	.000	0-0	.000	0	0	0	4.2	1	0	2	0	2	2	4.7
Arkansas St.	12/11/2022		21:35	4-10	.400	0-0	.000	3-4	.750	6	2	8	4.5	1	1	2	0	1	11	5.3
Totals		0	187:46	24-56	.429	3-9	.333	12-19	.632	25	29	54	4.5	27	7	18	8	6	63	5.3

Player Averages

Game Playe	Points/ game	FG Pct	3FG Pct	FT Pct	Rebounds/ game	Assists/ game	Turnovers/ game	Assist/Turnover ratio	Steals/ game	Blocks/ game
1	5.3	42.9	33.3	63.2	4.5	0.6	1.5	0.4	0.5	0.7

	Stat	21-22	22-23	Career
	Double Figure Pts	-	3	3
	Double Figure Rebs Double-Doubles	-	-	-
	Double-Doubles	-	-	-
	5 + Assists	-	-	-
	5 + Blocks	-	-	-
	5 + Steals	-	-	-
	Led Team in Pts	-	-	-
	Led Team in Reb	-	-	-
1	20 + Points	-	-	-
	30+ Points	-	-	-

				Field G	oals	3-Poir	nt	F-Thr	ows	I	Rebour	nds						Sco	ring
SEASON	TEAM	GP-GS	MIN/AVG	FG-FGA	FG%	3FG-3FGA	3FG%	FT-FTA	FT%	OFF	DEF TO)T AVG	PF-FO	Α.	то	BLK	STL	PTS	AVG
2022-23	Ark	12-0	188/15.6	24-56	.429	3-9	.333	12-19	.632	25	29 5	64 4.5	27-0	7	18	8	6	63	5.3
тот	AL	12-0	188/15.6	24-56	.429	3-9	.333	12-19	.632	25	29 5	4 4.5	27-0	7	18	8	6	63	5.3



2022-23 SEASON HIGHS

CAREER HIGHS

2021-22 SEC HIGHS

NOTABLES

#SIDEBYSIDE



34 Chrissy Carr | R-Sr. | 6-1 | G | Eden Prairie, Minn. (Manhattan [Kan.]) | Syracuse

CARR BENCHMARK STATS

Points	22	at Little Rock	11-20-22
FG Made	7	vs. #25 K-State	11-26-22*
FG Att.	17	vs. Oral Roberts	12-4-22
3FG Made	5	vs. #25 K-State	11-26-22
3FG Att.	12	vs. Oral Roberts	12-4-22
FT Made	6	vs. Lamar	12-8-22
FT Att.	8	vs. Lamar	12-8-22
Off. Reb.	3	vs. NAU	11-24-22
Def. Reb.	8	vs. UCA	11-11-22
Rebounds	8	vs. UCA	11-11-22
Assists	1	vs. Oral Roberts	12-4-22*
Blocks	1	vs. Tulsa	11-14-22
Steals	1	vs. A-State	12-11-22*
Minutes	36	vs. Lamar	12-8-22

Points	31	vs. TCU^	3-1-21
FG Made	9	at Kansas^	1-23-21
FG Att.	20	at West Virginia^	3-3-21*
3FG Made	5	vs. Clemson	11-25-22*
3FG Att.	13	at TCU^	2-2-20
FT Made	11	vs. TCU^	3-1-21
FT Att.	12	vs. TCU^	3-1-21
Off. Reb.	4	at Kansas^	1-23-21
Def. Reb.	10	vs. Texas Tech^	2-24-21
Rebounds	15	vs. Morgan St.#	11-17-21
Assists	5	vs. Iowa State^	1-28-21
Blocks	3	vs. Louisville#	2-6-22*
Steals	4	vs. Morgan St.#	11-17-21*
Minutes	43	vs. UTRGV^	12-28-19
^ at Kansas S	tate	# at Svracuse	

N/A

GAME NOTES

- → Coming off sixth straight double-digit scoring game with 10 against Arkansas State
- Tabbed to Paradise Jam Reef All-Tournament Team, averaging 14.7 points and 5.0 rebounds per game **→**
- **→** Delivered 19 points off matching a career-high five triples vs. Clemson and led the K-State game with 18 points against her former team
- Logged season-high 22 points off 4-of-6 shooting from beyond the arc at Little Rock -
- No. 2 in the SEC in 3-pointers per game (2.5) and 3-point percentage (.330) Across five seasons, has started in 125 of 127 career games **→**
- \rightarrow
- **→** Was third on the team in scoring at Syracuse (11.7 PPG)

→ Her best season came in her junior year at Kansas State, averaging 15.2 points, 4.9 rebounds and 1.8 assists per game

→ Career-high of 31 points against TCU (3-1-21) marked one of 14 games she has launched 20+ points

WHO IS CHRISSY CARR?

- Wears #34 because it's #43 flipped and it was her dad's (Chris Carr) number in the NBA **→**
- Comes from a basketball family, as her father, Chris, played six seasons in the NBA and lost to Kobe **→** Bryant in the 1997 dunk contest, and her brother, Cameron, just signed to play basketball at Tennessee
- If she feels like she isn't playing well, she'll change her hair at halftime \rightarrow
- **→** Chose Arkansas for family atmosphere and coaches and loved Fayetteville
- Favorite pair of shoes: Nike Dunks **→**
- Favorite TV show: How to Get Away with Murder **→**

#34 CARR, Chrissy

						3-Pointe	ers	Free th	irows		Rebo	und	5							
Opponent	Date	GS	MIN	Tota FG-FGA		3FG-3FGA		FT-FTA	РСТ					PF	A	то	BLK	STL	PTS	AVG
at ArkPine Bluff	11/07/2022	*	19:49	3-8	.375	2-5	.400	2-2	1.000	2	1	3	3.0	0	0	0	0	0	10	10.0
Central Ark.	11/11/2022	*	25:25	2-8	.250	2-6	.333	2-2	1.000	0	8	8	5.5	1	0	3	0	1	8	9.0
Tulsa	11/14/2022	*	22:32	1-9	.111	1-8	.125	0-0	.000	2	4	6	5.7	0	0	2	1	0	3	7.0
Kent St.	11/17/2022	*	25:55	4-7	.571	2-4	.500	2-2	1.000	0	4	4	5.3	2	1	0	0	0	12	8.3
at Little Rock	11/20/2022	*	23:57	7-10	.700	4-6	.667	4-4	1.000	1	1	2	4.6	2	0	2	0	0	22	11.0
vs Northern Ariz.	11/24/2022	*	25:46	2-8	.250	0-4	.000	3-4	.750	3	4	7	5.0	3	0	2	0	0	7	10.3
vs Clemson	11/25/2022	*	30:43	6-13	.462	5-10	.500	2-2	1.000	1	3	4	4.9	3	1	1	0	1	19	11.6
vs Kansas St.	11/26/2022	*	29:54	7-12	.583	3-8	.375	1-2	.500	0	4	4	4.8	0	0	0	0	0	18	12.4
Troy	12/01/2022	*	25:43	5-14	.357	2-9	.222	2-2	1.000	1	2	3	4.6	2	0	0	0	1	14	12.6
Oral Roberts	12/04/2022	*	35:04	6-17	.353	3-12	.250	0-0	.000	1	4	5	4.6	2	1	2	0	0	15	12.8
Lamar University	12/08/2022	*	35:42	4-9	.444	4-9	.444	6-8	.750	1	1	2	4.4	2	0	1	0	0	18	13.3
Arkansas St.	12/11/2022	*	28:20	3-14	.214	2-10	.200	2-2	1.000	0	6	6	4.5	2	0	0	0	1	10	13.0
Totals		12	328:49	50-129	.388	30-91	.330	26-30	.867	12	42	54	4.5	19	3	13	1	4	156	13.0

Player Averages

Games Played	Minutes/ game	Points/ game	FG Pct	3FG Pct	FT Pct	Rebounds/ game	Assists/ game	Turnovers/ game	Assist/Turnover ratio	Steals/ game	Blocks/ game
12	27.4	13.0	38.8	33.0	86.7	4.5	0.3	1.1	0.2	0.3	0.1

Stat		19-20	20-21	21-22	22-23	Career
Double Figure Pts	13	13	20	18	9	73
Double Figure Rebs	-	-	2	1	-	3
Double Figure Pts Double Figure Rebs Double–Doubles	-	-	2	1	-	3
5 + Assists	-	-	3	-	-	3
5 + Blocks	-	-	_	-	-	_
5 + Steals	-	-	-	-	-	-
Led Team in Pts	3	5	9	9	3	29
Led Team in Reb	2	_	6	4	1	13
20 + Points	4	4	5	-	1	14
30+ Points	-	-	1	-	-	1

* Most Recent

				Field Go	als	3-Poir	nt	F-Thro	ws		Rebo	unds							Scor	ring
SEASON	TEAM	GP-GS	MIN/AVG	FG-FGA	FG%	3FG-3FGA	3FG%	FT-FTA	FT%	OFF	DEF	тот	AVG	PF-FO	Α	то	BLK	STL	PTS	AVG
2018-19	KState	33-31	967/29.3	109-339	.322	56-194	.289	51-71	.718	22	69	91	2.8	81-1	24	68	14	30	325	9.8
2019-20	KState	29-29	796/27.5	94-316	.297	55-195	.282	40-56	.714	12	69	81	2.8	57-0	50	66	9	16	283	9.8
2020-21	KState	24-24	776/32.3	127-327	.388	55-157	.350	55-71	.775	18	100	118	4.9	50-0	43	71	9	12	364	15.2
2021-22	SU	29-29	877/30.2	117-322	.363	60-175	.343	44-48	.917	27	107	134	4.6	80-1	39	58	18	30	338	11.7
2022-23	Ark	12-12	329/27.4	50-129	.388	30-91	.330	26-30	.867	12	42	54	4.5	19-0	3	13	1	4	156	13.0
TOTAL F	OR Ark	12-12	329/27.4	50-129	.388	30-91	.330	26-30	.867	12	42	54	4.5	19-0	3	13	1	4	156	13.0
тот	AL	127-125	3745/29.5	497-1433	.347	256-812	.315	216-276	.783	91	387	478	3.8	287-2	159	276	51	92	1466	11.5





43 Makayla Daniels | Sr. | 5-8 | G | Frederick, Md. (Frederick HS)

DANIELS BENCHMARK STATS

2022-23 SEASON HIGHS

CAREER HIGHS

2021-22 SEC HIGHS

NOTABLES

Points	21	VC	Clore	con	11.	-25-22	
FG Made	<u> </u>	VS	. Clem	SON	11_	25-22 25-22*	
	10	VS	. Clem	5011	11	-14-22	→ ~
FG Att. 3FG Made	19	VS	Tules	1	11.	-14-22	2.
3FG Made 3FG Att. FT Made FT Att. Off. Reb. Def. Reb.	4	VS	. 1015c	K_Stata	11	-26-22	-
SFG All.		VS	. #23	v-state	11	24 22	-
	10	VS	. INAU		<u> </u>	25 22	→
<u>FTALL</u>	10	VS	. Clein	15011	<u> </u>	14 22	→
Def Deb	4	VS		V Chata	11	26 22	_ →
Del. Red.	6	VS	. #25	K-State	11	14 22	_
Rebounds	9	VS	. TUISe	Ch. L.	<u> </u>	17 22	→
Assists Blocks Steals	_5	VS	. Kent	State		-17-22	-
BIOCKS	1	VS	. Kent	State		17 22*	-
Steals	4	VS	. Kent	State	11-	17-22*	
Minutes	38	VS	. #25	K-State	11.	-26-22	W
							→
Points	34	VS	. Creig	hton	12-	-21-21	
FG Made	11	VS	. Creig	hton	12-	21-21*	→
FG Att.	19	VS	. Tulsa		11-	-14-22	-
3FG Made	6	VS	. Oral	Roberts	11-	-14-19	\rightarrow
3FG Att.	10	VS	#25	K-State	11-	-26-22	\rightarrow
<u>3FG Att.</u> FT Made	8	VS	. Belm	ont	11-	-20-19	-
FT Att.	10	VS	Clem	son	11-	25-22*	,
Off. Reb.	5		Vando	rhilt		-6-22	
Dof Pob	11		Micco				
Def. Reb. Rebounds Assists Blocks	14	VS	. Micor			3 - 3 - 22	#4
Repounds	4			Juli	1 -	3 - 3 - 22	0
ASSISTS		at	SMU	CL . L .	11	2-9-20	Op at
BIOCKS		VS	. Kent	State	11-	17-22*	Ce
Steals Minutes	6	VS	. UCA			-18-21	Tu
Minutes	43	VS	. Misso	ouri		3-3-22	Ke
							at
Points	21	VS	. Geor	dia	2-	-24-22	VS
FG Made	8	VS	. Florid	da	1-	-26-20	VS
FG Made FG Att.	17	VS	Misso	ouri		3-3-22	VS
3EG Made	3	VS	1 511		1 –	27-22*	Tr Tc
3FG Att	9		Tonno	0022		1-7-21	10
3FG Made 3FG Att. FT Made FT Att.	7		1 511	3366	1-	-27-22	PI
	0	<u>vs</u>			1	27_22	G
Off Dob	 		Vanda	rhilt			P
Dof Dob			Micor			1 - 0 - 22	
Del. Reb.	11	VS	. 141550	Juli		2 2 22	
Off. Reb. Def. Reb. Rebounds Assists	4_	VS	. MISSO	buri		5-3-22	
ASSISTS	_5	VS	. Aubu	rn		-5-20*	
Blocks	1	at	Aubur	n		25-21*	
Steals Minutes	4	VS	. lexas	s A&M	1-	10-21*	
Minutes	43	VS	. Misso	ouri		3-3-22	
Stat	1	0_20 *	20_21	21_22.2	2_22	Caroor	
	1 1 1 1	<u>9-20 i</u>	10	17	7		
Double Figure F	'lS	10	10	1	1	21	
Double Figure F	lens	-	-	1	-	1	
Double-Double	5	- 3 - 1 3 - 2	-	21-22 2 17 1 6 - 1 8 7 5 2	-	1	
5 + Assists		3	2	6 - 1 8 7 5 2	1	12	
5 + Blocks		-	-	-	-	- 2 13 8 9 2	
5 + Steals		1	-	1	-	2	
Led Team in Pts	;	3	1	8	1	13	
Led Team in Rel	b	-	1	7	-	8	
20 + Points		2	1	5	1	9	
30+ Points		-	-	2	-	2	
				-		-	
* Most Recen	ι						

GAME NOTES →

- Sat out last three games Registered 10 points, all coming in the first quarter, vs. Troy with four assists
- Named Paradise Jam Reef Tournament MVP, averaging 17.3 points, 5.7 rebounds, 2.7 assists and
- Name Paradise Sam Reef fourmainent WVF, averaging 17.5 points, 5.7 rebounds, 2.7 assists and 2.0 steals per game across those three contests
 Logged season-high 21 points off 6-of-12 shooting from the field with five rebounds vs. Clemson
 Sits at No. 25 on the all-time scoring list (1,134) and 20 in assists (245)
 No. 5 in steals (2.1), 9 in FT percentage (.750), 13 in assists (3.2) and 14 in 3-pointers (1.8) in SEC
- - Earned a spot on the SEC Preseason Second Team
- Leading returning scorer (14.0 PPG) and rebounder (5.3 RPG) from the 2021-22 team
- Became the 31st member of the 1,000-point club last season at the NCAA Tournament vs. Utah •
- Registered her first career double-double against Mizzou in the SECT (13 points, 14 rebounds)
- Dropped a career-best 34 points against Creighton, her second 30+ point game of 2021–22

WHO IS MAKAYLA DANIELS?

- Graduated college in three years
- Lived in Japan for seven years, as well as Arizona, North Carolina and Maryland
- Played with Saylor Poffenbarger's brother in AAU for a stint
 Wears #43 because 4+3=7 and 7 is her favorite number
- One of the most interesting things about her is she loves piercings
- Favorite part about playing in Bud Walton Arena: the Hog Call

43 DANIELS, Makayla

				Tota	al	3-Pointe	ers	Free t	hrows		lebo	unds	5							
Opponent	Date	GS	MIN	FG-FGA	PCT	3FG-3FGA	PCT	FT-FTA	PCT	OFF	DEF	тот	AVG	PF	Α	то	BLK	STL	PTS	AVG
at ArkPine Bluff	11/07/2022	*	23:11	0-5	.000	0-0	.000	4-5	.800	1	5	6	6.0	1	1	2	0	1	4	4.0
Central Ark.	11/11/2022	*	24:18	5-8	.625	1-2	.500	3-6	.500	0	2	2	4.0	0	4	0	0	4	14	9.0
Tulsa	11/14/2022	*	36:43	6-19	.316	4-9	.444	3-4	.750	4	5	9	5.7	1	3	2	0	0	19	12.3
Kent St.	11/17/2022	*	24:02	3-6	.500	2-3	.667	1-3	.333	1	1	2	4.8	3	5	2	1	4	9	11.5
at Little Rock	11/20/2022	*	22:29	3-4	.750	3-4	.750	3-4	.750	1	2	3	4.4	2	4	1	0	1	12	11.6
vs Northern Ariz.	11/24/2022	*	30:01	5-10	.500	0-1	.000	8-9	.889	1	5	6	4.7	4	4	4	0	2	18	12.7
vs Clemson	11/25/2022	*	34:19	6-12	.500	2-5	.400	7-10	.700	0	5	5	4.7	4	2	6	0	2	21	13.9
vs Kansas St.	11/26/2022	*	37:39	4-15	.267	2-10	.200	3-3	1.000	0	6	6	4.9	0	2	3	0	2	13	13.8
Troy	12/01/2022	*	25:36	2-6	.333	2-6	.333	4-4	1.000	0	3	3	4.7	4	4	3	0	3	10	13.3
Totals		9	258:18	34-85	.400	16-40	.400	36-48	.750	8	34	42	4.7	19	29	23	1	19	120	13.3

aver Averages

i luyer r	weruges										
Games Played	Minutes/ game	Points/ game	FG Pct	3FG Pct	FT Pct	Rebounds/ game	Assists/ game	Turnovers/ game	Assist/Turnover ratio	Steals/ game	Blocks/ game
9	28.7	13.3	40.0	40.0	75.0	4.7	3.2	2.6	1.3	2.1	0.1

Most	Recent
MOSL	Recent

				Field G	oals	3-Poi	nt	F-Thro	ws		Rebo	unds							Scor	ring
SEASON	TEAM	GP-GS	MIN/AVG	FG-FGA	FG%	3FG-3FGA	3FG%	FT-FTA	FT%	OFF	DEF	тот	AVG	PF-FO	Α	то	BLK	STL	PTS	AVG
2019-20	Ark	32-32	720/22.5	107-216	.495	25-56	.446	60-77	.779	7	48	55	1.7	67-1	77	44	2	45	299	9.3
2020-21	Ark	28-28	801/28.6	101-256	.395	44-120	.367	78-97	.804	9	74	83	3.0	75-2	61	43	4	41	324	11.6
2021-22	Ark	28-28	845/30.2	126-307	.410	40-136	.294	99-125	.792	51	98	149	5.3	74-1	78	42	4	50	391	14.0
2022-23	Ark	9-9	258/28.7	34-85	.400	16-40	.400	36-48	.750	8	34	42	4.7	19-0	29	23	1	19	120	13.3
тот	AL	97-97	2624/27.1	368-864	.426	125-352	.355	273-347	.787	75	254	329	3.4	235-4	245	152	11	155	1134	11.7



ONE



55 Emrie Ellis | So. | 6-3 | F | Vanoss, Okla. | Vanoss HS

ELLIS BENCHMARK STATS

ELLIS DI	ENC	IMARK SIA	15
Points	5	at Little Rock	11-20-22
FG Made	2		11-20-22
FG Att.	3		
3FG Made	1	101 0101 110001 10	
3FG Att.	1	at Little Rock	
FT Made			
	2	vs. Troy	
FT Att.	1	vs. Troy	12-1-22
Off. Reb.		vs. UCA	11-11-22
Def. Reb.	3	vs. UCA	11-11-22
Rebounds	4		11-11-22
Assists			
Blocks	N/A		
Steals		at UAPB	
Minutes	15	at UAPB	11-7-22
Points	11	vs. Auburn	2-10-22
FG Made	4	vs. Auburn	2-10-22
FG Att.	7	vs. Auburn	
3FG Made	1	at Little Rock	11-20-22*
3FG Att.	3	vs. 1/1 SC	1-17-22*
FT Made	3	vs. Auburn	2-10-22
FT Att.		vs. Auburn	2-10-22
Off. Reb.	3	at Missouri	2-13-22
Def. Reb.		at Missouri	2-13-22
	8		2-13-22
Rebounds	2		
Assists		at Vanderbilt	1-6-22*
Blocks	5	vs. UAPB	11-12-21
Steals	1	at UAPB	11-7-22*
Minutes	27	vs. Auburn	2-10-22
Points	11	vs. Auburn	2-10-22
FG Made		vs. Auburn	2-10-22
FG Att.	7		2-10-22*
3FG Made		vs. 1/1 SC	
3FG Att.	3	vs. 1/1 SC	1-17-22
FT Made		vs. Auburn	2-10-22
FT Att.		vs. Auburn	2-10-22
Off. Reb.	3	at Missouri	2-13-22
			2-13-22
Def. Reb.	<u>э</u> 8		2-13-22
Rebounds Assists		at Missouri vs. Vanderbilt	1-6-22*
Blocks		vs. Auburn at Alabama	2-10-22
Steals			
Minutes		vs. Auburn	2-10-22
Stat	- 21	<u>L-22 22-23 Career</u>	
Double Figure Pt	S		
Double Figure Re	ebs		
Double-Doubles			
5 + Assists			
5 + Blocks		1 - 1	
5 + Steals			
Led Team in Pts			
Led Team in Reb			
20 + Points			
30+ Points			

* Most Recent

CAREER STATISTICS

				Field G	ioals	3-Poir	nt	F-Thr	ows	I	Rebo	unds	5						Sco	ring
SEASON	TEAM	GP-GS	MIN/AVG	FG-FGA	FG%	3FG-3FGA	3FG%	FT-FTA	FT%	OFF	DEF	тот	AVG	PF-FO	Α	то	BLK	STL	PTS	AVG
2021-22	Ark	27-0	293/10.9	33-85	.388	3-24	.125	9-13	.692	19	37	56	2.1	40-1	15	22	22	2	78	2.9
2022-23	Ark	9-0	74/8.2	3-13	.231	1-4	.250	1-2	.500	1	9	10	1.1	8-0	0	5	0	1	8	0.9
тот	AL	36-0	367/10.2	36-98	.367	4-28	.143	10-15	.667	20	46	66	1.8	48-1	15	27	22	3	86	2.4

2022-23 SEASON HIGHS

CAREER HIGHS

2021-22 SEC HIGHS

NOTABLES

30 - Social | @RazorbackWBB

		E NU		E9		
\rightarrow	Has	played	in	nine	of	tł

NOTES

- -
- Has played in nine of the Razorbacks' 12 games this season Played nearly nine minutes versus Oral Roberts, logging a field goal Registered a season-high five points at Little Rock after going 2-of-3 from the field **→**
- **→**
- Has played 8+ minutes six of her eight game appearances this season Blocked five shots against UAPB, the most by a freshman Hog since 2014 Played in 27 games off the bench in her debut season **→**
- **→**
- Best performance came against Auburn, tallying 11 points and five boards in 27 minutes **→**
- VYPE Top 100 in all four of her high school seasons →
- → Led the state of Oklahoma in rebounds & blocks in 2018

WHO IS EMRIE ELLIS?

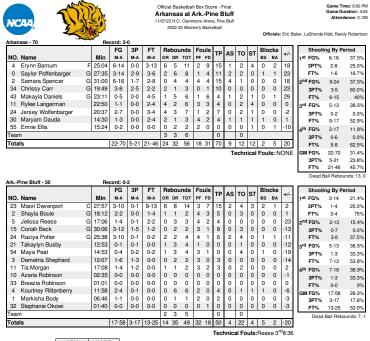
- Majoring in recreation and sport management Wears #55 because it was her dad's number **→**
- Favorite thing to do in Fayetteville: swim or go to the lake **→**
- **→**
- Favorite game from last season: the team's win over Auburn Would tell people she wanted to be a nurse when she grew up →

#55 ELLIS, Emrie

				Tot	al	3-Point	ers	Free th	irows		Rebo	und	s							
Opponent	Date	GS	MIN	FG-FGA	РСТ	3FG-3FGA	РСТ	FT-FTA	РСТ	OFF	DEF	тот	AVG	PF	A	то	BLK	STL	PTS	AVG
at ArkPine Bluff	11/07/2022		15:24	0-2	.000	0-0	.000	0-0	.000	0	2	2	2.0	2	0	0	0	1	0	0.0
Central Ark.	11/11/2022		12:53	0-1	.000	0-1	.000	0-0	.000	1	3	4	3.0	0	0	0	0	0	0	0.0
Kent St.	11/17/2022		08:43	0-2	.000	0-1	.000	0-0	.000	0	1	1	2.3	1	0	0	0	0	0	0.0
at Little Rock	11/20/2022		12:49	2-3	.667	1-1	1.000	0-0	.000	0	2	2	2.3	3	0	3	0	0	5	1.3
vs Northern Ariz.	11/24/2022		01:57	0-0	.000	0-0	.000	0-0	.000	0	0	0	1.8	0	0	1	0	0	0	1.0
vs Kansas St.	11/26/2022		02:11	0-0	.000	0-0	.000	0-0	.000	0	0	0	1.5	1	0	1	0	0	0	0.8
Troy	12/01/2022		08:42	0-2	.000	0-1	.000	1-2	.500	0	0	0	1.3	1	0	0	0	0	1	0.9
Oral Roberts	12/04/2022		08:33	1-3	.333	0-0	.000	0-0	.000	0	1	1	1.3	0	0	0	0	0	2	1.0
Lamar University	12/08/2022		02:23	0-0	.000	0-0	.000	0-0	.000	0	0	0	1.1	0	0	0	0	0	0	0.9
Totals		0	73:35	3-13	.231	1-4	.250	1-2	.500	1	9	10	1.1	8	0	5	0	1	8	0.9

Player Averages

Games	Minutes/	Points/	FG Pct	3FG	FT Pct	Rebounds/	Assists/	Turnovers/	Assist/Turnover	Steals/	Blocks/
Played	game	game		Pct		game	game	game	ratio	game	game
9	8.2	0.9	23.1	25.0	50.0	1.1	0.0	0.6	0.0	0.1	0.0



	ARK	UAPB									
			Points from	ARK	UAPB	Perio	d h	/ Per	ind !	Scol	rina
	34 (3 rd 2:48)	· · /	runnovers	18	7						TOT
Best Scoring Run	17(2 nd 6:19)	12(4 th 7:28)	Paint	32	24						
Lead Changes	2		Second Chance	15	11	ARK	15	27	19	9	70
Times Tied	C	-	Fast Breaks	16	8	UAPB	10	7	10	15	50
Time with Lead	37:44	01:20	Bench	15	12	UAPB	10	1	18	15	00

VC	🧛 Tul	şa			1		2 Bud Wa 122-23 Wa				wile			Of	licials	: Dee K	anter,	Michael M	Attend	ance: 2,5 Falisa Gre
Tulsa	- 70	F	ecord: 2-																	
			FG	3P	FT	-	bound		ouls	TP	AS	то	ST	-	cks	+/-			ng By Pe	
	Name	Mir	M-A	M-A	M-A	OR		_	FD				- -	BS	BA		1 st	FG%	6-17	35.3%
2	Temira Poindexter			2-7	1-2	0	3 3	1	4	21	3	2	0	0	1	-3		3PT%	2-7	28.6%
20	Katelyn Levings			1-4	0-0	3	4 7	5	2	11	1	1	0	4	0	1		FT%	1-2	50%
0	Katia Gallegos 0			0-0	0-0	0	2 2	1	1	0	4	1	0	0	0	0	2 nd	FG%	7-14	50.0%
10	Maya Mayberry C			4-6	1-4	0	4 4	3	5	17	2	3	2	0	0	-3		3PT%	4-7	57.1%
11	Maddie Bittle 0			2-4	0-0	1	4 5	4	1	8	3	6	0	0	0	-2		FT%	1-6	16.7%
5	Delanie Crawford	24:4		2-4	1-2	0	3 3	4	1	7	3	0	0	0	0	-10	3rd	FG%	4-13	30.8%
35	Ahrray Young	23:2		0-3	1-4	0	2 2	1	2	3	1	1	2	0	1	-10		3PT%	4-8	50.0%
13	Jessika Evans	09:5		1-1	0-0	0	2 2	4	0	3	0	2	0	0	0	-9		FT%	2-4	50%
30	Caroline Lyles	02:3		0-0	0-0	0	1 1	1	0	0	0	1	0	0	0	-6	4 th	FG%	10-17	58.8%
1	Cam Mathews	00:1		0-0	0-0	0	0 0	0	0	0	0	0	0	0	0	-1		3PT%	2-7	28.6%
21	Hadley Periman	00:3	5 0-0	0-0	0-0	0	0 0	1	0	0	0	0	0	0	0	-2		FT%	0-0	0%
Fear						0	6 6	_		0		0					GN	IFG%	27-61	44.3%
Tota	ls		27-61	12-29	4-12	4	31 35	25	16	70	17	17	4	4	2	-9		3PT%	12-29	41.4%
											Te	chn	ical	Fou	ls::N	ONE		FT%	4-12	33.3%
\rkar			acord: 2	0							Te	chn	ical	Fou	ls::N	ONE		/ .	4-12 Ball Rebo	
Arkar	isas - 79	F	ecord: 3-	0 3P	FT	B	ebound	Is F	ouls		-	i	1		-	ONE		Dead	Ball Rebo	unds: 6,
	isas - 79 Name	Min		-	FT M-A		ebound		ouls		-	TO			IS::N ocks BA	ONE +/-	1 st	Dead Shootii		unds: 6, eriod
		Min	FG M-A	3P		OF		от р	F FC		-	i	1	Blo	ocks		1 st	Dead Shootii	Ball Rebo	unds: 6, eriod 42.1%
NO.	Name Erynn Barnum I	Min 30:3	FG M-A 10-12	3P M-A	M-A	OF	DR T	от р	F FC	11	AS	то	ST	Blo	DCKS BA	+/-	1 st	Dead Shootin FG%	Ball Rebo ng By Pe 8-19	unds: 6,
NO. 4	Name Erynn Barnum I	Min 30:3 28:3	FG M-A 2 10-12 5 1-4	3P M-A 0-0	M-A 7-12	OF 3	DR T	от р 3 3 0 4	F FC	27	AS 0	TO	ST	Blo BS	BA 1	+/-	Ĺ	Dead Shootin FG% 3PT%	Ball Rebo ng By Pe 8-19 4-10	eriod 42.1% 40.0%
NO. 4 0	Name Erynn Barnum I Saylor Poffenbarger C	Min 30:3 28:3 3 39:0	FG M-A 2 10-12 5 1-4 3-16	3P M-A 0-0 0-2	M-A 7-12 0-0	0F	DR T 5 8 1	от р 3 3 0 4 3 2	F FE 7 2 9	27 2	AS 0 3	TO	ST	Blo BS 1	DCKS BA 1 0	+/- 3 13	Ĺ	Dead Shootin FG% 3PT% FT%	Ball Rebo ng By Pe 8-19 4-10 4-6	eriod 42.1% 40.0% 66.7%
NO. 4 0 2	Name Erynn Barnum I Saylor Poffenbarger C Samara Spencer C	Min 30:3 28:3 3 39:0 6 22:3	FG M-A 2 10-12 5 1-4 4 3-16 2 1-9	3P M-A 0-0 0-2 3-11	M-A 7-12 0-0 4-6	0F 3 2 0	DR T 5 8 1 3 3	от р 3 3 0 4 3 2 6 0	F FC 3 7 4 2 9 9 1	27 2 13	AS 0 3 4	1 0 2	2 1 0	Blo BS 1 0 0	DCKS BA 1 0 2	+/- 3 13 7	Ĺ	Dead Shootin FG% 3PT% FT% FG%	Ball Rebo ng By Pe 8-19 4-10 4-6 6-20	eriod 42.1% 40.0% 66.7% 30.0%
NO. 4 0 2 34	Name Erynn Barnum I Saylor Poffenbarger C Samara Spencer C Chrissy Carr C	Min 30:3 28:3 3 39:0 6 22:3	FG M-A 2 10-12 5 1-4 4 3-16 2 1-9 8 6-19	3P M-A 0-0 0-2 3-11 1-8	M-A 7-12 0-0 4-6 0-0	0F 3 2 0 2	DR T 5 1 3 1 4 1	DT P 3 3 0 4 3 2 3 2 6 0 9 1	F FC 3 7 4 2 9 9 1 1 3	27 2 13 3	AS 0 3 4 0	1 1 2 2	2 1 0	Blo BS 1 0 0	DCKS BA 1 0 2 0	+/- 3 13 7 7	2 ^{nc}	Dead Shootii FG% 3PT% FT% FG% 3PT%	Ball Rebo ng By Pe 8-19 4-10 4-6 6-20 3-11	eriod 42.1% 40.0% 66.7% 30.0% 27.3% 100%
NO. 4 0 2 34 43	Name Erynn Barnum I Saylor Poffenbarger C Samara Spencer C Chrissy Carr C Makayla Daniels C	Min 30:3 28:3 39:0 39:0 30 22:3 3 36:4	FG M-A 2 10-12 5 1-4 4 3-16 2 1-9 8 6-19 5 2-7	3P M-A 0-0 0-2 3-11 1-8 4-9	M-A 7-12 0-0 4-6 0-0 3-4	0F 3 2 0 2 4	DR T 5 1 3 1 4 1 5 1	DT P 3 3 0 4 3 2 3 2 6 0 9 1 5 3	F FE 3 7 4 2 9 1 1 3 3 3	27 2 13 3 19	AS 0 3 4 0 3	1 0 2 2 2	2 1 0 0	Blo BS 1 0 0 1 0	оскя ва 1 0 2 0 1	+/- 3 13 7 7 5	2 ^{nc}	Dead Shootii FG% 3PT% FT% FG% 3PT% FT%	Ball Rebo ng By Pe 8-19 4-10 4-6 6-20 3-11 2-2	eriod 42.1% 40.0% 66.7% 30.0% 27.3% 100% 20.0%
NO. 4 2 34 43 11	Name Erynn Barnum I Saylor Poffenbarger C Samara Spencer C Chrissy Carr C Makayla Daniels C Rylee Langerman	Min 30:3 28:3 39:0 22:3 36:4 22:3	FG M-A 2 10-12 5 1-4 4 3-16 2 1-9 8 6-19 5 2-7 8 1-2	3P M-A 0-0 0-2 3-11 1-8 4-9 2-5	M-A 7-12 0-0 4-6 0-0 3-4 4-6	0F 3 2 0 2 4 2	DR T 5 8 1 3 4 5 3 1	DT P 3 3 0 4 3 2 3 2 6 0 9 1 5 3	F FE 3 7 4 2 9 1 1 3 3 0	27 2 13 3 19 10	AS 0 3 4 0 3 1	1 0 2 2 2 0	ST 2 1 0 0 0 4	Blo BS 1 0 0 1 0 0	DCKS BA 1 0 2 0 1 0	+/- 3 13 7 7 5 1	2 ^{nc}	Dead Shootin FG% 3PT% FT% FG% FT% FG%	Ball Rebo 8-19 4-10 4-6 6-20 3-11 2-2 4-20	riod 42.1% 40.0% 66.7% 30.0% 27.3% 100% 20.0% 14.3%
NO. 4 2 34 43 11 30 24	Name Erynn Barnum I Saylor Poffenbarger C Samara Spencer C Chrissy Carr C Makayla Daniels C Rylee Langerman Maryam Dauda Jersey Wolfenbarger	Min 30:33 28:33 39:04 22:33 36:44 22:33 09:21	FG M-A 2 10-12 5 1-4 4 3-16 2 1-9 8 6-19 5 2-7 8 1-2	3P M-A 0-0 0-2 3-11 1-8 4-9 2-5 1-2	M-A 7-12 0-0 4-6 0-0 3-4 4-6 0-0	0F 3 2 0 2 4 2 2 2	DR T 5 8 1 3 4 5 3 1	DT P 3 3 0 4 3 2 6 0 1 1 5 3 1 3 3 1 3 1	F FE 3 7 4 2 9 1 1 3 3 0	27 2 13 3 19 10 3	AS 0 3 4 0 3 1 0	1 0 2 2 2 0 2	ST 2 1 0 0 0 4 0	Blo BS 1 0 1 0 1 0 0 0 0	DCKS BA 1 0 2 0 1 0 0	+/- 3 13 7 7 5 1 6	2 ^{nc} 3 rd	Dead Shootin FG% 3PT% FT% FG% 3PT% FG% 3PT% FT%	Ball Rebo ng By Pe 8-19 4-10 4-6 6-20 3-11 2-2 4-20 2-14 3-4	eriod 42.1% 40.0% 66.7% 30.0% 27.3% 100% 20.0% 14.3% 75%
NO. 4 0 2 34 43 11 30 24 Tear	Name Erynn Barnum I Saylor Poffenbarger C Samara Spencer C Chrissy Carr C C Makayla Daniels C Rylee Langerman Maryam Dauda Jersey Wolfenbarger n	Min 30:33 28:33 39:04 22:33 36:44 22:33 09:21	FG M-A 2 10-12 5 1-4 4 3-16 2 1-9 8 6-19 5 2-7 8 1-2	3P M-A 0-0 0-2 3-11 1-8 4-9 2-5 1-2	M-A 7-12 0-0 4-6 0-0 3-4 4-6 0-0	OF 3 2 0 2 4 2 2 0 2 2 0 2	DR T 5 8 1 3 4 5 5 3 1 3 1 1 1	DT P 3 3 0 4 3 2 3 2 6 0 1 1 5 3 1 2 3 1 2 3	F FE 3 7 4 2 9 1 1 3 3 0	27 2 13 3 19 10 3 2 0	AS 0 3 4 0 3 1 0 0 0	1 0 2 2 2 0 2 0	ST 2 1 0 0 0 4 0	Blo BS 1 0 1 0 1 0 0 0 0	DCKS BA 1 0 2 0 1 0 0	+/- 3 13 7 7 5 1 6	2 ^{nc} 3 rd	Dead FG% 3PT% FT% FG% 3PT% FG% 3PT% FT% FG%	Ball Rebo ng By Pe 8-19 4-10 4-6 6-20 3-11 2-2 4-20 2-14 3-4 7-13	eriod 42.1% 40.0% 66.7% 30.0% 27.3% 100% 20.0% 14.3% 75% 53.8%
NO. 4 0 2 34 43 11 30 24 Tear	Name Erynn Barnum I Saylor Poffenbarger C Samara Spencer C Chrissy Carr C C Makayla Daniels C Rylee Langerman Maryam Dauda Jersey Wolfenbarger n	Min 30:33 28:33 39:04 22:33 36:44 22:33 09:21	FG M-A 2 10-12 5 1-4 3-16 2 2 1-9 3 6-19 5 2-7 5 1-2 1-3	3P M-A 0-0 0-2 3-11 1-8 4-9 2-5 1-2 0-2	M-A 7-12 0-0 4-6 0-0 3-4 4-6 0-0 0-0	OF 3 2 0 2 4 2 2 0 2 2 0 2	DR T 5 8 1 3 4 5 5 3 1 3 1 1 1	DT P 3 3 0 4 3 2 3 2 6 0 1 1 5 3 1 2 3 1 2 3	F FE 3 7 4 2 9 1 1 3 3 3 0 2 0	27 2 13 3 19 10 3 2 0	AS 0 3 4 0 3 1 0 0 0 11	TO 1 2 2 2 0 2 0 0 9	ST 2 1 0 0 4 0 0 7	Blo BS 1 0 0 1 0 0 0 0 0 2	DCKS BA 1 0 2 0 1 0 0 0 0 0	+/- 3 13 7 7 5 1 6 3	2 ^{nc} 3 rd	Dead FG% 3PT% FT% FG% 3PT% FG% 3PT% FG% 3PT%	Ball Rebo ng By Pe 8-19 4-10 4-6 6-20 3-11 2-2 4-20 2-14 3-4 7-13 2-4	riod 42.1% 40.0% 66.7% 30.0% 27.3% 100% 20.0% 14.3% 75% 53.8% 50.0%
NO. 4 0 2 34 43 11 30 24 Tear	Name Erynn Barnum I Saylor Poffenbarger C Samara Spencer C Chrissy Carr C C Makayla Daniels C Rylee Langerman Maryam Dauda Jersey Wolfenbarger n	Min 30:33 28:33 39:04 22:33 36:44 22:33 09:21	FG M-A 2 10-12 5 1-4 3-16 2 2 1-9 3 6-19 5 2-7 5 1-2 1-3	3P M-A 0-0 0-2 3-11 1-8 4-9 2-5 1-2 0-2	M-A 7-12 0-0 4-6 0-0 3-4 4-6 0-0 0-0	OF 3 2 0 2 4 2 2 0 2 2 0 2	DR T 5 8 1 3 4 5 5 3 1 3 1 1 1	DT P 3 3 0 4 3 2 3 2 6 0 1 1 5 3 1 2 3 1 2 3	F FE 3 7 4 2 9 1 1 3 3 3 0 2 0	27 2 13 3 19 10 3 2 0	AS 0 3 4 0 3 1 0 0 0 11	TO 1 2 2 2 0 2 0 0 9	ST 2 1 0 0 4 0 0 7	Blo BS 1 0 0 1 0 0 0 0 0 2	DCKS BA 1 0 2 0 1 0 0 0 0 0	+/- 3 13 7 5 1 6 3	2 ^{nc} 3 rd 4 th	Dead FG% 3PT% FT% FG% 3PT% FG% 3PT% FG% 3PT% FG% 3PT% FT%	Ball Rebo 8-19 4-10 4-6 6-20 3-11 2-2 4-20 2-14 3-4 7-13 2-4 9-16	riod 42.1% 40.0% 66.7% 30.0% 27.3% 100% 20.0% 14.3% 75% 53.8% 50.0% 56.3%
NO. 4 0 2 34 43 11 30 24 Tear	Name Erynn Barnum I Saylor Poffenbarger C Samara Spencer C Chrissy Carr C C Makayla Daniels C Rylee Langerman Maryam Dauda Jersey Wolfenbarger n	Min 30:33 28:33 39:04 22:33 36:44 22:33 09:21	FG M-A 2 10-12 5 1-4 3-16 2 2 1-9 3 6-19 5 2-7 5 1-2 1-3	3P M-A 0-0 0-2 3-11 1-8 4-9 2-5 1-2 0-2	M-A 7-12 0-0 4-6 0-0 3-4 4-6 0-0 0-0	OF 3 2 0 2 4 2 2 0 2 2 0 2	DR T 5 8 1 3 4 5 5 3 1 3 1 1 1	DT P 3 3 0 4 3 2 3 2 6 0 1 1 5 3 1 2 3 1 2 3	F FE 3 7 4 2 9 1 1 3 3 3 0 2 0	27 2 13 3 19 10 3 2 0	AS 0 3 4 0 3 1 0 0 0 11	TO 1 2 2 2 0 2 0 0 9	ST 2 1 0 0 4 0 0 7	Blo BS 1 0 0 1 0 0 0 0 0 2	DCKS BA 1 0 2 0 1 0 0 0 0 0	+/- 3 13 7 7 5 1 6 3	2 ^{nc} 3 rd 4 th	Dead Shootin FG% 3PT% FT% FG% 3PT% FG% 3PT% FG% 3PT% FT% FG%	Ball Rebo 8-19 4-10 4-6 6-20 3-11 2-2 4-20 2-14 3-4 7-13 2-4 9-16 25-72	eriod 42.1% 40.0% 66.7% 30.0% 27.3% 100% 20.0% 14.3% 75% 53.8% 50.0% 56.3% 34.7%
NO. 4 0 2 34 43 11 30 24 Tear	Name Erynn Barnum I Saylor Poffenbarger C Samara Spencer C Chrissy Carr C C Makayla Daniels C Rylee Langerman Maryam Dauda Jersey Wolfenbarger n	Min 30:33 28:33 39:04 22:33 36:44 22:33 09:21	FG M-A 2 10-12 5 1-4 3-16 2 2 1-9 3 6-19 5 2-7 5 1-2 1-3	3P M-A 0-0 0-2 3-11 1-8 4-9 2-5 1-2 0-2	M-A 7-12 0-0 4-6 0-0 3-4 4-6 0-0 0-0	OF 3 2 0 2 4 2 2 0 2 2 0 2	DR T 5 8 1 3 4 5 5 3 1 3 1 1 1	DT P 3 3 0 4 3 2 3 2 6 0 1 1 5 3 1 2 3 1 2 3	F FE 3 7 4 2 9 1 1 3 3 3 0 2 0	27 2 13 3 19 10 3 2 0	AS 0 3 4 0 3 1 0 0 0 11	TO 1 2 2 2 0 2 0 0 9	ST 2 1 0 0 4 0 0 7	Blo BS 1 0 0 1 0 0 0 0 0 2	DCKS BA 1 0 2 0 1 0 0 0 0 0	+/- 3 13 7 7 5 1 6 3	2 ^{nc} 3 rd 4 th	Dead Shootin FG% 3PT% FT% FG% 3PT% FG% 3PT% FG% 3PT% FG% 3PT%	Ball Rebo ng By Pe 8-19 4-10 4-6 6-20 3-11 2-2 4-20 2-14 3-4 7-13 2-4 9-16 25-72 11-39	eriod 42.1% 40.0% 66.7% 30.0% 27.3% 100% 20.0% 14.3% 75% 53.8% 50.0% 56.3% 34.7% 28.2%
NO. 4 0 2 34 43 11 30 24 Tear	Name Erynn Barnum I Saylor Poffenbarger C Samara Spencer C Chrissy Carr C C Makayla Daniels C Rylee Langerman Maryam Dauda Jersey Wolfenbarger n	Min 30:33 28:33 39:04 22:33 36:44 22:33 09:21	FG M-A 2 10-12 5 1-4 3-16 2 2 1-9 3 6-19 5 2-7 5 1-2 1-3	3P M-A 0-0 0-2 3-11 1-8 4-9 2-5 1-2 0-2	M-A 7-12 0-0 4-6 0-0 3-4 4-6 0-0 0-0	OF 3 2 0 2 4 2 2 0 2 2 0 2	DR T 5 8 1 3 4 5 5 3 1 3 1 1 1	DT P 3 3 0 4 3 2 3 2 6 0 1 1 5 3 1 2 3 1 2 3	F FE 3 7 4 2 9 1 1 3 3 3 0 2 0	27 2 13 3 19 10 3 2 0	AS 0 3 4 0 3 1 0 0 0 11	TO 1 2 2 2 0 2 0 0 9	ST 2 1 0 0 4 0 0 7	Blo BS 1 0 0 1 0 0 0 0 0 2	DCKS BA 1 0 2 0 1 0 0 0 0 0	+/- 3 13 7 7 5 1 6 3	2 ^{nc} 3 rd 4 th	Dead FG% 3PT% FG% 3PT% FG% 3PT% FG% 3PT% FG% 3PT% FG% 3PT% FG% 3PT% FT%	Ball Rebo 8-19 4-10 4-6 6-20 3-11 2-2 4-20 2-14 3-4 7-13 2-4 9-16 25-72 11-39 18-28	eriod 42.1% 40.0% 66.7% 30.0% 27.3% 100% 20.0% 14.3% 53.8% 50.0% 56.3% 34.7% 28.2% 64.3%
NO. 4 0 2 34 43 11 30 24 Tear	Name Erynn Barnum I Saylor Poffenbarger C Chrissy Carr C Makayla Daniels C Rylee Langerman Maryam Dauda Jersey Wolfenbarger n Is	Min 30:3 28:3 39:0 22:3 36:4 22:3 36:4 22:3 09:2 10:3	FG M-A 10-12 1-4 3-16 1-9 6-19 2-7 1-2 1-3 25-72	3P M-A 0-0 0-2 3-11 1-8 4-9 2-5 1-2 0-2 11-39	M-A 7-12 0-0 4-6 0-0 3-4 4-6 0-0 0-0 18-28	он он 3 2 0 2 4 2 2 0 2 3 17	DR T 5 8 1 3 4 5 9 1 3 1 3 0 1 3 0 4 1 3 0 4	DT P 3 3 4 2 3 2 3 2 3 2 3 1 5 3 1 2 3 7	F FE 3 7 4 2 9 1 1 3 3 3 0 2 0	27 2 13 3 19 10 3 2 0	AS 0 3 4 0 3 1 0 0 0 11	TO 1 2 2 2 0 2 0 0 9	ST 2 1 0 0 4 0 0 7	Blo BS 1 0 0 1 0 0 0 0 0 2	DCKS BA 1 0 2 0 1 0 0 0 0 0	+/- 3 13 7 7 5 1 6 3	2 ^{nc} 3 rd 4 th	Dead FG% 3PT% FG% 3PT% FG% 3PT% FG% 3PT% FG% 3PT% FG% 3PT% FG% 3PT% FT%	Ball Rebo ng By Pe 8-19 4-10 4-6 6-20 3-11 2-2 4-20 2-14 3-4 7-13 2-4 9-16 25-72 11-39	eriod 42.1% 40.0% 66.7% 30.0% 27.3% 100% 20.0% 14.3% 53.8% 50.0% 56.3% 34.7% 28.2% 64.3%
NO. 4 0 2 34 43 11 30 24 Tear Tota	Name Erynn Barnum I I Saylor Poffenbarger C Chrissy Carr C Chrissy Carr C Makayla Daniels Pylee Langerman Maryam Dauda Jersey Wollenbarger n Is TU	Min 30:3 22:3 39:0 22:3 09:2 10:3	FG M-A 2 10-12 1-4 3-16 2 1-9 6-19 6-19 2-7 1-2 1-3 25-72	3P M-A 0-0 0-2 3-11 1-8 4-9 2-5 1-2 0-2	M-A 7-12 0-0 4-6 0-0 3-4 4-6 0-0 0-0 18-28	OF 3 2 0 2 4 2 0 2 3 17 1	DR T 5 8 1 3 4 5 9 1 3 1 3 4 1 3 4 1 3 4 1 3 4 1 3 4 1 3 4 1 3 4 1 3 4 1 3 4 1 3 4 1 3 4 1 3 4 1 3 4 1 3 4 1 3 4 1 3 4 1 3 4 1 3 4 1 3 4 1 3 4 1 3 4 1 3 4 1 3 4 1 3 4 1 3 4 1 3 4 1 3 4 1 3 4 1 3 4 1 3 4 1 3 4 1 1 3 4 1 1 3 1 1 3 1 1 3 1 1 1 1 1 1 1 1 1 1 1 1 1	DT P 3 3 0 4 3 2 3 2 3 2 3 1 5 3 1 2 3 1 2 3 7 1	F FE 3 7 4 2 9 9 1 3 3 3 0 2 0 6 25	19 27 2 13 3 19 10 3 2 0 5 79	AS 0 3 4 0 3 1 0 0 0 11	TO 1 2 2 2 0 2 0 0 9 echn	ST 2 1 0 0 4 0 0 7 7	Bld BS 1 0 0 1 0 0 0 0 0 5 0	0 0 0 0 0 0 0 0 1 0 0 0 1 1 0 0 0 0 1 1 0 0 0 0 1 0 0 0 0 0 0 0 0 0 0 0 0 0	+/- 3 13 7 7 5 1 6 3	2 ^{nc} 3 rd 4 th	Dead FG% 3PT% FG% 3PT% FG% 3PT% FG% 3PT% FG% 3PT% FG% 3PT% FG% 3PT% FT%	Ball Rebo 8-19 4-10 4-6 6-20 3-11 2-2 4-20 2-14 3-4 7-13 2-4 9-16 25-72 11-39 18-28	eriod 42.1% 40.0% 66.7% 30.0% 27.3% 100% 20.0% 14.3% 53.8% 50.0% 56.3% 34.7% 28.2% 64.3%
NO. 4 0 2 34 43 11 30 24 Tear Tota	Name Erynn Barnum I I Saylor Poffenbarger C Chrissy Carr C Chrissy Carr C Makayla Daniels Pylee Langerman Maryam Dauda Jersey Wollenbarger n Is TU	Min 30:3 28:3 39:0 22:3 36:4 22:3 36:4 22:3 09:2 10:3	FG M-A 2 10-12 3 1-4 3 -16 2 1-4 3 -16 2 1-9 3 6-19 3 6-19 3 1-2 1-3 1-3 25-72	3P M-A 0-0 0-2 3-11 1-8 4-9 2-5 1-2 0-2 11-39	M-A 7-12 0-0 4-6 0-0 3-4 4-6 0-0 0-0 0-0 18-28	OF 3 2 0 2 4 2 0 2 3 17 1	DR T 5 8 1 3 4 5 9 1 3 1 3 0 1 3 0 4 1 3 0 4	DT P 3 3 0 4 3 2 3 2 3 2 3 1 5 3 1 2 3 1 2 3 7 1	F FE 3 7 4 2 9 9 1 3 3 3 0 2 0 6 25	1P 27 2 13 3 19 10 3 2 0 5 79 10 10 3 2 0 5 79	AS 0 3 4 0 3 1 0 0 0 11 Te	TO 1 2 2 0 2 0 0 9 9 echn	ST 2 1 0 0 4 0 0 4 0 0 7 7 ical	Blo BS 1 0 0 1 0 0 0 0 0 2 Fou	DCks BA 1 0 2 0 1 0 0 0 1 0 0 0 4 Is::N	+/- 3 13 7 7 5 1 6 3	2 ^{nc} 3 rd 4 th	Dead FG% 3PT% FG% 3PT% FG% 3PT% FG% 3PT% FG% 3PT% FG% 3PT% FG% 3PT% FT%	Ball Rebo 8-19 4-10 4-6 6-20 3-11 2-2 4-20 2-14 3-4 7-13 2-4 9-16 25-72 11-39 18-28	eriod 42.1% 40.0% 66.7% 30.0% 27.3% 100% 20.0% 14.3% 53.8% 50.0% 56.3% 34.7% 28.2% 64.3%

	TU	ARK									
			Points from	TU	ARK	Perio	od b	v Pe	riod	Sco	orina
	(/	15 (1 st 1:38)	Turnovers	7	19						TOT
Best Scoring Run	9(2 nd 9:53)	9(1 st 1:38)	Paint	28	26		4.5	40		-	70
Lead Changes		3	Second Chance	0	9	τu	15	19	14	22	70
Times Tied		2	Fast Breaks	5	21	ARK	04	17	13	05	79
Time with Lead	01:11	37:07	Bench	13	15	АПК	24	17	13	25	79

Centra	I Ark 34		Ċ,	cord: 0	2	1		2 Bud Wa 22-23 We				eville					Official	s: Bria	n Hall, Kris	sten Bell, F	Kaz Bever
-ciria a				FG	3P	FT	Reb	ounds	Fo	ouls	_				Blo	cks			Shootir	ng By Pe	eriod
NO. I	Name		Min	M-A	M-A	M-A	ORE	R TOT	PF	FD	TP	AS	то	ST	BS	BA	+/-	1 st	FG%	2-10	20.0%
11	Kyjai Miles	F	20:24	2-7	0-0	0-2	2	35	3	2	4	0	1	0	0	1	-24		3PT%	0-3	0.0%
1	Kinley Fisher	G	24:15	3-9	1-5	0-0	0	3 3	0	0	7	0	2	1	0	0	-22		FT%	5-9	55.6%
10 (Gloria Fornah	G	25:35	0-4	0-0	2-4	2 .	46	5	2	2	0	2	0	0	4	-21	2nd	FG%	2-17	11.89
12 :	Siera Carter	G	09:57	0-2	0-1	2-3	0	1 1	2	2	2	0	2	1	0	0	-14		3PT%	0-7	0.0%
20 I	Kayla Mitchell	G	19:34	2-3	1-2	0-0	0	22	5	1	5	1	4	0	0	0	-14		FT%	1-2	50%
3 1	Randrea Wrig	ht	19:37	0-5	0-3	1-2	0	1 1	2	2	1	1	3	0	0	0	-24	ord	FG%	4-15	26.79
15 I	Parris Atkins		31:39	3-16	0-5	1-4	1	4 5	2	3	7	1	1	1	0	1	-30	ĭ	3PT%	0-5	0.09
13 .	Jenny Peake		11:05	0-5	0-3	0-0	3	1 4	1	0	0	0	0	1	0	0	-7		FT%	2-6	33.39
30 I	Kierra Prim		27:48	2-3	0-0	2-4	4	59	4	2	6	0	2	1	1	0	-22	•th	FG%	4-13	30.89
5 1	Lashiyah Fow	ler	06:33	0-1	0-0	0-0	0	0 0	2	0	0	0	0	0	0	0	-8	4	3PT%	2-4	50.09
2 1	Leah Perry		01:41	0-0	0-0	0-0	0	0 0	0	0	0	0	0	0	0	0	-4		FT%	0-2	09
4 .	Jada Wilmingt	ton	01:52	0-0	0-0	0-0	0	1 1	0	0	0	0	0	0	0	0	0	C 14	FG%	12-55	21.89
Team	¥						2	2 4			0		1					Gim	3PT%	2-19	10.5%
Total				12-55	2-19	8-19	14 2	7 41	26	14	34	3	18	5	1	6	-38		5P1%	2-19 8-19	42.19
	sas - 72			FG	3P	FT		bound		ouls	тр	AS	то	ST		s::N	±/-			ng By Pe	
	sas - 72 Name		Min	FG M-A		FT M-A	OR	DR TO	TP	F FD	ТР	AS	то	ST	BS	CKS BA	+/-	1 st	Shootir FG%	1 g By P e 5-16	
NO. I		ı F		FG	3P				TP	F FD	TP	AS 2	TO 1	ST 0		cks	+/- 22	1 st			31.39
NO. I 4	Name		Min	FG M-A	3P M-A	M-A	OR	DR TO	T P	F FD		-		-	BS	CKS BA		1 st	FG%	5-16	31.3% 25.0%
NO. 1 4 1 0 3	Name Erynn Barnum	barger G cer G	Min 22:29	FG M-A 5-8	3P M-A 0-1	M-A 9-9	OR 4	DR то 5 9	T P	F FD 2 5 2	19	2	1	0	BS 3	CKS BA	22	Ĺ	FG% 3PT%	5-16 2-8	31.39 25.09 57.19
NO. 1 4 1 0 1 2 1	Name Erynn Barnum Saylor Poffent	barger G	Min 22:29 30:24	FG M-A 5-8 0-5	3P M-A 0-1 0-3	M-A 9-9 2-4	OR 4 0	DR TO 5 9 7 7	T P	F FD 2 5 2 3 5	19 2	2	1 2	0	8S 3 2	Cks BA 0	22 31	Ĺ	FG% 3PT% FT%	5-16 2-8 4-7	31.3% 25.0% 57.1% 46.2%
NO. 1 4 1 2 3 34 0 43 1	Name Erynn Barnum Saylor Poffent Samara Spen Chrissy Carr Makayla Dani	barger G cer G G els G	Min 22:29 30:24 18:51 25:25 24:18	FG M-A 5-8 0-5 1-5 2-8 5-8	3P M-A 0-1 0-3 0-2 2-6 1-2	M-A 9-9 2-4 3-7 2-2 3-6	OR 4 0 0 0 0	DR TO 5 9 7 7 2 2 8 8 2 2	T P 2 1 3 1	F FD 2 5 2 5 3 5 1 0 6	19 2 5 8 14	2 1 3 0 4	1 2 3 0	0 0 0 1 4	BS 3 2 0 0 0	0 0 1 0 0	22 31 20 20 23	Ĺ	FG% 3PT% FT% FG%	5-16 2-8 4-7 6-13	31.39 25.09 57.19 46.29 33.39
NO. 1 4 1 2 3 34 0 43 1 11 1	Name Erynn Barnum Saylor Poffent Samara Spen Chrissy Carr Makayla Dani Rylee Langerr	barger G cer G els G man	Min 22:29 30:24 18:51 25:25	FG M-A 5-8 0-5 1-5 2-8 5-8 3-5	3P M-A 0-1 0-3 0-2 2-6 1-2 2-4	M-A 9-9 2-4 3-7 2-2	OR 4 0 0	DR TO 5 9 7 7 2 2 8 8	T P 2 1 3 1 0 2	F FD 2 5 2 5 1 6 2 2	19 2 5 8 14 9	2 1 3 0 4 0	1 2 3 0 1	0 0 0 1	BS 3 2 0 0	Cks BA 0 0 1 0 0 0 0	22 31 20 20	2 nd	FG% 3PT% FT% FG% 3PT%	5-16 2-8 4-7 6-13 2-6	31.39 25.09 57.19 46.29 33.39 55.69
NO. 1 4 1 2 3 34 0 43 1 11 1 24 5	Name Erynn Barnum Saylor Poffent Samara Spen Chrissy Carr Makayla Dani Rylee Langerr Jersey Wolfer	barger G cer G els G man nbarger	Min 22:29 30:24 18:51 25:25 24:18 24:26 20:20	FG M-A 5-8 0-5 1-5 2-8 5-8 3-5 2-6	3P M-A 0-1 0-3 0-2 2-6 1-2 2-4 1-3	M-A 9-9 2-4 3-7 2-2 3-6 1-3 0-1	OR 4 0 0 0 0 0 0 0	DR TO 5 9 7 7 2 2 8 8 2 2 4 4 1 1	T P 2 1 3 1 2 2 2	F FD 2 5 2 5 1 2 5 1 1 6 2 2 2 2 2 2	19 2 5 8 14 9 5	2 1 3 0 4 0 0	1 2 3 0 1 0	0 0 1 4 0	BS 3 2 0 0 0 0 0 0	0 BA 0 0 1 0 0 0 0 0 0	22 31 20 20 23 19 18	2 nd	FG% 3PT% FT% FG% 3PT% FT%	5-16 2-8 4-7 6-13 2-6 5-9	31.39 25.09 57.19 46.29 33.39 55.69 33.39
NO. 1 4 1 2 3 34 0 43 1 11 1 24 3 30 1	Name Erynn Barnun Saylor Poffent Samara Spen Chrissy Carr Makayla Dani Rylee Langerr Jersey Wolfer Maryam Dauc	barger G cer G els G man nbarger	Min 22:29 30:24 18:51 25:25 24:18 24:26 20:20 17:06	FG M-A 5-8 0-5 1-5 2-8 5-8 3-5 2-6 4-6	3P M-A 0-1 0-3 0-2 2-6 1-2 2-4 1-3 0-0	M-A 9-9 2-4 3-7 2-2 3-6 1-3 0-1 2-3	OR 4 0 0 0 0 0 0 3	DR TO 5 9 7 7 2 2 8 8 2 2 4 4 1 1 2 5	T P 2 1 3 1 2 2 2 2 3	F FD 2 5 2 3 5 1 0 6 2 2 2 2 2 3 3	19 2 5 8 14 9 5 10	2 1 3 0 4 0 0 0 0	1 2 3 0 1 0 2	0 0 1 4 0 0 1	BS 3 2 0 0 0 0 0 0 0 1	Cks BA 0 0 1 0 0 0 0 0 0 0	22 31 20 23 19 18 17	2 nd	FG% 3PT% FT% FG% 3PT% FT% FG%	5-16 2-8 4-7 6-13 2-6 5-9 4-12	31.39 25.09 57.19 46.29 33.39 55.69 33.39 16.79
NO. 1 4 1 2 3 34 0 43 1 11 1 24 3 30 1 55 1	Name Erynn Barnun Saylor Poffeni Samara Spen Chrissy Carr Makayla Dani Rylee Langerr Jersey Wolfer Maryam Dauc Emrie Ellis	barger G cer G els G man nbarger Ja	Min 22:29 30:24 18:51 25:25 24:18 24:26 20:20 17:06 12:53	FG M-A 5-8 0-5 1-5 2-8 5-8 3-5 2-6 4-6 0-1	3P M-A 0-1 0-3 0-2 2-6 1-2 2-4 1-3 0-0 0-1	M-A 9-9 2-4 3-7 2-2 3-6 1-3 0-1 2-3 0-0	OR 4 0 0 0 0 0 0 0 3 1	DR TO 5 9 7 7 2 2 8 8 2 2 4 4 1 1 2 5 3 4	T P 2 1 3 1 2 2 2 2 3 0 0	F FD 2 5 2 5 3 5 1 6 2 2 2 2 3 3 0 0	19 2 5 8 14 9 5 10 0	2 1 3 0 4 0 0 0 0 0	1 2 3 0 1 0 2 0	0 0 1 4 0 0 1 0	BS 3 2 0 0 0 0 0 0 1 0	Cks BA 0 0 1 0 0 0 0 0 0 0 0	22 31 20 23 19 18 17 17	2 nd 3 rd	FG% 3PT% FT% FG% 3PT% FT% FG% 3PT%	5-16 2-8 4-7 6-13 2-6 5-9 4-12 1-6	31.39 25.09 57.19 46.29 33.39 55.69 33.39 16.79 88.99
NO. 1 4 1 0 3 2 3 34 0 43 1 11 1 24 3 30 1 55 1 20 1	Name Erynn Barnun Saylor Poffent Samara Spen Chrissy Carr Makayla Dani Rylee Langerr Jersey Wolfer Maryam Dauc Emrie Ellis Karley Johnso	barger G cer G els G man nbarger da	Min 22:29 30:24 18:51 25:25 24:18 24:26 20:20 17:06 12:53 02:37	FG M-A 5-8 0-5 1-5 2-8 5-8 3-5 2-6 4-6 0-1 0-0	3P M-A 0-1 0-3 0-2 2-6 1-2 2-4 1-3 0-0 0-1 0-0	M-A 9-9 2-4 3-7 2-2 3-6 1-3 0-1 2-3 0-0 0-0 0-0	OR 4 0 0 0 0 0 0 0 3 1 0	DR TO 5 9 7 7 2 2 8 8 2 2 4 4 1 1 2 5 3 4 0 0	T P 2 1 3 1 2 2 2 3 3 0 0 0 0	F FD 2 5 2 5 1 2 3 5 1 6 2 2 2 2 3 3 0 0 0 0	19 2 5 8 14 9 5 10 0 0	2 1 3 0 4 0 0 0 0 0 0 0	1 2 3 0 1 0 2 0 0	0 0 1 4 0 0 1 0 1 0	BS 3 2 0 0 0 0 0 0 1 0 0 0	Cks BA 0 0 1 0 0 0 0 0 0 0 0 0 0 0 0	22 31 20 23 19 18 17 17 3	2 nd 3 rd	FG% 3PT% FT% 3PT% FT% FG% 3PT% FT%	5-16 2-8 4-7 6-13 2-6 5-9 4-12 1-6 8-9	31.39 25.09 57.19 46.29 33.39 55.69 33.39 16.79 88.99 63.69
NO. 1 4 1 2 3 34 0 43 1 11 1 24 3 30 1 55 1 20 1 21 1	Name Erynn Barnun Saylor Poffenl Samara Spen Chrissy Carr Makayla Dani Rylee Langerr Jersey Wolfer Maryam Dauc Emrie Ellis Karley Johnso Loren Lindsey	barger G cer G els G man nbarger da	Min 22:29 30:24 18:51 25:25 24:18 24:26 20:20 17:06 12:53	FG M-A 5-8 0-5 1-5 2-8 5-8 3-5 2-6 4-6 0-1	3P M-A 0-1 0-3 0-2 2-6 1-2 2-4 1-3 0-0 0-1	M-A 9-9 2-4 3-7 2-2 3-6 1-3 0-1 2-3 0-0	OR 4 0 0 0 0 0 0 0 3 1 0 0 0	DR TO 5 9 7 7 2 2 8 8 2 2 4 4 1 1 2 5 3 4 0 0 0 0	T P 2 1 3 1 2 2 2 3 3 0 0 0 0 0 0 0	F FD 2 5 2 5 1 2 3 5 1 6 2 2 2 2 3 3 0 0 0 0	19 2 5 8 14 9 5 10 0 0 0 0	2 1 3 0 4 0 0 0 0 0	1 2 3 0 1 0 2 0 0 0 0	0 0 1 4 0 0 1 0	BS 3 2 0 0 0 0 0 0 1 0	Cks BA 0 0 1 0 0 0 0 0 0 0 0	22 31 20 23 19 18 17 17	2 nd 3 rd	FG% 3PT% FT% SPT% FG% SPT% FG% SPT% FG%	5-16 2-8 4-7 6-13 2-6 5-9 4-12 1-6 8-9 7-11	31.39 25.09 57.19 46.29 33.39 55.69 33.39 16.79 88.99 63.69 50.09
NO. 1 4 1 2 3 34 0 43 1 11 1 24 3 30 1 55 1 20 1 21 1 Team	Name Erynn Barnun Saylor Poffeni Samara Spen Chrissy Carr Makayla Dani Parsey Wolfer Maryam Dauc Emrie Ellis Karley Johnso Loren Lindsey	barger G cer G els G man nbarger da	Min 22:29 30:24 18:51 25:25 24:18 24:26 20:20 17:06 12:53 02:37	FG M-A 5-8 0-5 1-5 2-8 5-8 3-5 2-6 4-6 0-1 0-0 0-0	3P M-A 0-1 0-3 0-2 2-6 1-2 2-4 1-3 0-0 0-1 0-0 0-0	M-A 9-9 2-4 3-7 2-2 3-6 1-3 0-1 2-3 0-0 0-0 0-0 0-0 0-0	or 4 0 0 0 0 0 0 0 0 0 0 0 3 1 0 0 1	DR TO 5 9 7 7 2 2 8 8 2 2 4 4 1 1 2 5 3 4 0 0 1 2	T P 2 1 2 2 2 2 2 2 2 2 2 2 2 2 2 2 2 2 2	F FD 2 5 2 5 1 2 3 5 1 6 2 2 2 2 3 3 0 0 0 0 0 0	19 2 5 8 14 9 5 10 0 0 0 0 0	2 1 3 0 4 0 0 0 0 0 0 0 0	1 2 3 0 1 0 2 0 0 0 0 0 0	0 0 1 4 0 1 0 1 0 1 0 1 0	BS 3 2 0 0 0 0 0 0 1 0 0 0 0 0	BA 0 0 1 0 0 0 0 0 0 0 0 0 0 0 0 0 0 0 0	22 31 20 23 19 18 17 17 3 0	2 nd 3 rd 4 th	FG% 3PT% FT% 3PT% FG% 3PT% FT% FG% 3PT%	5-16 2-8 4-7 6-13 2-6 5-9 4-12 1-6 8-9 7-11 1-2	31.39 25.09 57.19 46.29 33.39 55.69 33.39 16.79 88.99 63.69 50.09 50.09
NO. 1 4 1 2 3 34 0 43 1 11 1 24 3 30 1 55 1 20 1 21 1 Team	Name Erynn Barnun Saylor Poffeni Samara Spen Chrissy Carr Makayla Dani Parsey Wolfer Maryam Dauc Emrie Ellis Karley Johnso Loren Lindsey	barger G cer G els G man nbarger da	Min 22:29 30:24 18:51 25:25 24:18 24:26 20:20 17:06 12:53 02:37	FG M-A 5-8 0-5 1-5 2-8 5-8 3-5 2-6 4-6 0-1 0-0	3P M-A 0-1 0-3 0-2 2-6 1-2 2-4 1-3 0-0 0-1 0-0	M-A 9-9 2-4 3-7 2-2 3-6 1-3 0-1 2-3 0-0 0-0 0-0	or 4 0 0 0 0 0 0 0 0 0 0 0 3 1 0 0 1	DR TO 5 9 7 7 2 2 8 8 2 2 4 4 1 1 2 5 3 4 0 0 0 0	T P 2 1 2 2 2 2 2 2 2 2 2 2 2 2 2 2 2 2 2	F FD 2 5 2 5 1 2 3 5 1 0 6 2 2 2 2 3 3 0 0 0 0	19 2 5 8 14 9 5 10 0 0 0 0 0	2 1 3 0 4 0 0 0 0 0 0 0 0 10	1 2 2 3 0 1 0 2 0 0 0 0 0 0 0 1 1	0 0 1 4 0 1 0 1 0 1 0 7	BS 3 2 0 0 0 0 0 0 0 0 0 1 0 0 0 0 0 0 0 0 0	BA 0 0 1 0 0 0 0 0 0 0 0 0 0 0 0 1	22 31 20 23 19 18 17 17 3 0 38	2 nd 3 rd 4 th	FG% 3PT% FT% FG% 3PT% FT% FG% 3PT% FT% FG% 3PT% FG% 3PT%	5-16 2-8 4-7 6-13 2-6 5-9 4-12 1-6 8-9 7-11 1-2 5-10 22-52 6-22	31.39 25.09 57.19 46.29 33.39 55.69 33.39 16.79 88.99 63.69 50.09 50.09 50.9 50.9 27.39
NO. 1 4 1 2 3 34 0 43 1 11 1 24 3 30 1 55 1 20 1 21 1 Team	Name Erynn Barnun Saylor Poffeni Samara Spen Chrissy Carr Makayla Dani Parsey Wolfer Maryam Dauc Emrie Ellis Karley Johnso Loren Lindsey	barger G cer G els G man nbarger da	Min 22:29 30:24 18:51 25:25 24:18 24:26 20:20 17:06 12:53 02:37	FG M-A 5-8 0-5 1-5 2-8 5-8 3-5 2-6 4-6 0-1 0-0 0-0	3P M-A 0-1 0-3 0-2 2-6 1-2 2-4 1-3 0-0 0-1 0-0 0-0	M-A 9-9 2-4 3-7 2-2 3-6 1-3 0-1 2-3 0-0 0-0 0-0 0-0 0-0	or 4 0 0 0 0 0 0 0 0 0 0 0 3 1 0 0 1	DR TO 5 9 7 7 2 2 8 8 2 2 4 4 1 1 2 5 3 4 0 0 1 2	T P 2 1 2 2 2 2 2 2 2 2 2 2 2 2 2 2 2 2 2	F FD 2 5 2 5 1 2 3 5 1 6 2 2 2 2 3 3 0 0 0 0 0 0	19 2 5 8 14 9 5 10 0 0 0 0 0	2 1 3 0 4 0 0 0 0 0 0 0 0 10	1 2 2 3 0 1 0 2 0 0 0 0 0 0 0 1 1	0 0 1 4 0 1 0 1 0 1 0 7	BS 3 2 0 0 0 0 0 0 1 0 0 0 0 0	BA 0 0 1 0 0 0 0 0 0 0 0 0 0 0 0 1	22 31 20 23 19 18 17 17 3 0 38	2 nd 3 rd 4 th	FG% 3PT% FG% 3PT% FG% 3PT% FG% 3PT% FG% 3PT% FG% 3PT% FT%	5-16 2-8 4-7 6-13 2-6 5-9 4-12 1-6 8-9 7-11 1-2 5-10 22-52 6-22 22-35	31.39 25.09 57.19 46.29 33.39 55.69 33.39 16.79 88.99 63.69 50.09 50.09 50.9 42.39 27.39 62.99
NO. 1 4 1 2 3 34 0 43 1 11 1 24 3 30 1 55 1 20 1 21 1 Team	Name Erynn Barnun Saylor Poffeni Samara Spen Chrissy Carr Makayla Dani Parsey Wolfer Maryam Dauc Emrie Ellis Karley Johnso Loren Lindsey	barger G cer G els G man hbarger la	Min 22:29 30:24 18:51 25:25 24:18 24:26 20:20 17:06 12:53 02:37 01:11	FG M-A 5-8 0-5 1-5 2-8 5-8 3-5 2-6 4-6 0-1 0-0 0-0	3P M-A 0-1 0-3 0-2 2-6 1-2 2-4 1-3 0-0 0-1 0-0 0-0	M-A 9-9 2-4 3-7 2-2 3-6 1-3 0-1 2-3 0-0 0-0 0-0 0-0 0-0	or 4 0 0 0 0 0 0 0 0 0 0 0 3 1 0 0 1	DR TO 5 9 7 7 2 2 8 8 2 2 4 4 1 1 2 5 3 4 0 0 1 2	T P 2 1 2 2 2 2 2 2 2 2 2 2 2 2 2 2 2 2 2	F FD 2 5 2 5 1 2 3 5 1 6 2 2 2 2 3 3 0 0 0 0 0 0	19 2 5 8 14 9 5 10 0 0 0 0 0	2 1 3 0 4 0 0 0 0 0 0 0 0 10	1 2 2 3 0 1 0 2 0 0 0 0 0 0 0 1 1	0 0 1 4 0 1 0 1 0 1 0 7	BS 3 2 0 0 0 0 0 0 0 0 0 1 0 0 0 0 0 0 0 0 0	BA 0 0 1 0 0 0 0 0 0 0 0 0 0 0 0 1	22 31 20 23 19 18 17 17 3 0 38	2 nd 3 rd 4 th	FG% 3PT% FG% 3PT% FG% 3PT% FG% 3PT% FG% 3PT% FG% 3PT% FT%	5-16 2-8 4-7 6-13 2-6 5-9 4-12 1-6 8-9 7-11 1-2 5-10 22-52 6-22	31.39 25.09 57.19 46.29 33.39 55.69 33.39 16.79 88.99 63.69 50.09 50.09 50.9 42.39 27.39 62.99
NO. 4 0 2 34 43 11 24 30 55 20 21 Team Totals	Name Erynn Barnum Saylor Potfent Samara Spen Chrissy Carr Makayla Dani Rylee Langerr Jørsey Wolfer Maryam Dauc Emrie Ellis Karley Johnsc Loren Lindsey S	uca UCA	Min 22:29 30:24 18:51 25:25 24:18 24:26 20:20 17:06 12:53 02:37 01:11	FG M-A 5-8 0-5 1-5 2-8 5-8 3-5 2-6 4-6 0-1 0-0 0-0 22-52	3P M-A 0-1 0-3 0-2 2-6 1-2 2-4 1-3 0-0 0-1 0-0 0-0 6-22	MA 9-9 2-4 3-7 2-2 3-6 1-3 0-1 2-3 0-0 0-0 0-0 0-0 0-0 22-35	OR 4 0 0 0 0 0 0 0 0 0 0 0 1 9 UC	DR TO 5 9 7 7 2 2 8 8 2 2 4 4 1 1 2 5 3 4 0 0 1 2 35 4	T P 2 1 3 1 2 2 2 2 2 2 2 2 2 2 2 2 2	F FD 2 5 2 5 3 5 1 0 6 2 2 2 2 2 2 2 2 3 3 0 0 0 0 0 0 0 0	19 2 5 8 14 9 5 10 0 0 0 0 0 72	2 1 3 0 4 0 0 0 0 0 0 0 0 10	1 2 2 3 0 1 0 2 0 0 0 0 0 0 0 0 11 1 1 echn	0 0 1 4 0 1 0 1 0 1 0 7 7	BS 3 2 0 0 0 0 0 0 1 0 0 0 0 6 Foul	BA 0 0 1 0 0 0 0 0 0 0 0 0 0 0 0 1	22 31 20 23 19 18 17 17 3 0 38	2 nd 3 rd 4 th	FG% 3PT% FG% 3PT% FG% 3PT% FG% 3PT% FG% 3PT% FG% 3PT% FT%	5-16 2-8 4-7 6-13 2-6 5-9 4-12 1-6 8-9 7-11 1-2 5-10 22-52 6-22 22-35	31.39 25.09 57.19 46.29 33.39 55.69 33.39 16.79 88.99 63.69 50.09 50.09 50.9 42.39 27.39 62.99
NO. 1 4 1 0 2 34 0 43 1 11 1 24 4 30 1 20 1 20 1 21 1 20 1 21 1 Team Totals	Name Erynn Barnum Saylor Poffend Samara Spen Chrissy Carr Makayla Danin Rylee Langerr Maryam Dauc Ernrie Ellis Karley Johnse Loren Lindsey S S est lead	Larger G cer G els G nan nbarger Ja 2 (1 st 8:51) 40	Min 22:29 30:24 18:51 25:25 24:18 24:26 20:20 17:06 12:53 02:37 01:11	FG M-A 5-8 0-5 1-5 2-8 5-8 3-5 2-6 4-6 0-1 0-0 0-0 0-0 22-52	3P MA 0-1 0-3 0-2 2-6 1-2 2-4 1-3 0-0 0-1 0-0 0-0 0-0 0-0 0-2 0-2 2-4 1-3 0-0 0-1 0-1 0-1 0-2 2-4 1-2 2-4 1-2 2-4 1-2 2-4 1-2 2-4 1-2 2-4 1-2 2-4 1-2 1-2 1-2 1-2 1-2 1-2 1-2 1-2	MA 9-9 2-4 3-7 2-2 3-6 1-3 0-1 2-3 0-0 0-0 0-0 0-0 0-0 22-35	OR 4 0 0 0 0 0 0 0 0 0 0 0 0 0	DR TO 5 9 7 7 2 2 8 8 2 2 4 4 1 1 2 5 3 4 0 0 0 0 1 2 35 44	T P 2 1 3 1 2 2 2 2 2 2 2 2 2 2 2 2 2	F FD 2 5 2 5 3 5 1 0 6 2 2 2 2 2 2 2 2 3 3 0 0 0 0 0 0 0 0	19 2 5 8 14 9 5 10 0 0 0 0 0 0 72	2 1 3 0 4 0 0 0 0 0 0 0 0 0 0 10	1 2 3 0 1 0 2 0 0 0 0 0 0 0 0 11 1 1 echn	0 0 1 4 0 1 0 1 0 1 0 7 7 ical	BS 3 2 0 0 0 0 0 0 1 0 0 0 0 6 Foul	BA 0 0 1 0 0 0 0 0 0 0 0 0 0 0 0 1	22 31 20 23 19 18 17 17 3 0 38	2 nd 3 rd 4 th	FG% 3PT% FG% 3PT% FG% 3PT% FG% 3PT% FG% 3PT% FG% 3PT% FT%	5-16 2-8 4-7 6-13 2-6 5-9 4-12 1-6 8-9 7-11 1-2 5-10 22-52 6-22 22-35	31.39 25.09 57.19 46.29 33.39 55.69 33.39 16.79 88.99 63.69 50.09 50.09 50.9 42.39 27.39 62.99
NO. 1 4 1 0 2 2 3 34 0 43 1 11 1 24 4 30 1 20 1 20 1 21 1 Team Totals Bigge	Name Erynn Barnum Saylor Poffenl Samara Spen Chrissy Carr Makayla Danin Rylee Langerr Maryam Dauc Enrrie Ellis Karley Johnss Loren Lindsey s s s s s Ext lead Scoring Run	barger G cer G gels G man G barger J 2 1 st 8.51) 4C 3(3 rd 8.17) 12	Min 22:29 30:24 18:51 25:25 24:18 24:26 20:20 17:06 12:53 02:37 01:11	FG M-A 5-8 0-5 1-5 2-8 5-8 3-5 2-6 4-6 0-1 0-0 0-0 22-52 2-52 56) FI	3P M-A 0-1 0-3 0-2 2-6 1-2 2-4 1-3 0-0 0-1 0-0 0-1 0-0 0-0 0-0 0-0 0-0 0-0	9-9 2-4 3-7 2-2 3-6 1-3 0-1 2-3 0-0 0-0 0-0 0-0 0-0 22-35	OR 4 0 0 0 0 0 0 0 0 0 0 0 0 0	DR TO 5 9 7 7 2 2 8 8 2 2 4 4 1 1 2 5 3 4 0 0 0 0 1 2 35 44	T P 2 1 1 2 2 2 2 2 2 2 2 2 2 2 2 2	F FD 2 5 2 5 3 5 1 0 6 2 2 2 2 2 2 2 2 3 3 0 0 0 0 0 0 0 0	19 2 5 8 14 9 5 10 0 0 0 0 0 0 0 0 0 1 1 1 1 1 1 1 1	2 1 3 0 4 0 0 0 0 0 0 0 0 0 0 0 0 0 0 0 0 0	1 2 3 0 1 0 2 0 0 0 0 0 0 0 0 11 1 1 echn	0 0 1 4 0 1 0 1 0 1 0 7 7 ical	BS 3 2 0 0 0 0 0 0 1 0 0 0 0 6 Foul	BA 0 0 1 0 0 0 0 0 0 0 0 0 0 0 0 1	22 31 20 23 19 18 17 17 3 0 38	2 nd 3 rd 4 th	FG% 3PT% FG% 3PT% FG% 3PT% FG% 3PT% FG% 3PT% FG% 3PT% FT%	5-16 2-8 4-7 6-13 2-6 5-9 4-12 1-6 8-9 7-11 1-2 5-10 22-52 6-22 22-35	31.39 25.09 57.19 46.29 33.39 55.69 33.39 16.79 88.99 63.69 50.09 50.09 50.9 42.39 27.39 62.99
NO. 1 4 1 0 2 2 3 34 0 43 1 11 1 24 4 30 1 20 1 20 1 21 1 Team Totals Bigge Best 5 Lead	Name Erynn Barnum Saylor Poffenbarnum Samara Spen Chrissy Carr Makayla Danis Rylee Langerr Maryam Dauc Enrrie Ellis Karley Johns: Loren Lindsey S s s s s s s Scoring Run Changes	barger G cer G els G man G barger Ja 2 1 st 8.51) 3(3 rd 8.51) 17 11 11	Min 22:29 30:24 18:51 25:25 24:18 24:26 20:20 17:06 12:53 02:37 01:11	FG M-A 5-8 0-5 1-5 2-8 3-5 2-8 3-5 2-6 4-6 0-1 0-0 0-0 0-0 22-52 22-52 2-55 56 56 56 56 56 56	3P M-A 0-1 0-3 0-2 2-6 1-2 2-4 1-3 0-0 0-1 0-0 0-0 0-0 0-0 0-0 0-0 0-0 0-0	9-9 2-4 3-7 2-2 3-6 1-3 0-1 2-3 0-0 0-0 0-0 0-0 0-0 22-35 rom ers	OR 4 0 0 0 0 0 0 0 0 0 0 0 0 0	DR TO 5 9 7 7 2 2 8 8 2 2 4 4 1 1 2 3 4 4 0 0 0 0 1 2 3 4	T P 2 1 1 2 2 2 2 2 2 2 2 2 2 2 2 2	F FD 2 5 2 5 1 2 3 5 1 0 6 2 2 2 2 2 2 3 3 0 0 0 0 0 0 0 0 0 0 0 0 Per	19 2 5 8 14 9 5 10 0 0 0 0 0 0 0 0 0 1 1 1 1 1 1 1 1	2 1 3 0 4 0 0 0 0 0 0 0 0 0 0 0 0 0 0 0 0 0	1 2 3 0 1 0 2 0 0 0 0 0 0 1 1 2 0 0 0 0 0 1 1 1 echn	0 0 1 4 0 1 0 1 0 1 0 1 0 7 ical Scc 4th	BS 3 2 0 0 0 0 0 0 0 0 0 0 0 0 0 0 0 0 0 0 0 0 0 0 0 0 0 0 0 0 0 0 0 0 0 0 0 0 0 0 0 0 0 0 0 0 0 0 0 0 0 0 0	BA 0 0 1 0 0 0 0 0 0 0 0 0 0 0 0 1	22 31 20 23 19 18 17 17 3 0 38	2 nd 3 rd 4 th	FG% 3PT% FG% 3PT% FG% 3PT% FG% 3PT% FG% 3PT% FG% 3PT% FT%	5-16 2-8 4-7 6-13 2-6 5-9 4-12 1-6 8-9 7-11 1-2 5-10 22-52 6-22 22-35	31.39 25.09 57.19 46.29 33.39 55.69 33.39 16.79 88.99 63.69 50.09 50.09 50.9 42.39 27.39 62.99
NO. I 4 1 0 3 2 3 34 0 43 1 11 2 24 4 30 1 20 1 20 1 21 1 Team Total: Bigge Best 5 Lead Times	Name Erynn Barnum Saylor Poffenl Samara Spen Chrissy Carr Makayla Danin Rylee Langerr Maryam Dauc Enrrie Ellis Karley Johnss Loren Lindsey s s s s s Ext lead Scoring Run	barger G cer G gels G man G barger J 2 1 st 8.51) 4C 3(3 rd 8.17) 12	Min 22:29 30:24 18:51 25:25 24:18 24:26 20:20 17:06 12:53 02:37 01:11	FG M-A 5-8 0-5 1-5 2-8 5-8 3-5 2-6 4-6 4-6 0-1 0-0 0-0 0-0 22-52 56) Fi Fi 56) S Fi	3P M-A 0-1 0-3 0-2 2-6 1-2 2-4 1-3 0-0 0-1 0-0 0-1 0-0 0-0 0-0 0-0 0-0 0-0	9-9 2-4 3-7 2-2 3-6 1-3 0-1 2-3 0-0 0-0 0-0 0-0 0-0 22-35 rom ers	OR 4 0 0 0 0 0 0 0 0 0 0 0 0 0	DR TO 5 9 7 7 2 2 8 8 2 2 4 4 1 1 2 5 3 4 0 0 0 0 1 2 35 44	T P 2 1 1 3 1 2 2 2 2 3 0 0 0 0 0 0 1 1 1 1 1 1 1 1 1 1 1 1 1 1 1 1 1 1 1 1 1 1 1 1 1 1 1 1 1 1 1 1 1 1 1 1 1 1 1 1 1 1 1 1 1 1 1 1 1 1 1 1 1 1	F FD 2 5 2 5 1 2 3 5 1 0 6 2 2 2 2 2 2 3 3 0 0 0 0 0 0 0 0 0 0 0 0 Per	19 2 5 8 14 9 5 10 0 0 0 0 0 0 0 72 iod I 1st	2 1 3 0 4 0 0 0 0 0 0 0 0 0 0 0 0 0 0 0 0 0	1 2 3 0 1 0 2 0 0 0 0 0 0 1 1 2 0 0 0 0 0 1 1 1 echn	0 0 1 4 0 1 0 1 0 1 0 1 0 7 ical Scc 4th	BS 3 2 0 0 0 0 0 0 0 0 0 0 0 0 0 0 0 0 0 0 0 0 0 0 0 0 0 0 0 0 0 0 0 0 0 0 0 0 0 0 0 0 0 0 0 0 0 0 0 0 0 0 0	BA 0 0 1 0 0 0 0 0 0 0 0 0 0 0 0 1	22 31 20 23 19 18 17 17 3 0 38	2 nd 3 rd 4 th	FG% 3PT% FG% 3PT% FG% 3PT% FG% 3PT% FG% 3PT% FG% 3PT% FT%	5-16 2-8 4-7 6-13 2-6 5-9 4-12 1-6 8-9 7-11 1-2 5-10 22-52 6-22 22-35	31.39 25.09 57.19 46.29 33.39 55.69 33.39 16.79 88.99 63.69 50.09 50.09 50.9 42.39 27.39 62.99



Kent St. - 59

NO. Name 44 Lindsey Thall 0 Casey Santoro 14 Katie Shumate 20 Clare Kelly 32 Hannah Young 3 Corynne Hauser 15 Bridget Dunn 22 Abhy Code

22 Abby Ogle 2 Annie Pavlansky 12 Jenna Batsch 21 Dionna Gray

Team Totals Arkansas - 80 NO. Name 4 Erynn Barnum 0 Saylor Poffenbarger Samara Spence

Official Basketball Box Score - Final

Game Time: 7:00 PN

ONE /

Same Duration: 13													Officia					
Attendance: 2,26											St. a							
							eville				d Walti 3 Won			1			\mathcal{Y}	
atore, Joseph Vaszi	oode. Frank Ste	shlee Gr	ials: A	Offic				ciour	Duan			OLL L						STATE
															2	cord: 1-	Re	
g By Period	Shootin	+/-	cks	Blo	ST	то	AS	TP	uls	Fo	nds	bou	Re	FT	3P	FG		
7-16 43.8%	1 st FG%	+/-	ва	BS	51	10	AS	IP	FD	PF	тот	DR	OR	M-A	M-A	M-A	Min	
1-7 14.3%	3PT%	-11	1	1	1	2	0	6	1	2	5	5	0	0-0	2-7	2-10	22:19	F
2-2 100%	FT%	-10	1	0	0	3	0	7	1	2	1	1	0	0-0	1-1	3-5	16:04	G
5-12 41.7%	2 nd FG%	-20	1	2	1	1	1	12	0	0	2	2	0	0-0	2-3	5-9	24:08	G
2-6 33.3%	3PT%	-24	0	0	2	1	1	3	0	2	2	2	0	0-0	1-2	1-2	27:04	G
0-2 0%	FT%	-9	0	0	0	0	1	5	1	0	2	2	0	0-0	1-6	2-8	18:05	G
6-16 37.5%	3rd FG%	-15	0	0	0	1	3	10	3	1	4	4	0	2-2	0-1	4-8	20:13	
3-5 60.0%	3PT%	-12	1	1	0	1	1	0	0	2	6	6	0	0-0	0-2	0-4	17:20	
2-2 100%	FT%	4	0	0	1	1	0	4	0	2	1	1	0	0-0	0-1	2-3	13:39	
4-16 25.0%	4 th FG%	1	0	0	0	0	2	9	3	0	2	1	1	4-4	1-2	2-4	14:46	
2-8 25.0%	3PT%	-9	1	0	0	1	1	3	2	1	5	4	1	1-2	0-0	1-5	20:57	
3-4 75%	FT%	0	0	0	0	1	1	0	1	1	2	1	1	0-2	0-1	0-2	05:25	
						0		0			3	2	1					
22-60 36.7%						0		U			0	~						
22-60 36.7% 8-26 30.8%	GM FG% 3PT%	-21	5	4	5	12	11	0 59	12	13	35	31	4	7-10	8-26	22-60		
						÷			12	13		-	4	7-10	8-26	22-60		
8-26 30.8% 7-10 70.0%	3PT% FT%					12			12	13		-	4	7-10	8-26	22-60	_	
8-26 30.8% 7-10 70.0% all Rebounds: 2, 0	3PT% FT% Dead		ls::N	Fou		12					35	31			0	cord: 4-	Re	
8-26 30.8% 7-10 70.0% all Rebounds: 2, 0 g By Period	3PT% FT% Dead	ONE	ls::N	Fou	nical	12 Techr	Т	59	ouls	Fo	35 Jinds	31 ebou	R	FT	0 3P	cord: 4-		
8-26 30.8% 7-10 70.0% all Rebounds: 2, 0 g By Period 9-18 50.0%	3PT% FT% Dead Shootin 1 st FG%	ONE +/-	IS::N ocks BA	Fou Blo BS	ST	12 Techr	AS	59 TP	ouls FD	FC	35 JINds TOT	31 ebou	R	FT M-A	0 3P M-A	Cord: 4- FG M-A	Min	
8-26 30.8% 7-10 70.0% all Rebounds: 2, 0 g By Period 9-18 50.0% 3-8 37.5%	3PT% FT% Dead Shootin 1 st FG% 3PT%	ONE +/- 21	IS::N DCKS BA	Fou Blo BS	st 0	12 Techr	T AS 1	59 TP 20	ouls FD	Fc PF	35 Jnds TOT 6	31 ebou DR 4	Ri OR	FT M-A 1-1	0 3P M-A 1-2	FG M-A 9-13	Min 21:02	F
8-26 30.8% 7-10 70.0% all Rebounds: 2, 0 g By Period 9-18 50.0% 3-8 37.5% 3-6 50%	3PT% FT% Dead Shootir 1 st FG% 3PT% FT%	ONE +/- 21 29	Is::N DCks BA 1 2	Fou Blo BS 1 3	ST 0 1	12 rechr	T AS 1 1	59 59 20 2	ouls FD 1	Fc PF 0	35 unds TOT 6 6	31 ebou DR 4 5	R 0R 2 1	FT M-A 1-1 2-2	0 3P M-A 1-2 0-3	FG M-A 9-13 0-7	Min 21:02 29:51	G
8-26 30.8% 7-10 70.0% all Rebounds: 2, 0 g By Period 9-18 50.0% 3-8 37.5% 3-6 50% 10-17 58.8%	3PT% FT% Dead 1 st FG% 3PT% FT% 2 nd FG%	+/- 21 29 25	Is::N BA 1 2 0	Fou Blo BS 1 3 0	ST 0 1	12 Techr	T AS 1 1 7	59 7P 20 2 22	ouls FD 1 5	F c PF 0 1	35 JINds TOT 6 6 7	31 ebou DR 4 5 7	В оя 2 1 0	FT M-A 1-1 2-2 3-4	0 3P M-A 1-2 0-3 3-6	FG M-A 9-13 0-7 8-13	Min 21:02 29:51 28:15	G
8-26 30.8% 7-10 70.0% all Rebounds: 2, 0 9-18 9-18 50.0% 3-8 37.5% 3-6 50% 10-17 58.8% 2-6 33.3%	3PT% FT% Dead 1 st FG% 3PT% FT% 2 nd FG% 3PT%	+/- 21 29 25 15	Is::N bcks BA 1 2 0 1	Fou Blo BS 1 3 0 0	ST 0 1 1 0	12 Fechr 1 1 1 2 0	T AS 1 1 7 1	59 7P 20 2 22 12	5 5 2	Fc PF 0 1 2	35 Jinds Tot 6 6 7 4	31 ebou 1 DR 4 5 7 4	Р он 2 1 0	FT M-A 1-1 2-2 3-4 2-2	0 3P M-A 1-2 0-3 3-6 2-4	Cord: 4- FG M-A 9-13 0-7 8-13 4-7	Min 21:02 29:51 28:15 25:55	GG
8-26 30.8% 7-10 70.0% all Rebounds: 2, 0 g By Period 9-18 50.0% 3-8 37.5% 3-6 50% 10-17 58.8%	3PT% FT% Dead 1 st FG% 3PT% FT% 2 nd FG% 3PT% FT%	+/- 21 29 25 15 14	Is::N	Fou Blo BS 1 3 0 0 1	ST 0 1 1 0 4	12 Techr	T AS 1 1 7 1 5	59 59 20 22 12 9	5 FD 1 5 2 2	Fc PF 0 1 2 3	35 Jinds Tot 6 6 7 4 2	31 ebou DR 4 5 7 4 1	В он 2 1 0 0 1	FT M-A 1-1 2-2 3-4 2-2 1-3	0 3P M-A 1-2 0-3 3-6 2-4 2-3	cord: 4- FG M-A 9-13 0-7 8-13 4-7 3-6	Min 21:02 29:51 28:15 25:55 24:02	G
8-26 30.8% 7-10 70.0% all Rebounds: 2, 0 9-18 9-18 50.0% 3-8 37.5% 3-6 50% 10-17 58.8% 2-6 33.3%	3PT% FT% Dead 1 st FG% 3PT% FT% 2 nd FG% 3PT%	+/- 21 29 25 15 14 1	Is::N	Fou Bla BS 1 3 0 0 1 0	ST 0 1 1 0 4 0	12 Fechr 1 1 1 2 0 2 1	T AS 1 1 7 1 5 2	59 59 20 2 22 12 9 5	5 FD 1 5 2 2 0	Fc PF 0 1 2 3 1	35 Inds ToT 6 6 7 4 2 2	231 2000 2007 24 37 4 1 1	Re 0R 2 1 0 0 1 1	FT M-A 1-1 2-2 3-4 2-2 1-3 0-0	0 3P M-A 1-2 0-3 3-6 2-4 2-3 1-3	FG M-A 9-13 0-7 8-13 4-7 3-6 2-5	Min 21:02 29:51 28:15 25:55 24:02 19:11	GG
8-26 30.8% 7-10 70.0% all Rebounds: 2, 0 9.18 9-18 50.0% 3-8 37.5% 3-6 50% 10-17 58.8% 2-6 33.3% 0-0 0%	3PT% FT% Dead 1 st FG% 3PT% FT% 2 nd FG% 3PT% FT%	+/- 21 29 25 15 14 1 0	IS::N BA 1 2 0 1 0 0 0 0	Fou Blc BS 1 3 0 0 1 0 1 0 0	ST 0 1 1 0 4 0 0	12 Techr 1 1 1 1 2 0 2 1 2	AS 1 1 7 1 5 2 1	59 59 20 22 22 12 9 5 6	5 FD 1 5 2 0 2	Fc PF 0 1 2 3 1 3	35 100 100 100 100 100 100 100 100 100 10	31 ebou 1 DR 4 5 7 4 1 1 3	R 0 1 0 1 1 1 2	FT M-A 1-1 2-2 3-4 2-2 1-3 0-0 2-4	0 3P M-A 1-2 0-3 3-6 2-4 2-3 1-3 0-0	FG M-A 9-13 0-7 8-13 4-7 3-6 2-5 2-5	Min 21:02 29:51 28:15 25:55 24:02 19:11 18:58	GGG
8-26 30.8% 7.10 70.0% all Rebounds: 2, 0 9 9-18 50.0% 3-8 37.5% 3-6 50% 10-17 58.8% 0-0 0% 6-16 37.5%	3PT% FT% Dead 1 st FG% 3PT% FT% 2 nd FG% 3 rd FG%	+/- 21 29 25 15 14 1 0 6	Is::N BA 1 2 0 1 0 0 0 0 0 0	Fou Bld BS 1 3 0 0 1 0 0 1 0 0 0	ST 0 1 1 0 4 0 0 1	12 Techr 5 TO 1 1 2 0 2 1 2 0 2 1 2 0	AS 1 1 7 1 5 2 1 0	59 59 20 2 22 12 9 5 6 4	5 FD 1 1 5 2 2 0 2 0 2 0	Fc PF 0 0 1 2 3 1 3 1 3 1	35 TOT 6 6 7 4 2 2 5 6	31 ebou 1 DR 4 5 7 4 1 3 5	R 000 2 1 0 0 1 1 2 1	FT M-A 1-1 2-2 3-4 2-2 1-3 0-0 2-4 0-0	0 3P M-A 1-2 0-3 3-6 2-4 2-3 1-3 0-0 0-2	FG M-A 9-13 0-7 8-13 4-7 3-6 2-5 2-5 2-5 2-6	Min 21:02 29:51 28:15 25:55 24:02 19:11 18:58 18:13	GG
8-26 30.8% 7-10 70.0% all Rebounds: 2, 0 9 By Period 9-18 50.0% 3-8 37.5% 3-6 50% 10-17 58.8% 2-6 33.3% 0-0 0% 6-16 37.5% 1-4 25.0%	3PT% FT% Dead 1 st FG% 3PT% FT% 2 nd FG% 3 rd FG% 3PT%	<pre>>>>>>>>>>>>>>>>>>>>>>>>>>>>>>>>>>>></pre>	Is::N BA 1 2 0 1 0 0 0 0 0 0 0	Fou Bld BS 1 3 0 0 1 0 0 0 0 0 0 0 0	ST 0 1 1 0 4 0 0 1 0 0	I2 12 Fechr 1 1 2 0 2 0 0 0 0 0 0	AS 1 1 1 7 1 5 2 1 0 0	59 59 20 2 22 12 9 5 6 4 0	5 FD 1 1 5 2 2 0 2 0 0 2 0 0	Fc PF 0 0 1 2 3 1 3 1 3 1 1	35 TOT 6 6 7 4 2 2 5 6 1	31 2 DR 4 5 7 4 1 1 3 5 1	Re 0FF 2 1 0 0 1 1 1 2 1 0	FT M-A 1-1 2-2 3-4 2-2 1-3 0-0 2-4 0-0 0-0	0 3P M-A 1-2 0-3 3-6 2-4 2-3 1-3 0-0 0-2 0-1	FG M-A 9-13 0-7 8-13 4-7 3-6 2-5 2-5 2-5 2-6 0-2	Min 21:02 29:51 28:15 25:55 24:02 19:11 18:58 18:13 08:43	GGG
8-26 30.8% 7-10 70.0% all Rebounds: 2, 0 9 9-18 50.0% 3-8 37.5% 2-6 33.3% 0-0 0% 6-16 37.5% 5-6 83.3%	3PT% FT% Dead I Shootin 1 st FG% 3PT% FT% 3 rd FG% 3 rd FG% 3 rd FG% 5PT% FT%	<pre>> +/- 21 29 25 15 14 1 0 6 -6 0</pre>	Is::N BA 1 2 0 1 0 0 0 0 0 0 0 0 0 0 0 0 0	Fou Bld BS 1 3 0 0 1 0 0 0 0 0 0 0 0 0 0 0	ST 0 1 1 0 4 0 0 1 0 0 1 0 0	I I 12 I I I I I I I I I I I I I I I I I I I I I I I I I I I I I I I I I I I I I I I I I I I I I I I I I I I I I I I I I I I I I I I I I I I I I	AS 1 1 1 7 1 5 2 1 0 0 1	59 20 22 12 9 5 6 4 0 0	Duls FD 1 5 2 2 0 2 0 0 0 0 0	Fc PF 0 0 1 2 3 1 3 1 1 0	35 JIND TOT 6 6 7 4 2 2 5 6 1 0	31 31 0 DR 4 5 7 4 1 1 3 5 1 0	R OF 2 1 0 0 1 1 2 1 0 0 0 1 1 2 1 0 0 0 1 1 0 0 0 1 1 0 0 0 0 0 0 0 0 0 0 0 0 0	FT M-A 1-1 2-2 3-4 2-2 1-3 0-0 2-4 0-0 0-0 0-0 0-0	0 3P M-A 1-2 0-3 3-6 2-4 2-3 1-3 0-0 0-2 0-1 0-0	Cord: 4- FG M-A 9-13 0-7 8-13 4-7 3-6 2-5 2-5 2-5 2-5 2-6 0-2 0-2	Min 21:02 29:51 28:15 25:55 24:02 19:11 18:58 18:13 08:43 08:43 03:17	GGG
8-26 30.8% 7-10 70.0% all Reburns: 2, 0 g By Periot 9-18 50.0% 3-8 37.5% 3-6 50% 10-17 58.8% 2-6 33.3% 2-6 33.3% 6-16 37.5% 1-4 25.0% 5-6 83.3% 5-15 33.3%	3PT% FT% Dead I 1 st FG% 3PT% FT% 2 nd FG% 3 rd FG% 3 rd FG% 4 th FG%	<pre>>>>>>>>>>>>>>>>>>>>>>>>>>>>>>>>>>>></pre>	Is::N BA 1 2 0 1 0 0 0 0 0 0 0	Fou Bld BS 1 3 0 0 1 0 0 0 0 0 0 0 0	ST 0 1 1 0 4 0 0 1 0 0	I 12 iechr i 1 1 2 0 2 1 2 0 1 2 0 1 0 1 0 0 1 0 0 1 0	AS 1 1 1 7 1 5 2 1 0 0	59 59 20 2 22 12 9 5 6 4 0 0 0	Duls FD 1 5 2 2 0 2 0 0 0 0 0	Fc PF 0 0 1 2 3 1 3 1 3 1 1	35 TOT 6 6 7 4 2 2 5 6 1 0 1	31 ebou 1 DR 4 5 7 4 1 3 5 1 0 1	R 0 1 0 1 1 2 1 0 0 0 0 0 0 0	FT M-A 1-1 2-2 3-4 2-2 1-3 0-0 2-4 0-0 0-0	0 3P M-A 1-2 0-3 3-6 2-4 2-3 1-3 0-0 0-2 0-1	FG M-A 9-13 0-7 8-13 4-7 3-6 2-5 2-5 2-5 2-6 0-2	Min 21:02 29:51 28:15 25:55 24:02 19:11 18:58 18:13 08:43	GGG
8-26 30.8% 7.10 70.0% all Rebounds: 2, 0 9.18 g By Period 36 3-8 37.5% 3-6 50% 10-17 58.8% 2-6 33.3% 6-16 37.5% 1-4 25.0% 5-15 33.3% 3-6 50.0%	3PT% FT% Dead 1st FG% 3PT% FT% 2nd FG% 3PT% FT% 3rd FG% 3PT% FT% 4th FG% 3PT%	+/- 21 29 25 15 14 1 0 6 -6 0 0	Is::N BA 1 2 0 1 0 0 0 0 0 0 0 0 0 0 0	Fou Bld BS 1 3 0 0 1 0 0 0 0 0 0 0 0 0 0 0 0 0	ST 0 1 1 0 4 0 0 1 0 0 0 0	I I 12 I Fechr I 1 I 2 I 2 I 0 I 0 I 0 I 0 I 0 I 0 I	AS 1 1 7 1 5 2 1 0 0 0 1 0 0	59 20 22 22 12 9 5 6 4 0 0 0	5 FD 1 1 5 2 2 0 2 0 0 0 0 0 0 0	Fc PF 0 0 1 2 3 1 3 1 1 0 0	35 TOT 6 6 7 4 2 2 5 6 1 0 1 5	31 BBOU DR 4 5 7 4 1 1 3 5 1 0 1 3	Re 0R 2 1 0 0 1 1 2 1 0 0 0 0 2	FT M-A 1-1 2-2 3-4 2-2 1-3 0-0 2-4 0-0 2-4 0-0 0-0 0-0 0-0	0 3P M-A 1-2 0-3 3-6 2-4 2-3 1-3 0-0 0-2 0-1 0-0 0-0 0-0	FG M-A 9-13 0-7 8-13 4-7 3-6 2-5 2-5 2-5 2-6 0-2 0-2 0-0	Min 21:02 29:51 28:15 25:55 24:02 19:11 18:58 18:13 08:43 08:43 03:17	GGG
8-26 30.8% 7-10 70.0% all Rebounds: 2, 0 g By Periot 9-18 50.0% 3-8 37.5% 3-8 50.% 10-17 58.8% 0-0 0% 6-16 37.5% 5-6 83.3% 5-15 33.3% 3-6 50.0% 3-6 50.0%	3PT% FT% Dead 1 st FG% 3PT% FT% 2 nd FG% 3 rd FG% 3PT% FT% 4 th FG% 3PT% FT%	<pre>> +/- 21 29 25 15 14 1 0 6 -6 0</pre>	Is::N BA 1 2 0 1 0 0 0 0 0 0 0 0 0 0 0 0 0	Fou Bld BS 1 3 0 0 1 0 0 0 0 0 0 0 0 0 0 0	ST 0 1 1 0 4 0 0 1 0 0 1 0 0	I I 12 I Fechr I 1 I 2 I 2 I 0 I 0 I 0 I 0 I 0 I 0 I	AS 1 1 1 7 1 5 2 1 0 0 1	59 59 20 2 22 12 9 5 6 4 0 0 0	5 FD 1 1 5 2 2 0 2 0 0 0 0 0 0 0	Fc PF 0 0 1 2 3 1 3 1 1 0	35 TOT 6 6 7 4 2 2 5 6 1 0 1	31 BBOU DR 4 5 7 4 1 1 3 5 1 0 1 3	Re 0R 2 1 0 0 1 1 2 1 0 0 0 0 2	FT M-A 1-1 2-2 3-4 2-2 1-3 0-0 2-4 0-0 0-0 0-0 0-0	0 3P M-A 1-2 0-3 3-6 2-4 2-3 1-3 0-0 0-2 0-1 0-0	Cord: 4- FG M-A 9-13 0-7 8-13 4-7 3-6 2-5 2-5 2-5 2-5 2-6 0-2 0-2	Min 21:02 29:51 28:15 25:55 24:02 19:11 18:58 18:13 08:43 08:43 03:17	GGG

																			Dead	Ball Beb
													Te	chni	ical	Foul	s::N	ONE	FT%	11-16
Tota	ls			30-66	9-24	11-16	10	35	45	12	13	80	19	10	7	5	4	21	3PT%	9-24
Tear							2	3	5			0		0					GM FG%	30-66
	Karley Johnson		02:33	0-0	0-0	0-0	0	1	1	0	0	0	0	0	0	0	0	0	FT%	3-4
	Avery Hughes		03:17	0-2	0-0	0-0	0	0	0	0	0	0	1	1	0	0	0	0	3PT%	3-6
55	Emrie Ellis		08:43	0-2	0-1	0-0	0	1	1	1	0	0	0	0	0	0	0	-6	4th FG%	5-15
	Jersey Wolfenbarger		18:13	-	0-2	0-0	1	5	6	1	0	4	0	0	1	0	0	6	FT%	5-6
30	Maryam Dauda		18:58	2-5	0-0	2-4	2	3	5	3	2	6	1	2	0	0	0	0	3PT%	1-4
11	Rylee Langerman		19:11	2-5	1-3	0-0	1	1	2	1	0	5	2	1	0	0	0	1	3 rd FG%	6-16
43	Makayla Daniels	G	24:02	3-6	2-3	1-3	1	1	2	3	2	9	5	2	4	1	0	14	FT%	0-0
34	Chrissy Carr	G	25:55	4-7	2-4	2-2	0	4	4	2	2	12	1	0	0	0	1	15	3PT%	2-6
~	Samara Spencer	G	20.15	0-13	3.0	3"4	0				5	22		~		0	0	20	2"" FG%	10-17

	KSU	ARK	·								
-			Points from	KSU	ARK	Perio	od b	v Pe	riod	Sco	orina
	- (/	27 (4 th 8:03)	Turnovers	7	11						TOT
Best Scoring Run	5(3 rd 6:36)	14(2 nd 7:02)	Paint	28	38						
Lead Changes		3	Second Chance	2	12	KSU	17	12	17	13	59
Times Tied		2	Fast Breaks	10	13	ARK	~ .	~	40	4.0	80
Time with Lead	01:27	37:51	Bench	26	15	АНК	24	22	18	16	80

ONE /

Official Basketball Box Score - Fina Arkansas at Little Rock 1/20/22 Jack Stephens Center, Little Ro 2022-23 Women's Basketball Game Tim Game Dur CAA Officials: Ty Bills, Nadi Carey, Da 3P FT MA MA 0-0 5-6 0-1 3-4 0-4 3-4 0-0 1-2 1-2 1-2 1-1 0-0 1-1 0-0 0-0 2-2 0-0 2-2 0-0 0-0 0-0 0-0 Shooting By Pe FG M-A 5-5 3-4 4-9 7-10 3-4 1-1 2-6 3-5 2-3 0-1 0-0 Rebounds Fouls Blocks AS TO ST NO. Name 4 Erynn Barnum 0 Saylor Poffenbarger 2 Samara Spencer 34 Chrissy Carr 12 Maisura Daniela Min OR DR TOT PF FD 0 9 9 3 4 0 7 7 1 4 1 1 2 2 2 1 0 0 1 1 1 2 2 2 5 0 0 0 1 1 1 4 5 1 1 1 3 2 2 3 0 0 0 1 1 1 3 4 4 0 0 0 0 2 1 1 0 0 0 0 1 1 0 0 0 0 1 1 1 3 4 1 1 0 0 0 0 1 1 1 3 4 1 1 1 </tab OR DR TOT PF FD BS BA T 0 1 0 23 0 0 0 32 0 0 0 32 0 0 0 33 1 0 0 34 0 0 0 15 1 0 0 20 1 1 0 10 0 0 0 9 0 0 0 9 0 0 0 1 0 0 0 1 0 0 0 1 0 0 0 1 0 0 0 1 0 0 0 5 BS BA FG% 8-11 15 20:40 5 3PT% FT% 2-3 2-4 F 20:40 G 27:53 G 30:08 G 23:57 G 22:29 13:45 17:05 14:55 12:49 05:04 06:19 04:56 9 11 22 12 3 6 7 5 2 1 1 6 0 4 0 1 2 0 0 1 0 1 0 3 6 2 1 0 2 3 0 0 0 0 2-4 7-12 2-5 8-10 8-13 4-9 5-6 nd FG% 3PT% FT% 34 Chrissy Carr 43 Makayla Daniels 11 Rylee Langerman 24 Jersey Wolfenbarge 30 Maryam Dauda 55 Emrie Ellis 22 Avery Hughes 20 Karley Johnson 21 Loren Lindsey Tearn F1% 3rd FG% 3PT% FT% 4th FG% 3PT% FT% GM FG% 7-12 2-2 8-10 04:56 0-0 0 30-48 10-19 3PT% FT% Totals 30-48 10-19 23-30 5 40 45 22 23 93 16 22 3 2 0 44 23-30 Technical I Little Rock - 49 Record: 1-2 FG 3P Min M-A M-A 23:32 1-9 0-0 TP AS TO ST Blocks BS BA Rebounds Rounds 04 0 0 0 4 3 0-0 0 4 4 2 2 1-2 0 0 4 4 2 2 3-3 0 0 4 4 2 2 2 0 0 0 4 4 3 2 3 5 4 3 3 3 2 1 3 3 3 5 1 3 3 5 1 3 5 1 1 1 1 1 1 1 1 1 1 1 1 1 1 1 1 1 1 1 1 1 1 1 1 1 1 1 1 1 1 1 1 1 1 1 1 1 1 1 1 1 1 1 1 1 Shooting By Per +/-NO. Name 11 Faith Lee 32 Nikki Metcalfe FG% 3PT% FT% 4-12 0-0 2-3 IP AS IO SI BS EA 5 0 3 0 0 0 1 1 0 0 1 0 0 1 1 0 1 0 0 1 1 0 7 6 4 1 0 0 0 1 2 0 1 0 0 0 0 0 6 1 0 0 0 0 0 0 0 0 0 0 0 0 0 0 0 0 0 0 0 0 0 0 0 0 0 0 0 0 0 0 0 0 0 0 0 0 0 0 0 0 0 0 0 0 0 0 0 0 0 0 0 0 0 0 0</ -35 -37 -21 -37 -35 -2 -25 -11 -12 -5 4 3 2 2 4 1 4 3 2 3 3 5 2 4 1 1 1 0 0 0 6-11 0-2 2-4 6-22 1-2 2-9 0-2 1-2 F 31:37 G 17:58 32 Nikki Metcalte 3 Jayla Brooks 10 Jaiyah Harris-Smith 12 Tia Harvey 34 Angelique Francis 0 Toyosi Abiola 22 Mesi Triplett 4 Sha'nequa Henry 4-20 1-3 0-0 nd FG% 3PT% FT% 0-0 0-1 0-0 1-6 0-0 0-0 G 36:41 G 25:55 16:18 Prd FG% 3PT% FT% pth FG% 2-14 21:05 10:16 13:18 0-2 3-4 9-17 FG% 3PT% FT% MFG% 3PT% FT% 9-17 0-2 5-10 19-63 1-7 10-17 1 Mira Hanna 03:20 0-0 0-0 0-0 19-63 1-7 10-17 7 16 23 23 22 49 9 16 5 0 2 -44 Technical Fouls::NONE Totals 30.2% 14.3% 58.8%

	ARK	LR	Points from	ARK	LB	Devi	ما ام		ار م ا	C	orina
Biggest lead	45 (4 th 9:05)	2 (1 st 9:14)		19	16	Peri					TOT
Best Scoring Run	11(3 rd 2:43)	4(4 th 7:19)	Paint	38	16	-					
Lead Changes	1		Second Chance	10	3	ARK	20	24	25	24	93
Times Tied	1		Fast Breaks	9	8	LB	4.0	~	-	~	40
Time with Lead	37:22	00:20	Bench	24	10	LK	10	9	1	23	49

							ketbal											Game T Game D	me: 6:4 tration:
NCAA			110	N 24/22 UVI			Ariz						161/1						
NCAA NA	<u> </u>			24/22 U VI 2022 Para															
															Offi	cials: 1	Tim Resch, Tom	mi Paris, S	arah Will
Northern Ariz 73	F	lecord: 3																	
		FG	3P	FT	1	ebou		For		ΤР	AS	то	ST		ocks	+/-		ng By P	
NO. Name	Min	M-A	M-A	M-A		DR	-	PF			-	-		BS	BA		1 st FG%	6-14	42.9
2 Nyah Moran	F 20:2		2-6	2-4	1	0	1	4	5	16	2	5	3	1	0	-5	3PT%	1-5	20.0
12 Sophie Glancey	F 23:0		0-1	0-0	2	3	5	5	1	0	0	3	0	0	1	-10	FT%	5-5	100
25 Montana Oltrogge	F 31:0		0-4	0-0	1	10	11	3	0	2	1	5	0	0	2	-10	2 nd FG%	4-12	33.3
1 Regan Schenck	G 35:4		1-3	4-4	0	5	5	4	2	11	5	7	1	0	1	-4	3PT%	2-4	50.0
21 Emily Rodabaugh	G 38:1		4-8	0-0	0	6	6	3	1	16	0	2	3	0	0	-2	FT%	1-2	50'
22 Olivia Moran	20:3		3-3	2-2	2	0	2	5	3	17	0	3	0	0	0	-4	3rd FG%	6-15	40.0
45 Fatoumata Jaiteh	16:5		0-0	2-2	1	2	3	3	4	8	1	1	1	1	0	1	3PT%	3-7	42.9
5 Taylor Feldman	10:0		0-0	0-0	0	0	0	3	0	2	1	1	0	0	0	-7	FT%	2-4	50
4 Mary McMorris	04:02	2 0-1	0-0	1-2	1	0	1	2	1	1	0	1	1	0	0	-4	4 th FG%	10-21	47.6
Team					0	4	4			0		0					3PT%	4-9	44.4
Totals		26-62	10-25	5 11-14	1 8	30	38	32	17	73	10	28							
					. 0	30	50	202	.,	10	10	20	9	2	4	-9	FT%	3-3	100
					. 0	30	50	52							4 I ls: :N		FT% GM FG%	3-3 26-62	
					. 0	30	50	02		10					· ·		GM FG% 3PT%	26-62 10-25	41.9 40.0
			1			30	30	02	.,	10					· ·		GM FG% 3PT% FT%	26-62 10-25 11-14	41.9 40.0 78.6
						30	30	02		10					· ·		GM FG% 3PT% FT%	26-62 10-25	41.9 40.0 78.6
Arkansas - 82	F	lecord: 6						-						Fou	Is::N		GM FG% 3PT% FT% Dead	26-62 10-25 11-14 Ball Reb	
		FG	3P	FT	Re	bou	nds	Fou	uls	TP				Fou	lls::N		GM FG% 3PT% FT% Dead	26-62 10-25 11-14 Ball Reb	41.9 40.0 78.6 ounds: 1
NO. Name	Min	FG M-A	3P M-A	FT M-A	Re	bou	nds TOT	Fou	J IS FD	TP	AS	echr	ST	Fou Blo BS	IS::N DCKS BA	+/-	GM FG% 3PT% FT% Dead Shooti 1 st FG%	26-62 10-25 11-14 Ball Reb ng By P 8-23	41.9 40.0 78.6 bunds: 1 eriod 34.8
NO. Name 4 Erynn Barnum	Min F 23:0	FG M-A 3 3-9	3P M-A 0-1	FT M-A 1-2	Re or	bour DR 4	nds TOT 7	FoL PF 3	JIS FD 3	TP	AS 2	echr TO 2	sT 2	Fou Blo BS 0	DCKS BA	+/- -12	GM FG% 3PT% FT% Dead Shooti 1 st FG% 3PT%	26-62 10-25 11-14 Ball Reb ng By P 8-23 2-11	41.9 40.0 78.6 punds: 1 eriod 34.8 18.2
NO. Name 4 Erynn Barnum 0 Saylor Poffenbarger	Min F 23:0 G 31:4	FG M-A 3 3-9 1 4-10	3P M-A 0-1 2-6	FT M-A 1-2 3-4	Re or 3 2	bour DR 4 3	nds TOT 7 5	Fol PF 3 3	JIS FD 3 3	TP 7 13	AS 2 2	TO 2 4	ST 2 1	Fou Blo BS 0 1	DCKS BA 1 0	+/- -12 -1	GM FG% 3PT% FT% Dead Shooti 1 st FG% 3PT% FT%	26-62 10-25 11-14 Ball Reb ng By P 8-23 2-11 2-4	41.9 40.0 78.6 bunds: 1 eriod 34.8 18.2 50
NO. Name 4 Erynn Barnum 0 Saylor Poffenbarger 2 Samara Spencer	Min F 23:0 G 31:4 G 39:2	FG M-A 3 3-9 1 4-10 9 10-21	3P M-A 0-1 2-6 3-7	FT M-A 1-2 3-4 4-6	Re or 3 2 0	bour DR 4 3 4	nds тот 7 5 4	Fо L РF 3 3	JIS FD 3 3 10	TP 7 13 27	AS 2 2 2	echr 2 4 2	ST	Fou Blo BS 0 1 0	DCks BA 1 0	+/- -12 -1 7	GM FG% 3PT% FT% Dead Shooti 1 st FG% 3PT% FT% 2 nd FG%	26-62 10-25 11-14 Ball Reb 8-23 2-11 2-4 5-14	41.9 40.0 78.6 bunds: 1 arriod 34.8 18.2 50 35.7
NO. Name 4 Erynn Barnum 0 Saylor Poffenbarger 2 Samara Spencer 34 Chrissy Carr	Min F 23:0 G 31:4 G 39:2 G 25:4	FG M-A 3 3-9 1 4-10 9 10-21 6 2-8	3P M-A 0-1 2-6 3-7 0-4	FT M-A 1-2 3-4 4-6 3-4	Re or 3 2 0 3	bour DR 4 3 4 4	nds тот 7 5 4 7	Foι PF 3 3 1 3	IIS FD 3 3 10 4	TP 7 13 27 7	AS 2 2 2 0	TO	ST 2 1 4 0	Bio BS 0 1 0 0	DCKS BA 1 0 1	+/- -12 -1 7 -9	GM FG% 3PT% FT% Dead Shooti 1 st FG% 3PT% FT% 2 nd FG% 3PT%	26-62 10-25 11-14 Ball Reb 8-23 2-11 2-4 5-14 2-6	41.9 40.0 78.6 bunds: 1 34.8 18.2 50 35.7 33.3
NO. Name 4 Erynn Barnum 0 Saylor Poffenbarger 2 Samara Spencer 34 Chrissy Carr 43 Makayla Daniels	Min F 23:0 G 31:4 G 39:2 G 25:4 G 30:0	FG M-A 3 3-9 1 4-10 9 10-21 6 2-8 1 5-10	3P M-A 0-1 2-6 3-7 0-4 0-1	FT M-A 1-2 3-4 4-6 3-4 8-9	Re 0R 3 2 0 3 1	bour DR 4 3 4 4 5	nds TOT 7 5 4 7 6	Fol PF 3 3 1 3 4	JIS FD 3 3 10 4 8	TP 7 13 27 7 18	AS 2 2 2 0 4	TO	ST 2 1 4 0 2	Fou Blo BS 0 1 0 0 0 0	0 0 0 0 0 1 0 0 1 0	+/- -12 -1 7 -9 9	GM FG% 3PT% FT% Dead Shooti 1 st FG% 3PT% FT% 2 nd FG% 3PT% FT%	26-62 10-25 11-14 Ball Reb 8-23 2-11 2-4 5-14 2-6 6-8	41.9 40.0 78.6 ounds: 1 34.8 18.2 50 35.7 33.3 75
NO. Name 4 Erynn Barnum 0 Saylor Poffenbarger 2 Samara Spencer 34 Chrissy Carr 43 Makayla Daniels 11 Rylee Langerman	Min F 23:0 G 31:4 G 39:2 G 25:4 G 30:0 20:5	FG M-A 3 3-9 1 4-10 9 10-21 6 2-8 1 5-10 6 1-3	3P M-A 0-1 2-6 3-7 0-4 0-1 0-1	FT M-A 1-2 3-4 4-6 3-4 8-9 1-2	Re or 3 2 0 3 1 0	bour DR 4 3 4 4 5 2	nds ToT 7 5 4 7 6 2	Fol PF 3 3 1 3 4 1	JIS FD 3 3 10 4 8 1	TP 7 13 27 7 18 3	AS 2 2 2 0 4 1	TO 2 4 2 4 1	st 2 1 4 0 2 0	Fou BIC BS 0 1 0 0 0 0 0	DCks BA 1 0 1 0 1 0	+/- -12 -1 7 -9 9 17	GM FG% 3PT% FT% Dead Shooti 1 st FG% 3PT% FT% 2 nd FG% 3PT% FT% 3 rd FG%	26-62 10-25 11-14 Ball Reb 8-23 2-11 2-4 5-14 2-6 6-8 8-16	41.9 40.0 78.6 bunds: 1 34.8 18.2 50 35.7 33.3 75 50.0
NO. Name 4 Erynn Barnum 0 Saylor Poffenbarger 2 Samara Spencer 34 Chrissy Carr 43 Makayla Daniels 11 Rylee Langerman 24 Jersey Wolfenbarger	Min F 23:0 G 31:4 G 39:2 G 25:4 G 30:0 20:5 10:4	FG M-A 3 3-9 1 4-10 9 10-21 6 2-8 1 5-10 6 1-3 4 1-4	3P M-A 0-1 2-6 3-7 0-4 0-1 0-1 0-2	FT M-A 1-2 3-4 4-6 3-4 8-9 1-2 0-1	Re or 3 2 0 3 1 0 1	bout DR 4 3 4 4 5 2 3	nds ToT 7 5 4 7 6 2 4	Fol PF 3 3 1 3 4 1 1	JIS FD 3 3 10 4 8 1 1	TP 7 13 27 7 18 3 2	AS 2 2 2 0 4 1 0	TO 2 4 2 2 4 1 0	st 2 1 4 0 2 0 0	Fou Blc BS 0 1 0 0 0 0 0 0 0 0	DCks BA 1 0 1 0 1 0 0	+/- -12 -1 7 -9 9 17 11	GM FG% 3PT% FT% Dead Shooti 1st FG% 3PT% FT% 2 nd FG% 3PT% 3 rd FG% 3PT%	26-62 10-25 11-14 Ball Reb 8-23 2-11 2-4 5-14 2-6 6-8 8-16 0-2	41.9 40.0 78.6 ounds: 1 34.8 18.2 50 35.7 33.3 75 50.0 0.0
NO. Name 4 Erynn Barnum 0 Saylor Poffenbarger 2 Samara Spencer 34 Chrissy Carr 34 Makaya Daniels 11 Rylee Langerman 24 Jersey Wolfenbarger 30 Maryam Dauda	Min F 23:0 G 31:4 G 39:2 G 25:4 G 30:0 20:5 10:4 16:2	FG M-A 3 3-9 1 4-10 9 10-21 6 2-8 1 5-10 6 1-3 4 1-4 3 2-3	3P M-A 0-1 2-6 3-7 0-4 0-1 0-1 0-2 0-1	FT M-A 1-2 3-4 4-6 3-4 8-9 1-2 0-1 1-2	Re or 3 2 0 3 1 0 1 2	boun DR 4 3 4 4 5 2 3 2	nds TOT 7 5 4 7 6 2 4 4 4	Fol PF 3 3 1 3 4 1 1 1	JIS FD 3 3 10 4 8 1 1 2	TP 7 13 27 7 18 3 2 5	AS 2 2 2 2 0 4 1 0 1	TO 2 4 2 4 1 0 2	st 2 1 4 0 2 0 0 0	Bic Bic Bic Bic Bic Bic Bic Bic Bic Bic Bic Bic Bic Bic Bic Bic Bic Bic Bic Bic Bic Bic Bic C C C C C C C C	Docks BA 1 0 0 1 0 0 0 0 0 0 0	+/- -12 -1 7 -9 9 17 11 23	GM FG% 3PT% F1% Dead Shooti 1 st FG% 3PT% FT% 2 nd FG% 3PT% FT%	26-62 10-25 11-14 Ball Reb 8-23 2-11 2-4 5-14 2-6 6-8 8-16 0-2 7-10	41.9 40.0 78.6 ounds: 1 34.8 18.2 50 35.7 33.3 75 50.0 0.0 70
NO. Name 4 Erynn Barnum 0 Saylor Poffenbarger 2 Samara Spencer 34 Chrissy Carr 43 Makayla Daniels 11 Rylee Langerman 24 Jersey Wolfenbarger 30 Maryam Dauda 5 Emrie Ellis	Min F 23:0 G 31:4 G 39:2 G 25:4 G 30:0 20:5 10:4	FG M-A 3 3-9 1 4-10 9 10-21 6 2-8 1 5-10 6 1-3 4 1-4 3 2-3	3P M-A 0-1 2-6 3-7 0-4 0-1 0-1 0-2	FT M-A 1-2 3-4 4-6 3-4 8-9 1-2 0-1	Re or 3 2 0 3 1 0 1 2 0	boun DR 4 3 4 4 5 2 3 2 0	nds TOT 7 5 4 7 6 2 4 4 4 0	Fol PF 3 3 1 3 4 1 1 1	JIS FD 3 3 10 4 8 1 1	TP 7 13 27 7 18 3 2 5 0	AS 2 2 2 0 4 1 0	TO 2 4 2 4 1 0 2 1	st 2 1 4 0 2 0 0	Fou Blc BS 0 1 0 0 0 0 0 0 0 0	DCks BA 1 0 1 0 1 0 0	+/- -12 -1 7 -9 9 17 11	GM F6% 3PT% FT% Dead Shooti 1st F6% 3PT% FT% 2nd F6% 3PT% FT% 3rd F6% 3PT% FT% 4th F6%	26-62 10-25 11-14 Ball Reb 8-23 2-11 2-4 5-14 2-6 6-8 8-16 0-2 7-10 7-15	41.9 40.0 78.6 ounds: 1 34.8 18.2 50 35.7 33.3 75 50.0 0.0 70 46.7
NO. Name 4 Erynn Barnum 0 Saylor Polfenbarger 2 Samar 3 Spencer 34 Chrissy Carr 43 Makayla Daniels 11 Rylee Langerman 24 Jersey Wolfenbarger 30 Maryam Dauda 55 Ernivie Elils Team	Min F 23:0 G 31:4 G 39:2 G 25:4 G 30:0 20:5 10:4 16:2	FG M-A 3 3-9 1 4-10 9 10-21 6 2-8 1 5-10 6 1-3 4 1-4 3 2-3 7 0-0	3P M-A 0-1 2-6 3-7 0-4 0-1 0-1 0-2 0-1 0-0	FT M-A 1-2 3-4 4-6 3-4 8-9 1-2 0-1 1-2 0-0	Re or 3 2 0 3 1 0 1 2 0 0	bound DR 4 3 4 4 5 2 3 2 0 3	nds TOT 7 5 4 7 6 2 4 4 0 3	Fol PF 3 3 1 3 4 1 1 1 0	uls FD 3 3 10 4 8 1 1 2 0	TP 7 13 27 7 18 3 2 5 0 0	AS 2 2 2 2 0 4 1 0 1 0	TO 2 4 2 2 4 1 0 2 1 0	ST 2 1 4 0 2 0 0 0 0	Fou Blo BS 0 1 0 0 0 0 0 0 0 0 0 0 0 0 0	DCks BA 1 0 0 1 0 0 0 0 0 0	+/- -12 -1 7 -9 9 17 11 23 0	GM FG% 3PT% FT% Dead shooti 1st FG% 3PT% 2nd FG% 3PT% 21d FG% 3PT% 4 th FG% 3PT%	26-62 10-25 11-14 Ball Reb 8-23 2-11 2-4 5-14 2-6 6-8 8-16 0-2 7-10 7-15 1-4	41.9 40.0 78.6 34.8 18.2 50 35.7 33.3 75 50.0 0.0 70 46.7 25.0
NO. Name 4 Erynn Barnum 0 Saylor Poffenbarger 2 Samara Spencer 34 Chrissy Carr 43 Makayla Daniels 11 Rylee Langerman 24 Jersey Wolfenbarger 30 Maryam Dauda 5 Emrie Ellis	Min F 23:0 G 31:4 G 39:2 G 25:4 G 30:0 20:5 10:4 16:2	FG M-A 3 3-9 1 4-10 9 10-21 6 2-8 1 5-10 6 1-3 4 1-4 3 2-3	3P M-A 0-1 2-6 3-7 0-4 0-1 0-1 0-2 0-1 0-0	FT M-A 1-2 3-4 4-6 3-4 8-9 1-2 0-1 1-2	Re or 3 2 0 3 1 0 1 2 0	bound DR 4 3 4 4 5 2 3 2 0 3	nds TOT 7 5 4 7 6 2 4 4 4 0	Fol PF 3 3 1 3 4 1 1 1	JIS FD 3 3 10 4 8 1 1 2 0 32	TP 7 13 27 7 18 3 2 5 0 0 82	AS 2 2 2 2 0 4 1 0 1 0 1 2 12	TO 2 4 2 2 4 1 0 2 1 0 18	ST 2 1 4 0 2 0 0 0 0 9	Bio Bio 0 1 0 0 0 0 0 0 0 0 3 0 0	Docks BA 1 0 0 1 0 0 0 0 0 0 0 0 0 0 2	+/- -12 -1 7 -9 9 17 11 23 0 9 9	GM FG% 3PT% FT% Dead Shooti 1 st FG% 3PT% FT% 3 rd FG% 3PT% FT% 4 th FG% 3PT% FT%	26-62 10-25 11-14 Ball Reb 8-23 2-11 2-4 5-14 2-6 6-8 8-16 0-2 7-10 7-15 1-4 6-8	41.9 40.0 78.6 2000 28 34.8 18.2 50 35.7 33.3 75 50.0 0.0 70 46.7 25.0 75
NO. Name 4 Erynn Barnum 0 Saylor Poffenbarger 2 Samara Spencer 34 Orhrisy Carr 43 Makayla Daniels 11 Rylee Langerman 24 Jersey Wolfenbarger 30 Maryam Dauda 55 Ennire Elis Team	Min F 23:0 G 31:4 G 39:2 G 25:4 G 30:0 20:5 10:4 16:2	FG M-A 3 3-9 1 4-10 9 10-21 6 2-8 1 5-10 6 1-3 4 1-4 3 2-3 7 0-0	3P M-A 0-1 2-6 3-7 0-4 0-1 0-1 0-2 0-1 0-0	FT M-A 1-2 3-4 4-6 3-4 8-9 1-2 0-1 1-2 0-0	Re or 3 2 0 3 1 0 1 2 0 0	bound DR 4 3 4 4 5 2 3 2 0 3	nds TOT 7 5 4 7 6 2 4 4 0 3	Fol PF 3 3 1 3 4 1 1 1 0	JIS FD 3 3 10 4 8 1 1 2 0 32	TP 7 13 27 7 18 3 2 5 0 0 82	AS 2 2 2 2 0 4 1 0 1 0 1 2 12	TO 2 4 2 2 4 1 0 2 1 0 18	ST 2 1 4 0 2 0 0 0 0 9	Bio Bio 0 1 0 0 0 0 0 0 0 0 3 0 0	DCks BA 1 0 0 1 0 0 0 0 0 0	+/- -12 -1 7 -9 9 17 11 23 0 9 9	GM FG% 3PT% FT% Dead 5hooti 1st FG% 3PT% FT% 3rd FG% 3PT% FT% 4th FG% 3PT% FT% GM FG%	26-62 10-25 11-14 Ball Reb 8-23 2-11 2-4 5-14 2-6 6-8 8-16 0-2 7-10 7-15 1-4 6-8 28-68	41.9. 78.66 5000005:11 34.88 18.22 500 35.77 550.0 0.00 700 46.77 55.00 75 50.00 10000000000000000000000000000000
NO. Name 4 Erynn Barnum 0 Saylor Polfenbarger 2 Samar 3 Spencer 34 Chrissy Carr 43 Makayla Daniels 11 Rylee Langerman 24 Jersey Wolfenbarger 30 Maryam Dauda 55 Ernivie Elils Team	Min F 23:0 G 31:4 G 39:2 G 25:4 G 30:0 20:5 10:4 16:2	FG M-A 3 3-9 1 4-10 9 10-21 6 2-8 1 5-10 6 1-3 4 1-4 3 2-3 7 0-0	3P M-A 0-1 2-6 3-7 0-4 0-1 0-1 0-2 0-1 0-0	FT M-A 1-2 3-4 4-6 3-4 8-9 1-2 0-1 1-2 0-0	Re or 3 2 0 3 1 0 1 2 0 0	bound DR 4 3 4 4 5 2 3 2 0 3	nds TOT 7 5 4 7 6 2 4 4 0 3	Fol PF 3 3 1 3 4 1 1 1 0	JIS FD 3 3 10 4 8 1 1 2 0 32	TP 7 13 27 7 18 3 2 5 0 0 82	AS 2 2 2 2 0 4 1 0 1 0 1 2 12	TO 2 4 2 2 4 1 0 2 1 0 18	ST 2 1 4 0 2 0 0 0 0 9	Bio Bio 0 1 0 0 0 0 0 0 0 0 3 0 0	Docks BA 1 0 0 1 0 0 0 0 0 0 0 0 0 0 2	+/- -12 -1 7 -9 9 17 11 23 0 9 9	GM FG% 3PT% FT% Dead Shooti 1 st FG% 3PT% FT% 3 rd FG% 3PT% FT% 4 th FG% 3PT% FT%	26-62 10-25 11-14 Ball Reb 8-23 2-11 2-4 5-14 2-6 6-8 8-16 0-2 7-10 7-15 1-4 6-8	41.9 40.0 78.6 2007851 34.8 18.2 50 35.7 33.3 75 50.0 0.0 70 46.7 25.0 75

HCINEDVCINE

	NAU	ABK									
			Points from	NAU	ARK	Perio	od b	v Pe	riod	Sco	orina
Biggest lead	4 (1 st 4:09)	18 (3 rd 0:18)	Turnovers	19	29						TOT
Best Scoring Run	6(2 nd 8:58)	12(2 nd 0:01)	Paint	30	44	-				-	-
Lead Changes		9	Second Chance	5	10	NAU	18	11	17	27	73
Times Tied		2	Fast Breaks	20	9	ARK	00	10	00	01	82
Time with Lead	10:10	28:08	Bench	28	10	ARK	20	18	23	21	62

N	244.	4			11/2	(15/22 UVI	Ar	rkan ts and	ketba SAS Fitnes 3 Worr	at C	lem	1SOI Charlo	ı			ie: 1/4	rk Mc1	lennev	Brandon	Enterli	Game Ti Game Du Attend	ance: 1,7
\rka	nsas - 76	2	Be	cord: 7-	0									0	meia	15. mc	IK WU	Jeiliey	, branoon	Lintern	ne, winute	y Amsuc
	1000 10			FG	3P	FT	Re	ebou	nds	Fo	uls					Blo	ocks		S	hootii	ng By Pe	eriod
NO.	Name		Min	M-A	M-A	M-A	OR	DR	тот	PF	FD	TP	AS	то	ST	BS	ва	+/-	1 st F		4-12	33.39
4	Erynn Barnum	F	25:33	4-5	0-0	6-9	2	7	9	1	6	14	1	1	5	1	0	28	ЗF	РТ%	2-5	40.0
0	Saylor Poffenbarger	G	37:48	5-8	2-4	3-4	0	9	9	2	2	15	1	4	1	0	0	14	FI	۳%	5-6	83.3
2	Samara Spencer	G	27:30	1-5	0-2	1-6	0	5	5	3	5	3	6	8	0	0	1	14	2nd F	G%	3-12	25.0
34	Chrissy Carr	G	30:43	6-13	5-10	2-2	1	3	4	3	2	19	1	1	1	0	0	14	31	РТ%	1-8	12.5
43	Makayla Daniels	G	34:19	6-12	2-5	7-10	0	5	5	4	8	21	2	6	2	0	0	18	F	Т%	2-7	28.6
11	Rylee Langerman		18:49	1-1	0-0	1-2	0	0	0	4	1	3	0	0	0	0	0	4	3rd F	G%	10-16	62.5
24	Jersey Wolfenbarger		10:51	0-2	0-2	1-2	1	3	4	1	1	1	1	2	0	0	0	-8	3	РТ%	2-5	40.0
30	Maryam Dauda		14:27	0-2	0-0	0-0	2	1	3	0	1	0	0	0	0	0	0	-14	F	т%	3-4	75
Tea	m						3	2	5			0		1		×			4 th F	G%	6-8	75.0
Tota	als			23-48	9-23	21-35	9	35	44	19	26	76	12	23	9	1	1	14	31	РТ%	4-5	80.0
					Te	chnic	al Fo	aule	Dani	iels /	₄th₄.	04D	anie	ls ∆ th	4.04	1Cos	ch 4 ^t	h4.04	F	т%	11-18	61.1
								5410	Bui	0.0		.0.10	u			.000			GM F	G%	23-48	47.9
																			36	PT%	9-23	39.1
																			F	Г%	21-35	60.0
																			1	Dead	Ball Rebo	ounds: 5
lem	son - 62		Re	cord: 3-																		
-				FG	3P	FT		bou		Fou		тр	AS	то	ST		ocks	+/-	SI	hootii	ng By Pe	eriod
NO	Name		Min	FG M-A	3P M-A	M-A	OR	DR	тот	PF	FD	TP	AS	то	ST	BS	ва	+/-	SI 1 st F(hootii G%	ng By Pe 7-16	eriod 43.8
NO	. Name Amari Robinson	F	Min 25:09	FG M-A 3-11	3P M-A 1-3	м-а 0-0	оя 2	DR 3	тот 5	PF 4	FD 1	7	1	4	1	BS 0	ВА 0	-5	SI 1 st F(3F	hootii G% PT%	ng By Pe 7-16 1-6	eriod 43.8 16.7
NO 5 12	. Name Amari Robinson Hannah Hank	C	Min 25:09 31:25	FG M-A 3-11 2-4	3P M-A 1-3 2-3	м-а 0-0 3-4	0R 2 1	DR 3 8	тот 5 9	РF 4 4	FD 1 4	7 9	1	4	1	вs 0 0	ва 0 1	-5 -13	SI 1 st F(3F FT	hootii G% PT% F%	ng By Pe 7-16 1-6 0-2	43.8 16.7 0
NO 5 12 2	Name Amari Robinson Hannah Hank Daisha Bradford	C	Min 25:09 31:25 20:32	FG M-A 3-11 2-4 3-10	3P M-A 1-3 2-3 0-3	M-A 0-0 3-4 1-2	0R 2 1 0	DR 3 8 0	тот 5 9 0	PF 4 4 5	FD 1 4 3	7 9 7	1 0 3	4 1 1	1 1 0	BS 0 0	ва 0 1 0	-5 -13 -8	SI 1 st F(3F	hootii G% PT% F%	ng By Pe 7-16 1-6	43.8 16.7 0
NO 5 12 2 22	Name Amari Robinson Hannah Hank Daisha Bradford Ruby Whitehorn	G	Min 25:09 31:25 20:32 27:32	FG M-A 3-11 2-4 3-10 4-11	3P M-A 1-3 2-3 0-3 0-1	M-A 0-0 3-4 1-2 2-3	OR 2 1 0 1	DR 3 8 0 4	тот 5 9 0 5	PF 4 4 5 4	FD 1 4 3 3	7 9 7 10	1 0 3 2	4 1 1 4	1 1 0 0	BS 0 0 0	BA 0 1 0 0	-5 -13 -8 -12	SI 1 st F(3F F1 2 nd F1 3I	hootii G% PT% F% G% PT%	ng By Pe 7-16 1-6 0-2 4-15 0-4	43.8 43.8 16.7 0 26.7 0.0
NO 5 12 2 22 24	Name Amari Robinson Hannah Hank Daisha Bradford Ruby Whitehorn Ale'Jah Douglas	C	Min 25:09 31:25 20:32 27:32 19:55	FG M-A 3-11 2-4 3-10 4-11 5-11	3P M-A 1-3 2-3 0-3 0-1 2-4	M-A 0-0 3-4 1-2 2-3 1-4	0R 2 1 0 1 1	DR 3 8 0 4 2	5 9 0 5 3	PF 4 4 5 4 5	FD 1 4 3 3 2	7 9 7 10 13	1 0 3 2 0	4 1 1 4 5	1 1 0 0 3	BS 0 0 0 0 0	BA 0 1 0 0 0	-5 -13 -8 -12 2	Si 1 st F(3F 2 nd F(3F F	hootin G% F% G% PT% T%	ng By Pe 7-16 1-6 0-2 4-15 0-4 1-2	eriod 43.8 16.7 0 26.7 0.0 50
NO 5 12 22 24 0	Name Amari Robinson Hannah Hank Daisha Bradford Ruby Whitehorn Ale Jah Douglas Brie Perpignan	G	Min 25:09 31:25 20:32 27:32 19:55 24:44	FG M-A 3-11 2-4 3-10 4-11 5-11 1-6	3P M-A 1-3 2-3 0-3 0-1 2-4 0-2	M-A 0-0 3-4 1-2 2-3 1-4 2-2	OR 2 1 0 1 1 1	DR 3 8 0 4 2 1	TOT 5 9 0 5 3 2	PF 4 4 5 4 5 1	FD 1 3 3 2 2	7 9 7 10 13 4	1 0 3 2 0 4	4 1 1 4 5 0	1 1 0 3 3	BS 0 0 0 0 0 0 0	BA 0 1 0 0 0 0	-5 -13 -8 -12 2 -16	SI 1 st F(3F F1 2 nd F1 3I	hootin G% F% G% PT% T%	ng By Pe 7-16 1-6 0-2 4-15 0-4	eriod 43.8 16.7 0 26.7 0.0 50
NO 5 12 2 22 24 0 3	Name Amari Robinson Hannah Hank Daisha Bradford Ruby Whitehorn Ale Jah Douglas Brie Perpignan MaKayla Elmore	G	Min 25:09 31:25 20:32 27:32 19:55 24:44 17:15	FG M-A 3-11 2-4 3-10 4-11 5-11 1-6 1-1	3P M-A 1-3 2-3 0-3 0-1 2-4 0-2 1-1	M-A 0-0 3-4 1-2 2-3 1-4 2-2 0-0	OR 2 1 0 1 1 1 1 1	DR 3 8 0 4 2 1 2	5 9 0 5 3 2 3	PF 4 4 5 4 5 1 1	FD 1 4 3 2 2 0	7 9 7 10 13 4 3	1 0 3 2 0 4 1	4 1 1 4 5 0 0	1 1 0 3 3 1	BS 0 0 0 0 0 0 1	BA 0 1 0 0 0 0 0 0	-5 -13 -8 -12 2 -16 -10	Si 1 st F(3F 2 nd F(3i F ¹ 3 rd F(hootin G% F% G% PT% T%	ng By Pe 7-16 1-6 0-2 4-15 0-4 1-2 5-13 1-3	eriod 43.8 16.7 0 26.7 0.0 50 38.5
NO 5 12 2 22 24 0 3 15	Name Amari Robinson Hannah Hank Daisha Bradford Ruby Whitehorn Ale'Jah Douglas Brie Perpignan MaKayla Elmore Kionna Gaines	G	Min 25:09 31:25 20:32 27:32 19:55 24:44 17:15 12:28	FG M-A 3-11 2-4 3-10 4-11 5-11 1-6 1-1 2-5	3P M-A 1-3 2-3 0-3 0-1 2-4 0-2 1-1 0-0	M-A 0-0 3-4 1-2 2-3 1-4 2-2 0-0 0-0	OR 2 1 0 1 1 1 1 1 1 1	DR 3 8 0 4 2 1 2 2	5 9 0 5 3 2 3 3	PF 4 4 5 4 5 1 1 1	FD 1 4 3 2 2 2 0 1	7 9 7 10 13 4 3 4	1 0 3 2 0 4 1 0	4 1 4 5 0 0 1	1 1 0 3 3 1 0	BS 0 0 0 0 0 0 1 0	BA 0 1 0 0 0 0 0 0 0 0	-5 -13 -8 -12 2 -16 -10 -1	SI 1 st F(3F F1 2 nd F(3 rd F(3 rd F(hootii G% F% G% PT% T% G%	ng By Pe 7-16 1-6 0-2 4-15 0-4 1-2 5-13	eriod 43.8 16.7 0 26.7 0.0 50 50 38.5 33.3
NO. 5 12 22 24 0 3 15 30	Name Amari Robinson Hannah Hank Daisha Bradford Ruby Whitehorn Ale'Jah Douglas Brie Perpignan MaKayla Elmore Kionna Gaines Madi Ott	G	Min 25:09 31:25 20:32 27:32 19:55 24:44 17:15 12:28 14:49	FG M-A 3-11 2-4 3-10 4-11 5-11 1-6 1-1 2-5 1-4	3P M-A 1-3 2-3 0-3 0-1 2-4 0-2 1-1 0-0 1-4	M-A 0-0 3-4 1-2 2-3 1-4 2-2 0-0 0-0 0-0 0-0	OR 2 1 0 1 1 1 1 1 1 0	DR 3 8 0 4 2 1 2 2 0	5 9 0 5 3 2 3 3 0	PF 4 5 4 5 1 1 1 1 1	FD 1 4 3 2 2 0 1 0	7 9 7 10 13 4 3 4 3 4 3	1 0 3 2 0 4 1 0 1	4 1 4 5 0 0 1 0	1 1 0 3 3 1 0 0	BS 0 0 0 0 0 0 1 0 0 0	BA 0 1 0 0 0 0 0 0 0 0 0 0 0	-5 -13 -8 -12 2 -16 -10 -1 -1 -7	SI 1 st F(3F F1 2 nd F(3 rd F(3 rd F(hootin G% F% G% PT% T% G% PT% T%	ng By Pe 7-16 1-6 0-2 4-15 0-4 1-2 5-13 1-3	eriod 43.8 16.7 0 26.7 0.0 50 50 38.5 33.3 100
NO. 5 12 22 24 0 3 15 30 21	Name Amari Robinson Hannah Hank Daisha Bradford Ruby Whitehorn Ale'Jah Douglas Brie Perpignan MaKayla Elmore Kionna Gaines Madi Ott Eno Inyang	G	Min 25:09 31:25 20:32 27:32 19:55 24:44 17:15 12:28	FG M-A 3-11 2-4 3-10 4-11 5-11 1-6 1-1 2-5	3P M-A 1-3 2-3 0-3 0-1 2-4 0-2 1-1 0-0	M-A 0-0 3-4 1-2 2-3 1-4 2-2 0-0 0-0	OR 2 1 0 1 1 1 1 1 1 0 0 0	DR 3 8 0 4 2 1 2 2 0 1	TOT 5 9 0 5 3 2 3 3 0 1	PF 4 4 5 4 5 1 1 1	FD 1 4 3 2 2 2 0 1	7 9 7 10 13 4 3 4 3 4 3 2	1 0 3 2 0 4 1 0	4 1 4 5 0 0 1 0 1	1 1 0 3 3 1 0	BS 0 0 0 0 0 0 1 0	BA 0 1 0 0 0 0 0 0 0 0	-5 -13 -8 -12 2 -16 -10 -1	Si 1 st F(3F 71 2 nd F(3i 7 ^d F(3F 3 rd F(3F 4 th F(hootin G% F% G% PT% T% G% PT% T%	ng By Pe 7-16 1-6 0-2 4-15 0-4 1-2 5-13 1-3 2-2	eriod 43.8 16.7 0 26.7 0.0 50 38.5 33.3 100 35.0
NO. 5 12 22 24 0 3 15 30 21 Tea	Name Amari Robinson Hannah Hank Daisha Bradford Ruby Whitehorn Ale'Jah Douglas Brié Perpignan Makayla Elmore Kionna Gaines Madi Ott Eno Inyang m	G	Min 25:09 31:25 20:32 27:32 19:55 24:44 17:15 12:28 14:49	FG M-A 3-11 2-4 3-10 4-11 5-11 1-6 1-1 2-5 1-4 1-1	3P M-A 1-3 2-3 0-3 0-1 2-4 0-2 1-1 0-0 1-4 0-0	м-а 0-0 3-4 1-2 2-3 1-4 2-2 0-0 0-0 0-0 0-0 0-0	0R 2 1 0 1 1 1 1 1 1 1 0 0 0 1	DR 3 8 0 4 2 1 2 0 1 2	TOT 5 9 0 5 3 2 3 3 0 1 3	PF 4 4 5 4 5 1 1 1 1 1 1 1 1 1 1 1 1 1 1 1	FD 1 4 3 2 2 0 1 0 0 0 0	7 9 7 10 13 4 3 4 3 2 0	1 0 3 2 0 4 1 0 1 0	4 1 4 5 0 0 1 0 1 0	1 1 0 3 3 1 0 0 0 0	BS 0 0 0 0 0 0 1 0 0 0 0	BA 0 1 0 0 0 0 0 0 0 0 0 0	-5 -13 -8 -12 2 -16 -10 -1 -7 0	Si 1 st F(3F 71 2 nd F(3F 3 rd F(3F 4 th F(3F 3 rd F(3F) 3 rd F(3 rd S)	hootin G% F% G% PT% G% F% G% G%	ng By Pe 7-16 1-6 0-2 4-15 0-4 1-2 5-13 1-3 2-2 7-20	eriod 43.8 16.7 0.0 26.7 0.0 50 38.5 33.3 100 35.0 62.5
NO. 5 12 22 24 0 3 15 30 21 Tea	Name Amari Robinson Hannah Hank Daisha Bradford Ruby Whitehorn Ale'Jah Douglas Brié Perpignan Makayla Elmore Kionna Gaines Madi Ott Eno Inyang m	G	Min 25:09 31:25 20:32 27:32 19:55 24:44 17:15 12:28 14:49	FG M-A 3-11 2-4 3-10 4-11 5-11 1-6 1-1 2-5 1-4	3P M-A 1-3 2-3 0-3 0-1 2-4 0-2 1-1 0-0 1-4	M-A 0-0 3-4 1-2 2-3 1-4 2-2 0-0 0-0 0-0 0-0	0R 2 1 0 1 1 1 1 1 1 1 0 0 0 1	DR 3 8 0 4 2 1 2 2 0 1	TOT 5 9 0 5 3 2 3 3 0 1	PF 4 4 5 4 5 1 1 1 1 1 1 1 1 1 1 1 1 1 1 1	FD 1 4 3 2 2 0 1 0	7 9 7 10 13 4 3 4 3 4 3 2	1 0 3 2 0 4 1 0 1	4 1 4 5 0 0 1 0 1	1 1 0 3 3 1 0 0	BS 0 0 0 0 0 0 1 0 0 0	BA 0 1 0 0 0 0 0 0 0 0 0 0 0	-5 -13 -8 -12 2 -16 -10 -1 -1 -7	Si 1 st F(3F 71 2 nd F(3F 3 rd F(3F 4 th F(3F 3 rd F(3F) 3 rd F(3 rd S)	hootii G% F% G% PT% T% G% F% G% PT% F%	ng By Pe 7-16 1-6 0-2 4-15 0-4 1-2 5-13 1-3 2-2 7-20 5-8	eriod 43.8 16.7 0.0 26.7 0.0 50 38.5 33.3 100 35.0 62.5 66.7
NO. 5 12 22 24 0 3 15 30 21 Tea	Name Amari Robinson Hannah Hank Daisha Bradford Ruby Whitehorn Ale'Jah Douglas Brié Perpignan Makayla Elmore Kionna Gaines Madi Ott Eno Inyang m	G	Min 25:09 31:25 20:32 27:32 19:55 24:44 17:15 12:28 14:49	FG M-A 3-11 2-4 3-10 4-11 5-11 1-6 1-1 2-5 1-4 1-1	3P M-A 1-3 2-3 0-3 0-1 2-4 0-2 1-1 0-0 1-4 0-0	м-а 0-0 3-4 1-2 2-3 1-4 2-2 0-0 0-0 0-0 0-0 0-0	0R 2 1 0 1 1 1 1 1 1 1 0 0 0 1	DR 3 8 0 4 2 1 2 0 1 2	TOT 5 9 0 5 3 2 3 3 0 1 3	PF 4 4 5 4 5 1 1 1 1 1 1 1 1 1 1 1 1 1 1 1	FD 1 4 3 2 2 0 1 0 0 0 1 0 0	7 9 7 10 13 4 3 4 3 2 0 62	1 0 3 2 0 4 1 0 1 0 1 2 12	4 1 4 5 0 0 1 0 1 0 1 7	1 1 0 3 3 1 0 0 0 0 0 9	BS 0 0 0 0 0 0 1 0 0 0 0 0	BA 0 1 0 0 0 0 0 0 0 0 0 0	-5 -13 -8 -12 2 -16 -10 -1 -7 0	Si 1 st F(3F 2 nd F(3f 3 rd F(3F 4 th F(3F 5 5 5 5 5 5 5 5 5 5 5 5 5 5 5 5 5 5	hootii G% F% G% PT% T% G% F% G% PT% F%	ng By Pe 7-16 1-6 0-2 4-15 0-4 1-2 5-13 1-3 2-2 7-20 5-8 6-9	eriod 43.8 16.7 0 26.7 0.0 50 38.5 33.3 100 35.0 62.5 66.7 35.9
NO. 5 12 22 24 0 3 15 30 21 Tea	Name Amari Robinson Hannah Hank Daisha Bradford Ruby Whitehorn Ale'Jah Douglas Brié Perpignan Makayla Elmore Kionna Gaines Madi Ott Eno Inyang m	G	Min 25:09 31:25 20:32 27:32 19:55 24:44 17:15 12:28 14:49	FG M-A 3-11 2-4 3-10 4-11 5-11 1-6 1-1 2-5 1-4 1-1	3P M-A 1-3 2-3 0-3 0-1 2-4 0-2 1-1 0-0 1-4 0-0	м-а 0-0 3-4 1-2 2-3 1-4 2-2 0-0 0-0 0-0 0-0 0-0	0R 2 1 0 1 1 1 1 1 1 1 0 0 0	DR 3 8 0 4 2 1 2 0 1 2	TOT 5 9 0 5 3 2 3 3 0 1 3	PF 4 4 5 4 5 1 1 1 1 1 1 1 1 1 1 1 1 1 1 1	FD 1 4 3 2 2 0 1 0 0 0 1 0 0	7 9 7 10 13 4 3 4 3 2 0 62	1 0 3 2 0 4 1 0 1 0 1 2 12	4 1 4 5 0 0 1 0 1 0 1 7	1 1 0 3 3 1 0 0 0 0 0 9	BS 0 0 0 0 0 0 1 0 0 0 0 0	BA 0 1 0 0 0 0 0 0 0 0 0 0	-5 -13 -8 -12 2 -16 -10 -1 -7 0 -14	Si 1 st F(3F 2 nd F(3I F 3 rd F(3F 4 th F(3F 5 GM F(3F 3F	hootin G% F% G% F% G% F% G% F% G% F% G% G%	ng By Pe 7-16 1-6 0-2 4-15 0-4 1-2 5-13 1-3 2-2 7-20 5-8 6-9 23-64	
NO. 5 12 22 24 0 3 15 30 21	Name Amari Robinson Hannah Hank Daisha Bradford Ruby Whitehorn Ale/Jah Douglas Brie Perpignan MaKayla Elmore Kionna Gaines Madi Ott Eno Inyang m als	G	Min 25:09 31:25 20:32 27:32 19:55 24:44 17:15 12:28 14:49	FG M-A 3-11 2-4 3-10 4-11 5-11 1-6 1-1 2-5 1-4 1-1	3P M-A 1-3 2-3 0-3 0-1 2-4 0-2 1-1 0-0 1-4 0-0	м-а 0-0 3-4 1-2 2-3 1-4 2-2 0-0 0-0 0-0 0-0 0-0	0R 2 1 0 1 1 1 1 1 1 1 0 0 0	DR 3 8 0 4 2 1 2 0 1 2	TOT 5 9 0 5 3 2 3 3 0 1 3	PF 4 4 5 4 5 1 1 1 1 1 1 1 1 1 1 1 1 1 1 1	FD 1 4 3 2 2 0 1 0 0 0 1 0 0	7 9 7 10 13 4 3 4 3 2 0 62	1 0 3 2 0 4 1 0 1 0 1 2 12	4 1 4 5 0 0 1 0 1 0 1 7	1 1 0 3 3 1 0 0 0 0 0 9	BS 0 0 0 0 0 0 1 0 0 0 0 0	BA 0 1 0 0 0 0 0 0 0 0 0 0	-5 -13 -8 -12 2 -16 -10 -1 -7 0 -14	SI 1 st F(3F 2 nd F(3F 3 rd F(3F 4 th F(3F 5 GM F(3F 5 5 5 5 5 5 5 5 5 5 5 5 5 5 5 5 5 5	hootii G% F7% G% F7% G% F7% G% F7% G% F7% F7% F7% F7%	ng By Pe 7-16 1-6 0-2 4-15 0-4 1-2 5-13 1-3 2-2 7-20 5-8 6-9 23-64 7-21	eriod 43.8° 16.7° 26.7° 50° 38.5° 33.3° 100° 62.5° 66.7° 35.9° 33.3° 60.0°
NO. 5 12 22 24 0 3 15 30 21 Tea	Name Amari Robinson Hannah Hank Daisha Bradford Ruby Whitehorn Ale'Jah Douglas Brié Perpignan Makayla Elmore Kionna Gaines Madi Ott Eno Inyang m	G	Min 25:09 31:25 20:32 27:32 19:55 24:44 17:15 12:28 14:49	FG M-A 3-11 2-4 3-10 4-11 5-11 1-6 1-1 2-5 1-4 1-1 23-64	3P M-A 1-3 2-3 0-3 0-1 2-4 0-2 1-1 0-0 1-4 0-0 7-21	M-A 0-0 3-4 1-2 2-3 1-4 2-2 0-0 0-0 0-0 0-0 0-0 9-15	OR 2 1 0 1 1 1 1 1 1 1 0 0 0 1 9	DR 3 8 0 4 2 1 2 2 0 1 2 25	TOT 5 9 0 5 3 2 3 3 0 1 3 3 4	PF 4 4 5 4 5 1 1 1 1 1 27	FD 1 4 3 2 2 0 1 0 0 0 1 0 0 0 1 1 6	7 9 7 10 13 4 3 4 3 2 0 62 echr	1 0 3 2 0 4 1 0 1 0 1 2 0 4 1 0 1 2	4 1 4 5 0 0 1 0 1 0 1 7 Fou	1 1 0 3 3 1 0 0 0 0 9 9	BS 0 0 0 0 0 0 1 0 0 0 0 1 0 0 1 7 radfe	BA 0 1 0 0 0 0 0 0 0 0 0 0 0 0 0 0 0 0 0	-5 -13 -8 -12 2 -16 -10 -1 -7 0 -14	SI 1 st F(3F 2 nd F(3F 3 rd F(3F 4 th F(3F 5 GM F(3F 5 5 5 5 5 5 5 5 5 5 5 5 5 5 5 5 5 5	hootii G% F7% G% F7% G% F7% G% F7% G% F7% F7% F7% F7%	ng By Pe 7-16 1-6 0-2 4-15 0-4 1-2 5-13 1-3 2-2 7-20 5-8 6-9 23-64 7-21 9-15	eriod 43.8° 16.7° 26.7° 50° 38.5° 33.3° 100° 62.5° 66.7° 35.9° 33.3° 60.0°
NO. 5 12 2 22 24 0 3 15 30 21 Tea Tota	Name Amari Robinson Hannah Hank Daisha Bradford Ruby Whitehorn Ale/Jah Douglas Brie Perpignan MaKayla Elmore Kionna Gaines Madi Ott Eno Inyang m als	GGG	Min 25:09 31:25 20:32 27:32 19:55 24:44 17:15 12:28 14:49 06:11	FG M-A 3-11 2-4 3-10 4-11 5-11 1-6 1-1 2-5 1-4 1-1 23-64	3P M-A 1-3 2-3 0-3 0-3 0-1 2-4 0-2 1-1 0-0 1-4 0-0 7-21 20ints	м-А 0-0 3-4 1-2 2-3 1-4 2-2 0-0 0-0 0-0 0-0 0-0 0-0 9-15	OR 2 1 0 1 1 1 1 1 1 1 0 0 0 1 9	DR 3 8 0 4 2 1 2 2 0 1 2 25 ARK	TOT 5 9 0 5 3 2 3 3 0 1 3 3 4 CLI	PF 4 4 5 4 5 1 1 1 1 1 27 EM	FD 1 4 3 2 2 0 1 0 0 0 1 0 0 0 1 1 6	7 9 7 10 13 4 3 4 3 2 0 62 echr	1 0 3 2 0 4 1 0 1 0 1 2 0 4 1 0 1 2 0 4 1 0 1 2 0 4 1 0 1 0 1 0 1 0 1 0 1 0 1 0 1 0 1 0	4 1 1 4 5 0 0 1 0 1 0 1 0 1 7 Fou	1 1 0 3 3 1 0 0 0 0 9 9 1s: B	BS 0 0 0 0 0 0 1 0 0 0 1 0 0 0 1 7 7 8 5 Col	BA 0 1 0 0 0 0 0 0 0 0 0 0 0 0 0 0 0 0 0	-5 -13 -8 -12 2 -16 -10 -1 -7 0 -14	SI 1 st F(3F 2 nd F(3F 3 rd F(3F 4 th F(3F 5 GM F(3F 5 5 5 5 5 5 5 5 5 5 5 5 5 5 5 5 5 5	hootii G% F7% G% F7% G% F7% G% F7% G% F7% F7% F7% F7%	ng By Pe 7-16 1-6 0-2 4-15 0-4 1-2 5-13 1-3 2-2 7-20 5-8 6-9 23-64 7-21 9-15	eriod 43.8° 16.7° 26.7° 50° 38.5° 33.3° 100° 62.5° 66.7° 35.9° 33.3° 60.0°
NO. 5 12 22 24 0 3 15 30 21 Tea Tota Bigg	Name Amari Robinson Hannah Hank Daisha Bradford Ruby Whitehorn Ale'Jah Douglas Brie Perpignan Mak'ayla Elmore Kionna Gaines Mad Ott Eno Inyang m als ARK gest lead 21 (4 th 6:	C G G G G 58) 2	Min 25:09 31:25 20:32 27:32 19:55 24:44 17:15 12:28 14:49 06:11 CLEN (2 nd 1:	FG M-A 3-11 2-4 3-10 4-11 5-11 1-6 1-1 2-5 1-4 1-1 23-64	3P M-A 1-3 2-3 0-3 0-3 0-1 2-4 0-2 1-1 0-0 1-4 0-0 7-21	м-А 0-0 3-4 1-2 2-3 1-4 2-2 0-0 0-0 0-0 0-0 0-0 0-0 9-15	OR 2 1 0 1 1 1 1 1 1 1 0 0 0 1 9	DR 3 8 0 4 2 1 2 2 0 1 2 25 ARK 16	TOT 5 9 0 5 3 2 3 3 0 1 3 34 CLLI	PF 4 4 5 4 5 1 1 1 1 1 1 27 EM 4	FD 1 4 3 2 2 0 1 0 0 0 1 0 0 0 1 1 6	7 9 7 10 13 4 3 4 3 2 0 62 echr	1 0 3 2 0 4 1 0 1 0 1 2 0 4 1 0 1 2 0 4 1 0 1 2 0 4 1 0 1 0 1 0 1 0 1 0 1 0 1 0 1 0 1 0	4 1 4 5 0 0 1 0 1 0 1 7 Fou	1 1 0 3 3 1 0 0 0 0 9 9 1s: B	BS 0 0 0 0 0 0 1 0 0 0 1 0 0 0 1 7 7 8 5 Col	BA 0 1 0 0 0 0 0 0 0 0 0 0 0 0 0 0 0 0 0	-5 -13 -8 -12 2 -16 -10 -1 -7 0 -14	SI 1 st F(3F 2 nd F(3F 3 rd F(3F 4 th F(3F 5 GM F(3F 5 5 5 5 5 5 5 5 5 5 5 5 5 5 5 5 5 5	hootii G% F7% G% F7% G% F7% G% F7% G% F7% F7% F7% F7%	ng By Pe 7-16 1-6 0-2 4-15 0-4 1-2 5-13 1-3 2-2 7-20 5-8 6-9 23-64 7-21 9-15	eriod 43.8 16.7 0 26.7 50 38.5 33.3 100 35.0 62.5 66.7 35.9 33.3 60.0
NO. 5 12 22 24 0 3 15 30 21 Tea Tota Bigg	Name Amari Robinson Hannah Hank Daisha Bradford Ruby Whitehorn Ale'Jah Douglas Brie Perpignan MaKayla Elmore Kionna Gaines Madi Ott Eno Inyang m ats ARKK gest lead 21 (4 th 9: t Scoring Run, 12(4 th 9:	C G G G G 58) 2 15) 1	Min 25:09 31:25 20:32 27:32 19:55 24:44 17:15 12:28 14:49 06:11 06:11	FG M-A 3-11 2-4 3-10 4-11 5-11 1-6 1-1 2-5 1-4 1-1 23-64 I 14) F T P T P T P T P T P T P	3P M-A 1-3 2-3 0-3 0-3 0-1 2-4 0-2 1-1 0-0 1-4 0-0 7-21 Points Points Paint	M-A 0-0 3-4 1-2 2-3 1-4 2-2 0-0 0-0 0-0 0-0 0-0 9-15 from rers	OR 2 1 0 1 1 1 1 1 1 1 1 0 0 0 1 9	DR 3 8 0 4 2 1 2 2 0 1 2 25 ARK 16 28	TOT 5 9 0 5 3 2 3 0 1 3 34 CLLI	PF 4 4 5 4 5 1 1 1 1 1 1 27 EM 4 8	FD 1 4 3 2 2 0 1 0 0 0 1 6 7 0 0 0 0 1 6	7 9 7 10 13 4 3 4 3 2 0 62 echr	1 0 3 2 0 4 1 0 1 0 1 2 0 4 1 0 1 2 0 4 1 0 1 2 0 4 1 0 1 0 1 0 1 0 1 0 1 0 1 0 1 0 1 0	4 1 1 4 5 0 0 1 0 1 0 1 0 1 7 Fou	1 1 0 3 3 1 0 0 0 0 9 9 1s: B	BS 0 0 0 0 0 0 1 0 0 0 1 0 0 0 1 7 7 8 5 Col	BA 0 1 0 0 0 0 0 0 0 0 0 0 0 0 0 0 0 0 0	-5 -13 -8 -12 2 -16 -10 -1 -7 0 -14	SI 1 st F(3F 2 nd F(3F 3 rd F(3F 4 th F(3F 5 GM F(3F 5 5 5 5 5 5 5 5 5 5 5 5 5 5 5 5 5 5	hootii G% F7% G% F7% G% F7% G% F7% G% F7% F7% F7% F7%	ng By Pe 7-16 1-6 0-2 4-15 0-4 1-2 5-13 1-3 2-2 7-20 5-8 6-9 23-64 7-21 9-15	eriod 43.8 16.7 0 26.7 50 38.5 33.3 100 35.0 62.5 66.7 35.9 33.3 60.0
NO. 5 12 22 24 0 3 15 30 21 Tea Tota Bigg Bes	Name Amari Robinson Hannah Hank Daisha Bradford Ruby Whitehorn Ale'Jah Douglas Brie Perpignan Markayla Elmore Kionna Gaines Madi Ott Eno Inyang m tis ARK gest lead 21 (4 th 6: 21 (4 th 9: 12 (4 th 9:	C G G G G 58) 2 15) 1 2	Min 25:09 31:25 20:32 27:32 19:55 24:44 17:15 12:28 14:49 06:11 CLEN (2 nd 1:	FG M-A 3-11 2-4 3-10 4-11 5-11 1-6 1-1 2-5 1-4 1-1 23-64 F T S S S S S S S S S S S S S	3P M-A 1-3 2-3 0-3 0-3 0-1 2-4 0-2 1-1 0-0 1-4 0-0 7-21 Points Points Points Points Points Points Points Points Points Points Points Points Points Points Points Points Points Points Points Points Points Points Points Points Points Points Points Points Points Points Points Points Points Points Points Points Points Points Points Points Points Points Points Points Points Points Points Points Points Points Points Points Points Points Points Points Points Points Points Points Points Points Points Points Points Points Points Points Points Points Points Points Points Points Points Points Points Points Points Points Points Points Points Points Points Points Points Points Points Points Points Points Points Points Points Points Points Points Points Points Points Points Points Points Points Points Points Points Points Points Points Points Points Points Points Points Points Points Points Points Points Points Points Points Points Points Points Points Points Points Points Points Points Points Points Points Points Points Points Points Points Points Points Points Points Points Points Points Points Points Points Points Points Points Points Points Points Points Points Points Points Points Points Points Points Points Points Points Points Points Points Points Points Points Points Points Points Points Points Points Points Points Points Points Points Points Points Points Points Points Points Points Points Points Points Points Points Points Points Points Points Points Points Points Points Points Points Points Points Points Points Points Points Points Points Points Points Points Points Points Points Points Points Points Points Points Points Points Points Points Points Points Points Points Points Points Points Points Points Points Points Points Points Points Points Points Points	M-A 0-0 3-4 1-2 2-3 1-4 2-2 0-0 0-0 0-0 0-0 0-0 0-0 9-15 from rers	OR 2 1 0 1 1 1 1 1 1 1 1 0 0 0 1 9	DR 3 8 0 4 2 1 2 2 0 1 2 25 ARK 16 28 7	Tot 5 9 0 5 3 2 3 0 1 334	PF 4 4 5 4 5 1 1 1 1 1 227 EM 4 5 5 5 5 5 5 5 5 5 5 5 5 5 5 5 5 5 5	FD 1 4 3 3 2 2 0 1 1 0 0 0 1 1 6 T 0 1 7 0 1 1 6 T 0 1 7 0 1 7 0 1 1 6 T 0 1 7 0 1 7 0 1 1 6 T 0 1 7 0 1 7 0 1 1 6 T 0 1 7 0 1 7 0 1 1 6 T 0 1 7 0 1 7 0 1 1 6 T 0 1 7 0 1 7 0 1 1 6 T 0 1 7 0 1 7 0 1 1 6 T 0 1 7 0 1 1 6 T 0 1 7 0 1 1 6 T 0 1 7 0 1 1 6 T 0 1 1 6 T 0 1 1 6 T 0 1 1 6 T 0 1 1 6 T 0 1 1 6 T 0 1 1 6 T 0 1 1 6 T 0 1 1 6 T 0 1 1 6 T 0 1 1 6 T 0 1 1 6 T 0 1 1 6 T 0 1 1 6 T 0 1 1 6 T 0 1 1 6 T 0 1 1 6 T 0 1 1 6 T 0 1 1 6 T 0 1 1 6 T 0 1 1 6 T 0 1 1 6 T 0 1 1 6 T 0 1 1 6 T 0 1 1 6 T 0 1 1 6 T 0 1 1 6 T 0 1 1 6 T 0 1 1 6 T 0 1 1 6 T 0 1 1 6 T 0 1 1 6 T 0 1 1 6 T 0 1 1 6 T 0 1 1 6 T 0 1 1 6 T 0 1 1 6 T 0 1 1 6 T 0 1 1 6 T 0 1 1 6 T 0 1 1 6 T 0 1 1 6 T 0 1 1 6 T 0 1 1 6 T 0 1 1 6 T 0 1 1 6 T 0 1 1 6 T 0 1 1 6 T 0 1 1 6 T 0 1 1 6 T 0 1 1 6 T 0 1 1 6 T 0 1 1 6 T 0 1 1 6 T 0 1 1 6 T 0 1 1 6 T 0 1 1 6 T 0 1 1 6 T 0 1 1 6 T 0 1 1 6 T 0 1 1 6 T 0 1 1 6 T 0 1 1 6 T 0 1 1 1 6 T 0 1 1 1 1 1 1 1 1 1 1 1 1 1 1 1 1 1 1	7 9 7 10 13 4 3 4 3 2 0 62 echr	1 0 3 2 0 4 1 0 1 0 1 2 0 4 1 0 1 1 2 0 1 1 2 0 4 1 0 1 0 1 2 0 4 1 0 1 0 1 1 0 1 2 0 4 1 1 0 1 1 0 1 1 0 1 1 0 1 1 0 1 1 0 1 1 1 1 1 1 1 1 1 1 1 1 1 1 1 1 1 1 1 1	4 1 4 5 0 0 1 0 1 0 1 0 1 7 Fou Peri 2 nd	1 1 0 3 3 1 0 0 0 0 0 9 9 9 1s:B	BS 0 0 0 0 0 0 0 0 0 0 0 0 0 0 0 0 0 1 radfe Scor 4th	BA 0 1 0 0 0 0 0 0 0 0 0 0 0 0 0 0 0 0 0 0 0 0 0 0 0 0 0 0 0 0 0 0 0 0 0 0 0 0 0 0 0 0 0 1 0 0 0 0 0 0 0 0 0	-5 -13 -8 -12 2 -16 -10 -1 -7 0 -14	SI 1 st F(3F 2 nd F(3F 3 rd F(3F 4 th F(3F 5 GM F(3F 5 5 5 5 5 5 5 5 5 5 5 5 5 5 5 5 5 5	hootii G% F7% G% F7% G% F7% G% F7% G% F7% F7% F7% F7%	ng By Pe 7-16 1-6 0-2 4-15 0-4 1-2 5-13 1-3 2-2 7-20 5-8 6-9 23-64 7-21 9-15	eriod 43.8° 16.7° 26.7° 50° 38.5° 33.3° 100° 62.5° 66.7° 35.9° 33.3° 60.0°
NO. 5 12 22 24 0 3 15 30 21 Tea Bigg Bes Eac	Name Amari Robinson Hannah Hank Daisha Bradford Ruby Whitehorn Ale'Jah Douglas Brie Perpignan MaKayla Elmore Kionna Gaines Madi Ott Eno Inyang m ats ARKK gest lead 21 (4 th 9: t Scoring Run, 12(4 th 9:	C G G G G 58) 2 15) 1	Min 25:09 31:25 20:32 27:32 19:55 24:44 17:15 12:28 14:49 06:11 CLEN (2 nd 1:	FG M-A 3-11 2-4 3-10 4-11 5-11 1-6 1-1 2-5 1-4 1-1 23-64 F F F F	3P M-A 1-3 2-3 0-3 0-3 0-1 2-4 0-2 1-1 0-0 1-4 0-0 7-21 Points Points Paint	M-A 0-0 3-4 1-2 2-3 1-4 2-2 0-0 0-0 0-0 0-0 0-0 0-0 9-15 from rers	OR 2 1 0 1 1 1 1 1 1 1 1 0 0 0 1 9	DR 3 8 0 4 2 1 2 2 0 1 2 25 ARK 16 28	TOT 5 9 0 5 3 2 3 0 1 3 34 CLLI	PF 4 4 5 4 5 1 1 1 1 1 2 7 EM 4 5 6 0	FD 1 1 4 3 2 2 0 1 0 0 1 0 0 1 1 6 FD 4 4 3 2 2 0 1 0 0 0 1 1 4 5 7 7 7 7 7 7 7 7 7 7 7 7 7	7 9 7 10 13 4 3 4 3 2 0 62 echr	1 0 3 2 0 4 1 0 1 0 1 2 0 4 1 0 1 1 2 0 1 1 2 0 4 1 0 1 0 1 2 0 4 1 0 1 0 1 1 0 1 2 0 4 1 1 0 1 1 0 1 1 0 1 1 0 1 1 0 1 1 0 1 1 1 1 1 1 1 1 1 1 1 1 1 1 1 1 1 1 1 1	4 1 4 5 0 0 1 0 1 0 1 0 1 7 Fou Peri 2 nd	1 1 0 3 3 1 0 0 0 0 0 9 9 9 1s:B	BS 0 0 0 0 0 0 0 0 0 0 0 0 0 0 0 0 0 1 radfe Scor 4th	BA 0 1 0 0 0 0 0 0 0 0 0 0 0 0 0 0 0 0 0 0 0 0 0 0 0 0 0 0 0 0 0 0 0 0 0 0 0 0 0 0 0 0 0 1 0 0 0 0 0 0 0 0 0	-5 -13 -8 -12 2 -16 -10 -1 -7 0 -14	SI 1 st F(3F 2 nd F(3F 3 rd F(3F 4 th F(3F 5 GM F(3F 5 5 5 5 5 5 5 5 5 5 5 5 5 5 5 5 5 5	hootii G% F7% G% F7% G% F7% G% F7% G% F7% F7% F7% F7%	ng By Pe 7-16 1-6 0-2 4-15 0-4 1-2 5-13 1-3 2-2 7-20 5-8 6-9 23-64 7-21 9-15	eriod 43.8 16.7 0 26.7 50 38.5 33.3 100 35.0 62.5 66.7 35.9 33.3 60.0

NCAA

Dead Ball Rebounds: 4,

Official Basketball Box Score - Fina Kansas St. at Arkansas 11/26/22 UVI Sports and Fitness Center, Charlotte Amalie, USVI 2022-23 Women's Basketbal

Game Time: 8:00 PM Game Duration: 1:48 Attendance: 2,024

Dead Ball Rebounds: 0

31.3% 16.7% 66.7%

47.1% 14.3% 75%

56.3% 54.5% 0% 30.0% 50% 42.4% 26.7% 68.8%

ansa	as St 53	Re	cord: 7-												_			-		
			FG	3P	FT	Re	bou	nds	Fo	uls	ΤР	45	то	сτ	Blo	ocks	+/-	Shooti	ng By Pe	eriod
NO.	Name	Min	M-A	M-A	M-A	OR	DR	тот	PF	FD		ę			BS	BA		1 st FG%	4-15	26.7%
1	Sarah Shematsi F	16:19	0-4	0-1	0-0	1	5	6	3	0	0	0	0	0	0	0	-2	3PT%	1-4	25.0%
3	Jaelyn Glenn G	38:36	5-17	3-9	1-2	1	3	4	2	1	14	2	2	0	0	0	-15	FT%	4-4	100%
4	Serena Sundell G	39:09	3-7	1-2	6-6	1	4	5	1	7	13	1	2	1	0	1	-16	2 nd FG%	3-11	27.39
5	Brylee Glenn G	30:24	4-13	1-5	2-2	0	з	3	1	4	11	0	2	1	0	1	-9	3PT%	1-6	16.79
12	Gabby Gregory G	19:31	1-10	1-6	2-2	1	2	3	1	1	5	0	1	1	0	2	-12	FT%	6-6	100%
24	Emilee Ebert	30:32	2-2	0-0	4-4	0	6	6	1	1	8	2	3	0	0	0	-9	3rd FG%	5-18	27.89
15	Heavenly Greer	14:49	0-1	0-0	0-0	0	з	3	4	0	0	0	2	2	0	0	-6	- 3PT%	3-8	37.5%
21	Eliza Maupin	07:41	0-0	0-0	2-2	0	1	1	1	0	2	0	1	0	0	0	-4	FT%	2-2	100%
41	Taylor Lauterbach	02:59	0-1	0-0	0-0	0	0	0	2	0	0	0	0	0	0	0	-7	4 th FG%	3-11	27.39
Tean	n					1	1	2			0		0					3PT%	1-5	20.09
Tota	ls		15-55	6-23	17-18	5	28	33	16	14	53	5	13	5	0	4	-16	FT%	5-6	83.39
												T	echn	ical	Fou	Is::N	ONE	GM FG%	15-55	27.39
																		3PT%	6-23	26.19
																		FT%	17-18	94.49

				FG	3P	FT	Re	ebou	nds	Fo	uls					Blo	cks		Sh	ootir	ng By Pe	riod
NO.	Name		Min	M-A	M-A	M-A	OR	DR	тот	PF	FD	ΤР	AS	10	SI	BS	BA	+/-	1 st FG	%	5-16	31.3
4	Erynn Barnum	F	28:44	7-9	0-0	3-5	2	2	4	1	6	17	1	3	3	2	0	12	3P	Т%	1-6	16.7
0	Saylor Poffenbarger	G	35:26	3-8	2-4	1-2	1	5	6	2	1	9	6	2	1	2	0	18	FT	%	4-6	66.7
2	Samara Spencer	G	30:17	3-11	0-6	0-0	1	7	8	3	2	6	4	3	3	0	0	13	2 nd FG	%	8-17	47.1
34	Chrissy Carr	G	29:54	7-12	3-8	1-2	0	4	4	0	1	18	0	0	0	0	0	15	3P	Т%	1-7	14.3
43	Makayla Daniels	G	37:39	4-15	2-10	3-3	0	6	6	0	3	13	2	3	2	0	0	21	FT	%	6-8	75
11	Rylee Langerman		11:38	0-0	0-0	0-0	0	4	4	2	0	0	0	0	0	0	0	4	3 rd FG	%	9-16	56.3
24	Jersey Wolfenbarger		10:33	0-2	0-1	1-2	0	2	2	2	0	1	0	0	0	0	0	4	3P	Т%	6-11	54.5
30	Maryam Dauda		11:16	1-2	1-1	2-2	2	2	4	2	3	5	0	2	0	0	0	4	FT	%	0-0	0
55	Emrie Ellis		02:12	0-0	0-0	0-0	0	0	0	1	0	0	0	1	0	0	0	-5	⊿th FG	%	3-10	30.0
20	Karley Johnson		00:47	0-0	0-0	0-0	0	0	0	0	0	0	0	0	0	0	0	-2	3P	т%	0-6	0.0
21	Loren Lindsey		00:47	0-0	0-0	0-0	0	0	0	0	0	0	0	0	0	0	0	-2	FT		1-2	50
22	Avery Hughes		00:47	0-0	0-0	0-0	0	0	0	1	0	0	0	0	0	0	0	-2	GM FG	%	25-59	42.4
Геап	ı						1	2	3			0		0					3P	т%	8-30	26.7
Tota	s			25-59	8-30	11-16	7	34	41	14	16	69	13	14	9	4	0	16	FT	%	11-16	68.8

							som	ncai	1 00	13	10111
	KSTATE	ARK	Points from	KSTATE	ADV						
Biggest lead	4 (4St 0 00)	24 (3 rd 1:02)		ROTATE	AUL	Period	by	Perio	od S	cori	ng
			Turnovers	4	10		1st	2nd	3rd	4th	TOT
Best Scoring Run	5(2nd 4:59)	9(2 nd 2:48)	Paint	14	30						
Lead Changes		1	Second Chance	6	7	KSTATE	13	13	15	12	53
Times Tied		3	Fast Breaks	7	6	ABK	15	23	24	7	69
Time with Lead	04:40	31:40	Bench	10	6	АНК	15	23	24	1	69
Game Notes:2022 U.S. V	irgin Islands Par	adise Jam Wome	n's Basketball Tournament	I. PRESENTE	D BY BA	SKETBALL TR	AVEL	ERS 4			

vc	гда		V				2/01/2	Tro 2 But	ketbal y at / d Walto 3 Worr	Arka n Are	ans na, F	as ayette		c	Officia	als: W	illiam (Billy) S	nith, Meadow O	Game D Atten	ime: 7:00 uration: 2 dance: 3,0 Teresa Stu
roy	- 70	•	Re	cord: 3-	4 3P	FT	De		nds	Fo						DIe	cks		Cheet	ing By P	oriod
NO.	Name		Min	M-A	M-A	FI M-A			TOT	PF		TP	AS	то	ST	BS	BA	+/-	1 st FG%	6-14	42.95
10	Tai'Sheka Porchia	F	24:52	3-10	0-0	4-5	1	4	5	1	3	10	1	3	1	1	1	-1	3PT%	4-7	57.19
11	Ja'Mia Hollings	F	24:28	4-9	0-1	0-0	3	5	8	2	0	8	1	3	1	0	0	-24	FT%	1-3	33.3
3	Makayia Hallmon	G	25:13	9-23	4-7	3-4	0	1	1	3	2	25	1	1	1	0	0	-17	2nd FG%	3-23	13.0
5	Jada Walton	G	21:37	4-13	2-5	0-1	4	0	4	1	2	10	2	1	0	0	0	-16	3PT%	0-4	0.0
22	Sharonica Hartsfield	G	15:32	0-2	0-2	4-6	2	0	2	5	4	4	1	2	0	0	0	-11	ET%	1-2	50
12	Nia Daniel		13:55	1-4	0-2	0-0	2	2	4	0	0	2	0	1	0	1	0	2	3rd FG%	7-19	36.89
20	Janeen Camp		15:47	1-5	0-0	1-2	3	7	10	4	2	3	0	5	1	2	1	-9	3PT%	1-4	25.0
4	Jashanti Simmons		08:13	0-1	0-0	0-0	1	2	3	2	0	0	1	0	0	0	0	1	FT%	5-9	55.69
0	Gabbi Cartagena		14:26	1-4	0-3	1-1	1	1	2	1	2	3	0	ō	0	0	0	5	4th FG%	9-21	42.99
1	Mary Delgado		13:33	2-3	1-1	0-0	0	1	1	3	1	5	3	2	1	0	0	-2			
21	Ke'Ajia Williams		10:44	0-0	0-0	0-0	1	3	4	2	0	0	0	0	0	1	0	1	3PT%	2-7	28.6
				0-2	0-1	0-2	1	2	3	0	1	0	0	2	0	0	1	-6	FT%	6-7	85.7
	Shaniah Nunn													-	•	•		~	GM EG%	25-77	32.5
23	Shaniah Nunn Jamila Nansikombi-Gu	ntor	06:52	-	÷ .			_		-	0	0	0	0	0	0	0	-8			
23 31	Jamila Nansikombi-Gu	nter	06:52	0-2	0-0	0-2	1	0	1	0	0	0	0	0	0	0	0	-8	3PT%	7-22	31.8
23 31 Tear	Jamila Nansikombi-Gu n	nter		0-1	÷ .	0-0		0 1 29	1 5 53	0	17	0 70	10	1 21	5	5	3	-17	3PT% FT%		31.8 61.9
23 31 Fear	Jamila Nansikombi-Gu n	nter	04:48	0-1 25-77 cord: 9-	0-0 7-22 0	0-0	1 4 24	0 1 29 Tec	1 5 53	0 25 al F	17 ouls	0 70	10	1 21	5	5 allm	3 on 4 ^t	-	3PT% FT% Dead	7-22 13-21 Ball Reb	31.8 61.9 ounds:4
23 31 Fear Fota	Jamila Nansikombi-Gu n Is Isas - 87	nter	04:48 Re	0-1 25-77 cord: 9-	0-0 7-22 0 3P	0-0 13-21	1 4 24	0 1 29 Tec	1 5 53 chnic	0 25 al Fo	17 ouls	0 70	10	1 21 2 nd 3:	5	5 allm Blo	3 on 4 ^t	-17	3PT% FT% Dead	7-22 13-21 Ball Reb	31.8 61.9 ounds: 4 eriod
23 31 Fear Fota rkar	Jamila Nansikombi-Gu n Is Isas - 87 Name		04:48 Re Min	0-1 25-77 cord: 9- FG M-A	0-0 7-22 0 3P M-A	0-0 13-21 FT M-A	1 4 24 Re OR	0 1 29 Tec	1 53 shnic	0 25 al Fo PF	17 ouls FD	0 70 s:Cos	10 ach 2	1 21 2 nd 3: TO	5 25H ST	5 allm Blo BS	3 on 4 ^t cks BA	-17 ^h 0:01 +/-	3PT% FT% Dead Shooti 1 st FG%	7-22 13-21 Ball Reb ing By P 9-15	31.8 61.9 ounds:4 eriod 60.0
23 31 Fear Fota arkar NO. 4	Jamila Nansikombi-Gu n Is sas - 87 Name Erynn Barnum	F	04:48 Re Min 19:10	0-1 25-77 cord: 9- FG M-A 8-9	0-0 7-22 0 3P M-A 0-1	0-0 13-21 FT M-A 2-2	1 4 24 0R 3	0 1 29 Tec bou 5	1 53 shnic	0 25 al Fo PF 1	17 ouls FD 2	0 70 s:Cos TP 18	10 ach 2 AS 2	1 21 2 nd 3: TO 1	5 25H ST 2	5 allm Blo BS 0	3 on 4 ^t cks BA 0	-17 ^h 0:01 +/- 12	3PT% FT% Dead Shooti 1 st FG% 3PT%	7-22 13-21 Ball Reb ing By P 9-15 3-9	31.8 61.9 ounds:4 eriod 60.0 33.3
23 31 Tear Tota wkar NO. 4 0	Jamila Nansikombi-Gu n Is Is Isas - 87 Name Erynn Barnum Saylor Polfenbarger	FG	04:48 Re <u>Min</u> 19:10 24:18	0-1 25-77 FG M-A 8-9 3-8	0-0 7-22 0 3P M-A 0-1 1-4	0-0 13-21 FT M-A 2-2 2-2	1 4 24 08 08 0	0 1 29 Tec DR 5 3	1 5 53 thnic unds TOT 8 3	0 25 al Fo PF 1 1	17 ouls FD 2 3	0 70 s:Cos TP 18 9	10 ach 2 2 5	1 21 2 nd 3: TO 1 3	5 25H ST 2 0	5 allm Blo BS 0 1	3 on 4 ^t cks BA 0 0	-17 ^h 0:01 +/- 12 1	3PT% FT% Dead Shooti 1 st FG% 3PT% FT%	7-22 13-21 Ball Reb ing By P 9-15 3-9 6-7	31.8 61.9 ounds: 4 eriod 60.0 33.3 85.7
23 31 Fear Fota wkar 4 0 2	Jamila Nansikombi-Gu n Is Isas - 87 Name Erynn Barnum Saylor Poffenbarger Samara Spencer	FGG	04:48 Re <u>Min</u> 19:10 24:18 27:47	0-1 25-77 FG M-A 8-9 3-8 8-15	0-0 7-22 0 3P M-A 0-1 1-4 3-8	0-0 13-21 FT M-A 2-2 2-2 2-2 0-3	1 4 24 0R 3	0 1 29 Tec DR 5 3 3	1 53 53 chnic unds TOT 8 3 3	0 25 al Fo PF 1 1	17 ouls FD 2 3 4	0 70 s:Cos TP 18 9 19	10 ach 2 2 5 6	1 21 2 nd 3: TO 1 3 3	5 25H ST 2 1	5 allm BIC BS 0 1 0	3 on 4 ^t cks BA 0 0 2	-17 ^h 0:01 +/- 12 1 26	3PT% FT% Dead Shooti 1 st FG% 3PT% FT% 2 nd FG%	7-22 13-21 Ball Reb 9-15 3-9 6-7 5-16	31.8 61.9 ounds: 4 eriod 60.0 33.3 85.7 31.3
23 31 Tear Tota wkar 4 0 2 34	Jamila Nansikombi-Gu n Is Is Is Is Is Is Is Is Is Is Is Is Is	F G G	04:48 Min 19:10 24:18 27:47 25:43	0-1 25-77 FG M-A 8-9 3-8 8-15 5-14	0-0 7-22 0 3P M-A 0-1 1-4 3-8 2-9	0-0 13-21 FT M-A 2-2 2-2 0-3 2-2	1 4 24 08 3 0 0 1	0 1 29 Tec DR 5 3 3 2	1 53 shnic unds ToT 8 3 3 3	0 25 al F PF 1 1 1 2	17 ouls FD 2 3 4 1	0 70 5:Cos 18 9 19 14	10 ach 2 2 5 6 0	1 21 2 nd 3: TO 1 3 3 0	5 25H 2 2 1 1	5 allm BS 0 1 0 0	3 on 4 ^t BA 0 2 0	-17 ^h 0:01 +/- 12 1 26 23	3P7% FT% Dead 1st FG% 3PT% FT% 2 nd FG% 3PT%	7-22 13-21 Ball Reb 9-15 3-9 6-7 5-16 3-12	31.8 61.9 ounds: 4 eriod 60.0 33.3 85.7 31.3 25.0
23 31 Tear Tota wkar 4 0 2 34 43	Jamila Nansikombi-Gu n Is Isas - 87 Name Erynn Barrum Saylor Poffenbarger Samara Spencer Chrissy Carr Makayla Daniels	FGG	04:48 Re Min 19:10 24:18 27:47 25:43 25:36	0-1 25-77 FG M-A 8-9 3-8 8-15 5-14 2-6	0-0 7-22 0 3P M-A 0-1 1-4 3-8 2-9 2-6	0-0 13-21 FT M-A 2-2 2-2 0-3 2-2 4-4	1 4 24 0R 0 0 0 1 0 0 1 0	0 1 29 Tec DR 5 3 3 2 3	1 53 chnic unds TOT 8 3 3 3 3 3 3	0 25 al Fo PF 1 1 1 2 4	17 ouls FD 2 3 4 1 7	0 70 5:Cos 18 9 19 14 10	10 ach 2 2 5 6 0 4	1 2 nd 3: TO 1 3 0 3	5 25H 2 2 1 1 3	5 allm Blc BS 0 1 0 0 0	3 on 4 ^t 6cks 8A 0 0 2 0 0	-17 h0:01 +/- 12 1 26 23 10	3P7% FT% Dead 1st FG% 3PT% FT% 2 nd FG% 3PT% FT%	7-22 13-21 Ball Reb 9-15 3-9 6-7 5-16	31.8° 61.9° ounds: 4 eriod 60.0° 33.3° 85.7° 31.3° 25.0° 100°
23 31 Tear Tota wrkar 4 0 2 34 43 11	Jamila Nansikombi-Gu n is isas - 87 Name Erynn Barnum Saylor Polfenbarger Samara Spencer Chrissy Carr Makayla Daniels Rylee Langerman	F G G	04:48 Min 19:10 24:18 27:47 25:43 25:36 15:55	0-1 25-77 FG M-A 8-9 3-8 8-15 5-14 2-6 0-2	0-0 7-22 0 3P M-A 0-1 1-4 3-8 2-9 2-6 0-2	0-0 13-21 FT M-A 2-2 2-2 0-3 2-2 4-4 1-2	1 4 24 0R 0R 3 0 0 1 0 1 0 1	0 1 29 Tec DR 5 3 3 2 3 4	1 53 53 chnic 100 100 100 100 100 100 100 100 100 10	0 25 al Fo PF 1 1 1 2 4 2	17 ouls FD 2 3 4 1 7 2	0 70 5:Cos 18 9 19 14 10 1	10 ach 2 5 6 0 4 3	1 2 nd 3: TO 1 3 0 3 2	5 25H ST 2 0 1 1 3 0	5 allm Bs 0 1 0 0 0 0 0	3 on 4 ^t 6 8 8 0 0 2 0 0 0 0	-17 h0:01 +/- 12 1 26 23 10 20	3P7% FT% Dead 1st FG% 3PT% FT% 2 nd FG% 3PT%	7-22 13-21 Ball Reb 9-15 3-9 6-7 5-16 3-12	31.8 61.9 ounds: 4 eriod 60.0 33.3 85.7 31.3 25.0 100
23 31 Fear Fota NO. 4 0 2 34 43 11 24	Jamila Nansikombi-Gu n Is Isas - 87 Name Erynn Barnum Saylor Poffenbarger Samara Spencer Chrissy Carr Makayla Daniels Rylee Langerman Jersey Wolfenbarger	F G G	04:48 Min 19:10 24:18 27:47 25:43 25:36 15:55 20:46	0-1 25-77 FG M-A 8-9 3-8 8-15 5-14 2-6 0-2 4-7	0-0 7-22 0 3P M-A 0-1 1-4 3-8 2-9 2-6 0-2 3-5	0-0 13-21 FT M-A 2-2 2-2 0-3 2-2 4-4 1-2 0-2	1 4 24 0R 0 0 0 1 0 1 2	0 1 29 Tec DR 5 3 3 2 3 4 1	1 53 53 53 53 53 53 53 33 53 33	0 25 al F PF 1 1 1 2 4 2 1	17 ouls FD 2 3 4 1 7 2 1	0 70 3::Coo 18 9 19 14 10 1 11	10 ach 2 5 6 0 4 3 0	1 21 2 nd 3: 7 TO 1 3 3 0 3 2 0	5 25H 2 5 3 7 1 1 3 0 1	5 allm Blo BS 0 1 0 0 0 0 2	3 on 4 ^t BA 0 0 2 0 0 0 0 0 0	-17 h0:01 +/- 12 1 26 23 10 20 9	3P7% FT% Dead 1st FG% 3PT% FT% 2 nd FG% 3PT% FT%	7-22 13-21 Ball Reb 9-15 3-9 6-7 5-16 3-12 4-4	31.8 61.9 ounds: 4 eriod 60.0' 33.3' 85.7' 31.3' 25.0' 100' 47.4'
23 31 Tear Tota NO. 4 0 2 34 43 11 24 30	Jamila Nansikombi-Gu n is saas - 87 Name Erynn Barnum Saylor Polfenbarger Samara Spencer Chrissy Carr Makayla Daniels Rylee Langerman Jersey Wolfenbarger Maryam Dauda	F G G	Re Min 19:10 24:18 27:47 25:43 25:36 15:55 20:46 20:50	0-1 25-77 FG M-A 8-9 3-8 8-15 5-14 2-6 0-2 4-7 0-6	0-0 7-22 0 3P M-A 0-1 1-4 3-8 2-9 2-6 0-2 3-5 0-1	0-0 13-21 FT M-A 2-2 2-2 0-3 2-2 4-4 1-2 0-2 0-0	1 4 24 0R 0R 3 0 0 1 0 1 2 0 0	0 1 29 Tec bou DR 5 3 3 2 3 4 1 7	1 5 53 thnic ToT 8 3 3 3 3 3 3 3 5 3 7	0 25 al F PF 1 1 1 1 2 4 2 1 4 2	17 ouls FD 2 3 4 1 7 2 1 1	0 70 3:Coo 18 9 19 14 10 1 11 0	10 ach 2 5 6 0 4 3 0 0	1 21 2 nd 3: 70 1 3 3 0 3 2 0 1	5 25H ST 2 0 1 1 3 0 1 0	5 allm Blo BS 0 1 0 0 0 0 0 2 0	3 on 4 ^t Cks BA 0 0 2 0 0 0 0 0 0 0 2	-17 h0:01 +/- 12 1 26 23 10 20 9 5	3PT% FT% Dead Shooti 1 st FG% 3PT% FT% 2 nd FG% 3PT% FT% 3 rd FG%	7-22 13-21 Ball Reb 9-15 3-9 6-7 5-16 3-12 4-4 9-19	31.8 61.9 ounds: 4 eriod 60.0 33.3 85.7 31.3 25.0 100 47.4 40.0
23 31 Tear Tota NO. 4 0 2 34 43 11 24 30 55	Jamila Nansikombi-Gu n Is sass - 87 Name Erynn Barnum Saylor Poffenbarger Samara Spencer Chrissy Carr Makayla Daniels Rylee Langerman Jersey Woltenbarger Maryam Dauda Ermie Ellis	F G G	Re Min 19:10 24:18 27:47 25:43 25:36 15:55 20:46 20:50 08:42	0-1 25-77 FG M-A 8-9 3-8 8-15 5-14 2-6 0-2 4-7 0-6 0-2	0-0 7-22 0 3P M-A 0-1 1-4 3-8 2-9 2-6 0-2 3-5 0-1 0-1	0-0 13-21 FT M-A 2-2 2-2 2-2 0-3 2-2 4-4 1-2 0-2 0-0 1-2	1 4 24 0R 0 0 3 0 0 1 0 1 2 0 0 0	0 1 29 Tec DR 5 3 2 3 4 1 7 0	1 53 53 53 53 53 70 7 0	0 25 al F PF 1 1 1 2 4 2 1 4 1 4 1	17 ouls FD 2 3 4 1 7 2 1 1 1	0 70 3:Coa 18 9 19 14 10 1 11 0 1	10 ach 2 5 6 0 4 3 0 0 0 0	1 21 2 nd 3: 70 1 3 3 0 3 2 0 1 0	5 25H 2 0 1 1 3 0 1 0 0 1 0 0	5 allm Blo Bs 0 1 0 0 0 0 0 0 2 0 0 0	3 ocks BA 0 0 0 2 0 0 0 0 0 0 2 1	-17 h0:01 +/- 12 1 26 23 10 20 9 5 -10	3PT% FT% Dead 1st FG% 3PT% FT% 2 nd FG% 3PT% 3 rd FG% 3PT%	7-22 13-21 Ball Reb 9-15 3-9 6-7 5-16 3-12 4-4 9-19 4-10	31.8° 61.9° ounds: 4 eriod 60.0° 33.3° 85.7° 31.3° 25.0° 100° 47.4° 40.0° 25°
23 31 Tear Tota NO. 4 0 2 34 43 11 24 30 55 20	Jamila Nansikombi-Gu n Is Esas - 87 Name Erynn Barnum Saylor Poffenbarger Chrissy Carr Makayla Daniels Rylee Langerman Jersey Wolfenbarger Maryam Dauda Emrie Eliis Karley Johnson	F G G	Re Min 19:10 24:18 27:47 25:43 25:36 15:55 20:46 20:50 08:42 05:38	0-1 25-77 FG M-A 8-9 3-8 8-15 5-14 2-6 0-2 4-7 0-6 0-2 0-0	0-0 7-22 0 3P M-A 0-1 1-4 3-8 2-9 2-6 0-2 3-5 0-1 0-1 0-1 0-1 0-0	0-0 13-21 FT M-A 2-2 2-2 2-2 0-3 2-2 4-4 1-2 0-2 0-0 1-2 0-0	1 4 24 0R 0 0 1 0 1 2 0 0 0 1 1 2 0 0 1	0 1 29 Tec DR 5 3 3 2 3 4 1 7 0 0	1 53 53 53 53 54 70 7 8 3 3 3 3 3 3 5 3 7 0 1	0 25 al Fo PF 1 1 1 2 4 2 1 4 2 1 4 1 0	17 ouls FD 2 3 4 1 7 2 1 1 1 1 0	0 70 3:Coa 18 9 19 14 10 1 11 0 1 0	10 ach 2 5 6 0 4 3 0 0 0 0 0 0	1 21 2 nd 3: 7 TO 1 3 3 0 3 2 0 1 0 0 1 0 0	5 25H 2 1 1 3 0 1 1 0 0 0 0 0 0	5 allm 0 1 0 0 0 0 0 2 0 0 0 0 0 0 0	3 on 4 ^t BA 0 0 2 0 0 0 0 0 0 0 0 0 0 0 0 0 0 0 0	-17 h0:01 +/- 12 1 26 23 10 20 9 5 -10 -4	3PT% FT% Dead 1st FG% 3PT% FT% 2 nd FG% 3 rd FG% 3 rd FG% 5PT%	7-22 13-21 Ball Reb 9-15 3-9 6-7 5-16 3-12 4-4 9-19 4-10 1-4	31.8° 61.9° ounds: 4 eriod 60.0° 33.3° 85.7° 31.3° 25.0° 100° 47.4° 40.0° 25° 40.0°
23 31 Tear Tota NO. 4 0 2 34 43 11 24 30 55 20 22	Jamila Nansikombi-Gu n Is seas - 87 Name Erynn Barnum Saylor Poffenbarger Samara Spencer Chrissy Carr Makayla Daniels Rylee Langerman Jersey Wolfenbarger Maryam Dauda Ermie Ellis Karley Johnson Avery Hughes	F G G	Min 19:10 24:18 27:47 25:36 15:55 20:46 20:50 08:42 05:38 03:22	0-1 25-77 FG M-A 8-9 3-8 8-15 5-14 2-6 0-2 4-7 0-6 0-2 4-7 0-6 0-2 0-0 1-1	0-0 7-22 0 3P M-A 0-1 1-4 3-8 2-9 2-6 0-2 3-5 0-1 0-1 0-1 0-1 0-2 3-5 0-1 0-1 0-1 0-2 0-2 0-2 0-2 0-2 0-2 0-2 0-2	0-0 13-21 FT M-A 2-2 2-2 0-3 2-2 4-4 1-2 0-2 0-0 1-2 0-0 2-2	1 4 24 0R 0 0 1 0 1 2 0 0 1 2 0 0 1 0 1 0 1 0 0 1 0 0 1 0 0 1 0 0 0 1 0 0 0 1 0 0 0 0 0 0 0 0 0 0 0 0 0 0 0 0 0 0 0 0	0 1 29 Tec DR 5 3 3 2 3 4 1 7 0 0 0	1 5 53 thnic TOT 8 3 3 3 3 3 5 3 7 0 1 0	0 25 al Fo PF 1 1 1 2 4 2 1 4 1 4 1 0 0	17 ouls FD 2 3 4 1 7 2 1 1 1 1 0 1	0 70 3:Coo 18 9 19 14 10 1 11 0 1 0 4	10 10 ach 2 5 6 0 4 3 0 0 0 0 0 0 0 0 0	1 21 2 nd 3: 2 1 3 3 0 3 2 0 1 0 0 0 0 0 0	5 25H 2 2 0 1 1 3 0 1 0 0 0 0 0 0 0	5 allm Blo BS 0 1 0 0 0 0 0 0 0 0 0 0 0 0 0 0 0 0 0	3 on 4 ^t bcks BA 0 0 2 0 0 0 0 0 0 0 0 0 0 0 0 0 0 0 0	-17 h0:01 +/- 12 1 26 23 10 20 9 5 -10 -4 -6	3PT% FT% Dead \$\$\$ 3PT% 57% 2 nd FG% 3PT% FT% 3 rd FG% 3PT% FT% 4 th FG%	7-22 13-21 Ball Reb 9-15 3-9 6-7 5-16 3-12 4-4 9-19 4-10 1-4 8-20	31.8° 61.9° ounds: 4 eriod 60.0° 33.3° 85.7° 31.3° 25.0° 100° 47.4° 40.0° 25° 40.0° 25° 40.0°
23 31 Tear Tota NO. 4 0 2 34 43 11 24 30 55 20	Jamila Nansikombi-Gu n Is Esas - 87 Name Erynn Barnum Saylor Poffenbarger Chrissy Carr Makayla Daniels Rylee Langerman Jersey Wolfenbarger Maryam Dauda Emrie Eliis Karley Johnson	F G G	Re Min 19:10 24:18 27:47 25:43 25:36 15:55 20:46 20:50 08:42 05:38	0-1 25-77 FG M-A 8-9 3-8 8-15 5-14 2-6 0-2 4-7 0-6 0-2 0-0	0-0 7-22 0 3P M-A 0-1 1-4 3-8 2-9 2-6 0-2 3-5 0-1 0-1 0-1 0-1 0-0	0-0 13-21 FT M-A 2-2 2-2 2-2 0-3 2-2 4-4 1-2 0-2 0-0 1-2 0-0	1 4 24 0R 0 0 1 0 1 2 0 0 1 2 0 0 1 0 1 0 0 1 0 0 1 0 0 0	0 1 29 Tec 5 3 2 3 4 1 7 0 0 0 0 0 0 0 0 0 0 0 0 0	1 5 53 thnic TOT 8 3 3 3 3 3 5 3 7 0 1 0 0 0	0 25 al Fo PF 1 1 1 2 4 2 1 4 2 1 4 1 0	17 ouls FD 2 3 4 1 7 2 1 1 1 1 0	0 70 3:Coo 18 9 19 14 10 1 11 0 1 0 4 0	10 ach 2 5 6 0 4 3 0 0 0 0 0 0	1 21 2 nd 3: 7 TO 1 3 3 0 3 2 0 1 0 0 1 0 0	5 25H 2 1 1 3 0 1 1 0 0 0 0 0 0	5 allm 0 1 0 0 0 0 0 2 0 0 0 0 0 0	3 on 4 ^t BA 0 0 2 0 0 0 0 0 0 0 0 0 0 0 0 0 0 0 0	-17 h0:01 +/- 12 1 26 23 10 20 9 5 -10 -4	3PT% FT% Dead \$\$hooti 1st FG% 3PT% FT% 2rd FG% 3PT% 5T% 4 th FG% 3PT%	7-22 13-21 Ball Reb 9-15 3-9 6-7 5-16 3-12 4-4 9-19 4-10 1-4 8-20 1-6	31.8° 61.9° ounds: 4 eriod 60.0° 33.3° 85.7° 31.3° 25.0° 100° 47.4° 40.0° 25° 40.0° 16.7° 50°
23 31 Tear Tota NO. 4 0 2 34 43 11 24 30 55 20 22	Jamila Nansikombi-Gu n Is sass - 87 Name Erynn Barrum Saylor Poffenbarger Samara Spencer Chrissy Carr Makayla Daniels Rylee Langerman Jersey Wolfenbarger Maryam Dauda Emrie Ellis Karley Johnson Avery Hughes	F G G	Min 19:10 24:18 27:47 25:36 15:55 20:46 20:50 08:42 05:38 03:22	0-1 25-77 FG M-A 8-9 3-8 8-15 5-14 2-6 0-2 4-7 0-6 0-2 4-7 0-6 0-2 0-0 1-1	0-0 7-22 0 3P M-A 0-1 1-4 3-8 2-9 2-6 0-2 3-5 0-1 0-1 0-1 0-1 0-2 3-5 0-1 0-1 0-1 0-2 0-2 0-2 0-2 0-2 0-2 0-2 0-2	0-0 13-21 FT M-A 2-2 2-2 0-3 2-2 4-4 1-2 0-2 0-0 1-2 0-0 2-2	1 4 24 0R 0 0 1 0 1 2 0 0 1 2 0 0 1 0 1 0 1 0 0 1 0 0 1 0 0 1 0 0 0 1 0 0 0 1 0 0 0 0 0 0 0 0 0 0 0 0 0 0 0 0 0 0 0 0	0 1 29 Tec DR 5 3 3 2 3 4 1 7 0 0 0	1 5 53 thnic TOT 8 3 3 3 3 3 5 3 7 0 1 0	0 25 al Fo PF 1 1 1 2 4 2 1 4 1 4 1 0 0	17 ouls FD 2 3 4 1 7 2 1 1 1 1 0 1	0 70 3:Coo 18 9 19 14 10 1 11 0 1 0 4	10 10 ach 2 5 6 0 4 3 0 0 0 0 0 0 0 0 0	1 21 2 nd 3: 2 1 3 3 0 3 2 0 1 0 0 0 0 0 0	5 25H 2 2 0 1 1 3 0 1 0 0 0 0 0 0 0	5 allm Blo BS 0 1 0 0 0 0 0 0 0 0 0 0 0 0 0 0 0 0 0	3 on 4 ^t bcks BA 0 0 2 0 0 0 0 0 0 0 0 0 0 0 0 0 0 0 0	-17 h0:01 +/- 12 1 26 23 10 20 9 5 -10 -4 -6	3PT% FT% Dead 1st FG% 3PT% FT% 2 nd FG% 3PT% FT% 3 nd FG% 3PT% FT%	7-22 13-21 Ball Reb 9-15 3-9 6-7 5-16 3-12 4-4 9-19 4-10 1-4 8-20 1-6 3-6	31.8 61.9 ounds:4

	TROY	ARK									
			Points from	TROY	ARK	Perio	d h		hoi	Sco	ring
	- (27 (3 rd 4:18)	Turnovers	13	25						TOT
Best Scoring Run	6(4 th 5:38)	9(2 nd 2:54)	Paint	20	40			_			
Lead Changes		0	Second Chance	14	9	TROY	17		20	26	70
Times Tied	:	3	Fast Breaks	17	20	ARK	07	17	23	00	87
Time with Lead	00:00	38:50	Bench	13	17	AUL	21	17	23	20	0/

NC						La	man 12/08/	Un 22 Bu	sketba iver: d Walt 3 Wor	sity on Are	at A ena, F	Arka ayett	nsa		cials:	Puala	ni Spur	ock-W	elsh,	Nykesha T	Atten	aration: 1 dance: 2, Eric Brew
.amar	University - 50		Re	cord: 4-															_			
				FG	3P	FT		bou		Fo		ΤР	AS	то	ST		cks	+/-			ng By P	
	Name	F	Min	M-A	M-A	M-A	OR		тот		FD	-	-		-	BS	BA		1°	t FG%	7-12	58.3
	Emma Imevbore	F		1-2	0-0	0-0	2	2	4	4	0	2	0	1	0	1	0	-4		3PT% FT%	2-4 0-0	50.0
	NJ Weems Sabria Dean		14:32	0-1	0-1	2-3	0	1	1	3	1	2	0	4	0	0	0	1				0
-	Sabria Dean Portia Adams	G	37:53	3-11	3-6	2-2	3	4	5	3	3	11	1	5	3	0	2	-10	2 ^r	d FG%	6-14	42.9
		G	30:57	5-12	2-3	0-0	1	4	5	4	3	12 9	-	1	1	0	2	-12		3PT%	2-3	66.7
	R'Mani Taylor	G	35:49	=	1-2		0				2	-	5	3	2	0	3	-11		FT%	3-3	100
	Alyiah Craft		15:21	1-3	0-1	0-0	0	1	1	2	0	2	0	2	0	0	0	-6	3r	fG%	3-16	18.8
	Akasha Davis Taliah Hill		24:01	3-10		2-3	3	2	5	2	2	8	-	2	1	1		-5		3PT%	1-3	33.3
			08:51	1-2	0-0	2-2	1		2		1	4	0	0	0	0	1	-4		FT%	3-5	60
	Anaya Bernard		25:28	0-2	0-0	0-0	1	6	7	3	1	0	0	0	2	0	1	-14	4 ^t	^h FG%	2-13	15.4
Tearr							1	2	3			0		2						3PT%	1-3	33.3
Total	s			18-55	6-13	8-10	12	24	36	26	13	50	6	20	9	2	9	-13		FT%	2-2	100
													T	echr	lical	Fou	ls::N	ONE	G	MFG%	18-55	32.7
													т	echr	lical	Fou	ls::N	ONE	G	M FG% 3PT%	18-55 6-13	
													т	echr	lical	Fou	ls::N	ONE	G			46.2
													Т	echr	lical	Fou	ls::N	ONE	G	3PT% FT%	6-13	46.2 ⁴ 80.0 ⁴
Arkans	sas - 63		Re	cord: 11	_								T.	echr				ONE	G	3PT% FT% Dead	6-13 8-10 Ball Reb	
				FG	3P	FT			unds		ouls	ТР	1	TO	1	Ble	ocks	ONE		3PT% FT% Dead Shooti	6-13 8-10 Ball Reb	46.2 80.0 ounds: 1 eriod
NO.	Name		Min	FG M-A	3P M-A	M-A	OR	DR	тот	PF	FD	TP	AS	то	ST	Ble	DCKS BA	+/-		3PT% FT% Dead Shooti FG%	6-13 8-10 Ball Reb ng By P 5-12	46.2 80.0 ounds: 1 eriod 41.7
NO. 4	Name Erynn Barnum	F	Min 33:51	FG M-A 2-4	3P M-A 0-1	M-A	оя 3	DR 5	тот 8	Р F	FD 5	TP	AS 3	TO 5	ST	Ble BS 2	DCKS BA	+/-		3PT% FT% Dead Shooti t FG% 3PT%	6-13 8-10 Ball Reb ng By P 5-12 1-7	46.2 80.0 ounds: 1 eriod 41.7 14.3
NO. 4 0	Name Erynn Barnum Saylor Poffenbarger	G	Min 33:51 37:37	FG M-A 2-4 7-13	3P M-A 0-1 2-5	M-A 1-4 1-3	0R 3 2	DR 5 10	тот 8 12	РF 2 3	FD 5 4	5 17	AS 3 3	TO 5 5	ST	Blo BS 2 3	DCKS BA 0 2	+/- 15 19	1 ^s	3PT% FT% Dead Shooti t FG% 3PT% FT%	6-13 8-10 Ball Reb 5-12 1-7 2-5	46.2 80.0 ounds: 1 eriod 41.7 14.3 40
NO. 4 0 2	Name Erynn Barnum Saylor Poffenbarger Samara Spencer	G	Min 33:51 37:37 33:45	FG M-A 2-4 7-13 5-10	3P M-A 0-1 2-5 1-3	M-A 1-4 1-3 6-16	0R 3 2 0	DR 5 10 0	тот 8 12 0	PF 2 3 4	FD 5 4 11	5 17 17	AS 3 3 4	TO 5 5 5	ST 1 2 0	Blo BS 2 3 0	DCKS BA 0 2 0	+/- 15 19 7	1 ^s	3PT% FT% Dead Shooti t FG% 3PT% FT% d FG%	6-13 8-10 Ball Reb ng By P 5-12 1-7	46.2 80.0 ounds: 1 eriod 41.7 14.3 40
NO. 4 0 2 24	Name Erynn Barnum Saylor Poffenbarger Samara Spencer Jersey Wolfenbarger	G G	Min 33:51 37:37 33:45 32:20	FG M-A 2-4 7-13 5-10 2-9	3P M-A 0-1 2-5 1-3 0-3	M-A 1-4 1-3 6-16 0-0	0R 3 2 0 3	DR 5 10 0 3	тот 8 12 0 6	PF 2 3 4 1	FD 5 4 11 0	5 17 17 4	AS 3 3 4 0	TO 5 5 5 1	ST 1 2 0 2	Ble BS 2 3 0 3	оскз ва 0 2 0	+/- 15 19 7 11	1 ^s	3PT% FT% Dead Shooti t FG% 3PT% FT%	6-13 8-10 Ball Reb 5-12 1-7 2-5	46.2 80.0 ounds: 1 eriod
NO. 4 0 2 24 34	Name Erynn Barnum Saylor Poffenbarger Samara Spencer Jersey Wolfenbarger Chrissy Carr	G	Min 33:51 37:37 33:45 32:20 35:42	FG M-A 2-4 7-13 5-10 2-9 4-9	3P M-A 0-1 2-5 1-3 0-3 4-9	M-A 1-4 1-3 6-16 0-0 6-8	0R 3 2 0 3 1	DR 5 10 0 3 1	тот 8 12 0 6 2	PF 2 3 4 1 2	FD 5 4 11 0 4	TP 5 17 17 4 18	AS 3 3 4 0 0	TO 5 5 5 1	ST 1 2 0 2 0	Ble BS 2 3 0 3 0	0 BA 0 2 0 0 0 0	+/- 15 19 7 11 13	1 ^s	3PT% FT% Dead Shooti t FG% 3PT% FT% d FG%	6-13 8-10 Ball Reb 5-12 1-7 2-5 6-12	46.2 80.0 bounds: 1 eriod 41.7 14.3 40 50.0 33.3
NO. 4 0 2 24 34 11	Name Erynn Barnum Saylor Poffenbarger Samara Spencer Jersey Wolfenbarger Chrissy Carr Rylee Langerman	G G	Min 33:51 37:37 33:45 32:20 35:42 18:13	FG M-A 2-4 7-13 5-10 2-9 4-9 0-2	3P M-A 0-1 2-5 1-3 0-3 4-9 0-2	M-A 1-4 1-3 6-16 0-0 6-8 0-0	0R 3 2 0 3 1 1	DR 5 10 0 3 1 5	тот 8 12 0 6 2 6	PF 2 3 4 1 2 0	FD 5 4 11 0 4 2	TP 5 17 17 4 18 0	AS 3 3 4 0 0 0	TO 5 5 5 1 1	ST 1 2 0 2 0 1	Blo BS 2 3 0 3 0 1	DCKS BA 0 2 0 0 0 0 0	+/- 15 19 7 11 13 8	1 ^s 2 ^r	3PT% FT% Dead Shooti t FG% 3PT% FT% d FG% 3PT%	6-13 8-10 Ball Reb 5-12 1-7 2-5 6-12 1-3	46.2 80.0 ounds: 1 eriod 41.7 14.3 40 50.0
NO. 4 0 2 24 34 11 30	Name Erynn Barnum Saylor Poffenbarger Samara Spencer Jersey Wolfenbarger Chrissy Carr Rylee Langerman Maryam Dauda	G G	Min 33:51 37:37 33:45 32:20 35:42 18:13 06:09	FG M-A 2-4 7-13 5-10 2-9 4-9 0-2 1-1	3P M-A 0-1 2-5 1-3 0-3 4-9 0-2 0-0	M-A 1-4 1-3 6-16 0-0 6-8 0-0 0-0 0-0	0R 3 2 0 3 1 1 1 0	DR 5 10 0 3 1 5 0	тот 8 12 0 6 2 6 0	PF 2 3 4 1 2 0 1	FD 5 4 11 0 4 2 0	TP 5 17 17 4 18 0 2	AS 3 4 0 0 0	TO 5 5 5 1 1 1 2	ST 1 2 0 2 0 1 2	Ble BS 2 3 0 3 0 1 0	DCKS BA 0 2 0 0 0 0 0 0 0	+/- 15 19 7 11 13 8 -2	1 ^s 2 ^r	3PT% FT% Dead Shootii ¹ FG% 3PT% FT% d FG% 3PT% FT%	6-13 8-10 Ball Reb 5-12 1-7 2-5 6-12 1-3 5-7	46.2 80.0 ounds: 1 41.7 14.3 40 50.0 33.3 71.4 33.3
NO. 4 0 2 24 34 11 30	Name Erynn Barnum Saylor Poffenbarger Samara Spencer Jersey Wolfenbarger Chrissy Carr Rylee Langerman	G G	Min 33:51 37:37 33:45 32:20 35:42 18:13	FG M-A 2-4 7-13 5-10 2-9 4-9 0-2	3P M-A 0-1 2-5 1-3 0-3 4-9 0-2	M-A 1-4 1-3 6-16 0-0 6-8 0-0	0R 3 2 0 3 1 1 0 0 0	DR 5 10 0 3 1 5 0 0 0	TOT 8 12 0 6 2 6 0 0 0	PF 2 3 4 1 2 0	FD 5 4 11 0 4 2	TP 5 17 17 4 18 0 2 0	AS 3 3 4 0 0 0	TO 5 5 5 1 1 1 1 2 0	ST 1 2 0 2 0 1	Blo BS 2 3 0 3 0 1	DCKS BA 0 2 0 0 0 0 0	+/- 15 19 7 11 13 8	1 ^s 2 ^r	3PT% FT% Dead Shootii t FG% 3PT% FT% d FG% d FG%	6-13 8-10 Ball Reb 5-12 1-7 2-5 6-12 1-3 5-7 4-12	46.2 80.0 ounds: 1 41.7 14.3 40 50.0 33.3 71.4 33.3 37.5
NO. 4 0 2 24 34 11 30	Name Erynn Barnum Saylor Polfenbarger Samara Spencer Jersey Wolfenbarger Chrissy Carr Rylee Langerman Maryam Dauda Emrie Ellis	G G	Min 33:51 37:37 33:45 32:20 35:42 18:13 06:09	FG M-A 2-4 7-13 5-10 2-9 4-9 0-2 1-1	3P M-A 0-1 2-5 1-3 0-3 4-9 0-2 0-0	M-A 1-4 1-3 6-16 0-0 6-8 0-0 0-0 0-0	0R 3 2 0 3 1 1 1 0	DR 5 10 0 3 1 5 0	тот 8 12 0 6 2 6 0	PF 2 3 4 1 2 0 1	FD 5 4 11 0 4 2 0	TP 5 17 17 4 18 0 2 0 0	AS 3 4 0 0 0	TO 5 5 5 1 1 1 2	ST 1 2 0 2 0 1 2	Ble BS 2 3 0 3 0 1 0	DCKS BA 0 2 0 0 0 0 0 0 0	+/- 15 19 7 11 13 8 -2	1 ^s 2 ^r 3 ^r	3PT% FT% Dead Shootii ¹ FG% 3PT% FT% d FG% 3PT% FT% d FG% 3PT%	6-13 8-10 Ball Reb 5-12 1-7 2-5 6-12 1-3 5-7 4-12 3-8	46.2 80.0 ounds: 1 41.7 14.3 40 50.0 33.3 71.4
NO. 4 0 2 24 34 11 30 55 Team	Name Erynn Barnum Saylor Potfenbarger Samara Spencer Jersey Wolfenbarger Chrissy Carr Rylee Langerman Maryam Dauda Emrie Ellis	G G	Min 33:51 37:37 33:45 32:20 35:42 18:13 06:09	FG M-A 2-4 7-13 5-10 2-9 4-9 0-2 1-1	3P M-A 0-1 2-5 1-3 0-3 4-9 0-2 0-0	M-A 1-4 1-3 6-16 0-0 6-8 0-0 0-0 0-0	0R 3 2 0 3 1 1 0 0 0	DR 5 10 0 3 1 5 0 0 0 1	TOT 8 12 0 6 2 6 0 0 0	PF 2 3 4 1 2 0 1 0	FD 5 4 11 0 4 2 0	TP 5 17 17 4 18 0 2 0 0 0	AS 3 4 0 0 0	TO 5 5 5 1 1 1 1 2 0	ST 1 2 0 2 0 1 2	Ble BS 2 3 0 3 0 1 0	DCKS BA 0 2 0 0 0 0 0 0 0	+/- 15 19 7 11 13 8 -2	1 ^s 2 ^r 3 ^r	3PT% FT% Dead Shootii t FG% 3PT% FT% d FG% 3PT% FT% d FG% 3PT% FT%	6-13 8-10 Ball Reb 5-12 1-7 2-5 6-12 1-3 5-7 4-12 3-8 5-15	46.2 80.0 ounds: 1 41.7 14.3 40 50.0 33.3 71.4 33.3 37.5 33.3 50.0
NO. 4 0 2 24 34 11 30 55 Team	Name Erynn Barnum Saylor Potfenbarger Samara Spencer Jersey Wolfenbarger Chrissy Carr Rylee Langerman Maryam Dauda Emrie Ellis	G G	Min 33:51 37:37 33:45 32:20 35:42 18:13 06:09	FG M-A 2-4 7-13 5-10 2-9 4-9 0-2 1-1 0-0	3P M-A 0-1 2-5 1-3 0-3 4-9 0-2 0-2 0-0 0-0	M-A 1-4 1-3 6-16 0-0 6-8 0-0 0-0 0-0 0-0	OR 3 2 0 3 1 1 0 0 2	DR 5 10 0 3 1 5 0 0 0 1	TOT 8 12 0 6 2 6 0 0 0 3	PF 2 3 4 1 2 0 1 0	FD 5 4 11 0 4 2 0 0 0	TP 5 17 17 4 18 0 2 0 0 0	AS 3 3 4 0 0 0 0 0 0 10	TO 5 5 5 1 1 1 2 0 0 20	ST 1 2 0 2 0 1 2 0 1 8	Bla BS 2 3 0 3 0 1 0 0 9	DCKS BA 0 2 0 0 0 0 0 0 0 0 0	+/- 15 19 7 11 13 8 -2 -6	1 ^s 2 ^r 3 ^r	3PT% FT% Dead Shootii t FG% 3PT% FT% d FG% 3PT% FT% d FG% 3PT% FT%	6-13 8-10 Ball Reb 5-12 1-7 2-5 6-12 1-3 5-7 4-12 3-8 5-15 6-12	46.2 80.0 ounds: 1 41.7 14.3 40 50.0 33.3 71.4 33.3 37.5 33.3 50.0 40.0
NO. 4 0 2 24 34 11 30 55 Team	Name Erynn Barnum Saylor Potfenbarger Samara Spencer Jersey Wolfenbarger Chrissy Carr Rylee Langerman Maryam Dauda Emrie Ellis	G G	Min 33:51 37:37 33:45 32:20 35:42 18:13 06:09	FG M-A 2-4 7-13 5-10 2-9 4-9 0-2 1-1 0-0	3P M-A 0-1 2-5 1-3 0-3 4-9 0-2 0-2 0-0 0-0	M-A 1-4 1-3 6-16 0-0 6-8 0-0 0-0 0-0 0-0	OR 3 2 0 3 1 1 0 0 2	DR 5 10 0 3 1 5 0 0 0 1	TOT 8 12 0 6 2 6 0 0 0 3	PF 2 3 4 1 2 0 1 0	FD 5 4 11 0 4 2 0 0 0	TP 5 17 17 4 18 0 2 0 0 0	AS 3 3 4 0 0 0 0 0 0 0 10	TO 5 5 5 1 1 1 2 0 0 20	ST 1 2 0 2 0 1 2 0 1 8	Bla BS 2 3 0 3 0 1 0 0 9	BA 0 2 0 0 0 0 0 0 0 0 0 2	+/- 15 19 7 11 13 8 -2 -6	1 ^s 2 ^r 3 ^r 4 ^t	3PT% FT% Dead Shootii t FG% 3PT% FT% d FG% 3PT% FT% h FG% 3PT%	6-13 8-10 Ball Reb 5-12 1-7 2-5 6-12 1-3 5-7 4-12 3-8 5-15 6-12 2-5	46.2 80.0 ounds: 1 41.7 14.3 40 50.0 33.3 71.4 33.3 37.5 33.3
NO. 4 0 2 24 34 11 30 55 Team	Name Erynn Barnum Saylor Potfenbarger Samara Spencer Jersey Wolfenbarger Chrissy Carr Rylee Langerman Maryam Dauda Emrie Ellis	G G	Min 33:51 37:37 33:45 32:20 35:42 18:13 06:09	FG M-A 2-4 7-13 5-10 2-9 4-9 0-2 1-1 0-0	3P M-A 0-1 2-5 1-3 0-3 4-9 0-2 0-2 0-0 0-0	M-A 1-4 1-3 6-16 0-0 6-8 0-0 0-0 0-0 0-0	OR 3 2 0 3 1 1 0 0 2	DR 5 10 0 3 1 5 0 0 0 1	TOT 8 12 0 6 2 6 0 0 0 3	PF 2 3 4 1 2 0 1 0	FD 5 4 11 0 4 2 0 0 0	TP 5 17 17 4 18 0 2 0 0 0	AS 3 3 4 0 0 0 0 0 0 0 10	TO 5 5 5 1 1 1 2 0 0 20	ST 1 2 0 2 0 1 2 0 1 8	Bla BS 2 3 0 3 0 1 0 0 9	BA 0 2 0 0 0 0 0 0 0 0 0 2	+/- 15 19 7 11 13 8 -2 -6	1 ^s 2 ^r 3 ^r 4 ^t	3PT% FT% Dead Shootii t FG% 3PT% FT% d FG% 3PT% FT% h FG% 3PT% FT%	6-13 8-10 Ball Reb 5-12 1-7 2-5 6-12 1-3 5-7 4-12 3-8 5-15 6-12 2-5 2-4	46.2 80.0 bunds: 1 41.7 14.3 40 50.0 33.3 71.4 33.3 37.5 33.3 50.0 40.0 50
NO. 4 2 24 34 11 30 55	Name Erynn Barnum Saylor Potfenbarger Samara Spencer Jersey Wolfenbarger Chrissy Carr Rylee Langerman Maryam Dauda Emrie Ellis	G G	Min 33:51 37:37 33:45 32:20 35:42 18:13 06:09	FG M-A 2-4 7-13 5-10 2-9 4-9 0-2 1-1 0-0	3P M-A 0-1 2-5 1-3 0-3 4-9 0-2 0-2 0-0 0-0	M-A 1-4 1-3 6-16 0-0 6-8 0-0 0-0 0-0 0-0	OR 3 2 0 3 1 1 0 0 2	DR 5 10 0 3 1 5 0 0 0 1	TOT 8 12 0 6 2 6 0 0 0 3	PF 2 3 4 1 2 0 1 0	FD 5 4 11 0 4 2 0 0 0	TP 5 17 17 4 18 0 2 0 0 0	AS 3 3 4 0 0 0 0 0 0 0 10	TO 5 5 5 1 1 1 2 0 0 20	ST 1 2 0 2 0 1 2 0 1 8	Bla BS 2 3 0 3 0 1 0 0 9	BA 0 2 0 0 0 0 0 0 0 0 0 2	+/- 15 19 7 11 13 8 -2 -6	1 ^s 2 ^r 3 ^r 4 ^t	3PT% FT% Dead Shootii t FG% 3PT% FT% d FG% 3PT% FT% h FG% 3PT% FT%	6-13 8-10 Ball Reb 5-12 1-7 2-5 6-12 1-3 5-7 4-12 3-8 5-15 6-12 2-5 2-4	4 8 00000 4 1 5 3 7 3 3 3 3 3 5 4

	LU	ARK	Points from	LU	ARK	-			_			
Biggest lead	A (ond a am	13 (4 th 0:13)		LU		Pe	ric	d b	у Ре	riod	Sco	oring
		()	Turnovers	9	12			1st	2nd	3rd	4th	TOT
Best Scoring Run	5(2 nd 0:16)	9(3 rd 0:46)	Paint	20	26	L			17	10	_	
Lead Changes		7	Second Chance	10	8	1	U	16	17	10	1	50
Times Tied		7	Fast Breaks	4	11		NV.	10	18	10	10	<u></u>
Time with Lead	10:24	24:04	Bench	14	2	Ar	in	13	10	10	10	63



thall Box Score - Fina Official Basketball Box Score - Final Oral Roberts at Arkansas 12/04/22 Bud Walton Arena, Fayettevile 2022-23 Women's Basketball

ONE/

Officials: Katie Lukanich, Salf Esho, Eric Bake

Game Time: 2:00 PM Game Duration: 1:48 Attendance: 2:947

Dral I	Roberts - 58		ne	cord: 2-				_	_	_	_		_	_	_	_		_	-		
				FG	3P	FT		bour		Fou		ΤР	AS	то	ST	Blo		+/-		ing By P	eriod
NO.	Name		Min	M-A	M-A			DR		PF	FD		70		••	BS	BA		1 st FG%	6-23	26.19
22	Ruthie Udoumoh	F	32:26	0-8	0-2	4-6	2	3	5	4	3	4	0	З	0	0	2	-34	3PT%	0-7	0.09
32	Tirzah Moore	F	32:17	7-12	0-0	2-2	5	6	11	3	3	16	0	1	0	2	3	-40	FT%	4-6	66.79
2	Hannah Cooper	G	38:07	7-19	0-1	1-3	0	3	3	4	3	15	4	4	4	0	4	-36	2nd FG%	7-15	46.79
11	Ariel Walker	G	24:06	4-11	1-5	4-6	3	2	5	2	4	13	0	1	2	0	0	-20	3PT%	1-5	20.09
14	Delaney Nix	G	25:41	1-8	0-7	0-0	0	3	3	1	0	2	1	0	0	0	0	-21	FT%	6-8	759
20	Lauren Ramey		16:29	1-6	0-5	0-0	0	3	3	0	0	2	0	0	0	1	0	-9	3rd FG%	4-20	20.09
30	Sara Rodrigues		19:51	1-4	1-3	3-4	0	4	4	3	3	6	1	1	0	0	0	0	3PT%	0-9	0.09
23	Talia Pogi		09:10	0-3	0-3	0-0	0	1	1	1	0	0	0	1	0	0	0	-12	FT%	2-5	409
1	Maggie Sockey		01:53	0-0	0-0	0-0	0	0	0	1	0	0	0	1	0	0	0	2	₄th FG%	4-13	30.89
Tear	n						2	4	6			0		1					3PT%	1-5	20.09
Tota	ls			21-71	2-26	14-21	12	29	41	19	16	58	6	13	6	3	9	-34	FT%	2-2	1009
													Te	echn	ical	Foul	s::N	ONE	GM FG%	21-71	29.69
																			3PT%	2-26	7.79
																			3PT% FT%	2-26 14-21	7.7% 66.7%
																			FT%		66.7%
Arkar	1sas - 92		Re	cord: 10	1-0														FT%	14-21	66.7%
			Re	cord: 10	-0 3P	FT	Re	ebou	inds	Fo	ouls	тр	49	то	ST	Blo	ocks	+/-	FT% Dead	14-21	66.7% ounds: 3,
	nsas - 92 Name		Re			FT M-A		ebou DR			ouls FD	ТР	AS	то	ST	Blo	BA	+/-	FT% Dead	14-21 Ball Reb	66.7% ounds: 3,
	Name Erynn Barnum	F		FG	3P			DR 3	тот 5		FD 0	TP	4	TO	ST			14	FT% Dead	14-21 I Ball Rebi	66.7% ounds: 3, eriod
NO.	Name	F	Min	FG M-A	3P M-A	M-A	OR	DR	тот	PF	FD		-			BS	ВА		FT% Dead Shoot 1 st FG%	14-21 I Ball Rebi ing By Pr 6-16	66.79 ounds: 3 eriod 37.59
NO .	Name Erynn Barnum Saylor Poffenbarger Samara Spencer		Min 19:43 26:09 30:40	FG M-A 3-5 5-11 10-17	3P M-A 0-0 1-3 6-8	M-A 0-0 3-4 6-12	0R 2	DR 3	тот 5 13 2	PF 3	FD 0	6	4	1 0 2	0 0 3	BS 1	ва 0	14 35 36	FT% Dead Shoot 1 st FG% 3PT%	14-21 I Ball Rebi ing By Pr 6-16 3-9	66.79 ounds: 3 eriod 37.59 33.39
NO. 4 0	Name Erynn Barnum Saylor Poffenbarger	G	Min 19:43 26:09	FG M-A 3-5 5-11	3P M-A 0-0 1-3	M-A 0-0 3-4	0R 2 0	DR 3	тот 5 13	PF 3 4	FD 0 5	6 14	4 5	1 0	0	вs 1 1	ва 0 0	14 35	FT% Dead Shoot 1 st FG% 3PT% FT%	14-21 I Ball Rebi ing By Pr 6-16 3-9 7-10	66.79 ounds: 3 eriod 37.59 33.39 709
NO. 4 0 2	Name Erynn Barnum Saylor Poffenbarger Samara Spencer	G	Min 19:43 26:09 30:40	FG M-A 3-5 5-11 10-17	3P M-A 0-0 1-3 6-8	M-A 0-0 3-4 6-12	0R 2 0 1	DR 3 13 1	тот 5 13 2	PF 3 4 1	FD 0 5 6	6 14 32	4 5 3	1 0 2	0 0 3	BS 1 1 1	ва 0 0	14 35 36	FT% Deac Shoot 1 st FG% 3PT% FT% 2 nd FG%	14-21 I Ball Rebi ing By Pr 6-16 3-9 7-10 7-23	66.79 ounds: 3 eriod 37.59 33.39 709 30.49 12.59
NO. 4 0 2 24	Name Erynn Barnum Saylor Poffenbarger Samara Spencer Jersey Wolfenbarger	G G	Min 19:43 26:09 30:40 32:30	FG M-A 3-5 5-11 10-17 2-5	3P M-A 0-0 1-3 6-8 0-2	M-A 0-0 3-4 6-12 5-5	OR 2 0 1 3	DR 3 13 1 9	тот 5 13 2 12	PF 3 4 1	FD 0 5 6 3	6 14 32 9	4 5 3 1	1 0 2 2	0 0 3 0	BS 1 1 1 4	BA 0 0 0	14 35 36 29	FT% Dead Shoot 1 st FG% 3PT% FT% 2 nd FG% 3PT%	14-21 I Ball Rebi ing By Pr 6-16 3-9 7-10 7-23 1-8	66.79 ounds: 3 ariod 37.59 33.39 709 30.49 12.59 66.79
NO. 4 0 2 24 34	Name Erynn Barnum Saylor Poffenbarger Samara Spencer Jersey Wolfenbarger Chrissy Carr	G G	Min 19:43 26:09 30:40 32:30 35:04	FG M-A 3-5 5-11 10-17 2-5 6-17	3P M-A 0-0 1-3 6-8 0-2 3-12	M-A 0-0 3-4 6-12 5-5 0-0	OR 2 0 1 3 1	DR 3 13 1 9 4	тот 5 13 2 12 5	PF 3 4 1 1 2	FD 0 5 6 3 1	6 14 32 9 15	4 5 3 1	1 0 2 2 2	0 0 3 0 0	BS 1 1 1 4 0	BA 0 0 0 0 0	14 35 36 29 33	FT% Dead Shoot 1 st FG% 3PT% FT% 2 nd FG% 3PT% FT%	14-21 I Ball Rebi 6-16 3-9 7-10 7-23 1-8 4-6	66.79 ounds: 3 eriod 37.59 33.39 709 30.49 12.59 66.79 76.59
NO. 4 0 2 24 34 11	Name Erynn Barnum Saylor Poffenbarger Samara Spencer Jersey Wolfenbarger Chrissy Carr Rylee Langerman	G G	Min 19:43 26:09 30:40 32:30 35:04 16:32	FG M-A 3-5 5-11 10-17 2-5 6-17 1-4	3P M-A 0-0 1-3 6-8 0-2 3-12 0-2	M-A 0-0 3-4 6-12 5-5 0-0 1-2	0R 2 0 1 3 1 3	DR 3 13 1 9 4 2	TOT 5 13 2 12 5 5 5	PF 3 4 1 2 2	FD 0 5 6 3 1 1	6 14 32 9 15 3	4 5 3 1 1 1	1 0 2 2 2 2 0	0 0 3 0 0 2	BS 1 1 1 4 0 0	BA 0 0 0 0 0 0 0	14 35 36 29 33 5	FT% Deac Shoot 1 st FG% 3PT% FT% 2 nd FG% 3PT% FT% 3 rd FG%	14-21 I Ball Rebi 6-16 3-9 7-10 7-23 1-8 4-6 13-17	66.79 ounds: 3 eriod 37.59 33.39 709 30.49
NO. 4 0 2 24 34 11 30	Name Erynn Barnum Saylor Poffenbarger Samara Spencer Jersey Wolfenbarger Chrissy Carr Rylee Langerman Maryam Dauda	G G	Min 19:43 26:09 30:40 32:30 35:04 16:32 22:08	FG M-A 3-5 5-11 10-17 2-5 6-17 1-4 5-11	3P M-A 0-0 1-3 6-8 0-2 3-12 0-2 0-3	M-A 0-0 3-4 6-12 5-5 0-0 1-2 0-0	0R 2 0 1 3 1 3 3 3	DR 3 13 1 9 4 2 5	TOT 5 13 2 12 5 5 8	PF 3 4 1 1 2 2 3	FD 0 5 6 3 1 1 0	6 14 32 9 15 3 10	4 5 3 1 1 1 1	1 0 2 2 2 0 0	0 0 3 0 0 2 0	BS 1 1 1 4 0 0 2	BA 0 0 0 0 0 0 0 1	14 35 36 29 33 5 14	FT% Deac Shoot 1 st FG% 3PT% FT% 2 nd FG% 3PT% FT%	14-21 I Ball Rebi ing By Pr 6-16 3-9 7-10 7-23 1-8 4-6 13-17 4-6	66.79 ounds: 3 37.59 33.39 709 30.49 12.59 66.79 76.59 66.79 50
NO. 4 0 2 24 34 11 30 55	Name Erynn Barnum Saylor Poffenbarger Samara Spencer Jersey Wolfenbarger Chrissy Carr Rylee Langerman Maryam Dauda Emrie Ellis	G G	Min 19:43 26:09 30:40 32:30 35:04 16:32 22:08 08:33	FG M-A 3-5 5-11 10-17 2-5 6-17 1-4 5-11 1-3	3P M-A 0-0 1-3 6-8 0-2 3-12 0-2 0-3 0-0	M-A 0-0 3-4 6-12 5-5 0-0 1-2 0-0 0-0 0-0	0R 2 0 1 3 1 3 3 0	DR 3 13 1 9 4 2 5 1	TOT 5 13 2 12 5 5 8 1	PF 3 4 1 2 2 3 0	FD 0 5 6 3 1 1 0 1	6 14 32 9 15 3 10 2	4 5 3 1 1 1 1 1 0	1 0 2 2 2 0 0 0 0	0 0 3 0 0 2 0 0	BS 1 1 1 4 0 0 2 0	BA 0 0 0 0 0 0 1 1	14 35 36 29 33 5 14 4	FT% Deac Shoot 1st FG% 3PT% FT% 2 nd FG% 3 rd FG% 3 rd FG% 4 th FG%	14-21 Ball Reb 6-16 3-9 7-10 7-23 1-8 4-6 13-17 4-6 2-4 7-18	66.7 eriod 37.5 33.3 70 30.4 12.5 66.7 76.5 66.7 50 38.9
NO. 4 0 24 34 11 30 55 22	Name Erynn Barnum Saylor Potfenbarger Samara Spencer Jersey Wolfenbarger Chrissy Carr Rylee Langerman Maryam Dauda Emrie Ellis Avery Hughes	G G	Min 19:43 26:09 30:40 32:30 35:04 16:32 22:08 08:33 03:52	FG M-A 3-5 5-11 10-17 2-5 6-17 1-4 5-11 1-3 0-0	3P M-A 0-0 1-3 6-8 0-2 3-12 0-2 0-3 0-0 0-0 0-0	M-A 0-0 3-4 6-12 5-5 0-0 1-2 0-0 0-0 1-2	OR 2 0 1 3 1 3 3 0 0 0	DR 3 13 1 9 4 2 5 1 0	TOT 5 13 2 12 5 5 8 1 0	PF 3 4 1 2 2 3 0 0 0	FD 0 5 6 3 1 1 0 1 1 1	6 14 32 9 15 3 10 2 1	4 5 3 1 1 1 1 1 0 0	1 2 2 2 0 0 0 1	0 0 3 0 0 2 0 0 0 0 0	BS 1 1 4 0 0 2 0 0 0 0	BA 0 0 0 0 0 0 1 1 1 0	14 35 36 29 33 5 14 4 1	ET% Deac Shoot 1st FG% 3PT% 2 nd FG% 3Pt% FT% 3 rd FG% 3Pt% 4 th FG% 3Pt%	14-21 Ball Rebi 6-16 3-9 7-10 7-23 1-8 4-6 13-17 4-6 2-4 7-18 2-7	66.74 ounds: 3 37.54 33.34 704 30.44 12.55 66.74 76.55 66.74 500 38.94 28.65
NO. 4 0 24 34 11 30 55 22 20	Name Erynn Barnum Saylor Polfenbarger Samara Spenceer Jersey Wolfenbarger Chrissy Carr Rylee Langerman Maryam Dauda Ermie Ellis Avery Hughes Karley Johnson Loren Lindsey	G G	Min 19:43 26:09 30:40 32:30 35:04 16:32 22:08 08:33 03:52 02:43	FG M-A 3-5 5-11 10-17 2-5 6-17 1-4 5-11 1-3 0-0 0-1	3P M-A 0-0 1-3 6-8 0-2 3-12 0-2 0-2 0-3 0-0 0-0 0-0 0-0	M-A 0-0 3-4 6-12 5-5 0-0 1-2 0-0 0-0 1-2 0-0 1-2 0-0	0R 2 0 1 3 1 3 3 0 0 0 0 0	DR 3 13 1 9 4 2 5 1 0 0	TOT 5 13 2 12 5 5 8 1 0 0	PF 3 4 1 2 2 3 0 0 0 0 0	FD 0 5 6 3 1 1 0 1 1 1 1 1	6 14 32 9 15 3 10 2 1 0	4 5 3 1 1 1 1 1 0 0 0	1 2 2 2 0 0 0 0 1 1 0	0 0 3 0 0 2 0 0 0 0 0 0 0	BS 1 1 1 4 0 0 2 0 0 0 0 0 0	BA 0 0 0 0 0 0 1 1 1 0 1	14 35 36 29 33 5 14 4 1 1	ET% Deac Shoot 1 st F6% 3PT% F7% 2 nd F6% 3PT% F7% 3 rd F6% 3PT% F7%	14-21 Ball Reb 6-16 3-9 7-10 7-23 1-8 4-6 13-17 4-6 2-4 7-18 2-7 3-5	66.74 ounds: 3 37.54 33.34 704 12.55 66.74 76.55 66.74 500 38.97 28.66 60
NO. 4 0 2 24 34 11 30 55 22 20 21	Name Erynn Barnum Saylor Poffenbarger Samara Spencer Jorsey Wolfenbarger Chrissy Carr Rylee Langerman Maryam Dauda Ermire Eilis Avery Hughes Kafley Johnson Loren Lindsey n	G G	Min 19:43 26:09 30:40 32:30 35:04 16:32 22:08 08:33 03:52 02:43	FG M-A 3-5 5-11 10-17 2-5 6-17 1-4 5-11 1-3 0-0 0-1	3P M-A 0-0 1-3 6-8 0-2 3-12 0-2 0-2 0-3 0-0 0-0 0-0 0-0	M-A 0-0 3-4 6-12 5-5 0-0 1-2 0-0 0-0 1-2 0-0 0-0	OR 2 0 1 3 1 3 3 0 0 0 0 0 2	DR 3 13 1 9 4 2 5 1 0 0 0 0 0 4	TOT 5 13 2 12 5 5 8 1 0 0 0	PF 3 4 1 1 2 2 3 0 0 0 0 0 0	FD 0 5 6 3 1 1 0 1 1 1 1 1	6 14 32 9 15 3 10 2 1 0 0	4 5 3 1 1 1 1 1 0 0 0	1 0 2 2 2 0 0 0 0 1 0 0 0 0	0 0 3 0 0 2 0 0 0 0 0 0 0	BS 1 1 1 4 0 0 2 0 0 0 0 0 0	BA 0 0 0 0 0 0 1 1 1 0 1	14 35 36 29 33 5 14 4 1 1	ET% Deac Shoot 1st FG% 3PT% 2 nd FG% 3Pt% FT% 3 rd FG% 3Pt% 4 th FG% 3Pt%	14-21 Ball Rebi 6-16 3-9 7-10 7-23 1-8 4-6 13-17 4-6 2-4 7-18 2-7	66.74 ounds: 3 37.54 33.34 704 30.44 12.55 66.74 76.55 66.74 500 38.94 28.65

Lead	d Changes es Tied		3		Second Fast Bre		13	-	20	H	RK		19	32	19	92					
	d Changes		3		Secona	Chance	1 10														
					A	Chanas	10	2	10	0	RU	16	21	10	11	58	1				
Best	t Scoring Run	6(2 nd 3:18)	14(4 th	3:21)	Paint		36	6	42						-	-	1				
Bigg	jest lead	2 (1 st 9:14)	36 (4 th		Turnove		7		15	l F	0110					TOT					
		ORU	AR	< _ [Points fr	rom	OB	U.	ARK		orio	d b	v Do	riad	Sac	rina	n				
																			Dead	Ball Rebo	Jui
													Te	chni	cal	Foul	s::N	ONE	FT%	16-25	
Tota	lls			33-7-	4 10-30	16-25	15	42	57	16	19	92	16	8	5	9	3	34	3PT%	10-30	
Tear	n						2	4	6			0		0					GM FG%	33-74	
21	Loren Lindsey		02:0	6 0-0	0-0	0-0	0	0	0	0	0	0	0	0	0	0	0	-2	FT%	3-5	
20	Karley Johnso	n	02:4	3 0-1	0-0	0-0	0	0	0	0	1	0	0	0	0	0	1	1	4 1 G /8 3PT%	2-7	
22	Avery Hughes		03:5	2 0-0	0-0	1-2	0	0	0	0	1	1	0	1	0	0	0	1	⊿th FG%	7-18	
55	Emrie Ellis		08:3	3 1-3	0-0	0-0	0	1	1	0	1	2	0	0	0	0	1	4	FT%	2-4	
30	Maryam Daud		22:0	B 5-11	0-3	0-0	3	5	8	3	0	10	1	0	0	2	1	14	3PT%	4-6	
11	Rylee Langern	nan	16:3	2 1-4	0-2	1-2	3	2	5	2	1	3	1	0	2	0	0	5	3rd FG%	13-17	
34	Chrissy Carr		G 35:0	4 6-17	3-12	0-0	1	4	5	2	1	15	1	2	0	0	0	33	FT%	4-6	
24	Jersey Wolfen		G 32:3			5-5	3	9	12	1	3	9	1	2	0	4	0	29	2 . G/%	1-8	
2	Samara Spen		G 30:4		-	6-12	1	1	2	1	6	32	3	2	3	1	0	36	2 nd FG%	7-23	
	Saylor Poffent		G 26:0	9 5-11	1-3	3-4	0	13	13	4	5	14	5	0	0		0	35	FT%	7-10	

NCAA	
NCAA	

Official Basketball Box Score - Final Arkansas St. at Arkansas 12/11/22 Bud Waton Arena, Fayettevile 2022-23 Women's Basketball

Game Time: 3:00 PM Game Duration: 1:48 Attendance: 3,826

Dead Ball Rebounds: 0.2

s: Margaret Tieman, Timothy Da niel, Kaz I

unai	isas St 63		ne	cord: 4-		_				1		-	_		_			_	_			
				FG	3P	FT	Re	ebou	nds	Fo	uls	тр	AS	то	sт	Blo	cks	+/-		Shootir	ng By Pe	riod
NO.	Name		Min	M-A	M-A	M-A	OR	DR	тот	PF	FD		~0		5.	BS	BA	T /-	1 st	FG%	9-15	60.0
42	Melodie Kapinga	С	25:46	1-4	0-0	0-1	2	6	8	2	3	2	1	3	0	0	0	-17		3PT%	3-6	50.0
10	Keya Patton	G	27:01	3-4	1-2	1-2	0	4	4	3	2	8	2	3	0	0	0	-7		FT%	2-2	100
11	Mailyn Wilkerson	G	31:57	3-9	3-7	0-0	0	1	1	2	0	9	3	1	1	0	0	-20	2 nd	FG%	5-16	31.3
15	Annaliese Griffin	G	20:08	2-5	1-1	2-2	2	1	3	4	2	7	0	2	1	0	2	-9		3PT%	2-7	28.6
23	Izzy Higginbottom	G	35:53	7-17	1-5	4-4	0	1	1	0	2	19	2	2	3	0	1	-14		FT%	0-1	c
2	Leilani Augmon		21:18	3-6	0-1	0-0	0	з	3	1	0	6	1	3	2	0	0	-7	3rd	FG%	5-13	38.5
24	Lauryn Pendleton		28:23	3-11	3-7	3-3	0	6	6	5	1	12	1	4	0	0	1	-3		3PT%	2-5	40.0
0	Jade Upshaw		02:00	0-1	0-1	0-0	0	0	0	0	0	0	0	0	0	0	0	1		FT%	4-5	80
30	Kiayra Ellis		07:34	0-0	0-0	0-0	1	3	4	4	1	0	0	0	0	1	0	6	4 th	FG%	3-13	23.1
Tear	n						2	2	4			0		0						3PT%	2-6	33.3
Tota	ls			22-57	9-24	10-12	7	27	34	22	11	63	10	18	7	1	4	-14		FT%	4-4	100
								-	Fech	nica	l Fo	uls:	Griffi	n 3 rd	8:32	Coa	ch 4 ^{ti}	^h 1:42	GM	FG%	22-57	38.6
															0.02	- 54				3PT%	9-24	37.5
																				ET%	10-12	83.3

Arkar	isas - 77		Re	cord: 12	2-0																	
				FG	3P	FT	Re	bou	inds	Fo	uls	тп	AS	то	ст	Blo	ocks	+/-	S	hootir	ng By Pe	riod
NO.	Name		Min	M-A	M-A	M-A	OR	DR	тот	PF	FD	IP	AS	10	51	BS	ва	+/-	1 st F	G%	8-20	40.0%
4	Erynn Barnum	F	18:25	8-8	0-0	0-0	0	1	1	3	0	16	0	2	0	1	0	13	3	PT%	2-8	25.0%
0	Saylor Poffenbarger	G	36:55	0-11	0-8	1-2	0	9	9	1	1	1	5	1	1	1	0	9	F	Т%	6-8	75%
2	Samara Spencer	G	40:00	5-12	2-5	7-10	0	4	4	0	8	19	4	4	2	1	0	14	2 nd F	G%	8-18	44.4%
24	Jersey Wolfenbarger	G	35:49	4-8	2-3	5-6	2	4	6	2	5	15	0	1	0	1	0	15	3	PT%	1-4	25.0%
34	Chrissy Carr	G	28:20	3-14	2-10	2-2	0	6	6	2	1	10	0	0	1	0	0	13	F	т%	2-2	100%
11	Rylee Langerman		18:56	2-5	0-2	1-2	3	2	5	2	2	5	1	1	0	0	0	5	3rd F	G%	6-18	33.3%
30	Maryam Dauda		21:35	4-10	0-0	3-4	6	2	8	1	3	11	1	2	1	0	1	1	3	PT%	0-7	0.0%
Tear	n						2	1	3			0		0					F	т%	5-6	83.3%
Tota	ls			26-68	6-28	19-26	13	29	42	11	20	77	11	11	5	4	1	14	4 th F	G%	4-12	33.3%
													Te	echn	ical	Foul	Is::N	ONE	3	PT%	3-9	33.3%
																			F	т%	6-10	60%
																			GM F	G%	26-68	38.2%
																			3	PT%	6-28	21.4%
																			F	Т%	19-26	73.1%
																				Dead I	Ball Rebo	ounds: 7.

	ASU	ARK	Points from	A C11	ARK	-		_		-	
Biggest lead	a cost ca any	in cord a any	FOILS ITOIL	A30	AUL	Per	lod b	у Ре	riod	Sco	oring
biggest lead	0 (15, 10:00)	16 (3 rd 8:05)	Turnovers	13	21		1st	2nd	3rd	4th	TOT
Best Scoring Run	5(2 nd 7:25)	9(2 nd 0:54)	Paint	18	40		-	-			
Lead Changes		0	Second Chance	4	16	ASI	23	12	16	12	63
Times Tied		1	Fast Breaks	4	5	AR		10	17	17	77
Time with Lead	00:00	37:51	Bench	18	16	AUI	24	19	17	17	

		#SIDEBYSID	E
TV/RADIO CI	HART		
0	Saylor Poffenbarger	GP-GSPPGRPGAPGMPGeason12-128.78.12.931.2tareer24-124.64.21.517.0	ree and four rough five nds in SEC ship
2	So. G 1L 5-7 Fort Lauderdale, Fla. St. Thomas Aquinas Major: Recreation & Sport Management	GP-GSPPGRPGAPGMPGeason12-1215.84.14.431.4areer43-3913.23.83.530.4	since 2009 1
4	Erynn Barnum R-Sr. F 3L 6-2 Little Rock, Ark. Little Rock Central Major: Recreation & Sport Management	GP-GSPPGRPGAPGMPGeason12-1214.97.11.524.0areer89-227.84.80.616.1	dise Jam
11	Rylee Langerman	GP-GSPPGRPGAPGMPGeason12-03.83.70.818.6areer57-72.93.10.816.3	sa in games 6 from 3-point)
13	Sasha Goforth R-So. G 1L 6-1 Fayetteville, Ark. Oregon State Major: Human Development and Family Sciences	GP-GSPPGRPGAPGMPGeasonN/AN/AN/AN/AN/Aareer52-5211.54.31.529.5	coring, logging history
15	Ashlyn Sage	GP-GSPPGRPGAPGMPGeasonN/AN/AN/AN/AN/Aareer15-01.20.80.15.2• Won't play in 2022-23 • Started out collegiate career with a bang, going 2-of-2 beyond the arc for six points vs. Tarleton State • Played 15 games off the bench, seven of those SEC games • No. 84 overall recruit in Premier Basketball's 2021 rank	games
20	Karley Johnson	GP-GSPPGRPGAPGMPGeason6-00.20.30.23.4areer6-00.20.30.23.4areer6-00.20.30.23.4	
21	Loren Lindsey Fr. G FR 5-11 Fayetteville, Ark. Fayetteville Major: Finance	GP-GSPPGRPGAPGMPGeason5-00.00.00.02.2areer5-00.00.00.02.2areer5-00.00.00.02.2	eam r of the Week and the
22	Avery Hughes Sr. G. 3L. 5-7 Bentonville, Ark. Bentonville Major: Nursing	GP-GSPPGRPGAPGMPGeason5-01.40.00.23.3areer40-01.00.10.33.7	inst Troy 22 season
24	Jersey Wolfenbarger	GP-GSPPGRPGAPGMPGeason12-35.64.70.320.0areer42-267.04.40.821.6	oberts all SEC games
30	Maryam Dauda R-Fr. F FR 6-4 Bentonville, Ark. Bentonville Major: International Business	GP-GSPPGRPGAPGMPGeason12-05.34.50.615.6Career12-05.34.50.615.6Career12-05.34.50.615.6Career12-05.34.50.615.6Career12-05.34.50.615.6Career12-05.34.50.615.6	gainst ne of season s. UCA HoopGurlz
34	Chrissy Carr R-Sr. G TR G-1 Eden Prairie, Minn. Syracuse Major: Operations Management	GP-GSPPGRPGAPGMPGeason12-1213.04.50.327.4areer127.12511.53.81.329.5areer127.12511.53.81.329.5	ormer team) 330) in SEC
43	Makayla Daniels	GP-GSPPGRPGAPGMPGeason9-913.34.73.227.1areer97-9711.73.42.527.1Sareer97-9711.73.42.5Other Structure0.531.1Sareer97-9711.7Sareer97.9711.7Sareer97.97Sareer97.97Sareer97.97Sareer97.97Sareer97.97Sareer97.97Sareer97.97Sareer97.97Sareer97.97Sareer97.97Sareer97.97Sareer97.97Sareer97.97Sareer97.97Sareer97.97Sareer97.97Sareer97.97Sareer97.97Sareer97.97Sareer97.97Sareer97.97Sareer97.97Sareer97.97Sareer97.97Sareer97.97Sareer97.97Sareer97.97Sareer97.97Sareer97.97Sareer97.97Sareer97.97Sareer97.97Sareer97.97Sareer97.97Sareer97.97Sareer97.97Sareer97.97Sareer97.97Sareer97.97Sareer97.97Sareer97.97 <t< td=""><td>llying 17.3 ne 2021-22 team</td></t<>	llying 17.3 ne 2021-22 team
55	So. F. 11 6-3 Vanoss, Okla. Vanoss Major: Exercise Science	GP-GSPPGRPGAPGMPGeason9-00.91.10.08.2areer36-02.41.80.410.2	J man Hog since Irn last year
HC 34 - Social @Raz	Mike Neighbors Sixth season, 10th overall Alma Mater: Arkansas '93 zorbackWBB	areer: 206-105 (10th) R: 108-64 (6)AHCImage: Constraint of the best start in his collegiate coaching career Passed 100 wins at Arkansas and 200 in his career Proud Arkansas nativeAHCImage: Constraint of the best startImage: Constraint of the best startImage: Constraint of the best start in his collegiate coaching career Proud Arkansas nativeImage: Constraint of the best startImage: Constraint of the best start	ie 1





Saylor Poffenbarger R-Fr. | 6-2 | G Middletown, Md.



Ashlyn Sage So. | 6-2 | G Weatherford, Okla.



Samara Spencer So. | 5-7 | G Fort Lauderdale, Fla.



Karley Johnson Fr. | 5-9 | G Mustang, Okla.



Erynn Barnum R-Sr. | 6-2 | F Little Rock, Ark.



Loren Lindsey Fr. | 5-11 | G Fayetteville, Ark.



Rylee Langerman Jr. | 5-9 | G Norman, Okla.



Avery Hughes Sr. | 5-7 | G Bentonville, Ark.



Sasha Goforth Jr. | 6-1 | G Fayetteville, Ark.



Jersey Wolfenbarger So. | 6-5 | G/F Fort Smith, Ark.



Maryam Dauda R-Fr. | 6-4 | F Bentonville, Ark.



Chrissy Carr R-Sr. | 6-1 | G Eden Prairie, Minn.



Makayla Daniels Sr. | 5-9 | G Frederick, Md.



Emrie Ellis So. | 6-3 | F Vanoss, Okla.



Mike Neighbors Head Coach Sixth Season



Amber Shirey Director of Operations



Todd Schaefer Associate Head Coach Sixth Season



Jayci Stone Director of SA Development



Pauline Love Assistant Coach Sixth Season



Jeff Brazil Special Assistant to the HC



Lacey Goldwire Assistant Coach Fourth Season



Simone Rush Head Athletic Trainer