1.726 VICTORIES | 38 NBA DRAFT PICKS | 36 POSTSEASON TOURNAMENTS | 14 CONFERENCE TITLES

### 2022-23 SCHEDULE

#### November

Wed	2		ILLINOIS WESLEYAN exh.	7 p.m.
Mon	7		UW-PARKSIDE (W 93-59)	7 p.m.
Fri	11		at Utah State (L 84-62)	8 p.m.
Tue	15	~	EASTERN MICHIGAN (W 89-61)	7 p.m.
Sat	19		SEMO (W 73-60)	3 p.m.
Tue	22	~	vs. # 13 Auburn (L 85-64)	5 p.m.
Wed	23	~	vs. Liberty (55-44)	5 p.m.
Sat	26		MERRIMACK (W 83-41)	3 p.m.
Wed	30	*	NORTHERN IOWA (W 68-53)	7 p.m.

#### December

Sat	3	*	at Missouri State (W 58-40)	7 p.m
Tue	6		at SIU Edwardsville (W 56-54)	7 p.m
Sat	17	٨	at #11 Arkansas	3 p.m
Mon	19		STONEHILL	7 p.m
Thu	22		AKRON	4 p.m
Wed	28	*	at Belmont	7 p.m
Sat	31	*	UIC	1 p.m

#### **January**

	•			
Wed	4	*	at Murray State	TBA
Sat	7	*	VALPARAISO	TBA
Wed	11	*	EVANSVILLE	7 p.m.
Sat	14	*	at Drake	TBA
Wed	18	*	at Indiana State	6 p.m.
Sat	21	*	BELMONT	TBA
Wed	25	*	ILLINOIS STATE	7 p.m.
Sun	29	*	at UIC	TBA

#### **February**

Wed	1	*	SOUTHERN ILLINOIS	7 p.m.
Sat	4	*	at Northern Iowa	TBA
Wed	8	*	at Illinois State	7 p.m.
Sat	11	*	MURRAY STATE	1 p.m.
Wed	15	*	MISSOURI STATE	7 p.m.
Sun	19	*	at Southern Illinois	TBA
Wed	22	*	at Valparaiso	6 p.m.
Sun	26	*	DRAKE	TBA

#### March

State Farm MVC Tournament 2-5

- \* Missouri Valley Conference Game
- ~ Cancun Challenge
- ^ Game Played in North Little Rock, Ark.

#### BRADLEY

7-3 (0-0) MVC

record

Brian Wardle head coach

212-184

VS

#### ARKANSAS

9-1 (0-0) SEC record

Eric Musselman head coach

192-63

This will be Bradley's first game in 11 days.

Bradley's last matchup came back on

December 6th against SIUE. Bradley won

career record

#### **BRADLEY VS. ARKANSAS**

Little Rock, Arkansas • SImmons Bank Arena Wednesday, December 17th • 3:00 p.m.

#### **TELEVISION**

Station: NA
Commentary
Analyst
RADIO
Flagship Station 1470 & 101.3 WMBD
Play-by-Play Dave Snell
AnalystChad Kleine
Braves Plus Pregame Dan DiOrio

#### **SERIES HISTORY**

Overall	. NA, U-U
at MVC Tournament	.NA, 0-0
Under Brian Wardle	.NA, 0-0
Last Meeting	.NA, 0-0
Last 10 Games	.NA, 0-0

#### **MEDIA INFORMATION**

Basketball SID	Cody Roskens
Office	(309) 677-3636
Cell	(712) 310-8672
E-mail	croskens@mail.bradley.edu

The Bradley Athletic Communications staff is available to assist home and visiting media. Contact Cody Roskens for credentials, releases, statistics or general basketball info and for assistance arranging interviews with players and/or coaches.

**KEY BRAVES NUMBERS** 

The MVC has Bradley picked to place second in the preseason (1st Drake)

Bradley is avergaing 8.3 steals per game which is 2nd in the Valley

Bradley ranks first in the MVC in team defense. The Braves are allowing just 59.2 ppg.

The Braves rank first in the MVC in opponent FG %

26

Datiing back to the 2015-16 season Bradley has won 26 games to 24 losses (11 losses in first two years)

BU is second in the MVC in Blocked shot average. Sending back roughly 4 shots per game.

#### **BRADLEY'S PROBABLE STARTERS**





37 6 FG%

30.9 3P%









RI	KHDFEI
35	HANNAH Jr • F
	7.5 PPG
	3.8 RPG
	2.0 BPG
	55.3 FG%



]]		J
	13.0 PPG	
	7.8 RPG	

61.8 FG% 42.9 3P%

### 2022-23 BRADLEY BRAVES ROSTER

#	Name	Pos	Yr	Ht	Wt	Hometown/Last Team
1	James "Pop" Weathers (		Jr.	6-0	180	Baton Rouge, La/State College of Florida
2	Max Ekono	G	So.	6-7	210	Bouffémont, France/Scotland Prep
3	Zek Montgomery	G	So.	6-6	205	Louisville, Ky./St. Louis Christian Academy
5	Christian Davis	G/F	So.	6-7	190	Denver, Colo./Le Moyne
10	Connor Hickman	G	So.	6-3	190	Bloomington, Ind./Bloomington South
12	Cade Hardtke	G	So.	6-2	185	Lombard, III./Glenbard South
13	Sam Hennessy	G	So.	6-2	180	Naperville, Ill./Benet Academy
14	Malevy Leons	F	Sr.	6-9	210	IJmuiden, Netherlands/Mineral Area College
21	Cody "Duke" Deen	G	So.	5-8	205	Shreveport, La/Troy
22	Ja'Shon Henery	F	Gr.	6-6	230	Saskatoon, Saskatchewan/Athol Murray Coll. of Notre Dame
23	Ville Tahvanainen	G	Sr.	6-4	210	Helsinki, Finland/Helsinki Basketball Academy
25	Goanar Biliew	F	Jr.	6-8	230	Denision, Iowa/Des Moines Area CC
32	Sulaiman Agiste	F	Fr.	6-9	200	Chicago, III./Michele Clark
34	Connor Linke	F	Jr.	6-9	230	St. Charles, III./St. Charles North
35	Darius Hannah	F	Jr.	6-9	200	Milwaukee, Wis./Milwaukee Academy of Science
51	Rienk Mast	F	Jr.	6-9	240	Groningen, Netherlands/Donar Groningen

#### **BRADLEY COACHING STAFF**



Brian Wardle
Head Coach
Marquette '01
205-181 overall record (13th year)
117-119 at Bradley (Eighth year)

#### **Assistant Coaches**

Assoc HC Mike Bargen (Marquette '99) - Eighth Season Assoc HC Jimmie Foster (South Dakota '02) - Eighth Season Asst Brian Jones (Northern Iowa '94) - First Season

**Director of Operations:** Mike Black

Video Coordinator of Player Development: Pat Althoff

Sport Performance Coach: Eddie Papis

Athletic Trainer: Tyler Krogh

#### **PHOTO ROSTER**



Pop Weathers
Jr • G • 6-0 • 180
Baton Rouge, La



Zek Montgomery So • G • 6-6 • 205 Louisville, Ky.



Christian Davis
So • G/F • 6-7 • 190
San Diego, Calif.



Connor Hickman
Fr • G • 6-3 • 190
Bloomington, Ind.



Cade Hardtke
So • G • 6-2 • 185
Lombard, III.




Sam Hennessy So • G • 6-2 • 180 Naperville, III.



Malevy Leons
Sr • F • 6-9 • 210
IJmuiden, Netherlands



Duke Deen
So • G • 5-8 • 205
Shreveport, La.



Ja'Shon Henry
Gr • F • 6-6 • 230
Saskatoon, Saskatchewan



Ville Tahvanainen
Sr • G • 6-4 • 210
Helsinki, Finland



Goanar Biliew

Jr • F • 6-8 • 230


Denison, Iowa.



Suliman Agiste Fr• F • 6-9 • 200 Chicago, III



**34** Connor Linke Jr • F • 6-9 • 230 St. Charles, III.



Darius Hannah Jr • F • 6-9 • 200 Milwaukee, Wis.



Fienk Mast
Jr • F • 6-9 • 240
Groningen, Netherlands

### PRONUNCIATION GUIDE

Name	Pronunciation					
Max Ekono	EE-con-o					
Cade Hardtke	HARD-key					
Ja'Shon Henry	juh–SHAWN					
Malevy Leons	MALE-ah-vy LAY-ons					
Connor Linke	link–EE					
Rienk Mast	RINK					
Ville Tahvanainen	vee-LAY TAH-va-nine-in					
Goanar Biliew	Go-narr Bih-lew					
Sulaiman Agiste	sool-a-mon ah-gist					

### BY THE NUMBERS

Bradley		<u>Stat</u>		Arkansas
69.0		Scoring	>>>	78.2
46.0		FG Pct	>>>	48.1
35.4	<<<	3FG Pct		30.9
66.3		FT Pct	>>>	72.5
35.6		Rebounds	>>>	36.9
13.5		Assists	>>>	13.6
13.3	<<<	Turnovers		13.7
59.2	<<<	Scoring Def.		61.9
39.1		FG% Def.	>>>	38.4
31.5	<<<	3FG% Def.		31.9
4.3	<<<	Blocks	>>>	4.7
8.5		Steals	>>>	9.7

#### **SERIES FACTS & FIGURES**

All-Time Series	NA
at Bradley	NA
at Arkansas	
Neutral Site	NA
MVC Tournament	, NA
Current Streak	NA
Last 10 Games	NA
Bradley Superlatives	
Most Points	NA
Fewest Points Allowed	NA
Largest Win	NA
Arkansas Superlatives	
Most Points	NA
Fewest Points Allowed	NA
Largest Win	NA

#### PLAYER OUTPUTS LAST MEETING

No. Player	Pts	Reb	Ast	Blks	Stls

#### **ABOUT THE RAZORBACKS**

- The Arkansas Razorbacks come in to this contest against Bradley as a top-10 team and carry a record of 9-1.
- The Razorbacks are 9-1 in their non confrence slate to this point after finishing 2-1 in the Maui Jim Maui Invitational with wins over Lousiville and San Diego State.

#### **KENPOM METRICS**

- The Razorbacks come in ranked in the top-50 in the ratio in regard to multiple defensive catgories.
- Arkansas is currently 40th in 3pt defense, 47th in blocks, 27th in steals, and 24th in Turnover %.
- Meanwhile Bradley is ranked 30th in 2pt defense, 38th in blocks, 35th in steals, and 55th in defensive efficiency.

#### **NOTHING BUT NET**

- · Arkansas is ranked 24th in the NET by the NCAA after becoming 7-0 against quad-2 teams or lower.
- The Bradley Braves are 100th in the latest NET rankings. 6-1 against quad-2 or lower and is 0-2 against quad-1 teams. Bradley's highest win is against SIUE who was previously 100th.

#### **COACH PROFILE**

- Eric Musselman is the head man for AU. Musselman took over the AU program during the 2019-2020 season and is currently averaging 20 wins every year for the Razorbacks.
- Arkansas comes into this matchup as one of the biggest teams in Division-1 men's basketball, with an average roster size bigger that rivals some NBA teams.

#### RETURNING RAZORBACKS

- Kamani Johnson is one of the few returners from last years Razorback team. Johnson transfered to Arkansas in 202-21 but sat out due to NCAA transfer rules and has appeared in 8 games this
- Johnson to this point in the season is averaging 12.5 minutes per game and comes in as an above the rim style player

#### **BEAR PLAYERS TO WATCH**

- Ricky Council IV highlights a Razorbacks team with a ton of balanced scoring. Council is a transfer from Wichita State and is in his first season in the SEC and is avergaing 19ppg and a shade under 2
- Anthony Black is the best 3pt shooter for the Razorbacks at 40% on the season with 12ppg.

#### **MVC RANKINGS**

- With the additions of Murray State, Belmont and UIC the Valley sent a messagae that they were determined to get multiple teams into the big dance.
- Currently ranked 13th of 32 confrences and group of independent schools.
- The MVC dropped a single spot after MVC teams combined to go 3-8 over the weekend with two 30-point losses (Drake and Valpo)

#### EYE-OPENING PERFORMENCES

- Saturday will mark a battle of two teams that are two of the top defensive units in the nation.
- Bradley sits first in the MVC in defensive efficiency and is forcing turnovers in 22% of the opponents possesions.
- Arkansas is 10th in defensive efficiency and 17th in the nation in offensive rebounding,

#### SECOND TIME AROUND

- Bradley will play it's second SEC foe this Saturday
- Bradley took on #13 Auburn in the Cancun Challenge, Bradley lost the game 85-64 while being down 4 starters.

#### MILESTONE WATCH

- Darius Hannah and Malevy Leons are currently terrorising the oppostion.
- Leons is currently just behind the pace to claim Bradley's single season shot block record at 79. Hannah currently at 18 needs to average 2.9 per game to claim the number 1 spot, 2.4 for 2nd place and 2.6 to land in the top 5. Hannah is just a few tenths of a point behind Leon's pace.

#### **WELCOME BACK RIENK MAST**

- #51 Rienk Mast has played 4 games since coming back from an MCL sprain that saw him miss the first 6 games of the season.
- Mast is a preseason All-MVC First Team selection and since his return Bradley has held all four opponents to less than 55 points and two opponents failed to reach 45.
- Mast is Bradley's best defensive player and is last season MVC rebounding champion. He will have his hands full trying to keep the nationas third tallest team off the glass.

#### **BRADLEY QUICK FACTS**

Location	Peoria, III.
Founded	1897
Enrollment	5,588
Nickname	Braves
Colors	Red & White
Conference	Missouri Valley Conference
President	Stephen Standifird
<b>Director of Athletic</b>	s Dr. Chris Reynolds
Official Website	BradleyBraves.com

#### **HOME COURT**

Arena	Carver Arena
Capacity	11,092
Opened	1982
Press Row Phone	(309) 680-3795

#### **TEAM INFORMATION**

2022-23 Final Record	
MVC Record/Finish	
MVC Tournament	
Lettermen Returning/Lost	11/4
Starters Returning/Lost	3/2
Newcomers	5
Twitter	@bradleyumbb

First Season ...... 1902-03

#### **BRADLEY HISTORY**

<b>All-Time Record</b> 1,719 - 1,242 (.580)
All-Time MVC Record 589 - 522 (.530)
MVC Regular-Season Titles Seven
1950, 1962 (shared), 1980, 1982, 1986, 1988, 1996
MVC Tournament Titles Four
1980, 1988, 2019, 2020
NCAA Tournaments Nine
1950, 1954, 1955, 1980, 1986, 1988, 1996, 2006, 2019
NCAA Final Fours Two
1950, 1954
IIAC Championships Three
1926, 1930, 1937
NIT Appearances21
1938, 1939, 1947, 1949, 1950, 1957, 1958, 1959,
1960, 1962, 1964, 1965, 1968, 1982, 1985, 1994,
1995, 1997, 1999, 2001, 2007
NIT Championships Four

#### Other Postseason Tournaments ...... Six

1957, 1960, 1964, 1982

1930 National AAU Tournament (0-1) 1951 National Campus Tournament (2-1, 2nd)

1974 Commissioner's Classic (1-1)

2008 College Basketball Invitational (4-2, 2nd)

2009 CollegeInsider.com Tournament (3-1, 2nd)

2013 CollegeInsider.com Tournament (2-1)

#### **HOME SWEET HOME**

- Carver Arena has been anything but an easy place to play over the last handful of seasons.
- Dating back to the 2016-17, Bradley has racked up 70 wins to just 25 losses in Carver Arena for a win pecentage of 73%.
- Bradley's homecourt advantage ranks 28th according to KenPom and has a current win streak of 12-games in a row with 8 staright wins against Valley opponets.

#### **LEADER OF THE PACK**

- What more can be said about senior Malevy Leons?
- Leons continues his strong start to his season by collecting back to back double-doubles against Liberty and Merrimack.
- Leons recorded a career high in made field goals and points with 32 points on 11 made shots vs Merrimack.
- Leons is also setting the world on fire from three currenly shooting better than 40% from 3pt land and leads Bradley in blocks, steals, rebounds, and total points.

#### **BALANCED ATTACK**

- In this young season Bradley has had 6 different players score in double figures this season.
- Bradley has also had 5 diferent players hit a 3pt shot this season, Bradley struggled to shoot above 36% as a team last year, they are 38% so far this season.
- BU has 4 players averaging double figure scoring another close behind at 9.4 points per game (Duke Deen).

#### **RED HOT FROM 3PT LAND**

- Malevy Leons and Connor Hickman are picking up right where they left off in 2021-22.
- Both are making thier mark from behind the arch with each shooting above 38% from three.
- Bradley currently has seven differnt players that have made multiple threes this season.
- Bradley is shooting 36% from behind the arc as a team (Bradley was 32% as a team last season.)

#### PARTY LIKE IT'S 1982

- Bradley is 27-54 all-time against nationally ranked teams placed 10th or higher.
- Bradley's last top 10 win away from Carver Arena came in 1982 when Bradley defeated #8 Tulsa 82-79.
- Lighting stuck twice in 1982 as Bradley defeated #2 Wichita State just the month prior. The Braves would go on to win the MVC that season.

#### **RECORD SETTING BLOCK PARTY**

- Junior Darius Hannah had a field day on the defensive side against SEMO recording a 7 block performence.
- That total is the highest by a single player in the Brian Wardle era and the most by a Bradley Brave since 2011 (Anthony Thomas vs Nevada)
- Hannah's 7 block night ranks him T-2nd all-time behind Patrick O'Bryant with 9.
- Hannah is tied with the team lead in total blocks on the season with 14.

#### **GETTING HEALTHY**

- Bradley has become know for being able to win despite being down key players.
- During Bradley's 2019-20 season they went through 13 confrence games with the starting PF and PG in and out of the linuep. despite this Bradley finished 4th and won the MVC tourney
- The tides seem to be turning in a good way for the Braves with Rienk Mast now having played 4 game and starter Zek Montgomery returning last game vs SIUE after suffering a broken wrist vs Eastern Michigan.

#### **OPTIONS OFF THE BENCH**

- Bradley's depth has always been a strong point under HC Brian Wardle.
- So far this season Bradley's bench has recorded 169 of the teams total points at 690 (24%).
- Recently Christian Davis has become a factor
  off the bench for the Braves with the injuries to
  Ja'Shon Henry and Zek Montgomery. Davis has
  recorded 1 or more made three point shots in
  the last four contests for Bradley.

#### TAHVANAINEN'S KEY TO SUCCESS

- It should be no surprise that Ville Tavahanainen's hot stretch from three coincided with BU's strong play.
- The senior has been at his best in BU victories, shooting nearly 20 percent higher.

Ville Tahvanainen	Wins	Losses
3-Point Shooting	44-85	16-59
3-Point Pct.	48.4	27.1

#### **3-POINT VICTORIES**

- With the Braves featuring such a strong defense once again in 2022-23, the Braves became a very dangerous team when it hits some shots.
- Bradley when shooting better than 33.3% on threes in thier last 41 games is 16-4, and 8-13 when under or equal to 33.3% from three.

#### **HEAD COACH BRIAN WARDLE**

- Named the 14th head coach in Bradley men's basketball history on March 28, 2015.
- Led a complete rebuild of the BU program that resulted in taking the team from a last place finish the year before he arrived to back-to-back conference championships in his fourth and fifth seasons.
- Helped Bradley end a 31-year drought as MVC Tournament Champions in 2019.
- Became the ninth team in MVC history to repeat as champions in 2020 as the Braves qualified for the NCAA Tournament in backto-back seasons for the first time since 1954 and 1955.
- Prior to joining the Braves, Wardle compiled a 95-65 (.594) overall record in his five seasons at Green Bay, which culminated with back-to-back 24-win seasons and the 2013-14 Horizon League regular-season title.
- Wardle was the youngest head coach in NCAA Division I basketball when he took over at Green Bay program in 2010 at age 30.
- Prior to taking over as head coach at Green Bay, spent the previous five seasons (2005-10) as a Phoenix assistant and two years (2003-05) as Director of Ops at Marquette.
- As a player, Wardle scored 1,690 career points at Marquette, currently eighth on the school's career scoring list.

#### **PERSONAL**

Born: Oct. 9, 1979 (42) in Wilmette, III.

Wife: Lecia

Children: Mya, Emery and Davin

Education: Marquette '01 (Communication Studies)

#### YEAR-BY-YEAR COACHING RECORD

Year	<b>Head Coach</b>	All	Conf.	Pl.
2010-11	Green Bay	14-18	8-10	7th
2011-12	Green Bay	15-15	10-8	t-6th
2012-13	Green Bay	18-16	10-6	t-3rd
2013-14	Green Bay	24-7	14-2	1st
2014-15	Green Bay	24-9	12-4	2nd
2015-16	Bradley	5-27	3-15	9th
2016-17	Bradley	13-20	7-11	t-6th
2017-18	Bradley	20-13	9-9	5th
2018-19	Bradley	20-15	9-9	t-5th
2019-20	Bradley	23-11	11-7	t-3rd
2020-21	Bradley	12-16	6-12	8th
2021-22	Bradley	17-14	11-7	5th
2022-23	Bradley	4-3	0-0	
Bradley T	otals	117-119	58-71	
Green Ba	y Totals	95-65	54-31	
Career To	tals	212-184	111-101	

#### **COACHING AWARDS**

- \* 2014 Skip Prosser Man of the Year \*
- \* 2014 NABC District 12 Coach of the Year \*

#### **HUNTING HISTORY**

- Bradley took care of business on the road against Missouri State and SIUE for road wins number 1 and 2 on the season
- This mark the first time Bradley has been 2-0 to start confrence play since the 2012-13 season and the first time since 1983 that they have won both games by double digits.
- Bradley's longest win streak to start a season in the last 15 years came during the 2008-09 season when they went 4-0 to start MVC play.
- Bradley, Under Brian Wardle is 17-17 all-time in neutral site non-confrence games and is 0-2 this season.

#### **FINDING ANSWERS**

- Bradley recieved good injury news when starting 3-man Zek Montgomery would be able to play against SIUE.
- Montgomery in his first action since the middle of November played 15 minutes in three 5 minute bursts.

#### **EARLY RETURNS FOR HICKMAN**

- Sophomore **Connor Hickman** has made an instant impact again this season.
- Hickman is viewed as the vocal leader of this years team and has the support of his upperclassmen teamates.
- Hickman ranks third on BU with minutes played only behind Malevy Leons and Duke Deen. He also ranks 2nd in shot attempts (89) and second on the team in assists (25).

#### **MONTGOMERY IMPRESSES**

- Zek Montgomery was playing his best basketball of his young career early this season before getting hurt
- Montgomery has tallied 31 points in the first three contests – Good enough to rank second on the team and second on the team in 3pt% at 57%.

Zek Montgomery	2021-22	2022-23
Points Per Game	2.4	10.3
Field Goal Percentage	30.8	51.5
Rebounds Per Game	29.4	47.1

 Highlighting the run was when the rookie tallied 12 points in BU's win over Loyola (Feb. 9) – making 4-of-5 field goals and all three of his 3-pointers.

#### **ASSIST TO TURNOVERS**

- While the Braves finished 2nd in team assists in the Valley last year. Bradley was one of the worst in the league in terms of assist to turnover ratio, finishing 7th in the league with a ratio of 1-1
- Their total of 431 turnover was second worst in the league finishing just above Illinois State.
- In the early stages of this season Bradley seems
  to have turned a corner averaging just 12
  turnovers a game. Last season they only
  finished with fewer than 10 just twice, so
  far Bradley has reached that total through
  10 games this season.

#### **FIRST-HALF IMPORTANCE**

- A big key for the Braves during the last ten games is getting off to a good start.
- In the 10-game stretch, BU is 5-0 when leading at the break and 2-3 when trailing.
- However, in its three losses during the 10 game stretch, Bradley was 6 points or closer in just one of its contests heading into the second stanza, facing an average 10-point halftime deficit.

Last 7 Games	Wins	Losses
First-Half Points Average	39.2	27.0
First-Half Points Allowed	27.0	37.6

#### **BRADLEY'S RESUME**

- Bradley's strength of schedule is amoung the best in the Valley. According to Warren Loan's rankings, Bradley sits at 166th in the nation and 4th in the MVC feating two top-15 opponents in Auburn and Arkansas.
- BU's best win so far this season is SIUE who
  just dropped out of the top 100 after a road loss
  to Illinois State. Bradley best game left in the
  non-confrence is Akron who has climbed into
  the top 145 in the NET.

#### **CD FROM THREE**

- Christain Davis aka "CD" has been a welcomed depth piece to the Bradley bench. The sophomore transfer from Le Moyne had his break out game in a neutral site loss to Liberty when he recorded his first two made threes as a Brave and 8 total points.
- Since the Liberty game Davis has made 1 or more threes in five straight games and helps out bench unit that is conistantly getting better.
- With the return of Zek Montgomery and Rienk Mast and possibly Ja'Shon Henry forcing Ville Tahvanainen and Darius Hannah back the bench it remains to be seen how much playing time he will get, but come Valley play Bradley will have the deepest bench in the MVC.

### 2022-2023 Bradley University Men's Basketball Overall Statistics (as of Dec 9, 2022)

Overall Record: 7-3 Conf: 2-0 Home: 5-0 Away: 2-1 Neutral: 0-2

					FG		3РТ	.	FT		Rebounds											
#	Player	GP-GS	MIN	AVG	FG-FGA	FG%	3FG-FGA	3FG%	FT-FTA	FT%	OFF	DEF	тот	AVG	PF	DQ	Α	то	BLK	STL	PTS	AVG
51	Mast, Rienk	4-4	101	25.3	21-34	.618	3-7	.429	7-8	.875	10	21	31	7.8	11	0	7	11	2	3	52	13.0
22	Henry, Ja'Shon	4-1	90	22.5	18-29	.621	0-1	.000	16-27	.593	11	13	24	6.0	8	0	4	5	1	5	52	13.0
14	Leons, Malevy	10-10	316	31.6	40-83	.482	14-36	.389	26-33	.788	20	47	67	6.7	14	0	9	15	18	17	120	12.0
10	Hickman, Connor	9-9	274	30.4	33-89	.371	18-46	.391	12-20	.600	6	27	33	3.7	20	0	25	21	0	9	96	10.7
21	Deen, Duke	10-10	278	27.8	35-93	.376	17-55	.309	9-14	.643	2	25	27	2.7	25	0	34	23	1	14	96	9.6
23	Tahvanainen, Ville	10-3	261	26.1	32-73	.438	16-46	.348	4-4	1.000	10	31	41	4.1	14	0	15	14	2	8	84	8.4
03	Montgomery, Zek	4-3	88	22.0	11-24	.458	4-9	.444	6-10	.600	2	11	13	3.3	8	0	7	4	2	4	32	8.0
35	Hannah, Darius	10-10	220	22.0	34-59	.576	0-0	.000	8-16	.500	12	24	36	3.6	26	2	6	12	15	11	76	7.6
05	Davis, Christian	9-0	131	14.6	14-30	.467	8-23	.348	0-0	.000	3	14	17	1.9	3	0	8	3	1	5	36	4.0
01	Weathers, James "Pop"	8-0	108	13.5	7-17	.412	0-3	.000	14-21	.667	3	13	16	2.0	5	0	10	7	1	7	28	3.5
25	Biliew, Goanar	5-0	65	13.0	5-9	.556	0-0	.000	5-8	.625	3	7	10	2.0	4	0	4	1	0	1	15	3.0
34	Linke, Connor	9-0	63	7.0	1-5	.200	0-0	.000	1-2	.500	3	8	11	1.2	16	1	6	8	0	1	3	0.3
12	Hardtke, Cade	3-0	5	1.7	0-1	.000	0-0	.000	0-0	.000	1	0	1	0.3	0	0	0	0	0	0	0	0.0
Tot	al	10	2000	200.0	251-546	.460	80-226	.354	108-163	.663	97	259	356	35.6	154	3	135	133	43	85	690	69.00
Opp	oonents		2000	200.0	211-539	.391	69-219	.315	101-138	.732	86	231	317	31.7	174	2	112	146	28	74	592	59.20

Team Statistics	BRAD	OPP
SCORING	690	592
Points Per Game	69.0	59.2
Scoring Margin	9.8	-
FIELD GOALS-ATT	251-546	211-539
Field Goal Pct	.460	.391
3 POINT FG-ATT	80-226	69-219
3PT FG Pct	.354	.315
3PT Made Per Game	8.0	6.9
FREE THROWS-ATT	108-163	101-138
FT Pct	.663	.732
FT Made Per Game	10.8	10.1
REBOUNDS	356	317
Rebounds Per Game	35.6	31.7
Rebounds Margin	3.9	-
ASSISTS	135	112
Assists Per Game	13.5	11.2
TURNOVERS	133	146
Turnovers Per Game	13.3	14.6
Turnovers Margin	1.3	_
Assist/Turnover Ratio	1.0	0.8
STEALS	85	74
Steals Per Game	8.5	7.4
BLOCKS	43	28
Blocks Per Game	4.3	2.8
ATTENDANCE	20,454	11,973
Dates/Avg Per Date	5-4,091	3-3,991
Neutral Site #/Avg	-	2-611

Score by Periods	1st	2nd	Total
Bradley	328	362	690
Opponents	299	293	592

Conf	Date	Opponent	W/L	Score	Att.
	11/07/22	WISPARKSIDE	W	93-59	3,761
	11/11/22	at Utah St.	L	62-84	6,875
	11/15/22	EASTERN MICH.	W	89-61	4,110
	11/19/22	SOUTHEAST MO. ST.	W	73-60	4,826
	11/22/22	vs Auburn	L	64-85	951
	11/23/22	vs Liberty	L	44-55	271
	11/26/22	MERRIMACK	W	83-41	3,714
*	11/30/22	UNI	W	68-53	4,043
*	12/03/22	at Missouri St.	W	58-40	3,582
	12/06/22	at SIUE	W	56-54	1,516

<sup>\* =</sup> Conference game

# THE STAT CREW SYSTEM Arkansas Combined Team Statistics (as of Dec 10, 2022) All games

RECORD:	OVERALL	HOME	AWAY	NEUTRAL
ALL GAMES	9-1	6-0	0-0	3-1
CONFERENCE	0-0	0-0	0-0	0-0
NON-CONFERENCE	9-1	6-0	0-0	3-1

					Tota		3-Poi	nt	F-Thr	o w	R	Rebou	ınds									
##	Player	gp-gs	min	avg	fg-fga	fg%	3fg-fga	3fg%	ft-fta	ft%	off	def	tot	avg	pf	dq	а	to	blk	stl	pts	avg
01	Ricky Council IV	10-10	3613	36.1	71-135	.52	11-35	.31	39-49	.79	7	22	29	2.9	19	0	29	23	2	17	192	19.2
03	Nick Smith Jr.	4-3	992	24.8	20-46	.43	5-16	.31	14-17	.82	1	7	8	2.0	5	0	9	4	1	2	59	14.8
00	Anthony Black	10-10	3363	33.6	44-83	.53	11-27	.40	27-36	.75	12	41	53	5.3	21	0	37	30	5	18	126	12.6
02	Trevon Brazile	9-0	2432	27.0	37-77	.48	11-29	.37	21-31	.67	9	45	54	6.0	23	1	9	20	11	9	106	11.8
15	Makhi Mitchell	10-10	192 ′	19.2	32-49	.65	0-0	.00	11-17	.64	14	41	55	5.5	24	0	12	9	13	13	75	7.5
04	Davonte Davis	9-6	2642	29.3	23-72	.31	3-23	.13	17-23	.73	3	26	29	3.2	20	0	21	12	2	11	66	7.3
13	Jordan Walsh	10-9	2292	22.9	25-55	.45	7-22	.31	12-17	.70	7	20	27	2.7	22	1	13	10	5	10	69	6.9
11	Jalen Graham	7-0	45	6.4	14-22	.63	0-1	.00	4-7	.57	8	11	19	2.7	5	0	2	8	0	2	32	4.6
22	Makhel Mitchell	7-0	59	8.4	10-15	.66	0-0	.00	4-7	.57	3	15	18	2.6	7	0	4	3	6	4	24	3.4
20	Kamani Johnson	8-1	100 1	12.5	6-13	.46	0-0	.00	11-18	.61	12	13	25	3.1	13	0	1	5	2	7	23	2.9
05	Joseph Pinion	7-0	23	3.3	3-9	.33	1-4	.25	4-4	1.000	1	4	5	0.7	6	0	0	0	0	1	11	1.6
23	Derrian Ford	6-0	29	4.8	3-5	.60	0-0	.00	0-0	.00	1	3	4	0.7	2	0	3	1	0	1	6	1.0
21	Cade Arbogast	4-0	5	1.3	1-3	.33	1-3	.33	0-0	.00	0	0	0	0.0	0	0	0	0	0	0	3	0.8
12	Barry Dunning Jr.	7-1	34	4.9	0-2	.00	0-1	.00	0-0	.00	0	1	1	0.1	4	0	1	2	0	2	0	0.0
45	Lawson Blake	4-0	6	1.5	0-1	.00	0-0	.00	0-0	.00	1	1	2	0.5	0	0	0	1	0	0	0	0.0
	Team										11	17	28					4				
	Total	10	2025		289-587	.49	50-161	.31	164-226	.72	90	267	357	35.7	171	2	141	132	47	97	792	79.2
	Opponents	10	2025		228-552	.41	56-188	.29	123-176	.69	77	233	310	31.0	183	-	98	178	20	60	635	63.5

TEAM STATISTICS	ARK	OPP
SCORING	792	635
Points per game	79.2	63.5
Scoring margin	+15.7	-
FIELD GOALS-ATT	289-587	228-552
Field goal pct	.492	.413
3 POINT FG-ATT	50-161	56-188
3-point FG pct	.311	.298
3-pt FG made per gam	5.0	5.6
FREE THROWS-ATT	164-226	123-176
Free throw pct	.726	.699
F-Throws made per ga	16.4	12.3
REBOUNDS	357	310
Rebounds per game	35.7	31.0
Rebounding margin	+4.7	-
ASSISTS	141	98
Assists per game	14.1	9.8
TURNOVERS	132	178
Turnovers per game	13.2	17.8
Turnover margin	+4.6	-
Assist/turnover ratio	1.1	0.6
STEALS	97	60
Steals per game	9.7	6.0
BLOCKS	47	20
Blocks per game	4.7	2.0
ATTENDANCE	115200	21401
Home games-Avg/Gam	6-19200	0-0
Neutral site-Avg/Game	-	4-5350

	Date	Opponent		Score	Att.
	11/07/22	NORTH DAKOTA ST.	W	76-58	19200
	11/11/22	FORDHAM	W	74-48	19200
	11/16/22	SOUTH DAKOTA ST.	W	71-56	19200
+	11/21/22	vs Louisville	W	80-54	2400
+	11/22/22	vs Creighton	L	87-90	2400
	11/23/22	vs San Diego St.	Wot	78-74	2400
	11/28/22	TROY	W	74-61	19200
	12/03/22	SAN JOSE ST.	W	99-58	19200
	12/06/22	UNC GREENSBORO	W	65-58	19200
	12/10/22	vs Oklahoma	W	88-78	14201

<sup>\* =</sup> Conference game

Opponents 313 315 7 635

<sup>+</sup> Maui Jim Maui Invitational (Lahaina, Hawaii (Lahaina Civic Center) @ - played in Tulsa, Okla. (BOK Center)

<sup>&</sup>amp; - played in North Little Rock (Simmons Bank Arena) ||

<sup>% -</sup> Big 12/SEC Challenge

<sup>^ -</sup> SEC Tournament (Nashville, Tenn. - Bridgestone Arena)

Score by Periods1st2ndOTTotalsArkansas33844311792

Team	Stat	MVC	NCA
Scoring Offense	72.6	6th	177t
Field Goal Pct.	46.9	4th	94th
3-Point FG Per Game	8.1	5th	122n
3-Point Pct.	36.3	2nd	91st
Free Throw Pct.	66.4	8th	266t
Offensive Rebounds	9.5	4th	244t
Assists	13.6	4th	172n
Turnovers Per Game	12.4	7th	110t
Scoring Defense	62.2	3rd	54th
Field Goal Pct. Def.	39.5	3rd	77th
3-Point Pct. Def.	31.7	5th	143r
Defensive Rebounds	25.2	7th	196t
Blocks	4.2	3rd	83rd
Steals	8.4	2nd	82n
Turnovers Forced	14.2	3rd	125t
Scoring Margin	+9.0	3rd	98th
Rebounds Per Game	34.7	4th	236t
Rebound Margin	1.0	2nd	170t
Assist-Turnover Ratio	1.1	4th	135t
Turnover Margin	2.2	3rd	104t
Personal Fouls	15.5		94th
Individual Points Per Game	Stat	MVC	NCA
Field Goal Percentage			
Field Goal Percentage Free-Throw Percentage			
Free-Throw Percentage  Assists Per Game			
Field Goal Percentage Free-Throw Percentage			
Field Goal Percentage  Free-Throw Percentage  Assists Per Game  Assist/Turnover Ratio	Game		
Free-Throw Percentage  Assists Per Game  Assist/Turnover Ratio  Rebounds Per Game			
Free-Throw Percentage  Assists Per Game  Assist/Turnover Ratio  Rebounds Per Game  Offensive Rebounds Per			
Free-Throw Percentage  Assists Per Game  Assist/Turnover Ratio  Rebounds Per Game  Offensive Rebounds Per  Defensive Rebounds Per			
Free-Throw Percentage  Free-Throw Percentage  Assists Per Game  Assist/Turnover Ratio  Rebounds Per Game  Offensive Rebounds Per  Defensive Rebounds Per			

MISSOUR	I VALL	EY (	CONFER	RENCE	STAN	IDINGS	: AS OF	DEC. 12'	ГН
		MV	_	_	verall verall				
School	W	L	Pct.	W	L	Pct.	Home	Away	Neutral
Indiana State	2	0	1.000	9	2	.818	5-0	2-1	2-1
Bradley	2	0	1.000	7	3	.700	5-0	2-1	0-2
Murray State	2	0	1.000	5	4	.556	2-0	1-3	2-1
Drake	1	1	.500	8	2	.800	5-0	0-2	3-0
Southern Illimnois	1	1	.500	6	4	.600	3-1	2-2	1-1
Belmont	1	1	.500	6	5	.545	3-1	1-3	2-1
Illinois State	1	1	.500	5	6	.455	3-2	2-1	0-3
Missouri State	1	1	.500	4	6	.400	2-2	1-2	1-2
Northern Iowa	1	1	.500	3	6	.333	3-2	0-2	0-2
UIC	0	2	.000	6	4	.600	2-2	2-2	2-0
Valparaiso	0	2	.000	4	7	.364	3-1	0-5	2-0
Evansville	0	2	.000	3	9	.250	1-2	1-5	1-2
Valparaiso	0	2	.000	4	7	.364	3-1	0-5	2-

Орр.	Paint	Off TO	2nd Ch	Fast Br	Bench
Parkside	44	30	8	19	42
Utah St	22	11	5	4	18
Eastern Mich	46	14	16	25	35
SEMO	40	12	14	15	14
Auburn	26	12	12	13	12
Liberty	28	11	7	7	9
UNI	24	19	15	5	14
Missouri St SIUE	20 24	5 20	7 6	2 13	17 12

BRADLEY RECO	RD WH	EN	
	2022-23	Wardle Era	Streak
Overall	1-0	110-115	W1
Home	5-0	74-36	W12
Road	2-1	25-66	W2
Neutral	0-2	17-17	L2
MVC Games	0-0	56-70	W1
Home	1-0	37-25	W8
Road	1-0	19-46	W1
Non-Conference	3-1	55-45	W3
Home	3-0	34-11	W6
Road	1-1	6-20	W1
Neutral	0-2	17-17	L2
November	5-3 2-0	31-23 26-22	W2 W5
December January	0-0	25-37	W4
February	0-0	27-30	W1
March		8-6	L1
Monday	1-0	3-7	W1
Tuesday	2-1	15-15	W1
Wednesday	1-0	36-25	W1
Thursday	0-0	4-8	L3
Friday	0-0	9-8	L4
Saturday	3-0	41-38	W8
Sunday	0-0	9-15	W1
Leading at Halftime	4-0	84-23	W12
Trailing at Halftime	2-3	29-89	W2
Tied at Halftime	0-0	3-5	L1
Leading w/ 5:00 Left	5-0	96-9	W16
Trailing/Tied w/ 5:00 Left	0-3	20-108	L9
Overtime	0-0	3-3	L2
Scoring 100+ Points	0-0	1-0	W1
Scoring 90-99	2-0	8-1	W
Scoring 80-89	1-0	5-3	W4
Scoring 70-79	1-0	41-16	W7
Scoring 60-69	1-0	34-43	W1
Scoring 59 or less	1-1	7-55	W1
Opponent scores 100+	0-0	0-1	L4
Opp. Scores 90-99	0-0	0-7	L20
Opp. Scores 80-89	0-2	1-24	L19
Opp. Scores 70-79	0-0	18-38	L1
Opp. Scores 60-69	2-0	42-39	W3
Opp. Scores 59 or less	4-1	56-8	W2
Bradley FG% ≥ 50.0	3-0	6-1	W40
, Opp. FG% ≥ 50.0	0-2	4-35	L11
Bradley FG% < 40.0	0-3	13-57	L4
Opp. FG% < 40.0	5-0	78-26	W3
BU Outshoots Opp.	6-0	102-25	W21
Opp. Outshoots BU	0-2	12-91	L23
Attempts More FTs	6-0	83-33	W15
Attempts Fewer FTs	0-2	29-79	L4
FTs Even	0-0	4-5	W1
Outrebounds Opponent	5-0	92-41	W6
Outrebounded	0-3	21-8	L3
Rebounds Equal	0-0	3-3	W2
Commits Fewer Turnovers	3-1	55-31	W2
Commits More Turnovers	2-2	48-75	W1
Turnovers Even	0-0	10-10	L2
Commits Fewer Fouls	5-1	72-37	W4
Commits More Fouls	0-2	30-76	L2
Fouls Even	0-0	12-6	W7
America East	0-0	1-1	W1
Atlantic 10	0-0	1-3	W1
Atlantic Sun	0-0	0-0	W2
Conference USA	0-0	2-0	W3
lvy League	0-0	0-1	L1
MAC	1-0	5-3	W1
MEAC	0-0	2-1	L1
Mountain West	0-1	0-6	L12
OVC	1-0	8-1	W2
Summit League	0-0	0-2	L4
SEC	0-1	8-18	L7

T 00M		millom
	-I- I IWI L	-11-12-12-12-

LAST TIME THAT	
TEAM	
Bradley Scored 100 Points	105, vs. Judson, 12/1/20
An Opponent Scored 100 Points	100, at Wichita State, 1/1/17
Bradley Scored 50 Points in a Half An Opponent Scored 50 Points in a Half	53, vs. Lewis, 12/7/20 53, vs. Illinois State, 2/18/21
Bradley Scored 60 Points in a Half	61, vs. Rutgers (1st), 11/24/06
Bradley Scored Fewer Than 50 Points	37, at Missouri State, 1/26/19
An Opponent Scored Fewer Than 50 Points	41, at Evansville, 2/5/22
Bradley Scored Fewer Than 40 Points	37, at Missouri State, 1/26/19
An Opponent Scored Fewer Than 40 Points Bradley Scored Fewer Than 20 in a Half	39, vs. Maine, 11/27/21 17, at Liberty, 11/23/22
An Opponent Scored Fewer Than 20 in a Half	13, vs. Valparaiso, 2/26/22
Bradley Scored Fewer Than 10 in a Half	9, vs. UNI (1st), 12/29/07
An Opponent Scored Fewer Than 10 in a Half	6, at Indiana State (2nd), 2/17/93
Bradley Shot At Least 60% From The Field	61.4% (27-44), vs. Evansville, 1/16/21
An Opp. Shot At Least 60% From The Field Bradley Shot Less Than 30%	60.3% (41-68), Evansville, 2/1/12 26.8% (22-82), at Memphis, 12/3/19
An Opponent Shot Less Than 30%	21.4% (12-56), Merrimack, 11/26/22
Bradley Shot .700 FG% in a Half	72.7% (12-22), at Chicago State (1st), 12/16/17
An Opponent Shot .700 FG% in a Half	70.4% (19-27), vs. Illinois State (2nd), 2/18/21
Bradley Made 15 3-Point Baskets An Opponent Made 15 3-Point Baskets	17, at Missouri State, 1/15/20 15, Indiana State, 1/2/22
Bradley Failed To Make A 3-Point Basket	0-for-20 vs. Drake, 2/15/12
An Opponent Failed To Make A 3-Point FG	0-for-14, Southern Illinois, 1/3/15
Bradley Attempted 30 3-Point Baskets	34, at Illinois State, 1/16/22
An Opponent Attempted 30 3-Point Baskets	34, Northern Iowa, 2/2/22
Bradley Made 30 Free Throws An Opponent Made 30 Free Throws	30, at Loyola, 2/21/09 31, Drake, 2/19/19
An Opponent Did Not Make a Free Throw	0-4, Illinois State, 2/1/06 / 0-3 in regulation, Drake (2OT), 2/28/09
Bradley Attempted 50 Free Throws	50 vs. Lamar, 1/4/90
An Opponent Attempted 50 Free Throws	52 at #12/10 Arizona, 11/16/15
Bradley Attempted 40 Free Throws An Opponent Attempted 40 Free Throws	40 vs. UIC, 12/28/14
Bradley Had 50 Rebounds	47, at Indiana State, 1/5/19 50, vs. Merrimack, 11/26/22
An Opponent Had 50 Rebounds	51, vs. Wichita State, 3/3/17
Bradley Had 20 Offensive Rebounds	23, vs. Missouri S&T, 11/16/21
An Opponent Had 20 Offensive Rebounds	21, vs. Southern Illinois, 12/29/16
Bradley Had At Least A +20 Rebound Margin An Opp. Had At Least A +20 Rebound Margin	+27 (50-23) vs Merrimack, 11/26/22 +21 (47-26) at San Diego State, 12/3/17
Bradley Had 30 Assists	30, vs. Florida A&M, 11/21/06
Bradley Had 20 Assists	20, vs Merrmimack, 11/26/22
An Opponent Had 20 Assists	21, at Missouri State, 2/13/21
Bradley Blocked 10 Shots An Opponent Blocked 10 Shots	11, vs SEMO, 11/19/22
Bradley Had 15 Steals	10, at Memphis, 12/3/19 16 vs. Eureka, 12/18/14
Bradley Had 20 Steals	20 vs. Southeast Missouri State, 12/14/08
An Opponent Had 15 Steals	16, Eastern Illinois, 11/24/10
INDIVIDUAL	
A Brave Scored 30 Points	32, Malevy Leons, vs Merrimack, 11/26/22
An Opponent Scored 30 Points	33, Isiaih Mosley, Missouri State, 2/23/22
A Brave Scored 40 Points	44 by Hersey Hawkins vs. Auburn, 3/17/88
An Opponent Scored 40 Points A Brave Shot 100% From The Field (Min. 8 FGA)	44 by Doug McDermott, #24 Creighton, 1/7/12 7-for-7 by Ja'Shon Henry vs. Parkside, 11/26/22
An Opp. Shot 100% From The Field (Min. 8 FGA)	8-for-8 by Greg Dilligard, Illinois State, 1/24/07
A Brave Made Five 3-Point Field Goals	5, Malevy Leons, vs Merrimack, 11/26/22
An Opponent Made Five 3-Point Field Goals	5, Isiaih Mosely, Missouri State, 2/23/22
A Brave Grabbed 15 Rebounds An Opponent Grabbed 15 Rebounds	15 by Rienk Mast, at South Dakota State, 11/9/21 16 by Tywhon Pickford, Northern Iowa, 1/4/20
A Brave Grabbed 20 Rebounds	21 by Josh Cunningham at Missouri State, 2/25/15
A Brave Had 10 Assists	10, Darrell Brown, vs. IUPUI, 11/9/19
An Opponent Had 10 Assists	12, Jordan Hall, Saint Joseph's, 12/18/21
A Brave Blocked Five Shots	7, Darius Hannah, vs. SEMO, 11/19/22
An Opponent Blocked Five Shots A Brave Had Five Steals	5, Precious Achiuwa, Memphis, 12/3/19 5, Auston Barnes vs. Indiana State, 2/28/15
An Opponent Had Five Steals	5, Lu'cye Patterson, Missouri State, 2/23/22
A Brave Had 15 Points and 15 Rebounds	22 pts / 15 rebs by Elijah Childs, vs. IUPUI, 11/9/19
An Opponent Had 15 Points and 15 Rebounds	21 pts / 15 rebs by Trayvon Palmer, Chicago State, 12/10/16
Back-to-Back Double-Doubles	1x Malevy Leons on 11/23/22 vs Liberty & 11/26/22 vs Merrimack
Consecutive Double-Doubles Two Braves Each Had A Double-Double	2, Malevy Leons on 11/23/22 through 11/26/22 Rienk Mast (20 pts / 14 rebs) & Malevy Leons (15 pts / 10 rebs) vs.
The state of the s	Indiana State, 1/30/22
A Brave Had A Triple-Double	12 points, 10 rebounds, 10 assists by Cal Criddle vs. Saint Louis, 2/28/70
Two Braves Scored 25 Points Each	Daniel Ruffin (30) and Jeremy Crouch (29) at Creighton (20T), 3/1/08
Two Braves Combined for 50 Points	Dyricus Simms-Edwards (32) and Walt Lemon, Jr. (18) vs. UNI, 2/10/13
Three Braves Scored 20 Points Each Two Braves Scored 20 Points Each	Daniel Ruffin (30), Jeremy Crouch (29), Theron Wilson (24) at Creighton, 3/1/08 Elijah Childs (27) and Terry Nolan Jr. (20) at Valparaiso, 1/23/21
Three Braves Grabbed 10 Rebounds Each	Tyshon Pickett (12), Auston Barnes (10) and Chris Blake (10) vs. Central
	Michigan, 11/12/13
At Least Six Braves Scored in Double-Figures	Ja'Shon Henry (17), Terry Robers (15), Malevy Leons (13), Jayson Kent
No Dunion Council to Double Pla	(10), Rienk Mast (10) & Ville Tahvanainen (10), vs. Missouri S&T, 11/16/21
No Braves Scored In Double-Figures No Opponents Scored In Double-Figures	at Loyola, 2/1/20 Ball State, 11/13/15
A Brave Made a Buzzer-Beating Game-Winner	Jake Eastman (layup) at UIC, 2/23/13
Opponent Made a Buzzer-Beating Game-Winner	Isiaih Mosley (3-pointer), Missouri State, 1/5/22

#### **Points**

No.	Name	Opponent	Date	Points
1.	Hersey Hawkins	at Detroit	02/22/88	63
2.	Hersey Hawkins	vs. UC Irvine	12/19/87	51
3.	Chet Walker	vs. UC Davis	12/05/60	50
4.	Hersey Hawkins	at Charlotte	01/06/88	49
	Hersey Hawkins	at Southern Illinois	02/29/88	49
6.	Chet Walker	vs. Tulsa	01/07/61	46
	Roger Phegley	vs. UNLV	02/01/77	46
8.	Joe Allen	vs. Southern California	12/09/66	45
9.	. Three Times (last: Hersey Hawkins, vs. Auburn, 03/17/88)			44

#### **Field Goals Made**

No.	Name	Opponent	Date	FGM
1.	Hersey Hawkins	at Detroit	02/22/88	21
2.	Chet Walker	vs. UC Davis	12/05/60	20
	Hersey Hawkins	at Charlotte	01/06/88	20
4.	Joe Allen	vs. Southern California	12/09/66	19
5.	Chet Walker	vs. Abilene Christian	12/03/59	18
	L.C. Bowen	vs. North Dakota State	12/05/68	18
7.	7. Five Times (last: Hersey Hawkins, at Southern Illinois, 02/29/88)			

#### Field Goals Attempts

No.	Name	Opponent	Date	FGA
1.	Hersey Hawkins	at Charlotte	01/06/88	31
2.	Seymour Reed	vs. Western Illinois	12/09/72	30
	Mitchell Anderson	at Drake	01/12/80	30
4.	Hersey Hawkins	vs. Southern Illinois	01/21/88	29
5.	5. Eight Times (last: Curtis Stuckey, at Missouri, 12/16/89			

#### **Field Goal Percentage**

No.	Name	Opponent	Date	FGM-FGA	Pct.
1.	Joe Allen	vs. North Texas	02/11/67	10-10	100.0
	Scott Brooks	vs. Yale	12/26/70	10-10	100.0
	Greg Smith	vs. Wichita State	01/31/74	10-10	100.0
4.	Cal Criddle	vs. Pepperdine	12/30/69	8- 8	100.0
	Kerry Burrell	vs. Drake	02/13/97	8- 8	100.0
	Danny Granger	vs. Hampton	12/21/01	8- 8	100.0
7.	12 Times (last: Ja	a'Shon Henry, vs. UW	Parkside, 11/0	07/22) 7- 7	100.0

#### 3-Point Field Goals

No.	Name	Opponent	Date	3PM
1.	Anthony Manuel	at Loyola Chicago	01/02/88	8
	Aaron Zobrist	at Drake	01/31/95	8
	Anthony Parker	vs. Stanford	03/14/96	8
	Jerome Robinson	vs. Wichita State	02/10/01	8
	Danny Adams	vs. Florida A&M	11/21/06	8
6.	6. 10 Times (last: Nate Kennell, at Missouri State, 01/15/20)			

#### 3-Point Attempts

No.	Name	Opponent	Date	3PA
1.	Phillip Gilbert	vs. Evansville	03/01/03	15
2.	Anthony Manuel	at Loyola Chicago	01/02/88	14
	Curtis Stuckey	vs. Missouri	12/12/90	14
	Phillip Gilbert	vs. Wichita State	01/27/02	14
	Jeremy Crouch	vs. Wichita State	01/05/08	14
6.	Eight Times (last: Jerer	ny Crouch, vs. Souther	n Illinois, 02/26/08)	13

#### 3-Point Percentage

1. Eric Roberson       at Illinois State       01/20/99       6-6       100.0         2. Phillip Gilbert       at Butler       12/10/02       5-5       100.0         J.J. Tauai       vs. Missouri State       03/01/04       5-5       100.0         Taylor Brown       vs. Creighton       01/07/12       5-5       100.0         Malevy Leons       vs. Merrimack       11/26/22       5-5       100.0         5. Anthony Manuel       vs. Tulsa       01/26/87       4-4       100.0         Walt Lemon, Jr.       at Evansville       01/23/13       4-4       100.0         7. Aaron Zobrist       vs. Wichita State       01/27/97       6-7       86.7         8. Four Times (last: Daniel Ruffin, vs. Drake, 02/10/97)       5-6       83.3	No.	Name	Opponent	Date	3PM-3PA	Pct.
J.J. Tauai       vs. Missouri State       03/01/04       5-5       100.0         Taylor Brown       vs. Creighton       01/07/12       5-5       100.0         Malevy Leons       vs. Merrimack       11/26/22       5-5       100.0         5. Anthony Manuel       vs. Tulsa       01/26/87       4-4       100.0         Walt Lemon, Jr.       at Evansville       01/23/13       4-4       100.0         7. Aaron Zobrist       vs. Wichita State       01/27/97       6-7       86.7	1.	Eric Roberson	at Illinois State	01/20/99	6-6	100.0
Taylor Brown         vs. Creighton         01/07/12         5-5         100.0           Malevy Leons         vs. Merrimack         11/26/22         5-5         100.0           5. Anthony Manuel         vs. Tulsa         01/26/87         4-4         100.0           Walt Lemon, Jr.         at Evansville         01/23/13         4-4         100.0           7. Aaron Zobrist         vs. Wichita State         01/27/97         6-7         86.7	2.	Phillip Gilbert	at Butler	12/10/02	5-5	100.0
Malevy Leons         vs. Merrimack         11/26/22         5-5         100.0           5. Anthony Manuel         vs. Tulsa         01/26/87         4-4         100.0           Walt Lemon, Jr.         at Evansville         01/23/13         4-4         100.0           7. Aaron Zobrist         vs. Wichita State         01/27/97         6-7         86.7		J.J. Tauai	vs. Missouri State	03/01/04	5-5	100.0
5. Anthony Manuel vs. Tulsa       01/26/87       4-4       100.0         Walt Lemon, Jr. at Evansville       01/23/13       4-4       100.0         7. Aaron Zobrist       vs. Wichita State       01/27/97       6-7       86.7		Taylor Brown	vs. Creighton	01/07/12	5-5	100.0
Walt Lemon, Jr. at Evansville       01/23/13       4-4       100.0         7. Aaron Zobrist       vs. Wichita State       01/27/97       6-7       86.7		Malevy Leons	vs. Merrimack	11/26/22	5-5	100.0
7. Aaron Zobrist vs. Wichita State 01/27/97 6-7 86.7	5.	Anthony Manuel	vs. Tulsa	01/26/87	4-4	100.0
• •		Walt Lemon, Jr.	at Evansville	01/23/13	4-4	100.0
8. Four Times (last: Daniel Ruffin, vs. Drake, 02/10/97) 5-6 83.3	7.	Aaron Zobrist	vs. Wichita State	01/27/97	6-7	86.7
	8.	Four Times (last:	Daniel Ruffin, vs. Dr	ake, 02/10/97)	5-6	83.3

#### Free Throws Made

No.	Name	Opponent	Date	FTM
1.	Bob Carney	vs. Colorado	03/12/54	23
2.	Phillip Gilbert	vs. Missouri State	03/01/04	21
3.	Harvey Babetch	vs. Saint Louis	02/23/55	18
	Hersey Hawkins	at Detroit	02/22/88	18
	Sam Maniscalco	vs. Creighton	03/05/10	18
6.	Roger Phegley	at Loyola Chicago	12/22/77	17
	Hersey Hawkins	vs. Indiana State	03/05/88	17
8.	8. Six Times (last: James Gillingham, vs. Miami, 11/26/03)			

#### **Free Throw Attempts**

10

No.	Name	Opponent	Date	FTA
1.	Bob Carney	vs. Colorado	03/12/54	26
2.	Harvey Babetch	vs. Saint Louis	02/23/55	23
3.	Phillip Gilbert	vs. Missouri State	03/01/04	22
4.	Jack Gower	vs. Houston	02/29/56	20
	Hersey Hawkins	vs. Northeastern	12/26/86	20
	Hersey Hawkins	at Detroit	02/22/88	20
7. Five Times (last: Sam Maniscalco, vs. Creighton, 03/05/10)				18

#### Free Throw Percentage

No.	Name	Opponent	Date	FTM-FTA	Pct.
1.	Hersey Hawkins	vs. Indiana State	03/05/88	17-17	100.0
2.	Curtis Stuckey	vs. Lamar	01/04/90	16-16	100.0
3.	Hersey Hawkins	at Northern Illinois	12/13/87	15-15	100.0
4.	Greg Smith	vs. Western Illinois	12/19/75	14-14	100.0
	Sam Maniscalco	vs. Southern Illinois	03/06/09	14-14	100.0
6.	Nine Times (last: A	Andrew Warren, vs. N. I	owa, 1/9/11)	13-13	100.0

**Triple-Doubles** 

No. Name	Opponent	Date	Pts	Reb	Ast
1. Joe Allen	vs. Oklahoma	12/20/66	25	11	12
2. Cal Criddle	vs. Saint Louis	02/28/70	12	10	10

Rebounds

No.	Name	Opponent	Date	Rebounds
1.	Barney Cable	vs. Canisius	12/13/55	28
	Barney Cable	vs. Marquette	01/28/56	28
3.	Jerry Hansen	vs. Iowa State	12/11/54	26
4.	Chet Walker	at #14 Drake	12/27/60	25
5.	Barney Cable	at Detroit	01/02/56	23
	Barney Cable	at #10 Canisius	12/15/56	23
7.	Barney Cable	vs. Wichita State	01/07/56	22
	Chet Walker	at Saint Louis	03/03/62	22
	Joe Strawder	at Tulsa	02/13/64	22
	Joe Strawder	vs. Northern Michigan	02/29/64	22

**Offensive Rebounds** 

No.	Name	Opponent	Date	Rebounds
1.	Mack Herndon	vs. Manhattan	12/22//62	11
	Danny Granger	vs. Pepperdine	11/22/02	11
	Zach Andrews	vs. Western Kentucky	12/14/05	11
	Josh Cunningham	at Missouri State	02/25/15	11
5.	Harold McMath	vs. Drake	02/16/77	10
	Donald Reese	vs. UT Arlington	01/05/80	10
	Luke Jackson	vs. Austin Peay	12/20/89	10
8.	Seven Times (last: Elija	h Childs, at #15 Memphi	s, 12/03/20)	9

**Defensive Rebounds** 

No.	Name	Opponent	Date	Rebounds
1.	Mitchell Anderson	vs. Howard	12/03/81	15
	Jeffrey Rabey	at Indiana State	12/23/00	15
3.	Joe Allen	vs. Cincinnati	02/01/66	14
	Joe Allen	at Saint Louis	03/05/66	14
	Mitchell Anderson	vs. West Texas State	01/28/80	14
	Luke Jackson	vs. Ohio	12/02/89	14
7.	Nine Times (last: Marc	ellus Sommerville, vs. Wich	nita State, 03/04/06	5) 13

**Assists** 

No.	Name	Opponent	Date	Assists
1.	Anthony Manuel	vs. UC Irvine	12/19/87	21
2.	Willie Scott	vs. Indiana State	03/02/82	20
3.	Anthony Manuel	at Southern Illinois	02/04/87	18
	Anthony Manuel	vs. West Virginia	01/28/88	18
	Anthony Manuel	vs. Indiana State	02/27/88	18
6.	Anthony Manuel	vs. Memphis	02/07/87	17
7.	Seven Times (last: Ar	nthony Manuel, vs. Dayto	on, 12/29/88)	16

**Freshman Records** 

Points	Opponent	Date	Points
1. Darrell Brown	vs. Hofstra	11/21/16	34
<ol><li>Deon Jackson</li></ol>	vs. Southern Illinois	01/18/93	31
3. Mitchell Anderson	vs. Indiana State	02/10/79	30

Rebounds	Opponent	Date	Rebs
1. Josh Cunningham	at Missouri State	02/25/15	21
2. Danny Granger	vs. Louisiana Lafayette	11/19/01	17
3 Harold McMath	vs Drake	02/14/77	16

Assists	Opponent	Date	Assists
1. Dan Ruffin	vs. UNLV	02/01/77	11
2. Daniel Ruffin	vs. Indiana State	02/23/05	10

3. Three Times (last: Daniel Ruffin, vs. SE Missouri State, 11/19/04)

Field Goals Made	Opponent	Date	FGM
1. Marcel De Souza	vs. Tulsa	01/31/76	13
Darrell Brown	vs. Hofstra	11/21/16	13
3 Six Times (last: Deon	Jackson vs Southern	1llinois 01/18/93)	12

3-Point Field Goals 3PM Opponent Date 1. Anthony Parker vs. Maine 11/27/93 5 Anthony Parker vs. Drake 12/23/93 5 Phillip Gilbert 12/25/00 vs. Cornell 5 Phillip Gilbert at Drake 02/03/01 vs. Missouri State J.J. Tauai 03/01/04 5 Jeremy Crouch at Drake 01/08/05 5 Darrell Brown vs. Hofstra 11/21/16

Free Throws	Opponent	Date	FTM
1. Darrell Brown	vs. Drake	02/04/17	14
2. Anthony Parker	vs. Drake	01/24/94	12
<ol><li>Roger Phegley</li></ol>	vs. Saint Louis	12/21/74	11
Rohhy Humhles	vs Tulsa	02/13/75	11

Blocked ShotsOpponentDateBlocks1. Danny Grangervs. Missouri State02/20/027Patrick O'Bryantvs. Missouri State01/05/057Patrick O'Bryantvs. Drake02/28/057

Steals	Opponent	Date	Steals
1. Mitchell Anderson	vs. Butler	12/04/78	6
Walt Lemon, Jr.	vs. Jackson State	12/20/10	6
3. Six Times (last: Daniel	Ruffin, vs. Butler, 12/07	7/04)	5

Steals

No.	Name	Opponent	Date	Steals
1.	Anthony Manuel	vs. Wichita State	01/08/88	9
	Rob Dye	at Missouri State	01/13/99	9
3.	Willie Scott	vs. Western Michigan	12/17/82	8
	Willie Scott	vs. Creighton	01/06/83	8
	Dyricus Simms-Edwards	vs. Drake	12/29/12	8
6.	Eight Times (last: Walt	Lemon, Jr., vs. Northeas	tern, 12/06/11)	7

**Blocked Shots** 

No.	Name	Opponent	Date	Blocks
1.	Patrick O'Bryant	vs. Tennessee Tech	02/18/06	9
2.	Donald Powell	at Tulsa	02/21/87	7
	Adebayo Akinkunle	vs. Drexel	03/12/97	7
	Danny Granger	vs. Missouri State	02/20/02	7
	Patrick O'Bryant	vs. Missouri State	01/05/05	7
	Patrick O'Bryant	vs. Drake	02/28/05	7
	Darius Hannah	vs. Southeast MO St	11/19/22	7
7.	12 Times (last: Anthor	ny Thompson, vs. Nevada	a, 11/26/11)	6

**Minutes** 

No.	Name	Opponent	Date	Minutes
1.	Donald Reese	vs. Cincinnati (7ot)	12/21/81	73
2.	Voise Winters	vs. Cincinnati (7ot)	12/21/81	69
3.	Willie Scott	vs. Cincinnati (7ot)	12/21/81	68
	David Thirdkills	vs. Cincinnati (7ot)	12/21/81	68
5.	Mitchell Anderson	vs. Cincinnati (7ot)	12/21/81	65
6.	Josh Cunningham	at Missouri State (3ot)	02/25/15	52
	Tramique Sutherland	at Missouri State (3ot)	02/25/15	52
8.	Eight Times (last: Sam	Maniscalco, vs. Drake, 02	2/28/09)	50

#### **Points**

No.	Name	Year	Points
1.	Hersey Hawkins	1987-88	1,125
2.	Hersey Hawkins	1986-87	788
3.	Roger Phegley	1976-77	739
4.	Curtis Stuckey	1990-91	702
5.	Chet Walker	1961-62	687
6.	Joe Allen	1967-68	686
7.	Mitchell Anderson	1979-80	680
8.	Roger Phegley	1977-78	663
9.	Chet Walker	1960-61	656
	Hersey Hawkins	1985-86	656

**Scoring Average** 

No.	Name	Year	PPG
1.	Hersey Hawkins	1987-88	36.3
2.	Roger Phegley	1977-78	27.6
3.	Roger Phegley	1976-77	27.4
4.	Hersey Hawkins	1986-87	27.2
5.	Chet Walker	1961-62	26.4
6.	Chet Walker	1960-61	25.2
7.	Curtis Stuckey	1990-91	25.1
8.	Joe Allen	1967-68	24.5
9.	Curtis Stuckey	1989-90	23.7
10.	L.C. Bowen	1968-69	23.0
	Steve Kuberski	1968-69	23.0

#### **Field Goals Made**

No.	Name	Year	FGM
1.	Hersey Hawkins	1987-88	377
2.	Mitchell Anderson	1979-80	295
3.	Hersey Hawkins	1986-87	294
4.	Roger Phegley	1976-77	272
5.	Chet Walker	1961-62	268
6.	Voise Winters	1984-85	262
7.	Joe Allen	1967-68	258
8.	Hersey Hawkins	1985-86	250
9.	Chet Walker	1959-60	244
10.	Curtis Stuckey	1990-91	241


#### **Field Goals Attempted**

No.	Name	Year	FGA
1.	Hersey Hawkins	1987-88	720
2.	Curtis Stuckey	1990-91	568
3.	Hersey Hawkins	1986-87	552
4.	Voise Winters	1984-85	496
5.	Walt Lemon, Jr.	2013-14	495
6.	Andrew Warren	2010-11	473
7.	Phillip Gilbert	2002-03	463
8.	Hersey Hawkins	1985-86	461
9.	Jeremy Crouch	2007-08	460
10.	Marcellus Sommerville	2005-06	450

#### Field Goal Percentage

LIC	iu duai Perci	ciilage		
No.	Name	Year	FGM-FGA	Pct.
1.	Luke Jackson	1987-88	127-190	66.84
2.	Roosevelt Davison	1983-84	111-168	66.07
3.	Joe Allen	1967-68	258-394	65.48
4.	Zach Andrews	2006-07	155-242	64.05
5.	Roosevelt Davison	1982-83	104-163	63.80
6.	Joe Allen	1966-67	232-373	62.20
7.	Mike Williams	1985-86	199-326	61.04
8.	Hersey Hawkins	1984-85	179-308	58.12
9.	Alex Mazeika	1977-78	197-340	57.94
10.	Rich Schultz	1971-72	166-287	57.84

<sup>\* -</sup> minimum 3.0 made field goals per game



**Hersey Hawkins** 

#### **3-Point Field Goals Made**

Name	Year	3PM
Jeremy Crouch	2007-08	118
Aaron Zobrist	1996-97	90
Will Franklin	2006-07	88
Nate Kennell	2019-20	88
Hersey Hawkins	1987-88	87
Jerome Robinson	2000-01	84
Jeremy Crouch	2006-07	83
Aaron Zobrist	1994-95	80
Darrell Brown	2018-19	79
Phillip Gilbert	2002-03	78
	Jeremy Crouch Aaron Zobrist Will Franklin Nate Kennell Hersey Hawkins Jerome Robinson Jeremy Crouch Aaron Zobrist Darrell Brown	Jeremy Crouch         2007-08           Aaron Zobrist         1996-97           Will Franklin         2006-07           Nate Kennell         2019-20           Hersey Hawkins         1987-88           Jerome Robinson         2000-01           Jeremy Crouch         2006-07           Aaron Zobrist         1994-95           Darrell Brown         2018-19

#### **3-Point Field Goals Attempted**

No.	Name	Year	3PA
1.	Jeremy Crouch	2007-08	296
2.	Hersey Hawkins	1987-88	221
3.	Aaron Zobrist	1996-67	217
4.	Sam Maniscalco	2008-09	206
5.	Will Franklin	2006-07	203
6.	Phillip Gilbert	2002-03	198
7.	Jerome Robinson	2000-01	197
	Nate Kennell	2019-20	197
9.	Andrew Warren	2010-11	195
10.	Paul Wilson	1988-89	181

### **3-Point Percentage**

No.	Name	Year	3PM-3PA	Pct.
1.	Jeremy Crouch	2006-07	83-166	50.00
2.	Aaron Zobrist	1994-95	80-174	45.98
3.	Trevor Trimpe	1987-88	48-106	45.28
4.	Nate Kennell	2019-20	88-197	44.67
5.	Darrell Brown	2018-19	79-178	44.38
6.	Will Franklin	2006-07	88-203	43.35
7.	Gavin Schairer	1998-99	54-125	43.20
8.	Jerome Robinson	2000-01	84-197	42.64
9.	Anthony Parker	1995-95	73-173	42.20
10.	Paul Wilson	1986-87	40- 96	41.67

<sup>\* -</sup> minimum 75 3-point attempts

#### **Free Throws Made**

Name	Year	FTM
Hersey Hawkins	1987-88	284
Bob Carney	1953-54	225
Harvey Babetch	1954-55	209
Roger Phegley	1976-77	195
Bob Carney	1952-53	191
Dick Estergard	1953-54	191
Roger Phegley	1977-78	189
Theron Wilson	2008-09	183
Chet Walker	1960-61	180
Bobby Joe Mason	1958-59	171
	Hersey Hawkins Bob Carney Harvey Babetch Roger Phegley Bob Carney Dick Estergard Roger Phegley Theron Wilson Chet Walker	Hersey Hawkins         1987-88           Bob Carney         1953-54           Harvey Babetch         1954-55           Roger Phegley         1976-77           Bob Carney         1952-53           Dick Estergard         1953-54           Roger Phegley         1977-78           Theron Wilson         2008-09           Chet Walker         1960-61


#### **Free Throws Attempted**

No.	Name	Year	FTA
1.	Hersey Hawkins	1987-88	335
2.	Bob Carney	1953-54	296
3.	Harvey Babetch	1954-55	293
4.	Bob Carney	1952-53	278
5.	Theron Wilson	2008-09	251
6.	Chet Walker	1960-61	250
7.	Dick Estergard	1953-54	249
8.	Chet Walker	1961-62	236
9.	Chet Walker	1959-60	234
10.	Joe Allen	1967-68	233

### Free-Throw Percentage

No.	Name	Year	FTM-FTA	Pct.
1.	Aaron Zobrist	1996-97	77- 85	90.59
2.	Charles White	1992-93	66- 74	89.19
3.	James Gillingham	2001-02	123-139	88.49
4.	Roger Phegley	1977-78	189-214	88.32
5.	Roger Phegley	1976-77	195-223	87.44
6.	Jeremy Crouch	2007-08	94-108	87.04
7.	Andrew Warren	2009-10	100-115	86.96
8.	Andrew Warren	2010-11	134-156	85.90
9.	Sam Simmons	1971-72	145-170	85.29
10.	Anthony Manuel	1988-89	168-198	84.85

 $<sup>\</sup>ensuremath{^*}$  - minimum 2.5 made free throws per game





**Dick Estergard** 

**Rebound Average** 

**Anthony Manuel** 

### Total Rebounds

No.	Name	Year	Rebounds
1.	Dick Estergard	1952-53	540
2.	Dick Estergard	1951-52	479
3.	John Riley	1951-52	412
4.	Dick Estergard	1953-54	395
5.	Chet Walker	1959-60	388
6.	Barney Cable	1956-57	370
7.	Chet Walker	1960-61	327
8.	Chet Walker	1961-62	321
9.	Joe Strawder	1963-64	314
10.	Joe Allen	1966-67	296

#### **Offensive Rebounds**

No.	Name	Year	Off Reb
1.	Matt Salley	2007-08	94
	Tyshon Pickett	2012-13	94
3.	Tyshon Pickett	2013-14	86
	Josh Cunningham	2014-15	86
5.	Zach Andrews	2006-07	85
6.	Adebayo Akinkunle	1997-98	84
7.	Koch Bar	2019-20	83
8.	Rienk Mast	2021-22	81
9.	Donte Thomas	2017-18	80
10.	Danny Granger	2001-02	79
	Theron Wilson	2007-08	79
	Theron Wilson	2008-09	79

<sup>\* -</sup> since 1993

#### Assists

No.	Name	Year	Assists
1.	Anthony Manuel	1987-88	373
2.	Jim Les	1985-86	275
3.	Jim Les	1984-85	263
4.	Anthony Manuel	1986-87	237
5.	Willie Scott	1981-82	222
6.	Tom Les	1974-75	218
7.	Anthony Manuel	1988-89	216
8.	Willie Scott	1982-83	190
9.	Daniel Ruffin	2006-07	172
10.	Daniel Ruffin	2005-06	171

#### **Blocked Shots**

No.	Name	Year	Blocks
1.	Jeffrey Rabey	2000-01	79
2.	Patrick O'Bryant	2004-05	75
3.	Adebayo Akinkunle	1996-97	72
	Patrick O'Bryant	2005-06	72
5.	Danny Granger	2001-02	70
6.	Donald Powell	1986-87	58
7.	Donald Powell	1985-86	56
8.	Adebayo Akinkunle	1997-98	55
9.	David Collins	2008-09	50
	Elijah Childs	2018-19	50

	110.000.0110.110.1000			
No.	Name	Year	RPG	
1.	Dick Estergard	1952-53	20.0	
2.	Barney Cable	1955-56	18.7	
3.	Dick Estergard	1951-52	16.5	
4.	John Riley	1951-52	14.2	
5.	Chet Walker	1959-60	13.4	
6.	Barney Cable	1956-57	13.2	
7.	Chet Walker	1960-61	12.5	
8.	Chet Walker	1961-62	12.3	
9.	Dick Estergard	1953-54	12.3	
_10.	Joe Allen	1966-67	11.3	

#### **Defensive Rebounds**

No.	Name	Year	Def Reb
1.	Elijah Childs	2018-19	208
2.	Theron Wilson	2008-09	184
3.	Rienk Mast	2021-22	180
4.	Marcellus Sommerville	2003-04	175
5.	Matt Salley	2007-08	170
6.	Anthony Parker	1994-95	167
7.	Anthony Parker	1995-96	164
8.	Josh Cunningham	2014-15	161
9.	Zach Andrews	2006-07	160
10.	Donte Thomas	2017-18	158

<sup>\* -</sup> since 1993

#### **Steals**

No.	Name	Year	Steals
1.	Dyricus Simms-Edwards	2012-13	86
2.	Willie Scott	1982-83	83
3.	Hersey Hawkins	1987-88	82
4.	Rob Dye	1998-99	79
5.	Willie Scott	1981-82	78
6.	Walt Lemon, Jr.	2013-14	78
7.	Walt Lemon, Jr.	2012-13	75
8.	Billy Wright	1993-94	72
9.	Eric Roberson	1997-98	71
10.	Eric Roberson	1999-00	70

#### **Minutes Per Game**

No.	Name	Year	MPG
1.	Hersey Hawkins	1987-88	39.1
2.	Curtis Stuckey	1989-90	38.9
3.	Hersey Hawkins	1986-87	38.0
4.	Jim Les	1984-85	37.6
	Anthony Manuel	1987-88	37.6
6.	Hersey Hawkins	1984-85	37.5
	Voise Winters	1984-85	37.5
	Curtis Stuckey	1990-91	37.5
9.	Anthony Manuel	1988-89	37.1
10.	Jerome Robinson	2000-01	37.0

Mis	Miscellaneous Records						
Consecutive Free Throws Made							
No.	No. Name Started Ended FTM						
1.	James Gillingham	02/08/03	02/25/03	44			
2.	Andrew Warren	12/04/10	01/04/11	40			
3.	Aaron Zobrist	12/27/96	01/27/97	35			
4.	Roger Phegley	02/02/76	11/26/76	34			
5.	Auston Barnes	12/28/14	03/06/15	32			
6.	Hersey Hawkins	12/09/87	12/17/87	31			
	Jeremy Crouch	02/23/08	04/02/08	31			
8.	Sam Maniscalco	02/06/10	03/05/10	30			
9.	Roger Phegley	12/10/77	12/22/77	29			
10.	Daniel Ruffin	12/21/05	02/11/06	28			

Con	Consecutive Games with 3-Point FG				
No.	Name	Started	Ended	Gms	
1.	Will Franklin	12/03/06	03/02/07	25	
2.	Phillip Gilbert	12/29/02	03/03/03	20	
	Jeremy Crouch	11/18/07	01/30/08	20	
	Sam Maniscalco	01/21/09	11/15/09	20	
5.	Anthony Manuel	12/13/87	02/13/88	18	
	Anthony Parker	01/23/96	01/07/97	18	
	Andrew Warren	11/12/10	01/16/11	18	
8.	Aaron Zobrist	12/27/96	02/16/97	17	
	Jeremy Crouch	11/11/06	02/03/07	17	
10.	Anthony Manuel	12/29/88	02/13/89	16	
	Aaron Zobrist	01/20/96	03/03/96	16	
	Ville Tahvanianen	12/31/19	02/26/20	16	

Point/Rebound Double-Doubles				
Name	Year	Gms		
Mitchell Anderson	1979-80	13		
Luke Jackson	1989-90	12		
Seymour Reed	1973-74	11		
Mitchell Anderson	1981-82	11		
Mitchell Anderson	1980-81	10		
Luke Jackson	1888-89	10		
Donald Reese	1981-82	9		
Xanthus Houston	1990-91	9		
Rienk Mast	2021-22	9		
Six Times (last, Zach A	indrews, 2006-07)	8		
	Name Mitchell Anderson Luke Jackson Seymour Reed Mitchell Anderson Mitchell Anderson Luke Jackson Donald Reese Xanthus Houston Rienk Mast	Name         Year           Mitchell Anderson         1979-80           Luke Jackson         1989-90           Seymour Reed         1973-74           Mitchell Anderson         1981-82           Mitchell Anderson         1980-81           Luke Jackson         1888-89           Donald Reese         1981-82           Xanthus Houston         1990-91		

<sup>\* -</sup> since 1970-71

Point/Assist Double-Doubles				
No.	Name	Year	Gms	
1.	Anthony Manuel	1987-88	13	
2.	Jim Les	1985-86	9	
	Anthony Manuel	1988-89	9	
4.	Anthony Manuel	1986-87	7	
5.	Jim Les	1984-85	4	

<sup>\* -</sup> since 1970-71

#### **100-Point Games** Opponent Date Points Date Points Ripon 02/14/51 101 St. Ambrose 12/05/73 107 Lovola Chicago \* 02/04/57 107 12/15/73 101 Portland at Detroit 03/02/57 105 Western Illinois 01/12/74 109 vs. Xavier 03/19/57 116 Samford 01/19/74 103 01/11/58 Illinois 01/24/74 105 116 Houston Abilene Christian 12/03/59 110 Wichita State 01/31/74 108 North Texas 02/06/60 101 Wheaton 12/10/74 123 12/05/60 Illinois State 01/09/75 102 106 **UC Davis** N. Michigan 12/12/60 105 at Loyola Chicago 01/08/76 101 at North Texas 01/14/61 North Texas 01/17/76 108 110 02/08/61 SE Missouri State 12/04/76 119 111 Tampa North Texas 02/18/61 105 Illinois Tech 12/17/76 123 N. Michigan 12/07/61 100 New Mexico State 01/27/77 106 W. Michigan 12/23/61 105 UNLV 02/01/77 106 02/26/62 Cal-Hayward 11/28/77 107 Seton Hall 111 Idaho State 12/04/63 101 Lewis 12/1./77 109 North Texas 01/02/64 100 Creighton 01/26/78 103 South Dakota 12/12/64 New Mexico State 02/11/78 103 100 Massachusetts 12/28/64 101 Valparaiso 12/20/80 100 at Cincinnati 01/16/65 104 Ball State 12/22/80 106 North Texas 03/02/65 102 at Michigan 11/21/86 107 Milwaukee 12/01/65 104 UC Irvine 12/01/86 111 02/10/66 12/23/86 at North Texas 102 110 02/24/66 Indiana State 02/12/87 113 North Texas 102 Murray State 12/07/66 108 New Orleans 12/04/87 111 Southern Cal 19/09/66 102 at Memphis \* 12/17/87 108 Northern Illinois UC Irvine 12/19/87 139 12/13/66 117 Oklahoma 12/20/66 114 at Detroit 02/22/88 122 01/25/67 103 at Southern Illinois 02/29/88 113 St. Thomas 02/04/67 03/06/88 Creighton 101 Creighton 103 Sam Houston St. 12/04/67 102 Loyola Chicago 12/23/88 111 at N. Michigan 12/09/67 101 Dayton 12/29/88 104 North Dakota 12/13/67 Lamar 01/04/90 117 103 12/04/90 Wichita State 01/04/68 104 Chicago State 101 at Saint Louis \*\* 03/02/68 100 Chicago State 12/23/95 110 North Dakota 01/02/69 109 Ark.-Monticello 12/07/02 107 02/15/69 Florida A&M 11/21/06 107 UT Arlington 105 **UT** Arlington 12/01/69 107 Rutgers 11/24/06 101 02/10/07 Minn. Duluth 12/03/69 114 Drake 100 VCU 12/01/70 Creighton \*\* 03/01/08 110 102 Yale 12/23/70 112 Judson 12/01/20 105 01/27/71 Northern Iowa 117 Chicago State 02/27/71 127 \* - overtime(s) Gustavus Adolphus 12/18/71 100 N. Michigan 01/26/72 02/26/72 102 Kearney State Tennesee Tech 12/16/72 100 Emporia State 12/20/72 108 NE Louisiana 12/22/72 108 at West Texas St. 01/11/73 101

Largest Comebacks					
No. Opponent Date Final Defic					
1.	vs. Tulsa	02/04/96	W, 85-72	18	
	vs. Northern Iowa	03/10/19	W, 57-54	18	
3.	vs. Southern Illinois	01/24/01	W, 57-54	17	
	at Evansville	01/28/06	W, 79-76	17	
	at Evansville	02/07/15	W, 85-72	17	

No.	Opponent	Date	Final	OTs
1.	vs. Cincinnati	12/21/81	L, 73-75	7ot
2.	at Arizona	02/03/65	L, 83-85	3ot
	at Missouri State	02/25/15	L, 77-80	3ot
4.	17 Times			2ot

#### **Most Points**

No.	Opponent	Date	Points
1.	vs. UC Irvine	12/19/87	139
2.	vs. Chicago State	02/27/71	127
3.	vs. Wheaton	12/10/74	123
	vs. Illinois Tech	12/17/76	123
5.	at Detroit	02/22/88	122
6.	vs. SE Missouri State	12/04/76	119
7.	vs. Northern Illinois	12/13/66	117
	vs. Northern Iowa	01/27/71	117
	vs. Lamar	01/04/90	117
10.	vs. Xavier	03/19/57	116
	vs. Houston	01/11/58	116

#### **Fewest Points**

No.	Opponent	Date	Points
1.	at Evansville	01/09/16	35
2.	at Missouri State	01/27/92	37
	at Missouri State	01/26/19	37
4.	at #20 Wichita State	01/26/13	39
	at #11 Northern Iowa	02/21/15	39
6.	vs. Northern Iowa	03/06/10	40
7.	Six Times (last at Wichi	ta State, 01/13/12	2) 41

\* shot clock era (since 1986-87)

#### **Field Goals Made**

No.	Opponent	Date	FGM
1.	vs. Wheaton	12/10/74	53
2.	vs. Illinois Tech	12/17/76	52
	vs. SE Missouri State	12/04/76	52
	vs. UC Irvine	12/19/87	52
5.	vs. Chicago State	02/27/71	51
6.	vs. Houston	01/11/58	49
	vs. Northern Iowa	01/27/71	49
8.	vs. Oklahoma	12/20/66	48
9.	vs. Abilene Christian	12/03/59	47
	vs. Milwaukee	12/01/65	

#### **Field Goals Attempted**

No.	Opponent	Date	FGA
1.	vs. Purdue	01/11/58	99
	vs. Houston	01/11/58	99
3.	vs. Drake	03/02/55	97
	vs. UC Irvine	12/19/87	97
5.	at Drake	01/26/56	95
6.	vs. Detroit	01/02/56	94
	vs. Seton Hall	02/26/62	94
	at UC Irvine	12/01/86	94
9.	Three Times (last vs. UT	Martin, 12/01/73)	93

#### **Field Goal Percentage**

No.	Opponent	Date	FGM-FGA	Pct.
1.	vs. West Texas St.	01/28/84	38-51	74.5
2.	at West Texas St.	01/12/84	32-44	72.7
3.	vs. Chicago State	11/26/91	31-43	72.1
4.	vs. San Diego St.	12/20/67	42-59	71.2
5.	vs. Drake	02/13/68	39-55	70.9
6.	at Saint Louis	12/05/83	25-36	69.4
7.	vs. #11 Saint Louis	01/02/60	36-52	69.2
8.	vs. Creighton	01/22/87	37-54	68.5
9.	vs. West Texas St.	01/16/86	30-54	68.2
10.	vs. N. Illinois	12/28/84	33-49	67.3

#### **Field Goal Percentage Defense**

	ia Goai i cici	ciitage	DCICII	
No.	Opponent	Date	FGM-FGA	Pct.
1.	vs. Oakland	12/06/97	10-55	18.2
2.	vs. Judson	12/01/20	12-62	19.4
3.	vs. Alaska	11/22/00	14-67	20.9
4.	vs. Alabama	12/11/54	18-84	21.4
	vs. Merrimack	11/26/22	12-56	21.4
6.	at Tulsa	01/12/57	14-63	22.2
7.	vs. Northern Iowa	02/05/00	13-58	22.4
8.	vs. Illinois State	12/03/57	18-80	22.5
9.	vs. UCLA	12/20/57	16-66	22.7
10.	vs. Wichita State	01/07/56	17-74	23.0
11	at Evansville	01/04/17	12-51	23.5

#### **Total Rebounds**

No.	Opponent	Date	Reb.
1.	vs. Iowa State	12/11/54	79
2.	vs. Canisius	12/13/55	78
3.	vs. Houston	01/11/58	70
4.	vs. Nevada	12/14/60	69
	vs. #14 Drake	12/27/60	69
6.	vs. UTEP	12/10/55	68
7.	vs. Marquette	01/28/61	67
8.	vs. SMU	12/22/54	66
9.	vs. Omaha	12/01/56	64
	vs. Judson	12/01/20	64

#### **Offensive Rebounds**

3. vs. UIC		Opponent	Date	Reb.
	1.	at Indiana	12/31/65	32
		vs. Western Kentucky	12/14/05	32
	3.	vs. UIC	11/29/80	30
	4.	vs. Notre Dame	02/14/61	26
		vs. Notre Dame	03/02/63	26
		vs. Butler	02/07/78	26
		vs. Texas Arlington	01/05/80	26
		vs. UC Irvine	12/19/87	26
	9.	vs. Notre Dame	02/22/64	25
		vs. Little Rock	12/12/04	25

#### **Defensive Rebounds**

No.	Opponent	Date	Reb.
1.	vs. Illinois Tech	12/17/76	42
2.	vs. Beloit	11/25/78	41
	vs. West Texas State	01/26/91	41
	vs. Wichita State	01/26/91	41
	vs. Judson	12/01/20	41
6.	vs. Chicago State	11/30/96	40
	vs. Pepperdine	11/22/02	40
	vs. Louisiana Monroe	11/21/03	40
9.	at Saint Louis	03/05/66	39
	vs. Wichita State	02/22/79	39
	vs. Alaska	11/22/00	39

#### **Rebound Margin**

No.	Opponent	Date	Reb-Opp	+/-
1.	vs. Houston	01/11/58	70-21	+49
2.	vs. Nevada	12/14/60	69-24	+45
3.	vs. Illinois State	12/03/57	59-25	+34
4.	vs. San Diego St.	12/15/61	55-22	+33
5.	vs. Judson	12/01/20	64-32	+32
6.	vs. Omaha	12/01/56	64-33	+31
7.	vs. W. Ontario	12/06/58	60-30	+30
8.	vs. UTEP	12/10/55	68-39	+29
9.	vs. Marquette	01/28/61	67-39	+28
	vs. Missouri S&T	11/16/21	57-29	+28

45 28 32 32 32 36 36 32 32 36 36 36 36 36 36 36 36 36 36 36 36 36	311 303 393 484 400 244 322 277 322 211 323 323 323	) ) ) )	32 23 20 25 31 25 27 20 24 31 17 21 30	57 56 58 56 58 58 54 56 56 56 56 53	56.1 41.1 34.4 44.6 53.4 43.1 50.0 35.7 42.8 55.3 32.1	9 6 8 11 7 4 6 8	18 25 23 24 21 16 22 21	50.0 24.0 34.7 45.8 33.3 25.0 27.3	20 7 14 23 20 7	27 8 22 27 29 9	74.1 87.5 63.6 85.2 69.0	9 9 9 11 8	24 21 22 35 27	33 30 31 46 35	13 17 23 24 12	15 11 10 16 12	7 16 11 15 9	4 2 3 6	10 4 11 5
32 45 32 36 32 45 20 20 20 30 30 30 30 30 30 30 30 30 30 30 30 30	303993484404003131313131313131313131313131313131	             	20 25 31 25 27 20 24 31 17 21	58 56 58 58 54 56 56 56 56 53	34.4 44.6 53.4 43.1 50.0 35.7 42.8 55.3	8 11 7 4 6 8	23 24 21 16 22 21	34.7 45.8 33.3 25.0 27.3	14 23 20 7	22 27 29	63.6 85.2 69.0	9 11 8	22 35	31 46	23 24	10 16	11 15	3 6	11
45 41 42 36 45 45 23 20 20 20 20 30 30 45 45 45 45 45 45 45 45 45 45	39 48 40 31 24 32 40 27 32 44 21 39 23		25 31 25 27 20 24 31 17 21 30	56 58 58 54 56 56 56 53 55	44.6 53.4 43.1 50.0 35.7 42.8 55.3	11 7 4 6 8	24 21 16 22 21	45.8 33.3 25.0 27.3	23 20 7	27 29	85.2 69.0	11	35	46	24	16	15	6	
41 21 36 32 45 23 20 20 20 20 20 0 0	48 40 31 24 32 40 27 32 44 21 39 23		31 25 27 20 24 31 17 21	58 58 54 56 56 56 56 53	53.4 43.1 50.0 35.7 42.8 55.3	7 4 6 8 8	21 16 22 21	33.3 25.0 27.3	20 7	29	69.0	8							5
21 36 32 45 23 20 20 30 30 20 00 00	40 31 24 32 40 27 32 44 21 39 23	)	25 27 20 24 31 17 21 30	58 54 56 56 56 53 55	43.1 50.0 35.7 42.8 55.3	4 6 8 8	16 22 21	25.0 27.3	7				_,	33				4	10
36 32 45 17 23 20 20 30 30 26 0 0	31 24 32 40 27 32 44 21 39 23		27 20 24 31 17 21 30	54 56 56 56 53 55	50.0 35.7 42.8 55.3	6 8 8	22 21	27.3			77.8	6	25	31	23	10	16	0	5
36 32 45 17 23 20 20 30 30 20 20 30 30 30 30 30 30 30 30 30 3	24 32 40 27 32 44 21 39 23	       	20 24 31 17 21 30	56 56 53 55	35.7 42.8 55.3	8	21		13	22	59.1	11	28	39	17	11	13	11	6
45 17 23 20 20 30 30 20 18 0 0 0	32 40 27 32 44 21 39 23	       	31 17 21 30	56 53 55	55.3			38.1	12	16	75.0	10	21	31	21	11	11	1	8
17 23 39 20 20 30 26 18 0 0 0	27 32 44 21 39 23	' ! ! 	17 21 30	53 55		Q	24	33.3	8	13	61.5	9	17	26	18	14	15	1	6
23 39 20 29 30 20 18 0 0	32 44 21 39 23	!   	21 30	55	32.1	O	17	47.1	15	20	75.0	8	25	33	19	18	14	5	8
399 200 300 300 200 200 180 00 00 00	21 39 23 32	 	30			3	17	17.6	7	8	87.5	7	21	28	12	9	6	3	5
20 30 30 18 0 0 0	21 39 23 32				38.2	9	29	31.0	4	6	66.7	14	27	41	16	15	14	5	3
29 30 26 18 0 0 0	39 23 32		12	53	56.6	12	24	50.0	11	15	73.3	13	37	50	17	23	22	7	9
30 26 18 0 0 0	23 32		1	56	21.4	5	33	15.2	12	19	63.2	11	12	23	23	8	16	2	16
18 0 0 0 0	32		26	53	50.0	12	30	40.0	4	10	40.0	10	26	36	12	15	16	2	10
18 0 0 0			18	51	35.3	9	24	37.5	8	10	80	8	20	28	14	8	15	0	8
0 0 0	22		23	52	44.2	8	24	33.3	4	4	1.000	9	30	39	16	15	16	6	8
0 0			16	51	31.4	2	15	13.3	6	11	54.5	6	11	17	27	11	5	3	10
0	0		25 33	31 21	56 54	21 20	53 45	39.6 44.4	7 7	23 15	30.4 46.7	7 7	13 12	53.8 58.3	14 11	11 10	18 16	3 5	10 7
0	0		0	0	0	0	0	0	0	0	0	0	0	0	0	0	0	0	0
	0		0	0	0	0	0	0	0	0	0	0	0	0	0	0	0	0	0
	0		0	0	0	0	0	0	0	0	0	0	0	0	0	0	0	0	0
0	0		0	0	0	0	0	0	0	0	0	0	0	0	0	0	0	0	0
0	0		0	0	0	0	0	0	0	0	0	0	0	0	0	0	0	0	0
0	0		0	0	0	0	0	0	0	0	0	0	0	0	0	0	0	0	0
0	0		0	0	0	0	0	0	0	0	0	0	0	0	0	0	0	0	0
0	0		0	0	0	0	0	0	0	0	0	0	0	0	0	0	0	0	0
0	0		0	0	0	0	0	0	0	0	0	0	0	0	0	0	0	0	0
0	0		0	0	0	0	0	0	0	0	0	0	0	0	0	0	0	0	0
0	0		0	0	0	0	0	0	0	0	0	0	0	0	0	0	0	0	0
0	0		0	0	0	0	0	0	0	0	0	0	0	0	0	0	0	0	0
0	0		0	0	0 0	0	0	0 0	0	0	0	0	0 0	0 0	0	0	0	0	0
0	0		0	0	0	0	0	0	0	0	0	0	0	0	0	0	0	0	0
0	0		0	0	0	0	0	0	0	0	0	0	0	0	0	0	0	0	0
0	0		0	0	0	0	0	0	0	0	0	0	0	0	0	0	0	0	0
0	0		0	0	0	0	0	0	0	0	0	0	0	0	0	0	0	0	0
0	0		0	0	0	0	0	0	0	0	0	0	0	0	0	0	0	0	0
0	0		0	0	0	0	0	0	0	0	0	0	0	0	0	0	0	0	0
0	0		0	0	0	0	0	0	0	0	0	0	0	0	0	0	0	0	0
			0	0	0	0	0		0		0		0		0	0	0	0	0
						-			_		-			-	_		-		0
																			0
																			0
																			0
									_		-				_				0
																			0
											-								0
																			0
									_		-			-	_				0
																			0
																			0
				0			0		0		0	0	0	0	0	0	0	0	0
			0	0	0	0	0	0	0	0	0	0	0	0	0	0	0	0	0
			0	0	0	0	0	0	0	0	0	0	0	0	0	0	0	0	0
	0		0	0	0	0	0	0	0	0	0	0	0	0	0	0	0	0	0
0	0		0	0	0	0	0	0	0	0	0	0	0	0	0	0	0	0	0
0	0		0	0	0	0	0	0	0	0	0	0	0	0	0	0	0	0	0
0	0		0	0	0	0	0	0	0	0	0	0	0	0	0	0	0	0	0
-	0		0	0	0	0	0	0	0	0	0	0	0	0	0	0	0	0	0
	0 0 0 0 0 0 0 0 0 0 0 0 0 0 0 0 0 0 0	0 0 0 0 0 0 0 0 0 0 0 0 0 0 0 0 0 0 0 0	0 0	0 0	0 0 0 0 0 0 0 0 0 0 0 0 0 0 0 0 0 0	0 0 0 0 0 0 0 0 0 0 0 0 0 0 0 0 0 0	0 0 0 0 0 0 0 0 0 0 0 0 0 0 0 0 0 0	0 0 0 0 0 0 0 0 0 0 0 0 0 0 0 0 0 0	0 0 0 0 0 0 0 0 0 0 0 0 0 0 0 0 0 0	0 0 0 0 0 0 0 0 0 0 0 0 0 0 0 0 0 0	0         0          0	0         0          0	0         0          0	0         0          0	0         0          0	0         0          0	0         0	0         0         -         0	0         0

2022-23 BRADLEY BASKETBALL 15



# POP WEATHERS

Guard | 6-0 | 180 | Jr. | Baton Rouge, LA | State College of Florida | Major: Marketing

CARE	ER S	TATIS'	TIC	S																			
Season	GP-GS	Min/Avg	FG	FGA	FG%	3FG	3FGA	3P%	FTM	FTA	FT%	0	D	REB	AVG	PF	FO	AST	то	BLK	STL	PTS	AVG
2020-21	19-19	-	113	254	44.5	13	57	22.8	131	158	82.9	13	80	93	4.9	38	2	97	53	5	48	370	19.5
2021-22	30-30	-	193	434	44.5	30	107	28.0	131	177	74.9	36	143	179	6.0	75	0	148	52	14	64	547	182
2022-23	7-0	-	7	17	41.2	0	3	0	14	21	66.7	3	12	15	2.3	5	0	10	5	1	7	28	4.7
TOTAL	56-49	-	312	705	44.2	43	167	25.7	276	356	77.5	52	235	287	5.2	118	2	255	110	20	119	945	17.1

#### BIRTHDATE / BIRTHPLACE

Oct, 29th 2000 in Baton Rouge, LA

#### **GET TO KNOW POP**

Pop's favorite food is anything with crawfish in it and hopes to be a CEO and own his company one day.

#### **SEASON/CAREER BESTS**

#### **POINTS**

- S: 10 vs SEMO
- C: 29 (2x Indian River College)

#### **REBOUNDS**

- S: 6 vs Eastern Michigan
- C: 11, at South Georgia TC

- S: 4 vs Auburn
- C: 11, 3x (Santa Fe College)

#### **BLOCKED SHOTS**

- S: , NA
- C: 2, 2x (Hillsborough CC)

#### **STEALS**

- S: 2, vs Auburn
- C: 6, 2x (Fla Southwestern St College)

#### **MINUTES**

- S: 23 vs SEMO
- C: 40, at (Georgia Highlands College)

#### **FIELD GOALS MADE**

- S: 2 Easstern Michigan
- C: 12, at Hillsborough CCC

#### **3-POINT FIELD GOALS MADE**

C: 5 vs Indian River College

#### **FREE THROWS MADE**

S: 2 vs Eastern Michigan

C: 12, Tallahassee CC

**DOUBLE-DOUBLES** 

Season:

MISCEL	LANEOUS	
LED TEAM IN	N SCORING	
Season:	0   Career:	0
LED TEAM IN	N REBOUNDING	
Season:	0   Career:	0
LED TEAM IN	N ASSISTS	
Season:	0   Career:	0
20+ POINTS		
Season:	0   Career:	0
10+ POINTS		
Season:	0   Career:	0
10+ REBOUN	<u>IDS</u>	
Season:	0   Career:	0

0 | Career:

#### **CAREER HONORS**

Top-75 recruit according to Jucorecruiting.com

Only player in the country to average 15 points, 6 rebounds, 4 assists, 2 steals in 2021-22

#### **2022-23 NOTES**

Tied for team lead in rebounds against Eastern Michigan with 6 boards

Opponent	GS	Min	FG	FGA	3FG	3FGA	FT	FTA	OFF	DEF	REB	PF	AST	TO	BLK	STL	PTS
Wisconsin-Parkside	*	22	2	3	0	0	2	2	0	1	1	0	3	0	1	1	6
at Utah State		5	0	1	0	0	1	3	0	0	0	0	0	0	0	0	1
Eastern Michigan		14	2	4	0	1	2	2	1	5	6	1	0	0	0	0	6
SEMO		23	2	4	0	2	6	7	1	2	3	1	0	1	0	2	10
Auburn (Cancun)		17	1	4	0	0	2	5	1	1	2	1	4	2	0	2	4
Liberty (Cancun)		DNP	0	0	0	0	0	0	0	0	0	0	0	0	0	0	0
Merrimack		14	0	1	0	0	1	2	0	2	2	2	2	1	0	2	1
Northern Iowa		DNP	0	0	0	0	0	0	0	0	0	0	0	0	0	0	0
at Missouri State		9	0	0	0	0	0	0	0	1	1	0	0	2	0	0	0
at SIU-Edwardsville		3	0	0	0	0	0	0	0	1	1	0	0	1	0	0	0
Arkansas (N Little Rock)		0	0	0	0	0	0	0	0	0	0	0	0	0	0	0	0
Stonehill		0	0	0	0	0	0	0	0	0	0	0	0	0	0	0	0
Akron		0	0	0	0	0	0	0	0	0	0	0	0	0	0	0	0
at Belmont		0	0	0	0	0	0	0	0	0	0	0	0	0	0	0	0
UIC		0	0	0	0	0	0	0	0	0	0	0	0	0	0	0	0
at Murray State		0	0	0	0	0	0	0	0	0	0	0	0	0	0	0	0
Valparaiso		0	0	0	0	0	0	0	0	0	0	0	0	0	0	0	0
Evansville		0	0	0	0	0	0	0	0	0	0	0	0	0	0	0	0
at Drake		0	0	0	0	0	0	0	0	0	0	0	0	0	0	0	0
at Indiana State		0	0	0	0	0	0	0	0	0	0	0	0	0	0	0	0
Belmont		0	0	0	0	0	0	0	0	0	0	0	0	0	0	0	0
Illinois State		0	0	0	0	0	0	0	0	0	0	0	0	0	0	0	0
at UIC		0	0	0	0	0	0	0	0	0	0	0	0	0	0	0	0
Southern Illinois		0	0	0	0	0	0	0	0	0	0	0	0	0	0	0	0
at Northern Iowa		0	0	0	0	0	0	0	0	0	0	0	0	0	0	0	0
at Illinois State		0	0	0	0	0	0	0	0	0	0	0	0	0	0	0	0
OMissouri State		0	0	0	0	0	0	0	0	0	0	0	0	0	0	0	0
at Southern Illinois		0	0	0	0	0	0	0	0	0	0	0	0	0	0	0	0
at Valparaiso		0	0	0	0	0	0	0	0	0	0	0	0	0	0	0	0
Drake	*	0	0	0	0	0	0	0	0	0	0	0	0	0	0	0	0



# **#2 MAX EKONO**

Guard | 6-7 | 210 | So. | Bouffémont, France | Scotland Campus | Major: Business

BRAI	BRADELY CAREER STATISTICS																						
Season	GP-GS	Min/Avg	FG	FGA	FG%	3FG	3FGA	3P%	FTM	FTA	FT%	0	D	REB	AVG	PF	FO	AST	TO	BLK	STL	PTS	AVG
2021-22	13-0	50/3.8	5	8	62.5	0	0	0.0	6	10	60.0	4	3	7	0.5	4	0	3	5	1	2	16	1.2
2022-23	0-0	0/0	0	0	0	0	0	0.0	0	0	0.0	0	0	0	0	0	0	0	0	0	0	0	0
TOTAL	13-0	50/3.8	5	8	62.5	0	0	0.0	6	10	60.0	4	3	7	0.5	4	0	3	5	1	2	16	1.2

#### PERSONAL

BIRTHDATE / BIRTHPLACE
Jan. 21, 2002 in L'Isle-Adam, France

**GET TO KNOW MAX** 

Played tennis and soccer growing up

#### **CAREER BESTS**

**POINTS** 

4, vs. Howard, 11/13/21

**REBOUNDS** 

2, 2x (last vs. Brown, 11/20/22)

ASSISTS

1, 2x (last vs. Missouri State, 1/5/22)

**BLOCKED SHOTS** 

1, vs. Brown, 11/20/22

**STEALS** 

1, 2x (last at Evansville, 2/5/22)

MINUTES

10, vs. Howard, 11/13/21

**FIELD GOALS MADE** 

1, 4x (last vs. Missouri State, 1/5/22)

3-POINT FIELD GOALS MADE

n/a

**FREE THROWS MADE** 

2021-22 Season

DOUBLE-DOUBLES
2021-22 Season

2, 2x (last at Evansville, 2/5/22)

#### **MISCELLANEOUS**

LED TEAM IN SCORING	
2021-22 Season	0
LED TEAM IN REBOUNDING	
2021-22 Season	0
LED TEAM IN ACCIETS	
LED TEAM IN ASSISTS	
2021-22 Season	0
20+ POINTS	
2021-22 Season	0
40. DOINTS	
10+ POINTS	
2021-22 Season	0
10. REPOLINDS	
10+ REBOUNDS	

- One of six scholarship newcomers and three freshmen on the roster in 2021-22.
- Redshirting the 2022-23 season.

Opponent	GS	Min	FG	FGA	3FG	3FGA	FT	FTA	OFF	DEF	REB	PF	AST	TO	BLK	STL	PTS
Wisconsin-Parkside	*	DNP	0	0	0	0	0	0	0	0	0	0	0	0	0	0	0
at Utah State		DNP	0	0	0	0	0	0	0	0	0	0	0	0	0	0	0
Eastern Michigan		DNP	0	0	0	0	0	0	0	0	0	0	0	0	0	0	0
SEMO		DNP	0	0	0	0	0	0	0	0	0	0	0	0	0	0	0
Auburn (Cancun)		DNP	0	0	0	0	0	0	0	0	0	0	0	0	0	0	0
Liberty/Northwestern		DNP	0	0	0	0	0	0	0	0	0	0	0	0	0	0	0
Merrimack		DNP	0	0	0	0	0	0	0	0	0	0	0	0	0	0	0
Northern Iowa		DNP	0	0	0	0	0	0	0	0	0	0	0	0	0	0	0
at Missouri State		DNP	0	0	0	0	0	0	0	0	0	0	0	0	0	0	0
SIU-Edwardsville		DNP	0	0	0	0	0	0	0	0	0	0	0	0	0	0	0
Arkansas (N Little Rock)		0	0	0	0	0	0	0	0	0	0	0	0	0	0	0	0
Stonehill		0	0	0	0	0	0	0	0	0	0	0	0	0	0	0	0
Akron		0	0	0	0	0	0	0	0	0	0	0	0	0	0	0	0
at Belmont		0	0	0	0	0	0	0	0	0	0	0	0	0	0	0	0
UIC		0	0	0	0	0	0	0	0	0	0	0	0	0	0	0	0
at Murray State		0	0	0	0	0	0	0	0	0	0	0	0	0	0	0	0
Valparaiso		0	0	0	0	0	0	0	0	0	0	0	0	0	0	0	0_
Evansville		0	0	0	0	0	0	0	0	0	0	0	0	0	0	0	0
at Drake		0	0	0	0	0	0	0	0	0	0	0	0	0	0	0	0
at Indiana State		0	0	0	0	0	0	0	0	0	0	0	0	0	0	0	0
Belmont		0	0	0	0	0	0	0	0	0	0	0	0	0	0	0	0
Illinois State		0	0	0	0	0	0	0	0	0	0	0	0	0	0	0	0
at UIC		0	0	0	0	0	0	0	0	0	0	0	0	0	0	0	0
Southern Illinois		0	0	0	0	0	0	0	0	0	0	0	0	0	0	0	0
at Northern Iowa		0	0	0	0	0	0	0	0	0	0	0	0	0	0	0	0
at Illinois State		0	0	0	0	0	0	0	0	0	0	0	0	0	0	0	0
OMissouri State		0	0	0	0	0	0	0	0	0	0	0	0	0	0	0	0
at Southern Illinois		0	0	0	0	0	0	0	0	0	0	0	0	0	0	0	0
at Valparaiso		0	0	0	0	0	0	0	0	0	0	0	0	0	0	0	0
Drake	*	0	0	0	0	0	0	0	0	0	0	0	0	0	0	0	0



#### BIRTHDATE / BIRTHPLACE

Sept. 30, 2002 in Louisville, Ky.

#### **GET TO KNOW ZEK**

Wants to get into real estate post graduation and flip houses

#### **CAREER BESTS**

#### **POINTS**

12, vs. Loyola, 2/9/22

#### **REBOUNDS**

5, 2x (last vs. Evansville, 1/12/22)

#### <u>ASSISTS</u>

1, 2x (last vs. Evansville, 1/12/22)

#### **BLOCKED SHOTS**

1, at Southern Illinois, 2/15/22

#### STEALS

1, 4x (last at S. Illinois, 2/15/22)

#### **MINUTES**

19, vs. Evansville, 1/12/22

#### FIELD GOALS MADE

4, 2x (last vs. Loyola, 2/9/22)

#### **3-POINT FIELD GOALS MADE**

3, vs. Loyola, 2/9/22

#### **FREE THROWS MADE**

2, 2x (last at Indiana State, 1/2/22)

#### **MISCELLANEOUS**

LED TEAM IN SCORING 2021-22 Season	0
LED TEAM IN REBOUNDING	
2021-22 Season	0
LED TEAM IN ASSISTS	
2021-22 Season	0
20+ POINTS	^
2021-22 Season	0
<u>10+ POINTS</u> 2021-22 Season	1
	1
<u>10+ REBOUNDS</u> 2021-22 Season	0
DOUBLE-DOUBLES	
2021-22 Season	0

# **#3 ZEK MONTGOMERY**

Guard | 6-6 | 205 | So. | Louisville, Ky. | St. Louis Christian Academy | Major: Undeclared

# CAREER STATISTICS Season GP-GS Min/Avg FG FGA FGW 3FG 3FGA 3PW FTM FTW O D REB AVG PF FO AST TO BLK STL PTS AVG 2021-22 22-0 214/9.7 29 72 40.3 13 34 38.2 7 12 58.3 5 34 39 1.8 20 0 4 13 2 3 78 3.5 2022-23 4-3 - 11 24 45.8 4 9 44.4 6 10 60.0 2 11 13 3.3 8 0 4 2 2 2 3 78 3.5 TOTAL 25-2 40 96 41.6 17 43 39.5 13 24 54.1 7 45 52 2.0 28 0 8 15 4

- Currentlty second on team with in 3pt shooting at 57%.
- Started all three games for Bradley to this point.

Opponent	GS	Min	FG	FGA	3FG	3FGA	FT	FTA	OFF	DEF	REB	PF	AST	TO	BLK	STL	PTS
Wisconsin-Parkside	*	20*	3	6	2	4	1	2	0	4	4	3	2	0	0	1	9
at Utah State		29*	5	9	2	2	3	4	1	2	3	2	0	1	1	1	12
Eastern Michigan		24*	3	7	0	1	4	6	0	3	3	1	2	1	1	2	10
SEMO		DNP	0	0	0	0	0	0	0	0	0	0	0	0	0	0	0
Auburn (Cancun)		DNP	0	0	0	0	0	0	0	0	0	0	0	0	0	0	0
Liberty/Northwestern		DNP	0	0	0	0	0	0	0	0	0	0	0	0	0	0	0
Merrimack		DNP	0	0	0	0	0	0	0	0	0	0	0	0	0	0	0
Northern Iowa		DNP	0	0	0	0	0	0	0	0	0	0	0	0	0	0	0
at Missouri State		DNP	0	0	0	0	0	0	0	0	0	0	0	0	0	0	0
SIU-Edwardsville		15	0	2	0	2	1	2	1	2	3	2	3	2	0	0	1
Arkansas (N Little Rock)		0	0	0	0	0	0	0	0	0	0	0	0	0	0	0	0
Stonehill		0	0	0	0	0	0	0	0	0	0	0	0	0	0	0	0
Akron		0	0	0	0	0	0	0	0	0	0	0	0	0	0	0	0
at Belmont		0	0	0	0	0	0	0	0	0	0	0	0	0	0	0	0
UIC		0	0	0	0	0	0	0	0	0	0	0	0	0	0	0	0
at Murray State		0	0	0	0	0	0	0	0	0	0	0	0	0	0	0	0
Valparaiso		0	0	0	0	0	0	0	0	0	0	0	0	0	0	0	0
Evansville		0	0	0	0	0	0	0	0	0	0	0	0	0	0	0	0
at Drake		0	0	0	0	0	0	0	0	0	0	0	0	0	0	0	0
at Indiana State		0	0	0	0	0	0	0	0	0	0	0	0	0	0	0	0
Belmont		0	0	0	0	0	0	0	0	0	0	0	0	0	0	0	0
Illinois State		0	0	0	0	0	0	0	0	0	0	0	0	0	0	0	0
at UIC		0	0	0	0	0	0	0	0	0	0	0	0	0	0	0	0
Southern Illinois		0	0	0	0	0	0	0	0	0	0	0	0	0	0	0	0
at Northern Iowa		0	0	0	0	0	0	0	0	0	0	0	0	0	0	0	0
at Illinois State		0	0	0	0	0	0	0	0	0	0	0	0	0	0	0	0
OMissouri State		0	0	0	0	0	0	0	0	0	0	0	0	0	0	0	0
at Southern Illinois		0	0	0	0	0	0	0	0	0	0	0	0	0	0	0	0
at Valparaiso		0	0	0	0	0	0	0	0	0	0	0	0	0	0	0	0
Drake	*	0	0	0	0	0	0	0	0	0	0	0	0	0	0	0	0



# **#5 CHRISTIAN DAVIS**

Guard/Foward | 6-7 | 190 | So | Denver, Colo. | Le Moyne | Major: Psychology

CARE	ER S	TATIS'	TIC	S																			
Season	GP-GS	Min/Avg	FG	FGA	FG%	3FG	3FGA	3P%	FTM	FTA	FT%	0	D	REB	AVG	PF	FO	AST	то	BLK	STL	PTS	AVG
2021-22	27- 25	808/29.9	114	267	42.7	56	160	35.0	63	69	91.3	26	147	173	6.4	67	2	31	39	25	27	347	12.9
2022-23	9-0		14	30	46.7	8	23	34.8	0	0	0	3	14	17	1.9	3	0	8	3	1	5	36	4.0
TOTAL	36-25		128	297	43.0	64	183	34.9	63	69	68.1	29	161	190	5.2	70	2	39	42	26	32	383	10.6

#### **PERSONAL**

BIRTHDATE / BIRTHPLACE

May 16, 2001 in Denver, Colorado

**GET TO KNOW CHRISTIAN** Played the cello for 5 years

#### **SEASON/CAREER BESTS**

#### **POINTS**

S: 8, vs Liberty

C: 20 vs St. Rose (11/23/21)

#### **REBOUNDS**

S: 5, vs Merrimack

C: 11 vs Lake Erie (12/14/21)

#### **ASSISTS**

S: 3 vs Northern Iowa

C: 3 vs Florida Southern (12/18/21)

#### **BLOCKED SHOTS**

S: 1 vs Merrimack

C: 4 vs Adelphi (12/1/22)

#### **STEALS**

S: NA

C: 3 vs Southern Conn St. (12/4/21)

#### **MINUTES**

S: 30 vs Liberty

C: 43 vs Florida Southern (12/18/21)

#### FIELD GOALS MADE

S: 3 vs Liberty

C: 7 vs Lake Erie 12/14/21)

#### **3-POINT FIELD GOALS MADE**

S: 2, 2x vs Northern Iowa

C: 5 vs Stonehill (1/8/22)

#### FREE THROWS MADE

S: NA

C: 7 vs American Int'l (2/10/22)

#### MISCELLANEOUS

MILOGRA	111111111111111111111111111111111111111	
LED BU IN SC	ORING	
Season:	0   Career:	0
LED BU IN RE	BOUNDING	
Season:	0   Career:	0
LED BU IN AS	SISTS	
Season:	0   Career:	0
20+ POINTS		
Season:	0   Career:	0
10+ POINTS		
Season:	0   Career:	0
10+ REBOUN	<u>DS</u>	
Season:	0   Career:	0
DOUBLE-DOL	JBLES .	
Season:	0   Career:	0

- Earned Northeast-10 Confrence All-Rookie Team accolades in his one season at Le Moyne College
- Became the first play in program history to lead the team with 12.9 points, 6.4 rebounds, and 3pt shooting of 35%

Opponent	GS	Min	FG	FGA	3FG	3FGA	FT	FTA	OFF	DEF	REB	PF	AST	TO	BLK	STL	PTS
Wisconsin-Parkside	*	2	1	2	0	0	0	0	0	0	0	0	0	0	0	0	2
at Utah State		DNP	0	0	0	0	0	0	0	0	0	0	0	0	0	0	0
Eastern Michigan		1	0	0	0	0	0	0	1	0	1	0	0	0	0	0	0
SEMO		11	1	2	0	1	0	0	0	1	1	1	0	0	0	0	2
Auburn		8	2	2	0	0	0	0	0	1	1	0	0	0	0	0	4
Liberty		30	3	6	2	5	0	0	1	1	2	0	2	0	0	1	8
Merrimack		18	1	4	1	4	0	0	0	5	5	0	2	1	1	0	3
Northern Iowa		25	2	6	2	6	0	0	0	3	3	0	3	2	0	2	6
at Missouri State		18	3	4	2	3	0	0	1	2	3	1	0	0	0	1	8
SIU-Edwardsville		17	1	4	1	4	0	0	0	1	1	1	1	0	0	1	3
Arkansas (N Little Rock)		0	0	0	0	0	0	0	0	0	0	0	0	0	0	0	0
Stonehill		0	0	0	0	0	0	0	0	0	0	0	0	0	0	0	0
Akron		0	0	0	0	0	0	0	0	0	0	0	0	0	0	0	0
at Belmont		0	0	0	0	0	0	0	0	0	0	0	0	0	0	0	0
UIC		0	0	0	0	0	0	0	0	0	0	0	0	0	0	0	0
at Murray State		0	0	0	0	0	0	0	0	0	0	0	0	0	0	0	0
Valparaiso		0	0	0	0	0	0	0	0	0	0	0	0	0	0	0	0
Evansville		0	0	0	0	0	0	0	0	0	0	0	0	0	0	0	0
at Drake		0	0	0	0	0	0	0	0	0	0	0	0	0	0	0	0
at Indiana State		0	0	0	0	0	0	0	0	0	0	0	0	0	0	0	0
Belmont		0	0	0	0	0	0	0	0	0	0	0	0	0	0	0	0
Illinois State		0	0	0	0	0	0	0	0	0	0	0	0	0	0	0	0
at UIC		0	0	0	0	0	0	0	0	0	0	0	0	0	0	0	0
Southern Illinois		0	0	0	0	0	0	0	0	0	0	0	0	0	0	0	0
at Northern Iowa		0	0	0	0	0	0	0	0	0	0	0	0	0	0	0	0
at Illinois State		0	0	0	0	0	0	0	0	0	0	0	0	0	0	0	0
OMissouri State		0	0	0	0	0	0	0	0	0	0	0	0	0	0	0	0
at Southern Illinois		0	0	0	0	0	0	0	0	0	0	0	0	0	0	0	0
at Valparaiso		0	0	0	0	0	0	0	0	0	0	0	0	0	0	0	0
Drake	*	0	0	0	0	0	0	0	0	0	0	0	0	0	0	0	0



BIRTHDATE / BIRTHPLACE
June 18, 2002 in Bloomington, Ind.

#### **GET TO KNOW CONNOR**

Brother plays football for Valley rival Indiana State and Connor is the selfproclaimed favorite child

#### **CAREER BESTS**

#### **POINTS**

15 vs Auburn 11/22/22

#### **REBOUNDS**

7, @ Missouri State, 12/03/22

#### <u>ASSISTS</u>

9, @ Missouri State, 12/03/22

#### **BLOCKED SHOTS**

1, 5x (last vs. Drake, 2/12/22)

#### **STEALS**

3, at Valparaiso, 1/26/22

#### **MINUTES**

37, vs Liberty

#### FIELD GOALS MADE

6, vs Auburn

#### **3-POINT FIELD GOALS MADE**

4, vs. UNI

#### **FREE THROWS MADE**

DOUBLE-DOUBLES 2022-23 Season

5, vs. Saint Joseph's, 12/18/21

#### **MISCELLANEOUS**

LED TEAM IN SCORING	
2022-23 Season	0
LED TEAM IN REBOUNDING	
2022-23 Season	0
LED TEAM IN ASSISTS	
2022-23 Season	0
20+ POINTS	
2022-23 Season	0
40. DOINTS	
10+ POINTS	
2022-23 Season	8
10+ REBOUNDS	
2022-23 Season	0

# **#10 CONNOR HICKMAN**

Guard | 6-3 | 190 | So. | Bloomington, Ind. | Bloomington South High School | Major: Management &


CARE	ER S	TATIS'	TIC	S																			
Season	GP-GS	Min/Avg	FG	FGA	FG%	3FG	3FGA	3P%	FTM	FTA	FT%	0	D	REB	AVG	PF	FO	AST	TO	BLK	STL	PTS	AVG
2021-22	30-22	694/23.1	72	184	40.9	32	87	36.8	26	31	83.9	18	51	69	2.3	60	0	33	31	5	17	202	6.7
2022-23	9-9		33	89	37.1	18	46	39.1	12	20	62.5	6	27	33	3.7	20	0	25	21	0	9	96	10.7
TOTAL	3931		105	273	38.4	50	133	37.5	38	51	74.5	24	78	102	2.6	80	0	58	51	5	26	298	7.6

#### **CAREER HONORS**

2021-22 Missouri Valley Conference All-Freshman Team

- Ranked second among all Valley freshmen in scoring (6.7 points), 3-pointers made (32) and assists (33).
- Scored a season-best 15 points at Drake (Jan. 19) and Missouri State (Feb. 23).
- Became the first Bradley freshman to start the season opener since Koch Bar and Darrell Brown in 2016 (Nov. 9).
- Missed his senior season of high school with a shoulder injury.

Opponent	GS	Min	FG	FGA	3FG	3FGA	FT	FTA	OFF	DEF	REB	PF	AST	TO	BLK	STL	PTS
Wisconsin-Parkside	*	26*	4	7	3	5	3	4	0	1	1	2	3	1	0	2	14
at Utah State		33*	2	13	0	6	1	2	0	1	1	2	2	2	0	2	5
Eastern Michigan		19*	3	8	1	4	4	5	1	1	2	4	1	3	0	1	11
SEMO		DNP	0	0	0	0	0	0	0	0	0	0	0	0	0	0	0
Auburn (Cancun)		28*	6	12	3	5	0	0	0	1	1	2	0	3	0	0	15
Liberty		37*	2	11	0	3	0	0	0	5	5	1	2	2	0	0	4
Merrimack		31*	5	9	4	8	0	0	0	5	5	2	3	3	0	0	14
Northern Iowa		33*	4	10	3	6	2	5	2	4	6	2	0	0	0	2	13
at Missouri State		35*	3	8	2	5	0	0	2	5	7	2	9	3	0	1	8
SIU-Edwardsville		32*	4	11	2	4	2	4	1	4	5	3	2	4	0	1	12
Arkansas (N Little Rock)		0	0	0	0	0	0	0	0	0	0	0	0	0	0	0	0
Stonehill		0	0	0	0	0	0	0	0	0	0	0	0	0	0	0	0
Akron		0	0	0	0	0	0	0	0	0	0	0	0	0	0	0	0
at Belmont		0	0	0	0	0	0	0	0	0	0	0	0	0	0	0	0
UIC		0	0	0	0	0	0	0	0	0	0	0	0	0	0	0	0
at Murray State		0	0	0	0	0	0	0	0	0	0	0	0	0	0	0	0
Valparaiso		0	0	0	0	0	0	0	0	0	0	0	0	0	0	0	0
Evansville		0	0	0	0	0	0	0	0	0	0	0	0	0	0	0	0
at Drake		0	0	0	0	0	0	0	0	0	0	0	0	0	0	0	0
at Indiana State		0	0	0	0	0	0	0	0	0	0	0	0	0	0	0	0
Belmont		0	0	0	0	0	0	0	0	0	0	0	0	0	0	0	0
Illinois State		0	0	0	0	0	0	0	0	0	0	0	0	0	0	0	0
at UIC		0	0	0	0	0	0	0	0	0	0	0	0	0	0	0	0
Southern Illinois		0	0	0	0	0	0	0	0	0	0	0	0	0	0	0	0
at Northern Iowa		0	0	0	0	0	0	0	0	0	0	0	0	0	0	0	0
at Illinois State		0	0	0	0	0	0	0	0	0	0	0	0	0	0	0	0
OMissouri State		0	0	0	0	0	0	0	0	0	0	0	0	0	0	0	0
at Southern Illinois		0	0	0	0	0	0	0	0	0	0	0	0	0	0	0	0
at Valparaiso		0	0	0	0	0	0	0	0	0	0	0	0	0	0	0	0
Drake	*	0	0	0	0	0	0	0	0	0	0	0	0	0	0	0	0



#### BIRTHDATE / BIRTHPLACE

Sept. 23, 1999 in IJmuiden, Netherlands

#### **GET TO KNOW MALEVY**

Is a good singer, likes to play chess and is a fan of anime

#### **CAREER BESTS**

#### **POINTS**

32 vs Merrimack

#### **REBOUNDS**

12, at Indiana State, 1/2/22

#### **ASSISTS**

3, vs Merrimack

#### **BLOCKED SHOTS**

4, vs. SEMO, 11/19/22

#### **STEALS**

3, vs Merrimack

#### **MINUTES**

40, at Loyola, 1/8/22

#### FIELD GOALS MADE

11, vs Merrimack, 11/26/22

#### **3-POINT FIELD GOALS MADE**

5, vs. Merrimack, 11/26/22

#### **FREE THROWS MADE**

12, vs. Illinois State, 2/19/22

### MISCELLANEOUS

2022-23 Season

LED TEAM IN SCORING	
2022-23 Season	0
LED TEAM IN REBOUNDING	
2022-23 Season	0
LED TEAM IN ASSISTS	
	_
2022-23 Season	0
20+ POINTS	
	0
2022-23 Season	U
10+ POINTS	
2022-23 Season	0
2022-23 3683011	U
10+ REBOUNDS	
2022-23 Season	Ο
2022-23 3ca3011	0
DOUBLE-DOUBLES	

0

# **#14 MALEVY LEONS**

Forward | 6-9 | 210 | Sr. | IJmuiden, Netherlands | Mineral Area College | Major: Apparel Production &

#### **CAREER STATISTICS** Season GP-GS Min/Avg | FG FGA FG% | 3FG 3FGA 3P% | FTM FTA FT% | O D REB AVG | PF FO AST TO BLK STL | PTS AVG 2021-22 30-28 879/29.3 103 205 50.2 37 95 38.9 60 72 83.3 46 130 176 5.9 66 0 40 34 33 21 303 10.1 20 47 67 9 2022-23 40 83 48.2 14 36 38.9 26 33 81.9 6.7 14 0 15 18 17 120 12.0 143 288 49.6 51 131 38.9 TOTAL 40-38 86 105 77.0 66 177 243 6.0 80 0 49 49 51 38 423 10.5

#### **CAREER HONORS**


2021 Sun Bowl All-Tournament Team

#### **2022-23 NOTES**

- Led Bradley in field goal percentage (50.2) and 3-point percentage (38.9) no Brave in school history has shot at least 50 percent from the field and 40 percent from beyond the arc.
- Also led BU with 1.10 blocks per game ranking second in the Valley.
- Third on the team in scoring (10.1), second in rebounds (5.9) and fourth in assists (40).
- Ranks second in the MVC and 75th nationally in offensive efficiency.
- Scored a career-best 21 points in wins over Maine (Nov. 27 2021) and Illinois State (Jan. 19 2022).
- Also went a perfect 12-for-12 from the free-throw line against the Redbirds the most makes without a miss by a Brave since Andrew Warren went 13-for-13 in 2011.
- Named to the Sun Bowl All-Tournament Team after averaging 13.0 points and 6.0 rebounds in wins against Sam Houston (Dec. 21) and UTEP (Dec. 22).
- Registered a pair of double-doubles against Indiana State 11 points and 12 rebounds on the road (Jan. 2 2022) and 15 points and 10 boards in a home win (Jan. 30 2022).
- Collected every major award at his junior college Mineral Area College including NJCAA Male Student-Athlete of the Year, NJCAA Division I Men's Basketball Player of the Year and NABC Two-Year College Player of the Year.

2022-23 GAME	:-B	Y-GA	ME	STA1	rs												
Opponent	GS	Min	FG	FGA	3FG	3FGA	FT	FTA	OFF	DEF	REB	PF	AST	то	BLK	STL	PTS
Wisconsin-Parkside	*	26*	2	6	0	1	3	4	3	3	6	0	0	1	1	1	7
at Utah State		29*	1	6	1	4	3	4	0	6	6	2	1	2	1	3	6
Eastern Michigan		30*	6	9	2	4	2	4	0	6	6	0	2	1	2	1	16
SEMO		37*	5	8	3	5	2	2	3	6	9	2	1	5	4	0	15
Auburn (Cancun		31*	3	6	1	2	4	4	1	2	3	0	0	0	1	1	11
Liberty/Northwestern		39*	6	14	1	3	4	4	2	8	10	1	0	0	0	2	17
Merrimack		33*	11	12	5	5	5	5	4	6	10	2	3	1	3	3	32
Northern Iowa		32*	2	6	1	4	1	2	1	3	4	3	2	1	2	1	6
at Missouri State		36*	3	11	0	5	2	2	4	6	10	2	0	1	3	3	8
SIU-Edwardsville		23*	1	5	0	3	0	2	2	1	3	2	0	3	1	2	2
Arkansas (N Little Rock)		0	0	0	0	0	0	0	0	0	0	0	0	0	0	0	0
Stonehill		0	0	0	0	0	0	0	0	0	0	0	0	0	0	0	0
Akron		0	0	0	0	0	0	0	0	0	0	0	0	0	0	0	0
at Belmont		0	0	0	0	0	0	0	0	0	0	0	0	0	0	0	0
UIC		0	0	0	0	0	0	0	0	0	0	0	0	0	0	0	0
at Murray State		0	0	0	0	0	0	0	0	0	0	0	0	0	0	0	0
Valparaiso		0	0	0	0	0	0	0	0	0	0	0	0	0	0	0	0
Evansville		0	0	0	0	0	0	0	0	0	0	0	0	0	0	0	0
at Drake		0	0	0	0	0	0	0	0	0	0	0	0	0	0	0	0
at Indiana State		0	0	0	0	0	0	0	0	0	0	0	0	0	0	0	0
Belmont		0	0	0	0	0	0	0	0	0	0	0	0	0	0	0	0
Illinois State		0	0	0	0	0	0	0	0	0	0	0	0	0	0	0	0
at UIC		0	0	0	0	0	0	0	0	0	0	0	0	0	0	0	0
Southern Illinois		0	0	0	0	0	0	0	0	0	0	0	0	0	0	0	0
at Northern Iowa		0	0	0	0	0	0	0	0	0	0	0	0	0	0	0	0
at Illinois State		0	0	0	0	0	0	0	0	0	0	0	0	0	0	0	0
OMissouri State		0	0	0	0	0	0	0	0	0	0	0	0	0	0	0	0
at Southern Illinois		0	0	0	0	0	0	0	0	0	0	0	0	0	0	0	0
at Valparaiso		0	0	0	0	0	0	0	0	0	0	0	0	0	0	0	0
Drake	*	0	0	0	0	0	0	0	0	0	0	0	0	0	0	0	0

2021-22 BRADLEY BASKETBALL 21



BIRTHDATE / BIRTHPLACE 12/17/01, in Shreveport, La

#### **GET TO KNOW DUKE**

Duke's cousin in NFL CB Morris Claiborne and Duke is also 50% blind in his left eye. Duke was offered the chance to play Juco Baseball.

#### **SEASON/CAREER BESTS**

#### **POINTS**

- S: 18, vs UNI 11/20/22
- C: 20, vs. Jacksonville St, 1/16/21

#### **REBOUNDS**

- S: 6 vs SEMO
- C: 9, vs. Jacksonville St, 1/16/22

#### ASSISTS

- S: 5 vs Merrimack
- C: 9, vs Carver, 1/9/22

#### **BLOCKED SHOTS**

- S: 1, vs Utah State
- C: 1, vs UT-Arlington, 1/1/22

#### <u>STEALS</u>

- S: 3, vs Merrimack
- C: 5, vs. Carver, 11/9/21

#### MINUTES

- S: 35, vs UNI 11/20/22
- C: 52, vs. Jacksonville St, 1/16/22

#### **FIELD GOALS MADE**

- S: 7 vs UNI 11/30/22
- C: 6, vs. Jacksonville St. 11/16/21

#### **3-POINT FIELD GOALS MADE**

- S: 4 vs UNI 11/30/22
- C: 4, vs. AR-Little Rock, 3/5/22

### FREE THROWS MADE

- S: 2 vs Auburn 11/22/22
- C: 6, vs. UT-Martin, 11/20/21

#### **MISCELLANEOUS**

LED TEAM IN	SCORING	
Season:	0   Career:	0
LED TEAM IN	REBOUNDING	
Season:	0   Career:	0
LED TEAM IN	I ASSISTS	
Season:	0   Career:	0
20+ POINTS		
Season:	0   Career:	0
10+ POINTS		
Season:	0   Career:	0
10+ REBOUN	<u>DS</u>	

0 | Career:

0 | Career:

0

### **#21 DUKE DEEN**

Guard | 5-8 | 160 | Jr. | Shreveport, La. | Troy University | Major: Psychology

#### **CAREER STATISTICS** Season GP-GS Min/Avg | FG FGA FG% | 3FG 3FGA 3P% | FTM FTA FT% | O D REB AVG | PF FO AST TO BLK STL | PTS AVG 2021-22 30-27 710/23.7 82 226 36.3 56 165 33.9 51 62 82.3 12 60 72 2.4 58 0 95 57 1 30 271 9.0 2022-23 10-10 35 93 37.6 17 55 30.9 9 14 64.3 2 25 27 2.7 25 0 34 23 14 96 9.6 TOTAL 40-37 117 319 36.6 73 220 33.1 60 76 78.9 14 85 99 2.4 83 2 9.1 0 129 80 44 367

#### **2022-23 NOTES**

- 2021-22 Sun Belt Confrence Freshman of the Year
- Ranked 8th in Sun Belt in made three pointers with 1.9 per game.
- Finished with an assist-to-turnover ratio of 1.7 and 10th in the Sun Belt with 3.2 assists per game.
- Collected 100th career assist against Utah State

Opponent	GS	Min	FG	FGA	3FG	3FGA	FT	FTA	OFF	DEF	REB	PF	AST	TO	BLK	STL	PTS
Wisconsin-Parkside	*	23*	2	6	1	4	0	0	0	3	3	3	3	1	0	0	5
at Utah State		25*	5	13	3	8	2	3	0	1	1	4	3	2	1	1	15
Eastern Michigan		24*	3	7	1	5	1	2	0	1	1	4	2	1	0	0	8
SEMO		31*	4	8	2	5	2	3	1	5	6	2	5	1	0	3	12
Auburn (Cancun)		31*	6	15	3	9	0	0	1	0	1	3	4	3	0	2	11
Liberty (Cancun)		27*	2	11	0	5	2	2	0	1	1	1	3	1	0	1	6
Merrimack		27*	2	5	1	2	0	0	0	3	3	2	5	8	0	3	5
Northern Iowa		35*	7	14	4	9	0	1	0	2	2	1	3	1	0	0	18
at Missouri State		26*	2	6	2	5	0	0	0	5	5	4	2	1	0	1	6
SIU-Edwardsville		28*	2	8	0	3	2	3	0	4	4	1	4	4	1	3	6
Arkansas (N Little Rock)		0	0	0	0	0	0	0	0	0	0	0	0	0	0	0	0
Stonehill		0	0	0	0	0	0	0	0	0	0	0	0	0	0	0	0
Akron		0	0	0	0	0	0	0	0	0	0	0	0	0	0	0	0
at Belmont		0	0	0	0	0	0	0	0	0	0	0	0	0	0	0	0
UIC		0	0	0	0	0	0	0	0	0	0	0	0	0	0	0	0
at Murray State		0	0	0	0	0	0	0	0	0	0	0	0	0	0	0	0
Valparaiso		0	0	0	0	0	0	0	0	0	0	0	0	0	0	0	0
Evansville		0	0	0	0	0	0	0	0	0	0	0	0	0	0	0	0
at Drake		0	0	0	0	0	0	0	0	0	0	0	0	0	0	0	0
at Indiana State		0	0	0	0	0	0	0	0	0	0	0	0	0	0	0	0
Belmont		0	0	0	0	0	0	0	0	0	0	0	0	0	0	0	0
Illinois State		0	0	0	0	0	0	0	0	0	0	0	0	0	0	0	0
at UIC		0	0	0	0	0	0	0	0	0	0	0	0	0	0	0	0
Southern Illinois		0	0	0	0	0	0	0	0	0	0	0	0	0	0	0	0
at Northern Iowa		0	0	0	0	0	0	0	0	0	0	0	0	0	0	0	0
at Illinois State		0	0	0	0	0	0	0	0	0	0	0	0	0	0	0	0
OMissouri State		0	0	0	0	0	0	0	0	0	0	0	0	0	0	0	0
at Southern Illinois		0	0	0	0	0	0	0	0	0	0	0	0	0	0	0	0
at Valparaiso		0	0	0	0	0	0	0	0	0	0	0	0	0	0	0	0

Season: 0 | DOUBLE-DOUBLES

Season:



# **#22 JA'SHON HENRY**

Forward | 6-6 | 230 | Sr. | Saskatoon, Saskatchewan | Athol Murray College of Notre Dame | Major: Retail Merchandising

CARE	ER S	TATIS'	TIC	S																			
Season	GP-GS	Min/Avg	FG	FGA	FG%	3FG	3FGA	3P%	FTM	FTA	FT%	0	D	REB	AVG	PF	FO	AST	TO	BLK	STL	PTS	AVG
2018-19	29- 0	351/12.1	46	87	52.9	2	7	28.6	28	53	52.8	32	39	71	2.4	40	0	7	24	8	14	122	4.2
2019-20	33-14	793/24.0	112	218	51.4	10	31	32.3	78	104	75.0	75	122	197	6.0	86	3	22	47	13	17	312	9.5
2020-21	21- 4	471/22.4	80	140	57.1	8	28	28.6	60	80	75.0	35	62	97	4.6	42	0	14	29	6	8	228	10.9
2021-22	12-10	300/25.0	46	93	49.5	1	4	25.0	21	31	67.7	24	30	54	4.5	32	1	8	25	7	4	114	9.5
2022-23	4-0		20	29	68.9	0	1	0	16	27	59.2	11	13	24	6	8	0	4	5	3	7	52	19
TOTAL	97-28		232	567	40.9	21	71	29.5	203	295	68.8	177	266	442	4.5	205	4	59	129	37	50	809	8.2

#### PERSONAL

#### **BIRTHDATE / BIRTHPLACE**

March 19, 1999 in Saskatoon, Saskatchewan

#### **GET TO KNOW JA'SHON**

Can bench press 185 pounds a BU-best 21 times (NBA combine record is 27), to go with a 44" vertical jump and a 4.5 40-yard dash. His frist cousin, Braden Scheider is a Defensmen for the New York Rangers

#### **SEASON/CAREER BESTS**

#### **POINTS**

- S: 19, vs Parkside
- C: 21, vs. Valparaiso, 1/29/20

#### **REBOUNDS**

- S: 9, at Utah State
- C: 13, at Missouri State, 1/15/20

#### **ASSISTS**

- S: 2, vs Eastern Michigan
- C: 3, vs. Missouri S&T, 11/16/21

#### **BLOCKED SHOTS**

- S: 1, vs Parkside
- C: 3, vs. Norfolk State, 11/19/19

#### **STEALS**

- S: 2, vs Eastern Michigan
- C: 2, 7x (last vs. Lewis, 12/7/20)

#### **MINUTES**

- S: 25, at Utah State
- C: 37, vs. Illinois State, 1/22/20

#### FIELD GOALS MADE

- S: 7, vs Parkside
- C: 8, at Northern Iowa, 1/11/21

#### **3-POINT FIELD GOALS MADE**

- S: NA
- C: 3, at Missouri State, 1/15/20

#### **FREE THROWS MADE**

- S: 5, vs Eastern Michigan
- C: 10, vs. Evansville, 1/17/21

#### **MISCELLANEOUS**

<b>LED TEAM IN</b>	SCORING	
Season:	1   Career:	12
LED TEAM IN	REBOUNDING	
Season:	1   Career:	10
<b>LED TEAM IN</b>	ASSISTS	
Season:	0   Career:	2
20+ POINTS		
Season:	0   Career:	1
10+ POINTS		
Season:	2   Career:	41
10+ REBOUN	<u>DS</u>	
Season:	0   Career:	4
DOUBLE-DOL	JBLES .	

### **CAREER HONORS**

2021-22 All-Missouri Valley Conference Preseason Third Team

2020-21 Missouri Valley Conference All-Bench Team

2019-20 Missouri Valley Conference Most Improved Team

2019-20 Missouri Valley Conference Scholar-Athlete Honorable Mention

#### 2021-22 NOTES

- Missed 17 of the last 19 games with a head injury suffered on Dec. 18 playing only 11 minutes since.
- Named to the All-Missouri Valley Conference Preseason Third Team.
- Tallied two double-doubles in first five games this season equaling his totaling in 83 games prior to the year.
- Scored a season-best 18 points in a win against Saint Joseph's (Dec. 18).
- Tallied 10.9 points per game last season the most by a Valley player with fewer than five starts since Creighton's Terrell Taylor in 2001-02.
- Ranks 10th in school history with a career field goal percentage of 52.8 (at least 200 makes).

Opponent	GS	Min	FG	FGA	3FG	3FGA	FT	FTA	OFF	DEF	REB	PF	AST	TO	BLK	STL	PTS
Wisconsin-Parkside	*	17	7	7	0	0	5	5	2	2	4	3	1	1	1	1	19
at Utah State		25	2	7	0	0	3	6	4	5	9	2	1	2	0	2	7
Eastern Michigan		23	5	7	0	1	5	6	2	3	5	0	2	1	0	2	15
SEMO		25*	4	8	0	0	3	10	3	3	6	3	0	1	0	0	11
Auburn (Cancun)		DNP	0	0	0	0	0	0	0	0	0	0	0	0	0	0	0
Liberty		DNP	0	0	0	0	0	0	0	0	0	0	0	0	0	0	0
Merrimack		DNP	0	0	0	0	0	0	0	0	0	0	0	0	0	0	0
Northern Iowa		DNP	0	0	0	0	0	0	0	0	0	0	0	0	0	0	0
at Missouri State		DNP	0	0	0	0	0	0	0	0	0	0	0	0	0	0	0
SIU-Edwardsville		DNP	0	0	0	0	0	0	0	0	0	0	0	0	0	0	0
Arkansas (N Little Rock)		0	0	0	0	0	0	0	0	0	0	0	0	0	0	0	0
Stonehill		0	0	0	0	0	0	0	0	0	0	0	0	0	0	0	0
Akron		0	0	0	0	0	0	0	0	0	0	0	0	0	0	0	0
at Belmont		0	0	0	0	0	0	0	0	0	0	0	0	0	0	0	0
UIC		0	0	0	0	0	0	0	0	0	0	0	0	0	0	0	0
at Murray State		0	0	0	0	0	0	0	0	0	0	0	0	0	0	0	0
Valparaiso		0	0	0	0	0	0	0	0	0	0	0	0	0	0	0	0
Evansville		0	0	0	0	0	0	0	0	0	0	0	0	0	0	0	0
at Drake		0	0	0	0	0	0	0	0	0	0	0	0	0	0	0	0
at Indiana State		0	0	0	0	0	0	0	0	0	0	0	0	0	0	0	0
Belmont		0	0	0	0	0	0	0	0	0	0	0	0	0	0	0	0
Illinois State		0	0	0	0	0	0	0	0	0	0	0	0	0	0	0	0
at UIC		0	0	0	0	0	0	0	0	0	0	0	0	0	0	0	0
Southern Illinois		0	0	0	0	0	0	0	0	0	0	0	0	0	0	0	0
at Northern Iowa		0	0	0	0	0	0	0	0	0	0	0	0	0	0	0	0
at Illinois State		0	0	0	0	0	0	0	0	0	0	0	0	0	0	0	0
OMissouri State		0	0	0	0	0	0	0	0	0	0	0	0	0	0	0	0
at Southern Illinois		0	0	0	0	0	0	0	0	0	0	0	0	0	0	0	0
at Valparaiso		0	0	0	0	0	0	0	0	0	0	0	0	0	0	0	0
Drake	*	0	0	0	0	0	0	0	0	0	0	0	0	0	0	0	0

2022-23 BRADLEY BASKETBALL 23



#### **BIRTHDATE / BIRTHPLACE**

June 30, 2000 in Helsinki, Finland

#### **GET TO KNOW VILLE**

Completed his required miltary service in his native Finland in the summer of

#### **SEASON/CAREER BESTS**

#### **POINTS**

- S: 11 vs Easterm Michigan
- C: 19, vs. Jackson State, 12/17/20

#### **REBOUNDS**

- S: 9, vs Merrimack
- C: 8, 2x (last at Indiana State, 1/2/22)

- S: 2 vs Eastern Michigan
- C: 4, vs. Drake, 3/7/20

#### **BLOCKED SHOTS**

- S: 1, at Utah State
- C: 2, vs. Drake, 2/12/22

- S: 2, vs Eastern Michigan
- C: 2, 9x (last vs. Illinois St, 2/19/22)

- S: 27, vs Liberty
- C: 37, vs. Loyola, 1/24/21

#### **FIELD GOALS MADE**

- S: 4. vs Merrimack
- C: 6, vs. Illinois State, 1/22/20

#### **3-POINT FIELD GOALS MADE**

- S: 3, vs Eastern Michigan
- C: 5, vs. Sam Houston, 12/21/21

#### **FREE THROWS MADE**

- S: 2. vs Parkside
- C: 6, 2x (last vs. Illinois St, 2/19/22)

#### MISCELLANEOUS

LED TEAM	IN SCORING
•	0.1.0

LED TEAM IN	N REBOUNDING	
Season:	0   Career:	4
I ED TEAM IN	A CCICTC	

Season:	0   Career:	5
20+ POINTS Season:	0   Career:	0
10+ POINTS		
Season:	0   Career:	30

10+ REBOUNDS 0 | Career: 0 Season: **DOUBLE-DOUBLES** 0 | Career: Season:

# LLE TAHVA

Guard | 6-4 | 210 | Sr. | Helsinki, Finland | Helsinki Basketball Academy | Major: Graphic Design

CARE	ER S	TATIS'	TIC	S																		
Season	GP-GS	Min/Avg	FG	FGA	FG%	3FG 3FG	iA 3P%	FTM	FTA	FT%	0	D	REB	AVG	PF	FO	AST	то	BLK	STL	PTS	AVG
2019-20	33- 2	659/20.0	76	163	46.6	43 11	0 39.1	22	26	84.6	9	74	83	2.5	48	0	34	37	1	7	217	6.6
2020-21	27-17	757/28.0	84	199	42.2	47 13	9 33.8	18	22	81.8	17	64	81	3.0	41	0	42	36	1	17	233	8.6
2021-22	27-12	622/23.0	65	180	36.1	47 12	7 37.0	21	23	91.3	24	47	71	2.6	31	0	22	24	5	16	198	7.3
2022-23	10-3		32	73	43.8	16 46	34.8	4	4	1.000	10	31	41	4.1	14	0	15	14	2	8	84	8.4
TOTAL	97-34		257	615	41.7	153 42	2 36.2	65	75	86.6	60	216	276	2.8	134	0	113	111	9	48	732	7.5

#### **CAREER HONORS**

2019-20 Missouri Valley Conference All-Bench Team

- Led Bradley with 47 made 3-pointers last season.
- Shot 45.2 percent from 3-point range in victories but just 25.9 percent in defeats last season.
- Made 44.7 percent of his 3-point attempts over the last 12 games (21-of-47).
- Scored a season-high 15 points on a career-best five 3-pointers in the victory over Sam Houston (Dec. 21 2021).
- Missed three of Bradley's first five games of the season with a foot injury suffered in the season's first official practice.
- One of six players in school history to make at least 40 triples as both a freshman and a sophomore.
- Played for the Finland national team this summer as the team faced Czech Republic, Belgium and Japan in friendlies.

Opponent	GS	Min	FG	FGA	3FG	3FGA	FT	FTA	OFF	DEF	REB	PF	AST	TO	BLK	STL	PTS
Wisconsin-Parkside	*	22	3	4	3	4	2	2	0	1	1	2	2	1	0	1	11
at Utah State		14	2	5	2	3	0	0	1	2	3	3	0	1	1	1	6
Eastern Michigan		23	4	6	3	5	0	0	1	4	5	0	2	1	0	2	11
SEMO		0	0	0	0	0	0	0	0	0	0	0	0	0	0	0	0
Auburn (Cancun)		29*	3	10	1	8	0	0	2	3	5	2	1	1	0	0	7
Liberty		27*	0	3	0	1	0	0	0	2	2	0	1	0	0	0	0
Merrimack		25	4	11	1	5	0	0	4	5	9	2	2	4	0	0	9
Northern Iowa		26	3	4	2	3	0	0	1	3	4	2	4	1	0	3	8
at Missouri State		33	4	8	1	4	0	0	0	3	3	0	2	2	1	0	9
SIU-Edwardsville		28	2	6	2	4	2	2	0	5	5	1	0	0	0	0	8
Arkansas (N Little Rock)		0	0	0	0	0	0	0	0	0	0	0	0	0	0	0	0
Stonehill		0	0	0	0	0	0	0	0	0	0	0	0	0	0	0	0
Akron		0	0	0	0	0	0	0	0	0	0	0	0	0	0	0	0
at Belmont		0	0	0	0	0	0	0	0	0	0	0	0	0	0	0	0
UIC		0	0	0	0	0	0	0	0	0	0	0	0	0	0	0	0
at Murray State		0	0	0	0	0	0	0	0	0	0	0	0	0	0	0	0
Valparaiso		0	0	0	0	0	0	0	0	0	0	0	0	0	0	0	0
Evansville		0	0	0	0	0	0	0	0	0	0	0	0	0	0	0	0
at Drake		0	0	0	0	0	0	0	0	0	0	0	0	0	0	0	0
at Indiana State		0	0	0	0	0	0	0	0	0	0	0	0	0	0	0	0
Belmont		0	0	0	0	0	0	0	0	0	0	0	0	0	0	0	0
Illinois State		0	0	0	0	0	0	0	0	0	0	0	0	0	0	0	0
at UIC		0	0	0	0	0	0	0	0	0	0	0	0	0	0	0	0
Southern Illinois		0	0	0	0	0	0	0	0	0	0	0	0	0	0	0	0
at Northern Iowa		0	0	0	0	0	0	0	0	0	0	0	0	0	0	0	0
at Illinois State		0	0	0	0	0	0	0	0	0	0	0	0	0	0	0	0
OMissouri State		0	0	0	0	0	0	0	0	0	0	0	0	0	0	0	0
at Southern Illinois		0	0	0	0	0	0	0	0	0	0	0	0	0	0	0	0
at Valparaiso		0	0	0	0	0	0	0	0	0	0	0	0	0	0	0	0
Drake	*	0	0	0	0	0	0	0	0	0	0	0	0	0	0	0	0



Forward | 6-9 | 230 | Jr. | Denison, Iowa | Des Moines Area Community College | Major: Psychology

CARE	ER S	TATIS'	TIC	S																			
Season	GP-GS	Min/Avg	FG	FGA	FG%	3FG	3FGA	3P%	FTM	FTA	FT%	0	D	REB	AVG	PF	FO	AST	то	BLK	STL	PTS	AVG
2020-21	22-3	288/13.1	46	81	56.8	1	2	50.0	35	59	59.3	17	53	70	3.2	42	0	4	35	22	4	128	5.8
2021-22	36-36	803/22.3	169	272	62.1	2	7	28.6	102	139	73.4	59	187	246	6.8	82	5	21	59	71	19	442	12.2
2022-23	5-0		5	9	55.0	0	0	0	5	8	62.5	3	7	10	2.0	4	3	4	1	0	1	15	3.6
TOTAL	63-39		220	362	60.7	3	9	33.3	142	206	69.3	169	258	425	7.0	203	4	51	126	34	43	581	9.6

#### **PERSONAL**

#### BIRTHDATE / BIRTHPLACE

1/30/02, Omaha, NE

#### **GET TO KNOW GOANAR**

Goanar hopes to becomes a pro basketball player, his plan B is to be a zoologist. His brother is Omaha who is a 5-star player for Iowa State University

#### **SEASON/CAREER BESTS**

#### **POINTS**

S: 4 vs Utah State

C: 4 vs Utah State

#### **REBOUNDS**

S: 3, vs Utah State

C: 3, vs Utah State

#### **ASSISTS**

S: 3, vs Utah State

C: 3, vs Utah State

#### **BLOCKED SHOTS**

S: NA

C: NA

#### **STEALS**

S: NA C: NA

#### **MINUTES**

S: NA

C: 22, vs Utah State

#### **FIELD GOALS MADE**

S: 2, vs Parkside

C: 2, vs Parkside

#### **3-POINT FIELD GOALS MADE**

S: NA

C: NA

#### **FREE THROWS MADE**

S: 2, at Utah State

C: 2, at Utah State

#### **MISCELLANEOUS**

LED TEAM IN	<u>SCORING</u>	
Season:	0   Career:	0
LED TEAM IN	REBOUNDING	
Season:	0   Career:	0
LED TEAM IN	ASSISTS	
Season:	0   Career:	0
20+ POINTS		
Season:	0   Career:	0
10+ POINTS		
Season:	0   Career:	0
10+ REBOUND	<u>os</u>	
Season:	0   Career:	0
DOUBLE-DOU	BLES	
Season:	0   Career:	0

#### **CAREER HONORS**

2021-22 national champion with DMACC, earned NJCAA All-Region XI First Team honors averaging 12.3 ppg, 6.8 rpg, and 1.4 bpg.

### **2022-23 NOTES**

- Has eight other sibling named Nyaliam, Chuol, Nhial, Kuong, Omaha, Victoria and Rachel.
- While at DMACC, Goanar appeared in two-straight NJACC Final Fours, went 49-13 in his time at DMACC.

Opponent	GS	Min	FG	FGA	3FG	3FGA	FT	FTA	OFF	DEF	REB	PF	AST	TO	BLK	STL	PTS
Wisconsin-Parkside	*	13	2	4	0	0	0	0	1	0	1	0	0	0	0	0	4
at Utah State		22	1	1	0	0	2	2	1	2	3	3	3	0	0	0	4
Eastern Michigan		16	1	3	0	0	1	2	1	1	2	0	0	1	0	0	3
SEMO		DNP	0	0	0	0	0	0	0	0	0	0	0	0	0	0	0
Auburn (Cancun)		10	1	1	0	0	2	4	0	2	2	1	1	0	0	0	4
Liberty		DNP	0	0	0	0	0	0	0	0	0	0	0	0	0	0	0
Merrimack		3	0	0	0	0	0	0	0	2	2	0	0	0	0	1	0
Northern Iowa		DNP	0	0	0	0	0	0	0	0	0	0	0	0	0	0	0
at Missouri State		DNP	0	0	0	0	0	0	0	0	0	0	0	0	0	0	0
SIU-Edwardsville		DNP	0	0	0	0	0	0	0	0	0	0	0	0	0	0	0
Arkansas (N Little Rock)		0	0	0	0	0	0	0	0	0	0	0	0	0	0	0	0
Stonehill		0	0	0	0	0	0	0	0	0	0	0	0	0	0	0	0
Akron		0	0	0	0	0	0	0	0	0	0	0	0	0	0	0	0
at Belmont		0	0	0	0	0	0	0	0	0	0	0	0	0	0	0	0
UIC		0	0	0	0	0	0	0	0	0	0	0	0	0	0	0	0
at Murray State		0	0	0	0	0	0	0	0	0	0	0	0	0	0	0	0
Valparaiso		0	0	0	0	0	0	0	0	0	0	0	0	0	0	0	0
Evansville		0	0	0	0	0	0	0	0	0	0	0	0	0	0	0	0
at Drake		0	0	0	0	0	0	0	0	0	0	0	0	0	0	0	0
at Indiana State		0	0	0	0	0	0	0	0	0	0	0	0	0	0	0	0
Belmont		0	0	0	0	0	0	0	0	0	0	0	0	0	0	0	0
Illinois State		0	0	0	0	0	0	0	0	0	0	0	0	0	0	0	0
at UIC		0	0	0	0	0	0	0	0	0	0	0	0	0	0	0	0
Southern Illinois		0	0	0	0	0	0	0	0	0	0	0	0	0	0	0	0
at Northern Iowa		0	0	0	0	0	0	0	0	0	0	0	0	0	0	0	0
at Illinois State		0	0	0	0	0	0	0	0	0	0	0	0	0	0	0	0
OMissouri State		0	0	0	0	0	0	0	0	0	0	0	0	0	0	0	0
at Southern Illinois		0	0	0	0	0	0	0	0	0	0	0	0	0	0	0	0
at Valparaiso		0	0	0	0	0	0	0	0	0	0	0	0	0	0	0	0
Drake	*	0	0	0	0	0	0	0	0	0	0	0	0	0	0	0	0

**2022-23 BRADLEY BASKETBALL** 



# **#34 CONNOR LINKE**

Forward | 6-9 | 230 | Jr. | St. Charles, Ill. | St. Charles North High School | Major: Mechanical Engineering

CARE	ER S	TATIS'	TIC	S																			
Season	GP-GS	Min/Avg	FG	FGA	FG%	3FG	3FGA	3P%	FTM	FTA	FT%	0	D	REB	AVG	PF	FO	AST	то	BLK	STL	PTS	AVG
2020-21	14-0	104/7.4	6	12	50.0	0	0	0.0	4	5	80.0	10	14	24	1.7	10	0	5	4	2	3	16	1.1
2021-22	11-0	29/7.6	2	4	50.0	0	0	0.0	3	4	75.0	4	5	9	0.8	4	0	1	2	0	0	7	0.6
2022-23	9-0		1	5	0.0	0	0	0.0	1	2	50.0	3	8	11	1.2	16	1	6	8	0	1	3	0.3
TOTAL	34-0		9	21	42.8	0	0	0.0	8	11	72.7	17	26	43	1.5	30	1	12	14	2	3	26	0.7

#### **2022-23 NOTES**

#### PERSONAL

BIRTHDATE / BIRTHPLACE
July 5, 2002 in St. Charles, Ill.

#### **GET TO KNOW CONNOR**

Mom played volleyball at current Missouri Valley rival Valparaiso

#### **SEASON/CAREER BESTS**

#### **POINTS**

S: NA

C: 5, vs. Illinois State, 2/18/21

#### **REBOUNDS**

S: NA

C: 5, 2x (last vs. Drake, 2/27/21)

#### **ASSISTS**

S: NA

C: 1, 6x (last at Loyola, 1/8/22)

#### **BLOCKED SHOTS**

S: NA

C: 1, 2x (last vs. Drake, 2/27/21)

#### **STEALS**

S: NA

C: 2, at Missouri State, 2/13/21

#### **MINUTES**

S: NA

C: 18, vs. Drake, 2/27/21

#### FIELD GOALS MADE

S: NA

C: 2, vs. Illinois State, 2/18/21

#### 3-POINT FIELD GOALS MADE

S: NAC: n/a

#### **FREE THROWS MADE**

S: NA


C: 2, 2x (last vs. Evansville, 1/12/22)

#### **MISCELLANEOUS**

LED TEAM IN	SCORING	
Season:	0   Career:	0
LED TEAM IN	REBOUNDING	
Season:	0   Career:	0
LED TEAM IN	ASSISTS	
Season:	0   Career:	0
20+ POINTS		
Season:	0   Career:	0
10+ POINTS		
Season:	0   Career:	0
10+ REBOUN	DS	
Season:	0   Career:	0
DOUBLE-DO	UBLES	
Season:	0   Career:	0

Opponent	GS	Min	FG	FGA	3FG	3FGA	FT	FTA	OFF	DEF	REB	PF	AST	TO	BLK	STL	PTS
Wisconsin-Parkside	*	6	0	1	0	0	0	0	1	2	3	0	1	1	0	0	0
at Utah State		1	0	0	0	0	0	0	0	0	0	0	0	0	0	0	0
Eastern Michigan		3	0	0	0	0	0	0	0	0	0	2	0	0	0	0	0
SEMO		12	1	3	0	0	0	0	0	2	2	4	1	0	0	0	2
Auburn (Cancun)		16	0	0	0	0	0	0	0	3	3	5	1	2	0	0	0
Liberty (Cancun)		9	0	1	0	0	1	2	1	0	1	4	0	2	0	0	1
Merrimack		9	0	0	0	0	0	0	0	1	1	1	3	1	0	0	0
Northern Iowa		4	0	0	0	0	0	0	0	1	1	0	0	1	0	0	0
at Missouri State		3	0	0	0	0	0	0	0	0	0	0	0	1	0	1	0
SIU-Edwardsville		DNP	0	0	0	0	0	0	0	0	0	0	0	0	0	0	0
Arkansas (N Little Rock)		0	0	0	0	0	0	0	0	0	0	0	0	0	0	0	0
Stonehill		0	0	0	0	0	0	0	0	0	0	0	0	0	0	0	0
Akron		0	0	0	0	0	0	0	0	0	0	0	0	0	0	0	0
at Belmont		0	0	0	0	0	0	0	0	0	0	0	0	0	0	0	0
UIC		0	0	0	0	0	0	0	0	0	0	0	0	0	0	0	0
at Murray State		0	0	0	0	0	0	0	0	0	0	0	0	0	0	0	0
Valparaiso		0	0	0	0	0	0	0	0	0	0	0	0	0	0	0	0
Evansville		0	0	0	0	0	0	0	0	0	0	0	0	0	0	0	0
at Drake		0	0	0	0	0	0	0	0	0	0	0	0	0	0	0	0
at Indiana State		0	0	0	0	0	0	0	0	0	0	0	0	0	0	0	0
Belmont		0	0	0	0	0	0	0	0	0	0	0	0	0	0	0	0
Illinois State		0	0	0	0	0	0	0	0	0	0	0	0	0	0	0	0
at UIC		0	0	0	0	0	0	0	0	0	0	0	0	0	0	0	0
Southern Illinois		0	0	0	0	0	0	0	0	0	0	0	0	0	0	0	0
at Northern Iowa		0	0	0	0	0	0	0	0	0	0	0	0	0	0	0	0
at Illinois State		0	0	0	0	0	0	0	0	0	0	0	0	0	0	0	0
OMissouri State		0	0	0	0	0	0	0	0	0	0	0	0	0	0	0	0
at Southern Illinois		0	0	0	0	0	0	0	0	0	0	0	0	0	0	0	0
at Valparaiso		0	0	0	0	0	0	0	0	0	0	0	0	0	0	0	0
Drake	*	0	0	0	0	0	0	0	0	0	0	0	0	0	0	0	0

26



BIRTHDATE / BIRTHPLACE

Aug. 5, 2002 in Milwaukee, Wis.

**GET TO KNOW DARIUS** 

Can juggle

#### **SEASON/CAREER BESTS**

#### **POINTS**

- S: 16 vs Parkside
- C: 12, vs. Oakland, 11/27/20

#### **REBOUNDS**

- S: 8 vs Parkside
- C: 8, 2x (last vs. Judson, 12/1/20)

#### ASSISTS

- S: 3 vs SEMO
- C: 3, 2x (last vs. S. Illinois, 2/6/21)

#### **BLOCKED SHOTS**

- S: 7 vs SEMO
- C: 4, at South Dakota State, 11/9/21

#### **STEALS**

- S: 3 vs Parkside
- C: 2, 2x (last vs. N. lowa, 12/1/21)

#### **MINUTES**

- S: 31 vs Liberty
- C: 27, at Missouri State, 2/13/21

#### **FIELD GOALS MADE**

- S: 6 vs Parkside
- C: 6, vs. Oakland, 11/27/20

#### **3-POINT FIELD GOALS MADE**

- S: NA
- C: NA

#### FREE THROWS MADE

- S: 4 vs Parkside
- C: 2, 3x (last vs. Loyola, 2/9/22)

#### **MISCELLANEOUS**

LED TEAM IN	<u>SCORING</u>	
Season:	0   Career:	0
LED TEAM IN	REBOUNDING	
Season:	0   Career:	1
LED TEAM IN	ASSISTS	
Season:	0   Career:	0
20+ POINTS		
Season:	0   Career:	0
10+ POINTS		
Season:	0   Career:	2
10+ REBOUND	<u>os</u>	
Season:	0   Career:	0
DOUBLE-DOU	IBLES .	
Season:	0   Career:	0

# **#35 DARIUS HANNAH**

Forward | 6-9 | 200 | Jr. | Milwaukee, Wis. | Milwaukee Academy of Science | Major: Undeclared

CARE	ER S	TATIS'	TIC	S																			
Season	GP-GS	Min/Avg	FG	FGA	FG%	3FG	3FGA	3P%	FTM	FTA	FT%	0	D	REB	AVG	PF	FO	AST	то	BLK	STL	PTS	AVG
2020-21	26-5	309/11.9	46	77	59.7	0	3	0.0	8	29	27.6	30	60	90	3.5	30	0	11	19	19	6	100	3.8
2021-22	19-0	92/4.8	8	22	36.4	0	0	0.0	6	19	31.6	7	16	23	1.2	14	0	6	13	10	4	22	1.2
2022-23	10-10		34	59	57.6	0	0	0.0	8	16	50.0	12	24	36	3.6	26	1	6	12	15	11	76	7.6
TOTAL	55-15		88	158	55.6	0	3	0.0	22	64	34.3	49	100	149	2.7	70	1	23	44	44	21	198	3.6

#### **2022-23 NOTES**

- Collected a career-best four blocks (in just nine minutes) in the 2021-22season opener at South Dakota State (Nov. 9 2021).
- Started all three games so far this season with the injury to Reink Mast.
- Recorded 7 blocks vs SEMO, places ass second highest from single blocks by a Brave in Bradley history

2022-23 GAME	GS	Min	FG	FGA	3FG	3FGA	FT	FTA	OFF	DEF	REB	PF	AST	то	BLK	STL	PTS
Wisconsin-Parkside	*	22*	6	11	0	0	4	8	1	7	8	0	0	1	1	3	16
at Utah State		17*	2	3	0	0	2	2	0	2	2	5	0	1	0	1	6
Eastern Michigan		20	4	7	0	0	1	2	1	2	3	0	1	0	1	2	9
SEMO		28*	3	5	0	0	0	0	2	2	4	2	3	0	7	0	6
Auburn (Cancun)		24*	2	5	0	0	0	0	1	2	3	4	0	2	0	1	4
Liberty (Cancun)		31*	4	7	0	0	0	0	2	3	5	5	1	1	3	1	8
Merrimack		23*	3	5	0	0	1	4	1	3	4	4	1	1	3	0	7
Northern Iowa		17*	2	4	0	0	0	0	1	1	2	1	0	3	0	0	4
at Missouri State		15*	2	4	0	0	0	0	1	1	2	4	0	3	0	1	4
SIU-Edwardsville		23*		8	0	0	0	0	2	2	4	1	0	0	1	2	12
Arkansas (N Little Rock)		0	0	0	0	0	0	0	0	0	0	0	0	0	0	0	0
Stonehill		0	0	0	0	0	0	0	0	0	0	0	0	0	0	0	0
Akron		0	0	0	0	0	0	0	0	0	0	0	0	0	0	0	0
at Belmont		0	0	0	0	0	0	0	0	0	0	0	0	0	0	0	0
UIC		0	0	0	0	0	0	0	0	0	0	0	0	0	0	0	0
at Murray State		0	0	0	0	0	0	0	0	0	0	0	0	0	0	0	0
Valparaiso		0	0	0	0	0	0	0	0	0	0	0	0	0	0	0	0
Evansville		0	0	0	0	0	0	0	0	0	0	0	0	0	0	0	0
at Drake		0	0	0	0	0	0	0	0	0	0	0	0	0	0	0	0
at Indiana State		0	0	0	0	0	0	0	0	0	0	0	0	0	0	0	0
Belmont		0	0	0	0	0	0	0	0	0	0	0	0	0	0	0	0
Illinois State		0	0	0	0	0	0	0	0	0	0	0	0	0	0	0	0
at UIC		0	0	0	0	0	0	0	0	0	0	0	0	0	0	0	0
Southern Illinois		0	0	0	0	0	0	0	0	0	0	0	0	0	0	0	0
at Northern Iowa		0	0	0	0	0	0	0	0	0	0	0	0	0	0	0	0
at Illinois State		0	0	0	0	0	0	0	0	0	0	0	0	0	0	0	0
OMissouri State		0	0	0	0	0	0	0	0	0	0	0	0	0	0	0	0
at Southern Illinois		0	0	0	0	0	0	0	0	0	0	0	0	0	0	0	0
at Valparaiso		0	0	0	0	0	0	0	0	0	0	0	0	0	0	0	0
Drake	*	0	0	0	0	0	0	0	0	0	0	0	0	0	0	0	0

2022-23 BRADLEY BASKETBALL



#### BIRTHDATE / BIRTHPLACE

July 19, 2001 in Groningen, Netherlands

#### **GET TO KNOW RIENK**

Can solve a Rubik's cube in less than one minute

#### **SEASON/CAREER BESTS**

#### **POINTS**

- S: 13 vs UNI
- C: 24, vs. Southern Illinois, 3/4/21

#### **REBOUNDS**

- S: 11 vs UNI
- C: 15, at South Dakota State, 11/9/21

#### **ASSISTS**

- S: 3 vs UNI
- C: 4, 2x (last vs. Loyola, 2/9/22)

#### **BLOCKED SHOTS**

- S: NA
- C: 3, 2x (last at Loyola, 1/8/22)

#### **STEALS**

- S: 2 vs UNI
- C: 3, 2x (last at S. Illinois, 2/15/22)

#### **MINUTES**

- S: 28 vs UNI
- C: 38, 2x (last at Loyola, 1/8/22)

#### FIELD GOALS MADE

- S: 6 vs UNI
- C: 10, vs. Southern Illinois, 3/4/21

#### **3-POINT FIELD GOALS MADE**

- S: NA
- C: 4, 2x (last vs. S. Illinois, 3/4/21)

#### FREE THROWS MADE

- S: 4 vs Merrimack
- C: 7, vs. Howard, 11/13/21

#### MISCELLANEOUS

MIIOCEF	THWEUU2	
LED TEAM IN	SCORING	
Season:	0   Career:	10
LED TEAM IN	REBOUNDING	
Season:	0   Career:	31
LED TEAM IN	I ASSISTS	
Season:	0   Career:	5
20+ POINTS		
Season:	0   Career:	6
10+ POINTS		
Season:	0   Career:	29
10+ REBOUN	DS	
Season:	0   Career:	14
DOUBLE-DO	UBLES .	
Season:	0   Career:	10

# **#51 RIENK MAST**

Forward | 6-9 | 240 | So. | Groningen, Netherlands | Donar Groningen | Major: Physics

CARE	CAREER STATISTICS																						
Season	GP-GS	Min/Avg	FG	FGA	FG%	3FG	3FGA	3P%	FTM	FTA	FT%	0	D	REB	AVG	PF	FO	AST	то	BLK	STL	PTS	AVG
2020-21	28-19	656/23.4	93	191	48.7	33	92	35.9	21	29	72.4	45	118	163	5.8	43	0	37	33	13	8	240	8.6
2021-22	30-30	825/27.5	135	279	48.4	26	90	28.9	53	78	67.9	77	171	248	8.3	53	0	43	47	28	17	349	11.6
2022-23	4-4		21	34	61.8	3	7	42.9	7	8	87.5	10	21	31	7.8	11	0	7	11	2	3	52	13.0
TOTAL	62-53		249	504	49.4	62	189	32.8	81	115	70.4	132	310	442	7.1	107	0	87	91	43	28	641	10.3

#### **CAREER HONORS**

2021-22 All-Missouri Valley Conference Third Team

2021-22 Missouri Valley Conference Most Improved Team

2020-21 Missouri Valley Conference All-Freshman Team

Missouri Valley Conference Player of the Week (Jan. 31, 2022)

Missouri Valley Conference Newcomer of the Week (Jan. 12, 2021)

2022-23 All-Missouri Valley Confrence First Team Preseason

- One of two underclassmen to earn All-Valley honors last season.
- Ranked first in the Valley and 51st nationally with 8.3 rebounds per game last season
- Averaged 14.4 points in 17 games since Jan. 1 shooting 53.3 percent from the field and 35.3 percent from 3-point range.
- Scored a season-best 23 points against Evansville last season (Jan. 12).
- First Brave to collect a double-double in the season's first three games of the season since Joe Allen in 1966-67.
- The only Brave to appear in all 28 games last season.
- Practiced with the Netherlands national team this summer and is on the watch list for the nation's 2023 FIBA World Cup
  qualifiers.
- Missed the 2019-20 season with a knee injury suffered during the summer of 2019.
- Will miss the start of the 2022-23 season with knee injury, is expected to return this season.

Opponent	GS	Min	FG	FGA	3FG	3FGA	FT	FTA	OFF	DEF	REB	PF	AST	TO	BLK	STL	PTS
Wisconsin-Parkside	*	DNP	0	0	0	0	0	0	0	0	0	0	0	0	0	0	0
at Utah State		DNP	0	0	0	0	0	0	0	0	0	0	0	0	0	0	0
Eastern Michigan		DNP	0	0	0	0	0	0	0	0	0	0	0	0	0	0	0
SEMO		DNP	0	0	0	0	0	0	0	0	0	0	0	0	0	0	0
Auburn (Cancun)		DNP	0	0	0	0	0	0	0	0	0	0	0	0	0	0	0
Liberty (Cancun)		DNP	0	0	0	0	0	0	0	0	0	0	0	0	0	0	0
Merrimack		17*	4	6	0	0	4	4	3	3	6	2	1	2	0	0	12
Northern Iowa		28*	6	8	0	2	1	2	4	7	11	3	3	5	0	2	13
at Missouri State		25*	6	11	1	2	2	2	1	5	6	3	2	2	2	0	15
SIU-Edwardsville		31*	5	9	2	3	0	0	2	6	8	3	1	2	0	1	12
Arkansas (N Little Rock)		0	0	0	0	0	0	0	0	0	0	0	0	0	0	0	0
Stonehill		0	0	0	0	0	0	0	0	0	0	0	0	0	0	0	0
Akron		0	0	0	0	0	0	0	0	0	0	0	0	0	0	0	0
at Belmont		0	0	0	0	0	0	0	0	0	0	0	0	0	0	0	0
UIC		0	0	0	0	0	0	0	0	0	0	0	0	0	0	0	0
at Murray State		0	0	0	0	0	0	0	0	0	0	0	0	0	0	0	0
Valparaiso		0	0	0	0	0	0	0	0	0	0	0	0	0	0	0	0
Evansville		0	0	0	0	0	0	0	0	0	0	0	0	0	0	0	0
at Drake		0	0	0	0	0	0	0	0	0	0	0	0	0	0	0	0
at Indiana State		0	0	0	0	0	0	0	0	0	0	0	0	0	0	0	0
Belmont		0	0	0	0	0	0	0	0	0	0	0	0	0	0	0	0
Illinois State		0	0	0	0	0	0	0	0	0	0	0	0	0	0	0	0
at UIC		0	0	0	0	0	0	0	0	0	0	0	0	0	0	0	0
Southern Illinois		0	0	0	0	0	0	0	0	0	0	0	0	0	0	0	0
at Northern Iowa		0	0	0	0	0	0	0	0	0	0	0	0	0	0	0	0
at Illinois State		0	0	0	0	0	0	0	0	0	0	0	0	0	0	0	0
OMissouri State		0	0	0	0	0	0	0	0	0	0	0	0	0	0	0	0
at Southern Illinois		0	0	0	0	0	0	0	0	0	0	0	0	0	0	0	0
at Valparaiso		0	0	0	0	0	0	0	0	0	0	0	0	0	0	0	0
Drake	*	0	0	0	0	0	0	0	0	0	0	0	0	0	0	0	0



# **#12 CADE HARDTKE**

Guard | 6-2 | 185 | So | Lombard, III. | Glenbard South High School | Major: Construction

#### **CAREER STATISTICS**

Season	GP-GS	Min/Avg	FG	FGA	FG%	3FG	3FGA	3P%	FTM	FTA	FT%	0	D	REB	AVG	PF	FO	AST	то	BLK	STL	PTS	AVG
2021-22	2-0	0/0.0	0	0	0.0	0	0	0.0	0	0	0.0	0	0	1	0.5	0	0	0	0	0	0	0	0.0

#### 2022-23 NOTES

Sophomore walk-on.

#### **PERSONAL**

**BIRTHDATE / BIRTHPLACE** 

March 12, 2003 in Downers Grove, III.

**GET TO KNOW CADE** 

Was in concert choir all four years in high

CARE	ER E	3ES1	15
------	------	------	----

**POINTS** 

**REBOUNDS** 

1 vs Auburn

**ASSISTS** n/a

**STEALS** n/a

n/a

n/a

**BLOCKED SHOTS** 

**MINUTES** 

# **3 SAM HENNE**

Guard | 6-2 | 180 | So. | Naperville, Ill. | Benet Academy | Major: Management & Leadership

#### **CAREER STATISTICS**

Season	GP-GS	Min/Avg	FG	FGA	FG%	3FG	3FGA	3P%	FTM	FTA	FT%	0	D	REB	AVG	PF	FO	AST	то	BLK	STL	PTS	AVG
2021-22	0-0	0/0.0	0	0	0.0	0	0	0.0	0	0	0.0	0	0	0	0.0	0	0	0	0	0	0	0	0.0

#### **2022-23 NOTES**

• Sophomore walk-on.

#### **PERSONAL**

BIRTHDATE / BIRTHPLACE

Jan. 1, 2003 in Hinsdale, III.

**GET TO KNOW SAM** 

Is a big fan of disc golf and started a club for the sport in high school

VALLEY

#### **CAREER BESTS**

**POINTS** n/a

**ASSISTS** 

**STEALS** n/a

n/a

**REBOUNDS** n/a

**BLOCKED SHOTS** n/a

**MINUTES** n/a

# ULAIMAN AGIS

Forward | 6-9 | 200 | Fr. | Chicago, Ill. | Michele Clark High | Major: Management & Leadership

### **CAREER STATISTICS**

Season	GP-GS	Min/Avg	FG	FGA	FG%	3FG	3FGA	3P%	FTM	FTA	FT%	0	D	REB	AVG	PF	FO	AST	то	BLK	STL	PTS	AVG
2021-22	5-1	11/2.2	1	3	33.3	0	1	0.0	0	0	0.0	0	0	0	0.0	1	0	0	0	0	0	2	0.4
TOTAL	0-0	0/0	0	0	0	0	0	0.0	0	0	0.0	0	0	0	0.0	0	0	0	0	0	0	2	0.3

#### **2022-23 NOTES**

Freshman walk-on.

#### **PERSONAL**

**BIRTHDATE / BIRTHPLACE** April 4, 2004 in Chicago

**GET TO KNOW SULAIMAN** SULAIMAN HAS PARTICPATED VOLLEYBALL, AND TRACK/FIELD

#### **CAREER BESTS**

n/a

**POINTS** n/a **REBOUNDS**  **ASSISTS** n/a

**STEALS** n/a **MINUTES** 

**BLOCKED SHOTS** 

4, vs. Valparaiso, 2/26/22

2022-23 BRADLEY BASKETBALL

29