

# San José State University Men's Basketball

Contact: Amy Villa, Director of Athletics Communications 408-924-1216 - Office • 408-421-8604 Cell amy.villa@sjsu.edu • www.sjsuspartans.com For Immediate Release • December 1, 2022

# 2022-23 Schedule 6-2, 0-0 MW

6-2, 0-0 MW							
NOV.8	GEORGIA SOUTHERN	W, 63-48					
NOV. 12	BETHESDA	W, 90-68					
NOV. 15	ALABAMA STATE	W, 70-57					
NOV. 17	HOFSTRA	L, 85-76					
Nov. 19	at N. Colorado	W, 80-69					
Nov. 25-27	<mark>7 Baha Mar Hoops Nassau Cha</mark>	mpionship					
Nov. 25	vs. North Texas - FloHoops	L, 69-54					
Nov. 26	vs. Oakland - FloHoops	W, 80-67					
Nov. 27	vs. Ball State - FloHoops	W, 67-65					
Dec. 3	at Arkansas - SEC Network	1:00 p.m.					
DEC. 6	CSU BAKERSFIELD	7:00 p.m.					
Dec. 10	at Santa Clara	2:00 p.m.					
Dec. 17	at Pacific	4:00 p.m.					
DEC. 20	CAL POLY	7:00 p.m.					
DEC. 28	UNLV	7:00 p.m.					
Dec. 30	at Colorado State	1:00 p.m.					
Jan. 3	at Boise State	6:00 p.m.					
JAN. 7	NEVADA	7:00 p.m.					
JAN. 10	FRESNO STATE	7:00 p.m.					
Jan. 17	at New Mexico - FS1	6:00 p.m.					
Jan. 21	at Utah State	3:00 p.m.					
JAN. 24	AIR FORCE	7:00 p.m.					
Jan. 28	at San Diego State - FS1	6:00 p.m.					
FEB. 4	WYOMING	7:00 p.m.					
	CBS Sports Network						
Feb. 7	at Fresno State	7:00 p.m.					
FEB. 11	UTAH STATE	7:00 p.m.					
	CBS Sports Network						
Feb. 14	at UNLV	7:00 p.m.					
FEB. 17	NEW MEXICO	7:30 p.m.					
	CBS Sports Network						
Feb. 21	at Nevada	7:00 p.m.					
FEB. 25	BOISE STATE	4:00 p.m.					
FEB. 28	COLORADO STATE	8:00 p.m.					
	CBS Sports Network						
March 4		1:00 p.m.					
March 8-1	1 Mountain West Tournamen						
	Thomas & Mack, Las Vegas, I	Nev.					
	* – Mountain West game						
A	All times list PT & subject to change						

All times list PT & subject to change All home games at Provident Credit Union Event Center (1,000).

> Facebook - /SJSUMBB Twitter - @SanJoseStateMBB Instagram - @sanjosestatembb Tik Tok - @sjsubasketball

#### Game 9

## San José State (6-2) at #11 Arkansas (6-1)

Saturday, December 3
Bud Walton Arena/Nolan Richardson Court
Fayetteville, Ark.
3:00 p.m. CT/1:00 p.m. PT

SEC Network

DirecTV - 611; Xfinity - 432, 824

Kevin Fitzgerald (Play-by-Play), Daymeon Fishback (Analyst)

Listen - KTRB 860 AM

Justin Allegri (Play-by-Play)
Live Video -https://www.espn.com/watch/

Live Stats - <a href="https://sjsustats.com">https://sjsustats.com</a>

#### San José State

#### Head Coach: Tim Miles Record at SJSU: 14-25 (2 yrs.) Career Record: 413-359 (26 yrs.)

#### Arkansas

Head Coach: Eric Musselman Record at ARK: 79-29 (4th yr.) Career Record: 189-63 (8th yr.)

**SPARTANS TRAVEL TO #11 ARKANSAS FOR SATURDAY GAME:** After a fifthplace finish at the Baha Mar Hoops Nassau Championship, the San José State men's basketball team goes back on the road this Saturday at 11th-ranked Arkansas. This will be the first meeting between the two schools.

San José State enters Saturday's game with a 6-2 record after going 2-1 at the Baha Mar Hoops Nassau Championships over the weekend, falling to North Texas, 69-54, before defeating Oakland, 80-67, and Ball State, 67-65.

LIVE STATS: Live stats for most San José State men's basketball games, including this Saturday's game, can be found at <a href="http://www.sjsustats.com">http://www.sjsustats.com</a>

**LIVE VIDEO:** Saturday's game at Arkansas will be shown live on the SEC Network with Kevin Fitzgerald and Daymeon Fishback on the call. Spartan fans can find the game on Xfinity channel 432 or 824. DirecTV subscribers can find it on channel 611.

**LISTEN LIVE:** The Spartans will be broadcast over the air on KTRB, 860 AM and streamed on their website at <a href="https://860amtheanswer.com/">https://860amtheanswer.com/</a>

**ABOUT #11 ARKANSAS:** The Razorbacks enter Saturday's game with a 6-1 overall record after defeating Troy earlier this week, 74-61. Arkansas went 2-1 at the Maui Jim Maui Invitational, defeating Louisville (80-56), falling to Creighton (90-87), before defeating fellow Mountain West school San Diego State in overtime (78-74). Head coach Eric Musselman is in his fourth season at the school,

## Possible Spartan Starters (as of 12/1)

					- /
13	Alvaro Cardenas	G	6-1	SO	9.9 ppg, 2.9 rpg, 3.5 apg
10	Omari Moore	G	6-6	JR	13.4 ppg, 6.1 rpg, 445 apg
15	Trey Anderson	F	6-7	JR	9.6 ppg, 3.9 rpg
23	Sage Tolbert III	F	6-8	SR	10.3 ppg, 8.0 rpg
5	Ibrahima Diallo	C	7-0	JR	6.5 ppg, 3.8 rpg, 2.1 bpg

Arkansas	Comparison	San José State
77.1	Points/Game	72.5
63.0	Opp. PPG	66.0
+14.1	Scoring Margin	+6.5
.480	FG%	488
.409	Opp FG%	378
.297	3PFG%	356
.270	Opp 3PFG%	355
.699	FT%	653
.710	Opp FT%	809
36.0	Reb/Game	38.6
30.7	Opp Reb/Game	27.3
+5.3	Reb. Margin	+11.4
13.0	Assists/Game	14.8
14.3	Turnovers/Game	12.4
4.0	Blocks/Game	3.5
10.4	Steals/Game	3.0

but this is not his first time facing the Spartans. He was the head coach at Nevada for four seasons (2016-2019) and had a 6-0 record against the Spartans during that time.

#### Arkansas' Leaders

Points/Game	141, 20.1 pg	Ricky Council IV
Reb./Game	47, 6.7 pg	Trevon Brazile
3pt Made	10	Trevon Brazile
Assists	24	Anthony Black
Blocks	7	Trevon Brazile
Steals	16	Anthony Black
Field Goal %	.514 (55-107)	Ricky Council IV
3PT %	.385 (10-26)	Trevon Brazile
Free Throw %	.781 (25-32)	Anthony Black

**Series Record** - First meeting between the two schools.

**HEAD COACH TIM MILES:** San José State head coach **Tim Miles** is in second season at San José State and in his 26th season overall as a head coach. He was named the head coach on April 6, 2021, and made an immediate impact on the Spartan fans as he won his 400th career game in the opener of the 2021-22 season. The Spartans got a 78-76 win over Cal State Fullerton on November 11, 2021. Miles has a 413-359 coaching record including 14-25 at San José State.

**SPARTANS VS. THE SEC:** The Spartans are 3-8 against current SEC schools all-time. This is the first meeting between the Spartans and an SEC school since the 1996-97 season. That year, San José State upset No. 19 Alabama, 60-59, in the first round of the Cable Car Classic held at the San Jose Arena.

Alabama (1-0) - Dec. 27, 1996 (H) W-OT 60-59

Auburn (0-1) - Dec. 11, 1987 (N) L 65-70

Florida (1-0) - Dec. 30, 1974 (N) W 83-80

**Kentucky (0-1)** - Mar. 14, 1996 (N) L 72-110, NCAA Tournament **Mississippi State (1-1)** - Dec. 27, 1985 (N) L 65-75; Dec. 26, 1986 (N) W 62-57 **Missouri (0-2)** - Mar. 6, 1980 (N) L 51-61; Dec. 28, 1978 (A) L 61-85 **South Carolina (0-1)** - Dec. 17, 1977 (N) L 55-76

**Tennessee (0-2)** - Dec. 22, 1978 (N) L 68-73; Dec. 28, 1982 (N) L 42-50

**VAIHOLA HITS GAME-WINNER AGAINST BALL STATE: Robert Vaihola** came off the bench against Ball State to hit the game-winning shot with 1.7 seconds remaining and grabbed the inbounds pass to steal the ball and secure the 67-65 victory over Ball State in the fifth place game of the Baha Mar Hoops Nassau Championship in Nassau. Vaihola was a key contributor



for the Spartans in the second half, scoring 13 of his 15 points in 11 minutes of the second half.

Sunday, December 4

FRESNO STATE at UC Irvine (ESPN+)......6 p.m. PT

NEW MEXICO at New Mexico State (ESPN+)......7 p.m. MT

NEVADA at Loyola Marymount ......7 p.m. PT

UNLV at San Diego......7 p.m. PT

He grabbed five offensive rebounds in the second half, none bigger than the one off of Moore's layup with under five seconds remaining in the game. Vaihola grabbed the board and put it back for the game-winner with 1.7 seconds left.

FIVE SCORERS, ONE GAME: In the win over Ball State, San José State had five players score in double figures, led by Robert Vaihola and Omari Moore with 15 points each. Trey Anderson added 11 points, and Alvaro Cardenas and Ibrahima Diallo each scored 10. The five players in double figures are the most since six scored in double-figures in a Portland win on December 17, 2021.

**BEST START SINCE 1996-97:** The Spartans enter Saturday's game with a 6-2 overall record, the best start for a Spartan team since the 1996-97 team. That team started 8-2, winning the Cable Car Classic at the SJ Arena with an upset win of No. 18 Alabama in the first round.

**BATTLE OF COACHES:** This past Sunday's game was a battle of coaches who were on the same bench just a few years ago. Ball State head coach Michael Lewis was an assistant coach for Tim Miles for three seasons at Nebraska. They coached together for the 2016-17, 2017-18 and 2018-19 seasons.

#### **TOLBERT ALMOST PERFECT AGAINST GOLDEN GRIZZLIES:**

**Sage Tolbert III** was nearly perfect in the win over Oakland in the Bahamas. He led the team with 25 points as he went 11-for-12 from the field, including 1-of-1 from three-point range, and 2-of-2 from the free throw line. It was his first 20-point game in his collegiate career, whether at SJSU or Temple.

MOORE CONTRIBUTING IN MANY WAYS: Omari Moore leads the Spartans in scoring at 13.4 points per game, but he is also making an impact on the court in other ways. He has dished out a team-best 35 assists including nine in a win against Oakland. He is second on the team in rebounding at 6.1 per game, leading the team with nine rebounds in a win over Oakland. Moore led the team in scoring against Georgia Southern (14), Alabama State (19), Northern Colorado (20) and Ball State (15).

IRONMEN: Alvaro Cardenas and Omari Moore are the only two Spartans this season to play all 40 minutes in a game.

Cardenas has done this in three games and all were wins for the Spartans - Alabama State, at Northern Colorado and against Ball State. Moore played all 40 minutes in the win over Ball State this past Sunday. He came close in the win over Alabama State, playing 39:13.

NORTHERN COLORADO WIN HAS LOTS OF POSITIVES: With the team's first road win of the season at Northern Colorado, the Spartans came out of the game with plenty of positives.

Omari Moore led the Spartans with 20 points, the first 20-point game for an SJSU player this season. Trey Anderson had his first double-double of the season with 11 points and 11 rebounds. Sage Tolbert III scored a then-career-best 17 points.

DIALLO SETS EVENT CENTER BLOCKS RECORD: In the win over Alabama State on November 15, Ibrahima Diallo blocked eight Hornets' shots to set a new Provident Credit Union Event-Center record for a Spartan player. He broke the Spartan record of seven set by Brandon Clarke against UNLV on January 28, 2017. The Spartans were one short of tying the team's record of nine, set in three different games.

Diallo was also one block short of tying the school record of nine set by Menelik Barbary against Idaho at the WAC Tournament on March 6, 2007.

# BLOCKS - EVENT CENTER RECORD San José State player

Juli Jose State player	
8, Ibrahima Dia	allo, vs. Alabama State, Nov. 15, 2022
Opponent player8,	Hiram Fuller, Fresno State, Feb. 19, 2003
San José State	9, vs. UC Santa Cruz, Nov. 20, 2012
	9, vs. Utah State, Jan. 5, 2006
	9, vs. UC Santa Barbara, Nov. 24, 1999
Opponent	11, Nevada, Mar. 2, 2006
	11, Hawaii, Feb. 4, 2006

### **Miscellaneous Stats**

Career Triple-Doubles Omari Moore - 1

18 points, 10 rebounds, 10 assists, vs. New Mexico, Feb. 20, 2022

#### Career Double-Doubles Omari Moore - 4

15 points, 11 rebounds, vs. Fresno Pacific, Dec. 9, 2020 14 points, 10 rebounds, vs. New Mexico, Jan. 21, 2021 13 points, 10 rebounds, at Portland, Dec. 17, 2021 19 points, 13 rebounds, vs. Fresno State, March 9, 2022 (MW Tour.)

#### **Trey Anderson - 2**

15 points, 12 rebounds, at Portland, Dec. 17, 2021 11 points, 11 rebounds, at Northern Colorado, Nov. 19, 2022

#### Career 20+ point games Omari Moore - 4

28, vs. Northern Colorado, Nov. 23, 2021 20, vs. Air Force, Jan. 25, 2022 22, at Nevada, Feb. 15, 2022 20, at San Diego State, Feb. 25, 2022 20, at Northern Colorado, Nov. 19, 2022

#### Sage Tolbert - 1

25 - vs. Oakland, Nov. 26, 2022

#### Career 10+ rebound games Omari Moore - 5

11, vs. Fresno Pacific, Dec. 9, 2020 10, vs. New Mexico, Jan. 23, 2021 10, at Portland, Dec. 17, 2021 10, vs New Mexico, Feb. 20, 2022 13, vs. Fresno State, March 9, 2022 (MW Tournament)

#### Robert Vaihola - 2

10, at New Mexico, Jan. 25, 2022 (at Fresno State) 10, vs. Bethesda, Nov. 12 2022

#### Sage Tolbert III - 2

14, vs. Bethesda, Nov. 12, 2022 12, vs. Hofstra, Nov. 17, 2022

#### **Trey Anderson - 2**

12, at Portland, Dec. 17, 2021 11, at Northern Colorado, Nov. 19, 2022

#### 20+ points games in 2022-23 Omari Moore - 1

20, at Northern Colorado, Nov. 19, 2022

#### Sage Tolbert - 1

25 - vs. Oakland, Nov. 26, 2022

#### 10+ rebound games in 2022-23 Sage Tolbert III - 1

14, vs. Bethesda, Nov. 12, 2022 12, vs. Hofstra, Nov. 17, 2022

#### Robert Vaihola - 1

10, vs. Bethesda, Nov. 12 2022

#### Trey Anderson - 1

11, at Northern Colorado, Nov. 19, 2022

#### Double-Doubles in 2022-23 Robert Vaihola - 1

14 points, 10 rebounds - vs. Bethesda, Nov. 12, 2022

#### Sage Tolbert III - 1

13 points, 14 rebounds - vs. Bethesda, Nov. 12, 2022

#### Trey Anderson - 1

11 points, 11 rebounds, at Northern Colorado, Nov. 19, 2022

**4 WINS BEFORE THANKSGIVING:** For the first time in school history, the Spartans recorded four wins before the Thanksgiving holiday. Prior to this season, only two teams had won three games before the holiday. The 2010-11 team was the first to accomplish this feat, starting the year 3-0 and played only four games before Thanksgiving. The 2019-20 team played seven games before Thanksgiving and recorded three wins.

**DOUBLE-DOUBLES START EARLY:** Three Spartans have recorded double-doubles in the eight games played. In the Bethesda game, **Robert Vaihola** led the team with 14 points and had 10 rebounds, while **Sage Tolbert III** grabbed a teambest 14 rebounds with 13 points. **Trey Anderson** recorded his first of the season and second of his Spartan career at Northern Colorado with 11 points and 11 rebounds in the win.

#### GÖRENER HITS SEASON-BEST 5 THREE-POINTERS: Tibet

**Görener** went 5-for-10 from three-point range against Hofstra to tie his career best for most threes made in a game. He ended the Hofstra game with 17 points.

TOLBERT GRABBING THE ROCK: Sage Tolbert III has made an immediate impact in the paint for SJSU as he leads the team at 8.1 pg. He has grabbed 10+ rebounds in two games - 14 vs. Bethesda and 12 vs. Hofstra.

#### SPARTANS RECORD ONE OF BEST STARTS IN SJSU HISTORY:

The 2022-23 Spartans have one of the best starts in school history since 1950. The previous best start was 26 years ago in 1996-97 when that team started the year 6-1 and 8-2, with a win over nationally-ranked Alabama en route to winning the Cable Car Classic. Other SJSU teams that started 4-1 or better are listed below (since 1950).

	•	
2010-11	4-1	Finished 17-16, 5-11 WAC, CBI First Rd.
1996-97	6-1	Finished 13-14, 5-11 WAC
1985-86	6-1	Finished 16-12, 9-9 Big West
1980-81	4-1	Finished 22-9, 10-4 Big West
1974-75	4-1	Finished 16-13, 4-6 PCAA
1973-74	7-1	Finished 11-15, 2-10 PCAA
1967-68	4-1	Finished 13-12
1962-63	5-1	Finished 14-10
1961-62	5-1	Finished 11-14
1956-57	6-1	Finished 13-12
1955-56	5-1	Finished 15-10
1951-52	7-0	Finished 15-10
1950-51	4-1	Finished 18-12, NCAA Tournament

### **MW Player of the Week**

- Nov. 14 Darrion Trammell, Sr., G, San Diego State
- Nov. 21 EJ Harkless, Sr., G, UNLV Nov. 28 Morris Udeze, Sr., F, New Mexico

#### MW Freshman of the Week

Nov. 14 Darrion Williams, F, Nevada Nov. 21 Darrion Williams, F, Nevada Nov. 28 Corbin Green, F, Air Force

#### MW Statistics (All Games) (thru 11/30)

INIM Statistics (All Gailles) (ti	<u>                                      </u>
Scoring - T14th	Omari Moore, 13.38 pg
Rebounding - 5th	Sage Tolbert, 8.00 pg
Rebounding - T13th	Omari Moore, 6.13 pg
Rebounding - 17th	Robert Vaihola, 5.63 pg
Offensive Rebounds - 1st	Sage Tolbert, 2.75 pg
Offensive Rebounds - 7th	Robert Vaihola, 2.25 pg
Defensive Rebounds - T8th	Sage Tolbert, 5.25 pg
Defensive Rebounds - 11th	Omari Moore, 4.75 pg
FG Percentage - 8th	Omari Moore, .422
Assists - 5th	
Assists - 11th	Alvaro Cardenas, 3.50 pg
3PT FG Made - T12th	Tibet Görener, 1.75 pg
3PT FG Made - T12th	
Blocked Shots - 1st	Ibrahima Diallo, 2.13 pg
Assist/Turnover Ratio - 4th	Alvaro Cardenas, 28/10, 2.80
Assist/Turnover Ratio - 10th	Omari Moore, 35/19, 1.84
Minutes Played - 4th	Omari Moore, 34.23 pg
Minutes Played - 5th	Alvaro Cardenas, 33.57 pg

**TREY ANDERSON, QUIET ASSASSIN:** While not always the main focus of many opponents, **Trey Anderson** has quietly made an impact on the Spartan team. He scored in double figures the past four games including a team-best 16 points against North Texas. He had his first double-double of the season with 11 points and 11 rebounds at Northern Colorado. Anderson has made at least two three-point field goals in the past four games including 4-for-4 against North Texas. He is shooting 54.8 percent from the field, 48.3 percent from three-point range and 94.4 percent from the free throw line.

**UP NEXT:** The Spartans return to the Bay Area for a home game on Tuesday, December 6, against CSU Bakersfield. The non-conference game begins at 7 p.m., inside the Provident Credit Union Event Center. SJSU stays at home with a cross-town game at Santa Clara on Saturday, December 10, at 2 p.m.

Starting Lineups						
Guard	Guard	Forward	Forward	Center	Record	
Alvaro Cardenas	Omari Moore	Trey Anderson	Sage Tolbert	Ibrahima Diallo	1-0	
Alvaro Cardenas	Omari Moore	Trey Anderson	Sage Tolbert	Ibrahima Diallo	2-0	
Alvaro Cardenas	Omari Moore	Trey Anderson	Sage Tolbert	Ibrahima Diallo	3-0	
Alvaro Cardenas	Omari Moore	Trey Anderson	Sage Tolbert	Ibrahima Diallo	3-1	
Alvaro Cardenas	Omari Moore	Trey Anderson	Sage Tolbert	Ibrahima Diallo	4-1	
Alvaro Cardenas	Omari Moore	Trey Anderson	Sage Tolbert	Ibrahima Diallo	4-2	
Alvaro Cardenas	Omari Moore	Trey Anderson	Sage Tolbert	Ibrahima Diallo	5-2	
Alvaro Cardenas	Omari Moore	Trey Anderson	Sage Tolbert	Ibrahima Diallo	6-2	
	Alvaro Cardenas Alvaro Cardenas Alvaro Cardenas Alvaro Cardenas Alvaro Cardenas Alvaro Cardenas	Guard Guard Alvaro Cardenas Omari Moore	Guard Guard Forward Alvaro Cardenas Omari Moore Trey Anderson Trey Anderson	GuardGuardForwardForwardAlvaro CardenasOmari MooreTrey AndersonSage TolbertAlvaro CardenasOmari MooreTrey AndersonSage Tolbert	GuardGuardForwardForwardCenterAlvaro CardenasOmari MooreTrey AndersonSage TolbertIbrahima DialloAlvaro CardenasOmari MooreTrey AndersonSage TolbertIbrahima Diallo	

# 2022-23 San José State Men's Basketball Roster

NO	NAME	POS	HT	WT	YR	HOMETOWN/LAST SCHOOL	
0	Myron (MJ) Amey, Jr.	G	6-2	178	SO	Vacaville, Calif./Scotland Prep (Pa.)	
1	Garrett Anderson	G	6-5	185	FR	Phoenix, Ariz./PHH Prep	
2	Max Allen	F	6-9	260	FR	Las Vegas, Nev./Coronado HS	
4	Leo Torbor	G	6-3	175	FR	Brooklyn Center, Minn./Park Center HS	
5	Ibrahima Diallo	C	7-0	220	JR	Saly, Senegal/Ohio State	
10	Omari Moore	G	6-6	195	JR	Pasadena, Calif./Middlebrooks Academy	
11	JT Elder	G	6-7	190	FR	Tucson, Ariz./PHH Prep	
13	Alvaro Cardenas	G	6-1	180	SO	Granada, Spain/Get Better Academy	
15	Trey Anderson	F	6-7	206	JR	San Diego, Calif./University of South Carolina	
20	Kellen King	G	6-4	190	SR	Brentwood, Tenn./Missouri-St. Louis	
21	Nico D'Augusta	G	6-3	200	FR	San Jose, Calif./Valley Christian HS	
22	Robert Vaihola	F	6-8	245	SO	San Mateo, Calif./Fresno State	
23	Sage Tolbert III	F	6-8	210	SR	New Orleans, La./Temple	
25	Ryen Perry	G	6-2	185	JR	Placentia, Calif./Fullerton College	
31	Tibet Görener	F	6-9	200	SO	Istanbul, Turkey/Orange Lutheran HS/Arizona	
33	Kevin Simeth	F	6-7	207	FR	Geneva, Switzerland/Collège Voltaire	

Head Coach: Tim Miles (University of Mary, 1989), 2nd season

Assistant Coach: Ben Johnson (UW-Green Bay, 1992)
Assistant Coach: Damany Hendrix (Lamar, 2003)
Assistant Coach: Jeff Strohm (Eastern Illinois, 1988)

**Director of Basketball Operations:** Trent Miyagishima (San José State, 2017)

#### The Spartans on Social Media Men's Basketball

Facebook - /SJSUMBB Twitter - @SanJoseStateMBB Instagram - @sanjosestatembb Tik Tok - @sjsubasketball

#### **Athletics Department**

Facebook - /SJSUspartans Twitter - @SJSUAthletics Instagram - @sjsuspartans YouTube - /SJSUAthletics

#### **Pronunciation Guide**

Alvaro Cardenas -AL-vuh-roh car-DEE-nes Ibrahima Diallo -EE-bruh-hee-mah DEE-ah-low Tibet Görener - GOR-eh-nur Omari Moore - OH-mar-ee Robert Vaihola - VYE-oh-lah

Damany Hendrix - DAH-mah-nee Trent Miyagishima - MEE-yah-guh-she-mah



**#0 MJ AMEY** Guard • 6-2 • SO Vacaville, Calif.



**#1 GARRETT ANDERSON** Guard • 6-5 • FR Phoenix, Ariz.



**#2 MAX ALLEN** Forward • 6-9 • FR Las Vegas, Nev.



**#4 LEO TORBOR** Guard • 6-3 • FR Brooklyn Center, Minn.



**# 5 IBRAHIMA DIALLO** Center • 7-0 • JR Saly, Senegal




# 10 OMARI MOORE Guard • 6-6 • JR Pasadena, Calif.




# 11 JT ELDER Guard • 6-7 • FR Tucson, Ariz.



Guard • 6-1 • SO Granada, Spain



#13 ALVARO CARDENAS #15 TREY ANDERSON Forward • 6-7 • JR San Diego, Calif.




**#20 KELLEN KING** Guard • 6-4 • SR Brentwood, Tenn.




Guard • 6-3 • FR San Jose, Calif.



Forward • 6-8 • SO San Mateo, Calif.



Forward • 6-8 • SR New Orleans, La.



#21 NICO D'AUGUSTA #22 ROBERT VAIHOLA #23 SAGE TOLBERT III #31 TIBET GÖRENER Forward • 6-9 • SO Instanbul, Turkey



**#33 KEVIN SIMETH** Forward • 6-7 • FR Geneva, Switzerland



**Tim Miles Head Coach** 



**Ben Johnson Assistant Coach** 



**Damany Hendrix Assistant Coach** 



**Jeff Strohm Assistant Coach** 



**Trent Miyagishima** Director of Operations



# Tim Miles Head Coach

Tim Miles enters his second year at San José State and his 26th season of coaching after being named head coach on April 6, 2021.

He made an immediate impact on the Spartan faithful as he won his 400th career game in SJSU's 2021-22 season-opening win over Cal State Fullerton, 78-76, on November 11, 2021.

Miles spent seven seasons as the Nebraska head coach from 2012-19. The Cornhuskers witnessed unprecedented success making their first NCAA tournament in 16 years during the 2013-14 season. He was named the Jim Phelan Award winner for National Coach of the Year and earned Big Ten Coach of the Year.

That season made Nebraska the talk of college basketball after reaching the tournament despite being selected to finish last in the Big Ten standings in the preseason poll. The Cornhuskers overcame a 1-5 start in conference play by winning 10 out of their last 12 games to finish fourth in the standings with an 11-7 record. Among those wins was a 60-51 victory over No. 9 Michigan State, the program's first road win over a top-10 program since 1997, and a 77-68 defeat of Wisconsin, who would later go on to advance to the 2014 Final Four.

The turnaround at Nebraska began immediately under Miles' wing with the Cornhuskers seeing a three-win improvement from 12 to 15 wins in the 2012-13 year. With just one returning starter, Miles and company defeated three NCAA Tournament teams and finished the year off with a victory over Purdue in the Big Ten Tournament.

After the success of the Huskers' NCAA Tournament appearance in 2013-14, the following season saw more firsts for the Nebraska program as they achieved a national ranking for the first time since 1995.

In 2017-18, Miles led the Cornhuskers to one of their most successful seasons in program history. Nebraska won 22 games, their most since the 1990-91 campaign, with a school record 13 wins in conference play and earned a bid to the NIT for their first postseason appearance in four seasons. In Miles' final season at Nebraska, the Huskers won 19 games and earned another top-25 ranking in the Associated Press poll. They advanced to their second-straight NIT.

Prior to his extended stint at Nebraska, Miles made a name for himself at Colorado State where he took the Rams to new heights and laid the foundation for what is now one of the top teams in the Mountain West. In five seasons at the helm, he increased his win total in each season with his best year being the 2011-12 campaign that saw CSU defeat a school-record three ranked teams en route to their first 20-plus win season since 1997-98. The Rams finished with a 20-12 record, put three players on the all-conference team, and advanced to the NCAA Tournament for the first time in nine years. For his efforts, Miles was named the District VIII Coach of the Year by the U.S. Basketball Writers Association.

Before going to CSU, Miles was the head coach of the Bison of North Dakota State for six seasons, where he guided the program through their transition to Division I. The Bison reached at least 16 wins in each of Miles' final five

seasons at the helm. One of their biggest moments came in 2005-06 against 13th-ranked Wisconsin. NDSU handed the Badgers a 62-55 loss, snapping Wisconsin's 27-game win streak against non-conference opponents. The loss was also just one of 10 non-conference home losses for the Badgers under hall of fame coach Bo Ryan. Miles was awarded the CBS Sportsline Division I Independent Coach of the Year and was a finalist for the Hugh Durham Mid-Major Coach of the Year Award.

Miles was also the catalyst for turning around Southwest Minnesota State University, who he guided for four seasons before joining North Dakota State. Prior to Miles' arrival, the Mustangs had just one winning season in the previous decade. Miles changed all of that by posting a 78-39 four-year total, including a program-record 28-win season in 2001. The Mustangs won the 2001 Northern Sun Intercollegiate Conference Championship as well as the NCAA North Central Regional Championship before advancing to the Division II Elite Eight. Miles was named the NSIC and North Central Region Coach of the Year Awards for his unprecedented success.

Miles made his head coaching debut as the head man at Mayville (N.D.) State University. The program was just 4-44 in the previous two seasons before Miles took over, and in the first of many instance of changing a program's culture, he was able to turn things around and led them to a 35-22 record in three seasons. Miles was inducted into the Mayville State Hall of Fame in 2016.

A native of Doland, S.D., Miles graduated from the University of Mary in Bismarck, N.D., in 1989. He then earned his master's degree in health and physical education from Northern State in 1990. In 2007, he was inducted into the University of Mary Hall of Fame.

Following his stint at Nebraska, Miles took a brief two-year pause from coaching, turning in his whistle for a microphone. He began working with the Big Ten Network, Fox Sports and FS1 as an analyst in 2019 and also lent his talents to a podcast called "Inside the Mind of Miles" as part of the "Field of 68" college basketball media network.

Miles and his wife, Kari, have a daughter, Ava, and a son, Gabe. They have a yellow lab, appropriately named Sammy.

	SEASON-BY-SEASON WITH TIM MILES						
	Year	School	Record	Postseason			
	1995-96	Mayville State	17-11 (9-3)	NAIA-II First Round			
	1996-97	Mayville State	18-11 (10-2)	NAIA-II First Round			
	1997-98	SW Minnesota State	16-11 (7-5)				
	1998-99	SW Minnesota State	16-11 (7-5)				
	1999-2000	SW Minnesota State	18-10 (12-6)				
	2000-01	SW Minnesota State	28-7 (17-1)	NCAA DII Elite Eight			
	2001-02	North Dakota State	11-15 (5-13)				
	2002-03	North Dakota State	20-11 (9-7)				
٦	2003-04	North Dakota State	16-13 (8-6)				
	2004-05	North Dakota State	16-12				
	2005-06	North Dakota State	16-12				
	2006-07	North Dakota State	20-8				
	2007-08	Colorado State	7-25 (0-16)				
	2008-09	Colorado State	9-22 (4-12)				
	2009-10	Colorado State	16-16 (7-9)	CBI First Round			
	2010-11	Colorado State	19-13 (9-7)	NIT First Round			
	2011-12	Colorado State	20-12 (8-6)	NCAA First Round			
	2013-13	Nebraska	15-18 (5-13)				
	2013-14	Nebraska	19-13 (11-7)	NCAA First Round			
	2014-15	Nebraska	13-18 (5-13)				
	2015-16	Nebraska	16-18 (6-12)				
	2016-17	Nebraska	12-19 (6-12)				
	2017-18	Nebraska	22-11 (13-5)				
	2018-19	Nebraska	19-17 (6-14)	NIT Second Round			
	2021-22	San José State	8-23 (1-17)				
	2022-23	San José State	6-2 (0-0)	?			
		26 seasons	413-359 (.535	5), 3 NCAA (2 D1), 3 NIT			



## 2022-23 San Jose St. Men's Basketball Combined Team Statistics All games

**Game Records** 

Record	Overall	Home	Away	Neutral
ALL GAMES	6-2	3-1	1-0	2-1
CONFERENCE	0-0	0-0	0-0	0-0
NON-CONFERENCE	6-2	3-1	1-0	2-1

Score by Periods

Team	1st	2nd	ОТ	тот	
San Jose St.	299	281	0	580	
Opponents	250	278	0	528	

**Team Box Score** 

ı ca	m box score																					
Na	Player				Tota	ıl	3-Poi	nt	F-Thr	ow		Rebo	ounds	č								
NO.	riayei	GP-GS	MIN	AVG	FG-FGA	FG%	3FG-3FGA	3FG%	FT-FTA	FT%	OFF	DEF	TOT	AVG	PF	DQ	Α	то	BLK	STL	PTS	AVG
10	MOORE, Omari	8-8	273:51	34.2	43-102	.422	9-34	.265	12-19	.632	11	38	49	6.1	10	0	35	19	4	5	107	13.4
23	TOLBERT, Sage	8-8	206:31	25.8	31-53	.585	4-9	.444	16-24	.667	22	42	64	8.0	21	2	10	8	2	2	82	10.3
13	CARDENAS, Alvaro	8-8	268:20	33.5	30-80	.375	13-40	.325	6-6	1.000	1	22	23	2.9	16	0	28	10	0	2	79	9.9
15	ANDERSON, Trey	8-8	219:36	27.5	23-42	.548	14-29	.483	17-18	.944	7	24	31	3.9	19	1	12	11	2	2	77	9.6
22	VAIHOLA, Robert	8-0	112:41	14.1	26-30	.867	0-0	.000	9-15	.600	18	27	45	5.6	12	0	5	13	2	3	61	7.6
5	DIALLO, Ibrahima	8-8	132:35	16.6	24-37	.649	0-0	.000	4-13	.308	5	25	30	3.8	20	1	6	11	17	3	52	6.5
31	GORENER, Tibet	8-0	148:47	18.6	16-44	.364	14-36	.389	5-6	.833	3	12	15	1.9	8	0	9	4	1	4	51	6.4
0	AMEY, JR., Myron	3-0	41:16	13.8	7-16	.438	4-9	.444	1-2	.500	0	3	3	1.0	4	0	4	3	0	0	19	6.3
1	ANDERSON, Garrett	5-0	48:29	9.7	6-15	.400	4-10	.400	1-2	.500	2	2	4	0.8	3	0	2	0	0	0	17	3.4
33	SIMETH, Kevin	2-0	09:46	4.9	3-4	.750	0-0	.000	0-0	.000	1	5	6	3.0	1	0	0	1	0	0	6	3.0
25	PERRY, Ryen	1-0	02:24	2.4	0-0	.000	0-0	.000	2-2	1.000	0	0	0	0.0	0	0	0	0	0	1	2	2.0
4	TORBOR, Leo	3-0	20:60	7.0	3-4	.750	0-0	.000	0-5	.000	4	1	5	1.7	2	0	0	2	0	0	6	2.0
20	KING, Kellen	3-0	18:51	6.3	2-2	1.000	1-1	1.000	0-0	.000	0	2	2	0.7	0	0	2	3	0	1	5	1.7
2	ALLEN, Max	8-0	54:43	6.8	3-9	.333	0-3	.000	4-6	.667	4	12	16	2.0	11	0	5	4	0	1	10	1.3
11	ELDER, JT	5-0	34:01	6.8	3-10	.300	0-3	.000	0-0	.000	0	0	0	0.0	6	0	0	5	0	0	6	1.2
21	D'AUGUSTA, Nico	2-0	07:09	3.6	0-3	.000	0-3	.000	0-0	.000	0	0	0	0.0	1	0	0	0	0	0	0	0.0
Tea	ım										8	8	16					5				
Tot	al	8	1600		220-451	.488	63-177	.356	77-118	.653	86	223	309	38.6	134	4	118	99	28	24	580	72.5
Op	ponents	8	1600		170-450	.378	61-172	.355	127-157	.809	64	154	218	27.3	119	0	73	60	14	42	528	66.0

#### **Team Statistics**

	sjsu	OPI
Scoring	580	528
Points per game	72.5	66.0
Scoring margin	+6.5	-
Field goals-att	220-451	170-450
Field goal pct	.488	.378
3 point fg-att	63-177	61-172
3-point FG pct	.356	.355
3-pt FG made per game	7.9	7.6
Free throws-att	77-118	127-157
Free throw pct	.653	.809
F-Throws made per game	9.6	15.9
Rebounds	309	218
Rebounds per game	38.6	27.3
Rebounding margin	+11.4	,
Assists	118	73
Assists per game	14.8	9.1
Turnovers	99	60
Turnovers per game	12.4	7.5
Turnover margin	-4.9	
Assist/turnover ratio	1.2	1.2
Steals	24	42
Steals per game	3.0	5.3
Blocks	28	14
Blocks per game	3.5	1.8
Winning streak	2	
Home win streak	0	-
Attendance	6802	1065
Home games-Avg/Game	4-1701	1-1065
Neutral site-Avg/Game		3-252

## **Team Results**

Date	Opponent		Score	Att.
11/08/2022	Ga. Southern	W	63-48	2241
11/12/2022	Bethesda (CA)	W	90-68	1322
11/15/2022	Alabama St.	W	70-57	1587
11/17/2022	Hofstra	L	76-85	1652
11/19/2022	at Northern Colo.	W	80-69	1065
11/25/2022	vs North Texas	L	54-69	248
11/26/2022	vs Oakland	W	80-67	239
11/27/2022	vs Ball St.	W	67-65	270

## **Game Records**

Record	Overall	Home	Away	Neutral
ALL GAMES	6-2	3-1	1-0	2-1
CONFERENCE	0-0	0-0	0-0	0-0
NON-CONFERENCE	6-2	3-1	1-0	2-1

## **Team Results**

Date	Opponent		Score	Att.	High Points	High Rebounds
11/08/2022	Ga. Southern	W	63-48	2241	(14) MOORE, Omari	(9) MOORE, Omari
					(14) CARDENAS, Alvaro	
11/12/2022	Bethesda (CA)	W	90-68	1322	(14) VAIHOLA, Robert	(14) TOLBERT, Sage
11/15/2022	Alabama St.	W	70-57	1587	(19) MOORE, Omari	(7) TOLBERT, Sage
11/17/2022	Hofstra	L	76-85	1652	(17) GORENER, Tibet	(12) TOLBERT, Sage
					(17) CARDENAS, Alvaro	
11/19/2022	at Northern Colo.	W	80-69	1065	(20) MOORE, Omari	(11) ANDERSON, Trey
11/25/2022	vs North Texas	L	54-69	248	(16) ANDERSON, Trey	(4) MOORE, Omari
11/26/2022	vs Oakland	W	80-67	239	(25) TOLBERT, Sage	(9) MOORE, Omari
11/27/2022	1/27/2022 vs Ball St.			270	(15) MOORE, Omari	(8) VAIHOLA, Robert
	·				(15) VAIHOLA, Robert	

## **Attendance Summary**

	Games	Attend	Avg/Game
Home	4	6802	1701
Away	1	1065	1065
Neutral	3	757	252
Total	8	8624	1078

2022-23	B Individual Game Highs		20	022-23 Team Hìghs
POINTS 25	Sage Tolbert, vs. Oakland, Nov. 26, 2022	POINTS	90	Bethesda, Nov. 12, 2022
FG Made 11	Sage Tolbert, vs. Oakland, Nov. 26, 2022	FG Made	38	Bethesda, Nov. 12, 2022
FG Attempts 19	Omari Moore, Alabama St., Nov. 15, 2022	FG Attempts	83	Bethesda, Nov. 12, 2022
FG PCT 1.000	Robert Vaihola, vs. Bethesda, Nov. 12, 2022	FG PCT .	.586	vs. North Texas, Nov. 25, 2022
1.000	Trey Anderson, vs. North Texas, Nov. 25, 2022	3PT FG Made	11	Hofstra, Nov. 17, 2022
3PT FG Made 5	Tibet Gorener, vs. Hofstra, Nov. 17, 2022	3PT FG ATT	31	Bethesda, Nov. 12, 2022
3PT FG ATT 10	Tibet Gorener, vs. Hofstra, Nov. 17, 2022	FT Made	14	at Northern Colorado, Nov. 19, 2022
FT Made 6	Sage Tolbert, at N. Colorado, Nov. 19, 2022	FT ATT	26	Alabama State, Nov. 15, 2022
FT ATT 7	Omari Moore, Alabama St., Nov. 15, 2022	FT PCT .900 (9	-10)	vs. Oakland, Nov. 26, 2022
FT PCT 1.000	Sage Tolbert, at N. Colorado, Nov. 19, 2022	Rebounds	67	Bethesda, Nov. 12, 2022
1.000	Omari Moore, at N. Colorado, Nov. 19, 2022	Assists	22	Bethesda, Nov. 12, 2022
1.000	Trey Anderson, Ga. Southern, Nov. 8, 2022		22	vs. Oakland, Nov. 26, 2022
1.000	Trey Anderson, vs. Oakland, Nov. 26, 2022	Steals	5	
1.000	Omari Moore, vs. North Texas, Nov. 25, 2022	Blocked Shots	8	Alabama State, Nov. 15, 2022
Rebounds 14	Sage Tolbert, Bethesda, Nov. 12, 2022	Turnovers	20	vs. North Texas, Nov. 25, 2022
Assists 9	Omari Moore, vs. Oakland, Nov. 26, 2022	Fouls	20	Hofstra, Nov. 17, 2022
Steals 2	Omari Moore, Alabama St., Nov. 15, 2022			
2	Sage Tolbert, vs. Oakland, Nov. 26, 2022			
2	Tibet Gorener, vs. Oakland, Nov. 26, 2022			
2	Robert Vaihola, vs. Ball State, Nov. 27, 2022			
Blocked Shots 8	Ibrahima Diallo, Alabama St., Nov. 15, 2022			
Turnovers 6	Robert Vaihola, at N. Colo., Nov. 19, 2022			
MInutes Played 40	Alvaro Cardenas, Alabama St., Nov. 15, 2022			
40	Alvaro Cardenas, at N. Colo., Nov. 19, 2022			
40	Omari Moore, vs. Ball State, Nov. 27, 2022			
40	Alvaro Cardenas, vs. Ball St., Nov. 27, 2022			

## #0 AMEY, JR., Myron

				Tota	al	3-Pointers		Free throws		Rebounds								
Opponent	Date	GS	MIN	FG-FGA	PCT	3FG-3FGA	PCT	FT-FTA	PCT	OFF	DEF TO	T AVG	PF	<b>A</b> 1	го ві	LK S	TL P	TS AVG
Ga. Southern	11/08/2022		15:26	0-2	.000	0-1	.000	1-2	.500	0	2	2 2.0	1	0	1	0	0	1 1.0
Bethesda (CA)	11/12/2022		17:57	5-9	.556	3-6	.500	0-0	.000	0	1	1 1.5	2	2	2	0	0	13 7.0
Alabama St.	11/15/2022		07:54	2-5	.400	1-2	.500	0-0	.000	0	0	0 1.0	1	2	0	0	0	5 6.3
Totals		0	41:16	7-16	.438	4-9	.444	1-2	.500	0	3	3 1.0	4	4	3	0	0 :	19 6.3

# **Player Averages**

Games Played	Minutes/ game	Points/ game	FG Pct	3FG Pct	FT Pct	Rebounds/ game	Assists/ game	Turnovers/ game	Assist/Turnover ratio	Steals/ game	Blocks/ game
3	13.8	6.3	43.8	44.4	50.0	1.0	1.3	1.0	1.3	0.0	0.0

## AMEY, JR., Myron

				Field G	ioals	3-Poir	F-Thr	Rebounds									Scoring			
SEASON	TEAM	GP-GS	MIN/AVG	FG-FGA	FG%	3FG-3FGA	3FG%	FT-FTA	FT%	OFF	DEF	тот	AVG	PF-FO	Α	TO	BLK	STL	PTS	AVG
2021-22	SJSU	25-4	453/18.1	86-196	.439	32-85	.376	32-44	.727	19	54	73	2.9	22-0	21	32	3	18	236	9.4
2022-23	SJSU	3-0	41/13.8	7-16	.438	4-9	.444	1-2	.500	0	3	3	1.0	4-0	4	3	0	0	19	6.3
тот	AL	28-4	494/17.7	93-212	.439	36-94	.383	33-46	.717	19	57	76	2.7	26-0	25	35	3	18	255	9.1

## **Single Game Highs**

Jingie Game mgms		
Statistic	Value	
Points	32	vs Bethesda (CA) 01/08/22
Rebounds	12	vs San Diego St. 02/09/22
Assists	4	vs Utah St. 03/04/22
Steals	4	at Air Force 03/01/22
Blocks	2	at UNLV 01/22/22
FG Made	13	vs Bethesda (CA) 01/08/22
FG Attempts	21	vs Bethesda (CA) 01/08/22
3FG Made	5	vs UNLV 01/17/22, at Boise St. 02/05/22, vs Bethesda (CA) 01/08/22
3FG Attempts	9	vs Bethesda (CA) 01/08/22
FT Made	7	vs Wyoming 02/12/22, at Air Force 03/01/22
FT Attempts	8	vs Wyoming 02/12/22, at Air Force 03/01/22

## **#1 ANDERSON, Garrett**

	•																		
				Total		3-Pointers		Free throws		s Rebounds									
Opponent	Date	GS	MIN	FG-FGA	PCT	3FG-3FGA	PCT	FT-FTA	PCT	OFF	DEF	TOT A	١VG	PF	ΑТ	O BLK	STL	PTS	AVG
Bethesda (CA)	11/12/2022		08:47	1-4	.250	1-3	.333	0-0	.000	1	1	2	2.0	0	0	0 0	0	3	3.0
at Northern Colo.	11/19/2022		14:57	2-2	1.000	0-0	.000	1-2	.500	1	0	1	1.5	3	1	0 0	0	5	4.0
vs North Texas	11/25/2022		09:11	2-4	.500	2-3	.667	0-0	.000	0	0	0	1.0	0	0	0 0	0	6	4.7
vs Oakland	11/26/2022		13:31	1-5	.200	1-4	.250	0-0	.000	0	1	1	1.0	0	1	0 0	0	3	4.3
vs Ball St.	11/27/2022		02:03	0-0	.000	0-0	.000	0-0	.000	0	0	0	8.0	0	0	0 0	0	0	3.4
Totals		0	48:29	6-15	.400	4-10	.400	1-2	.500	2	2	4	0.8	3	2	0 0	0	17	3.4

Games Played	Minutes/ game	Points/ game	FG Pct	3FG Pct	FT Pct	Rebounds/ game	Assists/ game	Turnovers/ game	Assist/Turnover ratio	Steals/ game	Blocks/ game
5	9.7	3.4	40.0	40.0	50.0	8.0	0.4	0.0	2.0	0.0	0.0

## #2 ALLEN, Max

				Tot	al	3-Pointe	ers	Free tl	hrows	F	Rebo	unds	5							
Opponent	Date	GS	MIN	FG-FGA	PCT	3FG-3FGA	PCT	FT-FTA	PCT	OFF	DEF	тот	AVG	PF	Α	то	BLK	STL	PTS	AVG
Ga. Southern	11/08/2022		07:08	0-0	.000	0-0	.000	0-0	.000	0	2	2	2.0	0	1	0	0	0	0	0.0
Bethesda (CA)	11/12/2022		12:39	0-4	.000	0-2	.000	0-0	.000	1	3	4	3.0	1	2	0	0	1	0	0.0
Alabama St.	11/15/2022		07:19	1-1	1.000	0-0	.000	1-2	.500	2	4	6	4.0	0	0	2	0	0	3	1.0
Hofstra	11/17/2022		03:14	0-0	.000	0-0	.000	0-0	.000	0	0	0	3.0	1	0	0	0	0	0	8.0
at Northern Colo.	11/19/2022		02:49	0-2	.000	0-1	.000	0-0	.000	0	1	1	2.6	0	0	0	0	0	0	0.6
vs North Texas	11/25/2022		05:34	0-0	.000	0-0	.000	1-2	.500	0	0	0	2.2	3	1	1	0	0	1	0.7
vs Oakland	11/26/2022		10:25	2-2	1.000	0-0	.000	0-0	.000	0	1	1	2.0	3	1	1	0	0	4	1.1
vs Ball St.	11/27/2022		05:35	0-0	.000	0-0	.000	2-2	1.000	1	1	2	2.0	3	0	0	0	0	2	1.3
Totals		0	54:43	3-9	.333	0-3	.000	4-6	.667	4	12	16	2.0	11	5	4	0	1	10	1.3

## **Player Averages**

Games Played	Minutes/ game	Points/ game	FG Pct	3FG Pct	FT Pct	Rebounds/ game	Assists/ game	Turnovers/ game	Assist/Turnover ratio	Steals/ game	Blocks/ game
8	6.8	1.3	33.3	0.0	66.7	2.0	0.6	0.5	1.3	0.1	0.0

## #4 TORBOR, Leo

				Tot	al	3-Pointe	ers	Free th	rows	R	ebo	unds							
Opponent	Date	GS	MIN	FG-FGA	PCT	3FG-3FGA	PCT	FT-FTA	PCT	OFF [	DEF	TOT AV	GP	FA	то	BLK	STL I	PTS A	٩VG
Bethesda (CA)	11/12/2022		07:27	2-2	1.000	0-0	.000	0-0	.000	2	1	3 3.	) [	1 0	2	0	0	4	4.0
Hofstra	11/17/2022		04:05	0-1	.000	0-0	.000	0-0	.000	0	0	0 1.	5 :	1 0	0	0	0	0	2.0
vs North Texas	11/25/2022		09:28	1-1	1.000	0-0	.000	0-5	.000	2	0	2 1.	7   (	0 0	0	0	0	2	2.0
Totals		0	20:60	3-4	.750	0-0	.000	0-5	.000	4	1	5 1.	7 2	2 0	2	0	0	6	2.0

 mes iyed	Minutes/ game	Points/ game	FG Pct	3FG Pct	FT Pct	Rebounds/ game	Assists/ game	Turnovers/ game	Assist/Turnover ratio	Steals/ game	Blocks/ game
3	7.0	2.0	75.0	0.0	0.0	1.7	0.0	0.7	0.0	0.0	0.0

## **#5 DIALLO, Ibrahima**

				Tot	al	3-Point	ers	Free th	rows		Rebo	unds	5							
Opponent	Date	GS	MIN	FG-FGA	PCT	3FG-3FGA	PCT	FT-FTA	PCT	OFF	DEF	тот	AVG	PF	Α	то	BLK	STL	PTS	AVG
Ga. Southern	11/08/2022	*	20:44	4-6	.667	0-0	.000	1-4	.250	0	6	6	6.0	1	2	1	2	1	9	9.0
Bethesda (CA)	11/12/2022	*	12:24	2-4	.500	0-0	.000	0-0	.000	1	1	2	4.0	1	1	0	0	0	4	6.5
Alabama St.	11/15/2022	*	18:47	2-4	.500	0-0	.000	2-5	.400	0	4	4	4.0	4	0	4	8	0	6	6.3
Hofstra	11/17/2022	*	22:07	3-6	.500	0-0	.000	0-0	.000	1	3	4	4.0	4	1	0	1	1	6	6.3
at Northern Colo.	11/19/2022	*	13:31	4-5	.800	0-0	.000	1-2	.500	1	3	4	4.0	2	0	0	0	0	9	6.8
vs North Texas	11/25/2022	*	14:56	2-2	1.000	0-0	.000	0-2	.000	0	3	3	3.8	1	1	2	2	0	4	6.3
vs Oakland	11/26/2022	*	11:21	2-3	.667	0-0	.000	0-0	.000	1	2	3	3.7	2	0	1	2	1	4	6.0
vs Ball St.	11/27/2022	*	18:45	5-7	.714	0-0	.000	0-0	.000	1	3	4	3.8	5	1	3	2	0	10	6.5
Totals		8	132:35	24-37	.649	0-0	.000	4-13	.308	5	25	30	3.8	20	6	11	17	3	52	6.5

# **Player Averages**

Games Played	Minutes/ game	Points/ game	FG Pct	3FG Pct	FT Pct	Rebounds/ game	Assists/ game	Turnovers/ game	Assist/Turnover ratio	Steals/ game	Blocks/ game
8	16.6	6.5	64.9	0.0	30.8	3.8	0.8	1.4	0.5	0.4	2.1

## **DIALLO**, Ibrahima

				Field G	ioals	3-Poi	nt	F-Thr	ows		Rebo	ounds	5						Sco	ring
SEASON	TEAM	GP-GS	MIN/AVG	FG-FGA	FG%	3FG-3FGA	3FG%	FT-FTA	FT%	OFF	DEF	TOT	AVG	PF-FO	Α	то	BLK	STL	PTS	AVG
2019-20	OSU	8-0	41/5.2	5-13	.385	0-0	.000	0-2	.000	8	7	15	1.9	6-0	0	4	3	0	10	1.3
2020-21	OSU	5-0	10/2.1	0-2	.000	0-0	.000	1-4	.250	3	1	4	0.8	0-0	0	0	1	0	1	0.2
2021-22	SJSU	13-12	287/22.1	44-88	.500	0-0	.000	13-36	.361	35	59	94	7.2	44-3	2	31	20	11	101	7.8
2022-23	SJSU	8-8	133/16.6	24-37	.649	0-0	.000	4-13	.308	5	25	30	3.8	20-1	6	11	17	3	52	6.5
TOTAL FO	R SJSU	21-20	420/20.0	68-125	.544	0-0	.000	17-49	.347	40	84	124	5.9	64-4	8	42	37	14	153	7.3
TOTA	AL.	34-20	472/13.9	73-140	.521	0-0	.000	18-55	.327	51	92	143	4.2	70-4	8	46	41	14	164	4.8

Single dame riigiis		
Statistic	Value	
Points	16	at California Baptist 11/18/21
Rebounds	13	at Air Force 03/01/22
Assists	2	vs Ga. Southern 11/08/22
Steals	3	vs Cal St. Fullerton 11/11/21
Blocks	8	vs Alabama St. 11/15/22
FG Made	7	at California Baptist 11/18/21, vs New Mexico 02/20/22
FG Attempts	11	vs New Mexico 02/20/22
FT Made	7	vs Northern Colo. 11/23/21
FT Attempts	8	vs Northern Colo. 11/23/21

# #10 MOORE, Omari

				Tota	al	3-Pointe	ers	Free tl	hrows	R	lebo	unds	5							
Opponent	Date	GS	MIN	FG-FGA	PCT	3FG-3FGA	PCT	FT-FTA	PCT	OFF	DEF	тот	AVG	PF	Α	то	BLK	STL	PTS	AVG
Ga. Southern	11/08/2022	*	32:06	6-16	.375	0-5	.000	2-2	1.000	2	7	9	9.0	1	1	4	3	0	14	14.0
Bethesda (CA)	11/12/2022	*	22:03	5-10	.500	1-3	.333	1-2	.500	0	6	6	7.5	0	3	1	0	0	12	13.0
Alabama St.	11/15/2022	*	39:13	8-19	.421	1-7	.143	2-7	.286	1	4	5	6.7	0	4	1	0	2	19	15.0
Hofstra	11/17/2022	*	37:57	7-17	.412	2-5	.400	0-1	.000	0	5	5	6.3	3	6	5	0	1	16	15.3
at Northern Colo.	11/19/2022	*	37:34	7-16	.438	3-6	.500	3-3	1.000	5	2	7	6.4	3	4	0	1	1	20	16.2
vs North Texas	11/25/2022	*	31:36	2-4	.500	1-3	.333	4-4	1.000	1	3	4	6.0	3	3	5	0	0	9	15.0
vs Oakland	11/26/2022	*	33:22	1-6	.167	0-2	.000	0-0	.000	2	7	9	6.4	0	9	1	0	0	2	13.1
vs Ball St.	11/27/2022	*	40:00	7-14	.500	1-3	.333	0-0	.000	0	4	4	6.1	0	5	2	0	1	15	13.4
Totals		8	273:51	43-102	.422	9-34	.265	12-19	.632	11	38	49	6.1	10	35	19	4	5	107	13.4

**Player Averages** 

Games Played	Minutes/ game	Points/ game	FG Pct	3FG Pct	FT Pct	Rebounds/ game	Assists/ game	Turnovers/ game	Assist/Turnover ratio	Steals/ game	Blocks/ game
8	34.2	13.4	42.2	26.5	63.2	6.1	4.4	2.4	1.8	0.6	0.5

# MOORE, Omari

				Field G	oals	3-Poi	nt	F-Thro	ws		Rebo	unds							Sco	ring
SEASON	TEAM	GP-GS	MIN/AVG	FG-FGA	FG%	3FG-3FGA	3FG%	FT-FTA	FT%	OFF	DEF	TOT	AVG	PF-FO	Α	то	BLK	STL	PTS	AVG
2019-20	SJSU	31-20	600/19.3	59-117	.504	8-34	.235	25-34	.735	17	55	72	2.3	37-0	55	48	14	30	151	4.9
2020-21	SJSU	21-21	623/29.7	65-143	.455	8-32	.250	18-40	.450	17	94	111	5.3	45-0	68	49	20	32	156	7.4
2021-22	SJSU	30-29	1037/34.6	151-316	.478	33-77	.429	62-91	.681	44	121	165	5.5	65-3	138	114	32	33	397	13.2
2022-23	SJSU	8-8	274/34.2	43-102	.422	9-34	.265	12-19	.632	11	38	49	6.1	10-0	35	19	4	5	107	13.4
TOT	AL	90-78	2534/28.2	318-678	.469	58-177	.328	117-184	.636	89	308	397	4.4	157-3	296	230	70	100	811	9.0

Single Game Highs

omgre cume mgms		
Statistic	Value	
Points	28	vs Northern Colo. 11/23/21
Rebounds	13	vs Fresno St. 03/09/22
Assists	10	vs Air Force 01/25/20, vs New Mexico 02/20/22
Steals	8	vs New Mexico 03/04/20
Blocks	4	vs Utah St. 12/04/19
FG Made	11	vs Northern Colo. 11/23/21
FG Attempts	19	vs Alabama St. 11/15/22
3FG Made	4	vs Northern Colo. 11/23/21, at Nevada 02/15/22
3FG Attempts	7	at Nevada 02/15/22, vs Alabama St. 11/15/22
FT Made	7	at Stanford 11/15/21
FT Attempts	9	at Stanford 11/15/21

#11 ELDER, JT

				Tota	al	3-Point	ers	Free th	rows		Rebo	unds					
Opponent	Date	GS	MIN	FG-FGA	PCT	3FG-3FGA	PCT	FT-FTA	PCT	OFF	DEF	TOT AVG	PF /	OT A	BLK	STL	PTS AVG
Bethesda (CA)	11/12/2022		11:45	2-6	.333	0-2	.000	0-0	.000	0	0	0.0	2	0 0	0	0	4 4.0
Hofstra	11/17/2022		00:45	0-0	.000	0-0	.000	0-0	.000	0	0	0.0	2	0 0	0	0	0 2.0
at Northern Colo.	11/19/2022		02:49	0-1	.000	0-0	.000	0-0	.000	0	0	0.0	0	0 1	0	0	0 1.3
vs North Texas	11/25/2022		13:21	1-2	.500	0-1	.000	0-0	.000	0	0	0.0	1 (	0 2	0	0	2 1.5
vs Oakland	11/26/2022		05:21	0-1	.000	0-0	.000	0-0	.000	0	0	0.0	1 (	0 2	0	0	0 1.2
Totals		0	34:01	3-10	.300	0-3	.000	0-0	.000	0	0	0.0	6 (	0 5	0	0	6 1.2

Games Played	Minutes/ game	Points/ game	FG Pct	3FG Pct	FT Pct	Rebounds/ game	Assists/ game	Turnovers/ game	Assist/Turnover ratio	Steals/ game	Blocks/ game
5	6.8	1.2	30.0	0.0	0.0	0.0	0.0	1.0	0.0	0.0	0.0

## **#13 CARDENAS, Alvaro**

				Tota	al	3-Pointe	ers	Free t	hrows	ı	Rebo	unds	5							
Opponent	Date	GS	MIN	FG-FGA	PCT	3FG-3FGA	PCT	FT-FTA	PCT	OFF	DEF	тот	AVG	PF	Α	то	BLK	STL	PTS	AVG
Ga. Southern	11/08/2022	*	36:46	6-10	.600	2-5	.400	0-0	.000	0	2	2	2.0	3	0	0	0	0	14	14.0
Bethesda (CA)	11/12/2022	*	19:09	2-7	.286	0-2	.000	0-0	.000	0	2	2	2.0	3	7	1	0	1	4	9.0
Alabama St.	11/15/2022	*	40:00	6-10	.600	3-5	.600	2-2	1.000	0	2	2	2.0	0	4	1	0	0	17	11.7
Hofstra	11/17/2022	*	38:01	7-16	.438	3-7	.429	0-0	.000	1	1	2	2.0	1	5	1	0	0	17	13.0
at Northern Colo.	11/19/2022	*	40:00	4-12	.333	1-6	.167	0-0	.000	0	3	3	2.2	0	4	0	0	1	9	12.2
vs North Texas	11/25/2022	*	26:51	0-5	.000	0-3	.000	2-2	1.000	0	3	3	2.3	4	2	2	0	0	2	10.5
vs Oakland	11/26/2022	*	27:33	2-6	.333	2-5	.400	0-0	.000	0	3	3	2.4	4	5	3	0	0	6	9.9
vs Ball St.	11/27/2022	*	40:00	3-14	.214	2-7	.286	2-2	1.000	0	6	6	2.9	1	1	2	0	0	10	9.9
Totals		8	268:20	30-80	.375	13-40	.325	6-6	1.000	1	22	23	2.9	16	28	10	0	2	79	9.9

**Player Averages** 

Games Played	Minutes/ game	Points/ game	FG Pct	3FG Pct	FT Pct	Rebounds/ game	Assists/ game	Turnovers/ game	Assist/Turnover ratio	Steals/ game	Blocks/ game
8	33.5	9.9	37.5	32.5	100.0	2.9	3.5	1.3	2.8	0.3	0.0

# **CARDENAS, Alvaro**

				Field G	oals	3-Poir	nt	F-Thr	ows	ı	Rebo	unds	5						Sco	ring
SEASON	TEAM	GP-GS	MIN/AVG	FG-FGA	FG%	3FG-3FGA	3FG%	FT-FTA	FT%	OFF	DEF	тот	AVG	PF-FO	Α	то	BLK	STL	PTS	AVG
2021-22	SJSU	31-22	833/26.9	73-172	.424	34-90	.378	21-31	.677	9	66	75	2.4	92-3	81	59	0	29	201	6.5
2022-23	SJSU	8-8	268/33.5	30-80	.375	13-40	.325	6-6	1.000	1	22	23	2.9	16-0	28	10	0	2	79	9.9
TOTA	۱L	39-30	1101/28.2	103-252	.409	47-130	.362	27-37	.730	10	88	98	2.5	108-3	109	69	0	31	280	7.2

Single Game ni	igiis	
Statistic	Value	
Points	17	vs Alabama St. 11/15/22, vs Hofstra 11/17/22
Rebounds	8	vs Bethesda (CA) 01/08/22
Assists	7	at California Baptist 11/18/21, vs Bethesda (CA) 01/08/22, vs Bethesda (CA) 11/12/22
Steals	3	vs North Dakota 12/03/21, at UNLV 01/22/22, at San Diego St. 02/25/22
FG Made	7	vs Hofstra 11/17/22
FG Attempts	16	vs Hofstra 11/17/22
3FG Made	4	at Pepperdine 12/06/21
3FG Attempts	8	at San Diego St. 02/25/22
FT Made	3	vs Nevada 02/17/22
FT Attempts	6	vs Nevada 02/17/22

# **#15 ANDERSON, Trey**

				Tot	al	3-Point	ers	Free t	hrows	ı	Rebo	unds	5							
Opponent	Date	GS	MIN	FG-FGA	PCT	3FG-3FGA	PCT	FT-FTA	PCT	OFF	DEF	тот	AVG	PF	Α	то	BLK	STL	PTS	AVG
Ga. Southern	11/08/2022	*	28:10	1-3	.333	1-2	.500	4-4	1.000	0	2	2	2.0	2	1	2	0	0	7	7.0
Bethesda (CA)	11/12/2022	*	16:51	2-8	.250	1-6	.167	0-0	.000	2	4	6	4.0	1	0	2	0	0	5	6.0
Alabama St.	11/15/2022	*	21:38	0-0	.000	0-0	.000	2-2	1.000	1	3	4	4.0	5	0	2	0	1	2	4.7
Hofstra	11/17/2022	*	26:58	2-4	.500	0-1	.000	2-2	1.000	0	1	1	3.3	0	4	0	0	0	6	5.0
at Northern Colo.	11/19/2022	*	33:09	3-5	.600	2-3	.667	3-4	.750	2	9	11	4.8	2	2	1	2	0	11	6.2
vs North Texas	11/25/2022	*	22:32	6-6	1.000	4-4	1.000	0-0	.000	1	1	2	4.3	2	1	2	0	0	16	7.8
vs Oakland	11/26/2022	*	33:30	6-9	.667	3-6	.500	4-4	1.000	1	1	2	4.0	3	3	1	0	0	19	9.4
vs Ball St.	11/27/2022	*	36:48	3-7	.429	3-7	.429	2-2	1.000	0	3	3	3.9	4	1	1	0	1	11	9.6
Totals		8	219:36	23-42	.548	14-29	.483	17-18	.944	7	24	31	3.9	19	12	11	2	2	77	9.6

**Player Averages** 

Games Played	Minutes/ game	Points/ game	FG Pct	3FG Pct	FT Pct	Rebounds/ game	Assists/ game	Turnovers/ game	Assist/Turnover ratio	Steals/ game	Blocks/ game
8	27.5	9.6	54.8	48.3	94.4	3.9	1.5	1.4	1.1	0.3	0.3

**ANDERSON, Trey** 

				Field G	oals	3-Poir	nt	F-Thr	ows		Rebo	unds	;						Sco	ring
SEASON	TEAM	GP-GS	MIN/AVG	FG-FGA	FG%	3FG-3FGA	3FG%	FT-FTA	FT%	OFF	DEF	TOT	AVG	PF-FO	Α	то	BLK	STL	PTS	AVG
2019-20	USC	8-0	22/2.8	0-7	.000	0-3	.000	2-2	1.000	0	0	0	0.0	2-0	0	0	0	1	2	0.3
2020-21	USC	13-1	93/7.2	14-23	.609	2-8	.250	3-6	.500	9	6	15	1.2	9-0	4	1	0	2	33	2.5
2021-22	SJSU	30-25	800/26.7	95-203	.468	43-95	.453	29-44	.659	33	89	122	4.1	106-6	29	36	6	8	262	8.7
2022-23	SJSU	8-8	220/27.5	23-42	.548	14-29	.483	17-18	.944	7	24	31	3.9	19-1	12	11	2	2	77	9.6
TOTAL FO	R SJSU	38-33	1020/26.8	118-245	.482	57-124	.460	46-62	.742	40	113	153	4.0	125-7	41	47	8	10	339	8.9
TOTA	AL.	59-34	1135/19.2	132-275	.480	59-135	.437	51-70	.729	49	119	168	2.8	136-7	45	48	8	13	374	6.3

Single Game Highs		
Statistic	Value	
Points	23	vs Pacific 12/11/21
Rebounds	12	at Portland 12/17/21
Assists	4	vs Hofstra 11/17/22
Steals	1	13 times
Blocks	2	vs North Dakota 12/03/21, at Northern Colo. 11/19/22
FG Made	8	vs Pacific 12/11/21
FG Attempts	16	vs Pacific 12/11/21
3FG Made	5	vs Pacific 12/11/21
3FG Attempts	9	vs Pacific 12/11/21
FT Made	4	4 times
FT Attempts	8	at Fresno St. 01/11/22

# #20 KING, Kellen

				Tot	al	3-Point	ers	Free th	rows	Re	bound	S					
Opponent	Date	GS	MIN	FG-FGA	PCT	3FG-3FGA	PCT	FT-FTA	PCT	OFF DI	F TOT	AVG	PF	A T	O BL	K STL	PTS AVG
Bethesda (CA)	11/12/2022		10:32	2-2	1.000	1-1	1.000	0-0	.000	0	2 2	2.0	0	2	2	0 0	5 5.0
at Northern Colo.	11/19/2022		02:26	0-0	.000	0-0	.000	0-0	.000	0	0 0	1.0	0	0	0	0 0	0 2.5
vs North Texas	11/25/2022		05:53	0-0	.000	0-0	.000	0-0	.000	0	0 0	0.7	0	0	1	0 1	0 1.7
Totals		0	18:51	2-2	1.000	1-1	1.000	0-0	.000	0	2 2	0.7	0	2	3	0 1	5 1.7

Player Averages

Games Played	Minut gam		Points/ game	FG Pct	3FG Pct	FT Pct	Rebounds/ game	Assists/ game	Turnovers/ game	Assist/Turnover ratio	Steals/ game	Blocks/ game
3		6.3	1.7	100.0	100.0	0.0	0.7	0.7	1.0	0.7	0.3	0.0

## KING, Kellen

				Field G	oals	3-Poi	nt	F-Thr	ows		Rebo	unds							Sco	ring
SEASON	TEAM	GP-GS	MIN/AVG	FG-FGA	FG%	3FG-3FGA	3FG%	FT-FTA	FT%	OFF	DEF	TOT	AVG	PF-FO	Α	то	BLK	STL	PTS	AVG
2018-19	C-N	2-0	8/4.0	1-1	1.000	0-0	.000	0-0	.000	0	1	1	0.5	1-0	0	1	0	0	2	1.0
2019-20	UMSL	31-0	456/14.7	52-122	.426	18-60	.300	26-41	.634	28	73	101	3.3	45-0	17	26	6	13	148	4.8
2020-21	UMSL	19-10	445/23.4	61-122	.500	28-71	.394	16-19	.842	14	78	92	4.8	25-0	21	22	7	12	166	8.7
2021-22	UMSL	32-1	245/7.7	32-64	.500	14-33	.424	11-13	.846	5	28	33	1.0	21-0	12	11	0	8	89	2.8
2022-23	SJSU	3-0	19/6.3	2-2	1.000	1-1	1.000	0-0	.000	0	2	2	0.7	0-0	2	3	0	1	5	1.7
TOTAL FO	R SJSU	3-0	19/6.3	2-2	1.000	1-1	1.000	0-0	.000	0	2	2	0.7	0-0	2	3	0	1	5	1.7
TOTA	۱L	87-11	1173/13.5	148-311	.476	61-165	.370	53-73	.726	47	182	229	2.6	92-0	52	63	13	34	410	4.7

**Single Game Highs** 

Single Gaine Inglis		
Statistic	Value	
Points	19	at Southwest Baptist 01/11/20
Rebounds	11	vs Illinois Col. 11/19/19
Assists	4	vs East-West U. 11/24/21
Steals	3	vs P.RBayamon 12/19/19, vs III. Springfield 01/16/21
Blocks	2	vs Lewis 02/27/20, vs Cent. Christian Bib. 11/22/19
FG Made	7	vs Drury 03/06/21
FG Attempts	13	vs Drury 03/06/21
3FG Made	6	at Southwest Baptist 01/11/20
3FG Attempts	8	at Southwest Baptist 01/11/20, vs Ulndy 01/09/21, vs Drury 03/06/21
FT Made	11	vs P.RBayamon 12/19/19
FT Attempts	17	vs P.RBayamon 12/19/19

## #21 D'AUGUSTA, Nico

				Tota	al	3-Point	ers	Free th	rows	F	Rebo	unds					
Opponent	Date	GS	MIN	FG-FGA	PCT	3FG-3FGA	PCT	FT-FTA	PCT	OFF	DEF	TOT AVG	PF A	TO	BLK	STL	PTS AVG
Bethesda (CA)	11/12/2022		05:18	0-3	.000	0-3	.000	0-0	.000	0	0	0.0	1 0	0	0	0	0.0
vs North Texas	11/25/2022		01:51	0-0	.000	0-0	.000	0-0	.000	0	0	0.0	0 0	0	0	0	0.0
Totals		0	07:09	0-3	.000	0-3	.000	0-0	.000	0	0	0.0	1 0	0	0	0	0.0

	Games Played	Minutes/ game	Points/ game	FG Pct	3FG Pct	FT Pct	Rebounds/ game	Assists/ game	Turnovers/ game	Assist/Turnover ratio	Steals/ game	Blocks/ game
ĺ	2	3.6	0.0	0.0	0.0	0.0	0.0	0.0	0.0	0.0	0.0	0.0

# #22 VAIHOLA, Robert

				Tot	al	3-Point	ers	Free th	rows	F	Rebo	unds	5							
Opponent	Date	GS	MIN	FG-FGA	PCT	3FG-3FGA	PCT	FT-FTA	PCT	OFF	DEF	тот	AVG	PF	Α	то	BLK	STL	PTS	AVG
Ga. Southern	11/08/2022		09:30	1-3	.333	0-0	.000	0-0	.000	1	2	3	3.0	1	0	2	0	1	2	2.0
Bethesda (CA)	11/12/2022		15:51	6-6	1.000	0-0	.000	2-3	.667	4	6	10	6.5	1	0	1	0	0	14	8.0
Alabama St.	11/15/2022		15:10	3-4	.750	0-0	.000	1-2	.500	4	2	6	6.3	0	1	0	0	0	7	7.7
Hofstra	11/17/2022		10:02	3-3	1.000	0-0	.000	0-0	.000	0	3	3	5.5	1	1	0	0	0	6	7.3
at Northern Colo.	11/19/2022		13:41	3-3	1.000	0-0	.000	0-0	.000	2	4	6	5.6	3	0	6	0	0	6	7.0
vs North Texas	11/25/2022		15:35	0-0	.000	0-0	.000	2-4	.500	1	0	1	4.8	1	0	2	0	0	2	6.2
vs Oakland	11/26/2022		18:14	4-4	1.000	0-0	.000	1-2	.500	1	7	8	5.3	1	1	0	1	0	9	6.6
vs Ball St.	11/27/2022		14:38	6-7	.857	0-0	.000	3-4	.750	5	3	8	5.6	4	2	2	1	2	15	7.6
Totals		0	112:41	26-30	.867	0-0	.000	9-15	.600	18	27	45	5.6	12	5	13	2	3	61	7.6

**Player Averages** 

Games Played	Minutes/ game	Points/ game	FG Pct	3FG Pct	FT Pct	Rebounds/ game	Assists/ game	Turnovers/ game	Assist/Turnover ratio	Steals/ game	Blocks/ game
8	14.1	7.6	86.7	0.0	60.0	5.6	0.6	1.6	0.4	0.4	0.3

# **VAIHOLA, Robert**

				Field G	ioals	3-Poir	nt	F-Thr	ows	l	Rebo	unds	5						Sco	ring
SEASON	TEAM	GP-GS	MIN/AVG	FG-FGA	FG%	3FG-3FGA	3FG%	FT-FTA	FT%	OFF	DEF	тот	AVG	PF-FO	Α	то	BLK	STL	PTS	AVG
2021-22	Fresno	22-0	150/6.8	13-17	.765	0-0	.000	6-17	.353	13	30	43	2.0	13-0	5	9	5	1	32	1.5
2022-23	SJSU	8-0	113/14.1	26-30	.867	0-0	.000	9-15	.600	18	27	45	5.6	12-0	5	13	2	3	61	7.6
TOTAL FO	OR SJSU	8-0	113/14.1	26-30	.867	0-0	.000	9-15	.600	18	27	45	5.6	12-0	5	13	2	3	61	7.6
TOT	AL	30-0	263/8.8	39-47	.830	0-0	.000	15-32	.469	31	57	88	2.9	25-0	10	22	7	4	93	3.1

Statistic	Value	
Points	15	vs Ball St. 11/27/22
Rebounds	10	at New Mexico 01/25/22, vs Bethesda (CA) 11/12/22
Assists	2	at New Mexico 01/25/22, vs Ball St. 11/27/22
Steals	2	vs Ball St. 11/27/22
Blocks	2	vs Boise St. 01/28/22, vs Nevada 02/04/22
FG Made	6	vs Bethesda (CA) 11/12/22, vs Ball St. 11/27/22
FG Attempts	7	vs Ball St. 11/27/22
FT Made	3	vs Ball St. 11/27/22
FT Attempts	4	4 times

## #23 TOLBERT, Sage

				Tot	:al	3-Point	ers	Free t	hrows	l	Rebo	und	s							
Opponent	Date	GS	MIN	FG-FGA	PCT	3FG-3FGA	PCT	FT-FTA	PCT	OFF	DEF	TOT	AVG	PF	Α	то	BLK S	STL	PTS	AVG
Ga. Southern	11/08/2022	*	25:53	4-6	.667	0-0	.000	0-0	.000	0	7	7	7.0	3	2	0	0	0	8	8.0
Bethesda (CA)	11/12/2022	*	19:58	5-9	.556	0-1	.000	3-4	.750	8	6	14	10.5	0	3	0	0	0	13	10.5
Alabama St.	11/15/2022	*	27:20	1-3	.333	0-0	.000	2-4	.500	4	3	7	9.3	5	1	1	0	0	4	8.3
Hofstra	11/17/2022	*	29:44	3-7	.429	1-3	.333	1-2	.500	2	10	12	10.0	4	2	0	0	0	8	8.3
at Northern Colo.	11/19/2022	*	30:06	5-11	.455	1-2	.500	6-6	1.000	3	4	7	9.4	2	1	1	0	0	17	10.0
vs North Texas	11/25/2022	*	18:26	1-1	1.000	1-1	1.000	0-2	.000	1	2	3	8.3	1	1	2	1	0	3	8.8
vs Oakland	11/26/2022	*	29:10	11-12	.917	1-1	1.000	2-2	1.000	2	5	7	8.1	1	0	2	1	2	25	11.1
vs Ball St.	11/27/2022	*	25:55	1-4	.250	0-1	.000	2-4	.500	2	5	7	8.0	5	0	2	0	0	4	10.3
Totals		8	206:31	31-53	.585	4-9	.444	16-24	.667	22	42	64	8.0	21	10	8	2	2	82	10.3

**Player Averages** 

Games Played	Minutes/ game	Points/ game	FG Pct	3FG Pct	FT Pct	Rebounds/ game	Assists/ game	Turnovers/ game	Assist/Turnover ratio	Steals/ game	Blocks/ game
8	25.8	10.3	58.5	44.4	66.7	8.0	1.3	1.0	1.3	0.3	0.3

# **TOLBERT, Sage**

				Field G	oals	3-Poi	nt	F-Thr	ows		Rebo	unds	,						Sco	ring
SEASON	TEAM	GP-GS	MIN/AVG	FG-FGA	FG%	3FG-3FGA	3FG%	FT-FTA	FT%	OFF	DEF	TOT	AVG	PF-FO	Α	то	BLK	STL	PTS	AVG
2020-21	Temple	1-0	8/7.7	0-2	.000	0-0	.000	0-0	.000	1	2	3	3.0	0-0	1	0	0	0	0	0.0
2021-22	Temple	29-11	458/15.8	29-67	.433	4-12	.333	27-44	.614	46	67	113	3.9	50-1	16	20	8	20	89	3.1
2022-23	SJSU	8-8	207/25.8	31-53	.585	4-9	.444	16-24	.667	22	42	64	8.0	21-2	10	8	2	2	82	10.3
TOTAL F	OR SJSU	8-8	207/25.8	31-53	.585	4-9	.444	16-24	.667	22	42	64	8.0	21-2	10	8	2	2	82	10.3
ТОТ	AL	38-19	672/17.7	60-122	.492	8-21	.381	43-68	.632	69	111	180	4.7	71-3	27	28	10	22	171	4.5

# **Single Game Highs**

Single Came ingits		
Statistic	Value	
Points	25	vs Oakland 11/26/22
Rebounds	14	vs Bethesda (CA) 11/12/22
Assists	3	vs UMES 11/10/21, vs Bethesda (CA) 11/12/22
Steals	3	vs Houston 01/02/22, vs Tulane 03/11/22
Blocks	2	vs UMES 11/10/21
FG Made	11	vs Oakland 11/26/22
FG Attempts	12	vs Oakland 11/26/22
3FG Made	1	8 times
3FG Attempts	3	vs Hofstra 11/17/22
FT Made	6	at Northern Colo. 11/19/22
FT Attempts	6	at Houston 03/03/22, at Northern Colo. 11/19/22

## #25 PERRY, Ryen

		Tota	al	3-Pointers		Free throws		Rebounds									
Opponent	Date	GS	MIN	FG-FGA	PCT	3FG-3FGA	PCT	FT-FTA	PCT	OFF I	DEF	TOT AVG	PF A	TO I	3LK	STL I	TS AVG
vs North Texas	11/25/2022		02:24	0-0	.000	0-0	.000	2-2	1.000	0	0	0.0	0 0	0	0	1	2 2.0
Totals		0	02:24	0-0	.000	0-0	.000	2-2	1.000	0	0	0.0	0 0	0	0	1	2 2.0

Games Played	Minutes/ game	Points/ game	FG Pct	3FG Pct	FT Pct	Rebounds/ game	Assists/ game	Turnovers/ game	Assist/Turnover ratio	Steals/ game	Blocks/ game
	2.4	2.0	0.0	0.0	100.0	0.0	0.0	0.0	0.0	1.0	0.0

# #31 GORENER, Tibet

				Tota	al	3-Point	ers	Free t	hrows	F	Rebo	unds	1							
Opponent	Date	GS	MIN	FG-FGA	PCT	3FG-3FGA	PCT	FT-FTA	PCT	OFF	DEF	TOT	AVG	PF	ΑI	ι Ο	3LK S	STL I	PTS	AVG
Ga. Southern	11/08/2022		24:18	2-6	.333	2-6	.333	2-2	1.000	0	2	2	2.0	2	3	0	0	1	8	8.0
Bethesda (CA)	11/12/2022		12:55	2-6	.333	1-2	.500	0-0	.000	1	4	5	3.5	0	2	1	0	1	5	6.5
Alabama St.	11/15/2022		22:39	2-5	.400	2-4	.500	1-2	.500	0	2	2	3.0	0	0	0	0	0	7	6.7
Hofstra	11/17/2022		27:08	6-13	.462	5-10	.500	0-0	.000	2	0	2	2.8	3	2	1	0	0	17	9.3
at Northern Colo.	11/19/2022		08:58	1-2	.500	1-2	.500	0-0	.000	0	1	1	2.4	2	0	0	0	0	3	8.0
vs North Texas	11/25/2022		19:00	1-3	.333	1-3	.333	0-0	.000	0	1	1	2.2	0	0	1	0	0	3	7.2
vs Oakland	11/26/2022		17:33	2-8	.250	2-8	.250	2-2	1.000	0	0	0	1.9	0	2	1	1	2	8	7.3
vs Ball St.	11/27/2022		16:16	0-1	.000	0-1	.000	0-0	.000	0	2	2	1.9	1	0	0	0	0	0	6.4
Totals		0	148:47	16-44	.364	14-36	.389	5-6	.833	3	12	15	1.9	8	9	4	1	4	51	6.4

## **Player Averages**

Games Played	Minutes/ game	Points/ game	FG Pct	3FG Pct	FT Pct	Rebounds/ game	Assists/ game	Turnovers/ game	Assist/Turnover ratio	Steals/ game	Blocks/ game
8	18.6	6.4	36.4	38.9	83.3	1.9	1.1	0.5	2.3	0.5	0.1

# **GORENER**, Tibet

				Field G	oals	3-Poi	nt	F-Thr	ows		Rebo	unds				26 26 4 9 4 1			Sco	ring
SEASON	TEAM	GP-GS	MIN/AVG	FG-FGA	FG%	3FG-3FGA	3FG%	FT-FTA	FT%	OFF	DEF	TOT	AVG	PF-FO	Α	то	BLK	STL	PTS	AVG
2020-21	UA	8-0	30/3.7	3-9	.333	3-9	.333	0-0	.000	0	6	6	0.8	4-0	1	3	0	0	9	1.1
2021-22	SJSU	30-23	810/27.0	78-221	.353	54-171	.316	18-29	.621	10	86	96	3.2	48-0	26	26	4	14	228	7.6
2022-23	SJSU	8-0	149/18.6	16-44	.364	14-36	.389	5-6	.833	3	12	15	1.9	8-0	9	4	1	4	51	6.4
TOTAL FO	R SJSU	38-23	958/25.2	94-265	.355	68-207	.329	23-35	.657	13	98	111	2.9	56-0	35	30	5	18	279	7.3
TOTA	<b>AL</b>	46-23	988/21.5	97-274	.354	71-216	.329	23-35	.657	13	104	117	2.5	60-0	36	33	5	18	288	6.3

## **Single Game Highs**

Single dame mg		
Statistic	Value	
Points	23	vs Bethesda (CA) 01/08/22
Rebounds	9	at Wyoming 01/19/22, vs Bethesda (CA) 01/08/22
Assists	3	vs Northern Colo. 11/23/21, at Portland 12/17/21, vs Ga. Southern 11/08/22
Steals	2	at Fresno St. 01/11/22, vs Colorado St. 01/15/22, vs Oakland 11/26/22
Blocks	2	at Portland 12/17/21
FG Made	8	vs Bethesda (CA) 01/08/22
FG Attempts	13	vs Santa Clara 12/21/21, at Nevada 02/15/22, vs Hofstra 11/17/22
3FG Made	5	vs Bethesda (CA) 01/08/22, vs Hofstra 11/17/22
3FG Attempts	11	at Nevada 02/15/22
FT Made	4	vs Pacific 12/11/21, at San Diego St. 02/25/22
FT Attempts	5	vs Pacific 12/11/21, at San Diego St. 02/25/22

# #33 SIMETH, Kevin

					tal	3-Pointers		Free throws		Rebounds							
Opponent	Date	GS	MIN	FG-FGA	PCT	3FG-3FGA	PCT	FT-FTA	PCT	OFF	DEF	TOT AV	/G	PF A TO	BLK S	TL P	TS AVG
Bethesda (CA)	11/12/2022		06:24	2-3	.667	0-0	.000	0-0	.000	1	5	6 6	.0	1 0 1	0	0	4 4.0
vs North Texas	11/25/2022		03:22	1-1	1.000	0-0	.000	0-0	.000	0	0	0 3	.0	0 0 0	0	0	2 3.0
Totals		0	09:46	3-4	.750	0-0	.000	0-0	.000	1	5	6 3	0	1 0 1	0	0	6 3.0

Games Played	Minutes/ game	Points/ game	FG Pct	3FG Pct	FT Pct	Rebounds/ game	Assists/ game	Turnovers/ game	Assist/Turnover ratio	Steals/ game	Blocks/ game
2	4.9	3.0	75.0	0.0	0.0	3.0	0.0	0.5	0.0	0.0	0.0