

# RAZORBACKS

**2022-23 Women's Basketball G<u>ame Notes</u>** 

Kylie Magar | Assistant Director, Communications E: kmagar@uark.edu | ArkansasRazorbacks.com

#### 2022-23 SCHEDULE

Date	Opponent	Time	TV/RESULT
Nov. 2	vs. UAFS (exhibition)	7 PM	W, 92-62
Nov. 7	at UAPB	6 PM	W, 70-50
Nov. 11	Central Arkansas	10:30 AM	W, 72-34
Nov. 14	Tulsa	7 PM	W, 79-70
Nov. 17	Kent State	7 PM	W. 80-59
Nov. 20	at Little Rock	1 PM	W, 93-49
Nov. 24	Northern Arizona\$	5:45 PM	W, 82-73
Nov. 25	Clemson\$	8 PM	W, 76-62
Nov. 26	No. 25 Kansas State\$	8 PM	W, 69-53
Dec. 1	Troy	7 PM	W, 87-70
Dec. 4	Oral Roberts	2 PM	W, 92-58
Dec. 8	Lamar	7 PM	W, 63-50
Dec. 11	Arkansas State	3 PM	W, 77-63
Dec. 17	at No. 16/16 Creighton	1 PM	W, 83-75
Dec. 20	No. 16/15 Oregon+	3 PM	L, 85-78
Dec. 21	USF+	3 PM	L, 66-65 (0T)
Dec. 29	No. 9/9 LSU*	6 PM	L, 69-45
Jan. 1	at Kentucky*	1 PM	W, 71-50
Jan. 5	Florida*	7 PM	SECN+
Jan. 8	at Missouri*	2 PM	SECN+
Jan. 16	Vanderbilt*	6 PM	SECN
Jan. 19	at LSU*	8 PM	SECN
Jan. 22	at South Carolina*	2 PM	ESPN2/SECN
Jan. 26	Alabama*	6 PM	SECN
Jan. 29	Ole Miss*	4 PM	SECN
Feb. 5	at Auburn*	2 PM	SECN
Feb. 9	at Vanderbilt*	8 PM	SECN
Feb. 12	Missouri*	2 PM	SECN+
Feb. 16	Tennessee*	6 PM	SECN
Feb. 19	at Georgia*	11 AM	ESPN2/SECN
Feb. 23	at Mississippi State*	8 PM	SECN
Feb. 26	Texas A&M*	11 AM	ESPN2/SECN

- \*-SEC Contest
- $\-$ Paradise Jam (St. Thomas, U.S. Virgin Islands)
- +-San Diego Invitational (San Diego, Calif.)

#### **FOLLOW, WATCH & LISTEN**







@RAZORBACKWBB

TV: SFCN+

On the Call: Brett Dolan and Matt Zimmerman

Razorback Sports Network from Learfield (Radio)

Phil Elson – http://143.223.155.160/audio Fayetteville – KQSM-FM-92.1 /// KYNG-AM – 1590\* Fort Smith – KFPW-AM-1230 /// KHGG-AM-1580

#### 18 ARKANSAS VS. FLORIDA | BUD WALTON ARENA | JAN. 5 | SECN+

#### Arkansas Razorbacks







Florida Gators

Record         1.           Conference Record	1-1 (24) (44) bors son) son)
HC Career Record (Yrs)208–108 (10th sea Neighbors' Record vs. Florida	

Record	1-1
USA Today Coaches Poll Head Coach HC Record at UF (Yrs)	N/A Kelly Rae Finley 33–14 (2nd season)
HC Career Record (Yrs) Finley's Record vs. UofA	

#### LAST STARTING 5



#### **#43 MAKAYLA DANIELS**

 Sr. | G | 5-8 | Frederick, Md.

 PPG
 RPG
 APG
 MPG

 13.4
 4.2
 3.1
 30.0



#### **#2 SAMARA SPENCER**

So. | G | 5-7 | Fort Lauderdale, Fla. PPG RPG APG MPG 15.7 4.1 4.5 33.0



#### #0 SAYLOR POFFENBARGER

R-FR. | F | 6-2 | Middletown, Md. PPG RPG APG MPG 8.6 8.0 2.8 31.7



#### #34 CHRISSY CARR

R-Sr. | G | 6-1 | Edern Prairie, Minn. PPG RPG APG MPG 11.0 4.0 0.5 27.2



#### **#4 ERYNN BARNUM**

R-Sr. | F | 6-2 | Little Rock, Ark.

PPG RPG APG MPG
15.4 6.5 1.9 25.7

#### **SNAPSHOT:**

- → Coming off 11 points & four assists at Kentucky
- → No. 23 all-time career scoring (1,202) and No. 18 in career assists (259)
- → Leading returning scorer & rebounder
- → Has started in all 102 career collegiate games (one of eight in country to start in all 100+ games)

#### **SNAPSHOT:**

- → Had six points, five assists & two steals at Kentucky
- → Logged first double-double vs. Oregon w/ 26 points. 10 assists and 7 rebounds
- → No. 6 in assists and No. 9 in scoring in SEC
- → Tabbed the 2022 SEC Freshman of the Year

#### **SNAPSHOT:**

- → Matched career-high 17 points with seven boards, three assists and two blocks at Kentucky
- → Has three double-doubles & five 10+ rebound games
- → Three-time SEC Freshman of the Week honoree
- → No. 2 in def. RPG & No. 6 in rebounding in the SEC

#### **SNAPSHOT:**

- → Registered eight points and four boards at Kentucky
- → Leads team with 35 triples
- → Has started in 130 career games
- → 11th in 3-ptrs/gm (2.1) in SEC

#### SNAPSHOT:

- → Delivered 17 points, eight rebounds, a career-high seven assists and three blocks at Kentucky
- → Katrina McClain Preseason Watch List
- → Leads SEC in FG% (.622), 10th in scoring and 14th in rebounds per game
- → 12th in FG% in NCAA











#### **NEIGHBORHOOD WATCH**

→ Arkansas women's basketball has received votes in the latest AP and WBCA Coaches polls, after having been ranked for four straight weeks

→ The Razorbacks bounced back at Kentucky with a big 71–50 win after previously going on a three–game losing streak. Arkansas' win at Kentucky marked the first time since 2003 the Razorbacks have left Lexington with a win, going 4–16 on the road in the series

→ Hoping to keep the momentum rolling in a tough league, Arkansas is looking to pick up a win over Florida on Thursday, as the Razorbacks are back home at Bud Walton Arena

→ The Razorbacks finished the non-conference slate at 13-2, with its win total leading the country for majority of the non-conference season. Arkansas played the maximum allotted games in the non-conference season with 15

 $\stackrel{ o}{ o}$  The team has a well-balanced offensive attack with four players averaging double digits in

scoring, almost all five starters

→ **Samara Spencer** leads the Razorbacks with 15.7 points per game and 4.5 assists per game with her 76 total assists on pace of surpassing her total last season

→ **Saylor Poffenbarger** has brought a huge defensive presence to the team, leading the way in rebounding with 8.0 per game, 119 of her 136 rebounds coming on the defensive side. **Poffenbarger** also ties for the team's leader in blocks with 19

→ **Erynn Barnum** is the second leading scorer with 15.4 points per game, while leading the SEC in field goal percentage (.622), which she has for majority of the season. **Barnum** also is tied for a team's most 19 blocks

→ Makayla Daniels leads the team in steals with 25, while also averaging 13.4 points per

→ **Chrissy Carr** puts up 11.0 points per game and leads the squad with 35 3-pointers → Arkansas gets to the line 24.94 times per game, which is fourth in the country, second in the SEC behind LSU

→ In the SEC, Arkansas leads in 3-point attempts per game (26.8) and is No. 2 in 3-pointers per game (8.35)

ightarrow The Razorbacks have outrebounded opponents in 11 games. The team's 31.29 defensive

rebounds per game is the 12th most in the country

Head coach **Mike Neighbors** earned his 200th win in late November at the Paradise Jam in the Virgin Islands versus Northern Arizona (W, 82–73) and surpassed 100 wins at Arkansas following the team's 80–59 win over Kent State

→ With **Neighbors** in charge, the Hogs are coming off back-to-back NCAA Tournament appearances (should be back-to-back-to-back had the COVID-19 pandemic have not cancelled the 2020 tournament) and four consecutive winning seasons. **Neighbors** also has the most wins of any collegiate coach with 10 years of experience

→ The Razorbacks were projected to finish fourth in the SEC Preseason Media Poll and tied for

fifth in the SEC Preseason Coaches Poll. Daniels represents Arkansas on the Preseason Second Team (Coaches poll)

#### **HEADLINERS**

 $\rightarrow$  Arkansas is seeking to get off to its best start in the SEC slate since the 2018-19 season with

→ Arkansas has not fared well in the series against Florida, as the Gators have a 30–12 advantage. The Razorbacks have won three out of the last 10 games of the series → The Razorbacks are 7–1 at home this season and hope to improve upon that mark with a dub

→ A win at Kentucky would mark the fastest **Mike Neighbors** has gotten to 15 wins in a

season at Arkansas

→ Makayla Daniels continues to move steadily in career all—time records. She is No. 23 in scoring (1,202), which is seven away from tying Director of Basketball Operations Amber Shirey at No. 22 (1,209). Daniels is also No. 18 in career assists (259), only six away from tying **Lyndsay Harris** at No. 17 (265), as well as tied for 10th in career starts (102)

#### SCOUTING FLORIDA **ABOUT THE GATORS**

→ Florida was projected to finish sixth in the SEC Preseason Media Poll, as well as seventh in the Coaches Poll

The Gators are coming off a successful 21–11 season, 10–6 in SEC play, in **Kelly Rae Finley** first season at the helm. Florida's NCAA Tournament stay was finished after the first round, dropping to a talented seventh seed UCF (69–52) at the Storrs regional

→ Florida has gotten off to a great start at 12–3, finishing the non-conference slate with 11 wins and just two losses to Florida State (92–77) and No. 23/18 Oklahoma (95–79)

→ The Gators' biggest wins of the year have come at Miami (76–73, 0T) and at Texas A&M (55–48)

→ **Leilani Correa** leads the Gators with 16.0 points per game

→ Nina Rickards pulls down a team's most 6.4 rebounds per game

→ KK Deans has team's most 57 assists and 29 steals

ABOUT THE HEAD COACH

→ Kelly Rae Finley served as interim head coach at the start of last season and was elevated to head coach on Feb. 28, 2022. She was named the Spalding Maggie Dixon Rookie Coach of the Year by the WBCA, as well as the USA Today Sports Network SEC Coach of the Year and semifinalist for Naismith Coach of the Year

→ **Finley** led the Gators to a 21–11 campaign last season, marking the first 20–win season

for the program since 2015–16

#### BENCHMARK PERFORMANCES

10+ POINTS Makayla Daniels	<b>19-20</b>	<b>20-21</b> 19	<b>21-22</b> 19	<b>22-23</b>	<b>TOT</b> 62
Ervnn Barnum	4	9	6	13	32
	-	-	20	12	
Samara Spencer		-			32
Jersey Wolfenbarger	-	-	12	2	14
Chrissy Carr		-	-		10
Saylor Poffenbarger	-			_7	
Maryam Dauda	-	-	-	3	3
Rylee Langerman	-	0	_1	_1	22
Emrie Ellis	-	-	_1	0	1
20+ POINTS	19-20	20-21	21-22	22-23	тот
Makayla Daniels	2	1	5	2	10
Samara Spencer	-	-	3	5	8
Erynn Barnum	0	0	0	4	4
Chrissy Carr	-	-	-	1	1
•					
30+ POINTS	<b>19-20</b>	20-21	<b>21-22</b>	22-23	TOT
Makayla Daniels	.0	0		0	2
Samara Spencer	-	-	0	1	1
5+ 3-POINTERS	19-20	20-21	21-22	22-23	тот
Samara Spencer	-	-	1	2	3
Makayla Daniels	1	0	1	0	2
Chrissy Carr	-	-	-	1	1
Rylee Langerman	-	0	1	0	1
	40.00	20.24	24 25		
50% FG (8 ATT.)			<b>21-22</b> 3	<b>22-23</b> 9	<b>TOT</b> 21
Erynn Barnum					
	4	3	10	3	20_
Jumara Spencer	-	-	_8	_5	13
Jersey Wolfenbarger		-	6	1	7
Saylor Poffenbarger	-	-	-	2	2
Chrissy Carr	-	-	-	2	2
Rylee Langerman	-	0	1	0	1
10+ REBOUNDS	19-20	20-21	21-22	22-23	тот
Saylor Poffenbarger		-	-	5	5
Erynn Barnum	1	1	1	1	4
Jersey Wolfenbarger		-	2	1	3
Makayla Daniels		0	1	0	1
	-	0	1	0	1
ityree Langerman					
15+ REBOUNDS	19-20	20-21	21-22	22-23	TOT
5+ ASSISTS	19-20	20-21	21-22	22-23	тот
Makaula Daniala					
Makayla Danieis	3	2	6	1	12
	3	2	6		
Samara Spencer	-			1 6 4	12 11 4
Samara Spencer Saylor Poffenbarger	-	2	6 5	6	11
Samara Spencer Saylor Poffenbarger Erynn Barnum	- - 0	- 0	6 5 - 0	6 4 1	11 4 1
Saylor Poffenbarger Erynn Barnum 3+ BLOCKS	- - 0 <b>19-20</b>	2 - - 0	6 5 - 0	6 4 1 22-23	11 4 1
Samara Spencer Saylor Poffenbarger Erynn Barnum  3+ BLOCKS Erynn Barnum	- - 0 <b>19-20</b>	2 - 0 <b>20-21</b>	6 5 - 0 <b>21-22</b>	6 4 1 <b>22-23</b> 2	11 4 1 <b>TOT</b> 6
Samara Spencer Saylor Poffenbarger Erynn Barnum  3+ BLOCKS Erynn Barnum Jersey Wolfenbarger	- - 0 <b>19-20</b>	2 - 0 <b>20-21</b>	6 5 - 0 <b>21-22</b> 0 2	6 4 1 <b>22-23</b> 2 2	11 4 1 <b>TOT</b> 6 4
Samara Spencer Saylor Poffenbarger Erynn Barnum  3+ BLOCKS Erynn Barnum Jersey Wolfenbarger Emrie Fllis	- 0 19-20 3 -	2 - - 0 <b>20-21</b> 1 -	6 5 - 0 <b>21-22</b> 0 2	6 4 1 <b>22-23</b> 2 2	11 4 1 <b>TOT</b> 6 4 2
Samara Spencer Saylor Poffenbarger Erynn Barnum  3+ BLOCKS Erynn Barnum Jersey Wolfenbarger. Enrie Filis Saylor Poffenbarger	- 0 19-20 3 - -	2 - 0 <b>20-21</b> 1 -	6 5 - 0 <b>21-22</b> 0 2 2	6 4 1 22-23 2 2 0 2	11 4 1 <b>TOT</b> 6 4 2
Samara Spencer Saylor Poffenbarger Erynn Barnum  3+ BLOCKS Erynn Barnum Jersey Wolfenbarger. Enrie Filis Saylor Poffenbarger	- 0 19-20 3 -	2 - - 0 <b>20-21</b> 1 -	6 5 - 0 <b>21-22</b> 0 2	6 4 1 <b>22-23</b> 2 2	11 4 1 <b>TOT</b> 6 4 2
Samara Spencer Saylor Poffenbarger Erynn Barnum  3+ BLOCKS Erynn Barnum  Jersey Wolfenbarger Emrie Ellis Saylor Poffenbarger Maryam Dauda	- 0 19-20 3 - -	2 - 0 20-21 1 - - -	6 5 - 0 <b>21-22</b> 0 2 2 -	6 4 1 22-23 2 2 0 2	11 4 1 <b>TOT</b> 6 4 2
Samara Spencer Saylor Poffenbarger Erynn Barnum  3+ BLOCKS Erynn Barnum  Jersey Wolfenbarger Emrie Ellis Saylor Poffenbarger Maryam Dauda  5+ STEALS	- 0 19-20 3 - -	2 - 0 20-21 1 - - - - -	6 5 - 0 21-22 0 2 2 - -	6 4 1 22-23 2 2 0 2 1	11 4 1 <b>TOT</b> 6 4 2 2 1
Samara Spencer Saylor Poffenbarger. Erynn Barnum  3+ BLOCKS Erynn Barnum Jersey Wolfenbarger. Emrie Filis Saylor Poffenbarger Maryam Dauda  5+ STEALS Makayla Daniels	- - 0 19-20 3 - - - - 19-20 4	2 - 0 20-21 1 - - - - 20-21	6 5 - 0 21-22 0 2 2 - - -	6 4 1 22-23 2 2 0 2 1 1	11 4 1 <b>TOT</b> 6 4 2 2 1 <b>TOT</b>
Samara Spencer Saylor Poffenbarger Erynn Barnum  3+ BLOCKS Erynn Barnum Jersey Wolfenbarger Emrie Ellis Saylor Poffenbarger Maryam Dauda  5+ STEALS Makayla Daniels Erynn Barnum	- - 0 19-20 3 - - - -	2 - 0 20-21 1 - - - - 20-21 1 0	6 5 - 0 21-22 0 2 2 - - - 2	6 4 1 22-23 2 2 0 2 1 2 2 1	11 4 1 TOT 6 4 2 2 1 TOT 6 3
Samara Spencer Saylor Poffenbarger Erynn Barnum  3+ BLOCKS Erynn Barnum  Jersey Wolfenbarger Emrie Filis Saylor Poffenbarger Maryam Dauda  5+ STEALS  Makayla Daniels Erynn Barnum Rylee Langerman	- - 0 19-20 3 - - - - 19-20 4	2 - 0 20-21 1 - - - - 20-21	6 5 - 0 21-22 0 2 2 - - -	6 4 1 22-23 2 2 0 2 1 1	11 4 1 <b>TOT</b> 6 4 2 2 1 <b>TOT</b>
Samara Spencer Saylor Poffenbarger Erynn Barnum  3+ BLOCKS Erynn Barnum Jersey Wolfenbarger Emrie Filis Saylor Poffenbarger Maryam Dauda  5+ STEALS Makayla Daniels Erynn Barnum Rylee Langerman Samara Spencer	- 0 19-20 3 - - - - 19-20 4 0	2 - 0 - 0 - 1	6 5 - 0 21-22 0 2 2 2 - - - - 2 1 2 1 2 1 1	22-23 2 2 2 2 0 2 1 2 1 2 1 0 0 2 1	11 4 1 TOT 6 4 2 2 1 TOT 6 3 1
Samara Spencer Saylor Poffenbarger Erynn Barnum  3+ BLOCKS Erynn Barnum  Jersey Wolfenbarger Emrie Ellis Saylor Poffenbarger Maryam Dauda  5+ STEALS Makayla Daniels Erynn Barnum Rylee Langerman Samara Spencer  DOUBLE-DOUBLES	- 0 19-20 3 19-20 4 0 19-20	20-21 1 0 0 0 0 0 0 0 0 0 0 0 0 0 0 0 0 0 0	6 5 - 0 21-22 0 2 2 - - - 2 1 2 1 1	22-23 0 22-23 0 2 1 22-23 0 0	11 4 1 TOT 6 4 2 2 1 1 TOT 6 3 1 1
Samara Spencer Saylor Poffenbarger Erynn Barnum  3+ BLOCKS Erynn Barnum Jersey Wolfenbarger Emrie Fillis Saylor Poffenbarger Maryam Dauda  5+ STEALS Makayla Daniels Erynn Barnum Rylee Langerman Samara Spencer  DOUBLE-DOUBLES Saylor Poffenbarger	- 0 19-20 3 - - - - 19-20 4 0 - -	2 - 0 - 0 - 1 - 1	6 5 - 0 21-22 0 2 2 2 - - - 1 2 1 1 1	22-23 2 2 0 2 1 22-23 0 0 2 1 0 0 2 2-3 0 0 2 1	11 4 1 TOT 6 4 2 2 1 1 TOT 6 3 1 1 1
Samara Spencer Saylor Poffenbarger Erynn Barnum  3+ BLOCKS Erynn Barnum	- - 0 19-20 3 - - - - 19-20 4 0 - - - -	20-21 1 0 0 0 0 0 0 0 0 0 0 0 0 0 0 0 0 0 0	6 5 - 0 21-22 0 2 2 - - - 2 1 2 1 1	22-23 0 22-23 0 2 1 22-23 0 0	11 4 1 TOT 6 4 2 2 1 1 TOT 6 3 1 1

	Stat Comparison	
<u>UA</u>		<u>UF</u>
75.4	Scoring	74.3
60.9	Opp. Scoring	63.5
.410	FG %	427
.344	Def. FG%	377
.312	3-pt. %	319
8.4	3-pt./gm	6.0
.632	FT%	702
42.6	Reb./gm	40.7
13.8	Assists/gm	13.8
14.0	TO/gm	17.0
+3.7	TO Margin	+2.5
7.2	Steals/gm	9.0
4.2	Blocks/gm	3.6



#### 2022-23 SOUTHEASTERN CONFERENCE STANDINGS

CONFERENCE STANDINGS														
	CC	ONFERENC	CE		_	OVERALL					AΡ	CO	ACHES	
	W-L	Pct.	Н	Α	W-L	Pct.	н	Α	N	Streak	vs T10	vs T25	vs T10	vs T25
LSU	2-0	1.000	1-0	1-0	14-0	1.000	8-0	2-0	4-0	W14	0-0	2-0	0-0	2-0
Ole Miss	2-0	1.000	1-0	1-0	13-2	.867	9-0	3-1	1-1	W6	0-0	0-1	0-0	0-1
Missouri	2-0	1.000	1-0	1-0	13-2	.867	8-1	3-0	2-1	W2	0-0	0-1	0-1	0-1
South Carolina	2-0	1.000	1-0	0-0	14-0	1.000	8-0	5-0	1-0	W14	1-0	3-0	1-0	3-0
Tennessee	2-0	1.000	1-0	1-0	10-6	.625	8-2	1-2	1-2	W3	0-2	0-4	0-2	0-4
Alabama	1-1	.500	1-0	0-1	12-3	.800	8-0	3-2	1-1	L1	0-0	0-1	0-0	0-1
Arkansas	1-1	.500	0-1	1-0	14-3	.824	7-1	4-0	3-2	W1	0-1	2-2	0-1	1-2
Florida	1-1	.500	0-1	1-0	12-3	.800	7-1	3-1	2-1	W1	0-0	0-1	0-0	0-1
Mississippi State	1-1	.500	0-1	1-0	12-3	.800	8-1	1-1	3-1	L1	0-0	0-0	0-0	0-1
Auburn	0-2	.000	0-1	0-1	10-4	.714	9-2	0-1	1-1	L2	0-1	0-1	0-1	0-1
Georgia	0-2	.000	0-0	0-1	11-5	.688	7-2	1-1	3-2	L2	0-2	0-2	0-1	0-2
Kentucky	0-2	.000	0-1	0-1	8-6	.571	6-4	1-0	1-2	L2	0-0	0-2	0-0	0-3
Texas A&M	0-2	.000	0-0	0-1	5-7	.417	5-3	0-4	0-0	L3	0-1	0-1	0-1	0-1
Vanderbilt	0-2	.000	0-1	0-1	9-7	.563	6-3	3-2	0-2	L2	0-1	0-2	0-1	0-2

2022	2–23 SEC Preseason	2022-23 SEC Preseason		
Media	a Poll	Coaches' Poll		
1.	South Carolina	1.	South Carolina	
2.	Tennessee	2.	Tennessee	
3.	LSU		LSU	
4.	Arkansas	4.	Alabama	
5.	Ole Miss	T5.	Arkansas	
6.	Florida	T5.	Mississippi State	
7.	Kentucky	7.	Florida	
8.	Mississippi State	8.	Ole Miss	
9.	Georgia	9.	Georgia	
10.	Alabama	10.	Kentucky	
11.	Texas A&M	11.	Texas A&M	
12.	Missouri	12.	Missouri	
13.	Auburn	13.	Auburn	
14.	Vanderbilt	14.	Vanderbilt	

→ Leading the Gators to 33-14 at her time at the helm. she served as an associate head coach at Florida, as well as an assistant at Arizona, Colorado and Harvard. Finley played college ball at Colorado State

SERIES HISTORY OF FLORIDA VS. ARKANSAS

→ Florida holds a 30-12 edge over Arkansas → This series goes back to 1992, Arkansas' first season in the SEC, as the two teams will go head-to-head for the 43rd time of the series on Thursday

Arkansas has won seven of the last 10 meetings in the series

- → The Razorbacks are 7–11 against the Gators in games played in Fayetteville. Arkansas beat the Gators 84–80 the last time the two teams played at Bud Walton Arena on Jan. 14, 2021

  → The Razorbacks fell to Florida in Gainesville last season, 76–67. The Razorbacks saw four players in double digits, led by **Samara Spencer** who
- logged 19 points, while Sasha Goforth followed with 18. Jersey Wolfenbarger tallied 15 points off the bench

- → Arkansas made history by beating Kentucky in Lexington for the first time since 2003 with a 71–50 win on the road
- → In Arkansas' first SEC win of the year, **Saylor Poffenbarger** matched a career-high 17 points along with seven rebounds, three assists and two blocks
- → Erynn Barnum tied Poffenbarger with a game-high 17 points, while also putting up triple-double type numbers with eight rebounds, a career-high seven assists and three blocks
- → Makayla Daniels was the big reason why the Razorbacks were able to blow the game wide open with 11 points. She tallied three 3-pointers, all in the third quarter, while also logging four assists
- → Samara Spencer tallied five assists, while Rylee Langerman was a part of a handful of game-changing plays to lead the team in efficiency at +23, while also registering six points and seven rebounds in 22 minutes played off the bench

  → Arkansas racked up a season-high 22 assists and a season's best 81.8 (9-of-11) free throw percentage

#### AN ARKANSAS WIN MEANS...

- → The team will pick up two SEC wins in the first three conference games for the first time since the 2018–19 season
- → The Razorbacks will defeat Florida for the first time since 2021
- Arkansas will be able to catch up to Florida in the past 10 meetings with its fourth win in the past 10 meetings
- → The Razorbacks will beat the Gators in Fayetteville for the eighth time in the series' history
- → Mike Neighbors will earn his fourth win over Florida as a head coach to improve his record over the Gators to a winning one at 4–3

#### DO THEY GIVE OUT SEC SOPHOMORE OF THE YEAR?

- → Samara Spencer has been showing everyone a sophomore slump is not in her DNA
   → Dominates the paint with her speed to the basket, can get to the free throw line and can shoot the 3-pointer with great accuracy

Held to six points at Kentucky, but was still effective with five assists, two steals and a +22 efficiency

Has logged 12 double-digit scoring games, five 20+ point contests, as well as one 30-point game and a double-double

→ In last seven games, has averaged 16.3 points, 3.4 rebounds and 4.4 assists per game

→ Against Oregon at the San Diego Invitational, earned a near triple-double with 20 points, a career-high 10 assists and seven rebounds

→ Logged a career-high 32 points against Oral Roberts, shooting 10-of-17 from the field with a career-high six 3-pointers

- → SEC statistical rankings: first in field goal attempts (217), second in free throw attempts (111), third in minutes (33.04), sixth in assists (4.47), ninth in scoring (15.71), 12th in assist/turnover ratio (1.46), 13th in 3-pointers per game (1.94) and 14th in field goal percentage (.410)
- → NCAA statistical rankings: fifth in free throw attempts, 21st in total assists (76), 22nd in total points (267), 23rd in field goal attempts and 39th in 3-point attempts (98)
- → **Spencer** averaged 12.2 points, 3.7 rebounds, 3.1 assists, 1.2 steals and 30.1 minutes per game last season, while leading team with 96 assists

#### **CALL HER ERYNN BURNING 'EM!**

- → **Erynn Barnum** is a constant threat to the competition under the basket, and can make 3-pointers if you don't pay close attention;)
- → Coming off her most complete game of the season with 17 points, eight rebounds, a career-high seven assists and three blocks at Kentucky
- → Has logged 20-point games four times this year, including 22 against No. 16 Oregon and 21 vs. USF, which both led the team at the San Diego Invitational. Coming into her senior season, she never scored 20 points in a game

  → In last three games, she has averaged 15.0 points, 5.0 rebounds, 3.3 assists and 1.0 block per game
- → Only player to have two perfect shooting days in the SEC, going 8-of-8 vs. Arkansas State and 5-of-5 at Little Rock





 $\rightarrow$  Among active SEC players, sits No. 9 in rebounds (451) and career blocks (82) and No.

19 in scoring (778)

→ SEC statistical rankings: first in field goal percentage (.622), 10th in scoring (15.35), and 14th in rebounding (6.53), as well as fifth in assists (4.0) in SEC play

→ NCAA statistical rankings: 12th in field goal percentage, 24th in free throw attempts and

34th in total points (261)

→ Registered 15 points and 11 rebounds for her third career double-double versus UAPB

→ Longest tenured Razorback, with this being her fifth year (redshirted in 2018–19)

→ Last season averaged 7.6 points and 4.8 rebounds per game. She started in 10 of 22 games, missing a large part of year due to injury

#### **WATCH LIST SZN**

→ **Erynn Barnum** was named to the Katrina McClain Award Preseason Watch List as one of the 20 best power forwards in the country

→ She is the first Arkansas player to be a candidate for this particular award and the first Razorback on a preseason watch list since prior to the 2020-21 season

#### **RETURN OF THE MAK**

→ This team is four-year veteran Makayla Daniels' team

→ Was able to help the team blow the game open at Kentucky with three 3-pointers in the third quarter. She finished with 11 points and four assists

→ Has been playing great in her return back from missing three games due to injury. In her return, she has averaged 13.6 points, 3.4

return, she has averaged 15.6 points, 3.4 rebounds and 2.8 assists per game

→ Won Paradise Jam Reef Tournament MVP, averaging 17.3 points, 5.7 rebounds, 2.7 assists and 2.0 steals per game

→ Ranked No. 23 on the all-time scoring list with 1,202 points (one of 31 Razorbacks in the 1,000-point club). The next stop is No. 22, which is held by Director of Basketball Operations **Amber Shirey** who had 1,209 career points → With her 102nd career start on Sunday, Daniels cracked the top 10 in career starts at

→ Sits No. 18 on the all-time assist list (259) and is six away from tying Lyndsay Harris at

No. 17 with 265

→ Has fourth most steals (161), fifth most points, seventh most assists and 20th most rebounds (346) among active SEC players

→ SEC statistical rankings: seventh in 3-pointers per game (2.14), ninth in free throw percentage (.762), 12th in minutes (30.02), 13th in steals (1.79), assists (3.07) and assist/turnover ratio (1.34), as well as 18th in scoring (13.43)

→ Earned a spot on the SEC Preseason Second Team, her first recognition by the league since she was SEC Freshman of the Week in 2019–20 → Last season averaged 14.0 points and a team-leading 5.3 rebounds. **Daniels** also averaged 2.9 assists and 1.8 steals per game

#### **KEEPING IT 100!**

- → Makayla Daniels is one of eight active players in collegiate women's basketball to start in all games they have appeared in with a minimum 100 contests
- 137 Ashley Joens (Iowa State)
- 135 Cate Reese (Arizona)
- 120 Lindsey Thall (Kent State)
- 115 Aliyah Boston (South Carolina)
- 114 Zia Cooke (South Carolina)
- 106 Jordan King (Marquette) 4 - Social | @RazorbackWBB

#### WHAT'S HE SAYIN'?

Trying to figure out what Coach Neighbors is saying on the bench? Don't worry – he has a language all his own.

Coach Neighbors plays Positionless Basketball. Instead of having guards, forwards and centers, he has Rabbits, Rackers, Locks and Dragons.



Rabbits run the floor and look to score quickly with a layup.



Rackers bring the ball up the floor, and are trying to get to the rack.



Locks, generally good threepoint shooters, are trying to win the race to the corners.



The Dragon is the last player down the court, dragging behind the others.

- 106 Kyla McMakin (St. Louis)
- 102 Makayla Daniels (Arkansas)

#### **POFFEN OFF!**

→ Saylor Poffenbarger is the textbook definition of a big guard. If you need her to play any position one through five, she can handle it

→ Coming off a superb performance at Kentucky (in front of many family members who came to watch her play), tallying 17 points, seven rebounds, three assists and two blocks

→ Logged third double-double of the season with 16 points and 11 rebounds along with three

assists at No. 16 Creighton

→ Recorded two consecutive double-doubles after a career-high 17 points and 12 rebounds versus Lamar. That performance came after registering her first double-double against Oral Roberts, where she had 14 points and a careerhigh 13 rebounds

→ Named SEC Freshman of the Week three times, which leads the league

→ SEC statistical rankings: second in defensive rebounds (7.0), as well as fifth in rebounding (8.0) and minutes (31.74)

→ NCAA statistical rankings: 20th in total rebounds (136) and 27th in defensive rebounds per game

Joined the team midway through last year after transferring from UConn. She was the No. 30th-ranked recruit in the 2021 class

#### TRANSFER PORTAL JACKPOT

→ Chrissy Carr has started in all but two collegiate games she has appeared in during her fifth collegiate season with 130 starts

→ Has reached double digits in scoring in 10 games this season and has led the team in points in three different contests

→ Coming off eight points and four rebounds at Kentucky

→ Named to the Paradise Jam All-Tournament Team, averaging 14.7 points and 5.0 rebounds

→ Delivered a season-high 22 points off 7-of-10 shooting and four 3-pointers at Little Rock

#### OUR RECORD WHEN.

Overall 14.2
Overall
noille / Awdy / Neutidi
SEC1-1
Home / Away
White Uniforms
Cardinal Uniforms
Anthracite Uniforms 0-1
LEADS/QUARTERS/HALFTIME/OT
Leading after the 1st quarter
Leading after the 2nd quarter/Half12-1
Leading after the 3rd quarter13-2
Leading at the half, home6-0
Leading at the half, road/neutral6-1
Tied at the half, home0-0
Tied at the half, road/neutral1-0
Games decided by 5 points or fewer0−1
Games decided by 10 points or fewer 3-2
Leading with 5:00 left14-1
Leading with 2:00 left14-1
Overtime games 0-1
OFFENSE
Scoring less than 70 points2-2
Scoring 70-79 points6-1
Scoring 80-89 points4-0
Scoring 90–99 points2–0
Scoring 100+ points0-0
2 Players Or Less in Double Figures0-1
3 Players in Double Figures6-2
4 Players in Double Figures6-0
5 Players in Double Figures2-0
5+ Players in Double Figures
When shooting 50 percent or higher1-0
When shooting less than 50 percent
mich shooting less than 50 percent
REBOUNDING/TURNOVERS
When outrebounding opponent
When outrebounded2-3
When rebounds are even
When grabbing 10+ offensive reb9-1
When forcing 15+ turnovers
When committing less than 15 turnovers9–3
When committing 15+ turnovers
when committing 15° turnovers
Top Scorers (Includes Ties)
Barnum
Carr@LR, K–ST, LU
Daniels
Poffenbarger@UKD
ronenbarger @ok
Top Debounders (Includes Ties)
Top Rebounders (Includes Ties)
Barnum@UAPB, UCA, @LR, NAU, CLEM, Troy, @UK
CarrNAU
Daniels
Poffenbarger TU, @LR, CLEM, ORU, LU, A-St., CU, UO,
USF Connect V CT
Spencer
Wolfenbarger LSU
Months

November ...... 8-0 December ...... 5-3

→ Sits 11th in 3-pointers per game (2.06)

→ NCAA statistical rankings: sixth in 3-point attempts (118) and 43rd in total 3-pointers

in the SEC

→ An overall well-rounded player, **Carr** can shoot, attack the basket to get to her midrange, rebound, defend and lead as a veteran player

→ Averaged double digits, or near to it, all four years thus far with 9.8 PPG as a freshman and sophomore at Kansas State and a careerhigh 15.2 points and 4.9 rebounds per game as a junior. In her one year at Syracuse, averaged 11.7 points and 4.6 boards per game while leading the transfer of the state of t game, while leading the team in 3-pointers (60) and shooting 36.3 percent from deep

#### TAKING ONE FOR THE TEAM

→ Being told to play in a position you have never played before is quite tough, especially as a freshman in college, but Jersey Wolfenbarger handled that task with ease

→ Wolfenbarger played down low in just about every start last season, setting her up to play against some of the best bigs in the country, including Aliyah Boston (South Carolina), Jenna Staiti (Georgia) and Tamari Key (Tennessee), but that didn't stop her production

→ Was a solid presence off the bench at Kentucky, delivering four points and three rebounds

→ Started in three games this season with one of those starts coming against Arkansas State, where she logged a season-high 15 points off 4-of-8 shooting with six boards

→ Averaged 9.3 points, 8.0 rebounds and 2.7 blocks per game during that three-game stretch she started (ORU, Lamar and A-State) → Last season, averaged 7.6 points, 4.3

rebounds and 0.9 blocks per game and named to the AII–SEC Freshman Team

→ Double-doubled twice last season with 12 points/11 rebounds at Missouri and 12

points/10 boards at Texas A&M → High school accolades: McDonald's All-American, two-time Arkansas Gatorade Player of the Year, No. 7 overall recruit in the country and No. 1 wing player in ESPN HoopGurlz, Naismith HS Player of the Year and FIBA U19 World Cup medalist

#### THE GLUE

→ Rylee Langerman is a hustler and team player. She is willing to do the dirty work

or anything her team needs to win

→ Often called "the glue girl" and a player
everyone needs on a team to be successful

→ Hustle-type or game-changing type plays are called "Rylees"

→ Coming off a game at Kentucky where she had a few "Rylees," including two big 3-pointers to finish with six points, seven rebounds and a steal, which came off fighting for a tie-up

→ Registered her second career double-digit scoring contest with 10 points, five boards and four steals against Tulsa

→ Langerman was named to the 2022 SEC Community Service Team. She is a role model in the NWA community and beyond, as well as a positive light to those also affected by Alopecia

→ Her stats don't always show up on the box score, but if there's a loose ball, a ball going out

of bounds or a tie-up, you can bet she's involved → Averaged 3.2 points and 3.7 rebounds across 19.2 minutes per game last season

#### NICE, YET INTIMIDATING

→ Maryam Dauda is primed to be one of the top bigs in the SEC in the near future. The scariest thing about her is she can not only take care of business down low, but she can shoot 3-pointers and make them too

→ Coming off two points, three rebounds and two blocks in

11 minutes played off the bench at Kentucky

→ Has registered a 3-pointer in five games and at least one block in eight

→ Logged a career-high 11 points (all in first half), while matching a career-high eight rebounds off the bench against Arkansas State

→ Recovered from an ACL injury she suffered from in high school last season

→ Was a top player out of high school, as the No. 13 player in the country according to ESPN HoopGurlz. She was also a McDonalds All–American

#### SE OKLAHOMA'S BEST KEPT SECRET

→ Last year's freshmen class featured Emrie Ellis (Vanoss), who is capable of putting up triple-double type

→ Playing 6.3 minutes per game with 13 game appearances. Will often get some action before halftime

→ Her best game this season was her five points off 2-of-3 shooting and two boards at Little Rock

→ **Ellis** saw a lot of time on the court as a rookie, appearing off the bench in 27 games to average 2.9 points, 2.1 rebounds, 0.8 blocks and 10.8 minutes per game

→ Her career-best game came when the téam needed her the most against Auburn last season, tallying 11 points and five boards in the thrilling win

#### **VETERAN PRESENCE**

Vanderbilt

Alabama

Ole Miss

Auburn Vanderbilt

Missouri

Georgia

Tennessee

Mississippi State Texas A&M

South Carolina

→ The team has three players who have been on the team for 4+ years

→ Those three student-athletes are Erynn Barnum, Makayla Daniels and Avery Hughes

# BY THE NUMBERS

Makayla Daniels 1,202 climbing up on the all-time scoring list and is now No. 23 with 1,202 points. She is

seven points away from moving up to No. 22

Arkansas is 29–11 all–time against in–state opponents and 19-3 against 29 Division I Arkansas opponents. A 42-year ban was put in place from Arkansas schools playing

against one another, but that ban broke in 2019

Mike Neighbors has earned 110 wins while serving as the head coach at Arkansas. He has the fourth most wins among Arkansas head coaches

Arkansas won 13 non-conference games, which is the most in the country. The Razorbacks' 13-0 start marked the best start for the program

since 2013

# **GAME-BY-GAME STARTERS IN 2022-23 (ALPHABETICAL)**

OPPONENT	1	2	3	4	5
UAPB	Barnum	Carr	Daniels	Poffenbarger	Spencer
Central Arkansas	Barnum	Carr	Daniels	Poffenbarger	Spencer
Tulsa	Barnum	Carr	Daniels	Poffenbarger	Spencer
Kent State	Barnum	Carr	Daniels	Poffenbarger	Spencer
Little Rock	Barnum	Carr	Daniels	Poffenbarger	Spencer
Northern Arizona	Barnum	Carr	Daniels	Poffenbarger	Spencer
Clemson	Barnum	Carr	Daniels	Poffenbarger	Spencer
Kansas State	Barnum	Carr	Daniels	Poffenbarger	Spencer
Troy	Barnum	Carr	Daniels	Poffenbarger	Spencer
Oral Roberts	Barnum	Carr	Poffenbarger	Spencer	Wolfenbarger
Lamar	Barnum	Carr	Poffenbarger	Spencer	Wolfenbarger
Arkansas State	Barnum	Carr	Poffenbarger	Spencer	Wolfenbarger
Creighton	Barnum	Carr	Daniels	Poffenbarger	Spencer
Oregon	Barnum	Carr	Daniels	Poffenbarger	Spencer
USF	Barnum	Carr	Daniels	Poffenbarger	Spencer
LSU	Barnum	Carr	Daniels	Poffenbarger	Spencer
Kentucky	Barnum	Carr	Daniels	Poffenbarger	Spencer
Florida					
Missouri					



→ Expect to see more minutes from **Hughes** this season. A former walk-on, she earned a scholarship ahead of last season. She became the first walk-on for Coach Neighbors and staff at Arkansas

→ **Hughes** logged a season-high four points against Troy and has appeared in seven

games this year

→ She also appeared in 14 games last year and is known for being one of the hardest workers on the team

#### THE FRESHIES

→ The Razorbacks welcome two true freshmen to the mix

→ Karley Johnson was the lone member of the fall signing class and has appeared in six games, logging her first collegiate point off a free throw shot at Little Rock

→ **Johnson** is McDonald's All-American nominee and four-time Oklahoman's Super 5 Honorable Mention choice

→ Loren Lindsey is a 5-11 local product by way of Fayetteville High School. She joins the team as a walk-on

→ **Lindsey** has appeared in five games this season

#### **WE LOVE SASHA**

→ Sasha Goforth has made the decision to sit out from the game of basketball this season. She is redshirting during the 2022-23 season and is still on scholarship, engages in team activities and supports the players and coaches in many ways

→ Last season after transferring from Oregon State, Goforth was the only Hog to start in all 32 games. She logged 11.5 points, 4.8 rebounds and 2.1 blocks per game last season

#### **SEC SAYLOR**

→ Saylor Poffenbarger has won SEC Freshman of the Week three times this season, with her first two honors coming in back-toback weeks

→ Her three weekly honors is tied for the

most in the league this season

→ The first time, she won the award following an impressive showing at the Paradise Jam, averaging 12.3 points, 6.7 rebounds, 3.0 assists and 1.0 steal per game, while being instrumental to the team's Paradise Jam Reef Tournament Championship

→ Her second honor came after averaging a near double-double of 11.5 points and 8.0 rebounds per game across the team's wins over Troy (87–70) and Oral Roberts (92–58) → The third award came after her third

double-double of the season in Arkansas' huge road win at No. 16 Creighton, where she recorded 16 points and 11 rebounds

#### **BACKCOURT MATES**

→ Samara Spencer and Makayla Daniels can be categorized as one of the top point guard duos in the country

→ Together this year, the two are averaging a combined 29.1 PPG, 8.3 RPG and 7.0 APG → The two have combined for 24 double digit

scoring games and seven 20+-point contests
→ Last season, they combined for 39 double digit scoring games and eight 20+ point contests

#### **GETTING TO THE LINE**

→ Arkansas is fourth in the country in free

throw attempts (24.94) and is No. 22 in free throw makes per game (15.76)

→ The Razorbacks are No. 2 in makes and attempts in makes in the SEC

→ Arkansas is coming off its best day at the line at Kentucky, shooting 9-for-11 for 81

→ The Razorbacks got to the line 31 times against Lamar

#### 3333333333333333333

→ One thing about Arkansas women's basketball that hasn't changed is the team's ability to shoot from the outside

→ Arkansas is leading the SEC in 3-point attempts per game (26.8), which is 15th in the country

→ The team is also second in the SEC in 3-pointers per game (8.4), which is 31st in the NCAA

→ The Razorbacks have launched 10+ 3-pointers in six games this year with a season-high 12 against Creighton and Oregon

#### BETTER ON THE BOARDS

→ Arkansas is No. 3 in defensive rebounds per game (31.29) and fifth in defensive rebound percentage (.734) in the SEC

→ The Razorbacks are sixth in the SEC in rebounds per game (42.59)

→ Prior to the last five games which Arkansas has been outrebounded/tied for boards, the Razorbacks began the season outrebounding opponents in 11 of 12 contests

→ In the NCAA, Arkansas is 12th in defensive rebounds per game and 35th in rebounds per

→ Had its best rebounding performance against Oral Roberts with a season-high 57

#### **CLEAN GAME**

→ The team has been limiting turnovers to 14.0 per game, which is the third best in the SEC and 51st in the country

→ Arkansas has committed less than 15 turnovers in 12 of 17 games

#### **DEFENSE! CLAP! CLAP!**

→ Arkansas has improved remarkably on defense from last season

→ The team holds opponents to a defensive field goal percentage of 34.4 (fifth in the SEC and 16th in the NCÁA)

→ The Razorbacks held Lamar to just 17 second-half points off 17.2 percent shooting to hold the Cardinals to 50 points, a season

low for Arkansas on defense

→ Held a hot-shooting Creighton team to
22.9 percent from 3-point (8-for-35) and
33.3 percent from the field (23-for-66)

→ Another key defensive performance this season from Arkansas was its showing against No. 25 Kansas State, as the team held the Wildcats to 53 points and a field goal percentage of 27.3

→ Last season, Arkansas' defense held opponents to 66.5 points per game (11th in the SEC, 242nd in NCAA) and a 39.6 field goal percentage (seventh in SEC, 160th in NCAA)

#### **WE ARE TALL**

→ Six of the 12 Razorback players are above 6 feet

→ Arkansas fans can see a lineup consist of four players above 6-0 on the roster

#### **TALIAH IS UNSTOPPABLE**

→ Incoming Hog **Taliah Scott** is leading the country in scoring with 36.9 points per game, according to MaxPreps

→ She just surpassed 2,000 points in her high school career, playing at Saint John's Country Day School

#### **CLASS OF 2023 SIGNEES**

→ The Razorbacks added two talented players on National Signing Day and three more papers came through on Wednesday, Nov. 16

→ This class was ranked No. 14 prior to

Signing Day, according to ESPN

→ **Maryn Archer** is from Derby, Kansas and is ranked by Prep Girls as the 29th—ranked player in the nation. She is a sharpshooter and will add depth to the Razorbacks' backcourt

→ **Jenna Lawrence** will stay in Northwest Arkansas with this 6–3 forward getting ready to eclipse 2,000 points in her high school career. She is a four-star recruit and currently ranked No. 61 in the 2023

HoopGurlz Recruiting Rankings

→ Taliah Scott is listed as the No. 11 player in the country, according to the 2023 HoopGurlz Recruiting Rankings and is a consensus 5-star guard out of North Florida. She just surpassed 2,000 points in her high school career early this week (12/5)

→ Carly Keats is a junior college product from Jones College and averaged 14.2 points and 4.0 assists per game as a senior in high

school

→ Cristina Sanchez is just the seventh ever international signee in Arkansas women's basketball history. She is a member of the Spanish National Team

#### **ARKANSAS CAREER MILESTONES**


#### MAKAYLA DANIELS

Points: No. 23 - 1,202 Assists: No. 18 - 257 FT Perc.: No. 9 - .787 3-Point Perc.: No. 8 - .358

#### ERYNN BARNUM

FG Perc.: No. 8 - .540

Rebounds: 451 - 49 away from 500



2022 Paradise Jam Reef Champions





# **HOMEGROWN HOGS**

ERYNN BARNUM R-SR. | F | LITTLE ROCK, ARKANSAS

LOREN LINDSEY
FR. | G | FAYETTEVILLE, ARKANSAS

AVERY HUGHES
SR. | G | BENTONVILLE, ARKANSAS

JERSEY WOLFENBARGER SO. | G/F | FORT SMITH, ARKANSAS

MARYAM DAUDA R-FR. | F | BENTONVILLE, ARKANSAS

- → The Hogs' roster is Arkansas heavy, and that starts from the top down, as Head Coach Mike Neighbors, a University of Arkansas Alum, was born and raised in Greenwood, Arkansas
- → Erynn Barnum, now in her redshirt senior season, is the oldest of the Arkansas clan. Barnum was playing the best basketball of her career last season during the non-conference slate until an injury sidelined her for a large portion of the SEC slate. In her nine appearances during non-conference play, Barnum averaged 11.2 points and 5.9 rebounds per game
- → Loren Lindsey is a true freshman out of Fayetteville High School. She has joined the team as a walk-on after a successful career with the Bulldogs
- → Senior Avery Hughes of Bentonville was the first walk—on of the Neighbors era at Arkansas and was put on scholarship prior to last season. She played in 14 games off the bench
- → Jersey Wolfenbarger is one of the highest recruited players in the program's history. The 6–5 wing ranked No. 7 in the 2021 Hoopgurlz rankings was the Arkansas Gatorade Player of the Year twice in a row. She was named to the SEC All–Freshman Team and started in 23 contests
- → After having to sit out last season with an ACL injury, Maryam Dauda is destined for a great year. She was a McDonald's All-American and Jordan Brand Classic Invitee and was ranked as the top-ranked post player in the ESPN Hoopgurlz rankings
- → Not pictured: Sasha Goforth (redshirting) started all 32 games, averaging 11.5 points, 4.8 rebounds and 2.1 blocks per game last year



# DKLAHOMIES

RYLEE LANGERMAN JR. | G | NORMAN, OKLAHOMA

KARLEY JOHNSON FR. | G | MUSTANG, OKLAHOMA

EMRIE ELLIS SO. | F | VANOSS, OKLAHOMA

- → On the Arkansas women's basketball roster, 75 percent are either from Arkansas or its bordering state of Oklahoma
- → Rylee Langerman out of Norman, Oklahoma is the eldest of the Oklahoma bunch, going into her junior year. She played in all 32 games with seven starts, averaging 3.2 points and 3.7 rebounds per game
- → Emrie Ellis appeared in 27 games last season to tally 2.9 points and 2.1 boards per game along with 22 blocks. Ellis is from Vanoss, a small town in the southeastern part of the state
- → Karley Johnson is a true freshman and product of Mustang, just southwest of Oklahoma City. She was a McDonald's All-American nominee
- → Not pictured: Ashlyn Sage (redshirting), who played in 15 games as a freshman last season and comes to Arkansas from Weatherford, Oklahoma



# MARYLAND MAGIC

MAKAYLA DANIELS SR. | G | FREDERICK, MARYLAND

SAYLOR POFFENBARGER R-FR. | G | MIDDLETOWN, MARYLAND

- → Makayla Daniels was the first ever Maryland signee in Arkansas women's basketball history
- ightarrow Now, the Razorbacks have two from Little America with the addition of Saylor Poffenbarger in winter 2022
- → Daniels has started in all 88 collegiate games she has appeared in, coming off last year as the leading returner in scoring and rebounding
- → Poffenbarger, a UConn transfer, brings along a great deal of versatility. She was the No. 30 player in the ESPN Hoopgurlz rankings



# 2022-23 ROSTER @RAZORBACKWBB

#### **NUMERICAL**

NO.	NAME	POS	HT	CL	HOMETOWN/PREVIOUS SCHOOL	TWITTER
0	Saylor Poffenbarger	G	6-2	R-Fr.	Middletown, Md./UConn	@saylorpoff
2	Samara Spencer	G	5-7	So.	Fort Lauderdale, Fla./St. Thomas Aquinas	@samaraaspencer
4	Erynn Barnum	F	6-2	R-Sr.	Little Rock, Ark./Little Rock Central	@erynnbee_
11	Rylee Langerman	G	5-9	Jr.	Norman, Okla./Christian Heritage	@rylang2
13	Sasha Goforth*	G	6-1	Jr.	Fayetteville, Ark./Oregon State	@goforthsasha
15	Ashlyn Sage*	G	6-2	So.	Weatherford, Okla./Weatherford	@ashlynsage15
20	Karley Johnson	G	5-9	Fr.	Mustang, Okla./Mustang	@karleyjohnson0K
21	Loren Lindsey	G	5-11	Fr.	Fayetteville, Ark./Fayetteville	@lorenbailey7766
22	Avery Hughes	G	5-7	Sr.	Bentonville, Ark./Bentonville	@averyhughes00
24	Jersey Wolfenbarger	G	6-5	So.	Fort Smith, Ark./Northside	@jerseywolf4
30	Maryam Dauda	F	6-4	R-Fr.	Bentonville, Ark./Bentonville	@maryamdauda30
34	Chrissy Carr	G	6-1	R-Sr.	Eden Prairie, Minn./Syracuse	@chrissycarr4
43	Makayla Daniels	G	5-8	Sr.	Frederick, Md./Frederick	@makayladaniels5
55	Emrie Ellis	F	6-3	So.	Vanoss, Okla./Vanoss	@ellisemrie
* Redshi	rting 2022–23 season					

#### **COACHING STAFF**

<u>Title</u>	Name	Year	Alma Mater
Head Coach	Mike Neighbors	6th Season	Arkansas, 1993
Associate Head Coach	Todd Schaefer	6th Season	Thomas More College, 1995
Assistant Coach	Pauline Love	6th Season	Southern Miss, 2010
Assistant Coach	Lacey Goldwire	4th Season	Oklahoma State, 2010
Director of Operations	Amber Shirey	35th Season	Arkansas, 1992
Special Assistant to the HC	Jeff Brazil	16th Season	Arkansas, 2010
Dir. of Student-Athlete Devel.	Jayci Stone	1st Season	Kansas State, 2008

#### **ELIGIBILITY**

Seniors (4) Erynn Barnum Chrissy Carr Makayla Daniels **Avery Hughes** 

<u>Juniors (1)</u> Rylee Langerman

Sophomores (4) Emrie Ellis Sasha Goforth (RS) Samara Spencer Jersey Wolfenbarger

Freshman (5)
Maryam Dauda (RS) Karley Johnson Loren Lindsey Saylor Poffenbarger (RS) Ashlyn Sage (RS)

#### **ALPHABETICAL**

	.,,,,,,,,,,,,,,,,,,,,,,,,,,,,,,,,,,,,,,				
NO.	NAME	POS	HT	CL	HOMETOWN/PREVIOUS SCHOOL
4	Erynn Barnum	F	6-2	R-Sr.	Little Rock, Ark./LR Central HS
34	Chrissy Carr	G	6-1	R-Sr.	Eden Prairie, Minn./Syracuse
43	Makayla Daniels	G	5-8	Sr.	Frederick, Md./Frederick HS
30	Maryam Dauda	F	6-4	R-Fr.	Bentonville, Ark./Bentonville HS
55	Emrie Ellis	F	6-3	So.	Vanoss, Okla./Vanoss HS
13	Sasha Goforth*	G	6-1	Jr.	Fayetteville, Ark./Oregon State
22	Avery Hughes	G	5-7	Sr.	Bentonville, Ark./Bentonville HS
20	Karley Johnson	G	5-9	Fr.	Mustang, Okla./Mustang
11	Rylee Langerman	G	5-9	Jr.	Norman, Okla./Chirstian Heritage HS
0	Saylor Poffenbarger	G	6-2	R-Fr.	Middletown, Md./Middletown HS/UConn
15	Ashlyn Sage*	G	6-2	So.	Weatherford, Okla./Weatherford
2	Samara Spencer	G	5-7	So.	Fort Lauderdale, Fla./St. Thomas Aquinas HS
24	Jersey Wolfenbarger	G	6-5	So.	Forth Smith, Ark./Northside HS











#### **BY STATE**

ARKANSAS (6)	
Erynn Barnum	Little Rock
Maryam Dauda	Bentonville
Sasha Goforth	Fayetteville
Avery Hughes	Bentonville
Loren Lindsey	Fayetteville
Jersey Wolfenbarger	Fort Smith

# FLORIDA (1)

amara Spencer	Fort Lauderdale

#### MARYLAND (2)

Makayla Daniels	Frederick
Saylor Poffenbarger	Middletown

#### MINNESOTA (1)

#### OKLAHOMA (4)

Emrie Ellis	Vanoss
Rylee Langerman	Norman
Karley Johnson	Mustang
Ashlyn Sage	Weatherford

# **FA-NETIK PRONUNCIATIONS**

Suh-MARE-uh

30 DOW-duh

55 em-REE



OFFENSE	110 Position (11, 14, 00)	OTHER
	110, vs. Providence (11–16–98) 105, vs. UCA (12–13–20)	Won an overtime game
	108, at Ole Miss (2-16-20)   108, Baylor (3-6-91) 92, vs. Oral Roberts (12-4-22)	Won a double overtime game
	92, vs. Oral Roberts (12-4-22) 92, vs. Oral Roberts (12-4-22)	Won a triple overtime game
	93, at Little Rock (11-20-22) 83, at Creighton (12-17-22)	Played consecutive OT games
	83, at creighton (12-17-22)	Won regular season tournamentParadise Jam (St. Thomas, U.S. Virgin Islands, Nov. 24–26, 2022)  Defeated ranked team
		•
	83, at Creighton (12-17-22)	Defeated a ranked team on the road83-75 at No. 16 Creighton (12-17-22)
	54, Vs. No. 1 South Carolina (3-4-22)	All-time SEC win streak8 games (1-15-12: Auburn through 2-15-12: at Auburn) All-time SEC home win streak 5 games (1-15-12: Auburn 2-9-12: South Carolina)
	45 vs. No. 9 L50 (12-29-22)	5 games (1-13-12. Adouth 2-9-12. South Carolina)
	34, dt LSU, 2-7-19	5 yailles (1-14-21. Floriud 2-20-21. Aidudilid)
		A RAZORBACK PLAYER
	19, vs. Alabama (2-28-21)	Scored 20–24 points 21, Erynn Barnum and 20, Makayla Daniels, vs. USF (12–21–22)
		Scored 25–29 points
	0-12, vs. 167 13 diegon (12-20-22)	Scored 30+ points32, Samara Spencer, vs. Oral Roberts (12-4-22)
	30 (30–39), vs. No. 4 Baylor (12–6–20)	Scored 40+ points
	29 (29–32), vs. Cal (12–5–21)	Scored 20+ points 10 times in a season
	50.0, vs. No. 12 LSU (1-27-22)	
	625 (30-48), vs. Little Rock (11-20-22)	
	279 (17-61), vs. No. 9 LSU (12-29-22)	Double figures in 15 consecutive games (season)
	182 (10–55), vs. No. 6 Tennessee (1–8–12; L, 38–69)	
	22, at Kentucky (1–1–23)	Chelsea Dungee, 31 games, (2019–20 & 2020–21)
Tidd 20 of more dissists in a game	ZZ, at hemacky (1 1 Z3)	Amber Ramirez, 16 games (2021–22)
DEFENSE		Five players scored double figures in 1 game vs. Arkansas State (12–11–22)
	104, at No. 4 South Carolina (1–18–21)	Spencer (19), Barnum (16), Wolfenbarger (15), Dauda (11), Carr (10)
	75, vs. No. 16 Oregon (12-20-22)	Five starters in double figuresat Mississippi State (2-27-22)
	49, at Little Rock (11-20-22)	Goforth 20, Ramirez 15, Daniels 14, Wolfenbarger 13, Spencer 12
	34, vs. UCA (11-11-22)	Seven players scored in double figures in 1 game vs. Northwestern State (11–9–18)
**	es 47, vs. Auburn (1-29-15; W, 52-47),	(Tolefree 19, Gaulden 16, Monk 12, Doumbia 11, Dungee 11, Thomas 11, Williams 10)
	-1-15; W, 53-42), #24/21 Georgia (2-9-15; W, 54-48)	Made 10+ field goals in a game 10, Samara Spencer, vs. Creighton (12–17–22)
	23, vs. Binghamton, 11-30-13	Attempted 20+ field goals in a game21, Samara Spencer, vs. Northern Arizona (11–4–22)
Held an opponent under 15 points in a half	14, vs. UCA (11-11-22)	Made 10 free throws in a game
Held an opponent to 2 points in a quarter	2, vs. UCA (12-13-20)	Made 7 or more 3-pt FG in a game
Held opponent under 15 field goals	12, vs. UCA (11-11-22)	Attempted 10 or more 3-pt FG in a game11, Makayla Daniels, vs. USF (12-21-22)
Held opponent to less than 30 percent shooting	26.2 (17–65), at Kentucky (1–1–23)	Had 10–14 rebounds11, Saylor Poffenbarger, vs. No. 16 Oregon (12–20–22)
Held opponent to less than 20 percent shooting	19.7 (13–66), vs. Northwestern State (12–15–19)	Had 15–19 rebounds 21, Taylah Thomas, vs. New Orleans, 11–8–19
Held opponent under 15 percent from 3-point	7.7 (2–26), vs. Oral Roberts (12–4–22)	Had 20+ rebounds 21, Taylah Thomas, vs. New Orleans, 11-8-19
Opponent did not make a 3-pointer	O, vs. Tulsa (12-11-19)	Had 10 offensive reb – Records go back to 05–0611, Melissa Wolff
Had 70+ rebounds	74, vs. Mississippi Valley State (11-24-89)	vs. New Orleans (1-30-15)
Had 60-69 rebounds	64, vs. Prairie View A&M (12-16-18)	Had 10+ defensive reb – Records go back to 05–06 13, Saylor Poffenbarger, vs. Oral Roberts (12–4–22)
Had 50-59 rebounds	57, vs. Oral Roberts (12-4-22)	Had 10+ assists 10, Samara Spencer, vs. No. 16/15 Oregon (12–20–22)
	11, vs. No. 1 South Carolina (3-4-22)	Had 10+ assists in consecutive gamesJailyn Mason (11 vs. HBU, 12–28–16 and 10 at Ole
	20, vs. ORU (11-13-13)	Miss, 1-1-17), Calli Berna (11 vs. No. 10/8 Kentucky, 2/7/13 and 11 at Alabama, 2/10/13)
	18, vs. UT Martin (12–29–19)	Had 5+ blocks in a game5, Sasha Goforth, vs. Missouri (3–3–22)
Forced 25+ turnovers in a game	28, vs. Northern Arizona (11–24–22)	Had 9+ blocks in a game9, Robyn Irwin vs. SMSU, 12-19-88 (school record)
		Had 5 or more steals in a game5, Erynn Barnum, vs. Clemson (11–25–22)
		Had a double-double16 points, 11 rebounds, Saylor Poffenbarger, at Creighton (12–17–22)
		Had a double-double in two consecutive games Saylor Poffenbarger, vs. Oral Roberts, vs. Lamar (2022)
		14 & 13 vs. ORU/17 & 12 vs. Lamar
		Had two players record a double-double Kiara Williams (12 pts/16 reb) &
		Malica Monk (10 pts/10 reb), vs. Grambling State (12-28-17)
		Had asyon double, doubles in a session



#### MORE ABOUT MIKE

Hometown: Greenwood, Ark. (Greenwood HS) Family: Daughter Abby; Sons Alec, Bowen and Barrett

Alma Mater: Arkansas, 1993

194	Wins (194-105, 9 seasons)
5	Players drafted in the WNBA (HC)
14	Signed McDonalds' All-Americans
10	Years as a head coach
8	Postseason appearances
1	Final Four appearance



#### **LEARN MORE**

Sign up for Mike Neighbors' newsletter and listen to his podcasts at CoachNeighbors.com

#### TOP 10 MOVIES

- 1. A Few Good Men
- 2. The Hunt For Red October
- 3. The Silence Of The Lambs
- 4. Hoosiers
- 5. Moneyball
- 6. Pretty Woman
- 7. Top Gun
- 8. JFK
- 9. The Lion King
- 10. Purple Rain

See the entire list here: http://imdb. to/2royaE0

#### TOP 10 SONGS

- 1. Sweet Child O' Mine (Guns N' Roses)
- 2. You Shook Me All Night Long (AC/DC)
- 3. Man In The Mirror (Michael Jackson)
- 4. Amarillo By Morning (George Strait)
- 5. Jessie's Girl (Rick Springfield)
- 6. Hysteria (Def Leppard)
- 7. Fishin' In The Dark (Nitty Gritty Dirt Band)
- 8. The Ballad of Curtis Loew (Lynyrd Skynyrd)
- 9. Wanted Dead Or Alive (Bon Jovi)
- 10. Let's Go Crazy (Prince)

#### TOP 10 TV SHOWS

- 1. West Wing (first three seasons)
- 2. Ted Lasso
- 3. The Wire
- 4. Breaking Bad
- 5. Seinfeld
- The Newsroom 6.
- 7. Prison Break
- 8. Arrested Development
- 9. Game of Thrones
- The Goldbergs 10.



# MIKE NEIGHB

THE MOST INTERESTING COACH IN COLLEGE BASKETBALL Sixth Season | Career Record: 208-108 (10) | Arkansas Record: 110-67 (6)

Arkansas women's basketball has been transformed into a nationally recognized program in just five short vears thanks to head coach Mike Neighbors. During his time back home at his alma mater, Neighbors has guided his Hogs to the best five-year period of sustained success in program history. The proof of his success, and the success of his system, lies in the numbers -Neighbors has accumulated 194 wins during his nine seasons as a head coach, which is the most of any Division I head coach who has been a head coach for nine years.

Entering his sixth season on the bench for Arkansas, the program is coming off its fourth consecutive winning season and second straight NCAA Tournament appearance (would be three had the 2020 NCAA Tournament not have been cancelled due to the COVID-19 pandemic). The Hogs' NCAA Tournament appearance in 2022 marked the first time since 2003 the program had played in back-to-back NCAA Tournaments (2002 and 2003). Arkansas finished yet another season with one of the most prolific offenses in the Southeastern Conference, leading the league in 3-pointers per game (8.1) and 3-point attempts (810), while finishing second in scoring offense (73.6 PPG). Neighbors' 2021-22 team was efficient at taking care of the basketball, leading the league in assist/turnover ratio (1.12) and fewest turnovers per game (11.1), which was fourth in the country. The Hogs were just one of six teams in the nation to commit two turnovers in a game (vs. Missouri on Jan. 9, 2022), which led the country.

Under Neighbors' leadership, Samara Spencer became the first Hog to win SEC Freshman of the Year since 2009, while Amber Ramirez was named an All-SEC Second Team choice and Jersey Wolfenbarger was tabbed to the SEC All-Freshman Team. Ramirez, who played three stellar seasons on the court as a Hog, finished the season second in 3-pointers per game (2.6) and 3-point percentage (40.2), as well as ninth in points per game (15.4) in the SEC. The Hogs were also just one of four SEC schools with 4+ players who averaged double digits (Ramirez [15.4], Makayla Daniels [14.0], Spencer [12.2] and Sasha Goforth [11.5]).

#### TIMFI INF

$\rightarrow$	Cabot HS Head Coach	1998-99
$\rightarrow$	Arkansas Director of Ops	1999-01
$\rightarrow$	Tulsa Univ. Assistant Coach	2001-05
$\rightarrow$	Univ. of Colorado Assistant Coach	2005-06
$\rightarrow$	Univ. of Arkansas Assistant Coach	2006-07
$\rightarrow$	Xavier Assistant Coach	2007-2011
$\rightarrow$	Univ. of Washington Assistant Coach	2011-13
$\rightarrow$	Univ. of Washington Head Coach	2013-17

Bentonville HS Head Coach

→ Univ. of Arkansas Head Coach

#### COACHING DEVELOPMENT

Coach	w/Nabes	Now
Chantel Osahor	'20, '21	AC Oklahoma
Fred Castro	'14, '15, '16	HC Eastern Michigan
Adia Barnes	'14, '15	HC Arizona
Adam Call	'14	AC George Washington
Morgan Valley	'16	AC UConn
Todd Schaefer	'16-Pres.	AHC Arkansas

COACH			
,	of Washington		
<u>Year</u>		Pac-12	<u>Finish</u>
	20-14 (.588)	10-8 (.556)	6
	23-10 (.697)	11-7 (.611)	5
	26-11 (.703)		
2016-17	29-6 (.829)	15-3 (.833)	T-2
UW	98-41 (.705)	47-25 (.662)	
University of	of Arkansas		
Year		SEC	Finish
2017-18	13-18 (.419)	3-13 (.188)	T-11
2018-19	22-15 (.611)	6-10 (.375)	10
2019-20	24-8 (.750)	10-6 (.625)	T3
2020-21	19-9 (.679)	9-6 (.600)	T5
2021-22	18-14 (.563)	7-9 (.438)	T8
2022-23	14-3 (.824)	1-1 (.500)	_
Ark	110-67 (.621)	36-45 (.444)	
Totals	208-108 (.658	) 83-70 (.542)	10 yrs

#### PLAYER DEVELOPMENT

ILAI	LIV DE VELOT	MILIAI			
YEAR	UNIVERSITY	PLAYER	ROUND	OVERAL	L TEAM NOTE
2021	Arkansas	Chelsea Dungee	1	5	Dallas Wings!@
2021	Arkansas	Destiny Slocum	2	14	Las Vegas Aces!@
2021	Arizona	Aari McDonald	1	3	Atlanta Dream @
2017	Washington	Kelsey Plum	1	1	San Antonio Stars!@
					Las Vegas Aces
	Washington	Chantel Osahor	2	21	Chicago Sky!@
2016	Washington	Talia Walton	3	29	Los Angeles Sparks!@
2011	Xavier	Amber Harris	1	4	Minnesota Lynx !#
	Xavier	Ta'Shia Phillips	1	8	Atlanta Dream !#
	TAMU/UAFS	Tanisha Smith	2	22	Seattle Storm #
	Colorado	Brittany Spears	2	19	Phoenix Mercury *
2009	Arkansas	Shameka Christo	n 1	5	New York Liberty \$
2008	Arkansas	Lauren Ervin	3	37	Connecticut Sun !#
2006	Tulsa	Megan Moody	-	-	Houston Comets
					Free Agent #
2003	Tulsa	Allison Curtin	1	12	Houston Comets!#
					Traded to Detroit Shock
	Arkansas	Dana Cherry	2	23	Charlotte Sting \$

\*- Signed but did not coach

1994-98

2017-present

- !- At the school when player was drafted
- @- Worked with player as a head coach
- #- Worked with player as an assistant coach \$- Worked with player as other (GA, etc)

#### NABES VS. ARKANSAS HISTORY

Category	NABES	All Others In Program History
Winning Record In SEC Play	2 Seasons	2 Seasons
SEC Tourney Finals	1	0
Top 5 Wins	2	2
Weeks Ranked in AP Top 25	38	63
Top 15 WBNA Draft Picks	2	1
McDonald's AAs Signed	5	1
WBCA AAs	1	1




THE MOST INTERESTING MAN IN COLLEGE BASKETBALL

- → Movies: His expansive movie collection includes digital, disk and VHS copies. Did you know he used to work at BlockBuster? On a related note, he also collects books that have been turned into movies.
- → Baseballs autographed by movie starts: Ask him about this collection talk about some good stories.
- ightarrow Lunch Boxes: Coach collects tin lunch boxes that he carried to school and has them displayed in his home. His first lunch box had KISS on it.
- → Hamilton: Nabes is a huge Hamilton fan, and routinely quotes the broadway musical to players, fans and media alike.
- → Athens City Champion: Coach stumbled upon a dart tournament while on a trip to Athens, Georgia. He joined in and was one of the two-man winning team.
- → Ask him about shoes, music, movies, guitars, basketball nostalgia just about anything!












NEIGHBORS VERSUS		
Abilene Christian	2	0
Alabama	5	1
Arizona State	2	6
Arizona	6	0
Arkansas State	2	0
Auburn	6	1
Baylor	1	0
Belmont	2	0
Boise State	1	0
BYU	1	0
California	5	1 6 0 0 1 0 0 0 0 0 4
Central Arkansas	3	0
Central Florida	0	1
Charlotte	1	0
Clemson	1	0
Colorado State	1	0
Colorado	9	0
Connecticut	1	1
Creighton	1	1
CSUN	1	0
DePaul	0	1
Eastern Washington	1	0
Florida State	1	0
Florida	3	0 1 0 0 0 0 0 1 1 1 0 0 0 0 0 0 0 0 0 0
FGCU	1	0
Fordham	1	0
Fresno State	2	0
1		

Furman	1	0
Georgia	_1_	6
Grambling State	2	0
Grand Canyon	1	0
Hartford	1	0
Hawai'i	1	0
Houston	2	0 0 0 0 0
ldaho	1	0
Iowa State	0	1
Jackson State	2	
Kansas	0	0 1
Kansas State	2	0
Kent State	1	0
Kentucky	3	5
Lamar	2 0 2 1 3	0 0 5 0 0 0 3 0 1
Little Rock		0
Louisiana-Monroe	2 3	0
LSU	3	3
McNeese State	1	0
Maryland	1	1
Miami	0	1
Mississippi State	3	5
Missouri	8	
Montana State	<u>8</u> 2	4 0 1
Nebraska	1	1
New Mexico State	1	0
New Orleans	1	0
Northern Arizona	1	0

Northwestern State	2_	0
Notre Dame	0	_1
<u>Oklahoma</u>	0 1 5	2
Ole Miss	5	2
Oral Roberts	5 1 5	0
Oregon State	1	6
Oregon	5	4
Pennsylvania	1	0
Pittsburgh	1	_1
Portland	3	_1
Prairie View A&M	1 3 1 0 2	0
Saint Mary's	0	_1
Sam Houston	2	0
Samford	1	0
San Diego State	1 2 1	0
San Diego	1	0
Santa Clara	1	0
Savannah State	1	0
Seattle	4	0
SMU	2	0
South Carolina	1	8
South Dakota	2	0
Stanford	3	5
Stony Brook	2 1 2 3 1 0	0
Syracuse	0	2
Tarleton State	1	0
TCU	0	1 2 0 6 4 0 1 1 1 0 0 0 0 0 0 0 0 0 0 0 0 0 0 0
Tennessee	2	4

Tennessee Martin	1	0
Tennessee State	1	0
Tennessee Tech	1	0
Texas A&M	3	8
Texas Tech	1	0
Troy	1	0
Tulsa	4	0
UAB	1	0
UAPB	<u>1</u> 3	0
UC Irvine	1	0
UC Riverside	1 2	0
UCLA	4	2
USC	6	0 0 8 0 0 0 0 0 0 0 0 0 0 0 0 0 0 0 0 0
USF	0	1
Utah	7	4
UT-Arlington	2	0
UTEP	0	2
Vanderbilt	3	2
Wake Forest	1	0
Washington State	5	3
Weber State	1	0
Wisconsin	<u>1</u> 3	0
Wright State	0	1
Yale	1	0
TOTALS	208	110







#### 2022-23 Arkansas Women's Basketball Combined Team Statistics All games

Page 1/1 as of Jan 01, 2023

Game Records					S
Record	Overall	Home	Away	Neutral	T
ALL GAMES	14-3	7-1	4-0	3-2	
CONFERENCE	1-1	0-1	1-0	0-0	/
NON-CONFERENCE	13-2	7-0	3-0	3-2	(

	Score by Periods						
	Team	1st	2nd	3rd	4th	ОТ	тот
l	Arkansas	312	315	349	303	3	1282
	Opponents	253	214	257	308	4	1036

#### **Team Box Score**

No	Player				Total		3-Poir	nt	F-Thre	ow		Rebo	ounds	;								
NO.	Player	GP-GS	MIN	AVG	FG-FGA	FG%	3FG-3FGA	3FG%	FT-FTA	FT%	OFF	DEF	TOT	AVG	PF	DQ	Α	то	BLK	STL	PTS	AVG
2	SPENCER, Samara	17-17	561:39	33.0	89-217	.410	33-98	.337	56-111	.505	2	67	69	4.1	37	1	76	52	4	19	267	15.7
4	BARNUM, Erynn	17-17	437:26	25.7	102-164	.622	4-13	.308	53-86	.616	41	70	111	6.5	37	0	32	31	19	22	261	15.4
43	DANIELS, Makayla	14-14	420:17	30.0	55-145	.379	30-76	.395	48-63	.762	13	46	59	4.2	35	0	43	32	1	25	188	13.4
34	CARR, Chrissy	17-17	463:03	27.2	60-166	.361	35-118	.297	32-36	.889	14	54	68	4.0	27	0	8	19	1	10	187	11.0
0	POFFENBARGER, Saylor	17-17	539:33	31.7	51-155	.329	16-73	.219	28-43	.651	17	119	136	8.0	38	0	48	42	19	12	146	8.6
24	WOLFENBARGER, Jersey	15-3	294:13	19.6	24-75	.320	7-29	.241	17-27	.630	22	46	68	4.5	20	0	3	12	12	6	72	4.8
30	DAUDA, Maryam	17-0	242:38	14.3	31-73	.425	5-13	.385	13-21	.619	28	33	61	3.6	38	0	11	25	14	7	80	4.7
11	LANGERMAN, Rylee	17-0	332:20	19.5	20-50	.400	11-31	.355	14-27	.519	25	43	68	4.0	31	0	11	14	1	18	65	3.8
22	HUGHES, Avery	7-0	19:33	2.8	1-4	.250	0-0	.000	5-6	.833	0	0	0	0.0	3	0	1	3	0	0	7	1.0
55	ELLIS, Emrie	13-0	82:28	6.3	3-13	.231	1-4	.250	1-2	.500	1	11	12	0.9	8	0	0	5	0	1	8	0.6
20	JOHNSON, Karley	6-0	20:37	3.4	0-1	.000	0-0	.000	1-2	.500	1	1	2	0.3	0	0	1	0	0	2	1	0.2
21	LINDSEY, Loren	5-0	11:13	2.2	0-0	.000	0-0	.000	0-0	.000	0	0	0	0.0	0	0	0	0	0	0	0	0.0
Tea	m										28	42	70					3				
Tot	al	17	3425		436-1063	.410	142-455	.312	268-424	.632	192	532	724	42.6	274	1	234	238	71	122	1282	75.4
Op	ponents	17	3425		365-1062	.344	104-360	.289	202-304	.664	204	487	691	40.6	372	11	169	301	49	105	1036	60.9

#### **Team Statistics**

	ARK	OPP
Scoring	1282	1036
Points per game	75.4	60.9
Scoring margin	+14.5	-
Field goals-att	436-1063	365-1062
Field goal pct	.410	.344
3 point fg-att	142-455	104-360
3-point FG pct	.312	.289
3-pt FG made per game	8.4	6.1
Free throws-att	268-424	202-304
Free throw pct	.632	.664
F-Throws made per game	15.8	11.9
Rebounds	724	691
Rebounds per game	42.6	40.6
Rebounding margin	+1.9	-
Assists	234	169
Assists per game	13.8	9.9
Turnovers	238	301
Turnovers per game	14.0	17.7
Turnover margin	+3.7	-
Assist/turnover ratio	1.0	0.6
Steals	122	105
Steals per game	7.2	6.2
Blocks	71	49
Blocks per game	4.2	2.9
Winning streak	1	-
Home win streak	0	-
Attendance	29531	10341
Home games-Avg/Game	8-3691	4-2585
Neutral site-Avg/Game	-	5-1079

#### **Team Results**

Date	Opponent		Score	Att.
11/07/2022	at ArkPine Bluff	W	70-50	3128
11/11/2022	Central Ark.	W	72-34	7410
11/14/2022	Tulsa	W	79-70	2511
11/17/2022	Kent St.	W	80-59	2265
11/20/2022	at Little Rock	W	93-49	2879
11/24/2022	vs Northern Ariz.	W	82-73	1024
11/25/2022	vs Clemson	W	76-62	1724
11/26/2022	vs Kansas St.	W	69-53	2024
12/01/2022	Troy	W	87-70	3019
12/04/2022	Oral Roberts	W	92-58	2947
12/08/2022	Lamar University	W	63-50	2268
12/11/2022	Arkansas St.	W	77-63	3826
12/17/2022	at Creighton	W	83-75	1050
12/20/2022	vs Oregon	L	78-85	321
12/21/2022	vs South Fla.	Lot	65-66	303
12/29/2022	LSU	L	45-69	5285
01/01/2023	at Kentucky	W	71-50	3284







#### 2022-23 Arkansas Women's Basketball Combined Team Statistics In Conference games

Page 1/1 as of Jan 01, 2023

#### **Game Records**

Record	Overall	Home	Away	Neutral
ALL GAMES	1-1	0-1	1-0	0-0
CONFERENCE	1-1	0-1	1-0	0-0
NON-CONFERENCE	0-0	0-0	0-0	0-0

,	Score by Periods						
ł	Team	1st	2nd	3rd	4th	ОТ	TOT
l	Arkansas	25	34	32	25	0	116
l	Opponents	22	35	26	36	0	119

#### **Team Box Score**

NI.	Diaman			Total		3-Poi	nt	F-Throw			Reb	ound	S									
NO.	Player	GP-GS	MIN	AVG	FG-FGA	FG%	3FG-3FGA	3FG%	FT-FTA	FT%	OFF	DEF	TOT	AVG	PF	DQ	Α	то	BLK	STL	PTS	AVG
4	BARNUM, Erynn	2-2	52:55	26.5	10-20	.500	0-2	.000	4-6	.667	4	8	12	6.0	5	0	8	4	3	0	24	12.0
2	SPENCER, Samara	2-2	67:31	33.8	8-23	.348	4-11	.364	3-8	.375	0	3	3	1.5	4	0	6	5	0	3	23	11.5
43	DANIELS, Makayla	2-2	56:43	28.4	6-19	.316	5-14	.357	4-4	1.000	1	7	8	4.0	7	0	7	4	0	3	21	10.5
0	POFFENBARGER, Saylor	2-2	54:00	27.0	8-22	.364	0-4	.000	2-3	.667	2	8	10	5.0	6	0	4	7	2	0	18	9.0
34	CARR, Chrissy	2-2	53:55	27.0	6-20	.300	2-14	.143	0-0	.000	1	7	8	4.0	5	0	2	5	0	3	14	7.0
11	LANGERMAN, Rylee	2-0	40:10	20.1	2-5	.400	2-3	.667	0-0	.000	3	6	9	4.5	2	0	1	2	0	3	6	3.0
24	WOLFENBARGER, Jersey	2-0	39:04	19.5	2-9	.222	0-1	.000	1-2	.500	3	6	9	4.5	3	0	0	4	2	1	5	2.5
30	DAUDA, Maryam	2-0	27:05	13.5	2-7	.286	1-2	.500	0-0	.000	2	3	5	2.5	3	0	1	1	2	1	5	2.5
55	ELLIS, Emrie	2-0	05:26	2.7	0-0	.000	0-0	.000	0-0	.000	0	1	1	0.5	0	0	0	0	0	0	0	0.0
22	HUGHES, Avery	2-0	03:11	1.6	0-0	.000	0-0	.000	0-0	.000	0	0	0	0.0	0	0	0	1	0	0	0	0.0
Tea	im										2	4	6									
Tot	:al	2	400		44-125	.352	14-51	.275	14-23	.609	18	53	71	35.5	35	0	29	33	9	14	116	58.0
Op	ponents	2	400		39-130	.300	7-32	.219	34-48	.708	42	61	103	51.5	33	0	20	43	7	20	119	59.5

#### **Team Statistics**

leam Statistics	ARK	OPF
Scoring	116	119
Points per game	58.0	59.5
Scoring margin	-1.5	39.3
Field goals-att	44-125	39-130
Field goal pct	.352	.300
3 point fg-att	14-51	7-32
3-point FG pct	.275	.219
3-pt FG made per game	7.0	3.5
Free throws-att	14-23	34-48
Free throw pct	.609	.708
F-Throws made per game	7.0	17.0
Rebounds	71	103
Rebounds per game	35.5	51.5
Rebounding margin	-16.0	-
Assists	29	20
Assists per game	14.5	10.0
Turnovers	33	43
Turnovers per game	16.5	21.5
Turnover margin	+5.0	-
Assist/turnover ratio	0.9	0.5
Steals	14	20
Steals per game	7.0	10.0
Blocks	9	7
Blocks per game	4.5	3.5
Winning streak	1	-
Home win streak	0	-
Attendance	5285	3284
Home games-Avg/Game	1-5285	1-3284
Neutral site-Avg/Game		0-0

#### **Team Results**

Date	Opponent		Score	Att.
12/29/2022	LSU	L	45-69	5285
01/01/2023	at Kentucky	W	71-50	3284







# 2022-23 Arkansas Women's Basketball Team High/Low Analysis All games

Page 1/4 as of Jan 03, 2023

**Arkansas - Game Highs** 

Arkansas - Game Highs			
POINTS	93		at Little Rock (11/20/2022)
	92		Oral Roberts (12/04/2022)
	87		Troy (12/01/2022)
	83		at Creighton (12/17/2022)
	82		vs Northern Ariz. (N) (11/24/2022)
FIELD GOALS MADE	33		Oral Roberts (12/04/2022)
	31		Troy (12/01/2022)
FIELD GOAL ATTEMPTS	77		vs Oregon (N) (12/20/2022)
	74		Oral Roberts (12/04/2022)
FIELD GOAL PERCENTAGE	.625	(30-48)	at Little Rock (11/20/2022)
	.479	(23-48)	vs Clemson (N) (11/25/2022)
3 PT FG MADE	12		vs Oregon (N) (12/20/2022)
	12		at Creighton (12/17/2022)
3 PT FG ATTEMPTS	39		Tulsa (11/14/2022)
	37		Troy (12/01/2022)
3 PT FG PERCENTAGE	.526	(10-19)	at Little Rock (11/20/2022)
	.462	(12-26)	at Creighton (12/17/2022)
FREE THROWS MADE	23		at Little Rock (11/20/2022)
	22		Central Ark. (11/11/2022)
FREE THROW ATTEMPTS	46		at ArkPine Bluff (11/07/2022)
	35		vs Clemson (N) (11/25/2022)
	35		Central Ark. (11/11/2022)
FREE THROW PERCENTAGE	.818	(9-11)	at Kentucky (01/01/2023)
	.767	(23-30)	at Little Rock (11/20/2022)
REBOUNDS	57		Oral Roberts (12/04/2022)
	56		at ArkPine Bluff (11/07/2022)
ASSISTS	22		at Kentucky (01/01/2023)
	20		Troy (12/01/2022)
STEALS	12		at ArkPine Bluff (11/07/2022)
	10		LSU (12/29/2022)
	10		vs South Fla. (N) (12/21/2022)
BLOCKED SHOTS	9		Lamar University (12/08/2022)
	9		Oral Roberts (12/04/2022)
TURNOVERS	23		vs Clemson (N) (11/25/2022)
	22		at Little Rock (11/20/2022)
FOULS	22		at Little Rock (11/20/2022)
	20		LSU (12/29/2022)
	20		vs Oregon (N) (12/20/2022)





# 2022-23 Arkansas Women's Basketball Team High/Low Analysis All games

Page 3/4 as of Jan 03, 2023

#### **Arkansas - Game Lows**

<b>POINTS</b> 45 LSU (12/29/2022)	
63 Lamar University (12/08/2022)	
65 vs South Fla. (N) (12/21/2022)	
69 vs Kansas St. (N) (11/26/2022)	
70 at ArkPine Bluff (11/07/2022)	
FIELD GOALS MADE         17         LSU (12/29/2022)	
21 vs South Fla. (N) (12/21/2022)	
21 Lamar University (12/08/2022)	
FIELD GOAL ATTEMPTS 48 Lamar University (12/08/2022)	
48 vs Clemson (N) (11/25/2022)	
48 at Little Rock (11/20/2022)	
FIELD GOAL PERCENTAGE         .279         (17-61)         LSU (12/29/2022)	
.314 (22-70) at ArkPine Bluff (11/07/2022)	
<b>3 PT FG MADE</b> 5 vs Northern Ariz. (N) (11/24/2022)	
5 at ArkPine Bluff (11/07/2022)	
<b>3 PT FG ATTEMPTS</b> 19 at Little Rock (11/20/2022)	
21 at ArkPine Bluff (11/07/2022)	
<b>3 PT FG PERCENTAGE</b> .214 (6-28) Arkansas St. (12/11/2022)	
.217 (5-23) vs Northern Ariz. (N) (11/24/2022)	
<b>FREE THROWS MADE</b> 5 LSU (12/29/2022)	
9 at Kentucky (01/01/2023)	
FREE THROW ATTEMPTS 11 at Kentucky (01/01/2023)	
12 LSU (12/29/2022)	
FREE THROW PERCENTAGE .417 (5-12) LSU (12/29/2022)	
.452 (14-31) Lamar University (12/08/2022)	
<b>REBOUNDS</b> 30 LSU (12/29/2022)	
31 vs South Fla. (N) (12/21/2022)	
<b>ASSISTS</b> 7 LSU (12/29/2022)	
9 at ArkPine Bluff (11/07/2022)	
<b>STEALS</b> 3 at Little Rock (11/20/2022)	
4 at Kentucky (01/01/2023)	
4 vs Oregon (N) (12/20/2022)	
<b>BLOCKED SHOTS</b> 1 vs Clemson (N) (11/25/2022)	
2 LSU (12/29/2022)	
2 at Creighton (12/17/2022)	
2 at Little Rock (11/20/2022)	
2 Tulsa (11/14/2022)	
2 at ArkPine Bluff (11/07/2022)	
<b>TURNOVERS</b> 8 Oral Roberts (12/04/2022)	
9 vs Oregon (N) (12/20/2022)	ļ
O Tules (11/14/2022)	
9 Tulsa (11/14/2022)	
FOULS 11 Arkansas St. (12/11/2022)	





#### 2022-23 Arkansas Women's Basketball Category Leaders All games

Page 1/3 as of Jan 03, 2023

**Points** 

##	Player	G	Pts	Pts/G
2	Spencer, Samara	17	267	15.7
4	Barnum, Erynn	17	261	15.4
43	Daniels, Makayla	14	188	13.4
34	Carr, Chrissy	17	187	11.0
0	Poffenbarger, Saylor	17	146	8.6
30	Dauda, Maryam	17	80	4.7
24	Wolfenbarger, Jersey	15	72	4.8
11	Langerman, Rylee	17	65	3.8
55	Ellis, Emrie	13	8	0.6
22	Hughes, Avery	7	7	1.0
20	Johnson, Karley	6	1	0.2

**Field Goal Percentage** 

##	Player	FG	Att	Pct
4	Barnum, Erynn	102	164	.622
30	Dauda, Maryam	31	73	.425
2	Spencer, Samara	89	217	.410
11	Langerman, Rylee	20	50	.400
43	Daniels, Makayla	55	145	.379
34	Carr, Chrissy	60	166	.361
0	Poffenbarger, Saylor	51	155	.329
24	Wolfenbarger, Jersey	24	75	.320
22	Hughes, Avery	1	4	.250
55	Ellis, Emrie	3	13	.231

**3-Point FG Percentage** 

##	Player	3FG	Att	Pct
43	Daniels, Makayla	30	76	.395
30	Dauda, Maryam	5	13	.385
11	Langerman, Rylee	11	31	.355
2	Spencer, Samara	33	98	.337
4	Barnum, Erynn	4	13	.308
34	Carr, Chrissy	35	118	.297
55	Ellis, Emrie	1	4	.250
24	Wolfenbarger, Jersey	7	29	.241
0	Poffenbarger, Saylor	16	73	.219

**Scoring Average** 

##	Player	G	Pts	Pts/G
2	Spencer, Samara	17	267	15.7
4	Barnum, Erynn	17	261	15.4
43	Daniels, Makayla	14	188	13.4
34	Carr, Chrissy	17	187	11.0
0	Poffenbarger, Saylor	17	146	8.6
24	Wolfenbarger, Jersey	15	72	4.8
30	Dauda, Maryam	17	80	4.7
11	Langerman, Rylee	17	65	3.8
22	Hughes, Avery	7	7	1.0
55	Ellis, Emrie	13	8	0.6
20	Johnson, Karley	6	1	0.2

**Field Goal Attempts** 

##	Player	G	Att	Att/G
2	Spencer, Samara	17	217	12.8
34	Carr, Chrissy	17	166	9.8
4	Barnum, Erynn	17	164	9.6
0	Poffenbarger, Saylor	17	155	9.1
43	Daniels, Makayla	14	145	10.4

#### **Field Goals Made**

##	Player	G	Made	Made/G
4	Barnum, Erynn	17	102	6.0
2	Spencer, Samara	17	89	5.2
34	Carr, Chrissy	17	60	3.5
43	Daniels, Makayla	14	55	3.9
0	Poffenbarger, Saylor	17	51	3.0

**3-Point FG Attempts** 

##	Player	G	Att	Att/G
34	Carr, Chrissy	17	118	6.9
2	Spencer, Samara	17	98	5.8
43	Daniels, Makayla	14	76	5.4
0	Poffenbarger, Saylor	17	73	4.3
11	Langerman, Rylee	17	31	1.8

#### 3-Point FG Made

##	Player	G	Made	Made/G
34	Carr, Chrissy	17	35	2.1
2	Spencer, Samara	17	33	1.9
43	Daniels, Makayla	14	30	2.1
0	Poffenbarger, Saylor	17	16	0.9
11	Langerman, Rylee	17	11	0.6



Free Throw Percentage

##	Player	Made	Att	Pct
34	Carr, Chrissy	32	36	.889
22	Hughes, Avery	5	6	.833
43	Daniels, Makayla	48	63	.762
0	Poffenbarger, Saylor	28	43	.651
24	Wolfenbarger, Jersey	17	27	.630
30	Dauda, Maryam	13	21	.619
4	Barnum, Erynn	53	86	.616
11	Langerman, Rylee	14	27	.519
2	Spencer, Samara	56	111	.505
55	Ellis, Emrie	1	2	.500
20	Johnson, Karley	1	2	.500

Rebounds

##	Player	G	Reb	Reb/G
0	Poffenbarger, Saylor	17	136	8.0
4	Barnum, Erynn	17	111	6.5
2	Spencer, Samara	17	69	4.1
34	Carr, Chrissy	17	68	4.0
24	Wolfenbarger, Jersey	15	68	4.5

**Rebounds Average** 

##	Player	G	Reb	Reb/G
0	Poffenbarger, Saylor	17	136	8.0
4	Barnum, Erynn	17	111	6.5
24	Wolfenbarger, Jersey	15	68	4.5
43	Daniels, Makayla	14	59	4.2
2	Spencer, Samara	17	69	4.1

Offensive Rebounds

##	Player	G	OReb	OReb/G
4	Barnum, Erynn	17	41	2.4
30	Dauda, Maryam	17	28	1.6
11	Langerman, Rylee	17	25	1.5
24	Wolfenbarger, Jersey	15	22	1.5
0	Poffenbarger, Saylor	17	17	1.0

**Defensive Rebounds** 

##	Player	G	DReb	DReb/G
0	Poffenbarger, Saylor	17	119	7.0
4	Barnum, Erynn	17	70	4.1
2	Spencer, Samara	17	67	3.9
34	Carr, Chrissy	17	54	3.2
43	Daniels, Makavla	14	46	3.3

**Fouls** 

##	Player	G	PF	PF/G
30	Dauda, Maryam	17	38	2.2
0	Poffenbarger, Saylor	17	38	2.2
2	Spencer, Samara	17	37	2.2
4	Barnum, Erynn	17	37	2.2
43	Daniels, Makayla	14	35	2.5

**Foul Outs** 

##	Player	G	FO
2	Spencer, Samara	17	1

Free Throw Attempts

##	Player	G	Att	Att/G
2	Spencer, Samara	17	111	6.5
4	Barnum, Erynn	17	86	5.1
43	Daniels, Makayla	14	63	4.5
0	Poffenbarger, Saylor	17	43	2.5
34	Carr, Chrissy	17	36	2.1

Free Throws Made

##	Player	G	Made	Made/G
2	Spencer, Samara	17	56	3.3
4	Barnum, Erynn	17	53	3.1
43	Daniels, Makayla	14	48	3.4
34	Carr, Chrissy	17	32	1.9
0	Poffenbarger, Saylor	17	28	1.6

**Assists** 

##	Player	G	Ast	Ast/G
2	Spencer, Samara	17	76	4.5
0	Poffenbarger, Saylor	17	48	2.8
43	Daniels, Makayla	14	43	3.1
4	Barnum, Erynn	17	32	1.9
30	Dauda, Maryam	17	11	0.6

Steals

0.00	410			
##	Player	G	Stl	StI/G
43	Daniels, Makayla	14	25	1.8
4	Barnum, Erynn	17	22	1.3
2	Spencer, Samara	17	19	1.1
11	Langerman, Rylee	17	18	1.1
0	Poffenbarger, Saylor	17	12	0.7

**Blocked Shots** 

DIO	biocked Silots				
##	Player	G	Blk	Blk/G	
4	Barnum, Erynn	17	19	1.1	
0	Poffenbarger, Saylor	17	19	1.1	
30	Dauda, Maryam	17	14	0.8	
24	Wolfenbarger, Jersey	15	12	0.8	
2	Spencer, Samara	17	4	0.2	

Minutes

141111	utes			
##	Player	G	Min	Min/G
2	Spencer, Samara	17	562	33:02
0	Poffenbarger, Saylor	17	540	31:44
34	Carr, Chrissy	17	463	27:14
4	Barnum, Erynn	17	437	25:44
43	Daniels, Makayla	14	420	30:01

**Turnovers** 

	.010.5			
##	Player	G	то	TO/G
2	Spencer, Samara	17	52	3.1
0	Poffenbarger, Saylor	17	42	2.5
43	Daniels, Makayla	14	32	2.3
4	Barnum, Erynn	17	31	1.8
30	Dauda, Maryam	17	25	1.5





#### 2022-23 Arkansas Women's Basketball Points-rebounds-assists All games

Page 1/1 as of Jan 03, 2023

O	Date	Score		0	2	4	11	20	21	22	24	30	34	43
Opponent	Date	Score		POFFENBARG	SPENCER,SA	BARNUM,ERY	LANGERMAN,	JOHNSON,KA	LINDSEY,LO	<b>HUGHES,AVE</b>	WOLFENBARG	DAUDA,MARY	CARR,CHRIS	DANIELS,MA
at ArkPine Bluff	11/07/2022	70-50	W	11-8-2	15-4-4	15-11-1	4-6-0	DNP	DNP	DNP	7-7-0	4-3-1	10-3-0	4-6-1
Central Ark.	11/11/2022	72-34	W	2-7-1	5-2-3	19-9-2	9-4-0	0-0-0	0-0-0	DNP	5-1-0	10-5-0	8-8-0	14-2-4
Tulsa	11/14/2022	79-70	W	2-10-3	13-3-4	27-8-0	10-5-1	DNP	DNP	DNP	2-0-0	3-3-0	3-6-0	19-9-3
Kent St.	11/17/2022	80-59	W	2-6-1	22-7-7	20-6-1	5-2-2	0-1-0	DNP	0-0-1	4-6-0	6-5-1	12-4-1	9-2-5
at Little Rock	11/20/2022	93-49	W	9-9-1	11-7-6	15-9-1	3-0-0	1-0-1	0-0-0	2-0-0	6-5-1	7-4-2	22-2-0	12-3-4
vs Northern Ariz.	11/24/2022	82-73	W	13-5-2	27-4-2	7-7-2	3-2-1	DNP	DNP	DNP	2-4-0	5-4-1	7-7-0	18-6-4
vs Clemson	11/25/2022	76-62	W	15-9-1	3-5-6	14-9-1	3-0-0	DNP	DNP	DNP	1-4-1	0-3-0	19-4-1	21-5-2
vs Kansas St.	11/26/2022	69-53	W	9-6-6	6-8-4	17-4-1	0-4-0	0-0-0	0-0-0	0-0-0	1-2-0	5-4-0	18-4-0	13-6-2
Troy	12/01/2022	87-70	W	9-3-5	19-3-6	18-8-2	1-5-3	0-1-0	0-0-0	4-0-0	11-3-0	0-7-0	14-3-0	10-3-4
Oral Roberts	12/04/2022	92-58	W	14-13-5	32-2-3	6-5-4	3-5-1	0-0-0	0-0-0	1-0-0	9-12-1	10-8-1	15-5-1	DNP
Lamar University	12/08/2022	63-50	W	17-12-3	17-0-4	5-8-3	0-6-0	DNP	DNP	DNP	4-6-0	2-0-0	18-2-0	DNP
Arkansas St.	12/11/2022	77-63	W	1-9-5	19-4-4	16-1-0	5-5-1	DNP	DNP	DNP	15-6-0	11-8-1	10-6-0	DNP
at Creighton	12/17/2022	83-75	W	16-11-3	26-4-4	15-2-4	6-5-0	DNP	DNP	DNP	0-3-0	4-1-1	4-2-0	12-2-3
vs Oregon	12/20/2022	78-85	L	5-11-3	20-7-10	22-9-0	7-7-0	DNP	DNP	DNP	DNP	6-1-1	3-1-3	15-3-1
vs South Fla.	12/21/2022	65-66	Lot	3-7-3	9-6-3	21-3-2	0-3-1	DNP	DNP	DNP	DNP	2-0-1	10-3-0	20-4-3
LSU	12/29/2022	45-69	L	1-3-1	17-1-1	7-4-1	0-2-0	DNP	DNP	0-0-0	1-6-0	3-2-0	6-4-1	10-6-3
at Kentucky	01/01/2023	71-50	W	17-7-3	6-2-5	17-8-7	6-7-1	DNP	DNP	0-0-0	4-3-0	2-3-1	8-4-1	11-2-4

0t	<b>D</b> -4-	Score		55
Opponent	Date	Score		ELLIS,EMRI
at ArkPine Bluff	11/07/2022	70-50	W	0-2-0
Central Ark.	11/11/2022	72-34	W	0-4-0
Tulsa	11/14/2022	79-70	W	DNP
Kent St.	11/17/2022	80-59	W	0-1-0
at Little Rock	11/20/2022	93-49	W	5-2-0
vs Northern Ariz.	11/24/2022	82-73	W	0-0-0
vs Clemson	11/25/2022	76-62	W	DNP
vs Kansas St.	11/26/2022	69-53	W	0-0-0
Troy	12/01/2022	87-70	W	1-0-0
Oral Roberts	12/04/2022	92-58	W	2-1-0
Lamar University	12/08/2022	63-50	W	0-0-0
Arkansas St.	12/11/2022	77-63	W	DNP
at Creighton	12/17/2022	83-75	W	DNP
vs Oregon	12/20/2022	78-85	L	0-1-0
vs South Fla.	12/21/2022	65-66	Lot	0-0-0
LSU	12/29/2022	45-69	L	0-0-0
at Kentucky	01/01/2023	71-50	W	0-1-0





#### 2022-23 Arkansas Women's Basketball Player Highs Analysis All games

Page 1/4 as of Jan 03, 2023

Arkansas - Individual Game Highs			
POINTS	32		Samara Spencer vs Oral Roberts (12/04/2022)
	27		Samara Spencer vs Northern Ariz. (N) (11/24/2022)
	27		Erynn Barnum vs Tulsa (11/14/2022)
	26		Samara Spencer at Creighton (12/17/2022)
	22		Erynn Barnum vs Oregon (N) (12/20/2022)
	22		Chrissy Carr at Little Rock (11/20/2022)
FIELD GOALS MADE	22		Samara Spencer vs Kent St. (11/17/2022)
FIELD GOALS MADE	10 10		Samara Spencer at Creighton (12/17/2022) Samara Spencer vs Oral Roberts (12/04/2022)
	10		Samara Spencer vs Oral Roberts (12/04/2022) Samara Spencer vs Northern Ariz. (N) (11/24/2022)
	10		Erynn Barnum vs Tulsa (11/14/2022)
FIELD GOAL ATTEMPTS	21		Samara Spencer vs Northern Ariz. (N) (11/24/2022)
FIELD GOAL ATTEMPTS	19		Makayla Daniels vs Tulsa (11/14/2022)
FIELD GOAL PERCENTAGE (min 5 made)	1.000	(8-8)	Erynn Barnum vs Arkansas St. (12/11/2022)
TIELD GOAL PERCENTAGE (IIIII 5 IIIade)	1.000	(5-5)	Erynn Barnum at Little Rock (11/20/2022)
3 PT FG MADE	6	(3 3)	Samara Spencer vs Oral Roberts (12/04/2022)
STITOMASE	5		Samara Spencer at Creighton (12/17/2022)
	5		Chrissy Carr vs Clemson (N) (11/25/2022)
3 PT FG ATTEMPTS	12		Chrissy Carr vs Oral Roberts (12/04/2022)
	11		Makayla Daniels vs South Fla. (N) (12/21/2022)
	11		Samara Spencer vs Tulsa (11/14/2022)
3 PT FG PERCENTAGE (min 2 made)	1.000	(2-2)	Rylee Langerman vs Oregon (N) (12/20/2022)
(	.750	(6-8)	Samara Spencer vs Oral Roberts (12/04/2022)
	.750	(3-4)	Erynn Barnum vs Oregon (N) (12/20/2022)
	.750	(3-4)	Makayla Daniels at Little Rock (11/20/2022)
FREE THROWS MADE	9		Erynn Barnum vs Central Ark. (11/11/2022)
	8		Makayla Daniels vs Northern Ariz. (N) (11/24/2022)
FREE THROW ATTEMPTS	16		Samara Spencer vs Lamar University (12/08/2022)
	13		Erynn Barnum at ArkPine Bluff (11/07/2022)
FREE THROW PERCENTAGE (min 3 made)	1.000	(9-9)	Erynn Barnum vs Central Ark. (11/11/2022)
	1.000	(5-5)	Jersey Wolfenbarger vs Oral Roberts (12/04/2022)
	1.000	(4-4)	Chrissy Carr at Creighton (12/17/2022)
	1.000	(4-4)	Makayla Daniels vs Troy (12/01/2022)
	1.000	(4-4)	Chrissy Carr at Little Rock (11/20/2022)
	1.000	(3-3)	Makayla Daniels vs Kansas St. (N) (11/26/2022)
REBOUNDS	13		Saylor Poffenbarger vs Oral Roberts (12/04/2022)
	12		Saylor Poffenbarger vs Lamar University (12/08/2022)
	12		Jersey Wolfenbarger vs Oral Roberts (12/04/2022)
ASSISTS	10		Samara Spencer vs Oregon (N) (12/20/2022)
	7		Erynn Barnum at Kentucky (01/01/2023)
	7		Samara Spencer vs Kent St. (11/17/2022)
STEALS	5		Erynn Barnum vs Clemson (N) (11/25/2022)
	4		Rylee Langerman vs South Fla. (N) (12/21/2022)
	4		Samara Spencer vs Northern Ariz. (N) (11/24/2022)
	4		Makayla Daniels vs Kent St. (11/17/2022)
	4		Rylee Langerman vs Tulsa (11/14/2022) Makayla Daniels vs Central Ark. (11/11/2022)
	1 4		
	4		1 7
	4		Rylee Langerman at ArkPine Bluff (11/07/2022)
PLOCKED SHOTS	4 4		Rylee Langerman at ArkPine Bluff (11/07/2022) Erynn Barnum at ArkPine Bluff (11/07/2022)
BLOCKED SHOTS	4 4 4		Rylee Langerman at ArkPine Bluff (11/07/2022) Erynn Barnum at ArkPine Bluff (11/07/2022) Jersey Wolfenbarger vs Oral Roberts (12/04/2022)
BLOCKED SHOTS	4 4		Rylee Langerman at ArkPine Bluff (11/07/2022) Erynn Barnum at ArkPine Bluff (11/07/2022) Jersey Wolfenbarger vs Oral Roberts (12/04/2022) Erynn Barnum at Kentucky (01/01/2023)
BLOCKED SHOTS	4 4 3 3 3		Rylee Langerman at ArkPine Bluff (11/07/2022) Erynn Barnum at ArkPine Bluff (11/07/2022) Jersey Wolfenbarger vs Oral Roberts (12/04/2022)
BLOCKED SHOTS	4 4 4 3		Rylee Langerman at ArkPine Bluff (11/07/2022) Erynn Barnum at ArkPine Bluff (11/07/2022) Jersey Wolfenbarger vs Oral Roberts (12/04/2022) Erynn Barnum at Kentucky (01/01/2023) Jersey Wolfenbarger vs Lamar University (12/08/2022)
BLOCKED SHOTS	4 4 3 3 3		Rylee Langerman at ArkPine Bluff (11/07/2022) Erynn Barnum at ArkPine Bluff (11/07/2022) Jersey Wolfenbarger vs Oral Roberts (12/04/2022) Erynn Barnum at Kentucky (01/01/2023) Jersey Wolfenbarger vs Lamar University (12/08/2022) Saylor Poffenbarger vs Lamar University (12/08/2022)
BLOCKED SHOTS	4 4 3 3 3 3 3 3 3		Rylee Langerman at ArkPine Bluff (11/07/2022) Erynn Barnum at ArkPine Bluff (11/07/2022) Jersey Wolfenbarger vs Oral Roberts (12/04/2022) Erynn Barnum at Kentucky (01/01/2022) Jersey Wolfenbarger vs Lamar University (12/08/2022) Saylor Poffenbarger vs Lamar University (12/08/2022) Maryam Dauda vs Northern Ariz. (N) (11/24/2022)
BLOCKED SHOTS  TURNOVERS	4 4 3 3 3 3 3		Rylee Langerman at ArkPine Bluff (11/07/2022) Erynn Barnum at ArkPine Bluff (11/07/2022) Jersey Wolfenbarger vs Oral Roberts (12/04/2022) Erynn Barnum at Kentucky (01/01/2023) Jersey Wolfenbarger vs Lamar University (12/08/2022) Saylor Poffenbarger vs Lamar University (12/08/2022) Maryam Dauda vs Northern Ariz. (N) (11/24/2022) Saylor Poffenbarger vs Kent St. (11/17/2022)
	4 4 3 3 3 3 3 3		Rylee Langerman at ArkPine Bluff (11/07/2022) Erynn Barnum at ArkPine Bluff (11/07/2022) Jersey Wolfenbarger vs Oral Roberts (12/04/2022) Erynn Barnum at Kentucky (01/01/2023) Jersey Wolfenbarger vs Lamar University (12/08/2022) Saylor Poffenbarger vs Lamar University (12/08/2022) Maryam Dauda vs Northern Ariz. (N) (11/24/2022) Saylor Poffenbarger vs Kent St. (11/17/2022) Erynn Barnum vs Central Ark. (11/11/2022) Samara Spencer vs Clemson (N) (11/25/2022) Saylor Poffenbarger at Kentucky (01/01/2023)
	4 4 3 3 3 3 3 3 3 8 6 6		Rylee Langerman at ArkPine Bluff (11/07/2022) Erynn Barnum at ArkPine Bluff (11/07/2022) Jersey Wolfenbarger vs Oral Roberts (12/04/2022) Erynn Barnum at Kentucky (01/01/2022) Jersey Wolfenbarger vs Lamar University (12/08/2022) Saylor Poffenbarger vs Lamar University (12/08/2022) Maryam Dauda vs Northern Ariz. (N) (11/24/2022) Saylor Poffenbarger vs Kent St. (11/17/2022) Erynn Barnum vs Central Ark. (11/11/2022) Samara Spencer vs Clemson (N) (11/25/2022) Saylor Poffenbarger at Kentucky (01/01/2023) Saylor Poffenbarger at Creighton (12/17/2022)
	4 4 3 3 3 3 3 3 3 8 6 6 6		Rylee Langerman at ArkPine Bluff (11/07/2022) Erynn Barnum at ArkPine Bluff (11/07/2022) Jersey Wolfenbarger vs Oral Roberts (12/04/2022) Erynn Barnum at Kentucky (01/01/2023) Jersey Wolfenbarger vs Lamar University (12/08/2022) Saylor Poffenbarger vs Lamar University (12/08/2022) Maryam Dauda vs Northern Ariz. (N) (11/24/2022) Saylor Poffenbarger vs Kent St. (11/17/2022) Erynn Barnum vs Central Ark. (11/11/2022) Samara Spencer vs Clemson (N) (11/25/2022) Saylor Poffenbarger at Kentucky (01/01/2023) Saylor Poffenbarger at Creighton (12/17/2022) Makayla Daniels vs Clemson (N) (11/25/2022)
TURNOVERS	4 4 3 3 3 3 3 3 8 6 6 6 6		Rylee Langerman at ArkPine Bluff (11/07/2022) Erynn Barnum at ArkPine Bluff (11/07/2022) Jersey Wolfenbarger vs Oral Roberts (12/04/2022) Erynn Barnum at Kentucky (01/01/2023) Jersey Wolfenbarger vs Lamar University (12/08/2022) Saylor Poffenbarger vs Lamar University (12/08/2022) Maryam Dauda vs Northern Ariz. (N) (11/24/2022) Saylor Poffenbarger vs Kent St. (11/11/2022) Erynn Barnum vs Central Ark. (11/11/2022) Samara Spencer vs Clemson (N) (11/25/2022) Saylor Poffenbarger at Kentucky (01/01/2023) Saylor Poffenbarger at Creighton (12/17/2022) Makayla Daniels vs Clemson (N) (11/25/2022) Samara Spencer at Little Rock (11/20/2022)
	4 4 4 3 3 3 3 3 3 3 8 6 6 6 6		Rylee Langerman at ArkPine Bluff (11/07/2022) Erynn Barnum at ArkPine Bluff (11/07/2022) Jersey Wolfenbarger vs Oral Roberts (12/04/2022) Erynn Barnum at Kentucky (01/01/2023) Jersey Wolfenbarger vs Lamar University (12/08/2022) Saylor Poffenbarger vs Lamar University (12/08/2022) Maryam Dauda vs Northern Ariz. (N) (11/24/2022) Saylor Poffenbarger vs Kent St. (11/17/2022) Erynn Barnum vs Central Ark. (11/11/2022) Samara Spencer vs Clemson (N) (11/25/2022) Saylor Poffenbarger at Kentucky (01/01/2023) Saylor Poffenbarger at Creighton (12/17/2022) Makayla Daniels vs Clemson (N) (11/25/2022) Samara Spencer at Little Rock (11/20/2022) Samara Spencer vs Oregon (N) (12/20/2022)
TURNOVERS	4 4 3 3 3 3 3 3 8 6 6 6 6 6 5		Rylee Langerman at ArkPine Bluff (11/07/2022) Erynn Barnum at ArkPine Bluff (11/07/2022) Jersey Wolfenbarger vs Oral Roberts (12/04/2022) Erynn Barnum at Kentucky (01/01/2023) Jersey Wolfenbarger vs Lamar University (12/08/2022) Saylor Poffenbarger vs Lamar University (12/08/2022) Maryam Dauda vs Northern Ariz. (N) (11/24/2022) Saylor Poffenbarger vs Kent St. (11/17/2022) Erynn Barnum vs Central Ark. (11/11/2022) Samara Spencer vs Clemson (N) (11/25/2022) Saylor Poffenbarger at Kentucky (01/01/2023) Saylor Poffenbarger at Creighton (12/17/2022) Makayla Daniels vs Clemson (N) (11/25/2022) Samara Spencer vs Oregon (N) (11/25/2022) Samara Spencer vs Oregon (N) (12/20/2022) Makayla Daniels at Kentucky (01/01/2023)
TURNOVERS	4 4 3 3 3 3 3 3 3 8 6 6 6 6 6 4 4		Rylee Langerman at ArkPine Bluff (11/07/2022) Erynn Barnum at ArkPine Bluff (11/07/2022) Jersey Wolfenbarger vs Oral Roberts (12/04/2022) Erynn Barnum at Kentucky (01/01/2023) Jersey Wolfenbarger vs Lamar University (12/08/2022) Saylor Poffenbarger vs Lamar University (12/08/2022) Maryam Dauda vs Northern Ariz. (N) (11/24/2022) Saylor Poffenbarger vs Kent St. (11/17/2022) Erynn Barnum vs Central Ark. (11/11/2022) Samara Spencer vs Clemson (N) (11/25/2022) Saylor Poffenbarger at Kentucky (01/01/2023) Saylor Poffenbarger at Creighton (12/17/2022) Makayla Daniels vs Clemson (N) (11/25/2022) Samara Spencer vs Oregon (N) (12/20/2022) Makayla Daniels at Kentucky (01/01/2023) Saylor Poffenbarger vs Cregon (N) (12/20/2022) Makayla Daniels at Kentucky (01/01/2023) Saylor Poffenbarger vs LSU (12/29/2022)
TURNOVERS	4 4 3 3 3 3 3 3 8 6 6 6 6 6		Rylee Langerman at ArkPine Bluff (11/07/2022) Erynn Barnum at ArkPine Bluff (11/07/2022) Jersey Wolfenbarger vs Oral Roberts (12/04/2022) Erynn Barnum at Kentucky (01/01/2023) Jersey Wolfenbarger vs Lamar University (12/08/2022) Saylor Poffenbarger vs Lamar University (12/08/2022) Maryam Dauda vs Northern Ariz. (N) (11/24/2022) Saylor Poffenbarger vs Kent St. (11/17/2022) Erynn Barnum vs Central Ark. (11/11/2022) Samara Spencer vs Clemson (N) (11/25/2022) Saylor Poffenbarger at Kentucky (01/01/2023) Saylor Poffenbarger at Creighton (12/17/2022) Makayla Daniels vs Clemson (N) (11/25/2022) Samara Spencer vs Oregon (N) (11/20/2022) Samara Spencer vs Oregon (N) (12/20/2022) Makayla Daniels at Kentucky (01/01/2023) Saylor Poffenbarger vs LSU (12/29/2022) Maryam Dauda vs South Fla. (N) (12/21/2022)
TURNOVERS	4 4 4 3 3 3 3 3 3 3 8 6 6 6 6 6 6		Rylee Langerman at ArkPine Bluff (11/07/2022) Erynn Barnum at ArkPine Bluff (11/07/2022) Jersey Wolfenbarger vs Oral Roberts (12/04/2022) Erynn Barnum at Kentucky (01/01/2023) Jersey Wolfenbarger vs Lamar University (12/08/2022) Saylor Poffenbarger vs Lamar University (12/08/2022) Maryam Dauda vs Northern Ariz. (N) (11/24/2022) Saylor Poffenbarger vs Kent St. (11/11/2022) Erynn Barnum vs Central Ark. (11/11/2022) Samara Spencer vs Clemson (N) (11/25/2022) Saylor Poffenbarger at Kentucky (01/01/2023) Saylor Poffenbarger at Creighton (12/17/2022) Makayla Daniels vs Clemson (N) (11/25/2022) Samara Spencer vs Oregon (N) (11/20/2022) Samara Spencer vs Oregon (N) (12/20/2022) Makayla Daniels at Kentucky (01/01/2023) Saylor Poffenbarger vs LSU (12/29/2022) Maryam Dauda vs South Fla. (N) (12/21/2022) Erynn Barnum vs Oregon (N) (12/20/2022)
TURNOVERS	4 4 4 3 3 3 3 3 3 8 6 6 6 6 6 6 4 4 4 4		Rylee Langerman at ArkPine Bluff (11/07/2022) Erynn Barnum at ArkPine Bluff (11/07/2022) Jersey Wolfenbarger vs Oral Roberts (12/04/2022) Jersey Wolfenbarger vs Lamar University (12/08/2022) Saylor Poffenbarger vs Lamar University (12/08/2022) Saylor Poffenbarger vs Lamar University (12/08/2022) Maryam Dauda vs Northern Ariz. (N) (11/24/2022) Saryor Poffenbarger vs Kent St. (11/17/2022) Erynn Barnum vs Central Ark. (11/11/2022) Samara Spencer vs Clemson (N) (11/25/2022) Saylor Poffenbarger at Kentucky (01/01/2023) Saylor Poffenbarger at Kentucky (01/01/2023) Saylor Poffenbarger at Creighton (12/17/2022) Makayla Daniels vs Clemson (N) (11/25/2022) Samara Spencer vs Oregon (N) (11/20/2022) Makayla Daniels at Kentucky (01/01/2023) Saylor Poffenbarger vs LSU (12/29/2022) Makayla Daniels at Kentucky (01/01/2023) Saylor Poffenbarger vs Cregon (N) (12/21/2022) Erynn Barnum vs Oregon (N) (12/20/2022) Makayla Daniels at Creighton (12/17/2022)
TURNOVERS	4 4 3 3 3 3 3 3 3 8 6 6 6 6 6 6 4 4 4 4 4		Rylee Langerman at ArkPine Bluff (11/07/2022) Erynn Barnum at ArkPine Bluff (11/07/2022) Jersey Wolfenbarger vs Oral Roberts (12/04/2022) Erynn Barnum at Kentucky (01/01/2023) Jersey Wolfenbarger vs Lamar University (12/08/2022) Saylor Poffenbarger vs Lamar University (12/08/2022) Maryam Dauda vs Northern Ariz. (N) (11/24/2022) Saylor Poffenbarger vs Kent St. (11/17/2022) Erynn Barnum vs Central Ark. (11/11/2022) Samara Spencer vs Clemson (N) (11/25/2022) Saylor Poffenbarger at Kentucky (01/01/2023) Saylor Poffenbarger at Creighton (12/17/2022) Makayla Daniels vs Clemson (N) (11/25/2022) Samara Spencer vs Oregon (N) (12/20/2022) Makayla Daniels at Kentucky (01/01/2023) Saylor Poffenbarger vs LSU (12/29/2022) Maryam Dauda vs South Fla. (N) (12/21/2022) Erynn Barnum vs Oregon (N) (12/20/2022) Makayla Daniels at Kentucky (01/01/2023) Saylor Poffenbarger vs LSU (12/29/2022) Maryam Dauda vs South Fla. (N) (12/21/2022) Erynn Barnum vs Oregon (N) (12/20/2022) Makayla Daniels at Creighton (12/17/2022) Samara Spencer vs Lamar University (12/08/2022)
TURNOVERS	4 4 3 3 3 3 3 3 8 6 6 6 6 6 6 4 4 4 4 4 4		Rylee Langerman at ArkPine Bluff (11/07/2022) Erynn Barnum at ArkPine Bluff (11/07/2022) Jersey Wolfenbarger vs Oral Roberts (12/04/2022) Erynn Barnum at Kentucky (01/01/2023) Jersey Wolfenbarger vs Lamar University (12/08/2022) Saylor Poffenbarger vs Lamar University (12/08/2022) Maryam Dauda vs Northern Ariz. (N) (11/24/2022) Saylor Poffenbarger vs Kent St. (11/17/2022) Erynn Barnum vs Central Ark. (11/11/2022) Samara Spencer vs Clemson (N) (11/25/2022) Saylor Poffenbarger at Kentucky (01/01/2023) Saylor Poffenbarger at Creighton (12/17/2022) Makayla Daniels vs Clemson (N) (11/25/2022) Samara Spencer vs Oregon (N) (11/20/2022) Samara Spencer vs Oregon (N) (12/20/2022) Makayla Daniels at Kentucky (01/01/2023) Saylor Poffenbarger vs LSU (12/29/2022) Maryam Dauda vs South Fla. (N) (12/21/2022) Erynn Barnum vs Oregon (N) (12/20/2022) Makayla Daniels at Creighton (12/17/2022) Samara Spencer vs Lamar University (12/08/2022) Samara Spencer vs Lamar University (12/08/2022) Samara Spencer vs Lamar University (12/08/2022)
TURNOVERS	4 4 4 3 3 3 3 3 3 3 8 6 6 6 6 6 6 4 4 4 4 4 4 4 4		Rylee Langerman at ArkPine Bluff (11/07/2022) Erynn Barnum at ArkPine Bluff (11/07/2022) Jersey Wolfenbarger vs Oral Roberts (12/04/2022) Erynn Barnum at Kentucky (01/01/2023) Jersey Wolfenbarger vs Lamar University (12/08/2022) Saylor Poffenbarger vs Lamar University (12/08/2022) Maryam Dauda vs Northern Ariz. (N) (11/24/2022) Saylor Poffenbarger vs Kent St. (11/11/2022) Erynn Barnum vs Central Ark. (11/11/2022) Samara Spencer vs Clemson (N) (11/25/2022) Saylor Poffenbarger at Kentucky (01/01/2023) Saylor Poffenbarger at Creighton (12/17/2022) Makayla Daniels vs Clemson (N) (11/25/2022) Samara Spencer vs Oregon (N) (11/20/2022) Samara Spencer at Little Rock (11/20/2022) Makayla Daniels at Kentucky (01/01/2023) Saylor Poffenbarger vs LSU (12/29/2022) Maryam Dauda vs South Fla. (N) (12/21/2022) Erynn Barnum vs Oregon (N) (12/20/2022) Makayla Daniels at Creighton (12/117/2022) Samara Spencer vs Lamar University (12/08/2022) Saylor Poffenbarger vs Cral Roberts (12/04/2022) Makayla Daniels vs Troy (12/01/2022)
TURNOVERS	4 4 4 3 3 3 3 3 3 3 8 6 6 6 6 6 6 4 4 4 4 4 4 4		Rylee Langerman at ArkPine Bluff (11/07/2022) Erynn Barnum at ArkPine Bluff (11/07/2022) Jersey Wolfenbarger vs Oral Roberts (12/04/2022) Erynn Barnum at Kentucky (01/01/2023) Jersey Wolfenbarger vs Lamar University (12/08/2022) Saylor Poffenbarger vs Lamar University (12/08/2022) Maryam Dauda vs Northern Ariz. (N) (11/24/2022) Saylor Poffenbarger vs Kent St. (11/17/2022) Erynn Barnum vs Central Ark. (11/11/2022) Saylor Poffenbarger at Kentucky (01/01/2023) Saylor Poffenbarger at Kentucky (01/01/2023) Saylor Poffenbarger at Creighton (12/17/2022) Makayla Daniels vs Clemson (N) (11/25/2022) Samara Spencer vs Oregon (N) (12/20/2022) Makayla Daniels at Kentucky (01/01/2023) Saylor Poffenbarger vs LSU (12/29/2022) Makayla Daniels at Kentucky (01/01/2023) Saylor Poffenbarger vs LSU (12/29/2022) Maryam Dauda vs South Fla. (N) (12/21/2022) Erynn Barnum vs Oregon (N) (12/20/2022) Makayla Daniels at Creighton (12/17/2022) Samara Spencer vs Lamar University (12/08/2022) Saylor Poffenbarger vs Cral Roberts (12/04/2022) Makayla Daniels ws Troy (12/01/2022) Makayla Daniels ws Troy (12/01/2022)
TURNOVERS	4 4 4 3 3 3 3 3 3 8 6 6 6 6 6 6 4 4 4 4 4 4 4 4		Rylee Langerman at ArkPine Bluff (11/07/2022) Erynn Barnum at ArkPine Bluff (11/07/2022) Jersey Wolfenbarger vs Oral Roberts (12/04/2022) Erynn Barnum at Kentucky (01/01/2023) Jersey Wolfenbarger vs Lamar University (12/08/2022) Saylor Poffenbarger vs Lamar University (12/08/2022) Maryam Dauda vs Northern Ariz. (N) (11/24/2022) Saylor Poffenbarger vs Kent St. (11/17/2022) Erynn Barnum vs Central Ark. (11/11/2022) Samara Spencer vs Clemson (N) (11/25/2022) Saylor Poffenbarger at Kentucky (01/01/2023) Saylor Poffenbarger at Creighton (12/17/2022) Makayla Daniels vs Clemson (N) (11/25/2022) Samara Spencer at Little Rock (11/20/2022) Makayla Daniels at Kentucky (01/01/2023) Saylor Poffenbarger vs LSU (12/29/2022) Maryam Dauda vs South Fla. (N) (12/21/2022) Erynn Barnum vs Oregon (N) (12/20/2022) Makayla Daniels at Creighton (12/17/2022) Samara Spencer vs Lamar University (12/08/2022) Samara Spencer vs Lamar University (12/08/2022) Makayla Daniels vs Troy (12/01/2022) Makayla Daniels vs Clemson (N) (11/25/2022)
TURNOVERS	4 4 3 3 3 3 3 3 8 6 6 6 6 6 6 4 4 4 4 4 4 4 4 4		Rylee Langerman at ArkPine Bluff (11/07/2022) Erynn Barnum at ArkPine Bluff (11/07/2022) Jersey Wolfenbarger vs Oral Roberts (12/04/2022) Erynn Barnum at Kentucky (01/01/2023) Jersey Wolfenbarger vs Lamar University (12/08/2022) Saylor Poffenbarger vs Lamar University (12/08/2022) Maryam Dauda vs Northern Ariz. (N) (11/24/2022) Saylor Poffenbarger vs Kent St. (11/17/2022) Erynn Barnum vs Central Ark. (11/11/2022) Samara Spencer vs Clemson (N) (11/25/2022) Saylor Poffenbarger at Kentucky (01/01/2023) Saylor Poffenbarger at Creighton (12/17/2022) Makayla Daniels vs Clemson (N) (11/25/2022) Samara Spencer vs Oregon (N) (11/25/2022) Samara Spencer vs Oregon (N) (12/20/2022) Makayla Daniels at Kentucky (01/01/2023) Saylor Poffenbarger vs LSU (12/29/2022) Maryam Dauda vs South Fla. (N) (12/21/2022) Erynn Barnum vs Oregon (N) (12/20/2022) Makayla Daniels at Creighton (12/17/2022) Samara Spencer vs Lamar University (12/08/2022) Saylor Poffenbarger vs Oral Roberts (12/04/2022) Makayla Daniels vs Troy (12/01/2022) Maryam Dauda vs Troy (12/01/2022) Makayla Daniels vs Clemson (N) (11/25/2022) Rylee Langerman vs Clemson (N) (11/25/2022)
TURNOVERS	4 4 4 3 3 3 3 3 3 3 8 6 6 6 6 6 6 4 4 4 4 4 4 4 4 4 4 4 4 4		Rylee Langerman at ArkPine Bluff (11/07/2022) Erynn Barnum at ArkPine Bluff (11/07/2022) Jersey Wolfenbarger vs Oral Roberts (12/04/2022) Erynn Barnum at Kentucky (01/01/2023) Jersey Wolfenbarger vs Lamar University (12/08/2022) Saylor Poffenbarger vs Lamar University (12/08/2022) Maryam Dauda vs Northern Ariz. (N) (11/24/2022) Saylor Poffenbarger vs Kent St. (11/11/2022) Erynn Barnum vs Central Ark. (11/11/2022) Samara Spencer vs Clemson (N) (11/25/2022) Saylor Poffenbarger at Kentucky (01/01/2023) Saylor Poffenbarger at Creighton (12/17/2022) Makayla Daniels vs Clemson (N) (11/25/2022) Samara Spencer vs Oregon (N) (11/25/2022) Samara Spencer at Little Rock (11/20/2022) Makayla Daniels at Kentucky (01/01/2023) Saylor Poffenbarger vs LSU (12/29/2022) Maryam Dauda vs South Fla. (N) (12/21/2022) Erynn Barnum vs Oregon (N) (12/20/2022) Makayla Daniels at Creighton (12/117/2022) Samara Spencer vs Lamar University (12/08/2022) Saylor Poffenbarger vs Oral Roberts (12/04/2022) Makayla Daniels vs Troy (12/01/2022) Makayla Daniels vs Troy (12/01/2022) Makayla Daniels vs Clemson (N) (11/25/2022)
TURNOVERS	4 4 4 3 3 3 3 3 3 3 3 8 6 6 6 6 6 6 6 4 4 4 4 4 4 4 4 4 4 4 4		Rylee Langerman at ArkPine Bluff (11/07/2022) Erynn Barnum at ArkPine Bluff (11/07/2022) Jersey Wolfenbarger vs Oral Roberts (12/04/2022) Erynn Barnum at Kentucky (01/01/2023) Jersey Wolfenbarger vs Lamar University (12/08/2022) Saylor Poffenbarger vs Lamar University (12/08/2022) Maryam Dauda vs Northern Ariz. (N) (11/24/2022) Saylor Poffenbarger vs Kent St. (11/17/2022) Erynn Barnum vs Central Ark. (11/11/2022) Saylor Poffenbarger at Kentucky (01/01/2023) Saylor Poffenbarger at Kentucky (01/01/2023) Saylor Poffenbarger at Creighton (12/17/2022) Makayla Daniels vs Clemson (N) (11/25/2022) Samara Spencer vs Oregon (N) (12/20/2022) Makayla Daniels at Kentucky (01/01/2023) Saylor Poffenbarger vs LSU (12/29/2022) Makayla Daniels at Kentucky (01/01/2023) Saylor Poffenbarger vs LSU (12/29/2022) Maryam Dauda vs South Fla. (N) (12/21/2022) Erynn Barnum vs Oregon (N) (12/20/2022) Makayla Daniels at Creighton (12/17/2022) Samara Spencer vs Lamar University (12/08/2022) Saylor Poffenbarger vs Oral Roberts (12/04/2022) Makayla Daniels vs Clemson (N) (11/25/2022) Makayla Daniels vs Northern Ariz. (N) (11/24/2022)
TURNOVERS	4 4 4 3 3 3 3 3 3 3 8 6 6 6 6 6 6 4 4 4 4 4 4 4 4 4 4 4 4 4		Rylee Langerman at ArkPine Bluff (11/07/2022) Erynn Barnum at ArkPine Bluff (11/07/2022) Jersey Wolfenbarger vs Oral Roberts (12/04/2022) Erynn Barnum at Kentucky (01/01/2023) Jersey Wolfenbarger vs Lamar University (12/08/2022) Saylor Poffenbarger vs Lamar University (12/08/2022) Maryam Dauda vs Northern Ariz. (N) (11/24/2022) Saylor Poffenbarger vs Kent St. (11/11/2022) Erynn Barnum vs Central Ark. (11/11/2022) Samara Spencer vs Clemson (N) (11/25/2022) Saylor Poffenbarger at Kentucky (01/01/2023) Saylor Poffenbarger at Creighton (12/17/2022) Makayla Daniels vs Clemson (N) (11/25/2022) Samara Spencer vs Oregon (N) (11/25/2022) Samara Spencer at Little Rock (11/20/2022) Makayla Daniels at Kentucky (01/01/2023) Saylor Poffenbarger vs LSU (12/29/2022) Maryam Dauda vs South Fla. (N) (12/21/2022) Erynn Barnum vs Oregon (N) (12/20/2022) Makayla Daniels at Creighton (12/117/2022) Samara Spencer vs Lamar University (12/08/2022) Saylor Poffenbarger vs Oral Roberts (12/04/2022) Makayla Daniels vs Troy (12/01/2022) Makayla Daniels vs Troy (12/01/2022) Makayla Daniels vs Clemson (N) (11/25/2022)



**2022-23 SEASON** 

CAREER HIGHS

SEC HIGHS

NOTABLES





# O Saylor Poffenbarger | R-Fr. | 6-2 | G | Middletown, Conn. (Middletown HS) | UConn

#### **POFFENBARGER BENCHMARK STATS**

#### 1-1-23\* Points at Kentucky 17 FG Made at Kentucky 1-1-23 FG Att. 1-1-23 at Kentucky at #16 Creighton 12-17-22\* 3FG Made 3FG Att. at UAPB 11-7-22 vs. Oral Roberts FT Made 12-4-22\* FT Att. at UAPB 11-7-22 at #16 Creighton 12-17-22 Off, Reb. Def. Reb vs. Oral Roberts 12-4-22 Rebounds 13 vs. Oral Roberts 12-14-22 Assists vs. #25 K-State 11-26-22 12-8-22\* **Blocks** vs. Lamar Steals at #16 Creighton 12-17-22\* Minutes 39 vs. USF 12-21-22

Points	17	at Kentucky	1-1-23*
FG Made	8	at Kentucký	1-1-23
FG Att.	17	at Kentucký	1-1-23
3FG Made	2	at #16 Creighton	
3FG Att.	9	at UAPB	
FT Made	3	vs. Oral Roberts	12-4-22*
FT Att.	6	at UAPB	11-7-22
Off, Reb.	4	at #16 Creighton	12-17-22
Def. Reb.	13	vs. Oral Roberts	
Rebounds	13	vs. Oral Roberts	12-14-22
Assists	6	vs. #25 K-State	11-26-22
Blocks	3	vs. Lamar	12-8-22*
Steals	2	at #16 Creighton	12-17-22*
Minutes	39	vs. USF	

Points	1/	at Kentucky	1-1-23
FG Made	8	at Kentucky	1-1-23
FG Att.	17	at Kentucky	1-1-23
3FG Made	N/A	<u> </u>	
3FG Att.	3	at Kentucky	1-1-23
FT Made	_1	at Kentucky	1-1-23*
FT Att.	2	vs. 9/9 LSU	12-29-22
Off. Reb.	2	at Kentucky	1-1-23
Def. Reb.	5	at Kentucky	1-1-23
Rebounds	7	at Kentucky	1-1-23
Assists	3	at Kentucky	1-1-23
Blocks	2	at Kentucky	1-1-23
Steals	N/A	<u> </u>	
Minutes	34	at Kentucky	1-1-23

Stat	22-23	Career
Double Figure Pts	7	7
Double Figure Rebs	5 3	5
Double Figure Rebs Double-Doubles	3	5 3 4
5+ Assists	4	4
5+ Blocks	-	-
5+ Steals	-	-
Led Team in Pts	1	1
Led Team in Reb	9	9
20+ Points	-	-
30+ Points	-	_

<sup>\*</sup> Most Recent

#### **GAME NOTES**

- → Had a complete game at Kentucky with 17 points, seven rebounds, three assists and two blocks
- → Logged third double-double with 16 points and 11 rebounds against No. 16/16 Creighton
- → Three-time SEC Freshman of the Week, which leads the league
- → Tallied back-to-back double-doubles, logging 17 points and 12 rebounds vs. Lamar
- → A versatile player who can be put in positions one through five during a game
- → Ranks second in defensive rebounds/game (7.0), as well as fifth rebounding (8.0) and minutes (31.7) in SEC
- → Believed to be one of two three-year freshmen in the country (Ellie Foster from UNI the other one)
- → Enrolled early at UConn in Jan. 2021
- → Won gold at the 2019 FIBA Americas U16 Championship

#### WHO IS SAYLOR POFFENBARGER?

- Majoring in recreation and sport management
- → Plays for her little brother that passed away
- → Comes from an athletic family: mother, Amy, played basketball at Missouri and was a huge influence on Saylor's basketball journey, and three of her brothers play quarterback: Reese (21) starting quarterback for Albany, Brittin (15) freshman in HS football and Higgins (10) fourth grade football player
- → Played against teammate Makayla Daniels a few times and was on the same AAU team as her at one point
- → Favorite movie: Legally Blonde

#### #0 POFFENBARGER, Saylor

				Tota	ıl	3-Pointe	ers	Free t	hrows		Rebo	unds								
Opponent	Date	GS	MIN	FG-FGA	PCT	3FG-3FGA	PCT	FT-FTA	PCT	OFF	DEF	TOT	AVG	PF	Α	TO	BLK	STL	PTS	AVG
at ArkPine Bluff	11/07/2022	*	27:35	3-14	.214	2-9	.222	3-6	.500	2	6	8	8.0	1	2	2	1	0	11	11.0
Central Ark.	11/11/2022	*	30:24	0-5	.000	0-3	.000	2-4	.500	0	7	7	7.5	1	1	2	2	0	2	6.5
Tulsa	11/14/2022	*	28:35	1-4	.250	0-2	.000	0-0	.000	2	8	10	8.3	4	3	0	0	1	2	5.0
Kent St.	11/17/2022	*	29:51	0-7	.000	0-3	.000	2-2	1.000	1	5	6	7.8	0	1	1	3	1	2	4.3
at Little Rock	11/20/2022	*	27:53	3-4	.750	0-1	.000	3-4	.750	0	9	9	8.0	3	1	3	0	0	9	5.2
vs Northern Ariz.	11/24/2022	*	31:41	4-10	.400	2-6	.333	3-4	.750	2	3	5	7.5	3	2	4	1	1	13	6.5
vs Clemson	11/25/2022	*	37:48	5-8	.625	2-4	.500	3-4	.750	0	9	9	7.7	2	1	4	0	1	15	7.7
vs Kansas St.	11/26/2022	*	35:26	3-8	.375	2-4	.500	1-2	.500	1	5	6	7.5	2	6	2	2	1	9	7.9
Troy	12/01/2022	*	24:18	3-8	.375	1-4	.250	2-2	1.000	0	3	3	7.0	1	5	3	1	0	9	8.0
Oral Roberts	12/04/2022	*	26:09	5-11	.455	1-3	.333	3-4	.750	0	13	13	7.6	4	5	0	1	0	14	8.6
Lamar University	12/08/2022	*	37:37	7-13	.538	2-5	.400	1-3	.333	2	10	12	8.0	3	3	5	3	2	17	9.4
Arkansas St.	12/11/2022	*	36:55	0-11	.000	0-8	.000	1-2	.500	0	9	9	8.1	1	5	1	1	1	1	8.7
at Creighton	12/17/2022	*	37:44	6-16	.375	2-7	.286	2-3	.667	4	7	11	8.3	3	3	6	0	2	16	9.2
vs Oregon	12/20/2022	*	34:09	2-9	.222	1-6	.167	0-0	.000	1	10	11	8.5	3	3	2	1	1	5	8.9
vs South Fla.	12/21/2022	*	39:28	1-5	.200	1-4	.250	0-0	.000	0	7	7	8.4	1	3	0	1	1	3	8.5
LSU	12/29/2022	*	20:03	0-5	.000	0-1	.000	1-2	.500	0	3	3	8.1	4	1	1	0	0	1	8.1
at Kentucky	01/01/2023	*	33:57	8-17	.471	0-3	.000	1-1	1.000	2	5	7	8.0	2	3	6	2	0	17	8.6
Totals		17	539:33	51-155	.329	16-73	.219	28-43	.651	17	119	136	8.0	38	48	42	19	12	146	8.6

#### Player Averages

Games Played	Minutes/ game	Points/ game	FG Pct	3FG Pct	FT Pct	Rebounds/ game	Assists/ game	Turnovers/ game	Assist/Turnover ratio	Steals/ game	Blocks/ game
17	31.7	8.6	32.9	21.9	65.1	8.0	2.8	2.5	1.1	0.7	1.1

				Field G	ioals	3-Poi	nt	F-Thr	ows		Rebo	unds	;						Sco	ring
SEASON	TEAM	GP-GS	MIN/AVG	FG-FGA	FG%	3FG-3FGA	3FG%	FT-FTA	FT%	OFF	DEF	TOT	AVG	PF-FO	Α	то	BLK	STL	PTS	AVG
2020-21	UConn	12-0	33/2.7	2-15	.133	1-11	.091	1-1	1.000	1	3	4	0.3	2-0	0	0	1	0	6	0.5
2022-23	Ark	17-17	540/31.7	51-155	.329	16-73	.219	28-43	.651	17	119	136	8.0	38-0	48	42	19	12	146	8.6
TOTAL F	OR Ark	17-17	540/31.7	51-155	.329	16-73	.219	28-43	.651	17	119	136	8.0	38-0	48	42	19	12	146	8.6
тот	AL	29-17	573/19.7	53-170	.312	17-84	.202	29-44	.659	18	122	140	4.8	40-0	48	42	20	12	152	5.2







#### Samara Spencer | So. | 5-7 | G | Fort Lauderdale, Fla. (St. Thomas Aquinas HS)

#### SPENCER BENCHMARK STATS

Points	32	vs. Oral Roberts	12-4-22
FG Made	10	at #16 Creightor	12-17-22*
FG Att.	21	vs. NAU	11-24-22
3FG Made	6	vs. Oral Roberts	12-4-22
3FG Att.	11	vs. Tulsa	11-14-22
FT Made	7	vs. USF	12-21-22*
FT Att.	16	vs. Lamar	12-8-22
Off. Reb.	1	vs. Oral Roberts	12-4-22*
Def. Reb.	7	vs. #16 Oregon	12-20-22*
Rebounds	8	vs. #25 K-State	11-26-22
Assists	10	vs. #16 Oregon	12-20-22
Blocks	2	vs. USF	12-21-22
Steals	4	vs. NAU	11-24-22
Minutes	42	vs. USF	12-21-22
		101 001	

Points	32	vs. Oral Roberts	12-4-22
FG Made	10	at #16 Creighton	12-17-22*
FG Att.	21	vs. NAU	11-24-22*
3FG Made	6	vs. Oral Roberts	12-4-22
3FG Att.	11	vs. Tulsa	11-14-22
FT Made	7	vs. USF	12-21-22*
FT Att.	16	vs. Lamar	12-8-22
Off. Reb.	2	vs. #1 SC	3-4-22*
Def. Reb.	7	vs. #16 Oregon	12-20-22*
Rebounds	8	vs. #25 K–Sťate	11-26-22*
Assists	10	vs. #16 Oregon	12-20-22
Blocks	2	vs. USF	12-21-22
Steals	4	vs. NAU	11-24-22*
Minutes	43	at #7 Tennessee	1-31-22

Points	_22	<u>at Missouri</u>	2-13-22
FG Made	9	at Florida	2-17-22*
FG Att.	21	at Missouri	2-13-22*
3FG Made	5	vs. Miss. State	1-23-22
3FG Att.	88	at #7 Tennessee	1-31-22*
FT Made	6	at Miss. State	2-27-22*
FT Att.	8	at Miss. State	2-27-22*
Off. Reb.	2	vs. #1 SC	3-4-22*
Def. Reb.	7	at Missouri	2-13-22*
Rebounds	8	vs. #1 SC	3-4-22
Assists	6	at Miss. State	2-27-22*
Blocks	1	at Missouri	2-13-22*
Steals	2	at Ole Miss	2-22-22*
Minutes	43	at #7 Tennessee	1-31-22

Stat		22-23	
Double Figure Pts Double Figure Rebs	20	12	32
Double Figure Rebs	-	-	-
Double-Doubles	-	1	1
5+ Assists	5	6	11
5+ Blocks	-	-	-
5+ Steals	-	-	-
Led Team in Pts	5	8	13
Led Team in Reb	1	2	3
20+ Points	3	5	8
30+ Points	-	1	1

<sup>\*</sup> Most Recent

#### **GAME NOTES**

- → Logged six points, five assists and two steals at Kentucky
- Recorded a near triple-double with 20 points, 10 assists and seven rebounds vs. No. 16/15 Oregon
- Went off on her 20th birthday vs. Oral Roberts with a career-high 32 points off 17 shots, including a
- 3/4 court shot (that did not count but was still cool to see)

  → First in field goal attempts (217), second in free throw attempts (111), third in minutes (33.0), sixth in assists (4.47), ninth in scoring (15.7), 12th in assist/T0 ratio (1.5) and 14th in FG percentage (.410) in SEC

  → In the NCAA, fifth in free throw attempts, 21st in total assist (76) and 2200 (Virial Points) (267)
- Named 2022 SEC Freshman of the Year, first Arkansas player since 2009 (C'eria Ricketts)
- Won SEC Freshman of the Week four times last season
- Has registered eight career 20-point games, including five this season (one of those 30+)
- Finished third on the team in scoring and led the way in assists (96) as a freshman
- Led St. Thomas Aquinas to a state title during her senior season

#### WHO IS SAMARA SPENCER?

- Majoring in recreation and sport management
- First Floridan to make up an Arkansas WBB roster since 2010
- Favorite foods: Steak or lasagna
- Favorite place to eat in Fayetteville: Tacos 4 Life
- Proudest accomplishment in basketball: winning SEC Freshman of the year last year

#### #2 SPENCER, Samara

	1 - 1 - 1 - 1								Free throws Rebounds											
Opponent	Date	GS	MIN	FG-FGA	PCT	3FG-3FGA	PCT	FT-FTA	PCT	OFF	DEF	тот	AVG	PF	Α	то	BLK	STL	PTS	AVG
at ArkPine Bluff	11/07/2022	*	31:00	6-16	.375	1-7	.143	2-8	.250	0	4	4	4.0	4	4	1	0	0	15	15.0
Central Ark.	11/11/2022	*	18:51	1-5	.200	0-2	.000	3-7	.429	0	2	2	3.0	3	3	2	0	0	5	10.0
Tulsa	11/14/2022	*	39:04	3-16	.188	3-11	.273	4-6	.667	0	3	3	3.0	2	4	2	0	0	13	11.0
Kent St.	11/17/2022	*	28:15	8-13	.615	3-6	.500	3-4	.750	0	7	7	4.0	1	7	2	0	1	22	13.8
at Little Rock	11/20/2022	*	30:08	4-9	.444	0-4	.000	3-4	.750	0	7	7	4.6	1	6	6	0	0	11	13.2
vs Northern Ariz.	11/24/2022	*	39:29	10-21	.476	3-7	.429	4-6	.667	0	4	4	4.5	1	2	2	0	4	27	15.5
vs Clemson	11/25/2022	*	27:30	1-5	.200	0-2	.000	1-6	.167	0	5	5	4.6	3	6	8	0	0	3	13.7
vs Kansas St.	11/26/2022	*	30:17	3-11	.273	0-6	.000	0-0	.000	1	7	8	5.0	3	4	3	0	3	6	12.8
Troy	12/01/2022	*	27:47	8-15	.533	3-8	.375	0-3	.000	0	3	3	4.8	1	6	3	0	1	19	13.4
Oral Roberts	12/04/2022	*	30:40	10-17	.588	6-8	.750	6-12	.500	1	1	2	4.5	1	3	2	1	3	32	15.3
Lamar University	12/08/2022	*	33:45	5-10	.500	1-3	.333	6-16	.375	0	0	0	4.1	4	4	5	0	0	17	15.5
Arkansas St.	12/11/2022	*	40:00	5-12	.417	2-5	.400	7-10	.700	0	4	4	4.1	0	4	4	1	2	19	15.8
at Creighton	12/17/2022	*	36:38	10-17	.588	5-7	.714	1-4	.250	0	4	4	4.1	3	4	1	0	0	26	16.5
vs Oregon	12/20/2022	*	38:40	6-18	.333	2-6	.333	6-8	.750	0	7	7	4.3	5	10	2	0	1	20	16.8
vs South Fla.	12/21/2022	*	42:03	1-9	.111	0-5	.000	7-9	.778	0	6	6	4.4	1	3	4	2	1	9	16.3
LSU	12/29/2022	*	34:09	7-15	.467	3-7	.429	0-4	.000	0	1	1	4.2	2	1	4	0	1	17	16.3
at Kentucky	01/01/2023	*	33:22	1-8	.125	1-4	.250	3-4	.750	0	2	2	4.1	2	5	1	0	2	6	15.7
Totals		17	561:39	89-217	.410	33-98	.337	56-111	.505	2	67	69	4.1	37	76	52	4	19	267	15.7

riayei <i>F</i>	werayes										
Games	Minutes/	Points/	FG Pct	3FG	FT Pct	Rebounds/	Assists/	Turnovers/	Assist/Turnover	Steals/	Blocks/
Played	game	game		Pct		game	game	game	ratio	game	game
17	33.0	15.7	41.0	33.7	50.5	4.1	4.5	3.1	1.5	1.1	0.2

				Field G	oals	3-Poir	nt	F-Thro	ws		Rebo	unds							Sco	ring
SEASON	TEAM	GP-GS	MIN/AVG	FG-FGA	FG%	3FG-3FGA	3FG%	FT-FTA	FT%	OFF	DEF	TOT	AVG	PF-FO	Α	то	BLK	STL	PTS	AVG
2021-22	Ark	31-27	930/30.0	138-325	.425	44-128	.344	59-98	.602	18	96	114	3.7	49-0	96	82	8	36	379	12.2
2022-23	Ark	17-17	562/33.0	89-217	.410	33-98	.337	56-111	.505	2	67	69	4.1	37-1	76	52	4	19	267	15.7
тот	AL	48-44	1492/31.1	227-542	.419	77-226	.341	115-209	.550	20	163	183	3.8	86-1	172	134	12	55	646	13.5



CAREER HIGHS

NOTABLES





# Erynn Barnum | R-Sr. | 6-2 | F | Little Rock, Ark. (Little Rock Central HS)

#### **BARNUM BENCHMARK STATS**

Points	27	vs. Tulsa	11-14-22
FG Made	10	vs. Tulsa	11-14-22
FG Att.	17	vs. USF	12-21-22*
3FG Made	3	vs. #16 Oregon	12-20-22
3FG Att.	4	vs. #16 Oregon	12-20-22
FT Made	9	vs. UCA	11-11-22
FT Att.	13	UAPB	11-7-22
Off. Reb.	6	at UAPB	11-7-22
Def. Reb.	9	at Little Rock	11-20-22
Rebounds	11	at UAPB	11-7-22
Assists	7	at Kentucky	1-1-23
Blocks	3	at Kentucky	1-1-23*
Steals	5	vs. Clemson	11-25-22
Minutes	39	vs. USF	12-21-22

Points	27	vs. Tulsa	11-14-22
FG Made	10	vs. Tulsa	11-14-22
FG Att.	17	vs. USF	12-21-22*
3FG Made	3	vs. #16 Oregon	12-20-22
3FG Att.	4	vs. #16 Oregon	12-20-22
FT Made	9	vs. UCA	11-11-22
FT Att.	13	at UAPB	11-7-22*
Off. Reb.	6	at UAPB	11-7-22*
Def. Reb.	9	at Little Rock	11-20-22
Rebounds	12	vs. Utah	3-18-22*
Assists	7	at Kentucky	1-1-23
Blocks	4	vs. Little Rock	12-21-19*
Steals	5	vs. Clemson	11-25-22
Minutes	39	vs. USF	12-21-22

<u>Points</u>	17	at Kentucky	<u>1-1-23</u>
FG Made	7	at Kentucky	1-1-23*
FG Att.	12	vs. Georgia	1-23-20
3FG Made	1	at Tennessee	1-31-22*
3FG Att.	2	vs. 9/9 LSU	12-29-22*
FT Made	4	at Miss. State	2-27-22*
FT Att.	6	at Texas A&M	2-3-22
Off. Reb.	4	at Kentucky	1-1-23*
Def. Reb.	6	vs. Auburn	2-10-22*
Rebounds	9	vs. Auburn	2-10-22
Assists	7	at Kentucky	1-1-23
Blocks	3	at Kentucký	1-1-23*
Steals	3	at Texas A&M	2-7-21
Minutes	29	at Kentucky	1-1-23
		,	

Stat	19-20	20-21	21-22	22-23	Career
Double Figure Pts	4	9	5	13	31
Double Figure Pts Double Figure Rebs	1	1	1	1	5
Double-Doubles	1	1	-	1	3
5+ Assists	-	-	-	1	1
5+ Blocks	-	-	-	-	-
5+ Steals	-	-	-	1	1
Led Team in Pts	1	-	3	6	10
Led Team in Reb	4	7	7	7	25
20+ Points	-	-	-	4	4
30+ Points	-	-	-	-	-

<sup>\*</sup> Most Recent

#### **GAME NOTES**

- Named to Katrina McClain Preseason Watchlist, given to the best power forward in the country
- Had her most complete game at Kentucky with 17 points, eight rebounds, a career–high seven assists and three blocks
- → Logged back-to-back 20-point performances at the San Diego Invitational, including 22 points and
- nine rebounds vs. No. 16/15 Oregon

  → Was a perfect 8-of-8 vs. Arkansas State and 5-for-5 vs. Little Rock, only player in SEC to have to perfect performances from the field this season
- → Leads SEC in FG percentage (.622), as well as 10th in scoring (15.4) and 14th in rebounding (6.5)
- → In NCAA, sits 12th in FG percentage, 24th free throw attempts (86) and 34 in total points (261)
- Ended 2021–22 season by matching a career–high 12 rebounds vs. Utah at the NCAA Tournament Averaged 7.6 points, 4.8 rebounds and 17.5 minutes per game last season

#### WHO IS ERYNN BARNUM?

- Majoring in recreation and sport management
- Played volleyball and was player of the year in high school
- Does her hair before every game
- One of eight siblings
- Born in Pasadena, Calif. and moved to Little Rock when she was 6
- Favorite food: shrimp alfredo

#### #4 BARNUM, Erynn

				Tota	ıl	3-Point	ers	Free th	irows		Rebo	ounds	5							
Opponent	Date	GS	MIN	FG-FGA	PCT	3FG-3FGA	PCT	FT-FTA	PCT	OFF	DEF	TOT	AVG	PF	Α	то	BLK	STL	PTS	AVG
at ArkPine Bluff	11/07/2022	*	25:04	6-14	.429	0-0	.000	3-13	.231	6	5	11	11.0	2	1	2	0	4	15	15.0
Central Ark.	11/11/2022	*	22:29	5-8	.625	0-1	.000	9-9	1.000	4	5	9	10.0	2	2	1	3	0	19	17.0
Tulsa	11/14/2022	*	30:32	10-12	.833	0-0	.000	7-12	.583	3	5	8	9.3	3	0	1	1	2	27	20.3
Kent St.	11/17/2022	*	21:02	9-13	.692	1-2	.500	1-1	1.000	2	4	6	8.5	0	1	1	1	0	20	20.3
at Little Rock	11/20/2022	*	20:40	5-5	1.000	0-0	.000	5-6	.833	0	9	9	8.6	3	1	5	1	0	15	19.2
vs Northern Ariz.	11/24/2022	*	23:03	3-9	.333	0-1	.000	1-2	.500	3	4	7	8.3	3	2	2	0	2	7	17.2
vs Clemson	11/25/2022	*	25:33	4-5	.800	0-0	.000	6-9	.667	2	7	9	8.4	1	1	1	1	5	14	16.7
vs Kansas St.	11/26/2022	*	28:44	7-9	.778	0-0	.000	3-5	.600	2	2	4	7.9	1	1	3	2	3	17	16.8
Troy	12/01/2022	*	19:10	8-9	.889	0-1	.000	2-2	1.000	3	5	8	7.9	1	2	1	0	2	18	16.9
Oral Roberts	12/04/2022	*	19:43	3-5	.600	0-0	.000	0-0	.000	2	3	5	7.6	3	4	1	1	0	6	15.8
Lamar University	12/08/2022	*	33:51	2-4	.500	0-1	.000	1-4	.250	3	5	8	7.6	2	3	5	2	1	5	14.8
Arkansas St.	12/11/2022	*	18:25	8-8	1.000	0-0	.000	0-0	.000	0	1	1	7.1	3	0	2	1	0	16	14.9
at Creighton	12/17/2022	*	29:35	5-9	.556	0-0	.000	5-7	.714	1	1	2	6.7	2	4	0	2	2	15	14.9
vs Oregon	12/20/2022	*	27:14	8-17	.471	3-4	.750	3-4	.750	5	4	9	6.9	4	0	0	1	0	22	15.4
vs South Fla.	12/21/2022	*	39:26	9-17	.529	0-1	.000	3-6	.500	1	2	3	6.6	2	2	2	0	1	21	15.8
LSU	12/29/2022	*	23:38	3-9	.333	0-2	.000	1-2	.500	0	4	4	6.4	3	1	1	0	0	7	15.3
at Kentucky	01/01/2023	*	29:17	7-11	.636	0-0	.000	3-4	.750	4	4	8	6.5	2	7	3	3	0	17	15.4
Totals		17	437:26	102-164	.622	4-13	.308	53-86	.616	41	70	111	6.5	37	32	31	19	22	261	15.4

#### Player Averages

,											
Games Played	Minutes/ game	Points/ game	FG Pct	3FG Pct	FT Pct	Rebounds/ game	Assists/ game	Turnovers/ game	Assist/Turnover ratio	Steals/ game	Blocks/ game
17	25.7	15.4	62.2	30.8	61.6	6.5	19	1.8	1.0	13	1.1

				Field G	oals	3-Point F-Throws				Rebo	unds							Sco	ring	
SEASON	TEAM	GP-GS	MIN/AVG	FG-FGA	FG%	3FG-3FGA	3FG%	FT-FTA	FT%	OFF	DEF	TOT	AVG	PF-FO	Α	то	BLK	STL	PTS	AVG
2019-20	Ark	27-0	306/11.3	50-98	.510	3-7	.429	31-52	.596	31	76	107	4.0	26-0	5	11	28	15	134	5.0
2020-21	Ark	28-0	455/16.3	85-145	.586	1-7	.143	44-87	.506	34	94	128	4.6	56-0	11	30	23	21	215	7.7
2021-22	Ark	22-10	385/17.5	55-134	.410	3-16	.188	55-80	.688	35	70	105	4.8	32-0	18	26	12	20	168	7.6
2022-23	Ark	17-17	437/25.7	102-164	.622	4-13	.308	53-86	.616	41	70	111	6.5	37-0	32	31	19	22	261	15.4
TOT	AL	94-27	1584/16.9	292-541	.540	11-43	.256	183-305	.600	141	310	451	4.8	151-0	66	98	82	78	778	8.3





CAREER HIGHS

SEC HIGHS

NOTABLES



# Rylee Langerman | Jr. | 5-9 | G | Norman, Okla. (Christian Heritage HS)

#### **LANGERMAN BENCHMARK STATS**

Points	10	vs. Tulsa	11-14-22
FG Made	3	vs. UCA	11-11-22
FG Att.	7	vs. Tulsa	11-14-22
3FG Made	2	at Kentucky	1-1-23*
3FG Att.	5	vs. Tulsa '	11-14-22
FT Made	4	vs. Tulsa	11-14-22
FT Att.	6	vs. Tulsa	11-14-22
Off. Reb.	4	vs. #16 Oregon	12-21-22*
Def. Reb.	5	at Kentucky ´	1-1-23*
Rebounds	7	at Kentucky	1-1-23*
Assists	3	vs. Trov	12-1-22
Blocks	1	vs. Lamar	12-8-22
Steals	4	vs. USF	12-21-22*
Minutes	25	vs. #16 Oregon	12-20-22*

Points	17	vs. Missouri	1-9-22
FG Made	6	vs. Missouri	1-9-22
FG Att.	10	vs. Missouri	1-9-22
3FG Made	_5	vs. Missouri	1-9-22
3FG Att.	6	vs. Missouri	1-9-22
FT Made	4	vs. Tulsa	11-14-22*
FT Att.	6	vs. Tulsa	11-14-22
Off. Reb.	5	vs. Auburn	2-10-22
Def. Reb.	7	at Texas A&M	2-3-22*
Rebounds	11	at Texas A&M	2-3-22
Assists	4	vs. UCA	12-13-20
Blocks	2	vs. Missouri	3-3-22
Steals	4	vs. USF	12-20-22*
Minutes	34	at Florida	2-17-22

Points	17	vs. Missouri	1-9-22
FG Made	6	vs. Missouri	1-9-22
FG Att.	10	vs. Missouri	1-9-22
3FG Made	5	vs. Missouri	1-9-22
3FG Att.	6	vs. Missouri	1-9-22
FT Made	2	at Missouri	2-13-22
FT Att.	2	at Missouri	2-13-22*
Off, Reb.	5	vs. Auburn	2-10-22
Def. Reb.	7	at Texas A&M	2-3-22
Rebounds	11	at Texas A&M	2-3-22
Assists	3	vs. 12/11 LSU	1-27-2
Blocks	2	vs. Missouri	3-3-22
Steals	4	at Missouri	2-13-22
Minutes	34	at Florida	2-17-22

Stat	20-21	21-22	22-23	Career
Double Figure Pts	-	1	1	2
Double Figure Rebs	-	1	-	1
Double Figure Pts Double Figure Rebs Double-Doubles	-	-	-	-
5 + Assists	-	-	-	-
5 + Blocks	-	-	-	-
5 + Steals	-	-	-	-
Led Team in Pts	-	-	-	-
Led Team in Reb	-	2	-	2
20 + Points	-	_	-	_
30+ Points	_	_	-	_

<sup>\*</sup> Most Recent

#### **GAME NOTES**

- Glue girl on the team, known for being the player that holds everything together
- Hustle–type or game changing plays are called "Rylees"
  Registered six points off two 3–pointers with seven rebounds and a steal at Kentucky
  Has matched a career–high four steals in three games this season
  Logged 10 points, five rebounds and four steals against Tulsa

- → Leads the bench with minutes logged per game, averaging 19.3 per game
   → Lit up Mizzou, going for a career-best 17 points off 5-for-6 shooting from 3-point off the bench
- → Averaged 3.2 points and 3.7 rebounds across 19.2 minutes played per game last season

#### WHO IS RYLEE LANGERMAN?

- Majoring in biology
- Easily a fan favorite for the work she has done in the community, serving as an inspiration especially for those who also have Alopecia
- Has a twin brother named Ryan who played basketball and golf
- Chose Arkansas because of the atmosphere and culture
- Can play the guitar
- Favorite place to eat in Fayetteville: Sassy's BBQ

#### #11 LANGERMAN, Rylee

				Tot	al	3-Point	ers	Free th	rows		Rebo	unds	6							
Opponent	Date	GS	MIN	FG-FGA	PCT	3FG-3FGA	PCT	FT-FTA	PCT	OFF	DEF	тот	AVG	PF	Α	то	BLK	STL	PTS	AVG
at ArkPine Bluff	11/07/2022		22:50	1-1	1.000	0-0	.000	2-4	.500	4	2	6	6.0	3	0	2	0	4	4	4.0
Central Ark.	11/11/2022		24:26	3-5	.600	2-4	.500	1-3	.333	0	4	4	5.0	2	0	1	0	0	9	6.5
Tulsa	11/14/2022		22:35	2-7	.286	2-5	.400	4-6	.667	2	3	5	5.0	3	1	0	0	4	10	7.7
Kent St.	11/17/2022		19:11	2-5	.400	1-3	.333	0-0	.000	1	1	2	4.3	1	2	1	0	0	5	7.0
at Little Rock	11/20/2022		13:45	1-1	1.000	0-0	.000	1-2	.500	0	0	0	3.4	1	0	0	0	0	3	6.2
vs Northern Ariz.	11/24/2022		20:56	1-3	.333	0-1	.000	1-2	.500	0	2	2	3.2	1	1	1	0	0	3	5.7
vs Clemson	11/25/2022		18:49	1-1	1.000	0-0	.000	1-2	.500	0	0	0	2.7	4	0	0	0	0	3	5.3
vs Kansas St.	11/26/2022		11:39	0-0	.000	0-0	.000	0-0	.000	0	4	4	2.9	2	0	0	0	0	0	4.6
Troy	12/01/2022		15:55	0-2	.000	0-2	.000	1-2	.500	1	4	5	3.1	2	3	2	0	0	1	4.2
Oral Roberts	12/04/2022		16:32	1-4	.250	0-2	.000	1-2	.500	3	2	5	3.3	2	1	0	0	2	3	4.1
Lamar University	12/08/2022		18:13	0-2	.000	0-2	.000	0-0	.000	1	5	6	3.5	0	0	1	1	1	0	3.7
Arkansas St.	12/11/2022		18:56	2-5	.400	0-2	.000	1-2	.500	3	2	5	3.7	2	1	1	0	0	5	3.8
at Creighton	12/17/2022		25:27	2-3	.667	2-3	.667	0-0	.000	1	4	5	3.8	1	0	0	0	0	6	4.0
vs Oregon	12/20/2022		24:57	2-4	.500	2-2	1.000	1-2	.500	4	3	7	4.0	2	0	3	0	0	7	4.2
vs South Fla.	12/21/2022		17:59	0-2	.000	0-2	.000	0-0	.000	2	1	3	3.9	3	1	0	0	4	0	3.9
LSU	12/29/2022		17:16	0-1	.000	0-0	.000	0-0	.000	1	1	2	3.8	2	0	1	0	2	0	3.7
at Kentucky	01/01/2023		22:54	2-4	.500	2-3	.667	0-0	.000	2	5	7	4.0	0	1	1	0	1	6	3.8
Totals		0	332:20	20-50	.400	11-31	.355	14-27	.519	25	43	68	4.0	31	11	14	1	18	65	3.8

#### **Player Averages**

Games Played	Minutes/ game	Points/ game	FG Pct	3FG Pct	FT Pct	Rebounds/ game	Assists/ game	Turnovers/ game	Assist/Turnover ratio	Steals/ game	Blocks/ game
17	19.5	3.8	40.0	35.5	51.9	4.0	0.6	0.8	0.8	1.1	0.1

				Field G	ioals	3-Poi	nt	F-Thr	ows		Rebo	unds							Sco	ring
SEASON	TEAM	GP-GS	MIN/AVG	FG-FGA	FG%	3FG-3FGA	3FG%	FT-FTA	FT%	OFF	DEF	TOT	AVG	PF-FO	Α	то	BLK	STL	PTS	AVG
2020-21	Ark	13-0	91/7.0	5-16	.313	4-10	.400	2-4	.500	2	12	14	1.1	10-0	7	9	1	1	16	1.2
2021-22	Ark	32-7	613/19.2	36-97	.371	16-50	.320	13-23	.565	41	78	119	3.7	83-2	30	31	11	28	101	3.2
2022-23	Ark	17-0	332/19.5	20-50	.400	11-31	.355	14-27	.519	25	43	68	4.0	31-0	11	14	1	18	65	3.8
TOT	AL	62-7	1036/16.7	61-163	.374	31-91	.341	29-54	.537	68	133	201	3.2	124-2	48	54	13	47	182	2.9

#### G | Mustang, Okla. (Mustang HS) 20 Karley Johnson | Fr. | 5-9 |

#### **JOHNSON BENCHMARK STATS**

Points	1	at Little Rock	11-20-22
FG Made	N/A		
FG Att.	1	vs. Oral Roberts	12-4-22
3FG Made	N/A		
3FG Att.	N/A		
FT Made	1	at Little Rock	11-20-22
FT Att.	1	at Little Rock	11-20-22
Off. Reb.	1	vs. Trov	12-1-22
Def. Reb.	1	vs. Kent State	11-17-22
Rebounds	1	vs. Trov	12-1-22*
Assists	1	at Little Rock	11-20-22
Blocks	N/A		
Steals	1	at Little Rock	11-20-22*
Minutes	6	vs. Trov	12-1-22*
		•	

Points	1	at Little Rock	11-20-22
FG Made	N/A		
FG Att.	1	vs. Oral Roberts	12-4-22
3FG Made	N/A		
3FG Att.	N/A		
FT Made	1	at Little Rock	11-20-22
FT Att.	_1	at Little Rock	11-20-22
Off. Reb.	1	vs. Troy	12-1-22
Def. Reb.	1	vs. Kent State	11-17-22
Rebounds	_1	vs. Troy	12-1-22*
Assists	1	at Little Rock	11-20-22
Blocks	N/A		
Steals	_1	at Little Rock	11-20-22*
Minutes	6	vs. Trov	12-1-22*

N/A

2022-23 SEASON HIGHS

CAREER HIGHS

SEC HIGHS

#### **GAME NOTES**

- Scored first collegiate point at Little Rock where she had a free throw in six minutes played
- Has appeared in six games as a true freshman
- Lone member of the fall 2021 signing class Recognized as a 2022 McDonald's All-American nominee
- Tabbed a four-time Oklahoman's Super 5 Honorable Mention choice
- As a senior at Mustang, averaged 12.3 points, 4.3 rebounds and 3.1 assists per game
- → Only needed two years to eclipse 1,000 points, doing so as a sophomore

#### WHO IS KARLEY JOHNSON?

- One of eight children
- → Hidden talent: can juggle
- Favorite TV show: Criminal Minds
- Pregame ritual: puts everything on left to right
- Has English bulldogs named Roxie and Gus and a cat named Toast

#20 JOHNSON, Karley

				Tota	al	3-Pointe	ers	Free th	rows		Rebo	unds	5							
Opponent	Date	GS	MIN	FG-FGA	PCT	3FG-3FGA	PCT	FT-FTA	PCT	OFF	DEF	тот	AVG	PF	Α	то	BLK	STL	PTS	AVG
Central Ark.	11/11/2022		02:37	0-0	.000	0-0	.000	0-0	.000	0	0	0	0.0	0	0	0	0	1	0	0.0
Kent St.	11/17/2022		02:33	0-0	.000	0-0	.000	0-0	.000	0	1	1	0.5	0	0	0	0	0	0	0.0
at Little Rock	11/20/2022		06:19	0-0	.000	0-0	.000	1-2	.500	0	0	0	0.3	0	1	0	0	1	1	0.3
vs Kansas St.	11/26/2022		00:47	0-0	.000	0-0	.000	0-0	.000	0	0	0	0.3	0	0	0	0	0	0	0.3
Troy	12/01/2022		05:38	0-0	.000	0-0	.000	0-0	.000	1	0	1	0.4	0	0	0	0	0	0	0.2
Oral Roberts	12/04/2022		02:43	0-1	.000	0-0	.000	0-0	.000	0	0	0	0.3	0	0	0	0	0	0	0.2
Totals		0	20:37	0-1	.000	0-0	.000	1-2	.500	1	1	2	0.3	0	1	0	0	2	1	0.2

**Player Averages** 

Games Played	Minutes/ game	Points/ game	FG Pct	3FG Pct	FT Pct	Rebounds/ game	Assists/ game	Turnovers/ game	Assist/Turnover ratio	Steals/ game	Blocks/ game
6	3.4	0.2	0.0	0.0	50.0	0.3	0.2	0.0	1.0	0.3	0.0

# 22-23 Career Double Figure Pts Double Figure Rebs Double-Doubles 5 + Assists 5 + Blocks 5 + Steals Led Team in Pts Led Team in Reb 20 + Points 30+ Points

					ioals	3-Poi	nt	F-Thr	ows		Rebo	unds	5					Sco	ring
<b>SEASON</b>	TEAM	GP-GS	MIN/AVG	FG-FGA	FG%	3FG-3FGA	3FG%	FT-FTA	FT%	OFF	DEF	тот	AVG	PF-FO A	то	BLK	STL	PTS	AVG
2022-23	Ark	6-0	21/3.4	0-1	.000	0-0	.000	1-2	.500	1	1	2	0.3	0-0 1	0	0	2	1	0.2
TOT	AL	6-0	21/3.4	0-1	.000	0-0	.000	1-2	.500	1	1	2	0.3	0-0 1	0	0	2	1	0.2





# 21 Loren Lindsey | Fr. | 5-11 | G | Fayetteville, Ark. (Fayetteville HS)

#### **LINDSEY BENCHMARK STATS**

Points	N/A		
FG Made	N/A		
FG Att.	N/A		
3FG Made	N/A		
3FG Att.	N/A		
FT Made	N/A		
FT Att.	N/A		
Off. Reb.	N/A		
Def. Reb.	N/A		
Rebounds	N/A		
Assists	N/A		
Blocks	N/A		
Steals	N/A		
Minutes	5	at Little Rock	11-20-22
	_		

Points	N/A		
FG Made	N/A		
FG Att.	N/A		
3FG Made	N/A		
3FG Att.	N/A		
FT Made	N/A		
FT Att.	N/A		
Off. Reb.	N/A		
Def. Reb.	N/A		
Rebounds	N/A		
Assists	N/A		
Blocks	N/A		
Steals	N/A		
Minutes	_5	at Little Rock	11-20-22

N/A

#### **GAME NOTES**

- Played season—high five minutes at Little Rock Made first collegiate appearance versus UCA and has appeared in five games this season
- One of two freshmen on the team
- Talented player out of Fayetteville High School, coming to Arkansas as a walk-on
- Tabbed to All-Conference 6A West All-Defensive Team
- → Northwest Arkansas Democrat Gazette Player of the Week (Feb. 2, 2022)

#### WHO IS LOREN LINDSEY?

- → Finance major
- → Grew up in Northwest Arkansas so it was always a dream to play for the Razorbacks, especially with her grandad, dad, uncle and cousins all playing football here
- Favorite pair of shoes she owns is her Jordans
- Favorite food is hibachi and best restaurant in Fayetteville is Kobe
- → Favorite movie: Hoosiers

#### #21 LINDSEY, Loren

				Tota	al	3-Point	ers	Free th	rows	- 1	Rebou	nds								
Opponent	Date	GS	MIN	FG-FGA	PCT	3FG-3FGA	PCT	FT-FTA	PCT	OFF	DEF T	ОТ А	٧G	PF	Α	то	BLK	STL	PTS	AVG
Central Ark.	11/11/2022		01:11	0-0	.000	0-0	.000	0-0	.000	0	0	0	0.0	0	0	0	0	0	0	0.0
at Little Rock	11/20/2022		04:56	0-0	.000	0-0	.000	0-0	.000	0	0	0	0.0	0	0	0	0	0	0	0.0
vs Kansas St.	11/26/2022		00:47	0-0	.000	0-0	.000	0-0	.000	0	0	0	0.0	0	0	0	0	0	0	0.0
Troy	12/01/2022		02:13	0-0	.000	0-0	.000	0-0	.000	0	0	0	0.0	0	0	0	0	0	0	0.0
Oral Roberts	12/04/2022		02:06	0-0	.000	0-0	.000	0-0	.000	0	0	0	0.0	0	0	0	0	0	0	0.0
Totals		0	11:13	0-0	.000	0-0	.000	0-0	.000	0	0	0 (	0.0	0	0	0	0	0	0	0.0

Player Averages

Games Played	Minutes/ game	Points/ game	FG Pct	3FG Pct		Rebounds/ game	Assists/ game	Turnovers/ game	Assist/Turnover ratio	Steals/ game	Blocks/ game
5	2.2	0.0	0.0	0.0	0.0	0.0	0.0	0.0	0.0	0.0	0.0

# SEC HIGHS

2022-23 SEASON HIGHS

CAREER HIGHS

Stat	22-23	Career
Double Figure Pts	-	-
Double Figure Rebs	-	-
Double Figure Rebs Double-Doubles	-	-
5 + Assists	-	-
5 + Blocks	-	-
5 + Steals	-	-
Led Team in Pts	-	-
Led Team in Reb	-	-
20 + Points	-	-
30+ Points	-	-

	: 1 :				ioals	3-Poi	nt	F-Thr	ows	R	ebo	unds							Scoring
SEAS	ON TEA	M GP-GS	MIN/AVG	FG-FGA	FG%	3FG-3FGA	3FG%	FT-FTA	FT%	OFF [	EF	TOT AV	'G P	F-FO	Α	то	BLK	STL	PTS AVG
2022-	23 Ark	5-0	11/2.2	0-0	.000	0-0	.000	0-0	.000	0	0	0 0.	.0	0-0	0	0	0	0	0.0
T	OTAL	5-0	11/2.2	0-0	.000	0-0	.000	0-0	.000	0	0	0 0.	0	0-0	0	0	0	0	0.0







# **22** Avery Hughes | Sr. | 5-7 | G | Bentonville, Ark. (Bentonville HS)

	HUGHE	S BEN	NCHMARK ST	TATS
10	Points	4	vs. Troy	12-1-22
¥	FG Made	_1	vs. Troy	12-1-22
₽ P	FG Att.	2	vs. Kent State	11-17-22
	3FG Made	N/A		
Z	3FG Att.	N/A		
<b>5</b>	FT Made	2	vs. Troy	12-1-22*
S	FT Att.	2	vs. Oral Roberts	12-4-22*
iii l	Off. Reb.	N/A		
S	Def. Reb.	N/A		
m	Rebounds	N/A		
Ņ	Assists	_1	vs. Kent State	11-17-22
Ň	Blocks	N/A		
N	Steals	N/A		
2022-23 SEASON HIGHS	Minutes	5	at Little Rock	11-20-22
	Points	6	vs. UAPB	12-21-20*
	FG Made	2	vs. UAPB	12-21-20*
	FG Att.	4	vs. Tulsa	12-11-19
Ÿ.	3FG Made	2	vs. UAPB	12-21-20*
<u></u>	3FG Att.	3	vs. Tulsa	12-11-19
HIGHS	FT Made	2	vs. Troy	12-1-22*
Ξ.	FT Att.	2	vs. Oral Roberts	12-4-22*
2	Off. Reb.	N/A	vs. Oral Nobel Ls	12 4 22
E E E	Def. Reb.	1	vs. Kentucky	2-20-22*
<b>6</b>	Rebounds	1	vs. Kentucky	2-20-22*
<b>#</b>	Assists	2	vs. UAPB	12-21-20*
S A	Blocks	N/A	V3. 0/11 D	12 21 20
	Steals	1	vs. ULM	12-3-20*
	Minutes	10	vs. UAPB	12-21-20*
			70. 07.1 0	_
	Points	3	vs. Alabama	2-28-21
	FG Made	1	at Ole Miss	2-16-20
	FG Att.	N/A	vs. LSU	1-27-22*
w	3FG Made		1011	1 27 22*
Ï	3FG Att.	_1	vs. LSU	1-27-22*
<u>6</u>	FT Made	3	vs. Alabama	2-28-21 2-28-21
HIGHS	FT Att.	3 N/A	vs. Alabama	2-28-21
	Off. Reb.	NZA 1	va Kantualar	2-20-22
SEC	Def. Reb. Rebounds	1	vs. Kentucky	2-20-22
io.	Assists	N/A	vs. Kentucky	2-20-22
•	Blocks	N/A		
	Steals	N/A		
		NZA 4	at Vanderbilt	1-19-20
	Minutes	-4	ar vanuerviil	1-19-20
	Stat	19-	-20 20-21 21-22 2	2-23 Career
	Double Figure F	rts ·		
	Double Figure F			
10	Double-Double	c .		

- → Tallied four points in three minutes against Troy
- → Has seven points in seven game appearances this year
- → Former walk-on who earned a scholarship prior to the 2021-22 season
- → Appeared in 14 games last season
- → Dropped a career-best six points on UAPB, hitting two threes in 2020-21
- → Finished her career as Bentonville's second leading scorer and set single game records for points (34) and free throws (20-for-22)
- → Honors include All-Arkansas Second-Team, All-Northwest Arkansas First-Team, Gatorade Player of the Week, two KURM Dream Team selections and team captain honors as a senior

#### WHO IS AVERY HUGHES?

- → Nursing major
- → Her proudest accomplishment is earning a scholarship as a walk-on
- → Mother played basketball at Arkansas State
  → Ran track and was a two-time state champion
- → Calls the Arkansas faithful the best fans in the world
- → Loves playing for Coach Neighbors because he lets the team make decisions for themselves, which helps her grow into the person she wants to be

#### #22 HUGHES, Avery

te noones, arei y																			
			Tot	al	3-Point	ers	Free th	irows	- 1	Rebo	und	s							
Date	GS	MIN	FG-FGA	PCT	3FG-3FGA	PCT	FT-FTA	PCT	OFF	DEF	тот	AVG	PF	Α	то	BLK	STL	PTS	AVG
11/17/2022		03:17	0-2	.000	0-0	.000	0-0	.000	0	0	0	0.0	0	1	1	0	0	0	0.0
11/20/2022		05:04	0-1	.000	0-0	.000	2-2	1.000	0	0	0	0.0	2	0	0	0	0	2	1.0
11/26/2022		00:47	0-0	.000	0-0	.000	0-0	.000	0	0	0	0.0	1	0	0	0	0	0	0.7
12/01/2022		03:22	1-1	1.000	0-0	.000	2-2	1.000	0	0	0	0.0	0	0	0	0	0	4	1.5
12/04/2022		03:52	0-0	.000	0-0	.000	1-2	.500	0	0	0	0.0	0	0	1	0	0	1	1.4
12/29/2022		02:31	0-0	.000	0-0	.000	0-0	.000	0	0	0	0.0	0	0	0	0	0	0	1.2
01/01/2023		00:40	0-0	.000	0-0	.000	0-0	.000	0	0	0	0.0	0	0	1	0	0	0	1.0
	0	19:33	1-4	.250	0-0	.000	5-6	.833	0	0	0	0.0	3	1	3	0	0	7	1.0
	Date 11/17/2022 11/20/2022 11/26/2022 12/01/2022 12/04/2022 12/29/2022	Date GS 11/17/2022 11/20/2022 11/26/2022 12/01/2022 12/04/2022 12/29/2022 01/01/2023	Date         GS         MIN           11/17/2022         03:17           11/20/2022         05:04           11/26/2022         00:47           12/01/2022         03:52           12/04/2022         03:52           12/29/2022         02:31           01/01/2023         00:40	Date         GS         MIN         FG-FGA           11/17/2022         05:04         0-1           11/20/2022         05:04         0-1           11/26/2022         00:47         0-0           12/01/2022         03:52         1-1           12/04/2022         03:52         0-0           12/29/2022         02:31         0-0           01/01/2023         00:40         0-0	Date         GS         MIN         FG-FGA         PCT           11/17/2022         03:17         02- 000         000           11/20/2022         05:04         0-1         000           12/01/2022         00:47         0-0         000           12/01/2022         03:52         1-1         1,000           12/29/2022         03:52         0-0         000           01/01/2023         02:31         0-0         000           01/01/2023         00:40         0-0         000           01/01/2023         00:40         0-0         0.00	Date         GS         MIN         FG-FGA         PCT         3-Point           11/17/2022         03:17         0-2         .000         0-0           11/20/2022         05:04         0-1         .000         0-0           11/26/2022         00:47         0-0         .000         0-0           12/01/2022         03:22         1-1         1.000         0-0           12/04/2022         03:52         0-0         .000         0-0           12/29/2022         02:31         0-0         .000         0-0           01/01/2023         00:40         0-0         .000         0-0	Date         GS         MIN         FG-FGA         PCT 3FG-3FGA         PCT 11/17/2022         03:17         0.2         .000         0.0         .000           11/20/2022         05:04         0-1         .000         0-0         .000           11/26/2022         00:47         0-0         .000         0-0         .000           12/01/2022         03:52         1-1         1.000         0-0         .000           12/04/2022         03:52         0-0         .000         0-0         .000           12/29/2022         02:31         0-0         .000         0-0         .000           01/01/2023         00:40         0-0         .000         0-0         .000           01/01/2023         00:40         0-0         .000         0-0         .000	Date         GS         MIN         FG-FGA         PCT 3FG-3FGA         PCT FT-FTA           11/17/2022         03:17         02:         .000         0-0         .000         0-0         .000         0-0           11/20/2022         05:04         0-1         .000         0-0         .000         0-2         .000         0-0         .000         0-2           11/26/2022         00:47         0-0         .000         0-0         .000         0-0         .00         0-0           12/01/2022         03:52         1-1         1.000         0-0         .000         2-2           12/29/2022         03:52         0-0         .000         0-0         .00         1-2           12/29/2022         03:31         0-0         .000         0-0         .00         0-0           01/01/2023         00:40         0-0         .000         0-0         .000         0-0	Date         GS         MIN         FG-FGA         PCT         3-Point-rs         Free throws           11/17/2022         03:17         0-2         .000         0-0         .000         -0         .000         -0         .000         -0         .000         -0         .000         -0         .000         -0         .000         2-2         1.000         11/26/2022         05:04         0-1         .000         0-0         .000         0-0         .000         0-0         .000         0-0         .000         1.00         1/2         .000         1/2/01/2022         03:52         1-1         1.000         0-0         .000         2-2         1.000         1.00         .00         0-0         .000         2-2         1.000         1.00         .00         .00         0-0         .000         2-2         1.000         1.00         .00         .00         .00         0-0         .00         2-2         1.000         1.00         <	Date         GS         MIN         FG-FGA         PCT 3FG-3FGA         PCT FT-FTA         PCT 0FF           11/17/2022         03:17         0-2         .000         0-0         .000         0-0         .000         0-0         .000         0           11/20/2022         05:04         0-1         .000         0-0         .000         2-2         1.000         0           11/26/2022         03:47         0-0         .000         0-0         .000         0-0         .000         0           12/01/2022         03:52         1-1         1.000         0-0         .000         2-2         1.000         0           12/29/2022         03:52         0-0         .000         0-0         .000         2-2         1.000         0           12/29/2022         03:51         0-0         .000         0-0         .000         0         0         0         0         0           12/29/2022         02:31         0-0         .000         0-0         .000         0         .000         0         0         .000         0         0         .000         0         .000         0         .000         .000         0         .000         .0	Date         MIN         FG-FGA         PCT 3FG-3FGA         PCT FT-FTA         PCT 0FF DEF           11/17/2022         03:17         0-2         .000         0-00         .000         0-0         .000         0-0         .000         0         0         0         0         10         0         0         10         0	Date         S         MIN         FG-FGA         PCT 3FG-3FGA         PCT FT-FTA         PCT 0FF DEF TOT           11/17/2022         03:17         0-2         .000         0-0         .000         0-0         .000         0	Date         GS         MIN         FG-FGA         PCT 3FG-3FGA         PCT FT-FTA         PCT 0FF DEF TOT AVG         PCT 0FF DEF TOT AVG           11/17/2022         03:17         02.         .000         0.0         .000         0.0         .00         0.0         0.0         0.0         0 </td <td>Date         MIN         FG-FGA         PCT 3FG-3FGA         PCT FT-FTA         PCT 0FF DEF TOT AVG         PF 0F DEF TOT AVG         PF 0F</td> <td>Date         GS         MIN         FG-FGA         PCT 3FG-3FGA         PCT FT-FTA         PCT 0FF DEF TOT AVG PF A         IIII/17/2022         03:17         0-2         .000         0-0         .000         0<td>  Part   Part  </td><td>  Total   3-Point=rs   Free th=rs   Rebums   Reb</td><td>  Total   3-Point=rs   Free th=rs   Reb===   Rep===   Rep</td><td>  Total   S-Pointers   Free throws   Rebounds   Rebound</td></td>	Date         MIN         FG-FGA         PCT 3FG-3FGA         PCT FT-FTA         PCT 0FF DEF TOT AVG         PF 0F	Date         GS         MIN         FG-FGA         PCT 3FG-3FGA         PCT FT-FTA         PCT 0FF DEF TOT AVG PF A         IIII/17/2022         03:17         0-2         .000         0-0         .000         0 <td>  Part   Part  </td> <td>  Total   3-Point=rs   Free th=rs   Rebums   Reb</td> <td>  Total   3-Point=rs   Free th=rs   Reb===   Rep===   Rep</td> <td>  Total   S-Pointers   Free throws   Rebounds   Rebound</td>	Part   Part	Total   3-Point=rs   Free th=rs   Rebums   Reb	Total   3-Point=rs   Free th=rs   Reb===   Rep===   Rep	Total   S-Pointers   Free throws   Rebounds   Rebound

Player Averages

Games Played	Minutes/ game	Points/ game	FG Pct	3FG Pct	FT Pct	Rebounds/ game	Assists/ game	Turnovers/ game	Assist/Turnover ratio	Steals/ game	Blocks/ game
7	2.8	1.0	25.0	0.0	83.3	0.0	0.1	0.4	0.3	0.0	0.0

#### **CAREER STATISTICS**

				Field G	ioals	3-Poi	nt	F-Thi	ows		Rebo	unds	5						Sco	ring
SEASON	TEAM	GP-GS	MIN/AVG	FG-FGA	FG%	3FG-3FGA	3FG%	FT-FTA	FT%	OFF	DEF	тот	AVG	PF-FO	Α	то	BLK	STL	PTS	AVG
2019-20	Ark	14-0	50/3.6	8-16	.500	3-9	.333	1-1	1.000	0	0	0	0.0	8-0	2	8	0	0	20	1.4
2020-21	Ark	7-0	45/6.4	3-7	.429	3-6	.500	3-3	1.000	0	2	2	0.3	2-0	5	3	0	2	12	1.7
2021-22	Ark	14-0	38/2.7	0-4	.000	0-2	.000	1-2	.500	0	2	2	0.1	3-0	2	2	0	1	1	0.1
2022-23	Ark	7-0	20/2.8	1-4	.250	0-0	.000	5-6	.833	0	0	0	0.0	3-0	1	3	0	0	7	1.0
TOT	ΔL	42-0	153/3.6	12-31	.387	6-17	.353	10-12	.833	0	4	4	0.1	16-0	10	16	0	3	40	1.0

Double-Doubles 5 + Assists 5 + Blocks 5 + Steals Led Team in Pts Led Team in Reb 20 + Points 30+ Points \* Most Recent





CAREER HIGHS

NOTABLES



#### Fort Smith, Ark. (Northside HS) 24 Jersey Wolfenbarger | So. 6-5 G/F

#### **WOLFENBARGER BENCHMARK STATS**

Points	15	vs. A-State	12-11-22
FG Made	4	vs. A-State	12-11-22*
FG Att.	9	vs. Lamar	12-8-22
3FG Made	3	vs. Troy	12-1-22
3FG Att.		vs. Trov	12-1-22
FT Made		vs. A-State	12-11-22*
FT Att.	6	vs. A-State	12-11-22
Off. Reb.	4	at UAPB	11-7-22
Def. Reb.	9	vs. Oral Roberts	12-4-22
Rebounds	12	vs. Oral Roberts	12-4-22
Assists	_1	vs. Oral Roberts	12-4-22*
Blocks	4	vs. Oral Roberts	12-4-22
Steals	2	vs. Lamar	12-8-22
Minutes	36	vs. A-State	12-11-22

Points	16	vs. UCA	12-18-21*
FG Made	7	vs. UCA	12-18-21
FG Att.	14	vs. #25 Georgia	2-24-22
3FG Made	3	vs. Trov	12-1-22*
3FG Att.	11	at #7 Tennessee	1-31-22
FT Made	5	vs. A-State	12-11-22*
FT Att.	6	at A-State	12-11-22*
Off. Reb.	4	at UAPB	11-7-22*
Def. Reb.	9	vs. Oral Roberts	12-4-22
Rebounds	12	vs. Oral Roberts	12-4-22
Assists	4	vs. #12 LSU	1-27-22
Blocks	4	vs. Oral Roberts	12-4-22
Steals	3	vs. Missouri	3-3-22*
Minutes	36	vs. A-State	12-11-21

Points	13	at Miss. State	2-27-22
FG Made	6	at Miss. State	2-27-22*
FG Att.	14	vs. #25 Georgia	2-24-22
3FG Made	3	at #7 Tennessée	1-31-22*
3FG Att.	11	at #7 Tennessee	1-31-22
FT Made	3	vs. Missouri	3-3-22*
FT Att.	6	at Florida	2-17-22
Off. Reb.	3	vs. 9/9 LSU	12-29-22*
Def. Reb.	8	at Missouri	2-13-22
Rebounds	11	at Missouri	2-13-22
Assists	4	vs. #12 LSU	1-27-22
Blocks	3	vs. #1 SC	3-4-22
Steals	3	vs. Missouri	3-3-22*
Minutes	30	at Missouri	2-13-22

Stat		22-23	
Double Figure Pts	12	2	14
Double Figure Rebs	2	1	3
Double Figure Pts Double Figure Rebs Double-Doubles	2	-	2
5 + Assists	-	-	-
5 + Blocks	-	-	-
5 + Steals	-	-	-
Led Team in Pts	-	-	-
Led Team in Reb	4	1	5
20 + Points	-	-	-
30+ Points	-	-	-

<sup>\*</sup> Most Recent

#### **GAME NOTES**

- Played a key 15 minutes at Kentucky with four points and three rebounds
- Playing back at her normal position this season after playing post all year as a freshman Started in three games and averaged 9.3 points, 8.0 rebounds and 2.7 blocks per game through that stretch
- Tabbed to the SEC All-Freshman team

- Registered back-to-back double-doubles (at Missouri, 12p-11r and at Texas A&M, 12p-10r)
  Averaged 7.5 points, 4.3 rebounds, 1.1 assists and 0.9 blocks per game in her first season
  No. 7 overall recruit and No. 1 wing player in the ESPN HoopGurlz 2021 recruiting rankings at the time of her signing and a consensus five-star player out of Northside High School
- Arkansas' first McDonald's All-American signée since 2016
- One of five finalists for the Jersey Mike's Naismith High School Player of the Year Award
- Arkansas' Gatorade Player of the year in 2020 and 2021

#### WHO IS JERSEY WOLFENBARGER?

- Started playing when she was 5 at a local rec team in Missouri and her parents coached her
- Grew 13 inches from the time she was offered by Mike Neighbors to when she stepped foot on campus
- Most proud accomplishments in basketball are playing for Team USA at the Fiba World Championship and being a Razorback
- → Her favorite thing about last season was Coach Todd saying his favorite thing about freshmen is they become sophomores
- Chose Arkansas because of the genuine coaching staff and to play for one of the best fanbases in the SEC
- Loves all thing natural like hiking, swimming and anything outdoors

#### #24 WOLFENBARGER, Jersey

				Tota	al	3-Point	Free throws													
Opponent	Date	GS	MIN	FG-FGA	PCT	3FG-3FGA	PCT	FT-FTA	PCT	OFF	DEF	тот	AVG	PF	Α	то	BLK	STL	PTS	AVG
at ArkPine Bluff	11/07/2022		20:37	2-7	.286	0-0	.000	3-4	.750	4	3	7	7.0	1	0	2	0	1	7	7.0
Central Ark.	11/11/2022		20:20	2-6	.333	1-3	.333	0-1	.000	0	1	1	4.0	2	0	0	0	0	5	6.0
Tulsa	11/14/2022		10:31	1-3	.333	0-2	.000	0-0	.000	0	0	0	2.7	2	0	0	0	0	2	4.7
Kent St.	11/17/2022		18:13	2-6	.333	0-2	.000	0-0	.000	1	5	6	3.5	1	0	0	0	1	4	4.5
at Little Rock	11/20/2022		17:05	2-6	.333	1-2	.500	1-2	.500	1	4	5	3.8	1	1	0	0	0	6	4.8
vs Northern Ariz.	11/24/2022		10:44	1-4	.250	0-2	.000	0-1	.000	1	3	4	3.8	1	0	0	0	0	2	4.3
vs Clemson	11/25/2022		10:51	0-2	.000	0-2	.000	1-2	.500	1	3	4	3.9	1	1	2	0	0	1	3.9
vs Kansas St.	11/26/2022		10:33	0-2	.000	0-1	.000	1-2	.500	0	2	2	3.6	2	0	0	0	0	1	3.5
Troy	12/01/2022		20:46	4-7	.571	3-5	.600	0-2	.000	2	1	3	3.6	1	0	0	2	1	11	4.3
Oral Roberts	12/04/2022	*	32:30	2-5	.400	0-2	.000	5-5	1.000	3	9	12	4.4	1	1	2	4	0	9	4.8
Lamar University	12/08/2022	*	32:20	2-9	.222	0-3	.000	0-0	.000	3	3	6	4.5	1	0	1	3	2	4	4.7
Arkansas St.	12/11/2022	*	35:49	4-8	.500	2-3	.667	5-6	.833	2	4	6	4.7	2	0	1	1	0	15	5.6
at Creighton	12/17/2022		14:51	0-1	.000	0-1	.000	0-0	.000	1	2	3	4.5	1	0	0	0	0	0	5.2
LSU	12/29/2022		24:09	0-4	.000	0-1	.000	1-2	.500	3	3	6	4.6	1	0	2	2	1	1	4.9
at Kentucky	01/01/2023		14:55	2-5	.400	0-0	.000	0-0	.000	0	3	3	4.5	2	0	2	0	0	4	4.8
Totals		3	294:13	24-75	.320	7-29	.241	17-27	.630	22	46	68	4.5	20	3	12	12	6	72	4.8

#### **Player Averages**

Games Played	Minutes/ game	Points/ game	FG Pct	3FG Pct	FT Pct	Rebounds/ game	Assists/ game	Turnovers/ game	Assist/Turnover ratio	Steals/ game	Blocks/ game
15	19.6	4.8	32.0	24.1	63.0	4.5	0.2	0.8	0.3	0.4	0.8

					Field G	oals	3-Poi	nt	F-Thr	ows		Rebo	unds							Sco	ring
:	SEASON	TEAM	GP-GS	MIN/AVG	FG-FGA	FG%	3FG-3FGA	3FG%	FT-FTA	FT%	OFF	DEF	TOT	AVG	PF-FO	Α	то	BLK	STL	PTS	AVG
ſ	2021-22	Ark	30-23	666/22.2	87-215	.405	17-70	.243	34-71	.479	37	93	130	4.3	76-2	32	37	27	21	225	7.5
	2022-23	Ark	15-3	294/19.6	24-75	.320	7-29	.241	17-27	.630	22	46	68	4.5	20-0	3	12	12	6	72	4.8
ſ	тот	ΔL	45-26	961/21.3	111-290	.383	24-99	.242	51-98	.520	59	139	198	4.4	96-2	35	49	39	27	297	6.6



CAREER HIGHS

SEC HIGHS





# 30 Maryam Dauda | R-Fr. | 6-4 | F | Bentonville, Ark. (Bentonville HS)

# DAUDA BENCHMARK STATS

Points	11	vs. A-State	12-11-22
FG Made	_5	vs. Oral Roberts	12-4-22
FG Att.	11	vs. Oral Roberts	12-4-22
3FG Made	1	vs. 9/9 LSU	12-29-22*
3FG Att.	3	vs. Oral Roberts	12-4-22
FT Made	3	vs. A-State	12-11-22
FT Att.	4	vs. A-State	12-11-22*
Off. Reb.	6	vs. A-State	12-11-22
Def. Reb.	7	vs. Troy	12-1-22
Rebounds	8	vs. A-State	12-11-22*
Assists	2	at Little Rock	11-20-22
Blocks	2	at Kentucky	1-1-23*
Steals	2	vs. Lamar	12-8-22
Minutes	22	vs. A-State	12-11-22*

Points	11	vs. A-State	12-11-22
FG Made	5	vs. Oral Roberts	12-4-22
FG Att.	11	vs. Oral Roberts	12-4-22
3FG Made	1	vs. 9/9 LSU	12-29-22*
3FG Att.	3	vs. Oral Roberts	12-4-22
FT Made	3	vs. A-State	12-11-22
FT Att.	4	vs. A-State	12-11-22*
Off. Reb.	6	vs. A-State	12-11-22
Def. Reb.	7	vs. Troy	12-1-22
Rebounds	8	vs. A-State	12-11-22*
Assists	2	at Little Rock	11-20-22
Blocks	2	at Kentucky	1-1-23*
Steals	2	vs. Lamar	12-8-22
Minutes	22	vs. A-State	12-11-22*
Doints	2	112 1 0 \ 0 211	12-20-22

Points	3	vs. 9/9 LSU	12-29-22
FG Made	2	at Kentucky	1-1-23*
FG Att.	_6	vs. 9/9 LSU	12-29-22
3FG Made	1	vs. 9/9 LSU	12-29-22
3FG Att.	2	vs. 9/9 LSU	12-29-22
FT Made	N/A		
FT Att.	N/A		
Off. Reb.	1	at Kentucky	1-1-23*
Def. Reb.	2	at Kentucky	1-1-23
Rebounds	3	at Kentucky	1-1-23
Assists	1	at Kentucky	1-1-23
Blocks	2	at Kentucky	1-1-23
Steals	_1	vs. 9/9 LSU	12-29-22
Minutes	16	vs. 9/9 LSU	12-29-22

Stat	21-22	22-23	Career
Double Figure Pts Double Figure Rebs Double-Doubles	-	3	3
Double Figure Rebs	-	-	-
Double-Doubles	-	-	-
5 + Assists	-	-	-
5 + Blocks	-	-	-
5 + Steals	-	-	-
Led Team in Pts	-	-	-
Led Team in Reb	-	-	-
20 + Points	-	-	-
30+ Points	-	-	-

#### **GAME NOTES**

- Registered two points, three rebounds and two blocks across 11 minutes at Kentucky
- Has scored in all but two games this season
- Logged a career-high 11 points and eight rebounds off the bench against Arkansas State for her third double-digit scoring game
- Sat out during the 2021–22 season, recovering from ACL injury
- → The 13th ranked player and top ranked post player in the ESPN HoopGurlz 2021 recruiting rankings at the time of her signing
- Consensus five star recruit out of Bentonville High School
- → McDonald's All-American in 2021
   → Naismith High School Player of the Year Semifinalist following her senior season

#### WHO IS MARYAM DAUDA?

- Majoring in international business
- Born in Nigeria and moved to the U.S. when she was 12
- Father played professional basketball in Belgium
- → Favorite pair of shoes: Air Jordan 11 'Cool Grey' → Favorite TV show: Gilmore Girls

#### #30 DAUDA, Maryam

				Tot	al	3-Point	ers	Free ti	hrows		Rebo	und	5							
Opponent	Date	GS	MIN	FG-FGA	PCT	3FG-3FGA	PCT	FT-FTA	PCT	OFF	DEF	TOT	AVG	PF	Α	то	BLK	STL	PTS	AVG
at ArkPine Bluff	11/07/2022		14:30	1-3	.333	0-0	.000	2-4	.500	2	1	3	3.0	4	1	1	1	1	4	4.0
Central Ark.	11/11/2022		17:06	4-6	.667	0-0	.000	2-3	.667	3	2	5	4.0	3	0	2	1	1	10	7.0
Tulsa	11/14/2022		09:28	1-2	.500	1-2	.500	0-0	.000	2	1	3	3.7	1	0	2	0	0	3	5.7
Kent St.	11/17/2022		18:58	2-5	.400	0-0	.000	2-4	.500	2	3	5	4.0	3	1	2	0	0	6	5.8
at Little Rock	11/20/2022		14:55	3-5	.600	1-1	1.000	0-0	.000	1	3	4	4.0	4	2	2	1	1	7	6.0
vs Northern Ariz.	11/24/2022		16:23	2-3	.667	0-1	.000	1-2	.500	2	2	4	4.0	1	1	2	3	0	5	5.8
vs Clemson	11/25/2022		14:27	0-2	.000	0-0	.000	0-0	.000	2	1	3	3.9	0	0	0	0	0	0	5.0
vs Kansas St.	11/26/2022		11:16	1-2	.500	1-1	1.000	2-2	1.000	2	2	4	3.9	2	0	2	0	0	5	5.0
Troy	12/01/2022		20:50	0-6	.000	0-1	.000	0-0	.000	0	7	7	4.2	4	0	1	0	0	0	4.4
Oral Roberts	12/04/2022		22:08	5-11	.455	0-3	.000	0-0	.000	3	5	8	4.6	3	1	0	2	0	10	5.0
Lamar University	12/08/2022		06:09	1-1	1.000	0-0	.000	0-0	.000	0	0	0	4.2	1	0	2	0	2	2	4.7
Arkansas St.	12/11/2022		21:35	4-10	.400	0-0	.000	3-4	.750	6	2	8	4.5	1	1	2	0	1	11	5.3
at Creighton	12/17/2022		10:25	1-2	.500	1-2	.500	1-2	.500	0	1	1	4.2	1	1	3	0	0	4	5.2
vs Oregon	12/20/2022		11:49	3-7	.429	0-0	.000	0-0	.000	1	0	1	4.0	3	1	0	2	0	6	5.2
vs South Fla.	12/21/2022		05:33	1-1	1.000	0-0	.000	0-0	.000	0	0	0	3.7	4	1	3	2	0	2	5.0
LSU	12/29/2022		16:22	1-6	.167	1-2	.500	0-0	.000	1	1	2	3.6	2	0	1	0	1	3	4.9
at Kentucky	01/01/2023		10:43	1-1	1.000	0-0	.000	0-0	.000	1	2	3	3.6	1	1	0	2	0	2	4.7
Totals		0	242:38	31-73	.425	5-13	.385	13-21	.619	28	33	61	3.6	38	11	25	14	7	80	4.7

#### Player Averages

Games Played	Minutes/ game	Points/ game	FG Pct	3FG Pct	FT Pct	Rebounds/ game	Assists/ game	Turnovers/ game	Assist/Turnover ratio	Steals/ game	Blocks/ game
17	14.3	4.7	42.5	38.5	61.9	3.6	0.6	1.5	0.4	0.4	0.8

	Field Goa			F-Throws	Rebounds		Scoring	
<b>SEASON TEAM</b>	GP-GS MIN/AVG	FG-FGA FG%	3FG-3FGA 3FG%	FT-FTA FT%	OFF DEF TOT AVG	PF-FO A TO BLK STL	PTS AVG	
2022-23 Ark	17-0 243/14.3	31-73 .425	5-13 .385	13-21 .619	28 33 61 3.6	38-0 11 25 14 7	80 4.7	
TOTAL	17-0 243/14.3	31-73 .425	5-13 .385	13-21 .619	28 33 61 3.6	38-0 11 25 14 7	80 4.7	





CAREER HIGHS

STUE

SEC

NOTABLES

3FG Att.

FT Made

8

N/A



# 34 Chrissy Carr | R-Sr. | 6-1 | G | Eden Prairie, Minn. (Manhattan [Kan.]) | Syracuse

#### **CARR BENCHMARK STATS**

Points	22	at Little Rock	11-20-22
FG Made	7	vs. #25 K-State	11-26-22*
FG Att.	17	vs. Oral Roberts	12-4-22
3FG Made	5	vs. #25 K-State	11-26-22
3FG Att.	12	vs. Oral Roberts	12-4-22
FT Made	6	vs. Lamar	12-8-22
FT Att.	8	vs. Lamar	12-8-22
Off. Reb.	_3	vs. NAU	11-24-22
Def. Reb.	8	vs. UCA	11-11-22
Rebounds	8	vs. UCA	11-11-22
Assists	_3	vs. #16 Oregon	12-20-22
Blocks	_1	vs. Tulsa	11-14-22
Steals	2	vs. 9/9 LSU	12-29-22
Minutes	36	vs. USF	12-21-22*

31	vs. TCU^	3-1-21
9	at Kansas^	1-23-21
20	at West Virginia^	3-3-21*
5	vs. Clemson	11-25-22*
13	at TCU^	2-2-20
11	vs. TCU^	3-1-21
12	vs. TCU^	3-1-21
4	at Kansas^	1-23-21
10	vs. Texas Tech^	2-24-21
15	vs. Morgan St.#	11-17-21
5	vs. Iowa State^	1-28-21
3	vs. Louisville#	2-6-22*
4	vs. Morgan St.#	11-17-21*
43	vs. UTRGV^	12-28-19
State	# at Syracuse	
0	, -4 1/4l	1 1 22
8		1-1-23
3	at Kentucky	1-1-23*
10	at Kentucký	1-1-23*
2	at Kentucký	1-1-23
	20 5 13 11 12 4 10 15 5 3 4 43 State 8 3 10	9 at Kansas^ 20 at West Virginia^ 5 vs. Clemson 13 at TCU^ 11 vs. TCU^ 12 vs. TCU^ 4 at Kansas^ 10 vs. Texas Tech^ 15 vs. Morgan St.# 5 vs. Louisville# 4 vs. Morgan St.# 4 vs. UTRGV^ State # at Syracuse 8 at Kentucky 10 at Kentucky 10 at Kentucky

FT Att.	N/A					
Off. Reb.	1	vs. 9/	9 LSU	12	2-29-	22
Def. Reb.	4	at Ken	tucky		1-1-7	23
Rebounds		at Ken	tucky		1-1-2	3*
Assists	1	at Ken	tucky		1-1-2	3*
Blocks	N/A					
Steals	2	vs. 9/	9 LSU	12	2-29-	22
Minutes	29	vs. 9/	9 LSU	12	2-29-	22
Stat			20-21	21-22	22-23	Care
Double Figure Double Figure	Pts 13	13	20	18	10	74
Double Figure	Rebs -	-	2	1	-	3

at Kentucky

5 + Assists	-	-	3	-	-	3
5 + Blocks	-	-	-	-	-	-
5 + Steals	-	-	-	-	-	-
Led Team in Pts	3	5	9	9	3	29
Led Team in Reb	2	_	6	4	1	13
20 + Points	4	4	5	-	1	14
30+ Points	-	-	1	-	-	1

**GAME NOTES** 

- → Registered eight points and four rebounds at Kentucky
- → Leads team with 35 3-pointers with her 2.1 triples per game ranked No. 11 in the SEC, while her 118 3-point attempts is No. 6 in the country
- → Tabbed to Paradise Jam Reef All-Tournament Team, averaging 14.7 points and 5.0 rebounds per game
- → Logged season-high 22 points off 4-of-6 shooting from beyond the arc at Little Rock
- → Across five seasons, has started in 130 of 132 career games
- → Was third on the team in scoring at Syracuse (11.7 PPG)
- → Her best season came in her junior year at Kansas State, averaging 15.2 points, 4.9 rebounds and 1.8 assists per game
- → Career-high of 31 points against TCU (3-1-21) marked one of 14 games she has launched 20+ points

#### WHO IS CHRISSY CARR?

- → Wears #34 because it's #43 flipped and it was her dad's (Chris Carr) number in the NBA
- → Comes from a basketball family, as her father, Chris, played six seasons in the NBA and lost to Kobe Bryant in the 1997 dunk contest, and her brother, Cameron, just signed to play basketball at Tennessee
- → If she feels like she isn't playing well, she'll change her hair at halftime
- → Chose Arkansas for family atmosphere and coaches and loved Fayetteville
- → Favorite pair of shoes: Nike Dunks
- → Favorite TV show: How to Get Away with Murder

#### #34 CARR, Chrissy

				Tota	al	3-Point	ers	Free th	irows		Rebo	unds	5							
Opponent	Date	GS	MIN	FG-FGA	PCT	3FG-3FGA	PCT	FT-FTA	PCT	OFF	DEF	тот	AVG	PF	Α	то	BLK	STL	PTS	AVG
at ArkPine Bluff	11/07/2022	*	19:49	3-8	.375	2-5	.400	2-2	1.000	2	1	3	3.0	0	0	0	0	0	10	10.0
Central Ark.	11/11/2022	*	25:25	2-8	.250	2-6	.333	2-2	1.000	0	8	8	5.5	1	0	3	0	1	8	9.0
Tulsa	11/14/2022	*	22:32	1-9	.111	1-8	.125	0-0	.000	2	4	6	5.7	0	0	2	1	0	3	7.0
Kent St.	11/17/2022	*	25:55	4-7	.571	2-4	.500	2-2	1.000	0	4	4	5.3	2	1	0	0	0	12	8.3
at Little Rock	11/20/2022	*	23:57	7-10	.700	4-6	.667	4-4	1.000	1	1	2	4.6	2	0	2	0	0	22	11.0
vs Northern Ariz.	11/24/2022	*	25:46	2-8	.250	0-4	.000	3-4	.750	3	4	7	5.0	3	0	2	0	0	7	10.3
vs Clemson	11/25/2022	*	30:43	6-13	.462	5-10	.500	2-2	1.000	1	3	4	4.9	3	1	1	0	1	19	11.6
vs Kansas St.	11/26/2022	*	29:54	7-12	.583	3-8	.375	1-2	.500	0	4	4	4.8	0	0	0	0	0	18	12.4
Troy	12/01/2022	*	25:43	5-14	.357	2-9	.222	2-2	1.000	1	2	3	4.6	2	0	0	0	1	14	12.6
Oral Roberts	12/04/2022	*	35:04	6-17	.353	3-12	.250	0-0	.000	1	4	5	4.6	2	1	2	0	0	15	12.8
Lamar University	12/08/2022	*	35:42	4-9	.444	4-9	.444	6-8	.750	1	1	2	4.4	2	0	1	0	0	18	13.3
Arkansas St.	12/11/2022	*	28:20	3-14	.214	2-10	.200	2-2	1.000	0	6	6	4.5	2	0	0	0	1	10	13.0
at Creighton	12/17/2022	*	15:20	0-3	.000	0-3	.000	4-4	1.000	0	2	2	4.3	2	0	0	0	1	4	12.3
vs Oregon	12/20/2022	*	28:27	1-5	.200	1-5	.200	0-0	.000	0	1	1	4.1	0	3	1	0	1	3	11.6
vs South Fla.	12/21/2022	*	36:32	3-9	.333	2-5	.400	2-2	1.000	1	2	3	4.0	1	0	0	0	1	10	11.5
LSU	12/29/2022	*	29:00	3-10	.300	0-6	.000	0-0	.000	1	3	4	4.0	3	1	2	0	2	6	11.2
at Kentucky	01/01/2023	*	24:55	3-10	.300	2-8	.250	0-0	.000	0	4	4	4.0	2	1	3	0	1	8	11.0
Totals		17	463:03	60-166	.361	35-118	.297	32-36	.889	14	54	68	4.0	27	8	19	1	10	187	11.0

#### **Player Averages**

	. , .											
	Games Played	Minutes/ game	Points/ game	FG Pct	3FG Pct	FT Pct	Rebounds/ game	Assists/ game	Turnovers/ game	Assist/Turnover ratio	Steals/ game	Blocks/ game
ı	17	27.2	11.0	36.1	20.7	88.9	4.0	0.5	1.1	0.4	0.6	0.1

#### \* Most Recent

Double-Doubles

#### **CAREER STATISTICS**

1-1-23

				Field Go	als	3-Poir	nt	F-Thro	ws		Rebo	unds	,						Sco	ring
SEASON	TEAM	GP-GS	MIN/AVG	FG-FGA	FG%	3FG-3FGA	3FG%	FT-FTA	FT%	OFF	DEF	TOT	AVG	PF-FO	Α	то	BLK	STL	PTS	AVG
2018-19	KState	33-31	967/29.3	109-339	.322	56-194	.289	51-71	.718	22	69	91	2.8	81-1	24	68	14	30	325	9.8
2019-20	KState	29-29	796/27.5	94-316	.297	55-195	.282	40-56	.714	12	69	81	2.8	57-0	50	66	9	16	283	9.8
2020-21	KState	24-24	776/32.3	127-327	.388	55-157	.350	55-71	.775	18	100	118	4.9	50-0	43	71	9	12	364	15.2
2021-22	SU	29-29	877/30.2	117-322	.363	60-175	.343	44-48	.917	27	107	134	4.6	80-1	39	58	18	30	338	11.7
2022-23	Ark	17-17	463/27.2	60-166	.361	35-118	.297	32-36	.889	14	54	68	4.0	27-0	8	19	1	10	187	11.0
TOTAL F	OR Ark	17-17	463/27.2	60-166	.361	35-118	.297	32-36	.889	14	54	68	4.0	27-0	8	19	1	10	187	11.0
тот	AL	132-130	3879/29.4	507-1470	.345	261-839	.311	222-282	.787	93	399	492	3.7	295-2	164	282	51	98	1497	11.3



CAREER HIGHS

SEC HIGHS

NOTABLES





# 43 Makayla Daniels | Sr. | 5-8 | G | Frederick, Md. (Frederick HS)

#### **DANIELS BENCHMARK STATS**

Points	21	vs. Clemson	11-25-22
FG Made	6	vs. USF	12-21-22*
FG Att.	19	vs. Tulsa	11-14-22
3FG Made	4	vs. USF	12-21-22*
3FG Att.	11	vs. USF	12-21-22
FT Made	8	vs. NAU	11-24-22
FT Att.	10	vs. Clemson	11-25-22
Off. Reb.	4	vs. Tulsa	11-14-22
Def. Reb.	6	vs. 9/9 LSU	12-29-22*
Rebounds	9	vs. Tulsa	11-14-22
Assists	_5	vs. Kent State	11-17-22
Blocks	1	vs. Kent State	11-17-22
Steals	4	vs. Kent State	11-17-22*
Minutes	41	vs. USF	12-21-22

Points	34	vs. Creighton	12-21-21
FG Made	11	vs. Creighton	12-21-21*
FG Att.	19	vs. Tulsá	11-14-22
3FG Made	6	vs. Oral Roberts	11-14-19
3FG Att.	11	vs. USF	12-21-22
FT Made	8	vs. Belmont	11-20-19
FT Att.	10	vs. Clemson	11-25-22*
Off. Reb.	5	at Vanderbilt	1-6-22
Def. Reb.	11	vs. Missouri	3-3-22
Rebounds	14	vs. Missouri	3-3-22
Assists	7	at SMU	12-9-20
Blocks	1	vs. Kent State	11-17-22*
Steals	6	vs. UCA	12-18-21
Minutes	43	vs. Missouri	3-3-22

Points	21	vs. Georgia	2-24-22
FG Made	8	vs. Florida	1-26-20
FG Att.	17	vs. Missouri	3-3-22
3FG Made	3	at Kentucky	1-1-23*
3FG Att.	9	at Tennessee	1-7-21
FT Made	7	vs. LSU	1-27-22
FT Att.	88	vs. LSU	1-27-22
Off. Reb.	5	at Vanderbilt	1-6-22
Def. Reb.	11	vs. Missouri	3-3-22
Rebounds	14	vs. Missouri	3-3-22
Assists	5	vs. Auburn	3-5-20*
Blocks	1	at Auburn	2-25-21*
Steals	4	vs. Texas A&M	1-10-21*
Minutes	43	vs. Missouri	3-3-22

Stat	19-20	20-21	21-22	22-23	Career
Double Figure Pts Double Figure Rebs Double-Doubles	10	18	17	12	56
Double Figure Rebs	-	-	1	-	1
Double-Doubles	-	-	1	-	1
5 + Assists	3	2	6	1	12
5 + Blocks	-	-	-	-	-
5 + Steals	1	-	1	-	2
Led Team in Pts	3	1	8	1	13
Led Team in Reb	-	1	7	1	9
20 + Points	2	1	5	2	10
30+ Points	-	-	2	-	2
* Most Recent					

#### **GAME NOTES**

- Has been playing great in her return back from missing three games due to injury Registered 11 points, four assists and two rebounds at Kentucky
- Had 20 points in her 100th career start vs. USF
- → Named Paradise Jam Reef Tournament MVP, averaging 17.3 points, 5.7 rebounds, 2.7 assists and 2.0 steals per game across those three contests
- → Sits at No. 23 on the all-time scoring list (1,202) and 18 in assists (259)
   → No. 7 in 3-pointers (2.1), 9 in free throw percentage (.762) & 13 in steals (1.8) and assists (3.1) in SEC
- Earned a spot on the SEC Preseason Second Team
  Leading returning scorer (14.0 PPG) and rebounder (5.3 RPG) from the 2021–22 team
- Became the 31st member of the 1,000-point club last season at the NCAA Tournament vs. Utah
- Registered her first career double-double against Mizzou in the SECT (13 points, 14 rebounds) Dropped a career-best 34 points against Creighton, her second 30+ point game of 2021–22

#### WHO IS MAKAYLA DANIELS?

- Graduated college in three years
- Lived in Japan for seven years, as well as Arizona, North Carolina and Maryland Played with Saylor Poffenbarger's brother in AAU for a stint
- Wears #43 because 4+3=7 and 7 is her favorite number
- One of the most interesting things about her is she loves piercings
- Favorite part about playing in Bud Walton Arena: the Hog Call

#### #43 DANIELS, Makayla

				lota	31	3-Point	ers	Free to	nrows		керо	unas	5							
Opponent	Date	GS	MIN	FG-FGA	PCT	3FG-3FGA	PCT	FT-FTA	PCT	OFF	DEF	тот	AVG	PF	Α	то	BLK	STL	PTS	AVG
at ArkPine Bluff	11/07/2022	*	23:11	0-5	.000	0-0	.000	4-5	.800	1	5	6	6.0	1	1	2	0	1	4	4.0
Central Ark.	11/11/2022	*	24:18	5-8	.625	1-2	.500	3-6	.500	0	2	2	4.0	0	4	0	0	4	14	9.0
Tulsa	11/14/2022	*	36:43	6-19	.316	4-9	.444	3-4	.750	4	5	9	5.7	1	3	2	0	0	19	12.3
Kent St.	11/17/2022	*	24:02	3-6	.500	2-3	.667	1-3	.333	1	1	2	4.8	3	5	2	1	4	9	11.5
at Little Rock	11/20/2022	*	22:29	3-4	.750	3-4	.750	3-4	.750	1	2	3	4.4	2	4	1	0	1	12	11.6
vs Northern Ariz.	11/24/2022	*	30:01	5-10	.500	0-1	.000	8-9	.889	1	5	6	4.7	4	4	4	0	2	18	12.7
vs Clemson	11/25/2022	*	34:19	6-12	.500	2-5	.400	7-10	.700	0	5	5	4.7	4	2	6	0	2	21	13.9
vs Kansas St.	11/26/2022	*	37:39	4-15	.267	2-10	.200	3-3	1.000	0	6	6	4.9	0	2	3	0	2	13	13.8
Troy	12/01/2022	*	25:36	2-6	.333	2-6	.333	4-4	1.000	0	3	3	4.7	4	4	3	0	3	10	13.3
at Creighton	12/17/2022	*	30:00	3-7	.429	2-3	.667	4-6	.667	1	1	2	4.4	4	3	3	0	0	12	13.2
vs Oregon	12/20/2022	*	33:47	6-17	.353	3-8	.375	0-0	.000	1	2	3	4.3	3	1	1	0	1	15	13.4
vs South Fla.	12/21/2022	*	41:28	6-17	.353	4-11	.364	4-5	.800	2	2	4	4.3	2	3	1	0	2	20	13.9
LSU	12/29/2022	*	30:21	3-11	.273	2-7	.286	2-2	1.000	0	6	6	4.4	3	3	2	0	3	10	13.6
at Kentucky	01/01/2023	*	26:22	3-8	.375	3-7	.429	2-2	1.000	1	1	2	4.2	4	4	2	0	0	11	13.4
Totals		14	420:17	55-145	.379	30-76	.395	48-63	.762	13	46	59	4.2	35	43	32	1	25	188	13.4

#### Player Averages

,											
Games Played	Minutes/ game	Points/ game	FG Pct	3FG Pct	FT Pct	Rebounds/ game	Assists/ game	Turnovers/ game	Assist/Turnover ratio	Steals/ game	Blocks/ game
		-	_					-			
14	30.0	13.4	37.9	39.5	76.2	4.2	l 31	1 23	13	1.8	0.1

				Field G	oals	3-Poir	nt	F-Thro	ws		Rebo	unds							Scor	ring
SEASON	TEAM	GP-GS	MIN/AVG	FG-FGA	FG%	3FG-3FGA	3FG%	FT-FTA	FT%	OFF	DEF	TOT	AVG	PF-FO	Α	то	BLK	STL	PTS	AVG
2019-20	Ark	32-32	720/22.5	107-216	.495	25-56	.446	60-77	.779	7	48	55	1.7	67-1	77	44	2	45	299	9.3
2020-21	Ark	28-28	801/28.6	101-256	.395	44-120	.367	78-97	.804	9	74	83	3.0	75-2	61	43	4	41	324	11.6
2021-22	Ark	28-28	845/30.2	126-307	.410	40-136	.294	99-125	.792	51	98	149	5.3	74-1	78	42	4	50	391	14.0
2022-23	Ark	14-14	420/30.0	55-145	.379	30-76	.395	48-63	.762	13	46	59	4.2	35-0	43	32	1	25	188	13.4
TOT	AL	102-102	2786/27.3	389-924	.421	139-388	.358	285-362	.787	80	266	346	3.4	251-4	259	161	11	161	1202	11.8







# 55 Emrie Ellis | So. | 6-3 | F | Vanoss, Okla. | Vanoss HS

#### **ELLIS BENCHMARK STATS**

Points	5	at Little Rock	11-20-22
FG Made	2	at Little Rock	11-20-22
FG Att.	3	vs. Oral Roberts	12-4-22*
3FG Made	1	at Little Rock	11-20-22
3FG Att.	1	at Little Rock	11-20-22*
FT Made	1	vs. Troy	12-1-22
FT Att.	2	vs. Trov	12-1-22
Off. Reb.	1	vs. UCÁ	11-11-22
Def. Reb.	3	vs. UCA	11-11-22
Rebounds	4	vs. UCA	11-11-22
Assists	N/A		
Blocks	N/A		
Steals	1	at UAPB	11-7-22
Minutes	15	at UAPB	11-7-22

Points	11	vs. Auburn	2-10-22
FG Made	4	vs. Auburn	2-10-22
FG Att.	7	vs. Auburn	2-10-22*
3FG Made	1	at Little Rock	11-20-22*
3FG Att.	3	vs. 1/1 SC	1-17-22*
FT Made	3	vs. Auburn	2-10-22
FT Att.	4	vs. Auburn	2-10-22
Off. Reb.	3	at Missouri	2-13-22
Def. Reb.	5	at Missouri	2-13-22
Rebounds	8	at Missouri	2-13-22
Assists	2	at Vanderbilt	1-6-22*
Blocks	5	vs. UAPB	11-12-21
Steals	1	at UAPB	11-7-22*
Minutes	27	vs. Auburn	2-10-22

Points	11	vs. Auburn	2-10-22
FG Made	4	vs. Auburn	2-10-22
FG Att.	7	vs. Auburn	2-10-22*
3FG Made	_1	vs. 1/1 SC	1-17-22
3FG Att.	3	vs. 1/1 SC	1-17-22
FT Made	3	vs. Auburn	2-10-22
FT Att.	4	vs. Auburn	2-10-22
Off. Reb.	3	at Missouri	2-13-22
Def. Reb.	5	at Missouri	2-13-22
Rebounds	88	at Missouri	2-13-22
Assists	2	vs. Vanderbilt	1-6-22*
Blocks	2	vs. Auburn	2-10-22
Steals	_1	at Alabama	1-20-22
Minutes	27	vs. Auburn	2-10-22

Stat	21-22	22-23	Careei
Double Figure Pts Double Figure Rebs Double-Doubles	1	-	1
Double Figure Rebs	-	-	-
Double-Doubles	-	-	-
5 + Assists	-	-	-
5 + Blocks	1	-	1
5 + Steals	-	-	-
Led Team in Pts	-	-	-
Led Team in Reb	-	-	-
20 + Points	-	-	-
30+ Points	-	-	-

<sup>\*</sup> Most Recent

# **GAME NOTES**

- Has played in 13 games this season
- Played nearly nine minutes versus Oral Roberts, logging a field goal
  Registered a season—high five points at Little Rock after going 2—of—3 from the field
  Blocked five shots against UAPB, the most by a freshman Hog since 2014
  Played in 27 games off the bench in her debut season

- → Best performance came against Auburn, tallying 11 points and five boards in 27 minutes → VYPE Top 100 in all four of her high school seasons
- Led the state of Oklahoma in rebounds & blocks in 2018

#### WHO IS EMRIE ELLIS?

- Majoring in recreation and sport management
- Wears #55 because it was her dad's number Favorite thing to do in Fayetteville: swim or go to the lake
- Favorite game from last season: the team's win over Auburn
- Would tell people she wanted to be a nurse when she grew up

#### #55 ELLIS, Emrie

				Tota	al	3-Point	ers	Free th	rows	1	Rebo	unds	5							
Opponent	Date	GS	MIN	FG-FGA	PCT	3FG-3FGA	PCT	FT-FTA	PCT	OFF	DEF	тот	AVG	PF	Α	то	BLK	STL	PTS	AVG
at ArkPine Bluff	11/07/2022		15:24	0-2	.000	0-0	.000	0-0	.000	0	2	2	2.0	2	0	0	0	1	0	0.0
Central Ark.	11/11/2022		12:53	0-1	.000	0-1	.000	0-0	.000	1	3	4	3.0	0	0	0	0	0	0	0.0
Kent St.	11/17/2022		08:43	0-2	.000	0-1	.000	0-0	.000	0	1	1	2.3	1	0	0	0	0	0	0.0
at Little Rock	11/20/2022		12:49	2-3	.667	1-1	1.000	0-0	.000	0	2	2	2.3	3	0	3	0	0	5	1.3
vs Northern Ariz.	11/24/2022		01:57	0-0	.000	0-0	.000	0-0	.000	0	0	0	1.8	0	0	1	0	0	0	1.0
vs Kansas St.	11/26/2022		02:11	0-0	.000	0-0	.000	0-0	.000	0	0	0	1.5	1	0	1	0	0	0	0.8
Troy	12/01/2022		08:42	0-2	.000	0-1	.000	1-2	.500	0	0	0	1.3	1	0	0	0	0	1	0.9
Oral Roberts	12/04/2022		08:33	1-3	.333	0-0	.000	0-0	.000	0	1	1	1.3	0	0	0	0	0	2	1.0
Lamar University	12/08/2022		02:23	0-0	.000	0-0	.000	0-0	.000	0	0	0	1.1	0	0	0	0	0	0	0.9
vs Oregon	12/20/2022		00:56	0-0	.000	0-0	.000	0-0	.000	0	1	1	1.1	0	0	0	0	0	0	0.8
vs South Fla.	12/21/2022		02:31	0-0	.000	0-0	.000	0-0	.000	0	0	0	1.0	0	0	0	0	0	0	0.7
LSU	12/29/2022		02:31	0-0	.000	0-0	.000	0-0	.000	0	0	0	0.9	0	0	0	0	0	0	0.7
at Kentucky	01/01/2023		02:55	0-0	.000	0-0	.000	0-0	.000	0	1	1	0.9	0	0	0	0	0	0	0.6
Totals		0	82:28	3-13	.231	1-4	.250	1-2	.500	1	11	12	0.9	8	0	5	0	1	8	0.6

#### **Player Averages**

13 6.3 0.6 23.1 25.0 50.0 0.9 0.0 0.4 0.0 0	Played	game	game	FG Pct	Pct	FT Pct	game	game	game	ratio	game	game
		6.3	0.6	23.1	25.0	50.0	0.9	0.0	0.4	0.0	0.1	0.0

				Field G	oals	3-Poi	nt	F-Thr	ows	I	Rebo	unds	;						Sco	ring
SEASON	I TEAM	GP-GS	MIN/AVG	FG-FGA	FG%	3FG-3FGA	3FG%	FT-FTA	FT%	OFF	DEF	тот	AVG	PF-FO	Α	то	BLK	STL	PTS	AVG
2021-22	Ark	27-0	293/10.9	33-85	.388	3-24	.125	9-13	.692	19	37	56	2.1	40-1	15	22	22	2	78	2.9
2022-23	Ark	13-0	82/6.3	3-13	.231	1-4	.250	1-2	.500	1	11	12	0.9	8-0	0	5	0	1	8	0.6
тот	AL	40-0	376/9.4	36-98	.367	4-28	.143	10-15	.667	20	48	68	1.7	48-1	15	27	22	3	86	2.2





Official Basketball Box Score - Final **Arkansas at Ark.-Pine Bluff** 11/07/22 H.O. Clemmons Arena, Pine Bluff 2022-23 Women's Basketball

l `	NC Centr	al Ark 34
	NO.	Name
	11	Kyjai Miles
	1	Kinley Fisher
	10	Gloria Fornah
	12	Siera Carter
	20	Kayla Mitchell
	3	Randrea Wright
	15	Parris Atkins
	13	Jenny Peake
	30	Kierra Prim
	5	Lashiyah Fowler
	2	Leah Perry
	4	Jada Wilmington
	Tear	n



Official Basketball Box Score - Final **Central Ark. at Arkansas** 11/11/22 Bud Walton Arena, Fayetleville 2022-23 Women's Baskethall

20.0%

0.0% 55.6% 11.8% 0.0% 50% 26.7% 0.0% 33.3% 30.8% 50.0% 0% 21.8% 42.1%

31.3% 25.0% 57.1%

4-15 0-5 2-6 4-13 2-4 0-2 12-55 2-19 8-19 3PT% FT% M FG% 3PT% FT%

Shooting By Pe FG% 5-16 3PT% 2-8 FT% 4-7

st FG% 3PT% FT%

3PT% FT% 0-3 5-9 2-17 0-7 1-2

3PT% FT% 3rd FG% 3PT% FT% 4th FG%

Arkar	isas - 70	-	- Re	cord: 2-	0																	
				FG	3P	FT	Re	bou	nds	Fo	uls	TP	AS	то	ет	Blo	cks	+/-	S	hootir	ng By Pe	eriod
NO.	Name		Min	M-A	M-A	M-A	OR	DR	TOT	PF	FD	11-	AS	10	31	BS	BA	+/-	1 <sup>st</sup> F	G%	6-16	37.5%
4	Erynn Barnum	F	25:04	6-14	0-0	3-13	6	5	11	2	9	15	1	2	4	0	2	18	3	PT%	2-8	25.0%
0	Saylor Poffenbarger	G	27:35	3-14	2-9	3-6	2	6	8	1	4	11	2	2	0	1	1	23	F	T%	1-6	16.7%
2	Samara Spencer	G	31:00	6-16	1-7	2-8	0	4	4	4	4	15	4	1	0	0	0	18	2 <sup>nd</sup> F	G%	9-24	37.5%
34	Chrissy Carr	G	19:49	3-8	2-5	2-2	2	1	3	0	1	10	0	0	0	0	0	23	3	PT%	3-5	60.0%
43	Makayla Daniels	G	23:11	0-5	0-0	4-5	1	5	6	1	6	4	1	2	1	0	1	29	F	Т%	6-15	40%
11	Rylee Langerman		22:50	1-1	0-0	2-4	4	2	6	3	3	4	0	2	4	0	0	0	3rd F	G%	5-13	38.5%
24	Jersey Wolfenbarger		20:37	2-7	0-0	3-4	4	3	7	1	2	7	0	2	1	0	0	-2	3	PT%	0-2	0.0%
30	Maryam Dauda		14:30	1-3	0-0	2-4	2	1	3	4	2	4	1	1	1	1	0	1	F	Т%	9-17	52.9%
55	Emrie Ellis		15:24	0-2	0-0	0-0	0	2	2	2	0	0	0	0	1	0	1	-10	4th F	G%	2-17	11.8%
Tear	n						3	3	6			0		0					-	PT%	0-6	0.0%
Tota	ls			22-70	5-21	21-46	24	32	56	18	31	70	9	12	12	2	5	20		Т%	5-8	62.5%
													Te	echn	ical	Fou	ls::N	ONE	GM F	G%	22-70	31.4%
																			3	PT%	5-21	23.8%
																				T0/	04.40	45 707

																		Dead	3all Rebou	unds: 13, 0
-Pine Bluff - 50		Re	cord: 0-	2																
			FG	3P	FT	Re	bou	nds	Fo	uls	TP	40	то	ст	Blo	cks	+/-	Shoot	ing By Pe	eriod
). Name		Min	M-A	M-A	M-A	OR	DR	тот	PF	FD	11	AS	10	31	BS	BA	+/-	1st FG%	3-14	21.4%
Maori Davenport	С	27:57	3-10	0-1	9-13	6	8	14	3	7	15	2	4	3	2	1	2	3PT%	1-4	25.0%
Shayla Bouie	G	18:12	2-2	0-0	1-4	1	1	2	4	3	5	0	3	0	0	0	1	FT%	3-4	75%
Jelissa Reese	G	17:06	1-4	0-1	2-2	0	3	3	4	2	4	0	0	0	0	0	-23	2 <sup>nd</sup> FG%	2-13	15.4%
Coriah Beck	G	30:06	3-12	1-5	1-2	0	2	2	3	1	8	0	3	0	0	0	-13	3PT%	0-7	0.0%
Raziya Potter	G	25:38	3-10	0-1	0-2	2	2	4	4	1	6	2	4	0	1	1	-11	FT%	3-8	37.5%
Takaylyn Busby		12:53	0-1	0-1	0-0	1	3	4	1	0	0	0	1	0	0	0	-12	3rd FG%	5-13	38.5%
Maya Peat		14:53	0-4	0-2	0-2	1	3	4	3	1	0	0	4	0	1	0	-19	3PT%	1-3	33.3%
Demetria Shephard		12:07	1-6	1-3	0-0	0	2	2	3	0	3	0	0	0	0	0	-14	FT%	7-13	53.8%
Tia Morgan		17:08	1-4	1-2	0-0	1	1	2	3	2	3	0	2	0	0	0	2	4th FG%	7-18	38.9%
Azaria Robinson		02:35	0-0	0-0	0-0	0	0	0	0	0	0	0	0	0	0	0	-1	3PT%	1-3	33.3%
Breazia Robinson		01:01	0-0	0-0	0-0	0	0	0	0	0	0	0	0	0	0	0	0	FT%	0-0	0%
Kourtney Rittenberry		11:58	2-4	0-1	0-0	0	6	6	2	0	4	0	1	1	1	0	-6	GM FG%	17-58	29.3%
Markisha Body		06:46	1-1	0-0	0-0	0	1	1	2	0	2	0	0	0	0	0	-3	3PT%	3-17	17.6%
Stephanie Okowi		01:40	0-0	0-0	0-0	0	0	0	0	1	0	0	0	0	0	0	-3	FT%	13-25	52.0%
ım			•	•		2	3	5			0		0		•			Dear	Ball Rebo	nunds: 7 1
															-	_				

50	4	22	4	5	2	-20	
Tech	nnica	al Fo	uls:	Rees	se 3 <sup>n</sup>	d8:36	

	ARK	UAPB	ſ
Biggest lead	34 (3 <sup>rd</sup> 2:48)	1 (1 <sup>st</sup> 6:41)	ł
Best Scoring Run	17(2 <sup>nd</sup> 6:19)	12(4 <sup>th</sup> 7:28)	İ
Lead Changes	2		Ī
Times Tied	C	)	Ī
Time with Lead	37:44	01:20	Ī

Points from	ARK	UAPB	Perio	d by	/ Per	iod	Sco	ring
urnovers	18	7		1st	2nd	3rd	4th	TOT
Paint	32	24	ARK	,	07		•	70
Second Chance	15	11	AHK	15	2/	19	9	70
ast Breaks	16	8	UAPB	10	7	18	45	50
Bench	15	12	UAPB	10	-	10	15	50



Officials: Eric Baker, LaShonda Kidd, Randy Robertson

FT% 21-46 45.7%

	Dead B	all Rebou	nds: 13, 0
	Shooti	ng By Pe	riod
1 <sup>st</sup>	FG%	3-14	21.4%
	3PT%	1-4	25.0%
	FT%	3-4	75%
2 <sup>ne</sup>	FG%	2-13	15.4%
	3PT%	0-7	0.0%
	FT%	3-8	37.5%
3 <sup>rd</sup>	FG%	5-13	38.5%
	3PT%	1-3	33.3%
	FT%	7-13	53.8%
4 <sup>th</sup>	FG%	7-18	38.9%
	3PT%	1-3	33.3%
	FT%	0-0	0%
GN	IFG%	17-58	29.3%
11	3PT%	3-17	17.6%

ırkan	sas - 72		Red	cord: 2-0	)													
				FG	3P	Ŧ					uls	TP	24	то	ςт	Blo	cks	+/-
NO.	Name		Min	M-A	M-A	M-A	OR	DR	TOT	PF	FD	٠.	AU		٥.	BS	BA	1,-
4	Erynn Barnum	Т	22:29	5-8	0-1	9-9	4	5	9	2	5	19	2	1	0	3	0	22
0	Saylor Poffenbarger	G	30:24	0-5	0-3	2-4	0	7	7	1	2	2	1	2	0	2	0	31
2	Samara Spencer	G	18:51	1-5	0-2	3-7	0	2	2	3	5	5	3	2	0	0	1	20
34	Chrissy Carr	G	25:25	2-8	2-6	2-2	0	8	8	1	1	8	0	3	1	0	0	20
	Makayla Daniels	G	24:18	5-8	1-2	3-6	0	2	2	0	6	14	4	0	4	0	0	23
11	Rylee Langerman		24:26	3-5	2-4	1-3	0	4	4	2	2	9	0	1	0	0	0	19
24	Jersey Wolfenbarger		20:20	2-6	1-3	0-1	0	1	1	2	2	5	0	0	0	0	0	18
30	Maryam Dauda		17:06	4-6	0-0	2-3	3	2	5	3	3	10	0	2	1	1	0	17
55	Emrie Ellis		12:53	0-1	0-1	0-0	1	3	4	0	0	0	0	0	0	0	0	17
	Karley Johnson		02:37	0-0	0-0	0-0	0	0	0	0	0	0	0	0	1	0	0	3
21	Loren Lindsey		01:11	0-0	0-0	0-0	0	0	0	0	0	0	0	0	0	0	0	0
Tean	n						1	1	2			0		0				
Tota	ls			22-52	6-22	22-35	9	35	44	14	26	72	10	11	7	6	1	38

0-0 2-4 2-3 0-0 1-2 1-4 0-0 2-4 0-0 0-0

F 20:24 G 24:15 G 25:35 G 09:57 G 19:34 19:37 31:39 11:05 27:48 06:33 01:41

2	2	1	2	0	2	0	31		FT%	4-7	57.1%
,	5	3	2	0	0	1	20	2 <sup>nc</sup>	FG%	6-13	46.2%
	8	0	3	1	0	0	20		3PT%	2-6	33.3%
;	14	4	0	4	0	0	23		FT%	5-9	55.6%
	9	0	1	0	0	0	19	3 <sup>rd</sup>	FG%	4-12	33.3%
	5	0	0	0	0	0	18		3PT%	1-6	16.7%
3	10	0	2	1	1	0	17		FT%	8-9	88.9%
)	0	0	0	0	0	0	17	4th	FG%	7-11	63.6%
)	0	0	0	1	0	0	3		3PT%	1-2	50.0%
)	0	0	0	0	0	0	0		FT%	5-10	50%
	0		0					GM	IFG%	22-52	42.3%
6	72	10	11	7	6	1	38		зрт%	6-22	27.3%
		Te	chn	ical	Foul	s::N	ONE	1	FT%	22-35	62.9%
									Dead	Ball Rebo	unds: 5, 0
						,					
ri					ring						
	1st	2nd	3rd	4th	TOT						
						1					

UCA	ARK									
et	th		UCA	AHK	Perio	od b	y Pe	riod	Sco	ring
,	,	Turriovers	2	16		1st	2nd	3rd	4th	TOT
3(3 <sup>rd</sup> 8:17)	15(4 <sup>th</sup> 0:56)	Paint	14	32		-				
	1	Second Chance	3	5	UCA	9	5	10	10	34
	2	Fast Breaks	3	7	ADV	10	10	47	00	72
01:06	37:29	Bench	14	24	AHK	16	19	17	20	12
	2 (1 <sup>st</sup> 8:51) 3(3 <sup>rd</sup> 8:17)	2 (1 <sup>st</sup> 8:51) 40 (4 <sup>th</sup> 0:56) 3(3 <sup>rd</sup> 8:17) 15(4 <sup>th</sup> 0:56) 1 2	2 (1 <sup>st</sup> 8:51) 40 (4 <sup>th</sup> 0:56) 3(3 <sup>rd</sup> 8:17) 15(4 <sup>th</sup> 0:56) 1 Second Chance 2 Fast Breaks	2 (1 <sup>st</sup> 8:51) 40 (4 <sup>th</sup> 0:56) Turnovers 2 3(3 <sup>std</sup> 8:71) 15(4 <sup>th</sup> 0:56) Paint 14 Second Chance 3 Fast Breaks 3	2 (1 <sup>st</sup> 8:51) 40 (4 <sup>th</sup> 0:56) Turnovers 2 1 16 3(3 <sup>st</sup> 8:17) 15(4 <sup>th</sup> 0:56) Paint 14 32 5econd Chance 3 5 Fast Breaks 3 7	Points from   UGA   AHK   Perit	2 (1 <sup>81</sup> 8.51)   40 (4 <sup>85</sup> 0.56)   13(3 <sup>46</sup> 8.17)   15(4 <sup>85</sup> 0.56)   1   1   1   1   1   1   1   1   1	2 (1 <sup>st</sup> 8:51) 40 (4 <sup>th</sup> 0:55)   Hoints from UCA ARK   Period by Pe   3 (3 <sup>rd</sup> 8:71) 15(4 <sup>th</sup> 0:56)   Paint	2 (1 <sup>st</sup> 8:51) 40 (4 <sup>th</sup> 0:56)   Points from UCA ARK   Period by Period   3(3 <sup>rd</sup> 8:17)   15(4 <sup>th</sup> 0:56)   Paint   14   32	2 (1 <sup>88</sup> 8.51) 40 (4 <sup>85</sup> 0.56)   Points from UCA ARK   Period by Period Scot   3 (3 <sup>64</sup> 8.17)   15(4 <sup>85</sup> 0.56)   Paint   14   32   3 (5 <sup>64</sup> 8.17)   15(4 <sup>85</sup> 0.56)   Paint   14   32   4 (5 <sup>64</sup> 0.17)   15(4 <sup>85</sup> 0.





Tulsa at Arkansas
11/14/22 Bud Walton Arena, Fayettevile
2022-23 Women's Basketball

Game Time: 7:00 PM Game Duration: 2:04 Attendance: 2,511

Tulsa	- 70	• ′	Re	cord: 2-	1																
				FG	3P	FT	Re	bou	nds	Fo	uls	TP	AS	то	ет	Blo	cks	+/-	Shooti	ng By Pe	eriod
NO.	Name		Min	M-A	M-A	M-A	OR	DR	TOT	PF	FD	IP	AS	10	31	BS	ВА	+/-	1 <sup>st</sup> FG%	6-17	35.3%
2	Temira Poindexter	F	36:10	9-18	2-7	1-2	0	3	3	1	4	21	3	2	0	0	1	-3	3PT%	2-7	28.6%
20	Katelyn Levings	F	27:38	5-10	1-4	0-0	3	4	7	5	2	11	1	1	0	4	0	1	FT%	1-2	50%
0	Katia Gallegos	G	11:55	0-0	0-0	0-0	0	2	2	1	1	0	4	1	0	0	0	0	2 <sup>nd</sup> FG%	7-14	50.0%
10	Maya Mayberry	G	34:06	6-11	4-6	1-4	0	4	4	3	5	17	2	3	2	0	0	-3	3PT%	4-7	57.1%
11	Maddie Bittle	G	28:50	3-10	2-4	0-0	1	4	5	4	1	8	3	6	0	0	0	-2	FT%	1-6	16.7%
5	Delanie Crawford		24:47	2-5	2-4	1-2	0	3	3	4	1	7	3	0	0	0	0	-10	3rd FG%	4-13	30.8%
35	Ahrray Young		23:21	1-6	0-3	1-4	0	2	2	1	2	3	1	1	2	0	1	-10	3PT%	4-8	50.0%
13	Jessika Evans		09:51	1-1	1-1	0-0	0	2	2	4	0	3	0	2	0	0	0	-9	FT%	2-4	50%
30	Caroline Lyles		02:37	0-0	0-0	0-0	0	1	1	1	0	0	0	1	0	0	0	-6	4th FG%	10-17	58.8%
1	Cam Mathews		00:10	0-0	0-0	0-0	0	0	0	0	0	0	0	0	0	0	0	-1	3PT%	2-7	28.6%
21	Hadley Periman		00:35	0-0	0-0	0-0	0	0	0	1	0	0	0	0	0	0	0	-2	FT%	0-0	0%
Tear	n						0	6	6			0		0					GM FG%	27-61	44.3%
Tota	ls			27-61	12-29	4-12	4	31	35	25	16	70	17	17	4	4	2	-9	3PT%	12-29	41.4%
													Te	echn	ical	Fou	s::N	ONE	FT%	4-12	33.3%
													•						D	Dall Daka	da. C

																				Π
kaı	nsas - 79		Re	cord: 3-	0															
				FG	3P	FT	Re	bοι	ınds	Fo	uls	ΤP	AS	Τ0	СТ	Blo	cks	+/-	ı	
0.	. Name		Min	M-A	M-A	M-A	OR	DR	TOT	PF	FD	IP	AS	10	31	BS	BA	+/-		1
4	Erynn Barnum	F	30:32	10-12	0-0	7-12	3	5	8	3	7	27	0	1	2	1	1	3		
0	Saylor Poffenbarger	3	28:35	1-4	0-2	0-0	2	8	10	4	2	2	3	0	1	0	0	13		
2	Samara Spencer	3	39:04	3-16	3-11	4-6	0	3	3	2	9	13	4	2	0	0	2	7	П	2
34	Chrissy Carr	3	22:32	1-9	1-8	0-0	2	4	6	0	1	3	0	2	0	1	0	7	П	
3	Makayla Daniels	3	36:43	6-19	4-9	3-4	4	5	9	1	3	19	3	2	0	0	1	5	П	
1	Rylee Langerman		22:35	2-7	2-5	4-6	2	3	5	3	3	10	1	0	4	0	0	1	П	3
0	Maryam Dauda		09:28	1-2	1-2	0-0	2	1	3	1	0	3	0	2	0	0	0	6		
4	Jersey Wolfenbarger		10:31	1-3	0-2	0-0	0	0	0	2	0	2	0	0	0	0	0	3		
ea	m						2	1	3			0		0					П	4
ota	als			25-72	11-39	18-28	17	30	47	16	25	79	11	9	7	2	4	9		ľ

1 <sup>st</sup> FG%	6-17	35.3%
3PT%	2-7	28.6%
FT%	1-2	50%
2 <sup>nd</sup> FG%	7-14	50.0%
3PT%	4-7	57.1%
FT%	1-6	16.7%
3 <sup>rd</sup> FG%	4-13	30.8%
3PT%	4-8	50.0%
FT%	2-4	50%
4th FG%	10-17	58.8%
3PT%	2-7	28.6%
FT%	0-0	0%
GM FG%	27.61	44.29/

	Shooti	ng By Pe	riod
1 <sup>st</sup>	FG%	8-19	42.1%
	3PT%	4-10	40.0%
	FT%	4-6	66.7%
2 <sup>nd</sup>	FG%	6-20	30.0%
	3PT%	3-11	27.3%
	FT%	2-2	100%
3 <sup>rd</sup>	FG%	4-20	20.0%
	3PT%	2-14	14.3%
	FT%	3-4	75%
4 <sup>th</sup>	FG%	7-13	53.8%
	3РТ%	2-4	50.0%
	FT%	9-16	56.3%
GM	FG%	25-72	34.7%
	3PT%	11-39	28.2%

Te	chni	cal	Foul	ls::N	ONE

	JIIOUU	ng By Pe	iiiou
1 <sup>st</sup>	FG%	8-19	42.1%
	3PT%	4-10	40.0%
	FT%	4-6	66.7%
2 <sup>nd</sup>	FG%	6-20	30.0%
	3PT%	3-11	27.3%
	FT%	2-2	100%
3 <sup>rd</sup>	FG%	4-20	20.0%
	3PT%	2-14	14.3%
	FT%	3-4	75%
4 <sup>th</sup>	FG%	7-13	53.8%
	3PT%	2-4	50.0%
	FT%	9-16	56.3%
GM	FG%	25-72	34.7%
	3PT%	11-39	28.2%
	FT%	18-28	64.3%

NC44	
Kent St 59	



Official Basketball Box Score - Final Kent St. at Arkansas 11/17/22 Bud Walton Arena, Fayetteville 2022-23 Women's Basketbal

(ent	St 59		Red	cord: 1-2	2															
				FG	3P	FT	Re	ebου	nds	Fo	uls	ΤP	40	то	СТ	Blo	cks	+/-	Shootii	ng By P
NO.	Name		Min	M-A	M-A	M-A	OR	DR	TOT	PF	FD	IP	AS	10	31	BS	BA	+/-	1 <sup>st</sup> FG%	7-16
44	Lindsey Thall	F	22:19	2-10	2-7	0-0	0	5	5	2	1	6	0	2	1	1	1	-11	3PT%	1-7
0	Casey Santoro	G	16:04	3-5	1-1	0-0	0	1	1	2	1	7	0	3	0	0	1	-10	FT%	2-2
14	Katie Shumate	G	24:08	5-9	2-3	0-0	0	2	2	0	0	12	1	1	1	2	1	-20	2 <sup>nd</sup> FG%	5-12
20	Clare Kelly	G	27:04	1-2	1-2	0-0	0	2	2	2	0	3	1	1	2	0	0	-24	3PT%	2-6
32	Hannah Young	G	18:05	2-8	1-6	0-0	0	2	2	0	1	5	1	0	0	0	0	-9	FT%	0-2
3	Corynne Hauser		20:13	4-8	0-1	2-2	0	4	4	1	3	10	3	1	0	0	0	-15	3rd FG%	6-16
15	Bridget Dunn		17:20	0-4	0-2	0-0	0	6	6	2	0	0	1	1	0	1	1	-12	3PT%	3-5
22	Abby Ogle		13:39	2-3	0-1	0-0	0	1	1	2	0	4	0	1	1	0	0	4	FT%	2-2
2	Annie Pavlansky		14:46	2-4	1-2	4-4	1	1	2	0	3	9	2	0	0	0	0	1	4 <sup>th</sup> FG%	4-16
12	Jenna Batsch		20:57	1-5	0-0	1-2	1	4	5	1	2	3	1	1	0	0	1	-9	3PT%	2-8
21	Dionna Gray		05:25	0-2	0-1	0-2	1	1	2	1	1	0	1	1	0	0	0	0	FT%	3-4
Tear	n						1	2	3			0		0					GM FG%	22-60
Tota	ıls			22-60	8-26	7-10	4	31	35	13	12	59	11	12	5	4	5	-21	3PT%	8-26
													т	achr	ical	Fou	leN	ONE	FT%	7-10

Period
43.8%
14.3%
100%
41.7%
33.3%
0%
37.5%
60.0%
25.0%
75%
36.7%
30.8%
70.0%

																		Dead I	Ball Reb
rkar	nsas - 80	Re	cord: 4-	0															
			FG	3P	FT	Re	bou	nds	Fo	uls	TP	AS	Τ0	СТ	Blo	cks	. 1	Shootin	ng By P
NO.	. Name	Min	M-A	M-A	M-A	OR	DR	TOT	PF	FD	IP	AS	10	31	BS	BA	+/-	1st FG%	9-18
4	Erynn Barnum F	21:02	9-13	1-2	1-1	2	4	6	0	1	20	1	1	0	1	1	21	3PT%	3-8
0	Saylor Poffenbarger G	29:51	0-7	0-3	2-2	1	5	6	0	1	2	1	1	1	3	2	29	FT%	3-6
2	Samara Spencer G	28:15	8-13	3-6	3-4	0	7	7	1	5	22	7	2	1	0	0	25	2 <sup>nd</sup> FG%	10-17
34	Chrissy Carr G	25:55	4-7	2-4	2-2	0	4	4	2	2	12	1	0	0	0	1	15	3PT%	2-6
43	Makayla Daniels G	24:02	3-6	2-3	1-3	1	1	2	3	2	9	5	2	4	1	0	14	FT%	0-0
11	Rylee Langerman	19:11	2-5	1-3	0-0	1	1	2	1	0	5	2	1	0	0	0	1	3rd FG%	6-16
30	Maryam Dauda	18:58	2-5	0-0	2-4	2	3	5	3	2	6	1	2	0	0	0	0	3PT%	1-4
24	Jersey Wolfenbarger	18:13	2-6	0-2	0-0	1	5	6	1	0	4	0	0	1	0	0	6	FT%	5-6
55	Emrie Ellis	08:43	0-2	0-1	0-0	0	1	1	1	0	0	0	0	0	0	0	-6	₄th FG%	5-15
22	Avery Hughes	03:17	0-2	0-0	0-0	0	0	0	0	0	0	1	1	0	0	0	0	3PT%	3-6
20	Karley Johnson	02:33	0-0	0-0	0-0	0	1	1	0	0	0	0	0	0	0	0	0	FT%	3-4
Геаг	n					2	3	5			0		0					GM FG%	30-66
Γota	ils		30-66	9-24	11-16	10	35	45	12	13	80	19	10	7	5	4	21	3PT%	9-24
												Te	chn	ical	Foul	s::N	ONE	FT%	11-16

2 <sup>nd</sup>	FG% 3PT% FT% FG% 3PT% FT% FG%	9-18 3-8 3-6 10-17 2-6 0-0 6-16	50.0% 37.5% 50% 58.8% 33.3% 0% 37.5%
2 <sup>nd</sup>	FT% FG% 3PT% FT% FG%	3-6 10-17 2-6 0-0	50% 58.8% 33.3% 0%
	FG% 3PT% FT% FG%	10-17 2-6 0-0	58.8% 33.3% 0%
	3PT% FT% FG%	2-6 0-0	33.3% 0%
3 <sup>rd</sup>	FT% FG%	0-0	0%
3 <sup>rd</sup>	FG%		
3 <sup>rd</sup>		6-16	37.5%
l			
	3PT%	1-4	25.0%
l	FT%	5-6	83.3%
4 <sup>th</sup>	FG%	5-15	33.3%
	3PT%	3-6	50.0%
	FT%	3-4	75%
GM	FG%	30-66	45.5%
	3PT%	9-24	37.5%
	FT%	11-16	68.8%
	GM	3PT% FT% GM FG% 3PT% FT%	3PT% 3-6 FT% 3-4 GM FG% 30-66 3PT% 9-24

	KSU	ARK									
			Points from	KSU	ARK	Perio	ad h	v Do	riod	Can	rina
Biggest lead	3 (1st 6:50)	27 (4 <sup>th</sup> 8:03)	Turnovers	7	11						TOT
Best Scoring Run	5(3 <sup>rd</sup> 6:36)	14(2 <sup>nd</sup> 7:02)	Paint	28	38			_		Ė	
Lead Changes		3	Second Chance	2	12	KSU	17	12	17	13	59
Times Tied		2	Fast Breaks	10	13	ARK	04	200	10	10	80
Time with Lead	01:27	37:51	Bench	26	15	Ank	24	22	10	10	00

	TU	ARK	1
Biggest lead	2 (1st 9:36)	15 (1 <sup>st</sup> 1:38)	
Best Scoring Run	9(2 <sup>nd</sup> 9:53)	9(1 <sup>st</sup> 1:38)	ı
Lead Changes		3	ı
Times Tied		2	ıĺ
Time with Lead	01:11	37:07	ıÎ

Points from	TU	ARK	ĺ	Perio	od b	y Pe	riod	Scc	ring
Turnovers	7	19			1st	2nd	3rd	4th	TOT
Paint	28	26							
Second Chance	0	9		TU	15	19	14	22	70
Fast Breaks	5	21		ARK		4-7	40	05	70
Bench	13	15		AHK	24	17	13	25	79

FG M-A 5-5

13:45 1-1 17:05 2-6 14:55 3-5 12:49 2-3 05:04 0-1 06:19 0-0 04:56 0-0

Min

G 27:53 G 30:08 G 23:57 G 22:29 13:45



NO. Name

4 Erynn Barnum

0 Saylor Poffenbarger

2 Samara Spencer

34 Chrissy Carr

34 Chrissy Carr
43 Makayla Daniels
11 Rylee Langerman
24 Jersey Wolfenbarger
30 Maryam Dauda
55 Emrie Ellis
22 Avery Hughes
20 Karley Johnson
21 Loren Lindsey



Official Basketball Box Score - Final **Arkansas at Little Rock** /20/22 Jack Stephens Center, Little Roc 2022-23 Women's Basketball

Officials: Ty Bills, Nadi Carey, Daniel Drake 3PT% FT% 2-3 2-4 66.7% 50% 7-12 2-5 8-10 8-13 4-9 5-6 3PT% FT% 40.0% 80% 61.5% 44.4% 83.3% FT%
3rd FG%
3PT%
FT%
4th FG%
3PT%
FT%
3M FG%
3PT%
FT% 7-12 2-2 8-10 30-48 10-19 23-30 58.3% 100.0% 80% 62.5% 52.6% 76.7%

		31		110	DUL	iiius		uis	TP	AS	TO	ST	Dio	UNG	+/-
n	M-A	M-A	M-A	OR	DR	TOT	PF	FD		70		٥.	BS	BA	T/-
Ю	5-5	0-0	5-6	0	9	9	3	4	15	1	5	0	1	0	23
3	3-4	0-1	3-4	0	9	9	3	4	9	1	3	0	0	0	32
8	4-9	0-4	3-4	0	7	7	1	4	11	6	6	0	0	0	39
7	7-10	4-6	4-4	1	1	2	2	2	22	0	2	0	0	0	33
29	3-4	3-4	3-4	1	2	3	2	5	12	4	1	1	0	0	34
5	1-1	0-0	1-2	0	0	0	1	1	3	0	0	0	0	0	15
15	2-6	1-2	1-2	1	4	5	1	1	6	1	0	0	0	0	20
55	3-5	1-1	0-0	1	3	4	4	0	7	2	2	1	1	0	13
19	2-3	1-1	0-0	0	2	2	3	0	5	0	3	0	0	0	9
)4	0-1	0-0	2-2	0	0	0	2	1	2	0	0	0	0	0	-4
9	0-0	0-0	1-2	0	0	0	0	1	1	1	0	1	0	0	1
6	0-0	0-0	0-0	0	0	0	0	0	0	0	0	0	0	0	5
				1	3	4			0		0				
	30-48	10-19	23-30	5	40	45	22	23	93	16	22	3	2	0	44
										Te	chni	ical I	Foul	s::N	ONE
_															

0.0 66.7 20.0% 33.3% 0% 14.39 0.0% 75% 52.9% 0.0%

Little	Rock - 49	Re	cord: 1-	2								_						_	
			FG	3P	FT	Re	eboι	ınds	Fo	uls	TP	••	то		Blo	cks	,	Shooti	ng By I
NO.	Name	Min	M-A	M-A	M-A	OR	DR	TOT	PF	FD	IP	AS	10	51	BS	BA	+/-	1st FG%	4-12
11	Faith Lee	23:32	1-9	0-0	3-4	0	0	0	4	3	5	0	3	0	0	0	-35	3PT%	0-0
32	Nikki Metcalfe	31:37	6-11	0-0	0-0	0	4	4	2	2	12	1	3	0	0	1	-37	FT%	2-3
3	Jayla Brooks	17:58	0-2	0-0	1-2	0	0	0	4	1	1	0	0	1	0	0	-21	2 <sup>nd</sup> FG%	4-20
10	Jaiyah Harris-Smith	36:41	2-4	0-0	3-3	2	3	5	4	3	7	6	4	1	0	0	-37	3PT%	1-3
12	Tia Harvey (	25:55	6-22	0-1	2-2	0	0	0	2	3	14	1	3	2	0	0	-35	FT%	0-0
34	Angelique Francis	16:18	1-2	0-0	0-2	1	1	2	3	5	2	0	1	0	0	0	-2	3rd FG%	2-14
0	Toyosi Abiola	21:05	2-9	1-6	1-2	1	0	1	2	4	6	1	0	0	0	0	-25	3PT%	0-2
22	Mesi Triplett	10:16	0-2	0-0	0-2	1	1	2	1	1	0	0	0	0	0	0	-11	FT%	3-4
4	Sha'nequa Henry	13:18	1-2	0-0	0-0	1	2	3	1	0	2	0	1	1	0	1	-12	4th FG%	9-17
1	Mira Hanna	03:20	0-0	0-0	0-0	0	1	1	0	0	0	0	0	0	0	0	-5	3PT%	0-2
Tear	n					1	4	5			0		1		•			FT%	5-10
Tota	ls		19-63	1-7	10-17	7	16	23	23	22	49	9	16	5	0	2	-44	GM FG%	19-63
												т	echr	nical	Fou	ls::N	ONE	3PT%	1-7
																		ETC/	40.47

	ARK	LR	Points from	ARK	LR			_		_	
Biggest lead	45 (4 <sup>th</sup> 9:05)	o (48t o 44)				Peri	od b	y Pe	riod	Scc	ring
Diggest lead	45 (4*** 9:05)	2 (1**9:14)	Turnovers	19	16		1et	2nd	3rd	4th	TOT
Best Scoring Run	11(3 <sup>rd</sup> 2:43)	4(4 <sup>th</sup> 7:19)	Paint	38	16						
Lead Changes	1		Second Chance	10	3	ARK	20	24	25	24	93
Times Tied	1		Fast Breaks	9	8	LR	10	9	-	23	49
Time with Lead	37:22	00:20	Bench	24	10	Ln	10	9	/	23	49





# Official Basketball Box Score - Final **Northern Ariz. at Arkansas**JVI Sports and Fitness Center, Charlotte Ams arradise Jam Women's Basketball REEF DIVI

iortn	ern Ariz 73		lecord: 3			_					_	_		_						
			FG	3P	FT	Re	bou	ınds	Fo	uls	TP	۸.	то	ет	Blo	cks	+/-	Shooti	ng By Pe	riod
NO.	Name	Min	M-A	M-A	M-A	OR	DR	TOT	PF	FD	11-	AS	10	31	BS	BA	+/-	1st FG%	6-14	42.9%
2	Nyah Moran F	20:20	6-12	2-6	2-4	1	0	1	4	5	16	2	5	3	1	0	-5	3PT%	1-5	20.0%
12	Sophie Glancey F	23:0	0-5	0-1	0-0	2	3	5	5	1	0	0	3	0	0	1	-10	FT%	5-5	100%
25	Montana Oltrogge F	31:0	1-9	0-4	0-0	1	10	11	3	0	2	1	5	0	0	2	-10	2 <sup>nd</sup> FG%	4-12	33.3%
1	Regan Schenck G	35:4	1 3-8	1-3	4-4	0	5	5	4	2	11	5	7	1	0	1	-4	3PT%	2-4	50.0%
21	Emily Rodabaugh G	38:1	6-13	4-8	0-0	0	6	6	3	1	16	0	2	3	0	0	-2	FT%	1-2	50%
22	Olivia Moran	20:3	6-9	3-3	2-2	2	0	2	5	3	17	0	3	0	0	0	-4	3rd FG%	6-15	40.0%
45	Fatoumata Jaiteh	16:5	1 3-3	0-0	2-2	1	2	3	3	4	8	1	1	1	1	0	1	3PT%	3-7	42.9%
5	Taylor Feldman	10:0	1-2	0-0	0-0	0	0	0	3	0	2	1	1	0	0	0	-7	FT%	2-4	50%
4	Mary McMorris	04:0	0-1	0-0	1-2	1	0	1	2	1	1	0	1	1	0	0	-4	₄th FG%	10-21	47.6%
Tean	n					0	4	4	Γ		0		0	Γ				3PT%	4-9	44.4%
Tota	ls		26-62	10-25	11-14	8	30	38	32	17	73	10	28	9	2	4	-9	FT%	3-3	100%
						•						Te	echn	ical	Foul	ls::N	ONE	GM FG%	26-62	41.9%
																		3PT%	10-25	40.0%
																		FT%	11-14	78.69

																			Dead E	Ball Rebo	unds: 1, 1
rkar	nsas - 82	Re	cord: 6-	0														_			
			FG	3P	FT	Re	bou	ınds	Fo	uls	тр	46	то	ет	Blo	ocks	+/-		Shootin	ng By Pe	riod
NO.	. Name	Min	M-A	M-A	M-A	OR	DR	TOT	PF	FD	11-1	AS	10	3.	BS	BA	+/-	151	FG%	8-23	34.8%
4	Erynn Barnum F	23:03	3-9	0-1	1-2	3	4	7	3	3	7	2	2	2	0	1	-12		3PT%	2-11	18.2%
0	Saylor Poffenbarger G	31:41	4-10	2-6	3-4	2	3	5	3	3	13	2	4	1	1	0	-1		FT%	2-4	50%
	Samara Spencer G	39:29	10-21	3-7	4-6	0	4	4	1	10	27	2	2	4	0	0	7	2 <sup>n</sup>	d FG%	5-14	35.7%
34	Chrissy Carr G	25:46	2-8	0-4	3-4	3	4	7	3	4	7	0	2	0	0	1	-9		3PT%	2-6	33.3%
43	Makayla Daniels G	30:01	5-10	0-1	8-9	1	5	6	4	8	18	4	4	2	0	0	9		FT%	6-8	75%
11	Rylee Langerman	20:56	1-3	0-1	1-2	0	2	2	1	1	3	1	1	0	0	0	17	3rc	FG%	8-16	50.0%
24	Jersey Wolfenbarger	10:44	1-4	0-2	0-1	1	3	4	1	1	2	0	0	0	0	0	11	ľ	3PT%	0-2	0.0%
30	Maryam Dauda	16:23	2-3	0-1	1-2	2	2	4	1	2	5	1	2	0	3	0	23		FT%	7-10	70%
55	Emrie Ellis	01:57	0-0	0-0	0-0	0	0	0	0	0	0	0	1	0	0	0	0	4th	FG%	7-15	46.7%
ear	n					0	3	3			0		0						3PT%	1-4	25.0%
ota	ıls		28-68	5-23	21-30	12	30	42	18	32	82	12	18	9	4	2	9		FT%	6-8	75%
											Tec	hnic	al Fo	uls:	Coar	ch 3 <sup>rr</sup>	d3:22	GP	ΛFG%	28-68	41.2%
											••••					,	0		3PT%	5-23	21.7%

FT% 21-30 70.0% Dead Ball Rebounds: 6.0

	NAU	ARK									
F	_		Points from	NAU	ARK	Perio	nd b	v Pe	riod	Sco	rina
Biggest lead	4 (1 <sup>st</sup> 4:09)	18 (3 <sup>rd</sup> 0:18)	Turnovers	19	29	-					TOT
Best Scoring Run	6(2 <sup>nd</sup> 8:58)	12(2 <sup>nd</sup> 0:01)	Paint	30	44			_		Ė	
Lead Changes		9	Second Chance	5	10	NAU	18	11	17	2/	73
Times Tied		2	Fast Breaks	20	9	ARK	200	18	23	0.1	82
Time with Lead	10:10	28:08	Bench	28	10	Ann	20	10	23	21	02
	•							•			





Arkansas at Clemson

11/25/22 UVI Sports and Fitness Center, Charlotte Amalie, USVI
2022-23 Women's Basketball

Al Kai	1585 - 70		ne	coru. /-	U														
				FG	3P	FT	Re	eboι	nds	Fo	uls	TP	40	то	СТ	Blo	cks		
NO.	Name		Min	M-A	M-A	M-A	OR	DR	тот	PF	FD	IP	AS	10	31	BS	ВА	+/-	1 <sup>st</sup>
4	Erynn Barnum	F	25:33	4-5	0-0	6-9	2	7	9	1	6	14	1	1	5	1	0	28	. 1
0	Saylor Poffenbarger	G	37:48	5-8	2-4	3-4	0	9	9	2	2	15	1	4	1	0	0	14	. 1
2	Samara Spencer	G	27:30	1-5	0-2	1-6	0	5	5	3	5	3	6	8	0	0	1	14	2 <sup>nc</sup>
34	Chrissy Carr	G	30:43	6-13	5-10	2-2	1	3	4	3	2	19	1	1	1	0	0	14	
43	Makayla Daniels	G	34:19	6-12	2-5	7-10	0	5	5	4	8	21	2	6	2	0	0	18	
11	Rylee Langerman		18:49	1-1	0-0	1-2	0	0	0	4	1	3	0	0	0	0	0	4	3 <sup>rd</sup>
24	Jersey Wolfenbarger		10:51	0-2	0-2	1-2	1	3	4	1	1	1	1	2	0	0	0	-8	ľ
30	Maryam Dauda		14:27	0-2	0-0	0-0	2	1	3	0	1	0	0	0	0	0	0	-14	. 1
Tear	n						3	2	5			0		1					4th
Tota	ls			23-48	9-23	21-35	9	35	44	19	26	76	12	23	9	1	1	14	. [
					T	achnic	ol F	nule	·Dani	ale	⊿th⊿-	·nan	anial	e 4th	<b>4</b> -∩4	Coa	ch 4 <sup>t</sup>	ha-na	

Shooti	ng By Pe	riod
1 <sup>st</sup> FG%	4-12	33.3%
3PT%	2-5	40.0%
FT%	5-6	83.3%
2 <sup>nd</sup> FG%	3-12	25.0%
3PT%	1-8	12.5%
FT%	2-7	28.6%
3 <sup>rd</sup> FG%	10-16	62.5%
3PT%	2-5	40.0%
FT%	3-4	75%
4 <sup>th</sup> FG%	6-8	75.0%
3PT%	4-5	80.0%
FT%	11-18	61.1%
GM FG%	23-48	47.9%
3PT%	9-23	39.1%
FT%	21-35	60.0%

Dead Ball Rebounds: 5.0

Clem	son - 62	R	cord: 3-	3																	
			FG	3P	FT	Re	ebou	ınds	Fo	uls	TD	AS	Τ0	СТ	Blo	cks	+/-		Shootii	ng By Pe	riod
NO.	Name	Min	M-A	M-A	M-A	OR	DR	TOT	PF	FD	IP	AS	10	31	BS	BA	+/-	1 <sup>st</sup>	FG%	7-16	43.8%
5	Amari Robinson	25:09	3-11	1-3	0-0	2	3	5	4	1	7	1	4	1	0	0	-5		3PT%	1-6	16.7%
12	Hannah Hank (	31:25	2-4	2-3	3-4	1	8	9	4	4	9	0	1	1	0	1	-13		FT%	0-2	0%
2	Daisha Bradford (	20:32	3-10	0-3	1-2	0	0	0	5	3	7	3	1	0	0	0	-8	2 <sup>nd</sup>	FG%	4-15	26.7%
22	Ruby Whitehorn (	27:32	4-11	0-1	2-3	1	4	5	4	3	10	2	4	0	0	0	-12		3PT%	0-4	0.0%
24	Ale'Jah Douglas (	19:55	5-11	2-4	1-4	1	2	3	5	2	13	0	5	3	0	0	2		FT%	1-2	50%
0	Brie Perpignan	24:44	1-6	0-2	2-2	1	1	2	1	2	4	4	0	3	0	0	-16	3 <sup>rd</sup>	FG%	5-13	38.5%
3	MaKayla Elmore	17:15	1-1	1-1	0-0	1	2	3	1	0	3	1	0	1	1	0	-10	ľ	3PT%	1-3	33.3%
15	Kionna Gaines	12:28	2-5	0-0	0-0	1	2	3	1	1	4	0	1	0	0	0	-1		FT%	2-2	100%
30	Madi Ott	14:49	1-4	1-4	0-0	0	0	0	1	0	3	1	0	0	0	0	-7	4th	FG%	7-20	35.0%
21	Eno Inyang	06:11	1-1	0-0	0-0	0	1	1	1	0	2	0	1	0	0	0	0	7	3PT%	5-8	62.5%
Tear	n			•	•	1	2	3			0		0						FT%	6-9	66.7%
Tota	ls		23-64	7-21	9-15	9	25	34	27	16	62	12	17	9	1	1	-14	GM	FG%	23-64	35.9%
						•				т	ech	nical	Fou	le-B	radfo	ard 4 <sup>t</sup>	h4:04		3PT%	7-21	33.3%
											0011		. 50		·uaic	+		1	FT%	9-15	60.0%
																	Dead	Ball Rebo	unds: 3, 0		

	ARK	CLEM	Points from	ADV	CLEM			_		_	
Biggest lead	21 (4th 6:58)	2 (2nd 1-14)	Turnovers		_	Perio					
				16	14		1st	2nd	3rd	4th	TOT
Best Scoring Run	12(4 <sup>th</sup> 9:15)	10(4 <sup>th</sup> 3:31)	Paint	28	28	4 DI/	4.	٠	25		70
Lead Changes	2	2	Second Chance	7	6	ARK	15	9	25	27	76
Times Tied	1	7	Fast Breaks	21	0	CLEM	15	9	13	OF.	62
Time with I ead	31-29	02:18	Rench	4	16	CLEM	15	9	13	25	62

9 13 25 62





Kansas St. at Arkansas 11/26/22 UVI Sports and Fitness Center, Charlotte Amalie, USVI 2022-23 Women's Basketbal

Cans	as St 53		Re	cord: 7-	1																
				FG	3P	FT	Re	bou	ınds	Fo	uls	ΤD	AS	Τ0	CT.	Blo	cks	+/-	Shooti	ng By Pe	eriod
NO.	Name		Min	M-A	M-A	M-A	OR	DR	TOT	PF	FD	IP	AS	10	31	BS	BA	+/-	1 <sup>st</sup> FG%	4-15	26.7%
1	Sarah Shematsi	T	16:19	0-4	0-1	0-0	1	5	6	3	0	0	0	0	0	0	0	-2	3PT%	1-4	25.0%
3	Jaelyn Glenn	G	38:36	5-17	3-9	1-2	1	3	4	2	1	14	2	2	0	0	0	-15	FT%	4-4	100%
4	Serena Sundell	G	39:09	3-7	1-2	6-6	1	4	5	1	7	13	1	2	1	0	1	-16	2 <sup>nd</sup> FG%	3-11	27.3%
5	Brylee Glenn	G	30:24	4-13	1-5	2-2	0	3	3	1	4	11	0	2	1	0	1	-9	3PT%	1-6	16.7%
12	Gabby Gregory	G	19:31	1-10	1-6	2-2	1	2	3	1	1	5	0	1	1	0	2	-12	FT%	6-6	100%
24	Emilee Ebert		30:32	2-2	0-0	4-4	0	6	6	1	1	8	2	3	0	0	0	-9	3rd FG%	5-18	27.8%
15	Heavenly Greer		14:49	0-1	0-0	0-0	0	3	3	4	0	0	0	2	2	0	0	-6	3PT%	3-8	37.5%
21	Eliza Maupin		07:41	0-0	0-0	2-2	0	1	1	1	0	2	0	1	0	0	0	-4	FT%	2-2	100%
41	Taylor Lauterbach		02:59	0-1	0-0	0-0	0	0	0	2	0	0	0	0	0	0	0	-7	4th FG%	3-11	27.3%
Tear	n						1	1	2			0		0					3PT%	1-5	20.0%
Tota	ils			15-55	6-23	17-18	5	28	33	16	14	53	5	13	5	0	4	-16	FT%	5-6	83.3%
													Te	echn	ical	Fou	ls::N	ONE	GM FG%	15-55	27.3%
																			3PT%	6-23	26.1%
																			FT%	17-18	94.4%

				FG	3P	FT	Re	bou	nds	Fo	uls	f	AS	τ0	<b>0</b> T	Blo	cks	,	Shootii	ng By P	eriod
NO.	Name		Min	M-A	M-A	M-A	OR	DR	тот	PF	FD	IP	AS	10	51	BS	ВА	+/-	1st FG%	5-16	31.39
4	Erynn Barnum	F	28:44	7-9	0-0	3-5	2	2	4	1	6	17	1	3	3	2	0	12	3PT%	1-6	16.79
0	Saylor Poffenbarger	G	35:26	3-8	2-4	1-2	1	5	6	2	1	9	6	2	1	2	0	18	FT%	4-6	66.79
2	Samara Spencer	G	30:17	3-11	0-6	0-0	1	7	8	3	2	6	4	3	3	0	0	13	2 <sup>nd</sup> FG%	8-17	47.19
34	Chrissy Carr	G	29:54	7-12	3-8	1-2	0	4	4	0	1	18	0	0	0	0	0	15	3PT%	1-7	14.39
43	Makayla Daniels	G	37:39	4-15	2-10	3-3	0	6	6	0	3	13	2	3	2	0	0	21	FT%	6-8	759
11	Rylee Langerman		11:38	0-0	0-0	0-0	0	4	4	2	0	0	0	0	0	0	0	4	3 <sup>rd</sup> FG%	9-16	56.39
24	Jersey Wolfenbarger		10:33	0-2	0-1	1-2	0	2	2	2	0	1	0	0	0	0	0	4	3PT%	6-11	54.59
30	Maryam Dauda		11:16	1-2	1-1	2-2	2	2	4	2	3	5	0	2	0	0	0	4	FT%	0-0	09
55	Emrie Ellis		02:12	0-0	0-0	0-0	0	0	0	1	0	0	0	1	0	0	0	-5	4th FG%	3-10	30.09
20	Karley Johnson		00:47	0-0	0-0	0-0	0	0	0	0	0	0	0	0	0	0	0	-2	3PT%	0-6	0.09
21	Loren Lindsey		00:47	0-0	0-0	0-0	0	0	0	0	0	0	0	0	0	0	0	-2	FT%	1-2	50%
22	Avery Hughes		00:47	0-0	0-0	0-0	0	0	0	1	0	0	0	0	0	0	0	-2	GM FG%	25-59	42.49
Tear	n						1	2	3			0		0					3PT%	8-30	26.79
Tota	ls			25-59	8-30	11-16	7	34	41	14	16	69	13	14	9	4	0	16	FT%	11-16	68.89

	KSTATE	AHK	Points from	KSTATE	ARK	Period	hv	Dari	2 h	cori	na
Biggest lead	4 (1st 8:00)	24 (3rd 1:02)	Turnovers	4	10						TOT
	st Scoring Run 5(2 <sup>nd</sup> 4:59) 9(2 <sup>nd</sup> 2:48) Paint			14	30			_	-	-	
Lead Changes	1	1	Second Chance	6	7	KSTATE	13	13	15	12	53
Times Tied		3	Fast Breaks	7	6	ARK	15	23	24	-	69
Time with Lead	04:40	31:40	Bench	10	6	Ank	15	23	24	/	69

Game Notes:2022 U.S. Virgin Islands Paradise Jam Women's Basketball Tournament. PRESENTED BY BASKETBALL TRAVELERS ◆

Tai'Sheka Porchia

11 Ja'Mia Hollings 3 Makayia Hallmon 5 Jada Walton 22 Sharonica Hartsfield

Janeen Camp Jashanti Simmons Gabbi Cartagena Mary Delgado Ke'Ajia Williams

23 Shaniah Nunn

Lead Changes

Times Tied

Jamila Nansiko



NO. Name

22 Sharonica 12 Nia Daniel



FG M-A

F 24:28 G 25:13 G 21:37

15:32 13:55

15:47 08:13 14:26 13:33 10:44

06:52

TROY ARK 0 (1<sup>st</sup> 10:00) 27 (3<sup>rd</sup> 4:18) Best Scoring Run 6(4<sup>th</sup> 5:38) 9(2<sup>nd</sup> 2:54)

3-10 4-9 9-23 4-13 0-2 1-4 1-5 0-1 1-4 2-3 0-0 0-2 0-0 0-1 4-7 2-5 0-2 0-0 0-0 0-3 1-1 0-0 0-1 Official Basketball Box Score - Final **Troy at Arkansas** 12/01/22 Bud Walton Arena, Fayetteville 2022-23 Women's Basketball

: W	illiam (	Billy) S	mith, M	eadow O	rerstreet, 1	eresa Stuc
Зlo	cks	+/-		Shooti	ng By Pe	eriod
38	BA	+/-	1 <sup>st</sup>	FG%	6-14	42.9%
1	1	-1		3PT%	4-7	57.1%
0	0	-24		FT%	1-3	33.3%
0	0	-17	2 <sup>nd</sup>	FG%	3-23	13.0%
0	0	-16		3PT%	0-4	0.0%
0	0	-11		FT%	1-2	50%
1	0	2	3 <sup>rd</sup>	FG%	7-19	36.8%
2	1	-9		3PT%	1-4	25.0%
0	0	1		FT%	5-9	55.6%
0	0	5	4th	FG%	9-21	42.9%
0	0	-2		3PT%	2-7	28.6%
1	0	1		FT%	6-7	85.7%
0	1	-6	GM	FG%	25-77	32.5%
0	0	-8		3PT%	7-22	31.8%
				FT%	13-21	61.9%

 Faula-Casab	2 <sup>nd</sup> 3:25Hallmon	4tho.o

Arkar	ısas - 87	Re	cord: 9	-0															
			FG	3P	FT	Re	bou	ınds	Fo	uls	TD	AS	τ0	СТ	Blo	cks	+/-	Shooti	ng By Per
NO.	Name	Min	M-A	M-A	M-A	OR	DR	тот	PF	FD	IP	AS	10	31	BS	ВА	+/-	1st FG%	9-15
4	Erynn Barnum F	19:10	8-9	0-1	2-2	3	5	8	1	2	18	2	1	2	0	0	12	3PT%	3-9
0	Saylor Poffenbarger C	24:18	3-8	1-4	2-2	0	3	3	1	3	9	5	3	0	1	0	1	FT%	6-7
2	Samara Spencer C	27:47	8-15	3-8	0-3	0	3	3	1	4	19	6	3	1	0	2	26	2 <sup>nd</sup> FG%	5-16
34	Chrissy Carr G	25:43	5-14	2-9	2-2	1	2	3	2	1	14	0	0	1	0	0	23	3PT%	3-12
43	Makayla Daniels C	25:36	2-6	2-6	4-4	0	3	3	4	7	10	4	3	3	0	0	10	FT%	4-4
11	Rylee Langerman	15:55	0-2	0-2	1-2	1	4	5	2	2	1	3	2	0	0	0	20	3rd FG%	9-19
24	Jersey Wolfenbarger	20:46	4-7	3-5	0-2	2	1	3	1	1	11	0	0	1	2	0	9	3PT%	4-10
30	Maryam Dauda	20:50	0-6	0-1	0-0	0	7	7	4	1	0	0	1	0	0	2	5	FT%	1-4
55	Emrie Ellis	08:42	0-2	0-1	1-2	0	0	0	1	1	1	0	0	0	0	1	-10	4th FG%	8-20
20	Karley Johnson	05:38	0-0	0-0	0-0	1	0	1	0	0	0	0	0	0	0	0	-4	3PT%	1-6
22	Avery Hughes	03:22	1-1	0-0	2-2	0	0	0	0	1	4	0	0	0	0	0	-6	FT%	3-6
21	Loren Lindsey	02:13	0-0	0-0	0-0	0	0	0	0	0	0	0	0	0	0	0	-1	GM FG%	31-70
Tear	n					2	3	5			0		1					3PT%	11-37
Tota	ls		31-70	11-37	14-21	10	31	41	19	23	87	20	14	8	3	5	17	FT%	14-21
							т.	aahn	امما	E 0.	10.0	`000	h ord	1.49	C-0-0	ab 4t	hn-n1	Dead	Ball Rebou

0-0 3-4 0-1 4-6 0-0 1-2 0-0 1-1 0-0 0-0 0-2

25-77 7-22 13-21 24 29

Technical	Fouls:Co	ach 3rd 1	43Cna	ch 4 <sup>th</sup> n·n

			. 00.0.0	Jouo				
oints from	TROY	ARK	Perio	d by	/ Per	iod :	Sco	ring
urnovers	13	25		1st	2nd	3rd	4th	TOT
aint	20	40	TROY		-		0	70
econd Chance	14	9	THOY	17	/	20	26	70
ast Breaks	17	20	ARK	07	17	00	00	07
ench	13	17	AHK	2 /	17	23	20	0/

FT% 13-21 61.9% Dead Ball Rebounds: 4.3

	Shooti	ng By Pe	riod
1st	FG%	9-15	60.0%
	3PT%	3-9	33.3%
	FT%	6-7	85.7%
2 <sup>nd</sup>	FG%	5-16	31.3%
	3PT%	3-12	25.0%
	FT%	4-4	100%
3 <sup>rd</sup>	FG%	9-19	47.4%
	3PT%	4-10	40.0%
	FT%	1-4	25%
4 <sup>th</sup>	FG%	8-20	40.0%
	3PT%	1-6	16.7%
	FT%	3-6	50%
GM	FG%	31-70	44.3%
	3PT%	11-37	29.7%



Official Basketball Box Score - Final Oral Roberts at Arkansas 12/04/22 Bud Walton Arena, Fayettevile 2022-23 Women's Basketball

33.3%

70% 30.4% 12.5% 66.7%

76.5% 66.7% 50% 38.9% 28.6% 60% 44.6% 33.3%

Officials: Katie Lukanich, Saif Esho, Eric Baker

Oral	Roberts - 58		Re	cord: 2-	7																
				FG	3P	FT	Re	bοι	ınds	Fo	uls	TP	40	то	СТ	Blo	cks	+/-	Shoot	ing By P	eriod
NO.	Name		Min	M-A	M-A	M-A	OR	DR	TOT	PF	FD	IP	AS	10	31	BS	ВА	+/-	1st FG%	6-23	26.1%
22	Ruthie Udoumoh	F	32:26	0-8	0-2	4-6	2	3	5	4	3	4	0	3	0	0	2	-34	3PT%	0-7	0.0%
32	Tirzah Moore	F	32:17	7-12	0-0	2-2	5	6	11	3	3	16	0	1	0	2	3	-40	FT%	4-6	66.7%
2	Hannah Cooper	G	38:07	7-19	0-1	1-3	0	3	3	4	3	15	4	4	4	0	4	-36	2nd FG%	7-15	46.7%
11	Ariel Walker	G	24:06	4-11	1-5	4-6	3	2	5	2	4	13	0	1	2	0	0	-20	3PT%	1-5	20.0%
14	Delaney Nix	G	25:41	1-8	0-7	0-0	0	3	3	1	0	2	1	0	0	0	0	-21	FT%	6-8	75%
20	Lauren Ramey		16:29	1-6	0-5	0-0	0	3	3	0	0	2	0	0	0	1	0	-9	3rd FG%	4-20	20.0%
30	Sara Rodrigues		19:51	1-4	1-3	3-4	0	4	4	3	3	6	1	1	0	0	0	0	3PT%	0-9	0.0%
23	Talia Pogi		09:10	0-3	0-3	0-0	0	1	1	1	0	0	0	1	0	0	0	-12	FT%	2-5	40%
1	Maggie Sockey		01:53	0-0	0-0	0-0	0	0	0	1	0	0	0	1	0	0	0	2	4th FG%	4-13	30.8%
Tear	n						2	4	6			0		1					3PT%	1-5	20.0%
Tota	ls			21-71	2-26	14-21	12	29	41	19	16	58	6	13	6	3	9	-34	FT%	2-2	100%
													To	echn	ical	Fou	ls::N	ONE	GM FG%	21-71	29.6%
																			3PT%	2-26	7.7%
																			FT%	14-21	66.7%

Arkansas - 92 NO. Name OR DR TOT
2 3 5
0 13 13
1 1 2
3 9 12
1 4 5
3 2 5
3 5 8
0 1 1
0 0 0
0 0
0 0
2 4 6 Ervnn Barnum 19:43 0-0 0-0 4 Erynn Barnum
0 Saylor Poffenbarger
2 Samara Spencer
24 Jersey Wolfenbarger
34 Chrissy Carr
11 Rylee Langerman
30 Maryam Dauda
55 Emrile Ellis
22 Avery Hughes
20 Karley Johnson
71 Loren Lindsey 3PT% 3-9 F 19:43 3-5 G 26:09 5-11 G 30:40 10-17 G 32:30 2-5 G 35:04 6-17 16:32 1-4 3-4 6-12 5-5 0-0 1-2 0-0 0-0 1-2 0-0 1-3 6-8 0-2 3-12 0-2 0-3 0-0 0-0 0 2 2 2 0 0 0 1 0 FT% 10-17 2-5 6-17 1-4 5-11 1 1 2 2 3 0 0 0 0 0 0 3PT% FT% FG% 3PT% FT% 13-17 4-6 2-4 22:08 08:33 03:52 02:43 1-3 0-0 0-1 h FG% 3PT% FT% 3M FG% 7-18 2-7 3-5 33-74 10-30 21 Loren Lindsey 0-0 33-74 10-30 16-25 15 42 57 16 19 92 16 8 5 9

3PT% FT%

	ORU	ARK	Po
Biggest lead	2 (1st 9:14)	36 (4 <sup>th</sup> 2:06)	Ti
Best Scoring Run	6(2 <sup>nd</sup> 3:18)	14(4 <sup>th</sup> 8:21)	Pa
Lead Changes		3	Se
Times Tied		1	Fa
Time with Lead	01:14	37:53	Ве

oints from	ORU	ARK	F	erio	d b	y Pei	riod	Sco	ring
urnovers	7	15	Г		1st	2nd	3rd	4th	TOT
aint	36	42			40	21	,	- 1	
econd Chance	10	10	0	ΗU	16	21	10	11	58
ast Breaks	13	20		Dν	20	10	20	10	00
ench	8	16	1	ARK		19	32	19	92
		•	_						

Biggest lead

Lead Changes Times Tied Time with Lead



Lamar University at Arkansas 12/08/22 Bud Walton Arena, Fayettevile 2022-23 Women's Basketball

50.09

42 99 66.79 1009 18.89 33.3% 60% 15.4% 33.3%

14.3%

50.09

33.3% 71.4%

and onversity - 50 Necold. 4-4																			
			FG	3P	FT	Re	bou	ınds	Fo	uls	TP	46	то	СТ	Blo	cks	+/-	Shooti	ng By Per
NO.	Name	Min	M-A	M-A	M-A	OR	DR	TOT	PF	FD	IP	AS	10	31	BS	BA	+/-	1 <sup>st</sup> FG%	7-12
14	Emma Imevbore F	07:08	1-2	0-0	0-0	2	2	4	4	0	2	0	1	0	1	0	-4	3PT%	2-4
22	NJ Weems F	14:32	0-1	0-1	2-3	0	1	1	3	1	2	0	4	0	0	0	1	FT%	0-0
3	Sabria Dean G	37:53	3-11	3-6	2-2	3	4	7	3	3	11	1	5	3	0	2	-10	2 <sup>nd</sup> FG%	6-14
11	Portia Adams G	30:57	5-12	2-3	0-0	1	4	5	4	3	12	0	1	1	0	2	-12	3PT%	2-3
30	R'Mani Taylor G	35:49	4-12	1-2	0-0	0	1	1	1	2	9	5	3	2	0	3	-11	FT%	3-3
2	Alyiah Craft	15:21	1-3	0-1	0-0	0	1	1	2	0	2	0	2	0	0	0	-6	3rd FG%	3-16
41	Akasha Davis	24:01	3-10	0-0	2-3	3	2	5	2	2	8	0	2	1	1	0	-5	3PT%	1-3
13	Taliah Hill	08:51	1-2	0-0	2-2	1	1	2	4	1	4	0	0	0	0	1	-4	FT%	3-5
33	Anaya Bernard	25:28	0-2	0-0	0-0	1	6	7	3	1	0	0	0	2	0	1	-14	4th FG%	2-13
Tear	n					1	2	3			0		2					3PT%	1-3
Tota	ls		18-55	6-13	8-10	12	24	36	26	13	50	6	20	9	2	9	-13	FT%	2-2
												Т	echr	nical	Fou	ls::N	ONE	GM FG%	18-55
																		3PT%	6-13

FT% Dead Ball Rebounds: 1,

Shooting By Period

4-12 33.39

3-8 5-15 6-12 37.5% 33.3% 50.0%

3PT% FT% #FG% 3PT% FT% 2-5 2-4 21-48 7-23 14-31 40.0%

																					0-10
																			De	ad B	all Rebo
Arkar	ısas - 63		Re	cord: 11	-0																
				FG	3P	FT	Re	bou	nds	Fo	uls	TP	40	то	CT	Blo	cks	+/-	Sho	otin	g By Pe
NO.	Name		Min	M-A	M-A	M-A	OR	DR	тот	PF	FD	IP	AS	10	31	BS	BA	+/-	1 <sup>st</sup> FG <sup>9</sup>	6	5-12
4	Erynn Barnum	F	33:51	2-4	0-1	1-4	3	5	8	2	5	5	3	5	1	2	0	15	3РТ	%	1-7
0	Saylor Poffenbarger	G	37:37	7-13	2-5	1-3	2	10	12	3	4	17	3	5	2	3	2	19	FT9		2-5
2	Samara Spencer	G	33:45	5-10	1-3	6-16	0	0	0	4	11	17	4	5	0	0	0	7	2 <sup>nd</sup> FG	6	6-12
24	Jersey Wolfenbarger	G	32:20	2-9	0-3	0-0	3	3	6	1	0	4	0	1	2	3	0	11	3PT	%	1-3
34	Chrissy Carr	G	35:42	4-9	4-9	6-8	1	1	2	2	4	18	0	1	0	0	0	13	FT9	6	5-7
11	Rylee Langerman		18:13	0-2	0-2	0-0	1	5	6	0	2	0	0	1	1	1	0	8	3rd FG	6	4-12
30	Maryam Dauda		06:09	1-1	0-0	0-0	0	0	0	1	0	2	0	2	2	0	0	-2	3P1	%	3-8
55	Emrie Ellis		02:23	0-0	0-0	0-0	0	0	0	0	0	0	0	0	0	0	0	-6	FT9	6	5-15
Tear	n						2	1	3			0		0					4th FG	6	6-12
Tota	ls			21-48	7-23	14-31	12	25	37	13	26	63	10	20	8	9	2	13	3P1	%	2-5
							_						-				- 114	ONIE	ETO		0.4

LU ARK

	LU	ARK	Points from	LU	ARK	D				٥	
Biggest lead	4 (2 <sup>nd</sup> 6:27)	13 (4 <sup>th</sup> 0:13)	Turnovers	9	12	Perio					TOT
Best Scoring Run	5(2 <sup>nd</sup> 0:16)	9(3 <sup>rd</sup> 0:46)	Paint	20	26		-	_	_	Ė	
Lead Changes		7	Second Chance	10	8	LU	16	17	10	/	50
Times Tied		7	Fast Breaks	4	11	ARK	10	10	10	10	co
Time with Lead	10:24	24:04	Bench	14	2	Ann	2	0	9	9	63





Official Basketball Box Score - Final Arkansas St. at Arkansas 12/11/22 Bud Walton Arena, Fayetteville 2022-23 Women's Basketball

																		-		
Arkar	ısas St 63		Re	cord: 4-	5															
				FG	3P	FT	Re	bou	ınds	Fo	uls	TP	40	то	СТ	Blo	cks			Shootin
NO.	Name		Min	M-A	M-A	M-A	OR	DR	TOT	PF	FD	IP	AS	10	31	BS	ВА	+/-	1 <sup>st</sup>	FG%
42	Melodie Kapinga	С	25:46	1-4	0-0	0-1	2	6	8	2	3	2	1	3	0	0	0	-17		3PT%
10	Keya Patton	G	27:01	3-4	1-2	1-2	0	4	4	3	2	8	2	3	0	0	0	-7		FT%
11	Mailyn Wilkerson	G	31:57	3-9	3-7	0-0	0	1	1	2	0	9	3	1	1	0	0	-20	2 <sup>n</sup>	d FG%
15	Annaliese Griffin	G	20:08	2-5	1-1	2-2	2	1	3	4	2	7	0	2	1	0	2	-9		3PT%
23	Izzy Higginbottom	G	35:53	7-17	1-5	4-4	0	1	1	0	2	19	2	2	3	0	1	-14		FT%
2	Leilani Augmon		21:18	3-6	0-1	0-0	0	3	3	1	0	6	1	3	2	0	0	-7	3rc	FG%
24	Lauryn Pendleton		28:23	3-11	3-7	3-3	0	6	6	5	1	12	1	4	0	0	1	-3	ľ	3PT%
0	Jade Upshaw		02:00	0-1	0-1	0-0	0	0	0	0	0	0	0	0	0	0	0	1		FT%
30	Kiayra Ellis		07:34	0-0	0-0	0-0	1	3	4	4	1	0	0	0	0	1	0	6	4th	FG%
Tear	n		•	•	•	•	2	2	4			0		0						3PT%
Tota	ls			22-57	9-24	10-12	7	27	34	22	11	63	10	18	7	1	4	-14		FT%
Technical Fouls: Griffin 3 <sup>rd</sup> 8:32Coach 4 <sup>th</sup> 1:42 GM Fi													/ FG%							
																				3PT%

	FT%	2-2	100%
2 <sup>nd</sup>	FG%	5-16	31.3%
	3PT%	2-7	28.6%
	FT%	0-1	0%
3 <sup>rd</sup>	FG%	5-13	38.5%
	3PT%	2-5	40.0%
	FT%	4-5	80%
4 <sup>th</sup>	FG%	3-13	23.1%
	3PT%	2-6	33.3%
	FT%	4-4	100%
GM	FG%	22-57	38.6%
	3PT%	9-24	37.5%
l	FT%	10-12	83.3%
	Dead	Ball Rebo	unds: 0, 2

3-6 50.09

8-18 44.49

6-18 33.39

0-7 5-6 4-12 0.09 83.39 33.39

25.09 759

33.3% 60% 38.2% 21.4% 73.1%

FG% 3PT% FT%

3PT% FT%

FG% 3PT% FT% FG%

3PT% FT% I FG% 3PT% FT% 3-9 6-10 26-68 6-28 19-26

Arkan	ısas - 77	Re	cord: 12	2-0													
			FG	3P	FT	Re	bou	ınds	Fo	uls	TD	AS	Τ0	СТ	Blo	cks	+/-
NO.	Name	Min	M-A	M-A	M-A	OR	DR	TOT	PF	FD	IP	AS	10	31	BS	BA	+/-
4	Erynn Barnum	18:25	8-8	0-0	0-0	0	1	1	3	0	16	0	2	0	1	0	13
0	Saylor Poffenbarger 0	36:55	0-11	0-8	1-2	0	9	9	1	1	1	5	1	1	1	0	9
2	Samara Spencer (	40:00	5-12	2-5	7-10	0	4	4	0	8	19	4	4	2	1	0	14
24	Jersey Wolfenbarger (	35:49	4-8	2-3	5-6	2	4	6	2	5	15	0	1	0	1	0	15
34	Chrissy Carr (	28:20	3-14	2-10	2-2	0	6	6	2	1	10	0	0	1	0	0	13
11	Rylee Langerman	18:56	2-5	0-2	1-2	3	2	5	2	2	5	1	1	0	0	0	5
30	Maryam Dauda	21:35	4-10	0-0	3-4	6	2	8	1	3	11	1	2	1	0	1	1
Tear	n					2	1	3			0		0				
Tota	ls		26-68	6-28	19-26	13	29	42	11	20	77	11	11	5	4	1	14

Technical Fouls::NONE

	ASU	ARK	Points from	ASU	ARK	Perio	nd b	v Pe	riod	Sco	rina
	,	16 (3 <sup>rd</sup> 8:05)	Turnovers	13	21						TOT
Best Scoring Run	5(2 <sup>nd</sup> 7:25)	9(2 <sup>nd</sup> 0:54)	Paint	18	40			_			
Lead Changes		0	Second Chance	4	16	ASU	23	12	16	12	63
Times Tied		1	Fast Breaks	4	5	ARK	0.4	10	47	47	77
Time with Lead	00:00	37:51	Bench	18	16	AHK	24	19	17	17	//
	•							•	•	•	

G 37:44 6-16 G 36:38 10-17 G 15:21 0-3 G 30:00 3-7 25:26 2-3 14:51 0-1 10:25 1-2



NO. Name

4 Erynn Barnum 0 Saylor Poffenbarger 2 Samara Spencer 34 Chrissy Carr

43 Makayla Daniels 11 Rylee Langerman 24 Jersey Wolfenbarger 30 Maryam Dauda



Jfficial Basketball Box Score - Fin Arkansas at Creighton 2/17/22 D.J. Sokol Arena, Omaha, N 2022-23 Women's Basketball

												Of	licials	: Tiara	Cruse	e, Dee	Kantner, F	ualani Sp	urlock-W
Re	cord: 13	3-0																	
	FG	3P	FT	Re	bou	nds	Fo	uls	TP	40	то	ST	Blo	cks	+/-		Shootin	ng By P	eriod
1	M-A	M-A	M-A	OR	DR	TOT	PF	FD	IP	AS	10	31	BS	ВА	+/-	1 <sup>SI</sup>	FG%	5-13	38.5
5	5-9	0-0	5-7	1	1	2	2	4	15	4	0	2	2	0	8		3PT%	2-7	28.6
4	6-16	2-7	2-3	4	7	11	3	2	16	3	6	2	0	1	5		FT%	1-6	16.7
8	10-17	5-7	1-4	0	4	4	3	4	26	4	1	0	0	2	13	2 <sup>n</sup>	FG%	9-16	56.3
1	0-3	0-3	2-2	0	2	2	2	2	2	0	0	1	0	0	3		3PT%	4-6	66.7
0	3-7	2-3	6-8	1	1	2	4	6	14	3	3	0	0	0	1		FT%	2-4	50
6	2-3	2-3	0-0	1	4	5	1	0	6	0	0	0	0	0	2	3rc	FG%	7-18	38.9
1	0-1	0-1	0-0	1	2	3	1	0	0	0	0	0	0	0	8		3PT%	4-11	36.4
5	1-2	1-2	1-2	0	1	1	1	1	4	1	3	0	0	0	0		FT%	6-8	75
				1	5	6			0		0					4 <sup>th</sup>	FG%	6-11	54.5
	27-58	12-26	17-26	9	27	36	17	19	83	15	13	5	2	3	8		3PT%	2-2	100.0

Technical Fouls::N

+/-	Shooti	ng By P	eriod
+/-	1st FG%	5-13	38.5%
8	3PT%	2-7	28.6%
5	FT%	1-6	16.7%
13	2 <sup>nd</sup> FG%	9-16	56.3%
3	3PT%	4-6	66.7%
1	FT%	2-4	50%
2	3rd FG%	7-18	38.9%
8	3PT%	4-11	36.4%
0	FT%	6-8	75%
	4th FG%	6-11	54.5%
8	3PT%	2-2	100.0%
ONE	FT%	8-8	100%
	GM FG%	27-58	46.6%
	3PT%	12-26	46.2%
	FT%	17-26	65.4%

21-25 84.0%

																			Dead	Ball Rebo	unas:3,0
reig	hton - 75	Re	cord: 8-	2														_			
			FG	3P	FT	Re	bou	nds	Fo	uls	тр	40	то	ст	Blo	cks	+/-		Shootin	ng By Pe	riod
NO.	Name	Min	M-A	M-A	M-A	OR	DR	TOT	PF	FD	11	AS	10	31	BS	BA	+/-	1	st FG%	7-19	36.8%
31	Emma Ronsiek F	26:02	5-11	1-5	2-2	2	5	7	5	2	13	2	2	0	0	0	-2		3PT%	3-13	23.1%
13	Rachael Saunders G	15:51	2-2	0-0	0-0	1	2	3	4	0	4	2	1	2	2	0	-6		FT%	0-0	0%
15	Lauren Jensen G	30:15	4-16	1-8	4-5	1	3	4	3	3	13	1	3	1	0	0	-11	2	nd FG%	3-12	25.0%
21	Molly Mogensen G	31:27	1-9	1-8	1-2	0	4	4	2	2	4	1	3	1	0	0	-13		3PT%	3-7	42.9%
30	Morgan Maly G	28:43	5-13	2-8	12-12	5	4	9	1	6	24	3	3	0	0	0	-9		FT%	7-10	70%
14	Mallory Brake	13:44	0-0	0-0	0-2	2	0	2	0	1	0	1	0	1	1	0	6	3	rd FG%	8-20	40.0%
22	Carly Bachelor	27:55	3-8	0-1	0-0	5	6	11	3	2	6	1	0	0	0	2	-9	Г	3PT%	2-10	20.0%
11		08:11	0-1	0-0	0-0	0	0	0	1	0	0	2	1	0	0	0	7		FT%	2-2	100%
2	Kennedy Townsend	06:11	0-1	0-1	0-0	0	0	0	0	0	0	1	0	0	0	0	-6	4	th FG%	5-15	33.3%
12	Jayme Horan	11:41	3-5	3-4	2-2	1	3	4	1	1	11	0	0	0	0	0	3	ľ	3PT%	0-5	0.0%
Геаг	n					1	1	2			0		1						FT%	12-13	92.3%
Tota	ils		23-66	8-35	21-25	18	28	46	20	17	75	14	14	5	3	2	-8	G	M FG%	23-66	34.8%
										Тα	chni	cal E	ouls	·Sai	ında	re SI	0.11	ľ	3PT%	8-35	22.9%
											C111111	caii	ouis	·oat	JI IGG	13 0	3.11	L	ET%	21.26	94.09/

					1	Tech	nic	al Fo	uls:	Sau	nders	3 <sup>r</sup>
ARK	CRE	Points from	ΔRK	CRE	Te		-1 L	D.		C	ring	ı
11 (3 <sup>rd</sup> 2:35)	6 (2 <sup>nd</sup> 7:00)	Turnovers	11	12	-						TOT	ı
11(3 <sup>rd</sup> 9:41)	7(3 <sup>rd</sup> 7:10)	Paint	26	24	Η.	_		_	_			ı
4		Second Chance	11	14	Α	IRK	13	24	24	22	83	ı
1		Fast Breaks	10	9		·DE	17	16	20	00	75	ı
26:10	12:53	Bench	10	17	١	,nE	17	16	20	22	/5	ı





Oregon at Arkansas 12/20/22 Pechanga Arena, San Die 2022-23 Women's Basketball

40.09

33.3%

Officials: Kim Hobbs, Saif Esho, Scott Osbori

Orego	on - 85		Re	cord: 10	-1																	
				FG	3P	FT	Re	bou	ınds	Fo	uls	T	AS	Τ0	CT	Blo	cks	+/-		Shootin	ng By P	e
NO.	Name		Min	M-A	M-A	M-A	OR	DR	TOT	PF	FD	IP	AS	10	31	BS	BA	+/-	1 <sup>st</sup>	FG%	10-20	
40	Grace VanSlooten	F	31:00	10-19	0-0	6-10	3	3	6	3	6	26	1	3	0	2	3	5		3PT%	2-5	
15	Phillipina Kyei	С	25:30	3-6	0-0	0-2	5	9	14	1	2	6	1	1	0	1	1	0		FT%	0-0	
2	Chance Gray	G	28:31	3-11	2-5	0-0	0	1	1	1	0	8	1	1	0	0	0	14	2 <sup>nd</sup>	FG%	4-12	
4	Endyia Rogers	G	33:47	6-13	1-3	7-10	0	3	3	2	9	20	6	1	2	1	0	12		3PT%	0-3	
12	Te-Hina Paopao	G	32:06	4-10	3-6	1-2	0	5	5	2	1	12	4	2	1	2	0	3		FT%	8-14	
0	Taya Hanson		18:01	3-5	1-3	1-2	1	4	5	1	1	8	2	1	0	0	0	-6	3rd	FG%	7-20	
3	Ahlise Hurst		23:04	2-6	1-3	0-0	0	4	4	2	1	5	2	0	0	0	0	10	ľ	3PT%	1-3	
11	Taylor Hosendove		08:01	0-0	0-0	0-0	2	3	5	2	0	0	0	1	0	0	0	-3		FT%	2-2	
Tear	n						3	4	7			0		0					4th	FG%	10-18	
Tota	ls			31-70	8-20	15-26	14	36	50	14	20	85	17	10	3	6	4	7	1	3PT%	5-9	
													Te	chn	ical	Foul	s::N	ONE		FT%	5-10	

8-14 57.19 6 7-20 '% 1-3 6 2-2 35.0% 33.3% 100% 55.6% 55.6% 50% 44.3% 40.0% 57.7% 10-18 % 5-9 6 5-10 GM FG% 3PT% FT% 31-70 8-20 15-26

Arkar	sas - 78	Re	cord: 1	3-1															Dougl	Juli Hobe	unus. o, o
			FG	3P	FT	Re	bou	nds	Fo	uls	TD	AS	то.	СТ	Blo	cks	+/-	5	Shootir	ng By Pe	riod
NO.	Name	Min	M-A	M-A	M-A	OR	DR	тот	PF	FD	IP	AS	10	31	BS	BA	+/-	1 <sup>st</sup> F	G%	10-21	47.6%
4	Erynn Barnum	27:14	8-17	3-4	3-4	5	4	9	4	2	22	0	0	0	1	1	-8	3	BPT%	4-5	80.0%
0	Saylor Poffenbarger (	34:09	2-9	1-6	0-0	1	10	11	3	0	5	3	2	1	1	0	0	F	-T%	1-2	50%
2	Samara Spencer 0	38:40	6-18	2-6	6-8	0	7	7	5	7	20	10	2	1	0	3	-6	2 <sup>nd</sup> F	G%	5-16	31.3%
34	Chrissy Carr (	28:27	1-5	1-5	0-0	0	1	1	0	0	3	3	1	1	0	0	1	3	BPT%	1-9	11.1%
43	Makayla Daniels (	33:47	6-17	3-8	0-0	1	2	3	3	3	15	1	1	1	0	1	-13	F	-T%	1-2	50%
11	Rylee Langerman	24:58	2-4	2-2	1-2	4	3	7	2	2	7	0	3	0	0	1	-10	3rd F	G%	9-23	39.1%
30	Maryam Dauda	11:49	3-7	0-0	0-0	1	0	1	3	0	6	1	0	0	2	0	0	1-	BPT%	4-9	44.4%
55	Emrie Ellis	00:56	0-0	0-0	0-0	0	1	1	0	0	0	0	0	0	0	0	1		-T%	0-0	0%
Tear	n					3	2	5			0		0					⊿th F	G%	4-17	23.5%
Tota	ls		28-77	12-31	10-14	15	30	45	20	14	78	18	9	4	4	6	-7	3	BPT%	3-8	37.5%
									•			Te	chn	ical	Fou	ls::N	ONE	F	-T%	8-10	80%
																		GM F	G%	28-77	36.4%

**3PT%** 12-31 38.7% **FT%** 10-14 71.4%

	ORG	ARK								
			Points from	ORG	ARK	Perio	nd h	v Pe	riod	
Biggest lead	7 (4 <sup>th</sup> 0:28)	7 (2 <sup>nd</sup> 5:05)	Turnovers	8	15			2nd		
Best Scoring Run	9(2 <sup>nd</sup> 0:56)	6(1st 4:25)	Paint	40	26	+		_	-	l
Lead Changes		7	Second Chance	18	12	ORG	22	16	17	
Times Tied		9	Fast Breaks	15	11	ARK	O.E.	10	22	Ì
Time with Lead	13:38	20:50	Bench	13	13	AHK	25	12	22	
										•

ord: 13-0 (1-0)

6-16 F 30:02

G 19:45 G 28:29 G 38:17 23:14 2-9 3-9 6-17 2-4 1-2 0-1 1-1 1-7 0-3 4-7 0-1 0-0 0-0 0-0 0-0

11:08 08:32

02:38

Min

F 23:38 G 20:03

G 34:09

0-0 2-4 7-8

4-9 3-4 2-2 0-0 0-0 0-0 0-0

1-2 1-2 0-4

LSU

NC44

NO. Name LaDazhia Williams
 Angel Reese

2 Jasmine Carson 4 Flau'jae Johnson 45 Alexis Morris 55 Kateri Poole 5 Sa'Myah Smith 13 Last-Tear Poa

23 Amani Bartlett 11 Emily Ward

Arkansas - 45

NO. Name

4 Erynn Barnum 0 Saylor Poffenbarger

Samara Spencer

24 Jersey Wolfenbarger30 Maryam Dauda

34 Chrissy Carr 43 Makayla Daniels 11 Rylee Langerman

22 Avery Hughes 55 Emrie Ellis

Totals



Biggest lead

Lead Changes Times Tied

Time with Lead



USF ARK

5 (3<sup>rd</sup> 2:12) 10 (3<sup>rd</sup> 9:30)

lest Scoring Run 12(3<sup>rd</sup> 2:12) 11(2<sup>nd</sup> 3:38)

Biggest lead

Lead Changes

11 (3<sup>rd</sup> 2:35) 6 (2<sup>nd</sup> 7:00)

Best Scoring Run 11(3<sup>rd</sup> 9:41) 7(3<sup>rd</sup> 7:10)

South Fla. at Arkansas

																٥	ciuis. i	Joug Kingili, Ki		CON CODO
South	Fla 66	Re	cord: 11	-4																
			FG	3P	FT	Re	bou	ınds	Fo	uls	TP	۸.	то	ет	Blo	cks	+/-	Shoot	ing By P	eriod
NO.	Name	Min	M-A	M-A	M-A	OR	DR	TOT	PF	FD	11-	AS	10	31	BS	BA	+/-	1st FG%	6-14	42.9%
32	Dulcy Fankam Mendjiadeu F	29:56	8-11	0-0	0-0	2	10	12	4	2	16	0	2	0	0	1	13	3PT% FT%	1-1 0-0	100.0%
55	Carla Brito F	15:32	2-5	1-1	3-4	0	3	3	0	3	8	1	1	0	1	0	6	and FG%	2-13	15.4%
3	Sammie Puisis G	44:02	2-11	1-7	0-0	2	3	5	0	2	5	2	3	0	0	0	1	3PT%	1-6	16.7%
5	Elena Tsineke G	40:28	9-17	3-6	2-2	2	0	2	4	3	23	3	7	3	1	2	3	FT%	0-0	0%
22	Aerial Wilson G	22:13	1-1	1-1	0-2	0	3	3	5	1	3	5	2	0	1	0	9	ard FG%	10-14	71.4%
12	Marina Asensio	09:08	0-0	0-0	0-0	0	3	3	0	0	0	2	0	0	0	0	0	314 FG%	4-7	
20	Daniela Gonzalez	29:28	1-6	1-2	0-0	1	0	1	4	1	3	1	0	0	0	2	-5	3P1% FT%	3-6	57.1% 50%
2	Priscilla Williams	03:21	0-1	0-0	0-0	0	0	0	0	0	0	0	1	0	0	0	-2			
14	Emma Johansson	13:45	1-2	0-1	0-0	0	3	3	3	1	2	1	1	1	1	0	-10	4 <sup>th</sup> FG%	6-13	46.2%
1	Maria Alvarez	15:16	1-4	1-3	3-3	1	1	2	1	1	6	0	2	0	0	0	-7	3PT%		40.0%
0	Caitlin McGee	01:19	0-0	0-0	0-0	0	1	1	0	0	0	0	0	0	1	0	-2	FT%	3-3	100%
10	Janette Aarnio	00:32	0-0	0-0	0-0	0	0	0	0	0	0	0	0	0	0	0	-1	:OTFG%	1-4	25.0%
Tear	n					2	3	5			0		0				_	3PT%	0-2	0.0%
Tota	ls		25-58	8-21	8-11	10	30	40	21	14	66	15	19	4	5	5	1	FT%	2-2	100%
	-									-	-	_	_	iool	_	lo::N	ONE	GM FG%	25-58	43.1%
												٠,	ecm	iicai	rou	IS:.IV	OINE	3PT%	8-21	38.1%
																		FT%	8-11	72.7%

Arkan	sas - 65		Re	cord: 13	3-2													
				FG	3P	FT	Re	bou	nds	Fo	uls	TP	۸.	то	ст	Blo	cks	+/-
NO.	Name		Min	M-A	M-A	M-A	OR	DR	TOT	PF	FD	IF	АЗ	10	31	BS	BA	+/-
4	Erynn Barnum	F	39:26	9-17	0-1	3-6	1	2	3	2	6	21	2	2	1	0	1	4
0	Saylor Poffenbarger	G	39:28	1-5	1-4	0-0	0	7	7	1	2	3	3	0	1	1	0	-5
2	Samara Spencer	G	42:03	1-9	0-5	7-9	0	6	6	1	8	9	3	4	1	2	2	-4
34	Chrissy Carr	G	36:31	3-9	2-5	2-2	1	2	3	1	1	10	0	0	1	0	0	-10
43	Makayla Daniels	G	41:28	6-17	4-11	4-5	2	2	4	2	4	20	3	1	2	0	2	5
30	Maryam Dauda		05:33	1-1	0-0	0-0	0	0	0	4	0	2	1	3	0	2	0	-5
11	Rylee Langerman		18:00	0-2	0-2	0-0	2	1	3	3	0	0	1	0	4	0	0	6
55	Emrie Ellis		02:31	0-0	0-0	0-0	0	0	0	0	0	0	0	0	0	0	0	4
Tean	n						1	4	5			0		1				
Tota	ls			21-60	7-28	16-22	7	24	31	14	21	65	13	11	10	5	5	-1

Points from USF ARK

| Points from USF ARK | Turnovers | 10 | 11 | Paint | 28 | 26 | Second Chance | 12 | 4 | Fast Breaks | 6 | 10 | Bench | 11 | 2 |

Technical Fouls::NO

1st 2nd 3rd 4th OT1 TOT USF 13 5 27 17 4 66

ARK 14 13 19 16 3 65

2 <sup>nd</sup> FG%	2-13	15.4%
3PT%	1-6	16.7%
FT%	0-0	0%
3rd FG%	10-14	71.4%
3PT%	4-7	57.1%
FT%	3-6	50%
4 <sup>th</sup> FG%	6-13	46.2%
3PT%	2-5	40.0%
FT%	3-3	100%
:OT FG%	1-4	25.0%
3PT%	0-2	0.0%
FT%	2-2	100%
GM FG%	25-58	43.1%
3PT%	8-21	38.1%
FT%	8-11	72.7%
Dead	Ball Rebo	unds: 2, 0
	ng By Pe	
1 <sup>st</sup> FG%	5-15	33.3%
l	2-9	00.00/
3P1%	2-9	22.2%

1º** FG1%	5-15	33.3%
3PT%	2-9	22.2%
FT%	2-2	100%
2 <sup>nd</sup> FG%	5-15	33.3%
3PT%	1-8	12.5%
FT%	2-4	50%
3 <sup>rd</sup> FG%	6-15	40.0%
3PT%	2-6	33.3%
FT%	5-6	83.3%
4th FG%	5-11	45.5%
3PT%	2-4	50.0%
FT%	4-6	66.7%
:OTFG%	0-4	0.0%
3PT%	0-1	0.0%
FT%	3-4	75%
GM FG%	21-60	35.0%
3PT%	7-28	25.0%
FT%	16-22	72.7%
Dead	Ball Rebo	unds: 8, 0

3PT%	7-28	2

4	2 <sup>nd</sup> FG%	5-15	33.3%
10	3PT%	1-8	12.5%
5	FT%	2-4	50%
5	3 <sup>rd</sup> FG%	6-15	40.0%
6	3PT%	2-6	33.3%
4	FT%	5-6	83.3%
	4th FG%	5-11	45.5%
1	3PT%	2-4	50.0%
NE	FT%	4-6	66.7%
	:OT FG%	0-4	0.0%
	3PT%	0-1	0.0%
	FT%	3-4	75%
	GM FG%	21-60	35.0%
	3PT%	7-28	25.0%
	FT%	16-22	72.7%
		0 11 0 1	

	Biggest lead	25 (4 <sup>th</sup> 5:40)	1 (1st 8:
	Best Scoring Run	9(4 <sup>th</sup> 8:16)	5(2 <sup>nd</sup> 5
	Lead Changes	4	
	Times Tied	1	
	Time with Lead	34:31	03:5

FG 3P
M-A M-A
3-9 0-2
0-5 0-1
7-15 3-7
3-10 0-6
3-11 2-7
0-1 0-0
0-4 0-1
1-6 1-2
0-0 0-0
0-0 0-0 OR DR TOT PF FD

0 4 4 3 1

0 3 3 4 1

0 1 1 2 3 3

1 1 2 2 1

3 3 6 1 2

1 1 2 2 0

0 0 0 0 0 0

0 0 0 0 -10 -5 -18 -15 -17 -18 -23 -14 1 0 4 1 2 2 2 3 1 2 2 1 1 1 0 0 0 0 1 1 3 0 0 0 0 G 29:00 G 30:21 17:16 24:09 0-0 2-2 0-0 1-2 0-0 16:22 02:31 02:31 17-61 6-26 5-12 6 24 30 20 15 45 7 14 10 2 3 -24 Technical Fouls: Spencer 2nd 0:3

LSU at Arkansas

12/29/22 Bud Walton Arena, Fayetteville 2022-23 Women's Basketball

22-65 5-18 20-29 23 39 62 16 19 69 12 21 6 3 2 24

Technical Fouls: Williams 2nd 0:39

TP AS TO ST Blocks

LSU ARK Points f	from LSU	ARK	Perio	d b	v Do	riod	Car	rina
gest lead 25 (4 <sup>th</sup> 5:40) 1 (1 <sup>st</sup> 8:09) Turnove		10						TOT
st Scoring Run 9(4 <sup>th</sup> 8:16) 5(2 <sup>nd</sup> 5:19) Paint	30	22		-		_	Ė	
d Changes 4 Second	Chance 22	7	LSU	14	24	17	14	69
nes Tied 1 Fast Bre	eaks 15	9	ARK	9	16	13	7	45
ne with Lead 34:31 03:55 Bench	10	4	Ann	9	10	13	′	45

1 <sup>st</sup>	FG%	5-21	23.8%
	3PT% FT%	0-3 4-8	0.0% 50%
2 <sup>nd</sup>	FG%	9-20	45.0%
	3PT% FT%	4-7 2-2	57.1% 100%
3 <sup>rd</sup>	FG%	5-16	31.3%
	3РТ%	0-4	0.0%
	FT%	7-10	70%
4 <sup>th</sup>	FG%	3-8	37.5%
	3PT%	1-4	25.0%
	FT%	7-9	77.8%
GM	FG%	22-65	33.8%
	3PT%	5-18	27.8%
	FT%	20-29	69.0%

	Shooti	ng By Pe	eriod
1 <sup>st</sup>	FG%	4-18	22.2%
	3PT%	1-9	11.1%
	FT%	0-0	0%
2 <sup>nd</sup>	FG%	5-17	29.4%
	3PT%	2-6	33.3%
	FT%	4-10	40%
3 <sup>rd</sup>	FG%	5-14	35.7%
	3PT%	3-9	33.3%
	FT%	0-0	0%
4 <sup>th</sup>	FG%	3-12	25.0%
	3PT%	0-2	0.0%
	FT%	1-2	50%
GM	FG%	17-61	27.9%
	3PT%	6-26	23.1%
	FT%	5-12	41.7%







# Official Basketball Box Score - Final **Arkansas at Kentucky** 01/01/23 Memorial Coliseum, Lexington 2022-23 Women's Basketball

		ᆫ	®																			
Arkar	sas - 71		Red	ord: 14	-3 (1-1)														_			
				FG	3P	FT	Re	bou	nds	Fo	uls	TP	AS	то	ет	Blo	cks	+/-		Shooti	ng By Pe	riod
NO.	Name		Min	M-A	M-A	M-A	OR	DR	TOT	PF	FD	11-	AS	10	31	BS	BA	+/-	15	t FG%	7-16	43.8%
4	Erynn Barnum	F	29:17	7-11	0-0	3-4	4	4	8	2	4	17	7	3	0	3	1	20		3PT%	1-7	14.3%
0	Saylor Poffenbarger	G	33:57	8-17	0-3	1-1	2	5	7	2	4	17	3	6	0	2	0	15		FT%	1-1	100%
2	Samara Spencer	G	33:22	1-8	1-4	3-4	0	2	2	2	3	6	5	1	2	0	1	22	2r	d FG%	8-21	38.1%
34	Chrissy Carr	G	24:55	3-10	2-8	0-0	0	4	4	2	3	8	1	3	1	0	0	18		3PT%	2-9	22.2%
43	Makayla Daniels	G	26:22	3-8	3-7	2-2	1	1	2	4	2	11	4	2	0	0	1	15		FT%	0-0	0%
11	Rylee Langerman		22:54	2-4	2-3	0-0	2	5	7	0	0	6	1	1	1	0	0	23	3r	d FG%	7-17	41.2%
24	Jersey Wolfenbarger		14:55	2-5	0-0	0-0	0	3	3	2	2	4	0	2	0	0	1	-2	Г	3PT%	4-6	66.7%
30	Maryam Dauda		10:43	1-1	0-0	0-0	1	2	3	1	0	2	1	0	0	2	0	1		FT%	1-2	50%
55	Emrie Ellis		02:55	0-0	0-0	0-0	0	1	1	0	0	0	0	0	0	0	0	-5	αt	h FG%	5-10	50.0%
22	Avery Hughes		00:40	0-0	0-0	0-0	0	0	0	0	0	0	0	1	0	0	0	-2	1	3PT%	1-3	33.3%
Tear	n						2	2	4			0		0						FT%	7-8	87.5%
Tota	ls			27-64	8-25	9-11	12	29	41	15	18	71	22	19	4	7	4	21	G	M FG%	27-64	42.2%
													Te	echn	ical	Fou	s::N	ONE		3PT%	8-25	32.0%
																				FT%	9-11	81.8%
																			_	Dead	Ball Rebo	unds: 4, 0

Kentu	cky - 50		Re	cord: 8-	6 (0-2)													
				FG	3P	FT	Re	Rebounds Fou		uls	TP	40	то	СТ	Blo	cks	+/-	
NO.	Name		Min	M-A	M-A	M-A	OR	DR	TOT	PF	FD	IP	AS	10	31	BS	BA	+/-
21	Nyah Leveretter	F	18:52	1-4	0-0	3-6	6	3	9	2	3	5	0	3	1	1	0	-7
5	Blair Green	G	33:00	5-19	2-6	2-2	1	1	2	3	1	14	1	3	2	0	1	-13
11	Jada Walker	G	33:17	6-14	0-1	1-2	1	0	1	2	2	13	2	4	2	0	2	-10
22	Maddie Scherr	G	37:51	1-11	0-5	6-7	4	6	10	2	4	8	3	5	5	0	1	-15
34	Emma King	G	17:41	1-3	0-1	0-0	0	1	1	1	0	2	0	0	1	2	0	-12
13	Ajae Petty		14:21	2-7	0-0	0-0	3	5	8	0	2	4	0	3	2	1	3	-22
25	Adebola Adeyeye		13:47	0-1	0-0	0-0	2	1	3	4	0	0	0	2	0	0	0	0
4	Eniya Russell		13:10	0-1	0-0	0-0	0	3	3	1	1	0	1	3	0	0	0	-19
3	Kennedy Cambridge		05:01	0-0	0-0	0-0	0	0	0	1	0	0	0	0	1	0	0	-4
20	Amiya Jenkins		13:00	1-5	0-1	2-2	1	1	2	2	2	4	1	0	0	0	0	-3
Tear	n			•		•	1	1	2			0		0				
Tota	ls			17-65	2-14	14-19	19	22	41	18	15	50	8	23	14	4	7	-21
													Te	echn	ical	Fou	ls::N	ONE

Shooti	ng By Pe	riod
1st FG%	3-12	25.0%
3PT%	0-2	0.0%
FT%	2-3	66.7%
2 <sup>nd</sup> FG%	5-17	29.4%
3PT%	1-3	33.3%
FT%	0-0	0%
3rd FG%	4-14	28.6%
3PT%	0-4	0.0%
FT%	1-2	50%
4th FG%	5-22	22.7%
3PT%	1-5	20.0%
FT%	11-14	78.6%
GM FG%	17-65	26.2%
3PT%	2-14	14.3%
FT%	14.19	73 7%

	AR	UK	ſ			
Biggest lead	27 (3 <sup>rd</sup> 2:45)	2 (1st 5:33)				
Best Scoring Run	16(2 <sup>nd</sup> 7:03) 9(3 <sup>rd</sup> 9:16)					
Lead Changes	2					
Times Tied	4					
Time with Lead	36:09	00:35				

	Points from	AR	UK	I	Per	iod	by P	erioc	Sc	oring
33)	Turnovers	33	10			1st	2nd	3rd	4th	TOT
6)	Paint	34	28			4	18	40	10	7
	Second Chance	9	9	I	AH	16	18	19	18	71
	Fast Breaks	4	10		uĸ	8	11	9	22	50
	Bench	12	8		UN	٥		9	~~	30

#### TV/RADIO CHART





# Saylor Poffenbarger

R-Fr. | G | TR | 6-2 Middletown, Md. | UConn Major: Recreation & Sport Management

	GP-GS	PPG	RPG	APG	MPG
Season	17-17	8.6	8.0	2.8	31.7
Career	29-17	5.2	4.8	1.7	19.7

Coming off 17 points, seven rebounds and two blocks at Kentucky
 Has registered 10+ rebounds on five different occasions
 Three-time SEC Freshman of the Week, which is tied for the most
 A versatile player who can be put in positions one through five
 Transferred to Arkansas in the winter of 2022 from UConn
 No. 2 in defensive rebounds/gm (7.1) and 7 in rebounds in SEC
 Won gold at the 2019 FIBA Americas U16 Championship



# Samara Spencer

So. | G | 1L | 5-7 Fort Lauderdale, Fla. | St. Thomas Aquinas Major: Recreation & Sport Management

		GP-GS	PPG	RPG	APG	MPG
	Season	17-17	15.7	4.1	4.5	33.0
ı	Career	48-44	13.5	3.8	3.6	31.1

Recorded six points, five assists and two steals at Kentucky Logged career-high 32 points w/ 6 3-pointers on her b-day vs. ORU No. 1 in FG attempts (217), 6 in assists/gm and 9 in scoring in the SEC, and fifth in FT attempts in the NCAA Named SEC Freshman of the Year, first for Arkansas since 2009 Won SEC Freshman of the Week four times last season Led St. Thomas to state title as a senior



# Erynn Barnum

R-Sr. | F | 3L | 6-2 Little Rock, Ark. | Little Rock Central Major: Recreation & Sport Management

	GP-GS	PPG	RPG	APG	MPG
Season	17-17	15.4	6.5	1.8	25.7
Career	94-27	8.3	4.8	07	16.9

Tallied 17 points, eight rebounds, career-high seven assists and two blocks at Kentucky
Has had two perfect shooting days, including 8-of-8 vs. A-State
Had career-high 27 points w/ 8 boards vs. Tulsa
Katrina McClain Preseason Watch List choice
Leading SEC in FG percentage (622), as well as 10 in scoring and 14 in rebounding, as well as No. 12 nationally in FG percentage



# Rylee Langerman

Jr. | G | 2L | 5-9 Norman, Okla. | Christian Heritage Major: Biology

	GP-GS	PPG	RPG	APG	MPG
Season	17-0	3.8	4.0	0.6	19.5
Career	62-7	2.9	3.2	0.8	16.7

Coming off six points and seven rebounds at Kentuck

Logged 10 points, five rebounds and four steals vs. Tulsa Finding her shot with 11 3-pointers this season

Has been involved in several tie ups that have been big in games Appeared in all 32 games last season Dominated vs. Mizzou for career-high 17 points (5-for-6 from 3-point) Averaged 3.2 points and 3.7 rebounds per game last season



#### Sasha Goforth

R-So. | G | 1L | 6-1 Fayetteville, Ark. | Oregon State Major: Human Development and Family Sciences

	GP-GS	PPG	RPG	APG	MPG
Season	N/A	N/A	N/A	N/A	N/A
Career	52-52	11.5	4.3	1.5	29.5

Won't see the floor this season, as she will be redshirting Only Hog to start all 32 games last season

Only flog to staff call 32 games last season
One of four players who averaged double digits in scoring, logging
11.5 points and 4.8 boards per game
Led the team with 66 blocks, third most in program history

Highly recruited player out of Fayetteville HS, No. 7 nationally



# Ashlyn Sage

R-Fr. | G | 1L | 6-2 Weatherford, Okla. | Weatherford Major: Psychology

	GP-GS	PPG	RPG	APG	MPG
Season	N/A	N/A	N/A	N/A	N/A
Career	15-0	1.2	0.8	0.1	5.2

Won't play in 2022-23

Started out collegiate career with a bang, going 2-of-2 from beyond the arc for six points vs. Tarleton State

Played 15 games off the bench, seven of those SEC games

No. 84 overall recruit in Premier Basketball's 2021 rankings



# Karley Johnson

Fr. | G | FR | 5-9 Mustang, Okla. | Mustang Major: Undecided

	GP-GS	PPG	RPG	APG	MPG
Season	6-0	0.2	0.3	0.2	3.4
Career	6-0	0.2	0.3	0.2	3.4

Only signee in fall class

Scored first collegiate point off FT at Little Rock Made collegiate debut vs. UCA and has appeared in six games

Tabbed a 2022 McDonald's All-American nominee

As a senior at Mustang HS, averaged 12.3 points, 4.3 rebounds and 3.1 assists per game



# Loren Lindsey

Fr. | G | FR | 5-11 Fayetteville, Ark. | Fayetteville Major: Finance

	GP-GS	PPG	RPG	APG	MPG
Season	5-0	0.0	0.0	0.0	2.2
Career	5-0	0.0	0.0	0.0	2.2

Local standout player out of Fayetteville HS

Made collegiate debut versus UCA and has played in five games Tabbed to the All-Conference 6A West All-Defensive Team

Named Northwest Arkansas Democrat Gazette Player of the Week Led team to state semifinals in 2020 with 55-53 win, and the

championship game was not played due to Covid-19



# Avery Hughes

Sr. | G | 3L | 5-7 Bentonville, Ark. | Bentonville Major: Nursing

	GP-GS	PPG	RPG	APG	MPG
Season	7-0	1.0	0.0	0.1	2.8
Career	42-0	1.0	0.1	0.2	3.6

Scored in her third game this year with a free throw vs. ORU Logged season-high four points in three minutes against Troy Former walk-on, earned a scholarship prior to 2021-22 season

Expect more minutes played by Hughes this season Has appeared in seven games this season Bentonville HS's second leading scorer

# Jersey Wolfenbarger

So. | F | 1L | 6-5 Fort Smith, Ark. | Northside Major: Psychology

	GP-GS	PPG	RPG	APG	MPG
Season	15-3	4.8	4.5	0.2	19.6
Career	45-26	6.6	4.4	0.8	21.3

Coming off four points and three boards at Kentucky Logged season-high 15 points with six rebounds vs. Arkansas State Pulled down a career-high 12 boards against Oral Roberts Named to SEC All-Freshman Team Recorded two double-doubles as a freshman, started in all SEC games No. 7 overall recruit and No. 1 wing player in the ESPN HoopGurlz 2021 recruiting rankings at the time of her signing



# Maryam Dauda

R-Fr. | F | FR | 6-4 Bentonville, Ark. | Bentonville Major: International Business

	GP-GS	PPG	RPG	APG	MPG
Season	17-0	4.7	3.6	0.6	14.3
Career	17-0	4.7	3.6	0.6	14.3

Sat out during 2021-22 season recovering from ACL injury

Sat out during 2021-22 season recovering from ACL Injury
Has scored in all but two games this year
Logged career-high 11 points with eight rebounds against
Arkansas State for her third double-digit scoring game of season
13th-ranked player and top post player in the ESPN HoopGurlz
2021 recruiting class at her time of signing
Consensus five-star recruit and McDonald's All-American



# Chrissy Carr

R-Sr. | G | TR | 6-1 Eden Prairie, Minn. | Syracuse Major: Operations Management

Makayla Daniels

	GP-GS	PPG	RPG	APG	MPG
Season	17-17	11.0	4.0	0.5	27.2
Career	132-130	11.3	3.7	1.2	29.4

PPG

13.4

11.8

4.2 3.1 30.0

3.4

2.5 27.3 Coming off eight points and four boards at Kentucky Leads team with 35 3-pointers Named to Paradise Jam All-Tournament Team

Racked five 3's vs. Clemson & led w/ 18 vs. K-State (former team)
 Logged season-high 22 points at Little Rock
 11th in 3's/gm (2.1) in SEC & No. 6 in 3-point attempts in NCAA
 Across five seasons, has started in all but two games in her career

Recorded 11 points and four assists at Kentucky
No. 7 in 3-pointers (2.1), 9 in FT percentage (.762) & 13 in assists in SEC
All-SEC Preseason Second Team choice
Tabbed Paradise Jam Reef Tournament MVP after tallying 17.3
points, 5.7 rebounds, 2.7 assists and 2.0 steals per game
Leading returning scorer (14.0) and rebounder (5.3) from 2021-22 team
No. 23 all-time career scorer at Arkansas (1,202)
Only player on roster to start in all collegiate game appearances.

Only player on roster to start in all collegiate game appearances

**Emrie Ellis** 

Sr. | G | 3L | 5-8 Frederick, Md. | Frederick Major: Recreation & Sport Management

So. | F | 1L | 6-3 Vanoss, Okla. | Vanoss Major: Exercise Science

	GP-GS	PPG	RPG	APG	MPG
Season	13-0	0.6	0.9	0.0	6.3
Career	40-0	2.2	1.7	0.4	9.4

Logged season-high five points at Little Rock

Appeared in 8+ minutes and had a field goal vs. ORU Played in 27 games during her freshman season Her five blocks vs. UAPB in 2021 was most by a freshman Hog

Had 11 points and five boards in 27 minutes vs. Auburn last year No. 48 overall recruit in ASGR's 2021 recruiting rankings





# Mike Neighbors

Sixth season, 10th overall Alma Mater: Arkansas '93

14-14

102-102

Season

Career

Career: 208-108 (10th)
AR: 110-67 (6)
• Started season 13-0
• Passed 100 wins at Arkansas and 200 in his career
• Proud Arkansas native



MPG













Saylor Poffenbarger R-Fr. | 6-2 | G Middletown, Md.



Samara Spencer So. | 5-7 | G Fort Lauderdale, Fla.



**Erynn Barnum** R-Sr. | 6-2 | F Little Rock, Ark.



Rylee Langerman Jr. | 5-9 | G Norman, Okla.



Sasha Goforth Jr. | 6-1 | G Fayetteville, Ark.



Ashlyn Sage So. | 6-2 | G Weatherford, Okla.



Karley Johnson Fr. | 5-9 | G Mustang, Okla.



Fr. | 5-11 | G Fayetteville, Ark.



Avery Hughes
Sr. | 5-7 | G
Bentonville, Ark.



Jersey Wolfenbarger So. | 6-5 | G/F Fort Smith, Ark.



Maryam Dauda R-Fr. | 6-4 | F Bentonville, Ark.



Chrissy Carr R-Sr. | 6-1 | G Eden Prairie, Minn.



**Makayla Daniels** Sr. | 5-9 | G Frederick, Md.



Emrie Ellis So. | 6-3 | F Vanoss, Okla.



**Mike Neighbors** Head Coach Sixth Season



**Todd Schaefer** Associate Head Coach Sixth Season



Pauline Love
Assistant Coach
Sixth Season



**Lacey Goldwire**Assistant Coach
Fourth Season



**Amber Shirey**Director of Operations



**Jayci Stone**Director of SA Development



**Jeff Brazil**Special Assistant to the HC



Simone Rush Head Athletic Trainer