

11 NCAA TOURNAMENT APPEARANCES » 6 NCAA SWEET 16s » 1 NCAA FINAL FOUR » 6 ALL-AMERICANS

A Game 21 ALABAMA III #RV/24ARKANSAS

JANUARY 26, 2023 / 6 P.M. CT / FAYETTEVILLE, ARK. BUD WALTON ARENA

TV: SEC NETWORK

Courtney Lyle (play-by-play) and Christy Thomaskutty (analyst)

RADIO: CTSN

Play-By-Play: Roger Hoover

CRIMSON TIDE

RAZORBACKS

2022-23 Record	15-5
2021-22 SEC Record	
2021-22 SEC Record Head Coach Record at UA (Season) Career Record (Season)	Kristy Curry
Record at UA (Season)	168-137 (10th)
Career Record (Season)	477-286 (24th)

2022-23 Record 17-5
2022-23 SEC Record
Head Coach
Record at School (Season) 113-69 (6th)
Career Record (Season)211-110 (10th)

INSIDE THE SERIES

Overall: 42nd (Arkansas leads 26-15)

In Tuscaloosa: 7-12 | Fayetteville: 6-13 | Neutral: 2-1

Series Notes: Alabama will look to snap a five-game skid against the Razorbacks

PROBABLE STARTERS



SOCIAL MEDIA:

Follow us on Twitter and Instagram @AlabamaWBB



Follow **ALABAMA WOMEN'S BASKETBALL** on the social media sites listed for up-to-date news, exclusive content and more.

 (\mathbf{O})

2022-23 SCHEDULE

	ponent	TV Time (CT)/Resul
7 10 16 21	DVEMBER (5-2) ALABAMA A&M at Tulane at South Florida vs. Utah@ vs. Wake Forest@ GARDNER-WEBB at Mercer	SEC Network+ ESPN+ ESPN+ FloHoops FloHoops SEC Network+ ESPN+	W, 98-5 W, 72-6 L, 59-6 L, 86-9 W, 61-58 W, 89-60 W, 88-52
DE	ECEMBER (7-0) -		
3 11 15 18 20 22 29	SE LOUISIANA	SEC Network+ ESPN+ SEC Network SEC Network+ SEC Network+ SEC Network+ SEC Network+	W, 61-52 W, 56-47 W, 69-44 W, 92-30 W, 55-49 W, 89-29 W, 56-53
JA	NUARY (3-3) 🗕		
1 5 15 19 23 26 29	at Tennessee* MISSOURI* at Auburn* at Ole Miss* TEXAS A&M* LSU* at Arkansas* SOUTH CAROLINA*	SEC Network SEC Network+ SEC Network SEC Network SEC Network SEC Network SEC Network SEC Network	L, 76-89 L, 65-60 W, 88-57 W, 63-58 W, 61-40 L, 51-89 6 p.m 12 p.m
	BRUARY		
5 9 12 16 19 23 26	at Missouri* at Kentucky* AUBURN* VANDERBILT* at Mississippi State* at Florida* OLE MISS*	SEC Network SEC Network SEC Network SEC Network+ SEC Network+ SEC Network+ SEC Network+	4 p.m 6 p.m 4 p.m 6 p.m 4:30 p.n 5 p.m 2 p.m
	ARCH		
	SEC Tournament	TBD	TBL

@Pink Flamingo Championship (Nassau, Bahamas
 *Southeastern Conference game
 BOLD indicates home game

2022-23 ALABAMA WOMEN'S BASKETBALL ROSTER

NUMERICAL

No.	Name	Pos.	Ht.	CI.	Hometown (Previous School)
0	Loyal McQueen*	G	5-8	Jr.	Florence, S.C. (Georgia Tech)
1	Megan Abrams	G	5-9	Gr.	Lafayette, La. (Lafayette Christian Academy)
3	Sarah Ashlee Barker	G	6-0	Jr.	Birmingham, Ala. (Georgia)
4	JaMya Mingo-Young	G	5-8	Sr.	Bogalusa, La. (Mississippi State)
5	Hannah Barber	G	5-6	Gr.	Homewood, Ala. (Homewood)
10	Ryan Cobbins	G/F	6-0	Sr.	Kansas City, Kan. (North Dakota State)
13	JeAnna Cunningham	G/F	6-4	Jr.	Brentwood, N.Y. (West Virginia)
15	Myra Gordon	G/F	6-0	Jr.	Fort Worth, Texas (L.D. Bell)
22	Karly Weathers	G	5-11	Fr.	Loretto, Tenn.
23	Brittany Davis	G	5-9	Gr.	Manchester, Ga. (Gulf Coast State College)
31	Jada Rice	С	6-4	Gr.	Suwanee, Ga. (NC State)
32	Aaliyah Nye	G/F	6-0	Jr.	East Lansing, Mich. (Illinois)
33	Khyla Wade-Warren	F	6-2	Jr.	Selmer, Tenn. (Texas Tech)

ALPHABETICAL

No.	Name	Pos.	Ht.	CI.	Hometown (Previous School)
1	Megan Abrams	G	5-9	Gr.	Lafayette, La. (Lafayette Christian Academy)
5	Hannah Barber	G	5-6	Sr.	Homewood, Ala. (Homewood)
3	Sarah Ashlee Barker	G	6-0	Jr.	Birmingham, Ala. (Georgia)
10	Ryan Cobbins	G/F	6-0	Sr.	Kansas City, Kan. (North Dakota State)
13	JeAnna Cunningham	G/F	6-4	Jr.	Brentwood, N.Y. (West Virginia)
23	Brittany Davis	G	5-9	Sr.	Manchester, Ga. (Gulf Coast State College)
15	Myra Gordon	G/F	6-0	So.	Fort Worth, Texas (L.D. Bell)
3	Loyal McQueen*	G	5-8	So.	Florence, S.C. (Georgia Tech)
4	JaMya Mingo-Young	G	5-8	Jr.	Bogalusa, La. (Mississippi State)
31	Jada Rice	С	6-4	Gr.	Suwanee, Ga. (NC State)
33	Khyla Wade-Warren	F	6-2	So.	Selmer, Tenn. (Texas Tech)
22	Karly Weathers	G	5-11	Fr.	Loretto, Tenn. (Loretto)

PRONUNCIATIONS

#2 JAMYA Mingo-Young	juh-MY-uh
#13 Jeanna Cunningham	G-Anna
#15 MYRA Gordon	MY-ruh
#31 JADA Rice	JAY-duh
#32 Aaliyah Nye	A-Lee-uh , last name rhymes with "my"
#33 KHYLA Wade-Warren	KIE-luh

BY THE NUMBERS

GRADUATE STUDENTS (4)

Hannah Barber Brittany Davis Jada Rice Megan Abrams

SENIORS (2)

Ryan Cobbins JaMya Mingo-Young

JUNIORS (6)

Myra Gordon Loyal McQueen Khyla Wade-Warren Sarah Ashlee Barker JeAnna Cunningham Aaliyah Nye

FRESHMAN (1)

Karly Weathers

RETURNING LETTERWINNERS (7)

Megan Abrams Hannah Barber Brittany Davis Myra Gordon JaMya Mingo-Young Jada Rice Khyla Wade-Warren

RETURNING STARTERS (5)

Megan Abrams Hannah Barber JaMya Mingo-Young Brittany Davis Jada Rice

NEWCOMERS (6)

Sarah Ashlee Barker(Tr.) Ryan Cobbins (Tr.) JeAnna Cunningham (Tr.) Loyal MacQueen (Tr.) Aaliyah Nye (Tr.) Karly Weathers (Fr.) 2022-23 RADIO & TELEVISION CHART



Florence, S.C. Georgia Tech



Lafayette, La. Lafayette Christian Academy




G Jr. • 6-0 Birmingham, Ala. Georgia



G Sr. • 5-8 Loranger, La. Mississippi State



G Gr. • 5-6 Homewood, Ala. Homewood HS



G/F Sr. • 6-0 Kansas City, Kan North Dakota State



G JR. • 6-4 Brentwood, N.Y. West Virginia



Fort Worth, Texas L.D. Bells HS



G Fr. • 5-11 Loretto, Tenn.



G Gr. • 5-9 Manchester, Ga. Gulf Coast State College



C GR. • 6-4 Suwanee, Ga. NC State



G/F Jr. • 6-0 East Lansing, Mich. Illinois



F Jr. • 6-2 Selmer, Tenn. Texas Tech



HEAD COACH (10TH SEASON) Northeast Louisiana, 1988 Stephen F. Austin, 1994



ASSISTANT COACH (10TH SEASON) Texas A&M, 1990 Stephen F. Austin, 1993



ASSISTANT COACH [3RD SEASON] Wisconsin, 2008



Centenary College, 2011



HEAD COACH KRISTY CURRY

UNIVERSITY OF ALABAMA, HEAD COACH, 2013-PRESENT

Year	Record	Pct.	SEC Record	Pct.	Postseason
2013-14	14-16	.467	7-9	.438	
2014-15	13-19	.406	2-14	.125	
2015-16	15-16	.484	4-12	.250	WNIT First Round
2016-17	22-14	.611	5-11	.313	WNIT Quarterfinals
2017-18	20-14	.588	7-9	.438	WNIT Quarterfinals
2018-19	14-17	.452	5-11	.313	
2019-20	18-12	.600	8-8	.500	N/A due to COVID-19
2020-21	17-10	.630	8-8	.500	NCAA Second Round
2021-22	20-14	.588	6-10	.375	WNIT Quartefinals
2022-23	15-4	.789	4-3	.333	
Total (10)	168-136	.551	56-95	.371	

TEXAS TECH UNIVERSITY, HEAD COACH, 2006-13

Year	Record	Pct.	Big 12 Record	Pct.	Postseason
2006-07	15-16	.484	6-10	.375	
2007-08	17-16	.515	4-12	.250	WNIT Third Round
2008-09	16-15	.516	6-10	.375	
2009-10	18-15	.545	5-11	.313	WNIT Second Round
2010-11	22-11	.667	8-8	.500	NCAA First Round
2011-12	21-14	.600	6-12	.333	WNIT Third Round
2012-13	21-11	.656	11-7	.611	NCAA First Round
Total (7)	130-98	.570	46-70	.397	

PURDUE UNIVERSITY, HEAD COACH, 1999-2006

Year	Record	Pct.	Big Ten Record	Pct.	Postseason
1999-00	23-8	.742	11-5	.688	NCAA Second Round
2000-01	31-7	.816	14-2	.875	NCAA Runner Up
2001-02	24-6	.800	13-3	.813	NCAA Second Round
2002-03	29-6	.829	12-4	.750	NCAA Elite Eight
2003-04	29-4	.879	14-2	.875	NCAA Sweet 16
2004-05	17-13	.567	9-7	.563	NCAA Second Round
2005-06	26-7	.788	13-3	.813	NCAA Sweet 16
Total (7)	179-51	.778	86-26	.768	
CAREER (23)	477-285	.625	188-191	.496	

COACHING HIGHLIGHTS

- OVER 400 CAREER WINS
- 10 NCAA TOURNAMENT APPEARANCES
- ONE NCAA FINAL FOUR
- TWO NCAA ELITE EIGHTS
- FOUR NCAA SWEET 16S
- SEVEN WNIT APPEARANCES
- TWO BIG TEN REGULAR-SEASON TITLES
- 12 20-WIN SEASONS
- 1 OF 10 COACHES IN WOMEN'S BASKETBALL HISTORY TO HAVE 100+ WINS AT THREE DIFFERENT SCHOOLS



ABOUT THE TIDE

- · UA enters the game ranked 24th in the NET rankings
- Alabama continues to rank in the top-15 nationally for its impressive shooting from distance
- The Tide ranks 10th nationally in three point percentage (37.6) and 11th in three pointers per game (8.9)
- Aaliyah Nye has helped lead the Tide from beyond the arc with a 45.2 three point percentage, which ranks first in the SEC and 14th nationally
- Jada Rice has tallied 50 blocks this season to rank eighth in the NCAA, while averaging 2.5 blocks per game, 11th-best average nationally
- As a team, Alabama is 29th nationally in scoring margin (14.6) and 39th nationally in scoring defense (57.2)
- The Tide is led by Brittany Davis' 17.3 points per game
- Davis also leads the team in boards (6.6 rpg) and steals (1.7 spg)
- Hannah Barber paces UA in assists, tallying 2.7 per game, while Rice leads in blocks (2.5 bpg)
- Additionally, Sarah Ashlee Barker has averaged 6.2 points per game, 4.9 boards per game, 2.2 assists per game and 1.6 steals a game
- The Tide is coming off a loss (89-51) to No. 4 LSU on Monday night, which snapped a three-game winning streak by UA in SEC play

IN THE RANKINGS

Alabama Top-50 Rankings

· · · · · · · · · · · · · · · · · · ·			
Category	NCAA Ranking	SEC Ranking	Value
Three Point Percentage	10	1	37.6
Three Pointers Per Game	11	1	8.9
Scoring Margin	29	5	14.6
Scoring Defense	39	5	57.2
Blocks Per Game	45	7	4.4
Field Goal Percentage	50	5	44.3

Alabama Players Top-50 Rankings

Category	Player	NCAA Ranking	SEC Ranking	Value
Blocks	Jada Rice	8	2	50
Blocks Per Game	Jada Rice	11	2	2.50
Three Point Percentage	Aaliyah Nye	14	1	45.2
Three Point Attempts	Brittany Davis	45	3	134

ABOUT THE RAZORBACKS

- Arkansas is ranked 24th according to the Women's Basketball Coaches Association and is receiving votes in the AP poll
- · The team enters Thursday's game 38th in the NET rankings
- Thursday will be the 42nd meeting between Alabama and Arkansas with Arkansas holding a 26-15 lead in the all-time series, which includes winning the last five meetings
- Arkansas is the third-best team in the conference and 21st nationally for defensive boards, pulling down 29.8 per game
- The team also averages 15.7 free throws a game, ranking 17th nationally
- Erynn Barnum leads the SEC and ranks 17th nationally in field goal percentage (59.5), making 132 field goals this season which ranks 31st in the NCAA
- Samara Spencer has totaled 98 assists this season to rank 27th nationally in the category
- Barnum leads the team in points (15.7 ppg), while Spencer ranks second on the team (15.3 ppg)
 Saylor Poffenbarger has averaged a team-leading 7.2 rebounds per game, while Spencer leads Arkansas in assists (4.5 apg) and Makayla Daniels leads in steals (1.6 spg)
- Barnum and Poffenbarger are both averaging 1.1 blocks per game this season
- Arkansas is coming off back-to-back losses against then-No. 3/4 LSU and No. 1/1 South Carolina
- The Razorbacks suffered a narrow 79-76 loss to the Tigers, but fell 92-46 to the Gamecocks in its last outing

QUICK FACTS

UNIVERSITY INFORMATION

Location Tuscaloosa, Ala.
Enrollment
Founded April 12, 1831
Nickname Crimson Tide
Colors Crimson and White
Conference Southeastern
President Dr. Stuart Bell
Director of Athletics Greg Byrne
Senior Woman Administrator Dr. Karen Lee
Faculty Representative Dr. James King
Facility Coleman Coliseum
Capacity 15,383

COACHING STAFF

Head Coach Kristy Curry
Alma Mater Northeast Louisiana, 1988
Stephen F. Austin, 1994
Record at Alabama168-137 (.551)
SEC Record
Overall Record
Season at Alabama in 2022-23 10th
Season Overall in 2022-23
Assistant Coach Kelly Curry
Alma Mater Texas A&M, 1990
Season at Alabama in 2022-23 10th
Assistant Coach Janese Constantine
Alma Mater Wisconsin, 2008
Season at Alabama in 2022-23 3rd
Assistant Coach Roman Tubner
Alma Mater Centenary College, 2011
Season at Alabama in 2022-23 2nd
Director of Operations Brian Johnson
Alma Mater Tennessee, 2016
Season at Alabama in 2022-23 7th

TEAM INFORMATION

2021-22 Overall Record 20-14 2021-22 SEC Record 6-10 SEC Finish 7th
Postseason SEC Tournament Quarterfinals
WNIT Quarterfinals
Starters R/L 5/0
Letterwinners R/L 7/3
Newcomers
All-Time Record 813-628 (.564)
SEC Record 186-333 (.358)
Home Record 415-203 (.671)
First Season 1974
NCAA Appearances 10 (1984, 1988,
WNIT Appearances 8 (2000-02, 2011, 2016-18, 2022)

ATHLETICS COMMUNICATIONS

WBB Contact	. Stephanie Withey
E-mail	swithey@ia.ua.edu
Cell Phone	(864) 380-3852
Mailing Address	Box 870391
Τ	uscaloosa, AL 35487

ALABAMA'S RECORD WHEN...

At home On the road At a neutral site	. 5-2
Against a top 25 opponent Against a top 15 opponent Against a top 10 opponent Against a top 5 opponent	0-1 0-0 0-0
In tournaments On television In white uniforms In crimson uniforms In white/pink uniforms	. 1-0 . 9-2 . 6-3
On Sunday On Monday On Tuesday On Wednesday On Thursday On Friday On Saturday Day Games (before 5 p.m.) Night Games (after 5 p.m.) Overtime Games	. 1-2 . 1-0 . 2-1 . 5-1 . 0-0 . 1-0 . 8-2 . 7-3
Leading at the half Trailing at the half Tied at the half	. 2-2
Outrebounding opponent Opponent outrebounds Alabama Equal rebounds FG% equal/over .500 FG% equal/over .400 FG% below .400 Opponent FG% equal/over .400 Opponent FG% below .400	. 5-4 . 0-0 . 5-1 . 7-2 . 3-2 . 4-4
Alabama has more turnovers Opponent has more turnovers Teams have equal turnovers Scoring below 50 points Scoring 50-59 points Scoring 60-69 points Scoring 70-79 points Scoring 80-89 points Scoring 90-99 points Scoring 100+ points	. 8-4 . 2-0 . 0-0 . 3-2 . 5-1 . 1-1 . 4-1 . 2-0
Two or less players score in double figures At least three players score in double figures At least four players score in double figures At least five players score in double figures	. 7-3 . 3-1
When leading after 3rd period When trailing after 3rd period When tied after 3rd period When leading w/ 5 minutes left When trailing w/ 5 minutes left When tied w/ 5 minutes left	. 0-5 . 0-0 4-0 . 1-5

BALLIN' IN PARADISE

- Alabama was one of eight teams in the 2022 Baha Mar Hoops Pink Flamingo Championship, which was held Monday, Nov. 21 and Wednesday, Nov. 23 at the Baha Mar Convention Center in Nassau, Bahamas.
- The Crimson Tide opened the two-game event vs. No. 17 Utah, battling the Utes
- The Tide's upset attempt fell shy as the top-20 Utes took a 93-86 victory.
- Alabama had four players score in double figures as Brittany Davis posted 23 points to lead all scorers while adding five assists and three rebounds. Aaliyah Nye notched her second consecutive double-figure game, going 5-of-7 from beyond the arc for a 17-point game. Loyal McQueen and Megan Abrams both scored 15 points in the game.
- In a game that saw 11 lead changes and six ties, the Alabama women's basketball team emerged victorious, taking a 61-58 victory over Wake Forest in UA's second game at the Pink Flamingo Championship.
- Abrams, who converted a three-point play with four seconds left in regulation for the gamewinning points, tallied her second consecutive double-figure game, pacing Alabama (3-2) with 14 points. Davis recorded 12 points and seven rebounds, while Jada Rice posted 11 points, three blocks and two rebounds.
- The trip is the first foreign tournament since UA went to Freeport, Bahamas for the Junkanoo Jam in 2010.

WHO'S BACK IN CRIMSON AND WHITE

- Head coach Kristy Curry enters her 10th season at the helm of Alabama. By her side are assistant coaches Kelly Curry (10th season), Janese Constantine (third season) and Roman Tubner (second season).
- · Alabama's 13-person active roster includes seven returners, five transfers and one freshman.
- UA is returning all five starters from last season which scored 1,972 of the 2,431 total points (80 percent of the team's points)
- Overall, The Tide returns seven players off of last year's team 20-win team
- Those seven players scored 95 percent of the team's points last season, totaling 2,140 points from returning players
- · Megan Abrams tallied 1,000 career points and was named to the SEC Community Service Team
- Brittany Davis was named an SEC Player of the Week and an All-SEC Second Team selection
- Davis set a school record with 93 three-point field goals and led the SEC in three-point field goals made (93) and three-point field goals per game (2.74)
- Additionally Davis ranked 10th in NCAA in 3FGM (93) and 19th in 3FGPG (2.74)
- In addition to a strong core of returners, UA rounds out its roster with six newcomers including five transfers

A LOOK BACK

- UA is coming off a 20-14 record in 2021-22, which included an appearance in the both the Southeastern Conference quarterfinals and a Women's National Invitation Tournament quarterfinals.
- It marked the third time in the last six seasons that Alabama had a 20-plus win season. Kristy Curry is the only coach to lead a Crimson Tide women's basketball team to a 20-plus win season in the last two decades.
- Alabama won eight of its last 11 games, including six of its last eight games, to conclude the 2021-22 season.
- That run included a pair of top-25 wins, defeating then-No. 12/8 Tennessee and then-No. 24/21 Georgia.
- Alabama posted a 2-1 record at the SEC Tournament and a 3-1 record in the WNIT.
- Alabama also broke the three-decade old, single-season, three-point field goals made school record, knocking down a combined 269 shots from long range.
- The team led the conference and ranked 19th nationally in 3FGM (269)
- Alabama ranked 37th nationally and third in the SEC for three-point field goals per game (7.9)
- UA ranked second in the conference in total steals (305)

WEATHERS FEELIN' 22

- Weathers returned home to Loretto, Tenn., on Jan. 10 to have her #22 jersey retired by Loretto High School
 In her time at Loretto, Weathers was named the Tennessee Gatorade State Player of the Year, two-time Tennessee Miss Basketball award winner and recieved first team state honors four times
- Weathers averaged 23.5 points per game, 6.0 rebounds for game, 4.0 assists per game, 4.0 steals per game and 2.0 blocks per game in addition to eclipsing the 2,000 point mark in in high school
- During this time, she also competed as a high school volleyball player and help Loretto finish as the 2020 Class A State runner-up

1K CLUB

- Brittany Davis joined the 1,000 point Club on Tuesday, Dec. 20 in a 14 point, 10 rebound double-double performance against Southeastern Louisiana
- Davis becomes the fifth Crimson Tide player to join the club in three or less seasons and the 32nd overall
 Brittany Davis joins graduate student Megan Abrams as the second player on the current roster to reach the
- milestone
 Abrams reached the mark during the 2021-22 after a 19-point performance in the Crimson Tide's victroy over Tulane in the WNIT Tournament

NEW COMPETITION ARENA

- Alabama Athletics has formally proposed moving forward with phase II of The Crimson Standard Initiative, which includes a new competition arena for basketball and gymnastics as well as a practice facility for the golf programs, Feb. 3, 2022.
- The Crimson Standard, unveiled in 2018, is Alabama Athletics' 10-year, \$600 million capital initiative created to comprehensively elevate the student-athlete experience, recruiting efforts and the overall game-day experience for all Crimson Tide fans. To date, over \$470 million has been raised for The Crimson Standard Initiative.
- The new arena is projected to seat over 10,000 and designed to bring fans closer to the action on the court. Arena features would include student seating around the majority of the lower bowl in addition to new premium options in club, loge, courtside and lower-level preferred seating.
- Coleman Coliseum will continue to serve as the day-to-day practice and preparation site for the programs and will also continue to house the multiple departments currently located within the building.

AS SEEN ON TV

- The Alabama women's basketball team will appear nine times on the ESPN family of networks for the 2022-23 season
- In addition to the Crimson Tide's nine combined televised appearances, all home games and select road contests will be streamed online through the SEC Network+
- The Crimson Tide makes its 2022-23 network debut on Dec. 15 on SEC Network, hosting Little Rock at 6 p.m. CT
- UA opens the month of January with three of its first four games featured on SEC Network, playing at Tennessee
 on Jan. 1, at Auburn on Jan. 8 and at Ole Miss on Jan. 15. Alabama hosts LSU on Jan. 23 before traveling to
 Arkansas on Jan. 26 with both games appearing on SEC Network. UA closes out the month with an appearance
 on ESPN2 or SEC Network as Alabama hosts South Carolina. Network decision will be made at a later date.
- In February, Alabama will travel to Missouri before returning home to host Auburn on Feb. 12. Both games will tip off at 4 p.m. CT on SEC Network



2022-23 SEC STANDINGS

TEAM	OVERALL	SEC
LSU	8-0	20-0
South Carolina	8-0	20-0
Tennessee	8-0	16-6
Ole Miss	5-2	16-4
Alabama	4-3	15-5
Arkansas	4-3	17-5
Mississippi State	4-3	15-5
Missouri	3-4	14-6
Georgia	2-5	13-8
Florida	2-5	13-7
Auburn	1-6	11-8
Kentucky	1-6	9-10
Texas A&M	1-7	6-12
Vanderbilt	0-7	9-12

HOME & AWAY BREAKDOWN

CATEGORY	HOME	AWAY
Points Per Game	71.5	72.1
Opponent PPG	51.0	64.7
Field goal percentage	.436	.452
Opponent FG%	.357	.409
3-point percentage	.378	.374
Opponent 3-point%	.261	.295
Free throw percentage	.734	.727
Opponent FT%	.642	.718
Rebounds per game	40.1	32.7
Opponent RPG	32.0	36.9
Assists per game	13.4	13.4
Opponent APG	9.5	14.2
Steals per game	10.5	7.0
Opponent SPG	7.8	5.6
Blocks per game	4.9	3.7
Opponent BLK PG	3.7	3.7
Turnovers per game	16.0	13.1
Opponent TO PG	19.4	15.8

POINTS BY QUARTER

HOME Alabama	1ST 211	176	3RD 215	184	0
Opponents	116		163	144	0
AWAY	1ST		3RD	4TH	0
Alabama	154	161	168	166	0
Opponents	145	125	162	150	

SPECIALTY STATS

		PTS OI	FF		
	Paint	T/0	2ndCh	FastB I	Bench
Alabama	36	13	18	26	40
Alabama A&M	20	5	16	2	49
Alabama	38	11	9	13	17
Tulane	24	16	12	6	32
Alabama	18	11	4	10	28
South Florida	24	10	8	19	5
Alabama	46	25	6	4	32
Utah	46	17	9	10	28
Alabama	34	12	11	0	28
Wake Forest	36	11	14	3	2
Alabama	56	30	4	23	38
Gardner-Webb	24	17	15	8	8
Alabama	46	28	4	20	28
Mercer	16	5	8	2	9
Alabama	32	11	8	6	18
Chattanooga	26	2	10	0	0
Alabama	12	10	7	9	16
Southern Miss	28	10	17	5	9
Alabama	28	17	9	7	33
Little Rock	18	14	7	8	9
Alabama	18	28	17	12	37
Norfolk State	12	11	3	4	14
Alabama	8	10	10	5	3
Southeastern Louisiana	30	16	0	6	17
Alabama	38	31	15	14	51
North Florida	4	2	9	2	5
Alabama	16	22	6	20	9
Georgia	30	22	4	12 12	30
Alabama	42	• •	-	•	47
Tennessee	52 28	14 14	21 8	18	37
Alabama			-		-
Missouri Alabama	32 48	11 20	10	8	<u>38</u> 31
Auburn	40 20	20	4	6	29
Alabama	20	0	8	5	- 29
Ole Miss	22	11	0 10	7	27
Alabama	22	18	10	13	10
Texas A&M	20 16	6	9	4	13
Alabama	22	8	10	7	18
LSU	42	22	10	24	15
200	42	22	17	24	13
Alabama Totals	620	344	170	228	527
Average/Game	31.0	17.2	8.5	11.4	26.4
Opponent Totals	518	233	201	150	347
Average/Game	25.9	11.7	10.1	7.5	17.4
in cruge, ounie	20.7		10.1	7.0	17.4

PRESEASON ATTENTION

- · Alabama was picked to finish fourth by the league coaches for the 2022-23 season
- Guard Brittany Davis was named by Southeastern Conference coaches to the All-SEC First Team in addition to being a second-team selection by a from the media
- Davis paced the SEC in three-point field goals made (93) and three-point field goals per-game (2.74)
- She was one of two Alabama players to start all 34 games during the 2021-22 season
- Davis ranked fourth in the SEC in points (603) and made field goals (206), and second in the SEC with 1,144 minutes during the 2021-22 season
- She tallied 13 games with 20+ points and a pair of 30+ games
- Davis led Alabama in scoring 15 times in addition to leading the team 13 times in rebounding, 12 times in steals and seven times in assists
- The UA guard was twice named SEC Player of The Week during the 2021-22 campaign

NEW FACES ON STAFF

- Kristy Curry welcome three new faces to her staff as the team added Alisha Grisby, Bryce Dillard and Colsten Thompson to the squad.
- Alisha Grisby joined the program after serving three seasons as the assistant athletic trainer at Western Carolina.
- Serving as the Director of Video Operations, Bryce Dillard arrives at the Capstone after spending two seasons as the director of player personnel for the women's basketball program at Mercer.
- Colsten Thompson joins the staff as the Director of Recruiting Operations and Creative Content.
- Thompson served as an assistant coach at Lipscomb prior to joining the Tide.

OFFSEASON BONDING & PREPPING

- The program attended a three-day, two-night retreat at Butter and Egg Adventures in Troy, Alabama, in mid-September
- The team participated in a number of activities designed to build communication and problemsolving skills as a group, including a ropes course, paintball, water slides, ziplining and more
- The team also continues to maintain a book club, which includes meeting weekly to discuss chapters, concepts and the life lessons from what they have read
- Once a book is completed, a teammate will recommend another book and it's back to the pages for the Tide

HOOPS, HEELS & HIGH TOPS: LEADERSHIP EVENT

- The University of Alabama women's basketball program and head coach Kristy Curry held its inaugural Hoops, Heels and High Tops event at Coleman Coliseum on Oct. 27
- With a motto of "Women Empowering Women", the event served as an opportunity for members of the UA women's basketball team to connect with female leaders within the community
- In addition to a meet-and-greet, guests enjoyed a luncheon and were invited to stay for an open practice following the event.

'TIS THE SEASON

- · Alabama has spent the holiday season giving back to the community.
- The team attended the Houndstooth and Holly event hosted by Capstone Village, a local residential community for residents 55 years or older
- In addition to spending time with the residence and the UA alumni association, the team judged a holiday sweater contest
- Alabama also spent time at the West Alabama Food Bank, preparing food to be distributed to young students and the community for the holidays

BACK IN COLEMAN COLISEUM

- Alabama played inside historic Coleman Coliseum for the seventh straight season in 2022-23.
- The Crimson Tide split time between Foster Auditorium and Coleman Coliseum between 1975-81, playing 35 games at Foster during that time range. The Tide permanently moved to Coleman Coliseum from 1981-2011. During the 2010-11 season, the women's basketball program played its final three games at Foster after it underwent a renovation. Then, the women's basketball program played at Foster for the next five seasons, 2011-16, except for four games, which included two season-opening doubleheaders with men's basketball and a pair of 5th Grade Fastbreak games.



UNIVERSITY OF ALABAMA / CRIMSON TIDE / BASKETBALL



ALABAMA SIGNS NO. 14 RECRUITING CLASS IN THE COUNTRY

Essence Cody, Reychel Douglas and Naomi Jones will join the Tide in the fall of 2023

Alabama women's basketball head coach Kristy Curry signed three student-athletes to the class of 2023, inking Essence Cody, Reychel Douglas and Naomi Jones to National Letters of Intent. ESPNW ranked the Crimson Tide's incoming class at No. 14 nationally for the early signing period.

Essence Cody

6-4 | Forward | Valdosta, Ga. | Valdosta High School | ESPNW Five-Star Recruit

- 2022 Naismith Girls High School Player of the Year Watchlist
- Ranked No. 22 recruit in the country by ESPNW
- Competed at the 2019 and 2021 BallN Across Borders in Toronto, Canada, and Las Vegas, Nev., respectively
- Invite to the 2022 USA Trials in Colorado Springs, Colo., and the 2022 Under Armour Elite 24 in Chicago, III.
- · Was named the MVP at the UA Elite 24 in addition to being named a five-star recruit by ESPNW
- · Invited to the Wooten Camp 150 on multiple occasions
- Selected as the 2021-22 Player of the Year and GACA MVP for 2022 for Valdosta High School
- Was named the 2022 No. 1 post player in Georgia in addition to being ranked a top-five overall player in the state
- Ranked 18th by Prospects Nation and 27th by Blue Star
- Was also named a member of the Blue Star 30

• Played AAU for one of the premier programs in the country FBC United under director and coach Alfred "Mo" Motton on the Under Armour Circuit in addition to competing under coach E.A Wilcox at Valdosta High School

Reychel Douglas

6-0 | Guard | Raleigh, N.C. | Millbrook Magnet High School | ESPNW Four-Star Recruit

- No. 1 guard and No. 2 overall player in the state of North Carolina in addition to being ranked 41st nationally by NC Prep Girls Hoops
- Earned Blue Star 30 distinction, ranking 28th nationally and listed as the No. 51 recruit nationally by Jr. All Star Girls Basketball
- Chapel Fowler of the Fayetteville Observer and USA TODAY Network ranked her as the Top 2023 Girls' Recruit in the State
- Earned the No. 1 overall spot for the class of 2023 from Get Me Recruited and Prospects Nation
- Invited to the 2021 and 2022 Wooten Camp, participated in the 2021 John Lucas Top 160 Invitational Camp and played at the 2018 EBA All-American Camp
- Competed at the 2018 Jr. NBA World Championship and received the Respect Award presented by two-time WNBA All-Star Ivory Latta
- Ranked 50th by ESPNW for the class of 2023
- Nominated as the 2021 Gatorade NC Player of the Year and the 2021 High School OT NC Girls Player of the Year
- Named 4A Conference Player of the Year, First Team All-Conference and First Team All-District
- Four-time News and Observer Player of the Week and Charlotte Observer NC Miss Basketball Watch List
- Led her team to an East Region 4Å Final Four appearance

• Played for Dan Cortright at Millbrook High School in addition to playing AAU on the Nike EYBL Circuit for the CP3 Carolina Flames under program director and head coach Arne Morris

Naomi Jones

6-3 | Forward | Jackson, Ala. | Jackson High School | ESPNW Four-Star Recruit

- Invited to compete at ASGR Top Ten All-American Camp
- Ranked 87th by ESPNW
- Named a two-time 4A First Team AHSAA All-State and 4A All-Region Team selection and a three-time All Area Team selection
- Named a Third Team AHSAA Class 5A selection as a freshman
- · Competed in the 2021 North vs. South All-Star game
- Averaged 15.4 points per game, 11 rebounds per game and 1.4 assists per game her junior year
- Pulled down 107 boards, leading her high school team to a 22-4 record while earning first team AHSAA Class 4A honors
- Sophomore year, she helped lead the Aggies to a 29-3 record and a AHSAA State semifinal appearance
- Averaged 13.2 points per game and 10.5 rebounds per game, while tallying 57 blocks sophomore year
- Scored her 1,000th point on Dec. 28, 2021 and earned AHSAA Female Athlete of the Week in Feb. 14, 2022
- Tallied 28 career double-doubles while at Jackson High School

[•] Played for Trinnia McKenzie-Smith at Jackson High School. Jones also competed with Alabama Southern Starz on the Nike EYBL Circuit under director and head coach Doug Bush





LAST TIME IT HAPPENED ...

ALABAMA INDIVIDUAL

ALABAMA INDIVIDUAL
Scored 20 points
Brittany Davis (24) at Auburn, Jan. 8, 2023
Scored 30 points
Brittany Davis (32) vs. Vanderbilt, Feb. 27, 2022
Scored 35 points
Jasmine Walker (41) at Auburn, Feb. 14, 2021
Consecutive 20-point games
Brittany Davis (26) vs. Alabama A&M, Nov. 7, 2022 and Brittany Davis (24) a
Tulane, Nov. 10, 2022
Two players with 20-point games
Megan Abrams (24) and Loyal McQueen (20) vs. Tennessee, Jan. 1, 2023
Three players with 20-point games
Daisha Simmons (37), Shafontaye Myers (33), Ashley Williams (22) vs. Troy,
Dec. 20, 2013
Made 10 field goals
Brittany Davis (10) vs Missouri, Jan. 5, 2023
Made 15 field goals
Dominique Canty (15) vs. Tennessee, Jan. 31, 1999
Attempted 20 field goals Brittony Devic (22) va Miccouri, Jan. 5, 2022
Brittany Davis (22) vs Missouri, Jan. 5, 2023
Attempted 30 field goals Julie Ellis (31) vs. Talledega, Jan. 14, 1973
Made six 3-point field goals
Brittany Davis (6) vs. Norfolk State, Dec. 18, 2022
Made seven 3-point field goals
Aaliyah Nye (7) vs. Southeastern Louisiana, Dec. 20, 2022
Made eight or more 3-point field goals
Brittany Davis (8) vs. Vanderbilt, Feb. 27, 2022
Attempted 10 3-point field goals
Brittany Davis (13) at Southern Miss, Dec. 11, 2022
Attempted 15 3-point field goals
Brittany Davis (15) at Texas A&M, Feb. 20, 2022
Attempted 20 3-point field goals
Shafontaye Myers (21) vs. North Texas, Nov. 19, 2012
Made 10 free throws
Brittany Davis (12) at Tulane, March 21, 2022
Made 15 free throws
Shondra Johnson (16) vs. Providence, Dec. 2, 2001
Attempted 15 free throws
Cierra Johnson (16) vs. LSU, Jan. 20, 2019
Had 15 rebounds
Jada Rice (15) at Troy, March 17, 2022
Had 20 rebounds
Tierney Jenkins (27) at Belmont, Nov. 21, 2009
Two players with double-digit rebounds
JaMya Mingo-Young (15), Brittany Davis (11) vs. Auburn, March 2, 2022

Had 10 assists
Hannah Barber (11) at Auburn, Feb. 14, 2021
Had 15 assists
Niesa Johnson (15) vs. Ole Miss, March 5, 1994
Had six blocked shots
Jada Rice (6) vs. Houston, March 24, 2022
Had seven blocked shots
Ashley Knight (7) vs. Alabama A&M, Nov. 10, 2017
Had eight or more blocked shots
Jada Rice (8) vs. Sam Houston, Dec. 13, 2021
Had five steals
Brittany Davis (5) vs. Georgia, March 3, 2022
Had six steals
Brittany Davis (6) at Mercer, Nov. 30, 2022
Had seven steals
Cierra Johnson (7) at Georgia, Jan. 27, 2019
Had eight steals
Brittany Davis (8) at Troy, March 17, 2022
Double-double
Brittany Davis (14 points, 10 rebounds) vs. Southeastern Louisiana, Dec. 20,
2022
Consecutive double-doubles
JaMya Mingo-Young (26 points, 11 rebounds) at Chattanooga, Dec. 5, 2021
and (15 points, 11 rebounds) vs. Sam Houston, Dec. 13, 2021
Two players with double-doubles
JaMya Mingo-Young (14 points, 15 rebounds) and Brittany Davis (15 points,
11 rebounds) vs. Auburn, March 2, 2022
11 rebounds) vs. Auburn, March 2, 2022 Three straight double-doubles
11 rebounds) vs. Auburn, March 2, 2022 Three straight double-doubles Jasmine Walker vs. LSU (13 pts, 10 rebs), Jan. 7; at Vanderbilt (25 pts, 16
11 rebounds) vs. Auburn, March 2, 2022 Three straight double-doubles Jasmine Walker vs. LSU (13 pts, 10 rebs), Jan. 7; at Vanderbilt (25 pts, 16 rebs), Jan. 10; at Mississippi State (10 points, 10 rebounds), Jan. 14
11 rebounds) vs. Auburn, March 2, 2022Three straight double-doublesJasmine Walker vs. LSU (13 pts, 10 rebs), Jan. 7; at Vanderbilt (25 pts, 16rebs), Jan. 10; at Mississippi State (10 points, 10 rebounds), Jan. 14Ariyah Copeland vs. LSU (20 pts, 14 rebs), Jan. 7; at Vanderbilt (12 pts, 11
11 rebounds) vs. Auburn, March 2, 2022Three straight double-doublesJasmine Walker vs. LSU (13 pts, 10 rebs), Jan. 7; at Vanderbilt (25 pts, 16rebs), Jan. 10; at Mississippi State (10 points, 10 rebounds), Jan. 14Ariyah Copeland vs. LSU (20 pts, 14 rebs), Jan. 7; at Vanderbilt (12 pts, 11rebs), Jan. 10; at Miss. State (11 points, 13 rebounds), Jan. 14
11 rebounds) vs. Auburn, March 2, 2022Three straight double-doublesJasmine Walker vs. LSU (13 pts, 10 rebs), Jan. 7; at Vanderbilt (25 pts, 16rebs), Jan. 10; at Mississippi State (10 points, 10 rebounds), Jan. 14Ariyah Copeland vs. LSU (20 pts, 14 rebs), Jan. 7; at Vanderbilt (12 pts, 11rebs), Jan. 10; at Miss. State (11 points, 13 rebounds), Jan. 14Five or more straight double-doubles
11 rebounds) vs. Auburn, March 2, 2022 Three straight double-doubles Jasmine Walker vs. LSU (13 pts, 10 rebs), Jan. 7; at Vanderbilt (25 pts, 16 rebs), Jan. 10; at Mississippi State (10 points, 10 rebounds), Jan. 14 Ariyah Copeland vs. LSU (20 pts, 14 rebs), Jan. 7; at Vanderbilt (12 pts, 11 rebs), Jan. 10; at Miss. State (11 points, 13 rebounds), Jan. 14 Five or more straight double-doubles Tierney Jenkins (8), Nov. 12 - Dec. 2, 2010
11 rebounds) vs. Auburn, March 2, 2022 Three straight double-doubles Jasmine Walker vs. LSU (13 pts, 10 rebs), Jan. 7; at Vanderbilt (25 pts, 16 rebs), Jan. 10; at Mississippi State (10 points, 10 rebounds), Jan. 14 Ariyah Copeland vs. LSU (20 pts, 14 rebs), Jan. 7; at Vanderbilt (12 pts, 11 rebs), Jan. 10; at Miss. State (11 points, 13 rebounds), Jan. 14 Five or more straight double-doubles Tierney Jenkins (8), Nov. 12 - Dec. 2, 2010 Triple-double
11 rebounds) vs. Auburn, March 2, 2022 Three straight double-doubles Jasmine Walker vs. LSU (13 pts, 10 rebs), Jan. 7; at Vanderbilt (25 pts, 16 rebs), Jan. 10; at Mississippi State (10 points, 10 rebounds), Jan. 14 Ariyah Copeland vs. LSU (20 pts, 14 rebs), Jan. 7; at Vanderbilt (12 pts, 11 rebs), Jan. 10; at Miss. State (11 points, 13 rebounds), Jan. 14 Five or more straight double-doubles Tierney Jenkins (8), Nov. 12 - Dec. 2, 2010 Triple-double Daisha Simmons (37 pts, 11 ast, 11 rebs) vs. Troy, Dec. 20, 2013
11 rebounds) vs. Auburn, March 2, 2022Three straight double-doublesJasmine Walker vs. LSU (13 pts, 10 rebs), Jan. 7; at Vanderbilt (25 pts, 16rebs), Jan. 10; at Mississippi State (10 points, 10 rebounds), Jan. 14Ariyah Copeland vs. LSU (20 pts, 14 rebs), Jan. 7; at Vanderbilt (12 pts, 11rebs), Jan. 10; at Miss. State (11 points, 13 rebounds), Jan. 14Five or more straight double-doublesTierney Jenkins (8), Nov. 12 - Dec. 2, 2010Triple-doubleDaisha Simmons (37 pts, 11 ast, 11 rebs) vs. Troy, Dec. 20, 201320 points & 20 rebounds
11 rebounds) vs. Auburn, March 2, 2022 Three straight double-doubles Jasmine Walker vs. LSU (13 pts, 10 rebs), Jan. 7; at Vanderbilt (25 pts, 16 rebs), Jan. 10; at Mississippi State (10 points, 10 rebounds), Jan. 14 Ariyah Copeland vs. LSU (20 pts, 14 rebs), Jan. 7; at Vanderbilt (12 pts, 11 rebs), Jan. 10; at Miss. State (11 points, 13 rebounds), Jan. 14 Five or more straight double-doubles Tierney Jenkins (8), Nov. 12 - Dec. 2, 2010 Triple-double Daisha Simmons (37 pts, 11 ast, 11 rebs) vs. Troy, Dec. 20, 2013

LAST TIME IT HAPPENED ...

ALABAMA TEAM

ALABAMA TEAM
Scored 85 points
88 at Auburn, Jan. 8, 2023
Scored 90 points
92 vs. Norfolk State, Nov. 18, 2022
Scored 95 points
98 vs. Alabama A&M, Nov. 7, 2022
Scored 100 points
109 vs. Charleston Southern, Nov. 9, 2021
Had 50 rebounds
55 vs. Norfolk State, Dec. 18, 2022
Had 60 rebounds
62 vs. Arkansas Pine-Bluff, Dec. 16, 2014
Made 35 field goals
35 vs. North Florida, Dec. 22, 2022
Made 40 field goals
40 vs. Alabama A&M, Nov. 27, 2016
Attempted 65 field goals
69 vs. North Florida, Dec. 22, 2022
Attempted 70 field goals
75 at Troy, March 17, 2022
Attempted 80 field goals
87 vs. Troy, Dec. 20, 2013
Attempted 90 field goals
97 vs. North Texas, Nov. 19, 2012
Made 10 3-point field goals
15 vs. North Florida, Dec. 22, 2022
Attempted 30 3-point field goals
39 vs North Florida, Dec. 22, 2022
Made 25 free throws
25 vs. Houston, March 24, 2022
Made 30 free throws
32 vs. Houston, Nov. 29, 2020
Made 35 free throws
36 vs. Ole Miss, Jan. 5, 2017
Attempted 35 free throws
38 vs. Houston Nov. 29, 2020
Attempted 50 free throws
50 vs. Ole Miss, Jan. 5, 2018
Had 20 assists
23 vs. North Florida, Dec. 22, 2022
Had 25 assists
25 at Auburn, Feb. 14, 2021
Had 30 assists
30 vs. South Alabama, Jan. 18, 1992
Had 15 steals
17 vs. North Florida, Dec. 22, 2022
Had 20 steals
20 vs. Alabama A&M, Nov. 27, 2016

Had 25 steals
30 vs. Oral Roberts, Feb. 25, 1993
Had 10 blocks
11 vs. Sam Houston, Dec. 13, 2021
Five players score in double figures
vs. Bethune-Cookman, Nov. 28, 2021
At least four starters score in double figures
4 at Mercer, November 30, 2022
Six players score in double figures
vs. Alcorn State, Dec. 6, 2015



PAGE 11



CAREER HIGHLIGHTS

GAME-BY-0	GAME										
Opponents	Min.	FG	3P	FT	O-D-T	PF	Pts	А	то	Stl	Blk
Alabama A&M	25:11	1-4	0-0	3-6	1-1-2	1	5	6	2	1	0
at Tulane	28:10	1-4	0-1	0-0	1-2-3	2	6	4	2	1	0
at South Florida	12:58	0-3	0-0	4-4	0-1-1	0	4	2	1	0	0
vs. #17 Utah	26:20	6-12	1-3	2-2	0-0-0	3	15	2	2	0	0
vs. Wake Forest	17:15	2-6	0-2	1-2	0-0-0	0	5	0	1	0	0
Gardner-Webb	22:17	6-12	0-0	1-1	0-1-1	2	13	1	1	1	0
at Mercer	19:19	2-8	1-3	0-0	0-0-0	0	5	3	3	0	0
Chattanooga	8:38	0-2	0-1	2-2	0-1-1	0	2	0	0	0	0
at Southern Miss	15:12	1-3	1-1	2-2	0-1-1	4	5	1	3	0	0
Little Rock	20:20	3-6	0-1	3-5	0-3-3	2	9	1	0	1	0
Norfolk State	20:13	4-7	4-4	8-9	03	0	20	2	0	1	0
Southeastern Louisiana	13:56	0-4	0-1	0-0	0-0-0	1	0	1	2	0	0
North Florida	24:38	2-6	0-2	0-0	0-1-1	1	4	5	1	2	0
Georgia*	8:12	0-1	0-0	0-0	0-0-0	0	0	0	2	0	0
at Tennessee*	24:17	9-16	1-2	2-2	0-1-1	2	21	3	1	0	0
Missouri*	22:13	1-7	0-0	1-2	0-1-1	0	3	2	0	0	0
at Auburn*	25:40	2-6	0-1	3-3	0-5-5	2	7	1	4	0	0
at Ole Miss*	35	6-14	0-0	2-2	0-3-3	3	14	3	7	2	0
Texas A&M*	22:31	2-8	0-0	1-2	0-0-0	2	5	1	1	0	0
LSU*	21:09	2-9	0-3	4-5	1-1-2	1	8	2	2	1	0

CA	R	Ε	Ε	R	н		S

Points	21	Tennessee (1/1/23)
Rebounds	4	
Rebounds	4	3x, last at Miami (1/28/21)
Assists	7	Clemson (2/4/21)
Steals	2	Clemson (2/4/21)
Blocks	1	Tulane (12/3/20)
Minutes	42	Georgia (11/29/20)
Field Goals	9	Tennessee (1/1/23)
FG Att.	16	2x, last vs. Tennessee (1/1/23)
3-Point FG	4	4x, last Norfolk State (12/18/22)
3-Point Att.	8	Clemson (3/5/21)
Free Throws	8	Norfolk State (12/18/22)
FT Att.	9	Norfolk State (12/18/22)

2022-23 SEASON HIGHS 21 Points Tennessee (1/1/23) Rebounds 3 2x, last Norfolk State (12/18/22) Alabama A&M (11/07/22) Assists 6 4x, last vs. Little Rock (12/15/22) Steals 1 Blocks Minutes 28 at Tulane (11/10/22) Field Goals 9 Tennessee (1/1/23) FG Att. 16 Tennessee (1/1/23) 4 Norfolk State (12/18/22) 3-Point FG 3-Point Att. 4 Norfolk State (12/18/22) Free Throws 8 Norfolk State (12/18/22) 9 Norfolk State (12/18/22) FT Att.

MISCELLANEOUS STATS

CATEGORY	2022-23	CAREER(UA)
Games Started	1	1
Double-digit scoring	5	5
20+ point games	2	2
Double-digit rebounding		
Double-doubles		
Led UA in scoring	1	1
Led UA in rebounding		
Led UA in assists	5	5
Led UA in steals	1	1
Led UA in blocks	1	1

WOMEN'S BASKETBALL

Year G	GΡ	GS	Min	Avg	FG	FGA	Pct	3FG	3FGA	Pct	FT	FTA	Pct	Off	Def	Tot	Avg	PF	FO	Α	то	Blk	Stl	Pts	Avg
2020-21(Tech) 2	25	21	770	30.8	75	197	.381	39	106	.368	31	51	.608	5	29	34	1.4	41	0	54	50	1	6	220	8.8
2021-22(Tech)	3	3	78	26.1	5	19	.263	2	9	.222	2	2	1.000	1	5	6	2.0	4	0	6	2	0	2	14	4.7
2022-23 UA 2	20	1	413	20.7	52	140	.371	8	25	.320	39	49	.796	2	24	26	1.3	26	0	40	35	0	10	151	7.6
Total at UA 2	20	1	413	20.7	52	140	.371	8	25	.320	39	49	.796	2	24	26	1.3	26	0	40	35	0	10	151	7.6
TOTAL 4	48	25	1261	26.3	132	356	.371	49	140	.350	72	102	.706	8	58	66	1.4	71	0	100	87	1	18	385	8.0



CAREER HIGHLIGHTS

- Became the 31st Alabama player to reach the 1,000-point club on her 19-point performance at Tulane in the WNIT Round 2 March 21, 2022
- 2021-22 SEC Community Service Team
- 2021-22 SEC Women's Basketball Leadership Council representative
- 2021 SEC Academic Honor Roll
- 2020 SEC Academic Honor Roll
- 2019 SEC First-Year Honor Roll

GAME-BY-GAME

Opponents	Min.	FG	3P	FT	0-D-T	PF	Pts	Α	то	Stl	Bik
Alabama A&M	19:00	4-9	0-4	3-3	0-2-2	2	11	3	2	2	0
at Tulane	31:33	3-9	1-4	0-0	0-6-6	1	7	4	5	1	0
at South Florida	21:50	2-5	2-11	3-3	0-9-9	4	5	0	2	1	0
vs. #17 Utah	21:46	5-12	0-3	5-7	2-2-4	0	15	1	2	0	0
vs. Wake Forest	20:05	5-7	1-1	3-4	0-2-2	0	14	0	1	0	0
Gardner-Webb	20:26	4-7	0-1	2-2	0-4-4	0	10	2	2	3	0
at Mercer	15:38	6-7	2-2	0-0	2-1-3	0	14	2	1	0	0
Chattanooga	21:15	2-5	0-0	2-2	0-4-4	1	6	3	0	0	0
at Southern Miss	25:46	2-7	2-5	1-2	2-4-6	2	7	0	2	0	0
Little Rock	18:31	2-4	1-1	0-0	1-0-1	0	5	2	2	0	0
Norfolk State	16:42	1-4	0-2	2-2	0-3-3	0	4	3	0	2	0
Southeastern Louisian	a 13:42	0-0	0-0	0-0	0-1-1	0	0	0	1	1	0
North Florida	20:50	4-8	2-5	0-0	0-4-4	0	10	3	0	0	0
Georgia*	14:19	1-3	0-0	1-1	0-1-1	2	3	2	2	3	1
at Tennessee*	22:20	8-13	4-5	4-6	0-1-1	1	24	2	0	1	0
Missouri*	19:40	2-7	1-4	1-1	0-1-1	1	6	1	2	1	0
at Auburn*	4:36	2-2	1-1	0-0	0-0-0	0	5	0	0	0	0
at Ole Miss*					DNP						
Texas A&M*					DNP						
LSU*					DNP						

CAREER HIGHS

Points	27	2X, last Tennessee (2/17/22)
Rebounds	9	2X, last at Florida (2/18/21)
Assists	7	Mississippi State (2/21/21)
Steals	б	Houston (3/24/22)
Blocks	1	13X, last Vanderbilt (2/27/22)
Minutes	46	at Texas A&M (2/20/22)
Field Goals	10	vs. Duke (11/21/21)
FG Att.	23	at Texas A&M (2/20/22)
3-Point FG	4	5X, last at Tennessee (1/1/23)
3-Point Att.	10	at Troy (3/17/22)
Free Throws	9	vs. Auburn (3/2/22)
FT Att.	12	vs. Georgia (3/3/22)

Points 24 Tennessee (1/1/23) Rebounds 6 2x, last at Tulane (11/10/22) Assists 4 ys Alabama & M(11/07/22)

ASSISTS	4	VS. Alabama A&M (11/0//22)
Steals	3	2x, last vs. Georgia (12/29/22)
Blocks		
Minutes	31:33	at Tulane (11/10/22)
Field Goals	8	Tennessee (1/1/23)
FG Att.	13	Tennessee (1/1/23)
3-Point FG	4	Tennessee (1/1/23)
3-Point Att.	5	3x, Tennessee (1/1/23)
Free Throws	5	vs. Utah (11/21/22)
FT Att.	7	vs. Utah (11/21/22)

MISCELLANEOUS STATS

CATEGORY	2022-23	CAREER
Games Started	5	112
Double-digit scoring	7	49
20+ point games	1	13
Double-digit rebounding		
Double-doubles		
Led UA in scoring	2	18
Led UA in rebounding	2	7
Led UA in assists	2	24
Led UA in steals	1	21
Led UA in blocks		6

Year	GP	GS	Min	Avg	FG	FGA	Pct	3FG	3FGA	Pct	FT	FTA	Pct	0ff	Def	Tot	Avg	PF	FO	Α	то	Blk	Stl	Pts	Avg
2018-19	29	18	565	19.5	41	134	.306	5	34	.147	25	30	.833	9	42	51	1.8	29	0	41	40	2	14	112	3.9
2019-20	30	30	704	23.5	74	182	.407	7	38	.184	55	73	.753	11	65	76	2.5	29	0	55	58	3	12	210	7.0
2020-21	27	27	830	30.7	72	190	.379	20	57	.351	55	79	.693	12	106	118	4.4	43	1	66	63	5	26	219	8.1
2021-22	33	32	1065	32.3	160	380	.421	48	139	.345	132	170	.776	16	97	113	3.4	30	0	57	90	3	43	500	15.2
2022-23	17	5	327	19.2	53	109	.486	16	41	.390	24	30	.800	7	37	44	2.6	11	0	28	24	1	15	146	8.6
TOTALS	136	112	3492	25.7	400	995	.402	96	309	.311	291	382	.762	55	347	402	3.0	142	1	247	275	14	110	1187	8.7



GAME-BY-GAME

Opponents	Min.	FG	3P	FT	O-D-T	PF	Pts	Α	то	Stl	Blk
Alabama A&M	20:20	3-9	0-3	0-3	0-4-4	5	6	1	0	1	1
at Tulane	16:44	2-4	1-2	0-0	2-2-4	4	5	3	0	0	0
at South Florida	21:25	2-8	0-1	1-1	2-1-3	3	5	0	2	2	0
vs. #17 Utah	13:24	1-2	1-1	0-0	1-2-3	5	3	0	4	1	0
vs. Wake Forest	19:09	1-4	0-1	0-0	2-3-5	1	2	4	2	0	0
Gardner-Webb	20:56	3-4	0-0	2-2	1-2-3	2	8	1	2	3	0
at Mercer	18:10	4-7	0-2	0-0	0-2-2	2	8	2	0	3	0
Chattanooga	8:43	2-4	0-2	0-0	1-0-1	4	4	1	1	1	0
at Southern Miss	16:31	0-2	0-1	0-0	0-0-0	0	0	1	1	0	1
Little Rock	18:18	2-5	0-1	0-0	4-5-9	1	4	1	1	1	1
Norfolk State	19:10	2-7	0-1	0-0	2-5-7	2	4	2	2	1	1
Southeastern Louisiana	28:21	3-6	1-3	0-0	4-8-12	2	7	5	6	1	0
North Florida	16:05	2-5	0-1	0-0	1-0-1	1	4	4	1	2	1
Georgia*	24:58	1-3	0-1	2-2	2-5-7	2	4	4	4	3	0
at Tennessee*	21:45	2-6	1-1	0-0	2-1-3	2	5	1	2	0	1
Missouri*	29:31	3-10	1-3	3-4	2-5-7	3	10	1	3	3	1
at Auburn*	28:50	3-9	0-1	3-4	2-6-8	4	9	5	3	3	2
at Ole Miss*	33	5-13	2-2	4-5	0-5-5	4	16	3	3	2	1
Texas A&M*	27:23	4-9	1-1	2-4	1-9-10	3	11	3	2	3	0
LSU*	25:59	4-15	1-4	0-0	4-0-4	5	9	1	1	1	1

חר

GEORGIA

CAREER HIGHS

Points	19	Furman (11/15/21)
Rebounds	12	2x, last vs SE Louisiana (12/20/22)
Assists	6	vs. Dayton (3/18/22)
Steals	5	5x, last Appalachian State (12/22/20)
Blocks	2	at Auburn (1/8/23)
Minutes	31	Alabama (2/4/21)
Field Goals	8	Furman (11/15/21)
FG Att.	15	NC State (12/16/21)
3-Point FG	4	NC State (12/16/21)
3-Point Att.	8	Texas Tech (12/2/21)
Free Throws	5	Ole Miss (1/30/22)
FT Att.	6	3x, last Ole Miss (1/30/22)

2022-23 SEASON HIGHS Points 16 at Ole Miss (1/15/23) SE Louisiana (12/20/22) Rebounds 12 5 SE Louisiana (12/20/22) <u>Assists</u> Steals 3 6x, last vs Texas A&M (1/19/23) Blocks 2 at Auburn (1/8/23) 32:17 at Ole Miss (1/15/23) Minutes Field Goals 5 at Ole Miss (1/15/23) FG Att. 13 at Ole Miss (1/15/23) 3-Point FG 1 6x, last vs Texas A&M (1/19/23) 3-Point Att. 3 3x, last vs. Missouri (1/5/23) Free Throws 4 at Ole Miss (1/15/23) at Ole Miss (1/15/23) FT Att. 5

MISCELLANEOUS STATS

CATEGORY	2022-23	CAREER (UA)
Games Started	17	17
Double-digit scoring	2	2
20+ point games		
Double-digit rebounding	4	4
Double-doubles		
Led UA in scoring	1	1
Led UA in rebounding	3	3
Led UA in assists	4	4
Led UA in steals	5	5
Led UA in blocks	2	2

Year	GP	GS	Min	Avg	FG	FGA	Pct	3FG	3FGA	Pct	FT	FTA	Pct	Off	Def	Tot	Avg	PF	F0	А	то	Blk	Stl	Pts	Avg
2020-21 UGa	24	0	400	16.7	44	132	.333	15	54	.278	20	34	.588	29	35	64	2.7	37	0	28	36	5	18	123	5.1
2021-22 UGa	31	31	785	25.3	90	251	.359	35	114	.307	24	33	.727	35	89	124	4.0	66	2	74	66	11	40	239	7.7
2022-23 UA	20	17	428	21.4	49	132	.371	9	32	.281	17	25	.680	33	65	98	4.9	55	3	43	40	10	31	124	6.2
Total for UA	20	17	428	21.4	49	132	.371	9	32	.281	17	25	.680	33	65	98	4.9	55	3	43	40	10	31	124	6.2
TOTAL	75	48	1613	21.5	183	515	.355	59	200	.295	61	92	.663	97	189	286	3.8	158	5	145	142	26	89	486	6.5



GAME-BY-GAME

Opponents	Min.	FG	3P	FT	0-D-T	PF	Pts	Α	то	Stl	Blk
Alabama A&M	21:41	2-8	0-1	2-2	2-8-10	0	6	1	3	0	0
at Tulane	18:56	1-4	0-1	0-0	4-3-7	4	2	3	4	2	0
at South Florida	28:33	5-8	3-3	1-1	0-5 -5	5	14	2	3	2	0
vs. #17 Utah	11:13	0-2	0-1	0-0	0-0-0	1	0	1	0	0	0
vs. Wake Forest	17:25	1-4	0-1	3-3	1-4-5	2	5	2	1	1	0
Gardner-Webb	20:01	1-4	0-2	6-6	2-4-6	5	8	1	4	0	0
at Mercer	18:01	4-6	1-2	0-0	1-1-2	2	9	0	2	4	0
Chattanooga	24:13	3-5	0-2	4-4	3-2-5	1	10	1	1	2	1
at Southern Miss	17:24	2-4	0-2	0-0	1-3-4	3	4	0	3	2	0
Little Rock	16:36	0-1	0-1	0-0	1-2-3	3	0	2	2	1	0
Norfolk State	12:51	1-4	0-1	6-8	1-3-4	3	8	1	2	1	1
Southeastern Louisia	ana 4:58	0-1	0-0	0-0	0-2-2	0	0	0	1	0	0
North Florida	20:59	3-8	0-3	2-2	2-4-6	2	8	2	0	3	0
Georgia*	11:44	1-2	0-1	0-0	0-2-2	3	2	1	2	1	0
at Tennessee*				[ONP-Persona	I					
Missouri*				[ONP-Persona	ıl					
at Auburn*				[ONP-Persona	ıl					
at Ole Miss*				[ONP-Persona	I					
Texas A&M*				[ONP-Persona	ıl					
LSU*				[ONP-Persona						

CAREER HIGHS

Points	26	at Chattanooga (12/3/21)
Rebounds	15	vs. Auburn (3/2/22)
Assists	9	Troy (12/14/20)
Steals	6	3X, last Tennessee (2/17/22)
Blocks	2	2X, last Auburn (1/2/22)
Minutes	44	at Texas A&M (2/20/22)
Field Goals	10	Arkansas (1/20/22)
FG Att.	15	2X, last at Troy (3/17/22)
3-Point FG	3	at South Florida (11/16/22)
3-Point Att.	3	11X, last at South Florida (11/16/22)
Free Throws	10	at Vanderbilt (2/6/22)
FT Att.	14	at Vanderbilt (2/6/22)

2022-23 SEASON HIGHS

Points	14	at South Florida (11/16/22)
Rebounds	10	vs. Alabama A&M (11/07/22)
Assists	5	vs. Alabama A&M (11/07/22)
Steals	4	at Mercer (11/30/22)
Blocks	1	2x, last vs Norfolk State (12/18/22)
Minutes	28:33	at South Florida (11/16/22)
Field Goals	5	at South Florida (11/16/22)
FG Att.	8	3x, last vs North Florida (12/22/22)
3-Point FG	3	at South Florida (11/16/22)
3-Point Att.	3	at South Florida (11/16/22)
Free Throws	6	2x, last vs Norfolk State (12/18/22)
FT Att.	8	Norfolk State (12/18/22)

MISCELLANEOUS STATS

CATEGORY	2022-23	CAREER (UA)
Games Started	2	36
Double-digit scoring	1	21
20+ point games		4
Double-digit rebounding	1	9
Double-doubles		7
Led UA in scoring	1	6
Led UA in rebounding	3	14
Led UA in assists	1	13
Led UA in steals	4	20
Led UA in blocks	1	5

WOMEN'S BASKETBALL

Year	GP	GS	Min	Avg	FG	FGA	Pct	3FG	3FGA	Pct	FT	FTA	Pct	Off	Def	Tot	Avg	PF	F0	Α	то	Blk	Stl	Pts	Avg
2019-20 (M	SU)32	1	417	13.0	50	120	.417	5	17	.294	38	45	.844	19	51	70	2.2	55	0	48	34	5	28	143	4.5
2020-21 (M	SU)19	11	444	23.3	35	84	.417	6	22	.273	30	47	.638	17	58	75	3.9	45	1	57	31	6	22	106	5.6
2021-22	34	34	1090	32.1	138	293	.471	17	52	.327	101	148	.682	76	153	229	6.7	86	2	86	75	6	80	394	11.6
2022-23	14	2	243	17.4	24	61	.393	4	21	.190	24	26	.923	18	43	61	4.4	34	2	21	28	2	20	76	5.4
Total UA	48	36	1333	27.8	162	354	.458	21	73	.288	125	174	.718	94	196	290	6.0	120	4	107	103	8	100	470	9.8
TOTALS	99	48	2194	22.2	247	558	.443	32	112	.286	193	266	.726	130	305	435	4.4	220	5	212	168	19	150	719	7.3



HANNAH BARBER #5 | GUARD | 5-6 HOMEWOOD, ALA. HOMEWOOD HS

CAREER HIGHLIGHTS

- No. 26 in the nation and No. 2 in the SEC in assist/turnover ratio (2.69)
- 2021 SEC Academic Honor Roll
- 2020 SEC Academic Honor Roll
- 2019 SEC First-Year Academic Honor Roll

GAME-BY-GAME

Opponents	Min.	FG	3P	FT	0-D-T	PF	Pts	Α	TO	Stl	Blk
Alabama A&M	19:42	2-2	2-2	0-0	0-2-2	3	6	1	0	0	0
at Tulane	19:41	4-5	2-3	2-2	0-0-0	2	12	2	3	0	0
at South Floria	27:06	4-10	3-6	0-0	0-1-1	1	11	2	1	1	0
vs. #17 Utah	30:49	3-5	1-2	0-0	0-3-3	1	7	3	2	0	0
vs. Wake Forest	30:41	2-6	1-4	0-0	0-0-0	2	5	4	1	0	0
Gardner-Webb	21:47	4-6	2-3	2-2	0-0-0	1	12	3	3	5	0
at Mercer	22:26	4-5	3-3	0-0	2-5-7	0	11	2	0	0	0
Chattanooga	35:28	3-8	1-3	0-0	0-0-0	1	7	1	1	0	0
at Southern Miss	27:30	2-4	2-4	2-2	1-1-2	0	8	4	1	0	0
Little Rock	20:30	2-4	2-3	0-0	0-0-0	1	6	2	2	1	0
Norfolk State	19:54	3-6	3-6	0-0	1-0-1	2	9	6	1	0	0
Southeastern Louisiana	a 27:03	2-8	2-7	0-2	0-3-3	0	6	4	1	0	0
North Florida	15:22	1-2	1-2	0-0	2-0-2	1	3	5	4	0	0
Georgia*	31:44	4-7	4-7	0-0	1-1-2	2	12	3	0	1	0
at Tennesseee*	19:57	1-5	0-3	0-0	0-2-2	2	2	3	0	0	0
MIssouri*	27:12	2-4	0-1	0-0	2-4-6	2	4	1	1	0	0
at Auburn*	21:07	3-3	2-2	0-0	0-2-2	5	8	2	0	0	0
at Ole Miss*	37:44	1-8	1-5	6-6	0-4-4	0	9	4	1	1	0
Texas A&M*	36:08	5-7	2-3	2-2	0-2-2	1	14	1	5	0	0
LSU*	22:33	1-5	1-5	0-0	0-0-0	0	3	0	3	0	0

CAREER HIGHS

Points	22	at Oklahoma State (12/5/20)
Rebounds	7	at Mercer (11/30/22)
Assists	11	at Auburn (2/14/21)
<u>Steals</u>	5	Gardner-Webb (11/27/22)
Blocks	1	2X, last Auburn (1/23/22)
Minutes	47	at Texas A&M (2/20/22)
Field Goals	7	Mississippi State (1/6/22)
FG Att.	15	at Tennessee (12/30/21)
3-Point FG	5	Mississippi State (1/6/22)
3-Point Att.	11	2X, last Vanderbilt (2/27/22)
Free Throws	6	at Oklahoma State (12/5/20)
FT Att.	6	at Oklahoma State (12/5/20)

2022-23 SEASON HIGHS


Points	14	Texas A&M (1/19/23)
Rebounds	7	at Mercer (11/30/22)
Assists	6	Norfolk State (12/18/22)
Steals	5	Gardner-Webb (11/27/22)
Blocks		
Minutes	35:	28 Chattanooga (12/3/22)
Field Goals	5	Texas A&M (1/19/23)
FG Att.	10	at South Florida (11/16/22)
3-Point FG	4	Georgia (12/29/22)
3-Point Att.	7	Southeastern Louisiana (12/20/22)
Free Throws	2	3x, last at Southern Miss (12/11/22)
FT Att.	2	4x, last SE Louisiana (12/20/22)

MISCELLANEOUS STATS

CATEGORY	2022-23	CAREER(UA)
Games Started	20	84
Double-digit scoring	4	19
20+ point games		1
Double-digit rebounding		
Double-doubles		
Led UA in scoring	2	3
Led UA in rebounding		
Led UA in assists	6	42
Led UA in steals	1	17
Led UA in blocks		2

WOMEN'S BASKETBALL

Year	GP	GS	Min	Avg	FG	FGA	Pct	3FG	3FGA	Pct	FT	FTA	Pct	Off	Def	Tot	Avg	PF	FO	Α	то	Blk	Stl	Pts	Avg
2018-19	30	6	296	9.9	13	44	.295	8	32	.250	2	2	1.000	2	14	16	0.5	19	0	40	31	0	11	36	1.2
2019-20	30	0	235	7.8	16	39	.410	14	26	.538	8	10	.800	1	21	22	0.7	16	0	20	19	0	4	54	1.8
2020-21	27	25	838	31.1	54	168	.321	38	120	.317	17	24	.708	6	50	56	2.1	54	1	107	45	1	21	163	6.0
2021-22	33	33	1097	33.2	87	227	.383	70	181	.387	21	30	.700	7	75	82	2.5	58	0	98	53	1	32	265	8.0
2022-23	20	20	516	25.8	53	110	.482	35	74	.473	14	16	.875	9	30	39	2.0	27	1	53	30	0	9	155	7.8
TOTALS	140	84	2982	21.3	223	588	.379	165	433	.381	62	82	.756	25	190	215	1.5	174	2	318	178	2	77	673	4.8



GAME-BY-GAME

Opponents	Min.	FG	3P	FT	0-D-T	PF	Pts	Α	то	Stl	Blk
Alabama A&M	12:57	0-1	0-0	3-4	1-4-5	2	3	1	0	0	0
at Tulane	01:13	0-0	0-0	0-0	0-0-0	0	0	0	0	0	0
at South Florida					DNP						
vs #17 Utah	3:02	0-0	0-0	0-0	0-0-0	2	0	0	1	0	0
vs. Wake Forest	6:09	1-1	1-1	0-0	0-0-0	2	3	0	0	0	0
Gardner-Webb	19:32	3-4	0-1	0-0	1-4-5	2	6	1	4	0	0
at Mercer	12:14	1-2	0-1	2-2	0-2-2	1	4	1	1	0	0
Chattanooga				DNP	- Family We	dding					
at Southern Miss	4:11	0-0	0-0	0-0	0-2-2	2	0	0	0	0	0
Little Rock	12:42	0-2	0-0	0-0	1-3-4	2	0	0	3	0	0
Norfolk State	13:26	0-1	0-0	0-0	0-0-0	0	0	0	2	0	0
Southeastern Louisia	ana 5:56	0-0	0-0	0-0	1-1-12	1	0	0	1	0	0
Georgia*	12:17	1-1	0-0	0-0	1-1-2	2	2	1	1	1	0
at Tennessee*	9:59	0-1	0-1	0-0	0-3-3	2	0	0	0	0	0
Missouri*	17:50	0-0	0-0	0-0	0-1-1	2	0	1	1	0	0
at Auburn*	15:40	4-5	1-1	0-0	3-2-5	2	9	1	2	0	0
at Ole Miss*	19:51	2-4	0-1	1-1	0-6-6	1	5	0	1	1	0
Texas A&M*	20:31	2-6	0-0	1-1	3-1-4	0	5	0	0	0	0
LSU*	23:01	1-3	0-1	0-0	1-1-2	3	2	1	0	0	1

CAREER HIGHS

Points	24	vs. Bradley (12/4/21)
Rebounds	12	Oral Roberts (2/6/21)
Assists	5	2x, last Arizona (12/9/21)
Steals	6	at New Hampshire (12/1/19)
Blocks	2	at Creighton (11/18/19)
Minutes	1	Oral Roberts (2/9/20)
Field Goals	8	2x, last Bradley (12/4/21)
FG Att.	20	at Denver (2/5/22)
3-Point FG	4	3x, Kansas City (1/20/22)
<u>3-Point Att.</u>		
Free Throws	3	Alabama A&M (11/9/22)
FT Att.	4	Alabama A&M (11/9/22)

Points	6	Gardner-Webb (11/27/22
Rebounds	6	at Ole Miss (1/15/23
Assists	3	North Florida (12/22/22)
Steals	1	at Ole Miss (1/15/23
Blocks		
Minutes	19	32 Gardner-Webb (11/27/22
Field Goals	3	Gardner-Webb (11/27/22)
FG Att.	4	2x, last vs. North Florida (12/22/22
3-Point FG	1	vs. Wake Forest (11/23/22
3-Point Att.	2	North Florida (12/22/22
Free Throws	3	Alabama A&M (11/07/22
FT Att.	4	Alabama A&M (11/07/22)

MISCELLANEOUS STATS

CATEGORY	2022-23	CAREER(UA)
Games Started		
Double-digit scoring		
20+ point games		
Double-digit rebounding		
Double-doubles		
Led UA in scoring		
Led UA in rebounding		
Led UA in assists		
Led UA in steals		
Led UA in blocks		

WOMEN'S BASKETBALL

Year	GP	GS	Min	Avg	FG	FGA	Pct	3FG	3FGA	Pct	FT	FTA	Pct	Off	Def	Tot	Avg	PF	FO	Α	то	Blk	Stl	Pts	Avg
2019-20 NDS	SU 30	30	854	28.5	100	268	.373	30	111	.270	58	71	.817	18	84	102	3.4	67	1	36	64	5	35	288	9.6
2020-21 NDS	SU 24	23	681	28.4	80	185	.432	25	69	.362	72	86	.837	29	117	146	6.1	59	0	27	50	2	23	257	10.7
2021-22 NDS	SU 29	29	915	31.6	118	308	.383	38	104	.365	56	77	.727	30	106	136	4.7	66	0	37	54	3	19	330	11.4
2022-23 UA	18	0	227	12.6	17	35	.486	2	9	.222	7	8	.875	14	33	47	2.6	26	0	10	17	1	2	43	2.4
Total at UA	18	0	227	12.6	17	35	.486	2	9	.222	7	8	.875	14	33	47	2.6	26	0	10	17	1	2	43	2.4
TOTAL	101	82	2677	26.5	315	796	.396	95	293	.324	193	242	.798	91	340	431	4.3	218	1	110	185	11	79	918	9.1



GAME-BY-GAME

Opponents	Min.	FG	3P	FT	0-D-T	PF	Pts	Α	то	Stl	Blk
Alabama A&M	11:41	1-1	0-0	2-2	2-1-3	4	4	0	1	0	2
at Tulane	07:25	1-1	0-0	4-4	0-3-3	3	6	0	0	0	0
at South Florida	8:32	0-0	0-0	0-0	0-1-1	1	0	1	0	0	0
at #17 Utah	7:29	1-1	0-0	0-0	0-0-0	3	2	0	1	0	0
vs. Wake Forest	0:60	0-0	0-0	1-2	0-0-0	2	1	0	1	0	0
Gardner-Webb	8:47	2-3	0-0	0-0	1-1-2	3	4	0	1	0	2
at Mercer	4:07	1-1	0-0	0-0	0-0-0	2	2	0	0	0	0
Chattanooga	2:40	0-0	0-0	0-0	1-1-2	0	0	0	2	0	0
at Southern Miss					DNP						
Little Rock	6:24	0-2	0-0	0-0	2-0-2	1	0	0	3	0	0
Norfolk State	10:38	1-2	0-0	0-0	2-1-3	0	2	0	0	0	0
Southeastern Louisian	na 3:13	0-1	0-0	0-0	1-0-1	1	0	0	1	0	0
North Florida	8:48	1-2	0-0	0-0	0-0-0	0	2	0	1	1	0
Georgia*					DNP						
at Tennessee*	12:02	0-1	0-0	0-0	1-1-2	0	0	1	1	1	0
Missouri*	0:54	0-0	0-0	0-0	0-0-0	1	0	0	0	0	0
at Auburn*	4:03	2-2	0-0	0-0	0-1-1	1	4	0	0	0	0
at Ole Miss*	3:23	0-0	0-0	0-0	0-0-0	2	0	0	0	0	0
Texas A&M*	1:34	0-0	0-0	0-0	0-0-0	0	0	0	0	0	0
LSU*	09:14	1-4	0-0	2-2	2-3-1	1	4	0	0	0	0

CAREER	ł	IGHS
Points	6	at Tulane
Rebounds	3	3x, last vs. Norfolk State
Assists	1	2x, last at Tenness
Steals	1	2x, last at Tenness
Blocks	2	3x, last vs Gardner-Webb
Minutes	12	:02 at Tenness
Field Goals	2	Gardner-Webb
FG Att.	3	Gardner-Webb

Points	6	at Tulane (11/10/22)
Rebounds	3	3x, last vs. Norfolk State (12/18/22)
Assists	1	2x, last at Tennessee (1/1/23)
Steals	1	2x, last at Tennessee (1/1/23)
Blocks	2	3x, last vs Gardner-Webb (11/27/22)
Minutes	12	:02 at Tennessee (1/1/23)
Field Goals	2	Gardner-Webb (11/27/22)
FG Att.	3	Gardner-Webb (11/27/22)
3-Point FG		
3-Point Att.		
Free Throws	4	at Tulane (11/10/22)
FT Att.	4	at Tulane (11/10/22)

2022-2	3	SEASON HIGHS
Points	6	at Tulane (11/10/22)
Rebounds	3	3x, last vs. Norfolk State (12/18/22)
Assists	1	2x, last at Tennessee (1/1/23)
Steals	1	2x, last at Tennessee (1/1/23)
Blocks	2	2x, last vs. Gardner-Webb (11/27/22)
Minutes	12	:02 at Tennessee (1/1/23)
Field Goals	2	Gardner-Webb (11/27/22)
FG Att.	3	Gardner-Webb (11/27/22)
3-Point FG		
3-Point Att.		
Free Throws	4	at Tulane (11/10/22)
FT Att.	4	at Tulane (11/10/22)

MISCELLANEOUS STATS

2022-23	CAREER(UA)
	2022-23

Year	GP	GS	Min	Avg	FG	FGA	Pct	3FG	3FGA	Pct	FT	FTA	Pct	Off	Def	Tot	Avg	PF	FO	Α	TO	Blk	Stl	Pts	Avg
2020-21 WVU	19	0	16	1.8	1	2	.500	0	0	.000	2	2	1.000	0	2	2	0.2	3	0	0	3	0	0	4	0.4
2021-22 WVU	4	0	14	3.6	0	1	.000	0	0	.000	0	0	.000	0	3	3	0.8	2	0	0	2	4	0	0	0.0
2022-23 UA	18	0	112	6.2	11	21	.524	0	0	.000	9	10	.900	10	13	23	1.3	24	0	2	12	5	2	31	1.7
Total at UA	18	0	112	6.2	11	21	.524	0	0	.000	9	10	.900	10	13	23	1.3	24	0	2	12	5	2	31	1.7
TOTALS	31	0	142	4.6	12	24	.500	0	0	.000	11	12	.917	10	18	28	0.9	29	0	2	17	9	2	35	1.1

UNIVERSITY OF ALABAMA / CRIMSON TIDE / BASKETBALL



CAREER HIGHLIGHTS

SEC Freshman of the Week (1/12) •

GAME-BY	-GAME										
Opponents	Min.	FG	3P	FT	0-D-T	PF	Pts	Α	то	Stl	Blk
Alabama A&M					DNP						
at Tulane					DNP						
at South Florida					DNP						
vs. Utah					DNP						
vs. Wake Forest					DNP						
Gardner-Webb					DNP						
at Mercer					DNP						
Chattanooga					DNP						
at Southern Mis					DNP						
Little Rock					DNP						
Norfolk State					DNP						
Southeastern Louisia	ana				DNP						
North Florida					DNP						
Georgia*					DNP						
at Tennessee*					DNP						
Missouri*					DNP						
at Auburn*					DNP						
at Ole Miss*					DNP						
Texas A&M*					DNP						
LSU*					DNP						

CAREER HIGHS

Points	8	2X, last at Chattanooga (12/3/21)
Rebounds	8	at Tennessee (12/30/21)
Assists	3	Maryland (3/24/21)
Steals	4	Florida (1/16/22)
Blocks	1	3X, last Florida (1/16/22)
Minutes	30	at Oklahoma State (12/5/20)
Field Goals	3	at Chattanooga (12/5/21)
FG Att.	9	at Tennessee (12/30/21)
3-Point FG	2	at Vanderbilt (1/10/21)
3-Point Att.	5	at Vanderbilt (1/10/21)
Free Throws	6	USC Upstate (12/2/20)
FT Att.	6	USC Upstate (12/2/20)

2022-23 SEASON HIGHS

Points
Rebounds
Assists
Steals
Blocks
Minutes
Field Goals
FG Att.
3-Point FG
3-Point Att.
Free Throws
FT Att.

MISCELLANEOUS STATS

CATEGORY	2022-23	CAREER(UA)
Games Started		3
Double-digit scoring		
20+ point games		
Double-digit rebounding		
Double-doubles		
Led UA in scoring		
Led UA in rebounding		1
Led UA in assists		
Led UA in steals		2
Led UA in blocks		

CAR	EER	ST/	ITS											
Year	GP	GS	Min	Avg	FG	FGA	Pct	3FG	3FGA	Pct	FT	FTA	Pct	0ff
2020-21	26	2	230	8.9	14	38	.368	3	13	.231	7	11	.636	20

Year	GP	GS	Min	Avg	FG	FGA	Pct	3FG	3FGA	Pct	FT	FTA	Pct	Off	Def	Tot	Avg	PF	FO	Α	TO	Blk	Stl	Pts	Avg
2020-21	26	2	230	8.9	14	38	.368	3	13	.231	7	11	.636	20	15	35	1.3	14	0	20	7	2	5	38	1.5
2021-22	32	1	332	10.4	17	57	.298	0	13	.000	9	15	.600	26	48	74	2.3	34	1	12	21	1	16	43	1.3
2022-23																									
TOTAL	58	3	562	9.7	31	95	.326	3	26	.115	16	26	.615	46	63	109	1.9	48	1	32	28	3	21	81	1.4

WOMEN'S BASKETBALL



Had her high school jersey (No. 22) retired at Loretto High School on Jan. 10

.

GAME-BY-	GAME										
Opponents	Min.	FG	3P	FT	O-D-T	PF	Pts	Α	то	Stl	Blk
Alabama A&M	18:37	4-5	3-4	4-4	1-0-1	0	15	0	2	4	0
at Tulane					DNP						
at South Florida					DNP						
vs. Utah					DNP						
vs. Wake Forest					DNP						
Gardner-Webb	22:40	1-4	1-4	0-0	0-3-3	3	9	2	2	3	1
at Mercer	15:00	0-0	0-0	0-0	0-2-2	0	0	0	0	0	0
Chattanooga	3:32	0-0	0-0	0-0	0-0-0	0	0	0	0	1	0
at Southern Miss	2:24	0-0	0-0	0-0	0-0-0	0	0	1	0	0	0
Little Rock	20:52	6-8	4-6	1-3	1-2-3	1	17	0	2	0	3
Norfolk State	20:47	1-7	1-6	0-0	2-2-4	0	3	2	2	0	0
Southeastern Louisian	a 9:11	1-2	1-2	0-0	1-0-1	0	3	1	1	0	0
North Florida	21:57	7-11	5-9	2-3	1-5-6	1	21	1	0	3	0
Georgia*	8:54	1-3	0-2	0-0	1-0-1	2	2	0	1	0	0
at Tennessee*	17:47	1-2	0-1	0-0	0-2-2	1	2	0	0	0	2
Missouri*	7:37	0-0	0-0	0-0	1-0-1	0	0	0	0	0	0
at Auburn*	21:26	1-3	0-2	2-2	1-2-3	0	4	3	0	2	0
at Ole Miss*	4:38	0-2	0-0	0-0	1-0-1	1	0	0	0	0	0
Texas A&M*	12:52	0-3	0-0	0-0	1-1-2	0	0	2	0	0	0
LSU*	19:53	1-3	1-3	1-2	1-2-3	1	4	3	3	3	0

CA	F	F		Π	H	1	3
				ч	-		

Points	21	SE Louisiana (12/22/22)
Rebounds	6	SE Louisiana (12/22/22)
Assists	2	2x, last vs Norfolk State (12/18/22)
Steals	4	Alabama A&M (11/9/22)
Blocks	3	Little Rock (12/15/22)
Minutes	22:4	40 Gardner-Webb (11/27/22)
Field Goals	7	SE Louisiana (12/22/22)
FG Att.	11	SE Louisiana (12/22/22)
3-Point FG	5	SE Louisiana (12/22/22)
3-Point Att.	9	SE Louisiana (12/22/22)
Free Throws	4	Alabama A&M (11/9/22)
FT Att.	4	Alabama A&M (11/9/22)

Points	21	SE Louisiana (12/22/22)
Rebounds	6	SE Louisiana (12/22/22)
Assists	2	2x, last vs Norfolk State (12/18/22)
Steals	4	Alabama A&M (11/9/22)
Blocks	3	Little Rock (12/15/22)
Minutes	22:4	40 Gardner-Webb (11/27/22)
Field Goals	7	SE Louisiana (12/22/22)
FG Att.	11	SE Louisiana (12/22/22)
3-Point FG	5	SE Louisiana (12/22/22)
3-Point Att.	9	SE Louisiana (12/22/22)
Free Throws	4	Alabama A&M (11/9/22)
FT Att.	4	Alabama A&M (11/9/22)

MISCELLANEOUS STATS

CATEGORY	2022-23	CAREER (UA)
Games Started		
Double-digit scoring	3	3
20+ point games	1	1
Double-digit rebounding		
Double-doubles		
Led UA in scoring	2	2
Led UA in rebounding		
Led UA in assists	1	1
Led UA in steals	2	2
Led UA in blocks	2	2

Year	GP	GS	Min	Avg	FG	FGA	Pct	3FG	3FGA	Pct	FT	FTA	Pct	Off	Def	Tot	Avg	PF	FO	A	то	Blk	Stl	Pts	Avg
2022-23	16	0	228	14.3	24	53	.453	16	39	.410	10	14	.714	12	21	33	2.1	10	0	15	13	6	16	74	4.6
TOTAL	16	0	228	14.3	24	53	.453	16	39	.410	10	14	.714	12	21	33	2.1	10	0	15	13	6	16	74	4.6



CAREER HIGHLIGHTS

- Set the school record for most three-point field goals during the 2021-22 season with 93
- Led the SEC in three-point field goals (93) and three-point field goals per game (2.74) at the end of the season
- 2021-22 All-SEC Second Team
- SEC Player of the Week (2/22/22) .
- SEC Player of the Week (12/17/19) .
- . College Sports Madness National Player of the Week (12/16/19)
- NCAA Starting Five (12/18/19)
- Surpassed 1,000 career points in the . team's win over
- Davis joined the 1,000-point club with a 14 point, 10 rebound double-double game against Southeastern Louisiana

GAME-BY-GAME

Opponents	Min.	FG	3P	FT	0-D-T	PF	Pts	Α	то	Stl	Blk
Alabama A&M	20:22	8-11	7-10	3-4	0-5-5	2	26	1	1	0	0
at Tulane	34:33	9-17	5-9	1-2	2-9-11	3	24	2	2	1	0
at South Florida	25:26	1-9	0-5	3-4	3-2-5	2	5	2	0	1	0
vs. #17 Utah	31:37	9-18	0-5	5-5	2-1-3	3	23	5	4	1	0
vs. Wake Forest	35:60	5-17	1-8	1-2	2-5-7	1	12	0	2	0	0
Gardner-Webb	18:09	5-8	1-4	2-2	0-5-5	4	13	1	3	2	0
at Mercer	20:32	6-16	0-6	2-4	1-7-8	1	14	1	0	6	0
Chattanooga	35:43	6-15	2-5	0-0	0-5-5	2	14	0	0	0	1
at Southern Miss	32:30	8-16	5-13	3-5	2-4-6	3	24	5	4	1	0
Little Rock	21:57	5-9	1-5	5-8	3-5-8	1	16	3	1	2	0
Norfolk State	22:22	7-9	6-8	2-2	2-7-9	1	22	3	1	3	1
Southeastern Louisia	na 30:58	5-13	4-10	0-0	5-5-10	2	14	4	5	1	0
North Florida	19:01	7-12	3-6	0-0	3-4-7	0	17	0	0	4	0
Georgia*	31:50	5-19	3-9	4-6	3-6-9	1	17	1	3	0	0
at Tennessee*	27:56	6-18	0-5	0-0	1-2-3	1	12	1	1	2	0
Missouri*	36:19	10-22	4-9	2-2	2-4-6	2	26	1	2	3	0
at Auburn*	25:12	10-15	2-5	2-5	0-2-2	2	24	1	4	2	0
at Ole Miss*					DNP						
Texas A&M*	27:23	4-11	1-5	5-6	2-7-9	1	14	2	3	2	2
LSU*	29:56	5-15	1-7	0-2	0-7-7	2	11	0	4	1	0

	_	_	_				
CA	R	Ε	Ε	R	н	H	HS I

Points	32	2x, last Vanderbilt (2/27/22)
Rebounds	12	Charleston Southern (11/9/21)
Assists	5	2x, last vs Utah (3/21/22)
Steals	8	at Troy (3/17/22)
Blocks	1	4x, last vs. Norfolk State (12/1/22)
Minutes	48	at Texas A&M (2/20/22)
Field Goals	12	at Texas A&M (2/20/22)
FG Att.	26	at Texas A&M (2/20/22)
3-Point FG	8	Vanderbilt (2/27/22)
3-Point Att.	15	at Texas A&M (2/20/22)
Free Throws	12	at Tulane (3/21/22)
FT Att.	12	at Tulane (3/21/22)

2022-23 SEASON HIGHS Dointo 26 2x Jast vs Missouri (1/5/23)

PUIIIIS	20	ZX, IdSt VS IVIISSUUIT (170/20)
Rebounds	11	at Tulane (11/10/22)
Assists	5	vs. Utah (11/21/22)
Steals	6	at Mercer (11/30/22)
Blocks	1	2x, last vs Norfolk State (12/18/22)
Minutes	36:1	9 Missouri (1/5/23)
Field Goals	10	Missouri (1/5/23)
FG Att.	22	Missouri (1/5/23)
3-Point FG	7	Alabama A&M (11/07/22)
3-Point Att.	13	at Southern Miss (12/11/22)
Free Throws	5	2x, last vs. Little Rock (12/15/22)
FT Att.	8	Little Rock (12/15/22)

MISCELLANEOUS STATS CATEGORY 2022-23 CAREER(UA) Games Started 19

53

Udifies Starteu	19	55
Double-digit scoring	18	58
20+ point games	7	20
Double-digit rebounding	2	9
Double-doubles	2	9
Led UA in scoring	11	27
Led UA in rebounding	7	20
Led UA in assists	3	10
Led UA in steals	6	23
Led UA in blocks	1	3

WOMEN'S BASKETBALL

CARE	ER	ST/	ITS																						
Year	GP	GS	Min	Avg	FG	FGA	Pct	3FG	3FGA	Pct	FT	FTA	Pct	Off	Def	Tot	Avg	PF	FO	Α	TO	Blk	Stl	Pts	Avg
2019-20	30	0	493	16.4	71	179	.397	32	100	.320	24	37	.649	12	47	59	2.0	40	0	26	42	0	17	198	6.6
2021-22	34	34	1144	33.7	206	505	.408	93	264	.352	98	131	.748	59	179	238	7.0	60	0	53	79	2	58	603	17.7
2022-23	19	19	537	28.2	121	270	.448	46	134	.343	40	59	.678	33	92	125	6.6	34	0	33	40	4	32	328	17.3
TOTAL	83	53	2174	26.2	398	954	.417	171	498	.343	162	227	.714	104	318	422	5.1	134	0	112	161	6	107	1129	13.6



GAME-BY-GAME

Opponents	Min.	FG	3P	FT	0-D-T	PF	Pts	Α	TO	Stl	Blk
Alabama A&M	21:56	4-5	0-0	1-3	3-5-8	4	9	0	1	1	3
at Tulane	29:57	5-13	0-0	0-0	3-1-4	5	10	0	1	0	3
at South Florida	31:28	2-4	0-0	1-5	2-2-4	1	5	1	3	0	3
vs. Utah	25:59	2-4	0-0	0-0	1-2-3	4	4	1	0	2	4
vs. Wake Forest	28:51	5-7	0-0	1-4	1-1-2	3	11	0	0	1	3
Gardner-Webb	19:47	4-5	0-0	0-2	2-2-4	1	8	0	0	2	4
at Mercer	22:15	2-7	0-1	0-0	1-4-5	2	4	0	1	4	1
Chattanooga	27:26	6-9	0-0	0-1	2-5-7	4	12	0	1	1	3
at Southern Miss	34:36	1-4	0-0	0-1	2-3-5	3	2	3	1	0	4
Little Rock	20:54	3-6	0-0	1-2	1-2-3	3	7	0	3	2	2
Norfolk State	18:59	3-4	0-0	3-3	2-2-4	0	9	1	2	1	0
Southeastern Louisiana	30:51	1-2	0-0	2-2	1-3-4	2	4	0	1	3	3
North Florida	15:28	1-1	0-0	0-2	0-2-2	0	2	0	0	0	4
Georgia*	18:30	2-3	0-0	5-6	3-3-6	4	9	0	3	0	0
at Tennessee*	22:45	3-5	0-0	0-0	4-3-7	5	6	0	3	0	1
Missouri*	21:16	4-5	0-0	3-4	3-2-5	4	11	1	1	0	2
at Auburn*	25:08	3-9	0-0	2-2	2-8-10	3	8	0	0	1	1
at Ole Miss*	29	2-3	0-0	7-14	4-7-11	4	11	1	0	0	3
Texas A&M*	25:16	2-4	0-0	2-2	1-5-6	4	6	0	0	2	3
LSU*	28:47	2-6	0-0	1-2	3-6-9	3	5	1	2	1	2

CAREER HIGHS

Points	16	Southern Miss (11/17/21)
Rebounds	15	at Troy (3/17/22)
Assists	4	Memphis (11/30/21)
Steals	4	Western Carolina (11/26/21)
Blocks	8	Sam Houston (12/13/21)
Minutes	35	Mississippi State (1/6/22)
Field Goals	7	at Troy (3/17/22)
FG Att.	14	at Troy (3/17/22)
3-Point FG		
3-Point Att.	1	Houston (3/24/22)
Free Throws	7	at Ole Miss (1/15/23)
FT Att.	14	at Ole Miss (1/15/23)

2022-23 SEASON HIGHS

Points	12	Chattanooga (12/03/22)
Rebounds	11	at Ole Miss (1/15/22)
Assists	3	at Southern Miss (12/29/22)
Steals	3	Southeastern Louisiana (12/20/22)
Blocks	4	4x, last SE Louisiana (12/22/22)
Minutes	34:36	at Southern Miss (12/11/22)
Field Goals	6	Chattanooga (12/3/22)
FG Att.	13	at Tulane (11/10/22)
3-Point FG		
3-Point Att.	1	at Mercer (11/30/22)
Free Throws	7	at Ole Miss (1/15/23)
FT Att.	14	at Ole Miss (1/15/23)

MISCELLANEOUS STATS

CATEGORY	2022-23	CAREER (UA)
Games Started	19	44
Double-digit scoring	5	12
20+ point games		
Double-digit rebounding	2	6
Double-doubles	1	3
Led UA in scoring		
Led UA in rebounding	5	11
Led UA in assists		1
Led UA in steals	4	10
Led UA in blocks	16	38

WOMEN'S BASKETBALL

CAREER STATS 3FG 3FGA GP GS FG FGA Pct Pct FT FTA Pct Off Def F0 Blk Pts Min Tot Avg PF то Stl Year Avg Α Avg 2018-19 NCSU 22 0 75 3.4 1 9 .111 0 0 .000 3 8 .375 5 12 17 0.8 6 0 3 7 3 0 5 0.2 2020-21 NCSU 13 1 81 6.2 11 21 .524 0 0 .000 0 10 .000 8 16 24 1.8 9 0 2 9 4 1 22 1.7 2021-22 UA 34 25 755 22.2 84 177 .475 0 1 .000 42 72 .583 67 101 168 4.9 96 5 19 49 55 28 210 6.2 2022-23 UA 20 20 500 .538 29 55 .527 5.5 59 9 23 50 7.2 25.0 57 106 0 .000. 41 68 109 2 18 143 1 277 Total UA 54 45 1255 23.2 141 283 .498 0 2 .000 71 127 .559 108 169 5.1 155 7 28 72 105 46 353 6.5 TOTAL 89 46 1411 15.9 153 313 .489 0 2 .000 74 145 .510 121 197 318 3.6 170 7 33 88 112 47 380 4.3



GAN	IF-R'	Y-GA	М

Opponents	Min.	FG	3P	FT	0-D-T	PF	Pts	А	то	Stl	Blk
Alabama A&M	02:10	1-1	1-1	0-0	0-1-1	0	3	0	0	0	0
at Tulane	10:23	0-3	0-2	0-0	0-1-1	0	0	0	0	0	0
at South Florida	22:42	4-8	2-6	0-0	0-5-5	3	10	2	0	1	0
vs. #17 Utah	21:49	6-8	5-7	0-0	0-2-2	2	17	1	1	1	0
vs. Wake Forest	19:26	1-3	1-3	0-0	0-3-3	3	3	2	1	0	0
Gardner-Webb					DNP						
at Mercer	20:08	5-9	5-8	2-2	0-1-1	0	17	0	0	2	0
Chattanooga	22;28	2-5	2-4	0-0	0-1-1	1	6	2	0	0	0
at Southern Miss	22:43	2-4	2-4	0-0	0-0-0	0	6	0	0	0	0
Little Rock	18:18	1-2	1-2	0-0	0-2-2	2	3	0	0	1	0
Norfolk State	21:53	4-10	3-7	0-0	0-3-3	0	11	1	1	2	0
Southeastern Louisi	ana 31:51	7-12	7-11	0-0	0-4-4	3	21	1	3	1	0
North Florida	15:22	4-9	4-9	0-0	1-1-2	0	12	0	0	2	0
Georgia*	28:20	2-9	1-7	0-0	1-1-2	2	5	0	2	2	0
at Tennessee*	18:15	2-4	0-2	0-0	0-0-0	1	4	0	1	1	0
Missouri*	17:28	2-5	1-3	0-2	0-2-2	1	5	0	2	1	0
at Auburn*	25:08	3-4	2-3	0-0	1-0-1	3	8	4	2	2	0
at Ole Miss*	35:31	3-9	2-5	0-0	0-0-0	2	2	0	0	2	0
Texas A&M*	26:22	2-7	2-5	0-0	1-0-1	0	6	0	2	1	0
LSU*	19:28	2-5	1-4	0-1	0-1-1	2	5	1	1	1	0

#32 | GUARD/FORWARD EAST LANSING, MICH. ILLINOIS

	_	_		_	 	_		_
CA	в	F	3	Π.		н	н	5
						-		-


Points	25	Ohio State (2/14/22)
Rebounds	7	3x, last vs Wisconsin (1/9/22)
Assists	5	Northwestern (2/24/21)
Steals	7	N.C. Central (11/9/21)
Blocks	2	3x, last vs. Nebraska (3/3/22)
Minutes	36	Northwestern (2/20/22)
Field Goals	9	3x, last vs. Ohio State (2/14/22)
FG Att.	17	Ohio State (2/14/22)
3-Point FG	7	2x, last vs. SE Louisiana (12/20/22)
3-Point Att.	14	Wisconsin (1/9/22)
Free Throws	4	Rutgers (2/27/22)
FT Att.	5	2x, last vs. Rutgers (2/27/22)

2022-2	9 9	EASON HIGHS
Points	21	SE Louisiana (12/20/22)
Rebounds	5	at South Florida (11/16/22)
Assists	2	3x, last vs Chattanooga (12/3/22)
Steals	2	2x, last vs. Georgia (12/29/22)
Blocks		
Minutes	31:51	SE Louisiana (12/20/22)
Field Goals	7	SE Louisiana (12/20/22)
FG Att.	12	SE Louisiana (12/20/22)
3-Point FG	7	SE Louisiana (12/20/22)
3-Point Att.	11	SE Louisiana (12/20/22)
Free Throws	2	at Mercer (11/30/22)
FT Att.	2	2x, last vs Missouri (1/5/23)

MISCELLANEOUS STATS

CATEGORY	2022-23	CAREER (UA)
Games Started	16	16
Double-digit scoring	6	6
20+ point games	1	1
Double-digit rebounding		
Double-doubles		
Led UA in scoring	2	2
Led UA in rebounding	1	1
Led UA in assists	1	1
Led UA in steals	1	1
Led UA in blocks		

Year	GP	GS	Min	Avg	FG	FGA	Pct	3FG	3FGA	Pct	FT	FTA	Pct	Off	Def	Tot	Avg	PF	FO	Α	то	Blk	Stl	Pts	Avg
2020-21 Illini	18	10	415	23.1	54	137	.394	27	77	.351	10	17	.588	11	28	39	2.2	29	0	18	13	6	7	145	8.1
2021-22 Illini	27	25	798	29.6	120	288	.417	69	187	.369	25	38	.658	22	59	81	3.0	35	0	33	52	11	27	334	12.4
2022-23 UA	19	16	401	21.1	53	117	.453	42	93	.452	2	5	.400	4	28	32	1.7	25	0	14	16	2	20	150	7.9
Total UA	19	16	401	21.1	53	117	.453	42	93	.452	2	5	.400	4	28	32	1.7	25	0	14	16	2	20	150	7.9
TOTALS	64	51	1615	25.2	227	542	.419	138	357	.387	37	60	.617	37	115	152	2.4	89	0	65	81	19	54	629	9.8



GAM	E-BY-	GAME

•		50					р.		TO	0.1	
Opponents	Min.	FG	3P	FT	0-D-T	PF	Pts	A	Т0	Stl	Blk
Alabama A&M	06:23	1-2	0-0	2-2	2-1-3	0	4	0	0	0	1
at Tulane	01:25	0-0	0-0	0-0	0-0-0	1	0	0	0	0	0
at South Florida					DNP						
vs. Utah					DNP						
vs. Wake Forest					DNP						
Gardner Webb	5:38	1-1	0-0	2-2	0-1-1	2	4	0	1	0	0
at Mercer	4:40	0-1	0-1	0-0	0-0-0	0	0	0	0	1	0
Chattanooga	9:54	0-2	0-1	0-0	0-2-2	0	0	0	0	1	2
at Southern Miss	1:13	0-0	0-0	0-0	0-0-0	0	0	0	0	0	0
Little Rock	4:38	0-2	0-1	2-2	1-1-2	0	2	0	1	0	0
Norfolk State	3:05	0-1	0-0	0-0	1-1-2	1	0	0	1	0	0
Southeastern Louisia	ana				DNP						
North Florida	5:24	1-1	0-0	0-0	0-0-0	1	2	0	0	0	1
Georgia*	9:13	0-0	0-0	0-0	1-1-2	1	0	0	2	1	2
at Tennessee*	2:57	0-1	0-1	0-0	0-0-0	0	0	0	0	0	0
Missouri*					DNP						
at Auburn*	3:10	0-0	0-0	2-2	0-0-0	0	2	0	0	0	0
at Ole Miss*	01:01	0-0	.000	0-0	0-0-0	0	0	0	0	0	0
Texas A&M*					DNP						
LSU*					DNP						-

CA	R	E	E	R	H	G	H	5

Points	16	2X, last Bethune-Cookman (11/28/21)
Rebounds	9	Bethune-Cookman (11/28/21)
Assists	2	Incarnate Word (12/29/20)
Steals	2	5X, last at Texas A&M (2/20/22)
Blocks	3	Houston (12/3/21)
Minutes	27	at Ole MIss (1/13/22)
Field Goals	7	Charleston Southern (11/9/21)
FG Att.	10	Bethune-Cookman (11/28/21)
3-Point FG	2	2X, last Tennessee (2/17/22)
3-Point Att.	4	2X, last Tennessee (2/17/22)
Free Throws	7	at Auburn (2/23/22)
FT Att.	9	at Auburn (2/23/22)

2022-2	23 S	EASON HIGHS
Points	4	Alabama A&M (11/07/22)
Rebounds	3	Alabama A&M (11/07/22)
Assists		
Steals	1	3x, last vs Georgia (12/29/22)
Blocks	2	2x, last vs Georgia (12/29/22)
Minutes	9:54	Chattanooga (12/03/22)
Field Goals	1	3x, last SE Louisiana (12/22/22)
FG Att.	2	2x, last vs Little Rock (12/15/22)
<u>3-Point FG</u>		
3-Point Att.	1	4x, last Missouri (1/5/23)
Free Throws	2	3x, last vs Little Rock (12/15/22)
FT Att.	2	3x, last vs. Little Rock (12/15/22)

MISCELLANEOUS STATS

CATEGORY	2022-23	CAREER (UA)
Games Started		5
Double-digit scoring		5
20+ point games		
Double-digit rebounding		
Double-doubles		
Led UA in scoring		1
Led UA in rebounding		1
Led UA in assists		
Led UA in steals		2
Led UA in blocks	1	8

WOMEN'S BASKETBALL

Year	GP	GS	Min	Ava	FG	FGA	Pct	3FG	3FGA	Pct	FT	FTA	Pct	Off	Def	Tot	Ava	PF	FO	Α	то	Bik	Sti	Pts	Ava
2020-21(TTU) 24	2	228	9.5	27	55	.491	3	10	.300	9	14	.643	14	33	47	2.0	20	0	7	17	14	3	66	2.8
2021-22	27	5	391	14.5	46	100	.460	9	34	.265	24	33	.727	25	31	56	2.1	55	3	8	37	18	13	125	4.6
2022-23	15	0	69	4.6	3	12	.250	0	4	.000	8	8	1.000	6	9	15	1.0	7	0	0	6	6	3	14	0.9
Total at UA	42	5	460	11.0	49	112	.438	9	38	.237	32	41	.780	31	40	71	1.7	62	3	8	43	24	16	139	3.3
TOTALS	66	7	688	10.4	76	167	.455	12	48	.250	41	55	.745	45	73	118	1.8	82	3	15	60	38	19	205	3.1

III YEAR-BY-YEAR RESULTS

GAME 1: ALABAMA (96) VS ALABAMA A&M (51)

labe	ama A&M - 51			cord: 0-																		
uaba	ania Aom - 51		ne	FG	3P	FT	Be	boun	ds	Fou	ls				_	Blo	cks			Shooti	ng By Pe	eriod
NO.	Name		Min	M-A	M-A	M-A	OR	DR	гот	PF	FD	TP	AS	то	ST	BS	BA	+/-	1 st	FG%	1-17	5.9%
3	Amani Free	F	11:29	0-4	0-1	0-0	2	1	3	4	0	0	1	2	0	0	0	-5		3PT%	1-3	33.3%
12	Ikia Elam	F	07:56	0-4	0-0	0-0	0	2	2	0	1	0	0	1	0	0	1	-18		FT%	5-6	83.3%
34	Jayla Cody	С	18:35	0-7	0-0	1-2	2	1	3	4	1	1	0	0	0	1	2	-32	ond	FG%	6-14	42.99
11	Amiah Simmons	G	13:49	0-7	0-2	1-2	1	1	2	0	2	1	1	1	0	0	0	-23	~	3PT%	0-2	0.0%
24	Emajin McCallop	G	11:42	0-2	0-0	0-0	0	0	0	2	0	0	0	0	0	0	0	-23		FT%	4-4	100%
4	Toni Grace		11:22	3-5	0-0	0-2	0	1	1	0	1	6	0	1	1	0	1	-7	ord	FG%	4-14	28.6%
20	Chynell Mitchell		28:58	3-7	0-0	1-4	2	1	3	3	3	7	1	0	1	1	0	-27	3	3PT%	1-4	25.0%
23	Taylor Smith		25:37	4-8	1-3	0-0	0	3	3	1	2	9	0	3	1	0	0	-21		FT%	7-11	63.6%
0	Darian Burgin		22:51	3-7	0-0	4-6	4	3	7	0	3	10	1	3	0	0	2	-23	ath	FG%	5-19	26.3%
5	Shaunice Reed		24:21	3-8	1-4	10-11	1	3	4	3	9	17	1	1	0	0	0	-28		3PT%	0-3	0.0%
1	Asianae Nicholson		16:29	0-2	0-0	0-0	2	5	7	3	0	0	0	1	0	0	1	-22		5P1%	1-6	16.7%
22	Jaelynne Murray		06:51	0-3	0-2	0-0	0	0	0	0	0	0	0	0	0	0	0	-6	C 14		10.04	05.00
22	Jaelynne Murray		06:51	0-3	0-2	0-0	0	0	0	0	0	0	0	0	0	0	0	-6	GM	FG%	16-64	25.0%
22 Tear Tota	Jaelynne Murray n I IS			16-64	2-12	0-0 17-27	4	1					5	1 14	3	0 2 Foul	7	-47	GM	FG% 3PT% FT%	16-64 2-12 17-27 Ball Rebo	16.7% 63.0%
22 Tear Tota	Jaelynne Murray n			16-64	2-12 0	17-27	4	1 22	5 40	20	22	0	5	1 14	3	2 Foul	7 s::N	-47	GM	FG% 3PT% FT% Dead	2-12 17-27 Ball Rebo	16.7% 63.0% ounds: 3,
22 Tear Tota	Jaelynne Murray m Ils Ima - 98		Rec	16-64 cord: 1- FG	2-12 0 3P	17-27	4 18 Re	1 22 ebou	5 40 nds	20 Fo	22 uls	0	5	1 14	3	2 Foul Blo	7 s::N	-47		FG% 3PT% FT% Dead	2-12 17-27 Ball Rebo	16.7% 63.0% ounds: 3, eriod
22 Tear Tota Naba	Jaelynne Murray n Ils Ima - 98 Name		Ree	16-64 cord: 1- FG M-A	2-12 0 3P M-A	17-27 FT M-A	4 18 08	1 22 ebou	5 40 nds тот	20 Fo	22 uls FD	0 51 TP	5 Te	1 14 chn	3 ical ST	2 Foul Blo BS	7 s::N ocks BA	-47 ONE +/-		FG% 3PT% FT% Dead Shootii FG%	2-12 17-27 Ball Rebo ng By Pe 7-14	16.7% 63.0% ounds: 3, eriod 50.0%
22 Tear Tota No. 31	Jaelynne Murray n Ils Ima - 98 Name Jada Rice	С	Rec Min 21:56	16-64 cord: 1- FG M-A 4-5	2-12 0 3P M-A 0-0	17-27 FT м-а 1-3	4 18 08 3	1 22 ebou 1 DR 5	5 40 nds тот 8	20 Fo PF 4	22 uls FD 2	0 51 TP 9	5 Te AS 0	1 14 chn TO 1	3 ical ST	2 Foul Blo BS 3	7 s::N ocks BA 0	-47 ONE +/- 22		FG% 3PT% FT% Dead Shooti FG% 3PT%	2-12 17-27 Ball Rebo ng By Pe 7-14 4-7	16.7% 63.0% ounds: 3, eriod 50.0% 57.1%
22 Tear Tota Jaba NO. 31 1	Jaelynne Murray m alls ama - 98 Name Jada Rice Megan Abrams	G	Rec Min 21:56 19:00	16-64 FG M-A 4-5 4-9	2-12 0 3P M-A 0-0 0-4	17-27 FT M-A 1-3 3-3	4 18 08 3 0	1 22 ebou 1 DR 5 2	5 40 nds TOT 8 2	20 PF 4 2	22 FD 2 2	0 51 9 11	5 Te AS 0 3	1 14 chn TO 1 2	3 ical ST 1 2	2 Foul BS 3 0	7 s::N BA 0 0	-47 ONE +/- 22 24	1 st	FG% 3PT% FT% Dead Shooti FG% 3PT% FT%	2-12 17-27 Ball Rebo ng By Pe 7-14 4-7 11-15	16.79 63.09 bunds: 3, eriod 50.09 57.19 73.39
22 Tear Tota NO. 31 1 4	Jaelynne Murray m ils ima - 98 Name Jada Rice Megan Abrams JaMya Mingo-Young	G	Rev Min 21:56 19:00 21:41	16-64 FG M-A 4-5 4-9 2-8	2-12 0 M-A 0-0 0-4 0-1	17-27 FT M-A 1-3 3-3 2-2	4 18 0R 0 2	1 22 ebou 1 DR 5 2 8	5 40 nds TOT 8 2 10	20 PF 4 2 0	22 FD 2 2 1	0 51 9 11 6	5 Te AS 0 3 5	1 14 chn 1 2 3	3 ical 1 2 1	2 Foul BS 3 0 0	7 s::N bcks BA 0 0 1	-47 ONE +/- 22 24 29	1 st	FG% 3PT% FT% Dead Shooti FG% 3PT% FT% FG%	2-12 17-27 Ball Rebo 7-14 4-7 11-15 8-16	16.7% 63.0% ounds: 3, eriod 50.0% 57.1% 73.3% 50.0%
22 Tear Tota NO. 31 1 4 5	Jaelynne Murray n Is Is Name Jada Rice Megan Abrams JaMya Mingo-Young Hannah Barber	G G G	Rev Min 21:56 19:00 21:41 19:42	16-64 cord: 1- FG M-A 4-5 4-9 2-8 2-2	2-12 0 M-A 0-0 0-4 0-1 2-2	17-27 FT M-A 1-3 3-3 2-2 0-0	4 18 0R 3 0 2 0	1 22 ebou 1 DR 5 2 8 2 8 2	5 40 nds TOT 8 2 10 2	20 PF 4 2 0 3	22 Uls FD 2 1 0	0 51 9 11 6 6	5 Te AS 0 3 5 1	1 14 chn 1 2 3 0	3 ical 1 2 1 0	2 Foul BS 3 0 0 0	7 s::N BA 0 0 1 0	-47 ONE +/- 22 24 29 19	1 st	FG% 3PT% FT% Dead Shooti FG% 3PT% FG% 3PT%	2-12 17-27 Ball Rebo 7-14 4-7 11-15 8-16 4-9	16.7% 63.0% bunds: 3, eriod 50.0% 57.1% 73.3% 50.0% 44.4%
22 Tear Tota NO. 31 1 4 5 23	Jaelynne Murray n ils ma - 98 Name Jada Rice Megan Abrams JaMya Mingo-Young Hannah Barber Brittany Davis	G	Rec 21:56 19:00 21:41 19:42 20:22	16-64 FG M-A 4-5 4-9 2-8 2-2 8-11	2-12 0 3P M-A 0-0 0-4 0-1 2-2 7-10	17-27 FT M-A 1-3 3-3 2-2 0-0 3-4	4 18 08 3 0 2 0 0 0	1 22 ebou 1 DR 5 2 8 2 5	5 40 nds TOT 8 2 10 2 5	20 PF 4 2 0 3 2	22 FD 2 2 1 0 2	0 51 9 11 6 26	5 Te AS 0 3 5 1 1	1 14 chn 1 2 3 0 1	3 ical 1 2 1 0 0	2 Foul BS 3 0 0 0 0 0	7 s::N bcks BA 0 0 1 0 0	-47 ONE +/- 22 24 29 19 24	1 st 2 nd	FG% 3PT% FT% Dead Shootii FG% 3PT% FT% FG% 3PT% FT%	2-12 17-27 Ball Rebo 7-14 4-7 11-15 8-16 4-9 1-3	16.7% 63.0% bunds: 3, 50.0% 57.1% 73.3% 50.0% 44.4% 33.3%
22 Tear Tota NO. 31 1 4 5	Jaelynne Murray n Is Is Name Jada Rice Megan Abrams JaMya Mingo-Young Hannah Barber	G G G	Rev Min 21:56 19:00 21:41 19:42	16-64 cord: 1- FG M-A 4-5 4-9 2-8 2-2	2-12 0 M-A 0-0 0-4 0-1 2-2	17-27 FT M-A 1-3 3-3 2-2 0-0	4 18 0R 3 0 2 0	1 22 ebou 1 DR 5 2 8 2 8 2	5 40 nds TOT 8 2 10 2	20 PF 4 2 0 3	22 Uls FD 2 1 0	0 51 9 11 6 6	5 Te AS 0 3 5 1	1 14 chn 1 2 3 0	3 ical 1 2 1 0	2 Foul BS 3 0 0 0	7 s::N BA 0 0 1 0	-47 ONE +/- 22 24 29 19	1 st 2 nd	FG% 3PT% FT% Dead Shootii FG% 3PT% FT% FG% FT% FG%	2-12 17-27 Ball Rebo 7-14 4-7 11-15 8-16 4-9 1-3 9-15	16.7% 63.0% bunds: 3, eriod 50.0% 57.1% 73.3% 50.0% 44.4% 33.3% 60.0%
22 Tear Tota NO. 31 1 4 5 23 0 3	Jaelynne Murray n iis ima - 98 Name Jada Rice Megan Abrams JaMya Mingo-Young Hannah Barber Brittany Davis Loyal McQueen Sarah Ashlee Barker	G G G	Rev 21:56 19:00 21:41 19:42 20:22 25:11 20:20	16-64 FG M-A 4-5 4-9 2-8 2-2 8-11 1-4 3-9	2-12 0 3P M-A 0-0 0-4 0-1 2-2 7-10 0-0 0-3	17-27 FT M-A 1-3 3-3 2-2 0-0 3-4 3-6 0-3	4 18 0R 0 0 2 0 0 1 0 0	1 22 bou b DR 5 2 8 2 5 1 4	5 40 nds TOT 8 2 10 2 5 2	20 PF 4 2 0 3 2 1 5	22 FD 2 2 1 0 2 3 2	0 51 9 11 6 26 5 6	5 Te AS 0 3 5 1 1 6 1	1 14 chn 1 2 3 0 1 2 0 1 2 0	3 ical 5T 1 2 1 0 0 1 1	2 Foul BS 3 0 0 0 0 0 0 1	7 7 bocks BA 0 0 1 0 0 0 1 0 0 1	-47 ONE 22 24 29 19 24 28 16	1 st 2 nd	FG% 3PT% FT% Dead Shootii FG% 3PT% FT% FG% 3PT% FG% 3PT%	2-12 17-27 Ball Rebo 7-14 4-7 11-15 8-16 4-9 1-3 9-15 2-4	16.7% 63.0% bunds: 3, eriod 50.0% 57.1% 73.3% 50.0% 44.4% 33.3% 60.0% 50.0%
22 Tear Tota NO. 31 1 4 5 23 0 3 32	Jaelynne Murray n Iis Name - 98 Name Jada Rice Megan Abrams Jadva Nigo-Young Hannah Barber Brittany Davis Loyal McGueen Sarah Ashike Barker Aaliyah Nye	G G G	Rev 21:56 19:00 21:41 19:42 20:22 25:11 20:20 02:10	16-64 FG M-A 4-5 4-9 2-8 2-2 8-11 1-4	2-12 0 3P M-A 0-0 0-4 0-1 2-2 7-10 0-0	17-27 FT M-A 1-3 3-3 2-2 0-0 3-4 3-6	4 18 0R 3 0 2 0 0 0 1	1 22 ebou b DR 5 2 8 2 5 1	5 40 nds ToT 8 2 10 2 5 2 4	20 PF 4 2 0 3 2 1 5 0	22 FD 2 2 1 0 2 3 2 0	0 51 9 11 6 26 5 6 3	5 Te AS 0 3 5 1 1 6 1 0	1 14 chn 1 2 3 0 1 2 0 0 0	3 ical 1 2 1 0 0 1 1 0	2 Foul Blo BS 3 0 0 0 0 0 0 1 0 0	7 ocks BA 0 0 1 0 0 1 0 0 1 0 0 1 0 0 1 0 0 0 1 0 0 0 0 0 0 0 0 0 0 0 0 0	-47 DNE +/- 22 24 29 19 24 28 16 3	1 st 2 nd 3 rd	FG% 3PT% FT% Dead Shootii FG% 3PT% FG% 3PT% FG% 3PT% FG% 3PT% FG% 3PT% FT%	2-12 17-27 Ball Rebo 7-14 4-7 11-15 8-16 4-9 1-3 9-15 2-4 3-6	16.7% 63.0% bunds: 3, 50.0% 57.1% 73.3% 50.0% 44.4% 33.3% 60.0% 50.0% 50.0%
22 Tear Tota NO. 31 1 4 5 23 0 3	Jaelynne Murray n Is Is Mane - 98 Jada Rice Megan Abrams Jadya Mingo-Young Hannah Barber Brittany Davis Loyal McOueen Sarah Ashue Barker Aaliyah Nye Kariy Weathors	G G G	Rev 21:56 19:00 21:41 19:42 20:22 25:11 20:20	16-64 FG M-A 4-5 4-9 2-8 2-2 8-11 1-4 3-9 1-1	2-12 3P M-A 0-0 0-4 0-1 2-2 7-10 0-0 0-3 1-1	17-27 FT M-A 1-3 3-3 2-2 0-0 3-4 3-6 0-3 0-0	4 18 0 0 0 0 0 0 0 0 0 0 0 0 0 0 0 0 0 0	1 22 ebou b DR 5 2 8 2 5 1 4 1	5 40 nds TOT 8 2 10 2 5 2 4 1	20 PF 4 2 0 3 2 1 5	22 FD 2 2 1 0 2 3 2	0 51 9 11 6 26 5 6	5 Te AS 0 3 5 1 1 6 1	1 14 chn 1 2 3 0 1 2 0 1 2 0	3 ical 5T 1 2 1 0 0 1 1	2 Foul BS 3 0 0 0 0 0 0 1	7 7 bocks BA 0 0 1 0 0 0 1 0 0 1	-47 ONE 22 24 29 19 24 28 16	1 st 2 nd 3 rd	FG% 3PT% FT% Dead Shootii FG% 3PT% FG% 3PT% FG% 3PT% FG% FG% FG%	2-12 17-27 Ball Rebo 7-14 4-7 11-15 8-16 4-9 1-3 9-15 2-4 3-6 7-13	16.7% 63.0% bunds: 3, 50.0% 57.1% 73.3% 50.0% 44.4% 33.3% 60.0% 50.0% 50.0% 50.%
22 Tear Tota NO. 31 1 4 5 23 0 3 22 22	Jaelynne Murray n is Same Jada Rice Megan Abrams Jadya Mingo-Young Hannah Barber Britary Davis Luyai McOusen Sarah Ashee Barker Aaliyah Nye Kan'y Weathers Ryan Cobbins	G G G	Rev 21:56 19:00 21:41 19:42 20:22 25:11 20:20 02:10 18:37	16-64 FG M-A 4-5 4-9 2-8 2-2 8-11 1-4 3-9 1-1 4-5	2-12 0 3P M-A 0-0 0-4 0-1 2-2 7-10 0-0 0-3 1-1 3-4	17-27 FT M-A 1-3 3-3 2-2 0-0 3-4 3-6 0-3 0-0 4-4	4 18 0R 0 0 2 0 0 0 1 0 0 1 0 1	1 22 ebou b DR 5 2 8 2 5 1 4 1 0	5 40 nds TOT 8 2 10 2 5 2 4 1 1	20 Fo PF 4 2 0 3 2 1 5 0 0	22 FD 2 2 1 0 2 3 2 0 3 2 0 3	0 51 9 11 6 6 26 5 6 3 15	5 Te AS 0 3 5 1 1 6 1 0 0 0	1 14 chn 1 2 3 0 1 2 0 0 2	3 ical 1 2 1 0 0 1 1 0 4	2 Foul 85 3 0 0 0 0 0 0 0 0 1 0 0 0 0 0 0 0 0 0 0	7 s::N bocks BA 0 0 1 0 0 1 0 0 1 0 0 0 1 0 0 0 0 0 0 0 0 0 0 0 0 0	-47 DNE +/- 22 24 29 19 24 28 16 3 28	1 st 2 nd 3 rd	FG% 3PT% FT% Dead Shootii FG% 3PT% FG% 3PT% FG% 3PT% FG% 3PT%	2-12 17-27 Ball Rebo 7-14 4-7 11-15 8-16 4-9 1-3 9-15 2-4 3-6 7-13 3-5	16.7% 63.0% ounds: 3, eriod 50.0% 57.1% 73.3% 50.0% 44.4% 33.3% 60.0% 50.0% 50.0% 53.8% 60.0%
22 Tear Tota 31 1 4 5 23 0 3 22 20 3 22 10 13	Jaelynne Murray n Iis Isa Name Jada Rice Megan Atrams Jadiya Rice Megan Atrams Jadiya Mingo-Young Hannah Barber Britany Davis Loyai McGueen Earlar Vavis Loyai McGueen Sarah Ashiee Barker Asilyai Nye Kany Weathers Ryan Cobbins	G G G	Rev 21:56 19:00 21:41 19:42 20:22 25:11 20:20 02:10 18:37 12:57 11:41	16-64 FG M-A 4-5 4-9 2-8 2-2 8-11 1-4 3-9 1-1 4-5 0-1 1-1	2-12 0 3P M-A 0-0 0-4 0-1 2-2 7-10 0-0 0-3 1-1 3-4 0-0	17-27 FT M-A 1-3 3-3 2-2 0-0 3-4 3-6 0-3 0-0 4-4 3-4 2-2	4 18 0 0 0 0 0 0 0 1 0 0 0 1 1 1 1	1 22 b DR 5 2 8 2 5 1 4 1 0 4	5 40 nds ToT 8 2 10 2 5 2 4 1 1 5 3	20 Fo PF 4 2 0 3 2 1 5 0 0 2 4	22 FD 2 2 1 0 2 3 2 0 3 2 0 3 3 3	0 51 9 11 6 26 5 6 3 15 3 4	5 Te AS 0 3 5 1 1 6 1 0 0 1	1 14 chn 1 2 3 0 1 2 0 0 2 0 1	3 ical 1 2 1 0 0 1 1 0 4 0 0	2 Foul Blc BS 3 0 0 0 0 0 0 0 0 1 0 0 0 0 0 0 0 0 0 0	7 s::N BA 0 0 1 0 0 0 1 0 0 0 0 0 0 0 0 0 0 0 0 0	-47 ONE +/- 22 24 29 19 24 28 16 3 28 16 3 28 17 22	1 st 2 nd 3 rd 4 th	FG% 3PT% FT% Dead Shootii FG% 3PT% FT% FG% 3PT% FT% FG% 3PT% FT% FG% 3PT% FT%	2-12 17-27 Ball Rebo 7-14 4-7 11-15 8-16 4-9 1-3 9-15 2-4 3-6 7-13 3-5 8-9	16.7% 63.0% ounds: 3, eriod 50.0% 57.1% 73.3% 50.0% 44.4% 33.3% 60.0% 50.0% 50.0% 50.0% 53.8% 60.0% 88.9%
22 Tear Tota NO. 31 1 4 5 23 0 3 22 22 10	Jaelynne Murray n is Sama Jada Rice Mogan Abrams Jadya Mingo-Young Hannah Barber Brittany Davis Loyal McClueen Sarah Ashee Barker Aaliyah Nye Karly Weathers Ryan Cobbins JaAnna Cunningham	G G G	Rev 21:56 19:00 21:41 19:42 20:22 25:11 20:20 02:10 18:37 12:57	16-64 FG M-A 4-5 4-9 2-8 2-2 8-11 1-4 3-9 1-1 4-5 0-1	2-12 0 3P M-A 0-0 0-4 0-1 2-2 7-10 0-0 0-3 1-1 3-4 0-0 0-0 0-0	17-27 FT M-A 1-3 3-3 2-2 0-0 3-4 3-6 0-3 0-0 4-4 3-4	4 18 0R 0 0 2 0 0 0 1 0 0 1 1 1	1 22 b DR 5 2 8 2 5 1 4 1 0 4 2	5 40 nds 10 2 5 2 4 1 1 5	20 Fo PF 4 2 0 3 2 1 5 0 0 2	22 FD 2 2 1 0 2 3 2 0 3 3 1	0 51 9 11 6 26 5 6 3 15 3	5 Te 0 3 5 1 1 6 1 0 0 1 0 0	1 14 chn 1 2 3 0 1 2 0 0 2 0 0	3 ical 1 2 1 0 0 1 1 1 0 4 0	2 Foul Blo BS 3 0 0 0 0 0 0 0 0 1 0 0 0 2	7 s::N bocks BA 0 0 1 0 0 1 0 0 1 0 0 0 0 0	-47 DNE +/- 22 24 29 19 24 28 16 3 28 17	1 st 2 nd 3 rd 4 th	FG% 3PT% FT% Dead Shootii FG% 3PT% FG% 3PT% FG% 3PT% FG% 3PT%	2-12 17-27 Ball Rebo 7-14 4-7 11-15 8-16 4-9 1-3 9-15 2-4 3-6 7-13 3-5	16.7% 63.0% bunds: 3, 50.0% 57.1% 73.3% 50.0% 44.4% 33.3% 60.0% 50.0% 50.0% 50.%

				Points from	ΔΔΜΠ	BAMA		Perio		D		·	
Biggest lead		in the second			~~~~~	5741174		Perio	з ру	Per	003	SCO	ing
Biggest lead	0 (151 10:00)	49 (4 th 2:31)		Turnovers	5	13	1		1st	2nd	3rd	4th	TOT
Best Scoring Run	5(3rd 6:50)	12(4 th 4:50)		Paint	20	36	1						-
Lead Changes		Ó	1	Second Chance	16	18		AAMU	8	16	16	11	51
Times Tied		0		Fast Breaks	2	26	1	ВАМА	00	01	00	05	00
Time with Lead	00:00	39:48		Bench	49	40		DAMA	29	21	23	25	98

GAME 2: ALABAMA (72) AT TULANE (61)

	744				11/10/2	2 Avron		gelma 2022-2					iouse,	New C	Jrlean		041.01	des 1-4	lery Smith, Talis	o Croos -	humo Dr
laba	ma - 72		Re	cord: 2-4	5												Unicia	iis: Jei	ery Smith, Tails	a Green, P	iyan Dun
				FG	3P	FT	Rel	boun	nds	Fou	ıls	ΤР	AS	то	ST	Blo	ocks	+/-	Shooti	ng By Pe	eriod
NO.	Name		Min	M-A	M-A	M-A	OR	DR '	тот		FD		~5	10	51	BS	BA	T /-	1 st FG%	6-13	46.2
31	Jada Rice	С	29:57	5-13	0-0	0-0	3	1	4	5	1	10	0	1	0	3	0	12	3PT%	2-4	50.0
1	Megan Abrams	G	31:33	3-9	1-4	0-0	0	6	6	1	1	7	4	5	1	0	0	11	FT%	0-0	0
4	JaMya Mingo-Young	G	18:56	1-4	0-1	0-0	4	3	7	4	1	2	3	4	2	0	1	7	2nd FG%	10-19	52.6
5	Hannah Barber	G	19:41	4-5	2-3	2-2	0	0	0	2	2	12	2	3	0	0	0	3	3PT%	2-7	28.6
23	Brittany Davis	G	34:33	9-17	5-9	1-2	2	9	11	3	4	24	2	2	1	0	1	10	FT%	2-2	100
0	Loyal McQueen		28:10	3-6	0-1	0-0	0	1	1	2	2	6	4	2	1	0	0	2	3rd FG%	7-20	35.0
32	Aaliyah Nye		10:23	0-3	0-2	0-0	0	1	1	0	0	0	0	0	0	0	0	-1	3PT%	3-8	37.5
з	Sarah Ashlee Barker		16:44	2-4	1-2	0-0	2	2	4	4	1	5	3	0	0	0	0	12	FT%	2-2	100
13	JeAnna Cunningham		07:25	1-1	0-0	4-4	0	3	3	3	3	6	0	0	0	1	0	7	4th FG%	5-10	50.0
33	Khyla Wade-Warren		01:25	0-0	0-0	0-0	0	0	0	1	0	0	0	0	0	0	0	-3	3PT%	2-3	66.7
10	Ryan Cobbins		01:13	0-0	0-0	0-0	0	0	0	0	0	0	0	0	0	0	0	-5	ET%	3-4	75
Tear	n						0	0	0			0		0					GM EG%	28-62	45.2
Tota	ls			28-62	9-22	7-8	11	26	37	25	15	72	18	17	5	4	2	11	3PT%	9-22	40.9
Tota													Т	echn	ical	Fou	Is::N	ONE	FT%	7-8	87.5
Tota													Т	echn	ical	Fou	ls::N	ONE		7-8 Ball Rebo	
	e - 61		Re	cord: 1-									Т	echn	ical		-	ONE	Dead	Ball Rebo	ounds:
ulan				FG	3P	FT		ebou	inds		uls	тр	-			Blo	icks	-	Dead		ounds:
ulan	Name		Min	FG M-A	3P M-A	M-A	OR	DR	тот		uls FD	ТР	AS	TO	ST	Blo	BA	+/-	Dead	Ball Rebo	ounds:
ulan	Name Anijah Grant	F	Min 18:01	FG M-A 2-8	3P M-A 0-0	M-A 0-0	OR 3	DR 1		PF 1	FD 1	TP	AS 0			Blo	icks	+/-	Dead Shooti 1 st FG% 3PT%	Ball Rebo ng By Po 5-17 3-7	eriod 29.4 42.9
ulan	Name	F	Min 18:01 08:19	FG M-A	3P M-A	M-A	OR	DR	тот	PF 1 2	FD 1 2		AS	то	ST	Blo	BA	+/- -2 -2	Dead Shooti 1 st FG%	Ball Rebo ng By Pe 5-17	ounds: 1
ulan NO.	Name Anijah Grant		Min 18:01	FG M-A 2-8	3P M-A 0-0	M-A 0-0	OR 3	DR 1	тот 4	PF 1 2 2	FD 1	4	AS 0	TO	ST 0	Blc BS 0	BA 1	+/-	Dead Shooti 1 st FG% 3PT%	Ball Rebo ng By Po 5-17 3-7	eriod 29.4 42.9 0
ulan NO. 15 2	Name Anijah Grant Kierra Middleton	G	Min 18:01 08:19	FG M-A 2-8 0-3 3-10 4-10	3P M-A 0-0 0-1 2-4 0-2	M-A 0-0 0-0 1-2 0-0	оя 3 0	DR 1 0 6 4	тот 4 0 8 4	PF 1 2 3	FD 1 2 2 2	4 0 9 8	AS 0 0 1 6	TO 1 1 2 2	ST 0 1 3	Blc BS 0	BA 1 1 0	+/- -2 -2	Dead Shooti 1 st FG% 3PT% FT%	Ball Rebo ng By Pe 5-17 3-7 0-0	eriod 29.4 42.9
ulan NO. 15 2 3	Name Anijah Grant Kierra Middleton Marta Galic Rachel Hakes Dynah Jones	G	Min 18:01 08:19 34:54 37:28 33:50	FG M-A 2-8 0-3 3-10 4-10 3-12	3P M-A 0-0 0-1 2-4 0-2 2-5	M-A 0-0 0-0 1-2 0-0 0-0	08 3 0 2 0 1	DR 1 0 6 4 2	тот 4 0 8 4 3	PF 1 2 3 3 3	FD 1 2 2 2 5	4 0 9 8 8	AS 0 1 6 3	TO 1 1 2 2 4	ST 0 1 3 4	Blc BS 0 0 0 1	BA 1 1 0 1 0	+/- -2 -2 -6 -10	Dead Shooti 1 st FG% 3PT% FT% 2 nd FG%	Ball Rebo ng By Pe 5-17 3-7 0-0 5-16	eriod 29.4 42.9 0 31.3
ulan 15 2 3 11	Name Anijah Grant Kierra Middleton Marta Galic Rachel Hakes	G G	Min 18:01 08:19 34:54 37:28	FG M-A 2-8 0-3 3-10 4-10	3P M-A 0-0 0-1 2-4 0-2	M-A 0-0 0-0 1-2 0-0	0R 3 0 2 0	DR 1 0 6 4	тот 4 0 8 4	PF 1 2 3	FD 1 2 2 2	4 0 9 8	AS 0 0 1 6	TO 1 1 2 2	ST 0 1 3	Blc BS 0 0 0	BA 1 1 0	+/- -2 -2 -2 -6	Dead Shooti 1 st FG% 3PT% FT% 2 nd FG% 3PT%	ng By Po 5-17 3-7 0-0 5-16 1-6	eriod 29.4 42.9 0 31.3 16.7
NO. 15 2 3 11 14	Name Anijah Grant Kierra Middleton Marta Galic Rachel Hakes Dynah Jones	G G	Min 18:01 08:19 34:54 37:28 33:50	FG M-A 2-8 0-3 3-10 4-10 3-12	3P M-A 0-0 0-1 2-4 0-2 2-5	M-A 0-0 0-0 1-2 0-0 0-0	08 3 0 2 0 1	DR 1 0 6 4 2	тот 4 0 8 4 3	PF 1 2 3 3 3	FD 1 2 2 2 5	4 0 9 8 8	AS 0 1 6 3	TO 1 1 2 2 4	ST 0 1 3 4	Blc BS 0 0 0 1	BA 1 1 0 1 0	+/- -2 -2 -6 -10	Dead Shooti 1 st FG% 3PT% FT% 2 nd FG% 3PT% FT%	Ball Rebo 5-17 3-7 0-0 5-16 1-6 0-0	eriod 29.4 42.9 0 31.3 16.7 0 35.7
NO. 15 2 3 11 14 0	Name Anijah Grant Kierra Middleton Marta Galic Rachel Hakes Dynah Jones Kyren Whittington	G G	Min 18:01 08:19 34:54 37:28 33:50 25:18 20:36 12:11	FG M-A 2-8 0-3 3-10 4-10 3-12 4-9	3P M-A 0-0 2-4 0-2 2-5 2-5 0-1 0-2	M-A 0-0 0-0 1-2 0-0 0-0 2-4 6-7 2-2	08 3 0 2 0 1 1 4 1	DR 1 0 6 4 2 0 5 2	TOT 4 0 8 4 3 1 9 3	PF 1 2 3 3 2 2 0	FD 1 2 2 2 5 3 7 2	4 0 9 8 8 12 14 4	AS 0 1 6 3 1	TO 1 2 2 4 2 1 2	ST 0 1 3 4 1 0 0	Blc BS 0 0 0 1 1 1 0 0 0	BA BA 1 1 0 1 0 0 0 0 1	+/- -2 -2 -2 -6 -10 -6 0 -15	Dead Shooti 1 st FG% 3PT% FT% 2 nd FG% 3PT% FT% 3 rd FG%	Ball Rebo 5-17 3-7 0-0 5-16 1-6 0-0 5-14	eriod 29.4 42.9 0 31.3 16.7 0 35.7 33.3
NO. 15 2 3 11 14 0 21	Name Anijah Grant Kierra Middleton Marta Galic Rachel Hakes Dynah Jones Kyren Whittington Irina Parau	G G	Min 18:01 08:19 34:54 37:28 33:50 25:18 20:36	FG M-A 2-8 0-3 3-10 4-10 3-12 4-9 4-6	3P M-A 0-0 2-4 0-2 2-5 2-5 0-1	M-A 0-0 0-0 1-2 0-0 0-0 2-4 6-7	оя 3 0 2 0 1 1 4	DR 1 0 6 4 2 0 5	тот 4 0 8 4 3 1 9	PF 1 2 3 3 2 2 2	FD 1 2 2 2 5 3 7	4 0 9 8 8 12 14	AS 0 1 6 3 1 3	TO 1 2 2 4 2 1	ST 0 1 3 4 1 0	Bic BS 0 0 0 1 1 0 0	BA BA 1 1 0 1 0 0 0	+/- -2 -2 -6 -10 -6 0	Dead Shooti 1 st FG% 3PT% FT% 2 nd FG% 3PT% 3 rd FG% 3PT%	Ball Rebo ng By Pe 5-17 3-7 0-0 5-16 1-6 0-0 5-14 1-3	eriod 29.4 42.9 0 31.3 16.7 0 35.7 33.3 62.5
NO. 15 2 3 11 14 0 21 12	Name Anijah Grant Kierra Middleton Marta Galic Rachel Hakes Dynah Jones Kyren Whittington Irina Parau Kahia Warmsley Amira Mabry	G G	Min 18:01 08:19 34:54 37:28 33:50 25:18 20:36 12:11	FG M-A 2-8 0-3 3-10 4-10 3-12 4-9 4-6 1-5	3P M-A 0-0 2-4 0-2 2-5 2-5 0-1 0-2	M-A 0-0 0-0 1-2 0-0 0-0 2-4 6-7 2-2	08 3 0 2 0 1 1 4 1	DR 1 0 6 4 2 0 5 2	TOT 4 0 8 4 3 1 9 3	PF 1 2 3 3 2 2 0	FD 1 2 2 2 5 3 7 2	4 0 9 8 8 12 14 4	AS 0 0 1 6 3 1 3 0	TO 1 2 2 4 2 1 2	ST 0 1 3 4 1 0 0	Blc BS 0 0 0 1 1 1 0 0 0	BA BA 1 1 0 1 0 0 0 0 1	+/- -2 -2 -2 -6 -10 -6 0 -15	Dead Shooti 1 st FG% 3PT% FT% 2 nd FG% 3PT% 3 rd FG% 3PT% FT%	Ball Rebo ng By Pi 5-17 3-7 0-0 5-16 1-6 0-0 5-14 1-3 5-8	eriod 29.4 42.9 0 31.3 16.7 0 35.7 33.3 62.5 41.2
NO. 15 2 3 11 14 0 21 12 23 Tear	Name Anijah Grant Kierra Middleton Marta Galic Rachel Hakes Dynah Jones Kyren Whitington Irina Parau Kahia Warmsley Ania Warmsley n	G G	Min 18:01 08:19 34:54 37:28 33:50 25:18 20:36 12:11	FG M-A 2-8 0-3 3-10 4-10 3-12 4-9 4-6 1-5	3P M-A 0-0 2-4 0-2 2-5 2-5 0-1 0-2 0-0	M-A 0-0 0-0 1-2 0-0 0-0 2-4 6-7 2-2	08 3 0 2 0 1 1 4 1 4 1 0 4	DR 1 0 6 4 2 0 5 2 0 3	TOT 4 0 8 4 3 1 9 3 0	PF 1 2 3 3 2 2 0	FD 1 2 2 5 3 7 2 1	4 0 9 8 8 12 14 4 2	AS 0 0 1 6 3 1 3 0	TO 1 2 2 4 2 1 2	ST 0 1 3 4 1 0 0	Blc BS 0 0 0 1 1 1 0 0 0	BA BA 1 1 0 1 0 0 0 0 1	+/- -2 -2 -2 -6 -10 -6 0 -15	Dead Shooti 1 st FG% 3PT% FT% 2 nd FG% 3 rd FG% 3 rd FG% 3 rd FG% 4 th FG%	Ball Rebo ng By Pe 5-17 3-7 0-0 5-16 1-6 0-0 5-14 1-3 5-8 7-17	eriod 29.4 42.9 0 31.3 16.7 0 35.7 33.3 62.5 41.2 25.0
NO. 15 2 3 11 14 0 21 12 23 Tear	Name Anijah Grant Kierra Middleton Marta Galic Rachel Hakes Dynah Jones Kyren Whitington Irina Parau Kahia Warmsley Ania Warmsley n	G G	Min 18:01 08:19 34:54 37:28 33:50 25:18 20:36 12:11	FG M-A 2-8 0-3 3-10 4-10 3-12 4-9 4-6 1-5 1-1	3P M-A 0-0 2-4 0-2 2-5 2-5 0-1 0-2 0-0	M-A 0-0 0-0 1-2 0-0 0-0 2-4 6-7 2-2 0-2	08 3 0 2 0 1 1 4 1 4 1 0 4	DR 1 0 6 4 2 0 5 2 0 3	тот 4 0 8 4 3 1 9 3 0 7	PF 1 2 3 3 2 2 0 0 0	FD 1 2 2 5 3 7 2 1	4 0 9 8 8 12 14 4 2 0	AS 0 1 6 3 1 3 0 1 1 1 5	TO 1 1 2 4 2 1 2 0 1 16	ST 0 0 1 3 4 1 0 0 0 0 9	Blc BS 0 0 0 1 1 1 0 0 0 0 0 0	BA 1 1 0 1 0 0 0 1 0 4	+/- -2 -2 -2 -6 -10 -6 0 -15 -12 -11	Dead Shooti 1st FG% 3PT% FT% 2 nd FG% 3PT% 5T% 3rd FG% 3PT% 3PT%	Ball Rebo ng By Pr 5-17 3-7 0-0 5-16 1-6 0-0 5-14 1-3 5-8 7-17 1-4	eriod 29.4 42.9 0 31.3 16.7 33.3 62.5 41.2 25.0 66.7
NO. 15 2 3 11 14 0 21 12 23	Name Anijah Grant Kierra Middleton Marta Galic Rachel Hakes Dynah Jones Kyren Whitington Irina Parau Kahia Warmsley Ania Warmsley n	G G	Min 18:01 08:19 34:54 37:28 33:50 25:18 20:36 12:11	FG M-A 2-8 0-3 3-10 4-10 3-12 4-9 4-6 1-5 1-1	3P M-A 0-0 2-4 0-2 2-5 2-5 0-1 0-2 0-0	M-A 0-0 0-0 1-2 0-0 0-0 2-4 6-7 2-2 0-2	08 3 0 2 0 1 1 4 1 4 1 0 4	DR 1 0 6 4 2 0 5 2 0 3	тот 4 0 8 4 3 1 9 3 0 7	PF 1 2 3 3 2 2 0 0 0	FD 1 2 2 5 3 7 2 1	4 0 9 8 8 12 14 4 2 0	AS 0 1 6 3 1 3 0 1 1 1 5	TO 1 1 2 4 2 1 2 0 1 16	ST 0 0 1 3 4 1 0 0 0 0 9	Blc BS 0 0 0 1 1 1 0 0 0 0 0 0	Cks BA 1 1 0 1 0 0 0 1 0 0	+/- -2 -2 -2 -6 -10 -6 0 -15 -12 -11	Dead Shooti 1st FG% 3PT% FT% 2 nd FG% 3PT% FT% 3rd FG% 3PT% FT%	ng By Pr 5-17 3-7 0-0 5-16 1-6 0-0 5-14 1-3 5-8 7-17 1-4 6-9	eriod 29.4 42.9 0 31.3 16.7 0

-	ALA	TLN	Points from	ALA	TLN	Perio	ad b	N Do	riad	C.	nina
Biggest lead	23 (4 th 6:44)	0 (1st 10:00)	Turnovers	4.4							
	- (-)	- (Turnovers	11	16		1st	2nd	3rd	4th	TOT
Best Scoring Run	12(2 nd 3:21)	11(4 th 3:00)	Paint	38	24			~ .	40	45	72
Lead Changes	()	Second Chance	9	12	ALA	14	24	19	15	72
Times Tied	()	Fast Breaks	13	6	TLN	10		16	01	61
Time with Lead	39:47	00:00	Bench	17	32	ILN	13		10	21	01
Game Notes:3:41 4th Qua	arter: Delay of gar	ne warning, both	teams. • 35.9 seconds, 4	Ith Quar	er: warni	ng, Alaba	ıma h	ead co	ach.	•	

GAME 3: ALABAMA (59) AT SOUTH FLORIDA (67)

	ZAA		_			c	Al:	aba 6/22	iketbal ma a Yuengli 3 Worr	t So ing C	outi enter,	Tamp	ı.				Officia	is: Pua	lani \$	Spurlock, Bri	Game Du Attend	me: 7:00 PM uration: 1:51 Jance: 2,224 , Joe Vaszily
Alaba	ima - 59		Re	FG	3P	FT	Re	bou	nds	Fo	uls					Blo	ocks		Г	Shooti	ng By Pe	eriod
NO.	Name		Min	M-A	M-A	M-A	OR	DR	тот	PF	FD	TP	AS	то	ST	BS	BA	+/-	1	st FG%	4-12	33.3%
31	Jada Rice	С	31:28	2-4	0-0	1-5	2	2	4	1	4	5	1	3	0	3	0	-5		3PT%	2-6	33.3%
1	Megan Abrams	G	21:50	2-5	1-3	0-0	0	1	1	1	2	5	0	2	1	0	1	-9		FT%	0-0	0%
3	Sarah Ashlee Barker	G	21:24	2-8	0-1	1-1	2	1	3	3	2	5	0	2	2	0	1	-4	2	nd FG%	7-13	53.8%
5	Hannah Barber	G	27:06	4-10	3-6	0-0	0	1	1	1	0	11	2	1	1	0	2	-12		3PT%	4-6	66.7%
23	Brittany Davis	G	25:26	1-9	0-5	3-4	3	2	5	2	2	5	2	0	1	0	1	-8		FT%	1-4	25%
0	Loyal McQueen		12:58	0-3	0-0	4-4	0	1	1	0	2	4	2	1	0	0	2	3	3	rd FG%	3-13	23.1%
4	JaMya Mingo-Young		28:33	5-8	3-3	1-1	0	5	5	5	1	14	2	3	2	0	0	-4		3PT%	0-4	0.0%
32	Aaliyah Nye		22:43	4-8	2-6	0-0	0	5	5	3	2	10	2	0	1	0	0	2		FT%	3-3	100%
13	JeAnna Cunningham		08:32	0-0	0-0	0-0	0	1	1	1	0	0	1	0	0	0	0	-3	4	th FG%	6-17	35.3%
Tear	n						0	4	4			0		0						3PT%	3-8	37.5%
Tota	ls			20-55	9-24	10-15	7	23	30	17	15	59	12	12	8	3	7	-8		FT%	6-8	75%
													Te	echn	ical	Fou	Is::N	ONE	G	GM FG%	20-55	36.4%
																				3PT%	9-24	37.5%
																				FT%	10-15	66.7%
																				Dead	Ball Rebo	ounds: 2, 0

South	1 Fla 67		Re	cord: 4-	0														000		, ounds. 2,
				FG	3P	FT	Re	bou	nds	Fo	uls	TD	AS	то	ст	Blo	cks	+/-	Shoo	ting By F	Period
NO.	Name		Min	M-A	M-A	M-A	OR	DR	тот	PF	FD	IP	AS	10	51	BS	BA	+/-	1 st FG%	6-19	31.6%
32	Dulcy Fankam Mendjiade	٦F	36:34	3-5	0-0	2-2	3	9	12	4	2	8	1	3	0	5	1	8	3PT% FT%	0-6	0.0%
55	Carla Brito	F	31:50	0-7	0-2	4-6	6	4	10	1	3	4	1	4	2	0	2	16	2nd FG%	4-15	26.7%
3	Sammie Puisis	G	36:36	7-16	5-11	7-7	1	5	6	3	5	26	0	0	0	0	0	8	2 1 G // G		25.0%
5	Elena Tsineke	G	37:28	9-17	1-4	3-4	0	1	1	3	5	22	4	4	2	0	0	13	FT%	2-2	100%
22	Aerial Wilson	G	29:02	1-6	0-2	0-0	2	6	8	2	2	2	6	1	2	2	0	2			
20	Daniela Gonzalez		08:10	1-2	1-1	0-0	0	1	1	1	0	3	0	0	0	0	0	-8	3rd FG%	7-15	46.7%
14	Emma Johansson		03:26	0-0	0-0	0-0	1	1	2	0	0	0	1	0	0	0	0	0	3PT9		33.3%
10	Janette Aarnio		03:24	0-1	0-1	0-0	0	0	0	0	0	0	0	0	0	0	0	0	FT%	4-4	100%
2	Priscilla Williams		02:32	1-2	0-0	0-0	0	0	0	0	0	2	0	0	0	0	0	-5	4 th FG%	5-9	55.6%
12	Marina Asensio		10:58	0-2	0-2	0-0	1	2	3	1	0	0	1	0	0	0	0	6	3PT%		75.0%
Tear							1	2	3			0		2		-	-	-	FT%	10-13	76.9%
Tota				22-58	7-23	16-19	15	_		15	17	67	14	14	6	7	3	8	GM FG% 3PT%	22-58 7-23	37.9% 30.4%
													Te	echn	ical	Foul	s::N	ONE	FT%	16-19	84.2%

	ALA	USF	Points from	A1 A	USF	1		_		~	. 1
Biggest lead	8 (2 nd 0:45)	13 (4 th 1:39)	Turnovers	11	10						TOT
Best Scoring Run	7(2nd 6:13)	12(3rd 2:30)		18	24	-	151	2na	3rd	4th	101
Lead Changes	. ()	5	Second Chance	4	8	ALA	10	19	9	21	59
Times Tied		3	Fast Breaks	10	19	USF	10		21	~	67
Time with Lead	12:27	24:22	Bench	28	5	USF	12		21	23	67

GAME 4: ALABAMA (86) VS #17/19 UTAH (93)

	•																			eonta Wil
Alaba	ima - 86		Re	cord: 2- FG	2 3P	FT			ala II	Fouls	-	_			Blo	alua				
NO	Name		Min	M-A	JP M-A	Γ1 M-Δ	-	bour		PF FD	ΤР	AS	то	ST	BIO	BA	+/-	1 st FG%	ing By P 12-17	erioa 70.
31	Jada Bice	С	25:59	2-4	0-0	0-0	1	2	3	4 1	4	1	0	2	4	0	1	3PT%	4-6	66
3	Sarah Ashlee Barker	G	13:24	1-2	1-1	0-0	1	2		5 1	3	0	4	1	0	0	-2	FT%	3-4	7
5	Hannah Barber	G	30:49	3-5	1-2	0-0	0	3	-	1 0	7	3	2	0	0	0	-2	2nd FG%	9-17	52.
23	Brittany Davis	G	31:37	9-18	0-5	5-5	2	1	-	3 6	23	5	4	1	0	1	-1	2.00 T G /8 3PT%	2-4	50.
32	Aaliyah Nye	G	21:49	6-8	5-7	0-0	0	2	-	2 0	17	1	1	1	0	0	7	FT%	1-1	10
0	Loyal McQueen		26:20	6-12	1-3	2-2	0	0		3 3	15	2	2	0	0	0	-17	3rd FG%	6-15	40
1	Megan Abrams		21:46	5-12	0-3	5-7	2	2		0 6	15	1	2	0	0	0	-5	3** PG% 3PT%	2-7	40.
4	JaMya Mingo-Young		11:13	0-2	0-1	0-0	0	0	0	1 1	0	1	0	0	0	0	-4	5P1%	2-1	20.
10	Ryan Cobbins		03:02	0-0	0-0	0-0	0	0		2 0	ō	0	1	0	0	0	-6	4th FG%	6-15	40
13	JeAnna Cunningham		07:28	1-1	0-0	0-0	0	õ		3 0	2	0	1	0	0	0	-9			
																		3PT%	0-5	0
33	Khyla Wade-Warren		06:33	0-0	0-0	0-0	0	2	2	1 0		0	1	0	0	0	3	ETTO:	0.7	
33 Tear	Khyla Wade-Warren		06:33	0-0	0-0	0-0		2		1 0	0	0		0	0	0	3	FT%	6-7	85
Tear	n		06:33				2	1	3		0	Ē	0	-		0	-	GM FG%	33-64	51
Tear Tota	n Is			33-64	8-22	0-0		1	3	1 0		14	0	5	4	0 1 Is::N	-7	GM FG% 3PT% FT%	÷ ·	51 36 85
Fear Fota	n Is			33-64 cord: 5-	8-22	12-14	2	1 15	3	25 18	0	14	0	5	4 Fou	1 Is::N	-7	GM FG% 3PT% FT% Dear	33-64 8-22 12-14 I Ball Reb	51 36 85 ounds
Tear Tota	n IIS - 93		Re	33-64 cord: 5- FG	8-22 0 3P	12-14	2 8 Re	1 15 bour	3 23 : nds	25 18	0	14	0	5	4 Fou Blo	1 Is::N	-7	GM FG% 3PT% FT% Dear Shoo	33-64 8-22 12-14 I Ball Reb	51 36 85 ounds
Tear Tota Itah	nis - 93 Name	F	Re	33-64 cord: 5- FG M-A	8-22 0 M-A	12-14 FT M-A	2 8 Re OR	1 15 bour	3 23 1 1 1 3 1 3 1 3 1 3 1 3 1 3 1 3 1 3	25 18 Fouls	0 86 TP	14 Te	0 18 echn	5 ical	4 Fou Blo	1 Is::N DCks BA	-7 ONE +/-	GM FG% 3PT% FT% Dear Shoot 1 st FG%	33-64 8-22 12-14 I Ball Reb ing By P 8-14	51 36 85 ounds eriod 57
Tear Tota Itah	n Is 93 Name Jenna Johnson	F	Re Min 34:05	33-64 cord: 5- FG M-A 7-9	8-22 0 3P M-A 0-0	12-14 FT M-A 3-3	2 8 0R 3	1 15 bour DR 2	3 23 1 1 1 3 5	25 18 Fouls PF FD 3 2	0 86 TP 17	14 Te AS 3	0 18 echn 5	5 ical ST	4 Fou Blo BS 0	1 Is::N DCks BA 1	-7 ONE +/- 7	GM FG% 3PT% FT% Dear Shoot 1 st FG% 3PT%	33-64 8-22 12-14 I Ball Reb ing By P 8-14 3-7	51 36 85 ounds eriod 57 42
Tear Tota Itah 22 35	n Is 93 Name Jenna Johnson Alissa Pili	F	Re Min 34:05 23:28	33-64 FG M-A 7-9 7-9	8-22 0 M-A 0-0 0-2	12-14 FT M-A 3-3 4-4	2 8 0R 3 0	1 15 bour DR 2 2	3 23 1 1 3 1 3 1 5 2	Fouls PF FD 3 2 5 8	0 86 TP 17 18	14 Te AS 3 2	0 18 echn 5 1	5 ical ST 1	4 Fou Blo BS 0 0	1 Is::N BA 1 0	-7 ONE +/- 7 7	GM FG% 3PT% FT% Dear Shool 1 st FG% 3PT% FT%	33-64 8-22 12-14 I Ball Reb ing By P 8-14 3-7 4-4	51. 36. 85. ounds eriod 57. 42. 10
Tear Tota Itah 22 35 2	n - 93 Name Jenna Johnson Alissa Plii Ines Vieira	F	Re Min 34:05 23:28 15:27	33-64 FG M-A 7-9 7-9 0-1	8-22 0 M-A 0-0 0-2 0-0	12-14 FT M-A 3-3 4-4 2-2	2 8 0R 3 0 0	1 15 bour DR 2 2 0	3 23 10 10 10 5 2 0	Fouls PF FD 3 2 5 8 0 2	0 86 TP 17 18 2	14 Te AS 3 2 5	0 18 echn 5 1 4	5 ical 5 1 1 0	4 Fou Blo BS 0 0 0	1 Is::N BA 1 0 0	-7 ONE +/- 7 7 -4	GM FG% 3PT% FT% Dear Shooi 1 st FG% 3PT% FT% 2 nd FG%	33-64 8-22 12-14 I Ball Reb I Ball Reb 8-14 3-7 4-4 8-13	51. 36. 85. ounds eriod 57. 42. 10. 61.
Tear Tota Itah 22 35 2 5	n Is 93 Name Jenna Johnson Alissa Pili Ines Vieira Gianna Kneepkens	F G G	Re Min 34:05 23:28 15:27 28:10	33-64 FG M-A 7-9 7-9 0-1 5-7	8-22 0 M-A 0-0 0-2 0-0 3-5	12-14 FT M-A 3-3 4-4 2-2 8-8	2 8 0 0 0 0 0	1 15 bour DR 2 2 0 4	3 23 1 1 1 1 1 5 2 0 4	Fouls PF FD 3 2 5 8 0 2 2 4	0 86 17 18 2 21	14 Te AS 3 2	0 18 echn 5 1 4 1	5 ical 1 1 3	4 Fou Blo BS 0 0 0 0 0	1 Is::N BA 1 0 0 0	-7 ONE +/- 7 7 -4 6	GM FG% 3PT% FT% Dear Shool 1 st FG% 3PT% FT% 2 nd FG% 3PT%	33-64 8-22 12-14 I Ball Reb 8-14 3-7 4-4 8-13 1-3	51. 36. 85. ounds eriod 57. 42. 10 61. 33.
Tear Tota NO. 22 35 2 5 24	n Is 93 Name Jenna Johnson Alissa Pili Ines Vieira Gianna Kneepkens Kernady McQueen	F	Re Min 34:05 23:28 15:27 28:10 33:03	33-64 FG M-A 7-9 7-9 0-1 5-7 2-7	8-22 0 3P M-A 0-0 0-2 0-0 3-5 1-5	12-14 FT M-A 3-3 4-4 2-2 8-8 2-2	2 8 0R 0 0 0 0 0 0 0	1 15 bour DR 2 2 0	3 23 1 ds Tot 5 2 0	Fouls PF FD 3 2 5 8 0 2 2 4 2 1	0 86 17 18 2 21 7	14 Te 3 2 5 2 1	0 18 echn 5 1 4 1 2	5 ical 1 1 0 3 0	4 Fou Bs 0 0 0 0 0 0	1 Is::N BA 1 0 0	-7 ONE +/- 7 7 -4 6 2	GM FG% 3PT% FT% Dear Shool 1 st FG% 3PT% FT% 2 nd FG% 3PT% FT%	33-64 8-22 12-14 I Ball Reb 8-14 3-7 4-4 8-13 1-3 8-9	51. 36. 85. ounds eriod 57. 42. 10 61. 33. 88.
Tear Tota Jtah 22 35 2 2 5 24 1	n Is 93 Name Jonna Johnson Alissa Pili Ines Vieira Gianna Kneepkens Kennady McQueen Isabel Palmer	F G G	Re 34:05 23:28 15:27 28:10 33:03 25:01	33-64 FG M-A 7-9 7-9 0-1 5-7	8-22 0 M-A 0-0 0-2 0-0 3-5	12-14 FT M-A 3-3 4-4 2-2 8-8	2 8 0R 3 0 0 0 0 0 0	1 15 bour DR 2 2 0 4 3	3 23 1 1 1 2 3	Fouls PF FD 3 2 5 8 0 2 2 4 2 1	0 86 TP 17 18 2 21 7 12	14 Te AS 3 2 5 2	0 18 echn 5 1 4 1 2 3	5 ical 1 1 3	4 Fou Blo BS 0 0 0 0 0	1 Is::N BA 1 0 0 0 0	-7 ONE +/- 7 -4 6 2 13	GM FG% 3PT% FT% Dear 1 st FG% 3PT% FT% 2 nd FG% 3 ^{pt} FT% 3 rd FG%	33-64 8-22 12-14 I Ball Reb ing By P 8-14 3-7 4-4 8-13 1-3 8-9 9-14	51. 36. 85. ounds 57. 42 10 61. 33. 88. 64.
Tear Tota Jtah 22 35 2 5 24 1 53	n Is Same Jerna Johnson Jerna Johnson Alissa Pili Ines Vieira Gianna Kneepkens Kenady McQueen Isabel Palmer Kolsey Rees	F G G	Re Min 34:05 23:28 15:27 28:10 33:03 25:01 16:04	33-64 FG M-A 7-9 0-1 5-7 2-7 3-9 2-2	8-22 0 3P M-A 0-0 0-2 0-0 3-5 1-5 1-3 0-0	12-14 FT M-A 3-3 4-4 2-2 8-8 2-2 5-5 2-2	2 8 0 7 8 0 8 0 0 0 0 0 0 0 1	1 15 0 2 2 0 4 3 2 2 2 0 4 3 2 2	3 23 23 1 ds ToT 5 2 0 4 3 2 3	Fouls PF FD 3 2 5 8 0 2 2 4 2 1 3 4 1 2	0 86 17 17 18 2 21 7 12 6	14 Te AS 3 2 5 2 1 6 1	0 18 echn 5 1 4 1 2 3 2	5 ical 1 1 1 0 3 0 0 0	4 Fou Blo Bs 0 0 0 0 0 0 0 1	1 Is::N BA 1 0 0 0 0 0 2 0	-7 ONE +/- 7 7 7 -4 6 2 13 -2	GM FG% 3PT% FT% Dear 1st FG% 3PT% FT% 2nd FG% 3PT% 3rd FG% 3PT%	33-64 8-22 12-14 I Ball Reb ing By P 8-14 3-7 4-4 8-13 1-3 8-9 9-14 2-6	51. 36. 85. ounds 57. 42 10 61. 33. 88. 64. 33.
Tear Tota Itah 22 35 2 2 5 24 1 53 32	n Is 93 Name Jenna Johnson Alissa Pili Ines Vieira Gianna Kneepkens Kenady McOueen Isabel Palmer Kelsey Rees Teya Sidberry	F G G	Re Min 34:05 23:28 15:27 28:10 33:03 25:01 16:04 05:38	33-64 FG M-A 7-9 0-1 5-7 2-7 3-9 2-2 1-1	8-22 0 M-A 0-0 0-2 0-0 3-5 1-5 1-3 0-0 1-1	12-14 FT M-A 3-3 4-4 2-2 8-8 2-2 5-5 2-2 0-0	2 8 0R 0 0 0 0 0 0 0 0 0 1 0	1 15 bour DR 2 2 0 4 3 2 2	3 23 10 10 5 2 0 4 3 2 3 2 2	Fouls Fouls PF FD 3 2 5 8 0 2 2 4 2 1 3 4 1 2 1 0	0 86 17 17 18 2 21 7 12 6 3	14 Te 3 2 5 2 1 6 1 0	0 18 echn 5 1 4 1 2 3 2 2	5 ical 1 1 1 0 3 0 0 0 0 0	4 Fou Bld BS 0 0 0 0 0 0 0 0 1 0 0	1 Is::N BA 1 0 0 0 0 2	-7 ONE +/- 7 7 -4 6 2 13 -2 0	GM FG% 3PT% FT% Dear Shooi 1 st FG% 3PT% FT% 3 rd FG% 3 rd FG% 3FT%	33-64 8-22 12-14 Ball Reb 8-14 3-7 4-4 8-13 1-3 8-9 9-14 2-6 7-7	51 36. 85 ounds 57. 42 10 61. 33. 88 64. 33. 10
Itah NO. 22 35 2 5 24 1 53 32 34	n is -93 Name Jenna Johnson Alissa Pili Ines Vieira Gianna Kneepkens Kennady McOueen Isabel Palmer Kelsey Riees Teya Sidberry Dasia Young	F G G	Re Min 34:05 23:28 15:27 28:10 33:03 25:01 16:04	33-64 FG M-A 7-9 0-1 5-7 2-7 3-9 2-2	8-22 0 3P M-A 0-0 0-2 0-0 3-5 1-5 1-3 0-0	12-14 FT M-A 3-3 4-4 2-2 8-8 2-2 5-5 2-2	2 8 0R 0 0 0 0 0 0 0 1 0 1	1 15 bour DR 2 2 0 4 3 2 2 2 2 2 2 2 2	3 23 23 707 5 2 0 4 3 2 3 2 2 2 2	Fouls PF FD 3 2 5 8 0 2 2 4 2 1 3 4 1 2 1 0	0 86 17 17 18 2 21 7 12 6	14 Te AS 3 2 5 2 1 6 1	0 18 echn 5 1 4 1 2 3 2	5 ical 1 1 1 0 3 0 0 0	4 Fou Blo Bs 0 0 0 0 0 0 0 1	1 Is::N BA 1 0 0 0 0 2 0 0 0	-7 ONE +/- 7 7 7 -4 6 2 13 -2	GM FG% 3PT% FT% Dear 5hoo 1 st FG% 3PT% FT% 3 rd FG% 3 rd FG% 4 th FG%	33-64 8-22 12-14 Ball Reb 8-14 3-7 4-4 8-13 1-3 8-9 9-14 2-6 7-7 5-10	51 36 85 ounds 9 7 7 42 10 61 33 88 8 8 8 8 8 8 8 8 8 8 8 5 0 10 10 10 10 10 10 10 10 10 10 10 10 1
Tear Tota NO. 22 35 2 2 35 2 2 5 24 1 53 32 34 Tear	n Is 93 Name Jenna Johnson Alissa Pili Ines Vieira Gianna Kneepkens Kemady McQueen Isabel Palmer Kelsey Rees Teya Sidberry Dasia Young n	F G G	Re Min 34:05 23:28 15:27 28:10 33:03 25:01 16:04 05:38	33-64 FG м-А 7-9 7-9 0-1 5-7 2-7 3-9 2-2 1-1 3-6	8-22 3P M-A 0-0 0-2 0-0 3-5 1-5 1-3 0-0 1-1 0-2	12-14 FT M-A 3-3 4-4 2-2 8-8 2-2 5-5 2-2 0-0 1-2	2 8 0R 0 0 0 0 0 0 0 0 0 1 0	1 15 bour 2 2 0 4 3 2 2 2 2 2 1	3 23 3 5 2 0 4 3 2 3 2 2 5	Fouls Fouls PF FD 3 2 5 8 0 2 2 4 2 1 3 4 1 2 1 0 1 2 1 2	0 86 17 18 2 17 18 2 21 7 12 6 3 7 0	14 14 14 14 14 15 2 1 6 1 0 0 0	0 18 echn 5 1 4 1 2 3 2 2 1	5 ical 1 1 1 0 3 0 0 0 0 1	4 Fou Bld BS 0 0 0 0 0 0 0 0 1 0 0	1 Is::N BA 1 0 0 0 0 2 0 0 0	-7 ONE +/- 7 7 -4 6 2 13 -2 0 6	GM FG% 3PT% FT% Dear Shoo 1 st FG% 3PT% 5T% 2 nd FG% 3PT% 4 th FG% 3PT%	33-64 8-22 12-14 Ball Reb 8-14 3-7 4-4 8-13 1-3 8-9 9-14 2-6 7-7 5-10 0-2	51 36 85 ounds 57 42 10 61 33 88 64 33 10 50 0 0
Tear Tota NO. 22 35 2 2 35 2 2 5 24 1 53 32 34 Tear	n Is 93 Name Jenna Johnson Alissa Pili Ines Vieira Gianna Kneepkens Kemady McQueen Isabel Palmer Kelsey Rees Teya Sidberry Dasia Young n	F G G	Re Min 34:05 23:28 15:27 28:10 33:03 25:01 16:04 05:38	33-64 FG M-A 7-9 7-9 0-1 5-7 2-7 3-9 2-2 1-1	8-22 0 M-A 0-0 0-2 0-0 3-5 1-5 1-3 0-0 1-1	12-14 FT M-A 3-3 4-4 2-2 8-8 2-2 5-5 2-2 0-0	2 8 0R 0 0 0 0 0 0 0 1 0 1 2	1 15 bour 2 2 0 4 3 2 2 2 2 1 3	3 23 3 5 2 0 4 3 2 3 2 2 5	Fouls Fouls PF FD 3 2 5 8 0 2 2 4 2 1 3 4 1 2 1 0	0 86 17 18 2 17 18 2 21 7 12 6 3 7 0	14 Te AS 3 2 5 2 1 6 1 0 0 20	0 18 echn 5 1 4 1 2 3 2 2 1 0 21	5 ical 1 1 0 3 0 0 0 1 6	4 Fou Blc BS 0 0 0 0 0 0 0 0 1 0 0 1 1 0 0	1 Is::N BA 1 0 0 0 0 2 0 0 0 1 1 4	-7 ONE +/- 7 7 -4 6 2 13 -2 0 6 7	GM FG% 3PT% FT% Dear Shoo 1 st FG% 3PT% FT% 3 rd FG% 3PT% FT% 4 th FG% 3PT% FT%	33-64 8-22 12-14 I Ball Reb mg By P 8-14 3-7 4-4 8-13 1-3 8-9 9-14 2-6 7-7 5-10 0-2 8-8	51 36 85 ounds 57 42 10 61 33 88 88 64 33 10 50 0 10
Tear Tota Jtah 22 35 2 2 35 2 4 1 53 32 32 34	n Is 93 Name Jenna Johnson Alissa Pili Ines Vieira Gianna Kneepkens Kemady McQueen Isabel Palmer Kelsey Rees Teya Sidberry Dasia Young n	F G G	Re Min 34:05 23:28 15:27 28:10 33:03 25:01 16:04 05:38	33-64 FG м-А 7-9 7-9 0-1 5-7 2-7 3-9 2-2 1-1 3-6	8-22 3P M-A 0-0 0-2 0-0 3-5 1-5 1-3 0-0 1-1 0-2	12-14 FT M-A 3-3 4-4 2-2 8-8 2-2 5-5 2-2 0-0 1-2	2 8 0R 0 0 0 0 0 0 0 1 0 1 2	1 15 bour 2 2 0 4 3 2 2 2 2 1 3	3 23 3 5 2 0 4 3 2 3 2 2 5	Fouls Fouls PF FD 3 2 5 8 0 2 2 4 2 1 3 4 1 2 1 0 1 2 1 2	0 86 17 18 2 17 18 2 21 7 12 6 3 7 0	14 Te AS 3 2 5 2 1 6 1 0 0 20	0 18 echn 5 1 4 1 2 3 2 2 1 0 21	5 ical 1 1 0 3 0 0 0 1 6	4 Fou Blc BS 0 0 0 0 0 0 0 0 1 0 0 1 1 0 0	1 Is::N BA 1 0 0 0 0 2 0 0 0 1 1 4	-7 ONE +/- 7 7 -4 6 2 13 -2 0 6	GM FG% 3PT% FT% Dear Shoo 1 st FG% 3PT% 5T% 2 nd FG% 3PT% 4 th FG% 3PT%	33-64 8-22 12-14 Ball Reb 8-14 3-7 4-4 8-13 1-3 8-9 9-14 2-6 7-7 5-10 0-2	51 36 85 ounds eriod 57 42 10 61 33 88 64 33 31 0

		÷.	Points from	ALA		Peri				C	
Biggest lead	11 (2 nd 9:08)	ere with the provi			-	Peri	ba b	у Ре	rioa	500	oring
biggest leau	11 (2"" 9:08)	11 (4°' 7:52)	Turnovers	25	17		1st	2nd	3rd	4th	TOT
Best Scoring Run	9(2 nd 9:08)	12(2nd 4:03)	Paint	46	46						
Lead Changes	3	3	Second Chance	6	9	ALA	31	21	16	18	86
Times Tied	4	1	Fast Breaks	4	10	υт	00	25	07	10	93
Time with Lead	25:51	12:48	Bench	32	28	01	23	25	21	10	93

YEAR-BY-YEAR RESULTS

GAME 5: ALABAMA (61) VS WAKE FOREST (56)

																				n Habies, X	
Ada Porad - UD		Ne	eoral: 3H								_	_	_	-			_			ng By Pe	
NO. Name		Min	FG	3P M-A	FT		DB		Fou		PA	18 1	ro s		Bloc	KS BA	+/-		Shooti FG%	6-13	
20 Olivia Summiel	F	30:24	1-4	0-2	0-0	1	5	6			2	2	2 1			0	-14	1-	SPT%	0-13 1-2	46.21
25 Demeara Hinds	F	33:54	7-10	0-2	4-8	4	6	10					0			1	-2		FT%	1-2 5-6	83.31
2 Kala Harrison	G	33:12	6-9	0-0	4-0	•	2	2								ò	-9	0.00	FG%	4-11	36.41
21 Elise Williams	Ğ	23:17	3-10	1-5	1-2	0	1	1								ĭ	8	2	3PT%	1-5	20.01
24 Jewel Spear	Ğ	38:21	5-13	4-12	2.2	2	5	ż								ò	-9		SP1%	1-0	20.01
0 Alyssa Andrews	Ŭ	12:43	1-2	0-1	0-0	1	1	2	-				· .	· •	-	õ	-9	- 11	FG%	7-15	46.75
32 Alexandria Scruggs		15:28	0-4	0-2	0-0	1	0	1								ŏ	13	3"	397%	2-15	40.71
12 Kate Deeble		06:48	0-2	0-0	0-0	0	ŏ	ò								ŏ	6		SP1%	2-6	33.31
11 Raegyn Conley		05:53	0-2	0-0	0-0	1	2	3	õ	ō					õ	1	1	ath		6-17	35.3
Team						2	2	4		+	Ō	÷	3					1	SPT%	1-9	30.31
			23-56	E 00	7-12		24	36	17 1	6 5	58 1	_	14	• T	8	3	-3				
Fotals																					
l'otalis			23-56	0-22	7-12	12	29	30	17	0				_	-	-	-	_	FT%	0-2	
Fotals			23-56	0-22	7-12	12	29	30		0	~			_	-	-	-	GN	FG%	23-56	41.19
Totais					1-12	12	24	30			~			_	-	-	-	GN	FG% 3PT% FT%		41.19 22.79 58.39
		Re	eord: 34							_				1	Could		-	GN	FG% 3PT% FT% Dead	23-56 5-22 7-12 Dail Pace	41.1 22.7 58.3 wndi: U
Nijerne - 41			FG	3P	FT	Re	ebou	indis	For	JIS	_	74		97 97	Bloc	cks	-		FG% 3PT% FT% Deed Shooti	23-56 5-22 7-12 Buil Pabe	41.19 22.79 58.39 bundle: 0
Roarne - 41 NO. Name		Min	FG M-A	3P M-A	FT M-A	Re	ebou DR	nds TOT	For	J İS FD	TP	AS	то	ST	Bloc	cks BA	+/-	GW 1 st	FG% 3PT% FT% Deed Shooti FG%	23-56 5-22 7-12 Bell Rebo Pel 4-17	41.19 22.79 58.39 Funde: U eriod 23.59
Noieme - 41 NO, Name 31 Jada Rice	C	Min 28:53	FG M-A 5-7	3P M-A 0-0	FT M-A 1-4	Re OR	ebou DR	nds TOT 2	For PF 3	JIS FD 3	TP /	74	TO 1	ST 1	Bloc BS 3	cks BA 0	+/- 9		FG% 3PT% FT% Dead Shooti FG% 3PT%	23-56 5-22 7-12 Ball Pabl 4-17 1-8	41.19 22.79 58.39 Funde: 0 eriod 23.59 12.59
No. Name 31 Jada Rice 3 Sarah Ashlee Barker	G	Min 28:53 19:09	FG M-A 5-7 1-4	3P M-A 0-0 0-1	FT M-A 1-4 0-0	Re OR 1	ebou DR	nds TOT	For PF 3	J İS FD	TP /	AS	TO 1 0 2	ST 1 0	Bloc BS 3 0	cikes BA 0	*/* 9 8	121	FG% 3PT% FT% Dead Shooti FG% 3PT% FT%	23-56 5-22 7-12 Bell Rebit 4-17 1-8 1-2	41.11 22.71 58.31 ender U eriod 23.51 12.51 50
NO. Name 31 Jada Rice 3 Sarah Ashlee Barker 5 Hannah Barber		Min 28:53	FG M-A 5-7	3P M-A 0-0	FT M-A 1-4	Re OR	ebou DR 1 3	nds TOT 2 5	For PF 3	JIS FD 3 1	TP /	AS	TO 1	ST 1 0	Bloc BS 3	cikes BA 0 1 0	+/- 9	121	FG% 3PT% FT% Detd FG% 3PT% FT% FG%	23-56 5-22 7-12 Buil Rube 4-17 1-8 1-2 7-14	41.11 22.71 58.31 eende: U 23.51 12.51 50.01
No. Name 31 Jada Rice 3 Sarah Ashlee Barker 5 Hannah Barber	G	Min 28:53 19:09 30:41	FG M-A 5-7 1-4 2-6	3P M-A 0-0 0-1 1-4	FT M-A 1-4 0-0 0-0	Re on 1 2 0	ebou DR 1 3 0	nds TOT 2 5 0	For PF 3 1 2	JIS FD 3 1	TP /	AS 0 4	TO 1	ST 1 0	Bloc BS 3 0	cikes BA 0	+/- 9 8 7	121	FG% 3PT% FT% Dead Shooti FG% 3PT% FT%	23-56 5-22 7-12 Bell Rebit 4-17 1-8 1-2	41.11 22.71 58.31 Funde: U eriod 23.51 12.51 501
Roberse - #1 NO. Name 31 Jada Rice 3 Sarah Ashlee Barker 5 Hannah Barber 29 Brittany Davis	G	Min 28:53 19:09 30:41 36:00	FG M-A 5-7 1-4 2-6 5-17	3P M-A 0-0 0-1 1-4 1-8	FT M-A 1-4 0-0 0-0 1-2	Re OR 1 2 0 2	ebou DR 1 3 0 5	nds TOT 2 5 0 7	For PF 3 1 2	JIS FD 3 1 1 2 1	TP /	AS 0 4 4 0	10 1 2 1 2	ST 1 0 0	Bloc 85 3 0 0 0	cks BA 0 1 0 5	+/- 9 8 7 1	1 st 2 ^{nc}	FG% 3PT% FT% Detd Shootil FG% 3PT% FT% 3PT% FT%	23-56 5-22 7-12 Buil Rube 4-17 1-8 1-2 7-14 1-3	41.19 22.79 58.39 entod 23.59 12.59 50.09 50.09 33.39 1009
Indense - 41 NO. Name 31 Jada Rice 3 Sarah Astiee Barker 5 Hannah Barber 23 Brittany Davia 23 Asilyah Nye	G	Min 28:53 19:09 30:41 36:00 19:26	FG M-A 5-7 1-4 2-6 5-17 1-3	3P M-A 0-0 0-1 1-4 1-8 1-3	FT M-A 1-4 0-0 1-2 0-0	Re on 1 2 0 2 0	abou DR 1 3 0 5 3	nds TOT 2 5 0 7 3	For PF 3 1 2 1 3	JIS FD 3 1 1 2 1	TP / 11 2 5 12 3	AS 0 4 4 0 2	10 1 2 1 2 1	ST 1 0 0 0	Bloc 88 3 0 0 0 0	cks BA 0 1 0 5 0	+/- 9 8 7 1	1 st 2 ^{nc}	FG% 3PT% FT% Detail FG% 3PT% FT% FG% 3PT% FG% FG%	23-56 5-22 7-12 Bail Rube 4-17 1-8 1-2 7-14 1-3 1-1 8-12	41.11 22.71 58.31 evide: U 23.51 12.51 50.01 33.31 1001 66.71
No. Name 31 Jada Rice 31 Sarah Ashee Barker 23 Brittany Davia 32 Asllyah Nye 11 Megan Abrams	G	Min 28:53 19:09 30:41 36:00 19:26 20:05	FG M-A 5-7 1-4 2-6 5-17 1-3 5-7	3P M-A 0-0 0-1 1-4 1-8 1-3 1-1	FT M-A 1-4 0-0 0-0 1-2 0-0 3-4	Re OR 1 2 0 2 0 0	2 DR	nds TOT 2 5 0 7 3 2	For PF 3 1 2 1 3 0	Jis FD 3 1 2 1 4	TP / 11 2 5 12 3 14	Part AS 0 4 4 0 2 0	10 1 2 1 2 1	ST 1 0 0 0 0	Bloc 85 3 0 0 0 0 0 0	cks BA 0 1 0 5 0 0	+/- 9 8 7 1 14 -8	1 st 2 ^{nc}	FG% 3PT% FT% Detd Shootil FG% 3PT% FT% 3PT% FT%	23-56 5-22 7-12 Bull Flabr 4-17 1-8 1-2 7-14 1-3 1-1	41.11 22.77 58.3 ender.0 23.5 12.5 50.0 50.0 33.3 100 66.7 50.0
NO. Name 31 Jada Filce 3 Sarah Ashee Barker 5 Hannah Barber 23 Britany Davis 24 Asilyah Nye 1 Megan Abrams 0 Loyal McCueen	G	Min 28:53 19:09 30:41 36:00 19:26 20:05 17:15	FG M-A 5-7 1-4 2-6 5-17 1-3 5-7 2-6	3P M-A 0-0 0-1 1-4 1-8 1-3 1-1 0-2	FT M-A 1-4 0-0 1-2 0-0 3-4 1-2	Re or 1 2 0 2 0 0 0 0	abou DR 1 3 0 5 3 2 0	nds TOT 2 5 0 7 3 2 0	For PF 3 1 2 1 3 0 0	JIS FD 3 1 1 2 1 4 1	TP / 11 2 5 12 3 14 5	Par 0 4 4 0 2 0 0 0	TO 2 1 2 1 1 1	ST 1 0 0 0 0 0	Biod 85 3 0 0 0 0 0 0 0 0	2ks BA 0 1 0 5 0 0 0	+/+ 9 8 7 1 14 -8 -2	1 st 2 ^{nc}	FG% 3PT% FT% Dead FG% 3PT% FG% 3PT% FT% FG% 3PT% FT% FT%	23-86 5-22 7-12 Ball Factor 4-17 1-8 1-2 7-14 1-3 1-1 8-12 3-6 3-7	41.11 22.77 58.37 Funder U 23.57 12.59 50.09 33.37 1009 66.77 50.09 42.99
NO. Name 31 Jada Rice 3 Sarah Ashiee Barker 23 Britany Davis 32 Aaliyah Nye 1 Megan Abrams 0 Loyal McCueen 4 Jakhya Mingo-Young	G	Min 28:53 19:09 30:41 36:00 19:26 20:05 17:15 17:24	FG H-A 5-7 1-4 2-6 5-17 1-3 5-7 2-6 1-4	3P M-A 0-0 0-1 1-4 1-8 1-3 1-1 0-2 0-1	FT M-A 1-4 0-0 0-0 1-2 0-0 3-4 1-2 3-3	Re on 1 2 0 2 0 0 0 1 1	abou DR 1 3 0 5 3 2 0 4	nds <u>TOT</u> 2 5 0 7 3 2 0 5 0 5	For PF 3 1 2 1 3 0 0 2	JIS FD 3 1 1 2 1 4 1 3	TP / 11 2 5 12 3 14 5	AS 0 4 4 0 2 0 0 2	TO 2 1 2 1 1 1 1	ST 1 0 0 0 0 0 0 1	Biod 85 3 0 0 0 0 0 0 0 0 0 0 0 0 0	cks BA 0 1 0 5 0 0 0 2	+/+ 9 8 7 1 14 -8 -2 -8	1 ⁹¹ 2 ^{nc}	FG% 3PT% FT% Dead Shootil FG% 3PT% FT% FG% 3PT% FT% FG% 3PT% FT% FT% FG%	23-56 5-22 7-12 Bail Rube 4-17 1-8 1-2 7-14 1-3 1-1 8-12 3-6	41.11 22.77 58.37 Fundix U 23.57 12.59 50.09 33.37 1009 66.77 50.09 42.99 30.87
No. Name 31 Jada Rice 3 Sarah Ashiee Barker 23 Bartah Ashiee Barker 23 Brittany Davis 23 Asilyah Nye 1 Megan Abrams 0 Loyal McQueen 4 Jaklya Mingo-Young 13 JeAnna Cunningham 3 Khyla Wade-Warren	G	Min 28:53 19:09 30:41 36:00 19:26 20:05 17:15 17:24 00:59	FG M-A 5-7 1-4 2-6 5-17 1-3 5-7 2-6 1-4 0-0	3P M-A 0-0 0-1 1-4 1-8 1-3 1-1 0-2 0-1 0-0	FT M-A 1-4 0-0 0-0 1-2 0-0 3-4 1-2 3-3 1-2	Re oR 1 2 0 2 0 0 0 1 1 0	ebou DR 1 3 0 5 3 2 0 4 0	nds <u>TOT</u> 2 5 0 7 3 2 0 5 0 5 0 5 0	For PF 3 1 2 1 3 0 0 2 2	JIS FD 3 1 2 1 2 1 4 1 3 1	TP / 111 2 5 12 3 14 5 5 1	AS 0 4 4 0 2 0 0 2 0	TO 1 0 2 1 2 1 1 1 1 1 1	ST 1 0 0 0 0 0 1 0	Biod 85 3 0 0 0 0 0 0 0 0 0 0 0 0 0 0 0 0	cks BA 0 1 0 5 0 0 0 2 0	+/+ 9 8 7 1 14 -8 -2 -8 6	1 ⁹¹ 2 ^{nc}	FG% 3PT% FT% Dead FG% 3PT% FG% 3PT% FT% FG% 3PT% FT% FT%	23-86 5-22 7-12 Ball Rabe 4-17 1-8 1-2 7-14 1-3 1-1 8-12 3-6 3-7 4-13 0-4	41.11 22.7 58.3 erfod 23.5 12.5 50.0 50.0 50.0 50.0 66.7 50.0 66.7 50.0 42.9 30.8 0.0
NO. Name 31 Jada Filce 3 Sarah Astiee Barker 5 Hannah Barber 23 Brittany Davia 32 Aallyah Nye 1 Megan Akrams 0 Loyal McCueen 4 Jahlya Mingo-Young 33 Khyia Wade-Warmen 33 Khyia Wade-Warmen 16 Ryan Cobine	G	Min 28:53 19:09 30:41 36:00 19:26 20:05 17:15 17:24 00:59 03:59	FG M-A 5-7 1-4 2-6 5-17 1-3 5-7 2-6 1-4 0-0 0-1	3₽ ■4 0-0 0-1 1-4 1-3 1-1 0-2 0-1 0-0 0-0 0-0	FT M-A 1-4 0-0 0-0 1-2 0-0 3-4 1-2 3-3 1-2 3-3 1-2 0-0	Re OR 1 2 0 2 0 0 0 1 0 1 0 1 1 2 0 1 1 2 0 1 1 2 0 1 1 2 0 1 1 2 0 1 1 1 2 0 1 1 1 1 1 1 1 1 1 1 1 1 1	ebou DR 1 3 0 5 3 2 0 4 0 0	nds TOT 2 5 0 7 3 2 0 5 0 5 0 1	For PF 3 1 2 1 3 0 0 2 2 0	JIS FD 3 1 2 1 4 1 3 1 0	TP / 111 2 5 12 3 14 5 5 1 0	AS 0 4 0 2 0 0 2 0 0 0	TO 1 0 2 1 2 1 1 1 1 1 1 1 0	ST 1 0 0 0 0 0 0 1 0 0 0	Biod 85 3 0 0 0 0 0 0 0 0 0 0 0 0 0 0 0 0 0 0	cks BA 0 1 0 5 0 0 0 2 0 0 0 0	+/- 9 8 7 1 14 -8 -2 -8 -6 1	1 ^{at} 2 ^{nc} 3 rd 4 th	FG% 3PT% FT% Deted Shootil FG% 3PT% FT% FG% 3PT% FT% FG% 3PT% FT%	23-86 5-22 7-12 Buil Rube 4-17 1-8 1-2 7-14 1-3 1-1 8-12 3-6 3-7 4-13 0-4 5-7	41.11 22.77 58.37 Fundix U 23.57 12.59 50.09 33.37 1009 66.77 50.09 42.99 30.87
3 Sarah Ashlee Barker 5 Hannah Barber 23 Brittany Davis 32 Aaliyah Nye 1 Megan Abrams 0 Loyal McQueen 4 JaMya Mingo-Young 13 JoAnna Cunningham 33 Khyla Wade Warren	G	Min 28:53 19:09 30:41 36:00 19:26 20:05 17:15 17:24 00:59 03:59	FG M-A 5-7 1-4 2-6 5-17 1-3 5-7 2-6 1-4 0-0 0-1	3P M-A 0-0 0-1 1-4 1-3 1-1 0-2 0-1 0-0 0-0 1-1	FT MAA 1-4 0-0 0-0 1-2 0-0 3-4 1-2 3-3 1-2 0-0 0-0	Re OR 1 2 0 2 0 0 0 1 0 0 0 0 0 0 0 0 0 0 0 0 0	ebou c pre 1 3 0 5 3 2 0 4 0 0 0 2	nds <u>rór</u> 2 5 0 7 3 2 0 5 0 1 0	For PF 3 1 2 1 3 0 0 2 2 0	JIS FD 3 1 1 2 1 4 1 3 1 0 0	TP 4 111 2 5 12 3 14 5 5 1 0 3 0	AS 0 4 4 0 2 0 0 2 0 0 0 0 0	TO 2 0 2 1 2 1 1 1 1 1 1 0 0 0	ST 1 0 0 0 0 0 0 1 0 0 0	Biod 85 3 0 0 0 0 0 0 0 0 0 0 0 0 0 0 0 0 0 0	cks BA 0 1 0 5 0 0 0 2 0 0 0 0	+/- 9 8 7 1 14 -8 -2 -8 -6 1	1 ^{at} 2 ^{nc} 3 rd 4 th	FG% 3PT% FT% Dettd FG% 3PT% FG% 3PT% FT% FG% 3PT% FT% FG% 3PT% FT%	23-86 5-22 7-12 Ball Rabe 4-17 1-8 1-2 7-14 1-3 1-1 8-12 3-6 3-7 4-13 0-4	41.11 22.7 58.3 erfod 23.5 12.5 50.0 50.0 50.0 66.7 50.0 66.7 50.0 42.9 30.8 0.0 71.4

a cost load			Points from	WF	ALA	Peri	od t	vy Pe	riod	Sco	pring
			Tumovera	11	12		111	214	1		TOT
Beet Rooring Run	10(4 th 7:12)	8 (3rd 8:27)	Peint	38	94	क्त					-
Lord Changes	1	1	Becomd Chance	14	11	T	שיו	10	14	13	08
Times Tied			Fast Brooks	3	•	81.8		-		44	
Time with Lond	20:05	15:39	C ench	2	28		۳.	10	"	1.3	

Official Basketball Box Score - Final Gardner-Webb at Alabama NCAA 11/27/22 Coleman Colliseum, Tuscaloosa 2022-23 Liniversity of Alahama Women's Rask Officials: Angelica Sulfren, Douglas Knight, Royce Blevins Gardner-Webb NO. Name 22 Laryken Cox 1 KrAn Cain 2 Lauren Bevis 12 Jhessyka Williams 30 Alasia Smith 0 Micaha Funderburk 10 Christina Deng 1 Livlia Littelopin 5 Tir Nyok 4 Sarah Matthews 31 Emily Gillis 32 Grace Pack Team FG 3P Foul Blocks AS TO ST OR DR TOT 4 2 6 2 2 4 0 0 0 BIOCKS BS BA 0 2 0 0 Ist FG% 3PT% FT% 2PT% FT% 3PT% FT% 3PT% FT% M FG% 3PT% FT% PF FD 4 2 2 2 0 ^ 2 4 2 4 2 3 3 7 3 2 0 1 0 0 3 1 1 1 6 6 1 0 1 2 4 0 1 0 0 1 0 1 0 2 0 0 0 0 0 0 0 2 0 0 Теа Totals 19-59 4-15 18-25 17 16 18 2 7 -29 al Fouls::NON Alabama - 89 Record: 4-2 FG 3P FT Rebounds Fouls TP AS TO ST Blocks +/- Shooting By Period

NO.	Name	Min	M-A	M-A	M-A	OR	DR	тот	PF	FD	IP	AS	10	31	BS	BA	+/-	1 st FG%	9-19	47.4%
31	Jada Rice C	19:47	4-5	0-0	0-2	2	2	4	1	3	8	0	0	2	4	0	19	3PT	% 1-5	20.0%
1	Megan Abrams G	20:26	4-7	0-1	2-2	0	4	4	0	3	10	2	2	3	0	1	20	FT%	6-8	75%
3	Sarah Ashlee Barker G	20:56	3-4	0-0	2-2	1	2	3	2	2	8	1	2	3	0	0	24	2 nd FG%	6 8-14	57.1%
5	Hannah Barber G	21:47	4-6	2-3	2-2	0	0	0	1	2	12	3	3	5	0	1	19	3PT	% 0-4	0.0%
23	Brittany Davis G	18:09	5-8	1-4	2-2	0	5	5	4	1	13	1	3	2	0	0	16	FT%	4-4	100%
4	JaMya Mingo-Young	20:01	1-4	0-2	6-6	2	4	6	5	3	8	1	4	0	0	1	14	3rd FG%	6 10-1	2 83.3%
22	Karly Weathers	22:40	1-4	1-4	0-0	0	з	3	3	0	3	2	2	3	1	0	10	3PT	% 3-4	75.0%
10	Ryan Cobbins	19:32	3-4	0-1	0-0	1	4	5	2	1	6	1	4	0	0	0	18	FT%	0-0	0%
0	Loyal McQueen	22:17	6-12	0-0	1-1	0	1	1	2	2	13	1	1	1	0	1	5	4th FG%	5 7-13	3 53.8%
13	JeAnna Cunningham	08:47	2-3	0-0	0-0	1	1	2	3	0	4	0	1	0	2	1	-3	3PT		
33	Khyla Wade-Warren	05:38	1-1	0-0	2-2	0	1	1	2	1	4	0	1	0	0	0	3	FT%		
Tear	n					2	1	3			0		1					GM FG%	34-5	8 58.6%
Tota	lls		34-58	4-15	17-19	9	28	37	26	18	89	12	24	19	7	5	29	3PT	% 4-15	5 26.7%
										1	Fech	nica	I Foi	uls:0	Coac	h 2 ^{nc}	1:26	FT%	17-1	9 89.5%
																		De	ad Ball B	ebounds: 1.0

GAME 6: ALABAMA (89) VS GARDNER-WEBB (60)

Game Time: 2:00 PM Game Duration: 2:03 Attendance: 1,898

12.5% 0.0% 100% 30.0% 0.0% 75% 43.8% 57.1% 60% 41.2% 0.0% 70% 32.2% 26.7% 72.0%

a By hoi

2-16 0-3 2-2 3-10 0-2 6-8 7-16 4-7 3-5 7-17 0-3 7-10 19-59 4-15 18-25

	GWU	BAMA									
Dimment land		an unit a an	Points from	GWU	BAMA	Perio	d by	Per	od s	Scor	ring
		32 (3 rd 2:29)	Turnovers	17	30		1st	2nd	3rd	4th	TOT
Best Scoring Run	6(3 rd 9:26)	10(2 nd 9:52)	Paint	24	56						
Lead Changes	1	0	Second Chance	15	4	GWU	6	12	21	21	60
Times Tied		1	Fast Breaks	8	23	ВАМА	05	00	00	01	89
Time with Lead	00:00	39:31	Bench	8	38	DAWA	25	20	23	21	89
						-			_	_	

GAME 8: ALABAMA (61) VS CHATTANOOGA (52)

NC	аа						2022	23 Alaba	na Wo	omen's	Baske	tball		Offi	cials:	Denise	Brook	s, Juile Kromme	nhoek, lfe	yinwa S
Chatta	anooga - 52		Re	cord: 6-4	1															
				FG	3P	FT		bound	- 1-	ouls	ΤР	AS	то	ST	Blo		+/-		ng By P	
	Name		Min	M-A	M-A	M-A		DR TO		F FD					BS	BA		1 st FG%	5-10	50.
	Abbey Corneli			2-14	0-0	1-2	3	4 7			5	3	1	1	0	3	-9	3PT%	1-3	33
	Raven Thomp			3-4	0-0	1-3	2	4 6			7	0	2	0	0	0	-6	FT%	0-0	
	Sigrun Olafsdo		40:00	3-5	1-1	0-0	0	0 (7	2	3	0	1	0	-9	2 nd FG%	5-10	50.
	Yazz Wazeeru			7-17	3-7	4-6	0	3 3			21	1	2	1	1	1	-10	3PT%	2-2	100.
	Addie Porter	G		5-10	1-2	1-2	1	8 9			12	2	4	2	0	3	-9	FT%	2-3	66.
	Brooklyn Crou		17:40	0-0	0-0	0-0	0	1 1	1		0	0	0	0	0	0	1	3rd FG%	6-13	46
	Karsen Murphy	у	02:22	0-0	0-0	0-0	0	1 1	0	0	0	0	0	0	0	0	-3	3PT%	0-1	0
Team							4	3 7			0		1					FT%	4-6	66
Total	ls			20-50	5-10	7-13	10	24 3	1 1	1 14	52	8	13	4	2	7	-9	4th FG%	4-17	23
												т	echn	leai	Fou	le…N		3PT%	2-4	50
														icai		10.11	ONE	5P1%	1-4	
														licai		10.11	ONE		1-4 20-50	2
														iicai		13.14	ONE	FT%		2 40
														ircai		13.11	ONE	FT% GM FG%	20-50	40 50
														iicai		13.11	ONE	FT% GM FG% 3PT% FT%	20-50 5-10	40 50 53
Mabai	ma - 61		Re	cord: 6-2		FT	Pol	ound	E	oule						-		FT% GM FG% 3PT% FT% Dead	20-50 5-10 7-13 Ball Reb	40 50 53 ounds
				FG	3P	FT		bound		ouls	ТР	AS	то	ST	Blo	ocks	+/-	FT% GM FG% 3PT% FT% Dead Shooti	20-50 5-10 7-13 Ball Reb	2 40. 50. 53. ounds
NO.	Name		Min	FG M-A	3P M-A	M-A	OR	DR TO	r PF	FD		AS	то	ST	Blo	ocks BA	+/-	FT% GM FG% 3PT% FT% Dead Shooti 1 st FG%	20-50 5-10 7-13 Ball Reb ng By P 7-13	40. 50. 53 ounds eriod 53
NO. 31	Name Jada Rice	C Barkar G	Min 27:26	FG M-A 6-9	3P M-A 0-0	м-а 0-1	OR 2	DR TO 5 7	r pr	FD 1	12	AS	TO	ST	Blc BS 3	ocks BA	+/-	FT% GM FG% 3PT% FT% Dead Shooti 1 st FG% 3PT%	20-50 5-10 7-13 Ball Reb ng By P 7-13 2-6	40. 50. 53. ounds 'eriod 53. 33
NO. 31 3	Name Jada Rice Sarah Ashlee	Barker G	Min 27:26 08:43	FG M-A 6-9 2-4	3P M-A 0-0 0-2	м-а 0-1 0-0	0R 2 1	DR то 5 7 0 1	г рғ 4 4	FD 1	12 4	AS 0	TO	ST	Blc BS 3	ocks BA 0	+/- 6 3	FT% GM FG% 3PT% FT% Dead Shooti 1 st FG% 3PT% FT%	20-50 5-10 7-13 Ball Reb ng By P 7-13 2-6 0-0	2 40 50 53 ounds veriod 53 33
NO. 31 3 5	Name Jada Rice Sarah Ashlee Hannah Barbe	Barker G r G	Min 27:26 08:43 35:28	FG M-A 6-9 2-4 3-8	3P M-A 0-0 0-2 1-3	M-A 0-1 0-0 0-0	OR 2 1 0	DR TO 5 7 0 1 0 0	r PF 4 4	FD 1 0 1	12 4 7	AS 0 1	TO 1 1	ST 1 0	Bic BS 3 0	OCKS BA 0 0	+/- 6 3 11	FT% GM FG% 3PT% FT% Dead Shooti 1 st FG% 3PT% FT% 2 nd FG%	20-50 5-10 7-13 Ball Reb 7-13 2-6 0-0 4-14	2 40 50 53 ounds veriod 53 33 28
NO. 31 3 5 23	Name Jada Rice Sarah Ashlee Hannah Barbe Brittany Davis	Barker G r G G	Min 27:26 08:43 35:28 35:43	FG M-A 6-9 2-4 3-8 6-15	3P M-A 0-0 0-2 1-3 2-5	M-A 0-1 0-0 0-0 0-0	OR 2 1 0 0	DR TO 5 7 0 1 0 0 5 5	r PF 4 4 1 2	FD 1 0 1 3	12 4 7 14	AS 0 1 1 0	TO 1 1 1 0	ST 1 0 0	BIC BS 3 0 0	0 0 0 1 0	+/- 6 3 11 4	FT% GM FG% 3PT% FT% Dead 1 st FG% 3PT% FT% 2 nd FG% 3PT%	20-50 5-10 7-13 Ball Reb 7-13 2-6 0-0 4-14 1-7	2 40. 50. 53 ounds teriod 53 33 28 14
NO. 31 3 5 23 32	Name Jada Rice Sarah Ashlee Hannah Barbe Brittany Davis Aaliyah Nye	Barker G r G G G	Min 27:26 08:43 35:28 35:43 22:28	FG M-A 6-9 2-4 3-8 6-15 2-5	3P M-A 0-0 0-2 1-3 2-5 2-4	M-A 0-1 0-0 0-0 0-0 0-0	OR 2 1 0 0 0	DR TO 5 7 0 1 0 0 5 5 1 1	r PF 4 4 1 2 1	FD 1 0 1 3 0 0	12 4 7 14 6	AS 0 1 1 2	TO 1 1 1 0 0	ST 1 1 0 0	Bic BS 3 0 0 1 0	OCKS BA 0 0	+/- 6 3 11 4 1	FT% GM FG% 3PT% FT% Dead 1 st FG% 3PT% FT% 2 nd FG% 3PT% FT%	20-50 5-10 7-13 Ball Reb 7-13 2-6 0-0 4-14 1-7 2-2	2 40. 50. 53 ounds 'eriod 53 33 28 14 14 10
NO. 31 3 5 23 32 1	Name Jada Rice Sarah Ashlee Hannah Barbe Brittany Davis Aaliyah Nye Megan Abram	Barker G r G G s	Min 27:26 08:43 35:28 35:43 22:28 21:15	FG M-A 6-9 2-4 3-8 6-15 2-5 2-5 2-5	3P M-A 0-0 0-2 1-3 2-5 2-4 0-0	M-A 0-1 0-0 0-0 0-0 0-0 2-2	OR 2 1 0 0 0 0	DR TO 5 7 0 1 0 0 5 5 1 1 4 4	r PF 4 4 1 2 1 1	FD 1 0 1 3 0 1 1 1 1 1 1 1 1 1 1 1 1 1 1 1	12 4 7 14 6 6	AS 0 1 1 0 2 3	TO 1 1 1 0 0 0	ST 1 1 0 0 0	Bic BS 3 0 0 1 0 0	0 BA 0 0 1 0 0 1 0 0 1	+/- 6 3 11 4 1 11	FT% GM FG% 3PT% FT% Dead Shooti 1 st FG% 3PT% FT% 2 nd FG% 3PT% FT% 3 rd FG%	20-50 5-10 7-13 Ball Reb 7-13 2-6 0-0 4-14 1-7 2-2 6-15	2 40. 53. ounds ceriod 53 33 28 14 14 10 40
NO. 31 3 5 23 32 1 4	Name Jada Rice Sarah Ashlee Hannah Barbe Brittany Davis Aaliyah Nye Megan Abram JaMya Mingo-	Barker G r G G s Young	Min 27:26 08:43 35:28 35:43 22:28 21:15 24:13	FG M-A 6-9 2-4 3-8 6-15 2-5 2-5 2-5 3-5	3P M-A 0-0 0-2 1-3 2-5 2-4 0-0 0-2	M-A 0-1 0-0 0-0 0-0 2-2 4-4	OR 2 1 0 0 0 0 3	DR TO 5 7 0 1 0 0 5 5 1 1 4 4 2 5	r PF 4 4 1 2 1 1 1	FD 1 0 1 3 0 1 3 0	12 4 7 14 6 6 10	AS 0 1 1 0 2 3 1	TO 1 1 1 0 0 0 1	ST 1 1 0 0 0 0 2	Bic BS 3 0 0 1 0 1 0	0 0 0 0 1 0 0 0 1 0 0 0 0 1 0 0 0 0 0 0	+/- 6 3 11 4 1 11 12	FT% GM FG% 3PT% FT% Dead Shooti 1 st FG% 3PT% FT% 2 nd FG% 3 rd FG% 3PT%	20-50 5-10 7-13 Ball Reb ng By P 7-13 2-6 0-0 4-14 1-7 2-2 6-15 1-3	2 40. 50. 53 ounds reriod 53 33 28 14 10 40 33
NO. 31 3 5 23 32 1 4 33	Name Jada Rice Sarah Ashlee Hannah Barbe Brittany Davis Aaliyah Nye Megan Abram JaMya Mingo- Khyla Wade-W	Barker G r G G s Young Varren	Min 27:26 08:43 35:28 35:43 22:28 21:15 24:13 09:54	FG M-A 6-9 2-4 3-8 6-15 2-5 2-5 2-5 3-5 0-2	3P M-A 0-0 0-2 1-3 2-5 2-4 0-0 0-2 0-1	M-A 0-1 0-0 0-0 0-0 2-2 4-4 0-0	OR 2 1 0 0 0 0 3 0	DR TO 5 7 0 1 0 0 5 5 1 1 4 4 2 5 2 2	r PF 4 4 1 2 1 1 1 1 0	FD 1 0 1 3 0 1 3 1 3 1	12 4 7 14 6 6 10 0	AS 0 1 1 0 2 3 1 0	TO 1 1 1 0 0 0 1 0	ST 1 1 0 0 0 0 2 1	Bic BS 3 0 0 1 0 1 0 0 1 2	bcks BA 0 0 1 0 0 1 0 0 0 1 0 0 0	+/- 6 3 111 4 1 11 112 6	FT% GM FG% 3PT% FT% Dead 1 st FG% 3PT% FT% 2 nd FG% 3 rd FG% 3 rd FG% FT%	20-50 5-10 7-13 Ball Reb 7-13 2-6 0-0 4-14 1-7 2-2 6-15 1-3 2-3	2 40. 50 53 ounds 53 33 28 14 10 40 33 66
NO. 31 3 5 23 32 1 4 33 0	Name Jada Rice Sarah Ashlee Hannah Barbe Brittany Davis Aaliyah Nye Megan Abram JaMya Mingo- Khyla Wade-W Loyal McQuee	Barker G er G G S Young Varren en	Min 27:26 08:43 35:28 35:43 22:28 21:15 24:13 09:54 08:38	FG M-A 6-9 2-4 3-8 6-15 2-5 2-5 2-5 3-5 0-2 0-2	3P M-A 0-0 0-2 1-3 2-5 2-4 0-0 0-2 0-1 0-1	M-A 0-1 0-0 0-0 0-0 2-2 4-4 0-0 2-2	OR 2 1 0 0 0 0 3 0 0 0	DR TO 5 7 0 1 0 0 5 5 1 1 4 4 2 5 2 2 1 1	r PF 4 4 1 2 1 1 1 1 0 0	FD 1 0 1 3 0 1 3 1 3 1 1 1	12 4 7 14 6 10 0 2	AS 0 1 1 0 2 3 1 0 0 0	TO 1 1 1 1 0 0 0 0 1 0 0	ST 1 1 0 0 0 0 2 1 0	Bic BS 3 0 0 1 0 1 0 1 2 0	DCks BA 0 0 1 0 0 1 0 0 1 0 0 0 0	+/- 6 3 11 4 1 11 12 6 -4	FT% GM FG% 3PT% FT% Dead 1 ⁴¹ FG% 3PT% FT% 3rd FG% 3PT% FT% 4 ^{4h} FG%	20-50 5-10 7-13 Ball Reb 7-13 2-6 0-0 4-14 1-7 2-2 6-15 1-3 2-3 7-13	2 40. 50. 53 30 9 9 9 9 9 9 9 9 9 9 9 9 9 9 9 9 9 9
NO. 31 3 5 23 32 1 4 33 0 22	Name Jada Rice Sarah Ashlee I Hannah Barbe Brittany Davis Aaliyah Nye Megan Abram JaMya Mingo- Khyla Wade-W Loyal McOuet Karly Weather	Barker G r G S Young Varren en	Min 27:26 08:43 35:28 35:43 22:28 21:15 24:13 09:54 08:38 03:32	FG M-A 6-9 2-4 3-8 6-15 2-5 2-5 3-5 0-2 0-2 0-2 0-0	3P M-A 0-0 0-2 1-3 2-5 2-4 0-0 0-2 0-1 0-1 0-1 0-0	M-A 0-1 0-0 0-0 0-0 2-2 4-4 0-0 2-2 0-0	OR 2 1 0 0 0 0 3 0 0 0 0 0	DR TO 5 7 0 1 0 0 5 5 1 1 4 4 2 5 2 2 1 1 0 0	r PF 4 4 1 2 1 1 1 0 0 0 0	FD 1 0 1 3 0 1 3 1 3 1 1 0	12 4 7 14 6 6 10 0 2 0	AS 0 1 1 2 3 1 0 0 0 0	TO 1 1 1 1 0 0 0 1 0 0 0 0 0 0	ST 1 1 0 0 0 2 1 0 1	Bic BS 3 0 0 1 0 1 2 0 0 0	BA 0 0 1 0 0 1 0 0 0 0 0 0 0 0 0	+/- 6 3 11 4 1 11 12 6 -4 -2	FT% GM FG% 3PT% FT% Dead Shooti 1 st FG% 3PT% FT% 3 rd FG% 3PT% FT% 4 th FG% 3PT%	20-50 5-10 7-13 Ball Reb 7-13 2-6 0-0 4-14 1-7 2-2 6-15 1-3 2-3 7-13 1-2	2 40. 50. 53 30 9 eriod 53 33 28 28 14 10 40 33 66 53 50
NO. 31 3 5 23 32 1 4 33 0 22 13	Name Jada Rice Sarah Ashlee i Hannah Barbe Brittany Davis Aaliyah Nye Megan Abram JaMya Mingo- Khyla Wade-W Loyal McQuee Karly Weather JeAnna Cunni	Barker G r G S Young Varren en	Min 27:26 08:43 35:28 35:43 22:28 21:15 24:13 09:54 08:38	FG M-A 6-9 2-4 3-8 6-15 2-5 2-5 2-5 3-5 0-2 0-2	3P M-A 0-0 0-2 1-3 2-5 2-4 0-0 0-2 0-1 0-1	M-A 0-1 0-0 0-0 0-0 2-2 4-4 0-0 2-2	OR 2 1 0 0 0 0 3 0 0 0 1	DR TO 5 7 0 1 0 0 5 5 1 1 4 4 2 5 2 2 1 1 0 0 1 2 1 1 0 0 1 2	r PF 4 4 1 2 1 1 1 1 0 0	FD 1 0 1 3 0 1 3 1 3 1 1 0	12 4 7 14 6 10 0 2 0 0	AS 0 1 1 0 2 3 1 0 0 0	TO 1 1 1 1 1 0 0 0 1 0 0 0 0 0 2	ST 1 1 0 0 0 0 2 1 0	Bic BS 3 0 0 1 0 1 0 1 2 0	DCks BA 0 0 1 0 0 1 0 0 1 0 0 0 0	+/- 6 3 11 4 1 11 12 6 -4	FT% GM FG% 3PT% FT% Dead 1 st FG% 3PT% FT% 3 rd FG% 3PT% FT% 4 th FG% 3PT% FT%	20-50 5-10 7-13 Ball Reb 7-13 2-6 0-0 4-14 1-7 2-2 6-15 1-3 2-3 7-13 1-2 4-4	2 40 50 53 00000 53 53 33 28 14 10 40 33 66 53 50 50 10
NO. 31 3 5 23 32 1 4 33 0 22 13 Team	Name Jada Rice Sarah Ashlee I Hannah Barbe Brittany Davis Aaliyah Nye Megan Abram JaMya Mingo- Khyla Wade-W Loyal McQuee Karly Weather JeAnna Cunni n	Barker G r G S Young Varren en	Min 27:26 08:43 35:28 35:43 22:28 21:15 24:13 09:54 08:38 03:32	FG M-A 6-9 2-4 3-8 6-15 2-5 2-5 2-5 3-5 0-2 0-2 0-2 0-0 0-0	3P M-A 0-0 0-2 1-3 2-5 2-4 0-0 0-2 0-1 0-1 0-1 0-0 0-0	M-A 0-1 0-0 0-0 2-2 4-4 0-0 2-2 0-0 0-0	0R 2 1 0 0 0 0 0 0 0 0 0 0 1 1	DR TO 5 7 0 1 0 0 5 5 1 1 4 4 2 5 1 1 2 2 1 1 0 0 1 2 3 4	r PF 4 4 1 2 1 1 1 1 0 0 0 0 0 0	FD 1 0 1 3 0 1 3 1 3 1 1 0 0 0	12 4 7 14 6 10 0 2 0 0 0	AS 0 1 1 0 2 3 1 0 0 0 0 0 0	TO 1 1 1 1 0 0 0 1 0 0 2 0	ST 1 1 0 0 0 2 1 0 1 0 1 0	Blc BS 3 0 0 1 0 1 0 0 1 2 0 0 0	00000000000000000000000000000000000000	+/- 6 3 11 4 1 11 12 6 -4 -2 -3	FT% GM FG% 3PT% FT% Dead 1 st FG% 3PT% FT% 3 rd FG% 3PT% FT% GM FG%	20-50 5-10 7-13 Ball Reb ng By P 7-13 2-6 0-0 4-14 1-7 2-2 6-15 1-3 2-3 7-13 2-3 7-13 1-2 4-4 24-55	2 400 50 53 000000 53 53 33 28 28 28 14 10 40 33 66 53 50 10 43
NO. 31 3 5 23 32 1 4 33 0 22 13	Name Jada Rice Sarah Ashlee I Hannah Barbe Brittany Davis Aaliyah Nye Megan Abram JaMya Mingo- Khyla Wade-W Loyal McQuee Karly Weather JeAnna Cunni n	Barker G r G S Young Varren en	Min 27:26 08:43 35:28 35:43 22:28 21:15 24:13 09:54 08:38 03:32	FG M-A 6-9 2-4 3-8 6-15 2-5 2-5 3-5 0-2 0-2 0-2 0-0	3P M-A 0-0 0-2 1-3 2-5 2-4 0-0 0-2 0-1 0-1 0-1 0-0	M-A 0-1 0-0 0-0 2-2 4-4 0-0 2-2 0-0 0-0	0R 2 1 0 0 0 0 0 0 0 0 0 0 1 1	DR TO 5 7 0 1 0 0 5 5 1 1 4 4 2 5 2 2 1 1 0 0 1 2 1 1 0 0 1 2	r PF 4 4 1 2 1 1 1 1 0 0 0 0 0 0	FD 1 0 1 3 0 1 3 1 3 1 1 0	12 4 7 14 6 10 0 2 0 0	AS 0 1 1 0 2 3 1 0 0 0 0 0 0 8	TO 1 1 1 1 0 0 0 1 0 0 2 0 6	ST 1 1 0 0 0 2 1 0 1 0 1 0 6	Bic BS 3 0 0 1 0 0 1 2 0 0 0 0 7	BA 0 0 1 0 0 1 0 0 0 0 0 0 0 2	+/- 6 3 11 4 1 11 12 6 -4 -2	FT% GM FG% 3PT% FT% Dead 1 st FG% 3PT% FT% 3 rd FG% 3PT% FT% 4 th FG% 3PT% FT%	20-50 5-10 7-13 Ball Reb 7-13 2-6 0-0 4-14 1-7 2-2 6-15 1-3 2-3 7-13 1-2 4-4	2 40 50 53 00000 53 53 33 28 14 10 40 33 66 53 50 50 10

	010	ALA	D · · · /								
Biggest lead	e uste ees	9 (4 th 0:31)		UIC	ALA	Peri	od b	y Pe	riod	Sco	oring
	1	/	1 uniovers	2	11		1st	2nd	3rd	4th	TOT
Best Scoring Run	6(2 nd 5:21)	6(1 st 3:17)	Paint	26	32	UTC					50
Lead Changes	1	5	Second Chance	10	8	UIC	11	14	16	11	52
Times Tied	ę	Э	Fast Breaks	0	6	ALA	10		45	19	C1
Time with Lead	06:57	26:50	Bench	0	18	ALA	10		15	19	61

GAME 7: ALABAMA (88) AT MERCER (52)

VC	'AA							Ala 1/30/2	isketba bama 2 Hawł 23 Wor	a at uns A	Mer rena,	cer Maco				Offic	ials: I	Vleadov	r Over	street, Nic	Game Du Atter	me: 7:00 Pl iration: 1:4 ndance: 98 ïesha Brow
laba	ma - 88		Rec	cord: 5-2			-			-		_	_		_				_			
				FG	3P	FT	1		unds	1	ouls	ΤР	AS	то	ST		ocks	+/-			ng By Pe	
	Name		Min	M-A	M-A	M-A	OF			_						BS	BA		1 ⁵⁰	FG%	11-19	57.9%
31	Jada Rice	С	22:15	2-7	0-1	0-0	1	4	5	2	1	4	0	1	1	1	2	29		3PT%	4-11	36.4%
1	Megan Abrams	G	14:10	6-7	2-2	0-0		1	3	0	0	14	2	1	0	0	0	15		FT%	0-1	0%
5	Hannah Barber	G	23:54	4-5	3-3	0-0	2	5	7	0	1	11	2	0	0	0	1	31	2 nd	FG%	6-18	33.3%
23	Brittany Davis	G	29:24	6-16	0-6	2-4	1	7	8	1	3	14	1	0	6	0	1	30		3PT%	3-8	37.5%
32	Aaliyah Nye	G	21:36	5-9	5-8	2-2	0	1	1	0	1	17	0	0	2	0	0	25		FT%	2-2	100%
3	Sarah Ashlee Barker		18:10	4-7	0-2	0-0	0	2	2	2	1	8	2	0	3	0	0	25	3rd	FG%	8-19	42.1%
0	Loyal McQueen		17:51	2-8	1-3	0-0	0	0	0	0	1	5	3	3	0	0	0	7	Ľ	3PT%	3-6	50.0%
4	JaMya Mingo-Young		16:39	4-6	1-2	0-0	1	1	2	2	1	9	0	2	4	0	0	9		FT%	4-4	100%
33	Khyla Wade-Warren		04:40	0-1	0-1	0-0	0	0	0	0	0	0	0	0	1	0	0	-2	ath	FG%	10-13	76.9%
22	Karly Weathers		15:00	0-0	0-0	0-0	0	2	2	0	0	0	0	0	0	0	0	8	4	3PT%	2-4	50.0%
10	Ryan Cobbins		12:14	1-2	0-1	2-2	0	2	2	1	2	4	1	1	0	0	0	10		5P1%	0-1	0%
13	JeAnna Cunningham		04:07	1-1	0-0	0-0	0	0	0	2	0	2	0	0	0	0	0	-2		IFG%	35-69	50.7%
ear							4	1	5	1	-	0		0	-		-		GIV	3PT%	35-69 12-29	
								<u> </u>				÷									12-29	41.4%
ota	15			35-69	12-29	9 6-8	11	26	37	10	11	88	11 T	8 echn	17 ical	1 Foul	4 Is::N	36 ONE	L	FT% Dead I	6-8 Ball Rebo	75.0% ounds: 0,
	er - 52		Rec	35-69 cord: 2-4		FT		26 bou	-	10 Fou			т	echn	ical	1 Foul	ls::N	ONE		Dead		ounds:0,
erci	-		Rec	cord: 2-4				bou	-	Fo		88 TP		echn			ls::N		1 st	Dead	Ball Rebo	ounds:0,
erci	er - 52	F		cord: 2-4	3P	FT	Re	bou	nds	Fo	ıls		т	echn	ical	Blo	ls::N	ONE	1 st	Dead Shootin	Ball Rebo	ounds:0,
erce 10.	er - 52 Name	F	Min	FG M-A	3P M-A	FT M-A	Re	bou	nds TOT	Fou	JIS FD	ТР	T AS	echn TO	ical ST	Blo	IS::N CKS BA	ONE +/-	1 st	Dead Shootin	Ball Rebo ng By Pe 6-12	ounds: 0, eriod 50.0%
erce 10. 0 15	er - 52 Name Brittany Reeves		Min 15:22	FG M-A 3-7	3P M-A 0-0	FT M-A 1-1	Re or	bou DR 3	nds TOT 3	Fou PF	JIS FD 2	TP	т АS 0	TO 1	st 0	Blo BS 2	CKS BA	+/- -26		Dead Shootin FG% 3PT%	Ball Rebo ng By Pe 6-12 2-2	eriod 50.0% 100.0%
erce 10. 0 15	er - 52 Name Brittany Reeves Nigeria Harkless	F	Min 15:22 18:26	FG M-A 3-7 1-4	3P M-A 0-0 0-0	FT M-A 1-1 3-4	Re or 0	bou DR 3 3	nds TOT 3 4	For PF 1 0	JIS FD 2 3	TP 7 5	AS 0 0	TO 1 2	ST 0 0	Blo BS 2 0	Cks BA 0 0	+/- -26 -26		Dead Shootin FG% 3PT% FT%	Ball Rebo 6-12 2-2 1-1 5-14	eriod 50.0% 100.0% 100% 35.7%
erce 0 15 33	er - 52 Name Brittany Reeves Nigeria Harkless Summah Evans	F	Min 15:22 18:26 36:28	FG M-A 3-7 1-4 4-9	3P M-A 0-0 0-0 2-2	FT M-A 1-1 3-4 0-2	Re or 0 1 2	bou DR 3 3 5	nds тот 3 4 7	Fot PF 1 0 2	JIS FD 2 3 1	TP 7 5 10	AS 0 4	TO 1 2 5	ST 0 0 0	Blo BS 2 0 0	cks BA 0 1	+/- -26 -30		Dead Shootin FG% 3PT% FT%	Ball Rebo ng By Pe 6-12 2-2 1-1	eriod 50.0% 100.0% 100%
ero 0 15 33 1 5	nr - 52 Name Brittany Reeves Nigeria Harkless Summah Evans Amoria Neal-Tysor Erin Houpt	F F G	Min 15:22 18:26 36:28 32:27	FG M-A 3-7 1-4 4-9 6-16	3P M-A 0-0 2-2 1-2	FT M-A 1-1 3-4 0-2 0-0	Re or 0 1 2 0	bou DR 3 3 5 1	nds TOT 3 4 7 1	Fot PF 1 2 3	JIS FD 2 3 1 2	TP 7 5 10 13	AS 0 0 4 2	TO 1 2 5 5	ST 0 0 0 2	Blo BS 2 0 0 0	cks BA 0 0 1 0	+/- -26 -26 -30 -37	2 ^{nc}	Dead FG% 3PT% FT% FG% 3PT% FT%	Ball Rebo 6-12 2-2 1-1 5-14 1-3 1-2	eriod 50.0% 100.0% 100% 35.7% 33.3% 50%
ero 0 15 33 1 5 11	n - 52 Name Brittany Reeves Nigeria Harkless Summah Evans Amoria Neal-Tysor	F F G	Min 15:22 18:26 36:28 32:27 24:59 18:11	FG M-A 3-7 1-4 4-9 6-16 3-7	3P M-A 0-0 0-0 2-2 1-2 2-4 0-0	FT M-A 1-1 3-4 0-2 0-0 0-0 1-2	Re 0R 0 1 2 0 0	bou DR 3 5 1	nds TOT 3 4 7 1	Fot PF 1 0 2 3 1 1	JIS FD 2 3 1 2 0	TP 7 5 10 13 8	AS 0 4 2 1 0	TO 1 2 5 5 1	ST 0 0 2 1 1	Blo BS 2 0 0 0 0 0	Cks BA 0 1 0 0	+/- -26 -26 -30 -37 -23 -19	2 ^{nc}	Dead I Shootin FG% 3PT% FT% FG% FT% FG%	Ball Rebo 6-12 2-2 1-1 5-14 1-3 1-2 5-16	eriod 50.0% 100.0% 100% 35.7% 33.3% 50% 31.3%
10. 0 15 33 1	nr - 52 Brittany Reeves Nigeria Harkless Summah Evans Amoria Neal-Tysor Erin Houpt Enjulina Gonzalez Ashibe Locke	F F G	Min 15:22 18:26 36:28 32:27 24:59 18:11 14:23	FG M-A 3-7 1-4 4-9 6-16 3-7 0-1	3P M-A 0-0 2-2 1-2 2-4 0-0 0-0	FT M-A 1-1 3-4 0-2 0-0 0-0	Re 0R 0 1 2 0 0 0 0 1	bou DR 3 3 5 1 1 0 4	nds TOT 3 4 7 1 1 0	For PF 1 0 2 3 1 1 2	JIS FD 2 3 1 2 0 1 1	TP 7 5 10 13 8 1	AS 0 0 4 2 1	TO 1 2 5 5 1 5 1 5	ST 0 0 2 1 1 0	Blo BS 2 0 0 0 0 0 0 0 0 0	Cks BA 0 0 1 0 0 0	+/- -26 -26 -30 -37 -23 -19 0	2 ^{nc}	Dead Shootin FG% 3PT% FT% FG% 3PT% FG% 3PT%	Ball Rebo 6-12 2-2 1-1 5-14 1-3 1-2 5-16 0-0	eriod 50.0% 100.0% 35.7% 33.3% 50% 31.3% 0.0%
erce 0 15 33 1 5 11 23 32	nr - 52 Brittany Reeves Brittany Reeves Summah Evans Amoria Neal-Tysor Enjulina Gonzalez Ashlee Locke Jaron Dougherty	F F G	Min 15:22 18:26 36:28 32:27 24:59 18:11	FG M-A 3-7 1-4 4-9 6-16 3-7 0-1 1-2	3P M-A 0-0 0-0 2-2 1-2 2-4 0-0	FT M-A 1-1 3-4 0-2 0-0 0-0 1-2 2-4	Re 0R 0 1 2 0 0 0	bou DR 3 5 1 1 0	nds TOT 3 4 7 1 1 0 5	Fot PF 1 0 2 3 1 1	JIS FD 2 3 1 2 0 1	TP 7 5 10 13 8 1 4	AS 0 0 4 2 1 0 2	TO 1 2 5 5 1 5	ST 0 0 2 1 1	Blo BS 2 0 0 0 0 0 0 0 0	Cks BA 0 0 1 0 0 0 0 0 0	+/- -26 -26 -30 -37 -23 -19 0 -20	2 ^{nc} 3 rd	Dead 1 FG% 3PT% FT% FG% 3PT% FT% FG% 3PT% FT%	6-12 2-2 1-1 5-14 1-3 1-2 5-16 0-0 1-2	eriod 50.0% 100.0% 100% 35.7% 33.3% 50% 31.3% 0.0% 50%
0 15 33 1 5 11 23 32 13	nr - 52 Brittany Reeves Nigeria Harkless Summah Evans Amoria Neal-Tysor Erin Houpt Enjulina Gonzalez Ashiee Locke Jaron Dougherty Kassidy Jones	F F G	Min 15:22 18:26 36:28 32:27 24:59 18:11 14:23 31:45 07:06	FG M-A 3-7 1-4 4-9 6-16 3-7 0-1 1-2 2-5 0-1	3P M-A 0-0 2-2 1-2 2-4 0-0 0-0 0-0 0-0 0-0	FT M-A 1-1 3-4 0-2 0-0 0-0 1-2 2-4 0-0 0-0 0-0 0-0	Re or 0 1 2 0 0 0 0 1 3 0	bou DR 3 3 5 1 1 0 4 3 0	nds TOT 3 4 7 1 1 1 0 5 6 0	For PF 1 0 2 3 1 1 2 1 0	JIS FD 2 3 1 2 0 1 1 1 0 0	TP 7 5 10 13 8 1 4 4 4 0	T AS 0 0 4 2 1 0 2 1 1	TO 1 2 5 5 1 5 1 5 1 1 0	ST 0 0 2 1 1 0 0 0 0 2	Blo BS 2 0 0 0 0 0 0 0 0 0 2 0	Cks BA 0 0 1 0 0 0 0 0 0 0 0 0 0 0	+/- -26 -26 -30 -37 -23 -19 0 -20 2	2 ^{nc} 3 rd	Dead 1 FG% 3PT% FT% FG% 3PT% FG% 3PT% FT% FG%	6-12 2-2 1-1 5-14 1-3 1-2 5-16 0-0 1-2 4-10	eriod 50.0% 100.0% 100% 35.7% 33.3% 50% 31.3% 0.0% 50% 40.0%
10. 0 15 33 1 5 11 23 32 13 2	vr - 52 Name Brittany Reeves Nigeria Harkless Summah Evans Amoria Neal-Tysor Erini Houpt Enjulina Gonzalez Ashlee Locke Jaron Dougherty Kassidy Jones Maria Serracanta	F F G	Min 15:22 18:26 36:28 32:27 24:59 18:11 14:23 31:45	FG M-A 3-7 1-4 4-9 6-16 3-7 0-1 1-2 2-5	3P M-A 0-0 2-2 1-2 2-4 0-0 0-0 0-0	FT M-A 1-1 3-4 0-2 0-0 0-0 1-2 2-4 0-0	Re OR 0 1 2 0 0 0 1 3 0 0 0	bou DR 3 3 5 1 1 0 4 3 0 0	nds TOT 3 4 7 1 1 0 5 6 0 0	For PF 1 0 2 3 1 1 2 1 2 1	JIS FD 2 3 1 2 0 1 1 1 0	TP 7 5 10 13 8 1 4 4 4 0 0	AS 0 0 4 2 1 0 2 1	TO 1 2 5 5 1 5 1 1 0 0	iical ST 0 0 0 2 1 1 0 0 0	Blo BS 2 0 0 0 0 0 0 0 0 0 0 2	Cks BA 0 0 1 0 0 0 0 0 0 0 0	+/- -26 -26 -30 -37 -23 -19 0 -20	2 ^{nc} 3 rd	Dead FG% 3PT% FT% FG% 3PT% FG% 3PT% FG% 3PT%	Ball Rebo 6-12 2-2 1-1 5-14 1-3 1-2 5-16 0-0 1-2 4-10 2-3	eriod 50.0% 100.0% 100% 35.7% 33.3% 50% 31.3% 0.0% 50% 40.0% 66.7%
0 15 33 1 5 11 23 32 13 2 ear	rr - 52 Name Diritany Roeves Nigeria Harkless Summah Evans Amoria Neal-Tysor Erin Houpt Erin Houpt Erinjulina Gonzalez Ashlee Locke Jaron Dougherty Kassidy Jones Maria Seracanta n	F F G	Min 15:22 18:26 36:28 32:27 24:59 18:11 14:23 31:45 07:06	FG M-A 3-7 1-4 4-9 6-16 3-7 0-1 1-2 2-5 0-1 0-0	3P M-A 0-0 2-2 1-2 2-4 0-0 0-0 0-0 0-0 0-0 0-0	FT M-A 1-1 3-4 0-2 0-0 0-0 1-2 2-4 0-0 0-0 0-0 0-0	Re or 0 1 2 0 0 0 1 3 0 0 0 3	bou DR 3 3 5 1 1 0 4 3 0 0 0 4	nds TOT 3 4 7 1 1 0 5 6 0 0 7	For PF 1 0 2 3 1 1 2 1 0 0 0	JIS FD 2 3 1 2 0 1 1 0 0 0 0	TP 7 5 10 13 8 1 4 4 0 0 0	AS 0 0 4 2 1 0 2 1 1 0 0	TO 1 2 5 5 1 5 1 1 0 0 2	iical ST 0 0 0 2 1 1 0 0 0 0 0 0	Blo BS 2 0 0 0 0 0 0 0 0 0 2 0	Cks BA 0 0 1 0 0 0 0 0 0 0 0 0 0 0	+/- -26 -26 -30 -37 -19 0 -20 2 -1	2 ^{nc} 3 rd 4 th	Dead 1 FG% 3PT% FT% 4 FG% 3PT% FG% 3PT% FG% 3PT% FG% 3PT% FT%	Ball Rebo 6-12 2-2 1-1 5-14 1-3 1-2 5-16 0-0 1-2 4-10 2-3 4-8	eriod 50.0% 100.0% 100% 35.7% 33.3% 50% 31.3% 0.0% 50% 40.0% 66.7% 50%
ero 0 15 33 1 5 11 23 32 13	rr - 52 Name Diritany Roeves Nigeria Harkless Summah Evans Amoria Neal-Tysor Erin Houpt Erin Houpt Erinjulina Gonzalez Ashlee Locke Jaron Dougherty Kassidy Jones Maria Seracanta n	F F G	Min 15:22 18:26 36:28 32:27 24:59 18:11 14:23 31:45 07:06	FG M-A 3-7 1-4 4-9 6-16 3-7 0-1 1-2 2-5 0-1	3P M-A 0-0 2-2 1-2 2-4 0-0 0-0 0-0 0-0 0-0 0-0	FT M-A 1-1 3-4 0-2 0-0 0-0 1-2 2-4 0-0 0-0 0-0 0-0	Re 0R 0 1 2 0 0 0 0 1 3 0 0 0	bou DR 3 3 5 1 1 0 4 3 0 0	nds TOT 3 4 7 1 1 0 5 6 0 0	For PF 1 0 2 3 1 1 2 1 0	JIS FD 2 3 1 2 0 1 1 1 0 0	TP 7 5 10 13 8 1 4 4 4 0 0	AS 0 4 2 1 0 2 1 1 0 2 1 1 1 0	TO 1 2 5 5 1 5 1 1 0 0 2 23	iical ST 0 0 0 2 1 1 1 0 0 0 0 0 0 0	Blo BS 2 0 0 0 0 0 0 0 0 0 0 2 0 0 0 2 0 0	cks BA 0 0 1 0 0 1 0	+/- -26 -26 -30 -37 -23 -19 0 -20 2 -1 -36	2 ^{nc} 3 rd 4 th	Dead 1 FG% 3PT% FT% 4 FT% 5G% 3PT% FT% FG% 3PT% FT% FG% 3PT% FT% FG%	Ball Rebo 6-12 2-2 1-1 5-14 1-3 1-2 5-16 0-0 1-2 4-10 2-3 4-8 20-52	eriod 50.0% 100.0% 35.7% 35.7% 31.3% 0.0% 50% 40.0% 66.7% 50% 38.5%
0 15 33 1 5 11 23 32 13 2 ear	rr - 52 Name Diritany Roeves Nigeria Harkless Summah Evans Amoria Neal-Tysor Erin Houpt Erin Houpt Erinjulina Gonzalez Ashlee Locke Jaron Dougherty Kassidy Jones Maria Seracanta n	F F G	Min 15:22 18:26 36:28 32:27 24:59 18:11 14:23 31:45 07:06	FG M-A 3-7 1-4 4-9 6-16 3-7 0-1 1-2 2-5 0-1 0-0	3P M-A 0-0 2-2 1-2 2-4 0-0 0-0 0-0 0-0 0-0 0-0	FT M-A 1-1 3-4 0-2 0-0 0-0 1-2 2-4 0-0 0-0 0-0 0-0	Re or 0 1 2 0 0 0 1 3 0 0 0 3	bou DR 3 3 5 1 1 0 4 3 0 0 0 4	nds TOT 3 4 7 1 1 0 5 6 0 0 7	For PF 1 0 2 3 1 1 2 1 0 0 0	JIS FD 2 3 1 2 0 1 1 0 0 0 0	TP 7 5 10 13 8 1 4 4 0 0 0	AS 0 4 2 1 0 2 1 1 0 2 1 1 1 0	TO 1 2 5 5 1 5 1 1 0 0 2 23	iical ST 0 0 0 2 1 1 1 0 0 0 0 0 0 0	Blo BS 2 0 0 0 0 0 0 0 0 0 0 2 0 0 0 2 0 0	cks BA 0 0 1 0 0 0 0 0 0 0 0 0 0 0 0 0 0 0 0 0 1 1	+/- -26 -26 -30 -37 -19 0 -20 2 -1	2 ^{nc} 3 rd 4 th	Dead 1 FG% 3PT% FT% 4 FG% 3PT% FG% 3PT% FG% 3PT% FG% 3PT% FT%	Ball Rebo 6-12 2-2 1-1 5-14 1-3 1-2 5-16 0-0 1-2 4-10 2-3 4-8	eriod 50.0% 100.0% 100% 35.7% 33.3% 50% 31.3% 0.0% 50% 40.0% 66.7% 50%

	ALA	MER			·						
D			Points from	ALA	MER	Perio	od b	v Pe	riod	Sco	orina
		0 (1 st 10:00)	Turnovers	28	5		1st	2nd	3rd	4th	TOT
Best Scoring Run	12(4 th 7:55)	10(1 st 0:45)	Paint	46	16						
Lead Changes	(ò	Second Chance	4	8	ALA	26	17	23	22	88
Times Tied	(C	Fast Breaks	20	2	MER	45	12			52
Time with Lead	39:40	00:00	Bench	28	9	MER	15	12		14	52

YEAR-BY-YEAR RESULTS

GAME 9: ALABAMA (56) AT SOUTHERN MISS (47)

	74 4					12/11/			reen Co 13 Worn				urg, M	iss.		Off	icials	Timo	hv Gr	eene. Tom		dance: 1,0
laba	ma - 56		Re	cord: 7-	2											•			,			,
				FG	3P	FT	1		unds	Fo		ΤР	AS	то	ST		cks	+/-			ng By P	
	Name		Min	M-A	M-A	M-A		DR		PF			-			BS	BA		15	t FG%	3-8	37.5%
31	Jada Rice	С	34:36	1-4	0-0	0-1	2	3	5	3	1	2	3	1	0	4	0	15		3PT%	2-6	33.3%
3	Sarah Ashlee Barker	G	16:31	0-2	0-1	0-0	0	0	0	0	0	0	1	1	0	1	0	-1		FT%	0-1	0%
5	Hannah Barber	G	27:30	2-4	2-4	2-2	1	1	2	0	2	8	4	1	0	0	0	6	2 ⁿ	d FG%	6-12	50.0%
23	Brittany Davis	G	32:30	8-16	5-13	3-5	2	4	6	3	3	24	5	4	1	0	0	11		3PT%	3-9	33.3%
32	Aaliyah Nye	G	22:43	2-4	2-4	0-0	0	0	0	0	0	6	0	0	0	0	0	-6		FT%	1-1	100%
1	Megan Abrams		25:46	2-7	2-5	1-2	2	4	6	2	3	7	0	2	0	0	0	12	3 ^{re}	FG%	6-14	42.99
10	Ryan Cobbins		04:11	0-0	0-0	0-0	0	2	2	2	0	0	0	0	0	0	0	-5	-	3PT%	5-10	50.09
4	JaMya Mingo-Young		17:24	2-4	0-2	0-0	1	3	4	3	1	4	0	3	2	0	0	7		FT%	1-2	50%
0	Loyal McQueen		15:12	1-3	1-1	2-2	0	1	1	4	1	5	1	3	0	0	0	6	att	FG%	3-10	30.09
22	Karly Weathers		02:24	0-0	0-0	0-0	0	0	0	0	0	0	1	0	0	0	0	1	-	3PT%	2-5	40.09
33	Khyla Wade-Warren		01:13	0-0	0-0	0-0	0	0	0	0	0	0	0	0	0	0	0	-1		FT%	6-8	759
Tear	n						1	4	5			0		1					GI	M FG%	18-44	40.99
Tota	s			18-44	12-30	8-12	9	22	31	17	11	56	15	16	3	5	0	9	ũ.,	3PT%	12-30	40.09
													Т	echn		Foul	s::N	ONE		FT% Dead	8-12	66.7%
outh	ern Miss - 47		Re	cord: 5-	4 3P	FT	Re	bou	nds	Fou	lls				ical	Foul				Dead	8-12	66.7% ounds:0,
	nern Miss - 47 Name		Re Min			FT M-A		bou DR			IIS FD	тр						0NE		Dead	8-12 Ball Reb	66.7% ounds: 0, eriod
		F		FG	3P										ical	Blog	cks			Dead Shootin	8-12 Ball Rebi	66.79 ounds: 0, eriod 46.29
NO.	Name	F	Min	FG M-A	3P M-A	M-A	OR	DR	тот	PF 0	FD	тр	AS	то	ical ST	Blog	CKS BA	+/-		Dead Shootii t FG%	8-12 Ball Rebi ng By Pi 6-13	66.7% ounds: 0, eriod 46.2% 0.0%
10 .	Name Femi Funeus		Min 31:00	FG M-A 2-4	3P M-A 0-0	M-A 2-4	OR 7	DR 1	тот 8	PF 0 1	FD 3	TP	AS	то 1	ical ST 0	Bloc BS 0	cks BA 0	+/-	1 ⁵	Dead Shootin t FG% 3PT%	8-12 Ball Reb ng By P 6-13 0-1	66.79 ounds: 0, eriod 46.29 0.09 09
NO. 15 45	Name Femi Funeus Melyia Grayson	C	Min 31:00 34:31	FG M-A 2-4 7-14	3P M-A 0-0 0-0	M-A 2-4 0-0	0R 7 4	DR 1 0	тот 8 4	PF 0 1	FD 3 2	TP 6 14	AS 1	TO 1	ST 0 0	Bloc BS 0	cks BA 0 0	+/- -3 -14	1 ⁵	Dead Shootii ^t FG% 3PT% FT%	8-12 Ball Rebi 6-13 0-1 0-0	66.79 ounds: 0, eriod 46.29 0.09 09 26.79
NO. 15 45 2 3	Name Femi Funeus Melyia Grayson Domonique Davis	G	Min 31:00 34:31 37:37	FG M-A 2-4 7-14 5-15	3P M-A 0-0 0-0 1-4	M-A 2-4 0-0 0-2	0R 7 4 0	DR 1 0 3	тот 8 4 3	PF 0 1 1	FD 3 2 3	TP 6 14 11	AS 1 1 3	TO 1 1	ST 0 0 0	Bloc BS 0 0 0	cks BA 0 0 3	+/- -3 -14 -7	1 ⁵	Dead Shootin t FG% 3PT% FT% d FG%	8-12 Ball Rebo 6-13 0-1 0-0 4-15	66.7% ounds: 0, eriod 46.2% 0.0% 0% 26.7% 0.0%
NO. 15 45 2 3 22	Name Femi Funeus Melyia Grayson Domonique Davis Jacorriah Bracey	G	Min 31:00 34:31 37:37 25:29	FG M-A 2-4 7-14 5-15 3-9	3P M-A 0-0 0-0 1-4 0-1	M-A 2-4 0-0 0-2 1-2	OR 7 4 0	DR 1 0 3 2	тот 8 4 3 3	PF 0 1 1	FD 3 2 3 2	TP 6 14 11 7	AS 1 1 3 1	TO 1 1 1	ical ST 0 0 3	Bloc BS 0 0 0 0	cks BA 0 0 3 2	+/- -3 -14 -7 -3	1 ^s 2 ⁿ	Dead Shootin * FG% 3PT% FT% d FG% 3PT%	8-12 Ball Rebo 6-13 0-1 0-0 4-15 0-2	66.79 ounds: 0, eriod 46.29 0.09 09 26.79 0.09 0.9
NO. 15 45 2 3 22 24	Name Femi Funeus Melyia Grayson Domonique Davis Jacorriah Bracey Lauren Gross	G	Min 31:00 34:31 37:37 25:29 16:07	FG M-A 2-4 7-14 5-15 3-9 0-2	3P M-A 0-0 1-4 0-1 0-2	M-A 2-4 0-0 0-2 1-2 0-0	OR 7 4 0 1 0	DR 1 0 3 2 1	тот 8 4 3 3 1	PF 0 1 1 3 1	FD 3 2 3 2 0	TP 6 14 11 7 0	AS 1 1 3 1 1	TO 1 1 1 1 1	ical ST 0 0 3 0	Bloc BS 0 0 0 0 0	cks BA 0 0 3 2 0	+/- -3 -14 -7 -3 -8	1 ^s 2 ⁿ	Dead I Shootin * FG% 3PT% FT% d FG% 3PT% FT% d FG%	8-12 Ball Reb 6-13 0-1 0-0 4-15 0-2 0-0 7-11	66.79 ounds: 0, 46.29 0.09 26.79 0.09 09 26.69
NO. 15 45 2 3 22 24 35	Name Femi Funeus Melyia Grayson Domonique Davis Jacorriah Bracey Lauren Gross Rose Warren	G	Min 31:00 34:31 37:37 25:29 16:07 24:14	FG M-A 2-4 7-14 5-15 3-9 0-2 1-6	3P M-A 0-0 1-4 0-1 0-2 0-3	M-A 2-4 0-0 0-2 1-2 0-0 0-0 0-0	OR 7 4 0 1 0 0	DR 1 0 3 2 1 3	TOT 8 4 3 3 1 3	PF 0 1 1 3 1	FD 3 2 3 2 0 1	TP 6 14 11 7 0 2	AS 1 1 3 1 1 1	TO 1 1 1 1 1 1	ical ST 0 0 3 0 0	Bloc BS 0 0 0 0 0 0 0 0	cks BA 0 0 3 2 0 0	+/- -3 -14 -7 -3 -8 -2	1 ^s 2 ⁿ	Dead Shootin * FG% 3PT% FT% d FG% 3PT% FT%	8-12 Ball Reb 6-13 0-1 0-0 4-15 0-2 0-0	66.79 ounds: 0, eriod 46.29 0.09 09 26.79 0.09 09 63.69 100.09
NO. 15 45 2 3 22 24 35	Name Femi Funeus Melyia Grayson Domonique Davis Jacorriah Bracey Lauren Gross Rose Warren Ashja Leake	G	Min 31:00 34:31 37:37 25:29 16:07 24:14 05:18	FG M-A 2-4 7-14 5-15 3-9 0-2 1-6 0-1	3P M-A 0-0 1-4 0-1 0-2 0-3 0-0	M-A 2-4 0-0 0-2 1-2 0-0 0-0 0-0 0-0	0R 7 4 0 1 0 0 0 0	DR 1 0 3 2 1 3 0	тот 8 4 3 3 1 3 0	PF 0 1 1 3 1 0	FD 3 2 3 2 0 1 0	TP 6 14 11 7 0 2 0	AS 1 1 3 1 1 1 1 0	TO 1 1 1 1 1 1 0	ical ST 0 0 0 3 0 0 0 0	Bloc BS 0 0 0 0 0 0 0 0 0	Cks BA 0 0 3 2 0 0 0 0	+/- -3 -14 -7 -3 -8 -2 4	1* 2 ⁿ 3**	Dead Shootin ¹ FG% 3PT% FT% ^d FG% 3PT% FT% ^d FG% 3PT% FT%	8-12 Ball Reb 6-13 0-1 0-0 4-15 0-2 0-0 7-11 1-1 2-2	66.79 ounds: 0, eriod 46.29 0.09 09 26.79 0.09 09 63.69 100.09 100.9
NO. 15 45 2 3 22 24 35 20 4	Name Femi Funeus Melyia Grayson Domorique Davis Jacorriah Bracey Lauren Gross Rose Warren Ashja Leake Chardai Watkins Lani Cornfield	G	Min 31:00 34:31 37:37 25:29 16:07 24:14 05:18 08:34	FG M-A 2-4 7-14 5-15 3-9 0-2 1-6 0-1 1-1	3P M-A 0-0 1-4 0-1 0-2 0-3 0-0 0-0	M-A 2-4 0-0 0-2 1-2 0-0 0-0 0-0 0-0 0-0	OR 7 4 0 1 0 0 0 0 2	DR 1 0 3 2 1 3 0 2	TOT 8 4 3 3 1 3 0 4	PF 0 1 1 1 3 1 0 0	FD 3 2 3 2 0 1 0 2	TP 6 14 11 7 0 2 0 2	AS 1 1 3 1 1 1 1 0 1	TO 1 1 1 1 1 1 0	ical ST 0 0 0 3 0 0 0 0 1	Bloc BS 0 0 0 0 0 0 0 0 0 0 0 0	Cks BA 0 0 3 2 0 0 0 0 0 0	+/- -3 -14 -7 -3 -8 -2 4 -3	1* 2 ⁿ 3**	Dead Shootin ¹ FG% 3PT% FT% ^d FG% 3PT% FT% ^d FG% 3PT% FT% h FG%	8-12 Ball Reb 6-13 0-1 0-0 4-15 0-2 0-0 7-11 1-1 2-2 3-15	66.79 ounds: 0, eriod 46.29 0,09 09 26.79 0,09 63.69 100.09 100,9 20.09
NO. 15 45 2 3 22 24 35 20 4 Fear	Name Femi Funeus Melyia Grayson Domonique Davis Jacorriah Bracey Lauren Gross Rose Warren Ashija Leake Chardai Watkins Lani Cornfield n	G	Min 31:00 34:31 37:37 25:29 16:07 24:14 05:18 08:34	FG M-A 2-4 7-14 5-15 3-9 0-2 1-6 0-1 1-1	3P M-A 0-0 1-4 0-1 0-2 0-3 0-0 0-0	M-A 2-4 0-0 0-2 1-2 0-0 0-0 0-0 0-0 0-0 3-4	OR 7 4 0 1 0 0 0 2 0 2	DR 1 0 3 2 1 3 0 2 4	TOT 8 4 3 3 1 3 0 4 4 4	PF 0 1 1 3 1 0 0 4	FD 3 2 3 2 0 1 0 2	TP 6 14 11 7 0 2 0 2 5	AS 1 1 3 1 1 1 1 0 1	TO 1 1 1 1 1 1 1 0 1 3	ical ST 0 0 0 3 0 0 0 0 1	Bloc BS 0 0 0 0 0 0 0 0 0 0 0 0	Cks BA 0 0 3 2 0 0 0 0 0 0	+/- -3 -14 -7 -3 -8 -2 4 -3	1* 2 ⁿ 3**	Dead Shootin ¹ FG% 3PT% FT% ^d FG% 3PT% FT% ^d FG% 3PT% FT%	8-12 Ball Reb 6-13 0-1 0-0 4-15 0-2 0-0 7-11 1-1 2-2	66.79 ounds: 0, eriod 46.29 0.09 09 26.79 0.09 09 63.69 100.09 100.9 100.9 20.09 0.09
NO. 15 45 2 3 22 24 35 20	Name Femi Funeus Melyia Grayson Domonique Davis Jacorriah Bracey Lauren Gross Rose Warren Ashija Leake Chardai Watkins Lani Cornfield n	G	Min 31:00 34:31 37:37 25:29 16:07 24:14 05:18 08:34	FG M-A 2-4 7-14 5-15 3-9 0-2 1-6 0-1 1-1 1-2	3P M-A 0-0 1-4 0-1 0-2 0-3 0-0 0-0 0-0	M-A 2-4 0-0 0-2 1-2 0-0 0-0 0-0 0-0 0-0 3-4	OR 7 4 0 1 0 0 0 2 0 2	DR 1 3 2 1 3 0 2 4 5	TOT 8 4 3 3 1 3 0 4 4 4 7	PF 0 1 1 3 1 0 0 4	FD 3 2 3 2 0 1 0 2 4	TP 6 14 11 7 0 2 0 2 5 0	AS 1 1 1 1 1 1 1 1 1 1 3 1 1 1 1 1 1 1 1 1 1 1 1 1	TO 1 1 1 1 1 1 1 1 1 1 1 1 1	ical ST 0 0 0 0 0 0 0 1 1 5	Bloc BS 0 0 0 0 0 0 0 0 0 0 0 0 0 0 0 0 0 0	Cks BA 0 0 3 2 0 0 0 0 0 0 0 0 0 5	+/- -3 -14 -7 -3 -8 -2 4 -3 -9 -9	1* 2 ⁿ 3 ^{rt} 4 ^{t1}	Dead Shootin t FG% 3PT% FT% d FG% 3PT% FT% d FG% 3PT% FT% h FG% 3PT% FT%	8-12 Ball Reb 6-13 0-1 0-0 4-15 0-2 0-0 7-11 1-1 2-2 3-15 0-6 4-10	66.79 ounds: 0, eriod 46.29 0.09 09 26.79 0.09 0.9 63.69 100.09 100.9 20.09 0.09 409
NO. 15 45 2 3 22 24 35 20 4 Fear	Name Femi Funeus Melyia Grayson Domonique Davis Jacorriah Bracey Lauren Gross Rose Warren Ashija Leake Chardai Watkins Lani Cornfield n	G	Min 31:00 34:31 37:37 25:29 16:07 24:14 05:18 08:34	FG M-A 2-4 7-14 5-15 3-9 0-2 1-6 0-1 1-1 1-2	3P M-A 0-0 1-4 0-1 0-2 0-3 0-0 0-0 0-0	M-A 2-4 0-0 0-2 1-2 0-0 0-0 0-0 0-0 0-0 3-4	OR 7 4 0 1 0 0 0 2 0 2	DR 1 3 2 1 3 0 2 4 5	TOT 8 4 3 3 1 3 0 4 4 4 7	PF 0 1 1 3 1 0 0 4	FD 3 2 3 2 0 1 0 2 4	TP 6 14 11 7 0 2 0 2 5 0	AS 1 1 1 1 1 1 1 1 1 1 3 1 1 1 1 1 1 1 1 1 1 1 1 1	TO 1 1 1 1 1 1 1 1 1 1 1 1 1	ical ST 0 0 0 0 0 0 0 1 1 5	Bloc BS 0 0 0 0 0 0 0 0 0 0 0 0 0 0 0 0 0 0	Cks BA 0 0 3 2 0 0 0 0 0 0 0 0 0 5	+/- -3 -14 -7 -3 -8 -2 4 -3 -9	1* 2 ⁿ 3 ^{rt} 4 ^{t1}	Dead Shootin t FG% 3PT% FT% d FG% 3PT% FT% d FG% 3PT% h FG% 3PT%	8-12 Ball Reb 6-13 0-1 0-0 4-15 0-2 0-0 7-11 1-1 2-2 3-15 0-6	66.79 ounds: 0. eriod 46.29 0.09 09 26.79 0.09 09 63.69 100.09 100.9 20.09 0.

	ALA	USM	Points from	ALA	USM	Dori	nd h	V Do	riod	Sec	orina
Biggest lead	10 (4 th 0:18)	7 (2 nd 6:33)	Turnovers	10	10	FOID	-	<u> </u>			TOT
Best Scoring Run	13(2 nd 3:20)	6(1st 6:42)	Paint	12	28						-
Lead Changes	2	2	Second Chance	7	17	ALA	8	16	18	14	56
Times Tied	3	3	Fast Breaks	9	5	USM	12	8	47	10	47
Time with Lead	25:56	10:24	Bench	16	9	USM	12	0	17	10	47

NC	44							i Duá No R Cuia	ock	at /	Aleb us, Ti							uin G	.C	194, 5 16 8	Allen	
ille i	lenk - 44		. N	eord: 2					_		_	_	_				_		-			
				FG	3P			ound		Fou		ъl	AS	то	зт	Blo		+/-	н	Shooti	ng By P	eriod
	Name		Min	M-A	M-A			DR T			FD		~~			B\$	BA		1	f FG%	4-7	57
	Faith Lee		F 36:08		0-0	6-8						6	1	5	2	0	3	-21	н	3PT%	0-0	0
	Nikki Metcalfe		F 33:16		1-1	0-0						3	0	1	0	1	1	-22	L	FT%	2-2	1
	Jayla Brooks		3 32:13		0-0	2-2						2	4	5	3	0	0	-21	2	nd FG%	2-15	13
	Jaiyah Harris-		3 38:24		0-0	0-0						0	6	6	2	0	1	-23	н	3PT%	0-0	
	Tia Harvey		3 21:17		0-0	0-0				•		4	0	2	1	0	0	-30	н	FT%	0-0	
	Angelique Fra	ncis	28:47		0-0	1-4						9	1	0	2	0	1	-8	3	d FG%	7-16	4
	Mesi Triplett		06:44	0-1	0-0	0-0						0	0	0	0	1	0	-3	ſ	ЗРТ%	1-1	100
	Sha'Nequa He	enry	03:11	0-2	0-0	0-0				0		0	1	0	0	0	0	3	L	FT%	0-0	
Team							•		3	_		0		1	_	_	_		4	h FG%	4-10	40
Totals	8			17-48	1-1	9-14	7	15 2	22	21 1	17 4	14	13	20	10	2	6	-25	Ľ	3PT%	0-0	
					· · ·				-				P	-		Foui	le: N	ONE	н	FT%	7-12	58
															_				G	M FG%	17-48	35
																			н	3PT%	1-1	100
																			н	FT%	9-14	64
	_		_		_															Dead	Deil Reb	evná
				Heoret: 8							. de		_	_	_				E.	Oheed	0-0	
				FG	3P	FT		ebou			uls	TP	AS	то	ST		cks	+/-	Ľ		ng By P	
NO. 1	Name		Min	FG M-A	3P M-A	M-A	OR	DR	TOT	PF	FD					88	BA		11	# FG%	5-14	35
NO. I 31 J	Name Jada Rice		Min 2 20:54	FG M-A 3-6	3P M-A 0-0	M-A 1-2	оя 1	2	тот 3	PF 3	FD 1	7	0	3	2	88 2	BA 0	21	11	# FG% 3PT%	5-14 2-6	35 33
NO. 1 31 J 3 S	Name Jada Rice Sarah Ashlee	Barker (Min 2 20:54 3 18:18	FG M-A 3-6 2-5	3P M-A 0-0 0-1	M-A 1-2 0-0	0R	2 5	тот 3 9	9F 3	FD 1 3	7 4	0	3	2	88 2 1	ва 0 0	21 17	1	FG% 3PT% FT%	5-14 2-6 1-2	35 33
NO. 1 31 J 3 S 5 H	Name Jada Rice Sarah Ashlee Hannah Barbe	Barker (Min 2 20:54 3 18:18 3 20:30	FG M-A 3-6 2-5 2-4	3P M-A 0-0 0-1 2-3	M-A 1-2 0-0 0-0	0R 1 4 0	2 5 0	тот 3 9 0	PF 3 1	FD 1 3 2	7 4 6	0 1 2	3 1 2	2 1 1	89 2 1 0	BA 0 0	21 17 23	1 ¹	H FG% 3PT% FT% Md FG%	5-14 2-6 1-2 8-10	35 33 80
NO. 1 31 J 3 S 5 H 23 E	Name Jada Rice Sarah Ashlee Hannah Barbe Brittany Davis	Barker (er (Min 2 20:54 3 18:18 3 20:30 3 21:57	FG M-A 3-6 2-5 2-4 5-9	3P M-A 0-0 0-1 2-3 1-5	M-A 1-2 0-0 0-0 5-8	08 1 4 0 3	2 5 0 5	тот 3 9 0 8	9F 3 1 1	FD 1 3 2 4	7 4 6 16	0 1 2 3	3 1 2 1	2 1 1 2	89 2 1 0 0	BA 0 0 0	21 17 23 21	1 ¹ 2 ⁱ	H FG% 3PT% FT% d FG% 3PT%	5-14 2-6 1-2 8-10 3-4	35 33 80 75
NO. 1 31 J 3 S 5 H 23 E 32 J	Name Jada Rice Sarah Ashlee Hannah Barbe Brittany Davis Aaliyah Nye	Barker (er () c	Min 2 20:54 3 18:18 3 20:30 3 21:57 3 18:18	FG M-A 3-6 2-5 2-4 5-9 1-2	3P M-A 0-0 0-1 2-3 1-5 1-2	M-A 1-2 0-0 0-0 5-8 0-0	08 1 4 0 3 0	2 5 0 5 2	3 9 0 8 2	PF 3 1 1 1 2	FD 1 3 2 4 1	7 4 6 16 3	0 1 2 3 0	3 1 2 1 0	2 1 1 2 1	88 2 1 0 0 0	BA 0 0 0 0 0	21 17 23 21 17	ſ	FG% 3PT% FT% FG% 3PT% FT%	5-14 2-6 1-2 8-10 3-4 2-4	35 33 80 75
NO. 1 31 J 3 S 5 H 23 E 32 J 0 L	Name Jada Rice Sarah Ashlee Hannah Barbe Brittany Davis Aaliyah Nye Loyal McQuee	Barker (er (c en	Min 2 20:54 3 18:18 3 20:30 3 21:57 3 18:18 20:20	FG M-A 3-6 2-5 2-4 5-9 1-2 3-6	3P M-A 0-0 0-1 2-3 1-5 1-2 0-1	M-A 1-2 0-0 0-0 5-8 0-0 3-5	08 1 4 0 3 0 0	2 5 0 5 2 3	101 3 9 0 8 2 3	PF 3 1 1 1 2 2	FD 1 3 2 4 1 3	7 4 6 16 3 9	0 1 2 3 0 1	3 1 2 1 0 0	2 1 1 2 1 1	88 2 1 0 0 0 0	BA 0 0 0 0 0 0	21 17 23 21 17 4	ſ	FG% 3PT% FT% FT% 3PT% FT% FT%	5-14 2-6 1-2 8-10 3-4 2-4 7-15	35 33 80 75 1 46
NO. I 31 J 3 S 5 F 23 E 32 J 0 L 1 J	Name Jada Rice Sarah Ashlee Hannah Barbe Brittany Davis Aaliyah Nye Loyal McQuee Megan Abram	Barker () ar () ar () an Is	Min 2 20:54 3 18:18 3 20:30 3 21:57 3 18:18 20:20 18:31	FG M-A 3-6 2-5 2-4 5-9 1-2 3-6 2-4	3P M-A 0-0 0-1 2-3 1-5 1-2 0-1 1-1	M-A 1-2 0-0 0-0 5-8 0-0 3-5 0-0	08 1 4 0 3 0 0 1	2 5 0 5 2 3 0	TOT 3 9 0 8 2 3 1	PF 3 1 1 1 2 2 0	FD 1 3 2 4 1 3 1	7 4 6 16 3 9 5	0 1 2 3 0 1 2	3 1 2 1 0 2	2 1 1 2 1 1 0	88 2 1 0 0 0 0 0 0	BA 0 0 0 0 0 0 0	21 17 23 21 17 4 11	ſ	FG% 3PT% FT% 3PT% 3PT% FT% 4 5Q% 3PT%	5-14 2-6 1-2 8-10 3-4 2-4 7-15 2-5	35 33 80 75 1 46 40
NO. 1 31 J 3 S 5 H 23 E 32 J 0 L 1 J 4 J	Name Jada Rice Sarah Ashlee Hannah Barbe Brittany Davis Aaliyah Nye Loyal McQuee Megan Abram JaMya Mingo	Barker () er () en en Is -Young	Min 2 20:54 3 18:18 3 20:30 3 21:57 3 18:18 20:20 18:31 16:36	FG M-A 3-6 2-5 2-4 5-9 1-2 3-6 2-4 0-1	3P M-A 0-0 0-1 2-3 1-5 1-2 0-1 1-1 0-1	M-A 1-2 0-0 0-0 5-8 0-0 3-5 0-0 0-0 0-0	08 1 4 0 3 0 0 1 1	2 5 0 5 2 3 0 2	TOT 3 9 0 8 2 3 1 3	PF 3 1 1 1 2 2 0 3	FD 1 3 2 4 1 3 1 1	7 4 6 16 3 9 5 0	0 1 2 3 0 1 2 2	3 1 2 1 0 2 2	2 1 1 2 1 1 0 1	88 2 1 0 0 0 0 0 0 0 0	BA 0 0 0 0 0 0 0 0 0	21 17 23 21 17 4 11 0	3	FG% 3PT% FT% FG% 3PT% FT% FG% 3PT% FT%	5-14 2-6 1-2 8-10 3-4 2-4 7-15 2-5 5-8	35 33 80 75 1 46 40 62
NO. 1 31 J 3 S 5 H 23 E 32 J 0 L 1 J 4 J 10 F	Name Jada Rice Sarah Ashlee Hannah Barbe Brittany Davis Aaliyah Nye Loyal McQuee Megan Abram JaMya Mingo Ryan Cobbins	Barker () er () en en en ss -Young	Min 2 20:54 3 18:18 3 20:30 3 21:57 3 18:18 20:20 18:31 16:36 12:42	FG M-A 3-6 2-5 2-4 5-9 1-2 3-6 2-4 0-1 0-2	3P M-A 0-0 0-1 2-3 1-5 1-5 1-2 0-1 1-1 0-1 0-0	M-A 1-2 0-0 5-8 0-0 3-5 0-0 0-0 0-0 0-0	08 1 4 0 3 0 0 1 1 1	2 5 0 5 2 3 0 2 3 0 2 3	TOT 3 9 0 8 2 3 1 3 4	PF 3 1 1 1 2 2 0 3 2	FD 1 3 2 4 1 3 1 1 1	7 4 6 16 3 9 5 0 0	0 1 2 3 0 1 2 2 0	3 1 2 1 0 2 2 3	2 1 1 2 1 1 0 1 0	88 2 1 0 0 0 0 0 0 0 0 0	BA 0 0 0 0 0 0 0 0 0 0 0	21 17 23 21 17 4 11 0 2	3	FG% 3PT% FT% 3PT% FT% FT% FG% 3PT% FT%	5-14 2-6 1-2 8-10 3-4 2-4 7-15 2-5	35 33 80 75 1 46 40
NO. 1 31 J 3 § 5 H 23 E 32 J 0 L 1 H 4 J 10 H 22 H	Name Jada Rice Sarah Ashlee Hannah Barbe Brittany Davis Aaliyah Nye Loyal McQuee Megan Abram JaMya Mingo Ryan Cobbins Karly Weather	Barker () er () en IS -Young s	Min 2 20:54 3 18:18 3 20:30 3 21:57 3 18:18 20:20 18:31 16:36 12:42 20:52	FG M-A 3-6 2-5 2-4 5-9 1-2 3-6 2-4 0-1 0-2 6-8	3P MA 0-0 0-1 2-3 1-5 1-2 0-1 1-1 0-1 0-0 4-6	H-A 1-2 0-0 5-8 0-0 3-5 0-0 0-0 0-0 0-0 1-3	08 1 4 0 3 0 0 1 1 1 1	2 5 0 5 2 3 0 2 3 2 3 2	TOT 3 9 0 8 2 3 1 3 4 3	PF 3 1 1 1 2 2 0 3 2 1	FD 1 3 2 4 1 3 1 1 3 3	7 4 6 16 3 9 5 0 0 17	0 1 2 3 0 1 2 2 0 0	3 1 2 1 0 2 2 3 2	2 1 1 2 1 1 0 1 0	88 2 1 0 0 0 0 0 0 0 3	BA 0 0 0 0 0 0 0 0 0 0 0 0 0 0	21 17 23 21 17 4 11 0 2 6	3	FG% 3PT% FT% FG% 3PT% FT% FG% 3PT% FT%	5-14 2-6 1-2 8-10 3-4 2-4 7-15 2-5 5-8	35 33 80 75 1 46 40 62
NO. 1 31 J 3 \$ 5 H 23 E 32 J 0 L 1 H 4 J 10 H 22 H 13 J	Name Jada Rice Sarah Ashlee Hannah Barbe Brittany Davis Aaliyah Nye Loyal McQuee Megan Abram JaMya Mingo Ryan Cobbina Karly Weather JeAnna Cunni	Barker () ar () an ()) an () an () an ()) an () an ()) an Min 2 20:54 3 18:18 3 20:30 3 21:57 3 18:18 20:20 18:31 16:36 12:42 20:52 06:24	FG M-A 3-6 2-5 2-4 5-9 1-2 3-6 2-4 0-1 0-2 6-8 0-2	3P M-A 0-0 0-1 2-3 1-5 1-2 0-1 1-1 0-1 0-1 0-0 4-6 0-0	M-A 1-2 0-0 5-8 0-0 3-5 0-0 0-0 0-0 0-0 1-3 0-0	08 1 4 0 3 0 0 1 1 1 1 2	2 5 0 5 2 3 0 2 3 2 3 2 0	TOT 3 9 0 8 2 3 1 3 4 3 2 2 3 1 3 4 3 2 3 4 3 2 3 4 3 4 3 4 3 4 3 4 3 4 3 4 5 4 5 5 5 5 5 5 5 5 5 5 5 5 5	PF 3 1 1 1 2 2 0 3 2 1 1	FD 1 3 2 4 1 3 1 1 1 3 0	7 4 6 16 3 9 5 0 0 17 0	0 1 2 3 0 1 2 2 0 0	3 1 2 1 0 2 2 3 2 3 2 3	2 1 1 2 1 1 0 1 0 0 0	85 2 1 0 0 0 0 0 0 0 0 0 0 0 0 0 0 0 0 0 0	BA 0 0 0 0 0 0 0 0 0 0 0 0 0 1	21 17 23 21 17 4 11 0 2 6 2	3	FG% 3PT% FT% 3PT% FT% FT% FG% 3PT% FT%	5-14 2-6 1-2 8-10 3-4 2-4 7-15 2-5 5-8 4-12	35 33 80 75 1 46 40 62 33	
NO. 1 31 J 3 S 5 H 23 E 32 J 0 L 1 H 4 J 10 H 22 H 13 J 33 H	Name Jada Rice Sarah Ashlee Hannah Barbe Brittany Davis Aaliyah Nye Loyal McQuet Megan Abram JaMya Mingo- Ryan Cobbins Karty Weathet JaAnna Cunni Khyla Wade-V	Barker () ar () an ()) an () an () an ()) an () an ()) an Min 2 20:54 3 18:18 3 20:30 3 21:57 3 18:18 20:20 18:31 16:36 12:42 20:52	FG M-A 3-6 2-5 2-4 5-9 1-2 3-6 2-4 0-1 0-2 6-8	3P MA 0-0 0-1 2-3 1-5 1-2 0-1 1-1 0-1 0-0 4-6	H-A 1-2 0-0 5-8 0-0 3-5 0-0 0-0 0-0 0-0 1-3	08 07 07 07 07 07 07 07 07 07 07 07 07 07	2 5 0 5 2 3 0 2 3 2 0 1	TOT 3 9 0 8 2 3 1 3 4 3 2 2 2	PF 3 1 1 1 2 2 0 3 2 1	FD 1 3 2 4 1 3 1 1 3 3	7 4 6 16 3 9 5 0 0 17 0 2	0 1 2 3 0 1 2 2 0 0	3 1 2 1 0 0 2 2 3 2 3 1	2 1 1 2 1 1 0 1 0	88 2 1 0 0 0 0 0 0 0 3	BA 0 0 0 0 0 0 0 0 0 0 0 0 0 0	21 17 23 21 17 4 11 0 2 6	31 41	d FG% 3PT% FT% 3PT% FT% d FG% 3PT% FT% FT% FT% FT% FT% FT%	5-14 2-6 1-2 8-10 3-4 2-4 7-15 2-5 5-8 4-12 2-6 4-6 24-51	35 33 80 75 46 40 62 33 35 66 47	
NO. 1 31 J 3 S 5 H 23 E 32 J 0 L 1 H 4 J 10 H 22 H 13 J 33 H Team	Name Jada Rice Sarah Ashlee Hannah Barbe Brittany Davis Aaliyah Nye Loyal McQuet Megan Abram JaMya Mingo Ryan Cobbina Karly Weather JeAnna Cunni Kinyla Wade-V	Barker () ar () an ()) an () an () an ()) an () an ()) an Min 2 20:54 3 18:18 3 20:30 3 21:57 3 18:18 20:20 18:31 16:36 12:42 20:52 06:24	FG M-A 3-6 2-5 2-4 5-9 1-2 3-6 2-4 0-1 0-2 6-8 0-2 0-2	3P M-A 0-0 0-1 2-3 1-5 1-2 0-1 1-1 0-1 0-0 4-6 0-0 0-1	M-A 1-2 0-0 5-8 0-0 3-5 0-0 0-0 0-0 0-0 1-3 0-0 2-2	08 08 0 0 0 0 0 1 1 1 1 1 1 2 1 0	DR 2 5 0 5 2 3 0 2 3 2 0 1	TOT 3 9 0 8 2 3 1 3 4 3 2 2 1 1 3 4 3 2 2 1 1 3 4 3 2 1 3 4 3 2 1 3 4 3 4 3 4 3 4 5 4 5 5 5 5 5 5 5 5 5 5 5 5 5	PF 3 1 1 2 2 0 3 2 1 1 0	FD 1 3 2 4 1 3 1 1 1 3 0 1	7 4 6 16 3 9 5 0 0 17 0 2 0	0 1 2 3 0 1 2 2 0 0 0 0 0 0	3 1 2 1 0 2 2 3 2 3 1 1	2 1 1 2 1 1 0 0 0 0 0	85 2 1 0 0 0 0 0 0 0 0 0 0 0 0 0 0 0 0 0 0	BA 0 0 0 0 0 0 0 0 0 0 0 0 1 1	21 17 23 21 17 4 11 0 2 6 2 1	31 41	d FG% 3PT% FT% FT% 3PT% FT% 4 FG% 3PT% FT% M FG% 3PT%	5-14 2-6 1-2 8-10 3-4 2-4 7-15 2-5 5-8 4-12 2-6 4-6 24-51 9-21	36 30 76 46 40 62 30 30 30 30 47 42	
NO. 1 31 J 3 S 5 H 23 E 32 J 0 L 1 H 4 J 10 H 22 H 13 J 33 H	Name Jada Rice Sarah Ashlee Hannah Barbe Brittany Davis Aaliyah Nye Loyal McQuet Megan Abram JaMya Mingo Ryan Cobbina Karly Weather JeAnna Cunni Kinyla Wade-V	Barker () ar () an ()) an () an () an ()) an () an ()) an Min 2 20:54 3 18:18 3 20:30 3 21:57 3 18:18 20:20 18:31 16:36 12:42 20:52 06:24	FG M-A 3-6 2-5 2-4 5-9 1-2 3-6 2-4 0-1 0-2 6-8 0-2	3P M-A 0-0 0-1 2-3 1-5 1-2 0-1 1-1 0-1 0-1 0-0 4-6 0-0	M-A 1-2 0-0 5-8 0-0 3-5 0-0 0-0 0-0 0-0 1-3 0-0	08 08 0 0 0 0 0 1 1 1 1 1 1 2 1 0	2 5 0 5 2 3 0 2 3 2 0 1	TOT 3 9 0 8 2 3 1 3 4 3 2 2 2	PF 3 1 1 2 2 0 3 2 1 1 0	FD 1 3 2 4 1 3 1 1 1 3 0	7 4 6 16 3 9 5 0 0 17 0 2	0 1 2 3 0 1 2 2 0 0 0 0 0 0 1	3 1 2 1 0 0 2 2 3 2 3 1 1 2 1	2 1 1 2 1 1 1 0 0 0 0 0 9	85 2 1 0 0 0 0 0 0 0 0 0 3 0 0 0 0 5 6	BA 0 0 0 0 0 0 0 0 0 0 0 0 0 0 1 1 1	21 17 23 21 17 4 11 0 2 6 2 1 25	31 41	d FG% 3PT% FT% FT% FT% FT% FT% d FG% 3PT% FT% FT% AM FG% 3PT% FT%	5-14 2-6 1-2 8-10 3-4 2-4 7-15 2-5 5-8 4-12 2-6 4-6 24-51 9-21 12-20	36 33 76 460 400 62 33 33 30 60 47 42 60	
NO. 1 31 J 3 S 5 H 23 E 32 J 0 L 1 H 4 J 10 H 22 H 13 J 33 H Team	Name Jada Rice Sarah Ashlee Hannah Barbe Brittany Davis Aaliyah Nye Loyal McQuet Megan Abram JaMya Mingo Ryan Cobbina Karly Weather JeAnna Cunni Kinyla Wade-V	Barker () ar () an ()) an () an () an ()) an () an ()) an Min 2 20:54 3 18:18 3 20:30 3 21:57 3 18:18 20:20 18:31 16:36 12:42 20:52 06:24	FG M-A 3-6 2-5 2-4 5-9 1-2 3-6 2-4 0-1 0-2 6-8 0-2 0-2	3P M-A 0-0 0-1 2-3 1-5 1-2 0-1 1-1 0-1 0-0 4-6 0-0 0-1	M-A 1-2 0-0 5-8 0-0 3-5 0-0 0-0 0-0 0-0 1-3 0-0 2-2	08 08 0 0 0 0 0 1 1 1 1 1 1 2 1 0	DR 2 5 0 5 2 3 0 2 3 2 0 1	TOT 3 9 0 8 2 3 1 3 4 3 2 2 1 1 3 4 3 2 2 1 1 3 4 3 2 1 3 4 3 2 1 3 4 3 4 3 4 5 4 5 5 5 5 5 5 5 5 5 5 5 5 5	PF 3 1 1 2 2 0 3 2 1 1 0	FD 1 3 2 4 1 3 1 1 1 3 0 1	7 4 6 16 3 9 5 0 0 17 0 2 0	0 1 2 3 0 1 2 2 0 0 0 0 0 0 1	3 1 2 1 0 0 2 2 3 2 3 1 1 2 1	2 1 1 2 1 1 1 0 0 0 0 0 9	85 2 1 0 0 0 0 0 0 0 0 0 3 0 0 0 0 5 6	BA 0 0 0 0 0 0 0 0 0 0 0 0 0 0 1 1 1	21 17 23 21 17 4 11 0 2 6 2 1	31 41	d FG% 3PT% FT% FT% FT% FT% FT% d FG% 3PT% FT% FT% AM FG% 3PT% FT%	5-14 2-6 1-2 8-10 3-4 2-4 7-15 2-5 5-8 4-12 2-6 4-6 24-51 9-21	36 33 76 460 400 62 33 33 30 60 47 42 60	
NO. 1 31 J 3 S 5 H 23 E 32 J 0 L 1 H 4 J 10 H 22 H 13 J 33 H Team	Name Jada Rice Sarah Ashlee Hannah Barbe Brittany Davis Aaliyah Nye Loyal McQuet Megan Abram JaMya Mingo Ryan Cobbina Karly Weather JeAnna Cunni Kinyla Wade-V	Barker () ar () an ()) an () an () an ()) an () an ()) an Min 2 20:54 3 18:18 3 20:30 3 21:57 3 18:18 20:20 18:31 16:36 12:42 20:52 06:24	FG M-A 3-6 2-5 2-4 5-9 1-2 3-6 2-4 0-1 0-2 6-8 0-2 0-2 24-51	3P HA 0-0 0-1 2-3 1-5 1-2 0-1 1-1 0-1 0-1 0-0 4-6 0-0 0-1 9-21 9-21	M-A 1-2 0-0 5-8 0-0 3-5 0-0 0-0 0-0 0-0 1-3 0-0 2-2 12-20	08 08 0 0 0 0 0 1 1 1 1 1 1 2 1 0	2 5 0 5 2 3 0 2 3 2 0 1 1 1 2 6	TOT 3 9 0 8 2 3 1 3 4 3 2 2 1 41	PF 3 1 1 2 2 0 3 2 1 1 0 17	FD 1 3 2 4 1 3 1 1 1 3 0 1 2 1 21	7 4 6 16 3 9 5 0 0 17 0 2 0 69	0 1 2 3 0 1 2 2 0 0 0 0 0 0 1 1 1 1 1 1 7	3 1 2 1 0 0 2 2 3 2 3 1 1 21	2 1 1 2 1 1 0 0 0 0 0 0 0 0 0	85 2 1 0 0 0 0 0 0 0 0 0 3 0 0 0 0 0 5 6	BA 0 0 0 0 0 0 0 0 0 0 0 0 0 0 0 1 1 1	21 17 23 21 17 4 11 0 2 6 2 1 25	31 41	d FG% 3PT% FT% FT% FT% FT% FT% d FG% 3PT% FT% FT% AM FG% 3PT% FT%	5-14 2-6 1-2 8-10 3-4 2-4 7-15 2-5 5-8 4-12 2-6 4-6 24-51 9-21 12-20	36 33 76 460 400 62 33 33 30 60 47 42 60	
NO. I 31 J 3 § 5 23 E 23 G 1 J 4 J 10 F 22 J 13 J 33 J Team	Name Jada Rice Sarah Ashlee Hannah Barbe Brittany Davis Aaliyah Nya Aaliyah Nya Madya MkoCuee Megan Abram JaMya Mingo Ryan Cobbina Karly Weather JaAnna Cunni Khyla Wade-V	Barker () er () en () es -Young rs ingham Varren	Min 2 20:54 3 18:18 3 20:30 3 21:57 3 18:18 20:20 18:38 10:36 12:42 20:52 06:24 04:38 ALA	FG M-A 3-6 2-5 2-4 5-9 1-2 3-6 2-4 0-1 0-2 6-8 0-2 0-2 24-51	3P HA 0-0 0-1 2-3 1-5 1-2 0-1 1-1 0-1 1-1 0-0 4-6 0-0 0-1 9-21 Points	M-A 1-2 0-0 0-0 5-8 0-0 3-5 0-0 0-0 0-0 1-3 0-0 2-2 12-20 from	08 08 0 0 0 0 0 1 1 1 1 1 1 2 1 0	2 5 0 5 2 3 0 2 3 2 0 1 1 1 2 6	TOT 3 9 0 8 2 3 1 3 4 3 2 2 1 41 AL	PF 3 1 1 1 2 2 0 3 2 1 1 0 17	FD 1 3 2 4 1 3 1 1 1 3 0 1 21	7 4 6 16 3 9 5 0 0 17 0 2 0 69	0 1 2 3 0 1 2 2 0 0 0 0 0 0 11 11 R	3 1 2 1 0 0 2 2 3 2 3 1 1 21 21 0 0 2 2 3 2 3 1 1 2 1 0 0 2 2 3 2 3 1 1 2 1 0 0 2 2 3 2 3 1 1 2 1 1 0 0 0 2 1 1 1 1 1 1 1 1 1 1 1	2 1 1 2 1 1 0 0 0 0 0 0 0 0 0 0 0 0 0 0	85 2 1 0 0 0 0 0 0 0 0 0 0 0 0 0 0 0 0 0 0	BA 0 0 0 0 0 0 0 0 0 0 0 0 0 0 0 0 0 0 0	21 17 23 21 17 4 11 0 2 6 2 1 25	31 41	d FG% 3PT% FT% FT% FT% FT% FT% d FG% 3PT% FT% FT% AM FG% 3PT% FT%	5-14 2-6 1-2 8-10 3-4 2-4 7-15 2-5 5-8 4-12 2-6 4-6 24-51 9-21 12-20	32 33 80 77 44 44 65 33 35 66 41 42 50 66
NO. I 31 J 3 § 5 I 23 E 32 J 0 L 1 J 4 J 10 F 22 I 13 J 33 I Team Totals	Name Jada Rice Sarah Ashlee Hannah Barbe Brittany Davis Aaliyah Nya Aaliyah Nya Madya MkoCuee Megan Abram JaMya Mingo Ryan Cobbina Karly Weather JaAnna Cunni Khyla Wade-V	Barker () er () en is -Young s rs ingham Varren Varren LR 0 (1 ⁴¹ 10:00)	Min 2 20:54 3 18:18 3 20:30 3 21:57 1 8:18 20:20 1 8:31 1 6:36 1 2:42 20:52 0 6:24 0 4:38 ALA 30 (* 1	FG M-A 3-6 2-5 2-4 5-9 1-2 3-6 2-4 0-1 0-2 6-8 0-2 0-2 24-51 24-51	3P HA 0-0 0-1 2-3 1-5 1-2 0-1 1-1 0-1 0-1 0-0 4-6 0-0 0-1 9-21 9-21	M-A 1-2 0-0 0-0 5-8 0-0 3-5 0-0 0-0 0-0 1-3 0-0 2-2 12-20 from	08 08 0 0 0 0 0 1 1 1 1 1 1 2 1 0	2 5 0 5 2 3 0 2 3 2 0 1 1 1 2 6	TOT 3 9 0 8 2 3 1 3 4 3 2 2 1 41	PF 3 1 1 2 2 0 3 2 1 1 0 17 A	FD 1 3 2 4 1 3 1 1 1 3 0 1 21 Peri	7 4 6 16 3 9 5 0 0 17 0 2 0 69	0 1 2 3 0 1 2 2 0 0 0 0 0 0 0 1 1 2 2 0 0 0 0 0	3 1 2 1 0 0 2 2 3 2 3 1 1 2 1 2 1 2 1 2 1 2 3 1 1 2 1 2	2 1 1 2 1 1 0 0 0 0 0 0 0 0 0 0 0 0 0 0	85 2 1 0 0 0 0 0 0 0 0 0 0 0 0 0 0 0 0 0 0	BA 0 0 0 0 0 0 0 0 0 0 0 0 0 0 0 0 0 0 0	21 17 23 21 17 4 11 0 2 6 2 1 25	31 41	d FG% 3PT% FT% FT% FT% FT% FT% d FG% 3PT% FT% FT% AM FG% 3PT% FT%	5-14 2-6 1-2 8-10 3-4 2-4 7-15 2-5 5-8 4-12 2-6 4-6 24-51 9-21 12-20	36 33 76 460 400 62 33 33 30 60 47 42 60
NO. I 31 J 3 S 5 I 23 E 32 J 0 L 1 J 4 J 10 F 22 I 13 J 33 3 3 Team Totale	Name Jada Rice Sarah Ashlee Hannah Barbe Brittany Davis Asilyah Nye Loyal McCueł Megan Abram JaMya Mingo Pyran Cobbin Karly Weather JeAnna Cunni Khyla Wade-V s s	Barker () ar () an is -Young is -Young is ingham Varren Varren LR Q (1 ⁴¹ 10:00)	Min 2 20:54 3 18:18 3 20:30 3 21:57 1 8:18 20:20 1 8:31 1 6:36 1 2:42 20:52 0 6:24 0 4:38 ALA 30 (4 1 1 2)8 ⁴ 6	FG M-A 3-6 2-5 2-4 5-9 1-2 3-6 2-4 0-1 0-2 6-8 0-2 0-2 24-51 24-51	3P MA 0-0 0-1 2-3 1-5 1-2 0-1 1-1 0-1 0-1 0-1 0-1 1-2 0-1 1-2 0-1 1-5 1-2 0-1 1-5 1-2 0-1 1-5 1-2 0-1 1-5 1-2 0-1 1-5 1-2 0-1 1-5 1-2 0-1 1-5 1-2 0-1 1-5 1-2 0-1 1-5 1-2 0-1 1-5 1-2 0-1 1-5 1-2 0-1 1-5 1-2 0-1 1-5 1-2 0-1 1-5 1-2 0-1 1-5 1-2 0-1 1-5 1-2 0-1 1-5 1-2 0-1 1-5 1-2 1-5 1-5 1-2 1-5 1-5 1-5 1-5 1-5 1-5 1-5 1-5	M-A 1-2 0-0 0-0 5-8 0-0 3-5 0-0 0-0 0-0 1-3 0-0 2-2 12-20 from	08 1 4 0 3 0 0 1 1 1 1 1 2 1 0 1 5 1 1 1 1 1 1 1 1 1 1 1 1 1	DR 2 5 0 5 2 3 0 2 3 2 0 1 1 1 2 6 1 1 1 2 6 1 1 1 1 1 1 1 1 1 1	TOT 3 9 0 8 2 3 1 3 4 3 2 2 1 41 17 17 17 17 17 17 17 17 17 1	PF 3 1 1 2 2 0 3 2 1 1 0 17 17	FD 1 3 2 4 1 3 1 1 1 3 0 1 21	7 4 6 16 3 9 5 0 0 17 0 2 0 69	0 1 2 3 0 1 2 2 0 0 0 0 0 0 0 1 1 2 2 0 0 0 0 0	3 1 2 1 0 0 2 2 3 2 3 1 1 21 21 0 0 2 2 3 2 3 1 1 2 1 0 0 2 2 3 2 3 1 1 2 1 0 0 2 2 3 2 3 1 1 2 1 1 0 0 0 2 1 1 1 1 1 1 1 1 1 1 1	2 1 1 2 1 1 0 0 0 0 0 0 0 0 0 0 0 0 0 0	85 2 1 0 0 0 0 0 0 0 0 0 0 0 0 0 0 0 0 0 0	BA 0 0 0 0 0 0 0 0 0 0 0 0 0 0 0 0 0 0 0	21 17 23 21 17 4 11 0 2 6 2 1 25	31 41	d FG% 3PT% FT% FT% FT% FT% FT% d FG% 3PT% FT% FT% AM FG% 3PT% FT%	5-14 2-6 1-2 8-10 3-4 2-4 7-15 2-5 5-8 4-12 2-6 4-6 24-51 9-21 12-20	36 33 76 460 400 62 33 33 30 60 47 42 60
NO. I 31 J 3 S 5 I 23 E 32 J 0 L 1 J 4 J 10 F 22 I 13 J 33 3 3 Team Totale	Name Jada Rice Sarah Aahlee Hannah Barbe Pittary Davis Aallyah Nye Loyal McQuee Megan Abram JaMya Mingo Pyan Cobbine Karly Weather JeAnne Cumi Pyan Cobbine Section 2015 Section 2015 Boorting Run Changes	Barker () r () en () is -Young rs ingham Varren LR 0 (1 ⁴¹ 10:09) 7(4 ⁴⁹ 6:26)	Min 2 20:54 3 18:18 3 20:30 2 21:57 3 18:18 20:20 18:31 16:36 12:42 20:52 06:24 04:38 ALJ 30 (12) (10) 12(3) (10) 12	FG H-A 3-6 2-5 2-4 5-9 1-2 3-6 2-4 0-1 0-2 6-8 0-2 0-2 24-51 24-51 2-4 0-2 0-2 2-5 0-2 0-2 2-5 0-2 0-2 0-2 0-2 0-2 0-2 0-2 0-2	3P M-A 0-0 0-1 2-3 1-5 1-2 0-1 1-1 1-1 1-1 0-0 4-6 0-0 0-1 9-21 9-21 Points Points Points Points	H-A 1-2 0-0 0-0 5-8 0-0 3-5 0-0 0-0 0-0 0-0 0-0 0-0 1-3 0-0 2-2 12-20 12-20 5 from	08 1 4 0 3 0 0 1 1 1 1 1 2 1 0 1 5 1 1 1 1 1 1 1 1 1 1 1 1 1	DR 2 5 0 5 2 3 0 2 3 2 0 1 1 1 2 26 LR 14 18	TOT 3 9 0 8 2 3 1 3 4 3 2 2 1 41 17 28	PF 3 1 1 2 2 0 3 2 1 1 0 17 A	FD 1 3 2 4 1 3 1 1 1 3 0 1 21 Peri	7 4 6 16 3 9 5 0 0 17 0 2 0 69	0 1 2 3 0 1 2 2 0 0 0 0 0 0 0 0 1 1 1 2 2 0 0 0 0	3 1 2 1 0 0 2 2 3 2 3 1 1 2 1 2 1 2 3 1 1 2 1 2 3 2 3	2 1 1 2 1 1 0 0 0 0 0 0 0 0 0 0 0 0 0 0	85 2 1 0 0 0 0 0 0 0 0 0 0 0 0 0 0 0 0 0 0	BA 0 0 0 0 0 0 0 0 0 0 0 0 0 0 0 0 0 0 0	21 17 23 21 17 4 11 0 2 6 2 1 25	31 41	d FG% 3PT% FT% FT% FT% FT% FT% d FG% 3PT% FT% FT% AM FG% 3PT% FT%	5-14 2-6 1-2 8-10 3-4 2-4 7-15 2-5 5-8 4-12 2-6 4-6 24-51 9-21 12-20	36 33 76 460 400 62 33 33 30 60 47 42 60

GAME 10: ALABAMA (69) VS LITTLE ROCK (44)

GAME 12: ALABAMA (55) VS SE LOUISIANA (45)

ΛX	244																		
			-												Ċ.	in R		mick, Wormall	e Ce
	ionista (n40		ne	FG	3P	FT	De	bound	LE/	ouis					Blo	oka		Shoot	ina
NO	Name		Min	MA	M-A	M-A		DR TO		FD	TP	AS	то	ST	BS	BA	+/-	1 st FG%	5
2	Cierria Cunningham	6	11:48	0-1	0-0	0-0	0	1 1	0		0	1	2	0	0	0	-9	3PT%	1
5	Taylor Bell	Ğ		3-7	0-1	1-4	1	2 3	5	4	7	ò	3	2	ŏ	2	4	FT%	
	Dalla Harvey	9	16:34	1-5	1-5	0-0	ò	2 3	0		3	0	0	2	0	2	-18	2 nd FG%	2
31		G		5-8	0-1	0-0	ō	2 2	3	1	10	2	2	1	1	0	-13	2** PG% 3PT%	-
55	Halley Giaratano	G	36:18	3-10	0-1	2-2	ŏ	2 2	1	2	8	2	3	5	1	0	-12	3PT% FT%	1
	Chrissy Brown	G	32:34	3-3	0-0	0-0	1	6 7	2	1	6	1	1	1	ò	0	-4		6
1	Jen Pierre		30:15	3-6	0-0	2-2	ò	2 2	14	÷	8	7	2	0	0	1	-1	3 rd FG%	-
	Javlen Huderson		23:08	1-6	0-2	1-2	ŏ	1 1	6		3	0	0	2	ŏ	0	3	3PT% FT%	0
Tear			23.00	1-0	0.3	1-2	1	1 2			0	0	0	6	v	0	3		
Tota				10.40	1.10	6 10		18 21	11	: 11	45	13		10	0	3	-10	4 th FG%	
108	liş			18-40	1-13	0-10	3	10 2	12	. 11	40				_			3PT%	(
																. .	ONE		
															POL		ONE	GM FG%	19
															rau			GM FG% 3PT%	19
															POL			GM FG% 3PT% FT%	3 19 1- 6
	- -			oosta 10	4							•			POL			GM FG% 3PT%	19 1 6
7464	m-#		Ne	FG	M 3P	नि	Be	bound	L F	oule	_							GM FQ% 3PT% FT% Desc	19 1 6
			Nin	FG M-A		FT M-A		bound DR TO		ouls FD	TP		то			DCks BA	+/-	GM FG% 3PT% FT%	19 1 6 1 Bel
	Name	C	Min	FG M-A	3P	M-A	OR	DR TO	T PI	FD		AS		ST	Bic	BA	+/-	GM FG% 3PT% FT% Dea	19 1 6 1 Del 1 1 Del 1 1 Del 1 7
NO. 31	Name Jada Rice	C	Min 30:51	FG #-A 1-2	3P M-A 0-0	M-A 2-2	OR 1	DR T0	T P1	FD 1	4	AS 0	TO		Blc BS	BA 0	+/-	GM FG% 3PT% FT% Des Shoot 1 st FG%	19 1 6 1 Del 1 1 1 1 1 1 1 1 1 1 1 1 1 1 1 1 1 1 1
NO. 31 3	Name Jada Rice Sarah Ashlee Barker	G	Min 30:51 28:21	FG M-A 1-2 3-6	3P M-A 0-0 1-3	M-A 2-2 0-0	0R 1 4	DR TO 3 4 8 12	2	FD 1	4 7	AS	то	ST 3 1	Bic BS 3 0	ocks BA 0 0	+/- 14 10	GM FG% 3PT% FT% Dea Shoot 1 st FG% 3PT% FT%	19 1 1 1 1 1 1 1 1 1 1 1 1 1 1 1 1 1 1
NO. 31 3 5	Name Jada Rice Sarah Ashlee Barker Hannah Barber	G	Min 30:51 28:21 27:03	FG M-A 1-2 3-6 2-8	3P M-A 0-0 1-3 2-7	M-A 2-2 0-0 0-2	OR 1 4 0	DR TO 3 4 8 12 3 3	2 2	FD 1 5 2	4 7 6	AS 0	TO 1 6	ST	Bic BS 3 0 0	OCKS BA 0 0	+/- 14 10	GM FG% 3PT% FT% Dea Shoot 1 st FG% 3PT% FT% 2 nd FG%	19 1 6 1 Buil 1 Buil 7 6 0 3
NO. 31 3 5 23	Name Jada Rice Sarah Ashlee Barker Hannah Barber Brittany Davis	G	Min 30:51 28:21 27:03 30:58	FG M-A 1-2 3-6 2-8 5-13	3P M-A 0-0 1-3 2-7 4-10	M-A 2-2 0-0 0-2 0-0	OR 1 4 0 5	DR TO 3 4 8 12 3 3 5 10	2 2 2 0 2	FD 1 5 2 0	4 7 6 14	AS 0 5 4	TO 1 6 1 5	ST 3 1	Bic BS 3 0	0 BA 0 0 0 1	+/- 14 10 19 10	GM FG% 3PT% FT% Desc 3hoo 1 st FG% 3PT% FT% 2 nd FG% 3PT%	19 6 1 Bail 19 19 19 19 19 19 19 19 19 19 19 19 19
NO. 31 3 5	Name Jada Rice Sarah Ashlee Barker Hannah Barber Brittany Davis Aaliyah Nye	G	Min 30:51 28:21 27:03 30:58 31:51	FG M-A 1-2 3-6 2-8	3P M-A 0-0 1-3 2-7	M-A 2-2 0-0 0-2 0-0	0R 1 4 0 5 0	DR TO 3 4 8 11 3 3 5 10	T P1 2 2 0 2 3	FD 1 5 2 0 1	4 7 6 14 21	AS 0 5 4	TO 1 6 1 5 3	ST 3 1	Bic 85 3 0 0 0	OCKS BA 0 0	+/- 14 10 19 10 22	GM FG% 3PT% FT% Dem 5hoot 1 st FG% 3PT% FT% 2 nd FG% 3PT% FT%	19 1 6 1 Bei 1 Bei 1 Bei 1 7 6 6 0 3 3 4 4 4
NO. 31 3 5 23 32 0	Name Jada Rice Sarah Ashlee Barker Hannah Barber Brittany Davis Aaliyah Nye Loyal McQueen	G	Min 30:51 28:21 27:03 30:58 31:51 13:56	FG M-A 1-2 3-6 2-8 5-13 7-12 0-4	3P M-A 0-0 1-3 2-7 4-10 7-11 0-1	N-A 2-2 0-0 0-2 0-0 0-0 0-0 0-0	0R 1 4 0 5 0 0 0	DR TO 3 4 8 12 3 3 5 10 4 4 0 0	T P1 2 2 2 0 2 3 1	FD 1 5 2 0 1 2	4 7 6 14 21 0	AS 0 5 4 1 1	TO 1 6 1 5	ST 3 1 0 1 1 0	Blc BS 0 0 0 0 0	0 8A 0 0 0 1 0 1	+/- 14 10 19 10 22 -9	GM FG% 3PT% FT% Dem Shoot 1 st FG% 3PT% FT% 2 nd FG% 3 rd FG%	11 6 1 Bel 1 Bel 7 6 6 (3 3 3 3 5
NO. 31 3 5 23 32 0 1	Name Jada Rice Sarah Ashlee Barker Hannah Barber Brittany Davis Aaliyah Nye Loyal McQueen Megan Abrams	G	Min 30:51 28:21 27:03 30:58 31:51 13:56 13:42	FG M-A 1-2 3-6 2-8 5-13 7-12 0-4 0-0	3IP M-A 0-0 1-3 2-7 4-10 7-11 0-1 0-1 0-0	M-A 2-2 0-0 0-2 0-0 0-0 0-0 0-0 0-0	OR 1 4 0 5 0 0 0	DR TO 3 4 8 12 3 3 5 10 4 4 0 0 1 1	T P1 2 2 2 2 0 2 3 1 0 0	FD 1 5 2 0 1 2 1	4 7 6 14 21 0 0	AS 0 5 4 4 1 1 0	TO 1 6 1 5 3 2	ST 3 1 0 1 1 0 1	Bic 85 0 0 0 0 0 0 0	00000000000000000000000000000000000000	+/- 14 10 19 10 22 -9 -3	GM FG% 3PT% FT% Deat \$hoot 1 st FG% 3PT% 2 nd FG% 3PT% 3 rd FG% 3PT%	19 1 6 1 Bul 1 Bul 1 Bul 7 6 0 0 3 3 4 5 5 5 3
NO. 31 3 5 23 32 0 1 4	Name Jada Rice Sarah Ashlee Barker Hannah Barber Brittany Davis Aaliyah Nye Loyal McQueen Megan Abrams JaMya Mingo-Young	G	Min 30:51 28:21 27:03 30:58 31:51 13:56 13:56 13:42 04:58	FG M-A 1-2 3-6 2-8 5-13 7-12 0-4 0-0 0-1	3P M-A 0-0 1-3 2-7 4-10 7-11 0-1 0-0 0-0	M-A 2-2 0-0 0-2 0-0 0-0 0-0 0-0 0-0 0-0	08 1 4 0 5 0 0 0 0 0 0	DR TO 3 4 8 12 3 3 5 10 4 4 0 0 1 1 2 2	7 P1 2 2 0 2 3 1 0 0 0	FD 1 5 2 0 1 2 1 0	4 7 6 14 21 0 0 0	AS 0 5 4 1 1 0 0	TO 1 6 1 5 3 2	ST 3 1 0 1 1 0 1 0	Blc 85 0 0 0 0 0 0 0 0 0	00000000000000000000000000000000000000	+/- 14 10 19 10 22 -9 -3 -8	GM FG% 3PT% FT% Dut Shoo 1 ⁴¹ FG% 3PT% FT% 3 rd FG% 3 rd FG% 3 rd FG% 3 rd FG%	19 1 6 1 Bel 1 Bel 7 6 0 3 3 3 5 5 5 0 0 0 0 0 0 0 0 0 0 0 0 0
NO. 31 3 5 23 32 0 1 4 10	Name Jada Rice Sarah Ashiee Barker Hannah Barber Brittany Davis Asilyah Nye Loyal McQueen Megan Abrams JaMya Mingo-Young Fiyan Cobbins	G	Min 30:51 28:21 27:03 30:58 31:51 13:56 13:42 04:58 05:56	FG M-A 1-2 3-6 2-8 5-13 7-12 0-4 0-0 0-1 0-0	3P M-A 0-0 1-3 2-7 4-10 7-11 0-1 0-0 0-0 0-0 0-0	M-A 2-2 0-0 0-2 0-0 0-0 0-0 0-0 0-0 0-0 0-0	08 1 4 0 5 0 0 0 0 0 1	DR TO 3 4 8 12 3 3 5 10 4 4 0 0 1 1 2 2 1 2	7 P1 2 2 0 2 3 1 0 1 0 1	FD 1 5 2 0 1 2 1 0 0 0	4 7 6 14 21 0 0 0 0	AS 0 5 4 4 1 1 0	TO 1 6 1 5 3 2 1 1	ST 3 1 0 1 1 0 1 0 0	Blc BS 0 0 0 0 0 0 0 0 0 0 0 0	00000000000000000000000000000000000000	+/- 14 10 19 10 22 -9 -3 -8 -5	GM FG% 3PT% FT% Dem 5hoor 1 st FG% 3PT% FT% 2 nd FG% 3PT% FT% 3 rd FG% 3PT% FT% 4 th FG%	19 19 6 1 Bel 7 6 0 0 3 4 5 5 3 4 4 5 4 4
NO. 31 3 5 23 32 0 1 4 10 22	Name Jada Rice Sarah Ashlee Barker Hannah Barber Brittany Davis Asilyah Nye Loyal McQueen Megan Abrams JaMya Mingo-Young Ryan Cobbins Karly Washlers	G	Min 30:51 28:21 27:03 30:58 31:51 13:56 13:42 04:58 05:56 09:11	FG M-A 1-2 3-6 2-8 5-13 7-12 0-4 0-0 0-1 0-0 1-2	3P M-A 0-0 1-3 2-7 4-10 7-11 0-1 0-0 0-0 0-0 0-0 1-2	M-A 2-2 0-0 0-2 0-0 0-0 0-0 0-0 0-0 0-0 0-0	OR 1 4 0 5 0 0 0 1 1	DR TO 3 4 8 13 3 3 5 10 4 4 0 0 1 1 2 2 1 2 0 1	2 2 0 2 3 1 0 1 0 1 0	FD 1 5 2 0 1 2 1 0 0 0 0 0 0	4 7 6 14 21 0 0 0 0 3	AS 0 5 4 4 1 1 0 0 0 1	TO 1 6 1 5 3 2 1 1 1 1 1	ST 3 1 0 1 1 0 1 0 0 0 0	Bic 85 3 0 0 0 0 0 0 0 0 0 0 0 0 0 0	00000000000000000000000000000000000000	+/- 14 10 19 10 22 -9 -3 -8 5 -1	GM FG% 3FT% Deex 5hooi 1 ⁴⁴ FG% 3FT% FT% 2 nd FG% 37T% FT% 3 rd FG% 37T% FT%	19 19 6 1 Del 1 Del 1 Del 1 7 6 0 0 3 3 5 5 5 5 0 0 0 4 4 4
NO. 31 3 5 23 32 0 1 4 10 22 13	Name Jada Rice Sarah Ashiee Barker Hannah Barber Brittany Davis Aslyah Nye Loyal McOusen Megan Abrams Jadiya Mingo-Young Ryan Cobbine Karly Weathers JaAnna Cunningham	G	Min 30:51 28:21 27:03 30:58 31:51 13:56 13:42 04:58 05:56	FG M-A 1-2 3-6 2-8 5-13 7-12 0-4 0-0 0-1 0-0	3P M-A 0-0 1-3 2-7 4-10 7-11 0-1 0-0 0-0 0-0 0-0	M-A 2-2 0-0 0-2 0-0 0-0 0-0 0-0 0-0 0-0 0-0	OR 1 4 0 5 0 0 0 0 1 1 1	DR TO 3 4 8 13 3 3 5 14 4 4 0 0 1 1 2 2 1 2 0 1 0 1	7 Pr 2 2 0 2 3 1 0 1 0 0 1 0 0 0 0	FD 1 5 2 0 1 2 1 0 0 0 0 0 0	4 7 6 14 21 0 0 0 0 3 0	AS 0 5 4 1 1 0 0	TO 1 6 1 5 3 2 1 1 1 1 1	ST 3 1 0 1 1 0 1 0 0	Blc BS 0 0 0 0 0 0 0 0 0 0 0 0	00000000000000000000000000000000000000	+/- 14 10 19 10 22 -9 -3 -8 -5	GM FG% 3PT% FT% Dem 5hoo 1 ⁴¹ FG% 3PT% FT% 3 rd FG% 3PT% FT% 4 th FG% 3PT% FT%	199 11 6 1 Buil 7 6 0 3 3 4 5 5 0 0 3 4 4 4 4 0 0
NO. 31 3 5 23 32 0 1 4 10 22 13 Tear	Name Jada Rice Sarah Ashlee Barker Hannah Barber Brittary Davis Asliyah Nye Loyal McGueen Megan Abrams JaMya Mingo-Young Ryan Coblins Karly Weathers JeAnna Cunningham Ti	G	Min 30:51 28:21 27:03 30:58 31:51 13:56 13:42 04:58 05:56 09:11	FG M-A 1-2 3-6 2-8 5-13 7-12 0-4 0-0 0-1 0-0 1-2 0-1	3P M-A 0-0 1-3 2-7 4-10 7-11 0-1 0-0 0-0 0-0 0-0 1-2 0-0	M-A 2-2 0-0 0-2 0-0 0-0 0-0 0-0 0-0 0-0 0-0	OR 1 4 0 5 0 0 0 1 1 1 0	DR TO 3 4 8 12 3 3 5 14 4 4 0 0 1 1 2 2 1 2 0 1 0 1 0 1 0 1	P 2 0 2 0 2 3 1 0 0 1 0 0 0	FD 1 5 2 0 1 2 1 0 0 0 0 0 0 0 0 0 0 0 0 0 0 0	4 7 6 14 21 0 0 0 0 3 0 0	AS 0 5 4 1 1 0 0 0 1 0	TO 1 6 1 5 3 2 1 1 1 1 1 1 0	ST 3 1 0 1 1 0 0 0 0 0	Bic 85 0 0 0 0 0 0 0 0 0 0 0 0 0 0 0 0	BA 0 0 1 0 1 0 0 0 0 0 0 0 0 0	+/- 14 10 19 10 22 -9 -3 -8 5 -1 1	GM FG% 377% FT% Down 14 FG% 397% FT% 2nd FG% 377 FG% 377 FG% 377 FG% 378 FT% 4 th FG% 397% FT% GM FG%	199 11 6 1 Bell 77 6 0 0 3 3 4 5 5 5 5 5 6 0 0 0 3 3 4 4 4 4 4 0 0 199
NO. 31 3 5 23 32 0 1 4 10 22 13	Name Jada Rice Sarah Ashlee Barker Hannah Barber Brittary Davis Asliyah Nye Loyal McGueen Megan Abrams JaMya Mingo-Young Ryan Coblins Karly Weathers JeAnna Cunningham Ti	G	Min 30:51 28:21 27:03 30:58 31:51 13:56 13:42 04:58 05:56 09:11	FG M-A 1-2 3-6 2-8 5-13 7-12 0-4 0-0 0-1 0-0 1-2	3P M-A 0-0 1-3 2-7 4-10 7-11 0-1 0-0 0-0 0-0 0-0 1-2 0-0	M-A 2-2 0-0 0-2 0-0 0-0 0-0 0-0 0-0 0-0 0-0	OR 1 4 0 5 0 0 0 1 1 1 0	DR TO 3 4 8 12 3 3 5 14 4 4 0 0 1 1 2 2 1 2 0 1 0 1 0 1 0 1	P 2 0 2 0 2 3 1 0 0 1 0 0 0	FD 1 5 2 0 1 2 1 0 0 0 0 0 0 0 0 0 0 0 0 0 0 0	4 7 6 14 21 0 0 0 0 3 0	AS 0 5 4 4 1 1 0 0 0 1 0	TO 1 6 1 5 3 2 1 1 1 1 1 2 3 2 1 1 1 2 3 2 1 1 1 1 1 1 1 1 1 1 1 1 1	ST 3 1 0 1 1 0 1 0 0 0 0 0 7	Bic BS 3 0 0 0 0 0 0 0 0 0 0 0 0 0	00000000000000000000000000000000000000	+/- 14 10 19 10 22 -9 -3 -8 5 -1	GM FG% 377% 5000 387% 5000 14 FG% 377% 57% 3rd FG% 377% 57% 57% 57% 57% 57% 57% 57%	199 11 6 1 Buil 7 6 0 3 3 4 5 5 0 0 3 4 4 4 4 0 0

	010	~~~	Points from	SLU	Ala	David		and Da	10.0	0.44	orina
Figurest lead	A CHE LA COM	10,000 1,000	Tunityine			Peri	00 1	ју Ре	noa	300	pring
		10 43 - 1403	Territoria	16	10			201	111		TOT
Best Booring Run	7(2** 7:40)	9(1#3:51)	Paint	30	8	L		-	40		45
Land Charges		0	Becond Chance	0	10		րո	1	12	10	40
Times Tied		1	Feel Breaks	8	5	Alle		40	40	44	55
Time with Lond	00:00	38:34	Banch	17	9		20	10	ы	16	00

Berleichter Berleic TP AS TO ST BIOCKs BS +/-BS BA +/-BS BA 0 0 0 1 0 0 2 2 0 1 0 0 -26 0 4 1 1 1 1 1 22 9 0 1 0 -30 -37 -33 7 5 0 1 -37 NO. Name 12 Makoye Diawar 22 Kierra Wheeler 1 Deja Francis 2 Niya Fields 5 Camille Downs 10 Mahoganie Willia Shooting By Period 1st FG% 3-15 20.0% 3PT% 1-4 25.0% FT% 0-0 0% 2nd FG% 6-14 42.9% 3PT% 1-5 20.0% FT% 1-1 100% FT% 1.12 7.7%

GAME 11: ALABAMA (92) VS NORFOLK STATE (30)

Norfolk St. at Alabama 12/18/22 Coleman Coliseum, Tuscaloos 2022-23 Women's Basketball

re - Fina

Officials: Mar

aret Tier

Game Time: 2:00 I Game Duration: 1 Attendance: 1,8

Shooting By Period

ders, Cara Seg

10	manoganie will	lams	18:35	1-0		0-0 1	0 1		1	יכ			0		- L	3	U	-42	3 rd FG%	1-13	7.7%
	Danaijah Williar		28:34	3-9	1-3	00	1 3						0	2	1	0	0	-44	3PT%	0-4	0.0%
13	Skye Robinson		14:48	1-3	0-0	1-1	2 1	3	1 3	3	1	3	0	0	0	0	1	-21	FT%	1-2	509
0	Crystal White		18:44	0-4	0-3	1-2 (0 1	1	0) (D	1	1	1	1	0	0	-36	4th FG%	2-17	11.89
3	Alana Swift		12:25	0-4	0-0	1-2 (0 1	1	1	1 1	1	1	0	2	0	0	0	-15	3PT%	1-5	20.09
Team	1						3 1	4	Ļ		1	0		2					FT%	1-2	50%
Total	s			12-59	3-18	3-5	9 1	9 28	8 2	1 1	8 3	80	5	22	10	6	3	-62	GM FG%	12-59	20.39
													Te	chn	ical	Foul	s::N	ONE	3PT%	3-18	16.79
														-					FT%	3-5	60.09
																			Dead	Ball Rebo	ounds: 2
labar	na - 92		Re	cord: 9	-2																
				FG	3P	FT	Re	bou	nds	Fo	uls	тр	AS	τo	ст	Blo	cks	+/-	Shooti	ing By Pe	eriod
NO.	Name		Min	M-A	M-A	M-A	OR	DR	тот	PF	FD	IP	AS	10	51	BS	BA	+/-	1 st FG%	5-11	45.5%
31 .	Jada Rice	C	18:59	3-4	0-0	3-3	2	2	4	0	3	9	1	2	1	0	1	36	3PT%	3-7	42.99
3	Sarah Ashlee B	arker G	a 19:11	2-7	0-1	0-0	2	5	7	2	1	4	2	2	1	1	1	25	FT%	6-6	100
5	Hannah Barber	G	a 19:54	3-6	3-6	0-0	1	0	1	2	0	9	6	1	0	0	0	31	2 nd FG%	7-16	43.8
23	Brittany Davis	G	G 22:22	7-9	6-8	2-2	2	7	9	1	2	22	3	1	3	1	0	47	3PT%	5-8	62.5
	Aaliyah Nye		G 21:53	4-10	3-7	0-0	0	3	3	0	0	11	1	1	2	0	0	31	FT%	6-7	85.79
0	Loyal McQueer	1 I	20:13	4-7	4-4	8-9	0	3	3	0	6	20	2	0	1	0	1	31	3 rd FG%	9-21	42.9
1	Megan Abrams		16:42	1-4	0-2	2-2	0	3	3	0	1	4	3	0	2	0	0	29	3PT%	6-12	50.09
	JaMya Mingo-Y	'oung	12:51	1-4	0-1	6-8	1	3	4	3	6	8	1	2	1	1	1	12	FT%	8-9	88.9
	Ryan Cobbins		13:25	0-1	0-0	0-0	0	0	0	0	0	0	0	2	0	0	1	21	4th FG%	6-14	42.9
	Karly Weathers		20:47	1-7	1-6	0-0	2	2	4	0	1	3	2	2	0	0	1	32	3PT%	3-8	37.5
	JeAnna Cunnin		10:38	1-2	0-0	0-0	2	1	3	0	1	2	0	0	0	0	0	11	FT%	1-2	509
	Khyla Wade-Wa	arren	03:05	0-1	0-0	0-0	1	1	2	1	0	0	0	1	0	0	0	4	GM FG%	27-62	43.5%
Team	1						4	8	12			0		1					3PT%	17-35	48.69
Total	s			27-62	17-35	21-24	17	38	55	9	21	92	21	15	11	3	6	62	FT%	21-24	87.5%
										Tec	hni	cal F	ouls	s:Mi	nao-'	Your	a 3 ^{rc}	1:37	Dead	Ball Rebo	ounds: 2,
	F	NSU	Ala	<u> </u>									- 410				.9.0				
		1130	Ala	i	Points	from	1	ISU	Ala	i I f	Dori	ind l	DIV D	ario	1 50	orin					

	NSU	Ala	Points from	NSU	Ala	Dori	d h	V Do	riod	Ser	orina
Biggest lead	0 (1 st 10:00)	62 (4 th 0:27)	Turnovers	11	28	T OT I					TOT
Best Scoring Run	4(2 nd 8:54)	23(3rd 4:20)	Paint	12	18						30
Lead Changes		0	Second Chance	3	17	NSU	1	14	3	6	30
Times Tied		0	Fast Breaks	4	12	Ala	40	25	32	16	92
Time with Lead	00:00	38:53	Bench	14	37	Ala	19	25	32	10	92

NCAA

Norfolk St. - 30

YEAR-BY-YEAR RESULTS

	GAME 14: ALABAMA (56) VS GEORGIA	(53)
NCA	Olicial Basistell Box Secre - Pinal Georgia el Alabame Statisti Calamarciana, Tumistra,	Cano Tana Kiti PA Cano Durativa: 1:11 Aliandaran 1,124
	Eliterative Emiliarity	

	22																		Longer, T	
lear	gia - 3%		ne.	eord: 11	нр	0														
				FG	3P	FT	Rel	bounds	Fou	IS TP		то	ST	Blo	cks	+/-	1	Shootir	ng By Pe	riod
NO.	Name		Min	M-A	M-A	M-A	OR	DR TOT	PF I	FD "	AS	10	91	B \$	BA	+/-	1 st F	FG%	2-12	16.
20	Jordan Isaacs	F		0-1	0-0	0-0	1	2 3	3	1 0	0	1	0	0	0	-11	3	SPT%	0-4	0.
24	Brittney Smith	F	31:14	7-10	0-0	3-4	0	4 4	1	6 17	0	2	3	1	0	1		FT%	2-2	10
1	Chice Chapman		09:04	0-0	0-0	1-2	1	0 1		1 1	2	0	0	0	0	-2	2 nd	FG%	6-11	54.
3	Diamond Battle	s G	29:47	0-3	0-2	1-2	0	22	4	5 1	1	3	2	0	1	0	1	JPT%	0-1	0.
31	Audrey Warren	G	24:15	0-4	0-1	4-4	2	1 3	1	2 4	1	2	0	0	0	-4	1	FT%	0-1	
0	Zoesha Smith		02:03	0-1	0-1	0-0	0	0 0	0	0 0	0	0	0	0	0	0	ard I	FG%	7-13	53
35	Javyn Nicholso	in	14:18	4-7	0-0	0-1	1	2 3	0	2 8	0	4	2	0	0	-4		IPT%	14	25
10	De'Mauri Flourn	юу	26:02	5-8	1-3	0-0	0	1 1	3	0 11	0	2	3	0	0	-4		FT%	5-8	62
22	Malury Bates	-	23:27	2-5	0-0	1-2	0	3 3	4	2 5	0	3	1	4	1	8	ath p	FG%	6-11	54
23	Alisha Lewis		29:00	3-8	0-3	0-1	0	2 2	2	2 6	6	3	2	0	1	1		IPT%	0-1	õ
Tear	n						4	1 5		0	1	1						FT%	3-5	ĩ
Tota	lis			21-47	1-10	10-16	9	18 27	18 2	21 53	10	21	13	5	3	-3	GM		21-47	44
			_																	
											- 12	-		Read.		-		PT%	1-10	
	ma - 35			eomia 13	1 1 1						Ŧ	ici in	icel	Fau	8::N	ONE		SPT% FT% Dead	1-10 10-16	62
	ma - #F		ne	eord: 11 FG	HI (HI 3P	FT	Rel	bounds	Fou	18					cks			PT% Dead i	10-16	62
	na - #		Min					DR TOT		IIS FD TF		то				*/-		PT% Dead i	10-16 Buil Flabe	62 Include
		c	Min	FG	3P	FT			PF					Blo	cks		1 ⁸¹ 1	FT% Dead I Shootin	10-16 Ball Rabi	62 Infod 37
NO.	Name		Min	FG M-A 2-3 1-3	3P M-A	FT M-A	OR	DR TOT	PF 4	FD TP	AS	то	ST	Blo	cks BA	+/-	1 ⁹⁴ 9	FT% Dead Shootin FG%	10-16 Buil Fubri ng By Pe 6-16	62 Infod 37. 16
NO. 31	. Name Jada Rice	larker G G	Min 18:30 24:58 31:44	FG M-A 2-3	3P M-A 0-0	FT M-A 5-6	OR 3	DR TOT	PF 4 2	FD 11 6 9 3 4 1 12	AS 0 4 3	TO 3 4 0	ST 0	Blc BS 0	cks BA 0	+/- 7	1 ⁹⁴ 9	FT% Dead I Shootin FG% SPT% FT%	10-16 Buil Rube Buil Rube By Pe 6-16 1-6	62 Infod 37 16 10
NO. 31 3	Name Jada Rice Sarah Ashlee B Hannah Barber Brittany Davis	larker G G G	Min 18:30 24:58 31:44 31:50	FG M-A 2-3 1-3 4-7 5-19	3P M-A 0-0 0-1 4-7 3-9	FT M-A 5-6 2-2	0R 3 2	DR TOT 3 6 5 7 1 2 6 9	PF 4 2 2 1	6 9 3 4 1 12 3 17	AS 0 4 3	TO 3 4 0 3	ST 0 3 1 0	Bic 85 0 0 0	cks BA 0 0	+/- 7 6	1 st 1 st 2 nd	FT% Dead I Shootin FG% SPT% FT%	10-16 Bell Factor 6-16 1-6 3-3	62 arlod 37. 16. 10 45.
NO. 31 3 5	Name Jada Rice Sarah Ashlee B Hannah Barber	larker G G	Min 18:30 24:58 31:44 31:50	FG M-A 2-3 1-3 4-7	3P M-A 0-0 0-1 4-7	FT M-A 5-6 2-2 0-0	0R 3 2 1	DR TOT 3 6 5 7 1 2	PF 4 2 2 1	FD 11 6 9 3 4 1 12	AS 0 4 3	TO 3 4 0 3 2	ST 0 3 1 0 2	Bic 85 0 0	cks BA 0 0	+/- 7 6 1	1 st 1 st 2 nd	FT% Deed I Shootin FG% SPT% FT% FG%	10-16 Buil Fabr 6-16 1-6 3-3 5-11	62 sriod 37. 16. 10 45. 75.
NO. 31 3 5 23	Name Jada Rice Sarah Ashlee B Hannah Barber Brittany Davis	larker G G G	Min 18:30 24:58 31:44 31:50	FG M-A 2-3 1-3 4-7 5-19	3P M-A 0-0 0-1 4-7 3-9	FT M-A 5-6 2-2 0-0 4-6	0R 3 2 1 3	DR TOT 3 6 5 7 1 2 6 9	PF 4 2 2 1 2	6 9 3 4 1 12 3 17	AS 0 4 3	TO 3 4 0 3	ST 0 3 1 0	Bic 85 0 0 0	CKS BA 0 0 0 3	*/* 7 6 1	1 st 1 st 2 nd	FT% Dead I Shootin FG% FT% FG% SPT%	10-16 Buil Rube 6-16 1-6 3-3 5-11 3-4	62 arlod 37. 16. 10 45. 75. 10
NO. 31 3 5 23 32	Name Jada Rice Sarah Ashlee B Hannah Barber Brittany Davis Aaliyah Nye Loyal McQueer Megan Abrams	larker G G G G	Min 18:30 24:58 31:44 31:50 28:21 08:12 14:19	FG M-A 2-3 1-3 4-7 5-19 2-9 0-1 1-3	3P M-A 0-0 0-1 4-7 3-9 1-7 0-0 0-0	FT M-A 5-6 2-2 0-0 4-6 0-0	OR 3 2 1 3 1 0 0	DR TOT 3 6 5 7 1 2 6 9 1 2 0 0 1 1	PF 4 2 1 2 0 2	6 9 3 4 1 12 3 17 0 5 0 0 1 3	AS 0 4 3 1 0	TO 3 4 0 3 2 2 2	ST 0 3 1 0 2 0 3	Bic 85 0 0 0 0 0	CKS BA 0 0 0 3	+/- 7 6 1 1 4 4 -1	1 st 1 st 2 nd 3 rd	FT% Dead I Shootin FG% SPT% FG% SPT% FT%	10-16 Buil Rube 6-16 1-6 3-3 5-11 3-4 2-2	62 widd 37. 16. 10 45. 75. 10 31.
NO. 31 3 5 23 32 0	Name Jada Rice Sarah Ashlee B Hannah Barber Brittany Davis Aaliyah Nye Loyal McQueer Megan Abrams JaMya Mingo-Y	larker G G G G	Min 18:30 24:58 31:44 31:50 28:21 08:12	FG M-A 2-3 1-3 4-7 5-19 2-9 0-1	3P M-A 0-0 0-1 4-7 3-9 1-7 0-0	FT M-A 5-6 2-2 0-0 4-6 0-0 0-0	08 3 2 1 3 1 0	DR TOT 3 6 5 7 1 2 6 9 1 2 0 0	PF 4 2 1 2 0 2	FD FF FF FF FF FF FF FF FF FF FF FF FF F	AS 0 4 3 1 0 0	TO 3 4 0 3 2 2	ST 0 3 1 0 2 0	Bic 85 0 0 0 0 0 0	CKS BA 0 0 0 3	*/* 7 6 1 1 4 4	1 st 1 st 2 nd 3 rd 3 rd	FT% Dead I Shootin FG% SPT% FT% FG% SPT% FT% FT%	10-16 Ball Factor 6-16 1-6 3-3 5-11 3-4 2-2 5-16	62 arlod 37. 16. 10 45. 75. 10 31. 18.
NO. 31 3 32 32 0 1	Name Jada Rice Sarah Ashlee B Hannah Barber Brittany Davis Aaliyah Nye Loyal McCueer Megan Abrams JaMya Mingo-Y Ryan Cobbins	larker G G G G N Koung	Min 18:30 24:58 31:44 31:50 28:21 08:12 14:19 11:43 12:17	FG M-A 2-3 1-3 4-7 5-19 2-9 0-1 1-3 1-2 1-1	3P H-A 0-0 0-1 4-7 3-9 1-7 0-0 0-0 0-1 0-0 0-1 0-0	FT MA 5-6 2-2 0-0 4-6 0-0 0-0 1-1	OR 3 2 1 3 1 0 0	DR TOT 3 6 5 7 1 2 6 9 1 2 0 0 1 1	PF 4 2 2 1 2 0 2 3 2	FD FD 6 9 3 4 1 12 3 17 0 5 0 0 1 3 2 2 1 2	AS 0 4 3 1 0 2	TO 3 4 0 3 2 2 2	ST 0 3 1 0 2 0 3	Bic 88 0 0 0 0 0 0 1	CKS BA 0 0 3 0 1	+/- 7 6 1 1 4 4 -1	2 nd 3 rd 3 rd	FT% Dead I Shootin G% SPT% FG% SPT% FG% SPT% SPT%	10-16 Ball Factor 6-16 1-6 3-3 5-11 3-4 2-2 5-16 2-11	62 sriod 37. 16. 10 45. 75. 10 31. 18. 5
NO. 31 3 5 23 32 0 1 4	Name Jada Rice Sarah Ashlee B Hannah Barber Brittany Davis Aaliyah Nye Loyal McQueer Megan Abrams JaMya Mingo-Y Ryan Cobbins Karly Weathers	karker G G G N Young	Min 18:30 24:58 31:44 31:50 28:21 08:12 14:19 11:43 12:17 08:53	FG M-A 2-3 1-3 4-7 5-19 2-9 0-1 1-3 1-2 1-1 1-3	3P M-A 0-0 0-1 4-7 3-9 1-7 0-0 0-0 0-1 0-0 0-1 0-2	FT M-A 5-6 2-2 0-0 4-6 0-0 1-1 0-0	08 3 2 1 3 1 0 0 0	DR TOT 3 6 5 7 1 2 6 9 1 2 0 0 1 1 2 2	PF 4 2 2 1 2 0 2 3 2	FD FF FF FF FF FF FF FF FF FF FF FF FF F	AS 0 4 3 1 0 2 1	TO 3 4 0 3 2 2 2 2 1 1	ST 0 3 1 0 2 0 3 1	Bid 85 0 0 0 0 0 0 0 1 0 0 0	CKS BA 0 0 3 0 1 1 0	*** 7 6 1 1 4 4 -1 4	2 nd 3 rd 3 rd	FT% Dead I FG% SPT% FG% SPT% FG% SPT% FG% SPT% FG% SPT%	10-16 Bail Flabri 6-16 1-6 3-3 5-11 3-4 2-2 5-16 2-11 1-2	62 sriod 37. 16. 10 45. 75. 10 31. 18. 5 25.
NO. 31 3 5 23 32 0 1 4 10	Name Jada Rice Sarah Ashlee B Hannah Barber Brittany Davis Aaliyah Nye Loyal McCueer Megan Abrams JaMya Mingo-Y Ryan Cobbins	karker G G G N Young	Min 18:30 24:58 31:44 31:50 28:21 08:12 14:19 11:43 12:17	FG M-A 2-3 1-3 4-7 5-19 2-9 0-1 1-3 1-2 1-1	3P H-A 0-0 0-1 4-7 3-9 1-7 0-0 0-0 0-1 0-0 0-1 0-0	FT M-A 5-6 2-2 0-0 4-6 0-0 0-0 1-1 0-0 0-0	08 3 2 1 3 1 0 0 0 1	DR TOT 3 6 5 7 1 2 6 9 1 2 0 0 1 1 2 2 1 2 1 2	PF 4 2 2 1 2 0 2 3 2	FD FD 6 9 3 4 1 12 3 17 0 5 0 0 1 3 2 2 1 2	AS 0 4 3 1 0 2 1 1	TO 3 4 0 3 2 2 2 2 1	ST 0 3 1 0 2 0 3 1 1	Bic 85 0 0 0 0 0 0 0 1 0 0	cks BA 0 0 3 0 1 1 1 0 0	** 7 6 1 1 4 4 -1 4 3	2 nd 3 rd 3 rd	FT% Dead I Shootin G% 3PT% FT% FG% 3PT% FT% FG% 3PT% FT% FG%	10-16 Bail Flabri 6-16 1-6 3-3 5-11 3-4 2-2 5-16 2-11 1-2 2-8	62 sriod 37. 16. 10 45. 75. 10 31. 18. 5 25. 33.
NO. 31 3 5 23 32 0 1 4 10 22 33 Tear	Name Jada Rice Sarah Ashlee B Hannah Barber Brittany Davie Aaliyah Nye Loyal McQueer Megan Abrams JaMya Mingo-Y Ryan Cobbins Karly Weathers Kinyla Wade-Wi m	karker G G G N Young	Min 18:30 24:58 31:44 31:50 28:21 08:12 14:19 11:43 12:17 08:53	FG M-A 2-3 1-3 4-7 5-19 2-9 0-1 1-3 1-2 1-1 1-3 0-0	3P M-A 0-0 0-1 4-7 3-9 1-7 0-0 0-0 0-1 0-0 0-1 0-0 0-2 0-0	FT MA 5-6 2-2 0-0 4-6 0-0 0-0 1-1 0-0 0-0 0-0 0-0 0-0 0-0	OR 3 2 1 3 1 0 0 0 1 1 1 3 3	DR TOT 3 6 5 7 1 2 6 9 1 2 0 0 1 1 2 2 1 2 1 2 1 2 0 1 1 2 0 3	PF 4 2 1 2 1 2 3 2 2 1	FD FD 6 9 3 4 1 12 3 17 0 5 0 0 1 3 2 2 1 2 0 2 1 0 1 0	AS 0 4 3 1 0 0 2 1 1 0 0 0	TO 340322211 122	ST 0 3 1 0 2 0 3 1 1 0 1	Bic 85 0 0 0 0 0 0 1 0 0 0 2	cks BA 0 0 3 0 1 1 1 0 0 0	++ 7 6 1 1 4 4 -1 -4 3 1 -1	2 nd 3 rd 3 rd	FT% Dead I FG% 3PT% FT% FG% 3PT% FT% FG% 3PT% FT% FG% 3PT% FT% FT%	10-16 Bail Rabo 6-16 1-6 3-3 5-11 3-4 2-2 5-16 2-11 1-2 2-8 2-6	62 sridd 37. 16. 10 45. 75. 10 31. 18. 5 25. 33. 7
NO. 31 3 5 23 32 0 1 4 10 22 33	Name Jada Rice Sarah Ashlee B Hannah Barber Brittany Davie Aaliyah Nye Loyal McQueer Megan Abrams JaMya Mingo-Y Ryan Cobbins Karly Weathers Kinyla Wade-Wi m	karker G G G N Young	Min 18:30 24:58 31:44 31:50 28:21 08:12 14:19 11:43 12:17 08:53	FG M-A 2-3 1-3 4-7 5-19 2-9 0-1 1-3 1-2 1-1 1-3 0-0	3P M-A 0-0 0-1 4-7 3-9 1-7 0-0 0-0 0-1 0-0 0-1 0-0 0-2 0-0	FT M-A 5-6 2-2 0-0 4-6 0-0 0-0 1-1 0-0 0-0 0-0 0-0	OR 3 2 1 3 1 0 0 0 1 1 1 3 3	DR TOT 3 6 5 7 1 2 6 9 1 2 0 0 1 1 2 2 1 2 1 2 1 2 0 1 1 2 0 3	PF 4 2 2 1 2 0 2 3 2 2 2	FD FD 6 9 3 4 1 12 3 17 0 5 0 0 1 3 2 2 1 2 0 2 1 0 1 0	AS 0 4 3 1 0 0 2 1 1 0 0 0	TO 340322211 122	ST 0 3 1 0 2 0 3 1 1 0	Bic 85 0 0 0 0 0 0 1 0 0 0 2	cks BA 0 0 3 0 1 1 1 0 0 0	+	1 st 1 1 st 1 2 nd 1 3 rd 1 3 rd 1 4 th 1	FT% Dead I FG% 3PT% FT% FG% 3PT% FT% FG% 3PT% FT% FG% 3PT% FT% FT%	10-16 Dail Rube 6-16 1-6 3-3 5-11 3-4 2-2 5-16 2-11 1-2 2-8 2-6 6-8	62 undia 37. 16. 10. 45. 75. 10. 31. 18. 5. 25. 33. 7. 35. 35. 35. 35. 35. 35. 35. 35
NO. 31 3 5 23 32 0 1 4 10 22 33 Tear	Name Jada Rice Sarah Ashlee B Hannah Barber Brittany Davie Aaliyah Nye Loyal McQueer Megan Abrams JaMya Mingo-Y Ryan Cobbins Karly Weathers Kinyla Wade-Wi m	karker G G G N Young	Min 18:30 24:58 31:44 31:50 28:21 08:12 14:19 11:43 12:17 08:53	FG M-A 2-3 1-3 4-7 5-19 2-9 0-1 1-3 1-2 1-1 1-3 0-0	3P M-A 0-0 0-1 4-7 3-9 1-7 0-0 0-0 0-1 0-0 0-2 0-0	FT MA 5-6 2-2 0-0 4-6 0-0 0-0 1-1 0-0 0-0 0-0 0-0 0-0 0-0	OR 3 2 1 3 1 0 0 0 1 1 1 3 3	DR TOT 3 6 5 7 1 2 6 9 1 2 0 0 1 1 2 2 1 2 1 2 1 2 0 1 1 2 0 3	PF 4 2 1 2 1 2 3 2 2 1	FD FD 6 9 3 4 1 12 3 17 0 5 0 0 1 3 2 2 1 2 0 2 1 0 1 0	AS 0 4 3 1 0 0 2 1 1 0 0 2 1 1 1 0 0	TO 3 4 0 3 2 2 2 2 1 1 2 24	ST 0 3 1 0 2 0 3 1 1 0 1 12	Bic 85 0 0 0 0 0 0 1 0 0 0 2 3	cks BA 0 0 3 0 1 1 1 0 0 0 0 0 0 5	++ 7 6 1 1 4 4 -1 4 3 1 -1	1 st F 2 nd F 3 rd F 4 th F	FT% Deed I Shooth FG% SPT% FG% SPT% FG% SPT% FT% FG% SPT% FG% SPT% FG% SPT%	10-16 Dail Factor 6-16 1-6 3-3 5-11 3-4 2-2 5-16 2-11 1-2 2-8 2-6 6-8 18-51 8-27 12-15	rfod 37. 16. 10 45. 75. 10 31. 18. 5 25. 33. 7 35. 29. 80.
NO. 31 3 5 23 32 0 1 4 10 22 33 Tear	Name Jada Rice Sarah Ashlee B Hannah Barber Brittany Davie Aaliyah Nye Loyal McQueer Megan Abrams JaMya Mingo-Y Ryan Cobbins Karly Weathers Kinyla Wade-Wi m	karker G G G M Koung arren	Min 18:30 24:58 31:44 31:50 28:21 08:12 14:19 11:43 12:17 08:53 09:13	FG M-A 2-3 1-3 4-7 5-19 2-9 0-1 1-3 1-2 1-1 1-3 0-0	3P M-A 0-0 0-1 4-7 3-9 1-7 0-0 0-0 0-1 0-0 0-2 0-0	FT MA 5-6 2-2 0-0 4-6 0-0 0-0 1-1 0-0 0-0 0-0 0-0 0-0 0-0	OR 3 2 1 3 1 0 0 0 1 1 1 3 3	DR TOT 3 6 5 7 1 2 6 9 1 2 0 0 1 1 2 2 1 2 1 2 1 2 0 1 1 2 0 3	PF 4 2 1 2 1 2 3 2 2 1	FD FD 6 9 3 4 1 12 3 17 0 5 0 0 1 3 2 2 1 2 0 2 1 0 1 0	AS 0 4 3 1 0 0 2 1 1 0 0 2 1 1 1 0 0	TO 3 4 0 3 2 2 2 2 1 1 2 24	ST 0 3 1 0 2 0 3 1 1 0 1 12	Bic 85 0 0 0 0 0 0 1 0 0 0 2 3	cks BA 0 0 3 0 1 1 1 0 0 0 0 0 0 5	+/- 7 6 1 1 4 4 -1 -1 -1 3	1 st F 2 nd F 3 rd F 4 th F	FT% Deed I Shooth FG% SPT% FG% SPT% FG% SPT% FT% FG% SPT% FG% SPT% FG% SPT%	10-16 Ball Factor 6-16 1-6 3-3 5-11 3-4 2-2 5-16 2-11 1-2 2-8 2-6 6-8 18-51 8-27	62 sriod 37. 16. 10 45. 75. 10 31. 18. 5 25. 33. 7 35. 29. 80.
NO. 31 3 5 23 32 0 1 4 10 22 33 Tear Tota	Name Jada Rice Sarah Ashlee B Hannah Barber Brittany Davia Aaliyah Nye Loyal McQueer Megan Abrams JaMya Mingo-Y Ryan Cobbins JaMya Mingo-Y Ryan Cobbins Karly Weathers Khyla Wade-Wit m Is	karker G G G N Young	Min 18:30 24:58 31:44 31:50 28:21 08:12 14:19 11:43 12:17 08:53 09:13 09:13	FG M-A 2-3 1-3 4-7 5-19 2-9 0-1 1-3 1-2 1-1 1-3 0-0 18-51	3P M-A 0-0 0-1 4-7 3-9 1-7 0-0 0-0 0-1 0-0 0-2 0-0	FT M-A 5-6 2-2 0-0 4-6 0-0 1-1 0-0 0-0 1-1 0-0 0-0 0-0 12-15	OR 3 2 1 3 1 0 0 0 1 1 1 3 16	DR TOT 3 6 5 7 1 2 6 9 1 2 0 0 1 1 2 2 1 2 1 2 1 2 0 1 1 2 0 3	PF 4 2 2 1 2 1 2 0 2 3 2 2 1 2 1 2 2 1	FD FD 6 9 3 4 1 12 3 17 0 5 0 0 1 3 2 2 1 2 0 2 1 0 1 0	AS 0 4 3 1 0 2 1 1 1 0 0 2 1 1 1 1 2 12	TO 3 4 0 3 2 2 2 1 1 2 2 4 1 2 2 4 1 2 2 4 1 2 2 2 1 1 2 2 2 2 2 2 2 2 2 2 2 2 2	ST 0 3 1 0 2 0 3 1 1 0 1 1 12	Bid BS 0 0 0 0 0 0 0 1 0 0 2 3 Fou	cikes BA 0 0 3 0 1 1 1 0 0 0 0 0 5	+/- 7 6 1 1 4 4 -1 -1 -1 3	1 st F 2 nd F 3 rd F 4 th F	FT% Deed I Shooth FG% SPT% FG% SPT% FG% SPT% FT% FG% SPT% FG% SPT% FG% SPT%	10-16 Dail Factor 6-16 1-6 3-3 5-11 3-4 2-2 5-16 2-11 1-2 2-8 2-6 6-8 18-51 8-27 12-15	62 wriod 37. 16. 10 45. 75. 10 31. 18. 5 25. 33. 7 35. 29. 80.

			Points from	UGA	ALA	Perio	od b	v Pe	riod	Sco	rina
		16 (3 ⁴¹ 8:36)		22	22						TOT
Best Booring Run	8(# 040)	14(1#0.00)	Paint	-30	18	UEA					
Leed Changes		2	Becond Chance	4	8			12	20	16	56
Times Tied		1	Paul Breaks	12	20	ALA.		1.0	1.9	49	
Time with Lond	01:09	3720	Bench	-30	8			10	1.9	142	

GAME 13: ALABAMA (89) VS NORTH FLORIDA (25) Gener There 12:00 PM Official Daskethell Dox Secre - Final

															-	-	in the second		h Mali Exe	stars from	ek Öleni
		_		_												-					
inth Florida-20	_	ne	FG	3P	FT	D/	bou	nde	Fou	de					Blo	aka			Shooti	ng By Pe	niod
NO. Name		Min	H-A	M-A	H-A		DR			FD	TP	AS	то	ST	BS	BA	+/-			4-13	30.8%
40 Emma Broermann	F	16:09	1-4	0-0	0-0	1	0	1	3	0	2	1	1	1	0	1	-27		3PT%	3-8	37.5%
5 Helena Rafnsdottir	G	19:20	0-2	0-1	0-0	0	2	2	1	0	0	0	4	1	Ő	1	-38		FT%	0-0	05
12 Kalla Rougler	G	27:19	1-8	1-3	0-0	1	2	3	2	1	3	0	7	0	Ū.	3	-44	200	FG%	2.9	22.29
22 Lyric Swann	G	35:34	5-11	2-7	0-0	0	3	3	1	2	12	2	7	1	0	0	-62	r	3PT%	0-3	0.0%
23 Jaelyn Swann	G	31:21	1-7	1-5	0-0	1	4	5	0	0	3	2	1	1	0	0	-45		FT%	0-0	0%
4 Sarah Taub		28:26	1-4	0-1	0-0	0	5	5	2	2	2	1	2	0	0	0	-34	bre	FQ%	1-9	11.19
21 Elvsa Wesolek		17:24	0-4	0-3	0-0	0	2	2	1	0	0	0	4	1	0	0	-25	3.2	3PT%	0-4	0.0%
10 Maddie Millar		12:54	1-3	1-2	0-0	0	0	0	0	0	3	0	2	0	0	0	-30		FT%	0-0	0%
13 Selma Eklund		11:33	0-1	0-0	0-0	0	1	1	1	2	0	0	1	0	2	1	-15	ath	FG%	3-13	23.1%
Team						4	3	7			0		2					r	3PT%	2-7	28.6%
Fotals			10-44	5-22	0-0	7	22	29	11	7	25	6	31	5	2	6	-64		FT%	0-0	0%
																	ONE	GM	3PT% FT%	5-22 0-0	0.0%
luburne - 89	_	Ne	ionii: 19			1.0			Le.		_	_	_						FT% Dead	0-0 Bell Flebe	0.0% Nuncle: 0,
			FG	4 3P	FI		ebo	unds	Fo	uls	TP	AS	то	ST	Blo	CKS BA	+/-		FT% Dead Shooti	0-0 Ball Factor	0.0% Hundlic B,
NO. Name	6	Min	FG M-A	3P M-A	M-4	0	DR	TOT	PF	FD						BA	+/-	1 st	FT% Dead Shooti FG%	0-0 Ball Flabs ng By Pe 7-16	0.0% Hundlin: 0, arlod 43.8%
NO. Name 31 Jada Rice	0 0	Min 15:28	FG M-A 1-1	3P M-A 0-0	M-4	0	R DR	тот 2	PF 0	FD 2	11P 2 4	AS 0	TO 0	0	B \$	BA O	+/-		FT% Dead Shooti FG% 3PT%	0-0 Bell Rebe 7-16 6-11	0.0% wndir: 0, arlod 43.8% 54.5%
NO. Name 31 Jada Rice 3 Sarah Ashlee Barker	Ğ	Min 15:28 16:05	FG M-A 1-1 2-5	3P M-A 0-0 0-1	M-2 0-2	2 0	2 0	тот 2 1	рғ 0 1	FD 2 2	2 4	04	0	0	89 4 1	ва 0 1	+/- 27 27	198	FT% Deed Shooti FG% 3PT% FT%	0-0 Bell Factor 7-16 6-11 2-2	0.0% wndir: 0, wrlod 43.8% 54.5% 100%
NO. Name 31 Jada Rice 3 Sarah Ashlee Barker 5 Hannah Barber	G	Min 15:28 16:05 15:22	FG H-A 1-1 2-5 1-2	3P M-A 0-0 0-1 1-2	0-2 0-0 0-0	2 0 0 1 0 2	2 0 0	тот 2	PF 0 1	FD 2 2 0	2 4 3		0 1 4	0 2 0	88 4 1 0	ВА 0 1 0	+/- 27 27 31	198	FT% Dead Shooti FG% 3PT% FT% FG%	0-0 Bell Factor 7-16 6-11 2-2 8-19	0.0% wndir: 0, 43.8% 54.5% 100% 42.1%
NO. Name 31 Jada Rice 3 Sarah Ashlee Barker 5 Hannah Barber 23 Brittany Davis	Ğ	Min 15:28 16:05	FG M-A 1-1 2-5	3P M-A 0-0 0-1	M-2 0-2	0 0 0 0 0 0 0 0 0 0 0 0 0 0 0 0 0 0 0	2 0 0	тот 2 1 2	рғ 0 1	FD 2 2	2 4	0 4 5	0	0	89 4 1	ва 0 1	+/- 27 27	198	FT% Deed Shooti FG% 3PT% FT%	0-0 Bell Factor 7-16 6-11 2-2	0.0% mindle: 0, 43.8% 54.5% 100% 42.1% 12.5%
NO. Name 31 Jada Rice 3 Sarah Ashlee Barker 5 Hannah Barber 23 Brittany Davis 32 Aaliyah Nye	G G G	Min 15:28 16:05 15:22 19:01	FG M-A 1-1 2-5 1-2 7-12	3P M-A 0-0 0-1 1-2 3-6	M-4 0-2 0-0 0-0	2 0 0 1 0 2 0 3 0 1	2 0 0 4	1 2 1 2 7	PF 0 1 1 0	FD 2 2 0 0	2 4 3 17	0 4 5 0	0 1 4 0	0 2 0 4	88 4 1 0 0	BA 0 1 0 0	+/- 27 27 31 34	1 st 2 nd	FT% Detd Shooti FG% 3PT% FT% FG% 3PT% FT%	0-0 Ball Factor 7-16 6-11 2-2 8-19 1-8 2-4	0.0% ender 0, 43.8% 54.5% 100% 42.1% 12.5% 50%
NO. Name 31 Jada Rice 3 Sarah Ashlee Barker 5 Hannah Barber 23 Brittany Davis 32 Aaliyah Nye	G G G	Min 15:28 16:05 15:22 19:01 15:22	FG M-A 1-1 2-5 1-2 7-12 4-9	3P M-A 0-0 0-1 1-2 3-6 4-9	0-2 0-2 0-0 0-0 0-0 0-0	2 0 2 0 1 2 0 3 0 1 0 2 0 3 0 1 0 2	2 0 0 4 1 2	1 2 1 2 7	PF 0 1 1 0 0	FD 2 2 0 0 0	2 4 3 17	0 4 5 0 0	0 1 4 0 0	0 2 0 4 2	88 4 1 0 0 0	BA 0 1 0 0 0	+/- 27 27 31 34 29	198	FT% Detal FG% 3PT% FG% 3PT% FG% FT% FG%	0-0 Bail Fabre 7-16 6-11 2-2 8-19 1-8 2-4 10-17	0.0% ender 0, 43.8% 54.5% 100% 42.1% 12.5% 50% 58.8%
NO. Name 31 Jada Rice 3 Sarah Ashlee Barker 5 Hannah Barber 23 Brittany Davis 32 Aaliyah Nye 10 Ryan Cobbins	G G G	Min 15:28 16:05 15:22 19:01 15:22 16:06	FG H-A 1-1 2-5 1-2 7-12 4-9 2-4	3P M-A 0-0 0-1 1-2 3-6 4-9 0-2	0-2 0-2 0-2 0-2 0-2 0-2 0-2 0-2	0 0 0 0 0 0 0 0 0 0 0 0 0 0 0 0 0 0 0	2 0 0 4 1 2	1 2 1 2 7 2 4	PF 0 1 1 0 0 0 0	FD 2 2 0 0 0 0 0	2 4 3 17 12 4	0 4 5 0 0 3	0 1 4 0 0 0	0 2 0 4 2 0	88 4 1 0 0 0 0 0	BA 0 1 0 0 0 0	+/- 27 27 31 34 29 27	1 st 2 nd	FT% Detd Shooti FG% 3PT% FT% FG% 3PT% FT%	0-0 Ball Factor 7-16 6-11 2-2 8-19 1-8 2-4	0.0% undir.0, 43.8% 54.5% 100% 42.1% 12.5% 50% 58.8% 40.0%
3 Sarah Ashlee Barker 5 Hannah Barber 23 Brittany Davis 32 Aaliyah Nye 10 Ryan Cobbins 0 Loyal McQueen	G G G	Min 15:28 16:05 15:22 19:01 15:22 16:06 24:38 20:50 20:59	FG H-A 1-1 2-5 1-2 7-12 4-9 2-4 2-6 4-8 3-8	3P M-A 0-0 0-1 1-2 3-6 4-9 0-2 0-2 2-5 0-3	04 04 04 04 04 04 04 04 04 04 04 04 04 0	2 0 1 2 0 1 0 2 0 3 0 1 0 2 0 3 0 1 0 2 0 0 0 1 0 2 0 3 0 1 0 2 0 2 0 3 0 1 0 2 0 2 0 3 0 1 0 2 0 2 0 3 0 1 0 2 0 2 0 3 0 2 0 2 0 2 0 3 0 2 0 2 0 3 0 2 0 3 0 2 0 3 0 3 0 2 0 3 0 3 0 3 0 3 0 3 0 3 0 3 0 3	2 0 0 4 1 2 1 4	1 2 7 2 4 1 4 5	PF 0 1 1 0 0 0 1	FD 2 2 0 0 0 0 0 0 1 3	2 4 3 17 12 4 4 10 8	0 4 5 0 0 3 5	0 1 4 0 0 0 1	0 2 0 4 2 0 2 0 3	88 4 1 0 0 0 0 0	BA 0 1 0 0 0 0 1	* ⁴ 27 27 3 34 29 27 33 33 32	1 st 2 nd	FT% Detal Shooti FG% 3PT% FG% 3PT% FG% 3PT%	0-0 Bail Fabre 7-16 6-11 2-2 8-19 1-8 2-4 10-17 4-10	0.09 ender 0, 43.89 54.59 1009 42.19 12.59 509 58.89 40.09 09
NO. Name 31 Jada Rice 3 Sarah Ashke Barker 5 Hannah Barber 23 Brittany Davis 24 Asilyah Naye 10 Ryan Cobbins 0 Loyal McQueen 1 Megan Abrams 4 Jadiya Mingo Young 22 Karly Washers	G G G	Min 15:28 16:05 15:22 19:01 15:22 16:06 24:38 20:50 20:59 21:57	FG H-A 1-1 2-5 1-2 7-12 4-9 2-4 2-6 4-8 3-8 7-11	3P M-A 0-0 0-1 1-2 3-6 4-9 0-2 0-2 2-5	04 04 04 04 04 04 04 04 04 04 04 04 04 0	2 0 1 2 0 1 0 2 0 3 0 1 0 2 0 3 0 1 0 2 0 0 0 1 0 2 0 3 0 1 0 2 0 2 0 3 0 1 0 2 0 2 0 3 0 1 0 2 0 2 0 3 0 1 0 2 0 2 0 3 0 2 0 2 0 2 0 3 0 2 0 2 0 3 0 2 0 3 0 2 0 3 0 3 0 2 0 3 0 3 0 3 0 3 0 3 0 3 0 3 0 3	2 0 0 4 1 2 1 4	1 2 1 2 7 2 4 1 4 6 6	PF 0 1 0 0 0 1 0	FD 2 2 0 0 0 0 0 0 1	2 4 3 17 12 4 4 10 8 21	0 4 5 0 0 3 5 3	0 1 4 0 0 0 1 0	0 2 0 4 2 0 2 0 2 0	88 4 1 0 0 0 0 0 0 0 0	BA 0 1 0 0 0 0 1 0	++ 27 27 31 34 29 27 33 32 26	1 st 2 nd 3 rd	FT% Dead Shooti FG% 3PT% FG% 3PT% FT% FG% 3PT% FT%	0-0 Bail Rabe 7-16 6-11 2-2 8-19 1-8 2-4 10-17 4-10 0-1	0.0% eriod 43.8% 54.5% 100% 42.1% 12.5% 50% 58.8% 40.0% 0% 58.8%
NO. Name 31 Jada Rice 3 Sarah Ashise Barker 5 Hannah Barber 23 Brittary Davis 23 Ashyah Nye 10 Ryan Cobbins 0 Loyal McOusen 1 Megan Abrams 4 Jakya Mingo Young 22 Karly Weathers 13 Jakyan Cuningham	G G G	Min 15:28 16:05 15:22 19:01 15:22 16:06 24:38 20:50 20:59 21:57 08:48	FG H-A 1-1 2-5 1-2 7-12 4-9 2-4 2-6 4-8 3-8	3P M-A 0-0 0-1 1-2 3-6 4-9 0-2 0-2 2-5 0-3	04 04 04 04 04 04 04 04 04 04 04 04 04 0	2 0 1 2 0 1 0 2 0 3 0 1 0 2 0 3 0 1 0 2 0 0 0 2 0 0 0 2 0 1 0 2 0 2 0 1 0 2 0 2 0 1 0 2 0 2 0 2 0 2 0 2 0 2 0 2 0 2	2 0 4 1 2 1 4 5	1 2 7 2 4 1 4 6 6 0	PF 0 1 1 0 0 0 1 0 2 1 0	FD 2 2 2 0 0 0 0 0 1 3 3 0 0	2 4 3 17 12 4 4 10 8 21 2	0 4 5 0 0 3 5 3	0 1 4 0 0 0 1 0 0 1 0 0 1	0 2 0 4 2 0 2 0 3 3 1	88 4 1 0 0 0 0 0 0 0 0 0 0	BA 0 1 0 0 0 0 1 0 0	+4 27 27 31 34 29 27 33 33 26 13	1 st 2 nd 3 rd	FT% Dettd FG% 3PT% FG% 3PT% FG% 3PT% FG% 3PT% FG% FT% FG%	0-0 Bail Rabe 7-16 6-11 2-2 8-19 1-8 2-4 10-17 4-10 0-1 10-17	0.0% eriod 43.8% 54.5% 100% 42.1% 12.5% 58.8% 40.0% 0% 58.8% 40.0% 0%
NO. Name 31 Jada Rice 3 Sarah Ashke Barker 5 Hannah Barber 23 Brittany Davis 24 Asilyah Naye 10 Ryan Cobbins 0 Loyal McQueen 1 Megan Abrams 4 Jadiya Mingo Young 22 Karly Washers	G G G	Min 15:28 16:05 15:22 19:01 15:22 16:06 24:38 20:50 20:59 21:57	FG H-A 1-1 2-5 1-2 7-12 4-9 2-4 2-6 4-8 3-8 7-11	3P M-A 0-0 0-1 1-2 3-6 4-9 0-2 0-2 2-5 0-3 5-9	■ 0 0 0 0 0 0 0 0 0 0 0 0 0	Image: organization of the second s	2 0 4 1 2 1 4 5 0 0	1 2 7 2 4 1 4 6 6 0 0	PF 0 1 1 0 0 1 0 2 1	FD 2 2 2 0 0 0 0 0 0 1 3 3 3	2 4 3 17 12 4 4 10 8 21 2 2	0 4 5 0 3 5 3 2 1	0 1 4 0 0 0 1 0 0 0 1 0 0 1 0	0 2 0 4 2 0 2 0 3 3	88 4 1 0 0 0 0 0 0 0 0 0 0 0 0 0	BA 0 1 0 0 0 0 1 0 0 0 0	++ 27 27 31 34 29 27 33 32 26	3rd 4ih	FT% Detail FG% 3PT% FT% FG% 3PT% FG% 3PT% FG% 3PT% FG% 3PT%	0-0 Bali Rabe 7-16 6-11 2-2 8-19 1-8 2-4 10-17 4-10 0-1 10-17 4-10	0.0% unde: 0, 43.8% 54.5% 100% 42.1% 12.5% 50% 58.8% 40.0% 0% 58.8% 40.0% 0% 0% 0% 0% 0% 0% 0% 0% 0%
NO. Name 31 Jada Rice 3 Sarah Ashise Barker 5 Hannah Barber 23 Brittary Davis 23 Ashyah Nye 10 Ryan Cobbins 0 Loyal McOusen 1 Megan Abrams 4 Jakya Mingo Young 22 Karly Weathers 13 Jakyan Cuningham	G G G	Min 15:28 16:05 15:22 19:01 15:22 16:06 24:38 20:50 20:59 21:57 08:48	FG H-A 1-1 2-5 1-2 7-12 4-9 2-4 2-6 4-8 3-8 7-11 1-2 1-1 1-2 1-1	3P M-A 0-0 0-1 1-2 3-6 4-9 0-2 0-2 2-5 0-3 5-9 0-0	M-1 0-1 0-1 0-1 0-1 0-1 0-1 0-1 0-1 0-1 0	or 2 0 1 2 0 1 2 3 1 2 0 1 2 0 0 1 2 2 0 0 0 0 0 0 0 0 0 0 0 0	2 0 4 1 2 1 4 5 0 0	1 2 7 2 4 1 4 6 6 0 0 6	PF 0 1 1 0 0 0 1 0 2 1 0	FD 2 2 2 0 0 0 0 0 1 3 3 0 0	2 4 3 17 12 4 4 10 8 21 2 2 0	0 4 5 0 0 3 5 3 2 1 0	0 1 4 0 0 0 1 0 0 1 0 0 1 0 2	0 2 0 4 2 0 2 0 3 3 1	85 4 1 0 0 0 0 0 0 0 0 0 0 0 0 0 0 0 0 0 0	BA 0 1 0 0 0 0 1 0 0 0 0 0 0 0 0 0 0	+4 27 27 31 34 29 27 33 33 26 13	3rd 4ih	FT% Detail FG% 3PT% FT% FG% 3PT% FG% 3PT% FG% 3PT% FG% 3PT% FT%	0-0 Bali Fabe 7-16 6-11 2-2 8-19 1-8 2-4 10-17 4-10 0-1 10-17 4-10 0-0	

Hoceet lead			Points from	UNF	Ala	Peri	od k	y Pe	riod	Sco	oring
		64 (🗭 1:18)		2	31		14	210	210	-	ਾਹਾ
Best Gooring Run	3(1**7:56)	25(3*12:34)	Peint	4	38				-	-	25
Lord Changes		0	Second Chance	9	15		יין	4	2	4	20
Times Tied		0	Peat Breaks	2	14	Ale				~	
Time with Lond	00:00	382	G ench	5	51	~	~	18	~	~	

GAME 15: ALABAMA (76) AT TENNESSEE (89)

×C	244							-				alla, Ti	Π.								
							-									Can ta	in De	: Finite	r, 8tim ê	ieriend, De	ugias 194
_	na - 79		ne	FG	3P	FT	Reb	ound	s I	Foul					Blo	cks			Shooti	ng By Pe	rlod
NO.	Name		Min	M-A	M-A	M-A	OR	DR TO	TT I	F FL	TP	AS	то	ST	88	BA	+/-	1st	FG%	9-18	50.0%
31	Jada Rice	С	22:44	3-5	0-0	0-0	4	3 7	7	5 3	6	0	3	0	1	1	-18	Ľ	3PT%	2-6	33.3%
3	Sarah Ashlee Barker	G	21:45	2-6	1-1	0-0	2	1 3	3	2 2	5	1	2	0	1	0	-19	1	FT%	0-0	0%
5	Hannah Barber	ğ	19:57	1-5	0-3	0-0		2 2		2 2		3	0	ŏ	0	ŏ	-8		FG%	4-15	26.7%
23	Brittany Davis	G	27:56	6-18	0-5	0-0	1	2 3	3	1 0	12	1	1	2	0	3	-19	r	3PT%	2-5	40.0%
32	Aaliyah Nye	G	18:15	2-4	0-2	0-0	0	0 0		1 0	4	0	1	1	0	0	-10		FT%	1-2	50%
0	Loyal McQueen		24:17	9-16	1-2	2-2	0	1 1		2 4	21	3	1	0	0	0	-14		FG%	11-21	52.4%
1	Megan Abrams		22:20	8-13	4-5	4-6		1 1		1 3	24	2	ò	1	õ	õ	3		3PT%	1-2	50.0%
			09:59	0-1	0-1	0-0	0 :	3 3		2 1	0	ō	ŏ	ò	ŏ	ŏ	11		FT%	2-2	100%
13	JeAnna Cunningham		12:02	0-1	0-0	0-0	1	1 2	2	0 1	0	1	1	1	0	0	5		FQ%	8-18	44.4%
	Karly Weathers		17:47	1-2	0-1	0-0		2 2		1 0		0	ò	o	2	Ő	7	P	1975 397%		44.47
22												ŏ	õ	ŏ	0	õ			3P1%	1-8	
			02-58	0.1															_		
33	Khyla Wade-Warren		02:58	0-1	0-1	0-0		0 0		0 0		Ť		0	0	U	-3		FT%	3-4	
33 Tear	Khyla Wade-Warren m		02:58				3	0 3	3		Ō	Ť	1	Ť	4			GM	FG%	32-72	75%
	Khyla Wade-Warren m		02:58	0-1 32-72			3		3	7 10	Ō	11	1 10	5	4	4	-13	GM	FG% 3PT%	32-72 6-21	44.4%
33 Tear	Khyla Wade-Warren m		02:58				3	0 3	3		Ō	11	1 10	5	4	4		GM	FG% 3PT% FT%	32-72 6-21 6-8	44.4% 28.6% 75.0%
33 Tear Tota	Khyla Wade-Warren m als			32-72	6-21	6-8	3	0 3	3		Ō	11	1 10	5	4	4	-13	GM	FG% 3PT% FT%	32-72 6-21	44.4% 28.6% 75.0%
33 Tear Tota	Khyla Wade-Warren m				6-21	6-8	3	0 3	3		0 76	11	1	5	4 Fou	4	-13	GM	FG% 3PT% FT% Deed	32-72 6-21 6-8	44.4% 28.6% 75.0%
33 Fear Fota	Khyla Wade-Warren m als			32-72	6-21	6-8	3 11 1	0 3 16 2	3	7 10 Fou	0	11	1	5	4 Fou	4 10::N	-13	GM	FG% 3PT% FT% Deed	32-72 6-21 6-8 Ball Rabe	44.4% 28.6% 75.0%
33 Fear Fota	Khyla Wade-Warren n als Name	F	Ne	32-72 Iord: 10 FG	6-21 3P	6-8	3 11 1	0 3 16 2	3 7 1 nds	7 10 Fou	0 76 76	11 7 P AS	1 10	5 60	4 Fou	4 Mac:N	-13	GM 1 st	FG% 3PT% FT% Deed Shooti	32-72 6-21 6-8 Ball Rabe	44.4% 28.6% 75.0% wide: 3, rlod 52.6%
33 Fear Fota	Khyla Wade-Warren m ile Name Sara Puckett	F	Min 21:39	32-72 FG M-A 3-5	6-21 3P M-A 0-1	6-8 FT M-A 0-0	3 11 1 Re OR	0 3 16 2 bour	7 1 7 1 nds TOT 4	7 10 Fou	0 76 76	11 P AS	1 10 10 10	5	4 Fou Blk BS 0	4 Active BA 0	-13 CNE +/-	GM	FG% 3PT% FT% Deed Shooti FG%	32-72 6-21 6-8 Bell Fabe 10-19	44.4% 28.6% 75.0% under 3,
33 Fear Fota	Khyla Wade-Warren m ile Name Sara Puckett Karoline Striplin	F	Min 21:39 14:52	32-72 IOTE: 18 IFG M-A	6-21 3P M-A	6-8 FT M-A 0-0	3 11 1 Re OR	0 3 16 2 bour DR 4 4	3 7 1 7 1 7 1 7 1	7 10 Fou PF 1 2 4	0 76 76 0 6 0 6	11 P AS 0 1	1 10 TO 2 1	5 5 5 5 5 7 1	4 Fou	4 acks BA 0 0	-13 CNE +/- 15 16	GM	FG% 3PT% FT% Detd Shooti FG% 3PT% FT%	32-72 6-21 6-8 Buil Rabe 10-19 0-2 1-1	44.4% 28.6% 75.0% riod 52.6% 0.0% 100%
33 Fear Fota NO. 1 11 4	Khyla Wade-Warren m ile Name Sara Puskti Karoline Striplin Jordan Walker	F	Min 21:39 14:52 29:42	32-72 FG M-A 3-5 3-4 4-9	6-21 3P M-A 0-1 0-0 0-3	6-8 FT M-A 0-0 0-0 7-7	3 11 1 0 4 1	0 3 16 2 bour DR 4 4 6	7 1 7 1 7 1 4 8 7	7 10 Fou PF 2 4 1	0 76 76 0 0 0 5 1	11 11 AS 0 1 5 6	1 10 2 1 1	5 5 5 5 5 1 1 1	4 Fou Blk BS 0 3 0	4 bcks BA 0 2	-13 CNE 15 16 13	GМ 1 st 2 nd	FG% 3PT% FT% Deed Shooti FG% 3PT% FT% FG%	32-72 6-21 6-8 Buil Rabe 10-19 0-2 1-1 11-19	44.4% 28.6% 75.0% ender: 3, ender: 3, ender: 3, 52.6% 0.0% 100% 57.9%
33 Tean Tota NO. 1 11 4 21	Khyla Wade-Warren m ils Name Sara Puckett Karoline Striplin Jordan Walker Tees Darby	F G G	Min 21:39 14:52 29:42 31:35	32-72 FG M-A 3-5 3-4	6-21 3P M-A 0-1 0-0	6-8 FT M-A 0-0 0-0 7-7 0-0	3 11 1 0 8 0 7 1 1	0 3 16 2 bour DR 4 4 6 2	7 1 7 1 7 1 7 1 7 1 7 1	Fou PF 2 4 1 0	0 76 76 10 0 0 0 5 1 0 1	11 11 11 11 1 1 1 1 1 1 1 1	1 10 10 2 1 1 1	5 ST 1 1 1	4 Fou Blk BS 0 3	4 000ks BA 0 0 2 0	-13 CNE 15 16 13 20	GM 1 st 2 nd	FG% 3PT% FT% Deed Shooti FG% 3PT% FG% 3PT%	32-72 6-21 6-8 Ball Rabe 10-19 0-2 1-1 11-19 3-7	44.4% 28.6% 75.0% windle: 3, effod 52.6% 0.0% 100% 57.9% 42.9%
33 Fear Fota NO. 1 11 4	Khyla Wade-Warren m iis sesse - 30 Name Sara Puckett Karoline Stylpin Jordan Walker Tees Darby Jordan Horston	F G G	Min 21:39 14:52 29:42	32-72 FG M-A 3-5 3-4 4-9 6-9	6-21 3P M-A 0-1 0-0 0-3 4-7	6-8 FT M-A 0-0 0-0 7-7	3 11 1 0 4 1 1 0	0 3 16 2 bour DR 4 4 6	7 1 7 1 7 1 4 8 7	Fou PF 2 4 1 0	0 76 76 0 6 1 2 2	11 11 AS 0 1 5 6 2 9	1 10 10 2 1 1 1 2	5 5 1 1 1 1 1 1	4 88 0 3 0 0	4 bcks BA 0 2	-13 CNE 15 16 13 20 14	GM 1 st 2 nd	FG% 3PT% FT% Deed Shooti FG% 3PT% FG% 3PT% FG% 5PT%	32-72 6-21 6-8 Bail Rubbe 10-19 0-2 1-1 11-19 3-7 1-2	44.4% 28.6% 75.0% undir:9, 52.6% 0.0% 100% 57.9% 42.9% 50%
33 Tean Tota NO. 1 11 4 21 25 2	Khyla Wade-Warren m ils secce - B Sara Puckett Karoline Striplin Jordan Waker Tees Darby Jordan Horston Rickea Jackson	F G G	Min 21:39 14:52 29:42 31:35 27:20 27:51	32-72 FG M-A 3-5 3-4 4-9 6-9 4-10 10-14	6-21 3P M-A 0-1 0-0 0-3 4-7 0-1 0-1 0-1	6-8 FT M-A 0-0 0-0 7-7 0-0 1-2 2-2	3 11 1 0 4 1 1 0 5	0 3 16 2 bour 08 4 4 6 2 5 2	3 7 1 7 1 7 1 7 4 8 7 3 5 7	Fou PF 1 2 4 1 0 1 2	0 76 76 0 0 0 0 1 2 2 2 2	11 AS AS 0 1 5 6 2 9 2 3	1 10 2 1 1 1 2 2	5 5 1 1 1 1 1 1 1 0	4 Fou 3 0 0 0 0 0	4 6 6 6 6 6 6 7 7 7 7 7 7 7 7 7 7 7 7 7	-13 -13 -13 15 16 13 20 14 8	GM 1 st 2 nd 3 rd	FG% 3PT% FT% Deed Shooti FG% 3PT% FG% 3PT% FG% FG%	32-72 6-21 6-8 Bail Rube 10-19 0-2 1-1 11-19 3-7 1-2 10-17	44.4% 28.6% 75.0% under 3, 52.6% 0.0% 100% 57.9% 42.9% 58.8%
33 Tean Tota NO. 1 11 4 21 25 2 53	Khyla Wade-Warren n is secce - T Name Sara Puckett Karoline Striplin Jordan Walker Tees Darby Jordan Horston Rickea Jackson Jillan Hollingshead	F G G	Min 21:39 14:52 29:42 31:35 27:20 27:51 25:08	32-72 FG M-A 3-5 3-4 4-9 6-9 4-10 10-14 6-13	6-21 3P M-A 0-1 0-0 0-3 4-7 0-1 0-1 0-1 0-1 0-1 0-1 0-1 0-1	6-8 FT M-A 0-0 0-0 7-7 0-0 1-2 2-2 3-3	3 11 1 11 1 11 1 0 4 1 1 1 0 5 3	0 3 16 2 2 08 4 4 4 6 2 5 2 4	3 7 1 7 1 7 1 7 1 7 1 8 7 3 5	7 10 PF 2 4 1 0 1 2 2	0 76 76 76 76 76 76 76 76 76 76 76 76 76	11 P AS 0 1 5 6 2 9 2 3 5 3	1 10 10 2 1 1 1 1 2 2 1	5 5 1 1 1 1 1 1 1 1 1 1 1 1 1	4 Fou 88 0 3 0 0 0 0 0 1	4 0 0 0 0 0 0 1 0 0 0 0 0 0 0 0 0 0 0 0 0	-13 CNE 15 16 13 20 14 8 -3	GM 1 st 2 nd 3 rd	FG% 3PT% FT% Deed Shooti FG% 3PT% FG% 3PT% FG% 3PT%	32-72 6-21 6-8 Dail Factor 10-19 0-2 1-1 11-19 3-7 1-2 10-17 1-4	44.4% 28.6% 75.0% wndir: 3, flod 52.6% 0.0% 100% 57.9% 42.9% 50% 58.8% 25.0%
33 Tean Tota NO. 1 11 4 21 25 2 53	Khyla Wade-Warren m ils secce - B Sara Puckett Karoline Striplin Jordan Waker Tees Darby Jordan Horston Rickea Jackson	F G G	Min 21:39 14:52 29:42 31:35 27:20 27:51 25:08 11:59	32-72 FG M-A 3-5 3-4 4-9 6-9 4-10 10-14	6-21 3P M-A 0-1 0-0 0-3 4-7 0-1 0-1 0-1	6-8 FT M-A 0-0 0-0 7-7 0-0 1-2 2-2	3 11 1 0 4 1 1 0 5	0 3 16 2 bour 08 4 4 6 2 5 2	7 1 7 1 7 1 7 1 7 1 7 1 8 7 3 5 7 7 7	7 10 PF 2 4 1 0 1 2 2 2	0 76 76 0 0 0 0 1 2 2 2 2	P AS 0 11 0 1 5 6 2 3 5 3 1 2 3 1 1 1 1 1 1 1 1 1 1 1 1 1	1 10 2 1 1 1 2 2	5 5 1 1 1 1 1 1 1 0	4 Fou 3 0 0 0 0 0	4 6 6 6 6 6 6 7 7 7 7 7 7 7 7 7 7 7 7 7	-13 CNE 15 16 13 20 14 8 -3 -6	GM 1 st 2 nd	FG% 3PT% FT% Deed Shooti FG% 3PT% FT% FG% 3PT% FT% FG% 3PT% FT%	32-72 6-21 6-8 Dail Factor 10-19 0-2 1-1 11-19 3-7 1-2 10-17 1-4 7-7	44.4% 28.6% 75.0% wide: 3, 100% 52.6% 100% 57.9% 42.9% 50% 58.8% 25.0% 100%
33 Tear Tota NO. 1 11 4 21 25 2 53 15 13	Khyla Wade-Warren m is Second - The Name Sara Puckett Karoline Striplin Jordan Waker Tese Darby Jordan Horston Rickea Jackson Jillian Hollingshead Jasmine Powell Justine Piscett	F G G	Min 21:39 14:52 29:42 31:35 27:20 27:51 25:08 11:59 04:56	32-72 FG M-A 3-5 3-4 4-9 6-9 4-10 10-14 6-13 0-1 0-1	6-21 3P M-A 0-1 0-0 0-3 4-7 0-1 0-1 0-1 0-1 0-1 0-0 0-0	6-8 FT M-A 0-0 0-0 7-7 0-0 1-2 2-2 3-3 0-0	3 11 1 11 1 1 0 5 3 0	0 3 16 2 bour 08 4 4 6 2 5 2 4 0	лds 7 1 1 7 1 7 4 8 7 3 5 7 7 7 0	7 10 Fou PF 2 4 1 2 2 2 0	0 76 18 17 10 10 10 10 10 10 10 10 10 10	P AS 0 11 0 1 1 5 6 2 9 2 3 5 3 2 0 1 0 1 1 1 1 1 1 1 1 1 1 1 1 1	1 10 2 1 1 1 1 2 2 1 1 2 2 1 2 0	5 ST 1 1 1 1 1 1 1 0 1 1 0	4 Fou 3 0 0 0 0 0 0 0 0 0 0 0 0 0 0 0 0 0 0	4 bcks BA 0 0 2 0 1 0 0 0 0 0 0 0 0 0 0 0 0 0	-13 -13 CNE +/- 15 16 13 20 14 8 -3 -6 -5	GM 1# 2 nd 3 rd	FG% 3PT% FT% 5hootil FG% 3PT% FG% 3PT% FG% 3PT% FG% 3PT% FG% 3PT% FG%	32-72 6-21 6-8 Ball Fabb 10-19 0-2 1-1 11-19 3-7 1-2 10-17 1-4 7-7 5-12	44.4% 28.6% 75.0% wrdir: 3, flod 52.6% 0.0% 100% 57.9% 42.9% 50% 58.8% 25.0% 100% 41.7%
33 Tear Tota NO. 1 11 4 21 25 2 53 15 13 14	Khyla Wade-Warren m de secce - B Name Sara Puckett Karoline Striglin Jordan Walker Tees Darby Jordan Maker Tees Darby Jordan Horston Fikkea Jackson Jillan Hollingshead Jasmine Pisott Jasmine Pisott	F G G	Min 21:39 14:52 29:42 31:35 27:20 27:51 25:08 11:59 04:56 02:19	32-72 FG M-A 3-5 3-4 4-9 6-9 4-10 10-14 6-13 0-1	6-21 3P M-A 0-1 0-0 0-3 4-7 0-1 0-1 0-0 0-0 0-0 0-1	6-8 FT M-A 0-0 0-0 7-7 0-0 1-2 2-2 3-3 0-0 0-0 0-0 0-0	3 11 1 11 1 11 1 1 0 5 3 0 0 0 4 1 1 0 5 3 0 0 0	0 3 16 2 2 2 4 4 6 2 5 2 4 0 0	100 mds 100	7 10 Fou PF 2 4 1 2 2 2 0	0 76 18 10 10 10 10 10 10 10 10 10 10	P AS 0 11 11 P AS 0 1 1 5 6 5 2 3 2 3 1 2 3 1 0 1 0 1 1 5 6 5 2 1 9 2 3 1 0 1 0 1 1 0 1 1 0 1 1 0 1 1 0 1 1 0 1 1 1 1 1 1 1 1 1 1 1 1 1	1 10 2 1 1 1 2 2 1 1 2 2 1 2 2	5 ST 1 1 1 1 1 1 1 1 1 1 1 1 1	4 Fou 0 3 0 0 0 0 0 1 0	4 bcks BA 0 0 2 0 1 0 0 0 0 0 0 0 0 0 0 0 0 0	-13 -13 CNE 15 16 13 20 14 8 -3 -6 5 -4	GM 1 st 2 nd 3 rd	FG% 3PT% FT% FG% 3PT% FG% 3PT% FG% 3PT% FG% 3PT% FG% 3PT%	32-72 6-21 6-8 Ball Fabb 10-19 0-2 1-1 11-19 3-7 1-2 10-17 1-4 7-7 5-12 0-1	44.4% 28.6% 75.0% wrdir: 3, flod 52.6% 0.0% 52.6% 0.0% 52.6% 0.0% 52.6% 0.0% 52.6% 0.0% 52.6% 0.0%
33 Fear Tota NO. 1 1 4 25 2 53 15 13 14 5	Khyla Wade-Warren m is Sara Pucket Karoline Striplin Jordan Walker Tees Darby Jordan Horston Rickea Jackson Jillian Hollingshead Jaamine Powell Justine Posott Jasmine Franklin	F G G	Min 21:39 14:52 29:42 31:35 27:20 27:51 25:08 11:59 04:56	32-72 FG M-A 3-5 3-4 4-9 6-9 4-10 10-14 6-13 0-1 0-1 0-1	6-21 3P M-A 0-1 0-0 0-3 4-7 0-1 0-1 0-0 0-0 0-0 0-1 0-0 0-1 0-0	6-8 FT M-A 0-0 0-0 7-7 0-0 1-2 2-2 3-3 0-0 0-0	3 11 1 11 1 1 0 5 3 0 0 0 0 0 0 0 0 0	0 3 16 2 2 2 4 4 6 2 5 2 4 0 0 0	7 1 7 1 7 1 7 1 8 7 3 5 7 7 0 0 0 0 0 0	7 10 Fou PF 2 4 1 2 2 2 0 1	0 0 0 76 0 76 0 6 0 1 0 1 0 0 0 1 0 0 0 0 0 0 0 0 0 0 0 0 0 0 0 0 0 0	P AS 0 11 7 AS 0 1 1 5 6 2 9 2 3 1 2 0 1 0 1 0 1 1 5 6 2 9 2 3 1 0 0 1 0 0 1 0 0 1 0 0 0 0 0 0 0 0 0 0 0 0 0	1 10 2 1 1 1 2 1 2 1 2 1 2 1 2 0 0 0 1	5 5 1 1 1 1 1 1 1 1 0 1 1 0 0	4 Fou 3 0 0 0 0 0 0 0 0 0 0 0 0 0 0 0 0 0 0	4 0000000 00 00 00 00 00 00 00	-13 -13 CNE +/- 15 16 13 20 14 8 -3 -6 -5	GM 1 st 2 nd 3 rd	FG% 3PT% FT% Deed Shooti FG% 3PT% FG% 3PT% FG% 3PT% FG% 3PT% FG% 3PT% FT%	32-72 6-21 6-8 Ball Robe 10-19 0-2 1-1 11-19 3-7 1-2 10-17 1-4 7-7 5-12 0-1 4-6	44.4% 28.6% 75.0% wndir 3, 52.6% 0.0% 50% 57.9% 42.9% 58.8% 25.0% 100% 41.7% 0.0% 66.7%
33 Tear Tota NO. 1 11 4 21 25 2 53 15 13 14	Khyia Wade-Warren m as assoce - 89 . Name Sara Puckett Karoline Striplin Jordan Veckett Karoline Striplin Jordan Vecketon Jordan Veckett Jordan Veckett Jordan Jordan Vecketon Jilian Hollingshead Jusamine Pisotat Jusamine Pisotat Jusamine Pisotat Maya Wym m	F G G	Min 21:39 14:52 29:42 31:35 27:20 27:51 25:08 11:59 04:56 02:19	32-72 FG M-A 3-5 3-4 4-9 6-9 4-10 10-14 6-13 0-1 0-1 0-1	6-21 3P M-A 0-1 0-0 0-3 4-7 0-1 0-1 0-0 0-0 0-0 0-0 0-0 0-0	6-8 FT M-A 0-0 0-0 7-7 0-0 1-2 2-2 3-3 0-0 0-0 0-0 0-0 0-2	3 11 1 11 1 11 1 1 0 4 1 1 0 5 3 0 0 0 0 0 1 1	ebour DR 4 4 6 2 5 2 4 0 0 0 0	7 1 7 1 7 1 7 1 4 8 7 3 5 7 7 7 0 0 0 0 0 0 2	7 10 Fou PF 2 4 1 2 2 2 0 1	0 0 0 0 0 0 0 0 0 0 0 0 0 0	AS AS AS AS AS AS AS AS AS AS	1 10 2 1 1 1 2 1 2 1 1 2 0 0 0 1 1	5 5 1 1 1 1 1 1 1 1 0 1 1 0 0	4 Fou 3 0 0 0 0 0 0 0 0 0 0 0 0 0 0 0 0 0 0	4 0000000 00 00 00 00 00 00 00	-13 -13 CNE 15 16 13 20 14 8 -3 -6 5 -4	GM 1 st 2 nd 3 rd GM	FG% 3PT% FT% FG% 3PT% FG% 3PT% FG% 3PT% FG% 3PT% FG% 3PT%	32-72 6-21 6-8 Ball Fabb 10-19 0-2 1-1 11-19 3-7 1-2 10-17 1-4 7-7 5-12 0-1	44.4% 28.6% 75.0% wrdir: 3, flod 52.6% 0.0% 100% 57.9% 42.9% 50% 58.8% 25.0% 100% 41.7%

TIDE	IENN	Dointe from	TIDE	TENN			-			
a cill (a con	an mila an		TIDE	TENIN	Perio	d b				
			19	14		Ē	l	ľ		TCT
711#1:985	10/201 6:330	Falst	10	102						
11. 1994	Tops oney		-	-	TIME	l an	111	28	26	771
	0	Becond Chance	θ	21		I	I			
	1	Feel Breeke	12	18	-	~	~	~		-
00:00	3823	Banch .	47	37	1	27	~	8	14	
	0 (1 [#] 10:07) 7(1#1:38)	0 (1 ⁴¹ 10:00) 22 (3 ⁴⁰ 3:22) 7(1 ⁴¹ 1:88) 10(2 ⁴⁴ 6:83) 0 1	0 (1 ⁴¹ 10:00) 22 (3 ⁴⁷ 3:22) 7(1 ⁴² 1:80) 10(2 ⁴⁴ 6:33) Paint 0 Becond Chance 1 Feet Breaks	O (1 ⁴¹ 10:00) 22 (3 ⁴³ 3:22) Points from TIDE 7(1 ⁴¹ 1:38) 10(2 ⁴⁴ 6:33) Paints 42 0 0 Becond Chance 8 1 Peet Breake 12	O (1 ⁴¹ (0.00) D22 (3 ⁴⁷ 3.22) Termovers 19 14 7(1 ⁴¹ 1.86) 10(2 ⁴⁴¹ 6.33) Paint 42 82 0 Biocond Chance 0 21 18 1 Peet Breake 12 16	O (1 ⁴¹ 1000) 22 (3 ⁴⁷ 3.22) Points from TIDE TENN Period 7(1 ⁴¹ 1.000) 22 (3 ⁴⁷ 3.22) Theorement 1 1 Paint 42 22 0 Becond Chance 8 21 1 TBBE 1 Feel Reade 12 18 Tage	O (1 ⁴⁰ 1000) 22 (3 ⁴³ 322) Thomsters 19 14 7(1 ⁴⁴ 1000) 22 (3 ⁴³ 322) Thomsters 19 14 7(1 ⁴⁴ 1000) 10(2 ⁴⁴⁴ 633) Path 42 82 0 Becond Chance 6 21 TOBE 1 Peter Breads 12 18 Tobe	O (1 ⁴⁴ 1000) 22 (2 ⁴³ 322) Points from TDE [TENM] Period by Period 7(1 ⁴⁴ 1000) 22 (2 ⁴³ 322) Periotre 42 22 0 Periot 42 22 TDE [2011] 0 Periot 42 22 11 1 Peet Breado 12 10 TDE [2011]	0 (1 ⁴ 10:00 22 (2 ⁴⁷ 3:22) γ(1 ⁴¹ 1:60) 10(2 ⁴⁴ 6:33) Point 100 110 110 γ(1 ⁴¹ 1:60) 10(2 ⁴⁴ 6:33) Point 42 82 0 Biscont Chance 6 21 1 Piete Breaks 12 16 1 Piete B	O (1 ⁴¹ (0:00) 22 (2 ⁴¹ 3:22) Thereovers 19 14 7(1 ⁴¹ 1:30) 10(2 ⁴⁴ 6:33) Paint 42 82 0 10 ⁴⁴ 1:30) 10(2 ⁴⁴ 6:33) Paint 42 82 1 Feed Broate 1 2 10 There 21 10

GAME 16: ALABAMA (65) VS MISSOURI (66)

					•	1/85/8E C		Centeres	eben , Tex	i.				کمان س	محذد ا د	uch, Raman Pres	Allen	Andres 1
		De	eord: 14	-														
NO. Name		Min	FG M-A	3P M-A	FT M-A	Rebo		Fou PF		AS	то	ST	Blo BS	CKS BA	*/-	Shoot 1 st FG%	ng By Po 8-13	erlod 61.5
43 Hayley Frank	F	30:18	4-9	1-4	0-0	0 2	2	5	39	0	4	0	0	1	-1	3PT%	1-4	25.0
32 Jayla Kelly	c	09:49	1-2	0-0	0-2	0 0	0	0	1 2	0	0	0	0	0	-7	FT%	0-2	0
1 Lauren Hansen	G	28:21	3-9	3-6	1-2	0 3	3	1	2 10	0	1	1	0	0	-10	2 nd FG%	4-11	36.4
4 Mama Dembele	0	15:32	0-3	0-2	2-2	0 1	1	1	1 2	3	4	1	0	1	-11	3PT%	1-4	25.0
13 Haley Troup	G	17:36	1-2	1-1	2-2	0 3	3	1	1 5	0	2	0	0	0	-9	FT%	4-5	80
2 Sara-Rose Smith		27:50	5-7	0-1	1-1	1 9	10	1	2 11	4	2	1	1	0	10	ard FG%	9-15	60.0
10 Katlyn Gilbert		28:06	6-10	1-2	0-0	1 4	5	4	3 13	4	1	1	0	0	10	3PT%	4.5	80.0
24 Ashton Judd		25:45	4-9	1-2	2-2	1 0	1	2	2 11	0	0	0	0	1	10	FT%	44	100
21 Averi Kroenke		08:35	0-1	0-0	0-0	1 1	2	3	0 0	2	1	0	0	0	11	4th FG%	4-14	28.6
20 Sarah Linthacum		08:08	1-1	0-0	1-2	1 1	2	0	1 3	0	0	0	2	0	2	3PT%	1-5	20.0
leam						2 2	4		0		2					FT%	1-2	50
lotais			25-53	7-18	9-13	7 26	33	18	16 66	13	17	4	3	3	1	GM FG%	25-53	47.2
			20 00									· ·					7-18	38.9
															ONE	FT%	9-13	69.2
Niema - Al		De	eore: 13					-		_						FT% Dead	9-13 Bull Patr	69.2 Fundica
			FG	3P	FT	Rebo		Fou		_		1	Blo	ocks	+/-	FT% Dead Shoot	9-13 Bul Robi	69.2 Funde: 1 enlod
NO. Name		Min	FG M-A	3P M-A	FT M-A	OR D	TOT	PF	FD	PAS	то	эт	Blo	ocks BA	+/-	FT% Det Shoot 1 st FG%	9-13 Bell Reb Ing By Pr 7-13	69.2 Funda: 1 eriod 53.8
NO. Name 31 Jada Rice		Min 21:16	FG M-A 4-5	3P M-A 0-0	FT M-A 3-4	OR DE	тот 5	рғ 4	FD 1	P AS	то 1	ST 0	Blo	BA 0	+/- 16	FT% Detail Shooti 1 st FG% 3PT%	9-13 Bull Flabri Ing By Pr 7-13 4-7	69.2 Funde: 1 Fond 53.8 57.1
NO. Name 31 Jada Rice 3 Sarah Ashlee Bar	ker G	Min 21:16 29:31	FG M-A 4-5 3-10	3P #-A 0-0 1-3	FT M-A 3-4 3-4	OR DI 3 2 2 5	5 7	рғ 4 3	FD 1	P AS	то 1 3	ST 0 3	Blc BS 2 1	ecks BA 0 0	+/- 16 7	FT% Deci Shooti 1 st FG% 3PT% FT%	9-13 Dell Reco 7-13 4-7 1-4	69.2 Funde: 1 eniod 53.8 57.1 25
NO. Name 31 Jada Rice 3 Sarah Ashlee Bar 5 Hannah Barber	ker G	Min 21:16 29:31 27:12	FG #4 4-5 3-10 2-4	3P H-A 0-0 1-3 0-1	FT M-A 3-4 3-4 0-0	OR DI 3 2 2 5 2 4	5 7 6	PF 4 3 2	FD 1 4 1 4 1 3 4	P AS	1 3 1	ST 0 3 0	Bic 85 2 1 0	BA 0 0	+/- 16 7 5	FT% Detal Shoot 1 st FG% 3PT% FT% 2 nd FG%	9-13 Bull Flabr 7-13 4-7 1-4 6-15	69.2 eriod 53.8 57.1 25 40.0
NO. Name 31 Jada Rice 3 Sarah Ashlee Bar 5 Hannah Barber 23 Brittany Davis	ker G G	Min 21:16 29:31 27:12 36:19	FG M-A 4-5 3-10 2-4 10-22	3P 8-A 0-0 1-3 0-1 4-9	FT M-A 3-4 3-4 0-0 2-2	OR DI 3 2 2 5 2 4 2 4	5 7 6 6	PF 4 3 2 2	FD 11 4 11 3 4 2 20	P AS	TO 1 3 1 2	ST 0 3 0 3	Bic 85 2 1 0	0 0 0 1	+/- 16 7 5 4	FT% Dead Shoot 1 st FG% 3PT% FT% 2 nd FG% 3PT%	9-13 Bull Flabr 7-13 4-7 1-4 6-15 1-4	69.2 Iundia: 1 53.8 57.1 25 40.0 25.0
NO. Name 31 Jada Rice 3 Sarah Ashlee Bar 5 Hannah Barber 23 Brittany Davis 32 Aaliyah Nye	ker G	Min 21:16 29:31 27:12 36:19 17:28	FG M-A 4-5 3-10 2-4 10-22 2-5	3P H-A 0-0 1-3 0-1 4-9 1-3	FT M-A 3-4 3-4 0-0 2-2 0-2	OR DI 3 2 2 5 2 4 2 4 0 2	5 7 6 6 2	PF 4 3 2 2 1	FD 11 4 11 3 4 2 20 1 5	AS	TO 1 3 1 2 2	ST 0 3 0 3	Bid 85 2 1 0 0	0 0 0 1 0	+/- 16 7 5 4 0	FT% Deed Shoot 1* FG% 3PT% FT% 2 nd FG% 3PT% FT%	9-13 Bull Flabs 7-13 4-7 1-4 6-15 1-4 0-0	69.2 Fundix 1 53.8 57.1 25 40.0 25.0 0
NO. Name 31 Jada Rice 3 Sarah Ashlee Bar 5 Hannah Barber 23 Brittany Davis 24 Asilyah Nye 0 Loyal McQueen	ker G G	Min 21:16 29:31 27:12 36:19 17:28 22:13	FG #4 3-10 2-4 10-22 2-5 1-7	3P M-A 0-0 1-3 0-1 4-9 1-3 0-0	FT M-A 3-4 3-4 0-0 2-2 0-2 1-2	OR DI 3 2 2 5 2 4 2 4 0 2 0 1	5 7 6 6 2 1	PF 4 3 2 2 1 0	FD 11 4 11 3 4 2 20 1 5 1 3	P AS	TO 1 3 1 2 2 0	ST 0 3 0 3 1 0	Blc 85 2 1 0 0 0	0 0 0 1 0 2	+/- 16 7 5 4 0	FT% Deed Shoot 1* FG% 3PT% FT% 2 nd FG% 3PT% FT% 3 rd FG%	9-13 Bell Flebr 7-13 4-7 1-4 6-15 1-4 0-0 8-15	69.2 evide: 1 53.8 57.1 25 40.0 25.0 0 53.3
3 Sarah Ashlee Bar 5 Hannah Barber 23 Brittany Davis 32 Aaliyah Nye 0 Loyal McQueen 1 Megan Abrams	ker G G	Min 21:16 29:31 27:12 36:19 17:28 22:13 19:40	FG M-A 4-5 3-10 2-4 10-22 2-5 1-7 2-7	3P M-A 0-0 1-3 0-1 4-9 1-3 0-0 1-4	FT M-A 3-4 3-4 0-0 2-2 0-2 1-2 1-1	OR DI 3 2 2 5 2 4 2 4 0 2 0 1 0 1	5 7 6 6 2 1	PF 4 3 2 1 0 1	FD 11 4 11 3 4 2 20 1 5 1 3 2 6	P AS	TO 1 3 1 2 2 0 2	ST 0 3 0 3 1 0	Bic 88 2 1 0 0 0 0	0 0 0 1 0 2 0	+/- 16 7 5 4 0 -17	FT% Distd 1 st FG% 3PT% 2 nd FG% 3 rd FG% 3PT% 3PT%	9-13 Bell Flabs 7-13 4-7 1-4 6-15 1-4 0-0 8-15 1-5	69.2 ender 1 53.8 57.1 25 40.0 25.0 0 53.3 20.0
NO. Name 31 Jada Rice 3 Sarah Ashlee Bar 5 Hannah Barber 23 Brittany Davis 32 Aaliyah Nye 0 Loyal McQueen 1 Megan Abrams 10 Ryan Cobbins	ker G G	Min 21:16 29:31 27:12 36:19 17:28 22:13 19:40 17:50	FG MA 4-5 3-10 2-4 10-22 2-5 1-7 2-7 0-0	3P H-A 0-0 1-3 0-1 4-9 1-3 0-0 1-4 0-0 1-4	FT M-A 3-4 0-0 2-2 0-2 1-2 1-1 0-0	OR DI 3 2 2 5 2 4 2 4 0 2 0 1 0 1 0 1	5 7 6 6 2 1 1	PF 4 3 2 2 1 0 1 2	FD 11 4 11 3 4 2 20 1 5 1 3 2 6 1 0	P AS	TO 1 3 1 2 2 0 2 1	ST 0 3 0 3 1 0 1 0	Bic 85 2 1 0 0 0 0 0 0	0 0 0 1 0 2 0 0	+/- 16 7 5 4 0 0 -17 -14	FT% Distd 1 st FG% 3PT% FT% 2 nd FG% 3PT% FT% 3PT% FT%	9-13 Bell Pack 7-13 4-7 1-4 6-15 1-4 0-0 8-15 1-5 4-5	69.2 erlod 53.8 57.1 25.0 0 25.0 0 53.3 20.0 80
NO. Name 31 Jada Rice 3 Sarah Ashlee Bar 5 Hannah Barber 23 Brittany Davis 24 Aaliyah Nye 0 Loyal McQueen 1 Megan Abrams 10 Ryan Cobbins 22 Karly Weathers	ker G G G	Min 21:16 29:31 27:12 36:19 17:28 22:13 19:40 17:50 07:37	FG #4 4-5 3-10 2-4 10-22 2-5 1-7 2-7 0-0 0-0	3P 8-A 0-0 1-3 0-1 4-9 1-3 0-0 1-4 0-0 0-0 0-0	FT M-A 3-4 3-4 0-0 2-2 0-2 1-2 1-1 0-0 0-0	OR D 3 2 2 5 2 4 2 4 0 2 0 1 0 1 0 1 1 0	5 7 6 2 1 1 1	PF 4 3 2 2 1 0 1 2 0	FD 11 4 11 3 4 2 20 1 5 1 3 2 6 1 0 0 0	P AS	TO 1 3 1 2 2 0 2 1 0	ST 0 3 0 3 1 0 1 0 0	Bic 88 2 1 0 0 0 0	0 0 0 1 0 2 0 0 0 0 0 0 0	+/- 16 7 5 4 0 -17 -14 -3	FT% Detail Shooti 1 ⁴⁴ FG% 3PT% FT% 2 nd FG% 3PT% FT% 3 rd FG% 3PT% FT% 4 th FG%	9-13 Bell Pack 7-13 4-7 1-4 6-15 1-4 0-0 8-15 1-5 4-5 3-17	69.2 eriod 53.8 57.1 25 40.0 25.0 0 53.3 20.0 80 17.6
NO. Name 31 Jada Rice 3 Sarah Ashlee Bar 5 Hannah Barber 23 Brittany Davis 32 Aaliyah Nye 0 Loyal McQueen 1 Megan Abrams 10 Ryan Cobbins 22 Karly Weathers 13 JaAnna Cunningt	ker G G G	Min 21:16 29:31 27:12 36:19 17:28 22:13 19:40 17:50	FG MA 4-5 3-10 2-4 10-22 2-5 1-7 2-7 0-0	3P H-A 0-0 1-3 0-1 4-9 1-3 0-0 1-4 0-0 1-4	FT M-A 3-4 0-0 2-2 0-2 1-2 1-1 0-0	OR DI 3 2 2 5 2 4 2 4 0 2 0 1 0 1 1 0 0 0	5 7 6 6 2 1 1 1 1 1 0	PF 4 3 2 2 1 0 1 2	FD 11 4 11 3 4 2 20 1 5 1 3 2 6 1 0 0 0 0 0	P AS	TO 1 3 1 2 2 0 2 1 0 0	ST 0 3 0 3 1 0 1 0	Bio 85 2 1 0 0 0 0 0 0 0 0 0 0	0 0 0 1 0 2 0 0	+/- 16 7 5 4 0 0 -17 -14	PT% Dead Shoot 14 FG% 3PT% FT% 2 nd FG% 3PT% FT% 4 th FG% 3PT%	9-13 Ball Parb 7-13 4-7 1-4 6-15 1-4 0-0 8-15 1-5 4-5 3-17 1-4	69.2 erfod 53.8 57.1 25 40.0 25.0 0 53.3 20.0 80 17.6 25.0
NO. Name 31 Jada Rice 3 Sarah Ashiee Bar 5 Hannah Barber 23 Britany Davis 32 Aaliyah Nye 0 Loyal McQueen 1 Megan Abrams 10 Ryan Cobbins 22 Karly Woathors 13 JeAnna Cunningh Team	ker G G G	Min 21:16 29:31 27:12 36:19 17:28 22:13 19:40 17:50 07:37	FG H-A 4-5 3-10 2-4 10-22 2-5 1-7 2-7 0-0 0-0 0-0 0-0	3P H-A 0-0 1-3 0-1 4-9 1-3 0-0 1-4 0-0 0-0 0-0 0-0 0-0	FT M-A 3-4 3-4 0-0 2-2 0-2 1-2 1-2 1-1 0-0 0-0 0-0	OR DI 3 2 2 5 2 4 2 4 0 2 0 1 0 1 1 0 3 3	5 7 6 6 2 1 1 1 1 1 0 6	PF 4 3 2 2 1 0 1 2 0 1	FD 11 4 11 3 4 2 24 1 5 1 3 2 6 1 0 0 0 0 0 0 0 0 0	P AS 1 1 1 1 1 1 1 1 1 1 1 1 1 1 1	TO 1 3 1 2 2 0 2 1 0 0 0 0	ST 0 3 0 3 1 0 1 0 0 0	Bic 85 2 1 0 0 0 0 0 0 0 0 0 0 0	0 0 0 0 1 0 2 0 0 0 0 0 0 0 0	+/- 16 7 5 4 0 0 -17 -14 3 -3	PT% Detail Shooti 1 ⁴¹ FG% 3PT% PT% 2 nd FG% 3 rd FG% 3PT% PT% 4 th FG% 3PT% PT%	9-13 Ball Parb 7-13 4-7 1-4 6-15 1-4 0-0 8-15 1-5 4-5 3-17 1-4 5-6	69.2 eriod 53.8 57.1 25 40.0 25.0 0 53.3 20.0 80 17.6 25.0 83.3
NO. Name 31 Jada Rice 3 Sarah Ashlee Bar 5 Hannah Barber 29 Brittany Davis 32 Aaliyah Nye 0 Loyal McQueen 1 Megan Abrams 10 Ryan Cobbins 22 Karly Weathere 13 JeAnna Cunningh	ker G G G	Min 21:16 29:31 27:12 36:19 17:28 22:13 19:40 17:50 07:37	FG #4 4-5 3-10 2-4 10-22 2-5 1-7 2-7 0-0 0-0	3P H-A 0-0 1-3 0-1 4-9 1-3 0-0 1-4 0-0 0-0 0-0 0-0 0-0	FT M-A 3-4 3-4 0-0 2-2 0-2 1-2 1-2 1-1 0-0 0-0 0-0	OR DI 3 2 2 5 2 4 2 4 0 2 0 1 0 1 1 0 3 3	5 7 6 6 2 1 1 1 1 1 0 6	PF 4 3 2 2 1 0 1 2 0 1	FD 11 4 11 3 4 2 20 1 5 1 3 2 6 1 0 0 0 0 0	AS AS AS AS AS AS AS AS AS AS	TO 1 3 1 2 2 0 2 1 0 0 0 12	ST 0 3 0 3 1 0 1 0 0 0 8	Bic BS 2 1 0 0 0 0 0 0 0 0 0 0 0 0 0	ecks BA 0 0 0 1 0 2 0 0 0 0 0 0 0 0 3	+/- 16 7 5 4 0 0 -17 -14 -3 -3 -1	FT% Detd Shool 1 ⁴⁴ FG% 3PT% FT% 2 nd FG% 3 ⁴⁵ FG% 3PT% FT% 4 ⁴⁶ FG% 3PT% FT% GM FG%	9-13 Bell Factor 7-13 4-7 1-4 6-15 1-4 0-0 8-15 1-5 4-5 3-17 1-4 5-6 24-60	69.2 eriod 53.8 57.1 25 40.0 25.0 0 53.3 20.0 80 17.6 25.0 83.3 40.0 17.6 25.0 83.3 40.0 17.6 1
NO. Name 31 Jada Rice 3 Sarah Ashiee Bar 5 Hannah Barber 23 Britany Davis 32 Aaliyah Nye 0 Loyal McQueen 1 Megan Abrams 10 Ryan Cobbins 22 Karly Woathors 13 JeAnna Cunningh Team	ker G G G	Min 21:16 29:31 27:12 36:19 17:28 22:13 19:40 17:50 07:37	FG H-A 4-5 3-10 2-4 10-22 2-5 1-7 2-7 0-0 0-0 0-0 0-0	3P H-A 0-0 1-3 0-1 4-9 1-3 0-0 1-4 0-0 0-0 0-0 0-0 0-0	FT M-A 3-4 3-4 0-0 2-2 0-2 1-2 1-2 1-1 0-0 0-0 0-0	OR DI 3 2 2 5 2 4 2 4 0 2 0 1 0 1 1 0 3 3	5 7 6 6 2 1 1 1 1 1 0 6	PF 4 3 2 2 1 0 1 2 0 1	FD 11 4 11 3 4 2 24 1 5 1 3 2 6 1 0 0 0 0 0 0 0 0 0	AS AS AS AS AS AS AS AS AS AS	TO 1 3 1 2 2 0 2 1 0 0 0 12	ST 0 3 0 3 1 0 1 0 0 0 8	Bic BS 2 1 0 0 0 0 0 0 0 0 0 0 0 0 0	ecks BA 0 0 0 1 0 2 0 0 0 0 0 0 0 0 3	+/- 16 7 5 4 0 0 -17 -14 3 -3	PT% Detd Shoot 1 st FG% 3PT% FT% 2 rd FG% 3 rd FG% 3 rd FG% 3PT% FT% GM FG% 3PT%	9-13 Ball Factor 7-13 4-7 1-4 6-15 1-4 0-0 8-15 1-5 4-5 3-17 1-4 5-6 24-60 7-20	69.2 erfod 53.8 57.1 25 40.0 25.0 0 53.3 20.0 80 17.6 25.0 83.3 40.0 35.0 83.3 40.0 83.3 40.0 83.3 83.5 83.5 83.3 83.5
NO. Name 31 Jada Rice 3 Sarah Ashiee Bar 5 Hannah Barber 23 Britany Davis 32 Aaliyah Nye 0 Loyal McQueen 1 Megan Abrams 10 Ryan Cobbins 22 Karly Woathors 13 JeAnna Cunningh Team	ker G G G	Min 21:16 29:31 27:12 36:19 17:28 22:13 19:40 17:50 07:37	FG H-A 4-5 3-10 2-4 10-22 2-5 1-7 2-7 0-0 0-0 0-0 0-0	3P H-A 0-0 1-3 0-1 4-9 1-3 0-0 1-4 0-0 0-0 0-0 0-0 0-0	FT M-A 3-4 3-4 0-0 2-2 0-2 1-2 1-2 1-1 0-0 0-0 0-0	OR DI 3 2 2 5 2 4 2 4 0 2 0 1 0 1 1 0 3 3	5 7 6 6 2 1 1 1 1 1 0 6	PF 4 3 2 2 1 0 1 2 0 1	FD 11 4 11 3 4 2 24 1 5 1 3 2 6 1 0 0 0 0 0 0 0 0 0	AS AS AS AS AS AS AS AS AS AS	TO 1 3 1 2 2 0 2 1 0 0 0 12	ST 0 3 0 3 1 0 1 0 0 0 8	Bic BS 2 1 0 0 0 0 0 0 0 0 0 0 0 0 0	ecks BA 0 0 0 1 0 2 0 0 0 0 0 0 0 0 3	+/- 16 7 5 4 0 0 -17 -14 -3 -3 -1	PT% Deed Shool 14 FG% 39T% FT% 2 nd FG% 3PT% 5 nd FG% 3PT% FT% GM FG% 3PT% FT%	9-13 Bell Factor 7-13 4-7 1-4 6-15 1-4 0-0 8-15 1-5 4-5 3-17 1-4 5-6 24-60	69.2 eriod 53.8 57.1 25 40.0 25.0 0 53.3 20.0 80 17.6 25.0 83.3 40.0 83.3 40.0 83.3 40.0 80.5 17.6 17.6 19.6

	increat lead	8 (4 ⁴ 7:56)		Points from	UM	Ala	Per	iod	by Pi	erio	1 50	oring
				Terribeere	11	14		14	214	310	40	TOT
	eet Gooring Run	12(4 th 7:56)	8(1** 6425)	Paint	32	28				-		80
	eed Changes	1	0	Becond Chance	10	8		μv	8ר	28	10	00
π	inee Tied		5	Past Breaks	8	4	4 14	10	40	-	42	65
π	ine with Load	13:50	2341	Bench	38	8	~	19	13	-	16	

📗 YEAR-BY-YEAR RESULTS

GAME 17: ALABAMA (89) AT AUBURN (57)

	ama - 88					`															
laba	1118 - 00		ne	cord: 13 FG	3P	FT	Re	boun	is F	ouls					Blc	cks		Sh	ootin	g By Pe	riod
NO.	Name		Min	M-A	M-A	M-A	OR	DR T	DT P	FFD	TP	AS	то	ST	BS	BA	+/-	1 st FG	1%	10-13	76.9%
31	Jada Rice	С	25:08	3-9	0-0	2-2	2	8 1	0 3	2	8	0	0	1	1	2	20	3P	т%	4-5	80.0%
3	Sarah Ashlee Barker	G	28:50	3-9	0-1	3-4	2	6	3 4	4	9	5	3	3	2	1	30	FT	%	2-2	100%
5	Hannah Barber	G	21:07	3-3	2-2	0-0	0	2	2 5	0	8	2	0	0	0	0	32	2nd FC	1%	7-13	53.89
23	Brittany Davis	G	25:12	10-15	2-5	2-5	0	2	2 2	5	24	1	4	2	0	0	26	3P	T%	2-5	40.0%
32	Aaliyah Nye	G	25:08	3-4	2-3	0-0	1	0	1 3	1	8	4	2	2	0	0	17	FT	%	5-6	83.3%
10	Ryan Cobbins		15:40	4-5	1-1	0-0	3	2	5 2	0	9	1	2	0	0	0	1	ard FO	196	8-16	50.0%
0	Loyal McQueen		25:40	2-6	0-1	3-3	0	5	5 2	2	7	1	4	0	0	0	3	U	T%	1-2	50.0%
1	Megan Abrams		04:36	2-2	1-1	0-0	0	0		0	5	0	0	0	0	0	2	FT		4-7	57.1%
22	Karly Weathers		21:26	1-3	0-2	2-2	1	2	3 0	3	4	3	0	2	0	0	17	4th FO	96	8-16	50.0%
13	JeAnna Cunningham		04:03	2-2	0-0	0-0	0	1	1 1	0	4	0	0	0	0	0	6		T%	1-4	25.0%
																					25.0%
33	Khyla Wade-Warren		03:10	0-0	0-0	2-2	0	0	0 0	1	2	0	0	0	0	0	1	ET	W.	0.0	100%
33 Tear	,		03:10	0-0	0-0	2-2	0		2	1	2	0	0	0	0	0	1	FT		3-3	
Tear	n		03:10				0	2	2		0		0		-	÷	1.5	GM FG	1%	33-58	100% 56.9%
Tear Tota	n Is			33-58	8-16	14-18	0	2	2	2 18		17	0 15	10	3	3	1 31 ONE	GM FG 3P FT	 1% T% %	33-58 8-16 14-18	56.9% 50.0% 77.8%
Tear Tota	n			33-58	8-16	14-18	0	2	9 2	2 18	0 88	17 Te	0 15 echn	10 ical	3 Foul	3 s::N	31 ONE	GM FG 3P FT	 1% T% % Dead B	33-58 8-16 14-18 all Rebo	56.9% 50.0% 77.8% unds: 2,
Tota Lubu	n Is			33-58	8-16	14-18	0	2 30 3	2 9 2		0	17	0 15 echn	10	3	3 s::N	31	GM FG 3P FT	i% T% % Dead B	33-58 8-16 14-18	56.9% 50.0% 77.8% aunds: 2, eriod
Tear Tota	n ils rn - 57 . Name	F	Re	33-58 cord: 10 FG	8-16 -6 (0-4 3P	14-18) FT	0 9 Rel	2 30 3 Dound	2 9 2 1s F	2 18 ouls	0 88 TP	17 Te	0 15 chn	10 ical	3 Foul Blo	3 s::N	31 ONE +/-	GM FG 3P FT 0 Sh 1 st FG	i% T% % Dead B	33-58 8-16 14-18 all Rebo	56.99 50.09 77.89 aunds: 2, eriod 41.79
Tear Tota NO. 11	n ils rn - 57 Name Romi Levy	F	Re Min 18:18	33-58 cord: 10 FG M-A 1-6	8-16 6 (0-4 3P M-A 0-0	14-18) FT M-A 0-0	0 9 Rel or 1	2 30 3 Dound DR Tr 1 3	9 2 9 2 15 F	2 18 Duls FD 0	0 88 TP 2	17 Te AS 2	0 15 echn TO 0	10 ical ST 0	3 Foul Blo BS 0	3 s::N cks BA 0	31 ONE +/-	GM FG 3P FT 0 Sh 1 st FG	i% T% % Dead B cootin i% T%	33-58 8-16 14-18 all Rebo g By Pe 5-12	56.9% 50.0% 77.8% unds: 2, eriod 41.7% 25.0%
Tear Tota ubu	n ils rn - 57 . Name	FCG	Re	33-58 cord: 10 FG M-A	8-16 -6 (0-4 3P M-A	14-18) FT M-A	0 9 Rel 0R 1 1	2 30 3 Dound	9 2 9 2 15 F 0T Pl 2 3 1 3	2 18 ouls	0 88 TP	17 Te	0 15 chn TO 0 3	10 ical ST 0 0	3 Foul Blo	3 s::N cks BA	31 ONE +/- -21 -12	GM FG 3P FT 1 st FG 3P FT	1% T% Øead B Øootin 1% T%	33-58 8-16 14-18 all Rebo g By Pe 5-12 1-4 3-4	56.9% 50.0% 77.8% unds: 2, eriod 41.7% 25.0% 75%
Tear Tota NO. 11 51	n IIS IN - 57 Name Romi Levy Precious Johnson Sania Wells	С	Re Min 18:18 15:40	33-58 cord: 10 FG M-A 1-6 0-0	8-16 6 (0-4 3P M-A 0-0 0-0	14-18 FT M-A 0-0 2-2	0 9 Rel or 1	2 30 3 DR TO 1 3	9 2 9 2 15 F 0T Pl 2 3 1 3	2 18 5 FD 0 1	0 88 TP 2 2	17 Te AS 2 0	0 15 echn TO 0	10 ical ST 0 0 0	3 Foul BIO BS 0 0 0	3 s::N cks BA 0 0	31 ONE +/-	GM FG 3P FT 1 st FG 3P FT 2 nd FG	1% T% 0ead B 0ootin 1% T% %	33-58 8-16 14-18 all Rebo 5-12 1-4 3-4 4-16	56.9% 50.0% 77.8% uunds: 2, eriod 41.7% 25.0% 75% 25.0%
NO. 11 2 3	n - 57 Name Romi Levy Precious Johnson Sania Wells Jakayla Johnson	C G	Re Min 18:18 15:40 32:13 22:28	33-58 FG M-A 1-6 0-0 4-11 1-2	8-16 -6 (0-4 3P M-A 0-0 0-0 2-5 0-0	14-18 FT M-A 0-0 2-2 3-4 0-0	0 9 Ret 0R 1 1 0 1	2 30 3 DR TO 1 3 1 0	9 2 9 2 15 F 0T P 2 3 1 3 1 1	2 18 5 FD 0 1 4	0 88 TP 2 13 2	17 Te AS 2 0 0	0 15 echn 0 3 5 2	10 ical ST 0 0 0 1	3 Foul Blo BS 0 0	3 s::N s::N s: s: s: s: s: s: s: s: s: s:	31 ONE -21 -12 -22 -27	GM FG 3P FT 0 1 st FG 3P FT 2 nd FG 3P	1% T% % Dead B 000tin 1% T% 1% T%	33-58 8-16 14-18 all Rebo 5-12 1-4 3-4 4-16 1-3	56.9% 50.0% 77.8% unds: 2, eriod 41.7% 25.0% 75% 25.0% 33.3%
NO. 11 51 2 3 10	m - 57 Name Romi Levy Precious Johnson Sania Welts Jakayla Johnson Sydney Shaw	C G G	Re Min 18:18 15:40 32:13 22:28 25:53	33-58 FG M-A 1-6 0-0 4-11 1-2 3-10	8-16 3P M-A 0-0 0-0 2-5 0-0 2-6	14-18 FT M-A 0-0 2-2 3-4 0-0 1-2	0 9 0R 1 1 0 1 0	2 30 3 DR T(1 3 1	9 2 9 2 15 F 0T Pl 2 3 1 3 1 1 2 5 0	2 18 2 18 5 FD 0 1 4 1 4 1 4	0 88 TP 2 13 2 9	17 Te AS 2 0 1 1	0 15 echn 0 3 5	10 ical ST 0 0 0 1 0	3 Foul BS 0 0 0 0 1	3 s::N s::N s: S s	31 ONE +/- -21 -12 -22 -27 -14	GM FG 3P FT 1 st FG 3P FT 2 nd FG 3P FT	1% T% % Dead B 000tin 1% T% 1% T% %	33-58 8-16 14-18 all Rebo 5-12 1-4 3-4 4-16 1-3 3-4	56.9% 50.0% 77.8% unds: 2, eriod 41.7% 25.0% 75% 25.0% 33.3% 75%
NO. 11 51 2 3	m - 57 Name Romi Levy Precious Johnson Sania Welts Jakayla Johnson Sydney Shaw Kharyssa Richardson	C G G	Re Min 18:18 15:40 32:13 22:28	33-58 FG M-A 1-6 0-0 4-11 1-2	8-16 -6 (0-4 3P M-A 0-0 0-0 2-5 0-0	14-18 FT M-A 0-0 2-2 3-4 0-0	0 9 Ret 0R 1 1 0 1	2 30 3 DR T(1 3 1 0 5 1	9 2 9 2 9 2 9 2 9 2 9 2 9 2 9 2 9 2 9 2	2 18 5 FD 0 1 4 1	0 88 TP 2 13 2	17 Te AS 2 0 0 1	0 15 echn 0 3 5 2 1	10 ical ST 0 0 0 1	3 Foul BS 0 0 0 0	3 s::N BA 0 0 0 0 0	31 ONE -21 -12 -22 -27	GM FG 3P FT C Sh 1 st FG 3P FT 2 nd FG 3P FT 3 rd FG	1% T% % Dead B 000tin 1% T% 1% 1% %	33-58 8-16 14-18 all Rebo 5-12 1-4 3-4 4-16 1-3 3-4 6-13	56.9% 50.0% 77.8% unds: 2, 41.7% 25.0% 75% 25.0% 33.3% 75% 46.2%
NO. 11 51 2 3 10 33	n	C G G	Ret 18:18 15:40 32:13 22:28 25:53 20:40	33-58 FG M-A 1-6 0-0 4-11 1-2 3-10 3-9	8-16 3P M-A 0-0 0-0 2-5 0-0 2-6 0-0	14-18 FT M-A 0-0 2-2 3-4 0-0 1-2 5-5	0 9 Ret 0R 1 1 0 1 0 2	2 30 3 DR T0 1 3 1 3 5 4 1 3	2 9 9 2 9 2 3 1 2 3 2 3 2 3 2 3 3 3 3 3 3 3 3 3 3 3 3 3	2 18 2 18 5 FD 0 1 4 1 4 4 4	0 88 7 2 13 2 9 11	17 Te AS 2 0 0 1 1 1 0	0 15 echn 70 0 3 5 2 1 1	10 ical ST 0 0 0 1 0 0	3 Foul BS 0 0 0 0 1 0	3 s::N BA 0 0 0 0 0 1	31 ONE +/- -21 -12 -22 -27 -14 -10	GM FG 3P FT C Sh 1 st FG 3P FT 2 nd FG 3P FT 3 rd FG 3P	1% T% % Dead B 000tin 1% T% 1% T% 1% T% 1%	33-58 8-16 14-18 all Rebo 5-12 1-4 3-4 4-16 1-3 3-4 6-13 1-3	56.99 50.09 77.89 uunds: 2, 41.79 25.09 759 25.09 33.39 759 46.29 33.39
NO. 11 51 2 3 10 33 23	m - 57 Name Romi Levy Precious Johnson Sania Welts Jakayla Johnson Sydney Shaw Kharyssa Richardson	C G G	Rev 18:18 15:40 32:13 22:28 25:53 20:40 17:10	33-58 FG M-A 1-6 0-0 4-11 1-2 3-10 3-9 2-6	8-16 3P M-A 0-0 0-0 2-5 0-0 2-6 0-0 1-4	14-18 FT M-A 0-0 2-2 3-4 0-0 1-2 5-5 1-2	0 9 0R 1 1 0 1 0 2 1	2 30 3 DR T0 1 3 3 4 1 5 5 5 1 3 0 7	2 9 9 2 9 2 3 1 1 2 3 2 3 1 3 1 3 1 3 1	2 18 Duls FD 0 1 4 1 4 1 4 2	0 88 TP 2 2 13 2 9 11 6	17 Te AS 2 0 0 1 1 1 0 1	0 15 echn TO 0 3 5 2 1 1 2	10 ical ST 0 0 0 1 0 0 0 0	3 Foul BIO BS 0 0 0 0 0 1 0 0	3 s::N BA 0 0 0 0 0 0 1 1	31 ONE -21 -22 -22 -27 -14 -10 -15	GM FG 3P FT C Sh 1 st FG 3P FT 2 nd FG 3P FT 3 rd FG 3P FT	1% T% % Dead B 000tin 1% T% 1% T% 1% T% %	33-58 8-16 14-18 all Rebo 5-12 1-4 3-4 4-16 1-3 3-4 6-13 1-3 4-8	56.99 50.09 77.89 wunds: 2, 41.79 25.09 759 25.09 33.39 759 46.29 33.39 509
NO. 11 51 2 3 10 33 23 1	n	C G G	Rev 18:18 15:40 32:13 22:28 25:53 20:40 17:10 18:15	33-58 FG M-A 1-6 0-0 4-11 1-2 3-10 3-9 2-6 0-2	8-16 3P M-A 0-0 0-0 2-5 0-0 2-6 0-0 1-4 0-0	FT M-A 0-0 2-2 3-4 0-0 1-2 5-5 1-2 0-2	0 9 0 0 1 1 1 0 2 1 1 1	2 30 3 DR T 1 3 	Is F 99 2 Is F 1 1 2 3 1 1 2 3 1 3 1 3	2 18 Duls FD 0 1 4 1 4 2 1	0 88 TP 2 2 13 2 9 11 6 0	17 Te AS 2 0 0 1 1 1 0 1 0	0 15 echn 0 3 5 2 1 1 2 0	10 ical ST 0 0 0 1 0 0 0 0 0 0 0 0 0 0	3 Foul BIO 0 0 0 0 0 1 0 0 1 0 0 2	3 3 5 5 5 5 5 5 5 5 5 5 5 5 5	31 ONE +/- -21 -12 -22 -27 -14 -10 -15 -7	GM FG 3P FT C Sh 1 st FG 3P FT 2 nd FC 3P FT 3 rd FC 3P FT 4 th FC	1% 1% % 00ead B 00otin; 1% 1% 1% 1% 1% 1% 1% 1% 1%	33-58 8-16 14-18 all Rebc 5-12 1-4 3-4 4-16 1-3 3-4 6-13 1-3 4-8 4-14	56.99 50.09 77.89 wunds: 2, 41.79 25.09 759 25.09 33.39 759 46.29 33.39 509 28.69
NO. 11 51 2 3 10 33 23 1 12	m - 57 Name Romi Levy Precious Johnson Sania Wells Jakayla Johnson Sydhey Shaw Kharyssa Richardson Honesty Scott-Grayson Honesty Scott-Grayson	C G G	Re Min 18:18 15:40 32:13 22:28 25:53 20:40 17:10 18:15 19:51	33-58 FG M-A 1-6 0-0 4-11 1-2 3-10 3-9 2-6 0-2 4-7	8-16 3P M-A 0-0 0-0 2-5 0-0 2-6 0-0 1-4 0-0 0-0	FT M-A 0-0 2-2 3-4 0-0 1-2 5-5 1-2 0-2 2-4	0 9 8 0 8 1 1 0 1 0 2 1 1 0 2 1 0	2 30 3 000000 1 3 1 3 1 3 0 5 1 3 0 2 3 3	Is F 99 2 99 2 99 2 1 1 2 3 1 3 33 1 33 1 33 1 3 1	2 18 Duls FD 0 1 4 1 4 4 2 1 5	0 88 2 13 2 9 11 6 0 10	17 Te AS 2 0 0 1 1 0 1 0 3	0 15 echn 0 3 5 2 1 1 2 0 1	10 ical ST 0 0 0 0 1 0 0 0 0 0 2	3 Foul BIO BS 0 0 0 0 0 0 1 0 0 0 2 0 0	3 s::N backs	31 ONE +/- -21 -12 -22 -27 -14 -10 -15 -7 -12	GM FG 3P FT C Sh 1 st FG 3P FT 2 nd FC 3P FT 3 rd FC 3P FT 4 th FC 3P	12 17% 7% 20ead B 000tin; 1% 7% 1% 1% 1% 1% 1% 1% 1% 1% 1%	33-58 8-16 14-18 all Rebo 5-12 1-4 3-4 4-16 1-3 3-4 6-13 1-3 4-8 4-14 2-6	56.9% 50.0% 77.8% unds: 2, 41.7% 25.0% 75% 25.0% 33.3% 75% 46.2% 33.3% 50% 28.6% 33.3%
NO. 11 51 2 3 10 33 23 1 12 20	n	C G G	Re Min 18:18 15:40 32:13 22:28 25:53 20:40 17:10 18:15 19:51 04:21	33-58 FG M-A 1-6 0-0 4-11 1-2 3-10 3-9 2-6 0-2 4-7 1-1	8-16 8-16 3P M-A 0-0 2-5 0-0 2-6 0-0 1-4 0-0 0-0 0-0 0-0 0-0 0-0 0-0 0	14-18 FT M-A 0-0 2-2 3-4 0-0 1-2 5-5 1-2 0-2 2-4 0-0	0 9 9 0 1 1 0 1 0 2 1 1 0 0 0	2 30 3 30 3 30 3 5 4 1 3 0 5 5 4 1 3 0 7 2 3 3 3 0 0	9 2 9 2 9 2 1 3 1 1 2 3 4 3 1 1 2 3 3 1 3 1 3 1 1 1 1 1	2 18 Duls FD 0 1 4 1 4 2 1 5 0	0 88 7 2 2 13 2 9 11 6 0 10 2	17 Te AS 2 0 0 1 1 0 1 0 3 0 0	0 15 echn 0 3 5 2 1 1 2 0 1 0 1 0	10 ical ST 0 0 0 0 1 0 0 0 0 0 0 0 0 0 0 0 0 0 0	3 Foul BIO BS 0 0 0 0 0 1 0 0 0 2 0 0 0 0	3 3 cks BA 0 0 0 0 0 0 1 1 0 1 0	31 ONE +/- -21 -12 -22 -27 -14 -10 -15 -7 -12 -10	GM FG 3P FT 1 st FG 3P FT 2 nd FG 3P FT 3 rd FG 3P FT 4 th FG 3P FT	176 7% 00ead B 00otin; 1% 7% 1% 1% 7% 1% 1% 1% 1% 1% 1%	33-58 8-16 14-18 all Rebo 5-12 1-4 3-4 4-16 1-3 3-4 6-13 1-3 4-8 4-14 2-6 4-5	56.9% 50.0% 77.8% unds: 2, 41.7% 25.0% 75% 25.0% 33.3% 75% 46.2% 33.3% 50% 28.6% 33.3% 80%
NO. 11 51 2 3 10 33 23 1 12 20 4	n	C G G	Re Min 18:18 15:40 32:13 22:28 25:53 20:40 17:10 18:15 19:51 04:21 02:54	33-58 FG M-A 1-6 0-0 4-11 1-2 3-10 3-9 2-6 0-2 4-7 1-1 0-0	8-16 3P M-A 0-0 0-0 2-5 0-0 2-6 0-0 1-4 0-0 0-0 0-0 0-0 0-0 0-0 0-0 0	14-18 FT M-A 0-0 2-2 3-4 0-0 1-2 5-5 1-2 0-2 2-4 0-0 0-0 0-0	0 9 9 1 1 1 0 2 1 1 0 0 0 0 0 0	2 30 3 30 3 30 3 30 3 3 1 3 3 3 3 3 3 3 3 3 1 1 3 0 1 1 3 3 3 3	is F 99 2 is F pit 1 2 3 1 1 25 0 33 1 33 1 1 1 1 1 1 1 1 1 1 1 1 1 1 1	2 18 Duls FD 0 1 4 1 4 1 4 2 1 5 0 0 0	0 88 7 2 2 13 2 9 11 6 0 10 2 0	17 Te AS 2 0 0 1 1 1 0 1 0 3 0 0 0	0 15 echn 0 3 5 2 1 1 2 0 1 0 0 0	10 ical ST 0 0 0 0 0 0 0 0 0 0 0 0 0 0 0 0 0 0	3 Foul BS 0 0 0 0 0 0 0 1 0 0 0 2 0 0 0 0 0 0 0 0	3 3 3 5 5 5 5 5 5 5 5 5 5 5 5 5	31 ONE +/- -21 -12 -22 -27 -14 -10 -15 -7 -12 -10 -4	GM FG 3P FT 1 st FG 3P FT 2 nd FC 3P FT 4 th FC 3P FT 4 th FC 3P FT GM FC	176 7% 00ead B 00otin; 1% 7% 1% 1% 7% 1% 1% 1% 1% 1% 1%	33-58 8-16 14-18 all Rebo 5-12 1-4 3-4 4-16 1-3 3-4 6-13 1-3 4-8 4-14 2-6	56.9% 50.0% 77.8% unds: 2, eriod 41.7% 25.0% 75% 25.0% 33.3%

Biggest lead	a costh a and		Points from	вата	Auburn		Period	l by	Peri	od S	cor	ing
biggest leau	31 (4** 7:59)	0 (151 10:00)	Turnovers	20	8	1		1st	2nd	3rd	4th	TOT
Best Scoring Run	11(2nd 3:51)	9(4 th 5:21)	Paint	48	20	1						
Lead Changes	(0	Second Chance	4	4		Bama	26	21	21	20	88
Times Tied	(0	Fast Breaks	14	6	1	Auburn	14	12	17	14	57
Time with Lead	39:44	00:00	Bench	31	29		Aubum	14	12	17	14	57

GAME 18: ALABAMA (63) AT OLE MISS (58)

	АЛ												tball				Off	icials:	Brian H	ial, Ny	kesna in	ompson, T	eresa Sti
laba	ima - 63		_	Re	cord: 14															_			
					FG	3P	FT			nds	Fo		ΤР	AS	то	sт		ocks	+/-			ng By Pe	
	Name		_	Min	M-A	M-A	M-A		DR		PF					-	BS	BA	40	1 st	FG%	3-15	20.0
31	Jada Rice		- 1	29:25	2-3	0-0	7-14	4	7	11	4	9	11	1	0	0	3	0	10		3PT%	0-3 3-5	0.0
0	Loyal McQueer		-	36:10	6-14	0-0	2-2	0	3	3	3	3	14	3	7	2	0	0	11		FT%		60
3	Sarah Ashlee E			32:17	5-13	2-2	4-5	0	5	5	4	4	16	3	3	2	1	2	9	2 nd	FG%	4-12	33.3
	Hannah Barber		-	37:44	1-8	1-5	6-6	0	4	4	0	-	9	4	1	1	0	1	1		3PT%	2-4	50.04
32	Aaliyah Nye		-	35:31	3-9	2-5	0-0	0	0	0	2	0	8	0	0	2	2	0	8		FT%	6-6	100
13	JeAnna Cunnin	ignam		03:23	0-0 2-4	0-0	0-0	0	0	0	2	0	0	0	0	0	0	0	-8 1	3rd	FG%	6-11	54.5
10	Ryan Cobbins			04:38	0-2	÷ .	0-0	1		1	1	0	0	0			-	1			3PT%	1-2	50.0
22	Karly Weathers					0-0			0			-	~	-	0	0	0		-5		FT%	2-3	66.7
	Khvla Wade-W	arren		01:01	0-0	0-0	0-0	0	0	0	0	0	0	0	0	0	0	0	-2	4 th	FG%	6-15	40.0
33	,																						
Tean	n							3	-	9					0				_		3PT%	2-4	50.0
lean lota	n			Re	19-53 cord: 16	5-13	20-28	8	31	9 39	17	23	63	11 Te	12	8 ical	6 Foul	4 Is::N	5 ONE	GM	FT% FG% 3PT% FT%	2-4 9-14 19-53 5-13 20-28 Ball Rebo	64.3 35.8 38.5 71.4
Tean Tota	n Is			Re				8	-	39	17 Fo		63	Te	12 chni	ical		Is::N	ONE	GM	FT% IFG% 3PT% FT% Dead	9-14 19-53 5-13 20-28 Ball Rebo	64.3 35.8 38.5 71.4 ounds: 0
Tean Tota	n Is			Re	cord: 16	5-3 (5-1)	8 Re	31 bou	39		ıls			12 chni		Foul	Is::N			FT% IFG% 3PT% FT% Dead	9-14 19-53 5-13 20-28	64.3 35.8 38.5 71.4 bunds: 6
Tean Tota	n ils iiss - 58 Name		F		cord: 16 FG	5-3 (5-1 3P) FT	8 Re	31 bou	39 nds	Fo	ıls	63	Te	12 chni	ical	Foul	ls::N	ONE		FT% IFG% 3PT% FT% Dead	9-14 19-53 5-13 20-28 Ball Rebo	64.3 35.8 38.5 71.4 bunds: 6 eriod 37.5
Tean Tota Die M	n Is Iiss - 58 Name Snudda Collins		·	Min	cord: 16 FG M-A	5-3 (5-1 3P M-A) FT M-A	8 Re OR	31 bou DR	39 nds ToT	Fo	JIS FD	63 TP	Te	12 chni	ST	Foul Blo BS	CKS BA	ONE +/-		FT% IFG% 3PT% FT% Dead Shootin FG%	9-14 19-53 5-13 20-28 Ball Rebo ng By Pe 6-16	64.3 35.8 38.5 71.4 bunds: 6 ariod 37.5 40.0
Die M NO. 5	n ils iiss - 58 Name		F	Min 31:53	cord: 16 FG M-A 1-8	5-3 (5-1 3P M-A 0-6) FT M-A 2-5	8 Re OR 2	31 bou DR 1	39 nds тот 3	For PF	IIS FD 3 1	63 TP 4	Te AS 1	12 chni TO 0	ST 0	Foul Blo BS 0	cks BA	+/- -8	1 st	FT% IFG% 3PT% FT% Dead Shootin FG% 3PT%	9-14 19-53 5-13 20-28 Ball Rebo ng By Pe 6-16 2-5	64.3 35.8 38.5 71.4 bunds: 6 ariod 37.5 40.0 50
Die M NO. 5 22	n I IS Iiss - 58 Name Snudda Collins Tyia Singleton		F	Min 31:53 20:42	Cord: 16 FG M-A 1-8 2-6	5-3 (5-1 ЗР М-А 0-6 0-1) FT M-A 2-5 0-2	8 0R 2 2	31 bou DR 1	39 nds тот 3 3	Fo PF 0 5	IIS FD 3 1	63 TP 4 4	AS 1 0	12 chni TO 0 1	ST 0 0	Blo BS 0	cks BA 1	+/- -8 0	1 st	FT% IFG% 3PT% FT% Dead Shootin FG% 3PT% FT%	9-14 19-53 5-13 20-28 Ball Rebo 6-16 2-5 3-6	64.3 35.8 38.5 71.4 ounds: 6 ariod 37.5 40.0 50 23.5
Die M NO. 5 22 24	n Is Iiss - 58 Name Snudda Collins Tyia Singleton Madison Scott	(F	Min 31:53 20:42 36:57	Cord: 16 FG M-A 1-8 2-6 4-11	5-3 (5-1 3P M-A 0-6 0-1 0-0) FT M-A 2-5 0-2 3-3	8 0R 2 4	bou DR 1 10	39 nds ToT 3 3 14	Fo PF 0 5 2	JIS FD 3 1 5	63 TP 4 11	Te AS 1 0 3	12 schni 0 1 4	ST 0 1	Foul Blo BS 0 1	cks BA 1 1 0	+/- -8 0 -12	1 st	FT% IFG% 3PT% FT% Dead Shootin FG% 3PT% FT%	9-14 19-53 5-13 20-28 Ball Rebo 6-16 2-5 3-6 4-17	64.3 35.8 38.5 71.4 ounds: 6 37.5 40.0 50 23.5 20.0
Tean Tota Die M NO. 5 22 24 1	n IIs IIs IIss - 58 Name Snudda Collins Tyia Singleton Madison Scott Myah Taylor	(F G G	Min 31:53 20:42 36:57 16:10	Cord: 16 FG M-A 1-8 2-6 4-11 0-4	37 37 M-A 0-6 0-1 0-0 0-2	FT M-A 2-5 0-2 3-3 0-0	8 0R 2 4 1	bou DR 1 10 0	39 nds ToT 3 3 14 1 6 4	For PF 0 5 2 5 4 2	IIS FD 3 1 5 1	63 TP 4 4 11 0	Te AS 1 0 3 1	12 schni 0 1 4 0	ST 0 1 0	Blo BS 0 1 0	cks BA 1 1 0 1	+/- -8 0 -12 -4	1 st 2 nd	FT% IFG% 3PT% FT% Dead Shootin FG% 3PT% FT% FG% 3PT%	9-14 19-53 5-13 20-28 Ball Rebo 6-16 2-5 3-6 4-17 1-5	64.3 35.8 38.5 71.4 bunds: 6 37.5 40.0 50 23.5 20.0 33.3
Die M NO. 5 22 24 1 15	n IIS IIS - 58 Name Snudda Collins Tyia Singleton Madison Scott Myah Taylor Angel Baker	(F G G	Min 31:53 20:42 36:57 16:10 34:41	Cord: 16 FG M-A 1-8 2-6 4-11 0-4 4-15	3 (5-1 3P M-A 0-6 0-1 0-0 0-2 1-2	FT M-A 2-5 0-2 3-3 0-0 3-4	8 0R 2 2 4 1	31 DR 1 10 5	39 nds ToT 3 3 14 1 6	Fo PF 0 5 2 5 4	IIS FD 3 1 5 1	63 TP 4 4 11 0 12	Te AS 1 0 3 1 2	12 chni TO 0 1 4 0 2	ST 0 1 2	Blo BS 0 1 0	скз ва 1 1 0 1	+/- -8 0 -12 -4 -7	1 st 2 nd	FT% IFG% 3PT% FT% Dead Shootin FG% 3PT% FT% 3PT% FT%	9-14 19-53 5-13 20-28 Ball Rebo 6-16 2-5 3-6 4-17 1-5 1-3	64.3 35.8 38.5 71.4 ounds: 6 37.5 40.0 50 23.5 20.0 33.3 18.8
Tean Tota Tota NO. 5 22 24 1 5 22 24 1 5 10	n Ils Ils - 58 Name Snudda Collins Snudda Collins Tyia Singleton Madison Scott Myah Taylor Angel Baker Destiny Salary	(F G G	Min 31:53 20:42 36:57 16:10 34:41 21:31	Cord: 16 FG M-A 1-8 2-6 4-11 0-4 4-15 6-9	3 (5-1 3P M-A 0-6 0-1 0-0 0-2 1-2 3-3	FT M-A 2-5 0-2 3-3 0-0 3-4 1-2	8 Re 0R 2 2 4 1 1 0	31 DR 1 10 5 4	39 nds ToT 3 3 14 1 6 4	For PF 0 5 2 5 4 2	uls FD 3 1 5 1 3 1	63 TP 4 4 11 0 12 16	Te AS 1 0 3 1 2 1	12 rchn 0 1 4 0 2 1	ST 0 0 1 0 2 0	Blo BS 0 1 0 1 1 1	Cks BA 1 1 1 1 1 1 1	+/- -8 0 -12 -4 -7 4	1 st 2 nd	FT% IFG% 3PT% FT% Dead Shootin FG% 3PT% FT% IFG% 3PT% FT% FG% FT% FG%	9-14 19-53 5-13 20-28 Ball Rebo 6-16 2-5 3-6 4-17 1-5 1-3 3-16	64.3° 35.8° 71.4° ounds: 6 ariod 37.5° 40.0° 23.5° 20.0° 33.3° 18.8° 20.0°
Die M NO. 5 22 24 1 15 10 32	n Is Is Snudda Collins Snudda Collins Tyia Singleton Madison Scott Myah Taylor Angel Baker Destiny Salary Rita Igbokwe	((FGG	Min 31:53 20:42 36:57 16:10 34:41 21:31 11:55	FG M-A 1-8 2-6 4-11 0-4 4-15 6-9 0-2	3 (5-1 3P M-A 0-6 0-1 0-0 0-2 1-2 3-3 0-0	FT M-A 2-5 0-2 3-3 0-0 3-4 1-2 0-0	8 0R 2 2 4 1 1 0 0	31 bou DR 1 1 1 1 0 5 4 3	39 nds TOT 3 3 14 1 6 4 3	For PF 0 5 2 5 4 2 3	IIS FD 3 1 5 1 3 1 0	63 TP 4 4 4 11 0 12 16 0 8 0	AS 1 0 3 1 2 1 1	12 rchni 0 1 4 0 2 1 2	ST 0 0 1 0 2 0 0	Blo BS 0 1 0 1 1 1	cks BA 1 1 1 0 1 1 1 1 0	+/- -8 0 -12 -4 -7 4 4	1 st 2 nd 3 rd	FT% IFG% 3PT% FT% Dead Shootin FG% 3PT% FG% 3PT% FT% FG% 3PT% FG% 3PT%	9-14 19-53 5-13 20-28 Ball Rebo 6-16 2-5 3-6 4-17 1-5 1-3 3-16 1-5	64.3 35.8 38.5 71.4 ounds: 6 37.5 40.0 50 23.5 20.0 33.3 18.8 20.0 50
Tean Tota Tota NO. 5 22 24 1 15 10 32 2 2	n IIS IIS - 58 Name Snudda Collins Tyia Singleton Madison Scott Myah Taylor Angel Baker Destiny Salary Rita Igbokwe Marquesha Dav	((FG	Min 31:53 20:42 36:57 16:10 34:41 21:31 11:55 13:35	FG M-A 1-8 2-6 4-11 0-4 4-15 6-9 0-2 3-6	37 37 M-A 0-6 0-1 0-0 0-2 1-2 3-3 0-0 0-1	FT M-A 2-5 0-2 3-3 0-0 3-4 1-2 0-0 2-2	8 Re 0R 2 2 4 1 1 0 0 2 0 0 0	31 bou DR 1 1 1 1 0 5 4 3 2	39 nds TOT 3 3 14 1 6 4 3 4	Fo PF 0 5 2 5 4 2 3 1	IIS FD 3 1 5 1 3 1 0 3	63 TP 4 4 11 0 12 16 0 8 0 3	AS 1 0 3 1 2 1 1 1 0	12 rchni 0 1 4 0 2 1 2 3 0 0 0	ST 0 1 0 2 0 0 0 0	Blo BS 0 1 1 1 1 1 0	cks BA 1 1 1 0 1 1 1 1 0 1	+/- -8 0 -12 -4 -7 4 4 -3	1 st 2 nd 3 rd	FT% IFG% 3PT% FT% Dead Shootin FG% 3PT% FT% FG% 3PT% FT% FG% 3PT% FT% FT%	9-14 19-53 5-13 20-28 Ball Rebo 6-16 2-5 3-6 4-17 1-5 1-3 3-16 1-5 1-2	64.3 35.8 38.5 71.4 ounds: 6 37.5 40.0 50 23.5 20.0 33.3 18.8 20.0 50 5 5 3.3
Die M NO. 5 22 24 1 15 10 32 2 2 20	n iis - 58 Name Snudda Collins Tyia Singleton Madison Scott Myah Taylor Angel Baker Destiny Salary Rita Igbokwe Marquesha Dar Ayanna Thomp Elauna Eaton	((FG	Min 31:53 20:42 36:57 16:10 34:41 21:31 11:55 13:35 05:48	FG M-A 1-8 2-6 4-11 0-4 4-15 6-9 0-2 3-6 0-1	37 37 M·A 0·6 0·1 0·0 0·2 1·2 3·3 0·0 0-1 0·1 0·1	FT M-A 2-5 0-2 3-3 0-0 3-4 1-2 0-0 2-2 0-0	8 Re 0R 2 4 1 1 0 0 2 0	31 bou DR 1 1 1 10 0 5 4 3 2 0	nds <u>TOT</u> 3 3 14 1 6 4 3 4 0	Fo PF 0 5 2 5 4 2 3 1 1	IIS FD 3 1 5 1 3 1 0 3 0 0 0	63 TP 4 4 4 11 0 12 16 0 8 0 3 0	AS 1 0 3 1 2 1 1 1 0 1	12 rchni 0 1 4 0 2 1 2 3 0	ST 0 0 1 0 2 0 0 0 0 0 0	Blo BS 0 1 1 1 1 0 0	cks BA 1 1 1 1 1 1 1 1 0 1 1 0 1 0	+/- -8 0 -12 -4 -7 4 4 -3 1	1 st 2 nd 3 rd	FT% FT% Dead Dead Shootin FG% 3PT% FG% 3PT% FG% 3PT% FG% 3PT% FG% FG%	9-14 19-53 5-13 20-28 Ball Rebo 6-16 2-5 3-6 4-17 1-5 1-3 3-16 1-5 1-2 8-15	64.3° 35.8° 38.5° 71.4° ariod 37.5° 40.0° 50° 23.5° 20.0° 33.3° 18.8° 20.0° 53.3° 50° 50° 53.3°
Tean Tota NO. 5 22 24 1 5 22 24 1 15 10 32 2 20 23	n Is Snudda Collins Tyia Singleton Madison Scott Myah Taylor Angel Baker Destiny Salary Rita Igbokwe Destiny Salary Rita Igbokwe Destiny Salary Rita Igbokwe Ayanna Thomp Elauna Eaton n	((FG	Min 31:53 20:42 36:57 16:10 34:41 21:31 11:55 13:35 05:48	FG M-A 1-8 2-6 4-11 0-4 4-15 6-9 0-2 3-6 0-1	37 37 M·A 0·6 0·1 0·0 0·2 1·2 3·3 0·0 0-1 0·1 0·1	FT M-A 2-5 0-2 3-3 0-0 3-4 1-2 0-0 2-2 0-0	8 8 0 8 2 2 4 1 0 0 2 0 0 2 0 0 2 0 0 2 0 0 2 0 0 0 0 0 0 0 0 0 0 0 0 0	31 bou DR 1 1 10 0 5 4 3 2 0 0 0	nds <u>TOT</u> 3 3 14 1 6 4 3 4 0 0	Fo PF 0 5 2 5 4 2 3 1 1	IIS FD 3 1 5 1 3 1 0 3 0 0 0	63 TP 4 4 11 0 12 16 0 8 0 3	AS 1 0 3 1 2 1 1 1 0 1	12 rchni 0 1 4 0 2 1 2 3 0 0 0	ST 0 0 1 0 2 0 0 0 0 0 0	Blo BS 0 1 1 1 1 0 0	cks BA 1 1 1 1 1 1 1 1 0 1 1 0 1 0	+/- -8 0 -12 -4 -7 4 4 -3 1	1 st 2 nd 3 rd 4 th	FT% FG% 3PT% FG% 3PT% FG% 3PT% FG% 3PT% FG% 3PT% FG% 3PT% FG% 3PT%	9-14 19-53 5-13 20-28 Ball Rebo ng By Pe 6-16 2-5 3-6 4-17 1-5 1-3 3-16 1-5 1-2 8-15 1-3	
Die M NO. 5 22 24 1 5 22 24 1 5 10 32 2 20 23 Tean	n Is Snudda Collins Tyia Singleton Madison Scott Myah Taylor Angel Baker Destiny Salary Rita Igbokwe Destiny Salary Rita Igbokwe Destiny Salary Rita Igbokwe Ayanna Thomp Elauna Eaton n	((FG	Min 31:53 20:42 36:57 16:10 34:41 21:31 11:55 13:35 05:48	Cord: 16 FG M-A 1-8 2-6 4-11 0-4 4-15 6-9 0-2 3-6 0-1 1-2	37 37 10 10 10 10 10 10 10 10) FT M-A 2-5 0-2 3-3 0-0 3-4 1-2 0-0 2-2 0-0 0-0	8 8 0 8 2 2 4 1 0 0 2 0 0 2 0 0 2 0 0 2 0 0 2 0 0 0 0 0 0 0 0 0 0 0 0 0	31 bou DR 1 1 1 1 0 5 4 3 2 0 0 0 2	nds TOT 3 3 14 1 6 4 3 4 0 0 0 4	For PF 0 5 2 5 4 2 3 1 1 0	IIS FD 3 1 5 1 3 1 0 3 0 0 0	63 TP 4 4 4 11 0 12 16 0 8 0 3 0	AS 1 0 3 1 2 1 1 0 1 1 0 1 1 1 1 1 1 1 1 1 1 1 1 1	12 TO 0 1 4 0 2 1 2 3 0 0 0 1 3 0 0 1 3	ST 0 0 1 0 2 0 0 0 0 0 0 0 0 3	BIO BS 0 1 1 1 1 0 0 0 4	cks BA 1 1 1 1 1 1 1 1 0 1 1 0 0	+/- -8 0 -12 -4 -7 4 4 -7 4 4 -3 1 0 -5	1 st 2 nd 3 rd 4 th	FT% FG% 3PT% FG% 3PT% FG% 3PT% FG% 3PT% FG% 3PT% FT% FG% 3PT% FT% FG% 3PT% FT%	9-14 19-53 5-13 20-28 Ball Rebo ng By Pe 6-16 2-5 3-6 4-17 1.5 1.3 3-16 1.5 1.2 8-15 1.3 6-7	64.3 35.8 38.5 71.4 37.5 40.0 50 23.5 20.0 33.3 18.8 20.0 50 50 33.3 33.3 8.5,7

Biggest lead	and the second		Folines from	UA	UW	Per	lod	by Pe	erioc	1 Sci	oring
55	- ()	11 (2 nd 9:43)	Turnovers	11	11		1st	2nd	3rd	4th	TOT
Best Scoring Run	11(3rd 4:46)	6(1 st 6:11)	Paint	22	22		9				
Lead Changes	:	3	Second Chance	8	10	UA	9	16	15	23	63
Times Tied		2	Fast Breaks	5	7	UM	17	10	8	23	58
Time with Lead	18:01	19:54	Bench	5	27	OM	Ľ'	10	0	23	50

GAME 20: ALABAMA (51) VS. NO. 4 LSU (89)

NC	e														Offi							
.su -	89		Re	cord: 20	0-8) 0-0)																
				FG	3P	FT	R	ebou	inds	Fo	uls	ΤР	AS	то	ST	Blo	ocks	+/-		Shooti	ng By Pe	eriod
NO.	Name		Min	M-A	M-A	M-A	OR	DR	тот	PF	FD		AS	10	31	BS	BA	+/-	151	FG%	6-16	37.
0	LaDazhia Williams	F	33:16	8-15	0-0	1-1	4	6	10	2	2	17	3	0	1	2	1	36		3PT%	1-4	25.
10	Angel Reese	F	33:15	4-11	0-0	6-10	4	10	14	2	8	14	2	4	1	2	1	31		FT%	6-6	10
2	Jasmine Carson	G	33:44	8-14	4-8	0-0	3	4	7	1	1	20	2	2	3	0	0	39	2 ⁿ	d FG%	11-19	57.
4	Flau'jae Johnson	G	31:14	2-9	0-2	2-3	2	8	10	2	3	6	4	3	0	1	2	34		3PT%	4-6	66.
45	Alexis Morris	G	28:01	7-12	3-6	0-0	0	1	1	3	1	17	7	2	2	0	0	29		FT%	2-2	10
55	Kateri Poole		11:09	1-3	1-2	0-0	0	0	0	0	0	3	0	2	0	1	0	8	3rd	FG%	10-22	45.
13	Last-Tear Poa		16:07	2-4	0-0	4-4	0	0	0	2	3	8	0	1	2	0	0	8		3PT%	0-2	0.
5	Sa'Myah Smith		08:04	2-2	0-0	0-0	1	1	2	1	0	4	0	0	0	0	0	1		FT%	2-6	33.
23	Amani Bartlett		02:58	0-0	0-0	0-0	0	0	0	1	0	0	0	1	0	1	0	3	4 th	FG%	7-13	53.
11	Emily Ward		02:12	0-0	0-0	0-0	0	1	1	0	0	0	1	0	0	0	0	1		3PT%	3-6	50.
Tear	n						2	2	4			0		0						ET%	3-4	7
ıedi							2	2	4											F1%	3-4	
				34-70	8-18	13-18	-	_	49	14	18	89	19	15	9	7	4	38	GM	FT% AFG%	34-70	48
				34-70	8-18	13-18	-	_	- ·	14	18	89		15		÷	4 ls: :N		GN			
Fota			Re	34-70 cord: 15			-	_	- ·	14	18	89		15		÷			GN	A FG% 3PT% FT%	34-70	44. 72.
Tota	ma - 51			cord: 15	5-5 (4-3 3P) FT	16 Re	33	49	Fou	IIS .		Te	15 echn		Fou	ls::N			A FG% 3PT% FT% Dead Shootin	34-70 8-18 13-18 Ball Rebo	44. 72. ounds
Tota Jaba	ima - 51 Name		Min	FG M-A	5-5 (4-3 3P M-A) M-A	16 Rei OR	33 bour	49 nds TOT	Fou	IIS FD	ГР	Te	15 echn	ical ST	Fou Blo BS	IS::N	ONE +/-		A FG% 3PT% FT% Dead Shootin FG%	34-70 8-18 13-18 Ball Rebo ng By Pe 5-20	44. 72. ounds eriod 25.
Tota laba NO. 31	ma - 51 Name Jada Rice	С	Min 28:47	FG M-A 2-6	5-5 (4-3 3P M-A 0-0) FT M-A 1-2	Re or 3	33 bour DR 6	49 nds TOT 9	Fou PF 1	IIS FD	ГР 5	Te AS 1	15 echn TO 2	ical ST	Fou Blo BS 2	cks BA 0	+/- -28		A FG% 3PT% FT% Dead Shootin FG% 3PT%	34-70 8-18 13-18 Ball Rebo ng By Pe 5-20 1-9	44. 72. ounds eriod 25. 11.
Tota laba NO. 31 3	ma - 51 Name Jada Rice Sarah Ashlee Barker	G	Min 28:47 25:59	Cord: 15 FG M-A 2-6 4-15	5-5 (4-3 3P M-A 0-0 1-4	FT M-A 1-2 0-0	16 0R 3 4	33 bour DR 6 0	49 nds TOT 9 4	Fou PF 1 3 5	IIS FD 1 1	ГР 5 9	Te AS 1 1	15 echn TO 2 1	ST 1	Blo BS 2 1	cks BA 0 3	+/- -28 -29	1 st	A FG% 3PT% FT% Dead Shootin FG% 3PT% FT%	34-70 8-18 13-18 Ball Rebo 5-20 1-9 0-0	44. 72. ounds eriod 25. 11.
Tota Jaba NO. 31 3 5	ma - 51 Name Jada Rice Sarah Ashlee Barker Hannah Barber	G	Min 28:47 25:59 22:33	Cord: 15 FG M-A 2-6 4-15 1-5	5-5 (4-3 3P M-A 0-0 1-4 1-5	FT M-A 1-2 0-0 0-0	16 0R 3 4 0	33 bour DR 6 0	49 nds TOT 9 4 0	Fou PF 1 3 5 0	IIS FD 1 1	FP 5 9 3	AS 1 1 0	15 schn 2 1 3	ical ST 1 0	Blo BS 2 1 0	cks BA 0 3 0	+/- -28 -29 -21	1 st	A FG% 3PT% FT% Dead Shootin FG% 3PT% FT% d FG%	34-70 8-18 13-18 Ball Rebo 5-20 1-9 0-0 3-18	44. 72. ounds eriod 25. 11.
Tota Jaba 31 3 5 23	is ma - 51 Name Jada Rice Sarah Ashlee Barker Hannah Barber Brittary Davis	G G	Min 28:47 25:59 22:33 29:56	Cord: 15 FG M-A 2-6 4-15 1-5 5-15	5-5 (4-3 3P M-A 0-0 1-4 1-5 1-7	FT M-A 1-2 0-0 0-0 0-2	16 0R 3 4 0	33 bour DR 6 0 0 7	49 hds tot 9 4 0 7	Fou PF 1 3 5 0 2	IIS FD 1 1 1 2	FP 5 9 3	AS 1 1 0 0	15 echn 2 1 3 4	ST 1 1 1 1	Blo BS 2 1 0 0	cks BA 0 3 0 2	+/- -28 -29 -21 -32	1 st	A FG% 3PT% FT% Dead Shootin FG% 3PT% FT% d FG% 3PT%	34-70 8-18 13-18 Ball Rebo 5-20 1-9 0-0 3-18 1-8	44. 72. ounds eriod 25. 11. 16. 12.
Iaba NO. 31 3 5 23 32	is Name Jada Rice Sarah Ashlee Barker Hannah Barber Brittany Davis Aaliyah Nye	G	Min 28:47 25:59 22:33 29:56 19:28	Cord: 15 FG M-A 2-6 4-15 1-5 5-15 2-5	5-5 (4-3 3P M-A 0-0 1-4 1-5 1-7 1-4	FT M-A 1-2 0-0 0-2 0-1	Re 0R 3 4 0 0	33 bour DR 6 0 7 1	49 nds TOT 9 4 0 7 1	Fou 9F 1 3 5 0 2	IIS FD 1 1 1 2 1	FP 5 9 3 11 5	AS 1 1 0 0	15 echn 2 1 3 4 1	ST 1 1 0 1	Blo BS 2 1 0 0 0	cks BA 0 3 0 2 0	+/- -28 -29 -21 -32 -25	1 st 2 ⁿ	A FG% 3PT% FT% Dead Shootii FG% 3PT% FT% d FG% 3PT% FT%	34-70 8-18 13-18 Ball Rebo 5-20 1-9 0-0 3-18 1-8 0-0	44. 72. ounds eriod 25. 11. 16. 12.
NO. 31 3 23 32 0	is ma - 51 Name Jada Rice Sarah Ashlee Barker Hannah Barber Brittany Davis Aaliyah Nye Loyal McQueen	G G	Min 28:47 25:59 22:33 29:56 19:28 21:09	Cord: 15 FG M-A 2-6 4-15 1-5 5-15 2-5 2-5 2-9	5-5 (4-3 3P M-A 0-0 1-4 1-5 1-7 1-4 0-3	FT M-A 1-2 0-0 0-0 0-2 0-1 4-5	16 0R 3 4 0 0 0 1	33 bour DR 6 0 7 1 1	49 nds ToT 9 4 0 7 1 2	Fou PF 1 3 5 0 2 2 1	IIS FD 1 1 1 2 1 5	FP 5 9 3 111 5 8	AS 1 1 0 1 2	15 schn 2 1 3 4 1 2	ST 1 1 1 1 1 1	Blo BS 2 1 0 0 0 0	cks BA 0 3 0 2 0 0	+/- -28 -29 -21 -32 -25 -21	1 st 2 ⁿ	A FG% 3PT% FT% Dead Shootii FG% 3PT% FT% d FG% 3PT% FT% 4 FG%	34-70 8-18 13-18 Ball Rebo 5-20 1-9 0-0 3-18 1-8 0-0 7-15	44. 72. bunds 25. 11. 16. 12. 46.
NO. 31 3 23 32 0 10	ima - 51 Name Jada Rice Sarah Ashlee Barker Hannah Barber Brittany Davis Aaliyah Nye Loyal McQueen Ryan Cobbins	G G	Min 28:47 25:59 22:33 29:56 19:28 21:09 23:01	FG M-A 2-6 4-15 1-5 5-15 2-5 2-9 1-3	5-5 (4-3 3P M-A 0-0 1-4 1-5 1-7 1-4 0-3 0-1	FT M-A 1-2 0-0 0-0 0-2 0-1 4-5 0-0	16 08 0 0 0 1 1	33 bour DR 6 0 0 7 1 1 1	49 nds TOT 9 4 0 7 1 2 2	Fou PF 1 3 5 0 2 2 1 3	IIS	TP 5 9 3 111 5 8 2	AS 1 1 0 1 2 1	15 echn 2 1 3 4 1 2 0	ST 1 1 1 1 1 1 0	Bio BS 2 1 0 0 0 0 1	Cks BA 0 3 0 2 0 0 0	+/- -28 -29 -21 -32 -25 -21 -15	1 st 2 ⁿ	A FG% 3PT% FT% Dead Shootii FG% 3PT% FT% d FG% 3PT% FT% d FG% 3PT%	34-70 8-18 13-18 Ball Rebo 5-20 1-9 0-0 3-18 1-8 0-0 7-15 3-7	44. 72. bunds 25. 11. 16. 12. 46. 42.
NO. 31 32 32 0 10	is Mame Jada Rice Sarah Ashiee Barker Hannah Barber Brittany Davis Aaliyah Nye Loyal McQueen Ryan Cotbins JoAnna Cunningham	G G	Min 28:47 25:59 22:33 29:56 19:28 21:09 23:01 09:14	Cord: 15 FG M-A 2-6 4-15 1-5 5-15 2-5 2-9 1-3 1-4	5-5 (4-3 3P M-A 0-0 1-4 1-5 1-7 1-4 0-3 0-1 0-0	FT M-A 1-2 0-0 0-2 0-1 4-5 0-0 2-2	16 0R 3 4 0 0 1 1 1	33 bour DR 6 0 7 1 1 1 1 2	49 nds TOT 9 4 0 7 1 2 2 3	Fou 9F 1 3 5 0 2 2 1 3 1	IIS FD 1 1 1 1 1 1 1 1 1 1 1 1 1 1 1 1 1 1	TP 5 9 3 111 5 8 2 4	AS 1 1 0 1 2 1 0	15 echn 2 1 3 4 1 2 0 0	ST 1 1 1 1 1 1 0 0 0	Blo Bs 2 1 0 0 0 0 1 0	cks BA 0 3 0 2 0 0 0 0 2	+/- -28 -29 -21 -32 -25 -21 -15 -4	1 st 2 ⁿ	A FG% 3PT% FT% Dead Shootin FG% 3PT% FT% d FG% 3PT% FT% 4 FG% 3PT% FT%	34-70 8-18 13-18 Ball Rebo 5-20 1-9 0-0 3-18 1-8 0-0 7-15 3-7 3-7 3-7	44. 72. ounds 25. 11. 16. 12. 46. 42.
Iaba NO. 31 32 0 10 13 22	is Mane - 51 Jada Rice Sarah Ashlee Barker Hannah Barber Brittany Davis Aaliyah Nye Loyal McQueen Ryan Cotkins JeAnna Cunningham Karly Weathers	G G	Min 28:47 25:59 22:33 29:56 19:28 21:09 23:01	FG M-A 2-6 4-15 1-5 5-15 2-5 2-9 1-3	5-5 (4-3 3P M-A 0-0 1-4 1-5 1-7 1-4 0-3 0-1	FT M-A 1-2 0-0 0-0 0-2 0-1 4-5 0-0	Re OR 3 4 0 0 1 1 1 1	33 bour DR 6 0 0 7 1 1 1 1 2 2	49 nds ToT 9 4 0 7 1 2 2 3 3 3	Fou PF 1 3 5 0 2 2 1 3 1	lls FD 1 1 1 1 1 2 1 5 0 2 1	FP 5 9 3 111 5 8 2 4 4	AS 1 1 0 1 2 1	15 echn 2 1 3 4 1 2 0 0 3	ST 1 1 1 1 1 1 0	Bio BS 2 1 0 0 0 0 1	Cks BA 0 3 0 2 0 0 0	+/- -28 -29 -21 -32 -25 -21 -15	1 st 2 ⁿ	A FG% 3PT% FT% Dead Shootin FG% 3PT% FT% d FG% 3PT% FT% 4 FG% 3PT% FT% 2 FG%	34-70 8-18 13-18 Ball Rebo 5-20 1-9 0-0 3-18 1-8 0-0 7-15 3-7 3-7 4-12	44. 72. 25. 11. 16. 12. 46. 42. 42. 33.
No. 31 32 0 10 13 22 Tear	is Name Jada Rice Sarah Ashlee Barker Hannah Barber Brittany Davis Aaliyah Nye Loyal McCueen Ryan Cobbins JeAnna Cunningham Karly Weathers n	G G	Min 28:47 25:59 22:33 29:56 19:28 21:09 23:01 09:14	Cord: 15 FG M-A 2-6 4-15 1-5 5-15 2-5 2-9 1-3 1-4 1-3	5-5 (4-3 3P M-A 0-0 1-4 1-5 1-7 1-4 0-3 0-1 0-0 1-3	FT M-A 1-2 0-0 0-2 0-1 4-5 0-0 2-2 1-2	Re or 3 4 0 0 1 1 1 1 1 4	33 bour DR 6 0 7 1 1 1 2 2 2	49 nds tot 9 4 0 7 1 2 2 3 3 6	Fou PF 1 3 5 0 2 2 1 3 1 1	IIS - 1 1 1 1 2 1 5 0 2 1	FP 5 9 3 11 5 8 2 4 4 4 0	AS 1 1 0 0 1 2 1 0 3	15 echn 2 1 3 4 1 2 0 0 3 0	ST 1 1 1 1 1 1 0 0 3	Blo BS 2 1 0 0 0 0 1 0 0 0	cks BA 0 3 0 2 0 0 0 0 0 2 0 0	+/- -28 -29 -21 -32 -25 -21 -15 -4 -15	1 st 2 ⁿ	A FG% FT% Dead Shootii FG% 3PT% FG% 3PT% FG% 3PT% FG% 3PT%	34-70 8-18 13-18 Ball Rebo 5-20 1-9 0-0 3-18 1-8 0-0 7-15 3-7 3-7 4-12 0-3	44. 72. bunds 25. 11. 16. 12. 46. 42. 42. 33. 0.
NO. 31 32 32 0 10 13	is Name Jada Rice Sarah Ashlee Barker Hannah Barber Brittany Davis Aaliyah Nye Loyal McCueen Ryan Cobbins JeAnna Cunningham Karly Weathers n	G G	Min 28:47 25:59 22:33 29:56 19:28 21:09 23:01 09:14	Cord: 15 FG M-A 2-6 4-15 1-5 5-15 2-5 2-9 1-3 1-4	5-5 (4-3 3P M-A 0-0 1-4 1-5 1-7 1-4 0-3 0-1 0-0	FT M-A 1-2 0-0 0-2 0-1 4-5 0-0 2-2	Re OR 3 4 0 0 1 1 1 1	33 bour DR 6 0 7 1 1 1 2 2 2	49 nds tot 9 4 0 7 1 2 2 3 3 6	Fou 9F 1 3 5 0 2 2 1 3 1	IIS - 1 1 1 1 2 1 5 0 2 1	FP 5 9 3 111 5 8 2 4 4	AS 1 1 0 0 1 2 1 0 3 9	15 echn 2 1 3 4 1 2 0 0 3 0 16	ST 1 1 1 1 0 1 1 1 0 3 8	Blo BS 2 1 0 0 0 0 0 1 0 0 0 4	cks BA 0 3 0 2 0 0 0 0 2 0 7	+/- -28 -29 -21 -32 -25 -21 -15 -4 -15 -38	1 ^{s1} 2 ⁿ 3 ^{rc} 4 ^{t1}	A FG% 3PT% FT% Dead Shootii FG% 3PT% FT% d FG% 3PT% FT% 3PT% FT% 3PT% FT%	34-70 8-18 13-18 Ball Rebo 5-20 1-9 0-0 3-18 1-8 0-0 7-15 3-7 3-7 3-7 4-12 0-3 5-7	eriod 25. 11. 16. 12. 46. 42. 42. 33. 0. 71.
No. 31 32 0 10 13 22 Tear	is Name Jada Rice Sarah Ashlee Barker Hannah Barber Brittany Davis Aaliyah Nye Loyal McCueen Ryan Cobbins JeAnna Cunningham Karly Weathers n	G G	Min 28:47 25:59 22:33 29:56 19:28 21:09 23:01 09:14	Cord: 15 FG M-A 2-6 4-15 1-5 5-15 2-5 2-9 1-3 1-4 1-3	5-5 (4-3 3P M-A 0-0 1-4 1-5 1-7 1-4 0-3 0-1 0-0 1-3	FT M-A 1-2 0-0 0-2 0-1 4-5 0-0 2-2 1-2	Re or 3 4 0 0 1 1 1 1 1 4	33 bour DR 6 0 7 1 1 1 2 2 2	49 nds tot 9 4 0 7 1 2 2 3 3 6	Fou PF 1 3 5 0 2 2 1 3 1 1	IIS - 1 1 1 1 2 1 5 0 2 1	FP 5 9 3 11 5 8 2 4 4 4 0	AS 1 1 0 0 1 2 1 0 3 9	15 echn 2 1 3 4 1 2 0 0 3 0 16	ST 1 1 1 1 0 1 1 1 0 3 8	Blo BS 2 1 0 0 0 0 0 1 0 0 0 4	cks BA 0 3 0 2 0 0 0 0 0 2 0 0	+/- -28 -29 -21 -32 -25 -21 -15 -4 -15 -38	1 ^{s1} 2 ⁿ 3 ^{rc} 4 ^{t1}	A FG% 3PT% FT% Dead Shootin FG% 3PT% FT% 4 FG% 3PT% FT% 4 FG% 3PT% FT% 5 FG% 3PT% FT% 4 FG% 3PT% 5 FG% 3PT% 5 FG% 3PT% 5 FG% 5 FG%	34-70 8-18 13-18 Ball Rebo 5-20 1-9 0-0 3-18 1-8 0-0 7-15 3-7 3-7 4-12 0-3 5-7 19-65	44. 72. ounds 25. 11. 16. 12. 46. 42. 42. 33. 0. 71. 29.
NO. 31 32 0 10 13 22 Tear	is Name Jada Rice Sarah Ashlee Barker Hannah Barber Brittany Davis Aaliyah Nye Loyal McCueen Ryan Cobbins JeAnna Cunningham Karly Weathers n	G G	Min 28:47 25:59 22:33 29:56 19:28 21:09 23:01 09:14	Cord: 15 FG M-A 2-6 4-15 1-5 5-15 2-5 2-9 1-3 1-4 1-3	5-5 (4-3 3P M-A 0-0 1-4 1-5 1-7 1-4 0-3 0-1 0-0 1-3	FT M-A 1-2 0-0 0-2 0-1 4-5 0-0 2-2 1-2	Re or 3 4 0 0 1 1 1 1 1 4	33 bour DR 6 0 7 1 1 1 2 2 2	49 nds tot 9 4 0 7 1 2 2 3 3 6	Fou PF 1 3 5 0 2 2 1 3 1 1	IIS - 1 1 1 1 2 1 5 0 2 1	FP 5 9 3 11 5 8 2 4 4 4 0	AS 1 1 0 0 1 2 1 0 3 9	15 echn 2 1 3 4 1 2 0 0 3 0 16	ST 1 1 1 1 0 1 1 1 0 3 8	Blo BS 2 1 0 0 0 0 0 1 0 0 0 4	cks BA 0 3 0 2 0 0 0 0 2 0 7	+/- -28 -29 -21 -32 -25 -21 -15 -4 -15 -38	1 ^{s1} 2 ⁿ 3 ^{rc} 4 ^{t1}	A FG% 3PT% FT% Dead Shootii FG% 3PT% FT% 4 FG% 3PT% FT% 5G% 3PT% FT% A FG% 3PT%	34-70 8-18 13-18 Ball Rebo 5-20 1-9 0-0 3-18 1-8 0-0 7-15 3-7 3-7 4-12 0-3 5-7 19-65 5-27	44. 72. 72. 25. 11. 16. 12. 46. 42. 42. 42. 42. 33. 0. 71. 29. 18.
NO. 31 32 0 10 13 22 Tear	is Name Jada Rice Sarah Ashlee Barker Hannah Barber Brittany Davis Aaliyah Nye Loyal McCueen Ryan Cobbins JeAnna Cunningham Karly Weathers n	G G	Min 28:47 25:59 22:33 29:56 19:28 21:09 23:01 09:14	Cord: 15 FG M-A 2-6 4-15 1-5 5-15 2-5 2-9 1-3 1-4 1-3	5-5 (4-3 3P M-A 0-0 1-4 1-5 1-7 1-4 0-3 0-1 0-0 1-3	FT M-A 1-2 0-0 0-2 0-1 4-5 0-0 2-2 1-2	Re or 3 4 0 0 1 1 1 1 1 4	33 bour DR 6 0 7 1 1 1 2 2 2	49 nds tot 9 4 0 7 1 2 2 3 3 6	Fou PF 1 3 5 0 2 2 1 3 1 1	IIS - 1 1 1 1 2 1 5 0 2 1	FP 5 9 3 11 5 8 2 4 4 4 0	AS 1 1 0 0 1 2 1 0 3 9	15 echn 2 1 3 4 1 2 0 0 3 0 16	ST 1 1 1 1 0 1 1 1 0 3 8	Blo BS 2 1 0 0 0 0 0 1 0 0 0 4	cks BA 0 3 0 2 0 0 0 0 2 0 7	+/- -28 -29 -21 -32 -25 -21 -15 -4 -15 -38	1 ^{s1} 2 ⁿ 3 ^{rc} 4 ^{t1}	A FG% 3PT% FT% Dead Shootii FG% 3PT% FT% 4 FG% 3PT% FT% 4 FG% 3PT% FT% A FG% 3PT% FT% 5T% FT%	34-70 8-18 13-18 Ball Rebo 5-20 1-9 0-0 3-18 1-8 0-0 7-15 3-7 3-7 4-12 0-3 5-7 19-65	44 72 72 72 72 72 72 72 72 72 72 72 72 72

			Points from		Tide						
Biggest lead		et			1100	Peri	oar	у че	rioa	SCO	oring
55	38 (4 th 0:17)	,	Turnovera	22	8		1st	2nd	3rd	4th	TOT
Best Scoring Run	18(2 nd 6:02)	6(4 th 6:31)	Paint	42	22		4.0	-			
Lead Changes	2		Second Chance	17	10	LSU	19	28	22	20	89
Times Tied	0	-	Fast Breaks	24	7	Tide	11	7	20	12	51
Time with Lead	38:31	01:10	Bench	15	18	nue		'	20	13	51

GAME 19: ALABAMA (61) VS. TEXAS A&M (46)

NC	AAM - 46		De	cord: 5-1	0 /0 7	0	Te	xas 23 Co	sketba A&N leman 23 Wor	A at Colise	Ala	ibar Tusca	na	Of	ficials	s: Roy	Gulbe	yan, Pa	ualani Spu		Same Du Attend	me: 6:00 PM uration: 1:44 Jance: 2,201 ank Steratore
Texas	5 AQINI - 40		ne	FG	3P	FT	Re	bou	nds	Fo	ule		1			Blo	cks		St	nootin	g By Pe	eriod
NO.	Name		Min	M-A	M-A	M-A		DR		PF		TP	AS	то	ST	BS	BA	+/-	1 st FC		5-14	35.7%
13	Jada Malone	F	19:13	1-3	0-0	0-2	1	4	5	3	2	2	2	3	0	2	0	-16	ЗP	T%	0-5	0.0%
32	Aaliyah Patty	F	30:11	3-10	0-3	2-2	0	10	10	2	2	8	0	4	2	2	1	-8	FT	%	0-0	0%
00	Sydney Bowles	G	40:00	3-15	2-9	1-2	3	2	5	4	1	9	1	2	2	0	1	-15	2 nd FC	3%	5-13	38.5%
4	Kay Kay Green	G	31:37	5-11	0-0	1-2	0	2	2	1	1	11	2	4	1	0	1	-10	ЗF	т%	1-5	20.0%
21	Eriny Kindred	G	29:28	1-4	0-0	1-2	4	1	5	4	1	3	2	2	0	0	1	-14	FI	1%	3-4	75%
23	McKinzie Green		26:27	3-5	0-0	0-0	0	2	2	3	3	6	0	1	1	1	1	-8	3rd FC	3%	4-10	40.0%
1	Mya Petticord		23:04	3-6	1-4	0-0	0	2	2	0	1	7	0	1	0	0	0	-4	3F	PT%	1-3	33.3%
Tear	n						3	2	5			0		2					FI	7%	1-4	25%
Tota	ls			19-54	3-16	5-10	11	25	36	17	11	46	7	19	6	5	5	-15	4 th FC	3%	5-17	29.4%
													Т	echr	nical	Fou	ls::N	IONE	ЗF	т%	1-3	33.3%
																			FT	1%	1-2	50%
																			GM FC	3%	19-54	35.2%

																			G	MFG%	19-54	35.2%
																				3PT%	3-16	18.8%
																				FT%	5-10	50.0%
laba	ıma - 61		Re	cord: 15	i-4 (4-2)														Dead	Ball Rebo	ounds: 3
				FG	3P	FT	Re	bou	inds	Fo	uls	тр		-	~-	Blo	ocks		Г	Shooti	ng By Pe	eriod
NO.	Name		Min	M-A	M-A	M-A	OR	DR	тот	PF	FD	IP	AS	то	SI	BS	BA	+/-	15	t FG%	8-14	57.19
31	Jada Rice	С	25:16	2-4	0-0	2-2	1	5	6	4	1	6	0	0	2	3	0	20		3PT%	3-6	50.09
3	Sarah Ashlee Barker	G	27:23	4-9	1-1	2-4	1	9	10	3	5	11	3	2	3	0	0	8		FT%	2-3	66.7%
5	Hannah Barber	G	36:08	5-7	2-3	2-2	0	2	2	1	2	14	1	5	0	0	0	19	2 ^r	d FG%	5-15	33.39
23	Brittany Davis	G	27:23	4-11	1-5	5-6	2	7	9	1	5	14	2	3	2	2	1	14		3PT%	2-4	50.0%
32	Aaliyah Nye	G	26:22	2-7	2-5	0-0	1	0	1	0	0	6	0	2	1	0	1	10		FT%	2-2	1009
0	Loyal McQueen		22:31	2-8	0-0	1-2	0	0	0	2	3	5	1	1	0	0	1	4	3r	d FG%	3-14	21.49
10	Ryan Cobbins		20:31	2-6	0-0	1-1	3	1	4	0	1	5	0	0	0	0	1	-2		3PT%	1-2	50.09
22	Karly Weathers		12:52	0-3	0-0	0-0	1	1	2	0	0	0	2	0	0	0	1	2		FT%	3-4	75%
13	JeAnna Cunningham		01:34	0-0	0-0	0-0	0	0	0	0	0	0	0	0	0	0	0	0	4 ^t	h FG%	5-12	41.79
Tear	n						2	1	3			0		1					Ľ	3PT%	0-2	0.09
Tota	lls			21-55	6-14	13-17	11	26	37	11	17	61	9	14	8	5	5	15		FT%	6-8	759
													Te	echn	ical	Foul	s::N	ONE	G	M FG%	21-55	38.29
																				3PT%	6-14	42.99
																				FT%	13-17	76.5%
																				Dead	Ball Rebo	ounds: 2,
	TAMU	Г	Ala	1																		

 TAMU
 Ala
 Points from
 TAMU
 Ala

 Biggest lead
 0 (1^{e1} 0.00)
 17 (4th 7.50)
 Turnovers
 6
 16

 Best Scoring Run 7(2rd 2.32)
 8(1^{ef} 6.02)
 Paint
 16
 28

 Lead Changes
 0
 5
 Second Chance
 9
 1

 Times Tied
 0
 5
 Fast Breaks
 4
 13

 Time with Lead
 00:00
 39.24
 Bench
 13
 10

2022-23 COMBINED STATS

Game Records					Score by Periods						
Record	Overall	Home	Away	Neutral	Team	1st	2nd	3rd	4th	ОТ	тот
ALL GAMES	15-5	9-2	5-2	1-1		-	227			0	
CONFERENCE	4-3	2-2	2-1	0-0	Alabama	365	557	383	350	0	1435
NON-CONFERENCE	11-2	7-0	3-1	1-1	Opponents	261	263	325	294	0	1143

Теа	m Box Score																					
No	Player				Tota		3-Poir	nt	F-Thr	ow		Rebo	ounds									
110.	Flayer	GP-GS	MIN	AVG	FG-FGA	FG%	3FG-3FGA	3FG%	FT-FTA	FT%	OFF	DEF	тот	AVG	PF	DQ	Α	то	BLK	STL	PTS	AVG
23	DAVIS, Brittany	19-19	536:37	28.2	121-270	.448	46-134	.343	40-59	.678	33	92	125	6.6	34	0	33	40	4	32	328	17.3
1	ABRAMS, Megan	17-5	326:31	19.2	53-109	.486	16-41	.390	24-30	.800	7	37	44	2.6	11	0	28	24	1	15	146	8.6
32	NYE, Aaliyah	19-16	401:13	21.1	53-117	.453	42-93	.452	2-5	.400	4	28	32	1.7	25	0	14	16	2	20	150	7.9
5	BARBER, Hannah	20-20	515:52	25.8	53-110	.482	35-74	.473	14-16	.875	9	30	39	2.0	27	1	53	30	0	9	155	7.8
0	MCQUEEN, Loyal	20-1	413:12	20.7	52-140	.371	8-25	.320	39-49	.796	2	24	26	1.3	26	0	40	35	0	10	151	7.6
31	RICE, Jada	20-20	499:33	25.0	57-106	.538	0-1	.000	29-55	.527	41	68	109	5.5	59	2	9	23	50	18	143	7.2
3	BARKER, Sarah Ashlee	20-17	427:59	21.4	49-132	.371	9-32	.281	17-25	.680	33	65	98	4.9	55	3	43	40	10	31	124	6.2
4	MINGO-YOUNG, JaMya	14-2	243:13	17.4	24-61	.393	4-21	.190	24-26	.923	18	43	61	4.4	34	2	21	28	2	20	76	5.4
22	WEATHERS, Karly	16-0	228:07	14.3	24-53	.453	16-39	.410	10-14	.714	12	21	33	2.1	10	0	15	13	6	16	74	4.6
10	COBBINS, Ryan	18-0	226:37	12.6	17-35	.486	2-9	.222	7-8	.875	14	33	47	2.6	26	0	10	17	1	2	43	2.4
13	CUNNINGHAM, JeAnna	18-0	111:54	6.2	11-21	.524	0-0	.000	9-10	.900	10	13	23	1.3	24	0	2	12	5	2	31	1.7
33	WADE-WARREN, Khyla	15-0	69:14	4.6	3-12	.250	0-4	.000	8-8	1.000	6	9	15	1.0	7	0	0	6	6	3	14	0.9
Теа	im										38	45	83					10				
Tot	al	20	4000		517-1166	.443	178-473	.376	223-305	.731	227	508	735	36.8	338	8	268	294	87	178	1435	71.8
Ор	ponents	20	4000		425-1115	.381	84-302	.278	209-307	.681	228	456	684	34.2	325	8	233	355	74	136	1143	57.2

	BAMA	OPF
Scoring	1435	1143
Points per game	71.8	57.2
Scoring margin	+14.6	-
Field goals-att	517-1166	425-1115
Field goal pct	.443	.381
3 point fg-att	178-473	84-302
3-point FG pct	.376	.278
3-pt FG made per game	8.9	4.2
Free throws-att	223-305	209-307
Free throw pct	.731	.681
F-Throws made per game	11.2	10.5
Rebounds	735	684
Rebounds per game	36.8	34.2
Rebounding margin	+2.6	-
Assists	268	233
Assists per game	13.4	11.7
Turnovers	294	355
Turnovers per game	14.7	17.8
Turnover margin	+3.1	-
Assist/turnover ratio	0.9	0.7
Steals	178	136
Steals per game	8.9	6.8
Blocks	87	74
Blocks per game	4.4	3.7
Winning streak	0	-
Home win streak	0	-
Attendance	30463	19666
Home games-Avg/Game	11-2769	7-2809
Neutral site-Avg/Game	-	2-279

Team Results				
Date	Opponent		Score	Att.
11/07/2022	Alabama A&M	W	98-51	10472
11/10/2022	at Tulane	W	72-61	494
11/16/2022	at South Fla.	L	59-67	2224
11/21/2022	vs Utah	L	86-93	302
11/23/2022	vs Wake Forest	W	61-58	256
11/27/2022	Gardner-Webb	W	89-60	1898
11/30/2022	at Mercer	W	88-52	989
12/03/2022	Chattanooga	W	61-52	1849
12/11/2022	at Southern Miss.	W	56-47	1037
12/15/2022	Little Rock	W	69-44	1807
12/18/2022	Norfolk St.	W	92-30	1843
12/20/2022	Southeastern La.	W	55-45	1888
12/22/2022	North Florida	W	89-25	1885
12/29/2022	Georgia	W	56-53	2234
01/01/2023	at Tennessee	L	76-89	8214
01/05/2023	Missouri	L	65-66	1800
01/08/2023	at Auburn	W	88-57	3078
01/15/2023	at Ole Miss	W	63-58	3630
01/19/2023	Texas A&M	W	61-46	2201
01/23/2023	LSU	L	51-89	2586

SOUTHEASTERN CONFERENCE COMBINED STATS

Game Records					Score by Periods						
Record	Overall	Home	Away	Neutral	Team	1st	2nd	3rd	4th	ОТ	тот
ALL GAMES	4-3	2-2	2-1	0-0	Alabama	122	07	125	116	0	460
CONFERENCE	4-3	2-2	2-1	0-0		122	57			0	
NON-CONFERENCE	0-0	0-0	0-0	0-0	Opponents	104	115	131	108	0	458

Team Box Score

No	Diavar				Tota	I	3-Poir	nt	F-Th	row		Reb	ounds	5								
140.	Player	GP-GS	MIN	AVG	FG-FGA	FG%	3FG-3FGA	3FG%	FT-FTA	FT%	OFF	DEF	тот	AVG	PF	DQ	Α	то	BLK	STL	PTS	AVG
23	DAVIS, Brittany	6-6	178:36	29.8	40-100	.400	11-40	.275	13-21	.619	8	28	36	6.0	9	0	6	17	2	10	104	17.3
1	ABRAMS, Megan	4-0	60:55	15.2	13-25	.520	6-10	.600	6-8	.750	0	3	3	0.8	4	0	5	4	1	5	38	9.5
3	BARKER, Sarah Ashlee	7-7	190:42	27.2	22-65	.338	6-13	.462	14-19	.737	13	31	44	6.3	23	1	18	18	6	15	64	9.1
0	MCQUEEN, Loyal	7-1	160:13	22.9	22-61	.361	1-6	.167	13-16	.813	1	11	12	1.7	10	0	12	17	0	3	58	8.3
31	RICE, Jada	7-7	171:07	24.4	18-35	.514	0-0	.000	20-30	.667	20	34	54	7.7	27	1	3	9	12	4	56	8.0
5	BARBER, Hannah	7-7	196:25	28.1	17-39	.436	10-26	.385	8-8	1.000	3	15	18	2.6	12	1	14	10	0	2	52	7.4
32	NYE, Aaliyah	7-7	170:32	24.4	16-43	.372	9-29	.310	0-3	.000	3	4	7	1.0	11	0	5	10	2	10	41	5.9
10	COBBINS, Ryan	7-0	119:09	17.0	10-20	.500	1-4	.250	2-2	1.000	8	15	23	3.3	12	0	4	5	1	2	23	3.3
4	MINGO-YOUNG, JaMya	1-0	11:44	11.7	1-2	.500	0-1	.000	0-0	.000	0	2	2	2.0	3	0	1	2	0	1	2	2.0
22	WEATHERS, Karly	7-0	93:06	13.3	4-16	.250	1-8	.125	3-4	.750	6	7	13	1.9	5	0	8	4	2	5	12	1.7
13	CUNNINGHAM, JeAnna	6-0	31:10	5.2	3-7	.429	0-0	.000	2-2	1.000	2	4	6	1.0	5	0	1	1	0	1	8	1.3
33	WADE-WARREN, Khyla	4-0	16:21	4.1	0-1	.000	0-1	.000	2-2	1.000	1	1	2	0.5	1	0	0	2	2	1	2	0.5
Теа	im										18	14	32					4				
Tot	al	7	1400		166-414	.401	45-138	.326	83-115	.722	83	169	252	36.0	122	3	77	103	28	59	460	65.7
Ор	ponents	7	1400		175-410	.427	33-110	.300	75-112	.670	81	176	257	36.7	124	3	93	114	31	45	458	65.4

Team Statistics

	BAMA	OPP
Scoring	460	458
Points per game	65.7	65.4
Scoring margin	+0.3	-
Field goals-att	166-414	175-410
Field goal pct	.401	.427
3 point fg-att	45-138	33-110
3-point FG pct	.326	.300
3-pt FG made per game	6.4	4.7
Free throws-att	83-115	75-112
Free throw pct	.722	.670
F-Throws made per game	11.9	10.7
Rebounds	252	257
Rebounds per game	36.0	36.7
Rebounding margin	-0.7	-
Assists	77	93
Assists per game	11.0	13.3
Turnovers	103	114
Turnovers per game	14.7	16.3
Turnover margin	+1.6	-
Assist/turnover ratio	0.7	0.8
Steals	59	45
Steals per game	8.4	6.4
Blocks	28	31
Blocks per game	4.0	4.4
Winning streak	0	-
Home win streak	0	-
Attendance	8821	14922
Home games-Avg/Game	4-2205	3-4974
Neutral site-Avg/Game	-	0-0

Team Results

Date	Opponent		Score	Att.
12/29/2022	Georgia	W	56-53	2234
01/01/2023	at Tennessee	L	76-89	8214
01/05/2023	Missouri	L	65-66	1800
01/08/2023	at Auburn	W	88-57	3078
01/15/2023	at Ole Miss	W	63-58	3630
01/19/2023	Texas A&M	W	61-46	2201
01/23/2023	LSU	L	51-89	2586