

Ole Miss at #25 Arkansas | Sat., Jan. 21 | 11 AM CT | ESPN2 | Bud Walton Arena (19,300)

🌐 OleMissSports.com | 🌐 OleMissGameday.com | 🎔 @OleMissMBB | 🜀 OleMissMBB | 👫 OleMissMBB

2022-23 SCHEDULE

	2022-23 301	1EDULE			
DATE	OPPONENT	TV TI	ME/RESULT		
Nov. 1	WEST GEORGIA (Ex.)	None	W, 91-62		
Nov. 7	ALCORN STATE	SECN+	W, 73-58		
Nov. 11	FLORIDA ATLANTIC	SECN+	W, 80-67		
Nov. 15	CHATTANOOGA	SECN+	W, 70-58		
<u>Nov. 18</u>	UT MARTIN	SECN+	W, 72-68		
Nov. 24	vs. Stanford @	ESPNU	W, 72-68		
Nov. 25	vs. Siena @	ESPN2	W, 74-62		
<u>Nov. 27</u>	vs. Oklahoma @	ESPN	L, 55-59		
Dec. 3	at Memphis	ESPN2	L, 57-68		
Dec. 10	VALPARAISO	SEC Network	W, 98-61		
Dec. 14	UCF	SECN+	L, 61-72		
Dec. 17	TEMPLE	SEC Network	W, 63-55		
Dec. 20	NORTH ALABAMA	SECN+	L, 65-66		
Dec. 28	#7 TENNESSEE *	SEC Network	L, 59-63		
Jan. 3	at #7 Alabama *	SEC Network	L, 62-84		
Jan. 7	at Mississippi State *	CBS	L, 54-64		
Jan. 10	AUBURN *	ESPNU	L, 73-82		
Jan. 14	GEORGIA *	SEC Network	L, 58-62		
Jan. 17	at South Carolina *	SEC Network	W, 70-58		
Jan. 21	at Arkansas *	ESPN2	11 AM		
Jan. 24	MISSOURI *	SEC Network	6 PM		
Jan. 28	at Oklahoma State %	ESPN2	7 PM		
Jan. 31	KENTUCKY *	ESPN/ESPN2	8 PM		
Feb. 4	at Vanderbilt *	SEC Network	12 PM		
Feb. 7	at Georgia *	SEC Network	6 PM		
Feb. 11	South Carolina *	SEC Network	12 PM		
Feb. 15	at Florida *	SEC Network	5:30 PM		
Feb. 18	MISSISSIPPI STATE *	SEC Network	2:30 PM		
Feb. 22	at Auburn *	SEC Network	8 PM		
Feb. 25	LSU *	SEC Network	7:30 PM		
Feb. 28	TEXAS A&M *	ESPN/2/U	8 PM		
March 4	at Missouri *	SEC Network	2:30 PM		
March 8-12 - SEC Tournament (Nashville, Tenn.) $^{\wedge}$					

ALL TIMES CENTRAL

* SEC contest

@ ESPN Events Invitational (Orlando, Fla.)

% SEC/Big 12 Challenge

^ SEC Tournament (Nashville, Tenn.)

Ole Miss

OLE MISS REBELS 9-9, 1-5 SEC Head Coach: Kermit Davis Career: 542-333 (28th Yea

Career: 542-333 (28th Year) at Ole Miss: 73-70 (5th Year)

VS.



2-333 (28th Year) s: 73-70 (5th Year)

#25 ARKANSAS RAZORBACKS

12-6, 1-5 SEC Head Coach: Eric Musselman Career: 195-68 (8th Year) at Ark: 85-34 (4th Year) ESPN 2 A

ESPN2 Play-by-Play: Jordan Bernfield Analyst: Brooke Weisbrod Sideline: None

ON THE AIR



OLE MISS LEARFIELD Radio: Ole Miss Network Online: OleMissSports.com Play-by-Play: David Kellum Analyst: Marc Dukes

(((SiriusXM))) Siriu:

SIRIUSXM SiriusXM 380 SiriusXM App 970

This will be the 85th game in the all-time series between Ole Miss and Arkansas, and the 57th since the Ravorbacks joined the SEC in 1991. Arkansas leads the all-time series overall at 51-33.

STARTING FIVE

The Rebels have taken on some of the fiercest competition in all of college basketball, with the 10th-highest strength of schedule and a combined opponent record of 199-114.



Junior **Matthew Murrell** leads the conference with an 84.4% clip from the free throw line, and ranks seventh in points per game (15.6).

4

Senior transfer **Myles Burns** is fifth in the SEC in SPG (2.2) and seventh in offensive RPG (2.2). Combined with his NAIA stats, his 397 career steals would lead all active players across all divisions, and his 1,182 career rebounds would rank third.

Senior transfers **Theo Akwuba** and **Jayveous McKinnis** are the only two active teammates in college basketball who each have 200 career blocks (254 for McKinnis, 206 for Akwuba).

PROJECTED STARTERS

	OO JAYVEOUS MCKINNIS Forward • 6-7 • 225 • Senior Pearl, Miss. • Brandon • Jackson State	PTS 4.7	REB 4.1	AST 0.4	STL 0.5	FG% .636	FT% .435
Chatting	AMAREE ABRAM Guard • 6.4 • 190 • Freshman Dallas, Texas • Faith Family Academy	PTS 8.2	REB 2.3	AST 2.1	STL 0.6	FG% .440	FT% .750
	4 JAEMYN BRAKEFIELD Forward • 6-8 • 220 • Junior Jackson, Miss. • Huntington Prep • Duke	PTS 8.9	REB 5.3	AST 1.3	STL 0.4	FG% .518	FT% .630
	5 JAMES WHITE Guard • 6-5 • 190 • Sophomore Conyers, Ga. • Heritage	PTS 3.1	REB 1.8	AST 0.9	STL 0.1	FG% .339	FT% .500
20	11 MATTHEW MURRELL	PTS 15.6	REB 3.7	AST 2.6	STL 1.4	FG% .395	FT% .844

Guard • 6-4 • 200 • Junior Memphis, Tenn. • IMG Academy

QUICK FACTS

Name Ole Miss (The University of Mississippi)
Nickname	
Location	Oxford, Mississippi
Founded	November 6, 1848
Enrollment	
School Colors	
Chancellor	
Faculty Representative	
Athletics Director	
Conference	
Stadium	
Capacity	
Head Coach	
Record at Ole Miss	
Career Record 2021-22 Record	
SEC Record/Finish	
Postseason	
Letterwinners Returning/Lost	
Starters Returning/Lost	
All-Time Record	
	()

MEDIA SERVICES

CREDENTIALS

Please contact the Athletics Communications office for game credentials. Requests for credentials should be emailed to maswartz@olemiss.edu, and will be limited to working members of the media. Credentials will be held at Will Call located at the media entrance on the Hill Drive side of The Pavilion at Ole Miss. Seating priority will be given to the media that cover Ole $\ensuremath{\mathsf{Miss}}$ basketball on a regular basis. Credentials are non-transferable and unauthorized use is strictly prohibited. Priority will be given to media representatives that cover Ole Miss Basketball on a regular basis. Credentials will be held at the will call table located at the media entrance (parking level 1) connected to the parking garage, southwest corner of The Pavilion at Ole Miss). Media will call will open one hour prior to tipoff.

INTERVIEW POLICY

All interview requests - coaches and players - MUST be coordinated through Mike Swartz in the Athletics Communications office. During the week, head coach Kermit Davis and Rebel student-athletes can be made available for interview before or after practice unless arranged otherwise. There will be no gameday player interviews until after the game.

POSTGAME INTERVIEWS

Coach Davis will be brought into the media room approximately 10 minutes after the game, and will be followed by select student-athletes. Visiting coach and player interviews will be coordinated through the visiting team's media relations contact

MEDIA TIMEOUTS

Media timeouts (2:15) will occur in the following manner: - The first deadball AT or UNDER 16:00, 12:00, 8:00 and 4:00 of each half: OR, if a timeout or officials' review is called within 30 seconds of those times

- First called timeout of the second half becomes a media timeout - If there is a free throw situation, shots will be taken following the timeout per NCAA regulations

Each team will have one full timeout (60 seconds) and three 30-second timeouts to call. The first called timeout of the SECOND HALF will be a media (full; 2:15) timeout. Three timeouts can be carried over to the second half, and each team receives one 30-second timeout for each extra period, in addition to any unused second half timeouts.

WORKING PRESS AREA

Credentialed media have a reserved seat in the media seating area, which is located in the southwest corner of SJB Pavilion on the concourse level.

The media workroom offers media a place to gather materials provided by the Ole Miss Athletics Communications staff, write and submit stories, transmit photographs and participate in postgame press conferences. The workroom is located in the southwest corner of the floor level through the visiting team tunnel.

PARKING

Media parking for men's basketball is located in the garage or at the Ole Miss Track Complex. Visit OleMissGameday.com for a map and more information. Media members should request parking in advance. Media members that attend practices, press conferences and other on-campus events during the week should make arrangements with campus parking by visiting olemiss. edu/parking/media.html.

NUMERICAL ROSTER

#	NAME	POS.	HTWT.	YREXP.	HOMETOWN / PREVIOUS SCHOOL
00	Jayveous McKinnis	F	6-7-225	SrTR	Pearl, Miss. / Jackson State
1	Amaree Abram	G	6-4-190	FrHS	Port Arthur, Texas / Southern California Academy
2	TJ Caldwell	G	6-4-190	FrHS	Dallas, Texas / Faith Family Academy
3	Myles Burns	F	6-6-210	SrTR	Houston, Texas / Loyola New Orleans
4	Jaemyn Brakefield	F	6-8-220	Jr1L	Jackson, Miss. / Duke
5	James White	G	6-5-190	So1L	Conyers, Ga. / Heritage
10	Theo Akwuba	F	6-11-225	SrTR	Montgomery, Ala. / Louisiana
11	Matthew Murrell	G	6-4-200	Jr2L	Memphis, Tenn. / IMG Academy
12	Malique Ewin	F	6-10-220	FrHS	Lawrenceville, Ga. / Berkmar
13	Robert Cowherd	G	6-5-195	FrHS	Grayson, Ga. / Southern California Academy
14	Tye Fagan	G	6-3-198	Sr1L	Logtown, Ga. / Georgia
21	Robert Allen	F	6-8-230	Sr2L	Orlando, Fla. / Samford
23	Bert Passman	F	6-6-225	FrHS	McComb, Miss. / Parklane Academy
24	Daeshun Ruffin	G	5-9-160	So1L	Jackson, Miss. / Callaway
33	Josh Mballa	F	6-7-220	SrTR	Bordeaux, France / Buffalo
45	Davis Ambuehl	F	6-7-230	FrHS	Los Angeles, Calif. / Palisades Charter
55	Cam Brent	G	5-4-130	FrHS	Jackson, Miss. / Jackson Prep
ΛΙΡ	HARFTICAL ROS	TFR			

ALPHABETICAL KUSIEK # NAME

#	NAME	POS.	HT.	YREXP.		HOMETOWN / PREVIOUS SCHOOL
1	Amaree Abram	G	6-4-190	FrHS	Port Arth	nur, Texas / Southern California Academy
10	Theo Akwuba	F	6-11-225	SrTR	Montgomery, Ala. / Lo	
21	Robert Allen	F	6-8-230	Sr2L		Orlando, Fla. / Samford
45	Davis Ambuehl	F	6-7-230	FrHS		Los Angeles, Calif. / Palisades Charter
4	Jaemyn Brakefield	F	6-8-220	Jr1L		Jackson, Miss. / Duke
55	Cam Brent	G	5-4-130	FrHS		Jackson, Miss. / Jackson Prep
3	Myles Burns	F	6-6-210	SrTR		Houston, Texas / Loyola New Orleans
2	TJ Caldwell	G	6-4-190	FrHS		Dallas, Texas / Faith Family Academy
13	Robert Cowherd	G	6-5-195	FrHS	Gra	yson, Ga. / Southern California Academy
12	Malique Ewin	F	6-10-220	FrHS		Lawrenceville, Ga. / Berkmar
14	Tye Fagan	G	6-3-198	Sr1L	Logtown, Ga. / Georgia	
33	Josh Mballa	F	6-7-220	SrTR	Bordeaux, France / Buffalo	
00	Jayveous McKinnis	F	6-7-225	SrTR	Pearl, Miss. / Jackson State	
11	Matthew Murrell	G	6-4-200	Jr2L	Memphis, Tenn. / IMG Academy	
23	Bert Passman	F	6-6-225	FrHS		McComb, Miss. / Parklane Academy
24	Daeshun Ruffin	G	5-9-160	So1L		Jackson, Miss. / Callaway
5	James White	G	6-5-190	So1L		Conyers, Ga. / Heritage
_	COACH				BY LOCATION	
	t Davis - Fifth Year (Missis	sippi State,	1982)		Mississippi (5)	Brakefield, Brent, McKinnis, Passman, Ruffin
	d at Ole Miss: 73-70				Georgia (4)	Cowherd, Fagan, Ewin, White
Caree	r Record: 542-333 (28th	Year)			Texas (3)	Abram, Burns, Caldwell
					Alabama (1)	Akwuba
	TANT COACHES				California (1)	Ambuehl
	ase - Fifth Year (Univ. of S			5)	Florida (1)	Allen
	t Kirby - First Year (UT-Ri		iey, 1983)		Tennessee (1)	Murrell
BLOCK	Morris - First Year (Alaba	ima, 2008)			International (1)	Mballa (France)

BY CLASS

Juniors (2)

BY HEIGHT

6-11 (1)

6-10 (1)

6-8 (2)

6-7 (3)

6-6 (2)

6-5 (2)

6-4 (3)

6-3 (1)

5-9 (1)

5-4 (1)

Sophomores (2)

Freshmen (7)

PRONUNCIATION GUIDE A

AMAREE ABRAM	uh-MARR-ee Abram (no S)
Theo AKWUBA	uh-KOO-buh (W is silent)
JAEMYN Brakefield	JAY-min
Robert COWHERD	COW-herd
MALIQUE EWIN	muh-LEEK YOU-in
Tye FAGAN	FAY-gan
Josh MBALLA	emm-BAH-luh
JAYVEOUS McKinnis	JAY-vee-us
Matthew MURRELL	murr-ELL
DAESHUN Ruffin	DAY-shawn
SUPPORT STAFF	
Stacy Hollowell - Assoc. AD for Me	n's Basketball
Vic Meena - Director of Operations	(External Affairs)

Vi Michael VanHooser - Video Coordinator Andrew Beyke - Athletic Trainer Riley Allen - Strength & Conditioning

NAME

Ole Miss (preferred) University of Mississippi

Mississippi

NICKNAME

DLE MISS STYLE GUIDE



COLORS
Cardinal Red (PMS 186)
Navy Blue (PMS 2767)

Seniors (6) Akwuba, Allen, Burns, Fagan, Mballa, McKinnis

Brakefield, Murrell

Abram, Ambuehl, Brent, Caldwell

Cowherd, Ewin, Passman

Ambuehl, Mballa, McKinnis

Abram, Caldwell, Murrell

Ruffin, White

Akwuba

Allen, Brakefield

Burns, Passman

Cowherd, White

Fwin

Fagan

Ruffin

Brent



00		JAYVEOUS MCKINNIS 6-7 225 Sr. Pear PTS REB	I, Miss. Brandon AST S	Pronunciation: J. Jackson State FG%	IAY-vee-us FT%	LAST GAME: at SC: 14 points, 10 rebounds, 1 block, 5-7 FG, 25 minutes NOTES: 1/9 NCAA w/1K pts (1,160), rebs (1,079) NCAA active #5 rebs, #5 blks (254), #7 dbl-dbls (39), #10 RPG (8.9), #10 BPG (2.1), #24 FG% (.610) 104
- F		4.7 4.1	0.4 0.5	.636		gms, 98 starts at JSU 2x HBCU All-American 3x SWAC Def. PotY 4x All-SWAC.
1		AMAREE ABRAM		uh-MARR-ee Abra		LAST GAME: at SC: 8 points, 5 rebounds, 3 assists, 2-3 3PT, 28 minutes
		6-4 190 Fr. Port PTS REB	Arthur, lexas So AST S	uthern Calif. Acade FG%	emy FT%	NOTES: 13 starts SEC Co-Fr. of the Week (11/28) 26 pts vs. Stanford (most by OM Fr. since 2019; most in non-con since 2011) 20.7 PPG at ESPN Events Invite
G		8.2 2.3	2.1 0.6	.440	.750	(30.1% all OM scoring) ESPN No. 98, 4-star No. 20 PG, No. 11 player from TX.
2		TJ CALDWELL 6-4 190 Fr. Dalla	va Tavaa I Eaith Ea	mily Acadomy		LAST GAME: at SC: 8 points, 1 rebound, 1 assist, 15 minutes
G		PTS REB 4.7 1.6	AST S 1.4 0.4	FG% .342	FT% .818	NOTES: Starter in 4 SEC games 10 pts 3x, last vs. Oklahoma ESPN No. 97 overall, 4-star prospect No. 19 SG nationally, No. 10 player from Texas 3x UIL Class 4A state champ 2022 TABC Class 4A PotY All-State, All-Region, First-Team All-District.
3		MYLES BURNS			1	LAST GAME: at SC: 5 rebounds, 2 steals, 1 assist, 15 minutes
F		6-6 210 Sr. Hou: PTS REB	AST S	r Loyola New Or FG%	FT%	NOTES: #5 SEC in SPG (2.2) #7 O-RPG (2.2) 120GP/111GS at Loyola NO w/1,852 pts, 1,069 reb, 358 stl, 298 ast, 116 blk 4x NAIA All-American 4x First-Team All-SSAC
1		6.3 6.3	1.1 2.2	.391	.588	3x SSAC Def. PotY 2022 Marques Haynes Award Led Loyola to 2022 NAIA title.
4		JAEMYN BRAKEFIELD 6-8 220 Jr. Jacks	on Miss I Huntin	Pronunciatio		LAST GAME: at SC: 8 points, 6 rebounds, 4 assists, 32 minutes NOTES: 41 starts at Ole Miss Season-high 18 points vs Tenn 8th player 100% from 3 in
E.		PTS REB	AST S	FG%		a game (min. 4 att.) vs Tenn Career-high 10 reb vs. OU Career-high 19 pts, 7-8 FG, 4-5
r	B	8.9 5.3	1.3 0.4	.518	.630	3PT at UGA in 2022 2021-22: 9 w/10+ pts, 6 w/2+ 3PM 5-star, No. 29 U.S. in 2020.
5		JAMES WHITE 6-5 190 So. Con	yers, Ga. Heritag	е		LAST GAME: at SC: 7 points, 4 rebounds, 3 assists, 1 steal, 1 block, 28 minutes NOTES: Career-high 7 reb vs. Valpo 1st start of season at South Carolina 2021-22
G		PTS REB	AST S	FG%	FT%	Last 5: 25 pts; Previous 13: 14 pts Career-high 8 pts vs. Valpo and at #6 UK last
		3.1 1.8 Theo akwuba	0.9 0.1 Pronunciatio	.339 on: uh-KOO-buh (W		year No. 9 recruit in GA 1T All-St 1,412 pts Sr: 27.5 PPG, 8.2 RPG, 3.0 APG.
10		6-11 225 Sr. Mo				NOTES: NCAA active 10th in blocks (206), and 27th in BPG (1.7) 103 gms, 70
F		PTS REB 3.0 2.8	AST S 0.3 0.2	FG% .468	FT% .526	starts, 710 pts, 639 reb, 182 blk at Portland & Louisiana 2021 Sun Belt Def. PotY, 2nd-Team All-Conf 2020-21: only NCAA player top-10 in blks and o-reb.
11		MATTHEW MURRELL		Pronunciation:	murr-ELL	LAST GAME: at SC: 23 points, 9 rebounds, 3 assists, 8-15 FG, 5-11 3PT, 36 minutes
- 11	100h		nhic Tenn IMG A	cademy		
	6	6-4 200 Jr. Mem PTS REB	AST S	FG%	FT%	NOTES: 2T PS All-SEC #1 SEC FT% #7 SEC PPG Career 6 3PM vs. UTC 10 20pt career gms (6 this year) 5 career gms 5+ 3PM, 9 w/4+, 14 w/3+, 28w/2+
G		6-4 200 Jr. Mem PTS REB 15.6 3.7	AST S 2.6 1.4	FG% .395	FT% .844	NOTES: 2T PS All-SEC #1 SEC FT% #7 SEC PPG Career 6 3PM vs. UTC 10 20pt career gms (6 this year) 5 career gms 5+ 3PM, 9 w/4+, 14 w/3+, 28w/2+ 25-straight w/1+ 3PM ended vs. Stanford Top signee of Davis era (#39).
		6-4 200 Jr. Mem PTS REB	AST S 2.6 1.4 Pror	FG% .395 unciation: muh-LEI	FT% .844	NOTES: 2T PS All-SEC #1 SEC FT% #7 SEC PPG Career 6 3PM vs. UTC 10 20pt career gms (6 this year) 5 career gms 5+ 3PM, 9 w/4+, 14 w/3+, 28w/2+ 25-straight w/1+ 3PM ended vs. Stanford Top signee of Davis era (#39). LAST GAME: at SC: DNP
G		6-4 200 Jr. Mem PTS REB 15.6 3.7 MALIQUE EWIN 6-10 220 Fr. Law PTS REB REB REB REB	AST S 2.6 1.4 Pror vrenceville, Ga. B AST S	FG% .395 unciation: muh-LEI erkmar FG%	FT% .844 EK YOU-in FT%	NOTES: 2T PS All-SEC #1 SEC FT% #7 SEC PPG Career 6 3PM vs. UTC 10 20pt career gms (6 this year) 5 career gms 5+ 3PM, 9 w/4+, 14 w/3+, 28w/2+ 25-straight w/1+ 3PM ended vs. Stanford Top signee of Davis era (#39). LAST GAME: at SC: DNP NOTES: Season-best in pts. (10), rbs. (5) and blk (5) vs. UCF ESPN No. 81 overall, 4-star center No. 19 C nationally, No. 4 player from Georgia GA Region 7-AAAAAA
G 12 F		6-4 200 Jr. Mem PTS REB	AST S 2.6 1.4 Pror vrenceville, Ga. B	FG% .395 unciation: muh-LEI erkmar FG% .571	FT% .844 EK YOU-in FT% .800	 NOTES: 2T PS All-SEC #1 SEC FT% #7 SEC PPG Career 6 3PM vs. UTC 10 20pt career gms (6 this year) 5 career gms 5+ 3PM, 9 w/4+, 14 w/3+, 28w/2+ 25-straight w/1+ 3PM ended vs. Stanford Top signee of Davis era (#39). LAST GAME: at SC: DNP NOTES: Season-best in pts. (10), rbs. (5) and blk (5) vs. UCF ESPN No. 81 overall, 4-star center No. 19 C nationally, No. 4 player from Georgia GA Region 7-AAAAAAA Player of the Year All-State, All-Metro, All-County 2x Gwinnett Daily Post Super Six.
G		6-4 200 Jr. Mem PTS REB 15.6 3.7 MALIQUE EWIN 6-10 220 Fr. Law PTS REB REB REB REB	AST S 2.6 1.4 Pror vrenceville, Ga. B AST S 0.4 0.1	FG% .395 unciation: muh-LEI erkmar FG% .571 Pronunciation:	FT% .844 EK YOU-in FT% .800 COW-herd emy	 NOTES: 2T PS All-SEC #1 SEC FT% #7 SEC PPG Career 6 3PM vs. UTC 10 20pt career gms (6 this year) 5 career gms 5+ 3PM, 9 w/4+, 14 w/3+, 28w/2+ 25-straight w/1+ 3PM ended vs. Stanford Top signee of Davis era (#39). LAST GAME: at SC: DNP NOTES: Season-best in pts. (10), rbs. (5) and blk (5) vs. UCF ESPN No. 81 overall, 4-star center No. 19 C nationally, No. 4 player from Georgia GA Region 7-AAAAAAA Player of the Year All-State, All-Metro, All-County 2x Gwinnett Daily Post Super Six. LAST GAME: at SC: DNP NOTES: 4-star SG No. 29 SG nationally, No. 24 player from California GA Region
G 12 F 13 G		6-4 200 Jr. Mem PTS REB 15.6 3.7 MALIQUE EWIN 6-10 220 Fr. Law 0-10 220 Fr. Law PTS REB 1.1 ROBERT COWHERD 6-5 195 Fr. Gray PTS REB 0.0 0.0	AST S 2.6 1.4 Pror vrenceville, Ga. B AST S 0.4 0.1	FG% .395 unciation: muh-LEI erkmar FG% .571 Pronunciation: n California Acade FG% .000	FT% .844 EK YOU-in FT% .800 COW-herd my FT% .000	 NOTES: 2T PS All-SEC #1 SEC FT% #7 SEC PPG Career 6 3PM vs. UTC 10 20pt career gms (6 this year) 5 career gms 5+ 3PM, 9 w/4+, 14 w/3+, 28w/2+ 25-straight w/1+ 3PM ended vs. Stanford Top signee of Davis era (#39). LAST GAME: at SC: DNP NOTES: Season-best in pts. (10), rbs. (5) and blk (5) vs. UCF ESPN No. 81 overall, 4-star center No. 19 C nationally, No. 4 player from Georgia GA Region 7-AAAAAAA Player of the Year All-State, All-Metro, All-County 2x Gwinnett Daily Post Super Six. LAST GAME: at SC: DNP NOTES: 4-star SG No. 29 SG nationally, No. 24 player from California GA Region 4-AAAAAAA 1st-Team All-Region 2nd-Team All-State in GA Played with fellow Rebel Amaree Abram 2022 McDonald's All-America nominee (West Region).
G 12 F 13		6-4 200 Jr. Mem PTS REB 15.6 3.7 6-10 220 Fr. Law PTS REB 1.4 1.1 ROBERT COWHERD 6-5 195 Fr. Gray PTS REB 0.0 0.0 TYE FAGAN 0.0 0.0 0.0	AST S 2.6 1.4 Pror wrenceville, Ga. B AST S 0.4 0.1 rson, Ga. Souther AST S 0.0 0.0	FG% .395 unciation: muh-LEI erkmar FG% .571 Pronunciation: n California Acade FG% .000 Pronunciation	FT% .844 EK YOU-in FT% .800 COW-herd my FT% .000	 NOTES: 2T PS All-SEC #1 SEC FT% #7 SEC PPG Career 6 3PM vs. UTC 10 20pt career gms (6 this year) 5 career gms 5+ 3PM, 9 w/4+, 14 w/3+, 28w/2+ 25-straight w/1+ 3PM ended vs. Stanford Top signee of Davis era (#39). LAST GAME: at SC: DNP NOTES: Season-best in pts. (10), rbs. (5) and blk (5) vs. UCF ESPN No. 81 overall, 4-star center No. 19 C nationally, No. 4 player from Georgia GA Region 7-AAAAAAA Player of the Year All-State, All-Metro, All-County 2x Gwinnett Daily Post Super Six. LAST GAME: at SC: DNP NOTES: 4-star SG No. 29 SG nationally, No. 24 player from California GA Region 4-AAAAAAA 1st-Team All-Region 2nd-Team All-State in GA Played with fellow Rebel Amaree Abram 2022 McDonald's All-America nominee (West Region). LAST GAME: at SC: 1 assist, 1 minute
G 12 F 13 G 14		6-4 200 Jr. Mem PTS REB 15.6 3.7 15.6 3.7 10 200 Fr. Law 6-10 220 Fr. Law 11 6-10 220 Fr. Law 14 1.1 ROBERT COWHERD 6-5 195 Fr. Gray PTS REB 0.0 0.0 TYE FAGAN 6-3 198 Sr. Logt PTS REB 0.0 0.0 0.0	AST S 2.6 1.4 Pror wrenceville, Ga. B AST S 0.4 0.1 son, Ga. Souther AST S 0.0 0.0 cown, Ga. Upson-I	FG% .395 unciation: muh-LEI erkmar FG% .571 Pronunciation: n California Acade FG% .000 Pronunciatior Lee Georgia FG%	FT% 844 EK YOU-in FT% 800 COW-herd my FT% 000 n: FAY-gan FT%	 NOTES: 2T PS All-SEC #1 SEC FT% #7 SEC PPG Career 6 3PM vs. UTC 10 20pt career gms (6 this year) 5 career gms 5+ 3PM, 9 w/4+, 14 w/3+, 28w/2+ 25-straight w/1+ 3PM ended vs. Stanford Top signee of Davis era (#39). LAST GAME: at SC: DNP NOTES: Season-best in pts. (10), rbs. (5) and blk (5) vs. UCF ESPN No. 81 overall, 4-star center No. 19 C nationally, No. 4 player from Georgia GA Region 7-AAAAAAA Player of the Year All-State, All-Metro, All-County 2x Gwinnett Daily Post Super Six. LAST GAME: at SC: DNP NOTES: 4-star SG No. 29 SG nationally, No. 24 player from California GA Region 4-AAAAAAA 1st-Team All-Region 2nd-Team All-State in GA Played with fellow Rebel Amaree Abram 2022 McDonald's All-America nominee (West Region). LAST GAME: at SC: 1 assist, 1 minute NOTES: #4 SEC active games played (136) #1 active in SEC-games played (78) Season-high 13 pts. vs. Auburn Career-high 23 pts, 5 3PM at #18 Tenn. last year
G 12 F 13 G 14 G		6-4 200 Jr. Mem PTS REB 3.7 15.6 3.7 1.1 6-10 220 Fr. Law PTS REB 1.1 G-5 195 Fr. Gray PTS REB 0.0 0.0 TYE FAGAN 0.0 8.6 1.0 6-3 198 Sr. Logs PTS REB 2.3 0.7	AST S 2.6 1.4 Pror wrenceville, Ga. B AST S 0.4 0.1 son, Ga. Souther AST S 0.0 0.0 wown, Ga. Upson-	FG% .395 unciation: muh-LEI erkmar FG% .571 Pronunciation: n California Acade FG% .000 Pronunciatior Lee Georgia	FT% .844 EK YOU-in .800 COW-herd cOW-herd .000 n: FAY-gan .750	 NOTES: 2T PS All-SEC #1 SEC FT% #7 SEC PPG Career 6 3PM vs. UTC 10 20pt career gms (6 this year) 5 career gms 5+ 3PM, 9 w/4+, 14 w/3+, 28w/2+ 25-straight w/1+ 3PM ended vs. Stanford Top signee of Davis era (#39). LAST GAME: at SC: DNP NOTES: Season-best in pts. (10), rbs. (5) and blk (5) vs. UCF ESPN No. 81 overall, 4-star center No. 19 C nationally, No. 4 player from Georgia GA Region 7-AAAAAAA Player of the Year All-State, All-Metro, All-County 2x Gwinnett Daily Post Super Six. LAST GAME: at SC: DNP NOTES: 4-star SG No. 29 SG nationally, No. 24 player from California GA Region 4-AAAAAAA 1st-Team All-Region 2nd-Team All-State in GA Played with fellow Rebel Amaree Abram 2022 McDonald's All-America nominee (West Region). LAST GAME: at SC: 1 assist, 1 minute NOTES: #4 SEC active games played (136) #1 active in SEC-games played (78) Season-high 13 pts. vs. Auburn Career-high 23 pts, 5 3PM at #18 Tenn. last year 20 pts in return to UGA12 starts last season 450 pts, .564 FG, 89 GP at UGA.
G 12 F 13 G 14		6-4 200 Jr. Mem PTS REB 15.6 3.7 15.6 3.7 10 200 Fr. Law 6-10 220 Fr. Law 11 6-10 220 Fr. Law 14 1.1 ROBERT COWHERD 6-5 195 Fr. Gray PTS REB 0.0 0.0 TYE FAGAN 6-3 198 Sr. Logt PTS REB 0.0 0.0 0.0	AST S 2.6 1.4 Pror wrenceville, Ga. B AST S 0.4 0.1 son, Ga. Souther AST S 0.0 0.0 cown, Ga. Upson- AST S 0.3 0.3	FG% .395 unciation: muh-LEI erkmar FG% .571 Pronunciation: n California Acade FG% .000 Pronunciatior Lee Georgia FG% .414	FT% .844 EK YOU-in FT% .800 COW-herd cOW-herd my FT% .000 n: FAY-gan FT% .750	 NOTES: 2T PS All-SEC #1 SEC FT% #7 SEC PPG Career 6 3PM vs. UTC 10 20pt career gms (6 this year) 5 career gms 5+ 3PM, 9 w/4+, 14 w/3+, 28w/2+ 25-straight w/1+ 3PM ended vs. Stanford Top signee of Davis era (#39). LAST GAME: at SC: DNP NOTES: Season-best in pts. (10), rbs. (5) and blk (5) vs. UCF ESPN No. 81 overall, 4-star center No. 19 C nationally, No. 4 player from Georgia GA Region 7-AAAAAAA Player of the Year All-State, All-Metro, All-County 2x Gwinnett Daily Post Super Six. LAST GAME: at SC: DNP NOTES: 4-star SG No. 29 SG nationally, No. 24 player from California GA Region 4-AAAAAAA 1st-Team All-Region 2nd-Team All-State in GA Played with fellow Rebel Amaree Abram 2022 McDonald's All-America nominee (West Region). LAST GAME: at SC: 1 assist, 1 minute NOTES: #4 SEC active games played (136) #1 active in SEC-games played (78) Season-high 13 pts. vs. Auburn Career-high 23 pts, 5 3PM at #18 Tenn. last year 20 pts in return to UGA12 starts last season 450 pts, .564 FG, 89 GP at UGA. LAST GAME: at SC: 2 points, 3 rebounds, 2 assists, 1 block, 13 minutes NOTES: Ole Miss career-high 15 pts vs. Alcorn Tore ACL vs. #18 Memphis last year
G 12 F 13 G 14 G		6-4 200 Jr. Mem PTS REB 15.6 3.7 15.6 3.7 3.7 3.7 6-10 220 Fr. Law PTS REB 1.1 3.7 ROBERT COWHERD 6-5 1.95 Fr. Law 0.0 0.0 7 7 7 PTS REB 0.0 0.0 3 TYE FAGAN 6-3 198 Sr. Logt PTS REB 2.3 0.7 3 ROBERT ALLEN 6-8 230 Sr. 0rla PTS REB 2.3 0.7 3	AST S 2.6 1.4 Pror wrenceville, Ga. B AST S 0.4 0.1 son, Ga. Souther AST S 0.0 0.0 town, Ga. Upson-I AST S 0.3 0.3 ndo, Fla. Edgewa AST S	FG% .395 unciation: muh-LEI erkmar FG% .571 Pronunciation: n California Acade FG% .000 Pronunciatior Lee Georgia FG% .414 ter Samford FG%	FT% .844 EK YOU-in FT% .800 COW-herd my FT% .000 n: FAY-gan FT% .750	 NOTES: 2T PS All-SEC #1 SEC FT% #7 SEC PPG Career 6 3PM vs. UTC 10 20pt career gms (6 this year) 5 career gms 5+ 3PM, 9 w/4+, 14 w/3+, 28w/2+ 25-straight w/1+ 3PM ended vs. Stanford Top signee of Davis era (#39). LAST GAME: at SC: DNP NOTES: Season-best in pts. (10), rbs. (5) and blk (5) vs. UCF ESPN No. 81 overall, 4-star center No. 19 C nationally, No. 4 player from Georgia GA Region 7-AAAAAAA Player of the Year All-State, All-Metro, All-County 2x Gwinnett Daily Post Super Six. LAST GAME: at SC: DNP NOTES: 4-star SG No. 29 SG nationally, No. 24 player from California GA Region 4-AAAAAAA 1st-Team All-Region 2nd-Team All-State in GA Played with fellow Rebel Amaree Abram 2022 McDonald's All-America nominee (West Region). LAST GAME: at SC: 1 assist, 1 minute NOTES: #4 SEC active games played (136) #1 active in SEC-games played (78) Season-high 13 pts. vs. Auburn Career-high 23 pts, 5 3PM at #18 Tenn. last year 20 pts in return to UGA12 starts last season 450 pts, .564 FG, 89 GP at UGA. LAST GAME: at SC: 2 points, 3 rebounds, 2 assists, 1 block, 13 minutes NOTES: Ole Miss career-high 15 pts vs. Alcorn Tore ACL vs. #18 Memphis last year Four starts 2021-22; 11 pts 2x, 8 reb 2x, 5+ reb in 5 games 12.0 PPG, 7.7 RPG, 11
G 12 F 13 G 14 G 21 F		6-4 200 Jr. Mem PTS REB 15.6 3.7 15.6 3.7 3.7 3.7 6-10 220 Fr. Law PTS REB 1.1 3.7 ROBERT COWHERD 6-5 195 Fr. Caray PTS REB 0.0 0.0 TYE FAGAN 6-3 198 Sr. Logit 6-3 198 Sr. Logit 4.2 PTS REB 2.3 0.7 3.4 2.8	AST S 2.6 1.4 Pror wrenceville, Ga. B AST S 0.4 0.1 sson, Ga. Souther AST S 0.0 0.0 sown, Ga. Upson-I AST S 0.3 0.3 ndo, Fla. Edgewa	FG% .395 unciation: muh-LEI erkmar FG% .571 Pronunciation: n California Acade FG% .000 Pronunciatior Lee Georgia FG% .414	FT% 844 EK YOU-in FT% 800 COW-herd cOW-herd rmy FT% 000 n: FAY-gan FT% 750	 NOTES: 2T PS All-SEC #1 SEC FT% #7 SEC PPG Career 6 3PM vs. UTC 10 20pt career gms (6 this year) 5 career gms 5+ 3PM, 9 w/4+, 14 w/3+, 28w/2+ 25-straight w/1+ 3PM ended vs. Stanford Top signee of Davis era (#39). LAST GAME: at SC: DNP NOTES: Season-best in pts. (10), rbs. (5) and blk (5) vs. UCF ESPN No. 81 overall, 4-star center No. 19 C nationally, No. 4 player from Georgia GA Region 7-AAAAAAA Player of the Year All-State, All-Metro, All-County 2x Gwinnett Daily Post Super Six. LAST GAME: at SC: DNP NOTES: 4-star SG No. 29 SG nationally, No. 24 player from California GA Region 4-AAAAAAA 1st-Team All-Region 2nd-Team All-State in GA Played with fellow Rebel Amaree Abram 2022 McDonald's All-America nominee (West Region). LAST GAME: at SC: 1 assist, 1 minute NOTES: #4 SEC active games played (136) #1 active in SEC-games played (78) Season-high 13 pts. vs. Auburn Career-high 23 pts, 5 3PM at #18 Tenn. last year 20 pts in return to UGA12 starts last season 450 pts, .564 FG, 89 GP at UGA. LAST GAME: at SC: 2 points, 3 rebounds, 2 assists, 1 block, 13 minutes NOTES: Ole Miss career-high 15 pts vs. Alcorn Tore ACL vs. #18 Memphis last year
G 12 F 13 G 14 G		6-4 200 Jr. Mem PTS REB 15.6 3.7 6-10 220 Fr. Law PTS REB 1.1 1.1 REB 1.4 1.1 REB 0.0 0.0 PTS REB 0.0 0.0 TYE FAGAN 6-3 198 Sr. Logs PTS REB 2.3 0.7 ROBERT ALLEN 6-8 230 Sr. Orla PTS REB 3.4 2.8 2.8 DAESHUN RUFFIN 5-9 160 So. Jack	AST S 2.6 1.4 Pror wrenceville, Ga. B AST S 0.4 0.1 son, Ga. Souther AST S 0.4 0.1 son, Ga. Souther AST S 0.0 0.0 cown, Ga. Upson-I AST S 0.3 0.3 ndo, Fla. Edgewa AST S 0.6 0.4 xson, Miss. Callaw	FG% .395 unciation: muh-LEI erkmar FG% .571 Pronunciation: n California Acade FG% .000 Pronunciation Lee Georgia FG% .414 ter Samford FG% .429 Pronunciation: D	FT% .844 EK YOU-in .800 COW-herd cOW-herd my FT% .000 n: FAY-gan FT% .750 FT% .694	 NOTES: 2T PS All-SEC #1 SEC FT% #7 SEC PPG Career 6 3PM vs. UTC 10 20pt career gms (6 this year) 5 career gms 5+ 3PM, 9 w/4+, 14 w/3+, 28w/2+ 25-straight w/1+ 3PM ended vs. Stanford Top signee of Davis era (#39). LAST GAME: at SC: DNP NOTES: Season-best in pts. (10), rbs. (5) and blk (5) vs. UCF ESPN No. 81 overall, 4-star center No. 19 C nationally, No. 4 player from Georgia GA Region 7-AAAAAAA Player of the Year All-State, All-Metro, All-County 2x Gwinnett Daily Post Super Six. LAST GAME: at SC: DNP NOTES: 4-star SG No. 29 SG nationally, No. 24 player from California GA Region 4-AAAAAAA 1st-Team All-Region 2nd-Team All-State in GA Played with fellow Rebel Amaree Abram 2022 McDonald's All-America nominee (West Region). LAST GAME: at SC: 1 assist, 1 minute NOTES: #4 SEC active games played (136) #1 active in SEC-games played (78) Season-high 13 pts. vs. Auburn Career-high 23 pts, 5 3PM at #18 Tenn. last year 20 pts in return to UGA12 starts last season 450 pts, .564 FG, 89 GP at UGA. LAST GAME: at SC: 2 points, 3 rebounds, 2 assists, 1 block, 13 minutes NOTES: Ole Miss career-high 15 pts vs. Alcorn Tore ACL vs. #18 Memphis last year Four starts 2021-22; 11 pts 2x, 8 reb 2x, 5+ reb in 5 games 12.0 PPG, 7.7 RPG, 11 double-doubles in 2 years at Samford Led Samford w/43 blocks in 2019-20. LAST GAME: at SC: DNP NOTES: Season debut 12/3 at Memphis 17 pts vs Temple season-best 12 career
G 12 F 13 G 14 G 21 F		6-4 200 Jr. Mem PTS REB 15.6 3.7 6-10 220 Fr. Law PTS REB 1.1 1.1 ROBERT COWHERD 6-5 195 Fr. Gray PTS REB 0.0 0.0 TYE FAGAN 6-3 198 Sr. Logit PTS REB 2.3 0.7 1.0 ROBERT ALLEN 6-8 230 Sr. Orla PTS REB 3.4 2.8 2.8	AST S 2.6 1.4 Pror wrenceville, Ga. B AST S 0.4 0.1 son, Ga. Souther AST S 0.0 0.0 cown, Ga. Upson AST S 0.3 0.3 ndo, Fla. Edgewa AST 0.6 0.4	FG% .395 unciation: muh-LEI erkmar FG% .571 Pronunciation: n California Acade FG% .000 Pronunciatior Lee Georgia FG% .414 ter Samford FG% .429 Pronunciation: D	FT% .844 EK YOU-in .800 COW-herd cOW-herd my FT% .000 n: FAY-gan FT% .750 FT% .694 CAY-shawn	 NOTES: 2T PS All-SEC #1 SEC FT% #7 SEC PPG Career 6 3PM vs. UTC 10 20pt career gms (6 this year) 5 career gms 5+ 3PM, 9 w/4+, 14 w/3+, 28w/2+ 25-straight w/1+ 3PM ended vs. Stanford Top signee of Davis era (#39). LAST GAME: at SC: DNP NOTES: Season-best in pts. (10), rbs. (5) and blk (5) vs. UCF ESPN No. 81 overall, 4-star center No. 19 C nationally, No. 4 player from Georgia GA Region 7-AAAAAAA Player of the Year All-State, All-Metro, All-County 2x Gwinnett Daily Post Super Six. LAST GAME: at SC: DNP NOTES: 4-star SG No. 29 SG nationally, No. 24 player from California GA Region 4-AAAAAAA 1st-Team All-Region 2nd-Team All-State in GA Played with fellow Rebel Amaree Abram 2022 McDonald's All-America nominee (West Region). LAST GAME: at SC: 1 assist, 1 minute NOTES: #4 SEC active games played (136) #1 active in SEC-games played (78) Season-high 13 pts. vs. Auburn Career-high 23 pts, 5 3PM at #18 Tenn. last year 20 pts in return to UGA12 starts last season 450 pts, .564 FG, 89 GP at UGA. LAST GAME: at SC: 2 points, 3 rebounds, 2 assists, 1 block, 13 minutes NOTES: Ole Miss career-high 15 pts vs. Alcorn Tore ACL vs. #18 Memphis last year Four starts 2021-22; 11 pts 2x, 8 reb 2x, 5+ reb in 5 games 12.0 PPG, 7.7 RPG, 11 double-doubles in 2 years at Samford Led Samford w/43 blocks in 2019-20. LAST GAME: at SC: DNP
G 12 F 13 G 14 G 21 F 24 G		6-4 200 Jr. Mem PTS REB 15.6 3.7 15.6 3.7 3.7 3.7 6-10 220 Fr. Law PTS REB 1.1 3.7 ROBERT COWHERD 6-5 195 Fr. Law PTS REB 3.0 3.7 6-3 198 Sr. Logit PTS REB 3.07 3.7 6-3 198 Sr. Logit PTS REB 3.07 3.7 6-3 198 Sr. Logit PTS REB 3.07 3.1 6-8 2.30 Sr. Orla PTS REB 3.4 2.8 DAESHUN RUFFIN S-9 160 So. 5-9 160 So. Jack PTS REB 8.6 1.1 JOSH MBALLA 3.1 3.1	AST S 2.6 1.4 Pror vrenceville, Ga. B AST S 0.4 0.1 son, Ga. Souther AST S 0.0 0.0 town, Ga. Upson AST S 0.3 0.3 ndo, Fla. Edgewa AST S 0.6 0.4 exon, Miss. Callaw AST S 0.6 0.4 cson, Miss. Callaw AST S 0.6 0.6	F6% .395 unciation: muh-LEU erkmar F6% .571 Pronunciation: n California Acade F6% .000 Pronunciatior Lee Georgia F6% .414 ter Samford F6% .429 Pronunciation: D ray F6% .387 Pronunciation: emm	FT% .844 EK YOU-in FT% .800 COW-herd my FT% .000 n: FAY-gan FT% .000 n: FAY-gan c.694 COM- SAY-shawn FT% .765 m-BAH-luh	 NOTES: 2T PS All-SEC #1 SEC FT% #7 SEC PPG Career 6 3PM vs. UTC 10 20pt career gms (6 this year) 5 career gms 5+ 3PM, 9 w/4+, 14 w/3+, 28w/2+ 25-straight w/1+ 3PM ended vs. Stanford Top signee of Davis era (#39). LAST GAME: at SC: DNP NOTES: Season-best in pts. (10), rbs. (5) and blk (5) vs. UCF ESPN No. 81 overall, 4-star center No. 19 C nationally, No. 4 player from Georgia GA Region 7-AAAAAA Player of the Year All-State, All-Metro, All-County 2x Gwinnett Daily Post Super Six. LAST GAME: at SC: DNP NOTES: 4-star SG No. 29 SG nationally, No. 24 player from California GA Region 4-AAAAAA 1st-Team All-Region 2nd-Team All-State in GA Played with fellow Rebel Amaree Abram 2022 McDonald's All-America nominee (West Region). LAST GAME: at SC: 1 assist, 1 minute NOTES: #4 SEC active games played (136) #1 active in SEC-games played (78) Season-high 13 pts. vs. Auburn Career-high 23 pts, 5 3PM at #18 Tenn. last year 20 pts in return to UGA12 starts last season 450 pts, .564 FG, 89 GP at UGA. LAST GAME: at SC: 2 points, 3 rebounds, 2 assists, 1 block, 13 minutes NOTES: Ole Miss career-high 15 pts vs. Alcorn Tore ACL vs. #18 Memphis last year Four starts 2021-22; 11 pts 2x, 8 reb 2x, 5+ reb in 5 games 12.0 PPG, 7.7 RPG, 11 double-doubles in 2 years at Samford Led Samford w/43 blocks in 2019-20. LAST GAME: at SC: DNP NOTES: Season debut 12/3 at Memphis 17 pts vs Temple season-best 12 career starts Missed first 7 games of 22-23 w/ bone bruise Career highs: 21 pts (Florida); 8 ast (MSU); 7 reb (K-State), 5 stl (Tenn.) 1st McDonald's All-American in program history. LAST GAME: at SC: 3 minutes
G 12 F 13 G 14 G 21 F 24		6-4 200 Jr. Mem PTS REB 15.6 3.7 15.6 3.7 3.7 3.7 6-10 220 Fr. Law PTS REB 1.1 3.7 6-5 195 Fr. Law 0.0 0.0 3.7 3.7 FTS REB 3.0 3.7 6-3 198 Sr. Logt PTS REB 2.3 0.7 Combernt ALLEN REB 3.4 2.8 0.3 Sr. Orla PTS REB 3.4 2.8 DAESHUN RUFFIN S.0 Jack FTS REB 3.4 2.8	AST S 2.6 1.4 Pror vrenceville, Ga. B AST S 0.4 0.1 son, Ga. Souther AST S 0.0 0.0 town, Ga. Upson AST S 0.3 0.3 ndo, Fla. Edgewa AST S 0.6 0.4 exon, Miss. Callaw AST S 0.6 0.4 cson, Miss. Callaw AST S 0.6 0.6	F6% .395 unciation: muh-LEU erkmar F6% .571 Pronunciation: n California Acade F6% .000 Pronunciatior Lee Georgia F6% .414 ter Samford F6% .429 Pronunciation: D ray F6% .387 Pronunciation: emm	FT% .844 EK YOU-in FT% .800 COW-herd my FT% .000 n: FAY-gan FT% .000 n: FAY-gan c.694 COM- SAY-shawn FT% .765 m-BAH-luh	 NOTES: 2T PS All-SEC #1 SEC FT% #7 SEC PPG Career 6 3PM vs. UTC 10 20pt career gms (6 this year) 5 career gms 5+ 3PM, 9 w/4+, 14 w/3+, 28w/2+ 25-straight w/1+ 3PM ended vs. Stanford Top signee of Davis era (#39). LAST GAME: at SC: DNP NOTES: Season-best in pts. (10), rbs. (5) and blk (5) vs. UCF ESPN No. 81 overall, 4-star center No. 19 C nationally, No. 4 player from Georgia GA Region 7-AAAAAA Player of the Year All-State, All-Metro, All-County 2x Gwinnett Daily Post Super Six. LAST GAME: at SC: DNP NOTES: 4-star SG No. 29 SG nationally, No. 24 player from California GA Region 4-AAAAAA 1st-Team All-Region 2nd-Team All-State in GA Played with fellow Rebel Amaree Abram 2022 McDonald's All-America nominee (West Region). LAST GAME: at SC: 1 assist, 1 minute NOTES: #4 SEC active games played (136) #1 active in SEC-games played (78) Season-high 13 pts. vs. Auburn Career-high 23 pts, 5 3PM at #18 Tenn. last year 20 pts in return to UGA12 starts last season 450 pts, .564 FG, 89 GP at UGA. LAST GAME: at SC: 2 points, 3 rebounds, 2 assists, 1 block, 13 minutes NOTES: Ole Miss career-high 15 pts vs. Alcorn Tore ACL vs. #18 Memphis last year Four starts 2021-22; 11 pts 2x, 8 reb 2x, 5+ reb in 5 games 12.0 PPG, 7.7 RPG, 11 double-doubles in 2 years at Samford Led Samford w/43 blocks in 2019-20. LAST GAME: at SC: DNP NOTES: Season debut 12/3 at Memphis 17 pts vs Temple season-best 12 career starts Missed first 7 games of 22-23 w/ bone bruise Career highs: 21 pts (Florida); 8 ast (MSU); 7 reb (K-State), 5 stl (Tenn.) 1st McDonald's All-American in program history.

HEAD COACH KERMIT DAVIS

CAREER RECORD AS A HEAD COACH (ALL DIVISIONS): 542-333 (.619 pct. / 28 seasons)

CAREER RECORD AS A HEAD COACH (DIVISION I):

476-307 (.608 pct. / 25 seasons)

COACHING HONORS

- 1989 Big Sky Coach of the Year (league)
- 1990 Big Sky Coach of the Year (league)
- 2003 Sun Belt Coach of the Year (league)
- 2008 Sun Belt Coach of the Year (CollegeInsider. com)
- 2010 Sun Belt Coach of the Year (CollegeInsider.com)
- 2012 Sun Belt Coach of the Year (league, CollegeInsider.com)
- 2012 NABC District 24 Coach of the Year
- 2013 Sun Belt Coach of the Year (league, CollegeInsider.com)
- 2016 Daily News Journal Sportsperson of the Year
- 2017 Conference USA Coach of the Year (league)
- 2017 NABC District 11 Coach of the Year
- 2017 TSWA Coach of the Year
- 2019 Jim Phelan Award Finalist (CollegeInsider.com)
- 2019 SEC Coach of the Year (league, AP)

COACHING CAREER

COALMING LAK		Desition	Deserved /Deserves
Season	School	Position	Record/Postseason
1984-85	Southwest Mississippi CC		17-9
1985-86	Southwest Mississippi CC		22-11
1986-87	Idaho	Assistant Coach	16-14
1987-88	Idaho	Assistant Coach	19-11
1988-89	Idaho	Head Coach	25-6/NCAA First Round
1989-90	Idaho	Head Coach	25-6/NCAA First Round
1990-91	Texas A&M	Head Coach	8-21
1991-92	Chipola	Associate Head Coach	
1992-93	Chipola	Associate Head Coach	
1993-94	Chipola	Head Coach	27-5/State Semifinals
1994-95	Utah State	Associate Head Coach	21-8/NIT
1995-96	Utah State	Associate Head Coach	18-15
1996-97	Idaho	Head Coach	13-17
1997-98	LSU	Associate Head Coach	9-18
1998-99	LSU	Associate Head Coach	12-15
1999-2000	LSU	Associate Head Coach	28-6/NCAA Sweet Sixteen
2000-01	LSU	Associate Head Coach	13-16
2001-02	LSU	Associate Head Coach	19-15/NIT Second Round
2002-03	Middle Tennessee	Head Coach	16-14
2003-04	Middle Tennessee	Head Coach	17-12
2004-05	Middle Tennessee	Head Coach	19-12
2005-06	Middle Tennessee	Head Coach	16-12
2006-07	Middle Tennessee	Head Coach	15-17
2007-08	Middle Tennessee	Head Coach	17-15
2008-09	Middle Tennessee	Head Coach	18-14
2009-10	Middle Tennessee	Head Coach	19-14/CIT First Round
2010-11	Middle Tennessee	Head Coach	16-16
2011-12	Middle Tennessee	Head Coach	27-7/NIT Quarterfinals
2012-13	Middle Tennessee	Head Coach	28-6/NCAA First Four
2013-14	Middle Tennessee	Head Coach	24-9
2014-15	Middle Tennessee	Head Coach	19-17/CIT First Round
2015-16	Middle Tennessee	Head Coach	25-10/NCAA Second Round
2016-17	Middle Tennessee	Head Coach	31-5/NCAA Second Round
2017-18	Middle Tennessee	Head Coach	25-8/NIT Second Round
2018-19	Ole Miss	Head Coach	20-13/NCAA First Round
2019-20	Ole Miss	Head Coach	15-17
2020-21	Ole Miss	Head Coach	16-12/NIT First Round
2021-22	Ole Miss	Head Coach	13-19
2022-23	Ole Miss	Head Coach	9-9
2022-25	010 11155	neau cuach	5-5


EDUCATION: Bachelor's (1982); Master's (1984) - Mississippi State



FASTBREAK FACTS ON KERMIT DAVIS

- \bullet Tied for 151st all-time in career wins and 29th among active Division-I head coaches
- One of three active coaches to be named coach of the year in four different conferences
- One of 63 coaches in college basketball history to take three different schools to the NCAA Tournament
- Has guided teams to 15 postseason appearances as a head coach
- One of eight active head coaches to be the son of a former Division I head coach
- Nine seasons of 24 or more wins as a head coach
- Nine-time conference coach of the year
- Sixth Ole Miss coach to earn SEC Coach of the Year honors, only the second to do so in his first year
- First coach in Ole Miss history to win his first three SEC games
- \bullet Third coach in Ole Miss history to win 20 games in his first season as head coach
- Winningest head coach in Middle Tennessee history
- Winningest head coach in Sun Belt Conference history
- Coached Middle Tennessee to 179 wins in his last seven seasons, in Murfreesboro, the most by any school in the state of Tennessee during that span
- Won eight conference championships (six regular season, two conference tournaments) at Middle Tennessee over his final nine seasons
- Coached one of the biggest upsets in NCAA Tournament history, leading No. 15 seed Middle Tennessee to a win over No. 2 seed Michigan State in the 2016 NCAA Tournament
- One year later, led Middle Tennessee back to the NCAA Tournament as a No. 12 seed, where they beat No. 5 seed Minnesota
- As a head coach, has led his teams to 14 conference championships (10 regular season, four conference tournaments)
- Serving as associate head coach, helped Utah State and LSU earn conference titles; took LSU to the Sweet 16 to conclude a 28-6 campaign
 Inducted into the Southwest Mississippi College Hall of Fame in
- October 2018
- Youngest Division I head coach in the nation at Idaho at age 28
- Youngest junior college coach in the nation at Southwest Mississippi at age 24
- He and his wife Betty have two daughters, Ally and Claire

*Coach Davis' full bio can be found on OleMissSports.com



NOTES PARA

SERIES HISTORY VS. ARKANSAS (TRAIL 51-33)

LAST 10 GAMES

Date	Result	Location
1/26/22	L, 55-64	Oxford, Miss.
1/27/21	L, 59-74	Fayetteville, Ark.
1/11/20	L, 72-76	Oxford, Miss.
3/2/19	L, 73-74	Fayetteville, Ark.
1/19/19	W, 84-67	Oxford, Miss.
2/13/18	L, 64-75	Oxford, Miss.
1/20/18	L, 93-97	Fayetteville, Ark.
3/10/17	L, 72-73	Fayetteville, Ark.
2/18/17	L, 80-98	Fayetteville, Ark.
2/13/16	W, 76-60	Oxford, Miss.
In Oxford: (Netural Site Postseason: In Overtime	ille: Arkansas lea Die Miss leads, 20 Arkansas leads)-9 5, 23-2 2-1

Last 10 Meetings: Arkansas leads, 8-2 Under Kermit Davis: Arkansas leads, 4-1

SERIES HISTORY VS. ARKANSAS

This will be the 85th game in the alltime series between Ole Miss and Arkansas, and the 57th since the Razorbacks joined the SEC in 1991. Arkansas leads the all-time series overall at 51-33, as well as the matchups in Fayatteville at 19-11. The Rebels hold the lead in Oxford however, 20-9.

The first 16 games in the series, which began in December of 1950, were played at neutral sites (Arkansas leads series in neutral games 23-2), with the first on-campus matchup happening in on Dec. 9, 1967 in Fayetteville when the Razorbacks defeated the Rebels 64-62.

Recently, Arkansas has taken control of the series with Ole Miss, winning eight of the last 10. However, the two have been much closer over the last 20, as the Razorbacks lead 11-9 and 16-14 over the previous 30 matchups. During a 33-game stretch from January 2, 1997 to January 19, 2013, Ole Miss took over the series 24-9 over the 16-year period.

LAST MEETING: JANUARY 16, 2022 (L, 55-64, OXFORD, MISS., SJB PAVILION)

• The Razorbacks led at the halftime break by seven, 30-23, and held on for the nine-point victory to win their 15th game of the season and set Ole Miss' record at 10-10 overall.

• The Rebels were unable to pull out the victory despite winning the rebound battle 33-31, and going a perfect 13-13 from the free throw line.

• Ole Miss had four players score in double figures: **Matthew Murrell** (14), Nysier Brooks (10), **Daeshun Ruffin** (10), and **Tye Fagan** (10).

• Arkansas senior guard JD Notae led all scorers with 25 points, while current member of the Oklahoma City Thunder, Jaylin Williams, stuffed the box score with 18 points, eight rebounds, three assists, three blocks, and two steals.

SCOUTING THE RAZORBACKS

Arkansas opened up their 2022-23 regular season schedule with four-straight victories before falling to No. 10 Creighton 90-87 at the Maui Jim Maui Invitational. After bouncing back with a 78-74 win in overtime against No. 17 San Diego State, the Razorbacks won six consecutive games before dropping their conference opener at LSU 60-57. Their SEC schedule has consisted of one win over No. 20 Missouri, with losses at No. 22 Auburn, against No. 4 Alabama, and on the road against Vanderbilt and Missouri. They enter today's game with an identical SEC record to Ole Miss at 1-5.

The team has been led by junior transfer Ricky Council IV, who averages a teambest 18.3 points per game since joining the program from Wichita State. He is one of four current members of the team averaging 10 or more points per game; joined by Nick Smith Jr. (12.8 - hasn't played since Dec. 17), Anthony Black (12.4), and Trevon Brazile (11.8 - hasn't played since Dec. 6). They are led on the glass by senior transfer Makhi Mitchell at 5.8 per game, who joined the program from Rhode Island.

BY THE NUMBERS

Overall. SEC Games Streak. Over time. Home Overall (SEC)	. 1-5 . W1 . 0-0 0-3) 1-2) . 2-1
 Day Games Night Games (6 p.m. or later local) November Games December Games January Games February Games March Games 	. 5-4 . 6-1 . 2-4 . 1-4 . 0-0
Monday Games Tuesday Games Wednesday Games Thursday Games Friday Games Saturday Games Sunday Games.	. 3-3 . 0-2 . 1-0 . 2-0 . 2-3
 Red Jerseys Navy Jerseys White Jerseys White Throwback Jerseys Powder Blue Jerseys 	. 0-1 . 5-3 . 1-3

REBELS RECORD WHEN...

Leading at the half
Scores 90 points or more
Out-rebounds opponent
Shoots 50 percent or better
 Shoots 40 percent or better from 3-pt2-0 Shoots between 30-39 percent from 3-pt. 5-4 Shoots under 30 percent from 3-pt2-5
 Shoots 70 percent or better from FT line
Opp. shoots 50 percent or better0-1 Opp. shoots 40-49 percent4-5 Opp. shoots under 40 percent5-3
 Opp. shoots 40 percent or better from 3-pt1-3 Opp. shoots between 30-39% from 3-pt6-3 Opp. shoots under 30 percent from 3-pt2-3
Commits 15 turnovers or more
Forces 15 turnovers or more
Has less (or same) turnovers than opp 5-3 Has more turnovers than opponent 4-6

BY THE NUMBERS (UNDER DAVIS)

Overall
Day Games
 Monday Games
Red Jerseys

REBELS' RECORD WHEN... (UNDER DAVIS)

Leading at the half
Scores 90 points or more
Out-rebounds opponent
Shoots 50 percent or better
 Shoots 40 percent or better from 3-pt21-8 Shoots between 30-39 percent 3-pt37-26 Shoots under 30 percent from 3-pt15-36
 Shoots 70% or better from FT line48-42 Shoots 60-69 percent from FT line20-11 Shoots under 60 percent from FT line5-17
Opp. shoots 50 percent or better3-28 Opp. shoots 40-49 percent30-33 Opp. shoots under 40 percent40-9
 Opp. shoots 40% or better from 3-pt 13-31 Opp. shoots between 30-39% from 3-pt
Commits 15 turnovers or more23-29 Commits less than 15 turnovers50-41
 Forces 15 turnovers or more

ANOTHER ONE

With an average of 12.1 offensive rebounds per game, the Rebels have been among the best in the country in earning second chances on the glass, currently ranking 53rd in the nation. The team is led by senior transfer **Myles Burns** with 40 offensive rebounds (2.2 per game, 7th in the SEC).

TAKING THE FREE ONES

Junior **Matthew Murrell** is shooting an impressive 84.4% (54-64) from the free throw line this season, which is tops in the SEC. As it stands, his current percentage would tie him for the 10th-best free throw percentage in a single season at Ole Miss.

COMPARING THE TEAMS

Statistic	Ole Miss	Arkansas
Scoring Offense	67.6	76.2
Scoring Defense	65.3	66.8
Scoring Margin	+2.3	+9.4
Field Goal Pct.	.430	.473
Opp. Field Goal Pct.	.409	.425
3-Point Pct.	.297	.298
Opp. 3-Point Pct.	.330	.312
Free Throw Pct.	.680	.707
Rebounds Per Game	37.6	36.6
Opp. Rebounds Per Game	34.4	31.2
Rebound Margin	+3.2	+5.3
Assists Per Game	12.7	13.1
Turnovers Per Game	13.1	13.4
Opp. Turnovers Per Game	12.6	15.9
Turnover Margin	-0.6	+2.6
Steals Per Game	7.2	9.0
Blocks Per Game	4.9	4.7

Ole Miss Men's Basketball - Free Throw Percentage in a Season Top 10

- 1. Chris Warren, 2011: 92.8%
- 2. Stefan Moody, 2015: 90.3%
- 3. David Rhodes, 1972: 90.1%
- 4. Marshall Henderson, 2013: 88.3%
- 5. Deandre Burnett, 2017: 88.1%
- 6. Jack Waters, 1960: 87.3%
- 7. Zach Graham, 2011: 87.1%
- 8. Jason Harrison, 2002: 86.0%
- 9. David Rhodes, 1971: 84.9%
- 10. Don Kessinger, 1963: 84.4%

WHEN IT COUNTS

Ole Miss has been especially strong in the second half this season, shooting 46.0 percent overall in the back half. Additionally, the Rebels have put up a +2.8 rebounding margin in the second half this season, while junior **Matthew Murrell** is averaging 9.4 points per second half this season. At the ESPN Events Invitational, Ole Miss shot a blistering 55 percent overall, led by 14.3 points per second half by **Amaree Abram**, who was also 5-of-6 from three and a perfect 6-of-6 from the free throw line in the back half.

BLOCK PARTY

The Ole Miss defense currently averages 65.3 points allowed per game, only letting their opponents top 70 points three times this year. A major part of their defensive identity has been enforcing the paint, as the Rebels rank 29th in the country and fifth in the SEC in blocks per game (4.9). They are led down low by senior transfers **Theo Akwuba** (24 total blocks, 1.3 per game) and **Jayveous McKinnis** (22 total blocks, 1.3 per game).

On January 3 at No. 7 Alabama, Akwuba and McKinnis combined for seven blocks, with Akwuba's four bringing his collegiate career total to 200. He and McKinnis (254 career blocks) are the only two teammates in college basketball with over 200 swats in their careers, and each rank among the top-10 in active career leaders.

ELSHOT	Y ARE YOU REA GOST	DY? OleMiss ALMIG	HTY REIS	DXFORI			N/b	NOTES	Pr.V.
GA	AME LEADERS			<u>game-by-gam</u>	E SPECIALTY S	STATS (OLE MI	ISS/OPPONENT)		
POINTS	DOUBLE-DIGITS PTS	Opponent	Date	Result	Paint	Off TO	2nd Chance	FB	Bench
Murrell - 12	Murrell - 14	Alcorn State	11-07	W, 73-58	22/22	16/12	31/15	5/12	34/21
Abram - 3	Brakefield - 8	Florida Atlantic	11-11	W, 80-67	42/28	11/14	21/16	9/0	35/14
Brakefield - 3	Abram - 5	Chattanooga	11-15	W, 70-58	28/14	11/9	10/8	15/2	25/2
	Burns - 4	UT Martin	11-18	W, 72-68	28/32	19/18	15/16	11/7	24/19
REBOUNDS	Ruffin - 4	vs. Stanford	11-24	W, 72-68	40/30	11/13	8/13	6/4	4/15
Brakefield - 6	Allen - 3	vs. Siena	11-25	W, 74-62	40/30	16/12	8/7	16/7	14/10
Burns - 6	Caldwell - 3	vs. Oklahoma	11-27	L, 55-59	26/36	14/15	5/4	13/10	15/23
McKinnis - 3	Akwuba - 2	at Memphis	12-03	L, 57-68	30/46	14/12	18/9	15/10	28/10
		Valpo UCF	12-10	W, 98-61	64/26	36/0	11/13	20/2	54/25
Allen - 2	Fagan - 2		12-14	L, 61-72	30/28	10/18	12/20	10/6	35/6
Mballa - 2	Mballa - 2	Temple North Alabama	12-17 12-20	W, 63-55 L, 65-66	32/18 36/22	3/18 15/14	12/10 10/7	1/0	27/7 19/32
Murrell - 2	McKinnis - 2	Tennessee			20/30		8/16	14/7 5/8	25/26
Abram - 1	Ewin - 1	at Alabama	12-28 01-03	L, 59-63 L, 62-84	36/38	13/15 6/12	16/14	4/10	30/23
Akwuba - 1		at MSU	01-03	L, 62-64 L, 54-64	24/34	9/10	12/15	16/11	12/28
White - 1	DOUBLE-DIGIT REBS	Auburn	01-07	L, 73-82	26/46	9/13	10/7	11/11	27/25
	Burns - 3	Georgia	01-10	L, 73-82 L, 58-62	32/28	13/8	7/13	14/0	22/15
ASSISTS	Akwuba - 1	at South Carolina	01-17	W, 70-58	20/30	10/9	8/6	15/13	10/13
Ruffin - 6	Brakefield - 1	at Arkansas	01-21						
Abram - 5	McKinnis - 1	Missouri	01-24						
Murrell - 5		at Oklahoma State							
Brakefield - 2	DOUBLE-DIGIT ASTS	Kentucky	01-31						
	DOUBLE-DIGIT ASTS	at Vanderbilt	02-04						
Burns - 2		at Georgia	02-07	-		-		-	
Caldwell - 2		South Carolina	02-11						
	DOUBLE-DOUBLES	at Florida	02-15						
20-PT GAMES	Burns - 1	MSU	02-18						
Murrell - 6	McKinnis - 1	at Auburn	02-22						
Abram - 1		LSU	02-25						
		Texas A&M	02-28						
		at Missouri	03-04						
	C (NOAA TOD 100) - JAN 10	Totals			576/538	236/232	222/209	200/120	440/314

TEAM RANKINGS (NCAA TOP-100) • JAN. 18

	SEC	NCAA	Category
Ole Miss	5	29	Blocks/Game (4.9)
Ole Miss	8	53	Off. Rebounds/Game (12.1)
Ole Miss	7	67	FG % Defense (.409)
Ole Miss	5	70	Bench Points/Game (24.4)
Ole Miss	5	76	Scoring Defense (65.3)
Ole Miss	8	77	Rebounds/Game (37.6)

INDIVIDUAL RANKINGS (NCAA TOP-100) • JAN. 18

	SEC	NCAA	Category
Burns	4	32	Total Steals (39)
Burns	5	36	Steals/Game (2.2)
Murrell	2	63	Total 3PT Attempts (128)
Murrell	1	84	FT % (.844)

INDIVIDUAL RANKINGS (SEC TOP-10) • JAN. 18

	Rank	Category
Murrell	1	FT % (.844)
Murrell	3	Minutes/Game (34:00)
Burns	5	Steals/Game (2.2)
Burns	7	Off. Rebounds/Game (2.2)
Murrell	8	Points/Game (15.6)
Akwuba	8	Blocks/Game (1.3)
McKinnis	9	Blocks/Game (1.3)
Burns	10	Rebounds/Game (6.3)
Murrell	10	FG % (.395)

GAME-BY-GAME LEAD/DEFICIT							
Opponent	Date	Result	Largest Lead	Largest Deficit	Time Led	Time Trailed	Time Tied
Alcorn State	11-07	W, 73-58	18 (2nd, 3:11)	5 (1st, 18:41)	31:21	6:00	2:39
Florida Atlantic	11-11	W, 80-67	17 (2nd, 16:08)	2 (1st, 19:32)	36:23	2:35	1:02
Chattanooga	11-15	W, 70-58	16 (2nd, 6:14)	7 (1st, 15:12)	22:24	7:08	10:28
UT Martin	11-18	W, 72-68	10 (2nd, 4:24)	12 (2nd, 17:38)	13:24	24:29	2:07
vs. Stanford	11-24	W, 72-68	11 (2nd, 14:39)		37:36		2:24
vs. Siena	11-25	W, 74-62	14 (2nd, 8:22)	5 (1st, 18:25)	30:04	8:41	1:15
vs. Oklahoma	11-27	L, 55-59	5 (1st, 4:22)	6 (2nd, 9:16)	20:45	12:14	7:01
at Memphis	12-03	L, 57-68		22 (1st, 7:41)		38:06	1:54
Valpo	12-10	W, 98-61	42 (2nd, 4:02)		39:31		0:29
UCF	12-14	L, 61-72		22 (1st, 5:44)		39:42	0:18
Temple	12-17	W, 63-55	8 (2nd, 3:43)	8 (1st, 8:14)	15:08	22:40	2:12
North Alabama	12-20	L, 65-66	10 (1st, 6:02)	5 (2nd, 16:15)	21:55	14:14	3:52
Tennessee	12-28	L, 59-63	10 (1st, 8:24)	7 (2nd, 7:52)	21:59	12:57	5:04
at Alabama	01-03	L, 62-84	3 (1st, 15:11)	27 (2nd, 14:46)	3:13	35:10	1:37
at MSU	01-07	L, 54-64	7 (2nd, 12:43)	13 (2nd, 1:22)	10:14	27:38	2:08
Auburn	01-10	L, 73-82	7 (1st, 13:27)	14 (2nd, 9:29)	13:54	23:00	3:06
Georgia	01-14	L, 58-62	6 (2nd, 16:09)	4 (2nd, 1:04)	21:14	14:31	4:15
at S. Carolina	01-17	W, 70-58	16 (2nd, 2:30)		39:11		0:49
at Arkansas	01-21						
Missouri	01-24						
at Oklahoma St.	01-28						
Kentucky	01-31						
at Vanderbilt	02-04						
at Georgia	02-07						
South Carolina	02-11						
at Florida	02-15						
MSU	02-18						
at Auburn	02-22						
LSU	02-25						
Texas A&M	02-28						
at Missouri	03-04						

AP TOP-25 • JAN. 16, 2023

<u>Ran</u>	k Team (1st-Place)	W-L	Points	Last
1	Houston (34)	17-1	1,460	1
2	Kansas (23)	16-1	1,446	2
3	Purdue (3)	16-1	1,382	3
4	Alabama	15-2	1,347	4
5	UCLA	16-2	1,237	7
6	Gonzaga	16-3	1,178	8
7	Texas	15-2	1,122	10
8	Xavier	15-3	1,047	12
9	Tennessee	14-3	1,019	5
10	Virginia	13-3	926	13
11	Arizona	15-3	838	9
12	Iowa State	13-3	795	14
13	Kansas State	15-2	771	11
14	TCU	14-3	753	17
15	UConn	15-4	668	6
16	Auburn	14-3	553	21
17	Miami (Fla.)	14-3	487	16
18	Charleston	18-1	351	22
19	Clemson	15-3	339	NR
20	Marquette	14-5	306	25
21	Baylor	12-5		NR
22	Providence	14-4	262	19
23	Rutgers	13-5	131	NR
24	Florida Atlantic	16-1	126	NR
25	Arkansas	12-5	115	15

Others receiving votes: NC State 111, Saint Mary's 106, Arizona State 79, New Mexico 67, Illinois 61, San Diego State 44, Michigan State 29, Duke 24, Wisconsin 14, Creighton 9, Kent State 8, Boise State 6, Texas A&M 5, Ohio State 3, Missouri 3, VCU 2, Iowa 2, North Carolina 1

USA TODAY COACHES TOP-25 • JAN. 16, 2023

	- (_
<u>Rk</u>	Team (Record)	Pts	1st	Prev
1	Houston (17-1)	777	17	1
2	Kansas (16-1)	768	9	2 3
3	Purdue (16-1)	743	5	
4	Alabama (15-2)	699	1	4
5	UCLA (16-2)	645	0	6
6	Gonzaga (16-3)	616	0	8
7	Texas (15-2)	574	0	10
8	Xavier (15-3)	555	0	11
9	Tennessee (14-3)	537	0	5
10	Virginia (13-3)	499	0	12
11	Arizona (15-3)	410	0	9
12	lowa State (13-3)	379	0	14
13	TCU (14-3)	372	0	17
14	Connecticut (15-4)	367	0	7
15	Kansas State (15-2)	364	0	13
16	Miami-Florida (14-3)	266	0	15
17	Auburn (14-3)	235	Ō	22
18	Marguette (14-5)	197	Õ	23
19	Clemson (15-3)	177	Õ	NR
20	Providence (14-4)	172	Õ	19
21	Charleston (18-1)	153	Õ	24
22	Baylor (12-5)	133	Ő	NR
23	Illinois (12-5)	97	0	NR
24	Saint Mary's (16-4)	88	0	NR
25		82	0	16
20	Arkansas (12-5)	02	0	10

Others receiving votes: Rutgers 74; Duke 64; Florida Atlantic 58; Michigan St. 42; Wisconsin 41; Indiana 32; New Mexico 25; San Diego St. 24; Iowa 23; Ohio St. 21; Missouri 21; Arizona State 20; NC State 16; Kentucky 10; Texas A&M 8; Boise St. 7; Texas Tech 3; North Carolina 3; Nevada 2; Tulane 1

THE MAGIC NUMBER IS 20

Junior guard **Matthew Murrell** has scored 20 or more points six times this season, and averages 15.6 per game. A large part of his offense has come from deep, as he has made 38 threes on the year and is shooting nearly 40 percent from the floor (39.5%). Over his last four games against Mississippi State, Auburn, Georgia, and South Carolina, Murrell is averaging 19.8 points, 5.0 rebounds, and 3.3 assists per game, while shooting 44.1% from the field and connecting on 10 threes.

DEEP POCKETS

The Rebels' depth has been on full display to begin the season, as the Ole Miss bench has accounted for over a third of the team's scoring through their first 16 games (36.2%, 440 of 1,216 points). The Rebs have topped their opponents in bench points in 12 of 18 contests, and are outscoring their foes' benches by 126 on the year (440 to 314). Their 24.4 points per game off the bench rank 70th across college basketball and fifth in the SEC.

RENAISSANCE MAN

Senior transfer **Myles Burns** has made an immediate impact for the Rebels on both ends of the floor with a unique talent blend as a defensive force and a gogetter on the offensive glass. Burns ranks 32nd in the NCAA with 39 steals, while also ranking seventh in the conference at 2.2 offensive boards per game.

Prior to Ole Miss, Burns had an extraordinary career at Loyola New Orleans, where he was a four-time NAIA All-American and three-time SSAC Defensive Player of the Year. With the Wolf Pack, Burns played in 120 career games with 111 starts, while setting career averages of 15.3 points (1,852), 8.8 rebounds (1,069), 3.0 steals (358), 2.5 assists (298) and 1.0 blocks (116). In Loyola's record book, Burns ranks No. 1 in steals (358), No. 2 all-time in points (1,852), No. 2 in rebounds (1,069), No. 4 in blocks (116) and No. 7 in assists (298), with his 358 steals resting 163 more than any other player in Loyola history. Burns helped lead Loyola to the 2022 NAIA National Championship title, the first in school history since 1945, as the tournament MVP at 19.8 points, 11.8 rebounds and 5.2 steals with four double-doubles in six tournament games.

Burns is no stranger to dominating these two distinct statistical categories, as his 151 offensive rebounds and 152 steals in 2021-22 had no rival in all of college basketball, with the nearest Division I comparison being defending national player of the year Oscar Tshiebwe of Kentucky, who had 179 offensive rebounds

and 60 steals last season. Furthermore, Burns' 152 steals last season earned him the 2022 Marques Haynes Award, which is given annually to the player with the most steals in all of college basketball, regardless of division.

SEC STANDINGS (JAN. 19)							
School	SEC	Overall					
Alabama	6-0	16-2					
Texas A&M	5-0	13-5					
Auburn	5-1	15-3					
Tennessee	5-1	15-3					
Georgia	3-2	13-5					
Missouri	3-3	14-4					
Kentucky	3-3	12-6					
Florida	3-3	10-8					
Vanderbilt	2-3	9-9					
South Carolina	1-4	8-10					
LSU	1-5	12-6					
Mississippi State	1-5	12-6					
Arkansas	1-5	12-6					
Ole Miss	1-5	9-9					

NOTES PARA

REBELS IN NCAA CAREER ACTIVE LEADERS (TOP-100)

	-		
Categ.	Value	D-I	All Div
Total Reb	1,079	5	6
Total Blk	254	5	7
Dbl-Dbls	39	7	12
Reb/Gm	8.9	10	48
Total Blk	206	10	17
Blk/Gm	2.1	10	28
Dbl-Dbls	29	17	36
Total Reb	827	27	39
FG%	.610	24	
Blk/Gm	1.7	27	
Reb/Gm	7.3	37	159
FT Att.	460	43	
Total Reb	689	72	120
Total Reb	681	76	126
Gms Played	136	88	96
	Total Reb Total Blk Dbl-Dbls Reb/Gm Total Blk Blk/Gm Dbl-Dbls Total Reb FG% Blk/Gm FT Att. Total Reb Total Reb	Total Reb 1,079 Total Blk 254 Dbl-Dbls 39 Reb/Gm 8.9 Total Blk 206 Blk/Gm 2.1 Dbl-Dbls 29 Total Reb 827 FG% .610 Blk/Gm 1.7 Reb/Gm 7.3 FT Att. 460 Total Reb 689 Total Reb 681	Total Reb 1,079 5 Total Blk 254 5 Dbl-Dbls 39 7 Reb/Gm 8.9 10 Total Blk 206 10 Blk/Gm 2.1 10 Dbl-Dbls 29 17 Total Reb 827 27 FG% .610 24 Blk/Gm 1.7 27 Reb/Gm 7.3 37 FT Att. 460 43 Total Reb 689 72 Total Reb 681 76

BEST OF THE BEST

Ole Miss' four senior transfers are among some of the best returning big men in all of college basketball. **Jayveous McKinnis** stands as one of the best returners in the nation this year, currently fifth in total rebounds (1,079), fifth in total blocks (254), seventh in career double-doubles (39), 10th in rebounds per game (8.9), 10th in blocks per game (2.1) and 24th in field goal shooting (.610). McKinnis is one of just 10 active players in all of college basketball with 1,000 career rebounds alongside South Alabama's Kevin Samuel (1,211), North Carolina's

Armando Bacot (1,203), Nicholls' Manny Littles (1,102), Kentucky's Oscar Tshiebwe (1,101), Lipscomb's Ahsan Asadullah (1,053), LSU's KJ Williams (1,011), Iowa's Filip Rebraca (1,012), Virginia's Jayden Gardner (1,006), and Texas Tech's Kevin Obanor (1,000). He is also just one of nine, alongside Samuel, Bacot, Tshiebwe, Asadullah, Williams, Rebraca, Obanor and Gardner with 1,000 career points (1,160) and 1,000 career rebounds.

Ole Miss ranks highly on the career blocks list with two top-10 entries. McKinnis ranks fifth at 254 swats, while **Theo Akwuba** is 10th at 206. Ole Miss stands as the only school with multiple top-10 active blockers and is the only school with two within the top-25. The Rebel trio of McKinnis (39, No. 7), Mballa (29, No. 17) and Akwuba (17) combine for 85 career double-doubles, with McKinnis and Mballa owning the second-most by a pair of teammates at 68 behind Texas Tech's Almaq (41) and Obanor (36) at 77.

* Note: **Myles Burns**' 1,069 career rebounds while at NAIA Loyola New Orleans do not transfer over to the NCAA records lists, but he would rank third in the nation at 1,182 if they did and give Ole Miss a combined 4,458 boards between Burns (1,182), McKinnis (1,079), Mballa (827), Akwuba (689) and **Robert Allen** (681). Burns' combined career total of 1,965 points would also rank No. 20 among all NCAA divisions.

CAN'T BRAKE HIS COMPOSURE

In Ole Miss' game against No. 7 Tennessee, **Jaemyn Brakefield** shot a perfect 4-4 from three-point range, setting a season-high with 18 points in the process. The junior from Jackson, Miss. became just the eighth Rebel in program history to remain perfect from deep in a game with a minimum of four attempts. The last to do so was Devontae Shuler on Dec. 10, 2020 against Jackson State when he went 5-5.

SUPERLATIVES

BIGGEST OLE MISS LEAD: 42, vs. Valparaiso (12-10-22)

BIGGEST OLE MISS DEFICIT: 27, at #7 Alabama (1-3-23)

BIGGEST OLE MISS LEAD IN A LOSS: 10, 2x, MR: vs. #7 Tennessee (12-29-22)

BIGGEST OLE MISS DEFICIT IN A WIN: 12, vs. UT Martin (11-18-22)

BIGGEST OLE MISS HALFTIME LEAD: 23, vs. Valparaiso (12-10-22)

BIGGEST OLE MISS HALFTIME DEFICIT: 21, at #7 Alabama (1-3-23)

BEST OLE MISS 1ST HALF FG%: 56.4%, vs. Valparaiso (12-10-22)

WORST OLE MISS 1ST HALF FG%: 24.2%, at Memphis (12-03-22)

BEST OLE MISS 2ND HALF FG%: 62.1%, vs. Siena (11-25-22)

WORST OLE MISS 2ND HALF FG%: 28.0%, vs. #7 Tennessee (12-28-22)

MOST POINTS BY OLE MISS IN 1ST HALF: 53, vs. Valparaiso (12-10-22)

FEWEST POINTS BY OLE MISS IN 1ST HALF: 22, at Memphis (12-03-22)

MOST POINTS BY OPPONENT IN 1ST HALF: 44, at #7 Alabama (1-3-23)

FEWEST POINTS BY OPPONENT IN 1ST HALF: 20, at South Carolina (1-17-23)

MOST POINTS BY OLE MISS IN 2ND HALF: 48, vs. Siena (11-25-22)

FEWEST POINTS BY OLE MISS IN 2ND HALF: 21, vs. Oklahoma (11-27-22)

MOST POINTS BY OPPONENT IN 2ND HALF: 48, vs. Auburn (01-10-23)

FEWEST POINTS BY OPPONENT IN 2ND HALF: 25, vs. Chattanooga (11-15-22)

BIGGEST HALFTIME LEAD BLOWN: 6, vs. #7 Tennessee (12-28-22)

BIGGEST HALFTIME DEFICIT ERASED: 7, vs. UT Martin (11-18-22)

BIGGEST MARGIN OF VICTORY: 37, vs. Valparaiso (12-10-22)

BIGGEST MARGIN OF DEFEAT: 22, at #7 Alabama (1-3-23)

AIN'T WASTING TIME NO MORE

With eight new faces for Ole Miss this season, the Rebel newcomers have been seeing serious minutes, and contributing in all major stat categories.

Newcomer Splits:

Minutes: 52.7% (1,896 of 3,600) Scoring: 45.5% (553 of 1,216) Rebounding: 52.4% (355 of 677) Assists: 44.7% (102 of 228) Steals: 59.7% (77 of 129) Blocks: 80.9% (712 of 89)

Newcomer Scoring:

vs. Alcorn State: 29 of 73 (39.7%) vs. Florida Atlantic: 36 of 80 (45.0%) vs. Chattanooga: 33 of 70 (47.1%) vs. UT Martin: 35 of 72 (48.6%) vs. Stanford: 48 of 72 (66.7%) vs. Siena: 37 of 74 (50.0%) vs. Stanford: 39 of 55 (70.1%) at Memphis: 32 of 57 (56.1%) vs. Valparaiso: 27 of 98 (27.6%) vs. UCF: 38 of 61 (62.3%) vs. Temple: 24 of 63 (38.1%) vs. North Alabama: 26 of 65 (40.0%) vs. Tennessee: 27 of 59 (45.8%) vs. Alabama: 25 of 62 (40.3%) at Mississippi State: 19 of 54 (35.2%) vs. Auburn: 17 of 73 (23.3%) vs. Georgia: 31 of 58 (53.5%) at South Carolina: 30 of 70 (42.9%)

DYNAMIC DUO

Matthew Murrell and sophomore **Daeshun Ruffin** were a potent combo when on the court together last season, giving Ole Miss two of the SEC's top returning guards for 2022-23. Last year, the duo combined for 24.7 PPG, 5.1 APG, 3.1 SPG, shot a combined .408 from the field and .343 from 3PT.

So far this season the two rank first (Murrell) and third (Ruffin) on the team in scoring average, and have combined for 25.1 PPG, 5.1 APG, and 1.7 SPG in their nine games together.

A TASTE OF REVENGE

On Dec. 10th, the Ole Miss Rebels took on Valparaiso for the first time since the 1998 NCAA Tournament upset, defeating them 98-61 and setting a new program record for points scored in the SJB Pavilion. The Rebels never trailed in the game and dominated the secondary stats such as points off turnovers (36 to 0), points in the paint (64 to 26), fast break points (20 to 2), and points off the bench (54 to 25).

OLE MI	SS IN WINS V	VS. LOSSES	
<u>Category</u>	Wins	Losses	<u>Change</u>
Scoring	74.7	60.4	+14.3
Scoring Defense	61.7	68.9	-7.2
Scoring Margin	+13.0	-8.5	+21.5
FG%	.467	.393	+.074
3PT%	.333	.262	+.071
FT%	.661	.708	047
Opp. FG%	.387	.431	044
Opp. 3PT%	.330	.331	001
Rebounds	40.8	34.4	+6.4
Reb. Margin	+9.4	-2.9	+12.3
Assists	14.3	11.0	+3.3
Steals	8.6	5.8	+2.8
Blocks	3.9	6.0	-2.1
Turnovers	12.6	13.7	-1.1
Turnovers Forced	14.0	11.1	+2.9

DIAPER DANDY!

Amaree Abram came into the ESPN Events Invitational as a skilled but inexperienced freshman point guard filling in for the injured **Daeshun Ruffin**, but came out of it as a serious scoring threat for the Rebels. Abram was named the SEC Co-Freshman of the Week for his efforts in Orlando, leading the Rebels to a 2-1 record and a trip to the title game against Oklahoma. All told, Abram accounted for 30.1 percent of all Rebel scoring in the tournament, averaging 20.7 points per game across three contests against Stanford (26 points; W, 72-68), Siena (19 points; W, 74-62) and Oklahoma (17 points; L, 59-55). He also averaged 3.3 assists, 3.0 rebounds and 1.0 steals, while shooting .641 overall (25-39), .750 from three (6-8) and a perfect 6-of-6 from the free throw line.

Abram scored a career and Ole Miss team season-high 26 points against Stanford in the opener, the most points scored by a Rebel freshman since 2018-19 (26, Blake Hinson, at Mississippi State, Jan. 12, 2019) and the most by a Rebel freshman in a non-conference game since 2011-12 (27, Jarvis Summers, at Penn State, Dec. 4, 2011). He scored 43 of his 62 total points in the second halves of games at the Invitational, averaging 14.3 points in the back half while shooting .696 overall (16-23), .833 from three (5-6) and a perfect 6-of-6 from the free throw line.

Abram -- a native of Port Arthur, Texas -- came to Ole Miss from Southern California Academy, where he was a four-star ESPN Top-100 prospect (No. 98 overall).

THROUGH THE FIRE

Ole Miss has faced off with some of the best competition college basketball has to offer, as the Rebels current strength of schedule ranks 10th in the nation. With a combined opponent record of 199-114 (0.636), they have taken on nine foes with a current NET ranking in the top-100, including six in the top-50 and two in the top-10.

GUESS WHO'S BACK?

After missing the final month of the season last year and first seven games of the 2022-23 season, **Daeshun Ruffin** returned to action on Dec. 3 against Memphis, coming off the bench and playing 14 minutes. Tearing his ACL at No. 25 LSU on Feb. 1 last season following an incredible effort to help the Rebels earn their second AP Top-25 win of the year, Ruffin's return this season was delayed due to a minor bone bruise. In nine games since his return, he ranks third on the team with 8.6 points per game and leads the team with 2.9 assists per contest while averaging 17.0 minutes. His 20.1 points per 40 minutes lead the Rebels so far this season.

Last year against LSU, Ruffin led Ole Miss with 19 points, three assists and two steals alongside a 6-of-11 line from the field, a 2-of-4 clip from three and a per-

fect 5-of-5 from the free throw line in 20 minutes of action. Ruffin had been electric since returning to the team following an eight-game absence due to a broken right hand suffered in last year's season opener against New Orleans. On the season, Ruffin averaged a team-high 2.3 steals per game and led the Rebels with a 52-of-69 (.754) clip from the charity stripe, to go along with 12.6 points, 3.4 assists and 1.5 rebounds per game. In SEC season he was just as impressive against some of the best in the nation, ranking at the time of his injury second in the conference in SEC-only action in steals (2.7/game), ninth in free throw shooting (.833) and 10th in assists (3.9/game).

OPPONENT NET RATINGS (JAN. 19)

Opponent	NET	Result
Alcorn State	245	W, 73-58
Florida Atlantic	12	W, 80-67
Chattanooga	141	W, 70-58
UT Martin	253	W, 72-68
Stanford	149	W, 72-68
Siena	154	W, 74-62
Oklahoma	54	L, 55-59
Memphis	45	L, 57-68
Valparaiso	309	W, 98-61
UCF	42	L, 61-72
Temple	146	W, 63-55
North Alabama	302	L, 65-66
Tennessee	2	L, 59-63
Alabama	3	L, 62-84
MSU	56	L, 54-64
Auburn	21	L, 73-82
Georgia	96	L, 58-62
South Carolina	281	W, 50-58
Arkansas	27	
Missouri	49	
Oklahoma State	46	
Kentucky	40	
Vanderbilt	92	
Georgia	96	
South Carolina	281	
Florida	51	
MSU	56	
Auburn	21	
LSU	122	
Texas A&M	55	
Missouri	49	

OLE MISS NET RATINGS (JAN. 19)

Record 9-9	Net 102	SOS Future SOS 10 37	-
NCAA MEN'S	BASKETBAL	L TOP-10 SOS (JAN. 19)	
Team	Conf.	<u> Opp. W-L (Pct.)</u>	
1. Kansas	Big 12	206-105 (0.662)	
2. Alabama	SEC	208-107 (0.660)	
3. Gonzaga	WCC	210-110 (0.656)	
4. Vanderbilt	SEC	206-109 (0.654)	
5. Arkansas	SEC	204-110 (0.650)	
6. Nevada	MWC	217-118 (0.648)	
7. Creighton	Big East	223-122 (0.646)	
8. UNLV	MWC	196-108 (0.645)	
9. West Virginia	Big 12	199-113 (0.638)	
10. Ole Miss	SEC	199-114 (0.636)	

Ruffin was named SEC Freshman of the Week on Jan. 31 – the first such honor by a Rebel since Jarvis Summers on Dec. 5, 2011. His honor came courtesy of an excellent three-game stretch from Jan. 24-29, during which he averaged 16.0 points, 3.0 assists, 2.0 steals with a 19-of-24 (.792) mark from the free throw line – at one point hitting 14 in a row during those three games. Ruffin was on pace to break Elston Turner's 1978 record for steals by a freshman of 47, but ended his season at 32 swipes. Ruffin came to Ole Miss following a superb high school career at Callaway High School in Jackson, Miss., joining as the first McDonald's All-American signee in program history.

YEAR FIVE FOR COACH DAVIS

Kermit Davis enters his fifth season at the helm of Ole Miss basketball. Over his first four seasons, Davis has led the Rebels to a pair of postseason appearances, going to the NCAA Tournament in 2019 and the NIT in 2021 (2020 postseason was cancelled due to COVID-19). With 73 victories as head coach of the Rebels, Davis is one of only four coaches in Ole Miss history to rack up at least 50 wins over their first three seasons. A nine-time conference coach of the year, Davis has 476 career Division I wins over 25 seasons, including stints at Middle Tennessee, Idaho and Texas A&M. In 28 seasons as a college basketball head coach, he has amassed 542 wins.

DAVIS ERA TRENDS TO WATCH

- 59-24 when leading at half
- 6-0 when scoring 90+, 30-4 when scoring 80+, 57-23 when scoring 70+
- 52-21 when winning the rebounding battle
- 33-5 when at 50 percent shooting or better
- 21-8 when shooting 40 percent or better from three
- 40-9 when keeping opponents below 40 percent shooting

WHAT'S BACK?

Letterwinners Returning/Lost: 6/8 Starters Returning/Lost: 2/3 3-Pointers: 127 of 222 (57.2%) - 26.6% from Matthew Murrell Points: 1,116 of 2,180 (51.2%) - 17.1% from Matthew Murrell Assists: 198 of 422 (46.9%) Steals: 104 of 227 (45.8%) Rebounds: 403 of 1,070 (37.7%) Blocks: 27 of 89 (30.3%)

COACH DAVIS ON REBEL NEWCOMERS

#00 Jayveous McKinnis: "Jayveous had a fantastic career at Jackson State. He is an elite-level athlete. He was second in the nation in rebounding two years ago, and against us two seasons ago he had 12 points, 12 rebounds and three blocks. I think Jay will continue to make great strides facing-up and shooting the ball. He comes from a great family, and he is truly Mississippi Made."

#1 Amaree Abram: "Amaree is one of the very best two-way players in the '22 class. He plays with great pace, he's super competitive, and he can score at all three levels."

#2 TJ Caldwell: "TJ Caldwell we feel is one of the most athletic players in the class of 2022. He comes from an unbelievable family. We watched him a bunch on the EYBL circuit this summer. He can shoot from three, he has a great pull-up game, he can be an elite defender, he can play the one and the two. TJ is going to be a great addition to Ole Miss basketball."

#3 Myles Burns: "Some have thought Myles was the most impactful player in NAIA basketball since Dennis Rodman. Myles has an unbelievable motor and is super athletic in the open floor. He led the NAIA with 151 offensive rebounds and had the most steals by a player at any collegiate level during the 21-22 season. Myles is a fantastic student, a terrific teammate, and has been coached at a very high level by Stacy Hollowell." **#10 Theo Akwuba:** "Theo has tremendous presence with a 7-6 wingspan, and he has ranked in the top-10 of college basketball in blocks and offensive rebounds. He is a fantastic rim runner, he has great hands and possesses an unbelievable work ethic. Theo has made great strides offensively at Louisiana, and we feel he will continue to make a huge jump in expanding his offensive game in the SEC."

#12 Malique Ewin: "We watched Malique, and what we loved was his size and his skill. He can drive it, he can make a three, he can really pass it. He's got real good footwork around the post."

#13 Robert Cowherd: "Robert is one of the toughest guys in the class of '22. He's like TJ, he's an elite shooter. He can really shoot it from three. He's got great size at 6-5, and he's really tough. He's one of those guys you go watch in practice and in games and he's the first on the floor. He understands basketball, he has a good IQ and comes from an unbelievable family. (He played) for a really good team in California, and we think Robert will have a great year."

#33 Josh Mballa: "Josh Mballa has an unbelievable motor and a fantastic work ethic, and he brings great talent, character and experience to Ole Miss. He's already a 1,000-point scorer with nearly 800 rebounds and 29 career double-doubles. I'm impressed with Josh's skill level and feel he will make a great jump playmaking this season in the SEC."

HIGHLY-TOUTED FRESHMAN CLASS

Ole Miss' freshman class isn't just highly thought of by the Rebel coaches, but by the national recruiting services as well. This Ole Miss class ended up No. 12 in ESPN's final rankings, with three top-100 players and all four owning a four-star rating.

#1 Amaree Abram • G • 6-4, 190 • Port Arthur, Texas • Southern California Academy

ESPN No. 98 overall, 4-star prospect ... No. 20 PG nationally, No. 11 player from Texas ... Avg 16 pts, 7 ast in senior season at Southern California Academy ... 2022 McDonald's All-America nominee (West Region) ... Played with Robert Cowherd.

<u>#2 **TJ Caldwell** • G • 6-4, 190 • Dallas, Texas • Faith Family Academy</u>

ESPN No. 97 overall, 4-star prospect ... No. 19 SG nationally, No. 10 player from Texas ... 3x UIL Class 4A state champ ... 2022 TABC Class 4A PotY ... 24K Showcase ... All-State, All-Region, First-Team All-District.

#12 Malique Ewin • F • 6-10, 220 • Lawrenceville, Ga. • Berkmar

ESPN No. 81 overall, 4-star center ... No. 19 C nationally, No. 4 player from Georgia ... GA Region 7-AAAAAAA Player of the Year ... All-State, All-Metro, All-County ... 2x Gwinnett Daily Post Super Six.

#13 Robert Cowherd • G • 6-5, 195 • Grayson, Ga. • Southern California Academy

4-star SG ... No. 29 SG nationally, No. 24 player from California ... GA Region 4-AAAAAAA 1st-Team All-Region ... 2nd-Team All-State in GA ... Played with fellow Rebel Amaree Abram ... 2022 McDonald's All-America nominee (West Region).

WELCOME TO THE 'SIP

The pipeline hasn't shut off for the Rebels yet, as Ole Miss added four more highly-ranked recruits for the 2023-24 class. Included in that are three four-star prospects and two ESPN 100 signees, helping push Ole Miss to No. 13 nationally and No. 3 in the SEC. in the current ESPN top recruiting classes for next year.

Jordan Burks • G/F • 6-8, 200 • Decatur, Ala. • Southern California Academy

ESPN 4-star prospect (82 grade) ... ESPN No. 11 forward in Florida (prior to transferring to SCA) ... ESPN No. 20 forward nationally.

Coach Davis: "At 6-8 and 200 pounds, he's a big wing who is really athletic in the open floor. He's a good shooter, has great length, has unbelievable upside, and he's off to a great start with an outstanding Southern California Academy program."

Jacob Gazzo • F • 6-8, 210 • McComb, Miss. • Briarcrest Christian School

ESPN 3-star rated prospect ... ESPN No. 3 player in Mississippi ... ESPN No. 52 forward nationally

Coach Davis: "Jacob has been committed to us now for a couple of years. He's an athletic 6-8, 210 pounds. He's an excellent shooter as a power forward. He's transferred to Briarcrest. He had a significant injury in the summer, and now he's about to get cleared pretty soon to go back to 5-on-5. An unbelievable family, a great guy, and we think Jacob has great upside at Ole Miss."

Josh Hubbard • PG • 6-0, 185 • Madison, Miss. • Madison-Ridgeland Academy

ESPN 4-star rated prospect (93 grade) ... ESPN Top-100 (No. 74) ... ESPN No. 1 player in Mississippi ... ESPN No. 18 point guard nationally ... 247Composite 4-star rated prospect (0.9609 grade) ... 247Composite No. 1 player in Mississippi ... 247Composite No. 14 point guard nationally ... 247Composite No. 92 player nationally.

Coach Davis: "Josh Hubbard is the No. 1 rated player in Mississippi. We've been involved with Josh for a long time. I think he's as explosive of an athlete at his position as a point guard as anybody in his class. He's a phenomenal shooter, and a fantastic guy. He comes from an unbelievable family, and a really successful and winning program at MRA."

Rashaud Marshall • F • 6-8, 235 • Blytheville, Ark. • Blytheville HS

ESPN 4-star rated prospect (82 grade) ... ESPN Top-100 (No. 96) ... ESPN No. 2 player in Arkansas ... ESPN No. 15 center nationally ... 247/247Composite 4-star rated prospect (92/0.9642 grade) ... 247/247Composite No. 1 player in Arkansas ... 247/247Composite No. 11 center nationally ... 247 No. 79 player nationally.

Coach Davis: "He's rated as the No. 1 player in Arkansas, and at 6-9, 235 pounds he is an explosive, tough and physical player with a great motor. Rashaud is going to have an unbelievable senior year, and he plays for a really good Blytheville program."

EXPERIENCE FROM THE PORTAL

Ole Miss went into the portal looking for experienced big men, and came away with four of the most well-seasoned options available. Those four senior transfers -- F **Theo Akwuba**, F **Myles Burns**, F **Josh Mballa** and F **Jayveous McKinnis** -- hold an incredible combined career stat lines across their respective careers prior to Ole Miss:

Combined Career Stats (NAIA included for Burns):

- 493 games played
- 377 games started
- 5,001 points
- 3,777 rebounds
- 668 steals (397 from Burns alone)
- 660 blocks

#00 Jayveous McKinnis • F • 6-7, 225 • Pearl, Miss. • Jackson State

38 dbl-dbls ... 104 games, 98 starts at Jackson St. ... JSU top-10 in reb. (2nd, 1,010), reb/gm (2nd, 9.7), blks (3rd, 232), blks/gm (3rd, 2.2) ... 1,080 career pts ... 2x HBCU All-American ... 3x SWAC Def. PotY ... 4x All-SWAC.

<u>#3 Myles Burns • F • 6-6, 210 • Houston, Texas • Loyola New Orleans</u>

120 games, 111 starts at Loyola New Orleans ... 1,852 pts, 1,069 reb, 358 stl, 298 ast, 116 blk ... 4x NAIA All-American ... 4x First-Team All-SSAC ... 3x SSAC Def. PotY ... 2022 Marques Haynes Award (most steals in all of college basketball, regardless of division) ... Led Loyola to 2022 NAIA title.

#10 Theo Akwuba • F • 6-11, 225 • Montgomery, Ala. • Portland / Louisiana

103 games, 70 starts, 710 pts, 639 reb, 182 blk at Portland & Louisiana ... 2021 Sun Belt Def. PotY, 2nd-Team All-Conf. ... At La.: No. 3 all-time in blk/gm (2.3), No. 6 in reb/gm (8.6) ... 2020-21: only NCAA player top-10 in blks and o-reb.

#33 Josh Mballa • F • 6-7, 220 • Bordeaux, France • Texas Tech / Buffalo

99 games, 64 starts, 1,058 pts, 790 reb, 71 blk at Texas Tech & Buffalo ... 2x All-MAC ... 2021 MAC Def. PotY ... Buffalo No. 2 in reb/gm (9.6), o-reb (461), No. 5 reb (785) ... 29 career double-doubles.

	GAME-BY-GAME STARTING LINEUPS													
Opponent	Date	Result	PG	G	G	G/F	F/C	Lineup	Record					
Alcorn State	11-07	W, 73-58	Abram	Murrell	Burns	Brakefield	Allen	#1	1-0					
Florida Atlantic	11-11	W, 80-67	Abram	Murrell	Burns	Brakefield	Akwuba	#2	1-0					
Chattanooga	11-15	W, 70-58	Abram	Murrell	Burns	Brakefield	Mballa	#3	1-0					
UT Martin	11-18	W, 72-68	Abram	Murrell	Burns	Brakefield	Akwuba	#2	2-0					
Stanford	11-24	W, 72-68	Abram	Murrell	Burns	Brakefield	McKinnis	#4	1-0					
Siena	11-25	W, 74-62	Abram	Murrell	Burns	Brakefield	McKinnis	#4	2-0					
Oklahoma	11-27	L, 55-59	Abram	Murrell	Burns	Brakefield	McKinnis	#4	2-1					
Memphis	12-03	L, 57-68	Abram	Murrell	Burns	Brakefield	Allen	#1	1-1					
Valparaiso	12-10	W, 98-61	Abram	Murrell	Burns	Brakefield	McKinnis	#4	3-1					
UCF	12-14	L, 61-72	Ruffin	Murrell	Burns	Brakefield	McKinnis	#5	0-1					
Temple	12-17	W, 63-55	Abram	Murrell	Burns	Mballa	McKinnis	#6	1-0					
North Alabama	12-20	L, 65-66	Abram	Murrell	Burns	Brakefield	McKinnis	#4	3-2					
#7 Tennessee	12-28	L, 59-63	Caldwell	Murrell	Burns	Brakefield	McKinnis	#7	0-1					
#7 Alabama	01-03	L, 62-84	Caldwell	Murrell	Burns	Brakefield	McKinnis	#7	0-2					
Mississippi State	01-07	L, 54-64	Caldwell	Murrell	Burns	Brakefield	Akwuba	#8	0-1					
#21 Auburn	01-10	L, 73-82	Caldwell	Murrell	Burns	Brakefield	Akwuba	#8	0-2					
Georgia	01-14	L, 58-62	Abram	Murrell	Fagan	Brakefield	Akwuba	#9	0-1					
South Carolina	01-17	W, 70-58	Abram	Murrell	White	Brakefield	McKinnis	#10	1-0					

RFRFI	STARTI	NG/GAM	FS PI A	YED HISTOR	Y
NLULI		u/ u/iii	LOILN		

	<u>CAREER STARTS</u>		CAREER GAMES PLAYED						
Name	Season	Career	Name	Season	Career				
Amaree Abram	13	13	Amaree Abram	18	18				
Theo Akwuba	5	75	Theo Akwuba	18	121				
Robert Allen	2	75	Robert Allen	18	119				
Jaemyn Brakefield	17	44	Jaemyn Brakefield	18	72				
Myles Burns	16	16	Myles Burns	18	18				
TJ Caldwell	4	4	TJ Caldwell	18	18				
Robert Cowherd	0	0	Robert Cowherd	0	0				
Malique Ewin	0	0	Malique Ewin	14	14				
Tye Fagan	1	41	Tye Fagan	15	136				
Josh Mballa	2	66	Josh Mballa	14	113				
Jayveous McKinnis	10	109	Jayveous McKinnis	17	121				
Matthew Murrell	18	45	Matthew Murrell	18	77				
Daeshun Ruffin	1	11	Daeshun Ruffin	9	23				
James White	1	2	James White	16	34				

SEASON STATS

OVERALL STATS

Game Records				Score by Periods					
Record	Overall	Home	Away	Neutral	Team	1st	2nd	ОТ	тот
ALL GAMES	9-9	6-5	1-3	2-1	Ole Miss	556	660	0	1216
CONFERENCE	1-5	0-3	1-2	0-0				0	
NON-CONFERENCE	8-4	6-2	0-1	2-1	Opponents	555	620	0	1175

Team Box Score

1

1 SEASON STATS

No	Blaver				Total		3-Poir	nt	F-Thre	w	Rebounds											
NO.	Player	GP-GS	MIN	AVG	FG-FGA	FG%	3FG-3FGA	3FG%	FT-FTA	FT%	OFF	DEF	тот	AVG	PF	DQ	Α	то	BLK	STL	PTS	AVG
11	MURRELL, Matthew	18-18	612:02	34.0	94-238	.395	38-128	.297	54-64	.844	14	53	67	3.7	29	2	47	34	3	25	280	15.6
4	BRAKEFIELD, Jaemyn	18-17	446:10	24.8	58-112	.518	16-43	.372	29-46	.630	21	75	96	5.3	24	0	23	24	4	8	161	8.9
24	RUFFIN, Daeshun	9-1	155:11	17.2	29-75	.387	6-27	.222	13-17	.765	1	9	10	1.1	23	2	26	12	1	5	77	8.6
1	ABRAM, Amaree	18-13	366:52	20.4	59-134	.440	18-51	.353	12-16	.750	4	37	41	2.3	38	1	37	38	3	10	148	8.2
3	BURNS, Myles	18-16	447:38	24.9	45-115	.391	3-31	.097	20-34	.588	40	73	113	6.3	30	0	20	21	10	39	113	6.3
00	MCKINNIS, Jayveous	17-11	303:59	17.9	35-55	.636	0-0	.000	10-23	.435	26	43	69	4.1	31	0	6	8	22	9	80	4.7
2	CALDWELL, TJ	18-4	310:52	17.3	27-79	.342	12-34	.353	18-22	.818	7	22	29	1.6	28	0	25	21	2	8	84	4.7
33	MBALLA, Josh	14-2	138:50	9.9	19-37	.514	2-2	1.000	14-23	.609	21	16	37	2.6	14	0	4	13	3	6	54	3.9
21	ALLEN, Robert	18-1	223:34	12.4	18-42	.429	0-6	.000	25-36	.694	21	29	50	2.8	22	0	11	19	7	8	61	3.4
5	WHITE, James	16-1	181:07	11.3	21-62	.339	3-14	.214	5-10	.500	5	24	29	1.8	15	0	14	6	2	2	50	3.1
10	AKWUBA, Theo	18-5	244:59	13.6	22-47	.468	0-0	.000	10-19	.526	21	29	50	2.8	31	0	5	18	24	4	54	3.0
14	FAGAN, Tye	15-1	109:04	7.3	12-29	.414	7-18	.389	3-4	.750	1	10	11	0.7	1	0	5	7	0	4	34	2.3
12	EWIN, Malique	14-0	86:03	6.1	8-14	.571	0-0	.000	4-5	.800	3	13	16	1.1	5	0	5	7	8	1	20	1.4
Tea	im										33	26	59					8				
Tot	al	18	3626		447-1039	.430	105-354	.297	217-319	.680	218	459	677	37.6	291	5	228	236	89	129	1216	67.6
Op	ponents	18	3600		428-1046	.409	109-330	.330	210-292	.719	201	418	619	34.4	291	7	239	226	52	137	1175	65.3

Team Statistics

	OM	OPP
Scoring	1216	1175
Points per game	67.6	65.3
Scoring margin	+2.3	-
Field goals-att	447-1039	428-1046
Field goal pct	.430	.409
3 point fg-att	105-354	109-330
3-point FG pct	.297	.330
3-pt FG made per game	5.8	6.1
Free throws-att	217-319	210-292
Free throw pct	.680	.719
F-Throws made per game	12.1	11.7
Rebounds	677	619
Rebounds per game	37.6	34.4
Rebounding margin	+3.2	-
Assists	228	239
Assists per game	12.7	13.3
Turnovers	236	226
Turnovers per game	13.1	12.6
Turnover margin	-0.6	-
Assist/turnover ratio	1.0	1.1
Steals	129	137
Steals per game	7.2	7.6
Blocks	89	52
Blocks per game	4.9	2.9
Winning streak	1	-
Home win streak	0	-
Attendance	63933	40235
Home games-Avg/Game	11-5812	4-10059
Neutral site-Avg/Game	-	3-742

Team Results Date Opponent Score Att. 11/07/2022 Alcorn W 73-58 5990 11/11/2022 Fla. Atlantic W 80-67 5974 11/15/2022 70-58 5479 Chattanooga W 11/18/2022 UT Martin W 72-68 5024 11/24/2022 vs Stanford W 72-68 1211 11/25/2022 vs Siena W 74-62 0 55-59 1014 11/27/2022 vs Oklahoma L 12/03/2022 at Memphis 57-68 13264 L 12/10/2022 Valparaiso W 98-61 5517 12/14/2022 UCF L 61-72 5215 12/17/2022 Temple W 63-55 6154 5477 12/20/2022 North Ala. 65-66 L 59-63 7013 12/28/2022 Tennessee L 01/03/2023 at Alabama 62-84 8505 L 01/07/2023 at Mississippi St. 54-64 9295 L 01/10/2023 Auburn L 73-82 5973 01/14/2023 Georgia 58-62 6117 L. 01/17/2023 at South Carolina W 70-58 9171

CONFERENCE

Game Records				Score by Periods					
Record	Overall	Home	Away	Neutral	Team	1st	2nd	ОТ	тот
ALL GAMES	1-5	0-3	1-2	0-0	Ole Miss	174	-	0	376
CONFERENCE	1-5	0-3	1-2	0-0	OIE MISS		202	0	
NON-CONFERENCE	0-0	0-0	0-0	0-0	Opponents	182	231	0	413

Team Box Score

No	Player							Tota		3-Poir	nt	F-Th	row		Reb	ounds									
NO.	Flayer	GP-GS	MIN	AVG	FG-FGA	FG%	3FG-3FGA	3FG%	FT-FTA	FT%	OFF	DEF	тот	AVG	PF	DQ	Α	то	BLK	STL	PTS	AVG			
11	MURRELL, Matthew	6-6	216:17	36.0	31-83	.373	11-47	.234	20-25	.800	3	20	23	3.8	8	1	17	13	0	4	93	15.5			
4	BRAKEFIELD, Jaemyn	6-6	186:17	31.0	24-46	.522	8-17	.471	13-22	.591	8	28	36	6.0	15	0	7	11	3	3	69	11.5			
24	RUFFIN, Daeshun	4-0	60:56	15.2	11-34	.324	2-16	.125	5-5	1.000	0	3	3	0.8	15	2	8	5	1	2	29	7.3			
1	ABRAM, Amaree	6-2	106:05	17.7	16-41	.390	5-19	.263	3-6	.500	2	13	15	2.5	12	0	9	11	2	2	40	6.7			
00	MCKINNIS, Jayveous	6-3	124:12	20.7	13-22	.591	0-0	.000	6-11	.545	8	21	29	4.8	9	0	1	1	10	1	32	5.3			
3	BURNS, Myles	6-4	144:00	24.0	10-30	.333	1-8	.125	6-9	.667	6	25	31	5.2	10	0	7	9	1	8	27	4.5			
2	CALDWELL, TJ	6-4	112:13	18.7	7-30	.233	4-14	.286	5-6	.833	1	11	12	2.0	14	0	7	6	1	2	23	3.8			
10	AKWUBA, Theo	6-3	98:50	16.5	8-15	.533	0-0	.000	5-8	.625	7	12	19	3.2	11	0	1	5	11	3	21	3.5			
14	FAGAN, Tye	5-1	39:33	7.9	5-11	.455	3-7	.429	2-2	1.000	0	5	5	1.0	0	0	4	5	0	0	15	3.0			
5	WHITE, James	4-1	46:21	11.6	5-12	.417	2-5	.400	0-2	.000	0	4	4	1.0	5	0	4	1	1	1	12	3.0			
21	ALLEN, Robert	6-0	43:51	7.3	2-6	.333	0-1	.000	5-6	.833	5	7	12	2.0	9	0	5	4	1	1	9	1.5			
12	EWIN, Malique	3-0	27:21	9.1	1-3	.333	0-0	.000	2-2	1.000	1	5	6	2.0	2	0	0	2	0	0	4	1.3			
33	MBALLA, Josh	3-0	14:02	4.7	1-4	.250	0-0	.000	0-0	.000	2	0	2	0.7	2	0	0	1	0	0	2	0.7			
Теа	m										15	3	18					3							
Tot	al	6	1220		134-337	.398	36-134	.269	72-104	.692	58	157	215	35.8	112	3	70	77	31	27	376	62.7			
Ор	ponents	6	1200		146-350	.417	34-110	.309	87-126	.690	69	158	227	37.8	91	4	80	60	15	47	413	68.8			

NON-CONFERENCE

Game Records				Score by Periods					
Record	Overall	Home	Away	Neutral	Team	1st	2nd	ОТ	тот
ALL GAMES	8-4	6-2	0-1	2-1	Ole Miss	382	458	0	840
CONFERENCE	0-0	0-0	0-0	0-0				0	
NON-CONFERENCE	8-4	6-2	0-1	2-1	Opponents	373	389	0	762

Team Box Score

No	Player				Tota	I	3-Poi	nt	F-Thre	w		Rebo	ounds	6								
NO.	Player	GP-GS	MIN	AVG	FG-FGA	FG%	3FG-3FGA	3FG%	FT-FTA	FT%	OFF	DEF	тот	AVG	PF	DQ	Α	то	BLK	STL	PTS	AVG
11	MURRELL, Matthew	12-12	395:45	33.0	63-155	.406	27-81	.333	34-39	.872	11	33	44	3.7	21	1	30	21	3	21	187	15.6
24	RUFFIN, Daeshun	5-1	94:15	18.9	18-41	.439	4-11	.364	8-12	.667	1	6	7	1.4	8	0	18	7	0	3	48	9.6
1	ABRAM, Amaree	12-11	260:47	21.7	43-93	.462	13-32	.406	9-10	.900	2	24	26	2.2	26	1	28	27	1	8	108	9.0
4	BRAKEFIELD, Jaemyn	12-11	259:53	21.7	34-66	.515	8-26	.308	16-24	.667	13	47	60	5.0	9	0	16	13	1	5	92	7.7
3	BURNS, Myles	12-12	303:37	25.3	35-85	.412	2-23	.087	14-25	.560	34	48	82	6.8	20	0	13	12	9	31	86	7.2
2	CALDWELL, TJ	12-0	198:40	16.6	20-49	.408	8-20	.400	13-16	.813	6	11	17	1.4	14	0	18	15	1	6	61	5.1
33	MBALLA, Josh	11-2	124:48	11.3	18-33	.545	2-2	1.000	14-23	.609	19	16	35	3.2	12	0	4	12	3	6	52	4.7
00	MCKINNIS, Jayveous	11-8	179:47	16.3	22-33	.667	0-0	.000	4-12	.333	18	22	40	3.6	22	0	5	7	12	8	48	4.4
21	ALLEN, Robert	12-1	179:43	15.0	16-36	.444	0-5	.000	20-30	.667	16	22	38	3.2	13	0	6	15	6	7	52	4.3
5	WHITE, James	12-0	134:46	11.2	16-50	.320	1-9	.111	5-8	.625	5	20	25	2.1	10	0	10	5	1	1	38	3.2
10	AKWUBA, Theo	12-2	146:08	12.2	14-32	.438	0-0	.000	5-11	.455	14	17	31	2.6	20	0	4	13	13	1	33	2.8
14	FAGAN, Tye	10-0	69:31	7.0	7-18	.389	4-11	.364	1-2	.500	1	5	6	0.6	1	0	1	2	0	4	19	1.9
12	EWIN, Malique	11-0	58:42	5.3	7-11	.636	0-0	.000	2-3	.667	2	8	10	0.9	3	0	5	5	8	1	16	1.5
Теа	m										18	23	41					5				
Tot	al	12	2406		313-702	.446	69-220	.314	145-215	.674	160	302	462	38.5	179	2	158	159	58	102	840	70.0
Ор	ponents	12	2400		282-696	.405	75-220	.341	123-166	.741	132	260	392	32.7	200	3	159	166	37	90	762	63.5

SEASON STATS

0

s,

HOME STATS

Gan	ne Records								Score by	Period	ls											
Reco			Ove		Home			eutral	Team						1st		2	nd	0	т		тот
	GAMES			6-5	6-5		0-0	0-0	Ole Miss						369		Δ	03		0		772
	FERENCE			0-3	0-3		0-0	0-0	Opponent	c					348			64		0		712
NON	-CONFERENCE			6-2	6-2		0-0	0-0	Opponent	5					040		3	04		0		/12
Теа	m Box Score																					
No	Blaver				Tota	I	3-Poi	nt	F-Thro	w		Rebo	ounds	5								
NO.	Player	GP-GS	MIN	AVG	FG-FGA	FG%	3FG-3FGA	3FG%	FT-FTA	FT%	OFF	DEF	тот	AVG	PF	DQ	Α	то	BLK	STL	PTS	AVG
11	MURRELL, Matthew	11-11	387:32	35.2	61-154	.396	26-84	.310	40-43	.930	10	35	45	4.1	16	1	32	23	2	19	188	17.1
24	RUFFIN, Daeshun	6-1	105:01	17.5	22-48	.458	6-17	.353	9-12	.750	1	7	8	1.3	12	0	16	8	0	2	59	9.8
4	BRAKEFIELD, Jaemyn	11-10	231:50	21.1	31-61	.508	10-24	.417	18-28	.643	11	36	47	4.3	10	0	10	14	3	4	90	8.2
3	BURNS, Myles	11-10	265:58	24.2	32-73	.438	2-19	.105	13-24	.542	26	47	73	6.6	20	0	10	12	7	24	79	7.2
1	ABRAM, Amaree	11-8	212:04	19.3	28-77	.364	10-35	.286	3-4	.750	2	18	20	1.8	31	1	24	21	3	7	69	6.3
33	MBALLA, Josh	9-2	113:14	12.6	18-33	.545	2-2	1.000	11-19	.579	17	13	30	3.3	9	0	3	10	3	5	49	5.4
21	ALLEN, Robert	11-0	143:03	13.0	15-27	.556	0-4	.000	20-30	.667	13	16	29	2.6	11	0	8	11	3	6	50	4.5
2	CALDWELL, TJ	11-2	187:36	17.1	15-42	.357	5-18	.278	12-15	.800	5	13	18	1.6	19	0	16	10	1	5	47	4.3
14	FAGAN, Tye	9-1	77:39	8.6	11-20	.550	6-11	.545	3-4	.750	1	7	8	0.9	1	0	2	4	0	2	31	3.4
00	MCKINNIS, Jayveous	11-6	170:03	15.5	15-24	.625	0-0	.000	5-14	.357	13	20	33	3.0	19	0	4	4	12	6	35	3.2
5	WHITE, James	10-0	99:43	10.0	13-40	.325	1-8	.125	4-6	.667	4	14	18	1.8	6	0	10	4	1	0	31	3.1
10	AKWUBA, Theo	11-4	168:28	15.3	11-28	.393	0-0	.000	4-10	.400	11	25	36	3.3	19	0	3	11	17	3	26	2.4
12	EWIN, Malique	10-0	64:08	6.4	7-10	.700	0-0	.000	4-5	.800	3	9	12	1.2	3	0	5	6	6	0	18	1.8
Теа	m										21	20	41					3				
Tot	al	11	2226		279-637	.438	68-222	.306	146-214	.682	138	280	418	38.0	176	2	143	141	58	83	772	70.2
Ор	ponents	11	2200		257-640	.402	72-212	.340	126-171	.737	130	252	382	34.7	189	4	147	152	31	84	712	64.7

AWAY STATS

Game Records					Score by Periods				
Record	Overall	Home	Away	Neutral	Team	1st	2nd	ОТ	тот
ALL GAMES	1-3	0-0	1-3	0-0	Ole Miss	0.0	145	0	243
CONFERENCE	1-2	0-0	1-2	0-0	OIE MISS	98	-	0	-
NON-CONFERENCE	0-1	0-0	0-1	0-0	Opponents	126	148	0	274

Team Box Score	e
----------------	---

SEASON STATS

No	Diavar				Tota	I	3-Poir	nt	F-Th	row		Reb	ound	5								
NO.	Player	GP-GS	MIN	AVG	FG-FGA	FG%	3FG-3FGA	3FG%	FT-FTA	FT%	OFF	DEF	тот	AVG	PF	DQ	Α	то	BLK	STL	PTS	AVG
11	MURRELL, Matthew	4-4	139:24	34.8	23-53	.434	9-28	.321	9-14	.643	2	14	16	4.0	5	0	8	8	0	1	64	16.0
4	BRAKEFIELD, Jaemyn	4-4	111:37	27.9	12-24	.500	2-10	.200	6-11	.545	7	17	24	6.0	8	0	6	5	1	2	32	8.0
00	MCKINNIS, Jayveous	3-2	58:03	19.3	8-14	.571	0-0	.000	4-7	.571	4	14	18	6.0	5	0	1	0	6	0	20	6.7
24	RUFFIN, Daeshun	3-0	50:09	16.7	7-27	.259	0-10	.000	4-5	.800	0	2	2	0.7	11	2	10	4	1	3	18	6.0
10	AKWUBA, Theo	4-1	58:45	14.7	8-14	.571	0-0	.000	5-7	.714	9	3	12	3.0	9	0	2	4	5	1	21	5.3
2	CALDWELL, TJ	4-2	71:08	17.8	6-24	.250	5-12	.417	4-4	1.000	1	8	9	2.3	8	0	5	4	1	0	21	5.3
3	BURNS, Myles	4-3	91:39	22.9	7-23	.304	1-8	.125	5-7	.714	8	15	23	5.8	5	0	3	6	1	6	20	5.0
5	WHITE, James	3-1	51:10	17.1	6-15	.400	2-4	.500	0-2	.000	0	7	7	2.3	6	0	3	1	1	2	14	4.7
1	ABRAM, Amaree	4-2	68:28	17.1	6-18	.333	2-8	.250	3-6	.500	1	11	12	3.0	5	0	3	12	0	0	17	4.3
21	ALLEN, Robert	4-1	49:36	12.4	2-12	.167	0-2	.000	5-6	.833	7	10	17	4.3	8	0	3	6	2	1	9	2.3
33	MBALLA, Josh	3-0	18:56	6.3	1-3	.333	0-0	.000	3-4	.750	4	2	6	2.0	4	0	1	2	0	0	5	1.7
12	EWIN, Malique	2-0	15:52	7.9	1-4	.250	0-0	.000	0-0	.000	0	3	3	1.5	2	0	0	1	2	1	2	1.0
14	FAGAN, Tye	3-0	15:15	5.1	0-4	.000	0-3	.000	0-0	.000	0	1	1	0.3	0	0	3	1	0	0	0	0.0
Теа	m										11	3	14					2				
Tot	al	4	800		87-235	.370	21-85	.247	48-73	.658	54	110	164	41.0	76	2	48	56	20	17	243	60.8
Орј	oonents	4	800		101-250	.404	21-74	.284	51-80	.638	51	103	154	38.5	63	3	52	36	14	32	274	68.5

IN WINS

Game Records					Score by Periods				
Record	Overall	Home	Away	Neutral	Team	1st	2nd	ОТ	тот
ALL GAMES	9-0	6-0	1-0	2-0	Ole Miss	294	378	0	672
CONFERENCE	1-0	0-0	1-0	0-0		-		0	-
NON-CONFERENCE	8-0	6-0	0-0	2-0	Opponents	255	300	0	555

Team Box Score

No	Player				Tota	I	3-Poi	nt	F-Thre	ow		Rebo	ounds									
NO.	Player	GP-GS	MIN	AVG	FG-FGA	FG%	3FG-3FGA	3FG%	FT-FTA	FT%	OFF	DEF	тот	AVG	PF	DQ	Α	то	BLK	STL	PTS	AVG
11	MURRELL, Matthew	9-9	294:36	32.7	53-129	.411	23-69	.333	23-30	.767	10	32	42	4.7	13	1	25	15	2	15	152	16.9
24	RUFFIN, Daeshun	2-0	35:59	18.0	11-17	.647	2-5	.400	7-8	.875	0	3	3	1.5	4	0	5	0	0	1	31	15.5
4	BRAKEFIELD, Jaemyn	9-8	220:33	24.5	31-54	.574	6-19	.316	18-28	.643	12	35	47	5.2	10	0	15	11	0	4	86	9.6
1	ABRAM, Amaree	9-9	203:51	22.6	32-67	.478	12-23	.522	9-12	.750	1	22	23	2.6	24	1	22	19	0	6	85	9.4
3	BURNS, Myles	9-8	213:07	23.7	23-54	.426	2-17	.118	10-19	.526	23	38	61	6.8	11	0	13	7	4	24	58	6.4
2	CALDWELL, TJ	9-0	164:59	18.3	18-46	.391	7-18	.389	13-16	.813	5	10	15	1.7	10	0	15	13	0	6	56	6.2
21	ALLEN, Robert	9-0	137:23	15.3	15-27	.556	0-3	.000	22-32	.688	13	20	33	3.7	11	0	8	14	4	6	52	5.8
00	MCKINNIS, Jayveous	9-6	149:07	16.6	22-33	.667	0-0	.000	7-14	.500	17	24	41	4.6	18	0	5	2	9	5	51	5.7
5	WHITE, James	9-1	126:59	14.1	15-43	.349	1-9	.111	5-10	.500	5	20	25	2.8	10	0	11	6	2	1	36	4.0
33	MBALLA, Josh	9-2	76:34	8.5	9-18	.500	1-1	1.000	7-10	.700	10	10	20	2.2	7	0	2	8	2	6	26	2.9
14	FAGAN, Tye	7-0	54:50	7.8	6-13	.462	3-7	.429	1-2	.500	1	5	6	0.9	1	0	1	1	0	3	16	2.3
10	AKWUBA, Theo	9-2	102:35	11.4	7-19	.368	0-0	.000	3-8	.375	8	14	22	2.4	14	0	3	10	12	0	17	1.9
12	EWIN, Malique	7-0	25:49	3.7	3-5	.600	0-0	.000	0-0	.000	0	3	3	0.4	1	0	4	3	0	0	6	0.9
Теа	m										10	16	26					4				
Tot	al	9	1806		245-525	.467	57-171	.333	125-189	.661	115	252	367	40.8	134	2	129	113	35	77	672	74.7
Ор	ponents	9	1800		202-522	.387	60-182	.330	91-124	.734	88	195	283	31.4	160	4	115	126	21	65	555	61.7

IN LOSSES

Game Records					Score by Periods				
Record	Overall	Home	Away	Neutral	Team	1st	2nd	ОТ	тот
ALL GAMES	0-9	0-5	0-3	0-1	Ole Miss	262	282	0	544
CONFERENCE	0-5	0-3	0-2	0-0				0	-
NON-CONFERENCE	0-4	0-2	0-1	0-1	Opponents	300	320	0	620

	Diaway				Tota	l I	3-Poir	nt	F-Thr	ow		Rebo	ounds									
NO.	Player	GP-GS	MIN	AVG	FG-FGA	FG%	3FG-3FGA	3FG%	FT-FTA	FT%	OFF	DEF	тот	AVG	PF	DQ	Α	то	BLK	STL	PTS	AVG
11	MURRELL, Matthew	9-9	317:26	35.3	41-109	.376	15-59	.254	31-34	.912	4	21	25	2.8	16	1	22	19	1	10	128	14.2
4	BRAKEFIELD, Jaemyn	9-9	225:36	25.1	27-58	.466	10-24	.417	11-18	.611	9	40	49	5.4	14	0	8	13	4	4	75	8.3
1	ABRAM, Amaree	9-4	163:01	18.1	27-67	.403	6-28	.214	3-4	.750	3	15	18	2.0	14	0	15	19	3	4	63	7.0
24	RUFFIN, Daeshun	7-1	119:12	17.0	18-58	.310	4-22	.182	6-9	.667	1	6	7	1.0	19	2	21	12	1	4	46	6.6
3	BURNS, Myles	9-8	234:31	26.1	22-61	.361	1-14	.071	10-15	.667	17	35	52	5.8	19	0	7	14	6	15	55	6.1
33	MBALLA, Josh	5-0	62:16	12.5	10-19	.526	1-1	1.000	7-13	.538	11	6	17	3.4	7	0	2	5	1	0	28	5.6
10	AKWUBA, Theo	9-3	142:23	15.8	15-28	.536	0-0	.000	7-11	.636	13	15	28	3.1	17	0	2	8	12	4	37	4.1
00	MCKINNIS, Jayveous	8-5	154:52	19.4	13-22	.591	0-0	.000	3-9	.333	9	19	28	3.5	13	0	1	6	13	4	29	3.6
2	CALDWELL, TJ	9-4	145:53	16.2	9-33	.273	5-16	.313	5-6	.833	2	12	14	1.6	18	0	10	8	2	2	28	3.1
14	FAGAN, Tye	8-1	54:14	6.8	6-16	.375	4-11	.364	2-2	1.000	0	5	5	0.6	0	0	4	6	0	1	18	2.3
5	WHITE, James	7-0	54:08	7.7	6-19	.316	2-5	.400	0-0	.000	0	4	4	0.6	5	0	3	0	0	1	14	2.0
12	EWIN, Malique	7-0	60:14	8.6	5-9	.556	0-0	.000	4-5	.800	3	10	13	1.9	4	0	1	4	8	1	14	2.0
21	ALLEN, Robert	9-1	86:11	9.6	3-15	.200	0-3	.000	3-4	.750	8	9	17	1.9	11	0	3	5	3	2	9	1.0
Tea	m										23	10	33					4				
Tot	al	9	1820		202-514	.393	48-183	.262	92-130	.708	103	207	310	34.4	157	3	99	123	54	52	544	60.4
Op	ponents	9	1800		226-524	.431	49-148	.331	119-168	.708	113	223	336	37.3	131	3	124	100	31	72	620	68.9

Team Statistics

Team Results

SEASON STATS

0

s,

TEAM GAME-BY-GAME

				Total		3-Point	ers	Free th	rows		Rebo	unds								
Opponent	Date	Score		FG-FGA		3FG-3FGA	РСТ	FT-FTA	РСТ	OFF		тот	AVG	PF	Α	то	BLK	STL	PTS	AVG
Alcorn	11/07/2022	73-58	W	22-59	.373	9-25	.360	20-28	.714	21	24	45	45.0	16	11	16	5	8	73	73.0
Fla. Atlantic	11/11/2022	80-67	W	30-59	.508	6-15	.400	14-21	.667	14	26	40	42.5	15	15	10	3	8	80	76.5
Chattanooga	11/15/2022	70-58	W	29-59	.492	9-24	.375	3-6	.500	12	30	42	42.3	13	17	15	5	8	70	74.3
UT Martin	11/18/2022	72-68	W	21-54	.389	5-19	.263	25-38	.658	17	24	41	42.0	16	12	17	3	11	72	73.8
vs Stanford	11/24/2022	72-68	W	29-58	.500	4-11	.364	10-15	.667	8	27	35	40.6	14	14	11	2	6	72	73.4
vs Siena	11/25/2022	74-62	W	29-58	.500	6-18	.333	10-14	.714	12	24	36	39.8	11	13	16	5	13	74	73.5
vs Oklahoma	11/27/2022	55-59	L	23-51	.451	6-18	.333	3-3	1.000	6	18	24	37.6	14	10	12	4	10	55	70.9
at Memphis	12/03/2022	57-68	L	21-63	.333	5-20	.250	10-13	.769	19	20	39	37.8	16	12	16	5	5	57	69.1
Valparaiso	12/10/2022	98-61	W	41-73	.562	4-13	.308	12-16	.750	10	29	39	37.9	13	19	5	2	14	98	72.3
UCF	12/14/2022	61-72	L	23-52	.442	6-18	.333	9-17	.529	12	20	32	37.3	15	14	15	9	5	61	71.2
Temple	12/17/2022	63-55	W	21-55	.382	4-22	.182	17-25	.680	14	32	46	38.1	20	10	11	7	6	63	70.5
North Ala.	12/20/2022	65-66	L	24-61	.393	5-17	.294	12-19	.632	15	28	43	38.5	16	11	15	8	8	65	70.0
Tennessee	12/28/2022	59-63	L	19-51	.373	8-25	.320	13-18	.722	7	21	28	37.7	21	7	15	4	4	59	69.2
at Alabama	01/03/2023	62-84	L	24-69	.348	2-24	.083	12-17	.706	17	31	48	38.4	23	9	13	8	4	62	68.6
at Mississippi St.	01/07/2023	54-64	L	19-53	.358	4-17	.235	12-17	.706	11	23	34	38.1	21	9	15	4	5	54	67.7
Auburn	01/10/2023	73-82	L	24-55	.436	9-25	.360	16-18	.889	6	22	28	37.5	17	14	11	8	6	73	68.0
Georgia	01/14/2023	58-62	L	25-59	.424	3-19	.158	5-8	.625	10	24	34	37.3	14	13	11	4	5	58	67.4
at South Carolina	01/17/2023	70-58	W	23-50	.460	10-24	.417	14-26	.538	7	36	43	37.6	16	18	12	3	3	70	67.6
Total		1216		447-1039	.430	105-354	.297	217-319	.680	218	459	677	37.6	291	228	236	89	129	1216	67.6
Opponents		1175		428-1046	.409	109-330	.330	210-292	.719	201	418	619	34.4	291	239	226	52	137	1175	65.3

Ole Miss Averages

SEASON STATS

Games Played	Points/ game	FG Pct	3FG Pct	FT Pct	Rebounds/ game	Assists/ game	Turnovers/ game	Assist/Turnover ratio	Steals/ game	Blocks/ game
18	67.6	43.0	29.7	68.0	37.6	12.7	13.1	1.0	7.2	4.9

COMPARISON GAME-BY-GAME

0	4.4	0	•		T-1-1 FO	50 D.4	0 Dalata	050 D.4	FT 1	FT D.4	D .1.			T/0	Dist	041	E
Opponent	1st	2nd	Score	Mar	Total FG	FG Pct	3-Pointers	3FG Pct	Free Throws	FT Pct	Rebo		Assist	T/Over	Block	Steal	Fouls
ALCORN	28/27	45/31	73-58	+15	22-59/21-57	.373/.368	9-25/7-15	.360/.467	20-28/9-11	.714/.818	45/33	+12	11/12	16/18	5/5	8/11	16/25
FLA. ATLANTIC	39/30	41/37	80-67	+13	30-59/26-62	.508/.419	6-15/8-21	.400/.381	14-21/7-12	.667/.583	40/31	+9	15/16	10/12	3/2	8/4	15/15
CHATTANOOGA	33/33	37/25	70-58	+12	29-59/21-58	.492/.362	9-24/10-28	.375/.357	3-6/6-10	.500/.600	42/28	+14	17/16	15/12	5/2	8/11	13/10
UT MARTIN	32/39	40/29	72-68	+4	21-54/26-58	.389/.448	5-19/7-20	.263/.350	25-38/9-15	.658/.600	41/34	+7	12/12	17/19	3/2	11/12	16/28
Stanford	29/22	43/46	72-68	+4	29-58/23-57	.500/.404	4-11/7-22	.364/.318	10-15/15-16	.667/.938	35/30	+5	14/14	11/9	2/3	6/5	14/13
Siena	26/27	48/35	74-62	+12	29-58/24-56	.500/.429	6-18/5-15	.333/.333	10-14/9-12	.714/.750	36/27	+9	13/14	16/17	5/2	13/8	11/16
Oklahoma	34/32	21/27	55-59	(4)	23-51/23-43	.451/.535	6-18/4-7	.333/.571	3-3/9-13	1000/.692	24/26	(2)	10/12	12/12	4/2	10/8	14/10
Memphis	22/36	35/32	57-68	(11)	21-63/27-69	.333/.391	5-20/1-15	.250/.067	10-13/13-16	.769/.813	39/42	(3)	12/15	16/11	5/7	5/7	16/14
VALPARAISO	53/30	45/31	98-61	+37	41-73/22-57	.562/.386	4-13/5-13	.308/.385	12-16/12-16	.750/.750	39/35	+4	19/12	5/21	2/2	14/2	13/13
UCF	26/36	35/36	61-72	(11)	23-52/27-63	.442/.429	6-18/7-18	.333/.389	9-17/11-14	.529/.786	32/39	(7)	14/14	15/11	9/4	5/8	15/18
TEMPLE	24/27	39/28	63-55	+8	21-55/17-57	.382/.298	4-22/5-24	.182/.208	17-25/16-19	.680/.842	46/34	+12	10/10	11/9	7/2	6/6	20/20
NORTH ALA.	36/34	29/32	65-66	(1)	24-61/25-59	.393/.424	5-17/9-22	.294/.409	12-19/7-12	.632/.583	43/33	+10	11/12	15/15	8/4	8/8	16/18
TENNESSEE	34/28	25/35	59-63	(4)	19-51/21-49	.373/.429	8-25/3-15	.320/.200	13-18/18-26	.722/.692	28/38	(10)	7/13	15/14	4/4	4/8	21/16
Alabama	23/44	39/40	62-84	(22)	24-69/29-63	.348/.460	2-24/9-20	.083/.450	12-17/17-25	.706/.680	48/39	+9	9/13	13/7	8/5	4/7	23/15
Mississippi St.	23/26	31/38	54-64	(10)	19-53/23-58	.358/.397	4-17/5-15	.235/.333	12-17/13-26	.706/.500	34/42	(8)	9/15	15/9	4/1	5/12	21/14
AUBURN	35/34	38/48	73-82	(9)	24-55/30-61	.436/.492	9-25/4-14	.360/.286	16-18/18-22	.889/.818	28/38	(10)	14/19	11/10	8/1	6/8	17/17
GEORGIA	29/30	29/32	58-62	(4)	25-59/21-59	.424/.356	3-19/7-22	.158/.318	5-8/13-14	.625/.929	34/39	(5)	13/11	11/11	4/3	5/6	14/9
South Carolina	30/20	40/38	70-58	+12	23-50/22-60	.460/.367	10-24/6-24	.417/.250	14-26/8-13	.538/.615	43/31	+12	18/9	12/9	3/1	3/6	16/20

Note: Game totals are displayed in the format $\ensuremath{\mathsf{TEAM}}\xspace/\ensuremath{\mathsf{OPPONENT}}\xspace$ for each category

SEASON STATS

0

s,

THE LAST TIME ...

AN OLE MISS PLAYER...

AN OLE MISS TEAM...

LAST TIME

Made 10+ three-point field goals 10 at South Carolina (Jan. 17, 2023) Made 12+ three-point field goals 12 vs. Alabama (Feb. 9, 2022) Made 15+ three-point field goals 15 at Syracuse (March 18, 2017) Made 15+ three-point field goals 10, vs. Chattanooga (Nov. 15, 2022) Allowed 10+ three-point field goals 10, vs. Chattanooga (Nov. 35, 2022) Had 15+ rebound margin 21 vs. Rider (Nov. 30, 2021) Had 25+ rebound margin 21 vs. Rider (Nov. 30, 2021) Had 25+ rebound margin 24 vs. UT Martin (Dec. 22, 2020) Made 40+ free throws40 vs. Georgia Southern (Nov. 17, 2015) Had 20+ assists 23 vs. Charleston Southern (Nov. 12, 2021) Had 20+ assists in two straight vs. UNO (23) and Charleston So. (23), 2021-22 Had 25+ assists 25 vs. UT Martin (Dec. 22, 2020) Had 30+ assists 32 vs. Centenary (Dec. 19, 2009) Blocked 5+ shots 8 vs. #21 Auburn (Jan. 10, 2023) Blocked 10+ shots 10 vs. Texas A&M-Corpus Christi (Dec. 19, 2017) Blocked 12+ shots 13 vs. Bradley (Dec. 19, 2016) Deat a ranked team at home 70-72 vs. #25 LSU (Feb. 1, 2022) Beat a ranked team at home 67-63 vs. #18 Memphis (Dec. 4, 2021) Beat a ranked team on the road 76-72 vs. #25 LSU (Feb. 1, 2022) Beat a ranked team on a neutral floor 75-68 vs. #23 Creighton (Nov. 28, 2014) Kept every opposing player out of double figures.....vs. UT Martin (Dec. 22, 2020) Had all five starters score in double figures at Middle Tennessee (Dec. 16, 2020) Had five players score in double figuresvs. Valparaiso (Dec. 10, 2022) Had six players score in double figuresvs. Valparaiso (Dec. 10, 2022 Had no players score in double figures...... vs. Oklahoma State (Nov. 29, 2019) Overcame a 5-point+ halftime deficit to win 7 vs. UT Martin (Nov. 18, 2022) Overcame a 20-point+ halftime deficit to win...... 20 vs. Auburn (Feb. 11, 2017) Overcame a 15-point+ second half deficit to win...... 21 vs. Penn State (Nov. 27, 2019) Overcame a 20-point+ second half deficit to win..... 21 vs. Penn State (Nov. 27, 2019)

AN OLE MISS I LATER	
Scored 30+ points Scored 35+ points Scored 40+ points	
Scored 20+ points in 10 straight Scored 20+ points in 14 straight Scored 20+ points in 18 straight	amesBreein Tyree (Jan. 26-Feb. 14, 2019) Stefan Moody (Nov. 25, 2015-Jan. 28, 2016) Stefan Moody (Nov. 25, 2015-Jan. 28, 2016) Joe Gibbon (Dec. 10, 1956-Feb. 28, 1957) Johnny Neumann (Dec. 1, 1970-Feb. 22, 1971)
Made 7+ 3-pointers Made 8+ 3-pointers Made 9+ 3-pointers Made 10+ 3-pointers Attempted 10+ 3-pointers	
Had a double-double in 2 straight of Had a double-double in 3 straight of Had a double-double in 4 straight of Had a double-double in 5 straight of Had a double-double in 6 straight of Had a double-double in 7 straight of Had 5+ double-doubles in a seaso	Kinnis (14 points, 10 rebounds) at South Carolina (lan. 17, 2023) gamesSebastian Saiz (3/4/17-3/9/17) gamesSebastian Saiz (1/28/17-2/4/17) gamesSebastian Saiz (1/28/17-2/8/17) gamesSebastian Saiz (1/28/17-2/8/17) gamesSebastian Saiz (1/28/17-2/8/17) gamesSebastian Saiz (1/28/17-1/3/17) gamesSebastian Saiz (1/15/16-1/3/17) gamesSebastian Saiz (1/15/16-1/7/17) gamesSebastian Saiz (1/1/19/99-12/4/99) nSebastian Saiz - 2016-17 season .23, Sebastian Saiz - 2016-17 season
Had 10+ double-doubles in a seas Had 18+ double-doubles in a seas	23, Sebastian Saiz - 2016-17 season son
Had 20+ points and 20+ rebound Had 30+ points and 10+ rebound	IsSebastian Saiz, 21 pts/15 rebs vs. South Carolina (March 4, 2017) IsWalter Actwood, 22 pts/22 rebs vs. ISU-Evansville (Dec. 1, 1975) IsRomello White (30 points, 10 rebounds) at Auburn (Feb. 6, 2021)
Had 20+ rebounds Had 10+ rebounds in 2 straight ga Had 10+ offensive rebounds	
Had 15+ assists Had 9+ assists and 0 turnovers	
Had 5+ blocks Had 8+ blocks	5, Theo Akwuba vs. #21 Auburn (Jan. 10, 2023) 8, Reginald Buckner at Arkansas (Feb. 5, 2011)
Had 7+ steals	
Made 15+ free throws	

 Attempted 10+ free throws
 10, Robert Allen vs. UT Martin (Nov. 18, 2022)

 Attempted 15+ free throws
 16, Devontae Shuler at South Carolina (Feb. 13, 2021)

 Attempted 20+ free throws
 20, Ansu Sesay vs. Arkansas (Feb. 18, 1995)

 Shot 100% from the line (min. 10)
 12-12, Breein Tyree vs. Alabama (Feb. 22, 2020)

 Shot 100% from the floor (min. 5)
 Jaemyn Brakefield, 6-6 vs. FAU (Nov. 11, 2022)

 Shot 100% from the floor (min. 10)
 Matthew Murrell, 10-11 vs. Mississippi St. (Jan. 8, 2022)

 Shot 100% from three (min. 4)
 Jaymyn Brakefield, 4-4 vs. #7 Tennessee (Dec. 28, 2022)

 Played 40+ minutes
 40, Matthew Murrell vs. Temple (Dec. 17, 2022)

 Played 45+ minutes
 45, Matthew Murrell at Florida (Feb. 5, 2022)

Fouled outDaeshun Ruffin at Mississippi State (Jan. 7, 2023)



GAME HIGHS/LOWS

OLE MISS SEASON HIGHS

<u>Category</u>	Stat	Game
Points		vs. Valparaiso (12-10-22)
Field Goals Made	41	vs. Valparaiso (12-10-22)
Field Goal Attempts	73	vs. Valparaiso (12-10-22)
Field Goal Percentage	.562 (41-73)	vs. Valparaiso (12-10-22)
3 Pt Field Goals Made	10	at South Carolina (1-17-23)
3 Pt Fg Attempts	25	
3 Pt Fg Percentage	.417 (10-24)	at South Carolina (1-17-23)
Free Throws Made	25	vs. UT Martin (11-18-22)
Free Throw Attempts	38	vs. UT Martin (11-18-22)
Free Throw Percentage	1.000 (3-3)	vs. Oklahoma (11-27-22)
Rebounds	48	at #7 Alabama (1-3-23)
Assists	19	vs. Valparaiso (12-10-22)
Steals	14	vs. Valparaiso (12-10-22)
Blocked Shots	9	vs. UCF (12-14-22)
Turnovers	17	vs. UT Martin (11-18-22)
Fouls	23	at #7 Alabama (1-3-23)

OLE MISS SEASON LOWS

Category	Stat	Game
Points	54	at Mississippi State (1-7-23)
Field Goals Made	19	2x, MR: at Mississippi State (1-7-23)
Field Goal Attempts	50	at South Carolina (1-17-23)
Field Goal Percentage	.333 (21-63)	at Memphis (12-03-22)
3 Pt Field Goals Made	2	at #7 Alabama (1-3-23)
3 Pt Fg Attempts	11	vs. Stanford (11-24-22)
3 Pt Fg Percentage	.083 (2-24)	at #7 Alabama (1-3-23)
Free Throws Made	3	
Free Throw Attempts	3	vs. Oklahoma (11-27-22)
Free Throw Percentage	.500 (3-6)	vs. Chattanooga (11-15-22)
Rebounds	24	vs. Oklahoma (11-27-22)
Assists	7	
Steals	3	at South Carolina (1-17-23)
Blocked Shots	2	2x, MR: vs. Valparaiso (12-10-22)
Turnovers		vs. Valparaiso (12-10-22)
Fouls	11	vs. Siena (11-25-22)

OPPONENT SEASON HIGHS

••••••••••		
<u>Category</u>	Stat	Game
Points	84	at #7 Alabama (1-3-23)
Field Goals Made	30	vs. #21 Auburn (1-10-23)
Field Goal Attempts	69	at Memphis (12-03-22)
Field Goal Percentage	.535 (23-43)	vs. Oklahoma (11-27-22)
3 Pt Field Goals Made	10	vs. Chattanooga (11-15-22)
3 Pt Fg Attempts	28	vs. Chattanooga (11-15-22)
3 Pt Fg Percentage	.571 (4-7)	vs. Oklahoma (11-27-22)
Free Throws Made	18	2x, MR: vs. #21 Auburn (1-10-23)
Free Throw Attempts	26	2x, MR: at Mississippi State (1-7-23)
Free Throw Percentage	.938 (15-16)	vs. Stanford (11-24-22)
Rebounds	42	2x, MR: at Mississippi State (1-7-23)
Assists	19	vs. #21 Auburn (1-10-23)
Steals	12	2x, MR: at Mississippi State (1-7-23)
Blocked Shots	7	at Memphis (12-03-22)
Turnovers	21	vs. Valparaiso (12-10-22)
Fouls	28	vs. UT Martin (11-18-22)

OPPONENT SEASON LOWS

Category	Stat	Game
Points	55	vs. Temple (12-17-22)
Field Goals Made	17	vs. Temple (12-17-22)
Field Goal Attempts	43	vs. Oklahoma (11-27-22)
Field Goal Percentage	.298 (17-57).	vs. Temple (12-17-22)
3 Pt Field Goals Made	1	at Memphis (12-03-22)
3 Pt Fg Attempts	7	vs. Oklahoma (11-27-22)
3 Pt Fg Percentage	.067 (1-15)	at Memphis (12-03-22)
Free Throws Made	6	vs. Chattanooga (11-15-22)
Free Throw Attempts	10	vs. Chattanooga (11-15-22)
Free Throw Percentage	.500 (13-26)	at Mississippi State (1-7-23)
Rebounds	26	vs. Oklahoma (11-27-22)
Assists	9	at South Carolina (1-17-23)
Steals	2	vs. Valparaiso (12-10-22)
Blocked Shots	1	
Turnovers	7	at #7 Alabama (1-3-23)
Fouls	9	vs. Georgia (1-14-23)

OLE MISS INDIVIDUAL HIGHS

Category	Stat	Game
Points	26	Amaree Abram vs. Stanford (11-24-22)
Field Goals Made	12	Amaree Abram vs. Stanford (11-24-22)
Field Goal Att.	20	Matthew Murrell vs. vs. Temple (12-17-22)
Fg Pct (Min 5 Made)	1.000 (6-6)	Jaemyn Brakefield vs. FAU (11-11-22)
3-Point Fg Made	6	Matthew Murrell vs. Chattanooga (11-15-22)
3-Point Fg Att.	12	Matthew Murrell vs. Alcorn State (11-07-22)
3-Pt Fg Pct (Min 2 Made)	1.000	2x, MR: Jaemyn Brakefield (4-4) vs. #7 Tenn. (12-28-22)
Free Throws Made	8	
Free Throw Att.	10	Robert Allen vs. UT Martin (11-18-22)
Rebounds	13	Myles Burns vs. North Alabama (12-20-22)
Assists	7	Matthew Murrell vs. FAU (11-11-22)
Steals	5	2x, MR: Myles Burns vs. Siena (11-25-22)
Blocked Shots	5	2x, MR: Theo Akwuba vs. #21 Auburn (1-10-23)
Turnovers	6	Amaree Abram at Memphis (12-03-22)
Minutes	40	Matthew Murrell vs. Temple (12-17-22)

OPPONENT INDIVIDUAL HIGHS

Category	Stat	Game
Points	24	2x, MR: Javian McCollum, Siena (11-25-22)
Field Goals Made	93	k, MR: Jacari Lane, North Alabama (12-20-22)
Field Goal Att.	202	k, MR: GG Jackson II, South Carolina (1-17-23)
Fg Pct (Min 5 Made)	.800 (8-10)	C.J. Kelly, UCF (12-14-22)
3-Point Fg Made	6	Daniel Ortiz, North Alabama (12-20-22)
3-Point Fg Att.	11	Daniel Ortiz, North Alabama (12-20-22)
3-Pt Fg Pct (Min 2 Made)	1.000 (2-2)	AJ Caldwell, Chattanooga (11-15-22)
Free Throws Made	11	Wendell Green Jr. vs. #21 Auburn (1-10-23)
Free Throw Att.	12	Jaden Bradley, #7 Alabama (1-3-23)
Rebounds	14	DeAndre Williams, Memphis (12-03-22)
Assists	8	Javian McCollum, Siena (11-25-22)
Steals	4	4x, MR: D.J. Jeffries, Mississippi State (1-7-23)
Blocked Shots	34	x, MR: Charles Bediako, #7 Alabama (1-2-23)
Turnovers	6	Nick Edwards, Valparaiso (12-10-22)

GAME 1 • vs. ALCORN STATE (W, 73-58)

BOX SCORES

NC	ад				11/07/2	C 2 The Sar	ndy a	al Baske Alcor nd John 2-23 Ole	n at Black	Ole Pavilic	Miss n at Ole	• Miss,	Oxfor	d, Mit		ciste-	Anthon	ıv Jordan. Rober	Game Du Attend	me: 8:00 Pf aration: 2:0 lance: 5,99
Alcor	n - 58		Re	cord: 0-	1										011	iciais.	Alluloi	iy Jordan, Hobel	r Pelder, L	ucas Santo
				FG	3P	FT	Re	bound	ls F	ouls	TP	AS	то	ST	Blo	cks		Shooti	ng By Pe	eriod
NO.	Name		Min	M-A	M-A	M-A	OR	DR T	от р	FFC		AS	10	51	BS	BA	+/-	1 st FG%	10-26	38.5%
1	Dontrell McQua	arter F	27:34	1-4	0-0	0-0	1	1 :	2 4	1 2	2	0	2	2	1	0	-7	3PT%	2-5	40.0%
13	Jeremiah Kend	iall F	10:28	2-3	0-0	1-2	0	0 1		+ 1	5	0	2	1	0	0	5	FT%	5-7	71.4%
2	Byron Joshua	G	30:41	4-10	2-3	5-5	0	3 :	3 2	2 3	15	6	4	3	0	1	-9	2nd FG%	11-31	35.5%
11	Oddyst Walker	G	13:48	1-3	1-2	0-0	1	1 3	2 4	+ 1	3	0	0	0	1	0	-6	3PT%	5-10	50.0%
23	Dominic Brewto	on G	28:58	6-18	0-1	0-0	2	4 (3 2	2 2	12	5	4	1	1	2	-13	ET%	4-4	100%
5	Keondre Monta	nomerv	27.42	5-11	2-5	2-2	2	5	7 .	2	14	0	2	2	0	0	-13	GM EG%	21-57	36.8%
21	Ladarius Marsh		18:47	0-2	0-0	0-0	1	3 4	1 4	1	0	ō	0	1	2	1	-19	3PT%	7-15	46.7%
12	Dekedran Thor		15:21	1-1	1-1	0-0	0		1 1		3	1	1	1	0	0	-9	FT%	9-11	81.8%
42	Shaun Walker		15:09	0-1	0-0	0-0	0				0	0	0	0	0	1	-3			ounds: 1, 0
4	Devin Carter		10:13	1-4	1-3	1-2	0	0 1			4	0	1	0	0	0	-1	Deau	ball neor	Junus. 1, 0
10	Mike Paieaud		01:19	0-0	0-0	0-0	0				0	0	0	0	0	0	0			
Tear			01.13	0-0	0.0	0.0	6		7	, ,	0	0	2	0	0	0	0			
				04.57	3.45	0.11						10	_			5	15			
Tota	115			21-57	7-15	9-11	13	20 3	3 2	5 15		12	18	11	5		-15			
											Tech	inica	I Fou	IS:P	Cenda	ull 2 ⁿⁱ	^d 9:23			
Ole N	liss - 73		Re	cord: 1																
				FG	3P	FT		ebour		Foul		AS	то	ST		cks	+/-		ng By Pe	eriod
NO.	Name		Min	M-A	M-A	M-A	OR			PF F	_				BS	BA		1 st FG%	9-29	31.0%
00	Jayveous McK		07:11	0-1	0-0	0-0	0	1	1	1 (0 0	0	0	0	0	1		3PT%	4-13	30.8%
3	Myles Burns	F	29:21	3-7											0		-4			
4	Jaemyn Brakef			0-7	2-4	1-3	3	3	6	1 :	2 9	1	0	2	1	0	5	FT%	6-10	60%
			13:58	1-1	0-0	1-2	0	0	6 0	1 :	2 9 3 3	1 0	0	2 0	1	0	5 -2			
1	Amaree Abram		13:58 24:11						6	1 :	2 9 3 3	1	0	2	1	0	5	FT%	6-10	60%
1 11		n G		1-1	0-0	1-2	0	0	6 0	1 : 0 : 3 : 2 :	2 9 3 3 3 7 2 20	1 0 0 3	0	2 0	1	0	5 -2	FT% 2 nd FG%	6-10 13-30	60% 43.3%
	Amaree Abram	n G	24:11	1-1 2-6	0-0 1-4	1-2 2-2	0	0	6 0 1	1 : 0 : 3 :	2 9 3 3 3 7 2 20	1 0 0	0 1 5 1 1	2 0 0	1 0 0	0 0	5 -2 10	FT% 2 nd FG% 3PT%	6-10 13-30 5-12	60% 43.3% 41.7%
11	Amaree Abram Matthew Murre	n G	24:11 33:22	1-1 2-6 7-19	0-0 1-4 5-12	1-2 2-2 1-1	0 0 4	0 1 2 0	6 0 1 6	1 : 0 : 3 : 2 :	2 9 3 3 3 7 2 20 2 6	1 0 0 3	0 1 5 1	2 0 0 3	1 0 0	0 0 0	5 -2 10 13	FT% 2 nd FG% 3PT% FT%	6-10 13-30 5-12 14-18	60% 43.3% 41.7% 77.8%
11 5	Amaree Abram Matthew Murre James White	n G	24:11 33:22 15:36	1-1 2-6 7-19 1-6	0-0 1-4 5-12 0-1	1-2 2-2 1-1 4-4	0 0 4 0	0 1 2 0	6 0 1 6 0	1 0 3 2 1	2 9 3 3 3 7 2 20 2 6 3 0	1 0 3 2 1	0 1 5 1 1	2 0 0 3 0	1 0 0 0 0	0 0 0 1	5 -2 10 13 6	FT% 2 nd FG% 3PT% FT% GM FG%	6-10 13-30 5-12 14-18 22-59	60% 43.3% 41.7% 77.8% 37.3%
11 5 10	Amaree Abram Matthew Murre James White Theo Akwuba	n G	24:11 33:22 15:36 20:01	1-1 2-6 7-19 1-6 0-4	0-0 1-4 5-12 0-1 0-0	1-2 2-2 1-1 4-4 0-3	0 0 4 0 3	0 1 2 0 7	6 0 1 6 0 10	1 0 3 2 1 3	2 9 3 3 3 7 2 20 2 6 3 0 4 15	1 0 3 2 1	0 1 5 1 1 3	2 0 3 0 0	1 0 0 0 0 2	0 0 1 1 1	5 -2 10 13 6 17	FT% 2 nd FG% 3PT% FT% GM FG% 3PT% FT%	6-10 13-30 5-12 14-18 22-59 9-25 20-28	60% 43.3% 41.7% 77.8% 37.3% 36.0% 71.4%
11 5 10 21	Amaree Abram Matthew Murre James White Theo Akwuba Robert Allen	n G	24:11 33:22 15:36 20:01 22:23	1-1 2-6 7-19 1-6 0-4 4-8	0-0 1-4 5-12 0-1 0-0 0-2	1-2 2-2 1-1 4-4 0-3 7-7	0 0 4 0 3 5	0 1 2 0 7 2	6 0 1 6 0 10 7	1 0 3 2 1 3 1	2 9 3 3 7 2 20 2 6 3 0 2 6 3 0 4 15 2 10	1 0 3 2 1 2	0 1 5 1 1 3 3	2 0 3 0 0 1	1 0 0 0 2 1	0 0 1 1 1 1	5 -2 10 13 6 17 9	FT% 2 nd FG% 3PT% FT% GM FG% 3PT% FT%	6-10 13-30 5-12 14-18 22-59 9-25 20-28	60% 43.3% 41.7% 77.8% 37.3% 36.0% 71.4%
11 5 10 21 2	Amaree Abram Matthew Murre James White Theo Akwuba Robert Allen TJ Caldwell	n G	24:11 33:22 15:36 20:01 22:23 17:55	1-1 2-6 7-19 1-6 0-4 4-8 4-6	0-0 1-4 5-12 0-1 0-0 0-2 1-2	1-2 2-2 1-1 4-4 0-3 7-7 1-2	0 4 0 3 5 1	0 1 2 0 7 2 1	6 0 1 6 0 10 7 2	1 0 3 2 1 3 1 1	2 9 3 3 7 2 20 2 6 3 0 4 15 2 10 3 3	1 0 3 2 1 2 1	0 1 5 1 1 3 3 0	2 0 3 0 0 1 2	1 0 0 0 2 1 0	0 0 1 1 1 1 1 0	5 -2 10 13 6 17 9 11	FT% 2 nd FG% 3PT% FT% GM FG% 3PT% FT%	6-10 13-30 5-12 14-18 22-59 9-25 20-28	60% 43.3% 41.7% 77.8% 37.3% 36.0% 71.4%
11 5 10 21 2 33 14	Amaree Abram Matthew Murre James White Theo Akwuba Robert Allen TJ Caldwell Josh Mballa	n G	24:11 33:22 15:36 20:01 22:23 17:55 12:59	1-1 2-6 7-19 1-6 0-4 4-8 4-6 0-1	0-0 1-4 5-12 0-1 0-0 0-2 1-2 0-0	1-2 2-2 1-1 4-4 0-3 7-7 1-2 3-4	0 4 0 3 5 1 2	0 1 2 0 7 2 1 4	6 0 1 6 0 10 7 2 6	1 3 3 3 3 3 3 3 3 3 3 3 3 3 3 3 3 3 3 3	2 9 3 3 7 2 20 2 6 3 0 4 15 2 10 3 3 0 0	1 0 3 2 1 2 1 2 1 0	0 1 5 1 1 3 3 0 2	2 0 3 0 0 1 2 0	1 0 0 0 2 1 0 1	0 0 1 1 1 1 0 0	5 -2 10 13 6 17 9 11 11	FT% 2 nd FG% 3PT% FT% GM FG% 3PT% FT%	6-10 13-30 5-12 14-18 22-59 9-25 20-28	60% 43.3% 41.7% 77.8% 37.3% 36.0% 71.4%
11 5 10 21 2 33 14	Amaree Abram Matthew Murre James White Theo Akwuba Robert Allen TJ Caldwell Josh Mballa Tye Fagan Malique Ewin	n G	24:11 33:22 15:36 20:01 22:23 17:55 12:59 00:57	1-1 2-6 7-19 1-6 0-4 4-8 4-6 0-1 0-0	0-0 1-4 5-12 0-1 0-0 0-2 1-2 0-0 0-0 0-0	1-2 2-2 1-1 4-4 0-3 7-7 1-2 3-4 0-0	0 4 0 3 5 1 2 0	0 1 2 0 7 2 1 4 0	6 0 1 6 0 10 7 2 6 0	1 3 3 3 1 1 1 1 1 1 1 1 1 1 1 1 1 1 1 1	2 9 3 3 7 2 20 2 6 3 0 4 15 2 10 3 3 0 0	1 0 3 2 1 2 1 0 0 0	0 1 5 1 1 3 3 0 2 0	2 0 3 0 1 2 0 0	1 0 0 2 1 0 1 0	0 0 1 1 1 1 0 0 0	5 -2 10 13 6 17 9 11 11 11 0	FT% 2 nd FG% 3PT% FT% GM FG% 3PT% FT%	6-10 13-30 5-12 14-18 22-59 9-25 20-28	60% 43.3% 41.7% 77.8% 37.3% 36.0% 71.4%
11 5 10 21 2 33 14 12	Amaree Abram Matthew Murre James White Theo Akwuba Robert Allen TJ Caldwell Josh Mballa Tye Fagan Malique Ewin m	n G	24:11 33:22 15:36 20:01 22:23 17:55 12:59 00:57	1-1 2-6 7-19 1-6 0-4 4-8 4-6 0-1 0-0	0-0 1-4 5-12 0-1 0-0 0-2 1-2 0-0 0-0 0-0	1-2 2-2 1-1 4-4 0-3 7-7 1-2 3-4 0-0	0 4 0 3 5 1 2 0 0	0 1 2 0 7 2 1 4 0 0 3	6 0 1 6 0 10 7 2 6 0 0 0 6	1 3 3 3 1 3 3 1 3 1 3 1 3 1 3 1 3 1 3 1	2 9 3 3 7 2 20 2 6 3 0 4 15 2 10 3 3 0 0 0 0 0	1 0 3 2 1 2 1 0 0 0	0 1 5 1 1 3 3 0 2 0 0 0	2 0 3 0 1 2 0 0	1 0 0 2 1 0 1 0	0 0 1 1 1 1 0 0 0	5 -2 10 13 6 17 9 11 11 11 0	FT% 2 nd FG% 3PT% FT% GM FG% 3PT% FT%	6-10 13-30 5-12 14-18 22-59 9-25 20-28	60% 43.3% 41.7% 77.8% 37.3% 36.0% 71.4%
11 5 10 21 2 33 14 12 Tear	Amaree Abram Matthew Murre James White Theo Akwuba Robert Allen TJ Caldwell Josh Mballa Tye Fagan Malique Ewin m	n G	24:11 33:22 15:36 20:01 22:23 17:55 12:59 00:57	1-1 2-6 7-19 1-6 0-4 4-8 4-6 0-1 0-0 0-0	0-0 1-4 5-12 0-1 0-0 0-2 1-2 0-0 0-0 0-0 0-0	1-2 2-2 1-1 4-4 0-3 7-7 1-2 3-4 0-0 0-0	0 4 0 3 5 1 2 0 0 3	0 1 2 0 7 2 1 4 0 0 3	6 0 1 6 0 10 7 2 6 0 0 0 6	1 3 3 3 1 3 3 1 3 1 3 1 3 1 3 1 3 1 3 1	2 9 3 3 7 2 20 2 6 3 0 4 15 2 10 3 3 0 0 0 0 4 73	1 0 3 2 1 2 1 0 0 1 1 1 1 1	0 1 5 1 1 3 0 2 0 0 0 0 0 16	2 0 3 0 0 1 2 0 0 0 0 0 8 8	1 0 0 2 1 0 1 0 0 5	0 0 1 1 1 1 1 0 0 0 0 0 5	5 -2 10 13 6 17 9 11 11 0 -1	FT% 2 nd FG% 3PT% FT% GM FG% 3PT% FT%	6-10 13-30 5-12 14-18 22-59 9-25 20-28	60% 43.3% 41.7% 77.8% 37.3% 36.0% 71.4%
11 5 10 21 2 33 14 12 Tear	Amaree Abram Matthew Murre James White Theo Akwuba Robert Allen TJ Caldwell Josh Mballa Tye Fagan Malique Ewin m	n G	24:11 33:22 15:36 20:01 22:23 17:55 12:59 00:57 02:06	1-1 2-6 7-19 1-6 0-4 4-8 4-6 0-1 0-0 0-0 0-0 22-59	0-0 1-4 5-12 0-1 0-0 0-2 1-2 0-0 0-0 0-0 0-0	1-2 2-2 1-1 4-4 0-3 7-7 1-2 3-4 0-0 0-0	0 4 0 3 5 1 2 0 0 3	0 1 2 0 7 2 1 4 0 0 3	6 0 1 6 0 10 7 2 6 0 0 0 6	1 3 3 3 1 3 3 1 3 1 3 1 3 1 3 1 3 1 3 1	2 9 3 3 7 2 20 2 6 3 0 4 15 2 10 3 3 0 0 0 0 4 73	1 0 3 2 1 2 1 0 0 1 1 1 1 1	0 1 5 1 1 3 0 2 0 0 0 0 0 16	2 0 3 0 0 1 2 0 0 0 0 0 8 8	1 0 0 2 1 0 1 0 0 5	0 0 1 1 1 1 1 0 0 0 0 0 5	5 -2 10 13 6 17 9 11 11 0 -1	FT% 2 nd FG% 3PT% FT% GM FG% 3PT% FT%	6-10 13-30 5-12 14-18 22-59 9-25 20-28	60% 43.3% 41.7% 77.8% 37.3% 36.0%
11 5 10 21 2 33 14 12 Tear Tota	Amaree Abram Matthew Murre James White Theo Akwuba Robert Allen TJ Caldwell Josh Mballa Tye Fagan Malique Ewin m	AS	24:11 33:22 15:36 20:01 22:23 17:55 12:59 00:57 02:06	1-1 2-6 7-19 1-6 0-4 4-8 4-6 0-1 0-0 0-0 22-59	0-0 1-4 5-12 0-1 0-0 0-2 1-2 0-0 0-0 0-0 0-0	1-2 2-2 1-1 4-4 0-3 7-7 1-2 3-4 0-0 0-0 20-28	0 4 0 3 5 1 2 0 0 3	0 1 2 0 7 2 1 4 0 0 3 24 AS	6 0 1 6 0 10 7 2 6 0 0 6 45 0 0	1 0 3 2 1 3 3 3 3 1 4 3 3 3 3 3 1 2 3 3 3 1 2 3 3 3 1 2 3 3 1 2 3 3 1 2 3 3 1 2 3 1 2 3 1 3 1	2 9 3 3 7 2 20 2 6 3 0 4 15 2 10 3 3 0 0 0 0 4 73	1 0 3 2 1 2 1 2 1 0 0 1 1 1 1 1 1 1 1 1	0 1 5 1 1 3 3 0 2 0 0 0 16	2 0 3 0 0 1 2 0 0 0 0 8 8	1 0 0 0 2 1 0 1 0 0 1 0 0 5 Mbal	0 0 1 1 1 1 1 1 0 0 0 0 0 5 5 a 2 ^{nt}	5 -2 10 13 6 17 9 11 11 0 -1	FT% 2 nd FG% 3PT% FT% GM FG% 3PT% FT%	6-10 13-30 5-12 14-18 22-59 9-25 20-28	60% 43.3% 41.7% 77.8% 37.3% 36.0% 71.4%
11 5 10 21 2 33 14 12 Tear Tota Bigg	Amaree Abram Matthew Murre James White Theo Akwuba Robert Allen TJ Caldwell Josh Mballa Tye Fagan Malique Ewin m Is	AS 5 (1 st 18:41) 1	24:11 33:22 15:36 20:01 22:23 17:55 12:59 00:57 02:06 02:06	1-1 2-6 7-19 1-6 0-4 4-8 4-6 0-1 0-0 0-0 22-59 3:11)	0-0 1-4 5-12 0-1 0-0 0-2 1-2 0-0 0-0 0-0 0-0 9-25 Points Turno	1-2 2-2 1-1 4-4 0-3 7-7 1-2 3-4 0-0 0-0 20-28	0 4 0 3 5 1 2 0 0 3	0 1 2 0 7 2 1 4 0 0 3 24 AS 12	6 0 1 6 0 10 7 2 6 0 0 6 45 0 0 16	1 0 3 2 1 3 3 3 3 1 4 3 3 3 3 3 1 2 3 3 3 1 2 3 3 3 1 2 3 3 1 2 3 3 1 2 3 3 1 2 3 1 2 3 1 3 1	2 9 3 3 7 2 20 2 6 3 0 4 15 2 10 3 3 0 0 0 0 4 73 Tecl	1 0 3 2 1 2 1 2 1 0 0 1 1 1 1 1 1 1 1 1	0 1 5 1 1 3 3 0 2 0 0 0 16	2 0 3 0 0 1 2 0 0 0 0 0 0 0 0 0 0 0 0 0 0 0 0	1 0 0 0 2 1 0 1 0 0 1 0 0 5 Mbal	0 0 1 1 1 1 1 1 0 0 0 0 0 5 a 2 ^{nt}	5 -2 10 13 6 17 9 11 11 0 -1	FT% 2 nd FG% 3PT% FT% GM FG% 3PT% FT%	6-10 13-30 5-12 14-18 22-59 9-25 20-28	60% 43.3% 41.7% 77.8% 37.3% 36.0% 71.4%
11 5 10 21 2 33 14 12 Tear Tota Bigg Besl	Amaree Abram Matthew Murre James White Theo Akwuba Robert Allen TJ Caldwell Josh Mballa Tye Fagan Malique Ewin m Is sest lead 5 t Scoring Run g	AS 5 (1 st 18:41) 1	24:11 33:22 15:36 20:01 22:23 17:55 12:59 00:57 02:06	1-1 2-6 7-19 1-6 0-4 4-8 4-6 0-1 0-0 0-0 22-59 3:11) :11)	0-0 1-4 5-12 0-1 0-0 0-2 1-2 0-0 0-0 0-0 0-0 9-25 Points Turno Paint	1-2 2-2 1-1 4-4 0-3 7-7 1-2 3-4 0-0 0-0 20-28 s from vers	0 0 4 0 3 5 1 2 0 0 3 21	0 1 2 0 7 2 1 4 0 0 3 24 AS 12 22	6 0 1 6 0 10 7 2 6 0 0 6 6 45 0 0 0 6 45	1 0 3 2 1 3 3 3 3 1 4 3 3 3 3 3 1 2 3 3 3 1 2 3 3 3 1 2 3 3 1 2 3 3 1 2 3 3 1 2 3 1 2 3 1 3 1	2 9 3 3 7 2 20 2 6 3 0 4 15 2 10 3 3 0 0 0 0 4 73 Tecl	1 0 3 2 1 2 1 2 1 0 0 1 1 1 1 1 1 1 1 1 1 1 1	0 1 5 1 1 3 3 0 2 0 0 0 0 16 16 Peric	2 0 3 0 0 1 2 0 0 0 0 0 0 0 8 8 uls: d	1 0 0 2 1 0 1 0 0 5 Mbal	0 0 1 1 1 1 1 1 0 0 0 0 0 5 a 2 ^{nt}	5 -2 10 13 6 17 9 11 11 0 -1	FT% 2 nd FG% 3PT% FT% GM FG% 3PT% FT%	6-10 13-30 5-12 14-18 22-59 9-25 20-28	60% 43.3% 41.7% 77.8% 37.3% 36.0% 71.4%
11 5 10 21 2 33 14 12 Tear Tota Bigg Best	Amaree Abram Matthew Murre James White Theo Akwuba Robert Allen TJ Caldwell Josh Mballa Tye Fagan Malique Ewin n Is sest lead 5 Scoring Run 6 5 Changes	AS 5 (1 ⁴¹ 18:41) 1 5 (1 ⁴¹ 18:41) 1 5 (1 ⁴¹ 18:41) 1	24:11 33:22 15:36 20:01 22:23 17:55 12:59 00:57 02:06 02:06	1-1 2-6 7-19 1-6 0-4 4-8 4-6 0-1 0-0 0-0 22-59 3:11) :11)	0-0 1-4 5-12 0-1 0-2 1-2 0-0 0-0 0-0 0-0 9-25 Points Turno Paint Secon	1-2 2-2 1-1 4-4 0-3 7-7 1-2 3-4 0-0 0-0 20-28 s from vers	0 0 4 0 3 5 1 2 0 0 3 21	0 1 2 0 7 2 1 4 0 0 3 24 AS 12 22 15	6 0 1 6 0 10 7 2 6 0 0 6 45 OM 16 22 31	1 0 3 2 1 3 3 3 3 1 4 3 3 3 3 3 1 2 3 3 3 1 2 3 3 3 1 2 3 3 1 2 3 3 1 2 3 3 1 2 3 1 2 3 1 3 1	2 9 3 3 7 2 200 2 6 3 0 2 6 3 0 2 6 3 0 2 6 4 155 2 100 3 3 3 0 0 0 0 0 0 0 0 0 0 0 0 0 0 0 0	1 0 0 3 2 1 2 1 0 0 0 1 1 1 1 1 1 1 1 1 1 1 1 1	0 1 5 1 1 3 3 0 2 0 0 0 16 Peric 2n	2 0 3 0 0 1 2 0 0 0 0 0 0 0 8 8 uls: d	1 0 0 2 1 0 1 0 1 0 0 5 Mbal	0 0 1 1 1 1 1 1 0 0 0 0 0 5 a 2 ^{nt}	5 -2 10 13 6 17 9 11 11 0 -1	FT% 2 nd FG% 3PT% FT% GM FG% 3PT% FT%	6-10 13-30 5-12 14-18 22-59 9-25 20-28	60% 43.3% 41.7% 77.8% 37.3% 36.0% 71.4%
11 5 10 21 2 33 14 12 Tear Tota Bigg Best Leac	Amaree Abram Matthew Murre James White Theo Akwuba Robert Allen TJ Caldwell Josh Mballa Tye Fagan Malique Ewin m Is sest lead 5 t Scoring Run g	AS 5 (1 st 18:41) 1	24:11 33:22 15:36 20:01 22:23 17:55 12:59 00:57 02:06 02:06	1-1 2-6 7-19 1-6 0-4 4-8 4-6 0-1 0-0 0-0 22-59 3:11) :11)	0-0 1-4 5-12 0-1 0-0 0-2 1-2 0-0 0-0 0-0 0-0 9-25 Points Turno Paint	1-2 2-2 1-1 4-4 0-3 7-7 1-2 3-4 0-0 0-0 20-28 20-28 20-28 5 from vers vers	0 0 4 0 3 5 1 2 0 0 3 21	0 1 2 0 7 2 1 4 0 0 3 24 AS 12 22	6 0 1 6 0 10 7 2 6 0 0 6 6 45 0 0 0 6 45		2 9 3 3 7 2 200 2 6 3 0 2 6 3 0 2 6 3 0 2 6 4 155 2 100 3 3 3 0 0 0 0 0 0 0 0 0 0 0 0 0 0 0 0	1 0 0 3 2 1 2 1 0 0 0 1 1 1 1 1 1 1 1 1 1 1 1 1	0 1 5 1 1 3 3 0 2 0 0 0 16 Peric 2n	2 0 3 0 0 1 2 0 0 0 0 0 0 0 0 0 0 0 0 0 0 0 0	1 0 0 2 1 0 1 0 1 0 0 5 Mbal	0 0 1 1 1 1 1 1 0 0 0 0 0 5 a 2 ^{nt}	5 -2 10 13 6 17 9 11 11 0 -1	FT% 2 nd FG% 3PT% FT% GM FG% 3PT% FT%	6-10 13-30 5-12 14-18 22-59 9-25 20-28	60% 43.3% 41.7% 77.8% 37.3% 36.0% 71.4%

NC	ад				11/11/2	1 2 The Sa	Fla ndy a	al Bask . Atla nd Joh 2-23 O	n Blac	c at	Ole	at Ole	iS Miss,	Oxfor	d, Mis							aration: dance: 5
Fla. A	Atlantic - 67		Re	cord: 1-	1											Of	ficials	: Todd	Austin,	John Har	npton, Mic	hael Wa
			1	FG	3P	FT	Re	boun	ds	For	ıls	_				Blo	cks			Shooti	ng By P	eriod
NO.	Name		Min	M-A	M-A	M-A	OR	DR 1	тот	PF	FD	TP	AS	то	ST	BS	BA	+/-	1 st	FG%	12-32	37.5
50	Vladislav Gold	din F	30:27	9-13	0-0	1-3	6	3	9	2	3	19	0	2	1	1	2	5		3PT%	2-10	20.0
1	Johnell Davis	G	22:43	4-9	2-3	0-0	1	2	3	3	0	10	2	1	1	0	0	-23		FT%	4-5	80
2	Nick Boyd	G	23:16	1-3	0-1	1-2	1	3	4	3	1	3	4	2	0	0	0	-22	2nd	FG%	14-30	46.7
4	Bryan Greenle	e G	28:59	2-8	1-4	0-0	0	3	3	1	0	5	3	0	0	0	0	-8	-	3PT%	6-11	54.5
15	Alijah Martin	G	29:53	6-10	3-5	1-2	0	2	2	2	4	16	1	3	1	1	0	-13		FT%	3-7	42.9
3	Giancarlo Ros	ado	19:52	1-5	0-0	1-2	3	0	3	1	3	3	4	0	0	0	0	-11	GM	FG%	26-62	41.9
12	Jalen Gaffney		16:12	1-6	0-3	3-3	0	0	0	1	4	5	1	2	0	0	0	-4		3PT%	8-21	38.1
23	Brandon Weat	therspoon	14:59	2-6	2-5	0-0	0	2	2	2	0	6	1	0	1	0	0	16		FT%	7-12	58.3
5	Isaiah Gaines		10:28	0-2	0-0	0-0	0	1	1	0	0	0	0	0	0	0	1	-5	-	Dead	Ball Reb	ounds:
25	Tre Carroll		03:11	0-0	0-0	0-0	0	0	0	0	0	0	0	1	0	0	0	0				
Tear	n						3	1	4			0		1								
Tota	lls			26-62	8-21	7-12	14	17	31	15	15	67	16	12	4	2	3	-13				
				cord: 2-																		
Ole M				FG	3P	FT	Re	bou	nds	Fo	uls	тр	46	то	ст	Blo	cks	. /.		Shooti	ng By P	eriod
NO.	Name		Min	FG M-A	3P M-A	M-A	OR	DR	тот	PF	FD	TP	AS	то	-	BS	BA	+/-	1 st	FG%	16-30	53.3
	Name Myles Burns	F	23:12	FG M-A 3-7	3P M-A 0-2		0R 2	DR 3	тот 5	PF 0	FD 1	6	AS 1	1	4	BS 1	ва 0	26	1 st	FG% 3PT%	16-30 5-10	53.3 50.0
NO. 3 4	Name Myles Burns Jaemyn Brake	efield F	23:12 22:13	FG M-A 3-7 6-6	3P M-A 0-2 2-2	M-A 0-0 3-4	0R 2 3	DR 3 5	тот 5 8	PF 0 1	FD 1 2	6 17	1	1	4	вs 1 0	ва 0 0	26 15	1 st	FG% 3PT% FT%	16-30 5-10 2-4	53.3 50.0 50
NO. 3 4 10	Name Myles Burns Jaemyn Brake Theo Akwuba	efield F	23:12 22:13 12:03	FG M-A 3-7 6-6 2-4	3P M-A 0-2 2-2 0-0	M-A 0-0 3-4 0-0	0R 2 3 1	DR 3 5 1	тот 5 8 2	PF 0 1 2	FD 1 2 1	6 17 4	1 1 0	1 0 1	4 0 0	BS 1 0 0	BA 0 0	26 15 -2	1 st 2 nd	FG% 3PT% FT% FG%	16-30 5-10	53.3 50.0 50 48.3
NO. 3 4 10 1	Name Myles Burns Jaemyn Brake Theo Akwuba Amaree Abran	efield F F m G	23:12 22:13 12:03 18:22	FG M-A 3-7 6-6 2-4 3-9	3P M-A 0-2 2-2 0-0 1-3	M-A 0-0 3-4 0-0 1-2	OR 2 3 1 0	DR 3 5 1 2	5 8 2 2	PF 0 1 2 2	FD 1 2 1	6 17 4 8	1 1 0 3	1 0 1	4 0 0	BS 1 0 0	ва 0 0 1	26 15 -2 12	1 st 2 nd	FG% 3PT% FT%	16-30 5-10 2-4 14-29 1-5	53.3 50.0 50 48.3 20.0
NO. 3 4 10 1 11	Name Myles Burns Jaemyn Brake Theo Akwuba Amaree Abran Matthew Murro	efield F F m G	23:12 22:13 12:03 18:22 35:24	FG M-A 3-7 6-6 2-4 3-9 3-11	3P M-A 0-2 2-2 0-0 1-3 1-5	M-A 0-0 3-4 0-0 1-2 3-3	0R 2 3 1 0 0	DR 3 5 1 2 4	TOT 5 8 2 2 4	PF 0 1 2 2 1	FD 1 2 1 1 1	6 17 4 8 10	1 1 0 3 7	1 0 1 1 4	4 0 0 1 2	BS 1 0 0 0 0	BA 0 0 0 1 0	26 15 -2 12 17	1 st 2 nd	FG% 3PT% FT% FG% 3PT% FT%	16-30 5-10 2-4 14-29 1-5 12-17	53.3 50.0 50 48.3 20.0 70.6
NO. 3 4 10 1 11 21	Name Myles Burns Jaemyn Brake Theo Akwuba Amaree Abrar Matthew Murn Robert Allen	efield F F m G rell G	23:12 22:13 12:03 18:22 35:24 20:48	FG M-A 3-7 6-6 2-4 3-9 3-11 4-6	3P M-A 0-2 2-2 0-0 1-3 1-5 0-0	M-A 0-0 3-4 0-0 1-2 3-3 2-4	OR 2 3 1 0 0 1	DR 3 5 1 2 4 3	TOT 5 8 2 2 4 4	PF 0 1 2 2 1 1	FD 1 2 1 1 1 2 2	6 17 4 8 10	1 1 0 3 7 0	1 0 1 1 4 1	4 0 1 2 0	BS 1 0 0 0 0 0	BA 0 0 0 1 0 0	26 15 -2 12 17 3	1 st 2 nd GM	FG% 3PT% FT% FG% 3PT% FT% FG%	16-30 5-10 2-4 14-29 1-5 12-17 30-59	53.3 50.0 50 48.3 20.0 70.6 50.8
NO. 3 4 10 1 11 21 00	Name Myles Burns Jaemyn Brake Theo Akwuba Amaree Abrar Matthew Murn Robert Allen Jayveous McH	efield F F m G rell G	23:12 22:13 12:03 18:22 35:24 20:48 11:46	FG M-A 3-7 6-6 2-4 3-9 3-11 4-6 1-3	3P M-A 0-2 2-2 0-0 1-3 1-5 0-0 0-0 0-0	M-A 0-0 3-4 0-0 1-2 3-3 2-4 0-2	0R 2 3 1 0 0 1 3	DR 3 5 1 2 4 3 2	TOT 5 8 2 2 4 4 5	PF 0 1 2 2 1 1 2	FD 1 2 1 1 1 2 2 2	6 17 4 8 10 10 2	1 1 3 7 0 0	1 0 1 1 4 1 1	4 0 1 2 0 0	BS 1 0 0 0 0 2	BA 0 0 1 0 0 1 0 0	26 15 -2 12 17 3 5	1 st 2 nd GM	FG% 3PT% FT% 3PT% FT% FG% 3PT%	16-30 5-10 2-4 14-29 1-5 12-17 30-59 6-15	53.3 50.0 50 48.3 20.0 70.6 50.8 40.0
NO. 3 4 10 1 11 21 00 2	Name Myles Burns Jaemyn Brake Theo Akwuba Amaree Abrar Matthew Murn Robert Allen Jayveous McH TJ Caldwell	efield F F m G rell G	23:12 22:13 12:03 18:22 35:24 20:48 11:46 22:54	FG M-A 3-7 6-6 2-4 3-9 3-11 4-6 1-3 2-4	3P M-A 0-2 2-2 0-0 1-3 1-5 0-0 0-0 0-0 0-0	M-A 0-0 3-4 0-0 1-2 3-3 2-4 0-2 2-2	0R 2 3 1 0 0 1 3 1 3 1	DR 3 5 1 2 4 3 2 2 2	TOT 5 8 2 2 4 4 5 3	PF 0 1 2 2 1 1 2 1 2 1 1 2 1	FD 1 2 1 1 1 2 2 2 1	6 17 4 8 10 10 2 6	1 1 3 7 0 0 3	1 0 1 1 4 1 1 0	4 0 1 2 0 0 0 0	BS 1 0 0 0 0 2 0	BA 0 0 1 0 0 1 0 1 0	26 15 -2 12 17 3 5 -1	1 st 2 nd GM	FG% 3PT% FT% FG% 3PT% FT% FG%	16-30 5-10 2-4 14-29 1-5 12-17 30-59	53.3 50.0 50 48.3 20.0 70.6 50.8 40.0
NO. 3 4 10 1 11 21 00 2 5	Name Myles Burns Jaemyn Brake Theo Akwuba Amaree Abrar Matthew Murn Robert Allen Jayveous McH TJ Caldwell James White	efield F F m G rell G	23:12 22:13 12:03 18:22 35:24 20:48 11:46 22:54 09:32	FG M-A 3-7 6-6 2-4 3-9 3-11 4-6 1-3 2-4 2-3	3P M-A 0-2 2-2 0-0 1-3 1-5 0-0 0-0 0-0 0-0 0-0 0-0	M-A 0-0 3-4 0-0 1-2 3-3 2-4 0-2 2-2 0-0	0R 2 3 1 0 0 1 3 1 0 0	DR 3 5 1 2 4 3 2 2 2 2	TOT 5 8 2 2 4 4 5 3 2 2 4 2 4 2 4 2 2 4 2 2 4 2 2 4 2 2 2 2 4 2	PF 0 1 2 2 1 1 2 1 3	FD 1 2 1 1 1 2 2 1 1 1 1 1 1	6 17 4 8 10 10 2 6 4	1 1 0 3 7 0 0 3 0 3 0	1 0 1 1 4 1 1 0 1	4 0 1 2 0 0 0 0 0	BS 1 0 0 0 0 2 0 0 0	BA 0 0 1 0 0 1 0 1 0 0	26 15 -2 12 17 3 5 -1 -3	1 st 2 nd GM	FG% 3PT% FT% 3PT% FT% FG% 3PT% FT%	16-30 5-10 2-4 14-29 1-5 12-17 30-59 6-15	53.3 50.0 50 48.3 20.0 70.6 50.8 40.0 66.7
NO. 3 4 10 1 11 21 00 2 5 14	Name Myles Burns Jaemyn Brake Theo Akwuba Amaree Abrar Matthew Murn Robert Allen Jayveous McH TJ Caldwell James White Tye Fagan	efield F F m G rell G	23:12 22:13 12:03 18:22 35:24 20:48 11:46 22:54 09:32 16:59	FG M-A 3-7 6-6 2-4 3-9 3-11 4-6 1-3 2-4 2-3 1-3	3P M-A 0-2 2-2 0-0 1-3 1-5 0-0 0-0 0-0 0-0 0-0 1-2	M-A 0-0 3-4 0-0 1-2 3-3 2-4 0-2 2-2 0-0 0-0	0R 2 3 1 0 0 1 3 1 0 0 1 3 1 0 0	DR 3 5 1 2 4 3 2 2 2 2 0	TOT 5 8 2 2 4 4 5 3 2 0	PF 0 1 2 2 1 1 2 1 3 1 3	FD 1 2 1 1 1 1 2 2 1 1 1 2 1 1 1 1 1 1 1	6 17 4 8 10 10 2 6 4 3	1 1 0 3 7 0 0 3 0 3 0 0	1 0 1 1 4 1 1 0 1 0 1 0	4 0 1 2 0 0 0 0 0 0 0	BS 1 0 0 0 0 2 0 0 0 0 0 0	BA 0 0 1 0 0 1 0 0 1 0 0 0 0	26 15 -2 12 17 3 5 -1 -3 -12	1 st 2 nd GM	FG% 3PT% FT% 3PT% FT% FG% 3PT% FT%	16-30 5-10 2-4 14-29 1-5 12-17 30-59 6-15 14-21	53.3 50.0 50 48.3 20.0 70.6 50.8 40.0 66.7
NO. 3 4 10 1 11 21 00 2 5 14 33	Name Myles Burns Jaemyn Brake Theo Akwuba Amaree Abran Matthew Murn Pobert Allen Jayveous Mcf TJ Caldwell James White Tye Fagan Josh Mballa	efield F F m G rell G	23:12 22:13 12:03 18:22 35:24 20:48 11:46 22:54 09:32 16:59 11:55	FG M-A 3-7 6-6 2-4 3-9 3-11 4-6 1-3 2-4 2-3 1-3 3-3	3P M-A 0-2 2-2 0-0 1-3 1-5 0-0 0-0 0-0 0-0 0-0 0-0 1-2 1-1	M-A 0-0 3-4 0-0 1-2 3-3 2-4 0-2 2-2 0-0 0-0 3-4	OR 2 3 1 0 0 1 3 1 0 0 2	DR 3 5 1 2 4 3 2 2 2 2 0 1	TOT 5 8 2 4 4 5 3 2 0 3	PF 0 1 2 2 1 1 2 1 3 1 3 1 1	FD 1 2 1 1 1 2 2 1 1 2 2 1 1 0 3	6 17 4 8 10 10 2 6 4 3 10	1 1 0 3 7 0 0 3 0 0 3 0 0 0	1 0 1 4 1 1 0 1 0 0	4 0 1 2 0 0 0 0 0 0 0 1	BS 1 0 0 0 0 2 0 0 0 0 0 0 0 0 0	BA 0 0 1 0 1 0 1 0 0 0 0 0 0 0	26 15 -2 12 17 3 5 -1 -3 -12 5	1 st 2 nd GM	FG% 3PT% FT% 3PT% FT% FG% 3PT% FT%	16-30 5-10 2-4 14-29 1-5 12-17 30-59 6-15 14-21	53.3 50.0 50 48.3 20.0 70.6 50.8 40.0 66.7
NO. 3 4 10 1 11 21 00 2 5 14 33 12	Name Myles Burns Jaemyn Brake Theo Akwuba Amaree Abrar Matthew Murr Robert Allen Jayveous Mcf TJ Caldwell James White Tye Fagan Josh Mballa Malique Ewin	efield F F m G rell G	23:12 22:13 12:03 18:22 35:24 20:48 11:46 22:54 09:32 16:59	FG M-A 3-7 6-6 2-4 3-9 3-11 4-6 1-3 2-4 2-3 1-3	3P M-A 0-2 2-2 0-0 1-3 1-5 0-0 0-0 0-0 0-0 0-0 1-2	M-A 0-0 3-4 0-0 1-2 3-3 2-4 0-2 2-2 0-0 0-0	0R 2 3 1 0 0 1 3 1 0 0 2 0 2 0	DR 3 5 1 2 4 3 2 2 2 2 0 1 0	TOT 5 8 2 4 4 5 3 2 0 3 0 3 0	PF 0 1 2 2 1 1 2 1 3 1 3	FD 1 2 1 1 1 1 2 2 1 1 1 2 1 1 1 1 1 1 1	6 17 4 8 10 10 2 6 4 3 10 0	1 1 0 3 7 0 0 3 0 3 0 0	1 0 1 1 4 1 1 0 1 0 0 0 0	4 0 1 2 0 0 0 0 0 0 0	BS 1 0 0 0 0 2 0 0 0 0 0 0	BA 0 0 1 0 0 1 0 0 1 0 0 0 0	26 15 -2 12 17 3 5 -1 -3 -12	1 st 2 nd GM	FG% 3PT% FT% 3PT% FT% FG% 3PT% FT%	16-30 5-10 2-4 14-29 1-5 12-17 30-59 6-15 14-21	53.3 50.0 50 48.3 20.0 70.6 50.8 40.0 66.7
NO. 3 4 10 1 11 21 00 2 5 14 33 12 Tear	Name Myles Burns Jaemyn Brake Theo Akwuba Amaree Abrau Matthew Murn Robert Allen Jayveous McI J Caldwell James White Tye Fagan Josh Mballa Malique Ewin	efield F F m G rell G	23:12 22:13 12:03 18:22 35:24 20:48 11:46 22:54 09:32 16:59 11:55	FG M-A 3-7 6-6 2-4 3-9 3-11 4-6 1-3 2-4 2-3 1-3 3-3 0-0	3P M-A 0-2 2-2 0-0 1-3 1-5 0-0 0-0 0-0 0-0 0-0 1-2 1-1 0-0	M-A 0-0 3-4 0-0 1-2 3-3 2-4 0-2 2-2 0-0 0-0 3-4 0-0	08 2 3 1 0 0 1 3 1 0 0 2 0 1	DR 3 5 1 2 4 3 2 2 2 2 0 1 0 1 0	TOT 5 8 2 2 4 4 5 3 2 0 3 0 2 2	PF 0 1 2 2 1 1 2 1 3 1 1 1 0	FD 1 2 1 1 1 1 2 2 1 1 1 1 2 1 1 1 0 3 0 0	6 17 4 8 10 10 2 6 4 3 10 0 0	1 1 0 3 7 0 0 3 0 0 0 0 0 0 0	1 0 1 1 1 4 1 1 0 1 0 0 0 0 0 0	4 0 1 2 0 0 0 0 0 0 0 0 1 0	BS 1 0 0 0 0 0 2 0 0 0 0 0 0 0 0 0 0 0 0 0	BA 0 0 0 1 0 0 1 0 0 0 0 0 0 0 0 0	26 15 -2 12 17 3 5 -1 -3 -12 5 0	1 st 2 nd GM	FG% 3PT% FT% 3PT% FT% FG% 3PT% FT%	16-30 5-10 2-4 14-29 1-5 12-17 30-59 6-15 14-21	53.3 50.0 48.3 20.0 70.6 50.8 40.0 66.7
NO. 3 4 10 1 11 21 00 2 5 14 33 12	Name Myles Burns Jaemyn Brake Theo Akwuba Amaree Abrau Matthew Murn Robert Allen Jayveous McI J Caldwell James White Tye Fagan Josh Mballa Malique Ewin	efield F F m G rell G	23:12 22:13 12:03 18:22 35:24 20:48 11:46 22:54 09:32 16:59 11:55	FG M-A 3-7 6-6 2-4 3-9 3-11 4-6 1-3 2-4 2-3 1-3 3-3	3P M-A 0-2 2-2 0-0 1-3 1-5 0-0 0-0 0-0 0-0 0-0 0-0 1-2 1-1	M-A 0-0 3-4 0-0 1-2 3-3 2-4 0-2 2-2 0-0 0-0 3-4	08 2 3 1 0 0 1 3 1 0 0 2 0 1	DR 3 5 1 2 4 3 2 2 2 2 0 1 0	TOT 5 8 2 4 4 5 3 2 0 3 0 3 0	PF 0 1 2 2 1 1 2 1 3 1 3 1 1	FD 1 2 1 1 1 2 2 1 1 2 2 1 1 0 3	6 17 4 8 10 10 2 6 4 3 10 0	1 1 0 3 7 0 0 3 0 0 0 0 0 0 0 0 15	1 0 1 1 4 1 1 1 0 0 0 0 0 0 0 10	4 0 1 2 0 0 0 0 0 0 0 0 0 1 0 0 8	BS 1 0 0 0 0 0 0 0 0 0 0 0 0 0 0 0 0 3	BA 0 0 0 1 0 0 1 0 0 0 0 0 0 0 0 0 2	26 15 -2 12 17 3 5 -1 -3 -12 5 0 13	1 st 2 nd GM	FG% 3PT% FT% 3PT% FT% FG% 3PT% FT%	16-30 5-10 2-4 14-29 1-5 12-17 30-59 6-15 14-21	53.3 50.0 48.3 20.0 70.6 50.8 40.0 66.7
NO. 3 4 10 1 11 21 00 2 5 14 33 12 Tear	Name Myles Burns Jaemyn Brake Theo Akwuba Amaree Abrau Matthew Murn Robert Allen Jayveous McI J Caldwell James White Tye Fagan Josh Mballa Malique Ewin	efield F F m G rell G	23:12 22:13 12:03 18:22 35:24 20:48 11:46 22:54 09:32 16:59 11:55	FG M-A 3-7 6-6 2-4 3-9 3-11 4-6 1-3 2-4 2-3 1-3 3-3 0-0 30-59	3P M-A 0-2 2-2 2-2 0-0 1-3 1-5 0-0 0-0 0-0 0-0 0-0 0-0 1-2 1-1 0-0 6-15	M-A 0-0 3-4 0-0 1-2 3-3 2-4 0-2 2-2 0-0 0-0 3-4 0-0 3-4 0-0 14-21	OR 2 3 1 0 0 1 3 1 0 0 2 0 0 1 1 4	DR 3 5 1 2 4 3 2 2 2 2 0 1 0 1 26	TOT 5 8 2 4 4 5 3 2 0 3 0 2 40	PF 0 1 2 2 1 1 2 1 1 2 1 3 1 1 0 15	FD 1 2 1 1 1 2 2 1 1 1 2 2 1 1 0 3 0 15	6 17 4 8 10 2 6 4 3 10 0 0 80	1 1 0 3 7 0 0 0 3 0 0 0 0 0 0 0 0 0 15	1 0 1 1 4 1 1 0 0 0 0 0 0 0 0 0 0 0 0 0	4 0 1 2 0 0 0 0 0 0 0 0 0 0 1 0 0 8 8	BS 1 0 0 0 0 2 0 0 0 0 0 0 0 0 0 0 0 5 0 0 0 5 7 5 0	BA 0 0 0 1 0 0 1 0 0 0 0 0 0 0 0 0 0 2 1 s::N	26 15 -2 12 17 3 5 -1 -3 -12 5 0	1 st 2 nd GM	FG% 3PT% FT% 3PT% FT% FG% 3PT% FT%	16-30 5-10 2-4 14-29 1-5 12-17 30-59 6-15 14-21	53.3 50.0 50 48.3 20.0 70.6 50.8 40.0 66.7
NO. 3 4 10 1 11 21 00 2 5 14 33 12 Tear Tota	Name Myles Burns Jaemyn Brake Theo Akwuba Amaree Abrar Matthew Murn Robert Allen Jayveous Mcł TJ Caldwell James White Tye Fagan Josh Mballa Malique Ewin m	efield F m G rell G Kinnis	23:12 22:13 12:03 18:22 35:24 20:48 11:46 22:54 09:32 16:59 11:55 01:15	FG M-A 3-7 6-6 2-4 3-9 3-11 4-6 1-3 2-4 2-3 1-3 3-3 0-0 30-59	3P M-A 0-2 2-2 0-0 1-3 1-5 0-0 0-0 0-0 0-0 0-0 0-0 0-0 1-2 1-1 0-0 6-15 Point	M-A 0·0 3·4 0·0 1·2 3·3 2·4 0·2 2·2 0·0 0·0 3·4 0·0 14-21 14-21 ts fror	OR 2 3 1 0 0 1 3 1 0 0 2 0 0 1 1 4	DR 3 5 1 2 4 3 2 2 2 0 1 0 1 26 FA	TOT 5 8 2 2 4 4 5 3 2 0 3 0 2 40 U 0	PF 0 1 2 2 1 1 2 1 1 2 1 3 1 1 1 0 15	FD 1 2 1 1 1 2 2 1 1 1 2 2 1 1 0 3 0 15	6 17 4 8 10 2 6 4 3 10 0 0 80	1 1 0 3 7 0 0 3 0 0 0 0 0 0 0 0 0 0 15 To	1 0 1 1 4 1 1 0 0 0 0 0 0 0 0 0 0 0 0 0	4 0 1 2 0 0 0 0 0 0 0 0 0 0 1 0 0 8 8 iical	BS 1 0 0 0 0 0 0 0 0 0 0 0 0 0	BA 0 0 0 1 0 0 1 0 0 0 0 0 0 0 0 0 0 0 0	26 15 -2 12 17 3 5 -1 -3 -12 5 0 13	1 st 2 nd GM	FG% 3PT% FT% 3PT% FT% FG% 3PT% FT%	16-30 5-10 2-4 14-29 1-5 12-17 30-59 6-15 14-21	53.3 50.0 48.3 20.0 70.6 50.8 40.0 66.7
NO. 3 4 10 1 11 21 00 2 5 14 33 12 Tear Tota Bigg	Name Myles Burns Jaemyn Brake Theo Akwuba Amaree Abra Mathew Murn Robert Allen Jayveous McT J Caldwell Jayweous McT J Jayweous McT Jayweous McT Jayweous McT Jayweous McT Malayee Malayee Ewin m Is Is Is	efield F F m G eell G Kinnis FAU 2 (1 st 19:32)	23:12 22:13 12:03 18:22 35:24 20:48 11:46 22:54 09:32 16:59 11:55 01:15 01:15	FG M-A 3-7 6-6 2-4 3-9 3-11 4-6 1-3 2-4 2-3 1-3 3-3 0-0 30-59	3P M-A 0-2 2-2 0-0 1-3 1-5 0-0 0-0 0-0 0-0 0-0 0-0 0-0 1-2 1-1 0-0 6-15 Point Turn	MA 0.0 3.4 0.0 1.2 3.3 2.4 0.2 2.2 0.0 0.0 3.4 0.0 0.0 3.4 0.0 0 14-21 14-21	OR 2 3 1 0 0 1 3 1 0 0 2 0 0 1 1 4	DR 3 5 1 2 4 3 2 2 2 0 1 0 1 26 FA	TOT 5 8 2 2 4 4 5 3 2 0 3 0 2 40 U (4 0 4 0 2 40 U (4 4 4 5 5 6 6 7 6 7 7 7 7 7 7 7 7 7 7 7 7 7	PF 0 1 2 2 1 1 2 1 1 2 1 1 2 1 1 3 1 1 1 0 1 5 0 M	FD 1 2 1 1 1 2 2 1 1 1 2 2 1 1 0 3 0 15	6 17 4 8 10 2 6 4 3 10 0 0 80	1 1 0 3 7 0 0 0 3 0 0 0 0 0 0 0 0 0 15	1 0 1 1 4 1 1 0 0 0 0 0 0 0 0 0 0 0 0 0	4 0 1 2 0 0 0 0 0 0 0 0 0 0 1 0 0 8 8	BS 1 0 0 0 0 2 0 0 0 0 0 0 0 0 0 0 0 5 0 0 0 5 7 5 0	BA 0 0 0 1 0 0 1 0 0 0 0 0 0 0 0 0 0 0 0	26 15 -2 12 17 3 5 -1 -3 -12 5 0 13	1 st 2 nd GM	FG% 3PT% FT% 3PT% FT% FG% 3PT% FT%	16-30 5-10 2-4 14-29 1-5 12-17 30-59 6-15 14-21	53.3 50.0 48.3 20.0 70.6 50.8 40.0 66.7
NO. 3 4 10 1 11 21 00 2 5 14 33 12 Tear Tota Bigg Best	Name Myles Burns Jaemyn Brak Theo Akwuba Amaree Abrau Matthew Murr Robert Allen Jayveous Mci Tyo Fagan Josh Mballa Malique Ewin m Is Is Scoring Run	efield F m G ell G Kinnis 2 2 (1 ^{s1} 19:32) 6(1 ^{s1} 1:23)	23:12 22:13 12:03 18:22 35:24 20:48 11:46 22:54 09:32 16:59 11:55 01:15 01:15	FG M-A 3-7 6-6 2-4 3-9 3-11 4-6 1-3 2-4 2-3 1-3 3-3 0-0 30-59	3P M-A 0-2 2-2 0-0 1-3 1-5 0-0 0-0 0-0 0-0 0-0 1-2 1-1 0-0 6-15 Point Turn Paint	M-A 0-0 3-4 0-0 1-2 3-3 2-4 0-2 2-2 2-2 0-0 0-0 3-4 0-0 14-21 14-21	0R 2 3 1 0 0 1 3 1 0 0 2 0 1 1 4 14	DR 3 5 1 2 4 3 2 2 2 0 1 2 0 1 2 6 FA 14 26 FA	TOT 5 8 2 4 4 5 3 2 4 4 5 3 2 0 3 0 2 40 U C 4 4 5 5 8 2 2 4 4 5 5 8 2 2 4 4 4 5 5 8 2 2 4 4 4 5 5 8 2 2 4 4 5 5 8 2 2 4 4 5 5 6 7 8 8 7 8 8 8 7 8 7 8 7 8 8 8 7 8 7 8 7 8 7 8 8 8 7 8 8 8 8 8 8 8 8 8 8 8 8 8	PF 0 1 2 2 1 1 2 1 1 2 1 1 3 1 1 1 0 15 0 0 1 1 5 0 0 1 2 2 1 1 1 2 2 1 1 1 2 2 1 1 1 2 1 5 1 1 1 2 1 5 1 1 1 1	FD 1 2 1 1 1 2 1 1 2 1 1 2 1 1 1 2 1 1 1 2 1 1 1 2 1 1 1 2 1 1 1 1 1 2 1 1 1 1 1 1 1 1 1 1 1 1 1	6 17 4 8 10 2 6 4 3 10 0 0 80	1 1 0 3 7 0 0 3 0 0 0 0 0 0 0 0 0 0 15 To	1 0 1 1 4 1 1 0 0 0 0 0 0 0 0 0 0 0 0 0	4 0 1 2 0 0 0 0 0 0 0 0 0 0 1 0 0 8 8 iical	BS 1 0 0 0 0 0 0 0 0 0 0 0 0 0	BA 0 0 0 1 0 0 1 0 0 0 0 0 0 0 0 0 0 0 0	26 15 -2 12 17 3 5 -1 -3 -12 5 0 13	1 st 2 nd GM	FG% 3PT% FT% 3PT% FT% FG% 3PT% FT%	16-30 5-10 2-4 14-29 1-5 12-17 30-59 6-15 14-21	53.3 50.0 48.3 20.0 70.6 50.8 40.0 66.7
NO. 3 4 10 1 11 21 00 2 5 14 33 12 Tear Tota Bigg Best Lead	Name Myles Burns Jaemyn Brake Theo Akwuba Amaree Abra Mathew Murn Robert Allen Jayveous McT J Caldwell Jayweous McT J Jayweous McT Jayweous McT Jayweous McT Jayweous McT Malayee Malayee Ewin m Is Is Is	efield F F m G eell G Kinnis FAU 2 (1 st 19:32)	23:12 22:13 12:03 18:22 35:24 20:48 11:46 22:54 09:32 16:59 11:55 01:15 01:15	FG M-A 3-7 6-6 2-4 3-9 3-11 4-6 1-3 2-4 2-3 1-3 3-3 0-0 30-59	3P M-A 0-2 2-2 0-0 1-3 1-5 0-0 0-0 0-0 0-0 0-0 1-2 1-1 0-0 6-15 Point Turn Paint Seco	MA 0.0 3.4 0.0 1.2 3.3 2.4 0.2 2.2 0.0 0.0 3.4 0.0 0.0 3.4 0.0 0 14-21 14-21	OR 2 3 1 0 0 1 3 1 0 0 2 0 0 1 1 14	DR 3 5 1 2 4 3 2 2 2 0 1 2 0 1 2 6 FA 14 26 FA	ToT 5 8 2 2 4 4 5 3 2 4 4 5 3 2 0 3 0 2 40 U C 40 U C	PF 0 1 2 2 1 1 2 1 1 2 1 1 2 1 1 3 1 1 1 0 1 5 0 M	FD 1 2 1 1 1 2 1 1 2 1 1 2 1 1 1 2 1 1 1 2 1 1 1 2 1 1 1 2 1 1 1 1 2 1 1 1 1 2 1 1 1 1 1 1 1 1 1 1 1 1 1	6 17 4 8 10 2 6 4 3 10 0 0 80 Perio	1 1 0 3 7 0 0 3 0 0 0 0 0 0 0 0 0 0 0 0 0 0	1 0 1 1 4 1 1 0 0 0 0 0 0 0 0 0 0 0 0 0	4 0 1 2 0 0 0 0 0 0 0 0 0 0 0 0 0 0 0 0 0	BS 1 0 0 0 0 0 0 0 0 0 0 0 0 0	BA 0 0 0 1 0 0 1 0 0 0 0 0 0 0 0 0 0 0 0	26 15 -2 12 17 3 5 -1 -3 -12 5 0 13	1 st 2 nd GM	FG% 3PT% FT% 3PT% FT% FG% 3PT% FT%	16-30 5-10 2-4 14-29 1-5 12-17 30-59 6-15 14-21	53.3 50.0 50 48.3 20.0 70.6 50.8 40.0 66.7

GAME 2 • vs. FLORIDA ATLANTIC (W, 80-67)

GAME 3 • vs. CHATTANOOGA (W, 70-58) GAME 4 • vs. UT MARTIN (W, 72-68)

N	ад				11/15/22		Ch andy a	al Bask attan Ind Joh 12-23 O	oog n Blac	a at k Pav	i OI	e Mi at Ole	SS Miss	Oxfor	d, Mis		cials: /	Anthony	Jordan, Steven	Game Dr Atten	me: 6:30 P tration: 1:4 dance: 5,47 , Erroll Lew
Chatt	anooga - 58		Re	cord: 1-	2																
NO.	Name		Min	FG M-A	3P M-A	FT M-A		eboui DR		Fo PF		ΤP	AS	то	sт	Blo BS	CKS BA	+/-	Shooti 1 st FG%	ng By P 12-30	eriod 40.0%
22	Demetrius Da	ivis F	26:16	4-13	2-10	1-1	1	1	2	3	2	11	1	0	3	0	0	-13	3PT%	4-12	33.3%
33	Jake Stephen:	s C	35:09	7-15	2-4	0-0	3	5	8	1	4	16	5	3	1	2	2	-14	FT%	5-5	100%
0	A.J. Caldwell	G	34:00	2-4	2-2	0-0	2	1	3	0	0	6	1	2	3	0	0	-12	2 nd FG%	9-28	32.1%
5	Jamal Johnso	on G	36:33	4-12	2-6	5-6	1	3	4	2	5	15	1	2	1	0	1	-10	3PT%	6-16	37.5%
10	Dalvin White	G	28:42	3-8	2-4	0-0	0	2	2	0	0	8	6	1	3	0	1	3	FT%	1-5	20%
34	Randy Brady		22:57	1-5	0-2	0-2	1	3	4	0	1	2	1	0	0	0	0	-8	GM FG%	21-58	36.2%
55	Brody Robinso	on	05:14	0-0	0-0	0-0		0	0	0	0	0	0	3	0	0	0	-12	3PT%	10-28	35.7%
4	Sam Alexis		04:51	0-0	0-0	0-1	0	2	2	3	1	0	0	1	0	0	0	2	FT%	6-10	60.0%
2	Jamaal Walke	ər	06:18	0-1	0-0	0-0		0	0	1	0	0	1	0	0	0	1	4	Dead	Ball Reb	ounds: 1, 1
Tea							2	1	3			0		0							
Tota	ls			21-58	10-28	6-10) 10	18	28	10	13	58	16	12	11	2	5	-12			
			_										т	echr	ical	Fou	ls::N	ONE			
Die N	liss - 70		Re	FG	0 3P	FT	Del	boun	4	Fou	de la					DI	cks		Chasti	ng By P	and and
				FG	3P	FI.	Re														
	Nomo						0.0	DB T	OT	DE	ED	TP	AS	то	ST	DC.		+/-			50.00/
	Name Mulee Rurne		Min 19:47	M-A	M-A	M-A				PF				-		BS	BA		1 st FG%	14-26	53.8%
3	Myles Burns	efield F	18:47	2-6	0-3	0-0	2	2	4	4	1	4	1	1	2	0	ва 0	7	1 st FG% 3PT%	14-26 4-9	44.4%
3 4	Myles Burns Jaemyn Brake	efield F	18:47 19:33	2-6 2-4	0-3 0-2	0-0 1-1	2	2 2	4 4	4 1	1 2	4 5	1 3	1 4	2	0	ва 0 0	7 8	1 st FG% 3PT% FT%	14-26 4-9 1-2	44.4% 50%
3 4 33	Myles Burns Jaemyn Brake Josh Mballa	efield F	18:47 19:33 08:21	2-6 2-4 2-4	0-3 0-2 0-0	0-0 1-1 0-0	2 2 1	2 2 0	4 4 1	4 1 0	1 2 0	4 5 4	1 3 0	1 4 0	2 0 0	0 0 0	BA 0 0	7 8 -4	1 st FG% 3PT% FT% 2 nd FG%	14-26 4-9 1-2 15-33	44.4% 50% 45.5%
3 4 33 1	Myles Burns Jaemyn Brake Josh Mballa Amaree Abrar	efield F F m G	18:47 19:33 08:21 24:31	2-6 2-4 2-4 3-6	0-3 0-2 0-0 1-3	0-0 1-1 0-0 0-0	2 2 1 0	2 2 0 5	4 4 1 5	4 1 0 1	1 2 0 0	4 5 4 7	1 3 0 3	1 4 0	2 0 0	0 0 0	BA 0 0 1	7 8 -4 -9	1 st FG% 3PT% FT% 2 nd FG% 3PT%	14-26 4-9 1-2 15-33 5-15	44.4% 50% 45.5% 33.3%
3 4 33 1 11	Myles Burns Jaemyn Brake Josh Mballa Amaree Abrar Matthew Murr	efield F F m G rell G	18:47 19:33 08:21 24:31 37:04	2-6 2-4 2-4 3-6 9-14	0-3 0-2 0-0 1-3 6-10	0-0 1-1 0-0 0-0 1-2	2 2 1 0	2 2 0 5 4	4 4 1 5 5	4 1 0 1	1 2 0 0 2	4 5 4 7 25	1 3 0 3 1	1 4 0 2	2 0 0 0 2	0 0 0 0	BA 0 0 1 0 0	7 8 -4 -9 13	1 st FG% 3PT% FT% 2 nd FG% 3PT% FT%	14-26 4-9 1-2 15-33 5-15 2-4	44.4% 50% 45.5% 33.3% 50%
3 4 33 1 11 10	Myles Burns Jaemyn Brake Josh Mballa Amaree Abrar Matthew Murr Theo Akwuba	efield F F m G rell G	18:47 19:33 08:21 24:31 37:04 06:46	2-6 2-4 2-4 3-6 9-14 0-1	0-3 0-2 0-0 1-3 6-10 0-0	0-0 1-1 0-0 0-0 1-2 0-0	2 2 1 0 1 0	2 2 0 5 4	4 4 1 5 5 1	4 1 0 1 1	1 2 0 0	4 5 4 7 25 0	1 3 0 3 1 0	1 4 0 2 2	2 0 0 2 0	0 0 0 1 2	BA 0 0 1 0 0 0 0	7 8 -4 -9 13 -3	1 st FG% 3PT% FT% 2 nd FG% 3PT% FT% GM FG%	14-26 4-9 1-2 15-33 5-15 2-4 29-59	44.4% 50% 45.5% 33.3% 50% 49.2%
3 4 33 1 11	Myles Burns Jaemyn Brake Josh Mballa Amaree Abrar Matthew Murr Theo Akwuba	efield F F m G rell G	18:47 19:33 08:21 24:31 37:04	2-6 2-4 2-4 3-6 9-14	0-3 0-2 0-0 1-3 6-10	0-0 1-1 0-0 0-0 1-2	2 2 1 0	2 2 0 5 4 1 2	4 4 1 5 5	4 1 0 1 1 1 2	1 2 0 2 2 0	4 5 4 7 25	1 3 0 3 1	1 4 0 2	2 0 0 0 2	0 0 0 0	BA 0 0 1 0 0	7 8 -4 -9 13	1 st FG% 3PT% FT% 2 nd FG% 3PT% FT%	14-26 4-9 1-2 15-33 5-15 2-4	44.4% 50% 45.5% 33.3% 50%
3 4 33 1 11 10 21	Myles Burns Jaemyn Brake Josh Mballa Amaree Abrar Matthew Murr Theo Akwuba Robert Allen	efield F F m G rell G	18:47 19:33 08:21 24:31 37:04 06:46 25:02	2-6 2-4 3-6 9-14 0-1 1-3	0-3 0-2 0-0 1-3 6-10 0-0 0-0	0-0 1-1 0-0 0-0 1-2 0-0 1-3	2 2 1 0 1 0 3	2 2 5 4 1 2 3	4 4 1 5 5 1 5	4 1 1 1 1 2 1	1 2 0 2 2 0 4	4 5 4 7 25 0 3	1 3 0 3 1 0 2	1 4 0 2 2 4	2 0 0 2 0 3	0 0 0 1 2 1	BA 0 0 1 0 0 0 0 0	7 8 -4 -9 13 -3 6	1 st FG% 3PT% FT% 2 nd FG% 3PT% FT% 3PT% FT%	14-26 4-9 1-2 15-33 5-15 2-4 29-59 9-24 3-6	44.4% 50% 45.5% 33.3% 50% 49.2% 37.5% 50.0%
3 4 33 1 11 10 21 2	Myles Burns Jaemyn Brake Josh Mballa Amaree Abrar Matthew Murr Theo Akwuba Robert Allen TJ Caldwell	efield F F m G rell G	18:47 19:33 08:21 24:31 37:04 06:46 25:02 22:40	2-6 2-4 3-6 9-14 0-1 1-3 4-9	0-3 0-2 0-0 1-3 6-10 0-0 0-0 2-5	0-0 1-1 0-0 1-2 0-0 1-3 0-0	2 2 1 0 1 0 3 1	2 2 5 4 1 2 3 5	4 4 1 5 5 1 5 4	4 1 1 1 1 2 1 0	1 2 0 2 0 4 1	4 5 4 7 25 0 3 10	1 3 0 3 1 0 2 2	1 4 0 2 2 4 0	2 0 0 2 0 3 0	0 0 0 1 2 1 0	BA 0 0 1 0 0 0 0 0 0 0	7 8 -4 -9 13 -3 6 20	1 st FG% 3PT% FT% 2 nd FG% 3PT% FT% 3PT% FT%	14-26 4-9 1-2 15-33 5-15 2-4 29-59 9-24 3-6	44.4% 50% 45.5% 33.3% 50% 49.2% 37.5%
3 4 33 1 11 10 21 2 5 00	Myles Burns Jaemyn Brake Josh Mballa Amaree Abrar Matthew Murr Theo Akwuba Robert Allen TJ Caldwell James White	efield F F m G rell G	18:47 19:33 08:21 24:31 37:04 06:46 25:02 22:40 16:58	2-6 2-4 3-6 9-14 0-1 1-3 4-9 2-7	0-3 0-2 0-0 1-3 6-10 0-0 0-0 2-5 0-1	0-0 1-1 0-0 1-2 0-0 1-3 0-0 0-0	2 2 1 0 1 0 3 1 0	2 2 0 5 4 1 2 3 5 2	4 4 1 5 5 1 5 4 5	4 1 1 1 2 1 0 2	1 2 0 2 0 4 1 0	4 5 4 7 25 0 3 10 4	1 3 0 3 1 0 2 2 2	1 4 0 2 2 4 0 1	2 0 0 2 0 3 0 0 0	0 0 0 1 2 1 0 1	BA 0 0 1 0 0 0 0 0 0 0	7 8 -4 -9 13 -3 6 20 5	1 st FG% 3PT% FT% 2 nd FG% 3PT% FT% 3PT% FT%	14-26 4-9 1-2 15-33 5-15 2-4 29-59 9-24 3-6	44.4% 50% 45.5% 33.3% 50% 49.2% 37.5% 50.0%
3 4 33 1 11 10 21 2 5 00	Myles Burns Jaemyn Braku Josh Mballa Amaree Abrar Matthew Murr Theo Akwuba Robert Allen JJ Caldwell James White Jayveous Mci Malique Ewin	efield F F m G rell G	18:47 19:33 08:21 24:31 37:04 06:46 25:02 22:40 16:58 16:15	2-6 2-4 2-4 3-6 9-14 0-1 1-3 4-9 2-7 2-3	0-3 0-2 0-0 1-3 6-10 0-0 0-0 2-5 0-1 0-0	0-0 1-1 0-0 1-2 0-0 1-3 0-0 0-0 0-0	2 2 1 0 1 0 3 1 0 1 0	2 2 5 4 1 2 3 5 2 0	4 4 5 5 1 5 4 5 3	4 1 1 1 2 1 0 2	1 2 0 2 0 4 1 0 0	4 5 4 7 25 0 3 10 4 4	1 3 0 3 1 0 2 2 2 2	1 4 0 2 2 4 0 1 0	2 0 0 2 0 3 0 0 1	0 0 0 1 2 1 0 1 0	BA 0 0 1 0 0 0 0 0 0 0 0 1	7 8 -4 -9 13 -3 6 20 5 14	1 st FG% 3PT% FT% 2 nd FG% 3PT% FT% 3PT% FT%	14-26 4-9 1-2 15-33 5-15 2-4 29-59 9-24 3-6	44.4% 50% 45.5% 33.3% 50% 49.2% 37.5% 50.0%
3 4 33 1 11 10 21 2 5 00 12 Tea	Myles Burns Jaemyn Brake Josh Mballa Amaree Abrau Matthew Murr Theo Akwuba Robert Allen TJ Caldwell James White Jayveous McI Malique Ewin n	efield F F m G rell G	18:47 19:33 08:21 24:31 37:04 06:46 25:02 22:40 16:58 16:15	2-6 2-4 2-4 3-6 9-14 0-1 1-3 4-9 2-7 2-3	0-3 0-2 0-0 1-3 6-10 0-0 0-0 2-5 0-1 0-0 0-0	0-0 1-1 0-0 1-2 0-0 1-3 0-0 0-0 0-0	2 2 1 0 1 0 3 1 0 1 0 1 0	2 0 5 4 1 2 3 5 2 0 4	4 4 5 5 1 5 4 5 3 0 5	4 1 1 1 2 1 0 2	1 2 0 2 0 4 1 0 0 0 0	4 5 4 7 25 0 3 10 4 4 4	1 3 0 3 1 0 2 2 2 2	1 4 0 2 2 4 0 1 0 1	2 0 0 2 0 3 0 0 1	0 0 0 1 2 1 0 1 0	BA 0 0 1 0 0 0 0 0 0 0 0 1	7 8 -4 -9 13 -3 6 20 5 14	1 st FG% 3PT% FT% 2 nd FG% 3PT% FT% 3PT% FT%	14-26 4-9 1-2 15-33 5-15 2-4 29-59 9-24 3-6	44.4% 50% 45.5% 33.3% 50% 49.2% 37.5% 50.0%
3 4 33 1 11 10 21 2 5 00 12 Tea	Myles Burns Jaemyn Brake Josh Mballa Amaree Abrau Matthew Murr Theo Akwuba Robert Allen TJ Caldwell James White Jayveous McI Malique Ewin n	efield F F m G rell G	18:47 19:33 08:21 24:31 37:04 06:46 25:02 22:40 16:58 16:15	2-6 2-4 3-6 9-14 0-1 1-3 4-9 2-7 2-3 2-2	0-3 0-2 0-0 1-3 6-10 0-0 0-0 2-5 0-1 0-0 0-0	0-0 1-1 0-0 1-2 0-0 1-3 0-0 0-0 0-0 0-0 0-0	2 2 1 0 1 0 3 1 0 1 0 1 0	2 0 5 4 1 2 3 5 2 0 4	4 4 5 5 1 5 4 5 3 0 5	4 1 1 1 2 1 0 2 0	1 2 0 2 0 4 1 0 0 0 0	4 5 4 7 25 0 3 10 4 4 4 4 0	1 3 0 3 1 0 2 2 2 2 2 1 1 7	1 4 0 2 2 4 0 1 0 1 0 1 5	2 0 0 2 0 3 0 0 1 0 8	0 0 0 1 2 1 0 1 0 0 5	BA 0 0 1 0 0 0 0 0 0 0 0 0 0 0 0 1 0 0 2	7 8 -4 -9 13 -3 6 20 5 14 3	1 st FG% 3PT% FT% 2 nd FG% 3PT% FT% 3PT% FT%	14-26 4-9 1-2 15-33 5-15 2-4 29-59 9-24 3-6	44.4% 50% 45.5% 33.3% 50% 49.2% 37.5% 50.0%
3 4 33 1 11 10 21 2 5 00 12 Tean Tota	Myles Burns Jaemyn Braki Josh Mballa Amaree Abrar Matthew Murr Theo Akwuba Robert Allen JJ Caldwell James White Jayveous McI Malique Ewin n	efield F F m G cell G Kinnis	18:47 19:33 08:21 24:31 37:04 06:46 25:02 22:40 16:58 16:15 04:03	2-6 2-4 3-6 9-14 0-1 1-3 4-9 2-7 2-3 2-2 29-59	0-3 0-2 0-0 1-3 6-10 0-0 0-0 2-5 0-1 0-0 0-0	0-0 1-1 0-0 0-0 1-2 0-0 1-3 0-0 0-0 0-0 0-0 0-0 3-6	2 2 1 0 1 0 3 1 0 1 0 1 1 2	2 0 5 4 1 2 3 5 2 0 4	4 4 5 5 5 1 5 4 5 3 0 5 4 2	4 1 1 1 2 1 0 2 0	1 2 0 2 0 4 1 0 0 0 10	4 5 4 7 25 0 3 10 4 4 4 4 0 70	1 3 0 3 1 0 2 2 2 2 2 2 1 17 T	1 4 0 2 2 4 0 1 0 1 0 15 echn	2 0 0 2 0 3 0 0 1 0 0 1 0 8 8	0 0 0 1 2 1 0 1 0 0 5 Fou	BA 0 0 1 0 0 0 0 0 0 0 0 0 0 0 0 0 0 0 0	7 8 -4 -9 13 -3 6 20 5 14 3	1 st FG% 3PT% FT% 2 nd FG% 3PT% FT% 3PT% FT%	14-26 4-9 1-2 15-33 5-15 2-4 29-59 9-24 3-6	44.4% 50% 45.5% 33.3% 50% 49.2% 37.5% 50.0%
3 4 33 1 11 10 21 2 5 00 12 Tea Tota Bigg	Myles Burns Jaemyn Braka Josh Mballa Amaree Abrar Matthew Murr Theo Akwuba Robert Allen TJ Caldwell James White Jayreous McI Malique Ewin n Is est lead	efield F F m G rell G Kinnis	18:47 19:33 08:21 24:31 37:04 06:46 25:02 22:40 16:58 16:15 04:03 OM 6 (2 nd	2-6 2-4 3-6 9-14 0-1 1-3 4-9 2-7 2-3 2-2 29-59 3:14)	0-3 0-2 0-0 1-3 6-10 0-0 2-5 0-1 0-0 0-0 0-0 9-24	0-0 1-1 0-0 0-0 1-2 0-0 1-3 0-0 0-0 0-0 0-0 0-0 0-0 3-6 \$ from	2 2 1 0 1 0 3 1 0 1 0 1 1 2	2 0 5 4 1 2 3 5 2 0 4 30 4	4 4 5 5 5 1 5 4 5 3 0 5 5 42 AT	4 1 1 1 2 1 0 2 0	1 2 0 2 0 4 1 0 0 0 10	4 5 4 7 25 0 3 10 4 4 4 4 0 70	1 3 0 3 1 0 2 2 2 2 2 1 17 T	1 4 0 2 2 4 0 1 0 1 0 15 echn	2 0 0 2 0 3 0 0 1 0 0 1 0 8 8	0 0 0 1 2 1 0 1 0 0 5 Fou	BA 0 0 1 0 0 0 0 0 0 0 0 0 0 0 0 0 0 0 0	7 8 -4 -9 13 -3 6 20 5 14 3	1 st FG% 3PT% FT% 2 nd FG% 3PT% FT% 3PT% FT%	14-26 4-9 1-2 15-33 5-15 2-4 29-59 9-24 3-6	44.4% 50% 45.5% 33.3% 50% 49.2% 37.5% 50.0%
3 4 33 1 11 10 21 2 5 00 12 Tea Tota Bigg	Myles Burns Jaemyn Braka Josh Mballa Amaree Abrar Matthew Murr Theo Akwuba Robert Allen TJ Caldwell James White Jayreous McI Malique Ewin n Is est lead	efield F F m G cell G Kinnis	18:47 19:33 08:21 24:31 37:04 06:46 25:02 22:40 16:58 16:15 04:03 OM 6 (2 nd	2-6 2-4 3-6 9-14 0-1 1-3 4-9 2-7 2-3 2-2 29-59 3:14)	0-3 0-2 0-0 1-3 6-10 0-0 2-5 0-1 0-0 0-0 0-0 9-24	0-0 1-1 0-0 0-0 1-2 0-0 1-3 0-0 0-0 0-0 0-0 0-0 0-0 3-6 \$ from	2 2 1 0 1 0 3 1 0 1 0 1 1 2	2 2 0 5 4 1 2 3 5 2 0 4 4 30 4 CH	4 4 1 5 5 5 4 5 3 0 5 5 4 2 8 4 2 8 4 2	4 1 1 1 2 1 0 2 0 1 3	1 2 0 2 0 4 1 0 0 0 10	4 5 4 7 25 0 3 10 4 4 4 4 0 70	1 3 0 3 1 0 2 2 2 2 1 1 7 T	1 4 0 2 2 4 0 1 0 1 0 15 echn / Per	2 0 0 2 0 3 0 0 1 0 0 1 0 0 1 0 0 1 0 0 1 0 0 2 0 1 0 0 2 0 0 2 0 0 2 0 0 2 0 0 2 0 0 2 0 0 2 0 0 0 2 0 0 0 0 2 0	0 0 0 1 2 1 0 1 0 0 5 Fou	BA 0 0 1 0 0 0 0 0 0 0 0 0 0 1 0 0 1 0 0 1 0 0 0 0 0 0 0 0 0 0 0 1 0 0 0 0 0 0 0 0 0 0 0 0 0	7 8 -4 -9 13 -3 6 20 5 14 3	1 st FG% 3PT% FT% 2 nd FG% 3PT% FT% 3PT% FT%	14-26 4-9 1-2 15-33 5-15 2-4 29-59 9-24 3-6	44.4% 50% 45.5% 33.3% 50% 49.2% 37.5% 50.0%
3 4 33 1 11 10 21 2 5 00 12 Teal Tota Bigg	Myles Burns Jaemyn Braka Josh Mballa Amaree Abrar Matthew Murr Theo Akwuba Robert Allen TJ Caldwell James White Jayreous McI Malique Ewin n Is est lead	efield F F m G rell G Kinnis	18:47 19:33 08:21 24:31 37:04 06:46 25:02 22:40 16:58 16:15 04:03 04:03 04:03	2-6 2-4 3-6 9-14 0-1 1-3 4-9 2-7 2-3 2-2 29-59 3:14)	0-3 0-2 0-0 1-3 6-10 0-0 2-5 0-1 0-0 0-0 9-24 Points Turno	0-0 1-1 0-0 0-0 1-2 0-0 1-3 0-0 0-0 0-0 0-0 0-0 0-0 0-0 3-6 s front	2 2 1 0 1 0 3 1 0 1 0 1 1 12 m	2 2 0 5 4 1 2 3 5 2 0 4 4 30 4 CH	4 4 1 5 5 5 1 5 5 4 5 5 3 0 5 5 4 4 2 4 4 2	4 1 1 1 2 1 0 2 0 1 3 0 0 1 3	1 2 0 2 0 4 1 0 0 0 10	4 5 4 7 25 0 3 10 4 4 4 4 0 70	1 3 0 3 1 0 2 2 2 2 1 1 7 T	1 4 0 2 2 4 0 1 0 1 0 15 echn	2 0 0 2 0 3 0 0 1 0 0 1 0 0 8 iical	0 0 0 1 2 1 0 1 0 0 5 Fou	BA 0 0 1 0 0 0 0 0 0 0 0 0 0 0 0 0 0 0 0	7 8 -4 -9 13 -3 6 20 5 14 3	1 st FG% 3PT% FT% 2 nd FG% 3PT% FT% 3PT% FT%	14-26 4-9 1-2 15-33 5-15 2-4 29-59 9-24 3-6	44.4% 50% 45.5% 33.3% 50% 49.2% 37.5% 50.0%
3 4 33 1 11 10 21 2 5 00 12 7 Cea Tota Bigg Bess Lea	Myles Burns Jaemyn Brakk Josh Mballa Amaree Abrar Matthew Murr Theo Akwuba Robert Allen TJ Caldwell James White Jayveous Mci Malique Ewin n Is est lead Scoring Run	efield F F m G rell G Kinnis 7 (1 st 15:12) 1 9(1 st 15:12) 1	18:47 19:33 08:21 24:31 37:04 06:46 25:02 22:40 16:58 16:15 04:03 04:03 04:03	2-6 2-4 3-6 9-14 0-1 1-3 4-9 2-7 2-3 2-2 29-59 3:14)	0-3 0-2 0-0 1-3 6-10 0-0 2-5 0-1 0-0 0-0 9-24 Points Turno Paint	0-0 1-1 0-0 0-0 1-2 0-0 1-3 0-0 0-0 0-0 0-0 0-0 0-0 0-0 3-6 \$ from vers	2 2 1 0 1 0 3 1 0 1 0 1 1 12 m	2 2 0 5 4 1 2 3 5 2 0 4 4 30 4 CH	4 4 1 5 5 5 1 5 4 5 5 3 0 5 5 4 2 8 4 2 8 4 2 8 4 2 8 4 2 8 4 2 8 4 8 7 8 9 8 9 8 9 8 9 8 9 8 9 8 9 8 9 8 9	4 1 1 1 2 1 0 2 0 13 OM 11 28	1 2 0 2 0 4 1 0 0 0 10	4 5 4 7 25 0 3 10 4 4 4 4 0 70	1 3 0 3 1 0 2 2 2 2 2 2 1 17 T 0 0 b 0 AT	1 4 0 2 2 4 0 1 0 1 0 15 echn / Per	2 0 0 2 0 3 0 0 1 0 0 1 0 0 1 0 0 1 0 0 1 0 0 2 0 1 0 0 2 0 0 2 0 0 2 0 0 2 0 0 2 0 0 2 0 0 2 0 0 0 2 0 0 0 0 2 0	0 0 0 1 2 1 0 1 0 0 5 Fou 5 Fou	BA 0 0 1 0 0 0 0 0 0 0 0 0 0 1 0 0 1 0 0 1 0 0 0 0 0 0 0 0 0 0 0 1 0 0 0 0 0 0 0 0 0 0 0 0 0	7 8 -4 -9 13 -3 6 20 5 14 3	1 st FG% 3PT% FT% 2 nd FG% 3PT% FT% 3PT% FT%	14-26 4-9 1-2 15-33 5-15 2-4 29-59 9-24 3-6	44.4% 50% 45.5% 33.3% 50% 49.2% 37.5% 50.0%

						0	Micia	al Bas	ketba	II Bo	x Scc	ore - F	inal									me: 6:30 P
									artin													ance: 5.0
NC	744				11/18/2	2 The Sa								Oxfor	d, Mis	s.					Attend	
	8						202	2-23 C	Die Mis	s Me	n's Ba	isketb	al		-	ialas I	Rea M		Madimi	Variand 7	Tadal, Garr	ish Chang
	artin - 68			cord: 2-											Ome	iais: n	tike na	ance,	viadimi	voyard- i	adal, Garr	ick Snann
I M	arun - oo		ne	FG	3P	FT	Do	bou	ndo	Fo	uls	1				Blo	aka		1	Shootin	ng By Pe	oriod
NO	Name		Min	M-A	M-A	M-A		DR		PF	FD	TP	AS	то	ST	BS	BA	+/-	. st	FG%	16-31	51.6%
0	KK Curry	F		5-7	0-0	2-2	0	3	3	4	1	12	0	1	4	0	1	-5		3PT%	6-11	54.5%
5	Chris Nix	F		5-8	0-0	0-2	5	4	9	5	3	10	2	1	0	0	0	-4		FT%	1-2	50%
2	KJ Simon	G		3-11	1-3	0-2	1	3	4	5	1	7	2	3	2	1	1	-3	oDf	FG%	10-27	37.0%
3	Jordan Sears	G	16:10	3-4	0-0	1-2	0	1	1	2	3	7	1	4	2	0	0	-6	2	3PT%	1-9	11.1%
45	Parker Stewar		34:38	4-16	2-8	3-3	2	4	6	1	2	13	1	4	3	0	1	-1		5P1%	8-13	61.5%
22	Rifen Miguel		14:42	2-2	1-1	1-2	0	1	1	3	2	6	1	0	0	0	0	0		FT%	26-58	44.8%
1	Koby Jeffries		14:51	0-1	0-0	1-2	0	1	1	2	2	1	2	1	0	0	0	0	GN	3PT%	26-58	44.8%
10	Desmond Will	iomo	25:14	3-8	3-8	1-2	1	1	2	2	2	10	3	2	1	0	0	-2		5P1%	9-15	60.09
23	Jalen Myers	idi115	14:22	0-0	0-0	0-0	0	2	2	2	0	0	0	2	0	0	0	-1				
4	Josh Endicott		02:12	1-1	0-0	0-0	0	0	0	1	0	2	0	0	0	1	0	2		Dead	Ball Rebo	unds:2,
4 Tear			02.12	1-1	0.0	0.0	3	2	5		U	2	0	0	0		0	2				
				00.50	7.00	0.15				0.0	10	•	10	•	10	0	0					
Tota	lis			26-58	7-20	9-15	12	22	34	28	16	68	12	19	12	2 Foul	3	-4				
				FG	3P	FT	R	ebou	unds	Fo	ouls					Blo	cks			Shooti	ng By Pe	eriod
NO.	Name		Min	M-A	M-A	M-A	OR	DR	тот	PF	FD	TP	AS	то	ST	BS	BA	+/-	1st	FG%	12-33	36.4%
3	Myles Burns	F	26:54	4-9	0-2	5-8	5	3	8	0	4	13	0	1	5	1	1	11	11	3PT%	3-12	25.0%
4	Jaemvn Brake	afield F	24:43	2-4	0-1	3-6	1	6	7	0	5	7	2	1	0	0	0	4		FT%	5-8	62.5%
10	Theo Akwuba	F	21:36	2-4	0-0	2-3	1	0	1	3	3	6	0	1	0	2	0	4	200	FG%	9-21	42.9%
1	Amaree Abran	n G	16:08	2-4	2-2	0-0	0	0	0	5	1	6	3	3	3	0	0	8	1	3PT%	2-7	28.6%
11	Matthew Murr	ell G	38:06	6-17	2-9	2-2	1	4	5	2	1	16	2	3	1	0	0	1		FT%	20-30	66.7%
14	Tye Fagan		07:16	1-2	1-1	0-0	0	2	2	0	0	3	0	0	0	0	0	-4	GN	IFG%	21-54	38.9%
00	Jayveous McH	Kinnis	03:44	1-1	0-0	1-3	0	0	0	1	2	3	0	0	0	0	0	-6		3PT%	5-19	26.3%
2	TJ Caldwell		17:46	0-4	0-2	4-4	1	1	2	0	4	4	4	4	1	0	0	2		FT%	25-38	65.89
21	Robert Allen		19:02	1-3	0-1	7-10	3	4	7	3	6	9	1	2	1	0	0	5	1 -	Dead	Ball Rebo	ounds: 7.
5	James White		14:06	1-4	0-1	0-0	1	0	1	0	0	2	0	0	0	0	0	-4				
33	Josh Mballa		07:26	1-2	0-0	1-2	2	1	3	1	2	3	0	1	0	0	1	-3				
12	Malique Ewin		03:13	0-0	0-0	0-0	0	0	0	1	0	0	0	0	0	0	0	2				
Tear							2	3	5		-	0		1					1			
Tota	lls			21-54	5-19	25-38	17	24	41	16	28	72	12	17	11	3	2	4	1			
	-						1.00			1.00				achn		Foul						
	r		-												icdi	Jui	o	UNE				
		UTM	0		Poir	nts fro	m	U	ТМ	OM	T 6	Doric	d b		hoi	Scor	ina					
Biac	est lead	12 (2nd 17-38)	10 (2 ⁿ	d 4-24)	Trees		_	-	40	40	ΗË		~ 0]			0.00	<u>y</u>					

	UTM	OM							
		-	Points from	UTM	OM	Period	by Pr	eriod S	coring
Biggest lead	12 (2 nd 17:38)	10 (2 nd 4:24)	Turnovers	18	19		1st	2nd	TOT
Best Scoring Run	7(2 nd 18:57)	7(2nd 16:02)	Paint	32	28				
Lead Changes	9	i	Second Chance	16	15	UTM	39	29	68
Times Tied	4		Fast Breaks	7	11	OM	32	40	72
Time with Lead	24:29	13:24	Bench	19	24	OM	32	40	12



Off

Game Time: 11:00 AM Game Duration: 1:53

A.J. Desai, Vlad Tada

GAME 5 • vs. STANFORD (W, 72-68)

NC	тал					C 11/24/22 5	O	le M Farm	ketbal liss a Field H 23 Me	at S louse	Lake	ord Buer		a, Fia.				Minint	e Dem		Game Du Attend	ne: 1:30 PM ration: 1:58 ance: 1,211 gs, Jeff Pon
Ole N	liss - 72		Re	cord: 5-	0													moran	s. nogi	n Ayers, c	snane olaş	iys, seir Poli
				FG	3P	FT	Re	bou	nds	Fo	uls	_			_	Blo	cks			Shootin	ng By Pe	riod
NO.	Name		Min	M-A	M-A	M-A	OR	DR	тот	PF	FD	TP	AS	то	ST	BS	BA	+/-	1 st	FG%	12-30	40.0%
00	Jayveous Mc	Kinnis F	24:57	7-10	0-0	1-1	3	2	5	2	1	15	0	1	0	1	0	5		3PT%	1-5	20.0%
3	Myles Burns	F	31:40	2-6	0-1	0-0	2	5	7	0	0	4	4	0	2	1	1	3		FT%	4-6	66.7%
4	Jaemyn Brak			5-6	2-2	5-7	1	7	8	1	6	17	3	2	0	0	0	14	2 ^{nc}	FG%	17-28	60.7%
1	Amaree Abra			12-18	2-2	0-0	0	4	4	1	2	26	2	1	1	0	0	5		3PT%	3-6	50.0%
11	Matthew Murr	ell G		2-8	0-3	2-3	0	1	1	5	2	6	4	1	1	0	1	11		FT%	6-9	66.7%
2	TJ Caldwell		19:16	1-3	0-1	1-2	0	0	0	1	1	3	0	2	0	0	0	-3	GN	FG%	29-58	50.0%
21	Robert Allen		09:03	0-1	0-0	0-0	1	2	3	1	0	0	0	2	0	0	1	0		3PT%	4-11	36.4%
5	James White		11:50	0-2	0-0	1-2	0	2	2	2	1	1	1	0	0	0	0	-11		FT%	10-15	66.7%
33	Josh Mballa		03:54	0-1	0-0	0-0	0	0	0	0	0	0	0	0	1	0	0	-10		Dead	Ball Rebo	unds: 3, 0
10	Theo Akwuba		02:33	0-1	0-0	0-0	0	0	0	1	0	0	0	0	0	0	0	-2				
14	Tye Fagan		06:46	0-2	0-2	0-0	0	1	1	0	0	0	0	1	1	0	0	7				
12	Malique Ewin		03:27	0-0	0-0	0-0	0	1	1	0	0	0	0	0	0	0	0	1				
Tear							1	2	3			0		1								
Tota	ils			29-58	4-11	10-15	8	27	35	14	13	72	14	11	6	2	3	4				
													Te	echn	ical	Fou	Is::N	IONE				
Stanf	ord - 68		Re	cord: 2-	3																	
				FG	3P	FT		bou		Fo		ΤР	AS	то	ST		cks	+/-			ng By Pe	
-	Name		Min	M-A	M-A	M-A		DR		PF	FD		-	-	-	BS	BA		1 st	FG%	8-25	32.0%
14	Spencer Jone			5-9	3-4	0-0	2	0	2	0	0	13	2	2	1	1	0	-10		3PT%	1-7	14.3%
	James Keefe	F		3-5	0-0	1-1	1	1	2	3	1	7	1	0	0	0	1	7		FT%	5-5	100%
23	Brandon Ange			1-4	1-4	0-0	0	4	4	0	0	3	2	1	1	0	0	-14	2 nd	FG%	15-32	46.9%
	Harrison Ingra		25:03	6-12	3-5	9-10	2	2	4	3	6	24	2	2	0	0	0	5		3PT%	6-15	40.0%
1	Isa Silva	G		3-7	0-0	0-0	0	0	0	2	1	6	2	2	1	0	0	-11		FT%	10-11	90.9%
13	Michael Jone		25:07	2-7	0-4	3-3	0	4	4	1	3	7	4	1	0	0	0	-1	GN	FG%	23-57	40.4%
42	Maxime Rayr		20:22	1-6	0-3	0-0	1	4	5	1	1	2	0	1	0	2	0	-11		3PT%	7-22	31.8%
5	Michael O'Co	nnell	15:44	1-3	0-1	2-2	0	1	1	0	2	4	0	0	1	0	1	6		FT%	15-16	93.8%
	Max Murrell		18:12	1-4	0-1	0-0	0	5	5	3	0	2	1	0	1	0	0	13		Dead	Ball Rebo	unds: 1, 0
11	Ryan Agarwa		02:51	0-0	0-0	0-0	0	0	0	0	0	0	0	0	0	0	0	-4				
Tear					_		1	2	3			0		0				_				
Tota	ils			23-57	7-22	15-16	7	23	30	13	14	68	14	9	5	3	2	-4				
													Т	echn	ical	Fou	ls::N	IONE				
		OM	ST	AN	Doin	ts from		0	MO	TAN	а н					_						
Bigg	jest lead	11 (2 nd 14:39) 0 (1 st	20:00)		IS IFOR		1	-	13	4 5	Peric	od by	/ Per 1st	iod 2nd		ning OT					
Best	Scoring Run	6(1 st 15:18)	8(2 nd	1:02)	Pain			4		30	┥┝		-									
Lead	Changes	e(ee)		/		- ond Ch		ع ا			41	0	4	29	43		72					
			,		Secu	mu cn	anc	8 C	2	13												
	es Tied	1				Breaks		6	-	13 4	┥┝	STA		22	46		58					

iena	- 62											_									
				FG	3P	FT		ounds	Fo		ΤР	AS	то	ST	Blo		+/-			g By P	e
NO.	Name		Min	M-A	M-A	M-A	OR D		PF			~~		-	BS	BA				12-25	
55	Jackson Storm			6-12	0-0	1-2		36	3	0	13	1	4	0	1	1	-2		•Т%	2-6	
1	Jared Billups	(3-7	0-3	5-7		56	2	5	11	0	5	0	0	0	-7	FT	۳%	1-2	
2	Javian McCollu			9-17	3-6	3-3		24	1	4	24	8	2	2	0	1	-5	2nd FG	3%	12-31	
	Jayce Johnson			0-3	0-1	0-0		23	1	0	0	1	0	0	0	1	-3	3P	•Т%	3-9	
22	Andrew Platek	(G 30:42	2-7	0-2	0-0	0 3	22	0	0	4	3	0	3	0	1	-9	FT	۳%	8-10	
0	Zek Tekin		06:28	0-0	0-0	0-0		0 0	0	0	0	0	3	1	0	0	-8	GM FG	3% 3	24-56	
3	Michael Eley		12:09	2-6	1-1	0-0		0 0	2	0	5	0	1	0	0	1	-9	3P	PT%	5-15	
24	Michael Baer		25:44	1-2	1-1	0-0		34	4	0	3	1	1	0	1	0	-7	FT	1%	9-12	
32	Eduardo Lane		03:17	0-0	0-0	0-0	0 0	0 0	0	0	0	0	0	1	0	0	-5	D	Dead Ba	all Reb	,
14	Jordan Kellier		03:30	0-0	0-0	0-0	0 (0 0	0	2	0	0	1	1	0	0	-3				
20	Killian Gribben		13:34	1-2	0-1	0-0	0	1 1	3	0	2	0	0	0	0	0	-2				
12	Sveinn Birgisso	n	00:44	0-0	0-0	0-0	0 1	0 0	0	0	0	0	0	0	0	0	0				
Tean	n						1 (0 1			0		0								
Fota	ls			24-56	5-15	9-12	9 1	8 27	16	11	62	14	17	8	2	5	-12				
le M	iss - 74		Re	cord: 6-	0									Juio	:Ben		1.51				
				FG	3P	FT		oound		buls	тр	۵s	то	ST		cks	a/a		nooting		
	Name		Min	M-A	3P M-A	M-A	OR	DR TO	T PF	FD	TP	AS	то	-	BS	BA	+/-	Sh 1 st FG		g By P 11-29	1
00	Jayveous McK		23:44	M-A 2-3	M-A 0-0	M-A 0-1	OR 3	DR TO	T PF	FD 2	TP	1	0	0	BS 1	ва 0	6	1 st FG 3P	3% PT%	11-29 2-9	2
00 3	Jayveous McK Myles Burns	1	23:44 29:26	M-A 2-3 2-7	M-A 0-0 0-2	M-A 0-1 2-3	оя 3 2	DR ТО 4 7 4 6	т рғ 3	FD 2 2	4 6	1 3	0	0	вs 1 0	ва 0 0	6 10	1 st FG	3% PT%	11-29	
00 3 4	Jayveous McK Myles Burns Jaemyn Brakel	ield I	23:44 29:26 33:47	M-A 2-3 2-7 8-14	M-A 0-0 0-2 1-4	M-A 0-1 2-3 0-0	OR 3 2 2	DR то 4 7 4 6 5 7	T PF 3 1 2	FD 2 2 0	4 6 17	1 3 2	031	0 5 2	BS 1 0 0	ва 0 0	6 10 8	1 st FG 3P	3% PT% F%	11-29 2-9	
00 3	Jayveous McK Myles Burns Jaemyn Brakel Amaree Abram	ield l	23:44 29:26 33:47 25:29	M-A 2-3 2-7 8-14 6-8	M-A 0-0 0-2 1-4 3-3	M-A 0-1 2-3 0-0 4-4	0R 3 2 2 1	DR TO 4 7 4 6 5 7 3 4	T PF 3 1 2 1	FD 2 2 0 3	4 6 17 19	1 3	0 3 1 3	0 5 2 0	BS 1 0 0 0	BA 0 1 0	6 10 8 -2	1 st FG 3P FT 2 nd FG	3% PT% F%	11-29 2-9 2-2	
00 3 4 1 11	Jayveous McK Myles Burns Jaemyn Brakel Amaree Abram Matthew Murre	ield I	23:44 29:26 33:47 25:29 34:32	M-A 2-3 2-7 8-14 6-8 5-14	M-A 0-0 0-2 1-4 3-3 2-7	M-A 0-1 2-3 0-0 4-4 2-3	OR 3 2 2 1 2	DR TO 4 7 4 6 5 7 3 4 2 4	T PF 3 1 2 1 0	FD 2 2 0 3 1	TP 4 6 17 19 14	1 3 2 3 1	0 3 1 3 0	0 5 2 0 3	BS 1 0 0 0 1	BA 0 0 1 0 1	6 10 8 -2 18	1 st FG 3P FT 2 nd FG	3% PT% F% 3% PT%	11-29 2-9 2-2 18-29	
00 3 4 1 11 2	Jayveous McK Myles Burns Jaemyn Brakel Amaree Abram Matthew Murre TJ Caldwell	ield I	23:44 29:26 33:47 6 25:29 6 34:32 14:31	M-A 2-3 2-7 8-14 6-8 5-14 1-4	M-A 0-0 0-2 1-4 3-3 2-7 0-0	M-A 0-1 2-3 0-0 4-4 2-3 1-1	OR 3 2 2 1 2 0	DR TO 4 7 4 6 5 7 3 4 2 4 1 1	T PF 3 1 2 1 0 0	FD 2 2 0 3 1 2	4 6 17 19 14 3	1 3 2 3 1 3	0 3 1 3 0 3	0 5 2 0 3 3	BS 1 0 0 1 0	BA 0 0 1 0 1 0	6 10 8 -2 18 14	1 st FG 3P FT 2 nd FG 3P	3% PT% F% 3% PT% F%	11-29 2-9 2-2 18-29 4-9	
00 3 4 1 11 2 5	Jayveous McK Myles Burns Jaemyn Brakel Amaree Abram Matthew Murre TJ Caldwell James White	ield I	23:44 29:26 33:47 6 25:29 6 34:32 14:31 13:13	M-A 2-3 2-7 8-14 6-8 5-14 1-4 2-5	M-A 0-0 0-2 1-4 3-3 2-7 0-0 0-2	M-A 0-1 2-3 0-0 4-4 2-3 1-1 0-0	OR 3 2 2 1 2 0 1	DR TO 4 7 4 6 5 7 3 4 2 4 1 1 1 2	T PF 3 1 2 1 0 0 1	FD 2 2 0 3 1 2 0	TP 4 6 17 19 14 3 4	1 3 2 3 1 3 0	0 3 1 3 0 3 1	0 5 2 0 3 3 0	BS 1 0 0 1 0 0 0	BA 0 0 1 0 1 0 0 0	6 10 8 -2 18 14 2	1 st FG 3P FT 2 nd FG 3P FT GM FG 3P	3% PT% 3% PT% 6% 3% 2% 2%	11-29 2-9 2-2 18-29 4-9 8-12 29-58 6-18	
00 3 4 1 11 2 5 10	Jayveous McK Myles Burns Jaemyn Brakel Amaree Abram Matthew Murre TJ Caldwell James White Theo Akwuba	ield I	23:44 29:26 33:47 25:29 34:32 14:31 13:13 10:01	M-A 2-3 2-7 8-14 6-8 5-14 1-4 2-5 2-2	M-A 0-0 0-2 1-4 3-3 2-7 0-0 0-2 0-0	M-A 0-1 2-3 0-0 4-4 2-3 1-1 0-0 1-2	OR 3 2 2 1 2 0 1 1 1	DR TO 4 7 4 6 5 7 3 4 2 4 1 1 1 2 1 2	T PF 3 1 2 1 0 0 1 2	FD 2 2 0 3 1 2 0 4	TP 4 6 17 19 14 3 4 5	1 3 3 1 3 0 0	0 3 1 3 0 3 1 2	0 5 2 0 3 3 0 0 0	BS 1 0 0 1 0 0 0 2	BA 0 0 1 0 1 0 0 0 0	6 10 8 -2 18 14 2 4	1 st FG 3P FT 2 nd FG 3P FT GM FG	3% PT% 3% PT% 6% 3% 2% 2%	11-29 2-9 2-2 18-29 4-9 8-12 29-58	
00 3 4 11 2 5 10 21	Jayveous McK Myles Burns Jaemyn Brakel Amaree Abram Matthew Murre TJ Caldwell James White Theo Akwuba Robert Allen	ield I	23:44 29:26 33:47 25:29 34:32 14:31 13:13 10:01 09:42	M-A 2-3 2-7 8-14 6-8 5-14 1-4 2-5 2-2 1-1	M-A 0-0 0-2 1-4 3-3 2-7 0-0 0-2 0-0 0-2 0-0 0-0	M-A 0-1 2-3 0-0 4-4 2-3 1-1 0-0 1-2 0-0	OR 3 2 2 1 2 0 1 1 1 0	DR TO 4 7 4 6 5 7 3 4 2 4 1 1 1 2 1 2 0 0	T PF 3 1 2 1 0 0 1 2 0 1 2 0 0	FD 2 2 0 3 1 2 0 4 2	TP 4 6 17 19 14 3 4 5 2	1 3 3 1 3 0 0 0	0 3 1 3 0 3 1 2 0	0 5 2 0 3 3 0 0 0 0	BS 1 0 0 1 0 0 2 1	BA 0 1 0 1 0 0 0 0 0	6 10 8 -2 18 14 2 4 6	1 st FG 3P FT 2 nd FG 3P FT GM FG 3P FT	3% PT% 3% PT% 6% 3% 2% 2%	11-29 2-9 2-2 18-29 8-12 29-58 6-18 10-14	
00 3 4 1 11 2 5 10 21 14	Jayveous McK Myles Burns Jaemyn Brakel Amaree Abram Matthew Murre TJ Caldwell James White Theo Akwuba Robert Allen Tye Fagan	ield I	23:44 29:26 33:47 25:29 34:32 14:31 13:13 10:01 09:42 02:49	M-A 2-3 2-7 8-14 6-8 5-14 1-4 2-5 2-2 1-1 0-0	M-A 0-0 0-2 1-4 3-3 2-7 0-0 0-2 0-0 0-0 0-0 0-0	M-A 0-1 2-3 0-0 4-4 2-3 1-1 0-0 1-2 0-0 0-0	OR 3 2 2 1 2 0 1 1 0 0 0 0 0	DR TO 4 7 4 6 5 7 3 4 2 4 1 1 1 2 1 2 0 0 1 1	T PF 3 1 2 1 0 0 1 2 0 1 2 0 0 0	FD 2 2 0 3 1 2 0 4 2 0 4 2 0	TP 4 6 17 19 14 3 4 5 2 0	1 3 2 3 1 3 0 0 0 0 0	0 3 1 3 0 3 1 2 0 0	0 5 2 0 3 3 0 0 0 0 0 0	BS 1 0 0 1 0 0 2 1 0	BA 0 1 0 1 0 0 0 0 0 0 0	6 10 8 -2 18 14 2 4 6 -6	1 st FG 3P FT 2 nd FG 3P FT GM FG 3P FT	3% PT% 1% 3% PT% 1% 3% 2 PT% 1%	11-29 2-9 2-2 18-29 8-12 29-58 6-18 10-14	
00 3 4 1 11 2 5 10 21 14	Jayveous McK Myles Burns Jaemyn Brakel Amaree Abram Matthew Murre TJ Caldwell James White Theo Akwuba Robert Allen	ield I	23:44 29:26 33:47 25:29 34:32 14:31 13:13 10:01 09:42	M-A 2-3 2-7 8-14 6-8 5-14 1-4 2-5 2-2 1-1	M-A 0-0 0-2 1-4 3-3 2-7 0-0 0-2 0-0 0-2 0-0 0-0	M-A 0-1 2-3 0-0 4-4 2-3 1-1 0-0 1-2 0-0	OR 3 2 2 1 2 0 1 1 0 0 0 0 0	DR TO 4 7 4 6 5 7 3 4 2 4 1 1 1 2 1 2 0 0	T PF 3 1 2 1 0 0 1 2 0 1 2 0 0	FD 2 2 0 3 1 2 0 4 2	TP 4 6 17 19 14 3 4 5 2 0 0	1 3 3 1 3 0 0 0	0 3 1 3 0 3 1 2 0 0 1	0 5 2 0 3 3 0 0 0 0	BS 1 0 0 1 0 0 2 1	BA 0 1 0 1 0 0 0 0 0	6 10 8 -2 18 14 2 4 6	1 st FG 3P FT 2 nd FG 3P FT GM FG 3P FT	3% PT% 1% 3% PT% 1% 3% 2 PT% 1%	11-29 2-9 2-2 18-29 4-9 8-12 29-58 6-18 10-14	
00 3 4 1 11 2 5 10 21 14 33	Jayveous McK Myles Burns Jaemyn Brakel Amaree Abram Matthew Murre TJ Caldwell James White Theo Akwuba Robert Allen Tye Fagan Josh Mballa	ield I	23:44 29:26 33:47 25:29 34:32 14:31 13:13 10:01 09:42 02:49	M-A 2-3 2-7 8-14 6-8 5-14 1-4 2-5 2-2 1-1 0-0 0-0	M-A 0-0 0-2 1-4 3-3 2-7 0-0 0-2 0-0 0-2 0-0 0-0 0-0 0-0	M-A 0-1 2-3 0-0 4-4 2-3 1-1 0-0 1-2 0-0 0-0 0-0 0-0	OR 3 2 1 2 1 2 0 1 1 1 0 0 0 0 0	DR TO 4 7 4 6 5 7 3 4 2 4 1 1 1 2 0 0 1 1 1 1 1 1 1 1	T PF 3 1 2 1 0 0 1 2 0 0 1 2 0 0 1	FD 2 2 0 3 1 2 0 4 2 0 4 2 0 0	TP 4 6 17 19 14 3 4 5 2 0 0 0 0	1 3 1 3 0 0 0 0 0 0	0 3 1 3 0 3 1 2 0 0 1 2	0 5 2 0 3 3 0 0 0 0 0 0 0	BS 1 0 0 1 0 0 2 1 0 0 0	BA 0 0 1 0 1 0 0 0 0 0 0 0 0 0 0	6 10 8 -2 18 14 2 4 6 -6 0	1 st FG 3P FT 2 nd FG 3P FT GM FG 3P FT	3% PT% 1% 3% PT% 1% 3% 2 PT% 1%	11-29 2-9 2-2 18-29 4-9 8-12 29-58 6-18 10-14	
00 3 4 1 11 2 5 10 21 14 33	Jayveous McK Myles Burns Jaemyn Brakel Amaree Abram Matthew Murre TJ Caldwell James White Theo Akwuba Robert Allen Tye Fagan Josh Mballa	ield I	23:44 29:26 33:47 25:29 34:32 14:31 13:13 10:01 09:42 02:49	M-A 2-3 2-7 8-14 6-8 5-14 1-4 2-5 2-2 1-1 0-0	M-A 0-0 0-2 1-4 3-3 2-7 0-0 0-2 0-0 0-2 0-0 0-0 0-0 0-0	M-A 0-1 2-3 0-0 4-4 2-3 1-1 0-0 1-2 0-0 0-0 0-0 0-0	OR 3 2 1 2 1 2 0 1 1 1 0 0 0 0 0	DR TO 4 7 4 6 5 7 3 4 2 4 1 1 1 2 0 0 1 1 1 1 1 1 1 1	T PF 3 1 2 1 0 0 1 2 0 0 1 2 0 0 1	FD 2 2 0 3 1 2 0 4 2 0 4 2 0 0	TP 4 6 17 19 14 3 4 5 2 0 0 0 0	1 3 2 3 1 3 0 0 0 0 0	0 3 1 3 0 3 1 2 0 0 1	0 5 2 0 3 3 0 0 0 0 0 0	BS 1 0 0 1 0 0 2 1 0	BA 0 1 0 1 0 0 0 0 0 0 0	6 10 8 -2 18 14 2 4 6 -6	1 st FG 3P FT 2 nd FG 3P FT GM FG 3P FT	3% PT% 1% 3% PT% 1% 3% 2 PT% 1%	11-29 2-9 2-2 18-29 8-12 29-58 6-18 10-14	
00 3 4 1 11 2 5 10 21 14 33	Jayveous McK Myles Burns Jaemyn Brakel Amaree Abram Matthew Murre TJ Caldwell James White Theo Akwuba Robert Allen Tye Fagan Josh Mballa	ield I	23:44 29:26 33:47 25:29 34:32 14:31 13:13 10:01 09:42 02:49 02:46	M-A 2-3 2-7 8-14 6-8 5-14 1-4 2-5 2-2 1-1 0-0 0-0 29-58	M-A 0-0 0-2 1-4 3-3 2-7 0-0 0-2 0-0 0-2 0-0 0-0 0-0 0-0	M-A 0-1 2-3 0-0 4-4 2-3 1-1 0-0 1-2 0-0 0-0 0-0 0-0	OR 3 2 1 2 1 2 0 1 1 1 0 0 0 0 0	DR TO 4 7 4 6 5 7 3 4 2 4 1 1 1 2 0 0 1 1 1 1 1 1 1 1	T PF 3 1 2 1 0 0 1 2 0 0 1 2 0 0 1	FD 2 2 0 3 1 2 0 4 2 0 4 2 0 0	TP 4 6 177 19 14 3 4 5 2 0 0 0 0 0 74	1 3 2 3 1 3 0 0 0 0 0 0 1 3	0 3 1 3 0 3 1 2 0 0 1 2 16	0 5 2 0 3 3 3 0 0 0 0 0 0 0 0 1 3	BS 1 0 0 1 0 0 2 1 0 0 0	BA 0 0 1 0 1 0 0 0 0 0 0 0 0 0 2	6 10 8 -2 18 14 2 4 6 -6 0	1 st FG 3P FT 2 nd FG 3P FT GM FG 3P FT	3% PT% 1% 3% PT% 1% 3% 2 PT% 1%	11-29 2-9 2-2 18-29 8-12 29-58 6-18 10-14	
00 3 4 1 11 2 5 10 21 14 33 Fean	Jayveous McK Myles Burns Jaemyn Braked Amaree Abram Matthew Murre TJ Caldwell Theo Akwuba Robert Allen Tye Fagan Josh Mballa n Is	ield (23:44 29:26 33:47 25:29 34:32 14:31 13:13 10:01 09:42 02:49 02:46	M-A 2-3 2-7 8-14 6-8 5-14 1-4 2-5 2-2 1-1 0-0 0-0 29-58	M-A 0-0 0-2 1-4 3-3 2-7 0-0 0-2 0-0 0-2 0-0 0-0 0-0 0-0 0-0 0-0	M-A 0-1 2-3 0-0 4-4 2-3 1-1 0-0 1-2 0-0 0-0 0-0 0-0 10-14	OR 3 2 2 1 2 1 2 0 1 1 2 0 1 1 1 0 0 0 0 0 1 12	DR TO 4 7 4 6 5 7 3 4 2 4 1 1 2 4 1 1 1 2 0 0 1 1 1 1 2 3	T PF 3 1 2 1 0 0 1 2 0 0 1 2 0 0 1 1 2 0 0 1 1 2 0 0 1 1 2 0 0 1 1 2 0 0 0 1 1 2 0 0 0 1 1 2 0 0 0 1 1 2 0 0 0 1 1 2 0 0 0 1 1 2 0 0 0 1 1 1 2 0 0 0 0	FD 2 2 0 3 1 2 0 4 2 0 4 2 0 0 1 6	TP 4 6 17 19 14 3 4 5 2 0 0 0 0 74 Tech	1 3 2 3 1 3 0 0 0 0 0 0 0 0 1 3 13	0 3 1 3 0 3 1 2 0 0 1 2 16 Fou	0 5 2 0 3 3 0 0 0 0 0 0 0 0 1 3 8 13	BS 1 0 0 1 0 0 2 1 0 0 0 5	BA 0 0 1 0 1 0 0 0 0 0 0 0 0 0 2 2 nd	6 10 8 -2 18 14 2 4 6 -6 0	1 st FG 3P FT 2 nd FG 3P FT GM FG 3P FT	3% PT% 1% 3% PT% 1% 3% 2 PT% 1%	11-29 2-9 2-2 18-29 8-12 29-58 6-18 10-14	
00 3 4 1 11 2 5 10 21 14 33 Fean Fota Bigg	Jayveous McK Myles Burns Jaemyn Brakel Amaree Abram Matthew Murre TJ Caldwell James White Theo Akwuba Robert Allen Tye Fagan Josh Mballa n Is	ield () () () () () () () () () () () () () (23:44 29:26 33:47 25:29 34:32 14:31 13:13 10:01 09:42 02:49 02:46 02:46	M-A 2-3 2-7 8-14 6-8 5-14 1-4 2-5 2-2 1-1 0-0 0-0 29-58 3:22)	M-A 0-0 0-2 1-4 3-3 2-7 0-0 0-2 0-0 0-2 0-0 0-0 0-0 0-0 0-0 0-0	M-A 0-1 2-3 0-0 4-4 2-3 1-1 0-0 1-2 0-0 0-0 0-0 0-0 10-14	OR 3 2 2 1 2 1 2 0 1 1 2 0 1 1 1 0 0 0 0 0 1 12	DR TO 4 7 4 6 5 7 3 4 2 4 1 1 1 2 0 0 1 1 1 1 24 36 SIE 1	T PF 3 1 2 1 0 0 1 2 0 0 1 2 1 0 0 1 1 2 1 0 0 1 1 2 1 0 0 1 1 2 1 0 0 0 1 1 2 1 0 0 0 1 1 2 1 0 0 0 0 1 1 2 1 0 0 0 0 1 1 2 1 0 0 0 0 1 1 2 1 0 0 0 0 1 1 2 1 0 0 0 0 1 1 2 1 0 0 0 0 1 1 2 1 0 0 0 0 1 1 1 2 1 0 0 0 0 1 1 1 1 1 1 1 1 1 1 1 1 1	FD 2 2 0 3 1 2 0 4 2 0 4 2 0 0 1 6	TP 4 6 17 19 14 3 4 5 2 0 0 0 0 74 Tech	1 3 2 3 1 3 0 0 0 0 0 0 0 0 1 3 13	0 3 1 3 0 3 1 2 0 0 1 2 16 Fou	0 5 2 0 3 3 0 0 0 0 0 0 0 0 0 0 1 3 3 0 0 0 0	BS 1 0 0 1 0 0 2 1 0 0 2 1 0 0 0 5 ench	BA 0 0 1 0 1 0 0 0 0 0 0 0 0 0 0 0 2 2 ^{nd.}	6 10 8 -2 18 14 2 4 6 -6 0	1 st FG 3P FT 2 nd FG 3P FT GM FG 3P FT	3% PT% 1% 3% PT% 1% 3% 2 PT% 1%	11-29 2-9 2-2 18-29 8-12 29-58 6-18 10-14	
00 3 4 1 1 2 5 10 21 14 33 Fean Fota Bigg Best	Jayveous McK Myles Burns Jaemyn Brakel Amaree Abram Matthew Murre TJ Caldweli James White Theo Akwuba Robert Allen Tye Fagan Josh Mballa n Is Scoring Run	iield (() II () SIE (1 st 18:25) 9(2 nd 4:40)	23:44 29:26 33:47 25:29 34:32 14:31 13:13 10:01 09:42 02:49 02:46 02:46	M-A 2-3 2-7 8-14 6-8 5-14 1-4 2-5 2-2 1-1 0-0 0-0 0-0 29-58 3:22) 3:52)	M-A 0-0 0-2 1-4 3-3 2-7 0-0 0-2 0-0 0-2 0-0 0-0 0-0 0-0 0-0 0-0	M-A 0-1 2-3 0-0 4-4 2-3 1-1 0-0 4-4 2-3 1-1 0-0 0-0 0-0 0-0 0-0 0-0 0-0 0-0 0-0	OR 3 2 2 1 2 2 1 2 0 1 1 2 0 1 1 1 0 0 0 0 0	DR TO 4 7 4 6 5 7 3 4 2 4 1 1 2 4 1 1 2 4 1 1 1 2 0 0 1 1	T PF 3 1 2 1 0 0 1 2 0 0 1 2 0 0 1 1 2 0 0 1 1 2 0 0 0 1 1 2 0 0 0 1 1 2 0 0 0 0 1 1 2 0 0 0 0 0 0 0 0 0 0 0 0 0	FD 2 2 0 3 1 2 0 4 2 0 4 2 0 0 1 6 7 1 1 6 7 8 8 9 8 8 9 8 9 8 9 8 9 8 9 8 9 9 9 9	TP 4 6 17 19 14 3 4 5 2 0 0 0 0 74 riod	1 3 1 3 0 0 0 0 0 0 0 0 0 1 3 1 3 0 0 0 0	0 3 1 3 0 3 1 2 0 0 1 2 16 Four 2 n	0 5 2 0 3 3 0 0 0 0 0 0 0 0 0 0 13 13 IS:B	BS 1 0 0 1 0 0 2 1 0 0 2 1 0 0 5 ench	BA 0 0 1 0 1 0 0 0 0 0 0 0 0 0 0 0 2 2 ^{nd.}	6 10 8 -2 18 14 2 4 6 -6 0	1 st FG 3P FT 2 nd FG 3P FT GM FG 3P FT	3% PT% 1% 3% PT% 1% 3% 2 PT% 1%	11-29 2-9 2-2 18-29 4-9 8-12 29-58 6-18 10-14	
00 3 4 1 1 2 5 10 21 14 33 Fean Fota Bigg Best .ead	Jayveous McK Myles Burns Jaemyn Brakel Amaree Abram Matthew Murre TJ Caldwell James White Theo Akwuba Robert Allen Tye Fagan Josh Mballa n Is	ield () () () () () () () () () () () () () (23:44 29:26 33:47 25:29 34:32 14:31 13:13 10:01 09:42 02:49 02:46 02:49 02:46 02:49 14 (2 nd 18 8(2 nd 18	M-A 2-3 2-7 8-14 6-8 5-14 1-4 2-5 2-2 1-1 0-0 0-0 29-58 3:22) 3:52)	0-0 0-2 1-4 3-3 2-7 0-0 0-2 0-0 0-2 0-0 0-0 0-0 0-0 0-0 0-0	M-A 0-1 2-3 0-0 4-4 2-3 1-1 0-0 1-2 0-0 0-0 0-0 0-0 10-14	OR 3 2 2 1 2 2 1 2 0 1 1 2 0 1 1 1 0 0 0 0 0	DR TO 4 7 4 6 5 7 3 4 2 4 1 1 1 2 0 0 1 1 1 1 24 36 SIE 1	T PF 3 1 2 1 0 0 1 2 0 0 1 2 1 0 0 1 1 2 1 0 0 1 1 2 1 0 0 1 1 2 1 0 0 0 1 1 2 1 0 0 0 1 1 2 1 0 0 0 0 1 1 2 1 0 0 0 0 1 1 2 1 0 0 0 0 1 1 2 1 0 0 0 0 1 1 2 1 0 0 0 0 1 1 2 1 0 0 0 0 1 1 2 1 0 0 0 0 1 1 1 2 1 0 0 0 0 1 1 1 1 1 1 1 1 1 1 1 1 1	FD 2 2 0 3 1 2 0 4 2 0 4 2 0 0 1 6 7 1 1 6 7 8 8 9 8 8 9 8 9 8 9 8 9 8 9 8 9 9 9 9	TP 4 6 17 19 14 3 4 5 2 0 0 0 0 0 74 ech	1 3 2 3 1 3 0 0 0 0 0 0 0 0 1 3 1 3 0 0 0 0 0	0 3 1 3 0 3 1 2 0 0 1 2 16 Fou	0 5 2 0 3 3 0 0 0 0 0 0 0 0 0 0 13 13 IS:B	BS 1 0 0 1 0 0 2 1 0 0 5 ench	BA 0 0 1 0 1 0 0 0 0 0 0 0 0 0 0 0 2 2 ^{nd.}	6 10 8 -2 18 14 2 4 6 -6 0	1 st FG 3P FT 2 nd FG 3P FT GM FG 3P FT	3% PT% 1% 3% PT% 1% 3% 2 PT% 1%	11-29 2-9 2-2 18-29 4-9 8-12 29-58 6-18 10-14	

NCAA

Official Basketball Box Score - Final

Siena at Ole Miss

11/25/22 State Farm Field House, Lake Buena Vista, Fla. 2022-23 Man's Backathall

GAME 7 • vs. OKLAHOMA (L, 59-55)

NC	ZAA.				,	1/27/2	C	Die N e Farn	isketb ISS (n Field 2-23 M	at C	Oklal	hom ce Bue	a	ta, Fla		Offic	ials: D	inun Si	mons	Roger Av	Atten	me: 1:30 P aration: 1:4 lance: 1,01
le M	liss - 55		Rec	ord: 6-1												onne		oug o		, noger ry	ura, marq	ies i engre
	Name		Min	FG M-A	3P M-A	FT M·A	Re	bou DB	nds TOT		FD	TP	AS	то	ST	Blo	RA	+/-		Shooti	ng By P 14-28	eriod 50.0%
00	Jayveous McKinnis	F	27:13	3-4	0-0	0-0	3	3	6	2	0	6	0	3	3	2	0	-4	1-	3PT%	5-11	45.5%
3	Myles Burns	F	28:55	2-6	0-1	0-0	2	2	4	4	1	4	0	0	2	1	0	-6		5P1%	1-1	45.5%
4	Jaemyn Brakefield	Ē	32:50	2-7	1-3	0-0	0	10	10	3	3	5	2	2	0	0	1	-2	00	d FG%	9-23	39.1%
1	Amaree Abram	G	31:29	7-13	1-3	2-2	0	1	1	0	3	17	5	1	2	0	0	4	2.	3PT%	1-7	14.3%
11	Matthew Murrell	G	29:28	3-9	1-6	1-1	0	1	1	3	2	8	2	2	1	0	0	-5		5P1%	2-2	14.3%
2	TJ Caldwell	ŭ	18:22	4-6	2-3	0-0	1	0	1	0	0	10	1	2	0	0	0	1		M FG%	23-51	45.1%
5	James White		05:11	0-0	0-0	0-0	0	0	0	0	0	0	0	0	0	0	0	-2	G	3PT%	6-18	33.3%
10	Theo Akwuba		05:11	1-2	0-0	0-0	0	0	0	0	0	2	0	1	0	0	0	-2		FT%	3-3	100.0%
21	Robert Allen		12:10	0-1	0-0	0-0	0	1	1	2	0	0	0	0	1	1	1	-2	-			unds: 0.0
12	Malique Ewin		02:36	0-0	0-0	0-0	0	0	0	0	1	0	0	0	0	0	0	2		Deau	Dun Heb	
14	Tye Fagan		06:35	1-3	1-2	0-0	0	0	õ	0	0	3	0	1	1	0	0	-4				
Tear					1 : -	1	0	0	0	Ť	-	0	Ť	0	L.	÷		1				
						_				_		÷	10	4.0	10							
	noma - 59		Rec	23-51			6	18	24			55 Tech		12 I Fou			2 rell 1 ^s	-4 st 7:17	! . —	Shooti	ng Py P	ariod
)klah	-		Rec			FT M-A	Re	bou			-						rell 1 ^e			Shooti t FG%	ng By P 11-21	eriod 52.4%
Oklah	noma - 59	F		cord: 6-1 FG	3P	FT	Re	bou	nds	Fo	uls.	Tech	nica	l Fou	IIS:C	aldw	rell 1 ^s	st 7:17		t FG% 3PT%		
Oklah	noma - 59 Name	F	Min	FG M-A	3P M-A	FT M-A	Re	bou	nds TOT	Fo	uls FD	Tech	nica AS	I Fou TO	IIS:C	Blo BS	cks	st 7:17 +/-		t FG%	11-21	52.4%
NO. 1 35 22	noma - 59 Name Jalen Hill	F	Min 33:21	FG M-A 2-5	3P M-A 1-1 0-0 0-0	FT M-A 2-3 2-3 0-0	Re or 0 0	DR 4 2 1	nds TOT 4 2 1	Fo PF 2 1	uls FD 3	TP 7 10 0	AS 1 1	TO 1 3 1	ST 0 1	Blo BS 0	cks BA 0	*7:17 +/- 14	1 ⁵	t FG% 3PT%	11-21 4-6	52.4% 66.7%
NO. 1 35	noma - 59 Name Jalen Hill Tanner Groves CJ Noland Grant Sherfield	F	Min 33:21 22:54	FG M-A 2-5 4-5	3P M-A 1-1 0-0 0-0 2-4	FT M-A 2-3 2-3	Re or 0	DR 4 2 1 2	nds TOT 4 2 1 2	Fo PF 2	FD 3 2 0	TP 7 10 0 12	AS 1	TO 1 3 1 2	ST 0 1 2	Blo BS 0 0	cks BA 0 0	*/7:17 +/- 14 -13	1 ⁵	t FG% 3PT% FT%	11-21 4-6 6-7	52.4% 66.7% 85.7%
NO. 1 35 22 25 34	Noma - 59 Jalen Hill Tanner Groves CJ Noland Grant Sherfield Jacob Groves	F	Min 33:21 22:54 16:50 36:24 29:11	FG M-A 2-5 4-5 0-1 4-12 3-6	3P M-A 1-1 0-0 0-0 2-4 1-2	FT M-A 2-3 2-3 0-0 2-3 0-0	Re 0R 0 0 0 0 0	DR 4 2 1 2 2	nds ToT 4 2 1 2 2	Fo PF 2 1 1 2 1	UIS FD 3 2 0 1 3	TP 7 10 0 12 7	AS 1 1 1 5 1	TO 1 3 1 2	ST 0 1 2 0	Blo BS 0 0 0 0 0	cks BA 0 1 1 0	*/- 14 -13 -2 4 -6	1 ⁵	* FG% 3PT% FT% d FG%	11-21 4-6 6-7 12-22	52.4% 66.7% 85.7% 54.5%
NO. 1 35 22 25 34 12	Name Jalen Hill Tanner Groves CJ Noland Grant Sherfield Jacob Groves Milos Uzan	F G G	Min 33:21 22:54 16:50 36:24 29:11 18:20	Cord: 6-1 FG M-A 2-5 4-5 0-1 4-12 3-6 1-2	3P M-A 1-1 0-0 0-0 2-4 1-2 0-0	FT M-A 2-3 2-3 0-0 2-3 0-0 0-0 0-0	Re 0R 0 0 0 0 0 0 0 0	DR 4 2 1 2 2 3	nds TOT 4 2 1 2 2 3	Fo PF 2 1 1 2 1 0	FD 3 2 0 1 3 0	TP 7 10 0 12 7 2	AS 1 1 1 5 1 1 1 1 1 1 1 1 1 1 1 1 1 1 1	TO 1 3 1 2 1 1	ST 0 1 2 0 1	Blo BS 0 0 0 0 0 1	cks BA 0 1 1 0 1	*/- 14 -13 -2 4 -6 -5	1 ^s 2 ⁿ	FG% 3PT% FT% GR% 3PT% FT% FT%	11-21 4-6 6-7 12-22 0-1	52.4% 66.7% 85.7% 54.5% 0.0%
NO. 1 35 22 25 34 12 4	Name Jalen Hill Tanner Groves CJ Noland Grant Sherfield Jacob Groves Milos Uzan Joe Bamisile	F G G	Min 33:21 22:54 16:50 36:24 29:11 18:20 02:02	Cord: 6-1 FG M-A 2-5 4-5 0-1 4-12 3-6 1-2 0-1	3P M-A 1-1 0-0 2-4 1-2 0-0 0-0 0-0	FT M-A 2-3 2-3 0-0 2-3 0-0 0-0 0-0 0-0	Re 0R 0 0 0 0 0 0 1	DR 4 2 1 2 2 3 1	nds ToT 4 2 1 2 2 3 2	Fo PF 2 1 1 2 1 0 0	FD 3 2 0 1 3 0 0	TP 7 10 0 12 7 2 0	nica AS 1 1 1 5 1 1 1 0	TO 1 3 1 2 1 1 1	ST 0 1 2 0 1 0	Blo BS 0 0 0 0 0 0 1 0	cks BA 0 1 1 0 1 0	+/- 14 -13 -2 4 -6 -5 -3	1 ^s 2 ⁿ	FG% 3PT% FT% FG% 3PT% FT% FG% 3PT%	11-21 4-6 6-7 12-22 0-1 3-6 23-43 4-7	52.4% 66.7% 85.7% 54.5% 0.0% 50% 53.5% 57.1%
NO. 1 35 22 25 34 12 4 10	Noma - 59 Jalen Hill Tanner Groves CJ Noland Grant Sherfield Jacob Groves Milos Uzan Joe Barnisile Sam Godwin	F G G	Min 33:21 22:54 16:50 36:24 29:11 18:20 02:02 17:01	Cord: 6-1 FG M-A 2-5 4-5 0-1 4-12 3-6 1-2 0-1 5-7	3P M-A 1-1 0-0 2-4 1-2 0-0 0-0 0-0 0-0	FT M-A 2-3 2-3 0-0 2-3 0-0 0-0 0-0 0-0 1-2	Re 0R 0 0 0 0 0 0 1 2	DR 4 2 1 2 2 3 1 4	nds ToT 4 2 1 2 2 3 2 6	Fo PF 2 1 1 2 1 0 0 1	UIS FD 3 2 0 1 3 0 1 3 0 0 2	TP 7 10 0 12 7 2 0 11	nica AS 1 1 1 5 1 1 0 0	TO 1 3 1 2 1 1 1 1 0	ST 0 1 2 0 1 0 0	Blo BS 0 0 0 0 0 0 1 0 1	cks BA 0 1 1 0 1 0 1 0 1 0	+/- 14 -13 -2 4 -6 -5 -3 17	1 ^s 2 ⁿ	FG% 3PT% FT% GR% 3PT% FT% FT%	11-21 4-6 6-7 12-22 0-1 3-6 23-43	52.4% 66.7% 85.7% 54.5% 0.0% 50% 53.5%
NO. 1 35 22 25 34 12 4 10 14	Noma - 59 Name Jalen Hill Tanner Groves CJ Noland Grant Sherfield Jacob Groves Milos Uzan Joe Barnisile Sam Godwin Bijan Cortes	F G G	Min 33:21 22:54 16:50 36:24 29:11 18:20 02:02 17:01 22:37	Cord: 6-1 FG M-A 2-5 4-5 0-1 4-12 3-6 1-2 0-1 5-7 4-4	3P M-A 1-1 0-0 2-4 1-2 0-0 0-0 0-0 0-0 0-0 0-0	FT 2-3 2-3 0-0 2-3 0-0 0-0 0-0 1-2 2-2	Re 0R 0 0 0 0 0 0 1 2 0	DR 4 2 1 2 2 3 1 4 3	nds ToT 4 2 1 2 2 3 2 6 3	Fo PF 2 1 1 2 1 0 0 0 1 0	Uls FD 3 2 0 1 3 0 0 0 2 3	TP 7 10 0 12 7 2 0 11 10	AS 1 1 1 5 1 0 0 2	TO 1 3 1 2 1 1 1 1 0 2	ST 0 0 1 2 0 1 0 1 0 4	Blo BS 0 0 0 0 0 0 1 0 1 0	cks BA 0 0 1 1 0 1 0 1 0 1 0	+/- 14 -13 -2 4 -6 -5 -3 17 16	1 ^s 2 ⁿ	* FG% 3PT% FT% d FG% 3PT% FT% 3PT% FT%	11-21 4-6 6-7 12-22 0-1 3-6 23-43 4-7 9-13	52.4% 66.7% 85.7% 54.5% 0.0% 50% 53.5% 57.1%
NO. 1 35 22 25 34 12 4 10 14 3	Noma - 59 Name Jalen Hill Tanner Groves CJ Noland Grant Sherlield Jacob Groves Milos Uzan Joe Bamisile Sam Godwin Bijan Cortes Otega Oweh	F G G	Min 33:21 22:54 16:50 36:24 29:11 18:20 02:02 17:01	Cord: 6-1 FG M-A 2-5 4-5 0-1 4-12 3-6 1-2 0-1 5-7	3P M-A 1-1 0-0 2-4 1-2 0-0 0-0 0-0 0-0	FT M-A 2-3 2-3 0-0 2-3 0-0 0-0 0-0 0-0 1-2	Re OR 0 0 0 0 0 0 1 2 0 0	bound DR 4 2 1 2 2 3 1 4 3 0	nds ToT 4 2 1 2 2 3 2 6 3 0	Fo PF 2 1 1 2 1 0 0 1	UIS FD 3 2 0 1 3 0 1 3 0 0 2	TP 7 10 0 12 7 2 0 11 10 0 0	nica AS 1 1 1 5 1 1 0 0	TO 1 3 1 2 1 1 1 1 0 2 0	ST 0 1 2 0 1 0 0	Blo BS 0 0 0 0 0 0 1 0 1	cks BA 0 1 1 0 1 0 1 0 1 0	+/- 14 -13 -2 4 -6 -5 -3 17	1 ^s 2 ⁿ	* FG% 3PT% FT% d FG% 3PT% FT% 3PT% FT%	11-21 4-6 6-7 12-22 0-1 3-6 23-43 4-7 9-13	52.4% 66.7% 85.7% 54.5% 0.0% 50% 53.5% 57.1% 69.2%
0klah NO. 1 35 22 25 34 12 4 10 14 3 Tear	Name Jaken Hill Tanner Groves CJ Noland Grant Sherfield Jacob Groves Milos Uzan Joe Bamisile Sam Godwin Bijan Cortes Otega Oweh m	F G G	Min 33:21 22:54 16:50 36:24 29:11 18:20 02:02 17:01 22:37	FG M-A 2-5 4-5 0-1 4-12 3-6 1-2 0-1 5-7 4-4 0-0	3P M-A 1-1 0-0 2-4 1-2 0-0 0-0 0-0 0-0 0-0 0-0 0-0	FT M-A 2-3 2-3 0-0 2-3 0-0 0-0 0-0 0-0 0-0 1-2 2-2 0-0	Re 0R 0 0 0 0 0 0 1 2 0 0 1 1 1	bour DR 4 2 1 2 3 1 4 3 0 0	nds TOT 4 2 1 2 3 2 6 3 0 1	Fo PF 2 1 1 2 1 0 0 1 0 2	FD 3 2 0 1 3 0 0 2 3 0 0	TP 7 10 0 12 7 2 0 11 10 0 0 0	AS 1 1 1 1 5 1 1 0 0 2 0	TO 1 3 1 2 1 1 1 0 2 0 0	ST 0 0 1 2 0 1 0 0 4 0	Blo BS 0 0 0 0 0 0 0 0 0 0 1 0 0 1 0 0	rell 1 ⁵ cks BA 0 0 1 1 0 1 0 1 0 1 0 0 0 1 1 0 0 1 1 0 0 1 1 0 0 1 1 0 0 1 1 0 0 1 1 0 0 1 1 0 0 0 1 1 0 0 0 1 0 0 0 0 1 0 0 0 0 0 0 0 0 0 0 0 0 0	+/- 14 -13 -2 4 -6 -5 -3 17 16 -2	1 ^s 2 ⁿ	* FG% 3PT% FT% d FG% 3PT% FT% 3PT% FT%	11-21 4-6 6-7 12-22 0-1 3-6 23-43 4-7 9-13	52.4% 66.7% 85.7% 54.5% 0.0% 50% 53.5% 57.1% 69.2%
NO. 1 35 22 25 34 12 4 10 14 3	Name Jaken Hill Tanner Groves CJ Noland Grant Sherfield Jacob Groves Milos Uzan Joe Bamisile Sam Godwin Bijan Cortes Otega Oweh m	F G G	Min 33:21 22:54 16:50 36:24 29:11 18:20 02:02 17:01 22:37	Cord: 6-1 FG M-A 2-5 4-5 0-1 4-12 3-6 1-2 0-1 5-7 4-4	3P M-A 1-1 0-0 2-4 1-2 0-0 0-0 0-0 0-0 0-0 0-0 0-0	FT 2-3 2-3 0-0 2-3 0-0 0-0 0-0 1-2 2-2	Re OR 0 0 0 0 0 0 1 2 0 0	bound DR 4 2 1 2 2 3 1 4 3 0	nds ToT 4 2 1 2 2 3 2 6 3 0	Fo PF 2 1 1 2 1 0 0 0 1 0	FD 3 2 0 1 3 0 0 2 3 0 0	TP 7 10 0 12 7 2 0 11 10 0 0	AS 1 1 1 1 1 1 0 0 2 0 12	TO 1 3 1 2 1 1 1 2 1 1 2 0 0 12	ST 0 1 2 0 1 0 0 4 0 8	Blo BS 0 0 0 0 0 0 0 0 0 0 1 0 0 1 0 0 2	rell 1 ⁵ cks BA 0 0 1 1 0 1 0 1 0 1 0 1 0 1 0 1 4	+/- 14 -13 -2 4 -6 -5 -3 17 16 -2 4 -2 4 -2 -2 -3 -2 -2 -3 -2 -2 -2 -2 -3 -2 -2 -2 -2 -2 -2 -2 -2 -2 -2	1 ^s 2 ⁿ	* FG% 3PT% FT% d FG% 3PT% FT% 3PT% FT%	11-21 4-6 6-7 12-22 0-1 3-6 23-43 4-7 9-13	52.4% 66.7% 85.7% 54.5% 0.0% 50% 53.5% 57.1% 69.2%
NO. 1 35 22 25 34 12 4 10 14 3 Tear	Name Jalen Hill Tanner Groves CJ Noland Grant Sherfield Jacob Groves Milos Uzan Joe Barnisile Sam Godwin Bijan Cortes Otega Oweh m	F G G	Min 33:21 22:54 16:50 36:24 29:11 18:20 02:02 17:01 22:37 01:20	FG M-A 2-5 4-5 0-1 4-12 3-6 1-2 0-1 5-7 4-4 0-0	3P M-A 1-1 0-0 2-4 1-2 0-0 0-0 0-0 0-0 0-0 0-0 0-0	FT M-A 2-3 2-3 0-0 2-3 0-0 0-0 0-0 0-0 0-0 1-2 2-2 0-0	Re 0R 0 0 0 0 0 0 1 2 0 0 1 1 1	bour DR 4 2 1 2 3 1 4 3 0 0	nds TOT 4 2 1 2 3 2 6 3 0 1	Fo PF 2 1 1 2 1 0 0 1 0 2	FD 3 2 0 1 3 0 0 2 3 0 0	TP 7 10 0 12 7 2 0 11 10 0 0 0	AS 1 1 1 1 1 1 0 0 2 0 12	TO 1 3 1 2 1 1 1 2 1 1 2 0 0 12	ST 0 1 2 0 1 0 0 4 0 8	Blo BS 0 0 0 0 0 0 0 0 0 0 1 0 0 1 0 0 2	rell 1 ⁵ cks BA 0 0 1 1 0 1 0 1 0 1 0 0 0 1 1 0 0 1 1 0 0 1 1 0 0 1 1 0 0 1 1 0 0 1 1 0 0 1 1 0 0 0 1 1 0 0 0 1 0 0 0 0 1 0 0 0 0 0 0 0 0 0 0 0 0 0	+/- 14 -13 -2 4 -6 -5 -3 17 16 -2 4 -2 4 -2 -2 -3 -2 -2 -3 -2 -2 -2 -2 -3 -2 -2 -2 -2 -2 -2 -2 -2 -2 -2	1 ^s 2 ⁿ	* FG% 3PT% FT% d FG% 3PT% FT% 3PT% FT%	11-21 4-6 6-7 12-22 0-1 3-6 23-43 4-7 9-13	52.4% 66.7% 85.7% 54.5% 0.0% 50% 53.5% 57.1% 69.2%
0klah 1 35 22 25 34 12 4 10 14 3 Tear Tota	Name Jalen Hill Tanner Groves CJ Noland Grant Sherfield Jacob Groves Milos Uzan Joe Bamisile Sam Godwin Bijan Cortes Otega Oweh m Is S Otega Oweh M	F G G	Min 33:21 22:54 16:50 36:24 29:11 18:20 02:02 17:01 22:37 01:20 01:20	2-5 4-5 0-1 4-12 3-6 1-2 0-1 5-7 4-4 0-0 23-43	3P M-A 1-1 0-0 2-4 1-2 0-0 0-0 0-0 0-0 0-0 0-0 0-0	FT M-A 2-3 2-3 0-0 2-3 0-0 0-0 0-0 1-2 2-2 0-0 9-13	Re 0R 0 0 0 0 0 0 1 2 0 0 1 1 1	bour DR 4 2 1 2 3 1 4 3 0 0	nds TOT 4 2 1 2 2 3 2 6 3 0 1 26	Fo PF 2 1 1 2 1 0 0 1 0 2 10	FD 3 2 0 1 3 0 0 2 3 0 0 1 4	TP 7 10 0 12 7 2 0 11 10 0 0 59	AS 1 1 1 1 1 1 0 0 2 0 12 T	TO 1 3 1 2 1 1 1 2 0 0 12 echr	ST 0 1 2 0 1 0 0 4 0 8 8	Caldw Bio Bis 0 0 0 0 0 0 0 0 0 0 1 0 0 1 0 0 1 0 0 7 Four	BA 0 0 1 1 0 1 0 1 0 1 0 1 0 1 0 1 0 1 0 1 0 1 0 1 0 1 0 1 0 1 0 1 0	+/- 14 -13 -2 4 -6 -5 -3 17 16 -2 4 -2 4 -2 -2 -3 -2 -2 -3 -2 -2 -2 -2 -3 -2 -2 -2 -2 -2 -2 -2 -2 -2 -2	1 ^s 2 ⁿ	* FG% 3PT% FT% d FG% 3PT% FT% 3PT% FT%	11-21 4-6 6-7 12-22 0-1 3-6 23-43 4-7 9-13	52.4% 66.7% 85.7% 54.5% 0.0% 50% 53.5% 57.1% 69.2%
0klah 1 35 22 25 34 12 4 10 14 3 Tear Tota	noma - 89 Name Jalen Hill Tanner Groves CJ Noland Grant Sherfield Jacob Groves Milos Uzan Joe Bamisile Sam Godwin Bijan Cortes Otega Oweh m tis pest lead 5 (1 ^{ef} 4.2	F G G G 2) 6	Min 33:21 22:54 16:50 36:24 29:11 18:20 02:02 17:01 22:37 01:20 OU (2 nd 9:1	Cord: 6-1 FG M-A 2-5 4-5 0-1 4-12 3-6 1-2 0-1 5-7 4-4 0-0 23-43 6) Pc 6) Tu	3P M-A 1-1 0-0 2-4 1-2 0-0 0-0 0-0 0-0 0-0 0-0 0-0 0-0 0-0 0	FT M-A 2-3 2-3 0-0 2-3 0-0 0-0 0-0 0-0 1-2 2-2 0-0 9-13	Re 0R 0 0 0 0 0 0 1 2 0 0 1 1 1	DR 4 2 1 2 3 1 4 3 0 0 22	nds TOT 4 2 1 2 2 3 2 6 3 0 1 26	Fo PF 2 1 1 2 1 0 0 1 0 2 10 U	FD 3 2 0 1 3 0 0 2 3 0 0 1 4	TP 7 10 0 12 7 2 0 11 10 0 0 59 iod I	AS 1 1 1 1 1 1 0 0 2 0 12 T	TO 1 3 1 2 1 1 1 2 1 1 2 0 0 12	ST 0 0 1 2 0 1 0 1 0 4 0 8 nical	Caldw Bio Bis 0 0 0 0 0 0 0 0 0 0 1 0 0 1 0 0 1 0 0 7 Four	BA 0 0 1 1 0 1 0 1 0 1 0 1 0 1 0 1 0 1 0 1 0 1 0 1 0 1 0 1 0 1 0 1 0	+/- 14 -13 -2 4 -6 -5 -3 17 16 -2 4 -2 4 -2 -2 -3 -2 -2 -3 -2 -2 -2 -2 -3 -2 -2 -2 -2 -2 -2 -2 -2 -2 -2	1 ^s 2 ⁿ	* FG% 3PT% FT% d FG% 3PT% FT% 3PT% FT%	11-21 4-6 6-7 12-22 0-1 3-6 23-43 4-7 9-13	52.4% 66.7% 85.7% 54.5% 0.0% 50% 53.5% 57.1% 69.2%
NO. 1 35 22 34 12 4 10 14 3 Tear Tota	Name Jalen Hill Tanner Groves CJ Noland Grant Sherfield Jacob Groves Milos Uzan Joe Bamisile Sam Godwin Bijan Cortes Otega Oweh m Is S	F G G G 2) 6	Min 33:21 22:54 16:50 36:24 29:11 18:20 02:02 17:01 22:37 01:20 01:20	Cord: 6-1 FG M-A 2-5 4-5 0-1 4-12 3-6 1-2 0-1 5-7 4-4 0-0 23-43 6) Pc 6) Tu	3P M-A 1-1 0-0 2-4 1-2 0-0 0-0 0-0 0-0 0-0 0-0 0-0 0-0 0-0 0	FT M-A 2-3 2-3 0-0 2-3 0-0 0-0 0-0 0-0 1-2 2-2 0-0 9-13	Re 0R 0 0 0 0 0 0 1 2 0 0 1 1 1	DR 4 2 1 2 3 1 4 3 0 0 22 OM	nds TOT 4 2 2 3 2 6 3 0 1 26 1 0	Fo PF 2 1 1 2 1 0 0 1 0 1 0 2 10 U 5	PD FD 3 2 0 1 3 0 0 2 3 0 0 2 3 0 1 4 Per	TP 7 10 0 12 7 2 0 11 10 0 0 59	AS 1 1 1 1 1 1 0 0 2 0 12 T T Dy Pe	TO 1 3 1 2 1 1 1 2 1 1 1 0 2 0 0 12 echr eriod 2nd	ST 0 0 1 2 0 1 0 1 0 4 0 8 nical	Caldw Blo BS 0 0 0 0 0 0 0 0 0 1 0 0 1 0 0 1 0 0 2 Four Four Four	BA 0 0 1 1 0 1 0 1 0 1 0 1 0 1 0 1 0 1 0 1 0 1 0 1 0 1 0 1 0 1 0 1 0	+/- 14 -13 -2 4 -6 -5 -3 17 16 -2 4 -2 4 -2 -2 -3 -2 -2 -3 -2 -2 -2 -2 -3 -2 -2 -2 -2 -2 -2 -2 -2 -2 -2	1 ^s 2 ⁿ	* FG% 3PT% FT% d FG% 3PT% FT% 3PT% FT%	11-21 4-6 6-7 12-22 0-1 3-6 23-43 4-7 9-13	52.4% 66.7% 85.7% 54.5% 0.0% 50% 53.5% 57.1% 69.2%
NO. 1 35 22 34 12 4 10 14 3 Tear Tota Bigg	noma - 89 Name Jalen Hill Tanner Groves CJ Noland Grant Sherfield Jacob Groves Milos Uzan Joe Bamisile Sam Godwin Bijan Cortes Otega Oweh m tis pest lead 5 (1 ^{ef} 4.2	F G G G 2) 6	Min 33:21 22:54 16:50 36:24 29:11 18:20 02:02 17:01 22:37 01:20 OU (2 nd 9:1	xord: 6-1 FG MA 2-5 4-5 0-1 4-12 3-6 1-2 0-1 5-7 4-4 0-0 23-43 0-0 23-43 0-0 23-43	3P M-A 1-1 0-0 2-4 1-2 0-0 0-0 0-0 0-0 0-0 0-0 0-0 0-0 0-0 0	FT M-A 2-3 2-3 0-0 2-3 0-0 0-0 0-0 0-0 1-2 2-2 0-0 9-13 9-13	Re OR 0 0 0 0 0 0 1 2 0 0 1 4	DR 4 2 1 2 2 3 1 4 3 0 0 22 OM 14	nds TOT 4 2 1 2 3 2 6 3 0 1 26 0 1 5 0 1 5 0 1 5 0 1 5 0 1 5 0 1 5 0 1 5 0 1 5 0 1 5 0 1 5 0 1 5 0 1 1 1 1 1 1 1 1 1 1 1 1 1	Fo PF 2 1 1 2 1 0 0 1 0 2 10 U 5 6	FD 3 2 0 1 3 0 0 2 3 0 0 1 4	TP 7 10 0 12 7 2 0 11 10 0 0 59	AS 1 1 1 1 1 1 0 0 2 0 12 T T Dy Pe	TO 1 3 1 2 1 1 1 2 0 0 12 rechr	ST 0 0 1 2 0 1 0 1 0 4 0 8 nical	Caldw Blo BS 0 0 0 0 0 0 0 0 0 0 0 0 0 0 0 0 1 0 0 1 0 0 7 0 0 7 0 0 7 0 0 7 0 0 7 0 0 0 0	BA 0 0 1 1 0 1 0 1 0 1 0 1 0 1 0 1 0 1 0 1 0 1 0 1 0 1 0 1 0 1 0 1 0	+/- 14 -13 -2 4 -6 -5 -3 17 16 -2 4 -2 4 -2 -2 -3 -2 -2 -3 -2 -2 -2 -2 -3 -2 -2 -2 -2 -2 -2 -2 -2 -2 -2	1 ^s 2 ⁿ	* FG% 3PT% FT% d FG% 3PT% FT% 3PT% FT%	11-21 4-6 6-7 12-22 0-1 3-6 23-43 4-7 9-13	52.4% 66.7% 85.7% 54.5% 0.0% 50% 53.5% 57.1% 69.2%
NO. 1 35 22 34 12 4 10 14 3 Tear Bigg Best	Name Name Jalen Hill Tanner Groves CJ Noland Grant Sherfield Jacob Groves Jacob Groves Jacob Groves Jacob Groves Jacob Groves Joe Barnisile Cottes Ottoga Oweh m Jacob Solorida Solorid	F G G G G 2) 6 (6) 10	Min 33:21 22:54 16:50 36:24 29:11 18:20 02:02 17:01 22:37 01:20 OU (2 nd 9:1	Cord: 6-1 FG M-A 2-5 4-5 0-1 4-12 3-6 1-2 0-1 5-7 4-4 0-0 23-43 0-0 23-43 6 6 7 Tu 6 6 8 Se	3P M-A 1-1 0-0 0-0 2-4 1-2 0-0 0-0 0-0 0-0 0-0 0-0 0-0 0-0 0-0 0	FT M-A 2-3 2-3 0-0 0-0 0-0 0-0 1-2 2-2 0-0 9-13 from ers	Re OR 0 0 0 0 0 0 1 2 0 0 1 4	DR 4 2 1 2 2 3 1 4 3 0 0 22 OM 14 26	nds TOT 4 2 1 2 2 6 3 0 1 26 1 5 36 30 1 5 36 30 1 26 30 1 26 30 1 26 30 1 26 30 1 26 30 1 26 30 1 26 1 1 1 26 1 26 1 26 1 1 1 1 1 1 1 1 1 1 1 1 1	Fo PF 2 1 1 2 1 0 0 1 0 2 10 10 5 5 6	PD FD 3 2 0 1 3 0 0 2 3 0 0 2 3 0 1 4 Per	TP 7 10 0 12 7 2 0 11 10 0 0 59 iod I 1 10 0 0 59	AS 1 1 1 1 1 1 0 0 2 0 12 T T Dy Pe	TO 1 3 1 2 1 1 1 2 1 1 1 0 2 0 0 12 echr eriod 2nd	ST 0 0 1 2 0 1 0 0 4 0 8 mical	Caldw Blo BS 0 0 0 0 0 0 0 0 0 1 0 0 1 0 0 1 0 0 2 Four Four Four	BA 0 0 1 1 0 1 0 1 0 1 0 1 0 1 0 1 0 1 0 1 0 1 0 1 0 1 0 1 0 1 0 1 0	+/- 14 -13 -2 4 -6 -5 -3 17 16 -2 4 -2 4 -2 -3 17 -2 -3 -2 -3 -2 -2 -3 -2 -2 -2 -3 -2 -2 -2 -2 -2 -2 -2 -2 -2 -2	1 ^s 2 ⁿ	* FG% 3PT% FT% d FG% 3PT% FT% 3PT% FT%	11-21 4-6 6-7 12-22 0-1 3-6 23-43 4-7 9-13	52.4% 66.7% 85.7% 54.5% 0.0% 50% 53.5% 57.1% 69.2%

Game Time: 6:30 PM Game Duration: 2:06 Attendance: 13,264 Ole Miss at Memphis NC44 2/03/22 FedExForum, M 2022-23 Men's Basket Rob R Offic Don Daily, Str Records 6-2 FG SA NA F 2130 4.7 0-2 F 2130 4.7 0-2 F 2135 0.9 0-2 G 2103 2.7 0.3 G 2101 2.9 0-2 I 0.21 1-2 0.3 10.21 1-2 1.6 0.1 18.19 4.7 0.0 14.16 1.6 0.1 14.11 1.3 0.0 19.39 3.6 1.2 0.52E 0.2 0.2 0.52E 0.2 0.4 Ole Miss - 57 AS TO ST Blocks BS BA 0 2 2 1 0 0 0 0 2 0 1 0 0 0 0 0 2 0 1 0 1 0 0 0 0 0 1 0 0 0 0 0 1 0 0 0 1 1 0 0 0 1 1 0 0 0 1 1 1 0 1 0 1 0 1 0 1 1 1 0 1 0 1 1 1 1 0 1 1 1 1 1 1 < No. Name Myles Burns Jaemyn Brakefield I Robert Allen Amarea Abram Mathew Murrell TJ Catkwell TJ Catkwell TJ Catkwell SJ Josh Murrell The Akwuba SJ Josh Motela SJ Josh Motela TJ Allye Fagan Team FT Shooting By Period Rebounds Fouls on TP 0.0 0.0 70 FF 70 1 1 2 0 1 1 1 1 2 0 1 0 1 3 3 6 2 1 2 1 1 0 3 3 1 3 1 1 3 0 0 4 0 4 3 3 10 1 1 4 0 4 3 3 10 1 1 3 4 2 6 2 3 5 10 3 1 13 0 0 0 0 1 1 1 1 4 2 4 3 1 1 0 1 0 1 0 1 0 1 0 1 1 1 1 1 1 1 1 1 1 1 1< Rebounds Fouls Shootir 1st FG% 3PT% FT% 2nd FG% 3PT% FT% GM FG% 3PT% FT% M-A 2-2 0-0 2-2 0-0 1-2 2-3 3-4 0-0 0-0 0-0 0-0 8-33 2-11 4-6 13-30 3-9 6-7 21-63 5-20 10-13 24.2% 18.2% 66.7% 43.3% 33.3% 85.7% 33.3% 25.0% 76.9% -15 -6 -12 -6 -12 -1 3 8 0 39 16 14 57 12 16 5 5 Totals 21-63 5-20 10-13 19 20 7 -11 Technical Fouls::NON emphis - 68 Beauti 52 Min SA FI Relowing Ford F 21:10 4-8 0-0 1-1 5 1 6 F 21:10 4-8 0-0 1-1 5 1 6 3 1 F 21:10 4-8 0-0 1-1 5 1 6 3 1 G 3:55 6-12 0-3 2-3 0 2 2 3 G 3:55 6-12 0-3 2-2 1 3 1 1 2 3 0 2 2 3 6 1 2 2 3 6 1 3 1 1 2 1 0 1 1 0 1 1 0 1 1 0 1 1 1 1 0 1 1 1 0 1 1 0 1 1 1 0 0 Shooting By Period 1^{aff} F0% 16-34 47.1% 3PT% 1-9 11.1% FT% 3-3 100% 2nd F0% 11-35 31.4% 3PT% 0-6 0.0% FT% 10-13 76.9% GM F0% 27-69 38.1% 3PT% 13-16 8.1% PT% 13-16 8.13% T As TO ST Biocks Biocks Bis Biocks Biocks Biocks Bis</t TP AS TO ST NO. Name 4 Chandler Lawson 12 DeAndre Williams 12 DeAndre Williams 2 Alex Lomax 3 Kendric Davis 25 Jayden Hardaway 1 Keonte Kennedy 23 Malcolm Dandridge 5 Kaodirichi Akobundu-Ehlogu 11 Johnathan Lawson 0 Elijah McCadden Team Team Totals 3 3 6 0 1 27-69 1-15 13-16 20 22 42 14 16 68 15 11 7 7 5 11 Technical Fouls: NON

GAME 8 • at MEMPHIS (L, 68-57)

	OLE	MEM							
[Points from	OLE	MEM	Period	by Pe	riod S	Scoring
	0 (1 st 20:00)	22 (1 st 7:41)	Turnovers	14	12		1st	2nd	TOT
Best Scoring Run	6(1st 5:12)	9(1st7:41)	Paint	30	46				
Lead Changes	(5	Second Chance	18	9	OLE	22	35	57
Times Tied		1	Fast Breaks	15	10	MEM	36	32	68
Time with Lead	00:00	38:06	Bench	28	10	MEM	30	32	68

GAME 9 • vs. VALPARAISO • DEC. 10

BOX SCORES

M	CAA,				12/10/	C 22 The Sa	Va ndy :	I Bask Ipara and Joh 2-23 Oli	n Blac	at C k Par	Die	Mis at Ob	S e Miss	, Oxfo							Game Du Attend	me: 2:00 PM aration: 1:43 lance: 5,517
Valna	araiso - 61		Rec	ord: 4-	7											Officia	uls: Ba	art Len	ox, Via	dimir Voya	rd-Tadal, I	Brian Dorsey
Tuip.	1000 01			FG	3P	FT	Be	bour	Ids	Fou	uls					Blo	cks			Shootir	ng By Pe	eriod
NO	. Name	Ν	lin	M-A	M-A	M-A			гот		FD	TP	AS	то	ST	BS	BA	+/-	157	FG%	10-27	37.0%
13	Maximus Nelson	F 04	1:56	0-0	0-0	0-0	0	0	0	0	0	0	0	0	0	0	0	-9	ı Ľ	3PT%	3-6	50.0%
23	Ben Krikke	F 37	7:53	5-15	0-2	6-7	1	2	3	0	4	16	1	2	0	1	0	-36		FT%	7-9	77.8%
2	Preston Ruedinger	G 12	2:15	0-3	0-1	0-0	0	3	3	1	0	0	1	1	0	0	0	-19	2 ^{ne}	d FG%	12-30	40.0%
14	Quinton Green	G 10	0:31	0-3	0-1	0-0	0	2	2	3	0	0	0	2	0	0	0	-16	1	3PT%	2-7	28.6%
35	Kobe King	G 34	1:24	8-18	2-4	2-2	1	4	5	0	3	20	0	3	0	1	1	-22		FT%	5-7	71.4%
5	Nick Edwards	25	5:37	4-9	2-3	4-7	1	2	3	2	5	14	1	6	1	0	1	-30	GN	IFG%	22-57	38.6%
12	Ibra Bayu	23	8:50	2-4	0-0	0-0	3	10	13	3	0	4	1	4	1	0	0	-19		3PT%	5-13	38.5%
3	Connor Barrett	12	2:54	2-3	1-2	0-0	0	0	0	1	0	5	1	0	0	0	0	1	n I	FT%	12-16	75.0%
33	Jerome Palm	15	5:43	1-1	0-0	0-0	0	1	1	2	0	2	0	0	0	0	0	-18		Dead I	Ball Rebo	ounds: 1, 0
4	Darius DeAveiro	21	:57	0-1	0-0	0-0	0	0	0	1	1	0	7	3	0	0	0	-17				
Tea	m						3	2	5			0		0								
Tota	als			22-57	5-13	12-16	9	26	35	13	13	61	12	21	2	2	2	-37				
Ole N	Niss - 98		Rec	FG	2 3P	FT	B	bour	ada	Fo		_	1	il Foi			n 1 ^{st.}	16:12		Shootir	ng By Pe	priod
NO	. Name	N	lin	M-A	M-A	M-A			тот		FD	TP	AS	то	ST	BS	BA	+/-	15	FG%	22-39	56.4%
00	Jayveous McKinnis	E 15	5:18	1-2	0-0	0-0	1	3	4	2	0	2	2	0	3	1	0	25	ıĽ.	3PT%	1-8	12.5%
3	Myles Burns		7:21	5-7	0-0	2-2	2	6	8	1	2	12	1	0	1	0	0	21		FT%	8-10	80%
4	Jaemyn Brakefield		3:26	5-8	1-3	0-0	0	3	3	0	0	11	0	Ō	1	Ō	0	25	20.	d FG%	19-34	55.9%
1			3:14	1-7	0-1	0-0	0	2	2	3	2	2	4	2	1	0	1	22	1	3PT%	3-5	60.0%
11	Matthew Murrell	G 19	9:10	6-11	1-3	4-4	0	1	1	0	1	17	3	0	3	0	1	25		FT%	4-6	66.7%
24	Daeshun Ruffin	10):19	6-7	0-1	2-2	0	0	0	2	1	14	1	0	0	0	0	10	GA	A FG%	41-73	56.2%
2	TJ Caldwell	16	3:23	1-5	1-2	0-0	0	0	0	3	0	3	0	0	0	0	0	15		3PT%	4-13	30.8%
10	Theo Akwuba	14	1:35	1-2	0-0	0-0	1	2	3	1	0	2	1	0	0	1	0	3	n I	FT%	12-16	75.0%
21	Robert Allen	14	1:17	4-4	0-0	3-6	0	4	4	0	5	11	1	0	0	0	0	12	· •	Dead I	Ball Rebo	ounds: 0. 0
5	James White	14	1:53	4-9	0-1	0-0	3	4	7	1	0	8	3	1	0	0	0	7				
33	Josh Mballa	10	0:07	2-3	0-0	0-0	2	3	5	0	0	4	2	1	3	0	0	9				
14	Tye Fagan	18	3:40	4-6	1-2	1-2	1	1	2	0	1	10	0	0	2	0	0	11				
12	Malique Ewin	07	7:17	1-2	0-0	0-0	0	0	0	0	0	2	1	1	0	0	0	0				
Tea	m						0	0	0			0		0								
Tota				41-73	4-13	12-16	10	29	39	13	12	98	19	5	14	2	2	37				
	als			41-73																		
		-		41-73	4-10	12-10							Т	echn	ical	Foul	s::N	ONE				
	VU		ом			s from		VU	01	Λ	Pe	riod					_	ONE				
Bigg		42 (s from		VU 0	ON 36		Pe	riod	by F	Perio	d Se	corin	g	ONE				
	VU	`	ом	:02)	Point	s from				6			by F 1st	Perio 2n	d So d	corin TOT	g	ONE				
Bes	VU gest lead 0 (1 st 20:00)	`	ОМ 2 nd 4	:02) 44)	Point: Turno Paint	s from	nce	0	36	5		riod U	by F	Perio	d So d	corin	g	ONE				
Bes	VU gest lead 0 (1 st 20:00) t Scoring Run 8(2 nd 7:00)	11(ОМ 2 nd 4	:02) 44)	Point Turno Paint Secor	s from overs	nce	0 26	36 64	i I	v		by F 1st	Perio 2n	d So d	corin TOT	g	ONE				

NC	аа				12/14/	(22 The S	andy	UC and J	sketba Fat ohn Bla Die Mis	Ole ck Pa	Mis	SS 1 at OI	le Miss	, Oxfo	rd, M	S				Game Di Atteni	ime: 6:30 uration: 2 dance: 5,3
UCF -	72		Re	cord: 8	-2												0	Officials	: Pat Adams, F	Rob Rorke,	Wesley F
NO	Name		Min	FG M-A	3P M-A	FT M-A	Re		Inds	Fo	uls FD	ΤР	AS	то	ST	Blo	BA	+/-	Shoot 1 st FG%	ing By P 15-29	eriod 51.7%
2	Michael Durr	F		M-A 4-7	M-A	M-A	4	3	7	5	0	8	3	1	1	BS	<u>ва</u> 3	19	3PT%	2-6	33.3
-				4-7	1-3	6-6	4	3	7	5	4	17			0	3	1	24	3P1% FT%	2-6	33.3
25	Taylor Hendri Darius Johns			5-11 4-17	2-7	0-1		3	4	2	4	10	1	1	2	0	2	7			
	Ithiel Horton			4-1/		2-2	1		4			10					2		2 nd FG%	12-34	35.3
12			25:48		1-3		1	2	3	2	1	11 20	1	0	1	0		7	3PT%	5-12	41.7
13	C.J. Kelly	G		8-10	3-4	1-1	2			3			3	1	3	0	0	15	FT%	7-8	87.5
1	Jayhlon Youn		11:28	0-2	0-0	0-0	0	1	1	2	0	0	1	1	1	0	0	15	GM FG%	27-63	42.9
4	Brandon Sugg		11:44	1-3	0-0	2-2	0	2	2	3	1	4	1	3	0	0	2	-13	3PT%	7-18	38.9
0	Lahat Thioune)	11:16	1-3	0-0	0-0	3	0	3	0	0	2	1	0	0	0	0	-8	FT%	11-14	78.6
31	Thierno Sylla		05:12	0-1	0-1	0-2	0	0	0	0	1	0	0	1	0	0	0	-11	Dead	Ball Reb	ounds: 2
Tear	n						2	1	3			0		1							
Tota	ls			27-63	7-18	11-14	17	22	39	18	15	72	14	11	8	4	9	11			
													Т	chn	ical	Fou	Is::N	ONE			
Die M	iss - 61		Be	cord: 7	-3																
				FG	3P	FT	Be	bou	nds	For	uls					Blo	cks		Shoot	ina By P	eriod
NO.	Name		Min	M-A	M-A	M-A	OR	DR	тот		FD	TP	AS	то	ST	BS	BA	+/-	1 st FG%	10-24	41.7
00	Javveous Mc	Kinnis F	06:52	0-1	0-0	0-0	1	0	1	0	0	0	0	0	0	0	1	-22	3PT%	4-8	50.0
3	Myles Burns	F	22:09	1-9	0-3	1-4	1	3	4	1	3	3	0	0	2	1	2	-13	FT%	2-7	28.6
4	Jaemyn Brak	efield F	08:23	0-1	0-1	0-0	0	0	0	0	3	0	0	1	1	0	0	-12	2nd FG%	13-28	46.4
11	Matthew Mur			7-13	4-8	3-3	2	2	4	1	5	21	3	4	2	1	1	-7	2 3PT%	2-10	20.0
24	Daeshun Buff			1-5	0-1	0-2	0	1	1	1	1	2	6	2	0	0	0	-13	FT%	7-10	20.0
1	Amaree Abra		22:07	2-5	1-3	0-0	0	2	2	2	0	5	3	2	0	1	0	2	GM EG%	23-52	44.2
21	Robert Allen		03:21	0-0	0-0	0-0	0	0	0	1	0	0	0	0	0	0	0	-8	3PT%	6-18	33.3
5	James White		04:16	0-2	0-0	0-0	0	0	0	0	0	0	0	0	0	0	0	-5	FT%	9-17	52.9
14	Tye Fagan		03:30	0-2	0-0	0-0	0	0	0	0	1	0	0	0	0	0	0	-3			
33	Josh Mballa		29:43	7-9	1-1	3-5	3	4	7	3	3	18	0	2	0	1	0	5	Dead	Ball Reb	ounds: 3
2	TJ Caldwell		11:32	0-1	0-0	0-0	0	0	0	3	0	0	1	2	0	0	0	6			
	Theo Akwuba								2	1	-	-	0				-				
10		l	10:41	1-1	0-0	0-0	1	1	2		0	2		0	0	0	0	-3			
12	Malique Ewin		21:00	4-4	0-0	2-3	-		•	2	2	10	1	1	0	5	0	18			
Tean							2	4	6			0		1							
Tota	ls			23-52	6-18	9-17	12	20	32	15	18	61	14	15	5	9	4	-11			
													Te	echn	ical	Fou	ls::N	ONE			
		UCF	ON	l [Points	from		UC	FO	м	D -	riad	bv F	lori-	4.0	-					
								18		0	Pe	riod	1st	2r		TO					
Bigg	est lead	22 (1st 5:44)	0 (1st 20	0:00)	Turno	vers															
	est lead Scoring Run	22 (1 st 5:44) 21(1 st 12:54)	0 (1 st 20 11(1 st 0	~ /	Turno Paint	vers		18		-	-			1	-		-				
Best		,	11(1 st ():05)			nce		3	0	U	CF	36	3	-	72					
Best	Scoring Run	21(1 st 12:54)	11(1 st ():05)	Paint	d Cha	nce	28	3	0	-	CF		1	6						

GAME 10 • vs. UCF • DEC. 14

GAME 12 • vs. NORTH ALABAMA • DEC. 20

NC	ад				12/20/2	(2 The Sa	N	al Bask orth / nd Johr 2022-2	Ala. Blaci	at (Ole i	Miss at Ole	5	Oxfor	d, Mis	s.				Game T Game D Atten	Jurat
North	Ala 66		Re	cord: 7-	5											Of	ficials	Doug	Shows, Chuck	Jones, La	ndon
				FG	3P	FT		boun		Fo		ΤР	AS	то	ST	Blo		+/=		ing By P	
	Name		Min	M-A	M-A	M-A		DR 1	-	PF			-		-	BS	BA	**	1 st FG%	12-33	
25	Daniel Braster	F		0-0	0-0	0-0	0		0	1	0	0	0	0	0	0	0	0	3PT%	6-14	
	Damian Forres		28:30	0-3	0-0	1-2	1		4	2	1	1	0	0	0	2	0	-2	FT%	4-7	
0	Will Soucie	G	06:34	0-3	0-0	0-0	0		0	3	0	0	0	1	0	0	2	-7	2 nd FG%	13-26	
2	Daniel Ortiz	G	27:30	7-15	6-11	2-3	1	2	3	1	2	22	1	4	2	0	1	-1	3PT%	3-8	-
3	KJ Johnson	G	25:31	5-10	1-2	0-0	0	6	6	3	2	11	5	1	1	0	0	-1	FT%	3-5	
34	Dallas Howell		23:06	0-4	0-3	0-0	0	1	1	2	1	0	0	2	2	0	0	-2	GM FG%	25-59	
1	Detalian Brown		11:09	0-4	0-2	2-2	0		2	1	1	2	0	2	0	0	2	-2	3PT%	9-22	
4	Bryson Dawkir	ns	17:30	2-4	1-1	0-2	2		4	2	3	5	0	1	1	1	1	5	FT%	7-12	4
5	Jacari Lane		24:09	9-12	0-1	1-1	1	2	3	1	4	19	5	3	2	0	1	1	Dead	i Ball Reb	ooun
	Eoin Nelson		09:29	1-1	0-0	1-2	1	0	1	1	2	3	0	0	0	1	0	3			
23	Deraje Agbaos	i	18:33	0-1	0-0	0-0	0	1	1	0	0	0	1	0	0	0	1	3			
11	Aidan Kuhl		07:37	1-2	1-2	0-0	0	1	1	1	0	3	0	0	0	0	0	8			
Tean	n						2	5	7			0		1							
	le			25-59	9-22	7-12	8	25	33	18	16	66	12	15	8	4	8	1			
Tota Ole M	liss - 65		Re	cord: 8-									Те	echr	ical			ONE			
Ole M			Re Min	Cord: 8- FG M-A	4 3P M-A	FT M-A		bour	ds rot	Fo	uls FD	тр	Te AS	echr TO	st	Foul Blo BS		ONE +/-	Shoot 1 st FG%	ing By P 14-36	
Ole M	liss - 65	(innis F		FG	3P							TP			1	Blo	cks				;
Ole M NO. 00	liss - 65 Name	Sinnis F F	Min	FG M-A	3P M-A	M-A	OR	DR 2	гот	PF	FD		AS	то	ST	Blo BS	CKS BA	+/-	1 st FG%	14-36	;
Ole M NO. 00	liss - 65 Name Jayveous McK	F	Min 21:38	FG M-A 2-2	3P M-A 0-0	M-A 1-2	о в 0	DR 2	гот 2	PF 3	FD 3	5	AS 0	TO	ST	Blo BS 2	cks BA 0	+/- -8	1 st FG% 3PT%	14-36 5-14	1
0le M NO. 00 3	liss - 65 Name Jayveous McK Myles Burns	field F	Min 21:38 32:51	FG M-A 2-2 5-11	3P M-A 0-0 0-2	M-A 1-2 1-2	0R 0 6	DR 2 7	гот 2 13	PF 3 3	FD 3 2 3 0	5 11	AS 0	TO 2 3 0 2	ST 0 3 0	Blo BS 2 2	Cks BA 0 0	+/- -8 1	1 st FG% 3PT% FT%	14-36 5-14 3-6	:
NO. 00 3 4 1	liss - 65 Name Jayveous McK Myles Burns Jaemyn Brakel	Field F n G	Min 21:38 32:51 16:31	FG M-A 2-2 5-11 3-8	3P M-A 0-0 0-2 1-3	M-A 1-2 1-2 2-2	0R 0 6 2	DR 2 7 5	гот 2 13 7	PF 3 3 0	FD 3 2 3	5 11 9	AS 0 1	TO 2 3 0	ST 0 3 0 0 3	Blo BS 2 2 1	Cks BA 0 0 0	+/- -8 1 -11	1 st FG% 3PT% FT% 2 nd FG%	14-36 5-14 3-6 10-25	:
NO. 00 3 4 1	liss - 65 Name Jayveous McK Myles Burns Jaemyn Brakel Amaree Abram	Field F n G	Min 21:38 32:51 16:31 10:03	FG M-A 2-2 5-11 3-8 2-6	3P M-A 0-0 0-2 1-3 1-3	M-A 1-2 1-2 2-2 0-0	0R 0 6 2 0	DR 2 7 5 2	тот 2 13 7 2	PF 3 3 0 4	FD 3 2 3 0	5 11 9 5	AS 0 1 1 1	TO 2 3 0 2	ST 0 3 0	Blo BS 2 2 1 0	cks BA 0 0 1	+/- -8 1 -11 0	1 st FG% 3PT% FT% 2 nd FG% 3PT%	14-36 5-14 3-6 10-25 0-3	3 3 4
0le M NO. 00 3 4 1 11 21 24	liss - 65 Name Jayveous McK Myles Burns Jaemyn Brakel Amaree Abram Matthew Murre Robert Allen Daeshun Ruffir	Field F n G ell G	Min 21:38 32:51 16:31 10:03 35:49 15:35 26:07	FG M-A 2-2 5-11 3-8 2-6 4-10 0-0 5-13	3P M-A 0-0 0-2 1-3 1-3 1-4	M-A 1-2 1-2 2-2 0-0 7-9	0R 0 2 0 0 0 0 1	DR 2 7 5 2 3	2 13 7 2 3 1 2	PF 3 3 0 4 1 0 2	FD 3 2 3 0 7	5 11 9 5 16 0 12	AS 0 1 1 1 1	TO 2 3 0 2 2	ST 0 3 0 3 0 3 0 1	Blo BS 2 2 1 0 0	cks BA 0 0 0 1 0	+/- -8 1 -11 0 2 -1 5	1 st FG% 3PT% FT% 2 nd FG% 3PT% FT%	14-36 5-14 3-6 10-25 0-3 9-13	3 4 6 3
NO. 00 3 4 1 11 21 24 33	liss - 65 Name Jayveous McK Myles Burns Jaemyn Brakel Amaree Abram Matthew Murre Robert Allen	Field F n G ell G	Min 21:38 32:51 16:31 10:03 35:49 15:35 26:07 07:07	FG M-A 2-2 5-11 3-8 2-6 4-10 0-0 5-13 1-3	3P M-A 0-0 0-2 1-3 1-3 1-4 0-0	M-A 1-2 2-2 0-0 7-9 0-0	0R 0 2 0 0 0 0	DR 2 7 5 2 3 1 1 0	2 13 7 2 3 1 2 2 2	PF 3 3 0 4 1 0 2 1	FD 3 2 3 0 7 0	5 11 9 5 16 0 12 3	AS 0 1 1 1 1 0	TO 2 3 0 2 2 0	ST 0 3 0 3 0 3 0 1 0	Blo BS 2 2 1 0 0 1	cks BA 0 0 0 1 0 0 0 0 0 1	+/- -8 1 -11 0 2 -1 5 1	1 st FG% 3PT% FT% 2 nd FG% 3PT% FT% GM FG%	14-36 5-14 3-6 10-25 0-3 9-13 24-61	
0le M NO. 00 3 4 1 11 21 24 33 2	Name Jayveous McK Myles Burns Jaemyn Brakel Amaree Abram Mathew Murre Robert Allen Daeshun Ruffin Josh Mballa TJ Caldwell	Field F n G ell G	Min 21:38 32:51 16:31 10:03 35:49 15:35 26:07 07:07 07:07	FG M-A 2-2 5-11 3-8 2-6 4-10 0-0 5-13 1-3 0-1	3P M-A 0-0 0-2 1-3 1-3 1-4 0-0 2-4 0-0 0-1	M-A 1-2 2-2 0-0 7-9 0-0 0-0 0-0 1-4 0-0	0R 0 2 0 0 0 1 2 0 1 2 0	DR 2 7 5 2 3 1 1 0 2	2 13 7 2 3 1 2 2 2 2 2	PF 3 3 0 4 1 0 2 1 0	FD 3 2 3 0 7 0 1	5 11 9 5 16 0 12 3 0	AS 0 1 1 1 1 3	TO 2 3 0 2 2 0 3 1 1	ST 0 3 0 3 0 3 0 1 0 0	Blo BS 2 2 1 0 0 1 0 0 0 0 0	cks BA 0 0 0 1 0 0 0 1 0 0 1 0 0	+/- -8 1 -11 0 2 -1 5 1 -8	1 st FG% 3PT% FT% 2 nd FG% 3PT% FT% GM FG% 3PT% FT%	14-36 5-14 3-6 10-25 0-3 9-13 24-61 5-17	2 2 2 2 2 2 2 2 2 2 2 2 2 2 2 2 2 2 2
0le M NO. 00 3 4 1 11 21 24 33 2	liss - 65 Name Jayveous McK Myles Burns Jaemyn Brakel Amaree Abram Matthew Murre Robert Allen Daeshun Ruffir Josh Mballa Tj Caldwell Tyo Fagan	Field F n G ell G	Min 21:38 32:51 16:31 10:03 35:49 15:35 26:07 07:07 07:57 01:46	FG M-A 2-2 5-11 3-8 2-6 4-10 0-0 5-13 1-3	3P M-A 0-0 0-2 1-3 1-3 1-4 0-0 2-4 0-0	M-A 1-2 2-2 0-0 7-9 0-0 0-0 1-4	0R 0 2 0 0 0 1 2	DR 2 7 5 2 3 1 1 0	2 13 7 2 3 1 2 2 2	PF 3 3 0 4 1 0 2 1 0 0 0	FD 3 2 3 0 7 0 1 1 1 1 0	5 11 9 5 16 0 12 3 0 0	AS 0 1 1 1 1 1 0 3 1 1 1 0	TO 2 3 0 2 2 0 3 1	ST 0 3 0 0 3 0 1 0 1 0 0 0	Blo BS 2 2 1 0 0 0 1 0 0 0 0 0 0 0	Cks BA 0 0 0 1 0 0 0 0 1 0 0 1 0 0 0	+/- -8 1 -11 0 2 -1 5 1 -8 0	1 st FG% 3PT% FT% 2 nd FG% 3PT% FT% GM FG% 3PT% FT%	14-36 5-14 3-6 10-25 0-3 9-13 24-61 5-17 12-19	2 2 2 2 2 2 2 2 2 2 2 2 2 2 2 2 2 2 2
00 00 00 00 00 00 00 00 00 00 00 00 00	Name Jayveous McK Myles Burns Jaemyn Brakel Amaree Abram Matthew Murre Robert Allen Daeshun Ruffir Josh Mballa TJ Caldwell Tye Fagan James White	Field F n G ell G	Min 21:38 32:51 16:31 10:03 35:49 15:35 26:07 07:07 07:57 01:46 06:18	FG M-A 2-2 5-11 3-8 2-6 4-10 0-0 5-13 1-3 0-1 0-0 1-3	3P M-A 0-0 0-2 1-3 1-3 1-4 0-0 2-4 0-0 0-1 0-0 0-1 0-0 0-0	M-A 1-2 1-2 2-2 0-0 7-9 0-0 0-0 1-4 0-0 0-0 0-0 0-0 0-0	0R 0 2 0 0 0 1 2 0 0 0 0 0 0 0	DR 2 7 5 2 3 1 1 0 2 0 1	rot 2 13 7 2 3 1 2 2 2 2 0 1	PF 3 3 0 4 1 0 2 1 0 0 0 0	FD 3 2 3 0 7 0 1 1 1 1 0 0 0	5 11 9 5 16 0 12 3 0 0 2	AS 0 1 1 1 1 1 0 3 1 1 0 2	TO 2 3 0 2 2 0 3 1 1 1 0 0	ST 0 3 0 0 3 0 1 0 1 0 0 0 0 0 0	Blo BS 2 2 1 0 0 1 0 0 0 0 0 0 0 0 0	cks BA 0 0 0 1 0 0 0 1 0 0 1 0 0 2	+/- -8 1 -11 0 2 -1 5 1 -8 0 -3	1 st FG% 3PT% FT% 2 nd FG% 3PT% FT% GM FG% 3PT% FT%	14-36 5-14 3-6 10-25 0-3 9-13 24-61 5-17 12-19	2 2 2 2 2 2 2 2 2 2 2 2 2 2 2 2 2 2 2
NO. 00 3 4 1 11 21 24 33 2 14 5 10	Itiss - 65 Name Jayveous McK Myles Burns Jaemyn Brakel Amaree Abram Matthew Murre Robert Allen Daeshun Ruffir Josh Mballa Tyb Fagan James White Theo Akwuba	Field F n G ell G	Min 21:38 32:51 16:31 10:03 35:49 15:35 26:07 07:07 07:57 01:46 06:18 14:27	FG M-A 2-2 5-11 3-8 2-6 4-10 0-0 5-13 1-3 0-1 0-0 1-3 1-4	3P M-A 0-0 0-2 1-3 1-3 1-4 0-0 2-4 0-0 0-1 0-0 0-1 0-0 0-0 0-0 0-0	M-A 1-2 1-2 2-2 0-0 7-9 0-0 0-0 1-4 0-0 0-0 0-0 0-0 0-0 0-0 0-0 0	0R 0 2 0 0 0 1 2 0 0 0 1 2 0 0 0 1	DR 2 7 5 2 3 1 1 0 2 0 1 2 0 1 2	ror 2 13 7 2 3 1 2 2 3 1 2 2 2 0 1 3	PF 3 3 0 4 1 0 2 1 0 0 0 2	FD 3 2 3 0 7 0 1 1 1 1 0 0 0 0 0 0	5 11 9 5 16 0 12 3 0 2 2	AS 0 1 1 1 1 1 0 3 1 1 1 0 2 0	TO 2 3 0 2 2 0 3 1 1 1 0 0 1	ST 0 3 0 0 3 0 1 0 0 0 0 0 0 0 1	Blo BS 2 2 1 0 0 1 0 0 0 0 0 0 0 1	cks BA 0 0 0 1 0 0 0 1 0 0 0 1 0 0 2 0	+/- -8 1 -11 0 2 -1 5 1 -8 0 -3 9	1 st FG% 3PT% FT% 2 nd FG% 3PT% FT% GM FG% 3PT% FT%	14-36 5-14 3-6 10-25 0-3 9-13 24-61 5-17 12-19	
NO. 00 3 4 1 11 21 24 33 2 14 5 10	Name Jayveous McK Myles Burns Jaemyn Brakel Amaree Abram Matthew Murre Robert Allen Daeshun Ruffir Josh Mballa TJ Caldwell Tye Fagan James White	Field F n G ell G	Min 21:38 32:51 16:31 10:03 35:49 15:35 26:07 07:07 07:57 01:46 06:18	FG M-A 2-2 5-11 3-8 2-6 4-10 0-0 5-13 1-3 0-1 0-0 1-3	3P M-A 0-0 0-2 1-3 1-3 1-4 0-0 2-4 0-0 0-1 0-0 0-1 0-0 0-0	M-A 1-2 1-2 2-2 0-0 7-9 0-0 0-0 1-4 0-0 0-0 0-0 0-0 0-0	0R 0 6 2 0 0 0 1 2 0 0 0 1 2 0 0 0 1 0 0	DR 2 7 5 2 3 1 1 0 2 0 1	rot 2 13 7 2 3 1 2 2 2 2 0 1	PF 3 3 0 4 1 0 2 1 0 0 0 0	FD 3 2 3 0 7 0 1 1 1 1 0 0 0	5 11 9 5 16 0 12 3 0 0 2 2 0	AS 0 1 1 1 1 1 0 3 1 1 0 2	TO 2 3 0 2 2 0 3 1 1 1 0 0	ST 0 3 0 0 3 0 1 0 1 0 0 0 0 0 0	Blo BS 2 2 1 0 0 1 0 0 0 0 0 0 0 0 0	cks BA 0 0 0 1 0 0 0 1 0 0 1 0 0 2	+/- -8 1 -11 0 2 -1 5 1 -8 0 -3	1 st FG% 3PT% FT% 2 nd FG% 3PT% FT% GM FG% 3PT% FT%	14-36 5-14 3-6 10-25 0-3 9-13 24-61 5-17 12-19	
NO. 00 3 4 1 11 21 24 33 2 14 5 10	Itiss - 65 Jayveous McK Myles Burns Jaemyn Brakel Amaree Abram Mathew Murre Robert Allen Daeshun Ruffir Josh Mballa Ty Caldwell Tye Fagan James White Theo Akwuba Malique Ewin	Field F n G ell G	Min 21:38 32:51 16:31 10:03 35:49 15:35 26:07 07:07 07:57 01:46 06:18 14:27	FG M-A 2-2 5-11 3-8 2-6 4-10 0-0 5-13 1-3 0-1 0-0 1-3 1-4	3P M-A 0-0 0-2 1-3 1-3 1-4 0-0 2-4 0-0 0-1 0-0 0-1 0-0 0-0 0-0 0-0	M-A 1-2 1-2 2-2 0-0 7-9 0-0 0-0 1-4 0-0 0-0 0-0 0-0 0-0 0-0 0-0 0	0R 0 2 0 0 0 1 2 0 0 0 1 2 0 0 0 1	DR 2 7 5 2 3 1 1 0 2 0 1 2 0 1 2	ror 2 13 7 2 3 1 2 2 3 1 2 2 2 0 1 3	PF 3 3 0 4 1 0 2 1 0 0 0 2	FD 3 2 3 0 7 0 1 1 1 1 0 0 0 0 0 0	5 11 9 5 16 0 12 3 0 2 2	AS 0 1 1 1 1 1 0 3 1 1 1 0 2 0	TO 2 3 0 2 2 0 3 1 1 1 0 0 1	ST 0 3 0 0 3 0 1 0 0 0 0 0 0 0 1	Blo BS 2 2 1 0 0 1 0 0 0 0 0 0 0 1	cks BA 0 0 0 1 0 0 0 1 0 0 0 1 0 0 2 0	+/- -8 1 -11 0 2 -1 5 1 -8 0 -3 9	1 st FG% 3PT% FT% 2 nd FG% 3PT% FT% GM FG% 3PT% FT%	14-36 5-14 3-6 10-25 0-3 9-13 24-61 5-17 12-19	2 2 2 2 2 2 2 2 2 2 2 2 2 2 2 2 2 2 2
NO. 00 3 4 1 11 21 24 33 2 14 5 10 12	liss - 65 Name Jayveous McK Myles Burns Jaemyn Brakel Amaree Abram Matthew Murre Robert Allen Daeshun Ruffin Josh Mballa TJ Caldwell Tye Fagan James White Theo Akwuba Malique Ewin n	Field F n G ell G	Min 21:38 32:51 16:31 10:03 35:49 15:35 26:07 07:07 07:57 01:46 06:18 14:27	FG M-A 2-2 5-11 3-8 2-6 4-10 0-0 5-13 1-3 0-1 0-0 1-3 1-4	3P M-A 0-0 0-2 1-3 1-3 1-4 0-0 2-4 0-0 0-1 0-0 0-1 0-0 0-0 0-0 0-0	M-A 1-2 1-2 2-2 0-0 7-9 0-0 0-0 1-4 0-0 0-0 0-0 0-0 0-0 0-0 0-0 0	08 0 0 0 0 0 1 2 0 0 0 0 1 0 0 0 1 0 0	DR 2 7 5 2 3 1 1 0 2 0 1 2 1 2 1	rot 2 13 7 2 3 1 2 2 2 2 0 1 3 1 2 1 3 1	PF 3 3 0 4 1 0 2 1 0 0 0 2 0	FD 3 2 3 0 7 0 1 1 1 1 0 0 0 0 0 0	5 11 9 5 16 0 12 3 0 0 2 2 0	AS 0 1 1 1 1 1 0 3 1 1 1 0 2 0	TO 2 3 0 2 2 0 3 1 1 1 0 0 1 0	ST 0 3 0 0 3 0 1 0 0 0 0 0 0 0 1	Blo BS 2 2 1 0 0 1 0 0 0 0 0 0 0 1	cks BA 0 0 0 1 0 0 0 1 0 0 0 1 0 0 2 0	+/- -8 1 -11 0 2 -1 5 1 -8 0 -3 9	1 st FG% 3PT% FT% 2 nd FG% 3PT% FT% GM FG% 3PT% FT%	14-36 5-14 3-6 10-25 0-3 9-13 24-61 5-17 12-19	
NO. 00 3 4 1 11 21 24 33 2 14 5 10 12 Tean	liss - 65 Name Jayveous McK Myles Burns Jaemyn Brakel Amaree Abram Matthew Murre Robert Allen Daeshun Ruffin Josh Mballa TJ Caldwell Tye Fagan James White Theo Akwuba Malique Ewin n	Field F n G ell G	Min 21:38 32:51 16:31 10:03 35:49 15:35 26:07 07:07 07:57 01:46 06:18 14:27	FG M·A 2-2 5-11 3-8 2-6 4-10 0-0 5-13 1-3 0-1 0-0 1-3 1-4 0-0	3P M-A 0-0 0-2 1-3 1-3 1-4 0-0 2-4 0-0 0-1 0-0 0-0 0-0 0-0 0-0 0-0	M-A 1-2 2-2 0-0 7-9 0-0 0-0 1-4 0-0 0-0 0-0 0-0 0-0 0-0 0-0 0	08 0 0 0 0 0 0 1 2 0 0 0 1 0 0 1 0 3	DR 2 7 5 2 3 1 1 0 2 0 1 2 1 2 1	rot 2 13 7 2 3 1 2 2 3 1 2 2 2 0 1 3 1 4	PF 3 3 0 4 1 0 2 1 0 0 0 2 0	FD 3 2 3 0 7 0 1 1 1 1 0 0 0 0 0 0 0	5 11 9 5 16 0 12 3 0 0 2 2 0 0 0	AS 0 1 1 1 1 1 1 1 0 2 0 0 0 1 1 1 1 1 1 1 1 1 1 1 1 1	TO 2 3 0 2 2 0 3 1 1 0 0 1 0 0 1 5	ST 0 3 0 0 3 0 1 0 0 0 0 0 1 0 0 1 0 8	Blo BS 2 2 1 0 0 1 0 0 0 0 0 0 0 1 1 1 8	Cks BA 0 0 0 1 0 0 0 0 1 0 0 2 0 0 0 2 4	+/- -8 1 -11 0 2 -1 5 1 -8 0 -3 9	1 st FG% 3PT% FT% 2 nd FG% 3PT% FT% GM FG% 3PT% FT%	14-36 5-14 3-6 10-25 0-3 9-13 24-61 5-17 12-19	
Ole M NO. 00 3 4 1 11 21 24 33 2 14 5 10 12 Tean Tota	liss - 65 Name Jayveous McK Mylos Burns Jaernyn Brakel Amarce Abrau Matthew Murre Robert Allen Daeshun Ruffir Josh Mballa Tye Fagan Jams White Theo Akwuba Malque Ewin n	Field F n G ell G	Min 21:38 32:51 16:31 10:03 35:49 15:35 26:07 07:07 07:57 01:46 06:18 14:27	FG M-A 2-2 5-11 3-8 2-6 4-10 0-0 5-13 1-3 0-1 0-0 1-3 1-4 0-0 24-61	3P M-A 0-0 0-2 1-3 1-3 1-4 0-0 2-4 0-0 0-1 0-0 0-0 0-0 0-0 0-0 0-0	M-A 1-2 1-2 2-2 0-0 7-9 0-0 0-0 1-4 0-0 0-0 0-0 0-0 0-0 0-0 0-0 0	08 0 0 0 0 0 0 1 2 0 0 0 1 0 0 1 0 3	DR 2 7 5 2 3 1 1 1 0 2 0 1 2 1 1 2 8	ror 2 13 7 2 3 1 2 2 2 2 0 1 3 1 4 4 3	PF 3 3 0 4 1 0 2 1 0 0 2 0 16	FD 3 2 3 0 7 0 1 1 1 0 0 0 0 1 1 1 1 1 1 1 1 1 1 1 1 1	5 11 9 5 16 0 12 3 0 0 2 2 0 0 65	AS 0 1 1 1 1 1 1 0 2 0 0 0 11 Te	TO 2 3 0 2 2 0 3 1 1 0 0 1 0 0 15 echr	ST 0 3 0 0 3 0 1 0 0 0 0 1 0 0 1 0 0 1 0 8 8 1 1 0 0 0 1 0 0 0 0 0 0 0 0 0 0 0 0 0	Blo BS 2 2 1 0 0 0 1 0 0 0 0 0 0 1 1 1 8 Foul	Cks BA 0 0 0 1 0 0 0 0 0 0 2 0 0 0 2 0 0 0 4 s::N	+/- -8 1 -11 0 2 -1 5 1 -1 5 1 -3 9 8 -1	1 st FG% 3PT% FT% 2 nd FG% 3PT% FT% GM FG% 3PT% FT%	14-36 5-14 3-6 10-25 0-3 9-13 24-61 5-17 12-19	
Ole M NO. 00 3 4 1 11 21 24 33 2 14 5 10 12 Tean Tota	liss - 65 Name Jayveous McK Mylos Burns Jaernyn Brakel Amarce Abrau Matthew Murre Robert Allen Daeshun Ruffir Josh Mballa Tye Fagan James White Theo Akwuba Malque Ewin n	Field F n G M G	Min 21:38 32:51 16:31 10:03 35:49 15:35 26:07 07:07 07:57 07:57 01:46 06:18 14:27 03:51 OM	FG M-A 2-2 5-11 3-8 2-6 4-10 0-0 5-13 1-3 0-1 0-0 1-3 1-4 0-0 24-61	3P M-A 0-0 0-2 1-3 1-3 1-3 1-4 0-0 2-4 0-0 0-1 0-0 0-0 0-0 0-0 0-0 0-0	M-A 1-2 1-2 2-2 0-0 7-9 0-0 0-0 0-0 0-0 0-0 0-0 0-0 0	08 0 0 0 0 0 0 1 2 0 0 0 1 0 0 1 0 3	DR 2 7 5 2 2 3 1 1 0 2 2 1 1 2 0 1 2 1 2 8 N. A	rot 2 13 7 2 3 1 2 2 2 0 1 3 1 4 43 43	PF 3 3 0 4 1 0 2 1 0 0 0 2 0 16 DM	FD 3 2 3 0 7 0 1 1 1 0 0 0 0 1 1 1 1 1 1 1 1 1 1 1 1 1	5 11 9 5 16 0 12 3 0 0 2 2 0 0 65	AS 0 1 1 1 1 1 1 1 1 1 1 2 0 0 0 1 1 1 Te by	TO 2 3 0 2 2 0 3 1 1 0 0 1 0 0 15 Peri	ST 0 3 0 0 3 0 1 0 0 0 0 1 0 0 0 1 0 0 8 8 iical od S	Blo BS 2 2 1 0 0 0 1 0 0 0 0 0 1 1 1 8 Foul	Cks BA 0 0 0 1 0 0 0 1 0 0 0 0 2 0 0 0 4 s::N	+/- -8 1 -11 0 2 -1 5 1 -1 5 1 -3 9 8 -1	1 st FG% 3PT% FT% 2 nd FG% 3PT% FT% GM FG% 3PT% FT%	14-36 5-14 3-6 10-25 0-3 9-13 24-61 5-17 12-19	
NO. 00 3 4 1 121 24 33 2 14 5 10 12 Tean Bigg	liss - 65 Name Jayveous McK Myles Burns Jarmy Brake Amarea Abram Matthew Murre Robert Allen Daeshun Ruffr Josh Mballa Janes White Tue Akwuba James White Theo Akwuba Is	Fifeld F n G all G n <u>N. Ala</u> 5 (2 nd 16:15)	Min 21:38 32:51 16:31 10:03 35:49 15:35 26:07 07:57 01:46 06:18 14:27 03:51 03:51	FG M-A 2-2 5-11 3-8 2-6 4-10 0-0 5-13 1-3 0-1 0-0 1-3 1-4 0-0 24-61 24-61	3P M-A 0-0 0-2 1-3 1-3 1-3 1-4 0-0 2-4 0-0 0-1 0-0 0-0 0-0 0-0 5-17 Points Turno	M-A 1-2 1-2 2-2 0-0 7-9 0-0 0-0 0-0 0-0 0-0 0-0 0-0 0	08 0 0 0 0 0 0 1 2 0 0 0 1 0 0 1 0 3	DR 2 7 5 2 2 3 1 1 0 2 0 1 2 1 1 2 8 N. A 1 4	rot 2 13 7 2 3 1 2 2 2 0 1 3 1 4 4 3 1 4 4 3	PF 3 3 0 4 1 0 2 1 0 0 2 0 16 DM	FD 3 2 3 0 7 0 1 1 1 0 0 0 0 1 1 1 1 1 1 1 1 1 1 1 1 1	5 11 9 5 16 0 12 3 0 0 2 2 0 0 65	AS 0 1 1 1 1 1 1 1 1 1 1 2 0 0 0 1 1 1 Te by	TO 2 3 0 2 2 0 3 1 1 0 0 1 0 0 15 Peri	ST 0 3 0 0 3 0 1 0 0 0 0 1 0 0 1 0 0 1 0 8 8 1 1 0 0 0 1 0 0 0 0 0 0 0 0 0 0 0 0 0	Blo BS 2 2 1 0 0 0 1 0 0 0 0 0 0 1 1 1 8 Foul	Cks BA 0 0 0 1 0 0 0 1 0 0 0 0 2 0 0 0 4 s::N	+/- -8 1 -11 0 2 -1 5 1 -1 5 1 -3 9 8 -1	1 st FG% 3PT% FT% 2 nd FG% 3PT% FT% GM FG% 3PT% FT%	14-36 5-14 3-6 10-25 0-3 9-13 24-61 5-17 12-19	
Ole M NO. 00 3 4 1 11 21 24 33 2 14 5 10 12 Tean Tota Bigg Best	Ilss - 65 Name Jaywous McK Myles Burns Jaenyn Brakel Amaree Abzam Matthew Murre Robert Allen Daeshun Ruffir Daeshun Ruffir Josh Mballa Josh Mballa Josh Mballa Tu Cakwella Yaye Fagan James White Theo Akwuba Malique Ewin n Is est lead g Scoring Run g	Field F n G all G bl G 5 (2 nd 16:15) 9(2 nd 16:15) (2 nd 16:15)	Min 21:38 32:51 16:31 10:03 35:49 15:35 26:07 07:07 07:07 07:07 01:46 06:18 14:27 03:51 0.14 ⁶¹ 8.14 ⁸¹ 6.81 ⁸¹	FG M-A 2-2 5-11 3-8 2-6 4-10 0-0 5-13 1-3 0-1 1-3 0-0 0-1 3-1-4 0-0 24-61	3P M-A 0-0 0-2 1-3 1-3 1-3 1-4 0-0 2-4 0-0 0-1 0-0 0-0 0-0 0-0 0-0 0-0	MA 1-2 1-2 2-2 0-0 7-9 0-0 0-0 1-4 0-0 0-0 0-0 0-0 0-0 0-0 12-19 12-19 s from vers	OR 0 6 2 0 0 0 1 2 0 0 0 1 2 0 0 0 1 1 5	DR 2 7 5 2 3 1 1 0 2 0 1 2 1 1 2 8 N. A 1 4 22	a C	PF 3 3 0 4 1 0 2 1 0 0 2 1 0 0 2 0 16 M 15 36	FD 3 2 3 0 7 0 1 1 1 0 0 0 0 1 1 1 1 0 0 0 0 0 1 1 1 1 0 0 0 0 0 0 1 1 1 1 1 0 0 0 0 0 1 1 1 1 1 1 1 1 1 1 1 1 1	5 11 9 5 16 0 12 3 0 0 2 2 0 0 65	AS 0 1 1 1 1 1 1 1 1 1 0 2 0 0 1 1 1 1 1 1 1 1 1 1 1 1 1	TO 2 3 0 2 2 0 3 1 1 0 0 1 0 0 15 Peri	ST 0 3 0 0 3 0 1 0 0 0 0 1 0 0 0 1 0 0 8 8 iical od S	Blo BS 2 2 1 0 0 0 1 0 0 0 0 0 1 1 8 Foul	cks BA O 0 0 0 1 0 0 0 1 0 0 1 0 0 2 0 0 2 0 4 s::N ng	+/- -8 1 -11 0 2 -1 5 1 -1 5 1 -3 9 8 -1	1 st FG% 3PT% FT% 2 nd FG% 3PT% FT% GM FG% 3PT% FT%	14-36 5-14 3-6 10-25 0-3 9-13 24-61 5-17 12-19	
Ole M NO. 00 3 4 1 11 21 24 33 2 14 5 10 12 Tean Tota Bigg Best Lead	liss - 65 Name Jayveous McK Myles Burns Jarmy Brake Amarea Abram Matthew Murre Robert Allen Daeshun Ruffr Josh Mballa Janes White Tue Akwuba James White Theo Akwuba Is	Fifeld F n G all G n <u>N. Ala</u> 5 (2 nd 16:15)	Min 21:38 32:51 16:31 10:03 35:49 15:35 26:07 07:07 07:07 07:07 01:46 06:18 14:27 03:51 0.14 ⁶¹ 8.14 ⁸¹ 6.81 ⁸¹	FG M-A 2-2 5-11 3-8 2-6 4-10 0-0 5-13 1-3 0-1 0-0 5-13 1-3 0-1 1-3 1-4 0-0 224-61	3P M-A 0-0 0-2 1-3 1-3 1-3 1-4 0-0 0-2 2-4 0-0 0-0 0-0 0-0 0-0 0-0 0-0 0	M-A 1-2 1-2 2-2 0-0 7-9 0-0 0-0 0-0 0-0 0-0 0-0 0-0 0	OR 0 6 2 0 0 0 1 2 0 0 0 1 2 0 0 0 1 1 5	DR 2 7 5 2 2 3 1 1 0 2 0 1 2 1 1 2 8 N. A 1 4	rot 2 13 7 2 3 1 2 2 2 0 1 3 1 2 2 0 1 3 1 4 43	PF 3 3 0 4 1 0 2 1 0 0 2 0 16 DM	FD 3 2 3 0 7 0 1 1 1 0 0 0 0 1 1 1 1 0 0 0 0 0 1 1 1 1 0 0 0 0 0 0 1 1 1 1 1 0 0 0 0 0 1 1 1 1 1 1 1 1 1 1 1 1 1	5 11 9 5 16 0 12 3 0 0 2 2 0 0 65 erio	AS 0 1 1 1 1 1 1 1 1 1 0 2 0 0 1 1 1 1 1 1 1 1 1 1 1 1 1	TO 2 3 0 2 2 0 3 1 1 0 0 1 0 1 5 st	ST 0 3 0 0 3 0 1 0 0 0 0 1 0 0 0 1 0 0 0 1 0 0 0 1 0 0 0 1 0 0 0 1 0 0 0 3 0 0 1 0 0 0 3 0 0 0 0	Blo BS 2 2 1 0 0 1 0 0 0 0 0 0 0 1 1 8 Foul	cks BA O 0 0 0 1 0 0 0 1 0 0 1 0 0 2 0 0 2 0 4 s::N ng	+/- -8 1 -11 0 2 -1 5 1 -1 5 1 -3 9 8 -1	1 st FG% 3PT% FT% 2 nd FG% 3PT% FT% GM FG% 3PT% FT%	14-36 5-14 3-6 10-25 0-3 9-13 24-61 5-17 12-19	2 2 2 2 2 2 2 2 2 2 2 2 2 2 2 2 2 2 2

GAME 11 • vs. TEMPLE • DEC. 17

NC	ZAA				12/17/	C 22 The Sa	1 undy a	em	iketbal ple a chn Bla -23 Me	t O	le M	liss at Oi		Oxfo	rd, MS		Officia	Is: Anth	iony Jordan	Ga	ime Du Attend	ne: 4:00 Pl ration: 2:0 ance: 6,15 Dwen Shor
Temp	ole - 55		Re	cord: 6-	6														-			
				FG	3P	FT	Re	bou	Inds	Fo	uls	ΤР	40	то	ст	Blo	cks	+/-	She	ooting	By Pe	riod
NO.	Name		Min	M-A	M-A	M-A	OR	DR	тот	PF	FD		AS	10	31	BS	BA	+/-	1 st FG	% 10	0-28	35.7%
15	Kur Jongkuch	F	20:23	2-2	0-0	0-0	1	3	4	2	1	4	0	2	1	1	0	-3	3P1	r% 3	3-14	21.4%
24	Zach Hicks	F	33:34	2-8	2-7	0-1	0	7	7	1	1	6	0	0	1	0	1	3	FTS	16 4	4-6	66.7%
0	Khalif Battle	G	40:00	4-17	2-7	5-5	0	5	5	3	6	15	1	2	2	0	3	-8	2nd FG	% 7	-29	24.1%
1	Damian Dunn	G	27:35	5-13	0-2	6-7	0	4	4	4	7	16	2	3	0	0	1	-11	3P1	r% 2	2-10	20.0%
3	Hysier Miller	G	33:12	2-10	1-5	2-2	2	2	4	2	2	7	5	1	2	0	2	-14	FTS	16 12	2-13	92.3%
21	Emmanuel Okpomo		09:35	0-0	0-0	0-0	0	0	0	2	0	0	0	0	0	0	0	0	GM FG	% 1	7-57	29.8%
2	Jahlil White		20:40	1-6	0-3	2-2	2	0	2	3	2	4	2	0	0	0	0	-1	3P1	r% 5	5-24	20.8%
11	Nick Jourdain		15:01	1-1	0-0	1-2	0	3	3	3	1	3	0	0	0	1	0	-6	FTS	6 16	6-19	84.2%
Tea	m						4	1	5			0		1					D	ead Bal	I Rebo	unds: 2, 0
Tota	als			17-57	5-24	16-19	9	25	34	20	20	55	10	9	6	2	7	-8				
						•							Te	chn	ical	Fou	ls::N	ONE				
Die N	liss - 63		Re	cord: 8-	3																	
				FG	3P	FT	Re	ebou	Inds	Fo	uls	ΤР	49	то	sт	Blo	ocks	+/-	She	ooting	By Pe	riod
NO.	Name		Min	M-A	M-A	M-A	OR	DR	TOT	PF	FD		43	.0	31	BS	BA	- /-	1 st FG	% 7	-26	26.9%
00	Jayveous McKinnis	F	21:10	3-3	0-0	1-3	3	3	6	4	2	7	0	0	1	3	0	-1	3P1		-13	15.4%
3	Myles Burns	F	21:31	2-3	0-1	0-1	4	8	12	4	1	4	1	1	1	0	0	13	FT?	68	-13	61.5%
33	Josh Mballa	F	16:19	1-4	0-0	0-0	1	0	1	0	0	2	0	3	1	1	0	1	2nd FG	% 14	4-29	48.3%
4	America Alexant	~			0.0				0		0	0			0	^	•	E				

Tota	lls			21-55	4-22	17-25	14	32	46	20	20	63	10	11	6	7	2	8			
Tear	n						2	2	4			0		0							
10	Theo Akwuba		09:56	0-0	0-0	0-0	1	2	3	1	1	0	1	1	0	3	0	7			
12	Malique Ewin		04:28	0-1	0-0	0-0	0	2	2	0	0	0	1	1	0	0	1	1			
2	TJ Caldwell		19:03	2-4	1-2	4-5	1	1	2	2	3	9	1	1	0	0	0	3			
21	Robert Allen		04:26	0-0	0-0	0-0	0	0	0	0	0	0	0	1	1	0	0	1	Dead	Ball Rebo	unds: 3, 0
4	Jaemyn Brakefield		19:25	0-5	0-3	1-2	1	3	4	1	3	1	0	1	1	0	0	4	FT%	17-25	68.0%
24	Daeshun Ruffin		25:40	5-10	2-4	5-6	0	3	3	2	4	17	4	0	1	0	1	4	3PT%	4-22	18.2%
5	James White		03:14	0-1	0-1	0-2	0	2	2	0	1	0	0	0	0	0	0	-6	GM FG%	21-55	38.2%
11	Matthew Murrell	G	40:00	7-20	1-9	6-6	1	6	7	2	5	21	1	1	0	0	0	8	FT%	9-12	75%
1	Amaree Abram	G	14:48	1-4	0-2	0-0	0	0	0	4	0	2	1	1	0	0	0	5	3PT%	2-9	22.2%
33	Josh Mballa	F	16:19	1-4	0-0	0-0	1	0	1	0	0	2	0	3	1	1	0	1	2nd FG%	14-29	48.3%
3	Myles Burns	F	21:31	2-3	0-1	0-1	4	8	12	4	1	4	1	1	1	0	0	13	FT%	8-13	61.5%

 6
 0-0
 1-2
 3
 1
 5
 1
 2
 1
 1
 1
 1
 1
 1
 1
 1
 1
 1
 1
 1
 1
 1
 1
 1
 1
 1
 1
 1
 1
 1
 1
 1
 1
 1
 1
 1
 1
 1
 1
 1
 1
 1
 1
 1
 1
 1
 1
 1
 1
 1
 1
 1
 1
 1
 1
 1
 1
 1
 1
 1
 1
 1
 1
 1
 1
 1
 1
 1
 1
 1
 1
 1
 1
 1
 1
 1
 1
 1
 1
 1
 1
 1
 1
 1
 1
 1
 1
 1
 1
 1
 1
 1
 1
 1
 1
 1
 1
 1
 1
 1
 1
 1
 1
 <th1</th>
 1
 1
 1

	TEMP	OM							
Biggest lead	0.0000.000		Points from	TEMP	OM	Period b	y Pe	riod S	coring
	. (.)	8 (2 nd 3:43)	Turnovers	18	3		1st	2nd	TOT
Best Scoring Run	6(1 st 13:49)	8(2 nd 6:12)	Paint	18	32		07		
Lead Changes	(6	Second Chance	10	12	TEMP	27	28	55
Times Tied		4	Fast Breaks	0	1	OM	24	39	63
Time with Lead	22:40	15:08	Bench	7	27	OM	24	39	63



GAME 13 • vs. TENNESSEE • DEC. 28

N	744				12/28/2	C 2 The Sar	Ter dy ar	nne: Id Joł	ketbal SSEE In Blaci 23 Mer	at (k Pav	Ole	Mis at Ole	s	Oxfore	i, Mise				n Daily, Stev	G	ame Du Attend	ne: 4:00 PM ration: 2:09 ance: 7,013
Tenn	essee - 63		Re	cord: 11	1.2 (1.0	0											Officia	als: Do	n Daily, Stev	en And	derson, E	Inan Dorsey
Tenni	65566 - 05		ne	FG	3P	FT	Re	hou	nds	Fo	uls					Blo	ocks		Sho	otina	a By Pe	riod
NO	Name		Min	M-A	M-A	M-A			тот		FD	TP	AS	то	ST	BS	BA	+/-	1 st FG?		9-24	37.5%
2	Julian Phillips	F	25:55	2-5	0-1	0-0	2	4	6	2	0	4	0	0	2	0	0	0	3PT	%	2-8	25.0%
13	Olivier Nkamhou	a F	21:24	4-8	0-0	0-0	0	1	1	5	1	8	2	1	0	0	1	0	FT9	6 1	8-11	72.7%
33	Uros Plavsic	F	11:12	0-1	0-0	0-0	0	3	3	1	0	0	0	2	0	0	0	6	2 nd FG	6 1	12-25	48.0%
4	Tyreke Key	G	18:31	0-2	0-2	3-5	0	3	3	1	4	3	1	2	0	0	0	-3	3PT	%	1-7	14.3%
25	Santiago Vescov	ri G	37:09	8-14	3-7	3-7	0	1	1	1	6	22	1	1	2	0	0	7	FT9	6 1	10-15	66.7%
0	Jonas Aidoo		28:50	4-8	0-1	0-0	6	7	13	1	2	8	2	2	0	3	2	-5	GM FG	6 2	21-49	42.9%
5	Zakai Zeigler		28:35	2-9	0-4	9-10	1	0	1	2	5	13	3	2	2	1	1	2	3PT	%	3-15	20.0%
11	Tobe Awaka		06:18	1-2	0-0	2-2	1	1	2	3	1	4	1	1	0	0	0	1	FT9	6 1	18-26	69.2%
15	Jahmai Mashack	(22:06	0-0	0-0	1-2	1	2	3	0	2	1	3	1	2	0	0	12	De	ad Ba	all Rebo	unds: 4, 0
Теа	m						0	5	5			0		2								
Tota	als			21-49	3-15	18-26	11	27	38	16	21	63	13	14	8	4	4	4				
Ole N	Aiss - 59		Re	cord: 8-									Te	echn	ical		ls::N	ONE				
				FG	3P	FT			inds		uls	ТР		TO	ical ST	Blo	ocks	ONE +/-			g By Pe	
NO	. Name		Min	FG M-A	3P M-A	M-A	OR	DR	тот	PF	FD		AS	то	ST	Blo	BA	+/-	1 st FG	x6 1	12-26	46.2%
NO	. Name Jayveous McKin		Min 14:08	FG M-A 2-2	3P M-A 0-0	M-A 1-2	оя 2	DR 2	тот 4	PF 1	FD 1	5	AS 0	то 0	ST	Blc BS	BA 0	+/-	1 st FG 3PT	% 1 % .	12-26 4-12	46.2% 33.3%
NO 00 3	. Name Jayveous McKin Myles Burns	F	Min 14:08 31:36	FG M-A 2-2 1-4	3P M-A 0-0 0-1	M-A 1-2 3-4	0R 2 0	DR 2 6	тот 4 6	PF 1 4	FD 1 3	5 5	AS 0	TO 0 0	ST 1 0	Blc BS 1 0	BA 0 0	+/- -1 -4	1 st FG 3PT FT%	% 1 % ·	12-26 4-12 6-8	46.2% 33.3% 75%
NO 00 3 4	. Name Jayveous McKin Myles Burns Jaemyn Brakefie	F Id F	Min 14:08 31:36 31:21	FG M-A 2-2 1-4 5-9	3P M-A 0-0 0-1 4-4	M-A 1-2 3-4 4-6	0R 2 0 1	DR 2 6 3	тот 4 6 4	PF 1 4 2	FD 1 3 5	5 5 18	AS 0 1 0	TO 0 4	ST 1 0 0	Blc BS 1 0 1	BA 0 0 2	+/- -1 -4 -2	1 st FG 3PT FT 2 nd FG		12-26 4-12 6-8 7-25	46.2% 33.3% 75% 28.0%
NO 00 3 4 2	Name Jayveous McKin Myles Burns Jaemyn Brakefie TJ Caldwell	F Nd F G	Min 14:08 31:36 31:21 16:07	FG M-A 2-2 1-4 5-9 0-2	3P M-A 0-0 0-1 4-4 0-1	M-A 1-2 3-4 4-6 1-2	OR 2 0 1 0	DR 2 6 3 2	тот 4 6 4 2	PF 1 4 2 3	FD 1 3 5 1	5 5 18 1	AS 0 1 0	TO 0 4 1	ST 1 0 0	Blc BS 1 0 1 0	0 0 0 2 0	+/- -1 -4 -2 1	1 st FG 3PT FT 2 nd FG 3PT		12-26 4-12 6-8 7-25 4-13	46.2% 33.3% 75% 28.0% 30.8%
NO 00 3 4 2 11	. Name Jayveous McKin Myles Burns Jaemyn Brakefie TJ Caldwell Matthew Murrell	F Id F	Min 14:08 31:36 31:21 16:07 33:43	FG M-A 2-2 1-4 5-9 0-2 1-11	3P M-A 0-0 0-1 4-4 0-1 1-9	M-A 1-2 3-4 4-6 1-2 2-2	OR 2 0 1 0 0 0	DR 2 6 3 2 0	тот 4 6 4 2 0	PF 1 4 2 3 5	FD 1 3 5 1 1	5 5 18 1 5	AS 0 1 0 1 3	TO 0 4 1 4	ST 1 0 0 1	Blc BS 1 0 1 0 0	0 0 0 2 0 0	+/- -1 -4 -2 1 -5	1 st FG 3PT FT? 2 nd FG? 3PT FT?		12-26 4-12 6-8 7-25 4-13 7-10	46.2% 33.3% 75% 28.0% 30.8% 70%
NO 00 3 4 2 11 24	Name Jayveous McKin Myles Burns Jaemyn Brakefie TJ Caldwell Matthew Murrell Daeshun Ruffin	F Nd F G	Min 14:08 31:36 31:21 16:07 33:43 14:23	FG M-A 2-2 1-4 5-9 0-2 1-11 4-9	3P M-A 0-0 0-1 4-4 0-1 1-9 1-4	M-A 1-2 3-4 4-6 1-2 2-2 0-0	OR 2 0 1 0 0 0 0	DR 2 6 3 2 0 2	TOT 4 6 4 2 0 2	PF 1 4 2 3 5 3	FD 1 3 5 1 1 2	5 5 18 1 5 9	AS 0 1 0 1 3 2	TO 0 4 1 4 1	ST 1 0 0 1 0	Blc BS 1 0 1 0 0 0	0 0 0 2 0 0 0 1	+/- -1 -4 -2 1 -5 -4	1 st FG9 3PT FT9 2 nd FG9 3PT FT9 GM FG9		12-26 4-12 6-8 7-25 4-13 7-10 19-51	46.2% 33.3% 75% 28.0% 30.8% 70% 37.3%
NO 00 3 4 2 11 24 10	Name Jayveous McKin Myles Burns Jaemyn Brakefie TJ Caldwell Matthew Murrell Daeshun Ruffin Theo Akwuba	F Nd F G	Min 14:08 31:36 31:21 16:07 33:43 14:23 25:33	FG M-A 2-2 1-4 5-9 0-2 1-11 4-9 2-4	3P M-A 0-0 0-1 4-4 0-1 1-9 1-4 0-0	M-A 1-2 3-4 4-6 1-2 2-2 0-0 2-2	OR 2 0 1 0 0 0 0 1	DR 2 6 3 2 0 2 4	TOT 4 6 4 2 0 2 5	PF 1 4 2 3 5 3 0	FD 1 3 5 1 1 2 2	5 5 18 1 5 9 6	AS 0 1 0 1 3 2 0	TO 0 4 1 4 1 0	ST 1 0 0 1 0 2	Blc BS 1 0 1 0 0 0 1	0 0 0 2 0 0 1 1	+/- -1 -2 1 -5 -4 -4	1 st FG 3PT FT? 2 nd FG? 3PT FT? GM FG? 3PT		12-26 4-12 6-8 7-25 4-13 7-10 19-51 8-25	46.2% 33.3% 75% 28.0% 30.8% 70% 37.3% 32.0%
NO 00 3 4 2 11 24 10 1	Name Jayveous McKin Myles Burns Jaemyn Brakefie TJ Caldwell Matthew Murrell Daeshun Ruffin Theo Akwuba Amaree Abram	F Nd F G	Min 14:08 31:36 31:21 16:07 33:43 14:23 25:33 16:52	FG M-A 2-2 1-4 5-9 0-2 1-11 4-9 2-4 4-9	3P M-A 0-0 0-1 4-4 0-1 1-9 1-4 0-0 2-5	M-A 1-2 3-4 4-6 1-2 2-2 0-0 2-2 0-0	OR 2 0 1 0 0 0 1 1 1	DR 2 6 3 2 0 2 4 0	TOT 4 6 4 2 0 2 5 1	PF 1 4 2 3 5 3 0 3	FD 1 3 5 1 1 2 2 1	5 5 18 1 5 9 6 10	AS 0 1 0 1 3 2 0 0	TO 0 4 1 4 1 0 2	ST 1 0 0 1 0 2 0	Blc BS 1 0 1 0 0 0 1 1	0 0 0 2 0 0 1 1 0	+/- -1 -4 -2 1 -5 -4 -4 -1	1 st FG 3PT FT 2 nd FG 3PT FT GM FG 3PT FT		12-26 4-12 6-8 7-25 4-13 7-10 19-51 8-25 13-18	46.2% 33.3% 75% 28.0% 30.8% 70% 37.3% 32.0% 72.2%
NO 00 3 4 2 11 24 10 1 12	Name Jayveous McKin Myles Burns Jaemyn Brakefie TJ Caldwell Matthew Murrell Daeshun Ruffin Theo Akwuba Amaree Abram Malique Ewin	F Nd F G	Min 14:08 31:36 31:21 16:07 33:43 14:23 25:33 16:52 06:42	FG M-A 2-2 1-4 5-9 0-2 1-11 4-9 2-4 4-9 0-0	3P M-A 0-0 0-1 4-4 0-1 1-9 1-4 0-0 2-5 0-0	M-A 1-2 3-4 4-6 1-2 2-2 0-0 2-2 0-0 0-0 0-0	OR 2 0 1 0 0 0 1 1 1 0	DR 2 6 3 2 0 2 4 0 1	TOT 4 6 4 2 0 2 5 1 1	PF 1 4 2 3 5 3 0 3 0 0	FD 1 3 5 1 1 2 2 1 0	5 5 18 1 5 9 6 10 0	AS 0 1 0 1 3 2 0 0 0	TO 0 4 1 4 1 0 2 2	ST 1 0 0 1 0 2 0 0	Bic BS 1 0 1 0 0 0 1 1 1 0	0 0 0 2 0 0 1 1 1 0 0 0	+/- -1 -4 -2 1 -5 -4 -4 -1 3	1 st FG 3PT FT 2 nd FG 3PT FT GM FG 3PT FT		12-26 4-12 6-8 7-25 4-13 7-10 19-51 8-25 13-18	46.2% 33.3% 75% 28.0% 30.8% 70% 37.3% 32.0%
NO 00 3 4 2 11 24 10 1 12 14	Name Jayveous McKin Myles Burns Jaemyn Brakefie TJ Caldwell Matthew Murrell Daeshun Ruffin Theo Akwuba Amaree Abram Malique Ewin Tye Fagan	F Nd F G	Min 14:08 31:36 31:21 16:07 33:43 14:23 25:33 16:52 06:42 07:38	FG M-A 2-2 1-4 5-9 0-2 1-11 4-9 2-4 4-9 0-0 0-1	3P M-A 0-0 0-1 4-4 0-1 1-9 1-4 0-0 2-5 0-0 0-1	M-A 1-2 3-4 4-6 1-2 2-2 0-0 2-2 0-0 2-2 0-0 0-0 0	OR 2 0 1 0 0 0 1 1 0 0 0	DR 2 6 3 2 0 2 4 0 1 0	TOT 4 6 4 2 0 2 5 1 1 1 0	PF 1 4 2 3 5 3 0 3 0 0	FD 1 3 5 1 1 2 2 1 0 0 0	5 5 18 1 5 9 6 10 0 0	AS 0 1 0 1 3 2 0 0 0 0 0	TO 0 4 1 4 1 2 2 1	ST 1 0 0 1 0 2 0 0 0 0 0	Blc BS 1 0 1 0 0 0 1 1 1 0 0	0 0 0 0 2 0 0 1 1 0 0 0 0 0 0 0 0 0 0 0 0 0	+/- -1 -4 -2 1 -5 -4 -1 3 2	1 st FG 3PT FT 2 nd FG 3PT FT GM FG 3PT FT		12-26 4-12 6-8 7-25 4-13 7-10 19-51 8-25 13-18	46.2% 33.3% 75% 28.0% 30.8% 70% 37.3% 32.0% 72.2%
NO 00 3 4 2 11 24 10 1 12 14 21	Name Jayveous McKin Myles Burns Jaemyn Brakefie TJ Caldwell Matthew Murrell Daeshun Ruffin Theo Akwuba Amaree Abram Malique Ewin Tye Fagan Robert Allen	F Nd F G	Min 14:08 31:36 31:21 16:07 33:43 14:23 25:33 16:52 06:42	FG M-A 2-2 1-4 5-9 0-2 1-11 4-9 2-4 4-9 0-0	3P M-A 0-0 0-1 4-4 0-1 1-9 1-4 0-0 2-5 0-0	M-A 1-2 3-4 4-6 1-2 2-2 0-0 2-2 0-0 0-0 0-0	0R 2 0 1 0 0 0 1 1 1 0 0 0 0	DR 2 6 3 2 0 2 4 0 1 0 1 0 0 0	TOT 4 6 4 2 0 2 5 1 1 0 0 0	PF 1 4 2 3 5 3 0 3 0 0	FD 1 3 5 1 1 2 2 1 0	5 5 18 1 5 9 6 10 0 0 0	AS 0 1 0 1 3 2 0 0 0	TO 0 4 1 4 1 2 2 1 0	ST 1 0 0 1 0 2 0 0	Bic BS 1 0 1 0 0 0 1 1 1 0	0 0 0 2 0 0 1 1 1 0 0 0	+/- -1 -4 -2 1 -5 -4 -4 -1 3	1 st FG 3PT FT 2 nd FG 3PT FT GM FG 3PT FT		12-26 4-12 6-8 7-25 4-13 7-10 19-51 8-25 13-18	46.2% 33.3% 75% 28.0% 30.8% 70% 37.3% 32.0% 72.2%
NO 00 3 4 2 11 24 10 1 12 14 21 Tea	Name Jayveous McKin Myles Burns Jaemyn Brakefie TJ Caldwell Matthew Murrell Daeshun Ruffin Theo Akwuba Amaree Abram Malique Ewin Tye Fagan Robert Allen m	F Nd F G	Min 14:08 31:36 31:21 16:07 33:43 14:23 25:33 16:52 06:42 07:38	FG M-A 2-2 1-4 5-9 0-2 1-11 4-9 2-4 4-9 0-0 0-1 0-0	3P M-A 0-0 0-1 4-4 0-1 1-9 1-4 0-0 2-5 0-0 0-1 0-0	M-A 1-2 3-4 4-6 1-2 2-2 0-0 2-2 0-0 0-0 0-0 0-0 0	OR 2 0 1 0 0 0 1 1 0 0 0 2	DR 2 6 3 2 0 2 4 0 1 0 0 1 0 0 1	TOT 4 6 4 2 0 2 5 1 1 0 0 3	PF 1 4 2 3 5 3 0 0 0 0 0 0	FD 1 3 5 1 1 2 2 1 0 0 0 0	5 5 18 1 5 9 6 10 0 0 0 0 0	AS 0 1 0 1 3 2 0 0 0 0 0	TO 0 4 1 4 1 0 2 2 1 0 0	ST 1 0 0 1 0 2 0 0 0 0 0 0 0	BIC BS 1 0 1 0 0 0 1 1 1 0 0 0 0	0 0 0 2 0 0 1 1 1 0 0 0 0 0 0 0 0 0 0	+/- -1 -2 1 -5 -4 -1 3 2 -5 -5	1 st FG 3PT FT 2 nd FG 3PT FT GM FG 3PT FT		12-26 4-12 6-8 7-25 4-13 7-10 19-51 8-25 13-18	46.2% 33.3% 75% 28.0% 30.8% 70% 37.3% 32.0% 72.2%
NO 00 3 4 2 11 24 10 1 12 14 21	Name Jayveous McKin Myles Burns Jaemyn Brakefie TJ Caldwell Matthew Murrell Daeshun Ruffin Theo Akwuba Amaree Abram Malique Ewin Tye Fagan Robert Allen m	F Nd F G	Min 14:08 31:36 31:21 16:07 33:43 14:23 25:33 16:52 06:42 07:38	FG M-A 2-2 1-4 5-9 0-2 1-11 4-9 2-4 4-9 0-0 0-1 0-0	3P M-A 0-0 0-1 4-4 0-1 1-9 1-4 0-0 2-5 0-0 0-1	M-A 1-2 3-4 4-6 1-2 2-2 0-0 2-2 0-0 2-2 0-0 0-0 0	0R 2 0 1 0 0 0 1 1 1 0 0 0 0	DR 2 6 3 2 0 2 4 0 1 0 1 0 0 0	TOT 4 6 4 2 0 2 5 1 1 0 0 0	PF 1 4 2 3 5 3 0 3 0 0	FD 1 3 5 1 1 2 2 1 0 0 0	5 5 18 1 5 9 6 10 0 0 0	AS 0 1 0 1 3 2 0 0 0 0 0	TO 0 4 1 4 1 2 2 1 0	ST 1 0 0 1 0 2 0 0 0 0 0	Blc BS 1 0 1 0 0 0 1 1 1 0 0	0 0 0 0 2 0 0 1 1 0 0 0 0 0 0 0 0 0 0 0 0 0	+/- -1 -4 -2 1 -5 -4 -1 3 2	1 st FG 3PT FT 2 nd FG 3PT FT GM FG 3PT FT		12-26 4-12 6-8 7-25 4-13 7-10 19-51 8-25 13-18	46.2% 33.3% 75% 28.0% 30.8% 70% 37.3% 32.0% 72.2%
NO 00 3 4 2 11 24 10 1 12 14 21 Tea	Name Jayveous McKin Myles Burns Jaemyn Brakefie TJ Caldwell Matthew Murrell Daeshun Ruffin Theo Akwuba Amaree Abram Malique Ewin Tye Fagan Robert Allen m	F Nd F G	Min 14:08 31:36 31:21 16:07 33:43 14:23 25:33 16:52 06:42 07:38	FG M-A 2-2 1-4 5-9 0-2 1-11 4-9 2-4 4-9 0-0 0-1 0-0	3P M-A 0-0 0-1 4-4 0-1 1-9 1-4 0-0 2-5 0-0 0-1 0-0	M-A 1-2 3-4 4-6 1-2 2-2 0-0 2-2 0-0 0-0 0-0 0-0 0	OR 2 0 1 0 0 0 1 1 0 0 0 2	DR 2 6 3 2 0 2 4 0 1 0 0 1 0 0 1	TOT 4 6 4 2 0 2 5 1 1 0 0 3	PF 1 4 2 3 5 3 0 0 0 0 0 0	FD 1 3 5 1 1 2 2 1 0 0 0 0	5 5 18 1 5 9 6 10 0 0 0 0 0	AS 0 1 0 1 3 2 0 0 0 0 0 0 0 7	TO 0 4 1 4 1 0 2 2 1 0 0 15	ST 1 0 0 1 0 2 0 0 0 0 0 0 4	BIC BS 1 0 1 0 0 0 1 1 1 0 0 0 0 4	0 0 0 2 0 0 1 1 1 0 0 0 0 0 0 0 0 0 0	+/- -1 -4 -2 1 -5 -4 -4 -1 3 2 -5 -5 -4 -4 -5 -5 -4 -4 -2 -5 -4 -4 -2 -5 -4 -4 -4 -4 -4 -4 -4 -4 -4 -4	1 st FG 3PT FT 2 nd FG 3PT FT GM FG 3PT FT		12-26 4-12 6-8 7-25 4-13 7-10 19-51 8-25 13-18	46.2% 33.3% 75% 28.0% 30.8% 70% 37.3% 32.0% 72.2%

	VOLS	OM	-						
			Points from	VOLS	OM	Period b	v Pe	riod S	corina
	· ·)	10 (1 st 8:24)	Turnovers	15	13		1st	2nd	TOT
Best Scoring Run	7(2 nd 9:12)	7(1 st 8:24)	Paint	30	20	VOLS		35	
Lead Changes		2	Second Chance	16	8	VOLS	28	35	63
Times Tied		7	Fast Breaks	8	5	ОМ	34	25	59
Time with Lead	12:57	21:59	Bench	26	25	Ow	34	20	39

NC	тад						0	le M	ketbal liSS a eman C -23 Mer	t A	laba um, T	ama uscal					o	officials	: Bart I	Lenox, R		uration: dance: 8 Ron Gro
Ole N	liss - 62		Re	cord: 8-	-6 (0-2) 3P	FT	De	hou	nds	Fo	ule					Blo	cks		_	Shoot	ing By P	oriod
NO	Name		Min	M-A	M-A	M-A		DR		PF		TP	AS	то	ST	BS	BA	+/-	.st	FG%	10-35	28.6
00	Jayveous Mo	Kinnis F		1-3	0-0	0-0	0	2	2	1	0	2	1	0	0	3	1	-5	Ľ	3PT%	2-15	13.3
3	Myles Burns	F		2-6	1-3	0-0	1	2	3	2	0	5	0	1	0	0	2	-15		FT%	1-3	33.3
4	Jaemyn Brak			6-10	1-3	1-3	2	7	9	3	3	14	0	3	2	0	0	-9	ond	FG%	14-34	41.4
2	TJ Caldwell	G	21:53	0-7	0-2	2-2	0	5	5	3	3	2	2	1	0	0	1	-4	-	3PT%	0-9	0.0
11	Matthew Mur	rell G	33:03	4-13	0-5	1-1	0	3	3	0	1	9	1	1	1	0	1	-11		FT%	11-14	78.6
10	Theo Akwuba	L	21:21	4-6	0-0	3-4	5	3	8	3	2	11	1	0	0	4	0	-14	GM	FG%	24-69	34.1
24	Daeshun Ruft	lin	22:20	5-13	0-7	3-3	0	1	1	5	2	13	3	1	1	1	0	-10		3PT%	2-24	8.3
1	Amaree Abra	m	11:46	1-5	0-2	1-2	0	2	2	1	1	3	0	2	0	0	0	-11		FT%	12-17	70.6
21	Robert Allen		04:39	0-0	0-0	1-2	3	2	5	0	2	1	0	1	0	0	0	-8	_	Dead	Ball Reb	ounds:
12	Malique Ewin		10:26	1-2	0-0	0-0	0	2	2	2	0	2	0	0	0	0	0	-6				
14	Tye Fagan		09:39	0-3	0-2	0-0	0	1	1	0	1	0	1	1	0	0	0	-6				
5	James White		03:54	0-1	0-0	0-0	0	0	0	2	0	0	0	0	0	0	0	-9				
33	Josh Mballa		01:58	0-0	0-0	0-0	0	0	0	1	0	0	0	1	0	0	0	-2				
Tear	n						6	1	7			0		1								
Tota	le			24.69	2-24	12-17	17	31	48	23	15	62	9	13	4	8	5	00				
	ima - 84		Re	cord: 12					inds		uls	то			ical	Fou	Is::N			Shoot	ing By P	eriod
Alaba	ma - 84 Name		Min	FG M-A	2-2 (2-0 3P M-A) FT M-A	Re	ebou DR	Inds TOT	Fo	FD	тр	AS	то	ical ST	Fou	IS::N DCKS BA	ONE +/-	1 st	Shoot FG%	ing By P 17-30	
NO.	ma - 84 Name Noah Clowne		Min 29:15	FG M-A 4-6	2-2 (2-0 3P M-A 1-1) FT M-A 1-3	Re OR	bou DR 6	Inds TOT 8	Fo PF	FD 4	10	AS 0	то 0	ical ST 0	Fou Blo BS	IS::N DCKS BA 0	ONE +/- 13	1 st	FG% 3PT%	17-30 5-8	56. 62.
NO. 15 24	Mame Noah Clowne Brandon Mille	r F	Min 29:15 29:26	FG M-A 4-6 7-12	2-2 (2-0 3P M-A 1-1 2-6	FT M-A 1-3 1-2	Re 0R 2 0	DR 6 5	Inds TOT 8 5	Fo PF 1 2	FD 4 2	10 17	AS 0 2	TO 0 1	ST 0 3	Fou BIC BS 1	Is::N DCks BA 0 0	+/- 13 24	Ĺ	FG% 3PT% FT%	17-30 5-8 5-8	56. 62.5
NO. 15 24 14	Mame Noah Clowne Brandon Mille Charles Bedia	r F ako C	Min 29:15 29:26 22:40	FG M-A 4-6 7-12 2-10	2-2 (2-0 3P M-A 1-1 2-6 0-1	FT M-A 1-3 1-2 0-0	В е ов 2 0 1	bou DR 6 5 5	Inds TOT 8 5 6	F0 PF 1 2 5	FD 4 2 0	10 17 4	AS 0 2 1	TO 0 1 0	ST 0 3 2	Foul BS 1 1 3	Is::N DCks BA 0 0 2	+/- 13 24 9	Ĺ	FG% 3PT% FT% FG%	17-30 5-8 5-8 12-33	56. 62.9 62.9 36.4
NO. 15 24 14 0	Mame Noah Clowne Brandon Mille Charles Bedia Jaden Bradle	r F ako C y G	Min 29:15 29:26 22:40 23:51	FG M-A 4-6 7-12 2-10 2-8	2-2 (2-0 3P M-A 1-1 2-6 0-1 0-0	FT M-A 1-3 1-2 0-0 10-12	Re OR 2 0 1	DR 6 5 5 3	Inds TOT 8 5 6 3	F0 PF 1 2 5 2	FD 4 2 0 7	10 17 4 14	AS 0 2 1 3	TO 0 1 0 1	ical ST 0 3 2 0	Bio BS 1 1 3 0	Is::N Docks BA 0 0 2 1	+/- 13 24 9 13	Ĺ	FG% 3PT% FT% FG% 3PT%	17-30 5-8 5-8 12-33 4-12	56. 62.9 62.9 36.4 33.3
NO. 15 24 14 0 1	Mame Noah Clowne Brandon Mille Charles Bedia Jaden Bradle Mark Sears	r F ako C	Min 29:15 29:26 22:40 23:51 26:19	FG M-A 4-6 7-12 2-10 2-8 5-11	2-2 (2-0 3P M-A 1-1 2-6 0-1 0-0 1-3	FT M-A 1-3 1-2 0-0 10-12 5-7	Re OR 2 0 1 0 3	DR 6 5 5 3 3	Inds TOT 8 5 6 3 6	F0 PF 1 2 5 2 2	FD 4 2 0 7 5	10 17 4 14 16	AS 0 2 1 3 1	TO 0 1 0 1 3	ical ST 0 3 2 0 1	Foul BS 1 1 3 0 0	0 0 2 1 3	+/- 13 24 9 13 10	2 nd	FG% 3PT% FT% FG% 3PT% FT%	17-30 5-8 5-8 12-33 4-12 12-17	56. 62.9 62.9 36.4 33.3 70.0
NO. 15 24 14 0 1 3	ma - 84 Name Noah Clowne Brandon Mille Charles Bedia Jaden Bradle Mark Sears Rylan Griffen	r F ako C y G	Min 29:15 29:26 22:40 23:51 26:19 16:43	FG M-A 4-6 7-12 2-10 2-8 5-11 1-2	2-2 (2-0 3P M-A 1-1 2-6 0-1 0-0 1-3 1-1	FT M-A 1-3 1-2 0-0 10-12 5-7 0-0	Re OR 2 0 1 0 3 0	2000 DR 6 5 5 3 3 0	Inds TOT 8 5 6 3 6 0	F0 PF 1 2 5 2 2 0	FD 4 2 0 7 5 0	10 17 4 14 16 3	AS 0 2 1 3 1 1	TO 0 1 0 1 3 1	ical ST 0 3 2 0 1 0	Foul BS 1 1 3 0 0 0	0 0 2 1 3 1	+/- 13 24 9 13 10 6	2 nd	FG% 3PT% FT% FG% 3PT% FT% FG%	17-30 5-8 5-8 12-33 4-12 12-17 29-63	56. 62.9 62.9 36.4 33.3 70.0 46.0
NO. 15 24 14 0 1 3 4	ma - 84 Noah Clowne Brandon Mille Charles Bedie Jaden Bradleg Mark Sears Rylan Griffen Noah Gurley	r F ako C y G G	Min 29:15 29:26 22:40 23:51 26:19 16:43 11:13	FG M-A 4-6 7-12 2-10 2-8 5-11 1-2 3-5	2-2 (2-0 3P M-A 1-1 2-6 0-1 0-0 1-3 1-1 1-2	FT M-A 1-3 1-2 0-0 10-12 5-7 0-0 0-0	Re OR 2 0 1 0 3 0 1	DR 6 5 3 3 0 1	Inds TOT 8 5 6 3 6 0 2	Fo PF 1 2 5 2 2 0 0	FD 4 2 0 7 5 0 0	10 17 4 14 16 3 7	AS 0 2 1 3 1 1 0	TO 0 1 0 1 3 1 0	ical ST 0 3 2 0 1 0 0 0	Fou BIC BS 1 1 1 3 0 0 0 0 0	Is::N BA 0 0 2 1 3 1 0	+/- 13 24 9 13 10 6 13	2 nd	FG% 3PT% FT% 3PT% FT% FG% 3PT%	17-30 5-8 5-8 12-33 4-12 12-17 29-63 9-20	56.1 62.1 62.1 36.4 33.1 70.1 46.1 45.1
NO. 15 24 14 0 1 3 4 5	ma - 84 Noah Clowne Brandon Mille Charles Bedia Jaden Bradler Mark Sears Rylan Griffen Noah Gurley Jahvon Quine	r F ako C y G G	Min 29:15 29:26 22:40 23:51 26:19 16:43 11:13 16:26	FG M-A 4-6 7-12 2-10 2-8 5-11 1-2 3-5 4-7	2-2 (2-0 3P M-A 1-1 2-6 0-1 0-0 1-3 1-1 1-2 3-5	FT M-A 1-3 1-2 0-0 10-12 5-7 0-0 0-0 0-0 0-0	Re OR 2 0 1 0 3 0 1 0 1 0	DR 6 5 3 3 0 1	Inds TOT 8 5 6 3 6 0 2 1	Fo PF 1 2 2 0 0 0	FD 4 2 0 7 5 0 0 0 0 0	10 17 4 14 16 3 7 11	AS 0 2 1 3 1 1 0 3	TO 0 1 0 1 3 1 0 0	ST 0 3 2 0 1 0 0 1	Blc BS 1 1 3 0 0 0 0 0 0	Is::N DCks BA 0 0 2 1 3 1 0 1 0 1	ONE +/- 13 13 10 6 13 6 13 6 13 6 13 6 13 6 13 14 15 16 16 17 17 18 19 19 19 19 10	2 nd	FG% 3PT% FT% FG% 3PT% FG% 3PT% FT%	17-30 5-8 5-8 12-33 4-12 12-17 29-63 9-20 17-25	56.1 62.1 62.1 36.4 33.1 70.1 46.1 45.1 68.1
NO. 15 24 14 0 1 3 4 5 10	ma - 84 Name Noah Clowne Brandon Mille Charles Bedi Jaden Bradley Mark Sears Rylan Griffen Noah Gurley Jahvon Quine Dom Welch	r F ako C y G G	Min 29:15 29:26 22:40 23:51 26:19 16:43 11:13 16:26 13:09	FG M-A 4-6 7-12 2-10 2-8 5-11 1-2 3-5 4-7 0-1	2-2 (2-0 3P M-A 1-1 2-6 0-1 0-0 1-3 1-1 1-2 3-5 0-1	FT M-A 1-3 1-2 0-0 10-12 5-7 0-0 0-0 0-0 0-0 0-0	Re OR 2 0 1 0 3 0 1 0 0 0	DR 6 5 3 3 0 1 1 1	Inds TOT 8 5 6 3 6 0 2 1 1	Fo PF 1 2 2 2 0 0 0 1	FD 4 2 0 7 5 0 0 0 0 0 1	10 17 4 14 16 3 7 11 0	AS 0 2 1 3 1 1 0 3 1	TO 0 1 0 1 3 1 0 0 1	ST 0 3 2 0 1 0 0 1 0 0	Blc BS 1 1 3 0 0 0 0 0 0 0 0 0 0	Is::N DCks BA 0 2 1 3 1 0 1 0 1 0 1 0	ONE +/- 13 13 10 6 13 13 6 12	2 nd	FG% 3PT% FT% FG% 3PT% FG% 3PT% FT%	17-30 5-8 5-8 12-33 4-12 12-17 29-63 9-20	56.1 62.1 62.1 36.4 33.1 70.1 46.1 45.1 68.1
NO. 15 24 14 0 1 3 4 5 10 23	ma - 84 Noah Clowne Brandon Mille Charles Bedia Jaden Bradler Mark Sears Rylan Griffen Noah Gurley Jahvon Quine Dom Welch Nick Pringle	r F ako C y G G arly	Min 29:15 29:26 22:40 23:51 26:19 16:43 11:13 16:26 13:09 09:07	FG M-A 4-6 7-12 2-10 2-8 5-11 1-2 3-5 4-7 0-1 1-1	2-2 (2-0 3P M-A 1-1 2-6 0-1 0-0 1-3 1-1 1-2 3-5 0-1 0-0	FT M-A 1-3 1-2 0-0 10-12 5-7 0-0 0-0 0-0 0-0 0-0 0-0 0-1	Re OR 2 0 1 0 3 0 1 0 0 1 1 0 1 1 1 1 1 1 1 1 1 1 1 1 1	DR 6 5 3 3 0 1 1 1 2	Inds TOT 8 5 6 3 6 0 2 1 1 3	Fo PF 1 2 5 2 2 0 0 0 1 2	FD 4 2 0 7 5 0 0 0 0 1 4	10 17 4 14 16 3 7 11 0 2	AS 0 2 1 3 1 1 0 3 1 1 1 1	TO 0 1 0 1 3 1 0 0 1 0 0 1 0	ST 0 3 2 0 1 0 0 1 0 0 1 0 0	Blc BS 1 1 3 0 0 0 0 0 0 0 0 0 0 0 0 0	BA 0 0 2 1 3 1 0 1 0 1 0 0 0	ONE +/- 13 14 13 10 6 13 13 10 6 12 1	2 nd	FG% 3PT% FT% FG% 3PT% FG% 3PT% FT%	17-30 5-8 5-8 12-33 4-12 12-17 29-63 9-20 17-25	56.1 62.1 62.1 36.4 33.1 70.1 46.1 45.1 68.1
NO. 15 24 14 0 1 3 4 5 10 23 12	ma - 84 Name Noah Clowne Brandon Mille Charles Bedia Jaden Bradle Mark Sears Rylan Griffen Noah Gurley Jahvon Quine Dom Welch Nick Pringle Delaney Hear	r F ako C y G mly rd	Min 29:15 29:26 22:40 23:51 26:19 16:43 11:13 16:26 13:09 09:07 00:37	FG M-A 4-6 7-12 2-10 2-8 5-11 1-2 3-5 4-7 0-1	2-2 (2-0 3P M-A 1-1 2-6 0-1 0-0 1-3 1-1 1-2 3-5 0-1 0-0 0-0 0-0 0-0	FT M-A 1-3 1-2 0-0 10-12 5-7 0-0 0-0 0-0 0-0 0-0 0-0 0-1 0-0	Re OR 2 0 1 0 3 0 1 0 1 0 1 0 1 0 1 0 1 0 1 0 1 0 1 0 1 0 1 0 1 0 0 1 0 0 0 1 0 0 0 0 0 0 0 0 0 0 0 0 0	DR 6 5 3 3 0 1 1 1 1 2 0	Inds TOT 8 5 6 3 6 0 2 1 1	Fo PF 1 2 5 2 2 0 0 0 0 1 2 0	FD 4 2 0 7 5 0 0 0 0 1 4 0	10 17 4 14 16 3 7 11 0 2 0	AS 0 2 1 3 1 1 0 3 1 1 1 0 0	TO 0 1 0 1 3 1 0 0 1 0 0 1 0 0	ST 0 3 2 0 1 0 0 1 0 0 1 0 0 0 0	Bic Bic Bic Bic Bic Bic Bic Bic Bic Bic Bic Bic Bic Bic Bic Bic Bic Bic Constant Constant Constant Constant Constant Constant Constant Constant Constant Constant Constant Constant Constant Constant Constant Constant Constant Constant Constant Constant Constant Constant Constant Constant Constant Constant Constant Constant Constant Constant Constant Constant Constant Constant Constant Constant Constant Constant Constant Constant Constant Constant Constant Constant Constant Constant Constant Constant Constant Constant Constant Constant Constant Constant Constant Constant Constant Constant Constant Constant Constant Constant Constant Constant Constant Constant Constant Constant Constant Constant Constant Constant Constant Constant Constant Constant Constant Constant Constant Constant Constant Constant Constant Constant Constant Constant Constant Constant Constant Constant Constant Constant Constant Constant Constant Constant Constant Constant Constant Constant Constant Constant Constant Constant Constant Constant Constant Constant Constant Constant Constant Constant Constant Constant Constant Constant Constant Constant Constant Constant Constant Constant Constant Constant Constant Constant Constant Constant Constant Constant Constant Constant Constant Constant Constant Constant Constant Constant Constant Constant Constant Constant Constant Constant Constant Constant Constant Constant Constant Constant Constant Constant Constant Constant Constant Constant Constant Constant Constant Constant	b b b b b b b b	+/- 13 24 9 13 10 6 13 6 12 1 1 1	2 nd	FG% 3PT% FT% FG% 3PT% FG% 3PT% FT%	17-30 5-8 5-8 12-33 4-12 12-17 29-63 9-20 17-25	56.1 62.1 62.1 36.4 33.1 70.1 46.1 45.1 68.1
NO. 15 24 14 0 1 3 4 5 10 23	ma - 84 Noah Clowne Brandon Mille Charles Bedia Jaden Bradler Mark Sears Rylan Griffen Noah Gurley Jahvon Quine Dom Welch Nick Pringle	r F ako C y G miy rd	Min 29:15 29:26 22:40 23:51 26:19 16:43 11:13 16:26 13:09 09:07	FG M-A 4-6 7-12 2-10 2-8 5-11 1-2 3-5 4-7 0-1 1-1 0-0	2-2 (2-0 3P M-A 1-1 2-6 0-1 0-0 1-3 1-1 1-2 3-5 0-1 0-0	FT M-A 1-3 1-2 0-0 10-12 5-7 0-0 0-0 0-0 0-0 0-0 0-0 0-1	Re OR 2 0 1 0 3 0 1 0 0 1 1 0 1 1 1 1 1 1 1 1 1 1 1 1 1	DR 6 5 3 3 0 1 1 1 2	Inds Tot 8 5 6 3 6 0 2 1 1 3 0	Fo PF 1 2 5 2 2 0 0 0 1 2	FD 4 2 0 7 5 0 0 0 0 1 4	10 17 4 14 16 3 7 11 0 2	AS 0 2 1 3 1 1 0 3 1 1 1 1	TO 0 1 0 1 3 1 0 0 1 0 0 1 0	ST 0 3 2 0 1 0 0 1 0 0 1 0 0	Bic Bi Bi Bi Bi Bi Bi Bi Bi Bi Bi Bi Bi Bi Bi C Bi Bi C Bi C D D D D D D D D	BA 0 0 2 1 3 1 0 1 0 1 0 0 0	ONE +/- 13 14 13 10 6 13 13 10 6 12 1	2 nd	FG% 3PT% FT% FG% 3PT% FG% 3PT% FT%	17-30 5-8 5-8 12-33 4-12 12-17 29-63 9-20 17-25	56.1 62.1 62.1 36.4 33.1 70.1 46.1 45.1 68.1
NO. 15 24 14 0 1 3 4 5 10 23 12 30	ma - 84 Noah Clowne Brandon Mile Charles Bedi Jaden Bradle Mark Sears Rylan Griffen Noah Gurley Jahvon Quine Dom Welch Nick Pringle Delaney Heau Adam Cottrell Jaden Quiner	r F ako C y G miy rd	Min 29:15 29:26 22:40 23:51 26:19 16:43 11:13 16:26 13:09 09:07 00:37	FG M-A 4-6 7-12 2-10 2-8 5-11 1-2 3-5 4-7 0-1 1-1 0-0 0-0	2-2 (2-0 3P M-A 1-1 2-6 0-1 0-0 1-3 1-1 1-2 3-5 0-1 0-0 0-0 0-0 0-0 0-0	FT M-A 1-3 1-2 0-0 10-12 5-7 0-0 0-0 0-0 0-0 0-0 0-1 0-0 0-0	Re OR 2 0 1 0 3 0 1 0 1 0 1 0 0 1 0 0 1 0 0 0 1 0 0 0 0 0 0 0 0 0 0 0 0 0	DR 6 5 3 3 0 1 1 1 2 0 0	inds Tot 8 5 6 3 6 0 2 1 1 1 3 0 0 0	Fo PF 1 2 2 2 0 0 0 1 2 0 0 0 1 2 0 0 0 0 0 0 0 0 0 0 0 0 0	FD 4 2 0 7 5 0 0 0 0 1 4 0 0	10 17 4 14 16 3 7 11 0 2 0 0	AS 0 2 1 3 1 1 0 3 1 1 0 0 0	TO 0 1 0 1 3 1 0 0 1 0 0 0 0 0 0	ST 0 3 2 0 1 0 0 1 0 0 0 0 0 0 0 0 0	Bic Bic Bic Bic Bic Bic Bic Bic Bic Bic Bic Bic Bic Bic Bic Bic Bic Constant Constant Constant Constant Constant Constant Constant Constant Constant Constant Constant Constant Constant Constant Constant Constant Constant Constant Constant Constant Constant Constant Constant Constant Constant Constant Constant Constant Constant Constant Constant Constant Constant Constant Constant Constant Constant Constant Constant Constant Constant Constant Constant Constant Constant Constant Constant Constant Constant Constant Constant Constant Constant Constant Constant Constant Constant Constant Constant Constant Constant Constant Constant Constant Constant Constant Constant Constant Constant Constant Constant Constant Constant Constant Constant Constant Constant Constant Constant Constant Constant Constant Constant Constant Constant Constant Constant Constant Constant Constant Constant Constant Constant Constant Constant Constant Constant Constant Constant Constant Constant Constant Constant Constant Constant Constant Constant Constant Constant Constant Constant Constant Constant Constant Constant Constant Constant Constant Constant Constant Constant Constant Constant Constant Constant Constant Constant Constant Constant Constant Constant Constant Constant Constant Constant Constant Constant Constant Constant Constant Constant Constant Constant Constant Constant Constant Constant Constant Constant Constant Constant Constant Constant Constant Constant Constant Constant Constant Constant Constant Consta	BA 0 0 2 1 3 1 0 1 0 0 0 0 0 0 0 0 0 0 0 0 0	+/- 13 24 9 13 10 6 13 6 12 1 1 1 1 1	2 nd	FG% 3PT% FT% FG% 3PT% FG% 3PT% FT%	17-30 5-8 5-8 12-33 4-12 12-17 29-63 9-20 17-25	56.1 62.1 62.1 36.4 33.1 70.1 46.1 45.1 68.1
NO. 15 24 14 0 1 3 4 5 10 23 12 30 34	ma - 84 Name Noah Clowne Brandon Mille Charles Bedit Jadhen Bradley Mark Sears Rylan Griffen Noah Gurley Jahvon Quine Dom Weich Nick Pringle Delaney Heaa Adam Cottrell Jaden Quiner n	r F ako C y G miy rd	Min 29:15 29:26 22:40 23:51 26:19 16:43 11:13 16:26 13:09 09:07 00:37	FG M-A 4-6 7-12 2-10 2-8 5-11 1-2 3-5 4-7 0-1 1-1 0-0 0-0	2-2 (2-0 3P M-A 1-1 2-6 0-1 1-2 3-5 0-1 1-2 3-5 0-1 0-0 0-0 0-0 0-0 0-0 0-0 0-0	FT M-A 1-3 1-2 0-0 10-12 5-7 0-0 0-0 0-0 0-0 0-0 0-1 0-0 0-0	Re OR 2 0 1 0 3 0 1 0 0 1 0 0 0 0 0 0 0 0 0 0 0 0 0	DR 6 5 3 3 0 1 1 1 1 2 0 0 0 0	inds Tot 8 5 6 3 6 0 2 1 1 1 3 0 0 0 0 0	Fo PF 1 2 2 2 0 0 0 1 2 0 0 0 1 2 0 0 0 0 0 0 0 0 0 0 0 0 0	FD 4 2 0 7 5 0 0 0 0 1 4 0 0 0 0 0	10 17 4 14 16 3 7 11 0 2 0 0 0 0	AS 0 2 1 3 1 1 0 3 1 1 0 0 0	TO 0 1 0 1 3 1 0 0 1 0 0 0 0 0 0 0	ST 0 3 2 0 1 0 0 1 0 0 0 0 0 0 0 0 0	Bic Bic Bic Bic Bic Bic Bic Bic Bic Bic Bic Bic Bic Bic Bic Bic Bic Constant Constant Constant Constant Constant Constant Constant Constant Constant Constant Constant Constant Constant Constant Constant Constant Constant Constant Constant Constant Constant Constant Constant Constant Constant Constant Constant Constant Constant Constant Constant Constant Constant Constant Constant Constant Constant Constant Constant Constant Constant Constant Constant Constant Constant Constant Constant Constant Constant Constant Constant Constant Constant Constant Constant Constant Constant Constant Constant Constant Constant Constant Constant Constant Constant Constant Constant Constant Constant Constant Constant Constant Constant Constant Constant Constant Constant Constant Constant Constant Constant Constant Constant Constant Constant Constant Constant Constant Constant Constant Constant Constant Constant Constant Constant Constant Constant Constant Constant Constant Constant Constant Constant Constant Constant Constant Constant Constant Constant Constant Constant Constant Constant Constant Constant Constant Constant Constant Constant Constant Constant Constant Constant Constant Constant Constant Constant Constant Constant Constant Constant Constant Constant Constant Constant Constant Constant Constant Constant Constant Constant Constant Constant Constant Constant Constant Constant Constant Constant Constant Constant Constant Constant Constant Constant Constant Constant Constant Constant Constant Consta	BA 0 0 2 1 3 1 0 1 0 0 0 0 0 0 0 0 0 0 0 0 0	+/- 13 24 9 13 10 6 13 6 12 1 1 1 1 1	2 nd	FG% 3PT% FT% FG% 3PT% FG% 3PT% FT%	17-30 5-8 5-8 12-33 4-12 12-17 29-63 9-20 17-25	56.1 62.1 62.1 36.4 33.1 70.1 46.1 45.1 68.1
NO. 15 24 14 0 1 3 4 5 10 23 12 30 34 Tear	ma - 84 Name Noah Clowne Brandon Mille Charles Bedit Jadhen Bradley Mark Sears Rylan Griffen Noah Gurley Jahvon Quine Dom Weich Nick Pringle Delaney Heaa Adam Cottrell Jaden Quiner n	r F ako C y G srly d l y	Min 29:15 29:26 22:40 23:51 26:19 16:43 11:13 16:26 13:09 09:07 00:37 00:37	FG M-A 4-6 7-12 2-10 2-8 5-11 1-2 3-5 4-7 0-1 1-1 0-0 0-0 0-0 0-0 29-63	2-2 (2-0 3P M-A 1-1 2-6 0-1 1-2 3-5 0-1 1-2 3-5 0-1 0-0 0-0 0-0 0-0 0-0 0-0 0-0	FT M-A 1-3 1-2 0-0 10-12 5-7 0-0 0-0 0-0 0-0 0-0 0-0 0-0 0	Re OR 2 0 1 0 3 0 1 0 0 1 0 0 1 0 0 1 0 0 1 0 1 0 1 0 1 0 0 1 0 0 1 0 0 1 0 0 1 0 0 1 0 0 1 0 0 1 0 0 1 0 0 1 0 0 0 1 0 0 1 0 0 1 0 0 0 1 0 0 0 0 1 0 0 0 0 1 0 0 0 0 0 1 0 0 0 0 0 1 0 0 0 0 0 1 0 0 0 0 0 1 0 0 0 0 0 0 0 0 0 0 0 0 0	DR 6 5 5 3 3 0 1 1 1 2 0 0 0 0 3	inds Tot 8 5 6 0 2 1 1 1 3 0 0 0 0 0 4	Fo PF 1 2 5 2 2 0 0 0 0 1 2 0 0 0 1 2 0 0 0	FD 4 2 0 7 5 0 0 0 0 1 4 0 0 0 0 0	10 17 4 14 16 3 7 11 0 2 0 0 0 0 0 0	AS 0 2 1 3 1 1 0 3 1 1 0 0 0 0 13	TO 0 1 0 1 3 1 0 0 1 0 0 0 0 0 0 7	ST 0 3 2 0 1 0 0 1 0 0 0 0 0 0 0 0 0 7	Bic BS 1 1 3 0 0 0 0 0 0 0 0 0 0 0 0 0	BA 0 0 0 0 2 1 3 1 0 1 0 1 0 0 0 0 0 0 0 0 0 0 0 0 0	+/- 13 24 9 13 10 6 13 6 12 1 1 1 1 1 1	2 nd	FG% 3PT% FT% FG% 3PT% FG% 3PT% FT%	17-30 5-8 5-8 12-33 4-12 12-17 29-63 9-20 17-25	56. 62. 36. 33. 70. 46. 45. 68.
NO. 15 24 14 0 1 3 4 5 10 23 12 30 34 Tear Tota	ma - 84 Name Noah Clowne Brandon Mille Charles Bedia Jaden Bradle Mark Sears Rylan Griffen Dom Weich Nick Pringle Delaney Heaa Adam Cottrell Jaden Quiner n	r F ako C y G erly d ly OM	Min 29:15 29:26 22:40 23:51 26:19 16:43 11:13 16:26 13:09 09:07 00:37 00:37 00:37	Cord: 12 FG M-A 4-6 7-12 2-10 2-8 5-511 1-2 3-5 5-511 1-2 3-5 5-511 1-2 3-5 4-7 0-1 1-1 1-1 0-0 0-0 0-0 0-0 29-63	2-2 (2-0 3P M-A 1-1 2-6 0-1 0-0 1-3 1-1 1-2 3-5 0-1 0-0 0-0 0-0 0-0 0-0 0-0 0-0	FT M-A 1-3 1-2 0-0 10-12 5-7 0-0 0-0 0-0 0-0 0-0 0-0 0-0 0	Re OR 2 0 1 0 3 0 1 0 0 1 0 0 1 0 0 1 9	DR 6 5 5 3 3 0 1 1 1 2 0 0 0 0 3	inds TOT 8 5 6 3 6 0 2 1 1 1 3 0 0 0 0 4 39	Fo PF 1 2 5 2 2 0 0 0 0 1 2 0 0 0 1 2 0 0 0	FD 4 2 0 7 5 0 0 0 0 1 4 0 0 0 23	10 17 4 14 16 3 7 11 0 2 0 0 0 0 0 84	AS 0 2 1 3 1 1 0 3 1 1 0 0 0 0 13 Te	TO 0 1 0 1 3 1 0 0 1 0 0 0 0 0 7 echn	ST 0 3 2 0 1 0 0 1 0 0 0 0 0 0 0 0 0 7 ical	Foul Blc BS 1 1 3 0 0 0 0 0 0 0 0 0 0 0 0 0	IS::N BA 0 0 2 1 3 1 0 1 0 0 0 0 0 0 8 IS::N	<pre>>>>>>>>>>>>>>>>>>>>>>>>>>>>>>>>>>>></pre>	2 nd	FG% 3PT% FT% FG% 3PT% FG% 3PT% FT%	17-30 5-8 5-8 12-33 4-12 12-17 29-63 9-20 17-25	56. 62. 36. 33. 70. 46. 45. 68.
NO. 15 24 14 0 1 3 4 5 10 23 12 30 34 Tear Tota	ma - 84 Name Noah Clowne Brandon Mille Charles Bedit Jadhen Bradley Mark Sears Rylan Griffen Noah Gurley Jahvon Quine Dom Weich Nick Pringle Delaney Heaa Adam Cottrell Jaden Quiner n	r F ako C y G srly d l y	Min 29:15 29:26 22:40 23:51 26:19 16:43 11:13 16:26 13:09 09:07 00:37 00:37 00:37	Cord: 12 FG M-A 4-6 7-12 2-10 2-8 5-511 1-2 3-5 5-511 1-2 3-5 5-511 1-2 3-5 4-7 0-1 1-1 1-1 0-0 0-0 0-0 0-0 29-63	2-2 (2-0 3P M-A 1-1 2-6 0-1 0-0 1-3 1-1 1-2 3-5 0-1 0-0 0-0 0-0 0-0 0-0 0-0 0-0	FT M-A 1-3 1-2 0-0 10-12 5-7 0-0 0-0 0-0 0-0 0-0 0-1 0-0 10-2 10-12	Re OR 2 0 1 0 3 0 1 0 0 1 0 0 1 0 0 1 9	DR 6 5 3 3 0 1 1 1 2 0 0 0 3 30 0 0	Inds TOT 8 5 6 3 6 0 2 1 1 3 0 0 0 4 39 M A	Fo PF 2 2 2 0 0 0 1 2 0 0 0 1 2 0 0 0 1 5	FD 4 2 0 7 5 0 0 0 0 1 4 0 0 0 23	10 17 4 14 16 3 7 11 0 2 0 0 0 0 0 84	AS 0 2 1 3 1 1 0 3 1 1 0 0 0 1 1 1 0 0 0 0 1 1 1 0 0 0 0 0 0 0 0 0 0 0 0 0	TO 0 1 0 1 3 1 0 0 1 0 0 0 0 0 0 7 Peri	ST 0 3 2 0 1 0 0 1 0 0 0 0 0 0 0 0 0 0 0 0 0 0	Foul Blc BS 1 1 3 0 0 0 0 0 0 0 0 0 0 5 Foul	Is::N DCks BA 0 0 2 1 3 1 0 1 0 0 0 0 0 0 0 0 0 1 1 1 0 0 0 0 1 3 1 0 0 1 3 1 0 0 1 3 1 0 0 1 1 0 0 1 1 0 0 0 1 1 0 0 0 1 1 0 0 0 1 1 0 0 0 1 1 0 0 0 0 1 1 0 0 0 0 1 1 0 0 0 0 0 0 0 0 0 0 0 0 0	<pre>>>>>>>>>>>>>>>>>>>>>>>>>>>>>>>>>>>></pre>	2 nd	FG% 3PT% FT% FG% 3PT% FG% 3PT% FT%	17-30 5-8 5-8 12-33 4-12 12-17 29-63 9-20 17-25	56. 62. 36. 33. 70. 46. 45. 68.
NO. 15 24 14 0 1 3 4 5 10 23 12 30 34 Tear Tota Bigg	ma - 84 Name Noah Clowne Brandon Mille Charles Bedia Jaden Bradle Mark Sears Rylan Griffen Dom Weich Nick Pringle Delaney Heaa Adam Cottrell Jaden Quiner n	r F sko C y G srly d y OM 3 (1 st 15:11);	Min 29:15 29:26 22:40 23:51 26:19 16:43 11:13 16:26 13:09 09:07 00:37 00:37 00:37	Cord: 12 FG M-A 4-6 7-12 2-10 2-8 5-11 1-2 2-8 5-11 1-2 -3-5 3-5 4-7 0-1 1-1 0-0 0-0 0-0 0-0 0-0 29-63 A 14:46)	2-2 (2-0 3P M-A 1-1 2-6 0-1 0-0 1-3 1-1 1-2 3-5 0-1 0-0 0-0 0-0 0-0 0-0 0-0 0-0	FT M-A 1-3 1-2 0-0 10-12 5-7 0-0 0-1 0-0 0-0 0-0 0-0 0-0 17-25 ts from rovers	Re OR 2 0 1 0 3 0 1 0 0 1 0 0 1 0 0 1 9	DR 6 5 3 3 0 1 1 1 2 0 0 0 3 30 0 0	Inds Tot 8 5 6 3 6 2 1 3 0 0 4 39	Fo PF 1 2 2 2 2 0 0 0 1 2 0 0 0 1 2 0 0 0 1 5 5 2 2 2 0 0 0 1 2 5 2 2 0 0 0 1 2 5 2 2 0 0 0 1 1 2 5 2 2 0 0 1 1 2 0 1 1 2 0 1 1 2 1 1 2 1 2	FD 4 2 0 7 5 0 0 0 1 4 0 0 0 23 P	10 17 4 14 16 3 7 11 0 2 0 0 0 0 0 0 84	AS 0 2 1 3 1 1 0 0 0 13 Te d by	TO 0 1 0 1 3 1 0 0 1 0 0 1 0 0 0 0 0 7 echn St	ST 0 3 2 0 1 0 0 1 0 0 0 0 0 0 0 0 0 0 0 0 0 0	Foul Blc BS 1 1 1 3 0 0 0 0 0 0 0 0 0 0 0 0 0 0 0 0	Is::N BA 0 0 2 1 3 1 0 1 1 0 0 0 0 0 0 0 0 0 0 0 0 0	<pre>> +/- 13 24 9 13 10 6 13 6 12 1 1 1 1 222</pre>	2 nd	FG% 3PT% FT% FG% 3PT% FG% 3PT% FT%	17-30 5-8 5-8 12-33 4-12 12-17 29-63 9-20 17-25	56. 62. 36. 33. 70. 46. 45. 68.
NO. 15 24 14 0 1 3 4 5 10 23 12 30 34 Tear Tota Bigg	ma - 84 Name Noah Clowne Brandon Mille Charles Bedi Jaden Bradley Mark Sears Rylan Griffen Nack Pringle Delancy Hea Adam Cottrell Jaden Quiner n Is sest lead	r F sko C y G srly d y OM 3 (1 st 15:11);	Min 29:15 29:26 22:40 23:51 16:43 11:13 16:26 13:09 09:07 00:37 00:37 00:37 00:37 00:37	Cord: 12 FG M-A 4-6 7-12 2-10 2-8 5-11 1-2 2-8 5-11 1-2 -2 -0-1 1-1 0-0 0-0 0-0 0-0 0-0 0-0 29-63 A 14:46)	2-2 (2-0 3P M-A 1-1 2-6 0-1 1-2 3-5 0-1 1-2 3-5 0-1 1-2 3-5 0-1 0-0 0-0 0-0 0-0 0-0 0-0 0-0 0-0 0-0	FT M-A 1-3 1-2 0-0 10-12 5-7 0-0 0-1 0-0 0-0 0-0 0-0 0-0 17-25 ts from rovers	Re OR 2 0 1 0 3 0 1 0 0 1 0 0 1 9 1 9	Bool DR 6 5 5 3 0 1 1 1 2 0 0 3 30 0 0 3 30 0	Inds Tot 8 5 6 3 6 2 1 3 0 0 4 39 M A 6 16	Fo PF 1 2 5 2 2 0 0 0 0 1 2 0 0 0 1 5 15	FD 4 2 0 7 5 0 0 0 1 4 0 0 0 23 P	10 17 4 14 16 3 7 11 0 2 0 0 0 0 0 84	AS 0 2 1 3 1 1 0 3 1 1 0 0 0 1 1 1 0 0 0 0 1 1 1 0 0 0 0 0 0 0 0 0 0 0 0 0	TO 0 1 0 1 3 1 0 0 1 0 0 1 0 0 0 0 0 7 echn St 2 2	ST 0 3 2 0 1 0 0 1 0 0 0 0 0 0 0 0 0 0 0 0 0 0	Foul Blc BS 1 1 3 0 0 0 0 0 0 0 0 0 0 5 Foul	Is::N BA 0 0 2 1 3 1 0 1 1 0 0 0 0 0 0 0 0 0 0 0 0 0	<pre>> +/- 13 24 9 13 10 6 13 6 12 1 1 1 1 222</pre>	2 nd	FG% 3PT% FT% FG% 3PT% FG% 3PT% FT%	17-30 5-8 5-8 12-33 4-12 12-17 29-63 9-20 17-25	56.1 62.1 62.1 36.4 33.1 70.1 46.1 45.1 68.1
NO. 15 24 14 0 1 3 4 5 10 23 12 30 34 Tear Tota Bigg Bess Lead	ma - 94 Name Noah Clowne Brandon Mille Charles Bedi Jaden Bradley Mark Sears Rylan Griffen Dahwa Cuirley Jahwan Cuirley Jahwan Cuirley Delaney Heai Adam Cottrell Jaden Cuirley Jaden Cuirley Isaden Cuirley Isaden Cuirley Isaden Scotter Isaden Scotter I	r F kko C y G G rfly d 3 (1 st 15:11) 6(2 rd 12:57)	Min 29:15 29:26 23:51 26:19 16:43 11:13 16:26 09:07 00:37 00:37 27:(2 nd) 9(1 st):2	Cord: 12 FG M-A 4-6 7-12 2-10 2-8 5-11 1-2 2-8 5-11 1-2 -2 -0-1 1-1 0-0 0-0 0-0 0-0 0-0 0-0 29-63 A 14:46)	2-2 (2-0 3P M-A 1-1 2-6 0-1 1-2 3-5 0-1 1-2 3-5 0-1 1-2 3-5 0-1 1-2 3-5 0-1 0-0 0-0 0-0 0-0 0-0 0-0 0-0 0-0 0-0	FT MA 1-3 1-2 0-0 10-12 5-7 0-0 0-0 0-0 0-0 0-0 0-0 0-0 17-25 17-25 ts from overs t	Re OR 2 0 1 0 3 0 1 0 0 1 0 0 1 0 0 1 0 0 1 0 0 1 0 0 1 0 0 1 0 0 1 0 0 1 0 0 1 0 0 1 0 0 0 1 0 0 0 0 0 0 0 0 0 0 0 0 0	Bool DR 6 5 5 3 0 1 1 1 2 0 0 3 30 0 6 6 7 30	Inds Tot 8 5 6 3 6 0 2 1 3 0 0 4 39 M A 6 6 6	Fo PF 1 2 5 2 2 0 0 0 1 2 0 0 0 1 2 0 0 0 1 2 0 0 0 1 2 2 38	FD 4 2 0 7 5 0 0 0 1 4 0 0 0 23 P	10 17 4 14 16 3 7 11 0 2 0 0 0 0 0 0 84	AS 0 2 1 3 1 1 0 0 0 13 Te d by	TO 0 1 0 1 3 1 0 0 1 0 0 0 0 0 0 7 7 7 7 7 7 7 7 7 7 7 7 7	ST 0 3 2 0 1 0 0 1 0 0 0 0 0 0 0 0 0 0 0 0 0 0	Foul Blc BS 1 1 1 3 0 0 0 0 0 0 0 0 0 0 0 0 0 0 0 0	Is::N BA 0 0 2 1 3 1 0 1 0 0 0 0 0 0 0 0 0 0 0 0 0	<pre>> +/- 13 24 9 13 10 6 13 6 12 1 1 1 1 222</pre>	2 nd	FG% 3PT% FT% FG% 3PT% FG% 3PT% FT%	17-30 5-8 5-8 12-33 4-12 12-17 29-63 9-20 17-25	56.7 62.5 62.5 36.4 33.3 70.6 46.0 45.0 68.0

I Changes 2 Second Chance 16 14 OM 23 39	
Changes 2 Second Chance 10 14	5 14 OW 23 39
es Tied 3 Fast Breaks 4 10 ALA 44 40	10 11 11 10
e with Lead 03:13 35:10 Bench 30 23 ALA 44 40	23 ALA 44 40

	liss - 54		Re	cord: 8-	7 (0-3)	Ċ)le	Miss 23 Hu	ketbal at N mphrey 23 Me	Aiss Coli	issi	ppi Starl	St.				Offi	cials: D	oug Sl		Game Du Attend	ne: 1:15 PM ration: 2:03 ance: 9,295 Todd Austin
				FG	3P	FT	Re	bou	nds	Fo	uls	ΤР	AS	то	OT	Blo	cks	+/-		Shootin	ng By Pe	riod
NO.	Name		Min	M-A	M-A	M-A	OR	DR	тот	PF	FD	IP	AS	10	51	BS	BA	+/-	1 st	FG%	7-25	28.0%
3	Myles Burns	F	37:49	1-8	0-1	3-3	3	7	10	2	2	5	2	3	2	0	0	-11		3PT%	1-5	20.0%
4	Jaemyn Brakefield	F	34:48	4-6	1-3	1-2	2	5	7	1	1	10	0	1	0	1	0	-9		FT%	8-12	66.7%
10	Theo Akwuba	F	14:00	0-0	0-0	0-0	0	0	0	3	1	0	0	3	1	1	0	-10	2nd	FG%	12-28	42.9%
2	TJ Caldwell	G	24:23	2-8	2-4	2-2	1	2	3	2	1	8	1	0	0	0	0	3		3PT%	3-12	25.0%
11	Matthew Murrell	G	37:18	7-16	1-7	4-5	1	0	1	2	4	19	2	3	0	0	0	-11		FT%	4-5	80%
24	Daeshun Ruffin		13:33	1-8	0-2	0-0	0	0	0	5	0	2	3	1	1	0	1	-11	GM	FG%	19-53	35.8%
00	Jayveous McKinnis		21:52	2-4	0-0	0-3	1	5	6	3	3	4	0	0	0	2	0	-1		3PT%	4-17	23.5%
1	Amaree Abram		07:52	1-1	0-0	0-0	0	2	2	0	0	2	0	1	0	0	0	-1		FT%	12-17	70.6%
21	Robert Allen		08:25	1-2	0-0	2-2	1	2	3	3	2	4	1	2	1	0	0	1	-	Dead	Ball Rebo	unds: 3, 2
Tear	n					•	2	0	2			0		1								
Tota	ls			19-53	4-17	12-17	11	23	34	21	14	54	9	15	5	4	1	-10				
Micci	ssippi St 64		Po	cord: 12		n							Te	echr	ical	Fou	s::N	ONE				

GAME 15 • at MISSISSIPPI STATE • JAN. 7

Missi	ssippi St 64		Re	cord: 12								_	_					_	-		
				FG	3P	FT	Re	bou	nds	Fo	uls	тр	AS	то	ст	Blo	cks	+/-	Shooti	ng By Pe	riod
NO.	Name		Min	M-A	M-A	M-A	OR	DR	тот	PF	FD		AS	10	31	BS	BA	+/-	1 st FG%	10-32	31.3%
0	D.J. Jeffries	F	27:40	2-8	1-5	1-6	0	8	8	1	4	6	1	0	4	0	0	-3	3PT%	1-5	20.0%
1	Tolu Smith	F	14:47	5-7	0-0	2-3	4	1	5	4	2	12	1	3	1	0	1	-3	FT%	5-6	83.3%
4	Cameron Matthews	F	31:23	2-9	0-1	1-2	2	3	5	1	5	5	5	2	1	0	1	5	2 nd FG%	13-26	50.0%
10	Dashawn Davis	G	19:21	1-4	1-2	1-3	0	0	0	2	2	4	2	0	2	0	0	2	3PT%	4-10	40.0%
11	Eric Reed, Jr.	G	28:30	3-9	2-3	1-2	5	3	8	3	1	9	1	0	1	0	1	7	FT%	8-20	40%
2	Jamel Horton Jr.		06:04	0-0	0-0	0-0	1	0	1	0	0	0	0	0	0	0	0	-1	GM FG%	23-58	39.7%
3	Shakeel Moore		22:13	2-6	1-3	2-2	1	1	2	0	2	7	3	3	2	0	0	15	3PT%	5-15	33.3%
13	Will McNair Jr.		25:13	5-7	0-0	3-4	1	6	7	1	3	13	0	0	0	1	1	13	FT%	13-26	50.0%
14	Tyler Stevenson		07:29	0-3	0-0	1-2	1	1	2	1	1	1	1	0	1	0	0	3	Dead	Ball Rebo	unds: 6,
12	KeShawn Murphy		17:20	3-5	0-1	1-2	2	1	3	1	1	7	1	1	0	0	0	12			
Tear	n						0	1	1			0		0							
Tota	lls			23-58	5-15	13-26	17	25	42	14	21	64	15	9	12	1	4	10			
													T	chn	leal	Foul	s: N	ONE			

 OLE
 MSU

 7 (2nd 12:43)
 13 (2nd 1:22)

 DLE
 MSU
 Points from
 OLE
 MSU
 Period by Period Scoring

 Begsest lead
 7 (2rd 12:43)
 13 (2rd 12:24)
 Turnovers
 9
 10
 1st
 2nd
 ToT

 Best Scoring Run
 7(2rd 12:43)
 13 (2rd 12:43)
 Paint
 24
 34
 54

 Lead Changes
 5
 Second Chance
 12
 15
 14
 2nd
 0LE
 23
 31
 54

 Times Tide
 2
 Fast Breaks
 16
 11
 MSU
 26
 38
 64

GAME 16 • vs. AUBURN • JAN. 10

NC	ад				01/10/2	C 3 The Sar	A dy an	ubu d Joh	ketbal I rn a n Blaci 23 Mer	t Ole Pavi	e M	liss at Ole		Oxford	i, Mist	ş.		lialata	. Inc Li	indaau D	Game D Atten	ime: 8:00 F uration: 2:1 dance: 5,9 Byron Jarn
Aubu	rn - 82		Re	cord: 13	3-3 (3-1)											01	iciais	. JUE L	nusay, r	ai Auarris,	Byron Jan
				FG	3P	FT		bou		Fou		TP	AS	то	ST	Blo		+/-			ing By P	
	Name		Min	M-A	M-A	M-A	OR		TOT		FD		-	-	-	BS	BA		1 st	FG%	13-33	39.4%
2	Jaylin William Johni Broome		30:42 30:08	5-8 8-13	0-2	2-3 3-4	1	2	3 11	3	3	12 19	5 3	3	2	0	0	0		3PT% FT%	1-8 7-8	12.5% 87.5%
4	Chris Moore	F F	02:24	0-1	0-0	0-0	0	0	0	4	0	0	0	0	1	0	2	-4		FI%	17-28	60.7%
1	Wendell Gree		32:32	5-15	2-5	11-11	2	3	5	0	8	23	7	2	3	0	2	4	2"	3PT%	3-6	
12	Zep Jasper	G	19:40	1-2	1-2	0-0	2	1	1	3	0	3	1	2	0	0	2	*		SP1%	3-6	50.0% 78.6%
22	Allen Flanigan		34:06	6-12	1-2	2-2	0	5	5	1	1	15	2	0	0	0	2	0	~	FI%	30-61	49.2%
0	K.D. Johnson		20:20	2-5	0-1	0.2	0	1	1	2	1	4	1	0	1	0	0	1	Giv	3PT%	4-14	49.2%
3	Tre Donaldsor		07:28	0-0	0-0	0-0	0	0	0	1	1	0	0	0	0	0	0	5		FT%	18-22	81.8%
44	Dylan Cardwe		09:52	2-3	0-0	0-0	1	3	4	0	0	4	0	1	0	0	1	6				ounds: 1.
21	Yohan Traore		09:18	1-2	0-1	0-0	0	0	0	1	0	2	0	1	0	0	0	9		Deau	Dun Heu	001105.1,
24	Lior Berman		03:30	0-0	0-0	0-0	0	0	ō	1	0	0	ō	0	Ō	0	õ	2				
Tear	n						5	3	8		-	0		1		-	-					
Tota	le			30-61	4-14	18-22	12	26	38	17	17	82	19	10	8	1	8	9				
)le N	liss - 73		Re	cord: 8-	8 (0-4) 3P	FT	Re	bou		Foi		70				Foul	s::N	ONE		Shoot	ing By P	eriod
	liss - 73 Name		Ree Min				Re	bou		Foi		ТР	Te AS	chn TO	ical ST		s::N		1 st	Shooti FG%	ing By P 12-31	
	Name Myles Burns	F	Min 20:10	FG M-A 3-5	3P M-A 0-0	FT M-A 0-0	OR 1	bou DR 2	nds	Foi PF	JIS FD 3	TP	AS 2	TO	ST	Blo BS	s::No	+/- 3	1 st			38.7% 30.8%
NO.	Name Myles Burns Jaemyn Brak	efield F	Min 20:10 32:08	FG M-A	3P M-A	FT M-A 0-0 2-2	OR	bou DR 2 4	nds тот	Fou	JIS FD	6 12	AS	то	ST	Blo BS 1	s::No cks BA 0 0	+/- 3 -6	1 st	FG%	12-31	38.7% 30.8%
NO. 3 4 10	Name Myles Burns Jaemyn Brake Theo Akwuba	efield F	Min 20:10 32:08 25:47	FG M-A 3-5 4-9 1-3	3P M-A 0-0 2-5 0-0	FT M-A 0-0 2-2 0-2	OR 1 0 1	bou DR 2 4 3	nds TOT 3 4 4	Foi PF 0 2 4	JIS FD 3 1	6 12 2	AS 2 3 0	TO 2 1	ST 2 1 0	Blo BS 1 1 5	s::Ne BA 0 0	+/- 3 -6 -9	Ĺ	FG% 3PT% FT% FG%	12-31 4-13 7-7 12-24	38.7% 30.8% 100% 50.0%
NO. 3 4 10 2	Name Myles Burns Jaemyn Brak Theo Akwuba TJ Caldwell	efield F F G	Min 20:10 32:08 25:47 22:40	FG M-A 3-5 4-9 1-3 1-4	3P M-A 0-0 2-5 0-0 0-2	FT M-A 0-0 2-2 0-2 0-2	OR 1 0 1 0	bou DR 2 4 3 1	nds TOT 3 4 4 1	For PF 0 2 4 3	JIS FD 3 1 1 0	6 12 2 2	AS 2 3 0 1	TO 2 1 1 1	ST 2 1 0 2	Blo BS 1 1 5 0	s::Ne BA 0 0 0 0	+/- 3 -6 -9 -3	Ĺ	FG% 3PT% FT% FG% 3PT%	12-31 4-13 7-7 12-24 5-12	38.7% 30.8% 100% 50.0% 41.7%
NO. 3 4 10 2 11	Name Myles Burns Jaemyn Brak Theo Akwuba TJ Caldwell Matthew Murr	efield F F G	Min 20:10 32:08 25:47 22:40 38:52	FG M-A 3-5 4-9 1-3 1-4 7-16	3P M-A 0-0 2-5 0-0 0-2 2-8	FT M-A 0-0 2-2 0-2 0-0 8-8	OR 1 0 1 0 1	bou DR 2 4 3 1 5	nds TOT 3 4 4 1 6	Foi PF 0 2 4 3 0	JIS FD 3 1 1 0 8	6 12 2 2 24	AS 2 3 0 1 4	TO 2 1 1 1 1	2 1 0 2 0	Blo BS 1 1 5 0 0	s::No bcks BA 0 0 0 0 0	+/- 3 -6 -9 -3 -9	2 ^{nc}	FG% 3PT% FT% FG% 3PT% FT%	12-31 4-13 7-7 12-24 5-12 9-11	38.7% 30.8% 100% 50.0% 41.7% 81.8%
NO. 3 4 10 2 11 12	Name Myles Burns Jaemyn Brak Theo Akwuba TJ Caldwell Matthew Murr Malique Ewin	efield F F G rell G	Min 20:10 32:08 25:47 22:40 38:52 10:13	FG M-A 3-5 4-9 1-3 1-4 7-16 0-1	3P M-A 0-0 2-5 0-0 0-2 2-8 0-0	FT M-A 0-0 2-2 0-2 0-0 8-8 2-2	OR 1 0 1 0 1 1 1	bou DR 2 4 3 1 5 2	nds TOT 3 4 4 1 6 3	Foi PF 0 2 4 3 0 0	JIS FD 3 1 1 0 8 1	6 12 2 24 2	AS 2 3 0 1 4 0	TO 2 1 1 1 1 0	ST 2 1 0 2 0	Blo BS 1 1 5 0 0 0	s::No bcks BA 0 0 0 0 0 0 0	+/- 3 -6 -9 -3 -9 0	2 ^{nc}	FG% 3PT% FT% FG% 3PT% FT% FG%	12-31 4-13 7-7 12-24 5-12 9-11 24-55	38.7% 30.8% 100% 50.0% 41.7% 81.8%
NO. 3 4 10 2 11 12 1	Name Myles Burns Jaemyn Brakk Theo Akwuba TJ Caldwell Matthew Murr Malique Ewin Amaree Abrar	efield F F G rell G	Min 20:10 32:08 25:47 22:40 38:52 10:13 12:04	FG M-A 3-5 4-9 1-3 1-4 7-16 0-1 2-5	3P M-A 0-0 2-5 0-0 0-2 2-8 0-0 1-3	FT M-A 0-0 2-2 0-2 0-2 0-0 8-8 2-2 0-0	OR 1 0 1 0 1 1 1 0	bou 2 4 3 1 5 2 3	nds TOT 3 4 4 1 6 3 3	For PF 0 2 4 3 0 0 4	FD 3 1 1 0 8 1 0	6 12 2 24 2 5	AS 2 3 0 1 4 0 1	TO 2 1 1 1 1 2 2	ST 2 1 0 2 0 0 1	Blo BS 1 1 5 0 0 0 1	s::No BA 0 0 0 0 0 0 0 0 0	+/- 3 -6 -9 -3 -9 0 -8	2 ^{nc}	FG% 3PT% FT% 3PT% FT% FG% 3PT%	12-31 4-13 7-7 12-24 5-12 9-11 24-55 9-25	38.7% 30.8% 100% 50.0% 41.7% 81.8% 43.6% 36.0%
NO. 3 4 10 2 11 12 1 21	Name Myles Burns Jaemyn Brak Theo Akwuba TJ Caldwell Matthew Murr Malique Ewin Amaree Abrar Robert Allen	efield F F G rell G	Min 20:10 32:08 25:47 22:40 38:52 10:13 12:04 08:30	FG M-A 3-5 4-9 1-3 1-4 7-16 0-1 2-5 1-2	3P M-A 0-0 2-5 0-0 0-2 2-8 0-0 1-3 0-0	FT M-A 0-0 2-2 0-2 0-0 8-8 2-2 0-0 0-0 0-0	OR 1 0 1 0 1 1 0 1 1 0 1	bou DR 2 4 3 1 5 2 3 0	nds TOT 3 4 4 1 6 3 3 3 1	PF 0 2 4 3 0 0 4 1	JIS FD 3 1 1 0 8 1 0 0 0	6 12 2 24 2 5 2	AS 2 3 0 1 4 0 1 2	TO 2 1 1 1 1 2 0 2 0	ST 2 1 0 2 0 0 1 0	Blo BS 1 1 5 0 0 0 1 0 1	s::No BA 0 0 0 0 0 0 0 0 0 1	+/- 3 -6 -9 -3 -9 0 -8 -2	2 ^{nc}	FG% 3PT% FT% 4 FG% 3PT% FT% 3PT% FT%	12-31 4-13 7-7 12-24 5-12 9-11 24-55 9-25 16-18	38.7% 30.8% 100% 50.0% 41.7% 81.8% 43.6% 36.0% 88.9%
NO. 3 4 10 2 11 12 1 21 24	Name Myles Burns Jaemyn Brake Theo Akwuba TJ Caldwell Matthew Murr Malique Ewin Amaree Abrar Robert Allen Daeshun Ruff	efield F F G rell G m	Min 20:10 32:08 25:47 22:40 38:52 10:13 12:04	FG M-A 3-5 4-9 1-3 1-4 7-16 0-1 2-5	3P M-A 0-0 2-5 0-0 0-2 2-8 0-0 1-3 0-0 1-3	FT M-A 0-0 2-2 0-2 0-2 0-0 8-8 2-2 0-0	OR 1 0 1 0 1 1 1 0	bou 2 4 3 1 5 2 3	nds TOT 3 4 4 1 6 3 3	For PF 0 2 4 3 0 0 4	FD 3 1 1 0 8 1 0 0 1	6 12 2 24 2 5 2 5 2 5	AS 2 3 0 1 4 0 1 2 0	TO 2 1 1 1 1 2 0 2 0 2	ST 2 1 0 2 0 0 1	Blo BS 1 1 5 0 0 0 1 0 0 1 0 0	s::No BA 0 0 0 0 0 0 0 0 0	+/- 3 -6 -9 -3 -9 0 -8 -2 -9	2 ^{nc}	FG% 3PT% FT% 4 FG% 3PT% FT% 3PT% FT%	12-31 4-13 7-7 12-24 5-12 9-11 24-55 9-25 16-18	38.7% 30.8% 100% 50.0% 41.7% 81.8% 43.6% 36.0% 88.9%
NO. 3 4 10 2 11 12 1 21	Name Myles Burns Jaemyn Brak Theo Akwuba TJ Caldwell Matthew Murr Malique Ewin Amaree Abrar Robert Allen	efield F F G rell G m	Min 20:10 32:08 25:47 22:40 38:52 10:13 12:04 08:30 10:39	FG M-A 3-5 4-9 1-3 1-4 7-16 0-1 2-5 1-2 1-2 1-4	3P M-A 0-0 2-5 0-0 0-2 2-8 0-0 1-3 0-0	FT M-A 0-0 2-2 0-2 0-0 8-8 2-2 0-0 0-0 0-0 2-2	OR 1 0 1 0 1 1 0 1 1 0 1 1 1 1 1 1 1 1 1 1 1 1 1	bou DR 2 4 3 1 5 2 3 0 0 0	nds TOT 3 4 4 1 6 3 3 3 1 0	PF 0 2 4 3 0 0 4 1 2	JIS FD 3 1 1 0 8 1 0 0 0	6 12 2 24 2 5 2	AS 2 3 0 1 4 0 1 2	TO 2 1 1 1 1 2 0 2 0	ST 2 1 0 2 0 0 1 0 0	Blo BS 1 1 5 0 0 0 1 0 1	s::No bcks BA 0 0 0 0 0 0 0 0 0 0 0 0 0 0 0 0 0 0	-9 -8 -2	2 ^{nc}	FG% 3PT% FT% 4 FG% 3PT% FT% 3PT% FT%	12-31 4-13 7-7 12-24 5-12 9-11 24-55 9-25 16-18	38.7% 30.8% 100% 50.0% 41.7% 81.8% 43.6% 36.0% 88.9%
NO. 3 4 10 2 11 12 1 21 24 00	Name Myles Burns Jaemyn Brak Theo Akwuba TJ Caldwell Matthew Murr Malique Ewin Amaree Abrar Robert Allen Daeshun Ruff Jayveous Mc	efield F F G rell G m	Min 20:10 32:08 25:47 22:40 38:52 10:13 12:04 08:30 10:39 04:00	FG M-A 3-5 4-9 1-3 1-4 7-16 0-1 2-5 1-2 1-4 0-1 0-1	3P M-A 0-0 2-5 0-0 0-2 2-8 0-0 1-3 0-0 1-3 0-0 1-3 0-0	FT M-A 0-0 2-2 0-2 0-0 8-8 2-2 0-0 0-0 2-2 0-0	OR 1 0 1 0 1 1 0 1 1 0 1 1 0 1 1 1 1 1 1 1 1 1 1 1 1 1	bou DR 2 4 3 1 5 2 3 0 0 0 0	nds TOT 3 4 4 1 6 3 3 1 0 1 1	PF 0 2 4 3 0 0 4 1 2 1	FD 3 1 1 0 8 1 0 0 1 0 1 0	6 12 2 24 2 5 2 5 2 5 0	AS 2 3 0 1 4 0 1 2 0 0	TO 2 1 1 1 1 1 2 0 2 0 2 0	ST 2 1 0 2 0 0 1 0 0 0 0	Blo BS 1 1 5 0 0 0 0 1 0 0 0 0 0 0	s::N bcks BA 0 0 0 0 0 0 0 0 0 0 0 0 0 0 0 0 0 0	+/- 3 -6 -9 -3 -9 0 -8 -2 -9 0	2 ^{nc}	FG% 3PT% FT% 4 FG% 3PT% FT% 3PT% FT%	12-31 4-13 7-7 12-24 5-12 9-11 24-55 9-25 16-18	38.7% 30.8% 100% 50.0% 41.7% 81.8% 43.6% 36.0% 88.9%
NO. 3 4 10 2 11 12 1 21 21 24 00 14	Name Myles Burns Jaemyn Brak Theo Akwuba TJ Caldwell Matthew Murr Malique Ewin Amaree Abrar Robert Allen Daeshun Ruff Jayveous Mc Tye Fagan James White	efield F F G rell G m	Min 20:10 32:08 25:47 22:40 38:52 10:13 12:04 08:30 10:39 04:00 13:06	FG M-A 3-5 4-9 1-3 1-4 7-16 0-1 2-5 1-2 1-4 0-1 4-5	3P M-A 0-0 2-5 0-0 0-2 2-8 0-0 1-3 0-0 1-3 0-0 3-4	FT M-A 0-0 2-2 0-2 0-0 8-8 2-2 0-0 8-8 2-2 0-0 0-0 2-2 0-0 2-2	OR 1 0 1 1 0 1 1 1 1 1 1 1 1 1 1 1 1 1	bou DR 2 4 3 1 5 2 3 0 0 0 0 0 2	nds TOT 3 4 4 4 1 6 3 3 3 1 0 1 2	For PF 0 2 4 3 0 0 4 1 2 1 0	JIS FD 3 1 1 0 8 1 0 8 1 0 1 0 1 0 2	6 12 2 2 2 4 2 5 2 5 0 13	AS 2 3 0 1 4 0 1 2 0 0 1	TO 2 1 1 1 1 1 2 0 2 0 2 0 1	ST 2 1 0 2 0 0 1 0 0 1 0 0 0 0 0 0	Blo BS 1 1 5 0 0 0 0 1 0 0 0 0 0 0 0	CKS BA 0 0 0 0 0 0 0 0 0 0 0 0 0 0 0 0 0 0	+/- 3 -6 -9 -3 -9 0 -8 -2 -9 0 -2	2 ^{nc}	FG% 3PT% FT% 4 FG% 3PT% FT% 3PT% FT%	12-31 4-13 7-7 12-24 5-12 9-11 24-55 9-25 16-18	38.7% 30.8% 100% 50.0% 41.7% 81.8% 43.6% 36.0% 88.9%
NO. 3 4 10 2 11 12 1 21 24 00 14 5	Name Myles Burns Jaemyn Brak, Theo Akwuba TJ Caldweil Matthew Murr Malique Ewin Amaree Abrar Robert Allen Daeshun Ruff Jayveous Mc Tye Fagan James White n	efield F F G rell G m	Min 20:10 32:08 25:47 22:40 38:52 10:13 12:04 08:30 10:39 04:00 13:06	FG M-A 3-5 4-9 1-3 1-4 7-16 0-1 2-5 1-2 1-4 0-1 4-5	3P M-A 0-0 2-5 0-0 0-2 2-8 0-0 1-3 0-0 1-3 0-0 3-4	FT M-A 0-0 2-2 0-2 0-0 8-8 2-2 0-0 8-8 2-2 0-0 0-0 2-2 0-0 2-2	OR 1 0 0 1 0 0 1 0 0 1 0 0 1 0 0 1 0 0 0 0 0 0 0 0 0 0 0 0 0	bou DR 2 4 3 1 5 2 3 0 0 0 0 0 2 0	nds TOT 3 4 4 4 1 6 3 3 1 0 1 2 0	For PF 0 2 4 3 0 0 4 1 2 1 0 0	JIS FD 3 1 1 0 8 1 0 8 1 0 1 0 1 0 2	6 12 2 2 2 4 2 5 2 5 0 13 0	AS 2 3 0 1 4 0 1 2 0 0 1	TO 2 1 1 1 1 1 0 2 0 2 0 1 0 1 0	ST 2 1 0 2 0 0 1 0 0 1 0 0 0 0 0 0	Blo BS 1 1 5 0 0 0 0 1 0 0 0 0 0 0 0	CKS BA 0 0 0 0 0 0 0 0 0 0 0 0 0 0 0 0 0 0	+/- 3 -6 -9 -3 -9 0 -8 -2 -9 0 -2	2 ^{nc}	FG% 3PT% FT% 4 FG% 3PT% FT% 3PT% FT%	12-31 4-13 7-7 12-24 5-12 9-11 24-55 9-25 16-18	38.7% 30.8% 100% 50.0% 41.7% 81.8% 43.6% 36.0% 88.9%
NO. 3 4 10 2 11 12 1 21 24 00 14 5 Tear	Name Myles Burns Jaemyn Brak, Theo Akwuba TJ Caldweil Matthew Murr Malique Ewin Amaree Abrar Robert Allen Daeshun Ruff Jayveous Mc Tye Fagan James White n	efield F F G rell G m	Min 20:10 32:08 25:47 22:40 38:52 10:13 12:04 08:30 10:39 04:00 13:06	FG M-A 3-5 4-9 1-3 1-4 7-16 0-1 2-5 1-2 1-4 0-1 4-5 0-0	3P M-A 0-0 2-5 0-0 0-2 2-8 0-0 1-3 0-0 1-3 0-0 3-4 0-0 3-4 0-0	FT M-A 0-0 2-2 0-2 0-0 8-8 2-2 0-0 2-2 0-0 2-2 0-0 2-2 0-0	OR 1 0 0 1 0 0 1 0 0 0 0 0 0 0 0 0 0 0 0 0	bou DR 2 4 3 1 5 2 3 0 0 0 0 2 0 0 0	nds TOT 3 4 4 1 6 3 3 1 0 1 2 0 0 0	For PF 0 2 4 3 0 0 4 1 2 1 0 0	JIS FD 3 1 1 0 8 1 0 8 1 0 0 1 0 2 0	6 12 2 2 2 4 2 5 2 5 0 13 0 0	AS 2 3 0 1 4 0 1 2 0 0 1 2 0 1 1 0 1 1 4	TO 2 1 1 1 1 1 2 0 2 0 2 0 1 0 1 0 0 1 1 0 0	ST 2 1 0 2 0 0 1 0 0 0 0 0 0 0 0 0 0 0 0 0	Blo BS 1 1 5 0 0 0 0 1 0 0 0 0 0 0 0 0 0 0 0 0	S::No BA 0 0 0 0 0 0 0 0 0 0 0 0 0	+/- 3 -6 -9 -3 -9 0 -8 -2 -9 0 -2 0 -2 0 -2 0 -2 0 -2 0 -2 -9 -2 -9 -2 -9 -2 -9 -9 -2 -9 -9 -9 -9 -9 -9 -9 -9 -9 -9	2 ^{nc}	FG% 3PT% FT% 4 FG% 3PT% FT% 3PT% FT%	12-31 4-13 7-7 12-24 5-12 9-11 24-55 9-25 16-18	38.7% 30.8% 100% 50.0% 41.7% 81.8% 43.6% 36.0% 88.9%
NO. 3 4 10 2 11 12 1 21 24 00 14 5 Tear	Name Myles Burns Jaemyn Brak, Theo Akwuba TJ Caldweil Matthew Murr Malique Ewin Amaree Abrar Robert Allen Daeshun Ruff Jayveous Mc Tye Fagan James White n	efield F F G rell G m	Min 20:10 32:08 25:47 22:40 38:52 10:13 12:04 08:30 10:39 04:00 13:06	FG M-A 3-5 4-9 1-3 1-4 7-16 0-1 2-5 1-2 1-4 0-1 4-5 0-0 24-55	3P M-A 0-0 2-5 0-0 0-2 2-8 0-0 1-3 0-0 1-3 0-0 1-3 0-0 3-4 0-0 9-25	FT M-A 0-0 2-2 0-2 0-0 8-8 2-2 0-0 0-0 2-2 0-0 2-2 0-0 2-2 0-0 16-18	OR 1 0 1 0 1 0 1 0 1 0 1 0 1 0 0 0 6	bou DR 2 4 3 1 5 2 3 0 0 0 2 0 0 2 2 0 0 2 2 2	nds TOT 3 4 4 1 6 3 3 1 0 1 2 0 0 28	PF 0 2 4 3 0 0 4 1 2 1 0 0 17	FD 3 1 1 0 8 1 0 1 0 2 0 17 17	6 12 2 2 2 2 2 2 2 2 2 5 2 5 0 13 0 0 73	AS 2 3 0 1 4 0 1 2 0 0 1 0 1 1 0 1 1 2 0 1 1 4 0 1 1 2 0 1 1 4 0 1 1 4 0 1 1 4 0 1 1 4 0 1 1 4 0 1 1 4 0 0 1 1 4 0 1 1 1 2 0 0 1 1 4 0 0 1 1 1 4 0 0 1 1 1 1 1 1 1 1 1 1 1 1 1	TO 2 1 1 1 1 1 0 2 0 1 0 0 1 0 0 1 1 0 0 1 1 0 2 0 1 0 2 0 1 0 2 0 1 0 1 0 1 0 0 0 0 0 0 0 0 0 0 0 0 0	ST 2 1 0 2 0 0 1 0 0 0 0 0 0 0 0 0 0 0 0 0	Blo BS 1 1 5 0 0 0 1 0 0 0 0 0 0 0 8 Fouls	S::No BA 0 0 0 0 0 0 0 0 0 0 0 0 0 0 0 0 0 0	+/- 3 -6 -9 -3 -9 0 -8 -2 -9 0 -2 0 -2 0 -2 0 -2 0 -2 0 -2 -9 -2 -9 -2 -9 -2 -9 -9 -2 -9 -9 -9 -9 -9 -9 -9 -9 -9 -9	2 ^{nc}	FG% 3PT% FT% 4 FG% 3PT% FT% 3PT% FT%	12-31 4-13 7-7 12-24 5-12 9-11 24-55 9-25 16-18	38.7% 30.8% 100% 50.0% 41.7% 81.8% 43.6% 36.0% 88.9%
NO. 3 4 10 2 11 12 1 21 24 00 14 5 Tear Tota	Name Myles Burns Jaemyn Brak, Theo Akwuba TJ Caldweil Matthew Murr Malique Ewin Amaree Abrar Robert Allen Daeshun Ruff Jayveous Mc Tye Fagan James White n	efield F G rell G m Kinnis	Min 20:10 32:08 25:47 22:40 38:52 10:13 12:04 08:30 10:39 04:00 13:06 01:51	FG M-A 3-5 4-9 1-3 1-4 7-16 0-1 2-5 1-2 1-4 0-1 4-5 0-0 24-55	3P M-A 0-0 2-5 0-0 0-2 2-8 0-0 1-3 0-0 1-3 0-0 1-3 0-0 3-4 0-0 9-25 9-25	FT M-A 0-0 2-2 0-2 0-2 0-0 8-8 8-2 2-2 0-0 0-0 2-2 0-0 2-2 0-0 16-18	OR 1 0 1 0 1 0 1 0 1 0 1 0 1 0 0 0 6	bou DR 2 4 3 1 5 2 3 0 0 0 0 2 0 0 0	nds TOT 3 4 4 1 6 3 3 1 0 1 2 0 0 28 wrn	For PF 0 2 4 3 0 0 4 1 2 1 0 0 17 OM	FD 3 1 1 0 8 1 0 1 0 2 0 17 17	6 12 2 2 2 2 2 2 2 2 2 5 2 5 0 13 0 0 73	AS 2 3 0 1 4 0 1 2 0 0 1 0 1 1 0 1 1 2 0 1 1 4 0 1 1 2 0 1 1 4 0 1 1 4 0 1 1 4 0 1 1 4 0 1 1 4 0 1 1 4 0 0 1 1 4 0 1 1 1 2 0 0 1 1 4 0 0 1 1 1 4 0 0 1 1 1 1 1 1 1 1 1 1 1 1 1	TO 2 1 1 1 1 1 2 0 2 0 1 0 0 1 0 0 1 1 1 1 1 1 1 1 1 1 1 1 1	ST 2 1 0 2 0 0 1 0 0 0 0 0 0 0 0 0 0 0 0 0	Blo BS 1 1 5 0 0 0 0 1 0 0 0 0 0 0 0 0 8 Foul: Score	s::No backs BA 0 0 0 0 0 0 0 0 0 0 0 0 0	+/- 3 -6 -9 -3 -9 0 -8 -2 -9 0 -2 0 -2 0 -2 0 -2 0 -2 0 -2 -9 -2 -9 -2 -9 -2 -9 -9 -2 -9 -9 -9 -9 -9 -9 -9 -9 -9 -9	2 ^{nc}	FG% 3PT% FT% 4 FG% 3PT% FT% 3PT% FT%	12-31 4-13 7-7 12-24 5-12 9-11 24-55 9-25 16-18	38.7% 30.8% 100% 50.0% 41.7% 81.8% 43.6% 36.0% 88.9%
NO. 3 4 10 2 11 12 1 21 24 00 14 5 Tear Tota Bigg	Name Myles Burns Jaemyn Brak Theo Akwuba Mathew Murr Malique Ewin Amaree Abrar Robert Allen Jayveous Mc Tye Fagan James White n	efield F a F rell G m Kinnis Auburn 14 (2 nd 9:29)	Min 20:10 32:08 25:47 22:40 38:52 10:13 12:04 08:30 10:39 04:00 13:06 01:51	FG M-A 3-5 4-9 1-3 1-4 7-16 0-1 2-5 1-2 1-4 0-1 4-5 0-0 24-55 3:27)	3P M-A 0-0 2-5 0-0 0-2 2-8 0-0 1-3 0-0 1-3 0-0 1-3 0-0 3-4 0-0 9-25	FT M-A 0-0 2-2 0-2 0-2 0-0 8-8 8-2 2-2 0-0 0-0 2-2 0-0 2-2 0-0 16-18	OR 1 0 1 0 1 0 1 0 1 0 1 0 1 0 0 0 6	bou DR 2 4 3 1 5 2 3 0 0 0 2 0 0 2 2 Aub	nds TOT 3 4 4 1 6 3 3 1 0 1 2 0 0 28 urn 3	PF 0 2 4 3 0 0 4 1 2 1 0 0 17	FD 3 1 1 0 8 1 0 1 0 2 0 17 17	6 12 2 2 4 2 5 2 5 0 13 0 0 73 Perio	AS 2 3 0 1 4 0 1 2 0 1 0 1 0 1 1 0 1 1 0 1 1 5 1 1 2 0 1 1 5 1 1 5 1 1 5 1 1 5 1 1 5 1 1 1 1 1 1 1 1 1 1 1 1 1	TO 2 1 1 1 1 1 2 0 2 0 1 0 0 1 1 0 0 1 1 1 1 0 2 0 1 1 1 1 1 0 2 0 1 1 1 1 1 1 1 0 2 0 1 1 1 1 1 1 0 2 0 1 1 1 1 1 0 2 0 1 1 1 1 1 1 1 1 1 1 1 1 1	ST 2 1 0 2 0 1 0 0 1 0 0 0 0 0 0 0 0 0 0 0 0 0	BIO BS 1 1 5 0 0 0 0 1 0 0 0 0 0 0 0 0 8 Fouls Score d T	s::N backs bac	+/- 3 -6 -9 -3 -9 0 -8 -2 -9 0 -2 0 -2 0 -2 0 -2 0 -2 0 -2 -9 -2 -9 -2 -9 -2 -9 -9 -2 -9 -9 -9 -8 -9 -9 -9 -8 -9 -8 -9 -9 -8 -9 -9 -8 -8 -9 -8 -8 -9 -8 -9 -8 -8 -9 -8 -9 -8 -8 -9 -8 -9 -8 -9 -8 -9 -8 -8 -9 -8 -8 -9 -8 -8 -9 -8 -8 -9 -8 -8 -9 -8 -8 -9 -8 -8 -9 -9 -8 -8 -9 -8 -8 -9 -8 -8 -8 -9 -8 -8 -9 -8 -8 -8 -8 -8 -8 -8 -8 -8 -8	2 ^{nc}	FG% 3PT% FT% 4 FG% 3PT% FT% 3PT% FT%	12-31 4-13 7-7 12-24 5-12 9-11 24-55 9-25 16-18	38.7% 30.8% 100% 50.0% 41.7% 81.8% 43.6% 36.0% 88.9%
NO. 3 4 10 2 11 12 1 21 21 21 21 21 21	Name Myles Burns Jaemyn Brak Theo Akwuba Ti Catkwell Matthew Murr Malique Ewin Amaree Abra Amaree Abra Manare Abra Jayveous Mc Tye Fagan James White n is jest lead	efield F a F rell G m Kinnis Auburn 14 (2 nd 9:29)	Min 20:10 32:08 25:47 22:40 38:52 10:13 12:04 08:30 10:39 04:00 13:06 01:51 01:51 OM 7 (1 st 13 7(1 st 15	FG M-A 3-5 4-9 1-3 1-4 7-16 0-1 2-5 1-2 1-4 0-1 4-5 0-0 24-55 227) 229	3P M-A 0-0 2-5 0-0 0-2 2-8 0-0 1-3 0-0 1-3 0-0 1-3 0-0 1-3 3-4 0-0 9-25 9-25 Points Turno Paint	FT M-A 0-0 2-2 0-2 0-2 0-0 8-8 8-2 2-2 0-0 0-0 2-2 0-0 2-2 0-0 16-18	OR 1 0 1 0 1 0 1 0 1 0 0 0 0 6	bou DR 2 4 3 1 5 2 3 0 0 0 2 2 0 0 2 2 2 4 3 1 5 2 3 0 0 0 2 2 0 0 2 2 1 3 1 5 2 3 0 0 0 2 2 1 1 5 2 1 1 5 2 1 1 5 2 1 1 5 1 5 1	nds <u>TOT</u> 3 4 4 1 6 3 1 0 1 2 0 0 28 urn 3 6	For PF 0 2 4 3 0 4 1 2 1 0 0 17 OM 9	FD 3 1 1 0 8 1 0 1 0 2 0 17 17	6 12 2 2 4 2 5 2 5 0 13 0 0 73 Perio	AS 2 3 0 1 4 0 1 2 0 0 1 0 1 1 0 1 1 2 0 1 1 4 0 1 1 2 0 1 1 4 0 1 1 4 0 1 1 4 0 1 1 4 0 1 1 4 0 1 1 4 0 0 1 1 4 0 1 1 1 2 0 0 1 1 4 0 0 1 1 1 4 0 0 1 1 1 1 1 1 1 1 1 1 1 1 1	TO 2 1 1 1 1 1 2 0 2 0 1 0 0 1 0 0 1 1 0 0 1 1 1 1 1 1 1 1 1 1 1 1 0 2 0 0 1 1 1 1 1 1 1 1 1 1 1 1 1	ST 2 1 0 2 0 1 0 0 1 0 0 0 0 0 0 0 0 0 0 0 0 0	BIO BS 1 1 5 0 0 0 0 1 0 0 0 0 0 0 0 0 8 Fouls Score d T	s::No backs BA 0 0 0 0 0 0 0 0 0 0 0 0 0	+/- 3 -6 -9 -3 -9 0 -8 -2 -9 0 -2 0 -2 0 -2 0 -2 0 -2 0 -2 -9 -2 -9 -2 -9 -2 -9 -9 -2 -9 -9 -9 -8 -9 -9 -9 -8 -9 -8 -9 -9 -8 -9 -9 -8 -8 -9 -8 -8 -9 -8 -9 -8 -8 -9 -8 -9 -8 -8 -9 -8 -9 -8 -9 -8 -9 -8 -8 -9 -8 -8 -9 -8 -8 -9 -8 -8 -9 -8 -8 -9 -8 -8 -9 -8 -8 -9 -9 -8 -8 -9 -8 -8 -9 -8 -8 -8 -9 -8 -8 -9 -8 -8 -8 -8 -8 -8 -8 -8 -8 -8	2 ^{nc}	FG% 3PT% FT% 4 FG% 3PT% FT% 3PT% FT%	12-31 4-13 7-7 12-24 5-12 9-11 24-55 9-25 16-18	eriod 38.7% 30.8% 100% 50.0% 41.7% 43.6% 36.0% 88.9% ounds: 1,1
NO. 3 4 10 2 11 12 1 21 21 21 24 00 14 5 Tear Tota Bigg	Name Myles Burns Jaemyn Brak Theo Akwuba Theo Akwuba TJ Caldwell Matthew Murn Mailque Ewin Amaree Abrar Robert Allen Daeshun Ruff Jayveous Mc Tye Fagan James White π Is set lead	efield F a F G G rell G in Kinnis	Min 20:10 32:08 25:47 22:40 38:52 10:13 12:04 08:30 10:39 04:00 13:06 01:51 01:51 OM 7 (1 st 13 7(1 st 15	FG M-A 3-5 4-9 1-3 1-4 1-4 1-4 1-4 0-1 2-5 1-2 1-4 4-5 0-0 24-55 229)	3P M-A 0-0 2-5 0-0 0-2 2-8 0-0 1-3 0-0 1-3 0-0 1-3 0-0 1-3 0-0 1-3 0-0 1-3 0-0 1-3 0-0 1-3 0-0 1-3 0-0 1-3 0-0 1-3 0-0 1-3 0-0 1-3 0-0 1-3 1-3 0-0 1-3 1-3 1-3 1-3 1-3 1-3 1-3 1-3	FT M-A 0-0 2-2 0-2 0-0 8-8 2-2 0-0 0-0 2-2 0-0 2-2 0-0 2-2 0-0 16-18 s from vers	OR 1 0 1 0 1 0 1 0 1 0 0 0 0 6	bou DR 2 4 3 1 5 2 3 0 0 0 2 0 0 2 2 0 0 2 2 4 3 1 5 2 3 0 0 0 2 2 4 3 1 5 2 3 0 0 0 0 2 4 3 1 5 2 3 0 0 0 0 0 2 2 3 0 0 0 0 0 0 0 1 1 1 1 1 1 1 1 1 1 1 1 1	nds TOT 3 4 4 1 6 3 1 0 1 2 0 0 28 wrn 3 6 7	For PF 0 2 4 3 0 4 1 2 1 0 0 17 OM 9 26	FD 3 1 1 0 8 1 0 1 0 2 0 17 17	6 12 2 2 24 2 5 2 5 0 13 0 0 73 Peric	AS 2 3 0 1 4 0 1 2 0 1 0 1 0 1 1 0 1 1 0 1 1 5 1 1 2 0 1 1 5 1 1 5 1 1 5 1 1 5 1 1 5 1 1 1 1 1 1 1 1 1 1 1 1 1	TO 2 1 1 1 1 1 2 0 2 0 1 0 0 1 1 0 0 1 1 1 1 0 2 0 1 1 1 1 1 0 2 0 1 1 1 1 1 1 1 0 2 0 1 1 1 1 1 1 0 2 0 1 1 1 1 1 0 2 0 1 1 1 1 1 1 1 1 1 1 1 1 1	ST 2 1 0 2 0 0 1 0 0 0 0 0 0 0 0 0 0 0 0 0	BIO BS 1 1 5 0 0 0 0 1 0 0 0 0 0 0 0 0 0 0 5 COI 8 5 5 0 0 0 0 0 1 8 5 5 8 5 7 1 1 5 7 9 0 0 0 0 9 8 5 7 1 1 5 7 9 7 9 8 8 7 9 7 9 9 8 9 9 9 9 9 9 9 9	s::N backs bac	+/- 3 -6 -9 -3 -9 0 -8 -2 -9 0 -2 0 -2 0 -2 0 -2 0 -2 0 -2 -9 -2 -9 -2 -9 -2 -9 -9 -2 -9 -9 -9 -9 -9 -9 -9 -9 -9 -9	2 ^{nc}	FG% 3PT% FT% 4 FG% 3PT% FT% 3PT% FT%	12-31 4-13 7-7 12-24 5-12 9-11 24-55 9-25 16-18	38.7% 30.8% 100% 50.0% 41.7% 81.8% 43.6% 36.0% 88.9%

GAME 17 • vs. GEORGIA • JAN. 14

BOX SCORES

/

NC	244				01/14/23			Geo and J	asketba orgia : Iohn Blar 22-23 Mr	at O	le N	liss at Ole		Oxfore	i, Mis	s.					Game Du	e: 12:00 P ration: 1:5 lance: 6,11
			_												Off	icials:	Antho	ny Jor	dan, St	even And	erson, Cou	rtney Gree
ieor	gia - 62		Re	FG	-4 (3-1) 3P				ounds			-	_	-	-			_	_		na Bv Pe	
NO.	Name		Min	FG M-A	3P M-A	FT M-A	1.11		DUNOS R TOT		uls FD	TP	AS	то	ST	BIC	RA	+/-	1 St	FG%	10-28	35 7%
12	Matthew-Alexander Moncrieffe	F	28:19	2-5	0-0	3-4	3	2	2 5	1	3	7	0	0	0	1	1	6	Ľ	3PT% FT%	2-9 8-9	22.2% 88.9%
23	Braelen Bridges	С	24.29	3-6	0-0	2-2	1	2	2 3	0	3	8	1	4	1	0	0	-1		FG%	11-31	35.5%
0	Terry Roberts	G	33:21	5-20	2-9	2-2	1	e	3 7	2	2	14	5	1	1	0	1	3	2			
3	Kario Oquendo	G	27:43	5-10	3-4	2-2	1	1	2	1	3	15	0	2	0	0	1	-7		3PT% FT%	5-13 5-5	38.5%
13	Mardrez McBride	G	11:31	1-3	1-3	0-0	0	1	1	0	0	3	0	0	0	0	0	-2	~	FI%	21-59	
4	Jusaun Holt		17:09	0-2	0-1	0-0	1	3	3 4	2	1	0	0	2	2	0	1	13	GM	3PT%	21-59	35.6%
5	Frank Anselem		15:31	2-3	0-0	0-0	1	2	2 3	0	0	4	1	0	0	2	0	5		SP1%	13-14	31.8% 92.9%
1	Jabri Abdur-Rahim		15:06	1-4	1-2	0-0	2	1	3	1	0	3	0	0	1	0	0	-3	_	/ .		
11	Justin Hill		19:57	2-4	0-1	4-4	2	2	2 4	2	2	8	4	2	1	0	0	5		Dead	Ball Rebo	unds:0,
						0.0	0			0	0	0	0	0	0	0	0	1				
15	Jailyn Ingram		06:54	0-2	0-2	0-0	0	1	1	0												
15 Tear	, ,		06:54	0-2	0-2	0-0	3			0	0	0	0	0	0	0	0					
Tear	n		06:54	0-2 21-59	0-2 7-22	13-14	3	3	36	9	14		11		6	3	4	4				
Tear Tota	n			21-59	7-22 9 (0-5)	13-1-	3	3 5 2	3 6 4 39	9	14	0 62	11 T	0 11 echn	6 ical	3 Foul	4 s::N	4 ONE	_	Shooti	ng By Pe	ariod
Tear Tota Die N	n Ils			21-59	7-22		3 4 15 Rel	3 5 2 bou	36	9 Fou	14	0 62	11 T	0 11 echn	6	3	4 s::N	4	1st	Shooti FG%	ng By Pe 13-27	eriod 48.1%
Tear Tota Die N	n ils 1iss - 58 Name	F	Re	21-59 cord: 8-	7-22 9 (0-5) 3P	13-1-	3 4 15 Rel	3 5 2 bou	3 6 4 39 Inds	9 Fou	14 Is	0 62	11 T	0 11 echn	6 ical	3 Foul Blo	4 s::N	4 ONE	1 st			48.1%
Tear Tota Die N	n Ils Iiss - 58	F	Rei Min 25:09	21-59 cord: 8- FG M-A	7-22 9 (0-5) 3P M-A	13-1- FT M-A	3 4 15 Rel OR	5 2 5 0 0R	3 6 4 39 Inds TOT	9 Fou PF 3	14 Is	0 62 TP	11 T	0 11 echn	6 ical ST	3 Foul Blo BS	4 Is::N cks BA	4 ONE +/-	1 st	FG%	13-27	48.1% 0.0%
Tear Tota NO. 4	n Ils Iiss - 58 Name Jaemyn Brakefield		Rei Min 25:09	21-59 FG M-A 3-6	7-22 9 (0-5) 3P M-A 0-0	13-14 FT M-A 1-3	3 4 15 Rel 0R 1	5 2 bou DR 5	3 6 4 39 Inds TOT 6	9 Fou PF 3	14 FD 3 0	0 62 TP 7	11 T AS 0	0 11 echn TO 1	6 ical ST 0	3 Foul Blo BS 0	4 s::N cks BA 0	4 ONE +/-	Ĺ	FG% 3PT%	13-27 0-6	48.1% 0.0% 60%
Tear Tota Die N NO. 4 10	n liss - 58 Name Jaemyn Brakefield Theo Akwuba	F	Rei Min 25:09 08:21	21-59 FG M-A 3-6 1-1	7-22 9 (0-5) 3P M-A 0-0 0-0	13-1- FT M-A 1-3 0-0	3 4 15 0R 1 0	5 2 5 2 5 2 5 2	a 6 4 39 Inds TOT 6 2	9 Fou 9F 3 1	14 FD 3 0 1	0 62 TP 7 2	11 T AS 0 0	0 11 echn TO 1 1	6 ical ST 0 0	3 Foul BIO BS 0 0	4 cks BA 0 0	4 ONE +/- -1 1	Ĺ	FG% 3PT% FT%	13-27 0-6 3-5	48.1% 0.0% 60% 37.5%
Tear Tota NO. 4 10 1	m liss - 58 Name Jaemyn Brakefield Theo Akwuba Amaree Abram	F	Re Min 25:09 08:21 29:45	21-59 FG M-A 3-6 1-1 6-16	7-22 9 (0-5) 3P M-A 0-0 0-0 0-0 0-6	13-1- FT M-A 1-3 0-0 0-0	3 4 15 0 1 0 1	5 2 bou DR 5 2 1	a 6 4 39 inds ToT 6 2 2	9 Fou PF 3 1 0	14 FD 3 0 1	0 62 TP 7 2 12	11 T AS 0 5	0 11 echn TO 1 1 1	6 ical ST 0 1	Bloo BS 0 0 0	4 s::N BA 0 0 0	4 ONE +/- -1 1 12	Ĺ	FG% 3PT% FT% FG%	13-27 0-6 3-5 12-32	48.1% 0.0% 60% 37.5% 23.1%
Tear Tota Die N NO. 4 10 1 11	n IIss - 58 Name Jaemyn Brakefield Theo Akwuba Amaree Abram Matthew Murrell	F G G	Re Min 25:09 08:21 29:45 37:29	21-59 cord: 8- FG M-A 3-6 1-1 6-16 4-12	7-22 9 (0-5) 3P M-A 0-0 0-0 0-6 2-7	13-1- FT M-A 1-3 0-0 0-0 3-3	3 4 15 0 0 1 0 1 0	35 2- bou DR 5 2 1 4	a 6 4 39 ands tot 6 2 2 4	9 Fou PF 3 1 0 1	14 FD 3 0 1 2	0 62 7 2 12 13	11 T AS 0 0 5 4	0 11 echn TO 1 1 1 1	6 ical ST 0 0 1 2	3 Foul BS 0 0 0 0	4 s::N BA 0 0 0 0	4 ONE +/- -1 1 12 -3	2 nd	FG% 3PT% FT% FG% 3PT%	13-27 0-6 3-5 12-32 3-13	48.1% 0.0% 60% 37.5% 23.1% 66.7%
Tear Tota NO. 4 10 1 11 14	m Ils - 58 Name Jaemyn Brakefield Theo Akwuba Amaree Abram Matthew Murrell Tye Fagan	F G G	Rei 25:09 08:21 29:45 37:29 07:47	21-59 FG M-A 3-6 1-1 6-16 4-12 1-2	7-22 9 (0-5) 3P M-A 0-0 0-0 0-6 2-7 0-0	13-1- FT M-A 1-3 0-0 0-0 3-3 0-0	3 4 15 0 1 0 1 0 0	5 2 bou DR 5 2 1 4 2	inds Tot 6 2 4 2 4 2	9 Fou PF 3 1 0 1 0	14 FD 3 0 1 2 0	0 62 7 12 13 2	11 T AS 0 0 5 4 1	0 11 echn 1 1 1 1 2	6 ical ST 0 1 2 0	3 Foul BS 0 0 0 0 0	4 cks BA 0 0 0 0 0 0	4 ONE +/- -1 1 12 -3 -3	2 nd	FG% 3PT% FT% FG% 3PT% FT%	13-27 0-6 3-5 12-32 3-13 2-3	48.1% 0.0% 60% 37.5% 23.1% 66.7%
Tear Tota Die M NO. 4 10 1 11 14 00	m IIS IISS - 58 Name Jaemyn Brakefield Theo Akwuba Amaree Arzam Matthew Murrell Tye Fagan Jayveous McKinnis	F G G	Rev 25:09 08:21 29:45 37:29 07:47 26:47	21-59 FG M-A 3-6 1-1 6-16 4-12 1-2 3-5	7-22 3P M-A 0-0 0-0 0-0 0-6 2-7 0-0 0-0 0-0	13-1- FT M-A 1-3 0-0 0-0 3-3 0-0 1-2	Rel 0R 1 0 1 0 1 0 1	5 2 bou DR 5 2 1 4 2 5	a 6 4 39 1005 1007 6 2 2 4 2 4 2 6	9 Fou PF 3 1 0 1 0 2	14 Is FD 3 0 1 2 0 2	0 62 7 12 13 2 7	11 AS 0 0 5 4 1 0	0 11 echn 1 1 1 1 2 1	6 ical ST 0 1 2 0 0	3 Foul BS 0 0 0 0 0 0 3	4 cks BA 0 0 0 0 0 0 0 0	4 ONE +/- -1 1 12 -3 -3 -4	2 nd	FG% 3PT% FT% FG% 3PT% FT% FG%	13-27 0-6 3-5 12-32 3-13 2-3 25-59	48.1% 0.0% 60% 37.5% 23.1% 66.7% 42.4% 15.8%
Tear Tota NO. 4 10 1 11 14 00 3	m ils ils - 58 Name Jaemyn Brakefield Theo Akwuba Amaree Abram Matthew Murrell Tye Fagan Jayveous McKinnis Myles Burns	F G G	Rev 25:09 08:21 29:45 37:29 07:47 26:47 22:06	21-59 FG M-A 3-6 1-1 6-16 4-12 1-2 3-5 3-5	7-22 9 (0-5) 3P M-A 0-0 0-0 0-6 2-7 0-0 0-0 0-0 0-1	13-1- FT M-A 1-3 0-0 0-0 3-3 0-0 1-2 0-0	3 4 15 OR 1 0 1 0 1 0 1 0 1	5 2 0000 000 000 000 000 000 000 000 000	inds 10 10 10 10 10 10 10 10 10 10	9 Fou PF 3 1 0 1 0 2 2	14 Is FD 3 0 1 2 0 2 0 2 0	0 62 TP 7 2 12 13 2 7 6	111 T AS 0 0 5 4 1 0 1	0 11 echn TO 1 1 1 1 1 2 1 3	6 ical ST 0 0 1 2 0 0 2	3 Foul BS 0 0 0 0 0 0 0 0 0 0 0 0 0 0 0 0 0 0	4 cks BA 0 0 0 0 0 0 1	4 ONE +/- 1 12 -3 -3 -3 -4 -11	2 nd	FG% 3PT% FG% 3PT% FT% FG% 3PT% FT%	13-27 0-6 3-5 12-32 3-13 2-3 25-59 3-19	48.1% 0.0% 60% 37.5% 23.1% 66.7% 42.4% 15.8% 62.5%
Tear Tota Die M NO. 4 10 1 11 14 00 3 2	m Iss - 58 Name Jaemyn Brakefield Theo Akwuba Amaree Abram Mathew Murrell Tye Fagan Jayveous McKinnis Myles Burns TJ Caldwell	F G G	Rev 25:09 08:21 29:45 37:29 07:47 26:47 22:06 12:39	21-59 FG M-A 3-6 1-1 6-16 4-12 1-2 3-5 3-5 1-2	7-22 9 (0-5) 3P M-A 0-0 0-0 0-6 2-7 0-0 0-0 0-0 0-1 0-1	13-1- FT M-A 1-3 0-0 0-0 3-3 0-0 1-2 0-0 0-0 0-0	3 4 15 OR 1 0 1 0 1 0 1 0 0 1 0 0 0 0 0	5 2 bou DR 5 2 1 4 2 5 4 0	inds TOT 6 2 4 2 4 2 6 4 0	9 Fou PF 3 1 0 1 0 2 2 2	14 Is FD 3 0 1 2 0 2 0 1 1	0 62 TP 7 2 12 13 2 7 6 2	111 To AS 0 0 5 4 1 0 1 1 1	0 11 echn 1 1 1 1 1 2 1 3 0	6 ical ST 0 0 1 2 0 0 2 0	3 Foul Blo BS 0 0 0 0 0 0 0 3 0 1	4 cks BA 0 0 0 0 0 0 0 1 0	4 ONE +/- -1 12 -3 -3 -4 -11 -13	2 nd	FG% 3PT% FG% 3PT% FT% FG% 3PT% FT%	13-27 0-6 3-5 12-32 3-13 2-3 25-59 3-19 5-8	48.1% 0.0% 60% 37.5% 23.1% 66.7% 42.4% 15.8% 62.5%
Tear Tota NO. 4 10 1 11 14 00 3 2 21	n Itss - 58 Name Jaemyn Brakefield Theo Akwuba Amaree Abram Matthew Murrell Tyb Fagan Jayveous McKinnis Myles Burns TJ Caldwell Robert Allen	F G G	Rev 25:09 08:21 29:45 37:29 07:47 26:47 22:06 12:39 07:41	21-59 FG M-A 3-6 1-1 6-16 4-12 1-2 3-5 3-5 1-2 0-1	7-22 9 (0-5) 3P M-A 0-0 0-0 0-6 2-7 0-0 0-0 0-1 0-1 0-1	13-1- FT M-A 1-3 0-0 0-0 3-3 0-0 1-2 0-0 0-0 0-0 0-0 0-0	3 Rel OR 1 0 1 0 1 0 0 0 0 0 0 0	5 2 0 0 0 0 0	mds TOT 6 2 2 4 2 6 4 0 0	9 Fou PF 3 1 0 1 0 2 2 2 1 1	14 Is FD 3 0 1 2 0 2 0 1 0	0 62 TP 7 2 12 13 2 7 6 2 0	111 T AS 0 0 5 4 1 0 1 1 1 0	0 11 echn 1 1 1 1 1 1 2 1 3 0 0	6 ical ST 0 0 1 2 0 0 2 0 0 0 2 0 0	3 Foul BS 0 0 0 0 0 0 0 0 0 0 0 1 0	4 bs::N ba 0 0 0 0 0 0 0 0 0 0 0 0 0 0 0 0 0 0	4 -1 1 -1 -1 -3 -3 -4 -11 -13 0	2 nd	FG% 3PT% FG% 3PT% FT% FG% 3PT% FT%	13-27 0-6 3-5 12-32 3-13 2-3 25-59 3-19 5-8	48.1% 0.0% 60% 37.5% 23.1% 66.7% 42.4% 15.8% 62.5%
Tear Tota Die M NO. 4 10 1 11 14 00 3 2 21 5	n Itse - 58 Name Jaemyn Brakefield Theo Akwuba Amaree Abram Matthew Murrell Tye Fagan Jayveous McKinnis Myles Burns Tu Caldwell Robert Allen James White Jaens White Jaens Mitela	F G G	Rev 25:09 08:21 29:45 37:29 07:47 26:47 22:06 12:39 07:41 12:59	21-59 FG M-A 3-6 1-1 6-16 4-12 1-2 3-5 3-5 1-2 0-1 2-5	7-22 9 (0-5) 3P M-A 0-0 0-0 0-6 2-7 0-0 0-0 0-1 0-1 1-3	13-14 FT M-A 1-3 0-0 0-0 3-3 0-0 1-2 0-0 0-0 0-0 0-0 0-0 0-0 0-0	3 4 15 OR 1 0 1 0 1 0 0 1 0 0 0 0 0 0 0	5 2 5 2 1 4 2 5 4 0 0 0	inds TOT 6 2 4 2 4 2 6 4 0 0 0	9 Fou PF 3 1 0 1 0 2 2 2 1 1	14 Is FD 3 0 1 2 0 1 0 1 0 0 1 0 0 1 0 0 1 0 0 1 0 0 0 1 0 0 0 0 0 0 0 0 0 0 0 0 0	0 62 TP 7 2 12 13 2 7 6 2 0 5	111 T AS 0 0 5 4 1 0 1 1 1 0 1	0 11 echn 1 1 1 1 1 2 1 3 0 0 0 0	6 ical ST 0 0 1 2 0 0 2 0 0 0 0 0 0 0	3 Foul BS 0 0 0 0 0 0 0 0 0 0 0 0 0 1 0 0 0 0 0	4 ks::N BA 0 0 0 0 0 0 0 0 0 0 0 0 0 0 0 0 0 0	4 ONE +/- -1 12 -3 -3 -4 -11 -13 0 3	2 nd	FG% 3PT% FG% 3PT% FT% FG% 3PT% FT%	13-27 0-6 3-5 12-32 3-13 2-3 25-59 3-19 5-8	48.1% 0.0% 60% 37.5% 23.1% 66.7% 42.4% 15.8% 62.5%

	UG	OM	-						
			Points from	UG	OM	Perio	d by P	eriod S	Scorina
			Turnovers	8	13		1st	2nd	TOT
Best Scoring Run	8(2nd 1:04)	7(2 nd 16:09)	Paint	28	32	UG	30	32	<u></u>
Lead Changes		20	Second Chance	13	7	UG	30	32	62
Times Tied		5	Fast Breaks	0	14	ом	29	29	58
Time with Lead	14:31	21:14	Bench	15	22	OM	29	29	38

Die N	liss - 70		Re	cord: 9-	9 (1-5)																
				FG	3P	FT	B	lebo	unds	Fo	ouls	TR		то	07	Blo	cks		Shoot	ing By P	Perio
NO.	Name		Min	M-A	M-A	M-A	0	R DR	тот	PF	FD	TP	AS	10	SI	BS	BA	+/-	1 st FG%	11-26	4
00	Jayveous McKini	nis F	25:03	5-7	0-0	4-4	. 3	37	10	1	4	14	0	0	0	1	0	11	3PT%	5-13	\$
4	Jaemyn Brakefiel	ld F	32:22	2-6	0-2	4-6	2	2 4	6	4	3	8	4	1	0	0	0	13	FT%	3-4	
1	Amaree Abram	G	27:46	2-5	2-3	2-4	0) 5	5	4	4	8	3	3	0	0	0	3	2nd FG%	12-24	3
5	James White	G	27:37	3-6	1-2	0-2	0) 4	4	2	1	7	3	1	1	1	0	6	- 3PT%	5-11	
11	Matthew Murrell	G	35:52	8-15	5-11	2-6	1	8	9	0	5	23	3	3	0	0	0	8	FT%	11-22	
3	Myles Burns		14:55	0-2	0-2	0-2	1	4	5	0	1	0	1	0	2	0	0	6	GM EG%	23-50	4
21	Robert Allen		12:39	0-1	0-0	2-2	0) 3	3	3	2	2	2	1	0	1	1	-1	3PT%	10-24	4
14	Tye Fagan		01:23	0-0	0-0	0-0	0	0 (0	0	0	0	1	0	0	0	0	-3	FT%	14-26	1
33	Josh Mballa		02:47	0-0	0-0	0-0	0) ()	0	1	0	0	0	0	0	0	0	2	Dead	Ball Reb	oun
2	TJ Caldwell		14:31	3-7	2-4	0-0	0) 1	1	1	0	8	1	3	0	0	0	12			
													0	0		0	0				
10	Theo Akwuba		05:05	0-1	0-0	0-0			0	0	0	0	U		0	U	0	3			
10 Tear			05:05	0-1	0-0	0-0	0		0	0	0	0	0	0	0		0	3			
Tear Tota	m als			23-50	10-24	14-2	C	0 (0		0		18	0	3	3	1 s::N	12			
Tear Tota	m			23-50 cord: 8-	10-24	14-2	6 7	7 36	0	16	20	0	18 Te	0 12 chni	3 ical	3 Foul	1 s::N	12 ONE	Shoot	ng By P	Perio
Tear Tota Sout	m als			23-50	10-24	14-2	6 7	0 (0 43		20	0	18 Te	0	3 ical	3	1 s::N	12		ing By P 8-27	
Tear Tota South	m als h Carolina - 58 . Name		Re	23-50 cord: 8- FG M-A	10-24 10 (1-4) 3P M-A	14-2 FT M-A	Re OR) 0 7 36 bour DR	0 43 nds	16 Fou	20 IIS	0 70	18 Te	0 12 chni	3 ical ST	3 Foul Blo BS	1 s::N cks BA	12 ONE +/-	1 st FG%	8-27	2
Tear Tota South NO.	m als h Carolina - 58 . Name Hayden Brown	F	Re Min 20:50	23-50 cord: 8- FG M-A 4-7	10-24 10 (1-4) 3P M-A 0-2	14-2 FT M-A 1-2	6 7 Re or 0	0 0 7 36 boui DR 2	0 43 nds 10 2	16 Fou PF	20 IIS . FD 3	0 70 70	18 Te AS 1	0 12 chni ro	3 ical ST	3 Foul Blo BS 0	1 s::N	12 ONE +/-			
Tear Tota South NO. 10 23	m als h Carolina - 58 Name Hayden Brown Gregory "GG" Ja		Re Min 20:50 35:56	23-50 cord: 8- FG M-A	10-24 10 (1-4) 3P M-A	14-2 FT M-A	Re OR) 0 7 36 bour DR	0 43 nds 10 2 7	16 PF 5 0	20 IIS . FD 3 4	0 70	18 Te AS 1 1 3	0 12 chni	3 ical ST	3 Foul Blo BS	1 s::N cks BA 0	12 ONE +/-	1 st FG% 3PT% FT%	8-27 2-11 2-4	1
Tear Tota South NO.	m als h Carolina - 58 . Name Hayden Brown	ickson II F	Re Min 20:50 35:56 12:49	23-50 FG M-A 4-7 5-20	10-24 10 (1-4) 3P M-A 0-2 2-8	14-2 FT M-A 1-2 3-5	6 7 Re 0R 0	0 0 7 36 boui DR 2 7	0 43 10 10 10 10 10 10 10 10 10 10 10 10 10	16 Fou PF 5 0 2	20 IIS . FD 3 4 0	0 70 9 15 4	18 Te AS 1 1 3	0 12 chni 1 1	3 ical ST 1 1	3 Foul BIO BS 0 0	1 s::N BA 0 1	12 ONE +/- -10 -7	1 st FG% 3PT% FT% 2 nd FG%	8-27 2-11 2-4 14-33	
Tear Tota South NO. 10 23 33	m als h Carolina - 58 Name Hayden Brown Gregory "GG" Ja Josh Gray	ickson II F C	Re Min 20:50 35:56 12:49 37:06	23-50 cord: 8- FG M-A 4-7 5-20 2-3	10-24 10 (1-4) 3P M-A 0-2 2-8 0-0	FT M-A 1-2 3-5 0-0	6 7 6 7 0 0 0 0	0 0 7 36 boui DR 2 7 2	0 43 nds 10 2 7 2 4	16 Fou PF 5 0 2 5	20 IIS . FD 3 4 0	0 70 9 15 4	18 Te 1 3 1 2	0 12 chni ro 1 1 0	3 ical 5T 1 0	3 Foul BS 0 0 1	1 s::No BA 0 1 0	12 ONE +/- -10 -7 0	1 st FG% 3PT% FT%	8-27 2-11 2-4	
Tear Tota South 10 23 33 2	m als h Carolina - 58 Name Hayden Brown Gregory "GG" Ja Josh Gray Chico Carter, Jr.	n G	Re Min 20:50 35:56 12:49 37:06	23-50 FG M-A 4-7 5-20 2-3 5-10	10-24 10 (1-4) 3P M-A 0-2 2-8 0-0 2-4	FT M-A 1-2 3-5 0-0 0-0	0 6 7 0 0 0 1	0 0 7 36 boun DR 2 7 2 3	0 43 nds 10 2 7 2 4 4 4	Fou PF 5 0 2 5 2	20 IIS 3 4 0 2	0 70 9 15 4 12	18 Te AS 1 1 3 1 2 1	0 12 chn 1 1 1 0 2	3 ical 5T 1 1 0 1	3 Foul BS 0 0 1 0	1 s::N BA 0 1 0 1	12 DNE +/- -10 -7 0 -9	1 st FG% 3PT% FT% 2 nd FG% 3PT% FT% GM FG%	8-27 2-11 2-4 14-33 4-13 6-9 22-60	
Tear Tota South 10 23 33 2 5	m als h Carolina - 58 Name Hayden Brown Gregory "GG" Ja Josh Gray Chico Carter, Jr. Meechie Johnson Benjamin Bosma	n G	Re 20:50 35:56 12:49 37:06 34:15	23-50 FG M-A 4-7 5-20 2-3 5-10 2-10	10-24 10 (1-4) 3P M-A 0-2 2-8 0-0 2-4 1-7	FT M-A 1-2 3-5 0-0 0-0 0-0	0 6 7 0 0 0 1 1	0 0 7 36 0 0 0 0 0 7 2 7 2 3 3 3	0 43 101 2 7 2 4 4 4 1	Fou PF 5 0 2 5 2 1	20 FD 3 4 0 2 2	0 70 9 15 4 12 5 4	18 Te AS 1 1 3 1 2 1 1 1	0 12 chn 1 1 1 0 2 2	3 ical ST 1 1 0 1	3 Foul BS 0 0 1 0 0	1 s::No BA 0 1 0 1 0	12 ONE +/- -10 -7 0 -9 -19	1 st FG% 3PT% FT% 2 nd FG% 3PT% GM FG% 3PT%	8-27 2-11 2-4 14-33 4-13 6-9 22-60 6-24	
Tear Tota South 10 23 33 2 5 31	m h Carolina - 58 h Carolina - 58 Hayden Brown Gregory 'GG' Ja Josh Gray Chico Carter, Jr. Meechie Johnson Benjamin Bosma Verdonk	n G	Re 20:50 35:56 12:49 37:06 34:15 13:06	23-50 FG M-A 4-7 5-20 2-3 5-10 2-10 0-0	10-24 10 (1-4) 3P M-A 0-2 2-8 0-0 2-4 1-7 0-0	FT M-A 1-2 3-5 0-0 0-0 0-0 4-6	6 7 6 7 0 0 0 1 1 0	0 0 7 36 0 0 7 2 3 3 3 1	0 43 101 2 7 2 4 4 4 1 1	Fou PF 5 0 2 5 2 1 2	20 IIS FD 3 4 0 2 2 3	0 70 9 15 4 12 5 4 3	18 Te AS 1 1 3 1 2 1 1 1	0 12 chni 1 1 1 0 2 2 3	3 ical ST 1 1 0 1 1 1	3 Foul BS 0 0 1 0 0 0	1 s::No BA 0 1 0 1 0 0	12 ONE +/- -10 -7 0 -9 -19 -19 -6	1 st FG% 3PT% FT% 2 nd FG% 3PT% FT% GM FG% 3PT% FT%	8-27 2-11 2-4 14-33 4-13 6-9 22-60 6-24 8-13	2
Tear Tota South 10 23 33 2 5 31 1	m Is h Carolina - 58 Name Hayden Brown Gregory "GG" Ja Josh Gray Chico Carter, Jr. Meechie Johnson Benjamin Bosma Verdonk Verdonk	n G	Re Min 20:50 35:56 12:49 37:06 34:15 13:06 24:31	23-50 cord: 8- FG M-A 4-7 5-20 2-3 5-10 2-10 0-0 1-4	10-24 10 (1-4) 3P M-A 0-2 2-8 0-0 2-4 1-7 0-0 1-3	FT M-A 1-2 3-5 0-0 0-0 0-0 4-6 0-0	Re 0R 0 0 1 1 0 0 0 0 0 0 0 0 0 0 0 0 0	0 0 7 36 boun 2 7 2 3 3 1 1	0 43 10 2 7 2 4 4 4 1 1 4	16 Fou PF 5 0 2 5 2 1 2 3	20 IIS . FD . 3 4 0 2 2 3 2 3 2	0 70 9 15 4 12 5 4 3 6	18 Te AS 1 1 3 1 2 1 1 1 0 0	0 12 chn 1 1 1 0 2 2 2 3 0	3 ical ST 1 1 1 1 1 1 1 1	3 Foul BIO BS 0 0 1 0 0 0 0 0 0 0	1 s::No BA 0 1 0 1 0 1 0 1 0	12 DNE +/- -10 -7 0 -9 -19 -19 -6 -16	1 st FG% 3PT% FT% 2 nd FG% 3PT% FT% GM FG% 3PT% FT%	8-27 2-11 2-4 14-33 4-13 6-9 22-60 6-24	
Tear Tota South 10 23 33 2 5 31 1 12	m Is A Carolina - 58 Name Hayden Brown Gregory "GG" Ja Josh Gray Chico Carter, Jr. Meechie Johnson Chico Carter, Jr. Meechie Johnson Verdonk Jacobi Wright Jacobi Wright	n G	Re Min 20:50 35:56 12:49 37:06 34:15 13:06 24:31 17:09	23-50 cord: 8- FG M-A 4-7 5-20 2-3 5-10 2-10 0-0 1-4 3-4	10-24 10 (1-4) 3P M-A 0-2 2-8 0-0 2-4 1-7 0-0 1-3 0-0	FT M-A 1-2 3-5 0-0 0-0 0-0 4-6 0-0 0-0 0-0	Re 0R 0 0 0 0 1 1 0 0 1 1 0 1	0 0 7 36 bour 2 7 2 3 3 3 1 1 3	0 43 1 1 4 1 4 1 4 1	Fou PF 5 0 2 5 2 1 2 3 0	20 IIS FD 3 4 0 2 2 3 2 0	0 70 99 15 4 12 5 4 3 6 0	18 Te AS 1 1 3 1 2 1 1 1 0 0 0 0	0 12 cchni 1 1 1 1 0 2 2 3 0 0 0	3 ical ST 1 1 1 1 1 1 1 1 0 0	3 Foul BIO BS 0 0 1 0 0 0 0 0 0 0 0 0 0 0	1 s::N BA 0 1 0 1 0 1 0 1 0 1 0 1 0	+/- -10 -7 0 -9 -19 -19 -16 5	1 st FG% 3PT% FT% 2 nd FG% 3PT% FT% GM FG% 3PT% FT%	8-27 2-11 2-4 14-33 4-13 6-9 22-60 6-24 8-13	
Tear Tota South 10 23 33 2 5 31 1 12 30	m Is h Carolina - 58 Name Hayden Brown Gregory "GG" Jacob Josh Gray Chico Carter, Jr. Meechie Johnsou Josh Gray Chico Carter, Jr. Meechie Johnsou Benjamin Bosma Verdonk Jacobi Wright Zachary Davis Daniel Harkins-5 Ford Cooper Jr.	n G	Re Min 20:50 35:56 12:49 37:06 34:15 13:06 24:31 17:09 04:05	23-50 FG M-A 4-7 5-20 2-3 5-10 2-10 0-0 1-4 3-4 0-2	10-24 10 (1-4) 3P M-A 0-2 2-8 0-0 2-4 1-7 0-0 1-3 0-0 0-0	FT M-A 1-2 3-5 0-0 0-0 0-0 0-0 4-6 0-0 0-0 0-0 0-0	Re 0R 0 0 1 0 1 0 1 0 0 1 0 1 0	0 0 7 36 00 00 00 7 36 7 2 3 3 3 1 1 3 1 3 1	0 43 1 1 4 1 4 1 4 1	Fou PF 5 0 2 5 2 1 2 3 0	20 IIS . FD . 3 4 0 2 2 3 2 0 0 0	0 70 99 15 4 12 5 4 3 6 0	18 Te AS 1 1 3 1 2 1 1 1 0 0 0 0 0	0 12 chni 1 1 1 1 0 2 3 0 0 0 0	3 ical ST 1 1 1 1 1 1 1 1 0 0 1	3 Foul BS 0 0 1 0 0 0 0 0 0 0 0 0 0 0	1 s::N BA 0 1 0 1 0 1 0 0 1 0 0	+/- -10 -7 0 -9 -19 -16 5 3	1 st FG% 3PT% FT% 2 nd FG% 3PT% FT% GM FG% 3PT% FT%	8-27 2-11 2-4 14-33 4-13 6-9 22-60 6-24 8-13	

GAME 18 • at SOUTH CAROLINA • JAN. 17

Official Basketball Box Score - Final

Game Time: 6:30 PM

	SIP	USC							
	-		Points from	SIP	USC	Period	by P	eriod S	Scoring
Biggest lead	16 (2 nd 2:30)	0 (1st 20:00)	Turnovers	10	9		1st		TOT
Best Scoring Run	10(2 nd 11:12)	9(2 nd 17:41)	Paint	20	30				
Lead Changes	0)	Second Chance	8	6	SIP	30	40	70
Times Tied	0)	Fast Breaks	15	13	USC	20	38	58
Time with Lead	39:11	00:00	Bench	10	13	030	20	30	30

GAME 19 • at ARKANSAS • JAN. 21

GAME 20 • vs. MISSOURI • JAN. 24



ELS UDDIN JNUXFURD Utalilias REBELS	
GAME 21 • at OKLAHOMA STATE • JAN. 28	GAME 22 • vs. KENTUCKY • JAN. 31
GAME 23 • at VANDERBILT • FEB. 4	GAME 24 • at GEORGIA • FEB. 7
GAME 23 • at VANDERBILT • FEB. 4	GAME 24 • at GEORGIA • FEB. 7
GAME 23 • at VANDERBILT • FEB. 4	GAME 24 • at GEORGIA • FEB. 7
GAME 23 • at VANDERBILT • FEB. 4	GAME 24 • at GEORGIA • FEB. 7
GAME 23 • at VANDERBILT • FEB. 4	GAME 24 • at GEORGIA • FEB. 7
GAME 23 • at VANDERBILT • FEB. 4	GAME 24 • at GEORGIA • FEB. 7
GAME 23 • at VANDERBILT • FEB. 4	GAME 24 • at GEORGIA • FEB. 7
GAME 23 • at VANDERBILT • FEB. 4	GAME 24 • at GEORGIA • FEB. 7
GAME 23 • at VANDERBILT • FEB. 4	GAME 24 • at GEORGIA • FEB. 7
GAME 23 • at VANDERBILT • FEB. 4	GAME 24 • at GEORGIA • FEB. 7
GAME 23 • at VANDERBILT • FEB. 4	GAME 24 • at GEORGIA • FEB. 7
GAME 23 • at VANDERBILT • FEB. 4	GAME 24 • at GEORGIA • FEB. 7
GAME 23 • at VANDERBILT • FEB. 4	GAME 24 • at GEORGIA • FEB. 7
GAME 23 • at VANDERBILT • FEB. 4	GAME 24 • at GEORGIA • FEB. 7
GAME 23 • at VANDERBILT • FEB. 4	GAME 24 • at GEORGIA • FEB. 7
GAME 23 • at VANDERBILT • FEB. 4	GAME 24 • at GEORGIA • FEB. 7
GAME 23 • at VANDERBILT • FEB. 4	GAME 24 • at GEORGIA • FEB. 7



00

CAREER HIGHS

JAYVEOUS MCKINNIS Sr. • F • 6-7 • 225

Points: 21, at Bradley (12/17/20) Rebounds: 20, vs. MVSU (02/29/20) Assists: 3, 2x, last at Illinois State (12/04/21) Steals: 5, at Illinois (11/09/21) Blocks: 9, 2x, last at Beth.-Cookman (01/22/22) Field Goals: 9, 4x Free Throws: 7, at Southern (02/08/21) Three Pointers: --

3 MYLES BURNS Sr. • F • 6-6 • 210

Points: 39, at William Carey (02/02/21) Rebounds: 19, vs. Dillard (11/30/21) Assists: 10, vs. William Carey (01/22/22) Steals: 10, 3x, MR: vs. Benedictine Mesa (03/11/22) Blocks: 5, vs. Florida College (01/24/19) Field Goals: 15, at William Carey (02/02/21) Free Throws: 9, So. New Orleans (10/28/18) Three Pointers: 3, 3x, MR: vs. William Carey (02/24/22) * *NAIA stats included*

10 THEO AKWUBA Sr. • F • 6-11 • 225

Points: 24, vs. Arkansas St. (01/22/21) Rebounds: 16, at Little Rock (02/27/21) Assists: 4, vs. Arkansas St. (01/23/21) Steals: 3, vs. Xavier (La.) (11/17/21) Blocks: 7, 2x, last vs. McNeese St. (12/19/20) Field Goals: 10, vs. Arkansas St. (01/22/21) Free Throws: 6, 5x Three Pointers: 1, 4x

13

Points: --Rebounds: --Assists: --Steals: --Blocks: --Field Goals: --Free Throws: --Three Pointers: --

UANLLN III

1

4

11

AMAREE ABRAM Fr. • G • 6-4 • 190

2

5

12

21

Points: 26, vs. Stanford (11/24/22) Rebounds: 5, 2x, MR: at S. Carolina (1/17/23) Assists: 5, 2x, MR: vs. Georgia (1/14/23) Steals: 3, vs. UT Martin (11/18/22) Blocks: 1, 3x, MR vs. #21 Auburn (1/10/23) Field Goals: 12, vs. Stanford (11/24/22) Free Throws: 4, vs. Siena (11/25/22) Three Pointers: 3, vs. Siena (11/25/22)

JAEMYN BRAKEFIELD Jr. • F • 6-8 • 220

Points: 19, at Georgia (02/19/22) Rebounds: 10, vs. Oklahoma (11/27/22) Assists: 5, vs. Auburn (01/15/22) Steals: 3, 3x, last vs. Samford (12/21/21) Blocks: 4, vs. Virginia (02/20/21) Field Goals: 8, vs. Siena (11/25/22) Free Throws: 5, 2x, MR: vs. Stanford (11/24/22) Three Pointers: 4, 3x, MR vs. #7 Tenn. (12/28/22)

MATTHEW MURRELL Jr. • G • 6-4 • 200

TYE FAGAN

Points: 31, vs. Mississippi St. (01/08/22) Rebounds: 9, at S. Carolina (1/17/23) Assists: 7, vs. FAU (11/11/22) Steals: 3, 5x, MR: vs. North Ala. (12/20/22) Blocks: 2, 2x, MR: vs. LA Tech (03/19/21) Field Goals: 10, vs. Mississippi St. (01/08/22) Free Throws: 8, 2x, MR: vs. Auburn (1/10/23) Three Pointers: 6, vs. Chattanooga (11/15/22)

14

ROBERT COWHERD

24

Fr. • G • 6-5 • 195

 Image: Sr. • G • 6.3 • 198

 Points: 23, at Tennessee (01/05/22)

 Rebounds: 10, 2x, last vs. Rider (11/30/21)

 Assists: 8, vs. Texas A&M (02/26/22)

 Steals: 4, at Georgia (02/19/22)

 Blocks: 2, 4x, last vs. Texas A&M (02/26/22)

 Field Goals: 9, 2x, last at Ole Miss (01/16/21)

 Free Throws: 6, vs. Arkansas (01/26/22)

 Three Pointers: 5, at Tennessee (01/05/22)

DAESHUN RUFFIN So. • G • 5-9 • 160

Points: 21, vs. Florida (01/24/22) Rebounds: 7 vs. Kansas State (01/29/22) Assists: 8, vs. Mississippi St. (01/08/22) Steals: 5, at Tennessee (01/05/22) Blocks: 1, 3x, MR at #7 Alabama (1/3/23) Field Goals: 6, 5x, MR: vs. Valpo (12/10/22) Free Throws: 9, 2x, last vs. Florida (01/24/22) Three Pointers: 3, vs. Mississippi St. (01/08/22)

33

Points: 29, vs. Illinois State (11/24/21) Rebounds: 20, vs. Akron (03/12/21) Assists: 6, vs. Ball State (01/09/21) Steals: 7, at Kent State (01/19/21) Blocks: 5, vs. Miami-Ohio (12/29/21) Field Goals: 12, vs. Illinois State (11/24/21) Free Throws: 9, at Ball State (02/02/21) Three Pointers: 3, at WKU (12/08/21)

TJ CALDWELL Fr. • G • 6-4 • 160

Points: 10, 3x, MR: vs. Oklahoma (11/27/22) Rebounds: 5, at #7 Alabama (1/23/23) Assists: 4, vs. UT Martin (11/18/22) Steals: 3, vs. Siena (11/25/22) Blocks: 1, 2x, MR: vs. Georgia (1/14/23) Field Goals: 4, 3x, MR: vs. Oklahoma (11/27/22) Free Throws: 4, 2X, MR vs. Temple (12/17/22) Three Pointers: 2, 4x, MR: at S. Carolina (1/17/23)

JAMES WHITE So. • G • 6-5 • 190

Points: 8, 2x, MR: vs. Valparaiso (12/10/22) Rebounds: 7, vs. Valparaiso (12/10/22) Assists: 3, 2x, MR: at S. Carolina (1/17/23) Steals: 1, 3x, MR: at S. Carolina (1/17/23) Blocks: 1, 3x, MR: at S. Carolina (1/17/23) Field Goals: 4, 2x, MR: vs. Valpo (12/10/22) Free Throws: 4, vs. Alcorn State (11/07/22) Three Pointers: 1, 5x, MR: at S. Carolina (1/17/23)

MALIQUE EWIN Fr. • F • 6-10 • 220 te: 10, vg. UCE (12/14/22)

Points: 10, vs. UCF (12/14/22) Rebounds: 5, vs. UCF (12/14/22) Assists: 1, 5x, MR: vs. Temple (12/17/22) Steals: 1, at Memphis (12/03/22) Blocks: 5, vs. UCF (12/14/22) Field Goals: 4, vs. UCF (12/14/22) Free Throws: 2, 2x, MR: vs. Auburn (1/10/23) Three Pointers: --

ROBERT ALLEN Sr. • F • 6-8 • 230

Points: 28, at UNCG (02/09/20) Rebounds: 18, at The Citadel (02/23/19) Assists: 5, vs. Morehead State (12/13/18) Steals: 5, vs. AUM (12/03/19) Blocks: 5, 2x, last vs. ETSU (02/22/20) Field Goals: 10, vs. ETSU (02/22/20) Free Throws: 9, vs. VMI (02/29/20) Three Pointers: 4, 2x, last vs. UNCG (02/09/20)

JOSH MBALLA

Sr. • F • 6-7 • 220

SEASON HIGHS

JAYVEOUS MCKINNIS Sr. • F • 6-7 • 225

Points: 15, vs. Stanford (11/24/22) **Rebounds:** 10, at S. Carolina (1/17/23) Assists: 2, 2x, MR: vs. Valparaiso (12/10/22) Steals: 3, 2x, MR: vs. Valparaiso (12/10/22) Blocks: 3, 3x, MR: vs. Georgia (1/14/23) Field Goals: 7, vs. Stanford (11/24/22) Free Throws: 4, at S. Carolina (1/17/23) Three Pointers: --

00

MYLES BURNS 3 Sr. • F • 6-6 • 210

Points: 13, vs. UT Martin (11/18/22) **Rebounds:** 13, vs. North Ala. (12/20/22) Assists: 4, vs. Stanford (11/24/22) Steals: 5, 2x, MR: vs. Siena (11/25/22) Blocks: 2, vs. North Ala. (12/20/22) Field Goals: 5, 2x, MR: vs. North Ala. (12/20/22) Free Throws: 5, vs. UT Martin (11/18/22) Three Pointers: 2, vs. Alcorn State (11/07/22)

THEO AKWUBA 10 Sr. • F • 6-11 • 225

Points: 11, at #7 Alabama (1/3/23) Rebounds: 10, vs. Alcorn State (11/07/22) Assists: 1, 5x, MR: at #7 Alabama (1/3/23) Steals: 2, vs. #7 Tenn. (12/28/22) Blocks: 5, vs. #21 Auburn (1/10/23) Field Goals: 4, 2x, MR: at #7 Alabama (1/3/23) Free Throws: 3, at #7 Alabama (1/3/23) Three Pointers: --

ROBERT COWHERD

24

Fr. • G • 6-5 • 195

13

Points: --Rebounds: --Assists: --Steals: --Blocks: --Field Goals: --Free Throws: --Three Pointers: --

1

4

11

AMAREE ABRAM Fr. • G • 6-4 • 190

2

5

Points: 26, vs. Stanford (11/24/22) **Rebounds:** 5, 2x, MR: at S. Carolina (1/17/23) Assists: 5, 2x, MR: vs. Georgia (1/14/23) Steals: 3, vs. UT Martin (11/18/22) Blocks: 1, 3x, MR vs. #21 Auburn (1/10/23) Field Goals: 12, vs. Stanford (11/24/22) Free Throws: 4, vs. Siena (11/25/22) Three Pointers: 3, vs. Siena (11/25/22)

JAEMYN BRAKEFIELD Jr. • F • 6-8 • 220

Points: 18, vs. #7 Tenn. (12/28/22) **Rebounds:** 10, vs. Oklahoma (11/27/22) Assists: 4, at S. Carolina (1/17/23) Steals: 2, 2x, MR: at #7 Alabama (1/3/23) Blocks: 1, 4x, MR: vs. #21 Auburn (1/10/23) Field Goals: 8, vs. Siena (11/25/22) Free Throws: 5, vs. Stanford (11/24/22) Three Pointers: 4, vs. #7 Tenn. (12/28/22)

MATTHEW MURRELL Jr. • G • 6-4 • 200

TYE FAGAN

Sr. • G • 6-3 • 198

21

Points: 25, vs. Chattanooga (11/15/22) Rebounds: 9, at S. Carolina (1/17/23) Assists: 7, vs. FAU (11/11/22) Steals: 3, 4x, MR: vs. North Ala. (12/20/22) Blocks: 1, 3x, MR: vs. UCF (12/14/22) Field Goals: 9, vs. Chattanooga (11/15/22) Free Throws: 8, vs. #21 Auburn (1/10/23) Three Pointers: 6, vs. Chattanooga (11/15/22)

14

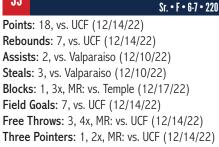
Points: 13, vs. #21 Auburn (1/10/23) **Rebounds:** 2, 4x, MR: vs. Georgia (1/14/23) Assists: 1, 5x, MR: at S. Carolina (1/17/23) Steals: 2, vs. Valparaiso (12/10/22) Blocks: --Field Goals: 4, 2x, MR: vs. Auburn (1/10/23)

Free Throws: 2, vs. #21 Auburn (1/10/23) Three Pointers: 3, vs. #21 Auburn (1/10/23)

DAESHUN RUFFIN So. • G • 5-9 • 160

Points: 17, vs. Temple (12/17/22) **Rebounds:** 3, vs. Temple (12/17/22) Assists: 6, vs. UCF (12/14/22) Steals: 1, 5x, MR: at Miss. St. (1/7/23) Blocks: 1, at #7 Alabama (1/3/23) Field Goals: 6, vs. Valparaiso (12/10/22) Free Throws: 5, vs. Temple (12/17/22) Three Pointers: 2, vs. Temple (12/17/22)

33



TJ CALDWELL Fr. • G • 6-4 • 160

Points: 10, 3x, MR: vs. Oklahoma (11/27/22) Rebounds: 5, at #7 Alabama (1/23/23) Assists: 4, vs. UT Martin (11/18/22) Steals: 3, vs. Siena (11/25/22) Blocks: 1, 2x, MR: vs. Georgia (1/14/23) Field Goals: 4, 3x, MR: vs. Oklahoma (11/27/22) Free Throws: 4, 2X, MR vs. Temple (12/17/22) Three Pointers: 2, 4x, MR: at S. Carolina (1/17/23)

JAMES WHITE So. • G • 6-5 • 190

Points: 8, vs. Valparaiso (12/10/22) Rebounds: 7, vs. Valparaiso (12/10/22) Assists: 3, 2x, MR: at S. Carolina (1/17/23) Steals: 1, 2x, MR: at S. Carolina (1/17/23) Blocks: 1, 2x, MR: at S. Carolina (1/17/23) Field Goals: 4, vs. Valparaiso (12/10/22) Free Throws: 4, vs. Alcorn State (11/07/22) Three Pointers: 1, 3x, MR: at S. Carolina (1/17/23)

MALIQUE EWIN 12 Fr. • F • 6-10 • 220

Points: 10, vs. UCF (12/14/22) Rebounds: 5, vs. UCF (12/14/22) Assists: 1, 5x, MR: vs. Temple (12/17/22) Steals: 1, at Memphis (12/03/22) Blocks: 5, vs. UCF (12/14/22) Field Goals: 4, vs. UCF (12/14/22) Free Throws: 2, 2x, MR: vs. Auburn (1/10/23) Three Pointers: --

ROBERT ALLEN Sr. • F • 6-8 • 230

Points: 15, vs. Alcorn State (11/07/22) Rebounds: 7, 2x, MR: vs. UT Martin (11/18/22) Assists: 2, 4x, MR: at S. Carolina (1/17/23) Steals: 3, vs. Chattanooga (11/15/22) Blocks: 1, 7x, MR: at S. Carolina (1/17/23) Field Goals: 4, 3x, MR: vs. Valpo (12/10/22) Free Throws: 7, 2x, MR: vs. Martin (11/18/22) Three Pointers: --

JOSH MBALLA





OVERALL

• Ended 2021-22 ranked career top-25 among active NCAA players in: rebounding average (9.7; No. 7 Division I, No. 32 all divisions), total blocks (232; No. 9 Division I, No. 12 all divisions), double-doubles (38; No. 10 Division I, No. 19 all divisions), total rebounds (1,010; No. 12 Division I, No. 19 all divisions), blocks per game (2.2; No. 18 Division I, No. 33 all divisions), field goal percentage (.608; No. 23 Division I).

AT JACKSON STATE

- 104 games played and 98 starts in four seasons
- Ended ranked No. 2 all-time in rebounding (1,010), No.
- 2 in rebounds per game (9.7), No. 3 in blocks (232), No.
- 3 in blocks per game (2.2) ... Scored 1,080 points.
- 2x BOXTOROW HBCU All-American
- 3x SWAC Defensive Player of the Year; 4x All-SWAC

HIGH SCHOOL

- 9.6 points, 8.6 rebounds and 2.7 blocks during his senior season at Brandon High School
- Named Defensive Player of the Year senior year

PERSONAL

· Pursuing a master's in criminal justice with an emphasis in criminal justice leadership.

	THE MCKINNIS FILE
BIRTHDAY	AUGUST 19, 1999
MAJOR	CRIMINAL JUSTICE (MASTER'S)
PARENTS	CHIQUITA WILLIAMS & TROY MCKINNIS
	CAREER HIGHS

Points: 21, at Bradley (12/17/20) Rebounds: 20, vs. MVSU (02/29/20) Assists: 3, 2x, last at Illinois State (12/04/21) Steals: 5, at Illinois (11/09/21) Blocks: 9, 2x, last at Beth.-Cookman (01/22/22) Field Goals: 9, 4x Free Throws: 7, at Southern (02/08/21) Three Pointers: --

SEASON HIGHS

Points: 15, vs. Stanford (11/24/22) **Rebounds:** 10, at S. Carolina (1/17/23) Assists: 2, 2x, MR: vs. Valparaiso (12/10/22) Steals: 3, 2x, MR: vs. Valparaiso (12/10/22) Blocks: 3, 3x, MR: vs. Georgia (1/14/23) Field Goals: 7, vs. Stanford (11/24/22) Free Throws: 4, at S. Carolina (1/17/23) Three Pointers: --

SEASON SUPERLATIVES

Double-Figure Points: 2 Double-Figure Rebounds: 1 **Double-Doubles:** 1 5+ Rebounds: 8 5+Assists: --Led Team in Points: --Led Team in Rebounds: 3 Led Team in Assists: --

SEASON GAME-BY-GAME																				
		~~											- 1	_						
Opponent	Date	GS		FG-FGA		3FG-3FGA		FT-FTA					-	_		-		-		
Alcorn	11/07/2022	*	07:11	0-1	.000	0-0	.000	0-0	.000	0	1	1	1.0	1	0	0	0	0	0	0.0
Fla. Atlantic	11/11/2022		11:46	1-3	.333	0-0	.000	0-2	.000	3	2	5	3.0	2	0	1	2	0	2	1.0
Chattanooga	11/15/2022		16:15	2-3	.667	0-0	.000	0-0	.000	1	2	3	3.0	2	2	0	0	1	4	2.0
UT Martin	11/18/2022		03:44	1-1	1.000	0-0	.000	1-3	.333	0	0	0	2.3	1	0	0	0	0	3	2.3
vs Stanford	11/24/2022	*	24:57	7-10	.700	0-0	.000	1-1	1.000	3	2	5	2.8	2	0	1	1	0	15	4.8
vs Siena	11/25/2022	*	23:44	2-3	.667	0-0	.000	0-1	.000	3	4	7	3.5	3	1	0	1	0	4	4.7
vs Oklahoma	11/27/2022	*	27:13	3-4	.750	0-0	.000	0-0	.000	3	3	6	3.9	2	0	3	2	3	6	4.9
Valparaiso	12/10/2022	*	15:18	1-2	.500	0-0	.000	0-0	.000	1	3	4	3.9	2	2	0	1	3	2	4.5
UCF	12/14/2022	*	06:52	0-1	.000	0-0	.000	0-0	.000	1	0	1	3.6	0	0	0	0	0	0	4.0
Temple	12/17/2022	*	21:10	3-3	1.000	0-0	.000	1-3	.333	3	3	6	3.8	4	0	0	3	1	7	4.3
North Ala.	12/20/2022	*	21:38	2-2	1.000	0-0	.000	1-2	.500	0	2	2	3.6	3	0	2	2	0	5	4.4
Tennessee	12/28/2022	*	14:08	2-2	1.000	0-0	.000	1-2	.500	2	2	4	3.7	1	0	0	1	1	5	4.4
at Alabama	01/03/2023	*	11:08	1-3	.333	0-0	.000	0-0	.000	0	2	2	3.5	1	1	0	3	0	2	4.2
at Mississippi St.	01/07/2023		21:52	2-4	.500	0-0	.000	0-3	.000	1	5	6	3.7	3	0	0	2	0	4	4.2
Auburn	01/10/2023		25:14	0-1	.000	0-0	.000	0-0	.000	1	0	1	3.5	1	0	0	0	0	0	3.9
Georgia	01/14/2023		26:47	3-5	.600	0-0	.000	1-2	.500	1	5	6	3.7	2	0	1	3	0	7	4.1
at South Carolina	01/17/2023	*	25:03	5-7	.714	0-0	.000	4-4	1.000	3	7	10	4.1	1	0	0	1	0	14	4.7
Totals		11	303:59	35-55	.636	0-0	.000	10-23	.435	26	43	69	4.1	31	6	8	22	9	80	4.7

Games Played	Minutes/ game	Points/ game	FG Pct	3FG Pct	FT Pct	Rebounds/ game	Assists/ game	Turnovers/ game	Assist/Turnover ratio	Steals/ game	Blocks/ game
17	17.9	4.7	63.6	0.0	43.5	4.1	0.4	0.5	0.8	0.5	1.3

							CARE	ER STAT	S											
				Field G	oals	nt	F-Thro	ws		Reb	ounds							Scor	ring	
SEASON	TEAM	GP-GS	MIN/AVG	FG-FGA	FG%	3FG-3FGA	3FG%	FT-FTA	FT%	OFF	DEF	тот	AVG	PF-FO	Α	то	BLK	STL	PTS	AVG
2018-19	JSU	29-27	754/26.0	105-158	.665	0-1	.000	30-61	.492	83	144	227	7.8	81-1	8	20	59	29	240	8.3
2019-20	JSU	32-31	967/30.2	125-195	.641	0-1	.000	55-113	.487	98	199	297	9.3	96-3	12	30	60	29	305	9.5
2020-21	JSU	16-14	520/32.5	78-136	.574	0-0	.000	44-71	.620	60	151	211	13.2	46-1	10	30	34	18	200	12.5
2021-22	JSU	27-26	859/31.8	142-251	.566	0-1	.000	51-88	.580	89	186	275	10.2	67-3	17	36	79	28	335	12.4
2022-23	ОМ	17-11	304/17.9	35-55	.636	0-0	.000	10-23	.435	26	43	69	4.1	31-0	6	8	22	9	80	4.7
TOTAL FO	OR OM	17-11	304/17.9	35-55	.636	0-0	.000	10-23	.435	26	43	69	4.1	31-0	6	8	22	9	80	4.7
тоти	AL.	121-109	3403/28.1	485-795	.610	0-3	.000	190-356	.534	356	723	1079	8.9	321-8	53	124	254	113	1160	9.6

GAME 19 • AT ARKANSAS • SAT., JAN. 21



HIGH SCHOOL

• ESPN No. 98 overall; four-star point guard

No. 20 point guard nationally

• No. 11 ranked player from Texas

• Led Southern California Academy to 2022 Saint James Invitational Tournament Championship; SJIT All-Tournament Team

• Averaged 16 points, 7 assists in senior season

• 38 points, 11 rebounds, 8 assists, school-record 10 threes made to lead his nationally ranked squad over 1-of-1 Academy

• 2021 John Wall Holiday Invitational champs (TJ Warren Bracket)

• All-District and All-Region Team selection throughout his high school playing career

2022 McDonald's All-America West Region nominee

SEASON GAME-BY-GAME

				Tot	al	3-Point	ers	Free th	nrows	I	Rebo	unds	5							
Opponent	Date	GS	MIN	FG-FGA	PCT	3FG-3FGA	PCT	FT-FTA	PCT	OFF	DEF	тот	AVG	PF	Α	то	BLK	STL	PTS	AVG
Alcorn	11/07/2022	*	24:11	2-6	.333	1-4	.250	2-2	1.000	0	1	1	1.0	3	0	5	0	0	7	7.0
Fla. Atlantic	11/11/2022	*	18:22	3-9	.333	1-3	.333	1-2	.500	0	2	2	1.5	2	3	1	0	1	8	7.5
Chattanooga	11/15/2022	*	24:31	3-6	.500	1-3	.333	0-0	.000	0	5	5	2.7	1	3	0	0	0	7	7.3
UT Martin	11/18/2022	*	16:08	2-4	.500	2-2	1.000	0-0	.000	0	0	0	2.0	5	3	3	0	3	6	7.0
vs Stanford	11/24/2022	*	29:22	12-18	.667	2-2	1.000	0-0	.000	0	4	4	2.4	1	2	1	0	1	26	10.8
vs Siena	11/25/2022	*	25:29	6-8	.750	3-3	1.000	4-4	1.000	1	3	4	2.7	1	3	3	0	0	19	12.2
vs Oklahoma	11/27/2022	*	31:29	7-13	.538	1-3	.333	2-2	1.000	0	1	1	2.4	0	5	1	0	2	17	12.9
at Memphis	12/03/2022	*	21:03	2-7	.286	0-3	.000	0-0	.000	1	2	3	2.5	0	0	6	0	0	4	11.8
Valparaiso	12/10/2022	*	23:14	1-7	.143	0-1	.000	0-0	.000	0	2	2	2.4	3	4	2	0	1	2	10.7
UCF	12/14/2022		22:07	2-5	.400	1-3	.333	0-0	.000	0	2	2	2.4	2	3	2	1	0	5	10.1
Temple	12/17/2022	*	14:48	1-4	.250	0-2	.000	0-0	.000	0	0	0	2.2	4	1	1	0	0	2	9.4
North Ala.	12/20/2022	*	10:03	2-6	.333	1-3	.333	0-0	.000	0	2	2	2.2	4	1	2	0	0	5	9.0
Tennessee	12/28/2022		16:52	4-9	.444	2-5	.400	0-0	.000	1	0	1	2.1	3	0	2	1	0	10	9.1
at Alabama	01/03/2023		11:46	1-5	.200	0-2	.000	1-2	.500	0	2	2	2.1	1	0	2	0	0	3	8.6
at Mississippi St.	01/07/2023		07:52	1-1	1.000	0-0	.000	0-0	.000	0	2	2	2.1	0	0	1	0	0	2	8.2
Auburn	01/10/2023		12:04	2-5	.400	1-3	.333	0-0	.000	0	3	3	2.1	4	1	2	1	1	5	8.0
Georgia	01/14/2023	*	29:45	6-16	.375	0-6	.000	0-0	.000	1	1	2	2.1	0	5	1	0	1	12	8.2
at South Carolina	01/17/2023	*	27:46	2-5	.400	2-3	.667	2-4	.500	0	5	5	2.3	4	3	3	0	0	8	8.2
Totals		13	366:52	59-134	.440	18-51	.353	12-16	.750	4	37	41	2.3	38	37	38	3	10	148	8.2

Player Averages

Games Played	Minutes/ game	Points/ game	FG Pct	3FG Pct	FT Pct	Rebounds/ game	Assists/ game	Turnovers/ game	Assist/Turnover ratio	Steals/ game	Blocks/ game
18	20.4	8.2	44.0	35.3	75.0	2.3	2.1	2.1	1.0	0.6	0.2

	THE ABRAM FILE
BIRTHDAY	MAY 22, 2004
MAJOR	GENERAL BUSINESS
PARENTS	JAMIE LOTT
	CAREER HIGHS

Points: 26, vs. Stanford (11/24/22) Rebounds: 5, 2x, MR: at S. Carolina (1/17/23) Assists: 5, 2x, MR: vs. Georgia (1/14/23) Steals: 3, vs. UT Martin (11/18/22) Blocks: 1, 3x, MR vs. #21 Auburn (1/10/23) Field Goals: 12, vs. Stanford (11/24/22) Free Throws: 4, vs. Siena (11/25/22) Three Pointers: 3, vs. Siena (11/25/22)

SEASON HIGHS

Points: 26, vs. Stanford (11/24/22) Rebounds: 5, 2x, MR: at S. Carolina (1/17/23) Assists: 5, 2x, MR: vs. Georgia (1/14/23) Steals: 3, vs. UT Martin (11/18/22) Blocks: 1, 3x, MR vs. #21 Auburn (1/10/23) Field Goals: 12, vs. Stanford (11/24/22) Free Throws: 4, vs. Siena (11/25/22) Three Pointers: 3, vs. Siena (11/25/22)

SEASON SUPERLATIVES

Double-Figure Points: 5 Double-Figure Rebounds: --Double-Doubles: --5+ Rebounds: 2 5+Assists: 2 Led Team in Points: 3 Led Team in Rebounds: 1 Led Team in Assists: 5

					C	AREE	R STATS)											
			Field G	oals	3-Poir	nt	F-Thr	ows	R	ebo	unds	5						Sco	ring
SEASON TEAM	GP-GS	MIN/AVG	FG-FGA	FG%	3FG-3FGA	3FG%	FT-FTA	FT%	OFF	DEF	тот	AVG	PF-FO	Α	то	BLK	STL	PTS	AVG
2022-23 OM	18-13	367/20.4	59-134	.440	18-51	.353	12-16	.750	4	37	41	2.3	38-1	37	38	3	10	148	8.2
TOTAL	18-13	367/20.4	59-134	.440	18-51	.353	12-16	.750	4	37	41	2.3	38-1	37	38	3	10	148	8.2





BIO

HIGH SCHOOL

• ESPN No. 97 overall; four-star point guard

• No. 19 shooting guard nationally

• No. 10 ranked player from Texas

• All-State, All-Region and First-Team All-District while at Faith Family Academy

• Led Faith Family Academy to three UIL Class 4A Texas State titles (2022, 2020, 2019)

• 2022 TABC Class 4A Player of the Year

• MVP of the 2022 UIL Class 4A State Championship game, scoring 20 points on 8-of-14 shooting while going 4-of-8 from behind the arc

- Selected to participate in the 24K Showcase at the 2022 lverson Classic

• Concluded junior season averaging 17.0 points and 5.0 assists per game while shooting .390 from the field.

	HE CALDWELL FILE
BIRTHDAY	MARCH 23, 2004
MAJOR	FRESHMAN STUDIES
PARENTS	TYRONE CALDWELL SR. & CORETTA PILOT-CALDWELL
	CAREER HIGHS

Points: 10, 3x, MR: vs. Oklahoma (11/27/22) Rebounds: 5, at #7 Alabama (1/23/23) Assists: 4, vs. UT Martin (11/18/22) Steals: 3, vs. Siena (11/25/22) Blocks: 1, 2x, MR: vs. Georgia (1/14/23) Field Goals: 4, 3x, MR: vs. Oklahoma (11/27/22) Free Throws: 4, 2X, MR vs. Temple (12/17/22) Three Pointers: 2, 4x, MR: at S. Carolina (1/17/23)

SEASON HIGHS

Points: 10, 3x, MR: vs. Oklahoma (11/27/22) Rebounds: 5, at #7 Alabama (1/23/23) Assists: 4, vs. UT Martin (11/18/22) Steals: 3, vs. Siena (11/25/22) Blocks: 1, 2x, MR: vs. Georgia (1/14/23) Field Goals: 4, 3x, MR: vs. Oklahoma (11/27/22) Free Throws: 4, 2X, MR vs. Temple (12/17/22) Three Pointers: 2, 4x, MR: at S. Carolina (1/17/23)

SEASON SUPERLATIVES

Double-Figure Points: 3 Double-Figure Rebounds: --Double-Doubles: --5+ Rebounds: 1 5+Assists: --Led Team in Points: --Led Team in Rebounds: --Led Team in Assists: 2

SEAS	ON GAME-	BY-GAM	2
Total	3-Pointers	Free throws	F

				Tota	al	3-Point	ers	Free th	nrows		Rebo	und	5							
Opponent	Date	GS	MIN	FG-FGA	PCT	3FG-3FGA	PCT	FT-FTA	PCT	OFF	DEF	тот	AVG	PF	Α	то	BLK	STL	PTS	AVG
Alcorn	11/07/2022		17:55	4-6	.667	1-2	.500	1-2	.500	1	1	2	2.0	1	1	0	0	2	10	10.0
Fla. Atlantic	11/11/2022		22:54	2-4	.500	0-0	.000	2-2	1.000	1	2	3	2.5	1	3	0	0	0	6	8.0
Chattanooga	11/15/2022		22:40	4-9	.444	2-5	.400	0-0	.000	1	3	4	3.0	1	2	0	0	0	10	8.7
UT Martin	11/18/2022		17:46	0-4	.000	0-2	.000	4-4	1.000	1	1	2	2.8	0	4	4	0	1	4	7.5
vs Stanford	11/24/2022		19:16	1-3	.333	0-1	.000	1-2	.500	0	0	0	2.2	1	0	2	0	0	3	6.6
vs Siena	11/25/2022		14:31	1-4	.250	0-0	.000	1-1	1.000	0	1	1	2.0	0	3	3	0	3	3	6.0
vs Oklahoma	11/27/2022		18:22	4-6	.667	2-3	.667	0-0	.000	1	0	1	1.9	0	1	2	0	0	10	6.6
at Memphis	12/03/2022		10:21	1-2	.500	1-2	.500	0-0	.000	0	0	0	1.6	2	1	0	1	0	3	6.1
Valparaiso	12/10/2022		16:23	1-5	.200	1-2	.500	0-0	.000	0	0	0	1.4	3	0	0	0	0	3	5.8
UCF	12/14/2022		11:32	0-1	.000	0-0	.000	0-0	.000	0	0	0	1.3	3	1	2	0	0	0	5.2
Temple	12/17/2022		19:03	2-4	.500	1-2	.500	4-5	.800	1	1	2	1.4	2	1	1	0	0	9	5.5
North Ala.	12/20/2022		07:57	0-1	.000	0-1	.000	0-0	.000	0	2	2	1.4	0	1	1	0	0	0	5.1
Tennessee	12/28/2022	*	16:07	0-2	.000	0-1	.000	1-2	.500	0	2	2	1.5	3	1	1	0	0	1	4.8
at Alabama	01/03/2023	*	21:53	0-7	.000	0-2	.000	2-2	1.000	0	5	5	1.7	3	2	1	0	0	2	4.6
at Mississippi St.	01/07/2023	*	24:23	2-8	.250	2-4	.500	2-2	1.000	1	2	3	1.8	2	1	0	0	0	8	4.8
Auburn	01/10/2023	*	22:40	1-4	.250	0-2	.000	0-0	.000	0	1	1	1.8	3	1	1	0	2	2	4.6
Georgia	01/14/2023		12:39	1-2	.500	0-1	.000	0-0	.000	0	0	0	1.6	2	1	0	1	0	2	4.5
at South Carolina	01/17/2023		14:31	3-7	.429	2-4	.500	0-0	.000	0	1	1	1.6	1	1	3	0	0	8	4.7
Totals		4	310:52	27-79	.342	12-34	.353	18-22	.818	7	22	29	1.6	28	25	21	2	8	84	4.7

Player Averages

Games Played	Minutes/ game	Points/ game	FG Pct	3FG Pct	FT Pct	Rebounds/ game	Assists/ game	Turnovers/ game	Assist/Turnover ratio	Steals/ game	Blocks/ game
18	17.3	4.7	34.2	35.3	81.8	1.6	1.4	1.2	1.2	0.4	0.1

						C	AREE	R STATS)											
	Field Goals 3-Point F-Throws Rebounds Sco ASON TEAM GP-GS MIN/AVG FG-FGA FG% 3FG-3FGA 3FG% FT-FTA FT% OFF DEF TO BLK STL PTS															Sco	ring			
SEASON	TEAM	GP-GS	MIN/AVG	FG-FGA	FG%	3FG-3FGA	3FG%	FT-FTA	FT%	OFF	DEF	тот	AVG	PF-FO	Α	то	BLK S	STL	PTS	AVG
2022-23				27-79	.342	12-34	.353	18-22	.818	7	22	29	1.6	28-0	25	21	2	8	84	4.7
тот	AL	18-4	311/17.3	27-79	.342	12-34	.353	18-22	.818	7	22	29	1.6	28-0	25	21	2	8	84	4.7



AT LOYOLA NEW ORLEANS

- 120 games played, 111 starts in four seasons
- 4x NAIA All-American
- 4x First-Team All-SSAC
- 3x SSAC Defensive Player of the Year

 2022 Marques Haynes Award winner, which is given annually to the player with the most steals in all of college basketball, regardless of division

• Helped lead Loyola-New Orleans to the 2022 NAIA National Championship, the first in school history since 1945

 2022 NAIA Tournament MVP (Chuck Taylor MVP); averaged 19.8 points, 11.8 rebounds, 5.2 steals and notched four doubledoubles in six games

- Also led Loyola to two SSAC titles in 2019 and 2022
- Career averages: 15.3 points (1,852), 8.8 rebounds (1,069), 3.0 steals (358), 2.5 assists (298), 1.0 blocks (116)

BIO

 Finished No. 1 in steals (358), No. 2 all-time in points (1,852), No. 2 in rebounds (1,069), No. 4 in blocks (116), No. 7 in assists (298)

• His 358 career steals ranks 163 more than any other Wolf Pack player in program history

 Had 151 offensive rebounds and 152 steals in 2021-22; nearest Division I comparison is reigning national player of the year Oscar Tshiebwe of Kentucky at 179 offensive boards and 60 steals

HIGH SCHOOL

 $\bullet\,$ First-Team All-Defensive selection while at Lamar High School

• Averaged 18 points and 12 rebounds per game his senior season to help lead the Texans to a No. 23 ranking in Texas

• Two-sport star for Lamar, playing both basketball and football for the Texans.

SEASON GAME-BY-GAME

				Tota	ıl	3-Pointe	ers	Free t	hrows		Rebo	unds	5							
Opponent	Date	GS	MIN	FG-FGA	РСТ	3FG-3FGA	РСТ	FT-FTA	РСТ	OFF	DEF	тот	AVG	PF	Α	то	BLK	STL	PTS	AVG
Alcorn	11/07/2022	*	29:21	3-7	.429	2-4	.500	1-3	.333	3	3	6	6.0	1	1	0	1	2	9	9.0
Fla. Atlantic	11/11/2022	*	23:12	3-7	.429	0-2	.000	0-0	.000	2	3	5	5.5	0	1	1	1	4	6	7.5
Chattanooga	11/15/2022	*	18:47	2-6	.333	0-3	.000	0-0	.000	2	2	4	5.0	4	1	1	0	2	4	6.3
UT Martin	11/18/2022	*	26:54	4-9	.444	0-2	.000	5-8	.625	5	3	8	5.8	0	0	1	1	5	13	8.0
vs Stanford	11/24/2022	*	31:40	2-6	.333	0-1	.000	0-0	.000	2	5	7	6.0	0	4	0	1	2	4	7.2
vs Siena	11/25/2022	*	29:26	2-7	.286	0-2	.000	2-3	.667	2	4	6	6.0	1	3	3	0	5	6	7.0
vs Oklahoma	11/27/2022	*	28:55	2-6	.333	0-1	.000	0-0	.000	2	2	4	5.7	4	0	0	1	2	4	6.6
at Memphis	12/03/2022	*	21:30	4-7	.571	0-2	.000	2-2	1.000	3	2	5	5.6	1	0	2	1	2	10	7.0
Valparaiso	12/10/2022	*	17:21	5-7	.714	0-0	.000	2-2	1.000	2	6	8	5.9	1	1	0	0	1	12	7.6
UCF	12/14/2022	*	22:09	1-9	.111	0-3	.000	1-4	.250	1	3	4	5.7	1	0	0	1	2	3	7.1
Temple	12/17/2022	*	21:31	2-3	.667	0-1	.000	0-1	.000	4	8	12	6.3	4	1	1	0	1	4	6.8
North Ala.	12/20/2022	*	32:51	5-11	.455	0-2	.000	1-2	.500	6	7	13	6.8	3	1	3	2	3	11	7.2
Tennessee	12/28/2022	*	31:36	1-4	.250	0-1	.000	3-4	.750	0	6	6	6.8	4	1	0	0	0	5	7.0
at Alabama	01/03/2023	*	17:25	2-6	.333	1-3	.333	0-0	.000	1	2	3	6.5	2	0	1	0	0	5	6.9
at Mississippi St.	01/07/2023	*	37:48	1-8	.125	0-1	.000	3-3	1.000	3	7	10	6.7	2	2	3	0	2	5	6.7
Auburn	01/10/2023	*	20:10	3-5	.600	0-0	.000	0-0	.000	1	2	3	6.5	0	2	2	1	2	6	6.7
Georgia	01/14/2023		22:06	3-5	.600	0-1	.000	0-0	.000	0	4	4	6.4	2	1	3	0	2	6	6.6
at South Carolina	01/17/2023		14:55	0-2	.000	0-2	.000	0-2	.000	1	4	5	6.3	0	1	0	0	2	0	6.3
Totals		16	447:38	45-115	.391	3-31	.097	20-34	.588	40	73	113	6.3	30	20	21	10	39	113	6.3

Player Averages

Games Played	Minutes/ game	Points/ game	FG Pct	3FG Pct	FT Pct	Rebounds/ game	Assists/ game	Turnovers/ game	Assist/Turnover ratio	Steals/ game	Blocks/ game
18	24.9	6.3	39.1	9.7	58.8	6.3	1.1	1.2	1.0	2.2	0.6

THE BURNS FILE BIRTHDAY FEB. 12, 2000 MAJOR Integrated Marketing communications PARENTS JUANITA COLLINS CAREER HIGHS (NAIA INCLUDED)

Points: 39, at William Carey (02/02/21) Rebounds: 19, vs. Dillard (11/30/21) Assists: 10, vs. William Carey (01/22/22) Steals: 10, 3x, MR: vs. Benedictine Mesa (03/11/22) Blocks: 5, vs. Florida College (01/24/19) Field Goals: 15, at William Carey (02/02/21) Free Throws: 9, So. New Orleans (10/28/18) Three Pointers: 3, 3x, MR: vs. William Carey (02/24/22)

SEASON HIGHS

Points: 13, vs. UT Martin (11/18/22) Rebounds: 13, vs. North Ala. (12-20-22) Assists: 4, vs. Stanford (11/24/22) Steals: 5, 2x, MR: vs. Siena (11/25/22) Blocks: 2, vs. North Ala. (12/20/22) Field Goals: 5, 2x, MR: vs. North Ala. (12/20/22) Free Throws: 5, vs. UT Martin (11/18/22) Three Pointers: 2, vs. Alcorn State (11/07/22)

SEASON SUPERLATIVES

Double-Figure Points: 4 Double-Figure Rebounds: 3 Double-Doubles: 1 5+ Rebounds: 11 5+Assists: --Led Team in Points: --Led Team in Rebounds: 6 Led Team in Assists: 2

OVERALL CAREER NUMBERS (NAIA INCLUDED)

Games Played: 138 Games Started: 127 Points: 1,965 (14.2/game) Rebounds: 1,182 (8.6/game) Steals: 397 (2.9/game) Assists: 318 (2.3/game) Blocks: 126 (0.9/game)

OLE MISS CAREER STATS

-			Field G	oals	3-Poir	nt	F-Thr	ows		Rebo	ounds	5						Sco	ring
SEASON TEAM	GP-GS	MIN/AVG	FG-FGA	FG%	3FG-3FGA	3FG%	FT-FTA	FT%	OFF	DEF	тот	AVG	PF-FO	Α	то	BLK	STL	PTS	AVG
2022-23 OM	18-16	448/24.9	45-115	.391	3-31	.097	20-34	.588	40	73	113	6.3	30-0	20	21	10	39	113	6.3
TOTAL	18-16	448/24.9	45-115	.391	3-31	.097	20-34	.588	40	73	113	6.3	30-0	20	21	10	39	113	6.3





SOPHOMORE (2021-22)

- Played all 32 games, started 25
- Averaged 7.7 points, 4.2 rebounds, 25.5 minutes
- Shot .471 overall, .373 from three
- 9 double-digit games
- Career-high 19 points at Georgia with new high seven field goals; tied career-high four threes made
- SEC First-Year Academic Honor Roll
- SECTING ACADEMIC HONOL NO

FRESHMAN (2020-21, AT DUKE)

- Played in 22 of 24 games
- 3.5 PPG, 2.5 RPG, .408 FG, .314 3PT, .417 FT
 11 points, four rebounds off bench against No. 8 Michigan State in Champions Classic
- vs. Bellarmine, became first freshman in Cameron Indoor history to go a perfect 4-for-4 from beyond the arc; only the third Duke freshman to do so in any game

All-ACC Academic Team

BIO

HIGH SCHOOL

- Five-star power forward
- ESPN No. 29 nationally
- ESPN No. 4 power forward nationally
- ESPN No. 1 prospect in Mississippi

 Three-time West Virginia Gatorade Player of the Year as a sophomore, junior and senior; first player to win the honor three times in the award's history

- 19.2 PPG, 8.3 RPG, 3.0 APG as a senior
- 2020 Jordan Brand Classic

PERSONAL

• Six siblings: Jake, Andrew, Jamal, Daimen, Kristen and Jennifer

SEASON GAME-BY-GAME

				Tot	al	3-Point	ers	Free t	hrows	1	Rebo	unds	5							
Opponent	Date	GS	MIN	FG-FGA	PCT	3FG-3FGA	РСТ	FT-FTA	РСТ	OFF	DEF	тот	AVG	PF	Α	то	BLK	STL	PTS	AVG
Alcorn	11/07/2022	*	13:58	1-1	1.000	0-0	.000	1-2	.500	0	0	0	0.0	0	0	1	0	0	3	3.0
Fla. Atlantic	11/11/2022	*	22:13	6-6	1.000	2-2	1.000	3-4	.750	3	5	8	4.0	1	1	0	0	0	17	10.0
Chattanooga	11/15/2022	*	19:33	2-4	.500	0-2	.000	1-1	1.000	2	2	4	4.0	1	3	4	0	0	5	8.3
UT Martin	11/18/2022	*	24:43	2-4	.500	0-1	.000	3-6	.500	1	6	7	4.8	0	2	1	0	0	7	8.0
vs Stanford	11/24/2022	*	36:06	5-6	.833	2-2	1.000	5-7	.714	1	7	8	5.4	1	3	2	0	0	17	9.8
vs Siena	11/25/2022	*	33:47	8-14	.571	1-4	.250	0-0	.000	2	5	7	5.7	2	2	1	0	2	17	11.0
vs Oklahoma	11/27/2022	*	32:50	2-7	.286	1-3	.333	0-0	.000	0	10	10	6.3	3	2	2	0	0	5	10.1
at Memphis	12/03/2022	*	13:58	0-2	.000	0-2	.000	0-0	.000	1	1	2	5.8	0	2	0	0	0	0	8.9
Valparaiso	12/10/2022	*	18:26	5-8	.625	1-3	.333	0-0	.000	0	3	3	5.4	0	0	0	0	1	11	9.1
UCF	12/14/2022	*	08:23	0-1	.000	0-1	.000	0-0	.000	0	0	0	4.9	0	0	1	0	1	0	8.2
Temple	12/17/2022		19:25	0-5	.000	0-3	.000	1-2	.500	1	3	4	4.8	1	0	1	0	1	1	7.5
North Ala.	12/20/2022	*	16:31	3-8	.375	1-3	.333	2-2	1.000	2	5	7	5.0	0	1	0	1	0	9	7.7
Tennessee	12/28/2022	*	31:21	5-9	.556	4-4	1.000	4-6	.667	1	3	4	4.9	2	0	4	1	0	18	8.5
at Alabama	01/03/2023	*	30:28	6-10	.600	1-3	.333	1-3	.333	2	7	9	5.2	3	0	3	0	2	14	8.9
at Mississippi St.	01/07/2023	*	34:48	4-6	.667	1-3	.333	1-2	.500	2	5	7	5.3	1	0	1	1	0	10	8.9
Auburn	01/10/2023	*	32:08	4-9	.444	2-5	.400	2-2	1.000	0	4	4	5.3	2	3	1	1	1	12	9.1
Georgia	01/14/2023	*	25:09	3-6	.500	0-0	.000	1-3	.333	1	5	6	5.3	3	0	1	0	0	7	9.0
at South Carolina	01/17/2023	*	32:22	2-6	.333	0-2	.000	4-6	.667	2	4	6	5.3	4	4	1	0	0	8	8.9
Totals		17	446:10	58-112	.518	16-43	.372	29-46	.630	21	75	96	5.3	24	23	24	4	8	161	8.9

Player Averages

Games Played	Minutes/ game	Points/ game	FG Pct	3FG Pct	FT Pct	Rebounds/ game	Assists/ game	Turnovers/ game	Assist/Turnover ratio	Steals/ game	Blocks/ game
18	24.8	8.9	51.8	37.2	63.0	5.3	1.3	1.3	1.0	0.4	0.2

THE BRAKEFIELD FILE BIRTHDAY DEC. 19, 2000 MAJOR MULTI-DISCIPLINARY STUDIES PARENTS PAMELA ROOT & JAMES BRAKEFIELD CAREER HIGHS

Points: 19, at Georgia (02/19/22) Rebounds: 10, vs. Oklahoma (11/27/22) Assists: 5, vs. Auburn (01/15/22) Steals: 3, 3x, last vs. Samford (12/21/21) Blocks: 4, vs. Virginia (02/20/21) Field Goals: 8, vs. Siena (11/25/22) Free Throws: 5, 2x, MR: vs. Stanford (11/24/22) Three Pointers: 4, 3x, MR vs. #7 Tenn. (12/28/22)

SEASON HIGHS

Points: 18, vs. #7 Tenn. (12/28/22) Rebounds: 10, vs. Oklahoma (11/27/22) Assists: 4, at S. Carolina (1/17/23) Steals: 2, 2x, MR: at #7 Alabama (1/3/23) Blocks: 1, 4x, MR: vs. #21 Auburn (1/10/23) Field Goals: 8, vs. Siena (11/25/22) Free Throws: 5, vs. Stanford (11/24/22) Three Pointers: 4, vs. #7 Tenn. (12/28/22)

SEASON SUPERLATIVES

Double-Figure Points: 8 Double-Figure Rebounds: 1 Double-Doubles: --5+ Rebounds: 9 5+Assists: --Led Team in Points: 3 Led Team in Rebounds: 6 Led Team in Assists: 2

						CA	REER	STATS												
				Field G	oals	3-Poir	nt	F-Thre	ows		Rebo	unds							Sco	ring
SEASON	TEAM	GP-GS	MIN/AVG	FG-FGA	FG%	3FG-3FGA	3FG%	FT-FTA	FT%	OFF	DEF	тот	AVG	PF-FO	Α	то	BLK	STL	PTS	AVG
2020-21	DU	22-2	273/12.4	31-76	.408	11-35	.314	5-12	.417	15	41	56	2.5	27-0	10	10	9	8	78	3.5
2021-22	ОМ	32-25	808/25.2	90-191	.471	31-83	.373	35-51	.686	26	108	134	4.2	43-1	24	50	7	22	246	7.7
2022-23	ОМ	18-17	446/24.8	58-112	.518	16-43	.372	29-46	.630	21	75	96	5.3	24-0	23	24	4	8	161	8.9
TOTAL F	OR OM	50-42	1254/25.1	148-303	.488	47-126	.373	64-97	.660	47	183	230	4.6	67-1	47	74	11	30	407	8.1
тот	AL	72-44	1527/21.2	179-379	.472	58-161	.360	69-109	.633	62	224	286	4.0	94-1	57	84	20	38	485	6.7

GAME 19 • AT ARKANSAS • SAT., JAN. 21



FRESHMAN (2021-22)

- 18 games played, 1 start vs. Texas A&M
- 2.2 points, 0.8 rebounds
- Shot .436 overall
- Career-bests at No. 6 Kentucky: 8 points, 3 rebounds,
- 4 field goals made
- Debut against New Orleans: 1 rebound, 4 minutes
- First points vs. Charleston Southern; ended with 6 pts
- SEC First-Year Academic Honor Roll

BIO

HIGH SCHOOL

- No. 135 nationally, No. 9 player in Georgia
- Two-time First-Team All-State
- 2021 Region 3 6A Player of the Year
- Scored 1,412 points in two varsity seasons
- 27.5 PPG, 8.2 RPG, 3.0 APG as a senior
- Ranked among state's top five scorers as a junior with 724 points (24.1 PPG)

PERSONAL

• Has two siblings, Jared and Jada

	THE WHITE FILE
BIRTHDAY	JULY 12, 2003
MAJOR	FRESHMAN STUDIES
PARENTS	JAMES AND NICOLE WHITE
	CAREER HIGHS

Points: 8, 2x, MR: vs. Valparaiso (12/10/22) Rebounds: 7, vs. Valparaiso (12/10/22) Assists: 3, 2x, MR: at S. Carolina (1/17/23) Steals: 1, 3x, MR: at S. Carolina (1/17/23) Blocks: 1, 3x, MR: at S. Carolina (1/17/23) Field Goals: 4, 2x, MR: vs. Valpo (12/10/22) Free Throws: 4, vs. Alcorn State (11/07/22) Three Pointers: 1, 5x, MR: at S. Carolina (1/17/23)

SEASON HIGHS

Points: 8, vs. Valparaiso (12/10/22) Rebounds: 7, vs. Valparaiso (12/10/22) Assists: 3, 2x, MR: at S. Carolina (1/17/23) Steals: 1, 2x, MR: at S. Carolina (1/17/23) Blocks: 1, 2x, MR: at S. Carolina (1/17/23) Field Goals: 4, vs. Valparaiso (12/10/22) Free Throws: 4, vs. Alcorn State (11/07/22) Three Pointers: 1, 3x, MR: at S. Carolina (1/17/23)

SEASON SUPERLATIVES

Double-Figure Points: --Double-Figure Rebounds: --Double-Doubles: --5+ Rebounds: 2 5+Assists: --Led Team in Points: --Led Team in Rebounds: 1 Led Team in Assists: --

				Tota	al	3-Pointe	ers	Free th	nrows	1	Rebo	unds	5							
Opponent	Date	GS	MIN	FG-FGA	РСТ	3FG-3FGA	РСТ	FT-FTA	PCT	OFF	DEF	тот	AVG	PF	Α	то	BLK	STL	PTS	A٧
Alcorn	11/07/2022		15:36	1-6	.167	0-1	.000	4-4	1.000	0	0	0	0.0	1	2	1	0	0	6	6
Fla. Atlantic	11/11/2022		09:32	2-3	.667	0-0	.000	0-0	.000	0	2	2	1.0	3	0	1	0	0	4	5
Chattanooga	11/15/2022		16:58	2-7	.286	0-1	.000	0-0	.000	0	5	5	2.3	0	2	1	1	0	4	4
UT Martin	11/18/2022		14:06	1-4	.250	0-1	.000	0-0	.000	1	0	1	2.0	0	0	0	0	0	2	4
vs Stanford	11/24/2022		11:50	0-2	.000	0-0	.000	1-2	.500	0	2	2	2.0	2	1	0	0	0	1	3
vs Siena	11/25/2022		13:13	2-5	.400	0-2	.000	0-0	.000	1	1	2	2.0	1	0	1	0	0	4	3
vs Oklahoma	11/27/2022		05:11	0-0	.000	0-0	.000	0-0	.000	0	0	0	1.7	0	0	0	0	0	0	3
at Memphis	12/03/2022		19:39	3-8	.375	1-2	.500	0-0	.000	0	3	3	1.9	2	0	0	0	1	7	З
Valparaiso	12/10/2022		14:53	4-9	.444	0-1	.000	0-0	.000	3	4	7	2.4	1	3	1	0	0	8	4
UCF	12/14/2022		04:16	0-2	.000	0-0	.000	0-0	.000	0	0	0	2.2	0	0	0	0	0	0	З
Temple	12/17/2022		03:14	0-1	.000	0-1	.000	0-2	.000	0	2	2	2.2	0	0	0	0	0	0	З
North Ala.	12/20/2022		06:18	1-3	.333	0-0	.000	0-0	.000	0	1	1	2.1	0	2	0	0	0	2	3
at Alabama	01/03/2023		03:54	0-1	.000	0-0	.000	0-0	.000	0	0	0	1.9	2	0	0	0	0	0	2
Auburn	01/10/2023		01:51	0-0	.000	0-0	.000	0-0	.000	0	0	0	1.8	0	0	0	0	0	0	2
Georgia	01/14/2023		12:59	2-5	.400	1-3	.333	0-0	.000	0	0	0	1.7	1	1	0	0	0	5	2
at South Carolina	01/17/2023	*	27:37	3-6	.500	1-2	.500	0-2	.000	0	4	4	1.8	2	3	1	1	1	7	3
Totals		1	181:07	21-62	.339	3-14	.214	5-10	.500	5	24	29	1.8	15	14	6	2	2	50	3

CEACON CAME DV CAME

Player Averages

Games Played	Minutes/ game	Points/ game	FG Pct	3FG Pct	FT Pct	Rebounds/ game	Assists/ game	Turnovers/ game	Assist/Turnover ratio	Steals/ game	Blocks/ game
16	11.3	3.1	33.9	21.4	50.0	1.8	0.9	0.4	2.3	0.1	0.1

							CAREE	R STATS	\$											
	-			Field G	ioals	3-Poir	nt	F-Thr	ows		Rebo	ounds	5						Sco	ring
SEASON	TEAM	GP-GS	MIN/AVG	FG-FGA	FG%	3FG-3FGA	3FG%	FT-FTA	FT%	OFF	DEF	тот	AVG	PF-FO	Α	то	BLK	STL	PTS	AVG
2021-22	ОМ	18-1	123/6.9	17-39	.436	2-9	.222	3-9	.333	1	14	15	0.8	13-0	4	5	1	1	39	2.2
2022-23	ОМ	16-1	181/11.3	21-62	.339	3-14	.214	5-10	.500	5	24	29	1.8	15-0	14	6	2	2	50	3.1
TOTA	AL	34-2	305/9.0	38-101	.376	5-23	.217	8-19	.421	6	38	44	1.3	28-0	18	11	3	3	89	2.6

PLAYER BIOS

10 AKWUBA

Montgomery, Ala. • Brewbaker Technology Magnet • Louisiana

Senior • Forward • 6-11 • 225

OVERALL

• Ended 2021-22 ranked career top-50 among active NCAA players in: total blocks (182; No. 26 Division I, No. 38 all divisions) and blocks per game (1.8; No. 34 Division I)

AT LOUISIANA

- 51 games, 44 starts in two seasons at Louisiana
- 2021 Sun Belt Defensive Player of the Year (2021)
- 2021 Second-Team All-Sun Belt
- 2021 Lefty Driesell Defensive All-American
- 2021 Second-Team All-Louisiana
- 2021 LSWA Newcomer of the Year
- 2021-22 Lou Henson Award Preseason Watch List

• Ended No. 3 all-time in blocks per game (2.3), No. 6 in rebounds per game (8.6), No. 7 in total blocks (117), No. 8 in total offensive rebounds (171)

In 2020-21, was only player in NCAA to finish top-10 in blocks and offensive rebounds; No. 8 in total blocks (68), No. 9 in blocks per game (2.6), No. 9 in offensive rebounds per game (3.8)
Opened 2020-21 with 22 points, 8 rebounds and 2 blocks

on 9-of-9 shooting against eventual national champions, Baylor

BIO

AT PORTLAND

- 52 games, 26 starts in two seasons at Portland
- 15.2 minutes, 3.6 points, 3.8 rebounds and 1.2 blocks

HIGH SCHOOL

- Averaged a triple-double as a senior with 11.7 points, 14.1 rebounds and 10.4 blocks per game along with 1.1 steals and a shooting clip of 57 percent

- Class 5A First-Team All-State (ASWA)
- · Led state of Alabama in blocks both junior and senior seasons
- · Sixth nationally in blocks as a junior
- Participated in the AHSAA North-South All-Star Game

• Career-high 22 blocks in a single game against Robert Lee High School; had 18 blocks vs. Lanier High School

 \bullet Only played two years of varsity basketball; limited time on AAU circuit

PERSONAL

• Pursuing a master's in hospitality management.

THE AKWUBA FILE BIRTHDAY APRIL 27, 2000 Major Hospitality MgMt (Master's) Parents Lilian & Theodore Akwuba Career Highs

Points: 24, vs. Arkansas St. (01/22/21) Rebounds: 16, at Little Rock (02/27/21) Assists: 4, vs. Arkansas St. (01/23/21) Steals: 3, vs. Xavier (La.) (11/17/21) Blocks: 7, 2x, last vs. McNeese St. (12/19/20) Field Goals: 10, vs. Arkansas St. (01/22/21) Free Throws: 6, 5x

Three Pointers: 1, 4x

SEASON HIGHS

Points: 11, at #7 Alabama (1/3/23) Rebounds: 10, vs. Alcorn State (11/07/22) Assists: 1, 5x, MR: at #7 Alabama (1/3/23) Steals: 2, vs. #7 Tenn. (12/28/22) Blocks: 5, vs. #21 Auburn (1/10/23) Field Goals: 4, 2x, MR: at #7 Alabama (1/3/23) Free Throws: 3, at #7 Alabama (1/3/23) Three Pointers: --

SEASON SUPERLATIVES

Double-Figure Points: 2 Double-Figure Rebounds: 1 Double-Doubles: --5+ Rebounds: 3 5+Assists: --Led Team in Points: --Led Team in Rebounds: 1 Led Team in Assists: --

SEASON GAME-BY-GAME

				Tot	al	3-Point	ers	Free th	nrows		Rebo	ound	s							
Opponent	Date	GS	MIN	FG-FGA	PCT	3FG-3FGA	РСТ	FT-FTA	PCT	OFF	DEF	тот	AVG	PF	Α	то	BLK	STL	PTS	AVG
Alcorn	11/07/2022		20:01	0-4	.000	0-0	.000	0-3	.000	3	7	10	10.0	3	1	3	2	0	0	0.0
Fla. Atlantic	11/11/2022	*	12:03	2-4	.500	0-0	.000	0-0	.000	1	1	2	6.0	2	0	1	0	0	4	2.0
Chattanooga	11/15/2022		06:46	0-1	.000	0-0	.000	0-0	.000	0	1	1	4.3	1	0	2	2	0	0	1.3
UT Martin	11/18/2022	*	21:35	2-4	.500	0-0	.000	2-3	.667	1	0	1	3.5	3	0	1	2	0	6	2.5
vs Stanford	11/24/2022		02:33	0-1	.000	0-0	.000	0-0	.000	0	0	0	2.8	1	0	0	0	0	0	2.0
vs Siena	11/25/2022		10:01	2-2	1.000	0-0	.000	1-2	.500	1	1	2	2.7	2	0	2	2	0	5	2.5
vs Oklahoma	11/27/2022		05:11	1-2	.500	0-0	.000	0-0	.000	0	0	0	2.3	0	0	1	0	0	2	2.4
at Memphis	12/03/2022		18:19	4-7	.571	0-0	.000	2-3	.667	4	0	4	2.5	3	1	1	0	0	10	3.4
Valparaiso	12/10/2022		14:35	1-2	.500	0-0	.000	0-0	.000	1	2	3	2.6	1	1	0	1	0	2	3.2
UCF	12/14/2022		10:41	1-1	1.000	0-0	.000	0-0	.000	1	1	2	2.5	1	0	0	0	0	2	3.1
Temple	12/17/2022		09:56	0-0	.000	0-0	.000	0-0	.000	1	2	3	2.5	1	1	1	3	0	0	2.8
North Ala.	12/20/2022		14:27	1-4	.250	0-0	.000	0-0	.000	1	2	3	2.6	2	0	1	1	1	2	2.8
Tennessee	12/28/2022		25:33	2-4	.500	0-0	.000	2-2	1.000	1	4	5	2.8	0	0	0	1	2	6	3.0
at Alabama	01/03/2023		21:21	4-6	.667	0-0	.000	3-4	.750	5	3	8	3.1	3	1	0	4	0	11	3.6
at Mississippi St.	01/07/2023	*	14:00	0-0	.000	0-0	.000	0-0	.000	0	0	0	2.9	3	0	3	1	1	0	3.3
Auburn	01/10/2023	*	24:30	1-3	.333	0-0	.000	0-2	.000	1	3	4	3.0	4	0	1	5	0	2	3.3
Georgia	01/14/2023	*	08:21	1-1	1.000	0-0	.000	0-0	.000	0	2	2	2.9	1	0	1	0	0	2	3.2
at South Carolina	01/17/2023		05:05	0-1	.000	0-0	.000	0-0	.000	0	0	0	2.8	0	0	0	0	0	0	3.0
Totals		5	244:59	22-47	.468	0-0	.000	10-19	.526	21	29	50	2.8	31	5	18	24	4	54	3.0

Player Averages

Games Played	Minutes/ game	Points/ game	FG Pct	3FG Pct	FT Pct	Rebounds/ game	Assists/ game	Turnovers/ game	Assist/Turnover ratio	Steals/ game	Blocks/ game
18	13.6	3.0	46.8	0.0	52.6	2.8	0.3	1.0	0.3	0.2	1.3

						C	AREE	R STATS												
				Field G	oals	3-Poir	nt	F-Thro	ws		Rebo	unds							Sco	ring
SEASON	TEAM	GP-GS	MIN/AVG	FG-FGA	FG%	3FG-3FGA	3FG%	FT-FTA	FT%	OFF	DEF	тот	AVG	PF-FO	Α	то	BLK	STL	PTS	AVG
2018-19	UP	30-26	510/17.0	41-84	.488	0-0	.000	20-46	.435	35	86	121	4.0	72-0	7	23	46	8	102	3.4
2019-20	UP	22-0	280/12.7	37-66	.561	0-0	.000	13-27	.481	26	51	77	3.5	44-1	6	24	18	5	87	4.0
2020-21	LA	26-26	728/28.0	113-178	.635	2-2	1.000	66-93	.710	98	145	243	9.3	74-4	25	52	68	9	294	11.3
2021-22	LA	25-18	643/25.7	85-155	.548	2-4	.500	55-81	.679	73	125	198	7.9	55-1	17	42	50	15	227	9.1
2022-23	ОМ	18-5	245/13.6	22-47	.468	0-0	.000	10-19	.526	21	29	50	2.8	31-0	5	18	24	4	54	3.0
TOTAL FO	OR OM	18-5	245/13.6	22-47	.468	0-0	.000	10-19	.526	21	29	50	2.8	31-0	5	18	24	4	54	3.0
тоти	۹L	121-75	2406/19.9	298-530	.562	4-6	.667	164-266	.617	253	436	689	5.7	276-6	60	159	206	41	764	6.3



SOPHOMORE (2021-22)

- Started 24 of 31 games played
- 29.6 MPG, 12.1 PPG, 3.0 RPG, 1.7 APG
- Led team with .386 3PT percentage
- 18 double-digit scoring games, led team in nine games
- 20+ points in four games
- Career-high 31 points vs. Mississippi State after going 10-of-11 overall and 5-of-5 from beyond the arc, becoming only the third Rebel to go 5-for-5
- No. 4 spot in the Sportscenter Top-10 (Nov. 30) following his windmill dunk against Rider

FRESHMAN (2020-21)

- One of four Rebels to play all 28 games (3 starts)
- 4.2 PPG, 2.0 RPG, .323 FG, .311 3PT, .556 FT
- Career-high 13 points in win over UT Martin
- Named to the SEC First-Year Academic Honor Roll

BIO

HIGH SCHOOL

- Four-star guard by 247Sports, ESPN and Rivals
- ESPN and 247Sports No. 39 player nationally
- No. 2 prospect out of Tennessee
- Highest ranked recruit under Kermit Davis
- Spent final season at IMG Academy in Bradenton, Florida
 Played his first three high school seasons at Whitehaven High School in Memphis
- 20.1 PPG, 4.0 RPG, 3.2 APG as a junior
- First-Team All-Metro
- Led Whitehaven to Region-16 AAA title and an appearance in the Class AAA semifinals in 2019
- 2019 UAA Defensive Player of the Year

PERSONAL

- Three brothers, Carl Jr., Cameron and Joshua
- Older brother Carl attended Ole Miss
- Full name is Matthew Everett Murrell
- Exercise science major

SEASON GAME-BY-GAME

				Tota	ıl	3-Pointe	ers	Free t	hrows		Rebo	und	5							
Opponent	Date	GS	MIN	FG-FGA	РСТ	3FG-3FGA	РСТ	FT-FTA	PCT	OFF	DEF	тот	AVG	PF	Α	то	BLK	STL	PTS	AVG
Alcorn	11/07/2022	*	33:22	7-19	.368	5-12	.417	1-1	1.000	4	2	6	6.0	2	3	1	0	3	20	20.0
Fla. Atlantic	11/11/2022	*	35:24	3-11	.273	1-5	.200	3-3	1.000	0	4	4	5.0	1	7	4	0	2	10	15.0
Chattanooga	11/15/2022	*	37:04	9-14	.643	6-10	.600	1-2	.500	1	4	5	5.0	1	1	2	1	2	25	18.3
UT Martin	11/18/2022	*	38:06	6-17	.353	2-9	.222	2-2	1.000	1	4	5	5.0	2	2	3	0	1	16	17.8
vs Stanford	11/24/2022	*	21:06	2-8	.250	0-3	.000	2-3	.667	0	1	1	4.2	5	4	1	0	1	6	15.4
vs Siena	11/25/2022	*	34:32	5-14	.357	2-7	.286	2-3	.667	2	2	4	4.2	0	1	0	1	3	14	15.2
vs Oklahoma	11/27/2022	*	29:28	3-9	.333	1-6	.167	1-1	1.000	0	1	1	3.7	3	2	2	0	1	8	14.1
at Memphis	12/03/2022	*	33:11	4-9	.444	3-5	.600	2-2	1.000	0	3	3	3.6	3	2	1	0	0	13	14.0
Valparaiso	12/10/2022	*	19:10	6-11	.545	1-3	.333	4-4	1.000	0	1	1	3.3	0	3	0	0	3	17	14.3
UCF	12/14/2022	*	38:33	7-13	.538	4-8	.500	3-3	1.000	2	2	4	3.4	1	3	4	1	2	21	15.0
Temple	12/17/2022	*	40:00	7-20	.350	1-9	.111	6-6	1.000	1	6	7	3.7	2	1	1	0	0	21	15.5
North Ala.	12/20/2022	*	35:49	4-10	.400	1-4	.250	7-9	.778	0	3	3	3.7	1	1	2	0	3	16	15.6
Tennessee	12/28/2022	*	33:43	1-11	.091	1-9	.111	2-2	1.000	0	0	0	3.4	5	3	4	0	1	5	14.8
at Alabama	01/03/2023	*	33:03	4-13	.308	0-5	.000	1-1	1.000	0	3	3	3.4	0	1	1	0	1	9	14.4
at Mississippi St.	01/07/2023	*	37:18	7-16	.438	1-7	.143	4-5	.800	1	0	1	3.2	2	2	3	0	0	19	14.7
Auburn	01/10/2023	*	38:52	7-16	.438	2-8	.250	8-8	1.000	1	5	6	3.4	0	4	1	0	0	24	15.3
Georgia	01/14/2023	*	37:29	4-12	.333	2-7	.286	3-3	1.000	0	4	4	3.4	1	4	1	0	2	13	15.1
at South Carolina	01/17/2023	*	35:52	8-15	.533	5-11	.455	2-6	.333	1	8	9	3.7	0	3	3	0	0	23	15.6
Totals		18	612:02	94-238	.395	38-128	.297	54-64	.844	14	53	67	3.7	29	47	34	3	25	280	15.6

Player A	Averages										
Games Played	Minutes/ game	Points/ game	FG Pct	3FG Pct	FT Pct	Rebounds/ game	Assists/ game	Turnovers/ game	Assist/Turnover ratio	Steals/ game	Blocks/ game
18	34.0	15.6	39.5	29.7	84.4	3.7	2.6	1.9	1.4	1.4	0.2

THE MURRELL FILE BIRTHDAY DEC. 19, 2001 MAJOR PUBLIC HEALTH & HEALTH SCIENCES PARENTS CARL MURRELL & GLADYS ROBINSON CAREER HIGHS

Points: 31, vs. Mississippi St. (01/08/22) Rebounds: 9, at S. Carolina (1/17/23) Assists: 7, vs. FAU (11/11/22) Steals: 3, 5x, MR: vs. North Ala. (12/20/22) Blocks: 2, 2x, MR: vs. LA Tech (03/19/21) Field Goals: 10, vs. Mississippi St. (01/08/22) Free Throws: 8, 2x, MR: vs. Auburn (1/10/23) Three Pointers: 6, vs. Chattanooga (11/15/22)

SEASON HIGHS

Points: 25, vs. Chattanooga (11/15/22) Rebounds: 9, at S. Carolina (1/17/23) Assists: 7, vs. FAU (11/11/22) Steals: 3, 4x, MR: vs. North Ala. (12/20/22) Blocks: 1, 3x, MR: vs. UCF (12/14/22) Field Goals: 9, vs. Chattanooga (11/15/22) Free Throws: 8, vs. #21 Auburn (1/10/23) Three Pointers: 6, vs. Chattanooga (11/15/22)

SEASON SUPERLATIVES

Double-Figure Points: 14 Double-Figure Rebounds: --Double-Doubles: --5+ Rebounds: 6 5+Assists: 1 Led Team in Points: 12 Led Team in Rebounds: 2 Led Team in Assists: 5

CAREER STATS

				Field G	oals	3-Poi	nt	F-Thro	ws		Rebo	unds							Sco	oring
SEASON	TEAM	GP-GS	MIN/AVG	FG-FGA	FG%	3FG-3FGA	3FG%	FT-FTA	FT%	OFF	DEF	тот	AVG	PF-FO	Α	то	BLK	STL	PTS	AVG
2020-21	ОМ	28-3	483/17.2	42-130	.323	19-61	.311	15-27	.556	16	40	56	2.0	29-0	22	39	8	13	118	4.2
2021-22	ОМ	31-24	917/29.6	123-288	.427	59-153	.386	69-92	.750	14	79	93	3.0	52-0	53	41	4	24	374	12.1
2022-23	ОМ	18-18	612/34.0	94-238	.395	38-128	.297	54-64	.844	14	53	67	3.7	29-2	47	34	3	25	280	15.6
тот	2022-23 OM		2012/26.1	259-656	.395	116-342	.339	138-183	.754	44	172	216	2.8	110-2	122	114	15	62	772	10.0





BIO

HIGH SCHOOL

- ESPN No. 81 overall; four-star center
- No. 19 center nationally
- No. 4 ranked player from Georgia
- Georgia's Region 7-AAAAAAA Player of the Year
- All-State, All-Metro and All-County selection throughout his high school career
- 2x Gwinnett Daily Post Preseason Super Six Selection
- Wrapped up his junior season averaging 17.1 points,
- 10.3 rebounds, 2.1 blocks and 1.9 assists per game

	THE EWIN FILE
BIRTHDAY	MAY 13, 2003
MAJOR	FRESHMAN STUDIES
PARENTS	NATASHA LEWIS
	CAREER HIGHS

Points: 10, vs. UCF (12/14/22) Rebounds: 5, vs. UCF (12/14/22) Assists: 1, 5x, MR: vs. Temple (12/17/22) Steals: 1, at Memphis (12/03/22) Blocks: 5, vs. UCF (12/14/22) Field Goals: 4, vs. UCF (12/14/22) Free Throws: 2, 2x, MR: vs. Auburn (1/10/23) Three Pointers: --

SEASON HIGHS

Points: 10, vs. UCF (12/14/22) Rebounds: 5, vs. UCF (12/14/22) Assists: 1, 5x, MR: vs. Temple (12/17/22) Steals: 1, at Memphis (12/03/22) Blocks: 5, vs. UCF (12/14/22) Field Goals: 4, vs. UCF (12/14/22) Free Throws: 2, 2x, MR: vs. Auburn (1/10/23) Three Pointers: --

SEASON SUPERLATIVES

Double-Figure Points: 1 Double-Figure Rebounds: --Double-Doubles: --5+ Rebounds: 1 5+Assists: --Led Team in Points: --Led Team in Rebounds: --Led Team in Assists: --

					SEA	SON GA	ME	BY-G	AM											
				Tot	al	3-Point	ers	Free th	nrows		Rebo	unds	5							
Opponent	Date	GS	MIN	FG-FGA	PCT	3FG-3FGA	PCT	FT-FTA	PCT	OFF	DEF	тот	AVG	PF	Α	то	BLK	STL	PTS	AV
Alcorn	11/07/2022		02:06	0-0	.000	0-0	.000	0-0	.000	0	0	0	0.0	0	1	0	0	0	0	0.0
Fla. Atlantic	11/11/2022		01:15	0-0	.000	0-0	.000	0-0	.000	0	0	0	0.0	0	0	0	0	0	0	0.0
hattanooga 11/15/2022 04:03 2-2 1.000 0-0 .000 0-0 .000 0 0 0 0 0 0 1 1 0 0 4 1.3																				
UT Martin	T Martin 11/18/2022 03:13 0-0 .000 0-0 .000 0-0 .000 0 0 0 0 0 1 0 0 0 0															0	0	1.0		
vs Stanford	11/24/2022		03:27	0-0	.000	0-0	.000	0-0	.000	0	1	1	0.2	0	0	0	0	0	0	0.1
vs Oklahoma	11/27/2022		02:36	0-0	.000	0-0	.000	0-0	.000	0	0	0	0.2	0	0	0	0	0	0	0.
at Memphis	12/03/2022		05:26	0-2	.000	0-0	.000	0-0	.000	0	1	1	0.3	0	0	1	2	1	0	0.0
Valparaiso	12/10/2022		07:17	1-2	.500	0-0	.000	0-0	.000	0	0	0	0.3	0	1	1	0	0	2	0.1
UCF	12/14/2022		21:00	4-4	1.000	0-0	.000	2-3	.667	2	3	5	0.8	2	1	1	5	0	10	1.8
Temple	12/17/2022		04:28	0-1	.000	0-0	.000	0-0	.000	0	2	2	0.9	0	1	1	0	0	0	1.
North Ala.	12/20/2022		03:51	0-0	.000	0-0	.000	0-0	.000	0	1	1	0.9	0	0	0	1	0	0	1.
Tennessee	12/28/2022		06:42	0-0	.000	0-0	.000	0-0	.000	0	1	1	0.9	0	0	2	0	0	0	1.
at Alabama	01/03/2023		10:26	1-2	.500	0-0	.000	0-0	.000	0	2	2	1.0	2	0	0	0	0	2	1.
Auburn	01/10/2023		10:13	0-1	.000	0-0	.000	2-2	1.000	1	2	3	1.1	0	0	0	0	0	2	1.
Totals		0	86:03	8-14	.571	0-0	.000	4-5	.800	3	13	16	1.1	5	5	7	8	1	20	1.

Player Averages

Games Played	Minutes/ game	Points/ game	FG Pct	3FG Pct	FT Pct	Rebounds/ game	Assists/ game	Turnovers/ game	Assist/Turnover ratio	Steals/ game	Blocks/ game
14	6.1	1.4	57.1	0.0	80.0	1.1	0.4	0.5	0.7	0.1	0.6

						C	AREER	STATS												
	Field Goals 3-Point F-Throws Rebounds Scor SEASON TEAM GP-GS MIN/AVG FG-FGA FG% 3FG-3FGA 3FG% FT-FTA FT% OFF DEF TOT AVG PF-FO A TO BLK STL PTS A															ring				
SEASON	TEAM	GP-GS	MIN/AVG	FG-FGA	FG%	3FG-3FGA	3FG%	FT-FTA	FT%	OFF	DEF	тот	AVG	PF-FO	A	то	BLK	STL	PTS	AVG
2022-23	ОМ	14-0	86/6.1	8-14	.571	0-0	.000	4-5	.800	3	13	16	1.1	5-0	5	7	8	1	20	1.4
тот	۹L	14-0	86/6.1	8-14	.571	0-0	.000	4-5	.800	3	13	16	1.1	5-0	5	7	8	1	20	1.4



BIO

HIGH SCHOOL

13

• Four-star shooting guard; No. 216 overall by 247Sports

- No. 29 shooting guard nationally
- No. 24 ranked player from California
- Georgia Region 4-AAAAAAA First-Team All-Region
- Second-Team All-State in Georgia

• Helped lead Southern California Academy to 2022 Saint James Invitational Tournament Championship win alongside Rebel teammate Amaree Abram

• 2021 John Wall Holiday Invitational champs (TJ Warren Bracket)

• Selected to play in The 24 High School All-Star Game presented by Academy Sports in 2022

• 2022 McDonald's All-America West Region nominee

SEASON GAME-BY-GAME

	HE COWHERD FILE
BIRTHDAY	JUNE 23, 2003
MAJOR	GENERAL BUSINESS
PARENTS	ROBERT & STACEY COWHERD
	CAREER HIGHS
Points:	
Rebounds:	
Assists:	
Steals:	
Blocks:	
Field Goals:	
Free Throws:	
Three Pointers:	
	SEASON HIGHS
Points:	
Rebounds:	
Assists:	
Steals:	

BIOS

Steals: --Blocks: --Field Goals: --Free Throws: --Three Pointers: --

SEASON SUPERLATIVES

Double-Figure Points: --Double-Figure Rebounds: --Double-Doubles: --5+ Rebounds: --5+Assists: --Led Team in Points: --Led Team in Rebounds: --Led Team in Assists: --

CAREER STATS





PRIOR TO OLE MISS

Spent three years at Georgia (89 GP); 450 points, .564 FG

SENIOR* (2021-22)

• One of four Rebels to play all 32 games; 12 starts (21.5 min./game) • 7.1 points, 3.1 rebounds and 2.0 assists per game; shot .448 overall and .725 from the free throw line

· Eight double-digit games; led Ole Miss four times

· Career-high 23 points at No. 18 Tennessee; career-high 5 threes made, went 8-of-11 overall

- Dropped 20 points, career-high 4 steals at Georgia
- · Led Ole Miss in assists five times; career-high 8 vs. Texas A&M
- Second on the team in total assists on the year with 63
- SEC First-Year Academic Honor Roll

JUNIOR (2020-21, AT GEORGIA)

- Started 25 of 26 games; Double-digits in 11 games
- 9.2 PPG, 4.3 RPG in 22.2 MPG; shot team-high .587 FG
- Began season with career highs in points (21) and rebounds (10) his first career double-double against Florida A&M and won the first SEC

Player of the Week honors of 2020-21

· Scored 19 points on 9-of-9 shooting vs. Ole Miss in Oxford

BIO

SOPHOMORE (2019-20, AT GEORGIA)

• One of five Bulldogs to play all 32 games; 4.1 PPG, 1.7 RPG, .560 FG

FRESHMAN (2018-19, AT GEORGIA)

- · Played 31 of 32 games, trio of starts at the Cayman Islands Classic
- .508 FG, perfect 10-of-10 from free throw line · Led Bulldogs in assists twice, in steals twice and in blocks once

HIGH SCHOOL

- · No. 10 prospect in Georgia, nation's No. 18 combo guard
- No. 205 overall nationally by 247Sports
- . Two-time Class 4A State Player of the Year as a junior and senior after leading the Knights to back-to-back state titles and undefeated seasons
- 2018 Second Team All-Georgia by USA Today
 School record 2,038 points for Upson-Lee
- · Helped Upson-Lee go a combined 63-0 during his junior and senior campaigns, the third-longest winning streak in boys' basketball history for Georgia high schools
- 25.0 PPG, 7.3 RPG, 4.6 APG, 2.4 SPG as a senior

SEASON GAME-BY-GAME

				Tota	al	3-Point	ers	Free th	nrows	I	Rebo	unds	5							
Opponent	Date	GS	MIN	FG-FGA	PCT	3FG-3FGA	РСТ	FT-FTA	PCT	OFF	DEF	тот	AVG	PF	A	то	BLK	STL	PTS	AVG
Alcorn	11/07/2022		00:57	0-0	.000	0-0	.000	0-0	.000	0	0	0	0.0	0	0	0	0	0	0	0.0
Fla. Atlantic	11/11/2022		16:59	1-3	.333	1-2	.500	0-0	.000	0	0	0	0.0	1	0	0	0	0	3	1.5
UT Martin	11/18/2022		07:16	1-2	.500	1-1	1.000	0-0	.000	0	2	2	0.7	0	0	0	0	0	3	2.0
vs Stanford	11/24/2022		06:46	0-2	.000	0-2	.000	0-0	.000	0	1	1	0.8	0	0	1	0	1	0	1.5
vs Siena	11/25/2022		02:49	0-0	.000	0-0	.000	0-0	.000	0	1	1	0.8	0	0	0	0	0	0	1.2
vs Oklahoma	11/27/2022		06:35	1-3	.333	1-2	.500	0-0	.000	0	0	0	0.7	0	0	1	0	1	3	1.5
at Memphis	12/03/2022		04:13	0-1	.000	0-1	.000	0-0	.000	0	0	0	0.6	0	1	0	0	0	0	1.3
Valparaiso	12/10/2022		18:40	4-6	.667	1-2	.500	1-2	.500	1	1	2	0.8	0	0	0	0	2	10	2.4
UCF	12/14/2022		03:30	0-1	.000	0-1	.000	0-0	.000	0	0	0	0.7	0	0	0	0	0	0	2.1
North Ala.	12/20/2022		01:46	0-0	.000	0-0	.000	0-0	.000	0	0	0	0.6	0	0	0	0	0	0	1.9
Tennessee	12/28/2022		07:38	0-1	.000	0-1	.000	0-0	.000	0	0	0	0.5	0	0	1	0	0	0	1.7
at Alabama	01/03/2023		09:39	0-3	.000	0-2	.000	0-0	.000	0	1	1	0.6	0	1	1	0	0	0	1.6
Auburn	01/10/2023		13:06	4-5	.800	3-4	.750	2-2	1.000	0	2	2	0.7	0	1	1	0	0	13	2.5
Georgia	01/14/2023	*	07:47	1-2	.500	0-0	.000	0-0	.000	0	2	2	0.8	0	1	2	0	0	2	2.4
at South Carolina	01/17/2023		01:23	0-0	.000	0-0	.000	0-0	.000	0	0	0	0.7	0	1	0	0	0	0	2.3
Totals		1	109:04	12-29	.414	7-18	.389	3-4	.750	1	10	11	0.7	1	5	7	0	4	34	2.3

Plaver Averages

Games Played	Minutes/ game	Points/ game	FG Pct	3FG Pct	FT Pct	Rebounds/ game	Assists/ game	Turnovers/ game	Assist/Turnover ratio	Steals/ game	Blocks/ game
15	7.3	2.3	41.4	38.9	75.0	0.7	0.3	0.5	0.7	0.3	0.0

	THE FAGAN FILE
BIRTHDAY	SEPTEMBER 12, 1999
MAJOR	MULTI-DISCIPLINARY STUDIES
PARENTS	KENDRA FAGAN
	CAREER HIGHS

Points: 23, at Tennessee (01/05/22) **Rebounds:** 10, 2x, last vs. Rider (11/30/21) Assists: 8, vs. Texas A&M (02/26/22) Steals: 4, at Georgia (02/19/22) Blocks: 2, 4x, last vs. Texas A&M (02/26/22) Field Goals: 9, 2x, last at Ole Miss (01/16/21) Free Throws: 6, vs. Arkansas (01/26/22) Three Pointers: 5, at Tennessee (01/05/22)

SEASON HIGHS

Points: 13, vs. #21 Auburn (1/10/23) **Rebounds:** 2, 4x, MR: vs. Georgia (1/14/23) **Assists:** 1, 5x, MR: at S. Carolina (1/17/23) **Steals:** 2, vs. Valparaiso (12/10/22) Blocks: --

Field Goals: 4, 2x, MR: vs. Auburn (1/10/23) Free Throws: 2, vs. #21 Auburn (1/10/23) Three Pointers: 3, vs. #21 Auburn (1/10/23)

SEASON SUPERLATIVES

Double-Figure Points: 2 Double-Figure Rebounds: --Double-Doubles: --5+ Rebounds: --5+Assists: --Led Team in Points: --Led Team in Rebounds: --Led Team in Assists: --

						C	AREE	<u>r stats</u>												
				Field G	oals	3-Poir	nt	F-Thr	ows		Rebo	unds							Sco	ring
SEASON	TEAM	GP-GS	MIN/AVG	FG-FGA	FG%	3FG-3FGA	3FG%	FT-FTA	FT%	OFF	DEF	тот	AVG	PF-FO	Α	то	BLK	STL	PTS	AVG
2018-19	UGa	31-3	355/11.4	32-63	.508	4-12	.333	10-10	1.000	16	31	47	1.5	14-0	22	29	6	6	78	2.5
2019-20	UGa	32-0	370/11.6	56-100	.560	5-19	.263	15-24	.625	24	31	55	1.7	13-0	17	15	9	14	132	4.1
2020-21	UGa	26-25	576/22.2	105-179	.587	10-37	.270	20-36	.556	40	73	113	4.3	32-0	29	40	8	14	240	9.2
2021-22	ОМ	32-12	689/21.5	88-195	.451	23-69	.333	29-40	.725	19	78	97	3.0	28-0	63	52	6	20	228	7.1
2022-23	ОМ	15-1	109/7.3	12-29	.414	7-18	.389	3-4	.750	1	10	11	0.7	1-0	5	7	0	4	34	2.3
TOTAL FO	OR OM	47-13	798/17.0	100-224	.446	30-87	.345	32-44	.727	20	88	108	2.3	29-0	68	59	6	24	262	5.6
тоти	۹L	136-41	2099/15.4	293-566	.518	49-155	.316	77-114	.675	100	223	323	2.4	88-0	136	143	29	58	712	5.2



SENIOR* (2021-22)

- 8 games played, 4 starts
- Tore ACL vs. Memphis on Dec. 4; missed rest of year
- 6.5 points, 5.4 rebounds per game

· Double-digit scoring in back-to-back games vs. Mississippi Valley State and Rider, where he notched 11 points in each contest while shooting 7-of-15 (46.7 percent) from the field across that two-game stretch SEC Winter Academic Honor Roll

JUNIOR (2020-21)

- One of four Rebels to play all 28 games (8 starts)
- 3.6 PPG, 3.2 RPG, 16.1 MPG, .464 FG, .686 FT
- SEC First-Year Academic Honor Roll

AT SAMFORD

- 65 games in two years; 12.0 PPG, 7.7 RPG
- 11 double-doubles

BIO

SOPHOMORE (2019-20, AT SAMFORD)

- Team-high 43 blocks through 32 games
- Second on team with 14.1 PPG, 7.0 RPG (5th SoCon)
- 1.3 BPG (3rd SoCon) • Four 20-point games; .430 FG, 32 3PM

FRESHMAN (2018-19, AT SAMFORD)

- 33 games played (31 starts)
- 9.9 PPG, 8.3 RPG (5th SoCon), .475 FG
- 18 double-digit scoring games
- Season-high 19 points in 107-106 OT loss at Wofford Five double-doubles

HIGH SCHOOL

- 11.2 PPG, 9.3 RPG, 4.3 APG as a senior
- · Led team to pair of state runner-up finishes, two
- regional championships and three district titles • Also played volleyball and was a on the swim team

PERSONAL

· Has one sister, Jessica

				S	EAS	ON GAI	ME-	BY-G	AM											
				Tot	al	3-Point	ers	Free t	hrows		Rebo	unds	5							
Opponent	Date	GS	MIN	FG-FGA	PCT	3FG-3FGA	PCT	FT-FTA	PCT	OFF	DEF	тот	AVG	PF	Α	то	BLK	STL	PTS	AVG
Alcorn	11/07/2022		22:23	4-8	.500	0-2	.000	7-7	1.000	5	2	7	7.0	1	2	3	1	1	15	15.0
Fla. Atlantic	11/11/2022		20:48	4-6	.667	0-0	.000	2-4	.500	1	3	4	5.5	1	0	1	0	0	10	12.5
Chattanooga	11/15/2022		25:02	1-3	.333	0-0	.000	1-3	.333	3	2	5	5.3	2	2	4	1	3	3	9.3
UT Martin	11/18/2022		19:02	1-3	.333	0-1	.000	7-10	.700	3	4	7	5.8	3	1	2	0	1	9	9.3
vs Stanford	11/24/2022		09:04	0-1	.000	0-0	.000	0-0	.000	1	2	3	5.2	1	0	2	0	0	0	7.4
vs Siena	11/25/2022		09:42	1-1	1.000	0-0	.000	0-0	.000	0	0	0	4.3	0	0	0	1	0	2	6.5
vs Oklahoma	11/27/2022		12:10	0-1	.000	0-0	.000	0-0	.000	0	1	1	3.9	2	0	0	1	1	0	5.6
at Memphis	12/03/2022	*	23:53	1-9	.111	0-2	.000	0-0	.000	3	3	6	4.1	2	0	2	1	0	2	5.1
Valparaiso	12/10/2022		14:17	4-4	1.000	0-0	.000	3-6	.500	0	4	4	4.1	0	1	0	0	0	11	5.8
UCF	12/14/2022		03:21	0-0	.000	0-0	.000	0-0	.000	0	0	0	3.7	1	0	0	0	0	0	5.2
Temple	12/17/2022		04:26	0-0	.000	0-0	.000	0-0	.000	0	0	0	3.4	0	0	1	0	1	0	4.7
North Ala.	12/20/2022		15:35	0-0	.000	0-0	.000	0-0	.000	0	1	1	3.2	0	0	0	1	0	0	4.3
Tennessee	12/28/2022		01:57	0-0	.000	0-0	.000	0-0	.000	0	0	0	2.9	0	0	0	0	0	0	4.0
at Alabama	01/03/2023		04:39	0-0	.000	0-0	.000	1-2	.500	3	2	5	3.1	0	0	1	0	0	1	3.8
at Mississippi St.	01/07/2023		08:25	1-2	.500	0-0	.000	2-2	1.000	1	2	3	3.1	3	1	2	0	1	4	3.8
Auburn	01/10/2023		08:30	1-2	.500	0-0	.000	0-0	.000	1	0	1	2.9	1	2	0	0	0	2	3.7
Georgia	01/14/2023		07:41	0-1	.000	0-1	.000	0-0	.000	0	0	0	2.8	2	0	0	0	0	0	3.5
at South Carolina	01/17/2023		12:39	0-1	.000	0-0	.000	2-2	1.000	0	3	3	2.8	3	2	1	1	0	2	3.4
Totals		1	223:34	18-42	.429	0-6	.000	25-36	.694	21	29	50	2.8	22	11	19	7	8	61	3.4

Player A	verages				
Games	Minutes/	Points/	EG Pct	3FG	FT Pc

Games Played	Minutes/ game	Points/ game	FG Pct	3FG Pct	FT Pct	Rebounds/ game	Assists/ game	Turnovers/ game	Assist/Turnover ratio	Steals/ game	Blocks/ game
18	12.4	3.4	42.9	0.0	69.4	2.8	0.6	1.1	0.6	0.4	0.4

THE ALLEN FILE BIRTHDAY FEB. 24, 2000 MAJOR HOSPITALITY MGMT (MASTER'S) PARENTS **ROBERT AND DEBORAH ALLEN** CAREER HIGHS

Points: 28, at UNCG (02/09/20) **Rebounds:** 18, at The Citadel (02/23/19) Assists: 5, vs. Morehead State (12/13/18) Steals: 5, vs. AUM (12/03/19) Blocks: 5, 2x, last vs. ETSU (02/22/20) Field Goals: 10, vs. ETSU (02/22/20) Free Throws: 9, vs. VMI (02/29/20) Three Pointers: 4, 2x, last vs. UNCG (02/09/20)

SEASON HIGHS

Points: 15, vs. Alcorn State (11/07/22) **Rebounds:** 7, 2x, MR: vs. UT Martin (11/18/22) Assists: 2, 3x, MR: vs. #21 Auburn (1/10/23) Steals: 3, vs. Chattanooga (11/15/22) Blocks: 1, 6x, MR: vs. North Ala. (12/20/22) Field Goals: 4, 3x, MR: vs. Valpo (12/10/22) Free Throws: 7, 2x, MR: vs. Martin (11/18/22) Three Pointers: --

SEASON SUPERLATIVES

Double-Figure Points: 3 Double-Figure Rebounds: --Double-Doubles: --5+ Rebounds: 5 5+Assists: --Led Team in Points: --Led Team in Rebounds: 2 Led Team in Assists: --

							CAREE	R STATS												
				Field G	oals	3-Poir	nt	F-Thro	ws		Rebo	unds							Sco	ring
SEASON	TEAM	GP-GS	MIN/AVG	FG-FGA	FG%	3FG-3FGA	3FG%	FT-FTA	FT%	OFF	DEF	тот	AVG	PF-FO	Α	то	BLK	STL	PTS	AVG
2018-19	SU	33-31	1058/32.0	124-261	.475	23-83	.277	57-87	.655	70	203	273	8.3	87-1	49	64	30	28	328	9.9
2019-20	SU	32-31	1056/33.0	171-398	.430	32-111	.288	78-120	.650	62	163	225	7.0	75-4	44	82	43	34	452	14.1
2020-21	ОМ	28-8	450/16.1	32-69	.464	2-12	.167	35-51	.686	46	44	90	3.2	39-0	23	28	12	16	101	3.6
2021-22	ОМ	8-4	151/18.9	18-40	.450	1-7	.143	15-25	.600	19	24	43	5.4	14-0	6	8	7	5	52	6.5
2022-23	ОМ	18-1	224/12.4	18-42	.429	0-6	.000	25-36	.694	21	29	50	2.8	22-0	11	19	7	8	61	3.4
TOTAL FO	DR OM	54-13	825/15.3	68-151	.450	3-25	.120	75-112	.670	86	97	183	3.4	75-0	40	55	26	29	214	4.0
тоти	\L	119-75	2939/24.7	363-810	.448	58-219	.265	210-319	.658	218	463	681	5.7	237-5	133	201	99	91	994	8.4





FRESHMAN (2021-22)

- Played in 14 games, started 10
- SEC Freshman of the Week for week of Jan. 31, 2022; first at Ole Miss since 2011-12
- Second on team with 12.6 PPG, 32 steals
- Career-high 21 points vs. Florida
- 25.9 minutes, 3.4 assists, 2.3 steals
- Debut vs. New Orleans; fractured hand and missed next eight games
- Returned with double-digits against Middle Tennessee
- (12), Dayton (19) and Samford (17)
- Tore ACL in ranked win at No. 25 LSU on Feb. 1,
- missed remainder of season

BIO

HIGH SCHOOL

- First McDonald's All-American signee in program history
- Consensus 4-star
- No. 40 nationally, No. 1 in Mississippi
- Two-time Mississippi Gatorade Player of the Year
- 2021 MaxPreps Mississippi High School Basketball Player of the Year
- Allen Iverson Roundball Classic
- 2,337 points in high school, averaging 25.4 ppg under the guidance of Ole Miss alum David Sanders
- Four-time All-State
- 33.1 PPG, 3.3 RPG, 2.0 APG, 2.8 SPG as a senior
- Led Callaway to state title as a junior

PERSONAL

Has five siblings

SEASON GAME-BY-GAME

				Tota	al	3-Pointe	ers	Free t	hrows	I	Rebo	und	5							
Opponent	Date	GS	MIN	FG-FGA	РСТ	3FG-3FGA	РСТ	FT-FTA	PCT	OFF	DEF	тот	AVG	PF	Α	то	BLK	STL	PTS	AVG
at Memphis	12/03/2022		14:16	1-6	.167	0-1	.000	1-2	.500	0	1	1	1.0	1	4	2	0	1	3	3.0
Valparaiso	12/10/2022		10:19	6-7	.857	0-1	.000	2-2	1.000	0	0	0	0.5	2	1	0	0	0	14	8.5
UCF	12/14/2022	*	17:53	1-5	.200	0-1	.000	0-2	.000	0	1	1	0.7	1	6	2	0	0	2	6.3
Temple	12/17/2022		25:40	5-10	.500	2-4	.500	5-6	.833	0	3	3	1.3	2	4	0	0	1	17	9.0
North Ala.	12/20/2022		26:07	5-13	.385	2-4	.500	0-0	.000	1	1	2	1.4	2	3	3	0	1	12	9.6
Tennessee	12/28/2022		14:23	4-9	.444	1-4	.250	0-0	.000	0	2	2	1.5	3	2	1	0	0	9	9.5
at Alabama	01/03/2023		22:20	5-13	.385	0-7	.000	3-3	1.000	0	1	1	1.4	5	3	1	1	1	13	10.0
at Mississippi St.	01/07/2023		13:33	1-8	.125	0-2	.000	0-0	.000	0	0	0	1.3	5	3	1	0	1	2	9.0
Auburn	01/10/2023		10:39	1-4	.250	1-3	.333	2-2	1.000	0	0	0	1.1	2	0	2	0	0	5	8.6
Totals		1	155:11	29-75	.387	6-27	.222	13-17	.765	1	9	10	1.1	23	26	12	1	5	77	8.6

Player Averages

Games Played	Minutes/ game	Points/ game	FG Pct	3FG Pct	FT Pct	Rebounds/ game	Assists/ game	Turnovers/ game	Assist/Turnover ratio	Steals/ game	Blocks/ game
9	17.2	8.6	38.7	22.2	76.5	1.1	2.9	1.3	2.2	0.6	0.1

	THE RUFFIN FILE
BIRTHDAY	MARCH 19, 2002
MAJOR	MULTI-DISCIPLINARY STUDIES
PARENTS	TWYLA RUFFIN-MCDONALD
	CAREER HIGHS

Points: 21, vs. Florida (01/24/22) Rebounds: 7 vs. Kansas State (01/29/22) Assists: 8, vs. Mississippi St. (01/08/22) Steals: 5, at Tennessee (01/05/22) Blocks: 1, 3x, MR at #7 Alabama (1/3/23) Field Goals: 6, 5x, MR: vs. Valpo (12/10/22) Free Throws: 9, 2x, last vs. Florida (01/24/22) Three Pointers: 3, vs. Mississippi St. (01/08/22)

SEASON HIGHS

Points: 17, vs. Temple (12/17/22) Rebounds: 3, vs. Temple (12/17/22) Assists: 6, vs. UCF (12/14/22) Steals: 1, 5x, MR: at Miss. St. (1/7/23) Blocks: 1, at #7 Alabama (1/3/23) Field Goals: 6, vs. Valparaiso (12/10/22) Free Throws: 5, vs. Temple (12/17/22) Three Pointers: 2, vs. Temple (12/17/22)

SEASON SUPERLATIVES

Double-Figure Points: 4 Double-Figure Rebounds: --Double-Doubles: --5+ Rebounds: --5+Assists: 1 Led Team in Points: --Led Team in Rebounds: --Led Team in Assists: 6

						(CAREE	R STAT	S											
				Field G	oals	3-Poir	nt	F-Thr	ows	I	Rebo	unds	5						Sco	ring
SEASON	TEAM	GP-GS	MIN/AVG	FG-FGA	FG%	3FG-3FGA	3FG%	FT-FTA	FT%	OFF	DEF	тот	AVG	PF-FO	Α	то	BLK	STL	PTS	AVG
2021-22	ОМ	14-10	362/25.9	57-153	.373	11-51	.216	52-69	.754	4	17	21	1.5	25-0	48	37	2	32	177	12.6
2022-23	ОМ	9-1	155/17.2	29-75	.387	6-27	.222	13-17	.765	1	9	10	1.1	23-2	26	12	1	5	77	8.6
тоти	AL	23-11	517/22.5	86-228	.377	17-78	.218	65-86	.756	5	26	31	1.3	48-2	74	49	3	37	254	11.0



OVERALL

• Ended 2021-22 ranked career top-100 among active NCAA players in: double-doubles (29; No. 23 Division I, No. 47 all divisions), rebounds per game (8.0; No. 34 Division I, No. 124 all divisions) and total rebounds (790; No. 66 Division I, No. 98 all divisions).

AT BUFFALO

• 82 games played, 64 starts in three seasons for the Bulls

- 2x Second-Team All-MAC
- 2021 MAC Defensive Player of the Year

• Helped the Bulls make 2021 NIT

• Ended ranked No. 2 all-time in rebounds per game (9.6), No. 2 in total offensive rebounds (324), No. 5 in total defensive rebounds (461), No. 5 in total rebounds (785), No. 8 in blocks per game (0.8), and No. 10 in total blocks (69)

• Buffalo's single-season record holder for most offensive rebounds (127) in 2019-20

• Set single-game records in offensive rebounds (11, 2x), total rebounds (20, vs. Akron 2021), steals (7, vs. Kent State 2021)

BIO

AT TEXAS TECH

- Played 17 games in freshman season at Texas Tech (2018-19)
- 3.4 minutes, scored 13 total points, 5 rebounds, 2 assists, 2 steals, 2 blocks
- Part of 31-7 Texas Tech that reached NCAA title game

HIGH SCHOOL

- Prepped at Putnam Science Academy in Connecticut
- 38-4 record, won the program's first national title in 2018

 Born in Detroit, grew up in Bordeaux, France, where he played for Kameet Academy before coming back to the United States for high school

• Has experience with the French National Team; Played in the FIBA U17 World Championships in 2016 and the FIBA U18 European Championships in 2017

THE MBALLA FILE BIRTHDAY JULY 29, 1999 MAJOR SPORT & RECREATION ADMIN PARENTS MIERELLE MBALLA CAREER HIGHS

Points: 29, vs. Illinois State (11/24/21) Rebounds: 20, vs. Akron (03/12/21) Assists: 6, vs. Ball State (01/09/21) Steals: 7, at Kent State (01/19/21) Blocks: 5, vs. Miami-Ohio (12/29/21) Field Goals: 12, vs. Illinois State (11/24/21) Free Throws: 9, at Ball State (02/02/21) Three Pointers: 3, at WKU (12/08/21)

SEASON HIGHS

Points: 18, vs. UCF (12/14/22) Rebounds: 7, vs. UCF (12/14/22) Assists: 2, vs. Valparaiso (12/10/22) Steals: 3, vs. Valparaiso (12/10/22) Blocks: 1, 3x, MR: vs. Temple (12/17/22) Field Goals: 7, vs. UCF (12/14/22) Free Throws: 3, 4x, MR: vs. UCF (12/14/22) Three Pointers: 1, 2x, MR: vs. UCF (12/14/22)

SEASON SUPERLATIVES

Double-Figure Points: 2 Double-Figure Rebounds: --Double-Doubles: --5+ Rebounds: 4 5+Assists: --Led Team in Points: --Led Team in Rebounds: 2 Led Team in Assists: --

SEASON GAME-BY-GAME

				Tot	al	3-Point	ers	Free th	rows	I	Rebo	unds	5							
Opponent	Date	GS	MIN	FG-FGA	PCT	3FG-3FGA	PCT	FT-FTA	PCT	OFF	DEF	тот	AVG	PF	Α	то	BLK	STL	PTS	AVG
Alcorn	11/07/2022		12:59	0-1	.000	0-0	.000	3-4	.750	2	4	6	6.0	3	0	2	1	0	3	3.0
Fla. Atlantic	11/11/2022		11:55	3-3	1.000	1-1	1.000	3-4	.750	2	1	3	4.5	1	0	0	0	1	10	6.5
Chattanooga	11/15/2022	*	08:21	2-4	.500	0-0	.000	0-0	.000	1	0	1	3.3	0	0	0	0	0	4	5.7
UT Martin	11/18/2022		07:26	1-2	.500	0-0	.000	1-2	.500	2	1	3	3.3	1	0	1	0	0	3	5.0
vs Stanford	11/24/2022		03:54	0-1	.000	0-0	.000	0-0	.000	0	0	0	2.6	0	0	0	0	1	0	4.0
vs Siena	11/25/2022		02:46	0-0	.000	0-0	.000	0-0	.000	0	1	1	2.3	1	0	1	0	0	0	3.3
at Memphis	12/03/2022		14:11	1-3	.333	0-0	.000	3-4	.750	4	2	6	2.9	2	1	1	0	0	5	3.6
Valparaiso	12/10/2022		10:07	2-3	.667	0-0	.000	0-0	.000	2	3	5	3.1	0	2	1	0	3	4	3.6
UCF	12/14/2022		29:43	7-9	.778	1-1	1.000	3-5	.600	3	4	7	3.6	3	0	2	1	0	18	5.2
Temple	12/17/2022	*	16:19	1-4	.250	0-0	.000	0-0	.000	1	0	1	3.3	0	0	3	1	1	2	4.9
North Ala.	12/20/2022		07:07	1-3	.333	0-0	.000	1-4	.250	2	0	2	3.2	1	1	1	0	0	3	4.7
at Alabama	01/03/2023		01:58	0-0	.000	0-0	.000	0-0	.000	0	0	0	2.9	1	0	1	0	0	0	4.3
Georgia	01/14/2023		09:17	1-4	.250	0-0	.000	0-0	.000	2	0	2	2.8	0	0	0	0	0	2	4.2
at South Carolina	01/17/2023		02:47	0-0	.000	0-0	.000	0-0	.000	0	0	0	2.6	1	0	0	0	0	0	3.9
Totals		2	138:50	19-37	.514	2-2	1.000	14-23	.609	21	16	37	2.6	14	4	13	3	6	54	3.9

Ρ	lay	er	A١	/er	ag	jes	

Games Played	Minutes/ game	Points/ game	FG Pct	3FG Pct	FT Pct	Rebounds/ game	Assists/ game	Turnovers/ game	Assist/Turnover ratio	Steals/ game	Blocks/ game
14	9.9	3.9	51.4	100.0	60.9	2.6	0.3	0.9	0.3	0.4	0.2

							CARE	ER STAT	S											
				Field G	oals	3-Poi	nt	F-Thro	ws		Rebo	unds							Scor	ing
SEASON	TEAM	GP-GS	MIN/AVG	FG-FGA	FG%	3FG-3FGA	3FG%	FT-FTA	FT%	OFF	DEF	тот	AVG	PF-FO	Α	то	BLK	STL	PTS	AVG
2018-19	TTU	17-0	57/3.3	4-9	.444	0-1	.000	5-14	.357	2	3	5	0.3	6-0	2	3	2	2	13	0.8
2019-20	UB	32-20	832/26.0	127-226	.562	0-1	.000	92-156	.590	127	181	308	9.6	98-4	31	55	35	42	346	10.8
2020-21	UB	22-19	645/29.3	120-247	.486	5-20	.250	91-134	.679	94	143	237	10.8	55-2	41	52	10	34	336	15.3
2021-22	UB	28-25	771/27.5	134-274	.489	9-35	.257	86-133	.647	103	137	240	8.6	72-2	31	65	24	34	363	13.0
2022-23	ОМ	14-2	139/9.9	19-37	.514	2-2	1.000	14-23	.609	21	16	37	2.6	14-0	4	13	3	6	54	3.9
TOTAL FO	DR OM	14-2	139/9.9	19-37	.514	2-2	1.000	14-23	.609	21	16	37	2.6	14-0	4	13	3	6	54	3.9
TOTA	۱L	113-66	2443/21.6	404-793	.509	16-59	.271	288-460	.626	347	480	827	7.3	245-8	109	188	74	118	1112	9.8

RFCORDS/INFO

SJB PAVILION RECORD BOOK

INDIVIDUAL	(OLE MISS)		
Points:	43	Stefan Moody vs. Mississippi St. (03-03-16)	
FG att:	25	Stefan Moody vs. Vanderbilt (02-06-16)	
FG made:	13	2x, MR: Breein Tyree vs. Mississippi St. (02-11-20)	
3-pt att:	15	Stefan Moody vs. Vanderbilt (02-06-16)	
3-pt made:	8	Breein Tyree vs. Middle Tennessee (12-14-19)	
FT att:	18	3x, MR: D. Shuler vs. No. 16 Auburn (01-28-20)	
FT made:	15	2x, MR: Stefan Moody vs. Mississippi St. (03-03-16)	
Rebounds:	19	Sebastian Saiz vs. UMass (11-14-16)	
Assists:	10	Devontae Shuler vs. Auburn (01-06-21)	
Blocks:	6	Sebastian Saiz vs. Bradley (12-19-16)	
Steals:	7	2x, MR: Terence Davis vs. Texas A&M (02-06-19)	

VIDUAL (OPPONENT)

DIVIDUAL	(UFFUNENT)	
oints:	34	2x, MR: Isaiah Joe, Arkansas (1-11-20)
i att:	24	Bryce Brown, #10 Auburn (1-9-19)
i made:	12	Malik Monk, #8 Kentucky (12-29-16)
pt att:	19	Bryce Brown, #10 Auburn (1-9-19)
pt made:	8	Jaden Shackelford, Alabama (2-9-22)
att:	18	Keith Stone, Florida (1-13-18)
made:	13	Keith Stone, Florida (1-13-18)
bounds:	16	Mark Smith, Kansas State (1-29-22)
sists:	11	2x, MR: Malachi Smith, Dayton (12-18-21)
ocks:	8	Clevon Brown, Vanderbilt (3-3-18)
eals:	5	J.J. Frazier, Georgia (1-9-16)

.

TEAM (OLE N	1ISS)		TEAM (OPPONENT)							
Points:	98	vs. Valparaiso (12-10-22)	Points:	103	Alabama (2-22-20)					
Few points:	47	vs. Georgia (01-11-17)	Few points:	43	2x, MR: UT Martin (12-22-20)					
FG att:	75	vs. Charleston Southern (11-12-21)	FG att:	74	2x, MR: South Dakota State (11-28-17)					
FG made:	41	vs. Valparaiso (12-10-22)	FG made:	38	#24 Iowa State (1-26-19)					
FG pct:	61.5	vs. Chattanooga (12-16-18)	FG pct:	69.1	#24 Iowa State (1-26-19)					
3-pt att:	33	2x, MR: vs. Montana (11-24-16)	3-pt att:	41	South Dakota State (11-28-17)					
3-pt made:	14	2x, MR: vs. Middle Tennessee (12-14-19)	3-pt made:	18	South Dakota State (11-28-17)					
3-pt pct:	63.6	14-22 vs. Middle Tennessee (12-14-19)	3-pt pct:	63.6	Alabama (2-9-22)					
FT att:	46	vs. UMass (11-14-16)	FT att:	37	#18 Memphis (12-4-21)					
FT made:	33	vs. UMass (11-14-16)	FT made:	26	2x, MR: #16 Auburn (1-28-20)					
FT pct:	100.0	(15-15) vs. #4 Auburn (01-15-22)	FT pct:	92.9	13-14, Georgia (1-14-23)					
Rebounds:	57	vs. Rider (11-30-21)	Rebounds:	49	2x, MR: Illinois State (12-16-17)					
Assists:	26	vs. Vanderbilt (02-29-20)	Assists:	26	#24 Iowa State (1-26-19)					
Blocks:	13	vs. Bradley (12-19-16)	Blocks:	9	#4 Auburn (1-15-22)					
Steals:	15	vs. Western Michigan (11-10-18)	Steals:	12	3x, MR: UT Martin (11-19-22)					

SJB PAVILION FAQ

What is the official name?

The official name as of 2021 is the Sandy and John Black Pavilion at Ole Miss, or SJB Pavilion for short.

Does The Pavilion have a nickname like the Tad Pad? No.

When did SJB Pavilion open? January 7, 2016

What was the total cost? \$96.5 million

Where is media parking?

Media parking is in either the garage or Lot A, and will be distributed by men's basketball contact Mike Swartz.

Where is the media entrance?

The media will-call table is located in the southwest corner of The Pavilion. For those parking inside the garage, media willcall is located on the Parking Level 1 of the parking garage (P1 on elevators). The media entrance will open 1.5 hours prior to tipoff.

Where is the media workroom?

In The Pavilion, the workroom is located in the southwest corner of the floor level through the visiting team tunnel.

Where is the media seating?

Media seating is located in the at the top of section 101 in the southwest corner of The Pavilion.

How do I obtain media credentials for games at the **Pavilion?**

Media credentials may be requested through the Athletics Communications Office for game credentials. Requests for credentials should be emailed to Mike Swartz (mgswartz@ olemiss.edu) and will be limited to working members of the media.

Where are the scouting seats located?

Scouting seats are available in the media seating area at the top of section 101. Additional seating may be purchased by contacting Mike Swartz in the Athletics Communications office.

What is the postgame interview policy?

Both team locker rooms are CLOSED to the media following the game. Ole Miss head coach Kermit Davis will be brought into the media room approximately 10 minutes after the game. Selected players will be follow Coach Davis. Visiting coach and player interviews will be coordinated through the visiting team's communications contact.

SJB PAVILION QUICK FACTS

Arena Name	SJB Pavilion
Ground Breaking	July 31, 2014
Opening Date	Jan. 7, 2016
Capacity	
Record Crowd	9,500 (9 times)
All-Time Record	79-43 (.648)
Current Streak	L4
Longest Winning Streak	W9


THE PAVILION FIRSTS

First Gamevs. Alabama (1/7/16)
First Win vs. Alabama (1/7/16)
First Overtime Gamevs. USC (1/19/16)
First Point Tomasz Gielo (3FG, 19:11/1H)
First FG Tomasz Gielo (3FG, 19:11/1H)
First 3-PointerTomasz Gielo (19:11/1H)
First DunkJimmie Taylor, Alabama (11:0/1H)
First Dunk (OM)Sebastian Saiz (17:09/2H)

RADIO/TV ROSTER





























RADIO/TV ROSTER





-24 DAESHUN RÜFFIN So. • G • 5-9 • 160

12 MALIQUE EWIN Fr. • F • 6-10 • 220

