		_			
2022- ARK RANK DATE DAY	23 SCHEDULE  OPP RANK OPPONENT	RESU	IME (	S ÇT) /	
10/10 <b>11/07 Mor</b>	n NORTH DAKOTA STATE	SEC+	W	76	58
10/10 <b>11/11 Fri</b>	k.    Bud Walton Arena - Nolan Richardson FORDHAM	SEC+	W	74	48
9/10 11/16 Wed	k.    Bud Walton Arena - Nolan Richardson  SOUTH DAKOTA STATE	SEC+	W	71	56
Fayetteville, Arl	MAIII JIM MAIII INVITATION	Court			
9/9 11/21 Mor	Lahaina, Hawaii    Lahaina Civic Ce 1 vs Louisville	enter ESPN2	w	80	54
9/9 11/22 Tue	s 10/8 vs Creighton	ESPN	ï	87	90
9/9 11/23 Wed	d 17/19 vs San Diego State 1 TROY	ESPN2 (OT) SEC	W	78 74	74 61
Fayetteville, Arl	k.    Bud Walton Arena - Nolan Richardson	Court	••		
11/11 12/03 Sat Fayetteville, Ark	SAN JOSE STATE k.    Bud Walton Arena - Nolan Richardson		W	99	58
9/8 12/06 Tue Fayetteville, Ark	k.    Bud Walton Arena - Nolan Richardson	SEC Court	W	65	58
9/8 12/10 Sat	-/RV vs Oklahoma	ESPN2	W	88	78
Tulsa, Okla.    E 10/10 12/17 Sat		EOI III	W	76	57
North Little Roc	k, Ark.    Simmons Bank Arena	CEC			
	k.    Bud Walton Arena - Nolan Richardson		W	85	51
9/7 <b>12/28 We</b> t Baton Rouge, La	d at LSU * a.    Pete Maravich Assembly Center - Dal	ESPN2 e Brown Court	L	<u>57</u>	60
13/13 <b>01/04</b> Wed	<b>1 20/21 MISSOURI *</b> k.    Bud Walton Arena - Nolan Richardson	SEC	W	74	68
13/13 01/07 Sat	22/20 at Auburn *	SEC	L	<u>59</u>	72
Auburn, Ala.    N 15/16	4/4 ALABAMA*	ESPN2	L	69	84
15/16 01/14 Sat		ESPNU ESPNU	L	84	97
	Memorial Gymnasium - Ingram Court	SEC	ī	76	79
	Mizzou Arena - Norm Stewart Court OLE MISS *	ESPN2	W	67	57
Fayetteville, Arl	k.    Bud Walton Arena - Nolan Richardson	Court			
RV/ 01/24 Tue Fayetteville, Ark	k.    Bud Walton Arena - Nolan Richardson	ESPN2 Court	W	<u>60</u>	40
RV/ 01/28 Sat		ESPN	L	64	67
Waco, Texas.    F RV   <b>01/31 Tue</b>	Ferrell Center S RV/RV TEXAS A&M *	ESPN2	W	81	70
	k.    Bud Walton Arena - Nolan Richardson		W	65	63
Columbia, S.C.	Colonial Life Arena S RV/RV at Kentucky *	ESPN		3:00	
Lexington, Ky.	Rupp Arena at Central Bank Center - Cav				'
	MISSISSIPPI STATE * k.    Bud Walton Arena - Nolan Richardson	Court		5:00	_
	d at Texas A&M *  Station, Texas    Reed Arena	ESPN2/U		3:00	<u>'</u>
<b>02/18 Sat</b> Fayetteville, Ark	FLORIDA * k.    Bud Walton Arena - Nolan Richardson	ESPN/2 Court	_ 1	:00	pm
02/21 Tue	AFARALL 4	SEC	8	3:00	pm
02/25 Sat	at Alabama *	ESPN/2	1	or 3	pm
02/28 Tue		ESPN/2/U	8	3:00	pm
03/04 Sat	Thompson-Boling Arena - The Summit KENTUCKY *	CBS	1	:00	pm
Fayetteville, Ari	k.    Bud Walton Arena - Nolan Richardson SEC TOURNAMENT	Court			_
03/08-12	Nashville, Tenn.    Bridgestone Ar	ena		TBD	
03/16-19	NCAA 1st & 2nd ROUNDS TRD			TBD	
March 16 & 18 at:	Birmingham • Des Moines • Orlando • Sa				
03/23-26	NCAA REGIONAL TRD			TBD	
March 23 & 25 at:	WEST: Las Vegas • EAST: New York City	lle			
04/01-03	MIDWEST: Kansas City • SOUTH: Louisvi NCAA FINAL FOUR TRD			TBD	
Houston, Texas	NRG Stadium	WETDALL IN			20-
the fourth under h	ng its <b>100TH SEASON OF BAS</b> nead coach Eric Musselman.				
<ul> <li>ARKANSAS' O\</li> <li>Arkansas is plavino</li> </ul>	<b>VERALL RECORD</b> g its <b>30th Season of Basketb</b> .	-1,777 All in Riid W			
- ARKANSAS' BU	D WALTON ARENA ALL-TIME RI	ECORD 41	7-92		
^ Is 176-69 (.717)	vs SEC opponents in Bud Walton	Arena.			



## RKANSAS RAZORBA

### GAME 24: ARKANSAS RAZORBACKS AT KENTUCKY WILDCATS

FEB. 7. 2023 • TUESDAY • 9 PM (ET)/8 PM (CT) • LEXINGTON, KY. • RUPP ARENA (20,500) AT CENTRAL BANK CENTER/CAWOOD'S COURT

@RazorbackMBB @EricPMusselman





/RazorbackMBB www.ArkansasRazorbacks.com

## RV/-- ARKANSAS RAZORBACKS

Eric Musselman (San Diego '87) at UA: 89-35 (4th yr)

Collegiate: 199-69 (8th yr)



16-7 John Calipari (Clarion '82) 743 at UK: 380-108 (14th yr)

Career: 825-248 (31st yr)

### - GAME COVERAGE -Karl Ravech (PxP) || Jimmy Dykes (Analyst) || Marty Smith (Reporter)

RADIO: LEARFIELD RAZORBACK SPORTS NETWORK Chuck Barrett (PxP) | Matt Zimmerman (Analyst) **SATELLITE RADIO:** SiriusXM

Sirius: 81 || XM: 81 || || <u>SXM App</u>: App/Online Channel <u>81</u> ONI INF.

LIVE STATS: Kentucky Live Stats STREAMING VIDEO: Watch ESPN

TV: ESPN

### Versus Kentucky

- · Arkansas and Kentucky have met on 46 previous occasions, all but four coming since Arkansas joined the SEC (1991-92).
- Kentucky owns a 33-13 advantage in the series, including a 29-13 mark in SEC games, Kentucky also leads in games played in Lexington, 15-4, including a 13-4 mark in SEC meetings..
- Arkansas won the last two meetings. Two years ago, Davonte Davis stole the last inbounds pass to seal an 81-80 victory in Rupp Arena. Last year, Arkansas won 75-73 in Bud Walton Arena thanks to 30 points from JD Notae.
- This is the first of two meetings between the programs this season as the school's close the regular season in Bud Walton Arena on CBS.
- ^ This is just the second time since Arkansas joined the SEC that the Razorbacks and Wildcats will face each other twice in the regular season.
- ^ The only other time came in 2013-14 when Arkansas swept Kentucky with a pair of overtime victories. First, Arkansas beat #13 Kentucky in Fayetteville (Jan. 14, 2014). Then, the Razorbacks handed the 17th-ranked Wildcats a 71-67 setback in Rupp Arena (Feb. 27, 2014).

### Q: Is he a 3-Point Shooter? A: He is Devo

- · Davonte "Devo" Davis has scored in double figures a career-best, eight-straight games. During that span, he has come alive from 3-point range.
- His first 81 career games 29-of-126 (.230) 3PT Consider: 8.3 ppg His last 8 games 20-of-45 (.444) 3PT 16.6 ppg

### Razorbacks Heating Up From Deep Too

- · In the first 4 SEC games, Arkansas was just 14-of-72 (19.4%) from 3PT. The last 7 games, Arkansas has made 39-of-109 (35.8%) from deep
- After the first 4 SEC games. Arkansas ranked 341st in the NCAA in 3PT% (.284). After the last 7 games, Arkansas now ranks 318th in the NCAA in 3PT% (.306) ... A 22 percentage point improvement.


### 4 vs 5

- · Arkansas lost four straight and played very "un-Musselman-like." However, Arkansas has won 4 of its last 5 (with a 3-point loss to #11 Baylor on the road) and showing signs of the Musselman teams that have posted a 13-1 record in February the last two years.
- During Arkansas' four-game losing streak, the offense was good enough to win, but the defense was not. Arkansas's defense has picked up over the last five and, while scoring is down on average, Arkansas is shooting better.

4-GM LOSING STREAK OFFENSE: 72.0 ppq 43% FG 29% 3PT 46% FG 39% 3PT ALLOWED: 83.0 ppg **LAST FIVE GAMES** 47% FG OFFENSE: 67.8 ppg 33% 3PT ALLOWED: 35% FG 32% 3PT 59.4 ppg

### Muss is 1 Win from 200

Eric Musselman is one win away from 200 for his collegiate career (8th year). Muss won 503 games in 14 seasons as a professional coach.



1		NCAA STAT COMPARISON BOLD = Leads Con	f)	k
74.4	121st	Scoring Off.	75.2	95th
65.2	58th	Scoring Def.	66.8	96th
+9.2	44th	Scoring Margin	+8.3	61st
.474	41st	FG%	.459	102nd
.409	47th	FG% Def.	.426	129th
.306	318th	3PT%	.368	47th
5.0	342nd	3PT Made/Gm	6.9	236th
.314	69th	3PT% Def.	.331	156th
21.7	31st	FTA/Gm	18.2	158th
15.1	44th	FT Made/Gm	12.6	186th
.697	234th	FT%	.694	242nd
36.2	124th	Reb./Gm	38.6	33rd
+3.9	71st	Reb. Margin	+7.7	11th
1.00	214th	A/TO Ratio	1.41	22nd
13.3	169th	Assists/Gm	16.0	26th
+1.7	85th	TO Margin	+0.6	152nd
15.0	50th	TO Forced	11.9	250th
13.3	243rd	TO/Gm	11.3	50th
18.8	305th	Fouls/Gm	15.3	57th
5.1	17th	Blocks/Gm	4.1	70th
8.5	35th	Steals/Gm	6.7	153rd





1 of 2 in SEC Top 25 for Pts. Rehs. Assts. Stls.

- ^ 5th in Assists (4.0) ^ 8th in Steals (1.7)
- ^ 19th in Pts (12.5)
- ^ 24th in Rebs (5.3) 2nd SEC in Min. (35:08)



1st in SEC in Minutes (35:197)2nd in the SEC in Scoring (17.03) Scored Dbl Digits 21 of 23 games Oscar Robertson POY Midseason Watch List





Has won 35 straight non-conference game in Bud Walton Arena.

^ Is 239-23 (.912) vs non-conference opponents in Bud Walton Arena.





SWEET 3 SIXTEENS 33 AMERICANS

NCAA 35 BERTHS

**NBA DRAFT PICKS** 







1	HE RAZO	RBACK	S						Wing	Standing	MAX
No.	Name		Pos.	Yr.	Ht.	Wt.	Hometown	High School / Previous School	Span	Reach	Vertical
0	Anthony Black		G	Fr. (4)	6-7	198	Duncanville, Texas	Duncanville HS	6' 8'	8′ 6″	42.5"
1	Ricky Council IV		G	Jr. (3)	6-6	205	Durham, N.C.	Southern Durham HS / Wichita State	6' 9"	8' 6"	46"
2	Trevon Brazile	Trev-In "Brazil"	F	So. (3)	6-10	212	Springfield, Mo.	Kickapoo HS / Missouri	7' 2.5"	9' 0"	42.5"
3	Nick Smith Jr.		G	Fr. (4)	6-5	185	Jacksonville, Ark.	North Little Rock HS	6' 9"	8′ 3″	40.5"
4	Davonte "Devo" Dav	<i>i</i> is	G	Jr. (3)	6-4	185	Jacksonville, Ark.	Jacksonville HS	6' 7''	8′ 2″	36"
5	Joseph Pinion		F	Fr. (4)	6-5	190	Morrilton, Ark.	Morrilton HS	6' 6.5"	8' 2.5"	40.5"
11	Jalen Graham		F	Sr. (2)	6-9	225	Phoenix, Ariz.	Mountain Pointe HS / Arizona State	7' 2.5"	8′ 11″	36"
12	Barry Dunning Jr.		G	Fr. (4)	6-6	195	Mobile, Ala.	McGill-Toolen Catholic HS	7′ 0″	8' 4.5"	47"
13	Jordan Walsh		G/F	Fr. (4)	6-7	205	Desoto, Texas	Link (Mo.) Academy	7′ 2″	8′ 7.5″	46"
15	Makhi Mitchell	Ma-ki	F/C	Sr. (2)	6-9	230	Washington, D.C.	Woodrow Wilson HS / Rhode Island	7' 4"	9' 0"	38.5"
20	Kamani Johnson		F	Sr. (1)	6-7	230	Brooklyn, N.Y.	Holy Spirit (Ga.) Prep School / Little Rock	6' 9.5"	8' 10"	35"
21	Cade Arbogast		G	Jr. (3)	6-3	180	Concord, Calif.	De La Salle HS / Lane (Ore.) CC	6' 2.5"	7′ 11′′	31"
22	Makhel Mitchell	Ma-kelle	F/C	Sr. (2)	6-10	240	Washington, D.C.	Woodrow Wilson HS / Rhode Island	7' 4.5"	9′ 1″	34"
23	Derrian Ford		G	Fr. (4)	6-3	205	Magnolia, Ark.	Magnolia HS	6' 3.5"	8′ 1.5″	40.5"
45	Lawson Blake		F	So. (3)	6-10	235	Fayetteville, Ark.	Fayetteville HS / Link Year (Mo.) Prep	6' 6.5"	8′ 7′′	32"

### ( ) - Number in parenthesis indicates total years of eligibility remaining including this season

Head Coach: Eric Musselman (San Diego, 1987)

Assistant Coach: Anthony Ruta (Arizona State, 2012) • pronounced ROO-tah Assistant Coach: Gus Argenal (UC Davis, 2004) • pronounced Are-GIN-nall

Assistant Coach: Keith Smart (Indiana, 1995)

Director of Operations: Michael Musselman (San Diego, 2018) Director of Internal Operations: Riley Hall (Arkansas, 2016)

**Head Athletic Trainer:** Matt Townsend (Idaho, 2017)

Dir. of Scouting/Assistant to Head Coach: Todd Lee (South Dakota, 1986) Special Assistant to the Head Coach: Matt Lopez (Grand Canyon, 2018) Recruiting Coordinator: Ronnie Brewer Jr. (Arkansas, 2015) Asst. Dir. of Recruiting & Scouting: Blake Wetherington (Murray State, 2017) Asst. Director for Basketball Operations: Caleb Cline (South Dakota, 2020) Head Strength Coach: Dave Richardson (Louisiana-Monroe, 1989)

GAs: Jake Alburtus • Markus Black • Ty McHone • Dominic Samangy • Trey Smith • Camden Taylor • Reuben Williams



0 • Anthony BLACK TBA (Arts & Sciences)



1 • Ricky COUNCIL IV **Recreation & Sport Mgmt** 



2 • Trevon BRAZILE **Communications** 



3 • Nick SMITH Jr. Recreation & Sport Mgmt Recreation & Sport Mgmt



4 · Davonte "Devo" DAVIS



5 • Joseph PINION TBA (Arts & Sciences)



11 • Jalen GRAHAM Sociology



12 • Barry DUNNING Jr. TBA (Education)



13 • Jordan WALSH TBA (Arts & Sciences)



15 • Makhi MITCHELL Food, Nutrition & Health



20 • Kamani JOHNSON **Communications** 



21 • Cade ARBOGAST **Communications** 



22 • Makhel MITCHELL Food, Nutrition & Health

Fnrollment Founded......

**ABOUT ARKANSAS** Location.....



23 • Derrian FORD TBA (Education)

.....Favetteville. Ark.



45 • Lawson BLAKE **Exercise Science** 



**Eric MUSSELMAN Head Coach** 



**Gus Argenal Assistant Coach** 




**Keith SMART Assistant Coach** 



**Anthony RUTA Assistant Coach** 



Michael MUSSELMAN **Dir. of Operations** 





**Riley HALL** Dir. of Internal Ops



**Todd LEE** Dir. of Scouting/Asst to HC



Ronnie BREWER Jr. **Recruiting Coord.** 



**Matt LOPEZ** Special Asst to HC



**Blake WETHERINGTON** Asst Dir. Scouting/Recruiting



Caleb CLINE Asst Dir. of Ops

HISTORY	
First Year of Basketball	1923-24
Seasons	100th
Head Coaches	13
30-WIn / 20-Win Seasons:	5 / 35
13-plus Conference-Win Seasons:	16
Overall Conference Championships	24 (2 SEC, 22 SWC)
NCAA Tournament Record / App	48-34 (.585) / 35
NIT Record / App	6-5 / 4
SEC Tournament Record	29-29

### **Most Wins Among SEC Since Muss Arrival**

· Since Eric Musselman's arrival, Arkansas leads the SEC in overall wins (89), overall home wins (58) and SEC home wins (25) while ranking 10th in the NCAA in overall wins (89). Totals are thru Feb. 5, 2023.

<b>OVERALL WINS</b>		SEC ONL	Y WINS	OVERALL H	OME WINS	SEC HOME	WINS		MOST WINS NCAA SINC	E MUSS @ ARK
ARK	89	UK	44	ARK	58	ARK	25		Gonzaga	109
AUB	83	BAMA	43	AUB	51	AUB	25		Houston	104
TENN	81	AUB	41	UK	51	BAMA	25		Kansas	101
BAMA	81	TENN	41	TENN	51	UK	25		Baylor	98
UK	76	ARK	38	LSU	50	TENN	24		Liberty	94
LSU	74	FLA	35	BAMA	46	LSU	23		San Diego State	94
MS ST	71	LSU	33	MS ST	46	FLA	21		Belmont	94
FLA	67	MS ST	30	A&M	44	MS ST	20		Arizona	92
A&M	67	A&M	29	UGA & MIZ	41	MIZ & A&M	16		Southern Cal	92
									ARKANSAS	89
Arkansas and Houston are the only two teams to reach									UCLA	87
	the N	ICAA Elite	8 in eac	ch of the last	two seaso	ons			Duke	87

### Devo Steps Up Since Start of SEC

- · Davonte Davis has scored in double figures in 10 of his last 11 games. White scoring at a career-clip, Davis has continued to show he is one of the nation's best defensive players ... and doing so while playing nearly 40 minutes each game.
- ^ LAST SIX GAMES OFFENSIVELY: 16.7 ppg • 4.7 rpg • 51% FG • 46% 3PT • 3.3 assists
- Last 6 games, scored 18, 16, 16, 19 and 15 respectively ... IS THE TEAM'S LEADING SCORER OVER LAST 6 GAMES
- Just missed his third career double-double (and third of the season) with 18 points and 9 rebounds at Mizzou ^ team-best 18 points and tied for the team lead with nine rebounds
- Made three 3-pointers in both the Mizzou and Ole Miss games (just his 2nd and 3rd time to make at least three 3's)
- Led Arkansas with 16 points vs LSU (7-of-8 FG and 2-of-2 3 PT) with seven rebounds.
- Added 16 points with a pair of 3-pointers and four assists at Baylor.
- Scored a season-high 19 points vs Texas A&M while tying his career-high with 4 3-pointers made (4-of-8).
- Backed that up at South Carolina by scoring 15 and once again tying his career-high with 4 3-pointers made (4-of-10).

### ^ LAST SIX GAMES DEFENSIVELY:

### His players: 8.3 ppg • 24.2% FG (15-of-62) • 22.7% 3PT (5-of-22)

- Held Mizzou 2nd-leading scorer D'Moi Hodge to: 7 pts (1-7 FG 0-5 3PT 5-6 FT)
- Held Ole Miss leading scorer Matthew Murrell to: 3 pts (1-5 FG 0-1 3PT 1-2 FT) only played 5:47 of 2nd half due to injury
- Held LSU 2nd-leading scorer Adam Miller to: 9 pts (3-12 FG • 1-6 3 PT • 2-3 FT)
- Held Baylor's 2nd-leading scorer Adam Flagler to: 5 pts (1-11 FG 0-3 3 PT 3-4 FT)
- A&M's 2nd-leading scorer Tyrece Radord did have 17 pts BUT was just (6-of-19 FG 2-4 3 PT 3-6 FT)
- Held SC's leading scorer GG Jackson to: 9 pts (3-of-8 FG • 2-3 3PT • 1-2 FT)
- ^ Last 6 Games, Devo is averaging 37.7 minutes including:
- Including his first two career games playing all 40 minutes (Ole Miss and South Carolina)
- Through games 1-12 to start the season, Davis ranked 7th on the team in scoring (7.5 ppg). In games 13-23, Davis has climbed to third on the team in scoring (11.0 ppg).
- Davis is tied for the team lead in scoring in SEC games ... ranking 9th in the SEC at 14.5 ppg
- Has scored in double-digits 10 of the last 11 games ... Only scored in double digits three times in games 1-12

	FG	3PT	FT	Reb	Α	StI	PTS
GAMES 1-12	29-86 (33.7%)	5-27 (18.5%)	19-25 (76.0%)	38 (3.5)	27 (2.5)	16 (1.5)	82 (7.5)
<b>GAMES 13-23</b>	63-138 (45.7%)	22-57 (38.6%)	13-18 (72.2%)	54 (4.9)	36 (3.3)	14 (1.3)	161 (14.6)

IN SEC GAMES ONLY: T5th in 3's (20) • 6th in FG% (.456) • T9th in scoring (14.5) • T11th in assists (3.2) • T13th in steals (1.4)

### Hogs Glad to See January Go; Muss Loves February

- Arkansas started SEC play 1-5 and was just 4-5 in the month of January. In the Muss era, Arkansas is just 19-14 in January.
- Arkansas is 1-0 in February, was 13-1 in February the last two years and 17-7 in the month in the Muss era.
- In 2020-21, Arkansas started SEC play 2-4 ... won its final 11 SEC games ... finished 13-4 in SEC
- In 2021-22, Arkansas started SEC play 0-3 ... won 13 of its final 15 SEC games ... finished 13-5 in SEC
- In 2022-23, Arkansas started SEC play 1-5 ... has won 4 straight ... finished ?????

### **Council on Oscar Robertson Trophy Watch List**

- Arkansas guard Ricky Council IV is one of 50 players named to the United State Basketball Writers Association (USBWA) Oscar Robertson Trophy midseason watch list, which is presented to the organization's National Player of the Year.
- · Council currently ranks third in the SEC in scoring (16.8 ppg). He additionally ranks third in the SEC in free throws made (81), fourth in field goals made (117), ninth in field goal percentage (.457), ninth in free throw percentage (.794) and 14th in steals
- He has led the Razorbacks in scoring seven times and reached double digits in points in 18 of the Razorbacks' 20 games. On Dec. 5, Council was named the SEC Player of the Week.

### Black's Last 6 SEC Games Have Been Impressive

- Over the last six games, Anthony Black is averaging 12.8 pts 5.8 rebs 5.3 assists
- At Mizzou: 15 pts • 8 rebs • 7 assists • 2 steals
- ^ The 8 rebounds tied a career high and the seven assists were a then career high
- Ole Miss win: 17 pts • 3 rebs • 8 assists • 5 steals
- ^ The eight assists and steals were both career highs
- ^ The five steals were ties for the second-most by an SEC player in league play this season
- ^ 14 pts 7 rebs 3 assists 3 steals I SII win:
- at Baylor: banged his right knee early in the Baylor game, but gutted out a 7-point, 6-rebound, 3-assists performance while playing 35:23 and breaking even in the plus/minus.
- Texas A&M win: ^ 11 pts (7-of-9 FT) • 5 rebs • 7 assists • 2 steals
- ^ Played 37:43 with a significant contusion and knee swelling
- at South Carolina win: ^ 13 pts 6 rebs 4 assists 2 blocked shots
- ^ Played all 40 minutes
- ^ Scored five of Arkansas' final seven points in the 2-point win with three defensive rebounds in the span

### **2023 NBA MOCK DRAFT BOARDS** as of Jan. 25, 2023

#3 overall • #1 college player	SportingNews.com
#4 overall • #1 college player	ESPN.com
#4 overall • #2 college player	NBADraftRoom.com
#5 overall • #1 college player	BleacherReport.com
#6 overall • #2 college player	TankAthon.com
#7 overall • #3 college player	SBNation.com
#8 overall • #4 college player	NBCsports.com
#8 overall • #5 college player	r NBADraft.net
#9 overall • #5 college player	The Athletic.com
#9 overall • #5 college player	Sl.com

### Anthony Black

#4 overall • #2 college player	NBADraft.net
#6 overall • #2 college player	NBCsports.com
#7 overall • #4 college player	NBADraftRoom.com
#10 overall •#6 college player	SI.com
#11 overall • #7 college player	The Athletic.com
#12 overall • #8 college player	ESPN.com
#14 overall • #10 college player	TankAthon.com
#15 overall • #11 college player	SportingNews.com
#15 overall • #11 college player	SBNation.com
#17 overall • #13 college player	BleacherReport.com

### Jordan Walsh

Joi adii IIdisii	
#27 overall • #21 college player	SBNation.com
#29 overall • #22 college player	SportingNews.com
#36 overall • #29 college player	BleacherReport.com
#36 overall • #29 college player	SI.com
#40 overall • #33 college player	TankAthon.com
#44 overall • #34 college player	ESPN.com

### Ricky Council IV

#24 overall	• #19 college player	NBADraft.net
#28 overall	• #22 college player	SBNation.com
#32 overall	• #25 college player	BleacherReport.com
#33 overall	<ul> <li>#26 college player</li> </ul>	SI.com
#39 overall	<ul> <li>#29 college player</li> </ul>	ESPN.com
#41 overall •	#33 college player	The Athletic.com

### Trevon Brazille (PROIR TO INJURY)

#24 overall • #18 college player NBADraft.net #28 overall • #21 college player NBCsports.com #31 overall • #26 college player BleacherReport.com #50 overall • #40 college player ESPN.com



## **IN-SEASON HONORS**

### ANTHONY BLACK

- CBS Sports/USBWA National Freshman of the Week (11/22)
- SEC co-Freshman of the Week (11/28)

### RICKY COUNCIL IV

• SEC Player of the Week (12/5)

### NICK SMITH JR.

- CBS Sports/USBWA National Freshman of the Week (12/13)
- Dick Vitale Star of the Week Diaper Dandy (12/12)
- SEC co-Freshman of the Week (12/12)

Player Black	GURE !		IG GAM	EOUS ES		
DIALK	18-19	19-20	20-21	21-22	22-23 15	Career 15
Brazile				4	5	9
Council IV			5	17	21	43
Davis			14	14	14	41
Dunning Jr. Graham		1	9	15	0	0 29
Johnson	5	15	RS	1	0	21
Kel Mitchell		0	13	18	1	22
Khi Mitchell		1	1	19	6	28
Pinion Smith Jr.					3	3
Walsh					7	7
20+ POINT	SCORI	NG GA	MES			
Player	18-19	19-20	20-21	21-22	22-23	Career
Black Brazile				0	3	3
Council IV			1	3	3 7	3 11
Davis			•	1	1	2
Graham	•	0	0	0	0	0
Johnson Kel Mitchell	0	3 0	RS 1	0 2	0	3
Khi Mitchell		0	0	0	0	0
Smith Jr.			•	•	2	2
Walsh					0	0
30+/40+ P					22.22	•
<u>Player</u> Council IV	18-19	19-20	20-21 0/0	21-22 1/0	22-23	Career 1/0
Johnson	0/0	2/0	RS	0/0	-	2/0
3+ THREE-	POINT	ERS IN	A GAM	3		
Player	18-19	19-20	20-21	21-22	22-23	Career
Black Brazile				0	2	2
Council IV			0	3	2	5
Davis			Ŏ	Ĭ	4	5
Pinion Smith Ir					2 1	2 1
Smith Jr. DOUBLE FI	CHDE E	PERMIN	IDING	CAMEG		
Player	18-19	19-20	20-21	21-22	22-23	Career
Black		.,			0	0
Brazile				1	2	3
Council IV			0	2	0	2
Davis Graham		0	0 3	1	0	4
Johnson	1	6	RS	0	0	7
Kel Mitchell		Ō	3	ĺ	ĺ	5
Khi Mitchell		0	1	10	2	13
Walsh DOUBLE FI	GURE A	TRIPP	S GAMI	FS	1	1
Player	18-19	19-20	20-21	21-22	22-23	Career
Black		_	_		0	0
Davis DOUBLE-D	AUDI E	0	0	0	0	0
Player	18-19	19-20	20-21	21-22	22-23	Career
Black	10 17	17 20	LU LI	L1 LL	0	0
Brazile					2	2
Council IV			0	2	0	2
Davis Graham		0	3	0 1	2 0	2 4
Johnson	0	4	RS	0	0	4
Kel Mitchell		0	2	1	0	3
Khi Mitchell	MINE C	0	1	7	1	9
TRIPLE-DO	18-19	10-20	20-21	21-22	22-22	Caron
Player 	10-17	19-20	20-21	۷1-22	22-23	Career
5+ ASSIST	GAMES	5				
Player	18-19	19-20	20-21	21-22	22-23	Career
DI - I			0		8	8 4
			U			
Council IV				1		10
Council IV Davis		0	2	1 6 2	2	10 2
Council IV Davis Graham Johnson	0	3	2 0 RS	6 2 0	2 0 0	2
Council IV Davis Graham Johnson Kel Mitchell	0	3	2 0 RS 0	6 2 0 1	2 0 0 0	2 3 2
Council IV Davis Graham Johnson Kel Mitchell Khi Mitchell	0	3	2 0 RS	6 2 0	2 0 0 0	2 3 2 2
Council IV Davis Graham Johnson Kel Mitchell Khi Mitchell Smith Jr.	0	3	2 0 RS 0	6 2 0 1	2 0 0 0	2 3 2
Council IV Davis Graham Johnson Kel Mitchell Khi Mitchell Smith Jr. Walsh	IN A G	3 0 0	2 0 RS 0	6 2 0 1 2	2 0 0 0 0 1	2 3 2 2 1 0
Council IV Davis Graham Johnson Kel Mitchell Khi Mitchell Smith Jr. Walsh 3+ STEALS Player		3 0 0	2 0 RS 0	6 2 0 1 2	2 0 0 0 0 1 0	2 3 2 2 1 0
Council IV Davis Graham Johnson Kel Mitchell Khi Mitchell Smith Jr. Walsh 3 STEALS Player Black	IN A G	3 0 0	2 0 RS 0 0	6 2 0 1 2	2 0 0 0 0 1 0	2 3 2 2 1 0
Council IV Davis Graham Johnson Kel Mitchell Khi Mitchell Smith Jr. Walsh 3+ STEALS Player Black Council IV Davis	IN A G	3 0 0 7 7 8 19-20	2 0 RS 0 0	6 2 0 1 2 21-22 5 3	2 0 0 0 0 1 0 22-23 5 3 3	2 3 2 2 1 0 Career 5 8
Council IV Davis Graham Johnson Kel Mitchell Khi Mitchell Smith Jr. Walsh 3 STEALS Player Black Council IV Davis Graham	IN A G 18-19	3 0 0 7 19-20	2 0 RS 0 0	20 1 2 21-22 5 3 2	2 0 0 0 1 0 22-23 5 3 3	2 3 2 2 1 0 Career 5 8 8 3
Council IV Davis Graham Johnson Kel Mitchell Khi Mitchell Khi Mitchell Smith Jr. Walsh 3 STEALS Player Black Council IV Davis Graham Johnson	IN A G	3 0 0 0 2 3 4 19-20	2 0 RS 0 0 2 	21-22 5 3 2	2 0 0 0 1 0 22-23 5 3 3 0	2 3 2 2 1 0 Career 5 8 8 3 2
Council IV Davis Graham Johnson Kel Mitchell Khi Mitchell Smith Jr. Walsh 3* STEALS Player Black Council IV Davis Graham Johnson Kel Mitchell	IN A G 18-19	3 0 0 7 19-20	2 0 RS 0 0	20 1 2 21-22 5 3 2	2 0 0 0 1 0 22-23 5 3 3 0 1	2 3 2 2 1 0 Career 5 8 8 3 2
Council IV Davis Graham Johnson Kel Mitchell Smith Jr. Walsh 3 STEALS Player Black Council IV Davis Graham Johnson Kel Mitchell Khi Mitchell Khi Mitchell	IN A G 18-19	3 0 0 19-20	2 0 RS 0 0 0	6 2 0 1 2 21-22 5 3 2 0 1	2 0 0 0 1 0 22-23 5 3 3 0	2 3 2 2 1 0 Career 5 8 8 3 2
Council IV Davis Graham Johnson Kel Mitchell Khi Mitchell Khi Mitchell Smith Jr. Walsh 3 SIFALS Player Black Council IV Davis Graham Johnson Kel Mitchell Khi Mitchell Smith Jr. Walsh	IN A G 18-19	3 0 0 19-20	2 0 RS 0 0 0	6 2 0 1 2 21-22 5 3 2 0 1	2 0 0 0 1 0 22-23 5 3 3 0 1 0 3	2 3 2 2 1 0 Career 5 8 8 3 2 1 5
Council IV Davis Graham Johnson Kel Mitchell Khi Mitchell Smith Jr. Walsh 3+ STEALS Player Black Council IV Davis Graham Johnson Kel Mitchell Khi Mitchell Smith Jr. Walsh 3+ BLOCKS	1 1 1 1 1 1 1 1 1 1 1 1 1 1 1 1 1 1 1	3 0 0 19-20	2 0 RS 0 0 0	6 2 0 1 2 2 5 3 2 0 1 2	2 0 0 0 0 1 0 22-23 5 3 3 0 1 0 3 	2 3 2 2 1 0 Career 5 8 8 3 2 1 5
Council IV Davis Graham Johnson Kel Mitchell Khi Mitchell Smith Jr. Walsh 3+ STEALS Player Black Council IV Davis Graham Johnson Kel Mitchell Khi Mitchell Smith Jr. Walsh 3+ Block SPlayer	IN A G 18-19	3 0 0 19-20	2 0 RS 0 0 0	6 2 0 1 2 21-22 5 3 2 0 1	2 0 0 0 0 1 0 22-23 5 3 3 0 1 0 3 - 2 22-23	2 3 2 2 1 0 Career 5 8 8 3 2 1 5 - 2
Council IV Davis Graham Johnson Kel Mitchell Khi Mitchell Smith Jr. Walsh 3 STEALS Player Black Council IV Davis Graham Johnson Kel Mitchell Smith Jr. Walsh 3 Block Player Black Black Black	1 1 1 1 1 1 1 1 1 1 1 1 1 1 1 1 1 1 1	3 0 0 19-20	2 0 RS 0 0 0	21-22 5 3 2 0 1 2	2 0 0 0 0 1 0 22-23 5 3 3 0 1 0 3 	2 3 2 2 1 0 Career 5 8 8 3 2 1 5
Council IV Davis Graham Johnson Kel Mitchell Smith Jr. Walsh 3+ STEALS Player Black Council IV Davis Graham Johnson Kel Mitchell Khi Mitchell Smith Jr. Walsh 3+ Block Player Black Council IV Davis Graham Johnson Kel Mitchell Khi Mitchell Smith Jr. Walsh 3+ Block Black Brazile Graham	1 1 S IN A G	3 0 0 19-20	2 0 RS 0 0 0 2 0 2 0 RS 0 0	6 2 0 1 2 5 3 2 0 1 2	2 0 0 0 0 1 0 22-23 5 3 3 0 1 0 3 3 - 2 22-23	2 3 2 2 1 0 Career 5 8 8 3 2 1 5 - 2 Career 0 6 8
Player Black Council IV Davis Graham Johnson Kel Mitchell Khi Mitchell Smith Jr. Walsh	1 1 1 1 1 1 1 1 1 1 1 1 1 1 1 1 1 1 1	3 0 0 0 AME 19-20 1 0 0 0	2 0 RS 0 0 0 2 0 RS 0 0 0	21-22 5 3 2 0 1 2 21-22 5	2 0 0 0 0 1 0 22-23 5 3 3 0 1 0 3 - 2 2 22-23	2 3 2 2 1 0 Career 5 8 8 3 2 1 5 - 2

### **Bench Scoring**

- Arkansas out-scored Texas A&M 17-0 in bench scoring and South Carolina 20-4.
- ^ Arkansas only played two players off the bench versus A&M: Jordan Walsh (12 points) and Jalen Graham (5 points).
- ^ Jalen Graham scored a team-best 16 points off the bench at South Carolina; Jordan Walsh added 4 points (and 10 rebs).
- ^ A&M was the first time this season a Razorback opponent did not have any bench scoring.
- ^ Arkansas is 44-10 under Coach Muss when out-scoring the opponents' bench and 42-23 when opponents out-score the Razorback bench.
- · In the loses at Vandy and Mizzou, Arkansas' bench was out-scored 88-22.
- Arkansas has been out-scored by its opponents' bench 11 times, including 25-0 in a 3-point loss at LSU.

### <u>Just a Minute ... or 20 ... or 40</u>

- Arkansas has three of the top five players among the SEC in minutes played.
  - ^ Ricky Council IV 1st 35:19 ^ Anthony Black 2nd - 35:08 ^ Devo Davis 4th - 33:07
- Ricky Council played all 40 minutes versus Creighton and, the next day, 41:03 in the overtime win over San Diego State, including all 20 minutes of the second half and all 5 in OT.
- GAMES A RAZORBACK PLAYED ALL 40 MINUTES IN REGULATION
- ^ Ricky Council IV 5 Creighton; Oklahoma; at LSU; at Vandy; at South Carolina
- ^ Anthony Black 3 Troy; at LSU; at South Carolina
- ^ Davonte Davis 2 LSU; at South Carolina
- ^ Jordan Walsh 1 Ole Miss

### • GAMES A RAZORBACK PLAYED ALL 20 MINUTES IN A HALF

- ^ Ricky Council IV 19 Fordham (1st) vs Louisville (1st) vs Creighton (1st & 2nd) vs San Diego St. (2nd, plus 5 in OT) Troy (2nd) UNCG (2nd) Oklahoma (1st & 2nd) UNCA (1st) LSU (1st & 2nd) Bama (2nd) at Vandy (1st & 2nd) LSU (2nd) at Baylor (2nd) Texas A&M (2nd) at S. Caro (1st & 2nd)
- ^ Anthony Black 14 vs Creighton (2nd) vs San Diego St. (2nd, plus 5 in OT) Troy (1st & 2nd) UNCG (2nd) at LSU (1st & 2nd) Mizzou (2nd) at Auburn (2nd) at Mizzou (2nd) LSU (2nd) Texas A&M (2nd) at S. Caro (1st & 2nd)
- ^ Devo Davis 9 ND State (2nd) UNCA (1st) at LSU (2nd) Mizzou (2nd) Bama (2nd) at Vandy (2nd) LSU (1st & 2nd)
  Texas A&M (2nd) at S. Caro (1st & 2nd)
- ^ Jordan Walsh 4 vs Creighton (2nd) vs San Diego St. (2nd, plus 5 in OT) Ole Miss (1st & 2nd)
- ^ Nick Smith Jr. 1 UNCG (1)
- ^ Trevon Brazile 1 vs San Diego St. (2nd, plus 5 in OT)

### **Defensive Domination vs LSU**

- Arkansas had its best defensive performance of the year and one of its best overall in a 60-40 victory over LSU at Bud Walton Arena.
- ^ Arkansas held LSU to 40 points, which ties for the 10th lowest by any Razorback opponent in the modern era (1970-71) and the second-fewest in an SEC game.
- ^ Arkansas held LSU to 25.9% shooting (14-of-54), which is the fifth lowest by an SEC opponent and the lowest since holding Vanderbilt to a record-low in SEC games of 25% (14-of-56) on Feb. 10, 2018.
- ^ No LSU player scored in double digits. (Two players scored nine points).
- ^ LSU was just 3-of-25 (12%) from the field in the first half and went from 10:47 to 5:43 with scoring a point.
- $^{\wedge}$  The 14 first-half points ties for the sixth-lowest point total by an Arkansas opponent in the shot clock era.
- ^ The 14 points are the third lowest in a half by an SEC opponent behind 9 by Miss State (2/7/15) and 11 by Vandy (1/12/13).
- ^ The 24-point halftime lead ties for the sixth-largest halftime advantage in an SEC game.
- ^ While LSU did outscore the Hogs, 26-22, in the second half, the Tigers only scored nine points in the last 13:12 of the game and were held scoreless the last 3:22.

### **Rejected on Their Birthday**

- Versus Texas A&M, twins Makhel and Makhi Mitchell celebrated their birthday.
- Khel Mitchell had seven blocked shots and Khi added three as Arkansas tallied 13 total rejections.
- ^ The seven blocks by Khel Mitchell were the most by any Musselman-coached, college player.
- ^ The seven blocks by Khel Mitchell were the most by a Hog since Reggie Chaney had seven at Providence in the 2019 N.I.T.
- ^ The 13 blocked shots by the Razorbacks were the most by any Musselman-coached, college player.
- ^ The 13 blocked shots by the Razorbacks were the most by an Arkansas team since getting 14 versus Georgia in 2019.
- With the 13 rejections versus A&M, Arkansas moved from 34th to 18th in the NCAA in blocked shots, averaging 5.1 per game.

### The Lows and Highs in Back-to-Back Games (Baylor and A&M)

- Arkansas held Baylor to a season lows in FG% (33.9) and assists (5) as well as 67 points, the Bears' 6th lowest of the year.
- Arkansas scored 81 points on Texas A&M, the most points the Aggies have allowed this year.
- ^ Arkansas scored 42 points on Texas A&M in the first half, the **most points the Aggies have allowed in a half** this year.
- ^ Texas A&M was allowing just 66.0 ppg entering the game with the Razorbacks.

### **Getting to The Charity Stripe, A Muss Must**

- Arkansas LED THE NCAA by making 633 free throws and attempting 833 in last season (2021-22).
- When getting to the line last season, Arkansas LED THE SEC (32nd in the NCAA) in free throw percentage at 76.0%.
- In general, Eric Musselman's collegiate teams do a great job getting to the free throw line. In fact, his teams have either ranked 1st or 2nd in their respective leagues and among the NCAA top 25 in each of his first seven years.
- HOWEVER, Arkansas has not gotten to line at the same rate in 2022-23.
- ^ The Razorbacks were in the 20's in the NCAA rankings a majority of the season but have slipped of late.
- ^ The Razorbacks are currently 31st in the NCAA in FT Attempts/gm (21.7) and 44th in FT Made/game (15.1)
- ^ Arkansas shot a season- best 88.5% (23-of-26) from the line at Mizzou
- ^ Arkansas shot 81% (17-of-21) vs San Jose State
- ^Arkansas has made 20-plus FT four times this season
- 27 vs San Diego State 26 vs UNCG 23 at Mizzou 22 vs Bradley
- Anthony Black made 13-of-16 free throws at Auburn ... tying for the most makes by an SEC player this season ... HOWEVER, the rest of the team was just 6-of-16 at the line versus Auburn
- Below are Musselman's teams' ranking in the NCAA (first) and in their respective leagues (second) in the categories:

	<b>'15-16</b>	<b>'16-17</b>	<b>'17-18</b>	<b>'18-19</b>	<b>'19-20</b>	<b>'20-21</b>	<b>'21-22</b>	<b>'22-23</b>
FT Attempts	2 / 1	13 / 1	16 / 2	16 / 1	8 / 2	5 / 1	1/1	31 / 3
FT Made	1 / 1	24 / 2	9 / 2	17 / 1	3 / 1	2 / 1	1 / 1	44 / 4

### INDIVIDUALLY

- 2016-17 Jordan Caroline: 10th in NCAA in FT Att (251)
- 2017-18 Jordan Caroline: 8th in NCAA in FT Att (251)
- · 2019-20 Mason Jones led the NCAA in free throws made (233) and attempted (282)
- · 2020-21 Moses Moody ranked 2nd in the NCAA in free throws made (151) and attempted (186)
- 2021-22 Four Razorbacks ranked among the SEC top 15 in free throws made

### Points in the Paint; Mostly at the Rim via Dunks

- · Arkansas ranks in the three hundreds in 3-pointers attempted, made and percentage.
- · However, Arkansas is having great success shooting the ball inside the arc, mostly in the paint ... specifically at the rim.
- ^ Despite its struggles from deep, Arkansas ranks 2nd in the SEC (41st in NCAA) in field goal percentage (.474).
- ^ Arkansas has shot over 50% from the field six times this season including the Baylor & Texas A&M games.
- ^ Arkansas shot a season-best 62.7% versus San Jose State.
- Arkansas is shooting 53.8% inside the arc (516-of-960)
- ^ Arkansas has outscored its opponents in the paint 776-596 (+180).
- ^ Arkansas has scored 40-plus points in the paint in 10 times including four games with 50-plus points:
- 58 vs Oklahoma 54 vs Fordham 52 vs San Jose State 50 vs UNCA
- Arkansas has out-scored its opponent in the paint 16 times in 23 games and tied its opponent four times.
- Arkansas has 101 dunks in 23 games (4.39 per game)
  - including 11 versus Louisville, 8 vs UNCA, 7 vs Oklahoma and 6 each vs Creighton, at Auburn and LSU
- ^ Arkansas only had 103 dunks in 37 games last season (2.78 per game).

### Above The Rim

- THIS YEAR: Arkansas has SIX PLAYERS with wing spans over seven feet.
- ^ Team wing span average this year is 6-9
- Not only is the 2022-23 edition of Razorback basketball long .. they are athletic too.
- · Arkansas teams under Coach Musselman have been described in many positive attributes. However, explosive has not been one of them. Yes, the Razorbacks have seen their share of explosive players, but not a team. That is a change in 2022-23.

### **DUNKS IN MUSS ERA BLOCKED SHOTS IN MUSS ERA** Year Dunks Gms Avg. Leader Year Blks Gms Avg. Leader 2019-20 2.09 22 by Adrio Bailey 67 32 2019-20 125 32 3 91 45 by Adrio Bailey 32 2020-21 95 2.97 36 by Justin Smith 2020-21 158 4.94 51 by Connor Vanover 32 2021-22 103 37 2.78 27 by Stanley Umude 2021-22 153 37 4.14 41 by Jayln Williams 2022-23 101 4.39 21 by Ricky Council IV 2022-23 117 23 5.09 33 by Makhi Mitchell

### Brazile Out for the Season; Has Successful Surgery on Dec. 29

- · Arkansas sophomore forward Trevon Brazile will miss the remainder of the season after injuring his right knee in the first half of the UNC Greensboro game on Dec. 6. Brazile tore his anterior cruciate ligament (ACL) and had surgery Dec. 29.
- •The Springfield, Mo., native entered the UNCG game as Arkansas' leader in rebounds and blocked shots while ranking third on the team in scoring and free throws attempted. He was the Hogs' first player off the bench in all nine games but ranked fourth in minutes played (29.3 avg.).
- · Brazile played just nine minutes with no points, two rebounds and two blocked shots before exiting the UNCG game. For the season, he is averaging 11.8 points, 6.0 rebounds and 1.2 blocked shots.
- Brazile was having a breakout season in his first year at Arkansas after spending his freshman campaign at Missouri. He recorded his first two career double-doubles and posted a career high in points (23), his first three career 20-point games and a career high 12 rebounds.
- As a comparison, AT ARK (9 gms): 106 points - making 37 FG with 11 3's Averaged 6.0 rebounds AT MIZ (24 gms): 151 points - making 57 FG with 10 3's Averaged 5.0 rebounds
- DID YOU KNOW ... Brazile has missed the last 14.5 games but still ranks sixth on the team in points (106)

### Smith Out Indefinitely

- · For the second time this season, preseason All-American Nick Smith is on the sidelines for right knee management.
- ^ Smith missed the first six games and played six minutes in game seven of the season.
- ^ Smith was named National and SEC Freshman of the Week for his starts in Games 8 and 9 (Oklahoma and UNCG).
- ^ Started Game 10 versus Bradley but only played the first half and has not played since.

### Slick Rick

- · Ricky Council IV has scored in double figures in 21 of 23 games this season and he ranks... Played all 40 of regulation 5x; all 20 in a half 20x
- ^ 1st IN THE SEC in minutes played (35:19)
- ^ 2nd IN THE SEC in scoring (17.0 ppg) Has scored 390 points in 23 gms (scored 336 in 28 gms last year)
- ^ 3rd IN THE SEC in field goals made (1373)
- ^ 4th IN THE SEC in free throws made (92)
- ^ 7th in the SEC in FG% (.458)
- ^ 8th in the SEC in FT% (.800)
- ^ 16th in the SEC in steals (1.39)
- In addition to his scoring prowess, Council tied his career high with four steals versus Louisville.
- · For the first time his career, has seen action as the point guard ^ Third on the team with 56 assists ... HIS BEST SEASON TOTAL (had 45 last season and 20 as a freshman)
- TWICE THIS SEASON HE SET CAREER HIGHS IN ASSISTS ^ Had a career-high seven assists in the Fordham win. Amazingly, his first six assists went to six different players

HAD A STREAK OF 16 STRAIGHT FT Made snapped vs Oklahoma

- ^ Tied his career-high seven assists in the LSU win. Five in the first half and two on alley-oops in the second half
- IN 4-GAME SEC WIN STREAK
- ^ Averaging 16.0 pts
- ^ Has 16 rebounds (including two games with 6)
- ^ Has 16 assists (including seven vs LSU)

	MID10 = =	# : 1 \ I = 1 \ I	US STATS

DECORD DREAMBOUN		
RECORD BREAKDOWN		
At Bud Walton Arena	<b>2022-23:</b> 10-1	Muss Era: 57-7
On The Road	<b>2022-23:</b> 1-5	Muss Era: 15-21
Neutral Site	<b>2022-23:</b> 4-1	Muss Era: 16-7
White "Razorback" Uni	<b>2022-23:</b> 2-1 *	Muss Era: 19-1 *
White '94 "Razorback" Uni	<b>2022-23:</b> 3-1 !	Muss Era: 23-7!
White "Hog" Uni	<b>2022-23:</b> 3-0	Muss Era: 16-3
White "Arkansas" Uni	<b>2022-23:</b> 2-1	Muss Era: 8-1
White "Hog A" Uni	<b>2022-23:</b> 1-1	Muss Era: 1-1
Pink "Arkansas" Uni	<b>2022-23:</b> 1-0	Muss Era: 1-0
Cardinal "Arkansas" Uni	<b>2022-23:</b> 0-1	Muss Era: 10-15
Cardinal "Razorback" Uni	<b>2022-23:</b> 1-0	Muss Era: 2-3
Cardinal Camo "Arkansas" Uni	<b>2022-23:</b> 2-0 ^^	Muss Era: 4-0 ^^
Cardinal "Hog" Uni	<b>2022-23:</b> 0-1	Muss Era: 3-2 +
Cardinal "Arkansas Razorbacks" Uni	<b>2022-23:</b> 1-0	Muss Era: 1-0
Anthracite Uni	<b>2022-23:</b> 0-1	Muss Era: 1-2
* - L at Vand	y '23 • ! - L at Baylor	

- home W vs Fordham & Olé Miss '22-23 • + - home W vs Tenn '21

GENERAL		
When ARK controls tip	<b>2022-23:</b> 11-3	Muss Era: 59-17
When OPP controls tip	<b>2022-23:</b> 5-4	Muss Era: 30-18

Trailing at the half

Muss Era: 52-14 When ARK scores first **2022-23:** 9-3 When OPP scores first 2022-23: 7-4 Muss Era: 37-21 **LEADS AND DEFICITS** 2022-23: 12-3 Muss Era: 67-6 Leading at the half 2022-23: home: 9-0 | road: 0-3 | neutral 2-0

2022-23: 4-3

Muss Era: 19-28

home: 3-0 | road: 0-2 | neutral: 1-1 Tied at the half 2022-23: 0-1 2022-23: home: 0-1 | road: 0-0 | neutral 0-0

Leading: 14-2 | Trailing: 2-4 | Tied: 0-1 Leading: 79-5 | Trailing: 8-28 | Tied: 2-2 '22-23 W/ 5:00 left '22-23 W/ 2:00 left Leading: 15-0 | Trailing: 1-5 | Tied: 0-2 Muss Era Leading: 80-5 | Trailing: 7-26 | Tied: 1-4

**2022-23**: 2-4 GMS decided by 1-to-5 pts Muss Era: 17-15 GMS decided by 6-to-10 pts **2022-23:** 4-0 Muss Era: 22-9 GMS decided by 11 + pts 2022-23: 10-3 Muss Era: 50-11 Overtime games 2022-23: 1-0 Muss Era: 5-3

OFFENSE Scoring less than 70 points **2022-23:** 4-4 Muss Era: 18-15 Scoring 70-79 points 2022-23: 7-1 Muss Era: 34-15 Scoring 80-89 points 2022-23: 4-2 Muss Era: 23-5 Scoring 90-99 points **2022-23:** 1-0 Muss Era: 11-0 Scoring 100+ points 2022-23: 0-0 Muss Era: 3-0 Muss Era: 4-9 1-2 Hogs in Double Figures 2022-23: 0-2 3 Hogs in Double Figures 2022-23: 8-2 Muss Era: 35-18 4 Hogs in Double Figures **2022-23:** 8-3 **Muss Era:** 37-6 5-7 Hogs in Double Figures 2022-23: 0-0 Muss Era: 21-2 2022-23: 0-0 8+ Hogs in Double Figures Muss Era: 1-0 At least 1 Hog Scores 20+ 2022-23: 8-4 Muss Era: 42-17

2+ Hogs Score 20+ 2022-23: 2-1 **Muss Era:** 17-8 FG% (Muss Era) 50%+: 6-1 (23-2) 49.9-40%: 9-3 (53-21) <40%: 1-2 (12-11) 3FG% (Muss Era) 40%+: 3-2 (19-5) | 39.9-30%: 7-0 (31-11) | <30%: 6-4 (39-18)

REBOUNDING/TURNOVERS

**2022-23:** 12-3 Out-rebounding opponent Out-rebounded by opp. Muss Era: 52-9 **2022-23:** 4-2 Muss Era: 32-24 Rebounds are even 2022-23: 0-2 Muss Era: 4-3 Grabbing 10+ off reb 2022-23: 7-7 Muss Era: 47-21 Forcina 15+ turnovers 2022-23: 11-1 Muss Era: 49-17 Committing less than 15 TO 2022-23: 9-3 Muss Era: 64-15

BY MONTH

2022-23: 6-1 Muss Era: 21-1 In November In December 2022-23: 5-1 Muss Era: 20-5 In January 2022-23: 4-5 Muss Era: 19-14 In February 2022-23: 1-0 Muss Era: 17-7 **2022-23:** 0-0 Muss Era: 12-6 In March 2022-23: 0-0 In April Muss Era: 0-0

LED HIS TE	AM IN	SCORI	NG (INC	LUDES I	IES)	
Player	18-19	19-20	20-21	21-22	22-23	Career
Black					4	4
Brazile				0	2	2
Council IV			3	10	9	22
Davis			3	1	5	9
Graham		0	0	3	3	6
Johnson	0	5	RS	0	0	5
Kel Mitchell		0	2	11	0	13
Khi Mitchell		0	0	4	0	4
Smith					1	1
Walsh					1	1
I EN MIC TE	AM IN	DEDAI	NRING	/INCLL	DEC TIE	C)

FEN HIS I	EAM IN	<u>Kebuu</u>	סעומע	(INCLU	DES HE	3 <i>)</i>
Player	18-19	19-20	20-21	21-22	22-23	Caree
Black					1	1
Brazile				7	5	12
Council IV			4	3	0	7
Davis			2	0	1	3
Graham		0	6	8	2	16
Johnson	2	8	RS	2	2	14
Kel Mitchell		0	5	8	2	15
Khi Mitchell		0	2	15	8	25
Walsh					3	3

### **ACADEMIC SUCCESS**

### KAMANI JOHNSON

Graduated • Communications



### CADE ARBOGAST

• SEC Winter Academic Honor Roll Eligible (2022-23)

### LAWSON BLAKE

- SEC Winter Academic Honor Roll Eligible (2022-23)
- SEC First Year Academic Honor Roll (2021-22)
- Univ. of Arkansas Chancellor's List (4.0 GPA) Fall 2022
- Athletics' Champions Honor Roll (4.0 GPA) Fall 2022

### **DAVONTE DAVIS**

- SEC Winter Academic Honor Roll Eligible (2022-23)
- SEC Winter Academic Honor Roll (2021-22)
- SEC First Year Academic Honor Roll (2020-21)
- Athletics' Departmental Honor Roll (3.0-3.49 GPA) Fall 2022
- Athletics' Departmental Honor Roll (3.0-3.49 GPA) Fall 2021
- Athletics' Departmental Honor Roll (3.0-3.49 GPA) Spring 2021
- Athletics' Departmental Honor Roll (3.0-3.49 GPA) Fall 2020

### DERRIAN FORD

- Univ. of Arkansas Dean's List (3.5-3.99 GPA) Fall 2022
- Athletics' AD Honor Roll (3.5-3.99 GPA) Fall 2022

### **JOSEPH PINION**

• Athletics' Departmental Honor Roll (3.0-3.49 GPA) - Fall 2022

### **Graham is Consistent, But Needs to Be Consistent**

- Three times this season UNC Asheville, Alabama and South Carolina, Jalen Graham has led the Razorbacks in scoring. (In three years at Arizona State, he only led his team in scoring three times).
- In each of the three games he led Arkansas this year, Graham scored 16 points and made 8-of-10 field goals.
   Amazingly, in each of those three games, he did not attempt a free throw.

3 GMS LEADING ARK IN SCORING 20.0 min 48 pts (16.0 avg) 24-of-30 FG (8-of-10 each game) 10 rebs (3.3 avg.)
ALL OTHER GAMES (with 4 DNPs) 8.4 min 58 pts (3.6 avg) 25-of-49 FG 40 rebs (2.5 avg)

### **Devo Doubles Up**

- Junior Davonte Davis has posted his first two career double-doubles this season.
  - ^ 10 points and career-high 10 rebounds vs UNCG
  - ^ Scored a team-best 16 points and tied his career-high with 10 rebounds vs Alabama
  - Also versus Bama, Davis led the team with three assists and two steals ... He also played 38:29 WITH ZERO TURNOVERS

### Black in the Rankings

- · Anthony Black is a stat sheet stuffer.
- ^ Leads the team in assists (93), steals (40)
- ^ 2nd on the team in scoring (287 pts), rebounds (122 rebs) and free throws made (83)
- RANKS 2ND IN THE SEC IN MINUTES (35:08)
- BLACK IS 1 OF 2 PLAYERS TO RANK AMONG THE SEC TOP 25 IN POINTS, REBOUNDS, ASSISTS AND STEALS.
- ^ 5th in assists (4.0) 8th in steals (1.7) 21st in scoring (12.5) 24th in rebs (5.3)
- ^ Missouri's Kobe Brown also ranks in the SEC top 25 in the four categories
- Black was 13-of-16 at the line at Auburn ... the 13 makes ties the most by an SEC player this season

### Khi Five

- Makhi Mitchell had a slow start to the season. Specifically, he only scored a combined four points in 19 minutes versus Creighton and San Diego State in Maui.
- HAS 30 BLOCKED SHOTS IN THE LAST 17 GAMES
- ^ Ranks 6th in the SEC in blocked shots (1.43 avg.)
- HOWEVER .... IN SEC GAMES ONLY, ranks 3rd in blocked shots (1.60)
- After just 31 rebs (4.4) in GMS 1-7 ... HAS 97 (6.1) IN THE LAST 16 GAMES including two double-digit games
- ^ Overall, Ranks 15th in the SEC in rebounds (5.73 avg.)

### **BIG GAMES:**

- He nearly single-handedly kept Arkansas in the game in the first half versus Troy.
- ^ Arkansas trailed by two (33-31) at halftime thanks Khi Mitchell's 10 points (5-of-6 FG) and nine rebounds.
- ^ In the second half, he scored four points and blocked three shots.
- Versus UNCG, Mitchell recorded his first double-double as a Razorback with 13 points and 14 rebounds (seven each half)
   \* added four blocked shots and two steals.
- Versus Oklahoma, Mitchell scored 10 points with a game-high six rebounds with two blocked shots and a steal.
- ^ added a season-best four assists.
- $\bullet$  At LSU, scored eight points with 12 rebounds ... Added three blocked shots.
- At Vanderbilt, had 11 points and 8 rebounds ... Hit his first 3-pointer of the season (and first attempt)
- $\cdot$  Vs. LSU, had 10 points and eight rebounds and for the 2nd time versus LSU this season had three blocked shots

### Luckv 13

- #13 Jordan Walsh scored 12 points and led Arkansas with a +13 in 13 minutes played at Mizzou.
- He backed that with a 13-point performance in the win over Ole Miss.

### AT MIZZOU

- ^ Unfortunately, he only played 13 minutes due to foul trouble, fouling out with 6:48 left and the Razorbacks up 10
- ^ He did not miss a shot in scoring 12 points (4-4 FG 2-2 3PT •2-2 FT)

### **VS OLE MISS**

- ^ Played all 40 minutes for the first time this season (was the only Razorback to play all 40 vs Ole Miss)
- ^ Scored 13 points on 5-of-9 shooting (2-of-4 from 3-point)
- ^ Grabbed seven rebounds

### **VS TEXAS A&M**

- ^ Scored 12 points off the bench as Arkansas out-scored A&M"s bench 17-0.
- ^ Added seven rebounds

### AT SOUTH CAROLINA

- ^ Played 32:52 off the bench as he tied his career-high with 10 rebounds ... including a career-best six offensive boards.
- FIRST 5 SEC GAMES 27 pts (5.4 avg) 12-41 FG (25%) 1-17 3PT (5%) 30 reb (6.0 avg)

  LAST 5 SEC GAMES 45 pts (9.0 avg) 17-33 FG (51.5%) 5-10 3PT (50%) 35 reb (7.0 avg)

Makhel Making An Impact

- Makhel Mitchell got his first starts in the Alabama and Vanderbilt games. Versus Ole Miss, he came off the bench, but injured
  his foot, playing 21 minutes. After missing the LSU game, he returned to the lineup at Baylor and returned to the starting
  lineup versus Texas A&M.
- ^ Over his last 6 gms: 5.8 ppg 15-of-24 FG (62.5%) 5.8 rebs (13 off & 22 def) 2.8 blocks (17 total) 3 TO
- Khel has at least one blocked shot over his last six and at least three in three of those six games
- Khel had a then season highs with seven rebounds and three blocked shots at Baylor
- Khel bettered his season highs with 13 rebounds and seven blocked shots versus Texas A&M
- Among active SEC players, Khel's 146 career blocked shots ranks 5th





### **ERIC MUSSELMAN LIVE RADIO SHOW**

Once again, there will be 12 Arkansas basketball radio shows, all starting at 7 pm, at Sassy's Red House (Shows 1-2) Sassy;s BBQ and Grille (Shows 3-12).

<del>Tuesday, Nov. 8</del>
Monday, Nov. 14
Monday, Dec. 5
Monday, Dec. 12
Monday, Dec. 19
Monday Jan 2

Monday, Feb. 13 Monday, Feb. 20

### **COURTSIDE WITH ERIC MUSSELMAN**

There will be 10, 30-minute television shows featuring head coach Eric Musselman and co-host Chuck Barrett. Each show will air on Sunday, Please check local listings for times and channels in your area.

٠		. 1-	_	1
bul	<del>nda</del> y	, Jd	Ħ.	+
Sul	nday	<del>, Ja</del>	n.	8
Sul	<del>nda</del> y	<del>, Ja</del>	n.	15
Sul	<del>nda</del> y	<del>, Ja</del>	n.	22

Sunday, Feb. 12 Sunday, Feb 19 Sunday, Feb 26 Sunday, Mar 5

### **ARKANSAS SIGNS TWO 5-STARS**

### Layden Blocker

6-2, 180, G

Little Rock, Ark. | Sunrise (Kansas) Christian Academy

Publication	Rating	National Rank	Position Rank	State Rank
247Sports Composite	5-Star	#25	#4 PG	#2 - Kansas
ESPN	4-Star	#22	#6 PG	#1 - Arkansas
On3 Consensus	4-Star	#28	#5 PG	#2 - Kansas
247Sports	4-Star	#29	#6 PG	#3 - Kansas
Rivals	4-Star	#29	#9 PG	-
On3	4-Star	#46	#6 PG	#3 - Kansas

- Named to the 2023 Jersey Mike's Naismith HS Player of the Year Watch List
- Projected by NBADraft.net to be the 20th pick in the 2024 NBA Draft
- Participated in the National Basketball Players Association Top 100 camp and was named to its 10-man All-Star team
- Participated in the USA Basketball junior National Team minicamp


### Baye Fall

6-10. 210. F/C

Dakar, Senegal | Accelerated Schools (Denver, Colo.)

. , , ,,			•	-
Publication	Rating	National Rank	Position Rank	State Rank
Rivals	5 Star	#11	2 C	
On3 Consensus	5 Star	#12	3 C	1 Colorado
0n3	5 Star	#14	3 C	1 Colorado
247SportsComposite	5 Star	#14	3 C	1 Colorado
247Sports	5 Star	#16	3 C	1 Colorado
ESPN	5 Star	#20	3 C	1 Colorado

- 2023 McDonald's All-American
- Named to the 2023 Jersey Mike's Naismith HS Player of the Year Watch List
- Projected by NBADraft.net as the #4 overall pick in the 2024 NBA Draft and NBADraftRoom.com has him at the 17th pick
- Was a standout at the prestigious National Basketball Players Association top 100 camp in the summer of 2022 when he led the event in scoring with 14.9 points per game in seven games ... Had a camp-leading 9.4 rebounds per game and averaged an eventleading 4.9 offensive rebounds per game ... Joined fellow Arkansas signee Layden Blocker on the 10-man All-Star squad for the event.
- Was co-MVP performance at the 2021 Pangos All-American Camp.







TEAM IN THE NCAA/SEC	NCAA	SEC	NO.
Assist/Turnover Ratio (352 ranked)	214	11	1.0
Assists Per Game (352 ranked)	169	8	13.3
Bench Points per game (352 ranked)	187	13	18.83
Blocks Per Game (352 ranked)	17	3	5.1
Effective FG pct (352 ranked)	149	3	0.517
Fastbreak Points (352 ranked)	72	3	11.61
Field Goal Percentage (352 ranked)	41	2	47.4
Field Goal Percentage Defense (352 ranked)	47	7	40.9
Fouls Per Game (352 ranked)	305	13	18.8
Free Throw Attempts Per Game (352 ranked)	31	3	21.7
Free Throw Percentage (352 ranked)	234	9	69.7
Free Throws Made Per Game (352 ranked)	44	4	15.1
Rebound Margin (352 ranked)	71	5	3.9
Rebounds (Defensive) Per Game (352 ranked)	116	5	25.78
Rebounds (Offensive) Per Game (352 ranked)	163	12	10.39
Rebounds Per Game (352 ranked)	124	10	36.17
Scoring Defense (352 ranked)	58	5	65.2
Scoring Margin (352 ranked)	44	3	9.2
Scoring Offense (352 ranked)	121	5	74.4
Steals Per Game (352 ranked)	35	4	8.5
Three Point Attempts Per Game (352 ranked)	341	14	16.2
Three Point Percentage (352 ranked)	318	11	30.6
Three Point Percentage Defense (352 ranked)	69	7	31.4
Three Pointers Per Game (352 ranked)	342	14	5.0
Turnover Margin (352 ranked)	85	5	1.7
Turnovers Forced Per Game (352 ranked)	50	4	15
Turnovers Per Game (352 ranked)	243	12	13.3
Winning Percentage (352 ranked)	63	5	69.6

DAZODDACKE IN THE NEAA /CEC	DI AVED			
RAZORBACKS IN THE NCAA/SEC	PLAYER	NCAA		<u>NO.</u>
Assist/Turnover Ratio (350 ranked)	Anthony Black	295	14	1.33
Assists (350 ranked)	Anthony Black	126	4	93
Assists Per Game (349 ranked)	Anthony Black	135	5	4
Blocks (337 ranked)	Makhi Mitchell	78	6	33
	Makhel Mitchell	147	8	26
Blocks Per Game (346 ranked)	Makhi Mitchell	82	6	1.43
Double Doubles (310 ranked)	Davonte Davis	310	12	2
	Trevon Brazile	310	12	2
Field Goal Attempts (343 ranked)	Ricky Council IV	132	4	299
Field Goal Percentage (337 ranked)	Ricky Council IV	190	7	45.8
Field Goals (346 ranked)	Ricky Council IV	112	3	137
Free Throw Attempts (337 ranked)	Anthony Black	103	5	117
	Ricky Council IV	112	7	115
Free Throw Percentage (349 ranked)	Ricky Council IV	181	8	80
Free Throws (341 ranked)	Ricky Council IV	88	4	92
	Anthony Black	142	9	83
Minutes Per Game (346 ranked)	Ricky Council IV	55	1	35:19
	Anthony Black	64	2	35:08
	Davonte Davis	211	4	33:07
Points (341 ranked)	Ricky Council IV	116	2	390
Points Per Game (349 ranked)	Ricky Council IV	108	2	17
Rebounds (344 ranked)				
Rebounds (Defensive) Per Game (348 ranked)				
Rebounds (Offensive) Per Game (347 ranked)				
Rebounds Per Game (348 ranked)				
Steals (333 ranked)	Anthony Black	114	8	40
	Ricky Council IV	257	16	32
	Davonte Davis	333	20	30
Steals Per Game (344 ranked)	Anthony Black	102	8	1.74
	Ricky Council IV	270	16	1.39
	Davonte Davis	303	19	1.36
Three Point Attempts (331 ranked)				
Three Point Percentage (100 ranked)				

Three Pointers Per Game (346 ranked) Total 3-point FGM (346 ranked) Triple Doubles (1 ranked)



## **2022-23 SEC STANDINGS**

### THROUGH SAT • FEB. 4



	SEC	PCT.	HOME	AWAY	OVERALL	PCT.	HOME	ROAD	NEUTRAL	STRK
Alabama	10-0	1.000	5-0	5-0	20-3	.870	11-0	7-1	2-2	W2
Tennessee	8-2	.800	4-1	4-1	19-4	.826	11-1	4-2	4-1	W1
Texas A&M	8-2	.800	5-0	3-2	16-7	.696	11-1	4-3	1-3	W1
Auburn	7-3	.700	4-1	3-2	17-6	.739	11-1	4-4	2-1	L1
Kentucky	7-3	.700	4-1	3-2	16-7	.696	12-2	3-3	1-2	W2
Florida	6-4	.600	4-1	2-3	13-10	.565	8-3	3-4	2-3	L1
Arkansas	5-5	.500	4-1	1-4	16-7	.696	11-1	1-5	4-1	W2
Missouri	5-5	.500	4-1	1-4	17-6	.739	13-2	2-4	2-0	L1
Georgia	4-6	.400	3-1	1-5	14-9	.609	11-1	1-7	2-1	L2
Vanderbilt	4-6	.400	3-2	1-4	11-12	.478	8-5	2-5	1-2	W1
Mississippi State	3-7	.300	2-3	1-4	15-8	.652	9-3	2-4	4-1	W3
LSU	1-9	.100	1-4	0-5	12-11	.522	9-5	0-5	3-1	L10
Ole Miss	1-9	.100	0-5	1-4	9-14	.391	6-7	1-6	2-1	L5
South Carolina	1-0	.100	0-6	1-3	8-15	.348	6-6	2-5	0-4	L7

	AP (Feb. (	<b>6)</b>	
1	Purdue (38)	22-2	1,508
2	Houston (22)	22-2	1,483
3	ALABAMA (1)	20-3	1,436
4	Arizona (1)	21-3	1,375
5	Texas	19-4	1,267
6	TENNESSEE	19-4	1,254
7	UCLA	19-4	1,154
8	Virginia	17-4	1,034
9	Kansas	18-5	1,013
10	Marquette	19-5	909
11	Iowa State	16-6	869
12		18-5	855
13		19-5	843
14	BAYLOR	17-6	832
15	Saint Mary's	21-4	742
16	Gonzaga	19-5	602
17		17-6	517
18		16-7	431
19	Miami (Fla.)	18-5	425
20		17-6	369
21		18-6	275
22		19-5	156
	CREIGHTON	15-8	154
24	Rutgers	16-7	125
25	SAN DIEGO STATE	1805	96

RECEIVING VOTES: Florida Atlantic 93, Duke 87, AUBURN 65, Clemson 31, Pittsburgh 26, Illinois 25, Nevada 16, New Mexico 16, Maryland 12, ARKANSAS 11, lowa 8, MISSOURI 6, West Virginia 5, Oral Roberts 5, Northwestern 3, Charleston 3, VCU 2, Utah State 2, KENTUCKY 1.

### **SEC SCHEDULE**

TUESDAY, FEBRUARY 7	TV	СТ
Auburn at Texas A&M	ESPN2	6:00 pm
Ole Miss at Georgia	SECN	6:00 pm
Arkansas at Kentucky	ESPN	8:00 pm
South Carolina at Missouri	SECN	8:00 pm
WEDNESDAY, FEBRUARY 8	TV	СТ
Tennessee at Vanderbilt	SECN	6:00 pm
Florida at Alabama	ESPN2	8:00 pm
LSU at Mississippi State	SECN	8:00 pm
SATURDAY, FEBRUARY 11	TV	СТ
Kentucky at Georgia	ESPN	11:00 am
South Carolina at Ole Miss	SECN	12:00 pm
Alabama at Auburn	ESPN	1:00 pm
Vanderbilt at Florida	SECN	2:30 pm
Mississippi State at Arkansas	<b>ESPNU</b>	5:00 pm
Missouri at Tennessee	SECN	5:00 pm
Texas A&M at LSU	SECN	7:30 pm

	COACHES	(Feb. 6)					
1	Purdue (15)	22-2	780				
2	Houston (13)	22-2	765				
3	ALABAMA (1)	20-3	728				
4	Arizona	21-3	670				
5	TENNESSEE (2)	19-4	647				
6	Texas (1)	19-4	645				
7	UCLA	19-4	594				
8	Kansas	18-5	518				
9	Virginia	17-4	505				
10	Marquette	19-5	477				
11	Kansas State	18-5	459				
12	BAYLOR	17-6	453				
13	Iowa State	16-6	451				
14	Saint Mary's	21-4	419				
15	Xavier	19-5	396				
16	Gonzaga	19-5	286				
17	Providence	17-6	248				
18	Indiana	16-7	207				
19	Texas Christian	17-6	206				
20	Miami-Florida	18-5	192				
21	Connecticut	18-6	125				
22	NC State	19-5	83				
23	SAN DIEGO ST.	18-5	68				
24	Duke	17-6	67				
24	Clemson	18-6	67				

RECEIVING VOTES: CREIGHTON 66; Florida Atlantic 61; Rutgers 56; AUBURN 43; Illinois 21; Southern California 19; Pittsburgh 16; Maryland 16; TEXAS A&M 11; KENTUCKY 11; Iowa 10; MISSOURI 4; Nevada 3; Northwestern 2; Charleston 2; Utah St. 1; Oklahoma State 1; New Mexico 1.

### HUCS BANKING BY MEEK

יטח	IIAMAA GU	NU DI WI	CEN
WEEK	AP	COACH	NET
Preseason	10	10	No Poll
Nov. 14	9	10	No Poll
Nov. 21	9	9	No Poll
Nov. 28	T11	11	No Poll
Dec. 5	9	8	25
Dec. 12	10	10	24
Dec. 19	10	8	17
Dec. 26	9	7	10
Jan. 2	13	13	12
Jan. 9	15	16	16
<u>Jan. 16</u>	25	25	27
Jan. 23	T33 RV (9)		27
Jan. 30	T39 RV (9)		28
Feb. 6	34 RV (11)		29
Feb. 13			
Feb. 20			
Feb. 27			
Mar 6			
Mar 13			
Apr. 4			

	ARKANSAS IN THE POLLS								
				Ranking	g in AP l	Poll unless " * " indicating <u>only ranked</u> in	the Coaches Poll		
	As	Overall	Н	A	N	Last Meeting	Last Win		
	As #1	16-4	8-0	6-2	2-2	W, 97-79 vs #14 Georgetown @MEM (11/27/94)	Same		
	As #2	38-4	17-1	7-0	14-3	W, 76-72 vs #2 Duke @NCAA (4/4/94)	Same		
	As #3	29-5	13-0	10-5	6-0	W, 97-79 vs Tennessee (1/7/95)	Same		
	As #4	13-2	8-0	3-2	2-0	W, 94-71 at Missouri (12/3/94)	Same		
	As #5	13-8	1-1	2-4	10-3	L (OT), 95-93 vs #3 Kentucky @SEC (3/12/95)	69-58 vs #20 Alabama @SEC (3/11/95)		
	As #6	18-3	6-0	5-0	7-3	L, 89-78 vs #1 UCLA @NCAA (4/3/95)	75-68 vs #4 N. Carolina @NCAA (4/1/95)		
	As #7	18-1	4-0	7-0	7-1	W, 68-66 vs Auburn (3/4/95)	Same		
	As #8	9-10	6-1	1-5	2-4		70-64 vs Missouri @SEC (3/12/21)		
	As #9	27-7	7-1	6-2	15-4	-, (,,	88-78 vs Oklahoma (12/10/22) @ Tulsa		
	As #10		11-1	2-1	7-2	W, 85-51 vs UNC Asheville (12/21/22)	Same		
	As #11		12-2	6-4		W, 99-58 vs San Jose St (12/03/22)	Same		
	As #12		11-0	8-5		L, 88-66 vs Oklahoma (12/11/21)	86-66 vs Charlotte (12/8/21)		
	As #13		12-1	3-5	3-0	L, 72-59 at #22 Auburn (1/7/23)	74-68 vs #20 Missouri (1/4/23)		
	As #14		13-0	8-2		L, 78-74 at #13 Tennessee (3/5/22)	77-73 vs LSU (3/2/22)		
	As #15		4-2	9-2	3-2		90-68 vs Tennessee State (11/17/00)		
	As #16		12-0	3-4	2-1	W, 93-80 vs UNI (11/17/21)	Same		
	As #17		5-0		****8-7	W, 69-78 vs #9 Duke @NCAA (3/26/22)	74-68 vs #1 Gonzaga @NCAA (3/24/22)		
	As #18		*10-4	8-4	2-1	W, 75-73 vs #6 Kentucky (2/26/22)	Same (7. 45 vs. Wefferd (11/0/07)		
	As #19 As #20		8-2 **11-0	3-3	5-2 ****12-4	L, 96-82 vs Ole Miss (1/17/15) W, 83-75 vs LSU (2/27/21)	67-45 vs Wofford (11/9/07)		
	AS #20 AS #21					u, 05-75 vs ±15 N. Carolina @NCAA (3/21/15)	Same		
	AS #22	6-4 8-5	3-0 4-1	0-1 2-3	3-3 2-1	L, 78-77 at Auburn (1/6/18)	56-53 vs Wofford @NCAA (3/19/15) 84-79 (OT) vs Miss State @SEC (3/6/99)		
	As #23		5-0	2-1		W, 58-48 vs #16 Tennessee (2/19/22)	Same		
	As #23		4-0	3-0	0-1	L. 89-81 vs Hofstra @ NLR (12/18/21)	Same		
	As #25		6-0	0-3	0-1	W, 69-57 vs Ole Miss (01/21/23)	Same		
_									
	TOT.			110-60	126-52	W, 69-57 vs Ole Miss (01/21/23)	Same		
				110-60	126-52 ARK	W, 69-57 vs Ole Miss (01/21/23)  ANSAS VERSUS THE P	Same OLLS		
	TOT.	437-128	201-17	110-60 Rankii	126-52 <b>ARK</b> ing in Al	W, 69-57 vs Ole Miss (01/21/23)  ANSAS VERSUS THE P Poll unless * indicating only ranked in th	Same POLLS te Coaches Poll		
	TOT. Vs (	437-128 Overall	201-17 H	110-60 Rankii A	126-52 <b>ARK</b> ing in Af N	W, 69-57 vs 0le Miss (01/21/23)  ANSAS VERSUS THE P Poll unless * indicating only ranked in the Last Meeting	Same POLLS TO COACHES POIL Last Win		
	<b>Vs</b> (Vs #1	437-128 Overall 3-11	201-17 H 1-2	110-60 Rankii A 0-2	126-52 <b>ARK</b> Ing in AF N 2-7	W, 69-57 vs Ole Miss (01/21/23)  ANSAS VERSUS THE P  Poll unless * indicating only ranked in the Last Meeting W, 74-68 vs Gonzaga @NCAA (03/24/22)	Same POLLS te Coaches Poll Last Win Same		
	<b>Vs</b> (Vs #1 Vs #2	0verall 3-11 6-8	201-17 H	110-60 Rankii A	126-52 <b>ARK</b> Ing in AF N 2-7 1-1	W, 69-57 vs Ole Miss (01/21/23)  ANSAS VERSUS THE P POIl unless * indicating only ranked in th Last Meeting W, 74-68 vs Gonzaga @NCAA (03/24/22) W, 80-69 vs Florida (2/5/13)	Same POLLS TO COACHES POIL Last Win		
	<b>Vs</b> (Vs #1 Vs #2 Vs #3	0verall 3-11 6-8 0-15	201-17 H 1-2 5-2 0-1	110-60 Rankii A 0-2 0-5 0-3	126-52 <b>ARK</b> ing in AF N 2-7 1-1 0-11	W, 69-57 vs 0le Miss (01/21/23)  ANSAS VERSUS THE P Poll unless * indicating only ranked in th Last Meeting W, 74-68 vs Gonzaga @NCAA (03/24/22) W, 80-69 vs Florida (2/5/13) L, 81-72 vs Baylor @ NCAA (3/29/21)	Same OLLS e Coaches Poll Last Win Same Same		
	<b>Vs</b> (Vs #1 Vs #2	0verall 3-11 6-8	201-17 H 1-2 5-2	110-60 Rankii A 0-2 0-5	126-52 <b>ARK</b> Ing in AF N 2-7 1-1	W, 69-57 vs Ole Miss (01/21/23)  ANSAS VERSUS THE P Poll unless * indicating only ranked in th Last Meeting W, 74-68 vs Gonzaga @NCAA (03/24/22) W, 80-69 vs Florida (2/5/13) L, 81-72 vs Baylor @ NCAA (3/29/21) L, 84-69 vs Alabama (1/11/23)	Same POLLS te Coaches Poll Last Win Same		
	Vs #1 Vs #2 Vs #3 Vs #4 Vs #5	0verall 3-11 6-8 0-15 5-13	201-17 H 1-2 5-2 0-1 2-3	110-60 Rankin A 0-2 0-5 0-3 1-7	126-52 <b>ARK</b> Ing in AF N 2-7 1-1 0-11 2-3	W, 69-57 vs Ole Miss (01/21/23)  ANSAS VERSUS THE P Poll unless * indicating only ranked in th Last Meeting W, 74-68 vs Gonzaga @NCAA (03/24/22) W, 80-69 vs Florida (2/5/13) L, 81-72 vs Baylor @ NCAA (3/29/21) L, 84-69 vs Alabama (/11/23) W, 74-71 vs Texas A&M (1/27/16)	Same  OLLS  to Coaches Poll  Last Win  Same  Same   96-88 vs Oklahoma (12/30/08)		
	Vs #1 Vs #2 Vs #3 Vs #4	0verall 3-11 6-8 0-15 5-13 4-4	201-17 H 1-2 5-2 0-1 2-3 4-1	110-60 Rankii A 0-2 0-5 0-3 1-7 0-1	126-52 <b>ARK</b> Ing in AF N 2-7 1-1 0-11 2-3 0-2	W, 69-57 vs Ole Miss (01/21/23)  ANSAS VERSUS THE P Poll unless * indicating only ranked in th Last Meeting W, 74-68 vs Gonzaga @NCAA (03/24/22) W, 80-69 vs Florida (2/5/13) L, 81-72 vs Baylor @ NCAA (3/29/21) L, 84-69 vs Alabama (1/11/23)	Same POLLS  The Coaches Poll  Last Win  Same Same  96-88 vs Oklahoma (12/30/08) Same		
	Vs #1 Vs #2 Vs #3 Vs #4 Vs #5 Vs #6	Overall 3-11 6-8 0-15 5-13 4-4 7-11	201-17 H 1-2 5-2 0-1 2-3 4-1 4-3	110-60 Rankii A 0-2 0-5 0-3 1-7 0-1 0-5	126-52 <b>ARK</b> Ing in AF N 2-7 1-1 0-11 2-3 0-2 3-3	W, 69-57 vs Ole Miss (01/21/23)  ANSAS VERSUS THE P  POIl unless * indicating only ranked in th  Last Meeting W, 74-68 vs Gonzaga @NCAA (03/24/22) W, 80-69 vs Florida (2/5/13) L, 81-72 vs Baylor @ NCAA (3/29/21) L, 84-69 vs Alabama (1/11/23) W, 74-71 vs Texas A&M (1/72/16) W, 75-73 vs Kentucky (2/26/22)	Same OLLS C Coaches Poll Last Win Same Same 96-88 vs Oklahoma (12/30/08) Same Same		
	Vs #1 Vs #2 Vs #3 Vs #4 Vs #5 Vs #6 Vs #7	0verall 3-11 6-8 0-15 5-13 4-4 7-11 1-5	201-17 H 1-2 5-2 0-1 2-3 4-1 4-3 1-0	<b>Ranki</b> <b>A</b> 0-2 0-5 0-3 1-7 0-1 0-5 0-1	126-52 <b>ARK</b> ng in AF N 2-7 1-1 0-11 2-3 0-2 3-3 0-4	W, 69-57 vs 0le Miss (01/21/23)  ANSAS VERSUS THE P Poll unless * indicating only ranked in th Last Meeting W, 74-68 vs Gonzaga @NCAA (03/24/22) W, 80-69 vs Florida (2/5/13) L, 81-72 vs Baylor @ NCAA (3/29/21) L, 84-69 vs Alabama (1/11/23) W, 74-71 vs Texas A&M (1/27/16) W, 75-73 vs Kentucky (2/26/22) W, 67-64 vs Texas (1/6/09)	Same OLLS  Coaches Poll Last Win Same Same 96-88 vs Oklahoma (12/30/08) Same Same Same Same		
	Vs #1 Vs #1 Vs #2 Vs #3 Vs #4 Vs #5 Vs #6 Vs #7 Vs #8	0verall 3-11 6-8 0-15 5-13 4-4 7-11 1-5 3-4	201-17 H 1-2 5-2 0-1 2-3 4-1 4-3 1-0 2-0	110-60 Rankin A 0-2 0-5 0-3 1-7 0-1 0-5 0-1 1-3	126-52 ARK Ing in AF N 2-7 1-1 0-11 2-3 0-2 3-3 0-4 0-1 1-2 1-2	W, 69-57 vs Ole Miss (01/21/23)  ANSAS VERSUS THE P Poll unless * indicating only ranked in th Last Meeting W, 74-68 vs Gonzaga @NCAA (03/24/22) W, 80-69 vs Florida (2/5/13) L, 81-72 vs Baylor @ NCAA (3/29/21) L, 84-69 vs Alabama (1/11/23) W, 74-71 vs Texas A&M (1/27/16) W, 75-73 vs Kentucky (2/26/22) W, 67-64 vs Texas (1/6/09) L, 82-65 vs Kentucky @SEC (3/12/17)	Same  OLLS  e Coaches Poll  Last Win  Same  Same  96-88 vs Oklahoma (12/30/08)  Same  Same  Same  Same  88-61 vs Alabama (1/6/07)		
	Vs #1 Vs #2 Vs #3 Vs #4 Vs #5 Vs #6 Vs #7 Vs #8 Vs #9 Vs #10 Vs #11	0verall 3-11 6-8 0-15 5-13 4-4 7-11 1-5 3-4 2-6 5-5 5-8	201-17  H 1-2 5-2 0-1 2-3 4-1 4-3 1-0 2-0 0-0 2-2 2-2	110-60 Rankin A 0-2 0-5 0-3 1-7 0-1 0-5 0-1 1-3 1-4	126-52 ARK ing in AF N 2-7 1-1 0-11 2-3 0-2 3-3 0-4 0-1 1-2 1-2 2-2	W, 69-57 vs Ole Miss (01/21/23)  ANSAS VERSUS THE P  POIl unless * indicating only ranked in the Last Meeting W, 74-68 vs Gonzaga @NCAA (03/24/22) W, 80-69 vs Florida (2/5/13) L, 81-72 vs Baylor @ NCAA (3/29/21) L, 84-69 vs Alabama (1/11/23) W, 74-71 vs Texas A&M (1/27/16) W, 75-73 vs Kentucky (2/26/22) W, 67-64 vs Texas (1/6/09) L, 82-65 vs Kentucky @SEC (3/12/17) L, 78-69 vs Duke @NCAA (3/26/22)	Same OLLS ee Coaches Poll Last Win Same		
	Vs #1 Vs #2 Vs #3 Vs #4 Vs #5 Vs #6 Vs #7 Vs #8 Vs #9 Vs #10 Vs #11 Vs #12	3-11 6-8 0-15 5-13 4-4 7-11 1-5 3-4 2-6 5-5 5-8 7-9	201-17  H 1-2 5-2 0-1 2-3 4-1 4-3 1-0 2-0 0-0 2-2 2-2 2-2	110-60  Rankin A 0-2 0-5 0-3 1-7 0-1 0-5 0-1 1-3 1-4 2-1 1-4 2-4	126-52 ARK Ing in AF N 2-7 1-1 0-11 2-3 0-2 3-3 0-4 0-1 1-2 1-2 2-2 *3-3	W, 69-57 vs Ole Miss (01/21/23)  ANSAS VERSUS THE P Poll unless * indicating only ranked in th Last Meeting W, 74-68 vs Gonzaga @NCAA (03/24/22) W, 80-69 vs Florida (2/5/13) L, 81-72 vs Baylor @ NCAA (3/29/21) L, 84-69 vs Alabama (1/11/23) W, 74-71 vs Texas A&M (1/27/16) W, 75-73 vs Kentucky (2/26/22) W, 67-64 vs Texas (1/6/09) L, 82-65 vs Kentucky @SEC (3/12/17) L, 78-69 vs Duke @NCAA (3/26/22) L, 90-87 vs Creighton (11/22/22) L (017), 79-76 vs Auburn (2/4/20) W, 65-58 at LSU (1/15/22)	Same  OLLS  e Coaches Poll  Last Win  Same  Same  96-88 vs Oklahoma (12/30/08)  Same  Same  Same  Same  Same  Same  Same  OLLS  Same		
	Vs (Vs #1 Vs #2 Vs #3 Vs #4 Vs #5 Vs #6 Vs #7 Vs #8 Vs #9 Vs #11 Vs #12 Vs #13	3-11 6-8 0-15 5-13 4-4 7-11 1-5 3-4 2-6 5-5 5-8 7-9 6-4	201-17  H 1-2 5-2 0-1 2-3 4-1 4-3 1-0 2-0 0-0 2-2 2-2 2-2 3-0	110-60  Rankin A 0-2 0-5 0-3 1-7 0-1 0-5 0-1 1-3 1-4 2-1 1-4 2-4 0-2	126-52 ARK ng in AF N 2-7 1-1 0-11 2-3 0-2 3-3 0-4 0-1 1-2 1-2 2-2 *3-3 3-2	W, 69-57 vs Ole Miss (01/21/23)  ANSAS VERSUS THE P  POIl unless * indicating only ranked in the Last Meeting W, 74-68 vs Gonzaga @NCAA (03/24/22) W, 80-69 vs Florida (2/5/13) L, 81-72 vs Baylor @ NCAA (3/29/21) L, 81-72 vs Baylor @ NCAA (3/29/21) W, 74-71 vs Texas A&M (1/271/6) W, 75-73 vs Kentucky (2/26/22) W, 67-64 vs Texas (1/6/09) L, 78-69 vs Duke @NCAA (3/26/22) L, 90-87 vs Creighton (11/22/22) L (01), 79-76 vs Auburn (2/4/20) W, 65-58 at LSU (1/15/22) L, 78-74 at Tennessee (3/5/22)	Same  OLLS  te Coaches Poll  Last Win  Same Same 96-88 vs Oklahoma (12/30/08) Same Same Same 88-61 vs Alabama (1/6/07) 91-82 vs Arizona @NCAA (4/2/94) (0T), 86-81 at Missouri (2/13/21) 104-93 vs Missouri (12/5/95) Same 87-85 vs Kentucky (1/14/14)		
	Vs (Vs #1 Vs #2 Vs #3 Vs #4 Vs #5 Vs #6 Vs #7 Vs #8 Vs #9 Vs #11 Vs #12 Vs #13 Vs #14	3-11 6-8 0-15 5-13 4-4 7-11 1-5 3-4 2-6 5-5 5-8 7-9 6-4 5-7	201-17  H 1-2 5-2 0-1 2-3 4-1 4-3 1-0 2-0 0-0 2-2 2-2 2-2 3-0 3-2	110-60 Rankii A 0-2 0-5 0-3 1-7 0-1 0-5 0-1 1-3 1-4 2-1 1-4 2-4 0-2 0-3	126-52 ARK ng in AF N 2-7 1-1 0-11 2-3 0-2 3-3 0-4 0-1 1-2 1-2 2-2 *3-3 3-2 2-2	W, 69-57 vs Ole Miss (01/21/23)  ANSAS VERSUS THE P  POIl unless * indicating only ranked in the Last Meeting  W, 74-68 vs Gonzaga @NCAA (03/24/22)  W, 80-69 vs Florida (2/5/13)  L, 81-72 vs Baylor @ NCAA (3/29/21)  L, 84-69 vs Alabama (1/1/23)  W, 74-71 vs Texas A&M (1/27/16)  W, 75-73 vs Kentucky (2/26/22)  W, 67-64 vs Texas (1/6/09)  L, 82-65 vs Kentucky @SEC (3/12/17)  L, 78-69 vs Duke @NCAA (3/26/22)  L, 90-87 vs Creighton (11/22/22)  L (017), 79-76 vs Auburn (2/4/20)  W, 65-58 at LSU (1/15/22)  L, 78-74 va Tennessee (3/5/22)  L, 78-74 at Tennessee (3/5/22)  L, 78-74 at Tennessee (3/5/22)  L, 67-64 at Texas Tech (1/26/19	Same  OLLS  C Coaches Poll Last Win Same Same Same Same Same Same Same Same		
	Vs #1 Vs #2 Vs #3 Vs #4 Vs #5 Vs #6 Vs #7 Vs #8 Vs #9 Vs #10 Vs #11 Vs #12 Vs #13 Vs #14 Vs #15	3-11 6-8 0-15 5-13 4-4 7-11 1-5 3-4 2-6 5-5 5-8 7-9 6-4 5-7 3-5	H 1-2 5-2 0-1 2-3 4-1 4-3 1-0 2-0 0-0 2-2 2-2 2-2 3-0 3-2 3-0	Rankii A 0-2 0-5 0-3 1-7 0-1 0-5 0-1 1-3 1-4 2-1 1-4 2-4 0-2 0-3 0-2	126-52 ARK Ing in AF N 2-7 1-1 0-11 2-3 0-2 3-3 0-4 0-1 1-2 1-2 2-2 *3-3 3-2 2-2 0-3	W, 69-57 vs 0le Miss (01/21/23)  ANSAS VERSUS THE P POPUL unless * indicating only ranked in the Last Meeting W, 74-68 vs Gonzaga @NCAA (03/24/22) W, 80-69 vs Florida (2/5/13) L, 81-72 vs Baylor @ NCAA (3/29/21) L, 84-69 vs Alabama (1/11/23) W, 74-71 vs Texas A&M (1/27/16) W, 75-73 vs Kentucky (2/26/22) W, 67-64 vs Texas (1/6/09) L, 82-65 vs Kentucky @SEC (3/12/17) L, 78-69 vs Duke @NCAA (3/26/22) L, 90-87 vs Creighton (11/22/22) L (07), 79-76 vs Auburn (2/4/20) W, 65-58 at LSU (1/5/22) L, 78-74 at Tennessee (3/5/22) L, 67-64 at Texas Tech (1/26/19 L, 87-78 vs N. Carolina @NCAA (3/21/15)	Same  OLLS  C Coaches Poll  Last Win  Same  (1/6/07)  91-82 vs Arizona @NCAA (4/2/94)  (01), 86-81 at Missouri (2/13/21)  104-93 vs Missouri (12/5/95)  Same  87-85 vs Kentucky (1/14/14)  91-82 vs Auburn (2/27/18)  98-88 vs Mississispi State (1/7/12)		
	VS #1 VS #1 VS #2 VS #3 VS #4 VS #5 VS #6 VS #7 VS #8 VS #10 VS #11 VS #12 VS #12 VS #14 VS #15 VS #16 VS #17 VS #17 VS #18 VS #17 VS *17 VS *	3-11 6-8 0-15 5-13 4-4 7-11 1-5 3-4 2-6 5-5 5-8 7-9 6-4 5-7 3-5 4-7	# 1-2 5-2 0-1 2-3 4-1 4-3 1-0 2-0 0-0 2-2 2-2 2-2 3-0 3-2 3-0 2-2	110-60  Rankii A  0-2 0-5 0-3 1-7 0-1 0-5 0-1 1-3 1-4 2-1 1-4 2-4 0-2 0-3 0-2 0-4	126-52 A R K ng in AF N 2-7 1-1 0-11 2-3 0-2 3-3 0-4 0-1 1-2 1-2 2-2 2-3 3-3 3-2 2-2 0-3 2-7	W, 69-57 vs 0le Miss (01/21/23)  ANSAS VERSUS THE P Poll unless * indicating only ranked in th Last Meeting W, 74-68 vs Gonzaga @NCAA (03/24/22) W, 80-69 vs Florida (2/5/13) L, 81-72 vs Baylor @ NCAA (3/29/21) L, 84-69 vs Alabama (1/11/23) W, 74-71 vs Texas A&M (1/27/16) W, 75-73 vs Kentucky (2/26/22) W, 67-64 vs Texas (1/6/09) L, 82-65 vs Kentucky @SEC (3/12/17) L, 78-69 vs Duke @NCAA (3/26/22) L, 70-74 vs Auburn (2/4/20) W, 65-58 at LSU (1/15/22) L, 78-74 at Tennessee (3/5/22) L, 67-64 at Texas Tech (1/26/19 L, 87-78 vs N. Carolina @NCAA (3/21/15) W, 58-48 vs Tennessee (2/19/22)	Same  OLLS  Be Coaches Poll  Last Win  Same  Same  96-88 vs Oklahoma (12/30/08)  Same  Save  Same  Save  Sav		
	VS   VS #1   VS #2   VS #3   VS #4   VS #4   VS #4   VS #1   V	3-11 6-8 0-15 5-13 4-4 7-11 1-5 3-4 2-6 5-5 5-8 7-9 6-4 5-7 3-5 4-7 4-4	# 1-2 5-2 0-1 2-3 4-1 4-3 1-0 2-0 0-0 2-2 2-2 2-2 3-0 3-2 3-2 3-2 1-2	110-60  Rankii A  0-2 0-5 0-3 1-7 0-1 0-5 0-1 1-3 1-4 2-1 1-4 2-4 0-2 0-3 0-2 0-4 1-1	126-52 ARK ng in AF N 2-7 1-1 0-11 2-3 0-2 3-3 0-4 0-1 1-2 1-2 2-3 3-3 3-2 2-2 2-3 3-3 3-2 2-2 2	W, 69-57 vs Ole Miss (01/21/23)  ANSAS VERSUS THE P  POIl unless * indicating only ranked in the Last Meeting W, 74-68 vs Gonzaga @NCAA (03/24/22) W, 80-69 vs Florida (2/5/13) L, 81-72 vs Baylor @ NCAA (3/29/21) L, 81-69 vs Alabama (1/11/23) W, 74-71 vs Texas A&M (1/27/16) W, 75-73 vs Kentucky (2/26/22) W, 67-64 vs Texas (1/6/09) L, 78-69 vs Duke @NCAA (3/26/22) L, 90-87 vs Creighton (11/22/22) L (017), 79-76 vs Auburn (2/4/20) W, 65-58 at LSU (1/15/22) L, 78-74 at Tennessee (3/5/22) L, 87-78 vs N. Carolina @NCAA (3/21/15) W, 58-48 vs Ennessee (2/19/22) L, 67-64 at Texas Tech (1/26/19 L, 87-78 vs N. Carolina @NCAA (3/21/15) W, 58-48 vs Ennenssee (2/19/22) L, 67-64 at Baylor (1/28/23)	Same OLLS te Coaches Poll Last Win Same Same Same Same Same Same Same Same		
	VS   VS #1   VS #2   VS #3   VS #4   VS #4   VS #6   VS #7   VS #8   VS #10   VS #10   VS #10   VS #10   VS #17   VS #18   VS #17   VS #18	0verall 3-11 6-8 0-15 5-13 4-4 7-11 1-5 5-5 8 7-9 6-4 4-7 3-7 3-5 7-7 4-7 4-4 5-7	# 1-2 5-2 0-1 2-3 4-1 4-3 1-0 2-0 0-0 2-2 2-2 2-2 3-0 3-2 3-2 1-2	Rankii A 0-2 0-5 0-3 1-7 0-1 0-5 0-1 1-3 1-4 2-1 1-4 2-2 0-3 0-2 0-4 1-1 2-3	126-52 ARK ng in AF N 2-7 1-1 0-11 2-3 0-2 3-3 0-4 0-1 1-2 1-2 2-2 2-3 3-3 3-2 2-7 2-7 1-1 1-2 1-2 1-2 1-2 1-2 1-2 1-2	W, 69-57 vs Ole Miss (01/21/23)  ANSAS VERSUS THE P  POIl unless * indicating only ranked in the Last Meeting  W, 74-68 vs Gonzaga @NCAA (03/24/22)  W, 80-69 vs Florida (2/5/13)  L, 81-72 vs Baylor @ NCAA (3/29/21)  L, 84-69 vs Alabama (1/12/3)  W, 74-71 vs Texas A&M (1/27/16)  W, 75-73 vs Kentucky (2/26/22)  W, 67-64 vs Texas (1/6/09)  L, 82-65 vs Kentucky @SEC (3/12/17)  L, 78-69 vs Duke @NCAA (3/26/22)  L, 90-87 vs Creighton (11/22/22)  L, (017), 79-76 vs Auburn (2/4/20)  W, 65-58 at LSU (1/15/22)  L, 78-74 at Tennessee (3/5/22)  L, 67-64 at Texas Tech (1/26/19  L, 87-78 vs N. Carolina @NCAA (3/21/15)  W, 58-48 vs Tennessee (2/19/22)  L, 67-64 at Baylor (1/28/23)  L, 84-67 at Ole Miss (1/19/19)	Same  OLLS  C Coaches Poll Last Win Same Same Same Same Same Same Same Same		
	Vs   Vs   Vs   Vs   Vs   Vs   Vs   Vs	437-128 3-11 3-11 3-11 5-13 4-4 7-11 1-5 5-8 7-9 6-4 5-7 3-5 4-7 4-4 4-7 8-3	H 1-2 5-2 0-1 2-3 4-1 4-3 1-0 2-0 0-2-2 2-2 3-0 3-2 3-0 2-2 1-2 1-2 3-1	Rankii A 0-2 0-5 0-3 1-7 0-1 0-5 0-1 1-3 1-4 2-1 1-4 2-2 0-3 0-2 0-4 1-1 2-3 3-1	126-52 ARK N ng in AF N 2-7 1-1 0-111 2-3 0-2 3-3 0-4 0-1 1-2 2-2 2-2 0-3 2-1 2-2 2-2 2-1 2-2 2-1	W, 69-57 vs 0le Miss (01/21/23)  ANSAS VERSUS THE P  Poll unless * indicating only ranked in the Last Meeting  W, 74-68 vs Gonzaga @NCAA (03/24/22)  W, 80-69 vs Florida (2/5/13)  L, 81-72 vs Baylor @ NCAA (3/29/21)  L, 84-69 vs Alabama (1/11/23)  W, 74-71 vs Texas A&M (1/21/16)  W, 75-73 vs Kentucky (2/26/22)  W, 67-64 vs Texas (1/6/09)  L, 82-65 vs Kentucky @SEC (3/12/17)  L, 78-69 vs Duke @NCAA (3/26/22)  L, 90-87 vs Creighton (11/22/22)  L (01), 79-76 vs Auburn (2/4/20)  W, 65-58 at LSU (1/5/22)  L, 78-74 at Tennessee (3/5/22)  L, 67-64 at Texas Tech (1/26/19  L, 87-78 vs N. Carolina @NCAA (3/21/15)  W, 58-88 vs Tennessee (2/19/22)  L, 67-64 at Baylor (1/28/23)  L, 84-67 at Ole Miss (1/19/19)  W, 90-89 at LSU (2/2/19)	Same  OLLS  Ce Coaches Poll Last Win Same Same Same Same Same Same Same Same		
	VS   VS #1   VS #2   VS #3   VS #4   VS #4   VS #6   VS #7   VS #8   VS #10   VS #10   VS #10   VS #10   VS #17   VS #18   VS #17   VS #18	0verall 3-11 6-8 0-15 5-13 4-4 7-11 1-5 5-5 8 7-9 6-4 4-7 3-7 3-5 7-7 4-7 4-4 5-7	# 1-2 5-2 0-1 2-3 4-1 4-3 1-0 2-0 0-0 2-2 2-2 2-2 3-0 3-2 3-2 1-2	Rankii A 0-2 0-5 0-3 1-7 0-1 0-5 0-1 1-3 1-4 2-1 1-4 2-2 0-3 0-2 0-4 1-1 2-3	126-52 ARK ng in AF N 2-7 1-1 0-11 2-3 0-2 3-3 0-4 0-1 1-2 1-2 2-2 2-3 3-3 3-2 2-7 2-7 1-1 1-2 1-2 1-2 1-2 1-2 1-2 1-2	W, 69-57 vs Ole Miss (01/21/23)  ANSAS VERSUS THE P  POIl unless * indicating only ranked in the Last Meeting  W, 74-68 vs Gonzaga @NCAA (03/24/22)  W, 80-69 vs Florida (2/5/13)  L, 81-72 vs Baylor @ NCAA (3/29/21)  L, 84-69 vs Alabama (1/12/3)  W, 74-71 vs Texas A&M (1/27/16)  W, 75-73 vs Kentucky (2/26/22)  W, 67-64 vs Texas (1/6/09)  L, 82-65 vs Kentucky @SEC (3/12/17)  L, 78-69 vs Duke @NCAA (3/26/22)  L, 90-87 vs Creighton (11/22/22)  L, (017), 79-76 vs Auburn (2/4/20)  W, 65-58 at LSU (1/15/22)  L, 78-74 at Tennessee (3/5/22)  L, 67-64 at Texas Tech (1/26/19  L, 87-78 vs N. Carolina @NCAA (3/21/15)  W, 58-48 vs Tennessee (2/19/22)  L, 67-64 at Baylor (1/28/23)  L, 84-67 at Ole Miss (1/19/19)	Same  OLLS  C Coaches Poll Last Win Same Same Same Same Same Same Same Same		

# \(\frac{\text{VS #20}}{\text{ For ital Baylor (1/58/23)}}\) \(\frac{\text{VS #21}}{\text{ For ital Baylor (1/58/23)}}\) \(\frac{\text{VS #22}}{\text{ For ital Baylor (1/58/23)}}\) \(\frac{\text{VS #23}}{\text{ For ital Baylor (1/58/23)}}\) \(\frac{\text{VS #25}}{\text{ For ital Baylor (1/58/23)}}\) RANKED ARKANSAS VERSUS RANKED OPPONENT

 Overall
 H
 A
 N

 48-50
 18-4
 4-16
 26-30
 LAST TIME: #13 ARK at #22 AUB - L, 72-59 (01/07/23)
 LAST W: 74-68 (v1/04/23)

 LAST W at Home: #13 ARK v #20 MIZ - W, 74-68 (v1/04/23)
 LAST W on Road: #18 BAMA - W, 86-80 (2/15/95)
 LAST W on Road: #10 ARK at #18 BAMA - W, 86-80 (2/15/95)

 LAST W vs Neutral: #9 ARK vs #17 AZTECS - W, 78-74 (ot) (11/23/22)
 AZTECS - W, 78-74 (ot) (11/23/22)

	LAGI II VƏ NU	uti di. #7 AKK 13 #1
LAST TIME H	DGS WON 🖪	S TOP 25
• HOME •	- ROAD -	• NEUTRAL •
#1: Miss State 3/5/94	LSU 3/2/94	Georgetown 11/27/94
#2: NW (La) St 12/4/93	Baylor 1/26/91	Duke 4/4/94
#3: Tennessee 1/7/95	Ole Miss 1/4/95	lowa 12/30/94
#4: Jackson St. 11/30/94	Missouri 12/03/94	SMU 3/2/78
#5: Miss State 1/11/95		Alabama 3/11/95
#6: Montevallo 2/5/94	UAB 1/27/90	N. Carolina 4/1/95
#7: Auburn 3/4/95	Florida 2/28/95	Texas 3/24/90
#8 Montevallo 2/25/95	LSU 2/22/95	Missouri 3/12/21
#9: Oklahoma 12/10/22		San Diego St. 11/23/22
#10: UNCA 12/21/22	Alabama 2/15/95	Oral Roberts 3/27/21
#11: San Jose St 12/03/22	S. Alabama 11/29/89	Alabama St. 12/2/91
#12: Charlotte 12/7/21		
#13: Missouri 01/04/23	S. Carolina 1/9/93	San Diego St. 12/3/81
#14: LSU 3/2/22	Alabama 2/13/93	St. John's 3/20/93
#15: Tenn State 11/27/00		LSU 03/11/22
#16: UNI 11/17/21	S. Alabama 12/30/91	Tennessee 3/6/98
#17: SE Mo. State 11/27/82	Florida 2/6/93	Gonzaga 3/24/22
#18: Kentucky 2/26/22		VCU 11/18/07
#19: Wofford 11/9/07	Wake Forest 12/23/98	N. Mexico St. 11/21/98
#20: LSU 2/27/21	LSU 1/2/99	Texas * 3/12/89
#21: North Texas 12/05/00	- (0-1)	Wofford 3/19/15
#22: Providence 1/23/99	Memphis 1/10/98	Miss State 3/6/99
#23: Tennessee 2/19/22	Missouri 2/15/22	(0-1)
#24: Florida 2/16/21	Ole Miss 2/14/15	(0 1)
#25: Iona 11/30/14	(0-1)	(0-1)
WEO. IONG II/ JU/ 14	(0.1)	(01)

T ! !				(II/LJ/LL)			
	L	AST T	IME :	OGS W	77 NO	🙈 TOP	25
			ME •	• RO/		<ul><li>NEUTR</li></ul>	
	#1:	Auburn	2/9/22		(0-2)	Gonzaga	3/124/22
	#2:	Florida	2/5/13	-	(0-5)	UCLA	3/16/78
	#3:	-	(0-1)	-	(0-3)		(0-11)
	#4:	Oklahoma		Kentucky	2/9/94	Tennessee	3/15/08
	#5:	Texas A&M	1/27/16	-	(0-1)	-	(0-2)
	#6:	Kentucky	2/26/22	-	(0-5)	Duke	4/4/94
	#7:	Texas	1/6/09		(0-1)	-	(0-4)
	#8	Alabama	1/6/07	Kentucky	1/25/92		(0-1)
	#9:	-		Arizona	12/6/92	Arizona	4/2/94
		Florida	2/18/06	Missouri	2/13/21	LSU	3/11/00
	#11:	Missouri	12/5/95	Texas	2/1/79	Missouri	11/28/80
1		Texas	2/6/82	LSU	(2-4)	Fresno St.	
		Kentucky			(0-1)	Virginia	3/26/95
		Auburn	2/27/18	-	(0-3)	Georgetown	
		Miss State			(0-2)		(0-3)
		Tennessee			(0-4)	Florida	3/10/06
		Ole Miss	2/5/10	Kentucky	2/27/14	San Diego S	
1		Vanderbilt		Ole Miss	1/31/10	Vanderbilt	
		Auburn	3/5/00	LSU	2/2/19	Alabama	
		Missouri	1/05/23	Alabama	2/28/01	Marquette	
		Texas A&M		S. Carolina	2/15/17	Texas Tech	3/21/21
		Kentucky		-	(0-1)	-	
Ī		LSU	3/3/92	Texas	3/3/91	Florida	3/9/18
Ī		UAB	1/2/00		(0-1*)	Indiana *	3/21/08
1	#25:	Vanderbilt	1/31/12	-	(0-0)	Syracuse	3/19/95

(OT), 77-76 vs Kentucky (2/23/11) Same \*86-72 vs Indiana @NCAA (3/21/08) 82-74 vs Vanderbilt (1/31/16) 74-68 vs #20 Missouri (1/4/23)

## **VERSUS 2022-23 OPPONENTS**

### **NON-CONFERENCE**

School	Gms	Series Record	Н	Α	N	Last Meeting
Baylor	145	Arkansas Leads, 96-49	53-11	37-33	6-5	A - L, 664 (2/28/23)
Bradley	1	Arkansas Leads, 1-0	0-0	0-0	1-0	N - W, 76-57 (12/17/22) @ NLR
Creighton	3	Creighton Leads, 2-1	0-0	0-1	2-0	N - L, 90-87 (11/22/22)
Fordham	3	Arkansas Leads, 2-1	1-0	0-0	1-1	H - W, 64-48 (11/11/22)
Louisville	8	Series Tied 4-4	0-1	1-0	3-3	N - W, 80-54 (11/21/22)
North Dakota State	2	Arkansas Leads, 2-0	2-0	0-0	0-0	H - W, 76-58 (11/07/22)
Oklahoma	30	Arkansas Leads, 19-13	8-5	3-7	6-1	N - W, 88-78 (12/10/22) @Tulsa
San Diego State	3	Arkansas Leads, 3-0	0-0	0-0	3-0	N - W, 78-74 (ot) (11/23/22)
San Jose State	1	Arkansas Leads, 1-0	1-0	0-0	0-0	H - W, 99-58 (12/03/22)
South Dakota State	1	Arkansas Leads, 1-0	1-0	0-0	0-0	H - W, 71-56 (11/16/22)
Troy	6	Arkansas Leads, 5-1	3-1	0-0	2-0	H - W, 74-61 (11/28/22)
UNC Asheville	1	Arkansas Leads, 1-0	1-0	0-0	0-0	H - W, 85-51 (12/21/22)
UNC Greensboro	2	Arkansas Leads, 2-0	2-0	0-0	0-0	H - W, 65-58 (12/06/22)

### **SOUTHEASTERN CONFERENCE**

School	Gms	Series Record	Н	Α	N	Last Meeting
Alabama	66	Arkansas Leads, 36-30	20-6	8-22	8-2	A - L, 68-67 (02/12/22)
• SEC Only	56	Arkansas Leads, 29-27	20-6	8-20	1-1	
Auburn	57	Arkansas Leads, 37-20	23-5	13-14	1-1	H - W, 80-76 OT (02/08/22)
• SEC Only	56	Arkansas Leads, 37-19	23-5	13-14	1-0	
Florida	40	Arkansas Trails, 14-26	9-7	3-14	2-5	A - W, 82-74 (02/22/22)
• SEC Only	SAME					
Georgia	41	Arkansas Leads, 25-16	12-3	6-10	6-3	A - W, 99-73 (02/02/22)
• SEC Only	SAME					
Kentucky	46	Arkansas Trails, 13-33	8-8	4-15	1-10	H - W, 75-73 (02/26/22)
• SEC Only	41	Arkansas Trails, 13-28	8-8	4-13	1-8	
LSU	77	Arkansas Leads, 42-35	23-8	13-20	6-7	H - W, 60-40 (01/24/23)
• SEC Only	68	Arkansas Leads, 38-30	23-8	12-19	3-3	
Ole Miss	85	Arkansas Leads, 52-33	18-11	10-20	24-2	H - W, 67-57 (01/21/23)
• SEC Only	56	Arkansas Leads. 30-27	18-10	10-18	1-0	., ., ., ., (,,,,,,,,,,,,,,,,,,,,,,,,,,
Mississippi State	67	Arkansas Leads, 35-32	23-8	7-23	5-1	H - W, 63-55 (02/05/22)
• SEC Only	58	Arkansas Leads, 30-28	22-7	6-21	2-0	, ,
Missouri	60	Arkansas Leads, 33-27	19-10	12-17	2-0	A - L, 76-79 (01/18/23)
• SEC Only	23	Arkansas Leads, 14-9	9-2	4-7	1-0	
South Carolina	38	Arkansas Leads, 23-15	12-5	8-8	3-2	A - W, 65-63 (02/04/23)
• SEC Only	SAME					,
Tennessee	46	Arkansas Trails, 22-24	12-4	4-15	6-5	A - L, 78-74 (03/05/22)
<ul> <li>SEC Only</li> </ul>	42	Arkansas Trails, 19-23	12-4	4-15	3-4	, , , , , ,
Texas A&M	165	Arkansas Leads, 106-59	61-15	38-39	7-5	H - W, 81-70 (01/31/23)
• SEC Only	19	Arkansas Leads 11-8	9-1	2-6	0-1	
Vanderbilt	43	Arkansas Leads, 29-14	16-4	8-9	5-1	A - L, 97-84 (01/14/23)
<ul> <li>SEC Only</li> </ul>	41	Arkansas Leads 28-13	15-4	8-8	5-1	

### AT THE SEC TOURNEY

Overall:	29-29
1st Rd:	4-10
2nd Rd:	1-2
Quarterfinal:	16-2
Semifinal:	7-9
Final:	1-6

### RECORD BY OPPONENT

Opponent	Record	Last Meeting
Alabama	1-1	1995, W, 69-58 (Semis)
Auburn	1-0	2000, W, 75-67 (Final)
Florida	2-5	2019, L, 66-50 (2nd)
Georgia	6-3	2015, W, 60-49 (Semis)
Kentucky	1-9	2017, L, 82-65 (Final)
LSU	3-3	2022, W, 79-67 (Quart)
Ole Miss	1-0	2017, W, 73-72 (Quart)
Mississippi State	2-0	2007, W, 81-72 (Semis)
Missouri	1-0	2021, W, 70-64 (Quart)
South Carolina	3-2	2018, W, 69-64 (2nd)
Tennessee	3-4	2018, L, 84-66 (Semis)
Texas A&M	0-1	2022, L, 82-64 (Semis)
Vanderbilt	5-1	2020, W, 86-73 (1st)





### AT THE NCAA TOURNEY

Overall:	48-34
1st Rd:	19-8
2nd Rd:	11-10
Sweet 16:	8-5
Elite 8:	6-5
Final Four:	2-4
Championship:	1-1
Regional/Final Consolations:	2-1
,	

		RECORD BY	OPPONEI	ΝT	
pponent	Record	Last Meeting	Opponent I	Record	Last Meeting
labama	1-0	1991, W, 93-70 (Sweet 16)	Nebraska	1-0	1998. W, 74-65 (1st)
rizona	1-0	1994, W, 91-82 (Final 4)	New Mexico State	1-0	2022, W, 53-48 (2nd)
rizona State	1-0	1991, W, 97-90 (2nd)	Notre Dame	1-0	1979, W, 71-69 (Final 4)
laylor	0-1	2021, L, 81-72 (Elite 8)	North Carolina	2-4	2017, L, 72-65 (2nd)
lucknell	0-1	2006, L, 59-55 (1st)	N.C. A&T	1-0	1994, W, 94-79 (1st)
lutler	0-1	2018, L, 79-62 (1st)	Oklahoma State	0-2	1958. L, 65-4 (Sweet 16)
al St-Fullerton	1-0	1979, W, 61-58 (Elite 8)	Oral Roberts	1-0	2021, W, 72-70 (Sweet 16)
incinnati	0-1	1958, L, 97-62 (Final 4 con)	Oregon	1-0	1945, W, 79-76 (Elite 8)
olgate	1-0	2021, W, 85-68 (1st)	Oregon State	0-1	1949, L, 56-38 (Elite 8)
layton	1-0	1990, W, 86-84 (2nd)	Penn State	1-0	1996, W, 86-80 (1st)
luke	1-2	2022, L, 78-69 (Elite 8)	Princeton	1-0	1990, W, 68-64 (1st)
ieorgetown	1-1	2001, L, 63-61 (1st)	Purdue	1-0	1983, W, 78-68 (2nd)
eorgia State	1-0	1991, W, 117-76 (1st)	St. John's	1-1	1993, W, 80-74 (2nd)
ionzaga	1-0	2022, W, 74-68 (Sweet 16)	Seton Hall	1-0	2017, W, 77-71 (1st)
loly Cross	1-0	1993, W, 94-64 (1st)	Siena	1-0	1999, W, 94-80 (1st)
ndiana	1-0	2008, W, 86-72 (1st)	Southern Cal	0-1	2007, L, 77-60 (1st)
ndiana State	0-1	1979, L, 73-71 (Elite 8)	Syracuse	1-0	1995, W, 96-94 OT (2nd)
owa	1-1	1999, L, 82-72 (2nd)	Texas	1-0	1990, W, 88-85 (Elite 8)
ansas	0-1	1991, L, 93-71 (Elite 8)	Texas Southern	1-0	1995, W, 79-78 (1st)
lansas State	0-2	1982, L, 65-64 (2nd)	Texas Tech	1-0	2021, W, 68-66 (2nd)
entucky	0-1	1979, L, 64-59 (Final 4)	Tulsa	1-0	1994, W, 103-84 (Sweet 16
US	0-1	1981, L, 75-56 (Sweet 16)	UCLA	1-1	1995, L, 89-78 (Final)
ouisville	2-2	1989, L, 93-74 (2nd)	Utah	0-1	1998, L, 69-65 (2nd)
oyola-Marymou	nt 1-0	1989, W, 120-101 (1st)	Vermont	1-0	2022, W, 75-71 (1st)
larquette 💮	1-0	1996, W, 65-56 (2nd)	Villanova	0-1	1988, L, 82-74 (1st)
lMass	0-1	1996, L, 79-63 (Sweet 16)	Virginia	1-1	1995, W, 68-61 (Elite 8)
lemphis	1-1	1995, W, 96-91 OT (Sweet 16)	Wake Forest	0-1	1977, L, 86-80 (1st)
lercer	1-0	1981, W, 73-67 (1st)	Washington State	0-1	1941. L, 64-53 (Final 4)
liami (Fla.)	0-1	2000, L, 75-71 (1st)	Weber State	2-0	1980, W, 74-63 (2nd)
lichigan 💮	1-0	1994, W, 76-68 (Elite 8)	Wofford	1-0	2015, W, 56-53 (2nd*)
Aurray State	1-0	1992, W, 80-60 (1st)	Wyoming	2-0	1949, W, 61-48 (Reg con)







**All-Defensive** Team Honors



- 11th Year in NBA
- 3x NBA All-Defensive Team
- 2009 2nd RD/42nd overall

# **ISAIAH JOE**

- · 3rd Year in NBA
- · 2020 2nd RD/49th overall



### **BOBBY PORTIS**

8th Year in NBA

First Round

**Draft Picks** 

- 2021 NBA Champion
- 2015 1st RD/22nd overall



### **DANIEL GAFFORD**

- 4th Year in NBA
- 2019 2nd RD/38th overall



### **MOSES MOODY**

- · 2nd Year in NBA
- 1st Hog to be "1 & Done" 2021 1st RD/14th Pick 2022 NBA Champion



### **JAYLIN WILLIAMS**

1st Year in NBA

· 2022 - 2nd RD/34th overall



AII-NBA **Selections** 



NBA Champions



### PROHOGS AROUND THE WORLD

Adrio Bailey #	Frankston Blues (Australia)
Jaylen Barford	Lokomotiv (Russia)
Coty Clarke	Nagoya DD (Japan)
Jeantal Cylla #	Union SF (Argentina)
Jabril Durham	Szolnok (Hungary)
Olumuyiwa Famutimi	Scarborough (Canada)
Courtney Fortson	PGE Spojnia Stargard (Poland)
Dusty Hannahs	Santa Cruz Warriors (G League)
Delvon Johnson	Usti n/Labem (Czech Republic)
Joe Johnson	Triplets (USA BIG3)
Mason Jones #	Mexico City (G League)
Chris Lykes #	Horsens IC (Denmark)
Daryl Macon	Unics (Russia)
JD Notae #	Aris (Greece)
Emeka Obukwelu #	Skrljevo (Croatia)
Michael Qualls	Al Riyadi (Lebanon)
Jalen Tate #	Peja (Kosovo)
Dustin Thomas	Prishtina (Kosovo)
Charles Thomas	Penarol (Uraguay)
Justin Smith #	Delaware Blue Coats (G League)
Au'Diese Toney #	Lakeland Magic (G League)
Stanley Umude #	Motro City Cruise (G League)
Trey Wade #	Arka Gdynia (Poland)
Sonny Weems	Shanxi Loongs (China)
# - Played for Eri	ic Musselman





2012

Venezuelan Team

### ERIC MUSSELMAN ARKANSAS HEAD COACH San Diego, 1987

89-35 • 4th year as Arkansas head coach 199-69 • 8th year as collegiate head coach 503-291 • 14 seasons as professional head coach

- 1996 USBL Coach of the Year
- 2003 NBA Coach of the Year Runner-Up
- 2012 NBA D-League Coach of the Year
- 2016 Bleacher Report's Mountain West Coach of the Year
- 2017 USBWA District VIII Coach of the Year
- 2018 USBWA District VIII Coach of the Year
- 2018 NABC District 17 Coach of the Year
- 2018 Mountain West Coach of the Year
- 2021 Jim Phelan Coach of the Year Finalist
- 2021 Werner Ladder Naismith Coach of the Year Semifinalist
- 2021 Basketball Times Midlands District Coach of the Year

### **COLLEGIATE HEAD COACHING RECORD**

Year	Overall	Conf	Finish	Conf Tourn	NCAA/CBI Postseason
2015-16	24-14	10-8	MW (T4th)	1-1	5-1 • CBI Champion
2016-17	28-7	14-4	MW (1st)	3-0 *	0-1 • #12 seed NCAA 1st Rd
2017-18	29-8	15-3	MW (1st)	1-1	2-1 • #7 seed NCAA Sweet 16
2018-19	29-5	15-3	MW (1st)	1-1	0-1 • #7 seed NCAA 1st Rd
2019-20	20-12	7-11	SEC (T10th)	1-0+	Canceled
2020-21	25-7	13-4	SEC (2nd)	1-1	3-1 • #3 seed Elite 8
2021-22	28-9	13-5	SEC (4th)	1-1	3-1 • #4 seed Elite 8
2022-23	16-7	5-5			
Total	199-69	92-43		9-5	13-6 (8-5 NCAA / 5-1 CBI)

\* - Tournament champion / + - SEC Tourney canceled after Rd 1 due to COVID

## MUSSELMAN'S CAREER AS HEAD COACH

NOTE: Professional basketball **DOES NOT** count postseason toward season W-L record nor to head coach W-L record

					Reg. Season	
Year	Team	League	Record	Note for the Season	Div,/Conf. Finish	Postseason
1989-90	Rapid City	CBA	42-14	MOST WINS IN CBA	<b>1st</b> National Conf.	Finals (8-8) *
1991-92	Rapid City	CBA	37-19	2nd-most wins in CBA	<b>1st</b> National Conf.	Finals (9-7) *
1992-93	Rapid City	CBA	44-12	MOST WINS IN CBA	<b>1st</b> National Conf.	Conf. Finals (5-3) *
1993-94	Rapid City	CBA	37-19	MOST WINS IN CBA	<b>1st</b> National Conf.	Conf. Finals (5-5) *
1994-95	Rapid City	CBA	31-25	6th-most wins in CBA	5th National Conf.	Conf. 1st Rd (0-2) *
1995-96	Florida	CBA	41-15	MOST WINS IN CBA	<b>1st</b> National Conf.	Conf. Finals (5-3) *
1996-97	Florida	CBA	38-18	2nd-most wins in CBA	<b>1st</b> American Conf.	Finals (7-6) *
1995	Florida	USBL	25-2	MOST WINS IN USBL	1st Overall	Champion (1-0) *
1996	Florida	USBL	28-1	MOST WINS IN USBL	<b>1st</b> Southern Div.	Champion (3-0) *
2002-03	Golden State	NBA	38-44	6th Pacific Division	11th Western Conf.	
2003-04	Golden State	NBA	37-45	T4th Pacific Division	11th Western Conf.	
2006-07	Sacramento	NBA	33-49	5th Pacific Division	11th Western Conf.	
2010-11	Reno	D-League	34-16	2nd-most wins in NBADL	<b>1st</b> Western Conf.	Semifinals (2-3) *
2011-12	Los Angeles	D-League	38-12	MOST WINS IN NBADL	<b>1st</b> Western Conf.	Finals (5-2) *
2015-16	Nevada	NCAA	24-14	Led NCAA in FT Made	T4th Mountain West	CBI Champion (5-1)
2016-17	Nevada	NCAA	28-7	T16th for Most wins NCAA	<b>1st</b> Mountain West	#12 seed - NCAA 1st Rd (0-1)
2017-18	Nevada	NCAA	29-8	2nd in NCAA in A-TO ratio	<b>1st</b> Mountain West	#7 seed - NCAA Sweet 16 (2-1)
2018-19	Nevada	NCAA	29-5	7th in NCAA in W-L%	<b>1st</b> Mountain West	#7 seed - NCAA 1st Rd (0-1)
2019-20	Arkansas	NCAA	20-12	Led NCAA in 3Pt% Def	T10th SEC	Canceled
2020-21	Arkansas	NCAA	25-7	NCAA: 2nd FT/11th Scoring	2nd SEC	#3 seed - NCAA Elite 8 (3-1)
2021-22	Arkansas	NCAA	28-9	Led NCAA in FTM/FTA	4th SEC	#4 seed - NCAA Elite 8 (3-1)
2022-23	Arkansas	NCAA	16-7			
2010	Dominican Te	am	5-1	Silver Medal Centrobasket Ch	ampionship	
2011	Venezuelan T	eam	12-9	5th FIBA Americas Champions	ship	

Silver Medal FIBA South American Championship

MUSSEL	MAN	COMPO	DSITE	COA	CHING RI	CORD
		<b>Overall</b>	Conf	Conf To	ourn NCAA/CB	<b>ALL POST</b>
COLLEGIATE	7th Yr	199-69	92-43	9-5	8-5/5-	1 22-11
Nevada	4 yrs	110-34	54-18	6-3	2-3 / 5-	1 13-7
Arkansas	4 yrs	89-35	38-25	3-2	2 6-2 /	9-4
<b>PROFESSION</b>	IAL 14	Season	s 503	3-291	(50-39 Post	season *)
CBA		7 years	27	0-122	(39-34 Post	season*)
Rapid (	City	5 years	19	1-89	(27-25 Posts	eason *)
Florida		2 years	7	9-33	(12-9 Postse	ason *)
USBL		2 years	5	3-3	(4-0 Postse	ason *)
Florida		2 years	Ę	3-3	(4-0 Postsea	ison *)
NBA		3 years	10	B-138		
Golden	State	2 years	7	5-89		
Sacram	nento	1 year	3	3-49		
D-Lea	gue	2 years	77	2-28	(7-5 Postse	ason *)
Reno		1 year	3	4-16	(2-3 Postsea	son *)
Los An	geles	1 year	2	8-12	(5-2 Postsea	son *)
INTERNATIO	NAL 3	Years	2/	1-14		
Domini	can	1 years		5-1		
Venezu	ıelan	2 years	1	9-13		

 $<sup>^{</sup>st}$  - Note, professional basketball does not include playoff results in W-L record

<sup>^ -</sup> Musselman's pro record including playoffs is 553-330

ML	<u>JSSELM/</u>	<u>an Stops by Ye</u>	AR
1988-89	General Mgr	Rapid City Thrillers	CBA
1989-90	Head Coach	Rapid City Thrillers	CBA
1990-91	Asst. Coach	Minnesota Timberwolves	NBA
1991-92	Head Coach	Rapid City Thrillers	CBA
1992-93	Head Coach	Rapid City Thrillers	CBA
1993-94	<b>Head Coach</b>	Rapid City Thrillers	CBA
1994-95	Head Coach	Rapid City Thrillers	CBA
Spring '95	<b>Head Coach</b>	Florida Sharks	USBL
1995-96	Head Coach	Florida Beachdogs	CBA
Spring '96	<b>Head Coach</b>	Florida Sharks	USBL
1996-97	Head Coach	Florida Beachdogs	CBA
1998-99	Asst. Coach	Orlando Magic	NBA
1999-00	Asst. Coach	Orlando Magic	NBA
2000-01	Asst. Coach	Atlanta Hawks	NBA
2001-02	Asst. Coach	Atlanta Hawks	NBA
2002-03	<b>Head Coach</b>	Golden State Warriors	NBA
2003-04	Head Coach	Golden State Warriors	NBA
2004-05	Asst. Coach	Memphis Grizzlies	NBA
2005-06	Asst. Coach	Memphis Grizzlies	NBA
2006-07	<b>Head Coach</b>	Sacramento Kings	NBA
2007-10	• DID N	OT COACH FOR 3 SEASONS •	
2010-11	Head Coach	Reno Bighorns	NBADL
2011-12	Head Coach	Los Angeles Defenders	NBADL
2012-13	Asst. Coach	Arizona State Sun Devils	NCAA
2013-14	Assoc. HC	Arizona State Sun Devils	NCAA
2014-15	Assoc. HC	LSU Tigers	NCAA
2015-16	Head Coach	Nevada Wolf Pack	NCAA
2016-17	Head Coach	Nevada Wolf Pack	NCAA
2017-18	Head Coach	Nevada Wolf Pack	NCAA
2018-19	Head Coach	Nevada Wolf Pack	NCAA
2019-20	Head Coach	Arkansas Razorbacks	NCAA
2020-21	Head Coach	Arkansas Razorbacks	NCAA
2021-22	Head Coach	Arkansas Razorbacks	NCAA
2022-23	Head Coach	Arkansas Razorbacks	NCAA



























### MUSSELMAN AT A GLANCE

- Eric Musselman was named Arkansas' 13th head men's basketball coach on April 7, 2019. He has over 30 years of coaching experience, including his seven as a collegiate head coach and 14 as a professional head coach.
- In his first seven years as a collegiate head coach, Musselman has won at least 20 games each season (24, 28, 29, 29, 20, 25 and 28), advanced to all six postseasons played (including five straight NCAA tournaments) and reached three NCAA Sweet 16's, including an Elite 8 appearances with the Hogs in 2021 and '22.
- Prior to entering the collegiate head coaching ranks, Musselman was a head coach for seven professional teams, including two seasons with the Golden State Warriors (2002-04) and one with the Sacramento Kings (2006-07). He won over 550 games as a professional head coach with a combined pro winning percentage of .626 (553-330).
- Musselman played collegiately at the University of San Diego and helped the Toreros to NCAA Tournament berths in 1984 and 1987. He was recipient of the program's Bugelli Leadership Award as a senior.
- Musselman is married to Danyelle Sargent Musselman, who has worked at ESPN, Fox Sports and the NFL Network as a broadcaster. Musselman has two sons, Michael and Matthew, and the couple has a daughter. Mariah.
- Musselman's father Bill was also an NBA head coach and they were the first father-son combination to become head coaches in the NBA.

### MUSSELMAN DID YOU KNOWS

- Named General Manager of CBA's Rapid City Thrillers at age of 22. The next year, became head coach of the Thrillers at he age of 23, the youngest coach in CBA history.
- From 1990-1997, had 26 players called up to the NBA, the highest number in the league during that span.
- Is the only person in CBA history to coach in five league All-Star Games (1990, 1992, 1993, 1994, 1997)
- The first coach in professional basketball history to win 100 games by the age of 28.
- At the age of 37, named head coach of the Golden State Warriors and was the youngest head coach ever hired by an NBA team at the time.
- He and his father, Bill, were first father-son combination to both become head coaches in NBA history.
- In 2003, was runner-up to Gregg Popovich for NBA Coach of the Year Award voting (231 points, including 26 first-place votes).
- Is the CBA's third all-time winningest coach (270-122 in seven seasons) and the most successful coach (54-3 in two seasons) in the history of the United States Basketball League.
- Led CBA in scoring (116.7 ppg) in 192-93 and was 2nd in NBA in scoring (102.4 ppg) in 2002-03.
- Only needed 130 games to win his 100th game as a collegiate head coach. He was the 27th-fastest coach in NCAA history to reach 100 wins but was the ninth-fastest since 1970.
- In his first season at Arkansas, the Razorbacks led the NCAA in 3-point field goal percentage defense while Arkansas led the NCAA in both free throws made and attempted in 2022.

MUSSELMA	N VS A	II NPE	ONEN	2T
		at	at	Last
Opponent Abilene Christian	<b>Overall</b> 1-0	()-()	Arkansas 1-()	Meeting 12/20/20
Air Force	7-0	7-0	0-0	03/05/19
Akron	1-0	1-0	0-0	12/22/18
Alabama	2-3	0-0	2-3	01/11/23
Arizona State	1-0	1-0	0-0	12/07/18
Austin Door	3-2	<b>0-0</b>	3-2	02/08/22
Austin Peay Baylor	1-0 <b>0-2</b>	0-0	1-0 <b>0-2</b>	11/12/19 01/28/23
Boise State	7-2	7-2	0-0	02/02/19
Bradley	2-0	1-0	1-0	12/17/22
Buffalo	1-0	1-0	0-0	11/25/16
BYU	1-0	1-0	0-0	11/06/18
Cal State Fullerton	0-1	0-1	0-0	11/28/15
California Baptist	1-0	1-0	0-0	11/19/18
Central Arkansas	2-0	0-0	2-0	12/01/21
Charlotte Cincinnati	1-0 2-0	0-0 1-0	1-0 1-0	12/11/21 11/23/21
Coastal Carolina	1-0	1-0	0-0	11/13/15
Colgate	1-0	0-0	1-0	03/19/21
Colorado State	7-1	7-1	0-0	02/02/19
Creighton	0-1	0-0	0-1	11/22/22
Davidson	1-0	1-0	0-0	11/21/17
Drake	1-0	1-0	0-0	12/12/15
Duke	0-1	0-0	0-1	03/26/22
Eastern Washington	1-0	1-0	0-0	03/21/16
Elon	1-0	0-0	1-0	12/21/21
Florida	2-2	0-1	2-1	02/22/22
Fordham Fresno Pacific	1-0 1-0	<b>0-0</b> 1-0	1-0 0-0	11/11/22
Fresno State	6-3	6-3	0-0	12/09/15 02/23/19
Gardner-Webb	1-0	0-0	1-0	11/13/21
Georgia	2-1	0-0	2-1	02/02/22
Georgia Tech	1-0	0-0	1-0	11/25/19
Grand Canyon	1-0	1-0	0-0	12/09/18
Gonzaga	1-0	0-0	1-0	03/24/22
Hawai'i	1-1	1-1	0-0	11/24/17
Hofstra	0-1	0-0	0-1	12/18/21
Holy Names	1-0 1-0	1-0 1-0	0-0	11/30/15
Illinois State	1-0	1-0	0-0	11/10/17 11/29/17
Indiana	1-0	0-0	1-0	12/29/19
lona	1-1	1-1	0-0	11/26/16
Iowa State	0-1	0-1	0-0	03/16/17
Kansas State	1-0	0-0	1-0	11/2/21
Kentucky	2-1			02/26/22
		0-0	2-1	
Little Rock	1-0	0-0	1-0	12/04/21
Little Rock Lipscomb	1-0 1-0	0-0	1-0 1-0	12/04/21 12/05/20
Little Rock Lipscomb Little Rock	1-0 1-0 1-0	0-0 0-0 1-0	1-0 1-0 0-0	12/04/21 12/05/20 11/16/18
Little Rock Lipscomb Little Rock LSU	1-0 1-0 1-0 6-4	0-0 0-0 1-0 <b>0-0</b>	1-0 1-0 0-0 6-4	12/04/21 12/05/20 11/16/18 01/24/23
Little Rock Lipscomb Little Rock LSU Louisville	1-0 1-0 1-0 6-4 1-0	0-0 0-0 1-0 0-0 0-0	1-0 1-0 0-0 6-4 1-0	12/04/21 12/05/20 11/16/18 01/24/23 11/21/22
Little Rock Lipscomb Little Rock LSU Louisville Loyola-Chicago	1-0 1-0 1-0 6-4 1-0	0-0 0-0 1-0 0-0 0-0 1-1	1-0 1-0 0-0 6-4 1-0 0-0	12/04/21 12/05/20 11/16/18 01/24/23 11/21/22 11/28/18
Little Rock Lipscomb Little Rock LSU Louisville Loyola-Chicago Loyola Marymount	1-0 1-0 1-0 6-4 1-0 1-1 1-0	0-0 0-0 1-0 0-0 0-0 1-1 1-0	1-0 1-0 0-0 6-4 1-0 0-0	12/04/21 12/05/20 11/16/18 01/24/23 11/21/22 11/28/18 11/14/16
Little Rock Lipscomb Little Rock LSU Louisville Loyola-Chicago Loyola Marymount Ole Miss	1-0 1-0 1-0 6-4 1-0 1-1 1-0 4-0	0-0 0-0 1-0 0-0 0-0 1-1 1-0 0-0	1-0 1-0 0-0 6-4 1-0 0-0 0-0 4-0	12/04/21 12/05/20 11/16/18 01/24/23 11/21/22 11/28/18 11/14/16 01/21/23
Little Rock Lipscomb Little Rock LSU Louisville Loyola-Chicago Loyola Marymount Ole Miss Massachusetts	1-0 1-0 1-0 6-4 1-0 1-1 1-0 4-0 1-0	0-0 0-0 1-0 0-0 0-0 1-1 1-0 0-0 1-0	1-0 1-0 0-0 6-4 1-0 0-0 0-0 4-0 0-0	12/04/21 12/05/20 11/16/18 01/24/23 11/21/22 11/28/18 11/14/16 01/21/23 11/23/18
Little Rock Lipscomb Little Rock LSU Louisville Loyola-Chicago Loyola Marymount Ole Miss Massachusetts Mercer	1-0 1-0 1-0 6-4 1-0 1-1 1-0 4-0 1-0	0-0 0-0 1-0 0-0 0-0 1-1 1-0 0-0	1-0 1-0 0-0 6-4 1-0 0-0 0-0 4-0 0-0 2-0	12/04/21 12/05/20 11/16/18 01/24/23 11/21/22 11/28/18 11/14/16 01/21/23 11/23/18 11/09/21
Little Rock Lipscomb Little Rock LSU Louisville Loyola-Chicago Loyola Marymount Ole Miss Massachusetts Mercer Mississippi State	1-0 1-0 1-0 6-4 1-0 1-1 1-0 4-0 1-0	0-0 0-0 1-0 0-0 0-0 1-1 1-0 0-0 1-0 0-0	1-0 1-0 0-0 6-4 1-0 0-0 0-0 4-0 0-0	12/04/21 12/05/20 11/16/18 01/24/23 11/21/22 11/28/18 11/14/16 01/21/23 11/23/18 11/09/21 02/05/22 11/25/20
Little Rock Lipscomb Little Rock LSU Louisville Loyola-Chicago Loyola Marymount Ole Miss Massachusetts Mercer Mississippi State Mississippi Valley Missouri	1-0 1-0 1-0 6-4 1-0 1-1 1-0 4-0 1-0 1-0 2-3 1-0 6-3	0-0 0-0 1-0 0-0 0-0 1-1 1-0 0-0 1-0 0-0 0	1-0 0-0 6-4 1-0 0-0 0-0 4-0 0-0 2-0 2-3 1-0 6-3	12/04/21 12/05/20 11/16/18 01/24/23 11/21/22 11/28/18 11/14/16 01/21/23 11/23/18 11/09/21 02/05/22 11/25/20 01/04/23
Little Rock Lipscomb Little Rock LSU Louisville Loyola-Chicago Loyola Marymount Ole Miss Massachusetts Mercer Mississippi State Mississippi Valley Missouri Montana	1-0 1-0 1-0 6-4 1-0 1-1 1-0 4-0 1-0 1-0 2-3 1-0	0-0 0-0 1-0 0-0 0-0 1-1 1-0 0-0 1-0 0-0 0	1-0 1-0 0-0 6-4 1-0 0-0 0-0 4-0 0-0 2-0 2-3 1-0	12/04/21 12/05/20 11/16/18 01/24/23 11/21/22 11/28/18 11/14/16 01/21/23 11/23/18 11/09/21 02/05/22 11/25/20 01/04/23 11/16/19
Little Rock Lipscomb Little Rock LSU Louisville Loyola-Chicago Loyola Marymount Ole Miss Massachusetts Mercer Mississippi State Mississippi Valley Missouri Montana Montana State	1-0 1-0 1-0 6-4 1-0 1-1 1-0 1-0 1-0 2-3 1-0 6-3 2-0 1-0	0-0 0-0 1-0 0-0 0-0 1-1 1-0 0-0 1-0 0-0 0	1-0 1-0 0-0 6-4 1-0 0-0 0-0 4-0 2-0 2-3 1-0 6-3 1-0 0-0	12/04/21 12/05/20 11/16/18 01/24/23 11/21/22 11/28/18 11/14/16 01/21/23 11/23/18 11/09/21 02/05/22 11/25/20 01/04/23 11/16/19 11/15/15
Little Rock Lipscomb Little Rock LSU Louisville Loyola-Chicago Loyola Marymount Ole Miss Massachusetts Mercer Mississippi State Mississippi Valley Missouri Montana Montana State Morehead State	1-0 1-0 1-0 6-4 1-0 1-1 1-0 1-0 1-0 2-3 1-0 6-3 2-0 1-0 2-1	0-0 0-0 1-0 0-0 1-1 1-0 0-0 1-0 0-0 0-0	1-0 1-0 0-0 6-4 1-0 0-0 0-0 2-0 2-3 1-0 6-3 1-0 0-0	12/04/21 12/05/20 11/16/18 01/24/23 11/21/22 11/28/18 11/14/16 01/21/23 11/23/18 11/09/21 02/05/22 11/25/20 01/04/23 11/16/19 11/15/15 04/01/16
Little Rock Lipscomb Little Rock LSU Louisville Loyola-Chicago Loyola Marymount Ole Miss Massachusetts Mercer Mississippi State Mississippi Valley Missouri Montana Montana State New Mexico	1-0 1-0 1-0 6-4 1-0 1-1 1-0 4-0 1-0 1-0 2-3 1-0 6-3 2-0 1-0 2-1 5-3	0-0 0-0 1-0 0-0 0-0 1-1 1-0 0-0 1-0 0-0 0	1-0 1-0 0-0 6-4 1-0 0-0 0-0 2-0 2-3 1-0 6-3 1-0 0-0 0-0	12/04/21 12/05/20 11/16/18 01/24/23 11/21/22 11/28/18 11/14/16 01/21/23 11/23/18 11/09/21 02/05/22 11/25/20 01/04/23 11/16/19 11/15/15 04/01/16 02/09/19
Little Rock Lipscomb Little Rock LSU Louisville Loyola-Chicago Loyola Marymount Ole Miss Massachusetts Mercer Mississippi State Mississippi Valley Missouri Montana Montana State New Mexico New Mexico New Mexico	1-0 1-0 1-0 6-4 1-0 1-1 1-0 4-0 1-0 1-0 2-3 1-0 6-3 2-0 1-0 2-1 5-3 1-0	0-0 0-0 1-0 0-0 0-0 1-1 1-0 0-0 1-0 0-0 0	1-0 1-0 0-0 6-4 1-0 0-0 0-0 2-0 2-3 1-0 6-3 1-0 0-0 0-0 0-0	12/04/21 12/05/20 11/16/18 01/24/23 11/21/22 11/28/18 11/14/16 01/21/23 11/23/18 11/09/21 02/05/22 11/25/20 01/04/23 11/16/19 11/15/15 04/01/16 02/09/19 03/19/22
Little Rock Lipscomb Little Rock LSU Louisville Loyola-Chicago Loyola Marymount Ole Miss Massachusetts Mercer Mississippi State Mississippi Valley Missouri Montana Montana State New Mexico	1-0 1-0 1-0 6-4 1-0 1-1 1-0 4-0 1-0 1-0 2-3 1-0 6-3 2-0 1-0 2-1 5-3	0-0 0-0 1-0 0-0 0-0 1-1 1-0 0-0 1-0 0-0 0	1-0 1-0 0-0 6-4 1-0 0-0 0-0 2-0 2-3 1-0 6-3 1-0 0-0 0-0	12/04/21 12/05/20 11/16/18 01/24/23 11/21/22 11/28/18 11/14/16 01/21/23 11/23/18 11/09/21 02/05/22 11/25/20 01/04/23 11/16/19 11/15/15 04/01/16 02/09/19

MUSSELMA	N VS. A	LL OPF	ONEN	TS
Opponent	Overall	at	at Arkansas	Last
Northern Iowa	1-0	0-0	1-0	11/17/21
Northern Kentucky	1-0	0-0	1-0	11/30/19
Oakland	1-0	1-0	0-0	11/23/16
Oklahoma	1-1	0-0	1-1	12/10/22
Oklahoma State	0-1	0-0	0-1	01/30/21
Oral Roberts	2-0	0-0	2-0	03/27/21
Oregon State	1-1	1-1	0-0	11/18/16
Pacific	4-0	4-0	0-0	11/09/18
Penn	1-0	0-0	1-0	11/28/21
Portland State	1-0	1-0	0-0	11/25/15
Radford	1-0	1-0	0-0	12/17/17
Rhode Island	1-0	1-0	0-0	11/13/17
Rice	1-0	0-0	1-0	11/05/19
Saint Mary's	0-1	0-1	0-0	11/11/16
San Diego State	4-7	3-7	1-0	11/23/22
San Francisco	0-1	0-1	0-0	12/23/17
San Jose State	6-0	6-0	1-0	12/03/22
Santa Clara	2-0	2-0	0-0	11/15/17
South Carolina	3-1	0-0	3-1	02/04/23
South Dakota	1-0	0-0	1-0	11/22/19
South Dakota State	2-0	1-0	1-0	11/16/22
Southern	1-0	0-0	1-0	1209/20
Southern Cal	1-0	1-0	0-0	12/01/18
Southern Illinois	1-0	1-0	0-0	12/22/17
Tennessee	2-3	0-0	2-3	03/05/22
Texas	1-0	1-0	0-0	03/16/18
Texas A&M	4-3	0-0	<b>4-3</b> 1-0	01/31/23 03/21/21
Texas Tech TCU	1-0 1-1	0-0 0-1	1-0	03/21/21
Texas Southern	1-0	0-0	1-0	11/19/19
Texas Tech	0-1	0-0	0-0	12/05/17
Towson	1-0	1-0	0-0	12/21/16
Troy	1-0	0-0	1-0	11/28/22
Tulsa	2-0	1-0	1-0	12/14/19
UC Davis	1-0	1-0	0-0	12/19/17
UC Irvine	2-0	2-0	0-0	12/02/17
UC Santa Barbara	1-0	1-0	0-0	12/22/16
UNC Greensboro	1-0	0-0	1-0	12/06/22
UNC Asheville	1-0	0-0	1-0	12/21/22
UNLV	7-2	7-2	0-0	02/27/19
UT Arlington	1-0	0-0	1-0	12/02/20
Utah	1-0	1-0	0-0	12/29/18
Utah State	7-2	7-2	0-0	03/02/19
Valparaiso	1-0	0-0	1-0	12/21/19
Vanderbilt	3-2	0-0	3-2	01/04/22
Vermont	2-0	1-0	1-0	03/17/16
Washington	1-0	1-0	0-0	12/11/16
West Virginia	1-0	0-0	1-0	01/29/22
Western Kentucky	0-1	0-0	0-1	12/07/19
Wichita State	0-1	0-1	0-0	12/22/15
Wyoming	5-1	5-1	0-0	02/16/19
Totals	199-69	110-34	89-35	
	<u> </u>			·

	MUSSELMA	N V	S. CONFERE	NCES	3	
	American Athletic	4-0	CAA	2-1	Ohio Valley	3-1
	American East	2-0	C-USA	4-1	Pac-12	5-1
	ACC	3-0	Horizon League	2-0	Patriot League	1-0
	Atlantic Sun	2-0	Ind./Non D-1	2-0	SEC	40-28
	Atlantic 10	4-0	lvy League	1-0	SoCon	2-0
	Big East	0-1	MAAC	1-1	Southland	2-0
	Big Sky	6-0	Mid-American	1-0	SWAC	3-0
	Big South	4-0	MEAC	0-0	Summit League	6-0
	Big Ten	1-0	Missouri Valley	8-2	Sun Belt	5-0
	Big 12	6-7	Mountain West	62-21	WCC	9-2
ı	Rin West	5-2	Northeast	0-0	WAC	3-0

MUSSELMAL OVERALL:	N RECORD	RKEAKDOM	199-69	<u>PLA</u>
- AT ARKANSA	S		99-99 89-35	
Home:	116-12		58-7 at Arkansas	at Nevau
			.15-21 at Arkansas	
CONFEDENCI	34-17 F GAMFS•		16-7 at Arkansas	·II
- AT ARKANSA	S		92-43 38-25	II .
Home:	57-12		26-7 at Arkansas	II
Away:	35-31	AC DANVED 1	.12-16 at Arkansas	at Arkans
VS KANNED IEAI - AT ARKANSAS	M5:. IZ-I5 10-12	- AT ARKAN	TEAM: <b>78-25</b> SAS40-13 41-2 / 23-1 at Ark 15-11 / 3-5 at Ark 22-12 / 14-7 at Ark	II
Home:5-4	/ 5-4 at Ark	Home:	41-2 / 23-1 at Ark	Ш
Away:2-6	/ 2-5 at Ark	Away:	15-11 / 3-5 at Ark	II .
Neuti di3-3	PFCOPD	BY MONTH:	<u>22-12 / 14-7 dl AI K</u>	·II
November:	46-5		21-1 at Arkansas	II
			.20-5 at Arkansas	
			.19-14 at Arkansas 17-7 at Arkansas	Season U
March:	29-17		12-6 at Arkansas	SEC Open
April:	1-0		0-0 at Arkansas	SEC Tourr
WHEN LEADI	NG AT HAL	FTIME:	152-10 68-6	Bud Walto
WHEN TRAIL	ING AT HA	LFTIME:	44-57	Neutral S
at Arka	nsas		19-28	Frosh: 28
WMEN IIED A at Arka	NI MALFTIN	AL:	<b>4-1</b> 2-1	Copb. 24
OUT-REBOUN	IDING OPP	}	2-1 122-19	Senior+: 3
at Arka	nsas		52-9	
at Arka	nsas		<b>66-45</b> 33-23	at Nevada
REBOUNDS A	RE EVEN:		11-4	
at Arka Wuen scodi	NC FIDST		4-3	at Arkans
at Arka	nsas		<b>118-30</b> 52-14	dt Al Kdiis
WHEN OPPOI	NENT SCOR	RES FIRST:	81-39	ll .
ONE-POSSES	SION GAM	ES:	37-21 <b>24-17</b>	· [ ]
at Arka OVERTIME GA	nsas		9-9 11-6	
at Arka	ncac		5-3	
GAMES DECII at Arka	DED BY 1-5	PTS:	<b>41-29</b> 17-15	dt Al Kalis
GAMES DECI	DED BY 6-1	O PTS:	37-17	
			2-9 <b>61-16</b>	at Nevada
at Arka	nsas		28-8 <b>50-7</b>	II
at Arka	nsas		22-3	at Arkana
at Arka	nsas		: <b>62-3</b> 24-2	II
SHOOTING P	CT. BETTER	R THAN OPP:	166-13	Ш
SHOOTING P	nsas CT. WORSE	THAN OPP:	77-8 <b>32-55</b>	
at Arka	nsas		12-27	at Novad
SHOOTING PO	CT. SAME A	AS OPP:	<b>1-1</b> 0-0	II
OUT-SCORIN	G OPP BEN	CH:	97-11	III <u></u>
at Arka	nsas		44-10 <b>95-47</b>	at / ii itani
at Arka	nsas		42-23	II
BENCH SCOR at Arka	RING EVEN: nsas	••••••	<b>7-1</b> 3-1	
<b>MOST PO</b>	NTS BY	A MUSSELI	MAN TEAM	Season (
NOTE: MISSING	RESULTS FROM R Mississinni Va	APID CITY (CBA) AND	FLORIDA (USBL) /20 w 1/2-62	SEC Open
138 LA D-Fenders	Erie BayHawk	S 02/06	5/12 W, 138- <u>107</u>	SEC Game SEC Tourr
135 LA D-Fenders	Stockton King	s 11/28/	/11 W, 135-103	NCAA Tou Bud Walto
135 Sacramento 135 Golden State	Orlando Magic	tats 02/28 11/16/	FLORIDA (USBL) (20 W, 142-62 5/12 W, 138-107 W, 135-103 13/07 W, 135-120 002 W, 135-92 13/03 L, 133-138 (0T) 1/11 W, 132-126 1/06 L, 128-132 (0T) 1/12 W, 127-17 1/10 W, 127-117 1/10 L, 126-134	Road Gan Neutral S
133 Golden State	at Milwaukee	Bucks 03/08	3/03 L, 133-138 (OT)	Ranked 0
132 LA D-Fenders	Rio Grande Va	lley Vipers 12/05	/11 W, 132-126 /06 I 128-132 (01)	Frosh: 10 Soph: 16
128 Golden State	Utah Jazz	04/08	700 L, 120-132 (01) 3/03 W, 128- <u>102</u>	Junior: 12 Senior+:
		04 100	140 III 400 00	
127 LA D-Fenders	Canton Charge	e U1/30 do 12 <i>1</i> 01	)/12	

<b>PLAYE</b>	R	<b>GAME HIGHS:</b>
		MOST POINTS:
at Nevada:	45	Jordan Caroline at New Mexico 01/07/17
	40	Jordan Caroline at Colorado St 02/06/19
	37	D.J. Fenner vs UNLV 02/08/17
	34	Marqueze Coleman at Hawai'i 11/16/15
	33 32	Caleb Martin at Utah 12/29/18
	32 32	Marcus Marshall at Wyoming 01/14/17 Marcus Marshall at Washington 12/11/16
	32	Tyron Criswell vs Eeastern Washington 03/21/16
	30	4x
at Arkansas:	41	Mason Jones vs Tulsa 12/14/19
ut Ai kurisus.	40	Mason Jones vs Auburn 02/04/20
	38	Mason Jones vs Miss State 02/15/20
	37	Mason Jones vs Tennessee 02/26/20
	36	Mason Jones vs LSU 03/04/20
	34 34	Mason Jones vs South Carolina 01/29/20 Isaiah Joe at Ole Miss 01/11/20
	33	Isaiah Joe vs Texas Southern 11/19/19
	32	Mason Jones vs Rice 11/05/19
	31	Stanley Umude at Georgia 02/02/22
	31	JD Notae at Texas A&M 01/08/22
	30	
		ason Jones vs Rice 11/05/19
		Joe & Mason Jones vs TX A&M 01/04/20 Jones vs Auburn 02/04/20
		s Moody vs LSU 03/13/20
		stin Smith vs Colgate 03/19/21
		Jones vs Tulsa 12/14/19
		Joe at Ole Miss 01/11/20
		s Moody vs LSU 03/13/20
		n Jones vs Auburn 02/04/20
		Moody (Bama, USC, TX A&M, LSU)
		t Ole Miss 01/11/20 es vs Tulsa 12/14//19
		at TX A&M and Umude at Georgia
at Nameday		ST FIELD GOALS MADE:
at Nevada:	17 13	Jordan Caroline at New Mexico 01/07/17
	12	Cody Martin vs Utah State 02/17/18 Jordan Caroline at UNLV 02/25/17
	12	Cameron Oliver vs Eastern Washington 03/21/16
	12	D.J. Fenner v UNLV 02/08/17
at Arkansas:	14	Jimmy Whitt Jr. vs Vanderbilt 01/15/20
	12	Ricky Council IV vs Troy 11/28/22

	13	Cody Martin vs Utah State 02/17/18
	12	Jordan Caroline at UNLV 02/25/17
	12	Cameron Oliver vs Eastern Washington 03/21/16
	12	D.J. Fenner v UNLV 02/08/17
at Arkansas:	14	Jimmy Whitt Jr. vs Vanderbilt 01/15/20
	12	Ricky Council IV vs Troy 11/28/22
	12	Stanley Umude at Georgia 02/02/22
	12	Mason Jones vs Auburn 02/04/20
	12	Mason Jones vs Tulsa 12/14/19
	12	Mason Jones vs Rice 11/05/19
	MC	ST 3-POINTERS MADE:
at Nevada:	8	Marcus Marshall at UNLV 02/25/17
	7	6x
at Arkansas:	8	Mason Jones at Texas A&M 03/07/20

	7	6x
at Arkansas:	8	Mason Jones at Texas A&M 03/07/20
	7	Isaiah Joe at Ole Miss 01/11/20
	6	5x - LAST: Stanley Umude at Missouri 02/15/22
	MOS	ST FREE THROWS MADE:
at Nevada:	15	Marcus Marshall vs Boise State 02/22/17
	15	Marqueze Coleman vs UNLV 01/23/16
	15	Marqueze Coleman at Hawai'i 11/16/15
	14	Jordan Caroline vs Rhode Island 11/13/17
	14	Marcus Marshall at Wyoming 01/14/17
at Arkansas:	18	Mason Jones vs Miss State 02/15/20
	16	Moses Moody vs Alabama 02/24/21
	15	Mason Jones vs South Carolina 01/29/20

	12	4x - Last Chris Lykes vs Elon 12/21/21
		MOST REBOUNDS:
a:	24	Cameron Oliver vs Fresno State 02/1/16
	21	Cameron Oliver at UNLV 02/20/16
	17	Cameron Oliver vs Colorado State 03/04/17
	10	/w

JD Notae vs Kentucky 02/26/22

Anthony Black at Auburn 01/07/23)

	17	Makin Mitchell V3 OffCO IL/OO/LL
	14	Makhi Mitchell vs UNCG 12/06/22
	15	Jimmy Whitt Jr. vs LSU 03/04/20
	15	Jaylin Williams vs West Virginia 01/29/22
	15	Jaylin Williams vs New Mexico St 03/19/22
	16	Connor Vanover vs North Texas 11/28/20
	16	Jaylin Williams vs Tennessee 02/19/22
ıt Arkansas:	17	Justin Smith vs Oral Roberts 12/20/20

14 Makhi Mitchell vs UNCG 12/06/22
14 Justin Smith vs Oral Roberts 03/27/21
Season Opener: 12 Trevon Brazile vs North Dakota State 11/07/22
SEC Opener 6 Mason Jones vs Texas A&M 01/04/20
SEC Game: 16 Jaylin Williams vs Tennessee 02/19/22
SEC Tourney: 11 Jaylin Williams vs L00 3/11/22
NCAA Tourney: 15 Jaylin Williams vs New Mexico St 03/19/22
Bud Walton: 17 Justin Smith vs Oral Roberts 12/20/20
Road Game: 13 Jaylin Williams at LSU 01/15/22
Neutral Site: 15 Jaylin Williams vs New Mexico St 03/19/22
Ranked Opp: 16 Jaylin Williams vs #16 Tennessee 02/19/22
Frosh: 10 (6x) last Jordan Walsh at South Carolina 02/04/23

Frosh: 10 (6x) last Jordan Walsh at South Carolina 02/04/23
Soph: 16 (2x) last Jaylin Williams vs Tennessee 02/19/22
Junior: 12 Mason Jones vs South Carolina 01/29/20
Senior+: 17 Justin Smith vs Oral Roberts 12/20/20

	MOS	T OFFENSIVE REBOUNDS:
at Nevada:	- 11	AJ West at Pacific 11/21/15
	8	Cameron Oliver vs Fresno State 02/1/16
at Arkansas:	11	Justin Smith vs Oral Roberts 03/27/21
	10	Justin Smith vs Oral Roberts 12/12/20
	6	Au'Diese Toney vs Cincinnati 11/23/21
	6 6	Justin Smith vs UT Arlington 12/02/20 Reggie Chaney at Missouri 02/08/20
	5	10x - Last: Makhel Mitchell vs TAMU 01/31/23
	MUC.	T DEFENSIVE REBOUNDS:
at Nevada:	MU3 16	Cameron Oliver vs Fresno State 02/1/16
at Nevaua.	14	Cameron Oliver vs Colorado State 02/1/16
	14	Cameron Oliver at Wyoming 0/14/17
	13	Cameron Oliver vs Colorado State 03/11/17
	13	Cameron Oliver at Air Force 02/15/17
at Arkansas:	15	Jaylin Williams vs Tennessee 02/19/22
	15	Jaylin Williams vs West Virginia 01/29/22
	14	Makhi Mitchell vs UNCG 12/06/22
	14	Connor Vanover vs North Texas 11/28/20
	14	Jimmy Whitt Jr. vs LSU 03/04/20
	13	Jaylin Williams vs New Mexico St 03/19/22
	13 <b>11</b>	Jaylin Williams at LSU 01/15/22 <b>5x - LAST: Trevon Brazile vs N Dakota St 11/07/22</b>
	Ш	
LNL L		MOST ASSISTS:
at Nevada:	11	Cody Martin vs BYU 11/06/18
	11 11	Cody Martin vs Colorado State 02/25/18
	10	Marqueze Coleman vs Holy Names 11/30/15 Cody Martin vs Little Rock 11/16/18
	10	Cody Martin vs Little Rock 11/16/16 Cody Martin vs Pacific 11/09/18
	10	Marcus Marshall vs Colorado State 03/04/17
at Arkansas:	11	Jalen Tate vs UCA 12/12/12
at Arnuniaus.	10	Jalen Tate vs Georgia 01/09/21
	9	Mason Jones at Ole Miss 01/11/20
	8	Anthony Black vs Ole Miss 01/21/23
	8	JD Notae vs Kentucky 02/26/22
	8	Davonte Davis vs Charlotte 12/07/21
	8 8	Jalen Tate at Vanderbilt 01/23/21 Mason Jones vs Vanderbilt 01/15/20
Season Onenei		iah Joe vs Rice 11/05/19
		Harris vs Texas A&M 01/04/20
		ate vs Georgia 01/09/21
		n Jones vs Vanderbilt 03/11/20
		last JD Notae vs Gonzaga 03//24/22
		Tate vs Central Arkansas 12/12/12
		Jones at Ole Miss 01/11/20 Tate vs Oral Roberts 03/27/21
		ist JD Notae vs Gonzaga 03//24/22
		lack vs Ole Miss 01/21/23
		is vs Charlotte 12/07/21
Junior: 9 Maso	n Jone	es at Ole Miss 01/11/20
Senior+: 11 Jale	n Tate	vs Central Arkansas 12/12/12
		MOCT CTEALC.

Sellioi+. Il Jale	en idte	VS CETILIAT ATKATISAS 12/12/12
		MOST STEALS:
at Nevada:	5	Caleb Martin vs California Baptist 11/19/18
	5	Jordan Caroline at San Diego St 02/12/17
	5	Marqueze Coleman at New Mexico 12/30/15
	4	17x
at Arkansas:	8	JD Notae vs New Mexico St 03/19/22
	7	JD Notae vs Mercer 11/09/21
	7	JD Notae vs Vanderbilt 01/04/22
	6	Jaylin Williams vs Texas A&M 01/22/22
	5	9x: last Anthony Black vs Ole Miss 01/21/23
Season Opene	r: 7 JD	Notae vs Mercer 11/09/21

SEC Opener 3 Mason Jones vs Texas A&M 01/04/20 SEC Game: 7 JD Notae vs Vanderbilt 01/04/21 SEC Tourney: 4 Notae vs LSU 03/11/22 & Davis vs LSU 03/13/20 NCAA Tourney: 8 JD Notae vs New Mexico St 03/019/22 Bud Walton: 7 JD Notae vs Mercer 11/09/21 Road Game: 5 (2x) last JD Notae at South Carolina Neutral Site: 8 JD Notae vs New Mexico St 03/019/22 Ranked Opp: 4 Desi Sills vs Auburn 02/04/20 Frosh: 5 Anthony Black vs Ole Miss 01/21/23

Soph: 6 Jaylin Williams vs Texas A&M 01/22/22 Junior: 5 (5x) Last Davonte Davis vs Bradley 12/17/22 Senior+: 8 JD Notae vs New Mexico St 03/019/22

2611101+. 9 JD IV	Selliol+. 9 JD Norge A2 New Mexico 21 03/013/55				
	M	OST BLOCKED SHOTS:			
at Nevada:	6	Cameron Oliver vs Morehead State 04/01/16			
	5	7x			
at Arkansas:	7	Makhel Mitchell vs Texas A&M 01/31/23			
	6	Connor Vanover vs North Texas 11/28/20			
	5	Connor Vanover at Oklahoma St. 01/30/21			
	5	Connor Vanover vs Ole Miss 01/27/21			
	5	Adrio Bailey vs Valpo 12/21/19			
	5	Adrio Bailey vs Texas Southern 11/19/19			
Season Opener	: 3 Co	nnor Vanover vs Miss Valley 11/25/20			
		Williams at Mississippi State 12/29/21			
		Mitchell vs Texas A&M 01/31/23			

SEC Tourney: 4 Jaylin Williams vs Tennessee 02/19/22 NCAA Tourney: 3 Moses Moody vs Oral Roberts 03/27/21 Bud Walton: 6 Connor Vanover vs North Texas 11/28/20 Road Game: 5 Connor Vanover at Oklahoma State 01/30/21 Neutral Site: 5 Adrio Bailey vs Valpo 12/21/19 Ranked Opp: 4 Jalen Tate vs Alabama 02/24/21 Frosh: 4 Jaylin Williams vs LSU 02/27/21 Soph: 6 Connor Vanover vs North Texas 11/28/20 Junior: 3 (2x) last Ethan Henderson vs LSU 03/13/21 Senior+: 7 Makhel Mitchell vs Texas A&M 01/31/23

<b>GAME HIGHS:</b>	at Arkansas	36 vs LSU 03/04/20 29 vs Elon 12/21/21
MOST POINTS:	W 410 70	28 vs West Virginia 01/29/22 28 at Missouri 02/08/20
119 VS Fresno State 12/09/15 110 vs UMass 11/23/18	W 110-87	27 4x LAST vs South Carolina 01/18/22
108 vs Holy Names 11/30/15	11, 100 31	45 vs Morehead State 04/01/16
104 vs UNLV 02/08/17	W, 104-77	44 vs Rhode Island 11/13/17
		43 at Pacific 11/21/15 42 vs Tulsa 11/22/18
101 at UNLV 02/28/18	W, 101-75 at Arkansas	54 vs LSU 03/04/20 43 vs Alabama 02/24/21
		40 vs South Carolina 01/29/20
101 at South Carolina 03/02/21	W, 101-73	39 at Missouri 02/08/20 36 at Tennessee 02/11/20
99 vs San Jose State 12/03/22	W, 99-58	BEST FREE THROW PERCENTAGE:
99 at Georgia 02/02/22 99 vs Georgia 01/09/21	W, 99-73 W, 99-69 at Nevada:	.929 (13-14) vs Loyola-Chicago 03/22/18 .929 (13-14) at Cal State Fulerton 11/28/15
99 vs LSU 03/04/20 98 vs Tulsa 12/14/19	W, 99-90 W 98-79	.900 (18-20) at Pacific 11/18/17
97 vs Central Arkansas 12/01/21	W, 97-60 at Arkansas	1.000 (11-11) vs Duke 03/26/22 .944 (17-18) vs Oklahoma 12/11/21
	W, 91-89	.944 (17-18) at LSU 01/08/20
40 vs UMass 11/23/18		.929 (13-14) vs Mississippi State 02/02/21 .923 (12-13) at South Carolina 03/02/21
		.917 (11-12) vs South Dakota 11/22/19
38 vs San Jose State 0/09/19	at Nevada:	MOST REBOUNDS: 61 at Pacific 11/21/15
	— at nevada.	60 vs Fresno Pacific 12/09/15
40 at Georgia 02/02/22		57 vs Fresno State 02/13/16 53 at UNLV 02/20/16
40 vs Central Arkansas 12/12/20		50 vs San Jose State 12/28/16
	ED: at Arkansas	58 Oral Roberts 12/20/20 58 vs Mississippi Valley 11/25/20
77 vs Colorado State 02/25/18		54 vs Lipscomb 12/05/20 <b>47 vs UNCG 12/06/22</b>
75 at New Mexico 01/07/17		47 vs Central Arkansas 12/01/21
86 vs Mississippi Valley 11/25/20	at Navada	MOST OFFENSIVE REBOUNDS:
	at Nevada:	25 at Pacific 11/21/15 19 vs Fresno Pacific 12/09/15
76 vs Central Arkansas 12/12/20		19 vs Fresno State 02/13/16 19 vs Florida 03/21/19
	at Arkansas	24 vs Oral Roberts 12/20/20
.597 (40-67) vs Fresno State 12/09/15	j	21 at Alabama 02/12/22 20 at Texas A&M 01/08/22
		20 vs Mississippi Valley 11/25/20 18 vs Cincinnati 11/23/21
.589 (33-56) vs Fresno State 01/31/18		18 vs Oral Roberts 03/27/21
.593 (35-59) vs Oklahoma 12/12/22	2	MOST DEFENSIVE REBOUNDS:
	at Nevada:	43 vs Fresno State 02/13/16 42 vs San Jose State 12/28/16
.567 (34-60) vs Little Rock 12/04/21		41 vs Fresno Pacific 12/09/15
.563 (40-71) at Georgia 02/02/22	at Arkansas	40 vs Little Rock 11/16/18 44 vs Lipscomb 12/05/20
	-	<b>39</b> vs UNCG 12/06/22 38 vs Mississippi Valley 11/25/20
17 at Pacific 11/18/17	ADE:	36 vs LSU 02/27/21
15 vs Pacific 11/09/18		36 vs Valparaiso 12/21/19  MOST ASSISTS:
15 at Santa Clara 11/15/17	at Nevada:	29 vs Holy Names 11/30/15
		27 at Santa Clara 11/15/17 25 vs Illinois State 11/29/17
15 at Georgia 02/02/22		25 at New Mexico 01/07/17
14 at Texas A&M 03/07/20	at Arkansas	24 vs UC Davis 12/19/17 26 vs Central Arkansas 12/12/20
		26 vs Mississippi Valley 11/25/20 23 at Georgia 02/02/22
	MPTED:	23 vs Gardner-Webb 11/13/21
37 at Fesno State 01/12/19		22 vs San Jose State 12/03/22 22 vs Central Arkansas 12/01/21
37 VS San Jose State 02/21/18 34 vs San Jose State 01/09/19		22 at Vanderbilt 01/23/21
34 at Pacific 11/18/17	at Nevada:	MOST STEALS: 15 vs San Jose State 01/09/19
34 vs Lipscomb 12/05/20	at Nevada.	15 vs Utah State 01/02/19
		13 at New Mexico 12/30/15 12 vs New Mexico 01/28/17
32 at Texas A&M 03/07/20		11 4x
	NIAUE:	16 vs Bradley 12/17/22 16 vs Central Arkansas 12/01/21
.588 (10-17) at Fresno State 12/27/17		15 vs UNC Asheville 12/21/22 15 at Georgia Tech 11/25/19
.579 (11-19) vs Southern Ilinois 12/23 .550 (11/20) vs Oakland 11/23/16	2/17	14 vs South Dakota State 11/16/22
.667 (6-9) vs TCU 01/25/20		14 vs Texas A&M 01/22/22 14 vs Auburn 02/04/20
44-1040	03/22	14 vs Rice 11/05/19
.615 (8-13) vs San Joes State 12/ .571 (12-21) vs Georgia 01/09/21		MART DI APKEN CUATC.
.571 (12-21) vs Georgia 01/09/21 .536 (15-28) at Georgia 02/02/22	at Nevada:	MOST BLOCKED SHOTS:
.571 (12-21) vs Georgia 01/09/21	at Nevada:	11 at Oregon State 12/05/15 10 at Wyoming 01/20/16
571 (12-21) vs Georgia 01/09/21 .536 (15-28) at Georgia 02/02/22 .524 (11-21) at Missouri 02/15/22 .500 (20-40) vs Mississippi Valley 11/2 MOST FREE THROWS MADE:	25/20	11 at Oregon State 12/05/15
.571 (12-21) vs Georgia 01/09/21 .536 (15-28) at Georgia 02/02/22 .524 (11-21) at Missouri 02/15/22 .500 (20-40) vs Mississippi Valley 11/2	25/20	11 at Oregon State 12/05/15 10 at Wyoming 01/20/16 10 vs Holy Names 11/30/15
	WOST POINTS:   119	MOST POINTS:

Mile	TEAL	IC IN TH	r Nov	/oour	CDENO	CTATE	
MU2	2015-10	S IN TH 5 2016-17	2017-18	2018-19	2019-20		2021-22
3-pt FG Att	176 / 8	37   2	29   2	51/2	115 / 5	26 / 3	105 / 7
A-Turnover Ratio	232 / 9		2/1 27/2	15/1 75/3	140 / 4 226 / 10	103 / 2 80 / 4	110 / 4 116 / 7
Assists/Gm Blocks/Gm	7/1	64/3	74/2	100 / 2	84/9	17/4	71 / 8
Def Reb/Gm	19/1	31/2	92/6	31/2	287 / 12	33/2	52/3
Fewest Fouls Fewest TO	342 / 1 335 / 1		253 / 9 24 / 1	184 / 6 21 / 1	322 / 12 <b>59 /</b> 1		<u>323 / 10</u> 291 / 7
FG Pct	251 / 9	146 / 5	60/3	68 / 4	147 / 6	100 / 4	218 / 10
FG Pct Defense FT Attempts	28/2 2/1	120 / 7 13 / 1	140 / 4	42 / 3 16 / 1	169 / 12 8 / 2	70/5 <b>5/</b> 1	58 / 4 1 / 1
FT Made	1/1	24 / 2	9/2	17 / 1	3/1	2/1	1/1
FT Pct	43 / 2	159 / 6	66/2	167 / 6	102 / 6	68 / 4	32/1
Off Reb/Gm Fouls/Gm	76 / 2 275 / 8	132 / 3 35 / 1	255 / 7 95 / 1	205 / 6 126 / 3	325 / 14 311 / 11	44 / 8 131 / 3	107 /11 189 / 6
Reb Margin	4/2	72/1	232 / 81	97 / 3	342 / 14	56/3	89/6
Scoring Defense Scoring Margin	177 / 5		191 / 6 27 / 1	55/1 9/1	185 / 9 70 / 4	189 / 8 24 / 1	145 / 9 53 / 5
Scoring Offense	117 / 5 113 / 5		18/2	28/1	56/5	11/2	50 / 4
Steals/Gm	98/3	262 / 8	174 / 6	172 / 4	41/1	48 / 4	72 / 8
3 Pt FG Defense 3 PT FG/Game	59 / 2 323 / 1	18 / 2 1 33 / 2	<b>20/1</b> 31/3	113 / 3 74 / 3	1/1 143 / 4		125 / 11 279 / 11
3 PT FG Pct	314 / 1	42/1	26/2	155 / 6	175 / 5		320 / 11
3 PT FGM	251 / 9		15/2	59/2	129 / 4		182 / 7
Total Assists Total Blocks	112 / 2 3 / 1	<b>30 / 2</b> 50 / 3	10/1 44/1	69 / 2 88 / 2	251 / 10 81 / 7	12/1 3/2	40 / 4 37 / 5
Total Rebounds	2/1	25/3	44 / 2	63 / 2	306 / 14	4/3	8/2
Total Rebs/Gm Total Steals	18/1 40/3	41/1 208/9	171 / 6 85 / 2	72 / 4 157 / 4	322 / 14 34 / 1	18/2 5/2	50 / 5 25 / 6
Turnover Margin	184 / 5		22/2	22/1	9/1	58/2	40 / 4
Turnovers Forced	154 / 5		191 / 6	127 / 3	29/1	52 / 7	42 / 5
Fewest TO/Gm W-L Pct	208 / 7 93 / 3		4/1 17/1	13/1 7/1	<b>47 / 1</b> 89 / 5	151 / 3 17 / 2	133 / 4 36 / 4
at Arkansas	13	vs Texas					
ut Ai kulisus	11	vs Alaba	ma 02/2		•		
	10 10	vs Elon 1 vs Texas		rn 11/19/	19		
	9	vs UNC					
		MOST			S:		
at Nevada:	21 21	at Texas vs Moreh			7/16		
	20	vs Fresno	o Pacific	12/09/1	5		
at Arkansas	20 <b>21</b>	at San Di			/16		
at Ai kaiisas	21	vs Rice 1	1/05/19				
	<b>20</b> 20	vs Sout			11/16/2	2	
	20	at Tenne	ssee 01	/06/21			
	20	vs Austii					
at Nevada:	38	at Wichit	ST FO a State				
	30	at New M	1exico 0	1/07/17			
	30 28	at New M at Utah S					
at Arkansas	33	at Misso	ouri 01/	18/23			
	32 <b>30</b>	at Misso at Vand			3		
	28	Missouri	01/02/2	1			
	28	at Texas	A&M U3	/UI/ZU			
OPPON	IFN	T (2/	ME	Щ	СПС	Int A.	.l.\°
POINTS	99	at Georg			<u> </u>	(at Al	<b>N</b> /•
UINTO	99 <b>97</b>	at Vande			3		
	92 <b>90</b>	at LSU 01		/22/22			
	90	vs Creig at Alabai					
EC MADE	90	vs LSU 0		/20			
FG MADE	38 34	at Georg at LSU 01		/LU			
	32	vs Oklah	oma 12/		11/22/2		
FG ATTEMPTS	<b>31</b> 80	9x LAST vs Aubur			11/22/27	<u>'</u>	
. o m remii 13	76	vs Texas	A&M 0		3		
	76 72	vs LSU 0					
	72	at South	Carolin				
	72 72	vs Walna			5/20		
FG PCT	72 .588	vs Valpar (30-51)			State 02/	15/20	
	.585	(31-53)	vs Cre	ighton	11/22/2	2	
		(32-56) (38-67)		<b>ahoma</b> rgia 02/1	<b>12/10/2</b> : 29/20	2	
	.564	(31-55)	at Texa	ıs A&M (	1/09/22		
2 DT MADE		(28-51)		homa 1			
3 PT MADE	17 15	vs North at Alabai					
	15	at Aubur	n 12/30/	20			
	14 13	at Kentu 5x: LAST			/11/21		
	10	> L/101	. U Unid	u IL	,, 🕒		

3 PT ATT	39 vs Mississippi Valley 11/25/20
	37 vs Northern Iowa 11/17/21
	33 vs Alabama 02/24/21
	32 vs Auburn 02/08/22 32 at Missouri 02/13/21
3 PT PCT	32 at Missouri 02/13/21 .667 (12-18) at Tennessee 03/05/22
311101	.591 (13-22) vs Oklahoma 12/11/21
	.556 (10-18) at Vanderbilt 01/14/23
	.538 (14-26) at Kentucky 02/09/21
FT MADE	34 at Missouri 02/08/20
	30 at Missouri 01/18/23
	29 at Vanderbilt 01/14/23
	28 vs Missouri 01/02/21 27 vs LSU 03/11/22
	27 at Mississippi State 01/22/20
	25 vs Alabama 01/11/23
	25 at Ole Miss 01/11/20
FT ATTEMPTS	44 at Missouri 02/08/20
	40 at Missouri 01/18/23
	39 vs Missouri 01/02/21
	36 at Vanderbilt 01/14/23 36 vs Alabama 01/11/23
	33 vs South Carolina 01/29/20
FT PCT	1.000 (13-13 at Ole Miss 01/26/22
	1.000 (14-14) vs Florida 02/16/21
	.962 (25-26) at Ole Miss 01/11/20
	.950 (19-20) vs Texas A&M 101/22/22
REBOLINDS	.947 (18-19) vs LSU 03/02/22
KEROOND2	60 vs Auburn 02/08/22 53 at LSU 01/08/20
	52 at Missouri 02/08/20
	51 vs Missouri 01/02/21
OFF REB	24 vs Texas A&M 01/31/23
	24 vs Auburn 02/08/22
	23 at LSU 01/08/20
DEF REB	22 vs LSU 03/02/22 41 vs Missouri 01/02/21
DEL KED	37 at Georgia Tech 11/25/19
	36 vs Auburn 02/08/22
	35 vs Kentucky 01/18/20
ASSISTS	18 vs Texas A&M 03/12/22
	18 vs Oklahoma 12/11/21
	18 at Kentucky 02/09/21
	18 at Alabama 01/16/21 17 9x LAST vs Creighton 11/22/22
STEALS	13 at Missouri 01/18/23
JILALS	12 at Mississippi State 12/29/21
	12 at Alabama 01/16/21
	11 vs Texas A&M 01/22/22
	10 6x - LAST: vs Texas A&M 01/31/23
BLOCKS	9 at Texas A&M 01/08/22
	9 vs Auburn 01/20/21 9 at Tennessee 01/06/21
	7 at Auburn 01/07/23
	7 at Oklahoma State 01/30/21
	7 vs Oral Roberts 12/20/20
TURNOVERS	30 vs Fordham 11/11/22
	27 vs Bradley 12/17/22
	27 vs Rice 11/05/19
	26 vs Mississippi State 02/02/21 25 vs Central Arkansas 12/01/21
FOLUS	35 vs I SII 03/04/20
FOULS	35 vs LSU 03/04/20 33 vs South Carolina 01/29/20
FOULS	35 vs LSU 03/04/20 33 vs South Carolina 01/29/20 32 vs Alabama 02/24/21
FOULS	33 vs South Carolina 01/29/20

## ARK TEAM GAME LOWS (w/Muss):

AILIN II		OAME LONG (W/MUSS).
FEWEST PTS	53 vs l	New Mexico State 03/19/22
	57 at	LSU 12/28/22
	58 vs	Tennessee 02/19/22
	59 at .	Auburn 091/07/23
	59 at /	Alabama 01/16/21
	59 at F	Florida 02/18/20
FEWEST FG		New Mexico State 03/19/22
		Tennessee 02/11/20
	18 vs	UNCG 12/06/22
	18 vs	Tennessee 02/19/22
	19 3x	LAST at Auburn 01/07/23
FEWEST FGA	45 vs l	North Texas 11/12/19
	46 vs /	Austin Peay 12/03/19
	49 at 1	Tennessee 02/11/20
	50 at	Missouri 01/18/23
LOWEST FG%	.275 (14-5	
	.268 (19-7	71) vs Missouri 01/02/21
	.305 (18-	59) vs Tennessee 02/19/22
	.306 (15-4	49) at Tennessee 02/11/20
	.314 (22-7	70) at Alabama 02/12/22

	12 vs Oklahoma 12/10/22 12 vs Mississippi Valley 11/25/20
	10 vs Southern 12/09.20
FOULS	6 vs Mercer 11/09/21
	6 at Kentucky 02/09/21 6 at Georgia 02/29/20
	6 vs Mississippi State 02/05/22
	5 vs LSU 03/04/20 6 at Florida 02/22/22
	5 vs Northern Iowa 11/17/21
FEWEST TO	1 at Florida 02/18/20 5 vs New Mexico State 03/19/22
	1 vs Mississippi State 02/15/20
	vs Northern Kentucky 11/30/19 vs South Carolina 01/29/20
	1 vs Georgia 01/09/21
	1 vs New Mexico State 03/19/22 1 vs Texas Tech 03/21/21
FEWEST BLOCKS	0 at Alabama 02/12/22 1 vs New Mexico State 03/19/22
	4 6x - LAST: at Baylor 01/28/23
	3 at Vanderbilt 01/14/23
	vs New Mexico State 03/19/22 at Tennessee 01/06/21
FEWEST STEALS	0 vs Texas Tech 03/21/21
	7 vs Missouri 01/02/21 7 at Alabama 02/01/20
	7 vs Kansas State 11/22/21
	7 at LSU 12/28/22
FEWEST ASSISTS	4 vs Troy 11/28/22 6 at Tennessee 02/11/20
EEWECT ACCOUNT	18 vs TCU 01/25/20
	18 at Tennessee 02/11/20
	<b>17 vs Oklahoma 12/10/22</b> 17 vs Duke 03/26/22
FEWEST DEF REB	15 at Florida 02/18/20
	4 vs North Texas 11/12/19
	4 at Ole Miss 01/26/22
	3 at LSU 01/08/20 3 at Georgia Tech 11/25/19
, NED	3 vs New Mexico State 03/19/22
FEWEST OFF REB	2 vs Missouri 02/22/20
	25 vs Duke 03/26/22 25 at Texas A&M 03/07/20
	24 at LSU 01/08/20 25 vs Duke 03/26/22
_5. NEDJ	24 vs North Texas 11/12/19
FEWEST REBS	23 vs Missouri 02/22/20
	.533 (8-15) vs South Dakota State 11/16/20 .533 (8-15) vs Vanderbilt 01/15/20
	.529 (9-17) vs Ole Miss 01/21/23
	.500 (13-26) vs Central Arkansas 12/01/21
LUWE3111%	.471 (8-17) vs Southern 12/09/20 .500 (5-10) at LSU 12/28/22
LOWEST FT%	8 vs Central Arkansas 12/12/20 471 (8-17) vs Southern 12/09/20
	8 at Ole Miss 01/26/22
	7 at Oklahoma State 01/30/21
FEWEST FTA	7 at Georgia 02/02/22
	5 at LSU 12/28/22 6 at Mississippi State 01/22/20
•	4 at Oklahoma State 01/30/21
FEWEST FT	4 at Georgia 02/02/22
	.118 (2-17) vs Mississippi State 02/02/21 .136 (3-22) vs Kansas State 11/22/21
	.125 (2-16) vs Fordham 11/11/22
	.111 (1-9) vs Oral Roberts 03/27/21 .125 (2-16) at Auburn 01/07/23
LOWEST 3 PT%	.000 (0-11) vs South Carolina 01/18/22
	11 vs Baylor 03/29/21
	11 vs Troy 11/28/22 11 vs South Carolina 01/18/22
	11 vs Bradley 12/17/22
	10 vs Alahama 01/11/23
FEWEST 3 FGA	9 vs Oral Roberts 03/27/21 9 vs TCU 01/25/20
TEWFOT O FO	2 vs Mississippi Štate 02/02/21
	2 vs Fordham 11/11/22
	2 vs San Diego State 11/23/22
	2 at Auburn 01/07/23
FEWEST 3PT FG	0 vs South Carolina 01/18/22 1 vs Oral Roberts 03/27/21 2 vs Alabama 01/11/23

UFF UF	<b>4 141</b>	L LUMS (W/MUSS at ARK).
FEWEST PTS	40	vs LSU 01/24/23
	43	vs Missouri 01/12/22
	43	vs Rice 11/05/19
	43	vs North Texas 11/12/19
	44	vs Southern 12/09/20
FEWEST FG	14	vs LSU 01/24/23
	14	vs Missouri 01/12/22
	15	vs Mississippi State 02/02/21
	15	vs Lipscomb 12/05/20
	16	vs Tennessee 02/19/22
	16	vs Rice 11/05/19

FEWEST FGA	44	vs Louisville 11/21/22
		vs Bradley 12/17/22
	<b>45</b> 45	vs Fordham 11/11/22 vs Texas A&M 01/04/20
	46	
LOWEST FG%	.254	(15-59) vs Lipscomb 12/05/20
		0 (14-54) vs LSU 01/24/23
		(16-59) vs Tennessee 02/19/22 (18-63) vs Southern 12/09/20
		(16-56) vs Rice 11/05/19
		(14-48) vs Missouri 01/12/22
FEWEST 3PT FG	1	vs LSU 01/24/23
	1	vs Ole Miss 01/27/21 vs Southern 12/09/20
	2	9x - LAST: vs UNC Asheville 12/21/22
FEWEST 3 FGA	7	vs Mississippi State 02/15/20
	9	vs LSU 01/24/23
	10 11	vs Duke 03/26/22 vs Texas Southern 11/19/19
LOWEST 3 PT%		(1-116) vs Ole Miss 01/27/21
		(1-13) vs Southern 12/09/20
		(2-25) vs Rice 11/05/19 (1-9) vs LSU 01/24/23
		2-18) vs San Diego State 11/23/22
	.118 (	2-17) vs North Texas 11/12/19
		(2-16) vs Missouri 01/12/22
FEWEST FT	3	vs Alabama 02/24/21
TEMEST TT	3	vs Mississippi Valley 11/25/20
	5	vs Elon 12/21/21
	6	vs Ole Miss 01/21/23 at LSU 12/28/22
	6	vs San Jose State 12/0322
	6	vs New Mexico State 03/19/22
FEWECT ETA	6	vs LSU 02/27/21
FEWEST FTA	3 6	vs Alabama 02/24/21 vs Mississippi Valley 11/25/20
	9	vs Elon 12/21/21
	9	vs Oklahoma 12/10/22
LOWEST FT%	10 375	3x LAST vs New Mexico State 03/19/22 (3-8) vs Alabama 02/24/21
LOWLS11170		2 (6-13) vs Ole Miss 01/21/23
		(7-15) vs Central Arkansas 12/01/21
		(8-17) vs Auburn 02/08/22 O (6-12) at LSU 12/28/22
		0 (9-18) vs UNC Asheville 12/21/22
	.500	(12-24) vs South Carolina 01/18/22
		(6-12) vs LSU 02/27/21
FEWEST REBS	21	(9-18) at Indiana 12/29/19 vs Charlotte 12/01/21
TEMEST KEDS	22	vs Mercer 11/09/21
	23	at Missouri 01/18/23
	<b>23</b> 26	vs Missouri 01/04/23 vs West Virginia 01/29/22
FEWEST OFF REBS	4	vs Charlotte 12/01/21
	4	vs Mercer 11/09/21
	4	vs Mississippi State 02/15/20 vs Vanderbilt 01/15/20
	5	7x - LAST: vs New Mexico State 03/19/22
FEWEST DEF REBS	14	vs Missouri 01/04/23
	16	at Missouri 01/18/23
	17 <b>18</b>	vs Charlotte 12/01/21 vs San Jose State 12/03.22
	18	vs Mercer 11/09/21
	18	vs Baylor 03/29/21
FEWEST ASSISTS	4 5	vs Louisville 11/21/22 at Baylor 01/28/.23
	<b>5</b>	vs Southern 12/09/20
	6	vs LSU 01/24/23
	6	vs Florida 02/16/21 at Ole Miss 01/11/20
	6	at Missouri 02/08/20
FEWEST STEALS	0	vs Vanderbilt 01/15/20
	1	vs Vermont 03/19/22
	1	vs Cincinnati 11/23/21 at Kentucky 02/09/21
	1	at LSU 01/08/20
FEWERT DLVC	2	3x: LAST vs Mississippi State 02/05/22
FEWEST BLKS	0	vs Fordham 11/11/22 vs Hofstra 12/18/21
	0	vs Georgia 01/09/21
	0	Southern 12/09/20
	0	vs North Texas 11/12/19 vs Austin Peay 12/03/19
	1	14x LAST: vs Oklahoma 12/10/22
FEWEST TO	5	at Tennessee 01/06/21
	6	vs Vermont 03/19/22
	7 <b>8</b>	vs Lipscomb 12/05/20 at Baylor 01/28/.23
	8	at Auburn 01/07/23
	8	vs LSU 02/27/21
FEWEST FOULS	12	at Tennessee 01/06/21
	12 14	vs Central Arkansas 12/12/20 6x - LAST: at Georgia 02/02/22
	•	· · · · · · · · · · · · · · · · · · ·

### IN HIS FIRST SEVEN YEARS AS A COLLEGIATE HEAD COACH

- » Twice led the NCAA in Free Throws Made (2016 and 2022).
- » Led the NCAA in Free Throw Attempts (2022)
- Led the NCAA in 3-pt FG Pct Defense (2020)
- » Ranked 1st (4x) or 2nd (3x) seven times in the league in FT Made
- » Ranked 1st (5x) or 2nd (2x) seven times in the league in FT Attempts
- 7x Ranked among NCAA top 25 in FT Made AND FT Attempts
- » 4x Led the league in Scoring Margin (2017, '18, '19, '21)
- 4x Led the league in Fewest Turnovers (2017, '18, '19, '20)
- » 3x Led the league in Overall W-L Percentage (2017, '18, '19)
- » 3x Led the league in Assist-To-TO Ratio (2017, '18, '19)
- » 3x In NCAA top 20 in 3PTFG% Defense (2017, '18, '20)

### OTHER TEAM HIGHLIGHTS

- » 2nd in the NCAA in Assist-To-TO Ratio (2018)
- » 2nd in the NCAA in Total Rebounds (2016)
- » 2nd in the NCAA in Free Throws Made (2021)
- » 3rd in the NCAA in Total Blocked Shots (2016)
- » 4th in the NCAA in Rebound Margin (2016)
- 4th in the NCAA in Fewest TO Per Gm (2018) **»**
- » 7th in the NCAA in Blocks Per Game (2016)
- 8th in the NCAA in Total Rebounds (2022) **»**
- » 9th in the NCAA in Scoring Margin (2019)
- » 9th in the NCAA in Turnover Margin (2020)
- » 10th in the NCAA in Total Assists (2018)

### PLAYER HIGHLIGHTS

- » 6 Players in the NBA over past three years
- » 4x Players led his league in 3-PT FG Made AND 3-PT FG Attempts
- » 3x Player led his league in points scored
- » 4 All-Americans
  - (Caleb Martin 2x, Mason Jones. Moses Moody, JD Notae)
- » 19 All-Conference Honors
- » 6 All-Defensive Team Honors
- 3 Conference Newcomers of the Year **>>**
- 3 Conference 6th Man Award
- » 2 Conference Players of the Year
- 2 Conference Freshman of the Year
- 1 Conference Defensive Player of the Year

### MUSSELMAN MILESTONE WINS

### OVERALL

1 11/13/15 vs Coastal Carolina (Honolulu, Hawaii) 73-56 100 01/24/19 Colorado State (Reno. Nev.) 100-60 150 03/02/21 at South Carolina (Columbia, S.C.) 101-73 AT ARKANSAS

1 11/05/19 Rice (Fayetteville, Ark.) 91-43 50 11/23/21 vs Cincinnati (Kansas City, Mo.) 73-67

### **MUSSELMAN PLAYERS OF NOTE**

### **CODY MARTIN**

Charlotte Hornets (Free Agent) • 2019-pres.

2x All-Mountain West (2018 and 2019)

### **CALEB MARTIN**

- · Hornets (2019 2nd Rd / 36th pick) · Heat 2021-pres.
- 2x First Team All-America (2018 and 2019)

### JORDAN CAROLINE

3x First Team All-Mountain West (2018 and 2019)

### **CAM OLIVER**

- Rockets (2021 Free Agent)
- · Led Australian NBL in rebounding in 2020

### **JALEN HARRIS**

• Toronto Raptors (2nd Rd / 59th pick) • 2020

### **ISAIAH JOE**

**ARKANSAS** • 76ers (2nd Rd • 49th pick) 2020-22; Thunder 2022-pres. **MASON JONES ARKANSAS** 

- Rockets & 76ers (2021 Free Agent) G League 2022-pres
- · 2020 All-American & 2020 SEC Player of the Year **MOSES MOODY**
- **ARKANSAS** Golden State Warriors (1st Rd •14th pick) • 2021
- 1st "one-and-done" in Arkansas history
- · 2021 All-American & 2021 SEC Freshman of the Year

- 2021 Bleacher Report's National & SEC 6th Man of the Year
- 2022 All-American and consensus 1st team All-SEC

**MUSSELMAN RECORD • POINTS SCORED** 

.0-0.

0-0.

0-8

..1-2.

.6-11.

15-14.

.15-5.

16-4

11-3

9-1.

1-0.

1-0..

### **JAYLIN WILLIAMS**

**ARKANSAS** 

0-0 at Arkansas

0-0 at Arkansas

0-0 at Arkansas

0-0 at Arkansas

.0-3 at Arkansas

.1-0 at Arkansas

.11-3 at Arkansas 4-5 at Arkansas

.1-3 at Arkansas

22-3 at Arkansas

3-8 at Arkansas

11-2 at Arkansas

15-0 at Arkansas

.4-3 at Arkansas

4-2 at Arkansas

8-0 at Arkansas

3-0 at Arkansas

0-0 at Arkansas

2-0 at Arkansas

.1-0 at Arkansas

0-0 at Arkansas

0-0

.0-0

1-11

.. 1-3

24-22

.. 16-11

71-24

33-13

65-7

.23-5

26-1

. 11-0

<u>11-1</u>

.3-0

**NEVADA** 

**NEVADA** 

**NEVADA** 

**NEVADA** 

**NEVADA** 

- OKC Thunder (2nd Rd 34th pick)
- 1st team All-SEC / Defensive All-SEC

Scoring Below 50 Points:

At Arkansas ......

Scoring 50-59 Points:

Scoring 60-69 Points:

Scoring 70-79 Points: At Arkansas .....

Scoring 80-89 Points:

Scoring 90-99 Points:

Scoring 100 or More Points:

· At Arkansas ....

· At Arkansas ..

· At Arkansas .....

- At Arkansas:.....

· At Arkansas ......

Home:...

Neutral:

Home:.

Neutral:

Home:....

Neutral:

Home:....

Neutral:

Home.

Neutral:

Home:

Away: Neutral:

Home:

Away:

Neutral:

Away.

Away:

Away:

Away:

Away:

## **BEST WINNING PERCENTAGE**

active NCAA Division I head coaches (min 5 yrs • Division I wins - Thru Feb. 5)

1	Mark Few, Gonzaga	676-134	.835	24 yrs
2	Bill Self, Kansas	777-234	.769	30 yrs
3	John Calipari, Kentucky	784-246	.761	31 yrs
4	Brian Dutcher, San Diego St.	137-45	.753	6 yrs
5	Chris Jans, Mississippi State	158-52	.752	7 yrs
,	EDIO 141100E111111 1DV111010			
6	ERIC MUSSELMAN, ARKANSAS	199-69	.743	8 yrs
7	Thad Matta, Butler	<b>199-69</b> 450-167	. <b>743</b> .729	<b>8 yrs</b> 18 yrs
7	•			•
7	Thad Matta, Butler	450-167	.729	18 yrs



### **MUSSELMAN RECORD • POINTS ALLOWED**

Opponent Sco	res Below 50 Points:	12-0
- At Arkansas	•••••	10-0
Home:	10-0	9-0 at Arkansas
Away:	1-0	0-0 at Arkansas
Neutral:	1-0	1-0 at Arkansas
Opponent Scor	res 50-59 Points:	39-1
- At Arkansas		21-0
	27-1	
	9-0	
Neutral:	3-0	2-0 at Arkansas
Opponent Sco	res 60-69 Points:	73-9
<ul><li>At Arkansas</li></ul>	•••••	29-3
Home:	44-0	19-0 at Arkansas
Away:	13-5	2-3 at Arkansas
Neutral:	16-4	8-0 at Arkansas
Opponent Sco	res 70-79 Points:	55-24
- At Arkansas	29-6	23-14
Home:	29-6	12-5 at Arkansas
Away:	16-14	6-7 at Arkansas
Neutral:	10-4	5-2 at Arkansas
Opponent Scor	res 80-89 Points:	18-22
- At Arkansas	•••••	5-12
Home:	7-4	2-2 at Arkansas
Away:	8-13	3-6 at Arkansas
Neutral:	3-5	0-4 at Arkansas
	res 90-99 Points:	
<ul><li>At Arkansas</li></ul>	•••••	1-5
Home:	2-2	1-0 at Arkansas
Away:	0-4	0-4 at Arkansas
	0-2	
Opponent Scor	res 100 or More Point	ts: 1-2
- At Arkansas		0-0
	0-0	
	1-2	
Neutral:	0-0	0-0 at Arkansas

# ANTHONY BLACK G | Fr. | 6-7 | 198 | Duncanville, Texas | Duncanville HS



Including 2022-23, has FOUR years of collegiate eligibility Major: TBA (Arts & Sciences) Born on Jan. 20, 2004 in Las Colinas, Texas The son of Terry and Jennifer Black



- Was listed as the #1 high school point guard in the nation by 247Sports
- · Member of gold-medal-winning USA Basketball Men's U18 National Team for the 2022 FIBA Americas U18 Championship (Tijuana, Mexico) and member of USA Basketball's 2022 USA Nike Hoop Summit Team
- Played in the McDonald's All-American and Iverson Classic games ... MaxPreps All-American (HM)
- Named the CBS Sports/USBWA National Freshman of the Week (Nov. 22) for his early-season play through Louisville at Maui
- Named SEC co-Freshman of the Week (Nov. 28) for his play at Maui
- 1 of 2 PLAYERS IN THE SEC TOP 25 IN: Scoring Rebounding Assists Steals (with Mizzou's Kobe Brown) BLACK: • 5th in assists (4.0) • 8th in steals (1.7) • 19th in scoring (12.5) • 24th in rebs (5.3)
- SECOND IN THE SEC IN MINUTES: (35:08) ... Has played all 40 minutes in regulation 3x and all 20 minutes of a half 14x.
- LAST 7 GAMES: 13.6 ppg 5.9 rebs 5.0 assists 2.0 steals ... at least 7 assists 3x ...at least 6 rebs 5x

### 2022-23 HIGHLIGHTS:

- Named to the 5-man Maui Jim MAUI INVITATIONAL ALL-TOURNAMENT TEAM as well as being named SEC co-FRESHMAN OF THE WEEK... Led all scorers (22.3 ppg) at Maui ... Versus Louisville, scored a season-high 26 points (9-of-11 FG; 3-5 3PT and 5-of-5 FT) with a season-high six assists ... Versus Creighton, matched his season-high with 26 points (10-of-18 FG; 1-3 3PT and 5-of-6 FT) with six assists and leading the team with six rebounds ... Added 15 points versus San Diego State, making career highs in FT (9) and FTA (10).
- TROY: Played all 40 minutes and recorded a season-high 8 rebounds, while scoring 14 points.
- BRADLEY. Attempted a season-high 11 free throws (making seven) and led the team in assists (4) and blocked shots (2).
- @ LSU: Played all 40 minutes and stuffed the stat sheet with seven points, eight rebounds and four assists with just two turnovers.
- · @ AUBURN: Scored a game-high 23 points, going 13-of-16 at the free throw line ... The 13 FT made is the most by an SEC player in a game this season and 16 attempts is second-most ... Added seven rebounds and four assists.
- · @ MISSOURI: Nearly recorded a triple-double with 15 points, eight rebounds and a then career-high seven assists ... Added two steals and a blocked shot ... Eight rebounds tied his season high.
- · OLE MISS: Led Arkansas with 17 points and posted career highs in assists (8) and steals (5) ... Scored 11 of the 17 and had four of his five steals in the second half as Arkansas grabbed a 21-point lead.
- · LSU: Tied his career high making 3 3-pointers (3-of-5) to score 14 points with seven rebounds, three assists and three steals.
- @ BAYLOR: Despite an early knee injury, gutted out a 7-point, 6-rebound, 3-assist performance.
- TEXAS A&M: Had 11 points and seven assists with two steals
- · @ SOUTH CAROLINA: Scored five of Arkansas' final seven points in the 2-point win, including a crucial defensive board leading to two free throws to go up one (60-59) with 2:43 left, a layup to go up one (64-63), a defensive rebound with 32 seconds left, a defensive rebound with two seconds left that led to a free throw and 65-63 win.

				AN	(TH	ONY	BLA	CK	202	2-23	3 G/	AME	STA	TS										
Opponent	Date	GS	Min	FG	FGA	Pct	3FG	3A	Pct	FT	FTA	Pct	0	D	Tot	Avg	PF	F0	A	TO	Blk	StI	Pts	Avg
NORTH DAKOTA ST.	11/07/22	*	30	1	7	.143	0	0	.000	1	2	.500	0	7	7	7.0	3	0	3	2	1	3	3	3.0
FORDHAM	11/11/22	*	24	3	8	.375	1	6	.167	3	4	.750	2	4	6	6.5	2	0	0	4	1	2	10	6.5
SOUTH DAKOTA ST.	11/16/22	*	30	2	3	.667	1	2	.500	0	0	.000	1	4	5	6.0	1	0	5	2	0	4	5	6.0
vs Louisville	11/21/22	*	35	9	11	.818	3	5	.600	5	5	1.000	1	2	3	5.3	3	0	6	4	0	2	26	11.0
vs Creighton	11/22/22	*	38	10	18	.556	1	3	.333	5	7	.714	3	3	6	5.4	3	0	6	3	0	2	26	14.0
vs San Diego St.	11/23/22	*	39	3	11	.273	0	2	.000	9	10	.900	1	4	5	5.3	2	0	1_	4	0	1	15	14.2
TROY	11/28/22	*	40	5	8	.625	2	4	.500	2	4	.500	1	7	8	5.7	1	0	3	3	_1_	2	14	14.1
SAN JOSE ST.	12/03/22	*	32	3	5	.600	1		1.000	1		1.000	1	3	4	5.5	2	0	6	2	0	0	8	13.4
UNC GREENSBORO	12/06/22	*	33	4	8	.500	2	4	.500	1	3	.333	1	4	5	5.4	3	0	2	_1_	_1_	0	11	13.1
vs Oklahoma	12/10/22	*	35	4	4	1.000	0	0	.000	0	0	.000	1	3	4	5.3	1	0	5	5	_1_	2	8	12.6
vs Bradley	12/17/22	*	38	4	7	.571	0	1	.000	7	11	.636	1	2	3	5.1	1	0	4	2	2	2	15	12.8
UNC ASHEVILLE	12/21/22	*	25	2	7	.286	2	5	.400	4	6	.667	0	3	3	4.9	3	0	3	2	0	2	10	12.6
at LSU	12/28/22	*	40	3	8	.375	0	3	.000	1	2	.500	4	4	8	5.2	1	0	4	2	0	1	7	12.2
MISSOURI	01/04/23	*	40	2	7	.286	1	4	.250	1	2	.500	0	2	2	4.9	1	0	5	4	_1_	1	6	11.7
at Auburn	01/07/23	*	30	5	11	.455	0	3	.000	13	16	.813	3	4	7	5.1	4	0	4	4	1_	1	23	12.5
ALABAMA	01/11/23	*	33	2	12	.167	0	3	.000	1	5	.200	2	3	5	5.1	5	1	1_	4	0	1	5	12.0
at Vanderbilt	01/14/23	*	39	7	15	.467	2	4	.500	2	4	.500	2	4	6	5.1	3	0	3	4	_1_	0	18	12.4
at Missouri	01/18/23	*	39	4	9	.444	1	3	.333	6	6	1.000	2	6	8	5.3	3	0	7	5	_1_	2	15	12.5
OLE MISS	01/21/23	*	37	7	17	.412	0	1	.000	3	6	.500	1	2	3	5.2	3	0	8	2	0	5	17	12.7
LSU	01/24/23	*	37	3	9	.333	3	5	.600	5	6	.833	2	5	7	5.3	3	0	3	3	0	3	14	12.8
at Baylor	01/28/23	*	36	3	7	.429	0	2	.000	1	1	1.000	1	5	6	5.3	0	0	3	2	0	1	7	12.5
TEXAS A&M	01/31/23	*	38	2	4	.500	0	1	.000	7	9	.778	1	4	5	5.3	3	0	7	4	0	2	11	12.5
at South Carolina	02/04/23	*	40	4	10	.400	0	1	.000	5	7	.714	1	5	6	5.3	3	0	4	2	2	1	13	12.5
Totals		23	808	92	206	.447	20	63	.317	83	117	.709	32	90	122	5.3	54	1	93	70	13	40	287	12.5



### **NATIONAL RECRUITING RANKINGS**

#8 on the SIS	99 All-Am	erican list	
247Sports	****	#14 nation	#1 PG
• ESPN	****	#15 nation	#8 S
247Composite	****	#17 nation	#2 P
Rivals	****	#19 nation	#5 S(

• Led ARK in Pts:	5
• Led ARK in Rebs:	1
• Led ARK in Assists:	
<ul> <li>Led ARK in Steals:</li> </ul>	9
<ul> <li>Led ARK in Blocked Shots:</li> </ul>	
Double-figure Pts:	15
Double-figure Rebs:	0
• 20-pt gms - 30-pt gms:	3 - 0
<ul> <li>Gms with a 3PT Made:</li> </ul>	12
• Gms with 3+ 3PT Made:	2
• Gms with 3+ Assists:	18
• Gms with 3+ Steals:	4
<ul> <li>Gms with 3+ Blks:</li> </ul>	0
• Gms with 5+ Rebs:	14

### **BLACKS' PERSONAL BESTS**

### POINTS

Season: 26 (2x) LAST vs Creighton (11/22/22) SEC: 23 at Auburn (01/07/23)

### FG MADE

vs Creighton (11/22/22) at Vanderbilt (01/14/23) Season: 10 SEC:

### FG ATTEMPTED

vs Creighton (11/22/22) vs Ole Miss (01/21/23) ieason: 18

### 3-POINT FG MADE

Season: 3 (2x) vs LSU (01/2

### vs LSU (01/24/23) 3-PT FG ATTEMPTS

vs Fordham (11/11/22) Season: 6 SEC: 5 vs LSU (01/24/23)

### FT MADE

at Auburn (01/07/23) Season: 13

### SEC: 13 at Auburn (01/07/23) **FT ATTEMPTED**

at Auburn (01/07/23) at Auburn (01/07/23)

## Season: 16 SEC: 16

REBOUNDS

Season: 8 (3x) LAST at Missouri (01/18/23) SEC: 8 (2x) LAST at Missouri (01/18/23)

### **ASSISTS**

vs Ole Miss (01/21/23) vs Ole Miss (01/21/23) Season: 8

### STEALS

vs Ole Miss (01/21/23) vs Ole Miss (01/21/23) Season: 5

### **BLOCKED SHOTS**

: 2 vs Bradley (12/17/22) 1 (4x) LAST at Missouri (01/18/23) Season: 2

### MINUTES

eason: 40:00 (3x) LAST at S. Carolina (02/04/23)
EC: 40:00 (2x) LAST at S. Carolina (02/04/23)

	ANTHONY BLACK CAREER STATISTICS																							
Year	GP	GS	Min	Avg	FG	FGA	Pct	3FG	3FGA	Pct	FT	FTA	Pct	0ff	Def	Tot	Avg	PF F0	Ast	TO	Blk	Stl	Pts	Avg
2022-23	23	23	808	35.1	92	206	.447	20	63	.317	83	117	.709	32	90	122	5.3	54 1	93	70	13	40	287	12.5

## G | Jr. | 6-6 | 205 | Durham, N.C. | Southern Durham HS / Wichita State



Including 2022-23, has THREE years of collegiate eligibility Major: Recreation & Sport Management Born on Aug. 3, 2001 in Durham, N.C.

The son of Rick and Ruth Council – has 2 older brothers, Ricky II & Ricky III



Was the 2022 American Athletic Conference Sixth Man of the Year and made the 2021 AAC All-Freshman Team ... Played two seasons at Wichita State and will have three years of eligibility remaining ... Was teammates with former Razorback Trey Wade at Wichita State in 2020-21 and the duo helped the Shockers win the AAC regular-season title and earn an NCAA Tournament berth.

### **DOUBLE-DOUBLES (2)**

SOPHOMORE (at WSU)		(2)
02/02/22 • TULANE	12 pts	15 reb
02/20/22 • HOUSTON	17 Pts	10 reh

### • Named the to Mideseason USBWA Oscar Robertson Trophy Watch List, awarded to the National Player of the Year.

- Has led Arkansas in scoring a team-best 10 times ... Has scored in double digits in 21 of 23 games
- IN THE SEC: 1st in Minutes (35:19) 2ND IN SCORING (17.0) 3rd in FG Made (137) 4th in FT Made (92)
- SEC PLAYER OF THE WEEK (Dec. 5) ... Averaged 22.0 points (70% FG and 8-8 FT) in wins over Troy & San Jose State
- •SEC MINUTES LEADER: Has played all 40 minutes in regulation 5x and all 20 minutes of a half 20x.

### 2022-23 HIGHLIGHTS:

- FORDHAM: Led the team in scoring (15 points) ... For the first time in his career, saw action at point guard and responded with a career-high seven assists
- LOUISVILLE: Had 15 points while tying his career high with four steals and making 3 3-pointers.
- CREIGHTON: Scored a season-high 24 points, attempting a career-high 19 shots, while playing all 40 minutes.
- SAN DIEGO STATE: Played 41:03 in the overtime win ... Scored 18 of his 19 points after halftime, including five of the Hogs' 1 overtime points.
- •SEC PLAYER OF THE WEEK (Dec. 5): Versus Troy, scored a game-high 27 (also his second-best career effort) ... Had 19 points in the second half as Arkansas erased a two-pint halftime deficit ... Scored 11 points in a decisive 17-0 run (all told, scored 13 in a 19-3 run to end the game) ... Made a career-high 12 field goals ... Versus San Jose State, scored 17 points and only missed one shot attempt (5-of-6 FG; 1-1 3 PT, 6-6 FT) ... Up three with 17:27 left, Arkansas went on a 23-7 runs with Council scoring all 10 of his second-half points ... Added three steals.
- OKLAHOMA: Scored a game-high 26 points with three highlight reel dunks and tied for the team lead with five assists.
- MISSOURI: Had a season-high seven rebonds and scored a game-high 25 points 21 in the second half.
- · @ VANDY: Scored a game-best 24 points (tying a career and season-high with 3 3-pointers) ... Added two steals.
- @ MISSOURI: Scored 13 points (4-of-4 at the line) and led the team with three steals.
- · LSU: Tied his career-high with seven assists, including five in the first half and two in the second half on alley-opps ... Only had 11 rebounds in his previous five game but grabbed six versus the Tigers.
- @ BAYLOR: Scored a game-high 25 points (10-of-17 FG) with 14 in the first half and 11 in the second.
- TEXAS A&M: Tied for the team high with 19 points ... Added six rebounds and four assists and tied for the team lead at +12.

				RIO	XY	COU	NC		<b>7 20</b> 2	2-2	3 GAI	ΜE	STAT	5								
Opponent	Date	GS	Min	FG	FGA	Pct	3FG	3A	Pct	FT	FTA P	ct 1	0 [	) Tot	Avg	PF F	)   A	T0	Blk	Stl	Pts	Avg
NORTH DAKOTA ST.	11/07/22	*	36	9	14	.643	1	2	.500	3	6 .50	00	1 2	2 3	3.0	1 (	2	1	1	1	22	22.0
FORDHAM	11/11/22	*	37	5	12	.417	1	3	.333	4	4 1.0	00	1 3	3 4	3.5	2 (	7	2	0	2	15	18.5
SOUTH DAKOTA ST.	11/16/22	*	30	8	12	.667	1	4	.250	2	3 .6		0 2	2	3.0	2 (		3	1	- 1	19	18.7
vs Louisville	11/21/22	*	35	6	13	.462	3	7	.429	0	0 .00	00	1 2	2 3	3.0	1 (	3	4	0	4	15	17.8
vs Creighton	11/22/22	*	40	9	19	.474	2	6	.333	4		00	1 2	2 3	3.0	3 (	3	1	0	2	24	19.0
vs San Diego St.	11/23/22	*	41	6	19	.316	0	3	.000	7		36	1 2	2 3	3.0	3 (	4	3	0	2	19	19.0
TROY	11/28/22	*	39	12	18	.667	1	4	.250	2	2 1.0	00	2	1 3	3.0	2 (	0	2	0	1	27	20.1
SAN JOSE ST.	12/03/22	*	26	5	6	.833	1	1	1.000	6		00	0 3	3	3.0	1 (	1	3	0	3	17	19.8
UNC GREENSBORO	12/06/22	*	37	1	7	.143	0	3	.000	6		00	0 3	3	3.0	3 (	2	3	0	0	8	18.4
vs Oklahoma	12/10/22	*	40	10	15	.667	1	2	.500	5	7 .7	14	0 2	2	2.9	1 (	5	1	0	1	26	19.2
vs Bradley	12/17/22	*	36	4	10	.400	1	3	.333	7		75	0 2	2	2.8	2 (	2	2	0	2	16	18.9
UNC ASHEVILLE	12/21/22	*	25	5	10	.500	0	1	.000	2	2 1.0		1 '	1 2	2.8	2 (	2	1	0	1	12	18.3
at LSU	12/28/22	*	40	5	19	.263	1	5	.200	2	5 .40		4 2	6	3.0	1 (	0	2	0	3	13	17.9
MISSOURI	01/04/23	*	31	6	15	.400	2	7	.286	11		46	2 5	7	3.3	1 (		5	1	0	25	18.4
at Auburn	01/07/23	*	37	5	15	.333	2	6	.333	2	2 1.00		1 '	1 2	3.2	1 (		3	1	0	14	18.1
ALABAMA	01/11/23		36	4	10	.400	0	2	.000	7	9 .7	78	0 2	2	3.1	1 (	3	5	0	1	15	17.9
at Vanderbilt	01/14/23	*	40	8	12	.667	3	6	.500	5		14	3 (	3	3.1	4 (	1	1	0	2	24	18.3
at Missouri	01/18/23	*	29	4	11	.364	1	4	.250	4	4 1.0		3 (	) 3	3.1	4 (	1	3	0	3	13	18.0
OLE MISS	01/21/23	*	19	1	6	.167	0	3	.000	0	0 .00	00	0	1	3.0	0 0	0	3	0	1	2	17.2
LSU	01/24/23	*	40	4	13	.308	0	3	.000	2	3 .6	67	0 6	6	3.2	0 0	7	1	0	1	10	16.8
at Baylor	01/28/23	*	39	10	17	.588	2	4	.500	3	3 1.0		1 (		3.0	2 (	2	1	0	0	25	17.2
TEXAS A&M	01/31/23	*	39	6	16	.375	1	7	.143	6	8 .7	50	1 5	6	3.2	3 (	4	4	1	1	19	17.3
at South Carolina	02/04/23	*	40	4	10	.400	0	3	.000	2	2 1.00		0 3	3	3.2	2 (		2	0	0	10	17.0
Totals		22	812	137	299	.458	24	89	.270	92	115 .80	)O	23 50	73	3.2	42 (	<b>56</b>	56	5	32	390	17.0



<ul> <li>Led his team in Pts (AR</li> </ul>	K):22 (9)
<ul> <li>Led his team in Rebs (A</li> </ul>	RK): 7 (0)
<ul> <li>Led his team in Assists</li> </ul>	(ARK): 6 (4)
<ul> <li>Double-figure Pts (ARK</li> </ul>	): 43 (21)
• Double-figure Rebs (AR	K): 2 (0)
<ul> <li>Double-Doubles (ARK)</li> </ul>	2 (0)
• 20-pt gms (ARK):	11 (7)
• 30-pt or more gms (AR	K): 1 (0)
<ul> <li>Gms with a 3PT Made ()</li> </ul>	ARK): 43 (16)
<ul> <li>Gms with 3+ 3PT Made</li> </ul>	(ARK): 5 (2)
<ul> <li>Gms with 3+ Assists (A</li> </ul>	RK): 16 (8)
• Gms with 3+ Blks (ARK	): 0 (0)
<ul> <li>Gms with 3+ Steals (AR</li> </ul>	K): 9 (4)
<ul> <li>Gms with 5+ Rebs (ARK</li> </ul>	): 28 (4)
	ANAL DECE

### COUNCIL'S PERSONAL BESTS

Season:	27	vs Troy (11/28/22) vs UCF (01/26/22) vs Missouri (01/04/23
Career:	31	vs UCF (01/26/22)
SFC:	25	vs Missouri (01/04/23

### FG MADE

Season:	12	vs Troy (11/28/22) vs Troy (11/28/22)
Career:	12	vs Troy (11/28/22)
SEC:	8	at Vanderbilt (01/14/23)

### FG ATTEMPTED

Season:	19 (2x)	LAST at LSU (12/28/22)
Career:	19	vs Creighton (11/22/22)
SEC.	19	at 1 S11 (12/28/22)

### 3-POINT FG MADE

Season: 3 (2x) LAST at Vanderbilt (01/14/23 Career: 3 (5x) LAST at Vanderbilt (01/14/23) SEC: 3 at Vanderbilt (01/14/23)

### **3-PT FG ATTEMPTS**

 Season:
 7 (3x)
 LAST vs Texas A&M (01/31/23)

 Career:
 7 (5x)
 LAST vs Texas A&M (01/31/23)

 SEC:
 7 (2x)
 vs Texas A&M (01/31/23)

### **FT MADE** Season: 11

F B 191 <i>8</i>		
Season:	11	vs Missouri (01/04/23)
Career:	16	vs UCF (01/26/22)
SEC:	11	vs Missouri (01/04/23)
FT AT	TEME	
Season:	13	vs Missouri (01/04/23)

SEC:	13	vs Missouri (01/04/23)
Career:	20	vs UCF (01/26/22) vs Missouri (01/04/23)
Jugger 1.	IJ	13 MI330UII (01/07/L3)

### Season:

EC: 7	vs Missouri (01/04/23)
SSIST	5

vs Missouri (01/04/23)

### Δ

Season: 7 (2x) LAST vs LSU (01/24/23) Career: 7 (2x) LAST vs LSU (01/24/23) SEC: 7 vs LSU (01/24/23)

### STEALS Season:

vs Louisville (11/21/22) Career: 4 (2x) LAST vs Louisville (11/21/22)
SEC: 3 (2x) LAST at Missouri (01/18/23)

### **BLOCKED SHOTS**

Season: 1 (4x) LAST at Auburn (01/07/23)
Career: 2 (2x) last at Tulane (01/29/22)
SEC: 1 (2x) LAST at Auburn (01/07/23)

### **MINUTES**

vs San Diego State (11/23/22) **Houston (02/20/22)** at South Carolina (02/04/23) Season: 41:03 **Career: 48:16** SEC: 40 (3x)

	RICKY COUNCIL IV CAREER STATISTICS																								
Year	GP	GS	Min	Avg	FG	FGA	Pct	3FG	3FGA	Pct	FT	FTA	Pct	0ff	Def	Tot	Avg	PF	F0	Ast	TO	Blk	Stl	Pts	Avg
2020-21 (WSU)	21	1	327	15.6	51	121	.422	12	27	.444	35	55	.636	16	56	72	3.4	18	0	20	23	3	6	149	7.1
2021-22 (WSU)	28	8	744	26.6	110	252	.437	26	85	.306	90	106	.849	36	115	151	5.4	38	2	45	60	14	32	336	12.0
2022-23 (ARK)	23	22	812	35.3	137	299	.458	24	89	.270	92	115	.800	23	50	73	3.2	42	0	56	56	5	32	390	17.0
CAREER	72	31	1883	26.2	298	672	.443	62	201	.308	217	276	.786	75	221	296	4.1	98	2	121	139	22	70	875	12.2



Including 2022-23, has THREE years of collegiate eligibility

Major: Communications Born on Jan. 7, 2002 in Springfield, Mo. The son of Phillip Brazile and Melissa Baldwin



Trevon Brazile (pronounced Trev-In "Brazil") played his freshman season (2021-22) at Missouri and has three remaining years of eligibility ... Ranked third in the SEC (47th in the NCAA) in blocked shots (1.92 avg).

Suffered a season-ending knee (ACL) injury in the first half of the UNC Greensboro

## **DOUBLE-DOUBLES (2)**

SOPHOMORE (at ARK)		(2)
11/07/22 • NORTH DAKOTA STATE	21 pts	12 reb
11/16/22 • SOUTH DAKOTA STATE	13 pts	10 reb

### 2022-23 HIGHLIGHTS:

- NORTH DAKOTA STATE: In the season opener, recorded his first career double-double with a then career-high 21 points and a career-high 12 rebounds ... Was 7-of-14 FG and made a career-high 3-of-6 3PT ... Was also 4-of-5 FT.
- SOUTH DAKOTA STATE: Posted his second career double-double with 13 points (5-9 FG 1-1 3PT 2-2 FT) and 10 rebounds.
- CREIGHTON: Scored 17 making a career-high seven FG with a season-high three blocked shots.
- · SAN DIEGO STATE: For the first time in his career, led his team in scoring, pumping in 20 with nine rebounds ... For the third time this season, tied his career high with three 3's made ... Also played a career-high 40:05 minutes ... Scored 18 of his 20 after halftime, including 16 in the second half (4-of-7 FG • 3-of-4 3PT • 5-of-6 FT) ... Tied his career high with two steals, one coming with Arkansas down two with seven seconds left to set-up the game-tying basket.
- SAN JOSE STATE: For the second time in his career, led his team in scoring with a career-high 23 points ... Was 8-of-9 from the field (1-2 3PT) and 6-of-8 FT with five rebounds, two assists and two blocked shots ... Also had career highs in FG made (8) and FT made (6).

				174	<i>,</i> N D	11.1	ш-,			7.7	- 11/1	CIL	JIC										
Opponent	Date	GS Min	FG	FGA	Pct	3FG	3A	Pct	FT	FTA	Pct	0	D	Tot	Avg j	PF	F0	A	TO	Blk	Stl	Pts	Avg
NORTH DAKOTA ST.	11/07/22	32	7	14	.500	3	6	.500	4	5	.800	1	11	12	12.0	2	0	1	2	1	0	21	21.0
FORDHAM	11/11/22	32	3	7	.429	0	2	.000	2	3	.667	4	4		10.0	3	0	1	2	1	1	8	14.5
SOUTH DAKOTA ST.	11/16/22	29	5	9	.556	1	1	1.000	2	2	1.000	2	8		10.0	3	0	2	4	2	1	13	14.0
vs Louisville	11/21/22	14	0	2	.000	0	2	.000	1	2	.500	0	2	2	8.0	3	0	0	2	0	1	1	10.8
vs Creighton	11/22/22	32	7	14	.500	3	5	.600	0	1	.000	1	5	6	7.6	5	1	2	1_	3	1	17	12.0
vs San Diego St.	11/23/22	40	6	14	.429	3	8	.375	5	8	.625	0	9	9	7.8	3	0	0	_1_	0	2	20	13.3
TROY	11/28/22	25	1	5	.200	0	2	.000	1	2	.500	0	0	0	6.7		0	1	5	0	2	3	11.9
SAN JOSE ST.	12/03/22	30	8	9	.889	1	2	.500	6	8	.750	0	5	5	6.5		0	2	2	2	_1_	23	13.3
UNC GREENSBORO	12/06/22	9	0	3	.000	0	1	.000	0	0	.000	_1	_1	2	6.0	0	0	0	_1_	2	0	0	11.8
vs Oklahoma	12/10/22	DNP-Inj																					
vs Bradley	12/17/22	DNP-Inj																					
UNC ASHEVILLE	12/21/22	DNP-Inj																					
at LSU	12/28/22	DNP-Inj																					
MISSOURI	01/04/23	DNP-Inj																					
at Auburn	01/07/23	DNP-Inj																					
ALABAMA	01/11/23	DNP-Inj																					
at Vanderbilt	01/14/23	DNP-Inj																					
at Missouri	01/18/23	DNP-Inj																					
OLE MISS	01/21/23	DNP-Inj																					
LSU	01/24/23	DNP-Inj																					
at Baylor	01/28/23	DNP-Inj																					
TEXAS A&M	01/31/23	DNP-Inj																					
at South Carolina	02/04/23	DNP-Inj							L														
Totals		0 243	37	77	.481	11	29	.379	21	31	.677	9	45	54	6.0	23	1	9	20	11	9	106	11.8

TREVON BRAZILE 2022-23 GAME STATS



Laddle Com to Dis ARDIA	0 /01
<ul> <li>Led his team in Pts (ARK):</li> </ul>	. Z (Z)
<ul> <li>Led his team/ARK in Rebs:</li> </ul>	12 (5)
<ul> <li>Led his team/ARK in Blk Shots: 2</li> </ul>	25 (5)
<ul> <li>Double-figure Pts (ARK):</li> </ul>	9 (4)
<ul> <li>Double-figure Rebs (ARK):</li> </ul>	.3 (2)
• 20-pt gms – 30-pt gms: (ARK) 3 (	2) - 0
<ul><li>Gms with a 3PT Made (ARK):</li></ul>	15 (5)
<ul> <li>Gms with 3+ 3PT Made (ARK):</li> </ul>	
<ul> <li>Gms with 3+ Blks (ARK):</li> </ul>	. 6 (1)
<ul> <li>Gms with 5+ Rebs (ARK):</li> </ul>	20 (6)

### **BRAZILE'S PERSONAL BESTS**

vs San Jose State (12/03/22) Season: 23 Career: 23 SEC: 11 vs San Jose State (12/03/22) at LSU (02/26/22)

### FG MADE

Season: 8 vs San Jose State (12/03/22) Career: 8 vs San Jose State (12/03/22) at LSU (02/26/22)

### **FG ATTEMPTED**

 Season:
 14 (3x)
 LAST vs San Diego State (11/23/22)

 Career:
 14 (2x)
 LAST vs San Diego St (11/23/22)

 SEC:
 9
 at LSU (02/26/22)

### 3-POINT FG MADE

Season: 3 (3x) LAST vs San Diego State (11/23/22)

Career: 3 (3x) LAST vs San Diego State (11/23/22)

EC: 1 (7x) vs Georgia (03/05/22)

### 3-PT FG ATTEMPTS

vs San Diego State (11/23/22) vs San Diego State (11/23/22) at Georgia (02/02/22) Season: 8 Career: 8 SFC:

### FT MADE

vs San Jose State (12/03/22) Season: 6 vs San Jose State (12/03/22) vs Tennessee (02/22/22) Career: 6 SEC:

### FT ATTEMPTED

Season: 8 (2x) LAST vs San Jose State (12/03/22) **SEC:** 8 (2x) LAST vs San Jose St (12/03/22) Career: 7 vs Ole Miss (03/09/22)

### REBOUNDS

vs North Dakota State (11/07/22) vs North Dakota State (11/07/22) Season: 12 Career: 12 vs Georgia (03/05/22) SEC: 10

### **ASSISTS**

vs San Jose State (12/03/22) vs Alabama (01/08/22) Season: Career: 3 vs Alabama (01/08/22) SEC:

### STEALS

 Season:
 2 (2x)
 LAST vs Troy (11/28/22)

 Career:
 2 (5x)
 LAST vs Troy (11/28/22)

 SEC:
 2
 vs Texas A&M (01/15/22)

### **BLOCKED SHOTS**

vs Creighton (11/22/22) vs Illinois (12/22/21) Season: 3 Career: 4 (2x) vs Georgia (03/05/22)

### **MINUTES**

Season: 40:05 vs San Diego State (11/23/22) Career: 40:05 vs San Diego State (11/23/22) SEC: 28:23 at LSU (02/26/22)

	TREVON BRAZILE CAREER STATISTICS																								
Year	GP	GS	Min	Avg	FG	FGA	Pct	3FG	3FGA	Pct	FT	FTA	Pct	0ff	Def	Tot	Avg	PF F	0	Ast	TO	Blk	Stl	Pts	Avg
2021-22 (MIZZOU	24	22	507	21.1	57	105	.543	10	31	.323	27	46	.587	28	92	120	5.0	30	0	18	27	46	10	151	6.3
2022-23 (ARK)	9	0	243	27.0	37	77	.481	11	29	.379	21	31	.677	9	45	54	6.0	23	1	9	20	11	9	106	11.8
CARFFR	33	22	750	227	94	182	516	21	60	350	48	77	623	37	137	174	53	53	1	27	47	57	10	257	78

# NICK SMITH JR. G | Fr. | 6-5 | 185 | Jacksonville, Ark. | North Little Rock HS



Including 2022-23, has FOUR years of collegiate eligibility Major: Recreation a& Sport Management Born on April 18, 2004 in Jacksonville, Ark. The son of Nicholas Sr. and Candace Smith

Consensus Top 6 pick on the 2023 NBA mock draft websites, including most predicting him as the

#1 college player selected.





### **SMITH'S PRESEASON HONORS**

- John R. Wooden Award Preseason Watch List
- NABC Division I Player of the Year Watch List
- Jersey Mike's Naismith Trophy Men's Player of the Year Preseason Watch List
- Jerry West Award Watch List
- All-American: 2nd team (CBSsports.com) 3rd team (Sporting News) 4th team (Blue Ribbon Magazine)
- · National Newcomer of the Year (Blue Ribbon Magazine)
- · National Freshman of the Year (CBSSports.com)
- · Jay Bilas Preseason Freshman All-America Team (ESPN.com)
- •#1 on ESPN.com national Impact Newcomer list
- •#2 on national Impact Freshmen lists by Andy Katz/NCAA.com and CBSsports.com
- SEC Freshman of the Year: CBSsports.com and Blue Ribbon Magazine
- · First Team All-SEC: SEC media SEC coaches Blue Ribbon Magazine
- · 2022 USA TODAY National High School Boy's Basketball Player of the Year
- The overall top rated high school prospect by 247Sports and consensus top-3 player in the country
- Top rated combo guard in the nation (247Sports) Top rated point guard in the nation (Rivals) Top rated shooting guard in the nation (ESPN)
- Played in the McDonald's All-American and was co-MVP at the Jordan Brand Classic 27 points (5-of-7 3PT)
- 1 of the top 3-highest rated players to ever sign with Arkansas trailing Corliss Williamson (ranked #1 or #2 by all the recruiting services) and Al Jefferson (ranked #3 by 247Sports and #4 by Rivals in 2004).
- Named the CBS Sports/USBWA National Freshman of the Week (Dec. 13) and Dick Vitale's "Diaper Dandy" Star of the Week (Dec. 12)
- Named SEC co-Freshman of the Week (Dec. 12)

### 2022-23 HIGHLIGHTS:

- TROY: After missing the first six games due to injury, saw his first official collegiate action (playing on the condition of minutes restriction) ... Checked in at 14:08 and played six full minutes but did not re-enter the game.
- SAN JOSE STATE: In his first meaningful action (and start), scored 16 points (3-of-5 3PT) with five assists and zero turnovers.
- · Named SEC co-FRESHMAN OF THE WEEK · CBS/USBWA NATIONAL FRESHMAN OF THE WEEK · DICK VITALE "DIAPER DANDY" STAR OF THE WEEK ... Scored 22 of Arkansas' 65 points (34%) versus UNC Greensboro, including 16 in the second half in the come-frombehind win ... Was 9-of-11 at the line and led the team with three assists ... Had a steal and old-fashion 3-point play late in the game to propel the Hogs to the win ... Versus Oklahoma, scored 21 points, including 11 in the second half as Arkansas outscored the Sooners 45-38 .... All 11 of his second-half points came in a 26-15 run as the Hogs went from up five to up 14.

HEV CHITH ID 2022-22 CAME STAT

				UK	SMI	<u>TH 3</u>	Ж.	202	474	GA.	WE	<u> </u>	15										
Opponent	Date	GS Min	FG	FGA	Pct	3FG	3A	Pct	FT	FTA	Pct	0	D	Tot	Avg	PF	F0	A	T0	Blk	Stl	Pts	Avg
NORTH DAKOTA ST.	11/07/22	DNP-Inj																					
FORDHAM	11/11/22	DNP-Inj																					
SOUTH DAKOTA ST.	11/16/22	DNP-Inj																					
vs Louisville	11/21/22	DNP-Inj																					
vs Creighton	11/22/22	DNP-Inj																					
vs San Diego St.	11/23/22	DNP-Inj																					
TROY	11/28/22	6	0	2	.000	0	1	.000	0	0	.000	1	0	1	1.0	0	0	0	0	0	0	0	0.0
SAN JOSE ST.	12/03/22	* 24	6	14	.429	3	5	.600	1	2	.500	0	1	1	1.0	1	0	5	0	0	0	16	8.0
UNC GREENSBORO	12/06/22	* 39	6	14	.429	1	5	.200	9	11	.818	0	4	4	2.0	1	0	3	2	1	1	22	12.7
vs Oklahoma	12/10/22	* 30	8	16	.500	1	5	.200	4	4	1.000	0	2	2	2.0	3	0	1	2	0	1	21	14.8
vs Bradley	12/17/22	* 21	1	8	.125	1	4	.250	2	2	1.000	1	0	1	1.8	1	0	0	2	0	1	5	12.8
UNC ASHEVILLE	12/21/22	DNP-Inj																					
at LSU	12/28/22	DNP-Inj																					
MISSOURI	01/04/23	DNP-Inj																					
at Auburn	01/07/23	DNP-Inj																					
ALABAMA	01/11/23	DNP-Inj																					
at Vanderbilt	01/14/23	DNP-Inj																					
at Missouri	01/18/23	DNP-Inj																					
OLE MISS	01/21/23	DNP-Inj																					
LSU	01/24/23	DNP-Inj																					
at Baylor	01/28/23	DNP-Inj																					
TEXAS A&M	01/31/23	DNP-Inj																					
at South Carolina	02/04/23	DNP-Inj																					
Totals		4 120	21	54	.389	6	20	.300	16	19	.842	2	7	9	1.8	6	0	9	6	1	3	64	12.8



#2 on the	Si99 Ali-Am	
247Sports	****	#1 nation
Rivals	****	#2 nation
ESPN	****	#3 nation

247Composite

****	#2 nation	#1 PG
****	#3 nation	#1 PG #1 SG
****	#3 nation	#2 CG

#1 CG

• Led ARK in Pts:	••••
• Led ARK in Rebs:	(
• Led ARK in Assists:	••••
Led ARK in Steals:	
Double-figure Pts:	ж
Double-figure Rebs:	***
- 20 -4 20 -4 2	*
• 20-pt gms - 30-pt gms:2	н
Gms with a 3PT Made:	:
• Gms with 3+ 3PT Made:	;
• Gms with 3+ Assists:	
Gms with 3+ Steals:	
• Gms with 3+ Blks:	
• Gms with 5+ Rebs:	(

### SMITH'S PERSONAL BESTS

POINTS Season: 22 SEC:	vs UNC Greensboro (12/06/22
FG MADE	01.1-1 (10.110.120)

Season: 8 vs Oklahoma (12/10/22) SEC:

FG ATTEMPTED vs Oklahoma (12/10/22) Season: 16 SEC:

**3-POINT FG MADE** vs San Jose State (12/03/22) Season: 3

**3-PT FG ATTEMPTS** Season: 5 (2x) LAST vs UNC Greensboro (12/06/22) SEC:

FT MADE vs UNC Greensboro (12/06/22) SEC:

FT ATTEMPTED vs UNC Greensboro (12/06/22) SEC:

**REBOUNDS** vs UNC Greensboro (12/06/22)) Season: 4

SEC: **ASSISTS** vs San Jose State (12/03/22) Season: 5

SEC: STEALS

vs UNC Greensboro (12/06/22) Season: 1 SEC:

**BLOCKED SHOTS** vs UNC Greensboro (12/06/22) Season: 1 SEC:

MINUTES Season: 38:53 vs UNC Greensboro (12/06/22) SEC:

								NIC	CK SM	IITH J	R. CA	REER	STATI	STICS	5									
Year	GP	GS	Min	Avg	FG	FGA	Pct	3FG	3FGA	Pct	FT	FTA	Pct	0ff	Def	Tot	Avg	PF F0	Ast	T0	Blk	Stl	Pts	Avg
2022-23	5	4	120	24.0	21	54	.389	6	20	.300	16	19	.842	2	7	9	1.8	6 0	9	6	1	3	64	12.8

G | Jr. | 6-4 | 185 | Jacksonville, Ark. | Jacksonville HS



Including 2022-23, has THREE years of collegiate eligibility Major: Recreation & Sport Management Born on Sept. 24, 2001, in Jacksonville, Ark. The son Terrie Davis and grandson of Yvette Davis

01/11/23 • ALABAMA



• SEC Academic Honor Roll 3x: First-Year (2020-21), Winter (2021-22) and Winter (2022-23).

Department's Honor Roll 4x (3.0-3.49 GPA): Fall '20, Spring '21, Fall of '21 and Fall '22.

• THE ONLY CURRENT RAZORBACK PLAY IN EACH OF ARKANSAS' BACK-TO-BACK ELITE 8 RUNS.

"DEVO IS PLAYING ELITE DEFENSE RIGHT NOW," HEAD COACH ERIC MUSSELMAN

• THE FOLLOWING COMPARES DEVO'S GAMES 1-12 STATS vs GAMES 13-23 STATS

Stl PTS FG 3PT FT Reb GAMES 1-12 (11 gms) 29-86 (34%) 5-27 (19%) 19-25 (76%) 38 (3.5) 27 (2.5) 16 (1.5) 82 (7.5) GAMES 13-23 (11 gms) 58-126 (46%) 18-47 (38%) 12-16 (75%) 50 (5.0) 34 (3.4) 12 (1.0) 146 (14.6)

• IN SEC GAMES ONLY, Davis ranks 5th in 3's (2.0 • 6th in FG% (.456) • 9th in scoring (14.5) • 11th in assists (3.2) • 13th in steals (1.4)

• HAS SCORED IN DOUBLE FIGURES IN 10 OF HIS LAST 11 .... IN HIS LAST 6 GAMES: 16.7 PPG • 4.4 REBS • 18-42 3PT (42%)

### 2022-23 HIGHLIGHTS:

- NORTH DAKOTA ST: Scored 18 and was +20
- LOUISVILLE: Played a key role in holding El Ellis to 11 points on 4-of-16 shooting.
- UNCG: Recorded his first career double-double with 10 points and a career-high 10 rebounds (9 defensive) ... Added three steals.
- BRADLEY: Tied his career high with five steals, led the team with seven rebounds and dished out three assists.
- @ LSU: Led the Razorbacks with 16 points ... Played a career-high 39:52, including all 20 minutes in the second half ... Added six rebounds, two assists and two steals.
- · MISSOURI: Although he had five turnovers, he tied for the team lead with five assists, adding 10 points, five rebounds and a team-best three steals ... Was +11 while tasked with holding leading scorer D'Moi Hodge to six points (2-of-4 FG, 2-of4 FT).
- ALABAMA: Posted his second career double-double with 16 points and career-high tying 10 rebounds ... Drained a pair of 3 pointers ... In addition to leading the team in points and rebounds, led the team in assists (3) and steals (2) and did not commit a turnover in 38:29 played . Guarded SEC leading scorer Brandon Miller and held him without a FG attempt in the first half and just 4 for the game.
- @ VANDY: Was 5-of-5 at the free throw line and led the team with four assists (and just two turnovers in 38:45).
- · @ MISSOURI: Led the team with 18 points and tied for the team lead with nine rebounds ... Sank a season-high and SEC career-best three 3's, only his second career game to make at least three 3's (Made a career-high 4 triples versus Oklahoma last season)
- OLE MISS: For the second-straight game, sank three 3's (3-of-5) and scored 16 points with five rebounds ... Also held Ole Miss leading scorer Matthew Murrell to just three points in 24:04 (his only basket was a fastbreak dunk ... only played 5:47 on second half due to injury).
- · LSU: Led Arkansas with 16 points, adding seven rebounds, and held LSU's Adam Miller to 3-of-12 shooting (1-of-6 3PT) all while playing all 40 minutes for the first time in his career.
- · @ BAYLOR: Scored 16 points, making a pair to 3-pointers, while playing a key role in Adam Flagler shooting just 1-of-11 and scoring five points.

DAVONTE DAVIS 2022-22 GAME STATS

- TEXAS A&M: Tied for the team high with a season-high 19 points ... Tied his career high with 4 3's made (4-of-8).
- @ SOUTH CAROLINA: Scored 15 points .. For the second-straight game, tied his career high with 4 3's made (4-of-10).

				ע	AVU.		17:1	ΤЭ	ZUZ	<u> 2-63</u>	UA	WI-R	<u> SLA</u>	ы										
Opponent	Date	GS	Min	FG	FGA	Pct	3FG	3A	Pct	FT	FTA	Pct	0	D	Tot	Avg ı	PF	F0	A	TO	Blk	Stl	Pts	Avg
NORTH DAKOTA ST.	11/07/22	*	39	6	14	.429	0	2	.000	6	8	.750	0	6	6	6.0	1	0	0	5	1	2	18	18.0
FORDHAM	11/11/22	*	29	3	12	.250	0	3	.000	1	2	.500	0	3		4.5	1	0	5	1	0	3	7	12.5
SOUTH DAKOTA ST.	11/16/22	*	33	5	10	.500	2	5	.400	1	2	.500	0	2	2	3.7	1	0	3	1	0	1	13	12.7
vs Louisville	11/21/22	*	31	1	4	.250	0	3	.000	0	0	.000	0	0	0	2.8	4	0	5	1	0	0	2	10.0
vs Creighton	11/22/22	*	39	3	9	.333	1	4	.250	2	2	1.000	0	3	3	2.8	4	0	2	0	0	_1	9	9.8
vs San Diego St.	11/23/22	*	17	1	4	.250	0	2	.000	0	0	.000	1	1_	2	2.7	0	0	1_	1	0	0	2	8.5
TROY	11/28/22		DNP																					
SAN JOSE ST.	12/03/22		23	0	2	.000	0	1	.000	0	0	.000	0	_1_		2.4	2	0	3	0	_1_	0	0	7.3
UNC GREENSBORO	12/06/22		29	3	13	.231	0	3	.000	4	4	1.000	1	9		3.4	4	0	0	3	0	3	10	7.6
vs Oklahoma	12/10/22		24	1	4	.250	0	0	.000	3	5	.600	1	1		3.2	3	0	2	0	0	1	5	7.3
vs Bradley	12/17/22		30	3	9	.333	1	2	.500	0	0	.000	3	4		3.6	0	0	3	_1_	0	5	7	7.3
UNC ASHEVILLE	12/21/22	*	28	3	5	.600	1	2	.500	2	2	1.000	1	1_		3.5	1	0	3	2	0	0	9	7.5
at LSU	12/28/22	*	40	7	18	.389	2	8	.250	0	0	.000	0	6	_	3.7	1	0	2	1	0	2	16	8.2
MISSOURI	01/04/23	*	37	5	10	.500	0	2	.000	0	0	.000	1	4		3.8	3	0	5	5	0	3	10	8.3
at Auburn	01/07/23	*	24	1	5	.200	0	2	.000	0	0	.000	0	2		3.6	2	0	2	1	0	0	2	7.9
ALABAMA	01/11/23	*	39	6	17	.353	2	3	.667	2	2	1.000	0	10	10	4.1	2	0	3	0	1	2	16	8.4
at Vanderbilt	01/14/23	*	39	6	14	.429	0	3	.000	5	5	1.000	1	2	3	4.0	4	0	4	2	0	0	17	8.9
at Missouri	01/18/23	*	38	7	17	.412	3	7	.429	1	2	.500	2	7	9	4.3	5	1	3	6	0	1	18	9.5
OLE MISS	01/21/23	*	34	6	11	.545	3	5	.600	1	2	.500	1	4	5	4.3	4	0	4	3	0	1	16	9.8
LSU	01/24/23	*	40	7	8	.875	2	2	1.000	0	0	.000	0	7	7	4.5	0	0	3	2	0	2	16	10.2
at Baylor	01/28/23	*	37	6	13	.462	2	7	.286	2	3	.667	1	1	2	4.4	2	0	4	5	0	0	16	10.5
TEXAS A&M	01/31/23	*	37	7	13	.538	4	8	.500	1	2	.500	0	1	1	4.2	1	0	4	4	0	1	19	10.9
at South Carolina	02/04/23	*	40	5	12	.417	4	10	.400	1	2	.500	0	4	4	4.2	3	0	2	3	0	2	15	11.0
Totals		18	727	92	224	.411	27	84	.321	32	43	.744	13	79	92	4.2	48	1	63	47	3	30	243	11.0



• Led the Razorbacks in Pts:	9
<ul> <li>Led the Razorbacks in Rebs:</li> </ul>	
<ul> <li>Led the Razorbacks in Assists:</li> </ul>	
<ul> <li>Led the Razorbacks in Steals:</li> </ul>	
Double-figure Pts:	
Double-figure Rebs:	2
Double-Doubles:	7
• 20-pt gms:	2
• Gms with a 3PT FG:	23
• Gms with 3+ 3PT FG:	<u>L</u>
• Gms with 3+ Assists:	27
• Gms with 3+ Steals:	
• Gms with 5+ Rebs:	22
DAVIS' DERSONAL REST	5

### POINTS vs Texas A&M (01/31/23) Season: 19 vs Georgia (01/09/21)

Career:

FU M	AVE	
Season:		LAST vs Texas A&M (01/31/23
Career:	9 (2x)	vs Oklahoma (12/11/21) vs Georgia (01/09/21)
SFC:	9	vs Georgia (01/09/21)

### **FG ATTEMPTED**

2692011.	ΙŎ	dl LSU (IZ/Z8/ZZ)
Career:	21	vs Oklahoma (12/11/21) at LSU (12/28/22)
SEC:	18	at LSU (12/28/22)

### 3-POINT FG MADE

Season: 4 (2x) LAST at South Carolina (02/04/23)

Career: 4 (3x) LAST at S. Carolina (02/04/23)

SEC: 4 (2x) LAST at South Carolina (02/04/23)

### 3-DT EG ATTEMDTS

Season:	10	at South Carolina (02/04/23)
Career:	10	at South Carolina (02/04/23)
SEC:	10	at South Carolina (02/04/23)

### ET MADE

C	WE	
Season:	6	vs North Dakota State (11/07/22)
Career:	9	at Texas A&M (01/08/22)
SEC:	9	at Texas A&M (01/08/22)

### ET ATTEMPTED

Season:	8	vs North Dakota State (11/07/22
Career:	10	at Texas A&M (01/08/22)
SEC:	10	at Texas A&M (01/08/22)

### REBOUNDS

Season: 10 (2x) LAST vs Alabama (01/11/23) Career: 10 (2x) LAST vs Alabama (01/11/23) vs Alabama (01/11/23)

### ASSISTS

Season:	5 (3x)	LAST vs Missouri (01/04/23)
Career:	8	vs Charlotte (12/07/21)
SEC:	7	at Texas A&M (01/08/22)

### STEALS

season.	כ	vs Bradiey (IZ/11/ZZ)	
Career:	5 (2x)	LAST vs Bradley (12/17/22)	
SEC:	5	vs Auburn (02/08/22)	

### **BLOCKED SHOTS**

Season: 1(3x) LAST vs Alabama (01/11/23) vs Colgate (03/19/21) Career: 2 vs Colgate (03/19/21) SEC: 1 (4x) LAST vs Alabama (01/11/23)

### **MINUTES**

 Season:
 40:00 (2x)
 LAST at S. Carolina (02/04/23)

 Career:
 40:00 (2x)
 LAST at S. Caro (02/04/23)

 SEC:
 40:00 (2x)
 LAST at S. Carolina (02/04/23)

								DA	VONT	E DAV	IS CA	REER	STATI	STICS	5										
Year	GP	GS	Min	Avg	FG	FGA	Pct	3FG	3FGA	Pct	FT	FTA	Pct	Off	Def	Tot	Avg	PF	FO	Ast	TO	Blk	Stl	Pts	Avg
2020-21	30	17	716	23.9	109	229	.476	2	13	.154	34	45	.756	36	98	134	4.5	70	0	64	48	5	35	254	8.5
2021-22	37	14	1021	27.6	114	266	.429	20	74	.270	58	82	.707	42	96	138	3.7	95	1	102	67	0	35	306	8.3
2022-23	22	18	727	33.0	92	224	.411	27	84	.321	32	43	.744	13	79	92	4.2	48	1	63	47	3	30	243	11.0
TOTAL	89	49	2464	27.7	315	719	.438	49	171	.287	124	170	.729	91	273	364	4.1	213	2	229	162	8	100	803	9.0



Including 2022-23, has FOUR years of collegiate eligibility Major: TBA (Arts & Sciences) Born on Nov. 17, 2003 in Russellville, Ark. The son of Craig and Gail Pinion



Made the **Department's Honor Roll** (3.0-3.49 GPA) for **Fall 2022**.

### · McDonald's High School All-American Nominee

• Two-time (2021 and 2022) Arkansas Democrat-Gazette first team All-Arkansas Preps (all divisions)

	Other 18 Games:	17 points	5-17 FG	2-11 3PT	0 assists	61 minutes
	<b>3-GAME TOTALS:</b>	36 points	13-23 FG	8-16 3PT	3 assists	68 minutes
	Game 19 vs Ole Miss:	13 points	5-10 FG	3-6 3PT	0 assists	22 minutes
	Game 14 vs Mizzou:	13 points	4-7 FG	3-6 3PT	0 assists	27 minutes
•	Game 12 vs UNCA:	10 points	4-6 FG	2-4 3PT	3 assists	19 minutes

## 2022-23 HIGHLIGHTS:

- FORDHAM: Scored his first collegiate points and added his first collegiate steal.
- SAN JOSE STATE: Had five points, making his first collegiate 3-pointer ... Added two rebounds
- · UNCA: Had a breakout game with the absence of Nick Smith Jr. ... Scored points (10), assists (3), 3's made (2), FG made (4) and minutes (18:40)
- MISSOURI: Sparked Arkansas' comeback win ... Led the team with +15 to help the Hogs erase a 17-point deficit ... Pumped in a career-high 13 points, making 3-of-6 from 3-point range .... Played a season-high 27:28.
- @ VANDY: Did not miss a shot (2-2 FG; 1-1 3 PT; 1-1 FT) in scoring six points.
- OLE MISS: Was +17 in tying his career high with 13 points ... Made a career-high five FG, took a career-gh 10 shot and tied his career-high by going 3-of-6 from 3PT ... Grabbed a career-high five rebounds.


			J	OSEP	H P	INI	DN	2022	2-23	GA	ME S	STA	S										
Opponent	Date	GS Min	FG	FGA	Pct	3FG	3A	Pct	ı FT	FTA	Pct	ı 0	D	Tot	Avg	PF	F0	A	T0	Blk	Stl	Pts	Avg
NORTH DAKOTA ST.	11/07/22	3	0	0.0	00	0	0	.000	0	0	.000	0	0	0	0.0	1	0	0	0	0	0	0	0.0
FORDHAM	11/11/22	4	1	1 1.0	00	0	0	.000	0	0	.000	0	0	0	0.0	1	0	0	0	0	1	2	1.0
SOUTH DAKOTA ST.	11/16/22	5	0	4 .0	00	0	3	.000	2	2	1.000	0	0	0	0.0	1	0	0	0	0	0	2	1.3
vs Louisville	11/21/22	4	0	1 .0	00	0	0	.000	2	2	1.000	0	2	2	0.5	2	0	0	0	0	0	2	1.5
vs Creighton	11/22/22	0	0	0.0	00	0	0	.000	0	0	.000	0	0	0	0.4	0	0	0	0	0	0	0	1.2
vs San Diego St.	11/23/22	DNP																					
TROY	11/28/22	2	0	0.0	00	0	0	.000	0	0	.000	0	1	- 1	0.5	0	0	0	0	0	0	0	1.0
SAN JOSE ST.	12/03/22	5	2	3 .6	67	1	1	1.000	0	0	.000	1	1	2	0.7	1	0	0	0	0	0	5	1.6
UNC GREENSBORO	12/06/22	DNP																					
vs Oklahoma	12/10/22	DNP																					
vs Bradley	12/17/22	1	0	0 .0	00	0	0	.000	0	0	.000	0	1	- 1	0.8	0	0	0	0	0	0	0	1.4
UNC ASHEVILLE	12/21/22	19	4	6 .6	67	2	4	.500	0	0	.000	0	1	1	8.0	0	0	3	0	0	1	10	2.3
at LSU	12/28/22	2	0	1 .0	00	0	1	.000	0	0	.000	0	0	0	0.7	0	0	0	0	0	0	0	2.1
MISSOURI	01/04/23	27	4	7 .	571	3	6	.500	2	2	1.000	1	0	1	0.7	4	0	0	0	0	1	13	3.1
at Auburn	01/07/23	14	0	1 .0	00	0	1	.000	0	0	.000	0	1	1	8.0	2	0	0	0	0	1	0	2.8
ALABAMA	01/11/23	1	0		00	0	0	.000	0	0	.000	0	0	0	0.7	1	0	0	0	0	0	0	2.6
at Vanderbilt	01/14/23	9	2	2 1.0	000	1	1	1.000	1	1	1.000	0	0	0	0.6	1	0	0	0	0	0	6	2.9
at Missouri	01/18/23	2	0		00	0	1	.000	0	0	.000	0	0	0	0.6	3	0	0	0	0	0	0	2.7
OLE MISS	01/21/23	21	5		00	3	6	.500	0	0	.000	1	4	5	0.9	0	0	0	0	1	1	13	3.3
LSU	01/24/23	6	0	2 .0	00	0	2	.000	0	0	.000	0	0	0	0.8	1	0	0	0	0	0	0	3.1
at Baylor	01/28/23	3	0	1 .0	00	0	1	.000	0	0	.000	1	0	1	0.8	0	0	0	0	0	0	0	2.9
TEXAS A&M	01/31/23	DNP																					
at South Carolina	02/04/23	DNP																					
Totals		0 128	18	40 .4	50	10	27	.370	7	7	1.000	4	11	15	0.8	18	0	3	0	1	5	53	2.9



### **RAZORBACK FACT**

Most free throws attempted in a season without a miss, since

- 7 Joseph Pinion, 2022-23
- 6 DeQuavious Wagner, 2013-14
- 6 Willie Cutts, 1983-84
- 4 Derrian Ford, 2022-23
- 4 Three others



• #95	on	the	SI9	9	All:	-Ame	eric	an	list

#75 UII LIIE	DIZZ WILL	Millelicali list	
<ul> <li>247Composit</li> </ul>	e * * * *	#94 nation	#23 SF
• ESPN	****	#89 nation	#17 SC
• Rivals	****	#131 nation	#33 SF
· 247Sports	***	#142 nation	#32 SI

* 241 Sports	* * *	#142 11011011	#32 31
• Led ARK in I	Pts: Pahs:	••••••	0 0
<ul> <li>Led ARK in .</li> </ul>	Assists: .	•••••	0
<ul> <li>Double-figur</li> </ul>	e Rebs:		0
<ul><li>20-pt gms -</li><li>Gms with a</li></ul>	· 30-pt g 3PT Made	ms: ::	0 - 0 5
<ul> <li>Gms with 3</li> </ul>	3PT Ma	de:	2
• Gms with 3+	Steals:.		0
<ul> <li>Gms with 3+</li> <li>Gms with 5+</li> </ul>	· BIKS: · Rebs:		1

### PINION'S PERSONAL BESTS

### POINTS

Season: 13 (2x) LAST vs Ole Miss (01/21/23) 13 (2x) vs Ole Miss (01/21/23)

### FG MADE

Season: 5 SEC: 5 vs Ole Miss (01/21/23) vs Ole Miss (01/21/23)

### FG ATTEMPTED

vs Ole Miss (01/21/23) Season: 10 SEC: 10 vs Ole Miss (01/21/23)

## 3-POINT FG MADE

Season: 3 (2x) LAST vs Ole Miss (01/21/23) SEC: 3 (2x) LAST vs Ole Miss (01/21/23)

3-PT FG ATTEMPTS

## Season: 6 (2x) LAST vs Ole Miss (01/21/23) SEC: 6 (2x) LAAST vs Ole Miss (01/21/23)

FT MADE

### LAST vs Missouri (01/04/23) vs Missouri (01/04/23) Season: 2 (3x) **SEC: 2**

### FT ATTEMPTED

Season: 2 (3x) LAST vs Missouri (01/04/23) SEC: 2 vs Missouri (01/04/23)

### REBOUNDS

vs Ole Miss (01/21/23) vs Ole Miss (01/21/23) Season: 5 SEC:

Season: 3 vs UNC Asheville (12/21/22) SEC:

### STEALS

ASSISTS

Season: 1(5x) LAST vs Ole Miss (01/21/23) SEC: 1(3x) LAST vs Ole Miss (01/21/23)

**BLOCKED SHOTS** 

vs Ole Miss (01/21/23) vs Ole Miss (01/21/23) Season: 1 SEC: 1

### **MINUTES**

27:28 vs Missouri (01/04/23) 27:28 vs Missouri (01/04/23) Season: 27:28

								JO	SEPH	PINIC	DN CA	REER	STATI	STICS	3									
Year	GP	GS	Min	Avg	FG	FGA	Pct	3FG	3FGA	Pct	FT	FTA	Pct	Off	Def	Tot	Avg	PF F0	Ast	T0	Blk	Stl	Pts	Avg
2022-23	18	0	128	7.1	18	40	.450	10	27	.370	7	7	1.000	4	11	15	0.8	18 0	3	0	1	5	53	2.9



Including 2022-23, has TWO years of collegiate eligibility Major: Sociology

Born on Born on April 4, 2001 in Le Grand, Calif. The son Susie Graham

SOPHOMORE (at ASU) 01/25/21 • at Arizona State

02/14/21 • at Oregon State

JUNIOR (at ASU)

02/05/22 • UCLA

02/27/21 • WASHINGTON STATE



14 pts 11 reb

11 pts

16 pts 10 reb

11 reb

12 reb

Joined the Razorback program after playing three seasons at Arizona State. Graham has two years of eligibility remaining ... Played in 73 career games at Arizona State, including 43 starts, and tallied 546 career points (7.0 avg.) with 315 career rebounds (4.4 avg.). He additionally recorded 90 blocked shots (1.2 per game).

### •ON A 40-MINUTE BASIS: 21.7 points and 10.3 rebounds

### 2022-23 HIGHLIGHTS):

- FORDHAM: Did not play in the opener and did not check into the Fordham game until the 11:29 mark of the second half ... Finished with 10 points (5-of-7 FG) with four rebounds and an assist in 11:21 minutes played
- SOUTH DAKOTA STATE: Only played eight minutes but pulled down six rebounds five defensive.
- SAN JOSE STATE: After playing just 27 minutes (and three DNPs) with 20 points through the first seven games, made a huge impact playing 11:39 minutes - all in the second half ... Checked in at the 13:31 mark and the Hogs were up 14 ... Scored 11 points (4-of-5 FG and 3-of-3 FT) in his 11:39 minutes played and the Hogs led by 37 when he checked out (1:52 left) ... Added six rebounds - tying a season high
- · UNCA: Led the Razorbacks in scoring (first time to lead UA and just fourth time in four years to lead his team) ... Scored a season-high 16 points on 8-of-10 shooting (8 FG made was one shy of career high) ... Added two steals and drew a charge in a season-high 19:28 played.
- @ AUBURN: Had five points and six rebounds in 12:16 with a dunk.
- · ALABAMA: Tied for the team lead and tied his season high with 16 points (8-of-10 FG) ... Added five rebounds.
- LSU: Scored six points, all on dunks, off the bench ... Was the only six bench points by the Hogs.
- · @ BAYLOR: Only scored four points, bu had his most impactful game ... Produced season highs in rebounds (9), assissts (4), steals (2) and minutes (24:27 ... Was a team-best +7.
- · @ SOUTH CAROLINA: Helped Arkansas out-score USC bench, 20-4, with a team-best 16 points, tying a season-best or the third time ... Was 8-of-10 from the field.

				JA	LE (	GR	4:A i I	W	202	2-23	G.	ME	2117	TS										
Opponent	Date	GS Mi	n <sub> </sub> F	G F	FGA	Pct	3FG	3A	Pct	FT	FTA	Pct	0	D	Tot	Avg	PF	FO I	A	T0	Blk	Stl	Pts	Avg
NORTH DAKOTA ST.	11/07/22	DN	P																					
FORDHAM	11/11/22		1	5	7	.714	0	0	.000	0	0	.000	3	- 1	4	4.0	3	0	1	- 1	0	0	10	10.0
SOUTH DAKOTA ST.	11/16/22		В	1		.250	0	- 1	.000	0	2	.000	1	5	6	5.0	1	0	0	2	0	0	2	6.0
vs Louisville	11/21/22		6	4	5.	.800	0	0	.000	0	0	.000	1	0	1	3.7	1	0	0	1	0	0	8	6.7
vs Creighton	11/22/22	DN	P																					
vs San Diego St.	11/23/22			0	0.	.000	0	0	.000	0	0	.000	0	0	0	2.8	0	0	0	0	0	0	0	5.0
TROY	11/28/22	DN	P																					
SAN JOSE ST.	12/03/22	1	2	4	5.	.800	0	0	.000	3	3	1.000	1	5	6	3.4	0	0	1	2	0	1	11	6.2
UNC GREENSBORO	12/06/22		3	0	1.	.000	0	0	.000	0	0	.000	1	0	- 1	3.0	0	0	0	1	0	0	0	5.2
vs Oklahoma	12/10/22		3	0	0.	.000	0	0	.000	1	2	.500	1	0	1	2.7	0	0	0	1	0	1	1	4.6
vs Bradley	12/17/22			2	4.	500	0	0	.000	2	4	.500	0	2	2	2.6	3	0	1	- 1	- 1	0	6	4.8
UNC ASHEVILLE	12/21/22	1	9	8	10 .	.800	0	0	.000	0	0	.000	1	2	3	2.7	2	0	1	1	1	2	16	6.0
at LSU	12/28/22		3	0	0.	000	0	0	.000	0	0	.000	0	- 1	1	2.5	2	0	0	2	0	0	0	5.4
MISSOURI	01/04/23		2	0	0.	.000	0	0	.000	0	0	.000	0	0	0	2.3	0	0	0	0	0	0	0	4.9
at Auburn	01/07/23	1		2	6.	.333	0	0	.000	1	5	.200	3	3	6	2.6	2	0	0	1	0	0	5	4.9
ALABAMA	01/11/23	1	9	8	10 .	800	0	1	.000	0	0	.000	1	4	5	2.8	2	0	1	1	1	0	16	5.8
at Vanderbilt	01/14/23		5	0	2.	000	0	0	.000	0	0	.000	0	0	0	2.6	1	0	0	1	0	1	0	5.4
at Missouri	01/18/23		4	0	0.	.000	0	0	.000	0	0	.000	0	0	0	2.4	2	0	0	2	0	0	0	5.0
OLE MISS	01/21/23	DN	P																					
LSU	01/24/23	1	7	3	7.	.429	0	0	.000	0	1	.000	0	3	3	2.4	1	0	0	1	1	1	6	5.1
at Baylor	01/28/23	2	4	2	6.	.333	0	0	.000	0	4	.000	3	6	9	2.8	4	0	4	3	0	2	4	5.0
TEXAS A&M	01/31/23	1		2	2 1.		0	0	.000	1	2	.500	0	0	0	2.7	2	0	0	2	2	0	5	5.0
at South Carolina	02/04/23	2				800	0	0	.000	0	0	.000	1	1	2	2.6	2	0	1	3	0	0	16	5.6
Totals		0 19	5 4	9	79 .	620	0	2	.000	8	23	.348	17	33	50	2.6	28	0	10	26	6	8	106	5.6



• Led his team in Pts (ARK):6	(3)
<ul> <li>Led his team in Rebs (ARK):16</li> </ul>	(2)
• Led his team in Assists (ARK): 3	(0)
• Double-figure Pts (ARK):27	(2)
Double-figure Rebs (ARK):4	(0)
• 20-pt gms - 30-pt gms (ARK):0 - 0	(0)
<ul> <li>Gms with a 3PT Made (ARK):1</li> </ul>	(0)
<ul> <li>Gms with 3+ Assists (ARK):10</li> </ul>	(0)
• Gms with 3+ Blks (ARK): 7	(0)
• Gms with 5+ Rebs (ARK):32	(5)

### **PERSONAL BESTS**

### POINTS

 
 Season:
 16 (3x)
 LAST at South Carolina (02/04/23)

 Career:
 19
 vs Southern Cal (02/03/22)

 SEC:
 16 (2x)
 LAST at South Carolina (02/04/23)
 SEC:

### FG MADE

Season: 8 (3x)
Career: 9 LAST at South Carolina (02/04/23) vs Southern Cal (02/03/22) 8 (2x) LAST at South Carolina (02/04/23) SEC:

FG ATTEMPTED
Season: 10 (3x) LAST at South Carolina (02/04/23) Career: 14 (2x) LAST vs Southern Cal (02/03/22) 10 (2x) LAST at South Carolina (02/04/23)

### 3-POINT FG MADE

Season: Career: 1 vs Oregon (02/17/22)

### **3-PT FG ATTEMPTS**

vs Alabama (01/11/2) Season: | VS Alduding (01/11/23) | Career: 2 (2x) | last vs Oregon (02/17/22) | SEC: 1 | vs Alabama (01/11/23) FT MADE

### Season:

vs San Jose State (12/03/22) Career: 6 (2x) last vs Stanford (03/05/22) at Auburn (01/07/23)

### FT ATTEMPTED

at Auburn (01/07/23) Career: 8 (2x) last vs Stanford (03/05/22) SEC: 5 at Auburn (01/07/23)

### REBOUNDS

at Baylor (01/28/23) vs Washington State (02/27/21) at Auburn (01/07/23) Season: Career: 12

### ASSISTS

at Baylor (01/28/23) Season: 4 vs UCLA (02/05/22) Career: 6 vs Alabama (01/11/23

### STEALS

LAST at Baylor (01/28/23) Season: 2 (2x) **Career: 3 (3x)** last at Southern Cal (01/24/22) at Vanderbilt (01/14/23)

### **BLOCKED SHOTS**

vs Texas A&M (01/31/23 Season: Career: 5 vs Colorado (11/08/19) SFC: vs Texas A&M (01/31/23)

### **MINUTES**

Season: 24:47 Career: 39:36 vs UCLA (02051/22) 19:10 vs Alabama (01/11/23)

								JA	LEN (	RAHA	M CA	REER	STATI	STICS	5										
Year	GP	GS	Min	Avg	FG	FGA	Pct	3FG	3FGA	Pct	FT	FTA	Pct	Off	Def	Tot	Avg	PF	FO	Ast	TO	Blk	Stl	Pts	Avg
2019-20 (ASU)	28	2	304	10.9	42	61	.689	0	0	.000	5	14	.357	34	43	77	2.8	49	0	11	21	29	6	89	3.2
2020-21 (ASU)	21	19	512	24.4	72	131	.550	0	1	.000	26	45	.578	37	69	106	5.0	68	4	9	27	34	9	170	8.1
2021-22 (ASU)	29	22	682	23.5	124	255	.486	1	18	.056	38	72	.528	35	97	132	4.6	85	2	50	52	27	23	287	9.9
2022-23 (ARK)	19	0	195	10.3	49	79	.620	0	2	.000	8	23	.348	17	33	50	2.6	28	0	10	26	6	8	106	5.6
CAREER	97	43	1693	17.5	242	526	.460	1	121	.008	77	154	.500	123	242	365	3.8	230	6	80	126	96	46	562	5.8

# BARRY DUNNING JR. G | Fr. | 6-6 | 195 | Mobile, Ala. | McGill-Toolen Catholic HS



Including 2022-23, has FOUR years of collegiate eligibility Major: TBA (Education) Born on Oct. 26, 2003 in Mobile, Ala. The son of Barry Sr. and Heather Dunning



- McDonald's All-American Nominee
- Two-time Gatorade Alabama Player of the Year (2021 & '22)
- 2022 MaxPreps Alabama Player of the Year
- Rated #1 player in the state of Alabama by ESPN, 247Composite, 247Sports
- 2022 Alabama Mr. Basketball and 1st team All-State by the Alabama Sports Wr
- WINNER OF THE 2023 MAUI JIM MAUI INVITATIONAL HULA CONTEST

### 2022-23 HIGHLIGHTS:

- SAN DIEGO STATE: Saw his most important playing time (7:52) in the come Didn't do much on the stat sheet but Arkansas was +2 in his minutes.
- TROY: Drew his first collegiate start versus Troy.

Nato

					The so	ou ot gar	rry 5r.	and Hea	itner bun	ning		-	0					
ominee a Player of ayer of the f Alabama b nd 1st team	<b>Year</b> y ESPI	N, 247Cor	nposit	e, 247Spor	ts s Writers Asso	ciation							1	1	1:	NZOI	® REACKS	
JIM MAUI	INVIT	TATIONAL	. HUL <i>i</i>	A CONTEST	г					74	higs	- A	14		1			
ost importa eet but Ark start versu	ansas	was +2 in			ome-from-beh	ind	THE PARTY OF THE P								NAL R	ECRUI	TING RANK	INGS
														<ul> <li>#73 on t</li> <li>ESPN</li> <li>247Comp</li> <li>247Sports</li> <li>Rivals</li> </ul>	* osite *	***	merican list #74 nation #91 nation #126 nation #134 nation	#21 SF #22 SF #28 SF #36 SF
														POINTS Season: 1 SEC:	VS		<b>SONAL BE</b> (12/17/22)	STS
														FG MAD Season: SEC: 1	_	Auburn	(01/07/23)	
														FG ATTE Season: 1(2	MPT	ED	akota State (11/	16/22)
														SEC: 3-POINT	FG I	MADE		
														Season: <b>SEC:</b>				
														3-PT FG Season: 1 SEC: 1	VS	South D	<b>S</b> akota State (11/ <b>(01/07/23)</b>	16/22)
					)22-23 GA									FT MAD Season: 1	E		(12/17/22)	
GS Min 9	FG O	FGA Pct 1 .000	3FG 0	3A Pct 0 .000	FT FTA Pc		D 1	Tot Avg 0 0.0	PF F0	A 0	TO BIK O O		Pts Avg 0 0.0	SEC:			(12/11/22)	
6	0	0 .000	0	0 .000 1 .000	0 0 .00		0	0 0.0	1 0	0	0 0		0 0.0				(12/17/22)	
3 DNP	Ō	0 .000	0	0 .000	0 0 .00		Ō	0.0	0 0	0	0 0		0 0.0	SEC:				
* 1	0	0 .000	0	0 .000	0 0 .00		0	0 0.0	1 0	0	1 0		0 0.0			Bradley	(12/17/22)	
4	0	0 .000	0	0 .000	0 0 .00		1	1 0.1	1 0	1	0 0		0 0.0 0 0.0		<u> </u>			
DNP DNP														Season: 1		San Jos	e State (12/03.2	2)
1 5	0	0 .000	0	0.000	1 2 .50 0 0 .00		1 0	1 0.3 0 0.2	0 0	0	0 0		1 0.1 0 0.1	STEALS				
DNP DNP														Season: 1(2 SEC:	(x) LA	ST vs Sa	n Diego State (1	1/23/22)
1	0	1 .000	0	1 .000	0 0 .00	0	0	0 0.2	0 0	0	0 0	0	0 0.1	BLOCKE	D SH	OTS		
DNP 1	0	0 .000	0	0 .000	0 0 .00	0	0	0 0.2	0 0	0	0 0	0	0 0.1	Season: SEC:				
DNP															_			

**MINUTES** 

Season: 8:31

vs North Dakota State (11/07/22) at Auburn (01/07/23)

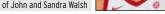
opponent	Date	US MIII	ΓU	FUA F	CL	ЭГU	ЭA	ru	FI	ГІА	ru	U	U	IUL AV		T TU	l A	IU	DIK	งน	ΓLS	Avy
NORTH DAKOTA ST.	11/07/22	9	0	1 .0	00	0	0	.000	0	0	.000	0	0	0 0.0	) (	0 0	0	0	0	1	0	0.0
FORDHAM	11/11/22	3	0	0.0	00	0	0	.000	0	0	.000	0	0	0 0.0		1 0	0	0	0	0	0	0.0
SOUTH DAKOTA ST.	11/16/22	6	0	1 .0	00	0	- 1	.000	0	0	.000	0	0	0 0.0		1 0	0	0	0	0	0	0.0
vs Louisville	11/21/22	3	0	0 .0	00	0	0	.000	0	0	.000	0	0	0 0.0		0 0	0	0	0	0	0	0.0
vs Creighton	11/22/22	DNP																				
vs San Diego St.	11/23/22	8	0	0 .0	00	0	0	.000	0	0	.000	0	0	0 0.0		1 0	0	1	0	1	0	0.0
TROY	11/28/22	* 1	0	0.0	00	0	0	.000	0	0	.000	0	0	0 0.0		0 0	0	1	0	0	0	0.0
SAN JOSE ST.	12/03/22	4	0	0 .0	00	0	0	.000	0	0	.000	0	1	1 0.		1 0	1	0	0	0	0	0.0
UNC GREENSBORO	12/06/22	DNP																				
vs Oklahoma	12/10/22	DNP																				
vs Bradley	12/17/22	1	0	0.0	00	0	0	.000	1	2	.500	0	1	1 0.3	(	0 0	0	0	0	0	1	0.1
UNC ASHÉVILLE	12/21/22	5	0	1 .0	00	0	0	.000	0	0	.000	0	0	0 0.2		0 0	0	0	0	0	0	0.1
at LSU	12/28/22	DNP																				
MISSOURI	01/04/23	DNP																				
at Auburn	01/07/23	1	0	1 .0	00	0	1	.000	0	0	.000	0	0	0 0.2	. (	0 0	0	0	0	0	0	0.1
ALABAMA	01/11/23	DNP																				
at Vanderbilt	01/14/23	1	0	0.0	00	0	0	.000	0	0	.000	0	0	0 0.2	. (	0 0	0	0	0	0	0	0.1
at Missouri	01/18/23	DNP																				
OLE MISS	01/21/23	2	0	0 .0	00	0	0	.000	0	0	.000	0	0	0 0.2	. (	0 0	0	0	0	0	0	0.1
LSU	01/24/23	DNP																				
at Baylor	01/28/23	0	0	0 .0	00	0	0	.000	0	0	.000	0	0	0 0.2	. (	0 0	0	0	0	0	0	0.1
TEXAS A&M	01/31/23	DNP																				
at South Carolina	02/04/23	DNP																				
Totals	. , . ,	1 44	0	4 0	10	0	2	000	1	2	500	0	2	2 0 2		4 0	1	2	0	2	1	01

								BARR	Y DU	NNIN	G JR	l. C	ARE	ER STA	TIST	ICS										
	GP	GS	Min	Avg	FG	FGA	Pct	3FG	3FGA	Pct	Į į	T	FTA	Pct	Off	Def	Tot	Avg	PF	FO	Ast	TO	Blk	Stl	Pts	Avg
?-23	13	1	44	3.4	0	4	.000	0	2	.000		1	2	.500	0	2	2	0.2	4	0	1	2	0	2	1	0.1



Including 2022-23, has FOUR years of collegiate eligibility Major: TBA (Arts & Sciences)

Born on Mar. 3, 2004 in Dallas, Texas. The son of John and Sandra Walsh





- Consensus top 25 player overall, top-7 small forward and 5-Star
- Played in the McDonald's All-American and Jordan Brand Classic games
- All-American: MaxPreps (3rd team) Sports Illustrated (3rd team) Jersey Mike's Naismith (HM)

• FIRST 5 SEC GAMES just 1-of-17 from 3-point range


**LAST 6 GAMES** 5-of-10 from deep

PRIOR TO BRAZILE'S INJURY (1st 9 gms): Averaged 6.3 pts - 2.7 rebs // 43% FG (20-46) - 29% 3PT (5-17) Next 4 GMS (GMS 10-13): Averaged 11.8 pts - 4.8 rebs // 59% FG (19- 32) - 28% 3PT (4-14) 4 GMS AFTER THAT (GMS 14-17): Averaged 3.5 pts - 5.3 rebs // 22% FG (6-27) - 0% 3PT (0-9) LAST 6 GMS (18-23): Averaging 8.2pts - 4.7 rebs // 51% FG (19-37) - 50% 3PT (5-10)

### 2022-23 HIGHLIGHTS

- NORTH DAKOTA STATE: Only played 18:20 due to foul trouble (and fouling out) in his collegiate debut ... However, tied for the team lead with three assists ... Was 1-of-1 FG and 2-of-2 FT.
- FORDHAM: Had his first double-digit scoring effort with 12 points (5-of-7 FG).
- SOUTH DAKOTA STATE: Was poised for a break-out game, but left the game early in the second half with an ankle injury.
- OKLAHOMA: Tied a then season-high with 12 points (5-of-9 FG; 2-of-5 3PT) with three rebounds and two steals ... Led the team at +11 (31:19
- BRADLEY. Was the star of the game with a game and career-high 18 points (7-7 FG 1-1 3PT) with a career-high four steals ... Scored seven points in an 11-0 run, including back-to-back fastbreak dunks and a 3-pointer ... Scored 16 of his 18 in the first half.
- UNCA: Only scored four points but his defense was stellar, helping hold Drew Pember to 1-of-7 FG.
- @ LSU: Scored 13 points, all in the second half to help Arkansas take a six point lead and out-score the Tigers ... Pulled down a then career-high nine rebounds (seven in the second half) and blocked a career-high two shots.
- MISSOURI: Had seven rebounds, three offensive, but played just 26 minutes due to foul trouble.
- @ AUBURN: Pulled down a career-high 10 rebounds with six points, two assists and a blocked shot
- @ VANDY: Was 0-of-6 FG, but was a team-best +10 in 16:43 played
- @ MISSOURI: Broke a mini slump, scoring 12 points and did not miss a shot (4-of-4 FG; 2-2 3PT; 2-2 FT) ... Only played 13 minutes before fouling out ... However, Arkansas was +13 with Walsh on the floor.
- OLE MISS: For the first time, played all 40 minutes ... Scored 13 points, making 5-of-9 FG / 2-of-4 3PT ... Added seven rebounds
- TEXAS A&M: Came off the bench to score 12 points as the Hogs out-scored A&M's bench 17-0 ... Added seven rebounds (3 offensive)
- @ SOUTH CAROLINA: Grabbed a team-best and tied his career high with 10 rebounds, including six offensive boards.

				U	UKD	AN I	WAL	SH	202	2-23	G.	WE	<u> 11.</u>	T5										
Opponent	Date	GS	Min	FG	FGA	Pct	3FG	3A	Pct	FT	FTA	Pct	0	D	Tot	Avg	PF	F0	A	TO	Blk	StI	Pts	Avg
NORTH DAKOTA ST.	11/07/22		18	1	11	.000	0	0	.000	2	2	1.000	0	2	2	2.0	5	1	3	0	0	0	4	4.0
FORDHAM	11/11/22	*	21	5	7	.714	0	2	.000	2	3	.667	1	3	4	3.0	3	0	1	1	0	0	12	8.0
SOUTH DAKOTA ST.	11/16/22	*	16	4	7	.571	2	4	.500	0	1	.000	0	- 1	- 1	2.3	0	0	- 1	- 1	1	3	10	8.7
vs Louisville	11/21/22	*	28	2	6	.333	2	5	.400	1	2	.500	0	2	2	2.3	3	0	2	2	0	1	7	8.3
vs Creighton	11/22/22	*	36	1	5	.200	1	2	.500	2	2	1.000	0	3	3	2.4	3	0	2	2	0	1	5	7.6
vs San Diego St.	11/23/22	*	34	3	7	.429	0	2	.000	1	2	.500	3	2	5	2.8	4	0	2	1_	1_	0	7	7.5
TROY	11/28/22	*	20	1	6	.167	0	0	.000	4	5	.800	0	4	4	3.0	3	0	0	2	1_	2	6	7.3
SAN JOSE ST.	12/03/22	*	17	3	5	.600	0	0	.000	0	0	.000	1	2	3	3.0	0	0	0	0	_1_	1	6	7.1
UNC GREENSBORO	12/06/22	*	8	0	2	.000	0	2	.000	0	0	.000	0	0	0	2.7	1	0	1	1_	0	0	0	6.3
vs Oklahoma	12/10/22	*	31	5	9	.556	2	5	.400	0	0	.000	2	1	3	2.7	0	0	1	0	1	2	12	6.9
vs Bradley	12/17/22	*	28	7	7 1	.000	1	1	1.000	3	4	.750	0	3	3	2.7	5	2	1	0	0	4	18	7.9
UNC ASHEVILLE	12/21/22	*	19	1	2	.500	0	0	.000	2	2	1.000	0	4	4	2.8	4	0	1	1_	0	2	4	7.6
at LSU	12/28/22	*	32	6	14	.429	1	8	.125	0	0	.000	3	6	9	3.3	4	0	0	2	2	2	13	8.0
MISSOURI	01/04/23	*	27	3	6	.500	0	2	.000	0	0	.000	3	4	7	3.6	4	0	2	_1_	0	1	6	7.9
at Auburn	01/07/23	*	32	2	10	.200	0	3	.000	2	4	.500	4	6	10	4.0	4	0	2	2	1_	0	6	7.7
ALABAMA	01/11/23	*	17	1	5	.200	0	1	.000	0	0	.000	0	2	2	3.9	2	0	0	0	0	0	2	7.4
at Vanderbilt	01/14/23		17	0	6	.000	0	3	.000	0	0	.000	0	2	2	3.8	3	0	2	1	_1	0	0	6.9
at Missouri	01/18/23		13	4	4 1		2	2	1.000	2	2	1.000	0	2	2	3.7	5	1	0	1_	0	0	12	7.2
OLE MISS	01/21/23	*	40	5	9	.556	2	4	.500	1	3	.333	1	6	7	3.8	1	0	0	3	0	1	13	7.5
LSU	01/24/23	*	25	2	6	.333	0	1	.000	0	0	.000	0	1	1	3.7	2	0	0	1	0	0	4	7.4
at Baylor	01/28/23	*	18	2	4	.500	0	0	.000	0	0	.000	0	- 1	- 1	3.6	5	1	0	- 1	2	1	4	7.2
TEXAS A&M	01/31/23		27	4	8	.500	1	2	.500	3	4	.750	3	4	7	3.7	3	0	1	2	0	1	12	7.4
at South Carolina	02/04/23		33	2	6	.333	0	1	.000	0	0	.000	6	4	10	4.0	2	0	1	1	1	0	4	7.3
Totals		18	557	64	142	.451	14	50	.280	25	36	.694	27	65	92	4.0	66	5	23	26	12	22	167	7.3



MIVUIS	****	TET HULION	TT I UI
<ul> <li>Led ARK in</li> </ul>	Pts:		1
<ul> <li>Led ARK in</li> </ul>	Rebs:		2
<ul> <li>Led ARK in</li> </ul>	Assists:		1
		ots:	
<ul> <li>Double-figu</li> </ul>	ure Pts:		7
<ul> <li>Double-figu</li> </ul>	ure Rebs:		1
• 20-pt ams	– 30-pt am	s:	0 - 0
<ul> <li>Gms with a</li> </ul>	3PT Made:		8
AIII AIIIII	. 11003	••••••	

++++ #24 nation

W/	ALSH'	S PERSONAL BESTS
	TS	
Season:	18	vs Bradley (12/17/22)
SEC:		LAST vs Ole Miss (01/21/23)
FG MA Season:	ADE 7	vs Pradlay (12/17/22)
SEC:	6	vs Bradley (12/17/22) at LSU (12/28/22)
FG AT		PTED
Season:	14	at LSU (12/28/22)
SEC:	14	at LSU (12/28/22)
3-P0	INT F	G MADE
Season:	2 (5x)	LAST vs Ole Miss (01/21/23)
SEC:	2 (2x)	LAAST vs Ole Miss (01/21/23)
3-PT		TTEMPTS (40 40 40)
Season: SEC:	5 (2x)	
		at LSU (12/28/22)
FT MA Season:	ADE 4	vs Troy (11/28/22)
SEC:	3	vs Texas A&M (01/31/23)
FT AT	TEME	PTED
Season:	5	vs Troy (11/28/22)
SEC:	4 (2x)	LAST vs Texas A&M (01/31/23)
<b>REBO</b>		
Season:		LAST at South Carolina (02/04/23)
SEC:		LAST at S. Carolina (02/04/23)
ASSIS		us North Dalista Chata (11/07/22)
Season: SEC:	3 <b>2 (3x)</b>	vs North Dakota State (11/07/22) LAST at Vanderbilt (01/14/23)
JLU.	r (3x)	LASI at Valluci VIII (VI/14/23)

STEA Season: SEC:		vs Bradley (12/17/22) at <b>LSU (12/28/22)</b>
BLOCI Season:		SHOTS LAST at Baylor (01/28/23)
SEC:	2	LAST at Baylor (01/28/23) at LSU (12/28/22)

40:00 vs Ole MIss (01/21/23) 40:00 vs Ole Miss (01/21/23)

								JO	RDAN	WALS	SH CA	REER	STATI	STICS	5									
Year	GP	GS	Min	Avg	FG	FGA	Pct	3FG	3FGA	Pct	FT	FTA	Pct	0ff	Def	Tot	Avg	PF F0	Ast	TO	Blk	Stl	Pts	Avg
2022-23	23	18	557	24.2	64	142	.451	14	50	.280	25	36	.694	27	65	92	4.0	66 5	23	26	12	22	167	7.3



Including 2022-23, has TWO years of collegiate eligibility Major: Food, Nutrition & Health Born on Jan. 31, 2000 in Washington. D.C. The son of Maria Mitchell

SOPHOMORE (at URI)

JUNIOR (at URI) 11/12/21 • BRYANT

12/02/20 • SETON HALL

11/27//21 • GEORGIA STATE

12/13/21 • at Milwaukee

01/28/2 • at Dayton

02/05/22 • UMASS

02/12/22 • DAVIDSON

02/19/2 • at George Washington

SENIOR (at ARK) 12/06/22 • UNC GREENSBORO



11 nts

16 pts 10 reb

12 pts

13 pts 13 reb

16 pts

13 pts

13 pts

18 reb

12 reb 10 pts

11 reb

11 reb

10 reb

14 reb

Makhi (Ma-KAI) Mitchell joined the Razorback squad with his twin Makhel for 2022-23 after playing two seasons at Rhode Island and one at Maryland ... Has two seasons of eligibility remaining ... Is the older of the twins by two minutes.

- After just three blocked shots in games 1-6 ... Has 30 blocked shots in the last 17 games
- Has a blocked shot in 15 of his last 17 including 3 vs Texas A&M and 3 vs LSU
- ^ 6th in the SEC in BLKS (1.43 avg.) ... IN SEC GAMES ONLY: 3rd in BLKS (1.6)
- Had 14 rebounds vs UNCG and 12 at LSU ... IN SEC GAMES ONLY, ranks 13th in rebs (6.5)
- ON A PER 40 MINUTES BASIS: 16.6 pts 11.1 reb

### 2022-23 HIGHLIGHTS:

- NORTH DAKOTA STATE: Made 4-of-5 FG and tied his career high with three steals.
- LOUISVILLE: Tied his brother for the team lead with a season-high six rebounds.
- TROY: Was bright spot for Arkansas in the first half with 10 points and nine rebounds as the Hogs trailed 33-31 ... Finished with a season-high 14 points (6-of-8 FG) with nine rebounds (all in the first half) and three blocked shots.
- · UNCG: Had his first double-double as a Razorback with 13 points (4-of-5 FG; 5-of-7 FT) and 14 rebounds (all defensive) ... Added a season-high four blocked shots with two steals.
- OKLAHOMA: Had 10 points and a game-high six rebounds with a steal and two blocked shots ... Handed out a season-high four assists.
- UNCA: Scored 9 pts (4-of-5 FG) with three assists and three blocked shots
- · @ LSU: Had 12 rebounds and eight points with three blocked shots ... Held KJ Williams to just 8 points (Williams entered the game averaging 19.3 ppg).
- · @ VANDY: Just missed a double-double with 11 pints and 8 rebounds ... Took and made his first 3-point shot of the year.
- @ MISSOURI: Tied for the team lead with nine rebounds ... Made 5-of-6 at the line.
- · LSU: Scored 10 points and led the team with eight rebounds ... For the second time vs LSU this season, had three blocked shots.

				M	AKH	I MI	<b>TCHI</b>	<b>:</b> [ ]	202	2-23	G	AME	ST/	ITS										
Opponent	Date	GS	Min	FG	FGA	Pct	3FG	3A	Pct	FT	FTA	Pct	0	D	Tot	Avg	PF	F0	A	T0	Blk	Stl	Pts	Avg
NORTH DAKOTA ST.	11/07/22	*	20	4	5	.800	0	0	.000	0	0	.000	1	3	4	4.0	4	0	1	0	0	3	8	8.0
FORDHAM	11/11/22	*	26	4	7	.571	0	0	.000	0	0	.000	2	2	4	4.0	3	0	2	0	2	3	8	8.0
SOUTH DAKOTA ST.	11/16/22	*	15	2	5	.400	0	0	.000	1	3	.333	1	3	4	4.0	3	0	3	2	0	1	5	7.0
vs Louisville	11/21/22	*	18	2	3	.667	0	0	.000	1	2	.500	3	3	6	4.5	3	0	1	2	1	0	5	6.5
vs Creighton	11/22/22	*	8	1	2	.500	0	0	.000	0	0	.000	1	0	- 1	3.8	3	0	0	2	0	1	2	5.6
vs San Diego St.	11/23/22	*	11	0	0	.000	0	0	.000	2	2	1.000	0	3	3	3.7	1	0	0	0	0	1	2	5.0
TROY	11/28/22	*	28	6	8	.750	0	0	.000	2	2	1.000	4	5	9	4.4	2	0	0	2	3	0	14	6.3
SAN JOSE ST.	12/03/22	*	12	4	6	.667	0	0	.000	0	1	.000	2	2	4	4.4	1	0	0	1	1	1	8	6.5
UNC GREENSBORO	12/06/22	*	32	4	5	.800	0	0	.000	5	7	.714	0	14	14	5.4	2	0	1	0	4	2	13	7.2
vs Oklahoma	12/10/22	*	22	5	8	.625	0	0	.000	0	0	.000	0	6	6	5.5	2	0	4	0	2	1	10	7.5
vs Bradley	12/17/22	*	17	3	5	.600	0	0	.000	0	0	.000	1	2	3	5.3	5	1	2	2	_1_	2	6	7.4
UNC ASHEVILLE	12/21/22	*	15	4	5	.800	0	0	.000	1	4	.250	0	1	1	4.9	2	0	3	0	2	3	9	7.5
at LSU	12/28/22	*	36	3	5	.600	0	0	.000	2	3	.667	2	10	12	5.5	3	0	1	_1	3	0	8	7.5
MISSOURI	01/04/23	*	15	4	7	.571	0	0	.000	0	0	.000	3	4	7	5.6	3	0	0	_1_	2	0	8	7.6
at Auburn	01/07/23	*	22	3	4	.750	0	0	.000	0	3	.000	1	6	7	5.7	2	0	0	_1	2	0	6	7.5
ALABAMA	01/11/23	*	27	3	5	.600	0	0	.000	4	6	.667	3	2	5	5.6	5	1	1	3	0	1	10	7.6
at Vanderbilt	01/14/23	*	22	4	7	.571	1	1_	1.000	2	4	.500	3	5	8	5.8	5	1	0	0	_1_	0	11	7.8
at Missouri	01/18/23	*	36	1	3	.333	0	0	.000	5	6	.833	1	8	9	5.9	5	1	1	2	1	0	7	7.8
OLE MISS	01/21/23		16	1	1	1.000	0	0	.000	2	2	1.000	0	2	2	5.7	2	0	1	0	1	1	4	7.6
LSU	01/24/23	*	28	4	6	.667	0	0	.000	2	2	1.000	3	5	8	5.9	2	0	1	3	3	0	10	7.7
at Baylor	01/28/23	*	16	2	2	1.000	0	0	.000	0	0	.000	1	3	4	5.8	5	1	1	1	1_	0	4	7.5
TEXAS A&M	01/31/23	*	15	3	5	.600	0	0	.000	0	0	.000	1	4	5	5.7	3	0	0	0	3	1	6	7.5
at South Carolina	02/04/23	*	5	1	2	.500	0	0	.000	0	0	.000	1	1	2	5.6	0	0	0	0	0	0	2	7.2
Totals		22	462	68	106	.642	1	1	1.000	29	47	.617	34	94	128	5.6	66	5	23	23	33	21	166	7.2



• Led his team in Pts (ARK):	4 (0)
<ul> <li>Led his team in Rebs (ARK):</li> </ul>	25 (8)
<ul> <li>Led his team in Assists (ARK):</li> </ul>	5 (1)
<ul> <li>Led his team in Blk Shots (ARK):</li> </ul>	21 (7)
<ul> <li>Double-figure Pts (ARK):</li> </ul>	25 (6)
<ul> <li>Double-figure Rebs (ARK):</li> </ul>	12 (1)
<ul> <li>20-pt gms – 30-pt gms (ARK):</li> </ul>	0 - 0
<ul> <li>Gms with a 3PT Made (ARK):</li> </ul>	7 (1)
<ul><li>Gms with 3+ Assists (ARK):</li></ul>	8 (2)
<ul> <li>Gms with 3+ Blks (ARK):</li> </ul>	10 (4)
<ul><li>Gms with 3+ Steals (ARK):</li></ul>	5 (3)
<ul> <li>Gms with 5+ Rebs (ARK):</li> </ul>	38 (11)

MA	KHI	'S P	ER	SON	AL	BES'	TS
CINT	2						

Season: 14 vs Troy (11/28/22) **vs American Int'l (01/02/22)** at Vanderbilt (01/14/23) Career: 19

FG MADE

vs Troy (11/28/22) Season. last Am International (01/02/22) Career: 7 (2x) at Vanderbilt (01/14/23)

### **FG ATTEMPTED** vs Trov (11/28/22

at VCU (02/08/22) Career: 12 at Vanderbilt (01/14/23) 3-POINT FG MADE

### at Vanderbilt (01/14/23) Season:

LAST at Vanderbilt (01/14/23) at Vanderbilt (01/14/23)

### 3-PT FG ATTEMPTS at Vanderbilt (01/14/23) Season:

at Saint Joseph's (03/05/22) at Vanderbilt (01/14/23) Career: 3 **FT MADE** LAST at Missouri (01/1) vs George Mason (11/22/19) at Missouri (01/18/23)

Career: 8

**FT ATTEMPTED** 
 Season:
 7
 vs UNC Greensboro (12/06/22)

 Career:
 12 (2x) last vs G. Washington (01/22/22)

 SEC:
 6 (2x) LAST at Missouri (01/18/23)

### **REBOUNDS**

vs UNC Greensboro (12/06/22) Season: 14 Career: 18 vs Bryant (11/21/21) at LSU (12/28/22)

### **ASSISTS** Season:

vs Oklahoma (12/10/22) Career: 8 at UMass (01/15/22)

### **STEALS**

LAST vs UNCA Asheville (12/21/22) Season: 3 (3x) Career: 3 (5x) LAST vs UNCA (12/21/22) LAST vs Texas A&M (01/31/23)

### **BLOCKED SHOTS**

vs UNC Greensboro (12/06/22) **vs Saint Louis (03/03/22)** LAST vs Texas A&M (01/31/23) Season: **Career: 6** \$ (3x)

35:53 at LSU (12/28/22) 30:39 at Geo Washington (02/19/22) 35:53 at LSU (12/28/22) Season: Career:

								MA	KHI N	HITCHE	LL CA	AREER	R STAT	ISTIC	S										
Year	GP	GS	Min	Avg	FG	FGA	Pct	3FG	3FGA	Pct	FT	FTA	Pct	0ff	Def	Tot	Avg	PF	F0	Ast	TO	Blk	Stl	Pts	Avg
2019-20 (MD)	12	6	111	9.2	12	34	.353	0	0	.000	12	22	.545	10	29	39	3.3	19	0	2	8	8	2	36	3.0
2020-21 (URI)	7	2	112	16.1	12	26	.462	0	0	.000	17	28	.607	6	28	34	4.9	22	1	2	10	4	4	41	5.9
2021-22 (URI)	31	27	749	24.1	121	232	.522	7	23	.304	59	113	.522	50	175	225	7.3	91	2	48	87	43	30	308	9.9
2022-23 (ARK)	23	22	462	20.1	68	106	.642	1	1	1.000	29	47	.617	34	94	128	5.6	66	5	23	23	33	21	166	7.2
CAREER	73	57	1434	19.6	213	398	.535	8	24	.333	117	210	.557	100	326	426	5.8	198	8	75	128	88	57	551	7.5



## F | Sr. | 6-7 | 230 | Brooklyn, N.Y. | Holy Spirit (Ga.) Prep School / Little Rock



Including 2022-23, has ONE year of collegiate eligibility Major: Communications Born on Mar. 10, 2000 in Brooklyn, N.Y. The son of Makini Campbell



Played his first two seasons at Little Rock ... Sat out 2020-21 at Arkansas as a transfer ... Played 26 games with one start for the Razorbacks in 2021-22 ... Was third team All-Sun Belt in 2020 ... Among the Sun Belt and NCAA leaders in rebounding and free throws attempted.

• Brings high energy and toughness off the bench ... Great offensive rebounder with a knack for drawing free throw attempts ... A solid defender and excellent passer for a big man (although he only has three assists this season ... two in his last game) ... Has only committed five turnovers (three on one game early in the season)

## **DAILRI F-DAILRI FS (4)**

DOODLE DO			,
SOPHOMORE @ LITTLE RO	CK		(2)
11/27/19 • ALCORN STATE		17 pts	12 reb
01/02/20 • TEXAS STATE	٨	15 pts	10 reb
01/04/20 • UT ARLINGTON	٨	30 pts	13 reb
02/22/20 • at Arkansas St.		32 pts	16 reb
^ - Back-to-Back games			

### 2022-23 HIGHLIGHTS:

- · SAN DIEGO STATE: After playing just 22 minutes with zero points through the first five games, made a huge impact playing the final 19:07 in the come-from-behind win ... Checked in at the 14:25 mark and the Hogs were down 11 (45-34) ... Tied the game with a tip-in at the buzzer to force overtime ... Finished the game with seven points, seven rebounds and two steals with a +14 ... Had four points, four rebounds and two steals in overtime - sealed the win two free throws with tree seconds left in OT and stole the inbounds pass for the four-point win.
- TROY: Saw his most playing time as a Razorback with 32:29 minutes and was second-best on the team at +14.
- OKLAHOMA: Was +7 in 15:44 played with five rebounds (three offensive), five points, one assist, one steal and one blocked shot.
- UNCA: Perhaps his best overall game of the season ... Had seven points and seven rebounds (five offensive) with three steals and two assists
- MISSOURI: Provided a bug spark off the bench ... Pulled down a team-best and season-high eight rebounds ... Drew six fouls.
- @ AUBURN: Had five rebounds and led the team with two steals.

				14:1	11111	ши		301	U EU	77'	$\circ$	- W	CLL	-110										
Opponent	Date	GS	Min	FG	FGA	Pct	3FG	3A	Pct	FT	FTA	Pct	0	D	Tot	Avg	PF	F0	A	TO	Blk	Stl	Pts	Avg
NORTH DAKOTA ST.	11/07/22	*	10	0	0	.000	0	0	.000	0	0	.000	0	0	0	0.0	2	0	0	1	0	1	0	0.0
FORDHAM	11/11/22		3	0	1	.000	0	0	.000	0	2	.000	1	0	1	0.5	0	0	0	0	0	0	0	0.0
SOUTH DAKOTA ST.	11/16/22		9	1	3	.333	0	0	.000	0	0	.000	3	1	4	1.7	3	0	0	3	0	1	2	0.7
vs Louisville	11/21/22		DNP																					
vs Creighton	11/22/22		DNP																					
vs San Diego St.	11/23/22		19	2	2	1.000	0	0	.000	3	5	.600	4	3	7	3.0	3	0	0	1	0	2	7	2.3
TROY	11/28/22		32	1	3	.333	0	0	.000	6	8	.750	0	3	3	3.0	2	0	0	0	0	1	8	3.4
SAN JOSE ST.	12/03/22		3	0	0	.000	0	0	.000	0	0	.000	0	0	0	2.5	1	0	0	0	0	1	0	2.8
UNC GREENSBORO	12/06/22		9	0	1	.000	0	0	.000	1	2	.500	1	4	5	2.9	0	0	0	0	1	0	1	2.6
vs Oklahoma	12/10/22		15	2	3	.667	0	0	.000	1	1	1.000	3	2	5	3.1	2	0	1	0	1	1	5	2.9
vs Bradley	12/17/22		12	1	1	1.000	0	0	.000	0	0	.000	1	1	2	3.0	2	0	0	0	1	0	2	2.8
UNC ASHEVILLE	12/21/22		22	3	6	.500	0	0	.000	1	2	.500	5	2	7	3.4	2	0	2	0	0	3	7	3.2
at LSU	12/28/22		7	0	0	.000	0	0	.000	0	0	.000	0	0	0	3.1	2	0	0	0	0	0	0	2.9
MISSOURI	01/04/23		20	2	2 '	1.000	0	0	.000	1	4	.250	3	5		3.5	3	0	0	0	0	1	5	3.1
at Auburn	01/07/23		20	0	2	.000	0	0	.000	1	2	.500	3	2	5	3.6	3	0	0	0	0	2	1	2.9
ALABAMA	01/11/23		6	0	0	.000	0	0	.000	0	0	.000	0	0	0	3.4	2	0	0	0	0	0	0	2.7
at Vanderbilt	01/14/23		8	0	0	.000	0	0	.000	0	0	.000	1	0	1	3.2	5	1	0	0	1	0	0	2.5
at Missouri	01/18/23	*	31	2	4	.500	0	0	.000	3	4	.750	3	4	7	3.4	5	1	0	1	0	0	7	2.8
OLE MISS	01/21/23	*	3	0	1	.000	0	0	.000	0	0	.000	0	0	0	3.2	2	0	0	0	0	0	0	2.6
LSU	01/24/23		7	0	0	.000	0	0	.000	0	0	.000	1	0	1	3.1	3	0	1	1	1	0	0	2.5
at Baylor	01/28/23		3	0	0	.000	0	0	.000	0	0	.000	0	1	- 1	3.0	1	0	0	0	0	0	0	2.4
TEXAS A&M	01/31/23		DNP																					
at South Carolina	02/04/23		1	0	0	.000	0	0	.000	0	0	.000	0	0		2.9	0	0	0	0	1	0	0	2.3
Totals		3	240	14	29	.483	0	0	.000	17	30	.567	29	28	57	2.9	43	2	4	7	6	13	45	2.3

KAMANI JOHNSON 2022-23 GAME STATS



Led his team in Pts (ARK): 5 (0)
Led his team in Rebs (ARK):14 (4)
Led his team in Assists (ARK): 7 (0)
<ul><li>Led his tm in PT•REB Same Gm (ARK): 3 (0)</li></ul>
• Led his tm in P•R•A Same Gm (ARK): 2 (0)
Double-figure Pts (ARK): 20 (0)
Double-figure Rebs (ARK): 7 (0)
• 20-pt gms (ARK): 3 (0)
• 30-pt gms (ARK): 2 (0)
• Gms with a 3PT Made (ARK): 0 (0)
• Gms with 3+ Assists (ARK): 17 (0)
Gms with 5+ Rehs (ARK): 46 (9)

### JOHNSON'S PERSONAL BESTS

Season:	8	vs Troy (11/28/22)
Career:	32	at Arkansas State (02/22/20)
SEC:	7 (2x)	last vs Miss State (02/05/22)

### FG MADE

Season:	2	vs San Diego State (11/23/22)
Career:	9	at Arkansás State (02/22/20)
SEC:	3	vs Mississippi State (02/05/22)

### **FG ATTEMPTED**

2692011.	3	VS 110y (11/28/22)
Career:	13	at Memphis (11/20/19)
SEC.	5	vs Mississinni State (02/05/22

### 3-PT FG AT1

Career:	1 (2x)	last at Memphis	(11/20/19)
SEC:		·	

### FT MADE

Season:

Season:	3	vs San Diego State (11/23/22)
Career:	14	vs San Diego State (11/23/22) at Arkansas State (02/22/20)
SEC.	5	at Texas A&M (01/08/22)

### FT ATTEMPTED

Season:		VS 1F0y (11/28/22)
Career:	16	at Arkansas State (02/22/20)
SEC:	8	at Tennessee (03/05/22)

### REBOUNDS

VEDA	CITE	
Season:	8	vs Missouri (01/04/23)
Career:	20	at Arkansas State (02/22/20)
SEC:	8 (2x)	last at Tennessee (03/05/22)

## ASSISTE Se Ca SE

ason:	1 (4x)	LAST vs LSU (01/24/23) vs App State (02/01/20)
reer:	6	vs App State (02/01/20)
C:	2	vs Mississippi State (02/05/22)

### STEALS

season:	3	VS UNC ASheville (12/21/22)
Career:	3 (2x)	vs UNCA (12/21/22)
SEC:	2	at Auburn (01/07/23)

### BLOCKED SHOTS Vandorhilt (01/14/23)

Jeasuii.	I (JA)	LAST at validel bill (01/14/23)
Career:	3	vs Elon (12/21/21)
SEC:	1 (2x)	LAST at Vanderbilt (01/14/23)

### MINUTES

vs Troy (11/28/22) Season:

Career: 38:42 vs UT Arlington (01/04/20) 30:29 at Missouri (01/18/23)

	KAMANI JOHNSON CAREER STATISTICS																								
Year	GP	GS	Min	Avg	FG	FGA	Pct	3FG	3FGA	Pct	FT	FTA	Pct	0ff	Def	Tot	Avg	PF	FO	Ast	TO	Blk	Stl	Pts	Avg
2018-19 (UALR)	27	15	519	19.2	53	96	.552	0	1	.000	33	65	.508	51	79	130	4.8	85	5	37	41	13	14	139	5.1
2019-20 (UALR)	31	28	860	27.7	98	191	.513	0	1	.000	144	198	.727	94	113	207	6.7	99	5	68	67	15	23	340	11.0
2021-22 (ARK)	26	1	203	7.8	18	29	.621	0	0	.000	23	43	.535	34	35	69	2.7	37	0	7	16	10	6	59	2.3
2022-23 (ARK)	20	3	240	12.0	14	29	.483	0	0	.000	17	30	.567	29	28	57	2.9	43	2	4	7	6	13	45	2.3
CAREER	104	47	1822	17.5	183	345	.530	0	2	.000	217	336	.646	208	255	463	4.5	264	12	116	131	44	56	583	5.6

## F/C | Sr. | 6-10 | 240 | Washington, D.C. | Woodrow Wilson HS / Rhode Island



Including 2022-23, has TWO years of collegiate eligibility Major: Food, Nutrition & Health Born on Jan. 31, 2000 in Washington, D.C. The son of Maria Mitchell

Makhel (Ma-Kale) Mitchell joined the Razorback squad with his twin Makhi for 2022-23 after playing two seasons at Rhode Island and one at Maryland ... Has two seasons of eligibility remaining ... Is the younger of the twins by two minutes.

- ON A PER 40 MINUTES BASIS: 14.4 pts 11.0 reb and 4.9 blocked shots
- Ranks 5th among active SEC players (39th among NCAA) in career blocked shots (146)

### 2022-23 HIGHLIGHTS:

- · LOUISVILLE: Tied his brother with a game and season-high six rebounds ... Also scored a season-high 12 points, making 4-of-5 FG - all four on dunks -and making 4-of-6 at the line.
- SAN DIEGO STATE: Was 3-of-3 from the field (with two dunks) and led the team with two blocked shots.
- UNCA: Was solid in his eight minutes with six points, three rebounds, three blocked shots and a steal.
- · ALABAMA: Got his first start of the season ... Had five points and four rebounds ... Made both of his FG attempts (both dunks) and made his only FT attempt ... Rejected two shots and added a steal
- OLE MISS: After not playing at Mizzou the previous game, was having one of his most impactful games of the season ... Only played 21:08 before leaving the game with a foot injury .. Scored four points with five rebounds (SEC high and 2nd-best total of the season), two steals (tying as season high), two blocked shots and an assist.
- · @ BAYLOR: After missing a game with a foot injury, provided a big spark off the bench ... Was 1 of 2 players in the positive in +/- at +3 ... Had season highs in minutes (23:05), rebounds (7) and blocked shots (3).
- · TEXAS A&M: On his birthday, blocked seven shots (one shy of his career high) with a career-high 13 rebounds ... Added nine points and played a season-high 32:16.

Opponent	Date	GS Min	FG	FGA Pct	3FG	3A	Pct	FT	FTA	Pct	0	D	Tot	Avg	PF	F0	A	T0	Blk	StI	Pts	Avg
NORTH DAKOTA ST.	11/07/22	DNP																				
FORDHAM	11/11/22	4	0	1 .000	0	0	.000	0	0	.000	0	0	0	0.0	0	0	0	1	0	1	0	0.0
SOUTH DAKOTA ST.	11/16/22	6	0	1 .000	0	0	.000	0	0	.000	0	3	3	1.5	2	0	1	1	0	1	0	0.0
vs Louisville	11/21/22	20	4	5 .800	0	0	.000	4	6	.667	0	6	6	3.0	2	0	3	0	2	2	12	4.0
vs Creighton	11/22/22	7	2	3 .667	0	0	.000	0	1	.000	1	2	3	3.0	0	0	0	0	2	0	4	4.0
vs San Diego St.	11/23/22	14	3	3 1.000	0	0	.000	0	0	.000	0	3	3	3.0	3	0	0	1	2	0	6	4.4
TROY	11/28/22	7	1	1 1.000	0	0	.000	0	0	.000	1	- 1	2	2.8	0	0	0	0	0	0	2	4.0
SAN JOSE ST.	12/03/22	1	0	1 .000	0	0	.000	0	0	.000	1	0	- 1	2.6	0	0	0	0	0	0	0	3.4
UNC GREENSBORO	12/06/22	DNP																				
vs Oklahoma	12/10/22	DNP																				
vs Bradley	12/17/22	1	0	0 .000	0	0	.000	0	0	.000	0	0	0	2.3	0	0	0	0	0	0	0	3.0
UNC ASHEVILLE	12/21/22	8	2	4 .500	0	0	.000	2	2	1.000	1	2	3	2.3	1	0	0	2	3	1	6	3.3
at LSU	12/28/22	DNP																				
MISSOURI	01/04/23	1	0	0 .000	0	0	.000	1	2	.500	0	0	0	2.1	0	0	0	0	0	0	1	3.1
at Auburn	01/07/23	7	1	1 1.000	0	0	.000	0	0	.000	0	2	2	2.1	1	0	0	1	0	0	2	3.0
ALABAMA	01/11/23	* 22	2	2 1.000	0	0	.000	1	1	1.000	2	2	4	2.3	3		0	1	2	1	5	3.2
at Vanderbilt	01/14/23	* 17	4	5 .800	0	0	.000	0	3	.000	1	1	2	2.2	3	0	1	1	2	0	8	3.5
at Missouri	01/18/23	DNP																				
OLE MISS	01/21/23	21	1	1 1.000	0	0	.000	2	4	.500	2	3	5	2.4	3	0	1	0	2	2	4	3.6
LSU	01/24/23	DNP-Inj																				
at Baylor	01/28/23	24	2	3 .667	0	0	.000	0	0	.000	2	5	7	2.7	4	0	2	1	3	0	4	3.6
TEXAS A&M	01/31/23	* 32	4	8 .500	0	0	.000	1	3	.333	5	8	13	3.4	4	_	0	0	7	1	9	3.9
at South Carolina	02/04/23	* 19	2	5 .400	0	0	.000	1	2	.500	1	3	4	3.4	2	0	0	0	1	0	5	4.0
Totals		4 211	28	44 .636	0	0	.000	12	24	.500	17	41	58	3.4	28	0	8	9	26	9	68	4.0

**MAHKEL MITCHELL 2022-23 GAME STATS** 



DOORFF-DOO	RFF	5 (4	)	
SOPHOMORE (at URI)			(3)	
01/16/21 • GEORGE MASON	٨	14 pts	10 reb	
01/20/21 • at Duquesne	٨	16 pts	11 reb	
02/16/21 • DAYTON		16 pts	12 reb	
JUNIOR (at URI)			(1)	
02/08/22 • at VCU		12 pts	10 reb	
A - Consecutive	aamoc			

RAZORBACKS 22
e Led his tm in Pts (APK): 13 (0)

The state of the s	
<ul> <li>Led his tm in Pts (ARK):13 (</li> </ul>	0)
<ul> <li>Led his tm in Rebs (ARK):14 (</li> </ul>	2)
<ul> <li>Led his tm in Assists (ARK):8 (</li> </ul>	0)
<ul> <li>Led his tm in BLK Shots (ARK): 41 (</li> </ul>	6)
<ul> <li>Double-figure Pts (ARK): 30 (</li> </ul>	0)
<ul> <li>Double-figure Rebs (ARK):4 (</li> </ul>	0)
• 20-pt gms – 30-pt gms (ARK): 3 (0) - 0 (	(0)
<ul> <li>Gms with a 3PT Made (ARK): 0 (</li> </ul>	0)
<ul> <li>Gms with 3+ Assists (ARK): 4 (</li> </ul>	(0)
<ul> <li>Gms with 3+ Blks (ARK):21 (</li> </ul>	3)
<ul> <li>Gms with 5+ Rebs (ARK):35 (</li> </ul>	3)

### IAKHEL'S PERSONAL BESTS

OINTS	
ason: 12	vs Louisville (11/21/2
PAART 22	at IIMacc (01/12/2

**Car** SEC vs Texas A&M (01/31/23) FG MADE

### Season: 4 (2x)

LAST vs Texas A&M (01/31/23) **at UMass (01/13/21)** vs Texas A&M (01/31/23) Career: 10 SEC: 4

### **FG ATTEMPTED**

Season.	0	νο τέλαο καινί (υι/οι[Δο)]
Career:	16	vs Saint Louis (03/02/22)
SEC:	8	vs Texas A&M (01/31/23)

### **3-POINT FG MADE**

Season:	
Career:	
CEC.	

### **3-PT FG ATTEMPTS**

Career: 2 (2x) LAST at Milwaukee (12/13/21)

### FT MADE

vs Louisville (11/21/22) Season: vs George Mason (11/22/19) vs Ole Miss (01/21/23) Career: 8

### FT ATTEMPTED

vs Louisville (11/21/22) Season: Career: 13 (2x) last vs G. Washington (01/22/22) SEC: 4 vs Ole Miss (01/21/23)

### **REBOUNDS**

vs Texas A&M (01/31/23) Season: vs Texas A&M (01/31/23) vs Texas A&M (01/31/23) Career: SEC:

### **ASSISTS**

vs Louisville (11/21/22) **vs Georgia State (11/27/21)** LAST vs Ole Miss (01/21/23) Season: Career: 5 SEC: 1(2x)

### STEALS

LAST vs Ole Miss (01/21/23) at Fordham (02/02/22) vs Ole Miss (01/21/23) Season: 2 (2x) Career: 3

### **BLOCKED** SHOTS

vs Texas A&M (01/31/23) vs Boston College (11/21/21) vs Texas A&M (01/31/23) Season: Career: 8

### **MINUTES**

vs Texas A&M (01/31/23) Season: Career: 33:55 at Geo Washington (02/19/22) vs Texas A&M (01/31/23)

	MARHEL MITCHELL CAREER STATISTICS																							
Year	GP	GS	Min	Avg	FG	FGA	Pct	3FG	3FGA	Pct	FT	FTA	Pct	Off	Def	Tot	Avg	PF F0	Ast	TO	Blk	Stl	Pts	Avg
2019-20 (MD)	10	0	67	6.7	4	8	.500	0	0	.000	2	4	.500	8	15	23	2.3	9 0	2	3	4	2	10	1.0
2020-21 (URI)	25	23	558	22.3	97	186	.522	0	2	.000	45	96	.469	47	92	139	5.6	87 7	22	49	42	10	239	9.6
2021-22 (URI)	31	27	821	26.5	135	269	.502	0	7	.000	62	118	.525	34	139	173	5.6	86 3	40	59	74	23	332	10.7
2022-23 (ARK)	17	4	211	12.4	28	44	.636	0	0	.000	12	24	.500	17	41	58	3.4	28 0	8	9	26	9	68	4.0
CAREER	83	54	1657	20.0	264	507	.521	0	9	.000	121	242	.500	106	287	393	4.7	210 10	72	120	146	44	649	7.8



Including 2022-23, has FOUR years of collegiate eligibility
Major: TBA (Education)
Born on Nov. 14, 2003 in Magnolia, Ark.
The son of Darnell and Tiffani Ford

Made the **University's Dean's List** (3.5-3.99 GPA) for **Fall 2022**. Made the **Department's Honor Roll** (3.5-3.99 GPA) for **Fall 2022**.

- Two-time Gatorade Arkansas Player of the Year (2021 & '22)
- McDonald's High school All-American Nominee
- Two-time (2021 and 2022) Class 4A Player of the Year by the Arkansas Basketball Coaches Association

### 2022-23 HIGHLIGHTS:

- FORDHAM: Scored his first two collegiate points
- SOUTH DAKOTA STATE: Grabbed three rebounds and had a steal in nine minutes.
- $\boldsymbol{\cdot}$  SAN JOSE STATE: Had three assists and two points in 7:15 played.
- UNCA: Dished out two assists with three rebounds.
- @ MISSOURI: Saw his most significant minutes of the season ... Scored four points (1-of-1 FG and 2-of-2 FT) in 9:29 played.
- OLE MISS: Was the first sub off the bench for the first time this season.



<u></u>	ORBACKS	
RAZI	) A	
		N
		1
	1/200	
1		
		20
	1 2	1
NATIONAL RECRU	ITING RANK	INGS
a #66 on the CIOO All-	American liek	
• #66 on the SI99 All-		#11 CG
• 2/79norts ++++	mu/ Hativii	
<ul> <li>247Sports</li></ul>		#12 CG
• 247Composite * * * *		#12 CG #12 SF

				D	ERI	RIAN	FOL	RD 2	2022	-23	GA	ME S	TAT	S										
Opponent	Date	GS I	Min ı	FG	FGA	Pct	3FG	3A	Pct	FT	FTA	Pct	ı 0	D	Tot	Avg	PF	F0	A	T0	Blk	Stl	Pts	Avg
NORTH DAKOTA ST.	11/07/22		3	0	1	.000	0	0	.000	0	0	.000	1	0	1	1.0	0	0	0	0	0	0	0	0.0
FORDHAM	11/11/22		5	1	2	.500	0	0	.000	0	0	.000	0	0	0	0.5	0	0	0	0	0	0	2	1.0
SOUTH DAKOTA ST.	11/16/22		9	0	0	.000	0	0	.000	0	0	.000	0	3	3	1.3	1	0	0	1	0	1	0	0.7
vs Louisville	11/21/22		4	1	1	1.000	0	0	.000	0	0	.000	0	0	0	1.0	1	0	0	0	0	0	2	1.0
vs Creighton	11/22/22	D	NP																					
vs San Diego St.	11/23/22		NP																					
TROY	11/28/22	D	NP																					
SAN JOSE ST.	12/03/22		7	1	1	1.000	0	0	.000	0	0	.000	0	0	0	0.8	0	0	3	0	0	0	2	1.2
UNC GREENSBORO	12/06/22		1	0	0	.000	0	0	.000	0	0	.000	0	0	0	0.7	0	0	0	0	0	0	0	1.0
vs Oklahoma	12/10/22	0	NP																					
vs Bradley	12/17/22		2	0	0	.000	0	0	.000	0	0	.000	0	0	0	0.6	0	0	0	1	0	0	0	0.9
UNC ASHEVILLE	12/21/22		9	0	2	.000	0	0	.000	2	2	1.000	0	3	3	0.9	0	0	2	0	0	0	2	1.0
at LSU	12/28/22		NP																					
MISSOURI	01/04/23	D	NP																					
at Auburn	01/07/23		1	0	0	.000	0	0	.000	0	0	.000	0	0	0	0.8	0	0	0	0	0	0	0	0.9
ALABAMA	01/11/23		0	0	0	.000	0	0	.000	0	0	.000	0	0	0	0.7	0	0	0	0	0	0	0	0.8
at Vanderbilt	01/14/23		3	0	0	.000	0	0	.000	0	0	.000	0	0	0	0.6	1	0	0	1	0	0	0	0.7
at Missouri	01/18/23		9	1_	1	1.000	0	0	.000	2	2	1.000	0	0	0	0.6	1	0	0	1	0	0	4	1.0
OLE MISS	01/21/23		7	0	1	.000	0	1_	.000	0	0	.000	0	0	0	0.5	1	0	0	0	0	0	0	0.9
LSU	01/24/23		NP																					
at Baylor	01/28/23	D	NP																					
TEXAS A&M	01/31/23		NP																					
at South Carolina	02/04/23		NP																					
Totals		0	60	4	9	.444	0	1	.000	4	4	1.000	1	6	7	0.5	5	0	5	4	0	1	12	0.9

F	DRD'S	PERSONAL BESTS
POINT Season: SEC:	<b>rs</b> 4 <b>4</b>	at Missouri (01/18/23) at Missouri (01/18/23)
FG M/ Season: SEC:	<b>ADE</b> 1 (4x) 1	LAST at Missouri (01/18/23) at Missouri (01/18/23)
FG AT Season: SEC:	<b>TEMP</b> 2 1	<b>PTED</b> vs Fordham (11/11/22) <b>at Missouri (01/18/23)</b>
3-POI Season: SEC:	NT FO	MADE
3-PT Season: SEC:	FG A1	TEMPTS
FT MA Season: SEC:	<b>ADE</b> 2 (2x) <b>2</b>	LAST at Missouri (01/18/23) at Missouri (01/18/23)
FT AT Season: SEC:	<b>TEMP</b> 2 (2x) <b>2</b>	TED LAST at Missouri (01/18/23) at Missouri (01/18/23)
REBO Season: SEC:	UNDS 3 (2x)	LAST vs UNC Asheville (12/21/22)
ASSIS Season: SEC:	3 3	vs San Jose State (12/03/22)
STEAI Season: SEC:	LS 1	vs South Dakota State (11/16/22)
BLOCI Season: SEC:	KED S	HOTS
MINU' Season: SEC:	<b>TES</b> 9:29 <b>9:29</b>	at Missouri (01/18/23) at Missouri (01/18/23)

	DERRIAN FORD CAREER STATISTICS																							
Year	GP	GS	Min	Avg	FG	FGA	Pct	3FG	3FGA	Pct	FT	FTA	Pct	Off	Def	Tot	Avg	PF F0	Ast	TO	Blk	Stl	Pts	Avg
2022-23	13	0	60	4.6	4	9	.444	0	1	.000	4	4	1.000	1	6	7	0.5	5 0	5	4	0	1	12	0.9



Including 2022-23, has THREE years of collegiate eligibility Major: Communications Born on Aug. 23, 2000 in Walnut Creek, Calif. The son of Peter and Carol Arbogast



Named to the 2022-23 SEC Winter Academic Honor Roll

### 2021-22 (So.):

• Scored his first collegiate points - a 3-pointer (1:32 in the 2nd half) that blew the roof off Bud Walton Arena - in the San Jose State win.

### 2021-22 (So. at Arkansas):

- Came to Arkansas as a walkon but earned a scholarship on Jan. 21 (watch) ... Played in four games, including the NCAA second-round win over New Mexico State ... Grabbed three rebounds and added an assist in the win at Georgia.



								CAI	DE AR	BOGA	ST CA	REER	STAT	ISTIC	S										
Year	GP	GS	Min	Avg	FG	FGA	Pct	3FG	3FGA	Pct	FT	FTA	Pct	0ff	Def	Tot	Avg	PF	F0	Ast	TO	Blk	Stl	Pts	Avg
2021-22	4	0	3	0.8	0	4	.000	0	2	.000	0	0	.000	2	1	3	0.8	0	0	1	0	0	0	0	0.0
2022-23	6	0	9	1.5	1	4	.250	1	4	.250	0	0	.000	0	1	1	0.2	1	0	0	0	0	0	3	0.5
CAREER	10	0	12	1.2	1	8	.125	1	6	.167	0	0	.000	2	2	4	0.4	1	0	1	0	0	0	3	0.3





Including 2022-23, has THREE years of collegiate eligibility Major: Exercise Science Born on an. 3, 2002 in San Antonio, Texas The son of Larry and Allison Blake

Named to the SEC First-Year Academic Honor Roll (2021-22) and the 2022-23 SEC Winter Academic Honor Roll Made the University's Chancellor's List (4.0 GPA) for Fall 2022. Made the Department's Champions Honor Roll (4.0 GPA) for Fall 2022.

### 2022-23 (So.):

• Grabbed his first career rebound in the win over Fordham ... Had a career-high two boards versus UNC Asheville.

### 2021-22 (Fr.):

· Made the team as a walkon ... Played in five games, including Arkansas' second-round NCAA Tournament win over New Mexico State.



								LAV	VSON	BLAK	ET CA	REER	STAT	ISTIC	S										
Year	GP	GS	Min	Avg	FG	FGA	Pct	3FG	3FGA	Pct	FT	FTA	Pct	Off	Def	Tot	Avg	PF I	FO	Ast	TO	Blk	Stl	Pts	Avg
2021-22	5	0	5	1.0	0	0	.000	0	0	.000	0	0	.000	0	0	0	0.0	0	0	0	0	0	0	0	0.0
2022-23	6	0	10	1.7	0	2	.000	0	0	.000	0	0	.000	1	3	4	0.7	1	0	0	1	0	0	0	0.0
CAREER	11	0	15	1.4	0	2	.000	0	0	.000	0	0	.000	1 1	3	4	0.4	1	0	0	1	0	0	0	0.0

## **ARKANSAS RAZORBACKS**

## **2022-23 SEASON RESULTS & LEADERS**

DATE   TIME (CT)   R. A. N. K. OPPONENT   TV   RESULT   ATTEND   RECORD   SEC   HIGH POINTS   HIGH REBOUNDS   HIGH PERDUNDS   TIME   TOWN	RECORD: ALL GAME CONFEREI NON-CONI	NCE		0VEF 16 5- 11-	-7 11-1 5 4-1	AWAY 1-5 1-4 0-1	NEUTRAL 4-1 0-0 4-1							
11/11/22		TIME (CT)	R A	NK	OPPONENT		TV		RESULT	ATTEND	RECORD	(SEC)	HIGH POINTS	HIGH REBOUNDS
11/16/22   7:00 pm   9/10   -/- SOUTH DAKOTA STATE   SEC Network Plus   W   71-56   19200   3-0   (19)Ricky Council IV (10)Trevon Brazile   (6)Makhi Mitchell   (6)Makhi Mitchell   (6)Makhi Mitchell   (6)Makhi Mitchell   (6)Makhi Mitchell   (6)Makhi Mitchell   (7)Makhi Mitchell   (8)Makhi Mitchell   (9)Makhi Mitchell   (10)Makhi Mitchell		7:00 pm		'		A STATE	SEC Network Plus	W	78-56	19200	1-0		(22)Ricky Council IV	(12)Trevon Brazile
17/21/22   4:00 pm + 9/9 -/- vs Louisville   ESPN2   W 80-54   2400   4-0   (26)Anthony Black (6)Makhi Mitchell (6) Makhe Mitchell (7) Makhi		7:00 pm	10/10		FORDHAM		SEC Network Plus	W	74-48	19200	2-0		(15)Ricky Council IV	(8)Trevon Brazile
1/12/22		7:00 pm				A STATE	SEC Network Plus	W	71-56	19200	3-0		(19)Ricky Council IV	(10)Trevon Brazile
1/23/22   9:00 pm   + 9/9   17/19   vs San Diego State   ESPN2   (OT) W   78-74   2400   5-1   (20) Trevon Brazile   (9) Trevon Brazile   11/23/22   7:00 pm   11/11   -/- TROY   SEC Network   W   74-61   19200   6-1   (27) Ricky Council IV   (9) Makhi Mitchell   12/03/22   3:00 pm   11/11   -/- SAN JOSE STATE   SEC Network   W   99-58   19200   7-1   (23) Trevon Brazile   (6) Jalen Graham   12/06/22   6:00 pm   9/8   -/- UNC GREENSDORO   SEC Network   W   99-58   19200   8-1   (22) Trevon Brazile   (6) Jalen Graham   12/06/22   6:00 pm   9/8   -/- UNC GREENSDORO   SEC Network   W   99-58   19200   8-1   (22) Trevon Brazile   (6) Jalen Graham   12/06/22   8:00 pm   5 10/10   -/- URC GREENSDORO   SEC Network   W   99-58   19200   8-1   (22) Trevon Brazile   (6) Jalen Graham   12/10/22   8:00 pm   5 10/10   -/- URC GREENSDORO   SEC Network   W   88-75   19200   1-1   (18) Jordan Walsh   (7) Davonte Davis   12/21/22   8:00 pm   10/8   -/- URC ASHEVILLE   SEC Network   W   85-51   19200   11-1   (16) Jordan Walsh   (7) Davonte Davis   12/21/22   8:00 pm   10/8   -/- URC ASHEVILLE   SEC Network   W   74-68   19200   11-1   (16) Jordan Walsh   (7) Mamani Johnson   10/04/23   7:30 pm   13/13   20/21   MISSOURI   SEC Network   W   74-68   19200   12-2   1- (25) Ricky Council IV   (8) Mamani Johnson   10/07/23   7:30 pm   13/13   20/22   at Auburn   SEC Network   SEPN2   69-84   19200   12-4   1-3 (16) Jalen Graham   (10) Jordan Walsh   (10) J	11/21/22	4:00 pm	+ 9/9	/	vs Louisville		ESPN2	W	80-54	2400	4-0		(26)Anthony Black	(-,
11/28/22   7:00 pm	11/22/22	, 		10/8			ESPN		87-90 L	2400	4-1		(26)Anthony Black	
12/03/22   3:00 pm		9:00 pm			vs San Diego S	State	ESPN2	(OT) W	78-74		5-1		(20)Trevon Brazile	(9)Trevon Brazile
12/06/22   6:00 pm   9/8  /- UNC GREENSBORO   SEC Network   W   65-58   19200   8-1   (22)Nick Smith Jr. (14)Makhi Mitchell   12/10/22   Noon   9/8   9/8  /- W   S. Oklahoma   ESPN2   W   88-78   14201   9-1   (26)Ricky Council IV   (6)Makhi Mitchell   12/10/22   3:00 pm   8   10/10  /- W   S. Bradley   W   76-57   16675   10-1   (18)Jordan Walsh   (7)Davonte Davis   (7)Davonte Davis   12/28/22   8:00 pm   10/8   -/- UNC ASHEVILLE   SEC Network   W   85-51   19200   11-1   (16)Jalen Graham   (7)Kamani Johnson   12/28/22   8:00 pm   9/7   -/-   at LSU   ESPN2   57-60   L   10428   11-2   0-1   (16)Davonte Davis   (12)Makhi Mitchell   10/04/23   7:30 pm   * 13/13   20/21   MISSOURI   SEC Network   W   74-68   19200   12-2   1-1   (25)Ricky Council IV   (8)Kamani Johnson   10/07/23   7:30 pm   * 13/13   20/22   at Juburn   SEC Network   59-72   9/12   12-3   1-2   (23)Anthony Black   (10)Jordan Walsh   10/11/23   6:00 pm   * 15/16   4/4   ALABAMA   ESPN2   69-84   19200   12-4   1-3   (16)Jalen Graham   (10)Davonte Davis   (10)	11/28/22	7:00 pm	11/11		TROY		SEC Network	W		19200	6-1		(27)Ricky Council IV	(9)Makhi Mitchell
12/10/22			11/11				SEC Network	W	99-58	19200	7-1		(23)Trevon Brazile	(6)Jalen Graham
12/17/22   3:00 pm		6:00 pm		/	UNC GREENSE	0R0	SEC Network	W	65-58	19200	8-1		(22)Nick Smith Jr.	(14)Makhi Mitchell
12/21/22   8:00 pm   10/8 -/ UNC ASHEVILLE   SEC Network   W   85-51   19200   11-1   (16) Jalen Graham   (7) Kamani Johnson   12/28/22   8:00 pm   * 9/7/- at LSU   ESPN2   57-60 L   10428   11-2   0-1 (16) Davonte Davis   (12) Makhi Mitchell   01/04/23   7:30 pm   * 13/13   20/21   MISSOURI   SEC Network   W   74-68   19200   12-2   1-1 (25) Ricky Council IV (8) Kamani Johnson   01/07/23   7:30 pm   * 13/13   22/20   at Auburn   SEC Network   59-72   L 9121   12-3   1-2 (23) Anthony Black   (10) Jordan Walsh   01/11/23   6:00 pm   * 15/16   4/4   ALABAMA   ESPN2   69-84   L 19200   12-4   1-3 (16) Jalen Graham   (16) Davonte Davis   (16) Davonte Davis   01/14/23   1:00 pm   * 15/16   -/-   at Vanderbilt   ESPNU   84-97   L 9362   12-5   1-4 (24) Ricky Council IV (8) Makhi Mitchell   01/18/23   8:00 pm   * 25/25   RVRV   at Missouri   SEC Network   76-79   L 14448   12-6   1-5 (18) Davonte Davis   (9) Makhi Mitchell   01/21/23   11:00 am   * 25/25   -/-   OLE MISS   ESPN2   W 69-57   19200   13-6   2-5 (17) Anthony Black   (7) Jordan Walsh   01/24/23   6:00 pm   RV/-   -/-   LSU   ESPN2   W 60-40   19200   14-6   3-5 (16) Davonte Davis   (8) Makhi Mitchell   01/28/23   30 r 5 pm   % RV/-   -/-   LSU   ESPN2   W 60-40   19200   14-6   3-5 (16) Davonte Davis   (8) Makhi Mitchell   01/28/23   30 r 5 pm   % RV/-   -/-   at South Carolina   SEC Network   ESPN   Serva   S	12/10/22	Noon	@ <b>9/8</b>	•	vs. Oklahoma		ESPN2	W	88-78	14201	9-1		(26)Ricky Council IV	(6)Makhi Mitchell
12/28/22   8:00 pm * 9/7/- at LSU   ESPN2   57-60   L   10428   11-2   O-1   (16) Davonte Davis   (12) Makhi Mitchell	12/17/22	3:00 pm	& 10/10	/	vs. Bradley			W	76-57	16675	10-1		(18)Jordan Walsh	(7)Davonte Davis
O1/04/23   7:30 pm   * 13/13   20/21   MISSOURI   SEC Network   W 74-68   19200   12-2   1-1   (25)Ricky Council IV   (8)Kamani Johnson   O1/07/23   7:30 pm   * 13/13   22/20   at Auburn   SEC Network   59-72   L   9121   12-3   1-2   (23)Anthony Black   (10)Jordan Walsh   O1/11/23   6:00 pm   * 15/16   4/4   ALABAMA   ESPN2   69-84   L   19200   12-4   1-3   (16)Jalein Graham   (10)Davonte Davis   O1/14/23   1:00 pm   * 15/16   -/   at Vanderbilt   ESPNU   84-97   L   9362   12-5   1-4   (24)Ricky Council IV   (8)Makhi Mitchell   O1/18/23   8:00 pm   * 25/25   RV/RV   at Missouri   SEC Network   76-79   L   14448   12-6   1-5   (18)Davonte Davis   (9)Davonte Davis   (9)Makhi Mitchell   O1/21/23   11:00 am   * 25/25   -/   DLE MISS   ESPN2   W   69-57   19200   13-6   2-5   (17)Anthony Black   (7)Jordan Walsh   O1/28/23   30 r 5 pm   96   RV/-   -//-   LSU   ESPN2   W   60-40   19200   14-6   3-5   (16)Davonte Davis   (8)Makhi Mitchell   O1/28/23   30 r 5 pm   96   RV/-   71/7   at Baylor   ESPN   64-67   L   10627   14-7   - (25)Ricky Council IV   (9)Jalein Graham   O1/31/23   6:00 pm   * RV/-   RV/RV   TEXAS A&M   ESPN2   W   81-70   19200   15-7   4-5   (16)Palein Graham   (10)Jordan Walsh   O2/21/23   8:00 pm   * at Kentucky   ESPN   SPN2   SPN2   O2/11/23   8:00 pm   * at Texas A&M   ESPN2/U   O2/18/23   1:00 pm   * at Texas A&M   ESPN2/U   O2/218/23   1:00 pm   * at Alabama   ESPN2/U   O3/04/23   1:00 pm   * at Alabama   ESPN2/U   O3/04/23   1:00 pm   * at Tennessee   ESPN/2/U   O3/04/23   1:00 pm   * at Tennessee   ESPN/2/U   O3/04/23   1:00 pm   * at Tennessee   ESPN2/U   O3/04/23   1:00 pm   * (ESPN2/U   CBS   ESPN2/U   O3/04/23   1:00 pm   * (ESPN2/U   CBS   ESPN2/U   O3/04/23   1:00 pm   * (ESPN2/U   CBS   ESPN2/U	12/21/22	8:00 pm	10/8			.E	SEC Network	W	85-51	19200	11-1		(16)Jalen Graham	(7)Kamani Johnson
01/07/23   7:30 pm * 13/13   22/20   at Auburn   SEC Network   59-72   L   9121   12-3   1-2   (23)Anthony Black   (10)Jordan Walsh	12/28/22	8:00 pm	* 9/7	/	at LSU		ESPN2		57-60 L	10428	11-2	0-1	(16)Davonte Davis	(12)Makhi Mitchell
01/11/23   1:00 pm * 15/16	01/04/23	7:30 pm	* 13/13	3 20/21	MISSOURI		SEC Network	W	74-68	19200	12-2	1-1	(25)Ricky Council IV	(8)Kamani Johnson
11/14/23   1:00 pm   * 15/16/- at Vanderbilt   ESPNU   84-97   L   9362   12-5   1-4   (24)Ricky Council IV   (8)Makhi Mitchell	01/07/23	7:30 pm	* 13/13	3 22/20	at Auburn		SEC Network		59-72 L	9121	12-3	1-2	(23)Anthony Black	(10)Jordan Walsh
SEC Network   T6-79 L   14448   12-6   1-5   (18)Davonte Davis   (9)Davonte Davis   (9)Makhi Mitchell	01/11/23	6:00 pm	* 15/10	5 4/4	ALABAMA		ESPN2		69-84 L	19200	12-4	1-3		(10)Davonte Davis
Company   Comp	01/14/23	1:00 pm	* 15/10	5/	at Vanderbilt		ESPNU		84-97 L	9362	12-5	1-4	(24)Ricky Council IV	(8)Makhi Mitchell
01/24/23   6:00 pm * RV//   LSU   ESPN2   W 60-40   19200   14-6   3-5   (16) Davonte Davis   (8) Makhi Mitchell	01/18/23						SEC Network		76-79 L	14448	12-6	1-5	(18)Davonte Davis	• •
01/28/23 3 or 5 pm % RV/ 17/17 at Baylor ESPN 64-67 L 10627 14-7 (25)Ricky Council IV (9)Jalen Graham 01/31/23 6:00 pm * RV/ RV/RV TEXAS A&M ESPN2 W 81-70 19200 15-7 4-5 (19)Ricky Council IV (13)Makhel Mitchell (19)Davonte Davis (10)Jordan Walsh 02/247/23 8:00 pm * RV// at South Carolina SEC Network W 65-63 11558 16-7 5-5 (16)Jalen Graham (10)Jordan Walsh 02/27/23 8:00 pm * MISSISSIPPI STATE ESPNU 02/11/23 5:00 pm * MISSISSIPPI STATE ESPNU 02/15/23 8:00 pm * at Texas A&M ESPN2/U 02/18/23 1:00 pm * FLORIDA ESPN/2 02/21/23 8:00 pm * at Alabama ESPN/2 02/28/23 8:00 pm * at Alabama ESPN/2 02/28/23 8:00 pm * at Tennessee ESPN/2/U 03/04/23 1:00 pm * KENTUCKY CBS							ESPN2	W	69-57	19200	13-6	2-5	(17)Anthony Black	(7)Jordan Walsh
01/31/23 6:00 pm * RV/ RV/RV TEXAS A&M ESPN2 W 81-70 19200 15-7 4-5 (19)Ricky Council IV (13)Makhel Mitchell (19)Davonte Davis (10)Jordan Walsh 02/27/23 2:30 pm * RV// at South Carolina SEC Network W 65-63 11558 16-7 5-5 (16)Jalen Graham (10)Jordan Walsh 02/27/23 8:00 pm * at Kentucky ESPN 02/11/23 5:00 pm * MISSISSIPPI STATE ESPNU 02/15/23 8:00 pm * at Texas A&M ESPN2/U 02/18/23 1:00 pm * FLORIDA ESPN/2 02/21/23 8:00 pm * GEORGIA SEC Network 02/25/23 1or 3 pm * at Alabama ESPN/2 02/28/23 8:00 pm * at Tennessee ESPN/2/U 03/04/23 1:00 pm * KENTUCKY CBS	01/24/23	6:00 pm	* RV/-	/	LSU		ESPN2	W	60-40	19200	14-6	3-5	(16)Davonte Davis	(8)Makhi Mitchell
C2/04/23   2:30 pm	01/28/23						ESPN		64-67 L	10627	14-7		(25)Ricky Council IV	(9)Jalen Graham
02/27/23       8:00 pm       *       at Kentucky       ESPN         02/11/23       5:00 pm       *       MISSISSIPPI STATE       ESPNU         02/15/23       8:00 pm       *       at Texas A&M       ESPN2/U         02/18/23       1:00 pm       *       FLORIDA       ESPN/2         02/21/23       8:00 pm       *       GEORGIA       SEC Network         02/25/23       1 or 3 pm       *       at Alabama       ESPN/2         02/28/23       8:00 pm       *       at Tennessee       ESPN/2/U         03/04/23       1:00 pm       *       KENTUCKY       CBS	01/31/23	6:00 pm	* RV/-	- RV/RV	TEXAS A&M		ESPN2	W	81-70	19200	15-7	4-5		(13)Makhel Mitchell
02/11/23       5:00 pm       *       MISSISSIPPI STATE       ESPNU         02/15/23       8:00 pm       *       at Texas A&M       ESPN2/U         02/18/23       1:00 pm       *       FLORIDA       ESPN/2         02/21/23       8:00 pm       *       GEORGIA       SEC Network         02/25/23       1 or 3 pm       *       at Alabama       ESPN/2         02/28/23       8:00 pm       *       at Tennessee       ESPN/2/U         03/04/23       1:00 pm       *       KENTUCKY       CBS	02/04/23	2:30 pm	* RV/-	/	at South Caro	lina	SEC Network	W	65-63	11558	16-7	5-5	(16)Jalen Graham	(10)Jordan Walsh
02/15/23       8:00 pm       *       at Texas A&M       ESPN2/U         02/18/23       1:00 pm       *       FLORIDA       ESPN/2         02/21/23       8:00 pm       *       GEORGIA       SEC Network         02/25/23       1 or 3 pm       *       at Alabama       ESPN/2         02/28/23       8:00 pm       *       at Tennessee       ESPN/2/U         03/04/23       1:00 pm       *       KENTUCKY       CBS	02/27/23	8:00 pm	*		at Kentucky		ESPN							
02/18/23       1:00 pm       *       FLORIDA       ESPN/2         02/21/23       8:00 pm       *       GEORGIA       SEC Network         02/25/23       1 or 3 pm       *       at Alabama       ESPN/2         02/28/23       8:00 pm       *       at Tennessee       ESPN/2/U         03/04/23       1:00 pm       *       KENTUCKY       CBS	02/11/23	5:00 pm	*		MISSISSIPPI S	TATE	ESPNU							
02/21/23       8:00 pm       *       GEORGIA       SEC Network         02/25/23       1 or 3 pm       *       at Alabama       ESPN/2         02/28/23       8:00 pm       *       at Tennessee       ESPN/2/U         03/04/23       1:00 pm       *       KENTUCKY       CBS	02/15/23	8:00 pm	*		at Texas A&M		ESPN2/U							
02/25/23       1 or 3 pm       *       at Alabama       ESPN/2         02/28/23       8:00 pm       *       at Tennessee       ESPN/2/U         03/04/23       1:00 pm       *       KENTUCKY       CBS	02/18/23	1:00 pm	*		FLORIDA		ESPN/2							
02/28/23 8:00 pm * at Tennessee ESPN/2/U 03/04/23 1:00 pm * KENTUCKY CBS	02/21/23	8:00 pm	*		GEORGIA		SEC Network							
03/04/23 1:00 pm * KENTUCKY CBS	02/25/23	1 or 3 pm	*		at Alabama		ESPN/2							
03/04/23 1:00 pm * KENTUCKY CBS					at Tennessee									
			*		KENTUCKY									
		· · · · · ·	٨		SEC Tourname	ent								

Home Games in CAPS | \* - Southeastern Conference game | + Maui Jim Maui Invitational (Lahaina, Hawaii (Lahaina Civic Center) |

@ - played in Tulsa, Okla. (BOK Center) | & - played in North Little Rock (Simmons Bank Arena) |

% - Big 12/SEC Challenge | ^ - SEC Tournament (Nashville, Tenn. - Bridgestone Arena)

ATTENDANCE SUMMARY	GAMES	TOTALS	AVG/GAME
HOME	12	230400	19200
AWAY	6	65544	10924
NEUTRAL	5	38076	7615
TOTAL	23	334020	14523

## **ARKANSAS RAZORBACKS**

## 2022-23 COMBINED REPORT

RECORD:	OVERALL	HOME	AWAY	NEUTRAL
ALL GAMES	16-7	11-1	1-5	4-1
CONFERENCE	5-5	4-1	1-4	0-0
NON-CONFERENCE	11-2	7-0	0-1	4-1

						• T	OTAI	. •	•	3-P	TS •				• R	EB0	UND	S •								
_##	Player	GP G	S	Min	Avg	FG	FGA	Pct	3FG	FGA	Pct	FT	FTA	Pct	Off	Def	Tot	Avg	PF	F0	Α	TO	Blk	Stl	Pts	Αv
1	Ricky Council IV	23 2	2	812	35.3	137	299	.458	24	89	.270	92	115	.800	23	50	73	3.2	42	0	56	56	5	32	390	17.0
0	Anthony Black	23 2	3	808	35.1	92	206	.447	20	63	.317	83	117	.709	32	90	122	5.3	54	1	93	70	13	40	287	12.5
4	Davonte Davis	22 1	8	727	33.0	92	224	.411	27	84	.321	32	43	.744	13	79	92	4.2	48	1	63	47	3	30	243	11.0
13	Jordan Walsh	23 1	8	557	24.2	64	142	.451	14	50	.280	25	36	.694	27	65	92	4.0	66	5	23	26	12	22	167	7.3
15	Makhi Mitchell	23 2	2	462	20.1	68	106	.642	1	1	1.000	29	47	.617	34	94	128	5.6	66	5	23	23	33	21	166	7.2
2	Trevon Brazile	9	0	243	27.0	37	77	.481	11	29	.379	21	31	.677	9	45	54	6.0	23	1	9	20	11	9	106	11.8
11	Jalen Graham	19	0	195	10.3	49	79	.620	0	2	.000	8	23	.348	17	33	50	2.6	28	0	10	26	6	8	106	5.6
22	Makhel Mitchell	17	4	211	12.4	28	44	.636	0	0	.000	12	24	.500	17	41	58	3.4	28	0	8	9	26	9	68	4.0
3	Nick Smith Jr.	5	4	120	24.0	21	54	.389	6	20	.300	16	19	.842	2	7	9	1.8	6	0	9	6	1	3	64	12.8
5	Joseph Pinion	18	0	128	7.1	18	40	.450	10	27	.370	7	7	1.000	4	11	15	0.8	18	0	3	0	1	5	53	2.9
20	Kamani Johnson	20	3	240	12.0	14	29	.483	0	0	.000	17	30	.567	29	28	57	2.9	43	2	4	7	6	13	45	2.3
23	Derrian Ford	13	0	60	4.6	4	9	.444	0	1	.000	4	4	1.000	1	6	7	0.5	5	0	5	4	0	1	12	0.9
21	Cade Arbogast	6	0	9	1.5	1	4	.250	1	4	.250	0	0	.000	0	1	1	0.2	1	0	0	0	0	0	3	0.5
12	Barry Dunning Jr.	13	1	44	3.4	0	4	.000	0	2	.000	1	2	.500	0	2	2	0.2	4	0	1	2	0	2	1	0.1
45	Lawson Blake	6	0	10	1.7	0	2	.000	0	0	.000	0	0	.000	1	3	4	0.7	1	0	0	1	0	0	0	0.0
	TEAM														30	38	68	3.0	0			10			0	
	THE HOGS	23				625	1319	.474	114	372	.306	347	498	.697	239	593	832	36.2	433	15	307	307	117	195	1711	74.4
	Opponents	23				522	1276	.409	126	401	.314	330	473	.698	222	520	742	32.3	430	-	225	345	65	152	1500	65.2

• •	L			
Team Statistics		ARK	Ol	PP
SCORING		1711	15	00
Points per game		74.4	65	5.2
Scoring margin		+9.2		-
FIELD GOALS-ATT		625-1319	522-	1276
Field goal pct		.474	.4	09
3 POINT FG-ATT		114-372	126	-401
3-point FG pct		.306	.3	14
3-pt FG made per game		5.0	5	.5
FREE THROWS-ATT		347-498	330	-473
Free throw pct		.697	.6	98
F-Throws made per game		15.1	14	1.3
REBOUNDS		832	74	<b>42</b>
Rebounds per game		36.2	32	2.3
Rebounding margin		+3.9		-
ASSISTS		307	22	25
Assists per game		13.3	9	.8
TURNOVERS		307	34	45
Turnovers per game		13.3	15	5.0
Turnover margin		+1.7		-
Assist/turnover ratio		1.0	0	.7
STEALS		195	15	52
Steals per game		8.5	6	.6
BLOCKS		117	6	5
Blocks per game		5.1	2	.8
ATTENDANCE		230400	103	620
Home games-Avg/Game		12-19200		924
Neutral site-Avg/Game		-	5-7	615
SCORE BY PERIODS:	1st	2nd	ОТ	<u>Total</u>
Arkansas	781	919	11	1711

688

805

7

**Opponents** 

1500

		Ark.				
	Date	Rank	Opponent	Result	Score	Attend
	11/07/22	10/10	NORTH DAKOTA ST.	W	76-58	19200
	11/11/22	10/10	FORDHAM	W	74-48	19200
	11/16/22	9/10	SOUTH DAKOTA ST.	W	71-56	19200
+	11/21/22	9/9	vs Louisville	W	80-54	2400
+	11/22/22	9/9	vs #10/8 Creighton	L	87-90	2400
+	11/23/22	9/9	vs #17/19 San Diego St.	W	78-74 (OT)	2400
	11/28/22	11/11	TROY	W	74-61	19200
	12/03/22	11/11	SAN JOSE ST.	W	99-58	19200
	12/06/22	9/8	UNC GREENSBORO	W	65-58	19200
@	12/10/22	9/8	vs/RV Oklahoma	W	88-78	14201
&	12/17/22	10/10	vs Bradley	W	76-57	16675
	12/21/22	10/8	UNC ASHEVILLE	W	85-51	19200
*	12/28/22	9/7	at LSU	L	57-60	10428
*	01/04/23	13/13	#20/21 MISSOURI	W	74-68	19200
*	01/07/22	13/13	#22/20 at Auburn	L	59-72	9121
*	01/11/23	15/16	#4/4 ALABAMA	L	69-84	19200
*	01/14/23	15/16	at Vanderbilt	L	84-97	9362
*	01/18/23	25/25	at Missouri	L	76-79	14448
*	01/21/23	25/25	OLE MISS	W	69-57	19200
*	01/24/23	RV/	LSU	W	60-40	19200
%	01/28/23	RV/	at #17/17 Baylor	L	64-67	10627
*	01/31/23	RV/	TEXAS A&M	W	81-70	19200
*	02/04/23	RV/	at South Carolina	W	65-63	11558

\* = SEC game || + Maui Jim Maui Invitational (Lahaina, Hawaii (Lahaina Civic Center) ||

@ - played in Tulsa, Okla. (BOK Center) || & - played in North Little Rock (Simmons Bank Arena) ||

% - Big 12/SEC Challenge | ^ - SEC Tournament (Nashville, Tenn. - Bridgestone Arena)

# ARKANSAS RAZORBACKS 2022-23 SEASON STATISTICS • ALL GAMES



RECORD:	OVERALL	HOME	AWAY	NEUTRAL
ALL GAMES	16-7	11-1	1-5	4-1
CONFERENCE	5-5	4-1	1-4	0-0
NON-CONFERENCE	11-2	7-0	0-1	4-1

0FF 73 72

DEADBALL REBOUNDS:

Arkansas Opponents

RECORD:

DEF 9 13

OVERALL HOME AWAY

TOTAL 82 85

NON-CONFERENCE	11-2	1-	-0	0-1	4-	ı																			
					• T	0 T A I	L •	• ;	3 - P T	· S				• R	EB0	UND	S •								
## Player	GP GS	3 1	Min	Avg	FG	FGA	Pct	3FG	FGA	Pct	FT	FTA	Pct	Off	Def	Tot	Avg	PFI	FO	Α	TO	Blk	St	Pts	Avg
1 Ricky Council IV	23 22	2 8	312	35.3	137	299	.458	24	89	.270	92	115	.800	23	50	73	3.2	42	0	56	56	5	32	390	17.0
0 Anthony Black	23 23	3 8	308	35.1	92	206	.447	20	63	.317	83	117	.709	32	90	122	5.3	54	1	93	70	13	40	287	12.5
4 Davonte Davis	22 18	3 7	727	33.0	92	224	.411	27	84	.321	32	43	.744	13	79	92	4.2	48	1	63	47	3	30	243	11.0
13 Jordan Walsh	23 18	3 5	557	24.2	64	142	.451	14	50	.280	25	36	.694	27	65	92	4.0	66	5	23	26	12	22	167	7.3
15 Makhi Mitchell	23 22	2 4	462	20.1	68	106	.642	1	1	1.000	29	47	.617	34	94	128	5.6	66	5	23	23	33	21	166	7.2
2 Trevon Brazile	9 (	) 2	243	27.0	37	77	.481	11	29	.379	21	31	.677	9	45	54	6.0	23	1	9	20	11	9	106	11.8
11 Jalen Graham	19 (	) 1	195	10.3	49	79	.620	0	2	.000	8	23	.348	17	33	50	2.6	28	0	10	26	6	8	106	5.6
22 Makhel Mitchell	17 4	_		12.4	28	44	.636	0	0	.000	12	24	.500	17	41	58	3.4	28	0	8	9	26	9	68	4.0
3 Nick Smith Jr.	5 4			24.0	21	54	.389	6	20	.300	16	19	.842	2	7	9	1.8	6	0	9	6	1	3	64	
5 Joseph Pinion	18 (	) 1	128	7.1	18	40	.450	10	27	.370	7	7	1.000	4	11	15	0.8	18	0	3	0	1	5	53	2.9
20 Kamani Johnson		3 2		12.0	14	29	.483	0	0	.000	17	30	.567	29	28	57	2.9	43	2	4	7	6	13	45	2.3
23 Derrian Ford	13 (	_	60	4.6	4	9	.444	0	1	.000	4	4	1.000	1	6	7	0.5	5	0	5	4	0	1	12	0.9
21 Cade Arbogast	6 (	)	9	1.5	1	4	.250	1	4	.250	0	0	.000	0	1	1	0.2	1	0	0	0	0	0	3	0.5
12 Barry Dunning Jr.	13 ′	1	44	3.4	0	4	.000	0	2	.000	1	2	.500	0	2	2	0.2	4	0	1	2	0	2	1	0.1
45 Lawson Blake	6 (	)	10	1.7	0	2	.000	0	0	.000	0	0	.000	1	3	4	0.7	1	0	0	1	0	0	0	0.0
TEAM														30	38	68	3.0	0			10			0	
ARKANSAS	23					<u> 1319</u>	.474	114	372	.306	347	498	.697	239	593	832	36.2				307		195	1711	74.4
Opponents	23				522	1276	.409	126	401	.314	330	473	.698	222	520	742	32.3	430	-	225	345	65	152	1500	65.2
SCORE BY PERIODS:	1st		nd	OT	Tota																				
Arkansas	781	91		11	171																				
Opponents	688	8(	05	7	150	U																			

## **ARKANSAS RAZORBACKS**

## 2022-23 STATISTICS • SEC GAMES ONLY



SEC ONLY	5-5	4-1	1-4																			/	ب	
				• T	OTAI	•	• 3	B-PT	S •				• R	EB0	UND	S •								
## Player	GP GS	Min	Avg	FG	FGA	Pct	3FG	FGA	Pct	FT	FTA	Pct	Off	Def	Tot	Avg	PF	FO	Α	TO	Blk	St	Pts	Ανς
4 Davonte Davis	10 10	368	36.8	57	125	.456	20	50	.400	11	15	.733	5	47	52	5.2	25	1	32	27	1	14	145	14.5
1 Ricky Council IV	10 9	351	35.1	47	127	.370	10	46	.217	41	53	.774	14	25	39	3.9	17	0	21	29	3	12	145	14.5
0 Anthony Black	10 10	373	37.3	39	102	.382	7	28	.250	44	63	.698	18	39	57	5.7	29	1	46	34	6	17	129	12.9
13 Jordan Walsh	10 6	263	26.3	29	74	.392	6	27	.222	8	13	.615	20	37	57	5.7	30	1	8	14	5	5	72	7.2
15 Makhi Mitchell	10 9	222	22.2	27	45	.600	1	1	1.000	17	26	.654	18	47	65	6.5	30	3	5	11	16	3	72	7.2
11 Jalen Graham	9 0	96	10.7	23	37	.622	0	1	.000	2	8	.250	5	12	17	1.9	14	0	2	13	4	2	48	5.3
22 Makhel Mitchell	7 4	119	17.0	14	22	.636	0	0	.000	6	15	.400	11	19	30	4.3	16	0	2	3	14	4	34	4.9
5 Joseph Pinion	8 0	82	10.3	11	24	.458	7	18	.389	3	3	1.000	2	5	7	0.9	12	0	0	0	1	3	32	4.0
20 Kamani Johnson	n 9 2	103	11.4	4	9	.444	0	0	.000	5	10	.500	11	11	22	2.4	25	2	1	2	3	3	13	1.4
23 Derrian Ford	5 0	20	4.0	1	2	.500	0	1	.000	2	2	1.000	0	0	0	0.0	3	0	0	2	0	0	4	3.0
12 Barry Dunning J	r. 3 0	4	1.3	0	1	.000	0	1	.000	0	0	.000	0	0	0	0.0	0	0	0	0	0	0	0	0.0
TEAM													17	15	32	3.2	0			4			0	
RAZORBACKS	10			252	568	.444	51	173	.295	139	208	.668	121	257	378	37.8	201	8	117	139	53	63	694	69.4
Opponents	10			236	570	.414	58	168	.345	160	234	.684	113	224	337	33.7	189	- '	105	112	38	74	690	69.0

SCORE BY PERIODS:	1st	2nd	Total
Arkansas	329	365	694
Opponents	299	391	690
DEADBALL REBOUNDS:	0FF	DEF	TOTAL
Arkansas	32	2	34
Opponents	36	8	44

## **2022-23 ARKANSAS RAZORBACKS GAME HIGHS AND LEADERS**

Opponent	DATE	SCORE	RESULT	POINTS	REBOUNDS	ASSISTS	STEALS	BLOCKED SHOTS
NORTH DAKOTA ST.	11/07/22	76-58	W	22-Ricky Council IV	12-Trevon Brazile	3-Jordan Walsh Anthony Black	3-Makhi Mitchell Anthony Black	1-Ricky Council IV Davonte Davis Trevon Brazile Anthony Black
FORDHAM	11/11/22	74-48	W	15-Ricky Council IV	8-Trevon Brazile	7-Ricky Council IV	3-Makhi Mitchell Davonte Davis	2-Makhi Mitchell
SOUTH DAKOTA ST.	11/16/22	71-56	W	19-Ricky Council IV	10-Trevon Brazile	5-Anthony Black	4-Anthony Black	2-Trevon Brazile
vs Louisville	11/21/22	80-54	W	26-Anthony Black	6-Makhi Mitchell Makhel Mitchell	6-Anthony Black	4-Ricky Council IV	2-Makhel Mitchell
vs Creighton	11/22/22	87-90	L	26-Anthony Black	6-Trevon Brazile Anthony Black	6-Anthony Black	2-Anthony Black Ricky Council IV	3-Trevon Brazile
vs San Diego St.	11/23/22	78-74	WOT	20-Trevon Brazile	9-Trevon Brazile	4-Ricky Council IV	2-Trevon Brazile Kamani Johnson Ricky Council IV	2-Makhel Mitchell
TROY	11/28/22	74-61	W	27-Ricky Council IV	9-Makhi Mitchell	3-Anthony Black	2-Anthony Black Jordan Walsh Trevon Brazile	3-Makhi Mitchell
SAN JOSE ST.	12/03/22	99-58	W	23-Trevon Brazile	6-Jalen Graham	6-Anthony Black	3-Ricky Council IV	2-Trevon Brazile
UNC GREENSBORO	12/06/22	65-58	W	22-Nick Smith Jr.	14-Makhi Mitchell	3-Nick Smith Jr.	3-Davonte Davis	4-Makhi Mitchell
vs Oklahoma	12/10/22	88-78	W	26-Ricky Council IV	6-Makhi Mitchell	5-Ricky Council IV Anthony Black	2-Anthony Black Jordan Walsh	2-Makhi Mitchell
vs Bradley	12/17/22	76-57	W	18-Jordan Walsh	7-Davonte Davis	4-Anthony Black	5-Davonte Davis	2-Anthony Black
UNC ASHEVILLE	12/21/22	85-51	W	16-Jalen Graham	7-Kamani Johnson	3-Anthony Black Makhi Mitchell Joseph Pinion Davonte Davis	3-Makhi Mitchell Kamani Johnson	3-Makhel Mitchell
at LSU	12/28/22	57-60	L	16-Davonte Davis	12-Makhi Mitchell	4-Anthony Black	3-Ricky Council IV	3-Makhi Mitchell
MISSOURI	01/04/23	74-68	W	25-Ricky Council IV	8-Kamani Johnson	5-Davonte Davis Anthony Black	3-Davonte Davis	2-Makhi Mitchell
at Auburn	01/07/23	59-72	L	23-Anthony Black	10-Jordan Walsh	4-Anthony Black	2-Kamani Johnson	2-Makhi Mitchell
ALABAMA	01/11/23	69-84	L	16-Davonte Davis Jalen Graham	10-Davonte Davis	3-Ricky Council IV Davonte Davis	2-Davonte Davis	2-Makhel Mitchell
at Vanderbilt	01/14/23	84-97	L	24-Ricky Council IV	8-Makhi Mitchell	4-Davonte Davis	2-Ricky Council IV	2-Makhel Mitchell
at Missouri	01/18/23	76-79	L	18-Davonte Davis	9-Makhi Mitchell Davonte Davis	7-Anthony Black	3-Ricky Council IV	1-Makhi Mitchell Anthony Black
OLE MISS	01/21/23	69-57	W	17-Anthony Black	7-Jordan Walsh	8-Anthony Black	5-Anthony Black	2-Makhel Mitchell
LSU	01/24/23	60-40	W	16-Davonte Davis	8-Makhi Mitchell	7-Ricky Council IV	3-Anthony Black	3-Makhi Mitchell
at Baylor	01/28/23	64-67	L	25-Ricky Council IV	9-Jalen Graham	4-Davonte Davis Jalen Graham	2-Jalen Graham	3-Makhel Mitchell
TEXAS A&M	01/31/23	81-70	W	19-Davonte Davis Ricky Council IV	13-Makhel Mitchell	7-Anthony Black	2-Anthony Black	7-Makhel Mitchell
at South Carolina	02/04/23	65-63	W	16-Jalen Graham	10-Jordan Walsh	4-Anthony Black	2-Davonte Davis	2-Anthony Black

LED TEAM IN		<u>LED TEAM IN REBS</u>		LED TEAM IN A		LED TEAM IN S		LED TEAM IN BLKS		
(including	ties)	(including t	ies)	(including	ties)	(including	ties)	(including t	ies)	
Council	9	Khi Mitchell	8	Black	16	Black	9	Khi Mitchell	9	
Black	5	Brazile	5	Council	5	Council	7	Khel Mitchell	8	
Davis	5	Walsh	3	Davis	5	Davis	6	Black	4	
Graham	3	Davis	3	Smith	1	Khi Mitchell	3	Brazile	4	
Smith	1	Johnson	2	Walsh	1	Johnson	3	Council	1	
Walsh	1	Khel Mitchell	2	Khi Mitchell	1	Walsh	2	Davis	1	
Brazile	1	Graham	2	Pinion	1	Brazile	1			
		Black	1	Graham	1	Graham	1			

## **2022-23 RAZORBACK GAME-BY-GAME STATISTICS**

				• TC	TAL•		• 3-P	TRS	•	ı				REB0	UNDS	•	ı	ı					
Opponent	Date	Score	W/L	FG	FGA	Pct	3FG	FGA	Pct	FT	FTA	Pct	Off	Def	Tot	Avg	PF	Α	TO	Blk	Stl	Pts	Avg
NORTH DAKOTA ST.	11/07/22	76-58	W	28	57	.491	4	10	.400	16	23	.696	6	34	40	40.0	19	10	11	4	11	76	76.0
FORDHAM	11/11/22	74-48	W	30	65	.462	2	16	.125	12	18	.667	16	22	38	39.0	19	17	13	4	13	74	75.0
SOUTH DAKOTA ST.	11/16/22	71-56	W	28	61	.459	7	22	.318	8	15	.533	9	33	42	40.0	19	17	20	4	14	71	73.7
vs Louisville	11/21/22	80-54	W	29	51	.569	8	22	.364	14	19	.737	6	22	28	37.0	23	20	16	3	10	80	75.2
vs Creighton	11/22/22	87-90	L	33	70	.471	8	20	.400	13	17	.765	10	21	31	35.8	21	15	9	5	8	87	77.6
vs San Diego St.	11/23/22	78-74	Wot	24	60	.400	3	17	.176	27	38	.711	10	30	40	36.5	20	8	16	3	9	78	77.7
TROY	11/28/22	74-61	W	27	51	.529	3	11	.273	17	23	.739	10	23	33	36.0	12	4	15	5	8	74	77.1
SAN JOSE ST.	12/03/22	99-58	W	37	59	.627	8	13	.615	17	21	.810	7	26	33	35.6	12	22	11	5	8	99	79.9
UNC GREENSBORO	12/06/22	65-58	W	18	54	.333	3	18	.167	26	33	.788	8	39	47	36.9	14	9	12	9	6	65	78.2
vs Oklahoma	12/10/22	88-78	W	35	59	.593	4	12	.333	14	19	.737	8	17	25	35.7	12	19	9	5	10	88	79.2
vs Bradley	12/17/22	76-57	W	25	51	.490	4	11	.364	22	31	.710	7	19	26	34.8	19	13	11	5	16	76	78.9
UNC ASHEVILLE	12/21/22	85-51	W	32	60	.533	5	13	.385	16	22	.727	11	25	36	34.9	19	20	10	6	15	85	79.4
at LSU	12/28/22	57-60	L	24	65	.369	4	25	.160	5	10	.500	13	31	44	35.6	14	7	10	5	8	57	77.7
MISSOURI	01/04/23	74-68	W	26	54	.481	6	21	.286	16	23	.696	15	25	40	35.9	19	13	17	4	7	74	77.4
at Auburn	01/07/23	59-72	L	19	56	.339	2	16	.125	19	32	.594	17	28	45	36.5	21	9	14	5	4	59	76.2
ALABAMA	01/11/23	69-84	L	26	61	.426	2	10	.200	15	23	.652	10	27	37	36.6	23	9	15	4	6	69	75.8
at Vanderbilt	01/14/23	84-97	L	31	63	.492	7	18	.389	15	24	.625	15	16	31	36.2	30	11	11	6	3	84	76.2
at Missouri	01/18/23	76-79	L	23	50	.460	7	17	.412	23	26	.885	13	29	42	36.6	33	12	21	2	6	76	76.2
OLE MISS	01/21/23	69-57	W	26	57	.456	8	20	.400	9	17	.529	8	23	31	36.3	16	14	11	4	12	69	75.8
LSU	01/24/23	60-40	W	23	51	.451	5	13	.385	9	12	.750	7	29	36	36.2	12	15	12	5	7	60	75.1
at Baylor	01/28/23	64-67	L	27	53	.509	4	14	.286	6	11	.545	10	25	35	36.2	23	16	15	6	4	64	74.5
TEXAS A&M	01/31/23	81-70	W	28	56	.500	6	18	.333	19	28	.679	13	27	40	36.4	19	16	17	13	7	81	74.8
at South Carolina	02/04/23	65-63	W	26	55	.473	4	15	.267	9	13	.692	10	22	32	36.2	14	11	11	5	3	65	<u>74.4</u>
Arkansas		1711		625	1319	.474	114	372	.306	347	498	.697	239	593	832	36.2	433	307	307	117	195	1711	74.4
Opponents		1500		522	1276	.409	126	401	.314	330	473	.698	222	520	742	32.3	430	225	345	65	152	1500	65.2

Games played: 23 Points/game: 74.4 FG Pct: 47.4 3FG Pct: 30.6 FT Pct: 69.7

Rebounds/game: 36.2 Assists/game: 13.3 Turnovers/game: 13.3 Assist/turnover ratio: 1.0

Steals/game: 8.5 Blocks/game: 5.1

## **2022-23 OPPONENT GAME-BY-GAME STATISTICS**

				• TC	TAL•		• 3-P	TRS	,	ı			•	<b>REBO</b>	UNDS	•	ı	ı					
<u>Opponent</u>	Date	Score	W/L	FG	FGA	Pct	3FG	FGA	Pct	FT	FTA	Pct	Off	Def	Tot	Avg	PF	Α	T0	Blk	Stl	Pts	Avg
NORTH DAKOTA ST.	11/07/22	76-58	W	19	56	.339	5	21	.238	15	23	.652	7	28	35	35.0	16	7	14	2	5	58	58.0
FORDHAM	11/11/22	74-48	W	17	45	.378	4	17	.235	10	17	.588	9	20	29	32.0	17	7	30	0	4	48	53.0
SOUTH DAKOTA ST.	11/16/22	71-56	W	18	56	.321	3	16	.188	17	20	.850	6	26	32	32.0	14	9	20	2	8	56	54.0
vs Louisville	11/21/22	80-54	W	16	44	.364	4		.333	18	25	.720	7	17	24	30.0	16	4	22	1	4	54	54.0
vs Creighton	11/22/22	87-90	L	31	53	.585	7	14	.500	21	29	.724	5	30	35	31.0	16	17	17	3	5	90	61.2
vs San Diego St.	11/23/22	78-74	Wot	27	62	.435	2	18	.111	18	23	.783	7	27	34	31.5	23	8	15	2	9	74	63.3
TROY	11/28/22	74-61	W	24	56	.429	9	28	.321	4	8	.500	10	16	26	30.7	19	10	18	3	6	61	63.0
SAN JOSE ST.	12/03/22	99-58	W	23	57	.404	6	19	.316	6	11	.545	11	18	29	30.5	19	8	18	3	6	58	62.4
UNC GREENSBORO	12/06/22	65-58	W	21	67	.313	9	28	.321	7	11	.636	8	31	39	31.4	26	13	9	3	8	58	61.9
vs Oklahoma	12/10/22	88-78	W	32	56	.571	7	15	.467	7	9	.778	7	20	27	31.0	17	15	15	1	5	78	63.5
vs Bradley	12/17/22	76-57	W	18	45	.400	4	15	.267	17	21	.810	8	24	32	31.1	22	8	27	2	8	57	62.9
UNC ASHEVILLE	12/21/22	85-51	W	20	50	.400	2	12	.167	9	18	.500	9	19	28	30.8	17	9	20	4	3	51	61.9
at LSU	12/28/22	57-60	L	25	62	.403	4	17	.235	6	12	.500	9	30	39	31.5	13	9	10	3	6	60	61.8
MISSOURI	01/04/23	74-68	W	24	54	.444	6	19	.316	14	21	.667	9	14	23	30.9	23	12	10	2	7	68	62.2
at Auburn	01/07/23	59-72	L	24	55	.436	7	21	.333	17	22	.773	7	25	32	30.9	20	13	8	7	8	72	62.9
ALABAMA	01/11/23	69-84	L	25	54	.463	9	20	.450	25	36	.694	8	29	37	31.3	22	11	13	5	8	84	64.2
at Vanderbilt	01/14/23	84-97	L	29	56	.518	10	18	.556	29	36	.806	15	23	38	31.7	20	10	9	5	5	97	66.1
at Missouri	01/18/23	76-79	L	22	49	.449	5	20	.250	30	40	.750	7	16	23	31.2	23	8	12	2	13	79	66.8
OLE MISS	01/21/23	69-57	W	23	52	.442	5	13	.385	6	13	.462	7	23	30	31.2	17	12	17	6	6	57	66.3
LSU	01/24/23	60-40	W	14	54	.259	1	9	.111	11	16	.688	14	21	35	31.4	15	6	15	3	5	40	65.0
at Baylor	01/28/23	64-67	L	20	59	.339	6	18	.333	21	24	.875	15	20	35	31.5	19	5	8	1	7	67	65.1
TEXAS A&M	01/31/23	81-70	W	26	76	.342	4	12	.333	14	24	.583	24	22	46	32.2	23	12	8	2	10	70	65.3
at South Carolina	02/04/23	65-63	W	24	58	.414	7	19	.368	8	14	.571	13	21	34	32.3	13	12	10	3	6	63	65.2
Opponents		1500		522	1276	.409	126	401	.314	330	473	.698	222	520	742	32.3	430	225	345	65	152	1500	65.2
Arkansas		1711		625	1319	.474	114	372	.306	347	498	.697	239	593	832	36.2	433	307	307	117	195	1711	74.4

Games played: 23 Points/game: 65.2 FG Pct: 40.9 3FG Pct: 31.4 FT Pct: 69.8

Rebounds/game: 32.3 Assists/game: 9.8 Turnovers/game: 15.0 Assist/turnover ratio: 0.7

Steals/game: 6.6 Blocks/game: 2.8

## **ARKANSAS RAZORBACKS**

## 2022-23 GAME-BY-GAME POINTS-ASSISTS-REBOUNDS

				0	1	2	3	4	5	11	12	13	15	20	21	22	23	45
Opponent	Date	Score	WL	Black	Council	Brazile	Smith	Davis	Pinion	Graham	Dunning	Walsh	Mitchell	Johnson	Arbogast	Mitchell	Ford	Blake
N. DAK ST	11/07/22	74-61	W	3-7-3	22-3-2	21-12-1	DNP-inj	18-6-0	0-0-0	DNP	0-0-0	4-2-3	8-4-1	0-0-0	DNP	DNP	0-1-0	DNP
FORD	11/11/22	74-48	W	10-6-0	15-4-7	8-8-1	DNP-Inj	7-3-5	2-0-0	10-4-1	0-0-0	12-4-1	8-4-2	0-1-0	0-0-0	0-0-0	2-0-0	0-1-0
S. DAK ST	11/16/22	71-56	W	5-5-5	19-2-2	13-10-2	DNP-Inj	13-2-3	2-0-0	2-6-0	0-0-0	10-1-1	5-4-3	2-4-0	0-0-0	0-3-1	0-3-0	0-1-0
vs LOU	11/21/22	80-54	W	26-3-6	15-3-3	1-2-0	DNP-Inj	2-0-5	2-2-0	8-1-0	0-0-0	7-2-2	5-6-1	DNP	0-0-0	12-6-3	2-0-0	0-0-0
vs CU	11/22/22	87-90	L	26-6-6	24-3-3	17-6-2	DNP-INj	9-3-2	0-0-0	DNP	DNP	5-3-2	2-1-0	DNP	DNP	4-3-0	DNP	DNP
vs S DIEGO ST	11/23/22	78-74	WOT	15-5-1	19-3-4	20-9-0	DNP-Inj	2-2-1	DNP	0-0-0	0-0-0	7-5-2	2-3-0	7-7-0	DNP	6-3-0	DNP	DNP
TROY	11/28/22	74-61	W	14-8-3	27-3-0	3-0-1	0-1-0	DNP	0-1-0	DNP	0-0-0	6-4-0	14-9-0	8-3-0	DNP	2-2-0	DNP	DNP
SJSU	12/03/22	99-58	W	8-4-6	17-3-1	23-5-2	16-1-5	0-1-3	5-2-0	11-6-1	0-1-1	6-3-0	8-4-0	0-0-0	3-0-0	0-1-0	2-0-3	0-0-0
UNCG	12/06/22	65-58	W	11-5-2	8-3-2	0-2-0	22-4-3	10-10-0	DNP	0-1-0	DNP	0-0-1	13-14-1	1-5-0	DNP	DNP	0-0-0	DNP
vs OU	12/10/22	88-78	W	8-4-5	26-2-5	DNP-Inj	21-2-1	5-2-2	DNP	1-1-0	DNP	12-3-1	10-6-4	5-5-1	DNP	DNP	DNP	DNP
vs BRAD	12/17/22	76-57	W	15-3-4	16-2-2	DNP-Inj	5-1-0	7-7-3	0-1-0	6-2-1	1-1-0	18-3-1	6-3-2	2-2-0	0-0-0	0-0-0	0-0-0	0-0-0
AVL	12/21/22	85-51	W	10-3-3	12-2-2	DNP-Inj	DNP-Inj	9-2-3	10-1-3	16-3-1	0-0-0	4-4-1	9-1-3	7-7-2	0-1-0	6-3-0	2-3-2	0-2-0
at LSU	12/28/22	57-60	L	7-8-4	13-6-0	DNP-Inj	DNP-Inj	16-6-2	0-0-0	0-1-0	DNP	13-9-0	8-12-1	0-0-0	DNP	DNP	DNP	DNP
MIZ	01/04/23	74-68	W	6-2-5	25-7-1	DNP-Inj	DNP-Inj	10-5-5	13-1-0	0-0-0	DNP	6-7-2	8-7-0	5-8-0	DNP	1-0-0	DNP	DNP
at AUB	01/07/23	59-72	L	23-7-4	14-2-1	DNP-Inj	DNP-Inj	2-2-2	0-1-0	5-6-0	0-0-0	6-10-2	6-7-0	1-5-0	DNP	2-2-0	0-0-0	DNP
BAMA	01/11/23	69-84	L	5-5-1	15-2-3	DNP-Inj	DNP-Inj	16-10-3	0-0-0	16-5-1	DNP	2-2-0	10-5-1	0-0-0	DNP	5-4-0	0-0-0	DNP
at VANDY	01/14/23	84-97	L	18-6-3	24-3-1	DNP-Inj	DNP-Inj	17-3-4	6-0-0	0-0-0	0-0-0	0-2-2	11-8-0	0-1-0	DNP	8-2-1	0-0-0	DNP
at MIZ	01/18/23	76-79	L	15-8-7	13-3-1	DNP-Inj	DNP-Inj	18-9-3	0-0-0	0-0-0	DNP	12-2-0	7-9-1	7-7-0	DNP	DNP	4-0-0	DNP
OM	01/21/23	69-57	W	17-3-8	2-1-0	DNP-Inj	DNP-Inj	16-5-4	13-5-0	DNP	0-0-0	13-7-0	4-2-1	0-0-0	DNP	4-5-1	0-0-0	DNP
LSU	01/24/23	60-40	W	14-7-3	10-6-7	DNP-Inj	DNP-Inj	16-7-3	0-0-0	6-3-0	DNP	4-1-0	10-8-1	0-1-1	DNP	DNP-Inj	DNP	DNP
at BAYLOR	01/28/23	64-67	L	7-6-3	25-1-2	DNP-Inj	DNP-Inj	16-2-4	0-1-0	4-9-4	0-0-0	4-1-0	4-4-1	0-1-0	DNP	4-7-2	DNP	DNP
TA&M	01/31/23	81-70	W	11-5-7	19-6-4	DNP-Inj	DNP-Inj	19-1-4	DNP	5-0-0	DNP	12-7-1	6-5-0	DNP	DNP	9-13-0	DNP	DNP
at USC	02/04/23	65-63	W	13-6-4	10-3-3	DNP-Inj	DNP-Inj	15-4-2	DNP	16-2-1	DNP	4-10-1	2-2-0	0-0-0	DNP	5-4-0	DNP	DNP

## **ARKANSAS RAZORBACKS**

### **2022-23 STARTING LINEUPS**

Date	Opponent						1st SUB(S)	Outcome
Nov. 7	N. DAK ST	Black	Davis	Council	Johnson	Khi Mitchell	Brazile	W, 76-58
Nov. 11	FORDHAM	Black	Davis	Council	Walsh	Khi Mitchell	Brazile	W, 74-48
Nov. 16	S, DAK ST	Black	Davis	Council	Walsh	Khi Mitchell	Brazile	W, 71-56
	vs LOU	Black	Davis	Council	Walsh	Khi Mitchell	Brazile	W, 80-54
Nov. 22	vs CU	Black	Davis	Council	Walsh	Khi Mitchell	Brazile	L, 87-90
Nov. 23	vs S DIEGO ST	Black	Davis	Council	Walsh	Khi Mitchell	Brazile	(ot) W, 78-74
Nov. 28	TROY	Black	Dunning	Council	Walsh	Khi Mitchell	Brazile	W, 74-61
Dec. 3	SJSU	Black	Smith	Council	Walsh	Khi Mitchell	Brazile	W, 99-58
Dec. 6	UNCG	Black	Smith	Council	Walsh	Khi Mitchell	Brazile	W, 65-58
Dec. 10	vs OU	Black	Smith	Council	Walsh	Khi Mitchell	Davis/Graham	W, 88-78
Dec. 17	vs BRAD	Black	Smith	Council	Walsh	Khi Mitchell	Johnson/Davis	W, 76-57
Dec. 21	vs UNCA	Black	Davis	Council	Walsh	Khi Mitchell	Johnson	W, 85-51
Dec. 28		Black	Davis	Council	Walsh	Khi Mitchell	Johnson	L, 57-60
Jan. 4	MIZZOU	Black	Davis	Council	Walsh	Khi Mitchell	Johnson	W, 74-68
Jan. 7	at AUB	Black	Davis	Council	Walsh	Khi Mitchell	Johnson	L, 59-72
Jan. 11	BAMA	Black	Davis	Walsh	Khel Mitchell	Khi Mitchell	Council	L, 69-84
Jan. 14	at VANDY	Black	Davis	Council	Khel Mitchell	Khi Mitchell	Johnson	L, 84-97
Jan. 18	at MIZZOU	Black	Davis	Council	J0hnson	Khi MItchell	Walsh	L, 76-79
Jan. 21	OLE MISS	Black	Davis	Council	Walsh	Johnson	Ford/Khel Mitchel	
Jan. 24		Black	Davis	Council	Walsh	Khi Mitchell	Kamani	W, 60-40
	at BAYLOR	Black	Davis	Council	Walsh	Khi Mitchell	Kamani	L, 64-67
Jan. 31	TX A&M	Black	Davis	Council	Khel Mitchell	Khi Mitchell	Graham	W, 81-70
Feb. 4	at USC	Black	Davis	Council	Khel Mitchell	Khi Mitchell	Walsh	W, 65-63

RECORD	BY LINEUP:					RECORD BY S	TARTE	:R
Black	Davis	Council	Johnson	Khi Mitchell	1-1	Black	23	16-7
Black	Davis	Council	Walsh	Khi Mitchell	8-3	Council	22	16-6
Black	Dunning	Council	Walsh	Khi Mitchell	1-0	Khi Mitchell	22	15-7
Black	Smith	Council	Walsh	Khi Mitchell	4-0	Davis	18	11-7
Black	Davis	Walsh	Khel Mitchell	Khi Mitchell	0-1	Walsh	18	13-5
Black	Davis	Council	Khel Mitchel	Khi Mitchell	2-1	Smith	4	4-0
Black	Davis	Council	Walsh	Johnson	1-0	Khel Mitchell	4	2-2
						Johnson	3	2-1
						Dunning	- 1	1-0
						RECORD BY 19		3
						(including		
						Brazile	9	8-1
						Johnson	8	4-4
						Davis	2	2-0
						Graham	2	2-0
						Walsh	2	1-1
						Council	1	0-1
						Ford	1	1-0
						Khel Mitchell	- 1	1-0

## **ARKANSAS RAZORBACKS**

### 2022-23 SPECIALTY STATS (ARKANSAS/OPPONENT)

	Pts Off	Pts In	2nd	Fast			Lead				Best Ark				Best Opp	Ark	Орр	
Opponent	TO	<u>Paint</u>	Chance	Break	Bench	Ties	Chng	Ark La	rgest Lea	ad .	Run	Oppl	<u>.argest Le</u>	ad	Run	Led	Led	Gm Tied
NORTH DAKOTA ST	20 / 11	44 / 24	8/9	9 / 10	25 / 12	3	0	21	11:35	2nd	11-0	-	-		10-0	38:10		1:50
FORDHAM	30 / 15	54 / 20	13 / 2	11 / 2	22 / 17	1	1	21	4:11	2nd	12-0	5	19:03	1st	7-0	33:43	4:55	1:22
SOUTH DAKOTA ST	23 / 11	32 / 30	4/7	12 / 12	19 / 31	1	2	27	8:39	2nd	11-0	1	16:08	1st	7-0	27:54	0:17	1:49
vs Louisville	29 / 19	38 / 16	3/2	15/9	25 / 29	0	0	27	4:29	2nd	17-0	-			7-0	39:47		0:13
vs Creighton	21/3	42 / 42	15 / 5	16 / 13	21/3	10	10	2	14:25	2nd	6-0	12	1:43	1st	7-0	2:08	33:45	4:07
vs San Diego St	16 / 16	32 / 34	11 / 4	10/9	33 / 17	5	10	4	0:03	TO	8-0	13	5:56	1st	11-0	8:52	33:47	2:15
TROY	19 / 15	46 / 26	12 / 10	14 / 10	13 / 21	6	11	14	1:03	2nd	17-0	7	6:06	1st	8-0	15:32	20:22	4:06
SAN JOSE ST	32 / 12	52 / 30	6 / 10	23 / 2	44 / 4	4	12	41	0:20	2nd	11-0	4	4:24	1st	7-0	32:34	3:01	4:25
UNC GREENSBORO	6/9	28 / 24	4/3	8/6	11 / 18	4	11	7	1:29	2nd	8-0	12	4:54	1st	11-0	7:47	29:06	3:07
vs Oklahoma	17 / 10	58 / 44	11 / 8	14 / 12	11 / 16	1	8	16	9:19	2nd	8-0	9	11:47	1st	7-0	23:41	16:06	9:19
vs Bradley	37 / 9	40 / 16	9/8	17 / 7	16/8	1	3	24	11:18	2nd	11-0	2	19:30	1st	6-0	36:11	2:43	1:06
vs UNC ASHEVILLE	32 / 5	50 / 26	8/9	19 / 5	41 / 11	1	1	35	2:42	2nd	8-0	2	19:33	1st	4-0	38:41	1:07	0:39
at LSU	4 / 13	36 / 40	11 / 6	7/8	0 / 25	10	7	6	9:20	2nd	6-0	6	0:17	1st	8-0	14:18	18:51	6:51
MISSOURI	8 / 21	26 / 28	17 / 8	18 / 11	19 / 29	1	1	8	8:45	2nd	10-0	17	9:31	1st	11-0	14:08	25:13	0:39
at Auburn	6 / 25	32 / 32	8 / 11	5/5	8 / 27	0	0			-	5-0	15	17:26	2nd	6-0		39:46	0:14
ALABAMA	7 / 24	40 / 32	8/8	4 / 24	31 / 16	5	5	3	1:18	2nd	9-0	15	1:27	2nd	13-0	4:45	32:34	2:40
at Vanderbilt	13 / 12	42 / 32	16 / 14	5/7	6 / 40	6	6	10	17:37	2nd	8-0	14	7:43	2nd	12-0	14:25	20:27	5:08
at Missouri	13 / 31	26 / 26	8/3	4/9	16 / 48	11	17	10	5:07	2nd	8-0	6	16:39	2nd	10-0	26:40	09:14	4:06
OLE MISS	15/8	36 / 28	7/6	12 / 7	28 / 21	4	9	21	6:16	2nd	9-0	5	13:37	2nd	8-0	24:39	12:42	2:39
LSU	18 / 4	28 / 22	5/9	15 / 7	6/8	1	0	25	3:36	1st	15-0	-		-	9-0	38:09	-	1:51
at Baylor	8 / 13	34 / 22	5/12	5 / 10	8/5	4	6	8	19:33	2nd	13-0	11	10:36	1st	10-0	14:57	22:23	2:40
TEXAS A&M	8 / 16	38 / 38	15 / 19	21 / 10	17 / 0	4	0	13	7:52	2nd	7-0	-			6-0	37:03		2:57
at South Carolina	8 / 14	38 / 34	10 / 12	8/8	20 / 4	3	12	13	17:42	2nd	8-0	1	last 1:4	10 2nd	10-0	34:27	3:45	1:48

☐ INDICATES LARGEST LEADS / DEFICITS

BLACK INDICATES LARGEST UA LEAD IN A LOSS RED INDICATES
UA LARGEST DEFICITS
IN A WIN

### **CHARGES DRAWN**

(Deflections • Blocks • Steals)

Player	18-19	19-20	20-21	21-22	22-23	Career
Black					5	5
Brazile					0	
Council					2	
Davis			2	0	2	4
Dunning					0	
Ford					0	
Graham					4	
Johnson			RS	4	3	7
Khel Mitchell					1	
Khi Mitchell					0	
Pinion					0	
Smith					0	
Walsh					1	1

MOST IN A GAME 2022-232:

### **DUNKS**

(Deflections • Blocks • Steals)

Player	18-19	19-20	20-21	21-22	22-23	Career
Black					13	13
Brazile					12	
Council					21	
Davis			5	6	4	15
Dunning					0	
Ford					0	
Graham					12	
Johnson			RS	2	1	
Khel Mitchell					14	
Khi Mitchell					13	
Pinion					2	2
Smith					1	1
Walsh					8	8

### MOST IN A GAME 2022-23:

4 Khel Mitchell (LOU)

3 Brazile (SDSU); Graham (SAN JOSE) Council (OKLA); Council (UNCA) 11 vs Louisville 8 vs UNCA 7 vs Oklahoma 6 vs Creighton 6 at Auburn 6 vs LSU

### **ALLEY-OOPS**

		-
BASKETS MADE	26	
Brazile	6	
Graham	5	
Council	4	
Khi Mitchell	4	
Khel Mitchell	4	
Black	2	
Walsh	1	

ASSISTS	26
Black	9
Council	7
Davis	4
Smith	3
Walsh	2
Pinion	1

### AST TIME AN ARKANSAS PLAYER...

### • SCORING •

Scored 30 Points: 31 Stanley Umude at Georgia (02/02/22) Scored 40 Points: 40 Mason Jones vs Auburn (02/04/20) Scored 50 Points: 51 Rotnei Clarke vs. Alcorn State (11/13/09) RECORD: 51 Rotnei Clarke vs. Alcorn State (11/13/09)

### • FIELD GOALS MADE •

Made 15 Field Goals: 15 (15-21) Rotnei Clarke vs. Alcorn State (11/13/09) Made 20 Field Goals: 20 (2-30) Dean Tolson vs. Texas A&M (03/02/74) RECORD: 20 (20-30) Dean Tolson vs. Texas A&M (03/02/74)

### FIELD GOALS ATTEMPTED •

Attempted 20 Field Goals: 20 (7-20) JD Notae Auburn (02/08/22) Attempted 25 Field Goals: 26 (11-26) JD Notae vs Mercer (11/09/21) RECORD: 30 (20-30) Dean Tolson vs. Texas A&M (03/02/74)

### FIELD GOAL PERCENTAGE

Shot 100% FG (Min. 7 att): Daniel Gafford (7-7) at Texas Tech (01/26/19) RECORD (min 8 att): 100% 8x - Best: Daryll Saulsberry (10-10) 1975

### • 3-POINTERS MADE •

Made 7 3-pointers: 8 (8-11) Mason JOnes at Texas A&M (03/07/20) Made 10 3-pointers: 10 (10-13) by Isaiah Joe vs. FIU (12/01/18) Made 11-Plus 3-pointers: 13 (13-17) by Rotnei Clarke vs. Alcorn State (11/13/09) RECORD: 13 (13-17) by Rotnei Clarke vs. Alcorn State (11/13/09) (SEC record)

### 3-POINTERS ATTEMPTED •

Attempted 15 3-Pointers: 15 (6-15) Isaiah Joe at Texas A&M (03/07/20) Attempted 20 3-Pointers: 24 (10-24) Pat Bradley vs. North Texas (12/30/98) RECORD: 24 (10-24) Pat Bradley vs. North Texas (12/30/98) (SEC record)

### • FREE THROWS MADE •

Made 10 Free Throws: 13 Anthony Black (13-16) at Auburn (01/07/23)

Made 15 Free Throws: 16 (16-19) Moses Moody vs Alabama (02/24/21) Made 20 Plus Free Throws: 22 (22-24) Martin Terry vs. Texas A&M (01/22/72) RECORD: 22 (22-24) by Martin Terry vs. Texas A&M (01/22/72)

### • FREE THROWS ATTEMPTED •

Attempted 15 Free Throws: 16 (13-16) Anthony Black (01/07/23) Attempted 20 Free Throws: 21 (18-21) Moses Moody vs Alabama (02/24/21) Attempted 24 Plus Free Throws: 24 (22-24) Martin Terry vs. Texas A&M (01/22/72)

RECORD: 24 (22-24) Martin Terry vs. Texas A&M (01/22/72)

### • FREE THROW PERCENTAGE •

Shot 100% FT (min 10 att): Chris Lykes (12-12) vs Elon (12/21/21) RECORD (min. 11 att): 9x - Best: Tommy Boyer (18-18) in 1963

### REBOUNDS •

Grabbed 15-19 Rebounds: 15 Jaylin Williams vs New Mexico State (03/19/22) Grabbed 20-Plus Rebounds: 23 Nick Davis vs. Jackson State (11/21/97)

RECORD: 23 by Nick Davis vs. Jackson State (11/21/97)

• Grabbed 10 Offensive Rebounds: 111 Justin Smith vs Oral Roberts (03/27/21)

• Grabbed 10 Defensive Rebounds: 14 Khi Mltchell & Devo Davis vs UNCG (12/06/22)

### • ASSISTS •

Had 10 Assists: 10 by Jalen Tate vs Georgia (01/09/21) Had 15 Assists: 15 by Dontell Jefferson vs. Portland State (11/18/05) RECORD: 15 by Dontell Jefferson vs. Portland State (11/18/05)

### • STEALS •

Had 5 Steals: 5 Davonte Davis vs Bradley (12/17/22) Had 6-7 Steals: 6 Jaylin Williams vs Texas A&M (01/22/22) Had 8-9 Steals: 8 JD Notae vs New Mexico State (03/19/22)

RECORD: 9 by Robert Shepard at Arizona (12/06/92)

### BLOCKED SHOTS

Had 5 Blocks: 5 Connor Vanover at Oklahoma State (01/30/21) Had 6-9 Blocks: 7 Makhel Mitchell vs Texas A&M (01/31/23)

Had 10 Blocks: 10 Steven Hill vs. Texas State (12/06/05)

RECORD: 10 Steven Hill vs. Texas St. (12/06/05) & Oliver Miller vs. Texas (02/04/90)

### • TURNOVERS •

Committed 5-9 Turnovers: 6 Black & 5 Davis at Missouri (01/18/23) Committed 10 Plus Turnovers: 10 Courtney Fortson at South Carolina (02/21/09)

### MINUTES PLAYED •

39 Minutes (Regulation): 39:16 Ricky Council IV vs Texas A&M (01/31/23) 40 Minutes (Regulation): 40:00 Jordan Walsh (01/21/23)

40 Minutes (OT): 2 vs San Diego St (11/23/22) - Council (41:03) - Brazile (40:05)

45 Plus Minutes: 47 by BJ Young vs. Auburn (01/16/13)

### MISCELLANEOUS

### 2 Players Scored 20+ Pts In Same Game: Ricky Council IV (26) & Nick Smith Jr. (24) vs Oklahoma (12/10/22)

3 Players Scored 20+ Pts in Same Game: at South Carolina (03/02/20) Moses Moody (28), Justin Smith (22) and JD Notae (21)

2 Players Scored 20+ Pts In Back-To-Back Gms: Mason Jones (37/26) & Isaiah Joe (22/26) vs Tennessee (02/26/20) and at Georgia (02/29/20)

2 Players Scored 20+ Pts In 3 Straight: Mason Jones (41/20/21) & Isaiah Joe (20/21/24) vs Tulsa (12/14/19), Valpo (12/21/19) and Indiana (12/29/19)

8 Players Scored in Double Digits: Mississippi Valley State (11/25/20) Connor Vanover (25), Desi Sills (19), Moses Moody (16), Vance Jackson (15) Khalen Robinson (15), Justin Smith (13), JD Notae (13), Jalen Tate 12)

Scored 20 or More Points in Five-Plus Consecutive Games: (5) by Mason Jones 37, 26, 36, 30, 22 (02/26/20 to 03/11/20)

Scored 20 or More Points in 10-Plus Consecutive Games: (11) by Todd Day

20, 23, 26, 26, 22, 31, 23, 21, 27, 21, 20 (12/01/90 to 01/12/91)

Scored 30 or More Points in 3 Straight Games: Mason Jones (only Razorback)
34 vs. S. Carolina (01/29/20), 30 at Alabama (02/01/20), 40 vs Auburn (02/04/20)

Most Points in Back-To-Back Games: 82 by Martin Terry
35 at TCU (02/20/73) and 47 vs. SMU (02/24/73)

So at 100 (02/20/13) all 47 vs. with (02/24/13)

Consecutive Free Throws Made: 48 by Ricky Medlock (20 gms; 12/21/74 to 03/04/75)

Double-Double: Pts/Rebs: Khi Mitchell (13 & 14) and Devo Davis (10 & 10) vs UNCG (12/06/22)

Double-Double: Pts/Assists: Jalen Tate (15 & 10) vs Georgia (01/09/21)

Two Players with Double-Double in Same Game: vs UNC Greensboro (12/06/22)

### Khi Mitchell (13 pts & 14 rebs) and Devo Davis (10 pts & 10 rebs)

5 Straight Double-Doubles: (7) Jaylin Williams 13 & 11 vs AUB); 22 & 10 at BAMA; 13 & 11 at MIZ; 13 & 16 vs TENN; 15 & 10 at FLA; 16 & 12 vs UK; 19 & 10 vs LSU

3+ Straight Double-Doubles in SEC: (5) Jaylin Williams (AUB/@Bama/@MIZ/TEN/@FLA/UK/LSU)
Most Consecutive Double-Doubles: 9 by Dean Tolson (1973-74) and 6 by Derek Hood (1998-99) Three Players with Double-Double in Same Game: vs Alabama (01/16/10) – Marshawn Powell

18 pts, 10 rebs), Mike Washington (17 pts, 13 rebs) and Courtney Fortson (12 pts, 10 assists) Had 5-Plus Assists in 5-Plus Consecutive Games: (6) by Jalen Harris 11, 6, 10, 12, 7, 10 (11/21/81 thru 12/15/18)

Had 10 or More Assists in Back-to-Back Games: Jalen Harris
10 vs. FIU (12/01/18) and 12 at Colorado State (12/05/18)
Three-Plus Players with 5-Plus Assists in a Game: vs. Montana State (11/21/18)
Jalen Harris (11), Isaiah Joe (5) and Desi Sills (5)
Had 5 or More Steals in Back-to-Back Games: Ronnie Brewer

5 vs. Western Illinois (01/01/06) and 5 vs. Mississippi State (01/07/06)

### LAST TIME AN OPPONENT PLAYER...

### SCORING •

Scored 30 Points: 31 Oscar Tshiebwe vs Kentucky (02/26/22) Scored 40 Points: 45 Jodie Meeks vs. Kentucky (02/14/09)

Scored 50 Points: 56 Oscar Robertson vs. Cincinnati (03/15/58) (most on record)

### FIELD GOALS MADE

Made 15 Field Goals: 17 (17-24) Jodie Meeks vs. Kentucky (02/14/09) Made 20 Field Goals: 21 Oscar Robertson vs. Cincinnati (03/15/58) (most on record)

### FIELD GOALS ATTEMPTED •

Attempted 20 Field Goals: 20 (9-20) Matt Bradley (11/23/22)

Attempted 25 Field Goals: 28 (11-28) Devan Downey vs. South Carolina (02/17/10)

### FIELD GOAL PERCENTAGE

Shot 100% FG (Min. 7 att): Adam Wing (8-8) vs. Evansville (12/08/15)

### 3-POINTERS MADE

Made 7 3-pointers: 7 (7-15) Tyler Hall vs. Montana State (11/21/18) Made 10 3-pointers: 10 (10-19) Lance Weems at Auburn (01/06/96)

### 3-POINTERS ATTEMPTED •

Attempted 15 3-pointers: 15 (7-15) Tyler Hall vs. Montana State (11/21/18) Attempted 20 3-pointers: 22 (5-22) Jeff Fryer vs. Loyola Marymount (03/16/89)

### • FREE THROWS MADE •

Made 10 Free Throws: 10 (10-10) Mark Sears vs Alabama (01/11/23)

Made 15 Free Throws: 15 (15-17) Keyontae Johnson at Florida (02/18/20)

### FREE THROWS ATTEMPTED •

Attempted 15 Free Throws: 15 (12-15) Xavier Pinson (01/02/21) Attempted 20 Free Throws: 24 (18-24) Frank Williams vs. Illinois (12/08/01)

### FREE THROW PERCENTAGE

Shot 100% FT (min 10 att): 14-14 Grant Williams at Tennessee (01/15/19)

### REBOUNDS •

### Grabbed 15-19 Rebounds: 15 Henry Coleman III vs Texas A&M (01/31/23)

Grabbed 20 Rebounds: 20 Antonio McDyess vs. Alabama (03/11/95)

- Grabbed 10 Offensive Rebounds: 11 Tyler Davis at Texas A&M (01/30/18)
- Grabbed 10 Defensive Rebounds: 10 Oscar Tshiebwe vs Kentucky (02/26/22)

### ASSISTS •

Had 10 Assists: 11 Tremont Waters vs. LSU (01/12/19)

Had 13 Assists: 13 Chuck Evans at Mississippi State (01/27/93) (on record)

Had 5 Steals: 6 Alpha Diallo at Providence (03/19/19) Had 8 Steals: 8 Terry Conerway vs. Texas State (12/21/02)

### BLOCKED SHOTS •

Had 6-9 Blocks: 6 Johni Broome at Auburn (01/07/23)

Had 10 Plus Blocks: 10 P.J. Roberson vs. Grambling State (11/26/11)

Committed 7-9 Turnovers: 7 Wendell Green Jr vs Auburn (02/08/22) Committed 10 Plus Turnovers: 12 Devin Gibson vs. UTSA (12/12/07)

### AST TIME ARKANSAS HIGHS...

### • SCORING •

Scored 100-119 Points: 101 at South Carolina (103/02/21)

Scored 120-Plus Points: 142 vs. Mississippi Valley State (11/25/20)

Scored 50 Points in 1st Half: 53 at Georgia (02/02/22)

Scored 50 Points in 2nd Half: 59 vs San Jose State (12/03/22)

Scored 60 or More Points in a Half: 61 (1st) vs. Miss Valley State (11/25/20)

Scored 70 or More Points in a Half: 71 (1st) vs. Alcorn (11/13/09)

Scored 80 or More Points in a Half: 81 (2nd) vs. Miss Valley State (11/2520)

Most Points in a Half: 88 (2nd) vs. U.S. International (12/09/89)

### • FIELD GOALS MADE •

Made 40 Field Goals: 40 (40-71) at Georgia (02/02/22)

Made 50 Field Goals: 57 (57-99) vs. Troy (12/10/96)

RECORD: 68 (68-101) vs. U.S. International (12/09/89)

### • FIELD GOALS ATTEMPTED •

Attempted 80 Field Goals: 86 (48-86) vs Miss Valley State (11/25/20)

Attempted 90 Field Goals: 99 (57-99) vs. Troy (12/10/96)

Attempted 100 Field Goals: 101 (68-101) vs. US International (12/09/89)

RECORD: 101 (68-101) vs. U.S. International (12/09/89)

### FIELD GOAL PERCENTAGE

Shot 60% FG: 62.7 (37-59) vs San Jose State (12/03/22)

Shot 70% or Better FG: 72.7 (32-44) vs. Alabama State (12/21/83)

RECORD: 79.4 (27-34) vs. Texas Tech (1979)

### • 3-POINTERS MADE •

Made 15 3-pointers: 15 (15-28) at Georgia (02/02/22)

Made 20 3-pointers: 20 (20-40) vs Miss Valley State (11/25/20)

RECORD: 21 (21-37) vs. Troy (12/10/96)

### 3-POINTERS ATTEMPTED •

Attempted 30 3-pointers: 33 (15-33) at South Carolina (02/03/21)

Attempted 40 3-pointers: 40 (20-40) vs Miss Valley State (11/25/20)

RECORD: 54 (19-54) vs. North Texas (12/30/98)

### • 3-POINT PERCENTAGE •

Shot 50% 3PT FG (min. 15 att): 53.6 (15-28) at Georgia (02/02/22)

Shot 60% or Better 3PT FG (min. 15 att): 61.1 (11-18) at Vanderbilt (03/06/19)

RECORD (min. 15 att): 66.7 (16-24) vs. Mississippi State (01/09/16)

### FREE THROWS MADE

Made 20 Free Throws: 26 (26-33) vs UNC Greensboro (12/06/22)

Made 30 Free Throws: 36 (36-54) vs LSU (03/04/20)

Made 40 Free Throws: 41 (41-49) at Kentucky (01/25/92)

RECORD: 48 (48-53) vs. Ole Miss (01/17/04)

### FREE THROW ATTEMPTS

Attempted 40 Free Throws: 43 (27-43) vs Alabama (02/24/21)

Attempted 50 Free Throws: 54 (36-54) vs LSU (03/04/20)

Attempted 60 Free Throws: 65 vs. TCU (1955)

RECORD: 65 vs. TCU (1955)

### FREE THROW PERCENTAGE

Shot 80% FT (min. 10 att): 88.0 (22-25) vs New Mexico State (03/19/22)

Shot 90% or Better FT (min. 10 att): 94.4 (17-18) vs. Oklahoma (12/11/21)

RECORD (min 10 att): 100 3x - Best 16-16 at Kentucky (02/27/14)

### REBOUNDS •

### Grabbed 40 Rebounds: 42 at Missouri (01/18/23)

Grabbed 50 Rebounds: 54 vs Lipscomb (12/05/20)

Grabbed 55-Plus Rebounds: 58 vs Oral Roberts (12/20/20)

RECORD: 77 vs. Jackson State (01/22/02)

### ASSISTS

Had 25 Assists: 26 vs Central Arkansas (12/12/20)

Had 30 Assists: 32 vs. Jackson State (11/22/96)

Had 40 Assists: 40 vs. Troy (12/10/96)

RECORD: 47 vs. U.S. International (12/09/89)

Had 15 Steals: 16 vs Bradley (12/17/22) Had 20 Steals: 24 vs. Maryland-Eastern Shore (01/02/01)

Had 25 Steals: 26 vs. Louisiana-Monroe (11/25/00)

RECORD: 26 vs. Louisiana-Monroe (11/25/00)

### BLOCKED SHOTS

Had 10 Blocks: 10 vs Elon (12/21/21)

Had 13 Blocks: 13 vs Texas A&M (01/31/23)

Had 15 Blocks: 15 vs South Alabama (12/30/91)

RECORD: 18 vs. Missouri (12/05/95)

### MOST TURNOVERS

Had 25 Turnovers: 25 at South Carolina (02/21/09)

Had 30 Turnovers: 32 vs. Providence (11/16/07)

RECORD: 32 vs. Providence (11/16/07)

Committed 25 Fouls: 28 vs Missouri (01/02/21)

Committed 30 Fouls: 33 at Missouri (01/18/23)

RECORD: 38 vs. Missouri (12/04/61)

### AST TIME ARKANSAS LOWS...

### • SCORING •

Held to 40-45 Points: 43 at Florida (01/22/11)

Held to 46-49 Points: 46 at Mississippi State (02/09/16)

Held to 50-55 Points: 53 vs. New Mexico State (03/19/19)

Held to 56-59 Points: 59 at Auburn (01/07/23) Held to 19 Points or Less in a Half: 19 (1st half) at LSU (12/28/22)

### FIELD GOALS

Held to Below 20 Field Goals Made: 19 (19-56) at Auburn (01/07/23)

### • FIELD GOAL PERCENTAGE •

Held to 20-29% FG: 27.5 (14-51) vs New Mexico State (03/19/22)

Held to 30-35% FG: .339 (19-56) at Auburn (01/07/23)

### 3-POINTERS •

Did not Make a 3-pointer: 0 (0-1) vs South Carolina (01/18/22)

Held to 1-2 3-PT FG Made: 2 (2-16) at Auburn (01/07/23)

Attempted Single-Digit 3-pointers: 9 (6-9) vs TCU (01//25/20)

### • 3-POINT PERCENTAGE •

Shot 10% or Worse 3PT FG: 0.0 (0-11) vs South Carolina (01/18/22) Shot 11-19% 3PT FG: 12.5 (2-16) at Auburn (01/07/23)

### FREE THROWS

Made Single Digit Free Throws: 6 (6-11) at Baylor (01/28/23)

Attempted Single Digit Free Throws: 7 (4-7) at Georgia (02/02/22)

### • FREE THROW PERCENTAGE •

Shot 40-49% FT: 47.1 (8-17) vs Southern (12/09/20) Shot Below 40% FT: 26.7 (4-15) at Texas A&M (01/09/13)

• REBOUNDING • Had 19 or Fewer Rebounds: 19 at Missouri (03/05/13)

### Had 20-25 Rebounds: 25 vs Oklahoma (12/10/22)

ASSISTS

## Held to 6 Assists or less: 4 vs Troy (11/28/22

Had O Steals: vs Texas Tech (03/21/21) (only time on record)

Had 1 Steal: 1 vs Florida (03/09/18)

Had 2-3 Steals: 3 at Vanderbilt (01/14/23)

### BLOCKED SHOTS

Had No Blocked Shots: 0 vs Missouri (1/23/19)

### FEWEST TURNOVERS

Had 1-4 Turnovers: 4 vs Georgia (01/29/19)

Had 5 Turnovers: 5 vs New México State (3/19/22)

FOULS • Had Single Digit Fouls: 6 vs Mercer (11/09/21)

### ARKANSAS MISCELLANEOUS...

Played in an OT game: 11/23/22 vs San Diego State Played in a 20T game:

Played in a 30T game:

01/23/18 at Georgia W, 80-77 (2 OT) 02/09/80 vs Houston L, 90-84 (3 OT)

W, 78-74 (OT)

### **LAST TIME AN OPPONENT HIGHS...**

### • SCORING •

Scored 100 Points: 106 at Tennessee (01/15/19) Scored 110 Points: 117 at Ole Miss (12/10/73)

Scored 50 Points in 1st Half: 55 at Tennessee (01/15/19)
Scored 50 Points in 2nd Half: 63 at Vanderbilt (01/14/23)

Scored 60 or More Points in a Half: 63 (2nd half) at Vanderbilt (01/14/23)

### • FIELD GOALS MADE •

Made 30 Field Goals: 31 (31-61) vs Texas A&M (03/12/22) Made 40 Field Goals: 40 (40-68) by Texas (01/05/10) Made 45 Field Goals: 45 (45-80) vs. Pittsburgh (12/29/86)

### • FIELD GOALS ATTEMPTED •

Attempted 70 Field Goals: 72 (27-72) at South Carolina (03/027/20) Attempted 80 Field Goals: 80 (30-80) by Auburn (02/08/22)

### • FIELD GOAL PERCENTAGE •

Shot 60% FG: 61.1 (15-23) vs. Auburn (02/17/16) Shot 65% FG: 67.7 (4-65) vs. North Carolina (03/23/08) Shot 69% FG: 69.8 (37-53) at Auburn (01/14/95)

### • 3-POINTERS MADE •

Made 15 3-pointers: 15 (15-36) at Alabama (01/16/21)

Made 17 3-pointers: 17 (17-37) vs UNI (11/17/21) - TIES RECORD BY OPP (3x)

### • 3-POINTERS ATTEMPTED •

Attempted 30 3-pointers: 32 (8-32) vs Auburn (02/08/22) Attempted 35 3-pointers: 37 (17-7) vs UNI (11/17/21)

### • 3-POINT PERCENTAGE •

Shot 50% 3PT FG (min 15 att): 53.3 (8-15) vs Texas A&M (03/12/22) Shot 60% or Better 3PT FG (min 15 att): 66.7 (12-18) at Tennessee (03/05/22)

### • FREE THROWS •

Made 20 Free Throws: 29 (29-36) at Vanderbilt (01/14/23) Made 30 Free Throws: 30 (30-40) at Missouri (01/18/23) Made 40 Free Throws: 40 (40-50) vs. UMass (11/25/94)

### • FREE THROW ATTEMPTS •

Attempted 35 Free Throws: 36 (29-36) at Vanderbilt (01/14/23) Attempted 40 Free Throws: 40 (30-40) at Missouri (01/18/23) Attempted 50 Free Throws: 50 (39-50) vs. South Carolina (03/11/04)

### • FREE THROW PERCENTAGE •

Shot 80% FT (min. 10 att): .886 (19-22) vs Oklahoma (02/18/20) Shot 90% or Better FT (min. 10 att): .950 (19-20) vs Texas A&M (01/22/22) Shot 100% (min. 10 att): 1.000 (14-14) vs Florida (02/16/21)

### • REBOUNDING •

Grabbed 45 Rebounds: 46 vs Texas A&M (01/31/23)

Grabbed 50 Rebounds: 51 vs Missouri (01/02/21) Grabbed 55-Plus Rebounds: 60 vs Auburn (02/08/22)

• Grabbed 20 Offensive Rebounds: 24 vs Texas A&M (01/31/23)

### • ASSISTS •

Had 25 Assists: 25 vs. Louisville (11/17/09) Had 30 Assists: 30 at UAB (01/27/90)

### • STEALS •

Had 15 Steals: 15 at LSU (02/24/10) Had 18 Steals: 18 vs. Alcorn State (12/02/95)

### • BLOCKED SHOTS •

Had 10 Blocks: 10 at Tennessee (01/22/14) Had 13 Blocks: 13 at Mississippi State (01/14/10)

### MOST TURNOVERS

Had 20 Turnovers: 22 vs Colgate (03/19/21) Had 25 Turnovers: 27 vs Bradley (12/17/22) Had 30 Turnovers: 30 vs. Fordham (11/11/22)

MOST ON RECORD: 42 vs. Grambling (12/31/00) and Bethune-Cookman (12/02/97)

### • FOULS •

Committed 30-plus Fouls: 32 vs Alabama (02/24/21) RECORD: 36 vs. Centenary (12/04/82)

### **LAST TIME AN OPPONENT LOWS**

### • SCORING •

Held to 30-39 Points: 33 vs. Vanderbilt (01/12/13) Held to 40-45 Points: 40 vs LSU (01/24/23) Held to 46-49 Points: 48 vs Fordham (11/11/22) Held to 50-55 Points: 50 vs Lipscomb (12/05/20)

Held to 56-59 Points: 5x LAST 58 vs UNC Greensboro (12/06/22)
Held to 15 Points or Less in 1st Half: 14 vs LSU (01/24/23)
Held to 18 Points or Less in 2nd Half: 18 vs Savannah State (12/12/13)
No Opponent Player Scored in Double-Digits: vs LSU (01/24/23)

### • FIELD GOAL PERCENTAGE •

Held to 21% or Worse FG: .2097 (13-62) vs. Jackson State (11/22/02) Held to 20-29% FG: .259 (14-54) vs LSU (01/24/23) Held to 30-35% FG: .342 (26-76) vs Texas A&M (01/31/23)

### • 3-POINTERS •

Did not Make a 3-pointer: 0 (0-10) by Mississippi State (02/07/15)

Held to 1 3-PT FG Made: 1 (1-9) vs LSU (01/24/23)

Held to 2-3 3-PT FG Made: 2 (2-18) vs San Diego State (11/23/22)

### • 3-POINT PERCENTAGE •

Shot 10% or Worse 3PT FG: 6.3 (1-16) vs Ole Miss (01/27/21) Shot 11-16% 3PT FG: 11.1 (1-9) vs LSU (01/24/23)

Shot 17-19% 3PT FG: 18.8 (3-16) vs South Dakota State (11/16/22)

### • FREE THROWS •

Made 1-5 Free Throws: 5 (5-13) vs Ole Miss (01/21/23) Made 6-9 Free Throws: 6 (6-12) at LSU (12/28/22)

### FREE THROW ATTEMPTS

Attempted Single Digit Free Throws: 8 (3-8) vs Alabama (02/24/21)

### • FREE THROW PERCENTAGE •

Shot Below 40% FT: 38.1 (8-21) vs. Texas State (12/22/18) Shot 40-49% FT: 46.2 (5-13) vs Ole Miss (01/21/23)

### • REBOUNDING •

Had 19 or Fewer Rebounds: 19 vs, Missouri-Kansas City (12/02/06) Had 20-25 Rebounds: 23 at Missouri (01/18/22)

### • ASSISTS •

Held 5 Assists or Fewer: 5 at Baylor (01/28/23)

### • STEALS •

Had No Steals: 0 vs Vanderbilt (01/15/20) Had 1 Steal: 1 vs Cincinnati (11/23/21) Had 2-3 Steals: 2 vs Mississippi State (02/05/22)

### • BLOCKED SHOTS •

Had No Blocked Shots: 0 vs Fordham (11/11/22)

### • FEWEST TURNOVERS •

Had 0-5 Turnovers: 5 at Tennessee (01/06/21) **Had 6-9 Turnovers: 8 at Baylor (01/28/23)** 

### • FOULS •

Had Single Digit Fouls: 8 at Michigan (12/08/12) Committed 10-14 Fouls: 14 vs UNI (11/17/21)





North Dakota State #10/10 ARKANSAS

26 32 42 34 Nov. 7, 2022 • Fayetteville, Ark. • Bud Walton Arena





48 Fordham #10/10 AR #10/10 ARKANSAS

21 27 32 42

1 2 3 9 20 29 17

74

4 200

### North Dakota St. 58 • 0-1

		Total	3-Ptr		Rel	ooun	ds							
##	Player	FG-FGA	FG-FGA	FT-FTA	Off	Def	Tot	PF	TP	Α	TO	Blk	Stl	Min
04	Grant Nelson	5-9	1-2	6-8	0	6	6	4	17	0	4	1	0	21
23	Andrew Morgan	3-8	0-1	1-4	3	4	7	2	7	0	3	1	2	25
05	Luke Yoder	1-3	0-1	0-0	0	4	4	0	2	4	2	0	0	30
12	Lance Waddles	1-9	1-7	0-0	0	4	4	1	3	2	0	0	0	22
14	Boden Skunberg	5-13	1-4	6-8	0	1	1	4	17	1	4	0	0	35
02	Tajavis Miller	1-6	1-3	0-0	0	3	3	2	3	0	1	0	1	19
11	Jacari White	2-6	0-1	2-3	1	1	2	0	6	0	0	0	2	15
22	Joshua Streit	0-0	0-0	0-0	3	1	4	3	0	0	0	0	0	15
33	Sam Hastreiter	1-2	1-2	0-0	0	1	1	0	3	0	0	0	0	18
	Team				0	3	3							
	Totals	19-56	5-21	15-23	7	28	35	16	58	7	14	2	5	200

FG % 1st Half: 8-26 30.8% 2nd half: 11-30 36.7% 3FG % 1st Half: 2-12 16.7% 2nd half: 3-9 33.3% FT % 1st Half: 8-12 66.7% 2nd half: 7-11 63.6% Game: 19-56 33.9% Game: 5-21 23.8% Game: 15-23 65.2%

### Arkansas 76 • 1-0

		Total	3-Ptr		Re	oour	ıds							
##	Player	FG-FGA	FG-FGA	FT-FTA	Off	Def	Tot	PF	TP	Α	TO	Blk	Stl	Min
15	Makhi Mitchell	4-5	0-0	0-0	1	3	4	4	8	1	0	0	3	20
20	Kamani Johnson	0-0	0-0	0-0	0	0	0	2	0	0	1	0	1	10
00	Anthony Black	1-7	0-0	1-2	0	7	7	3	3	3	2	1	3	30
01	Ricky Council IV	9-14	1-2	3-6	1	2	3	1	22	2	1	1	1	36
04	Davonte Davis	6-14	0-2	6-8	0	6	6	1	18	0	5	1	2	39
02	Trevon Brazile	7-14	3-6	4-5	1	11	12	2	21	1	2	1	0	32
05	Joseph Pinion	0-0	0-0	0-0	0	0	0	1	0	0	0	0	0	3
12	Barry Dunning Jr.	0-1	0-0	0-0	0	0	0	0	0	0	0	0	1	9
13	Jordan Walsh	1-1	0-0	2-2	0	2	2	5	4	3	0	0	0	18
23	Derrian Ford	0-1	0-0	0-0	1	0	1	0	0	0	0	0	0	3
	Team				2	3	5							
	Totals	28-57	4-10	16-23	6	34	40	19	76	10	11	4	11	200

FG % 1st Half: 12-30 40.0% 2nd half: 16-27 59.3% Game: 28-57 49.1% 3FG % 1st Half: 1-4 25.0% 2nd half: 3-6 50.0% Game: 4-10 40.0% FT % 1st Half: 9-14 64.3% 2nd half: 7-9 77.8% Game: 16-23 69.6%

Officials: Hunter Allen Josue Nieves Steven Anderson Technical fouls: North Dakota St.-None. Arkansas-Kamani Johnson. Attendance: 19200

Score by periods	1st	2nd	Total	]	
North Dakota St.	26	32	58	Points	Pa
Arkansas	34	42	76	NDSU ARK	

Last FG - NDSU 2nd-00:03, ARK 2nd-00:09. Largest lead - NDSU None, ARK by 21 2nd-11:35. NDSU led for 00:00. ARK led for 38:10. Game was tied for 01:50.

In Paint 24 44 
 Off T/O
 2nd Chance
 Fast Break Bench 11
 Bench 12

 22
 8
 9
 25
 Score tied - 3 times





56 South Dakota State

29 27 41 30

Nov. 16, 2022 • Fayetteville, Ark. • Bud Walton Arena



Lead changed - 0 times.





Deadball

Rebounds 2





36 44 Nov. 21, 2022 • Lahaina, Hawaii • Lahaina Civic Center

Points FU ARK





South Dakota St. 56 • 2-2

		Total	3-Ptr		Ret	oun	ds							
##	Player	FG-FGA	FG-FGA	FT-FTA	Off	Def	Tot	PF	TP	Α	TO	Blk	Stl	Min
32	Matt Dentlinger f	0-2	0-1	3-4	0	1	1	3	3	2	4	0	1	22
42	William Kyle III f	3-5	0-0	2-2	1	1	2	4	8	0	3	1	0	16
02	Zeke Mayo g	4-8	1-3	0-0	0	8	8	0	9	1	2	0	2	30
30	Charlie Easley g	1-6	0-2	0-0	1	0	1	1	2	1	2	0	0	27
34	Alex Arians g	1-3	0-1	1-2	0	7	7	1	3	2	2	0	0	20
01	Matt Mims	0-6	0-2	8-8	0	1	1	0	8	1	0	0	1	19
11	Matthew Mors	1-8	0-2	0-0	2	1	3	1	2	0	1	1	0	20
13	Luke Appel	4-7	0-0	1-1	1	2	3	2	9	1	1	0	1	11
15	Tanner Te Slaa	2-6	1-2	2-2	0	2	2	1	7	1	3	0	3	22
22	Aaron Fiegen	0-0	0-0	0-0	0	0	0	0	0	0	0	0	0	2
33	Broden Lien	2-5	1-3	0-1	1	2	3	1	5	0	1	0	0	11
	Team				0	1	1				1			
	Totals	18-56	3-16	17-20	6	26	32	14	56	9	20	2	8	200

FG % 1st Half: 11-28 39.3% 2nd half: 7-28 25.0% Game: 18-56 32.1% 3FG % 1st Half: 2-7 28.6% 2nd half: 1-9 11.1% Game: 3-16 18.8% FT % 1st Half: 5-6 83.3% 2nd half: 12-14 85.5% Game: 17-20 85.0% Deadball Rebounds

### Arkansas 71 • 3-0

			Total	3-Ptr		Rel	oun	ds .							
##	Player		FG-FGA	FG-FGA	FT-FTA	Off	Def	Tot	PF	TP	Α	TO	Blk	Stl	Min
13	Jordan Walsh	f	4-7	2-4	0-1	0	1	1	0	10	1	1	1	3	16
15	Makhi Mitchell	f	2-5	0-0	1-3	1	3	4	3	5	3	2	0	1	15
00	Anthony Black	9 l	2-3	1-2	0-0	1	4	5	1	5	5	2	0	4	30
01	Ricky Council IV	9	8-12	1-4	2-3	0	2	2	2	19	2	3	1	1	30
04	Davonte Davis	9	5-10	2-5	1-2	0	2	2	1	13	3	1	0	1	33
02	Trevon Brazile		5-9	1-1	2-2	2	8	10	3	13	2	4	2	1	29
05	Joseph Pinion		0-4	0-3	2-2	0	0	0	1	2	0	0	0	0	5
11	Jalen Graham		1-4	0-1	0-2	1	5	6	1	2	0	2	0	0	8
12	Barry Dunning Jr.		0-1	0-1	0-0	0	0	0	1	0	0	0	0	0	6
20	Kamani Johnson		1-3	0-0	0-0	3	1	4	3	2	0	3	0	1	9
21	Cade Arbogast		0-1	0-1	0-0	0	0	0	0	0	0	0	0	0	2
22	Makhel Mitchell		0-1	0-0	0-0	0	3	3	2	0	1	1	0	1	6
23	Derrian Ford		0-0	0-0	0-0	0	3	3	1	0	0	1	0	1	9
45	Lawson Blake		0-1	0-0	0-0	1	0	1	0	0	0	0	0	0	2
	Team					0	1	1							
	Totals	T	28-61	7-22	8-15	9	33	42	19	71	17	20	4	14	200

FG % 1st Half: 18-33 54.5% 2nd half: 10-28 35.7% Game: 28-61 45.9% 3FG % 1st Half: 4-10 40.0% 2nd half: 3-12 25.0% Game: 7-22 31.8% FT% 1st Half: 1-5 20.0% 2nd half: 7-10 70.0% Game: 8-15 53.8% Rebounds 5,1

Officials: Jerry Heater, Marques Pettigrew, Jason Baker Technical fouls: South Dakota St.-Charlie Easley. Arkansas-Kamani Johnson. Attendance: 19200

Score by periods	1	st	2nd	Total
South Dakota St.	2	9	27	56
Arkansas	4	1	30	71

Last FG - SDSU 2nd-00:02, ARK 2nd-01:54. Largest lead - SDSU by 1 1st-16:08, ARK by 27 2nd-08:39. SDSU led for 00:17. ARK led for 37:54. Game was tied for 01:49.

2nd Fast Chance Break 4 12 4 12

Score tied - 1 time. Lead changed - 2 times.



## Player



3-Ptr Total

Nov. 11, 2022 • Fayetteville, Ark. • Bud Walton Arena Rebounds FG-FGA FG-FGA FT-FTA Off Def Tot PF A TO Blk Stl 0

> 48 7 30

2 1 0 0 2 0 1 3 0 0 4 0 2 9 0 1-2 0-0 5-6 0-2 0-0 02 Khalid Moore 30 Abdou Tsimbila 1 0 3 2-8 2-3 3-10 30 21 30 17 21 11 Darius Quisenberry 6 6 0 5 10 Kyle Rose Antrell Charlton 2-3 0-2 0 1 1 3 0 2 2 1 1 1 2 0 0 2 2 4 1 0 1 0 0 0 0 0 1 3 4 3 2 0 2 1 Will Richardson Romad Dean Elijah Gray 0-2 2-4 4-5 0-0 0-0 0-2 0-0 0-1 1-2 0-0 1-1 1-4 1 1 0 2 0 1 0 0 0 0 12 0 0 2 0 Zach Riley Albe Evans 0-0 0-0 0-0 0-0 1 0 0 6 0 0+ Rostyslav Novitskyi Patrick Kelly 0-0 0-4 0-0 0-3 2-2 0-0

Game: 17-45 37.8% Game: 4-17 23.5% Game: 10-17 58.8% FG % 1st Half: 8-21 38.1% 2nd half: 9-24 37.5% 3FG % 1st Half: 2-9 22.2% 2nd half: 2-8 25.0% FT % 1st Half: 3-6 50.0% 2nd half: 7-11 63.6%

17-45 4-17 10-17

Team

		Total	3-Ptr		Ret	oun	ds							
##	Player	FG-FGA	FG-FGA	FT-FTA	Off	Def	Tot	PF	TP	Α	TO	Blk	Stl	Min
13	Jordan Walsh f	5-7	0-2	2-3	1	3	4	3	12	1	1	0	0	21
15	Makhi Mitchell f	4-7	0-0	0-0	2	2	4	3	8	2	0	2	3	26
00	Anthony Black g	3-8	1-6	3-4	2	4	6	2	10	0	4	1	2	24
01	Ricky Council IV g	5-12	1-3	4-4	1	3	4	2	15	7	2	0	2	37
04	Davonte Davis g	3-12	0-3	1-2	0	3	3	1	7	5	1	0	3	29
02	Trevon Brazile	3-7	0-2	2-3	4	4	8	3	8	1	2	1	1	32
05	Joseph Pinion	1-1	0-0	0-0	0	0	0	1	2	0	0	0	1	4
11	Jalen Graham	5-7	0-0	0-0	3	1	4	3	10	1	1	0	0	11
12	Barry Dunning Jr.	0-0	0-0	0-0	0	0	0	1	0	0	0	0	0	3
20	Kamani Johnson	0-1	0-0	0-2	1	0	1	0	0	0	0	0	0	3
21	Cade Arbogast	0-0	0-0	0-0	0	0	0	0	0	0	0	0	0	0+
22	Makhel Mitchell	0-1	0-0	0-0	0	0	0	0	0	0	1	0	1	4
23	Derrian Ford	1-2	0-0	0-0	0	0	0	0	2	0	0	0	0	5
45	Lawson Blake	0-0	0-0	0-0	0	1	1	0	0	0	0	0	0	1
	Team				2	1	3				1			
	Totals	30-65	2-16	12-18	16	22	38	19	74	17	13	4	13	200

FG % 1st Half: 14-36 38.9% 2nd half: 16-29 55.2% 3FG % 1st Half: 2-12 16.7% 2nd half: 0-4 0.0% FT % 1st Half: 2-5 40.0% 2nd half: 10-13 76.9% Game: 30-65 46.2% Game: 2-16 12.5% Game: 12-18 66.7%

Officials: Bharat Ramnanan, Chris Ford, Chuck Jones Technical fouls: Fordham-None. Arkansas-Trevon Brazile. Attendance: 19200

Score by periods	1st	2nd	Total
Fordham	21	27	48
Arkansas	32	42	74

Last FG - FU 2nd-00:36, ARK 2nd-00:01. Largest lead - FU by 5 1st-19:03, ARK by 26 2nd-04:11. FU led for 04:55. ARK led for 33:43. Game was tied for 01:22.

Score tied - 1 time. Lead changed - 1 time.

-112



Louisville
#9/9 ARKANSAS 28





Chance Break 2 2 13 11

### Louisville 54 • 0-4

		lotal	3-Ptr		Ret	ooun	ids .							
##	Player	FG-FGA	FG-FGA	FT-FTA	Off	Def	Tot	PF	TP	Α	TO	Blk	Stl	Min
01	Mike James f	0-2	0-1	3-4	1	0	1	1	3	1	2	1	1	34
05	Brandon Huntley-Hatf f	0-2	0-1	1-2	0	2	2	3	1	0	3	0	1	23
21	Sydney Curry f	1-2	0-0	1-2	0	1	1	1	3	0	1	0	1	18
24	Jae'Lyn Withers f	1-4	0-2	5-6	0	5	5	4	7	1	3	0	1	25
03	El Ellis g	4-16	2-5	1-2	0	3	3	0	11	2	7	0	0	31
00	Devin Ree	0-0	0-0	0-0	0	0	0	1	0	0	1	0	0	3
04	Roosevelt Wheeler	1-2	0-0	0-1	2	2	4	1	2	0	1	0	0	13
11	Fabio Basili	1-4	0-0	0-0	0	0	0	1	2	0	0	0	0	3
12	JJ Traynor	4-5	1-1	0-0	1	0	1	3	9	0	3	0	0	18
15	Hercy Miller	1-2	0-0	1-2	0	1	1	1	3	0	0	0	0	6
22	Kamari Lands	3-5	1-2	6-6	0	2	2	0	13	0	1	0	0	21
23	Alexander Payne	0-0	0-0	0-0	0	0	0	0	0	0	0	0	0	3
30	Ashton Myles-Devore	0-0	0-0	0-0	0	0	0	0	0	0	0	0	0	1
33	Aidan McCool	0-0	0-0	0-0	0	0	0	0	0	0	0	0	0	1
	Team				3	1	4							
	Totals	16-44	4-12	18-25	7	17	24	16	54	4	22	1	4	200

FG % 1st Half: 8-25 32.0% 2nd half: 8-19 42.1% Game: 16-44 36.4% 3FG % 1st Half: 2-8 25.0% 2nd half: 2-4 50.0% Game: 4-12 33.3% FT % 1st Half: 10-15 66.7% 2nd half: 8-10 80.0% Game: 18-25 72.0%

### Arkansas 80 • 4-0

~	Kalisas 60 ¥ 4-0														
			Total	3-Ptr		Rel	ooun	ds							
##	Player		FG-FGA	FG-FGA	FT-FTA	Off	Def	Tot	PF	TP	Α	TO	Blk	Stl	Min
13	Jordan Walsh	f	2-6	2-5	1-2	0	2	2	3	7	2	2	0	1	28
15	Makhi Mitchell	f	2-3	0-0	1-2	3	3	6	3	5	1	2	1	0	18
00	Anthony Black	g	9-11	3-5	5-5	1	2	3	3	26	6	4	0	2	35
01	Ricky Council IV	g	6-13	3-7	0-0	1	2	3	1	15	3	4	0	4	35
04	Davonte Davis	g	1-4	0-3	0-0	0	0	0	4	2	5	1	0	0	31
02	Trevon Brazile		0-2	0-2	1-2	0	2	2	3	1	0	2	0	1	14
05	Joseph Pinion		0-1	0-0	2-2	0	2	2	2	2	0	0	0	0	4
11	Jalen Graham		4-5	0-0	0-0	1	0	1	1	8	0	1	0	0	6
12	Barry Dunning Jr.		0-0	0-0	0-0	0	0	0	0	0	0	0	0	0	3
21	Cade Arbogast		0-0	0-0	0-0	0	0	0	0	0	0	0	0	0	1
22	Makhel Mitchell		4-5	0-0	4-6	0	6	6	2	12	3	0	2	2	20
23	Derrian Ford		1-1	0-0	0-0	0	0	0	1	2	0	0	0	0	4
45	Lawson Blake		0-0	0-0	0-0	0	0	0	0	0	0	0	0	0	1
	Team					0	3	3							
	Totals		29-51	8-22	14-19	6	22	28	23	80	20	16	3	10	200

FG % 1st Half: 12-26 46.2% 2nd half: 17-25 68.0% Game: 29-51 56.9% 3FG % 1st Half: 5-14 35.7% 2nd half: 3-8 37.5% Game: 8-22 36.4% FT% 1st Half: 7-10 70.0% 2nd half: 7-9 77.8% Game: 14-19 73.7% Deadball Rebounds

Officials: Jeb Hartness,Rob Riley,Verne Harris Technical fouls: Louisville-None. Arkansas-None. Attendance: 2400

Score by periods	1st	2nd	Total
Louisville	28	26	54
Arkansas	36	44	80

Last FG - LOU 2nd-01:44, ARK 2nd-00:36. Largest lead - LOU None, ARK by 27 2nd-04:29. LOU led for 00:00. ARK led for 39:47. Game was tied for 00:13.

Off 2nd Fast T/O Chance Break 19 2 9 29 3 15

Score tied - 0 times. Lead changed - 0 times.







90 80 40 50 34 53





Creighton 90 • 6-0

			Total	3-Ptr		Rel	ooun	ds							
##	Player		FG-FGA	FG-FGA	FT-FTA	Off	Def	Tot	PF	TP	Α	TO	Blk	Stl	Min
24	Arthur Kaluma	f	4-8	0-1	1-2	2	4	6	2	9	2	6	1	2	30
11	Ryan Kalkbrenner	с	9-12	0-0	3-6	3	4	7	4	21	1	2	2	1	38
02	Ryan Nembhard	g	6-12	3-4	10-12	0	6	6	1	25	5	2	0	0	36
23	Trey Alexander	g	4-6	0-0	4-5	0	5	5	3	12	6	2	0	2	32
55	Baylor Scheierman	g	7-10	3-5	3-4	0	7	7	4	20	3	2	0	0	39
04	Shereef Mitchell		0-1	0-1	0-0	0	1	1	1	0	0	1	0	0	4
05	Francisco Farabello		1-3	1-3	0-0	0	0	0	0	3	0	1	0	0	13
13	Mason Miller		0-0	0-0	0-0	0	0	0	0	0	0	0	0	0	6
33	Fredrick King		0-1	0-0	0-0	0	1	1	1	0	0	0	0	0	2
	Team					0	2	2				1			
	Totals		31-53	7-14	21-29	5	30	35	16	90	17	17	3	5	200

FG % 1st Half: 17-31 54.8% 2nd half: 14-22 63.6% Game: 31-53 58.5% 3FG % 1st Half: 5-10 50.0% 2nd half: 2-4 50.0% Game: 7-14 50.0% FT % 1st Half: 1-1 100.0 2nd half: 20-28 71.4% Game: 21-29 72.4%

Deadball Rebounds

Arkansas 87 ● 4-1

		Total	3-Ptr		Rel	oour	ıds							
##	Player	FG-FGA	FG-FGA	FT-FTA	Off	Def	Tot	PF	TP	A	TO	Blk	Stl	Min
13	Jordan Walsh f	1-5	1-2	2-2	0	3	3	3	5	2	2	0	1	36
15	Makhi Mitchell f	1-2	0-0	0-0	1	0	1	3	2	0	2	0	1	8
00	Anthony Black	10-18	1-3	5-7	3	3	6	3	26	6	3	0	2	38
01	Ricky Council IV	9-19	2-6	4-4	1	2	3	3	24	3	1	0	2	40
04	Davonte Davis	3-9	1-4	2-2	0	3	3	4	9	2	0	0	1	39
02	Trevon Brazile	7-14	3-5	0-1	1	5	6	5	17	2	1	3	1	32
05	Joseph Pinion	0-0	0-0	0-0	0	0	0	0	0	0	0	0	0	0+
22	Makhel Mitchell	2-3	0-0	0-1	1	2	3	0	4	0	0	2	0	7
	Team				3	3	6							
	Totals	33-70	8-20	13-17	10	21	31	21	87	15	9	5	8	200

FG % 1st Half: 15-34 44.1% 2nd half: 18-36 50.0% Game: 33-70 47.1% 3FG % 1st Half: 0-5 0.0% 2nd half: 8-15 53.3% Game: 8-20 40.0% FT % 1st Half: 4-6 66.7% 2nd half: 9-11 81.8% Game: 13-17 76.5%

Deadball Rebounds 1

Officials: Randy Richardson,Lee Cassell,Paul Szelc Technical fouls: Creighton-None. Arkansas-TEAM. Attendance: 2400

Score by periods	1st	2nd	Total
Creighton	40	50	90
Arkansas	34	53	87

Last FG - CU 2nd-01:12, ARK 2nd-00:03. Largest lead - CU by 12 1st-01:43, ARK by 2 2nd-14:25. CU led for 33:45. ARK led for 02:08. Game was tied for 04:07.

Off 2nd Fast T/O Chance Break Bench 3 5 13 3 21 15 16 21 Points CU ARK

Score tied - 10 times. Lead changed - 10 times.







33 28 31 43















40 59 Dec. 3, 2022 • Fayetteville, Ark. • Bud Walton Arena



Trov 61 • 6-2

		Total	3-Ptr		Reb	ooun	ıds į							
##	Player	FG-FGA	FG-FGA	FT-FTA	Off	Def	Tot	PF	TP	Α	TO	Blk	Stl	Min
10	Zay Williams f	5-9	0-4	1-2	1	3	4	3	11	1	2	1	1	24
30	Christian Turner f	1-3	0-2	0-0	1	0	1	2	2	0	3	0	2	24
00	Kieffer Punter g	0-4	0-3	0-0	0	0	0	3	0	1	3	0	0	25
02	Aamer Muhammad g	2-7	1-3	0-0	0	3	3	2	5	3	1	0	0	32
11	Nelson Phillips g	7-17	6-12	2-2	1	6	7	2	22	3	3	2	1	35
05	Christyon Eugene	5-10	2-3	1-2	0	1	1	2	13	0	4	0	1	28
15	Jackson Fields	0-0	0-0	0-0	0	1	1	3	0	1	1	0	1	12
21	Nate Tshimanga	1-1	0-0	0-2	0	1	1	1	2	0	1	0	0	7
32	Lydell Geffrard	3-5	0-1	0-0	2	1	3	1	6	1	0	0	0	13
	Team				5	0	5							
	Totals	24-56	9-28	4-8	10	16	26	19	61	10	18	3	6	200

FG % 1st Half: 13-26 50.0% 2nd half: 11-30 36.7% 3FG % 1st Half: 6-14 42.9% 2nd half: 3-14 21.4% FT % 1st Half: 1-4 25.0% 2nd half: 3-4 75.0% Game: 24-56 42.9% Game: 9-28 32.1% Game: 4-8 50.0%

Deadball Rebounds

Arkansas 74 ● 6-1

		lotai	3-Ptr		. Kei	ooun	ıas ˌ							
##	Player	FG-FGA	FG-FGA	FT-FTA	Off	Def	Tot	PF	TP	Α	TO	Blk	Stl	Min
13	Jordan Walsh f	1-6	0-0	4-5	0	4	4	3	6	0	2	1	2	20
15	Makhi Mitchell f	6-8	0-0	2-2	4	5	9	2	14	0	2	3	0	28
00	Anthony Black g	5-8	2-4	2-4	1	7	8	1	14	3	3	1	2	40
01	Ricky Council IV g	12-18	1-4	2-2	2	1	3	2	27	0	2	0	1	39
12	Barry Dunning Jr. g	0-0	0-0	0-0	0	0	0	0	0	0	1	0	0	1
02	Trevon Brazile	1-5	0-2	1-2	0	0	0	2	3	1	5	0	2	25
03	Nick Smith Jr.	0-2	0-1	0-0	1	0	1	0	0	0	0	0	0	6
05	Joseph Pinion	0-0	0-0	0-0	0	1	1	0	0	0	0	0	0	2
20	Kamani Johnson	1-3	0-0	6-8	0	3	3	2	8	0	0	0	1	32
22	Makhel Mitchell	1-1	0-0	0-0	1	1	2	0	2	0	0	0	0	7
	Team				1	1	2							
	Totals	27-51	3-11	17-23	10	23	33	12	74	4	15	5	8	200

FG % 1st Half: 11-26 42.3% 2nd half: 16-25 64.0% Game: 27-51 52.9% 3FG % 1st Half: 1-6 16.7% 2nd half: 2-5 40.0% Game: 3-11 27.3% FT % 1st Half: 8-10 80.0% 2nd half: 9-13 69.2% Game: 17-23 73.9%

Deadball Rebounds 4,1

Officials: Brian O'Connell.Owen Shortt.loe Lindsay Technical fouls: Troy-None. Arkansas-None Attendance: 19200

Score by periods	1st	2nd	Total
Troy	33	28	61
Arkansas	31	43	74

Last FG - TROY 2nd-00:55, ARK 2nd-00:43. Largest lead - TROY by 7 1st-06:06, ARK by 14 2nd-01:03. TROY led for 20:22. ARK led for 15:32. Game was tied for 04:06.

Off 2nd Fast T/O Chance Break Bench 15 10 10 21 20 12 14 13 26 46

Score tied - 6 times. Lead changed - 11 times.



7 74 Nov. 23, 2022 • Lahaina, Hawaii • Lahaina Civic Ce

Arkansas 78 • 5-1

			Total	3-Ptr		Rel	ooun	ds							
##	Player		FG-FGA	FG-FGA	FT-FTA	Off	Def	Tot	PF	TP	Α	TO	Blk	Stl	Min
13	Jordan Walsh	f	3-7	0-2	1-2	3	2	5	4	7	2	1	1	0	34
15	Makhi Mitchell	f	0-0	0-0	2-2	0	3	3	1	2	0	0	0	1	11
00	Anthony Black	,	3-11	0-2	9-10	1	4	5	2	15	1	4	0	1	39
01	Ricky Council IV	9	6-19	0-3	7-11	1	2	3	3	19	4	3	0	2	41
04	Davonte Davis	9	1-4	0-2	0-0	1	1	2	0	2	1	1	0	0	17
02	Trevon Brazile		6-14	3-8	5-8	0	9	9	3	20	0	1	0	2	40
11	Jalen Graham		0-0	0-0	0-0	0	0	0	0	0	0	0	0	0	2
12	Barry Dunning Jr.		0-0	0-0	0-0	0	0	0	1	0	0	1	0	1	8
20	Kamani Johnson		2-2	0-0	3-5	4	3	7	3	7	0	1	0	2	19
22	Makhel Mitchell		3-3	0-0	0-0	0	3	3	3	6	0	1	2	0	14
	Team					0	3	3				3			
	Totals	T	24-60	3-17	27-38	10	30	40	20	78	8	16	3	9	225

FG % 1st Half: 9-22 40.9% 2nd half: 11-29 37.9% OT: 4-9 44.4% Game: 24-60 40.0% Deadball 3FG % 1st Half: 0-8 0.0% 2nd half: 3-8 37.5% OT: 0-1 0.0% Game: 3-17 17.6% Rebounds FT % 1st Half: 8-12 66.7% 2nd half: 16-22 72.7% OT: 3-4 75.0% Game: 27-38 71.1% 9,1

San Diego St. 74 • 4-2

		Total	3-Ptr		Rel	boun	ds							
##	Player	FG-FGA	FG-FGA	FT-FTA	Off	Def	Tot	PF	TP	Α	TO	Blk	Stl	Min
00	Keshad Johnson f	4-6	0-1	2-3	1	6	7	5	10	1	1	1	0	36
31	Nathan Mensah f	1-2	0-0	0-0	1	3	4	5	2	1	2	0	1	11
05	Lamont Butler g	3-9	0-1	3-5	0	2	2	2	9	0	3	0	1	21
12	Darrion Trammell g	5-13	1-4	2-2	0	2	2	0	13	2	2	0	2	34
20	Matt Bradley g	9-20	1-7	4-5	0	7	7	1	23	1	1	0	3	35
02	Adam Seiko	0-1	0-1	2-2	0	2	2	1	2	1	3	0	1	16
03	Micah Parrish	0-4	0-4	2-2	0	1	1	2	2	1	2	0	1	29
13	Jaedon LeDee	2-4	0-0	2-2	0	1	1	3	6	0	0	0	0	14
33	Aguek Arop	3-3	0-0	1-2	1	2	3	4	7	1	0	1	0	29
	Team				4	1	5				1			
	Totals	27-62	2-18	18-23	7	27	34	23	74	8	15	2	9	225

 FG % 1st Half:
 14-29
 48.3%
 2nd half:
 11-26
 42.3%
 OT:
 2-7
 28.6%
 Game:
 27-62
 43.5%
 Deadball Deads and Seption Seption

Officials: Jeb Hartness,Byron Jarrett,Terry Oglesby Technical fouls: Arkansas-None. San Diego St.-Matt Bradley. Attendance: 2400

Score by periods	1st	2nd	OT	Total
Arkansas	26	41	11	78
San Diego St.	35	32	7	74

 
 Off T/O
 2nd Chance
 Fast Break Bench 10
 Bench 33

 18
 4
 9
 17
 Points Paint ARK 32 SDIEGO 34 Score tied - 5 times. Lead changed - 10 times.

Last FG - ARK OT-01:53, SDIEGOST OT-02:25 Largest lead - ARK by 4 OT-00:03, SDIEGOST by 13 1st-05:56.
ARK led for 08:52. SDIEGOST led for 33:53. Game was tied for 02:15.





San Jose State #11/11 ARKANSAS

35 23

58 **99** 

San Jose St. 58 • 6-3

Sa	n Jose St. 58 • 6-3														
			Total	3-Ptr			ooun								
##	Player		FG-FGA	FG-FGA	FT-FTA	Off	Def	Tot	PF	TP	Α	TO	Blk	Stl	Min
12	Sage Tolbert	f	5-8	1-2	1-2	5	6	11	3	12	0	2	0	1	29
15	Trey Anderson	f	1-5	0-2	0-0	0	2	2	1	2	0	1	0	1	26
05	Ibráhima Diallo	С	5-9	0-0	0-1			4	4	10	0	1	2	0	17
10	Omari Moore	g	8-14	3-6	2-2	0	0	0	2	21	4	4	0	4	28
13	Alvaro Cardenas	g	3-7	2-3	1-2	0	1	1	2	9	2		0	0	32
00	Myron Amey, Jr.		0-4	0-2	0-0	1 0	0	1	2	0	2	2	0	0	10
01	Garrett Anderson		0-1	0-1	0-0		0	0	0	0	0	0	0	0	5
04	Leo Torbor		0-0	0-0	0-0	0	0	0	0	0	0	0	0	0	3
11	JT Elder		0-2	0-1	2-2	0	1	1	1	2	0	0	0	0	6
20	Kellen King		0-1	0-0	0-0	0	0	0	0	0	0	0	0	0	4
22	Robert Vaiĥola		0-2	0-0	0-0	0	1	1	2	0	0	3	0	0	16
25	Ryen Perry		0-0	0-0	0-0	0	0	0	0	0	0	1	0	0	2
31	Tibet Goréner		1-4	0-2	0-2	1	3	4	2	2	0	0	0	0	18
33	Kevin Simeth		0-0	0-0	0-0	0	0	0	0	0	0	1	1	0	4
	Team					2	2	4							
	Totals		23-57	6-19	6-11	11	18	29	19	58	8	18	3	6	200

FG % 1st Half: 14-31 45.2% 2nd half: 9-26 34.6% Game: 23-57 40.4% 3FG % 1st Half: 4-8 50.0% 2nd half: 2-11 18.2% Game: 6-19 31.6% FT % 1st Half: 3-6 50.0% 2nd half: 3-5 60.0% Game: 6-11 54.5%

Rebounds

Arkansas 99 • 7-1

	Maii303 JJ V / I														
			Total	3-Ptr		Reb	oun	ds .							
##	Player		FG-FGA	FG-FGA	FT-FTA	Off	Def	Tot	PF	TP	Α	TO	Blk	Stl	Min
13	Jordan Walsh	f	3-5	0-0	0-0	1	2	3	0	6	0	0	1	1	17
15	Makhi Mitchell	f	4-6	0-0	0-1	2	2	4	1	8	0	1	1	1	12
00	Anthony Black	g	3-5	1-1	1-1	1	3	4	2	8	6	2	0	0	32
01	Ricky Council IV	g	5-6	1-1	6-6	0	3	3	1	17	1	3	0	3	26
03	Nick Smith Jr.	g	6-14	3-5	1-2	0	1	1	1	16	5	0	0	0	24
02	Trevon Brazile		8-9	1-2	6-8	0	5	5	2	23	2	2	2	1	30
04	Davonte Davis		0-2	0-1	0-0	0	1	1	2	0	3	0	1	0	23
05	Joseph Pinion		2-3	1-1	0-0	1	1	2	1	5	0	0	0	0	5
11	Jalen Graham		4-5	0-0	3-3	1	5	6	0	11	1	2	0	1	12
12	Barry Dunning Jr.		0-0	0-0	0-0	0	1	1	1	0	1	0	0	0	4
20	Kamani Johnson		0-0	0-0	0-0	0	0	0	1	0	0	0	0	1	3
21	Cade Arbogast		1-2	1-2	0-0	0	0	0	0	3	0	0	0	0	2
22	Makhel Mitchell		0-1	0-0	0-0	1	0	1	0	0	0	0	0	0	1
23	Derrian Ford		1-1	0-0	0-0	0	0	0	0	2	3	0	0	0	7
45	Lawson Blake		0-0	0-0	0-0	0	0	0	0	0	0	1	0	0	2
	Team					0	2	2							
	Totals		37-59	8-13	17-21	7	26	33	12	qq	22	11	- 5	8	200

FG % 1st Half: 15-30 50.0% 2nd half: 22-29 75.9% Game: 37-59 62.7% 3FG % 1st Half: 3-6 50.0% 2nd half: 5-7 71.4% Game: 8-13 61.5% FT % 1st Half: 7-9 77.8% 2nd half: 10-12 83.3% Game: 17-21 81.0%

Deadball Rebounds

Officials: Vladimir Toyard-Tadal, Jason Baker, Bart Lennox Technical fouls: San Jose St.-None. Arkansas-None. Attendance: 19200

Score by periods	1st	2nd	Total
San Jose St.	35	23	58
Arkansas	40	59	99

Last EG - \$1\$11.2nd-05:05 ARK 2nd-00:20 Largest lead - SJSU by 4 1st-04:24, ARK by 41 2nd-00:20. SJSU led for 03:01. ARK led for 32:34. Game was tied for 04:25.

2nd Fast Paint 30 52 Points T/O Chance Break Bench 12 12 2 4 SISU 2 ΔRK Score tied - 4 times Lead changed - 12 times.







32 65

TP

11

8

22

n

10

26

21

Rebounds

0 14 14

1 0 1 1 4 5 0 0 0

Game: 3-18 16.7% Game: 26-33 78.8%

4 5 3 3 3

4 1 0

10

0 0

0 0





FG % 1st Half: 18-29 62.1% 2nd half: 14-27 51.9% 3FG % 1st Half: 4-8 50.0% 2nd half: 3-7 42.9% FT % 1st Half: 0-0 0.0% 2nd half: 7-9 77.8%

78 #--/RV Oklahoma #9/9 ARKANSAS

3-Ptr

0-1

1-2

3-6

1-1

0-0

0-0

0-0

FG-FGA FG-FGA FT-FTA Off Def Tot PF

3-4

0-0

0-1 0 2

4-4

0-0 0

0-0

0-0

0-0

0-0

Total

4-6

2-5

7-11

8-14

3-4

4-7

3-4

1-5

0-0

50.0% 2nd half: 3-7 42.9% 0.0% 2nd half: 7-9 77.8%

32-56 7-15

40 38 43 45

Dec. 10, 2022 • Tulsa, Okla. • BOK Center

Rebounds

3

0

1

0 0 0

Game: 32-56 57.1% Game: 7-15 46.7% Game: 7-9 77.8%

1 1

0

88

A TO BIK StI

0 n 34

0

0

0

0 0

2

1

1 0 0 16

2 2

0 0

78 15 15

TP

11 1 2 0 0 28

23 7 3 4

2

1

5

4 15 5

0

2 6

1 1

20 27 17



Min

34

24

19

22

5 200

### UNC Greensboro 58 ● 4-6

Arkansas 65 • 8-1

13 Jordan Walsh 15 Makhi Mitchell

Anthony Black

Nick Smith Jr.

Trevon Brazile

Davonte Davis

Kamani Johnson

Derrian Ford

11 Jalen Graham

Team

Totals

Score by periods

UNC Greensboro

Arkansas

Ricky Council IV

## Player

01

02

20

			Total	3-Ptr		Rel	ooun	ds							
##	Player		FG-FGA	FG-FGA	FT-FTA	Off	Def	Tot	PF	TP	Α	TO	Blk	Stl	Min
04	Mohammed Abdulsalam	f	2-6	0-0	1-1	3	7	10	4	5	0	0	2	1	25
33	Bas Leyte	f	2-8	0-2	1-2	1	2	3	2	5	1	0	0	0	25
00	Keyshaun Langley	g	3-11	1-7	2-3	1	1	2	2	9	3	1	0	3	31
03	Kobe Langley	g	4-14	2-5	0-0	0	8	8	4	10	7	0	0	0	29
24	Dante Treacy	g	4-12	1-3	2-3	0	5	5	2	11	1	4	0	0	32
02	Mikeal Brown-Jones		1-4	0-1	1-2	0	2	2	4	3	1	2	0	1	18
11	Keondre Kennedy		1-6	1-4	0-0	0	2	2	4	3	0	2	1	0	15
12	Donovan Atwell		4-6	4-6	0-0	0	0	0	3	12	0	0	0	3	13
15	Cortez Johnson		0-0	0-0	0-0	0	0	0	0	0	0	0	0	0	1
20	Joryam Saizonou		0-0	0-0	0-0	0	1	1	1	0	0	0	0	0	6
22	Jalen Breath		0-0	0-0	0-0	0	1	1	0	0	0	0	0	0	5
	Team					3	2	5							
	Totals		21-67	9-28	7-11	8	31	39	26	58	13	9	3	8	200

FG % 1st Half: 9-31 29.0% 2nd half: 12-36 33.3% 3FG % 1st Half: 4-15 26.7% 2nd half: 5-13 38.5% FT % 1st Half: 4-7 57.1% 2nd half: 3-4 75.0% Game: 21-67 31.3% Game: 9-28 32.1% Game: 7-11 63.6%

Total

0-2 4-5

4-8

1-7

0-3

3-13

0-1

0-1

0-0

3-Ptr

0-2

0-0

2-4 0-3

1-5

0-1

0-0

0-0

0-0

FG-FGA FG-FGA FT-FTA Off Def Tot PF

0-0 5-7 n n 0 1 0 2 13

1-3 6-6

9-11

0-0 1 1

0-0

1-2

0-0

18-54 3-18 26-33 8 39 47 14

32

33

37

29

3

0 1

6 200

Deadball Rebounds 4,1

A TO Blk Stl Min

2 1 1 0 2 3 0 0

0 3 0 3 0 1 0 0

2 1 3

0 0 0

0

65 9 12

### Arkansas 88 • 9-1

**GAME 10** 

Oklahoma 78 • 7-3

Tanner Groves

## Player

01 Jalen Hill

12 Milos Uzan

25 Grant Sherfield

04 Joe Bamisile

Bijan CortesCJ Noland

Team

Totals

Jacob Groves

Sam Godwin

		Total	3-Ptr		Rel	ooun	ds							
##	Player	FG-FGA	FG-FGA	FT-FTA	Off	Def	Tot	PF	TP	Α	TO	Blk	Stl	Min
13	Jordan Walsh f	5-9	2-5	0-0	2	1	3	0	12	1	0	1	2	31
15	Makhi Mitchell f	5-8	0-0	0-0	0	6	6	2	10	4	0	2	1	22
00	Anthony Black g	4-4	0-0	0-0	1	3	4	1	8	5	5	1	2	35
01	Ricky Council IV g	10-15	1-2	5-7	0	2	2	1	26	5	1	0	1	40
03	Nick Smith Jr. g	8-16	1-5	4-4	0	2	2	3	21	1	2	0	1	30
04	Davonte Davis	1-4	0-0	3-5	1	1	2	3	5	2	0	0	1	24
11	Jalen Graham	0-0	0-0	1-2	1	0	1	0	1	0	1	0	1	3
20	Kamani Johnson	2-3	0-0	1-1	3	2	5	2	5	1	0	1	1	15
	Team				0	0	0							
	Totals	35-59	4-12	14-19	8	17	25	12	88	19	9	5	10	200

FG % 1st Half: 17-30 56.7% 2nd half: 18-29 62.1% 3FG % 1st Half: 2-7 28.6% 2nd half: 2-5 40.0% FT % 1st Half: 7-9 77.8% 2nd half: 7-10 70.0% Game: 4-12 33.3% Game: 14-19 73.7% Deadball Rebounds 1,1

Officials: Olandis Poole,Terry Oglesby,Doug Sirmons Technical fouls: Oklahoma-None. Arkansas-None. Attendance: 14201

Score by periods	1st	2nd	Total
Oklahoma	40	38	78
Arkansas	43	45	88

Last FG - OU 2nd-00:03, ARK 2nd-00:04. Largest lead - OU by 9 1st-11:47, ARK by 16 2nd-09:19. OU led for 16:12. ARK led for 23:35. Game was tied for 00:13.

Score tied - 1 time. Lead changed - 8 times.

Off T/O 8 17

**GAME 12** 

58 UNC Asheville #10/8 ARKANSAS

24 27 44 41 Dec. 21, 2022 • Fayetteville, Ark. • Bud Walton Arena

51 85

2nd Fast Chance Break 8 12 11 14



FG % 1st Half: 9-30 30.0% 2nd half: 9-24 37.5% 3FG % 1st Half: 0-8 0.0% 2nd half: 3-10 30.0% FT % 1st Half: 3-6 50.0% 2nd half: 23-27 85.2%

Officials: Robert Felder,Rob Rorke,Tony Greeene Technical fouls: UNC Greensboro-None. Arkansas-None. Attendance: 19200

Last FG - UNCG 2nd-00:21, ARK 2nd-01:29. Largest lead - UNCG by 12 1st-04:54, ARK by 7 2nd-01:29. UNCG led for 29:06. ARK led for 07:47. Game was tied for 03:07.

1st 2nd Total

26 32 **58** 21 44 **65** 

57 Bradley #10/10 ARKANSAS

32 37 39

25

In Paint 24 28

57 10 76

Dec. 17, 2022 • N. Little Rock, Ark. • Simmons Bank Arena

re tied - 4 time Lead changed - 11 times.

### Bradley 57 • 7-4

	-		Total	3-Ptr		Rel	ooun	ds							
##	Player		FG-FGA	FG-FGA	FT-FTA	Off	Def	Tot	PF	TP	Α	TO	Blk	Stl	Min
14	Malevy Leons	f	2-4	0-1	7-8	6	2	8	4	11	0	4	1	4	24
51	Rienk Mast	f	5-9	0-2	7-9	0	6	6	3	17	0	6	0	1	27
03	Zek Montgomery	g	2-5	0-0	0-0	1	3	4	1	4	0	3	0	0	24
10	Connor Hickman	g	2-6	2-5	0-0	0	4	4	4	6	0	4	0	0	30
21	Duke Deen	g	4-9	2-5	1-2	0	4	4	3	11	4	3	0	2	29
01	James "Pop" Weathers		1-2	0-0	0-0	0	0	0	2	2	0	0	0	1	9
05	Christian Davis		0-2	0-1	0-0	0	0	0	0	0	0	0	0	0	3
22	Ja'Shon Henry		1-6	0-0	2-2	1	2	3	2	4	2	2	0	0	25
23	Ville Tahvanainen		0-1	0-1	0-0	0	2	2	1	0	0	0	0	0	14
35	Darius Hannah		1-1	0-0	0-0	0	1	1	2	2	2	2	1	0	15
	Team					0	0	0				3			
	Totals		18-45	4-15	17-21	8	24	32	22	57	8	27	2	8	200

FG % 1st Half: 9-19 47.4% 2nd half: 9-26 34.6% Game: 18-45 40.0% 3FG % 1st Half: 2-3 66.7% 2nd half: 2-12 16.7% Game: 4-15 26.7% FT % 1st Half: 5-6 8.33% 2nd half: 12-15 80.0% Game: 17-21 81.0%

Deadhall

### Arkansas 76 • 10-1

		Total	3-Ptr		Rel	ooun	ds .							
##	Player	FG-FGA	FG-FGA	FT-FTA	Off	Def	Tot	PF	TP	Α	TO	Blk	Stl	Min
13	Jordan Walsh	7-7	1-1	3-4	0	3	3	5	18	1	0	0	4	28
15	Makhi Mitchell	3-5	0-0	0-0	1	2	3	5	6	2	2	1	2	17
00	Anthony Black	4-7	0-1	7-11	1	2	3	1	15	4	2	2	2	38
01	Ricky Council IV	4-10	1-3	7-8	0	2	2	2	16	2	2	0	2	36
03	Nick Smith Jr.	1-8	1-4	2-2	1	0	1	1	5	0	2	0	1	21
04	Davonte Davis	3-9	1-2	0-0	3	4	7	0	7	3	1	0	5	30
05	Joseph Pinion	0-0	0-0	0-0	0	1	1	0	0	0	0	0	0	1
11	Jalen Graham	2-4	0-0	2-4	0	2	2	3	6	1	1	1	0	11
12	Barry Dunning Jr.	0-0	0-0	1-2	0	1	1	0	1	0	0	0	0	1
20	Kamani Johnson	1-1	0-0	0-0	1	1	2	2	2	0	0	1	0	12
21	Cade Arbogast	0-0	0-0	0-0	0	0	0	0	0	0	0	0	0	1
22	Makhel Mitchell	0-0	0-0	0-0	0	0	0	0	0	0	0	0	0	1
23	Derrian Ford	0-0	0-0	0-0	0	0	0	0	0	0	1	0	0	2
45	Lawson Blake	0-0	0-0	0-0	0	0	0	0	0	0	0	0	0	1
	Team				0	1	1							
	Totals	25-51	4-11	22-31	7	19	26	19	76	13	11	5	16	200

FG % 1st Half: 13-28 46.4% 2nd half: 12-23 52.2% Game: 25-51 49.0% 3FG % 1st Half: 2-6 33.3% 2nd half: 2-5 40.0% Game: 4-11 36.4% FT % 1st Half: 9-12 75.0% 2nd half: 13-19 68.4% Game: 22-31 71.0%

Officials: Keith Patterson, Josue Nieves, Rob Rorke Technical fouls: Bradley-TEAM. Arkansas-Jordan Walsh 2. Attendance: 16675

Score by periods	1st	2nd	Total
Bradley	25	32	57
Arkansas	37	39	76

Last FG - BRAD 2nd-02:32, ARK 2nd-02:03. Largest lead - BRAD by 2 1st-19:30, ARK by 24 2nd-11:18. BRAD led for 02:43. ARK led for 36:11. Game was tied for 01:06

2nd Fast Chance Break Bench 8 7 8 9 17 16

Score tied - 1 time. Lead changed - 3 times.

UNC Asheville 51 ● 8-5

		Total	3-Ptr		Rel	boun	ds							
##	Player	FG-FGA	FG-FGA	FT-FTA	Off	Def	Tot	PF	TP	Α	TO	Blk	Stl	Min
04	Drew Pember	1-7	1-4	2-2	2	2	4	4	5	1	3	1	2	23
13	Nick McMullen	2-4	0-0	1-2	1	1	2	3	5	1	3	0	0	23
00	Trent Stephney	3-7	0-2	0-0	0	4	4	1	6	1	6	0	1	26
01	Jamon Battle	3-10	0-1	4-8	2	1	3	2	10	2	3	0	0	32
03	Tajion Jones	6-9	1-2	1-1	0	2	2	0	14	0	0	0	0	35
02	Caleb Burgess	1-1	0-0	0-0	0	1	1	2	2	2	4	0	0	22
05	Silas Mason	1-2	0-0	0-3	0	1	1	1	2	1	0	0	0	6
10	Alex Caldwell	2-4	0-2	1-2	0	0	0	1	5	0	0	0	0	16
11	Zaharee Maddox	0-0	0-0	0-0	0	0	0	0	0	0	0	0	0	1
14	Amadou Sylla	1-5	0-0	0-0	2	6	8	3	2	1	1	3	0	12
15	Dean Gabrelcik	0-1	0-1	0-0	0	0	0	0	0	0	0	0	0	3
21	Justin Stephens	0-0	0-0	0-0	0	0	0	0	0	0	0	0	0	1
	Team				2	1	3							
	Totals	20-50	2-12	9-18	9	19	28	17	51	9	20	4	3	200

FG % 1st Half: 8-24 33.3% 2nd half: 12-26 46.2% 3FG % 1st Half: 2-9 22.2% 2nd half: 0-3 0.0% FT % 1st Half: 6-9 66.7% 2nd half: 3-9 33.3% Game: 20-50 40.0% Game: 2-12 16.7% Game: 9-18 50.0%

### Arkansas 85 • 11-1

		Total	3-Ptr		Reb	ooun	ds į							
##	Player	FG-FGA	FG-FGA	FT-FTA	Off	Def	Tot	PF	TP	Α	TO	Blk	Stl	Min
13	Jordan Walsh f	1-2	0-0	2-2	0	4	4	4	4	1	1	0	2	19
15	Makhi Mitchell f	4-5	0-0	1-4	0	1	1	2	9	3	0	2	3	15
00	Anthony Black g	2-7	2-5	4-6	0	3	3	3	10	3	2	0	2	25
01	Ricky Council IV g	5-10	0-1	2-2	1	1	2	2	12	2	1	0	1	25
04	Davonte Davis	3-5	1-2	2-2	1	1	2	1	9	3	2	0	0	28
05	Joseph Pinion	4-6	2-4	0-0	0	1	1	0	10	3	0	0	1	19
11	Jalen Graham	8-10	0-0	0-0	1	2	3	2	16	1	1	1	2	19
12	Barry Dunning Jr.	0-1	0-0	0-0	0	0	0	0	0	0	0	0	0	5
20	Kamani Johnson	3-6	0-0	1-2	5	2	7	2	7	2	0	0	3	22
21	Cade Arbogast	0-1	0-1	0-0	0	1	1	1	0	0	0	0	0	3
22	Makhel Mitchell	2-4	0-0	2-2	1	2	3	1	6	0	2	3	1	8
23	Derrian Ford	0-2	0-0	2-2	0	3	3	0	2	2	0	0	0	9
45	Lawson Blake	0-1	0-0	0-0	0	2	2	1	0	0	0	0	0	3
	Team				2	2	4				1			
	Totals	32-60	5-13	16-22	11	25	36	19	85	20	10	6	15	200

FG % 1st Half: 17-27 63.0% 2nd half: 15-33 45.5% 3FG % 1st Half: 3-7 42.9% 2nd half: 2-6 33.3% FT % 1st Half: 7-12 58.3% 2nd half: 9-10 90.0%

Officials: Hunter Allen,K.B. Burdett Jr.,Terry Oglesby Technical fouls: UNC Asheville-None. Arkansas-None Attendance: 19200

Score by periods	1st	2nd	Total
UNC Asheville	24	27	51
Arkansas	44	41	85

Last FG - AVL 2nd-00:31, ARK 2nd-02:42. Largest lead - AVL by 2 1st-19:33, ARK by 35 2nd-02:42. AVL led for 01:07. ARK led for 38:14. Game was tied for 00:39.

Off T/O 5 32 Chance Break 9 5 6 19


Score tied - 1 time. Lead changed - 1 time





### #9/7 ARKANSAS 57 | #9/7 LSU

24 36



Jan. 4, 2023 • Fayetteville, Ark. • Bud Walton Arena

**68** #20/21 MISSOUTI #13/13 ARKANSAS

27 47

74

### Arkansas 57 • 11-2,0-1 SEC

			Total	3-Ptr		Rel	boun	ds .							
##	Player		FG-FGA	FG-FGA	FT-FTA	Off	Def	Tot	PF	TP	Α	TO	Blk	Stl	Min
13	Jordan Walsh	f	6-14	1-8	0-0	3	6	9	4	13	0	2	2	2	32
15	Makhi Mitchell	f	3-5	0-0	2-3	2	10	12	3	8	1	1	3	0	36
00	Anthony Black	g	3-8	0-3	1-2	4	4	8	1	7	4	2	0	1	40
01	Ricky Council IV	g	5-19	1-5	2-5	4	2	6	1	13	0	2	0	3	40
04	Davonte Davis	g	7-18	2-8	0-0	0	6	6	1	16	2	1	0	2	40
05	Joseph Pinion		0-1	0-1	0-0	0	0	0	0	0	0	0	0	0	2
11	Jalen Graham		0-0	0-0	0-0	0	1	1	2	0	0	2	0	0	3
20	Kamani Johnson		0-0	0-0	0-0	0	0	0	2	0	0	0	0	0	7
	Team					0	2	2							
	Totals		24-65	4-25	5-10	13	31	44	14	57	7	10	5	8	200

FG % 1st Half: 9-33 27.3% 2nd half: 15-32 46.9% Game: 24-65 36.9% 3FG % 1st Half: 0-13 0.0% 2nd half: 4-12 33.3% Game: 4-25 16.0% FT % 1st Half: 1-3 33.3% 2nd half: 4-7 57.1% Game: 5-10 50.0%

Total 3-Dtr

Deadball Rebounds 2

### LSU 60 • 12-1,1-0 SEC

		local	, 3-PU		, Rei	Jour	ius ,							
##	Player	FG-FGA	FG-FGA	FT-FTA	Off	Def	Tot	PF	TP	Α	TO	Blk	Stl	Min
12	KJ Williams f	3-7	2-5	0-0	1	4	5	3	8	0	2	1	2	33
20	Derek Fountain f	5-9	0-1	4-5	4	6	10	2	14	1	2	1	2	29
01	Cam Hayes g	2-7	0-3	0-0	0	5	5	0	4	3	0	0	1	27
03	Justice Hill g	1-5	0-3	0-3	0	2	2	1	2	1	1	0	0	19
44	Adam Miller g	2-9	1-3	2-2	0	4	4	1	7	2	1	0	0	29
00	Trae Hannibal	9-14	1-2	0-2	1	5	6	0	19	2	1	0	0	22
04	Kendal Coleman	0-0	0-0	0-0	0	0	0	0	0	0	0	0	0	3
05	Mwani Wilkinson	1-1	0-0	0-0	0	0	0	2	2	0	1	1	0	11
11	Justice Williams	2-4	0-0	0-0	0	0	0	1	4	0	2	0	1	12
13	Jalen Reed	0-5	0-0	0-0	1	1	2	3	0	0	0	0	0	10
34	Shawn Phillips Jr.	0-1	0-0	0-0	1	0	1	0	0	0	0	0	0	5
	Team				1	3	4							
	Totals	25-62	4-17	6-12	9	30	39	13	60	9	10	3	6	200

 FG % 1st Half:
 10-34
 29.4%
 2nd half:
 15-28
 53.6%
 Game:
 25-62
 40.3%

 3FG % 1st Half:
 3-11
 27.3%
 2nd half:
 1-6
 16.7%
 Game:
 4-17
 23.5%

 FT % 1st Half:
 1-3
 33.3%
 2nd half:
 5-9
 55.6%
 Game:
 6-12
 50.0%

Deadball Rebounds 3,1

Officials: Ron Groover, Patrick Evans, Joe Lindsay Technical fouls: Arkansas-None. LSU-None. Attendance: 10428

Score by periods	1st	2nd	Total
Arkansas	19	38	57
LSU	24	36	60

Last FG - ARK 2nd-00:21, LSU 2nd-00:32. Largest lead - ARK by 6 2nd-10:21, LSU by 6 1st-00:17. ARK led for 14:18. LSU led for 18:51. Game was tied for 06:51. In Off 2nd Fast Points Paint T/O Chance Break Bench ARK LSU 

> Score tied - 10 times. Lead changed - 7 times.







**59** #13/13 ARKANSAS #22/20 Auburn Jan. 7, 2023 • Auburn, Ala. • Neville Arena

36





## Arkansas 59 • 12-3,1-2 SEC

		Total	. 3-Ptr		Rel	ooun	ıds į							
##	Player	FG-FGA	FG-FGA	FT-FTA	Off	Def	Tot	PF	TP	Α	TO	Blk	Stl	Min
13	Jordan Walsh f	2-10	0-3	2-4	4	6	10	4	6	2	2	1	0	32
15	Makhi Mitchell f	3-4	0-0	0-3	1	6	7	2	6	0	1	2	0	22
00	Anthony Black g	5-11	0-3	13-16	3	4	7	4	23	4	4	1	1	30
01	Ricky Council IV g	5-15	2-6	2-2	1	1	2	1	14	1	3	1	0	37
04	Davonte Davis g	1-5	0-2	0-0	0	2	2	2	2	2	1	0	0	24
05	Joseph Pinion	0-1	0-1	0-0	0	1	1	2	0	0	0	0	1	14
11	Jalen Graham	2-6	0-0	1-5	3	3	6	2	5	0	1	0	0	12
12	Barry Dunning Jr.	0-1	0-1	0-0	0	0	0	0	0	0	0	0	0	1
20	Kamani Johnson	0-2	0-0	1-2	3	2	5	3	1	0	0	0	2	20
22	Makhel Mitchell	1-1	0-0	0-0	0	2	2	1	2	0	1	0	0	7
23	Derrian Ford	0-0	0-0	0-0	0	0	0	0	0	0	0	0	0	1
	Team				2	1	3				1			
	Totals	19-56	2-16	19-32	17	28	45	21	59	9	14	5	4	200

FG % 1st Half: 8-24 33.3% 2nd half: 11-32 34.4% Game: 19-56 33.9% 3FG % 1st Half: 1-6 16.7% 2nd half: 1-10 10.0% Game: 2-16 12.5% FT % 1st Half: 8-17 47.1% 2nd half: 11-15 73.3% Game: 19-32 59.4%

Deadball Rebounds 8,1

### Auburn 72 • 12-3,2-1 SEC

	Total	3-Ptr		Rel	ooun	ıds ˌ							
Player	FG-FGA	FG-FGA	FT-FTA	Off	Def	Tot	PF	TP	Α	TO	Blk	Stl	Min
Jaylin Williams f	2-4	1-2	4-4	1	0	1	3	9	2	0	1	0	20
Johni Broome f	5-12	0-1	0-1	1	9	10	3	10	2	2	6	1	29
Chris Moore f	1-2	0-0	0-0	2	2	4	4	2	0	1	0	0	21
Wendell Green Jr. g	5-8	2-4	7-9	0	3	3	1	19	5	3	0	3	29
Zep Jasper g	2-5	0-2	1-2	0	1	1	4	5	1	0	0	1	20
K.D. Johnson	2-10	0-4	0-0	1	1	2	1	4	1	0	0	1	20
Tre Donaldson	1-3	1-1	0-0	0	0	0	1	3	0	0	0	0	11
Yohan Traore	0-1	0-1	0-0	0	0	0	1	0	0	1	0	0	6
Allen Flanigan	5-9	3-6	5-6	1	7	8	0	18	2	1	0	2	33
Dylan Cardwell	1-1	0-0	0-0	1	0	1	2	2	0	0	0	0	11
Team				0	2	2							
Totals	24-55	7-21	17-22	7	25	32	20	72	13	8	7	8	200
	Jaylin Williams f Johni Broome f Chris Moore f Wendell Green Jr. g Zep Jasper g K.D. Johnson Tre Donaldson Yohan Traore Allen Flanigan Dylan Cardwell Team	Player         FG-FGA           Jaylin Williams         f         2-4           Johni Broome         f         5-12           Chris Moore         f         1-2           Wendell Green Jr.         g         5-8           Zep Jasper         g         2-5           K.D. Johnson         2-10         Tre Donaldson           Tre Donaldson         1-3         10-1           Yohan Traore         0-1         Allen Flanigan         5-9           Dylan Cardwell         1-1         Team	Player   FG-FGA   FG-FGA   FG-FGA   Jaylin Williams   f   2-4   1-2   Johni Broome   f   5-12   0-1   Chris Moore   f   1-2   0-0   Wendell Green Jr.   g   5-8   2-4   Zep Jasper   g   2-5   0-2   K.D. Johnson   2-10   0-4   Tre Donaldson   1-3   1-1   Yohan Traore   0-1   0-1   Allen Flanigan   5-9   3-6   Dylan Cardwell   1-1   0-0   Team   1-2   1	Player   FG-FGA   FG-FGA   FT-FTA   Jaylin Williams   f   2-4   1-2   4-4   1-2	Player   FG-FGA   FG-FGA   FT-FTA   Off   Jaylin Williams   f   2-4   1-2   4-4   1   Johni Broome   f   5-12   0-1   0-1   1   Chris Moore   f   1-2   0-0   0-0   2   Wendell Green Jr.   g   5-8   2-4   7-9   0   Zep Jasper   g   2-5   0-2   1-2   0   0   0   0   1   Tre Donaldson   1-3   1-1   0-0   0   1   Traore   0-1   0-1   0-1   0-1   0   0   0   0   1   0-1   0   0   0   0   0   0   0   0   0	Player   FG-FGA   FG-FGA   FT-FTA   Off Def	Player   FG-FGA   FG-FGA   FT-FTA   Off Def Tot	Player   FG-FGA   FG-FGA   FT-FTA   Off Def Tot   PF	Player   FG-FGA   FG-FGA   FT-FTA   Off Def Tot   PF   TP   Jaylin Williams   f   2-4   1-2   4-4   1   0   1   3   9   10   10   10   10   10   10   10	Player   FG-FGA   FG-FGA   FT-FTA   Off Def Tot   PF   TP   A	Player   FG-FGA   FG-FGA   FT-FTA   Off Def Tot   PF   TP   A TO	Player   FG-FGA   FG-FGA   FT-FTA   Off Def Tot   PF   TP   A TO   Blk	Player   FG-FGA   FG-FGA   FT-FTA   Off Def Tot   PF   TP   A TO   Blk   St

FG % 1st Half: 12-29 41.4% 2nd half: 12-26 46.2% Game: 24-55 43.6% 3FG % 1st Half: 5-12 41.7% 2nd half: 2-9 22.2% Game: 7-21 33.3% FT % 1st Half: 7-9 77.8% 2nd half: 10-13 76.9% Game: 17-22 77.3%

Deadball Rebounds 0

Officials: Patrick Evans, Steven Anderson, Terry Oglesby Technical fouls: Arkansas-None. Auburn-Johni Broome. Attendance: 9121

Score by periods	1st	2nd	Total
Arkansas	25	34	59
Auburn	36	36	72

Last FG - ARK 2nd-01:27, AUB 2nd-02:11. Largest lead - ARK None, AUB by 15 2nd-17:26. ARK led for 00:00. AUB led for 39:31. Game was tied for 00:14.

| In Off | 2nd | Fast | Points | Paint | T/O | Chance | Break | Bench | BAK | 32 | 6 | 8 | 5 | 8 | 8 | BAUB | 32 | 25 | 11 | 5 | 27 |

Score tied - 0 times. Lead changed - 0 times.

## Missouri 68 • 12-2,1-1 SEC

		Total	3-Ptr		Rel	boun	ds							
##	Player	FG-FGA	FG-FGA	FT-FTA	Off	Def	Tot	PF	TP	Α	TO	Blk	Stl	Min
13	Ronnie DeGray III f	1-4	1-4	0-0	0	1	1	1	3	0	0	0	0	6
24	Kobe Brown f	3-7	0-0	5-6	2	0	2	4	11	2	2	0	0	20
02	Tre Gomillion g	3-7	1-2	0-0	0	1	1	2	7	1	1	0	0	25
05	D'Moi Hodge g	2-4	0-2	2-4	1	2	3	3	6	1	1	0	3	28
10	Nick Honor g	3-7	2-4	4-5	0	2	2	4	12	4	0	0	2	38
04	DeAndre Gholston	3-8	1-3	0-1	1	1	2	2	7	0	2	0	1	19
23	Aidan Shaw	1-3	0-1	0-0	2	2	4	2	2	0	0	0	0	13
35	Noah Carter	2-5	0-1	3-5	0	3	3	1	7	1	0	2	0	24
55	Sean East II	6-9	1-2	0-0	2	2	4	4	13	3	3	0	1	27
	Team				1	0	1				1			
	Totals	24-54	6-19	14-21	9	14	23	23	68	12	10	2	7	200

FG % 1st Half: 10-22 45.5% 2nd half: 14-32 43.8% Game: 24-54 44.4% 3FG % 1st Half: 4-9 44.4% 2nd half: 2-10 20.0% Game: 6-19 31.6% FT % 1st Half: 10-14 71.4% 2nd half: 4-7 57.1% Game: 14-21 65.7%

### Arkansas 74 • 12-2,1-1 SEC

			lotai	3-Ptr		Rei	ooun	ıas ˌ							
##	Player	F	FG-FGA	FG-FGA	FT-FTA	Off	Def	Tot	PF	TP	Α	TO	Blk	Stl	Min
13	Jordan Walsh	-	3-6	0-2	0-0	3	4	7	4	6	2	1	0	1	27
15	Makhi Mitchell		4-7	0-0	0-0	3	4	7	3	8	0	1	2	0	15
00	Anthony Black	,	2-7	1-4	1-2	0	2	2	1	6	5	4	1	1	40
01	Ricky Council IV	,	6-15	2-7	11-13	2	5	7	1	25	1	5	1	0	31
04	Davonte Davis	,	5-10	0-2	0-0	1	4	5	3	10	5	5	0	3	37
05	Joseph Pinion		4-7	3-6	2-2	1	0	1	4	13	0	0	0	1	27
11	Jalen Graham		0-0	0-0	0-0	0	0	0	0	0	0	0	0	0	2
20	Kamani Johnson		2-2	0-0	1-4	3	5	8	3	5	0	0	0	1	20
22	Makhel Mitchell		0-0	0-0	1-2	0	0	0	0	1	0	0	0	0	1
	Team					2	1	3				1			
	Totals	Т	26-54	6-21	16-23	15	25	40	19	74	13	17	4	7	200

FG % 1st Half: 10-28 35.7% 2nd half: 16-26 61.5% Game: 26-54 48.1% 3FG % 1st Half: 2-12 16.7% 2nd half: 4-9 44.4% Game: 6-21 28.6% FT % 1st Half: 5-10 50.0% 2nd half: 11-13 84.6% Game: 16-23 69.6%

Deadball Rebounds 4

Officials: Todd Austin, Olandis Poole, Don Daily Technical fouls: Missouri-None. Arkansas-None. Attendance: 19200

Score by periods	1st	2nd	Total
Missouri	34	34	68
Arkansas	27	47	74

Last FG - MIZ 2nd-00:20, ARK 2nd-03:11. Largest lead - MIZ by 17 1st-09:31, ARK by 8 2nd-08:45. MIZ led for 25:13. ARK led for 14:04. Game was tied for 00:39.

 
 Off
 2nd
 Fast

 T/O
 Chance
 Break
 Bench

 21
 8
 11
 29

 8
 14
 18
 19
 28 26 Score tied - 1 time Lead changed - 1 time





**84** #4/4 Alabama #15/16 ARKANSAS

33 36 Jan. 11, 2023 • Fayetteville, Ark. • Bud Walton Arena

Points Paint

84 69 **69** 



### Alabama 84 • 14-2,4-0 SEC

			Total	3-Ptr		Rel	ooun	ds							
##	Player		FG-FGA	FG-FGA	FT-FTA	Off	Def	Tot	PF	TP	Α	TO	Blk	Stl	Min
15	Noah Clowney	f	5-6	3-4	2-5	0	5	5	4	15	2	1	1	1	25
24	Brandon Miller	f	3-4	2-2	6-7	1	3	4	3	14	2	2	2	0	37
14	Charles Bediako	:	4-7	0-1	0-0	2	4	6	4	8	0	0	0	2	24
00	Jaden Bradley	,	2-9	1-2	0-2	0	4	4	0	5	3	2	0	1	21
01	Mark Sears	,	7-16	2-4	10-10	1	3	4	2	26	3	2	0	3	38
03	Rylan Griffen		1-2	0-1	3-4	0	1	1	1	5	0	1	0	0	13
04	Noah Gurley		1-3	1-3	0-2	0	6	6	1	3	0	1	1	1	20
05	Jahvon Quinerly		1-4	0-1	2-2	0	0	0	4	4	1	3	0	0	11
10	Dom Welch		1-3	0-2	2-4	0	1	1	2	4	0	0	1	0	9
23	Nick Pringle		0-0	0-0	0-0	1	1	2	1	0	0	1	0	0	2
	Team					3	1	4							
	Totals	T	25-54	9-20	25-36	8	29	37	22	84	11	13	5	8	200

FG % 1st Half: 10-26 38.5% 2nd half: 15-28 53.6% Game: 25-54 46.3% 3FG % 1st Half: 2-10 20.0% 2nd half: 7-10 70.0% Game: 9-20 45.0% FT % 1st Half: 11-19 57.9% 2nd half: 14-17 82.4% Game: 25-36 69.4%

Deadball Rebounds

## Arkansas 69 • 12-4,1-3 SEC

			Total	3-Ptr		Rel	ooun	ıds į							
##	Player		FG-FGA	FG-FGA	FT-FTA	Off	Def	Tot	PF	TP	Α	TO	Blk	Stl	Min
13	Jordan Walsh	f	1-5	0-1	0-0	0	2	2	2	2	0	0	0	0	17
15	Makhi Mitchell	f	3-5	0-0	4-6	3	2	5	5	10	1	3	0	1	27
22	Makhel Mitchell	f	2-2	0-0	1-1	2	2	4	3	5	0	1	2	1	22
00	Anthony Black	,	2-12	0-3	1-5	2	3	5	5	5	1	4	0	1	33
04	Davonte Davis	9	6-17	2-3	2-2	0	10	10	2	16	3	0	1	2	39
01	Ricky Council IV		4-10	0-2	7-9	0	2	2	1	15	3	5	0	1	36
05	Joseph Pinion		0-0	0-0	0-0	0	0	0	1	0	0	0	0	0	1
11	Jalen Graham		8-10	0-1	0-0	1	4	5	2	16	1	1	1	0	19
20	Kamani Johnson		0-0	0-0	0-0	0	0	0	2	0	0	0	0	0	6
23	Derrian Ford		0-0	0-0	0-0	0	0	0	0	0	0	0	0	0	0+
	Team					2	2	4				1			
	Totals	1	26-61	2-10	15-23	10	27	37	23	69	9	15	4	6	200

FG % 1st Half: 11-28 39.3% 2nd half: 15-33 45.5% Game: 26-61 42.6% 3FG % 1st Half: 0-3 0.0% 2nd half: 2-7 28.6% Game: 2-10 20.0% FT % 1st Half: 11-18 61.1% 2nd half: 4-5 80.0% Game: 15-23 65.2%

Officials: Keith Kimble,Chuck Jones,Tony Greene Technical fouls: Alabama-Jahvon Quinerly. Arkansas-Anthony Black. Attendance: 19200

1st 2nd Total 33 51 84 33 36 69 Score by periods Alabama

Last FG - BAMA 2nd-00:52, ARK 2nd-00:27. Largest lead - BAMA by 15 2nd-01:27, ARK by 3 1st-01:18. BAMA led for 32:34. ARK led for 04:46. Game was tied for 02:40.

Score tied - 5 times. Lead changed - 5 times.







#15/16 ARKANSAS

97 l

34 63

Rebounds FG-FGA FG-FGA FT-FTA Off Def Tot PF TP

**GAME 18** 

## Player

11

23

15 Makhi Mitchell

20 Kamani Johnson

00 Anthony Black 01 Ricky Council IV

Davonte Davis

Jalen Graham

Jordan Walsh

Derrian Ford

Team

05 Joseph Pinion

Arkansas 76 • 12-6,1-5 SEC

Total

1-3

4-9

4-11

7-17

0-1

0-0

4-4

1-1

FG % 1st Half: 10-17 58.8% 2nd half: 13-33 39.4% Game: 23-50 46.0% 3FG % 1st Half: 4-8 50.0% 2nd half: 3-9 33.3% Game: 7-17 41.2% FT % 1st Half: 11-12 91.7% 2nd half: 12-14 85.7% Game: 23-26 88.5%

3-Ptr

0-0

0-0

1-3

1-4

3-7

0-1

0-0

2-2

0-0

#25/25 ARKANSAS 35 41 Missouri 34 45

FG-FGA FG-FGA FT-FTA Off Def Tot PF

5-6

6-6

4-4

1-2

0-0

0-0 0 0 0

2-2

2-2 0 0

23-50 7-17 23-26 13 29 42 33

Jan. 18, 2023 • Columbia, Mo. • Mizzou Arena

Rehounds

1 8 9 5

2 6 3 0

0 0 0

2

79 l

TP

18

0

0

5

5 12

1 4 0

8 3 15 7 5 1 2 3 4 13 1 3 0 3

0

A TO Blk Stl Min

1 2 1 0 0 1 0 0

0 0 0 0

1

0 0

0 0 9

36

39

29

38

6 201

### Arkansas 84 • 12-5,1-4 SEC

Vanderbilt 97 • 9-8,2-2 SEC

Quentin Millora-Brow

Tyrin Lawrence g

## Player

10

00

01 Colin Smith

Myles Stute

Trey Thomas

Jordan Wright os Ezra Manjon 21 Liam Robbins

Lee Dort

Team

Totals

Score by periods

Arkansas

Vanderbilt

nz Noah Shelby

	·		Total	3-Ptr		Rel	oun	ds							
##	Player		FG-FGA	FG-FGA	FT-FTA	Off	Def	Tot	PF	TP	Α	TO	Blk	Stl	Min
15	Makhi Mitchell	f	4-7	1-1	2-4	3	5	8	5	11	0	0	1	0	22
22	Makhel Mitchell	f	4-5	0-0	0-3	1	1	2	3	8	1	1	2	0	17
00	Anthony Black	g	7-15	2-4	2-4	2	4	6	3	18	3	4	1	0	39
01	Ricky Council IV	g	8-12	3-6	5-7	3	0	3	4	24	1	1	0	2	40
04	Davonte Davis	g	6-14	0-3	5-5	1	2	3	4	17	4	2	0	0	39
05	Joseph Pinion		2-2	1-1	1-1	0	0	0	1	6	0	0	0	0	9
11	Jalen Graham		0-2	0-0	0-0	0	0	0	1	0	0	1	0	1	5
12	Barry Dunning Jr.		0-0	0-0	0-0	0	0	0	0	0	0	0	0	0	1
13	Jordan Walsh		0-6	0-3	0-0	0	2	2	3	0	2	1	1	0	17
20	Kamani Johnson		0-0	0-0	0-0	1	0	1	5	0	0	0	1	0	8
23	Derrian Ford		0-0	0-0	0-0	0	0	0	1	0	0	1	0	0	3
	Team					4	2	6							
	Totals		31-63	7-18	15-24	15	16	31	30	84	11	11	6	3	200

FG % 1st Half: 16-29 55.2% 2nd half: 15-34 44.1% Game: 31-63 49.2% 3FG % 1st Half: 2-6 33.3% 2nd half: 5-12 41.7% Game: 7-18 38.9% FT % 1st Half: 8-14 57.1% 2nd half: 7-10 70.0% Game: 15-24 62.5%

2-3 3-8

0-2

7-14

4-7

1-3

1-3

4-5

2-2

1st 2nd Total

42 42 **84** 34 63 **97** 

Total 3-Ptr

30

14

11

Deadhall

3

A TO Blk Stl Min

5 5 200

9

### Missouri 79 • 14-4,3-3 SEC

	·		Total	3-Ptr		Rel	boun	ds							
##	Player		FG-FGA	FG-FGA	FT-FTA	Off	Def	Tot	PF	TP	Α	TO	Blk	Stl	Min
13	Ronnie DeGray III	f	0-0	0-0	0-0	0	0	0	0	0	0	0	0	0	4
24	Kobe Brown	f	6-10	0-2	5-8	3	3	6	1	17	2	3	0	2	37
02	Tre Gomillion	g	1-3	0-0	0-0	1	0	1	2	2	0	0	0	0	11
05	D'Moi Hodge	g	1-7	0-5	5-6	1	1	2	3	7	1	2	2	2	27
10	Nick Honor	g	1-2	1-1	2-2	0	1	1	0	5	1	1	0	1	27
00	Mohamed Diarra		1-1	1-1	2-4	0	1	1	4	5	0	1	0	2	9
04	DeAndre Gholston		5-11	1-2	5-8	0	2	2	4	16	3	1	0	1	30
11	Isiaih Mosley		2-7	0-4	4-4	1	0	1	3	8	1	2	0	2	19
23	Aidan Shaw		2-2	2-2	1-2	1	1	2	3	7	0	0	0	1	11
55	Sean East II		3-6	0-3	6-6	0	2	2	3	12	0	1	0	2	25
	Team					0	5	5				1			
	Totals		22-49	5-20	30-40	7	16	23	23	79	8	12	2	13	200

Officials: Brian Dorsey, Owen Shortt, Tony Greene Technical fouls: Arkansas-None. Missouri-D'Moi Hodge. Attendance: 14448

Score by periods	1st	2nd	Total
Arkansas	35	41	76
Missouri	34	45	79

Last FG - ARK 2nd-00:02, MIZ 2nd-01:01.

Off 2nd Fast T/O Chance Break Bench 11 8 4 16 31 3 9 48 26 26 Score tied - 11 times

Largest lead - ARK by 10 2nd-07:03, MIZ by 6 2nd-16:39. ARK led for 26:40. MIZ led for 09:14. Game was tied for 04:06.

Lead changed - 17 times 14 26

Points Paint

ARK MIZ



Largest lead - ARK by 10 1st-00:49, VANDY by 14 2nd-07:43. ARK led for 14:25. VANDY led for 20:27. Game was tied for 05:08.

Officials: Jason Baker,K.B. Burdett,Doug Shows Technical fouls: Arkansas-Kamani Johnson. Vanderbilt-Ezra Manjon 2. Attendance: 9362

Total 3-Dtr

57 Ole Miss #25/25 ARKANSAS

29-56 10-18 29-36 15 23 38 20

In Paint 42 32

Points ARK VANDY

29 28

32 37

97 10

Off T/O 15 12

Score tied - 6 times

Lead changed - 6 times.

<sup>57</sup> 69

2nd Fast Chance Break 16 5 14 7







40 LSU RV/-- ARKANSAS

36 22 Jan. 24, 2023 • Fayetteville, Ark. • Bud Walton Arena

40 **60** 



Deadhall

Deadball Rebounds 2

Deadball

Rebounds 1

Ole Miss 57 • 9-10,1-6 SEC

Last FG - ARK 2nd-00:47, VANDY 2nd-01:12.

			local	J-FU		, ive	Journ	us .							
##	Player		FG-FGA	FG-FGA	FT-FTA	Off	Def	Tot	PF	TP	Α	TO	Blk	Stl	Min
00	Jayveous McKinnis	f	5-6	0-0	0-2	1	5	6	1	10	1	1	1	0	28
04	Jaemyn Brakefield	f	3-4	2-2	0-0	1	0	1	1	8	1	1	0	0	29
01	Amaree Abram	g	2-8	0-3	0-0	0	4	4	3	4	3	4	1	2	23
05	James White	g	2-6	0-1	0-0	0	3	3	1	4	3	4	0	1	22
11	Matthew Murrell	g	1-5	0-1	1-2	0	0	0	2	3	0	4	0	1	24
03	Myles Burns		3-8	0-1	2-2	2	5	7	1	8	1	0	0	2	23
10	Theo Akwuba		0-0	0-0	0-0	0	0	0	1	0	0	0	1	0	3
14	Tye Fagan		2-4	1-2	0-0	0	2	2	2	5	0	0	1	0	10
21	Robert Allen		2-2	0-0	1-2	0	1	1	2	5	1	1	1	0	12
24	Daeshun Ruffin		3-9	2-3	2-5	0	1	1	1	10	2	1	0	0	20
33	Josh Mballa		0-0	0-0	0-0	0	0	0	2	0	0	1	1	0	6
	Team					3	2	5							
	Totals		23-52	5-13	6-13	7	23	30	17	57	12	17	6	6	200
3F0	G % 1st Half: 12-23 52.29 G % 1st Half: 1-2 50.09 T % 1st Half: 4-6 66.79	6 2nd		-29 37.9 -11 36.4 -7 28.6	l% Gan		23-52 5-13 6-13	38	.2% .5% .2%						Deadball ebounds 6,3

FG % 1st Half: 12-23 52.2% 2nd half: 11-29 37.9% Game: 23-52 44.2% 3FG % 1st Half: 1-2 50.0% 2nd half: 4-11 36.4% Game: 5-13 38.5% FT % 1st Half: 4-6 66.7% 2nd half: 2-7 28.6% Game: 6-13 46.2%

### Arkansas 69 • 13-6,2-5 SEC

			Total	3-Ptr		Rel	ooun	ds							
##	Player		FG-FGA	FG-FGA	FT-FTA	Off	Def	Tot	PF	TP	Α	TO	Blk	Stl	Min
13	Jordan Walsh	f	5-9	2-4	1-3	1	6	7	1	13	0	3	0	1	40
20	Kamani Johnson	f	0-1	0-0	0-0	0	0	0	2	0	0	0	0	0	3
00	Anthony Black	g	7-17	0-1	3-6	1	2	3	3	17	8	2	0	5	37
01	Ricky Council IV	g	1-6	0-3	0-0	0	1	1	0	2	0	3	0	1	19
04	Davonte Davis	g	6-11	3-5	1-2	1	4	5	4	16	4	3	0	1	34
05	Joseph Pinion		5-10	3-6	0-0	1	4	5	0	13	0	0	1	1	21
12	Barry Dunning Jr.		0-0	0-0	0-0	0	0	0	0	0	0	0	0	0	2
15	Makhi Mitchell		1-1	0-0	2-2	0	2	2	2	4	1	0	1	1	16
22	Makhel Mitchell		1-1	0-0	2-4	2	3	5	3	4	1	0	2	2	21
23	Derrian Ford		0-1	0-1	0-0	0	0	0	1	0	0	0	0	0	7
	Team					2	1	3							
	Totals		26-57	8-20	9-17	8	23	31	16	69	14	11	4	12	200

FG % 1st Half: 13-30 43.3% 2nd half: 13-27 48.1% Game: 26-57 45.6% 3FG % 1st Half: 3-11 27.3% 2nd half: 5-9 55.6% Game: 8-20 40.0% FT % 1st Half: 3-8 37.5% 2nd half: 6-9 66.7% Game: 9-17 52.9%

Deadball Rebounds 5

Officials: Patrick Evans, Mike Nance, Don Daily Technical fouls: Ole Miss-None. Arkansas-None. Attendance: 19200

Score by periods	1st	2nd	Total
Ole Miss	29	28	57
Arkansas	32	37	69

Last FG - OM 2nd-00:59, ARK 2nd-00:06. Largest lead - OM by 5 1st-13:37, ARK by 21 2nd-06:16. OM led for 12:42. ARK led for 24:39. Game was tied for 02:39.

 
 Off T/O
 2nd Chance
 Fast Break Bench 6
 Bench 28

 6
 6
 12
 28

 15
 7
 7
 21
 Points 28 36 OM ARK

Score tied - 4 times. Lead changed - 9 times.

SU 40 • 12-8,1-7 SE	SU	40	•	12-8,1-7	SEC
---------------------	----	----	---	----------	-----

		Total	3-Ptr		Ret	oour	ıds							
##	Player	FG-FGA	FG-FGA	FT-FTA	Off	Def	Tot	PF	TP	Α	TO	Blk	Stl	Min
12	KJ Williams f	2-10	0-1	5-7	4	7	11	1	9	1	2	2	2	38
13	Jalen Reed f	1-5	0-0	0-0	0	3	3	3	2	1	3	1	0	28
20	Derek Fountain f	1-3	0-0	3-4	3	3	6	4	5	1	2	0	2	24
11	Justice Williams	3-9	0-1	1-2	0	2	2	3	7	2	1	0	0	32
44	Adam Miller	3-12	1-6	2-3	0	0	0	2	9	1	1	0	1	34
00	Trae Hannibal	4-10	0-0	0-0	3	2	5	0	8	0	1	0	0	20
01	Cam Hayes	0-4	0-1	0-0	0	4	4	0	0	0	1	0	0	16
04	Kendal Coleman	0-1	0-0	0-0	1	0	1	2	0	0	2	0	0	6
15	Tyrell Ward	0-0	0-0	0-0	0	0	0	0	0	0	1	0	0	2
	Team				3	0	3				1			
	Totals	14-54	1-9	11-16	14	21	35	15	40	6	15	3	5	200

FG % 1st Half: 3-25 | 12.0% | 2nd half: 11-29 | 37.9% | Game: 14-54 | 25.9% | 3FG % 1st Half: | 0-3 | 0.0% | 2nd half: 1-6 | 16.7% | Game: 1-9 | 11.1% | FT % 1st Half: | 8-11 | 72.7% | 2nd half: 3-5 | 60.0% | Game: 1-16 | 68.8%

### Arkansas 60 • 14-6,3-5 SEC

		Total	. 3-Ptr		Rel	ooun	ıds							
##	Player	FG-FGA	FG-FGA	FT-FTA	Off	Def	Tot	PF	TP	Α	TO	Blk	Stl	Min
13	Jordan Walsh	2-6	0-1	0-0	0	1	1	2	4	0	1	0	0	25
15	Makhi Mitchell	4-6	0-0	2-2	3	5	8	2	10	1	3	3	0	28
00	Anthony Black	3-9	3-5	5-6	2	5	7	3	14	3	3	0	3	37
01	Ricky Council IV	4-13	0-3	2-3	0	6	6	0	10	7	1	0	1	40
04	Davonte Davis	7-8	2-2	0-0	0	7	7	0	16	3	2	0	2	40
05	Joseph Pinion	0-2	0-2	0-0	0	0	0	1	0	0	0	0	0	6
11	Jalen Graham	3-7	0-0	0-1	0	3	3	1	6	0	1	1	1	17
20	Kamani Johnson	0-0	0-0	0-0	1	0	1	3	0	1	1	1	0	7
	Team				1	2	3							
	Totals	23-51	5-13	9-12	7	29	36	12	60	15	12	5	7	200

FG % 1st Half: 15-26 57.7% 2nd half: 8-25 32.0% Game: 23-51 45.1% 3FG % 1st Half: 4-7 57.1% 2nd half: 1-6 16.7% Game: 5-13 38.5% FT % 1st Half: 4-4 10.00 2nd half: 5-8 62.5% Game: 9-12 75.0%

Officials: Jason Baker, Chuck Jones, Terry Oglesby Technical fouls: LSU-None. Arkansas-None Attendance: 19200

Score by periods	1st	2nd	Total
LSU	14	26	40
Arkansas	38	22	60

Last FG - LSU 2nd-03:23, ARK 2nd-03:47. Largest lead - LSU None, ARK by 25 1st-03:36. LSU led for 00:00. ARK led for 38:09. Game was tied for 01:51.

7/0 Chance Break Bench 4 8 7 8 18 5 15 6 Points Paint 22 28 ARK

Score tied - 1 time. Lead changed - 0 times.





### RV/-- ARKANSAS 64 #17/17 Baylor

33 40 27







RV/RV Texas A&M RV/-- ARKANSAS

42 39

Jan. 31, 2023 • Fayetteville, Ark. • Bud Walton Are

81



### Arkansas 64 • 14-7

		Tota	3-Ptr		Re	oour	ıds							
##	Player	FG-FG	A FG-FGA	FT-FTA	Off	Def	Tot	PF	TP	Α	TO	Blk	Stl	Min
13	Jordan Walsh	2-4	0-0	0-0	0	1	1	5	4	0	1	2	1	18
15	Makhi Mitchell	2-2	0-0	0-0	1	3	4	5	4	1	1	1	0	16
00	Anthony Black	3-7	0-2	1-1	1	5	6	0	7	3	2	0	1	36
01	Ricky Council IV	10-1	7 2-4	3-3	1	0	1	2	25	2	1	0	0	39
04	Davonte Davis	6-13	2-7	2-3	1	1	2	2	16	4	5	0	0	37
05	Joseph Pinion	0-1	0-1	0-0	1	0	1	0	0	0	0	0	0	3
11	Jalen Graham	2-6	0-0	0-4	3	6	9	4	4	4	3	0	2	24
12	Barry Dunning Jr.	0-0	0-0	0-0	0	0	0	0	0	0	0	0	0	0+
20	Kamani Johnson	0-0	0-0	0-0	0	1	1	1	0	0	0	0	0	3
22	Makhel Mitchell	2-3	0-0	0-0	2	5	7	4	4	2	1	3	0	24
	Team				0	3	3				1			
	Totals	27-5	3 4-14	6-11	10	25	35	23	64	16	15	6	4	200

FG % 1st Half: 14-23 60.9% 2nd half: 13-30 43.3% Game: 27-53 50.9% 3FG % 1st Half: 2-6 33.3% 2nd half: 2-8 25.0% Game: 4-14 28.6% FT % 1st Half: 3-7 42.9% 2nd half: 3-4 75.0% Game: 6-11 54.5%

Deadball Rebounds

### Baylor 67 ● 16-5

		Total	3-Ptr		Rel	ooun	ds							
##	Player	FG-FGA	FG-FGA	FT-FTA	Off	Def	Tot	PF	TP	Α	TO	Blk	Stl	Min
00	Flo Thamba f	0-0	0-0	3-4	2	4	6	2	3	0	0	1	1	26
11	Jalen Bridges	3-5	1-1	3-4	5	2	7	3	10	0	0	0	2	26
01	Keyonte George	8-20	2-5	6-6	0	3	3	3	24	3	3	0	1	33
04	LJ Cryer	6-13	2-4	6-6	1	1	2	2	20	1	2	0	0	36
10	Adam Flagler	1-11	0-3	3-4	0	3	3	2	5	0	1	0	1	34
03	Dale Bonner	0-1	0-1	0-0	0	0	0	1	0	0	0	0	0	1
13	Langston Love	1-6	1-3	0-0	1	0	1	3	3	0	0	0	0	19
15	Josh Ojianwuna	0-0	0-0	0-0	0	3	3	1	0	1	2	0	2	15
33	Caleb Lohner	1-3	0-1	0-0	2	2	4	2	2	0	0	0	0	10
	Team				4	2	6							
	Totals	20-59	6-18	21-24	15	20	35	19	67	5	8	1	7	200

 FG % 1st Half:
 8-33
 24.2%
 2nd half:
 12-26
 46.2%
 Game:
 20-59
 33.9%

 3FG % 1st Half:
 3-12
 25.0%
 2nd half:
 3-6
 50.0%
 Game:
 6-18
 33.3%

 FT % 1st Half:
 8-9
 88.9%
 2nd half:
 13-15
 86.7%
 Game:
 21-24
 87.5%

Deadball Rebounds 2

Officials: Darron George,Keith Kimble,Kipp Kissinger Technical fouls: Arkansas-TEAM. Baylor-None. Attendance: 10627

Score by periods	1st	2nd	Total
Arkansas	33	31	64
Baylor	27	40	67

Last FG - ARK 2nd-00:04, BAYLOR 2nd-01:21. Largest lead - ARK by 8 2nd-19:33, BAYLOR by 11 1st-10:36. ARK led for 14:57. BAYLOR led for 22:23. Game was tied for 02:40. ARK 34 8 5 5 8 BAYLOR 22 13 12 10 5

> Score tied - 4 times Lead changed - 6 times.







65 RV/-- ARKANSAS South Carolina

36 29 27 36







## Arkansas 65 • 16-7,5-5 SEC

			Total	3-Ptr		ds										
##	Player		FG-FGA	FG-FGA	FT-FTA	Off	Def	Tot	PF	TP	Α	TO	Blk	Stl	Min	
15	Makhi Mitchell	f	1-2	0-0	0-0	1	1	2	0	2	0	0	0	0	5	
22	Makhel Mitchell	f	2-5	0-0	1-2	1	3	4	2	5	0	0	1	0	19	
00	Anthony Black	g	4-10	0-1	5-7	1	5	6	3	13	4	2	2	1	40	
01	Ricky Council IV	g	4-10	0-3	2-2	0	3	3	2	10	3	2	0	0	40	
04	Davonte Davis	g	5-12	4-10	1-2	0	4	4	3	15	2	3	0	2	40	
11	Jalen Graham		8-10	0-0	0-0	1	1	2	2	16	1	3	0	0	22	
13	Jordan Walsh		2-6	0-1	0-0	6	4	10	2	4	1	1	1	0	33	
20	Kamani Johnson		0-0	0-0	0-0	0	0	0	0	0	0	0	1	0	1	
	Team					0	1	1								
	Totals		26-55	4-15	9-13	10	22	32	14	65	11	11	- 5	3	200	

FG % 1st Half: 15-26 57.7% 2nd half: 11-29 37.9% Game: 26-55 47.3% 3FG % 1st Half: 2-5 40.0% 2nd half: 2-10 20.0% Game: 4-15 26.7% FT % 1st Half: 4-5 80.0% 2nd half: 5-8 62.5% Game: 9-13 69.2%

### South Carolina 63 • 8-15,1-9 SEC

			Total	3-Ptr		Rel	oun	ds							
##	Player		FG-FGA	FG-FGA	FT-FTA	Off	Def	Tot	PF	TP	Α	TO	Blk	Stl	Min
10	Hayden Brown	f	4-13	0-3	2-4	3	1	4	3	10	1	2	0	4	34
23	Gregory "GG" Jackson	f	3-8	2-3	1-2	0	7	7	2	9	0	3	1	0	33
33	Josh Gray	С	9-14	0-1	2-4	7	7	14	2	20	1	0	1	0	27
02	Chico Carter, Jr.	g	0-3	0-1	0-0	0	0	0	0	0	4	3	0	0	18
05	Meechie Johnson	g	6-13	5-8	3-4	0	3	3	3	20	4	0	0	1	33
01	Jacobi Wright		2-5	0-1	0-0	0	1	1	2	4	0	0	0	0	27
12	Zachary Davis		0-2	0-2	0-0	0	0	0	1	0	2	1	0	1	13
30	Daniel Hankins-Sanfo		0-0	0-0	0-0	0	0	0	0	0	0	0	0	0	2
31	Benjamin Bosmans-Ver		0-0	0-0	0-0	2	2	4	0	0	0	1	1	0	13
	Team					1	0	1							
	Totals		24-58	7-19	8-14	13	21	34	13	63	12	10	3	6	200

FG % 1st Half: 10-30 33.3% 2nd half: 14-28 50.0% Game: 24-58 41.4% 3FG % 1st Half: 2-8 25.0% 2nd half: 5-11 45.5% Game: 7-19 36.8% FT % 1st Half: 5-8 62.5% 2nd half: 3-6 50.0% Game: 8-14 57.1%

Officials: Lucas Santos, Wil Howard, Mike Nance Technical fouls: Arkansas-None. South Carolina-None. Attendance: 11558

Score by periods	1st	2nd	Total
Arkansas	36	29	65
South Carolina	27	36	63

Last FG - ARK 2nd-01:21, USC 2nd-01:40. Largest lead - ARK by 13 2nd-17:42, USC by 1 1st-16:55. ARK led for 34:10. USC led for 04:02. Game was tied for 01:48.

Points Paint T/O Chance Break Bench ARK 38 7 10 8 20 USC 34 14 12 8 4

### Texas A&M 70 • 15-7.7-2 SEC

			Total	3-Ptr		Rel	ooun	ds							
##	Player		FG-FGA	FG-FGA	FT-FTA	Off	Def	Tot	PF	TP	Α	TO	Blk	Stl	Min
15	Henry Coleman III	f	7-17	0-0	4-5	7	8	15	4	18	1	2	0	4	35
34	Julius Marble	f	3-9	0-0	2-6	4	3	7	4	8	1	0	2	1	22
00	Dexter Dennis	g	4-7	0-0	1-3	1	4	5	2	9	1	0	0	2	31
04	Wade Taylor IV	g	6-19	2-7	4-4	0	1	1	4	18	2	2	0	1	34
23	Tyrece Radford	g	6-19	2-4	3-6	6	1	7	3	17	6	1	0	0	36
02	Hayden Hefner		0-0	0-0	0-0	0	0	0	0	0	1	0	0	0	7
11	Andersson Garcia		0-1	0-0	0-0	2	0	2	5	0	0	2	0	2	16
13	Solomon Washington		0-3	0-1	0-0	0	0	0	0	0	0	0	0	0	4
20	Andre Gordon		0-1	0-0	0-0	0	2	2	1	0	0	1	0	0	15
	Team					4	3	7							
	Totals		26-76	4-12	14-24	24	22	46	23	70	12	8	2	10	200

 FG % 1st Half:
 13-38
 34.2%
 2nd half:
 13-38
 34.2%
 Game:
 26-76
 34.2%

 3FG % 1st Half:
 1-4
 25.0%
 2nd half:
 3-8
 37.5%
 Game:
 4-12
 33.3%

 FT % 1st Half:
 7-12
 58.3%
 2nd half:
 7-12
 58.3%
 Game:
 14-24
 58.3%

 Deadball Rebounds

### Arkansas 81 • 15-7,4-5 SEC

		Total	3-Ptr		Rel	oour	ıds ˌ							
##	Player	FG-FGA	FG-FGA	FT-FTA	Off	Def	Tot	PF	TP	Α	TO	Blk	Stl	Min
15	Makhi Mitchell	3-5	0-0	0-0	1	4	5	3	6	0	0	3	1	15
22	Makhel Mitchell	4-8	0-0	1-3	5	8	13	4	9	0	0	7	1	32
00	Anthony Black	2-4	0-1	7-9	1	4	5	3	11	7	4	0	2	38
01	Ricky Council IV	6-16	1-7	6-8	1	5	6	3	19	4	4	1	1	39
04	Davonte Davis	7-13	4-8	1-2	0	1	1	1	19	4	4	0	1	37
11	Jalen Graham	2-2	0-0	1-2	0	0	0	2	5	0	2	2	0	12
13	Jordan Walsh	4-8	1-2	3-4	3	4	7	3	12	1	2	0	1	27
	Team				2	1	3				1			
	Totals	28-56	6-18	19-28	13	27	40	19	81	16	17	13	7	200

FG % 1st Half: 15-26 57.7% 2nd half: 13-30 43.3% Game: 28-56 50.0% 3FG % 1st Half: 3-9 33.3% 2nd half: 3-9 33.3% Game: 6-18 33.3% FT % 1st Half: 9-11 81.8% 2nd half: 10-17 58.8% Game: 19-28 67.9% Deadball

Officials: Doug Sirmons, Bart Lenox, Don Daily Technical fouls: Texas A&M-None, Arkansas-None, Attendance: 19200

Score by periods	1st	2nd	Total		In	Off	2nd	Fast	
Texas A&M	34	36	70	Points TA&M	Paint	T/0	Chance		Bench
Arkansas	42	39	81	1 A &M	38 38	10	19	10	17

Last FG - TA&M 2nd-00:21, ARK 2nd-00:00. Largest lead - TA&M None, ARK by 13 2nd-07:52. TA&M led for 00:00. ARK led for 37:03. Game was tied for 02:57.

Score tied - 4 times Lead changed - 0 times.