

# MISSISSIPPI STATE 2022-23 BASKETBALL

11 NCAA TOURNAMENT APPEARANCES 1963 • 1991 • 1995 • 1996 • 2002 • 2003 2004 • 2005 • 2008 • 2009 • 2019

MEN'S BASKETBALL CONTACT MATT DUNAWAY • MDUNAWAY@ATHLETICS.MSSTATE.EDU CELL (727) 215-3857 • OFFICE (662) 325-8881

# Mississippi State (16-8 • 4-7 SEC) vs. Arkansas (17-7 • 6-5 SEC)



GAME 25 • BUD WALTON ARENA • FAYETTEVILLE, ARKANSAS • SATURDAY, FEBRUARY 11 • 5:05 PM CT

TV: SEC NETWORK • WATCH ESPN APP • RADIO: 100.9 WKBB-FM • STARKVILLE • ONLINE: HAILSTATE.COM • THE VARSITY NETWORK APP

NOV: 7-0 • DEC: 4-2 • JAN: 3-6 • FEB: 2-0 • MAR: 0-0 HOME: 10-3 • AWAY: 2-4 • NEUTRAL: 4-1 • OT: 1-0

DATE	OPPONENT • TV	SCORE • TIME
11/07	Texas A&M-Corpus Christi • SECN	N+ W • 63-44
Barsto	ool Sports Invite • Philadelphia, P	ennsylvania
	vs. Akron • Barstool.TV	W • 73-54
	Arkansas-Pine Bluff • SECN+	W • 80-47
	yers Tipoff Regional Round • Sta	
	South Dakota • SECN	W • 79-42
	yers Tipoff • Fort Myers, Florida	
	vs. Marquette • FS1	W • 58-55
	vs. Utah • FS1	W • 52-49
11/28	Omaha • SECN+	W • 74-54
12/03	Mississippi Valley State • SECN+	W • 82-52
12/11	at Minnesota • BTN	W • 69-51
Magno	olia Madness • Jackson, Mississip	pi
	vs. Jackson State • SECN+	W • 69-59
12/17	Nicholls • SECN	W • 68-66
Battle	in the Vault • Lincoln, Nebraska	
	vs. Drake • Baller.TV	L • 58-52
12/28	No. 8 Alabama • SEC • SECN	L • 78-67
01/03		L • 87-53
01/07	Ole Miss • SEC • CBS	W • 64-54
	at Georgia • SEC • SECN	L • 58-50
01/14		L • 69-63
	No. 9 Tennessee • SEC • ESPN2	L • 70-59
01/21	Florida • SEC • SECN	L • 61-59
01/25	at No. 2 Alabama • SEC • SECN	L•66-63
SEC Ch	allenge/Big 12 Challenge • Stark	ville
01/28		<b>V • 81-74 • OT</b>
01/31	at South Carolina • SEC • SECN	W • 66-51
	Missouri • SEC • SECN	W • 63-52
02/08	LSU • SEC • SECN	W • 64-53
02/11	at Arkansas • SEC • ESPNU	5 PM
02/15		7:30 PM
02/18		2:30 PM
02/21		6 PM
	Texas A&M • SEC • SECN	2:30 PM
02/28	South Carolina • SEC • SECN	8 PM
03/04	at Vanderbilt • SEC • SECN	7:30 PM
SEC To	urnament • Nashville, Tennesse	•
03/08-	03/12	TBD

Home Games in Maroon and Bolded • Rankinas reflect AP Top 25 on gameday.

# WHAT'S INSIDE • TABLE OF CONTENTS

MUNI SINSIDE . INDIE OL CONTENIS	
Schedule & Results • Projected Starting Five	1
Off The Bench • Stats Comparison	2
TV/Radio Chart • 2022-23 Roster • Pronunciation Gu	ide 3
2022-23 Overall/SEC Stats	4-5
SEC Standings/Leaders • NET Rankings/Breakdown	6
Series History • LSU • Matchup Breakdown	7
Team Notebook	8-11
Game-by-Game Stats • Lineups • Lead/Trail/Tied Ha	lf 12
Speciality Stats • Scoring Breakdown	13
MSU/Coach Jans Record When • Top 25	14-15
2022-23 Box Scores	16-21
Coach Jans Records	22-24
Player Career Game-by-Game Stats	25-31
Player Season/Career Highs • Player Pages	32-45
Coach Jans	46

### MISSISSIPPI STATE PROJECTED STARTING FIVE • BASED ON PREVIOUS GAME

NO. 10 · DASHAWN DAVIS · G · 6-2 · 195 · SR. · THE BRONX, NEW YORK 2022-23 • 7.9 PPG • 52-139 FG • 30-77 3-PT FG • 31-42 FT • 3.5 APG • 2.0 RPG • 1.7 SPG LAST GAME • LSU • 2 PTS • 0-4 FG • 0-3 3-PT FG • 2-2 FT • 6 ASST • 2 STL • 2 REB 2021-22 • OREGON STATE • 10.9 PPG • 123-269 FG • 9-48 3-PT FG • 38-58 FT • 5.5 APG • 3.1 RPG • 1.4 SPG

- Davis has started 40 of 48 career GMS between MSU and ORST Posted 2.0 ASST-TO Ratio (6th), 4.1 APG (6th) and 2.0 SPG (T-4th) in SEC GMS (02/11)
- Registered 21 career GMS of 10+ PTS 2 career GMS of 20+ PTS 25 career GMS of 5+ ASST 11 of 24 career GMS with 2+ STL in 2022-23
- Secured a SEC-best 14 PTS at No. 2 Alabama (01/25) Posted 16 PTS vs. No. 11 TCU (01/28) Tied season's best 6 ASST vs. LSU (02/08)
- MSU best 15 of 18 PTS in 2nd half where he drained a career-best 6 treys vs. Utah (11/23) 15.0 PPG as Fort Myers Tip-Off All-Tournament Team
- Paced Pac-12 with 5.5 APG in 2021-22 at Oregon State Last ORST player to lead Pac-12 in assists was Gary Payton, a Naismith Hall of Famer
- Played freshman and sophomore seasons at Trinity Valley CC in Texas where he was a 2020-21 NJCAA All-America First-Team pick.

NO. 3 · SHAKEEL MOORE · G · 6-1 · 190 · JR. · GREENSBORO, NORTH CAROLINA 2022-23 • 9.0 PPG • 75-183 FG • 23-85 3-PT FG • 26-33 FT • 3.0 RPG • 2.1 SPG • 2.1 APG LAST GAME • LSU • 13 PTS • 6-13 FG • 1-5 3-PT FG • 0-0 FT • 4 REB • 1 ASST 2021-22 • 8.8 PPG • 108-271 FG • 44-140 3-PT FG • 39-51 FT • 3.0 RPG • 2.2 APG • 1.6 SPG

- Moore has played in 81 career GMS, while making 34 of 36 starts at MSU 1 of 15 on Naismith Defensive Player of the Year Watch List (01/26)
- 20 of 25 career GMS of 10+ PTS at MSU MSU and NCST are 18-7 when he scores 10+ PTS Provided 13.0 PPG over last 7 GMS (01/17-02/08)
- Top 2 scoring efforts in 5 GM stretch (01/17-01/31) Career-high 22 PTS at SC (01/31) 20 PTS vs. No. 9 TENN (01/17) 100 STL in 56 GMS at MSU
- Recorded 2+ STL in 42 of 81 career GMS; 31X at MSU 2+ treys in 28 career GMS, 21X at MSU 3+ ASST in 22 GMS at MSU; 12x vs. SEC OPP
- 2.1 SPG are 2nd in the SEC (02/11) 1.6 SPG were 12th in the SEC (2021-22) 1.4 SPG were 9th in the ACC (2020-21)

NO. O D.J. JEFFRIES • F • 6-7 • 215 • SR. • OLIVE BRANCH, MISSISSIPPI 2022-23: 9.2 PPG • 77-229 FG • 30-107 3-PT FG • 37-64 FT • 6.1 RPG • 1.8 APG • 1.3 SPG LAST GAME • LSU • 18 PTS • 5-9 FG • 5-6 3-PT FG • 3-4 FT • 7 REB • 4 ASST • 1 STL 2021-22 • 8.9 PPG • 110-260 FG • 29-99 3-PT FG • 53-73 FT • 4.2 RPG • 1.9 APG • 0.7 SPG • 0.5 BPG

- Jeffries has played in 105 career GMS Started 55 of 58 GMS at MSU 10+ PTS in 55 career GMS Surpassed 1,000 career PTS vs. LSU (02/08)
- MSU is 21-8, while MSU and Memphis are 42-13 when he scores 10+ PTS Amassed 14.0 PPG, 8.0 RPG, 2.5 APG in February (02/04-02/08)
- MEM high 23 PTS vs. Ole Miss (11/23/19) MSU high 19 vs. Winthrop (12/21/21) 2022-23 and SEC high 18 PTS vs. LSU (02/08/23)
- 44 career GMS of 5+ REB 25 career GMS with 2+ 3-PT FGs 24 career GMS with 3+ ASST 23 career GMS with 2+ STL 19 career GMS with 2+ BLK
- Teammates with Cameron Matthews at Olive Branch HS where team won the 2017-18 Class 5A state title inside Jackson's Mississippi Coliseum.
  - NO. 4 CAMERON MATTHEWS F 6-7 225 JR. OLIVE BRANCH, MISSISSIPPI

2022-23 • 6.8 PPG • 61-130 FG • 4-28 3-PT FG • 37-55 FT • 5.3 RPG • 2.1 APG • 1.7 SPG • 0.8 BPG LAST GAME • LSU • 6 PTS • 3-6 FG • 0-0 3-PT FG • 0-0 FT • 5 STL • 4 REB • 2 ASST 2021-22 • 2.9 PPG • 36-68 FG • 4-13 3-PT FG • 21-36 FT • 3.9 RPG • 1.3 SPG • 1.3 APG • 0.5 BPG

- Matthews has played in 88 career GMS 35 career GMS with 2+ ASST 32 career GMS of 2+ STL 31 career GMS of 5+ REB 7 career GMS of 10+ PTS
- 9 of top 14 scoring efforts have come in 2022-23 Season-high 14 PTS vs. USD (11/17) 1st double-double: 10 PTS and 10 REB vs. No. 11 TCU (01/28)
- Only SEC player in 2022-23 to have 5 ASST, 5 BLK & 5 STL during at least 1 game (02/11) 5 STL vs. LSU (02/08) 5 ASST vs. Ole Miss (01/07)
- 5 BLK vs. TAMU-CC (11/07) Career-high 19 PTS vs. Memphis (03/28/21) SEC career-best 10 PTS vs. Missouri (02/04/23) and Georgia (01/12/22)
- Teammates with D.J. Jeffries at Olive Branch HS where team won the 2017-18 Class 5A state title inside Jackson's Mississippi Coliseum

NO. 1 • TOLU SMITH • F • 6-11 • 245 • R-SR. • BAY ST. LOUIS, MISSISSIPPI 2022-23 • 14.7 PPG • 132-226 FG • 0-0 3-PT FG • 89-163 FT • 8.3 RPG • 1.8 APG • 0.8 BPG LAST GAME • LSU • 10 PTS • 5-8 FG • 0-0 3-PT FG • 0-5 FT • 7 REB • 1 ASST 2021-22 • 14.2 PPG • 110-191 FG • 0-0 3-PT FG • 78-120 FT • 6.5 RPG • 1.0 SPG • 1.0 APG

- Smith has started 74 of 75 career GMS at MSU 10+ PTS in 55 of 75 GMS at MSU 20+ PTS in 15 GMS 9 of 15 GMS of 20+ PTS vs. SEC OPP • 2022-23 All-SEC Preseason First-Team • 2022-23 and non-con career-high 27 PTS vs. No. 11 TCU (01/28) • Career-best 27 PTS vs. Florida (01/16/2021)
- Notched 16.9 PPG (135) and 9.8 RPG (78) in last 8 GMS (01/14-02/04) fueled by 5 double-doubles 2x SEC POW (11/07 and 02/06) in 2022-23
- Smith & UK's Oscar Tshiebwe are only SEC players to rank top 10 in PPG (14.7 10th) along with top 5 in RPG (8.3 3rd) and FG % (58.4 1st) (02/11)
- Career-high 16 REB vs. Marguette (11/21) and Utah (11/23) 20 career double-doubles; 7 in 2022-23 8 career GMS of 20+ PTS & 10+ REB • 1,000 career PTS vs. Ole Miss (01/07) and 1,000 MSU PTS vs. Missouri (02/04) • 6th player since 2017-18 and 42nd overall to reach 1K at MSU
- His 57.6 FG% is 6th at MSU among players with 300+ FGs Led MSU in REB in 47 of 75 GMS Notched 27 PTS and 13 REB vs. No. 11 TCU (01/28)

### STATS COMPARISON

MISS	ISSIPPI ST CATEGORY	ARKANSAS
65.5	Points Per Game	75.0
58.5	Opponent Points Per Game	65.5
+7.0	Scoring Margin	+9.4
42.0	Field Goal Percentage	48.0
38.6	Opponent Field Goal Percentage	41.2
27.9	3-Pt. Field Goal Percentage	31.0
30.9	Opponent 3-Pt. Field Goal Percenta	ge 31.4
5.7	3-Pts. Per Game	4.9
7.3	Opponent 3-Pts. Per Game	5.4
62.4	Free Throw Percentage	70.3
11.8	Free Throws Made Per Game	15.3
9.5	Opponent Free Throws Made Per Ga	me 14.2
37.7	Rebounds Per Game	35.8
33.8	Opponent Rebounds Per Game	32.2
+3.9	Rebounding Margin	+3.6
14.5	Assists Per Game	13.6
12.5	Turnovers Per Game	13.3
15.5	Turnovers Forced Per Game	15.0
+3.0	Turnover Margin	+1.7
1.2	Assist/Turnover Ratio	1.0
9.5	Steals Per Game	8.5
3.7	Blocks Per Game	5.2

### HALF TOTALS • HIGHS/LOWS

### MOST FIRST HALF POINTS

MSU	41	Arkansas-Pine Bluff • 11/13/2022
OPP	46	No. 8 Tennessee • 01/03/2023

### **FEWEST FIRST HALF POINTS**

MSU	19	at Georgia • 01/11/2023
OPP	15	South Dakota • 11/17/2022

### MOST SECOND HALF POINTS

MSU	44	Mississippi Valley State • 12/03/2022
OPP	47	No. 9 Tennessee • 01/17/2023

### **FEWEST SECOND HALF POINTS**

MSU	21	vs. Drake • 12/20/2022
OPP	14	Texas A&M Corpus Christi • 11/07/2022

### LARGEST HALFTIME LEAD

MSU	23 • 38-15	South Dakota • 11/1//2022
OPP	24 • 46-22	No. 8 Tennessee • 01/03/2023

### **LARGEST MARGIN OF VICTORY**

MSU	37 • 79-42	South Dakota •11/17/2022
OPP	34 • 87-53	No. 8 Tennessee • 01/03/2023

### LARGEST DEFICIT ERASED TO WIN

MSU 12 • 20-8 Texas A&M Corpus Christi • 11/07/2022

OPP 10 • 35-25 vs. Drake • 12/20/2022

### ON THE AIR - SOCIAL MEDIA

### **TELEVISION**

- ESPNU ESPN App
- Ch. 208 DirecTV Ch. 206 C-Spire
- Ch. 141 Dish Ch. 1162 MaxxSouth Michael Eaves • Play-by-Play Dane Bradshaw • Analyst

### RADIO

- WKBB-FM 100.9 Starkville West Point
- Hail State Live www.HailState.com/Watch
- Hail State App Varsity Network App Neal Price • Play-by-Play Richard Williams • Analyst

### SOCIAL MEDIA

- Facebook
  - www.Facebook.com/HailStateMBK
- Twitter Instagram Coach Jans @HailStateMBK • @CoachChrisJans

### MISSISSIPPI STATE OFF THE BENCH • NUMERICAL • TRANFERS • FRESHMEN

NO. 11 • ERIC REED JR. • G • 6-2 • 200 • G-SR. • BATON ROUGE, LOUISIANA

2022-23 • 4.3 PPG • 36-120 FG • 19-80 3-PT FG • 12-18 FT • 2.2 RPG • 1.0 APG

LAST GAME • LSU • 0 PTS • 0-0 FG • 0-0 3-PT FG • 0-0 FT • 1 REB • 1 STL

2021-22 • SOUTHEAST MISSOURI • 16.1 PPG • 155-367 FG • 71-196 3-PT FG • 101-124 FT • 3.2 RPG • 1.7 APG • 1.0 SPG

- Reed Jr. has started 70 of 80 career GMS between MSU and SEMO Captured 2021-22 OVC First-Team & NABC All-District 18 Second Team
- Season-high 15 PTS versus Marquette (11/21) SEC-best 9 PTS and 8 REB against Ole Miss (01/07) Sits 118 away from 1,000 career PTS
- 39 career GMS of 10+ PTS 14 career GMS of 20+ PTS 42 career GMS with 2+ 3-PT FGs 26 career GMS of 2+ ASST 13 career GMS with 2+ STL
- The only Ohio Valley player in 2021-22 to rank among league's top 10 in PTS (16.1 6th), FT % (81.5 3rd) and 3-PT % (36.2 10th)
- Played freshman and sophomore seasons at Howard College in Texas where he was 2019-20 NJCAA All-Regon selection.

NO. 13 • WILL MCNAIR JR. • F • 6-11 • 265 • R-SR. • PHILADELPHIA, PENNSYLVANIA

2022-23 • 3.8 PPG • 38-81 FG • 3-16 3-PT FG • 13-22 FT • 3.5 RPG

LAST GAME • LSU • 7 PTS • 3-4 FG • 0-1 3-PT FG • 1-1 FT • 2 REB • 1 BLK • 1 ASST

2021-22 • NEW MEXICO STATE • 6.6 PPG • 101-184 FG • 4-18 3-PT FG • 19-36 FT • 5.0 RPG • 1.0 APG • 0.7 BPG

- McNair Jr. improved his stat averages during each of his first 3 seasons under Chris Jans at NMST Career-high 18 PTS at UTEP (12/03/21)
- 14 career GMS of 10+ PTS 35 career GMS of 5+ REB 11 career GMS of 2+ BLK 11 career GMS of 2+ ASST 3 career GMS of 2+ STL
- Top 3 MSU scoring outings all against SEC teams: 13 PTS vs. Ole Miss (01/07), 10 PTS vs. No. 8 Alabama (12/28) and 10 PTS vs. Florida (01/21)
- 9-of-13 shooting in last 5 GMS (01/21-02/04) 9 efforts of 5+ PTS & 8 outings of 5+ REB in 2022-23 Averaging 6.6 PPG in 5 SEC home GMS
- 2 of top 3 rebounding efforts versus SEC teams: 7 REB vs. Ole Miss (01/07), 7 REB No. 8 Alabama (12/28) and 7 REB Arkansas-Pine Bluff (11/13)
- Played for 2019-20 and 2021-22 WAC Championship teams at NMST Connected on 53.6 percent of his field goal attempts

NO. 14 • TYLER STEVENSON • F • 6-8 • 220 • G-SR. • COLUMBUS, MISSISSIPPI

2022-23 • 4.7 PPG • 46-98 FG • 0-1 3-PT FG • 20-26 FT • 2.3 RPG

LAST GAME • LSU • 2 PTS • 1-2 FG • 0-0 3-PT FG • 0-0 FT

2021-22 • SOUTHERN MISS • 14.5 PPG • 167-339 FG • 1-7 3-PT FG • 70-104 FT • 7.5 RPG • 1.1 BPG • 0.6 SPG

- Stevenson started 74 of 99 career GMS at USM Notched 2021-22 All-Conference USA Honorable Mention 2021-22 Bailey Howell Trophy Finalist
- 72 career GMS of 10+ PTS 20 career GMS of 10+ REB 18 career double-doubles 8 career GMS 20+ PTS and 10+ REB 13 career GMS of 2+ BLK
- MSU bests are 15 PTS at No. 8 Tennessee (01/03) and 7 REB vs. Omaha (11/28) Collected 8 outings of 5+ PTS and 3 efforts of 5+ REB in 2022-23
- 3 straight GMS with 10+ PTS (01/28-02/04) 19 of 32 PTS in 2nd half over 3-game span 12 PTS on 6-of-10 shooting at South Carolina (01/31)
- Fixture among 2021-22 C-USA leaders in PTS (14.5 13th), FG % (49.3 3rd), REB (7.5 5th), Double-Doubles (9 T-4th) and BLK (1.1 10th)

NO. 5 • KIMANI HAMILTON • F • 6-7 • 215 • FR. • CLINTON, MISSISSIPPI 2022-23 • 2.6 PPG • 10-26 FG • 4-13 3-PT FG • 7-9 FT • 1.0 RPG • 0.6 APG LAST GAME • LSU • DNP • 0 PTS • 0-0 FG • 0-0 3-PT FG • 0-0 FT

- Hamilton prepped for Robert Green at Clinton High School in Mississippi 2021-22 Mississippi Gatorade POY and No. 80 prospect by ESPN.com
- Amassed 18.5 PPG, 9.8 RPG, 4.0 APG and 2.0 SPG as a senior 2020-21 & 2021-22 Class 6A State Champion Scored 24 PTS in 2021-22 title game
- MSU bests are 9 PTS at No. 8 Tennessee (01/03) followed by 5 REB and 4 ASST vs. South Dakota (11/17) 5+ PTS in 4 GMS
- Father, Tang Hamilton (1998-99-2000-01), sits among MSU's top 20 in PTS (1,307 20th) and REB (677 T-16th) Played for Miami Heat in 2001-02

NO. 12 KESHAWN MURPHY • F • 6-10 • 235 • R FR. • BIRMINGHAM, ALABAMA

2022-23 • 4.0 PPG • 20-45 FG • 9-26 3-PT FG • 7-11 FT • 1.9 RPG • 1.0 APG • 0.7 SPG • 0.6 BPG

LAST GAME • LSU • DNP • 0 PTS • 0-0 FG • 0-0 3-PT FG • 0-0 FT

- Murphy prepped for Denton Johnson at Ramsay High School in Alabama ESPN top 100 recruit and a two-time All-State First-Team pick
- Career-high 11 PTS versus No. 8 BAMA (12/28) Added 10 PTS against Jackson State (12/14) Secured 7 PTS and 3 REB versus Ole Miss (01/07)
- Registered 5+ PTS in 5 GMS and tallied 2+ ASST in 4 GMS 2+ treys in 3 GMS Season's best 5 REB versus Mississippi Valley State (12/03)

NO. 21 MARTAVIOUS RUSSELL • G • 6-2 • 185 • FR. • COKER, ALABAMA 2022-23 • 1.7 PPG • 7-23 FG • 2-12 3-PT FG • 1-1 FT • 0.6 RPG LAST GAME • LSU • DNP • 0 PTS • 0-0 FG • 0-0 3-PT FG • 0-0 FT

- Russell prepped for Adrian Scott at Sipsey Valley High School in Alabama 2021-22 Class 5A POY, two-time All-State First-Team pick
- MSU bests are 7 PTS and 2 STL versus UAPB (11/13) One-handed dunk inside final minute was SportCenter Top 10 play (11/14)

NO. 30 • SHAWN JONES JR. • G • 6-5 • 200 • FR. • HOUSTON, TEXAS 2022-23 • 2.4 PPG • 12-36 FG • 7-28 3-PT FG • 2-5 FT • 1.4 RPG • 0.7 SPG LAST GAME • LSU • 6 PTS • 3-4 FG • 0-1 3-PT FG • 0-0 FT • 1 ASST

- Jones Jr. prepped for David President at Shadow Creek High School in Texas Team went 29-4 where he earned 6A All-District First-Team in 2021-22
- MSU bests are 6 PTS versus Mississippi Valley State (12/03) and Arkansas-Pine Bluff (11/13) Grabbed season-high 5 REB against Akron (11/11)
- Collected 5+ PTS in 3 GMS Picked up a STL in 7 GMS with multiple STL in 3X Missed 7 straight GMS (12/11-01/07) due to injury

### 2022-23 MISSISSIPPI STATE TV/RADIO ROSTER



D.J. Jeffries F•6-7•215 SR•1L Olive Branch Mississippi



Tolu Smith
F•6-11•245
R SR•2L
Bay St. Louis
Mississippi



Shakeel Moore G•6-1•190 JR•1L Greensboro North Carolina



Cameron Matthews F•6-7•225 JR•2L Olive Branch Mississippi



Kimani Hamilton F•6-7•215 FR•HS Clinton Mississippi



Dashawn Davis
G • 6-2 • 195
SR • TR
The Bronx
New York



Eric Reed Jr.
G • 6-2 • 200
G SR • TR
Baton Rouge
Louisiana



KeShawn Murphy F•6-10•235 R FR•HS Birmingham Alabama



Will McNair Jr.
F•6-11•265
R SR•TR
Philadelphia
Pennsylvania



Tyler Stevenson
F • 6-8 • 220
G SR • TR
Columbus
Mississippi



Justin Rumph
G•6-5•225
G SR•2L
Birmingham
Alabama



Martavious Russell G • 6-2 • 185 FR • HS Coker Alabama



Tyler Brumfield G • 6-2 • 180 SO • 1L Los Angeles California



Isaac Stansbury G • 6-1 • 180 SR • 2L Bowling Green Kentucky



Shawn Jones Jr. G•6-5•200 FR•HS Houston Texas



Chris Jans Head Coach 1st Season



James Miller Assistant Coach 1st Season



David Anwar Assistant Coach 1st Season



George Brooks Assistant Coach 13th Season



Patrice Days
Director of
Recruiting
1st Season



Scott Padgett
Assistant To The
Head Coach
1st Season



Jovan Austin
Director of
Operations
1st Season



Dillon Elder Director of Scouting & Anaytics 1st Season

### 2022-23 MISSISSIPPI STATE ROSTER

	2022-23 MI33I	SSIL	וכוז	AIE	KOSIER
NO.	NAME	POS	HT.	WT.	CLEXP
0	D.J. Jeffries	F	6-7	215	Sr1L*
1	Tolu Smith	F	6-11	245	R Sr2L*
3	Shakeel Moore	G	6-1	190	Jr1L*
4	<b>Cameron Matthews</b>	F	6-7	225	Jr2L*
5	Kimani Hamilton	F	6-7	215	FrHS
10	Dashawn Davis	G	6-2	195	SrTR*
11	Eric Reed Jr.	G	6-2	200	G SrTR
12	KeShawn Murphy	F	6-10	235	R FrHS
13	Will McNair Jr.	F	6-11	265	R SrTR*
14	Tyler Stevenson	F	6-8	220	G SrTR
15	Justin Rumph	G	6-5	225	G Sr2L
21	Martavious Russell	G	6-2	185	FrHS
24	Tyler Brumfield	G	6-2	180	So1L
25	Isaac Stansbury	G	6-1	180	Sr2L
30	Shawn Jones Jr.	G	6-5	200	FrHS

### PRONUNCIATON GUIDE

KESHAWN Murphy KIMANI Hamilton MARTAVIOUS Russell TOLU Smith David ANWAR KEY-shawn kuh-MAH-knee MAR-tay-VEE-us TOE-loo ANN-wahr

# HOMETOWN [HIGH SCHOOL/PREVIOUS SCHOOL] Olive Branch, Mississippi [Olive Branch HS/Memphis]

Bay St. Louis, Mississippi [Kahuku HS – Hawaii/Western Kentucky]
Greensboro, North Carolina [Moravian Prep/North Carolina State]
Olive Branch, Mississippi [Olive Branch HS]
Clinton, Mississippi [Clinton HS]
The Bronx, N.Y. [Our Saviour Lutheran HS/Oregon State]
Baton Rouge, Louisiana [University Lab School/Southeast Missouri]
Birmingham, Alabama [Ramsay HS]
Philadelphia, Pennsylvania [Martin Luther King HS/New Mexico State]
Columbus, Mississippi [New Hope HS/Southern Miss]
Birmingham, Alabama [Hoover HS/Southern Union State CC]
Coker, Alabama [Sipsey Valley HS]
Los Angeles, California [Montverde Academy – State Team – Florida]

PATRICE Days

puh-TREECE (Like Rece Davis)

Bowling Green, Kentucky [Greenwood HS]

Houston, Texas [Shadow Creek HS]



Joe Rogers



**Dominick Walker** 



**Andrew Kegley** 

# **COACHES • SUPPORT STAFF**

Head Coach: Chris Jans (Loras College, 1991 • 1st)
Assistant Coach: James Miller (Colorado State, 2005 • 1st)
Assistant Coach: David Anwar (Fitchburg State, 1998 • 1st)
Assistant Coach: George Brooks (Mississippi State, 1997 • 13th)

Director of Recruiting: Patrice Days (New Orleans, 2010 • 1st)
Assistant To The Head Coach: Scott Padgett (Kentucky, 1999 • 1st)
Director of Operations: Jovan Austin (Texas A&M-Commerce, 2016 • 1st)
Director of Scouting & Analytics: Dillon Elder (Texas A&M, 2019 • 1st)
Coordinator of Operations: Joe Rogers (Georgia, 2019 • 1st)
Strength & Conditioning Coach: Dominick Walker (McMurry, 2013 • 1st)
Athletic Trainer: Andrew Kegley (Bridgewater College, 2019 • 1st)
Athletic Communications: Matt Dunaway (UCF, 2005 • 5th)
Graduate Assistant: Franklin Miskelly (Mississippi State, 2021 • 2nd)
Graduate Assistant: Shunn Buchanan (New Mexico State, 2020 • 1st)
Graduate Assistant: Carl Hall (Wichita State, 2013 • 1st)



# 2022-23 Mississippi St. Men's Basketball Combined Team Statistics All games

Page 1/1 as of Feb 09, 2023

**Game Records** 

Same records				
Record	Overall	Home	Away	Neutral
ALL GAMES	16-8	10-3	2-4	4-1
CONFERENCE	4-7	3-3	1-4	0-0
NON-CONFERENCE	12-1	7-0	1-0	4-1

Score by Periods					
Team	1st	2nd	ОТ	тот	
Mississippi St.	703	853	15	1571	
Opponents	616	780	8	1404	

### **Team Box Score**

	DI.				Tota	ı	3-Poi	nt	F-Thr	ow		Rebo	unds									
NO.	Player	GP-GS	MIN	AVG	FG-FGA	FG%	3FG-3FGA	3FG%	FT-FTA	FT%	OFF	DEF	тот	AVG	PF	DQ	Α	то	BLK	STL	PTS	AVG
1	SMITH, Tolu	24-24	628:39	26.2	132-226	.584	0-0	.000	89-163	.546	85	115	200	8.3	42	0	42	58	19	13	353	14.7
0	JEFFRIES, D.J.	24-24	735:13	30.6	77-229	.336	30-107	.280	37-64	.578	24	122	146	6.1	34	1	43	33	11	30	221	9.2
3	MOORE, Shakeel	22-5	523:05	23.8	75-183	.410	23-85	.271	26-33	.788	12	55	67	3.0	34	0	47	37	5	46	199	9.0
10	DAVIS, Dashawn	21-19	600:45	28.6	52-139	.374	30-77	.390	31-42	.738	11	30	41	2.0	42	0	74	41	1	35	165	7.9
4	MATTHEWS, Cameron	24-23	617:47	25.7	61-130	.469	4-28	.143	37-55	.673	42	85	127	5.3	66	1	50	34	18	40	163	6.8
14	STEVENSON, Tyler	24-2	293:35	12.2	46-98	.469	0-1	.000	20-26	.769	22	32	54	2.3	23	0	9	18	6	9	112	4.7
11	REED, JR., Eric	24-19	456:06	19.0	36-120	.300	19-80	.238	12-18	.667	30	23	53	2.2	32	0	24	6	2	13	103	4.3
13	MCNAIR JR., Will	24-1	326:49	13.6	38-81	.469	3-16	.188	13-22	.591	26	57	83	3.5	22	0	10	17	11	10	92	3.8
12	MURPHY, KeShawn	15-0	162:40	10.8	20-47	.426	9-27	.333	7-11	.636	11	15	26	1.7	12	0	14	11	8	10	56	3.7
5	HAMILTON, Kimani	12-0	83:23	6.9	10-26	.385	4-13	.308	7-9	.778	7	5	12	1.0	6	0	7	5	1	4	31	2.6
30	JONES, JR., Shawn	14-0	141:20	10.1	12-36	.333	7-28	.250	2-5	.400	9	11	20	1.4	12	0	8	8	4	10	33	2.4
21	RUSSELL, Martavious	10-0	66:02	6.6	7-23	.304	2-12	.167	1-1	1.000	4	2	6	0.6	5	0	1	4	1	4	17	1.7
2	HORTON JR., Jamel	14-3	173:09	12.4	7-29	.241	4-15	.267	2-5	.400	2	12	14	1.0	16	0	19	13	1	5	20	1.4
15	RUMPH, Justin	7-0	07:47	1.1	2-2	1.000	2-2	1.000	0-0	.000	0	1	1	0.1	0	0	0	0	0	0	6	0.9
25	STANSBURY, Isaac	7-0	08:41	1.2	0-0	.000	0-0	.000	0-1	.000	0	0	0	0.0	1	0	1	1	0	0	0	0.0
Tea	ım										24	30	54					14				
Tot	al	24	4825		575-1369	.420	137-491	.279	284-455	.624	309	595	904	37.7	347	2	349	300	88	229	1571	65.5
Op	ponents	24	4825		500-1295	.386	175-567	.309	229-317	.722	238	572	810	33.8	413	3	285	372	69	140	1404	58.5

### **Team Statistics**

	MSU	OPF
Scoring	1571	1404
Points per game	65.5	58.5
Scoring margin	+7.0	-
Field goals-att	575-1369	500-1295
Field goal pct	.420	.386
3 point fg-att	137-491	175-567
3-point FG pct	.279	.309
3-pt FG made per game	5.7	7.3
Free throws-att	284-455	229-317
Free throw pct	.624	.722
F-Throws made per game	11.8	9.5
Rebounds	904	810
Rebounds per game	37.7	33.8
Rebounding margin	+3.9	-
Assists	349	285
Assists per game	14.5	11.9
Turnovers	300	372
Turnovers per game	12.5	15.5
Turnover margin	+3.0	-
Assist/turnover ratio	1.2	0.8
Steals	229	140
Steals per game	9.5	5.8
Blocks	88	69
Blocks per game	3.7	2.9
Winning streak	4	-
Home win streak	3	-
Attendance	97183	63033
Home games-Avg/Game	13-7476	6-10506
Neutral site-Avg/Game	-	5-2796

### **Team Results**

Date	Opponent		Score	Att.		
11/07/2022	A&M-Corpus Christi	W	63-44	6254		
11/11/2022	vs Akron	W	73-54	5213		
11/13/2022	ArkPine Bluff	w	80-47	5664		
11/17/2022	South Dakota	W	79-42	6047		
11/21/2022	vs Marquette	w	58-55	1894		
11/23/2022	vs Utah	W	52-49	1144		
11/28/2022	Omaha	w	74-54	6090		
12/03/2022	Mississippi Val.	W	82-52	6343		
12/11/2022	at Minnesota	w	69-51	8664		
12/14/2022	vs Jackson St.	W	69-59	3206		
12/17/2022	Nicholls	w	68-66	6023		
12/20/2022	vs Drake	L	52-58	2523		
12/28/2022	Alabama	L	67-78	9803		
01/03/2023	at Tennessee	L	53-87	16697		
01/07/2023	Ole Miss	w	64-54	9295		
01/11/2023	at Georgia	L	50-58	7741		
01/14/2023	at Auburn	L	63-69	9121		
01/17/2023	Tennessee	L	59-70	8797		
01/21/2023	Florida	L	59-61	8660		
01/25/2023	at Alabama	L	63-66	11681		
01/28/2023	TCU	Wot	81-74	8643		
01/31/2023	at South Carolina	W	66-51	9129		
02/04/2023	Missouri	w	63-52	8494		
02/08/2023	LSU	w	64-53	7070		





# 2022-23 Mississippi St. Men's Basketball Combined Team Statistics In Conference games

Page 1/1 as of Feb 09, 2023

Same Records

Cume necorus										
Record	Overall	Home	Away	Neutral						
ALL GAMES	4-7	3-3	1-4	0-0						
CONFERENCE	4-7	3-3	1-4	0-0						
NON-CONFERENCE	0-0	0-0	0-0	0-0						

Score by Periods				
Team	1st	2nd	ОТ	ТОТ
Mississippi St.	292	379	0	671
Opponents	313	386	0	699

### Team Box Score

No. Player					Tota	1	3-Poi	nt	F-Thre	w		Rebo	unds									
NO.	Player	GP-GS	MIN	AVG	FG-FGA	FG%	3FG-3FGA	3FG%	FT-FTA	FT%	OFF	DEF	TOT	AVG	PF	DQ	Α	то	BLK	STL	PTS	AVG
1	SMITH, Tolu	11-11	274:59	25.0	52-102	.510	0-0	.000	35-76	.461	42	41	83	7.5	21	0	15	26	6	4	139	12.6
3	MOORE, Shakeel	11-4	292:42	26.6	42-99	.424	12-45	.267	21-24	.875	6	27	33	3.0	16	0	21	22	2	19	117	10.6
0	JEFFRIES, D.J.	11-11	335:24	30.5	33-100	.330	15-50	.300	19-34	.559	11	62	73	6.6	19	1	13	14	7	19	100	9.1
4	MATTHEWS, Cameron	11-10	298:22	27.1	27-60	.450	0-9	.000	16-28	.571	20	38	58	5.3	32	1	19	15	3	19	70	6.4
10	DAVIS, Dashawn	11-11	335:08	30.5	18-71	.254	10-39	.256	20-27	.741	6	18	24	2.2	29	0	45	23	0	22	66	6.0
13	MCNAIR JR., Will	11-0	161:25	14.7	22-41	.537	1-7	.143	7-12	.583	9	27	36	3.3	15	0	5	6	6	2	52	4.7
14	STEVENSON, Tyler	11-1	118:02	10.7	23-44	.523	0-1	.000	4-7	.571	6	11	17	1.5	11	0	1	5	0	4	50	4.5
12	MURPHY, KeShawn	6-0	72:12	12.0	8-18	.444	4-11	.364	4-7	.571	4	1	5	0.8	5	0	6	4	1	2	24	4.0
5	HAMILTON, Kimani	3-0	12:43	4.2	3-5	.600	2-4	.500	1-2	.500	0	0	0	0.0	0	0	0	1	0	1	9	3.0
11	REED, JR., Eric	11-7	195:24	17.8	11-47	.234	5-30	.167	1-4	.250	16	9	25	2.3	12	0	9	3	2	7	28	2.5
2	HORTON JR., Jamel	3-0	26:10	8.7	2-4	.500	1-2	.500	0-2	.000	1	1	2	0.7	3	0	2	4	0	0	5	1.7
30	JONES, JR., Shawn	7-0	57:15	8.2	4-11	.364	1-8	.125	0-1	.000	1	2	3	0.4	7	0	3	3	1	2	9	1.3
21	RUSSELL, Martavious	3-0	16:57	5.6	1-6	.167	0-2	.000	0-0	.000	1	0	1	0.3	1	0	0	1	0	0	2	0.7
15	RUMPH, Justin	1-0	00:44	0.7	0-0	.000	0-0	.000	0-0	.000	0	0	0	0.0	0	0	0	0	0	0	0	0.0
25	STANSBURY, Isaac	2-0	02:33	1.3	0-0	.000	0-0	.000	0-0	.000	0	0	0	0.0	0	0	0	1	0	0	0	0.0
Tea	m										6	12	18					8				
Tot	al	11	2200		246-608	.405	51-208	.245	128-224	.571	129	249	378	34.4	171	2	139	136	28	101	671	61.0
Op	ponents	11	2200		240-577	.416	90-262	.344	129-173	.746	104	280	384	34.9	198	3	140	172	38	66	699	63.5

## **Team Statistics**

	MSU	OPP
Scoring	671	699
Points per game	61.0	63.5
Scoring margin	-2.5	-
Field goals-att	246-608	240-577
Field goal pct	.405	.416
3 point fg-att	51-208	90-262
3-point FG pct	.245	.344
3-pt FG made per game	4.6	8.2
Free throws-att	128-224	129-173
Free throw pct	.571	.746
F-Throws made per game	11.6	11.7
Rebounds	378	384
Rebounds per game	34.4	34.9
Rebounding margin	-0.5	-
Assists	139	140
Assists per game	12.6	12.7
Turnovers	136	172
Turnovers per game	12.4	15.6
Turnover margin	+3.3	-
Assist/turnover ratio	1.0	0.8
Steals	101	66
Steals per game	9.2	6.0
Blocks	28	38
Blocks per game	2.5	3.5
Winning streak	3	-
Home win streak	2	-
Attendance	52119	54369
Home games-Avg/Game	6-8687	5-10874
Neutral site-Avg/Game	-	0-0

## **Team Results**

	Date	Opponent		Score	Att.
	12/28/2022	Alabama	L	67-78	9803
П	01/03/2023	at Tennessee	L	53-87	16697
П	01/07/2023	Ole Miss	w	64-54	9295
П	01/11/2023	at Georgia	L	50-58	7741
	01/14/2023	at Auburn	L	63-69	9121
П	01/17/2023	Tennessee	L	59-70	8797
Н	01/21/2023	Florida	L	59-61	8660
П	01/25/2023	at Alabama	L	63-66	11681
П	01/31/2023	at South Carolina	w	66-51	9129
П	02/04/2023	Missouri	W	63-52	8494
l l	02/08/2023	LSU	W	64-53	7070



# MISSISSIPPI STATE • SEC STANDINGS/LEADERS • NET RANKINGS/BREAKDOWN

2022-23 SEC STANI TEAM	SEC	PCT.	OVERALL	PCT.
Alabama	11-0	1.000	21-3	.870
Texas A&M	9-2	.818	17-7	.708
Tennessee	8-3	.727	19-5	.792
Auburn	7-4	.636	17-7	.708
Kentucky	7-4	.636	16-8	.667
Florida	6-5	.545	13-11	.542
Missouri	6-5	.545	18-6	.750
Arkansas	6-5	.545	17-7	.708
Vanderbilt	5-6	.455	12-12	.500
Georgia	4-7	.364	14-10	.583
Mississippi State	4-7	.364	16-8	.667
Ole Miss	2-9	.182	10-14	.417
LSU	1-10	.091	12-12	.500
South Carolina	1-10	.091	8-16	.333
SATURDAY • FEBRU	ARY 4			
at Mississippi State	63, Misso	ouri 52		
at No. 2 Tennessee 46		ıburn 43		
No. 4 Alabama 79, at				
Arkansas 65, at South		i3		
at Kentucky 72, Florid	la 67			
at Texas A&M 82, Geo	rgia 57			
at Vanderbilt 74, Ole	Miss 71			
TUESDAY•FEBRUA	DV 7			
Arkansas 88, at Kentu				
at Missouri 83, South		4		
Ole Miss 78, at Georgi				
at Texas A&M 83, Aub				
<b>at Mississippi State</b> at No. 3 Alabama 97,		53		
SATURDAY • FEBRU	ARY 11			
Kentucky at Georgia [				11 a.m.
South Carolina at Ole		l]		12 p.m.
No. 3 Alabama at Aub				1 p.m.
Vanderbilt at Florida				2:30 p.m.
Mississippi State at	Arkansa	s [ESPNU]		5 p.m.
Missouri at No. 6 Tenr	nessee [SEC	N]		5 p.m.
Texas A&M at LSU [SE	CN]		7	':30 p.m
TUESDAY • FEBRUA	RY 14			
Vanderbilt at South C	arolina [SE	CN]	5	:30 p.m.
Missouri at Auburn [E	SPN2]			6 p.m.
LSU at Georgia [SECN	]		7	':30 p.m.
WEDNESDAY FED	0114 DV 4 F			
WEDNESDAY • FEBI Ole Miss at Florida [SI				5:30 p.m.
No. 3 Alabama at No.		o [ECDNI2]		6 p.m.
Kentucky at Mississ			7.	30 p.m.
Arkansas at Texas A&				8 p.m.
AIRGIISAS AC ICAAS ACI	WI [LJI NZ/	LJI NOJ		o p.iii.
SATURDAY • FEBRU	ARY 18			
No. 6 Tennessee at Ke		S]		12 p.m.
South Carolina at LSU				12 p.m.
Florida at Arkansas [E				1 p.m.
Mississippi State at			2:	30 p.m.
Georgia at No. 3 Alab	ama [SECN	]		5 p.m.
acorgia at ivo. 3 Alabi				5 p.m.
Texas A&M at Missou	ri [ESPN2]			2 p.111.
			7	7:30 p.m.

Record vs. NET 1-25 Home Away	2-4 1-2 0-2
Away	0-2
•	
Manageral	
Neutral	1-0
Record vs. NET 26-50	0-2
Home	0-1
Away	0-1
Neutral	0-0
Record vs. NET 51-100	3-1
Home	1-0
Away	0-0
Neutral	2-1
Record vs. NET 101-200	3-1
Home	3-0
Away	0-1
Neutral	0-0
Record vs. NET 201 +	8-0
Home	5-0
Away	2-0
Neutral	1-0

DATE • OPPONENT • SITE	RANK • QUA	D SCORE
11/07 • Texas A&M-Corpus Christi • H	197 • Q4	W • 63-44
11/11 • Akron • N	106 • Q3	W • 73-54
11/13 • Arkansas-Pine Bluff • H	311 • Q4	W • 80-47
11/17 • South Dakota • H	312 • Q4	W • 79-42
11/21 • Marquette • N	16 • Q1	W • 58-55
11/23 • Utah • N	54 • Q2	W • 52-49
11/28 • Omaha • H	315 • Q4	W • 74-54
12/03 • Mississippi Valley State • H	357 • Q4	W • 82-52
12/11 • Minnesota • A	237 • Q3	W • 69-51
12/14 • Jackson State • N	324 • Q4	W • 69-59
12/17 • Nicholls • H	232 • Q4	W • 68-66
12/20 • Drake • N	79 • Q2	L • 58-52
01/28 • TCU • Texas Christian • H	24 • Q1	W • 81-74 • OT

Overall: 2-5 • Home: 1-2 • Away: 0-3 • Neutral: 1-0 Remaining Quad 1 Games: 2 (2 Away)

### QUADRANT 2 • H (31-75) • N (51-100) • A (76-135)

Overall: 2-3 • Home: 1-1 • Away: 0-1 • Neutral: 1-1 Remaining Quad 2 Games: 4 (2 Home • 2 Away)

### QUADRANT 3 • H (76-160) • N (101-200) • A (136-240)

Overall: 4-0 • Home: 2-0 • Away: 1-0 • Neutral: 1-0

Remaining Quad 3 Games: 0

### QUADRANT 4 • H (161+) • N (201+) • A (241+)

Overall: 8-0 • Home: 6-0 • Away: 1-0 • Neutral: 1-0 Remaining Quad 4 Games: 1 (1 Home)

### ADDITIONAL METRICS • 02/10

ESPN BPI • Strength of Record • Strength of Schedule	41 • 49 • 50
KenPom.com • Jeff Sagarin	45 • 44

### SEC OPPONENT RANKINGS • 02/10

DATE • OPPONENT • SITE	RANK • QUAD	SCORE
12/28 • Alabama • H	2 • Q1	L•78-67
01/03 • Tennessee • A	3 • Q1	L • 87-53
01/07 • Ole Miss • H	117 • Q3	W • 64-54
01/11 • Georgia • A	129 • Q2	L • 58-50
01/14 • Auburn • A	32 • Q1	L•69-63
01/17 • Tennessee • H	3 • Q1	L•70-59
01/21 • Florida • H	47 • Q2	L•61-59
01/25 • Alabama • A	2 • Q1	L • 66-63
01/31 • South Carolina • A	272 • Q4	W • 66-51
02/04 • Missouri • H	51 • Q2	W • 63-52
02/08 • LSU • H	138 • Q3	W • 64-53
02/11 • Arkansas • A	23 • Q1	
02/15 • Kentucky • H	40 • Q2	
02/18 • Ole Miss • A	117 • Q2	
02/21 • Missouri • A	51 • Q1	
02/25 • Texas A&M • H	37 • Q2	
02/28 • South Carolina • H	272 • Q4	
03/04 • Vanderbilt • A	100 • Q2	

# ALL • SEC CATEGORY ALL • SEC Points 65.46 • 61.00 13th • 13th

MISSISSIPPI STATE • 2022-23 SEC RANKINGS & LEADERS • 02/11

OPP Points	58.50 • 63.55	2nd • 3rd
Scoring Margin	+6.96 • -2.55	8th • 9th
FG Percentage	42.0 • 40.5	10th • 10th
OPP FG Percentage	38.6 • 41.6	3rd • 6th
3-PT Percentage	27.9 • 24.5	14th • 14th
OPP 3-PT Percentage	30.9 • 34.4	5th • 10th
3-PT FG Made	5.71 • 4.50	13th • 14th
FT Percentage	62.4 • 57.1	14th • 14th
Rebounds	37.67 • 34.36	4th • 11th
OPP Rebounds	33.75 • 34.91	5th • 5th
Rebounding Margin	+3.92 • -0.55	5th • 7th
Offensive Rebounds	12.88 • 11.73	4th • 5th
Offensive Rebounds Percentage	35.1 • 31.5	4th • 7th
Defensive Rebounds	24.79 • 22.64	9th • 12th
Defensive Rebounds Percentage	71.4 • 70.5	5th • 4th
Assists	14.54 • 12.64	5th • 8th
Assist/Turnover Ratio	1.16 • 1.02	4th • 10th
Turnover Margin	+3.00 • +3.27	3rd • 2nd
Steals	9.54 • 9.18	2nd • 1st
Blocks	3.67 • 2.55	9th • T-10th

DASHAWN DAVIS		
CATEGORY	ALL • SEC	ALL • SEC
Assist/Turnover Ratio	1.80 • 1.96	7th • 6th
Assists	3.52 • 4.09	9th • 6th
Steals	1.67 • 2.00	T-11th • T-4th

D.J. JEFFRIES		
CATEGORY	ALL • SEC	ALL • SEC
Defensive Rebounds	5.08 • 5.64	6th • 5th
Rebounds	6.08 • 6.64	14th • 12th
Steals	1.73	NR • T-8th
CAMERON MATTHEWS		
CATEGORY	ALL • SEC	ALL • SEC
Steals	1.67 • 1.73	T-11th • T-8th
SHAKEEL MOORE CATEGORY	ALL • SEC	ALL • SEC
Steals	2.09 • 1.73	2nd • T-8th
TOLU SMITH		
CATEGORY	ALL • SEC	ALL • SEC
Field Goal Percentage	58.4	1st • NR
Offensive Rebounds	3.54 • 3.82	2nd • 2nd
Rebounds	8.33 • 7.55	3rd • 5th
Defensive Rebounds	4.79	T-7th • NR
Points	14.71	10th • NR

0.83

15th • NR

Blocks

## SERIES HISTORY • MISSISSIPPI STATE VS. ARKANSAS

OVERALL: ARK • 35-32 LAST 10: MSU • 7-3 OT: ARK • 2-1

H: MSU • 23-7 • A: ARK • 23-8 • N: ARK • 5-1 H: MSU • 4-0 • A: TIED • 3-3 • N: 0-0 H: MSU • 1-0 • A: TIED • 0-0 • N: TIED • 1-1

### LAST 20 SEASONS • SINCE 2003-04

OVERALL: MSU • 20-13	ERALL: MSU • 20-13 H: MSU • 13-2 • A: ARK • 10-7 • N: ARK • 1			10-7 • N: ARK • 1-0	
SEASON • DATE	MSU • OPP	RESULT	STREAK	RECORD	LOCATION
2003-04 • 01/10/2004	22 • NR	W • 80-62	W • 1	1-0	Starkville • H
2003-04 • 02/14/2004	6 • NR	W • 77-70	W • 2	2-0	Fayetteville • A
2004-05 • 01/15/2005	11 • NR	W • 80-55	W • 3	3-0	Starkville • H
2004-05 • 03/01/2005		W • 57-55	W • 4	4-0	Fayetteville • A
2005-06 • 01/07/2006		W • 69-67	W • 5	5-0	Starkville • H
2005-06 • 03/01/2006		L • 80-70	L•1	5-1	Fayetteville • A
2006-07 • 02/14/2007		W • 84-60	W • 1	6-1	Starkville • H
2006-07 • 02/28/2007		L•67-58	L•1	6-2	Fayetteville • A
2006-07 • 03/10/2007		L • 81-72	L•2	6-3	Atlanta, GA • N
2007-08 • 01/30/2008		L • 78-58	L•3	6-4	Fayetteville • A
2007-08 • 02/16/2008		W • 80-74	W • 1	7-4	Starkville • H
2008-09 • 01/10/2009		W • 70-56	W • 2	8-4	Fayetteville • A
2008-09 • 02/07/2009		W • 86-77	W • 3	9-4	Starkville • H
2009-10 • 01/14/2010		W • 82-80	W • 4	10-4	Starkville • H
2009-10 • 01/28/2010		L•67-62	L•1	10-5	Fayetteville • A
2010-11 • 02/09/2011		W • 67-56	W • 1	11-5	Starkville • H
2010-11 • 03/02/2011		W • 88-78	W • 2	12-5	Fayetteville • A
2011-12 • 01/07/2012	15 • NR	L • 98-88	L•1	12-6	Fayetteville • A
2011-12 • 03/03/2012		W • 79-59	W • 1	13-6	Starkville • H
2012-13 • 01/23/2013		L•96-70	L•1	13-7	Fayetteville • A
2013-14 • 02/22/2014		L•73-69	L•2	13-8	Starkville • H
2014-15 • 02/07/2015		L•61-41	L•3	13-9	Fayetteville • A
2014-15 • 02/21/2015	NR • 18	L•65-61	L•4	13-10	Starkville • H
2015-16 • 01/09/2016		L • 82-68	L•5	13-11	Fayetteville • A
2015-16 • 02/09/2016		W • 78-46	W • 1	14-11	Starkville • H
2016-17 • 01/10/2017		W • 84-78	W • 2	15-11	Fayetteville • A
2017-18 • 01/02/2018	NR • 22	W • 78-75	W • 3	16-11	Starkville • H
2018-19 • 02/16/2019		W • 77-67	W • 4	17-11	Fayetteville • A
2019-20 • 01/22/2020		W • 77-70	W • 5	18-11	Starkville • H
2019-20 • 02/15/2020		W • 78-77	W•6	19-11	Fayetteville • A
2020-21 • 02/02/2021		L•61-45	L•1	19-12	Fayetteville • A
2021-22 • 12/29/2021		W • 81-68	W • 1	20-12	Starkville • H
2021-22 • 02/05/2022		L•63-55	L•1	20-13	Fayetteville • A
2022-23 • 02/11/2023					Fayetteville • A

OVERALL: TIED • 0-0			H: TIED • 0-0 • A: TIED • 0-0 • N: TIED • 0		
SEASON • DATE	MSU • OPP	RESULT	STREAK	RECORD	LOCATION
2022-23 • 02/11/2023					Fayetteville • A

### **SERIES HISTORY DISCREPANCIES**

• None

### **INSIDE THE ARKANSAS SERIES**

Last MSU win • 81-68 • 12/29/2021	
<b>Last UA win •</b> 63-55 • 02/05/2022	
Current streak • ARK • 1	
Longest MSU streak • 6 • 02/09/2016-02/15/2020	
Longest UA streak • 7 • 01/07/1998-02/12/2000	
Most MSU points • 93 • 02/23/1997	
Most UA points • 115 • 02/20/1993	
Largest MSU win • +40 • 79-39 • 12/15/1951	

### AT FAYETTEVILLE • ARK LEADS 23-8

**Largest UA win •** +57 • 115-58 • 02/20/1993

Last MSU win • 78-77 • 02/15/2020
Last UA win • 63-55 • 02/05/2022
Current streak • ARK • 2
Longest MSU streak • 3 • 01/10/2017-02/15/2020
Longest UA streak • 12 • 01/15/1992-03/01/2003
Most MSU points • 88 • 01/07/2012 • 03/02/2011
Most UA points • 115 • 02/20/1993
Largest MSU win • +14 • 70-56 • 01/10/2009
Largest UA win • +57 • 115-58 • 02/20/1993

### **MSU POINTS**

RANK	PTS	SCORE	SEASON • DATE	LOCATION
1	93	93-77	1996-97 • 02/23/1997	Starkville
2	89	89-83	2001-02 • 02/27/2002	Starkville
3	88	98-88	2011-12 • 01/07/2012	Fayetteville
	88	88-78	2010-11 • 03/02/2011	Starkville
5	87	87-73	2000-01 • 01/06/2001	Starkville

### **ARKANSAS POINTS**

RANK	PTS	SCORE	SEASON • DATE	LOCATION
1	115	115-58	1992-93 • 02/20/1993	Fayetteville
2	102	102-71	1952-53 • 12/13/1952	Fayetteville
3	99	99-78	1991-92 • 01/15/1992	Fayetteville
4	98	98-88	2011-12 • 01/07/2012	Fayetteville
	98	98-64	1996-97 • 01/21/1997	Fayetteville

# MARGIN OF VICTORY

RANK	PTS	SCORE	SEASON • DATE	LOCATION
1	40	79-39	1951-52 • 12/15/1951	Starkville
2	32	78-46	2015-16 • 02/09/2016	Starkville
3	30	84-54	2002-03 • 02/08/2003	Starkville
4	25	80-55	2004-05 • 01/15/2005	Starkville
5	24	84-60	2006-07 • 02/14/2007	Starkville

### MARGIN OF DEFEAT

RANK	PTS	SCORE	SEASON • DATE	LOCATION
1	57	115-58	1992-93 • 02/20/1993	Fayetteville
2	34	98-67	1996-97 • 01/21/1997	Fayetteville
3	33	94-61	1977-78 • 11/28/1977	Little Rock
4	31	102-71	1952-53 • 12/13/1952	Fayetteville
5	26	96-70	2012-13 • 01/23/2013	Fayetteville

# MATCHUP BREAKDOWN

### **MISSISSIPPI STATE**

16-8 • 4-7 SEC Record NR • AP • USA Today Ranking **Last Game** W • 64-53 • LSU • 02/08 **Head Coach** Chris Jans MSU Record 16-8 • 1st Season NCAA Division I Record 159-52 • 7th Season Jans vs. Arkansas 0-1 • 0-1 at New Mexico State **Leading Scorer** Tolu Smith • 14.7 PPG **Leading Rebounder** Tolu Smith • 8.3 RPG **Leading Assists** Dashawn Davis • 3.5 APG **Leading Blocks** Tolu Smith • 0.8 BPG **Leading Steals** Shakeel Moore • 2.1 SPG

### **ARKANSAS**

17-7 • 6-5 SEC Record RV • AP • USA Today Ranking **Last Game** W • 88-73 • at Kentucky • 02/04

**Head Coach** Eric Musselman School Record 90-35 • 4th Season NCAA Division I Record 200-69 • 8th Season 2-3 • 2-3 at Arkansas Musselman vs. MSU **Leading Scorer** Ricky Council IV • 17.1 PPG **Leading Rebounder** Makhi Mitchell • 5.7 RPG **Leading Assists** Anthony Black • 4.1 APG **Leading Blocks** Makhel Mitchell • 1.7 BPG **Leading Steals** Anthony Black • 1.9 SPG

### **JANSANITY**

- One of the staples of a Chris Jans' coach team is all-out effort and a suffocating defense.
- As of 02/10, Mississippi State's defense is the only team to rank inside the nation's top 10 in scoring defense (58.3 2nd SEC Tied 5th nationally), opponent field goal percentage (38.6 3rd SEC 7th nationally) and steals (9.54 2nd SEC 7th nationally).
- In 48 halves this season, State has allowed 25 points or fewer on 16 occasions (33.3 percent) and limited the opposition to under a 35 percent shooting clip 20 times (41.7 percent).
- State's defense limited its first 10 opponents to 60 points or less. The Bulldogs are joined by 2011-12 Virginia as the only teams during the 2000s to limit their season's first 10 opponents to 60 points or less.

### NCAA SCORING DEFENSE - AS OF 02/10

SCH00L	OPP PPG
Houston	55.0
Tennessee	55.0
North Texas	55.1
Liberty	58.5
Mississippi State	58.5
Saint Mary's	58.5
	Houston Tennessee North Texas Liberty <b>Mississippi State</b>

### NCAA FG PERCENTAGE DEFENSE • AS OF 02/10

RK	SCH00L	OPP FG%
1	Tennessee	34.7
2	Houston	35.2
3	Alabama	37.2
4	Rutgers	37.8
5	Utah	38.0
6	Oklahoma State	38.3
7	Mississippi State	38.6
8	Auburn	38.9

• Historically at State, the 58.5 PPG allowed is the program's second-lowest average through 24 games in the modern era since 1955-56, which was Babe McCarthy's first season.

# MSU SCORING DEFENSE • SINCE 1955-56 THROUGH 24 GAMES

SEASON • COACH	OPP PPG
1981-82 • Bob Boyd	57.8
2022-23 • Chris Jans	58.5
1983-84 • Bob Boyd	59.5
2002-03 • Rick Stansbury	60.8
1958-59 • Babe McCarthy	60.9
	1981-82 • Bob Boyd 2022-23 • Chris Jans 1983-84 • Bob Boyd 2002-03 • Rick Stansbury

• The 229 steals and 9.54 steals per contest are tied for the second-highest total for State through 24 games going back to the 1979-80 season.

# MSU STEALS RECORD • SINCE 1979-80 THROUGH 24 GAMES

RK	SEASON • COACH	STL • SPG
1	1991-92 • Richard Williams	232 • 9.7
2	2022-23 • Chris Jans	229 • 9.5
	2003-04 • Rick Stansbury	229 • 9.5
4	2002-03 • Rick Stansbury	216 • 9.0
5	2001-02 • Rick Stansbury	212 • 8.8

### NCAA STEALS PER GAME • AS OF 02/10

SCH00L	SPG
Maryland-Eastern Shore	10.8
Missouri	10.6
Cornell	9.7
Mississippi State	9.5
Marquette	9.5
	Maryland-Eastern Shore Missouri Cornell Mississippi State

• As of 02/10, State also is among the top 5 SEC and top 40 NCAA in 4 additional categories.

CATEGORY	RATIO • SEC • NCAA RANKING
Offensive Rebounds P/G	12.88 • 4th • 16th
Fouls Committed P/G	14.5 • 1st • 28th
Turnovers Forced P/G	15.50 • 3rd • 34th
Turnover Margin	+3.00 • 3rd • 36th

### 1 OF 1 SEC • 1 OF 2 POWER 5 • 1 OF 4 NATIONALLY

• Before State suffered its first loss versus Drake (12/20), the Bulldogs were the last remaining undefeated SEC team, one of two unbeaten Power 5 schools (Purdue) and one of four unblemished programs in the nation (Connecticut, New Mexico).

### 11-0 FOR THE 4TH TIME IN PROGRAM HISTORY

- Chris Jans was the only men's basketball coach at State to win his opening 11 contests. The previous mark was held by E.C. Hayes, who completed the 1911-12 season at 9-0 and won the opening game of the 1912-13 campaign.
- The 11-0 start for State was the program's best since its 2003-04 SEC regular season championship campaign.

### MSU'S BEST STARTS • PROGRAM HISTORY

RK	SEASON • COACH	START
1	2003-04 • Rick Stansbury	13-0
2	2022-23 • Chris Jans	11-0
	2001-02 • Rick Stansbury	11-0
	1957-58 • Babe McCarthy	11-0
5	1961-62 • Babe McCarthy	10-0

## A LOOK BACK: FULLY-LOADED JANUARY SLATE

- State took on back-to-back top 25 opponents in No. 8 Alabama and No. 8 Tennessee to begin SEC action for the first time in program history.
- The Bulldogs wrapped up a loaded stretch with four of their last five opponents ranked inside the top 25: No. 21 Auburn (01/14), No. 9 Tennessee (01/17), No. 2 Alabama (01/25) and No. 11 TCU Texas Christian (01/28).
- In total, the five ranked opponents are the second-highest total in program history during a calendar month only behind the 1999-2000 squad, who faced six ranked foes in February that season.
- As of 02/10, 5 of State's 7 SEC losses are to NCAA NET Quad 1 squads with three of those setbacks coming on the road to Alabama (11-0), Tennessee (8-3) and Auburn (7-4) who are among the top 5 in the SEC standings.

### AMONG THE NATION'S BEST ON THE QUAD

 As of 02/10, Mississippi State is one of four programs in the nation to earn an undefeated mark with multiple wins against NCAA Quad 1 non-conference opponents.

RANK	SCH00L	Q1 NON-CON RECORD
1	Purdue	4-0
	Arizona	4-0
3	Connecticut	3-0
4	Mississippi State	2-0

### FROM 0-2 IN THE SEC TO THE BIG DANCE

- The SEC has had at least one team make the NCAA Tournament field during five of the last seven seasons after an 0-2 conference start when the Big Dance has been held.
- This season, Mississippi State, Florida and South Carolina will attempt to join this list of recent teams below who have started 0-2 in the SEC and earned a berth to March Madness.

SEASON
2021-22
2018-19
2017-18
2015-16
2014-15

### **TOP 25 IN 2022-23**

- The last time Mississippi State received votes in both the Associated Press and USA Today Coaches Top 25 polls was on 01/09.
- State was ranked inside the AP Top 25 for four consecutive polls (12/05-12/26) and three straight USA Today Top 25 polls (12/12-12/26) earlier this season. The Bulldogs hold a 188-63 (.749) all-time mark as a AP Top 25 ranked team.
- The high watermark for the Bulldogs was a No. 15 ranking in both polls earlier this season on 12/19. Prior to this season, the last time State was a consensus top 15 team was when the Bulldogs carried a No. 14 ranking on 01/07/2019.

### THE KEN POM REPORT

 $\bullet$  As of 02/10, State is among the nation's top 20 in 6 additional categories.

CATEGORY	RATIO • RANKING
Steal Percentage	14.5 • 3rd
Adjusted Defensive Efficiency	89.8 • 4th
Defensive Turnover Percentage	23.6 • 11th
Two-Point FG Percentage Defense	44.6 • 16th
Effective FG Percentage Defense	45.4 • 16th
Offensive Rebounding Percentage	35.1 • 19th

• As of 02/10, KenPom projects State to finish with a 20-11 overall record and an 8-10 mark in the SEC.

## ADDITIONAL SEC MARKS

• As of 02/11, State has notched additional top 5 SEC marks with a 1.16 assist-to-turnover ratio (4th), grabbed 37.67 rebounds per game (4th), limited opponents to a 30.9 three-point percentage (5th) and dished out 14.54 assists per game (5th) .

### MORE ON THE BENCH BOSS

 Chris Jans was the last first-year coach in 2022-23 to remain undefeated. He was 1 of 3 first-year coaches in SEC history to start his opening campaign with at least 11 straight victories.

### **SEC FIRST-YEAR COACHES STARTS • SEC HISTORY**

RK	COACH • SCHOOL • SEASON	RECORD
1	John Calipari • Kentucky • 2009-10	19-0
2	Floyd Burdette • Alabama • 1946-47	14-0
3	Chris Jans • Mississippi State • 2022-23	11-0
4	Jerry Green • Tennessee • 1997-98	10-0

- Jans, a three-time WAC Coach of the Year, owns an impressive .754 winning percentage (159-52) in his seventh season as a NCAA Division I head coach.
- The .754 winning percentage is tied for 4th among NCAA active coaches (MIN: 5 seasons as NCAA Division I head coach).

# NCAA WINNING PERCENTAGE • ACTIVE COACHES NCAA DIVISION I RECORD ONLY • AS OF 02/10

COACH - SCHOOL	WINNING % • RECORD
Mark Few • Gonzaga	.835 • 677-134
Bill Self • Kansas	.769 • 778-234
John Calipari • Kentucky	.761 • 784-247
Chris Jans • Mississippi Sta	te .754 • 159-52
Brian Dutcher • San Diego Sta	te .754 • 138-45
Eric Musselman • Arkansas	.743 • 200-69
	Mark Few • Gonzaga Bill Self • Kansas John Calipari • Kentucky <b>Chris Jans • Mississippi Sta</b> Brian Dutcher • San Diego Sta

- As a junior college head coach, Jans won the 1997-98 NJCAA Division II National Championship at Kirkwood Community College in Cedar Rapids, Iowa.
- Jans played a vital role as an assistant coach at Wichita State which was headed by a 2013 NCAA Final Four run, five NCAA Tournament trips and four Missouri Valley Conference regular season crowns.

### THE STAFF

- Jans is assisted by James Miller, David Anwar and George Brooks.
- His New Mexico State program which Miller and Anwar were apart of became the Western Athletic Conference's (WAC) standard bearer after racking up four regular season championships, three NCAA Tournament appearances and three WAC Tournament titles.
- Brooks served as the lead recruiter for MSU's most recent NBA players which include 2021-22 NBA Champion Quinndary Weatherspoon along with Reggie Perry, Craig Sword and Robert Woodard II.
- His staff also features former Kentucky great Scott Padgett along with one of the nation's up-and-coming coaches in Patrice Days.
- Padgett piled up 1,224 of his 1,252 career points over the last three seasons of his highly decorated playing career at Kentucky for Hall of Fame coaches Rick Pitino and Tubby Smith. The Wildcats averaged 32.7 wins from 1997-99 which culminated with the 1998 National Championship.

• Jans has three of his former players on his coaching staff in Jovan Austin (Bowling Green • Player, MSU • Director of Operations), Carl Hall (Wichita State • Player, MSU • Graduate Assistant) and Shunn Buchanan (New Mexico State • Player, MSU • Graduate Assistant).

### **TOLU SMITH**

- Tolu Smith (14.7 PPG, 8.3 RPG, 1.8 APG) was one of nine players to capture All-SEC Preseason First-Team from the league coaches.
- The Bulldogs have had a player secure preseason first-team honors during four of the last five seasons.
- Smith is joined by Quinndary Weatherspoon (2018-19), Reggie Perry (2019-20) and Iverson Molinar (2021-22), who each garnered All-SEC Preseason First-Team selections by the conference coaches.
- Smith has secured the two SEC Player of the Week awards in 2022-23 on 11/14 and 02/06. The last MSU player to accomplish that feat was Perry in 2019-20.
- As of 02/11, Smith and UK's Oscar Tshiebwe are the only SEC players in 2022-23 to rank inside the SEC's top 10 in points (14.71-10th) along with top 5 in rebounds (8.33-3rd) and field goal percentage (58.4-1st).
- Smith has started 74 of his 75 career appearances in the Maroon and White where he has amassed 1028 points, 590 rebounds and connected on 57.6 percent of his shot attempts.
- For his career, Smith reached the 1,000-point barrier against Ole Miss (01/07 Scored 112 PTS at WKU). He became the 6th MSU player since 2017-18 and the 42nd player overall in program history to accomplish the feat against Missouri (02/04).

### **MSU CAREER POINTS - INDIVIDUAL**

RK	PLAYER • SEASONS	PTS
37	Lamar Peters • 2017-18-19	1,053
38	Fred Tomas • 2013-14-15-16	1,050
39	Lawrence Roberts • 2004-05	1,048
40	Greg Lockhart • 1986-87-88-89	1,042
41	Aric Holman • 2016-17-18-19	1,035
42	Tolu Smith • 2021-22-23	1,028
43	Horatio Webster • 1997-98	977

### **MSU CAREER REBOUNDS • INDIVIDUAL**

RK	PLAYER • SEASONS	REB
21	Larry Fry • 1973-74-75	628
22	Greg Carter • 1988-89-90-91	611
23	Joe Dan Gold • 1961-62-63	600
24	Terry Kusnierz • 1972-73-74	592
25	Tolu Smith • 2021-22-23	590
26	Cameron Burns • 1989-90-91	571
27	Mario Austin • 2001-02-03	570

### MSU CAREER FIELD GOAL PERCENTAGE • INDIVIDUAL

RK	PLAYER • SEASONS	FG % • FGM-FGA
1	Abdul Ado • 2018-19-20-21	59.4 • 309-520
2	Jarvis Varnado • 2007-08-09-10	58.9 • 548-930
3	Erick Dampier • 1994-95-96	58.7 • 481-819
	Cameron Burns • 1989-90-91	58.7 • 563-959
5	Wiley Peck • 1976-77-78-79	57.8 • 439-759
6	Tolu Smith • 2021-22-23	57.6 • 386-670
7	Larry Fry • 1973-74-75	56.6 • 431-761

- Smith has piled up 54 career outings in double figures, 20 double-doubles and registered 9 of his 15 outings of 20-plus points versus SEC competition.
- Smith picked up this season where he finished the 2022-23 campaign. He has racked up double figures in 26 of his last 31 games (02/23/2022-02/08/2023).
- Smith dialed up a non-conference career-best 27 points on an 11-for-13 shooting clip versus No. 11 TCU (01/28). He also amassed a career-high 27 points versus Florida (01/16/2021).
- Smith has notched 8 career 20-10 games highlighted by a pair of 20-10 outings in 2022-23 versus ranked opponents. He tallied 20 points and 10 rebounds at No. 21 Auburn (01/14) followed by 27 points and 13 rebounds against No. 11 TCU (01/28).
- Smith produced consecutive 16-rebound performances against Marquette (11/21) and Utah (11/23) en route to Fort Myers Tip-Off MVP honors (11/23).

### THE RETURNING QUARTET

• In addition to Smith, State's returning group is highlighted by D.J. Jeffries, Cameron Matthews and Shakeel Moore.

### **D.J. JEFFRIES**

- Jeffries (9.2 PPG, 6.1 RPG, 1.8 APG, 1.3 SPG) reached 1,000 career points in style with a season's best 18 points fueled by a career-high five treys against LSU (02/08).
- Jeffries has provided double figures in back-to-back games to start February and 13 total games this season, which is second on the squad.
- For his career, Jeffries has 55 career games of 10+ points where Mississippi State and Memphis has garnered a 42-13 combined record.
- Jeffries continues to showcase his versatility with 44 career games of 5+ rebounds, 25 outings with 2+ three-pointers made, 24 career outings with 3+ assists, 23 career games with 2+ steals and 19 career outings with 2+ blocks.
- Jeffries opened SEC action with his third career double-double fueled by a career-best 15 rebounds coupled with 11 points versus No. 8 Alabama (12/28).

### **CAMERON MATTHEWS**

- Matthews (6.8 PPG, 5.3 RPG, 2.1 APG, 1.7 SPG) has played in 88 career games and already secured 9 of his top 14 career scoring performances in 2022-23.
- Matthews notched a season's best 14 points against South Dakota (11/17) followed by his first career double-double with 10 points and 10 rebounds against No. 11 TCU (01/28).
- Matthews secured a SEC career-high tying 10 points coupled with 7 rebounds, 3 steals and 2 assists versus Missouri (02/04).
- Like Jeffries, his high school teammate from Olive Branch where the duo won a state championship in 2017-18, he's a stat sheet stuffer.

- Matthews is the only SEC player to have at least 5 blocks, 5 steals and 5 assists in a game this season (As of 02/11).
- Matthews registered a career-best 5 blocks versus Texas A&M Corpus Christi (11/07) in the season opener. He also notched career-highs of 5 assists during the Jackson State (12/14) and Ole Miss (01/07) games along with 5 steals also against Jackson State (12/14) and LSU (02/08).
- In total, Matthews has piled up 17 of his 35 outings with 2+ assists, 13 of his 32 games with 2+ steals and 13 of his 31 performances of 5+ rebounds in 2022-23.

### **SHAKEEL MOORE**

- Moore (9.0 PPG, 3.0 RPG, 2.1 SPG, 2.1 APG) has collected 20 of his 25 career games with 10-plus points in Maroon and White. Mississippi State and NC State are a combined 18-7 when Moore secures double figures.
- Moore is one of three SEC players joining Kentucky's Oscar Tshiebwe and Tennessee's Zakai Zeigler and one of 15 players nationally on the Naismith Defensive Player of the Year Watch List (01/26).
- Moore ripped off a career-best 22 points on a 9-for-11 shooting clip at South Carolina (01/31). He added 20 points against No. 9 Tennessee (01/17) followed by a non-conference careerhigh 19 points versus Detroit (11/17/2021).
- Over his last 7 games (01/17-02/08), Moore has accounted for 13.0 PPG. He has ripped off 10+ points in 3 of his last 4 (01/28-02/08) and 5 of his last 7 outings (01/17-02/08).
- Moore has drained 2+ three-pointers in 21 of his 28 career games and handed out 3+ assists in 22 of 28 career outings while at State.
- Moore has tallied multiple steals in 42 of 81 career games and his 54 steals last season were the most by a MSU player since Lamar Peters in 2018-19.
- Moore has multiple steals in 13 of his 22 appearances during the 2022-23 season highlighted by career-high equaling five versus South Dakota (11/17). He has secured 4+ steals in 5 games this season.
- Moore's 2.09 SPG are 2nd in the SEC this season as of 02/11. His 1.6 SPG were 12th in the SEC (2021-22), while his 1.4 SPG were 9th in the ACC (2020-21).
- Matthews and Moore became the 28th and 29th players at State to join the 100 steals club this season.

### **MSU CAREER STEALS - INDIVIDUAL**

RK	PLAYER • SEASONS	STL
22	Greg Carter • 1988-89-90-91	115
23	Gary Hooker • 1976-77-78	114
24	Phil Turner • 2008-09-10	113
25	Cameron Matthews • 2020-21-22	109
	Doug Hartsfield • 1988-89-90-91	109
27	Marcus Grant • 1992-93-94-95	107
28	Marckell Patterson • 1999-2000-01-02	103
29	Shakeel Moore • 2022-23	100

### THE TALENTED TRANSFERS

 The Bulldogs have four talented transfers on the roster which include Dashawn Davis (Oregon State), Will McNair Jr. (New Mexico State), Eric Reed Jr. (Southeast Missouri) and Tyler Stevenson (Southern Miss).

### **DASHAWN DAVIS**

- Davis was the Pac-12's leader in assists with 5.5 dimes per game and a solid 2.2 assist-to-turnover ratio with Oregon State.
- The last Oregon State player to lead the Pac-12 was Gary Payton, a Naismith Hall of Famer and NBA 75th Anniversary Team member.
- Davis (7.9 PPG, 3.5 APG, 2.0 RPG, 1.7 SPG) averaged 15.0 points per contest en route to Fort Myers Tip-off All-Tournament Team honors. He drained five of his career-high six treys against Utah (11/23) during the 2nd half.
- Davis secured a SEC-best 14 points at No. 2 Alabama (01/25) and chipped in 16 points aided by four treys during State's win over No. 11 TCU (01/28).
- Davis' 1.96 ASST-TO ratio (6th), 4.09 APG (6th) and 2.00 SPG (T-4th) are ranked among the SEC's top 10 in league games.
- For his career, Davis has registered 21 games of 10+ points, 2 games of 20+ points, 25 games of 5+ assists and 24 games with 2+ steals.

### **ERIC REED JR.**

- Reed Jr., a 2022 All-Ohio Valley First-Team and NABC All-District 18 Second-Team pick, has started 70 of his 80 career games between Mississippi State and Southeast Missouri.
- Reed Jr. was the only OVC player to rank among the league's top 10 in points (16.1 6th), free throw percentage (81.5 3rd) and three-point percentage (36.2 10th).
- Reed Jr. (4.3 PPG, 2.2 RPG) came away with a season's best 15 points during the Marquette game (11/21). His SEC-highs are 9 points and 8 rebounds against Ole Miss (01/07).
- Reed Jr. has drained multiple triples in 5 games in 2022-23 and 42 career games. His 132 three's at SEMO ranked inside the program's top 10.
- For his career, Reed Jr. has 39 games of 10+ points, 14 games of 20+ points, 26 games of 2+ assists and 13 games of 2+ steals.

### WILL MCNAIR JR.

- McNair Jr. improved his stat averages over his first three seasons under Coach Jans at New Mexico State. He started 27 games headlined by both NCAA Tournament outings during the 2021-22 season.
- McNair Jr. made his first career MSU start versus Omaha (11/28). His top 3 scoring efforts at MSU are against SEC opponents: 13 PTS against Ole Miss (01/07), 10 PTS versus No. 8 Alabama (12/28) and 10 PTS versus Florida (01/21).

- McNair Jr. (3.8 PPG, 3.5 RPG) has 10 efforts of 5+ points and 8 performances of 5+ rebounds in 2022-23. He grabbed 7 rebounds versus Ole Miss (01/07), No. 8 Alabama (12/28) and Arkansas-Pine Bluff (11/13).
- McNair Jr. has upped his averages to 6.7 PPG over his 6 SEC home games.
- For his career, McNair Jr. has 14 games of 10+ points, 35 games of 5+ rebounds, 12 games of 2+ blocks and 10 games of 2+ assists.

### TYLER STEVENSON

- Stevenson registered 74 starts over four seasons where he notched 2021-22 All-Conference USA Honorable Mention and was a Bailey Howell Trophy finalist at Southern Miss.
- Stevenson was one of three USM players to pile up over 1,200 career points and 600-plus rebounds during the 2000s.
- Stevenson finished 2021-22 a fixture among the C-USA leaders in points (14.5 13th), rebounds (7.5 5th) and blocks (1.1 10th).
- Stevenson (4.7 PPG, 2.3 RPG) has made two starts, most recently at No. 8 Tennessee (01/03) where he racked up 14 of his season-high 15 points during the 2nd half.
- Stevenson notched 3 straight games with 10+ points (01/28-02/04) and scored 19 of 32 points during the 2nd half over the 3-game span.
- Stevenson grabbed a season's best seven rebounds versus Omaha (11/28). He has 8 outings of 5+ points and 3 efforts of 5+ rebounds in 2022-23.
- For his career, Stevenson has 71 games of 10+ points, 20 games of 10+ rebounds, 18 double-doubles, 8 games of 20+ points/10+ rebounds and 13 games of 2+ blocks.

### THE FRESHMEN

- Mississippi State freshmen class includes redshirt freshman KeShawn Murphy coupled with true freshmen Kimani Hamilton, Martavious Russell and Shawn Jones Jr.
- Hamilton and Murphy are ESPN top 100 prospects for their respective classes.
- Four times, Hamilton has notched 5+ points with a season's best 9 points at No. 8 Tennesee (01/03). His best all-around effort was 4 points, 5 rebounds and 4 assists against South Dakota (11/17).
- Hamilton's father, Tang (1998-99-2000-01), sits among MSU's top 20 in points (1,307 20th) and rebounds (677 Tied for 16th).
- Murphy' career-high is an 11-point effort against No. 8 Alabama (12/28) followed by a 10-point performance versus Jackson State (12/14).
- Murphy's additonal season's bests include 5 rebounds and 3 steals versus Mississippi Valley State (12/03) followed by 3 blocks during the Omaha game (11/28).

- Jones Jr. has provided 5+ points on four occasions and recorded a steal in 7 of first 8 appearances (11/07-01/14). His season's best of 6 points was hit for the 3rd time most recently against LSU (02/08).
- Jones Jr. missed 7 straight games (12/11-01/08) before he returned to action at Georgia (01/11).
- Russell collected season-highs of 7 points and 2 steals against Arkansas Pine Bluff (11/13). His one-handed flush inside the contest's final minute earned the No. 5 on SportsCenter's Top 10 (11/14).

### **NOVEMBER SIGNING CLASS**

• Gai Chol, Trey Fort, Adrian Myers and Jaquan Scott have officially inked their National Letters of Intent (NLI) during the fall signing period and are set to join the Mississippi State men's basketball in 2023-24.

"We're pleased to formally announce our fall 2023 recruiting class," Jans said. "We feel good about the quality of young men that will be joining our Bulldog basketball family next season."

### **GAI CHOL**

Chol, a 7-footer from Atlanta, Georgia, won a 1-A Private State Championship at Greenforest Mccalep Christian Academy last season. He is originally from the South Sudan and moved to the United States five years ago.

"Gai is a very unique player due to not only his size but skill set on both ends of the floor. He plays with a high motor and has the ability to be disruptive on the defensive end while continuing to grow offensively. We look forward to working with Gai to help accomplish his goals on and off the court."

### **TREY FORT**

Fort, a 6-4 guard from Jackson, Mississippi, has started his final junior college season with 21.9 points, 5.2 rebounds, 2.8 assists per contest over 21 games at Howard College in Texas (As of 02/06).

• Fort is coming off averaging 26.3 points per game, which was among the top three junior college scorers at Copiah-Lincoln in 2021-22.

"We're excited to welcome Trey into our Bulldog family. His skill set, work ethic and athleticism is going to allow him to be successful on and off the court. He's a great fit for what we're building in our Mississippi State program."

### **ADRIAN MYERS**

Myers, a 6-7 wing from Stephens City, Virginia, posted 16 points, seven rebounds and three assists per contest at Massanutten Military Academy during his junior season.

"Adrian is someone we evaluated last summer and immediately zeroed in on. His ability to shoot the ball, his athleticism, and size for his position will be invaluable. We're happy to have Adrian join our program."

### **JAQUAN SCOTT**

Scott, a 6-8 forward from Dallas, Texas, is already off to a fast start with 17.0 points, 9.8 rebounds, 1.6 assists per game in 20 games as a sophomore at Salt Lake Community College in Utah (As of 02/06).

• Scott collected 9.0 points, 5.0 rebounds, 1.5 steals and 1.5 blocks per game on a squad that went 35-2 last season.

"Jaquan is someone that we have known and recruited for many years. His competitiveness and physical toughness along with his versatility will be beneficial for our program. We're excited to welcome him to Starkville."

### HALFTIME COMEBACKS UNDER COACH JANS

- Coach Jans has registered 22 halftime comebacks wins as a head coach. The last was turning a 30-27 deficit into a 68-66 win over Nicholls (12/17).
- The Bulldogs overcame a 30-25 halftime hole to flip the script to a 63-44 victory over Texas A&M Corpus Christi (11/07) during his MSU debut.
- Below are the halftime comebacks for Coach Jans, 8 of the 22 comebacks for Jans have resulted in double-digit victories.

#### **HALFTIME COMEBACKS • COACH JANS • 22** DATE **OPPONENT** HALF FINAL 2022-23 • 2 • MISSISSIPPI STATE 30-27 • -3 68-66 12/17/22 Nicholls 11/07/22 Texas A&M - CC 30-25 • -5 63-44 2021-22 • 4 • NEW MEXICO STATE 02/03/22 Cal Baptist [WAC] 33-23 • -10 68-57 12/15/21 at Washington State 35-22 • -13 64-61 12/06/21 at New Mexico 31-27 • -4 78-76 • OT 11/18/21 vs. Davidson 33-28 • -5 75-64 2019-20 • 2 • NEW MEXICO STATE 02/09/20 at Kansas City [WAC] 30-27 • -3 67-61 01/05/20 at Cal Baptist [WAC] 37-36 • -1 86-71 2018-19 • 4 • NEW MEXICO STATE 59-53 02/16/19 Seattle U [WAC] 29-22 • -7 01/19/19 at Utah Valley [WAC] 39-33 • -6 83-78 01/12/19 CS Bakersfield [WAC] 29-22 • -7 73-62 01/10/19 Grand Canyon [WAC] 41-38 • -3 77-75 2017-18 • 2 • NEW MEXICO STATE 03/09/18 vs. Seattle U [WAC-T] 43-37 • -6 84-79 02/10/18 Grand Canyon [WAC] 40-34 • -6 74-70 2014-15 • 8 • BOWLING GREEN 03/17/15 at Saint Francis [CIT] 33-30 • -3 67-64 02/07/15 at Northern Illinois [MAC] 31-28 • -3 69-65 02/04/15 at Central Michigan [MAC] 30-28 • -2 76-74 • 0T 01/17/15 Ball State [MAC] 27-23 • -4 58-46 01/07/15 at Kent State [MAC] 35-26 • -9 68-64 34-31 • -3 12/28/14 at South Florida • USF 79-70 12/13/14 Cleveland State 31-24 • -7 67-57

### ON THE HORIZON: A NEW LOOK TO THE HUMP

Wright State

11/19/14

• Humphrey Coliseum will become one of the premier arenas in the nation as major renovation plans were announced on Oct. 30, 2018.

28-27 • -1

70-55

- Mississippi State has joined with Dale Partners Architects and AECOM Sports to design a comprehensive plan that will see the Hump revamped with modern amenities and the arena's first premium ticket options.
- One of those new options will be a new club level that offers premium ticket holders a dedicated entrance and lobby that leads down to a 6,000-square foot sideline club that offers nearly 580 club seats and 80 loge seats.

- The new-look Hump also will include nearly 160 terrace seats at the concourse level in addition to an expanded and updated concourse.
- The renovation plan includes two grand lobbies at the entrances on the east and west sides that feature direct views into the seating bowl.

### **#STATETOTHELEAGUE • #PRODAWGS**

- Quinndary Weatherspoon (Golden State Warriors 2021-22) joined Bailey Howell (Boston Celtics 1967-68 & 1968-69) and Jarvis Varnado (Miami Heat 2012-13) as State players to win an NBA Championship.
- At one point in 2021-22, Mississippi State had 5 players on NBA rosters in Aric Holman (Miami Heat), Reggie Perry (Indiana Pacers Portland Trail Blazers), Craig Sword (Washington Wizards), Quinndary Weatherspoon (Golden State Warriors) and Robert Woodard II (Sacramento Kings).
- This season, Mississippi State has 6 players on NBA G League rosters which include Garrison Brooks (Westchester Knicks New York), Iverson Molinar (Wisconsin Herd Milwaukee), Perry (Raptors 905 Toronto), D.J. Stewart Jr. (Sioux Falls Skyforce Miami), Sword (Capital City Go Gos Washington) and Woodard II (Oklahoma City Blue Oklahoma City).
- In total, State has 14 players in professional basketball which also include these 1,000-point scorers: Dee Bost (Turkey), Tyson Carter (Spain), Travis Daniels (Germany), Aric Holman (Italy), Charles Rhodes (Saudia Arabia), Fred Thomas (France), Gavin Ware (France) and Quinndary Weatherspoon (China).

GAME-BY-GAME	OMPA	ARISON •	MISSISSIPPI S	TATE/OPPON	IENT								
DATE • OPPONENT	1ST	2ND • OT	SCORE • MARGIN	FGM-FGA	FG PCT	3PT	FT	REB • MARGIN	ASST	TO	BLK	STL	FOULS
11/07 • Texas A&M-Corpus Chris	ti 25-30	38- <b>14</b>	63-44 • +19	25-59 • 18-56	42.4 • 32.1	6-25 • 6-20	7-13 • <b>2-2</b>	42-33 • +9	16•9	16 • <b>21</b>	7•3	13 • 8	<b>7 •</b> 13
11/11 • vs. Akron	35-27	38-27	73-54 • +19	29-55 • 16- <b>49</b>	52.7 • 32.7	7-14 • 6-27	8-13 • 16-24	43-25 • +18	17 • 13	14•9	0 • 1	9 • 8	21 • 15
11/13 • Arkansas-Pine Bluff	<b>41</b> -19	39-28	80-47 • +33	29-62 • 18-61	46.8 • 29.5	7-26 • 6-29	15-19 • 5-7	46-34 • +12	18•9	12 • 18	6•2	<b>14 ·</b> 6	9 • 19
11/17 • South Dakota	38- <b>15</b>	41-27	79- <b>42 • +37</b>	<b>34-72 •</b> 16-54	47.2 • 29.6	7-25 • 5-25	4-9 • 5-6	<b>47</b> -32 • +15	18 • 11	<b>6 •</b> 17	6•3	<b>14 ·</b> 3	13 • 13
11/21 • vs. Marquette	23-17	35-38	58-55 • +3	20-55 • 21-51	36.4 • 41.2	7-16 • 8-28	11-21 • 5-8	42-30 • +12	13 • 9	16 • 16	1•2	11 • 7	10 • 19
11/23 • vs. Utah	25-21	27-28	52-49 • +3	17-67 • 17-52	25.4 • 32.7	<b>9-38 • 4</b> -19	9-16 • 11-18	49-45 • -4	10•9	<b>6 •</b> 14	6•3	8 • 0	18 • 16
11/28 • Omaha	34-24	40-30	74-54 • +20	28-65 • 22-54	43.1 • 40.7	7-23 • 6-18	11-15 • 4-7	39-33 • +6	15 • 11	9 • 18	<b>8 •</b> 4	12 • 5	12 • 17
12/03 • Mississippi Valley State	38-22	<b>44</b> -30	<b>82</b> -52 • +30	31-65 • 19- <b>49</b>	47.7 • 38.8	6-19 • 8- <b>15</b>	14-21 • 6-9	43- <b>24 · +19</b>	19 • 12	8 • 14	2•1	12 • 5	11 • 14
12/11 • at Minnesota	32-24	37-27	69-51 • +18	25-53 • 15-52	47.2 • <b>28.8</b>	6-14 • 7-22	13-17 • 14-17	36-35 • +1	16 • 12	12 • 15	6•7	8 • 3	17 • 16
12/14 • vs. Jackson State	31-26	38-33	69-59 • +10	23-49 • 23-50	46.9 • 46.0	8-26 • 7-18	15-20 • 6-11	31-24 • -7	17 • 13	16 • 20	5 <b>•0</b>	12•9	12 • 15
12/17 • Nicholls	27-30	41-36	68-66 • +2	19-49 • 27-64	38.8 • 42.2	2-14 • 6-25	<b>28</b> -35 • 6-9	41-31 • +10	16 • 12	18 • 15	6•1	7•7	16 • <b>29</b>
12/20 • vs. Drake	31-23	21-35	58-52 • -6	20-52 • 21-58	38.5 • 36.2	7-19 • 10-32	5-9 • 6-6	36-36 • EVEN	12 • 12	17 • 13	0 • 2	2•6	15•9
12/28 • No. 8 Alabama [SEC]	30-34	37-44	78-67 • -11	20-55 • 26-57	36.4 • 45.6	<b>9</b> -24 • 12-32	18- <b>36 •</b> 14-18	41-38 • -3	14 • 17	15 • 19	3 • 4	9•6	17 • 25
01/03 • at No. 8 Tennessee [SEC]	22-46	31-41	87-53 • -34	21-53 • 36-52	39.6 • 69.2	4-18 • 12-21	7-17 • 3-3	34-19 • -15	12 • 28	12 • 15	1•5	7 • 8	10 • 18
01/07 • Ole Miss [SEC]	26-23	38-31	64-54 • +10	23-58 • 19-53	39.7 • 35.8	5-15 • <b>4</b> -17	13-26 • 12-17	42-34 • +8	15•9	9 • 15	1•4	12 • 5	14 • 21
01/11 • at Georgia [SEC]	19-20	31-38	58-50 • -8	18-61 • <b>14</b> -47	29.5 • 29.8	7-27 • 5-23	7-22 • 25-31	47-39 • -8	11 • <b>7</b>	9 • 18	2 • 2	12 • 4	24 • 20
01/14 • at No. 21 Auburn [SEC]	22-30	41-39	69-63 • -6	21-56 • 24-55	37.5 • 43.6	0-18 • 11-25	21-28 • 10-13	38-32 • +6	7 • 11	16 • 20	4•1	9 • 10	14 • 22
01/17 • No. 9 Tennessee [SEC]	23-23	36-47	70-59 • -11	19-57 • 23-51	33.3 • 45.1	7-26 • 10-24	14-22 • 14-15	39-31 • -8	9 • 10	10 • 17	3•9	10 • 4	17 • 18
01/21 • Florida [SEC]	24-33	35-28	61-59 • -2	24-61 • 23-55	39.3 • 41.8	4-17 • 10-24	7-11 • 5-10	39-35 • +4	10 • 16	10 • 8	1•4	4 • 4	11 • 13
01/25 • at No. 2 Alabama [SEC]	36-29	27-37	66-63 • -3	26-56 • 21-57	46.4 • 36.8	3-15 • 5-28	8-12 • 19-22	36-33 • -3	13 • 11	15 • 12	6•3	8•5	23 • 15
01/28 • No. 11 TCU • Texas Christia	n 31-25	35-41 • 15-8		29-58 • 27-68	50.0 • 39.7	7-24 • 6-27	16-23 • 14-20	42-33 • +9	<b>23 •</b> 13	14 • 10	7 • 2	6•7	15 • 20
01/31 • at South Carolina [SEC]	32-26	34-25	66-51 • +15	27-51 • 18-53	<b>52.9</b> • 34.0	3-12 • 8-24	9-12 • 7-14	33-27 •+6	18 • 8	16 • 18	4•1	11 • 8	14 • 15
02/04 • Missouri [SEC]	33-27	30-25	63-52 • +11	21-50 • 16-50	42.0 • 32.0	3-20 • 6-21	18-25 • 14-21	36-35 • +1	15 • 10	13 • 15	2•1	9 • 4	17 • 16
02/08 • LSU [SEC]	25-22	39-31	64-53 • +11	26-50 • 20-47	52.0 • 42.6	6-16 • 7-21	6-13 • 6-9	30-24 • +6	15 • 13	11 • 15	1•4	9•9	10 • 15
02/11 • at Arkansas [SEC]													
02/15 • Kentucky [SEC]													
02/18 • at Ole Miss [SEC]													
02/21 • at Missouri [SEC]													
02/25 • Texas A&M [SEC]													
02/28 • South Carolina [SEC]													
03/04 • at Vanderbilt [SEC]													
03/08-03/12 • SEC Tournament													

## BREAKDOWN • LINEUP COMBOS • MARGIN OF VICTORY • FG PERCENTAGE • LEADING/TRAILING/TIED AT HALFTIME

### **LINEUP COMBINATIONS**

GAMES	KECOKD	STAKTING FIVE • G-G-F-F-F • G-F-F-F-F	GAMES	KECOKD	STAKTING FIVE • G-G-F-F-F
1 • 5-6 • 9-13 • 15-19	7-6	Davis • Reed Jr. • Jeffries • Matthews • Smith	2-4	3-0	Horton Jr. • Reed Jr. • Jeffries • Matthews • Smith
7	1-0	Reed Jr. • Jeffries • Matthews • McNair Jr. • Smith	8	1-0	Reed Jr. • Jeffries • Matthews • Stevenson • Smith
14	0-1	Davis • Reed Jr. • Jeffries • Stevenson • Smith	20-24	4-1	Davis • Moore • Jeffries • Matthews • Smith

### WINS • 16

+2 (NICH) • +3 (2x • vs. MARQ • vs. UTAH) • +7 (#11 TCU) • +10 (vs. JSU • 0M) • +11 (2x • MIZZOU • LSU) • +15 (at SC) • +18 (at MINN) • +19 (2x • TAMU-CC • vs. AKR) • +20 (0MAHA) • +30 (MVST) • +33 (UAPB) • +37 (SD) •

### LOSSES • 8

-2 (UF) • -3 (at #2 BAMA) • -6 (2x • vs. DRAKE • at #21 AU) • -8 (at UGA) • -11 (2x • #8 BAMA • #9 TENN) • -34 (at #8 TENN) •

### MISSISSIPPI STATE FROM THE FIELD

30% - FG: vs. UTAH (25.4) • at UGA (29.5) •

30-39% FG: vs. MARQ (36.4) • NICH (38.8) • vs. DRAKE (38.5) • #8 BAMA (36.4) • at #8 TENN (39.6) • OM (39.7) • at #21 AU (37.5) • #9 TENN (33.3) • UF (39.3) •

40-49% FG: TAMU-CC (42.4) • UAPB (46.8) • SD (47.2) • OMAHA (43.1) • MVST (47.7) • at MINN (47.2) • vs. JSU (46.9) • MIZZOU (42.0) •

50-59% FG: vs. AKRON (52.7) • #11 TCU (50.0) • SC (52.9) • LSU (52.0) •

60% + FG:

### OPPONENTS FROM THE FIELD

30% - FG: UAPB (29.5) • SD (29.6) • at MINN (28.8) • at UGA (29.8) •

30-39% FG: TAMU-CC (32.1) • vs. AKRON (32.7) • vs. UTAH (32.6) • MVST (38.8) • vs. DRAKE (36.2) • 0M (35.8) • #11 TCU (39.7) • at SC (34.0) • MIZZOU (32.0) •

40-49% FG: vs. MARQ (41.2) • OMAHA (40.7) • vs. JSU (46.0) • NICH (42.2) • #8 BAMA (45.6) • at #21 AU (43.6) • #9 TENN (45.1) • UF (41.8) • LSU (42.6) •

50-59% FG:

60% + FG: at #8 TENN (69.2) •

### LEADING AT THE BREAK • 16 • 14-2

+7 (35-27 • vs. AKRON • W) • +22 (41-19 • UAPB • W) • +23 (38-15 • SD • W) • +6 (23-17 • vs. MARQ • W) • +4 (25-21 • vs. UTAH • W) • +10 (34-24 • 0MAHA • W) • +16 (38-22 • MVST • W) • +8 (32-24 • at MINN • W) • +5 (31-26 • vs. JSU • W) • +8 (31-23 • vs. DRAKE • L) • +3 (26-23 • 0M • W) • +7 (36-29 • at #2 BAMA • L) • +6 (31-25 • #11 TCU • W) • +6 (32-26 • at SC • W) • +6 (33-27 • MIZZOU • W) • +3 (25-22 • LSU • W) •

### TRAILING AT THE BREAK • 7 • 2-5

-5 (30-25 • TAMU-CC • W) • -3 (NICH • 30-27 • W) • -4 (34-30 • #8 BAMA • L) • -24 (46-22 • at #8 TENN • L) • -1 (20-19 • at UGA • L) • -8 (30-22 • at #21 AU • L) • -9 (33-24 • UF • L) •

### TIED AT THE BREAK • 1 • 0-1

0 (23-23 • #9 TENN • L) •

)PPONENT	POINTS IN THE PAINT	POINTS OFF TURNOVERS	SECOND CHANCE POINTS	FAST BREAK POINTS	BENCH POINTS
11/07 • Texas A&M-Corpus Christi	34-22	18-8	10-9	12-14	22-16
11/11 • vs. Akron	40-20	13-6	10-8	5-7	19-10
11/13 • Arkansas-Pine Bluff	38-22	20-9	13-11	13-7	47-6
11/17 • South Dakota	46-18	30-2	22-10	17-7	35-22
11/21 • vs. Marguette	22-24	15-18	12- <b>0</b>	7-7	15-10
11/23 • vs. Utah	14-22	10-5	16-13	2-8	0-15
11/28 • Omaha	40-30	18-2	17-10	17-7	31-22
2/03 • Mississippi Valley State	<b>50</b> -18	23-7	<b>26</b> -9	10-11	30-12
12/11 • at Minnesota	34-14	12-14	6-12	10- <b>1</b>	24-11
12/14 • vs. Jackson State	26-26	21-11	7-12	<b>24</b> -6	19-11
2/17 • Nicholls	24-34	13-10	10-15	13-11	19-19
12/20 • vs. Drake	20- <b>12</b>	14-13	9-3	0-10	14-17
2/28 • No. 8 Alabama [SEC]	18-26	17-11	11-6	11-14	32-16
01/03 • at No. 8 Tennessee [SEC]	20-42	13-20	3-9	8-6	21-36
01/07 • Ole Miss [SEC]	34-24	10-9	15-12	11-16	28-12
01/11 • at Georgia [SEC]	18-18	15-12	12-6	2-4	19-21
01/14 • at No. 21 Auburn [SEC]	40-24	17-14	17-9	3-11	11-12
01/17 • No. 9 Tennessee [SEC]	24-22	20-13	11-11	7-4	20- <b>6</b>
01/21 • Florida [SEC]	36-20	9-8	11-9	4-10	27-21
01/25 • at No. 2 Alabama [SEC]	40-26	9-22	9-5	0-7	14-32
01/28 • No. 11 TCU • Texas Christian	40-30	6-13	17-12	7-13	11-30
01/31 • at South Carolina [SEC]	42-16	21-11	12-19	19-2	12-9
02/04 • Missouri [SEC]	32-16	12-9	6-3	3-11	10-23
)2/08 • LSU [SEC]	34-26	20-10	6-3	6-9	15-17
2/11 • at Arkansas [SEC]					
02/15 • Kentucky [SEC]					
02/18 • at Ole Miss [SEC]					
12/21 • at Missouri [SEC]					
2/25 • Texas A&M [SEC]					
2/28 • South Carolina [SEC]					
3/04 • at Vanderbilt [SEC]					
03/08-03/12 • SEC Tournament					
OTALS	766-552	376-257	288-216	211-203	495-406

SCORING BREAKDOWN	N • PERCENTAGE IN	PARENTHESES			
PPPONENT	GUARDS	FORWARDS	STARTERS	BENCH	
1/07 • Texas A&M-Corpus Christi	27 • 42.9	36 • 57.1	41 • 65.1	22 • 34.9	
1/11 • vs. Akron	23 • 31.5	50 • 68.5	54 • 74.0	19 • 26.0	
1/13 • Arkansas-Pine Bluff	31 • 38.8	49 • 61.3	33 • 41.3	47 • 58.8	
1/17 • South Dakota	19 • 24.1	60 • 75.9	44 • 55.7	35 • 44.3	
1/21 • vs. Marguette	35 • 60.3	23 • 39.7	43 • 74.1	15 • 25.9	
1/23 • vs. Utah	21 • 40.4	31 • 59.6	52 <b>· 100.0</b>	0 • 0.0	
1/28 • Omaha	19 • 25.7	55 • 74.3	43 • 58.1	31 • 41.9	
2/03 • Mississippi Valley State	19 • 23.2	<b>63 •</b> 76.8	52 • 63.4	30 • 36.6	
2/11 • at Minnesota	24 • 34.8	45 • 65.2	45 • 65.2	24 • 34.8	
2/14 • vs. Jackson State	29 • 42.0	40 • 58.0	50 • 72.5	19 • 27.5	
2/17 • Nicholls	22 • 32.4	46 • 67.6	49 • 72.1	19 • 27.9	
2/20 • vs. Drake	20 • 38.5	32 • 61.5	38 • 73.1	14 • 26.9	
2/28 • No. 8 Alabama [SEC]	21 • 31.3	46 • 68.7	35 • 52.2	32 • 47.8	
11/03 • at No. 8 Tennessee [SEC]	9 • 17.0	44 • 83.0	32 • 60.4	21 • 39.6	
11/07 • Ole Miss [SEC]	20 • 31.3	44 • 68.8	36 • 56.3	28 • 43.8	
11/11 • at Georgia [SEC]	23 • 46.0	27 • 54.0	31 • 62.0	19 • 38.0	
11/14 • at No. 21 Auburn [SEC]	20 • 31.7	43 • 68.3	52 • 82.5	11 • 17.5	
11/17 • No. 9 Tennessee [SEC]	36 • 61.0	23 • 39.0	39 • 66.1	20 • 33.9	
11/21 • Florida [SEC]	24 • 40.7	35 • 59.3	32 • 54.2	27 • 45.8	
11/25 • at No. 2 Alabama [SEC]	21 • 33.3	42 • 66.7	49 • 77.8	14 • 22.2	
11/28 • No. 11 TCU • Texas Christian	27 • 33.3	54 • 66.7	<b>70 ·</b> 86.4	11 • 13.6	
11/31 • at South Carolina [SEC]	24 • 36.4	42 • 63.6	54 • 81.8	12 • 18.2	
2/04 • Missouri [SEC]	8 • 12.7	55 <b>- 87.3</b>	53 • 84.1	10 • 15.9	
2/08 • LSU [SEC]	21 • 32.8	43 • 67.2	49 • 76.6	15 • 23.4	
2/11 • at Arkansas [SEC]					
2/15 • Kentucky [SEC]					
2/18 • at Ole Miss [SEC]					
2/21 • at Missouri [SEC]					
12/25 • Texas A&M [SEC]					
2/28 • South Carolina [SEC]					
3/04 • at Vanderbilt [SEC]					
3/08-03/12 • SEC Tournament					
OTALS	543 • 34.6	1028 • 65.4	1076 • 68.5	495 • 31.5	

# MISSISSIPPI STATE • RECORD WHEN • MISCELLANEOUS STATISTICS

MISSISSIPPI STATE	KECOK	D BKEAKL		cre	_
At Home			<b>OVR</b> 10-3	<b>SEC</b> 3-3	77-1
On Road			10-3 2-4	3-3 1-4	53-2
At Neutral Sites			4-1	0-0	29-1
Day Games			5-1	1-0	42-1
Night Games (At/Afte	r 5 p.m.	local time)	17-7	3-7	117-3
Overtime Games	- F		1-0	0-0	5-
Games Decided by 10	Pts or Le	255	6-5	1-4	61-3
Games Decided by 5 P	ts or Les	is	3-2	0-4	36-2
Games Following a Lo	SS		2-6	1-5	36-1
Games Following a W	in		13-2	3-1	120-3
In November			7-0	0-0	31-
In December			4-2	0-1	32-1
In January			3-6	2-6	36-1
In February			2-0	2-0	39-1
In March			0-0	0-0	21-
SCORING			OVR	SEC	(
Leads at Halftime			14-2	4-1	135-1
Trails at Halftime			2-5	0-5	22-3
Tied at Halftime			0-1	0-3	22-3
Scores Less Than 60			2-5	0-1	10-2
Scores 60-69			8-3	4-3	46-1
Scores 70-79			3-0	0-0	59-1
Scores 80-89			3-0	0-0	29-
Scores 90+			0-0	0-0	15-
Opponent Scores Less	Than 60	)	14-2	4-1	75-
Opponent Scores 60-6			1-3	0-3	54-2
Opponent Scores 70-7	79		1-2	0-2	27-1
Opponent Scores 80-8	39		0-1	0-1	2-
Opponent Scores 90+			0-0	0-0	1-
REBOUNDING			OVR	SEC	(
Out-Rebounds Oppon	ent		14-2	4-2	136-2
Opponent Out-Rebou			2-5	0-5	21-2
Equal Rebounds	iius		0-1	0-0	2-
Has 40+			10-0	1-0	66-
Has Fewer Than 40			6-8	3-7	93-4
FIELD GOALS			OVR	SEC	(
Has Higher FG%			13-2	4-1	123-
Has Lower FG%			3-6	0-6	32-4
Equal Field Goal Perce	entage		0-0	0-0	4-
Shoots 40% or Higher			12-1	3-1	135-1
Shoots 40% or Lower			4-7	1-6	24-3
Opponent Shoots 40%	6 or High	ner	6-5	1-5	73-4
Opponent Shoots 40%			10-3	3-2	86-1
Shoots 50% or Higher	•		4-0	2-0	50-
Opponent Shoots Sho	ots 50%	or Higher	0-1	0-1	8-1
FREE THROWS			OVR	SEC	(
Attempts More FTs			12-6	3-5	95-2
Attempts Fewer FTs			3-2	3-3 1-2	56-2
Equal Free Throw Atte	mnts		3-2 1-0	0-0	8-
Makes More FTs	рсэ		11-4	3-4	91-1
Makes Fewer FTs			4-3	0-2	62-2
Equal Free Throw Mak	(es		1-1	1-1	6-
Makes 15 or more FTs			4-2	1-2	65-1
Makes 20 or more FTs			1-1	0-1	25-
Makes 25 or more FTs			1-0	0-0	6-
O - 2022-23 OVERAI CJ - CHRIS JANS AS	LL S	SEC - 2022 OACH		-	
ALL GAMES SCORE BY PERIOD	1	2	ОТ	<b>0T2</b>	TOTA
Mississippi State	703	853	15	-	157
Opponents	616	780	8	-	140
		,	ОТ	OTO	TAT-
SEC GAMES SCORE BY PERIOD	1	270	OT	<b>0T2</b>	
SCORE BY PERIOD Mississippi State	292	379	<b>OT</b>	<b>0T2</b>	<b>TOTA</b>
SCORE BY PERIOD			<b>OT</b> - -	<b>0T2</b> - -	

MISSISSIPPI STATE F	PERFORMANC	E LIST	
10+ POINTS	22-23	MSU	CAREER
Tyler Stevenson	5 • 4-1	5 • 4-1	72 • 26-46
D.J. Jeffries	13 • 10-3	29 • 21-8	55 • 42-13
Tolu Smith	19 • 15-4	55 • 33-22	55 • 33-22
Eric Reed Jr.	3 • 3-0	3 • 3-0	39 • 17-22
Shakeel Moore	8 • 5-3	20 • 14-6	25 • 18-7
Dashawn Davis	6 • 4-2	6 • 4-2	21 • 6-15
Will McNair Jr.	3 • 1-2	3 • 1-2	14 • 10-4
Cameron Matthews	4 • 4-0	7 • 6-1	7 • 6-1
KeShawn Murphy	2 • 1-1	2 • 1-1	2 • 1-1
10+ REBOUNDS	22-23	MSU	CAREER
Tolu Smith	8 • 5-3	13 • 8-5	23 • 14-9
Tyler Stevenson			20 • 6-14
D.J. Jeffries	1 • 0-1	2 • 1-1	5 • 3 - 2
Cameron Matthews	3 • 1-2	5 • 2-3	5 • 2-3
Will McNair Jr.	3 12	3 2 3	2 • 2-0
Shakeel Moore			1 • 0-1
DOUBLE-DOUBLES	22-22	MSU	CAREER
Tolu Smith	<b>22-23</b> 7 • 4-3		20 • 12-8
	/ • 4-3	20 • 12-8	18 • 5-13
Tyler Stevenson	1 0 1	2 1 1	
D.J. Jeffries	1 • 0-1	2 • 1-1	3 • 2-1
Will McNair Jr.			2 • 2-0
Dashawn Davis			1 • 0-1
Cameron Matthews	1 • 1-0	1 • 1-0	1 • 1-0
20+ SCORING	22-23	MSU	CAREER
Tyler Stevenson			16 • 7-9
Tolu Smith	6 • 5-1	15 • 9-6	15 • 9-6
Eric Reed Jr.			14 • 10-4
Dashawn Davis			2 • 0-2
D.J. Jeffries			2 • 2-0
Shakeel Moore	2 • 1-1	2 • 1-1	2 • 1-1
30+ SCORING	22-23	MSU	CAREER
Eric Reed Jr.			2 • 1-1
Dashawn Davis			1 • 0-1
10+ ASSISTS	22-23	MSU	CAREER
Dashawn Davis	22 23	MJO	1 • 0 - 1
5+ ASSISTS	22-23	MSU	CAREER
Dashawn Davis	7 • 5-2	7 • 5-2	26 • 7-19
D.J. Jeffries	1 • 1-0	5 • 5-0	8 • 8-0
Shakeel Moore	2 • 2-0	5 • 5-0	6 • 5-0
Eric Reed Jr.			4 • 3-1
Cameron Matthews	2 • 2-0	3 • 3-0	3 • 3-0
Tolu Smith	1 • 1-0	2 • 2-0	2 • 2-0
Will McNair Jr.			1 • 1 - 0
5+ BLOCKS	22-23	MSU	CAREER
D.J. Jeffries			1 • 1-0
Cameron Matthews	1 • 1-0	1 • 1-0	1 • 1-0
5+ STEALS	22-22	MSU	CAREER
Cameron Matthews	<b>22-23</b> 2 • 2-0	2 • 2-0	2 • 2-0
Shakeel Moore		2 • 2-0	2 • 2 - 0
	1 • 1-0		
Tolu Smith		1 • 1-0	1 • 1-0
MISSISSIPPI STATE I			
1. Davis • Reed Jr. • Jeffr			13 • 7-6
2. Davis • Moore • Jeffri			5 • 4-1
3. Horton Jr. • Reed Jr. •			3 • 3-0
A Dood Ir - Joffrios - M	atthough McNa	sir Ir . Cmith	1.10

LEADING SCORER	22-23	MSU
Tolu Smith	13 • 10-3	28 • 16-12
Shakeel Moore	4 • 1-3	7 • 2-5
D.J. Jeffries	4 • 3-1	5 • 4-1
Eric Reed Jr.	2 • 1-1	2 • 1-1
Dashawn Davis	1 • 1-0	1 • 1-0
Cameron Matthews		1 • 0-1
Will McNair Jr.	1 • 1-0	1 • 1-0
KeShawn Murphy	1 • 0-1	1 • 0-1
Tyler Stevenson	1 • 0-1	1 • 0-1

• Jeffries and Smith each scored 10 PTS versus Arkansas - Pine Bluff (11/13); Jeffries and Murphy each scored 11 PTS versus No. 8 Alabama (12/28); Smith and Moore each scored 12 PTS versus Florida (01/21).

<b>LEADING REBOUNDS</b>	R 22-23	MSU
Tolu Smith	18 • 13-5	47 • 27-20
D.J. Jeffries	9 • 5-4	13 • 7-6
Cameron Matthews	2 • 0-2	10 • 4-6
Shakeel Moore		3 • 1-2
Will McNair Jr.	3 • 2-1	3 • 2-1
Tyler Stevenson	1 • 0-1	1 • 0-1

• Smith and McNair Jr. each had 6 REB versus Mississippi Valley State (12/03); Smith and Jeffries each had 5 REB versus Jackson State (12/14); Jeffries, McNair Jr., Smith and Stevenson each had 2 REB at No. 8 Tennessee (01/03); Jeffries and McNair Jr. each had 8 REB versus Ole Miss (01/08); Smith and Matthews each had 11 REB versus Florida (01/21); Smith and Jeffries each had 7 REB at No. 2 Alabama (01/25) and versus LSU (02.08).

ΛDD

### LARGEST LEADS • DEFICITS • RUNS

	MSU	OPP	
	LEAD	LEAD M	SU RUN
11/07 • Texas A&M CC	19 • 63-44	12 • 20-8	8-0
11/11 • vs. Akron	20 • 73-53	1 • 39-38	9-0
11/13 • Arkansas-Pine Bluff	33 • 80-47	2 • 2x • 5-3	13-0
11/17 • South Dakota	<b>37 •</b> 79-42	2 • 2-0	15-0
11/21 • vs. Marquette	10 • 2x • 23-13	4 • 42-38	7-0
11/23 • vs. Utah	8 • 22-14	5 • 40-35	8-0
11/28 • Omaha	27 • 62-35	4 • 15-11	17-0
12/03 • Mississippi Valley State	30 • 82-52	3 • 3-0	8-0
12/11 • at Minnesota	18 • 69-51	4 • 2x • 8-4	16-0
12/14 • vs. Jackson State	11 • 2x • 69-58	10 • 16-6	13-0
12/17 • Nicholls	12 • 50-38	8 • 20-12	8-0
12/20 • vs. Drake	10 • 35-25	9 • 15-6	12-0
12/28 • [8] Alabama	2 • 2x • 10-8	17 • 70-53	8-0
01/03 • at [8] Tennessee		36 • 3x • 79-43	8-0
01/07 • Ole Miss	13 • 59-46	7 • 38-31	9-0
01/11 • at Georgia	4 • 5x • 34-30	8 • 58-50	8-0
01/14 • at [21] Auburn	2 • 2-0	13 • 45-32	6-0 • 2x
01/17 • [9] Tennessee	9 • 19-10	12 • 68-56	7-0
01/21 • Florida	3 • 3-0	16 • 33-17	9-0
01/25 • at [2] Alabama	11 • 20-9	8 • 65-57	8-0
01/28 • [11] TCU • Texas Christia	n 12 • 23-11	4 • 2x • 60-56	8-0
01/31 • at South Carolina	20 • 66-46	4 • 2x • 13-9	6-0 • 3x
02/04 • Missouri	15 • 2x • 61-46		8-0
02/08 • LSU	15 • 2x • 57-42	6 • 2x • 22-16	12-0
02/11 • at Arkansas			
02/15 • Kentucky			
02/18 • at Ole Miss			
02/21 • at Missouri			
02/25 • Texas A&M			
02/28 • South Carolina			
03/04 • at Vanderbilt			
SEC TOURNAMENT			
TBD			

4. Reed Jr. • Jeffries • Matthews • McNair Jr. • Smith

5. Reed Jr. • Jeffries • Matthews • Stevenson • Smith

6. Davis • Reed Jr. • Jeffries • Stevenson • Smith

1 • 1-0

1 • 1-0

1 • 0-1

### MISSISSIPPI STATE • TOP 25 BREAKDOWN

### ASSOCIATED PRESS TOP 25 • WEEK 14 • 02/06/2023

,,,,,,,,,,,,,,,,,,,,,,,,,,,,,,,,,,,,,,,			,	
RANK	TEAM	RECORD	PTS	PR
1	Purdue (38)	22-2	1508	1
2	Houston (22)	22-2	1483	3
3	Alabama (1)	20-3	1436	4
4	Arizona (1)	21-3	1375	5
5	Texas	19-4	1267	10
6	Tennessee	19-4	1254	2
7	UCLA	19-4	1159	9
8	Virginia	17-4	1034	6
9	Kansas	18-5	1013	8
10	Marquette	19-5	909	14
11	Iowa State	16-6	869	13
12	Kansas State	18-5	855	7
13	Xavier • Ohio	19-5	843	16
14	Baylor	17-6	832	11
15	Saint Mary's	21-4	742	18
16	Gonzaga	19-5	602	12
17	TCU • Texas Christian	ı 17-6	517	15
18	Indiana	16-7	431	21
19	Miami • Florida	18-5	425	23
20	Providence	17-6	369	17
21	UConn • Connecticut	18-6	275	24
22	North Carolina State	19-5	156	RV
23	Creighton	15-8	154	RV
24	Rutgers	16-7	125	RV
25	San Diego State	18-5	96	22

### **RECEIVING VOTES**

FAU • Florida Atlantic 93, Duke 87, Auburn 65, Clemson 31, Pittsburgh 26. Illinois 25. Nevada 16. New Mexico 16. Maryland 12. Arkansas 11, Iowa 8, Missouri 6, West Virginia 5, Oral Roberts 5, USC • Southern Cal 4, Charleston 3, Northwestern 3, VCU • Virginia Commonwealth 2, Utah State 2, Kentucky 1.

### DROPPED FROM RANKINGS

No. 19 FAU • Florida Atlantic • No. 20 Clemson • No. 25 Auburn

## THE VOTERS

NR • Percy Allen • Seattle Times

NR • Bob Ballou • KEYE-TV • Austin

NR • Mark Berman • The Roanoke Times

NR • Bret Bloomquest • El Paso Times

NR • Dave Borges • New Haven Register

NR • Jeff Borzello • ESPN

NR • Rick Bozich • WDRB-TV • Louisville

NR • Kevin Brockway • Gainesville Sun

NR • C.L. Brown • Raleigh News & Observer

NR • Jeff Call • Salt Lake City Deseret News

NR • Jerry Carino • Gannett • New Jersey

NR • Matt Charboneu • The Detroit News

NR • David Cloninger • The State Columbia

NR • Adam Cole • Opelika-Auburn News

NR • Clayton Collier • WATN-TV • Memphis

NR • Sam Connon • Sports Illustrated • All Bruins

NR • Jordan Crammer • WNCN-TV • Raleigh

NR • Matt Daniels • The Champaign News-Gazette

NR • Seth Davis • CBS • Sports Illustrated

NR • Jerry DiPaola • Pittsburgh Tribune Review

NR • Donna Ditota • Syracuse Post-Standard

NR • Marcus Fuller • St. Paul Pioneer Press

NR • Michelle Gardner • Arizona Republic

NR • Aria Gerson • The Nashville Tennessean

NR • Todd Golden • CNHI Sports • Terre Haute

NR • Geoff Grammer • Albuquerque Jounal

NR • Steve Greenberg • Chicago Sun Times

NR • Brenna Greene • KDIN-TV • Portland

NR • Steve Hewitt • Boston Herald

NR • Kelly Hines • Tulsa World

NR • Brian Holland • WVLA-TV • Baton Rouge

NR • Bob Holt • Arkansas Democrat-Gazette

NR • David Jablonski • Davton Daily News

NR • Justin Jackson • Morgantown Dominion Post

NR • David Jones • Penn Live

#### THE VOTERS

NR • Andrew Kahn • Ann Arbor News

NR • Zach Klein • WSB-TV • Atlanta

NR • Stefan Krajisnik • Jackson Clarion Ledger

NR • Chad Leistikow • Des Moines Register NR • Greg Madia • Charlottesville Daily Progress

NR • Dave Matter • St. Louis Post-Dispatch

NR • Kevin McNamara • WPRO-TV • Providence NR • Stephen Means • Cleveland.com

NR • Sheldon Mickles • Baton Rouge Advocate

NR • Chris Murray • Reno Gazette Journal

NR • Mia O'Brien • Jacksonville First Coast News

NR • Bruce Pascoe • Arizona Daily Star NR • Dave Preston • WTOP-FM • Washington DC

NR • Mike Rodak • Birmingham AL.com

NR • Pat Rooney • Boulder Daily Camera NR • Jon Rothstein • CBS • College Hoops Today • FanDuel

NR • Dylan Sinn • Fort Wayne Journal Gazette

NR • Kevin Sjuts • KOLN-TV • Lincoln

NR • Matt Tait • Lawrence Journal World NR • David Thompson • Asheville Observer

NR • Jay Tust • KTVB-TV • Boise

NR • Dick Vitale • ESPN-ABC

NR • Jeff Welsch • Lee Enterprises • Montana

NR • John Werner • Waco Tribune-Herald

NR • Jon Wilner • San Jose Mercury News

NR • Mark Zeigler • San Diego Union-Tribune

### TRACKING THE BULLDOGS • ASSOCIATED PRESS TOP 25 POLL

WEEK	DAIL	KANK	PUINIS
PRE	10/17	-	0
2	11/14	-	0
3	11/21	RV	1
4	11/28	RV	12
5	12/05	No. 23	187
6	12/12	No. 17	501
7	12/19	No. 15	623
8	12/26	No. 21	215
9	01/02	RV	62
10	01/09	RV	13
11	01/16	-	0
12	01/23	-	0
13	01/30	-	0
14	02/06	-	0
15	02/13		
16	02/20		
17	02/21		
18	03/06		
FINAL	03/13		

#### TRACKING THE BULLDOGS • USA TODAY COACHES TOP 25 POLL WFFK POINTS

RANK

DATE

WEEK	DATE	NAINN	FUINIS
PRE	10/28	-	0
2	11/14	-	0
3 4 5 <b>6</b>	11/21	-	0
4	11/28	RV	11
5	12/05	RV	42
6	12/12	No. 20	155
<del>7</del> 8	12/19	No. 15	281
8	12/26	No. 20	169
9	01/02	RV	47
10	01/09	RV	4
11	01/16	-	0
12	01/23	-	0
13	01/30	-	0
14	02/06	-	0
15	02/13		
16	02/20		
17	02/27		
18	03/06		
19	03/13		
FINAL	04/04		

### USA TODAY/COACHES TOP 25 • WEEK 14 • 02/06/2023

RANK	TEAM	RECORD	PTS	PR
1	Purdue (15)	22-2	780	1
2	Houston (13)	22-2	765	3
3	Alabama (1)	20-3	728	5
4	Arizona	21-3	670	7
5	Tennessee (2)	19-4	647	2
6	Texas (1)	19-4	645	T-9
7	UCLA	19-4	594	T-9
8	Kansas	18-5	518	8
9	Virginia	17-4	505	4
10	Marquette	19-5	477	12
11	Kansas State	18-5	459	6
12	Baylor	17-6	453	11
13	Iowa State	16-6	451	13
14	Saint Mary's	21-4	419	18
15	Xavier • Ohio	19-5	396	15
16	Gonzaga	19-5	286	14
17	Providence	17-6	248	17
18	Indiana	16-7	207	22
19	TCU • Texas Christian	17-6	206	16
20	Miami • Florida	18-5	192	21
21	UConn • Connecticut	18-6	125	T-23
22	North Carolina State	19-5	83	RV
23	San Diego State	18-5	68	RV
24	Clemson	18-6	67	19
	Duke	17-6	67	RV

### **RECEIVING VOTES**

Creighton 66, FAU • Florida Atlantic 61, Rutgers 56, Auburn 43, Illinois 21, USC • Southern Cal 19, Pittsburgh 16, Maryland 16, Texas A&M 11, Kentucky 11, Iowa 10, Missouri 4, Nevada 3, Charleston 2, Northwestern 2, Utah State 1, Oklahoma State 1, New Mexico 1.

#### DROPPED FROM RANKINGS

No. 20 FAU • Florida Atlantic • No. 23 Auburn • No. 25 Illinois

### THE VOTERS

Randy Bennett • Saint Mary's

Jim Boeheim • Syracuse

Glenn Braica • St. Francis Brooklyn

Kevin Broadus • Morgan State Scott Drew • Baylor

Matt Driscoll • North Florida

Baker Dunleavy • Quinnipiac

Jim Ferry • Maryland-Baltimore County • UMBC

Greg Gary • Mercer

Michael Huger • Bowling Green

Ron Hunter • Tulane

Ben Jacobson • Northern Iowa • UNI

Rob Jeter • Western Illinois

James Jones • Yale

Greg Kampe • Oakland

Brad Korn • Southeast Missouri State

Grant McCasland • North Texas

Robert McCullum • Florida A&M

Greg McDermott • Creighton

Niko Medved • Colorado State

Dan Monson • Long Beach State

Chris Mooney • Richmond Nate Oats • Alabama

Matt Painter • Purdue

Brett Reed • Lehigh

Keith Richard • Louisiana-Monroe • ULM

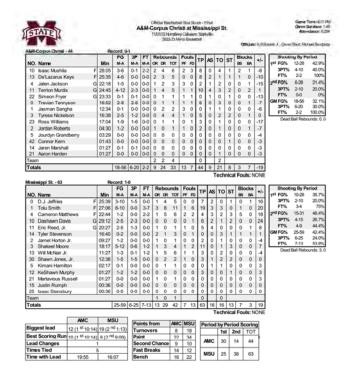
Mark Slessinger • New Orleans

Craig Smith • Utah G.G. Smith • High Point

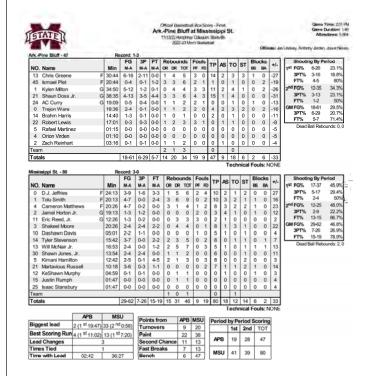
Zach Spiker • Drexel

Danny Sprinkle • Montana State Brett Tanner • Abilene Christian

# Game 1 • Mississippi State 63, Texas A&M-Corpus Christi 44 11/07/2022 • Starkville, Mississippi • Humphrey Coliseum



### Game 3 • Mississippi State 80, Arkansas-Pine Bluff 47 11/13/2022 • Starkville, Mississippi • Humphrey Coliseum



## Game 2 • Mississippi State 73, Akron 54 11/11/2022 • Philadelphia, Pennsylvania • Wells Fargo Center

NK.	ZAA					•	Mis	SISS 2 Well	sippi s Farg	St. a St. a Cente n's Bas	t Al	kro	n				Of	ficials:	: Tim Stewart. A	Game Di Atten	ime: 7:50 Pf uration: 2:0 dance: 5,21 Brad Claus
lissi	ssippi St 73		Re	cord: 2-	0																
				FG	3P	FT	Re	bou	nds	Foul	s,	TP	AS	то	ST	Blo	cks	+/-	Shoot	ng By P	eriod
NO.	Name		Min	M-A	M-A	M-A	OR	DR	тот	PF F	D .	•	2	10	5	BS	BA	+/-	1 <sup>st</sup> FG%	13-22	59.1%
0	D.J. Jeffries	F	26:12	6-11	2-3	1-2	0	2	2	2	2	15	1	0	0	0	0	9	3PT%	3-4	75.0%
1	Tolu Smith	F	26:21	11-13	0-0	4-6	4	4	8	1	5 2	26	1	3	0	0	0	14	FT%	6-10	60%
4	Cameron Mat	tthews F	15:59	3-3	1-1	0-0	1	3	4	3	)	7	1	0	0	0	0	13	2 <sup>nd</sup> FG%	16-33	48.5%
2	Jamel Horton	Jr. G	18:11	1-4	1-1	0-0	0	4	4	2	ш	3	0	1	1	0	1	-7	3PT%	4-10	40.0%
11	Eric Reed, Jr.	. 0	17:10	1-3	1-2	0-0	0	0	0	3		3	4	0	0	0	0	1	FT%	2-3	66.7%
3	Shakeel Moor	re	23:52	3-7	0-2	0-1	0	6	6	3 :	2	6	2	3	4	0	0	22	GM FG%	29-55	52.7%
13	Will McNair Jr	r.	11:42	0-2	0-1	0-0	0	2	2	1 (	)	0	1	2	1	0	0	6	3PT%	7-14	50.0%
10	Dashawn Day	vis	20:32	3-3	2-2	0-0	0	2	2	2	)	8	4	2	1	0	0	25	FT%	8-13	61.5%
14	Tyler Stevens	son	22:04	0-3	0-0	2-2	1	5	6	2	2	2	3	2	1	0	0	7	Dead	Ball Reb	ounds: 1, 0
30	Shawn Jones	, Jr.	10:49	1-3	0-1	1-2	3	2	5	1 :	2	3	0	1	1	0	0	7			
5	Kimani Hamilt	ton	01:57	0-0	0-0	0-0	0	0	0	1	)	0	0	0	0	0	0	-1			
12	KeShawn Mu	rphy	01:57	0-2	0-1	0-0	1	0	1	0	)	0	0	0	0	0	0	-1			
21	Martavious R	ussell	01:57	0-1	0-0	0-0	0	0	0	0	)	0	0	0	0	0	0	-1			
15	Justin Rumph	1	01:17	0-0	0-0	0-0	0	0	0	0	)	0	0	0	0	0	0	1			
ear	n						1	2	3		T	0		0							
									_		_	_	_		_	_		_			
			D.	29-55	7-14	8-13	11	32	43	21 1	5 7	73	17 Te	14 echn	9 ical	0 Foul	1 ls::N	19 ONE			
kroi	1 - 54			cord: 1-	1 3P	FT	Re	ebou	ınds	Fou	s .	73 TP		echn	-	Foul	ls::N	-		ng By P	
kroi	n - 54 . Name		Min	cord: 1- FG M-A	1 3P M-A	FT M-A	Re	bou	inds TOT	Fou PF I	s D	TP	AS	TO	ical ST	Foul Blo BS	ls::N	e-/-	1 <sup>st</sup> FG%	8-27	29.6%
NO.	Name Sammy Hunte		Min 23:40	Cord: 1- FG M-A 2-8	3P M-A 1-5	FT M-A 0-1	Re or	DR 3	inds TOT	Fou PF I	s D	<b>TP</b>	AS 0	TO 0	ST 0	Blo BS 0	ls::N	+/- -11	1 <sup>st</sup> FG% 3PT%	8-27 3-15	29.6% 20.0%
NO.	Name Sammy Hunte Enrique Freen	man F	Min 23:40 27:33	FG M-A 2-8 3-5	3P M-A 1-5 0-0	FT M-A 0-1 3-4	Re or 0	DR 3	nds TOT 3	Fou PF I	s 1	<b>TP</b> 5	AS 0 0	TO 0 2	ST 0 2	Blo BS 0	ls::N	+/- -11 -12	1 <sup>st</sup> FG% 3PT% FT%	8-27 3-15 8-11	29.6% 20.0% 72.7%
NO. 11 25 2	Name Sammy Hunte Enrique Freen Greg Tribble	man F	Min 23:40 27:33 32:16	cord: 1- FG M-A 2-8 3-5 2-7	3P M-A 1-5 0-0 0-2	FT M-A 0-1 3-4 1-2	0 1 0	DR 3 2 2	3 3 2	Fou PF I	s 1	<b>TP</b> 5 9 5	AS 0 0 3	TO 0 2 0	ST 0 2 0	Blo BS 0 0	Is::N	+/- -11 -12 -14	1 <sup>st</sup> FG% 3PT% FT% 2 <sup>nd</sup> FG%	8-27 3-15 8-11 8-22	29.6% 20.0% 72.7% 36.4%
NO. 11 25 2 4	Name Sammy Hunte Enrique Freen Greg Tribble Trendon Hank	man F G kerson G	Min 23:40 27:33 32:16 27:16	cord: 1-7 FG M-A 2-8 3-5 2-7 1-7	3P M-A 1-5 0-0 0-2 1-4	FT M-A 0-1 3-4 1-2 2-2	Re or 0 1 0	DR 3 2 2	3 3 2 4	Fou PF 1 3 3 3	s 1	<b>TP</b> 5 9 5 5	0 0 0 3	TO 0 2 0 2	ST 0 2 0	Blo BS 0 0 0	Is::N	+/- -11 -12 -14 -16	1 <sup>st</sup> FG% 3PT% FT% 2 <sup>nd</sup> FG% 3PT%	8-27 3-15 8-11 8-22 3-12	29.6% 20.0% 72.7% 36.4% 25.0%
NO. 11 25 2 4 13	Name Sammy Hunte Enrique Freen Greg Tribble Trendon Hank Xavier Castar	nan F G kerson G neda G	Min 23:40 27:33 32:16 27:16 35:18	Cord: 1- FG M-A 2-8 3-5 2-7 1-7 5-14	3P M-A 1-5 0-0 0-2 1-4 3-10	FT M-A 0-1 3-4 1-2 2-2 7-10	Re 0R 0 1 0 1	DR 3 2 2 3 3 3	3 3 2 4	Fou PF I 1 3 3 3 2	s 1 1 5 3 1 6 2	TP 5 9 5 5 20	0 0 3 0 6	TO 0 2 0 2 2 2	ST 0 2 0 1 3	Blo BS 0 0 0 1	0 0 0 0 0	+/- -11 -12 -14 -16 -19	1 <sup>st</sup> FG% 3PT% FT% 2 <sup>nd</sup> FG% 3PT% FT%	8-27 3-15 8-11 8-22	29.6% 20.0% 72.7% 36.4%
NO. 11 25 2 4 13	Name Sammy Hunte Enrique Freen Greg Tribble Trendon Hank Xavier Castar Garvin Clarke	man F G kerson G neda G	Min 23:40 27:33 32:16 27:16 35:18 22:35	cord: 1- FG M-A 2-8 3-5 2-7 1-7 5-14 2-5	3P M-A 1-5 0-0 0-2 1-4 3-10 1-4	FT M-A 0-1 3-4 1-2 2-2 7-10 3-5	Re or 0 1 0 1 1 1 2	DR 3 2 2 3 3 1	3 3 2 4 4 3	Fou PF 1 3 3 3 2 2 2	s 1 1 5 3 1 1 5 5	TP 5 9 5 5 20 8	AS 0 0 3 0 6 4	TO 0 2 0 2 2 2 2	ST 0 2 0 1 3 1	Blo BS 0 0 0 1 0 0 0	0 0 0 0 0 0 0 0 0 0 0 0 0 0 0 0 0 0 0	+/11 -12 -14 -16 -19 -15	1 <sup>st</sup> FG% 3PT% FT% 2 <sup>nd</sup> FG% 3PT% FT% GM FG%	8-27 3-15 8-11 8-22 3-12 8-13 16-49	29.6% 20.0% 72.7% 36.4% 25.0% 61.5% 32.7%
NO. 11 25 2 4 13 1 34	Name Sammy Hunte Enrique Freen Greg Tribble Trendon Hank Xavier Castar Garvin Clarke Nate Johnson	man F G kerson G neda G	Min 23:40 27:33 32:16 32:16 35:18 22:35 18:51	cord: 1- FG M-A 2-8 3-5 2-7 1-7 5-14 2-5 0-2	3P M-A 1-5 0-0 0-2 1-4 3-10 1-4 0-2	FT M-A 0-1 3-4 1-2 2-2 7-10 3-5 0-0	Re 0R 0 1 0 1 1 2	DR 3 2 2 3 3 1 1	3 3 2 4 4 3 1	Fou PF 1 3 3 3 2 2 1	s 1 1 5 3 1 1 3 5 5	TP 5 9 5 5 20 8 0	AS 0 0 3 0 6 4 0	TO 0 2 0 2 2 2 0	ST 0 2 0 1 3 1 0	Blo BS 0 0 0 1 0 0 0 0 0	0 0 0 0 0 0	+/- -11 -12 -14 -16 -19 -15	1 <sup>st</sup> FG% 3PT% FT% 2 <sup>nd</sup> FG% 3PT% FT% GM FG% 3PT%	8-27 3-15 8-11 8-22 3-12 8-13 16-49 6-27	29.6% 20.0% 72.7% 36.4% 25.0% 61.5% 32.7% 22.2%
NO. 11 25 2 4 13 1 34 0	Name Sammy Hunte Enrique Freen Greg Tribble Trendon Hank Xavier Castar Garvin Clarke Nate Johnson Amani Lyles	man F G Kerson G neda G	Min 23:40 27:33 32:16 32:16 32:16 32:35 18:51 04:10	cord: 1- FG M-A 2-8 3-5 2-7 1-7 5-14 2-5 0-2 0-0	3P M-A 1-5 0-0 0-2 1-4 3-10 1-4 0-2 0-0	FT M-A 0-1 3-4 1-2 2-2 7-10 3-5 0-0 0-0	Re OR 0 1 0 1 1 1 2 0 0 0	DR 3 2 2 3 3 1 1	3 3 2 4 4 3 1	Fou PF II 1 3 3 3 2 2 1 1 0	s 1 1 5 3 1 1 6 5 0	TP 5 9 5 5 20 8 0 0	AS 0 0 3 0 6 4 0 0	TO 0 2 0 2 2 2 0 1	ST 0 2 0 1 3 1 0 0 0	Blo BS 0 0 0 1 0 0 0 0 0 0	0 0 0 0 0 0 0 0 0 0 0 0 0 0 0 0 0 0 0	+/11 -12 -14 -16 -19 -15 -8	1st FG% 3PT% FT% 2nd FG% 3PT% FT% GM FG% 3PT% FT%	8-27 3-15 8-11 8-22 3-12 8-13 16-49 6-27 16-24	29.6% 20.0% 72.7% 36.4% 25.0% 61.5% 32.7% 22.2% 66.7%
NO. 11 25 4 13 1 34 0 5	Name Sammy Hunte Enrique Freen Greg Tribble Trendon Hank Xavier Castar Garvin Clarke Nate Johnson Amani Lyles Tavari Johnsor	man F G Kerson G neda G	Min 23:40 27:33 32:16 32:16 35:18 22:35 18:51 04:10 05:43	cord: 1- FG M-A 2-8 3-5 2-7 1-7 5-14 2-5 0-2 0-0	3P M-A 1-5 0-0 0-2 1-4 3-10 1-4 0-2 0-0 0-0	FT M-A 0-1 3-4 1-2 2-2 7-10 3-5 0-0 0-0 0-0	Re OR 0 1 0 1 1 2 0 0 0 0	DR 3 2 2 3 3 1 1 0 0	3 3 2 4 4 3 1 0	Fou PF 1 3 3 3 2 2 1 0	1 1 5 3 1 1 5 5 5 5 5 5 5 5 5 5 5 5 5 5	TP 5 9 5 5 20 8 0 0 0	AS 0 0 0 3 0 6 4 0 0 0 0	TO 0 2 0 2 2 0 1 0	ST 0 2 0 1 3 1 0 0 0	Blo BS 0 0 0 0 1 0 0 0 0 0 0 0 0 0 0 0 0 0 0	0 0 0 0 0 0 0 0	+/11 -12 -14 -16 -19 -15 -8 0 -1	1st FG% 3PT% FT% 2nd FG% 3PT% FT% GM FG% 3PT% FT%	8-27 3-15 8-11 8-22 3-12 8-13 16-49 6-27 16-24	29.6% 20.0% 72.7% 36.4% 25.0% 61.5% 32.7% 22.2% 66.7%
NO. 11 25 2 4 13 1 34 0 5 3	Name Sammy Hunte Enrique Freen Greg Tribble Trendon Hank Xavier Castar Garvin Clarke Nate Johnson Amani Lyles Tavari Johnso Kobe Mitchell	man F G Kerson G neda G	Min 23:40 27:33 32:16 27:16 35:18 22:35 18:51 04:10 05:43 01:57	cord: 1- FG M-A 2-8 3-5 2-7 1-7 5-14 2-5 0-2 0-0 1-1	1 3P M-A 1-5 0-0 0-2 1-4 3-10 1-4 0-2 0-0 0-0	FT M-A 0-1 3-4 1-2 2-2 7-10 3-5 0-0 0-0 0-0 0-0	Re or 0 1 0 1 1 2 0 0 0 0 0	3 2 2 3 3 1 1 0 0	3 3 2 4 4 3 1 0 0	Fou PF 1 3 3 3 2 2 1 0 0 0	s 1 1 5 3 1 1 5 5 7 7 7 7 7 7	TP 5 9 5 5 20 8 0 0 2	AS 0 0 0 3 0 6 4 0 0 0 0 0 0	TO 0 2 0 2 2 2 0 1 0 0 0	ST 0 2 0 1 3 1 0 0 0 1	Bio BS 0 0 0 0 1 0 0 0 0 0 0 0 0 0 0 0 0 0 0	0 0 0 0 0 0 0 0 0 0 0 0 0 0 0 0 0 0 0	+/11 -12 -14 -16 -19 -15 -8 0 -1 1	1st FG% 3PT% FT% 2nd FG% 3PT% FT% GM FG% 3PT% FT%	8-27 3-15 8-11 8-22 3-12 8-13 16-49 6-27 16-24	29.6% 20.0% 72.7% 36.4% 25.0% 61.5% 32.7% 22.2% 66.7%
NO. 11 25 2 4 13 1 34 0 5 3 20	Name Sammy Hunte Enrique Freen Greg Tribble Gray Tribble Garvin Clarke Nate Johnson Amani Lyles Tavari Johnso Kobe Mitchell Evan Wilson	man F G Kerson G neda G	Min 23:40 27:33 32:16 32:16 35:18 22:35 18:51 04:10 05:43	cord: 1- FG M-A 2-8 3-5 2-7 1-7 5-14 2-5 0-2 0-0	3P M-A 1-5 0-0 0-2 1-4 3-10 1-4 0-2 0-0 0-0	FT M-A 0-1 3-4 1-2 2-2 7-10 3-5 0-0 0-0 0-0	Re OR 0 1 0 1 1 2 0 0 0 0 0 0	3 2 2 3 3 1 1 0 0 0	3 3 2 4 4 3 1 0 0 0 0 0	Fou PF 1 3 3 3 2 2 1 0 0 0	s 1 1 5 3 1 1 3 3 5 0 0 0 0	5 9 5 5 20 8 0 0 2 0	AS 0 0 0 3 0 6 4 0 0 0 0	TO 0 2 0 1 0 0 0 0	ST 0 2 0 1 3 1 0 0 0	Blo BS 0 0 0 0 1 0 0 0 0 0 0 0 0 0 0 0 0 0 0	0 0 0 0 0 0 0 0 0 0 0 0 0 0 0 0 0 0 0	+/11 -12 -14 -16 -19 -15 -8 0 -1	1st FG% 3PT% FT% 2nd FG% 3PT% FT% GM FG% 3PT% FT%	8-27 3-15 8-11 8-22 3-12 8-13 16-49 6-27 16-24	29.6% 20.0% 72.7% 36.4% 25.0% 61.5% 32.7% 22.2% 66.7%
NO. 11 25 2 4 13 1 34 0 5 3 20	Name Sammy Hunte Enrique Freen Greg Tribble Trendon Hank Xavier Castar Garvin Clarke Nate Johnson Amani Lyles Tavari Johnso Kobe Mitchell Evan Wilson	man F G Kerson G neda G	Min 23:40 27:33 32:16 27:16 35:18 22:35 18:51 04:10 05:43 01:57	Cord: 1- FG M-A 2-8 3-5 2-7 1-7 5-14 2-5 0-2 0-0 1-1 0-0	1 3P M-A 1-5 0-0 0-2 1-4 3-10 1-4 0-2 0-0 0-0 0-0	FT M-A 0-1 3-4 1-2 2-2 7-10 3-5 0-0 0-0 0-0 0-0	Re or 0 1 1 2 0 0 0 0 0 1 1	3 2 2 3 3 1 1 0 0 0 0	3 3 2 4 4 3 1 0 0 0 0	Fou PF 1 1 3 3 3 2 2 1 1 0 0 0 0 0	1 1 1 5 5 3 3 1 1 6 5 5 5 5 5 5 5 5 5 5 5 5 5 5 5 5 5	TP 5 9 5 5 20 8 0 0 2 0 0	AS 0 0 0 3 0 6 4 0 0 0 0 0 0 0	TO 0 2 0 2 2 2 0 1 0 0 0 0 0	ST 0 2 0 1 3 1 0 0 0 1 0	Blo BS 0 0 0 0 0 0 0 0 0 0 0 0 0 0 0 0 0 0	0 0 0 0 0 0 0 0 0 0 0 0 0 0 0 0 0 0 0	+/11 -12 -14 -16 -19 -15 -8 0 -1 1 0	1st FG% 3PT% FT% 2nd FG% 3PT% FT% GM FG% 3PT% FT%	8-27 3-15 8-11 8-22 3-12 8-13 16-49 6-27 16-24	29.6% 20.0% 72.7% 36.4% 25.0% 61.5% 32.7% 22.2%
NO. 11 25 2 4 13 1 34 0 5 3 20	Name Sammy Hunte Enrique Freen Greg Tribble Trendon Hank Xavier Castar Garvin Clarke Nate Johnson Amani Lyles Tavari Johnso Kobe Mitchell Evan Wilson	man F G Kerson G neda G	Min 23:40 27:33 32:16 27:16 35:18 22:35 18:51 04:10 05:43 01:57	cord: 1- FG M-A 2-8 3-5 2-7 1-7 5-14 2-5 0-2 0-0 1-1	1 3P M-A 1-5 0-0 0-2 1-4 3-10 1-4 0-2 0-0 0-0	FT M-A 0-1 3-4 1-2 2-2 7-10 3-5 0-0 0-0 0-0 0-0	Re OR 0 1 0 1 1 2 0 0 0 0 0 0	3 2 2 3 3 1 1 0 0 0	3 3 2 4 4 3 1 0 0 0 0 0	Fou PF 1 3 3 3 2 2 1 0 0 0	1 1 1 5 5 3 3 1 1 6 5 5 5 5 5 5 5 5 5 5 5 5 5 5 5 5 5	5 9 5 5 20 8 0 0 2 0	AS 0 0 0 3 0 6 4 0 0 0 0 0 0 0 0 13	TO 0 2 0 2 2 2 0 1 0 0 0 0 9	ST 0 2 0 1 3 1 0 0 0 1 0	Blo BS 0 0 0 0 0 0 0 0 0 0 0 0 0 0 0 0 0 0	0 0 0 0 0 0 0 0 0 0 0 0 0 0 0 0 0 0 0	+/11 -12 -14 -16 -19 -15 -8 0 -1 1 0	1st FG% 3PT% FT% 2nd FG% 3PT% FT% GM FG% 3PT% FT%	8-27 3-15 8-11 8-22 3-12 8-13 16-49 6-27 16-24	29.6% 20.0% 72.7% 36.4% 25.0% 61.5% 32.7% 22.2% 66.7%
NO. 11 25 2 4 13 1 34 0 5 3 20	Name Sammy Hunte Enrique Freen Greg Tribble Trendon Hank Xavier Castar Garvin Clarke Nate Johnson Amani Lyles Tavari Johnso Kobe Mitchell Evan Wilson	man F G Kerson G neda G	Min 23:40 27:33 32:16 35:18 27:16 35:18 22:35 18:51 04:10 05:43 01:57 00:41	CORD: 1-1 FG M-A 2-8 3-5 2-7 1-7 5-14 2-5 0-2 0-0 1-1 0-0	1 3P M-A 1-5 0-0 0-2 1-4 3-10 1-4 0-2 0-0 0-0 0-0	FT M-A 0-1 3-4 1-2 2-2 7-10 3-5 0-0 0-0 0-0 0-0	Re or 0 1 1 2 0 0 0 0 0 1 1	3 2 2 3 3 1 1 0 0 0 0	3 3 2 4 4 3 1 0 0 0 0	Fou PF 1 1 3 3 3 2 2 1 1 0 0 0 0 0	1 1 1 5 5 3 3 1 1 6 5 5 5 5 5 5 5 5 5 5 5 5 5 5 5 5 5	TP 5 9 5 5 20 8 0 0 2 0 0	AS 0 0 0 3 0 6 4 0 0 0 0 0 0 0 0 13	TO 0 2 0 2 2 2 0 1 0 0 0 0 9	ST 0 2 0 1 3 1 0 0 0 1 0	Blo BS 0 0 0 0 0 0 0 0 0 0 0 0 0 0 0 0 0 0	0 0 0 0 0 0 0 0 0 0 0 0 0 0 0 0 0 0 0	+/11 -12 -14 -16 -19 -15 -8 0 -1 1 0	1st FG% 3PT% FT% 2nd FG% 3PT% FT% GM FG% 3PT% FT%	8-27 3-15 8-11 8-22 3-12 8-13 16-49 6-27 16-24	29.6% 20.0% 72.7% 36.4% 25.0% 61.5% 32.7% 22.2% 66.7%
NO. 11 25 2 4 13 1 34 0 5 3 20 Fear	Name Sammy Hunte Sammy Hunte Freen Greg Tribble Trendon Hank Xavier Castar Garvin Clarke Nate Johnson Amani Lyles Tavari Johnso	man F Gerson G Heda G	Min 23:40 27:33 32:16 27:16 35:18 22:35 18:51 04:10 05:43 01:57 00:41	cord: 1- FG M-A 2-8 3-5 2-7 1-7 5-14 2-5 0-2 0-0 1-1 0-0	1 3P M-A 1-5 0-0 0-2 1-4 3-10 1-4 0-2 0-0 0-0 0-0 0-0	FT M-A 0-1 3-4 1-2 2-2 7-10 3-5 0-0 0-0 0-0 0-0	Record 0 1 0 0 0 0 0 0 0 1 6	3 2 2 3 3 1 1 0 0 0 0 4	3 3 2 4 4 3 1 0 0 0 0 5	Fou PF 1 1 3 3 3 2 2 1 1 0 0 0 0 0	s 1 1 5 3 3 1 6 4 5 0 0 0 0 0	TP 5 9 5 5 20 8 0 0 2 0 0 54	AS 0 0 0 3 0 6 4 0 0 0 0 0 0 0 13 Te	TO 0 2 0 2 2 2 0 0 1 0 0 0 9 9	ST 0 2 0 1 3 1 0 0 0 1 0 0 1 0 0 1 0 0 1 0 0 1 0 0 1 0 0 1 0 0 1 0 0 0 0 1 0	Blo BS 0 0 0 0 0 0 0 0 0 0 0 0 0 0 T 1 T Foul	0 0 0 0 0 0 0 0 0 0 0 0 0 0 0 0 0 0 0	+/11 -12 -14 -16 -19 -15 -8 0 -1 1 0 -19 ONE	1st FG% 3PT% FT% 2nd FG% 3PT% FT% GM FG% 3PT% FT%	8-27 3-15 8-11 8-22 3-12 8-13 16-49 6-27 16-24	29.6% 20.0% 72.7% 36.4% 25.0% 61.5% 32.7% 22.2% 66.7%
NO. 11 25 2 4 13 1 34 0 5 3 20 Tear	Name Sammy Hunte Sammy Hunte Enrique Freen Greg Tribble Trendon Hank Xavier Castan Garvin Clarke Nate Johnson Amani Lyles Tavari Johnso Kobe Mitchell Evan Wilson Isls	man F Gerson G neda G n man  Mis St 20 (2 <sup>nd</sup> 2:03)	Min 23:40 27:33 32:16 32:16 32:35 18:51 04:10 05:43 01:57 00:41 Akr	COP 1-1 FG M-A 2-8 3-5 2-7 1-7 5-14 2-5 0-2 0-0 1-1 0-0	1 3P M-A 1-5 0-0 0-2 1-4 3-10 1-4 0-2 0-0 0-0 0-0 0-0	FT M-A 0-1 3-4 1-2 2-2 7-10 3-5 0-0 0-0 0-0 0-0 16-24 s from	Record 0 1 0 0 0 0 0 0 0 1 6	3 2 2 3 3 1 1 0 0 0 4 19	3 3 2 4 4 3 1 0 0 0 0 5 25	Fou PF I 1 3 3 3 2 2 2 1 0 0 0 0 0 15 2	s 1 1 5 3 3 1 6 4 5 0 0 0 0 0	TP 5 9 5 5 20 8 0 0 2 0 0 54	AS 0 0 0 3 0 6 4 0 0 0 0 0 0 0 13 Te	TO 0 2 0 2 2 2 0 0 1 0 0 0 9 9	ST 0 2 0 1 3 1 0 0 0 1 0 8 ical	Blo BS 0 0 0 0 0 0 0 0 0 0 0 0 0 0 1 1 Foul i Scot	Is::N  OCKS  BA  OCKS  O	+/11 -12 -14 -16 -19 -15 -8 0 -1 1 0 -19 ONE	1st FG% 3PT% FT% 2nd FG% 3PT% FT% GM FG% 3PT% FT%	8-27 3-15 8-11 8-22 3-12 8-13 16-49 6-27 16-24	29.6% 20.0% 72.7% 36.4% 25.0% 61.5% 32.7% 22.2% 66.7%
NO. 11 25 2 4 13 1 34 0 5 3 20 Tear	Name Sammy Hunte Sammy Hunte Freen Greg Tribble Trendon Hank Xavier Castar Garvin Clarke Nate Johnson Amani Lyles Tavari Johnso	man F Gerson G Heda G	Min 23:40 27:33 32:16 27:16 35:18 22:35 18:51 04:10 05:43 01:57 00:41	COP 1-1 FG M-A 2-8 3-5 2-7 1-7 5-14 2-5 0-2 0-0 1-1 0-0	1 3P M-A 1-5 0-0 0-2 1-4 3-10 1-4 0-2 0-0 0-0 0-0 0-0 0-0	FT M-A 0-1 3-4 1-2 2-2 7-10 3-5 0-0 0-0 0-0 0-0 16-24 s from	Record 0 1 0 0 0 0 0 0 0 1 6	3 2 2 3 3 1 1 0 0 0 4 19 Mie	3 3 2 4 4 3 1 0 0 0 0 5 25	Fou pF 1 1 3 3 3 2 2 1 0 0 0 0 0 15 2 4	s 1 1 5 3 1 1 6 6 6 7 7 7 7 8 7 8 7 8 7 9 9 9 9 9 9 9 9 9 9	5 9 5 5 20 8 0 0 2 0 0 54	AS 0 0 0 3 0 6 4 0 0 0 0 0 0 0 0 0 0 0 0 0 0 0 0 0	TO 0 2 0 2 2 2 0 0 1 0 0 0 9 Pechn	ST 0 2 0 1 3 1 0 0 0 1 0 8 ical	Blo BS 0 0 0 0 0 0 0 0 0 0 0 0 0 0 0 0 0 0	Is::N   Icks   BA	+/11 -12 -14 -16 -19 -15 -8 0 -1 1 0 -19 ONE	1st FG% 3PT% FT% 2nd FG% 3PT% FT% GM FG% 3PT% FT%	8-27 3-15 8-11 8-22 3-12 8-13 16-49 6-27 16-24	29.6% 20.0% 72.7% 36.4% 25.0% 61.5% 32.7% 22.2% 66.7%
NO. 11 25 2 4 13 1 34 0 5 3 20 Feat	Name Sammy Hunte Sammy Hunte Enrique Freen Greg Tribble Trendon Hank Xavier Castan Garvin Clarke Nate Johnson Amani Lyles Tavari Johnso Kobe Mitchell Evan Wilson Isls	man F Gerson G neda G n man  Mis St 20 (2 <sup>nd</sup> 2:03)	Min 23:40 27:33 32:16 35:18 27:16 35:18 27:16 00:41 01:57 00:41 1 (2 <sup>nd</sup> 9(2 <sup>nd</sup> -	COP 1-1 FG M-A 2-8 3-5 2-7 1-7 5-14 2-5 0-2 0-0 1-1 0-0	1 3P M-A 1-5 0-0 0-2 1-4 3-10 1-4 0-2 0-0 0-0 0-0 0-0 0-0	FT M-A 0-1 3-4 1-2 2-2 7-10 3-5 0-0 0-0 0-0 0-0 16-24 s from	Re OR O 1 1 1 2 0 0 0 0 0 0 1 1 6	3 2 2 3 3 1 1 0 0 0 0 4 4 19 Mid	3 3 2 4 4 3 1 0 0 0 5 25 25	Fou pF 1 1 3 3 3 2 2 1 0 0 0 0 0 15 2 4 Akror 6	s 1 1 5 3 1 1 6 6 6 7 7 7 7 8 7 8 7 8 7 9 9 9 9 9 9 9 9 9 9	5 9 5 5 20 8 0 0 2 0 0 54	AS 0 0 0 3 0 6 4 0 0 0 0 0 0 0 13 Te	TO 0 2 0 2 2 2 0 1 0 0 0 0 9 Peechn	ST 0 2 0 1 3 1 0 0 0 1 0 8 ical	Blo BS 0 0 0 0 0 0 0 0 0 0 0 0 0 0 0 0 0 0	0 0 0 0 0 0 0 0 0 0 0 0 0 0 0 0 0 0 0	+/11 -12 -14 -16 -19 -15 -8 0 -1 1 0 -19 ONE	1st FG% 3PT% FT% 2nd FG% 3PT% FT% GM FG% 3PT% FT%	8-27 3-15 8-11 8-22 3-12 8-13 16-49 6-27 16-24	29.6% 20.0% 72.7% 36.4% 25.0% 61.5% 32.7% 22.2% 66.7%
NO. 11 25 2 4 13 1 34 0 5 3 20 Fear Fota	Name Sammy Huntel Free Enrique Freen Greg Tribble Trendon Hamk Xavier Castar Garvin Clarke Nate Johnson Amani Lyles Tevan Wilson Tevan	Mis St 20 (2 <sup>nd</sup> 8:29)	Min 23:40 27:33 32:16 27:33 32:16 35:18 22:35 18:51 04:10 05:43 01:57 00:41 1 (2 <sup>nd</sup> 9(2 <sup>nd</sup> )	COP 1-1 FG M-A 2-8 3-5 2-7 1-7 5-14 2-5 0-2 0-0 1-1 0-0	1 3P M-A 1-5 0-0 0-2 1-4 3-10 1-4 0-2 0-0 0-0 0-0 0-0 0-0 Turno Paint Secon	FT M-A 0-1 3-4 1-2 2-2 7-10 0-0 0-0 0-0 0-0 16-24 s from	Re OR 0 1 1 0 0 0 0 0 0 0 1 1 6	3 2 2 3 3 1 1 0 0 0 0 4 19 Min 1 4	3 3 2 4 4 3 1 0 0 0 5 25 SSt 3	Four PF I 1 3 3 3 2 2 1 0 0 0 0 15 2 4 Akror 6 20	s 1 1 5 3 3 1 1 6 6 2 7 7 7 7 7 7 7 7 7 7 7 7 7 7 7 7 7	TP 5 9 5 5 20 8 0 0 2 0 0 54	AS 0 0 0 3 0 6 4 0 0 0 0 0 0 0 0 0 0 0 0 0 0 0 0 0	TO 0 2 0 2 2 2 0 0 1 0 0 0 9 Pechn	ST 0 2 0 1 3 1 0 0 0 1 0 8 ical	Bio BS 0 0 0 0 0 0 0 0 0 0 0 0 0 0 0 0 0 0	Is::N   Icks   BA	+/11 -12 -14 -16 -19 -15 -8 0 -1 1 0 -19 ONE	1st FG% 3PT% FT% 2nd FG% 3PT% FT% GM FG% 3PT% FT%	8-27 3-15 8-11 8-22 3-12 8-13 16-49 6-27 16-24	29.6% 20.0% 72.7% 36.4% 25.0% 61.5% 32.7% 22.2% 66.7%

## Game 4 • Mississippi State 79, South Dakota 42 11/17/2022 • Starkville, Mississippi • Humphrey Coliseum

51	TATE						ulh	Dal	kota Lingino 2-22 M	at N	liss	Sin	ppi S	St.			0		Tony German Pa	Atta	Himp: () Duration nelamon
South	Dakota - 42		Fin	cord: 2	2												-	LIVE	estil cammerie	mox com	
				FG	3P	FT		bou		Fo		TP	AS	то	ST	Blo		+/-		ng By P	
NO.	Name		Min	M-A	M-A	M-A	OR	DR	TOT	PF	FD		~		٠.	BS	BA	*,-	1st FG%	4-26	15.4
34	Tasos Kamati	eros F	26:32	1-3	1-3	0-0	1	0	1	1	1	3	2	2	1	1	0	-30	3PT%	2-13	15.4
2	Damani Hayes	s G	22:39	1-6	0-0	1-2	4	2	6	2	2	3	0	1	0	0	4	-23	FT%	5-6	83.3
5	Kruz Perrott-H	funt G	27:34	2-10	1-7	0-0	0	3	3	2	0	5	5	3	0	0	0	-17	2nd FG%	12-28	42.9
10	AJ. Plitzuweit	G	28:52	2-10	1-5	2-2	0	3	3	1	3	7	1	3	0	0	0	-27	3PT%	3-12	25.0
11	Mason Archan	mbault G	19:28	1-3	0-2	0-0	0	1	1	2	1	2	1	1	0	0	0	-22	FT%	0-0	0
3	Max Burchill		10:16	0-2	0-0	0-0	0	2	2	1	1	0	1	1	0	0	0	-16	GM FG%	16-54	29.6
23	Paul Bruns		23:59	4-10	1-4	2-2	1	3	4	1	2	11	1	1	1	0	1	-19	3PT% FT%	5-25 5-6	20.0 83.3
33	Felix Brostrom	n	16:31	1-1	0-0	0-0	4	1	5	1	3	2	0	3	1	0	0	-10			
55	Jeremiah Cole	eman	13:22	2-3	1-2	0-0	0	0	0	1	0	5	0	1	0	0	0	-12	Dead	Ball Reb	ounds: 1
13	Mihai Carcoan	na .	10:47	2-6	0-2	0-0	0	1	1	1	0	4	0	0	0	2	1	-9			
Team	n						2	4	6			0		1							
Tota	nis			16-54	5-25	5-6	12	20	32	13	13	42	11	17	3	3	6	-37			
														Tech		Fou					
Vissis	ssippi St 79		Re	cord: 4	0																
				FG	3P	FT	Re	bou	ınds	Fo	uls		AS	то		Blo	cks		Shooti	ng By P	eriod
NO.	Name		Min	M-A	M-A	M-A	OR	DR	TOT	PF	FD	TP	AS	10	ST	BS	BA	+/-	1st FG%	18-37	
<b>NO.</b>	D.J. Jeffries	F	Min 26:19	M-A 4-11	M-A 4-7	M-A 0-0	OR 3	DR 6	<b>TOT</b> 9	PF 1	FD 2	12	2	0	1	0	BA 1	25	1st FG% 3PT%	1-9	11.1
		F											1		-				1 <sup>st</sup> FG% 3PT% FT%	1-9 1-2	11.19
0	D.J. Jeffries	F	26:19	4-11	4-7	0-0	3	6	9	1	2	12	2	0	1	0	1	25	1 <sup>st</sup> FG% 3PT% FT% 2 <sup>nd</sup> FG%	1-9 1-2 16-35	11.1 50 45.7
0	D.J. Jeffries Tolu Smith	thews F	26:19 22:09 15:01	4-11 7-12	4-7 0-0	0-0 2-4	3 5	6	9	1 2	2	12 16	2	0	1	0	1 0	25 19	1st FG% 3PT% FT% 2nd FG% 3PT%	1-9 1-2 16-35 6-16	11.15 50 45.75 37.55
0 1 4 2	D.J. Jeffries Tolu Smith Cameron Mat	thews F	26:19 22:09 15:01	4-11 7-12 6-6	4-7 0-0 0-0	0-0 2-4 2-4	3 5 3	6 1 3	9 6	1 2 1	2 2 4	12 16 14	2 1 3	0 1 0	1 1 1	1 1	1 0 0	25 19 19	1 <sup>st</sup> FG% 3PT% FT% 2 <sup>nd</sup> FG% 3PT% FT%	1-9 1-2 16-35 6-16 3-7	11.1° 50° 45.7° 37.5° 42.9°
0 1 4 2	D.J. Jeffries Tolu Smith Cameron Matt Jamel Horton	thews F	26:19 22:09 15:01 19:42	4-11 7-12 6-6 0-1	4-7 0-0 0-0 0-1	0-0 2-4 2-4 0-0	3 5 3 0	6 1 3 2	9 6 6 2	1 2 1 2	2 4 0	12 16 14 0	2 1 3 1	0 1 0 0	1 1 1 1	0 1 1 0	1 0 0 0	25 19 19 21	1st FG% 3PT% FT% 2nd FG% 3PT% FT% GM FG%	1-9 1-2 16-35 6-16 3-7 34-72	11.1 <sup>1</sup> 50 45.7 <sup>1</sup> 37.5 <sup>1</sup> 42.9 <sup>1</sup> 47.2 <sup>1</sup>
0 1 4 2 11 3	D.J. Jeffries Tolu Smith Cameron Matt Jamel Horton Eric Reed, Jr.	thews F Jr. G	26:19 22:09 15:01 19:42 14:54	4-11 7-12 6-6 0-1 1-6	4-7 0-0 0-0 0-1 0-3	0-0 2-4 2-4 0-0 0-0	3 5 3 0 1	6 1 3 2 2	9 6 6 2 3	1 2 1 2 0	2 4 0 0	12 16 14 0 2	2 1 3 1 1	0 1 0 0 0	1 1 1 1 0	0 1 1 0 0	1 0 0 0	25 19 19 21 22	1st FG% 3PT% FT% 2nd FG% 3PT% FT% GM FG% 3PT%	1-9 1-2 16-35 6-16 3-7 34-72 7-25	11.1 <sup>1</sup> 50 <sup>1</sup> 45.7 <sup>1</sup> 37.5 <sup>1</sup> 42.9 <sup>1</sup> 47.2 <sup>1</sup> 28.0 <sup>1</sup>
0 1 4 2 11 3	D.J. Jeffries Tolu Smith Cameron Matt Jamel Horton Eric Reed, Jr. Shakeel Moore	thews F Jr. G e	26:19 22:09 15:01 19:42 14:54 20:21	4-11 7-12 6-6 0-1 1-6 3-5	4-7 0-0 0-0 0-1 0-3 0-2	0-0 2-4 2-4 0-0 0-0 0-0	3 5 3 0 1	6 1 3 2 2	9 6 6 2 3	1 2 1 2 0 1	2 2 4 0 0	12 16 14 0 2 6	2 1 3 1 1 3	0 1 0 0 0	1 1 1 0 5	0 1 1 0 0	1 0 0 0 1 0 0	25 19 19 21 22 5	1st FG% 3PT% FT% 2nd FG% 3PT% FT% GM FG% 3PT% FT%	1-9 1-2 16-35 6-16 3-7 34-72 7-25 4-9	11.1 <sup>1</sup> 50' 45.7' 37.5' 42.9' 47.2' 28.0' 44.4'
0 1 4 2 11 3 13	D.J. Jeffries Tolu Smith Cameron Matt Jamel Horton Eric Reed, Jr. Shakeel Moore Will McNair Jr.	thews F Jr. G G e	26:19 22:09 15:01 19:42 14:54 20:21 16:18	4-11 7-12 6-6 0-1 1-6 3-5 3-6	4-7 0-0 0-0 0-1 0-3 0-2 0-1	0-0 2-4 2-4 0-0 0-0 0-0	3 5 3 0 1 0 2	6 1 3 2 2 1 3	9 6 6 2 3 1 5	1 2 1 2 0 1 1	2 2 4 0 0 1	12 16 14 0 2 6 6	2 1 3 1 1 3 0	0 1 0 0 0 1 2	1 1 1 1 0 5	0 1 1 0 0 0	1 0 0 0 1 0	25 19 19 21 22 5 12	1st FG% 3PT% FT% 2nd FG% 3PT% FT% GM FG% 3PT% FT%	1-9 1-2 16-35 6-16 3-7 34-72 7-25	11.1° 50 45.7° 37.5° 42.9° 47.2° 28.0° 44.4°
0 1 4 2 11 3 13	D.J. Jeffries Tolu Smith Cameron Matt Jamel Horton. Eric Reed, Jr. Shakeel Moon Will McNair Jr. Tyler Stevensi	thews F Jr. G e e	26:19 22:09 15:01 19:42 14:54 20:21 16:18 16:37	4-11 7-12 6-6 0-1 1-6 3-5 3-6 4-7	4-7 0-0 0-0 0-1 0-3 0-2 0-1 0-0	0-0 2-4 2-4 0-0 0-0 0-0 0-0	3 5 3 0 1 0 2 0 3	6 1 3 2 2 1 3 1	9 6 6 2 3 1 5	1 2 1 2 0 1 1 1	2 4 0 0 1 0	12 16 14 0 2 6 6 8	2 1 3 1 1 3 0 0	0 1 0 0 0 1 2	1 1 1 1 0 5 2 0	0 1 1 0 0 0 0 0	1 0 0 0 1 0 0	25 19 19 21 22 5 12	1st FG% 3PT% FT% 2nd FG% 3PT% FT% GM FG% 3PT% FT%	1-9 1-2 16-35 6-16 3-7 34-72 7-25 4-9	11.1 <sup>1</sup> 50' 45.7' 37.5' 42.9' 47.2' 28.0' 44.4'
0 1 4 2 11 3 13 14 5 30	D.J. Jeffries Tolu Smith Cameron Matt Jamel Horton. Eric Reed, Jr. Shakeel Moon Will McNair Jr. Tyler Stevensi Kimani Hamilt	thews F G G G G G G G G G G G G G G G G G G	26:19 22:09 15:01 19:42 14:54 20:21 16:18 16:37 11:13	4-11 7-12 6-6 0-1 1-6 3-5 3-6 4-7 2-5	4-7 0-0 0-0 0-1 0-3 0-2 0-1 0-0 0-1	0-0 2-4 2-4 0-0 0-0 0-0 0-0 0-0	3 5 3 0 1 0 2	6 1 3 2 2 1 3 1 2	9 6 6 2 3 1 5	1 2 1 2 0 1 1 0 2	2 4 0 0 1 0 1	12 16 14 0 2 6 6 8 4	2 1 3 1 1 3 0 0 4	0 1 0 0 0 1 2 0	1 1 1 1 0 5 2 0	0 1 1 0 0 0 0	1 0 0 0 1 0 0 0	25 19 19 21 22 5 12 11 12	1st FG% 3PT% FT% 2nd FG% 3PT% FT% GM FG% 3PT% FT%	1-9 1-2 16-35 6-16 3-7 34-72 7-25 4-9	11.1 <sup>1</sup> 50' 45.7' 37.5' 42.9' 47.2' 28.0' 44.4'
0 1 4 2 11 3 13 14 5 30 21	D.J. Jeffries Tolu Smith Cameron Matt Jamel Horton. Eric Reed, Jr. Shakeel Moor Will McNair Jr. Tyler Stevensi Kimani Hamilt Shawn Jones, Martavious Ru	thews F G G G G G G G G G G G G G G G G G G	26:19 22:09 15:01 19:42 14:54 20:21 16:18 16:37 11:13 14:28	4-11 7-12 6-6 0-1 1-6 3-5 3-6 4-7 2-5 2-5	4-7 0-0 0-0 0-1 0-3 0-2 0-1 0-0 0-1 1-3	0-0 2-4 2-4 0-0 0-0 0-0 0-0 0-0 0-0	3 5 3 0 1 0 2 0 3 2	6 1 3 2 2 1 3 1 2	9 6 6 2 3 1 5 1 5	1 2 1 2 0 1 1 0 2 1	2 4 0 0 1 0 0 1	12 16 14 0 2 6 6 8 4 5	2 1 3 1 1 3 0 0 4 1	0 1 0 0 0 1 2 0 1	1 1 1 1 0 5 2 0 1	0 1 1 0 0 0 0 0 1 2	1 0 0 0 1 0 0 0 0	25 19 19 21 22 5 12 11 12 15	1st FG% 3PT% FT% 2nd FG% 3PT% FT% GM FG% 3PT% FT%	1-9 1-2 16-35 6-16 3-7 34-72 7-25 4-9	11.1 <sup>1</sup> 50' 45.7' 37.5' 42.9' 47.2' 28.0' 44.4'
0 1 4 2 11 3 13 14 5 30 21 12	D.J. Jeffries Tolu Smith Cameron Matt Jamel Horton Eric Reed, Jr. Shakeel Moorn Will McNair Jr. Tyler Stevensi Kimani Hamilt Shawn Jones,	Fithews F G G G G G G G G G G G G G G G G G G	26:19 22:09 15:01 19:42 14:54 20:21 16:18 16:37 11:13 14:28 11:30	4-11 7-12 6-6 0-1 1-6 3-5 3-6 4-7 2-5 2-5 0-4	4-7 0-0 0-0 0-1 0-3 0-2 0-1 0-0 0-1 1-3 0-3	0-0 2-4 2-4 0-0 0-0 0-0 0-0 0-0 0-0	3 5 3 0 1 0 2 0 3 2	6 1 3 2 2 1 3 1 2 2 0	9 6 6 2 3 1 5 1 5 4	1 2 1 2 0 1 1 0 2 1 1	2 4 0 0 1 0 1 0 1 1	12 16 14 0 2 6 6 8 4 5 0	2 1 3 1 1 3 0 0 4 1 0	0 1 0 0 0 1 2 0 1 0	1 1 1 1 0 5 2 0 1 1	0 1 1 0 0 0 0 0 1 2	1 0 0 0 1 0 0 0 0 0	25 19 19 21 22 5 12 11 12 15 5	1st FG% 3PT% FT% 2nd FG% 3PT% FT% GM FG% 3PT% FT%	1-9 1-2 16-35 6-16 3-7 34-72 7-25 4-9	11.1 <sup>1</sup> 50' 45.7' 37.5' 42.9' 47.2' 28.0' 44.4'
0 1 4 2 11 3 13 14 5 30 21 12 15	D.J. Jeffries Tolu Smith Cameron Matt Jamel Horton. Eric Reed, Jr. Shakeel Moor Will McNair Jr. Tyler Stevensi Kimani Hamilt Shawn Jones, Martavious Ru. KeShawn Mar.	thews F  Jr. G  e  . on on on ylr. Jr. usssell	26:19 22:09 15:01 19:42 14:54 20:21 16:18 16:37 11:13 14:28 11:30 08:22	4-11 7-12 6-6 0-1 1-6 3-5 3-6 4-7 2-5 2-5 0-4 0-2	4-7 0-0 0-0 0-1 0-3 0-2 0-1 0-0 0-1 1-3 0-3 0-2	0-0 2-4 2-4 0-0 0-0 0-0 0-0 0-0 0-0 0-0	3 5 3 0 1 0 2 0 3 2 1 0	6 1 3 2 2 1 3 1 2 2 0 2	9 6 6 2 3 1 5 1 5 4 1	1 2 1 2 0 1 1 1 0 2 1 1 1 1	2 2 4 0 0 1 0 0 1 1 0 0 1 1	12 16 14 0 2 6 6 8 4 5 0	2 1 3 1 1 3 0 0 4 1 0 2	0 1 0 0 0 1 2 0 1 0 0	1 1 1 1 0 5 2 0 1 1 1	0 1 1 0 0 0 0 0 1 2 0	1 0 0 0 1 0 0 0 0 0	25 19 19 21 22 5 12 11 12 15 5	1st FG% 3PT% FT% 2nd FG% 3PT% FT% GM FG% 3PT% FT%	1-9 1-2 16-35 6-16 3-7 34-72 7-25 4-9	11.1 <sup>1</sup> 50' 45.7' 37.5' 42.9' 47.2' 28.0' 44.4'
0 1 4 2 11 3 13 14 5 30 21 12 15	D.J. Jeffries Tolu Smith Cameron Matt Jamel Horton Eric Reed, Jr. Shakeel Moor Will McNair Jr. Tyler Stevens Kimani Hamilt Shawn Jones, Martavious Ru KeShawn Mut Justin Rumph Isaac Stansbu	thews F  Jr. G  e  . on on on ylr. Jr. usssell	26:19 22:09 15:01 19:42 14:54 20:21 16:18 16:37 11:13 14:28 11:30 08:22 01:33	4-11 7-12 6-6 0-1 1-6 3-5 3-6 4-7 2-5 2-5 0-4 0-2 2-2	4-7 0-0 0-0 0-1 0-3 0-2 0-1 1-3 0-3 0-2 2-2	0-0 2-4 2-4 0-0 0-0 0-0 0-0 0-0 0-0 0-0	3 5 3 0 1 0 2 0 3 2 1 0	6 1 3 2 2 1 3 1 2 2 0 2	9 6 6 2 3 1 5 1 5 4 1 2	1 2 1 2 0 1 1 0 2 1 1 1 0	2 2 4 0 0 1 0 0 1 1 0 1 0 1	12 16 14 0 2 6 6 8 4 5 0 6	2 1 3 1 1 3 0 0 4 1 0 2 0	0 1 0 0 0 1 2 0 1 0 0 0	1 1 1 1 0 5 2 0 1 1 1 0 0	0 1 1 0 0 0 0 0 1 2 0	1 0 0 0 1 0 0 0 0 0 0 1 0 0	25 19 19 21 22 5 12 11 12 15 5 7	1st FG% 3PT% FT% 2nd FG% 3PT% FT% GM FG% 3PT% FT%	1-9 1-2 16-35 6-16 3-7 34-72 7-25 4-9	11.1° 50 45.7° 37.5° 42.9° 47.2° 28.0° 44.4°
0 1 4 2 11 3 13 14 5 30 21 12 15 25	D.J. Jeffries Tolu Smith Cameron Matt Jamel Horton. Eric Reed, Jr. Shakeel Moor. Will McNair Jr. Tyler Stevens: Kimani Hamilt Shawn Jones, Martavious Ru KeShawn Mur Justin Rumph Isaac Stansbu	thews F  Jr. G  e  . on on on ylr. Jr. usssell	26:19 22:09 15:01 19:42 14:54 20:21 16:18 16:37 11:13 14:28 11:30 08:22 01:33	4-11 7-12 6-6 0-1 1-6 3-5 3-6 4-7 2-5 2-5 0-4 0-2 2-2	4-7 0-0 0-1 0-3 0-2 0-1 1-3 0-3 0-2 2-2 0-0	0-0 2-4 2-4 0-0 0-0 0-0 0-0 0-0 0-0 0-0 0-0 0-0 0	3 5 3 0 1 0 2 0 3 2 1 0 0 0 0	6 1 3 2 2 1 3 1 2 2 0 2 0	9 6 6 2 3 1 5 1 5 4 1 2 0	1 2 1 2 0 1 1 0 2 1 1 1 0	2 2 4 0 0 1 0 0 1 1 0 0 1 1 0 1	12 16 14 0 2 6 6 6 8 4 5 0 0 6 0	2 1 3 1 1 3 0 0 4 1 0 2 0	0 1 0 0 0 1 2 0 1 0 0 0 0	1 1 1 1 0 5 2 0 1 1 1 0 0	0 1 1 0 0 0 0 0 1 2 0	1 0 0 0 1 0 0 0 0 0 0 1 0 0	25 19 19 21 22 5 12 11 12 15 5 7	1st FG% 3PT% FT% 2nd FG% 3PT% FT% GM FG% 3PT% FT%	1-9 1-2 16-35 6-16 3-7 34-72 7-25 4-9	11.1° 50 45.7° 37.5° 42.9° 47.2° 28.0° 44.4°
0 1 4 2 11 3 13 14 5 30 21 12 15 25 Team	D.J. Jeffries Tolu Smith Cameron Matt Jamel Horton. Eric Reed, Jr. Shakeel Moor. Will McNair Jr. Tyler Stevens: Kimani Hamilt Shawn Jones, Martavious Ru KeShawn Mur Justin Rumph Isaac Stansbu	thews F  Jr. G  e  . on on on ylr. Jr. usssell	26:19 22:09 15:01 19:42 14:54 20:21 16:18 16:37 11:13 14:28 11:30 08:22 01:33	4-11 7-12 6-6 0-1 1-6 3-5 3-6 4-7 2-5 2-5 0-4 0-2 2-2 0-0	4-7 0-0 0-1 0-3 0-2 0-1 1-3 0-3 0-2 2-2 0-0	0-0 2-4 2-4 0-0 0-0 0-0 0-0 0-0 0-0 0-0 0-0 0-0 0	3 5 3 0 1 0 2 0 3 2 1 0 0 0 0	6 1 3 2 2 1 3 1 2 2 0 2 0 0	9 6 6 2 3 1 5 1 5 4 1 2 0 0	1 2 1 2 0 1 1 1 0 2 1 1 1 0 0	2 2 4 0 0 1 0 0 1 1 0 0 1 1 0 1	12 16 14 0 2 6 6 8 4 5 0 0 6 0 0	2 1 3 1 1 3 0 0 4 1 0 2 0 0	0 1 0 0 0 1 2 0 1 0 0 0 0 1 0 0 0 0	1 1 1 1 0 5 2 0 1 1 1 0 0 0 0	0 1 1 0 0 0 0 0 1 2 0 1 0 0	1 0 0 0 1 0 0 0 0 0 1 0 0 0	25 19 19 21 22 5 12 11 12 15 5 7 6 6	1st FG% 3PT% FT% 2nd FG% 3PT% FT% GM FG% 3PT% FT%	1-9 1-2 16-35 6-16 3-7 34-72 7-25 4-9	11.1° 50 45.7° 37.5° 42.9° 47.2° 28.0° 44.4°
0 1 4 2 11 3 13 14 5 30 21 12 15 25 Team	D.J. Jeffries Tolu Smith Cameron Matt Jamel Horton. Eric Reed, Jr. Shakeel Moor. Will McNair Jr. Tyler Stevens: Kimani Hamilt Shawn Jones, Martavious Ru KeShawn Mur Justin Rumph Isaac Stansbu	thews F  Jr. G  e  . on on on ylr. Jr. usssell	26:19 22:09 15:01 19:42 14:54 20:21 16:18 16:37 11:13 14:28 11:30 08:22 01:33	4-11 7-12 6-6 0-1 1-6 3-5 3-6 4-7 2-5 2-5 0-4 0-2 2-2 0-0	4-7 0-0 0-0 0-1 0-3 0-2 0-1 1-3 0-3 0-2 2-2 0-0 7-25	0-0 2-4 2-4 0-0 0-0 0-0 0-0 0-0 0-0 0-0 0-0 0-0 0	3 5 3 0 1 0 2 0 3 2 1 0 0 0 1 0 1 0 1 0 1	6 1 3 2 2 1 3 1 2 2 0 2 0 0	9 6 6 2 3 1 5 1 5 4 1 2 0 0 2	1 2 1 2 0 1 1 1 0 2 1 1 1 1 0 0 0	2 2 4 0 0 1 0 0 1 1 0 1 0 1 1 0 1	12 16 14 0 2 6 6 8 4 5 0 0 6 0 79	2 1 3 1 1 3 0 0 4 1 0 2 0 0	0 1 0 0 0 1 2 0 1 0 0 0 0 0 0 0 0 0 0 0	1 1 1 1 0 5 2 0 1 1 1 1 0 0 0	0 1 1 0 0 0 0 0 0 1 2 0 1 0 0	1 0 0 0 0 1 0 0 0 0 0 0 0 0 0 0 0 0 0 0	25 19 19 21 22 5 12 11 12 15 5 7 6 6	1st FG% 3PT% FT% 2nd FG% 3PT% FT% GM FG% 3PT% FT%	1-9 1-2 16-35 6-16 3-7 34-72 7-25 4-9	11.1° 50 45.7° 37.5° 42.9° 47.2° 28.0° 44.4°
0 1 4 2 11 3 13 14 5 30 21 12 15 25 Team	D.J. Jeffries Tolu Smith Cameron Matt Jamel Horton. Eric Reed, Jr. Shakeel Moor Will McNair Jr. Tyler Stevens Kimani Hamilt Shawn Jones. Martavious Ru KeShawn Mur Justin Rumph Isaac Stansbu n	thews F G G G G G G G G G G G G G G G G G G	26:19 22:09 15:01 19:42 14:54 20:21 16:18 16:37 11:13 14:28 11:30 08:22 01:33 01:33	4-11 7-12 6-6 0-1 1-6 3-5 3-6 4-7 2-5 2-5 0-4 0-2 2-2 0-0	4-7 0-0 0-0 0-1 0-3 0-2 0-1 1-3 0-3 0-2 2-2 0-0 7-25	0-0 2-4 2-4 0-0 0-0 0-0 0-0 0-0 0-0 0-0 0-0 0-0 1-1	3 5 3 0 1 0 2 0 3 2 1 0 0 0 1 0 1 0 0	6 1 3 2 2 1 3 1 2 2 0 2 0 0	9 6 6 2 3 1 5 1 5 4 1 2 0 0 2 47	1 2 1 2 0 1 1 1 0 0 0 1 1 3	2 2 4 0 0 1 0 0 1 1 0 0 1 1 0 1 1 0 1	12 16 14 0 2 6 6 8 4 5 0 0 6 0 79	2 1 3 1 1 3 0 0 4 1 0 2 0 0	0 1 0 0 0 1 2 0 1 0 0 0 0 0 0 0 1 1 6 6 6 6 6 6 6 7 8 9 8 9 8 9 8 9 8 9 8 9 8 9 8 9 8 9 8	1 1 1 1 0 5 2 0 1 1 1 0 0 0 0 14 nica	0 1 1 0 0 0 0 0 1 2 0 1 0 0	1 0 0 0 0 1 0 0 0 0 0 0 0 0 0 0 0 0 0 0	25 19 19 21 22 5 12 11 12 15 5 7 6 6	1st FG% 3PT% FT% 2nd FG% 3PT% FT% GM FG% 3PT% FT%	1-9 1-2 16-35 6-16 3-7 34-72 7-25 4-9	11.1° 50 45.7° 37.5° 42.9° 47.2° 28.0° 44.4°
0 1 4 2 11 3 13 14 5 30 21 12 15 25 Team	D.J. Jeffries Tolu Smith Cameron Math Jamel Horton. Eric Reed, Jr. Shakeel Moor Will McNair Jr. Shakeel Moor Will McNair Jr. Martavious Ru. KeShawen Martavious Ru. KeShawen Martavious Ru. KeShawen Martavious Ru. Justin Rumph Isaac Stansbu als Jest lead	Fithews F G G G G G G G G G G G G G G G G G G	26:19 22:09 15:01 19:42 14:54 20:21 16:18 16:37 11:13 14:28 11:30 08:22 01:33 01:33	4-11 7-12 6-6 0-1 1-6 3-5 3-6 4-7 2-5 2-5 0-4 0-2 2-2 0-0 34-72	4-7 0-0 0-0 0-1 0-3 0-2 0-1 1-3 0-3 0-2 2-2 0-0 7-25	0-0 2-4 2-4 0-0 0-0 0-0 0-0 0-0 0-0 0-0 0-1 4-9	3 5 3 0 1 0 2 0 3 2 1 0 0 0 1 0 1 0 0	6 1 3 2 2 1 3 1 2 2 0 2 0 0	9 6 6 2 3 1 5 1 5 4 1 2 0 0 2 47	1 2 1 2 0 1 1 1 0 0 0 1 1 3	2 2 4 0 0 1 0 0 1 1 0 1 1 0 1 1 0 1	12 16 14 0 2 6 6 8 4 5 0 0 6 0 79	2 1 3 1 1 3 0 0 4 1 0 0 0 0	0 1 0 0 0 1 2 0 1 0 0 0 0 0 0 0 0 0 0 0	1 1 1 1 0 5 2 0 1 1 1 0 0 0 0 14 nica	0 1 1 0 0 0 0 0 1 2 0 1 0 0	1 0 0 0 0 1 0 0 0 0 0 0 0 0 0 0 0 0 0 0	25 19 19 21 22 5 12 11 12 15 5 7 6 6	1st FG% 3PT% FT% 2nd FG% 3PT% FT% GM FG% 3PT% FT%	1-9 1-2 16-35 6-16 3-7 34-72 7-25 4-9	11.1° 50 45.7° 37.5° 42.9° 47.2° 28.0° 44.4°
0 1 4 2 11 3 13 14 5 30 21 12 15 25 Team	D.J. Jeffries Tolu Smith Cameron Mat Jamel Horton. Eric Reed, Jr. Shakeel Moor. Will McNar Jr. Tyler Stevens Kimani Hamilt KeShawn Janes, Martavious Ru KeShawn Mu Justin Rumph Isaac Stansbu als gest lead	Fithews F Fithew	26: 19 22:09 15:01 19:42 14:54 20:21 16:18 16:37 11:13 14:28 11:30 08:22 01:33 01:33	4-11 7-12 6-6 0-1 1-6 3-5 3-6 4-7 2-5 2-5 0-4 0-2 2-2 0-0 34-72	4-7 0-0 0-0 0-1 0-3 0-2 0-1 1-3 0-3 0-2 2-2 0-0 7-25	0-0 2-4 2-4 0-0 0-0 0-0 0-0 0-0 0-0 0-0 0-1 4-9	3 5 3 0 1 0 2 0 3 2 1 0 0 0 1 1 0 0 1 0 0	6 1 3 2 2 1 3 1 2 2 0 2 0 0 1 26	9 6 6 2 3 1 5 1 5 4 1 2 0 0 2 47	1 2 1 2 0 1 1 1 0 0 2 1 1 1 1 0 0 0 1 1 3 4	2 2 4 0 0 1 0 0 1 1 0 0 1 1 0 1 0 1 0 1	12 16 14 0 2 6 6 8 4 5 0 0 6 0 79	2 1 3 1 1 3 0 0 4 1 0 2 0 0	0 1 0 0 0 1 2 0 1 0 0 0 0 0 0 0 1 1 6 6 6 6 6 6 6 7 8 9 8 9 8 9 8 9 8 9 8 9 8 9 8 9 8 9 8	1 1 1 1 0 5 2 0 1 1 1 1 0 0 0 0 1 1 4 nica	0 1 1 0 0 0 0 0 1 2 0 1 0 0	1 0 0 0 0 1 0 0 0 0 0 0 0 0 0 0 0 0 0 0	25 19 19 21 22 5 12 11 12 15 5 7 6 6	1st FG% 3PT% FT% 2nd FG% 3PT% FT% GM FG% 3PT% FT%	1-9 1-2 16-35 6-16 3-7 34-72 7-25 4-9	11.1° 50 45.7° 37.5° 42.9° 47.2° 28.0° 44.4°
0 1 4 2 11 3 13 14 5 30 21 12 15 25 Team Total	D.J. Jeffries Tolu Smith Cameron Math Jamel Horton. Eric Reed, Jr. Shakeel Moor Will McNair Jr. Shakeel Moor Will McNair Jr. Martavious Ru. KeShawen Martavious Ru. KeShawen Martavious Ru. KeShawen Martavious Ru. Justin Rumph Isaac Stansbu als Jest lead	Fithews F F F F F F F F F F F F F F F F F F F	26:19 22:09 15:01 19:42 14:54 20:21 16:18 16:37 11:13 14:28 11:30 08:22 01:33 01:33	4-11 7-12 6-6 0-1 1-6 3-5 3-6 4-7 2-5 2-5 0-4 0-2 2-2 0-0 34-72	4-7 0-0 0-0 0-1 0-3 0-2 0-1 1-3 0-3 0-2 2-2 0-0 7-25	0-0 2-4 2-4 0-0 0-0 0-0 0-0 0-0 0-0 0-0 0-1 4-9	3 5 3 0 1 0 2 0 3 2 1 0 0 0 1 2 1 0 0 0 1 1 0 0 0 0 0 0 0	6 1 3 2 2 1 3 1 2 2 0 2 0 0 1 26	9 6 6 2 3 1 5 1 5 4 1 2 0 0 2 47	1 2 1 2 0 1 1 1 0 0 0 1 1 3	2 2 4 0 0 1 0 0 1 1 0 0 1 1 0 1 1 0 1 0 1 1	12 16 14 0 2 6 6 8 4 5 0 0 6 0 79	2 1 3 1 1 3 0 0 4 1 0 0 0 0	0 1 0 0 0 1 2 0 0 0 0 0 0 0 1 1 0 0 0 0	1 1 1 1 0 5 2 0 1 1 1 1 0 0 0 0 1 1 4 nica	0 1 1 0 0 0 0 0 1 2 0 1 0 0 0	1 0 0 0 0 1 0 0 0 0 0 0 0 0 0 0 0 0 0 0	25 19 19 21 22 5 12 11 12 15 5 7 6 6	1st FG% 3PT% FT% 2nd FG% 3PT% FT% GM FG% 3PT% FT%	1-9 1-2 16-35 6-16 3-7 34-72 7-25 4-9	48.61 11.11 507 45.71 37.51 42.91 47.22 28.01 44.41

### Game 5 • Mississippi State 58, Marquette 55 11/21/2022 • Fort Myers, Florida • Suncoast Credit Union Arena

# Official Basketball Box Score - Final Marquette at Mississippi St.

Marqu	Jette - 55		Hee	cora: 3-2															
NO.	Name		Min	FG M-A	3P M-A	FT M-A		bou DR	nds тот	Fo	uls FD	TP	AS	то	ST	Blo BS	CKS BA	+/-	15
12	Olivier-Maxence Prosper	F	33:20	1-6	1-4	2-4	2	7	9	3	3	5	0	4	4	1	0	-7	ıl
13	Oso Ighodaro	F	34:25	1-4	0-0	0-0	1	3	4	4	0	2	5	2	0	1	0	4	ıl
1	Kam Jones	G	31:09	6-14	2-10	0-1	0	1	1	4	2	14	2	2	1	0	0	1	2 <sup>n</sup>
4	Stevie Mitchell	G	23:15	3-5	1-3	1-1	0	1	1	2	1	8	0	1	1	0	0	-9	ı
11	Tyler Kolek	G	31:49	6-11	4-6	0-0	1	3	4	3	0	16	2	5	0	0	0	-7	ı
23	David Joplin		19:45	0-5	0-4	2-2	0	4	4	2	2	2	0	2	0	0	0	3	GI
5	Chase Ross		11:04	0-1	0-1	0-0	0	2	2	0	1	0	0	0	1	0	0	-6	i II
22	Sean Jones		13:25	4-4	0-0	0-0	0	1	1	1	1	8	0	0	0	0	0	6	ıl
21	Ben Gold		01:48	0-1	0-0	0-0	0	0	0	0	0	0	0	0	0	0	1	0	_
Tear	n					•	1	3	4			0		0					ı
Tota	le			21-51	8,28	5.8	5	25	30	19	10	55	Q	16	7	2	1	-3	

Sho	oting By P	eriod
1 <sup>st</sup> FG <sup>9</sup>	6 7-23	30.4%
3PT	% 2-14	14.3%
FT%	1-1	100%
2 <sup>nd</sup> FG <sup>9</sup>	6 14-28	50.0%
3РТ	% 6-14	42.9%
FT9	6 4-7	57.1%
GM FG	6 21-51	41.2%
3PT	% 8-28	28.6%
FT9	5-8	62.5%
De	ad Ball Reb	ounds: 1.

Missi	ssippi St 58		Re	cord: 5-	0													
				FG	3P	FT	Re	bou	ınds	Fo	uls	TP	40	то	ет	Blo	cks	+/-
NO.	Name		Min	M-A	M-A	M-A	OR	DR	TOT	PF	FD	110	МЭ	10	31	BS	BA	+/-
0	D.J. Jeffries	F	27:58	1-5	0-2	0-2	0	4	4	0	1	2	0	2	0	0	0	3
1	Tolu Smith	F	29:18	3-8	0-0	1-6	4	12	16	1	6	7	6	4	1	0	0	3
4	Cameron Matthews	F	29:38	3-5	0-0	1-1	5	2	7	2	3	7	2	1	2	0	1	5
10	Dashawn Davis	G	26:33	4-6	1-2	3-4	1	0	1	1	2	12	1	3	1	0	0	7
11	Eric Reed, Jr.	G	23:34	3-5	3-5	6-7	0	2	2	2	3	15	0	0	0	0	0	5
14	Tyler Stevenson		10:22	1-4	0-0	0-0	1	2	3	1	0	2	1	0	1	0	0	-2
3	Shakeel Moore		21:56	3-12	2-3	0-1	0	2	2	2	4	8	0	2	3	0	0	3
2	Jamel Horton Jr.		13:27	0-5	0-2	0-0	0	0	0	0	0	0	3	1	1	0	1	-4
13	Will McNair Jr.		11:10	2-5	1-2	0-0	2	2	4	1	0	5	0	1	2	1	0	-2
5	Kimani Hamilton		06:04	0-0	0-0	0-0	0	1	1	0	0	0	0	1	0	0	0	-3
ter.			•		•		-	_	_			-					_	_

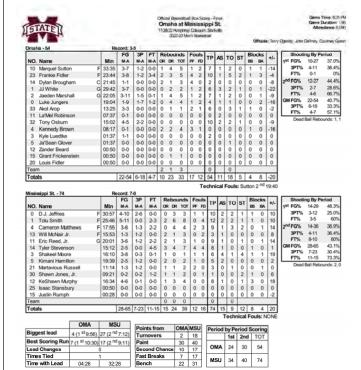
Sh	ooti	ng By Pe	riod
1 <sup>st</sup> FG	1%	9-27	33.3%
3P	T%	4-10	40.0%
FT	96	1-4	25%
2 <sup>nd</sup> FC	3%	11-28	39.3%
3P	T%	3-6	50.0%
FT	%	10-17	58.8%
3M FC	3%	20-55	36.4%
3P	T%	7-16	43.8%
FT	96	11-21	52.4%

	`Marq	MSU
Biggest lead	4 (2 <sup>nd</sup> 7:29)	10 (1 <sup>st</sup> 4:10)
Best Scoring Run	9(2 <sup>nd</sup> 18:16)	7(1 <sup>st</sup> 17:43)
Lead Changes	-	7
Times Tied		5
Time with Lead	07:11	30:30

ints from	`Marq	MSU	Period b	y Pei	riod S	corin
rnovers	18	15		1st	2nd	TOT
int	24	22	`Marg	47	38	55
cond Chance	0	12	warq	17	38	55
st Breaks	7	7	MSU	23	ne.	58
nch	10	15	MOU	23	33	30

42 10 19 58 13 16 11 1 2 3

# Game 7 • Mississippi State 74, Omaha 54 11/28/2022 • Starkville, Mississippi • Humphrey Coliseum



## Game 6 • Mississippi State 52, Utah 49 11/23/2022 • Fort Myers, Florida • Suncoast Credit Union Arena



# Official Basketball Box Score - Final Utah at Mississippi St. Suncoast Credit Union Arena, Fort Myers, Fla. 2022-23 Men's Basketball

Utah -	- 49	Re	cord: 4	2																
			FG	3P	FT	Re	bou	nds	Fo	uls	ΤP	•	то	0.7	Blo	cks	+/-	Shooti	ng By Pe	eriod
NO.	Name	Min	M-A	M-A	M-A	OR	DR	тот	PF	FD	IP	AS	10	51	BS	BA	+/-	1 <sup>st</sup> FG%	7-20	35.0%
1	Ben Carlson	23:26	4-6	1-2	1-2	2	2	4	4	3	10	0	0	0	0	0	8	3PT%	1-5	20.0%
35	Branden Carlson	26:45	0-6	0-1	0-0	1	7	8	3	1	0	1	5	0	0	2	-11	FT%	6-10	60%
10	Marco Anthony 0	32:51	3-9	0-0	4-8	2	6	8	1	5	10	1	1	0	1	2	-2	2 <sup>nd</sup> FG%	10-32	31.3%
25	Rollie Worster	32:26	3-6	0-2	0-0	0	9	9	2	2	6	3	1	0	0	0	-2	3PT%	3-14	21.4%
55	Gabe Madsen (	29:40	2-14	2-10	2-2	1	1	2	2	2	8	2	3	0	1	2	-5	FT%	5-8	62.5%
0	Gavin Baxter	09:44	1-1	0-0	2-2	1	0	1	0	1	4	0	0	0	0	0	-4	GM FG%	17-52	32.7%
11	Wilguens Jr. Exacte	04:23	1-1	0-0	0-0	0	1	1	0	1	2	0	1	0	0	0	1	3PT%	4-19	21.1%
20	Lazar Stefanovic	19:28	1-6	1-4	2-2	0	1	1	0	1	5	2	2	0	0	0	0	FT%	11-18	61.1%
2	Mike Saunders Jr.	03:57	0-1	0-0	0-0	0	1	1	1	0	0	0	1	0	0	0	1	Dead	Ball Rebo	ounds: 3. 0
13	Keba Keita	17:20	2-2	0-0	0-2	3	4	7	3	2	4	0	0	0	1	0	-1			
Tear	n		•		•	3	4	7			0		0							
Tota	ls		17-52	4-19	11-18	13	36	49	16	18	49	9	14	0	3	6	-3			

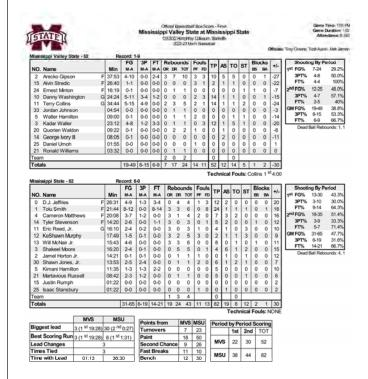
Missi	ssippi St 52		Red	ord: 6-0	)														
				FG	3P	FT	Re	bou	ınds	Fo	uls	TP	AS	то	СТ	Blo	cks	+/-	Г
NO.	Name		Min	M-A	M-A	M-A	OR	DR	TOT	PF	FD	115	АЗ	10	31	BS	BA	+/-	1
0	D.J. Jeffries	F	32:29	4-12	2-5	0-2	3	4	7	0	1	10	2	1	1	2	0	9	П
1	Tolu Smith	F	36:01	5-10	0-0	6-10	7	9	16	3	8	16	0	3	1	2	1	6	П
4	Cameron Matthews	F	29:23	1-7	0-4	3-3	1	3	4	4	5	5	3	1	1	1	1	4	2
10	Dashawn Davis	G	34:38	6-11	6-9	0-1	1	2	3	2	2	18	2	0	4	1	0	9	П
11	Eric Reed, Jr.	G	24:09	1-11	1-11	0-0	0	1	1	1	0	3	0	1	0	0	1	11	П
2	Jamel Horton Jr.		06:23	0-1	0-1	0-0	0	0	0	2	0	0	0	0	0	0	0	-5	G
3	Shakeel Moore		22:49	0-10	0-7	0-0	2	2	4	2	0	0	3	0	1	0	0	-9	П
14	Tyler Stevenson		07:13	0-3	0-0	0-0	0	0	0	1	0	0	0	0	0	0	0	-5	П
5	Kimani Hamilton		01:19	0-1	0-1	0-0	0	0	0	2	0	0	0	0	0	0	0	0	
13	Will McNair Jr.		05:36	0-1	0-0	0-0	1	2	3	1	0	0	0	0	0	0	0	-5	
Tean	n						4	3	7			0		0					
Tota	ls			17-67	9-38	9-16	19	26	45	18	16	52	10	6	8	6	3	3	

Shooti	ng By Pe	riod
1st FG%	9-38	23.7%
3PT%	3-19	15.8%
FT%	4-6	66.7%
2 <sup>nd</sup> FG%	8-29	27.6%
3PT%	6-19	31.6%
FT%	5-10	50%
GM FG%	17-67	25.4%
3PT%	9-38	23.7%
FT%	9-16	56.3%
Dead	Ball Rebo	unds: 2, 0

	UTAH	MISS	l
Biggest lead	5 (2 <sup>nd</sup> 11:23)	8 (1 <sup>st</sup> 6:48)	
Best Scoring Run	11(2 <sup>nd</sup> 15:14)	8(1 <sup>st</sup> 17:11)	
Lead Changes	5		
Times Tied	4		
Time with Lead	11:20	24:43	

	MISS	Period b	y Per	riod S	coring
5	10		1st	2nd	TOT
22	14		~	-00	49
13	16	UIAH	21	28	49
8	2		or.	0.7	52
15	0	MISS	25	2/	52
	13	22 14 13 16 8 2	22 14 13 16 8 2 MISS	22 14 13 16 UTAH 21 8 2 MISS 25	22 14 13 16 8 2 MISS 25 27

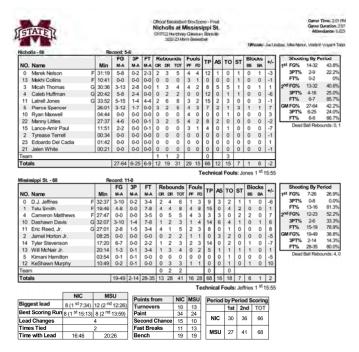
## Game 8 • Mississippi State 82, Mississippi Valley State 52 12/03/2022 • Starkville, Mississippi • Humphrey Coliseum



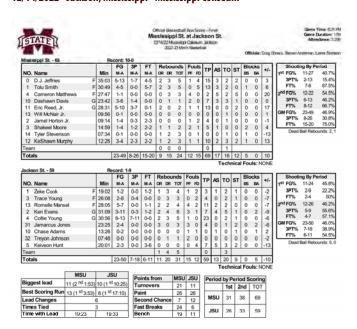
# Game 9 • No. 23 Mississippi State 69, Minnesota 51 12/11/2022 • Minneapolis, Minnesota • Williams Arena



### Game 11 • No. 17 Mississippi State 68, Nicholls 66 12/17/2022 • Starkville, Mississippi • Humphrey Coliseum



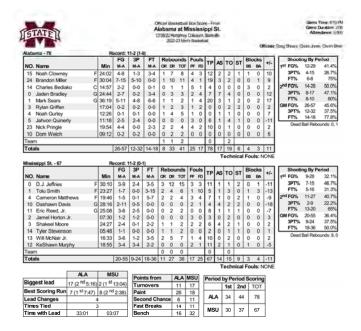
# Game 10 • No. 17 Mississippi State 69, Jackson State 59 12/14/2022 • Jackson, Mississippi • Mississippi Coliseum



# Game 12 • Drake 58, No. 15 Mississippi State 52 12/20/2022 • Lincoln, Nebraska • Pinnacle Bank Arena

NC.	ZAA						Mis	SISS 22 Pinr	ipp nacle	il Box i St. a Bank / ississip	nt Di rena,	ake Lincol								Game Di Atten	ime: 5:00 Pi uration: 1:4 dance: 2,52
Missi	ssippi St 52		Rei	cord: 11	-1										Of	ficials	: Kipp I	Ossinger	r, Jeb Ha	rtness, Di	arron Georg
	Jappi Ot UL		110	FG	3P	FT	Reb	ound	is	Foul	S T	Α ο	s to	ST	Blo	cks	,	- :	Shooti	ng By P	eriod
NO.	Name		Min	M-A	M-A	M-A	OR I	DR TO	тс	PF F	٠ <b>'</b> '	ľ	5 10	51	BS	BA	+/-	1 <sup>st</sup>	FG%	13-32	40.6%
0	D.J. Jeffries	F	35:10	1-7	1-2	0-0	0	8 8	В	3 (	) 3	2	6	1	0	0	-4		3PT%	5-13	38.5%
1	Tolu Smith	F	30:41	4-6	0-0	1-3	1	5 6	6	4 2	9	1	1	0	0	2	-9		FT%	0-1	0%
4	Cameron Mat	thews F	19:03	2-8	0-2	2-2	2	4 6	6	4 2	9	. (	4	0	0	0	7	2 <sup>nd</sup>	FG%	7-20	35.0%
10	Dashawn Dav	ris G	30:12	4-9	1-3	0-0	0	1 1	1	2 2	9	1 3	2	0	0	0	-7		3PT%	2-6	33.3%
11	Eric Reed, Jr.	G	35:07	4-11	3-7	0-0	1	2 3	3	1 1	1	1 1	0	0	0	0	-12		FT%	5-8	62.5%
	Jamel Horton		13:31	0-2	0-1	0-0	0	1 1		0 0			1	0	0	0	-1	GM	FG%	20-52	38.5%
	Tyler Stevens		10:51	1-2	0-0	1-2	1	1 2		0 1	3			0	0	0	-12		3PT%	7-19	36.8%
	KeShawn Mur		16:06	3-5	2-4	1-2	1	1 2	2	1 1				1	0	0	5		FT%	5-9	55.6%
13	Will McNair Jr	r.	09:19	1-2	0-0	0-0	1	2 3	3	0 0	) 2	. (	0 (	0	0	0	3		Dead	Ball Reb	ounds: 1, 0
Tean	n						2	2 4	4		0		0								
	1-			20-52	7.10	5-9	9 :	27 3	0	15 9	5	2 1	2 17	2	0	2	-6				
Tota			Rei	ord: 9-3	3								Tech	_	Fou	ls::N					
Orake			Red			FT M-A	Re	boun		Fou	le l		_	nical	Fou				Shootli	ng By P 8-28	eriod 28.6%
Drake	- 58	) F		ord: 9-3	3P	FT	Re	boun	ıds	Fou	ls D	P	Tech	nical	Fou	ls::N	ONE	1 <sup>st</sup> l		,	
Drake	- 58 Name	F G	Min 24:02	FG M-A	3P M-A	FT M-A	Re OR	boun DR 1	ids гот	Fou PF 1	Is 1	<b>P</b> /	Tech	nical ST	Blo	ocks	ONE	1 <sup>st</sup>	FG%	8-28	28.6%
NO.	- 58  Name  Darnell Brodie		Min 24:02	FG M-A 0-1	3P M-A 0-0	FT M-A	Re OR	boun DR 1	ids rot 6	Fou PF I	Is 1 0 0	<b>P</b> 10	Tech	o ST	Blo BS 0	ocks BA	+/- -1	1 <sup>st</sup>	FG% 3PT%	8-28 5-15	28.6% 33.3%
NO. 51	- 58  Name  Darnell Brodie  D.J. Wilkins	G	Min 24:02 26:51 30:18	FG M-A 0-1 2-7	3P M-A 0-0 1-6	FT M-A 0-0	Re OR 3 0 0	boun DR 1 3	ids rot 6	Fou PF I 2 0	Is 1 0 0	P /	Tech	ST 0 2	Blo BS 0	DCKS BA 0	+/- -1 -1	1 <sup>st</sup>	FG% 3PT% FT%	8-28 5-15 2-2	28.6% 33.3% 100%
NO. 51 0 1	- 58  Name  Darnell Brodie  D.J. Wilkins  Roman Penn	G G	Min 24:02 26:51 30:18	FG M-A 0-1 2-7 7-12	3P M-A 0-0 1-6 1-2	FT M-A 0-0 0-0 4-4	Re OR 3 0 0 0 2	boun DR 1 3 1	6 1	Fou PF 1 2 0 0	0 0 2 1 5	<b>P</b> 10 5 9 2	Tech  1 3 2 1 3 1	o ST 0 2 2	Bio BS 0 0	DCKS BA 0 0	+/- -1 -1	1 <sup>st</sup>	FG% 3PT% FT% FG%	8-28 5-15 2-2 13-30	28.6% 33.3% 100% 43.3%
NO. 51 0 1 3 12	- 58  Name  Darnell Brodie  D.J. Wilkins  Roman Penn  Garrett Sturtz	G G G	Min 24:02 26:51 30:18 32:43	ord: 9-3 FG M-A 0-1 2-7 7-12 1-4	3P M-A 0-0 1-6 1-2 0-0	FT M-A 0-0 0-0 4-4 0-0	Re OR 3 0 0 2 2 2	boun DR 1 3 1 3 7	6 1 3	Fou 2 0 0 1 4	Is 1 0 0 2 1 5 7 1	P / 0 5 9 2 5	Tech  1 3 2 1 3 1 0 1	o ST 0 2 2 0	Blo BS 0 0 0	DCKS BA 0 0 0	+/- -1 -1 11 -3	1 <sup>st</sup>	FG% 3PT% FT% FG% 3PT%	8-28 5-15 2-2 13-30 5-17	28.6% 33.3% 100% 43.3% 29.4%
NO. 51 0 1 3 12 14	Name Darnell Brodie D.J. Wilkins Roman Penn Garrett Sturtz Tucker DeVrie Sardaar Calhe Eric Northwea	G G G es G bun	Min 24:02 26:51 30:18 32:43 31:57 28:05 12:39	FG M-A 0-1 2-7 7-12 1-4 5-15 6-14 0-1	3P M-A 0-0 1-6 1-2 0-0 3-10 5-11 0-0	FT M-A 0-0 0-0 4-4 0-0 2-2 0-0	Re OR 3 0 0 0 2 2 1 1 0	boun 3 1 3 7 3 2	6 1 3 9 5 3	Fou PF 1 2 0 0 1 4 1 1 1	Is 1 0 0 2 1 5 7 1 0 1	P / 0 5 9 2 5 7 0	Tech  1 3 2 1 3 1 0 1 1 2 0 4 2 1	0 ST 0 2 2 0 2 0 0 0	. Bld BS 0 0 0 1 1	0 0 0 0 0 0	+/1 -1 11 -3 19 5	1 <sup>st</sup>   2 <sup>nd</sup>	FG% 3PT% FT% FG% 3PT% FT%	8-28 5-15 2-2 13-30 5-17 4-4	28.6% 33.3% 100% 43.3% 29.4% 100%
NO. 51 0 1 3 12 14 35 4	Name  Darnell Brodie DJ. Wilkins Roman Penn Garrett Sturtz Tucker DeVric Stric Northwea Conor Enright	G G G es G oun	Min 24:02 26:51 30:18 32:43 31:57 28:05 12:39 10:17	FG M-A 0-1 2-7 7-12 1-4 5-15 6-14 0-1 0-4	3P M-A 0-0 1-6 1-2 0-0 3-10 5-11 0-0 0-3	0-0 0-0 4-4 0-0 2-2 0-0 0-0	Re OR 3 0 0 0 2 2 1 1 0 0 1	boun 3 1 3 7 3 2 2	6 1 3 9 5 3 2 3	Fou PF 1 2 0 0 1 4 1 1 0 0	1 1 1 1 1 1 1 1 1 1 1 1 1 1 1 1 1 1 1	P / 0 0 5 9 2 5 7 0 0 0 0	Tech  1 3 2 1 3 1 0 1 1 2 0 4 2 1 3 0	0 ST 0 2 2 0 0 0 0 0	. Bic BS 0 0 0 0 1 1 0	0 0 0 0 0 0 0	+/1 -1 11 -3 19 5 -5	1 <sup>st</sup>   2 <sup>nd</sup>	FG% 3PT% FT% FG% 3PT% FT%	8-28 5-15 2-2 13-30 5-17 4-4 21-58	28.6% 33.3% 100% 43.3% 29.4% 100% 36.2%
NO. 51 0 1 3 12 14 35 4	Name Darnell Brodie D.J. Wilkins Roman Penn Garrett Sturtz Tucker DeVrie Sardaar Calhe Eric Northwea	G G G es G oun	Min 24:02 26:51 30:18 32:43 31:57 28:05 12:39	FG M-A 0-1 2-7 7-12 1-4 5-15 6-14 0-1	3P M-A 0-0 1-6 1-2 0-0 3-10 5-11 0-0	FT M-A 0-0 0-0 4-4 0-0 2-2 0-0	Re OR 3 0 0 2 2 1 1 0 1 1	boun 3 1 3 7 3 2 2 0	6 1 3 9 5 3 2 3 1	Fou PF 1 2 0 0 1 4 1 1 0 0	1 1 1 1 1 1 1 1 1 1 1 1 1 1 1 1 1 1 1	5 9 2 5 7 0 0 0 0 0 0 0	Tech  1 3 2 1 3 1 0 1 1 2 0 4 2 1 3 0 0 0	0 ST 0 2 2 0 2 0 0 0	. Bld BS 0 0 0 1 1	0 0 0 0 0 0	+/1 -1 11 -3 19 5	1 <sup>st</sup>   2 <sup>nd</sup>	FG% 3PT% FT% FG% 3PT% FT% FG% 3PT% FT%	8-28 5-15 2-2 13-30 5-17 4-4 21-58 10-32 6-6	28.6% 33.3% 100% 43.3% 29.4% 100% 36.2% 31.3%
NO. 51 0 1 3 12 14 35 4	Name Darnell Brodie DJ. Wilkins Roman Penn Garrett Sturtz Tucker DeVris Sardaar Calho Eric Northwea Conor Enright Nate Ferguso	G G G es G oun	Min 24:02 26:51 30:18 32:43 31:57 28:05 12:39 10:17	FG M-A 0-1 2-7 7-12 1-4 5-15 6-14 0-1 0-4	3P M-A 0-0 1-6 1-2 0-0 3-10 5-11 0-0 0-3 0-0	FT M-A 0-0 0-0 4-4 0-0 2-2 0-0 0-0 0-0	Re OR 3 0 0 0 2 2 1 1 0 0 1 1 1 0 0	boun 3 1 3 7 3 2 2	6 1 3 9 5 3 2 3	Fou PF 1 2 0 0 1 4 1 1 0 0	1 1 1 1 1 1 1 1 1 1 1 1 1 1 1 1 1 1 1	P / 0 0 5 9 2 5 7 0 0 0 0	Tech  1 3 2 1 3 1 0 1 1 2 0 4 2 1 3 0	0 ST 0 2 2 0 0 0 0 0	. Bic BS 0 0 0 0 1 1 0 0 0	0 0 0 0 0 0 0	+/1 -1 11 -3 19 5 5 -5 0	1 <sup>st</sup>   2 <sup>nd</sup>	FG% 3PT% FT% FG% 3PT% FT% FG% 3PT% FT%	8-28 5-15 2-2 13-30 5-17 4-4 21-58 10-32 6-6	28.6% 33.3% 100% 43.3% 29.4% 100% 36.2% 31.3% 100.0%
NO. 51 0 1 3 12 14 35 4 24	Name Darnell Brodie D.J. Wilkins Roman Penn Garrett Sturtz Tucker DeVris Sardaar Calho Eric Northwee Conor Enright Nate Ferguson	G G G es G oun	Min 24:02 26:51 30:18 32:43 31:57 28:05 12:39 10:17	FG M-A 0-1 2-7 7-12 1-4 5-15 6-14 0-1 0-4	3P M-A 0-0 1-6 1-2 0-0 3-10 5-11 0-0 0-3	FT M-A 0-0 0-0 4-4 0-0 2-2 0-0 0-0 0-0	Re OR 3 0 0 0 2 2 1 1 0 0 1 1 1 0 0	boun 3 1 3 7 3 2 2 2 0 3	6 1 3 9 5 3 2 3 1	Fou PF 1 2 0 0 1 4 1 1 0 0 0	Is 100 00 11 11 100 00 00 00 00 11 10 10 1	P / 0 0 5 9 2 5 7 0 0 0 0 0 0 0 0 0 0 0 0 0 0 0 0 0 0	Tech  1 3 2 1 3 1 0 1 1 2 0 4 2 1 3 0 0 0 0 1 12 13	0 ST 0 2 2 0 0 0 0 0 0 0 0 0 0 0 0 0 0 0 0	Bid BS 0 0 0 0 0 1 1 1 0 0 0 0 0 0 0 0 0 0 0	0 0 0 0 0 0 0	+/1 -1 11 -3 19 5 5 -5 0	1 <sup>st</sup>   2 <sup>nd</sup>	FG% 3PT% FT% FG% 3PT% FT% FG% 3PT% FT%	8-28 5-15 2-2 13-30 5-17 4-4 21-58 10-32 6-6	28.6% 33.3% 100% 43.3% 29.4% 100% 36.2% 31.3% 100.0%
NO. 51 0 1 3 12 14 35 4 24 Team	Name Darnell Brodie D.J. Wilkins Roman Penn Garrett Sturtz Tucker DeVris Sardaar Calho Eric Northwee Conor Enright Nate Ferguson	G G G G G G G G G G G G G G G G G G G	Min 24:02 26:51 30:18 32:43 31:57 28:05 12:39 10:17 03:08	PG M-A 0-1 2-7 7-12 1-4 5-15 6-14 0-1 0-4 0-0 21-58	3P M-A 0-0 1-6 1-2 0-0 3-10 5-11 0-0 0-3 0-0	FT M-A 0-0 0-0 4-4 0-0 2-2 0-0 0-0 0-0	Re OR 3 0 0 0 2 2 1 1 0 0 1 1 1 0 0	boun 3 1 3 7 3 2 2 2 0 3	6 1 3 9 5 3 2 3 1 3	Fou PF 1 2 0 0 1 4 1 1 0 0 0	Is 100 00 11 11 100 00 00 00 00 11 10 10 1	P / 0 0 5 9 2 5 7 0 0 0 0 0 0 0 0 0 0 0 0 0 0 0 0 0 0	Tech  1 3 2 1 3 1 0 1 1 2 0 4 2 1 3 0 0 0 0	0 ST 0 2 2 0 0 0 0 0 0 0 0 0 0 0 0 0 0 0 0	Bid BS 0 0 0 0 0 1 1 1 0 0 0 0 0 0 0 0 0 0 0	0 0 0 0 0 0 0	+/1 -1 11 -3 19 5 5 -5 0	1 <sup>st</sup>   2 <sup>nd</sup>	FG% 3PT% FT% FG% 3PT% FT% FG% 3PT% FT%	8-28 5-15 2-2 13-30 5-17 4-4 21-58 10-32 6-6	28.6% 33.3% 100% 43.3% 29.4% 100% 36.2% 31.3% 100.0%
NO. 51 0 1 3 12 14 35 4 24 Team	Name Darnell Brodie D.J. Wilkins Roman Penn Garrett Sturtz Tucker DeVris Sardaar Calho Eric Northwee Conor Enright Nate Ferguson	G G G G G G G G G G G G G G G G G G G	Min 24:02 26:51 30:18 32:43 31:57 28:05 12:39 10:17 03:08	PG M-A 0-1 2-7 7-12 1-4 5-15 6-14 0-1 0-4 0-0 21-58	3P M-A 0-0 1-6 1-2 0-0 3-10 5-11 0-0 0-3 0-0	FT M-A 0-0 0-0 4-4 0-0 2-2 0-0 0-0 0-0	Re or 3 0 0 0 2 2 2 1 1 0 0 1 1 1 0 0 1 1 1 0 0 1 1 1 0 0 1 1 1 0 0 1 1 1 0 0 1 1 1 0 0 1 1 1 1 0 0 1	3 1 3 7 3 2 2 2 0 3 26	6 1 3 9 5 3 2 3 1 3	Fou PF 1 2 0 0 1 1 4 1 1 0 0 0 9 9	1 1 1 1 1 1 1 1 1 1 1 1 1 1 1 1 1 1 1	0 5 9 2 5 7 0 0 0 0 0 0 0 0 0 0 0 0 0 0 0 0 0 0	Tech  AS TC  1 3 2 1 3 1 1 0 1 1 2 2 1 3 0 0 0 0 0 0 0 1 1 2 13  Tech	0 ST 0 2 2 0 0 0 0 0 0 0 0 0 0 0 0 0 0 0 0	Bid   BS   0   0   0   0   1   1   0   0   0     2	0 0 0 0 0 0 0 0 0 0 0 0 0 0 0 0 0 0 0	+/1 -1 11 -3 19 5 5 -5 0	1 <sup>st</sup>   2 <sup>nd</sup>	FG% 3PT% FT% FG% 3PT% FT% FG% 3PT% FT%	8-28 5-15 2-2 13-30 5-17 4-4 21-58 10-32 6-6	28.6% 33.3% 100% 43.3% 29.4% 100% 36.2% 31.3% 100.0%
NO. 51 0 1 3 12 14 35 4 24 Tean	Name Darnell Brodie D.J. Wilkins Roman Penn Garrett Sturtz Tucker DeVris Sardaar Calho Eric Northwee Conor Enright Nate Ferguson	G G G G G G G G G G G G G G G G G G G	Min 24:02 26:51 30:18 32:43 31:57 28:05 12:39 10:17 03:08	PG M-A 0-1 2-7 7-12 1-4 5-15 6-14 0-1 0-4 0-0 21-58	3P M-A 0-0 1-6 1-2 0-0 3-10 5-11 0-0 0-3 0-0	FT M-A 0-0 0-0 4-4 0-0 2-2 0-0 0-0 0-0	Re OR 3 0 0 2 2 2 1 1 0 0 1 1 1 0 m	boun 3 1 3 7 3 2 2 2 0 3	6 1 3 9 5 3 2 3 1 3 36	Fou PF 1 2 0 0 1 4 1 1 0 0 0	1 1 1 1 1 1 1 1 1 1 1 1 1 1 1 1 1 1 1	0 5 9 2 5 7 0 0 0 0 0 0 0 0 0 0 0 0 0 0 0 0 0 0	Tech  AS TC  1 3 2 1 33 1 00 1 1 2 2 1 33 0 0 0 0 0 12 13  Tech	0 STT 0 2 2 0 0 0 0 0 0 0 0 0 0 0 0 0 0 0 0	Bid   BS   0   0   0   0   1   1   0   0   0     2	0 0 0 0 0 0 0 0 0 0 0 0 0 0 0 0 0 0 0	+/1 -1 11 -3 19 5 5 -5 0	1 <sup>st</sup>   2 <sup>nd</sup>	FG% 3PT% FT% FG% 3PT% FT% FG% 3PT% FT%	8-28 5-15 2-2 13-30 5-17 4-4 21-58 10-32 6-6	28.6% 33.3% 100% 43.3% 29.4% 100% 36.2% 31.3% 100.0%
NO. 51 0 1 3 12 14 35 4 24 Team	Name Darnell Brodie D.J. Wilkins Roman Penn Garrett Sturtz Tucker DeVrist Sardaar Calhx Eric Northwea Conor Enright Nate Ferguson	G G G G G G G G G G G G G G G G G G G	Min 24:02 26:51 30:18 32:43 31:57 28:05 12:39 10:17 03:08	PG MA 0-1 2-7 7-12 1-4 5-15 6-14 0-1 0-4 0-0 21-58	3P M-A 0-0 1-6 1-2 0-0 3-10 5-11 0-0 0-3 0-0	FT M-A 0-0 0-0 4-4 0-0 2-2 0-0 0-0 0-0	Re OR 3 0 0 2 2 2 1 1 0 0 1 1 1 0 m	3 1 3 7 3 2 2 2 0 3 26 MS	6 1 3 9 5 3 2 3 1 3 36	Fou PF 1 2 0 0 1 4 1 1 0 0 0 PF A 13 12	Is 10 0 0 0 1 1 1 0 0 1 1 1 0 0 0 1 1 5 5 5	00 55 9 22 5 7 7 00 00 00 00	Tech  AS TC  1 3 3 1 3 1 1 2 1 1 3 3 0 0 0 4 2 1 1 3 0 0 0 0 0 0 0 1 2 1 3  Tech  by Pe  1st	0 STT 0 2 2 0 0 0 0 0 0 0 0 0 0 0 0 0 0 0 0	Bid   BS   0   0   0   0   1   1   0   0   0     2     Four   TC   TC   TC   TC   TC   TC   TC   T	0 0 0 0 0 0 0 0 0 0 0 0 0 0 0 0 0 0 0	+/1 -1 11 -3 19 5 5 -5 0	1 <sup>st</sup>   2 <sup>nd</sup>	FG% 3PT% FT% FG% 3PT% FT% FG% 3PT% FT%	8-28 5-15 2-2 13-30 5-17 4-4 21-58 10-32 6-6	28.6% 33.3% 100% 43.3% 29.4% 100% 36.2% 31.3% 100.0%
NO. 51 0 1 3 12 14 35 4 24 Team Tota  Bigg Best Lead	Name Darnell Brodle D.J. Wilkins Roman Penn Garrett Sturtz Tucker DeVris Sardaar Calib: Eric Northwea Conor Enright Nate Ferguso n lest lead	G G G G G S G S G S G S G S G S G S G S	Min 24:02 26:51 30:18 32:43 31:57 28:05 12:39 10:17 03:08 DR 9 (1st 1 8(1st 1	PG MA 0-1 2-7 7-12 1-4 5-15 6-14 0-1 0-4 0-0 21-58	3 3P M-A 0-0 1-6 1-2 0-0 3-10 5-11 0-0 0-3 0-0	FT M-A-A-A-A-A-A-A-A-A-A-A-A-A-A-A-A-A-A-A	Re or 3 0 0 0 2 2 1 1 0 0 1 1 1 0 0 mm	boun BR 1 3 1 3 7 3 2 2 2 0 3 3 2 2 1 4 4 5 6 7 8 8 8 9 9 9 9 9 9 9 9 9 9 9 9 9	6 1 3 9 5 3 2 3 1 3 36	Four PF 1 2 0 0 1 1 4 1 1 0 0 0 9 9 1 1 3 1 3	Is 10 0 0 0 1 1 1 0 0 0 1 1 5 5 5	0 5 9 2 5 7 0 0 0 0 0 0 0 0 0 0 0 0 0 0 0 0 0 0	Tech  AS TC  1 3 2 1 33 1 00 1 1 2 2 1 33 0 0 0 0 0 12 13  Tech	0 STT 0 2 2 0 0 0 0 0 0 0 0 0 0 0 0 0 0 0 0	Bid   BS   0   0   0   0   1   1   0   0   0     2	0 0 0 0 0 0 0 0 0 0 0 0 0 0 0 0 0 0 0	+/1 -1 11 -3 19 5 5 -5 0	1 <sup>st</sup>   2 <sup>nd</sup>	FG% 3PT% FT% FG% 3PT% FT% FG% 3PT% FT%	8-28 5-15 2-2 13-30 5-17 4-4 21-58 10-32 6-6	28.6% 33.3% 100% 43.3% 29.4% 100% 36.2% 31.3% 100.0%

# Game 13 • No. 8 Alabama 78, No. 21 Mississippi State 67 12/28/2022 • Starkville, Mississippi • Humphrey Coliseum



### Game 15 • Mississippi State 64, Ole Miss 54 01/07/2023 • Starkville, Mississippi • Humphrey Coliseum

SI	TATE					(	Ne M	liss a	t Mis	sissi hom	ppi :	St.				0	(ious:	Danier Shown, C	Atte	Mention admos:
No N	Nun - 54		FR	cord: 4	7 (0-3															
				FG	3P	FT		boun		ouls	TP	AS	то	ST	Blo		+/-		ng By P	
	Name		Min	M-A	M-A	M-A	-	DR T	-	F FD					BS	BA		1st FG%	7-25	28.05
3	Myles Burns		37:49	1-8	0-1	3-3	3			2 2	5	2	3	2	0	0	-11	3PT% FT%	1-5 8-12	66.7
4	Jaemyn Brake		34:48	4-6	1-3	1-2	2		7 1		10	0	1	0	1	0	-9	and EGN.	12-28	42.9
10	Theo Akwuba			0-0	0-0	0-0	0		0 3		0	0	3	1	1	0	-10	3PT%	3-12	25.0
2	TJ Caldwell	G		2-8	2-4	2-2	1		3 2		8	1	0	0	0	0	3	5P1%	4-5	20.0
11	Matthew Murre		37:18	7-16	1-7	4-5	1		1 2		19	2	3	0	0	0	-11	GM FG%	19-53	35.8
24	Daeshun Ruff		13:33	1-8	0-2	0-0	0		0 6		2	3	1	1	0	1	-11	3PT%	4-17	23.5
00	Jayveous McF		21:52	2-4	0-0	0-3	1		6 3		4	0	0	0	2	0	-1	FT%	12-17	70.6
1	Amaree Abrar	n	07:52	1-1	0-0	0-0	0		2 (		2	0	1	0	0	0	-1		Ball Reb	
21	Robert Allen		08:25	1-2	0-0	2-2	1		3 3	3 2	4	1	2	1	0	0	1	Dodd	DOI: 1100	Januo. o
Tear							2	0	2		0	_	1	_			_			
Tota	als			19-53	4-17	12-17	11	23	34 2	1 14	54	9	15	5	4	1	-10			
												Т	echr	ical	Fou	Is: N	ONE			
																	OIL			
dissi	ssippi St 64		R	cord: 1				_			_	_	_	_		_				
				FG	3P	FT		boun		ouls	TP	AS	то	ST		cks	+/-		ng By P	
NO.	Name		Min	FG M-A	3P M-A	FT M-A	OR	DR 1	TOT P	F FD				-	BS	BA	+/-	1st FG%	10-32	31.3
	Name D.J. Jeffries		Min 27:40	FG M-A 2-8	3P M-A 1-5	FT M-A 1-6	OR 0	DR T	OT P	F FD	6	1	0	4	BS 0	BA 0	+/-	1 <sup>st</sup> FG% 3PT%	10-32 1-5	31.35
NO. 0 1	Name D.J. Jeffries Tolu Smith	F	Min 27:40 14:47	FG M-A 2-8 5-7	3P M-A 1-5 0-0	FT M-A 1-6 2-3	0R 0 4	DR 1	8 1 5 4	F FD 4	6	1	0	4	0	0 1	+/- -3 -3	1 <sup>st</sup> FG% 3PT% FT%	10-32 1-5 5-6	31.3° 20.0° 83.3°
NO. 0 1 4	Name D.J. Jeffries Tolu Smith Cameron Mati	thews F	Min 27:40 14:47 31:23	FG M-A 2-8 5-7 2-9	3P M-A 1-5 0-0 0-1	FT M-A 1-6 2-3 1-2	0R 0 4 2	DR 1 8 1 3	8 : 5 :	F FD 4 4 2 5	6 12 5	1 1 5	0 3 2	4 1 1	0 0 0	0 1	+/- -3 -3 5	1 <sup>st</sup> FG% 3PT% FT% 2 <sup>nd</sup> FG%	10-32 1-5 5-6 13-26	31.3° 20.0° 83.3° 50.0°
NO. 0 1 4	Name D.J. Jeffries Tolu Smith Cameron Matt Dashawn Dav	thews F	Min 27:40 14:47 31:23 19:21	FG M-A 2-8 5-7 2-9 1-4	3P M-A 1-5 0-0 0-1 1-2	FT M-A 1-6 2-3 1-2 1-3	0R 0 4 2 0	8 1 3 0	8 1 5 4 5 5 1 6 0 2	F FD 4 4 2 5 2 2	6 12 5 4	1 1 5 2	0 3 2 0	4 1 1 2	0 0 0 0	0 1 1 0	+/- -3 -3 5 2	1 <sup>st</sup> FG% 3PT% FT% 2 <sup>nd</sup> FG% 3PT%	10-32 1-5 5-6 13-26 4-10	31.3° 20.0° 83.3° 50.0° 40.0°
NO. 0 1 4 10 11	Name D.J. Jeffries Tolu Smith Cameron Matt Dashawn Dav Eric Reed, Jr.	thews F	Min 27:40 14:47 31:23 19:21 28:30	FG M-A 2-8 5-7 2-9 1-4 3-9	3P M-A 1-5 0-0 0-1 1-2 2-3	FT M-A 1-6 2-3 1-2 1-3 1-2	0R 0 4 2 0 5	DR 1 8 1 3 0 3	8 5 5 5 5 5 5 6 8 3	F FD 1 4 4 2 1 5 2 2 3 1	6 12 5 4 9	1 1 5 2 1	0 3 2 0	4 1 1 2 1	0 0 0 0 0	0 1 1 0	+/- -3 -3 5 2 7	1st FG% 3PT% FT% 2nd FG% 3PT% FT%	10-32 1-5 5-6 13-26 4-10 8-20	31.3° 20.0° 83.3° 50.0° 40.0°
NO. 0 1 4 10 11 2	Name D.J. Jeffries Tolu Smith Cameron Matt Dashawn Dav Eric Reed, Jr. Jamel Horton	thews F vis G Jr.	Min 27:40 14:47 31:23 19:21 28:30 06:04	FG M-A 2-8 5-7 2-9 1-4 3-9 0-0	3P M-A 1-5 0-0 0-1 1-2 2-3 0-0	FT M-A 1-6 2-3 1-2 1-3 1-2 0-0	OR 0 4 2 0 5 1	DR 1 8 1 3 0 3 0	TOT P	F FD 4 4 2 1 5 2 2 3 1 0 0	6 12 5 4 9 0	1 1 5 2 1 0	0 3 2 0 0	4 1 1 2 1 0	0 0 0 0 0	0 1 1 0 1 0	+/- -3 -3 5 2 7 -1	1st FG% 3PT% FT% 2nd FG% 3PT% FT% GM FG%	10-32 1-5 5-6 13-26 4-10 8-20 23-58	31.3° 20.0° 83.3° 50.0° 40.0° 40° 39.7°
NO. 0 1 4 10 11 2 3	Name D.J. Jeffries Tolu Smith Cameron Mati Dashawn Dav Eric Reed, Jr. Jamel Horton Shakeel Moon	thews F vis G Jr.	Min 27:40 14:47 31:23 19:21 28:30 06:04 22:13	FG M-A 2-8 5-7 2-9 1-4 3-9 0-0 2-6	3P M-A 1-5 0-0 0-1 1-2 2-3 0-0 1-3	FT M-A 1-6 2-3 1-2 1-3 1-2 0-0 2-2	0R 0 4 2 0 5 1	DR 1 8 1 3 0 3 0 1	FOT P	F FD 4 4 2 1 5 2 2 3 1 0 0 2	6 12 5 4 9 0 7	1 1 5 2 1 0 3	0 3 2 0 0 0 3	4 1 1 2 1 0 2	0 0 0 0 0 0	0 1 1 0 1 0 0	+/- -3 -3 5 2 7 -1	1st FG% 3PT% FT% 2nd FG% 3PT% FT%	10-32 1-5 5-6 13-26 4-10 8-20	31.3° 20.0° 83.3° 50.0° 40.0° 40° 39.7° 33.3°
NO. 0 1 4 10 11 2 3 13	Name D.J. Jeffries Tolu Smith Cameron Matt Dashawn Das Eric Reed, Jr. Jamel Horton Shakeel Moon Will McNair Jr.	thews F ris G Jr.	Min 27:40 14:47 31:23 19:21 28:30 06:04 22:13 25:13	FG MA 2-8 5-7 2-9 1-4 3-9 0-0 2-6 5-7	3P M-A 1-5 0-0 0-1 1-2 2-3 0-0 1-3 0-0	FT M-A 1-6 2-3 1-2 1-3 1-2 0-0 2-2 3-4	0R 0 4 2 0 5 1 1 1 1	8 1 3 0 3 0 1 6	FOT P 8	F FD 1 4 4 2 1 5 2 2 3 1 0 0 0 2 1 3	6 12 5 4 9 0 7 13	1 1 5 2 1 0 3 0	0 3 2 0 0 0 3 0	4 1 1 2 1 0 2 0	0 0 0 0 0 0 0	BA 0 1 1 0 1 0 0 1 1	+/- -3 -3 5 2 7 -1 15 13	1st FG% 3PT% FT% 2nd FG% 3PT% FT% GM FG% 3PT% FT%	10-32 1-5 5-6 13-26 4-10 8-20 23-58 5-15	31.35 20.05 83.35 50.05 40.05 40.5 39.75 33.35 50.05
NO. 0 1 4 10 11 2 3 13 14	Name D.J. Jeffries Tolu Smith Cameron Mati Dashawn Dan Eric Reed, Jamel Horton Shakeel Moor Will McNair Jr Tyler Stevens	F thews F vis G G Jr. e	Min 27:40 14:47 31:23 19:21 28:30 06:04 22:13 25:13 07:29	FG MA 2-8 5-7 2-9 1-4 3-9 0-0 2-6 5-7 0-3	3P M-A 1-5 0-0 0-1 1-2 2-3 0-0 1-3 0-0 0-0	FT M-A 1-6 2-3 1-2 1-3 1-2 0-0 2-2 3-4 1-2	0R 0 4 2 0 5 1 1 1 1 1	B 1 3 0 3 0 1 6 1	FOT P	F FD 4 4 2 1 5 2 2 3 1 0 0 0 2 1 3 1 1	6 12 5 4 9 0 7 13	1 1 5 2 1 0 3 0 1	0 3 2 0 0 0 3 0	4 1 1 2 1 0 2 0 1	0 0 0 0 0 0 0 1	BA 0 1 1 0 0 0 1 0 0	+/- -3 -3 5 2 7 -1 15 13 3	1st FG% 3PT% FT% 2nd FG% 3PT% FT% GM FG% 3PT% FT%	10-32 1-5 5-6 13-26 4-10 8-20 23-58 5-15 13-26	31.3 20.0 83.3 50.0 40.0 40.0 39.7 33.3 50.0
NO. 0 1 4 10 11 2 3 13 14 12	Name D.J. Jeffries Tolu Smith Cameron Mat Dashawn Dan Eric Reed, Jr. Jamel Horton Shakeel Moon Will McNair Jr Tyler Stevens KeShawn Mur	F thews F vis G G Jr. e	Min 27:40 14:47 31:23 19:21 28:30 06:04 22:13 25:13	FG MA 2-8 5-7 2-9 1-4 3-9 0-0 2-6 5-7	3P M-A 1-5 0-0 0-1 1-2 2-3 0-0 1-3 0-0	FT M-A 1-6 2-3 1-2 1-3 1-2 0-0 2-2 3-4	OR 0 4 2 0 5 1 1 1 1 2	B 1 3 0 3 0 1 6 1 1	FOT P 8 5 5 6 5 7 6 8 3 1 0 2 0 7 1 2 1 3 1	F FD 4 4 2 1 5 2 2 3 1 0 0 0 2 1 3 1 1	6 12 5 4 9 0 7 13 1 7	1 1 5 2 1 0 3 0	0 3 2 0 0 0 3 0 0	4 1 1 2 1 0 2 0	0 0 0 0 0 0 0	BA 0 1 1 0 1 0 0 1 1	+/- -3 -3 5 2 7 -1 15 13	1st FG% 3PT% FT% 2nd FG% 3PT% FT% GM FG% 3PT% FT%	10-32 1-5 5-6 13-26 4-10 8-20 23-58 5-15 13-26	31.3 20.0 83.3 50.0 40.0 40.0 39.7 33.3 50.0
NO. 0 1 4 10 11 2 3 13 14 12 Tear	Name D.J. Jeffries Tolu Smith Cameron Mat Dashawn Dan Eric Reed, Jr. Jamel Horton Shakeel Moon Will McNair Jr. Tyler Stevens KeShawn Mur	F thews F vis G G Jr. e	Min 27:40 14:47 31:23 19:21 28:30 06:04 22:13 25:13 07:29	FG M-A 2-8 5-7 2-9 1-4 3-9 0-0 2-6 5-7 0-3 3-5	3P M-A 1-5 0-0 0-1 1-2 2-3 0-0 1-3 0-0 0-1	FT M-A 1-6 2-3 1-2 1-3 1-2 0-0 2-2 3-4 1-2 1-2	OR 0 4 2 0 5 1 1 1 1 2 0	DR 1 3 0 3 0 1 6 1 1 1	FOT P 8 1 5 4 5 6 0 2 8 3 1 0 2 0 7 1 2 1 3 1	F FD 1 4 2 1 5 2 2 3 1 0 0 2 1 3 1 1 1 1	6 12 5 4 9 0 7 13 1 7	1 1 5 2 1 0 3 0 1 1	0 3 2 0 0 0 3 0 0 1	4 1 1 2 1 0 2 0 1 0	0 0 0 0 0 0 0 1 0	0 1 1 0 1 0 0 1 0	+/3 -3 5 2 7 -1 15 13 3 12	1st FG% 3PT% FT% 2nd FG% 3PT% FT% GM FG% 3PT% FT%	10-32 1-5 5-6 13-26 4-10 8-20 23-58 5-15 13-26	31.35 20.05 83.35 50.05 40.05 40.5 39.75 33.35 50.05
NO. 1 4 10 11 2 3 13	Name D.J. Jeffries Tolu Smith Cameron Mat Dashawn Dan Eric Reed, Jr. Jamel Horton Shakeel Moon Will McNair Jr. Tyler Stevens KeShawn Mur	F thews F vis G G Jr. e	Min 27:40 14:47 31:23 19:21 28:30 06:04 22:13 25:13 07:29	FG M-A 2-8 5-7 2-9 1-4 3-9 0-0 2-6 5-7 0-3 3-5	3P M-A 1-5 0-0 0-1 1-2 2-3 0-0 1-3 0-0 0-1	FT M-A 1-6 2-3 1-2 1-3 1-2 0-0 2-2 3-4 1-2	OR 0 4 2 0 5 1 1 1 1 2 0	DR 1 3 0 3 0 1 6 1 1 1	FOT P 8 1 5 4 5 6 0 2 8 3 1 0 2 0 7 1 2 1 3 1	F FD 4 4 2 1 5 2 2 3 1 0 0 0 2 1 3 1 1	6 12 5 4 9 0 7 13 1 7	1 1 5 2 1 0 3 0 1 1	0 3 2 0 0 0 3 0 0 1	4 1 1 2 1 0 2 0 1 0	85 0 0 0 0 0 0 0 1 0 0	BA 0 1 1 0 0 1 0 0 1 0 0	+/3 -3 -5 2 7 -1 15 13 3 12	1st FG% 3PT% FT% 2nd FG% 3PT% FT% GM FG% 3PT% FT%	10-32 1-5 5-6 13-26 4-10 8-20 23-58 5-15 13-26	31.35 20.05 83.35 50.05 40.05 40.5 39.75 33.35 50.05
NO. 0 1 4 10 11 2 3 13 14 12 Tear	Name D.J. Jeffries Tolu Smith Cameron Mat Dashawn Dan Eric Reed, Jr. Jamel Horton Shakeel Moon Will McNair Jr. Tyler Stevens KeShawn Mur	thews F is G G Jr. e	Min 27:40 14:47 31:23 19:21 28:30 06:04 22:13 25:13 07:29 17:20	FG M-A 2-8 5-7 2-9 1-4 3-9 0-0 2-6 5-7 0-3 3-5	3P M-A 1-5 0-0 0-1 1-2 2-3 0-0 1-3 0-0 0-1	FT M-A 1-6 2-3 1-2 1-3 1-2 0-0 2-2 3-4 1-2 1-2	OR 0 4 2 0 5 1 1 1 1 2 0	DR 1 3 0 3 0 1 6 1 1 1	FOT P 8 1 5 4 5 6 0 2 8 3 1 0 2 0 7 1 2 1 3 1	F FD 1 4 2 1 5 2 2 3 1 0 0 2 1 3 1 1 1 1	6 12 5 4 9 0 7 13 1 7	1 1 5 2 1 0 3 0 1 1	0 3 2 0 0 0 3 0 0 1	4 1 1 2 1 0 2 0 1 0	85 0 0 0 0 0 0 0 1 0 0	BA 0 1 1 0 0 1 0 0 1 0 0	+/3 -3 -5 2 7 -1 15 13 3 12	1st FG% 3PT% FT% 2nd FG% 3PT% FT% GM FG% 3PT% FT%	10-32 1-5 5-6 13-26 4-10 8-20 23-58 5-15 13-26	31.35 20.05 83.35 50.05 40.05 40.5 39.75 33.35 50.05
NO. 0 1 4 10 11 2 3 13 14 12 Tear	Name D.J. Jeffries Tolu Smith Cameron Matt Dashawn Das Fric Reed, Jr. Jamel Horton Shakeel Moor Will McNair Jr. Tyler Stevens KeShawn Mur n	thews F is G G Jr. e	Min 27:40 14:47 31:23 19:21 28:30 06:04 22:13 07:29 17:20	FG MA 2-8 5-7 2-9 1-4 3-9 0-0 2-6 5-7 0-3 3-5 23-58	3P M-A 1-5 0-0 0-1 1-2 2-3 0-0 1-3 0-0 0-0 0-1 5-15	FT M-A 1-6 2-3 1-2 1-3 1-2 0-0 2-2 3-4 1-2 1-2	OR 0 4 2 0 5 1 1 1 1 2 0 17	DR 1 8 1 3 0 3 0 1 6 1 1 1 25	FOT P 8 1 5 4 5 9 8 1 1 0 2 0 7 1 2 1 3 1 1 42 1	F FD 1 4 2 1 5 2 2 3 1 0 0 2 1 3 1 1 1 1	6 12 5 4 9 0 7 13 1 7 0 64	1 1 5 2 1 0 3 0 1 1 1	0 3 2 0 0 0 3 0 0 1 0 9	4 1 1 2 1 0 2 0 1 0	0 0 0 0 0 0 0 1 0 0	BA 0 1 1 0 0 1 0 0 0 0 0 4 4 (fs: N	+/3 -3 -5 2 7 -1 15 13 3 12 10 ONE	1st FG% 3PT% FT% 2nd FG% 3PT% FT% GM FG% 3PT% FT%	10-32 1-5 5-6 13-26 4-10 8-20 23-58 5-15 13-26	31.35 20.05 83.35 50.05 40.05 40.5 39.75 33.35 50.05
NO. 0 1 4 10 11 2 3 13 14 12 Tear	Name D.J. Jeffries Tolu Smith Cameron Mat Dashawn Dan Eric Reed, Jr. Jamel Horton Shakeel Moon Will McNair Jr. Tyler Stevens KeShawn Mur	thews F is G G Jr. e	Min 27:40 14:47 31:23 19:21 28:30 06:04 22:13 07:29 17:20	FG MA 2-8 5-7 2-9 1-4 3-9 0-0 2-6 5-7 0-3 3-5 23-58	3P M-A 1-5 0-0 0-1 1-2 2-3 0-0 0-1 1-3 0-0 0-1 5-15	FT M-A 1-6 2-3 1-2 1-3 1-2 0-0 2-2 3-4 1-2 1-2 13-26	OR 0 4 2 0 5 1 1 1 1 2 0 17	DR 1 8 1 3 0 3 0 1 6 1 1 1 25	TOT P 8 1 5 4 5 1 6 2 8 3 1 (0 7 1 2 1 3 1	F FD 1 4 4 2 1 5 2 2 3 1 0 0 0 2 1 3 1 1 1 1	6 12 5 4 9 0 7 13 1 7 0 64	1 1 5 2 1 0 3 0 1 1 1	0 3 2 0 0 0 3 0 0 1 0 9	4 1 1 2 1 0 2 0 1 0 1 0	0 0 0 0 0 0 0 1 0 0	BA 0 1 1 0 0 1 0 0 0 0 0 0 0 0 0 0 0 0 0	+/3 -3 -5 2 7 -1 15 13 3 12 10 ONE	1st FG% 3PT% FT% 2nd FG% 3PT% FT% GM FG% 3PT% FT%	10-32 1-5 5-6 13-26 4-10 8-20 23-58 5-15 13-26	31.3 20.0 83.3 50.0 40.0 40.0 39.7 33.3 50.0
NO. 0 1 4 10 11 2 3 13 14 12 Tear Tota	Name D.J. Jeffries Tolu Smith Cameron Matt Dashawn Das Fric Reed, Jr. Jamel Horton Shakeel Moor Will McNair Jr. Tyler Stevens KeShawn Mur n	thews F Add G G G G G G G G G G G G G G G G G G	Min 27:40 14:47 31:23 19:21 28:30 06:04 22:13 25:13 07:29 17:20	FG MA 2-8 5-7 2-9 1-4 3-9 0-0 2-6 5-7 0-3 3-5 23-58	3P M-A 1-5 0-0 0-1 1-2 2-3 0-0 0-1 1-3 0-0 0-1 5-15	FT M-A 1-6 2-3 1-2 1-3 1-2 0-0 2-2 3-4 1-2 1-2 1-2	OR 0 4 2 0 5 1 1 1 1 2 0 17	DR 1 8 1 3 0 3 0 1 6 1 1 1 25 4	TOT F F F F F F F F F F F F F F F F F F	F FD 1 4 4 2 1 5 2 2 2 3 3 1 0 0 0 2 1 3 1 1 1 1 1 1 1 1 1 1 1 1 1 1 1 1 1	6 12 5 4 9 0 7 13 1 7 0 64	1 1 5 2 1 0 3 0 1 1 1 Tiod	0 3 2 0 0 0 3 0 0 1 0 9 echr	4 1 1 2 1 0 2 0 1 0 1 0 1 0 1 0	0 0 0 0 0 0 0 1 0 0 0 0 0 0	BA 0 1 1 0 0 1 0 0 0 0 0 0 0 0 0 0 0 0 0	+/3 -3 -5 2 7 -1 15 13 3 12 10 ONE	1st FG% 3PT% FT% 2nd FG% 3PT% FT% GM FG% 3PT% FT%	10-32 1-5 5-6 13-26 4-10 8-20 23-58 5-15 13-26	31.3 20.0 83.3 50.0 40.0 40.0 39.7 33.3 50.0
NO. 0 1 4 10 11 2 3 13 14 12 Tear Tota	Name D.J. Jeffries Tolu Smith Cameron Mat Dashawn Das Eric Reed. Jr. Jamel Horton Will McNair Jr. Tyler Stevens KeShawn Mur n gest lead	Finews F Ais G G Jr. e	Min 27:40 14:47 31:23 19:21 28:30 06:04 22:13 25:13 07:29 17:20	FG MA 2-8 5-7 2-9 1-4 3-9 0-0 2-6 5-7 0-3 3-5 23-58	3P M-A 1-5 0-0 0-1 1-2 2-3 0-0 1-3 0-0 0-1 5-15	FT M-A 1-6 2-3 1-2 1-3 1-2 0-0 2-2 3-4 1-2 1-2 1-2	OR 0 4 2 0 5 1 1 1 1 2 0 17	DR 1 8 1 3 0 3 0 1 6 1 1 1 1 25 4	TOT P  R  R  R  R  R  R  R  R  R  R  R  R  R	F FD 1 4 4 2 1 5 2 2 2 3 1 1 0 0 0 2 1 3 1 1 1 1 1 1 1 1 1 1 1 1 1 1 1 1 1	6 12 5 4 9 0 7 13 1 7 0 64	1 1 5 2 1 0 3 0 1 1 1 Tiod	0 3 2 0 0 0 3 0 0 1 0 9	4 1 1 2 1 0 2 0 1 0 1 0	0 0 0 0 0 0 0 1 0 0 0 0 0 0	BA 0 1 1 0 0 1 0 0 0 0 0 0 0 0 0 0 0 0 0	+/3 -3 -5 2 7 -1 15 13 3 12 10 ONE	1st FG% 3PT% FT% 2nd FG% 3PT% FT% GM FG% 3PT% FT%	10-32 1-5 5-6 13-26 4-10 8-20 23-58 5-15 13-26	31.35 20.05 83.35 50.05 40.05 40.5 39.75 33.35 50.05
NO. 0 1 4 10 11 2 3 13 14 12 Tear Tota	Name D.J. Jeffries Tolu Smith Cameron Matt Dashawn Dan Eric Reed, Jr. Jamel Horton Shakee Moon Will McNair Jr. Tyter Stevens Kn Mun als gest lead t Scoring Run	Fine File File File File File File File Fil	Min 27:40 14:47 31:23 19:21 28:30 06:04 22:13 25:13 07:29 17:20 MS	FG MA 2-8 5-7 2-9 1-4 3-9 0-0 2-6 5-7 0-3 3-5 23-58	3P M-A 1-5 0-0 0-1 1-2 2-3 0-0 1-3 0-0 0-1 5-15 Poi Tui Pai See	FT M-A 1-6 2-3 1-2 1-3 1-2 0-0 2-2 3-4 1-2 1-2 1-3	OR 0 4 2 0 5 1 1 1 1 2 0 177	DR 1 8 1 3 0 3 0 1 6 1 1 1 1 25 4 4 1 2 2 5 4 4 1 2 5 4 4 1 1 2 5 4 4 1 1 1 1 2 5 4 4 1 1 1 1 1 1 1 1 1 1 1 1 1 1 1 1 1	TOT P P P P P P P P P P P P P P P P P P	F FD 1 4 4 2 1 5 2 2 2 3 1 1 1 1 1 1 1 1 1 1 1 1 1 1 1 1	6 12 5 4 9 0 7 13 1 7 0 64	1 1 5 2 1 0 3 0 1 1 1 Tiod	0 3 2 0 0 0 3 0 0 1 0 9 echr	4 1 1 2 1 0 2 0 1 0 1 0	0 0 0 0 0 0 0 0 0 0 0 0 0 0 0 0 0 0 0	BA 0 1 1 0 0 1 0 0 0 0 0 0 0 0 0 0 0 0 0	+/3 -3 -5 2 7 -1 15 13 3 12 10 ONE	1st FG% 3PT% FT% 2nd FG% 3PT% FT% GM FG% 3PT% FT%	10-32 1-5 5-6 13-26 4-10 8-20 23-58 5-15 13-26	31.39 20.09 83.39 50.09 40.09 40.9 39.79 33.39 50.09

## Game 14 • No. 8 Tennessee 87, Mississippi State 53 01/03/2023 • Knoxville, Tennessee • Thompson-Boling Arena

w	ZAA					0	Mis 1/03/23	Sis	sip	oi Sta	all Box ate at Arena	Ter	nne	SSE Tenn								Game D	me: 7:02 F uration: 1: unce: 16,6
	*							2022	2-23 T	ennes	see Me	's Ba	sket	ball				Offic	ials: Pa	at Adan	ns, Joe Lin	ndsay, Co	urtney Gre
Missi	ssippi State - 5	3				-3 (0-2)		_					_										
NO	Name		Mi	11.	FG M-A	3P M-A	FT M-A		bou	TOT	Fou	S T	ſΡ	AS	то	ST	Blo	CKS BA	+/-		Shootii FG%	ng By P 7-23	eriod 30.4%
no.	D.J. Jeffries		F 231		2-8	0-5	1-3	n	2	2		-	5	0	0	2	0	0	-30	1-4	3PT%	2-11	18.2%
1	Tolu Smith				3-6	0-0	3-4	1	1	2			9	1	3	0	0	1	-28		3P1%	6-8	75%
14	Tyler Stevens				7-10	0-1	1-3	1	1	2			15	0	0	0	0	1	-14	one	FG%	14-30	46.7%
10	Dashawn Day				1-3	1-2	0-0	0	1	1			3	6	1	1	0	0	-16	2	3PT%	2-7	28.6%
11	Eric Reed, Jr.				0-2	0-1	0-0	1	0	1			0	1	0	1	0	1	-16		5P1%	1-9	11.1%
4	Cameron Mai		16:		1-2	0-0	0-0	0	1	1			2	0	3	2	1	0	-10	OM	FG%	21-53	39.6%
3	Shakeel Moor	re	16:	7	1-4	0-2	0-0	0	1	1			2	0	1	1	0	0	-16	Gir	3PT%	4-18	22 2%
13	Will McNair J		15:		0-3	0-0	0-0	2	0	2			0	0	0	0	0	0	-9		FT%	7-17	41.2%
2	Jamel Horton		12:		1-2	0-0	0-2	0	1	1			2	2	2	0	0	0	-15	_	Dead		nunds: 5
12	KeShawn Mu	rphy	18:	2	1-3	1-2	1-3	1	0	1			4	2	2	1	0	0	-10		Dette	Dun Hee	Junua. 0,
5	Kimani Hamil	ton	08:	0 :	3-4	2-3	1-2	0	0	0	0	1	9	0	0	0	0	0	0				
21	Martavious R	ussell	10:	2	1-6	0-2	0-0	1	0	1	1	1 :	2	0	0	0	0	2	-2				
25	Isaac Stansb	ury	010	9 (	0-0	0-0	0-0	0	0	0	0	0	0	0	0	0	0	0	-4				
Tear	n							3	1	4			0		0	_			_				
Tota	ıls			2	1-53	4-18	7-17	10	9	19	10	8 5	53	12	12	8	1	5	-34				
														Te	echr	ical	Fou	ls::N	IONE				
enn	essee - 87					-2 (2-0)					_			Te	echr	ical			IONE				
					FG	3P	FT			inds	Fou		ΤP	AS	TO	ST	Blo	ocks	+/-	, st		ng By P	
NO.	Name		Mi	n	FG M-A	3P M-A	M-A	OR	DR	тот	PF	D.		AS	то	ST	Blo	ocks BA	+/-	1 <sup>st</sup>	FG%	17-27	63.0%
<b>NO</b> .	Name Julian Phillips		Mi F 27:	n 1	FG M-A 5-6	3P M-A 1-1	M-A 0-0	OR 2	DR 5	<b>TOT</b>	PF 2	1	11	AS 1	<b>TO</b>	ST 0	BIG BS	BA 0	+/-	1 <sup>st</sup>			63.0% 64.3%
NO. 2 13	Name Julian Phillips Olivier Nkam	houa	Mi F 27: F 18:	n 18	FG M-A 5-6 5-5	3P M-A 1-1 0-0	M-A 0-0 0-0	0R	DR 5 0	7 0	PF 2 0	1 4	11	<b>AS</b> 1 2	TO 2 3	ST 0 0	BIG BS 0	DCKS BA 0 0	+/- 29 20	ľ	FG% 3PT% FT%	17-27 9-14 3-3	63.0% 64.3% 100%
2 13 33	Name Julian Phillips Olivier Nkam Uros Plavsic	houa	Mi F 27: F 18: F 15:	n 18 13 13 13 13 13 13 13 13 13 13 13 13 13	FG M-A 5-6 5-5 5-5	3P M-A 1-1 0-0 0-0	M-A 0-0 0-0 0-0	0 0 0	5 0 3	7 0 3	PF 2 0 2	1 4 0	11 10 10	1 2 1	TO 2 3 1	ST 0 0	BIG BS 0 0	DCKS BA 0 0	+/- 29 20 11	ľ	FG% 3PT% FT% FG%	17-27 9-14 3-3 19-25	63.0% 64.3% 100% 76.0%
NO. 2 13 33 4	Julian Phillips Olivier Nkam Uros Plavsic Tyreke Key	houa (	Mi F 27: F 18: F 15: G 20:	n 18 133 123 19 11	FG M-A 5-6 5-5	3P M-A 1-1 0-0	M-A 0-0 0-0	0R	DR 5 0	7 0	PF 2 0	1 4 0 0	11	<b>AS</b> 1 2	TO 2 3	ST 0 0	BIG BS 0	DCKS BA 0 0	+/- 29 20	ľ	FG% 3PT% FT% FG% 3PT%	17-27 9-14 3-3 19-25 3-7	63.0% 64.3% 100% 76.0% 42.9%
2 13 33	Name Julian Phillips Olivier Nkam Uros Plavsic	houa (	Mi F 27: F 18: F 15: G 20:	n 18 13 13 13 14 15 15 15 15 15 15 15 15 15 15 15 15 15	FG M-A 5-6 5-5 5-5 2-5	3P M-A 1-1 0-0 0-0 2-5	M-A 0-0 0-0 0-0 0-0	OR 2 0 0 0	5 0 3	7 0 3 3	PF 2 0 2 3	1 4 0 0	11 10 10 6	1 2 1 2	TO 2 3 1 2	ST 0 0 0	BIG BS 0 0 1	0 0 0 0	+/- 29 20 11 6	2 <sup>nc</sup>	FG% 3PT% FT% FG% 3PT% FT%	17-27 9-14 3-3 19-25 3-7 0-0	63.09 64.39 1009 76.09 42.99
2 13 33 4 25	Julian Phillips Olivier Nkam Uros Plavsic Tyreke Key Santiago Ves	houa (	Mi F 27: F 18: F 15: G 20: G 26:	n 18 133 133 149 151 1488	FG M-A 5-6 5-5 5-5 2-5 4-8	3P M-A 1-1 0-0 0-0 2-5 4-8	M-A 0-0 0-0 0-0 0-0 2-2	0R 2 0 0 0	5 0 3 3	7 0 3 3 3	PF 2 0 2 3 1	1 4 0 0 2	11 10 10 6 14	1 2 1 2 2	TO 2 3 1 2	0 0 0 0 0	BIG BS 0 0 1 0 0	0 0 0 0 0	+/- 29 20 11 6 31	2 <sup>nc</sup>	FG% 3PT% FT% FG% 3PT%	17-27 9-14 3-3 19-25 3-7	63.0% 64.3% 100% 76.0% 42.9% 0% 69.2%
NO. 2 13 33 4 25 0	Julian Phillips Olivier Nkam Uros Plavsic Tyreke Key Santiago Ves Jonas Aidoo	houa (	Mi F 27: F 18: F 15: G 20: G 26: 13:	n 188 133 131 131 131 131 131 131 131 131	FG M-A 5-6 5-5 5-5 2-5 4-8 1-2	3P M-A 1-1 0-0 0-0 2-5 4-8 0-0	M-A 0-0 0-0 0-0 0-0 2-2 0-0	OR 2 0 0 0 0 1	5 0 3 3 3 4	7 0 3 3 3 5	PF 2 0 2 3 1 3	1 4 0 0 2 1	11 10 10 6 14 2	1 2 1 2 2 4	TO 2 3 1 2 1	0 0 0 0 2	Blo BS 0 0 1 0 0	0 0 0 0 0 1	+/- 29 20 11 6 31 7	2 <sup>nc</sup>	FG% 3PT% FT% FG% 3PT% FT%	17-27 9-14 3-3 19-25 3-7 0-0 36-52	63.0% 64.3% 100% 76.0% 42.9% 0% 69.2%
NO. 2 13 33 4 25 0 5	Julian Phillips Olivier Nkam Uros Plavsic Tyreke Key Santiago Ves Jonas Aidoo Zakai Zeigler	houa (Coovi (Coovi )	Mi F 27: F 18: F 15: G 20: G 26: 13: 23:	n 188 133 139 1319 1319 1319 1319 1319 13	FG M-A 5-6 5-5 5-5 2-5 4-8 1-2 4-7	3P M-A 1-1 0-0 0-0 2-5 4-8 0-0 3-5	M-A 0-0 0-0 0-0 0-0 2-2 0-0 0-0	OR 2 0 0 0 0 1 0	5 0 3 3 3 4 4	7 0 3 3 3 5 4	PF 2 0 2 3 1 3 2	1 4 0 0 2 1 1	11 10 10 6 14 2	1 2 1 2 2 4 10	TO 2 3 1 2 1 1 2	ST 0 0 0 0 2 1 3	Bio BS 0 0 1 0 0 1 0	0 0 0 0 0 1	+/- 29 20 11 6 31 7 24	2 <sup>nc</sup>	FG% 3PT% FT% FG% 3PT% FT% 1FG% 3PT% FT%	17-27 9-14 3-3 19-25 3-7 0-0 36-52 12-21 3-3	63.0% 64.3% 100% 76.0% 42.9% 69.2% 57.1% 100.0%
NO. 2 13 33 4 25 0 5 30	Julian Phillips Olivier Nkam Uros Plavsic Tyreke Key Santiago Ves Jonas Aidoo Zakai Zeigler Josiah-Jordai	houa (Coovi (Coovi )	Mi F 27: F 18: F 15: G 20: G 26: 13: 23: 16:	n   108   133   133   134   135   13	FG M-A 5-6 5-5 5-5 2-5 4-8 1-2 4-7 3-5	3P M-A 1-1 0-0 0-0 2-5 4-8 0-0 3-5 2-2	M-A 0-0 0-0 0-0 0-0 2-2 0-0 0-0	OR 2 0 0 0 0 1 0 0 0	5 0 3 3 4 4 0	7 0 3 3 3 5 4	PF 2 0 2 3 1 3 2 1	1 4 0 0 2 1 1 0 0	11 10 10 6 14 2 11 8	1 2 1 2 4 10 4	TO 2 3 1 2 1 1 2 0	ST 0 0 0 0 2 1 3	BIG BS 0 0 1 0 0 1 0 0	0 0 0 0 0 1 0 0	+/- 29 20 11 6 31 7 24 14	2 <sup>nc</sup>	FG% 3PT% FT% FG% 3PT% FT% 1FG% 3PT% FT%	17-27 9-14 3-3 19-25 3-7 0-0 36-52 12-21 3-3	63.0% 64.3% 100% 76.0% 42.9% 69.2% 57.1% 100.0%
NO. 2 13 33 4 25 0 5 30 15	Julian Phillips Olivier Nkam Uros Plavsic Tyreke Key Santiago Ves Jonas Aidoo Zakai Zeigler Josiah-Jordar Jahmai Mash	houa (Coovi (Coo	Mi F 27: F 18: F 15: G 20: G 26: 13: 23: 16: 17:	n 18 13 13 13 14 15 15 15 15 15 15 15 15 15 15 15 15 15	FG M-A 5-6 5-5 5-5 2-5 4-8 1-2 4-7 3-5 2-2	3P M-A 1-1 0-0 0-0 2-5 4-8 0-0 3-5 2-2 0-0	M-A 0-0 0-0 0-0 0-0 2-2 0-0 0-0 0-0	OR 2 0 0 0 0 1 0 0 1	5 0 3 3 3 4 4 0	7 0 3 3 3 5 4 0 2	PF 2 0 2 3 1 3 2 1 3	1 4 0 0 2 1 1 0 0	11 10 10 6 14 2 11 8 4	1 2 1 2 4 10 4 2	TO 2 3 1 2 1 1 2 0 2	0 0 0 0 2 1 3 1	Blo BS 0 0 1 0 0 1 0 0	0 0 0 0 0 1 0 0	+/- 29 20 11 6 31 7 24 14 6	2 <sup>nc</sup>	FG% 3PT% FT% FG% 3PT% FT% 1FG% 3PT% FT%	17-27 9-14 3-3 19-25 3-7 0-0 36-52 12-21 3-3	63.0% 64.3% 100% 76.0% 42.9% 69.2% 57.1% 100.0%
NO. 2 13 33 4 25 0 5 30 15	Julian Phillips Olivier Nkam Uros Plavsic Tyreke Key Santiago Ves Jonas Aidoo Zakai Zeigler Josiah-Jordat Jahmai Mash Tobe Awaka	houa (Coovi (Coo	Mi F 27: F 18: F 15: G 20: G 26: 13: 23: 16: 17: 15:	n 18 18 18 18 18 18 18 18 18 18 18 18 18	FG M-A 5-6 5-5 5-5 2-5 4-8 1-2 4-7 3-5 2-2 4-5	3P M-A 1-1 0-0 0-0 2-5 4-8 0-0 3-5 2-2 0-0 0-0	M-A 0-0 0-0 0-0 2-2 0-0 0-0 0-0 0-0 1-1	OR 2 0 0 0 0 1 0 0 1 3	5 0 3 3 3 4 4 0 1	7 0 3 3 3 5 4 0 2 6	PF 2 0 2 3 1 3 2 1 3 1 0	11 4 4 0 0 0 0 0 2 2 1 1 1 1 0 0 0 1 1 0 0 0 1	11 10 10 6 14 2 11 8 4	1 2 1 2 4 10 4 2 0	TO 2 3 1 2 1 1 2 0 2 1	ST 0 0 0 0 2 1 3 1 0 0	Blo BS 0 0 1 1 0 0 1 0 0 1 0 0	0 0 0 0 0 1 0 0 0	+/- 29 20 11 6 31 7 24 14 6 14	2 <sup>nc</sup>	FG% 3PT% FT% FG% 3PT% FT% 1FG% 3PT% FT%	17-27 9-14 3-3 19-25 3-7 0-0 36-52 12-21 3-3	63.0% 64.3% 100% 76.0% 42.9% 69.2% 57.1% 100.0%
NO. 2 13 33 4 25 0 5 30 15 11 31	Julian Phillips Olivier Nkam Uros Plavsic Tyreke Key Santiago Ves Jonas Aidoo Zakai Zeigler Josiah-Jordar Jahmai Mash Tobe Awaka Isaiah Sulack Colin Coyne	houa (Coovi (Coo	Mi F 27: F 18: F 15: G 20: G 26: 13: 23: 16: 17: 15: 01:	n 18 18 18 18 18 18 18 18 18 18 18 18 18	FG M-A 5-6 5-5 5-5 2-5 4-8 1-2 4-7 3-5 2-2 4-5 0-1	3P M-A 1-1 0-0 0-0 2-5 4-8 0-0 3-5 2-2 0-0 0-0	M-A 0-0 0-0 0-0 2-2 0-0 0-0 0-0 1-1 0-0	0R 2 0 0 0 0 1 0 0 1 3 0	5 0 3 3 3 4 4 0 1 3	7 0 3 3 3 5 4 0 2 6 0	PF 2 0 2 3 1 3 2 1 3 1 0	1 4 4 0 0 0 0 2 1 1 1 1 0 0 0 0 1 1 0 0 0 0 0	11 10 10 6 14 2 11 8 4 9	1 2 1 2 2 4 10 4 2 0 0	TO 2 3 1 2 1 1 2 0 2 1 0	ST 0 0 0 0 2 1 3 1 0 0 0 0	Bio	0 0 0 0 0 1 0 0 0 0 0 0	+/- 29 20 11 6 31 7 24 14 6 14 4	2 <sup>nc</sup>	FG% 3PT% FT% FG% 3PT% FT% 1FG% 3PT% FT%	17-27 9-14 3-3 19-25 3-7 0-0 36-52 12-21 3-3	63.0% 64.3% 100% 76.0% 42.9% 69.2% 57.1% 100.0%
NO. 2 13 33 4 25 0 5 30 15 11 31 35	Name Julian Phillips Olivier Nkam Uros Plavsic Tyreke Key Santiago Ves Jonas Aidoo Zakai Zeigler Josiah-Jordat Jahmai Mash Tobe Awaka Isaiah Sulack Colin Coyne	houa (Coovi (Coo	Mi F 27: F 18: F 15: G 20: G 26: 13: 23: 16: 17: 15: 01:	10 10 10 10 10 10 10 10 10 10 10 10 10 1	FG M-A 5-6 5-5 5-5 2-5 4-8 1-2 4-7 3-5 2-2 4-5 0-1	3P M-A 1-1 0-0 0-0 2-5 4-8 0-0 3-5 2-2 0-0 0-0 0-0	M-A 0-0 0-0 0-0 2-2 0-0 0-0 0-0 1-1 0-0 0-0	0R 2 0 0 0 0 1 0 0 1 3 0	5 0 3 3 3 4 4 0 1 3 0 1	7 0 3 3 3 5 4 0 2 6 0	PF 2 0 2 3 1 3 2 1 3 1 0 0	11 4 4 0 0 0 0 0 2 2 1 1 1 1 0 0 0 1 1 0 0 0 0	11 10 6 14 2 11 8 4 9 0 2	1 2 1 2 2 4 10 4 2 0 0	TO 2 3 1 2 1 1 2 0 2 1 0 0	ST 0 0 0 0 2 1 3 1 0 0 0 0	Bio	0 0 0 0 0 1 0 0 0 0 0 0	+/- 29 20 11 6 31 7 24 14 6 14 4	2 <sup>nc</sup>	FG% 3PT% FT% FG% 3PT% FT% 1FG% 3PT% FT%	17-27 9-14 3-3 19-25 3-7 0-0 36-52 12-21 3-3	63.0% 64.3% 100% 76.0% 42.9% 69.2% 57.1% 100.0%
NO. 2 13 33 4 25 0 5 30 15 11 31 35 Tear	Name Julian Phillips Olivier Nkam Uros Plavsic Tyreke Key Santiago Ves Jonas Aidoo Zakai Zeigler Josiah-Jordat Jahmai Mash Tobe Awaka Isaiah Sulack Colin Coyne	houa (Coovi (Coo	Mi F 27: F 18: F 15: G 20: G 26: 13: 23: 16: 17: 15: 01:	10 10 10 10 10 10 10 10 10 10 10 10 10 1	FG M-A 5-6 5-5 5-5 2-5 4-8 1-2 4-7 3-5 2-2 4-5 0-1 1-1	3P M-A 1-1 0-0 0-0 2-5 4-8 0-0 3-5 2-2 0-0 0-0 0-0	M-A 0-0 0-0 0-0 2-2 0-0 0-0 0-0 1-1 0-0 0-0	0R 2 0 0 0 0 1 0 0 1 3 0 0	5 0 3 3 3 4 4 0 1 3 0 1	7 0 3 3 3 5 4 0 2 6 0 1	PF 2 0 2 3 1 3 2 1 3 1 0 0	11 4 4 0 0 0 0 0 2 2 1 1 1 1 0 0 0 1 1 0 0 0 0	11 10 10 6 14 2 11 8 4 9 0 2	AS 1 2 1 2 2 4 10 4 2 0 0 0 0	TO 2 3 1 2 1 1 2 0 2 1 0 0 0 15	ST 0 0 0 0 2 1 3 1 0 0 0 0 0 7	Bld BS 0 0 1 1 0 0 1 1 0 0 2 2	0 0 0 0 0 1 0 0 0 0 0 0 0 0 0 0 0 0 0 0	+/- 29 20 11 6 31 7 24 14 6 14 4	2 <sup>nc</sup>	FG% 3PT% FT% FG% 3PT% FT% 1FG% 3PT% FT%	17-27 9-14 3-3 19-25 3-7 0-0 36-52 12-21 3-3	63.0% 64.3% 100% 76.0% 42.9% 69.2% 57.1% 100.0%
NO. 2 13 33 4 25 0 5 30 15 11 31 35 Tear	Name Julian Phillips Olivier Nkam Uros Plavsic Tyreke Key Santiago Ves Jonas Aidoo Zakai Zeigler Josiah-Jordat Jahmai Mash Tobe Awaka Isaiah Sulack Colin Coyne	houa (Coovi (Coo	Mi F 27: F 18: F 15: G 20: G 26: 13: 23: 16: 17: 15: 01:	10 10 10 10 10 10 10 10 10 10 10 10 10 1	FG M-A 5-6 5-5 5-5 2-5 4-8 1-2 4-7 3-5 2-2 4-5 0-1 1-1	3P M-A 1-1 0-0 0-0 2-5 4-8 0-0 3-5 2-2 0-0 0-0 0-0	M-A 0-0 0-0 0-0 0-0 0-0 0-0 0-0 0-0 0-0 0	0R 2 0 0 0 0 1 0 0 1 3 0 0 7	5 0 3 3 3 4 4 0 1 3 0 1 0 27	7 0 3 3 3 5 4 0 2 6 0 1 0 34	PF 2 0 2 3 1 3 2 1 3 1 0 0 0	11 4 0 0 0 0 0 0 1 1 0 0 0 0 0 0 0 0 0 0	11 10 10 6 14 2 11 8 4 9 0 2 0 87	1 2 1 2 2 4 110 4 2 0 0 0 0 Te	TO  2 3 1 2 1 1 2 0 2 1 0 0 15	ST 0 0 0 0 2 1 3 1 0 0 0 0 7	Blo BS 0 0 1 0 0 1 0 0 1 0 0 2	0 0 0 0 0 1 0 0 0 0 0 0 0 0 0 0 0 0 0 0	+/- 29 20 11 6 31 7 24 14 6 14 4 4	2 <sup>nc</sup>	FG% 3PT% FT% FG% 3PT% FT% 1FG% 3PT% FT%	17-27 9-14 3-3 19-25 3-7 0-0 36-52 12-21 3-3	63.0% 64.3% 100% 76.0% 42.9% 69.2% 57.1% 100.0%
NO. 2 13 33 4 25 0 5 30 15 11 31 35 Tear	Name Julian Phillips Olivier Nkam Uros Plavsic Tyreke Key Santiago Ves Jonas Aidoo Zakai Zeigler Josiah-Jordat Jahmai Mash Tobe Awaka Isaiah Sulack Colin Coyne	houa (covi (covi (	Mi F 27: F 18: F 15: G 20: G 26: 13: 23: 16: 17: 15: 01:	108 108 133 133 139 131 131 131 131 131 131 131	FG M-A 5-6 5-5 5-5 2-5 4-8 1-2 4-7 3-5 2-2 4-5 0-1 1-1	3P M-A 1-1 0-0 0-0 2-5 4-8 0-0 3-5 2-2 0-0 0-0 0-0 12-21	M-A 0-0 0-0 0-0 0-0 0-0 0-0 0-0 0-0 0-0 0	0R 2 0 0 0 0 1 0 0 1 3 0 0 7	5 0 3 3 3 4 4 0 1 3 0 1 0 27	7 0 3 3 3 5 4 0 2 6 0 1 0 34	2 0 2 3 1 3 2 1 3 1 0 0	11 4 0 0 0 0 0 0 1 1 0 0 0 0 0 0 0 0 0 0	11 10 10 6 14 2 11 8 4 9 0 2 0 87	AS 1 2 1 2 2 4 10 4 2 0 0 0 0 0 28 To	TO 2 3 1 2 1 1 2 0 0 0 0 15 echn	ST 0 0 0 0 2 1 3 1 0 0 0 0 7 iical	Ble BS 0 0 1 1 0 0 1 1 0 0 1 2 5 Four Sco	0 0 0 0 0 1 0 0 0 0 0 0 0 0 0 0 0 0 0 0	+/- 29 20 11 6 31 7 24 14 6 14 4 4	2 <sup>nc</sup>	FG% 3PT% FT% FG% 3PT% FT% 1FG% 3PT% FT%	17-27 9-14 3-3 19-25 3-7 0-0 36-52 12-21 3-3	63.0% 64.3% 100% 76.0% 42.9% 69.2% 57.1% 100.0%
NO. 2 13 33 4 25 0 5 30 15 11 31 35 Tear	Name  Julian Phillips  Olivier Nikam  Uros Plavsic  Tyreke Key  Sanitago Ves  Jonas Aidoo  Zakai Zegler  Josiah-Jorda  Jahmai Mash  Tobe Awaka  Isaiah Sulack  Colin Coyne  Tils	n James nack  MSST 0 (1st 20:00)	Mi F 27: F 18: F 15: G 20: G 26: 13: 23: 16: 17: 15: 01:	n	FG M-A 5-6 5-5 5-5 5-5 2-5 4-8 11-2 4-7 3-5 2-2 4-5 0-1 1-1	3P M-A 1-1 0-0 0-0 2-5 4-8 0-0 3-5 2-2 0-0 0-0 0-0	M-A 0-0 0-0 0-0 0-0 0-0 0-0 0-0 0-0 0-0 0	0R 2 0 0 0 0 1 0 0 1 3 0 0 7	5 0 3 3 3 4 4 0 1 3 0 1 0 27	7 0 3 3 3 5 4 0 2 6 0 1 0 34	PF 2 0 2 3 1 3 2 1 3 1 0 0 0	1 4 0 0 0 0 22 11 1 0 0 0 1 0 0 0 0 0 0 0 0	11 10 10 6 14 2 11 8 4 9 0 2 0 87	AS  1 2 1 2 2 4 10 4 2 0 0 0 0 Te	TO 2 3 1 2 1 1 2 0 2 1 0 0 0 15 echr	ST 0 0 0 0 2 1 3 1 0 0 0 0 7 iical riod 2nd	Bld BS 0 0 1 0 0 1 0 0 1 0 0 2 5 Fou	0 0 0 0 0 0 0 0 0 0 0 0 0 0 0 0 0 0 0	+/- 29 20 11 6 31 7 24 14 6 14 4 4	2 <sup>nc</sup>	FG% 3PT% FT% FG% 3PT% FT% 1FG% 3PT% FT%	17-27 9-14 3-3 19-25 3-7 0-0 36-52 12-21 3-3	63.0% 64.3% 100% 76.0% 42.9% 69.2% 57.1% 100.0%
NO. 2 13 33 4 25 0 5 30 15 11 31 35 Tear	Name  Julian Phillips Olivier Nkam Uros Plavsic Tyreke Key Santiago Ves Jonas Aidoo Zakai Zeigler Josiah-Jordal Jahmai Mast Tobe Awaka Isaiah Sulack Colin Coyne m Iss	msst 0 (1st 20:00)	Mi F 27: F 18: F 15: G 20: G 26: 13: 23: 16: 17: 15: 01: 01:	n	FG M-A 5-6 5-5 5-5 5-5 5-5 2-5 4-8 11-2 4-7 3-5 2-2 4-5 0-1 1-1	3P M-A 1-1 0-0 0-0 2-5 4-8 0-0 3-5 2-2 0-0 0-0 0-0 12-21 Points Turnov	M-A 0-0 0-0 0-0 0-0 0-0 0-0 0-0 0-0 0-0 0	0R 2 0 0 0 1 0 0 1 3 0 0 7	5 0 3 3 3 4 4 4 0 1 3 0 1 0 27	7 0 3 3 3 5 4 0 2 6 0 1 0 34 SST 1 3	PF 2 0 2 3 1 1 3 2 1 1 3 1 0 0 0 18	1 4 0 0 0 0 22 11 1 0 0 0 1 0 0 0 0 0 0 0 0	11 10 10 6 14 2 11 8 4 9 0 2 0 87	AS  1 2 1 2 2 4 10 4 2 0 0 0 0 Te	TO 2 3 1 2 1 1 2 0 0 0 0 15 echn	ST 0 0 0 0 2 1 3 1 0 0 0 0 7 iical	Bld BS 0 0 1 0 0 1 0 0 1 0 0 2 5 Fou	0 0 0 0 0 1 0 0 0 0 0 0 0 0 0 0 0 0 0 0	+/- 29 20 11 6 31 7 24 14 6 14 4 4	2 <sup>nc</sup>	FG% 3PT% FT% FG% 3PT% FT% 1FG% 3PT% FT%	17-27 9-14 3-3 19-25 3-7 0-0 36-52 12-21 3-3	63.0% 64.3% 100% 76.0% 42.9% 69.2% 57.1% 100.0%
13 33 4 25 0 5 30 15 11 31 35 Tear Tota	Name Julian Philips Olivier Nkam Uros Plavsics Tyreke Key Sanitago Ves Jonas Aidoo Zakai Zeigler JossiA-Jodad Jahmai Mash Tobe Awaka Isain Sulack Colin Coyne Tils  gest lead	MSST 0 (1st 20:00) 8(2nd 19:18)	Mi F 27: F 18: F 15: G 20: G 26: 13: 23: 16: 17: 15: 01: 01:	n	FG M-A 5-6 5-5 5-5 5-5 2-5 4-8 1-2 4-7 3-5 2-2 4-5 0-1 1-1 6-52	3P M-A 1-1 0-0 0-0 2-5 4-8 0-0 3-5 2-2 0-0 0-0 0-0 12-21 Points Turnov Paint	M-A 0-0 0-0 0-0 0-0 0-0 0-0 0-0 0-0 0-0 0	0R 2 0 0 0 0 1 0 0 1 3 0 0 7	5 0 3 3 3 4 4 0 1 1 3 0 1 0 27	7 0 3 3 3 5 4 0 2 6 0 1 0 34 SST 1 3 20	PF 2 0 2 3 1 1 3 2 1 1 3 1 0 0 0 18	1 4 4 0 0 0 2 1 1 1 0 0 0 1 1 0 0 0 1 1 0 0 0 1 1 0 0 0 1 1 0 0 0 1 1 0 0 0 1 1 0 0 0 1 1 0 0 0 1 1 0 0 0 1 1 0 0 0 0 1 1 0 0 0 0 1 1 0 0 0 0 1 1 0 0 0 0 1 1 0 0 0 0 1 1 0 0 0 0 1 1 0 0 0 0 1 1 0 0 0 0 0 1 1 0	11 10 10 6 14 2 11 8 4 9 0 2 0 87	AS 1 2 1 2 2 4 10 4 2 0 0 0 28 Te	TO 2 3 1 2 1 1 2 0 2 1 0 0 0 15 echr	ST 0 0 0 0 2 1 3 1 0 0 0 0 7 iical riod 2nd	Bid BS 0 0 1 0 0 1 0 0 1 0 0 2 5 Fou	0 0 0 0 0 0 0 0 0 0 0 0 0 0 0 0 0 0 0	+/- 29 20 11 6 31 7 24 14 6 14 4 4	2 <sup>nc</sup>	FG% 3PT% FT% FG% 3PT% FT% 1FG% 3PT% FT%	17-27 9-14 3-3 19-25 3-7 0-0 36-52 12-21 3-3	63.0% 64.3% 100% 76.0% 42.9% 69.2% 57.1%

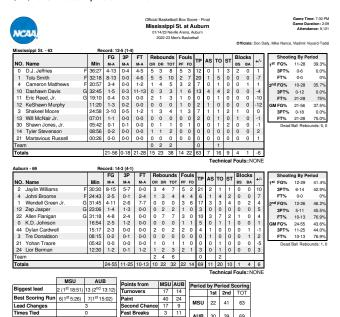
## Game 16 • Georgia 58, Mississippi State 50 01/11/2023 • Athens, Georgia • Stegeman Coliseum

w	CAA					- 1	Miss 01/11/	issip 23 Steg	pi S	Box Sc t. at ( Colise s Basks	eor m, Ath	gia				Offic	ials: K	B Burdett Jr., Wi	Game Du Attend	me: 6:30 P gration: 2:1 dance: 7,74 Brian Dorse
Missi	issippi St 50		Re		12-4 (1-3	)														
				FG	3P	FT		ounc		ouls	TP	AS	то	ST	Blo	cks	+/-		ng By P	eriod
NO.	. Name		Min	M-A	M-A	M-A	OR I	DR TO	٠	F FD	Ė		-	31	BS	BA		1 <sup>st</sup> FG%	7-32	21.9%
0	D.J. Jeffries	F		3-14		2-4				2 3	10	2	2	1	2	2	-5	3PT%	3-14	21.4%
1	Tolu Smith	F	27:38	1-4	0-0	3-11	2	3 5	5 4	4 7	5	2	0	1	0	0	-4	FT%	2-10	20%
4	Cameron Mat		24:56	4-7	0-2	0-2			10	5 3	8	0	1	1	0	0	-3	2 <sup>nd</sup> FG%	11-29	37.9%
10	Dashawn Dav			2-8	2-6	0-1			3 4	4 1	6	3	1	0	0	0	-3	3PT%	4-13	30.8%
11	Eric Reed, Jr.	G	26:55	1-4	0-2	0-2	3	2 5	5	1 1	2	1	1	2	0	0	-16	FT%	5-12	41.7%
3	Shakeel Moor	re .	30:20	5-14	3-8	2-2	1	2 3	3 :	2 3	15	2	1	4	0	0	-2	GM FG%	18-61	29.5%
14	Tyler Stevens	on	11:01	1-2	0-0	0-0	0	1 1	1 :	2 1	2	0	1	1	0	0	-3	3PT%	7-27	25.9%
13	Will McNair Jr		12:06	1-6	0-1	0-0	0	1 :	1 :	2 0	2	0	1	0	0	0	-2	FT%	7-22	31.8%
12	KeShawn Mu	rphy	03:17	0-1	0-1	0-0	1	0	1	1 1	0	0	0	1	0	0	0	Dead	Rall Reb	ounds: 7.
5	Kimani Hamilt	ton	02:19	0-0	0-0	0-0	0	0 (	0 1	0 0	0	0	1	1	0	0	-3			
30	Shawn Jones	. Jr.	06:32	0-1	0-1	0-0	0	0 (	0	1 0	0	1	0	0	0	0	1			
Tea	m	, .		-			1	2 :	3		О		0		-					
Tota				18-6	1 7-27	7-22		25 3	39 2	4 20	50	11	9	12	2	2	-8			
1010	113			10-0	1 /-2/	1-22	179 /		10 2	.4 20	30				Foul					
			_										eciii	licai	roui	51	ONE			
Geor	gia - 58		Re	FG	12-4 (2-1 3P		_	_									_		ng By P	
NO	. Name		Min	M-A		FT		boun		Fouls	TP	AS	то	ST	Blo	CKS	+/-	51100111	ng by Pi	
	Matthew-Alex		IVIIII								110						T/-	et FON	F 0F	00.00/
12	Moncrieffe				M-A	M-A	OR			PF FC	⊢	-	-	-	BS	BA		1 <sup>st</sup> FG%	5-25	20.0%
		ander F	27:11	3-5	M-A 0-0	M-A 4-4	2	_		3 3	10	1	2	0	BS 1	BA 1	9	3PT%	3-15	20.0%
23		F	1					5	7		⊢	1	2	0				3PT% FT%	3-15 7-12	20.0% 58.3%
23	Braelen Bridge	es C	21:16	3-5	0-0	4-4	2	5	7	3 3	10	0	2		1	1	9	3PT% FT% 2 <sup>nd</sup> FG%	3-15 7-12 9-22	20.0% 58.3% 40.9%
		es C	21:16 30:09	3-5 3-5	0-0	4-4 5-8	2	5 6	7 10 3	3 3	10	1		0	1	1	9	3PT% FT% 2 <sup>nd</sup> FG% 3PT%	3-15 7-12 9-22 2-8	20.0% 58.3% 40.9% 25.0%
0	Braelen Bridge Terry Roberts Kario Oquend	es C	21:16 30:09 16:36	3-5 3-5 4-11	0-0 0-0 2-6	4-4 5-8 6-6	2 4 0	5 6 3 1	7 10 3 1	3 3 3 7 2 4	10 11 16	0	2	0	1 0 0	1 0 0	9 16 9	3PT% FT% 2 <sup>nd</sup> FG% 3PT% FT%	3-15 7-12 9-22 2-8 18-19	20.0% 58.3% 40.9% 25.0% 94.7%
0	Braelen Bridge Terry Roberts Kario Oquend	es C	21:16 30:09 16:36	3-5 3-5 4-11 0-3	0-0 0-0 2-6 0-2	4-4 5-8 6-6 0-0	2 4 0 0	5 6 3 1	7 10 3 1	3 3 3 7 2 4 2 1 1 1	10 11 16 0	0 3 0 0	2 6 2	0 0 0 1	1 0 0 1	1 0 0	9 16 9 -14 -3	3PT% FT% 2 <sup>nd</sup> FG% 3PT% FT% GM FG%	3-15 7-12 9-22 2-8 18-19 14-47	20.0% 58.3% 40.9% 25.0% 94.7% 29.8%
0 3 13	Braelen Bridge Terry Roberts Kario Oquend Mardrez McB Jusaun Holt	Fes C G G lo G iride G	21:16 30:09 16:36 14:51	3-5 3-5 4-11 0-3 0-3	0-0 0-0 2-6 0-2 0-3	4-4 5-8 6-6 0-0 0-0	2 4 0 0 0	5 6 3 1 1	7 10 3 1 1 3	3 3 3 7 2 4 2 1 1 1 3 3	10 11 16 0 0 6	0 3 0	2 6 2 2	0 0	1 0 0	1 0 0 0	9 16 9 -14	3PT% FT% 2 <sup>nd</sup> FG% 3PT% FT% GM FG% 3PT%	3-15 7-12 9-22 2-8 18-19 14-47 5-23	20.0% 58.3% 40.9% 25.0% 94.7% 29.8% 21.7%
0 3 13 4 5	Braelen Bridge Terry Roberts Kario Oquend Mardrez McB Jusaun Holt Frank Anseler	Fes C G G lo G iride G	21:16 30:09 16:36 14:51 15:43 18:31	3-5 4-11 0-3 0-3 1-3 0-1	0-0 2-6 0-2 0-3 1-3 0-0	4-4 5-8 6-6 0-0 0-0 3-4 0-0	2 4 0 0 0 1 2	5 6 3 1 1 2 6	7 10 3 1 1 3 8	3 3 3 7 2 4 2 1 1 1 3 3 2 1	10 11 16 0 0 6 0	0 3 0 0 0	2 6 2 2 1 0	0 0 0 1 0	1 0 0 1 0 0	1 0 0 0 0 0	9 16 9 -14 -3 17 -9	3PT% FT% 2nd FG% 3PT% FT% GM FG% 3PT% FT%	3-15 7-12 9-22 2-8 18-19 14-47 5-23 25-31	20.0% 58.3% 40.9% 25.0% 94.7% 29.8% 21.7% 80.6%
0 3 13 4 5 15	Braelen Bridge Terry Roberts Kario Oquend Mardrez McB Jusaun Holt Frank Anseler Jailyn Ingram	Fes C G G lo G iride G	21:16 30:09 16:36 14:51 15:43 18:31 05:26	3-5 4-11 0-3 0-3 1-3 0-1 0-4	0-0 2-6 0-2 0-3 1-3 0-0 0-2	4-4 5-8 6-6 0-0 0-0 3-4 0-0	2 4 0 0 1 2	5 6 3 1 1 2 6 2	7 10 3 1 1 3 8 2	3 3 7 2 4 2 1 1 1 3 3 2 1 1 0	10 11 16 0 0 6 0	0 3 0 0 0 0 0 0	2 6 2 2 1 0	0 0 0 1 0 0	1 0 0 1 0 0 0	1 0 0 0 0 0 1	9 16 9 -14 -3 17 -9 -2	3PT% FT% 2nd FG% 3PT% FT% GM FG% 3PT% FT%	3-15 7-12 9-22 2-8 18-19 14-47 5-23 25-31	20.0% 58.3% 40.9% 25.0% 94.7% 29.8% 21.7%
0 3 13 4 5 15	Braelen Bridge Terry Roberts Kario Oquend Mardrez McB Jusaun Holt Frank Anseler Jailyn Ingram Justin Hill	Fes Ci G G lo G rride G	21:16 30:09 16:36 14:51 15:43 18:31 05:26 27:27	3-5 4-11 0-3 0-3 1-3 0-1 0-4 3-7	0-0 2-6 0-2 0-3 1-3 0-0 0-2 2-3	4-4 5-8 6-6 0-0 0-0 3-4 0-0 0-0 4-4	2 4 0 0 1 2 0	5 6 3 1 1 2 6 2	7 10 3 1 1 3 8 2	3 3 7 2 4 2 1 1 1 3 3 2 1 1 0 2 2	10 11 16 0 0 6 0 0	0 3 0 0 0 0 0	2 6 2 2 1 0 1	0 0 0 1 0 0 0	1 0 0 1 0 0 0 0	1 0 0 0 0 0 1 0	9 16 9 -14 -3 17 -9 -2 13	3PT% FT% 2nd FG% 3PT% FT% GM FG% 3PT% FT%	3-15 7-12 9-22 2-8 18-19 14-47 5-23 25-31	20.0% 58.3% 40.9% 25.0% 94.7% 29.8% 21.7% 80.6%
0 3 13 4 5 15 11	Braelen Bridge Terry Roberts Kario Oquend Mardrez McB Jusaun Holt Frank Anseler Jailyn Ingram Justin Hill Jabri Abdur-R	Fes Ci G G lo G rride G	21:16 30:09 16:36 14:51 15:43 18:31 05:26	3-5 4-11 0-3 0-3 1-3 0-1 0-4	0-0 2-6 0-2 0-3 1-3 0-0 0-2	4-4 5-8 6-6 0-0 0-0 3-4 0-0	2 4 0 0 1 2 0 0	5 6 3 1 1 2 6 2 1 3	7 10 3 1 1 3 8 2 1 4	3 3 7 2 4 2 1 1 1 3 3 2 1 1 0	10 11 16 0 0 6 0 12 3	0 3 0 0 0 0 0 0	2 6 2 2 1 0 1 1	0 0 0 1 0 0	1 0 0 1 0 0 0	1 0 0 0 0 0 1	9 16 9 -14 -3 17 -9 -2	3PT% FT% 2nd FG% 3PT% FT% GM FG% 3PT% FT%	3-15 7-12 9-22 2-8 18-19 14-47 5-23 25-31	20.0% 58.3% 40.9% 25.0% 94.7% 29.8% 21.7% 80.6%
0 3 13 4 5 15 11 1 Tea	Braelen Bridgi Terry Roberts Kario Oquend Mardrez McB Jusaun Holt Frank Anseler Jailyn Ingram Justin Hill Jabri Abdur-Rim	Fes Ci G G lo G rride G	21:16 30:09 16:36 14:51 15:43 18:31 05:26 27:27	3-5 4-11 0-3 0-3 1-3 0-1 0-4 3-7 0-5	0-0 0-0 2-6 0-2 0-3 1-3 0-0 0-2 2-3 0-4	4-4 5-8 6-6 0-0 0-0 3-4 0-0 0-0 4-4 3-5	2 4 0 0 1 2 0 0 1 1	5 6 3 1 1 2 6 2 1 3	7 10 3 1 1 3 8 2 1 4	3 3 7 2 4 2 1 1 1 3 3 2 1 1 0 2 2 1 1 2	10 11 16 0 0 6 0 12 3	0 3 0 0 0 0 0 2 1	2 6 2 2 1 0 1 1 0	0 0 0 1 0 0 0 1 2	1 0 0 1 0 0 0 0 0	1 0 0 0 0 0 1 0 0	9 16 9 -14 -3 17 -9 -2 13 4	3PT% FT% 2nd FG% 3PT% FT% GM FG% 3PT% FT%	3-15 7-12 9-22 2-8 18-19 14-47 5-23 25-31	20.0% 58.3% 40.9% 25.0% 94.7% 29.8% 21.7% 80.6%
0 3 13 4 5 15 11	Braelen Bridgi Terry Roberts Kario Oquend Mardrez McB Jusaun Holt Frank Anseler Jailyn Ingram Justin Hill Jabri Abdur-Rim	Fes Ci G G lo G rride G	21:16 30:09 16:36 14:51 15:43 18:31 05:26 27:27	3-5 4-11 0-3 0-3 1-3 0-1 0-4 3-7	0-0 0-0 2-6 0-2 0-3 1-3 0-0 0-2 2-3 0-4	4-4 5-8 6-6 0-0 0-0 3-4 0-0 0-0 4-4 3-5	2 4 0 0 1 2 0 0 1 1	5 6 3 1 1 2 6 2 1 3	7 10 3 1 1 3 8 2 1 4	3 3 7 2 4 2 1 1 1 3 3 2 1 1 0 2 2	10 11 16 0 0 6 0 12 3	0 3 0 0 0 0 0 2 1	2 6 2 1 0 1 1 0 1	0 0 0 1 0 0 0 1 2	1 0 0 1 0 0 0 0 0 0	1 0 0 0 0 0 0 1 0 0 0	9 16 9 -14 -3 17 -9 -2 13 4	3PT% FT% 2nd FG% 3PT% FT% GM FG% 3PT% FT%	3-15 7-12 9-22 2-8 18-19 14-47 5-23 25-31	20.0% 58.3% 40.9% 25.0% 94.7% 29.8% 21.7% 80.6%
0 3 13 4 5 15 11 1 Tea	Braelen Bridgi Terry Roberts Kario Oquend Mardrez McB Jusaun Holt Frank Anseler Jailyn Ingram Justin Hill Jabri Abdur-Rim	Fes Ci G G lo G rride G	21:16 30:09 16:36 14:51 15:43 18:31 05:26 27:27	3-5 4-11 0-3 0-3 1-3 0-1 0-4 3-7 0-5	0-0 0-0 2-6 0-2 0-3 1-3 0-0 0-2 2-3 0-4	4-4 5-8 6-6 0-0 0-0 3-4 0-0 0-0 4-4 3-5	2 4 0 0 1 2 0 0 1 1	5 6 3 1 1 2 6 2 1 3	7 10 3 1 1 3 8 2 1 4	3 3 7 2 4 2 1 1 1 3 3 2 1 1 0 2 2 1 1 2	10 11 16 0 0 6 0 12 3	0 3 0 0 0 0 0 2 1	2 6 2 1 0 1 1 0 1	0 0 0 1 0 0 0 1 2	1 0 0 1 0 0 0 0 0	1 0 0 0 0 0 0 1 0 0 0	9 16 9 -14 -3 17 -9 -2 13 4	3PT% FT% 2nd FG% 3PT% FT% GM FG% 3PT% FT%	3-15 7-12 9-22 2-8 18-19 14-47 5-23 25-31	20.0% 58.3% 40.9% 25.0% 94.7% 29.8% 21.7% 80.6%
0 3 13 4 5 15 11 1 Tea	Braelen Bridgi Terry Roberts Kario Oquend Mardrez McB Jusaun Holt Frank Anseler Jailyn Ingram Justin Hill Jabri Abdur-Rim	Fes Ci G G lo G rride G	21:16 30:09 16:36 14:51 15:43 18:31 05:26 27:27	3-5 3-5 4-11 0-3 0-3 1-3 0-1 0-4 3-7 0-5	0-0 0-0 2-6 0-2 0-3 1-3 0-0 0-2 2-3 0-4	4-4 5-8 6-6 0-0 0-0 3-4 0-0 0-0 4-4 3-5	2 4 0 0 1 2 0 0 1 1 1	5 6 3 1 1 2 6 2 1 3 6	7 110 3 1 1 1 3 8 2 1 4 7	3 3 7 2 4 2 1 1 1 3 3 2 1 1 0 2 2 1 2 2 2 2 2 2 2 2 2 2 2 2 2	10 11 16 0 0 6 0 12 3 0	0 3 0 0 0 0 0 2 1	2 6 2 2 1 0 1 1 0 1 1 1 8 echn	0 0 0 1 0 0 0 1 2	1 0 0 0 0 0 0 0 0 Poul	1 0 0 0 0 0 0 1 0 0 0	9 16 9 -14 -3 17 -9 -2 13 4	3PT% FT% 2nd FG% 3PT% FT% GM FG% 3PT% FT%	3-15 7-12 9-22 2-8 18-19 14-47 5-23 25-31	20.0% 58.3% 40.9% 25.0% 94.7% 29.8% 21.7% 80.6%
0 3 13 4 5 15 11 1 Tear	Braelen Bridge Terry Roberts Kario Oquend Mardrez McB Jusaun Holt Frank Anseler Jailyn Ingram Justin Hill Jabri Abdur-R m	es C i G io G ride G m	21:16 30:09 16:36 14:51 15:43 18:31 05:26 27:27 22:50	3-5 3-5 4-11 0-3 0-3 1-3 0-1 0-4 3-7 0-5	0-0 0-0 2-6 0-2 0-3 1-3 0-0 0-2 2-3 0-4 7 5-23	4-4 5-8 6-6 0-0 0-0 3-4 0-0 0-0 4-4 3-5	2 4 0 0 0 1 2 0 0 1 1 1	5 6 3 1 1 2 6 2 1 3 6	7 10 3 1 1 3 8 2 1 4 7 7 447 3	3 3 7 2 4 2 1 1 1 3 3 2 1 1 0 2 2 1 2 2 2 2 2 2 2 2 2 2 2 2 2	10 11 16 0 0 6 0 12 3 0	0 3 0 0 0 0 0 2 1	2 6 2 2 1 0 1 1 0 1 18 echn	0 0 0 1 0 0 1 2	1 0 0 1 0 0 0 0 0 0 0 0 Pour Foul	1 0 0 0 0 0 0 1 0 0 0	9 16 9 -14 -3 17 -9 -2 13 4	3PT% FT% 2nd FG% 3PT% FT% GM FG% 3PT% FT%	3-15 7-12 9-22 2-8 18-19 14-47 5-23 25-31	20.0% 58.3% 40.9% 25.0% 94.7% 29.8% 21.7% 80.6%
0 3 13 4 5 15 11 1 Tear	Braelen Bridg Terry Roberts Kario Oquend Mardrez McB Jusaun Holt Frank Anseler Jailyn Ingram Justin Hill Jabri Abdur-R m als	es C i G i G i G in G iride G im  MSU 4 (1st 13:03) 8	21:16 30:09 16:36 14:51 15:43 18:31 05:26 27:27 22:50 UGA	3-5 4-11 0-3 0-3 1-3 0-1 0-4 3-7 0-5	0-0 0-0 2-6 0-2 0-3 1-3 0-0 0-2 2-3 0-4 7 5-23 Points Turnov	4-4 5-8 6-6 0-0 0-0 3-4 0-0 0-0 4-4 3-5	2 4 0 0 0 1 2 0 0 1 1 1 1	5 6 3 1 1 2 6 2 1 3 6 36 6	7 10 3 1 1 3 8 2 1 4 7 47 1 UGA	3 3 7 2 4 2 1 1 1 3 3 2 1 1 0 2 2 1 2 2 2 2 2 2 2 2 2 2 2 2 2	10 11 16 0 0 6 0 12 3 0	0 3 0 0 0 0 0 2 1	2 6 2 2 1 0 1 1 0 1 1 1 8 echn	0 0 0 1 0 0 1 2	1 0 0 0 0 0 0 0 0 Poul	1 0 0 0 0 0 0 1 0 0 0	9 16 9 -14 -3 17 -9 -2 13 4	3PT% FT% 2nd FG% 3PT% FT% GM FG% 3PT% FT%	3-15 7-12 9-22 2-8 18-19 14-47 5-23 25-31	20.0% 58.3% 40.9% 25.0% 94.7% 29.8% 21.7% 80.6%
0 3 13 4 5 15 11 1 Tear Tota	Braelen Bridg Terry Roberts Kario Oquend Mardrez McB Jusaun Holt Frank Anseler Jailyn Ingram Justin Hill Jabri Abdur-R m gest lead t Scoring Run	es C i G io G oride G m tahim  MSU 4 (1st 13:03) 8 8(1st 2:03)	21:16 30:09 16:36 14:51 15:43 18:31 05:26 27:27 22:50	3-5 3-5 4-11 0-3 0-3 1-3 0-1 0-4 3-7 0-5 14-47	0-0 0-0 2-6 0-2 0-3 1-3 0-0 0-2 2-3 0-4 7 5-23 Points Turnov Paint	4-4 5-8 6-6 0-0 0-0 3-4 0-0 0-0 4-4 3-5 25-31	2 4 0 0 0 1 2 0 0 1 1 1 1	5 6 3 1 1 2 6 2 1 3 6 3 6 3 6 1 1 1 1 1 1 1 1 1 1 1 1 1	7 10 3 1 1 3 8 2 1 1 4 7 47 1 12 18	3 3 3 7 2 4 2 1 1 1 3 3 3 2 1 1 1 0 2 2 2 1 1 2	10 11 16 0 0 6 0 12 3 0 58	0 3 0 0 0 0 0 0 2 1	2 6 2 2 1 0 1 1 1 0 1 1 1 8 echn	0 0 0 1 0 0 0 1 2 4 ical	1 0 0 1 1 0 0 0 0 0 0 0 0 0 0 Foul	1 0 0 0 0 0 0 1 0 0 0	9 16 9 -14 -3 17 -9 -2 13 4	3PT% FT% 2nd FG% 3PT% FT% GM FG% 3PT% FT%	3-15 7-12 9-22 2-8 18-19 14-47 5-23 25-31	20.0% 58.3% 40.9% 25.0% 94.7% 29.8% 21.7% 80.6%
0 3 13 4 5 15 11 1 Tear Tota	Braelen Bridg Terry Roberts Kario Oquend Mardrez McB Jusaun Holt Frank Anseler Jailyn Ingram Justin Hill Jabri Abdur-R m als	es C G G O G M MSU 4 (1st 13:03) 8 8(1st 2:03) 1	21:16 30:09 16:36 14:51 15:43 18:31 05:26 27:27 22:50 UGA	3-5 3-5 4-11 0-3 0-3 1-3 0-1 0-4 3-7 0-5 14-47	0-0 0-0 2-6 0-2 0-3 1-3 0-0 0-2 2-3 0-4 7 5-23 Points Turnov	4-4 5-8 6-6 0-0 0-0 3-4 0-0 0-0 4-4 3-5 25-31	2 4 0 0 0 1 2 0 0 1 1 1 1	5 6 3 1 1 2 6 2 1 3 6 36 6	7 10 3 1 1 3 8 2 1 4 7 47 1 UGA	3 3 3 7 2 4 2 1 1 1 3 3 3 2 1 1 1 0 2 2 2 1 1 2	10 11 16 0 0 6 0 12 3 0	0 3 0 0 0 0 0 2 1	2 6 2 2 1 0 1 1 0 1 18 echn	0 0 0 1 0 0 0 1 2 4 ical	1 0 0 1 0 0 0 0 0 0 0 0 Pour Foul	1 0 0 0 0 0 0 1 0 0 0	9 16 9 -14 -3 17 -9 -2 13 4	3PT% FT% 2nd FG% 3PT% FT% GM FG% 3PT% FT%	3-15 7-12 9-22 2-8 18-19 14-47 5-23 25-31	20.0% 58.3% 40.9% 25.0% 94.7% 29.8% 21.7% 80.6%
0 3 13 4 5 15 11 1 Tear Tota Bigg Bes	Braelen Bridg Terry Roberts Kario Oquend Mardrez McB Jusaun Holt Frank Anseler Jailyn Ingram Justin Hill Jabri Abdur-R m gest lead t Scoring Run	es C i G io G oride G m tahim  MSU 4 (1st 13:03) 8 8(1st 2:03)	21:16 30:09 16:36 14:51 15:43 18:31 05:26 27:27 22:50 UGA	3-5 3-5 4-111 0-3 0-3 1-3 0-1 0-4 3-7 0-5 14-47	0-0 0-0 2-6 0-2 0-3 1-3 0-0 0-2 2-3 0-4 7 5-23 Points Turnov Paint	4-4 5-8 6-6 0-0 0-0 3-4 0-0 0-0 4-4 3-5 25-31	2 4 0 0 0 1 2 0 0 1 1 1 1	5 6 3 1 1 2 6 2 1 3 6 3 6 3 6 1 1 1 1 1 1 1 1 1 1 1 1 1	7 10 3 1 1 3 8 2 1 1 4 7 47 1 12 18	3 3 3 7 2 4 4 2 1 1 1 1 3 3 3 3 2 1 1 1 0 2 2 2 1 1 2 2 2 1 1 2	10 11 16 0 0 6 0 12 3 0 58	0 3 0 0 0 0 0 0 2 1	2 6 2 2 1 0 1 1 1 0 1 1 1 8 echn	0 0 0 1 0 0 0 1 2 4 iical	1 0 0 1 1 0 0 0 0 0 0 0 0 0 0 Foul	1 0 0 0 0 0 1 0 0 0 0 2 s::N	9 16 9 -14 -3 17 -9 -2 13 4	3PT% FT% 2nd FG% 3PT% FT% GM FG% 3PT% FT%	3-15 7-12 9-22 2-8 18-19 14-47 5-23 25-31	20.0% 58.3% 40.9% 25.0% 94.7% 29.8% 21.7% 80.6%

Best Scoring Run 6(1st 5:26) 7(1st 15:02)

Lead Changes Times Tied

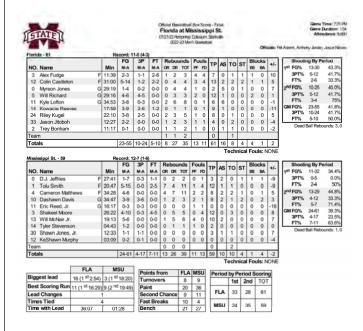
### Game 17 • No. 21 Auburn 69, Mississippi State 63 01/14/2023 • Auburn, Alabama • Neville Arena



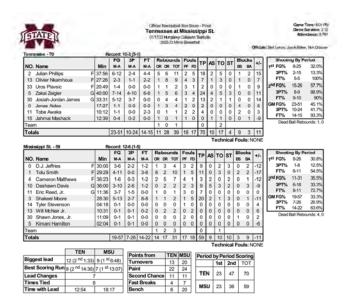
MSU 22 41 63

AUB 30

### Game 19 • Florida 61, Mississippi State 59 01/21/2023 • Starkville, Mississippi • Humphrey Coliseum



## Game 18 • No. 9 Tennessee 70, Mississippi State 59 01/17/2023 • Starkville, Mississippi • Humphrey Coliseum



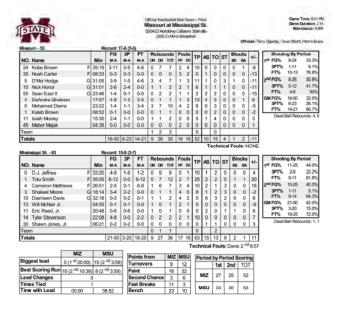
### Game 20 • No. 2 Alabama 66, Mississippi State 63 01/25/2023 • Tuscaloosa, Alabama • Coleman Coliseum

vc	AA,					Ň	Hississ /25/23 C 2022-23	ippi :	St. a	t Ala	aba	ma							Game Du	me: 8:00 P ration: 2:0 noe: 11,68
licolo	sippi St 63		Re	cord: 1	12-8 (1-7											Offi	cials: 1	erry Oglesby, N	lke Nance	, Wil Howa
	ыррг Оп ОО		1.00	FG	3P	FT	Rebo	ınds	Fou	ıls .	TP	AS	τo	ST	Bloc	ks	+/-	Shooti	ng By Pe	riod
NO. I	Name		Min	M-A	M-A	M-A	OR DR		PF	FD	11	AS	10	31		BA	+/-	1st FG%	17-30	56.7%
0 1	D.J. Jeffries	F	34:11	4-11	1-6	0-0	1 6	7	3	1	9	1	4	1	2	0	1	3PT%	2-6	33.3%
1 1	Tolu Smith	F	21:07	6-9	0-0	3-5	2 5	7	3		15	3	3	0	1	1	7	FT%	0-3	0%
4 (	Cameron Matt		31:44	3-4	0-0	0-2	0 1	1	4	2	6	2	3	2	1	0	9	2 <sup>nd</sup> FG%	9-26	34.6%
3 :	Shakeel Moore	e G	35:32	2-10	1-5	0-0	1 4	5	2	1	5	4	2	0	1	1	2	3PT%	1-9	11.1%
10 I	Dashawn Dav	is G	36:06	4-10	1-2	5-5	2 2	4	4		14	2	3	4	0	1	2	FT%	8-9	88.9%
13 1	Will McNair Jr.		19:36	4-5	0-1	0-0	1 2	3	3	3	8	1	0	1	1	0	-12	GM FG%	26-56	46.4%
11	Eric Reed, Jr.		10:03	1-4	0-1	0-0	1 0	1	3	0	2	0	0	0	0	0	-12	3PT%	3-15	20.0%
14	Tyler Stevenso	on	11:41	2-3	0-0	0-0	0 3	3	1	1	4	0	0	0	0	0	-12	FT%	8-12	66.7%
eam			•				0 2	2			0		0					Dead	Ball Rebo	unds: 2, 0
otal	s			26-56	6 3-15	8-12	8 25	33	23	15	63	13	15	8	6	3	-3			
	Name		Min	M-A	M-A	M-A	OR DE			FD	TP	AS	то		ì	ВА	+/-	1 <sup>st</sup> FG%	10-30	33.3%
	Noah Clowney			3-10	0-6	7-8	1 7	8	1	6	13	0	3	0	0	0	3	3PT%	3-16	18.8%
	Brandon Miller	F	36:40	5-9	1-4	2-3	3 3	6	3	6	13	2	1	3	1	0	6	FT%	6-7	85.7%
	Charles Bedial			0-1	0-0	0-0	2 1	3	4	1	0	0	2	0	1	1	-11	2 <sup>nd</sup> FG%	11-27	40.7%
	Jaden Bradley	G		2-7	0-1	0-0	0 1	- 1	0	0	4	1	1	0	0	1	-8	3PT%	2-12	16.7%
	Mark Sears	G		1-7	0-5	2-2	0 1	- 1	1	2	4	3	1	2	0	1	2	FT%	13-15	86.7%
	Rylan Griffen		12:41	2-6	1-5	0-0	0 1	- 1	1	0	5	0	0	0	0	0	-2	GM FG%	21-57	36.8%
	Jahvon Quiner	ly	26:55	4-9	1-3	5-6	0 4	4	0	3	14	4	1	0	0	2	13	3PT%	5-28	17.9%
	Noah Gurley		12:01	0-1	0-1	0-0	3 1	4	2	0	0	1	1	0	1	0	0	FT%	19-22	86.4%
10 I	Dom Welch		09:48	2-5	2-3	0-0	0 1	1	1	0	6	0	1	0	0	1	10	Dead	Ball Rebo	unds: 2, 0
	Nick Pringle		08:07	2-2	0-0	3-3	0 1	1	2	4	7	0	0	0	0	0	4			
				0-0	0-0	0-0	0 0	0	0	1	0	0	0	0	0	U	-2			
25 I	Nimari Burnett		01.23	_				6			0		1	_	_					
25 I eam			01.23		-11															
25 I			01.23	21-57	7 5-28	19-22	12 24	36	15	23	66	11	12	5	3	6	3			
25 I eam				21-57	7 5-28	19-22		36	15	23	66				Foul					
eam otal	s	MSU	ALA		Points	from	12 24 MS	U AL	A			Te	echn	ical						
eam otals	s est lead	11 (1 <sup>st</sup> 9:01) 8	ALA 3 (2 <sup>nd</sup> 3:	30)	Points Turnov	from	12 24 MS	U AL	A			Te	echn	Scr	Foul					
eam otal:	est lead Scoring Run	11 (1 <sup>st</sup> 9:01) 8 8(1 <sup>st</sup> 15:55)	ALA	30)	Points Turnov Paint	from ers	12 24 MS 9	U AL 22	A	Peri	od I	Te by Pe 1st	echn eriod 2nd	Scr	Foul: oring					
eam otal: Bigge Best :	s est lead	11 (1 <sup>st</sup> 9:01) 8	ALA 3 (2 <sup>nd</sup> 3:	30)	Points Turnov	from ers	12 24 MS 9	U AL	A		od I	Te by Pe	echn	Scr	Foul					
eam otal:	est lead Scoring Run	11 (1 <sup>st</sup> 9:01) 8 8(1 <sup>st</sup> 15:55)	ALA 3 (2 <sup>nd</sup> 3:	30)	Points Turnov Paint	from ers	12 24 MS 9	U AL 22	A	Peri	od I	Te by Pe 1st	echn eriod 2nd	Scr	Foul: oring					

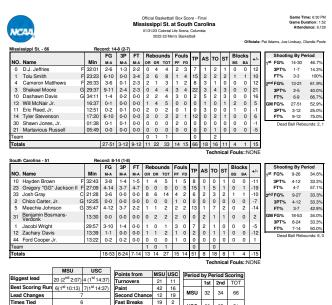
# Game 21 • Mississippi State 81, No. 11 TCU • Texas Christian 74 • OT 01/28/2023 • Starkville, Mississippi • Humphrey Coliseum



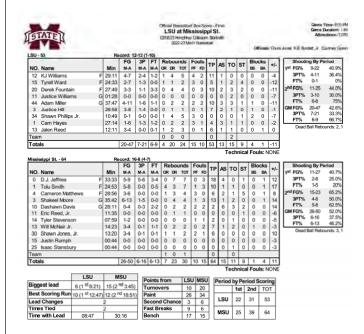
### Game 23 • Mississippi State 63, Missouri 52 02/04/2023 • Starkville, Mississippi • Humphrey Coliseum



## Game 22 - Mississippi State 66, South Carolina 51 01/31/2023 - Columbia, South Carolina - Colonial Life Arena



## Game 24 • Mississippi State 64, LSU 53 02/08/2023 • Starkville, Mississippi • Humphrey Coliseum



# CHRIS JANS RECORDS • TEAM • ALL GAMES

POINTS SCORED • ALL GAMES				
RANK	PTS	OPPONENT	DATE • SCHOOL	
1	104	Northern New Mexico	12/29/2019 • NMST	
2	100	New Mexico	12/04/2018 • NMST	
3	98	at New Mexico	11/17/2018 • NMST	
4	97	vs. Cal Baptist	02/06/2021 • NMST	
	97	vs. Chicago State	03/08/2018 • NMST	
	97	at Chicago State	01/06/2018 • NMST	
7	96	Texas-El Paso • UTEP	11/09/2018 • NMST	
8	94	New Mexico	11/30/2021 • NMST	
	94	New Mexico Highlands	11/24/2021 • NMST	
10	93	Northern New Mexico	12/18/2021 • NMST	
	93	Chicago State	01/09/2020 • NMST	

POINTS ALLOWED LOW • ALL GAMES				
RANK	PTS	OPPONENT	DATE • SCHOOL	
1	30	Northern New Mexico	12/29/2019 • NMST	
2	35	Chicago State	01/03/2015 • BG	
3	39	Chicago State	02/02/2019 • NMST	
4	40	Arkansas-Pine Bluff	12/18/2019 • NMST	
5	41	vs. Western New Mexico	01/25/2021 • NMST	
6	42	South Dakota	11/17/2022 • MSU	
	42	Texas A&M International	02/19/2019 • NMST	
8	43	Cal State Bakersfield	02/08/2018 • NMST	
9	44	Texas A&M-Corpus Christi	11/07/2022 • MSU	
10	45	vs South Florida • USF	11/26/2019 • NMST	
	45	Northern New Mexico	01/30/2018 • NMST	

RA	NK MOV	OPPONENT	DATE • SCHOOL
1	+74 • 104-30	Northern New Mexico	12/29/2019 • NMST
2	+46 • 92-46	Western New Mexico	11/05/2019 • NMST
3	+44 • 83-39	Chicago State	02/02/2019 • NMST
4	+39 • 93-54	Chicago State	01/09/2020 • NMST
5	+38 • 92-54	Benedictine Mesa • Arizona	12/01/2020 • NMST
	+38 • 80-42	Texas A&M International	02/19/2019 • NMST
7	+37 • 79-42	South Dakota	11/17/2022 • MSU
	+37 • 86-49	vs. Chicago State	03/14/2019 • NMST
	+37 • 97-60	at Chicago State	01/06/2018 • NMST
10	+35 • 92-57	Cal State Northridge	12/19/2018 • NMST
	+35 • 100-65	New Mexico	12/04/2018 • NMST

RANK	PTS	OPPONENT	DATE • SCHOOL
1	46	at Sam Houston State	01/20/2022 • NMST
2	48	vs. [17] Arkansas	03/19/2022 • NMST
3	50	at Georgia	01/11/2023 • MSU
	50	at Texas-El Paso • UTEP	11/12/2019 • NMST
	50	at Akron	01/14/2015 • BG

<b>POINT</b>	POINTS ALLOWED HIGH • ALL GAMES				
RANK	PTS	OPPONENT	DATE • SCHOOL		
1	101	New Mexico	11/30/2021 • NMST		
2	94	at New Mexico	11/17/2018 • NMST		
3	92	at [21] Saint Mary's	11/13/2017 • NMST		
4	87	at [8] Tennessee	01/03/2023 • MSU		
5	86	at Utah Valley	02/15/2018 • NMST		
6	85	vs. Utah State	11/19/2021 • NMST		

M	MARGIN OF DEFEAT • ALL GAMES				
RANK MOD		OPPONENT	DATE • SCHOOL		
1	-34 • 87-53	at [8] Tennessee	01/03/2023 • MSU		
2	-30 • 83-53	at [19] Arizona	11/17/2019 • NMST		
3	-27 • 85-58	vs. Utah State	11/19/2021 • NMST		
4	-25 • 71-46	at Sam Houston State	01/20/2022 • NMST		
5	-23 • 82-59	Canisius	03/21/2015 • BG		

RANK	PTS	OPPONENT	DATE • SCHOOL
1	60	Northern New Mexico	12/29/2019 • NMST
2	52	Western New Mexico	11/05/2019 • NMST
3	51	Benedictine Mesa • Arizona	12/01/2020 • NMST
	51	Eastern New Mexico	11/21/2018 • NMST
5	50	vs. Cal Baptist [EP]	02/06/2021 • NMST
	50	at Seattle U	01/17/2019 • NMST
	50	New Mexico	12/04/2018 • NMST
	50	Ball State [Bowling Green]	03/09/2015 • BG
9	48	Cal Baptist	03/09/2019 • NMST
	48	at Texas-Rio Grande Valley	03/03/2018 • NMST

RANK	PTS	OPPONENT	DATE • SCHOOL
1	12	Northern New Mexico	12/29/2019 • NMST
2	14	Chicago State	01/03/2015 • BG
3	15	South Dakota	11/17/2022 • MSU
	15	Arkansas - Pine Bluff	12/18/2019 • NMST
	15	at Chicago State	03/02/2019 • NMST
6	16	Western New Mexico	11/05/2019 • NMST
7	17	vs. Marquette	11/21/2022 • MSU
	17	at Chicago State	02/06/2020 • NMST
9	18	Cal State Bakersfield	02/08/2018 • NMST
	18	Alabama A&M	12/06/2014 • BG
11	19	Arkansas - Pine Bluff	11/13/2022 • MSU
	19	vs. Texas-Rio Grande Valley [EP]	03/02/2021 • NMST

RA	NK HL	OPPONENT	DATE • SCHOOL
1	+48 • 60-12	Northern New Mexico	12/29/2019 • NMST
2	+32 • 52-16	Western New Mexico	11/05/2019 • NMST
3	+28 • 43-15	Chicago State	03/02/2019 • NMST
	+28 • 50-22	New Mexico	12/04/2018 • NMST
5	+26 • 46-20	Cal Baptist	03/05/2020 • NMST
	+26 • 48-22	Cal Baptist	03/09/2019 • NMST
	+26 • 50-24	at Seattle U	01/17/2019 • NMST
8	+25 • 46-21	Chicago State	02/02/2019 • NMST
	+25 • 39-14	Chicago State	01/03/2015 • BG
10	+23 • 38-15	South Dakota	11/17/2022 • MSU
	+23 • 51-28	Benedictine Mesa • Arizona	12/01/2020 • NMST

RANK	PTS	OPPONENT	DATE • SCHOOL
1	16	vs. Utah State	11/19/2021 • NMST
2	17	vs. [17] Arkansas	03/19/2022 • NMST
3	18	at Sam Houston State	01/20/2022 • NMST
4	19	at Georgia	01/11/2023 • MSU
5	21	vs. Washington State	12/07/2019 • NMST
	21	at [19] Arizona	11/17/2019 • NMST
	21	Northern Illinois	01/27/2015 • BG

POINT	POINTS ALLOWED HIGH • 1ST HALF • ALL GAMES				
RANK	PTS	OPPONENT	DATE • SCHOOL		
1	49	New Mexico	11/30/2021 • NMST		
2	48	at Seattle U	02/12/2021 • NMST		
3	47	at [21] Saint Mary's	11/13/2017 • NMST		
4	46	at [8] Tennessee	01/03/2023 • MSU		
5	44	vs. Clemson	03/16/2018 • NMST		

RA	NK HD	OPPONENT	DATE • SCHOOL
1	-25 • 41-16	vs. Utah State	11/19/2021 • NMST
2	-24 • 46-22	at [8] Tennessee	01/03/2023 • MSU
3	-22 • 43-21	at [19] Arizona	11/17/2019 • NMST
4	-20 • 38-18	at Sam Houston State	01/20/2022 • NMST
5	-16 • 38-22	at Akron	01/14/2015 • BG
6	-15 • 41-26	vs. Grand Canyon	03/13/2021 • NMST

POINTS SCORED • 2ND HALF • ALL GAMES			
RANK	PTS	OPPONENT	DATE • SCHOOL
1	57	New Mexico Highlands	11/24/2021 • NMST
2	55	at Chicago State	01/06/2018 • NMST
3	54	at New Mexico	11/17/2018 • NMST
4	53	Texas-El Paso • UTEP	11/09/2018 • NMST
5	52	New Mexico	11/30/2021 • NMST
	52	vs. Chicago State	03/08/2018 • NMST
7	51	vs. Chicago State	03/14/2019 • NMST
	51	Cal State Bakersfield	01/12/2019 • NMST
9	50	at Cal Baptist	01/04/2020 • NMST
	50	at Utah Valley	01/19/2019 • NMST
	50	New Mexico	12/04/2018 • NMST
	50	East Central	11/10/2017 • NMST

RANK	PTS	OPPONENT	DATE • SCHOOL
1	14	Texas A&M - Corpus Christi	11/07/2022 • MSU
2	18	vs. Western New Mexico [EP]	01/25/2021 • NMST
	18	Northern New Mexico	12/29/2019 • NMST
	18	Chicago State	02/02/2019 • NMST
5	19	Ball State	01/17/2015 • BG
6	21	Chicago State	01/03/2015 • BG
7	22	at Utah Tech	03/06/2021 • NMST
	22	Texas A&M International	02/19/2019 • NMST
	22	at Grand Canyon	01/11/2018 • NMST
10	24	Utah Valley	03/05/2022 • NMST
	24	Cal Baptist	02/03/2022 • NMST
	24	at Cal State Bakersfield	02/29/2020 • NMST
	24	at Seattle U	02/16/2019 • NMST
	24	Northern New Mexico	01/30/2018 • NMST

RA	NK MOV	OPPONENT	DATE • SCHOOL
1	+29 • 55-26	at Chicago State	01/06/2018 • NMST
2	+26 • 44-18	Northern New Mexico	12/29/2019 • NMST
3	+25 • 51-26	vs. Chicago State	03/14/2019 • NMST
4	+24 • 57-33	New Mexico Highlands	11/24/2021 • NMST
5	+23 • 53-30	Texas-El Paso • UTEP	11/09/2018 • NMST
6	+21 • 45-24	Cal Baptist	02/03/2022 • NMST
	+21 • 39-18	vs. Western New Mexico	01/25/2021 • NMST
	+21 • 48-27	vs. Grand Canyon	03/16/2019 • NMST
9	+20 • 50-30	East Central	11/10/2017 • NMST
10	+19 • 37-18	Chicago State	02/02/2019 • NMST

POINTS SCORED LOW • 2ND HALF • ALL GAMES			
RANK	PTS	OPPONENT	DATE • SCHOOL
1	19	Chicago State	01/03/2015 • BG
2	20	at Dayton	12/09/2014 • BG
3	21	vs. Drake	12/20/2022 • MSU
4	23	Miami • Ohio	02/18/2015 • BG
5	25	at Grand Canyon	01/30/2021 • NMST
	25	at Cal State Northridge	12/28/2020 • NMST
	25	at Texas-El Paso • UTEP	11/12/2019 • NMST

RANK	PTS	OPPONENT	DATE • SCHOOL
1	56	at New Mexico	11/17/2018 • NMST
2	52	New Mexico	11/30/2021 • NMST
3	50	at Cal Baptist	01/03/2019 • NMST
4	48	Utah Valley	02/15/2020 • NMST
5	47	No. 9 Tennessee	01/17/2023 • MSU
	47	at Arizona Christian	11/29/2020 • NMST
	47	Texas-Rio Grande Valley	02/23/2019 • NMST

12/20/2022 • MSU
11/12/2017 NIMCT
11/13/2017 • NMST
02/18/2015 • BG
12/21/2014 • BG
11/12/2019 • NMST
12/09/2014 • BG

### FIELD GOALS MADE • ALL GAMES

RANK	FGM	OPPONENT	DATE • SCHOOL
1	41	Northern New Mexico	12/29/2019 • NMST
2	40	at Chicago State	01/06/2018 • NMST
3	37	at New Mexico	12/06/2021 • NMST
	37	vs. Cal Baptist [EP]	02/06/2021 • NMST
5	36	Benedictine Mesa • Arizona	12/01/2020 • NMST
	36	Texas-El Paso • UTEP	11/09/2018 • NMST
	36	vs. Chicago State	03/08/2018 • NMST
	36	Kansas City • UMKC	02/24/2018 • NMST
9	35	New Mexico Highlands	11/24/2021 • NMST
	35	at Colorado State	12/30/2018 • NMST
	35	Cal State Northridge	12/19/2018 • NMST
	35	New Mexico	12/04/2018 • NMST

### FIELD GOALS ATTEMPTS • ALL GAMES

RANK	FGA	OPPONENT	DATE • SCHOOL
1	77	Eastern New Mexico	11/21/2018 • NMST
2	76	Northern New Mexico	12/18/2021 • NMST
	76	East Central	11/10/2017 • NMST
4	74	at New Mexico	12/06/2021 • NMST
	74	at Cal Baptist	01/03/2019 • NMST
6	73	Texas-El Paso • UTEP	11/09/2018 • NMST
	73	at Chicago State	01/06/2018 • NMST
8	72	South Dakota	11/17/2022 • MSU
	72	at Kansas City • UMKC	01/27/2018 • NMST
9	71	at Grand Canyon	02/27/2020 • NMST
	71	Cal State Northridge	12/19/2018 • NMST
	71	New Mexico	12/04/2018 • NMST

### FIELD GOAL PERCENTAGE • ALL GAMES

RA	NK FG%	OPPONENT	DATE • SCHOOL
1	61.7 • 29-47	Kansas City • UMKC	01/11/2020 • NMST
2	59.7 • 37-62	vs. Cal Baptist	02/06/2021 • NMST
3	59.3 • 32-54	Eastern New Mexico	12/12/2017 • NMST
4	58.6 • 41-70	Northern New Mexico	12/29/2019 • NMST
	58.6 • 34-58	Colorado State	11/22/2017 • NMST
6	58.0 • 29-50	at Tarleton State	02/26/2021 • NMST
7	57.7 • 30-52	Utah Valley	02/15/2020 • NMST
8	56.6 • 30-53	at Texas-El Paso • UTEP	12/03/2021 • NMST
	56.6 • 30-53	at New Mexico	11/17/2018 • NMST
10	56.3 • 36-64	Kansas City • UMKC	02/24/2018 • NMST

### FIELD GOALS MADE • 1ST HALF • ALL GAMES

RANK	FGM	OPPONENT	DATE • SCHOOL
1	23	Northern New Mexico	12/29/2019 • NMST
2	21	Benedictine Mesa • Arizona	12/01/2020 • NMST
3	19	vs. Cal Baptist	02/06/2021 • NMST
	19	at Texas-Rio Grande Valley	03/03/2018 • NMST
	19	at Chicago State	01/06/2018 • NMST
	19	at Drake	11/15/2014 • BG
7	18	South Dakota	11/17/2022 • MSU
	18	Cal Baptist	03/09/2019 • NMST
	18	at Seattle U	01/17/2019 • NMST
	18	Northern Colorado	12/17/2018 • NMST
	18	Texas-El Paso • UTEP	11/09/2018 • NMST
	18	vs. Chicago State	03/08/2018 • NMST

### FIELD GOAL PERCENTAGE • 1ST HALF • ALL GAMES

RA	NK FG%	OPPONENT	DATE • SCHOOL
1	77.3 • 17-22	Kansas City • UMKC	01/11/2020
2	69.6 • 16-23	at Tarleton State	02/26/2021
3	67.9 • 19-28	vs. Cal Baptist	02/06/2021
4	64.0 • 16-25	at New Mexico	11/17/2018
5	63.3 • 14-22	at Texas-Rio Grande Valley	01/25/2020
	63.3 • 19-30	at Drake [Bowling Green]	11/15/2014 • BG
7	62.2 • 23-37	Northern New Mexico	12/29/2019
8	62.1 • 18-29	at Seattle U	01/17/2019
	62.1 • 18-29	Northern Colorado	12/17/2018
10	60.7 • 17-28	Kansas City • UMKC	02/24/2018

### FIELD GOALS MADE • 2ND HALF • ALL GAMES

RANK	FGM	OPPONENT	DATE • SCHOOL
1	21	at Chicago State	01/06/2018 • NMST
2	20	at Utah Valley	02/12/2022 • NMST
	20	at New Mexico	12/06/2021 • NMST
	20	New Mexico Highlands	11/24/2021 • NMST
	20	New Mexico	12/04/2018 • NMST
	20	East Central	11/10/2017 • NMST
7	19	at Cal Baptist	01/04/2020 • NMST
	19	Cal State Northridge	12/19/2018 • NMST
	19	Kansas City • UMKC	02/24/2018 • NMST
10	18 • 11x	Last: Mississippi Valley St	12/03/2022 • MSU

## FIELD GOAL PERCENTAGE • 2ND HALF • ALL GAMES

RA	NK FG%	OPPONENT	DATE • SCHOOL
1	68.0 • 17-25	at Texas-El Paso	12/03/2021 • NMST
2	65.4 • 17-26	Eastern New Mexico	12/12/2017 • NMST
3	65.2 • 15-23	LSU	02/08/2023 • MSU
4	65.2 • 15-23	at Ball State	02/14/2015 • BG
5	63.6 • 14-22	Abilene Christian	01/15/2022 • NMST
	63.6 • 21-33	at Chicago State	01/06/2018 • NMST
7	61.9 • 13-21	at South Carolina	01/31/2023 • MSU
8	60.9 • 14-23	Utah Valley	02/15/2020 • NMST
	60.9 • 14-23	Cal State Bakersfield	01/12/2019 • NMST
10	60.7 • 17-28	Texas-Rio Grande Valley	01/20/2018 • NMST
11	60.6 • 20-33	at Utah Valley	02/12/2022 • NMST
12	60.0 • 18-30	Utah Valley	01/20/2018 • NMST

### 3-POINT FIELD GOALS MADE • ALL GAMES

RAN	K 3FGM	OPPONENT	DATE • SCHOOL
1	20	Northern New Mexico	12/29/2019 • NMST
2	17	vs. Grand Canyon	03/16/2019 • NMST
3	16	Chicago State	01/09/2020 • NMST
4	15	New Mexico Highlands	11/24/2021 • NMST
	15	Chicago State	02/02/2019 • NMST
	15	Cal State Northridge	12/19/2018 • NMST
	15	Utah Valley	01/20/2018 • NMST
8	14	at Stephen F. Austin • SFA	01/22/2022 • NMST
	14	vs. Chicago State	03/08/2018 • NMST
10	13 • 5x	Last: at Grand Canyon	02/19/2022 • NMST

### 3-POINT FIELD GOAL ATTEMPTS • ALL GAMES

RANK	3FGA	OPPONENT	DATE • SCHOOL
1	40	New Mexico Highlands	11/24/2021 • NMST
2	39	Northern New Mexico	12/29/2019 • NMST
	39	vs. Grand Canyon	03/16/2019 • NMST
	39	Cal State Bakersfield	02/08/2018 • NMST
5	38	vs. Utah	11/23/2022 • MSU
6	37	vs. Chicago State	03/14/2019 • NMST
	37	Chicago State	02/02/2019 • NMST
	37	Cal State Northridge	12/19/2018 • NMST
9	36	Northern New Mexico	12/18/2021 • NMST
	36	Texas A&M International	02/19/2019 • NMST

# 3-POINT FIELD GOAL PERCENTAGE • ALL GAMES MIN • 10 3-PT FIELD GOAL ATTEMPTS

RAI	NK 3FG%	OPPONENT	DATE • SCHOOL
1	64.7 • 11-17	vs. [21] Connecticut • UConn	03/17/2022 • NMST
2	59.1 • 13-22	at Tarleton State	02/26/2021 • NMS
3	53.8 • 14-26	vs. Chicago State	03/08/2018 • NMS
4	53.6 • 15-28	Utah Valley	01/20/2018 • NMS
5	52.4 • 11-21	vs. South Florida • USF	11/26/2019 • NMS
6	52.2 • 12-23	at New Mexico	11/17/2018 • NMS
	52.2 • 12-23	vs. Seattle U	03/09/2018 • NMS
8	52.0 • 13-25	at Grand Canyon	02/19/2022 • NMS
9	51.3 • 20-39	Northern New Mexico	12/29/2019 • NMS
10	50.0 • 14-28	at Stephen F. Austin • SFA	01/22/2022 • NMS
	50.0 • 12-24	vs. Texas-Rio Grande Valley	03/11/2021 • NMS
	50.0 • 10-20	Utah Valley	02/15/2020 • NMS

RANK	3FGM	OPPONENT	DATE • SCHOOL
1	12	Northern New Mexico	12/29/2019 • NMST
2	10	Chicago State	02/02/2019 • NMST
3	9	Benedictine Mesa • Arizona	12/01/2020 • NMST
	9	Cal Baptist	03/05/2020 • NMST
5	8 • 9x	Last: at Grand Canyon	02/19/2022 • NMST

# 3-POINT FIELD GOAL PERCENTAGE • 1ST HALF • ALL GAMES

IVII	MIN • 3 3-LI LIEFA GOAF WANE				
RANK 3FG%		OPPONENT	DATE • SCHOOL		
1	88.9 • 8-9	at Tarleton State	02/26/2021 • NMST		
2	63.6 • 7-11	vs. Seattle U	03/09/2018 • NMST		
3	62.5 • 5-8	vs. [21] Connecticut • UConn	03/17/2022 • NMST		
	62.5 • 5-8	at Utah Tech	02/10/2022 • NMST		
5	60.0 • 6-10	Ball State	03/09/2015 • BG		

### 3-POINT FIELD GOALS MADE • 2ND HALF • ALL GAMES

RAN	K 3FGM	OPPONENT	DATE • SCHOOL
1	12	New Mexico Highlands	11/24/2021 • NMST
2	11	vs. Grand Canyon	03/16/2019 • NMST
	11	Utah Valley	01/20/2018 • NMST
4	10	at Chicago State	01/06/2018 • NMST
5	9	Chicago State	01/09/2020 • NMST

# 3-POINT FIELD GOAL PERCENTAGE • 2ND HALF • ALL GAMES MIN • 5 3-PT FIELD GOAL MADE

RA	NK 3FG%	OPPONENT	DATE • SCHOOL	
1	75.0 • 6-8	at Kent State	01/07/2015 • BG	
2	71.4 • 5-7	Utah Valley	02/15/2020 • NMST	
3	66.7 • 10-15	at Chicago State	01/06/2018 • NMST	
	66.7 • 6-9	vs. [21] Connecticut • UConn	03/17/2022 • NMST	
	66.7 • 6-9	Abilene Christian • ACU	01/15/2022 • NMST	

### FREE THROWS MADE • ALL GAMES

RANK	FTM	OPPONENT	DATE • SCHOOL
1	29	at Utah Valley	01/19/2019 • NMST
2	28	Nicholls	12/17/2022 • MSU
3	27	New Mexico	11/30/2021 • NMST
	27	Southern	11/14/2019 • NMST
5	26	at Seattle U	01/18/2020 • NMST
	26	at New Mexico	11/17/2018 • NMST
7	25	at Grand Canyon	01/29/2021 • NMST
8	24	Seattle U	02/05/2022 • NMST
	24	vs. Seattle U	03/09/2018 • NMST
	24	Cleveland State	12/13/2014 • BG

### FREE THROW ATTEMPTS • ALL GAMES

RANK	FTA	OPPONENT	DATE • SCHOOL
1	41	Grand Canyon	01/29/2022 • NMST
2	39	Southern	11/14/2019 • NMST
	39	at New Mexico	11/17/2018 • NMST
4	37	vs. Seattle U	03/09/2018 • NMST
5	36	[8] Alabama	12/28/2022 • MSU
	36	Seattle U	02/05/2022 • NMST
7	35	Nicholls	12/17/2022 • MSU
	35	New Mexico	11/30/2021 • NMST
	35	at Utah Valley	01/19/2019 • NMST
10	33	Grand Canyon	01/29/2021 • NMST
	33	at Cal State Bakersfield	02/07/2019 • NMST
	33	Grand Canyon	02/10/2018 • NMST

### FREE THROW PERCENTAGE • ALL GAMES

RA	NK FT%	OPPONENT	DATE • SCHOOL
1	100.0 • 13-13	vs. [21] Connecticut • UConn	03/17/2022 • NMST
	100.0 • 10-10	at Grand Canyon	02/27/2020 • NMST
3	93.8 • 15-16	UC Irvine	11/09/2021 • NMST
4	90.9 • 10-11	at Kent State	01/07/2015 • BG
5	88.2 • 15-17	at Utah Valley	01/16/2020 • NMST
6	87.5 • 14-16	vs. Colorado State	11/25/2019 • NMST
7	86.7 • 13-15	Cal State Bakersfield	02/08/2018 • NMST
8	85.7 • 18-21	Northern New Mexico	12/18/2021 • NMST
	85.7 • 12-14	at Tarleton State	02/27/2021 • NMST
10	85.2 • 23-27	Ball State	03/09/2015 • BG

# **CHRIS JANS RECORDS • TEAM • ALL GAMES**

### FREE THROWS MADE • 1ST HALF • ALL GAMES

RANK	FTM	OPPONENT	DATE • SCHOOL
1	16	Western New Mexico	11/05/2019 • NMST
2	15	New Mexico	12/04/2018 • NMST
3	13	Nicholls	12/17/2022 • MSU
	13	Texas-Rio Grande Valley	02/22/2020 • NMST
	13	Southern	11/14/2019 • NMST

# FREE THROW PERCENTAGE • 1ST HALF • ALL GAMES MIN • 10 FREE THROWS MADE

R/	NK FT%	OPPONENT	DATE • SCHOOL
1	100.0 • 11-11	Cal State Bakersfield	02/08/2018 • NMST
2	90.9 • 10-11	Chicago State	01/01/2022 • NMST
	90.9 • 10-11	at Utah Valley	01/19/2019 • NMST
	90.9 • 10-11	Ball State [Bowling Green]	03/09/2015 • BG
5	84.2 • 16-19	Western New Mexico	11/05/2019 • NMST

### FREE THROWS MADE • 2ND HALF • ALL GAMES

RANK	FTM	OPPONENT	DATE • SCHOOL
1	21	at [21] Auburn	01/14/2023 • MSU
	21	at Grand Canyon	01/29/2021 • NMST
3	20	at Loyola Marymount	12/11/2021 • NMST
4	19	at Utah Valley	01/19/2019 • NMST
	19	at New Mexico	11/17/2018 • NMST

# FREE THROW PERCENTAGE • 2ND HALF • ALL GAMES MIN • 10 FREE THROWS MADE

R/	ANK FT%	OPPONENT	DATE • SCHOOL
1	100.0 • 10-10	vs. [21] Connecticut • UCo	onn 03/17/2022 • NMST
2	93.3 • 14-15	at Seattle U	01/18/2020 • NMST
3	91.7 • 11-12	Saint Mary's	11/14/2018 • NMST
	91.7 • 11-12	at Northern Illinois	02/07/2015 • BG
5	87.0 • 20-23	at Loyola Marymount	12/11/2021 • NMST

### **REBOUNDS • ALL GAMES**

REB	OPPONENT	DATE • SCHOOL
59	East Central	11/10/2017 • NMST
57	Grand Canyon	02/10/2018 • NMST
53	Cal State Bakersfield	02/08/2018 • NMST
52	New Mexico	12/04/2018 • NMST
51	Northern New Mexico	12/18/2021 • NMST
51	vs. Chicago State	03/08/2018 • NMST
50	at Seattle U	02/21/2022 • NMST
50	at Grand Canyon	01/11/2018 • NMST
50	New Mexico	11/17/2017 • NMST
49	at Texas-Rio Grande Valley	01/08/2022 • NMST
	59 57 53 52 51 51 50 50	59 East Central 57 Grand Canyon 53 Cal State Bakersfield 52 New Mexico 51 Northern New Mexico 51 vs. Chicago State 50 at Seattle U 50 at Grand Canyon 50 New Mexico

### OFFENSIVE REBOUNDS • ALL GAMES

KAN	K O-KFR	OPPONENT	DATE • SCHOOL
1	26	at Cal Baptist	01/03/2019 • NMST
2	25	at Grand Canyon	02/27/2020 • NMST
	25	New Mexico	11/17/2017 • NMST
4	24	at Utah Tech	03/05/2021 • NMST
5	23	vs. Drake	12/22/2018 • NMST
6	22	Grand Canyon	02/10/2018 • NMST
7	21	South Dakota	11/17/2022 • MSU
	21	Northern New Mexico	12/18/2021 • NMST
	21	Eastern New Mexico	11/21/2018 • NMST
	21	at Kansas City • UMKC	01/27/2018 • NMST
	21	East Central	11/20/2017 • NMST

# REBOUNDING MARGIN $\cdot$ ALL GAMES

RA	NK RM	OPPONENT	DATE • SCHOOL
1	+29 • 59-30	East Central	11/10/2017 • NMST
2	+26 • 43-17	Kansas City • UMKC	01/31/2019 • NMST
3	+25 • 50-25	at Grand Canyon	01/11/2018 • NMST
	+25 • 50-25	New Mexico	11/17/2017 • NMST
5	+24 • 51-27	vs. Chicago State	03/08/2018 • NMST
6	+23 • 49-26	at Texas-Rio Grande Valley	01/08/2022 • NMST
7	+22 • 48-26	at Grand Canyon	02/27/2020 • NMST
	+22 • 40-18	Western New Mexico	11/05/2019 • NMST
	+22 • 45-23	vs. Chicago State	03/14/2019 • NMST
10	+21 • 45-24	at Seattle U	02/13/2021 • NMST
	+21 • 52-31	New Mexico	12/04/2018 • NMST

### **REBOUNDING DEFICIT • ALL GAMES**

RA	NK RD	OPPONENT	DATE • SCHOOL
1	-15 • 34-19	at [8] Tennessee	01/03/2023 • MSU
2	-14 • 39-25	vs. Grand Canyon	03/13/2021 • NMST
3	-12 • 43-31	Buffalo	02/21/2015 • BG
4	-10 • 44-34	at UC Irvine	12/28/2017 • NMST
5	-9 • 36-27	vs. Utah State	11/19/2021 • NMST
	-9 • 40-31	vs. Utah Valley	02/19/2021 • NMST

### **ASSISTS • ALL GAMES**

RANK	ASST	OPPONENT	DATE • SCHOOL
1	30	Northern New Mexico	12/29/2019 • NMST
2	27	at Texas-Rio Grande Valley	03/03/2018 • NMST
3	26	at Chicago State	01/06/2018 • NMST
4	24	Chicago State	01/09/2020 • NMST
5	23	No. 11 TCU • Texas Christian	01/28/2023 • MSU
	23	at Texas-Rio Grande Valley	01/08/2022 • NMST
	23	Texas A&M International	02/19/2019 • NMST
	23	at Utah Valley	01/06/2018 • NMST
9	21	at New Mexico	12/06/2021 • NMST
	21	Cal State Northridge	12/19/2018 • NMST
	21	New Mexico	12/04/2018 • NMST
	21	Eastern New Mexico	12/12/2017 • NMST

# STEALS • ALL GAMES PANK STI OPPONENT

RANK	STL	OPPONENT	DATE • SCHOOL
1	15	Northern New Mexico	12/29/2019 • NMST
2	14	South Dakota	11/17/2022 • MSU
	14	Arkansas-Pine Bluff	11/13/2022 • MSU
4	13	Texas A&M-Corpus Christi	11/07/2022 • MSU
5	12	at Georgia	01/11/2023 • MSU
	12	Ole Miss	01/07/2023 • MSU
	12	vs. Jackson State	12/14/2022 • MSU
	12	Mississippi Valley State	12/03/2022 • MSU
	12	<b>Omaha</b>	11/28/2022 • MSU
	12	Utah Tech	02/16/2022 • NMST
	12	Chicago State	01/09/2020 • NMST
	12	at Cal State Bakersfield	02/07/2019 • NMST
	12	at Utah Valley	02/15/2018 • NMST

### BLOCKS • ALL GAMES

RANK	BLK	OPPONENT	DATE • SCHOOL
1	11	at Drake	11/15/2014 • BG
2	8	<b>Omaha</b>	11/28/2022 • MSU
	8	Northern New Mexico	01/30/2018 • NMST
	8	vs. Illinois	12/16/2017 • NMST
4	7	No. 11 TCU • Texas Christian	01/28/2023 • MSU
	7	Texas A&M-Corpus Christi	11/07/2022 • MSU
	7	Stephen F. Austin • SFA	03/02/2022 • NMST
	7	Tarleton State	01/13/2022 • NMST
	7	at Loyola Marymount	12/11/2021 • NMST
	7	vs. Washington State	12/07/2019 • NMST
	7	Wright State	11/19/2014 • BG

# TURNOVERS COMMITTED • ALL GAMES

RANK	TO	OPPONENT	DATE • SCHOOL
1	26	at Loyola Marymount	12/11/2021 • NMST
2	24	Northern New Mexico	01/30/2018 • NMST
	24	at Central Michigan	02/04/2015 • BG
4	22	at New Mexico	12/14/2019 • NMST
5	21	at Texas-El Paso • UTEP	11/30/2017 • NMST
6	20	at [19] Arizona	11/17/2019 • NMST
	20	vs. Chicago State	03/08/2018 • NMST
	20	Cleveland State	12/13/2014 • BG
9	19	vs. [17] Arkansas	03/19/2022 • NMST
	19	at Stephen F. Austin • SFA	01/22/2022 • NMST
	19	at Denver	12/10/2019 • NMST
	19	Northern Colorado	12/17/2018 • NMST

### **TURNOVERS FORCED • ALL GAMES**

RANK	TO	OPPONENT	DATE • SCHOOL
1	24	Prairie View A&M	12/03/2017 • NMST
2	22	Northern New Mexico	12/29/2019 • NMST
	22	at Texas-El Paso • UTEP	11/28/2018 • NMST
4	21	Texas A&M-Corpus Christi	11/07/2022 • MSU
	21	Northern New Mexico	12/18/2021 • NMST
	21	Chicago State	02/02/2019 • NMST
7	20	at [21] Auburn	01/14/2023 • MSU
	20	vs. Jackson State	12/14/2022 • MSU
	20	vs. Colorado State	11/25/2019 • NMST
	20	Eastern New Mexico	11/21/2018 • NMST
	20	Northern New Mexico	01/30/2018 • NMST

NO. 0 D.J. JEFFRIES • 20						
OPPONENT	GS	PTS	REB	ASST	BLK	STL
South Carolina State		5	4	4	4	1
Illinois-Chicago • UIC		14	4	0	0	2
vs. No. 14 Oregon		12	4	1	1	1
Alcorn State		15	4	3	0	3
Little Rock • UALR		15	3	0	2	0
Ole Miss		23	4	1	2	0
vs. North Carolina State	•	4	4	0	0	0
Bradley	•	10	9	0	2	0
at UAB	•	10	4	2	1	2
at No. 19 Tennessee	•	11	4	1	1	0
Jackson State	•	13	7	1	0	3
New Orleans	•	10	3	0	1	0
Tulane	•	14	7	8	3	0
Georgia	DNP					
at No. 23 Wichita State		3	4	0	1	0
at South Florida • USF	•	3	2	3	1	0
Cincinnati	•	18	4	1	1	0
at Tulsa		8	3	3	0	2
Southern Methodist • SM	U •	18	4	0	1	0
at Central Florida • UCF	•	0	4	0	0	0
Connecticut • UConn	DNP					
Temple	DNP					
South Florida • USF	DNP					
at Cincinnati	DNP					
at Connecticut • UConn	DNP					
East Carolina	DNP					
No. 22 Houston	DNP					
at Southern Methodist • SMI						
at Tulane	DNP					
Wichita State	DNP					
at No. 21 Houston	DNP					
TOTALS	13	206	82	28	21	14
IUIALS	13	200	02	20	21	14
NO. 0 D.J. JEFFRIES • 20	)20-21	• SOPH	IOMOR	E • MEM	PHIS	
OPPONENT	GS	PTS	REB	ASST	BLK	STL
vs. Saint Mary's	•	4	9	1	1	1
vs. Western Kentucky		6	10	2	0	0
vs. Va. Commonwealth • VC	U ·	17	5	1	1	0
Arkansas State		8	1	1	2	0
Central Arkansas	•	15	4	4	0	3
Mississinni Vallay Ctata		21			2	

OPPONENT	GS	PTS	REB	ASST	BLK	STL
vs. Saint Mary's	•	4	9	1	1	1
vs. Western Kentucky	•	6	10	2	0	0
vs. Va. Commonwealth • VCI	J •	17	5	1	1	0
Arkansas State	•	8	1	1	2	0
Central Arkansas	•	15	4	4	0	3
Mississippi Valley State	•	21	9	2	2	3
vs. Auburn	•	16	7	2	1	3
at Tulane	•	18	11	3	0	3
Tulsa	•	6	7	1	1	1
South Florida • USF	•	6	3	4	2	1
at Tulsa	•	5	2	0	0	1
Wichita State		5	10	2	0	C
at East Carolina		8	3	0	0	2
Southern Methodist • SMI	J	12	2	0	1	1
at Southern Methodist • SMU		1	2	2	1	(
Central Florida • UCF		9	7	0	0	1
Central Florida • UCF		11	4	2	0	1
East Carolina		12	4	1	0	(
Tulane		6	4	0	1	1
at Cincinnati		3	5	3	1	(
at South Florida • USF		9	4	4	1	(
at No. 9 Houston		6	3	1	0	1
vs. Central Florida • UCF		17	3	2	0	1
vs. No. 7 Houston		10	2	0	1	(
vs. Dayton		10	5	5	1	(
vs. Boise State		11	4	3	2	1
vs. Colorado State		9	7	6	0	(
vs. Mississippi State		15	5	2	5	1
TOTALS	11	276	142	54	24	26

OPPONENT	GS	PTS	REB	ASST	BLK	STL
North Alabama	•	7	4	1	2	2
Montana	•	15	2	0	0	1
Detroit • Mercy	•	10	5	0	0	1
Morehead State	•	13	10	2	0	0
vs. Louisville	•	4	3	1	2	1
vs. Richmond	•	13	4	1	2	0
Lamar	•	5	7	5	1	0
Minnesota	•	9	9	2	2	0
vs. Colorado State	•	7	6	3	0	0
Georgia State		15	4	1	1	0
Furman	•	14	4	2	0	0
vs. Winthrop		19	6	4	0	0
Arkansas	•	10	3	2	1	0
at Ole Miss	•	13	4	0	0	0
Georgia	•	7	5	5	3	0
No. 24 Alabama	•	5	2	1	1	1
at Florida	•	4	3	1	0	0
Ole Miss	•	11	4	2	1	3
at No. 12 Kentucky	•	5	4	1	0	0
at No. 13 Texas Tech	•	11	3	2	0	2
South Carolina	•	10	7	5	0	0
at Arkansas	•	5	6	3	0	1
No. 19 Tennessee	•	13	3	2	0	3
at LSU	•	8	6	2	0	0
at No. 25 Alabama	•	15	6	2	0	1
Missouri	•	12	2	5	0	2
at Missouri	•	6	2	0	1	1
at South Carolina	•	4	3	3	0	2
Vanderbilt	•	7	4	1	0	1
No. 5 Auburn	•	6	1	1	0	1
at Texas A&M	•	7	3	1	1	1
vs. South Carolina		0	2	2	0	0
vs. No. 9 Tennessee		12	6	1	0	0
at Virginia		0	1	0	0	0
TOTALS	31	302	144	63	18	24

OPPONENT	GS	PTS	REB	ASST	BLK	STL
Texas A&M-Corpus Christi	•	7	5	2	0	1
vs. Akron	•	15	2	1	0	0
Arkansas-Pine Bluff	•	10	6	2	0	2
South Dakota	•	12	9	2	0	1
vs. Marquette	•	2	4	0	0	0
vs. Utah	•	10	7	2	2	1
Omaha	•	10	3	2	1	1
Mississippi Valley State	•	12	4	2	0	0
at Minnesota	•	10	8	7	0	1
vs. Jackson State	•	15	5	3	0	2
Nicholls		9	6	3	1	1
vs. Drake		3	8	2	0	1
No. 8 Alabama		11	15	1	0	2
at No. 8 Tennessee		5	2	0	0	2
Ole Miss	•	6	8	1	0	4
at Georgia		10	7	2	2	1
at No. 21 Auburn		12	8	0	2	3
No. 9 Tennessee	•	9	4	0	0	3
Florida		3	2	2	1	1
at No. 2 Alabama	•	9	7	1	2	1
No. 11 TCU • Texas Christian	٠.	6	6	2	0	0
at South Carolina		7	4	1	0	1
Missouri		10	9	1	0	0
LSU		18	7	4	0	1
at Arkansas						
Kentucky						
at Ole Miss						
at Missouri						
Texas A&M						
South Carolina						
at Vanderbilt						

NO. 35 TOLU SMITH • 2018	-19•	FRES	HMAN•	WESTER	RN KENT	UCKY
OPPONENT	GS	PTS	REB	ASST	BLK	STL
at No. 25 Washington		3	0	0	0	0
UT Martin		6	7	0	0	0
vs. Valparaiso • Valpo		4	2	0	0	0
vs. West Virginia		9	2	1	0	0
vs. Central Florida • UCF		0	2	0	0	0
at Indiana State		0	1	0	0	0
Tennessee State		6	2	1	1	0
at Missouri State		2	0	0	0	0
at Arkansas		6	4	0	0	0
Troy		0	2	0	0	0
at Belmont		6	3	1	0	0
Saint Mary's		4	2	0	2	0
No. 15 Wisconsin		0	0	0	1	0
at Charlotte		4	3	0	2	0
at Old Dominion • ODU		2	1	0	0	0
at Marshall		6	3	0	1	0
Florida International • FIU		6	3	1	0	0
Florida Atlantic • FAU		1	1	1	0	0
Marshall [C-USA]		0	1	0	0	0
at Southern Miss • USM		0	1	0	0	0
at Louisiana Tech		5	9	1	2	0
Texas-San Antonio • UTSA		5	5	0	0	1
Texas-El Paso • UTEP		4	2	0	0	0
at Rice		4	3	0	0	0
at North Texas		4	3	0	0	0
Middle Tennessee		2	1	0	0	0
Alabama-Birmingham • UA	В	4	5	0	0	1
at Old Dominion • ODU		4	1	0	0	0
at Alabama-Birmingham • I	JAB	4	2	0	0	0
Southern Miss • USM		4	3	0	0	0
Texas-San Antonio • UTSA		2	1	1	0	0
vs. North Texas		5	5	1	1	0
vs. Southern Miss • USM		0	4	0	0	1
vs. Old Dominion • ODU		0	0	0	0	0
TOTALS	0	112	89	8	10	3

OPPONENT	GS	PTS	REB	ASST	BLK	STL
vs. Clemson	•	12	10	1	2	0
vs. Liberty	•	20	7	1	2	0
Texas State	•	12	5	1	1	0
North Texas	•	12	8	0	1	0
Jackson State	•	19	12	1	0	0
vs. Dayton	•	13	7	0	0	0
Central Arkansas	•	10	10	0	1	0
Mississippi Valley State	•	13	12	2	0	0
at Georgia	•	7	6	3	1	2
Kentucky	•	7	12	2	3	0
No. 13 Missouri	•	15	9	1	1	1
at Vanderbilt	•	18	8	0	1	0
Texas A&M	•	8	6	1	1	0
Florida	•	27	14	0	3	0
Ole Miss	•	10	6	2	0	0
at No. 18 Alabama	•	8	9	2	0	3
at No. 18 Tennessee	•	5	6	0	0	1
lowa State	•	16	7	2	0	2
at Arkansas	•	10	5	1	0	1
at South Carolina	•	9	8	1	0	0
LSU	•	24	11	2	1	0
Vanderbilt	•	7	6	0	1	0
at Ole Miss	•	12	6	2	0	1
South Carolina	•	9	13	2	0	0
No. 6 Alabama	•	12	13	0	0	1
at Texas A&M	•	8	6	5	1	1
at Auburn	•	20	9	0	0	2
vs. Kentucky	•	13	11	1	0	0
vs. No. 5 Alabama	•	13	6	1	0	0
vs. Saint Louis	•	8	6	1	0	2
vs. Richmond	DNP					
vs. Louisiana Tech	DNP					
vs. Memphis	DNP					
TOTALS	30	377	254	35	20	17

24 221 146 43 11 30

TOTALS

NO. 35 TOLU SMITH • 20 OPPONENT	GS	PTS	REB	ASST	BLK	STI
North Alabama	DNP	113	NLD	AJJI	DLK	311
Montana	DNP					
Detroit • Mercy	DNP					
Morehead State	DNP					
vs. Louisville	•	10	7	0	0	(
vs. Richmond	•	22	11	0	0	1
Lamar	•	14	11	1	0	2
Minnesota	•	7	4	1	0	(
vs. Colorado State	DNP					
Georgia State	DNP					
Furman	DNP					
vs. Winthrop	DNP					
Arkansas	•	18	6	0	0	
at Ole Miss	DNP					
Georgia	DNP		- 4			
No. 24 Alabama	•	6	4	0	0	(
at Florida Ole Miss	•	17 11	6 4	0 4	0 1	
	DNP	- 11	4	4	- 1	
at No. 12 Kentucky at No. 13 Texas Tech	DNP					
South Carolina	DNP					
at Arkansas		11	6	3	1	(
No. 19 Tennessee	•	8	3	1	0	(
at LSU	÷	15	7	0	1	
at No. 25 Alabama	·	4	3	0	1	(
Missouri	•	16	3	1	0	
at Missouri	•	6	8	1	1	
at South Carolina	•	21	2	0	1	(
Vanderbilt		22	8	2	0	2
No. 5 Auburn	•	22	12	2	2	
at Texas A&M		18	6	2	0	(
vs. South Carolina	•	20	12	0	0	
vs. No. 9 Tennessee	•	14	2	2	0	(
at Virginia					^	-
ar vii uiiid	•	16	11	2	0	
TOTALS No. 1 Tolu Smith • 202	20	298	136	2 22 MSU	8	20
TOTALS NO. 1 TOLU SMITH • 202 OPPONENT	20 2-23 GS	298 RS SE PTS	136 NIOR • I REB	22 MSU ASST	8 BLK	20 STI
TOTALS  NO. 1 TOLU SMITH • 202  OPPONENT  Texas A&M-Corpus Christi	20 2-23 GS	298 - RS SE - PTS - 19	136 NIOR • I REB 11	22 MSU ASST 3	<b>BLK</b>	STI
TOTALS  NO. 1 TOLU SMITH - 202  OPPONENT  Texas A&M-Corpus Christi vs. Akron	20 2-23 GS	298 • RS SE • PTS 19 26	136 NIOR • I REB 11 8	22 MSU ASST 3 1	8 BLK 1 0	<b>STI</b> (
TOTALS  NO. 1 TOLU SMITH • 202  OPPONENT  Texas A&M-Corpus Christi vs. Akron  Arkansas-Pine Bluff	20 (2-23 · GS ·	298 • RS SE • PTS 19 26 10	136 NIOR • I REB 11 8 9	22 MSU ASST 3 1 3	8 BLK 1 0	<b>STI</b> (
TOTALS  NO. 1 TOLU SMITH • 202 OPPONENT  Texas A&M-Corpus Christi vs. Akron Arkansas-Pine Bluff South Dakota	20 2-23 GS	298 PTS 19 26 10 16	136 NIOR • I REB 11 8 9 6	22 MSU ASST 3 1 3 1	8 BLK 1 0 1	STI (
TOTALS  NO. 1 TOLU SMITH • 202 OPPONENT  Texas A&M-Corpus Christi vs. Akron Arkansas-Pine Bluff South Dakota vs. Marquette	20 22-23 · GS ·	298 PTS 19 26 10 16 7	136 NIOR • I REB 11 8 9 6 16	22 MSU ASST 3 1 3 1 6	<b>BLK</b> 1  0  1  1  0	<b>STI</b> ((
TOTALS  NO. 1 TOLU SMITH • 202 OPPONENT  Texas A&M-Corpus Christi vs. Akron Arkansas-Pine Bluff South Dakota vs. Marquette vs. Utah	20 (2-23 · GS ·	298 PTS 19 26 10 16 7 16	136 NIOR • I REB 11 8 9 6 16 16	22 MSU ASST 3 1 3 1 6 0	8 BLK 1 0 1 1 0 2	STI (
TOTALS  NO. 1 TOLU SMITH • 202 OPPONENT  Texas A&M-Corpus Christi vs. Akron Arkansas-Pine Bluff South Dakota vs. Marquette vs. Utah Omaha	20 GS	298 PTS 19 26 10 16 7 16 12	136 NIOR • I REB 11 8 9 6 16 16 16	22 MSU ASST 3 1 3 1 6	8 BLK 1 0 1 1 0 2	20 STI
TOTALS  NO. 1 TOLU SMITH • 202 OPPONENT  Texas A&M-Corpus Christi vs. Akron Arkansas-Pine Bluff South Dakota vs. Marquette vs. Utah Omaha Mississippi Valley State	20 c2-23 c c c c c c c c c c c c c c c c c c c	298 PTS 19 26 10 16 7 16 12 24	136 NIOR • I REB 11 8 9 6 16 16 8 6	22 MSU ASST 3 1 3 1 6 0 2 1	8 BLK 1 0 1 1 0 2 1 0	STI (( ( (
NO. 1 TOLU SMITH - 202 OPPONENT Texas A&M-Corpus Christi vs. Akron Arkansas-Pine Bluff South Dakota vs. Marquette vs. Utah Omaha Mississippi Valley State at Minnesota vs. Jackson State	20 GS ·	298 PRS SEPTS 19 26 10 16 7 16 12 24 20	136 NIOR • I REB 11 8 9 6 16 16 8 6 5	22 MSU ASST 3 1 3 1 6 0 2	8 BLK 1 0 1 1 0 2	STI (
NO. 1 TOLU SMITH - 202 OPPONENT Texas A&M-Corpus Christi vs. Akron Arkansas-Pine Bluff South Dakota vs. Marquette vs. Utah Omaha Mississippi Valley State at Minnesota	20 c2-23 c c c c c c c c c c c c c c c c c c c	298 - RS SE - PTS - 19 - 26 - 10 - 16 - 7 - 16 - 12 - 24 - 20 - 13	136 NIOR • I REB 11 8 9 6 16 16 16 8 6 5	22 MSU ASST 3 1 3 1 6 0 2 1 1	8 BLK 1 0 1 1 0 2 1 0 2	200 STI ( ( ( ) 1 1 1 1 1 1 1 1 1 1 1 1 ( ( ) ( )
NO. 1 TOLU SMITH - 202 OPPONENT Texas A&M-Corpus Christi vs. Akron Arkansas-Pine Bluff South Dakota vs. Marquette vs. Utah Omaha Mississippi Valley State at Minnesota vs. Jackson State	20 CS	298 PRS SEPTS 19 26 10 16 7 16 12 24 20	136 NIOR • I REB 11 8 9 6 16 16 8 6 5	22 MSU ASST 3 1 3 1 6 0 2 1 1 3 3	8 BLK 1 0 1 1 0 2 1 0 2	200 STI ( ( ( ( ( ( ( ( ( ( ( ( ( ( ( ( ( ( (
TOTALS  NO. 1 TOLU SMITH - 202 OPPONENT  Texas A&M-Corpus Christi vs. Akron Arkansas-Pine Bluff South Dakota vs. Marquette vs. Utah Omaha Mississippi Valley State at Minnesota vs. Jackson State Nicholls	20 CS	298  RS SE PTS  19 26 10 16 7 16 12 24 20 13 15	136 NIOR • I REB 11 8 9 6 16 16 8 6 5 5 8	22 MSU ASST 3 1 3 1 6 0 2 1 1 3 0	8 BLK 1 0 1 1 0 2 1 0 2 1 0	200 STII ( ( ( ( ( ( ( ( ( ( ( ( ( ( ( ( ( (
TOTALS  NO. 1 TOLU SMITH - 202 OPPONENT  Texas A&M-Corpus Christi vs. Akron Arkansas-Pine Bluff South Dakota vs. Marquette vs. Utah Omaha Mississippi Valley State at Minnesota vs. Jackson State Nicholls vs. Drake No. 8 Alabama	20 CS	298  RS SEPTS  19 26 10 16 7 16 12 24 20 13 15 9	136 NIOR • I REB 11 8 9 6 16 16 8 6 5 5 8 6	22 MSU ASST 3 1 3 1 6 0 2 1 1 3 0 1	8 BLK 1 0 1 1 0 2 1 0 2 1 0 2	200
TOTALS  NO. 1 TOLU SMITH - 202 OPPONENT  Texas A&M-Corpus Christi vs. Akron Arkansas-Pine Bluff South Dakota vs. Marquette vs. Utah Omaha Mississippi Valley State at Minnesota vs. Jackson State Nicholls vs. Drake	20 CS	298 RS SEI PTS 19 26 10 16 7 16 12 24 20 13 15 9 5 5	136 NIOR • I REB 11 8 9 6 16 16 8 6 5 5 8 6	22  MSU  ASST  3  1  6  0  2  1  1  3  0  1  1	8 BLK 1 0 1 1 0 2 1 0 2 1 0 0 1 1 1 1 1 1 1 1	200 STI ( ( ( ( ( ( ( ( ( ( ( ( ( ( ( ( ( ( (
NO. 1 TOLU SMITH - 202 OPPONENT Texas A&M-Corpus Christi vs. Akron Arkansas-Pine Bluff South Dakota vs. Marquette vs. Utah Omaha Mississippi Valley State at Minnesota vs. Jackson State Nicholls vs. Drake No. 8 Alabama at No. 8 Tennessee	20 CS	298 RS SE PTS 19 26 10 16 7 16 12 24 20 13 15 9 5	136 NIOR - I REB 11 8 9 6 16 16 8 6 5 5 8 6 6 6 2	22 MSU ASST 3 1 3 1 6 0 2 1 1 3 0 1 1 1	8 BLK 1 0 1 1 0 2 1 0 2 1 0 0 1 0 0 0 0 0 0	2(C
NO. 1 TOLU SMITH • 202 OPPONENT Texas A&M-Corpus Christi vs. Akron Arkansas-Pine Bluff South Dakota vs. Marquette vs. Utah Omaha Mississippi Valley State at Minnesota vs. Jackson State Nicholls vs. Drake No. 8 Alabama at No. 8 Tennessee Ole Miss at Georgia	20 22-23 · · · · · · · · · · · · · · · · · · ·	298 RS SEI PTS 19 26 10 16 7 16 12 24 20 13 15 9 5 9 12	136 NIOR - 1 REB 11 8 9 6 16 16 8 6 5 5 8 8 6 6 6 2 5 5	22 ASSU ASST 3 1 1 3 1 6 6 0 2 1 1 1 3 0 0 1 1 1 1 1 1 1 1	8 BLK 1 0 1 1 0 2 1 0 2 1 0 0 1 0 0 0 0	20
NO. 1 TOLU SMITH • 202 OPPONENT Texas A&M-Corpus Christi vs. Akron Arkansas-Pine Bluff South Dakota vs. Marquette vs. Utah Omaha Mississippi Valley State at Minnesota vs. Jackson State Nicholls vs. Drake No. 8 Alabama at No. 8 Tennessee Ole Miss at Georgia at No. 21 Auburn	20 22-23 · · · · · · · · · · · · · · · · · · ·	298  RS SE PTS  19 26 10 16 7 16 12 24 20 13 15 9 5 9 12 5	136 NIOR - 1 REB 11 8 9 6 116 18 6 6 5 5 8 6 6 6 2 5 5 5	22 ASST 3 1 3 1 6 6 0 2 1 1 1 3 3 0 1 1 1 1 1 2	8 BLK 1 0 1 1 0 2 1 0 2 1 0 0 0 0 0 0	20 STI (()
NO. 1 TOLU SMITH • 202 OPPONENT Texas A&M-Corpus Christi vs. Akron Arkansas-Pine Bluff South Dakota vs. Marquette vs. Utah Omaha Mississippi Valley State at Minnesota vs. Jackson State Nicholls vs. Drake No. 8 Alabama at No. 8 Tennessee Ole Miss at Georgia at No. 21 Auburn No. 9 Tennessee	20 22-23 · · · · · · · · · · · · · · · · · · ·	298  RS SE PTS  19 26 10 16 7 16 12 24 20 13 15 9 5 9 12 5 20	136 NIOR - I	22 ASST 3 1 3 1 6 6 0 2 1 1 1 3 3 0 1 1 1 1 1 1 2 1 1	8 BLK 1 0 1 1 0 2 1 1 0 0 1 1 0 0 0 0 0 0	20
TOTALS  NO. 1 TOLU SMITH - 202 OPPONENT  Texas A&M-Corpus Christi vs. Akron Arkansas-Pine Bluff South Dakota vs. Marquette vs. Utah Omaha Mississippi Valley State at Minnesota vs. Jackson State Nicholls vs. Drake No. 8 Alabama at No. 8 Tennessee Ole Miss	20 22-23 · · · · · · · · · · · · · · · · · · ·	298 PRS SEI PTS 19 26 10 16 7 16 12 24 20 13 15 9 5 9 12 5 20 11	136 NIOR - I 1 1 8 9 6 16 16 8 6 5 5 8 6 6 6 2 5 5 10 10 10	22 ASST 3 1 3 1 6 6 0 2 1 1 1 3 3 0 1 1 1 1 1 1 2 1 0 0 0 0 0 0 0 0 0 0 0	8 BLK 1 0 1 1 0 2 1 0 0 1 1 0 0 0 0 0 0 2	20
NO. 1 TOLU SMITH • 202 OPPONENT Texas A&M-Corpus Christi vs. Akron Arkansas-Pine Bluff South Dakota vs. Marquette vs. Utah Omaha Mississippi Valley State at Minnesota vs. Jackson State Nicholls vs. Drake No. 8 Alabama at No. 8 Tennessee Ole Miss at Georgia at No. 21 Auburn No. 9 Tennessee Florida at No. 2 Alabama	20 22-23 · GS ·	298 PRS SEI PTS 19 26 10 16 7 16 12 24 20 13 15 9 12 5 20 11 12	136 NIOR - I 11 8 9 6 16 16 8 6 5 5 8 6 6 6 2 5 5 10 10 11 11	22 ASST 3 1 3 1 6 6 0 2 2 1 1 3 3 0 1 1 1 1 1 2 2 1 1 0 0 1 1	8 BLK 1 0 1 1 0 2 1 0 0 1 1 0 0 0 0 0 0 0 0	20 STI
NO. 1 TOLU SMITH - 202 OPPONENT Texas A&M-Corpus Christi vs. Akron Arkansas-Pine Bluff South Dakota vs. Marquette vs. Utah Omaha Mississippi Valley State at Minnesota vs. Jackson State Nicholls vs. Drake No. 8 Tennessee Ole Miss at Georgia at No. 21 Auburn No. 9 Tennessee Florida at No. 2 Alabama No. 11 TCU - Texas Christia at South Carolina	20 22-23 · GS ·	298 PRS SEI PTS 19 26 10 16 7 16 12 24 20 13 15 5 9 12 5 20 11 12 15 27	136 NIOR - I 1 1 8 9 6 16 16 8 6 6 5 5 5 10 10 11 7 13 8 8	22 MSU ASST 3 1 1 3 1 6 6 0 2 2 1 1 1 1 1 1 1 2 2 1 1 0 0 1 1 3 3 5 2 2	8 BLK 1 0 1 1 0 2 1 0 0 0 0 0 0 0 0 1	20
NO. 1 TOLU SMITH - 202 OPPONENT Texas A&M-Corpus Christi vs. Akron Arkansas-Pine Bluff South Dakota vs. Marquette vs. Utah Omaha Mississippi Valley State at Minnesota vs. Jackson State Nicholls vs. Drake No. 8 Alabama at No. 8 Tennessee Ole Miss at Georgia at No. 21 Auburn No. 9 Tennessee Florida at No. 2 Alabama No. 11 TCU - Texas Christia at South Carolina Missouri	20 (2-23 (GS)	298 PRS SEI PTS 19 26 10 16 7 16 12 24 20 13 15 9 12 5 20 11 12 15 27	136 NIOR - 1 1 1 8 9 6 16 16 8 6 6 5 5 5 10 10 11 7 13 8 12	22 ASST 3 1 3 1 6 6 0 2 2 1 1 1 3 0 1 1 1 1 2 2 1 1 0 0 1 3 5 5	8 BLK 1 0 0 1 1 1 0 0 2 1 1 0 0 0 0 0 0 0 2 2 0 0 1 1 4	20
NO. 1 TOLU SMITH - 202 OPPONENT Texas A&M-Corpus Christi vs. Akron Arkansas-Pine Bluff South Dakota vs. Marquette vs. Utah Omaha Mississippi Valley State at Minnesota vs. Jackson State Nicholls vs. Drake No. 8 Alabama at No. 8 Tennessee Ole Miss at Georgia at No. 21 Auburn No. 9 Tennessee Florida at No. 2 Alabama No. 11 TCU • Texas Christia at South Carolina Missouri LSU	20 (2-23 (GS)	298 PRS SEI PTS 19 26 10 16 7 16 12 24 20 13 15 5 9 12 5 20 11 12 15 27	136 NIOR - I 1 1 8 9 6 16 16 8 6 6 5 5 5 10 10 11 7 13 8 8	22 MSU ASST 3 1 1 3 1 6 6 0 2 2 1 1 1 1 1 1 1 2 2 1 1 0 0 1 1 3 3 5 2 2	8 BLK 1 0 1 1 0 2 1 0 0 0 0 0 0 0 1 1 1 1 1 1	20
NO. 1 TOLU SMITH - 202 OPPONENT Texas A&M-Corpus Christi vs. Akron Arkansas-Pine Bluff South Dakota vs. Marquette vs. Utah Omaha Mississippi Valley State at Minnesota vs. Jackson State Nicholls vs. Drake No. 8 Alabama at No. 8 Tennessee Ole Miss at Georgia at No. 21 Auburn No. 9 Tennessee Florida at No. 2 Alabama No. 11 TCU - Texas Christia at South Carolina Missouri LSU at Arkansas	20 (2-23 (GS)	298 PRS SEI PTS 19 26 10 16 7 16 12 24 20 13 15 5 9 12 5 20 11 12 15 27	136 NIOR - 1 1 1 8 9 6 16 16 8 6 6 5 5 5 10 10 11 7 13 8 12	22 MSU ASST 3 1 1 3 1 6 6 0 2 2 1 1 1 1 1 1 1 2 2 1 1 0 0 1 1 3 3 5 5 2 2 2	8 BLK 1 0 1 1 1 0 2 1 0 0 2 1 0 0 0 0 1 1 1 1	20 STI
TOTALS  NO. 1 TOLU SMITH • 202 OPPONENT Texas A&M-Corpus Christi vs. Akron Arkansas-Pine Bluff South Dakota vs. Marquette vs. Utah Omaha Mississippi Valley State at Minnesota vs. Jackson State Nicholls vs. Drake No. 8 Alabama at No. 8 Tennessee Ole Miss at Georgia at No. 21 Auburn No. 9 Tennessee Florida at No. 2 Alabama No. 11 TCU • Texas Christia at South Carolina Missouri LSU at Arkansas Kentucky	20 (2-23 (GS)	298 PRS SEI PTS 19 26 10 16 7 16 12 24 20 13 15 5 9 12 5 20 11 12 15 27	136 NIOR - 1 1 1 8 9 6 16 16 8 6 6 5 5 5 10 10 11 7 13 8 12	22 MSU ASST 3 1 1 3 1 6 6 0 2 2 1 1 1 1 1 1 1 2 2 1 1 0 0 1 1 3 3 5 5 2 2 2	8 BLK 1 0 1 1 1 0 2 1 0 0 2 1 0 0 0 0 1 1 1 1	20 STI
TOTALS  NO. 1 TOLU SMITH • 202 OPPONENT Texas A&M-Corpus Christi vs. Akron Arkansas-Pine Bluff South Dakota vs. Marquette vs. Utah Omaha Mississippi Valley State at Minnesota vs. Jackson State Nicholls vs. Drake No. 8 Alabama at No. 8 Tennessee Ole Miss at Georgia at No. 21 Auburn No. 9 Tennessee Florida at No. 2 Alabama No. 11 TCU • Texas Christia at South Carolina Missouri LSU at Arkansas Kentucky at Ole Miss	20 (2-23 (GS)	298 PRS SEI PTS 19 26 10 16 7 16 12 24 20 13 15 5 9 12 5 20 11 12 15 27	136 NIOR - 1 1 1 8 9 6 16 16 8 6 6 5 5 5 10 10 11 7 13 8 12	22 MSU ASST 3 1 1 3 1 6 6 0 2 2 1 1 1 1 1 1 2 2 1 1 0 0 1 1 3 3 5 2 2 2 2	8 BLK 1 0 1 1 1 0 2 1 0 0 2 1 0 0 0 0 1 1 1 1	200 STII ( ( ( ( ( ( ( ( ( ( ( ( ( ( ( ( ( (
TOTALS  NO. 1 TOLU SMITH • 202 OPPONENT Texas A&M-Corpus Christi vs. Akron Arkansas-Pine Bluff South Dakota vs. Marquette vs. Utah Omaha Mississippi Valley State at Minnesota vs. Jackson State Nicholls vs. Drake No. 8 Alabama at No. 8 Tennessee Ole Miss at Georgia at No. 21 Auburn No. 9 Tennessee Florida at No. 2 Alabama No. 11 TCU • Texas Christia at South Carolina Missouri LSU at Arkansas Kentucky at Ole Miss at Missouri	20 (2-23 (GS)	298 PRS SEI PTS 19 26 10 16 7 16 12 24 20 13 15 5 9 12 5 20 11 12 15 27	136 NIOR - 1 1 1 8 9 6 16 16 8 6 6 5 5 5 10 10 11 7 13 8 12	22 MSU ASST 3 1 1 3 1 6 6 0 2 2 1 1 1 1 1 1 2 2 1 1 0 0 1 1 3 3 5 2 2 2 2	8 BLK 1 0 1 1 1 0 2 1 0 0 2 1 0 0 0 0 1 1 1 1	20 STI
NO. 1 TOLU SMITH - 202 OPPONENT Texas A&M-Corpus Christi vs. Akron Arkansas-Pine Bluff South Dakota vs. Marquette vs. Utah Omaha Mississippi Valley State at Minnesota vs. Jackson State Nicholls vs. Drake No. 8 Alabama at No. 8 Tennessee Ole Miss at Georgia at No. 21 Auburn No. 9 Tennessee Florida at No. 2 Alabama at No. 2 Alabama No. 11 TCU - Texas Christia at South Carolina Missouri LSU at Arkansas Kentucky at Ole Miss at Missouri Texas A&M	20 (2-23 (GS)	298 PRS SEI PTS 19 26 10 16 7 16 12 24 20 13 15 5 9 12 5 20 11 12 15 27	136 NIOR - 1 1 1 8 9 6 16 16 8 6 6 5 5 5 10 10 11 7 13 8 12	22 MSU ASST 3 1 1 3 1 6 6 0 2 2 1 1 1 1 1 1 2 2 1 1 0 0 1 1 3 3 5 2 2 2 2	8 BLK 1 0 1 1 1 0 2 1 0 0 2 1 0 0 0 0 1 1 1 1	20 STI
NO. 1 TOLU SMITH - 202 OPPONENT Texas A&M-Corpus Christi vs. Akron Arkansas-Pine Bluff South Dakota vs. Marquette vs. Utah Omaha Mississippi Valley State at Minnesota vs. Jackson State Nicholls vs. Drake No. 8 Alabama at No. 8 Tennessee Ole Miss at Georgia at No. 21 Auburn No. 9 Tennessee Florida at No. 2 Alabama No. 11 TCU - Texas Christia at South Carolina Missouri LSU at Arkansas Kentucky at Ole Miss at Missouri	20 (2-23 (GS)	298 PRS SEI PTS 19 26 10 16 7 16 12 24 20 13 15 5 9 12 5 20 11 12 15 27	136 NIOR - 1 1 1 8 9 6 16 16 8 6 6 5 5 5 10 10 11 7 13 8 12	22 MSU ASST 3 1 1 3 1 6 6 0 2 2 1 1 1 1 1 1 2 2 1 1 0 0 1 1 3 3 5 2 2 2 2	8 BLK 1 0 1 1 1 0 2 1 0 0 2 1 0 0 0 0 1 1 1 1	20 STI

OPPONENT	GS	PTS	REB	ASST	BLK	ST
Charleston Southern		9	4	0	0	
North Florida		2	1	0	0	
vs. UMass Lowell		2	1	2	0	
at Saint Louis		5	1	3	0	
Campbell		8	5	2	0	
No. 17 North Carolina • UI	VC	17	1	0	0	
Boston College		12	2	2	0	
at No. 19 Clemson		7	10	3	2	
Miami • Florida		2	1	3	0	
at Florida State • FSU	•	6	1	1	0	
at North Carolina • UNC		0	0	1	0	
Wake Forest		9	3	2	2	
at Syracuse		5	0	1	0	
No. 14 Virginia • UVA		2	2	0	0	
at Boston College		19	6	2	1	
Syracuse		4	2	2	0	
Duke	•	13	2	1	11	
at Pittsburgh • Pitt		2	5	6	0	
at Wake Forest		8	2	0	0	
at No. 15 Virginia • UVA		12	4	1	1	
Pittsburgh • Pitt		2	5	3	0	
at Notre Dame		8	2	3	1	
vs. Syracuse		6	2	2	0	
vs. Davidson		2	0	1	0	
vs. Colorado State		8	1	2	0	
TOTALS	2	170	63	43	8	3
NO. 3 SHAKEEL MOORE	. 2021	1-22 - 5	припл	ORF . N	ıcıı	
OPPONENT	GS	PTS	REB	ASST	BLK	ST
North Alabama	•	8	3	1	0	
Montana		15	4	2	1	
Detroit • Mercy		19	2	2	1	
Morehead State		13	0	0	1	
vs. Louisville		9	5	1	0	
vs. Richmond		8	5	4	0	
Lamar		7	1	2	3	
Minnesota		5	2	2	1	
vs. Colorado State		13	6	2	0	
Georgia State		9	6	4	1	
Furman		12	6	4	0	
vs. Winthrop		10	1	0	1	
Arkansas		15	2	5	0	
at Ole Miss		7	1	1	0	
Georgia		8	2	2	0	
No. 24 Alabama		15	5	1	0	
at Florida	•	18	0	1	0	
Ole Miss		10	3	7	0	
at No. 12 Kentucky		9	3	4	1	
at 110. 12 hentacky		2	1	0	0	
at No. 13 Texas Tech					•	
	•				0	
South Carolina	•	4	2	3	0	
South Carolina at Arkansas	•	4 2	2	3	0	
South Carolina at Arkansas No. 19 Tennessee	•	4 2 5	2 2 3	3 0 2	0	
South Carolina at Arkansas No. 19 Tennessee at LSU	•	4 2 5 3	2 2 3 4	3 0 2 1	0 0 0	
South Carolina at Arkansas No. 19 Tennessee at LSU at No. 25 Alabama	•	4 2 5 3 3	2 2 3 4	3 0 2 1	0 0 0	
South Carolina at Arkansas No. 19 Tennessee at LSU at No. 25 Alabama Missouri	•	4 2 5 3 3 2	2 2 3 4 1 4	3 0 2 1 1 4	0 0 0 0	
South Carolina at Arkansas No. 19 Tennessee at LSU at No. 25 Alabama Missouri at Missouri	•	4 2 5 3 3 2 9	2 2 3 4 1 4 7	3 0 2 1 1 4 0	0 0 0 0 0	
South Carolina at Arkansas No. 19 Tennessee at LSU at No. 25 Alabama Missouri at Missouri at South Carolina	•	4 2 5 3 3 2 9 6	2 2 3 4 1 4 7 2	3 0 2 1 1 4 0	0 0 0 0 0 0	
South Carolina at Arkansas No. 19 Tennessee at LSU at No. 25 Alabama Missouri at Missouri at South Carolina Vanderbilt	•	4 2 5 3 3 2 9 6	2 2 3 4 1 4 <b>7</b> 2	3 0 2 1 1 4 0 1 2	0 0 0 0 0 0 0	
South Carolina at Arkansas No. 19 Tennessee at LSU at No. 25 Alabama Missouri at Missouri at South Carolina Vanderbilt No. 5 Auburn	•	4 2 5 3 3 2 9 6 9	2 2 3 4 1 4 7 2 1	3 0 2 1 1 4 0 1 2	0 0 0 0 0 0 0 0	
South Carolina at Arkansas No. 19 Tennessee at LSU at No. 25 Alabama Missouri at Missouri at South Carolina Vanderbilt No. 5 Auburn at Texas A&M	•	4 2 5 3 3 2 9 6 9 6 5	2 2 3 4 1 4 7 2 1 2 2	3 0 2 1 1 4 0 1 2 4	0 0 0 0 0 0 0 0	
South Carolina at Arkansas No. 19 Tennessee at LSU at No. 25 Alabama Missouri at Missouri at South Carolina Vanderbilt No. 5 Auburn at Texas A&M vs. South Carolina	•	4 2 5 3 3 2 9 6 9 6 5 12	2 2 3 4 1 4 7 2 1 2 2 5	3 0 2 1 1 4 0 1 2 4 1 5	0 0 0 0 0 0 0 0 0	
at No. 13 Texas Tech South Carolina at Arkansas No. 19 Tennessee at LSU at No. 25 Alabama Missouri at Missouri at South Carolina Vanderbilt No. 5 Auburn at Texas A&M vs. South Carolina vs. No. 9 Tennessee at Virginia	•	4 2 5 3 3 2 9 6 9 6 5	2 2 3 4 1 4 7 2 1 2 2	3 0 2 1 1 4 0 1 2 4	0 0 0 0 0 0 0 0	

NO 2 CHAVEEL MOODE	2022		INIAD	MCII		
NO. 3 SHAKEEL MOORE OPPONENT	• 2022 GS	PTS	REB	ASST	BLK	STL
Texas A&M-Corpus Christi		11	4	0	0	3
vs. Akron		6	6	2	0	4
Arkansas-Pine Bluff		8	4	1	0	1
South Dakota		6	1	3	0	5
vs. Marquette		8	2	0	0	3
vs. Utah		0	4	3	0	1
Omaha Mississippi Valley State		6 4	<u>1</u> 5	4 6	1 0	4 2
at Minnesota		17	3	1	0	4
vs. Jackson State		5	2	5	2	0
Nicholls	DNP					
vs. Drake	DNP					
No. 8 Alabama		6	2	4	0	1
at No. 8 Tennessee		2	1	0	0	1
Ole Miss at Georgia		7 15	2	3	0	<u>2</u>
at No. 21 Auburn		7	4	1	1	2
No. 9 Tennessee		20	2	2	0	3
Florida		12	5	0	0	0
at No. 2 Alabama	•	5	5	4	1	0
No. 11 TCU • Texas Christia	n •	11	2	5	0	0
at South Carolina	•	22	4	3	0	3
Missouri	•	8	1	1	0	3
LSU	•	13	4	1	0	0
at Arkansas						
Kentucky at Ole Miss						
at Missouri						
Texas A&M						
South Carolina						
at Vanderbilt						
TOTALS	5	199	67	47	5	46
NO. 4 CAMERON MATTH			21 • FRE			
ADDANIENT	~~	DTC	DED	ACCT	DIV	CTI
OPPONENT vs. Clemson	GS	PTS R	REB	ASST	BLK	STL
vs. Clemson	GS ·	8	5	0	0	3
	•					
vs. Clemson vs. Liberty	•	8	5	0	0	<b>3</b>
vs. Clemson vs. Liberty Texas State	•	8 2 0	5 2 3	0 2 <b>5</b>	0 0 0	3 1 2
vs. Clemson vs. Liberty Texas State North Texas Jackson State vs. Dayton	•	8 2 0 0 2 5	5 2 3 2 4 2	0 2 5 3 2	0 0 0 0 1	3 1 2 0 1 2
vs. Clemson vs. Liberty Texas State North Texas Jackson State vs. Dayton Central Arkansas	•	8 2 0 0 2 5 5	5 2 3 2 4 2 2	0 2 5 3 2 1 2	0 0 0 0 1 1	3 1 2 0 1 2 0
vs. Clemson vs. Liberty Texas State North Texas Jackson State vs. Dayton Central Arkansas Mississippi Valley State	•	8 2 0 0 2 5 5 2	5 2 3 2 4 2 2 2 3	0 2 5 3 2 1 2 3	0 0 0 0 1 1 1	3 1 2 0 1 2 0 1
vs. Clemson vs. Liberty Texas State North Texas Jackson State vs. Dayton Central Arkansas Mississippi Valley State at Georgia	•	8 2 0 0 2 5 5 2 2	5 2 3 2 4 2 2 2 3 2	0 2 5 3 2 1 2 3 1	0 0 0 0 1 1 1 0	3 1 2 0 1 2 0 1 2
vs. Clemson vs. Liberty Texas State North Texas Jackson State vs. Dayton Central Arkansas Mississippi Valley State at Georgia Kentucky	•	8 2 0 0 2 5 5 2 2 2	5 2 3 2 4 2 2 2 3 2	0 2 5 3 2 1 2 3 1	0 0 0 0 1 1 1 0 0	3 1 2 0 1 2 0 1 2 0
vs. Clemson vs. Liberty Texas State North Texas Jackson State vs. Dayton Central Arkansas Mississippi Valley State at Georgia	•	8 2 0 0 2 5 5 2 2	5 2 3 2 4 2 2 2 3 2 4 3	0 2 5 3 2 1 2 3 1 1	0 0 0 0 1 1 1 0 0	3 1 2 0 1 2 0 1 2 0 1 2 0
vs. Clemson vs. Liberty Texas State North Texas Jackson State vs. Dayton Central Arkansas Mississippi Valley State at Georgia Kentucky No. 13 Missouri	•	8 2 0 0 2 5 5 5 2 2 2	5 2 3 2 4 2 2 2 3 2	0 2 5 3 2 1 2 3 1	0 0 0 0 1 1 1 0 0	3 1 2 0 1 2 0 1 2 0
vs. Clemson vs. Liberty Texas State North Texas Jackson State vs. Dayton Central Arkansas Mississippi Valley State at Georgia Kentucky No. 13 Missouri at Vanderbilt	•	8 2 0 0 2 5 5 5 2 2 2 4 1	5 2 3 2 4 2 2 3 2 4 3 0	0 2 5 3 2 1 2 3 1 1 0	0 0 0 0 1 1 1 0 0	3 1 2 0 1 2 0 1 2 2 2 0
vs. Clemson vs. Liberty Texas State North Texas Jackson State vs. Dayton Central Arkansas Mississippi Valley State at Georgia Kentucky No. 13 Missouri at Vanderbilt Texas A&M Florida Ole Miss	•	8 2 0 0 2 5 5 2 2 2 4 1 5 2	5 2 3 2 4 2 2 3 2 4 3 0 3 4 0	0 2 5 3 2 1 2 3 1 1 0 0 1 1 2	0 0 0 0 1 1 1 0 0 0 0 1 0	3 1 2 0 1 2 0 1 2 2 0 1 2 0 1 0 1 0 0 1 0 0 0 0
vs. Clemson vs. Liberty Texas State North Texas Jackson State vs. Dayton Central Arkansas Mississippi Valley State at Georgia Kentucky No. 13 Missouri at Vanderbilt Texas A&M Florida Ole Miss at No. 18 Alabama	•	8 2 0 0 2 5 5 2 2 2 4 1 5 2 2 0 6	5 2 3 2 4 2 2 3 2 4 3 0 3 4 0 7	0 2 5 3 2 1 2 3 1 1 0 0 0 1 1 2	0 0 0 0 1 1 1 0 0 0 0 1 0 1 0 0	3 1 2 0 1 2 0 1 2 2 0 1 2 0 1 0 1 2 0 0 0 0
vs. Clemson vs. Liberty Texas State North Texas Jackson State vs. Dayton Central Arkansas Mississippi Valley State at Georgia Kentucky No. 13 Missouri at Vanderbilt Texas A&M Florida Ole Miss at No. 18 Alabama at No. 18 Tennessee	•	8 2 0 0 2 5 5 2 2 2 4 1 5 2 0 6 4	5 2 3 2 4 2 2 3 2 4 3 0 3 4 0 7	0 2 5 3 2 1 2 3 1 1 0 0 1 1 2 0	0 0 0 0 1 1 1 0 0 0 0 1 0 0 0 1 0 0 0 0	3 1 2 0 1 2 0 1 2 2 2 0 0 1 2 2 0 0 1 0 0 0 0
vs. Clemson vs. Liberty Texas State North Texas Jackson State vs. Dayton Central Arkansas Mississippi Valley State at Georgia Kentucky No. 13 Missouri at Vanderbilt Texas A&M Florida Ole Miss at No. 18 Alabama at No. 18 Tennessee lowa State	•	8 2 0 0 2 5 5 5 2 2 2 2 4 1 5 2 0 0 0 0 0 0 0 0 0 0 0 0 0 0 0 0 0 0	5 2 3 2 4 2 2 2 3 3 0 3 4 0 7 7 2 2 2 2 2 2 2 2 3 3 3 3 4 7 7 2 2 3 3 3 3 3 3 3 3 3 3 3 3 3 3 3 3	0 2 5 3 2 1 2 3 1 1 0 0 0 1 1 2 0	0 0 0 0 1 1 1 1 0 0 0 0 0 1 1 0 0 0 0 0	3 1 2 0 1 2 0 1 2 2 0 1 2 2 0 0 1 2 0 0 1 0 0 0 0
vs. Clemson vs. Liberty Texas State North Texas Jackson State vs. Dayton Central Arkansas Mississippi Valley State at Georgia Kentucky No. 13 Missouri at Vanderbilt Texas A&M Florida Ole Miss at No. 18 Alabama at No. 18 Tennessee lowa State at Arkansas	•	8 2 0 0 0 2 5 5 5 2 2 2 2 4 4 1 1 5 5 2 0 6 6 4 4 2 0 0	5 2 3 2 4 4 2 2 2 3 3 0 3 4 0 7 7 2 2 2 2 2 2 2 2 2 2 2 2 2 2 2 2 2	0 2 5 3 2 1 2 3 1 1 0 0 0 1 1 2 0 0 0 0 0 0 0 0 0 0 0 0	0 0 0 0 1 1 1 0 0 0 0 0 1 1 1 0 0 0 0 0	3 1 2 0 1 2 0 1 2 2 2 0 1 0 0 1 2 2 0 0 1 0 0 0 0
vs. Clemson vs. Liberty Texas State North Texas Jackson State vs. Dayton Central Arkansas Mississippi Valley State at Georgia Kentucky No. 13 Missouri at Vanderbilt Texas A&M Florida Ole Miss at No. 18 Alabama at No. 18 Tennessee lowa State at Arkansas at South Carolina		8 2 0 0 2 5 5 5 2 2 2 2 4 1 5 2 0 0 0 0 0 0 0 0 0 0 0 0 0 0 0 0 0 0	5 2 3 2 4 2 2 2 3 3 0 3 4 0 7 7 2 2 2 2 2 2 2 2 3 3 3 3 4 7 7 2 2 3 3 3 3 3 3 3 3 3 3 3 3 3 3 3 3	0 2 5 3 2 1 2 3 1 1 0 0 0 1 1 2 0	0 0 0 0 1 1 1 1 0 0 0 0 0 1 1 0 0 0 0 0	3 1 2 0 1 2 0 1 2 2 0 1 2 2 0 0 1 2 0 0 1 0 0 0 0
vs. Clemson vs. Liberty Texas State North Texas Jackson State vs. Dayton Central Arkansas Mississippi Valley State at Georgia Kentucky No. 13 Missouri at Vanderbilt Texas A&M Florida Ole Miss at No. 18 Alabama at No. 18 Tennessee lowa State at Arkansas	•	8 2 0 0 0 2 5 5 5 2 2 2 2 4 4 1 1 5 5 2 0 6 6 4 4 2 0 0	5 2 3 2 4 4 2 2 2 3 3 0 3 4 0 7 7 2 2 2 2 2 2 2 2 2 2 2 2 2 2 2 2 2	0 2 5 3 2 1 2 3 1 1 0 0 0 1 1 2 0 0 0 0 0 0 0 0 0 0 0 0	0 0 0 0 1 1 1 0 0 0 0 0 1 1 1 0 0 0 0 0	3 1 2 0 1 2 0 1 2 2 2 0 1 0 0 1 2 2 0 0 1 0 0 0 0
vs. Clemson vs. Liberty Texas State North Texas Jackson State vs. Dayton Central Arkansas Mississippi Valley State at Georgia Kentucky No. 13 Missouri at Vanderbilt Texas A&M Florida Ole Miss at No. 18 Alabama at No. 18 Tennessee lowa State at Arkansas at South Carolina LSU		8 2 0 0 2 5 5 5 2 2 2 2 4 1 5 5 0 0 6 6 4 4 2 0 0 0 0 0 0 0 0 0 0 0 0 0 0 0 0 0	5 2 3 2 4 2 2 2 3 2 4 3 0 0 7 7 2 2 2 2 4 7 2 2 2 2 2 2 2 2 2 2 2 2	0 2 5 3 2 1 2 3 1 1 0 0 0 1 1 2 0 0	0 0 0 0 1 1 1 0 0 0 0 0 1 1 1 0 0 0 0 1 1 0	3 1 2 0 1 2 0 1 2 2 0 0 1 2 2 0 0 1 2 2 0 0 0 1 0 0 0 0
vs. Clemson vs. Liberty Texas State North Texas Jackson State vs. Dayton Central Arkansas Mississippi Valley State at Georgia Kentucky No. 13 Missouri at Vanderbilt Texas A&M Florida Ole Miss at No. 18 Tennessee lowa State at Arkansas at South Carolina LSU Vanderbilt at Ole Miss South Carolina		8 2 0 0 2 5 5 5 2 2 2 2 4 4 1 5 0 0 0 0 0 0 0 0 0 0 0 0 0 0 0 0 0 0	5 2 3 2 4 2 2 2 3 2 4 3 0 0 7 7 2 2 2 2 4 0 0 0 0 0 0 0 0 0 0 0 0 0 0 0	0 2 5 3 2 1 1 2 3 1 1 0 0 0 1 1 2 0 0 0 0	0 0 0 0 1 1 1 1 0 0 0 0 0 1 1 1 0 0 0 0	3 1 2 0 1 2 0 1 2 2 0 1 0 1 2 0 0 1 2 0 0 1 0 0 0 0
vs. Clemson vs. Liberty Texas State North Texas Jackson State vs. Dayton Central Arkansas Mississippi Valley State at Georgia Kentucky No. 13 Missouri at Vanderbilt Texas A&M Florida Ole Miss at No. 18 Tennessee lowa State at Arkansas at South Carolina LSU Vanderbilt at Ole Miss South Carolina No. 6 Alabama	· · · · · · DNP	8 2 0 0 2 5 5 5 2 2 2 2 2 4 4 1 5 0 0 0 0 0 0 0 0 0 0 0 0 0 0 0 0 0 0	5 2 3 2 4 4 2 2 2 3 3 2 4 4 3 0 7 7 2 2 2 2 4 3 3 3 3 3 3 4 4 0 0 0 0 0 0 0 0 0 0 0	0 2 5 3 2 1 1 2 3 1 1 0 0 0 1 1 2 0 0 0 0	0 0 0 0 1 1 1 0 0 0 0 0 0 1 1 1 0 0 0 0	3 1 2 0 1 2 0 1 2 2 0 1 0 1 2 2 0 0 1 2 0 0 1 0 0 0 0
vs. Clemson vs. Liberty Texas State North Texas Jackson State vs. Dayton Central Arkansas Mississippi Valley State at Georgia Kentucky No. 13 Missouri at Vanderbilt Texas A&M Florida Ole Miss at No. 18 Tennessee lowa State at Arkansas at South Carolina LSU Vanderbilt at Ole Miss South Carolina LSU Vanderbilt at Ole Miss South Carolina No. 6 Alabama at Texas A&M		8 2 0 0 2 5 5 5 2 2 2 2 4 1 5 0 6 4 2 0 0 0 0 0 0 0 0 0 0 0 0 0 0 0 0 0 0	5 2 3 2 4 4 2 2 2 3 3 0 0 3 4 4 7 7 2 2 2 2 4 3 0 0 0 0 0 0 0 0 0 0 0 0 0 0 0 0 0 0	0 2 5 3 2 1 1 2 3 1 1 0 0 0 1 1 2 0 0 0 0 0 0 0 0 0 0 0 0	0 0 0 0 1 1 1 1 0 0 0 0 0 1 1 0 0 0 0 0	3 1 2 0 1 2 0 1 2 2 2 0 1 0 1 2 2 0 0 1 0 0 0 0
vs. Clemson vs. Liberty Texas State North Texas Jackson State vs. Dayton Central Arkansas Mississippi Valley State at Georgia Kentucky No. 13 Missouri at Vanderbilt Texas A&M Florida Ole Miss at No. 18 Alabama at No. 18 Tennessee lowa State at Arkansas at South Carolina LSU Vanderbilt at Ole Miss South Carolina No. 6 Alabama at Texas A&M at Auburn	· · · · · · DNP	8 2 0 0 2 5 5 2 2 2 2 4 1 5 5 2 0 6 4 2 0 0 0 0 0 0 0 0 0 0 0 0 0 0 0 0 0 0	5 2 3 2 4 2 2 2 3 3 0 7 7 2 2 2 2 2 2 3 3 0 0 0 0 0 0 0 0 0 0 0 0	0 2 5 3 2 1 1 0 0 0 1 1 1 2 0 0 0 0 0	0 0 0 0 1 1 1 1 0 0 0 0 0 1 1 0 0 0 0 0	3 1 2 0 1 2 0 1 2 2 2 0 1 0 0 1 2 2 2 0 0 1 0 0 0 0
vs. Clemson vs. Liberty Texas State North Texas Jackson State vs. Dayton Central Arkansas Mississippi Valley State at Georgia Kentucky No. 13 Missouri at Vanderbilt Texas A&M Florida Ole Miss at No. 18 Alabama at No. 18 Tennessee lowa State at Arkansas at South Carolina LSU Vanderbilt at Ole Miss South Carolina No. 6 Alabama at Texas A&M at Auburn vs. Kentucky	· · · · · · DNP	8 2 0 0 2 5 5 2 2 2 2 4 1 5 2 0 6 4 2 0 0 0 0 0 0 0 0 0 0 0 0 0 0 0 0 0 0	5 2 3 2 4 2 2 2 3 3 0 3 3 4 0 7 2 2 2 2 2 2 3 3 0 0 0 0 0 0 0 0 0 0 0 0	0 2 5 3 2 1 2 2 3 1 1 0 0 0 1 1 2 0 0 0 0 0 0 0 0 0 0 0 0	0 0 0 0 1 1 1 0 0 0 0 0 1 1 0 0 0 0 0 0	3 1 2 0 1 2 0 1 2 2 2 0 0 1 0 0 0 1 0 0 0 0
vs. Clemson vs. Liberty Texas State North Texas Jackson State vs. Dayton Central Arkansas Mississippi Valley State at Georgia Kentucky No. 13 Missouri at Vanderbilt Texas A&M Florida Ole Miss at No. 18 Alabama at No. 18 Tennessee lowa State at Arkansas at South Carolina LSU Vanderbilt at Ole Miss South Carolina LSU Vanderbilt at Ole Miss South Carolina No. 6 Alabama at Texas A&M at Auburn vs. Kentucky vs. No. 5 Alabama	· · · · · · DNP	8 2 0 0 2 5 5 5 2 2 2 2 4 4 1 5 2 0 0 6 4 2 0 0 0 0 0 0 0 0 0 0 0 0 0 0 0 0 0 0	5 2 3 2 4 2 2 2 3 3 0 3 3 4 0 7 2 2 2 2 2 2 2 2 2 2 2 2 2 2 2 2 2 2	0 2 5 3 2 1 2 3 1 1 0 0 0 1 1 2 0 0 0 0 0 0 0 0	0 0 0 0 1 1 1 0 0 0 0 0 0 1 1 0 0 0 0 0	3 1 2 0 1 2 0 1 2 2 2 0 0 1 0 0 1 0 0 0 0
vs. Clemson vs. Liberty Texas State North Texas Jackson State vs. Dayton Central Arkansas Mississippi Valley State at Georgia Kentucky No. 13 Missouri at Vanderbilt Texas A&M Florida Ole Miss at No. 18 Alabama at No. 18 Tennessee lowa State at Arkansas at South Carolina LSU Vanderbilt at Ole Miss South Carolina No. 6 Alabama at Texas A&M at Auburn vs. Kentucky	· · · · · · DNP	8 2 0 0 2 5 5 2 2 2 2 4 1 5 2 0 6 4 2 0 0 0 0 0 0 0 0 0 0 0 0 0 0 0 0 0 0	5 2 3 2 4 2 2 2 3 3 0 3 3 4 0 7 2 2 2 2 2 2 3 3 0 0 0 0 0 0 0 0 0 0 0 0	0 2 5 3 2 1 2 2 3 1 1 0 0 0 1 1 2 0 0 0 0 0 0 0 0 0 0 0 0	0 0 0 0 1 1 1 0 0 0 0 0 1 1 0 0 0 0 0 0	3 1 2 0 1 2 0 1 2 2 2 0 0 1 0 0 0 1 0 0 0 0
vs. Clemson vs. Liberty Texas State North Texas Jackson State vs. Dayton Central Arkansas Mississippi Valley State at Georgia Kentucky No. 13 Missouri at Vanderbilt Texas A&M Florida Ole Miss at No. 18 Alabama at No. 18 Tennessee lowa State at Arkansas at South Carolina LSU Vanderbilt at Ole Miss South Carolina LSU Vanderbilt at Ole Miss South Carolina No. 6 Alabama at Texas A&M at Auburn vs. Kentucky vs. No. 5 Alabama vs. Saint Louis	· · · · · · DNP	8 2 0 0 2 5 5 5 2 2 2 4 4 1 5 2 0 0 6 4 2 0 0 0 0 0 0 0 0 0 0 0 0 0 0 0 0 0 0	5 2 3 2 4 2 2 2 3 3 2 4 3 0 0 7 7 2 2 2 2 2 2 3 3 0 0 0 0 0 0 0 0 0 0 0 0	0 2 5 3 2 1 2 3 1 1 0 0 0 1 1 2 0 0 0 0 0 0 0 0 0 0 0	0 0 0 0 1 1 1 1 0 0 0 0 0 0 0 1 1 1 0	3 1 2 0 1 2 0 1 2 2 2 0 0 1 1 0 0 0 1 1 0 0 0 0
vs. Clemson vs. Liberty Texas State North Texas Jackson State vs. Dayton Central Arkansas Mississippi Valley State at Georgia Kentucky No. 13 Missouri at Vanderbilt Texas A&M Florida Ole Miss at No. 18 Alabama at No. 18 Tennessee lowa State at Arkansas at South Carolina LSU Vanderbilt at Ole Miss South Carolina LSU Vanderbilt at Ole Miss South Carolina LSU Vanderbilt vs. Galabama at Texas A&M at Auburn vs. Kentucky vs. No. 5 Alabama vs. Saint Louis vs. Richmond	· · · · · DNP	8 2 0 0 2 5 5 5 2 2 2 4 4 1 5 2 0 0 6 4 2 0 0 0 0 0 0 0 0 0 0 0 0 0 0 0 0 0 0	5 2 3 2 4 2 2 2 3 3 2 4 4 3 0 0 7 7 2 2 2 2 2 2 3 3 0 0 0 0 0 0 0 0 0 0 0 0	0 2 5 3 2 1 1 2 3 3 1 1 1 0 0 0 0 1 1 0 0 0 0 0 0 0 0 0	0 0 0 0 1 1 1 1 0 0 0 0 0 0 0 1 1 0	3 1 2 0 1 2 0 1 2 2 0 0 1 0 0 0 1 0 0 0 0

OPPONENT	GS	PTS	REB	ASST	BLK	STL
North Alabama	•	7	14	4	2	2
Montana	•	11	2	1	0	1
Detroit • Mercy	•	7	5	4	0	4
Morehead State	•	0	5	2	0	1
vs. Louisville		4	7	1	1	0
vs. Richmond		7	5	1	1	3
Lamar		1	3	1	0	1
Minnesota		2	1	1	0	1
vs. Colorado State	•	2	3	0	0	0
Georgia State	DNP					
Furman		2	2	1	1	3
vs. Winthrop		0	6	1	1	2
Arkansas		0	1	1	0	0
at Ole Miss		9	10	4	0	3
Georgia		10	4	4	2	3
No. 24 Alabama		4	5	1	0	1
at Florida		5	5	1	0	3
Ole Miss		3	6	0	0	0
at No. 12 Kentucky		4	8	1	0	4
at No. 13 Texas Tech	•	0	2	1	0	3
South Carolina	•	2	7	0	3	1
at Arkansas		0	2	2	0	1
No. 19 Tennessee		2	2	1	0	0
at LSU		0	2	0	0	0
at No. 25 Alabama		4	7	1	2	1
Missouri		0	1	0	0	0
at Missouri		2	2	1	0	1
at South Carolina		2	0	0	0	0
Vanderbilt		1	1	0	1	0
No. 5 Auburn		2	3	1	1	0
at Texas A&M		2	4	2	2	3
vs. South Carolina		0	1	1	0	2
va. No. 9 Tennessee		0	1	1	0	0
at Virginia		2	1	0	0	0
TOTALS	10	97	128	40	17	44
NO. 4 CAMERON MATTH	EWS •		23 • JUI			
OPPONENT	GS	PTS	REB	ASST	BLK	STL
Texas A&M-Corpus Christi	•	4	6	3	5	3
		7	4	1	^	
vs. Akron	•	7	4		0	C

OPPONENT	GS	PTS	REB	ASST	BLK	STL
Texas A&M-Corpus Christi	•	4	6	3	5	3
vs. Akron	•	7	4	1	0	(
Arkansas-Pine Bluff	•	8	4	3	1	2
South Dakota	•	14	6	3	1	1
vs. Marquette	•	7	7	2	0	2
vs. Utah	•	5	4	3	1	1
0maha	•	9	4	1	0	2
Mississippi Valley State	•	7	4	3	0	(
at Minnesota	•	11	6	2	3	(
vs. Jackson State	•	2	3	5	0	5
Nicholls	•	3	5	3	2	2
vs. Drake	•	6	6	0	0	(
No. 8 Alabama	•	7	4	1	1	2
at No. 8 Tennessee		2	1	0	1	2
Ole Miss	•	5	5	5	0	1
at Georgia	•	8	10	0	0	1
at No. 21 Auburn	•	7	5	0	0	(
No. 9 Tennessee	•	3	7	2	0	2
Florida	•	8	11	2	0	1
at No. 2 Alabama	•	6	1	2	1	2
No. 11 TCU • Texas Christia	n •	10	10	2	2	3
at South Carolina	•	8	3	3	0	(
Missouri	•	10	7	2	0	3
LSU		6	4	2	0	5
at Arkansas						
Kentucky						
at Ole Miss						
at Missouri						
Texas A&M						
South Carolina						
at Vanderbilt						
TOTALS	22	162	127	50	10	40

23 163 127 50 18 40

TOTALS

OPPONENT	GS	PTS	REB	ASST	BLK	STL
Texas A&M-Corpus Christi		0	1	1	0	0
vs. Akron		0	0	0	0	0
Arkansas-Pine Bluff		8	3	0	0	2
South Dakota		4	5	4	1	1
vs. Marquette		0	1	0	0	0
vs. Utah		0	0	0	0	0
0maha		5	2	2	0	0
Mississippi Valley State		5	0	0	0	0
at Minnesota	DNP					
vs. Jackson State	DNP					
Nicholls		0	0	0	0	0
vs. Drake	DNP					
No. 8 Alabama	DNP					
at No. 8 Tennessee		9	0	0	0	0
Ole Miss	DNP					
at Georgia		0	0	0	0	1
at No. 21 Auburn	DNP					
No. 9 Tennessee		0	0	0	0	0
Florida	DNP					
at No. 2 Alabama	DNP					
No. 11 TCU • Texas Christian	DNP					
at South Carolina	DNP					
Missouri	DNP					
LSU	DNP					
at Arkansas						
Kentucky						
at Ole Miss						
at Missouri						
Texas A&M						
South Carolina						
at Vanderbilt						
TOTALS	0	31	12	7	1	4

NO. 13 DASHAWN DAY						
OPPONENT Developed Charles	GS	PTS	REB	ASST	BLK	STL
Portland State		5	5	4	0	2
at Iowa State	DUD	3	1	1	0	1
at Tulsa	DNP					
Samford		11	6	9	0	1
Princeton	•	16	4	5	0	2
vs. Wake Forest	•	2	4	0	1	0
vs. Penn State	•	2	5	1	0	0
at California • Cal		14	4	4	0	0
No. 11 Arizona	•	9	3	8	0	2
UC Davis	•	13	7	6	0	1
Texas A&M	•	6	2	7	0	2
Nicholls	•	12	5	6	0	4
Utah	•	13	5	8	0	2
Oregon	•	14	3	5	0	0
at No. 5 Southern Cal	•	11	3	7	0	3
at No. 3 UCLA	•	12	4	5	0	1
Washington	•	17	0	8	0	2
at Oregon	•	0	3	4	0	2
at Utah		5	4	5	0	0
at Colorado	DNP					
California • Cal	DNP					
Stanford		9	1	9	0	2
Colorado	•	22	3	6	0	1
at No. 3 Arizona		9	1	7	0	0
at Arizona State		13	2	1	0	3
No. 16 Southern Cal		31	1	7	0	3
No. 12 UCLA		6	1	3	0	1
Washington State		13	2	11	0	0
at Washington State	DNP					
at Washington	DITT	17	2	6	0	2
vs. Oregon	•	8	3	5	1	1
TOTALS	21	293	84	148	2	38

OPPONENT	GS	PTS	REB	ASST	BLK	STL
Texas A&M-Corpus Christ	j •	6	0	2	0	2
vs. Akron		8	2	4	0	1
Arkansas-Pine Bluff		5	0	1	0	1
South Dakota	DNP					
vs. Marquette	•	12	1	1	0	1
vs. Utah	•	18	3	2	1	4
0maha	DNP					
Mississippi Valley State	DNP					
at Minnesota	•	4	6	3	0	1
vs. Jackson State	•	7	1	3	0	1
Nicholls	•	14	3	6	0	1
vs. Drake	•	9	1	3	0	0
No. 8 Alabama	•	4	0	4	0	2
at No. 8 Tennessee	•	3	1	6	0	1
Ole Miss	•	4	0	2	0	2
at Georgia	•	6	3	3	0	0
at No. 21 Auburn	•	13	3	4	0	2
No. 9 Tennessee	•	9	2	5	0	2
Florida	•	9	3	2	0	2
at No. 2 Alabama	•	14	4	2	0	4
No. 11 TCU • Texas Christia	an •	16	0	4	0	1
at South Carolina	•	2	4	5	0	3
Missouri	•	0	2	6	0	2
LSU	•	2	2	6	0	2
at Arkansas						
Kentucky						
at Ole Miss						
at Missouri						
Texas A&M						
South Carolina						
at Vanderbilt						
TOTALS	19	165	41	74	1	35

NO. 3 ERIC REED JR. • 2 OPPONENT	GS	PTS	REB	ASST	BLK	STL
vs. Kansas City	•	0	0	0	0	0
Southern Illinois • C	•	17	5	0	1	1
Lipscomb		19	2	1	0	1
at Lipscomb		5	3	0	0	0
at Evansville		16	4	1	0	1
UT Martin		10	1	1	1	0
at Indiana State		6	3	0	0	1
at Tennessee Tech	•	14	2	1	0	0
Tennessee State		13	1	1	0	3
at Belmont	•	8	0	0	0	1
Morehead State		6	1	3	0	0
at Tennessee State		8	1	0	0	0
at Morehead State	•	6	0	3	0	0
at UT Martin		0	1	3	0	1
Southern Illinois • E		9	2	1	0	0
Eastern Illinois	•	3	3	0	0	0
Murray State	•	12	3	1	0	0
Tennessee Tech	•	5	2	3	0	3
Jacksonville State	•	12	3	0	0	0
at Murray State	•	8	3	0	0	0
at Austin Peay	•	21	5	2	0	0
Austin Peay	•	22	4	3	0	1
Eastern Kentucky	•	16	6	6	0	1
Eastern Kentucky	•	8	2	1	0	0
at Eastern Illinois	•	27	3	2	0	2
at Southern Illinois • E	•	9	5	1	0	0
vs. Morehead State	•	17	5	1	0	0
TOTALS	22	297	70	35	2	16

OPPONENT	GS	PTS	REB	ASST	BLK	STL
at Missouri State	•	21	2	0	0	2
Youngstown State	•	17	3	2	0	(
Arkansas State	•	15	2	3	0	3
Missouri Baptist	•	6	2	0	0	1
at Incarnate Word	•	23	4	1	0	7
vs. Portland	•	17	2	0	0	(
vs. Montana State	•	5	2	0	0	
Webster	•	26	3	4	1	(
Evansville	DNP					
at Purdue Fort Wayne	•	14	2	2	0	
at Southern Illinois • C	•	10	2	0	0	- 2
at Pepperdine	•	6	1	1	0	(
at Cal Baptist	•	11	4	3	0	
at Murray State	•	20	2	0	0	(
Austin Peay	•	34	8	5	0	
at Belmont	•	22	3	0	1	(
at Tennessee State	•	9	2	1	0	(
Tennessee State	•	14	5	2	0	
at Eastern Illnois	•	9	6	5	0	
Morehead State	•	11	6	3	0	4
Southern Illinois • E	•	18	2	0	0	(
at UT Martin	•	12	3	2	1	•
Eastern Illinois	•	21	4	1	0	(
at Austin Peay		2	4	3	0	
Belmont	•	12	3	0	1	(
at Tennessee Tech	•	35	4	5	1	
at Morehead State	•	28	2	3	0	
UT Martin	•	21	5	3	1	•
Murray State	•	9	2	1	0	2
vs. Tennessee State	•	22	4	1	0	
vs. Murray State	•	12	1	1	0	
TOTALS	29	482	95	52	4	3(

OPPONENT	GS	PTS	REB	ASST	BLK	STL
Texas A&M-Corpus Christi	•	5	1	4	0	0
vs. Akron	•	3	0	4	0	0
Arkansas-Pine Bluff	•	2	3	1	0	0
South Dakota	•	2	3	1	0	0
vs. Marquette	•	15	2	0	0	0
vs. Utah	•	3	1	0	0	0
Omaha	•	9	3	1	0	1
Mississippi Valley State	•	4	3	1	0	3
at Minnesota	•	0	1	0	0	0
vs. Jackson State	•	13	2	0	0	2
Nicholls	•	8	5	0	0	0
vs. Drake	•	11	3	1	0	0
No. 8 Alabama	•	8	2	1	0	1
at No. 8 Tennessee	•	0	1	1	0	1
Ole Miss	•	9	8	1	0	1
at Georgia	•	2	5	1	0	2
at No. 21 Auburn	•	0	3	0	0	0
No. 9 Tennessee	•	7	1	0	0	0
Florida	•	0	0	0	0	0
at No. 2 Alabama		2	1	0	0	0
No. 11 TCU • Texas Christian	n	0	1	2	0	0
at South Carolina		0	2	3	1	0
Missouri		0	1	2	1	1
LSU		0	1	0	0	1
at Arkansas						
Kentucky						
at Ole Miss						
at Missouri						
Texas A&M						
South Carolina						
at Vanderbilt						
TOTALS	19	103	53	24	2	13

OPPONENT	GS	PTS	REB	ASST	BLK	STL
North Alabama	DNP					
Montana	DNP					
Detroit • Mercy	DNP					
Morehead State	DNP					
vs. Louisville	DNP					
vs. Richmond	DNP					
Lamar	DNP					
Minnesota	DNP					
vs. Colorado State	DNP					
Georgia State	DNP					
Furman	DNP					
vs. Winthrop	DNP					
Arkansas	DNP					
at Ole Miss	DNP					
Georgia	DNP					
No. 24 Alabama	DNP					
at Florida	DNP					
Ole Miss	DNP					
at No. 12 Kentucky	DNP					
at No. 13 Texas Tech	DNP					
South Carolina	DNP					
at Arkansas	DNP					
No. 19 Tennessee	DNP					
at LSU	DNP					
at No. 25 Alabama	DNP					
Missouri	DNP					
at Missouri	DNP					
at South Carolina	DNP					
Vanderbilt	DNP					
No. 5 Auburn	DNP					
at Texas A&M	DNP					
vs. South Carolina	DNP					
vs. No. 9 Tennessee	DNP					
at Virginia	DNP					
TOTALS	0	0	0	0	0	0

OPPONENT	GS	PTS	REB	ASST	BLK	STL
Texas A&M-Corpus Christ	i	3	0	0	0	1
vs. Akron		0	1	0	0	0
Arkansas-Pine Bluff		0	1	1	1	0
South Dakota		0	2	2	1	0
vs. Marquette	DNP					
vs. Utah	DNP					
Omaha		8	4	1	3	1
Mississippi Valley State		2	5	1	0	3
at Minnesota	DNP					
vs. Jackson State		10	3	2	1	2
Nicholls		0	3	0	1	0
vs. Drake		9	2	1	0	1
No. 8 Alabama		11	0	2	1	0
at No. 8 Tennessee		4	1	2	0	1
Ole Miss		7	3	1	0	0
at Georgia		0	1	0	0	1
at No. 21 Auburn		2	0	1	0	0
No. 9 Tennessee	DNP					
Florida		0	0	0	0	0
at No. 2 Alabama	DNP					
No. 11 TCU • Texas Christian	DNP					
at South Carolina	DNP					
Missouri	DNP					
LSU	DNP					
at Arkansas						
Kentucky						
at Ole Miss						
at Missouri						
Texas A&M						
South Carolina						
at Vanderbilt						
TOTALS	0	56	26	14	8	10

OPPONENT	GS	PTS	REB	ASST	BLK	STL
Western New Mexico		11	7	0	0	0
at Texas-El Paso • UTEP		0	3	0	0	1
Southern		1	1	0	1	0
at No. 19 Arizona		2	2	0	0	0
New Mexico		0	0	0	0	0
vs. Colorado State		2	2	0	0	0
vs. South Florida		2	1	0	0	0
vs. George Mason		2	1	0	0	0
Texas El Paso • UTEP		2	2	0	2	0
at Washington State		0	3	0	2	0
at Denver		2	0	0	0	0
at New Mexico		2	0	0	0	0
Arkansas-Pine Bluff		0	5	0	2	0
vs. Mississippi State		0	0	0	0	0
Northern New Mexico		8	3	1	0	0
at Cal Baptist		0	0	0	0	0
Chicago State		0	4	1	1	1
Kansas City		0	1	0	1	0
at Utah Valley		0	1	1	1	0
at Seattle U	DNP					
at Texas-Rio Grande Valley	DNP					
Cal State Bakersfield	DNP					
Grand Canyon		2	1	0	0	0
at Chicago State		4	2	0	0	0
at Kansas City		2	1	0	0	0
Seattle U		0	1	0	1	0
Utah Valley		3	0	0	0	0
Texas-Rio Grande Valley		0	0	0	0	0
at Grand Canyon		2	2	0	1	0
at CSU Bakersfield		2	0	0	0	0
Cal Baptist		0	2	0	1	0
TOTALS	0	49	45	3	12	2

•	4 8 3	0	<b>1</b>	1	1
•			0		
•	3			1	0
		6	0	0	0
	5	8	0	0	1
	4	6	0	0	1
	2	2	0	0	0
	6	4	0	1	0
	12	1	0	1	0
	3	3	1	0	0
	0	8	0	0	0
	0	0	0	1	0
	0	2	1	0	0
	2	4	0	1	1
	2	0	0	0	0
	4	1	0	1	0
	2	0	1	0	0
	2	6	0	1	0
	0	4	0	0	0
	3	5	0	1	0
	0	1	1	0	0
1	62	64	5	9	4
	1	6 12 3 0 0 0 2 2 2 4 2 2 0 3	6 4 12 1 3 3 0 8 0 0 0 2 2 4 2 0 4 1 2 0 2 6 0 4 3 5	6 4 0  12 1 0  3 3 1  0 8 0  0 0 0  0 2 1  2 4 0  2 0 0  4 1 0  2 0 1  2 6 0  0 4 0  3 5 0  0 1 1	6 4 0 1 12 1 0 1 3 3 1 0 0 8 0 0 0 0 0 1 0 2 1 0 2 4 0 1 2 0 0 0 4 1 0 1 2 0 1 0 2 6 0 1 0 4 0 0 3 5 0 1 0 1 0

OPPONENT	GS	PTS	REB	ASST	BLK	ST
UC Irvine	•	10	8	2	2	
Texas El-Paso • UTEP		3	5	1	0	
vs. Davidson		6	7	1	2	
vs. Utah State		2	5	1	0	
vs. Indiana State		12	15	5	0	
New Mexico Highlands		8	2	2	0	
New Mexico		14	8	0	3	
at Texas-El Paso • UTEP		18	0	0	0	
at New Mexico		4	4	0	2	
at Loyola Marymount		4	5	1	0	
at Washington State		10	8	0	1	
Northern New Mexico		10	5	1	0	
Texas Permian Basin		4	5	3	0	
Chicago State		2	2	3	1	
at Lamar	DNP					
at Texas-Rio Grande Valley	•	17	6	2	0	
Tarleton State		6	6	2	3	
Abilene Christian		2	5	0	0	
at Sam Houston State		2	4	1	0	
at Stephen F. Austin • SFA		2	5	1	0	
Grand Canyon		4	3	0	0	
Cal Baptist		2	7	0	2	
Seattle U		0	0	0	0	
at Utah Tech		7	3	0	0	
at Utah Valley		9	2	0	0	
Utah Tech		6	4	1	1	
at Grand Canyon		2	1	0	1	
at Seattle U	•	14	14	2	3	
at Chicago State	•	8	2	0	0	
Stephen F. Austin • SFA		11	3	1	1	
Utah Valley		2	3	1	0	
vs. Grand Canyon		6	3	0	0	
vs. Abilene Christian		8	9	2	2	
vs. No. 21 Connecticut		4	3	0	1	
vs. No. 17 Arkansas	•	6	7	0	0	
TOTALS	27	225	169	33	25	1

OPPONENT	GS	PTS	REB	ASST	BLK	STL
Texas A&M-Corpus Christi		3	6	0	0	0
vs. Akron		0	2	1	0	1
Arkansas-Pine Bluff		5	7	1	1	1
South Dakota		6	5	0	0	2
vs. Marquette		5	4	0	1	2
vs. Utah		0	3	0	0	0
Omaha	•	3	3	1	0	0
Mississippi Valley State		8	6	0	1	0
at Minnesota		2	1	0	0	1
vs. Jackson State		0	0	0	0	0
Nicholls		5	4	1	1	1
vs. Drake		2	3	0	0	0
No. 8 Alabama		10	7	0	0	0
at No. 8 Tennessee		0	2	0	0	0
Ole Miss		13	7	0	1	0
at Georgia		2	1	0	0	0
at No. 21 Auburn		2	0	0	1	0
No. 9 Tennessee		0	2	0	0	0
Florida		10	6	2	1	0
at No. 2 Alabama		8	3	1	1	1
No. 11 TCU • Texas Christian		1	3	1	1	0
at South Carolina		0	5	1	2	1
Missouri		0	1	0	0	0
LSU		7	2	1	1	0
at Arkansas						
Kentucky						
at Ole Miss						
at Missouri						
Texas A&M						
South Carolina						
at Vanderbilt						
TOTALS	1	92	83	10	11	10

OPPONENT	GS	PTS	REB	ASST	BLK	STL
Southeastern Baptist		15	7	1	0	0
at Troy	DNP					
vs. North Florida		3	1	0	0	0
vs. Western Carolina		1	1	1	0	0
William Carey		4	2	0	0	0
South Alabama	DNP					
Rust		12	7	0	0	0
Millsaps		0	2	1	0	1
at Kansas State	DNP					
at South Dakota	DNP					
at Louisiana Tech		2	2	0	0	0
at Rice		0	1	0	0	1
at North Texas		2	1	0	0	0
Middle Tennessee	DNP					
Alabama-Birmingham • UAI	3	0	0	0	0	
at Charlotte	DNP					
at Old Dominion • ODU	DNP					
Western Kentucky	DNP					
Marshall		4	3	0	1	0
at Florida International • F	IU	2	2	0	0	0
at Florida Atlantic • FAU		DNP				
Louisiana Tech		DNP				
Texas-San Antonio • UTS	A	DNP				
Texas-El Paso • UTEP		2	1	0	0	0
Alabama-Birmingham • UAI	3	DNP				
at Western Kentucky		DNP				
at Old Dominion • ODU		DPP				
Texas-San Antonio • UTS	A	2	3	0	0	1
vs. Marshall		DNP				
vs. Western Kentucky		DNP				
at Longwood		0	1	0	0	0
TOTALS	0	49	34	3	1	3

OPPONENT	GS	PTS	REB	ASST	BLK	STL
Delta State		18	4	1	0	1
at South Alabama		0	3	2	0	1
at North Florida		13	5	0	0	1
at Iowa State		2	6	2	0	0
William Carey		15	6	1	1	0
vs. Gonzaga	•	4	2	0	0	0
vs. Seton Hall		11	3	1	0	0
vs. Alabama		10	7	3	1	2
Tulane		10	9	1	0	1
Southern Illinois • C		15	1	0	0	0
North Florida	•	27	6	2	0	2
at Texas tech		9	4	0	2	0
Tougaloo	•	19	9	0	1	0
Louisiana Tech	•	12	6	3	0	0
at Louisiana Tech		14	11	0	0	0
at Texas-El Paso • UTEP	•	0	7	0	0	0
at Texas-San Antonio • UTSA		11	9	0	1	0
North Texas	•	10	10	1	0	0
Rice	•	24	8	1	1	0
at Alabama-Birmingham • UAB		12	9	3	0	0
at Middle Tennessee	•	17	5	0	0	1
Old Dominion • ODU		18	10	0	2	0
Charlotte	•	14	10	3	1	2
at Marshall		10	6	1	1	1
at Western Kentucky		14	6	1	0	0
Florida Atlantic • FAU		16	7	2	1	0
Florida International • FIU		22	11	2	0	2
Middle Tennesssee	•	16	6	3	1	0
at Texas-El Paso • UTEP	•	13	7	2	0	0
Rice		12	4	0	0	0
at Middle Tennesssee		9	7	0	1	1
TOTALS	23	397	204	32	14	15

OPPONENT	GS	PTS	REB	ASST	BLK	STL
at Jacksonville	•	7	8	3	0	0
William Carey	•	27	7	0	0	1
at Tulane	•	4	9	1	0	1
South Alabama	•	10	7	1	0	0
at Lamar	•	7	12	2	2	0
Louisiana-Monroe • ULM	•	6	3	0	0	0
Loyola • New Orleans	•	9	8	1	0	0
Texas-El Paso • UTEP	•	26	10	0	0	1
Texas-El Paso • UTEP	•	10	4	2	0	0
at Alabama-Birmingham • UAI	3 •	15	3	1	1	1
at Alabama-Birmingham • UAI	3 •	18	7	2	2	1
Middle Tennessee	•	12	7	2	0	1
Middle Tennessee	•	18	8	0	1	1
at Texas-San Antonio • UTSA	٠ ا	23	10	0	0	0
at Texas-San Antonio • UTSA	٠.	15	10	1	0	1
Louisiana Tech	•	15	5	4	0	1
at Louisiana Tech	•	20	7	4	1	0
at Rice	•	9	5	2	0	0
at Rice	•	29	10	0	1	2
North Texas	•	9	4	1	0	1
North Texas	•	12	7	0	0	3
at Florida International • FIU	٠.	26	9	2	0	0
Florida Atlantic • FAU	•	11	8	3	1	0
Florida Atlantic • FAU	•	2	6	1	3	0
vs. Rice	•	12	3	2	1	0
TOTALS	25	352	177	35	13	13

OPPONENT	GS	PTS	REB	ASST	BLK	STL
William Carey	•	7	6	0	1	0
Louisiana-Lafayette • ULL	•	2	7	0	1	2
Lamar	•	11	12	2	0	1
vs. North Carolina Wilmingto	n •	15	5	2	1	0
vs. UC San Diego	•	13	11	0	0	0
at Montana	•	21	11	1	2	0
at South Alabama	•	18	6	0	0	1
at Southern Illinois • C	•	9	14	1	3	1
Jacksonville	•	10	8	0	3	1
at Louisiana-Monroe • ULI	۷.	11	4	0	0	0
at East Carolina	•	16	8	1	2	0
at Texas-San Antonio • UTS/	٠.	11	6	0	1	0
at Texas-El Paso • UTEP	•	11	12	1	0	1
at Louisiana Tech	•	17	6	0	1	0
Louisiana Tech	•	21	10	0	1	0
Southeastern Baptist	•	29	6	2	2	0
at Middle Tennessee	•	20	11	2	0	0
North Texas	•	17	3	1	3	3
Rice	•	14	7	0	1	0
at Florida International • FIL	١.	21	10	0	1	0
at Florida Atlantic • FAU	•	8	4	0	2	1
at Alabama-Birmingham • UAI	B •	24	4	0	1	0
Western Kentucky	•	15	3	1	0	3
Texas-San Antonio • UTSA	•	19	12	1	1	1
Texas-El Paso • UTEP	•	0	4	2	0	1
Marshall	•	13	10	0	0	1
vs. Texas-San Antonio • UTS	Α•	22	7	0	2	1
vs. Florida Atlantic • FAU	•	10	3	1	1	0
TOTALS	26	405	210	18	30	18

NO. 14 TYLER STEVENSO OPPONENT	GS	PTS	REB	ASST	BLK	
	45					STI
Texas A&M-Corpus Christi		0	3	0	1	1
vs. Akron		2	6	3	0	1
Arkansas-Pine Bluff		8	5	0	0	1
South Dakota		8	1	0	0	(
vs. Marquette		2	3	1	0	1
vs. Utah		0	0	0	0	(
0maha		8	7	1	1	(
Mississippi Valley State	٠	5	3	2	1	(
at Minnesota		2	0	0	1	(
vs. Jackson State		0	3	0	1	(
Nicholls		14	3	0	1	(
vs. Drake		3	2	1	0	(
No. 8 Alabama		2	2	0	0	1
at No. 8 Tennessee	•	15	2	0	0	(
Ole Miss		1	2	1	0	1
at Georgia		2	1	0	0	1
at No. 21 Auburn		0	2	0	0	(
No. 9 Tennessee		0	0	0	0	(
Florida		2	1	0	0	(
at No. 2 Alabama		4	3	0	0	(
No. 11 TCU • Texas Christian	1	10	1	0	0	1
at South Carolina		12	2	0	0	1
Missouri		10	2	0	0	(
LSU		2	0	0	0	(
at Arkansas						
Kentucky						
at Ole Miss						
at Missouri						
Texas A&M						
South Carolina						
at Vanderbilt						
TOTALS	2	112	54	9	6	9

OPPONENT	GS	PTS	REB	ASST	BLK	STL
Texas A&M-Corpus Christ	ti	0	1	0	0	0
vs. Akron		0	0	0	0	0
Arkansas-Pine Bluff		7	0	1	1	2
South Dakota		0	1	0	0	1
vs. Marquette	DNP					
vs. Utah	DNP					
Omaha		3	2	0	0	0
Mississippi Valley State		5	1	0	0	1
at Minnesota	DNP					
vs. Jackson State	DNP					
Nicholls	DNP					
vs. Drake	DNP					
No. 8 Alabama	DNP					
at No. 8 Tennessee		2	1	0	0	0
Ole Miss	DNP					
at Georgia	DNP					
at No. 21 Auburn		0	0	0	0	0
No. 9 Tennessee	DNP					
Florida	DNP					
at No. 2 Alabama	DNP					
No. 11 TCU • Texas Christi	an	0	0	0	0	0
at South Carolina		0	0	0	0	0
Missouri	DNP					
LSU	DNP					
at Arkansas						
Kentucky						
at Ole Miss						
at Missouri						
Texas A&M						
South Carolina						
at Vanderbilt						
TOTALS	0	17	6	1	1	4

OPPONENT	GS	PTS	REB	ASST	BLK	STL
Texas A&M-Corpus Chris	ti	3	2	1	0	2
vs. Akron		3	5	0	0	1
Arkansas-Pine Bluff		6	2	0	0	1
South Dakota		5	4	1	2	1
vs. Marquette	DNP					
vs. Utah	DNP					
0maha		1	2	0	1	2
Mississippi Valley State		6	1	1	0	1
at Minnesota	DNP					
vs. Jackson State	DNP					
Nicholls	DNP					
vs. Drake	DNP					
No. 8 Alabama	DNP					
at No. 8 Tennessee	DNP					
Ole Miss	DNP					
at Georgia		0	0	1	0	0
at No. 21 Auburn		0	1	0	0	2
No. 9 Tennessee		0	0	0	1	0
Florida		3	0	1	0	0
at No. 2 Alabama	DNP					
No. 11 TCU • Texas Christi	an	0	1	2	0	0
at South Carolina		0	0	0	0	0
Missouri		0	0	1	0	0
LSU		6	2	0	0	0
at Arkansas						
Kentucky						
at Ole Miss						
at Missouri						
Texas A&M						
South Carolina						
at Vanderbilt						
TOTALS	0	33	20	8	4	10

NO. 21 JUSTIN RUMPH						
OPPONENT	GS	PTS	REB	ASST	BLK	STL
Florida International • FIU	DNP					
Sam Houston State	DNP					
Louisiana-Monroe • ULM						
New Orleans	DNP					
vs. Tulane	DNP					
vs. No. 17 Villanova	DNP					
at Coastal Carolina	DNP					
Louisiana Tech	DNP					
vs. Kansas State	DNP					
Radford	DNP					
vs. New Mexico State	DNP					
Kent State	DNP					
No. 8 Auburn	DNP					
at Alabama	DNP					
at LSU	DNP					
Missouri	DNP					
Georgia	DNP					
Arkansas	DNP					
at Oklahoma • OU [OKC]	DNP					
at Florida	DNP					
Tennessee	DNP					
at No. 15 Kentucky	DNP					
Vanderbilt	DNP					
at Ole Miss	DNP					
at Arkansas	DNP					
South Carolina	DNP					
at Texas A&M	DNP					
Alabama	DNP					
at Missouri	DNP					
at South Carolina	DNP					
Ole Miss	DNP					
TOTALS	0	0	0	0	0	0

NO. 21 JUSTIN RUMPH	• RS JU	JNIOR				
OPPONENT	GS	PTS	REB	ASST	BLK	STL
vs. Clemson	DNP					
vs. Liberty	DNP					
Texas State	DNP					
North Texas	DNP					
Jackson State	DNP					
vs. Dayton	DNP					
Central Arkansas	DNP					
Mississippi Valley State		3	1	0	0	0
at Georgia	DNP					
Kentucky	DNP					
No. 13 Missouri	DNP					
at Vanderbilt	DNP					
Texas A&M	DNP					
Florida	DNP					
Ole Miss	DNP					
at No. 18 Alabama	DNP					
at No. 18 Tennessee	DNP					
Iowa State	DNP					
at Arkansas	DNP					
at South Carolina	DNP					
LSU	DNP					
Vanderbilt	DNP					
at Ole Miss	DNP					
South Carolina	DNP					
No. 6 Alabama	DNP					
at Texas A&M	DNP					
at Auburn	DNP					
vs. Kentucky	DNP					
vs. No. 5 Alabama	DNP					
vs. Saint Louis	DNP					
vs. Richmond	DNP					
vs. Louisiana Tech	DNP					
vs. Memphis	DNP					
TOTALS	0	3	1	0	0	0

	2112					
vs. Memphis	DNP					
TOTALS	0	3	1	0	0	0
NO. 21 JUSTIN RUMPH	l • 2021	-22 • R	S SENIC	OR		
OPPONENT	GS	PTS	REB	ASST	BLK	STL
North Alabama		3	0	0	0	0
Montana		0	0	0	0	0
Detroit • Mercy	DNP					
Morehead State	DNP					
vs. Louisville	DNP					
vs. Richmond	DNP					
Lamar	DNP					
Minnesota	DNP					
vs. Colorado State	DNP					
Georgia State		0	0	0	0	0
Furman	DNP					
vs. Winthrop		0	0	0	0	0
Arkansas	DNP					
at Ole Miss	DNP					
Georgia	DNP					
No. 24 Alabama	DNP					
at Florida	DNP					
Ole Miss	DNP					
at No. 12 Kentucky	DNP					
at No. 13 Texas Tech	DNP					
South Carolina	DNP					
at Arkansas	DNP					
No. 19 Tennessee	DNP					
at LSU	DNP					
at No. 25 Alabama	DNP					
Missouri	DNP					
at Missouri	DNP					
at South Carolina	DNP					
Vanderbilt	DNP					
No. 5 Auburn	DNP					
at Texas A&M	DNP					
vs. South Carolina		0	1	0	0	0
vs. No. 9 Tennessee	DNP					
at Virginia	DNP					
TOTALS	0	3	1	0	0	0

OPPONENT	GS	PTS	REB	ASST	BLK	STL
Texas A&M-Corpus Christi		0	0	0	0	0
vs. Akron		0	0	0	0	(
Arkansas-Pine Bluff		0	1	0	0	0
South Dakota		6	0	0	0	0
vs. Marquette	DNP					
vs. Utah	DNP					
Omaha Missississis Valles State		0	0	0	0	0
Mississippi Valley State	DND	0	0	0	0	0
at Minnesota	DNP					
vs. Jackson State Nicholls	DNP DNP					
vs. Drake	DNP					
No. 8 Alabama	DNP					
at No. 8 Tennessee	DNP					
Ole Miss	DNP					
at Georgia	DNP					
at No. 21 Auburn	DNP					
No. 9 Tennessee	DNP					
Florida	DNP					
at No. 2 Alabama	DNP					
No. 11 TCU • Texas Christian						
at South Carolina	DNP					
Missouri	DNP					
LSU	J	0	0	0	0	0
at Arkansas						
Kentucky						
at Ole Miss						
at Missouri						
Texas A&M						
South Carolina						
at Vanderbilt						
TOTALS	0	6	1	0	0	0
			•	٠	-	•
NO. 24 TYLER BRUMFIEI	LD • 20	)21-22	-	•		•
NO. 24 TYLER BRUMFIEI OPPONENT	LD • 20 GS	)21-22 PTS	-	•	BLK	STL
			• FRESI	IMAN	BLK 0	
OPPONENT		PTS	• FRESI	IMAN ASST		STL
OPPONENT North Alabama		<b>PTS</b> 0	• FRESI REB	IMAN ASST 0	0	STL 0
OPPONENT North Alabama Montana	GS	<b>PTS</b> 0	• FRESI REB	IMAN ASST 0	0	STL 0
OPPONENT North Alabama Montana Detroit • Mercy	<b>GS</b> DNP	<b>PTS</b> 0	• FRESI REB	IMAN ASST 0	0	STL 0
OPPONENT North Alabama Montana Detroit • Mercy Morehead State	DNP DNP	<b>PTS</b> 0	• FRESI REB	IMAN ASST 0	0	STL 0
OPPONENT North Alabama Montana Detroit • Mercy Morehead State vs. Louisville	DNP DNP DNP	<b>PTS</b> 0	• FRESI REB	IMAN ASST 0	0	STL 0
OPPONENT North Alabama Montana Detroit • Mercy Morehead State vs. Louisville vs. Richmond	DNP DNP DNP DNP	<b>PTS</b> 0	• FRESI REB	IMAN ASST 0	0	STL 0
OPPONENT North Alabama Montana Detroit • Mercy Morehead State vs. Louisville vs. Richmond Lamar Minnesota	DNP DNP DNP DNP DNP	<b>PTS</b> 0	• FRESI REB	IMAN ASST 0	0	STI.
OPPONENT North Alabama Montana Detroit • Mercy Morehead State vs. Louisville vs. Richmond Lamar	DNP DNP DNP DNP DNP DNP	<b>PTS</b> 0	• FRESI REB	IMAN ASST 0	0	<b>STL</b> 0 0
OPPONENT North Alabama Montana Detroit • Mercy Morehead State vs. Louisville vs. Richmond Lamar Minnesota vs. Colorado State	DNP DNP DNP DNP DNP DNP	0 0	• FRESI REB 0 0	HMAN ASST 0 0	0 0	STI
OPPONENT North Alabama Montana Detroit • Mercy Morehead State vs. Louisville vs. Richmond Lamar Minnesota vs. Colorado State Georgia State Furman	DNP DNP DNP DNP DNP DNP DNP DNP	0 0	• FRESI REB 0 0	HMAN ASST 0 0	0 0	STL 0 0 0
OPPONENT North Alabama Montana Detroit • Mercy Morehead State vs. Louisville vs. Richmond Lamar Minnesota vs. Colorado State Georgia State Furman	DNP DNP DNP DNP DNP DNP DNP DNP	PTS 0 0 0	• FRESI REB 0 0	0 0	0 0	STL 0 0 0
OPPONENT North Alabama Montana Detroit • Mercy Morehead State vs. Louisville vs. Richmond Lamar Minnesota vs. Colorado State Georgia State Furman vs. Winthrop	DNP DNP DNP DNP DNP DNP DNP DNP DNP	PTS 0 0 0	• FRESI REB 0 0	0 0	0 0	STL 0 0 0
OPPONENT North Alabama Montana Detroit • Mercy Morehead State vs. Louisville vs. Richmond Lamar Minnesota vs. Colorado State Georgia State Furman vs. Winthrop Arkansas at Ole Miss	DNP	PTS 0 0 0	• FRESI REB 0 0	0 0	0 0	STI
OPPONENT North Alabama Montana Detroit • Mercy Morehead State vs. Louisville vs. Richmond Lamar Minnesota vs. Colorado State Georgia State Furman vs. Winthrop Arkansas	DNP	PTS 0 0 0	• FRESI REB 0 0	0 0	0 0	STI
OPPONENT  North Alabama  Montana  Detroit • Mercy  Morehead State  vs. Louisville  vs. Richmond  Lamar  Minnesota  vs. Colorado State  Georgia State  Furman  vs. Winthrop  Arkansas  at Ole Miss  Georgia	DNP	PTS 0 0 0	• FRESI REB 0 0	0 0	0 0	STI
OPPONENT  North Alabama  Montana  Detroit • Mercy  Morehead State  vs. Louisville  vs. Richmond  Lamar  Minnesota  vs. Colorado State  Georgia State  Furman  vs. Winthrop  Arkansas  at Ole Miss  Georgia  No. 24 Alabama	DNP	PTS 0 0 0	• FRESI REB 0 0	0 0	0 0	STI
OPPONENT  North Alabama  Montana  Detroit • Mercy  Morehead State  vs. Louisville  vs. Richmond  Lamar  Minnesota  vs. Colorado State  Georgia State  Furman  vs. Winthrop  Arkansas  at Ole Miss  Georgia  No. 24 Alabama  at Florida	DNP	PTS 0 0 0	• FRESI REB 0 0	0 0	0 0	STI
OPPONENT  North Alabama  Montana  Detroit • Mercy  Morehead State  vs. Louisville  vs. Richmond  Lamar  Minnesota  vs. Colorado State  Georgia State  Furman  vs. Winthrop  Arkansas  at Ole Miss  Georgia  No. 24 Alabama  at Florida  Ole Miss	DNP	PTS 0 0 0	• FRESI REB 0 0	0 0	0 0	STI
OPPONENT  North Alabama  Montana  Detroit • Mercy  Morehead State  vs. Louisville  vs. Richmond  Lamar  Minnesota  vs. Colorado State  Georgia State  Furman  vs. Winthrop  Arkansas  at Ole Miss  Georgia  No. 24 Alabama  at Florida  Ole Miss  at No. 12 Kentucky	DNP	PTS 0 0 0	• FRESI REB 0 0	0 0	0 0	STI
OPPONENT  North Alabama  Montana  Detroit • Mercy  Morehead State  vs. Louisville  vs. Richmond  Lamar  Minnesota  vs. Colorado State  Georgia State  Furman  vs. Winthrop  Arkansas  at Ole Miss  Georgia  No. 24 Alabama  at Florida  Ole Miss  at No. 12 Kentucky  at No. 13 Texas Tech	DNP	PTS 0 0 0	• FRESI REB 0 0	0 0	0 0	STI
OPPONENT  North Alabama  Montana  Detroit • Mercy  Morehead State  vs. Louisville  vs. Richmond  Lamar  Minnesota  vs. Colorado State  Georgia State  Furman  vs. Winthrop  Arkansas  at Ole Miss  Georgia  No. 24 Alabama  at Florida  Ole Miss  at No. 12 Kentucky  at No. 13 Texas Tech  South Carolina	DNP	PTS 0 0 0	• FRESI REB 0 0	0 0	0 0	STI
OPPONENT  North Alabama  Montana  Detroit • Mercy  Morehead State  vs. Louisville  vs. Richmond  Lamar  Minnesota  vs. Colorado State  Georgia State  Furman  vs. Winthrop  Arkansas  at Ole Miss  Georgia  No. 24 Alabama  at Florida  Ole Miss  at No. 12 Kentucky  at No. 13 Texas Tech  South Carolina  at Arkansas	DNP	PTS 0 0 0	• FRESI REB 0 0	0 0	0 0	STI
OPPONENT  North Alabama  Montana  Detroit • Mercy  Morehead State  vs. Louisville  vs. Richmond  Lamar  Minnesota  vs. Colorado State  Georgia State  Furman  vs. Winthrop  Arkansas  at Ole Miss  Georgia  No. 24 Alabama  at Florida  Ole Miss  at No. 12 Kentucky  at No. 13 Texas Tech  South Carolina  at Arkansas  No. 19 Tennessee	DNP	PTS 0 0 0	• FRESI REB 0 0	0 0	0 0	STI
OPPONENT  North Alabama  Montana  Detroit • Mercy  Morehead State  vs. Louisville  vs. Richmond  Lamar  Minnesota  vs. Colorado State  Georgia State  Furman  vs. Winthrop  Arkansas  at Ole Miss  Georgia  No. 24 Alabama  at Florida  Ole Miss  at No. 12 Kentucky  at No. 13 Texas Tech  South Carolina  at Arkansas  No. 19 Tennessee  at LSU	DNP	PTS 0 0 0	• FRESI REB 0 0	0 0	0 0	STI
OPPONENT  North Alabama  Montana  Detroit • Mercy  Morehead State  vs. Louisville  vs. Richmond  Lamar  Minnesota  vs. Colorado State  Georgia State  Furman  vs. Winthrop  Arkansas  at Ole Miss  Georgia  No. 24 Alabama  at Florida  Ole Miss  at No. 12 Kentucky  at No. 13 Texas Tech  South Carolina  at Arkansas  No. 19 Tennessee  at LSU  at No. 25 Alabama	DNP	PTS 0 0 0	• FRESI REB 0 0	0 0	0 0	STI
OPPONENT  North Alabama  Montana  Detroit • Mercy  Morehead State  vs. Louisville  vs. Richmond  Lamar  Minnesota  vs. Colorado State  Georgia State  Furman  vs. Winthrop  Arkansas  at Ole Miss  Georgia  No. 24 Alabama  at Florida  Ole Miss  at No. 12 Kentucky  at No. 13 Texas Tech  South Carolina  at Arkansas  No. 19 Tennessee  at LSU  at No. 25 Alabama  Missouri	DNP	PTS 0 0 0	• FRESI REB 0 0	0 0	0 0	STL 0

Vanderbilt

TOTALS

No. 5 Auburn

at Texas A&M

vs. South Carolina

vs. No. 9 Tennessee at Virginia

DNP

DNP

DNP

DNP

DNP

0

0

1

0

0

Texas A&M-Corpus Christ vs. Akron	GS	PTS	REB	ASST	BLK	ST
	DNP					
Arkansas-Pine Bluff	DNP					
South Dakota	DNP					
vs. Marquette	DNP					
vs. Utah	DNP					
0maha	DNP					
Mississippi Valley State	DNP					
at Minnesota	DNP					
vs. Jackson State	DNP					
Nicholls	DNP					
vs. Drake	DNP					
No. 8 Alabama	DNP					
at No. 8 Tennessee Ole Miss	DNP					
oie miss at Georgia	DNP DNP					
at No. 21 Auburn	DNP					
No. 9 Tennessee	DNP					
Florida	DNP					
at No. 2 Alabama	DNP					
No. 11 TCU • Texas Christian						
at South Carolina	DNP					
Missouri	DNP					
LSU						
at Arkansas						
Kentucky						
at Ole Miss						
at Missouri						
Texas A&M						
South Carolina at Vanderbilt						
TOTALS	0	0	0	0	0	
NO. 25 ISAAC STANSBU Opponent	RY • 20 GS	20-21 PTS	· SOPH REB	OMORE ASST	BLK	ST
OPPONENT vs. Clemson	<b>GS</b> DNP					ST
OPPONENT vs. Clemson vs. Liberty	GS DNP DNP					ST
OPPONENT vs. Clemson vs. Liberty Texas State	DNP DNP DNP					ST
OPPONENT vs. Clemson vs. Liberty Texas State North Texas	DNP DNP DNP DNP					ST
OPPONENT vs. Clemson vs. Liberty Texas State North Texas Jackson State	DNP DNP DNP DNP DNP					ST
OPPONENT vs. Clemson vs. Liberty Texas State North Texas Jackson State vs. Dayton	DNP DNP DNP DNP DNP DNP DNP					ST
OPPONENT vs. Clemson vs. Liberty Texas State North Texas Jackson State vs. Dayton Central Arkansas	DNP DNP DNP DNP DNP	PTS	REB	ASST	BLK	
OPPONENT vs. Clemson vs. Liberty Texas State North Texas Jackson State vs. Dayton Central Arkansas Mississippi Valley State	DNP DNP DNP DNP DNP DNP DNP DNP DNP					
OPPONENT vs. Clemson vs. Liberty Texas State North Texas Jackson State vs. Dayton Central Arkansas Mississippi Valley State at Georgia	DNP	PTS	REB	ASST	BLK	
OPPONENT vs. Clemson vs. Liberty Texas State North Texas Jackson State vs. Dayton Central Arkansas Mississippi Valley State	DNP DNP DNP DNP DNP DNP DNP DNP DNP	PTS	REB	ASST	BLK	
OPPONENT vs. Clemson vs. Liberty Texas State North Texas Jackson State vs. Dayton Central Arkansas Mississippi Valley State at Georgia Kentucky	DNP	PTS	REB	ASST	BLK	
OPPONENT vs. Clemson vs. Liberty Texas State North Texas Jackson State vs. Dayton Central Arkansas Mississippi Valley State at Georgia Kentucky No. 13 Missouri	DNP	PTS	REB	ASST	BLK	
OPPONENT vs. Clemson vs. Liberty Texas State North Texas Jackson State vs. Dayton Central Arkansas Mississippi Valley State at Georgia Kentucky No. 13 Missouri at Vanderbilt	DNP	PTS	REB	ASST	BLK	
OPPONENT vs. Clemson vs. Liberty Texas State North Texas Jackson State vs. Dayton Central Arkansas Mississippi Valley State at Georgia Kentucky No. 13 Missouri at Vanderbilt Texas A&M Florida Ole Miss	DNP	PTS	REB	ASST	BLK	
OPPONENT vs. Clemson vs. Liberty Texas State North Texas Jackson State vs. Dayton Central Arkansas Mississippi Valley State at Georgia Kentucky No. 13 Missouri at Vanderbilt Texas A&M Florida Ole Miss at No. 18 Alabama	DNP	PTS	REB	ASST	BLK	
OPPONENT vs. Clemson vs. Liberty Texas State North Texas Jackson State vs. Dayton Central Arkansas Mississippi Valley State at Georgia Kentucky No. 13 Missouri at Vanderbilt Texas A&M Florida Ole Miss at No. 18 Alabama at No. 18 Hanama	DNP	0	0	1	0	
OPPONENT vs. Clemson vs. Liberty Texas State North Texas Jackson State vs. Dayton Central Arkansas Mississippi Valley State at Georgia Kentucky No. 13 Missouri at Vanderbilt Texas A&M Florida Ole Miss at No. 18 Alabama at No. 18 Tennessee lowa State	DNP	PTS	REB	ASST	BLK	
OPPONENT vs. Clemson vs. Liberty Texas State North Texas Jackson State vs. Dayton Central Arkansas Mississippi Valley State at Georgia Kentucky No. 13 Missouri at Vanderbilt Texas A&M Florida Ole Miss at No. 18 Alabama at No. 18 Tennessee lowa State at Arkansas	DNP	0	0	1	0	
OPPONENT vs. Clemson vs. Liberty Texas State North Texas Jackson State vs. Dayton Central Arkansas Mississippi Valley State at Georgia Kentucky No. 13 Missouri at Vanderbilt Texas A&M Florida Ole Miss at No. 18 Alabama at No. 18 Tennessee lowa State at Arkansas at South Carolina	DNP	0	0	1	0	
OPPONENT vs. Clemson vs. Liberty Texas State North Texas Jackson State vs. Dayton Central Arkansas Mississippi Valley State at Georgia Kentucky No. 13 Missouri at Vanderbilt Texas A&M Florida Ole Miss at No. 18 Alabama at No. 18 Tennessee lowa State at Arkansas at South Carolina LSU	DNP	0	0	1	0	
OPPONENT vs. Clemson vs. Liberty Texas State North Texas Jackson State vs. Dayton Central Arkansas Mississippi Valley State at Georgia Kentucky No. 13 Missouri at Vanderbilt Texas A&M Florida Ole Miss at No. 18 Alabama at No. 18 Tennessee lowa State at Arkansas at South Carolina LSU Vanderbilt	DNP	0	0	1	0	
OPPONENT vs. Clemson vs. Liberty Texas State North Texas Jackson State vs. Dayton Central Arkansas Mississippi Valley State at Georgia Kentucky No. 13 Missouri at Vanderbilt Texas A&M Florida Ole Miss at No. 18 Alabama at No. 18 Tennessee lowa State at Arkansas at South Carolina LSU Vanderbilt at Ole Miss	DNP	0	0	1	0	
OPPONENT vs. Clemson vs. Liberty Texas State North Texas Jackson State vs. Dayton Central Arkansas Mississippi Valley State at Georgia Kentucky No. 13 Missouri at Vanderbilt Texas A&M Florida Ole Miss at No. 18 Alabama at No. 18 Tennessee lowa State at Arkansas at South Carolina LSU Vanderbilt at Ole Miss South Carolina	DNP	0	0	1	0	
OPPONENT vs. Clemson vs. Liberty Texas State North Texas Jackson State vs. Dayton Central Arkansas Mississippi Valley State at Georgia Kentucky No. 13 Missouri at Vanderbilt Texas A&M Florida Ole Miss at No. 18 Alabama at No. 18 Tennessee lowa State at Arkansas at South Carolina LSU Vanderbilt at Ole Miss	DNP	0	0	1	0	
OPPONENT vs. Clemson vs. Liberty Texas State North Texas Jackson State vs. Dayton Central Arkansas Mississippi Valley State at Georgia Kentucky No. 13 Missouri at Vanderbilt Texas A&M Florida Ole Miss at No. 18 Alabama at No. 18 Tennessee lowa State at Arkansas at South Carolina LSU Vanderbilt at Ole Miss South Carolina No. 6 Alabama	DNP	0	0	1	0	
OPPONENT vs. Clemson vs. Liberty Texas State North Texas Jackson State vs. Dayton Central Arkansas Mississippi Valley State at Georgia Kentucky No. 13 Missouri at Vanderbilt Texas A&M Florida Ole Miss at No. 18 Alabama at No. 18 Tennessee lowa State at Arkansas at Arkansas at South Carolina LSU Vanderbilt at Ole Miss South Carolina No. 6 Alabama at Texas A&M	DNP	0	0	1	0	
OPPONENT vs. Clemson vs. Liberty Texas State North Texas Jackson State vs. Dayton Central Arkansas Mississippi Valley State at Georgia Kentucky No. 13 Missouri at Vanderbilt Texas A&M Florida Ole Miss at No. 18 Alabama at No. 18 Tennessee lowa State at Arkansas at South Carolina LSU Vanderbilt at Ole Miss South Carolina LSU Vanderbilt at Ole Miss South Carolina LSU Vanderbilt at Ole Miss South Carolina No. 6 Alabama at Texas A&M at Auburn	DNP	0	0	1	0	
OPPONENT vs. Clemson vs. Liberty Texas State North Texas Jackson State vs. Dayton Central Arkansas Mississippi Valley State at Georgia Kentucky No. 13 Missouri at Vanderbilt Texas A&M Florida Ole Miss at No. 18 Alabama at No. 18 Tennessee lowa State at Arkansas at South Carolina LSU Vanderbilt at Ole Miss South Carolina LSU Vanderbilt at Ole Miss south Carolina LSU Vanderbilt at Ole Miss South Carolina No. 6 Alabama at Texas A&M at Auburn vs. Kentucky vs. No. 5 Alabama vs. Saint Louis	DNP	0	0	1	0	
OPPONENT vs. Clemson vs. Liberty Texas State North Texas Jackson State vs. Dayton Central Arkansas Mississippi Valley State at Georgia Kentucky No. 13 Missouri at Vanderbilt Texas A&M Florida Ole Miss at No. 18 Alabama at No. 18 Tennessee lowa State at Arkansas at South Carolina LSU Vanderbilt at Ole Miss South Carolina LSU Vanderbilt at Cole Miss South Carolina No. 6 Alabama at Texas A&M at Auburn vs. Kentucky vs. No. 5 Alabama vs. Saint Louis vs. Richmond	DNP	0	0	1	0	
OPPONENT vs. Clemson vs. Liberty Texas State North Texas Jackson State vs. Dayton Central Arkansas Mississippi Valley State at Georgia Kentucky No. 13 Missouri at Vanderbilt Texas A&M Florida Ole Miss at No. 18 Alabama at No. 18 Tennessee lowa State at Arkansas at South Carolina LSU Vanderbilt at Ole Miss South Carolina LSU Vanderbilt at Ole Miss south Carolina LSU Vanderbilt at Ole Miss South Carolina No. 6 Alabama at Texas A&M at Auburn vs. Kentucky vs. No. 5 Alabama vs. Saint Louis	DNP	0	0	1	0	ST

	GS	PTS	REB	ASST	BLK	STL
North Alabama Montana		0	0	0	0	0
Detroit • Mercy	DNP	U	0	U	U	U
Morehead State	DNP					
vs. Louisville	DNP					
vs. Richmond	DNP					
Lamar	DNP					
Minnesota	DNP					
vs. Colorado State Georgia State	DNP	2	0	0	0	0
Furman	DNP	2	0	0	0	0
vs. Winthrop	DINI	3	1	0	0	0
Arkansas	DNP					
at Ole Miss	DNP					
Georgia		0	0	0	0	0
No. 24 Alabama	DNP					
at Florida	DNP					
Ole Miss	DNP DNP					
at No. 12 Kentucky at No. 13 Texas Tech	DNP					
South Carolina	DNP					
at Arkansas	DNP					
No. 19 Tennessee	DNP					
at LSU	DNP					
at No. 25 Alabama	DNP					
Missouri	DNP					
at Missouri at South Carolina	DNP DNP					
Vanderbilt	DNP					
No. 5 Auburn	DNP					
at Texas A&M	DNP					
vs. South Carolina	`	0	0	0	0	0
vs. No. 9 Tennessee	DNP					
at Virginia	DNP					
TOTALS	0	5	1	0	0	0
NO. 25 ISAAC STANSBU	RY • 20	122-23		_		
			• SENIO	IK .		
OPPONENT	GS	PTS	· SENIO REB	IK ASST	BLK	STL
OPPONENT Texas A&M-Corpus Christ					<b>BLK</b> 0	STL 0
Texas A&M-Corpus Christ vs. Akron		PTS	REB	ASST		
Texas A&M-Corpus Christ vs. Akron Arkansas-Pine Bluff	i	<b>PTS</b> 0	0 0	0 0	0	0
Texas A&M-Corpus Christ vs. Akron Arkansas-Pine Bluff South Dakota	i DNP	<b>PTS</b> 0	<b>REB</b> 0	<b>ASST</b> 0	0	0
Texas A&M-Corpus Christ vs. Akron Arkansas-Pine Bluff South Dakota vs. Marquette	DNP	<b>PTS</b> 0	0 0	0 0	0	0
Texas A&M-Corpus Christ vs. Akron Arkansas-Pine Bluff South Dakota vs. Marquette vs. Utah	i DNP	0 0 0	0 0 0	0 0 0	0 0 0	0 0
Texas A&M-Corpus Christ vs. Akron Arkansas-Pine Bluff South Dakota vs. Marquette vs. Utah Omaha	DNP	<b>PTS</b> 0	0 0	0 0	0	0 0 0
Texas A&M-Corpus Christ vs. Akron Arkansas-Pine Bluff South Dakota vs. Marquette vs. Utah	DNP	0 0 0 0	0 0 0 0	0 0 0 0	0 0 0	0 0
Texas A&M-Corpus Christ vs. Akron Arkansas-Pine Bluff South Dakota vs. Marquette vs. Utah Omaha Mississippi Valley State	DNP DNP DNP	0 0 0 0	0 0 0 0	0 0 0 0	0 0 0	0 0 0
Texas A&M-Corpus Christ vs. Akron Arkansas-Pine Bluff South Dakota vs. Marquette vs. Utah Omaha Mississippi Valley State at Minnesota	DNP DNP DNP	0 0 0 0	0 0 0 0	0 0 0 0	0 0 0	0 0 0
Texas A&M-Corpus Christ vs. Akron Arkansas-Pine Bluff South Dakota vs. Marquette vs. Utah Omaha Mississippi Valley State at Minnesota vs. Jackson State Nicholls vs. Drake	DNP DNP DNP DNP DNP DNP DNP	0 0 0 0	0 0 0 0	0 0 0 0	0 0 0	0 0 0
Texas A&M-Corpus Christ vs. Akron Arkansas-Pine Bluff South Dakota vs. Marquette vs. Utah Omaha Mississippi Valley State at Minnesota vs. Jackson State Nicholls vs. Drake No. 8 Alabama	DNP DNP DNP DNP DNP DNP	0 0 0 0	0 0 0 0	0 0 0 0	0 0 0 0	0 0 0 0 0 0 0
Texas A&M-Corpus Christ vs. Akron Arkansas-Pine Bluff South Dakota vs. Marquette vs. Utah Omaha Mississippi Valley State at Minnesota vs. Jackson State Nicholls vs. Drake No. 8 Alabama at No. 8 Tennessee	DNP DNP DNP DNP DNP DNP DNP DNP	0 0 0 0	0 0 0 0	0 0 0 0	0 0 0	0 0 0
Texas A&M-Corpus Christ vs. Akron Arkansas-Pine Bluff South Dakota vs. Marquette vs. Utah Omaha Mississippi Valley State at Minnesota vs. Jackson State Nicholls vs. Drake No. 8 Alabama at No. 8 Tennessee Ole Miss	DNP DNP DNP DNP DNP DNP DNP DNP DNP	0 0 0 0	0 0 0 0	0 0 0 0	0 0 0 0	0 0 0 0 0 0 0
Texas A&M-Corpus Christ vs. Akron Arkansas-Pine Bluff South Dakota vs. Marquette vs. Utah Omaha Mississippi Valley State at Minnesota vs. Jackson State Nicholls vs. Drake No. 8 Alabama at No. 8 Tennessee Ole Miss at Georgia	DNP	0 0 0 0	0 0 0 0	0 0 0 0	0 0 0 0	0 0 0 0 0 0 0
Texas A&M-Corpus Christ vs. Akron Arkansas-Pine Bluff South Dakota vs. Marquette vs. Utah Omaha Mississippi Valley State at Minnesota vs. Jackson State Nicholls vs. Drake No. 8 Alabama at No. 8 Tennessee Ole Miss	DNP	0 0 0 0	0 0 0 0	0 0 0 0	0 0 0 0	0 0 0 0 0 0 0
Texas A&M-Corpus Christ vs. Akron Arkansas-Pine Bluff South Dakota vs. Marquette vs. Utah Omaha Mississippi Valley State at Minnesota vs. Jackson State Nicholls vs. Drake No. 8 Alabama at No. 8 Tennessee Ole Miss at Georgia at No. 21 Auburn	DNP	0 0 0 0	0 0 0 0	0 0 0 0	0 0 0 0	0 0 0 0 0 0 0
Texas A&M-Corpus Christ vs. Akron Arkansas-Pine Bluff South Dakota vs. Marquette vs. Utah Omaha Mississippi Valley State at Minnesota vs. Jackson State Nicholls vs. Drake No. 8 Alabama at No. 8 Tennessee Ole Miss at Georgia at No. 21 Auburn No. 9 Tennessee	DNP	0 0 0 0	0 0 0 0	0 0 0 0	0 0 0 0	0 0 0 0 0 0 0
Texas A&M-Corpus Christ vs. Akron Arkansas-Pine Bluff South Dakota vs. Marquette vs. Utah Omaha Mississippi Valley State at Minnesota vs. Jackson State Nicholls vs. Drake No. 8 Alabama at No. 8 Tennessee Ole Miss at Georgia at No. 21 Auburn No. 9 Tennessee Florida	DNP	0 0 0 0	0 0 0 0	0 0 0 0	0 0 0 0	0 0 0 0 0 0 0
Texas A&M-Corpus Christ vs. Akron Arkansas-Pine Bluff South Dakota vs. Marquette vs. Utah Omaha Mississippi Valley State at Minnesota vs. Jackson State Nicholls vs. Drake No. 8 Alabama at No. 8 Tennessee Ole Miss at Georgia at No. 21 Auburn No. 9 Tennessee Florida at No. 2 Alabama No. 11 TCU - Texas Christiar at South Carolina	DNP	0 0 0 0	0 0 0 0	0 0 0 0	0 0 0 0	0 0 0 0 0 0 0
Texas A&M-Corpus Christ vs. Akron Arkansas-Pine Bluff South Dakota vs. Marquette vs. Utah Omaha Mississippi Valley State at Minnesota vs. Jackson State Nicholls vs. Drake No. 8 Alabama at No. 8 Tennessee Ole Miss at Georgia at No. 21 Auburn No. 9 Tennessee Florida at No. 2 Alabama No. 11 TCU • Texas Christiar at South Carolina Missouri	DNP	0 0 0 0	0 0 0 0 0	0 0 0 1	0 0 0	0 0 0 0 0 0
Texas A&M-Corpus Christ vs. Akron Arkansas-Pine Bluff South Dakota vs. Marquette vs. Utah Omaha Mississippi Valley State at Minnesota vs. Jackson State Nicholls vs. Drake No. 8 Alabama at No. 8 Tennessee Ole Miss at Georgia at No. 21 Auburn No. 9 Tennessee Florida at No. 2 Alabama No. 11 TCU • Texas Christiar at South Carolina Missouri LSU	DNP	0 0 0 0	0 0 0 0	0 0 0 0	0 0 0 0	0 0 0 0 0 0 0
Texas A&M-Corpus Christ vs. Akron Arkansas-Pine Bluff South Dakota vs. Marquette vs. Utah Omaha Mississippi Valley State at Minnesota vs. Jackson State Nicholls vs. Drake No. 8 Alabama at No. 8 Tennessee Ole Miss at Georgia at No. 21 Auburn No. 9 Tennessee Florida at No. 2 Alabama No. 11 TCU • Texas Christiar at South Carolina Missouri LSU at Arkansas	DNP	0 0 0 0	0 0 0 0 0	0 0 0 1	0 0 0	0 0 0 0 0 0
Texas A&M-Corpus Christ vs. Akron Arkansas-Pine Bluff South Dakota vs. Marquette vs. Utah Omaha Mississippi Valley State at Minnesota vs. Jackson State Nicholls vs. Drake No. 8 Alabama at No. 8 Tennessee Ole Miss at Georgia at No. 21 Auburn No. 9 Tennessee Florida at No. 2 Alabama No. 11 TCU • Texas Christiar at South Carolina Missouri LSU at Arkansas Kentucky	DNP	0 0 0 0	0 0 0 0 0	0 0 0 1	0 0 0	0 0 0 0 0 0
Texas A&M-Corpus Christ vs. Akron Arkansas-Pine Bluff South Dakota vs. Marquette vs. Utah Omaha Mississippi Valley State at Minnesota vs. Jackson State Nicholls vs. Drake No. 8 Alabama at No. 8 Tennessee Ole Miss at Georgia at Ro. 21 Auburn No. 9 Tennessee Florida at No. 2 Alabama No. 11 TCU • Texas Christiar at South Carolina Missouri LSU at Arkansas Kentucky at Ole Miss	DNP	0 0 0 0	0 0 0 0 0	0 0 0 1	0 0 0	0 0 0 0 0 0
Texas A&M-Corpus Christ vs. Akron Arkansas-Pine Bluff South Dakota vs. Marquette vs. Utah Omaha Mississippi Valley State at Minnesota vs. Jackson State Nicholls vs. Drake No. 8 Alabama at No. 8 Tennessee Ole Miss at Georgia at No. 21 Auburn No. 9 Tennessee Florida at No. 2 Alabama No. 11 TCU • Texas Christiar at South Carolina Missouri LSU at Arkansas Kentucky	DNP	0 0 0 0	0 0 0 0 0	0 0 0 1	0 0 0	0 0 0 0 0 0
Texas A&M-Corpus Christ vs. Akron Arkansas-Pine Bluff South Dakota vs. Marquette vs. Utah Omaha Mississippi Valley State at Minnesota vs. Jackson State Nicholls vs. Drake No. 8 Alabama at No. 8 Tennessee Ole Miss at Georgia at No. 21 Auburn No. 9 Tennessee Florida at No. 2 Alabama No. 11 TCU - Texas Christiar at South Carolina Missouri LSU at Arkansas Kentucky at Ole Miss at Gle Miss at Gle Miss at Missouri	DNP	0 0 0 0	0 0 0 0 0	0 0 0 1	0 0 0	0 0 0 0 0 0
Texas A&M-Corpus Christ vs. Akron Arkansas-Pine Bluff South Dakota vs. Marquette vs. Utah Omaha Mississippi Valley State at Minnesota vs. Jackson State Nicholls vs. Drake No. 8 Alabama at No. 8 Tennessee Ole Miss at Georgia at No. 21 Auburn No. 9 Tennessee Florida at No. 2 Alabama at TCU • Texas Christiar at South Carolina Missouri LSU at Arkansas Kentucky at Ole Miss at Missouri Texas A&M	DNP	0 0 0 0	0 0 0 0 0	0 0 0 1	0 0 0	0 0 0 0 0 0

NO. 0 D.J. JEFFRIES • SEASON HIGHS		
CATEGORY	SEASON HIGH • OPPONENT • DATE	
POINTS	18 • LSU • 02/08/2023	
REBOUNDS	15 • No. 8 Alabama • 12/28/2022	
FIELD GOALS MADE	6 • vs. Akron • 11/11/2022	
3-POINT FIELD GOALS MADE	5 • LSU • 02/08/2023	
FREE THROWS MADE	4 • 2x • Last: No. 21 Auburn • 01/14/2023	
ASSISTS	7 • at Minnesota • 12/11/2022	
BLOCKS	2 • 4x • Last: at No. 2 Alabama • 01/25/2023	
STEALS	4 • Ole Miss • 01/07/2023	
MINITES	39 • at Minnesota • 12/11/2022	

NO. 1 TOLU SMITH • SEASON HIGHS		
CATEGORY	SEASON HIGH • OPPONENT • DATE	
POINTS	27 • No. 11 TCU • 01/28/2023	
REBOUNDS	16 • 2x • Last: vs. Utah • 11/23/2022	
FIELD GOALS MADE	11 • 2x • Last: No. 11 TCU • 01/28/2023	
3-POINT FIELD GOALS MADE		
FREE THROWS MADE	9 • Missouri • 02/04/2023	
ASSISTS	6 • vs. Marquette • 11/21/2022	
BLOCKS	4 • No. 11 TCU • 01/28/2023	
STEALS	2 • 2x • Last: at South Carolina • 01/31/2023	
MINUTES	36 • 2x • Last: No. 11 TCU • 01/28/2023	

NO. 3 SHAKEEL MOORE • SEASON HIGHS		
CATEGORY	SEASON HIGH • OPPONENT • DATE	
POINTS	22 • at South Carolina • 01/31/2023	
REBOUNDS	6 • vs. Akron • 11/11/2022	
FIELD GOALS MADE	9 • at South Carolina • 01/31/2023	
3-POINT FIELD GOALS MADE	3 • 3x • Last: No. 11 TCU • 01/28/2023	
FREE THROWS MADE	8 • No. 9 Tennessee • 01/17/2023	
ASSISTS	6 • Mississippi Valley State • 12/03/2022	
BLOCKS	2 • vs Jackson State • 12/14/2022	
STEALS	5 • South Dakota • 11/17/2022	
MINUTES	36 • 2x • Last: LSU • 02/08/2023	

NO. 4 CAMERON MATTHEWS • SEASON HIGHS		
CATEGORY	SEASON HIGH • OPPONENT • DATE	
POINTS	14 • South Dakota • 11/17/2022	
REBOUNDS	11 • Florida • 01/21/2023	
FIELD GOALS MADE	6 • South Dakota • 11/17/2022	
3-POINT FIELD GOALS MADE	1 • 4x • Last: at Minnesota • 12/11/2022	
FREE THROWS MADE	6 • Missouri • 02/04/2023	
ASSISTS	5 • 2x • Last: vs. Ole Miss • 01/07/2023	
BLOCKS	5 • Texas A&M - Corpus Christi • 11/07/2022	
STEALS	5 • 2x • Last: LSU • 02/08/2023	
MINUTES	40 • No. 11 TCU • 01/28/2023	

CATEGORY	SEASON HIGH • OPPONENT • DATE
POINTS	18 • vs. Utah • 11/23/2022
REBOUNDS	6 • at Minnesota • 12/11/2022
FIELD GOALS MADE	6 • 2x • Last: No. 11 TCU • 01/28/2023
3-POINT FIELD GOALS MADE	6 • vs. Utah • 11/23/2022
FREE THROWS MADE	11 • at No. 21 Auburn • 01/14/2023
ASSISTS	6 • 4x • Last: LSU • 02/08/2023
BLOCKS	1 • vs. Utah • 11/23/2022
STEALS	4 • 2x • Last: at No. 2 Alabama • 01/25/2023
MINUTES	39 • No. 11 TCU • 01/28/2023

NO. 10 DASHAWN DAVIS • SEASON HIGHS

NO. 0 D.J. JEFFRIES • CAREER HIGHS		
CATEGORY	CAREER HIGH • OPPONENT • DATE • SCHOOL	
POINTS	23 • Ole Miss • 11/23/2019 • Memphis	
REBOUNDS	15 • No. 8 Alabama • 12/28/2022 • Mississippi State	
FIELD GOALS MADE	10 • Ole Miss • 11/23/2019 • Memphis	
3-POINT FIELD GOALS MADE	5 • LSU • 02/08/2023 • Mississippi State	
FREE THROWS MADE	5 • 4x • Last: at Texas A&M • 03/05/2022 • Mississippi State	
ASSISTS	8 • Tulane • 12/31/2019 • Memphis	
BLOCKS	5 • vs. Mississippi State • 03/28/2021 • Memphis	
STEALS	4 • Ole Miss • 01/07/2023 • Mississippi State	
MINUTES	39 • at Minnesota • 12/11/2022 • Mississippi State	

NO. 1 TOLU SMITH • CAREER HIGHS		
CATEGORY	CAREER HIGH • OPPONENT • DATE • SCHOOL	
POINTS	27 • 2x • Last: No. 11 TCU • 01/28/2023 • Mississippi State	
REBOUNDS	16 • 2x • Last: vs. Utah • 11/23/2022 • Mississippi State	
FIELD GOALS MADE	11 • 3x • Last: No. 11 TCU • 01/28/2023 • Mississippi State	
3-POINT FIELD GOALS MADE		
FREE THROWS MADE	9 • Missouri • 02/04/2023 • Mississippi State	
ASSISTS	6 • vs. Marquette • 11/21/2022 • Mississippi State	
BLOCKS	4 • No. 11 TCU • 01/28/2023 • Mississippi State	
STEALS	5 • Arkansas • 12/29/2021 • Mississippi State	
MINUTES	39 • No. 5 Auburn • 03/02/2022 • Mississippi State	

CATEGORY	CAREER HIGH • OPPONENT • DATE • SCHOOL
POINTS	22 • at South Carolina • 01/31/2023 • Mississippi State
REBOUNDS	10 • at No. 19 Clemson • 01/05/2021 • North Carolina State
FIELD GOALS MADE	9 • at South Carolina • 01/31/2023 • Mississippi State
3-POINT FIELD GOALS MADE	4 • Detroit • Mercy • 11/17/2021 • Mississippi State
FREE THROWS MADE	9 • No. 24 Alabama • 01/15/2021 • Mississippi State
ASSISTS	7 • Ole Miss • 01/22/2022 • Mississippi State
BLOCKS	3 • Lamar • 12/02/2021 • Mississippi State
STEALS	5 • 2x • Last: South Dakota • 11/17/2022 • Mississippi State
MINUTES	38 • at No. 12 Kentucky • 01/25/2022 • Mississippi State

NO. 3 SHAKEEL MOORE • CAREER HIGHS

NO. 4 CAMERON MATTHEWS - CAREER HIGHS

NO. 10 DASHAWN DAVIS • CAREER HIGHS

CATEGORY	CAREER HIGH • OPPONENT • DATE • SCHOOL
POINTS	19 • vs. Memphis • 03/28/2021 • Mississippi State
REBOUNDS	14 • North Alabama • 11/10/2021 • Mississippi State
FIELD GOALS MADE	6 • 2x • Last: South Dakota • 11/17/2022 • Mississippi State
3-POINT FIELD GOALS MADE	3 • 2x • Last: Montana • 11/13/2021 • Mississippi State
FREE THROWS MADE	6 • Missouri • 02/04/2023 • Mississippi State
ASSISTS	5 • 3x • Last: vs. Ole Miss • 01/07/2023 • Mississippi State
BLOCKS	5 • Texas A&M - Corpus Christi • 11/07/2022 • Mississippi State
STEALS	5 • 2x • Last: LSU • 02/08/2023 • Mississippi State
MINUTES	40 • No. 11 TCU • 01/28/2023 • Mississippi State

CATEGORY	CAREER HIGH • OPPONENT • DATE • SCHOOL
POINTS	31 • No. 16 Southern Cal • USC • 02/24/2022 • Oregon State
REBOUNDS	7 • UC Davis • 12/14/2021 • Oregon State
FIELD GOALS MADE	14 • No. 16 Southern Cal • USC • 02/24/2022 • Oregon State
3-POINT FIELD GOALS MADE	6 • vs. Utah • 11/23/2022 • Mississippi State
FREE THROWS MADE	11 • at No. 21 Auburn • 01/14/2023 • Mississippi State
ASSISTS	11 • Washington State • 02/28/2022 • Oregon State
BLOCKS	1 • 3x • Last: vs. Utah • 11/23/2022 • Mississippi State
STEALS	4 • 3x • Last: at No. 2 Alabama • 01/25/2023 • Mississippi State
MINUTES	45 • No. 16 Southern Cal • USC • 02/24/2022 • Oregon State

NO. 11 ERIC REED JR. • SEASON HIGHS		
CATEGORY	SEASON HIGH • OPPONENT • DATE	
POINTS	15 • vs. Marquette • 11/21/2022	
REBOUNDS	8 • Ole Miss • 01/07/2023	
FIELD GOALS MADE	5 • vs. Jackson State • 12/14/2022	
3-POINT FIELD GOALS MADE	3 • 3x • Last: vs. Drake • 12/20/2022	
FREE THROWS MADE	6 • vs. Marquette • 11/21/2022	
ASSISTS	4 • 2x • Last: vs. Akron • 11/11/2022	
BLOCKS	1 • 2x • Last: Missouri • 02/04/2023	
STEALS	3 • Mississippi Valley State • 12/03/2022	
MINUTES	35 • vs. Drake • 12/20/2022	

REBOUNDS	8 • Ole Miss • 01/07/2023
TELD GOALS MADE	5 • vs. Jackson State • 12/14/2022
-POINT FIELD GOALS MADE	3 • 3x • Last: vs. Drake • 12/20/2022
REE THROWS MADE	6 • vs. Marquette • 11/21/2022
SSISTS	4 • 2x • Last: vs. Akron • 11/11/2022
BLOCKS	1 • 2x • Last: Missouri • 02/04/2023
TEALS	3 • Mississippi Valley State • 12/03/2022
MINUTES	35 • vs. Drake • 12/20/2022

# NO. 13 WILL MCNAIR JR. • SEASON HIGHS

CATEGORY	SEASON HIGH • OPPONENT • DATE
POINTS	13 • Ole Miss • 01/07/2023
REBOUNDS	7 • 3x • Last: Ole Miss • 01/07/2023
FIELD GOALS MADE	5 • 2x • Last: Florida • 01/21/2023
3-POINT FIELD GOALS MADE	1 • 3x • Last: No. 8 Alabama • 12/28/2022
FREE THROWS MADE	3 • 3x • Last: Ole Miss • 01/07/2023
ASSISTS	2 • Florida • 01/21/2023
BLOCKS	2 • at South Carolina • 01/31/2023
STEALS	2 • 2x • Last: vs. Marquette • 11/21/2022
MINUTES	25 • Ole Miss • 01/07/2023

# NO. 14 TYLER STEVENSON • SEASON HIGHS

CATEGORY	SEASON HIGH • OPPONENT • DATE
POINTS	15 • at No. 8 Tennessee • 01/03/2023
REBOUNDS	7 • Omaha • 11/28/2022
FIELD GOALS MADE	7 • at No. 8 Tennessee • 01/03/2023
3-POINT FIELD GOALS MADE	
FREE THROWS MADE	4 • 2x • Last: No. 11 TCU • 01/28/2023
ASSISTS	3 • vs. Akron • 11/11/2022
BLOCKS	1 • 6x • Last: Nicholls • 12/17/2022
STEALS	1 • 9x • Last: at South Carolina • 01/31/2023
MINUTES	22 • 2x • Last: Missouri • 02/04/2023

# NO. 5 KIMANI HAMILTON • SEASON & CAREER HIGHS

CATEGORY	SEASON/CAREER HIGH • OPPONENT • DATE		
POINTS	9 • at No. 8 Tennessee • 01/03/2023		
REBOUNDS	5 • South Dakota • 11/17/2022		
FIELD GOALS MADE	3 • at No. 8 Tennessee • 01/03/2023		
3-POINT FIELD GOALS MADE	2 • at No. 8 Tennessee • 01/03/2023		
FREE THROWS MADE	4 • Arkansas - Pine Bluff • 11/13/2022		
ASSISTS	4 • South Dakota • 11/17/2022		
BLOCKS	1 • South Dakota • 11/17/2022		
STEALS	2 • Arkansas - Pine Bluff • 11/13/2022		
MINUTES	20 • Omaha • 11/28/2022		

# NO. 12 KESHAWN MURPHY • SEASON & CAREER HIGHS

CATEGORY	SEASON/CAREER HIGH • OPPONENT • DATE
POINTS	11 • No. 8 Alabama • 12/28/2022
REBOUNDS	5 • Mississippi Valley State • 12/03/2022
FIELD GOALS MADE	4 • 0maha • 11/28/2022
3-POINT FIELD GOALS MADE	3 • No. 8 Alabama • 12/28/2022
FREE THROWS MADE	2 • 2x • Last: No. 8 Alabama • 12/28/2022
ASSISTS	2 • 4x • Last: at No. 8 Tennessee • 01/03/2023
BLOCKS	3 • Omaha • 11/28/2022
STEALS	3 • Mississippi Valley State • 12/03/2022
MINUTES	19 • No. 8 Alabama • 12/28/2022

# NO. 11 ERIC REED JR. • CAREER HIGHS

CAREER HIGH • OPPONENT • DATE • SCHOOL
35 • at Tennessee Tech • 02/17/22 • Southeast Missouri
8 • 2x • Last: Ole Miss • 01/07/2023 • Mississippi State
11 • at Tennessee Tech • 02/17/22 • Southeast Missouri
7 • 2x • Last: Austin Peay • 01/01/22 • Southeast Missouri
10 • 3x • Last: at Morehead State • 02/19/22 • Southeast Missouri
6 • Eastern Kentucky • 02/20/21 • Southeast Missouri
1 • 8x • Last: Missouri • 02/04/23 • Mississippi State
4 • Morehead State • 01/27/22 • Southeast Missouri
42 • Tennessee State • 01/02/21 • Southeast Missouri

# NO. 13 WILL MCNAIR JR. • CAREER HIGHS

CATEGORY	CAREER HIGH • OPPONENT • DATE • SCHOOL
POINTS	18 • Texas-El Paso • UTEP • 12/03/2021 • New Mexico State
REBOUNDS	15 • vs. Indiana State • 11/21/2021 • New Mexico State
FIELD GOALS MADE	9 • Texas-El Paso • UTEP • 12/03/2021 • New Mexico State
3-POINT FIELD GOALS MADE	1 • 8x • Last: No. 8 Alabama • 12/28/2022 • Mississippi State
FREE THROWS MADE	3 • 4x • Last: Ole Miss • 01/07/2023 • Mississippi State
ASSISTS	5 • vs. Indiana State • 11/21/2021 • New Mexico State
BLOCKS	3 • 3x • Last: at Seattle U • 02/21/2022 • New Mexico State
STEALS	2 • 3x • Last: vs. Marquette • 11/21/2022 • Mississippi State
MINUTES	35 • New Mexico • 11/30/2021 • New Mexico State

# NO. 14 TYLER STEVENSON • CAREER HIGHS

CATEGORY	CAREER HIGH • OPPONENT • DATE • SCHOOL
POINTS	29 • 2x • Last: Southeastern Baptist • 01/19/2022 • Southern Miss
REBOUNDS	14 • at Southern Illinois • Carbondale • 12/04/2021 • Southern Miss
FIELD GOALS MADE	13 • Southeastern Baptist • 01/19/2022 • Southern Miss
3-POINT FIELD GOALS MADE	1 • at Alabama-Birmingham • UAB • 02/10/2022 • Southern Miss
FREE THROWS MADE	10 • Texas-El Paso • UTEP • 01/01/2021 • Southern Miss
ASSISTS	4 • 2x • Last: at Louisiana Tech • 01/30/2021 • Southern Miss
BLOCKS	3 • 4x • Last: North Texas • 01/27/2022 • Southern Miss
STEALS	3 • 3x • Last: Western Kentucky • 02/14/2022 • Southern Miss
MINUTES	42 • 2x • Last:Texas-San Antonio • UTSA • 02/17/2022 • Southern Miss

# NO. 21 MARTAVIOIUS RUSSELL • SEASON & CAREER HIGHS

CATEGORY	SEASON/CAREER HIGH • OPPONENT • DATE
POINTS	7 • Arkansas - Pine Bluff • 11/13/2022
REBOUNDS	2 • Omaha • 11/28/2022
FIELD GOALS MADE	3 • Arkansas - Pine Bluff • 11/13/2022
3-POINT FIELD GOALS MADE	1 • 2x • Last: Mississippi Valley State • 12/03/2022
FREE THROWS MADE	1 • Arkansas - Pine Bluff • 11/13/2022
ASSISTS	1 • Arkansas - Pine Bluff • 11/13/2022
BLOCKS	1 • Arkansas - Pine Bluff • 11/13/2022
STEALS	2 • Arkansas - Pine Bluff • 11/13/2022
MINUTES	12 • South Dakota • 11/17/2022

# NO. 30 SHAWN JONES JR. • SEASON & CAREER HIGHS

CATEGORY	SEASON/CAREER HIGH • OPPONENT • DATE
POINTS	6 • 3x • Last: LSU • 02/08/2023
REBOUNDS	5 • vs. Akron • 11/11/2022
FIELD GOALS MADE	3 • LSU • 02/08/2023
3-POINT FIELD GOALS MADE	2 • 2x • Last: Mississippi Valley State • 12/03/2022
FREE THROWS MADE	1 • 2x • Last: 0maha • 11/28/2022
ASSISTS	2 • No. 11 TCU • 01/28/2023
BLOCKS	2 • South Dakota • 11/17/2022
STEALS	2 • 3x • Last: at No. 21 Auburn • 01/14/2023
MINUTES	14 • 3x • Last: Mississippi Valley State • 12/03/2022



# #0 D.J. Jeffries



Forward • 6-7 • 225 • SR • 1L • Olive Branch, Mississippi • Olive Branch HS • Memphis

2022-23 OVERALL

2021-22 OVERALL

PPG 9.2 RPG APG SPG 6.1 1.8 1.3

BPG 0.5 PPG RPG 8.9 4.2 APG SPG 1.9 0.7

BPG 0.5

D.J.	IEFFRIES'	SEASON	<ul> <li>CAREER</li> </ul>	HIGHS
DOLL	TC			

**POINTS** 

Season	18 • LSU • 02/08/2023	
Career	23 • Ole Miss • 11/23/2019	MEM

REBOUNDS

Season	15 • No. 8 Alabama • 12/28/2022	
Career	15 • No. 8 Alabama • 12/28/2022	MSU

### FIELD GOALS MADE

Season	6 • vs. Akron • 11/11/2022	
Career	10 • Ole Miss • 11/23/2019	MEM

### 3-POINT FIELD GOALS MADE

Season	5 • LSU • 02/08/2023	
Career	5 • LSU • 02/08/2023	MSU

### FREE THROWS MADE

THEE THROWS MADE							
Season	4 • at No. 21 Auburn • 01/14/2023						
	4 • vs. Jackson State • 12/14/2022						
Career	5 • Texas A&M • 03/05/2022	MSU					
	5 • South Carolina • 02/02/2022	MSU					
	5 • Furman • 12/17/2021	MSU					

5 • East Carolina • 02/06/2021

# ASSISTS

Season	/ • at Minnesota • 12/11/2022	
Career	8 • Tulane • 12/31/2019	MEM

### **BLOCKS**

Season	2 • 4x • Last: at No. 2 Alabama • 01/25/2023	
Career	5 • vs. Mississippi State • NIT • 03/28/2021	MEM

### STEALS

Season	4 • Ole Miss • 01/07/2023	
Career	4 • Ole Miss • 01/07/2023	MSU

### MINUTES

Season	39 • at Minnesota • 12/11/2022	
Career	39 • at Minnesota • 12/11/2022	MSU

### D.J. JEFFRIES' TOP SCORING PERFORMANCES

RK	PTS	OPPONENT	DATE • SCHOOL
1	23	Ole Miss	11/23/2019 • MEM
2	21	Mississippi Valley State	12/08/2020 • MEM
3	19	vs. Winthrop	12/21/2021 • MSU
4	18	LSU	02/08/2023 • MSU
	18	Southern Methodist • SMU	01/25/2020 • MEM
	18	Cincinatti	01/16/2020 • MEM
	18	at Tulane	12/16/2020 • MEM
8	17	vs. Central Florida • UCF	03/12/2021 • MEM
	17	vs. Virginia Commonwealth • VCl	J 11/27/2020 • MEM
10	16	vs. Auburn	12/12/2020 • MEM

### D.J. JEFFRIES' GAME-BY-GAME STATISTICS • 2022-23

DATE • OPPONENT	GS	MIN	FG	3FG	FT	REB • O-D-T	PF/D	AST	TO	BLK	STL	PTS
11/07 • Texas A&M-Corpus Christi	•	26	3-10	1-5	0-0	1 • 4 • 5	0	2	0	0	1	7
11/11 • vs. Akron	•	26	<b>6</b> -11	2-3	1-2	0 • 2 • 2	2	1	0	0	0	15
11/13 • Arkansas - Pine Bluff	•	24	3-9	1-6	3-3	1 • 5 • 6	2	2	1	0	2	10
11/17 • South Dakota	•	26	4-11	4-7	0-0	3 • 6 • 9	1	2	0	0	1	12
11/21 • vs. Marquette	•	28	1-5	0-2	0-2	0 • 4 • 4	0	0	2	0	0	2
11/23 • vs. Utah	•	32	4-12	2-5	0-2	3 • 4 • 7	0	2	1	2	1	10
11/28 • Omaha	•	31	4-10	2-6	0-0	0 • 3 • 3	1	2	2	1	1	10
12/03 • Mississippi Valley State	•	27	4-9	1-3	3-4	0 • 4 • 4	1	2	0	0	0	12
12/11 • at Minnesota	•	39	4-10	0-2	2-4	0 • 8 • 8	1	7	1	0	1	10
12/14 • vs. Jackson State	•	35	5-13	1-7	<b>4</b> -5	2 • 3 • 5	1	3	2	0	2	15
12/17 • Nicholls	•	33	3-10	0-2	3-4	2 • 4 • 6	1	3	2	1	1	9
12/20 • vs. Drake	•	35	1-7	1-2	0-0	0 • 8 • 8	3	2	6	0	1	3
12/28 • No. 8 Alabama [SEC]	•	30	3-9	2-4	3-5	3 • 12 • <b>15</b>	3	1	1	0	2	11
01/03 • at No. 8 Tennessee [SEC]	•	23	2-8	0-5	1-3	0 • 2 • 2	0	0	0	0	2	5
01/07 • Ole Miss [SEC]	•	28	2-8	1-5	1-6	0 • 8 • 8	1	1	0	0	4	6
01/11 • at Georgia [SEC]	•	27	3-14	2-6	2-4	1 • 6 • 7	2	2	2	2	1	10
01/14 • at No. 21 Auburn [SEC]	•	36	4-13	0-4	<b>4</b> -5	5 • 3 • 8	5/D	0	1	2	3	12
01/17 • No. 9 Tennessee [SEC]	•	30	3-6	2-2	1-2	1 • 3 • 4	3	0	2	0	3	9
01/21 • Florida [SEC]	•	28	1-7	0-3	1-1	0 • 2 • 2	0	2	0	1	1	3
01/25 • at No. 2 Alabama [SEC]	•	34	4-11	1-6	0-0	1 • 6 • 7	3	1	4	2	1	9
01/28 • No. 11 TCU • Texas Christian	•	38	2-12	0-7	2-4	1 • 5 • 6	2	2	2	0	0	6
01/31 • at South Carolina [SEC]	•	32	2-6	1-3	2-2	0 • 4 • 4	2	1	2	0	1	7
02/04 • Missouri [SEC]	•	33	4-9	1-6	1-2	0.9.9	0	1	2	0	0	10
02/08 • LSU [SEC]	•	34	5-9	<b>5</b> -6	3-4	0 • 7 • 7	0	4	0	0	1	18
02/11 • at Arkansas [SEC]												
02/15 • Kentucky [SEC]												

02/15 • K	entuck	y [SEC]	
02/18 • a	t Ole M	iss [SE	<b>C</b> ]

 $\mathsf{MEM}$ 

02/18	•	aι	Ule	IVIISS	[DEC]
02/21	•	at	Mis	ssouri	[SEC]
02/25		Tα	vac	Λ 2. Μ	[CEC]

02/28 • South Carolina [SEC]

02/04	at Vanderbil	+ ICEC
03/04 •	at valluelbli	ribrc

D.J. JEFFRIES' STANDOUT PERFORMANCES	19-20 • FR • MEM	20-21 • SO • MEM	21-22 • JR • MISS ST	22-23 • SR • MISS ST	CAREER
10+ Points	13	13	16	13	55
20+ Points	1	1	-	-	2
Led MSU in Scoring	-	-	-	4	4
5+ Rebounds	3	13	12	16	44
10+ Rebounds	-	3	1	1	5
Double-Doubles	-	1	1	1	3
20+PTS • 10+ REB	-	-	-	-	-
Led MSU in Rebounding	-	-	4	8	13
5+ Field Goals Made	10	9	7	3	29
10+ Field Goals Made	1	-	-	-	1
2+ 3-Point Field Goals Made	4	7	6	8	25
5+ 3-Point Field Goals Made	-	-	-	1	1
5+ Free Throws Made	-	1	3	-	4
10+ Free Throws Made	-	-	-	-	-
2+ Assists	6	16	17	13	52
5+ Assists	1	2	4	1	8
2+ Blocks	5	5	5	4	19
5+ Blocks	-	1	-	-	1
2+ Steals	5	5	6	7	23
5+ Steals	-	-	-	-	0

### **D.J. JEFFRIES' CAREER STATISTICS**

					INKEE-PU	JINI			KEDUUND								
YEAR	GP-GS	MIN - AVG	FG-FGA	PCT	FG-FGA	PCT	FT-FTA	PCT	OFF • DEF • TOT	AVG	PF-FO	AST	TO	BLK	STL	PTS • AVG	SCH00L
2019-20	19-13	512 • 27.0	82-160	51.3	16-41	39.0	26-35	74.3	19 • 63 • 82	4.3	50-1	28	33	21	14	206 • 10.8	MEMPHIS
2020-21	28-11	718 • 25.6	105-237	44.3	25-71	35.2	41-73	56.2	37 • 105 • 142	5.1	73-3	54	60	24	26	276 • 9.9	MEMPHIS
2021-22	34-31	954 • 28.0	110-260	42.3	29-99	29.3	53-73	72.6	27 • 117 • 144	4.2	52-1	63	59	18	24	302 • 8.9	MSU
2022-23	24-24	735 • 30.6	77-229	33.6	30-107	28.0	37-64	57.8	24 • 122 • 146	6.1	34-1	43	33	11	30	221 • 9.2	MSU
TOTALS	105-79	2919 • 27.8	374-886	42.2	100-318	31.4	157-245	64.1	107 • 407 • 514	4.9	209-6	188	185	74	94	1005 • 9.6	



# **#1 Tolu Smith**

**APG** 

1.8



Forward • 6-11 • 245 • R SR • 2L • Bay St. Louis, Mississippi • Kahuku HS - Hawaii • Western Kentucky

2022-23 OVERALL

2021-22 OVERALL

**PPG RPG** 14.7 8.3

02/21 • at Missouri [SEC]

02/25 • Texas A&M [SEC]

02/28 • South Carolina [SEC] 03/04 • at Vanderbilt [SEC]

SPG **BPG** 0.5 8.0

**PPG RPG** 14.2 6.5

**APG** 1.0

SPG **BPG** 1.0 0.4

# T. SMITH'S SEASON • CAREER HIGHS

**POINTS** 

Season 27 • No. 11 TCU • 01/28/2023 27 • No. 11 TCU • 01/28/2023 Career 27 • Florida • 01/16/2021

### REBOUNDS

16 • vs. Utah • 11/23/2022 16 • vs. Marquette • 11/21/2022 16 • 2x • Last: vs. Utah • 11/23/2022

### FIELD GOALS MADE

Season 11 • 2x • Last: No. 11 TCU • 01/28/2023 11 • No. 11 TCU • 01/28/2023 11 • vs. Akron • 11/11/2022

11 • Florida • 01/16/2021

### 3-POINT FIELD GOALS MADE

Season Career

### FREE THROWS MADE

9 • Missouri • 02/04/2023 9 • Missouri • 02/04/2023

### ASSISTS

6 • vs. Marquette • 11/21/2022 Season Career 6 • vs. Marquette • 11/21/2022

Season 4 • No. 11 TCU • 01/28/2023 4 • No. 11 TCU • 01/28/2023 Career

### STEALS

2 • 2x • Last; at South Carolina • 01/31/2023 Season

5 • Arkansas • 12/29/2021

Season 36 • 2x • Last: No. 11 TCU • 01/28/2023 39 • No. 5 Auburn • 03/02/2022

### T. SMITH'S TOP SCORING PERFORMANCES

01/28/2023
01/1//2021
01/16/2021
11/11/2022
02/04/2023
12/03/2022
02/10/2021
03/02/2022
02/26/2022
11/27/2021
02/23/2022

T. SMITH'S GAME-BY-GAME STATISTI	CS • 2022-2	3										
DATE - OPPONENT	GS	MIN	FG	3FG	FT	REB • O-D-T	PF/D	AST	TO	BLK	STL	PTS
11/07 • Texas A&M-Corpus Christi	•	27	8-10	0-0	3-7	3 • 8 • 11	1	3	3	1	0	19
11/11 • vs. Akron	•	26	<b>11</b> -13	0-0	4-6	4 • 4 • 8	1	1	3	0	0	26
11/13 • Arkansas - Pine Bluff	•	20	4-7	0-0	2-4	3 • 6 • 9	0	3	2	1	1	10
11/17 • South Dakota		22	7-12	0-0	2-4	5 • 1 • 6	2	1	1	1	1	16
11/21 • vs. Marquette	•	29	3-8	0-0	1-6	4 • 12 • <b>16</b>	1	6	4	0	1	7
11/23 • vs. Utah	•	36	5-10	0-0	6-10	7 • 9 • <b>16</b>	3	0	3	2	1	16
11/28 • Omaha	•	26	5-11	0-0	2-3	2 • 6 • 8	0	2	2	1	1	12
12/03 • Mississippi Valley State	•	22	8-12	0-0	8-14	3 • 3 • 6	0	1	1	0	1	24
12/11 • at Minnesota	•	27	6-9	0-0	8-9	1 • 4 • 5	2	1	4	2	0	20
12/14 • vs. Jackson State	•	31	4-5	0-0	5-7	2 • 3 • 5	0	3	2	1	0	13
12/17 • Nicholls	•	20	4-8	0-0	7-8	4 • 4 • 8	4	0	4	0	2	15
12/20 • vs. Drake	•	31	4-6	0-0	1-3	1 • 5 • 6	4	1	1	0	0	9
12/28 • No. 8 Alabama [SEC]	•	23	1-7	0-0	3-15	2 • 4 • 6	1	1	3	1	0	5
01/03 • at No. 8 Tennessee [SEC]	•	22	3-6	0-0	3-4	1 • 1 • 2	1	1	3	0	0	9
01/07 • Ole Miss [SEC]	•	15	5-7	0-0	2-3	4 • 1 • 5	4	1	3	0	1	12
01/11 • at Georgia [SEC]	•	28	1-4	0-0	3-11	2 • 3 • 5	4	2	0	0	1	5
01/14 • at No. 21 Auburn [SEC]	•	32	8-13	0-0	4-6	5 • 5 • 10	2	1	5	0	0	20
01/17 • No. 9 Tennessee [SEC]	•	29	4-11	0-0	3-6	8 • 2 • 10	1	0	3	2	0	11
01/21 • Florida [SEC]	•	21	5-15	0-0	2-5	7 • 4 • 11	1	1	1	0	0	12
01/25 • at No. 2 Alabama [SEC]	•	21	6-9	0-0	3-5	2 • 5 • 7	3	3	3	1	0	15
01/28 • No. 11 TCU • Texas Christian		36	<b>11</b> -13	0-0	5-6	4 • 9 • 13	3	5	2	4	1	27
01/31 • at South Carolina [SEC]	•	23	6-10	0-0	3-4	2 • 6 • 8	1	2	2	1	2	15
02/04 • Missouri [SEC]	•	35	8-12	0-0	<b>9</b> -12	5 • 7 • 12	2	2	2	1	0	25
02/08 • LSU [SEC]		25	5-8	0-0	0-5	4 • 3 • 7	1	1	1	0	0	10
02/11 • at Arkansas [SEC]												
02/15 • Kentucky [SEC]												
02/18 • at Ole Miss [SEC]												

T. SMITH'S STANDOUT PERFORMANCES	18-19 • FR • WKU	20-21 • SO • MISS ST	21-22 • MISS ST	22-23 • MISS ST	CAREER
10+ Points	-	20	16	19	55
20+ Points	-	4	5	6	15
Led MSU in Scoring	-	6	8	13	27
5+ Rebounds	6	31	13	23	73
10+ Rebounds	-	10	5	8	23
Double-Doubles	-	8	5	7	20
20+PTS • 10+ REB	-	2	3	3	8
Led MSU in Rebounding	-	21	8	18	47
5+ Field Goals Made	-	13	10	15	38
10+ Field Goals Made	-	2	1	2	5
2+ 3-Point Field Goals Made	-	-	-	-	0
5+ 3-Point Field Goals Made	-	-	-	-	0
5+ Free Throws Made	-	8	7	7	22
10+ Free Throws Made	-	-	-	-	0
2+ Assists	-	10	7	10	27
5+ Assists	-	1	-	2	3
2+ Blocks	3	4	1	4	12
5+ Blocks	-	-	-	-	0
2+ Steals	-	5	6	2	13
5+ Steals	-	-	1	-	1

### T. SMITH'S CAREER STATISTICS

					THINLE-F	UIIVI			KEDOOND								
YEAR	GP-GS	MIN - AVG	FG-FGA	PCT	FG-FGA	PCT	FT-FTA	PCT	OFF • DEF • TOT	AVG	PF-FO	AST	TO	BLK	STL	PTS • AVG	SCH00L
2018-19	34-0	343 • 10.1	42-72	58.3	0-0	0.0	28-49	57.1	30 • 59 • 89	2.6	52-0	8	35	10	3	112 • 3.3	WESTERN KENTUCKY
2020-21	30-30	924 • 30.8	144-253	56.9	0-0	0.0	89-151	58.9	100 • 154 • 254	8.5	78-2	35	68	20	17	377 • 12.6	MSU
2021-22	21-20	595 • 28.3	110-191	57.6	0-0	0.0	78-120	65.0	51 • 85 • 136	6.5	56-2	22	40	8	20	298 • 14.2	MSU
2022-23	24-24	629 • 26.2	132-226	58.4	0-0	0.0	89-163	54.6	85 • 115 • 200	8.3	42-0	42	58	19	13	353 • 14.7	MSU
TOTALS	109-74	2491 • 22.9	428-742	57.7	0-0	0.0	284-483	58.8	266 • 413 • 679	6.2	228-4	107	201	57	53	1140 • 10.5	



# **#3 Shakeel Moore**

#3

Guard • 6-1 • 190 • JR • 1L • Greensboro, North Carolina • Moravian Prep • North Carolina State

2022-23 OVERALL 2021-22 OVERALL

SPG **PPG** RPG **APG BPG** PPG RPG **APG** SPG **BPG** 9.0 2.1 2.2 3.0 2.1 0.2 8.8 3.0 1.6 0.3

REB	OUN	DS	
		6 • vs. Akron • 11/11/2022	
Care		10 • at No. 19 Clemson • 01/05/	2021 NC S
FIEL	LD GO	ALS MADE	
	son	9 • at South Carolina • 01/31/20	
Care	er	9 • at South Carolina • 01/31/20	23 MSI
3-P	OINT	FIELD GOALS MADE	
Seas	son	3 • No. 11 TCU • 01/28/2023	
		3 • at Georgia • 01/11/2023	
		3 • at Minnesota • 12/11/2022	
Care	er	4 • Detroit Mercy • 11/17/2021	MSI
		ROWS MADE	
Seas		8 • No. 9 Tennessee • 01/17/202	
Care	er	9 • No. 24 Alabama • 01/15/202	2 MSI
	ISTS		
Seas		6 • Mississippi Valley State • 12/	
Care	er	7 • Ole Miss • 01/22/2022	MSI
	CKS		
Seas		2 • vs. Jackson State • 12/14/202	
Care	er	3 • Lamar • 12/02/2021	MSI
STE			
Seas		5 • South Dakota • 11/17/2022	
Care	er	5 • South Dakota • 11/17/2022	MSI
		5 • Morehead State • 11/21/202	1 MSI
	IUTES		
Seas	son	36 • LSU • 02/08/2023	
_		36 • at No. 2 Alabama • 01/25/2	
Care	er	38 • at No. 12 Kentucky • 01/25/	/2022 MSI
S. N RK		E'S TOP SCORING PERFORMAN OPPONENT	DATE • SCHOO
nn 1	22	at South Carolina	01/31/2023 • MSI
2	20	No. 9 Tennessee	01/17/2023 • MSI
3	19	Detroit Mercy	11/17/2021 • MSI
	19	at Boston College	02/06/2021 • NC S
5	18	at Florida	01/19/2021 • MSI
6	17	at Minnesota	12/11/2022 • MSI
	17	No. 17 North Carolina	12/22/2020 • NC S
	15	at Georgia	01/11/2023 • MSI
8			
8	15	vs. No. 9 Tennessee • SEC-T	03/11/2022 • MSI
8		vs. No. 9 Tennessee • SEC-T No. 24 Alabama	03/11/2022 • MSI 01/15/2022 • MSI
8	15		

S. MOORE'S GAME-BY-GAME STATISTIC												
DATE • OPPONENT	GS	MIN	FG	3FG	FT	REB • O • D • T	PF/D	AST	TO	BLK	STL	PTS
11/07 • Texas A&M-Corpus Christi		18	5-12	0-6	1-2	1 • 3 • 4	1	0	1	0	3	11
11/11 • vs. Akron		24	3-7	0-2	0-1	0 • 6 • <b>6</b>	3	2	3	0	4	6
11/13 • Arkansas - Pine Bluff		20	2-4	2-4	<b>2</b> -2	0 • 4 • 4	0	1	3	0	1	8
11/17 • South Dakota		20	3-5	0-2	0-0	0 • 1 • 1	1	3	1	0	5	6
11/21 • vs. Marquette		22	3-12	2-3	0-1	0 • 2 • 2	2	0	2	0	3	8
11/23 • vs. Utah		23	0-10	0-7	0-0	2 • 2 • 4	2	3	0	0	1	0
11/28 • Omaha		16	3-8	0-3	0-1	1 • 0 • 1	1	4	1	1	4	6
12/03 • Mississippi Valley State		16	2-4	0-1	0-0	0 • 5 • 5	0	6	1	0	2	4
12/11 • at Minnesota		27	7-9	3-4	0-0	0 • 3 • 3	3	1	2	0	4	17
12/14 • vs. Jackson State		15	1-4	1-2	2-2	1 • 1 • 2	2	1	0	2	0	5
12/17 • Nicholls	DNP											
12/20 • vs. Drake	DNP											
12/28 • No. 8 Alabama [SEC]		24	2-4	0-1	2-2	1 • 1 • 2	2	4	2	0	1	6
01/03 • at No. 8 Tennessee [SEC]		17	1-4	0-2	0-0	0 • 1 • 1	0	0	1	0	1	2
01/07 • Ole Miss [SEC]		22	2-6	1-3	2-2	1 • 1 • 2	0	3	3	0	2	7
01/11 • at Georgia [SEC]		30	5-14	<b>3</b> -8	2-2	1 • 2 • 3	2	2	1	0	4	15
01/14 • at No. 21 Auburn [SEC]		25	3-10	0-5	1-2	1 • 3 • 4	1	1	1	1	2	7
01/17 • No. 9 Tennessee [SEC]		29	5-13	2-7	<b>8</b> -8	1 • 1 • 2	1	2	1	0	3	20
01/21 • Florida [SEC]		26	4-10	0-3	4-5	0 • 5 • 5	0	0	3	0	0	12
01/25 • at No. 2 Alabama [SEC]	•	36	2-10	1-5	0-0	1 • 4 • 5	2	4	2	1	0	5
01/28 • No. 11 TCU • Texas Christian	•	28	4-9	<b>3</b> -6	0-0	1 • 1 • 2	3	5	1	0	0	11
01/31 • at South Carolina [SEC]	•	30	<b>9</b> -11	2-4	2-3	0 • 4 • 4	3	3	4	0	3	22
02/04 • Missouri [SEC]	•	18	3-4	2-2	0-0	0 • 1 • 1	4	1	2	0	3	8
02/08 • LSU [SEC]		36	6-13	1-5	0-0	0 • 4 • 4	1	1	2	0	0	13
02/11 • at Arkansas [SEC]												
02/15 • Kentucky [SEC]												
02/18 • at Ole Miss [SEC]												
02/21 • at Missouri [SEC]												
02/25 • Texas A&M [SEC]												
02/28 • South Carolina [SEC]												
03/04 • at Vanderbilt [SEC]												

S. MOORE'S STANDOUT PERFORMANCES	20-21 • FR • NC ST	21-22 • SO • MISS ST	22-23 • JR • MISS ST	CAREER
10+ Points	5	12	8	24
20+ Points	-	-	2	2
15+PTS • 5+ ASST	0	1	-	0
Led MSU in Scoring	-	3	4	7
5+ Rebounds	5	9	4	18
10+ Rebounds	1	-	-	1
Double-Doubles	-	-	-	0
Led MSU in Rebounding	-	3	-	3
5+ Field Goals Made	4	7	7	18
10+ Field Goals Made	-	-	-	0
2+ 3-Point Field Goals Made	7	13	8	28
5+ 3-Point Field Goals Made	-	-	-	0
5+ Free Throws Made	-	3	1	4
10+ Free Throws Made	-	-	-	0
2+ Assists	14	20	12	46
5+ Assists	1	3	2	6
2+ Blocks	2	1	1	4
5+ Blocks	-	-	-	0
2+ Steals	11	18	13	42
5+ Steals	-	1	1	2

S. MOOF	RE'S CARE	ER STATISTI	CS														
					THREE-P	OINT			REBOUND								
YEAR	GP-GS	MIN - AVG	FG-FGA	PCT	FG-FGA	PCT	FT-FTA	PCT	OFF • DEF • TOT	AVG	PF-FO	AST	TO	BLK	STL	PTS • AVG	SCH00L
2020-21	25-2	466 • 18.6	67-153	43.8	21-61	34.4	15-29	51.7	9 • 54 • 63	2.5	48-0	43	43	8	35	170 • 6.8	NC STATE
2021-22	34-29	954 • 28.1	108-271	39.9	44-140	31.4	39-51	76.5	16 • 87 • 103	3.0	67-2	75	56	10	54	299 • 8.8	MSU
2022-23	22-5	523 • 23.8	75-183	41.0	23-85	27.1	26-33	78.8	12 • 55 • 67	3.0	34-0	47	37	5	46	199 • 9.0	MSU
TOTALS	81-36	1943 • 24.0	250-607	41.2	88-286	30.8	80-113	70.8	37 • 196 • 233	2.9	149-2	165	136	23	135	668 • 8.2	



# **#4 Cameron Matthews**



Forward • 6-7 • 225 • JR • 2L • Olive Branch, Mississippi • Olive Branch HS

2022-23 OVERALL 2021-22 OVERALL

SPG **PPG RPG APG BPG PPG RPG APG** SPG **BPG** 6.8 5.3 2.1 1.7 8.0 2.9 3.9 1.2 1.3 0.5

### C. MATTHEWS' SEASON/CAREER HIGHS

**POINTS** 

Season 14 • South Dakota • 11/17/2022 Career 19 • vs. Memphis • NIT • 03/28/2021

#### REBOUNDS

11 • Florida • 01/21/2023 Season

14 • North Alabama • 11/10/2021

### FIELD GOALS MADE

Season 6 • South Dakota • 11/17/2022 Career 6 • South Dakota • 11/17/2022 6 • vs. Memphis • NIT • 03/28/2021

### 3-POINT FIELD GOALS MADE

Season 1 • 4x • Last: at Minnesota • 12/11/2022 3 • Montana • 11/13/2021 3 • vs. Memphis • NIT • 03/28/2021

### FREE THROWS MADE

Season 6 • Missouri • 02/04/2023 Career 6 • Missouri • 02/04/2023

### **ASSISTS**

Season 5 • 2x • Last: Ole Miss • 01/07/2023 5 • Ole Miss • 01/07/2023 5 • vs. Jackson State • 12/14/2022 5 • Texas State • 11/30/2020

### **BLOCKS**

Season 5 • Texas A&M-Corpus Christi • 11/07/2022 5 • Texas A&M-Corpus Christi • 11/07/2022 Career

### **STEALS**

5 • LSU • 02/08/2023 5 • vs. Jackson State • 12/14/2022 5 • 2x • Last: LSU• 02/08/2023 Career

### MINUTES

Season 40 • No. 11 TCU • 01/28/2023 40 • No. 11 TCU • 01/28/2023

### C. MATTHEWS' TOP SCORING PERFORMANCES

KK	PIS	OPPONENT	DATE
1	19	vs. Memphis • NIT	03/28/2021
2	14	South Dakota	11/17/2022
3	11	at Minnesota	12/11/2022
	11	Montana	11/13/2021
5	10	Missouri	02/04/2023
	10	No. 11 TCU	01/28/2023
	10	Georgia	01/12/2022
8	9	0maha	11/28/2022
	9	at Ole Miss	01/08/2022
10	8	at South Carolina	01/31/2023
	8	Florida	01/21/2023
	8	at Georgia	01/11/2023
	8	Arkansas - Pine Bluff	11/13/2022
	8	vs. Clemson	11/25/2020

ΛAT	THEWS' GAME	BY-GAME	STATIST	ICS • 2022	-23

DATE • OPPONENT	GS	MIN	FG	3FG	FT	REB • O • D • T	PF/D	AST	TO	BLK	STL	PTS
11/07 • Texas A&M-Corpus Christi	•	23	1-2	0-0	2-2	1 • 5 • 6	2	3	2	5	3	4
11/11 • vs. Akron	•	16	3-3	<b>1</b> -1	0-0	1 • 3 • 4	3	1	0	0	0	7
11/13 • Arkansas - Pine Bluff	•	20	4-7	0-2	0-0	3 • 1 • 4	1	3	2	1	2	8
11/17 • South Dakota	•	15	<b>6</b> -6	0-0	2-4	3 • 3 • 6	1	3	0	1	1	14
11/21 • vs. Marquette	•	30	3-5	0-0	1-1	5 • 2 • 7	2	2	1	0	2	7
11/23 • vs. Utah	•	29	1-7	0-4	3-3	1 • 3 • 4	4	3	1	1	1	5
11/28 • Omaha	•	18	3-6	<b>1</b> -3	2-2	0 • 4 • 4	2	1	3	0	2	9
12/03 • Mississippi Valley State	•	20	3-7	<b>1</b> -2	0-0	3 • 1 • 4	2	3	2	0	0	7
12/11 • at Minnesota	•	34	4-12	<b>1</b> -4	2-2	2 • 4 • 6	2	2	1	3	0	11
12/14 • vs. Jackson State	•	28	1-1	0-0	0-0	0 • 3 • 3	4	5	2	0	5	2
12/17 • Nicholls	•	28	0-0	0-0	3-5	0 • 5 • 5	4	3	0	2	2	3
12/20 • vs. Drake	•	19	2-8	0-2	2-2	2 • 4 • 6	4	0	4	0	0	6
12/28 • No. 8 Alabama [SEC]	•	20	1-5	0-1	5-7	2 • 2 • 4	3	1	0	1	2	7
01/03 • at No. 8 Tennessee [SEC]		16	1-2	0-0	0-0	0 • 1 • 1	3	0	3	1	2	2
01/07 • Ole Miss [SEC]	•	31	2-9	0-1	1-2	2 • 3 • 5	1	5	2	0	1	5
01/11 • at Georgia [SEC]	•	25	4-7	0-2	0-2	5 • 5 • 10	5/D	0	1	0	1	8
01/14 • at No. 21 Auburn [SEC]	•	21	3-4	0-0	1-2	1 • 4 • 5	3	0	1	0	0	7
01/17 • No. 9 Tennessee [SEC]	•	36	1-6	0-3	1-2	2 • 5 • 7	4	2	0	0	2	3
01/21 • Florida [SEC]	•	34	4-6	0-0	0-0	4 • 7 • <b>11</b>	2	2	2	0	1	8
01/25 • at No. 2 Alabama [SEC]	•	32	3-4	0-0	0-2	0 • 1 • 1	4	2	3	1	2	6
01/28 • No. 11 TCU • Texas Christian	•	40	3-6	0-1	4-6	1 • 9 • 10	3	2	1	2	3	10
01/31 • at South Carolina [SEC]	•	27	3-6	0-1	2-3	2 • 1 • 3	1	3	1	0	0	8
02/04 • Missouri [SEC]	•	27	2-5	0-1	<b>6</b> -8	1 • 6 • 7	3	2	1	0	3	10
02/08 • LSU [SEC]	•	29	3-6	0-0	0-0	1 • 3 • 4	3	2	1	0	5	6
02/11 • at Arkansas [SEC]												
02/15 • Kentucky [SEC]												
02/18 • at Ole Miss [SEC]												
02/21 • at Missouri [SEC]												
02/25 • Texas A&M [SEC]												
02/28 • South Carolina [SEC]												
03/04 • at Vanderbilt [SEC]												

C. MATTHEWS' STANDOUT PERFORMANCES	20-21 • FR	21-22 • SO	22-23 • JR	CAREER
10+ Points	1	2	4	7
20+ Points	-	-	-	0
15+PTS • 5+ REB	-	-	-	0
Led MSU in Scoring	1	-	-	1
5+ Rebounds	5	13	13	31
10+ Rebounds	-	2	3	5
Double-Doubles	-	-	1	1
Led MSU in Rebounding	1	7	2	2
5+ Field Goals Made	1	1	1	3
10+ Field Goals Made	-	-	-	0
2+ 3-Point Field Goals Made	2	1	-	3
5+ 3-Point Field Goals Made	-	-	-	0
5+ Free Throws Made	-	1	2	3
10+ Free Throws Made	-	-	-	0
2+ Assists	11	7	17	35
5+ Assists	1	-	2	3
2+ Blocks	-	5	4	9
5+ Blocks	-	-	1	1
2+ Steals	7	12	13	32
5+ Steals	-	-	2	2

### **C. MATTHEWS' CAREER STATISTICS**

					THREE-PO	DINT			REBOUND							
YEAR	GP-GS	MIN - AVG	FG-FGA	PCT	FG-FGA	PCT	FT-FTA	PCT	OFF • DEF • TOT	AVG	PF-FO	AST	TO	BLK	STL	PTS • AVG
2020-21	31-10	518 • 16.7	33-75	44.0	7-26	26.9	10-32	31.3	37 • 49 • 86	2.8	53-2	38	35	8	25	83 • 2.7
2021-22	33-10	602 • 18.2	36-68	52.9	4-13	30.8	21-36	58.3	40 • 88 • 128	3.9	82-3	40	30	17	44	97 • 2.9
2022-23	24-23	618 • 25.7	61-130	46.9	4-28	14.3	37-55	67.3	42 • 85 • 127	5.3	66-1	50	34	18	40	163 • 6.8
TOTALS	88-43	1737 • 19.7	130-273	47.6	15-67	22.4	68-123	55.3	119 • 222 • 341	3.9	201-6	128	99	43	109	343 • 3.9



# **#5 Kimani Hamilton**



**BPG** 

Forward • 6-7 • 215 • FR • HS • Clinton, Mississippi • Clinton HS

SPG

0.3

2022-23 OVERALL

**RPG** 

1.0

2021-22 OVERALL • HIGH SCHOOL

**PPG** 

PPG 2.6 APG 0.6 BPG 0.1 RPG APG

G SPG

# K. HAMILTON'S SEASON • CAREER HIGHS

**POINTS** 

Season 9 • at No. 8 Tennessee • 01/03/2023 Career 9 • at No. 8 Tennessee • 01/03/2023

### REBOUNDS

Season 5 • South Dakota • 11/17/2022 Career 5 • South Dakota • 11/17/2022

### FIELD GOALS MADE

Season 3 • at No. 8 Tennessee • 01/03/2023 Career 3 • at No. 8 Tennessee • 01/03/2023

### 3-POINT FIELD GOALS MADE

Season 2 • at No. 8 Tennessee • 01/03/2023 Career 2 • at No. 8 Tennessee • 01/03/2023

### FREE THROWS MADE

Season 4 • Arkansas - Pine Bluff • 11/13/2022 Career 4 • Arkansas - Pine Bluff • 11/13/2022

#### ASSISTS

Season 4 • South Dakota • 11/17/2022 Career 4 • South Dakota • 11/17/2022

### **BLOCKS**

Season 1 • South Dakota • 11/17/2022 Career 1 • South Dakota • 11/17/2022

### STEALS

Season 2 • Arkansas - Pine Bluff • 11/13/2022 Career 2 • Arkansas - Pine Bluff • 11/13/2022

### MINUTES

Season 20 • Omaha • 11/28/2022 Career 20 • Omaha • 11/28/2022

## K. HAMILTON'S TOP SCORING PERFORMANCES

KK	PIS	OPPONENT	DATE
1	9	at No. 8 Tennessee	01/03/2023
2	8	Arkansas - Pine Bluff	11/13/2022
3	5	Mississippi Valley State	12/03/2022
	5	Omaha	11/28/2022

DATE • OPPONENT	GS	MIN	FG	3FG	FT	REB • O • D • T	PF/D	AST	TO	BLK	STL	PTS
11/07 • Texas A&M-Corpus Christi		2	0-1	0-0	0-0	0 • 1 • 1	0	1	1	0	0	0
11/11 • vs. Akron		2	0-0	0-0	0-0	0 • 0 • 0	1	0	0	0	0	0
11/13 • Arkansas - Pine Bluff		13	2-5	0-1	<b>4</b> -5	2 • 1 • 3	0	0	0	0	2	8
11/17 • South Dakota		11	2-5	0-1	0-0	3 • 2 • <b>5</b>	2	4	1	1	1	4
11/21 • vs. Marquette		6	0-0	0-0	0-0	0 • 1 • 1	0	0	1	0	0	0
11/23 • vs. Utah		1	0-1	0-1	0-0	0 • 0 • 0	2	0	0	0	0	0
11/28 • Omaha		20	2-5	1-2	0-0	2 • 0 • 2	1	2	0	0	0	5
12/03 • Mississippi Valley State		12	1-3	1-3	2-2	0 • 0 • 0	0	0	0	0	0	5
12/11 • at Minnesota	DNP											
12/14 • vs. Jackson State	DNP											
12/17 • Nicholls		4	0-1	0-1	0-0	0 • 0 • 0	0	0	1	0	0	0
12/20 • vs. Drake	DNP											
12/28 • No. 8 Alabama [SEC]	DNP											
01/03 • at No. 8 Tennessee [SEC]		8	3-4	<b>2</b> -3	1-2	0 • 0 • 0	0	0	0	0	0	9
01/07 • Ole Miss [SEC]	DNP											
01/11 • at Georgia [SEC]		2	0-0	0-0	0-0	0 • 0 • 0	0	0	1	0	1	0
01/14 • at No. 21 Auburn [SEC]	DNP											
01/17 • No. 9 Tennessee [SEC]		2	0-1	0-1	0-0	0 • 0 • 0	0	0	0	0	0	0
01/21 • Florida [SEC]	DNP											
01/25 • at No. 2 Alabama [SEC]	DNP											
01/28 • No. 11 TCU • Texas Christian	DNP											
01/31 • at South Carolina [SEC]	DNP											
02/04 • Missouri [SEC]	DNP											
02/08 • LSU [SEC]	DNP											
02/11 • at Arkansas [SEC]												
02/15 • Kentucky [SEC]												
02/18 • at Ole Miss [SEC]												
02/21 • at Missouri [SEC]												
02/25 • Texas A&M [SEC]												
02/28 • South Carolina [SEC]												
03/04 • at Vanderbilt [SEC]												

K. HAMILTON'S STANDOUT PERFORMANCES	22-23 • FR	CAREER
10+ Points	-	0
20+ Points	-	0
15+PTS • 5+ REB		- 0
Led MSU in Scoring	-	0
5+ Rebounds	1	1
10+ Rebounds	-	0
Double-Doubles	-	0
20+PTS • 10+ REB	-	0
Led MSU in Rebounding	-	0
5+ Field Goals Made	-	0
10+ Field Goals Made	-	0
2+ 3-Point Field Goals Made	1	1
5+ 3-Point Field Goals Made	-	0
5+ Free Throws Made	-	0
10+ Free Throws Made	-	0
2+ Assists	2	2
5+ Assists	-	0
2+ Blocks	-	0
5+ Blocks	-	0
2+ Steals	1	1
5+ Steals	-	0

### K. HAMILTON'S CAREER STATISTICS

					THREE-P	OINT			REBOUND							
YEAR	GP-GS	MIN • AVG	FG-FGA	PCT	FG-FGA	PCT	FT-FTA	PCT	OFF • DEF • TOT	AVG	PF-FO	AST	TO	BLK	STL	PTS • AVG
2022-23	12-0	83 • 6.9	10-26	38.5	4-13	30.8	7-9	77.8	7 • 5 • 12	1.0	6-0	7	5	1	4	31 • 2.6
TOTALS	12-0	83 • 6.9	10-26	38.5	4-13	30.8	7-9	77.8	7 • 5 • 12	1.0	6-0	7	5	1	4	31 • 2.6



D. DAVIS' SEASON • CAREER HIGHS

**POINTS** 

# **#10 Dashawn Davis**



Guard • 6-2 • 195 • SR • TR • The Bronx, New York • Our Saviour Lutheran HS • Oregon State

2022-23	<b>OVERALL</b>			2021-22	2021-22 OVERALL • OREGON STATE					
PPG	RPG	APG	SPG	BPG	PPG	RPG	APG	SPG	BPG	
7.9	2.0	3.5	1.7	0.0	10.9	3.1	5.5	1.4	0.1	

POI	NTS		
Seas	son	18 • vs. Utah • 11/23/2022	
Care	er	31 • No. 16 Southern Cal • USC •	02/24/2022 OSU
REB	OUNI	DS	
Seas	son	6 • at Minnesota • 12/11/2022	
Care	er	7 • UC Davis • 12/14/2021	OSU
FIEL	LD GO	ALS MADE	
Seas	son	6 • No. 11 TCU • 01/28/2023	
		6 • vs. Utah • 11/23/2022	
Care	er	14 • No. 16 Southern Cal • USC •	02/24/2022 OSU
3-P	OINT	FIELD GOALS MADE	
Seas	son	6 • vs. Utah • 11/23/2022	
Care	er	6 • vs. Utah • 11/23/2022	MSU
FRE	E THE	ROWS MADE	
Seas	son	11 • at No. 21 Auburn • 01/14/2	023
Care	er	11 • at No. 21 Auburn • 01/14/2	023 MSU
Δςς	ISTS		
Seas		6 • LSU • 02/08/2023	
		6 • Missouri • 02/04/2023	
		6 • at No. 8 Tennessee • 01/03/2	1023
		6 • Nicholls • 12/17/2022	
Care	er	11 • Washington State • 02/28/2	2022 OSU
BLO	CKS		
Seas		1 • vs. Utah • 11/23/2022	
Care	er	1 • vs. Utah • 11/23/2022	MSU
		1 • vs Oregon • 03/09/2022	UZO
		1 • vs Wake Forest • 11/26/2021	OSU
STE			
Seas		4 • 2x • Last: at No. 2 Alabama •	
Care	er	4 • at No. 2 Alabama • 01/25/20	
		4 • vs. Utah • 11/23/2022 4 • Nicholls • 12/21/2021	MSU OSU
		4 • NICHORS • 12/21/2021	030
	IUTES		
Seas Care		39 • No. 11 TCU • 01/28/2023 45 • No. 16 Southern Cal • USC •	02/24/2022 OSU
Care	ei	45 • NO. 16 SOUTHERN CAL • USC •	02/24/2022 030
		TOP SCORING PERFORMANCE	
	PTS		DATE · SCHOOL
12	31 22	No. 16 Southern Cal • USC Colorado	02/24/2022 • OSU
3	18	vs. Utah	02/15/2022 • OSU 11/23/2022 • MSU
4	17	at Washington	03/05/2022 • MSU
•	17	Washington	01/20/2022 • 0SU
	16	No. 11 TCU	01/28/2023 • MSU
6		Princeton	11/21/2021 • OSU
6	16	11111000011	,,
6 8	16 14	at No. 2 Alabama	01/25/2023 • MSU
	14 14	at No. 2 Alabama Nicholls	01/25/2023 • MSU 12/17/2022 • MSU
	14	at No. 2 Alabama	01/25/2023 • MSU

DATE - OPPONENT	GS	MIN	FG	3FG	FT	REB • O • D • T	PF/D	AST	TO	BLK	STL	PTS
11/07 • Texas A&M-Corpus Christi	•	29	2-5	2-3	0-0	0 • 0 • 0	0	2	1	0	2	6
11/11 • vs. Akron		21	3-3	2-2	0-0	0 • 2 • 2	2	4	2	0	1	8
11/13 • Arkansas - Pine Bluff		5	2-2	1-1	0-0	0 • 0 • 0	1	1	0	0	1	5
11/17 • South Dakota	DNP											
11/21 • vs. Marquette	•	27	4-6	1-2	3-4	1 • 0 • 1	1	1	3	0	1	12
11/23 • vs. Utah	•	35	<b>6</b> -11	<b>6</b> -9	0-1	1 • 2 • 3	2	2	0	1	4	18
11/28 • Omaha	DNP											
12/03 • Mississippi Valley State	DNP											
12/11 • at Minnesota	•	24	1-5	1-2	1-2	2 • 4 • <b>6</b>	1	3	1	0	1	4
12/14 • vs. Jackson State	•	24	3-6	1-4	0-0	0 • 1 • 1	2	3	3	0	1	7
12/17 • Nicholls		32	3-10	1-4	<b>7</b> -8	1 • 2 • 3	1	6	4	0	1	14
12/20 • vs. Drake	•	30	4-9	1-3	0-0	0 • 1 • 1	2	3	2	0	0	9
12/28 • No. 8 Alabama [SEC]	•	28	2-11	0-5	0-0	0 • 0 • 0	2	4	2	0	2	4
01/03 • at No. 8 Tennessee [SEC]		26	1-3	1-2	0-0	0 • 1 • 1	3	6	1	0	1	3
01/07 • Ole Miss [SEC]	•	19	1-4	1-2	1-3	0 • 0 • 0	2	2	0	0	2	4
01/11 • at Georgia [SEC]		28	2-8	2-6	0-1	0 • 3 • 3	4	3	1	0	0	6
01/14 • at No. 21 Auburn [SEC]	•	33	1-5	0-3	<b>11</b> -13	0 • 3 • 3	1	4	4	0	2	13
01/17 • No. 9 Tennessee [SEC]	•	36	3-10	2-6	1-2	0 • 2 • 2	2	5	3	0	2	9
01/21 • Florida [SEC]		35	3-9	3-6	0-0	1 • 2 • 3	2	2	1	0	2	9
01/25 • at No. 2 Alabama [SEC]	•	36	4-10	1-2	5-5	2 • 2 • 4	4	2	3	0	4	14
01/28 • No. 11 TCU • Texas Christian		39	<b>6</b> -11	4-8	0-0	0 • 0 • 0	1	4	2	0	1	16
01/31 • at South Carolina [SEC]	•	34	1-4	0-2	0-0	2 • 2 • 4	3	5	2	0	3	2
02/04 • Missouri [SEC]	•	32	0-3	0-2	0-1	1 • 1 • 2	4	6	3	0	2	0
02/08 • LSU [SEC]	•	28	0-4	0-3	2-2	0 • 2 • 2	2	6	3	0	2	2
02/11 • at Arkansas [SEC]												
02/15 • Kentucky [SEC]												
02/18 • at Ole Miss [SEC]												
02/21 • at Missouri [SEC]												
02/25 • Texas A&M [SEC]												
02/28 • South Carolina [SEC]												
03/04 • at Vanderbilt [SEC]												

D. DAVIS' STANDOUT PERFORMANCES	21-22 • JR • OSU	22-23 • SR • MSU	CAREER
10+ Points	15	6	21
20+ Points	2	-	2
15+PTS • 5+ ASST	5	-	5
Led MSU in Scoring	-	1	1
5+ Rebounds	6	1	7
10+ Rebounds	0	-	0
Led MSU in Rebounding	-	-	0
5+ Field Goals Made	16	2	18
10+ Field Goals Made	1	-	1
2+ 3-Point Field Goals Made	1	7	8
5+ 3-Point Field Goals Made	0	1	1
5+ Free Throws Made	1	3	4
10+ Free Throws Made	0	1	1
2+ Assists	23	19	42
5+ Assists	19	6	25
10+ Assists	1	-	1
Double-Doubles	1	-	1
2+ Blocks	0	-	0
5+ Blocks	0	-	0
2+ Steals	13	11	24
5+ Steals	0	-	0

D. DAVI	D. DAVIS' CAREER STATISTICS																
					THREE-P	OINT			REBOUND								
YEAR	GP-GS	MIN • AVG	FG-FGA	PCT	FG-FGA	PCT	FT-FTA	PCT	OFF • DEF • TOT	AVG	PF-FO	AST	TO	BLK	STL	PTS • AVG	SCH00L
2021-22	27-21	875 • 32.4	123-269	45.7	9-48	18.8	38-58	65.5	17 • 67 • 84	3.1	49 -0	148	66	2	38	293 • 10.9	OREGON ST
2022-23	21-19	601 • 28.6	52-139	37.4	30-77	39.0	31-42	73.8	11 • 30 • 41	2.0	42-0	74	41	1	35	165 • 7.9	MSU
TATAL 6			4== 444				40 400							-			



# **#11 Eric Reed Jr.**



Guard • 6-2 • 200 • G SR • TR • Baton Rouge, Louisiana • University Lab School • Southeast Missouri

2022-2	3 OVERALL				2021-2	2 OVERALL	• SOUTHE	AST MISSOU	JRI
PPG	RPG	APG	SPG	BPG	PPG	RPG	APG	SPG	BPG
4.3	2.2	1.0	0.5	0.1	16.1	3.2	1.7	1.0	0.1

E. REED .	IR'S SEASON • CAREER HIGHS		E. REED JR'S GAME-BY-GAME STATISTICS •	• 2022-2	3										
POINTS			DATE • OPPONENT	GS	MIN	FG	3FG	FT	REB • O • D • T	PF/D	AST	TO	BLK	STL	PTS
Season	15 • vs. Marquette • 11/21/2022		11/07 • Texas A&M-Corpus Christi	•	20	2-5	1-3	0-0	1 • 0 • 1	1	4	0	0	0	5
Career	35 • at Tennessee Tech • 02/17/20	22 SEMO	11/11 • vs. Akron	•	17	1-3	1-2	0-0	0 • 0 • 0	3	4	0	0	0	3
			11/13 • Arkansas - Pine Bluff	•	12	1-3	0-2	0-0	0 • 3 • 3	3	1	0	0	0	2
REBOUN	DS		11/17 • South Dakota	•	15	1-6	0-3	0-0	1 • 2 • 3	0	1	0	0	0	2
Season	8 • Ole Miss • 01/07/2023		11/21 • vs. Marquette	•	24	3-5	<b>3</b> -5	<b>6</b> -7	0 • 2 • 2	2	0	0	0	0	15
Career	8 • Ole Miss • 01/07/2023	MSU	11/23 • vs. Utah	•	24	1-11	1-11	0-0	0 • 1 • 1	1	0	1	0	0	3
	8 • Austin Peay • 01/01/2022	SEM0	11/28 • Omaha	•	20	3-6	1-2	2-2	2 • 1 • 3	1	1	0	0	1	9
			12/03 • Mississippi Valley State	•	16	2-4	0-2	0-0	3 • 0 • 3	1	1	0	0	3	4
FIELD GO	OALS MADE		12/11 • at Minnesota	•	14	0-0	0-0	0-0	0 • 1 • 1	3	0	0	0	0	0
Season	5 • vs. Jackson State • 12/14/2022		12/14 • vs. Jackson State	•	29	<b>5</b> -10	<b>3</b> -7	0-1	2 • 0 • 2	1	0	0	0	2	13
Career	11 • at Tennessee Tech • 02/17/20	22 SEMO	12/17 • Nicholls	•	27	2-8	1-5	3-4	4 • 1 • 5	2	0	1	0	0	8
			12/20 • vs. Drake	•	35	4-11	<b>3</b> -7	0-0	1 • 2 • 3	1	1	0	0	0	11
3-POINT	FIELD GOALS MADE		12/28 • No. 8 Alabama [SEC]	•	25	3-6	2-5	0-0	0 • 2 • 2	0	1	1	0	1	8
Season	3 • vs. Drake • 12/20/2022		01/03 • at No. 8 Tennessee [SEC]	•	13	0-2	0-1	0-0	1 • 0 • 1	0	1	0	0	1	0
	3 • vs. Jackson State • 12/14/2022		01/07 • Ole Miss [SEC]	•	29	3-9	2-3	1-2	5 • 3 • <b>8</b>	3	1	0	0	1	9
	3 • vs. Marquette • 11/21/2022		01/11 • at Georgia [SEC]	•	27	1-4	0-2	0-2	3 • 2 • 5	1	1	1	0	2	2
Career	7 • Austin Peay • 01/01/2022	SEM0	01/14 • at No. 21 Auburn [SEC]	•	19	0-4	0-3	0-0	2 • 1 • 3	1	0	1	0	0	0
	7 • at Eastern Illinois • 02/25/2021	SEM0	01/17 • No. 9 Tennessee [SEC]	•	12	3-7	1-5	0-0	1 • 0 • 1	3	0	0	0	0	7
			01/21 • Florida [SEC]	•	16	0-3	0-3	0-0	0 • 0 • 0	1	0	0	0	0	0
FREE TH	ROWS MADE		01/25 • at No. 2 Alabama [SEC]		10	1-4	0-1	0-0	1 • 0 • 1	3	0	0	0	0	2
Season	6 • vs. Marquette • 11/21/2022		01/28 • No. 11 TCU • Texas Christian		7	0-1	0-1	0-0	0 • 1 • 1	1	2	1	0	0	0
Career	10 • at Morehead State • 02/19/20		01/31 • at South Carolina [SEC]		13	0-2	0-1	0-0	2 • 0 • 2	0	3	0	1	0	0
	10 • SIU Edwardsville • 01/29/2022		02/04 • Missouri [SEC]		21	0-6	0-6	0-0	1 • 0 • 1	0	2	0	1	1	0
	10 • Youngstown State • 11/13/20	)21 SEMO	02/08 • LSU [SEC]		12	0-0	0-0	0-0	0 • 1 • 1	0	0	0	0	1	0
			02/11 • at Arkansas [SEC]												
ASSISTS			02/15 • Kentucky [SEC]												
Season	4 • vs. Akron • 11/11/2022		02/18 • at Ole Miss [SEC]												
	4 • Texas A&M-Corpus Christi • 11/		02/21 • at Missouri [SEC]												
Career	6 • Eastern Kentucky • 02/20/2021	SEM0	02/25 • Texas A&M [SEC]												
			02/28 • South Carolina [SEC]												
BLOCKS			03/04 • at Vanderbilt [SEC]												
Season	1 • Missouri • 02/04/2023														
	1 • at South Carolina • 01/31/2023		E. REED JR'S STANDOUT PERFORMANCES	20-2	21 • JR •	SEMO		SR • SEMO		MISS ST					AREER
Career	1 • 8x • Last: Missouri • 02/04/2023	3 MSU	10+ Points		13			23	3						39
			20+ Points		3			11	-						14
STEALS			15+PTS • 5+ ASST		1			2	-						3
Season	3 • Mississippi Valley State • 12/03		Led MSU in Scoring		-			-	2						2
Career	4 • Morehead State • 01/27/2022	SEMO	5+ Rebounds		5			5	3						13
			10+ Rebounds		0			0	-						0
MINUTE			Double-Doubles		0			0	-						0
Season	35 • vs. Drake • 12/20/2022	CEMO	Led MSU in Rebounding		- 10			15	1						1
Career	42 • Tennessee State • 01/02/2021	I SEMO	5+ Field Goals Made		10 1			1	1						26
r nrrn	IDIS TOD SCODING DEDEODMANS	re	10+ Field Goals Made					19	5						2
	IR'S TOP SCORING PERFORMANC OPPONENT	DATE • SCHOOL	2+ 3-Point Field Goals Made 5+ 3-Point Field Goals Made		18 3			5	5						42 8
1 35		02/10/2022 • SEMO	5+ Free Throws Made		1			9							11
2 34	Austin Peay	01/01/2022 • SEMO	10+ Free Throws Made		0			3	1						3
3 28	at Morehead State	02/19/2022 • SEMO	2+ Assists		8			14	5						27
4 27	at Eastern Illinois	02/19/2022 • SEMO 02/25/2021 • SEMO	5+ Assists		o 1			3							4
5 26	Webster	12/04/2021 • SEMO	2+ Blocks		0			0							
6 23	at Incarnate Word	11/26/2021 • SEMO	5+ Blocks		0			0							0
					3			7	3						13
7 22 22	vs Tennessee Tech at Belmont	03/03/2022 • SEMO 01/06/2022 • SEMO	2+ Steals 5+ Steals		3 0			0	-						13
22		02/16/2021 • SEMO	3+ 3(cai2		U			U	-						U
10 21	UT Martin	02/16/2021 • SEMO 02/24/2022 • SEMO													
	UI Martin Eastern Illinois														
21 21	at Missouri State	02/05/2022 • SEMO 11/09/2021 • SEMO													
21	at Austin Peay	02/13/2021 • SEMO													
	at nustrii reay	02/ 13/2021 • 3LIVIU													

# E. REED JR'S CAREER STATISTICS

					THREE-PO	DINT			REBOUND								
YEAR	GP-GS	MIN - AVG	FG-FGA	PCT	FG-FGA	PCT	FT-FTA	PCT	OFF • DEF • TOT	AVG	PF-FO	AST	TO	BLK	STL	PTS • AVG	SCH00L
2020-21	27-22	796 • 29.6	106-224	47.3	61-133	45.9	24-39	61.5	25 • 45 • 70	2.6	48-0	35	33	2	16	297 • 11.0	SOUTHEAST MISSOURI
2021-22	30-29	962 • 32.1	155-370	41.9	71-199	35.7	101-124	81.5	26 • 71 • 97	3.2	61-0	51	50	4	29	482 • 16.1	SOUTHEAST MISSOURI
2022-23	24-19	456 • 19.0	36-120	30.0	19-80	23.8	12-18	66.7	30 • 23 • 53	2.2	32-0	24	6	2	13	103 • 4.3	MSU
TOTALS	81-70	2214 • 27.3	297-714	41.6	151-412	36.7	137-181	75.7	81 • 139 • 220	2.7	141-0	110	89	8	58	882 • 10.9	



# **#12 KeShawn Murphy**

Forward • 6-10 • 235 • R FR • HS • Birmingham, Alabama • Ramsay HS

SPG

0.7

2022-23 OVERALL

**RPG** 

1.7

2021-22 OVERALL • REDSHIRT

**PPG** 3.7

**APG** 0.9

**BPG** 0.5

**PPG RPG** 0.0 0.0

**APG** SPG 0.0 0.0

**BPG** 0.0

### K. MURPHY'S SEASON • CAREER HIGHS

**POINTS** 

Season 11 • No. 8 Alabama • 12/28/2022 11 • No. 8 Alabama • 12/28/2022 Career

### REBOUNDS

Season 5 • Mississippi Valley State • 12/03/2022

5 • Mississippi Valley State • 12/03/2022

### FIELD GOALS MADE

Season 4 • Omaha • 11/28/2022 Career 4 • Omaha • 11/28/2022

### 3-POINT FIELD GOALS MADE

Season 3 • No. 8 Alabama • 12/28/2022 Career 3 • No. 8 Alabama • 12/28/2022

### FREE THROWS MADE

Season 2 • No. 8 Alabama • 12/28/2022 2 • Jackson State • 12/14/2022

2 • 2x • Last: No. 8 Alabama • 12/28/2022 Career

### **ASSISTS**

Season 2 • at No. 8 Tennessee • 01/03/2023

2 • No. 8 Alabama • 12/28/2022 2 • Jackson State • 12/14/2022 2 • South Dakota • 11/17/2022

2 • 4x • Last: at No. 8 Tennessee • 01/03/2023

Season 3 • Omaha • 11/28/2022 3 • Omaha • 11/28/2022 Career

Season 3 • Mississippi Valley State • 12/03/2022 3 • Mississippi Valley State • 12/03/2022 Career

### MINUTES

Season 19 • No. 8 Alabama • 12/28/2022 19 • No. 8 Alabama • 12/28/2022

### K. MURPHY'S TOP SCORING PERFORMANCES

RK	PTS	OPPONENT	DATE
1	11	No 8 Alabama	12/28/2022
2	10	vs. Jackson State	12/14/2022
3	9	vs. Drake	12/20/2022
4	8	0maha	11/28/2022
5	7	Ole Miss	01/07/2023

K. MURPHY'S GAME-BY-GAME STATIST	TICS • 2022	2-23										
DATE • OPPONENT	GS	MIN	FG	3FG	FT	REB • O • D • T	PF/D	AST	TO	BLK	STL	PTS
11/07 • Texas A&M-Corpus Christi		1	1-2	1-2	0-0	0 • 0 • 0	0	0	0	0	1	3
11/11 • vs. Akron		2	0-2	0-1	0-0	1 • 0 • 1	0	0	0	0	0	0
11/13 • Arkansas - Pine Bluff		5	0-1	0-1	0-0	0 • 1 • 1	0	1	0	1	0	0
11/17 • South Dakota		8	0-2	0-2	0-0	0 • 2 • 2	1	2	0	1	0	0
11/21 • vs. Marquette	DNP											
11/23 • vs. Utah	DNP											
11/28 • Omaha		17	<b>4</b> -6	0-1	0-0	1 • 3 • 4	0	1	0	3	1	8
12/03 • Mississippi Valley State		18	1-5	0-1	0-0	3 • 2 • <b>5</b>	3	1	1	0	3	2
12/11 • at Minnesota	DNP											
12/14 • vs. Jackson State		12	3-4	2-3	<b>2</b> -2	1 • 2 • 3	1	2	3	1	2	10
12/17 • Nicholls		11	0-2	0-1	0-0	0 • 3 • 3	1	0	1	1	0	0
12/20 • vs. Drake		16	3-5	2-4	1-2	1 • 1 • 2	1	1	2	0	1	9
12/28 • No. 8 Alabama [SEC]		19	3-4	<b>3</b> -4	<b>2</b> -2	0 • 0 • 0	2	2	1	1	0	11
01/03 • at No. 8 Tennessee [SEC]		18	1-3	1-2	1-3	1 • 0 • 1	0	2	2	0	1	4
01/07 • Ole Miss [SEC]		17	3-5	0-1	1-2	2 • 1 • 3	1	1	1	0	0	7
01/11 • at Georgia [SEC]		3	0-1	0-1	0-0	1 • 0 • 1	1	0	0	0	1	0
01/14 • at No. 21 Auburn [SEC]		11	1-3	0-2	0-0	0 • 0 • 0	1	1	0	0	0	2
01/17 • No. 9 Tennessee [SEC]	DNP											
01/21 • Florida [SEC]		3	0-2	0-1	0-0	0 • 0 • 0	0	0	0	0	0	0
01/25 • at No. 2 Alabama [SEC]	DNP											
01/28 • No. 11 TCU • Texas Christian	DNP											
01/31 • at South Carolina [SEC]	DNP											
02/04 • Missouri [SEC]	DNP											
02/08 • LSU [SEC]	DNP											
02/11 • at Arkansas [SEC]												
02/15 • Kentucky [SEC]												
02/18 • at Ole Miss [SEC]												
02/21 • at Missouri [SEC]												
02/25 • Texas A&M [SEC]												
02/28 • South Carolina [SEC]												
03/04 • at Vanderbilt [SEC]												

K. MURPHY'S STANDOUT PERFORMANCES	22-23 • R FR	CAREER
10+ Points	2	2
20+ Points	-	0
Led MSU in Scoring	1	1
5+ Rebounds	1	1
10+ Rebounds	-	0
Double-Doubles	-	0
20+PTS • 10+ REB	-	0
Led MSU in Rebounding	-	0
5+ Field Goals Made	-	0
10+ Field Goals Made	-	0
2+ 3-Point Field Goals Made	3	3
5+ 3-Point Field Goals Made	-	0
5+ Free Throws Made	-	0
10+ Free Throws Made	-	0
2+ Assists	4	4
5+ Assists	-	0
2+ Blocks	1	1
5+ Blocks	-	0
2+ Steals	2	2
5+ Steals	-	0

### **K. MURPHY'S CAREER STATISTICS**

					THREE-P	OINT			REBOUND								
YEAR	GP-GS	MIN • AVG	FG-FGA	PCT	FG-FGA	PCT	FT-FTA	PCT	OFF • DEF • TOT	AVG	PF-FO	AST	TO	BLK	STL	PTS • AVG	
2022-23	15-0	163 • 10.8	20-47	42.6	9-27	33.3	7-11	63.6	11 • 15 • 26	1.7	12-0	14	11	8	10	56 • 3.7	
TOTALS	15-0	163 • 10.8	20-47	42.6	9-27	33.3	7-11	63.6	11 • 15 • 26	1.7	12-0	14	11	8	10	56 • 3.7	



10

TOTALS

Northern New Mexico
UC Irvine • UCI

W. MCNAIR JR'S CAREER STATISTICS

12/18/2021 • NMST

11/09/2021 • NMST

1594 • 15.0 187-348 53.7

# #13 Will McNair Jr.



Forward • 6-11 • 265 • R SR • TR • Philadelphia, Pennsylvania • Martin Luther King HS • New Mexico State

2022-2	3 OVERALL				2021-2	2 OVERALL	• NEW MEX	XICO STATE	
PPG	RPG	APG	SPG	BPG	PPG	RPG	APG	SPG	BPG
3.8	3.5	0.4	0.4	0.5	6.6	5.0	1.0	0.4	0.7

	AIR JR'S SEASON • CAREER HIGHS		W. MCNAIR JR'S GAME-BY-GAME STAT												
POINTS			DATE • OPPONENT	GS	MIN	FG	3FG	FT	REB • O • D • T	PF/D	AST	TO	BLK	STL	PTS
Season	13 • Ole Miss • 01/07/2023	224 NIMET	11/07 • Texas A&M-Corpus Christi		11	1-3	0-1	1-2	1 • 5 • 6	11	0	2	0	0	3
Career	18 • at Texas-El Paso • UTEP • 12/03/20	D21 NMST	11/11 • vs. Akron		12	0-2	0-1	0-0	0 • 2 • 2	1	1	2	0	1	0
REBOUN	D.C.		11/13 • Arkansas - Pine Bluff		17	2-4	0-0	1-2	2 • 5 • 7	0	1	0	1	1	5
Season	עס 7 • 3x • Last: Ole Miss • 01/07/2023		11/17 • South Dakota		16	3-6	0-1	0-0	2 • 3 • 5	1	0	2	0	2	6
Career	15 • vs. Indiana State • 11/21/2021	NMST	11/21 • vs. Marquette		11	2-5	<b>1</b> -2	0-0	2 • 2 • 4	1	0	1	1	2	5
Career	13 • VS. IIIUIdiid State • 11/21/2021	ICIVINI	11/23 • vs. Utah		6	0-1	0-0	0-0	1 • 2 • 3	1	0	0	0	0	0
EIEI D GO	DALS MADE		11/28 • Omaha	•	16 16	1-3 4-6	1-2 0-0	0-0	3 • 3 • 6	0	0	1	0	0	8
	5 • Florida • 01/21/2023		12/03 • Mississippi Valley State		13	1-4	0-0	0-0	0.1.1	1	0	0	0	1	8
Jeason	5 • Ole Miss • 01/07/2023		12/11 • at Minnesota 12/14 • vs. Jackson State		10	0-1	0-1	0-0	0.0.0	0	0	1	0	0	
Career	9 • at Texas-El Paso • UTEP • 12/03/202	21 NMST	12/17 • Nicholls		20		0-0	3-4	1.3.4	0	1	1	1	1	5
carcer	5 at 16,43 2.1 450 5121 12,63,251		12/17 • NICHOIIS 12/20 • vs. Drake		9	1-3 1-2	0-1	0-0	1.2.3	0	0	0	0	0	2
3-POINT	FIELD GOALS MADE		12/28 • No. 8 Alabama [SEC]		17	3-6	1-2	<b>3</b> -5	2.5.7	1	0	2	0	0	10
Season	1 • 3x • Last: No. 8 Alabama • 12/28/20	122	01/03 • at No. 8 Tennessee [SEC]		15	0-3	0-0	0-0	2.0.2	2	0	0	0	0	0
Career	1 • 8x • Last: No. 8 Alabama • 12/28/20		01/07 • Ole Miss [SEC]		25	5-7	0-0	3-4	1.6.7	1	0	0	1	0	13
			01/11 • at Georgia [SEC]		12	1-6	0-0	0-0	0.1.1	2	0	1	0	0	2
FREE TH	ROWS MADE		01/14 • at No. 21 Auburn [SEC]		7	1-1	0-0	0-0	0.0.0	0	0	1	1	0	2
Season	3 • 3x • Last: Ole Miss • 01/07/2022		01/17 • No. 9 Tennessee [SEC]		11	0-1	0-0	0-0	0 • 2 • 2	0	0	0	0	0	0
Career	3 • Ole Miss • 01/07/2023	MSU	01/21 • Florida [SEC]		19	<b>5</b> -6	0-0	0-0	1.5.6	4	2	0	0	0	10
	3 • No. 8 Alabama • 12/28/2022	MSU	01/25 • at No. 2 Alabama [SEC]		20	4-5	0-0	0-0	1.2.3	3	1	0	1	1	8
	3 • Nicholls • 12/17/2022	MSU	01/28 • No. 11 TCU • Texas Christian		9	0-0	0-0	1-2	2 • 1 • 3	1	1	1	1	0	1
	3 • Western New Mexico • 11/05/2019	NMST	01/31 • at South Carolina [SEC]		17	0-1	0-0	0-0	1 • 4 • 5	0	1	0	2	1	0
			02/04 • Missouri [SEC]		5	0-1	0-1	0-0	1.0.1	2	0	0	0	0	0
ASSISTS			02/08 • LSU [SEC]		14	3-4	0-1	1-1	0 • 2 • 2	0	1	2	1	0	7
Season	2 • Florida • 01/21/2023		02/11 • at Arkansas [SEC]			J 1	0 1		0 2 2						
Career	5 • vs. Indiana State • 11/21/2021	NMST	02/15 • Kentucky [SEC]												
			02/18 • at Ole Miss [SEC]												
BLOCKS			02/21 • at Missouri [SEC]												
Season	2 • at South Carolina • 01/31/2023		02/25 • Texas A&M [SEC]												
Career	3 • 3x • Last: at Seattle U • 02/21/2022	NMST	02/28 • South Carolina [SEC]												
			03/04 • at Vanderbilt [SEC]												
STEALS	2 2 1 1 2 1 2 1 2 1 2 1 2 1 2 1 2 1 2 1	22													
Season	2 • 2x • Last: vs. Marquette • 11/21/20.	MSU	W. MCNAIR JR'S STANDOUT PERFORMAN	ICES 19-20	0 • FR • NA	AST 20-	-21 • SO • I	NMST 2	1-22 • JR • NMST	22-23 • 5	R • MSU			(	AREER
Career	2 • vs. Marquette •11/21/2022 2 • South Dakota • 11/17/2022	MSU	10+ Points		1		1		9	3					14
	2 • at Loyola Marymount • 12/11/2021		20+ Points		0		0		0	-					0
	2 • at Loyola Maryilloulit • 12/11/2021	ICIVINI	Led MSU in Scoring		-		-		-	1					1
MINUTES			5+ Rebounds		2		6		18	9					35
Season	25 • Ole Miss • 01/07/2023		10+ Rebounds		0		0		2	-					2
Career	35 • New Mexico • 11/30/2021	NMST	Double-Doubles		0		0		2	-					2
curcer	33 New Mexico 11/30/2021	Minsi	20+PTS • 10+ REB		-		-		-	-					-
W. MCNA	AIR JR'S TOP SCORING PERFORMANC	ES	Led MSU in Rebounding		-		-		-	2					2
RK PTS		DATE • SCHOOL	5+ Field Goals Made		0		1		7	2					10
1 18		/03/2021 • NMST	10+ Field Goals Made		0		0		0	-					-
2 17	at Texas-Rio Grande Valley • UTRGV 01/		2+ 3-Point Field Goals Made		0		0		0	-					-
3 14		/21/2022 • NMST	5+ 3-Point Field Goals Made		0		0		0	-					-
14	New Mexico 11/	/30/2021 • NMST	5+ Free Throws Made		0		0		0	-					-
5 13	Ole Miss 01/	/07/2023 • MSU	10+ Free Throws Made		0		0		0						
6 12	vs. Indiana State 11/	/21/2021 • NMST	2+ Assists		0		0		9	1					10
12	Cal Baptist 02/	/06/2021 • NMST	5+ Assists		0		0		1	-					1
8 11	Stephen F. Austin • SFA 03/	/02/2022 • NMST	2+ Blocks		3		0		8	1					12
11		/05/2019 • NMST	5+ Blocks		0		0		0	-					
10 10		/21/2023 • MSU	2+ Steals		0		0		1	2					3
10		/22/2022 • MSU	5+ Steals		0		0		0	-					-
10	at Washington State 12/	/15/2021 • NMST													

					THREE-PO	OINT			REBOUND								
YEAR	GP-GS	MIN - AVG	FG-FGA	PCT	FG-FGA	PCT	FT-FTA	PCT	OFF • DEF • TOT	AVG	PF-F0	AST	TO	BLK	STL	PTS • AVG	SCH00L
2019-20	28-0	232 • 8.3	21-36	58.3	0-0	0.0	7-11	63.6	13 • 32 • 45	1.6	25-0	3	11	12	2	49 • 1.8	NEW MEXICO ST
2020-21	20-1	258 • 12.9	27-47	57.4	1-1	100	7-14	50.0	21 • 43 • 64	3.2	32-0	5	16	9	4	62 • 3.1	NEW MEXICO ST
2021-22	34-27	777 • 22.9	101-184	54.9	4-18	22.2	19-36	52.8	56 • 113 • 169	5.0	66-0	33	31	25	12	225 • 6.6	NEW MEXICO ST
2022-23	24-1	327 • 13.6	38-81	46.9	3-16	18.8	13-22	59.1	26 • 57 • 83	3.5	22-0	10	17	11	10	92 • 3.8	MISSISSIPPI ST

46-83

55.4

116 • 245 • 361 3.4

145-0

428 • 4.0

28



# **#14 Tyler Stevenson**

Jyl S#19

Forward • 6-8 • 220 • G SR • TR • Columbus, Mississippi • New Hope HS • Southern Miss

2022-2	3 OVERALL				2021-2	2 OVERALL	<ul><li>SOUTHER</li></ul>	RN MISS	
PPG	RPG	APG	SPG	BPG	PPG	RPG	APG	SPG	BPG
4.7	2.3	0.4	0.4	0.3	14.5	7.5	0.6	0.6	1.1

POINTS	ISON'S SEASON • CAREER HIGHS		T. STEVENSON'S GAME-BY-GAME STATIS'  DATE • OPPONENT	GS M		G 3FG	FT	REB · O · D · T	PF/D	AST	TO	BLK	STL	PTS
Season	15 • at No. 8 Tennessee • 01/03/2023		11/07 • Texas A&M-Corpus Christi	1	7 0-	2 0-0	0-0	2 • 1 • 3	0	0	3	1	1	0
Career	29 • Southeastern Baptist • 01/19/2022	2 USM	11/11 • vs. Akron	2	2 0-	3 0-0	2-2	1 • 5 • 6	2	3	2	0	1	2
	29 • at Rice • 02/06/2021	USM	11/13 • Arkansas - Pine Bluff	1	6 3-	7 0-0	2-2	2 • 3 • 5	0	0	1	0	1	8
			11/17 • South Dakota	1	7 4-	7 0-0	0-0	0 • 1 • 1	0	0	0	0	0	8
REBOUNI	OS .		11/21 • vs. Marquette	1	0 1-	4 0-0	0-0	1 • 2 • 3	1	1	0	0	1	2
Season	7 • Omaha • 11/28/2022		11/23 • vs. Utah		7 0-	3 0-0	0-0	0 • 0 • 0	1	0	0	0	0	0
Career	14 • at Southern Illinois • 12/04/2021	USM	11/28 • Omaha	1	5 2-	5 0-0	<b>4</b> -5	3 • 4 • 7	4	1	0	1	0	8
			12/03 • Mississippi Valley State	• 1	4 2-	6 0-0	1-1	3 • 0 • 3	0	2	0	1	0	5
FIELD GO	ALS MADE		12/11 • at Minnesota		7 1-	2 0-0	0-0	0 • 0 • 0	2	0	1	1	0	2
Season	7 • at No. 8 Tennessee • 01/03/2023		12/14 • vs. Jackson State		3 0-	1 0-0	0-0	1 • 2 • 3	0	0	1	1	0	0
Career	13 • Southeastern Baptist • 01/19/2022	2 USM	12/17 • Nicholls	1	7 6-	7 0-0	2-2	1 • 2 • 3	2	0	2	1	0	14
			12/20 • vs. Drake	1	1 1-	2 0-0	1-2	1 • 1 • 2	0	1	1	0	0	3
3-POINT	FIELD GOALS MADE		12/28 • No. 8 Alabama [SEC]	(	5 1-	1 0-0	0-0	1 • 1 • 2	0	0	1	0	1	2
Season			01/03 • at No. 8 Tennessee [SEC]	• 1	7 <b>7</b> -	10 0-1	1-3	1 • 1 • 2	0	0	0	0	0	15
Career	1 • at Alabama-Birmingham • UAB • 02	2/10/2022 USM	01/07 • Ole Miss [SEC]		7 0-	3 0-0	1-2	1 • 1 • 2	1	1	0	0	1	1
	-		01/11 • at Georgia [SEC]	1	1 1-	2 0-0	0-0	0 • 1 • 1	2	0	1	0	1	2
FREE THE	OWS MADE		01/14 • at No. 21 Auburn [SEC]	9	9 0-	2 0-0	0-0	1 • 1 • 2	0	0	0	0	0	0
Season	4 • No. 11 TCU • 01/28/2023		01/17 • No. 9 Tennessee [SEC]	4	1 0-	1 0-0	0-0	0 • 0 • 0	1	0	0	0	0	0
	4 • Omaha • 11/28/2022		01/21 • Florida [SEC]		5 1-	2 0-0	0-0	0 • 1 • 1	1	0	0	0	0	2
Career	10 • Texas-El Paso • UTEP • 01/01/2021	USM	01/25 • at No. 2 Alabama [SEC]	1	2 2-	3 0-0	0-0	0 • 3 • 3	1	0	0	0	0	4
			01/28 • No. 11 TCU • Texas Christian	1	4 3-	5 0-0	<b>4</b> -5	1 • 0 • 1	0	0	2	0	1	10
ASSISTS			01/31 • at South Carolina [SEC]	1	7 6-	10 0-0	0-0	2 • 0 • 2	2	0	2	0	1	12
Season	3 • vs. Akron • 11/11/2022		02/04 • Missouri [SEC]	2	2 4-	8 0-0	2-2	0 • 2 • 2	2	0	0	0	0	10
Career	4 • at Louisiana Tech • 01/30/2021	USM	02/08 • LSU [SEC]		3 1-	2 0-0	0-0	0 • 0 • 0	1	0	1	0	0	2
	4 • Louisiana Tech • 01/28/2021	USM	02/11 • at Arkansas [SEC]											
			02/15 • Kentucky [SEC]											
BLOCKS			02/18 • at Ole Miss [SEC]											
Season	1 • 6x • Last: Nicholls • 12/17/2022		02/21 • at Missouri [SEC]											
Career	3 • North Texas • 01/27/2022	USM	02/25 • Texas A&M [SEC]											
	3 • Jacksonville • 12/14/2021	USM	02/28 • South Carolina [SEC]											
	3 • at Southern Illinois • 12/04/2021	USM	03/04 • at Vanderbilt [SEC]											
	3 • Florida Atlantic • FAU • 02/27/2021	USM												
			T. STEVENSON'S' STANDOUT PERFORMANC	ES 18-19 • FI	R • USM	19-20 • SC	• USM 2	20-21 • JR • USM	21-22 • \$	R • USM	22-23	• GR • MIS	S ST C	AREER
STEALS			10+ Points	2		25		17	2:	3		5		72
Season	1 • 9x • Last: at South Carolina • 01/31/	2023	20+ Points	0		3		6	7			-		16
Career	3 • Western Kentucky • 02/14/2022	USM	Led MSU in Scoring	-		-		-	-			1		1
	3 • North Texas • 01/27/2022	USM	5+ Rebounds	2		24		20	2	<u>)</u>		3		71
	3 • North Texas • 02/13/2021	USM	10+ Rebounds	0		5		5	10	)		-		20
			Double-Doubles	_		5		4	9			-		18
MINUTES			20+PTS • 10+ REB			1		3	4			-		8
Season	22 • 2x • Last: Missouri • 02/04/2023		Led MSU in Rebounding	-		-		-	-			1		1
Career	42 • 2x • Last: Texas-San Antonio • UTSA • 0	02/17/2022 USM	5+ Field Goals Made	2		22		13	20	)		3		58
	3.3.1		10+ Field Goals Made	0		3		3	1			-		7
T. STEVE	ISON'S TOP SCORING PERFORMANC	ES	2+ 3-Point Field Goals Made	0		0		0	0			-		0
RK PTS		DATE • SCHOOL	5+ 3-Point Field Goals Made	0		0		0	0			-		0
1 29		/19/2022 • USM	5+ Free Throws Made	1		7		7	4			-		19
29	·	2/06/2021 • USM	10+ Free Throws Made	0		0		1				_		1
3 27		2/02/2020 • USM	2+ Assists	0		10		11	- 6			2		29
27	•	2/14/2019 • USM	5+ Assists	0		0		0	0			-		0
5 26		2/19/2021 • USM	2+ Blocks	0		2		3	8					13
26		/01/2020 • USM	5+ Blocks	0		0		0	0			_		0
7 24		2/10/2022 • USM	2+ Steals	0		4		2	3					9
24		/18/2020 • USM	5+ Steals	0		0		0	0			-		0
9 23		//22/2021 • USM	5 1 Steals	- 0		- 0		U						
10 22		3/08/2022 • USM												
22		2/15/2020 • USM												
	rioriua litterilational • FIO UZ	./ 13/2020 • 03//	1											

# T. STEVENSON'S CAREER STATISTICS

					THREE-PO	DINT			REBOUND								
YEAR	GP-GS	MIN - AVG	FG-FGA	PCT	FG-FGA	PCT	FT-FTA	PCT	OFF • DEF • TOT	AVG	PF-FO	AST	TO	BLK	STL	PTS • AVG	SCH00L
2018-19	15-0	115 • 7.6	20-41	48.8	0-0	0.0	9-19	47.4	11 • 23 • 34	2.3	11-0	3	7	1	3	49 • 3.3	SOUTHERN MISS
2019-20	31-23	855 • 27.6	161-289	55.7	0-0	0.0	75-110	68.2	52 • 152 • 204	6.6	75-2	32	49	14	15	397 • 12.8	SOUTHERN MISS
2020-21	25-25	838 • 33.5	138-264	52.3	0-0	0.0	76-113	67.3	45 • 133 • 178	7.1	47-0	36	46	13	14	352 • 14.1	SOUTHERN MISS
2021-22	28-26	896 • 32.0	167-339	49.3	1-7	14.3	70-104	67.3	45 • 165 • 210	7.5	60-0	18	50	30	18	405 • 14.5	SOUTHERN MISS
2022-23	24-2	294 • 12.2	46-98	46.9	0-1	0.0	20-26	76.9	22 • 32 • 54	2.3	23-0	9	18	6	9	112 • 4.7	MISSISSIPPI ST
TOTALS	123-76	2997 • 24.4	532-1031	51.6	1-8	12.5	250-372	67.2	175 • 505 • 680	5.5	216-2	98	170	64	59	1315 • 10.7	



# #21 Martavious Russell Winner



Guard • 6-2 • 185 • FR • HS • Coker, Alabama • Sipsey Valley HS

2022-23 OVERALL

**RPG** 

0.6

2021-22 OVERALL • HIGH SCHOOL

**PPG** 1.7

**APG** 0.1

SPG **BPG** 0.4 0.1

**PPG RPG APG** 

**BPG** 

# M. RUSSELL'S SEASON • CAREER HIGHS

**POINTS** 

Season 7 • Arkansas - Pine Bluff • 11/13/2022 7 • Arkansas - Pine Bluff • 11/13/2022 Career

### REBOUNDS

Season 2 • Omaha • 11/28/2022 2 • Omaha • 11/28/2022

### FIELD GOALS MADE

Season 3 • Arkansas - Pine Bluff • 11/13/2022 3 • Arkansas - Pine Bluff • 11/13/2022

### 3-POINT FIELD GOALS MADE

1 • Mississippi Valley State • 12/03/2022 Season

1 • Omaha • 11/28/2022

1 • 2x • Last: Mississippi Valley State • 12/03/2022

### FREE THROWS MADE

Season 1 • Arkansas - Pine Bluff • 11/13/2022 1 • Arkansas - Pine Bluff • 11/13/2022 Career

### **ASSISTS**

1 • Arkansas - Pine Bluff • 11/13/2022 Career 1 • Arkansas - Pine Bluff • 11/13/2022

### BLOCKS

1 • Arkansas - Pine Bluff • 11/13/2022 Season 1 • Arkansas - Pine Bluff • 11/13/2022

### STEALS

2 • Arkansas - Pine Bluff • 11/13/2022 Season 2 • Arkansas - Pine Bluff • 11/13/2022

### MINUTES

Season 12 • South Dakota • 11/17/2022 12 • South Dakota • 11/17/2022

### M. RUSSELL'S TOP SCORING PERFORMANCES RK PTS OPPONENT

		OI I OILLIII	DATE
1	7	Arkansas - Pine Bluff	11/13/2022
2	5	Mississippi Valley State	12/03/2022

DATE

DATE - OPPONENT	GS	MIN	FG	3FG	FT	REB • O • D • T	PF/D	AST	TO	BLK	STL	PTS
11/07 • Texas A&M-Corpus Christi		1	0-0	0-0	0-0	1.0.1	0	0	0	0	0	0
11/11 • vs. Akron		2	0-1	0-0	0-0	0 • 0 • 0	0	0	0	0	0	0
11/13 • Arkansas - Pine Bluff		10	<b>3</b> -6	0-3	1-1	0 • 0 • 0	0	1	1	1	2	7
11/17 • South Dakota		12	0-4	0-3	0-0	1 • 0 • 1	1	0	0	0	1	0
11/21 • vs. Marquette	DNP											
11/23 • vs. Utah	DNP											
11/28 • Omaha		11	1-3	<b>1</b> -2	0-0	1 • 1 • 2	2	0	1	0	0	3
12/03 • Mississippi Valley State		9	2-3	<b>1</b> -2	0-0	0 • 1 • 1	0	0	0	0	1	5
12/11 • at Minnesota	DNP											
12/14 • vs. Jackson State	DNP											
12/17 • Nicholls	DNP											
12/20 • vs. Drake	DNP											
12/28 • No. 8 Alabama [SEC]	DNP											
01/03 • at No. 8 Tennessee [SEC]		11	1-6	0-2	0-0	1 • 0 • 1	1	0	0	0	0	2
01/07 • Ole Miss [SEC]	DNP											
01/11 • at Georgia [SEC]	DNP											
01/14 • at No. 21 Auburn [SEC]		0+	0-0	0-0	0-0	0 • 0 • 0	0	0	0	0	0	0
01/17 • No. 9 Tennessee [SEC]	DNP											
01/21 • Florida [SEC]	DNP											
01/25 • at No. 2 Alabama [SEC]	DNP											
01/28 • No. 11 TCU • Texas Christian		4	0-0	0-0	0-0	0 • 0 • 0	1	0	1	0	0	0
01/31 • at South Carolina [SEC]		6	0-0	0-0	0-0	0 • 0 • 0	0	0	1	0	0	0
02/04 • Missouri [SEC]	DNP											
02/08 • LSU [SEC]	DNP											
02/11 • at Arkansas [SEC]												
02/15 • Kentucky [SEC]												
02/18 • at Ole Miss [SEC]												
02/21 • at Missouri [SEC]												
02/25 • Texas A&M [SEC]												
02/28 • South Carolina [SEC]												
03/04 • at Vanderbilt [SEC]												

M. RUSSELL'S STANDOUT PERFORMANCES	22-23 • FR	CAREER
10+ Points	-	0
20+ Points	-	0
15+ PTS • 5+ ASST	-	0
Led MSU in Scoring	-	0
5+ Rebounds	-	0
10+ Rebounds	-	0
Double-Doubles	-	0
20+PTS • 10+ REB	-	0
Led MSU in Rebounding	-	0
5+ Field Goals Made	-	0
10+ Field Goals Made	-	0
2+ 3-Point Field Goals Made	-	0
5+ 3-Point Field Goals Made	-	0
5+ Free Throws Made	-	0
10+ Free Throws Made	-	0
2+ Assists	-	0
5+ Assists	-	0
2+ Blocks	-	0
5+ Blocks	-	0
2+ Steals	1	1
5+ Steals	-	0

### M. RUSSELL'S CAREER STATISTICS

					THREE-PO	DINT			REBOUND							
YEAR	GP-GS	MIN - AVG	FG-FGA	PCT	FG-FGA	PCT	FT-FTA	PCT	OFF • DEF • TOT	AVG	PF-FO	AST	TO	BLK	STL	PTS • AVG
2022-23	10-0	66 • 6.6	7-23	30.4	2-12	16.7	1-1	100.0	4 • 2 • 6	0.6	5-0	1	4	1	4	17 • 1.7
TOTALS	10-0	66 • 6.6	7-23	30.4	2-12	16.7	1-1	100.0	4 • 2 • 6	0.6	5-0	1	4	1	4	17 • 1.7



# #30 Shawn Jones Jr.

**BPG** 

0.3

thun four fr.

Guard • 6-5 • 200 • FR • HS • Houston, Texas • Shadow Creek HS

2022-23 OVERALL

**RPG** 

1.4

2021-22 OVERALL • HIGH SCHOOL

PPG 2.4 APG SPG 0.6 0.7 PPG RPG

APG S

BPG

# S. JONES JR.'S SEASON • CAREER HIGHS

**POINTS** 

Season 6 • LSU • 02/08/2023

6 • Mississippi Valley State • 12/03/2022

6 • Arkansas - Pine Bluff • 11/13/2022

Career 6 • 3x • Last: LSU • 02/08/2023

#### REBOUNDS

Season 5 • vs. Akron • 11/11/2022 Career 5 • vs. Akron • 11/11/2022

### FIELD GOALS MADE

Season 3 • LSU • 02/08/2023 Career 3 • LSU • 02/08/2023

### 3-POINT FIELD GOALS MADE

Season 2 • Mississippi Valley State • 12/03/2022 2 • Arkansas - Pine Bluff • 11/13/2022

Career 2 • 2x • Mississippi Valley State • 12/03/2022

### FREE THROWS MADE

Season 1 • Omaha • 11/28/2022 1 • vs. Akron • 11/11/2022

Career 1 • 2x • Last: Omaha • 11/28/2022

### ASSISTS

Season 2 • No. 11 TCU • 01/28/2023

Career 2 • No. 11 TCU • 01/28/2023

### BLOCK

Season 2 • South Dakota • 11/17/2022

Career 2 • South Dakota • 11/17/2022

### STEALS

Season 2 • at No. 21 Auburn • 01/14/2023

2 • Omaha • 11/28/2022

2 • Texas A&M - Corpus Christi • 11/07/2022

Career 2 • 3x • Last: at No. 21 Auburn • 01/14/2023

### MINUTES

Career

Season 14 • Mississippi Valley State • 12/03/2022

14 • South Dakota • 11/17/2022

14 • Arkansas - Pine Bluff • 11/13/2022

14 • 3x • Mississippi Valley State • 12/03/2022

### S. JONES JR'S TOP SCORING PERFORMANCES

RK	PTS	OPPONENT	DATE
1	6	LSU	02/08/2023
	6	Mississippi Valley State	12/03/2022
	6	Arkansas - Pine Bluff	11/13/2022
4	5	South Dakota	11/17/2022
4	5	South Dakota	11/1//20

DATE • OPPONENT	GS	MIN	FG	3FG	FT	REB • O • D • T	PF/D	AST	TO	BLK	STL	PTS
11/07 • Texas A&M-Corpus Christi		13	1-5	1-5	0-0	0 • 2 • 2	1	1	2	0	2	3
11/11 • vs. Akron		11	1-3	0-1	<b>1</b> -2	3 • 2 • 5	1	0	1	0	1	3
11/13 • Arkansas - Pine Bluff		14	2-4	2-4	0-0	1 • 1 • 2	0	0	0	0	1	6
11/17 • South Dakota		14	2-5	1-3	0-0	2 • 2 • 4	1	1	0	2	1	5
11/21 • vs. Marquette	DNP											
11/23 • vs. Utah	DNP											
11/28 • Omaha		9	0-2	0-2	<b>1</b> -2	1 • 1 • 2	0	0	0	1	2	1
12/03 • Mississippi Valley State		14	2-5	<b>2</b> -4	0-0	0 • 1 • 1	2	1	2	0	1	6
12/11 • at Minnesota	DNP											
12/14 • vs. Jackson State	DNP											
12/17 • Nicholls	DNP											
12/20 • vs. Drake	DNP											
12/28 • No. 8 Alabama [SEC]	DNP											
01/03 • at No. 8 Tennessee [SEC]	DNP											
01/07 • Ole Miss [SEC]	DNP											
01/11 • at Georgia [SEC]		7	0-1	0-1	0-0	0 • 0 • 0	1	1	0	0	0	0
01/14 • at No. 21 Auburn [SEC]		6	0-1	0-1	0-0	0 • 1 • 1	0	0	1	0	2	0
01/17 • No. 9 Tennessee [SEC]		11	0-1	0-1	0-0	0 • 0 • 0	2	0	0	1	0	0
01/21 • Florida [SEC]		13	1-1	1-1	0-0	0 • 0 • 0	0	1	1	0	0	3
01/25 • at No. 2 Alabama [SEC]	DNP											
01/28 • No. 11 TCU • Texas Christian		9	0-1	0-1	0-0	1 • 0 • 1	0	2	0	0	0	0
01/31 • at South Carolina [SEC]		2	0-1	0-1	0-0	0 • 0 • 0	2	0	0	0	0	0
02/04 • Missouri [SEC]		6	0-2	0-2	0-0	0 • 0 • 0	0	1	1	0	0	0
02/08 • LSU [SEC]		13	3-4	0-1	0-1	1 • 1 • 2	2	0	0	0	0	6
02/11 • at Arkansas [SEC]												
02/15 • Kentucky [SEC]												
02/18 • at Ole Miss [SEC]												
02/21 • at Missouri [SEC]												
02/25 • Texas A&M [SEC]												
02/28 • South Carolina [SEC]												
03/04 • at Vanderbilt [SEC]												

S. JONES JR'S STANDOUT PERFORMANCES	22-23 • FR	CAREER
10+ Points	-	0
20+ Points	-	0
15+ PTS • 5+ ASST	-	0
Led MSU in Scoring	-	0
5+ Rebounds	1	1
10+ Rebounds	-	0
Double-Doubles	-	0
20+PTS • 10+ REB	-	0
Led MSU in Rebounding	-	0
5+ Field Goals Made	-	0
10+ Field Goals Made	-	0
2+ 3-Point Field Goals Made	2	2
5+ 3-Point Field Goals Made	-	0
5+ Free Throws Made	-	0
10+ Free Throws Made	-	0
2+ Assists	1	1
5+ Assists	-	0
2+ Blocks	1	1
5+ Blocks	-	0
2+ Steals	3	3
5+ Steals	-	0

### S. JONES JR'S CAREER STATISTICS

					THREE-P	OINT			REBOUND							
YEAR	GP-GS	MIN - AVG	FG-FGA	PCT	FG-FGA	PCT	FT-FTA	PCT	OFF • DEF • TOT	AVG	PF-FO	AST	TO	BLK	STL	PTS • AVG
2022-23	14-0	141 • 10.1	12-36	33.3	7-28	25.0	2-5	40.0	9 • 11 • 20	1.4	12-0	8	8	4	10	33 • 2.4
TOTALS	14-0	141 • 10.1	12-36	33.3	7-28	25.0	2-5	40.0	9 • 11 • 20	1.4	12-0	8	8	4	10	33 • 2.4



# **Chris Jans**

ali fa

Loras College • 1991
1st Season • Mississippi State
NCAA Record • 159-52 • 7th Season
MSU Record • 16-8 • 1st Season

### COACH JANS FILE • HEAD COACHING EXPERIENCE Seasons • School • Position • Years at School

2023-Present - Mississippi State - Head Coach - 1 Season 2018-22 - New Mexico State - Head Coach - 5 Seasons 2015 - Bowling Green - Head Coach - 1 Season 2004 - Chipola College - 1 Season 2002-03 - Howard CC - 2 Seasons 1999 - Independence CC - 1 Season 1997-98 - Kirkwood CC - 2 Seasons

# COACH JANS • NCAA YEAR-BY-YEAR RECORD

MISSISSIP	PI STATE	<ul> <li>2023-P</li> </ul>	RESENT • 16-8	OVR
CONF	CONF			
SEASON	W-L	W-L	FINISH	POSTSEASON
2022-23	16-8	4-7		

#### NEW MEXICO STATE • 2018-22 • 122-32

	OVR	CONF	CONF	
SEASON	W-L	W-L	FINISH	POSTSEASON
2017-18	28-6	12-2	1st	NCAA • Round of 64
2018-19	30-5	15-1	1st	NCAA • Round of 64
2019-20	25-6	16-0	1st	COVID-19
2020-21	12-8	7-6	3rd	
2021-22	27-7	14-4	T-1st	NCAA • Round of 32

### **BOWLING GREEN • 2015 • 21-12**

	OVR	CONF	CONF	
SEASON	W-L	W-L	FINISH	POSTSEASON
2014-15	21-12	11-7	T-4th	CIT • Round of 16

### NCAA DIVISION I RECORD • 159-52 • 7 SEASONS

### NJCAA RECORD • 159-45 • 6 SEASONS 1998 NJCAA DIVISION II NATIONAL CHAMPIONSHIP

### COACH JANS FILE • NCAA DIVISION I ASSISTANT

Seasons • School • Position • Years at School
2016-17 • Wichita State • Special Assistant • 2 Seasons
2008-14 • Wichita State • Assistant Coach • 7 Seasons
2005-07 • Illinois State • Assistant Coach • 3 Seasons

2000-01 • Idaho • Assistant Coach • 2 Seasons

NCAA TOURNAMENTS	8
2022 • New Mexico State • Round of 32 • Head Coach	1
2018 • 2019 • New Mexico State • Round of 64 • Head Coach	2
2013 • Wichita State • Final Four • Assistant	1
2014 • 2016 • 2017 • Wichita State • Round of 32 • Assistant	3
2012 • Wichita State • Round of 64 • Assistant	1
CONFERENCE REGULAR SEASON TITLES	8
2018 • 2019 • 2020 • 2022 • WAC • Head Coach	4
2012 • 2014 • 2016 • 2017 • Missouri Valley • Assistant	4
CONFERENCE TOURNAMENT TITLES	5
2018 • 2019 • 2022 • WAC • Head Coach	3
2014 • 2017 • Missouri Valley • Assistant	2
CONFERENCE COACH OF THE YEAR	6
2018 • 2019 • 2020 • WAC • Head Coach	3
2012 • 2013 • 2014 • Missouri Valley • Assistant	3
NIT	2
2011 • Wichita State • Champions • Assistant	1
2010 • Wichita State • Round of 32 • Assistant	1
CIT • CBI	2

2015 • Bowling Green • CIT Round of 16 • Head Coach

2009 • Wichita State • CBI Quarterfinals • Assistant

#### NCAA HEAD COACH

Chris Jans, one of the nation's premier bench bosses, has been chosen to lead the Mississippi State men's basketball program. The announcement came Sunday, March 20 from then MSU Director of Athletics John Cohen.

Jans ushered in an unprecedented run of success over the last five seasons at New Mexico State where "The Man" guided the Aggies to a 122-32 record fueled by three NCAA Tournament trips.

Most recently, New Mexico State pulled a patented 12-5 upset over Connecticut during the 2022 Big Dance in Buffalo, New York. Jans led the Aggies to the program's first win in the NCAA Tournament since 1993. In the Round of 32, the Aggies held No. 4 seed Arkansas to season lows in both points (53) and field-goal percentage (.275).

Jans owned an impressive .765 winning percentage (143-44) through his six seasons as an NCAA Division I head men's basketball coach. The .765 clip entered the 2022-23 season third nationally among active head coaches only behind Gonzaga's Mark Few (.837) and Kansas' Bill Self (.768). Jans' 143 career wins is one of the highest totals for a head coach over his first six seasons in NCAA history.

Jans' program has been the WAC's standard bearer racking up four regular season championships and three WAC Tournament titles. The Aggies have been nearly unbeatable in the WAC since his arrival and amassed a 64-13 record in conference games. The .831 clip is the second-highest conference winning percentage in the nation since 2017-18.

Jans, a three-time WAC Coach of the Year, hit the 25-plus wins plateau during each of his first three seasons at New Mexico State. He is one of eight active NCAA Division I head coaches to accomplish the feat. The prestigious list is headed by Few, Self and Kentucky's John Calipari.

Protecting its home floor has been a staple of Jans' success. New Mexico State defended the Pan American Center with a 61-7 record (.897) sparked by 32-game winning streak over WAC opponents.

The Aggies have been showered with numerous awards and accolades. Jemerrio Jones was tabbed the 2017-18 WAC Player of the Year and Teddy Allen captured the 2021-22 WAC Player of the Year. Allen had a performance for the ages with a 37-point performance during New Mexico State's 70-63 victory over the Huskies in the 2022 NCAA Tournament.

Jans coordinated one of the nation's best turnarounds in 2014-15 as the head man at Bowling Green. He took the Falcons program that lost 20 games in 2013-14 and guided it to a record-setting 21-12 overall mark in 2014-15.

With the 21 wins, Jans became the first head coach in Falcons history to lead the team to 20 wins or more in his first year at the helm. The 2014-15 campaign also saw Jans lead BGSU to its first national postseason tournament victory since 1975 when the Falcons defeated Saint Francis (Pa.) in the 2015 Collegeinsider.com Tournament (CIT).

The historic season was capped by Jans being chosen by his peers as the National Association of Basketball Coaches' (NABC) top first-year head coach with the 2015 Joe B. Hall National Coach of the Year award.

### NJCAA

Jans started his coaching career as an assistant coach at NCAA Division III Elmhurst College and NAIA Grande View College from 1991-96. He earned his first head coaching opportunity when he took the reigns at NJCAA Division II Kirkwood Community College in 1996-97.

Jans was named the Region XI Coach of the Year after guiding the Eagles to a 25-10 season, which included a conference title and the program's first-ever national tournament appearance. He followed up his rookie season with a 31-6 campaign highlighted by Kirkwood capturing the NJCAA Division II National Championship and Jans being named the National Coach of the Year.

Sandwiched in between his time at Independence Community College (1998-99) and Howard College (2001-03), Jans got his first taste of the Division I level as an assistant coach at Idaho (1999-2001) under David Farrar.

After Howard, he took over at Chipola Junior College and joined forces with Greg Heiar — who played for Jans in his first season as a head coach at Kirkwood CC and was a fellow assistant coach at Wichita State. Success continued to follow Jans as he led Chipola JC to its first conference title in a decade while finishing sixth at the NJCAA Division I National Tournament and finished 32-5 overall.

### NCAA ASSISTANT/SPECIAL ASSISTANT

Jans returned to the Division I level, this time as an assistant coach at Illinois State (2004-07) on Porter Moser's staff before joining Gregg Marshall at Wichita State (2007-14).

The Shockers built the foundation of seven consecutive NCAA Tournament appearances with a 2010-11 NIT Championship which featured wins over Nebraska, Virginia Tech, Charleston, Washington State and Alabama.

Jans was instrumental in landing Ron Baker, a future All-American and NBA player, who helped guide WSU to its deep run to the NCAA Tournament Final Four in 2013.

The Shockers broke a lot of brackets that season, taking down Pittsburgh and the overall No. 1 seed Gonzaga to reach the Sweet 16 before taking down a hot La Salle and Ohio State team to earn Wichita State its first NCAA Final Four appearance since 1965.

In the final season of his first stint with the Shockers, Jans helped Wichita State set an NCAA record with a 35-0 start to the 2013-14 season. During that stretch, WSU ran through the Missouri Valley and became the first program to go undefeated in nearly 30 years.

The magical season also saw Fred VanVleet, Cleanthony Early and Baker earn first-team all-conference selections while Early and VanVleet notched All-America honors on top of VanVleet adding MVC Player of the Year to his mantle of awards.

### PERSONE

Jans was a three-year starter at Loras College (1987-91) and was named a captain as a senior. During his time in Dubuque, Iowa, he helped the Duhawks break 16 scoring records and two NCAA Division III records for three-point shooting.

A graduate of Loras College in 1991, Jans earned his bachelor's degrees in marketing and in finance. He and his wife Sheri have two kids, Nick and Maddie Gazda.