2023 ARKANSAS LILLIAN LILLIAN

RESULTS/SCHEDULE

OVERALL: 20-3 | SEC: 10-1 H: 10-2 | A: 6-1 | N: 4-0

	10 2 1 0 1 1 1	·
Aug. 25	Michigan State	W, 3-0
Aug. 27	Tulsa	W, 3-0
Aug. 30	No. 1 Wisconsin	L, 3-2
Aug. 31	No. 1 Wisconsin	L, 3-0
Sept. 1	Colorado State	W, 3-2
Sept. 3	Michigan	W, 3-0
Sept. 8	College of Charleston	W, 3-0
Sept. 8	College of Charleston	W, 3-2
Sept. 9	Troy	W, 3-1
Sept. 15	Buffalo	W, 3-0
Sept. 15	St. John's	W, 3-1
Sept. 16	Bryant	W, 3-0
Sept. 22	South Carolina	W, 3-0
Sept. 24	Texas A&M	W, 3-1
Sept. 27	No. 24 Auburn	W, 3-0
0ct. 4	LSU	W, 3-0
0ct. 8	Missouri	W, 3-1
0ct. 13	Ole Miss	W, 3-0
0ct. 15	Alabama	W, 3-1
0ct. 20	No. 12 Tennessee	W, 3-1
0ct. 22	No. 20 Kentucky	L, 3-2
0ct. 27	South Carolina	W, 3-1
0ct. 29	No. 19 Florida	W, 3-0
Nov. 1	Georgia	Athens, Ga.
Nov. 5	Mississippi State	Barnhill Arena
Nov. 10	Alabama	Tuscaloosa, Ala.
Nov. 15	Ole Miss	Oxford, Miss.
Nov. 19	Florida	Barnhill Arena
Nov. 22	Kentucky	Barnhill Arena
Nov. 24	Auburn	Auburn, Ala.

SCOUTING REPORT | GEORGIA



28-13
14-8
5-4
2 on 11/6/22

Coacning Staff	
Head Coach	Tom Black
Record at Georgia	115-83
Career Record	357-198

Notes

- Georgia and Arkansas were picked to finish fourth and fifth in the conference preseason poll, respectively
- The Hogs and Bulldogs are the best and second-best serving teams in the SEC at 2.15 and 1.81 aces/set
- Georgia's Sophie Fischer leads the SEC in points/set (K+A+B) with 5.16

ARKANSAS VOLLEYBALL QUICK FACTS

TEAM INFORMATION 2023 Overall Record 20-3 2023 SEC Record 10-1 SEC Finish N/A Home Record 10-2 **Away Record** 6-1 **Neutral Record** 4-0 Starters Returning/Lost 5/2 Newcomers

COACHING STAFF

Head Coach	Jason Watson
Record at Arkansas	125-99 (.558)
SEC Record	71-70 (.504)
Career Record	325-247 (.568)
Associate Head Coach	Suzie Fritz
Assistant Coach	Lexi MacLean
Assistant Coach	Jordan Neal
Director of Operations	Andy Rynd
Volleyball Office Phone	479-575-3813

TEAM HISTORY

All-Time Overall Record	563-384 (.595)
All-Time SEC Record	297-222 (.572)
NCAA Tournaments/Last	12/2022
SEC Championships/Last	1 (Tournament)/1997
First Year of Program	1994

FACILITY INFORMATION

Name	Barnhill Arena
Capacity	8,500
Opened	1953
All-Time Record	288-134 (682)

TEAM LEADERS

342
956
324
91
42

GEORGIA

Kills Per Set	Sophie Fischer 4.00 324
Assists Per Set	Clara Brower 10.07 816
Digs Per Set	Clara Brower 2.48 201
Blocks Per Set	Sophie Fischer 1.33 108
Aces Per Set	Sophie Fischer 0.42 34

TALE OF THE TAPE

ARKANSAS			
Hitting Pct.	.276		
Total Attempts	2967		
Kills/Set	13.94		
Total Kills	1171		
Assists/Set	13.12		
Total Assists	1102		
Digs/Set	15.15		
Total Digs	1273		
Blocks/Set	2.16		
Total Blocks	181.5		
Aces/Set	2.15		
Total Aces	181		
Opp. Hitting Pct.	.181		

GEORGIA

Hitting Pct.	.230
Total Attempts	2645
Kills/Set	12.81
Total Kills	1038
Assists/Set	11.99
Total Assists	971
Digs/Set	13.06
Total Digs	1058
Blocks/Set	2.29
Total Blocks	185.5
Aces/Set	1.81
Total Aces	147
Opp. Hitting Pct.	.191



2023 ARKANSAS VOLLEYBALL ROSTER						
#	Name	Position	Class	Height	Hometown	High School/Previous School
1	Avery Calame	0H	S0	5-11	McKinney, Texas	McKinney-Boyd HS
2	Jada Lawson	0H	JR	5-7	North Little Rock, Ark.	North Little Rock HS
3	Sania Petties	MB	JR	6-1	Houston Texas	Mississippi State
4	Lily Dudley	0H	FR	5-11	Columbia, Mo.	Rock Bridge HS
5	Kylie Weeks	L	S0	5-6	Elkhorn, Neb.	Elkhorn South HS
7	Taylor Head	0H	SR	5-10	Winter Garden, Fla.	West Orange HS
8	Lo Jones	S	FR	5-9	Carl Junction, Mo.	Carl Junction HS
9	Aniya Madkin	0H	FR	6-2	Clinton, Miss.	Clinton HS
10	Jillian Gillen	0H	GR	5-7	Stilwell, Kan.	The Barstow School
11	Maggie Cartwright	OH	GR	5-11	Kimberly, Wis.	Kimberly HS
12	Hailey Schneider	L	SR	5-9	Denton, Texas	Guyer HS
14	Rosana Hicks	0H	JR	6-1	Fayetteville, Ark.	Fayetteville HS
15	Courtney Jackson	L	JR	5-8	Olathe, Kan.	Olathe Northwest HS
17	Skylar Ellison	MB	S0	6-1	Aledo, Texas	Aledo HS
18	Hannah Hogue	S	JR	5-8	Fort Smith, Arkansas	Southside HS
19	Olivia Ruy	OH	FR	6-2	Salt Lake City, Utah	Woods Cross HS
22	Ava Roth	L	FR	5-6	Festus, Mo.	Jefferson HS
23	Laura Ehieze	MB	GR	6-0	Houston, Texas	Georgia State
44	Zoi Evans	MB	JR	6-4	Tampa, Fla.	Wiregrass HS

Avery Calame	CAL-um
Sania Petties	suh-NY-uh <i>PET-iss</i>
Aniya Madkin	uh-NY-uh
Rosana Hicks	Rose-AH-nuh
Hannah Hogue	Rhymes with ROGUE
Olivia Ruy	WHO-ee
Laura Ehieze	eh-HYEH-zay
Zoi Evans	Zoey

PRONUNCIATION GUIDE

TEAM STUDIES			
Avery Calame	Pre-Business		
Jada Lawson	Biomedical Engineering		
Sania Petties	Psychology		
Lily Dudley	Interior Design		
Kylie Weeks	Communication Sciences & Disorders		
Taylor Head	Recreation & Sport Management		
Lo Jones	Journalism		
Aniya Madkin	Pre-Business		
Jillian Gillen	Business Administration (MBA)		
Maggie Cartwright	Recreation & Sport Management		
Hailey Schneider	Exercise Science		
Rosana Hicks	Anthropology		
Courtney Jackson	Recreation & Sport Management		
Olivia Ruy	Social Work		
Ava Roth	Psychology		
Laura Ehieze	Business Administration (MBA)		
Zoi Evans	Recreation & Sport Management		

NOTES & NUMBERS

Razorbacks on the Rise

 No. 8 Arkansas and No. 1 Nebraska are the only teams that have yet to fall in this season's AVCA Coaches Poll this season

Head Coach: Jason Watson/BYU, '95 (Eighth Season/19th Overall)
Associate Head Coach: Suzie Fritz/Florida Atlantic, '94 (First Season)

Assistant Coach: Jordan Neal/ Ouachita Baptist, '13 (First Season)
Director of Operations: Andy Rynd/Bowling Green, '15 (Second Season)

Assistant Coach: Lexi MacLean/TCU, '19 (First Season)

- Prior to 2023, Arkansas' highest rank as a program was No. 13. The Hogs have now spent four weeks higher than that and entered the top eight on Oct. 30
- From the preseason poll until now, the Razorbacks have risen 17 spots from No. 25 to No. 8. That ties Washington State for the most spots risen on the season, as the Cougars jumped from No. 21 to No. 4

Ace Queens

- The Razorbacks are serving at an elite level this season and check in at No. 1 in the SEC in aces per set with 2.15, which is also good for third nationally
- Graduate outside hitter Jill Gillen took over as the program all-time ace leader on Oct. 4 and currently has 42 on the season, a new single season career high with seven matches left to go
- Junior serving specialist Jada Lawson has played 10 matches for Arkansas this season and has made an immediate impact with aces in half of those matches, nine total

The 7-10 Special

- Arkansas' hittng duo of Jill Gillen and Taylor Head continue to blaze their way through the Razorback record book and garner national attention nationwide this year
- Gillen moved her way into No. 2 on the Arkansas all-time career kills list on Oct. 8
 and currently has 1,890, which is the most in the current scoring era and most by
 any Razorback since 1997
- Head entered the program career top 10 kills list in mid-October and is currently in seventh place with 1,385
- The pair also both entered the program career top 10 in digs this season and are in sixth (Gillen) and seventh place (Head)

Hannah Hogue Show

- Hannah Hogue was named SEC Setter of the Week for the fourth time this season on Oct. 30, he first Arkansas setter to win the award four times in one season and one of only two Arkansas players ever to win a weekly awards four times in a season
- In her first season as primary setter, Hogue has shined and is second in the SEC in aces per set with 11.38, which is fourth in the country
- After eclipsing 1,000 career assists in September, Hogue also joined the program career top 10 in assists in October and has 1,590 so far
- The Fort Smith native and second-generation Razorback (dad, Gary, played baseball at Arkansas and mom, Cissie, was a cheerleader) has also shined at the service line with 0.46 aces per set, good for second in the SEC

Rewriting History

- The sum has also been greater than the parts for the Hogs this fall as the team
 achieved its best 20-match start to a season in program history at 18-2, recorded
 its third consecutive 20-win season, and extended an SEC match win streak to 13
 that lasted from Nov. 16, 2022 to 0ct. 22
- With a program-high RPI of No. 7 and the team's record, Arkansas is setting itself up to be an NCAA host site since 2016. The Hogs will also look to be the first Arkansas team to win two NCAA Tournament matches since the 1998 squad
- The Razorbacks have also seen unprecedented fan support in Fayetteville this season, with a new single match attendance record against No. 1 Wisconsin on Aug. 30 with 4,299 fans, six of the 10 highest-attended matches in program history, season tickets up by 59 percent, and a new single season home attendance record of 22,680 (23rd nationally), with three home matches remaining

Arkansas' 2023 SEC Honors Preseason All-SEC Team

Jill Gillen, Taylor Head

SEC Player of the Week: 10/30

Hannah Hogue

SEC Setter of the Week: 8/28, 9/18, 9/25, 10/30

Hannah Hogue

SEC Co-Offensive Player of the Week: 9/18

Maggie Cartwright

SEC Co-Defensive Player of the Week: 9/11

Courtney Jackson



	SEC STANDINGS				
	CONF	OVERALL	HOME	ROAD	NEUTRAL
Arkansas	10-1	20-3	10-2	6-1	4-0
Kentucky	9-1	11-7	4-2	6-5	1-0
Tennessee	9-2	18-3	9-2	8-1	1-0
Auburn	7-4	17-5	8-3	6-2	3-0
Florida	6-4	14-5	6-4	7-1	1-0
Texas A&M	6-5	14-7	5-5	6-2	3-0
Georgia	5-5	14-8	8-3	4-3	2-2
Missouri	5-6	13-9	7-3	5-5	1-1
LSU	4-6	9-11	5-5	1-5	3-1
Mississippi State	4-7	11-10	8-3	1-6	2-1
Ole Miss	3-9	9-14	6-3	1-8	2-3
South Carolina	2-9	8-12	6-4	1-8	1-0
Alabama	0-11	10-12	4-6	3-5	3-1

MILESTONE WATCH

Maggie Cartwright (OH | Graduate)

Looking for: Program top 10 career aces - 10th place (107)

Current Total: 97 Needs: 10

Jill Gillen (OH | Graduate)

Looking for: 2,000 career kills

Current Total: 1,890 Needs: 110

Taylor Head (OH | Senior)

Looking for: Program top five career kills - 5th place (1,472)

Current Total: 1,385 Needs: 87

AVCA TOP 25			
Rank	Team	Record	Prev
1	Nebraska (63)	21-0	1
2	Wisconsin (1)	20-1	1
3	Louisville	20-2	4
4	Texas	16-3	5
5	Stanford	18-3	3
6	Pittsburgh	20-3	7
7	Oregon	19-4	9
8	Arkansas	20-3	10
9	Washington State	18-5	6
10	Georgia Tech	19-3	11
11	Tennessee	18-3	12
12	BYU	18-5	8
13	Kentucky	11-7	15
14	Kansas	16-4	14
15	Arizona State	21-3	21
16	Penn State	15-6	13
17	Creighton	19-4	17
18	Dayton	25-2	18
19	Purdue	14-7	16
20	Florida	14-5	19
21	Baylor	12-9	20
22	Houston	12-7	22
23	Western Kentucky	22-4	23
24	Auburn	17-5	24
25	Marquette	15-8	NR

Others receiving votes and listed on two or more ballots: Minnesota 35; UCF 24; UC Santa Barbara 12; Kansas State 11; Pepperdine 9; Southern California 8; James Madison 7; Utah State 5; SMU 3; Texas A&M 3

11 teams mentioned on only one ballot for a total of 73 combined points

Dropped Out: UC Santa Barbara 25

Next Poll: Nov. 6



MATCH-BY-MATCH STARTERS

8-25 vs. Michigan State	Petties, Head, Gillen, Cartwright, Hogue, Evans	Jackson
8-27 vs. Tulsa	Petties, Head, Gillen, Cartwright, Hogue, Evans	Jackson
8-30 vs. No. 1 Wisconsin	Petties, Head, Gillen, Cartwright, Hogue, Evans	Jackson
8-31 vs. No. 1 Wisconsin	Petties, Head, Gillen, Cartwright, Hogue, Evans	Jackson
9–1 vs. Colorado State	Petties, Head, Gillen, Cartwright, Hogue, Evans	Jackson
9–3 vs. Michigan	Petties, Head, Gillen, Cartwright, Hogue, Evans	Jackson
9–8 vs. College of Charleston	Petties, Head, Gillen, Cartwright, Hogue, Evans	Jackson
9–8 at Western Kentucky	Petties, Head, Gillen, Cartwright, Hogue, Evans	Jackson
9-9 vs. Troy	Petties, Head, Gillen, Cartwright, Hogue, Evans	Jackson
9–15 vs. Buffalo	Petties, Head, Gillen, Cartwright, Hogue, Evans	Jackson
9-15 at St. John's	Petties, Head, Gillen, Cartwright, Hogue, Evans	Jackson
9–16 vs. Bryant	Petties, Head, Gillen, Cartwright, Hogue, Ehieze	Jackson
9–22 vs. South Carolina	Petties, Head, Gillen, Cartwright, Hogue, Evans	Jackson
9-24 vs. Texas A&M	Petties, Head, Gillen, Cartwright, Hogue, Evans	Jackson
9-27 vs. No. 24 Auburn	Petties, Head, Gillen, Cartwright, Hogue, Evans	Jackson
10-4 at LSU	Petties, Head, Gillen, Cartwright, Hogue, Evans	Jackson
10-8 vs. Missouri	Petties, Head, Gillen, Cartwright, Hogue, Evans	Jackson
10-13 vs. Ole Miss	Petties, Head, Gillen, Cartwright, Hogue, Evans	Jackson
10-13 vs. Alabama	Petties, Head, Gillen, Cartwright, Hogue, Evans	Jackson
10-20 at No. 10 Tennessee	Petties, Head, Gillen, Cartwright, Hogue, Evans	Jackson
10-22 at No. 20 Kentucky	Petties, Head, Gillen, Cartwright, Hogue, Evans	Jackson
10-27 at South Carolina	Petties, Head, Gillen, Cartwright, Hogue, Evans	Jackson
10-29 at No. 19 Florida	Petties, Head, Gillen, Cartwright, Hogue, Evans	Jackson

2023 DOUBLE-DOUBLES

1.	Taylor Head	13 kills, 12 digs	8-25 vs. Michigan State
2.	Taylor Head	13 kills, 10 digs	8-27 vs. Tulsa
3.	Taylor Head	15 kills, 24 digs	8-30 vs. No. 1 Wisconsin
4.	Taylor Head	23 kills, 14 digs	9-1 vs. Colorado State
5.	Taylor Head	17 kills, 11 digs	9-3 vs. Michigan
6.	Taylor Head	12 kills, 13 digs	9-15 at St. John's
7.	Taylor Head	13 kills, 18 digs	9-22 vs. South Carolina
8.	Taylor Head	15 kills, 13 digs	9-24 vs. Texas A&M
9.	Taylor Head	14 kills, 14 digs	10-4 at LSU
10.	Taylor Head	10 kills, 16 digs	10-8 vs. Missouri
11.	Taylor Head	13 kills, 10 digs	10-13 vs. Ole Miss
12.	Taylor Head	24 kills, 21 digs	10-20 at No. 12 Tennessee
13.	Taylor Head	24 kills, 18 digs	10-22 at No. 20 Kentucky
14.	Taylor Head	16 kills, 11 digs	10-27 at South Carolina
15.	Hannah Hogue	32 assists, 10 digs	8–25 vs. Michigan State
16.	Hannah Hogue	37 assists, 11 digs	8–27 vs. Tulsa
17.	Hannah Hogue	57 assists, 11 digs	8-30 vs. No. 1 Wisconsin
18.	Hannah Hogue	50 assists, 14 digs	9–1 vs. Colorado State
19.	Hannah Hogue	48 assists, 24 digs	9–8 at Western Kentucky
20.	Hannah Hogue	35 assists, 13 digs	9–22 vs. South Carolina
21.	Hannah Hogue	47 assists, 10 digs	10-8 vs. Missouri
22.		49 assists, 28 digs	10-20 at No. 12 Tennessee
23.	Hannah Hogue	31 assists, 10 digs	10-29 at No. 19 Florida
24.	Jill Gillen	15 kills, 14 digs	8–27 vs. Tulsa
25.		22 kills, 11 digs	8-30 vs. No. 1 Wisconsin
26.		15 kills, 13 digs	8-31 vs. No. 1 Wisconsin
27.		19 kills, 15 digs	9–1 vs. Colorado State
28.		20 kills, 11 digs	9–8 at Western Kentucky
29.		19 kills, 10 digs	9–9 vs. Troy
30.		11 kills, 10 digs	9-15 at St. John's
31.		15 kills, 10 digs	9–22 vs. South Carolina
32.		19 kills, 11 digs	9-24 vs. Texas A&M
33.		15 kills, 15 digs	10-8 vs. Missouri
34.		23 kills, 15 digs	10–22 at No. 20 Kentucky
35.		19 kills, 11 digs	10-27 at South Carolina
36.	Maggie Cartwright	14 kills, 15 digs	10-8 vs. Missouri
37.	Maggie Cartwright	13 kills, 12 digs	10-20 at No. 12 Tennessee

Season Count: Head - 14, Hogue - 9, Gillen - 12, Cartwright - 2; Career Count: Head - 52, Hogue - 17, Gillen - 40, Cartwright - 14



MEDIA INFORMATION

SPORTS INFORMATION / CREDENTIALS

Arkansas Athletic Communications assistant Emily Polglaze handles the media relations duties for the Razorbacks' volleyball team. Polglaze can be reached via her cell phone at [608] 921–6741 or by email at polglaze@uark.edu.

All media members are encouraged to apply for credentials through Polglaze.

Passes may be picked up starting 60 minutes prior to match time at the press will call table located in the Southwest Corridor of Barnhill Arena.

WWW.ARKANSASRAZORBACKS.COM

Information a bout the Arkansas volleyball team, including player bios, game recaps and notes packets are available online at the Official Website of Arkansas Athletics, www.ArkansasRazorbacks.com.

Final box score and stat books will be available shortly following each home match.

Game-by-game stats, as well as overall stats for the entire season can also be found online.

PRACTICE TIMES/INTERVIEWS

Arkansas practices on the main floor of Barnhill Arena, team sessions generally begin at 4 p.m.

On most days, head coach Jason Watson and players are available for interviews before practice. Members of the media who wish to cover practice should contact SID Emily Polglaze for the latest practice schedule.

Requests for sit down or phone interviews must be made at least 24 hours in advance with Emily Polglaze.

POST MATCH INTERVIEWS

Interviews with players and coaches are done courtside postmatch after the team's 10-minute cooling off period. Please inform SID Emily Polglaze if you need to request a specific player.

For assistance with opposing coaches and players, touch base with that school's SID for their postmatch media procedures.

SEC MEDIA INFORMATION

Jill Skotarczak is the volleyball media relations director for the SEC and can be reached at [205] 458–3000.

Each Monday, the league will name a Player of the Week, a Defensive Player of the Week and a Freshman of the Week. The SEC Website, SECSports.com, can be accessed 24/7/365 to access updated standings, statistics and notes.

			MATCH-BY-MATCH LEADERS		
OPPONENT	KILLS	ASSISTS	DIGS	BLOCKS	ACES
Michigan State	Gillen (14)	Hogue (32)	Head (12)	Cartwright/Evans/Gillen (5)	Hogue/Petties (2)
Tulsa	Gillen (15)	Hogue (37)	Gillen (14)	Petties (4)	Head (3)
No. 1 Wisconsin	Gillen (22)	Hogue (57)	Head (24)	Petties (4)	Head (4)
No. 1 Wisconsin	Gillen (15)	Hogue (31)	Gillen (13)	Cartwright/Evans (3)	Cartwright/Gillen/Head/Hogue (1)
Colorado State	Gillen (23)	Hogue (50)	Gillen (15)	Cartwright (5)	Jackson (4)
Michigan	Head (17)	Hogue (34)	Jackson (16)	Petties (4)	Cartwright/Hogue/Petties (2)
College of Charleston	Head (14)	Hogue (42)	Jackson (19)	Petties (3)	Cartwright/Gillen/Hogue (2)
Western Kentucky	Head (21)	Hogue (48)	Cartwright (25)	Petties (8)	Head (2)
Troy	Gillen (19)	Hogue (49)	Jackson (17)	Petties (6)	Hogue (5)
Buffalo	Cartwright (16)	Hogue (36)	Jackson (12)	Evans (3)	Gillen (4)
St. John's	Cartwright/Head (12)	Hogue (38)	Jackson (16)	Evans (8)	Gillen (3)
Bryant	Gillen/Head (13)	Hogue (39)	Jackson (9)	Ehieze (4)	Gillen (4)
South Carolina	Gillen (15)	Hogue (35)	Head (18)	Petties (3)	Head (3)
Texas A&M	Gillen (19)	Hogue (44)	Head (13)	Evans (6)	Gillen/Head (2)
No. 24 Auburn	Head (10)	Hogue (31)	Jackson (16)	Petties (4)	Gillen/Head/Jackson/Lawson (2)
LSU	Gillen (15)	Hogue (38)	Head (14)	Evans (4)	Hogue (3)
Missouri	Gillen (15)	Hogue (47)	Head (16)	Evans (4)	Cartwright/Jackson (2)
Ole Miss	Cartwright (14)	Hogue (42)	Jackson (13)	Hogue/Petties (3)	Cartwright (5)
Alabama	Head (18)	Hogue (47)	Jackson (19)	Evans/Petties (6)	Gillen (5)
No. 12 Tennessee	Head (24)	Hogue (49)	Hogue (28)	Evans (6)	Hogue (2)
No. 20 Kentucky	Head (24)	Hogue (52)	Head (18)	Gillen (5)	Gillen (4)
South Carolina	Gilen (19)	Hogue (48)	Jackson (16)	Evans (9)	Lawson (4)
No. 19 Florida	Cartwright/Gillen (12)	Hogue (31)	Hogue (10)	Evans (5)	Jackson (3)

MATCH STAT LEADERS			
KILLS		TOTAL BLOCKS	
Gillen	13	Evans	11
Head	10	Petties	10
Cartwright	4	Cartwright	2
		Gillen	2
ASSISTS		Ehieze	1
Hogue	23	Hogue	1
DIGS		ACES	
Jackson	10	Gillen	8
Head	7	Head	7
Gillen	3	Hogue	7
Hogue	2	Cartwright	5
Cartwright	1	Jackson	4
		Lawson	2
		Petties	2

	# OF MATC	HES WITH	
10+ KILLS		10+ ASSISTS	
Head	23	Hogue	23
Gillen	20		
Cartwright	11	20+ ASSISTS	
Petties	8	Hogue	23
20+ KILLS		30+ ASSISTS	
Head	4	Hogue	23
Gillen	3		
		40+ ASSISTS	
30+ KILLS		Hogue	12
10+ DIGS			
Jackson	20		
Gillen	14		
Head	14		
Hogue	9		
Cartwright	5		
20+ DIGS			
Jackson	2		
Head	2		
Hogue	1		
Cartwright	1		



WELCOME TO BARNHILL ARENA

Top S	ingle-Ma	tch Attendance	
1.	4,299	#1 Wisconsin	Aug. 30, 2023
2.	3,015	#13 Florida	Sept. 14, 2012
3.	2,740	#1 Wisconsin	Aug. 31, 2023
4.	2,349	South Carolina	Nov. 19, 2014
5.	2,067	Ole Miss	0ct. 13, 2023
6.	1,755	#19 Kentucky	0ct. 7, 2022
7.	1,751	Missouri	0ct. 8, 2023
8.	1,747	Texas A&M	Sept. 24, 2023
9.	1,717	Michigan State	Aug. 25, 2023
10.	1,672	Missouri	0ct. 2, 2013

Year-by-Year Attendance Totals

	,		
Year	# of Matches	Total	Avg.
1994	15	6,548	437
1995	13	6,194	477
1996	18	8,296	461
1997	15	8,101	540
1998	19	13,299	700
1999	14	6,315	451
2000	17	7,499	441
2001	11	5,794	527
2002	16	7,127	451
2003	11	5,683	517
2004	14	8,254	590
2005	14	9,365	669
2006	14	9,817	701
2007	16	10,919	682
2008	14	9,086	649
2009	14	10,316	737
2010	14	11,855	847
2011	14	12,903	922
2012	18	18,297	1,016
2013	15	13,047	870
2014	16	15,265	954
2015	15	14,697	980
2016	11	9,149	832
2017	13	12,919	994
2018	13	8,112	624
2019	12	7,596	633
2020	12	5,675	473
2021	12	10,590	882
2022	16	19,607	1,225
2023 (1	10/16) 12	22,680	1,890



HEAD COACH JASON WATSON | 8TH YEAR AT ARKANSAS (19TH OVERALL)



Jason Watson was named the third head coach of the University of Arkansas volleyball team on January 7, 2016, and has taken the program to historic heights ever since. He enters his eighth season with a 304–244 (.522) career record, 105–96 at Arkansas, and had led his teams to eight NCAA Tournament selections, the most recent in 2022.

Watson is coming off his best season yet at Arkansas in 2022. The Hogs began the year on a great note as they defeated the No. 8 Washington Huskies 3-1 at Barnhill Arena on Aug. 25. Arkansas won six of its next seven after that and re-entered the AVCA Coaches Poll for the first time in seven years on Sept. 13. The Razorbacks hosted No. 7 Georgia Tech later that week and took down the Yellow Jackets 3-1 for their highest ranked win since 2007. It marked the first time ever that Arkansas had two top 10 wins in a season, and surged the Hogs to No. 20 in the coaches poll, their highest ranking since 1999.

Arkansas continued to roll and finished the regular season 20–8, the team's second consecutive 20–win season. Their hard work paid off as the Razorbacks were selected for the NCAA Tournament for the first time since 2013, and the first time in Watson's tenure at Arkansas. The Hogs took down Utah State 3–0 in round one, their first NCAA win since 2005. They were defeated by the Oregon Ducks in round two, bringing the season record to 21–9.

The Razorbacks had two All–SEC selections in Jill Gillen and Taylor Head, and the pair was also named AVCA All–South Region. Head garnered AVCA All–America Honorable Mention status to round out postseason accolades. Both Gillen and Head had tremendous seasons for the Hogs. Gillen entered the top five in program career kills and currently sits in fourth with 1,548, while Head became the 18th member of the Arkansas 1,000–kill club on Nov. 25, 2022

Setter Gracie Ryan concluded her Arkansas career in 2022 and finished with 3,470 assists, good for fourth in program history. She played 128 matches over her five seasons, the most of any player in th current scoring era, dating back to 2007.

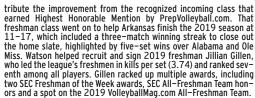
Arkansas saw unprecedented fan support in 2022 as well with a new season ticket record, new total attendance record (19,607) and new average attendance record (1,225) over their 16 home matches at Barnhill Arena, statistics that both rank within the top 50 nationally.

The 2021 slate marked his first postseason appearance at Arkansas, as the team accepted a bid to the National Invitational Volleyball Championship (NIVC), in which the Hogs finished in the quarterfinals. The team posted a 20–11 overall record, its first 20–win season since 2012 and the most regular season wins since 2018. The Hogs led the SEC in service aces with 1.61 per set, and came within the top five in kills, assists, and digs.

Jillian Gillen and Courtney Jackson earned All–SEC and All–SEC Freshman Team honors and Gillen and Gracie Ryan landed on the AVCA All–South Region rosters, the second consecutive year in which Arkansas received spots on the lists. Gillen also received SEC Scholar–Athlete of the Year designation for the second time.

In his fifth season as skipper in the 2020–21 split season, Watson led the Razorbacks to 14 conference wins, the most for Arkansas since 2003. He was honored with his first-ever SEC Coach of the Year award as Gillen was named SEC Scholar-Athlete of the Year and 2020 freshman Taylor Head was named SEC Freshman of the Year. Gillen and Head also earned a spot on the All-SEC team and All-SEC Freshman Team respectively and went on to earn AVCA All-South Region recognition as well.

In 2019, the Razorbacks were predicted to finish two spots higher in the SEC than where they finished in 2018 – one could con–



In his second season, Watson oversaw a 10-win improvement from the previous year with the Razorbacks finishing the 2017 campaign with a 19-11 overall record and 9-9 mark in SEC play. Arkansas' 10 wins at Barnhill Arena marked the program's highest home-win total since 2012. Arkansas also finished the year at No. 47 in the final RPI rankings.

Individually, senior Pilar Victoria led the NCAA with 5.47 kills per set and 6.08 points per set in 2017 and earned AVCA All–America Honorable Mention and All–SEC honors. Additionally, she and setter Rachel Rippee collected AVCA All–South Region Honorable Mention accolades. Away from the court, the Razorbacks combined to earn a second–consecutive AVCA Academic Team award.

The Razorbacks matched their SEC output from the previous season with a 7–11 mark in league play during Watson's first year including six wins in their last nine matches of the year. Individually, senior Danielle Harbin emerged to finish third in the SEC with 4.22 kills per set on her way to AVCA All–South Region honors.

In eight years in Tempe, Ariz., Watson transformed ASU Volleyball from a perennial sub—.500 program into a postseason regular. In his last four seasons, the Sun Devils averaged more than 19 wins per season with four—consecutive bids to the NCAA Tournament. Watson also coached a pair of All–America performers, one in each of the past two seasons, for ASU's first national honorees since 2000.

Arizona State began the 2015 campaign with a 15–0 record and reached as high as No. 5 in the AVCA Top 25 poll. The Sun Devils also opened conference play with their best start in the Pac-10/12 era with four wins including the program's first win over Stanford in 15 years.

In 2014, ASU opened the season with six straight wins on the way to a 20–14 record. The Sun Devils were ranked in each AVCA regular season poll. Making its third straight trip to the NCAA Tournament, ASU defeated Texas A&M 3–1 to advance to the second round of the Tournament for the first time since 2006.

Watson led ASU to a 19–13 overall record in 2013 including a 3–0 upset of then–NCAA defending champion Texas. The Sun Devils started the season without dropping a set in their first seven matches. Making its second consecutive NCAA Tournament appearance, ASU dropped a five–set match to BYU in the first round.

In 2012, the Sun Devil squad opened with an 11–2 record, the best start since 1992. The Sun Devils finished with 20 wins – the most in a single season at ASU since 1993. The nine conference wins equaled the most since 2000. ASU made the program's 16th appearance in the NCAA Tournament and Watson became just the fifth coach from ASU to quide the Sun Devils to a NCAA postseason berth.

Watson arrived as the head coach at ASU in 2008. In 2013, he was also named head coach of the sand volleyball team when the sport was added to the athletics program.

In June 2015, Watson was selected by USA Volleyball to serve as the head coach of the U.S. Collegiate National Team on a six-match tour of China.

In his three seasons at the helm of the BYU program, Watson compiled a 74–18 (.804) overall record while leading BYU to three-straight NCAA Tournament appearances. During his first season as head coach, Watson was named Mountain West Conference Coach of the Year after leading his team to a 25–4 record, the program's best mark since 1998. In addition to leading BYU to the MWC regular-season title, Watson also helped lead the Cougars back to the NCAA Tournament.

In 2007, he led the Cougars to a 24–8 overall record and an Elite 8 finish in the NCAA Regional Final. His team also finished the year ranked 12th nationally, and at one point through the season, the Cougars held a rank as high as ninth in the country. No stranger to the best competition, Watson's teams have been ranked as high as eighth on RPI, showing the character and strength of the teams he builds. Never backing down from challenges are also another hallmark trait of Watson–led teams.

Watson previously amassed 11 years as an assistant coach at four universities. After an All-American playing career at BYU, Watson coached for two years under his former coach, Carl McGown, before beginning his career in women's volleyball with extremely successful stints at Kansas State, Arkansas State, and Montana State.

Watson was a four-year starter at BYU from 1990–1994 and two-time captain. He graduated from BYU in 1995 with a degree in physical education and sports business management after leaving his native home of Homebush. Australia.

He and his wife, Larissa, have two sons and a daughter.



KILLS	2023 TEAM MATCH H	IGHS	THE LAST TIME
			THE LAST TIME ARKANSAS
69	vs. No. 1 Wisconsin	Aug. 30 (2-3)	Won a matchat No. 19 Florida, 10/29/23
ATTEMPTS			Lost a matchat No. 20 Kentucky, 10/22/23
L95	at No. 12 Tennessee	0ct. 20 (3-1)	Won at homevs. Alabama, 10/15/23
	OFNT4 OF		Lost at homevs. No. 1 Wisconsin, 8/31/23
<u>IITTING PER</u> 435	vs. No. 24 Auburn	Sept. 27 (3-0)	Won on the roadat No. 19 Florida, 10/29/23
433	V3. NO. 24 AUDUIN	3ept. 27 (3 0)	Lost on the roadat No. 20 Kentucky, 10/22/23
ASSISTS			
67	vs. No. 1 Wisconsin	Aug. 30 (2-3)	Won 3-0at No. 19 Florida, 10/29/23
ACES			Lost 3-0vs. No. 1 Wisconsin, 8/31/23
15	vs. Troy	Sept. 9 (3-1)	Won 3-0 at homevs. 0le Miss, 10/13/23
	,	,	Lost 3-0 at homevs. No. 1 Wisconsin, 8/31/23
DIGS	-t No. 20 Tonnesson	0-4-20 (2-1)	Won 3-0 on the roadat No. 19 Florida, 10/29/23
39	at No. 20 Tennessee	0ct. 20 (3-1)	Lost 3–0 on the roadat No. 14 Florida, 10/30/22
OTAL BLOC			
L4.5	at Western Kentucky	Sept. 8 (3-2)	Won in four setsat South Carolina, 10/27/23
			Lost in four sets at Oregon (NCAAT), 12/3/22
202	3 INDIVIDUAL MATC	H HIGHS	Won in five sets at Western Kentucky, 9/8/23
_			Lost in five setsat No. 20 Kentucky, 10/23/23
(ILLS	Taylor Hoad	Two times	B (050)
24 23	Taylor Head Jill Gillen	oct. 22	Beat an SEC teamat No. 19 Florida, 10/29/23
23	Taylor Head	Sept. 1	Lost to an SEC teamat No. 20 Kentucky, 10/22/23
22	Jill Gillen	Aug. 30	Beat a ranked team at No. 12 Tennessee, 10/20/23
ATTEMPTS			11.470, DII.
55	Jill Gillen	0ct. 20	Had 70+ killsvs. Texas A&M (73), 10/19/22
64 63	Jill Gillen	Two times	Had 80+ kills
)3	Taylor Head	Sept. 1	Had 90+ kills
	CENTAGE (at least 10 atte		Had 100+ killsvs. Tennessee (105), 10/6/00
.727 .643	Maggie Cartwright Sania Petties	Sept. 15	
636	Sania Petties	Sept. 15 Sept. 27	Attempted 150+ attacksvs. Missouri (164), 10/8/23
		·	Attempted 170+ attacksat No. 20 Kentucky (182), 10/22/23
ASSISTS	Hannah Hagua	Aug 20	Attempted 200+ attacksvs. 0le Miss (210), 10/5/18
57 50	Hannah Hogue Hannah Hogue	Aug. 30 Sept. 1	Attempted 250+ attacks at Pacific (254), 11/28/98
52	Hannah Hogue	0ct. 22	
ACES			THE LAST TIME A RAZORBACK
5	Jill Gillen	0ct. 15	Had 20+ kills Taylor Head (24) at No. 20 Kentucky, 10/22/23
	Maggie Cartwright	0ct. 13	Had 30+ killsJill Gillen (33) vs. Utah State, 9/3/21
5 5 4	Hannah Hogue Jill Gillen	Sept. 9 Three times	Had 35+ killsPilar Victoria (35) vs. Ole Miss, 10/18/15
1 4	Jada Lawson	0ct. 27	Had 40+ killsNever
4	Courtney Jackson	Sept. 1	H 150
4 3	Taylor Head Taylor Head	Aug. 30 Two times	Had 50+ assists Hannah Hogue (52) at No. 20 Kentucky, 10/22/23
	Hannah Hogue	Oct. 4	Had 60+ assists Lindsay Scanlan (60) vs. Alabama, 10/9/09
3 3 3	Courtney Jackson	Sept. 9	Had 75+ assists Evgeniya Rangelova (77) vs. Miami (0H), 9/9/00
3	Jill Gillen	Sept. 1	Had 80+ assistsEvgeniya Rangelova (88) vs. Tenn, 10/6/00
DIGS			11 12 1 11 1 11 11 11 11 11 11 11 11 11
28	Hannah Hogue	0ct. 20	Had 3 solo blocksJill Gillen vs. Michigan State, 8/25/23
25 24	Maggie Cartwright Courtney Jackson	Sept. 8	Had 4 solo blocks Danielle Harbin vs. Kentucky, 11/9/16
24 24	Taylor Head	Sept. 8 Aug. 30	Had 5 solo blocks Jennifer Haaser at Georgia, 11/9/03
	•		Had 20 tillians Harris Harris (20) of the 20 M of the 20 M
BLOCK SOLOS	S Jill Gillen	Aug. 25	Had 20+ digs Hannah Hogue (28) at No. 20 Kentucky, 10/22/23
3 <u>2</u> 1	Zoi Evans	Two times	Had 30+ digsOkiana Valle (33) at Alabama, 11/23/18
Ļ	Zoi Evans	Six times	Had 40+ digsNever
	Maggie Cartwright	Four times Three times	Had 50+ digsNever
1 1	Jill Gillen Sania Petties	Two times	Weak to dealth a manhad analysis to the U.S. H.
1	Taylor Head	0ct. 4	*not including neutral matches in "road" stats
1	Laura Ehieze	Sept. 16	
BLOCK ASSIST	TS		
3	Sania Petties	Sept. 8	
3	Zoi Evans	Oct. 29	
5	Zoi Evans Sania Petties	Two times Two times	
<u>.</u>	Zoi Evans	Five times	
5	Maggie Cartwright	Three times	
	Jill Gillen Hannah Hogue	Two times Sept. 8	
5	naman noyue	Jept. 0	
	•		
TOTAL BLOCK			
TOTAL BLOCK	Zoi Evans (1-8)	0ct. 27	
rotal block 9 3	Zoi Evans (1–8) Zoi Evans (2–6)	Sept. 15	
TOTAL BLOCK	Zoi Evans (1-8)		

WHAT HAPPENS WHEN	
Overall	20-3
	10-1
Home	_10-2
Away	6-1
Neutral	4-0
Vs Ranked Opponents	3-3
By Sets	
Three Sets	_11-1
Four Sets	/-0
Five Sets	
Win First Set	
Lose First Set Win Second Set	13-0
Lose Second Set	-13 0 7-3
Win First Two Sets	
Lose First Two Sets	
Split First Two Sets	9-2
Statistical	
More Kills Than Opponent	19-0
Fewer Kills Than Opponent	1-3
Kills Are Tied	
More Digs Than Opponent	_11-0
Fewer Digs Than Opponent	-7^{-3}
Digs Are Tied	2-0
More Blocks Than Opponent	
Fewer Blocks Than Opponent	6-3
Blocks Are Tied More Aces Than Opponent	10-2
Fewer Aces Than Opponent	
Aces Are Tied	
Higher Hitting Pct	0 18-0
Lower Hitting Pct	
Hitting Pct Tied	
Hitting Percentage	
.400 Or Better	1-0
.300399	12-0
.200299	4-2
.100199	3-1
.000099 Negative	
Opponent Hitting Percentage .400 Or Better	
.300399	0-2
.200299	°- 5-1
.100199	
.000099	
Negative	
By Day	
Tuesday	
Wednesday	2-1
Thursday	0-1
Friday	_10-0
Saturday	2-0
Sunday	6-1
By Month	
August	
August	
September	_11-0
SeptemberOctober	_11-0
September	_11-0 7-1



	SEASON/CAREER HIGHS	
#1 AVERY CALAME SO OH	#4 LILY DUDLEY FR OH	#8 LO JONES FR S
SEASON HIGHS Hitting pct Kills Attempts Assists Digs Blocks Aces	SEASON HIGHS Hitting pct Kills Attempts Assists Digs Blocks Aces	SEASON HIGHS Hitting pct Kills Attempts Assists Digs Blocks Aces
CAREER HIGHS Hitting pct276 (11-3-29) vs. Texas A&M 10-19-22 Kills 11 vs. Texas A&M 10-19-22 Attempts _ 29 vs. Texas A&M 10-19-22 Assists _ 2 vs. Texas A&M 10-19-22 Digs 12 vs. Texas A&M 10-19-22 Blocks 1.0 (0-1) vs. Texas A&M 10-19-22 Aces 2 vs. Texas A&M 10-19-22	CAREER HIGHS Hitting pct Kills Attempts Assists Digs Blocks Aces	CAREER HIGHS Hitting pct Kills Attempts Assists Digs Blocks Aces
#2 JADA LAWSON JR OH	#5 KYLIE WEEKS SO L	#9 ANIYA MADKIN FR OH
SEASON HIGHS Hitting pct Kills Attempts Assists Digs 2, three times Blocks 2 vs. No. 24 Auburn 9-27-23 Aces 4 at South Carolina 10-27-23 CAREER HIGHS Hitting pct400 (2-0-5) vs. Alabama St. 9-2-22	SEASON HIGHS Hitting pct Kills Attempts Assists Digs Blocks Aces CAREER HIGHS Hitting pct Kills	Assists Digs Blocks Aces CAREER HIGHS Hitting pct
State	Attempts	Attempts
#3 SANIA PETTIES JR MB SEASON HIGHS Hitting pct643 (9-0-14) vs. Buffalo 9-15-23 Kills15 vs. Troy 9-9-23 Attempts30 vs. No. 1 Wisconsin 8-30-23 Assists3 vs. Buffalo 9-15-23 Digs4, two times Blocks8.0 (0-8) at Western Kentucky 9-8-23 Aces2, three times CAREER HIGHS Hitting pct765 (13-0-17) at Notre Dame 8-27-22 (MSU)	#7 TAYLOR HEAD SR OH SEASON HIGHS Hitting pct471 (17-1-34) vs. Michigan 9-3-23 Kills24, two times Attempts63 vs. Colorado State 9-1-23 Assists3 vs. Buffalo 9-15-23 Digs24 vs. No. 1 Wisconsin 8-30-23 Blocks4.0, two times Aces4 vs. No. 1 Wisconsin 8-30-23 CAREER HIGHS Hitting pct .636 (7-0-11) vs. Louisiana Tech 8-28-21	#10 JILL GILLEN GR OH SEASON HIGHS Hitting pct
15 vs. Troy 9-9-23	Assists	Hitting pct714 (11-1-14) vs. Alabama St. 9-2-22 Kills 33 vs. Utah State 9-3-21 Attempts 84 vs. Ole Miss 11-22-19 Assists 4, two times Digs 20 vs. NC State 9-20-19 Blocks 6.0 (0-6) vs. Alabama 11-20-22 Aces 5, two times



	SEASON/CAREER HIGHS	
#11 MAGGIE CARTWRIGHT GR OH	#15 COURTNEY JACKSON JR L	#19 OLIVIA RUY FR OH
SEASON HIGHS Hitting pct	SEASON HIGHS	SEASON HIGHS Hitting pct Kills Attempts Assists Digs Blocks Aces CAREER HIGHS Hitting pct Kills Attempts Assists Digs Blocks Aces
#12 HAILEY SCHNEIDER SR OH SEASON HIGHS Hitting pct Kills Attempts Assists Digs Blocks Aces CAREER HIGHS Hitting pct Kills Attempts Assists Digs Blocks Aces	#17 SKYLAR ELLISON SO OH SEASON HIGHS Hitting pct Kills Attempts Assists Digs Blocks Aces CAREER HIGHS Hitting pct Kills Attempts Assists Digs Blocks Aces Aces	#22 AVA ROTH FR L SEASON HIGHS Hitting pct Kills Attempts Assists Digs Blocks Aces CAREER HIGHS Hitting pct Kills Attempts Assists Digs Blocks Aces
#14 ROSANA HICKS SO OH SEASON HIGHS Hitting pct	#18 HANNAH HOGUE JR S SEASON HIGHS Hitting pct	#23 LAURA EHIEZE GR MB SEASON HIGHS Hitting pct333 (3-1-6) vs. Bryant 9-16-23 Kills3 vs. Bryant 9-16-23 Attempts3 vs. Bryant 9-16-23 Assists Digs Blocks3.0 (1-3) vs. Bryant 9-16-23 Aces CAREER HIGHS Hitting pct Kills10, four times (Georgia St.) Attempts25, two times (Georgia St.) Digs4 at Wofford 9-16-22 (Georgia St.) Blocks9 vs. App State 10-1-21 (Georgia St.) Aces1, two times (Georgia St.)
		#44 ZOI EVANS JR MB SEASON HIGHS Hitting pct 1.000 (5-0-5) vs. No. 24 Auburn 10-2-23 Kills 7 vs. Alabama 10-15-23 Attempts 9 vs. Alabama 10-15-23 Assists 2, two times Blocks 9.0 (1-8) at South Carolina 10-27-23 Aces 7 vs. Alabama 10-15-23 Attempts 7 vs. Alabama 10-15-23 Attempts 9 vs. Alabama 10-15-23 Attempts 9 vs. Alabama 10-15-23 Assists 3 vs. South Carolina 11-2-22 Digs 2, three times Blocks 9.0 (1-8) at South Carolina 10-27-23 Aces



OVERALL SEASON STATISTICS



2023-24 Arkansas Women's Volleyball Combined Team Statistics All games

Page 1/1 as of Oct 31, 2023

Game Records

Overall	Conference	Home	Away	Neutral
20 - 3	10 - 1	10 - 2	6 - 1	4 - 0

Team Box Score

					Attac	k		S	et		Serve	9		D	ig			Blockin	g			
##	Player	SP	K	K/S	E	TA	PCT	Α	A/S	SA	SE	SA/S	RE	DIG	DIG/S	BS	ВА	TOT/S	BLK/S	BE	вне	PTS
2	Lawson, Jada	35	0	0.00	1	1	-1.000	0	0.00	9	16	0.26	0	9	0.26	0	0	0	0.00	0	0	9.0
3	Petties, Sania	84	185	2.20	44	402	.351	7	0.08	10	16	0.12	0	25	0.30	2	69	71	0.85	3	0	231.5
5	Weeks, Kylie	22	0	0.00	0	1	.000	0	0.00	0	5	0.00	0	9	0.41	0	0	0	0.00	0	0	0.0
7	Head, Taylor	84	342	4.07	116	876	.258	22	0.26	29	26	0.35	25	265	3.15	2	39	41	0.49	4	2	392.5
10	Gillen, Jillian	84	342	4.07	112	912	.252	16	0.19	42	51	0.50	18	237	2.82	7	31	38	0.45	5	0	406.5
11	Cartwright, Maggie	84	230	2.74	62	581	.289	10	0.12	25	32	0.30	0	180	2.14	3	59	62	0.74	5	0	287.5
12	Schneider, Hailey	3	0	0.00	0	0	.000	0	0.00	0	2	0.00	0	0	0.00	0	0	0	0.00	0	0	0.0
15	Jackson, Courtney	84	0	0.00	1	5	200	91	1.08	27	23	0.32	22	324	3.86	0	0	0	0.00	0	3	27.0
18	Hogue, Hannah	84	16	0.19	5	60	.183	956	11.38	39	35	0.46	0	210	2.50	0	30	30	0.36	1	11	70.0
23	Ehieze, Laura	6	3	0.50	1	8	.250	0	0.00	0	0	0.00	0	2	0.33	1	4	5	0.83	0	1	6.0
44	Evans, Zoi	81	53	0.65	10	121	.355	0	0.00	0	0	0.00	0	12	0.15	10	81	91	1.12	1	0	103.5
AR	ARKANSAS 84		1171	13.94	352	2967	.276	1102	13.12	181	206	2.15	72	1273	15.15	25	313	181.5	2.16	19	17	1,533.5
Op	ponents	84	932	11.10	417	2846	.181	896	10.67	72	183	0.86	181	1240	14.76	33	270	168	2.00	34	10	1,172.0

Team statistics

Team statistics		
	ARK	OPP
ATTACK		
Kills	1171	932
Errors	352	417
Total Attacks	2967	2846
Attack Pct	.276	.181
Kills/Set	13.94	11.10
SET		
Assists	1102	896
Attempts	2903	2865
Assist Pct	.380	.313
Assists/Set	13.12	10.67
SERVE		
Aces	181	72
Errors	206	183
Attempts	1952	1614
Serve Pct	.894	.887
Aces/Set	2.15	0.86
SERVE RECEPTIONS		
Errors	72	181
Errors/Set	0.86	2.15
Attempts	1431	1746
Reception Pct	.950	.999
DEFENSE		
Digs	1273	1240
Digs/Set	15.15	14.76
BLOCKING		
Block solo	25	33
Block Assist	313	270
Total Blocks	181.5	168
Blocks/Set	2.16	2.00
Block Errors	19	34
Ball handling errors	17	10
ATTENDANCE		
Total	22680	11565
Dates/Avg Per Date	12/1890	7/1652
Neutral Site #/Avg	4/44	-
Current win streak	0	-
Home win streak	0	-

Team Results

	1 66	iiii kesuits					
P		Date	Opponent		Score	Score-by-set	Att.
		08/25/2023	Michigan St.	W	3-0	25-19,25-16,25-10	1717
2		08/27/2023	Tulsa	W	3-0	25-19,25-11,25-19	1028
7		08/30/2023	Wisconsin	L	2-3	25-21,20-25,24-26,25-22,13-15	4299
6		08/31/2023	Wisconsin	L	0-3	22-25,16-25,17-25	2740
1		09/01/2023	Colorado St.	W	3-2	25-21,21-25,25-18,20-25,15-12	1324
0		09/03/2023	Michigan	W	3-0	25-16,25-17,25-23	1387
		09/08/2023	vs Col. of Charleston	W	3-0	25-17,25-13,25-12	0
6		09/08/2023	at Western Ky.	W	3-2	25-22,17-25,20-25,25-22,15-12	2572
5		09/09/2023	vs Troy	W	3-1	25-14,22-25,25-22,25-16	0
3		09/15/2023	vs Buffalo	W	3-0	25-14,25-19,25-15	101
7		09/15/2023	at St. John's (NY)	W	3-1	19-25,25-16,25-17,25-21	523
		09/16/2023	vs Bryant	W	3-0	25-19,25-11,25-19	73
2	*	09/22/2023	South Carolina	W	3-0	25-11,25-15,25-18	1653
3	*	09/24/2023	Texas A&M	W	3-1	25-23,21-25,25-18,25-16	1747
4	*	09/27/2023	Auburn	W	3-0	25-18,25-10,25-6	1374
7	*	10/04/2023	at LSU	W	3-0	25-20,25-19,25-20	502
6	*	10/08/2023	Missouri	W	3-1	25-15,19-25,25-16,25-22	1751
	*	10/13/2023	Ole Miss	W	3-0	25-21,25-16,25-18	2067
1	*	10/15/2023	Alabama	W	3-1	25-10,25-13,23-25,25-13	1593
5	*	10/20/2023	at Tennessee	W	3-1	25-27,25-16,25-22,25-20	1989
6	*	10/22/2023	at Kentucky	L	2-3	25-16,16-25,22-25,25-19,10-15	2244
9	*	10/27/2023	at South Carolina	W	3-1	25-19,28-30,26-24,25-21	712
	*	10/29/2023	at Florida	W	3-0	25-19,25-20,25-23	3023
. I							





TEAM MATCH-BY-MATCH STATISTICS



2023-24 Arkansas Women's Volleyball Team Match-by-Match All games

Page 1/1 as of Oct 31, 2023

Att				Att	ack			Set			Se	rve			Recep	t			Blo	cking	g			
Date	Opponent	SP	K	E	TA	PCT	Α	TA	PCT	SA	SE	TA	PCT	RE	TA	PCT	DIG	BS	BA	BE	TOTAL	BHE	POINTS	SCORE
08/25/2023	Michigan St.	3	41	9	100	.320	39	98	.398	6	9	73	.877	1	37	.973	48	3	14	2	10.0	0	57.0	3-0
08/27/2023	Tulsa	3	48	10	104	.365	46	101	.455	5	10	73	.863	1	40	.975	54	0	10	2	5.0	0	58.0	3-0
08/30/2023	Wisconsin	5	69	24	181	.249	67	182	.368	9	12	107	.888	2	99	.980	75	0	12	1	6.0	1	84.0	2-3
08/31/2023	Wisconsin	3	35	14	131	.160	35	121	.289	4	6	56	.893	5	70	.929	38	0	8	1	4.0	0	43.0	0-3
09/01/2023	Colorado St.	5	62	21	173	.237	61	175	.349	11	8	105	.924	4	90	.956	68	1	12	1	7.0	0	80.0	3-2
09/03/2023	Michigan	3	42	11	105	.295	39	100	.390	9	9	74	.878	5	48	.896	48	0	14	0	7.0	0	58.0	3-0
09/08/2023	vs Col. of Charleston	3	50	11	99	.394	45	98	.459	8	5	73	.932	1	41	.976	46	0	10	0	5.0	1	63.0	3-0
09/08/2023	at Western Ky.	5	61	31	171	.175	59	185	.319	4	11	102	.892	4	94	.957	88	1	27	0	14.5	4	79.5	3-2
09/09/2023	vs Troy	4	58	14	138	.319	54	130	.415	15	10	96	.896	5	73	.932	47	2	22	0	13.0	1	86.0	3-1
09/15/2023	vs Buffalo	3	49	11	96	.396	47	96	.490	7	5	73	.932	2	46	.957	44	2	6	0	5.0	0	61.0	3-0
09/15/2023	at St. John's (NY)	4	43	22	135	.156	43	133	.323	9	8	93	.914	5	71	.930	55	3	18	2	12.0	1	64.0	3-1
09/16/2023	vs Bryant	3	45	12	86	.384	44	86	.512	10	6	73	.918	4	50	.920	35	1	8	0	5.0	0	60.0	3-0
09/22/2023	South Carolina	3	47	14	124	.266	42	118	.356	8	11	73	.849	0	42	1.000	65	0	10	1	5.0	0	60.0	3-0
09/24/2023	Texas A&M	4	58	13	130	.346	49	124	.395	5	9	95	.905	5	71	.930	48	0	12	0	6.0	1	69.0	3-1
09/27/2023	Auburn	3	37	7	69	.435	35	70	.500	10	11	74	.851	2	25	.920	42	1	12	0	7.0	0	54.0	3-0
10/04/2023	at LSU	3	45	9	105	.343	41	101	.406	6	4	74	.946	5	51	.902	50	3	8	3	7.0	1	58.0	3-0
10/08/2023	Missouri	4	53	23	164	.183	50	154	.325	7	10	93	.892	3	67	.955	70	1	12	1	7.0	0	67.0	3-1
10/13/2023	Ole Miss	3	49	11	107	.355	47	106	.443	10	8	74	.892	3	54	.944	42	0	8	0	4.0	1	63.0	3-0
10/15/2023	Alabama	4	55	13	124	.339	52	121	.430	9	13	97	.866	3	52	.942	58	1	22	1	12.0	0	76.0	3-1
10/20/2023	at Tennessee	4	62	16	195	.236	60	187	.321	4	8	99	.919	1	84	.988	89	3	16	0	11.0	0	77.0	3-1
10/22/2023	at Kentucky	5	63	19	182	.242	58	174	.333	9	10	98	.898	3	91	.967	68	0	12	3	6.0	2	78.0	2-3
10/27/2023	at South Carolina	4	58	25	147	.224	53	144	.368	11	15	103	.854	5	84	.940	55	3	22	1	14.0	2	83.0	3-1
10/29/2023	at Florida	3	41	12	101	.287	36	99	.364	5	8	74	.892	3	51	.941	40	0	18	0	9.0	2	55.0	3-0
Totals		84	1171	352	2967	.276	1102	2903	.380	181	206	1952	.894	72	1431	.950	1273	25	313	19	181.5	17	1533.5	
Opponents		84	932	417	2846	.181	896	2865	.313	72	183	1614	.887	181	1746	.896	1240	33	270	34	168.0	10	1172.0	

Team Averages

Sets Played	Kills per set	Assists per set	Service aces per set	3-	Blocks per set	Points per set	Ball handling error per set	
84	13.94	13.12	2.15	15.15	2.16	18.26	0.20	0.86

LAST TWO MATCHES

Volleyball Box Score 2023 South Carolina Volleyball #10 Arkansas vs South Carolina (10/27/23 at Columbia, S.C.)

		ATTACK				SET				S	ERVE		RE	CEI	VE		BL	OCI			
** Arkansas	S	K	Е	TA	Pct	Ast	TA	Pct	SA	SE	TA	Pct	0	RE	Pct	Dig	BS	ВА	BE	BHE	Points
3 Petties, Sania	4	12	4	21	.381	0	2	.000	0	0	1	1000	0	0	.000	0	0	3	0	0	13.5
7 Head, Taylor	4	16	6	39	.256	1	2	.500	0	2	11	.818	15	0	1000	11	0	4	0	1	18.0
10 Gillen, Jillian	4	19	7	56	.214	0	1	.000	2	6	19	.684	14	0	1000	11	1	2	1	0	23.0
11 Cartwright, Maggie	4	7	6	22	.045	1	1	1000	1	2	17	.882	0	0	.000	7	1	4	0	0	11.0
18 Hogue, Hannah	4	1	0	2	.500	48	131	.366	3	2	26	.923	0	0	.000	9	0	1	0	1	4.5
44 Evans, Zoi	4	3	1	6	.333	0	0	.000	0	0	0	.000	0	0	.000	0	1	8	0	0	8.0
2 Lawson, Jada	4	0	1	1	-1.00	0	0	.000	4	1	17	.941	0	0	.000	1	0	0	0	0	4.0
15 Jackson, Courtney	4	0	0	0	.000	3	9	.333	1	2	12	.833	50	4	.926	16	0	0	0	0	1.0
Team														1							
Totals	4	58	25	147	.224	53	146	.363	11	15	103	.854	79	5	.940	55	3	22	1	2	83.0

m Attack By Set	TOTAL TEAM BLOCKS: 14

	Set	K	FTΔ	Pct	Sideout	Pct						
-									_	_		
	1	15	1 33	.424	15-20	75%	SET SCORES	1	- 2	3	4	Team Records:
	2	17	9 45	.178	15-29	51%	Arkansas (3)	25	28	26	25	19-3, 9-1 SEC
	3	12	8 35	.114	12-25	47%	South Carolina (1)	19	30	24	21	8-11, 2-8 SEC
	4	14	7 34	.206	13-21	61%						
					55-95	57%						

		- 1		AT	TACK			SET			SE	RVE		RI	ECEI'	VE		В	LOCK	(
0.0	South Carolina	s	K	Е	TA	Pct	Ast	TA	Pct	SA	SE	TA	Pct	0	RE	Pct	Dig	BS	ВА	BE	BHE	Points
9	Ellie Ruprich	4	5	1	8	.500	0	3	.000	0	0	8	1000	0	0	.000	2	5	0	1	0	10.0
13	Alayna Johnson	4	10	5	25	.200	0	1	.000	0	0	2	1000	16	2	.889	5	0	1	0	0	10.5
15	Claire Wilson	4	0	0	0	.000	20	56	.357	1	4	15	.733	0	0	.000	5	0	0	0	0	1.0
16	Oby Anadi	4	1	2	4	250	1	1	1000	0	0	0	.000	0	0	.000	2	2	4	0	0	5.0
20	Riley Whitesides	4	12	7	49	.102	0	1	.000	2	1	21	.952	20	0	1000	9	0	0	0	0	14.0
25	Campbell Paris	4	13	5	29	.276	0	0	.000	0	0	0	.000	0	0	.000	1	0	2	0	0	14.0
1	Lauren McCutcheon	1	0	0	0	.000	0	0	.000	0	1	1	.000	0	0	.000	0	0	0	0	0	0.0
2	Hanna Bissler	4	0	0	0	.000	0	2	.000	0	2	13	.846	19	2	.905	3	0	0	0	0	0.0
5	Tireh Smith	1	0	0	2	.000	0	0	.000	0	0	0	.000	0	0	.000	0	0	0	1	0	0.0
6	Sydney Floyd	4	0	0	0	.000	20	57	.351	2	0	14	1000	0	0	.000	7	0	0	0	0	2.0
14	Kiune Fletcher	3	5	4	15	.067	0	0	.000	0	0	0	.000	0	0	.000	3	0	1	0	0	5.5
19	Elizabeth McElveen	2	0	0	0	.000	0	0	.000	0	1	3	.667	0	0	.000	0	0	0	0	0	0.0
22	Morgan Carter	4	0	0	0	.000	5	12	.417	0	2	18	.889	22	4	.846	12	0	0	0	0	0.0
	Team														3							
	Totals	4	46	24	132	.167	46	133	.346	5	11	95	.884	77	11	.875	49	7	8	2	0	62.0

Team Attack By Set Set K <u>E TA</u> Pct Sideout Pct

Jet	- 1		17	rct	Jideout	rci
1	14	4	34	.294	14-24	58%
2	15	5	35	.286	16-29	55%
3	8	10	32	062	11-25	43%
4	9	5	31	.129	13-25	51%
					54-103	52%

TOTAL TEAM BLOCKS: 11.0

Site: Columbia, S.C. (Carolina VB Center)
Date: 10/27/23 Attend: 712 Time: 2:05
Referees: Breanna Spain, Michael O'Connor
Line judges: Thomas Peters, Codey Hilton



Volleyball Box Score **2023-24 Women's Volleyball** Arkansas vs Florida (10/29/2023 at Exactech Arena at Stephen C. O'Connell

Arkansas | ① 2 ② 4 5 | S | K E TA | Ped | Ast Err TA | Ped | SA SE TA | Ped | O 1 2 9 | SA SE TA | Ped | O 1 2 9 | SA SE TA | Ped | O 1 2 9 | SA SE TA | Ped | O 1 2 9 | SA SE TA | Ped | O 1 2 9 | SA SE TA | Ped | O 1 2 9 | SA SE TA | Ped | O 1 2 9 | SA SE TA | Ped | O 1 2 9 | SA SE TA | Ped | O 1 2 9 | SA SE TA | Ped | O 1 2 9 | SA SE TA | Ped | O 1 2 9 | SA SE TA | Ped | O 1 2 9 | SA SE TA | Ped | O 1 2 9 | SA SE TA | Ped | O 1 2 9 | SA SE TA | Ped | O 1 2 9 | SA SE TA | Ped | O 1 2 9 | SA SE TA | Ped | O 1 2 9 | SA SE TA | Ped | O 1 2 9 | SA SE TA | Ped | O 1 2 9 | SA SE TA | Ped | O 1 2 9 | SA SE TA | Ped | O 1 2 9 | SA SE TA | Ped | O 1 2 9 | SA SE TA | Ped | O 1 2 9 | SA SE TA | Ped | O 1 2 9 | SA SE TA | Ped | O 1 2 9 | SA SE TA | Ped | O 1 2 9 | SA SE TA | Ped | O 1 2 9 | SA SE TA | Ped | O 1 2 9 | SA SE TA | Ped | O 1 2 9 | SA SE TA | Ped | O 1 2 9 | SA SE TA | Ped | O 1 2 9 | SA SE TA | Ped | O 1 2 9 | SA SE TA | Ped | O 1 2 9 | SA SE TA | Ped | O 1 2 9 | SA SE TA | Ped | O 1 2 9 | O 1 2 9 | O 1 2 9 | O 1 2 9 | O 1 2 9 | O 1 2 9 | O 1 2 9 | O 1 2 9 | O 1 2 9 | O 1 2 9 | O 1 2 9 | O 1 2 9 | O 1 2 9 | O 1 2 9 | O 1 2 9 | O 1 2 9 | O 1 2 9 | O 1 2 9 | O 1 2 9 | O 1 2 9 | O 1 2 9 | O 1 2 9 | O 1 2 9 | O 1 2 9 | O 1 2 9 | O 1 2 9 | O 1 2 9 | O 1 2 9 | O 1 2 9 | O 1 2 9 | O 1 2 9 | O 1 2 9 | O 1 2 9 | O 1 2 9 | O 1 2 9 | O 1 2 9 | O 1 2 9 | O 1 2 9 | O 1 2 9 | O 1 2 9 | O 1 2 9 | O 1 2 9 | O 1 2 9 | O 1 2 9 | O 1 2 9 | O 1 2 9 | O 1 2 9 | O 1 2 9 | O 1 2 9 | O 1 2 9 | O 1 2 9 | O 1 2 9 | O 1 2 9 | O 1 2 9 | O 1 2 9 | O 1 2 9 | O 1 2 9 | O 1 2 9 | O 1 2 9 | O 1 2 9 | O 1 2 9 | O 1 2 9 | O 1 2 9 | O 1 2 9 | O 1 2 9 | O 1 2 9 | O 1 2 9 | O 1 2 9 | O 1 2 9 | O 1 2 9 | O 1 2 9 | O 1 2 9 | O 1 2 9 | O 1 2 9 | O 1 2 9 | O 1 2 9 | O 1 2 9 | O 1 2 9 | O 1 2 9 | O 1 2 9 | O 1 2 9 | O 1 2 9 | O 1 2 9 | O 1 2 9 | O 1 2 9 | O 1 2 9 | O 1 2 9 | O 1 2 9 | O 1 2 9 | O 1 2 9 | O 1 2 9 | O 1 2 9 | O 1 2 9 | O 1 2 9 | O 1 2 9 | O 1 2 9 | O 1 2 9 | O 1 2 9 | O 1 2 9 | O 1 2 9 | O 1 2 9 | O 1 2 9 | O 1 2 9 | O 1 2 9 | O 1 2 9

Atta	ack	Ву	Set																		Т	OTA	AL TI	EAM E	LO	cks			9.0	
Se	et	K	Е	TA	Pct	Sideout	Pct						e E	т ел	0	EC				1	2		3				Tor	.m r	cord	le-
- 1		14	1	30	.433	14-19	73%												_					٥.						
2		11	7	26	.154	13-21	61%														25 19-3, 10-1									
3		16	4	45	.267	16-23	69%						FIC	rida					(0)	19	20	2	23				14-	5, 6-	4	
									1	ı	Α	ttack				Set		ı	S	erve		F	lecen	otion	1		Block		1 1	1
## F	lo	rida	9				1 ②	3 4	5 8	K	Ε	TA	Pct	Ast	Err	TA	Pct	SA	SE	TA	Pct	0	RE	Pct	Dig	BS	BA	BE	BHE	Pts
0 F	itz	pati	rick	, AC			••	•	3	6	7	24	042				.000		2	5	.600	3	2	.600	2		1	1		6.5
3 H	łoy	le,	Eme	ersor					1				.000	1		2	.500			1	1.000			.000	1					0.0
4 V	/ict	oria	a, So	ofia			••	•	3	9	2	22	.318			5	.000			3	1.000	4		1.000	5					9.0
6 C)ka	mn	nor,	Nne	ii			•	3	4	3	9	.111				.000				.000			.000	1	1	3			6.5
7 C	an	aar	n, Er	nily			••	•	3	١.			.000	1		4	.250	1		8	1.000	20	2	.909	6					1.0
8 A	Ada	ms,	, Tri	nity			00		3				.000	1		2	.500		1	9	.889	17		1.000	7					0.0
10 E	ssi	х, С	Sabl	bi			00		13	6		10	.600				.000				.000			.000			2			7.0
14 N	1uf	f, K	enn	edy				•	3	1		3	.333	31		83	.373	1	1	17	.941			.000	6		1			2.5
15 G	ira	vlee	e, M	adi					1	١.																				
18 N	1ar	tin,	Ker	nned	/			•	3	11	5	28	.214			1	.000	1	3	9	.667			.000	1		3			13.5
23 N	1ck	iss	ock,	Elli			LL	L	3	١.			.000	3		8	.375		5	11	.545	17		1.000	13					0.0
T	ΈA	М											.000				.000				.000		1	.000						0.0
Т	ota	ıls							3	37	17	96	.208	37		105	.352	3	12	63	.810	61	5	.924	42	1	10	1		46.0

Attack By Set											
Set	K	Ε	TA	Pct	Sideout	Pct					
1	13	4	25	.360	14-25	56%					
2	7	7	28	.000	12-24	50%					
3	17	6	43	.256	16-25	64%					

Site: Gainesville (Exactech Arena at Stephen C. O'Connell Center)
Date: 10/29/2023 Attend: 3023 Time: 1:00
Referees: Suzanne Lowry, Brad Aaberg, Jeff Herrick, John Bear

TOTAL TEAM BLOCKS

	1	2	3	Total
Tie Scores	- 1	2	20	23
Lead changes	1	1	9	11



2023 RAZORBACK VOLLEYBALL ROSTER



1 AVERY CALAME
So. | OH | 5-11 | McKinney, Texas



2 JADA LAWSON Jr. | OH | 5-7 | North Little Rock, Ark.



3 SANIA PETTIES

Jr. | MB | 6-1 | Houston, Texas



4 LILY DUDLEY Fr. | OH | 5-11 | Columbia, Mo.




5 KYLIE WEEKSSo. | L | 5-6 | Elkhorn, Neb.




7 TAYLOR HEADSr. | OH | 5–10 | Winter Garden, Fla.



9 ANIYA MADKIN Fr. | OH | 6-2 | Clinton, Miss.



8 LO JONESFr. | S | 5-9 | Carl Junction, Mo.



10 JILL GILLEN Gr. | OH | 5-7 | Stillwell, Kan.



11 MAGGIE CARTWRIGHT Gr. | OH | 5-11 | Kimberly, Wis.



12 HAILEY SCHNEIDER Sr. | L | 5-9 | Denton, Texas



14 ROSANA HICKS Jr. | OH | 6-1 | Fayetteville, Ark.



15 COURTNEY JACKSON Jr. | L | 5-9 | Olathe, Kan.



17 SKYLAR ELLISON So. | MB | 6-1 | Aledo, Texas



18 HANNAH HOGUE Jr. | S | 5-8 | Fort Smith, Ark.



19 OLIVIA RUY
Fr. | OH | 6-2 | Salt Lake City, Utah



22 AVA ROTH Fr. | L | 5-6 | Festus, Mo.



23 LAURA EHIEZE Gr. | MB | 6-0 | Houston, Texas



44 ZOI EVANS Jr. | MB | 6-4 | Tampa, Fla.

