Nov. 6

Nov. 10 Fri

Nov. 13

Nov. 22

Mon

Wed

Fri

Sat

. Ark.

Wed

Wed

Tues

Tues

Sat

Nov. 29 Wed

Dec. 21

Dec. 30

Jan. 16

Jan. 20 Sat

Jan. 27

Jan. 31

Feb. 17

Feb. 20

Feb. 24

Feb. 27

Mar. 2

Mar. 9

Mar. 13-17

Fav

Paradise Island, Bahamas | Imperial Arena

Paradise Island, Bahamas || Imperial Arena

Paradise Island, Bahamas || Imperial Aren

Thurs --/--

"OPPONENT

14/14 --/- GARDNER-WEBB

--/-- --/-- OID DOMINION

--/-- vs Stanford

--/-- TRD

--/-- FURMAN

e, Ark. || Bud Walton Arena - Nolan I

--|-- --|--

--|-- --|--

--|--

--|--

--/-- UNC GREENSBORO

Thurs --/-- vs Memphis or Michigan

--/-- DUKE (SEC-ACC Challenge)

vs Oklahoma

VS LIPSCOMB

ABILENE CHRISTIAN

UNC WILMINGTON

AUBURN

at Florida

TEXAS A&M

--/-- SOUTH CAROLINA

--/-- KENTUCKY *

GEORGIA*

TENNESSEE *

--/-- at Texas A&M *

--/-- ** MISSOURI **

--/-- **VANDERBILT** *

--/-- --/-- at Kentucky

Sat --/-- --/-- at Alabama Ala. || Coleman Coliseum

LSU ³

at Mississippi State *

SEC TOURNAMENT

--/-- at Ole Miss *

--/-- at Missouri

--/-- at LSU *

--/-- at Georgia *

BAD BOY MOWERS BATTLE 4

ALCORN STATE

14/14 --/--

7:00 pm Live Stats • Final Book

7:00 pm

Stats • Final Book

7:00 pm

6:30 pm

TRD

8:15 pm

7:00 pm

3:00 pm

5:00 pm

6:00 pm

6:00 pm

TBD

8:00 pm

4:00 pm

8:00 n

Noon

8:00 pm

5:00 pm

7:30 pm

11:00 am

5:00 n Video • Live Stats • Final Book

8:00 pm

1:00 pm

1:00 pm

11:00 am

8:00 pm

12:30 pm

6:00 pm

11:00 am

• Live Stats • Final Book

e Stats • Final Book

Live Stats • Final Book

1:30 or 6:30 pm

e Stats • Final Book

+ 7:00 pm Video • Live Stats • Final Book

Video • Live Stats • Final Book

Video • Live Stats • Final Bool

Video • Live Stats • Final Book

■ Video • Live Stats • Final Book

■ Video • Live Stats • Final Book

Video • Live Stats • Final Book

Video • Live Stats • Final Book

urt Video • Live Stats • Final Book

■ Video • Live Stats • Final Book

Tt Video • Live Stats • Final Book

Video • Live Stats • Final Book

Video • Live Stats • Final Book

Video • Live Stats • Final Bool

Video • Live Stats • Fin

SEC +

SEC +

SEC +

SEC +

ATLANTIS

ESPN/U

ESPN

SEC +

ESPN2

SEC Network

SEC Network

ESPN2

ESPN2/U

SEC Network

SEC Network

SEC Network

SEC Network

Video •

ESPN/2/U

ESPN

ESPN/2

ESPN2

ESPN/2

ESPN

ESPN/2

CBS

ESPN

BAD BOY MOWERS BATTLE 4 ATLANTIS

Nov. 22-24, 2022 • Paradise Island • Bahamas

BRACKET 1:

BRACKET 2:

STANFORD

NORTHERN IOWA NORTH CAROLINA TEXAS TECH

Video

SEC Network

SEC Network





2023-24 SCHEDULE / RESULTS RESULT • MULTIMERA GAME 1: ARKANSAS RAZORBACKS VS ALCORN STATE BRAVES

Nov. 6, 2023 • Monday • 7:00 pm (CT) • Fayetteville, Ark. • Bud Walton Arena/Nolan Richardson Court (19,200

#14/14 ARKANSAS RAZORBACKS OVERALL 0-0 Eric Musselman (San Diego '87)

0-0 at UA: 95-42 (5th yr)

Collegiate: 205-76 (9th yr)

OT



SEC

ALCORN STATE BRAVES

Landon Bussie (Xavier-Louisiana '10) 0-0 at Alcorn: 41-43 (41th vr)

Career: Same

TV: SEC NETWORK PLUS Brett Dolan (PxP) Manuale Watkins (Analyst) Watch ESPN 💺 RADIO: Learfield Razorback Sports Network Chuck Barrett (PxP) Matt Zimmerman (Analyst) <u>Arkansas Gameday App</u> SATELLITE RADIO: Sirius: 390 || XM: 390 SXM App/Online Channel 980 SiriusXM MORE: Arkansas Live Stats • Arkansas Media Guide

Razorbacks vs Alcorn State

- Arkansas is 5-0 all time versus Alcorn State, all in Fayetteville.
- This is the second time Arkansas has hosted Alcorn State for a season opener. The Braves also opened the Razorbacks' 2009-10 season.
- In that 2009 season opener, Arkansas won 130-68. Rotnei Clarke scored a school-record 51 points in the win, making an SEC-record 13 3-pointers (on 17 attempts). Arkansas only made 16 3-pointers as a team in that game.

Razorbacks Win Exhibitions

- BOX SCORES FOR BOTH EXHIBITIONS ON FINAL PAGE OF NOTES
- Arkansas combined to force 40 turnovers 20 each game.
- Arkansas came way with 26 steals UT-T (14) & PUR (12)
- Arkansas' 3-point defense was 19.1% UT-T (1-20) & PUR (8-27)
- Arkansas shot a combined 48% from the field UT-T (31-68) & PUR (30-59) **UT TYLER: 39**
- #14 ARKANSAS: 92

^ Khalif Battle led the team with 14 points

- ^ Arkansas was 11-of-34 (32.4%) from 3-point line
- #14 ARKANSAS: 81

#3/2 PURDUE: 77 ^ Five Hogs scored in double figures including 15 each from Trevon Brazile and Tramon Mark

^ Arkansas held Purdue to ZERO first-half assists

Milestone Countdowns

- 5 wins from 100 for his time at Arkansas. · Eric Musselman 59 points from 1.000 for his career. Davonte Davis · Khalif Battle 129 points from 1,000 for his collegiate career. 157 points from 1,000 for his collegiate career. · FI FIlis
- Jeremiah Davenport scored 1,060 points in four years at Cincinnati.

For Openers

- Arkansas is 81-19 in season openers all-time and 90-10 in home openers.
- Arkansas has won 47 of the last 49 season openers dating back to 1974-75 with both losses coming on neutral courts.
- ^ the 1994-95 opener when preseason #1 Arkansas fell to preseason #3 UMass (104-80) in the Tipoff Classic (Springfield, Mass.)
- ^ the 2018-19 season opener in El Paso versus Texas (77-73 in OT) in the ESPN Armed Forces Classic.
- Arkansas has won 49 straight home openers dating back to 1974-75
- Arkansas is a perfect 30-0 in Bud Walton Arena for home openers.
- Eric Musselman is 8-0 in both home and season openers.
- ^ Over the last seven seasons, his season opener was also his home opener. In his first year as a collegiate head coach (2015-15), Nevada opened the season with a win in Hawai'i versus Coastal Carolina and returned to Reno to win its home opener versus Montana State.

November to Remember

- For the first time in program history, Arkansas will play eight games in the
- opener came in 2019-20 versus Rice on Nov. 5 in Coach Muss' first year.
- · Arkansas is 140-41 (.773) all-time in the month of November,
- · Arkansas did not play in the month of November until the 1969-70 season
- Arkansas has played at least once in November dating back to the 1993-94 championship season when they beat Murray State, 93-62, on Nov. 29 in

VS ALCORN STATE: 5-0 (ARK-OPP) 5-0 Away: .(ARK-OPP) 0-0 0-0 Neutral:(ARK-OPP). **ALL-TIME MEETINGS:** 12/15/87 W 101-55 12/02/95 W 116-75 12/28/99 W 102-59 11/13/09 W 130-68 12/15/12 W 97-59

12.6 1/2.th 1/2.t		1	5 -2	2-23 NCAA ST COMPARISON (BOLD = Led Conf)	A	A
13th Scoring Det. 70.5 190th		74.1	119th	Scoring Off.	67.7	273rd
A66 60th FG% A08 328th	е	67.9	113th	Scoring Def.	70.6	190th
A24 94th F6% Def. A47 240th		+6.1	77th	Scoring Margin	-2.9	277th
313 315th 3PT% 296 342nd 5.0 342nd 3PT Made/Gm 5.1 338th 311 40th 3PT% Def. 330 119th 22.5 17th FTA/Gm 20.6 57th 15.7 30th FT Made/Gm 14.8 51st 698 247th FT% 721 162nd 35.3 146th Reb./Gm 34.0 231st +2.3 110th Reb. Margin +0.3 190th 1.01 208th A/TO Ratio 0.78 335th 12.8 192nd Assists/Gm 9.9 345th +1.7 68th TO Margin +1.8 274th 14.4 56th TO Forced 14.5 54th 12.7 212th TO/Gm 12.6 202nd 19.3 326th Fouls/Gm 18.9 310th 5.1 14th Blocks/Gm 2.5 279th		.466	60th	FG%	.408	328th
5.0 342nd 3PT Made/Gm 5.1 338th 311 40th 22.5 17th FTA/Gm 20.6 57th 15.7 30th FT Made/Gm 14.8 51st 698 247th FT% .721 162nd 35.3 146th Reb./Gm 34.0 231st +2.3 110th Reb. Margin +0.3 190th 1.01 208th A/TO Ratio 0.78 335th 12.8 192nd Assists/Gm 9.9 345th +1.7 68th TO Margin +1.8 274th 14.4 56th TO Forced 14.5 54th 19.3 326th Fouls/Gm 18.9 310th 5.1 14th Blocks/Gm 2.5 279th	-	.424	94th	FG% Def.	.447	240th
311 40th 3PT% Def. 330 119th		.313	315th	3PT%	.296	342nd
22.5 17th FTA/Gm 20.6 57th 15.7 30th FT Made/Gm 14.8 51st 698 247th FT96 .721 162nd 35.3 146th Reb./Gm 34.0 231st +2.3 110th Reb. Margin +0.3 190th 1.01 208th A/TO Ratio 0.78 335th 12.8 192nd Assists/Gm 9.9 345th +1.7 68th TO Margin +1.8 274th 14.4 56th TO Forced 14.5 54th 12.7 212th TO/Gm 12.6 202nd 19.3 326th Fouls/Gm 18.9 310th 5.1 14th Blocks/Gm 2.5 279th 15.7 1		5.0	342nd	3PT Made/Gm	5.1	338th
15.7 30th FT Made/Gm 14.8 51st		.311	40th	3PT% Def.	.330	119th
698 247th FT% .721 162nd 35.3 146th Reb./Gm 34.0 231st +2.3 110th Reb. Margin +0.3 190th 1.01 208th A/TO Ratio 0.78 335th 12.8 192nd Assists/Gm 9.9 345th +1.7 68th TO Margin +1.8 274th 14.4 56th TO Forced 14.5 54th 12.7 212th TO/Gm 12.6 202nd 19.3 326th Fouls/Gm 18.9 310th 5.1 14th Blocks/Gm 2.5 279th		22.5	17th	FTA/Gm	20.6	57th
1.698 247th FT% .721 162nd 35.3 146th Reb./Gm 34.0 231st +2.3 110th Reb. Margin +0.3 190th 1.01 208th A/TO Ratio 0.78 335th 12.8 192nd Assists/Gm 9.9 345th +1.7 68th TO Margin +1.8 274th 14.4 56th TO Forced 14.5 54th 12.7 212th TO/Gm 12.6 202nd 19.3 326th Fouls/Gm 18.9 310th 5.1 14th Blocks/Gm 2.5 279th	_	15.7	30th	FT Made/Gm	14.8	51st
3	-	.698	247th	FT%	.721	162nd
1.01 208th A/TO Ratio 0.78 335th 12.8 192nd Assists/Gm 9.9 345th 12.7 68th TO Margin +1.8 274th 14.4 56th TO Forced 14.5 54th 12.7 212th TO/Gm 12.6 202nd 19.3 326th Fouls/Gm 18.9 310th 5.1 14th Blocks/Gm 2.5 279th	5	35.3	146th	Reb./Gm	34.0	231st
1.01 208th A/TO Ratio 0.78 335th 12.8 192nd Assists/Gm 9.9 345th +1.7 68th TO Margin +1.8 274th 14.4 56th TO Forced 14.5 54th 12.7 212th TO/Gm 12.6 202nd 19.3 326th Fouls/Gm 18.9 310th 5.1 14th Blocks/Gm 2.5 279th	3	+2.3	110th	Reb. Margin	+0.3	190th
+1.7 68th TO Margin +1.8 274th 14.4 56th TO Forced 14.5 54th 12.7 212th TO/Gm 12.6 202nd 19.3 326th Fouls/Gm 18.9 310th 5.1 14th Blocks/Gm 2.5 279th	J	1.01	208th	A/TO Ratio	0.78	335th
14.4 56th TO Forced 14.5 54th 12.7 212th TO/Gm 12.6 202nd 19.3 326th Fouls/Gm 18.9 310th 5.1 14th Blocks/Gm 2.5 279th	е	12.8	192nd	Assists/Gm	9.9	345th
e a d d d d d d d d d d d d d d d d d d		+1.7	68th	TO Margin	+1.8	274th
e a 19.3 326th Fouls/Gm 18.9 310th 310th 32.5 279th 32.5 279th 32.5 32.	•	14.4	56th	TO Forced	14.5	54th
a 19.3 326th Fouls/Gm 18.9 310th 310th 32.5 279th 32.5 3279th 32.5		12.7	212th	TO/Gm	12.6	202nd
d 5.1 14th Blocks/Gm 2.5 279th		19.3	326th	Fouls/Gm	18.9	310th
8.4 28th Steals/Gm 8.0 42nd		5.1	14th	Blocks/Gm	2.5	279th
		8.4	28th	Steals/Gm	8.0	42nd

- month of November. The previous most was seven last year and 2019-20 Coach Muss' first year.
- Nov. 6 is the second-earliest season opener in school history. The earliest · Arkansas has played as many as six times in the month on 10 occasions.
- including a 21-1 mark under Musselman.
- and only played seven total games in the month over the next 10 years.
- the first game ever played in Bud Walton Arena.

ABOUT ARKANSAS Location: Fayetteville, Ark.

Enrollment: 32.140 Founded: 1871 Colors: Cardinal (PMS 201) and White Nickname: Razorbacks Conference: Southeastern (SEC) Chancellor: Dr. Charles F. Robinson (Houston '87) System Pres.: Dr. Donald R. Bobbitt (Arkansas '80) Vice Chancellor/AD: Hunter Yurachek (Guilford '90) Faculty Rep.: Paul Adams (LSU '92) MBB Admin.: Clayton Hamilton (Arkansas '94) Arena (Capacity): Bud Walton Arena (19,200)





ARKANSAS

FINAL FOURS

ELITE EIGHTS

VIIIANOVA

MICHIGAN

SWEET SIXTEENS **5** AMERICANS

NCAA **50** BERTHS

NBA DRAFT PICKS





	HE RAZO	RBACK	S						Wing	Standing	MAX
No.	Name		Pos.	Yr.	Ht.	Wt.	Hometown	High School / Previous School	Span	Reach	Vertical
0	Khalif Battle	KAY-lif	G	Grad. Sr. (2)	6-5	185	Hillside, N.J.	Trenton Catholic / Temple	6' 4.5"	8′ 0′′	39.0"
1	Keyon Menifield Jr.	# Men-EE-field	G	So. (3)	6-1	150	Flint, Mich.	PHHoenix Prep (Ariz.) / Washington	6' 5.5"	8' 0.5''	41.5"
2	Trevon Brazile	Trev-In "Brazil"	F	R-So. (3)	6-10	220	Springfield, Mo.	Kickapoo HS / Missouri	7' 2.5"	9' 0"	42.5"
3	El Ellis		G	Grad. Sr. (1)	6-3	180	Durham, N.C.	Quality Education Academy / Louisville	6' 4''	8' 0.5"	37.5"
4	Davonte "Devo" Dav	ris	G	Sr. (2)	6-4	185	Jacksonville, Ark.	Jacksonville HS	6' 7''	8′ 2′′	36.5"
5	Joseph Pinion	PIN-yun	G	Fr. (4)	6-5	190	Morrilton, Ark.	Morrilton HS	6' 6.5"	8′ 3.5″	39.0"
6	Layden Blocker		G	Fr. (4)	6-2	175	Little Rock, Ark.	Sunrise (Kan.) Christian Academy	6' 5.5"	8′ 1″	45.0"
7	Denijay Harris	Duh-nah-SHAY	F	Grad. Sr. (1)	6-7	200	Columbus, Miss.	Columbus HS / Southern Miss	6' 11.5"	8′ 7.5′′	40.5"
8	Chandler Lawson		F	Grad. Sr. (1)	6-8	210	Memphis, Tenn.	Woodside HS / Memphis	7' 7"	9' 4"	28.5"
10	Baye Fall	"BAY"	F	Fr. (4)	6-11	200	Dakar, Senegal	Accelerated Schools (Denver)	7′ 5″	9' 4"	34.5"
11	Jalen Graham		F	5th-Yr Sr. (1)	6-10	220	Phoenix, Ariz.	Mountain Pointe HS / Arizona State	7' 2.5"	9' 0"	36.5"
12	Tramon Mark	Truh-Mon	G	Jr. (3)	6-6	185	Dickinson, Texas	Dickinson HS / Houston	6' 8''	8' 6"	36.0"
15	Makhi Mitchell	Ma-Ki	F/C	Sr. (2)	6-10	240	Washington, D.C.	Woodrow Wilson HS / Rhode Island	7' 4"	9' 0"	38.5"
21	Cade Arbogast		G	Grad. Sr. (1)	6-3	175	Concord, Calif.	De La Salle HS / Lane (Ore.) CC	6' 2.5"	8′ 0′′	29.0"
24	Jeremiah Davenport		G	Grad. Sr. (1)	6-6	215	Cincinnati, Ohio	Hargrave (Va.) Military Acad. / Cincinnati	6' 9.5"	8' 8"	36.0"
45	Lawson Blake		F	Jr. (2)	6-10	240	Fayetteville, Ark.	Fayetteville HS / Link Year (Mo.) Prep	6' 6.5"	8' 8.5"	31.0"

() - Number in parenthesis indicates total years of eligibility remaining including this season # - scheduled redshirt the 2023-24 season

Head Coach: Eric Musselman (San Diego, 1987)

Assistant Coach: Anthony Ruta (Arizona State, 2012) • pronounced ROO-tah

Assistant Coach: Keith Smart (Indiana, 1995)

Assistant Coach: Michael Musselman (San Diego, 2018) Assistant Coach: Todd Lee (South Dakota, 1986) Assistant Coach: Ronnie Brewer Jr. (Arkansas, 2015)

Director of Internal Operations: Riley Hall (Arkansas, 2016)

Graduate Assistants: Alec Kagan • Jackson Lee • Matthew Musselman • Tony Hall • Austin Howard • Reid Roberts • Jonathan Steelman • Joey White

Assistant Dir. of Recruiting & Scouting: Blake Wetherington (Murray State, 2017) Assistant Director for Basketball Operations: Caleb Cline (South Dakota, 2020) Special Assistant to the Head Coach: Tommy Abdenour (Utah, 2012) Coordinator of Creative Content: Ryan Witthoff (Florida State, 2022) Senior Advisor to the Head Coach: Matt White (Boston Univ., 1993) Head Athletic Trainer: Matt Townsend (Idaho, 2017) Head Strength Coach: Dave Richardson (Louisiana-Monroe, 1989)



Khalif BATTLE ARK: Food, Nutrition & Helath • Temple '23: Adult & Organizational Devel.



Keyon MENIFIELD Jr. Communications



Trevon BRAZILE Communications



EI ELLIS ARK: Arts & Sciences Louisville '23: Sport Management



Eric MUSSELMAN Head Coach



Anthony RUTA Assistant Coach



Keith SMART Assistant Coach



Davonte "Devo" DAVIS Recreation & Sport Management



Joseph PINION Arts & Sciences



Layden BLOCKER Arts & Sciences



Denijay HARRIS ARK: Arts & Sciences Southern Miss '23: Liberal Studies



Michael MUSSELMAN Assistant Coach



Todd LEE Assistant Coach



Ronnie BREWER Jr. Assistant Coach



Chandler LAWSON ARK: Educational Studies • Memphis '23: Interdisciplinary Studies



Baye FALL Arts & Sciences



Jalen GRAHAM Sociology



Tramon MARK Sociology



Riley HALL Dir. of Internal Ops



Blake WETHERINGTON Asst Dir. Scouting/Recruiting



Caleb CLINE Asst Dir. of Ops



Mahki MITCHELL Sociology



Cade ARBOGAST 2nd Degree: Arts & Sciences ARK '23: Communications



Jeremiah DAVENPORT ARK: Arts & Sciences • Cincy '23: Interdisciplinary Studies



Lawson BLAKE Exercise Sciences



Tommy ABDENOUR Special Asst. to the Head Coach



Ryan WITTHOFF Coord. of Creative Content



Matt WHITE Senior Advisor to Head Coach



Suits and Sneakers Gala NWA 2023

- Under the direction of Danyelle Musselman and a goal of \$600,00, the MEN'S BASKETBALL PROGRAM HELPED RAISE \$843,00 for the American Cancer Society on Oct. 13, 2023.
- It was the third-straight year the Musselmans chaired the event.
- Danyelle Musselman said, "Like so many people, my family has been affected by cancer," Musselman said. "My mom is a breast cancer survivor, and honestly, over the years, it is least a person a year."



On Jan. 23, 2023, Danyelle Musselman, was presented the St. George **Award** by the American Cancer Society for her work as a philanthropic leader in the community and for helping raise over one million dollars with the Suits and Sneakers campaign. The St. George Award is one of the highest volunteer honors of the American Cancer Society.

Most Wins Among SEC/NCAA Since Muss Arrival

· Since Eric Musselman's arrival, Arkansas leads the SEC in overall wins (95), overall home wins (60) and third SEC home wins (27) while ranking 11th in the NCAA in overall wins (95).

OVERALL	WINS	SEC ONL	Y WINS	OVERALL HOME WINS		SEC HOM	IE WINS		MOST WINS NCAA SINC	E MUSS @ ARK
ARK	95	BAMA	49	ARK	60	BAMA	29		Gonzaga	121
BAMA	92	UK	49	TENN	54	AUB	28		Houston	116
AUB	87	AUB	44	AUB	54	ARK	27		Kansas	111
TENN	87	TENN	44	UK	53	UK	27		San Diego State	108
UK	81	ARK	41	LSU	51	TENN	27		Baylor	104
MS ST	77	FLA	38	BAMA	50	LSU	24		Liberty	102
LSU	76	A&M	36	MS ST	49	MS ST	23		Arizona	99
A&M	76	MS ST	35	A&M	48	FLA	23		UCLA	99
FLA	70	LSU	34	MIZ	44	A&M	20		Belmont	98
	Duke 97									
	Arka	nsas, Hous	ston, Go	nzaga and	l UCLA are th	e only fo	ur team:	S	ARKANSAS	95
	to reach the NCAA Sweet 16 in each of the last three seasons Southern Cal 95									

Bud Walton Sold Out ... Again and Again and Again

• For the third consecutive year, season tickets for Arkansas men's basketball sold out prior to a game being played. In fact, the 2023-24 season was officially sold out on July 27.

Arkansas Preseason 14th in AP and Coaches Polls

- For the third consecutive season, the Arkansas men's basketball program will open the season as a top 20 team. The Razorbacks were picked 14th in the 2023-24 Associated Press preseason poll and the USA Today/ESPN Coaches Poll.
- · Kansas, which lost to Arkansas as the top seed in the second round of last year's NCAA Tournament, is preseason #1 followed by #2 Duke, who Arkansas will host on Nov. 29, and #3 Purdue, who Arkansas will host in a charity exhibition game on Oct. 28.
- Other Razorback opponents in the AP preseason poll include #9 Tennessee, #15 Texas A&M. #16 Kentucky and #24 Alabama while Auburn, Mississippi State, Missouri and Florida received votes. Potential opponents at this year's Battle 4 Atlantis in the poll include #19 North Carolina and #22 Villanova with Memphis receiving votes.
- This is the first time since the mid 90's (1993-94 to 1996-97) that Arkansas has landed inside the AP preseason top 25 for at least three consecutive years and just the fourth time in program history (along with 19898-90 to 1991-92 and 1980-81 to 1984-85)

Arkansas Picked 3rd in SEC; Brazile and Davis Honored

- · The Arkansas men's basketball program was predicted to finish third in the Southeastern Conference by the league's media and Trevon Brazile (first team) and Davonte Davis (second team) were named preseason All-SEC by both the leagues media and head coaches.
- Team points were compiled on a 14-13-12-11-10-9-8-7-6-5-4-3-2-1 basis. Each media member also voted for a five-player All-SEC Team Ties were not broken
- Brazile was voted to the first team despite playing just nine games last season before suffering a season-ending knee injury. He averaged 11.8 points, 6.0 rebounds and was the team's leading 3-point shooter at 37.9 percent (11-of-29). In his eight-plus games played, Brazile led the team in rebounding five times and blocked shots four times. He recorded his first two career double-doubles with 21 pts and 12 rebs vs North Dakota State and 13 pts and 10 rebs vs South Dakota State. At the Maui Invitational, Brazile led Arkansas to an overtime win over San Diego State by scoring 20 points and grabbing nine rebounds. He scored 18 of his 20 after halftime, including 16 in the second half (4-of-7 FG • 3-of-4 3PT • 5-of-6 FT) and tied his career high with two steals, one coming with Arkansas down two with seven seconds left to set-up the game-tying basket. In his final full game played, Brazile scored 23 points in a win over San Jose State, making 8-of-9 shots from the field.
- Davis picks up his second career preseason second team All-SEC honor. The Jacksonville native was also tabbed second team. All-SEC prior to the 2021-22 season. Davis is the only Razorback to play in Arkansas' back-to-back-to-back Sweet 16 runs. He is coming off an impressive junior year that saw him earn SEC All-Defensive Team honors and saw him score 25 points to help the Razorbacks defeat #1 seed Kansas in last year's NCAA Tournament. Davis finished the year averaging 10.9 points and 4.4 rebounds while leading the team in 3-pont shooting (34.6% - 47 makes) and ranking second on the team in assists (87) and steals (48). Davis is just 59 points from 1,000 for his career. In fact, he is just the ninth Razorback to reach 900+ points, 400+ rebounds, 200+ assists and 100+ steals in a Razorback uniform.

Razorbacks Coming Off 3rd Straight Sweet 16

- For the third consecutive season, Arkansas reached the NCAA Sweet 16, including a pair of Elite 8 finishes.
- · Arkansas, Houston, Gonzaga and UCLA are the only four schools to reach the Sweet 16 in each of the last three years.
- It was the Hogs 14th Sweet 16.
- It was the first time Arkansas has made three straight Sweet 16 appearances since earning three straight in 1994 (national champion), 1995 (national runner-up) and 1996 (Sweet 16).
- · Arkansas' eight wins in the NCAA Tournament over the past three seasons were more NCAA wins than the program had experienced in the previous 25 seasons combined (7 dating back to 1996).

	N EXHIBITIONS:	
OVERAL Home: .	L (ARK-OPP)	73-10 65-9
Away: Neutral:	(ARK-OPP) (ARK-OPP)	1-1 7-0
Streak: 10/28/2023	#3 Purdue	
10/20/2023	#3 Purdue UT Tyler	W 81-77 OT W 92-39
10/29/2022	at #12 Texas	L 60-90
10/24/2022 10/30/2021	Rogers State North Texas	W 83-49 W 68-60
10/24/2021 10/25/2019	East Central Southwestern Oklahoma St.	W 77-74 W 78-51
10/20/2019	Little Rock	W 79-64
11/2/2018 10/26/2018	Southwest Baptist Tusculum	W 100-63 W 96-45
11/3/2017	Missouri Western	W 88-74
10/27/2017 11/4/2016	Central Oklahoma Emporia St.	W 78-66 W 94-44
10/28/2016	Central Missouri	W 87-60
11/10/2015 11/5/2015	Delta St. Southwestern Oklahoma St.	W 74-40 W 103-58
11/13/2014	Pittsburg St.	W 89-66
11/7/2014 11/5/2013	Central Oklahoma Northeastern St.	W 110-74 W 81-54
11/1/2013	Missouri Southern	W 99-82
11/5/2012 11/2/2012	LeMoyne-Owen Southwest Baptist	W 111-45 W 106-78
11/8/2011	Christian Brothers	W 76-54
11/4/2011 11/11/2010	Texas A&M-Commerce Victory	W 97-80 W 109-74
11/6/2010	Lemoyne-Owen	W 101-60
11/5/2009 11/2/2009	LeMoyne-Owen Dillard	W 102-69 W 77-59
11/6/2008	Dillard	W 108-80
11/3/2008 11/6/2007	Campbellsville Campbellsville	W 103-58 W 96-56
11/2/2007	West Florida	W 117-43
10/31/2006 11/6/2006	Xavier-New Orleans California University	W 82-49 W 75-68
11/4/2005	Southwest Baptist	W 86-49
11/12/2005 11/6/2004	LSU-Shreveport Texas A&M-Commerce	W 120-79 W 72-47
11/12/2004	Abilene Christian	W 90-56
11/14/2003 11/8/2003	EA Sports Midwest All-Stars Northwest Sports Tours	L 71-76 W 84-77
11/16/2002	Midwest All-Stars	W 71-47
11/6/2002 11/9/2001	Athletes in Action Team Ezybonds	W 77-73 W 107-48
11/6/2001	EA Sports	L 84-87
11/12/2000 11/7/2000	London Leopards EA Sports/California All Stars	W 81-73 W 112-87
11/18/1999	EA Sports All-Stars	W 100-68
11/12/1999 11/12/1998	Vasda USA Stars Philippine National Team	W 114-86 W 99-81
11/9/1998	Converse All-Stars	W 97-83
11/12/1997 11/4/1997	Converse All-Stars Around World All Stars	W 108-88 W 106-76
11/17/1996	North Melbourne	W 106-77
11/12/1996 11/8/1995	Converse All-Stars Converse All-Stars	W 101-94 W 115-92
11/4/1995	Melbourne Magic	W 90-87
11/19/1994 11/15/1994	Dutch Nationals Arkansas Express	W 113-75 W 93-76
11/23/1993	Latvia	W 98-84 W 103-86
11/20/1993 11/28/1992	Arkansas Express Australia Gold Coast	W 98-73
11/20/1992	Arkansas Express	W 86-76 W 103-85
11/20/1991 11/18/1991	German Nationals (LR) Arkansas Express	W 103-85 W 86-82 OT
11/11/1990 11/8/1990	Czechoslovakia (LR) Arkansas Express	W 110-52 W 82-69
11/21/1989	Arkansas Express	W 108-74
11/17/1989 11/23/1988	Polish Nationals (LR) Arkansas Express	W 116-55 W 109-85
11/19/1988	Yugoslavian Nationals (LR)	W 116-86
11/21/1987 11/12/1986	Italian National Team Poland National Team	L 70-84 W 85-71
11/21/1985	Athletes in Action	L 72-91
11/16/1984 11/18/1983	Spirit Express Czechoslovakia National (LR)	L 69-75 OT W 82-60
11/19/1982	Yugoslavian National (LR)	W 81-74
11/25/1981 12/9/1980	Athletes in Action (Anaheim, CA) Athletes in Action	W 76-74 OT W 67-50
11/22/1980	Poland National Team	W 78-58
12/10/1979 1 2/9/1978	Athletes in Action Athletes in Action	W 68-67 OT L 68-75
11/21/1978	Russian Nationals	L 79-81 20T
11/23/1977 11/10/1976	Russian National Team Brazilian Nationals (PB)	L 64-71 W 97-69
11/30/1975	Athletes in Action	L 77-85
1/18/1975 12/22/1956	Athletes in Action Fort Chaffee All Stars	W 73-65 W 93-81
,		

PLAYER MISCELLANEOUS STATS

LED HIS T	EAM IN	SCORI	NG (INC	LUDES T	TES)	
Player	19-20	20-21	21-22	22-23	23-24	Career
Battle	0	5	6 *	15		26
Brazile	-	-	0	2 *		2
Davenport	0	7	12	5		24
Davis		3	1	8		12
Ellis	JC	JC	5	21		26
Graham	0	0	3	4		7
Harris	RS	0	0	2		2
Mark	-	0	2	4		6
Mitchell	0	0	4	0		4
LEB UIC T	FAM IN	DEDAL	MINIMO	/INCLU	DEC TIE	C)

LED HIS T	EAM IN	REBOU	INDING	(INCLU	DES TIE:	S)
Player	19-20	20-21	21-22	22-23	23-24	Career
Battle	0	4	1 *	5		10
Brazile	-	-	7	5 *		12
Davenport	0	3	10	11		24
Davis	-	2	0	5		7
Ellis	JC	JC	0	0		0
Graham	0	6	8	2		16
Harris	RS	3	0	10		13
Lawson	4	0	0	5		9
Mark	-	1	0	1		2
Mitchell	0	2	15	12		29
I ED MIC T	EAM IN	ACCIC	ER /INC	IIIDEC T	IEC)	

LED HIS T	EAM IN	assist	r s (inci	LUDES TI	ES)	
Player	19-20	20-21	21-22	22-23	23-24	Career
Battle	1	3	0	4		8
Brazile		-	0	0		0
Davenport	0	2	2	5		9
Davis		6	10	8		24
Ellis	JC	JC	3	30		33
Graham	0	0	3	1		4
Harris	RS	0	1	0		1
Lawson	2	0	0	1		3
Mark	-	1	1	2		4
Mitchell	0	0	5	3		8

DOUBLE-F	IGURE S	CORIN	IG GAM	IES		
Player	19-20	20-21	21-22	22-23	23-24	Career
Battle	2	8	6 *	23		39
Brazile		-	4	6 *		10
Davenport	0	12	23	13		48
Davis	-	14	13	19		46
Ellis	-	-	13	28		41
Graham	1	9	15	6		31
Harris	RS	1	3	14		17
Lawson	1	1	0	3		5
Mark	-	10	2	20		32
Mitchell	1	1	19	10		32
Pinion	-	-	-	3		3

DOUBLE F	IGURE R	EBOU	IDING	GAMES		
Player	19-20	20-21	21-22	22-23	23-24	Career
Battle	0	3	0 *	0		3
Brazile			1	2 *		3
Davenport	0	1	3	0		4
Davis		0	0	3		3
Graham	0	3	1	0		4
Harris	RS	3	0	3		6
Lawson	1	0	0	1		2
Mitchell	0	1	10	3		14
DOUBLE	ICHDE A	CCICT	e Cam	EC.		

22-23 23-24 Career

DOUBLE-D	OUBLES	•				
Player	19-20	20-21	21-22	22-23	23-24	Career
Battle	0	3	0 *	0		3
Brazile	-	-	0	2 *		2
Davenport	0	1	3	0		4
Davis	-	0	0	2		2
Ellis	JC	JC	0	1		1
Graham	0	3	1	0		4
Harris	RS	0	0	3		3
Lawson	1	0	0	0		1
Mitchell	0	1	7	2		10
TRIPLE-DO	UBLES					

19-20 20-21 21-22 22-23 23-24 Career

Player

3rd Straight Year Versus #1

- For the third straight year, Arkansas faced a #1 seed in the NCAA Tourney.
- ^ 2021: Lost to #1 seed Baylor in the Elite 8.
- ^ 2022: Beat #1 seed Gonzaga in the Sweet 16.
- ^ 2033: Beat #1 seed Kansas in the 2nd round.
- The last program to beat #1 seeds in back to back years was Butler in 2010 and '11. Ironically, Butler, like Arkansas in 2023, was a #8 seed in 2011.
- Arkansas is the fourth team EVER to defeat the #1 seed in their region in back-to-back NCAA Tournaments (CBSSportsCBB), joining Duke (1988-90); UCLA (2006-07) and Butler (2010-11).
- Last year, Arkansas became the first team to ever beat an AP #1 team in the regular season (vs Auburn on Feb 8) and defeat the AP #1 (overall #1 seed Gonzaga) in the NCAA Tournament (ESPN Stats). Also, no men's college basketball team had beaten two different No. 1 teams from the AP poll in the same season since 1992-93 when Georgia Tech beat Duke and North Carolina in the same season (both were regular-season games).

Passports Needed Again in 2023-24

- Last year, Arkansas racked up the frequent flier miles, playing in Spain and Italy in the summer then traveling to Hawaii fort the Maui Invitational in late November.
- The Razorbacks will once again need their passports this year as Arkansas will play in the Bad Boy Mowers Battle 4 Atlantis
 over the Thanksgiving holiday (Nov. 22-24).
- This will be Arkansas' first time playing in the Battle 4 Atlantis and in the Bahamas.
- The field includes Memphis, Michigan, North Carolina, Northern Iowa, Stanford, Texas Tech and Villanova.

vs Memphis ARK Leads 11-10
vs Michigan ARK trails 3-4
vs North Carolina ARK trails 3-7
vs Northern Iowa ARK leads 1-0
vs Stanford ARK trails 0-2
vs Texas Tech Series tied 40-40
vs Villanova ARK trails 0-3
^ Arkansas lost to Villanova in the 1998 Ton of the World championshin 76-63

IN "TRUE" THANKSGIVING TOURNEYS (24-15)

Arkansas is 24·15 in "true" Thanksgiving Tournaments. By true, I mean all the games, or the at least half of the games, were
played at a true neutral site and the record only reflects those games played on true neutral sites.

 Nov. 28-30, 1980 	Great Alaska Shootout	2-1 (W,W,L)			
 Nov. 25-27, 1983 	Great Alaska Shootout	2-1 (W,W,L)			
 Nov. 25-27, 1991 	Maui Classic	2-1 (W,W,L)			
 Nov. 20-22, 1998 	Top of the World Classic	2-1 (W,W,L)			
 Nov. 26-28, 1999 	Big Island Invitational	2-1 (W,L,W)			
 Nov. 19-21, 2004 	Paradise Jam	3-0 (W,W,W)			
 Nov. 21-23, 2005 	Maui Invitational	1-2 (L,W,L)			
 Nov. 23-26, 2006 	Old Spice Classic	3-0 (W,W,W)			
 Nov. 23-24, 2012 	Las Vegas Invitational	0-2 (L,L)			
 Nov. 25-27, 2013 	Maui Invitational	1-2 (L,W,L)			
 Nov. 26-27, 2015 	NIT Tip-Off	0-2 (L,L)			
 Nov. 23-26, 2017 	PK80 Phil Knight Invit.	2-1 (W,L,W)			
 Nov. 22-23, 2021 	Hall of Fame Classic	2-0 (W,W)			
 Nov. 21-23, 2022 	Maui Invitational	2-1, (W,L,W)			
HOGS IN THE CARIBBEAN (6-3)					
 1997 Puerto Rico Classic (Puerto Rico) 1-2 (L,L,W) 					

Hogs vs Duke in Inaugural SEC/ACC Challenge

 In what will be a rematch of the 2022 NCAA Elite 8 and the 1994 National Championship, Arkansas will host Duke as part of the inaugural ACC/SEC Challenge. The game will be played Nov. 29 (Wednesday) and tipoff is set for 8:15 pm (CT). Television network designations will be announced at a later date.

3-0 (W,W,W)

2-1 (W.L.W)

- Arkansas and Duke have met on four previous occasions all on neutral courts and in all four both teams were nationally ranked. The series is tied, 2-2.
- The last time the Razorbacks and Blue Devils met was the 2022 NCAA Elite 8 in San Francisco, a game Duke won 78-69. Prior to that, Arkansas defeated Duke, 76-72, to win the 1994 NCAA Championship in Charlotte.
- The first meeting between the schools was in the 1990 NCAA Final Four. The Blue Devils won that initial match-up, 97-83. Eight months later (Nov. 21, 1990), Arkansas beat Duke, 98-88, at New York's Madison Square Garden in the Preseason NIT semifinals.
- In the previous nine years, Arkansas participated in the SEC/Big 12 Challenge. The Razorbacks were 4-5 in those games, going 4-0 in Bud Walton Arena.

Duke Game (Nov. 29) Has Added Meaning

• The Arkansas-Duke game will be:

2004 Paradise Jam (US Virgin Islands)

2007 O'Reilly's/ESPN Tip-Off (Puerto Rico)

- ^ part of the first SEC-ACC Challenge.
- ^ a game featuring two top 20 programs.
- ^ the tie-breaker of an impressive four-game series (three meetings in NCAA games and one in the Preseason NIT semifinal).
- This year is the 30th anniversary of Arkansas defeating Duke for the 1994 NCAA Championship.
- Also, the game date Nov. 29 is the 30th anniversary of the first game played at Bud Walton Arena, a 92-67 victory
 over Murray State. (Note: the actual dedication game for the Arena was Dec, 2 a 120-68 win over Missouri.

Razorbacks Return to Tulsa

- Arkansas will have its own SEC/Big 12 Challenge when the Razorbacks play the third game of the neutral-site series versus the Oklahoma Sooners – dubbed the Crimson and Cardinal Classic – on Dec. 9 at the BOK Center in Tulsa, Okla.
- The Sooners won the in meeting, 88-66, and Arkansas prevailed last season, 88-78.
- The overall Arkansas and Oklahoma series includes 30 games dating back to the 1938-39 season. Arkansas owns a 17-13

^{* -} Indicates played in some games but redshirted that season

advantage in the series, including a 6-1 record when the teams play on a neutral court. The teams' only meetings in Tulsa have come as part of this recent series.

ARKANSAS IN TULSA

- · Arkansas is 11-18 all-time in in the city of Tulsa and 1-1 in Tulsa's BOK Center with two games versus Oklahoma the past two
- OTHER TIMES ARKANSAS HAS PLAYED I TULSA:
- ^ Is 9-15 all-time at the University of Tulsa.
- ^ Is 1-2 all-time at Oral Roberts.
- ^ Is 1-0 vs Oklahoma State at Tulsa's Mabee Center.

Davis Nearing Three Milestones

- Davonte Davis is 59 points shy of 1,000 for his career.
- He has scored 941 points in 102 career games.
- He will be the 46th player to score 1,000 points in a Razorback uniform and the third in the Eric Musselman era, joining Mason Jones (1,146 points) and JD Notae (1,070 points).
- · Davis has played 102 career games and is 29 games shy of entering the Razorback top 10 for game played. The record for games played is 139 by Lee Mayberry.
- Davis is 50 assists shy of entering the Razorback top 10. He has 253 for his career and has averaged 84 assists per year his first three seasons.

Davis Closes Last Season on 3-Point Barrage

- Devo Davis was one of the SEC top 3-point shooters over the final 21 games. Consider his 3-point success.
- His first 81 career games:

29-of-126 (.230) 2+ 3's in a Gm: 10x 8.3 ppg

• His last 21 games:

40-of-97 (.412) 12.9 ppg 2+ 3's in a Gm: 12x

Transfers On the Lookout for Milestones

· Khalif Battle 129 pts for 1,000 · El Ellis 157 pts for 1,000

NOTE: Jeremiah Davenport scored his 1,000th career point during the 2022-23 season. In four seasons at Cincinnati, Davenport has scored 1,060 points.

Brazile is Back

- Trevon Brazile will be back for the 2023-24 season. He suffered a season-ending knee injury during the Razorbacks' ninth game of the year (first half of the UNC Greensboro game).
- · While he came off the bench on all nine games he played, Brazile was making national waves as a potential NBA first-round pick for his play through eight games.
- · He averaged 11.8 points and 6.0 rebounds with 11 blocked shots in nine games. He led the team in 3-point shooting (.481).

Much Too Early Mock NBA Draft for 2024

Trevon Brazile

#14 overall NBADraft net #30 overall USAToday.com #32 overall NBADraftRoom.com #26 overall TankAThon.com #57 overall ESPN.com

Tramon Mark

NBADraft.net #57 overall #108 overall NBADraftRoom com

Davonte Davis

#102 overall NBADraftRoom.com

Stats Lost.

- Gone is:
- ^ Consensus All-SEC pick Ricky Council IV: Team's leading scorer (#5 SEC) at 16.1 ppg & ranked 3rd in the NCAA in minutes played (34:08).
- ^ NBA Lottery pick Anthony Black who led the SEC in minutes (34:51) while ranking among the SEC top five in both steals and assists. In fact, he was the only player to rank among the SEC top 25 in points, rebounds, assists, steals and blocked shots.
- NBA first-round pick Nick Smith Jr.: Ranked third on the team in scoring.
- NBA second-round pick Jordan Walsh: 1 of 3 Razorbacks to play all 36 games.
- Of the eight players not returning, Arkansas:

^ Lost 1,698 pts 63.7% ^ Lost 676 rebs 53.1% ^ Lost 310 assists 67.1% ^ Lost 103 blocked shots 55.6% ^ Lost 649% 196 steals

HOWEVER, if you add FIVE RAZORBACK RETURNING PLAYERS - Davonte Davis, Trevon Brazile, Makhi Mitchell, Jalen Graham and Joseph Pinion – with the SIX TRANSFERS – Khalif Battle, El Ellis, Tramon Mark, Jeremiah Davenport, Denijay Harris and Chandler Lawson - They combine to bring the following totals from last year....

chandler Lawson	They combine to bring the for
^ "Return"	3,135 Points
^ "Return"	1,485 Rebounds
^ "Return"	310 Assists
^ "Return"	136 Blocked Shots
^ "Return"	291 Steals

TEAM MICCELLANGALIC CTATO

ILAM MIJULI	LANLUUJ	JIMIJ
RECORD BREAKDOWN		
At Bud Walton Arena	2023-24: 0-0	Muss Era: 60-9
On The Road	2023-24: 0-0	Muss Era: 16-24
Neutral Site	2023-24: 0-0	Muss Era: 19-9
White "Razorback" Uni	2023-24: 0-0	Muss Era: 19-1 *
White '94 "Razorback" Uni	2023-24: 0-0	Muss Era: 23-7!
White "Hog" Uni	2023-24: 0-0	Muss Era: 16-4
White "Arkansas" Uni	2023-24: 0-0	Muss Era: 8-1
White "Hog A" Uni	2023-24: 0-0	Muss Era: 3-1
White "Slobbering Hog" Uni	2023-24: 0-0	Muss Era: 0-1
Pink "Arkansas" Uni	2023-24: 0-0	Muss Era: 1-0
Cardinal "Arkansas" Uni	2023-24: 0-0	Muss Era: 10-15
Cardinal "Razorback" Uni	2023-24: 0-0	Muss Era: 2-3
Cardinal Camo "Arkansas" Uni	2023-24: 0-0	Muss Era: 4-0 ^^
Cardinal "Hog" Uni	2023-24: 0-0	Muss Era: 5-3 +
Cardinal "Arkansas Razorbacks" Uni	2023-24: 0-0	Muss Era: 1-1
Cardinal "Slobbering Hog" Uni	2023-24: 0-0	Muss Era: 1-1
Cardinal '94 "Razorback" Uni	2023-24: 0-0	Muss Era: 1-2 ~
Anthracite Uni	2023-24: 0-0	Muss Era: 1-2
* L at Vandy '23 • ! L at	Baylor • ~ home V	V vs Fla '23
A b W F C OI - I		

^ home W vs Fordham & Ole Miss '22-23 • + home W vs Tenn '22

GENERAL

When ARK controls tip	2023-24: 0-0	Muss Era: 62-19
When OPP controls tip	2023-24: 0-0	Muss Era: 33-23
When ARK scores first	2023-24: 0-0	Muss Era: 55-16
When OPP scores first	2023-24: 0-0	Muss Era: 40-26

LEADS AND DEFICITS

FEVER VIVE DELIGITOR					
Leading at the half	2023-24: 0-0	Muss Era: 72-9			
• 2023-24: ho	me: 0-0 road: 0-0 ne	eutral 0-0			
Trailing at the half	2023-24: 0-0	Muss Era: 20-29			
• 2023-24: hoi	me: 0-0 road: 0-0 ne	eutral 0-0			
Tied at the half	2023-24: 0-0	Muss Era: 2-1			
• 2023-24: home: 0-0 road: 0-0 neutral 0-0					
'23-24 W/ 5:00 left	Leading: 0-0 Trailin				
 Muss Era 	Leading: 84-6 Trailin	ng: 9-34 Tied: 2-2			

'23-24 W/ 2:00 left	Lead	ding: 0-0 Trailing	j: 0-0 Tied: 0-0
Muss Era	Lead	ling: 86-5 Trailin	g: 8-33 Tied: 1-4
GMS decided by 1-to-5	pts	2023-24: 0-0	Muss Era: 19-16
GMS decided by 6-to-10	pts	2023-24: 0-0	Muss Era: 23-13
GMS decided by 11 + pts	3	2023-24: 0-0	Muss Era: 53-13
Overtime games		2023-24: 0-0	Muss Era: 5-3

2023-24: 0-0

Muss Era: 19-20

OFFENSE

Scoring less than 70 points

Scoring 70-79 points	2023-24: 0-0	Muss Era: 36-16
Scoring 80-89 points	2023-24: 0-0	Muss Era: 25-6
Scoring 90-99 points	2023-24: 0-0	Muss Era: 12-0
Scoring 100+ points	2023-24: 0-0	Muss Era: 3-0
1-2 Hogs in Double Figures	2023-24: 0-0	Muss Era: 4-12
3 Hogs in Double Figures	2023-24: 0-0	Muss Era: 38-20
4 Hogs in Double Figures	2023-24: 0-0	Muss Era: 38-8
5-7 Hogs in Double Figures	2023-24: 0-0	Muss Era: 23-2
8+ Hogs in Double Figures	2023-24: 0-0	Muss Era: 1-0
At least 1 Hog Scores 20+	2023-24: 0-0	Muss Era: 45-20
2+ Hoas Score 20+	2023-24: 0-0	Muss Era: 19-9

PHONING LEK	LENIAGE	161	rui	316	ru
50% or Better	(Muss Era)	0-0	(28-2)	0-0	(7-1)
49.9% - 40%	(Muss Era)	0-0	(54-26)	0-0	(14-5)
39.9% - 30%	(Muss Era)	0-0	(13-13)	0-0	(31-16)
29 9% or Worse	(Muss Era)	0-0	(0-1)	0-0	(43-20)

REBOUNDING/TURNOVERS

Out-rebounding opponent	2023-24: 0-0	Muss Era: 57-9
Out-rebounded by opp.	2023-24: 0-0	Muss Era: 34-30
Rebounds are even	2023-24: 0-0	Muss Era: 4-3
Grabbing 10+ off reb	2023-24: 0-0	Muss Era: 50-24
Forcing 15+ turnovers	2023-24: 0-0	Muss Era: 51-21
Committing less than 15 TO	2023-24: 0-0	Muss Era: 69-21

BY MONTH

in November	2023-24: 0-0	Muss Era: 21-1
In December	2023-24: 0-0	Muss Era: 20-5
In January	2023-24: 0-0	Muss Era: 18-16
In February	2023-24: 0-0	Muss Era: 20-1
In March	2023-24: 0-0	Muss Era: 16-9
In April	2023-24: 0-0	Muss Era: 0-0

PLAYER MISCELLANEOUS STATS

20+ POIN	T SCORI	NG GA	MES			
Player	19-20	20-21	21-22	22-23	23-24	Career
Battle	0	4	5 *	12		21
Brazile		-	0	3 *		3
Davenport	0	1	6	2		9
Davis	-	1	1	2		4
Ellis	JC	JC	2	13		15
Graham	0	0	0	1		1
Harris	RS	0	0	1		1
Mark	-	2	1	3		6

30+/40+ POINT SCORING GAMES						
Player	19-20	20-21	21-22	22-23	23-24	Career
Battle	0/0	1/0	0/0 *	0/0		1/0
Ellis	JC	JC	0/0	2/0		2/0

23-24

riayei	17-40	ZU-ZI	L1-LL	LL-L3	L3-L4	Career
Battle	9/0	9/5	6/5 *	25/17		49/27
Brazile	-	-	10/0	5/3 *		15/3
Davenport	2/0	19/10	26/18	30/12		77/40
Davis		2/0	11/1	22/6		35/7
Ellis	JC	JC	21/6	26/10		47/16
Graham	0/0	0/0	1/0	0/0		1/0
Lawson	1/0	4/0	0/0	6/0		11/0
Mark	-	13/0	3/0	24/1		40/1
Mitchell	0	0	7/0	1/0		8/0
Pinion	-	-	-	7/2		7/2
5+ REBOU	NDS IN	A GAM	E			
Player	19-20	20-21	21-22	22-23	23-24	Career
Battle	0	8	2 *	10		20
Brazile	-	-	16	6 *		22
Davenport	1	14	19	16		50

Player	19-20	20-21	21-22	22-23	23-24	Caree
Battle	0	8	2 *	10		20
Brazile		-	16	6 *		22
Davenport	1	14	19	16		50
Davis		15	14	16		45
Ellis	JC	JC	3	2		5
Graham	6	9	11	7		33
Harris	RS	8	3	14		25
Lawson	10	5	3	16		34
Mark	-	8	0 *	22		30
Mitchell	3	4	20	19		46
Pinion	-	-	-	1		1
3+/5+ ASS	SISTS II	I A GA	ME			

3+/5+ AS	SISTS II	I A GA	ME			
Player	19-20	20-21	21-22	22-23	23-24	Career
Battle	1/0	5/2	0/0 *	6/1		12/3
Davenport	0/0	4/3	2/0	8/3 *		14/6
Davis	-	9/4	18/6	18/4		45/14
Ellis	JC	JC	7/1	25/15		32/16
Graham	2/0	0/0	8/2	1/0		11/2
Harris	RS	0/0	1/0	0/0		1/0
Lawson	6/2	1/1	0/0	2/0		9/3
Mark	-	9/2	4/0	10/4		23/6
Mitchell	0	0	5/2	4/0		9/2
Pinion	-	-	-	1/0		1/0
3+ BLOCK	S IN A C	AME				

3. DECOK	<u> </u>	7. 11				
Player	19-20	20-21	21-22	22-23	23-24	Career
Brazile	-	-	5 *	1		6
Graham	2	4	2	1 *		9
Lawson	0	0	1	3		4
Mitchell	0	0	6	6		12
3+ STEALS	S IN A G	AME				
Player	19-20	20-21	21-22	22-23	23-24	Career
Battle	0	0	0 *	2		2
Davenport	0	2	1	0 *		3
Davis	-	3	3	5		11
Ellis	JC	JC	0	3		3
Graham	1	0	2	0		3
Harris	RS	1	0	0		1
Lawson	0	0	0	1		1
Mark	-	4	1	3		8
Mitchell	0	0	2	4		6

* - Indicates played some games but redshirted that season

THE BASKETBALL HALL OF FAME

JERRY WEST AWARD



Mark on Jerry West Watch List

- Arkansas junior Tramon Mark was one of 20 players on the initial Naismith Basketball Hall of Fame watch list for the 2024 Jerry West Award.
- Mark is in his first year at Arkansas after being at Houston for the past three seasons. He started all 37 games for the Cougars last year and helped Houston reach the NCAA Sweet 16 in 2023-24 and the Final Four in 2020-21. Last season, he finished fourth on the team with 10.1 points per game and added 4.9 rebounds per contest. Mark ranked 11th in the AAC with a 77.6 free throw percentage
- Mark was teammates at Houston with last year's Jerry West Award winner Marcus Sasser. Arkansas will face six players on this year's initial Jerry West Award watch list including Jeremy Roach (Duke), Riley Kugel (Florida), LJ Cryer (Houston), Antonio Reeves (Kentucky), Fletcher Loyer (Purdue) and Santiago Vescovi (Tennessee).

Brazile on Karl Malone Watch List

- Arkansas redshirt sophomore Trevon Brazile was one of 20 players on the initial Naismith Basketball Hall of Fame watch list for the 2024 Karl Malone Award.
- Brazile, who was voted preseason first team All-SEC, played just nine games last season before suffering a season-ending knee injury. He averaged 11.8 points, 6.0 rebounds and was the team's leading 3-point shooter at 37.9 percent (11-of-29). In his eight-plus games played, Brazile led the team in rebounding five times and blocked shots four times. He recorded his first two career double-doubles with 21 points and 12 rebounds versus North Dakota State and posting 13 and 10 versus South Dakota State. At the Maui Invitational, Brazile led Arkansas to an overtime win over San Diego State by scoring 20 points and grabbing nine rebounds. He scored 18 of his 20 after halftime, including 16 in the second half (4-of-7 FG 3-of-4 3PT 5-of-6 FT) and tied his career high with two steals, one coming with Arkansas down two with seven seconds left to set-up the game-tying basket. In his final full game played, Brazile scored 23 points in a win over San Jose State, making 8-of-9 shots from the field.

11 #ProHogs on NBA Rosters

· Arkansas has 11 players on NBA rosters including nine on the 15-man roster and two on two-way contracts.

^ 2023-24 season Patrick Beverley Anthony Black Ricky Council IV Daniel Gafford Isaiah Joe Moses Moody Bobby Portis Nick Smith Jr Jordan Walsh Stanley Umude Jaylin Williams

• The 11 players are the most Razorbacks that have been in the NBA in the same season. The previous best was nine players in the 1992-93 season and 1995-96 season.

^ 1992-93 season Scott Hastings Darrell Walker Alvin Robertson Joe Kleine Andrew Lang Isaiah Morris Todd Dav Lee Mayberry Oliver Miller ^ 1995-96 season Alvin Robertson Joe Kleine Andrew Lang Todd Day Lee Mayberry Oliver Miller Corey Beck Clint McDaniel Corliss Williamson

3 Hogs on CBS Sports Top 100 College Basketball Players

Trevon Brazile #61Tramon Mark #90Davonte Davis #93





ERIC MUSSELMAN LIVE RADIO SHOW

Once again, there will be 12 Arkansas basketball radio shows, all starting at 7 pm, at Sassy's Red House (Shows 1-2) Sassy's BBQ and Grille (Shows 3-12).

Monday, Oct. 30 Tuesday, Nov. 7 Tuesday, Nov. 14 Monday, Nov. 27 Monday, Dec. 11 Monday, Dec. 18 Monday, Jan. 8 Monday, Jan. 22 Monday, Jan. 29 Monday, Feb. 5 Monday, Feb. 12 Monday, Mar. 4 CSJRTSIDE MUSSELMAN V

COURTSIDE WITH ERIC MUSSELMAN

There will be 10, 30-minute TV shows featuring head coach Eric Musselman and Chuck Barrett. Each show will air on Sunday as well as on HOGS+ Please check local listings for times and channels in your area.

Sunday, Jan. 7 Sunday, Jan. 14 Sunday, Jan. 21 Sunday, Jan. 28 Sunday, Feb. 4

Sunday, Feb. 11 Sunday, Feb. 18 Sunday, Feb 25 Sunday, Mar. 3 Sunday, Mar 10



2023-24 SEC PRESEASON HONORS

FIRST TEAM ALL-SEC - MEDIA

Grant Nelson (Alabama)

TREVON BRAZILE (ARKANSAS)

Johni Broome (Auburn) Justin Edwards (Kentucky) Tolu Smith (Mississippi State) Santiago Vescovi (Tennessee) Wade Taylor IV (Texas A&M)

SECOND TEAM ALL-SEC - MEDIA

Mark Sears (Alabama)

DAVONTE DAVIS (ARKANSAS)

Riley Kugel (Florida) Antonio Reeves (Kentucky) Zakai Zeigler (Tennessee)

"OF THE YEAR" HONORS - MEDIA

Player of the Year: Wade Taylor IV (Texas A&M)

TEAM FINISH - MEDIA

- 1. Tennessee
- 2. Texas A&M

3. ARKANSAS

- 4. Kentucky
- 5. Alabama
- 6. Auburn
- 7. Mississippi State
- 8. Florida
- 9. Missouri
- 10. Ole Miss
- 11. Vanderbilt
- 12. Georgia
- 13. LSU
- 14. South Carolina

FIRST TEAM ALL-SEC - COACHES

TREVON BRAZILE - ARKANSAS

Johni Broome - Auburn Riley Kugel - Florida Antonio Reeves - Kentucky Tolu Smith - Mississippi State Santiago Vescovi - Tennessee Zakai Zeigler - Tennessee Wade Taylor IV - Texas A&M

SECOND TEAM ALL-SEC - COACHES

Grant Nelson - Alabama Mark Sears - Alabama

DAVONTE DAVIS - ARKANSAS

Justin Edwards - Kentucky Matthew Murrell - Ole Miss Josiah-Jordan James - Tennessee Tyrece Radford - Texas A&M Tyrin Lawrence - Vanderbilt

RAZORBACK GRADUATES

CADE ARBOGAST

- Arkansas (Spring of 2023) B.S. in Communications
- Pursuing a 2nd undergraduate degree from Arkansas in Arts & Sciences **KHALIF BATTLE**
- Temple (Summer of 2023) B.A. in Adult and Organizational Development
- Pursuing a 2nd undergraduate degree from Arkansas in Food, Nutrition & Health **JEREMIAH DAVENPORT**
- · Cincinnati (Spring of 2023) B.A. in Interdisciplinary Studies
- Pursuing a 2nd undergraduate degree from Arkansas in Arts & Sciences **EL ELLIS**
- Louisville (Spring of 2023) B.A. in Sport Management
- Pursuing a 2nd undergraduate degree from Arkansas in Arts & Sciences **DENIJAY HARRIS**
- Southern Miss (Spring of 2023) B.A. in Liberal Studies
- Pursuing a 2nd undergraduate degree from Arkansas in Arts & Science. **CHANDLER LAWSON**
- Memphis (Spring of 2023 B.A. in Interdisciplinary Studies
- Pursuing a 2nd undergraduate degree from Arkansas in Arts & Sciences



ARKANSAS IN 2022-23 RANKINGS





TEAM IN THE NCAA/SEC	NCAA	SEC	NO.
Assist/Turnover Ratio (352 ranked)	208	11	1.01
Assists Per Game (352 ranked)	192	8	12.8
Bench Points per game (352 ranked)	141	9	19.81
Blocks Per Game (352 ranked)	14	4	5.1
Effective FG pct (352 ranked)	181	3	0.509
Fastbreak Points (352 ranked)	64	3	11.67
Field Goal Percentage (352 ranked)	60	2	46.6
Field Goal Percentage Defense (352 ranked)	94	7	42.4
Fouls Per Game (352 ranked)	326	14	19.3
Free Throw Attempts Per Game (352 ranked)	17	3	22.5
Free Throw Percentage (352 ranked)	247	10	69.8
Free Throws Made Per Game (352 ranked)	30	4	15.7
Rebound Margin (352 ranked)	110	6	2.3
Rebounds (Defensive) Per Game (352 ranked)	162	5	24.97
Rebounds (Offensive) Per Game (352 ranked)	149	12	10.36
Rebounds Per Game (352 ranked)	146	10	35.33
Scoring Defense (352 ranked)	113	6	67.9
Scoring Margin (352 ranked)	77	5	6.1
Scoring Offense (352 ranked)	119	4	74.1
Steals Per Game (352 ranked)	28	3	8.4
Three Point Attempts Per Game (352 ranked)	340	14	15.9
Three Point Percentage (352 ranked)	315	12	31.3
Three Point Percentage Defense (352 ranked)	40	5	31.1
Three Pointers Per Game (352 ranked)	342	14	5
Turnover Margin (352 ranked)	68	4	1.7
Turnovers Forced Per Game (352 ranked)	56	3	14.42
Turnovers Per Game (352 ranked)	212	10	12.7
Winning Percentage (351 ranked)	108	8	61.1

RAZORBACKS IN THE NCAA/SEC	PLAYER	NCAA	SEC	NO.
Assist/Turnover Ratio (350 ranked)	Anthony Black	310	13	1.29
Assists (343 ranked)	Anthony Black	95	2	141
Assists Per Game (341 ranked)	Anthony Black	150	5	3.9
Blocks (333 ranked)	Makhi Mitchell	60	5	49
	Makhel Mitchell	79	6	45
Blocks Per Game (346 ranked)	Makhel Mitchell	59	4	1.5
	Makhi Mitchell	82	5	1.36
Double Doubles (422 ranked)	Makhi Mitchell	422	17	2
	Davonte Davis	422	17	2
	Trevon Brazile	422	17	2
Field Goal Attempts (348 ranked)	Ricky Council IV	107	4	432
Field Goal Percentage (348 ranked)	Ricky Council IV	237	8	43.3
Field Goals (350 ranked)	Ricky Council IV	145	7	187
Free Throw Attempts (348 ranked)	Ricky Council IV	18	2	218
	Anthony Black	49	4	190
Free Throw Percentage (347 ranked)	Ricky Council IV	210	8	79.4
Free Throws (340 ranked)	Ricky Council IV	11	1	173
	Anthony Black	82	8	134
Minutes Per Game (347 ranked)	Anthony Black	89	1	34:51
	Ricky Council IV	151	3	34:08
	Davonte Davis	255	6	33:07
Points (347 ranked)	Ricky Council IV	80	3	581
	Anthony Black	324	16	460
Points Per Game (347 ranked)	Ricky Council IV	161	5	16.1
Rebounds (341 ranked)	Makhi Mitchell	321	16	192
Rebounds (Defensive) Per Game (350 ranked)				
Rebounds (Offensive) Per Game (350 ranked)				
Rebounds Per Game (350 ranked)				
Steals (341 ranked)	Anthony Black	13	3	74
	Davonte Davis	185	16	48
	Ricky Council IV	341	20	40
	Jordan Walsh	341	20	40
Steals Per Game (347 ranked)	Anthony Black	28	3	2.06
	Davonte Davis	257	17	1.37
Three Point Attempts (346 ranked)				
Three Point Percentage (98 ranked)				

Three Pointers Per Game (348 ranked)

Total 3-point FGM (339 ranked) Triple Doubles (2 ranked)



2022-23 SEC STANDINGS

		SEC	PCT.	HOME	AWAY	OVERALL	PCT.	HOME	ROAD	NEUTRAL	STRK
1. Ala	bama	16-2	.889	9-0	7-2	31-6	.838	15-0	9-3	7-3	L1
2. Tex	(as A&M	15-3	.833	9-0	6-3	25-10	.714	15-1	7-4	3-5	L2
3. Ker	ntucky	12-6	.667	6-3	6-3	22-12	.647	14-4	6-4	2-4	L1
4. Mis	ssouri	11-7	.611	7-2	4-5	25-10	.714	16-3	5-5	4-2	L1
Ten	nessee	11-7	.611	7-2	4-5	25-11	.694	14-2	4-6	7-3	L1
Var	nderbilt	11-7	.611	7-2	4-5	22-15	.595	14-6	5-6	3-3	L1
7. Aut	burn	10-8	.556	7-2	3-6	21-13	.618	14-2	4-8	3-3	L1
8. Flo	rida	9-9	.500	6-3	3-6	16-17	.485	10-6	4-7	2-4	L2
9. Mis	ssissippi State	8-10	.444	5-4	3-6	21-13	.618	12-4	4-6	5-3	L2
Ari	kansas	8-10	.444	6-3	2-7	22-14	.611	13-3	2-8	7-3	LI
11. Geo	orgia	6-12	.333	5-4	1-8	16-16	.500	13-4	1-10	2-2	L6
12. Sou	uth Carolina	4-14	.222	1-8	3-6	11-21	.344	7-8	4-8	0-5	L1
13. Ole	Miss	3-15	.167	1-8	2-7	12-21	.364	7-10	2-9	3-2	L1
14. LSU	J	2-16	.111	2-7	0-9	14-19	.424	10-8	0-9	4-2	L1

	AP (PRESEASON)	
1	Kansas(46)	1548
2 3	DUKE (11)	1466
3	PURDUE (3)	1436
4	Michigan State (1)	1346
5	Marquette	1283
6	Connecticut (2)	1243
7	Houston	1117
8	Creighton	1099
9	TENNESSEE	1032
10	Florida Atlantic	1011
11	Gonzaga	830
12		776
13		750
	ARKANSAS	685
	TEXAS A&M	597
	KENTUCKY	530
17		529
18		493
	NORTH CAROLINA	474
20	. 1	431
21	Southern Cal	427
	VILLANOVA	395
	Saint Mary's	335
	ALABAMA	163
25	Illinois	104

RECEIVING VOTES: Wisconsin 53, Colorado 49, UCLA 47, St. John's 47, Maryland 34, Virginia 27, **AUBURN 27**, TCU 24, **MIS-**SISSIPPI STATE 20, Kansas St 13, Xavier 8, MEMPHIS 7, MISSOURI 6, Boise St. 4, Indiana 3, FLORIDA 2, Coll of Charleston 2, New Mexico 1, Drake 1.

SEC HOME OPENERS

MONDAY, NOVEMBER 6	TV	TIME (CT)
Georgia at Oregon	truTV	3:30 pm
Tennessee Tech at (9) Tennessee	SEC +	5:30 pm
USC Upstate at South Carolina	SEC +	6:00 pm
Alabama State at Ole Miss	SEC +	7:00 pm
Pine Bluff at Missouri	SEC +	7:00 pm
Alcorn State at (14) Arkansas	SEC +	7:00 pm
New Mexico State at (16) Kentucky	SECN	7:00 pm
Mississippi Valley State at LSU	SEC +	7:00 pm
Loyola (MD) at Florida	SEC +	7:00 pm
TX A&M-Commerce at (15) TX A&M	SEC +	7:00 pm
Morehead St at (24) Alabama	SEC +	7:00 pm

COACHES (PRESEASON)

_	(22)	705
1	Kansas (23)	785
2	PURDUE (5)	742
3	DUKE (3)	716
4	Michigan State	667
5	UConn (1)	626
6	Houston	615
7	Marquette	614
8	Creighton	552
9	Florida Atlantic	548
10	TENNESSEE	496
11	Arizona	449
12	Gonzaga	407
13	Miami (FL)	390
14	ARKANSAS	315
15	San Diego State	277
16		261
17	Baylor	258
18		251
19	TEXAS A&M	231
20	VILLANOVA	217
21	NORTH CAROLINA	197
	USC	176
	Saint Mary's	147
	ALABAMA	142
	UCLA	52
	CEIVING VOTES: Illinois 45, Wisse	

RECEIVING VOTES: Illinois 45; Wisconsin 43; Maryland 29; TCU 26; Colorado 21; Xavier 17; Ohio State 16; Virginia 13; St. John's 13; Kansas State 8; Indiana 7; Washington 5; FLOR-IDA 5; AUBURN 5; MISSOURI 4; Oregon 3; MEMPHIS 3; MISSISSIPPI STATE 2; lowa State 2; Yale 1; Boise State 1

HOGS RANKING BY WEEK

WEEK	AP	COACH	NET
Preseason	14	14	No Poll
Nov. 13			
Nov. 20			
Nov. 27			
Dec. 4			
Dec. 11			
Dec. 18			
Dec. 25			
Jan. 1			
<u>Jan. 8</u>			
<u>Jan. 15</u>			
Jan. 22			
Jan. 29			
<u>Feb. 5</u>			
Feb. 12			
Feb. 19			
Feb. 26			
Mar 4			
Mar 11			_
Apr. 8	No Poll		

ARKANSAS IN THE POLLS Ranking in AP Poll unless " * " indicating only ranked in the Coaches Poll

١.				Kalikiliy	uie coaciies roii		
		Overall	Н	A	N	Last Meeting	Last Win
	As #1	16-4	8-0	6-2	2-2	W, 97-79 vs #14 Georgetown @MEM (11/27/94)	Same
	As #2	38-4	17-1	7-0	14-3	W, 76-72 vs #2 Duke @NCAA (4/4/94)	Same
	As #3	29-5	13-0	10-5	6-0	W, 97-79 vs Tennessee (1/7/95)	Same
	As #4	13-2	8-0	3-2	2-0	W, 94-71 at Missouri (12/3/94)	Same
	As #5	13-8	1-1	2-4	10-3	L (OT), 95-93 vs #3 Kentucky @SEC (3/12/95)	69-58 vs #20 Alabama @SEC (3/11/95)
	As #6	18-3	6-0	5-0	7-3	L, 89-78 vs #1 UCLA @NCAA (4/3/95)	75-68 vs #4 N. Carolina @NCAA (4/1/95)
1	As #7	18-1	4-0	7-0	7-1	W, 68-66 vs Auburn (3/4/95)	Same
	As #8	9-10	6-1	1-5	2-4	L, 78-71 vs LSU @SEC (3/13/21)	70-64 vs Missouri @SEC (3/12/21)
	As #9	27-7	7-1	6-2	15-4	L, 60-57 at LSU (12/28/22)	88-78 vs Oklahoma (12/10/22) @ Tulsa
	As #10	20-4	11-1	2-1	7-2	W, 85-51 vs UNC Asheville (12/21/22)	Same
	As #11	22-6	12-2	6-4	4-0	W, 99-58 vs San Jose St (12/03/22)	Same
	As #12	22-9	11-0	8-5	2-4	L, 88-66 vs Oklahoma (12/11/21)	86-66 vs Charlotte (12/8/21)
	As #13	18-6	12-1	3-5	3-0	L, 72-59 at #22 Auburn (1/7/23)	74-68 vs #20 Missouri (1/4/23)
	As #14	29-5	13-0	8-2	8-3	L, 78-74 at #13 Tennessee (3/5/22)	77-73 vs LSU (3/2/22)
	As #15	16-6	4-2	9-2		L, 97-84 at Vanderbilt (1/14/23)	90-68 vs Tennessee State (11/17/00)
	As #16	17-5	12-0	3-4	2-1	W, 93-80 vs UNI (11/17/21)	Same
	As #17	18-9	5-0	5-2 *	***8-7	W, 69-78 vs #9 Duke @NCAA (3/26/22)	74-68 vs #1 Gonzaga @NCAA (3/24/22)
	As #18	20-9	*10-4	8-4	2-1		Same
	As #19		8-2	3-3		L, 96-82 vs Ole Miss (1/17/15)	67-45 vs Wofford (11/9/07)
	As #20	24-4	**11-0	1-0**	***12-4	W, 83-75 vs LSU (2/27/21)	Same
	As #21	6-4	3-0	0-1			56-53 vs Wofford @NCAA (3/19/15)
	As #22		4-1	2-3	2-1		84-79 (OT) vs Miss State @SEC (3/6/99)
	As #23		5-0	2-1	0-0		Same
	As #24		4-0	3-0	0-1	L, 89-81 vs Hofstra @ NLR (12/18/21)	Same
	As #25		6-0	0-3	0-1		Same
	TOT.	437-128	201-17	110-60	126-52	W, 69-57 vs Ole Miss (01/21/23)	Same

ARKANSAS VERSUS THE POLLS
Ranking in AP Poll unless * indicating only ranked in the Coaches Poll

Vs	Overall	Н	A	N	Last Meeting	Last Win
Vs #1	3-11	1-2	0-2	2-7	W, 74-68 vs Gonzaga @NCAA (03/24/22)	Same
Vs #2	6-9	5-2	0-6	1-1	L, 86-83 at Alabama (2/25/23)	Same
Vs #3	0-15	0-1	0-3	0-11	L, 81-72 vs Baylor @ NCAA (3/29/21)	
Vs #4	6-13	2-3	1-7	3-3	W, 72-71 vs Kansas @ NCAA (3/18/23)	Same
Vs #5	4-4	4-1	0-1	0-2		Same
Vs #6	7-11	4-3	0-5	3-3		Same
Vs #7	1-5	1-0	0-1	0-4	W, 67-64 vs Texas (1/6/09)	Same
Vs #8	3-4	2-0	1-3	0-1	L, 82-65 vs Kentucky @SEC (3/12/17)	88-61 vs Alabama (1/6/07)
Vs #9	2-6	0-0	1-4	1-2	L, 78-69 vs Duke @NCAA (3/26/22)	91-82 vs Arizona @NCAA (4/2/94)
Vs #10		2-2	2-1	1-3	L, 88-65 vs UConn @NCAA (03/23/23)	(OT), 86-81 at Missouri (2/13/21)
Vs #11	5-8	2-2	1-4	2-2		104-93 vs Missouri (12/5/95)
Vs #12		2-2	2-5	*3-3	L, 75-57 at Tennessee (2/28/23)	Same
Vs #13		3-0	0-2	3-2	L, 78-74 at Tennessee (3/5/22)	87-85 vs Kentucky (1/14/14)
Vs #14		3-2	0-3	2-2	L, 67-64 at Texas Tech (1/26/19	91-82 vs Auburn (2/27/18)
Vs #15		3-0	0-2	0-3	L, 87-78 vs N. Carolina @NCAA (3/21/15)	98-88 vs Mississippi State (1/7/12)
Vs #16		2-2	0-4	2-1	W, 58-48 vs Tennessee (2/19/22)	Same
Vs #17	4-4	1-2	1-1	2-1	L, 67-64 at Baylor (1/28/23)	(OT), 78-74 vs San Diego St (11/23/22)
Vs #18		1-2	2-3	2-3	L, 67-61 vs Texas A&M @SEC (3/10/23)	80-73 at Ole Miss (1-31-10)
Vs #19		3-1	3-1	2-1	W, 90-89 at LSU (2/2/19)	Same
Vs #20		5-2	1-2	5-1	W, 74-68 vs Missouri (1/5/23)	Same
Vs #21		2-1	1-0	2-2	W, 68-66 vs TX Tech @NCAA (3/21/21)	Same
Vs #22		4-1	0-2	0-0	L, 72-59 at #22 Auburn (1/7/23)	(OT), 77-76 vs Kentucky (2/23/11)
Vs #23		1-2	0-4	2-2	L, 88-79 vs Kentucky (3/4/23)	Same
Vs #24		1-2	*0-1	*1-1	*L, 90-59 at Alabama (1/16/21)	*86-72 vs Indiana @NÇAA (3/21/08)
Vs <u>#25</u>		*3-2	*0-1		L, 62-56 at Texas A&M (2/15/16)	82-74 vs Vanderbilt (1/31/12)
TOT.	113-167	57-36	16-68	40-63	L, 88-65 vs #10 UConn @ NCAA (3/23/23)	Same

RANKED ARKANSAS VERSUS RANKED OPPONENT

Overall H A N
48-50 18-4 4-16 26-30 LAST TIME: #13 ARK at #22 AUB - L, 72-59 (01/07/23) LAST W: 74-68 v #20 MIZ (01/04/23)
LAST W at Home: #13 ARK v #20 MIZ - W, 74-68 (01/04/23)
LAST W on Road: #10 ARK at #18 BAMA - W, 86-80 (2/15/95)
LAST W vs Neutral: #9 ARK vs #17 AZTECS - W, 78-74 (01) (11/23/22)

	LAGI II VƏ NU	utiui. π/ Λιλι ν3 π
LAST TIME H	DGS WON 🖪	S TOP 25
• HOME •	• ROAD •	• NEUTRAL •
#1: Miss State 3/5/94	LSU 3/2/94	Georgetown 11/27/94
#2: NW (La) St 12/4/93	Baylor 1/26/91	Duke 4/4/94
#3: Tennessee 1/7/95	Ole Miss 1/4/95	lowa 12/30/94
#4: Jackson St. 11/30/94	Missouri 12/03/94	SMU 3/2/78
#5: Miss State 1/11/95	Tennessee 1/29/94	Alabama 3/11/95
#6: Montevallo 2/5/94	UAB 1/27/90	N. Carolina 4/1/95
#7: Auburn 3/4/95	Florida 2/28/95	Texas 3/24/90
#8 Montevallo 2/25/95	LSU 2/22/95	Missouri 3/12/21
#9: Oklahoma 12/10/22	S. Carolina 1/21/95	San Diego St. 11/23/22
#10: UNCA 12/21/22	Alabama 2/15/95	Oral Roberts 3/27/21
#11: San Jose St 12/03/22	S. Alabama 11/29/89	Alabama St. 12/2/91
#12: Charlotte 12/7/21	S. Carolina 3/2/21	St. Louis 12/26/97
#13: Missouri 01/04/23	S. Carolina 1/9/93	San Diego St. 12/3/81
#14: LSU 3/2/22	Alabama 2/13/93	St. John's 3/20/93
#15: Tenn State 11/27/00	Miss State 1/31/98	LSU 03/11/22
#16: UNI 11/17/21	S. Alabama 12/30/91	Tennessee 3/6/98
#17: SE Mo. State 11/27/82	Florida 2/6/93	Gonzaga 3/24/22
#18: Kentucky 2/26/22	Florida 2/22/22	VCU 11/18/07
#19: Wofford 11/9/07	Wake Forest 12/23/98	N. Mexico St. 11/21/98
#20: LSU 2/27/21	LSU 1/2/99	Texas * 3/12/89
#21: North Texas 12/05/00	(0-1)	Wofford 3/19/15
#22: Providence 1/23/99	Memphis 1/10/98	Miss State 3/6/99
#23: Tennessee 2/19/22	Missouri 2/15/22	(0-1)
#24: Florida 2/16/21	Ole Miss 2/14/15	-
#25: Iona 11/30/14	(0-1)	(0-1)

	I.V.	3	ME H	OGS W	V NO	S TOP	25
		• HO	ME •	• ROA		• NEUTR	
4	#1: Au	burn	2/9/22	-	(0-2)	Gonzaga	3/124/22
4	#2: Flo	rida	2/5/13	-	(0-6)	UCLA	3/16/78
4	#3:		(0-1)	-	(0-3)		(0-11)
8	#4: Ok	lahoma	12/30/08	Kentucky	2/9/94	Kansas	3/18/23
5	#5: Tex	cas A&M	1/27/16	- '	(0-1)		(0-2)
5	#6: Ke	ntucky	2/26/22	-	(0-5)	Duke	4/4/9/
0	#7: Tex	(as	1/6/09	-	(0-1)		(0-4
1	#8 Ala	bama	1/6/07	Kentucky	1/25/92		(0-1
2	#9:			Arizona	12/6/92	Arizona	4/2/94
1	#10: Flo	rida	2/18/06	Missouri	2/13/21	LSU	3/11/00
1	#11: Mis	ssouri	12/5/95	Texas	2/1/79	Missouri	11/28/80
7	#12: Tex	(as	2/6/82	LSU	(2-4)	Fresno St.	11/29/97
1	#13: Ke	ntucky	1/14/14	-	(0-1)	Virginia	3/26/95
3	#14: Au	burn	2/27/18	-	(0-3)	Georgetown	11/27/94
2	#15: Mis	ss State	1/7/12	-	(0-2)	-	(0-3)
8	#16: Ter	nnessee	2/19/22	-	(0-4)	Florida	3/10/06
2	#17: Ole	Miss	2/5/10	Kentucky	2/27/14	San Diego St	11/23/22
7	#18: Vai	nderbilt	3/1/08	Ole Miss	1/31/10	Vanderbilt	3/14/08
8	#19: Au	burn	3/5/00	LSU	2/2/19	Alabama	3/21/9
9	#20: Mis	ssouri	1/05/23	Alabama	2/28/01	Marquette	3/16/96
5	#21: Tex	cas A&M	2/17/18	S. Carolina	2/15/17	Texas Tech	3/21/2
9	#22: Ke	ntucky	2/23/11	-	(0-1)	-	
)	#23: LSI	J	3/3/92	Texas	3/3/91	Florida	3/9/18
	#24: UA	В	1/2/00	-	(0-1*)	Indiana *	3/21/08
)	#25: Vai	nderbilt	1/31/12	-	(0-0)	Syracuse	3/19/95

VERSUS 2023-24 OPPONENTS

NON-CONFERENCE

School	Gms	Series Record	Н	Α	N	Last Meeting
Abilene Christian	1	Arkansas Leads, 1-0	1-0			H - W, 85-72 (12/20/20)
Alcorn State	5	Arkansas Leads, 5-0	4-0			H - W, 97-59 (12/15/12)
Duke	4	Series Tied, 2-2			2-2	N - L, 78-69 (03/26/22) @ SF
Furman		• FIRST MEETING •				
Gardner-Webb	2	Arkansas Leads, 2-0	2-0			H - W, 86-69 (11/13/21)
Lipscomb	2	Arkansas Leads, 2-0	2-0			H - W, 86-50 (12/05/20
Memphis	21	Arkansas Leads, 11-10	5-1	4-5	2-4	H - L, 72-67 (01/02/03)
Michigan	7	Arkansas Trails, 3-4	2-0	0-2	1-2	A - L, 80-67 (12/08/12)
Oklahoma	30	Arkansas Leads, 19-13	8-5	3-7	6-1	N - W, 88-78 (12/10/22) @Tulsa
UNC Greensboro	2	Arkansas Leads, 2-0	2-0			H - W, 65-58 (12/06/22)
UNC Wilmington		 FIRST MEETING 				
Old Dominion		• FIRST MEETING •				
Stanford	2	Arkansas Trails 0-1			0-2	N - L, 69-66 (11/27/15) @Brooklyn

SOUTHEASTERN CONFERENCE

School	Gms	Series Record	Н	Α	N	Last Meeting
Alabama	68	Arkansas Leads, 36-32	20-7	8-23	8-2	A - L, 86-83 (02/25/23)
• SEC Only	58	Series Tied, 29-29	20-7	8-21	1-1	, (0_, _0, _0, _0,
Auburn	59	Arkansas Leads, 38-21	23-5	13-15	2-1	N - W, 76-73 (03/09/23)
 SEC Only 	58	Arkansas Leads, 38-20	<i>2</i> 3-5	13-15	2-0	
Florida	41	Arkansas Trails, 15-26	10-7	3-14	2-5	H - W, 84-65 (02/18/23)
 SEC Only 	SAME					
Georgia	42	Arkansas Leads, 26-16	13-3	6-10	6-3	H - W, 97-65 (02/22/23)
 SEC Only 	SAME					
Kentucky	48	Arkansas Trails, 14-34	8-9	5-15	1-10	H - L, 88-79 (03/04/23)
 SEC Only 	43	Arkansas Trails, 14-29	8-9	5-13	1-8	
LSU	77	Arkansas Leads, 42-35	23-8	13-20	6-7	H - W, 60-40 (01/24/23)
 SEC Only 	68	Arkansas Leads, 38-30	23-8	12-19	3-3	
Ole Miss	85	Arkansas Leads, 52-33	18-11	10-20	24-2	H - W, 67-57 (01/21/23)
 SEC Only 	56	Arkansas Leads. 30-27	18-10	10-18	1-0	
Mississippi State	68	Arkansas Leads, 35-33	23-9	7-23	5-1	H - L, 70-64 (02/11/23)
• SEC Only	59	Arkansas Leads, 30-29	22-8	6-21	2-0	
Missouri	60	Arkansas Leads, 33-27	19-10	12-17	2-0	A - L, 76-79 (01/18/23)
 SEC Only 	23	Arkansas Leads, 14-9	9-2	4-7	1-0	
South Carolina	38	Arkansas Leads, 23-15	12-5	8-8	3-2	A - W, 65-63 (02/04/23)
 SEC Only 	SAME					
Tennessee	47	Arkansas Trails, 22-25	12-4	4-16	6-5	A - L, 75-57 (02/28/23)
 SEC Only 	43	Arkansas Trails, 19-24	12-4	4-16	3-4	
Texas A&M	167	Arkansas Leads, 106-61	61-15	38-40	7-6	N - L, 67-61 (02/10/23)
 SEC Only 	21	Arkansas Leads 11-10	9-1	2-7	0-2	
Vanderbilt	43	Arkansas Leads, 29-14	16-4	8-9	5-1	A - L, 97-84 (01/14/23)
 SEC Only 	41	Arkansas Leads 28-13	15-4	8-8	5-1	

AT THE SEC TOURNEY

Overall:	30-30
1st Rd:	4-10
2nd Rd:	2-2
Quarterfinal:	16-3
Semifinal:	7-9
Final:	1-6

RECORD BY OPPONENT

Opponent	Record	Last Meeting
Alabama	1-1	1995, W, 69-58 (Semis)
Auburn	2-0	2023, W, 76-73 (2nd)
Florida	2-5	2019, L, 66-50 (2nd)
Georgia	6-3	2015, W, 60-49 (Semis)
Kentucky	1-9	2017, L, 82-65 (Final)
LSU	3-3	2022, W, 79-67 (Semis)
Ole Miss	1-0	2017, W, 73-72 (Quart)
Mississippi State	2-0	2007, W, 81-72 (Semis)
Missouri	1-0	2021, W, 70-64 (Quart)
South Carolina	3-2	2018, W, 69-64 (2nd)
Tennessee	3-4	2018, L, 84-66 (Semis)
Texas A&M	0-2	2023, L, 67-61 (Quart)
Vanderbilt	5-1	2020, W, 86-73 (1st)





AT THE NCAA TOURNEY

Overall:	50-35
1st Rd:	19-8
2nd Rd:	12-10
Sweet 16:	8-6
Elite 8:	6-5
Final Four:	2-4
Championship:	1-1
- Regional/Final Consolations:	2-1

		RECORD BY	OPPONEN	T						
Opponent	Record	Last Meeting	Opponent F	Record	Last Meeting					
Alabama	1-0	1991, W, 93-70 (Sweet 16)	Murray State	1-0	1992, W, 80-60 (1st)					
Arizona	1-0	1994, W, 91-82 (Final 4)	Nebraska	1-0	1998. W, 74-65 (1st)					
Arizona State	1-0	1991, W, 97-90 (2nd)	New Mexico State	1-0	2022, W, 53-48 (2nd)					
Baylor	0-1	2021, L, 81-72 (Elite 8)	Notre Dame	1-0	1979, W, 71-69 (Final 4)					
Bucknell	0-1	2006, L, 59-55 (1st)	North Carolina	2-4	2017, L, 72-65 (2nd)					
Butler	0-1	2018, L, 79-62 (1st)	N.C. A&T	1-0	1994, W, 94-79 (1st)					
Cal St-Fullerton	1-0	1979, W, 61-58 (Elite 8)	Oklahoma State	0-2	1958. L, 65-4 (Sweet 16)					
Cincinnati	0-1	1958, L, 97-62 (Final 4 con)	Oral Roberts	1-0	2021, W, 72-70 (Sweet 16					
Colgate	1-0	2021, W, 85-68 (1st)	Oregon	1-0	1945, W, 79-76 (Elite 8)					
Connecticut	0-1	2023, L, 88-65 (Sweet 16)	Oregon State	0-1	1949, L, 56-38 (Elite 8)					
Dayton	1-0	1990, W, 86-84 (2nd)	Penn State	1-0	1996, W, 86-80 (1st)					
Duke	1-2	2022, L, 78-69 (Elite 8)	Princeton	1-0	1990, W, 68-64 (1st)					
Georgetown	1-1	2001, L, 63-61 (1st)	Purdue	1-0	1983, W, 78-68 (2nd)					
Georgia State	1-0	1991, W, 117-76 (1st)	St. John's	1-1	1993, W, 80-74 (2nd)					
Gonzaga	1-0	2022, W, 74-68 (Sweet 16)	Seton Hall	1-0	2017, W, 77-71 (1st)					
Holy Cross	1-0	1993, W, 94-64 (1st)	Siena	1-0	1999, W, 94-80 (1st)					
Illinois	1-0	2023, W, 73-74 (1st)	Southern Cal	0-1	2007, L, 77-60 (1st)					
Indiana	1-0	2008, W, 86-72 (1st)	Syracuse	1-0	1995, W, 96-94 OT (2nd)					
Indiana State	0-1	1979, L, 73-71 (Elite 8)	Texas	1-0	1990, W, 88-85 (Elite 8)					
lowa	1-1	1999, L, 82-72 (2nd)	Texas Southern	1-0	1995, W, 79-78 (1st)					
Kansas	1-1	2023, W, 72-71 (2nd)	Texas Tech	1-0	2021, W, 68-66 (2nd)					
Kansas State	0-2	1982, L, 65-64 (2nd)	Tulsa	1-0	1994, W, 103-84 (Sweet 1					
Kentucky	0-1	1979, L, 64-59 (Final 4)	UCLA	1-1	1995, L, 89-78 (Final)					
LSU	0-1	1981, L, 75-56 (Sweet 16)	Utah	0-1	1998, L, 69-65 (2nd)					
Louisville	2-2	1989, L, 93-74 (2nd)	Vermont	1-0	2022, W, 75-71 (1st)					
Loyola-Marymou	nt 1-0	1989, W, 120-101 (1st)	Villanova	0-1	1988, L, 82-74 (1st)					
Marquette	1-0	1996, W, 65-56 (2nd)	Virginia	1-1	1995, W, 68-61 (Elite 8)					
UMass	0-1	1996, L, 79-63 (Sweet 16)	Wake Forest	0-1	1977, L, 86-80 (1st)					
Memphis	1-1	1995, W, 96-91 OT (Sweet 16)	Washington State	0-1	1941. L, 64-53 (Final 4)					
Mercer	1-0	1981, W, 73-67 (1st)	Weber State	2-0	1980, W, 74-63 (2nd)					
Miami (Fla.)	0-1	2000, L, 75-71 (1st)	Wofford	1-0	2015, W, 56-53 (2nd*)					
Michigan	1-0	1994, W, 76-68 (Elite 8)	Wyoming	2-0	1949, W, 61-48 (Reg con)					

2023-24







All-Defensive Team Honors



- 11th Year in NBA
- · 3x NBA All-Defensive Team
- 2009 2nd RD/42nd overall

RICKY COUNCIL IV

- 1st Year in NBA
- · 2023-24 2-Way Free Agent



ISAIAH JOE

· 2020 - 2nd RD/49th overall



- 2023 Team USA Member **JORDAN WALSH**
- 1st Year in NBA 2023 - 2nd RD/38th overall



ANTHONY BLACK

- 1st Year in NBA
- T2nd Highest Hog NBA Pick
- 2023 1st RD/6th overall



DANIEL GAFFORD

- 5th Year in NBA
- · 2019 2nd RD/38th overall



MOSES MOODY

- 3rd Year in NBA
- 1st Hog to be "1 & Done"
- 2021 1st RD/14th Pick
- · 2022 NBA Champion



NICK SMITH JR.

- 1st Year in NBA
- · 2023 1st RD/27th overall



STANLEY UMUDE

- 2nd Year in NBA
- · 2022-23 Free Agent
- · 2023-24 Two-Way Contract



1st Year in NBA 2022 - 2nd RD/34th overall

First Round **Draft Picks**

AII-NBA **Selections**

NBA Champions

PROHOGS AROUND THE WORLD

ROUND THE WORLD						
BK Redstone Olomoucko (Czech)						
Lokomotiv (Russia)						
Nagoya DD (Japan)						
Start Lublin (Poland)						
Karhubasket (Finland)						
Ironi Nes Ziona B.C. (Israel)						
Usti n/Labem (Czech Republic)						
Triplets (USA BIG3)						
Daçka Basketbol (Turkey)						
Denain Voltaire (France)						
Shenzhen Leopards (China)						
E.Netanya(Israel)						
Pallacanestro Trapani (Italy)						
Metros (Dominican Republic)						
Hapoel Holon B.C. (Israel)						
Szolnok (Hungary)						
Start Lublin (Poland)						
Halcones de Obregon (Mexico)						
Hapoel Tel Aviv (Israel)						
Olimpia Kings (Paraguay)						
TBD						
Shanxi Loongs (China)						
# - Played for Eric Musselman						







RIC MUSSELMA San Diego, 1987

95-42 • 5th year as Arkansas head coach 205-76 • 9th year as collegiate head coach 503-291 • 14 seasons as professional head coach

- 1996 USBL Coach of the Year
- 2003 NBA Coach of the Year Runner-Up
- 2012 NBA D-League Coach of the Year
- 2016 Bleacher Report's Mountain West Coach of the Year
- 2017 USBWA District VIII Coach of the Year
- 2018 USBWA District VIII Coach of the Year
- 2018 NABC District 17 Coach of the Year
- 2018 Mountain West Coach of the Year
- 2021 Jim Phelan Coach of the Year Finalist
- 2021 Werner Ladder Naismith Coach of the Year Semifinalist
- 2021 Basketball Times Midlands District Coach of the Year

COLLEGIATE HEAD COACHING RECORD

Year	Overall	Conf	Finish Co	nf Tourn	NCAA/CBI Postseason	Final/Rank
2015-16	24-14	10-8	MW (T-4th)	14	5-1 • CBI Champion	/
2016-17	28-7	14-4	MW (1st)	3-0 *	0-1 • #12 seed NCAA 1st Rd	/
2017-18	29-8	15-3	MW (1st)	14	2-1 • #7 seed NCAA Sweet 16	24/20
2018-19	29-5	15-3	MW (1st)	14	0-1 • #7 seed NCAA 1st Rd	20/23
2019-20	20-12	7-11	SEC (T-10th)	1-0 +	Canceled	/
2020-21	25-7	13-4	SEC (2nd)	11	3-1 • #3 seed NCAA Elite 8	10/6
2021-22	28-9	13-5	SEC (4th)	11	3-1 • #4 seed NCAA Elite 8	17/8
2022-23	22-14	8-10	SEC (T-9th)	11	2-1 • #8 seed NCAA Sweet 16	/21
2023-24	0-0	0-0				
Total	205-76	95-48		10-6	15-7 (10-6 NCAA / 5-1 CBI)	
* - Tourn	ament ch	ampion /	+ - SEC Tourn	ev cancele	ed after Rd 1 due to COVID	

MUSSELMAN'S CAREER AS HEAD COACH

NOTE: Professional basketball **DOES NOT** count postseason toward season W-L record nor to head coach W-L record

Rea. Season

					ney. seasuii	
Year	Team	League	Record	Note for the Season	Div,/Conf. Finish	Postseason
1989-90	Rapid City	CBA	42-14	MOST WINS IN CBA	1st National Conf.	Finals (8-8) *
1991-92	Rapid City	CBA	37-19	2nd-most wins in CBA	1st National Conf.	Finals (9-7) *
1992-93	Rapid City	CBA	44-12	MOST WINS IN CBA	1st National Conf.	Conf. Finals (5-3) *
1993-94	Rapid City	CBA	37-19	MOST WINS IN CBA	1st National Conf.	Conf. Finals (5-5) *
1994-95	Rapid City	CBA	31-25	6th-most wins in CBA	5th National Conf.	Conf. 1st Rd (0-2) *
1995-96	Florida	CBA	41-15	MOST WINS IN CBA	1st National Conf.	Conf. Finals (5-3) *
1996-97	Florida	CBA	38-18	2nd-most wins in CBA	1st American Conf.	Finals (7-6) *
1995	Florida	USBL	25-2	MOST WINS IN USBL	1st Overall	Champion (1-0) *
1996	Florida	USBL	28-1	MOST WINS IN USBL	1st Southern Div.	Champion (3-0) *
2002-03	Golden State	NBA	38-44	6th Pacific Division	11th Western Conf.	
2003-04	Golden State	NBA	37-45	T4th Pacific Division	11th Western Conf.	
2006-07	Sacramento	NBA	33-49	5th Pacific Division	11th Western Conf.	
2010-11	Reno	D-League	34-16	2nd-most wins in NBADL	1st Western Conf.	Semifinals (2-3) *
2011-12	Los Angeles	D-League	38-12	MOST WINS IN NBADL	1st Western Conf.	Finals (5-2) *
2015-16	Nevada	NCAA	24-14	Led NCAA in FT Made	T-4th Mountain West	CBI Champion (5-1)
0044.47					4-4 Manufain West	#12 seed - NCAA 1st Rd (0-1)
2016-17	Nevada	NCAA	28-7	NCAA: 13th FTA & A-TO ratio	1st Mountain West	#17 2660 - MCAY 121 VA (0-1)
2016-17 2017-18	Nevada Nevada	NCAA NCAA	28-7 29-8	NCAA: 13th FTA & A-TO ratio NCAA: 2nd A-TO/9th FTM	1st Mountain West	#7 seed - NCAA Sweet 16 (2-1)
					1st Mountain West	
2017-18 2018-19	Nevada	NCAA	29-8	NCAA: 2nd A-TO/9th FTM	1st Mountain West	#7 seed - NCAA Sweet 16 (2-1)
2017-18 2018-19 2019-20	Nevada Nevada	NCAA NCAA	29-8 29-5	NCAA: 2nd A-TO/9th FTM 9th in NCAA in Scoring Margin	1st Mountain West 1st Mountain West	#7 seed - NCAA Sweet 16 (2-1) #7 seed - NCAA 1st Rd (0-1)
2017-18 2018-19 2019-20 2020-21	Nevada Nevada Arkansas	NCAA NCAA NCAA	29-8 29-5 20-12	NCAA: 2nd A-TO/9th FTM 9th in NCAA in Scoring Margin Led NCAA in 3Pt% Def	1st Mountain West 1st Mountain West T-10th SEC	#7 seed - NCAA Sweet 16 (2-1) #7 seed - NCAA 1st Rd (0-1) Canceled
2017-18 2018-19 2019-20 2020-21 2021-22	Nevada Nevada Arkansas Arkansas	NCAA NCAA NCAA NCAA	29-8 29-5 20-12 25-7	NCAA: 2nd A-TO/9th FTM 9th in NCAA in Scoring Margin Led NCAA in 3Pt% Def NCAA: 2nd FTM/11th Scoring	1st Mountain West 1st Mountain West T-10th SEC 2nd SEC	#7 seed - NCAA Sweet 16 (2-1) #7 seed - NCAA 1st Rd (0-1) Canceled #3 seed - NCAA Elite 8 (3-1)
2017-18 2018-19 2019-20 2020-21 2021-22	Nevada Nevada Arkansas Arkansas Arkansas Arkansas	NCAA NCAA NCAA NCAA NCAA	29-8 29-5 20-12 25-7 28-9	NCAA: 2nd A-TO/9th FTM 9th in NCAA in Scoring Margin Led NCAA in 3Pt% Def NCAA: 2nd FTM/11th Scoring Led NCAA in FTM/FTA	1st Mountain West 1st Mountain West T-10th SEC 2nd SEC 4th SEC	#7 seed - NCAA Sweet 16 (2-1) #7 seed - NCAA 1st Rd (0-1) Canceled #3 seed - NCAA Elite 8 (3-1) #4 seed - NCAA Elite 8 (3-1)
2017-18 2018-19 2019-20 2020-21 2021-22 2022-23	Nevada Nevada Arkansas Arkansas Arkansas Arkansas	NCAA NCAA NCAA NCAA NCAA NCAA	29-8 29-5 20-12 25-7 28-9 22-14	NCAA: 2nd A-TO/9th FTM 9th in NCAA in Scoring Margin Led NCAA in 3Pt% Def NCAA: 2nd FTM/11th Scoring Led NCAA in FTM/FTA	1st Mountain West 1st Mountain West T-10th SEC 2nd SEC 4th SEC T-9th SEC	#7 seed - NCAA Sweet 16 (2-1) #7 seed - NCAA 1st Rd (0-1) Canceled #3 seed - NCAA Elite 8 (3-1) #4 seed - NCAA Elite 8 (3-1)
2017-18 2018-19 2019-20 2020-21 2021-22 2022-23 2023-24	Nevada Nevada Arkansas Arkansas Arkansas Arkansas Arkansas	NCAA NCAA NCAA NCAA NCAA NCAA	29-8 29-5 20-12 25-7 28-9 22-14 0-0	NCAA: 2nd A-TO/9th FTM 9th in NCAA in Scoring Margin Led NCAA in 3Pt% Def NCAA: 2nd FTM/11th Scoring Led NCAA in FTM/FTA NCAA: 14th BLKS/17th FTA	1st Mountain West 1st Mountain West T-10th SEC 2nd SEC 4th SEC T-9th SEC	#7 seed - NCAA Sweet 16 (2-1) #7 seed - NCAA 1st Rd (0-1) Canceled #3 seed - NCAA Elite 8 (3-1) #4 seed - NCAA Elite 8 (3-1)
2017-18 2018-19 2019-20 2020-21 2021-22 2022-23 2023-24 2010	Nevada Nevada Arkansas Arkansas Arkansas Arkansas Dominican Te	NCAA NCAA NCAA NCAA NCAA NCAA CEAM	29-8 29-5 20-12 25-7 28-9 22-14 0-0	NCAA: 2nd A-TO/9th FTM 9th in NCAA in Scoring Margin Led NCAA in 3Pt% Def NCAA: 2nd FTM/11th Scoring Led NCAA in FTM/FTA NCAA: 14th BLKS/17th FTA Silver Medal Centrobasket Ch	1st Mountain West 1st Mountain West T-10th SEC 2nd SEC 4th SEC T-9th SEC	#7 seed - NCAA Sweet 16 (2-1) #7 seed - NCAA 1st Rd (0-1) Canceled #3 seed - NCAA Elite 8 (3-1) #4 seed - NCAA Elite 8 (3-1)

MUSSELMAN COMPOSITE COACHING RECORD Conf Conf Tourn NCAA/CBI ALL POST Overall COLLEGIATE 8th Yr 205-76 95-48 10-6 10-6 / 5-1 25-13 4 yrs 110-34 54-18 6-3 2-3 / 5-1 Nevada Arkansas 5th yr 95-42 41-30 4-3 8-3 / --PROFESSIONAL 14 Seasons 503-291 (50-39 Postseason *) 270-122 (39-34 Postseason*) 7 years Rapid City 5 years (27-25 Postseason *) 191-89 Florida 79-33 (12-9 Postseason *) 2 years **USBL** 53-3 2 years (4-0 Postseason *) Florida 2 years 53-3 (4-0 Postseason *) NBA 108-138 --3 years Golden State 75-89 2 years 33-49 Sacramento 1 vear D-League 72-28 2 years (7-5 Postseason *) Reno 1 year 34-16 (2-3 Postseason *) Los Angeles 28-12 (5-2 Postseason *) 1 year INTERNATIONAL 3 Years 24-14 Dominican 1 years 5-1

19-13

Venezuelan 2 years

ML	<u> JSSELM</u>	<u>an Stops by Ye</u>	AR
1988-89	General Mgr	Rapid City Thrillers	CBA
1989-90	Head Coach	Rapid City Thrillers	CBA
1990-91	Asst. Coach	Minnesota Timberwolves	NBA
1991-92	Head Coach	Rapid City Thrillers	CBA
1992-93	Head Coach	Rapid City Thrillers	CBA
1993-94	Head Coach	Rapid City Thrillers	CBA
1994-95	Head Coach	Rapid City Thrillers	CBA
Spring '95	Head Coach	Florida Sharks	USBL
1995-96	Head Coach	Florida Beachdogs	CBA
Spring '96	Head Coach	Florida Sharks	USBL
1996-97	Head Coach	Florida Beachdogs	CBA
1998-99	Asst. Coach	Orlando Magic	NBA
1999-00	Asst. Coach	Orlando Magic	NBA
2000-01	Asst. Coach	Atlanta Hawks	NBA
2001-02	Asst. Coach	Atlanta Hawks	NBA
2002-03	Head Coach	Golden State Warriors	NBA
2003-04	Head Coach	Golden State Warriors	NBA
2004-05	Asst. Coach	Memphis Grizzlies	NBA
2005-06	Asst. Coach	Memphis Grizzlies	NBA
2006-07	Head Coach	Sacramento Kings	NBA
2007-10	• DID N	IOT COACH FOR 3 SEASONS •	
2010-11	Head Coach	Reno Bighorns	NBADL
2011-12	Head Coach	Los Angeles Defenders	NBADL
2012-13	Asst. Coach	Arizona State Sun Devils	NCAA
2013-14	Assoc. HC	Arizona State Sun Devils	NCAA
2014-15	Assoc. HC	LSU Tigers	NCAA
2015-16	Head Coach	Nevada Wolf Pack	NCAA
2016-17	Head Coach	Nevada Wolf Pack	NCAA
2017-18	Head Coach	Nevada Wolf Pack	NCAA
2018-19	Head Coach	Nevada Wolf Pack	NCAA
2019-20	Head Coach	Arkansas Razorbacks	NCAA
2020-21	Head Coach	Arkansas Razorbacks	NCAA
2021-22	Head Coach	Arkansas Razorbacks	NCAA
2022-23	Head Coach	Arkansas Razorbacks	NCAA
2023-24	Head Coach	Arkansas Razorbacks	NCAA



















^{* -} Note, professional basketball does not include playoff results in W-L record

^{^ -} Musselman's pro record including playoffs is 553-330

MUSSELMAN AT A GLANCE

- Was named Arkansas' 13th head men's basketball coach on April 7, 2019. He has 31 years of coaching experience including eight years as a collegiate head coach and 14 as a professional head coach.
- In his first eight years as a collegiate head coach, has won at least 20 games each season (24, 28, 29, 29, 20, 25, 28 and 22), advanced to all seven postseasons played (including six straight NCAA tournaments) and reached four NCAA Sweet 16's, including a Elite 8 appearances with the Hogs in both 2021 and '22.
- At Arkansas, produced four "one-and-dones," three first-round draft picks including two lottery picks, and six NBA draft picks. Overall, had at least one player drafted in five years straight: Cody Martin (2nd Rd, pick 36); Isaiah Joe (2nd Rd, pick 49); Moses Moody (1st Rd, pick 14); Jaylin Williams (2nd Rd, pick 34); Anthony Black (1st Rd, pick 6); Nick Smith Jr. (1st Rd, pick 27) and Jordan Walsh (2nd Rd, pick 38). Also, free agents Caleb Martin, Mason Jones and Stanley Umude have made NBA rosters.
- Defeated AP #1 Auburn an Gonzaga in 2022 and #1 NCAA seed Kansas n 2023.
- Prior to entering the collegiate head coaching ranks, was a head coach for seven professional teams, including two seasons with the Golden State Warriors (2002-04) and one with the Sacramento Kings (2006-07). He won over 550 games as a professional head coach with a combined pro winning percentage of .626 (553-330).
- Played collegiately at the University of San Diego and helped the Toreros to NCAA Tournament berths in 1984 and 1987. He was recipient of the program's Bugelli Leadership Award as a senior.
- Is married to Danyelle Sargent Musselman, who has worked at ESPN, Fox Sports and the NFL Network as a broadcaster. Has two sons, Michael and Matthew, and he and Danyelle have a daughter, Mariah.
- Musselman's father Bill was also an NBA head coach and they were the first father-son combination to become head coaches in the NBA.

MUSSELMAN DID YOU KNOWS

- Named General Manager of CBA's Rapid City Thrillers at age of 22. The next year, became head coach of the Thrillers at he age of 23, the youngest coach in CBA history.
- From 1990-1997, had 26 players called up to the NBA, the highest number in the league during that span.
- Is the only person in CBA history to coach in five league All-Star Games (1990, 1992, 1993, 1994, 1997)
- The first coach in professional basketball history to win 100 games by the age of 28.
- At the age of 37, named head coach of the Golden State Warriors and was the youngest head coach ever hired by an NBA team at the time.
- He and his father, Bill, were first father-son combination to both become head coaches in NBA history.
- In 2003, was runner-up to Gregg Popovich for NBA Coach of the Year Award voting (231 points, including 26 first-place votes).
- Is the CBA's third all-time winningest coach (270-122 in seven seasons) and the most successful coach (54-3 in two seasons) in the history of the United States Basketball League.
- Led CBA in scoring (116.7 ppg) in 192-93 and was 2nd in NBA in scoring (102.4 ppg) in 2002-03.
- Only needed 130 games to win his 100th game as a collegiate head coach. He was the 27th-fastest coach in NCAA history to reach 100 wins but was the ninth-fastest since 1970.
- In his first season at Arkansas (2020), the Razorbacks led the NCAA in 3-point field goal percentage defense while Arkansas led the NCAA in both free throws made and attempted in 2022.

MIICCELM	N NG	AIL OD	DONEN	TC
MUSSELMA		at	at	Last
Opponent Abilene Christian	Overall 1-0	Nevada O-O	Arkansas 1-0	Meeting 12/20/20
Air Force	7-0	7-0	0-0	03/05/19
Akron	1-0	1-0	0-0	12/22/18
Alabama	2-4	0-0	2-4	02/25/23
Alcorn State Arizona State	1-0	RST MEE 1-0	0-0	12/07/18
Auburn	4-2	0-0	4-2	03/09/23
Austin Peay	1-0	0-0	1-0	11/12/19
Baylor	0-2	0-0	0-2	01/28/23
Boise State Bradley	7-2 2-0	7-2 1-0	0-0 1-0	02/02/19 12/17/22
Buffalo	1-0	1-0	0-0	11/25/16
BYU	1-0	1-0	0-0	11/06/18
Cal State Fullerton	0-1	0-1	0-0	11/28/15
California Baptist Central Arkansas	1-0 2-0	1-0 0-0	0-0 2-0	11/19/18 12/01/21
Charlotte	1-0	0-0	1-0	12/11/21
Cincinnati	2-0	1-0	1-0	11/23/21
Coastal Carolina	1-0	1-0	0-0	11/13/15
Colgate Colorado State	1-0 7-1	0-0 7-1	1-0 0-0	03/19/21 02/02/19
Connecticut	0-1	0-0	0-1	03/23/23
Creighton	0-1	0-0	0-1	11/22/22
Davidson	1-0	1-0	0-0	11/21/17
Drake Duke	1-0 0-1	1-0 0-0	0-0 0-1	12/12/15 03/26/22
Eastern Washington	1-0	1-0	0-0	03/21/16
Elon	1-0	0-0	1-0	12/21/21
Florida	3-2	0-1	3-1	02/18/23
Fordham Fresno Pacific	1-0 1-0	0-0 1-0	1-0 0-0	11/11/22 12/09/15
Fresno State	6-3	6-3	0-0	02/23/19
Furman		RST MEE		02/20/17
Gardner-Webb	1-0	0-0	1-0	11/13/21
Georgia Took	3-1 1-0	0-0 0-0	3-1	02/21/23
Georgia Tech Grand Canyon	1-0	1-0	1-0 0-0	11/25/19 12/09/18
Gonzaga	1-0	0-0	1-0	03/24/22
Hawai'i	1-1	1-1	0-0	11/24/17
Hofstra	0-1	0-0	0-1	12/18/21
Holy Names Idaho	1-0 1-0	1-0 1-0	0-0	11/30/15 11/10/17
Illinois	1-0	0-0	1-0	03/16/23
Illinois State	1-0	1-0	0-0	11/29/17
Indiana	1-0	0-0	1-0	12/29/19
lona Iowa State	1-1 0-1	1-1 0-1	0-0	11/26/16 03/16/17
Kansas	1-0	0-0	1-0	3/218/23
Kansas State	1-0	0-0	1-0	11/02/21
Kentucky	3-2	0-0	3-2	03/04/23
Little Rock	1-0	RST MEE 0-0	1-0	12/04/21
Lipscomb	1-0	0-0	1-0	12/05/20
Little Rock	1-0	1-0	0-0	11/16/18
LSU	6-4	0-0	6-4	01/24/23
Louisville Loyola-Chicago	1-0 1-1	0-0 1-1	1-0 0-0	11/21/22
Loyola Marymount	1-0	1-0	0-0	11/28/18 11/14/16
Massachusetts	1-0	1-0	0-0	11/23/18
Mercer	1-0	0-0	2-0	11/09/21
Memphis/Michigan		RST MEE		01/21/22
Ole Miss Mississippi State	4-0 2-4	0-0 0-0	4-0 2-4	01/21/23 02/11/23
Mississippi Valley	1-0	0-0	1-0	11/25/20
Missouri	6-3	0-0	6-3	01/04/23
Montana	2-0	1-0	1-0	11/16/19
Mortana State	1-0 2-1	1-0	0-0	11/15/15
Morehead State New Mexico	2-1 5-3	2-1 5-3	0-0	04/01/16 02/09/19
New Mexico State	1-0	0-0	1-0	03/19/22
North Dakota State	1-0	0-0	1-0	11/07/22

MUSSELM	AN VS.	ALL OPF	ONEN	TS
Opponent	Overall	at	at Arkansas	Last
North Texas	2-0	0-0	2-0	11/29/20
Northern Iowa	1-0	0-0	1-0	11/17/21
Northern Kentucky	1-0	0-0	1-0	11/30/19
Oakland	1-0	1-0	0-0	11/23/16
Oklahoma	1-1	0-0	1-1	12/10/22
Oklahoma State	0-1	0-0	0-1	01/30/21
Old Dominion	• FIF	RST MEE		
Oral Roberts	2-0	0-0	2-0	03/27/21
Oregon State	1-1	1-1	0-0	11/18/16
Pacific	4-0	4-0	0-0	11/09/18
Penn	1-0	0-0	1-0	11/28/21
Portland State	1-0	1-0	0-0	11/25/15
Radford	1-0	1-0	0-0	12/17/17
Rhode Island	1-0	1-0	0-0	11/13/17
Rice	1-0	0-0	1-0	11/05/19
Saint Mary's	0-1	0-1	0-0	11/11/16
San Diego State	4-7 0-1	3-7	1-0 0-0	11/23/22
San Francisco		0-1		12/23/17
San Jose State	6-0 2-0	6-0 2-0	1-0 0-0	12/03/22 11/15/17
Santa Clara South Carolina	3-1	0-0	3-1	02/04/23
South Dakota	1-0	0-0	1-0	11/22/19
South Dakota State	2-0	1-0	1-0	11/16/22
Southern	1-0	0-0	1-0	1209/20
Southern Cal	1-0	1-0	0-0	12/01/18
Southern Illinois	1-0	1-0	0-0	12/22/17
Stanford		RST MEE		12/22/11
Tennessee	2-4	0-0	2-4	02/28/23
Texas	1-0	1-0	0-0	03/16/18
Texas A&M	4-5	0-0	4-5	03/10/23
Texas Tech	1-0	0-0	1-0	03/21/21
TCU	1-1	0-1	1-0	01/25/20
Texas Southern	1-0	0-0	1-0	11/19/19
Texas Tech	0-1	0-1	0-0	12/05/17
Towson	1-0	1-0	0-0	12/21/16
Troy	1-0	0-0	1-0	11/28/22
Tulsa	2-0	1-0	1-0	12/14/19
UC Davis	1-0	1-0	0-0	12/19/17
UC Irvine	2-0	2-0	0-0	12/02/17
UC Santa Barbara	1-0	1-0	0-0	12/22/16
UNC Asheville	1-0	0-0	1-0	12/21/22
UNC Greensboro	1-0	0-0	1-0	12/06/22
UNC Wilmington		RST MEE.		00/07/10
UNLV	7-2	7-2	0-0	02/27/19
UT Arlington	1-0	0-0	1-0	12/02/20
Utah State	1-0	1-0	0-0	12/29/18
Utah State	7-2	7-2	0-0	03/02/19
Valparaiso	1-0	0-0	1-0	12/21/19
Vanderbilt Vermont	3-2 2-0	0-0 1-0	3-2 1-0	01/04/22 03/17/16
	1-0	1-0	0-0	12/11/16
Washington West Virginia	1-0	0-0	1-0	01/29/22
West virginia Western Kentucky	0-1	0-0	0-1	12/07/19
Wichita State	0-1	0-0	0-0	12/22/15
Wyoming	5-1	5-1	0-0	02/16/19
Totals	205-76	110-34	95-42	
	_05 10	57	,, TL	

MUSSELMA	N V	S. CONFERE	NCES	3	
American Athletic	4-0	CAA	2-1	Ohio Valley	3-1
American East	2-0	C-USA	4-1	Pac-12	5-1
ACC	3-0	Horizon League	2-0	Patriot League	1-0
Atlantic Sun	2-0	Ind./Non D-1	2-0	SEC	44-34
Atlantic 10	4-0	lvy League	1-0	SoCon	2-0
Big East	0-2	MAAC	1-1	Southland	2-0
Big Sky	6-0	Mid-American	1-0	SWAC	3-0
Big South	4-0	MEAC	0-0	Summit League	6-0
Big Ten	2-0	Missouri Valley	8-2	Sun Belt	5-0
Big 12	7-7	Mountain West	62-21	WCC	9-2
Big West	5-2	Northeast	0-0	WAC	3-0
	American Athletic American East ACC Atlantic Sun Atlantic 10 Big East Big Sky Big South Big Ten Big 12	American Athletic 4-0 American East 2-0 ACC 3-0 Atlantic Sun 2-0 Atlantic 10 4-0 Big East 0-2 Big Sky 6-0 Big South 4-0 Big Ten 2-0 Big 12 7-7	American Athletic 4-0 CAA American East 2-0 C-USA ACC 3-0 Horizon League Atlantic Sun 2-0 Ind,/Non D-1 Atlantic 10 4-0 Ivy League Big East 0-2 MAAC Big Sky 6-0 Mid-American Big South 4-0 MEAC Big Ten 2-0 Missouri Valley Big 12 7-7 Mountain West	American Athletic 4-0 CAA 2-1 American East 2-0 C-USA 4-1 ACC 3-0 Horizon League 2-0 Atlantic Sun 2-0 Ind./Non D-1 2-0 Atlantic 10 4-0 Ivy League 1-0 Big East 0-2 MAAC 1-1 Big Sky 6-0 Mid-American 1-0 Big South 4-0 MEAC 0-0 Big Ten 2-0 Missouri Valley 8-2 Big 12 7-7 Mountain West 62-21	American East 2-0 C-USA 4-1 Pac-12 ACC 3-0 Horizon League 2-0 Patriot League Atlantic Sun 2-0 Ind,/Non D-1 2-0 SEC Atlantic 10 4-0 Ivy League 1-0 SoCon Big East 0-2 MAAC 1-1 Southland Big Sky 6-0 Mid-American 1-0 SWAC Big South 4-0 MEAC 0-0 Summit League Big Ten 2-0 Missouri Valley 8-2 Sun Belt Big 12 7-7 Mountain West 62-21 WCC

95-42	MUSSELMAN Verall:
40.44	AT ARKANSAS
118-1460-9 at Arkansa .50-4316-24 at Arkansa	ome:
37-1919-9 at Arkansa:	way
AMES: 95-48	ONFERENCE
41-30	AT ARKANSAS
59-1428-9 at Arkansa	ome:
36-3413-19 at Arkansa	way:
13-20 AS RANKED TEAM:78-25	S RANKED TEAMS
5 at Ark Home: 41-2 / 23-1 at Ar	ome: 5-5/5
3 at Ark Away:15-11 / 3-5 at Ar	vay:2-9 / 2
13-20 AS RANKED TEAM:78-2!11-18 - AT ARKANSAS	eutral:6-7 / 4
RECORD BY MONTH:	
46-521-1 at Arkansa: 41-1220-5 at Arkansa:	
42-2218-16 at Arkansa:	
43-1720-11 at Arkansa	bruary:
32-2016-9 at Arkansa	
1-00-0 at Arkansa	oril:
AT HALFTIME: 157-13 s73-1	HEN LEADIN
AT HALFTIME: 45-6	HEN TRAILIN
s 20-32	at Arkans
HALFTIME: 4-	HEN TIED AT
s2- NG OPP: 127-19	dt AFKANS
s57-9	at Arkans
SOUNDED: 67-52 s34-30	EING OUT-RE
s	at Arkans
E EVEN: 11-4 s4-;	EBOUNDS AR
FIRST: 121-33	HEN SCORIN
s 55-1	at Arkans
NT SCORES FIRST: 84-43	
s40-2	
DN GAMES: 26-18 s	NE-POSSESS at Arkans
ES: 11-6	VERTIME GAI
s 5-:	at Arkans
D BY 1-5 PTS: 43-30	AMES DECIDI
s19-10 D BY 6-10 PTS: 38-2	at Arkans
c 23-1	at Arkans
D BY 11-19 PTS: 63-17	AMES DECIDI
s 30-9	at Arkans
D BY 20-PLUS PTS: 51-8	AMES DECIDI
S23-4 PERCENT OR BETTER: 66-3	HOOTING 50
s 28-7	at Arkans
	HOOTING PC
BETTER THAN OPP: 170-14	at Arkans
s 81-0	HOOTING PC
s81-9 WORSE THAN OPP: 34-6	at Arkanc
s81-9 WORSE THAN OPP: 34-6 s	at Arkans Hooting Pc1
S	HOOTING PCT at Arkans
S	HOOTING PCT at Arkans
S	HOOTING PCT at Arkans UT-SCORING at Arkans
S	HOOTING PCT at Arkans UT-SCORING at Arkans UT-SCORED E
S	HOOTING PCT at Arkans UT-SCORING at Arkans UT-SCORED E at Arkans
S	HOOTING PCT at Arkans UT-SCORING at Arkans UT-SCORED E at Arkans ENCH SCORII at Arkans
S	HOOTING PCT at Arkans UT-SCORING at Arkans UT-SCORED E at Arkans ENCH SCORII at Arkans
S	HOOTING PCT at Arkans UT-SCORING at Arkans UT-SCORED E at Arkans ENCH SCORII at Arkans MOST POIN
S	HOOTING PCT at Arkans UT-SCORING at Arkans UT-SCORED E at Arkans ENCH SCORII at Arkans MOST POIN
S	HOOTING PCT at Arkans UT-SCORING at Arkans UT-SCORED E at Arkans ENCH SCORII at Arkans MOST POIN
S	HOOTING PCT at Arkans UT-SCORING at Arkans UT-SCORED E at Arkans ENCH SCORII at Arkans MOST POIN
S	HOOTING PCT at Arkans UT-SCORING at Arkans UT-SCORED E at Arkans ENCH SCORII at Arkans MOST POIN
S	HOOTING PCT at Arkans UT-SCORING at Arkans UT-SCORED E at Arkans ENCH SCORII at Arkans ENCH SCORII AT Arkans MOST POIN NOTE: MISSING SOM 12 Arkansas 18 LA D-Fenders 15 LA D-Fenders 15 Golden State 13 Golden State
S	HOOTING PCT at Arkans UT-SCORING at Arkans UT-SCORED E at Arkans ENCH SCORING at Arkans ENCH SCORING AT ARKANS MOST POIN 2 Arkansas 18 LA D-Fenders 15 Sacramento 15 Golden State 18 LA D-Fenders 16 Golden State 18 LA D-Fenders 17 LA D-Fenders 18 Golden State 18 LA D-Fenders
S	HOOTING PCT at Arkans UT-SCORING at Arkans UT-SCORED E at Arkans ENCH SCORING at Arkans ENCH SCORING AT ARKANS MOST POIN 2 Arkansas 18 LA D-Fenders 15 Sacramento 15 Golden State 18 LA D-Fenders 16 Golden State 18 LA D-Fenders 17 LA D-Fenders 18 Golden State 18 LA D-Fenders
S	HOOTING PCT at Arkans UT-SCORING at Arkans UT-SCORED E at Arkans ENCH SCORING at Arkans NOST POIN NOTE: MISSING SOM 12 Arkansas 13 LA D-Fenders 15 Sacramento 15 Golden State 16 Golden State 17 LA D-Fenders 18 Sacramento 18 Golden State 19 LA D-Fenders 18 Golden State 19 LA D-Fenders 18 Golden State 19 LA D-Fenders
S	HOOTING PCT at Arkans UT-SCORING at Arkans UT-SCORED E at Arkans ENCH SCORING at Arkans ENCH SCORING AT ARKANS MOST POIN 2 Arkansas 18 LA D-Fenders 15 Sacramento 15 Golden State 18 LA D-Fenders 16 Golden State 18 LA D-Fenders 17 LA D-Fenders 18 Golden State 18 LA D-Fenders

PLAY I	ER	GAME HIGHS:
		MOST POINTS:
at Nevada:	45	Jordan Caroline at New Mexico 01/07/17
	40	Jordan Caroline at Colorado St 02/06/19
	37	D.J. Fenner vs UNLV 02/08/17
	34 33	Marqueze Coleman at Hawai'i 11/16/15 Caleb Martin at Utah 12/29/18
	32	Marcus Marshall at Wyoming 01/14/17
	32	Marcus Marshall at Washington 12/11/16
	32 30	Tyron Criswell vs Eeastern Washington 03/21/16 4x
at Arkansas:	41	Mason Jones vs Tulsa 12/14/19
at / ii ii dii odoi	40	Mason Jones vs Auburn 02/04/20
	38	Mason Jones vs Miss State 02/15/20
	37 36	Mason Jones vs Tennessee 02/26/20 Mason Jones vs LSU 03/04/20
	34	Mason Jones vs South Carolina 01/29/20
	34 33	Isaiah Joe at Ole Miss 01/11/20 Isaiah Joe vs Texas Southern 11/19/19
	32	Mason Jones vs Rice 11/05/19
	31	Stanley Umude at Georgia 02/02/22
	31 30	JD Notae at Texas A&M 01/08/22 5x - Last: JD Notae vs Kentucky 02/26/22
Season Opener		ason Jones vs Rice 11/05/19
SEC Opener 17	Isaiah .	Joe & Mason Jones vs TX A&M 01/04/20
		Jones vs Auburn 02/04/20 es Moody vs LSU 03/13/20
		stin Smith vs Colgate 03/19/21
Bud Walton: 41	Mason	Jones vs Tulsa 12/14/19
		Joe at Ole Miss 01/11/20 s Moody vs LSU 03/13/20
Ranked Opp: 40	0 Maso	n Jones vs Auburn 02/04/20
		Moody (Bama, USC, TX A&M, LSU)
		t Ole Miss 01/11/20 es vs Tulsa 12/14//19
		e at TX A&M and Umude at Georgia
	МО	ST FIELD GOALS MADE:
at Nevada:	17	Jordan Caroline at New Mexico 01/07/17
	13	Cody Martin vs Utah State 02/17/18
	12 12	Jordan Caroline at UNLV 02/25/17 Cameron Oliver vs Eastern Washington 03/21/16
	12	D.J. Fenner v UNLV 02/08/17
at Arkansas:	14	Jimmy Whitt Jr. vs Vanderbilt 01/15/20
	12	Jalen Graham vs Florida 02/18/23
	12 12	Ricky Council IV vs Troy 11/28/22 Stanley Umude at Georgia 02/02/22
	12	Mason Jones vs Auburn 02/04/20
	12 12	Mason Jones vs Tulsa 12/14/19
		Mason Jones vs Rice 11/05/19
(M)		OST 3-POINTERS MADE:
at Nevada:	8 7	Marcus Marshall at UNLV 02/25/17 6x
at Arkansas:	8	Mason Jones at Texas A&M 03/07/20
	7	Isaiah Joe at Ole Miss 01/11/20
	6	5x - LAST: Stanley Umude at Missouri 02/15/22
at Name day		ST FREE THROWS MADE:
at Nevada:	15 15	Marcus Marshall vs Boise State 02/22/17 Marqueze Coleman vs UNLV 01/23/16
	15	Marqueze Coleman at Hawai'i 11/16/15
	14	Jordan Caroline vs Rhode Island 11/13/17
	14	Marcus Marshall at Wyoming 01/14/17
at Arkansas:	18 16	Mason Jones vs Miss State 02/15/20 Moses Moody vs Alabama 02/24/21
	15	Mason Jones vs South Carolina 01/29/20
	13 13	Anthony Black at Auburn 01/07/23)
	12	JD Notae vs Kentucky 02/26/22 4x - Last Chris Lykes vs Elon 12/21/21
	-	
at Nevada:	24	MOST REBOUNDS: Cameron Oliver vs Fresno State 02/1/16
at nordula.	21	Cameron Oliver at UNLV 02/20/16
	17	Cameron Oliver vs Colorado State 03/04/17
at Arleans	16	Lustin Smith vs Oral Paharts 12/20/20
at Arkansas:	17 16	Justin Smith vs Oral Roberts 12/20/20 Jaylin Williams vs Tennessee 02/19/22
	16	Connor Vanover vs North Texas 11/28/20
	15 15	Jaylin Williams vs New Mexico St 03/19/22
	15 15	Jaylin Williams vs West Virginia 01/29/22 Jimmy Whitt Jr. vs LSU 03/04/20
	14	Makhi Mitchell vs UNCG 12/06/22
Spacon Onono	14 r: 12 Tra	Justin Smith vs Oral Roberts 03/27/21 evon Brazile vs North Dakota State 11/07/22
		Jones vs Texas A&M 01/04/20
SEC Game: 16 J	laylin V	Villiams vs Tennessee 02/19/22
SEC Tourney: 11	Jaylin	ı Williams vs LSU 03/11/22 Iin Williams vs New Mexico St 03/19/22
		Smith vs Oral Roberts 12/20/20
Road Game: 13	Jaylin	Williams at LSU 01/15/22
		ı Williams vs New Mexico St 03/19/22 ı Williams vs #16 Tennessee 02/19/22
		dan Walsh at South Carolina 02/04/23
Soph: 16 (2x) la	ist Jayl	lin Williams vs Tennessee 02/19/22
		es vs South Carolina 01/29/20 ith vs Oral Roberts 12/20/20
	5111	

	MUC	T OFFENSIVE REBOUNDS:
at Nevada:	MU3 11	AJ West at Pacific 11/21/15
-4 A-1	8	Cameron Oliver vs Fresno State 02/1/16 Justin Smith vs Oral Roberts 03/27/21
at Arkansas:	10	Justin Smith vs Oral Roberts 12/12/20
	6 6	Au'Diese Toney vs Cincinnati 11/23/21 Justin Smith vs UT Arlington 12/02/20
	6	Reggie Chaney at Missouri 02/08/20
	MOS	T DEFENSIVE REBOUNDS:
at Nevada:	16 14	Cameron Oliver vs Fresno State 02/1/16
	14	Cameron Oliver vs Colorado State 03/04/17 Cameron Oliver at Wyoming 0/14/17
	13 13	Cameron Oliver vs Colorado State 03/11/17 Cameron Oliver at Air Force 02/15/17
at Arkansas:	15	Jaylin Williams vs Tennessee 02/19/22
	15 14	Jaylin Williams vs West Virginia 01/29/22 Makhi Mitchell vs UNCG 12/06/22
	14	Connor Vanover vs North Texas 11/28/20
	14 13	Jimmy Whitt Jr. vs LSU 03/04/20 Jaylin Williams vs New Mexico St 03/19/22
	13	Jaylin Williams at LSU 01/15/22
at Name day	-11	MOST ASSISTS:
at Nevada:	11 11	Cody Martin vs BYU 11/06/18 Cody Martin vs Colorado State 02/25/18
	11	Marqueze Coleman vs Holy Names 11/30/15
	10 10	Cody Martin vs Little Rock 11/16/18 Cody Martin vs Pacific 11/09/18
	10	Marcus Marshall vs Colorado State 03/04/17
at Arkansas:	11 10	Jalen Tate vs UCA 12/12/12 Jalen Tate vs Georgia 01/09/21
	9	Mason Jones at Olé Miss 01/11/20
	8	Anthony Black vs Georgia 02/22/23 Anthony Black at Texas A&M 02/15/23
	8 8	Anthony Black vs Ole Miss 01/21/23 JD Notae vs Kentucky 02/26/22
	8	Davonte Davis vs Charlotte 12/07/21
	8 8	Jalen Tate at Vanderbilt 01/23/21 Mason Jones vs Vanderbilt 01/15/20
		iah Joe vs Rice 11/05/19 Harris vs Texas A&M 01/04/20
SEC Game: 10 J	alen T	ate vs Georgia 01/09/21
		AST Anthony Black vs Auburn 03/09/23 LAST JD Notae vs Gonzaga 03//24/22
Bud Walton: 11	Jalen 1	Tate vs Central Arkansas 12/12/12
		Jones at Ole Miss 01/11/20 Tate vs Oral Roberts 03/27/21
		st JD Notae vs Gonzaga 03//24/22 Black vs Ole Miss, at TX A&M and vs UGA
		is vs Charlotte 12/07/21
Junior: 9 Masor	n Jone	
Junior: 9 Masor	n Jone	is vs Charlotte 12/07/21 es at Ole Miss 01/11/20 vs Central Arkansas 12/12/12
Junior: 9 Masor	n Jone n Tate 5	is vs Charlotte 12/07/21 es at Ole Miss 01/11/20 vs Central Arkansas 12/12/12 MOST STEALS: Caleb Martin vs California Baptist 11/19/18
Junior: 9 Masor Senior+: 11 Jale	n Jone n Tate 5 5	is vs Charlotte 12/07/21 es at Ole Miss 01/11/20 ws Central Arkansas 12/12/12 MOST STEALS: Caleb Martin vs California Baptist 11/19/18 Jordan Caroline at San Diego St 02/12/17
Junior: 9 Masor Senior+: 11 Jale at Nevada:	n Jone n Tate 5 5 5 4	is vs Charlotte 12/07/21 sa at 0le Miss 01/11/20 vs Central Arkansas 12/12/12 MOST STEALS: Caleb Martin vs California Baptist 11/19/18 Jordan Caroline at San Diego St 02/12/17 Marqueze Coleman at New Mexico 12/30/15 17x
Junior: 9 Masor Senior+: 11 Jale	n Jone n Tate 5 5 5	is vs Charlotte 12/07/21 es vs Central Arkansas 12/12/12 MOST STEALS: Caleb Martin vs California Baptist 11/19/18 Jordan Caroline at San Diego St 02/12/17 Marqueze Coleman at New Mexico 12/30/15 11/x JD Notae vs New Mexico St 03/19/22
Junior: 9 Masor Senior+: 11 Jale at Nevada:	5 5 5 4 8 7	is vs Charlotte 12/07/21 sa at Ole Miss 01/11/20 vs Central Arkansas 12/12/12 MOST STEALS: Caleb Martin vs California Baptist 11/19/18 Jordan Caroline at San Diego St 02/12/17 Marqueze Coleman at New Mexico 12/30/15 17x JD Notae vs New Mexico St 03/19/22 JD Notae vs Mercer 11/09/21 JD Notae vs Vanderbilt 01/04/22
Junior: 9 Masor Senior+: 11 Jale at Nevada: at Arkansas:	5 5 5 4 8 7 7 6 5	is vs Charlotte 12/07/21 es at Ole Miss 01/11/20 es at Ole Miss 01/11/20 WOST STEALS: Caleb Martin vs California Baptist 11/19/18 Jordan Caroline at San Diego St 02/12/17 Marqueze Coleman at New Mexico 12/30/15 17x JD Notae vs New Mexico St 03/19/22 JD Notae vs Wanderbilt 01/04/22 Jaylin Williams vs Texas A&M 01/22/22 10x: last Anthony Black at Kentucky 02/07/23
Junior: 9 Masor Senior+: 11 Jale at Nevada: at Arkansas: Season Opener	5 5 5 4 8 7 7 6 5	is vs Charlotte 12/07/21 es at 0 le Miss 01/11/20 vs Central Arkansas 12/12/12 MOST STEALS: Caleb Martin vs California Baptist 11/19/18 Jordan Caroline at San Diego St 02/12/17 Marqueze Coleman at New Mexico 12/30/15 17x JD Notae vs New Mexico St 03/19/22 JD Notae vs Mercer 11/09/21 JD Notae vs Vanderbilt 01/04/22 Jaylin Williams vs Texas A&M 01/22/22 10x: last Anthony Black at Kentucky 02/07/23 Notae vs Mercer 11/09/21
Junior: 9 Masor Senior+: 11 Jale at Nevada: at Arkansas: Season Opener 3 M SEC Opener 3 M SEC Game: 7 JD	5 5 5 4 8 7 7 6 5 :: 7 JD Mason) Nota	is vs Charlotte 12/07/21 es at Ole Miss 01/11/20 es at Ole Miss 01/11/20 WOST STEALS: Caleb Martin vs California Baptist 11/19/18 Jordan Caroline at San Diego St 02/12/17 Marqueze Coleman at New Mexico 12/30/15 17x JD Notae vs New Mexico St 03/19/22 JD Notae vs Wercer 11/09/21 JD Notae vs Vanderbilt 01/04/22 Jaylin Williams vs Texas A&M 01/22/22 10x: last Anthony Black at Kentucky 02/07/23 Notae vs Mercer 11/09/21 Jones vs Texas A&M 01/04/20 e vs Vanderbilt 01/04/21
Junior: 9 Masor Senior+: 11 Jale at Nevada: at Arkansas: Season Opener SEC Opener 3 M SEC Game: 7 JD SEC Tourney: 4	5 5 5 4 8 7 7 6 5 7 7 6 5 7 Nota JD No	is vs Charlotte 12/07/21 es sat 0 le Miss 01/11/20 ev s Central Arkansas 12/12/12 MOST STEALS: Caleb Martin vs California Baptist 11/19/18 Jordan Caroline at San Diego St 02/12/17 Marqueze Coleman at New Mexico 12/30/15 17x JD Notae vs New Mexico St 03/19/22 JD Notae vs New Mexico St 03/19/22 JD Notae vs Vanderbilt 01/04/22 Jaylin Williams vs Texas A&M 01/22/22 10x: last Anthony Black at Kentucky 02/07/23 Notae vs Mercer 11/09/21 Jones vs Texas A&M 01/04/20
Junior: 9 Masor Senior+: 11 Jale at Nevada: at Arkansas: Season Opener SEC Opener 3 M SEC Game: 7 JU SEC Tourney: 4 NCAA Tourney: MCAA Tourney: 4 NCAA Tourney: 4 NCAA Dourney: 4 NCAA Dourney	n Jonen n Tate 5 5 5 5 4 8 7 7 6 5 7 7 6 5 5 Mason Nota 8 JD Not 8 B JD Not	is vs Charlotte 12/07/21 es at Ole Miss 01/11/20 es at Ole Miss 01/11/20 ws Central Arkansas 12/12/12 MOST STEALS: Caleb Martin vs California Baptist 11/19/18 Jordan Caroline at San Diego St 02/12/17 Marqueze Coleman at New Mexico 12/30/15 17x JD Notae vs New Mexico St 03/19/22 JD Notae vs Wercer 11/09/21 JD Notae vs Vanderbilt 01/04/22 Jaylin Williams vs Texas A&M 01/22/22 10x: last Anthony Black at Kentucky 02/07/23 Notae vs Mercer 11/09/21 Jones vs Texas A&M 01/04/20 e vs Vanderbilt 01/04/21 tae vs LSU 03/11/22 & Davis vs LSU 03/13/20 voltae vs New Mexico St 03/019/22 ae vs Mercer 11/09/21
Junior: 9 Masor Senior*: 11 Jale at Nevada: at Arkansas: Season Opener SEC Opener 3 M SEC Game: 7 J SEC Tourney: 4 NCAA Tourney: Bud Walton: 7 J Road Game: 5 G Neutral Site: 8	n Jonen n Tate 5 5 5 5 4 8 7 7 6 5 5 7 7 6 5 5 7 7 6 5 7 7 8 7 7 8 9 9 9 9 9 9 9 9 9 9 9 9 9 9	is vs Charlotte 12/07/21 es sat 0 le Miss 01/11/20 ev vs Central Arkansas 12/12/12 MOST STEALS: Caleb Martin vs California Baptist 11/19/18 Jordan Caroline at San Diego St 02/12/17 Marqueze Coleman at New Mexico 12/30/15 17x JD Notae vs New Mexico St 03/19/22 JD Notae vs New Mexico St 03/19/22 JD Notae vs Vanderbilt 01/04/22 Jaylin Williams vs Texas A&M 01/22/22 10x: last Anthony Black at Kentucky 02/07/23 Notae vs Mercer 11/09/21 Jones vs Texas A&M 01/04/20 e vs Vanderbilt 01/04/21 itae vs LSU 03/11/22 & Davis vs LSU 03/13/20 voltae vs New Mexico St 03/019/22 ae vs Mercer 11/09/21 st JD Notae at South Carolina tae vs New Mexico St 03/019/22
Junior: 9 Masor Senior+: 11 Jale at Nevada: at Arkansas: Season Opener 3 M SEC Opener 3 M SEC Game: 7 JU SEC Tourney: 4 NCAA Tourney: Bud Walton: 7 J Road Game: 5 (Neutral Site: 8, Ranked Opp. 4	n Jonen n Tate 5 5 5 4 8 7 7 6 5 This is a simple of the	is vs Charlotte 12/07/21 es at Ole Miss 01/11/20 es at Ole Miss 01/11/20 WOST STEALS: Caleb Martin vs California Baptist 11/19/18 Jordan Caroline at San Diego St 02/12/17 Marqueze Coleman at New Mexico 12/30/15 17x JD Notae vs New Mexico St 03/19/22 JD Notae vs Mercer 11/09/21 JD Notae vs Mercer 11/09/21 JD Notae vs Mercer 11/09/21 JOST STEALS SAM 01/22/22 10x: last Anthony Black at Kentucky 02/07/23 Notae vs Mercer 11/09/21 Jones vs Texas ASM 01/04/20 e vs Vanderbilt 01/04/21 tae vs LSU 03/11/22 & Davis vs LSU 03/13/20 Notae vs New Mexico St 03/019/22 ae vs Mercer 11/09/21 st JD Notae at South Carolina tae vs New Mexico St 03/019/22 ills vs Auburn 02/04/20
Junior: 9 Masor Senior*: 11 Jale at Nevada: at Arkansas: Season Opener SEC Opener 3 M SEC Tourney: 4 NCAA Tourney: Bud Walton: 7 J Road Game: 5 (Neutral Site: 8 Ranked Opp: 4 Frosh: 5 (2x) Ar Soph: 6 Jaylin N	n Jone n Tate 5 5 5 5 4 8 7 7 6 5 5 7 7 6 5 5 1 Nota 3 JD Not 8 JD Not 2 2x) las JD So DD So So DD So So So DD So DD So	is vs Charlotte 12/07/21 ses at Ole Miss 01/11/20 evs Central Arkansas 12/12/12 MOST STEALS: Caleb Martin vs California Baptist 11/19/18 Jordan Caroline at San Diego St 02/12/17 Marqueze Coleman at New Mexico 12/30/15 17x JD Notae vs New Mexico St 03/19/22 JD Notae vs New Mexico St 03/19/22 JD Notae vs Vanderbilt 01/04/22 Jaylin Williams vs Texas A&M 01/22/22 10x: last Anthony Black at Kentucky 02/07/23 Notae vs Mercer 11/09/21 Jones vs Texas A&M 01/04/20 e vs Vanderbilt 01/04/21 itae vs LSU 03/11/22 & Davis vs LSU 03/13/20 vlotae vs New Mexico St 03/019/22 ae vs Mercer 11/09/21 st JD Notae at South Carolina tae vs New Mexico St 03/019/22 ills vs Auburn 02/04/20 v Black vs Ole Miss 01/21/23 / at UK 02/07/23 ns vs Texas A&M 01/22/22
Junior: 9 Masor Senior+: 11 Jale at Nevada: at Arkansas: Season Opener SEC Opener 3 M SEC Game: 7 JU SEC Tourney: 4 NCAA Tourney: Bud Walton: 7 J Road Game: 5 (Neutral Site: 8, Ranked Opp: 4 Frosh: 5 (2x) Ar Soph: 6 Jaylin M Junior: 5 (5x) L	n Jone n Tate 5 5 5 5 5 5 4 8 7 7 6 6 5 ::7 JD Not 8 JD No 1 Nota 9 JD No 1 D Not 2x) la: JD No 1 D Noto 1 Nota 8 JD Noto 8 JD Noto 8 JD Noto 1 Noto	is vs Charlotte 12/07/21 es at Ole Miss 01/11/20 es at Ole Miss 01/11/20 ws Central Arkansas 12/12/12 MOST STEALS: Caleb Martin vs California Baptist 11/19/18 Jordan Caroline at San Diego St 02/12/17 Marqueze Coleman at New Mexico 12/30/15 17x JD Notae vs New Mexico St 03/19/22 JD Notae vs Wanderbilt 01/04/22 Jaylin Williams vs Texas A&M 01/22/22 10x: last Anthony Black at Kentucky 02/07/23 Notae vs Mercer 11/09/21 Jones vs Texas A&M 01/04/20 e vs Vanderbilt 01/04/20 e vs Vanderbilt 01/04/21 tate vs LSU 03/11/22 & Davis vs LSU 03/13/20 voltae vs New Mexico St 03/019/22 at JD Notae at South Carolina tae vs New Mexico St 03/019/22 ills vs Auburn 02/04/20
Junior: 9 Masor Senior+: 11 Jale at Nevada: at Arkansas: Season Opener SEC Opener 3 M SEC Game: 7 JU SEC Tourney: 4 NCAA Tourney: Bud Walton: 7 J Road Game: 5 (Neutral Site: 8, Ranked Opp. 4 Frosh: 5 (2x) Ar Soph: 6 Jaylin M Junior: 5 (5x) L	n Jone n Tate 5 5 5 5 4 8 7 7 6 5 7 7 6 5 7 7 7 6 5 7 7 7 6 5 5 1 7 7 7 8 8 9 7 7 7 7 8 9 1 9 1 9 1 9 1 9 1 9 1 9 1 9 1 9 1 9	is vs Charlotte 12/07/21 ses at 0 le Miss 01/11/20 ev vs Central Arkansas 12/12/12 MOST STEALS: Caleb Martin vs California Baptist 11/19/18 Jordan Caroline at San Diego St 02/12/17 Marqueze Coleman at New Mexico 12/30/15 17x JD Notae vs New Mexico St 03/19/22 JD Notae vs New Mexico St 03/19/22 JD Notae vs Vanderbilt 01/04/22 Jaylin Williams vs Texas A&M 01/22/22 10x: last Anthony Black at Kentucky 02/07/23 Notae vs Nercer 11/09/21 Jones vs Texas A&M 01/04/20 e vs Vanderbilt 01/04/21 tate vs LSU 03/11/22 & Davis vs LSU 03/13/20 votae vs New Mexico St 03/019/22 ae vs Mercer 11/09/21 st JD Notae at South Carolina tae vs New Mexico St 03/019/22 ills vs Auburn 02/04/20 'Black vs Ole Miss 01/21/23 / at UK 02/07/23 ns vs Texas A&M 01/22/22 ivonte Davis vs Bradley 12/17/22 is New Mexico St 03/019/22
Junior: 9 Masor Senior+: 11 Jale at Nevada: at Arkansas: Season Opener SEC Opener 3 M SEC Game: 7 JU SEC Tourney: 4 NCAA Tourney: Bud Walton: 7 J Road Game: 5 (Neutral Site: 8, Ranked Opp: 4 Frosh: 5 (2x) Ar Soph: 6 Jaylin M Junior: 5 (5x) L	n Jone n Tate 5 5 5 4 8 7 7 6 6 5 :: 7 JD Mason o Nota JD Not B JD No D Nota JD No S Dets No William ast Da olotae v	is vs Charlotte 12/07/21 es at Ole Miss 01/11/20 es at Ole Miss 01/11/20 ws Central Arkansas 12/12/12 MOST STEALS: Caleb Martin vs California Baptist 11/19/18 Jordan Caroline at San Diego St 02/12/17 Marqueze Coleman at New Mexico 12/30/15 17x JD Notae vs New Mexico St 03/19/22 JD Notae vs Wencer 11/09/21 JD Notae vs Vanderbilt 01/04/22 Jaylin Williams vs Texas A&M 01/22/22 10x: last Anthony Black at Kentucky 02/07/23 Notae vs Mercer 11/09/21 Jones vs Texas A&M 01/04/20 e vs Vanderbilt 01/04/21 tae vs LSU 03/11/22 & Davis vs LSU 03/13/20 Notae vs New Mexico St 03/019/22 ae vs Mercer 11/09/21 st JD Notae at South Carolina tae vs New Mexico St 03/019/22 ills vs Auburn 02/04/20 v Black vs Ole Miss 01/21/23 / at UK 02/07/23 ns vs Texas A&M 01/22/22 vs New Mexico St 03/019/22 ISS ST BLOCKED SHOTS: Cameron Oliver vs Morehead State 04/01/16
Junior: 9 Masor Senior+: 11 Jale at Nevada: at Arkansas: Season Opener SEC Opener 3 M SEC Game: 7 JD SEC Tourney: 4 NCAA Tourney: Panda Game: 5 (Neutral Site: 8 Ranked Opp: 4 Frosh: 5 (2x) Ar Soph: 6 Jaylin 1 Junior: 5 (5x) L Senior+: 8 JD N	n Jone n Tate 5 5 5 5 4 8 7 7 6 5 :: 7 JD Nota JJD No B JJD No Desis S JUD No Desis S William ast Da lotae v	is vs Charlotte 12/07/21 ses at 0le Miss 01/11/20 evs Central Arkansas 12/12/12 MOST STEALS: Caleb Martin vs California Baptist 11/19/18 Jordan Caroline at San Diego St 02/12/17 Marqueze Coleman at New Mexico 12/30/15 17x JD Notae vs New Mexico St 03/19/22 JD Notae vs Mercer 11/09/21 JD Notae vs Vanderbilt 01/04/22 Jaylin Williams vs Texas A&M 01/22/22 10x: last Anthony Black at Kentucky 02/07/23 Notae vs Vanderbilt 01/04/20 e vs Vanderbilt 01/04/21 tate vs LSU 03/11/22 & Davis vs LSU 03/13/20 Votae vs New Mexico St 03/09/22 ae vs Mercer 11/09/21 st JD Notae at South Carolina tae vs New Mexico St 03/019/22 ills vs Auburn 02/04/20 vs Dlack vs Ole Miss 01/21/23 / at UK 02/07/23 ns vs Texas A&M 01/22/22 vronte Davis vs Bradley 12/17/22 vs New Mexico St 03/019/22 IOST BLOCKED SHOTS: Cameron 01/ver vs Morehead State 04/01/16
Junior: 9 Masor Senior+: 11 Jale at Nevada: at Arkansas: Season Opener SEC Opener 3 M SEC Game: 7 JD SEC Tourney: 4 NCAA Tourney: NCAA Tourney: Bud Walton: 7 J Road Game: 5 (Neutral Site: 8, Ranked Opp: 4 Frosh: 5 (2x) Ar Senior+: 8 JD N	n Jone n Tate 5 5 5 4 8 7 7 6 5 7 7 6 5 7 7 8 JD Not 2x) la: JD No Desis S JD No Desis S Millian ast Da Ootae	is vs Charlotte 12/07/21 es at Ole Miss 01/11/20 es at Ole Miss 01/11/20 ws Central Arkansas 12/12/12 MOST STEALS: Caleb Martin vs California Baptist 11/19/18 Jordan Caroline at San Diego St 02/12/17 Marqueze Coleman at New Mexico 12/30/15 17x JD Notae vs New Mexico St 03/19/22 JD Notae vs New Mexico St 03/19/22 JD Notae vs Mercer 11/09/21 JD Notae vs Mercer 11/09/21 JD Notae vs Mercer 11/09/21 JOST 18 Authony Black at Kentucky 02/07/23 Notae vs Mercer 11/09/21 JONE vs Texas A&M 01/22/22 10x: last Anthony Black at Kentucky 02/07/23 Notae vs Mercer 11/09/21 JONE vs Texas A&M 01/04/20 e vs Vanderbilt 01/04/21 tate vs LSU 03/11/22 & Davis vs LSU 03/13/20 Notae vs New Mexico St 03/019/22 ae vs Mercer 11/09/21 st JD Notae at South Carolina tae vs New Mexico St 03/019/22 lils vs Auburn 02/04/20 IBlack vs Ole Miss 01/21/23 / at UK 02/07/23 ns vs Texas A&M 01/22/22 IVONTE Davis vs Bradley 12/17/22 IVONTE Davis vs Bradley 12/17/22 IVONTE BLOCKED SHOTS: Cameron Oliver vs Morehead State 04/01/16 7x Makhel Mitchell vs Texas A&M 01/31/23 Connor Vanover vs North Texas 11/28/20
Junior: 9 Masor Senior+: 11 Jale at Nevada: at Arkansas: Season Opener SEC Opener 3 M SEC Game: 7 JD SEC Tourney: 4 NCAA Tourney: Panda Game: 5 (Neutral Site: 8 Ranked Opp: 4 Frosh: 5 (2x) Ar Soph: 6 Jaylin 1 Junior: 5 (5x) L Senior+: 8 JD N	n Jone n Tate 5 5 5 4 8 7 7 6 5 :: 7 JD Notason N Nota B JD N D Not Desi S Ithony Willian a dotae v	is vs Charlotte 12/07/21 ses at 0 le Miss 01/11/20 ev vs Central Arkansas 12/12/12 MOST STEALS: Caleb Martin vs California Baptist 11/19/18 Jordan Caroline at San Diego St 02/12/17 Marqueze Coleman at New Mexico 12/30/15 17x JD Notae vs New Mexico St 03/19/22 JD Notae vs New Mexico St 03/19/22 JD Notae vs Vanderbilt 01/04/22 Jaylin Williams vs Texas A&M 01/22/22 10x: last Anthony Black at Kentucky 02/07/23 Notae vs Nercer 11/09/21 Jones vs Texas A&M 01/04/20 e vs Vanderbilt 01/04/21 tate vs LSU 03/11/22 & Davis vs LSU 03/13/20 votae vs New Mexico St 03/019/22 ae vs Mercer 11/09/21 st JD Notae at South Carolina tae vs New Mexico St 03/019/22 ills vs Auburn 02/04/20 'Black vs Ole Miss 01/21/23 / at UK 02/07/23 ns vs Texas A&M 01/22/22 ivonte Davis vs Bradley 12/17/22 is New Mexico St 03/019/22 IOST BLOCKED SHOTS: Cameron Oliver vs Morehead State 04/01/16 7x Makhel Mitchell vs Texas A&M 01/31/23
Junior: 9 Masor Senior+: 11 Jale at Nevada: at Arkansas: Season Opener SEC Opener 3 M SEC Game: 7 JD SEC Tourney: 4 NCAA Tourney: 9 Med Wator 5 (Neutral Site: 8 Ranked Opp: 4 Frosh: 5 (2x) Ar Soph: 6 Jaylin 1 Junior: 5 (5x) L Senior+: 8 JD N	n Jone n Tate 5 5 5 4 8 7 7 6 5 5:7 JD Nota JD Not S JD No S Nota JD Not S JD No S Nota S JD No S Nota S JD No S Nota S Nota Nota S Nota S Nota S Nota S Nota Nota Nota Nota Nota Nota Nota Nota	is vs Charlotte 12/07/21 es at Ole Miss 01/11/20 es at Ole Miss 01/11/20 ws Central Arkansas 12/12/12 MOST STEALS: Caleb Martin vs California Baptist 11/19/18 Jordan Caroline at San Diego St 02/12/17 Marqueze Coleman at New Mexico 12/30/15 17x JD Notae vs New Mexico St 03/19/22 JD Notae vs New Mexico St 03/19/22 JD Notae vs Mencer 11/09/21 JD Notae vs Menderbilt 01/04/22 Jaylin Williams vs Texas A&M 01/22/22 10x: last Anthony Black at Kentucky 02/07/23 Notae vs Mercer 11/09/21 Jones vs Texas A&M 01/04/20 e vs Vanderbilt 01/04/21 stae vs LSU 03/11/22 & Davis vs LSU 03/13/20 Notae vs New Mexico St 03/019/22 ae vs Mercer 11/09/21 st JD Notae at South Carolina tae vs New Mexico St 03/019/22 lils vs Auburn 02/04/20 r Black vs Ole Miss 01/21/23 / at UK 02/07/23 ns vs Texas A&M 01/22/22 rvonte Davis vs Bradley 12/17/22 rs New Mexico St 03/019/22 IOST BLOCKED SHOTS: Cameron Oliver vs Morehead State 04/01/16 7x Makhel Mitchell us Texas A&M 01/31/23 Connor Vanover vs North Texas 11/28/20 Makhel Mitchell at Kentucky 02/07/23 Connor Vanover vs Ole Miss 01/27/21
Junior: 9 Masor Senior+: 11 Jale at Nevada: at Arkansas: at Arkansas: at Arkansas: SEC Opener 3 M SEC Game: 7 JU SEC Tourney: 4 NCAA Tourney: Bud Walton: 7 J Road Game: 5 (Neutral Site: 8 Ranked Opp: 4 Frosh: 5 (2x) Ar Soph: 6 Joj(sh) L Senior+: 8 JD N at Nevada: at Arkansas:	n Jonen n Tate 5 5 5 4 8 7 7 6 5 : 7 JD No dason JD Not B JD N Not JD Not S JD No S J	is vs Charlotte 12/07/21 set of Cle Miss 01/11/20 mOST STEALS: Caleb Martin vs California Baptist 11/19/18 Jordan Caroline at San Diego St 02/12/17 Marqueze Coleman at New Mexico 12/30/15 11/x JD Notae vs New Mexico St 03/19/22 JD Notae vs Mercer 11/09/21 JD Notae vs Vanderbilt 01/04/22 Jaylin Williams vs Texas A&M 01/22/22 10x: last Anthony Black at Kentucky 02/07/23 Notae vs Mercer 11/09/21 Jones vs Texas A&M 01/04/20 se vs Vanderbilt 01/04/21 tate vs LSU 03/11/22 & Davis vs LSU 03/13/20 votae vs New Mexico St 03/019/22 ae vs Mercer 11/09/21 st JD Notae at South Carolina tae vs New Mexico St 03/019/22 ills vs Auburn 02/04/20 s New Mexico St 03/019/22 ivonte Davis vs Bradley 12/17/22 s New Mexico St 03/019/22 lost Blocked Shots: Cameron Oliver vs Morehead State 04/01/16 7x Makhel Mitchell at Kentucky 02/07/23 Connor Vanover vs North Texas 11/28/20 Makhel Mitchell at Kentucky 02/07/23 Connor Vanover vs Ole Miss 01/27/21 Adrio Bailey vs Valpo 12/21/19 Adrio Bailey vs Texas Southern 11/19/19
Junior: 9 Masor Senior+: 11 Jale at Nevada: at Arkansas: at Arkansas: Season Opener SEC Opener 3 M SEC Game: 7 JD SEC Tourney: 4 NCAA Tourney: Meutral Site: 8. Ranked Opp: 4 Frosh: 5 (2x) Ar Soph: 6 Jaylinh Junior: 5 (5x) L Senior+: 8 JD M at Nevada: at Arkansas:	5 5 5 5 4 8 7 7 6 6 5 7 6 6 5 5 5 5 5 5 5 5 5 5 5 6 6 5 5 7 6 6 5 5 5 5	is vs Charlotte 12/07/21 es at Ole Miss 01/11/20 es at Ole Miss 01/11/20 ws Central Arkansas 12/12/12 MOST STEALS: Caleb Martin vs California Baptist 11/19/18 Jordan Caroline at San Diego St 02/12/17 Marqueze Coleman at New Mexico 12/30/15 17x JD Notae vs New Mexico St 03/19/22 JD Notae vs New Mexico St 03/19/22 JD Notae vs Mercer 11/09/21 JD Notae vs Mercer 11/09/21 JD Notae vs Mercer 11/09/21 JOHOST STEAS ASM 01/22/22 10x: last Anthony Black at Kentucky 02/07/23 Notae vs Mercer 11/09/21 JOHOST VS EASA SAM 01/04/20 e vs Vanderbilt 01/04/21 et av LSU 03/11/22 & Davis vs LSU 03/13/20 Notae vs New Mexico St 03/019/22 ae vs Mercer 11/09/21 st JD Notae at South Carolina tae vs New Mexico St 03/019/22 elils vs Auburn 02/04/20 r Black vs Ole Miss 01/21/23 / at UK 02/07/23 ns vs Texas ASM 01/22/22 rvonte Davis vs Bradley 12/17/122 rs New Mexico St 03/019/22 IOST BLOCKED SHOTS: Cameron Oliver vs Morehead State 04/01/16 7x Makhel Mitchell at Kentucky 02/07/23 Connor Vanover at Oklahoma St 01/30/21 Connor Vanover vs Ole Miss 01/27/21 Adrio Bailey vs Valpo 12/27/19 Adrio Bailey vs Valpo 12/27/19 Adrio Bailey vs Texas Southern 11/19/19 nnor Vanover vs Miss Valley 11/25/20
Junior: 9 Masor Senior*: 11 Jale at Nevada: at Arkansas: Season Opener SEC Opener 3 M SEC Game: 7 JD SEC Tourney: 4 NCAA Tourney: 9 NCAA TOU	n Jonen n Tate 5 5 5 5 4 8 7 7 6 6 5 7 7 JD Nota JJD Not a JJD No	is vs Charlotte 12/07/21 ses at 0le Miss 01/11/20 evs Central Arkansas 12/12/12 MOST STEALS: Caleb Martin vs California Baptist 11/19/18 Jordan Caroline at San Diego St 02/12/17 Marqueze Coleman at New Mexico 12/30/15 17x JD Notae vs New Mexico St 03/19/22 JD Notae vs Mercer 11/09/21 JD Notae vs Vanderbilt 01/04/22 Jaylin Williams vs Texas A&M 01/22/22 10x: last Anthony Black at Kentucky 02/07/23 Notae vs Vanderbilt 01/04/20 e vs Vanderbilt 01/04/21 tate vs LSU 03/11/22 & Davis vs LSU 03/13/20 votae vs New Mexico St 03/019/22 ae vs Mercer 11/09/21 st JD Notae at South Carolina tae vs New Mexico St 03/019/22 ills vs Auburn 02/04/20 v Black vs Ole Miss 01/21/23 / at UK 02/07/23 ns vs Texas A&M 01/22/22 rvonte Davis vs Bradley 12/17/22 rs New Mexico St 03/019/22 lost Blocked St 03/019/22 lost Blocked St 03/019/22 lost Blocked St 03/019/22 connor Vanover vs North Texas 11/28/20 Makhel Mitchell at Kentucky 02/07/23 Connor Vanover vs Ole Miss 01/27/21 Adrio Bailey vs Valpo 12/27/19 Adrio Bailey vs Valpo 12/27/19 Adrio Bailey vs Texas Southern 11/19/19 nnor Vanover vs Miss Svalley 11/25/20 Williams at Mississippi State 12/29/21 Mitchell vs Texas A&M 01/31/23 Contined Sexas A&M 01/31/23 Lonsor Vanover vs Miss Valley 11/25/20 Williams at Mississippi State 12/29/21 Mitchell vs Texas A&M 01/31/23
Junior: 9 Masor Senior+: 11 Jale at Nevada: at Arkansas: Season Opener 3 M SEC Game: 7 JD SEC Tourney: 4 NCAA Tourney: A NCAA Tourney: 4 NCAA Tourney: 4 NCAA Tourney: 4 NCAA Tourney: 4 NCAA Tourney: 4 NCAA Tourney: 5 Neutral Site: 8. Senior+: 8 JD N Junior: 5 (5x) L Senior+: 8 JD N at Nevada: at Arkansas:	n Jonen n Tate 5 5 5 4 8 7 7 6 6 5 7 JD Mason JD Not BJD No BJD Not BJD N	is vs Charlotte 12/07/21 es at Ole Miss 01/11/20 es at Ole Miss 01/11/20 ws Central Arkansas 12/12/12 MOST STEALS: Caleb Martin vs California Baptist 11/19/18 Jordan Caroline at San Diego St 02/12/17 Marqueze Coleman at New Mexico 12/30/15 17x JD Notae vs New Mexico St 03/19/22 JD Notae vs New Mexico St 03/19/22 JD Notae vs Mencer 11/09/21 JD Notae vs Menderbilt 01/04/22 Jaylin Williams vs Texas A&M 01/22/22 10x: last Anthony Black at Kentucky 02/07/23 Notae vs Mercer 11/09/21 Jones vs Texas A&M 01/04/20 e vs Vanderbilt 01/04/21 st US 03/11/22 & Davis vs LSU 03/13/20 Notae vs New Mexico St 03/019/22 ae vs Mercer 11/09/21 st JD Notae at South Carolina tae vs New Mexico St 03/019/22 lils vs Auburn 02/04/20 r Black vs Ole Miss 01/21/23 / at UK 02/07/23 ns vs Texas A&M 01/22/22 vs New Mexico St 03/019/22 IOST BLOCKED SHOTS: Cameron Oliver vs Morehead State 04/01/16 7x Makhel Mitchell at Kentucky 02/07/23 Connor Vanover vs North Texas 11/28/20 Makhel Mitchell at Kentucky 02/07/23 Connor Vanover vs North Fexas 11/28/20 Makhel Mitchell at Kentucky 02/07/23 Connor Vanover vs North Fexas 11/28/20 Makhel Mitchell at Kentucky 02/07/23 Connor Vanover vs North Texas 11/28/20 Makhel Mitchell at Kentucky 02/07/23 Connor Vanover vs Northern 11/91/9 nor Vanover vs Miss Valley 11/25/20 Williams at Mississippi State 12/29/21 Mitchell vs Texas A&M 01/31/23 ast Khi Mitchell & A. Black vs TX A&M 03/10/23
Junior: 9 Masor Senior*: 11 Jale at Nevada: at Arkansas: at Arkansas: SEC Game: 7 Junior: 5 (Denor 1) SEC Tourney: 4 NCAA Tourney: 9 New Tourney: 10 Junior: 5 (5x) Lunior: 5 (5x) Lunior: 5 (5x) Lunior: 6 Jaylin Junior: 5 (5x) Lunior: 8 Junior: 6 Junior: 8 Junior: 7 New Tourney: 4 NCAA	n Jonen n Tate 5 5 5 5 4 8 7 7 6 5 5 7 6 5 5 9 9 9 9 9 9 9 9 9 9 9 9 9 9 9 9 9	is vs Charlotte 12/07/21 ses at 0le Miss 01/11/20 evs Central Arkansas 12/12/12 MOST STEALS: Caleb Martin vs California Baptist 11/19/18 Jordan Caroline at San Diego St 02/12/17 Marqueze Coleman at New Mexico 12/30/15 17x JD Notae vs New Mexico St 03/19/22 JD Notae vs Mercer 11/09/21 JD Notae vs Vanderbilt 01/04/22 Jaylin Williams vs Texas A&M 01/22/22 10x: last Anthony Black at Kentucky 02/07/23 Notae vs Vanderbilt 01/04/20 e vs Vanderbilt 01/04/21 tate vs LSU 03/11/22 & Davis vs LSU 03/13/20 votae vs New Mexico St 03/019/22 ae vs Mercer 11/09/21 st JD Notae at South Carolina tae vs New Mexico St 03/019/22 ills vs Auburn 02/04/20 v Black vs Ole Miss 01/21/23 / at UK 02/07/23 ns vs Texas A&M 01/22/22 ronte Davis vs Bradley 12/17/22 rs New Mexico St 03/019/22 lost Blocked Shots: Cameron Oliver vs Morehead State 04/01/16 7x Makhel Mitchell at Kentucky 02/07/23 Connor Vanover vs North Texas 11/28/20 Makhel Mitchell at Kentucky 02/07/23 Connor Vanover vs Ole Miss 01/27/21 Adrio Bailey vs Valpo 12/27/19 Adrio Bailey vs Valpo 12/27/19 Mitchell vs Texas A&M 01/31/23 st Khi Mitchell & A. Black vs TX A&M 03/10/23 es Moody vs Oral Roberts 03/27/21 Vanover vs North Texas 11/28/20 Williams at Mississippi State 12/29/21 Mitchell vs Texas A&M 01/31/23 es Moody vs Oral Roberts 03/27/21
Junior: 9 Masor Senior+: 11 Jale at Nevada: at Arkansas: at Arkansas: Season Opener SEC Game: 7 JD SEC Tourney: 4 NCAA Tourney: Neutral Site: 8. Neutral Site: 8. Ranked Opp: 4 Frosh: 5 (2x) Ar Soph: 6 Jaylint Junior: 5 (5x) L Senior+: 8 JD N at Nevada: at Arkansas:	n Jonen n Tate 5 5 5 4 8 7 7 7 6 5 5 5 1 4 8 7 7 7 JD Mason of Notal JD No 10 Notal JD Notal	is vs Charlotte 12/07/21 set of Lole Miss 01/11/20 set of Central Arkansas 12/12/12 MOST STEALS: Caleb Martin vs California Baptist 11/19/18 Jordan Caroline at San Diego St 02/12/17 Marqueze Coleman at New Mexico 12/30/15 11/x JD Notae vs New Mexico St 03/19/22 JD Notae vs Mercer 11/09/21 JD Notae vs Mercer 11/09/21 JD Notae vs Mercer 11/09/21 JO Notae vs Mercer 11/09/21 Jones vs Texas A&M 01/04/20 e vs Vanderbilt 01/04/21 tae vs LSU 03/11/22 & Davis vs LSU 03/13/20 Notae vs New Mexico St 03/019/22 ae vs Mercer 11/09/21 st JD Notae at South Carolina tae vs New Mexico St 03/019/22 ills vs Auburn 02/04/20 ills vs Auburn 02/04/20 ills vs Vs Ole Miss 01/21/23 / at UK 02/07/23 ns vs Texas A&M 01/22/22 vronte Davis vs Bradley 12/17/22 vs New Mexico St 03/019/22 IOST BLOCKED SHOTS: Cameron Oliver vs Morehead State 04/01/16 7x Makhel Mitchell at Kentucky 02/07/23 Connor Vanover vs North Texas 11/28/20 Makhel Mitchell at Kentucky 02/07/23 Connor Vanover vs Ole Miss 01/27/21 Adrio Bailey vs Texas Southern 11/19/19 nor Vanover vs Miss Valley 11/25/20 Williams at Mississippi State 12/29/21 Mitchell vs Texas A&M 01/31/23 ast Khi Mitchell & A. Black vs TX A&M 03/10/23 es Moody vs Oral Roberts 03/27/21 r Vanover vs North Texas 11/28/20 st Makhel Mitchell at Kentucky 02/07/23
Junior: 9 Masor Senior+: 11 Jale at Nevada: at Nevada: at Arkansas: Season Opener SEC Opener 3 M SEC Game: 7 J SEC Tourney: 4 NCAA Tourney: 9 Nevada Game: 5 (Neutral Site: 8 Ranked Opp: 4 Frosh: 5 (2x) Ar Soph: 6 Jaylin 1 Junior: 5 (5x) L Senior+: 8 JD N Senior+: 8 JD N Senior+: 8 JD N SEC Tourney: 4 NCAA Tourney: 9 NCAA Tourney:	n Jonen n Tate 5 5 5 5 4 8 7 7 6 5 5 7 3 Color No. 1 1 1 1 1 1 1 1 1 1 1 1 1 1 1 1 1 1 1	is vs Charlotte 12/07/21 ses at 0le Miss 01/11/20 evs Central Arkansas 12/12/12 MOST STEALS: Caleb Martin vs California Baptist 11/19/18 Jordan Caroline at San Diego St 02/12/17 Marqueze Coleman at New Mexico 12/30/15 17x JD Notae vs New Mexico St 03/19/22 JD Notae vs Mercer 11/09/21 JD Notae vs Vanderbilt 01/04/22 Jaylin Williams vs Texas A&M 01/22/22 10x: last Anthony Black at Kentucky 02/07/23 Notae vs Vanderbilt 01/04/20 e vs Vanderbilt 01/04/21 tate vs LSU 03/11/22 & Davis vs LSU 03/13/20 votae vs New Mexico St 03/019/22 ae vs Mercer 11/09/21 st JD Notae at South Carolina tae vs New Mexico St 03/019/22 ills vs Auburn 02/04/20 v Black vs Ole Miss 01/21/23 / at UK 02/07/23 ns vs Texas A&M 01/22/22 vonthe Davis vs Bradley 12/17/22 vs New Mexico St 03/019/22 ills vs Auburn 02/04/20 r Black vs Ole Miss 01/21/23 / at UK 02/07/23 ns vs Texas A&M 01/22/22 vonthe Davis vs Bradley 12/17/22 vs New Mexico St 03/019/22 IOST BLOCKED SHOTS: Cameron Oliver vs Morehead State 04/01/16 7x Makhel Mitchell at Kentucky 02/07/23 Connor Vanover vs Ole Miss 01/27/21 Adrio Bailey vs Valpo 12/21/19 Adrio Bailey vs Texas Southern 11/19/19 nnor Vanover vs Miss Valley 11/25/20 Williams at Mississippi State 12/29/21 Mitchell vs Texas A&M 01/31/23 es Moody vs Oral Roberts 03/27/21 witchell vs Texas A&M 01/31/23 es Moody vs Oral Roberts 03/27/21 st Makhel Mitchell & A. Black vs TX A&M 03/10/23 es Moody vs Oral Roberts 03/27/21 st Makhel Mitchell at Kentucky 02/07/23 Bailey vs Valpo 12/21/19 Tate vs Alabama 02/24/21
Junior: 9 Masor Senior+: 11 Jale at Nevada: at Arkansas: at Arkansas: at Arkansas: Season Opener SEC Game: 7 JD SEC Tourney: 4 NCAA Tourney: Neutral Site: 8. Ranked Opp: 4 Frosh: 5 (2x) Ar Soph: 6 Jaylini Junior: 5 (5x) L Senior+: 8 JD N at Nevada: at Arkansas:	n Jonen n Tate 5 5 5 4 8 7 7 6 6 5 7 JD Nota JD No Nota JD	is vs Charlotte 12/07/21 es at Ole Miss 01/11/20 es at Ole Miss 01/11/20 ws Central Arkansas 12/12/12 MOST STEALS: Caleb Martin vs California Baptist 11/19/18 Jordan Caroline at San Diego St 02/12/17 Marqueze Coleman at New Mexico 12/30/15 17x JD Notae vs New Mexico St 03/19/22 JD Notae vs New Mexico St 03/19/22 JD Notae vs Mercer 11/09/21 JD Notae vs Mercer 11/09/21 JD Notae vs Marderbilt 01/04/22 Jaylin Williams vs Texas A&M 01/22/22 10x: last Anthony Black at Kentucky 02/07/23 Notae vs Mercer 11/09/21 JONES vs Texas A&M 01/04/20 e vs Vanderbilt 01/04/21 tae vs LSU 03/11/22 & Davis vs LSU 03/13/20 Notae vs New Mexico St 03/019/22 ate vs Mexer 11/09/21 st JD Notae at South Carolina tae vs New Mexico St 03/019/22 ate vs Mexico St 03/019/22 vs New Mexico St 03/019/22 lils vs Auburn 02/04/20 v Black vs Ole Miss 01/21/23 / at UK 02/07/23 ns vs Texas A&M 01/22/122 vs New Mexico St 03/019/22 IOST BLOCKED SHOTS: Cameron Oliver vs Morehead State 04/01/16 7x Makhel Mitchell vs Texas A&M 01/31/23 Connor Vanover vs North Texas 11/28/20 Makhel Mitchell at Kentucky 02/07/23 Connor Vanover vs Ole Miss 01/27/21 Adrio Bailey vs Valpo 12/21/19 Adrio Bailey vs Valpo 12/21/19 Adrio Bailey vs Valpo 12/21/19 Adrio Bailey vs Niss Valley 11/25/20 Williams at Mississippi State 12/29/21 Mitchell vs Texas A&M 01/31/23 as Moody vs Oral Roberts 03/27/21 vanover vs North Texas 11/28/20 st Makhel Mitchell at Kentucky 02/07/23 as Moody vs Oral Roberts 03/27/21 vanover vs North Texas 11/28/20 st Makhel Mitchell at Kentucky 02/07/23 Bailey vs Valpo 12/21/19
Junior: 9 Masor Senior+: 11 Jale at Nevada: at Arkansas: Season Opener SEC Opener 3 M SEC Tourney: 4 NCAA Tourney: 9 Med Walton: 7 J Road Game: 5 (Neutral Site: 8 Ranked Opp: 4 Frosh: 5 (2x) Ar Soph: 6 Jaylin 1 Junior: 5 (5x) L Senior+: 8 JD N Arkansas: Season Opener 3 M SEC Tourney: 4 NCAA Tourney: 8 JD N M SEC Tourney: 4 NCAA Tourney: 9 M SEC Tourney: 4 NCAA Tourney: 8 JD N SEC Tourney: 4 NCAA Tourney: 8 JD N SEC Tourney: 4 NCAA Tourney: 9 M Walton: 6 CROad Game: 5 (Neutral Site: 5 Ranked Opp: 4 Frosh: 4 Jaylin Soph: 6 Connor Junior: 3 (2x) le Senior+: 1 M SEC Tourney: 4 M	n Jonen n Tate 5 5 5 5 4 8 7 7 6 5 5 7 3 Cool Jaylin akhel (3x) la (3x)	is vs Charlotte 12/07/21 set of Lemisson 1/11/20 set of Carlotte 12/07/21 JD Notae vs New Mexico St 03/19/22 JD Notae vs Mercer 11/09/21 JD Notae vs Mercer 11/09/21 JD Notae vs Mercer 11/09/21 JO Notae vs Mercer 11/09/21 JO Notae vs Mercer 11/09/21 JO Notae vs Mercer 11/09/21 Jones vs Texas A&M 01/22/22 JONE 12/07/23 Source 11/09/21 JONE 12/07/25 JONE 12/07/26

LAM	UA	ME HIG		
t Novada	110	MOST POINT		W 110 70
it Nevada:		s Fresno State 12/09 s UMass 11/23/18	9/15	W, 119-70 W, 110-87
	108 \	s Holy Names 11/30,		W, 108-57
		t New Mexico 01/07/ s UNLV 02/08/17	17	W, 105-104 (OT) W, 104-77
		t Wyoming 01/24/18		L, 103-104 (20T)
	102 v	s Fresno State 01/31	/18	W, 102-92
		t UNLV 02/28/18 s Colorado State 01	/22/10	W, 101-75 W, 100-60
t Arkansas:		s Mississippi Valley		W, 142-62
	101	at South Carolina 03	/02/21	W, 101-73
		/s Central Arkansas /s San Jose State 12		W, 100-75 W. 99-58
	99	at Georgia 02/02/22	,,	W, 99-73
		/s Georgia 01/09/21 /s LSU 03/04/20		W, 99-69 W, 99-90
		T FIELD GOAL	S MADE	:
t Nevada:		s UMass 11/23/18		
		s Fresno State 12/09 s Holy Names 11/30		
	38 \	s San Jose State 0/		
t Arkanaa		s UNLV 02/08/17	11/2E/20	
nt Arkansas		/s Mississippi Valley at Georgia 02/02/22	11/25/20	
	40	/s Central Arkansas		
М		/s Central Arkansas IELD GOALS <i>A</i>		FD.
t Nevada:		t UNLV 02/20/16	A I LIVIP'I	LV.
	77 v	s Colorado State 02		
		t New Mexico 01/07/ x last vs Wyoming (
nt Arkansas		/s Mississippi Valley		
	77	s Oral Roberts 12/2		
		at LSU 01/13/21 /s Central Arkansas	12/12/20	
В		IELD GOAL PE		GE:
t Nevada:		0-65) vs UMass 1		-
			State 12/09/1 mes 11/30/15	
	.593 (32-54) at Utah Sta	te 02/17/18	
4.4-1			state 01/31/1	8
it Arkansas:	.638 (.627 (37-58) vs Georgia 32-51) at Kentuck		
	.627 (37-59) vs San Jos	e State 12/0	3/22
		35-59) - vs Oklahon 34-59) - vs Florida (
	.571 (3	6-63) at Vanderb	ilt 01/23/21	
МО	.569 (ST 3-1	29-51) vs Louisvill Point Field (IADE.
t Nevada:		t Pacific 11/18/17	JUALJ IV	IAVL.
		s Pacific 11/09/18		
		t Air Force 01/06/18 t Santa Clara 11/15/1	7	
	15 a	t New Mexico 01/07/	17	
it Arkansas		/s Mississippi Valley at Georgia 02/02/22	11/25/20	
		at South Carolina 03	3/02/21	
		at Texas A&M 03/07/		
MOCT		vs Gardner-Webb 11/ NT FIELD GOA		EMPTED.
MUSI It Nevada:		's South Dakota Sta		EMPIED:
	37 a	t Fesno State 01/12/	19	
		's San Jose State 02 's San Jose State 01		
		t Pacific 11/18/17	107/17	
nt Arkansas		vs Mississippi Valley		
	34	/s Lipscomb 12/05/2 at South Carolina 03	0 1/02/21	
	33	s Southern 12/09/2)	
		at Texas A&M 03/07/		
		NT FIELD GOA		
at Nevada:	.600 (.588 (ad State 03/ State 12/27/17	
	.579 (1-19) vs Souther	n Ilinois 12/2	
4 Apl	.550 (
t Arkansas	.667 (615 (8		:5/20 s State 12/0:	3/22
	.571 (1	2-21) vs Georgia	01/09/21	.,
	.550 (.536 (
	.524 (1			
	MOST	FREE THROV	VS MADI	E:
t Nevada:	39 v	s Morehead State 0	4/01/16	
		's Rhode Island 11/13 's Tulsa 11/22/18	/1/	
		t Wyoming 01/14/17		
t Arkansas	36	/s LSU 03/04/20		
		/s Elon 12/21/21	- 1	
	28	/s West Virginia 01/2	9/22	

M	OST FREE THROWS ATTEMPTED:	
at Nevada:	45 vs Morehead State 04/01/16	
	44 vs Rhode Island 11/13/17	
	43 at Pacific 11/21/15 42 vs Tulsa 11/22/18	
at Arkansas	54 vs LSU 03/04/20	
	43 vs Alabama 02/24/21 40 vs South Carolina 01/29/20	
	39 at Missouri 02/08/20	
	36 at Tennessee 02/11/20	
at Nevada:	EST FREE THROW PERCENTAGE: .929 (13-14) vs Loyola-Chicago 03/22/18	
at morada.	.929 (13-14) at Cal State Fulerton 11/28/15	
at Arkansas	.900 (18-20) at Pacific 11/18/17 1.000 (11-11) vs Duke 03/26/22	
at minanous	.944 (17-18) vs Oklahoma 12/11/21	
	.944 (17-18) at LSU 01/08/20 .929 (13-14) vs Mississippi State 02/02/21	
	.923 (12-13) at South Carolina 03/02/21	
	.917 (11-12) vs South Dakota 11/22/19	
at Nevada:	MOST REBOUNDS: 61 at Pacific 11/21/15	
	60 vs Fresno Pacific 12/09/15	
	57 vs Fresno State 02/13/16 53 at UNLV 02/20/16	
	50 vs San Jose State 12/28/16	
at Arkansas	58 Oral Roberts 12/20/20 58 vs Mississippi Valley 11/25/20	
	54 vs Lipscomb 12/05/20	
	47 vs UNCG 12/06/22 47 vs Central Arkansas 12/01/21	
	MOST OFFENSIVE REBOUNDS:	
at Nevada:	25 at Pacific 11/21/15	
	19 vs Fresno Pacific 12/09/15 19 vs Fresno State 02/13/16	
	19 vs Florida 03/21/19	
at Arkansas	24 vs Oral Roberts 12/20/20 21 at Alabama 02/12/22	
	20 at Texas A&M 01/08/22	
	20 vs Mississippi Valley 11/25/20 18 vs Cincinnati 11/23/21	
	18 vs Oral Roberts 03/27/21	
	MOST DEFENSIVE REBOUNDS:	
at Nevada:	43 vs Fresno State 02/13/16 42 vs San Jose State 12/28/16	
	41 vs Fresno Pacific 12/09/15	
at Arkansas	40 vs Little Rock 11/16/18 44 vs Lipscomb 12/05/20	
dt Ai kullous	39 vs UNCG 12/06/22	
	38 vs Mississippi Valley 11/25/20 36 vs LSU 02/27/21	
	36 vs Valparaiso 12/21/19	
at Navada	MOST ASSISTS:	
at Nevada:	29 vs Holy Names 11/30/15 27 at Santa Clara 11/15/17	
	25 vs Illinois State 11/29/17	
	25 at New Mexico 01/07/17 24 vs UC Davis 12/19/17	
at Arkansas	26 vs Georgia 02/21/23	
	26 vs Central Arkansas 12/12/20 26 vs Mississippi Valley 11/25/20	
	23 at Georgia 02/02/22	
	23 vs Gardner-Webb 11/13/21 22 vs San Jose State 12/03/22	
	22 vs Central Arkansas 12/01/21 22 at Vanderbilt 01/23/21	
	MOST STEALS:	
at Nevada:	15 vs San Jose State 01/09/19	
	15 vs Utah State 01/02/19	
	13 at New Mexico 12/30/15 12 vs New Mexico 01/28/17	
at Arkansas	16 vs Bradley 12/17/22	
	16 vs Central Arkansas 12/01/21 15 vs UNC Asheville 12/21/22	
	15 at Georgia Tech 11/25/19	
	14 vs South Dakota State 11/16/22 14 vs Texas A&M 01/22/22	
	14 vs Auburn 02/04/20 14 vs Rice 11/05/19	
	MOST BLOCKED SHOTS:	
at Nevada:	11 at Oregon State 12/05/15	
	10 at Wyoming 01/20/16 10 vs Holy Names 11/30/15	
	9 vs UNLV 03/08/18	
at Arkaness	9 at New Mexico 01/07/17	
at Arkansas	13 vs Texas A&M 01/31/23 11 vs Texas A&M 03/10/23	
	11 vs Alabama 02/24/21 10 vs Elon 12/21/21	
	10 vs Texas Southern 11/19/19	

	NUSS T	AMS I	N THE I	(CAA/C	:ONFERI	NCE ST	ATS	
	2015-16	2016-17	2017-18	2018-19	2019-20	2020-21	2021-22	2022-23
A-Turnover Ratio	232 / 9	13/1	2/1	15/1	140 / 4	103/2	110/4	208 / 11
Assists/Gm Blocks/Gm	220/9	32/1 64/3	27 / 2 74 / 2	75/ 3 100/ 2	226 / 10 84 / 9	80 / 4 17 / 4	116 / 7 71 / 8	192 / 8 14 / 4
FG Pct	251/9	146/5	60/3	68/4	147 / 6	100/4	71 / 8 218 / 10	60/2
FG Pct Defense	28/2	120 / 7	140 / 4	42/3	169 / 12	70 / 5	58 / 4	94/7
FT Attempts	2/1	13 / 1	16 / 2	16/1	8 / 2	5/1	1/1	17/3
FT Made	1/1	24 / 2	9/2	17 / 1	3/1	2/1	1/1	30 / 4
FT Pct	43 / 2	159 / 6	66/2	167 / 6	102/6	68 / 4	32/1	247 / 10
Fouls/Gm Def Reb/Gm	275 / 8	35/1	95/ <u>1</u> 92/6	126/3	311 / 11 287 / 12	131/3	189 / 6 52 / 3	326 / 14
Off Reb/Gm	19/1 76/2	31 / 2 132 / 3	255/7	31/2 205/6	325 / 14	33 / Z 44 / 8	52 / 3 107 / 11	162 / 5 149 / 12
Total Rebs/Gm	18/1	41/1	171/6	72/4	322 / 14	18/2	50 / 5	146/10
Reb Margin	4/2	72/1	232 / 81	97/3	342 / 14	56/3	89/6	110/6
Scoring Defense	177 / 5	151 / 6	191 / 6	55/1	185 / 9	189 / 8	145 / 9	1113 / 6
Scoring Margin	117 / 5	39/1	27/1	9/1	70 / 4	24/1	53/5	77/5
Scoring Offense Steals/Gm	113 / 5 98 / 3	37 / 1 262 / 8	18 / Z 174 / 6	28 / 1 172 / 4	56 / 5 41 / 1	11 / Z 48 / 4	50 / 4 72 / 8	119 / 4
3 Pt FG Att	176 / 8	37 / 2	29/2	51/2	115/5	26/3	105/7	340 / 14
3 PT FG/Game	323 / 11	33 / 2	31/3	74/3	143 / 4	169 / 5	279 / 11	342 / 14
3 PT FG Pct	314 / 11	42/1	26/2	155/6	175/5	198 / 7	320 / 11	315 / 12
3 Pt FG Defense	59 / 2	18/2	20/1	113 / 3	1/1	174 / 9	125 / 11	40 / 5
Turnover Margin	184 / 5	169/7	22/2	22/1	9/1	58/2	40/4	68 / 4
Turnovers Forced Turnovers/Gm	154 / 5 208 / 7	306 / 10 26 / 2	191/6	127 / 3 13 / 1	29/1 47/1	52 / 7 151 / 3	42 / 5 133 / 4	56 / 3 212 / 10
W-L Pct	93/3	17/1	17/1	7/1	89/5	17/2	36/4	108/8
	,v ₁ •	,-	,.	IDNU	VERS	,-	40 / 1	100 0
at Nevada:	21	at Te	as Tec	h 12/05	/17			
	21 20		rehead esno Pa		03/30/16 /09/15	ó		
	20	at Sa	n Diego	State	03/11/16			
at Arkansas	21 21		ssouri ce 11/05		3			
	20 20	vs Sc	outh Da	kota St	ate 11/16	/22		
	20	at Te	ssouri nnesse	e 01/06	5/21			
	20		istin Pe					
at Nevada:	38		10ST chita St					
	30		w Mexi w Mexi					
	30 28		w mexi ah Stat					
at Arkansas	33 32		ssouri ssouri					
	30	at Va	nderbi	It 01/14				
	28 28		ouri 01/ xas A&I		7/20			
OPPO			JAN orgia 0			HS (at A	rk):
POINTS	99 97		orgia u nderbil					
	92 90		U 01/13/ eightor		22			
	90	at Ala	bama	01/16/2				
FG MADE	90 38		U 03/04 orgia 0		1			
I O MADL	34	at LS	J 01/13/	21				
	32 31		lahoma AST vs		22 03/23/23	3		
FG ATTEMPTS			burn 0			,		
	76 76		kas A&N U 02/21		/23			
	72	vs LS	U 03/02	2/22				
	72 72				12/03/21 y 11/25/2	.0		
	72	vs Va	lparais	o 12/21/	19		los	
FG PCT		8 (30-5 5 (31-53			sippi Sta ton 11/22		/20	
	.574	1 (31-54) vs	UConn	03/23/2	3		
		1 (32-56 7 (38-6)			ma 12/10 a 02/29/			
0 DT 1115 =	.56	4 (31-55	i) at	Texas <i>l</i>	A&M 01/0			
3 PT MADE	17 15		rthern abama					
	15	at Au	burn 12	/30/20				
	14 13		ntucky AST vs (21 ma 12/11,	/21		
3 PT ATT	39	vs Mi	ssissip	oi Valle	y 11/25/2			
	37 33		rthern abama					
	32	vs Au	burn 0	2/08/2	2			
	32	dt MI	ssouri (JZ/ 13/Z	1			

3 PT PCT	.667 (12-18) at Tennessee 03/05/22
	.600 (6-10) vs Mississippi State 02/11/23 .591 (13-22) vs Oklahoma 12/11/21
	.591 (13-22) vs Oklahoma 12/11/21 .556 (10-18) at Vanderbilt 01/14/23
	.538 (14-26) at Kentucky 02/09/21
FT MADE	34 at Missouri 02/08/20
FIMADE	30 at Missouri 01/18/23
	29 at Vanderbilt 01/14/23
	28 vs Missouri 01/02/21
FT ATTEMPTS	44 at Missouri 02/08/20
I I AI I LMII 13	40 at Missouri 02/00/20
	39 vs Missouri 01/02/21
	36 at Vanderbilt 01/14/23
	36 vs Alabama 01/11/23
FT PCT	1.000 (13-13 at Ole Miss 01/26/22
11101	1.000 (14-14) vs Florida 02/16/21
	.962 (25-26) at Ole Miss 01/11/20
	.950 (19-20) vs Texas A&M 101/22/22
	.947 (18-19) vs LSU 03/02/22
REBOUNDS	60 vs Auburn 02/08/22
	53 at LSU 01/08/20
	52 at Missouri 02/08/20
	51 vs Missouri 01/02/21
OFF REB	24 vs Texas A&M 01/31/23
011 1125	24 vs Auburn 02/08/22
	23 at LSU 01/08/20
	22 vs LSU 03/02/22
DEF REB	41 vs Missouri 01/02/21
J	37 at Georgia Tech 11/25/19
	36 vs Auburn 02/08/22
	35 vs Kentucky 01/18/20
ASSISTS	22 vs UConn 03/23/23
	18 at Tennessee 02/28/23
	18 vs Texas A&M 03/12/22
	18 vs Oklahoma 12/11/21
	18 at Kentucky 02/09/21
	18 at Alabama 01/16/21
	17 9x LAST vs Creighton 11/22/22
STEALS	13 at Missouri 01/18/23
	12 vs Auburn 03/09/23
	12 at Mississippi State 12/29/21
	12 at Alabama 01/16/21
	11 2x - LAST at Tennessee 02/28/23
BLOCKS	9 at Texas A&M 01/08/22
	9 vs Auburn 01/20/21
	9 at Tennessee 01/06/21
	7 3x - LAST: at Auburn 01/07/23
TURNOVERS	30 vs Fordham 11/11/22
	27 vs Bradley 12/17/22
	27 vs Rice 11/05/19
	26 vs Mississippi State 02/02/21
FOULS	35 vs LSU 03/04/20
	33 vs South Carolina 01/29/20
	32 vs Alabama 02/24/21
	31 at Kentucky 02/07/23

ARK TEAM GAME LOWS (w/Muss):

FEWEST PTS	53 vs New Mexico State 03/19/22
	56 at Texas A&M 02/15/23
	57 at Tennessee 02/28/23
	57 at LSU 12/28/22
	58 vs Tennessee 02/19/22
	59 3x LAST at Auburn 091/07/23
FEWEST FG	14 vs New Mexico State 03/19/22
	15 at Tennessee 02/11/20
	18 at Tennessee 02/28/23
	18 vs UNCG 12/06/22
	18 vs Tennessee 02/19/22
FEWEST FGA	45 vs North Texas 11/12/19
	46 vs Austin Peay 12/03/19
	48 vs Mississippi State 02/11/23
	49 at Tennessee 02/28/23
	49 at Tennessee 02/11/20
	50 3x in 2022-23 - LAST vs Auburn 03/09/23
LOWEST FG%	.275 (14-51) vs New Mexico State 03/19/22
	.268 (19-71) vs Missouri 01/02/21
	.305 (18-59) vs Tennessee 02/19/22
	.306 (15-49) at Tennessee 02/11/20
	.314 (22-70) at Alabama 02/12/22
FEWEST 3PT FG	0 vs South Carolina 01/18/22
	1 vs Oral Roberts 03/27/21
	2 vs Florida 02/18/23
	2 vs Florida 02/18/23 2 vs Alabama 01/11/23 2 at Auburn 01/07/23 2 vs San Diego State 11/23/22 2 vs Fordham 11/11/22 2 vs Mississippi State 02/02/21
	2 at Auburn 01/07/23
	2 vs San Diego State 11/23/22
	2 vs Fordham 11/11/22
FEWEST 3 FGA	9 at Kentucky 02/07/23
	9 vs Oral Roberts 03/27/21
	9 vs TCU 01/25/20
	10 at Alabama 02/25/23
	10 vs Florida 02/18/23
	10 vs Alabama 01/11/23

OWEST 3 PT%	.000 (0-11) vs South Carolina 01/18/22 .111 (1-9) vs Oral Roberts 03/27/21
	.125 (2-16) at Auburn 01/07/23
	.125 (2-16) vs Fordham 11/11/22
	.118 (2-17) vs Mississippi State 02/02/21 .136 (3-22) vs Kansas State 11/22/21
FEWEST FT	4 at Georgia 02/02/22
	4 at Oklahoma State 01/30/21 5 at LSU 12/28/22
	5 at LSU 12/28/22 6 at Mississippi State 01/22/20
FEWEST FTA	7 at Georgia 02/02/22
	7 at Oklahoma State 01/30/21
	8 at Ole Miss 01/26/22 8 vs Central Arkansas 12/12/20
LOWEST FT%	.471 (8-17) vs Southern 12/09/20
	.500 (7-14) at Texas A&M 02/15/23
	.500 (5-10) at LSU 12/28/22 .500 (13-26) vs Central Arkansas 12/01/21
	.529 (9-17) vs Ole Miss 01/21/23
	.533 (8-15) vs South Dakota State 11/16/22
FEWFOT DEDO	.533 (8-15) vs Vanderbilt 01/15/20
FEWEST REBS	23 vs Missouri 02/22/20 24 vs North Texas 11/12/19
	24 at LSU 01/08/20
	25 vs Duke 03/26/22
FEWEST OFF REB	25 at Texas A&M 03/07/20 2 vs Missouri 02/22/20
TEWEST OFF RED	3 vs New Mexico State 03/19/22
	3 at LSU 01/08/20
	3 at Georgia Tech 11/25/19 4 3x - LAST: vs Georgia 02/21/23
FEWEST DEF REB	
. Emeor Der Meb	15 at Florida 02/18/20
	17 vs Oklahoma 12/10/22
	17 vs Duke 03/26/22 18 vs Texas A&M 03/10/23
	18 vs Kentucky 03/04/23
	18 at Tennessee 02/11/20 18 vs TCU 01/25/20
FEWEST ASSISTS	18 vs TCU 01/25/20 4 vs Illinois 03/16/23)
TEMEST NOOIOTO	4 at Texas A&M 02/15/23
	4 vs Troy 11/28/22
	6 at Alabama 02/25/23 6 at Tennessee 02/11/20
	7 5x LAST vs UConn 03/23/23
FEWEST STEALS	0 vs Texas Tech 03/21/21
	vs New Mexico State 03/19/22 at Tennessee 01/06/21
	3 at Vanderbilt 01/14/23
	4 6x - LAST: at Baylor 01/28/23
FEWEST BLOCKS	0 at Alabama 02/12/22
	1 vs New Mexico State 03/19/22 1 vs Texas Tech 03/21/21
	1 vs Georgia 01/09/21
	1 vs Northern Kentucky 11/30/19
	1 vs South Carolina 01/29/20 1 vs Mississippi State 02/15/20
	1 at Florida 02/18/20
FEWEST TO	5 vs New Mexico State 03/19/22
	5 vs Northern Iowa 11/17/21
	5 vs LSU 03/04/20 6 vs Kentucky 03/04/23
	6 at Florida 02/22/22
	6 vs Mississippi State 02/05/22
	6 at Kentucky 02/09/21 6 at Georgia 02/29/20
FOULS	6 vs Mercer 11/09/21
	10 vs Southern 12/09.20
	12 vs Florida 02/18/23 12 vs Oklahoma 12/10/22
	12 vs Mississippi Valley 11/25/20

OPP GAME LOWS (w/Muss at ARK):

<u> </u>	
FEWEST PTS	40 vs LSU 01/24/23
	43 vs Missouri 01/12/22
	43 vs Rice 11/05/19
	43 vs North Texas 11/12/19
	44 vs Southern 12/09/20
FEWEST FG	14 vs LSU 01/24/23
	14 vs Missouri 01/12/22
	15 vs Mississippi State 02/02/21
	15 vs Lipscomb 12/05/20
	16 vs Tennessee 02/19/22
	16 vs Rice 11/05/19
FEWEST FGA	44 vs Louisville 11/21/22
	45 vs Bradley 12/17/22
	45 vs Fordham 11/11/22
	45 vs Texas A&M 01/04/20
	46 at Florida 02/18/20
LOWEST FG%	.254 (15-59) vs Lipscomb 12/05/20
	.259 (14-54) vs LSU 01/24/23
	.271 (16-59) vs Tennessee 02/19/22
	.286 (18-63) vs Southern 12/09/20
	.286 (16-56) vs Rice 11/05/19
	.292 (14-48) vs Missouri 01/12/22

FEWEST 3PT FG	1 vs Texas A&M 03/10/23 1 vs LSU 01/24/23
	1 vs Ole Miss 01/27/21
	1 vs Southern 12/09/20
FEWEST 3 FGA	2 9x - LAST: vs UNC Asheville 12/21/22 7 vs Mississippi State 02/15/20
TEMESTOTOA	9 vs LSU 01/24/23
	10 vs Texas A&M 03/10/23
	10 vs Duke 03/26/22 11 vs Texas Southern 11/19/19
LOWEST 3 PT%	.063 (1-116) vs Ole Miss 01/27/21
	.077 (1-13) vs Southern 12/09/20
	.080 (2-25) vs Rice 11/05/19 .100 (1-10) vs Texas A&M 03/10/23
	.111 (1-9) vs LSU 01/24/23
	.111 (2-18) vs San Diego State 11/23/22 .118 (2-17) vs North Texas 11/12/19
	.10 (2-17) VS NOI (11 TEXAS 11/12/19 .125 (2-16) VS Missouri 01/12/22
	.125 (2-16) vs Montana 11/16/19
FEWEST FT	3 vs Alabama 02/24/21 3 vs Mississippi Valley 11/25/20
	5 vs Elon 12/21/21
	6 vs Ole Miss 01/21/23
	6 at LSU 12/28/22 6 vs San Jose State 12/0322
	6 vs New Mexico State 03/19/22
EEWEAT ETA	6 vs LSU 02/27/21
FEWEST FTA	3 vs Alabama 02/24/21 6 vs Mississippi Valley 11/25/20
	9 vs Elon 12/21/21
	9 vs Oklahoma 12/10/22
LOWEST FT%	10 3x LAST vs New Mexico State 03/19/22 .375 (3-8) vs Alabama 02/24/21
20112011170	.462 (6-13) vs Ole Miss 01/21/23
	.467 (7-15) vs Central Arkansas 12/01/21
	.471 (8-17) vs Auburn 02/08/22 .500 (6-12) at LSU 12/28/22
	500 (6-12) at LSU 12/28/22 500 (9-18) vs UNC Asheville 12/21/22 500 (12-24) vs South Carolina 01/18/22 500 (6-12) vs Suth Carolina 01/18/22
	.500 (12-24) vs South Carolina 01/18/22
	.500 (6-12) vs LSU 02/27/21 .500 (9-18) at Indiana 12/29/19
FEWEST REBS	19 vs Auburn 03/09/23
	21 vs Charlotte 12/01/21 22 vs Mercer 11/09/21
	23 at Missouri 01/18/23
	23 vs Missouri 01/04/23
FEWEST OFF REBS	25 vs Florida 02/18/23 4 vs Charlotte 12/01/21
TEMEST OF REDO	4 vs Mercer 11/09/21
	4 vs Mississippi State 02/15/20 4 vs Vanderbilt 01/15/20
	5 7x - LAST: vs New Mexico State 03/19/22
FEWEST DEF REB	
	14 vs Missouri 01/04/23 16 at Missouri 01/18/23
	17 vs Florida 02/18/23
	17 vs Charlotte 12/01/21
FEWEST ASSISTS	18 3x LAST - vs San Jose State 12/03.22 4 vs Louisville 11/21/22
. Littor Addidly	5 at Baylor 01/28/.23
	5 vs Southern 12/09/20
	6 vs Georgia 02/21/23 6 vs LSU 01/24/23
	6 vs Florida 02/16/21
	6 at Ole Miss 01/11/20 6 at Missouri 02/08/20
FEWEST STEALS	0 vs Vanderbilt 01/15/20
	1 vs Vermont 03/19/22
	1 vs Cincinnati 11/23/21 1 at Kentucky 02/09/21
	1 at LSU 01/08/20
FEWENT B: :::	2 3x: LAST vs Mississippi State 02/05/22
FEWEST BLKS	0 vs Fordham 11/11/22 0 vs Hofstra 12/18/21
	0 vs Georgia 01/09/21
	0 Southern 12/09/20
	0 vs North Texas 11/12/19 0 vs Austin Peay 12/03/19
	1 15x LAST: vs Georgia 02/21/23
FEWEST TO	5 at Tennessee 01/06/21
	6 vs Vermont 03/19/22 7 vs Lipscomb 12/05/20
	8 at Baylor 01/28/.23
	8 at Auburn 01/07/23 8 vs I SU 02/27/21
FEWEST FOULS	8 vs LSU 02/27/21 12 at Tennessee 01/06/21
. 225. 1 0020	12 vs Central Arkansas 12/12/20
	14 6x - LAST: at Georgia 02/02/22

MUSSELMAN MILESTONE COLLEGIATE WINS

OVERALL

1	11/13/15	vs Coastal Carolina (Honolulu, Hawaii)	73-56
		Colorado State (Reno, Nev.)	100-60
200	02/07/23	at Kentucky (Lexington, Ky.)	88-73
200	02/01/23	at Kentucky (Lexington, Ky.)	88-1

AT ARKANSAS

1 11/05/19 Rice (Fayetteville, Ark.) 91-43 50 11/23/21 vs Cincinnati (Kansas City, Mo.) 73-67

MUSSELMAN PLAYERS OF NOTE

CODY MARTIN

• Charlotte Hornets (Free Agent) • 2019-pres.

2x All-Mountain West (2018 and 2019)

CALEB MARTIN

NEVADA

NEVADA

- · Hornets (2019 2nd Rd / 36th pick) · Heat 2021-pres.
- 2x First Team All-America (2018 and 2019)

JORDAN CAROLINE

NEVADA

• 3x First Team All-Mountain West (2018 and 2019)

CAM OLIVER

NEVADA

- · Rockets (2021 Free Agent)
- · Led Australian NBL in rebounding in 2020

JALEN HARRIS

NEVADA

• Toronto Raptors (2nd Rd / 59th pick) • 2020

ISAIAH JOF

ARKANSAS

• 76ers (2nd Rd • 49th pick) 2020-22; Thunder 2022-pres. **ARKANSAS**

MASON JONES

· Rockets, 76ers & Lakers (2021 Free Agent)

· 2020 All-American & 2020 SEC Player of the Year

MOSES MOODY **ARKANSAS**

- Golden State Warriors (1st Rd •14th pick) 2021
- 1st "one-and-done" in Arkansas history
- · 2021 All-American & 2021 SEC Freshman of the Year JD NOTAE

ARKANSAS • 2021 6th Man of the Year • Bleacher Report's National & SEC

· 2022 All-American and consensus 1st team All-SEC

STANLEY UMUDE

• Detroit Pistons (2023 free agent)

JAYLIN WILLIAMS • OKC Thunder (2nd Rd • 34th pick)

1st team All-SEC / Defensive All-SEC

ANTHONY BLACK

ARKANSAS

ARKANSAS

ARKANSAS

- Orlando Magic (1st Rd 6th pick)
- · 2nd team All-SEC / SEC All-Freshman Team

NICK SMITH JR.

ARKANSAS

· Charlotte Hornets (1st Rd · 27th pick)

JORDAN WALSH

ARKANSAS

· Boston Celtics (2nd Rd · 38th pick)

RICKY COUNCIL IV

ARKANSAS

- · Philadelphia 76ers (free agent)
- · 2nd team All-SEC

IN HIS FIRST EIGHT YEARS AS A **COLLEGIATE HEAD COACH**

- » Twice led the NCAA in FT Made (2016 & 2022)
- Led the NCAA in FT Attempts (2022)
- Led the NCAA in 3-pt FG Pct Defense (2020)
- Ranked 1st (4x) or 2nd (3x) seven times in the league in FT Made
- Ranked 1st (5x) or 2nd (2x) seven times in the league in FT Attempts
- 8x Ranked among NCAA top 25 in FT Atts AND 7x in FT Made
- 4x Led the league in Scoring Margin (2017, '18, '19, '21)
- 4x Led the league in Fewest Turnovers (2017, '18, '19, '20)
- 3x Led the league in Overall W-L Percentage (2017, '18, '19)
- 3x Led the league in Assist-To-TO Ratio (2017, '18, '19)
- » 3x In NCAA top 20 in 3PTFG% Defense (2017, '18, '20)

OTHER TEAM HIGHLIGHTS

- » 2nd in the NCAA in Assist-To-TO Ratio (2018)
- 2nd in the NCAA in Total Rebounds (2016)
- 2nd in the NCAA in Free Throws Made (2021)
- » 3rd in the NCAA in Total Blocked Shots (2016)
- » 4th in the NCAA in Rebound Margin (2016)
- » 4th in the NCAA in Fewest TO Per Gm (2018)

PLAYER HIGHLIGHTS

- No Players in the NBA in 8 yrs as college coach
 Ax Players led his league in 3-PT FG Made
- 3x Player led his league in points scored
- 4 All-Americans
 - (Caleb Martin 2x, Mason Jones. Moses Moody, JD Notae)
- » 21 All-Conference Honors

Scoring Below 50 Points:

- At Arkansas

- » 7 All-Defensive Team Honors
- » 3 Conference Newcomers of the Year
- » 3 Conference 6th Man Award
- » 2 Conference Players of the Year
- » 2 Conference Freshman of the Year
- » 1 Conference Defensive Player of the Year

0-0

..0-0

0-0 at Δrkansas

BEST WINNING PERCENTAGE

active NCAA Division I head coaches (min 5 yrs • Division I wins - Thru 2022-23 Season)

1	Mark Few, Gonzaga	688-135	.836	24 yrs
2	Bill Self, Kansas	787-237	.769	30 yrs
3	Brian Dutcher, San Diego St.	151-47	.763	6 yrs
4	John Calipari, Kentucky	790-251	.759	31 yrs
5	Chris Jans, Mississippi State	164-57	.742	7 yrs
6	ERIC MUSSELMAN, ARKANSAS	205-76	.730	8 yrs
7	Thad Matta, Butler	453-172	.725	18 yrs
8	Tony Bennett, Virginia	410-158	.722	17 yrs
9	Darian DeVries, Drake	122-48	.718	5 yrs
•	Dallali Deviles, Diake	122 40	.110	Jyis
10	Bob Richley, Furman	139-55	.716	7 yrs



MUSSELMAN RECORD • POINTS ALLOWE

Opponent Sc	ores Below 50 Points:	12-0
- At Arkansas.	••••••	10-0
Home:	10-0	9-0 at Arkansas
Away:	1-0	0-0 at Arkansas
Neutral:	1-0	1-0 at Arkansas
Opponent Sc	ores 50-59 Points:	39-1
 At Arkansas. 		21-0
	27-1	
	9-0	
Neutral:	3-0	2-0 at Arkansas
Opponent Sc	ores 60-69 Points:	76-11
- At Arkansas.	••••••	32-5
Home:	46-0	21-0 at Arkansas
Away:	13-6	2-4 at Arkansas
Neutral:	17-5	9-1 at Arkansas
Opponent Sc	ores 70-79 Points:	58-26
- At Arkansas.		26-16
Home:	29-7	12-6 at Arkansas
Away:	17-15	7-8 at Arkansas
Neutral:	12-4	7-2 at Arkansas
Opponent Sc	ores 80-89 Points:	18-25
- At Arkansas.		5-15
Home:	7-5	2-3 at Arkansas
Away:	8-14	3-7 at Arkansas
Neutral:	3-6	0-5 at Arkansas
Opponent Sc	ores 90-99 Points:	2-8
- At Arkansas.		1-5
Home:	2-2	1-0 at Arkansas
Away:	0-4	0-4 at Arkansas
Neutral:	0-2	0-1 at Arkansas
Opponent Sc	ores 100 or More Points	s: 1-2
 At Arkansas. 		0-0
	0-0	
Away:	1-2	0-0 at Arkansas
Neutral:	0-0	0-0 at Arkansas

MUSSELMAN RECORD • POINTS SCORED

	0-0	
	0-0	
Neutral:	0-0	0-0 at Arkansas
Scoring 50-	59 Points:	1-13
Home:	0-1	0-0 at Arkansas
Away:	0-10	0-5 at Arkansas
Neutral:	0-10 1-2	1-0 at Arkansas
Scoring 60-	69 Points:	24-25
- At Arkansas		16-14
	14-6	
Away:	6-11	4-5 at Arkansas
	4-8	1-5 at Arkansas
Scoring 70-7		74-25
- At Arkansas	41-6	36-14
Home:	41-6	22-4 at Arkansas
Away:	15-14	3-8 at Arkansas
	18-5	14-2 at Arkansas
Scoring 80-	89 Points:	67-8
- At Arkansas		25-6
Home:	39-0	16-0 at Arkansas
Away:	17-5	5-4 at Arkansas
	11-3	
Scoring 90-	99 Points:	27-1
	,	
	17-0	
Away:	9-1	3-0 at Arkansas
	1-0	
Scoring 100	or More Points:	11-1
 At Arkansas 	,	3-0
Home:	7-0	2-0 at Arkansas
Away:		1-0 at Arkansas
Noutral:	1-0	0-0 at Arkansas
1Cuti ui	I-U	0 0 at Alkalisas



G • 6-5 • 185 • Grad. Sr. (2) || Hillside, N.J. (Trenton Catholic / Temple)

Pronounced: KAY-lif


@khalifbattle24 @khalifmalikbattle

Including 2023-24, has TWO years of collegiate eligibility Graduated from Temple (Summer '23) - Adult & Organizational Development
Pursuing a second undergraduate degree from Arkansas in Food, Health & Nutrition
Born on June 24, 2000, in Hillside, N.J. • Son of Gary & Daniella Battle • Brother: Tyus played at Syracuse. Sister: GiGi

• In 2022-23, Battle averaged a team-best 17.9 points in 27 games, including 13 games with 20plus points, and ranked 10th in the NCAA in free throw percentage ... In his collegiate career, Battle has played in 69 games (19 starts) and scored 871 points, averaging 12.6 points and 3.2 rebounds. He has shot 40.6% from the field, 35.4% from 3-point and 84.1% from the free throw line.

DOUBLE-DOUBLES (3)

	,	,
SOPHOMORE (at Temple)		(3)
01/26/21 • TULSA	22 pts	11 reb
02/21/21 • SOUTH FLORIDA	32 pts	10 reb
03/11/21 • vs South Florida	18 pts	10 reb



BATTLE'S PERSONAL BESTS

Season: Career: 32 vs South Florida (02/21/21)

FG MADE

Season: Career: 10 (2x) LAST vs Richmond (11/22/22)

FG ATTEMPTED

Career: 22 vs South Florida (02/21/21)

3-POINT FG MADE

Season: Career: 6 vs Richmond (11/22/22)

3-PT FG ATTEMPTS

Season: Career: 14

at Tulsa (01/10/23)

FT MADE

Career: 10 SEC: vs South Florida (02/21/21)

FT ATTEMPTED

Season: Career: 12

vs South Florida (02/21/21)

REBOUNDS

Season: Career: 11 vs Tulsa (01/26/21)

ASSISTS

Season: Career: vs UMES (12/20/22)

STEALS

Season: Career: 4 (2x) LAST vs UMES (12/20/22)

BLOCKED SHOTS

Season: Career: 2 vs South Florida (03/11/21)

MINUTES

Season: Career: 40:00 (3x) LAST vs Ole Miss (12/17/22)

	KHALIF BATTLE 2023-24 GAME STATS																							
Opponent	Date	GS	Min	FG	FGA	Pct	3FG	3A	Pct	F	FTA	Pct	0	D	Tot	Avg	PF	F0	A	T0	Blk	Stl	Pts	Avg
													l											

								KH	ALIF	BATT	LE CA	REER	STATI	STICS	;										
Year	GP	GS	Min	Avg	FG	FGA	Pct	3FG	3FGA	Pct	FT	FTA	Pct	0ff	Def	Tot	Avg	PF	F0	Ast	TO	Blk	Stl	Pts	Avg
2019-20 (Butle	er) 24	0	262	10.9	25	75	.333	13	43	.302	9	14	.643	0	25	25	1.0	32	0	13	18	0	10	72	3.0
2020-21 (Temp	ole) 11	4	346	31.5	51	146	.349	23	73	.315	40	50	.800	8	62	70	6.4	34	0	26	30	2	4	165	15.0
2021-22 (Temp	ole) 7	7	223	31.9	50	93	.538	21	43	.488	29	36	.806	3	24	27	3.9	16	0	7	15	0	3	150	21.4
2022-23 (Tem)	ple) 27	8	869	32.2	155	378	.410	77	220	.350	97	108	.898	8	88	96	3.6	53	0	49	62	3	26	484	17.9
2023-24 (ARK)																									
CAREER	69	19	1700	24.6	281	695	.406	134	379	.354	175	208	.841	19	199	218	3.2	135	0	95	125	5	43	871	12.6

Pronounced: Trev-In "Brazil"

X @trevonbrazile2

@thetrevonbrazile

Including 2023-24, has THREE years of collegiate eligibility Major: Communications Born on Jan. 7, 2003, in Springfield, Mo. • The son of Phillip Brazile and Melissa Baldwin Siblings: Phillip Brazile II; Brittany Brazile; Reece Winn; Tamia Brazile; Mariah Fuller; Prince Fuller

- •1 of 20 on the Karl Malone Power Forward of the Year Watch List
- 2023-24 First Team Preseason All-SEC by media and coaches
- Only played nine games in 2022-23 before suffering a season-ending knee injury

DOUBLE-DOUBLES (2)

SOPHOMORE (at ARK) (2) 11/07/22 • NORTH DAKOTA STATE 11/16/22 • SOUTH DAKOTA STATE 21 pts 12 reb 13 pts 10 reb



				TR	REVO)N B	RAZ	(LE	202	3-2	4 G/	AME	STA	TS										
Opponent	Date	GS	Min	FG	FGA	Pct	3FG	3A	Pct	FT	FTA	Pct	0	D	Tot	Avg	PF	F0	A	T0	Blk	StI	Pts	Avg

BRAZILE'S PERSONAL BESTS

POINTS

Season:

vs San Jose State (12/03/22)

Career: 23 at LSU (02/26/22)

FG MADE

vs San Jose State (12/03/22) at LSU (02/26/22) Career: 8

FG ATTEMPTED

Season:

Career: 14 (2x) LAST vs San Diego St (11/23/22)
SEC: 9 at LSU (02/26/22)

3-POINT FG MADE

Career: 3 (3x) LAST vs San Diego St (11/23/22)

1 (7x) vs Georgia (03/05/22) 3-PT FG ATTEMPTS

vs San Diego State (11/23/22) at Georgia (02/02/22) Career: 8

FT MADE

Season:

vs San Jose State (12/03/22)

Career: 6 SEC: 3 vs Tennessee (02/22/22)

FT ATTEMPTED

Season: SEC: 8 (2x) LAST vs San Jose St (12/03/22)

vs Ole Miss (03/09/22) Career:

REBOUNDS

Season: Career: 12

vs North Dakota State (11/07/22) vs Georgia (03/05/22)

ASSISTS

Season:

Career: 3 vs Alabama (01/08/22) vs Alabama (01/08/22)

STEALS

Season: Career: 2 (5x) LAST vs Troy (11/28/22)

vs Texas A&M (01/15/22) BLOCKED SHOTS

Season:

Career: 6 vs Illinois (12/22/21)

4 (2x) vs Georgia (03/05/22)

MINUTES Season:

Career: 40:05 vs San Diego State (11/23/22)

28:23 at LSU (02/26/22)

								TRE	VON	BRAZ	LE CA	(सम्बद्ध	STAT	ISTIC	S										
Year	GP	GS	Min	Avg	FG	FGA	Pct	3FG	3FGA	Pct	FT	FTA	Pct	0ff	Def	Tot	Avg	PF F	FO	Ast	TO	Blk	Stl	Pts	Avg
2021-22 (MIZZO	U) 24	22	507	21.1	57	105	.543	10	31	.323	27	46	.587	28	92	120	5.0	30	0	18	27	46	10	151	6.3
2022-23 (ARK)	9	0	243	27.0	37	77	.481	11	29	.379	21	31	.677	9	45	54	6.0	23	1	9	20	11	9	106	11.8
2023-24 (ARK))																								
CAREER	33	22	750	22.7	94	182	.516	21	60	.350	48	77	.623	37	137	174	5.3	53	1	27	47	57	10	257	7.8



G • 6-3 • 180 • Grad. Sr. (1) • Durham, N.C. (Quality Education Acad. / Louisville)

@elellis3 @elellis3

Орроп

The 2023-24 season is his final year of eligibility • Graduated from Louisville (Spring '23) - Sport Management Pursuing a second undergraduate degree from Arkansas in Arts & Sciences
Born on Dec. 18, 1999, in Durham, N.C. • Son of Elbert Ellis, Jr. and Tasha McArthur
Dad (Elbert) was a six-time All-American track athlete at Pitt. Brothers: Deon McArthur, Mannie Ellis & Jeremiah Ellis

• Scored 843 points in two seasons at Louisville, including 565 last season ... Played two seasons at Tallahassee CC, two at Louisville.

• 2022-23 All-ACC Honorable Mention ... 2021-22 Runner-up for Sixth Man of the Year.

· Two-time JuCo All-American

DOUBLE-DOUBLES (1)

SENIOR (at UofL) (1) 12/14/22 • WESTERN KENTUCKY 30 pts 10 ast



					= =	1 34	LIS 2	202	3-24	GA	ME	STAT	ſS											
onent	Date	GS	Min	FG	FGA	Pct	3FG	3A	Pct	FT	FTA	Pct	0	D	Tot	Avg	PF	F0	A	T0	Blk	StI	Pts	Avg

ELLIS' PERSONAL BESTS POINTS Season: Career: 33 at Miami (FL) (02/11/23)

FG MADE

Season: Career: 12 (2x) LAST at Miami (FL) (02/11/23)

FG ATTEMPTED

Career: 20 (2x) LAST at Miami (FL) (02/11/23)

3-POINT FG MADE

Season: Career: 5 vs North Carolina (02/01/22)

3-PT FG ATTEMPTS

Season: Career: 11 (3x) LAST vs Appa State (11/15/22)

FT MADE

at NC State (12/22/22)

Career: 10 SEC:

FT ATTEMPTED

Season: Career: 11 (2x) LAST at NC State (12/22/22)

REBOUNDS

Season: Career: 6 (2x) LAST vs Georgia Tech (02/01/23)

ASSISTS

Season: Career: 10 vs Western Kentucky (12/14/22)

STEALS

Season: Career: 4 at Kentucky (12/31/22)

BLOCKED SHOTS

Season: Career: 1 (2x) LAST at Boston College (01/25/23)

MINUTES

Season: Career: 40:00 (4x) LAST at Clemson (01/11/23)

									EL E	LLIS C	AREE	R STA	TISTI(es											
Year	GP	GS	Min	Avg	FG	FGA	Pct	3FG	3FGA	Pct	FT	FTA	Pct	Off	Def	Tot	Avg	PF	FO	Ast	TO	Blk	StI	Pts	Avg
2021-22 (UofL)	32	9	656	20.5	96	242	.397	41	114	.360	45	65	.692	6	55	61	1.9	47	0	51	45	0	12	278	8.7
2022-23 (UofL)	32	32	1150	35.9	189	461	.410	59	185	.319	128	158	.810	10	74	84	2.6	52	0	140	120	2	31	565	17.7
2023-24 (ARK)																									
CAREER	64	41	1806	28.2	285	703	.405	100	299	.334	173	223	.776	16	129	145	2.3	99	0	191	165	2	43	843	13.2



G • 6-4 • 185 • Sr. (2) || Jacksonville, Ark. (Jacksonville, HS)



Opponent

@MrDevoBuckets

@devofor3

- 2023-24 2nd Team All-SEC by media and coaches
- 2023 SEC All-Defensive Team selection ... 3x SEC Academic Honor Roll ... Department's Honor Roll (3.0-3.49 GPA)
- The only Razorback play in Arkansas' Back-to-Back-to-Back SWEET 16 runs.
- Just the ninth Razorback to reach 900+ points, 400+ rebounds, 200+ assists & 100+ steals in his Arkansas career

DAVONTE DAVIS 2023-24 GAME STATS

Min | FG FGA Pct | 3FG 3A Pct | FT FTA Pct | O D Tot Avg | PF FO |

• Is just 59 points shy of 1,000 for his career

Date

GS

Including 2023-24, has TWO years of collegiate eligibility Major: Recreation & Sport Management Born on Sept. 24, 2001, in Jacksonville, Ark. The son Terrie Davis and grandson of Yvette Davis

DOUBLE-DOUBLES (2)

	,	•
JUNIOR		(2)
12/06/22 • UNC GREENSBORO	10 pts	10 reb
01/11/23 • ALABAMA	16 pts	10 reb



DAVIS' PERSONAL BESTS

P	0	II	V٦	ΓS	

Season:

vs Oklahoma (12/11/21)

Career: 26 20 vs Georgia (01/09/21)

FG MADE Season:

A TO BIK StI | Pts Avg

Career: 9 (3x) LAST vs Kansas (03/18/23)

vs Georgia (01/09/21) **FG ATTEMPTED**

Season:

Career: 21 vs Oklahoma (12/11/21)

at LSU (12/28/22) 3-POINT FG MADE

Season:

Career: 4 (4x) LAST at Texas A&M (02/15/23)

4 (3x) LAST at Texas A&M (02/15/23)

3-PT FG ATTEMPTS Season:

Career: 10 (2x) LAST at Texas A&M (02/15/23)

10 (2x) LAST at Texas A&M (02/15/23) FT MADE

Season:

at Texas A&M (01/08/22) Career: 9

at Texas A&M (01/08/22)

FT ATTEMPTED

Season:

Career: 10 at Texas A&M (01/08/22)

at Texas A&M (01/08/22) REBOUNDS

Season:

Career: 10 (3x) LAST vs Auburn (03/09/23)

10 vs Alabama (01/11/23)

ASSISTS

Season: Career: 8 vs Charlotte (12/07/21)

7 (2x) LAST at Kentucky (02/07/23) SEC:

STEALS

Season:

Career: 5 (2x) LAST vs Bradley (12/17/22) vs Auburn (02/08/22)

BLOCKED SHOTS

Season:

Career: 2 vs Colgate (03/19/21)

1 (4x) LAST vs Alabama (01/11/23)

MINUTES

Season:

Career: 40:00 (2x) LAST at S. Caro (02/04/23)

40:00 (2x) LAST at S. Carolina (02/04/23)

								DA	VONT	E DAV	IS CA	REER	STATI	STICS	5										
Year	GP	GS	Min	Avg	FG	FGA	Pct	3FG	3FGA	Pct	FT	FTA	Pct	0ff	Def	Tot	Avg	PF	F0	Ast	TO	Blk	Stl	Pts	Avg
2020-21	30	17	716	23.9	109	229	.476	2	13	.154	34	45	.756	36	98	134	4.5	70	0	64	48	5	35	254	8.5
2021-22	37	14	1021	27.6	114	266	.429	20	74	.270	58	82	.707	42	96	138	3.7	95	1	102	67	0	35	306	8.3
2022-23	35	31	1157	33.1	144	347	.415	47	136	.346	46	64	.719	24	129	153	4.4	91	4	87	72	4	48	381	10.9
2023-24																									
CAREER	102	62	2894	28.4	367	842	.436	69	223	.309	138	191	.723	102	323	425	4.2	256	5	253	187	9	118	941	9.2

G • 6-5 • 195 • So. (3) || Morrilton, Ark. (Morrilton HS)



Including 2023-24, has THREE years of collegiate eligibility Major: Arts & Sciences Born on Nov. 17, 2003, in Morrilton, Ark. The son of Craig and Gail Pinion

- @josephpinion1
- Made the Department's Honor Roll (3.0-3.49 GPA) for Fall 2022.
- · Set two Razorback records last season:
- ^ Most Free Throw Attempts in a Season without a miss (7-of-7)
- ^ Most Minutes Played in a season without a turnover (148).

(38)
1 2 9
100
RAZORBACKS
I PE S
PINION'S PERSONAL BESTS

				J	OSE	PH F	PINIC	DN	202	-24	GA	ME S	1//	S										
Opponent	Date	GS	Min	FG	FGA	Pct	3FG	3A	Pct	FT	FTA	Pct	0	D	Tot	Avg	PF	F0	A	T0	Blk	Stl	Pts	Avg

POINTS

Season:

Career: 13 (2x) LAST vs Ole Miss (01/21/23)

SEC: 13 (2x) vs Ole Miss (01/21/23)

FG MADE Season:

Career: 5 vs Ole Miss (01/21/23)

vs Ole Miss (01/21/23)

FG ATTEMPTED Season:

vs Ole Miss (01/21/23) vs Ole Miss (01/21/23) Career: 10

10

3-POINT FG MADE Season:

 Career:
 3 (2x)
 LAST vs Ole Miss (01/21/23)

 SEC:
 3 (2x)
 LAST vs Ole Miss (01/21/23)

3-PT FG ATTEMPTS Season:

Career: 6 (2x) LAST vs Ole Miss (01/21/23)

6 (2x) LAAST vs Ole Miss (01/21/23)

FT MADE Season:

Career: 2 (3x) LAST vs Missouri (01/04/23)

SEC: 2 vs Missouri (01/04/23)
FT ATTEMPTED

Season:

 Career:
 2 (3x)
 LAST vs Missouri (01/04/23)

 SEC:
 2
 vs Missouri (01/04/23)

REBOUNDS Season:

Career: 5 vs Ole Miss (01/21/23)

vs Ole Miss (01/21/23)

ASSISTS

Season:

Career: vs UNC Asheville (12/21/22) SFC: vs Kentucky (03/04/23)

STEALS Season:

Career: 1 (6x) LAST vs Kentucky (03/04/23)
SEC: 1 (4x) LAST vs Kentucky (03/04/23)

BLOCKED SHOTS

Season:

Career: 1 vs Ole Miss (01/21/23)

vs Ole Miss (01/21/23)

MINUTES

Season:

Career: 27:28 vs Missouri (01/04/23) 27:28 vs Missouri (01/04/23)

								JO	SEPH	PINIC	N CA	सम्बद्ध	STATI	STICS	5										
Year	GP	GS	Min	Avg	FG	FGA	Pct	3FG	3FGA	Pct	FT	FTA	Pct	0ff	Def	Tot	Avg	PF	F0	Ast	TO	Blk	Stl	Pts	Avg
2022-23	24	0	144	6.0	21	45	.467	13	32	.406	7	7	1.000	4	11	15	0.6	20	0	3	0	1	6	62	2.6
2023-24																									
CAREER	102	62	2894	28.4	367	842	.436	69	223	.309	138	191	.723	102	323	425	4.2	256	5	253	187	9	118	941	9.2




FULL BIO/STATS



Including 2023-24, has FOUR years of collegiate eligibility
Major: Arts & Sciences
Born on July 2, 2005 in Memphis, Tenn.
Son of Lenard and Shrepre Blocker. Brothers: Landren and Langsten

• The seventh-highest high school prospect Arkansas has been signed by ESPN (#1 overall) ... Was #24 nationally by Rivals



				LA	YDE	N B	LOCI	(ER	202	3-2	4 G/	AME	STA	TS	i								
Opponent	Date	GS	Min	FG	FGA	Pct	3FG	3A	Pct	FT	FTA	Pct	0	D	Tot	Avg	PF FO	A	T0	Blk	Stl	Pts	Avg

DLUCKER'S PERSUNAL DESIS
POINTS
Season:
Career:
SEC:
FG MADE
Season:
Career:
SEC:
FG ATTEMPTED
Season:
Career:
SEC:
3-POINT FG MADE
Season:
Career:
SEC:
3-PT FG ATTEMPTS
Season:
Career:
SEC:
FT MADE
Season:
Career:
SEC:
FT ATTEMPTED
Season:
Career:
SEC:
REBOUNDS
Season:
Career:
SEC:
ASSISTS
Season:
Career:
SEC:
STEALS
Season:
Career:
SEC:
BLOCKED SHOTS
Season:
Career:
SEC:
MINUTES
Season: Career:
SEC:
JLU.



F • 6-7 • 200 • Grad. Sr. (1) || Columbus, Ga. (Columbus HS / Southern Miss)

Pronounced: Duh-nah-SHAY

@nijayyy

The 2023-24 season is his final year of collegiate eligibility Graduated from Southern Miss (Summer '23) - Liberal Studies Pursuing a second undergraduate degree from Arkansas in Arts & Sciences Born on May 29, 2000, in Columbus, Miss. • Son of Desi and Denise Harris • Brothers: Devontess & Desi Jr.

- Played three years at Southern Miss (82 games with 43 starts) and helped Southern Miss post a 28-5 record, win the Sun Belt regular-season title and earn an NIT berth in 2023
- Was at Southwest Mississippi CC as a freshman but only payed two games before suffering an injury ... Only stayed at SW Mississippi for one semester before transferring to Southern Miss, where he took a medical redshirt in 2019-20.

DOUBLE-DOUBLES (3)

			•
SENIOR (at Southern Miss)			(3)
01/26/23 • ARKANSAS STATE		11 pts	10 reb
02/24/23 • at Texas State		14 pts	10 reb
03/04/23 • vs South Alabama	*	18 pts	12 reb
* - Consecutive games			

VAZORBACKS	

POINTS

Season:

				DE	NIJ	AY I	IAR	RIS	202	3-24	I GA	ME	STA	TS									
Opponent	Date	GS	Min	FG	FGA	Pct	3FG	3A	Pct	FT	FTA	Pct	0	D	Tot Avg	PF	F0	A	TO	Blk	StI	Pts	Avg

Season:	•	
Career:	22	at Arkansas State (01/23/23)
SEC:		at Al Railous State (Si) 25/25/
FG MA	DE	
Season:		
Career:	10	at Arkansas State (01/23/23)
SEC:		
FG AT	TEMPT	red .
Season:		
Career:	15	at Arkansas State (01/23/23)
SEC:		
3-POII	NT FG	MADE
Season:		
Career:		
SEC:		
3-PT I	FG ATT	TEMPTS
Season:		
Career:	1 (2x)	LAST at Liberty (11/18/22)
SEC:		
FT MA	DE	
Season:		
Career:	5 (2x)	LAST vs UTEP (02/19/22)
SEC:		
FT AT	TEMPT	FED
Season:	_	
Career:	7	vs UAB (02/02/22)
SEC:		
REBOU	JNDS	
Season:	14	va Casaria Cautharn (02/19/22)
Career:	14	vs Georgia Southern (02/18/23)
SEC:	Te	
ASSIS	13	
Season: Career:	3	at Rice (02/26/22)
SEC:	J	at NICE (UL/LU/LL)
STEAL	•	
Season:	.5	
Career:	3	vs UL Monroe (12/19/20)
SEC:		13 02 1.011100 (12/17/20)
BLOCE	(FD SI	INTS
Season:	Jr	1010
Career:	1 (12x)	LAST vs South Alabama (03/04/23)
SEC:		

Career: 37:35 vs South Alabama (03/04/23)
SEC:

								DE	IIJAY	HAR	ris ca	Rear	STAT	ISTIC	S										
Year	GP	GS	Min	Avg	FG	FGA	Pct	3FG	3FGA	Pct	FT	FTA	Pct	0ff	Def	Tot	Avg	PF	FO I	Ast	TO	Blk	Stl	Pts	Avg
2020-21	22	8	376	17.1	29	60	.483	0	1	.000	16	26	.615	31	66	97	4.4	25	0	9	21	2	13	74	3.4
2021-22 (1511)	32	13	458	14.3	36	78	.462	0	0	.000	20	34	.588	21	54	75	2.3	45	0	20	32	5	14	92	2.9
2022-23	28	22	676	24.1	104	185	.562	0	1	.000	40	59	.678	52	107	159	5.7	33	0	17	44	5	16	248	8.9
2023-24 (ARK)																									
CAREER	82	43	1510	18.4	169	323	.523	0	2	.000	76	119	.639	104	227	331	4.0	103	0	46	97	12	43	414	5.0

FULL BIO/STATS

achandlerlawson0


@chandlerlawson

2023-24 is his final year of collegiate eligibility • Graduated from Memphis (2023) - Interdisciplinary Studies
Pursuing a second undergraduate degree from Arkansas in Arts & Sciences
Born on Oct. 3, 2000, in Memphis, Tenn. • Son of Keelon & Dedra Lawson
Brothers: K.J. (Memphis, Kansas, Tulane), Deric (Memphis, Kansas) & Jonathan (Memphis, Creighton). Sisters: Kristian & Daiyanas

- A four-time high school champion and has played in three NCAA Tournaments
- Played his first two seasons at Oregon before returning home to pay for the Memphis Tigers ... Has played 111 career games with 44 starts and scored 483 points with 398 rebounds.

DOUBLE-DOUBLES (1)

FRESHMAN (at Oregon)
01/18/20 • at Washington (1) 16 pts 12 reb



				CH/	AND	LER	LAW	ISO	N 20	23-	24 C	AMI	E ST	Δ	S									
Opponent	Date	GS	Min	FG	FGA	Pct	3FG	3A	Pct	FT	FTA	Pct	0	D	Tot	Avg	PF	F0	A	T0	Blk	Stl	Pts	Avg

POINT Season:	5	
Career:	32	vs South Florida (02/21/21)
EC: :G m a	DE	
eason:	IDE	
areer:	10 (2x)	LAST vs Richmond (11/22/22)
EC:		
	TEMP1	red .
eason: areer:	22	vs South Florida (02/21/21)
C:	LL	V3 Journ 1 Ioriua (OL/LI/LI)
-POI	NT FG	MADE
eason:		
areer:	6	vs Richmond (11/22/22)
:C:		FEMBLE
eason:	ru All	rempts
areer:	14	at Tulsa (01/10/23)
C:		,,,
T MA	DE	
eason:		
areer: C:	10	vs South Florida (02/21/21)
	TEMPT	FEN
eason:	. EMP	- Lu
areer:	12	vs South Florida (02/21/21)
C:		
	UNDS	
eason: areer:	11	vs Tulsa (01/26/21)
EC:	11	V3 14130 (VI/LU/LI)
SSIS	TS	
eason:		
areer:	6	vs UMES (12/20/22)
.C:		
TEAL eason:	LS	
areer:	4 (2x)	LAST vs UMES (12/20/22)
EC:	. ,=x,	
BLOCI	KED SI	IOTS

vs South Florida (03/11/21)

Season: Career: 40:00 (3x) LAST vs Ole Miss (12/17/22)

Season: Career: 2

MINUTES

								CHAP	IDLE	R LAW	SON C	AREE	R STA	TISTI	CS										
Year	GP	GS	Min	Avg	FG	FGA	Pct	3FG	3FGA	Pct	FT	FTA	Pct	0ff	Def	Tot	Avg	PF	FO	Ast	TO	Blk	Stl	Pts	Avg
2019-20 (ORE)	31	12	604	19.5	56	108	.519	1	1	1.000	26	40	.650	40	81	121	3.9	56	0	41	25	14	21	139	4.5
2020-21 (ORE)	28	8	507	18.1	50	98	.510	4	11	.364	18	36	.500	25	58	83	3.0	45	1	22	22	12	14	122	4.4
2021-22 (UM)	17	0	140	8.2	9	19	.474	0	2	.000	9	19	.474	8	29	37	2.2	12	0	8	7	9	7	27	1.6
2022-23 (UM)	35	24	683	19.5	68	120	.567	7	14	.500	32	52	.615	47	110	157	4.5	77	0	27	34	19	25	175	5.0
2023-24 (ARK)																									
CARFFR	111	44	1934	17 4	183	345	530	12	28	<i>1</i> 29	85	147	578	120	278	398	40	190	1	98	88	54	67	483	42




FULL BIO/STATS

F • 6-11 • 200 • Fr. (4) || Dakar, Sengal (Accelerated Schools (Denver)

@thebayefall21
@3a4e_4all

Including 2023-24, has FOUR years of collegiate eligibility • Major: Arts & Sciences Born on Dec. 27, 2003 in Guédiawaye, Senegal Son of Malle Fall and Awa Ly • Brother. Take. Sister: Ndey. Speaks French, Wolof, English, Spanish, German & dialects Jola-Fonyi, Mandinka, Mandjak, Pulaar, Serer & Soninke

2023 McDonald's All-American ... Selected to play in the 2023 Nike Hoop Summit ... Played in the Grind Session All-Star Game



					BA	YE F	ALL	20	23-2	4 G	AME	ST.	\TS											
Opponent	Date	GS	Min	FG	FGA	Pct	3FG	3A	Pct	FT	FTA	Pct	0	D	Tot	Avg	PF	F0	A	TO	Blk	Stl	Pts	Avg

POINT	'S
Season:	
Career:	
SEC:	
FG MA	ADE
Season:	
Career:	
SEC:	
FG AT	TEMPTED
Season:	
Career:	
SEC:	
3-POII	NT FG MADE
Season:	
Career:	
SEC:	
	FG ATTEMPTS
Season:	
Career:	
SEC:	
FT MA	ADE .
Season:	
Career:	
SEC:	
	TEMPTED
Season:	
Career:	
SEC:	
REBOL	UNDS
Season:	
Career:	
SEC:	
ASSIS'	TS
Season:	
Career:	
SEC:	
STEAL	LS
Season:	
Career:	
SEC:	
	KED SHOTS
Season:	
Career:	
Career: SEC:	
Career: SEC: MINUT	res
Career: SEC: MINUT Season:	TES
Career: SEC: MINUT Season: Career: SEC:	res

F • 6-10 • 220 • 5th Yr Sr. (1) || Phoenix, Ariz. (Mountain Pointe HS / Arizona State)

JALEN GRAHAM 2023-24 GAME STATS

GS Min | FG FGA Pct | 3FG 3A Pct | FT FTA Pct | O D Tot Avg | PF FO | A TO BIK Stl | Pts Avg



The 2023-24 season is his final year of collegiate eligibility Born on April 4, 2001, in Le Grande, Ore. The son Susie Graham. Brother: Devin. Twin Sister: Jenah

@jalengrahamm

Opponent

Date

- Second team All-PAC 12 as a junior at Arizona State (2021-22).
- Joined the Razorback program for 2022-23 after playing three seasons at Arizona State
- Played in 31 games for the Razorbacks in 2022-23 and scored 161 points, making 74-of-113 field goals ... His season FG% of .655 (74-of-113) ranks 7th on the school's single-season list

DOUBLE-DOUBLES (4)

	, _	•
SOPHOMORE (at ASU)		(3)
01/25/21 • at Arizona State	14 pts	11 reb
02/14/21 • at Oregon State	14 pts	11 reb
02/27/21 • WASHINGTON STATE	11 pts	12 reb

JUNIOR (at ASU)		(1)
02/05/22 • UCLA	16 pts	10 reb



GRAHAM'S PERSONAL BESTS

PΟ	IN	TS	

Season Career: 26 vs Florida (02/18/23) vs Florida (02/18/23)

FG MADE Season:

vs Florida (02/18/23) Career: 12

FG ATTEMPTED Season:

Career: 15 vs Florida (02/18/23) vs Florida (02/18/23)

3-POINT FG MADE Season:

Career: 1 vs Oregon (02/17/22)

3-PT FG ATTEMPTS Season:

Career: 2 (2x) last vs Oregon (02/17/22) 1 (2x) LAST vs Florida (02/18/23)

FT MADE

Season:

Career: 6 (2x) last vs Stanford (03/05/22)

vs Florida (02/18/23)

FT ATTEMPTED Season:

Career: 8 (2x) last vs Stanford (03/05/22)

at Auburn (01/07/23)

REBOUNDS

Career:

Season: **vs Washington State (02/27/21)** vs Florida (02/18/23)

ASSISTS

Season: Career:

vs UCLA (02/05/22) vs Georgia (02/21/23)

STEALS

Season: Career: 3 (3x) last at Southern Cal (01/24/22)

at Kentucky (02/07/23

BLOCKED SHOTS

Season: Career:

vs Colorado (11/08/19)

at Alabama (02/25/23)

MINUTES

Season:

Career: 39:36 vs UCLA (02051/22) 26:59 vs Florida (02/18/23)

								JA	4-17	J K/AAH/A	IM GA	n + m	<u> </u>	<u> 31163</u>	•										
Year	GP	GS	Min	Avg	FG	FGA	Pct	3FG	3FGA	Pct	FT	FTA	Pct	0ff	Def	Tot	Avg	PF	FO	Ast	TO	Blk	Stl	Pts	Avg
2019-20 (ASU)	28	2	304	10.9	42	61	.689	0	0	.000	5	14	.357	34	43	77	2.8	49	0	11	21	29	6	89	3.2
2020-21 (ASU)	21	19	512	24.4	72	131	.550	0	1	.000	26	45	.578	37	69	106	5.0	68	4	9	27	34	9	170	8.1
2021-22 (ASU)	29	22	682	23.5	124	255	.486	1	18	.056	38	72	.528	35	97	132	4.6	85	2	50	52	27	23	287	9.9
2022-23 (ARK)	31	0	290	9.4	74	113	.655	0	3	.000	13	35	.371	23	47	70	2.3	38	0	14	35	14	12	161	5.2
2023-24 (ARK)																									
CAREER	109	43	1788	16.4	267	560	.477	1	22	.045	82	166	.494	129	256	385	3.5	240	6	84	135	104	50	617	5.7

IALEN CDAUAM CADEED STATISTICS

G • 6-6 • 185 • Jr. (3) || Dickinson, Texas (Dickinson HS / Houston)



Including 2023-24, has THREE years of collegiate eligibility Born on Sept. 30, 2001, in Nassau Bay, Texas • Son of Truitt and Vertresa Mark Brother: Ivery. Sister: Chloe

THE BASKETBALL HALL OF FAME

@tramonmark

Opponent

Date

 \cdot 1 of 20 on the Jerry West Shooting Guard of the Year Watch List

• Played 76 games with 41 starts in two-plus seasons at Houston, seeing action in just seven games in 2021-22 due to a season-ending shoulder injury

• Played in all 32 games as a freshman, averaging 7.8 points and 3.0 rebounds, as the Cougars reached the NCAA Final Four

· Last season, he started all 31 games and averaged 10.1 points and 4.9 rebounds as the top-seed-

ed Cougars reached the NCAA Sweet 16 ... In fact, he scored a career-high 26 points versus Auburn to put Houston in the Sweet 16

TRAMON MARK 2023-24 GAME STATS

Min | FG FGA Pct | 3FG 3A Pct | FT FTA Pct | 0



M	ARK	'S PERSONAL BESTS
POINT	S	
Season:		
Career:	26	vs Auburn (03/18/23)
SEC:		
FG MA	DE	

Career: 9 (2x) LAST vs Auburn (03/18/23)

FG ATTEMPTED

A TO BIK StI | Pts Avg

Career: 17 (2x) LAST vs Auburn (03/18/23)

Season: Career: 3 vs Tulane (02/22/23)

3-POINT FG MADE

05/20)

REBOUNDS

Season: Career: 9 (4x) LAST vs Auburn (03/18/23)

ASSISTS

Season Career:

vs Cincinnati (03/14/21)

STEALS

Career: 4 vs Tulane (02/22/23)

BLOCKED SHOTS Season: Career: 2 (3x) LAST vs Tulsa (02/08/23)

MINUTES

Season: Career: 36:54 at Virginia (12/17/22)

PF	FO I	Ast	TO	Blk	Stl	Pts	Ava

TEMPTS	r FG A	3-PT
		Season:
vs South Carolina (12/05	r: 8	Career:
		SEC:
	AADE	FT MA
	n:	Season:
vs Lamar (11/25/20)		Career:
		SEC:
TED	TTEM	FT AT
	n:	Season:
ve Lamar (11/25/20)	r. 12	Carnore

D Tot Avg | PF FO

TRAMON MARK CAREER STATISTICS																									
Year	GP	GS	Min	Avg	FG	FGA	Pct	3FG	3FGA	Pct	FT	FTA	Pct	Off	Def	Tot	Avg	PF	F0	Ast	TO	Blk	Stl	Pts	Avg
2020-21 (UH)	32	4	642	20.1	85	224	.379	19	73	.260	62	81	.765	24	71	95	3.0	55	1	55	37	5	30	251	7.8
2021-22 (UH)	7	0	143	20.4	25	55	.455	5	18	.278	16	17	.941	3	14	17	2.4	17	0	17	10	2	10	71	10.1
2022-23 (UH)	37	37	1088	29.4	128	328	.390	29	119	.328	80	102	.784	47	134	181	4.9	71	1	67	45	15	39	375	10.1
2023-24 (ARK)																									
CAREER	76	41	1873	24.6	238	607	.392	63	210	.300	158	200	.790	74	219	293	3.9	143	2	139	92	22	79	697	9.2

FULL BIO/STATS

F/C • 6-10 • 240 • 5th Yr Sr. (1) || Washington, D.C. (Woodrow Wilson HS / Rhode Island)

ronounced: Ma-Kl

@mothekid03

@thats_khi

The 2023-24 season is his final year of collegiate eligibility Major: Sociology Born on Jan. 31, 2000, in Washington, D.C. Son of Maria Mitchell • Has a twin brother (Makhel) that plays at Little Rock

- Joined the Razorback squad with his twin Makhel for 2022-23 after they played two seasons at Rhode Island and one at Maryland ... Makhel now plays at Little Rock ... Makhi Is the older of the twins by two minutes.

 DOUBLE-DOUBLES (10)**

 SOPHOMORE (at URI)**
- His season FG% of .662 (104-of-157) in 2022-23 ranks fourth on the Razorback single-season list ... Was 1 of 4 Hogs to play all 36 games in 2022-23 ... Started 31 games

DOUBLE-DOUBL	ES (10))
SOPHOMORE (at URI)		(1)
12/02/20 • SETON HALL	11 pts	11 reb
JUNIOR (at URI)		(7)
11/12/21 • BRYANT	11 pts	18 reb
11/27//21 • GEORGIA STATE	10 pts	12 reb
12/13/21 • at Milwaukee	16 pts	10 reb
01/28/2 • at Dayton	12 pts	11 reb
02/05/22 • UMÁSS	13 pts	13 reb
02/12/22 • DAVIDSON	16 pts	11 reb
02/19/2 • at George Washington	13 pts	10 reb
SENIOR (at ARK)		(2)
12/06/22 • UNC GREENSBORO	13 pts	14 reb
02/18/23 • FLORIDA	10 pts	10 reb

	RAZSRBACKS 15
PO	MAKHI'S PERSONAL BESTS

	MAKHI MITCHELL 2023-24 GAME STATS																						
Opponent	Date	GS	Min	FG FG	A Pct	3FG	3A	Pct	FT	FTA	Pct	0	D	Tot	Avg	PF F	0	A	TO	Blk	Stl	Pts	Avg

POINT	5	
Season:		
Career:	19	vs American Int'l (01/02/22)
SEC:	11	at Vanderbilt (01/14/23)
FG MA	DE	
Season:		
Career:	7 (2x)	
SEC:	4	at Vanderbilt (01/14/23)
	TEMPT	'ED
Season:		
Career:	12	at VCU (02/08/22)
SEC:	7	at Vanderbilt (01/14/23)
	NT FG	MADE
Season:		
Career:	1 (8x)	LAST at Vanderbilt (01/14/23)
SEC:	1	at Vanderbilt (01/14/23)
	FG ATT	'EMPTS
Season:		
Career:	3	at Saint Joseph's (03/05/22)
SEC:	1	at Vanderbilt (01/14/23)
FT MA	DE	
Season:		
Career:	8	vs George Mason (11/22/19)
SEC:	5	at Missouri (01/18/23)
	TEMPT	ED
Season:		
Career:	12 (2x)	
SEC:	6 (2x)	LAST at Missouri (01/18/23)
REBO	UNDS	
Season:		
Career:	18	vs Bryant (11/21/21)
SEC:	12	at LSU (12/28/22)
ASSIS	TS	
Season:	_	
Career:	8	at UMass (01/15/22)
SEC:	4	vs Georgia (02/21/23)
STEAL	.S	
Season:		
Career:	3 (5x)	
SEC:	1 (3x)	LAST vs Texas A&M (01/31/23)
	(ED SI	IOTS
Season:		
Caraare	4	ve Caint Lauis (02/02/22)

Career: 6 vs Saint Louis (03/03/22) SEC: 3 (3x) LAST vs Texas A&M (01/31/23)

| Season: | Season: | Season: | Season: | Sec: | 30:39 | at Geo Washington (02/19/22) | Sec: | 35:53 | at LSU (12/28/22) |

MINUTES

MARNI MITCHELL CAKEER STATISTICS																									
Year	GP	GS	Min	Avg	FG	FGA	Pct	3FG	3FGA	Pct	FT	FTA	Pct	0ff	Def	Tot	Avg	PF FC		Ast	TO	Blk	Stl	Pts	Avg
2019-20 (MD)	12	6	111	9.2	12	34	.353	0	0	.000	12	22	.545	10	29	39	3.3	19 (2	8	8	2	36	3.0
2020-21 (URI)	7	2	112	16.1	12	26	.462	0	0	.000	17	28	.607	6	28	34	4.9	22		2	10	4	4	41	5.9
2021-22 (URI)	31	27	749	24.1	121	232	.522	7	23	.304	59	113	.522	50	175	225	7.3	91 2	:	48	87	43	30	308	9.9
2022-23 (ARK)	36	31	727	20.2	104	157	.662	1	1	1.000	43	66	.652	58	134	192	5.3	97 7	·	39	33	49	31	252	7.0
2023-24 (ARK)																									
CAREER	86	66	1699	19.8	249	449	.555	8	24	.333	131	229	.572	124	366	490	5.7	229 10		91	138	104	67	637	7.4

G • 6-6 • 215 • Grad Sr. (1) || Cincinnati, Ohio (Hargrave Military (Va.) Acad. / Cincinnati)



Opponent

Date

@J24Davenport

2023-24 is his final year of collegiate eligibility • Graduated from Cincinnati (2023) - Interdisciplinary Studies Pursuing a second undergraduate degree from Arkansas in Arts & Sciences Born on Sept. 24, 1999, in Cincinnati. Ohio • Son of the late Darren Davenport and Sheila Davenport Brothers: Michael & Joshua. Sisters: Gabrielle, Naomi & Deborah.

@jaydav2x

- Comes to Arkansas after playing four seasons at Cincinnati ... For his career, he played 109 games with 61 starts and averaged 9.7 points (1,060 total) and 4.2 rebounds while shooting 34.7% (205-590) from 3-point range and 78.4% (145-185) from the free throw line
- · Comes from a basketball family with mother Sheila (Morehead State), father Darren (Alcorn State), brother Michael (St. Bonaventure, 2008-12), brother Joshua (Winthrop, 2013-17), sister Naomi (West Virginia, 2017-19) and sister Deborah (Northwest Florida, current) playing college haskethall

JEREMIAH DAVENPORT 2023-24 GAME STATS

GS Min FG FGA Pct 3FG 3A Pct | FT FTA Pct | O D Tot Avg | PF FO |

DOUBLE-DOUBLES (4)

	(1)
18 pts	10 reb
	(3)
19 pts	10 reb
20 pts	11 reb
150 pts	12 reb
	20 pts

	(36)	18/4
3	RAZORBACKS	
	3/	
ĺ		
	A	

DAVENPORT'S PERSONAL BESTS

Season: Career: 27 vs Tulane (02/26/21)

FG MADE

Season: Career: 10 vs Tulane (02/26/21)

A TO BIK StI | Pts Avg

FG ATTEMPTED

Career: 16 (2x) LAST vs East Carolina (02/26/21)

3-POINT FG MADE

Career: 7 (2x) LAST vs Tulsa (01/20/22)

3-PT FG ATTEMPTS

Season: Career: 11 (2x) LAST vs Houston (03/11/22)

FT MADE

Career: 5 (6x) LAST vs Temple (02/20/22) SEC:

FT ATTEMPTED

Season: Career: 9 vs Tulane (01/01/22)

REBOUNDS

Season: at UCF (02/23/22) Career: 12

ASSISTS

Season: Career: 6 (2x) LAST vs Louisville (11/23/22)

STEALS

Career: 4 vs SMU (03/12/21)

BLOCKED SHOTS

Season: Career: 2 (3x) LAST vs Temple (03/10/23)

MINUTES

Career: 37:16 vs Vanderbilt (03/04/21)

								JEREM	IAH	DAVEN	PORT	CARI	EER ST	ATIS	TICS										
Year	GP	GS	Min	Ava	FG	FGA	Pct	I 3FG	3FGA	Pct	FT	FTA	Pct	Off	Def	Tot	Ava	PF	FO I	Ast	TO	Blk	Stl	Pts	Ava
2019-20 (UC)	18	0	122	6.8	10	30	.333	2	14	.143	13	17	.765	6	12	18	1.0	18	0	2	11	0	6	35	1.9
2020-21 (UC)	23	14	656	28.5	96	210	.457	48	127	.378	30	39	.769	29	86	115	5.0	42	0	39	42	3	19	270	11.7
2021-22 (UC)	32	32	861	26.9	144	366	.393	83	231	.359	58	76	.763	53	122	175	5.5	80	2	24	42	11	19	429	13.4
2022-23 (UC)	36	15	919	25.5	105	299	.351	72	218	.330	44	53	.830	38	113	151	4.2	60	2	53	24	11	27	326	9.1
2023-24 (ARK)																									
CAREER	109	61	2558	23.5	355	905	.392	205	590	.347	145	185	.784	126	333	459	4.2	200	4	118	119	25	71	1060	9.7

FULL BIO/STATS

G • 6-3 • 175 • Grad. Sr. (1) || Concord, Calif. (De La Salle HS / Lane (Ore.) CC)



X @cadearbogast

@cadearbogast

2023-24 is his final year of collegiate eligibility Graduated from Arkansas (2023) - B.S. in Communications Pursuing a second undergraduate degree from Arkansas in Arts & Sciences Born on August 23, 2000, in Walnut Creek, Calif. • Son of Péter and Carol Arbogast • Sister: Riley

- Third-year walkon ... Was on scholarship for the spring semester of 2022 ...
- · Named to the 2022-23 SEC Winter Academic Honor Roll

2021-22 (So.):

• Scored his first collegiate points - a 3-pointer (1:32 in the 2nd half) that blew the roof off Bud Walton Arena - in the San Jose State win.

2021-22 (So. at Arkansas):

· Came to Arkansas as a walkon but earned a scholarship on Jan. 21 (watch) ... Played in four games, including the NCAA second-round win over New Mexico State ... Grabbed three rebounds and added an assist in the win at Georgia.



								CAI	DE AR	RBOGA	ST CA	सिववः	STAT	ISTIC:	S										
Year	GP	GS	Min	Avg	FG	FGA	Pct	3FG	3FGA	Pct	FT	FTA	Pct	Off	Def	Tot	Avg	PF	F0	Ast	TO	Blk	Stl	Pts	Avg
2021-22	4	0	3	0.8	0	4	.000	0	2	.000	0	0	.000	2	1	3	0.8	0	0	1	0	0	0	0	0.0
2022-23	8	0	11	1.4	1	4	.250	1	4	.250	0	0	.000	0	1	1	0.1	1	0	0	0	0	0	3	0.4
20223-24																									
CAREER	12	0	14	1.2	1	8	.125	1	6	.167	0	0	.000	2	2	4	0.3	1	0	1	0	0	0	3	0.3

45 LAWSON BLAKE F • 6-10 • 240 • Jr. (2) || Fayetteville, Ark. (Link Year (Mo.) Prep)

FULL BIO/STATS



Including 2023-24, has TWO years of collegiate eligibility Major: Exercise Science
Born on January 3, 2002, in San Antonio, Texas
Son of Larry and Allison Blake • Siblings: Carolina, Walker and Macey



- Third-year walkon
- Participated in the SEC Leadership Council in the summer of 2023.
- · Named to the SEC First-Year Academic Honor Roll (2021-22) and the 2022-23 SEC Winter Academic Honor Roll.
- Made the University's Chancellor's List (4.0 GPA) and the Department's Champions Honor Roll (4.0 GPA) for Fall 2022.

2022-23 (Sophomore):

· Played in nine games ... Scored his first career points in the win over Georgia, converting an old-fashion, 3-point play with 27 seconds left ... Grabbed his first career rebound in the win over Fordham ... Had a career-high two boards versus UNC Asheville.

· Made the team as a walkon ... Played in five games, including Arkansas' second-round NCAA Tournament win over New Mexico State.



								LA	WSON	I BLAI	(E CA	REER	STATI	STICS	5										
Year	GP	GS	Min	Avg	FG	FGA	Pct	3FG	3FGA	Pct	FT	FTA	Pct	0ff	Def	Tot	Avg	PF	F0	Ast	TO	Blk	Stl	Pts	Avg
2021-22	5	0	5	1.0	0	0	.000	0	0	.000	0	0	.000	0	0	0	0.0	0	0	0	0	0	0	0	0.0
2022-23	9	0	13	1.4	1	4	.250	0	0	.000	1	3	.333	1	3	4	0.4	1	0	0	1	0	0	3	0.3
20223-24																									
CAREER	14	0	18	1.3	1	4	.250	0	0	.000	1	3	.333	1	3	4	0.3	1	0	0	1	0	0	3	0.2

ARKANSAS RAZORBACKS

2022-23 SEASON RESULTS & LEADERS

HOME AWAY NEUTRAL

OVERALL

RECORD:

ALL GAME				22-1 8-1		13-3 6-3	2-8 2-7	7-3 0-0							
NON-CON				14-4		7-0	0-1	7-3							
DATE	TIME (CT)	R	ANI	(OPPON	IENT		TV		RESULT	ATTEND	RECORD	(SEC)	HIGH POINTS	HIGH REBOUNDS
11/07/22	7:00 pm	10/	10	/	NORTH	1 DAKOT/	A STATE	SEC Network Plus	s W	78-56	19200	1-0		(22)Ricky Council IV	(12)Trevon Brazile
11/11/22	7:00 pm	10/	10	/	FORDH	IAM		SEC Network Plus	s W	74-48	19200	2-0		(15)Ricky Council IV	(8)Trevon Brazile
11/16/22	7:00 pm	9/	0	/	SOUTH	I DAKOTA	STATE	SEC Network Plus	s W	71-56	19200	3-0		(19)Ricky Council IV	(10)Trevon Brazile
11/21/22	4:00 pm	+ 9/	9,	/	vs Lou	isville		ESPN2	W	80-54	2400	4-0		(26)Anthony Black	(6)Makhi Mitchell (6) Makhel Mitchell
11/22/22	7:00 pm		9 10	/8	vs Crei	ighton		ESPN		87-90	L 2400	4-1		(26)Anthony Black	(6)Anthony Black (6)Trevon Brazile
11/23/22	9:00 pm	+ 9/				Diego S	itate	ESPN2	(OT) W	78-74	2400	5-1		(20)Trevon Brazile	(9)Trevon Brazile
11/28/22	7:00 pm	11/			TROY			SEC Network	W	74-61	19200	6-1		(27)Ricky Council IV	(9)Makhi Mitchell
12/03/22	3:00 pm	11/			SAN JO	OSE STAT	TE .	SEC Network	W		19200	7-1		(23)Trevon Brazile	(6)Jalen Graham
12/06/22	6:00 pm	9/				REENSB	ORO	SEC Network	W	65-58	19200	8-1		(22)Nick Smith Jr.	(14)Makhi Mitchell
12/10/22	Noon	@ 9/				lahoma		ESPN2	W	88-78	14201	9-1		(26)Ricky Council IV	(6)Makhi Mitchell
12/17/22	3:00 pm				vs. Bra				W	76-57	16675	10-1		(18)Jordan Walsh	(7)Davonte Davis
12/21/22	8:00 pm	10,				SHEVILL	E	SEC Network	W	85-51	19200	11-1		(16)Jalen Graham	(7)Kamani Johnson
	8:00 pm				at LSU			ESPN2		57-60		11-2	0-1	(16)Davonte Davis	(12)Makhi Mitchell
01/04/23	7:30 pm	* 13/			MISSO			SEC Network	W	74-68	19200	12-2	1-1	(25)Ricky Council IV	(8)Kamani Johnson
01/07/23	7:30 pm	* 13/						SEC Network		59-72		12-3	1-2	(23)Anthony Black	(10)Jordan Walsh
01/11/23	6:00 pm			/4	ALABA	MA		ESPN2		69-84	L 19200	12-4	1-3	(16)Jalen Graham (16)Davonte Davis	(10)Davonte Davis
01/14/23		* 15/				derbilt		ESPNU		84-97		12-5	1-4	(24)Ricky Council IV	(8)Makhi Mitchell
01/18/23	8:00 pm	* 25/	25 RV,	/RV	at Miss	souri		SEC Network		76-79	L 14448	12-6	1-5	(18)Davonte Davis	(9)Davonte Davis (9)Makhi Mitchell
01/21/23	11:00 am	* 25/	25	/	OLE MI	ISS		ESPN2	W	69-57	19200	13-6	2-5	(17)Anthony Black	(7)Jordan Walsh
01/24/23	6:00 pm	* RV/	 ,	/	LSU			ESPN2	W	60-40	19200	14-6	3-5	(16)Davonte Davis	(8)Makhi Mitchell
01/28/23	3:00 pm							ESPN		64-67	L 10627	14-7		(25)Ricky Council IV	(9)Jalen Graham
01/31/23	6:00 pm				TEXAS	A&M		ESPN2	W	81-70	19200	15-7	4-5	(19)Ricky Council IV (19)Davonte Davis	(13)Makhel Mitchell
02/04/23	2:30 pm	* RV/	 ,	/	at Sou	th Carol	ina	SEC Network	W	65-63	11558	16-7	5-5	(16)Jalen Graham	(10)Jordan Walsh
02/07/23	8:00 pm	* RV/	RV,	/RV	at Ken	tucky		ESPN	W	88-73	19855	17-7	6-5	(20)Ricky Council IV	(9)Makhi Mitchell
02/11/23	5:00 pm	* RV/	' ,	/	MISSIS	SIPPI ST	TATE	ESPNU		64-70	L 19200	17-8	6-6	(23)Anthony Black	(6)Ricky Council IV (6)Makhel Mitchell (6)Davonte Davis
02/15/23	8:00 pm	* RV/	RV,	/25	at Texa	as A&M		ESPN2		56-62	L 11315	17-9	67	(14)Davonte Davis	(9)Makhi Mitchell
02/18/23	1:00 pm	* RV/			FLORIC			ESPN2	W	84-65	19200	18-9	7-7	(26)Jalen Graham	(10)Makhi Mitchell
02/21/23					GEORG	ΙA		SEC Network	W	97-65	19200	19-9	8-7	(26)Nick Smith Jr.	(7)Jordan Walsh
02/25/23		* RV/			at Alab			ESPN2		83-86		19-10	8-8	(24)Nick Smith Jr.	(8)Makhel Mitchell
02/28/23	8:00 pm	* RV/	12,	/14	at Teni	nessee		ESPN2		57-75	L 18324	19-11	8-9	(13)Anthony Black (13)Davonte Davis	(6)Davonte Davis
03/04/23								CBS		79-88		19-12	8-10	(25)Nick Smith Jr.	(8)Anthony Black
03/09/23								SEC Network	W	76-73	14583	20-12		(19)Anthony Black	(10)Davonte Davis
03/10/23	6:00 pm	^ RV/	18,	/18	VS #2 se	ed Texas	A&M	SEC Network		61-67	L 17989	20-13		(16)Nick Smith Jr. (6)Makhi Mitchell	(6)Davonte Davis
03/16/23					VS #9 se	ed IIIinoi	s	TBS	W		16745	21-13		(18)Ricky Council IV	(10)Ricky Council IV
03/18/23						ed Kansa		CBS	W	72-71	16745	22-13		(25)Davonte Davis	(10)Kamani Johnson
03/23/23	6:15 pm	~/	10,	/12	VS #4 se	ed UCon	n	CBS		65-88	L 18544	22-14		(20)Anthony Black	(5)Kamani Johnson

Home Games in CAPS | * - Southeastern Conference game | + Maui Jim Maui Invitational (Lahaina, Hawaii (Lahaina Civic Center) | @ - played in Tulsa, Okla. (BOK Center) | & - played in North Little Rock (Simmons Bank Arena) | % - Big 12/SEC Challenge | ^ - SEC Tournament (Nashville, Tenn. - Bridgestone Arena) | ! - NCAA 1st & 2nd Rds (Des Moines, Iowa - Wells Fargo Arena) | ~ - NCAA West Regional (Las Vegas, Nev. - T-Mobile Arena)

ATTENDANCE SUMMARY	GAMES	TOTALS	AVG/GAME
HOME	16	307200	19200
AWAY	10	128512	12851
NEUTRAL	10	122733	12273
TOTAL	36	558445	15512

ARKANSAS RAZORBACKS

2022-23 COMBINED REPORT

RECORD:	OVERALL	HOME	AWAY	NEUTRAL
ALL GAMES	22-14	13-3	2-8	7-3
CONFERENCE	8-10	6-3	2-7	0-0
NON-CONFERENCE	14-4	7-0	0-1	7-3

						• т	OTA	•		3 - D	TS •				• R	FRO	UND	. 2								
##	Player	GP	GS	Min	Ava	FG	FGA	Pct			Pct	FT	FTA	Pct	Off	Def	Tot	Avq	PF	FΩ	Α	TO	Blk	Stl	Pts	Av
1	Ricky Council IV	36		1227		187	432	.433	34	126	.270	173	218	.794	33	97	130	3.6	65	0	81	75	11	40	581	16.1
0	Anthony Black	36		1253		149	329	.453	28	93	.301	134	190	.705	45		182	5.1	93	2		109	22	74	460	12.8
	Nick Smith Jr.	17		441	25.9	76	202	.376	24	71	.338	37	50	.740	4	24	28	1.6	26	0	29	27	2	14	213	-
4	Davonte Davis	35	31	1157	33.1	144	347	.415	47	136	.346	46	64	.719	24	129	153	4.4	91	4	87	72	4	48	381	10.9
13	Jordan Walsh	36	22	881	24.5	94	217	.433	20	72	.278	47	66	.712	43	98	141	3.9	105	8	33	37	17	40	255	7.1
15	Makhi Mitchell	36	31	727	20.2	104	157	.662	1	1	1.000	43	66	.652	58	134	192	5.3	97	7	39	33	49	31	252	7.0
11	Jalen Graham	31	0	290	9.4	74	113	.655	0	3	.000	13	35	.371	23	47	70	2.3	38	0	14	35	14	12	161	5.2
22	Makhel Mitchell	30	9	383	12.8	47	74	.635	0	0	.000	15	33	.455	26	70	96	3.2	60	2	10	17	45	11	109	3.6
2	Trevon Brazile	9	0	243	27.0	37	77	.481	11	29	.379	21	31	.677	9	45	54	6.0	23	1	9	20	11	9	106	11.8
5	Joseph Pinion	26	0	148	5.7	21	47	.447	13	34	.382	7	7	1.000	4	12	16	0.6	21	0	3	0	1	6	62	2.4
20	Kamani Johnson	27	7	319	11.8	20	42	.476	0	0	.000	20	37	.541	49	37	86	3.2	63	3	7	11	6	14	60	2.2
23	Derrian Ford	21	0	80	3.8	4	10	.400	0	1	.000	7	8	.875	2	8	10	0.5	6	0	8	4	0	1	15	0.7
45	Lawson Blake	9	0	13	1.4	1	4	.250	0	0	.000	1	3	.333	1	3	4	0.4	1	0	0	1	0	0	3	0.3
21	Cade Arbogast	9	0	13	1.4	1	4	.250	1	4	.250	0	0	.000	0	1	1	0.1	1	0	0	0	0	0	3	0.3
12	Barry Dunning Jr.	16	1	51	3.2	2	8	.250	0	2	.000	1	2	.500	1	2	3	0.2	4	0	1	2	0	2	5	0.3
	TEAM														51	55	106	2.9	0			15			0	
	Arkansas	36				961	2063	.466	179	572	.313	565	810	.698	373	899	1272	35.3	694	27	462	458	182	302	2666	74.1
	Opponents	36				847	1996	.424	189	608	.311	563	788	.714	348	841	1189	33.0	681	-	382	519	103	241	2446	67.9

Team Statistics	ARK	OPP
SCORING	2666	2446
Points per game	74.1	67.9
Scoring margin	+6.1	-
FIELD GOALS-ATT	961-2063	847-1996
Field goal pct	.466	.424
3 POINT FG-ATT	179-572	189-608
3-point FG pct	.313	.311
3-pt FG made per game	5.0	5.3
FREE THROWS-ATT	565-810	563-788
Free throw pct	.698	.714
F-Throws made per game	15.7	15.6
REBOUNDS	1272	1189
Rebounds per game	35.3	33.0
Rebounding margin	+2.3	-
ASSISTS	462	382
Assists per game	12.8	10.6
TURNOVERS	458	519
Turnovers per game	12.7	14.4
Turnover margin	+1.7	-
Assist/turnover ratio	1.0	0.7
STEALS	302	241
Steals per game	8.4	6.7
BLOCKS	182	103
Blocks per game	5.1	2.9
ATTENDANCE	307200	251245
Home games-Avg/Game	16-19200	10-12851
Neutral site-Avg/Game	-	10-12273

SCORE BY PERIODS:	1st	2nd	OT	<u>Total</u>
Arkansas	1225	1430	11	2666
Opponents	1107	1332	7	2446

		Ark.				
	Date	Rank	Opponent	Result	Score	Attend
	11/07/22	10/10	NORTH DAKOTA ST.	W	76-58	19200
	11/11/22	10/10	FORDHAM	W	74-48	19200
	11/16/22	9/10	SOUTH DAKOTA ST.	W	71-56	19200
+	11/21/22	9/9	vs Louisville	W	80-54	2400
+	11/22/22	9/9	vs #10/8 Creighton	L	87-90	2400
+	11/23/22	9/9	vs #17/19 San Diego St.	W	78-74 (OT) 2400
	11/28/22	11/11	TROY	W	74-61	19200
	12/03/22	11/11	SAN JOSE ST.	W	99-58	19200
	12/06/22	9/8	UNC GREENSBORO	W	65-58	19200
@	12/10/22	9/8	vs/RV Oklahoma	W	88-78	14201
&	12/17/22	10/10	vs Bradley	W	76-57	16675
	12/21/22	10/8	UNC ASHEVILLE	W	85-51	19200
*	12/28/22	9/7	at LSU	L	57-60	10428
*	01/04/23	13/13	#20/21 MISSOURI	W	74-68	19200
*	01/07/22	13/13	#22/20 at Auburn	L	59-72	9121
*	01/11/23	15/16	#4/4 ALABAMA	L	69-84	19200
*	01/14/23	15/16	at Vanderbilt	L	84-97	9362
*	01/18/23	25/25	at Missouri	L	76-79	14448
*	01/21/23	25/25	OLE MISS	W	69-57	19200
*	01/24/23	RV/	LSU	W	60-40	19200
%	01/28/23	RV/	at #17/17 Baylor	L	64-67	10627
*	01/31/23	RV/	TEXAS A&M	W	81-70	19200
*	02/04/23	RV/	at South Carolina	W	65-63	11558
*	02/07/23	RV/	at Kentucky	W	88-73	19855
*	02/11/23	RV/	MISSISSIPPI ST.	L	64-70	19200
*	02/15/23	RV/	at RV/#25 Texas A&M	L	56-62	11315
*	02/18/23	RV/	FLORIDA	W	84-65	19200
*	02/21/23	RV/	GEORGIA	W	97-65	19200
*	02/25/23	RV/	#2/2 at Alabama	L	83-86	13474
*	02/28/23	RV/	at #12/14 Tennessee	L	57-75	18324
*	03/04/23	RV/	#23/RV KENTUCKY	L	79-88	19200
٨	03/09/23	RV/	vs Auburn	W	76-73	14583
۸	03/10/23	RV/	vs #18/18 Texas A&M	L	61-67	17989
!	03/16/23		vs Illinois	W	73-63	16745
!	03/18/23		vs #4/5 Kansas	W	72-71	16745
~	03/23/23		vs #10/12 UConn	L	65-88	18544

^{* =} SEC game || + Maui Jim Maui Invitational (Lahaina, Hawaii (Lahaina Civic Center) ||
@ - played in Tulsa, Okla. (BOK Center) || & - played in North Little Rock (Simmons Bank Arena) ||
% - Big 12/SEC Challenge || ^ - SEC Tournament (Nashville, Tenn. - Bridgestone Arena) ||
^ - NCAA 1st & 2nd Rounds (Des Moines, Iowa - Wells Fargo Arena) || ~ - NCAA West Regional (Las Vegas, Nev. - T-Mobile Arena)

ARKANSAS RAZORBACKS 2022-23 SEASON STATISTICS • ALL GAMES



RECORD:	OVERALL	HOME	AWAY	NEUTRAL
ALL GAMES	22-14	13-3	2-8	7-3
CONFERENCE	8-10	6-3	2-7	0-0
NON-CONFERENCE	14-4	7-0	0-1	7-3

NON-CONFERENCE	14-4	7-0	0-1	7-	.3																			
				• 1	ГОТА	L •	• ;	3 - P 1	rs •				• R	EBO	UND	S •								
## Player	GP GS	S Mi	n Avg	FG		Pct		FGA		FT	FTA	Pct	Off		Tot	Avg	PF	FΟ	Α	TO	Blk	St	Pts	Avg
1 Ricky Council IV	36 29	9 122	7 34.1	187	432	.433	34	126	.270	173	218	.794	33	97	130	3.6	65	0	81	75	11	40	581	16.1
0 Anthony Black	36 30	6 125	3 34.8	149	329	.453	28	93	.301	134	190	.705	45	137	182	5.1	93	2	141	109	22	74	460	12.8
3 Nick Smith Jr.	17 14	4 44	1 25.9	76	202	.376	24	71	.338	37	50	.740	4	24	28	1.6	26	0	29	27	2	14	213	12.5
4 Davonte Davis	35 3°	1 115	7 33.1	144	347	.415	47	136	.346	46	64	.719	24	129	153	4.4	91	4	87	72	4	48	381	10.9
13 Jordan Walsh	36 2	2 88	1 24.5	94	217	.433	20	72	.278	47	66	.712	43	98	141	3.9	105	8	33	37	17	40	255	7.1
15 Makhi Mitchell	36 3°	1 72	7 20.2	104	157	.662	1	1	1.000	43	66	.652	58	134	192	5.3	97	7	39	33	49	31	252	7.0
11 Jalen Graham	31 (29	0 9.4	74	113	.655	0	3	.000	13	35	.371	23	47	70	2.3	38	0	14	35	14	12	161	5.2
22 Makhel Mitchell	30	9 38	3 12.8	47	74	.635	0	0	.000	15	33	.455	26	70	96	3.2	60	2	10	17	45	11	109	3.6
2 Trevon Brazile	9 (0 24	3 27.0	37	77	.481	11	29	.379	21	31	.677	9	45	54	6.0	23	1	9	20	11	9	106	
5 Joseph Pinion		0 14		21	47	.447	13	34		7		1.000	4	12	16	0.6	21	0	3	0	1	6	62	
20 Kamani Johnson		7 31		20	42	.476	0	0		20	37	.541	49	37	86	3.2	63	3	7	11	6	14	60	
23 Derrian Ford	21	8 0		4	10	.400	0	1	.000	7	8	.875	2	8	10	0.5	6	0	8	4	0	1	15	
45 Lawson Blake		_	3 1.4	1	4	.250	0	0		1	3	.333	1	3	4	0.4	1	0	0	1	0	0	3	
21 Cade Arbogast	9	_	3 1.4	1	4	.250	1	4			0	.000	0	1	1	0.1	1	0	0	0	0	0	3	
12 Barry Dunning Jr.	16	1 5	1 3.2	2	8	.250	0	2	.000	1	2	.500	1	2	3	0.2	4	0	1	2	0	2	5	
TEAM													51	55	106	2.9	0			15			0	
Arkansas	36			961	2063	.466	179			565		.698	373	899	1272	35.3	694			458		302	2666	
Opponents	36			847	1996	.424	189	608	.311	563	788	.714	348	841	1189	33.0	681	-	382	519	103	241	2446	67.9
SCORE BY PERIODS:	1st	2nd	OT	Tot	tal																			
Arkansas	1225	1430	11	26	66																			
Opponents	1107	1332	. 7	24	46																			
DEADRALL REROLINDS:	OFF	DFF	ΤΟΤΔΙ	ı																				

TOTAL 132 127 DEADBALL REBOUNDS: Arkansas DEF 15 16 0FF 117 111 Opponents

OVERALL HOME AWAY

RECORD:

ARKANSAS RAZORBACKS

2022-23 STATISTICS • SEC GAMES ONLY



SEC ONLY	8	-10	6-3	2-7																			/	<u>_</u>	
					• T	OTA	•	• 3	B-PT	S •				• R	EB0	UND	S •								
## Player	(GP GS	Min	Avg	FG	FGA	Pct	3FG	FGA	Pct	FT	FTA	Pct	Off	Def	Tot	Avg	PF	FO	Α	TO	Blk	St	Pts	Ανο
1 Ricky Coun	cil IV	18 12	602	33.4	82	207	.396	17	68	.250	87	115	.757	18	54	72	4.0	33	0	39	41	5	16	268	14.9
3 Nick Smith	Jr.	7 5	185	26.4	37	93	.398	12	33	.364	16	22	.727	2	10	12	1.7	13	0	13	10	1	8	102	14.6
0 Anthony Bl	ack	18 18	638	35.4	77	177	.435	13	46	.283	71	104	.683	25	68	93	5.2	51	2	82	61	9	38	238	13.2
4 Davonte Da	vis	18 18	632	35.1	88	196	.449	34	82	.415	17	26	.654	9	70	79	4.4	49	3	50	40	2	25	227	12.6
13 Jordan Wal	sh	18 10	461	25.6	47	121	.388	10	43	.233	20	29	.690	29	63	92	5.1	55	3	14	19	8	16	124	6.9
15 Makhi Mitch	nell	18 17	377	20.9	44	70	.629	1	1	1.000	25	36	.694	32	76	108	6.0	47	4	17	15	25	6	114	6.3
11 Jalen Graha	am	17 0	173	10.2	44	66	.667	0	2	.000	6	17	.353	9	23	32	1.9	21	0	6	21	11	5	94	5.5
22 Makhel Mito	chell	15 8	262	17.5	31	50	.620	0	0	.000	8	22	.364	20	45	65	4.3	42	2	3	10	31	6	70	4.7
5 Joseph Pin	ion	14 0	98	7.0	14	29	.483	10	23	.435	3	3	1.000	2	5	7	0.5	14	0	0	0	1	4	41	2.9
45 Lawson Bla	ıke	2 0	2	1.0	1	2	.500	0	0	.000	1	3	.333	0	0	0	0.0	0	0	0	0	0	0	3	1.5
20 Kamani Joh	nson	12 2	126	10.5	4	9	.444	0	0	.000	7	15	.467	15	13	28	2.3	31	2	1	2	3	4	15	1.3
23 Derrian For	d	11 0	35	3.2	1	2	.500	0	1	.000	4	4	1.000	0	2	2	0.2	4	0	2	2	0	0	6	0.5
21 Cade Arbog	jast	2 0	2	1.0	0	0	.000	0	0	.000	0	0	.000	0	0	0	0.0	0	0	0	0	0	0	0	0.0
12 Barry Dunn	ing Jr.	5 0	8	1.6	0	2	.000	0	1	.000	0	0	.000	0	0	0	0.0	0	0	0	0	0	0	0	0.0
TEAM														31	24	55	3.1	0			6			0	
Arkansas		18			470	1024	.459	97	300	.323	265	396	.669	192	453	645	35.8	360	16	227	227	96	128	1302	72.3
Opponents		18			437	1026	.426	95	294	.323	305	426	.716	195	421	616	34.2	345	-	200	215	60	124	1274	70.8

SCORE BY PERIODS:	1st	2nd	Total
Arkansas	606	696	1302
Opponents	553	721	1274
DEADBALL REBOUNDS:	0FF	DEF	TOTA
Arkansas	62	5	67
Opponents	57	10	67

2022-23 ARKANSAS RAZORBACKS GAME HIGHS AND LEADERS

Opponent	DATE	SCORE	RESULT	POINTS	REBOUNDS	ASSISTS	STEALS	BLOCKED SHOTS
NORTH DAKOTA ST.	11/07/22	76-58	W	22-Ricky Council IV	12-Trevon Brazile	3-Jordan Walsh Anthony Black	3-Makhi Mitchell Anthony Black	1-Ricky Council IV Davonte Davis Trevon Brazile Anthony Black
FORDHAM	11/11/22	74-48	W	15-Ricky Council IV	8-Trevon Brazile	7-Ricky Council IV	3-Makhi Mitchell Davonte Davis	2-Makhi Mitchell
SOUTH DAKOTA ST.	11/16/22	71-56	W	19-Ricky Council IV	10-Trevon Brazile	5-Anthony Black	4-Anthony Black	2-Trevon Brazile
vs Louisville	11/21/22	80-54	W	26-Anthony Black	6-Makhi Mitchell Makhel Mitchell	6-Anthony Black	4-Ricky Council IV	2-Makhel Mitchell
vs Creighton	11/22/22	87-90	L	26-Anthony Black	6-Trevon Brazile Anthony Black	6-Anthony Black	2-Anthony Black Ricky Council IV	3-Trevon Brazile
vs San Diego St.	11/23/22	78-74	WOT	20-Trevon Brazile	9-Trevon Brazile	4-Ricky Council IV	2-Trevon Brazile Kamani Johnson Ricky Council IV	2-Makhel Mitchell
TROY	11/28/22	74-61	W	27-Ricky Council IV	9-Makhi Mitchell	3-Anthony Black	2-Anthony Black Jordan Walsh Trevon Brazile	3-Makhi Mitchell
SAN JOSE ST.	12/03/22	99-58	W	23-Trevon Brazile	6-Jalen Graham	6-Anthony Black	3-Ricky Council IV	2-Trevon Brazile
UNC GREENSBORO	12/06/22		W	22-Nick Smith Jr.	14-Makhi Mitchell	3-Nick Smith Jr.	3-Davonte Davis	4-Makhi Mitchell
vs Oklahoma	12/10/22		W	26-Ricky Council IV	6-Makhi Mitchell	5-Ricky Council IV Anthony Black	2-Anthony Black Jordan Walsh	2-Makhi Mitchell
vs Bradley	12/17/22	76-57	W	18-Jordan Walsh	7-Davonte Davis	4-Anthony Black	5-Davonte Davis	2-Anthony Black
UNC ASHEVILLE	12/21/22	85-51	W	16-Jalen Graham	7-Kamani Johnson	3-Anthony Black Makhi Mitchell Joseph Pinion Davonte Davis	3-Makhi Mitchell Kamani Johnson	3-Makhel Mitchell
at LSU MISSOURI	12/28/22 01/04/23		W W	16-Davonte Davis 25-Ricky Council IV	12-Makhi Mitchell 8-Kamani Johnson	4-Anthony Black 5-Davonte Davis Anthony Black	3-Ricky Council IV 3-Davonte Davis	3-Makhi Mitchell 2-Makhi Mitchell
at Auburn	01/07/23	59-72	L	23-Anthony Black	10-Jordan Walsh	4-Anthony Black	2-Kamani Johnson	2-Makhi Mitchell
ALABAMA	01/11/23	69-84	Ĺ	16-Davonte Davis Jalen Graham	10-Davonte Davis	3-Ricky Council IV Davonte Davis	2-Davonte Davis	2-Makhel Mitchell
at Vanderbilt	01/14/23	84-97	L	24-Ricky Council IV	8-Makhi Mitchell	4-Davonte Davis	2-Ricky Council IV	2-Makhel Mitchell
at Missouri	01/18/23	76-79	L	18-Davonte Davis	9-Makhi Mitchell Davonte Davis	7-Anthony Black	3-Ricky Council IV	1-Makhi Mitchell Anthony Black
OLE MISS	01/21/23	69-57	W	17-Anthony Black	7-Jordan Walsh	8-Anthony Black	5-Anthony Black	2-Makhel Mitchell
LSU	01/24/23	60-40	W	16-Davonte Davis	8-Makhi Mitchell	7-Ricky Council IV	3-Anthony Black	3-Makhi Mitchell
at Baylor	01/28/23		L	25-Ricky Council IV	9-Jalen Graham	4-Davonte Davis Jalen Graham	2-Jalen Graham	3-Makhel Mitchell
TEXAS A&M	01/31/23	81-70	W	19-Davonte Davis Ricky Council IV	13-Makhel Mitchell	7-Anthony Black	2-Anthony Black	7-Makhel Mitchell
at South Carolina	02/04/23		W	16-Jalen Graham	10-Jordan Walsh	4-Anthony Black	2-Davonte Davis	2-Anthony Black
at Kentucky MISSISSIPPI ST.	02/07/23 02/11/23		W L	20-Ricky Council IV 23-Anthony Black	9-Makhi Mitchell 6-Davonte Davis	7-Davonte Davis 5-Anthony Black	5-Anthony Black 3-Anthony Black	5-Makhel Mitchell 3-Makhel Mitchell
	02,11,20		_	20 milliony Black	Makhel Mitchell Ricky Council IV	5 Amenony Black	5 7mmony Black	o manner mitenen
at Texas A&M	02/15/23		L	14-Davonte Davis	9-Makhi Mitchell	8-Anthony Black	2-Davonte Davis Anthony Black	4-Makhel Mitchell
FLORIDA	02/18/23	84-65	W	26-Jalen Graham	10-Makhi Mitchell	3-Anthony Black	3-Anthony Black	2-Jalen Graham Makhel Mitchell Makhi Mitchell
GEORGIA	02/21/23	97-65	W	26-Nick Smith Jr.	7-Jordan Walsh	8-Anthony Black	2-Ricky Council IV Jordan Walsh Anthony Black	2-Jalen Graham
at Alabama	02/25/23	83-86	L	24-Nick Smith Jr.	8-Makhel Mitchell	2-Anthony Black Makhi Mitchell	3-Anthony Black Jordan Walsh	3-Jalen Graham
at Tennessee	02/28/23		L	13-Davonte Davis Anthony Black	6-Davonte Davis	2-Davonte Davis Nick Smith Jr.	3-Davonte Davis	2-Makhel Mitchell
KENTUCKY	03/04/23	79-88	L	25-Nick Smith Jr.	8-Anthony Black	6-Nick Smith Jr.	4-Nick Smith Jr.	1-Nick Smith Jr. Jordan Walsh Anthony Black
vs Auburn	03/09/23	76-73	W	19-Anthony Black	10-Davonte Davis	6-Anthony Black	2-Ricky Council IV Anthony Black Nick Smith Jr.	1-Jordan Walsh Ricky Council IV
vs Texas A&M	03/10/23	61-67	L	16-Nick Smith Jr.	6-Makhi Mitchell Davonte Davis	4-Nick Smith Jr.	3-Makhi Mitchell	4-Makhi Mitchell Anthony Black
vs Illinois	03/16/23	73-63	W	18-Ricky Council IV	10-Ricky Council IV	1-Anthony Black Davonte Davis Makhi Mitchell Jordan Walsh	4-Davonte Davis	2-Makhi Mitchell
vs Kansas	03/18/23	72-71	W	25-Davonte Davis	10-Kamani Johnson	4-Ricky Council IV	2-Makhi Mitchell Jordan Walsh	1-Ricky Council IV Anthony Black Makhi Mitchell
vs UConn	03/23/23	65-88	L	20-Anthony Black	5-Kamani Johnson	3-Kamani Johnson	5-Anthony Black	1-Ricky Council IV Jalen Graham

LED TEAM IN (including		LED TEAM IN (including		LED TEAM IN (including		LED TEAM IN (including		LED TEAM IN (including	
Council	11	Khi Mitchell	12	Black	23	Black	17	Khel Mitchell	13
Black	9	Davis	7	Davis	8	Council	9	Khi Mitchell	13
Davis	8	Brazile	5	Council	6	Davis	9	Black	7
Smith	5	Khel Mitchell	4	Smith	4	Walsh	5	Brazile	4
Graham	4	Walsh	4	Khi Mitchell	3	Khi Mitchell	5	Graham	4
Walsh	1	Johnson	4	Walsh	2	Johnson	3	Council	4
Brazile	1	Black	2	Pinion	1	Smith	2	Walsh	2
		Graham	2	Graham	1	Brazile	1	Davis	1
		Council	2	Johnson	1	Graham	1	Smith	1

2022-23 RAZORBACK GAME-BY-GAME STATISTICS

Document Date Score WIL FG FGA Pct SFG FGA Pct FF FTA Pct Off Def Tot Avg PF A TO Blk St Pts Avg NORTH DAKOTA ST. 1107/122 76-58 W 28 57 491 4 10 400 16 23 596 6 34 40 400 19 10 11 4 11 76 76.0					• T(OTAL •		• 3-P	TRS •)	ı				REB(DUNDS	•	ı	ı					
SOUTH DAKOTA ST. 11/18/122 71-56 W 28 61 A59 7 72 318 867 16 22 38 39,0 19 17 13 4 13 74 75.0		Date	Score	W/L	FG	FGA	Pct	3FG	FGA	Pct	FT	FTA	Pct	Off	Def	Tot	Avg	PF	Α	TO	Blk	Stl	Pts	Avg
SOUTH DAKOTA ST. 11/16/22 17-56 W 28 61 .459 7 22 .318 8 15 .533 9 33 .42 .40,0 19 17 .20 4 14 77 .737 vs Louisville 11/21/22 87-90 L 33 .70 .471 8 .20 .400 13 17 .765 10 .21 31 .358 .21 15 9 5 .8 87 .77.6 vs San Diego St. 11/23/22 78-74 Wot 24 60 .400 .40 .3 17 .765 10 .21 31 .358 .21 15 9 5 .8 87 .77.6 vs San Diego St. 11/23/22 78-74 Wot 24 60 .400 .3 17 .765 10 .21 31 .358 .21 15 9 5 .8 87 .77.6 vs San Diego St. 11/23/22 78-74 Wot 24 60 .400 .3 17 .765 10 .21 33 .30 .40 .365 .20 .8 16 .3 .9 78 .77.7 TROY 11/28/22 78-74 Wot 24 .60 .400 .3 .11 .273 .3 .739 10 .23 .33 .36.0 12 .4 15 5 .8 .9 .79.7 UNC GREENSBORO 12/03/22 99-58 W 37 .59 .627 .8 13 .615 .72 .21 .810 .7 .26 .33 .35.6 12 .2 .2 .11 .5 .8 .99 .79.9 UNC GREENSBORO 12/03/22 88-78 W 35 .59 .593 .4 12 .333 .3 18 .167 .26 .33 .788 .8 3 .9 .47 .50 .14 .9 .12 .9 .6 .65 .78.2 vs Oklahoma 12/10/22 88-78 W 35 .59 .593 .4 12 .333 .3 14 .19 .377 .8 17 .25 .357 .12 .19 .9 .5 10 .8 87 .72 12 .9 .4 .4 .4 .7 .7 .1 .5 .4 .9 .9 .1 .4 .1 .3 .4 .2 .3 .3 .1 .4 .19 .73 .7 .8 .1 .7 .7 .5 .5 .7 .2 .1 .9 .9 .5 .10 .8 .8 .7 .2 .1 .2 .1 .2 .3 .4 .3 .4 .1 .2 .3 .3 .4 .1 .3 .4 .2 .3 .3 .4 .4 .1 .7 .7 .7 .5 .5 .5 .5 .5 .5 .5 .5 .5 .5 .5 .5 .5	NORTH DAKOTA ST.		76-58	W			.491	4	10					6			40.0	19			4	11		
VS Louisville 11/21/22 87-90 L 33 70 471 820 400 14 19 737 6 22 28 37.0 23 20 16 3 10 80 75.2 VS Creighton 11/22/22 87-90 L 33 70 471 82 0 400 3 17 .176 27 38 .711 10 30 40 36.5 20 8 16 3 10 80 75.2 VS Creighton 11/22/22 78-74 Wot 24 60 .400 3 17 .176 27 38 .711 10 30 40 36.5 20 8 16 3 9 78 77.7 TROY 11/28/22 74-61 W 27 51 .529 3 11 .273 17 .765 10 21 31 33 36.0 12 4 15 5 8 74 77.1 SAN JOSE ST. 12/03/22 99-58 W 37 59 .627 8 13 .615 7 26 33 .788 8 3 39 47 36.9 14 9 12 9 6 65 78.2 VS OKIAhoma 12/10/22 88-78 W 35 59 .593 4 41 2 .333 14 19 .737 8 17 25 .357 12 19 9 5 10 .88 79.2 VS OKIAhoma 12/10/22 88-76 W 25 51 .490 4 11 .338 16 12 .727 11 .25 36 34.8 19 12 .0 10 .6 15 .785 10 .794 11 .184 11 .								2						16							4			
vs Brain Diego St. 11/23/22 78-74 Wot 24 60 400 3 17 .176 27 38 .711 10 30 48.58 21 15 9 5 8 8 77.6 vs San Diego St. 11/23/22 78-74 Wot 24 60 400 3 17 .176 27 38 .711 10 30 48.55 20 8 16 3 9 78 77.7 TROY 11/28/22 74-61 W 27 51 .529 3 11 .273 17 23 .739 10 23 33 36.0 12 4 15 5 8 74 77.1 SAN JOSE ST. 12/03/22 99-58 W 37 59 .627 8 13 .615 17 21 .810 7 26 33 .356 12 22 11 5 5 8 .99 79.9 UNC GREENSBORO 12/06/22 88-78 W 35 59 .593 4 12 .333 18 .167 26 33 .788 8 3 9 47 36.9 14 9 12 9 6 65 78.2 Vs DKIAhoma 12/10/22 88-78 W 35 59 .593 4 12 .333 14 .19 .737 8 17 25 .357 112 19 9 5 10 .88 79.2 Vs Bradley 12/17/22 76-57 W 25 51 .490 4 11 .364 .22 31 .710 7 19 .26 34.8 19 13 11 5 16 .76 78.9 UNC ASHEVILLE 12/21/22 85-51 W 32 60 .533 5 13 .385 16 .22 .21 17 0 7 19 .26 34.8 19 13 11 5 16 .76 78.9 UNC ASHEVILLE 12/21/22 85-50 L 24 65 .369 4 25 .160 5 10 .500 13 31 44 35.6 14 7 10 5 8 .57 77.7 MISSOURI 011/01/23 59-72 L 19 .56 .339 2 16 .125 19 .32 .594 17 28 .43 .50 .54 .14 7 10 5 8 .57 77.7 MISSOURI 011/01/23 69-84 L 26 61 .426 12 .286 16 23 .696 15 .25 40 .359, 19 13 .17 4 7 7 4 .74 4 ALABAMA 011/11/23 69-84 L 26 61 .426 2 10 .200 15 23 .552 10 .27 37 36.6 23 9 15 4 6 .99 75.8 at Nanderbilt 011/41/23 69-84 L 26 61 .426 2 10 .200 15 23 .552 10 .27 37 36.6 23 9 15 4 6 .99 75.8 at Nanderbilt 011/41/23 69-87 W 25 .57 .456 8 20 .400 9 17 .529 8 23 31 .36.3 16 14 11 4 12 .69 75.8 LSU 01/24/23 60-40 W 23 51 .451 5 13 .385 9 12 .500 7 .29 36 .862 12 .12 15 12 .5 7 60 .75.1 at Baylor 01/24/23 64-67 L 27 .53 .509 4 14 .54 .86 .99 17 .529 8 23 .33 .36.0 12 .1 11 1 6 .3 .47 .74 at Auburn 01/30/23 68-67 W 25 .57 .456 8 20 .400 9 17 .529 8 .23 .33 .36.3 16 14 11 1 4 .12 .69 .75.8 LSU 01/24/23 66-67 W 25 .55 .473 4 15 .65 .60 .500 6 18 .333 19 .20 .00 .11 11 11 6 .3 .47 .70 .70 .70 .70 .70 .70 .70 .70 .70 .7	SOUTH DAKOTA ST.			W				7			-	-		9					1					
VS SAn Diego St. 11/23/22 78-74 Wot 24 60 .400 3 1 7 .776 27 38 .771 10 30 40 36.5 20 8 16 3 9 78 77.7 TROY 11/28/22 74-61 W 27 51 .529 3 11 .273 17 23 .739 10 23 33 35.6 12 22 11 5 8 8 99 79.9 UNC GREENSBORO 12/06/22 65-58 W 18 54 .333 3 18 .167 26 33 .788 8 3 9 47 36.9 14 9 12 9 6 65 78.2 VS Oklahoma 12/10/22 88-78 W 35 59 .933 4 12 .333 14 19 .737 8 17 25 .357, 12 19 9 5 10 88 79.2 WS Dradley 12/17/22 76-57 W 25 51 .400 4 11 .364 22 31 .710 7 7 12 .800 4 12 .800 12 .700 12 .800				W		51		8						6		28				16	3	10		
TROY	vs Creighton			L				8								• •			15			-		
SAN JOSE ST. 12/03/22 99-58 W 37 59 .627 8 13 .615 17 21 .810 7 26 33 35.6 12 22 11 5 8 99 7.99 UNC GREENSBORD 12/06/22 88-78 W 18 54 .333 3 18 .167 26 33 .788 8 39 47 36.9 14 9 12 96 65 78.9 vs Oklahoma 12/10/22 88-78 W 35 59 .593 4 11 9 .337 14 19 .737 8 18 17 25 35.7 12 19 9 5 10 88 79.2 vs Bradley 12/17/22 76-57 W 25 51 .490 4 11 .364 22 31 .710 7 19 26 34.8 19 12 13 11 5 16 76 78.9 UNC ASHEVILLE 12/21/22 85-51 W 32 60 .533 5 13 .385 16 22 .727 11 25 36 34.9 19 20 10 6 15 85 79.4 at LSU 12/28/22 57-60 L 24 65 .369 4 25 .160 5 10 .500 13 .31 44 35.6 14 7 10 5 8 57 7.77 MISSOURI 01/04/23 74-68 W 26 54 .481 6 21 .286 16 23 .696 15 25 40 .35.9 19 13 .17 4 7 10 5 8 57 7.74 at Auburn 01/07/23 59-72 L 19 56 .339 2 16 .125 19 32 .594 17 28 45 36.5 21 9 14 5 4 59 76.2 ALABAMA 01/11/23 69-84 L 26 61 .426 2 10 .200 15 23 .652 10 .27 37 36.6 23 9 15 4 6 6 69 75.8 at Vanderbit 01/14/23 84-97 L 31 63 .492 7 18 .389 15 2 .4625 15 16 31 36.2 30 11 11 6 3 .84 76.2 at Missouri 01/18/23 76-79 L 23 50 .460 7 17 .412 23 26 .885 13 29 .42 .366 33 12 21 2 6 6 76 .76.2 OLE MISS 01/21/23 69-57 W 26 57 .456 8 20 .400 9 .17 .529 8 23 .31 .30.3 16 12 12 12 6 6 76 .76.2 OLE MISS 01/21/23 69-57 W 28 36 .500 6 18 .333 19 .28 .679 13 .27 40 .36.4 19 16 17 11 16 3 .38 .476.2 at Missouri 01/18/23 76-79 L 23 50 .460 7 17 .412 23 26 .885 13 .29 .42 .366 .33 12 .21 2 6 .67 .76.2 OLE MISS 01/21/23 69-57 W 28 .56 .500 6 18 .333 19 .28 .679 13 .27 40 .36.4 19 16 .17 11 16 .3 .36 .476.2 at Missouri 01/18/23 76-79 L 23 .50 .460 7 17 .412 23 .26 .885 13 .29 .42 .366 .33 12 .21 2 .6 .6 .6 .75 .20 .20 .20 .20 .20 .20 .20 .20 .20 .20		11/23/22	78-74	Wot				3	17		27	38		10				20	8		3	9	-	
UNC GREENSBORO 12/06/22 65-58 W 18 54 333 3 18 .167 26 33 .788 8 39 47 36.9 14 9 12 9 6 65 78.2 VS Oklahoma 12/10/22 88-78 W 35 59 .593 4 12 .333 14 19 .737 8 17 72 53.57 12 19 9 5 10 88 79.2 VS Bradley 12/17/22 76-57 W 25 51 .490 4 11 .364 22 31 .710 7 1 9 26 34.8 19 13 11 5 16 76 78.9 UNC ASHEVILLE 12/21/22 85-51 W 32 60 .533 5 13 .385 16 22 .727 11 25 36 34.9 19 20 10 6 15 85 79.4 at LSU 12/28/22 57-60 L 24 65 .369 4 25 .160 5 10 .500 13 31 44 35.6 14 7 10 5 8 57 77.7 MISSOURI 01/04/23 76-68 W 26 54 .481 6 21 .286 16 23 .696 15 25 40 .35.9 19 13 17 4 7 74 77.4 at Auburn 01/07/23 59-72 L 19 56 .339 12 16 .125 19 32 .594 17 28 45 36.5 21 9 14 5 4 59 76.2 ALABAMA 01/11/23 69-84 L 26 61 .426 2 10 .200 15 23 .652 10 27 37 36.6 23 9 15 4 6 6 69 75.8 at Yanderbilt 01/14/23 84-97 L 31 63 .492 7 18 .389 15 24 .625 15 15 16 .33 36.2 30 11 11 6 6 3 84 76.2 at Missouri 01/18/23 60-40 W 23 51 .451 5 13 .385 19 17 .529 8 23 31 36.3 16 14 11 42 2 6 76 76 .52 LSU 01/24/23 60-40 W 23 51 .451 5 13 .385 9 12 .750 7 29 36 36.2 12 12 12 2 6 67 76.52 LSU 01/24/23 60-40 W 23 51 .451 5 13 .385 9 12 .750 7 29 36 36.2 12 15 12 5 7 60 75.8 LSU 01/24/23 60-40 W 23 51 .451 5 13 .385 9 12 .750 7 29 36 36.2 12 15 12 5 7 60 75.1 at Baylor 01/28/23 88-73 W 26 55 .403 4 15 .509 4 14 .848 20 24 .833 6 20 26 .858 18 19 11 7 10 88 75.0 MISSISSIPPIST. 02/11/23 64-70 L 21 48 .438 4 18 .222 18 .26 .895 13 27 40 .364 19 16 17 13 7 8 16 74.5 at Rexas A&M 02/18/23 88-73 W 36 .50 .440 5 16 .313 7 14 .500 29 .590 13 .55 .18 10 11 11 5 3 .66 8 .474.2 GEORGIA 02/18/23 88-73 W 36 .50 .50 .50 .60 .311 .273 17 .25 .50 .50 .25 .35 .50 .14 6 .7 7 .7 7 .7 7 .7 7 .7 7 .4 .4 .50 .20 .20 .20 .20 .20 .20 .20 .20 .20 .2								3						10						-	•	-		
VS Oklahoma 12/10/22 88-78 W 35 59 593 4 12 333 14 19 .737 8 17 25 35.7 12 19 9 5 10 88 79.2 VS Bradley 12/11/12/ 76-57 W 25 51 .490 4 11 .364 22 31 .710 7 19 26 34.8 19 13 11 5 16 76 78.9 UNC ASHEVILLE 12/21/12 85-51 W 32 60 .533 5 13 .385 16 22 .711 25 36 34.9 19 20 10 6 15 85 79.4 at LSU 12/28/22 57-60 L 24 65 .369 4 25 .160 5 10 .500 13 31 44 35.6 14 7 10 5 8 57 77.7 MISSOURI 01/04/23 74-68 W 26 54 .481 6 21 .286 16 23 .696 15 25 40 35.9 19 13 17 4 7 74 77.4 at Auburn 01/07/23 59-72 L 19 56 .339 2 16 .125 19 32 .594 17 28 45 36.5 21 9 14 5 4 59 76.2 ALABAMA 01/11/23 69-84 L 26 61 .426 2 10 .200 15 23 .695 11 27 37 36.6 23 9 15 4 6 6 97 75.8 at Vanderbilt 01/14/23 84-97 L 31 63 .492 7 18 .389 15 24 .625 15 16 .31 36.2 30 11 11 6 3 84 76.2 at Missouri 01/18/23 76-79 L 23 50 .460 7 17 .412 23 26 .885 13 29 42 36.6 33 12 21 2 6 76 76.2 OLE MISS 01/21/23 69-73 W 26 57 .456 8 20 .400 9 17 .529 8 23 31 .36.3 31 12 21 2 6 76 76.2 OLE MISS 01/21/23 69-73 W 26 57 .456 8 20 .400 9 17 .529 8 23 31 .36.3 31 11 11 6 .3 84 76.2 at Missouri 01/18/23 64-67 L 27 53 .509 4 14 .266 6 11.545 10 .25 35 36.2 23 16 15 6 4 64 74.5 TEXAS A&M 01/31/23 81-70 W 28 56 .500 6 18 .333 19 28 .679 13 .692 10 22 32 .362 14 11 11 15 3 65 74.8 at South Carolina 02/04/23 64-67 L 27 53 .509 4 14 .266 6 11.545 10 .25 35 36.2 23 16 15 6 4 64 74.5 TEXAS A&M 01/31/23 81-70 W 28 56 .500 6 18 .333 19 28 .679 13 .692 10 22 32 .362 14 11 11 1 5 3 65 74.4 at Rentucky 02/07/23 88-73 W 32 51 .627 4 9 .444 20 24 .833 6 20 .26 38.8 18 19 11 7 10 .88 75.0 MISSISSIPPIST. 02/11/23 69-65 W 37 58 .638 11 20 .550 12 .255 12 .54 .407 5 50 .500 12 .255 12 .545 4 .99 33 .35.5 18 19 11 7 10 .88 75.0 MISSISSIPPIST. 02/11/23 69-67 W 25 55 .473 4 15 .267 9 12 .692 7 23 .33 .55. 18 19 11 7 10 .88 75.0 MISSISSIPPIST. 02/11/23 69-67 W 25 55 .473 4 15 .267 9 12 .200 14 17 .824 9 31 40 .35.6 12 8 13 6 8 4 74.2 GEORGIA 02/18/23 34-65 W 34 59 .576 2 10 .200 14 17 .824 9 31 40 .35.6 12 8 13 6 8 9 .79 7 7 .74 7 .74 7 .74 7 .74 7 .74 7 .74 7 .74 7 .74 7 .74 7 .74 7 .74 7 .74 7 .74																								
VS Bradley 12/17/22 76-57 W 25 51 490 4 11 364 22 31 .710 7 19 26 34.8 19 13 11 5 16 76 78.9 UNC ASHEVILLE 12/21/22 85-51 W 32 60 5336 5 13 385 16 22 .727 11 25 36 34.9 19 20 10 6 15 85 79.4 ALABU 12/28/22 57-60 L 24 65 369 4 25 .160 5 10 .500 13 31 44 35.6 14 7 10 5 8 57 97.7 MISSOURI 01/10/123 74-68 W 26 54 .481 6 21 .286 16 23 .696 15 25 40 35.9 19 13 17 4 7 7 47.7 ATAUBURN 01/10/123 69-84 L 26 61 .462 2 10 .200 15 23 .652 10 27 37 36.6 23 9 15 4 6 9 75.8 ALABAMA 01/11/23 69-84 L 26 61 .462 2 10 .200 15 2 .465 15 15 16 .31 36.2 30 11 11 6 3 .84 76.2 ALABAMA 01/11/23 69-84 L 21 63 .492 7 18 .389 15 24 .625 15 16 .31 .362 30 11 11 6 3 .84 76.2 ALMINSSOURI 01/14/23 84-97 L 31 63 .492 7 18 .389 15 24 .625 15 16 .31 .362 30 11 11 6 .3 .84 76.2 ALBINSS 01/21/23 69-57 W 26 .57 .456 8 20 .400 9 17 .529 8 23 .31 .36.3 16 14 11 4 12 .69 75.8 LSU 01/24/23 60-40 W 23 .51 .451 5 13 .385 9 12 .750 7 .79 .36 .36.2 13 16 .14 11 4 12 .69 75.8 LSU 01/24/23 60-40 W 23 .51 .455 5 .50 .460 6 .18 .333 19 28 .679 13 .27 .40 .36.4 19 16 .17 13 .7 81 74.8 ATBAYOR 01/31/23 81-70 W 28 .56 .500 6 18 .333 19 28 .679 13 .27 .40 .36.4 19 16 .17 13 .7 81 74.8 ATBAYOR 01/31/23 88-73 W 26 .55 .473 4 15 .267 9 13 .692 10 .22 .32 .36.2 14 11 1 1 5 .3 65 .74.4 AT EXAS A&M 01/31/23 65-63 W 26 .55 .473 4 15 .267 9 13 .692 10 .22 .32 .36.2 14 11 1 1 5 .3 65 .74.4 AT EXAS A&M 02/10/23 68-67 L 27 .53 .509 4 14 .286 6 .11 .545 10 .25 .35 .80 .36.2 23 16 .15 6 .4 64 .74.5 TEXAS A&M 02/10/23 68-67 L 21 .48 .438 4 18 .222 .44 .83 6 .7 2 .3 30 .35.5 16 .12 13 .7 8 .64 .74.5 AT EXAS A&M 02/10/23 66-67 L 21 .48 .438 4 18 .222 .364 13 .22 .591 9 .23 .32 .35.5 12 .8 16 .1 7 13 .7 8 .64 .74.5 AT EXAS A&M 02/10/23 66-67 L 21 .48 .438 4 18 .222 .364 13 .22 .591 9 .23 .32 .35.5 12 .8 16 .4 6 .4 7 .5 7 .7 .7 .7 .7 .7 .7 .7 .7 .7 .7 .7 .7 .				W	1 -	-		3	18					8					1 -		-	-		-
UNC ASHÉVILLE 12/28/22 57-60 L 24 65 369 4 25 160 5 10 500 13 31 44 35.6 43,5 14 7 10 5 8 77.7 MISSOURI 01/04/23 74-68 W 26 54 481 62 21 286 16 23 694 45 17 28 45 36 45 37 47 47 47 47 47 47 47 47 47	vs Oklahoma			W		59		4						8						9	5			
at LSU 12/28/22 57-60 L 24 65 .369 4 25 .160 5 10 .500 13 31 44 35.6 14 7 10 5 8 57 77.7 MISSOURI 01/04/23 74-68 W 26 54 .481 6 21 .286 16 23 .696 15 25 40 35.9 19 13 17 4 7 74 77.4 77.4 ALABAMA 01/17/23 59-72 L 19 56 .339 2 16 .125 19 32 .594 17 28 45 36.5 21 9 14 5 4 59 77.8 ALABAMA 01/11/23 69-84 L 26 61 .426 2 10 .200 15 23 .652 10 27 37 36.6 23 9 15 4 6 69 75.8 At Vanderbilt 01/14/23 84-97 L 31 63 .492 7 18 .389 15 24 .625 15 16 31 36.2 30 11 11 6 3 84 76.2 At Missouri 01/18/23 76-79 L 23 50 .460 7 17 .412 23 26 .885 13 29 42 36.6 33 12 21 2 6 6 76 76.2 At Missouri 01/18/23 69-57 W 26 57 .456 8 20 .400 9 17 .529 8 23 31 36.3 16 14 11 4 12 69 75.8 At Baylor 01/28/23 64-67 L 27 53 .509 4 14 .286 6 11 .545 10 25 35 36.2 23 16 15 6 4 64 74.5 TEXKA A&M 01/31/23 81-70 W 28 56 .500 6 18 .333 19 28 .679 13 .27 40 36.4 19 16 17 13 7 81 74.8 At South Carolina 02/04/23 65-63 W 26 55 .473 4 15 .267 9 13 .692 10 .22 32 36.2 14 11 11 5 3 3 65 74.8 At Kentucky 02/07/23 88-73 W 32 51 .627 4 9 .444 20 24 .833 6 20 .26 .835 18 19 11 7 10 8 88 75.0 MISSISSIPPIST. 02/11/23 64-70 L 21 48 .438 4 18 .222 18 26 .692 7 23 30 35.5 16 12 13 7 8 64 74.5 At Texas A&M 02/15/23 56-62 L 22 50 .440 5 16 .313 7 14 .500 5 28 33 35.5 23 17 13 6 8 4 56 73.8 FLORIDA 02/18/23 56-62 L 22 50 .440 5 16 .313 7 14 .500 5 28 33 35.5 25 10 17 13 7 8 64 74.5 At Texas A&M 02/15/23 56-62 L 22 50 .440 5 16 .313 7 14 .500 5 28 33 35.5 25 10 17 13 6 8 8 74.5 At Texas A&M 02/15/23 56-62 L 22 50 .440 5 16 .313 7 14 .500 5 28 33 35.5 25 10 12 13 7 8 64 74.5 At Texas A&M 02/15/23 56-62 L 22 50 .440 5 16 .313 7 14 .500 5 28 33 35.5 25 10 12 13 7 8 64 74.5 At Texas A&M 02/15/23 56-62 L 22 50 .440 5 16 .313 7 14 .500 5 28 33 35.5 25 10 17 13 6 8 8 74.4 VS Missing 10 .200 12 .200 11 17 .200 11 17 .200 12 .200 11 17 .200 12 .200 11 17 .200 12 .200 11 17 .200 12 .200 11 17 .200 12 .200 11 17 .200 12 .200 11 17 .200 12	vs Bradley	12/17/22		W				4	11												5			
MISSOURI 01/04/23 74-68 W 26 54 .481 6 21 .286 16 23 .696 15 25 40 35.9 19 13 17 4 7 74 77.4 at Auburn 01/07/23 59-72 L 19 56 .339 2 16 .125 19 32 .594 17 28 45 36.5 21 9 14 5 4 59 76.2 ALABAMA 01/11/23 69-84 L 26 61 .426 2 10 .200 15 23 .65.2 11 0 .7 37 37 36.6 23 9 15 4 6 69 75.8 at Vanderbilt 01/14/23 84-97 L 31 63 .492 7 18 .389 15 24 .625 15 16 31 36.2 30 11 11 16 3 84 76.2 at Missouri 01/18/23 69-57 W 26 57 .456 8 20 .400 9 17 .529 8 23 31 36.3 16 14 11 4 12 69 75.8 LSU 01/24/23 60-40 W 23 51 .451 5 13 .385 9 12 .750 7 29 36 36.2 12 15 12 5 7 60 75.1 at Baylor 01/28/23 64-67 L 27 53 .509 4 14 .286 6 11 .545 10 .25 35 36.2 23 16 .15 16 6 4 64 74.5 TEXAS A&M 01/31/23 81-70 W 28 56 .500 6 18 .333 19 28 .679 13 27 40 36.4 19 16 17 13 7 81 74.8 at South Carolina 02/04/23 65-63 W 26 55 .473 4 15 .267 9 13 .692 10 .22 32 .36.2 14 11 11 5 3 .65 74.4 at Kentucky 02/07/23 88-73 W 32 51 .627 4 9 .444 20 24 .833 6 20 .26 .35.8 18 19 11 7 10 88 75.0 MISSISSIPPIST. 02/11/23 64-60 L 21 .627 50 .449 .444 20 24 .833 6 20 .26 .35.8 18 19 11 7 10 88 75.0 MISSISSIPPIST. 02/11/23 64-60 L 21 .48 .438 4 18 .222 18 .26 .692 7 .23 30 .35.5 16 12 13 .78 6 4 74.5 ELORIDA 02/15/23 56-62 L .21 .22 .50 .440 5 16 .313 .7 14 .500 5 5 28 .33 35.5 18 .26 .5 4 7 .9 7 .75.0 at Alabama 02/28/23 83-86 L .29 .70 .414 5 10 .200 14 17 .824 9 31 .40 .35.6 12 8 13 .6 8 .8 4 .74.2 GEORGIA 02/28/23 83-86 L .29 .70 .414 5 10 .500 20 .9 .690 13 .24 .37 .35.5 19 15 19 .2 8 .76 .74 .74 .74 .74 .74 .74 .74 .74 .74 .74			85-51	W	-	60		5	13		16	22			-	36		19	20		6	15	85	
At Auburn 01/07/23 59-72 L 19 56 339 2 16 .125 19 32 .594 17 28 45 36.5 21 9 14 5 4 59 76.2 ALABAMA 01/11/123 69-84 L 26 61 426 2 10 .200 15 23 .652 10 27 37 36.6 23 9 15 4 6 69 75.8 at Vanderbilt 01/14/23 84-97 L 31 63 .492 7 18 .389 15 24 .625 15 16 31 36.2 30 11 11 6 3 84 76.2 At Missouri 01/18/23 76-79 L 23 50 .460 7 17 .412 23 26 .885 13 29 .42 36.6 33 12 21 2 6 76 76.2 OLE MISS 01/21/23 69-57 W 26 57 .456 8 20 .400 9 17 .529 8 23 31 36.3 16 14 11 4 12 69 75.8 LSU 01/24/23 60-40 W 23 51 .451 5 13 .385 9 12 .750 7 29 36 36.2 12 15 12 5 7 60 75.1 at Baylor 01/28/23 64-67 L 27 53 .509 4 14 .286 6 11 .545 10 .25 35 36.2 23 16 15 6 4 64 74.5 TEXAS A&M 01/31/23 81-70 W 28 56 .500 6 18 .333 19 28 .679 13 27 .40 36.4 19 16 17 13 7 81 74.8 at South Carolina 02/04/23 66-63 W 26 55 .473 4 15 .267 9 13 .692 10 .22 32 36.2 14 11 11 5 3 3 65 74.4 at Kentucky 02/07/23 88-73 W 32 51 .627 4 9 .444 20 24 .833 6 20 .26 35.8 18 19 11 7 10 88 75.0 MISSISSIPPI ST. 02/11/23 64-70 L 21 48 .438 4 18 .222 18 26 .692 7 23 30 35.5 16 12 13 7 8 64 74.5 at Texas A&M 02/15/23 56-62 L 22 50 .440 5 16 .313 7 14 .500 5 28 33 35.5 23 17 13 6 4 56 73.8 TELORIDA 02/18/23 84-65 W 34 59 .576 2 10 .200 14 17 .824 9 31 40 35.6 12 8 13 6 8 84 74.2 GEORGIA 02/21/23 97-65 W 34 59 .576 2 10 .200 14 17 .824 9 31 40 35.6 12 8 13 6 8 84 74.2 GEORGIA 02/21/23 97-65 W 37 58 .638 11 20 .550 12 25 .545 4 29 33 35.5 18 26 5 4 7 97 75.0 at Alabama 02/21/23 37-65 W 34 59 .576 2 10 .200 14 17 .824 9 31 40 35.6 12 8 13 6 8 84 74.2 GEORGIA 03/16/23 75-75 L 18 49 .367 7 22 .318 22 .346 .47 17 18 35 .55. 20 11 12 11 9 61 74.4 vs Illinois 03/16/23 73-63 W 24 68 .381 31 1.273 12 29 .759 11 32 4 37 .35.6 25 6 11 6 4 7 .97 74.8 vs Texas A&M 03/10/23 61-67 L 22 54 .407 5 20 .250 12 19 .632 8 18 26 .55.2 20 11 12 11 9 61 74.4 vs Illinois 03/16/23 73-63 W 24 68 .381 31 1.273 20 .29 .759 11 32 4 37 .35.5 19 15 19 2 8 .76 74.8 vs Illinois 03/16/23 73-63 W 24 68 .381 31 1.273 20 .27 .741 16 15 31 35.3 19 7 10 2 8 .65 74.1 Arkansas 2666 961 266 3 .317 5 76.2 .313 56.0 27 .741				L				4													5	-		
ALABAMA 01/11/23 69-84 L 26 61 .426 2 10 .200 15 23 .652 10 .27 37 36.6 23 9 15 4 6 69 75.8 at Vanderbilt 01/14/23 84-97 L 31 63 .492 7 18 .389 15 24 .625 15 16 .31 36.2 30 11 11 6 .3 84 76.2 at Missouri 01/18/23 76-79 L 23 50 .460 7 17 .412 23 26 .885 13 29 42 36.6 33 12 21 2 6 76 76.2 OLE MISS 01/21/23 69-57 W 26 57 .456 8 20 .400 9 17 .529 8 23 31 36.3 16 14 11 4 12 69 75.8 LSU 01/24/23 60-40 W 23 51 .451 5 13 .385 9 12 .750 7 29 36 .36.2 12 15 12 5 7 60 75.1 at Baylor 01/28/23 64-67 L 27 53 .509 4 14 .286 6 11 .545 10 .25 35 .36.2 23 16 .15 6 4 64 74.5 TEXAS A&M 01/31/23 81-70 W 28 56 .500 6 18 .333 19 28 .679 13 .27 40 .36.4 19 16 17 13 7 81 74.8 at South Carolina 02/04/23 65-63 W 26 .55 .473 4 15 .267 9 13 .692 10 .22 .32 .36.2 14 11 1 1 5 .3 .65 74.4 at Kentucky 02/07/23 88-73 W 32 51 .627 4 9 .444 20 24 .836 6 .20 .26 .35.8 18 19 11 7 10 .88 75.0 MISSISSIPPIST. 02/11/23 64-70 L 21 48 .438 4 18 .222 18 .692 7 .23 .30 .35.5 16 .12 13 7 .8 6 4 74.5 at Texas A&M 02/15/23 56-62 L .22 50 .440 5 16 .313 7 14 .500 5 28 .33 .35.5 18 .19 11 7 10 .88 75.0 MISSISSIPPIST. 02/11/23 64-70 L .21 48 .438 4 18 .222 18 .692 7 .23 .30 .35.5 16 .12 13 7 .8 6 4 74.5 at Texas A&M 02/15/23 56-62 L .22 50 .440 5 16 .313 7 14 .500 5 28 .33 .35.5 12 .17 13 6 4 .56 73.8 FLORIDA 02/218/23 84-65 W 34 .59 .576 2 10 .200 14 17 .824 9 31 40 .35.6 12 .8 13 .6 8 .8 4 .74.2 GEORGIA 02/218/23 87-65 W 37 .58 .638 11 20 .550 12 .25 .545 4 .29 .33 .35.5 18 .26 5 4 .7 .97 .75.0 at Alabama 02/25/23 83-86 L .29 .70 .357 7 .22 .318 .22 .34 .647 17 18 .35 .35.5 26 14 .6 3 .9 .7 .74.8 VS Auburn 03/09/23 76-73 W 28 .50 .560 .3 11 .273 17 .23 .739 13 .24 .37 .35.5 19 .15 19 .2 8 .76 .74.8 VS Auburn 03/16/23 73-63 W 24 .58 .444 .3 .15 .200 .210 .250 11 .29 .37 .37 .4 .40 .37 .37 .4 .40 .37 .37 .4 .40 .37 .37 .4 .40 .37 .37 .37 .37 .40 .37 .37 .37 .37 .37 .37 .37 .37 .37 .37	MISSOURI			W					21					15					13					
at Vanderbilt 01/14/23 84-97 L 31 63 .492 7 18 .389 15 24 .625 15 16 31 36.2 30 11 11 6 3 84 76.2 at Missouri 01/18/23 76-79 L 23 50 .460 7 17 .412 23 26 .885 13 29 42 36.6 33 12 21 2 6 76 76.2 OLE MISS 01/21/23 69-57 W 26 57 .456 8 20 .400 9 17 .529 8 23 31 36.3 16 14 11 4 12 69 75.8 LSU 01/24/23 60-40 W 23 51 .451 5 13 .385 9 12 .750 7 29 36 36.2 12 15 12 5 7 60 75.8 LSU 01/28/23 64-67 L 27 53 .509 4 14 .286 6 11 .545 10 .25 35 36.2 23 16 15 6 4 64 74.5 TEXAS A&M 01/31/23 81-70 W 28 56 .500 6 18 .333 19 28 .679 13 27 40 36.4 19 16 17 13 7 81 74.8 at South Carolina 02/04/23 65-63 W 26 55 .473 4 15 .267 9 13 .692 10 22 32 36.2 14 11 11 5 3 65 74.4 at Kentucky 02/07/23 88-73 W 32 51 .627 4 9 .444 20 24 .833 6 20 26 35.8 18 19 11 7 10 88 75.0 MISSISSIPPI ST. 02/11/23 64-70 L 21 48 .438 4 18 .222 18 26 .692 7 23 30 35.5 16 12 13 7 8 64 74.5 at Texas A&M 02/15/23 56-62 L 22 50 .440 5 16 .313 7 14 .500 5 28 33 35.5 16 12 13 7 8 64 74.5 at Texas A&M 02/18/23 84-65 W 34 59 .576 2 10 .200 14 17 .824 9 31 40 .35.6 12 8 13 6 8 84 74.2 GEORGIA 02/21/23 97-65 W 37 58 .638 11 20 .550 12 22 .545 4 29 33 .35.5 12 8 16 6 4 7 7 57 74.7 KENTUCKY 03/04/23 79-88 L 25 70 .357 7 22 .318 22 .34 .647 17 18 .35 .35.5 26 14 6 3 9 79 74.8 vs Auburn 03/09/23 76-73 W 28 50 .560 3 11 .273 17 23 .799 13 24 .37 .35.6 25 6 11 6 12 8 .74.8 vs Luburn 03/19/23 76-63 W 24 63 .381 3 11 .273 12 29 .759 11 32 43 .35.4 19 1 1 1 1 1 1 6 .3 8 65 74.1 Arkansas 2666 961 20 63 .317 5 16 .313 20 27 .741 16 15 31 .35.3 19 7 10 2 8 .65 74.1 Arkansas 2666 961 20 63 .317 5 16 .313 20 27 .741 16 15 31 .35.3 19 7 10 2 8 .65 74.1	at Auburn	01/07/23	59-72	L	19	56	.339	2	16	.125	19	32	.594	17		45	36.5	21	9	14	5	4	59	
at Missouri 01/18/23 76-79 L 23 50 .460 7 17 .412 23 26 .885 13 29 42 36.6 33 12 21 2 6 76 76.2 OLE MISS 01/21/23 69-57 W 26 57 .456 8 20 .400 9 17 .529 8 23 31 36.3 16 14 11 4 12 69 75.8 LSU 01/24/23 60-40 W 23 51 .451 5 13 .385 9 12 .750 7 29 36 36.2 12 15 12 5 7 60 75.1 at Baylor 01/28/23 64-67 L 27 53 .509 4 14 .286 6 11 .545 10 25 35 36.2 23 16 15 6 4 64 74.5 TEXAS A&M 01/31/23 81-70 W 28 56 .500 6 18 .333 19 28 .679 13 27 40 36.4 19 16 17 13 7 81 74.8 at South Carolina 02/04/23 65-63 W 26 55 .473 4 15 .267 9 13 .692 10 22 32 36.2 14 11 11 5 3 3 65 74.4 at Kentucky 02/07/23 88-73 W 32 51 .627 4 9 .444 20 24 .833 6 20 26 35.8 18 19 11 7 10 88 75.0 MISSISSIPPI ST. 02/11/23 64-70 L 21 48 .438 4 18 .222 18 26 .692 7 23 30 35.5 16 12 13 7 8 64 74.5 at Texas A&M 02/15/23 56-62 L 22 50 .440 5 16 .313 7 14 .500 5 28 33 35.5 16 12 13 7 8 64 74.5 at Texas A&M 02/18/23 84-65 W 34 59 .576 2 10 .200 14 17 .500 5 28 33 35.5 16 12 13 7 8 64 74.2 GEORGIA 02/218/23 87-65 W 37 58 .638 11 20 .550 12 22 .545 4 29 33 35.5 18 26 5 4 7 7 97 75.0 at Alabama 02/25/23 83-86 L 29 70 .414 5 10 .500 20 29 .690 13 24 37 35.6 12 8 13 6 8 84 74.2 GEORGIA 02/21/23 87-65 W 37 58 .638 11 20 .550 12 22 .545 4 29 33 35.5 18 26 5 4 7 7 97 75.0 at Alabama 02/25/23 83-86 L 29 70 .414 5 10 .500 20 29 .690 13 24 37 35.6 12 8 13 6 8 84 74.2 GEORGIA 03/04/23 79-88 L 25 70 .357 7 22 .318 22 .364 13 22 .591 9 23 32 .35.5 18 16 4 7 7 57 74.7 KENTUCKY 03/04/23 79-88 L 25 70 .357 7 22 .318 22 .34 .647 17 18 35 35.5 20 14 6 3 .9 79 74.8 vs Auburn 03/09/23 76-73 W 28 50 .560 3 11 .273 17 23 .739 13 24 37 35.5 20 11 12 11 9 61 74.4 vs Illinois 03/16/23 73-63 W 24 63 .381 3 11 .273 22 29 .759 11 32 43 35.4 19 4 11 4 12 73 74.4 vs Illinois 03/16/23 73-63 W 24 63 .381 3 11 .273 22 29 .759 11 32 43 35.4 19 4 11 4 12 73 74.4 vs Illinois 03/16/23 72-71 W 24 58 .414 3 15 .200 21 26 .808 15 21 36 35.5 25 8 11 3 5 20 22 .666 74.1	ALABAMA	01/11/23	69-84	L	26	61	.426	2	10	.200	15	23	.652	10	27	37	36.6	23	9	15	4	6	69	75.8
OLE MISS O1/21/23 69-57 W 26 57 .456 8 20 .400 9 17 .529 8 23 31 36.3 16 14 11 4 12 69 75.8 LSU O1/24/23 60-40 W 23 51 .451 5 13 .385 9 12 .750 7 29 36 36.2 12 15 12 5 7 60 75.1 at Baylor O1/28/23 64-67 L 27 53 .509 4 14 .286 6 11 .545 10 .25 35 36.2 23 16 15 6 4 64 74.5 TEXAS A&M O1/31/23 81-70 W 28 56 .500 6 18 .333 19 28 .679 13 27 40 36.4 19 16 17 13 7 81 74.8 at South Carolina O2/04/23 65-63 W 26 55 .473 4 15 .267 9 13 .692 10 .22 32 36.2 14 11 11 5 3 3 65 74.4 at Kentucky O2/07/23 88-73 W 32 51 .627 4 9 .444 20 24 .833 6 20 .26 35.8 18 19 11 7 10 88 75.0 MISSISSIPPI ST. O2/11/23 64-70 L 21 48 .438 4 18 .222 18 26 .692 7 23 30 35.5 16 12 13 7 8 64 74.5 at Texas A&M O2/15/23 56-62 L 22 50 .440 5 16 .313 7 14 .500 5 28 33 35.5 16 12 13 7 8 64 74.5 at Texas A&M O2/15/23 56-62 L 22 50 .440 5 16 .313 7 14 .500 5 28 33 35.5 18 12 13 7 13 6 4 56 73.8 FLORIDA O2/18/23 97-65 W 37 58 .638 11 20 .550 12 22 .545 4 29 31 35.5 18 26 5 4 7 97 75.0 at Alabama O2/25/23 83-86 L 29 70 .414 5 10 .500 20 29 .690 13 24 37 35.6 25 6 11 6 12 83 75.3 at Tennessee O2/28/23 57-75 L 18 49 .367 8 22 .364 13 22 .591 9 23 32 35.5 21 18 16 4 7 57 74.7 KENTUCKY O3/04/23 79-88 L 25 70 .357 7 22 .318 22 34 .647 17 18 35 35.5 26 14 6 6 3 9 79 74.8 vs Auburn Vs Auburn O3/09/23 76-73 W 28 50 .560 3 11 .273 17 23 .739 13 24 37 35.5 19 15 19 2 8 76 74.8 vs Huminois O3/16/23 73-63 W 24 58 .414 3 15 .200 21 26 .808 15 21 36 35.5 25 8 11 3 5 72 74.3 vs UConn O3/23/23 65-88 L 20 63 .317 5 16 .313 20 27 .741 16 15 31 35.3 19 7 10 2 8 65 74.1 Arkansas O2/18/23 65-88 L 20 63 .317 5 16 .313 20 27 .741 16 15 31 35.3 19 7 10 2 8 65 74.1	at Vanderbilt	01/14/23	84-97	L		63	.492	7	18	.389		24	.625	15		31	36.2		11	11	6	3		76.2
LSU 01/24/23 60-40 W 23 51 .451 5 13 .385 9 12 .750 7 29 36 36.2 12 15 12 5 7 60 75.1 at Baylor 01/28/23 64-67 L 27 53 .509 4 14 .286 6 11 .545 10 .25 35 36.2 23 16 15 6 4 64 74.5 TEXAS A&M 01/31/23 81-70 W 28 56 .500 6 18 .333 19 28 .679 13 .27 40 36.4 19 16 17 13 7 81 74.8 at South Carolina 02/04/23 65-63 W 26 55 .473 4 15 .267 9 13 .692 10 22 32 36.2 14 11 11 5 3 65 74.4 at Kentucky 02/07/23 88-73 W 32 51 .627 4 9 .444 20 24 .833 6 20 26 35.8 18 19 11 7 10 88 75.0 MISSISSIPPI ST. 02/11/23 64-70 L 21 48 .438 4 18 .222 18 .26 .692 7 23 30 .35.5 16 12 13 7 8 64 74.5 at Texas A&M 02/15/23 56-62 L 22 50 .440 5 16 .313 7 14 .500 5 28 .33 .35.5 16 12 13 7 8 64 74.5 ELORIDA 02/18/23 84-65 W 34 59 .576 2 10 .200 14 17 .824 9 31 40 .35.6 12 8 13 6 8 84 74.2 GEORGIA 02/21/23 97-65 W 37 58 .638 11 20 .550 12 .22 .545 4 29 .33 .35.5 18 .26 .5 4 7 97 75.0 at Alabama 02/25/23 83-86 L 29 70 .414 5 10 .500 20 .29 .690 13 .24 .37 .35.6 .25 6 11 6 12 .83 .75.3 at Tennessee 02/28/23 57-75 L 18 49 .367 8 .22 .364 13 .22 .591 9 .23 .32 .35.5 18 .26 .5 4 7 97 .75.0 at Alabama 03/04/23 79-88 L 25 .70 .357 7 .22 .318 .22 .34 .647 17 18 .35 .35.5 20 11 1 .2 11 .9 61 .74.4 vs Elminois 03/16/23 73-63 W 24 .63 .381 3 11 .273 .77 .77 .27 .77 .77 .77 .77 .77 .77 .77	at Missouri	01/18/23	76-79	L	23	50	.460	7	17	.412	23	26	.885	13	29	42	36.6	33	12	21	2	6	76	76.2
at Baylor 01/28/23 64-67 L 27 53 .509 4 14 .286 6 11 .545 10 25 35 36.2 23 16 15 6 4 64 74.5 TEXAS A&M 01/31/23 81-70 W 28 56 .500 6 18 .333 19 28 .679 13 27 40 36.4 19 16 17 13 7 81 74.8 at South Carolina 02/04/23 65-63 W 26 55 .473 4 15 .267 9 13 .692 10 22 32 36.2 14 11 11 5 3 65 74.4 at Kentucky 02/07/23 88-73 W 32 51 .627 4 9 .444 20 24 .833 6 20 26 35.8 18 19 11 7 10 88 75.0 MISSISSIPPI ST. 02/11/23 64-70 L 21 48 .438 4 18 .222 18 26 .692 7 23 30 35.5 16 12 13 7 8 64 74.5 at Texas A&M 02/15/23 56-62 L 22 50 .440 5 16 .313 7 14 .500 5 28 33 35.5 23 17 13 6 4 56 73.8 FLORIDA 02/18/23 84-65 W 34 59 .576 2 10 .200 14 17 .824 9 31 40 .35.6 12 8 13 6 8 84 74.2 GEORGIA 02/21/23 97-65 W 37 58 .638 11 20 .550 12 22 .545 4 29 33 .35.5 18 26 5 4 7 97 75.0 at Alabama 02/25/23 83-86 L 29 70 .414 5 10 .500 20 .9 .690 13 24 .37 35.6 25 6 11 6 12 8 .375.3 at Tennessee 02/28/23 57-75 L 18 49 .367 8 22 .364 13 22 .591 9 23 .32 .35.5 21 8 16 4 7 57 74.7 vs Auburn 03/09/23 76-73 W 28 50 .560 3 11 .273 17 23 .739 13 24 .37 35.5 19 15 19 2 8 .76 74.8 vs Auburn 03/10/23 61-67 L 22 .54 .407 5 20 .250 12 19 .632 8 18 26 .35.2 20 11 12 11 9 61 74.4 vs Illinois 03/18/23 73-63 W 24 63 .381 3 11 .273 22 29 .759 11 .32 43 .35.4 19 4 11 4 12 .73 74.4 vs Kansas 03/18/23 73-71 W 24 58 .414 3 15 .200 21 26 .808 15 21 .36 .35.5 25 8 11 3 5 .72 74.3 vs UConn 03/23/23 65-88 L 20 63 .317 5 16 .313 20 27 .741 16 15 31 .35.3 19 7 10 2 8 .65 74.1 Arkansas 2666 961 2063 .466 179 572 .313 565 810 .698 373 899 1272 35.3 694 462 458 182 302 2666 74.1		01/21/23	69-57	W			.456	8	20		9	17		8				16	1		4	12		
TEXÁS A&M at South Carolina 02/04/23 65-63 W 26 55 .473 4 15 .267 9 13 .692 10 22 32 36.2 14 11 11 5 3 65 74.4 at Kentucky 02/07/23 88-73 W 32 51 .627 4 9 .444 20 24 .833 6 20 26 35.8 18 19 11 7 10 88 75.0 MISSISSIPPI ST. 02/11/23 64-70 L 21 48 .438 4 18 .222 18 26 .692 7 23 30 35.5 16 12 13 7 8 64 74.5 at Texas A&M 02/15/23 56-62 L 22 50 .440 5 16 .313 7 14 .500 5 28 33 35.5 23 17 13 6 4 56 73.8 FLORIDA 02/18/23 84-65 W 34 59 .576 2 10 .200 14 17 .824 9 31 40 35.6 12 8 13 6 8 84 74.2 GEORGIA 02/21/23 97-65 W 37 58 .638 11 20 .550 12 22 .545 4 29 31 40 35.6 12 8 13 6 8 84 74.2 GEORGIA 02/25/23 83-86 L 29 70 .414 5 10 .500 20 29 .690 13 24 37 35.6 25 6 11 6 12 83 75.3 at Tennessee 02/28/23 57-75 L 18 49 .367 8 22 .364 13 22 .591 9 23 32 .35.5 21 8 16 4 7 .57 74.7 KENTUCKY 03/04/23 79-88 L 25 70 .357 7 22 .318 22 .34 .647 17 18 .35 .35.5 26 14 6 .3 9 79 74.8 vs Auburn 03/09/23 76-73 W 28 50 .560 3 11 .273 17 23 .739 13 24 .37 .35.5 19 15 19 2 8 .76 74.8 vs Texas A&M 03/10/23 61-67 L 22 54 .407 5 20 .250 12 19 .632 8 18 26 .35.2 20 11 12 11 9 61 74.4 vs Illinois 03/16/23 73-63 W 24 63 .381 3 11 .273 17 23 .739 13 24 .37 .35.5 25 8 11 3 5 .72 74.3 vs Kansas 03/18/23 72-71 W 24 58 .414 3 15 .200 21 26 .808 15 21 .36 .35.5 25 8 11 3 5 .72 74.3 vs LConn 03/23/23 65-88 L 20 63 .317 5 16 .313 20 27 .741 16 15 31 .35.3 19 7 10 2 8 .65 74.1 Arkansas 2666 961 2063 .466 179 .572 .313 .565 810 .698 .373 .899 .1272 .35.3 .694 .462 .458 .182 .302 .2666 74.1				W				5																
at South Carolina 02/04/23 65-63 W 26 55 .473 4 15 .267 9 13 .692 10 22 32 36.2 14 11 11 5 3 65 74.4 at Kentucky 02/07/23 88-73 W 32 51 .627 4 9 .444 20 24 .833 6 20 26 35.8 18 19 11 7 10 88 75.0 MISSISSIPPI ST. 02/11/23 64-70 L 21 48 .438 4 18 .222 18 26 .692 7 23 30 35.5 16 12 13 7 8 64 74.5 at Texas A&M 02/15/23 56-62 L 22 50 .440 5 16 .313 7 14 .500 5 28 33 35.5 16 12 13 7 8 64 74.5 at Texas A&M 02/18/23 84-65 W 34 59 .576 2 10 .200 14 17 .824 9 31 40 35.6 12 8 13 6 8 84 74.2 GEORGIA 02/21/23 97-65 W 37 58 .638 11 20 .550 12 22 .545 4 29 33 35.5 18 26 5 4 7 97 75.0 at Alabama 02/25/23 83-86 L 29 70 .414 5 10 .500 20 29 .690 13 24 37 35.6 25 6 11 6 12 83 75.3 at Tennessee 02/28/23 57-75 L 18 49 .367 8 22 .364 13 22 .591 9 23 32 35.5 21 8 16 4 7 57 74.7 KENTUCKY 03/04/23 79-88 L 25 70 .357 7 22 .318 22 .34 .647 17 18 35 35.5 26 14 6 3 9 79 74.8 vs Auburn 03/09/23 76-73 W 28 50 .560 3 11 .273 17 23 .739 13 24 37 35.5 19 15 19 2 8 76 74.8 vs Texas A&M 03/10/23 61-67 L 22 54 .407 5 20 .250 12 19 .632 8 18 26 35.2 20 11 12 11 9 61 74.4 vs Illinois 03/16/23 73-63 W 24 63 .381 3 11 .273 12 22 .97 .759 11 32 43 35.4 19 4 11 4 12 .73 74.4 vs Kansas 03/18/23 72-71 W 24 58 .414 3 15 .200 21 26 .808 15 21 36 35.5 25 8 11 3 5 72 74.3 vs UConn 03/23/23 65-88 L 20 63 .317 5 16 .313 20 27 .741 16 15 31 .35.3 19 7 10 2 8 .65 74.1 Arkansas 2666 961 2063 .466 179 572 .313 565 810 .698 373 899 1272 35.3 694 462 458 182 302 2666 74.1	at Baylor	01/28/23	64-67	L	27	53	.509	4	14	.286	6	11	.545	10		35	36.2	23	16	15	6	4	64	74.5
at Kentucky 02/07/23 88-73 W 32 51 .627 4 9 .444 20 24 .833 6 20 26 35.8 18 19 11 7 10 88 75.0 MISSISSIPPI ST. 02/11/23 64-70 L 21 48 .438 4 18 .222 18 26 .692 7 23 30 35.5 16 12 13 7 8 64 74.5 at Texas A&M 02/15/23 56-62 L 22 50 .440 5 16 .313 7 14 .500 5 28 33 35.5 23 17 13 6 4 56 73.8 FLORIDA 02/18/23 84-65 W 34 59 .576 2 10 .200 14 17 .824 9 31 40 35.6 12 8 13 6 8 84 74.2 GEORGIA 02/21/23 97-65 W 37 58 .638 11 20 .550 12 22 .545 4 29 33 35.5 18 26 5 4 7 97 75.0 at Alabama 02/25/23 83-86 L 29 70 .414 5 10 .500 20 29 .690 13 24 37 35.6 25 6 11 6 12 83 75.3 at Tennessee 02/28/23 57-75 L 18 49 .367 8 22 .364 13 22 .591 9 23 32 .35.5 21 8 16 4 7 57 74.7 KENTUCKY 03/04/23 79-88 L 25 70 .357 7 22 .318 22 .34 .647 17 18 35 35.5 26 14 6 3 9 79 74.8 vs Auburn 03/09/23 76-73 W 28 50 .560 3 11 .273 17 23 .739 13 24 37 35.5 19 15 19 2 8 76 74.8 vs Texas A&M 03/10/23 61-67 L 22 54 .407 5 20 .250 12 19 .632 8 18 26 .35.2 20 11 12 11 9 61 74.4 vs Illinois 03/16/23 73-63 W 24 63 .381 3 11 .273 12 22 29 .759 11 32 43 35.4 19 4 11 4 12 73 74.4 vs Kansas 03/18/23 72-71 W 24 58 .414 3 15 .200 21 26 .808 15 21 36 35.5 25 8 11 3 5 72 74.3 vs UConn 03/23/23 65-88 L 20 63 .317 5 16 .313 20 27 .741 16 15 31 35.3 19 7 10 2 8 65 74.1 Arkansas 2666 961 2063 .466 179 572 .313 565 810 .698 373 899 1272 35.3 694 462 458 182 302 2666 74.1	TEXAS A&M	01/31/23	81-70	W	28	56	.500	6	18	.333	19	28	.679	13	27	40	36.4	19	16	17	13	7	81	74.8
MISSISSIPPI ST. 02/11/23 64-70 L 21 48 .438 4 18 .222 18 26 .692 7 23 30 35.5 16 12 13 7 8 64 74.5 at Texas A&M 02/15/23 56-62 L 22 50 .440 5 16 .313 7 14 .500 5 28 33 35.5 23 17 13 6 4 56 73.8 FLORIDA 02/18/23 84-65 W 34 59 .576 2 10 .200 14 17 .824 9 31 40 35.6 12 8 13 6 8 84 74.2 GEORGIA 02/21/23 97-65 W 37 58 .638 11 20 .550 12 22 .545 4 29 33 35.5 18 26 5 4 7 97 75.0 at Alabama 02/25/23 83-86 L 29 70 .414 5 10 .500 20 29 .690 13 24 37 35.6 25 6 11 6 12 83 75.3 at Tennessee 02/28/23 57-75 L 18 49 .367 8 22 .364 13 22 .591 9 23 32 35.5 21 8 16 4 7 57 74.7 KENTUCKY 03/04/23 79-88 L 25 70 .357 7 22 .318 22 34 .647 17 18 35 35.5 26 14 6 3 9 79 74.8 vs Auburn 03/09/23 76-73 W 28 50 .560 3 11 .273 17 23 .739 13 24 37 35.5 19 15 19 2 8 76 74.8 vs Texas A&M 03/10/23 61-67 L 22 54 .407 5 20 .250 12 19 .632 8 18 26 35.2 20 11 12 11 9 61 74.4 vs Illinois 03/16/23 73-63 W 24 63 .381 3 11 .273 12 29 .759 11 32 43 35.4 19 4 11 4 12 73 74.4 vs Kansas 03/18/23 72-71 W 24 58 .414 3 15 .200 21 26 .808 15 21 36 35.5 25 8 11 3 5 72 74.3 vs UConn 03/23/23 65-88 L 20 63 .317 5 16 .313 20 27 .741 16 15 31 35.3 19 7 10 2 8 65 74.1 Arkansas 2666 961 2063 .466 179 572 .313 565 810 .698 373 899 1272 35.3 694 462 458 182 302 2666 74.1	at South Carolina	02/04/23	65-63	W		55		4	15	.267	9	13	.692	10	22	32	36.2	14	11	11	5	3	65	74.4
at Texas A&M	at Kentucky	02/07/23	88-73	W		51		4	9			24		6							7	10	88	
FLORIDA 02/18/23 84-65 W 34 59 .576 2 10 .200 14 17 .824 9 31 40 35.6 12 8 13 6 8 84 74.2 GEORGIA 02/21/23 97-65 W 37 58 .638 11 20 .550 12 22 .545 4 29 33 35.5 18 26 5 4 7 97 75.0 at Alabama 02/25/23 83-86 L 29 70 .414 5 10 .500 20 29 .690 13 24 37 35.6 25 6 11 6 12 83 75.3 at Tennessee 02/28/23 57-75 L 18 49 .367 8 22 .364 13 22 .591 9 23 32 35.5 21 8 16 4 7 57 74.7 KENTUCKY 03/04/23 79-88 L 25 70 .357 7 22 .318 22 34 .647 17 18 35 35.5 26 14 6 3 9 79 74.8 vs Auburn 03/09/23 76-73 W 28 50 .560 3 11 .273 17 23 .739 13 24 37 35.5 19 15 19 2 8 76 74.8 vs Texas A&M 03/10/23 61-67 L 22 54 .407 5 20 .250 12 19 .632 8 18 26 35.2 20 11 12 11 9 61 74.4 vs Illinois 03/16/23 73-63 W 24 63 .381 3 11 .273 12 29 .759 11 32 43 35.4 19 4 11 4 12 73 74.4 vs Kansas 03/18/23 72-71 W 24 58 .414 3 15 .200 21 26 .808 15 21 36 35.5 25 8 11 3 5 72 74.3 vs UConn 03/23/23 65-88 L 20 63 .317 5 16 .313 20 27 .741 16 15 31 35.3 19 7 10 2 8 65 74.1 Arkansas 2666 961 2063 .466 179 572 .313 565 810 .698 373 899 1272 35.3 694 462 458 182 302 2666 74.1	MISSISSIPPI ST.	02/11/23	64-70	L			.438	4	18		18	26		7		30	35.5			13	7	8		
GEORGIA 02/21/23 97-65 W 37 58 638 11 20 .550 12 22 .545 4 29 33 35.5 18 26 5 4 7 97 75.0 at Alabama 02/25/23 83-86 L 29 70 .414 5 10 .500 20 29 .690 13 24 37 35.6 25 6 11 6 12 83 75.3 at Tennessee 02/28/23 57-75 L 18 49 .367 8 22 .364 13 22 .591 9 23 32 35.5 21 8 16 4 7 57 74.7 KENTUCKY 03/04/23 79-88 L 25 70 .357 7 22 .318 22 34 .647 17 18 35 35.5 26 14 6 3 9 79 74.8 vs Auburn 03/09/23 76-73 W 28 50 .560 3 11 .273 17 23 .739 13 24 37 35.5 19 15 19 2 8 76 74.8 vs Texas A&M 03/10/23 61-67 L 22 54 .407 5 20 .250 12 19 .632 8 18 26 35.2 20 11 12 11 9 61 74.4 vs Illinois 03/16/23 73-63 W 24 63 .381 3 11 .273 22 29 .759 11 32 43 35.4 19 4 11 4 12 73 74.4 vs Kansas 03/18/23 72-71 W 24 58 .414 3 15 .200 21 26 .808 15 21 36 35.5 25 8 11 3 5 72 74.3 vs UConn 03/23/23 65-88 L 20 63 .317 5 16 .313 20 27 .741 16 15 31 35.3 19 7 10 2 8 65 74.1 Arkansas 2666 961 2063 .466 179 572 .313 565 810 .698 373 899 1272 35.3 694 462 458 182 302 2666 74.1				L					16			14							17					
at Alabama 02/25/23 83-86 L 29 70 .414 5 10 .500 20 29 .690 13 24 37 35.6 25 6 11 6 12 83 75.3 at Tennessee 02/28/23 57-75 L 18 49 .367 8 22 .364 13 22 .591 9 23 32 35.5 21 8 16 4 7 57 74.7 KENTUCKY 03/04/23 79-88 L 25 70 .357 7 22 .318 22 34 .647 17 18 35 35.5 26 14 6 3 9 79 74.8 vs Auburn 03/09/23 76-73 W 28 50 .560 3 11 .273 17 23 .739 13 24 37 35.5 19 15 19 2 8 76 74.8 vs Texas A&M 03/10/23 61-67 L 22 54 .407 5 20 .250 12 19 .632 8 18 26 35.2 20 11 12 11 9 61 74.4 vs Illinois 03/16/23 73-63 W 24 63 .381 3 11 .273 22 29 .759 11 32 43 35.4 19 4 11 4 12 73 74.4 vs Kansas 03/18/23 72-71 W 24 58 .414 3 15 .200 21 26 .808 15 21 36 35.5 25 8 11 3 5 72 74.3 vs UConn 03/23/23 65-88 L 20 63 .317 5 16 .313 20 27 .741 16 15 31 35.3 19 7 10 2 8 65 74.1 Arkansas 2666 961 2063 .466 179 572 .313 565 810 .698 373 899 1272 35.3 694 462 458 182 302 2666 74.1														9						-		-		
at Tennessee 02/28/23 57-75 L 18 49 .367 8 22 .364 13 22 .591 9 23 32 35.5 21 8 16 4 7 57 74.7 KENTUCKY 03/04/23 79-88 L 25 70 .357 7 22 .318 22 34 .647 17 18 35 35.5 26 14 6 3 9 79 74.8 vs Auburn 03/09/23 76-73 W 28 50 .560 3 11 .273 17 23 .739 13 24 37 35.5 19 15 19 2 8 76 74.8 vs Texas A&M 03/10/23 61-67 L 22 54 .407 5 20 .250 12 19 .632 8 18 26 35.2 20 11 12 11 9 61 74.4 vs Illinois 03/16/23 73-63 W 24 63 .381 3 11 .273 22 29 .759 11 32 43 35.4 19 4 11 4 12 73 74.4 vs Kansas 03/18/23 72-71 W 24 58 .414 3 15 .200 21 26 .808 15 21 36 35.5 25 8 11 3 5 72 74.3 vs UConn 03/23/23 65-88 L 20 63 .317 5 16 .313 20 27 .741 16 15 31 35.3 19 7 10 2 8 65 74.1 Arkansas 2666 961 2063 .466 179 572 .313 565 810 .698 373 899 1272 35.3 694 462 458 182 302 2666 74.1	GEORGIA			W	-	58		11	20		12				-			-	26	5	4		97	
KENTUCKY 03/04/23 79-88 L 25 70 .357 7 22 .318 22 34 .647 17 18 35 35.5 26 14 6 3 9 79 74.8 vs Auburn 03/09/23 76-73 W 28 50 .560 3 11 .273 17 23 .739 13 24 37 35.5 19 15 19 2 8 76 74.8 vs Texas A&M 03/10/23 61-67 L 22 54 .407 5 20 .250 12 19 .632 8 18 26 35.2 20 11 12 11 9 61 74.4 vs Illinois 03/16/23 73-73 W 24 63 .381 3 11 .273 22 29 .759 11 32 43 35.4 19 4 11 4 12 73 74.4 vs Kansas 03/18/23 72-71 W 24 58 <	at Alabama	02/25/23	83-86	L				5						13					6		6		83	
vs Auburn 03/09/23 76-73 W 28 50 .560 3 11 .273 17 23 .739 13 24 37 35.5 19 15 19 2 8 76 74.8 vs Texas A&M 03/10/23 61-67 L 22 54 .407 5 20 .250 12 19 .632 8 18 26 35.2 20 11 12 11 9 61 74.4 vs Illinois 03/16/23 73-63 W 24 63 .381 3 11 .273 22 29 .759 11 32 43 35.4 19 4 11 4 12 73 74.4 vs Kansas 03/18/23 72-71 W 24 58 .414 3 15 .200 21 26 .808 15 21 36 35.5 25 8 11 3 5 72 74.3 vs UConn 03/23/23 65-88 L 20 63 <				L				8						-					-		4		-	
vs Texas A&M 03/10/23 61-67 L 22 54 .407 5 20 .250 12 19 .632 8 18 26 35.2 20 11 12 11 9 61 74.4 vs Illinois 03/16/23 73-63 W 24 63 .381 3 11 .273 22 29 .759 11 32 43 35.4 19 4 11 4 12 73 74.4 vs Kansas 03/18/23 72-71 W 24 58 .414 3 15 .200 21 26 .808 15 21 36 35.5 25 8 11 3 5 72 74.3 vs UConn 03/23/23 65-88 L 20 63 .317 5 16 .313 20 27 .741 16 15 31 35.3 19 7 10 2 8 65 74.1 Arkansas 2666 961 2063 .466 179 572 .313 565 810 .698 373 899 1272 35.3 694 462 458 182 302 2666 74.1	KENTUCKY	03/04/23	79-88	L		70	.357	7	22	.318	22	34	.647	17		35		26		6	3	9	79	74.8
vs Illinois 03/16/23 73-63 W 24 63 .381 3 11 .273 22 29 .759 11 32 43 35.4 19 4 11 4 12 73 74.4 vs Kansas 03/18/23 72-71 W 24 58 .414 3 15 .200 21 26 .808 15 21 36 35.5 25 8 11 3 5 72 74.3 vs UConn 03/23/23 65-88 L 20 63 .317 5 16 .313 20 27 .741 16 15 31 35.3 19 7 10 2 8 65 74.1 Arkansas 2666 961 2063 .466 179 572 .313 565 810 .698 373 899 1272 35.3 694 462 458 182 302 2666 74.1	vs Auburn	03/09/23		W										13										
vs Kansas 03/18/23 72-71 W 24 58 .414 3 15 .200 21 26 .808 15 21 36 35.5 25 8 11 3 5 72 74.3 vs UConn 03/23/23 65-88 L 20 63 .317 5 16 .313 20 27 .741 16 15 31 35.3 19 7 10 2 8 65 74.1 Arkansas 2666 961 2063 .466 179 572 .313 565 810 .698 373 899 1272 35.3 694 462 458 182 302 2666 74.1	vs Texas A&M	03/10/23		L				5	20					_		26			11		11			
<u>vs UConn</u> 03/23/23 65-88 L 20 63 .317 5 16 .313 20 27 .741 16 15 31 35.3 19 7 10 2 8 65 74.1 Arkansas 2666 961 2063 .466 179 572 .313 565 810 .698 373 899 1272 35.3 694 462 458 182 302 2666 74.1	vs Illinois	03/16/23	73-63	W	24	63	.381	3	11		22	29	.759	11	32	43	35.4	19	4	- 11	4	12	73	74.4
Arkansas 2666 961 2063 .466 179 572 .313 565 810 .698 373 899 1272 35.3 694 462 458 182 302 2666 74.1	vs Kansas	03/18/23	72-71	W	24	58	.414	3	15	.200	21	26	.808	15	21	36	35.5	25	8	11	3	5	72	74.3
		03/23/23		L	_			_			_								7					
Opponents 2446 847 1996 .424 189 608 .311 563 788 .714 348 841 1189 33.0 681 382 519 103 241 2446 67.9	Arkansas								572			810			899				1 -	458	-			
	Opponents		2446		847	1996	.424	189	608	.311	563	788	.714	348	841	1189	33.0	681	382	519	103	241	2446	67.9

Games played: 36 Points/game: 74.1 FG Pct: 46.6 3FG Pct: 31.3 FT Pct: 69.8

Rebounds/game: 35.3 Assists/game: 12.8 Turnovers/game: 12.7 Assist/turnover ratio: 1.0

Steals/game: 8.4 Blocks/game: 5.1

2022-23 OPPONENT GAME-BY-GAME STATISTICS

Deponent Date Score VIL FG FGA Pct SFG FGA Pct FF FGA FGA Pct FF FGA FG					• T(TAL•		• 3-P	TRS •	•	ı				REBO	DUNDS	•	ı	ı					
FORDHAM 11/11/22 74-48 W 17 45 378 4 17 235 10 17 588 9 20 29 32.0 17 7 30 0 4 48 53.0		Date	Score	W/L	FG	FGA		3FG	FGA		FT	FTA		Off	Def		Avg		Α		Blk	Stl	Pts	Avg
SOUTH DAKOTA ST. 11/16/22 71-56 W 18 56 321 3 16 .188 17 20 .850 6 26 32 320 14 9 20 2 8 56 54.0 vs Louisville 11/12/122 87-90 L 31 53 .585 7 14 .500 7 17 20 .850 6 26 32 320 14 9 20 2 8 56 54.0 vs Creighton 11/12/122 87-90 L 31 53 .585 7 14 .500 29 .724 5 30 35 31.0 16 17 17 3 5 90 61.2 vs San Diego St. 11/12/122 78-74 Wot 27 62 .435 2 18 .111 18 23 .783 7 27 34 31.5 23 8 15 2 9 74 63.3 TROY 11/12/122 65-58 W 23 57 .404 6 19 .316 6 11 .545 11 18 29 .305 19 8 18 3 6 6 16 33.0 SAN JOSE ST. 12/13/22 65-58 W 23 57 .404 6 19 .316 6 11 .545 11 18 29 .305 19 8 18 3 6 6 16 33.0 Vs Okiahoma 12/10/22 83-78 W 32 56 .571 7 15 .467 7 9 .778 7 20 27 31.0 17 15 15 5 78 63.5 Ws Okiahoma 12/10/22 85-51 W 20 50 .400 4 15 .267 17 21 .810 8 .24 32 31.1 12 2 8 .27 2 8 .77 62.9 UNC ASHEVILLE 12/12/12 85-51 W 20 50 .400 4 17 .235 6 12 .500 9 19 .28 .308 17 9 20 4 3 5 16 .9 at LSU 12/12/2 85-51 W 20 50 .400 4 17 .235 6 12 .500 9 19 .28 .308 17 9 20 4 3 5 16 .9 at LSU 12/12/2 85-51 W 20 50 .400 4 17 .235 6 12 .500 9 19 .28 .308 17 9 20 4 4 3 5 16 .9 at LSU 12/12/2 85-51 W 20 50 .400 4 17 .235 6 12 .500 9 19 .30 .30 .30 .50 .20 13 8 .7 8 .7 62.9 UNC ASHEVILLE 12/12/2 85-51 W 20 50 .400 4 17 .235 6 12 .500 9 19 .30 .30 .30 .50 .20 12 10 2 7 68 .62 .20 at Auburn 01/07/23 59-72 L 24 .55 .436 7 21 .333 17 .22 .773 7 .25 .32 .30.9 .20 13 .8 7 8 .7 20 .27 62.9 ALABAMA 01/11/23 69-84 L 25 .54 .463 9 .20 .450 .55 .80 .50 .50 .500 .50 .500 .500 .5	NÖRTH DAKOTA ST.	11/07/22	76-58	W	19			5	21				.652	7			35.Ŏ	16	7	14	2	5	58	58.Ŏ
vs Dreighton 11/21/22 80-54 W 16 44 364 4 12 .333 18 25 .720 7 17 24 30.0 16 4 22 1 4 54 54.0 vs Creighton 11/22/22 87-90 L 31 53 .585 7 14 .500 21 29 .724 5 30 35 31.0 16 17 17 3 5 90 61.3 TROY 11/28/22 74-61 W 24 56 .429 9 28 .321 4 8 .500 10 16 .26 30.7 19 10 18 3 6 6 16 .63.0 SAN JOSE ST. 12/03/22 99-58 W 23 57 .404 6 19 .316 6 11 .545 11 18 29 30.5 19 8 18 3 6 6 58 62.4 UNC GREENSBORO 12/06/22 65-58 W 21 67 .313 9 28 .321 7 7 15 .467 7 9 .778 7 20 27 31.0 17 15 15 15 1 5 78 63.5 vs Bradley 12/17/22 76-57 W 18 45 .400 4 15 .267 17 21 .810 8 24 32 31.1 12 8 27 2 8 .77 62.9 UNC ASHEVILLE 12/21/22 85-51 W 20 50 .400 2 12 .167 9 18 .500 9 19 28 30.8 17 9 20 4 3 51 61.9 MISSOURI 01/04/23 74-68 W 24 54 .444 6 19 .316 14 21 .667 9 14 23 30.9 23 12 10 2 7 68 62.2 at Auburn 01/07/23 59-72 L 24 55 .436 6 7 21 .333 17 22 .773 7 25 32 30.9 20 13 8 7 8 72 62.9 At Auburn 01/07/23 59-72 L 24 55 .436 6 7 21 .333 17 22 .773 7 25 32 30.9 20 13 8 7 8 72 62.9 At Auburn 01/07/23 59-72 L 24 55 .436 6 7 21 .333 17 22 .773 7 7 25 32 30.9 20 13 8 7 8 7 26 .24 At Auburn 01/07/23 59-72 L 24 55 .436 6 7 21 .333 17 22 .773 7 25 32 30.9 20 13 8 7 8 7 26 .24 At Auburn 01/07/23 59-72 L 24 55 .436 6 7 21 .333 17 22 .773 7 25 32 30.9 20 13 8 7 8 7 26 .24 At Auburn 01/07/23 59-72 L 24 55 .436 6 7 21 .333 17 22 .773 7 25 32 30.9 20 13 8 7 8 7 26 .24 At Auburn 01/07/23 59-72 L 24 55 .436 6 7 21 .333 17 22 .773 7 25 32 30.9 20 13 8 7 8 7 26 .25 At Auburn 01/07/23 59-72 L 29 56 .518 10 18 .556 29 36 .806 15 23 38 31.7 20 10 9 5 5 5 9 76 .66.1 SU 01/24/23 60-40 W 14 54 .259 1 9 .111 11 18 .611 14 17 31 32.2 17 11 13 5 8 8 44 .64.2 at Vanderbilt 01/14/23 69-47 W 23 52 .442 5 5 13 .335 6 6 18 .333 21 21 7 12 17 12 17 6 6 6 5 5 6 6 5 6 6 6 2 8 8 8 8 8 8 8 8 6 6 9 8 8 8 8 8 8 8 6 6 9 8 8 8 8	FORDHAM	11/11/22	74-48	W	17	45	.378	4	17	.235	10	17	.588	9	20	29	32.0	17	7	30	0	4	48	53.0
vs Creighton 11/22/22 87-90 L 31 S3 S85 T 14 S90 C12 S95 C12 S90 C12 S95 C12 S90 C12 S95 C12 S90 C12	SOUTH DAKOTA ST.	11/16/22	71-56	W	18	56	.321	3	16	.188	17	20	.850	6		32	32.0	14	9	20	2	8	56	54.0
VS SAN DIGGO St. 11/23/22 78-74 Wot 27 62 435 2 18 .111 18 23 .783 7 27 34 31.5 23 8 15 2 9 74 63.3 TROY 11/28/22 74-61 W 24 56 .429 9 28 .321 4 8 .500 10 16 26 30.7 19 10 18 3 6 61 63.0 SAN JOSE ST. 12/03/22 99-58 W 23 57 .404 6 19 .316 6 11 .545 11 18 29 30.5 19 8 18 3 6 58 62.4 UNC GREENSBORO 12/06/22 65-58 W 21 67 .313 9 28 .321 7 11 .636 8 31 39 31.4 26 13 9 3 8 58 61.9 vs Oklahoma 12/10/22 88-78 W 32 56 .571 7 15 .467 7 9 .778 7 20 27 31.0 17 15 15 15 5 78 63.5 vs Bradley 12/17/22 76-57 W 18 45 .400 4 15 .267 17 21 .810 8 24 33 31.1 22 8 27 2 8 57 62.9 UNC ASHEVILLE 12/21/22 85-51 W 20 50 .400 2 12 .167 9 18 .500 9 19 28 30.8 17 9 20 4 3 51 61.9 at LSU 12/28/22 57-60 L 25 62 .403 4 17 .235 6 12 .500 9 30 39 31.5 13 9 10 3 6 60 61.8 MISSOURI 01/04/23 74-68 W 24 54 .444 6 19 .316 14 21 .667 9 14 23 30.9 23 12 10 2 7 68 62.2 ALABAMA 01/11/23 69-84 L 25 54 .463 9 20 .450 25 36 .694 8 29 37 31.3 22 11 13 5 8 84 64.2 at Vanderbilt 01/14/23 84-97 L 29 56 .518 10 18 .556 29 36 .806 15 23 33 31.2 21 1 13 5 8 84 64.2 at Vanderbilt 01/14/23 64-67 L 20 59 .339 6 18 .333 21 24 .875 22 33 30 .12 17 12 17 6 6 57 66.3 LSU 01/24/23 66-67 L 20 59 .339 6 18 .333 21 24 .875 15 20 .33 31.2 21 1 13 5 8 .84 64.2 at Baylor 01/24/23 66-67 L 20 59 .339 6 18 .333 21 24 .875 15 20 .33 31.2 17 12 17 6 6 57 66.3 LSU 01/24/23 66-67 L 20 59 .339 6 18 .333 21 24 .875 15 20 .33 31.2 17 12 17 6 6 57 66.5 LEXAS A&M 01/24/23 66-67 L 20 59 .339 6 18 .333 21 27 24 .875 15 20 .33 31.2 17 11 15 .3 6 .76 65.5 ELCARDA 02/18/23 86-62 L 19 54 .352 6 12 .500 18 22 .818 9 27 .35 31.4 15 6 15 3 5 6 70 65.5 ELCARDA 02/18/23 86-65 W 22 .59 .373 4 21 .190 17 21 .810 8 17 .59 .50 .51 11 15 .3 6 .76 65.5 ELCARDA 02/18/23 86-65 W 22 .59 .373 4 21 .190 17 21 .810 8 17 .59 .50 .51 11 15 .3 6 .76 .55 .50 .50 .50 .50 .50 .50 .50 .50 .50	vs Louisville	11/21/22	80-54	W	16	44	.364	4	12	.333	18	25	.720	7	17	24	30.0	16	4	22	1	4	54	54.0
TROY	vs Creighton	11/22/22	87-90	L	31	53	.585	7	14	.500	21	29	.724	5	30	35	31.0	16	17	17	3	5	90	61.2
SAN JOSE ST. 12/03/22 99-58 W 23 57 .404 6 19 .316 6 11 .545 11 18 29 30.5 19 8 18 3 6 58 62.4 UNC GREENSBORO 12/06/22 65-58 W 21 67 .313 9 28 .321 7 11 .636 8 31 39 31.4 26 13 9 3 8 58 61.9 VS Oklahoma 12/10/22 76-67 W 18 45 .400 4 15 .267 17 21 .810 8 24 32 31.1 12 2 8 27 2 8 57 62.9 UNC ASHEVILLE 12/21/22 85-51 W 20 50 .400 2 12 .167 9 18 .500 9 19 28 30.8 17 9 20 4 3 51 61.9 at LSU 12/28/22 57-60 L 25 62 .403 4 17 .225 6 12 .500 9 30 39 31.5 13 9 10 3 6 60 61.8 MISSOURI 01/04/23 74-68 W 24 54 .444 6 19 .316 14 2 .667 9 14 23 30.9 23 12 10 2 7 66 62.4 At Abburn 01/07/23 59-72 L 24 55 .436 7 21 .336 14 17 22 .737 7 25 32 30.9 20 13 8 7 8 7 8 7 62.9 ALABAMA 01/11/23 69-84 L 25 54 .463 9 20 .450 25 36 .694 8 29 37 31.3 22 11 13 5 8 84 64.2 at Vanderbilt 01/14/23 76-79 L 22 49 .449 5 20 .250 30 .407 .500 30 30 31.5 10 19 5 5 5 97 66.1 At Missouri 01/18/23 76-79 L 22 49 .449 5 20 .250 30 .407 .500 30 30 31.2 17 12 17 6 6 5 5 6 6 .34 Missouri 01/18/23 60-57 W 23 52 .442 5 13 .385 6 13 .462 7 7 23 30 31.2 17 12 17 6 6 5 5 6 6 .34 Missouri 01/18/23 60-57 W 23 52 .442 5 13 .385 6 13 .462 7 7 23 30 31.2 17 12 17 6 6 5 55 66.3 LSU 01/24/23 60-60 W 14 5 .459 1 9 .111 11 16 .688 14 21 35 31.4 15 6 15 3 5 40 65.0 at Baylor 01/28/23 66-67 L 20 59 .339 6 18 .333 21 24 .475 15 20 .35 31.5 19 5 8 1 7 6 6.5 5 65.3 at South Carolina 02/04/23 66-60 W 14 5 .459 1 9 .111 11 11 6 .625 11 23 34 .32.2 17 11 15 3 6 .655 at Kentucky 02/07/23 88-73 W 29 62 .488 4 13 .308 11 18 .611 14 17 31 32.2 17 11 15 3 6 .655 at Alabama 02/215/23 88-65 W 29 .375 4.41 7 19 .368 8 14 .571 13 21 34 32.2 17 11 15 3 6 .655 65.5 at Alabama 02/215/23 87-65 W 29 .375 4.41 6 10 .600 17 25 .680 10 .25 .35 32.7 16 18 10 .2 11 .75 66.5 65.5 at Alabama 02/215/23 87-65 W 29 .575 4.42 1 10 .100 18 24 .750 17 26 43 32.8 16 8 15 2 5 6 67 67 4 vs Fexas A&M 03/10/23 61-67 L 24 57 .421 1 10 .100 18 24 .750 17 26 43 32.8 16 8 15 2 5 6 67 67 4	vs San Diego St.	11/23/22	78-74	Wot	27	62	.435	2	18		18	23	.783	7	27	34	31.5	23	8		2	9	74	63.3
UNC GREENSBORO 12/10/22 88-78 W 21 67 .313 9 28 .321 7 11 .636 8 31 39 31.4 26 13 9 3 8 58 61.9 ys Oklahoma 12/10/22 88-78 W 22 65 .571 7 15 .467 7 9 .778 7 20 27 31.0 17 15 15 15 15 5 78 63.5 ys Bradley 12/17/22 76-57 W 18 45 .400 4 15 .267 17 21 .810 8 24 32 31.1 22 8 27 2 8 57 62.9 UNC ASHEVILLE 12/21/22 85-51 W 20 55 400 4 2 12 .167 9 18 .500 9 19 28 30.8 17 9 20 4 3 51 61.9 at LSU 12/28/22 57-60 L 25 62 .403 4 17 .235 6 12 .500 9 30 39 31.5 13 9 10 3 6 60 61.8 MISSOURI 01/04/23 74-68 W 24 54 .444 6 19 .316 14 21 .667 9 14 .23 30.9 23 12 10 2 7 68 62.2 at Auburn 01/07/23 59-72 L 24 55 4.463 7 21 .333 17 22 .773 7 25 32 30.9 20 13 8 7 8 7 26.2 at Auburn 01/07/23 59-72 L 24 55 4.463 7 9 20 .450 25 36 .694 8 29 37 31.3 22 11 13 5 8 84 64.2 at Vanderbilt 01/14/23 84-97 L 29 56 .518 10 18 .556 29 36 .806 15 23 38 31.7 20 10 9 5 5 9 76 66.1 at Missouri 01/18/23 76-79 L 29 56 .518 10 18 .556 29 36 .806 15 23 38 31.7 20 10 9 5 5 5 97 66.1 at Missouri 01/18/23 69-57 W 23 52 .442 5 13 .385 6 13 .462 7 23 30 31.2 23 8 12 2 13 79 66.8 OLE MISS 01/21/23 60-40 W 24 54 .442 5 13 .385 6 13 .462 7 2 3 30 31.2 23 8 12 2 13 79 66.8 OLE MISS 01/21/23 66-67 L 20 59 .339 6 18 .333 21 24 .875 15 20 35 31.5 19 5 8 1 7 6 7 65.1 TEXAS A&M 01/31/23 86-67 L 20 59 .339 6 18 .333 21 24 .875 15 20 35 31.5 19 5 8 1 7 6 7 6 7 65.1 TEXAS A&M 01/31/23 86-67 L 20 59 .339 6 18 .333 21 24 .875 15 20 35 31.5 19 5 8 1 7 6 7 65.5 at Albahama 02/04/23 66-62 L 27 57 .474 6 10 .600 10 16 .625 11 23 34 32.3 11 15 12 2 5 7 06 65.5 At Albahama 02/21/23 88-62 L 29 64 .453 3 22 .316 12 .500 18 22 .818 9 27 36 32.4 20 9 9 9 4 5 62 65.6 FLORIDA 02/21/23 88-73 W 29 62 .468 41 3 .333 11 18 .77 21 .810 8 17 25 32 .1 16 9 12 2 9 6 65.6 FLORIDA 02/21/23 88-73 W 29 62 .468 41 3 .333 12 12 .810 8 17 25 .32 .1 16 9 12 2 9 6 65.6 FLORIDA 02/21/23 88-73 W 29 64 .453 3 2 .2136 25 30 .883 14 .4 .21 .667 6 13 19 32.5 18 10 2 11 .75 66.5 5 65.5 at Albahama 02/21/23 88-66 L 29 64 .453 3 2 .2136 25 .30 8 10 2 .25 .25 .25 .25 .25 .2	TROY	11/28/22	74-61	W		56	.429	9	28		4	8	.500	10		26		19	10			6	61	
vs Bradley 12/10/22 88-78 W 32 56 5.71 7 15 .467 7 9 .778 7 20 27 31.0 17 15 15 1 5 78 63.5 vs Bradley 12/17/22 76-57 W 18 45 .400 4 15 .267 17 21 .810 8 24 32 31.1 22 8 27 2 8 57 62.9 UNC ASHEVILLE 12/21/22 85-51 W 20 50 .400 2 12 .167 9 18 .500 9 19 28 30.8 17 9 20 4 3 51 61.9 at LSU 12/28/22 57-60 L 25 62 .403 4 17 .235 6 12 .500 9 30 39 31.5 13 9 10 3 6 60 61.8 MISSOURI 01/04/23 74-68 W 24 54 .444 6 19 .316 14 21 .667 9 14 23 30.9 23 12 10 2 7 68 62.2 at Auburn 01/07/23 59-72 L 24 55 .436 7 21 .333 17 22 .773 7 25 32 30.9 20 13 8 7 8 72 62.9 ALABAMA 01/11/123 69-84 L 25 54 .463 9 20 .450 25 36 .694 8 29 37 31.3 22 11 13 5 8 84 64.2 at Vanderbilt 01/14/23 84-97 L 29 56 .518 10 8 .556 29 36 .806 15 23 38 31.7 20 10 9 5 5 97 66.1 at Missouri 01/18/23 76-79 L 22 49 .449 5 20 .250 30 .407.50 7 16 23 31.2 23 8 12 2 13 79 66.8 CLE MISS 01/21/23 69-57 W 23 52 .442 5 13 .385 6 13 .462 7 23 30 .31.2 17 12 17 6 6 5 57 66.3 LSU 01/24/23 60-40 W 14 54 .259 1 9 .111 11 16 .688 14 21 .35 31.4 15 6 15 3 5 40 65.0 at Baylor 01/28/23 64-67 L 20 59 .339 6 18 .333 21 24 .875 15 20 .35 31.5 19 5 8 1 7 67 65.1 EXASARM 01/31/23 81-70 W 26 76 .342 4 12 .333 11 18 .571 13 .322 17 11 15 15 3 6 73 65.5 MISSISSIPPI ST. 02/01/23 88-73 W 29 62 .468 4 13 .308 11 18 .611 14 17 31 32.2 17 11 15 3 6 73 65.5 MISSISSIPPI ST. 02/11/23 64-70 L 27 57 .474 6 10 .600 10 16 .625 11 23 .34 32.3 13 12 10 .3 6 6 36 55.2 at Kentucky 02/07/23 88-73 W 29 62 .468 4 13 .308 11 18 .611 14 17 .31 32.2 17 11 15 15 .3 6 73 65.5 ECORGIA 02/15/23 83-86 L 29 64 .453 3 22 .136 25 30 .833 14 34 48 32.6 21 13 17 4 6 6 86.62 at Tennessee 02/28/23 76-73 W 25 51 .490 5 16 .313 18 27 .778 7 22 29 32.0 19 6 13 1 3 65 65.5 at Alabama 02/25/23 83-86 L 29 64 .453 3 22 .136 25 30 .833 14 34 48 32.6 21 13 17 4 6 8 66.2 at Tennessee 02/28/23 76-73 W 25 51 .490 5 16 .313 18 27 .778 7 22 29 32.0 19 6 13 1 3 65 65.5 at Alabama 03/04/23 76-73 W 25 51 .490 5 16 .313 18 27 .766 6 13 19 32.5 18 13 10 2 21 2 73 67.4 vs Texas A&M 03/10/23 61-6	SAN JOSE ST.	12/03/22		W				6			6	11		11		29				18	3			
VS Bradley 12/17/22 76-57 W 18 45 .400 4 15 .267 17 21 .810 8 24 32 31.1 22 8 27 2 8 57 62.9 UNC ASHEVILLE 12/21/22 85-51 W 20 50 .400 2 12 .167 9 18 .500 9 19 28 30.8 17 9 20 4 3 51 61.9 at LSU 12/28/22 57-60 L 25 62 .403 4 17 .235 6 12 .500 9 30 31.5 13 9 10 3 6 66 61.8 MISSOURI 01/04/23 74-68 W 24 54 .444 6 19 .316 14 21 .667 9 14 23 30.9 23 12 10 2 7 68 62.2 at Auburn 01/07/23 59-72 L 24 55 .436 7 21 .333 17 22 .773 7 25 32 30.9 20 13 8 7 8 72 62.9 ALABAMA 01/11/23 69-84 L 25 54 .463 9 20 .450 25 36 .694 8 29 37 31.3 22 11 13 5 8 84 64.2 at Vanderbilt 01/14/23 84-97 L 29 56 .518 10 18 .556 29 36 .694 8 29 37 31.3 22 11 13 5 8 84 64.2 at Missouri 01/18/23 76-79 L 22 49 .449 5 20 .250 30 40 .750 7 16 23 31.2 23 8 12 2 13 79 66.8 OLE MISS 01/21/23 69-57 W 23 52 .442 5 13 .385 6 13 .462 7 23 30 31.2 17 12 17 6 6 5 76 63.3 LSU 01/24/23 60-40 W 14 54 .259 1 9 .111 11 16 .688 14 21 35 31.4 15 6 15 3 5 40 65.0 at Baylor 01/28/23 64-67 L 20 59 .339 6 18 .333 21 24 .875 15 20 .35 31.5 19 5 8 1 7 66 65.1 TEXAS A&M 01/31/23 86-63 W 24 58 .414 7 19 .368 8 14 .571 13 21 .34 32.3 13 12 10 3 6 63 65.2 at Kentucky 02/07/23 88-73 W 29 62 .468 4 13 .308 11 8 .611 14 17 31 32.2 17 11 15 3 6 6 .65.4 TEXAS A&M 02/18/23 56-62 L 19 54 .352 61 .500 18 22 .818 9 27 .36 32.2 11 15 12 2 5 70 65.7 at Sexas A&M 02/18/23 57-65 W 22 59 .373 4 21 .100 17 21 .810 14 .77 15 .35 31.4 15 6 .6 13 13 .6 65.5 at Alabama 02/04/23 68-65 W 22 59 .373 4 21 .100 17 21 .810 14 .34 48 32.6 21 13 17 4 6 .66.6 ECORGIA 02/18/23 87-75 L 27 54 .500 4 16 .250 17 25 .680 10 .25 35 32.7 16 18 10 .2 11 .75 66.5 KENTUCKY 03/04/23 78-86 L 29 64 .453 3 22 .136 25 30 .833 14 34 32.8 16 8 15 2 5 67 67.4 vs Texas A&M 03/19/23 76-75 L 27 54 .500 4 16 .250 17 25 .680 10 .25 35 32.7 16 18 10 .2 11 .75 66.5	UNC GREENSBORO	12/06/22	65-58	W	21	67	.313	9	28		7	11	.636	8	31	39	31.4	26	13		3	8	58	61.9
UNC ASHÉVILLE 12/21/22 85-51 W 20 50 400 21 12/18/23 61 61 61 61 61 61 61 61 61 6		12/10/22	88-78	W		56		7						7					15		1	5	78	
at LSU 12/28/22 57-60 L 25 62 .403 4 17 .235 6 12 .500 9 30 39 31.5 13 9 10 3 6 60 61.8 MISSOURI 01/04/23 74-68 W 24 54 .444 6 19 .316 14 21 .667 9 14 23 30.9 23 12 10 2 7 68 62.2 at Auburn 01/07/23 59-72 L 24 55 .436 7 21 .333 17 22 .773 7 25 32 30.9 20 13 8 7 8 72 62.9 ALABAMA 01/11/23 69-84 L 25 54 .463 9 20 .450 25 36 .694 8 29 37 31.3 22 11 13 5 8 84 64.2 at Vanderbilt 01/14/23 84-97 L 29 24 .449 5 20 .250 30 40 .750 7 16 23 31.2 20 10 9 5 5 97 66.3 at Missouri 01/18/23 76-79 L 22 49 .449 5 20 .250 30 40 .750 7 16 23 31.2 23 8 12 2 13 79 66.8 OLE MISS 01/21/23 69-57 W 23 52 .442 5 13 .385 6 13 .462 7 23 30 31.2 17 12 17 6 6 5 57 66.3 LSU 01/24/23 60-40 W 14 54 .259 1 9 .111 11 16 .688 14 21 .35 31.4 15 6 15 3 5 40 65.0 at Baylor 01/28/23 64-67 L 20 59 .339 6 18 .333 21 24 .875 15 20 .35 31.5 19 5 8 1 7 67 65.1 TEXAS A&M 01/31/23 81-70 W 26 76 .342 4 12 .333 14 24 .583 24 22 .46 .32.2 23 12 .8 2 10 70 .65.3 at South Carolina 02/04/23 65-63 W 24 .58 .414 7 19 .368 8 14 .571 13 21 .34 .32.3 11 15 12 .2 5 70 .65.5 MISSISSIPPI ST. 02/11/23 64-70 L 27 .57 .474 6 10 .600 10 16 .625 11 23 .34 .32.3 11 15 12 .2 5 70 .65.5 MISSISSIPPI ST. 02/11/23 64-70 L 27 .57 .474 6 10 .600 10 16 .625 11 23 .34 .32.3 11 15 12 .2 5 .70 .65.5 at Alabama 02/21/323 83-86 L 29 .64 .453 3 22 .136 .25 .30 .833 14 .34 .48 .32.6 21 13 17 4 .6 6 .65.6 GEORGIA 02/21/323 87-65 W 19 .52 .365 6 18 .333 21 .27 .778 7 .22 .29 .32.0 19 6 13 1 3 .65 .65.5 at Alabama 02/21/323 79-85 W 19 .52 .365 6 18 .333 21 .27 .778 7 .22 .29 .32.0 19 6 13 1 3 .65 .65.5 at Alabama 02/21/323 79-85 L 27 .54 .500 4 16 .250 17 .25 .680 10 .25 .35 .32.7 16 18 10 .2 11 .75 .66.2 at Tennessee 02/28/23 .57-75 L 27 .54 .500 4 16 .250 17 .25 .680 10 .25 .35 .32.7 16 18 10 .2 11 .75 .66.2 at Tennessee 02/28/23 .77-75 L 27 .54 .500 4 16 .250 17 .25 .680 10 .25 .35 .32.7 16 18 10 .2 11 .75 .66.2 at Tennessee 02/28/23 .77-75 L 27 .54 .500 4 16 .250 17 .25 .680 10 .25 .35 .32.7 16 18 10 .2 11 .75 .66.2 at Alabama 03/10/23 79-88 L 29 .54 .537 4 14 .286 .26 .37 .680 10 .25 .35 .3	vs Bradley	12/17/22	76-57	W			.400	4	15		17	21	.810	8	24		31.1	22	8		2	8	57	62.9
MISSOURI 01/04/23 74-68 W 24 54 .444 6 19 .316 14 21 .667 9 14 23 30.9 23 12 10 2 7 68 62.2 at Auburn 01/07/23 59-72 L 24 55 .436 7 21 .333 17 22 .773 7 25 32 30.9 20 13 8 7 8 72 62.9 ALABAMA 01/11/23 69-84 L 25 54 .463 9 20 .450 25 36 .694 8 29 37 31.3 22 11 133 5 8 84 64.2 at Vanderbilt 01/14/23 84-97 L 29 56 .518 10 18 .556 29 36 .806 15 23 38 31.7 20 10 9 5 5 97 66.1 at Missouri 01/18/23 69-57 W 23 52 .442 5 13 .385 6 13 .462 7 23 30 31.2 23 8 12 2 13 79 66.8 LSU 01/24/23 69-57 W 23 52 .442 5 13 .385 6 13 .462 7 23 30 31.2 17 12 17 6 6 5 76 65.3 LSU 01/28/23 69-67 L 20 59 .339 6 18 .333 21 24 .875 15 20 .35 31.4 15 6 15 3 5 40 65.0 at Baylor 01/28/23 64-67 L 20 59 .339 6 18 .333 21 24 .875 15 20 .35 31.4 15 6 15 3 5 40 65.0 at South Carolina 02/04/23 65-63 W 24 58 .414 7 19 .368 8 14 .571 13 21 34 .32.2 11 15 3 6 .63 65.2 at Kentucky 02/07/23 88-73 W 29 62 .468 4 13 .308 11 18 .611 14 17 31 32.2 17 11 15 3 6 .73 65.5 mISSISSIPPI ST. 02/11/23 64-67 L 27 57 .474 6 10 .600 10 16 .625 11 23 34 .32.3 11 12 10 .3 6 .63 65.2 at Kentucky 02/07/23 88-73 W 29 62 .468 4 13 .308 11 18 .611 14 17 31 32.2 17 11 15 3 6 .73 65.5 mISSISSIPPI ST. 02/11/23 64-67 L 27 57 .474 6 10 .600 10 16 .625 11 23 34 .32.3 12 10 .9 9 9 4 5 62 .65.6 GEORGIA 02/18/23 56-62 L 19 54 .352 6 12 .500 18 22 .818 9 27 36 .32.4 20 9 9 9 4 5 62 .65.6 GEORGIA 02/18/23 84-65 W 22 59 .373 4 21 .190 17 21 .810 8 17 25 .32.1 16 9 .12 2 9 .65 65.6 GEORGIA 02/21/23 97-65 W 19 52 .365 6 18 .333 21 27 .7778 7 22 29 .32.0 19 6 13 1 3 .65 65.5 at Alabama 02/15/23 56-62 L 29 64 .453 3 22 .316 25 .00 .833 1.8 10 .31 41 .32.9 26 14 15 4 5 8 .65.5 at Alabama 02/15/23 76-73 W 25 51 .490 54 .537 4 14 .286 26 33 .788 10 .31 41 .32.9 26 14 15 4 5 8 .65.6 66.2 at Tennessee 02/28/23 77-85 L 27 54 .500 54 .500 6 .33 1.8 12 7 .667 6 13 19 .32.5 18 13 10 2 12 17 .73 67.4 vs Texas A&M 03/10/23 61-67 L 24 57 .421 1 10 .100 18 24 .750 17 26 .43 32.8 16 8 15 2 5 67 67.4		12/21/22	85-51	W		50		2	12		9	18		9					9		-		51	61.9
at Auburn 01/07/23 59-72 L 24 55 .436 7 21 .333 17 22 .773 7 25 32 30.9 20 13 8 7 8 72 62.9 ALABAMA 01/11/23 69-84 L 25 54 .463 9 20 .450 25 36 .694 8 29 37 31.3 22 11 13 5 8 84 64.2 at Vanderbilt 01/14/23 84-97 L 29 56 .518 10 18 .556 29 36 .806 15 23 38 31.7 20 10 9 5 5 .97 66.1 at Missouri 01/18/23 69-57 W 23 52 .442 5 13 .385 6 13 .462 7 23 30 31.2 17 12 17 6 6 57 66.3 LSU 01/24/23 60-40 W 14 54 .259 </td <td></td> <td>12/28/22</td> <td>57-60</td> <td>L</td> <td></td> <td></td> <td>.403</td> <td>4</td> <td>17</td> <td>.235</td> <td>-</td> <td>12</td> <td>.500</td> <td>9</td> <td></td> <td></td> <td>31.5</td> <td>13</td> <td>9</td> <td>10</td> <td>3</td> <td>6</td> <td>60</td> <td></td>		12/28/22	57-60	L			.403	4	17	.235	-	12	.500	9			31.5	13	9	10	3	6	60	
ALABAMA O1/11/23 69-84 L 25 54 .463 9 20 .450 25 36 .694 8 29 37 31.3 22 11 13 5 8 84 64.2 at Vanderbilt O1/14/23 84-97 L 29 56 .518 10 18 .556 29 36 .806 15 23 38 31.7 20 10 9 5 5 97 66.1 at Missouri O1/18/23 76-79 L 22 49 .449 5 20 .250 30 40 .750 7 16 23 31.2 23 8 12 2 13 79 66.8 OLE MISS O1/21/23 69-57 W 23 52 .442 5 13 .385 6 13 .462 7 23 30 31.2 17 12 17 6 6 5 57 66.3 LSU O1/24/23 60-40 W 14 54 .259 1 9 .111 11 11 16 .688 14 21 35 31.4 15 6 15 3 5 40 65.0 at Baylor O1/28/23 64-67 L 20 59 .339 6 18 .333 21 24 .875 15 20 .35 31.5 19 5 8 1 7 67 65.1 TEXAS A&M O1/31/23 81-70 W 26 76 .342 4 12 .333 14 24 .875 15 20 .35 31.5 19 5 8 1 7 67 65.3 at South Carolina O2/04/23 65-63 W 24 58 .414 7 19 .368 8 14 .571 13 21 34 .32.3 13 12 10 3 6 63 65.2 at Kentucky O2/07/23 88-73 W 29 62 .468 4 13 .308 11 18 .611 14 17 31 .32.2 17 11 15 3 6 73 65.5 MISSISSIPPI ST. O2/11/23 64-70 L 27 57 .474 6 10 .600 10 16 .625 11 23 .34 .32.3 13 12 10 3 6 63 65.2 at Texas A&M O2/15/23 56-62 L 19 54 .352 6 12 .500 18 22 .818 9 27 .36 .32.4 20 9 9 4 5 62 .65.6 ELORIDA O2/18/23 84-65 W 22 59 .373 4 21 .190 17 21 .810 8 17 25 .32.1 16 9 12 2 9 65 65.6 ELORIDA O2/18/23 83-86 L 29 64 .453 3 22 .136 25 30 .833 14 34 48 .32.6 21 13 17 4 6 .86 66.5 at Alabama O2/25/23 83-86 L 29 64 .453 3 22 .336 83 10 .31 4 34 .82.9 26 14 .15 4 5 88 67.2 VS Auburn O3/09/23 76-73 W 25 51 .490 5 16 .313 18 27 .667 6 13 19 .32.5 18 13 10 2 12 73 67.4 VS Texas A&M O3/10/23 61-67 L 24 57 .421 1 10 .100 18 24 .750 17 26 43 32.8 16 8 15 2 5 67 67.4	MISSOURI			W				6			14			9			30.9			10	2	7		
at Vanderbilt 01/14/23 84-97 L 29 56 .518 10 18 .556 29 36 .806 15 23 38 31.7 20 10 9 5 5 97 66.1 at Missouri 01/18/23 76-79 L 22 49 .449 5 20 .250 30 40 .750 7 16 23 31.2 23 8 12 2 13 79 66.8 OLE MISS 01/21/23 69-57 W 23 52 .442 5 13 .385 6 13 .462 7 23 30 31.2 17 12 17 6 6 57 66.3 LSU 01/24/23 60-40 W 14 54 .259 1 9 .111 11 16 .688 14 21 .35 31.4 15 6 15 3 5 40 65.0 at Baylor 01/28/23 64-67 L 20 59 .339 6 18 .333 21 24 .875 15 20 .35 31.5 19 5 8 1 7 67 65.1 TEXAS A&M 01/31/23 81-70 W 26 76 .342 4 12 .333 14 24 .583 24 22 46 32.2 23 12 8 2 10 70 65.3 at South Carolina 02/04/23 65-63 W 24 58 .414 7 19 .368 8 14 .571 13 21 34 .32.3 13 12 10 3 6 63 65.2 at Kentucky 02/07/23 88-73 W 29 62 .468 4 13 .308 11 18 .611 14 17 31 .32.2 17 11 15 3 6 73 65.5 MISSISSIPPI ST. 02/11/23 64-70 L 27 57 .474 6 10 .600 10 16 .625 11 23 34 .32.3 21 15 12 2 5 70 65.7 at Texas A&M 02/15/23 56-62 L 19 54 .352 6 12 .500 18 22 .818 9 27 .36 .32.4 20 9 9 4 5 62 .65.6 GEORGIA 02/18/23 84-65 W 22 59 .373 4 21 .190 17 21 .810 8 17 .25 .32.1 16 9 12 2 9 65 .65.6 GEORGIA 02/18/23 87-65 W 19 52 .365 6 18 .333 21 27 .778 7 22 29 32.0 19 6 13 1 3 65 65.6 GEORGIA 02/18/23 87-65 W 19 52 .365 6 18 .333 21 27 .778 7 22 29 32.0 19 6 13 1 3 65 65.6 GEORGIA 02/21/23 97-65 W 19 52 .365 6 18 .333 21 27 .778 7 22 29 32.0 19 6 13 1 3 65 65.6 GEORGIA 02/21/23 97-65 W 19 52 .365 6 18 .333 21 27 .778 7 22 29 32.0 19 6 13 1 3 65 65.6 GEORGIA 02/21/23 97-65 W 19 52 .365 6 18 .333 21 27 .778 7 22 29 32.0 19 6 13 1 3 65 65.6 GEORGIA 02/21/23 97-65 W 19 52 .365 6 18 .333 21 27 .778 7 22 29 32.0 19 6 13 1 3 65 65.6 GEORGIA 02/21/23 97-65 W 19 52 .365 6 18 .333 21 27 .778 7 22 29 32.0 19 6 13 1 3 65 65.6 GEORGIA 02/21/23 97-65 W 19 52 .365 6 18 .333 21 27 .778 7 22 29 32.0 19 6 13 1 3 65 65.6 GEORGIA 02/21/23 97-65 W 19 52 .365 6 18 .333 21 27 .778 7 22 29 32.0 19 6 13 1 3 77 4 6 86 66.2 at Tennessee 02/28/23 57-75 L 27 54 .500 4 16 .250 17 25 .680 10 25 .35 32.7 16 18 10 2 11 .75 66.5 KENTUCKY 03/04/23 79-88 L 29 54 .537 4 14 .286 26 33 .788 10 31 4 31 32.5 18 13 1	at Auburn	01/07/23	59-72	L	24	55	.436	7	21	.333	17		.773	7		32	30.9	20	13	8	7	8	72	62.9
at Missouri 01/18/23 76-79 L 22 49 .449 5 20 .250 30 40 .750 7 16 23 31.2 23 8 12 2 13 79 66.8 OLE MISS 01/21/23 69-57 W 23 52 .442 5 13 .385 6 13 .462 7 23 30 31.2 17 12 17 6 6 57 66.3 LSU 01/24/23 60-40 W 14 54 .259 1 9 .111 11 16 .688 14 21 .35 31.4 15 6 15 3 5 40 65.0 at Baylor 01/28/23 64-67 L 20 59 .339 6 18 .333 21 24 .875 15 20 .35 31.5 19 5 8 1 7 67 65.1 TEXAS A&M 01/31/23 81-70 W 26 76 .342 4 12 .333 14 24 .583 24 22 46 32.2 23 12 8 2 10 70 65.3 at South Carolina 02/04/23 65-63 W 24 58 .414 7 19 .368 8 14 .571 13 21 .34 .32.3 13 12 10 .3 6 .63 .65.2 at Kentucky 02/07/23 88-73 W 29 62 .468 4 13 .308 11 18 .611 14 17 .31 .32.2 17 11 15 .3 6 .73 .65.5 MISSISSIPPI ST. 02/11/23 64-70 L 27 .57 .474 6 10 .600 10 16 .625 11 .23 .34 .32.3 21 15 12 .2 5 .70 .65.7 at Texas A&M 02/15/23 56-62 L 19 .54 .352 6 12 .500 18 .22 .818 9 .27 .36 .32.4 20 .9 9 .9 4 .5 .62 .65.6 GEORGIA 02/21/23 97-65 W 19 .52 .365 6 18 .333 21 .27 .778 7 .22 .29 .32.0 19 6 .13 1 .3 .65 .65.5 at Alabama 02/25/23 83-86 L .29 .64 .453 3 .22 .136 .25 .01 .77 .25 .680 10 .25 .35 .32.7 16 .18 .10 .2 .11 .75 .66.5 KENTUCKY 03/04/23 79-88 L .29 .54 .537 4 14 .286 .26 .33 .788 10 .31 41 .32.9 .26 .14 .15 4 .5 .88 .67.2 vs Auburn 03/09/23 76-73 W .25 .51 .490 .5 16 .313 18 .27 .667 6 .13 .19 .32.5 18 .13 .10 .2 .12 .73 .67.4 vs Texas A&M 03/10/23 61-67 L .24 .57 .421 1 .10 .100 18 .24 .750 17 .26 .43 .32.8 16 .8 .15 .2 .5 .67 .67.4	ALABAMA	01/11/23	69-84	L	25	54	.463	9	20	.450	25	36	.694	8	29	37	31.3	22	11	13	5	8	84	64.2
OLE MISS 01/21/23 69-57 W 23 52 .442 5 13 .385 6 13 .462 7 23 30 31.2 17 12 17 6 6 57 66.3 LSU 01/24/23 60-40 W 14 54 .259 1 9 .111 11 16 .688 14 21 35 31.4 15 6 15 3 5 40 65.0 at Baylor 01/28/23 64-67 L 20 59 .339 6 18 .333 21 24 .875 15 20 35 31.5 19 5 8 1 7 67 65.1 TEXAS A&M 01/31/23 81-70 W 26 76 .342 4 12 .333 14 24 .583 24 22 46 32.2 23 12 8 2 10 70 65.3 at South Carolina 02/04/23 65-63 W 24 58 .414 7 19 .368 8 14 .571 13 21 34 32.3 13 12 10 3 6 63 65.2 at Kentucky 02/07/23 88-73 W 29 62 .468 4 13 .308 11 18 .611 14 17 31 32.2 17 11 15 3 6 73 65.5 MISSISSISPIPIST. 02/11/23 64-70 L 27 57 .474 6 10 .600 10 16 .625 11 23 34 32.3 21 15 12 2 5 70 65.7 at Texas A&M 02/15/23 56-62 L 19 54 .352 6 12 .500 18 22 .818 9 27 36 32.4 20 9 9 4 5 62 65.6 GEORGIA 02/21/23 97-65 W 19 52 .365 6 18 .333 21 27 .778 7 22 29 32.0 19 6 13 1 3 65 65.5 at Alabama 02/25/23 83-86 L 29 64 .453 3 22 .136 25 30 .833 14 34 48 32.6 21 13 17 4 6 86 66.2 at Tennessee 02/28/23 57-75 L 27 54 .500 4 16 .250 17 25 .680 10 25 35 32.7 16 18 10 2 11 75 66.5 KENTUCKY 03/09/23 76-73 W 25 51 .490 5 16 .313 18 27 .667 6 13 19 32.5 18 13 10 2 12 73 67.4 vs Texas A&M 03/10/23 61-67 L 24 57 .421 1 10 .100 18 24 .750 17 26 43 32.8 16 8 15 2 5 67 67.4	at Vanderbilt	01/14/23	84-97	L		56	.518	10	18	.556	29	36	.806	15		38	31.7		10		5			
LSU 01/24/23 60-40 W 14 54 .259 1 9 .111 11 16 .688 14 21 .35 31.4 15 6 .15 3 5 40 65.0 at Baylor 01/28/23 64-67 L 20 59 .339 6 .18 .333 21 .24 .875 15 .20 .35 .31.5 19 5 .8 1 .7 67 65.1 TEXAS A&M 01/31/23 81-70 W 26 .76 .342 4 .12 .333 14 .24 .583 24 .22 46 .32.2 23 .12 8 .2 .10 .70 65.3 at South Carolina 02/04/23 65-63 W 24 .58 .414 .7 .19 .368 8 .14 .571 .13 .21 .34 .32.3 .13 .12 .10 .3 .6 .63 .65.2 at Kentucky 02/07/23 88-73 W 29 .62 .468 4 .13 .308 .11 .18 .611 .14 .17 .31 .32.2 .17 .11 .15 .3 .6 .73 .65.5 MISSISSIPPI ST. 02/11/23 .64-70 L .27 .57 .474 6 .10 .600 .10 .16 .625 .11 .23 .34 .32.3 .21 .15 .12 .2 .5 .70 .65.7 at Texas A&M 02/15/23 .56-62 L .19 .54 .352 6 .12 .500 .18 .22 .818 .9 .27 .36 .32.4 .20 .9 .9 .9 .4 .5 .62 .65.6 GEORGIA 02/21/23 .97-65 W .19 .52 .365 6 .18 .333 .21 .27 .778 .7 .22 .29 .32.0 .19 .6 .13 .1 .3 .65 .65.5 at Alabama 02/25/23 .83-86 L .29 .64 .453 .3 .22 .136 .25 .30 .833 .14 .34 .48 .32.6 .21 .13 .17 .4 .6 .86 .66.2 at Tennessee 02/28/23 .57-75 L .27 .54 .500 .4 .16 .250 .17 .25 .680 .10 .25 .35 .32.7 .16 .18 .10 .2 .11 .75 .66.5 KENTUCKY 03/04/23 .79-88 L .29 .54 .537 .4 .14 .286 .26 .33 .788 .10 .31 .41 .32.9 .26 .14 .15 .4 .5 .88 .67.2 vs Auburn 03/09/23 .76-73 W .25 .51 .490 .5 .16 .313 .18 .27 .667 .6 .13 .19 .32.5 .18 .13 .10 .2 .12 .73 .67.4 vs Texas A&M 03/10/23 .61-67 L .24 .57 .421 .1 .10 .100 .18 .24 .750 .17 .26 .43 .32.8 .16 .8 .15 .2 .5 .67 .67.4	at Missouri	01/18/23	76-79	L	22	49	.449	5	20	.250	30	40	.750	7	16	23	31.2	23	8	12	2	13	79	66.8
at Baylor 01/28/23 64-67 L 20 59 .339 6 18 .333 21 24 .875 15 20 35 31.5 19 5 8 1 7 67 65.1 TEXAS A&M 01/31/23 81-70 W 26 76 .342 4 12 .333 14 24 .583 24 22 46 32.2 23 12 8 2 10 70 65.3 at South Carolina 02/04/23 65-63 W 24 58 .414 7 19 .368 8 14 .571 13 21 34 32.3 13 12 10 3 6 63 65.2 at Kentucky 02/07/23 88-73 W 29 62 .468 4 13 .308 11 18 .611 14 17 31 32.2 17 11 15 3 6 73 65.5 MISSISSIPPI ST. 02/11/23 64-70 L 27 57 .474 6 10 .600 10 16 .625 11 23 34 32.3 21 15 12 2 5 70 65.7 at Texas A&M 02/15/23 56-62 L 19 54 .352 6 12 .500 18 22 .818 9 27 36 32.4 20 9 9 4 5 62 65.6 FLORIDA 02/18/23 84-65 W 22 59 .373 4 21 .190 17 21 .810 8 17 25 32.1 16 9 12 2 9 65 65.6 GEORGIA 02/21/23 97-65 W 19 52 .365 6 18 .333 21 27 .778 7 22 29 32.0 19 6 13 1 3 65 65.5 at Alabama 02/25/23 83-86 L 29 64 .453 3 22 .136 25 30 .833 14 34 48 32.6 21 13 17 4 6 86 66.2 at Tennessee 02/28/23 57-75 L 27 54 .500 4 16 .250 17 25 .680 10 25 35 32.7 16 18 10 2 11 75 66.5 KENTUCKY 03/04/23 79-88 L 29 54 .537 4 14 .286 26 33 .788 10 31 41 32.9 26 14 15 4 5 88 67.2 vs Auburn 03/09/23 76-73 W 25 51 .490 5 16 .313 18 27 .667 6 13 19 32.5 18 13 10 2 12 73 67.4 vs Texas A&M 03/10/23 61-67 L 24 57 .421 1 10 .100 18 24 .750 17 26 43 32.8 16 8 15 2 5 67 67.4	OLE MISS	01/21/23	69-57	W		52		5	13	.385	6	13	.462				31.2	17	12		•	6	57	
TEXÁS A&M O1/31/23 81-70 W 26 76 .342 4 12 .333 14 24 .583 24 22 46 32.2 23 12 8 21 0 70 65.3 at South Carolina O2/04/23 65-63 W 24 58 .414 7 19 .368 8 14 .571 13 21 34 32.3 13 12 10 3 6 63 65.2 at Kentucky O2/07/23 88-73 W 29 62 .468 4 13 .308 11 18 .611 14 17 31 32.2 17 11 15 3 6 73 65.5 MISSISSIPPI ST. O2/11/23 64-70 L 27 57 .474 6 10 .600 10 16 .625 11 23 34 32.3 21 15 12 2 5 70 65.7 at Texas A&M O2/15/23 56-62 L 19 54 .352 6 12 .500 18 22 .818 9 27 36 32.4 20 9 9 4 5 6 6 6 6 6 6 6 6 6 6 6 6	LSU	01/24/23	60-40	W	14	54	.259	1	9	.111	11	16	.688	14	21	35	31.4	15	6	15	3	5	40	65.0
at South Carolina 02/04/23 65-63 W 24 58 .414 7 19 .368 8 14 .571 13 21 34 32.3 13 12 10 3 6 63 65.2 at Kentucky 02/07/23 88-73 W 29 62 .468 4 13 .308 11 18 .611 14 17 31 32.2 17 11 15 3 6 73 65.5 MISSISSIPPI ST. 02/11/23 64-70 L 27 57 .474 6 10 .600 10 16 .625 11 23 34 32.3 21 15 12 2 5 70 65.7 at Texas A&M 02/15/23 56-62 L 19 54 .352 6 12 .500 18 22 .818 9 27 36 32.4 20 9 9 4 5 62 65.6 FLORIDA 02/18/23 84-65 W 22 59 .373 4 21 .190 17 21 .810 8 17 25 32.1 16 9 12 2 9 65 65.6 GEORGIA 02/21/23 97-65 W 19 52 .365 6 18 .333 21 27 .778 7 22 29 32.0 19 6 13 1 3 65 65.5 at Alabama 02/25/23 83-86 L 29 64 .453 3 22 .136 25 30 .833 14 34 48 32.6 21 13 17 4 6 86 66.2 at Tennessee 02/28/23 57-75 L 27 54 .500 4 16 .250 17 25 .680 10 25 35 32.7 16 18 10 2 11 75 66.5 KENTUCKY 03/04/23 79-88 L 29 54 .537 4 14 .286 26 33 .788 10 31 41 32.9 26 14 15 4 5 88 67.2 vs Auburn 03/09/23 76-73 W 25 51 .490 5 16 .313 18 27 .667 6 13 19 32.5 18 13 10 2 12 73 67.4 vs Texas A&M 03/10/23 61-67 L 24 57 .421 1 10 .100 18 24 .750 17 26 43 32.8 16 8 15 2 5 67 67.4	at Baylor	01/28/23				59		6	18					15		35				8	1	7		
at Kentucky 02/07/23 88-73 W 29 62 .468 4 13 .308 11 18 .611 14 17 31 32.2 17 11 15 3 6 73 65.5 MISSISSIPPI ST. 02/11/23 64-70 L 27 57 .474 6 10 .600 10 16 .625 11 23 34 32.3 21 15 12 2 5 70 65.7 at Texas A&M 02/15/23 56-62 L 19 54 .352 6 12 .500 18 22 .818 9 27 36 32.4 20 9 9 4 5 62 65.6 FLORIDA 02/18/23 84-65 W 22 59 .373 4 21 .190 17 21 .810 8 17 25 32.1 16 9 12 2 9 65 65.6 GEORGIA 02/21/23 97-65 W 19 52 .365 6 18 .333 21 27 .778 7 22 29 32.0 19 6 13 1 3 65 65.5 at Alabama 02/25/23 83-86 L 29 64 .453 3 22 .136 25 30 .833 14 34 48 32.6 21 13 17 4 6 86 66.2 at Tennessee 02/28/23 57-75 L 27 54 .500 4 16 .250 17 25 .680 10 25 35 32.7 16 18 10 2 11 75 66.5 KENTUCKY 03/04/23 79-88 L 29 54 .537 4 14 .286 26 33 .788 10 31 41 32.9 26 14 15 4 5 88 67.2 vs Auburn 03/09/23 76-73 W 25 51 .490 5 16 .313 18 27 .667 6 13 19 32.5 18 13 10 2 12 73 67.4 vs Texas A&M 03/10/23 61-67 L 24 57 .421 1 10 .100 18 24 .750 17 26 43 32.8 16 8 15 2 5 67 67.4	TEXÁS A&M	01/31/23	81-70	W	26	76	.342	4	12	.333	14	24	.583	24	22	46	32.2	23	12	8	2	10	70	65.3
MISSISSIPPI ST. 02/11/23 64-70 L 27 57 .474 6 10 .600 10 16 .625 11 23 34 32.3 21 15 12 2 5 70 65.7 at Texas A&M 02/15/23 56-62 L 19 54 .352 6 12 .500 18 22 .818 9 27 36 32.4 20 9 9 4 5 62 65.6 FLORIDA 02/18/23 84-65 W 22 59 .373 4 21 .190 17 21 .810 8 17 25 32.1 16 9 12 2 9 65 65.6 GEORGIA 02/21/23 97-65 W 19 52 .365 6 18 .333 21 27 .778 7 22 29 32.0 19 6 13 1 3 65 65.5 at Alabama 02/25/23 83-86 L 29 64 .453 3 22 .136 25 30 .833 14 34 48 32.6 21 13 17 4 6 86 66.2 at Tennessee 02/28/23 57-75 L 27 54 .500 4 16 .250 17 25 .680 10 25 35 32.7 16 18 10 2 11 75 66.5 KENTUCKY 03/04/23 79-88 L 29 54 .537 4 14 .286 26 33 .788 10 31 41 32.9 26 14 15 4 5 88 67.2 vs Auburn 03/09/23 76-73 W 25 51 .490 5 16 .313 18 27 .667 6 13 19 32.5 18 13 10 2 12 73 67.4 vs Texas A&M 03/10/23 61-67 L 24 57 .421 1 10 .100 18 24 .750 17 26 43 32.8 16 8 15 2 5 67 67.4	at South Carolina	02/04/23	65-63	W	24	58	.414	7	19	.368	8	14	.571	13	21	34	32.3	13	12	10	3	6	63	65.2
at Texas A&M 02/15/23 56-62 L 19 54 .352 6 12 .500 18 22 .818 9 27 36 32.4 20 9 9 4 5 62 65.6 FLORIDA 02/18/23 84-65 W 22 59 .373 4 21 .190 17 21 .810 8 17 25 32.1 16 9 12 2 9 65 65.6 GEORGIA 02/21/23 97-65 W 19 52 .365 6 18 .333 21 27 .778 7 22 29 32.0 19 6 13 1 3 65 65.5 at Alabama 02/25/23 83-86 L 29 64 .453 3 22 .136 25 30 .833 14 34 48 32.6 21 13 17 4 6 86 66.2 at Tennessee 02/28/23 57-75 L 27 54 .500 4 16 .250 17 25 .680 10 25 35 32.7 16 18 10 2 11 75 66.5 KENTUCKY 03/04/23 79-88 L 29 54 .537 4 14 .286 26 33 .788 10 31 41 32.9 26 14 15 4 5 88 67.2 vs Auburn 03/09/23 76-73 W 25 51 .490 5 16 .313 18 27 .667 6 13 19 32.5 18 13 10 2 12 73 67.4 vs Texas A&M 03/10/23 61-67 L 24 57 .421 1 10 .100 18 24 .750 17 26 43 32.8 16 8 15 2 5 67 67.4	at Kentucky	02/07/23	88-73	W		62	.468	4	13	.308	11	18		14							3	6	73	65.5
FLORIDA 02/18/23 84-65 W 22 59 .373 4 21 .190 17 21 .810 8 17 25 32.1 16 9 12 2 9 65 65.6 GEORGIA 02/21/23 97-65 W 19 52 .365 6 18 .333 21 27 .778 7 22 29 32.0 19 6 13 1 3 65 65.5 at Alabama 02/25/23 83-86 L 29 64 .453 3 22 .136 25 30 .833 14 34 48 32.6 21 13 17 4 6 86 66.2 at Tennessee 02/28/23 57-75 L 27 54 .500 4 16 .250 17 25 .680 10 25 35 32.7 16 18 10 2 11 75 66.5 KENTUCKY 03/04/23 79-88 L 29 54 .537 4 14 .286 26 33 .788 10 31 41 32.9 26 14 15 4 5 88 67.2 vs Auburn 03/09/23 76-73 W 25 51 .490 5 16 .313 18 27 .667 6 13 19 32.5 18 13 10 2 12 73 67.4 vs Texas A&M 03/10/23 61-67 L 24 57 .421 1 10 .100 18 24 .750 17 26 43 32.8 16 8 15 2 5 67 67.4	MISSISSIPPI ST.	02/11/23	64-70	L		57		6	10	.600	10	16	.625	11			32.3		15	12	2	5	70	65.7
GEORGIA 02/21/23 97-65 W 19 52 .365 6 18 .333 21 27 .778 7 22 29 32.0 19 6 13 1 3 65 65.5 at Alabama 02/25/23 83-86 L 29 64 .453 3 22 .136 25 30 .833 14 34 48 32.6 21 13 17 4 6 86 66.2 at Tennessee 02/28/23 57-75 L 27 54 .500 4 16 .250 17 25 .680 10 25 35 32.7 16 18 10 21 17 46 86 66.2 46.5 KENTUCKY 03/04/23 79-88 L 29 54 .537 4 14 .286 26 33 .788 10 31 41 32.9 26 14 15 45 88 67.2 vs Auburn 03/09/23 76-73 W 25 51 .490 51 63 18 13 18 27 .667 6 13 19 32.5 18 13 10 21 27 367.4 vs Texas A&M 03/10/23 61-67 L 24 57 .421 1 10 .100 18 24 .750 17 26 43 32.8 16 8 15 2 5 67 67.4		02/15/23	56-62	L				6		.500	18			9					9		4	5		
at Alabama 02/25/23 83-86 L 29 64 .453 3 22 .136 25 30 .833 14 34 48 32.6 21 13 17 4 6 86 66.2 at Tennessee 02/28/23 57-75 L 27 54 .500 4 16 .250 17 25 .680 10 25 35 32.7 16 18 10 2 11 75 66.5 KENTUCKY 03/04/23 79-88 L 29 54 .537 4 14 .286 26 33 .788 10 31 41 32.9 26 14 15 4 5 88 67.2 vs Auburn 03/09/23 76-73 W 25 51 .490 5 16 .313 18 27 .667 6 13 19 32.5 18 13 10 2 12 73 67.4 vs Texas A&M 03/10/23 61-67 L 24 57 .421 1 10 .100 18 24 .750 17 26 43 32.8 16 8 15 2 5 67 67.4				W				4																
at Tennessee 02/28/23 57-75 L 27 54 .500 4 16 .250 17 25 .680 10 25 35 32.7 16 18 10 2 11 75 66.5 KENTUCKY 03/04/23 79-88 L 29 54 .537 4 14 .286 26 33 .788 10 31 41 32.9 26 14 15 4 5 88 67.2 vs Auburn 03/09/23 76-73 W 25 51 .490 5 16 .313 18 27 .667 6 13 19 32.5 18 13 10 2 12 73 67.4 vs Texas A&M 03/10/23 61-67 L 24 57 .421 1 10 .100 18 24 .750 17 26 43 32.8 16 8 15 2 5 67 67.4	GEORGIA			W		52		6			21	27	-	-		29		19	6	-	1	3	65	
KENTUCKY 03/04/23 79-88 L 29 54 .537 4 14 .286 26 33 .788 10 31 41 32.9 26 14 15 4 5 88 67.2 vs Auburn 03/09/23 76-73 W 25 51 .490 5 16 .313 18 27 .667 6 13 19 32.5 18 13 10 2 12 73 67.4 vs Texas A&M 03/10/23 61-67 L 24 57 .421 1 10 .100 18 24 .750 17 26 43 32.8 16 8 15 2 5 67 67.4	at Alabama	02/25/23	83-86	L		64	.453	3	22	.136	25	30	.833	14		48	32.6	21	13	17	4	6	86	66.2
vs Auburn 03/09/23 76-73 W 25 51 .490 5 16 .313 18 27 .667 6 13 19 32.5 18 13 10 2 12 73 67.4 vs Texas A&M 03/10/23 61-67 L 24 57 .421 1 10 .100 18 24 .750 17 26 43 32.8 16 8 15 2 5 67 67.4				L				4								35					2	11		
vs Texas A&M 03/10/23 61-67 L 24 57 .421 1 10 .100 18 24 .750 17 26 43 32.8 16 8 15 2 5 67 67.4	KENTUCKY	03/04/23	79-88	L		54	.537	4	14	.286	26	33	.788	10		41	32.9	26		15	4	5	88	67.2
	vs Auburn	03/09/23	76-73	W		51	.490	5	16	.313	18	27	.667	6		19	32.5		13		2	12	73	67.4
	vs Texas A&M	03/10/23	61-67	L		57		1	10		18			17		43	32.8	16	8	15		5	67	
vs Illinois 03/16/23 73-63 W 20 52 .385 6 22 .273 17 26 .654 3 31 34 32.9 19 10 17 5 10 63 67.3	vs Illinois	03/16/23	73-63	W	20	52	.385	6	22	.273	17	26	.654	3	31	34	32.9	19	10	17	5	10	63	67.3
vs Kansas 03/18/23 72-71 W 24 50 .480 5 13 .385 18 25 .720 7 22 29 32.7 23 9 12 4 5 71 67.4	vs Kansas	03/18/23	72-71	W	24	50	.480	5	13	.385	18	25	.720	7	22	29	32.7	23	9	12	4	5	71	67.4
vs UConn 03/23/23 65-88 L 31 54 .574 9 20 .450 17 21 .810 11 32 43 33.0 19 22 17 3 7 88 67.9	vs UConn	03/23/23		L	_																	7		
Opponents 2446 847 1996 .424 189 608 .311 563 788 .714 348 841 1189 33.0 681 382 519 103 241 2446 67.9	Opponents				-				608	-		788			-					519				
Arkansas 2666 961 2063 .466 179 572 .313 565 810 .698 373 899 1272 35.3 694 462 458 182 302 2666 74.1	Arkansas		2666		961	2063	.466	179	572	.313	565	810	.698	373	899	1272	35.3	694	462	458	182	302	2666	74.1

Games played: 36 Points/game: 67.9 FG Pct: 42.4 3FG Pct: 31.1 FT Pct: 71.4

Rebounds/game: 33.0 Assists/game: 10.6 Turnovers/game: 14.4 Assist/turnover ratio: 0.7 Steals/game: 6.7 Blocks/game: 2.9

AST TIME AN ARKANSAS PLAYER...

• SCORING •

Scored 30 Points: 31 Stanley Umude at Georgia (02/02/22) Scored 40 Points: 40 Mason Jones vs Auburn (02/04/20) Scored 50 Points: 51 Rotnei Clarke vs. Alcorn State (11/13/09) RECORD: 51 Rotnei Clarke vs. Alcorn State (11/13/09)

• FIELD GOALS MADE •

Made 15 Field Goals: 15 (15-21) Rotnei Clarke vs. Alcorn State (11/13/09) Made 20 Field Goals: 20 (2-30) Dean Tolson vs. Texas A&M (03/02/74) RECORD: 20 (20-30) Dean Tolson vs. Texas A&M (03/02/74)

FIELD GOALS ATTEMPTED •

Attempted 20 Field Goals: 23 (9-23) Nick Smith Jr., at Alabama (02/25/23) Attempted 25 Field Goals: 26 (11-26) JD Notae vs Mercer (11/09/21) RECORD: 30 (20-30) Dean Tolson vs. Texas A&M (03/02/74)

FIELD GOAL PERCENTAGE

Shot 100% FG (Min. 7 att): Daniel Gafford (7-7) at Texas Tech (01/26/19) RECORD (min 8 att): 100% 8x - Best: Daryll Saulsberry (10-10) 1975

• 3-POINTERS MADE •

Made 7 3-pointers: 8 (8-11) Mason Jones at Texas A&M (03/07/20) Made 10 3-pointers: 10 (10-13) by Isaiah Joe vs. FIU (12/01/18) Made 11-Plus 3-pointers: 13 (13-17) by Rotnei Clarke vs. Alcorn State (11/13/09) RECORD: 13 (13-17) by Rotnei Clarke vs. Alcorn State (11/13/09) (SEC record)

3-POINTERS ATTEMPTED •

Attempted 15 3-Pointers: 15 (6-15) Isaiah Joe at Texas A&M (03/07/20) Attempted 20 3-Pointers: 24 (10-24) Pat Bradley vs. North Texas (12/30/98) RECORD: 24 (10-24) Pat Bradley vs. North Texas (12/30/98) (SEC record)

• FREE THROWS MADE •

Made 10 Free Throws: 10 Ricky Council IV (10-11) vs Kansas (03/18/23) Made 15 Free Throws: 16 (16-19) Moses Moody vs Alabama (02/24/21) Made 20 Plus Free Throws: 22 (22-24) Martin Terry vs. Texas A&M (01/22/72) RECORD: 22 (22-24) by Martin Terry vs. Texas A&M (01/22/72)

• FREE THROWS ATTEMPTED •

Attempted 15 Free Throws: 16 (13-16) Anthony Black (01/07/23) Attempted 20 Free Throws: 21 (18-21) Moses Moody vs Alabama (02/24/21) Attempted 24 Plus Free Throws: 24 (22-24) Martin Terry vs. Texas A&M (01/22/72) RECORD: 24 (22-24) Martin Terry vs. Texas A&M (01/22/72)

• FREE THROW PERCENTAGE •

Shot 100% FT (min 10 att): Chris Lykes (12-12) vs Elon (12/21/21) RECORD (min. 11 att): 9x - Best: Tommy Boyer (18-18) in 1963

REBOUNDS •

Grabbed 15-19 Rebounds: 15 Jaylin Williams vs New Mexico State (03/19/22) Grabbed 20-Plus Rebounds: 23 Nick Davis vs. Jackson State (11/21/97)

RECORD: 23 by Nick Davis vs. Jackson State (11/21/97)

- Grabbed 10 Offensive Rebounds: 111 Justin Smith vs Oral Roberts (03/27/21)
- Grabbed 10 Defensive Rebounds: 14 Khi MItchell & Devo Davis vs UNCG (12/06/22)

• ASSISTS •

Had 10 Assists: 10 by Jalen Tate vs Georgia (01/09/21) Had 15 Assists: 15 by Dontell Jefferson vs. Portland State (11/18/05) RECORD: 15 by Dontell Jefferson vs. Portland State (11/18/05)

• STEALS •

Had 5 Steals: 5 Anthony Black vs UConn (03/23/23) Had 6-7 Steals: 6 Jaylin Williams vs Texas A&M (01/22/22) Had 8-9 Steals: 8 JD Notae vs New Mexico State (03/19/22) RECORD: 9 by Robert Shepard at Arizona (12/06/92)

BLOCKED SHOTS

Had 5 Blocks: 5 Makhel Mitchell at Kentucky (02/07/23) Had 6-9 Blocks: 7 Makhel Mitchell vs Texas A&M (01/31/23) Had 10 Blocks: 10 Steven Hill vs. Texas State (12/06/05)

RECORD: 10 Steven Hill vs. Texas St. (12/06/05) & Oliver Miller vs. Texas (02/04/90)

• TURNOVERS •

Committed 5-9 Turnovers: 6 Anthony Black at Tennessee (02/28/23) Committed 10 Plus Turnovers: 10 Courtney Fortson at South Carolina (02/21/09)

MINUTES PLAYED •

40 Minutes (Regulation): 40:00 Ricky Council IV vs Kansas (03/18/23) 40+ Min w/OT: 2 vs San Diego St (11/23/22) – Council (41:03) - Brazile (40:05) 45+ Minutes: 47 by BJ Young vs. Auburn (01/16/13)

MISCELLANEOUS

2 Players Scored 20+ Pts In Same Game: Davonte Davis (25) & Ricky Council IV (21) vs Kansas (03/18/23)

3 Players Scored 20+ Pts in Same Game: at Alabama (02/25/23) Nick Smith Jr. (24), Davonte Davis (21) and Ricky Council IV (20)

2 Players Scored 20+ Pts In Back-To-Back Gms: Nick Smith Jr. (26/24) & Ricky Council IV (22/20) vs Georgia (02/21/23) and at Alabama (02/25/23)

2 Players Scored 20+ Pts In 3 Straight: Mason Jones (41/20/21) & Isaiah Joe (20/21/24) vs Tulsa (12/14/19), Valpo (12/21/19) and Indiana (12/29/19)

8 Players Scored in Double Digits: Mississippi Valley State (11/25/20) Connor Vanover (25), Desi Sills (19), Moses Moody (16), Vance Jackson (15) Khalen Robinson (15), Justin Smith (13), JD Notae (13), Jalen Tate 12)

Scored 20 or More Points in Five-Plus Consecutive Games: (5) by Mason Jones 37, 26, 36, 30, 22 (02/26/20 to 03/11/20)

Scored 20 or More Points in 10-Plus Consecutive Games: (11) by Todd Day

Scored 20 or More Points in 10-Plus Consecutive Games: (11) by Todd Day 20, 23, 26, 26, 22, 31, 23, 21, 27, 21, 20 (12/01/90 to 01/12/91)

Scored 30 or More Points in 3 Straight Games: Mason Jones (only Razorback) 34 vs. S. Carolina (01/29/20), 30 at Alabama (02/01/20), 40 vs Auburn (02/04/20)

Most Points in Back-To-Back Games: 82 by Martin Terry 35 at TCU (02/20/73) and 47 vs. SMU (02/24/73)

Consecutive Free Throws Made: 48 by Ricky Medlock (20 gms; 12/21/74 to 03/04/75)

Double-Double: Pts/Rebs: Khi Mitchell (13 & 14) and Devo Davis (10 & 10) vs UNCG (12/06/22)

Double-Double: Pts/Assists: Jalen Tate (15 & 10) vs Georgia (01/09/21)

Two Players with Double-Double in Same Game: vs UNC Greensboro (12/06/22)

Khi Mitchell (13 pts & 14 rebs) and Devo Davis (10 pts & 10 rebs) 5 Straight Double-Doubles: (7) Jaylin Williams 13 & 11 vs AUB); 22 & 10 at BAMs; 13 & 11 at MIZ; 13 & 16 vs TENN; 15 & 10 at FLA; 16 & 12 vs UK; 19 & 10 vs LSU

3+ Straight Double-Doubles in SEC: (5) Jaylin Williams (AUB/@Bama/@MIZ/TEN/@FLA/UK/LSU)
Most Consecutive Double-Doubles: 9 by Dean Tolson (1973-74) and 6 by Derek Hood (1998-99) Three Players with Double-Double in Same Game: vs Alabama (01/16/10) – Marshawn Powell

18 pts, 10 rebs), Mike Washington (17 pts, 13 rebs) and Courtney Fortson (12 pts, 10 assists) Had 5-Plus Assists in 5-Plus Consecutive Games: (6) by Jalen Harris 11, 6, 10, 12, 7, 10 (11/21/81 thru 12/15/18)

Had 10 or More Assists in Back-to-Back Games: Jalen Harris
10 vs. FIU (12/01/18) and 12 at Colorado State (12/05/18)
Three-Plus Players with 5-Plus Assists in a Game: vs. Montana State (11/21/18)
Jalen Harris (11), Isaiah Joe (5) and Desi Sills (5)
Had 5 or More Steals in Back-to-Back Games: Ronnie Brewer

5 vs. Western Illinois (01/01/06) and 5 vs. Mississippi State (01/07/06)

LAST TIME AN OPPONENT PLAYER...

• SCORING •

Scored 30 Points: 37 Antonio Reeves vs Kentucky (03/04/23) Scored 40 Points: 45 Jodie Meeks vs. Kentucky (02/14/09)

Scored 50 Points: 56 Oscar Robertson vs. Cincinnati (03/15/58) (most on record)

FIELD GOALS MADE

Made 15 Field Goals: 17 (17-24) Jodie Meeks vs. Kentucky (02/14/09) Made 20 Field Goals: 21 Oscar Robertson vs. Cincinnati (03/15/58) (most on record)

FIELD GOALS ATTEMPTED •

Attempted 20 Field Goals: 20 (9-20) Matt Bradley (11/23/22) Attempted 25 Field Goals: 28 (11-28) Devan Downey vs. South Carolina (02/17/10)

FIELD GOAL PERCENTAGE

Shot 100% FG (Min. 7 att): Adam Wing (8-8) vs. Evansville (12/08/15)

3-POINTERS MADE

Made 7 3-pointers: 7 (7-15) Tyler Hall vs. Montana State (11/21/18) Made 10 3-pointers: 10 (10-19) Lance Weems at Auburn (01/06/96)

3-POINTERS ATTEMPTED •

Attempted 15 3-pointers: 15 (7-15) Tyler Hall vs. Montana State (11/21/18) Attempted 20 3-pointers: 22 (5-22) Jeff Fryer vs. Loyola Marymount (03/16/89)

FREE THROWS MADE

Made 10 Free Throws: 11 (11-11) Antonio Reeves vs Kentucky (03/04/23) Made 15 Free Throws: 15 (15-17) Keyontae Johnson at Florida (02/18/20)

FREE THROWS ATTEMPTED •

Attempted 15 Free Throws: 15 (12-15) Xavier Pinson (01/02/21) Attempted 20 Free Throws: 24 (18-24) Frank Williams vs. Illinois (12/08/01)

FREE THROW PERCENTAGE

Shot 100% FT (min 10 att): 11-11 Antonio Reeves vs Kentucky (03/04/23)

REBOUNDS •

Grabbed 15-19 Rebounds: 15 Henry Coleman III vs Texas A&M (01/31/23) Grabbed 20 Rebounds: 20 Antonio McDyess vs. Alabama (03/11/95)

• Grabbed 10 Offensive Rebounds: 11 Tyler Davis at Texas A&M (01/30/18)

• Grabbed 10 Defensive Rebounds: 10 Oscar Tshiebwe vs Kentucky (02/26/22)

ASSISTS •

Had 10 Assists: 11 Tremont Waters vs. LSU (01/12/19)

Had 13 Assists: 13 Chuck Evans at Mississippi State (01/27/93) (on record)

STEALS •

Had 5 Steals: 6 Alpha Diallo at Providence (03/19/19) Had 8 Steals: 8 Terry Conerway vs. Texas State (12/21/02)

BLOCKED SHOTS •

Had 6-9 Blocks: 6 Johni Broome at Auburn (01/07/23)

Had 10 Plus Blocks: 10 P.J. Roberson vs. Grambling State (11/26/11)

TURNOVERS •

Committed 7-9 Turnovers: 7 Wendell Green Jr vs Auburn (02/08/22) Committed 10 Plus Turnovers: 12 Devin Gibson vs. UTSA (12/12/07)

AST TIME ARKANSAS HIGHS...

SCORING •

Scored 100-119 Points: 101 at South Carolina (103/02/21)

Scored 120-Plus Points: 142 vs. Mississippi Valley State (11/25/20)

Scored 50 Points in 1st Half: 53 at Georgia (02/02/22)

Scored 50 Points in 2nd Half: 54 vs Georgia (02/21/23)

Scored 60 or More Points in a Half: 61 (1st) vs. Miss Valley State (11/25/20)

Scored 70 or More Points in a Half: 71 (1st) vs. Alcorn (11/13/09)

Scored 80 or More Points in a Half: 81 (2nd) vs. Miss Valley State (11/2520)

Most Points in a Half: 88 (2nd) vs. U.S. International (12/09/89)

FIELD GOALS MADE

Made 40 Field Goals: 40 (40-71) at Georgia (02/02/22) Made 50 Field Goals: 57 (57-99) vs. Troy (12/10/96)

RECORD: 68 (68-101) vs. U.S. International (12/09/89)

FIELD GOALS ATTEMPTED •

Attempted 80 Field Goals: 86 (48-86) vs Miss Valley State (11/25/20) Attempted 90 Field Goals: 99 (57-99) vs. Troy (12/10/96)

Attempted 100 Field Goals: 101 (68-101) vs. US International (12/09/89)

RECORD: 101 (68-101) vs. U.S. International (12/09/89)

• FIELD GOAL PERCENTAGE •

Shot 60% FG: 63.8 (37-58) vs Georgia (02/21/23)

Shot 70% or Better FG: 72.7 (32-44) vs. Alabama State (12/21/83)

RECORD: 79.4 (27-34) vs. Texas Tech (1979)

• 3-POINTERS MADE •

Made 15 3-pointers: 15 (15-28) at Georgia (02/02/22)

Made 20 3-pointers: 20 (20-40) vs Miss Valley State (11/25/20)

RECORD: 21 (21-37) vs. Troy (12/10/96)

• 3-POINTERS ATTEMPTED •

Attempted 30 3-pointers: 33 (15-33) at South Carolina (02/03/21)

Attempted 40 3-pointers: 40 (20-40) vs Miss Valley State (11/25/20)

RECORD: 54 (19-54) vs. North Texas (12/30/98)

• 3-POINT PERCENTAGE •

Shot 50% 3PT FG (min. 15 att): 55.0 (11-22) vs Georgia (02/21/23)

Shot 60% or Better 3PT FG (min. 15 att): 61.1 (11-18) at Vanderbilt (03/06/19)

RECORD (min. 15 att): 66.7 (16-24) vs. Mississippi State (01/09/16)

FREE THROWS MADE

Made 20 Free Throws: 21 (21-26) vs Kansas (03/18/23)

Made 30 Free Throws: 36 (36-54) vs LSU (03/04/20)

Made 40 Free Throws: 41 (41-49) at Kentucky (01/25/92)

RECORD: 48 (48-53) vs. Ole Miss (01/17/04)

FREE THROW ATTEMPTS

Attempted 40 Free Throws: 43 (27-43) vs Alabama (02/24/21)

Attempted 50 Free Throws: 54 (36-54) vs LSU (03/04/20)

Attempted 60 Free Throws: 65 vs. TCU (1955)

RECORD: 65 vs. TCU (1955)

• FREE THROW PERCENTAGE •

Shot 80% FT (min. 10 att): 80.8 (21-26) vs Kansas (03/18/23)

Shot 90% or Better FT (min. 10 att): 94.4 (17-18) vs. Oklahoma (12/11/21)

RECORD (min 10 att): 100 3x - Best 16-16 at Kentucky (02/27/14)

• REBOUNDS •

Grabbed 40 Rebounds: 40 vs Florida (02/18/23)

Grabbed 50 Rebounds: 54 vs Lipscomb (12/05/20)

Grabbed 55-Plus Rebounds: 58 vs Oral Roberts (12/20/20)

RECORD: 77 vs. Jackson State (01/22/02)

• ASSISTS •

Had 25 Assists: 26 vs Georgia (02/21/23)

Had 30 Assists: 32 vs. Jackson State (11/22/96)

Had 40 Assists: 40 vs. Troy (12/10/96)

RECORD: 47 vs. U.S. International (12/09/89)

• STEALS •

Had 15 Steals: 16 vs Bradley (12/17/22)

Had 20 Steals: 24 vs. Maryland-Eastern Shore (01/02/01)

Had 25 Steals: 26 vs. Louisiana-Monroe (11/25/00)

RECORD: 26 vs. Louisiana-Monroe (11/25/00)

BLOCKED SHOTS

Had 10 Blocks: 11 vs Texas A&M (03/10/23)

Had 13 Blocks: 13 vs Texas A&M (01/31/23)

Had 15 Blocks: 15 vs South Alabama (12/30/91)

RECORD: 18 vs. Missouri (12/05/95)

MOST TURNOVERS

Had 25 Turnovers: 25 at South Carolina (02/21/09)

Had 30 Turnovers: 32 vs. Providence (11/16/07)

RECORD: 32 vs. Providence (11/16/07)

Committed 25 Fouls: 28 vs Missouri (01/02/21)

Committed 30 Fouls: 33 at Missouri (01/18/23)

RECORD: 38 vs. Missouri (12/04/61)

AST TIME ARKANSAS LOWS...

• SCORING •

Held to 40-45 Points: 43 at Florida (01/22/11)

Held to 46-49 Points: 46 at Mississippi State (02/09/16)

Held to 50-55 Points: 53 vs. New Mexico State (03/19/19) Held to 56-59 Points: 57 at Tennessee (02/28/23)

Held to 19 Points or Less in a Half: 19 (1st half) at LSU (12/28/22)

• FIELD GOALS •

Held to Below 20 Field Goals Made: 20 (20-63) vs UConn (03/23/23)

• FIELD GOAL PERCENTAGE •

Held to 20-29% FG: 27.5 (14-51) vs New Mexico State (03/19/22) Held to 30-35% FG: .317 (20-63) vs UConn (03/23/23)

3-POINTERS

Did not Make a 3-pointer: 0 (0-1) vs South Carolina (01/18/22)

Held to 1-2 3-PT FG Made: 2 (2-16) at Auburn (01/07/23)

Attempted Single-Digit 3-pointers: 9 (4-9) at Kentucky (02/07/23)

• 3-POINT PERCENTAGE •

Shot 10% or Worse 3PT FG: 0.0 (0-11) vs South Carolina (01/18/22) Shot 11-19% 3PT FG: 19.0 (2-16) at Auburn (01/07/23)

FREE THROWS

Made Single Digit Free Throws: 6 (6-11) at Baylor (01/28/23) Attempted Single Digit Free Throws: 7 (4-7) at Georgia (02/02/22)

• FREE THROW PERCENTAGE •

Shot 40-49% FT: 47.1 (8-17) vs Southern (12/09/20)

Shot Below 40% FT: 26.7 (4-15) at Texas A&M (01/09/13)

• REBOUNDING •

Had 19 or Fewer Rebounds: 19 at Missouri (03/05/13) Had 20-25 Rebounds: 25 vs Oklahoma (12/10/22)

ASSISTS Held to 6 Assists or less: 4 vs Illinois (03/16/23)

Had O Steals: vs Texas Tech (03/21/21) (only time on record)

Had 1 Steal: 1 vs Florida (03/09/18)

Had 2-3 Steals: 3 at Vanderbilt (01/14/23)

BLOCKED SHOTS

Had No Blocked Shots: 0 vs Missouri (1/23/19)

FEWEST TURNOVERS

Had 1-4 Turnovers: 4 vs Georgia (01/29/19)

Had 5 Turnovers: 5 vs New Mexico State (3/19/22)

FOULS •

Had Single Digit Fouls: 6 vs Mercer (11/09/21)

ARKANSAS MISCELLANEOUS...

Played in an OT game: 11/23/22 vs San Diego State W, 78-74 (OT) W. 80-77 (2 OT) Played in a 20T game: 01/23/18 at Georgia Played in a 30T game: 02/09/80 vs Houston L, 90-84 (3 OT)

LAST TIME AN OPPONENT HIGHS...

• SCORING •

Scored 100 Points: 106 at Tennessee (01/15/19) Scored 110 Points: 117 at Ole Miss (12/10/73)

Scored 50 Points in 1st Half: 55 at Tennessee (01/15/19) Scored 50 Points in 2nd Half: 58 at Alabama (02/25/23)

Scored 60 or More Points in a Half: 63 (2nd half) at Vanderbilt (01/14/23)

• FIELD GOALS MADE •

Made 30 Field Goals: 31 (31-54) vs UConn (03/23/23) Made 40 Field Goals: 40 (40-68) by Texas (01/05/10) Made 45 Field Goals: 45 (45-80) vs. Pittsburgh (12/29/86)

• FIELD GOALS ATTEMPTED •

Attempted 70 Field Goals: 72 (27-72) at South Carolina (03/027/20) Attempted 80 Field Goals: 80 (30-80) by Auburn (02/08/22)

• FIELD GOAL PERCENTAGE •

Shot 60% FG: 61.1 (15-23) vs. Auburn (02/17/16) Shot 65% FG: 67.7 (4-65) vs. North Carolina (03/23/08) Shot 69% FG: 69.8 (37-53) at Auburn (01/14/95)

• 3-POINTERS MADE •

Made 15 3-pointers: 15 (15-36) at Alabama (01/16/21)

Made 17 3-pointers: 17 (17-37) vs UNI (11/17/21) - TIES RECORD BY OPP (3x)

• 3-POINTERS ATTEMPTED •

Attempted 30 3-pointers: 32 (8-32) vs Auburn (02/08/22) Attempted 35 3-pointers: 37 (17-7) vs UNI (11/17/21)

• 3-POINT PERCENTAGE •

Shot 50% 3PT FG (min 15 att): 53.3 (8-15) vs Texas A&M (03/12/22) Shot 60% or Better 3PT FG (min 15 att): 66.7 (12-18) at Tennessee (03/05/22)

• FREE THROWS •

Made 20 Free Throws: 25 (25-30) al Alabama (02/25/23) Made 30 Free Throws: 30 (30-40) at Missouri (01/18/23) Made 40 Free Throws: 40 (40-50) vs. UMass (11/25/94)

• FREE THROW ATTEMPTS •

Attempted 35 Free Throws: 36 (29-36) at Vanderbilt (01/14/23) Attempted 40 Free Throws: 40 (30-40) at Missouri (01/18/23) Attempted 50 Free Throws: 50 (39-50) vs. South Carolina (03/11/04)

• FREE THROW PERCENTAGE •

Shot 80% FT (min. 10 att): .833 (25-30) at Alabama (02/25/23) Shot 90% or Better FT (min. 10 att): .950 (19-20) vs Texas A&M (01/22/22) Shot 100% (min. 10 att): 1.000 (14-14) vs Florida (02/16/21)

• REBOUNDING •

Grabbed 45 Rebounds: 48 at Alabama (02/25/23) Grabbed 50 Rebounds: 51 vs Missouri (01/02/21) Grabbed 55-Plus Rebounds: 60 vs Auburn (02/08/22) • Grabbed 20 Offensive Rebounds: 24 vs Texas A&M (01/31/23)

abbed 20 Offerisive Rebouilds. 24 vs Texas Adm (Of

ASSISTS •

Had 25 Assists: 25 vs. Louisville (11/17/09) Had 30 Assists: 30 at UAB (01/27/90)

• STEALS •

Had 15 Steals: 15 at LSU (02/24/10) Had 18 Steals: 18 vs. Alcorn State (12/02/95)

• BLOCKED SHOTS •

Had 10 Blocks: 10 at Tennessee (01/22/14) Had 13 Blocks: 13 at Mississippi State (01/14/10)

MOST TURNOVERS

Had 20 Turnovers: 22 vs Colgate (03/19/21) Had 25 Turnovers: 27 vs Bradley (12/17/22) Had 30 Turnovers: 30 vs. Fordham (11/11/22)

MOST ON RECORD: 42 vs. Grambling (12/31/00) and Bethune-Cookman (12/02/97)

• FOULS •

Committed 30-plus Fouls: 32 vs Alabama (02/24/21) RECORD: 36 vs. Centenary (12/04/82)

LAST TIME AN OPPONENT LOWS

• SCORING •

Held to 30-39 Points: 33 vs. Vanderbilt (01/12/13) Held to 40-45 Points: 40 vs LSU (01/24/23) Held to 46-49 Points: 48 vs Fordham (11/11/22)

Held to 50-55 Points: 50 vs Lipscomb (12/05/20)

Held to 56-59 Points: 5x LAST 58 vs UNC Greensboro (12/06/22)

Held Below 20 Points in 1st Half: 14 vs LSU (01/24/23) Held Below 20 Points in 2nd Half: 18 vs Savannah State (12/12/13) No Opponent Player Scored in Double-Digits: vs LSU (01/24/23)

• FIELD GOAL PERCENTAGE •

Held to 21% or Worse FG: .2097 (13-62) vs. Jackson State (11/22/02) Held to 20-29% FG: .259 (14-54) vs LSU (01/24/23) Held to 30-35% FG: .342 (26-76) vs Texas A&M (01/31/23)

• 3-POINTERS •

Did not Make a 3-pointer: 0 (0-10) by Mississippi State (02/07/15) Held to 1 3-PT FG Made: 1 (1-10) vs Texas A&M (03/10/23) Held to 2-3 3-PT FG Made: 2 (2-18) vs San Diego State (11/23/22)

• 3-POINT PERCENTAGE •

Shot 10% or Worse 3PT FG: 10.0 (1-10) vs Texas A&M (03/10/22) Shot 11-16% 3PT FG: 11.1 (1-9) vs LSU (01/24/23) Shot 17-19% 3PT FG: 19.0 (4-21) vs Florida (02/18/23)

• FREE THROWS •

Made 1-5 Free Throws: 5 (5-13) vs Ole Miss (01/21/23) Made 6-9 Free Throws: 6 (6-12) at LSU (12/28/22)

• FREE THROW ATTEMPTS •

Attempted Single Digit Free Throws: 8 (3-8) vs Alabama (02/24/21)

• FREE THROW PERCENTAGE •

Shot Below 40% FT: 38.1 (8-21) vs. Texas State (12/22/18) Shot 40-49% FT: 46.2 (5-13) vs Ole Miss (01/21/23)

• REBOUNDING •

Had 19 or Fewer Rebounds: 19 vs Auburn (03/09/23) Had 20-25 Rebounds: 25 vs Florida (02/18/23)

• ASSISTS •

Held 5 Assists or Fewer: 5 at Baylor (01/28/23)

• STEALS •

Had No Steals: 0 vs Vanderbilt (01/15/20) Had 1 Steal: 1 vs Cincinnati (11/23/21) Had 2 Steals: 2 vs Mississippi State (02/05/22)

BLOCKED SHOTS

Had No Blocked Shots: 0 vs Fordham (11/11/22)

• FEWEST TURNOVERS •

Had 0-5 Turnovers: 5 at Tennessee (01/06/21) Had 6-9 Turnovers: 8 at Baylor (01/28/23)

• FOULS •

Had Single Digit Fouls: 8 at Michigan (12/08/12) Committed 10-14 Fouls: 14 vs UNI (11/17/21)



Official Basketball Box Score - Final UT Tyler at Arkansas

3PT% 5-18 **FT%** 8-10

6-16 11-13 31-68 11-34 45.69 32.49

27.89 809

													,			Of	ficials	: Mike I	Vance, Garrick S	Shannon,	SHaun Se
UT T	/ler - 39		Re	ecord:	0-0																
				FG	3P	FT	Re	bou	ınds	Fo	uls	TD	40	то	СТ	Blo	cks	+/-	Shootin	ng By P	eriod
NO.	Name		Min	M-A	M-A	M-A	OR	DR	TOT	PF	FD	11	AS	10	31	BS	BA	+/-	1st FG%	5-25	20.0%
15	Juan Pablo Camargo	F	20:35	4-9	0-2	0-0	3	1	4	2	3	8	1	0	0	0	0	-28	3PT%	0-8	0.0%
0	Bryce Roberts	G	24:00	2-5	1-3	0-0	0	3	3	1	0	5	0	1	0	0	0	-38	FT%	2-2	100%
1	David Ayala	G	10:59	1-2	0-1	0-0	0	2	2	2	0	2	0	1	0	0	0	-20	2 nd FG%	8-28	28.6%
10	Terrell Wilson	G	10:26	0-5	0-2	0-0	0	1	1	1	1	0	2	2	0	0	1	-17	3PT%	1-12	8.3%
11	Jonathan Jackson	G	19:07	0-4	0-2	0-0	0	1	1	2	0	0	0	1	0	0	1	-25	FT%	10-15	66.7%
6	Alec Zambie		17:43	0-2	0-1	4-5	0	2	2	0	4	4	1	2	0	0	0	-19	GMFG%	13-53	24.5%
13	Donta Dawson Jr.		10:02	0-2	0-0	0-0	0	0	0	2	0	0	0	0	0	0	0	-20	3PT%	1-20	5.0%
2	Ryan Zambie		15:06	1-3	0-1	4-4	2	3	5	2	2	6	0	2	2	0	1	-13	FT%	12-17	70.6%
5	John Barbee		05:49	1-2	0-0	0-0	1	1	2	0	0	2	0	2	0	0	0	-5	Dead B	all Kebo	ounds: 3, (
12	Khalik Gardner		14:45	2-5	0-0	3-4	1	3	4	2	3	7	0	3	0	2	1	-16			
21	Nikolas Gustavson		12:10	0-3	0-3	0-0	0	1	1	0	1	0	0	2	0	0	0	-16			
3	Ikechi Chantilou		06:35	1-4	0-0	1-2	1	2	3	0	1	3	0	1	0	0	2	-8			
4	David Yuckovic		14:05	1-1	0-0	0-2	0	0	0	1	2	2	1	0	0	0	0	-13			
23	Andre Skelin		08:41	0-4	0-3	0-0	0	0	0	0	0	0	0	0	0	0	0	-15			
14	Jesse Fuller		03:19	0-0	0-0	0-0	0	0	0	1	0	0	0	0	0	0	0	-4			
22	Michel Loftin		03:19	0-2	0-2	0-0	0	1	1	2	0	0	0	0	0	0	0	-4			
33	Ryan Swan		03:19	0-0	0-0	0-0	0	0	0	0	0	0	0	1	0	0	0	-4			
Tea	m						1	2	3			0		2							
Tota	als			13-53	1-20	12-17	9	23	32	18	17	39	5	20	2	2	6	-53			
													Te	chn	ical	Fou	ls: N	ONE			
Arka:	2020 02		D,	oord:																	

Arka	nsas - 92		R	ecord:	0-0													
				FG	3P	FT	Re	bou	nds	Fo	uls	ΤP	40	то	от	Blo	cks	+/-
NO.	Name		Min	M-A	M-A	M-A	OR	DR	TOT	PF	FD	11	AS	10	31	BS	BA	+/-
8	Chandler Lawson	F 1	13:25	1-4	1-1	0-0	0	5	5	1	0	3	1	0	2	2	0	25
10	Baye Fall	F 1	11:29	0-1	0-0	0-0	2	4	6	2	1	0	0	3	1	1	0	11
3	El Ellis	G 1	16:19	4-6	1-3	0-0	0	3	3	1	0	9	4	0	4	0	0	29
5	Joseph Pinion	G 1	15:58	3-7	3-7	0-0	0	1	1	3	2	9	0	1	0	1	0	19
12	Tramon Mark	G	17:20	3-7	1-4	3-3	1	3	4	0	2	10	1	0	0	1	0	31
4	Davonte Davis	2	20:16	4-6	0-2	1-2	1	6	7	0	2	9	3	1	2	0	0	28
15	Makhi Mitchell	-	12:45	3-3	0-0	3-3	3	1	4	1	2	9	1	0	0	0	0	21
2	Trevon Brazile	-	19:29	2-7	0-4	0-0	2	1	3	1	1	4	0	2	0	1	1	19
6	Layden Blocker	2	20:38	1-6	0-1	3-5	2	2	4	3	2	5	1	0	1	0	1	20
24	Jeremiah Davenport	1	15:38	4-8	3-7	2-2	0	1	1	2	2	13	0	0	0	0	0	20
7	Denijay Harris	1	14:27	2-4	0-0	2-2	2	1	3	1	1	6	0	0	1	0	0	20
0	Khalif Battle	-	15:32	4-7	2-3	4-4	0	1	1	2	2	14	0	0	1	0	0	17
21	Cade Arbogast	(03:25	0-2	0-2	0-0	0	0	0	0	0	0	0	0	0	0	0	1
45	Lawson Blake	(03:19	0-0	0-0	1-2	0	1	1	0	1	1	0	0	0	0	0	4
Tea	m						1	2	3			0		0				
Tota	als			31-68	11-34	19-23	14	32	46	17	18	92	11	7	12	6	2	53
													Te	chni	cal I	Foul	s: NO	ONE

	UTT	ARK
Biggest lead		56 (2 nd 1:02)
Best Scoring Run		
Lead Changes		0 `
Times Tied		1
Time with Lead	00:00	38:24

Points from	UTT	ark
Turnovers	5	22
Paint	20	34
Second Chance	11	16
Fast Breaks	6	16
Bench	24	61

s from	UTT	ark	Period	by Pe	eriod S	corir
overs	5	22		1st	2nd	TO
	20	34				
nd Chance	11	16	UTT	12	27	39
Breaks	6	16	ARK	45	47	92
h	24	61	ARK	45	47	92

Recapping Exhibition Win over UT Tyler

- Khalif Battle scored a game-high 14 points 12 in the second half and #14 Arkansas cruised to a 92-39 exhibition win over UT Tyler Friday at Bud Walton Arena.
- The Razorbacks ran out to a 20-4 lead and never looked back. Arkansas also used an 11-0 run early in the second half to put the game away.
- Arkansas was 11-of-34 from 3-point range as Joseph Pinion and Jeremiah Davenport each made three and Battle added two. UT Tyler was just 1-of-20 from 3-point range and committed 20 turnovers.

flicial Basketball Box Score - Fina **Purdue at Arkansas** Bud Walton Walton Arena, Fayettevi harity Exhibition: Arkansas vs Aurdue

				FG	3P	FT	Re	bou	nds	Fo	uls	TD	2	то	СТ	Blo	cks	+/-	Shoot	ing By P	eriod
NO.	Name		Min	M-A	M-A	M-A	OR	DR	TOT	PF	FD	IP	AS	10	31	BS	BA	+/-	1st FG%	10-29	34.5%
4	Trey Kaufman-Renn	F	20:13	4-7	0-0	1-4	2	1	3	2	4	9	0	4	0	0	2	1	3PT%	2-13	15.4%
15	Zach Edey	С	24:01	4-8	0-0	7-8	5	4	9	5	6	15	0	2	1	1	1	3	FT%	4-8	50%
2	Fletcher Loyer	G	32:19	6-13	2-6	1-2	0	4	4	4	4	15	2	1	1	0	1	4	2nd FG%	14-31	45.2%
3	Braden Smith	G	36:41	3-10	2-6	4-4	2	3	5	1	4	12	4	7	0	1	1	5	3PT%		41.7%
55	Lance Jones	G	26:31	2-11	1-5	4-6	1	0	1	1	3	9	2	2	2	0	1	-6	FT%	10-13	76.9%
0	Mason Gillis		30:27	5-10	3-8	0-0	0	6	6	1	1	13	1	3	1	0	0	6	OT FG%	2-7	28.6%
25	Ethan Morton		20:36	0-0	0-0	0-0	0	4	4	1	1	0	0	0	1	0	0	-3	3PT%	–	50.0%
1	Caleb Furst		13:25	0-3	0-1	0-1	0	2	2	2	1	0	1	1	1	0	1	-10	FT%	3-4	75%
23	Camden Heide		12:10	1-4	0-1	0-0	1	0	1	0	0	2	0	0	0	0	0	-13	GM FG% 3PT%	26-67 8-27	38.8% 29.6%
5	Myles Colvin		04:34	1-1	0-0	0-0	0	1	1	0	0	2	0	0	0	1	0	-2	FT%	17-25	68.0%
11	Brian Waddell		04:03	0-0	0-0	0-0	0	0	0	0	0	0	0	0	0	0	0	-5		Ball Rebo	
Tear	n			•		•	3	3	6			0		0					Dead	Danikobo	unus. 1, 1
Tota	ıls			26-67	8-27	17-25	14	28	42	17	24	77	10	20	7	3	7	-4			
													Te	chn	ical	Fou	ls: N	ONE			

Arkaı	nsas - 81	R	ecord:	0-0																
			FG	3P	FT	Re	bοι	ınds	Fo	uls	ΤD	40	то	от	Blo	cks	+/-	Shooti	ng By Po	eriod
NO.	Name	Min	M-A	M-A	M-A	OR	DR	TOT	PF	FD	11	AS	10	31	BS	BA	+/-	1st FG%	14-29	48.3%
2	Trevon Brazile	30:40	4-7	2-4	5-5	0	5	5	0	4	15	1	2	3	1	0	8	3PT%	3-10	30.0%
8	Chandler Lawson	32:53	3-4	1-2	3-3	0	2	2	4	3	10	0	2	3	3	0	6	FT%	0-0	0%
3	El Ellis (27:28	5-10	1-3	1-1	0	3	3	3	1	12	3	2	0	0	1	9	2 nd FG%	13-25	52.0%
4	Davonte Davis	21:30	1-3	0-1	0-0	1	1	2	3	0	2	4	3	3	0	0	-8	3PT%	5-13	38.5%
12	Tramon Mark	35:59	5-10	1-1	4-8	0	6	6	4	5	15	4	0	1	2	0	6	FT%	7-8	87.5%
0	Khalif Battle	31:35	5-11	2-6	0-0	0	5	5	2	0	12	0	2	1	0	1	-1	OT FG%	3-5	60.0%
15	Makhi Mitchell	19:59	2-4	0-1	0-0	0	3	3	5	2	4	0	2	2	1	0	-6	3PT%	0-0	0.0%
24	Jeremiah Davenport	11:20	2-5	1-4	0-0	0	0	0	0	2	5	0	1	1	0	0	3	FT%	6-9	66.7%
6	Layden Blocker	07:52	3-4	0-0	0-0	0	0	0	3	0	6	1	1	0	0	1	-2	GM FG% 3PT%	30-59 8-23	50.8%
5	Joseph Pinion	05:45	0-1	0-1	0-0	0	0	0	0	0	0	0	0	0	0	0	5	3P1% FT%	13-17	34.8% 76.5%
Tea	m .					0	2	2			0		0				-			unds: 2. 1
Tota			30-59	8-23	13-17	1	27		24	17	_	13	_	14	7	3	4	Dead E	Sali Kebo	.mas: 2, 1

	PUR	ARK	
Biggest lead	7 (1 st 13:59)	9 (2 nd 18:40)	
Best Scoring Run	7 (2 nd 13:54)	9 (1 st 9:56)	
Lead Changes	11		
Times Tied	12		
Time with Lead	13:21	22:52	

Points from	PUR	ARK	Period	
Turnovers	14	18		
Paint	30	34		
Second Chance	17	0	PUR	
Fast Breaks	6	10	ARK	
Rench	17	27	AKK	

Period by Period Scoring						
	1st	2nd	OT1	TOT		
PUR	26	43	8	77		
ARK	31	38	12	81		

Recapping Exhibition Win over Purdue

- Tramon Mark hit a 3-pointer with 22 seconds left in regulation to force overtime and scored five points in overtime to lead #14 Arkansas to an 81-77 overtime victory over #3/2 Purdue in an exhibition game at Bud Walton Arena.
- The game, which was not part of the 2023-24 Arkansas season ticket package, was a sell-out (19,200) and was a charity event. Proceeds from the contest will go to Arkansas 211, part of the United Way, and benefit those affected by tornadoes in Arkansas this past spring.
- Mark led five Razorbacks in double figures with 15 points along with Trevon Brazile (15), Chandler Lawson (10), El Ellis (12) and Khalif Battle (12). Mark also led the team in rebounds with six. Lawson sealed the win by making two free throws with six seconds left for a fivepoint lead.
- · Arkansas shot 48.3 percent from the field in the first half and held Purdue to 34.5%. Purdue was just 2-of-13 from 3-point range. Purdue had zero first-half assists.
- Brazile led Arkansas with 13 second-half points, making two 3-pointers and going 5-of-5 at the line.
- Purdue was 5-of-12 from 3-point range and 10-of-13 at the line in the second half.
- Arkansas did not attempt a free throw 11:24 in the second half. They finished 7-of-8 in the
- Purdue struck first in overtime with two free throws from Edey at 3:24.
- Arkansas answered with an old-fashion 3-point play by Ellis to go up one and held the lead the rest of overtime.
- Mark made two free throws with 20 seconds to put the Hogs up four (79-75) and Lawson made two at the charity stripe for a six-point lead (81-75) with six seconds left to secure the
- · Mark and Ellis each had five points in overtime,