SAMFORD UNIVERSITY GAME 11: ARKANSAS // DEC. 16, 2023 // 12:30 p.m.



SAMFORD 8-3. 0-0 SEC 7-3. 0-0 SoCon Head Coach: Carley Kuhns (Valdosta State, 2008) Head Coach: Mike Neighbors (Arkansas, 1993) Record at Arkansas: 128-80/7th season Record at Samford: 65-61 / 5th season Career Record: 131-92 / 8th season Career Record: 226-121 / 11th season vs. Arkansas: 0-0 vs. Samford: 1-0 GAME 11: SAMFORD VS. ARKANSAS - Dec. 16, 2023 | Little Rock, Ark.. | Simmons Bank Arena NOVEMBER BROADCAST INFORMATION TV | SECN+ VIDEOSTREAM Brett Dolan, Play-By-Play SECN+.com Matt Zimmerman, Color LIVE STATS SamfordSports.com RAZORBACKS RIII I NNGS **NECEMBER** EMILY BOWMAN LEXIE PRITCHARD MASYN MARCHBANKS CARLY HEIDGER SADIE STETSON 3 • G • 5-6 • So. 44 • C • 6-5 • R-So. 1 • G • 5.10 • Gr 5 • G • 6-3 • RS-So. 12 • G • 5-7 • Gr. LAST GAME STARTERS UAMETAWN DDC DDC ATUER

ARKANSAS

JAP	IFVRD		IR	NVMEIVWN	FFU	RFU	VINER	
1	Lexie Pritchard	5-10	Gr.	West Linn, Ore.	8.8	2.4	4.3 assists per game	
3	Masyn Marchbanks	5-8	So.	Hartselle, Ala.	11.4	3.5	46.8% 3FG	
5	Carly Heidger	6-3	RS-So.	Dacula, Ga.	9.0	4.9	34-of-72 FGs	
12	Sadie Stetson	5-7	Gr.	Waterford, Vt.	8.0	2.4	20 steals	
44	Emily Bowman	6-5	R-So.	Huntsville, Ala.	7.8	8.7	29 blocked shots	

- The Samford women's basketball team will travel to Little Rock, Ark., to take on the Arkansas Razorbacks Saturday at 12:30 p.m. at Simmons Bank Arena.
- The Bulldogs and Razorbacks are meeting for just the second time. The only previous meeting came in 2017, with Arkansas taking an 84-63 home court win.
- Carley Kuhns is in her fifth season as head coach of Samford women's basketball. Kuhns enters this weekend with a record of 131-92 overall and 65-61 in her time at Samford.
- The Bulldogs come into this game with a record of 7-3. The team earned a 76-50 win over LaGrange Wednesday evening in the Pete Hanna Center.
- So far this season, sophomore Masyn Marchbanks leads the team in scoring, averaging 11.4 points per game.

NEWS & NOTES • (traduate transfer Levie Pritchard is scoring & & points per • Graduate transfer Lexie Pritchard is scoring 8.8 points per game. She is also dishing out a team-high 4.3 assists per contest.

- Redshirt sophomore Carly Heidger is averaging 9.0 points per game entering Saturday's game.
- Graduate transfer Sadie Stetson is averaging 8.0 points per game. She also leads the team in steals, averaging 2.0 steals per game.
- Entering this week, Samford ranks second in the Southern Conference in blocked shots, averaging 4.2 per game. Individually, Emily Bowman leads the SoCon in blocked shots (2.9 pg.). Lexie Pritchard ranks second in the league in assist-turnover ratio (1.6) and ranks third in assists per game (4.3), while Sadie Stetson ranks second in steals (2.0 pg.).

SCHEDULE & RESULTS:

OVERALL RECORD:	7-3
S₀CON:	0-0
NON-CONFERENCE:	7-3
HOME:	6-0
AWAY:	<u>1-2</u>
NEUTRAL:	0-1

6	Auburn-Montgomery	ESPN+	W, 78-51
11	Central Arkansas	ESPN+	W, 65-62
14	at Troy	ESFN+	W, 65-61
18	Alabama State	ESFN+	W, 69-47
24	vs. North Texas#	ESFN+	L, 59-71
25	at Southern Mississippi#	237N +	L, 33-51
30	USC Upstate	ESFii+	W, 57-52

3	Jacksonville State	esrn+	W, 65-51
10	at Alabama	() () ()	L, 39-69
13	LaGrange College	ESFN+	W, 76-50
16	at Arkansas%	(§)====+	12:30 p.m.
19	North Alabama	ESFN+	1 p.m.
29	at Eastern Kentucky	ESFN+	6 p.m.
31	at Kentucky	8 ===	12 p.m.

JANUARY

5	Cumberland University	esen+	6 p.m.
11	at ETSU*	ESFN+	6 p.m.
13	at Chattanooga*	ESFN+	2 p.m.
18	Western Carolina *	esen+	6 p.m.
20	UNC Greensboro *	ESPN+	2 p.m.
25	at Furman *	ESPN+	6 p.m.
27	Wofford *	ESFN+	2 p.m.

FEBRUARY

Mercer *	ESFN+	2 p.m.
Chattanooga *	esen+	6 p.m.
ETSU *	esen+	2 p.m.
at UNC Greensboro *	ESFN+	6 p.m.
at Western Carolina *	esen+	2 p.m.
Wofford *	ESFN+	6 p.m.
Furman *	esen+	4:30 p.m.
	Chattanooga * ETSU * at UNC Greensboro * at Western Carolina * Wofford *	Chattanooga * ESFn+ ETSU * ESFn+ at UNC Greensboro * ESFn+ at Western Carolina * ESFn+ Wofford * ESFn+

MAI	RCH	
2	at Mercer*	2 p.m.
7-10	SoCon Tournament!	TBD

* SoCon Game | # Lady Eagle Thanksgiving Classic (Hattiesburg, Miss.) | % Little Rock, Ark. | ! - SoCon Tournament (Harrah's Cherokee Center, Asheville, N.C.) ** All times Central & Subject to Change



SAMFORD WOMEN'S BASKETBALL

GAME 11: ARKANSAS

QUICK FACTS • INFORMATION

Location:	Birmingham, Ala.
Year Founded:	1841
Enrollment:	5,747
Nickname:	Bulldogs
School Colors:	Red and Blue
Arena (Capacity):	Pete Hanna Center (5,000)
Affiliation:	NCAA Division I
Conference:	Southern
President:	Dr. Beck Taylor
Director of Athletics:	Martin Newton

COACHING STAFF

Head Coach	Carley Kuhns
Alma Mater/Yr	Valdosta State / 2008
Record at Samford/Yrs	65-61 (5th)
Overall Record/Yrs	131-92 (8th)
Assistant Coaches/Yrs	Matt Wise (2nd)
	Sally Higgins (8th)
	Charity Brown (1st)
Strength & Conditioning	Jonathan Farris (8th)
Athletic Training	Lauren Talton (1st)

TEAM INFORMATION

2022-23 Record	13-17
Southern Conference Record	7-7
Regular Season	6th / Quarterfinals
Final 2022-23 National Ranking	NR
Starters Returning/Lost (2022-23)	2/3
Letterwinners Returning/Lost (2022-23)	6/8

BASKETBALL HISTORY

First Year of Basketball:	1997-98
All-Time Record:	385-397 (27th year)
All-Time Division Record:	385-397 (27th year)
Years in NCAA Tourn/Last:	3/2020
	(Canceled due to COVID-19)
Last NCAA Tournament Appeara	nce:
vs, Duke - L, 47-82,	Nashville, Tenn., Mar. 18, 2012

OFFICE OF EXTERNAL AFFAIRS

Samford University's **Office of Athletic Communications** provides a full service public relations shop to members of the media. Game day services include credentials, statistics, photography, video clips (where available), and post-game access to coaches and student-athletes. The Office of Athletic Communications is located on the first floor of the Pete Hanna Center.

GAME DAY CREDENTIALS

Members of the media wishing to cover Samford University Women's Basketball games may request credentials through the Office of Athletic Communications. Please contact Joey Mullins, Assistant AD for Sports Information, via email with your request. His email address is jmmulli1@samford.edu.



SAMFORD NUMERICAL ROSTER

#	NAME	P	HGT	CLS	HOMETOWN	PREVIOUS SCHOOL
1	Lexie Pritchard	G	5-10	Gr.	West Linn, Ore.	Santa Clara University
2	Jada Knight	G	5-7	Jr.	Hoover, Ala.	Butler CC
3	Masyn Marchbanks	G	5-8	So.	Hartselle, Ala	Hartselle HS
4	Kennedy Langham	G	5-7	Fr.	Harvest, Ala.	Sparkman HS
5	Carly Heidger	G	6-3	R-So.	Dacula, Ga.	Hebron Christian
10	Aubrey Blankenship	G/F	6-0	Fr.	Mt. Juliet, Tenn.	Green Hill HS
11	Alonya Waldon	G	5-5	Fr.	Melbourne, Fla.	Palm Bay HS
12	Sadie Stetson	G	5-7	Gr.	Waterford, Ver.	American University
20	Alyssa Tarpley	G	5-10	So.	Gunter, Texas	Gunter HS
32	Kiersten Nelson	F	6-1	Jr.	New Orelans, La.	Ursuline Academy
33	Rylie Stevens	G	5-11	Sr.	Fairland, Ind.	Evansville
44	Emily Bowman	C	6-5	R-So.	Huntsville, Ala.	Vanderbilt

COACHING & SUPPORT STAFF

POSITION	NAME	YR @ SU
Head Coach:	Carley Kuhns	5th
Assistant Coaches:	Matt Wise	2nd
	Sally Higgins	7th
	Charity Brown	1st
Graduate Assistant	Walker Martin	1st
Strength & Conditioning:	Rubyn Johnson	1st
Athletic Trainer:	Lauren Talton	1st



COMMUNICATIONS



JOEY MULLINS Assistant AD for Sports Info Cell: 205-532-3477 E-Mail: jmmulli1@samford.edu Twitter: @Joey_SamfordSID



KYYA SMITH Social Media E-Mail: nsmith15@samford.edu



SOUTHERN CONFERENCE STANDINGS

	CONF	ERENCE	OVERALL			
SCHOOL	W-L	PCT	W-L	PCT	STR	
Chattanooga	0-0	.000	10-1	.909	W8	
ETSU	0-0	.000	8-3	.727	W4	
UNCG	0-0	.000	8-3	.727	W2	
Samford	0-0	.000	7-3	.700	W1	
Wofford	0-0	.000	6-4	.600	W1	
Furman	0-0	.000	7-5	.583	W1	
Mercer	0-0	.000	4-8	.333	W1	
Western Carolina	0-0	.000	2-8	.200	L6	

THIS WEEKEND IN THE SoCON WEDNESDAY, DECEMBER 13 6 p.m.

-	_		-	-	
	aGra	 	C		
		31	221		

THURSDAY, DECEMBER 14

Elon at Furman	6 p.m.
Chattanooga at Lipscomb	6 p.m.
UNC Asheville at ETSU	6 p.m.
North Caroolina Central at UNC Greensboro	6 p.m.

FRIDAY, DECEMBER 15

Western Carolina at North Carolina	6 p.m.

SATURDAY, DECEMBER 16

Wofford at Virginia	12 p.m.
Samford at Arkansas	12:30 p.m.

SUNDAY, DECEMBER 17

Furman at Kentucky	12 p.m.
Campbell at ETSU	1 p.m.
Jacksonville at Mercer	1 p.m.
Eastern Kentucky at Chattanooga	5 p.m.

NOTE: All times are Central and subject to change

PRONUNCIATION GUIDE

Mason March Banks
Hide-ger
Ah-lahn-ya
Bow-man

SoCON PRESEASON POLLS **COACHES POLL** 1 ETCUL/A

1. ETSU (4)	39
2. Chattanooga (2)	38
3. Mercer (1)	31
4. Wofford	26
5. Furman	20
6. UNCG	19
7. Samford	17
8. Western Carolina	6

MEDIA POLL

1. Chattanooga (5)	88
2. ETSU (5)	85
3. Wofford (3)	84
4. Mercer	68
5. Samford	43
6. UNCG	42
7. Furman	37
8. Western Carolina	21

PRESEASON ALL-SOUTHERN CONFERENCE TEAM

POY - Rachael Rose, Wofford
Enjulina Gonzalez, Mercer
Kendall Folley, ETSU
Raven Thompson, Chattanooga
Tate Walters, Furman
Navaeh Brown, ETSU
Masyn Marchbanks, Samford
· · · ·
Masyn Marchbanks, Samford
Masyn Marchbanks, Samford Jada Guinn, Chattanooga

Т

SAMFORD'S RECORD WHEN:

SOCON

Samford controls the tip	5-1
Opponent controls the tip	2-2
Played at home	6-0
Played on the road	1-2
Played at a neutral site	0-1
Played a team with a .500+ record	2-3
Played a team with a .500 record	1.0
Played a team with a below .500 record	4-0
Samford leads at the half	7.1
Opponent leads at the half	0-2
Tied at the half	0-2
Samford leads with five minutes left	<u> </u>
Opponent leads with five minutes left	1.3
Tied with five minutes left	0-0
Samford leads with one minute left	7-0
Opponent leads with one minute left	0-3
Tied with one minute left	0-0
Samford outrebounds opponent	5-0
Opponent outrebounds Samford	2-3
Rebounds are equal	0-0
Samford shoots 50% or better from field	1-0
Samford shoots less than 50% from the field	6-3
Samford takes more shots	2-0
Opponent takes more shots	5-3
Shots are equal	0-0
Samford blocks more shots	6-1
Opponent blocks more shots	1-2
Blocks are equal	0-0
Samford has more turnovers	2-3
Opponent has more turnovers	4-0
Turnovers are equal	1-0
Samford has more steals	4-0
Opponent has more steals	2-2
	<u> </u>
Steals are equal	3-0
Samford bench outscores opponent's bench	
Opponent bench outscores Samford's bench	4-2
Benches score the same	0-1
Samford shoots more free throws	7-2
Opponent shoots more free throws	0-1
Free throws are the same	0-0
November games	5-2
December games	2-1
January games	0-0
February games	0-0
March games	0-0
Monday games	1-0
Tuesday games	1-0
Wednesday games	1-0
Thursday games	1-0
Friday games	0-1
Saturday games	2-1
Sunday games	1.1
Overtime games	0-0
- · · · · · · · · · · · · · · · · · · ·	~ ~ ~

BY THE NUMBERS



Samford has won **three Southern Confer ence titles**, two regular-season championships and one tournament title under Carley Kuhns.



Samford has a record of **37-16** in home games under head coach Carley Kuhns.



Samford welcomes six newcomers (three transfers and three freshmen) to this year's squad.

THE BULLDOGS

 The Samford women's basketball team will travel to Little Rock, Ark., to take on the Arkansas Razorbacks Saturday at 12:30 p.m. at Simmons Bank Arena.

- The Bulldogs and Razorbacks are meeting for just the second time. The only previous meeting came in 2017, with Arkansas taking an 84-63 home court win.
- Carley Kuhns is in her fifth season as head coach of Samford women's basketball. Kuhns enters this weekend with a record of 131-92 overall and 65-61 in her time at Samford.
- The Bulldogs come into this game with a record of 7-3. The team earned a 76-50 win over LaGrange Wednesday evening in the Pete Hanna Center.
- So far this season, sophomore Masyn Marchbanks leads the team in scoring, averaging 11.4 points per game.
- Graduate transfer Lexie Pritchard is scoring 8.8 points per game. She is also dishing out a team-high 4.3 assists per contest.
- Redshirt sophomore Carly Heidger is averaging 9.0 points per game entering Saturday's game.
- Graduate transfer Sadie Stetson is averaging 8.0 points per game. She also leads the team in steals, averaging 2.0 steals per game.
- Entering this week, Samford ranks second in the Southern Conference in blocked shots, averaging 4.2 per game.
 Individually, Emily Bowman leads the SoCon in blocked shots (2.9 pg.). Lexie Pritchard ranks second in the league in assist-turnover ratio (1.6) and ranks third in assists per game (4.3), while Sadie Stetson ranks second in steals (2.0 pg.).



INSIDE THE SERIES

SERIES RECORD	2nd MEETING
Overall	0-1
Last Meeting	N/A

LAST 10 MEETINGS

DATE	OPPONENT	H/A	RESULT
11/12/17	Arkansas	Α	L, 63-84

THE OPPOSITION


• Arkansas has a record of 8-3 entering Saturday afternoon's game.

 The Razorbacks most recently played Arkansas-Pine Bluff on Sunday. Arkansas dropped a 74-70 decision to the Golden Lions.

- Arkansas has been led so far this season by Taliah Scott, averaging 24.5 points per game.
- Makayla Daniels averages 11.5 points per game so far for the Razorbacks.

 Saylor Poffenbarger averages 11.1 points and a team-high 11.7 rebounds per game, while Samara Spencer scores 10.9 points per game and dishes out a team-high 3.4 assists per contest.

 Arkansas head coach Mike Neighbors is in his seventh season as the Razorbacks' head coach and his 11th season as a Division I head coach. He has a career record of 226-121, including a mark of 128-80 at Arkansas.



PETE HANNA CENTER

The Pete Hanna Center, a convocation/arena/fitness complex, was completed in the fall of 2007. The center provides outstanding playing facilities for volleyball, and men's and women's basketball in a 5,000-seat arena, a fitness/wellness complex for the entire student body, and state-of-the-art training facilities for Samford's varsity sports.

Also included in the facility are offices, meeting space and support facilities for coaches and athletic administration. The facility is adjacent to Bashinsky Field House and can be expanded up to 6,000 seats for commencement and other major nonathletic events.

Prior to the 2018-19 season a state-of-the-art, center-hung video board was added to the arena. Improvements were also made to the acoustics in the arena the same year.

Pete Hanna Center staff are always available to answer any questions about the facility by visiting the 3rd floor box office and for more information including utilizing space at the Pete Hanna Center for an event please contact Jacob Folker, Director of Operations and Facilities, at (205) 726-4351.

LARGEST WOMEN'S CROWDS @ "THE PETE"

DATE	OPPONENT	W/L	SU	OPP	ATTENDANCE
<u>11/6/23</u>	AUM	W	78	51	<u>1,621</u>
<u>1/26/09</u>	Wofford	W	81	60	1,203
<u>2/14/11</u>	Davidson	W	58	47	<u>1,158</u>
<u>2/28/09</u>	Chattanooga	L	48	71	1,078
<u>2/9/13</u>	UNC Greensboro	L	51	52	1,058
12/12/10	Clemson	W	58	48	1,037
<u>2/11/17</u>	Western Carolina	W	51	50	949
<u>2/7/15</u>	Wofford	W	69	50	928
<u>2/23/09</u>	Western Carolina	L	53	55	913
12/7/13	Mercer	L	52	56	875
<u>2/13/10</u>	Davidson	W	73	57	873
<u>2/16/08</u>	Eastern Kentucky	W	71	48	873
<u>2/25/17</u>	Mercer	L	68	76	868
2/25/12	Appalachian Strate	L	53	57	821
<u>2/15/10</u>	Appalachian State	L	55	66	813
2/6/16	Western Carolina	W	57	52	811
<u>11/13/07</u>	Alabama	W	48	46	753
2/12/11	Appalachian State	L	53	61	743
1/30/10	UNC Greensboro	W	54	51	733
1/17/09	Appalachian State	W	87	51	733
1/12/08	Tennessee Tech	W	64	45	733

BY THE NUMBERS



Samford has won 385 games on the hardwood in 26 years as a basketball program. The Bulldogs have won 65 of those since 2019-20.



The **Bulldogs** have captured **five SoCon championships** in the program's history, including three under Coach Kuhns.



Carley Kuhns enters the 2023-24 season with **131 career victories** as a head coach, including 65 here at Samford.



CARLEY KUHNS HEAD COACH · 5TH SEASON · VALOOSTA STATE

CARLEY KUHNS | HEAD COACH

» Birthdate:	September 22
» Alma Mater:	Valdosta State, 2008
» Hometown:	Lilburn, Ga.
» Family:	Husband: Matt
	Children: Carsten, Kyler, & Cohen
» Record at Samford:	65-61 (5th season)
» Overall Record:	131-92 (8th season)
» NCAA Tournament Appearances:	Three (2017, 2018, 2020)

» Championships: 2019 SoCon Tournament, 2020 SoCon Regular Season/Tournament, 2017 GSC Tournament

BULLDOG BITES



In seven-plus seasons, Kuhns is 131-92 as a collegiate head coach.



Kuhns has averaged 17.7 wins per season as a collegiate head coach.



Kuhns has had five winning seasons in her seven seasons as a head coach.



Kuhns has led her teams to the postseason five times as a head coach.




@SAM

Kuhns captured a conference title in her 1st seasons at both Valdosta State (GSC) & Samford (SoCon).



YEAR-BY-YEAR RECORD

YEAR	SCHOOL	OVERALL	CONF	NOTES
2016-17	Valdosta State	22-10	16-6	GSC Tour. Champs / NCAA App.
2017-18	Valdosta State.	23-9	15-5	NCAA DII Sweet 16
2018-19	Valdosta State	21-10	13-7	GSC Tournament Runner-Up
2019-20	Samford	18-14	10-4	SoCon RS & Tour Champs / Co-COY / NCAAs
2020-21	Samford	14-12	11-2	SoCon RS Champs / COY / WNIT
2021-22	Samford	13-17	7-7	SoCon Semifinals
2022-23	Samford	13-17	7-7	SoCon Quarterfinals
2023-24	Samford	7-3	0-0	
TOTALS		131-92	79-38	





	conj.	IUIALJ	1	IJI-72	77-JU	
MFORDWBB	@COACHK	UHNS	@SAMFORDSP	ORTS		

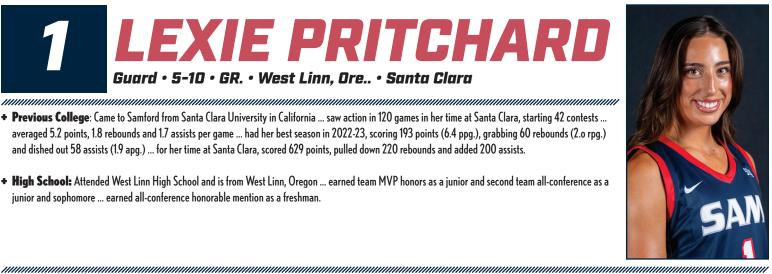
SAMFORD WOMEN'S BASKETBALL

ARKANSAS

EXIE PRITCHARD Guard • 5-10 • GR. • West Linn, Ore.. • Santa Clara

+ Previous College: Came to Samford from Santa Clara University in California ... saw action in 120 games in her time at Santa Clara, starting 42 contests averaged 5.2 points, 1.8 rebounds and 1.7 assists per game ... had her best season in 2022-23, scoring 193 points (6.4 ppg.), grabbing 60 rebounds (2.0 rpg.) and dished out 58 assists (1.9 apg.) ... for her time at Santa Clara, scored 629 points, pulled down 220 rebounds and added 200 assists.

+ High School: Attended West Linn High School and is from West Linn, Oregon ... earned team MVP honors as a junior and second team all-conference as a junior and sophomore ... earned all-conference honorable mention as a freshman.



2023-24 GAME-BY-GAME

DATE	OPPONENT	GS	MIN	FGM/A	%	3FG/A	%	FTM/A	%	OFF	DEF	TOT	AVG	PF	AST	T/0	BLK	STL	PTS	AVG
11/06/23	AUM	*	24	3-3	1.000	0-0	.000	3-6	.500	0	2	2	2.0	2	7	1	0	0	9	9.0
11/11/23	CENTRAL ARK.	*	32	3-7	.429	0-0	.000	6-8	.750	0	2	2	2.0	1	6	3	0	0	12	10.5
11/14/23	AT TROY	*	30	5-9	.556	1-2	.500	8-10	.800	0	3	3	2.3	2	0	3	0	0	19	13.3
11/18/23	ALABAMA ST.	*	25	2-4	.500	0-1	.000	2-4	.500	0	0	0	1.8	1	8	3	0	1	6	11.5
11/24/23	VS NORTH TEXAS	*	36	5-11	.455	0-2	.000	0-1	.000	0	3	3	2.0	0	6	3	0	0	10	11.2
11/25/23	AT SO. MISS.	*	27	2-8	.250	0-5	.000	0-0	.000	0	1	1	1.8	1	2	5	0	1	4	10.0
11/30/23	USC UPSTATE	*	31	1-4	.250	0-2	.000	2-4	.500	0	5	5	2.3	2	4	1	0	1	4	9.1
12/03/23	JACKSONVILLE ST	*	32	6-10	.600	0-2	.000	2-2	1.000	1	2	3	2.4	1	4	3	0	0	14	9.8
12/10/23	AT ALABAMA	*	27	1-10	.100	0-2	.000	0-0	.000	0	2	2	2.3	2	3	3	0	0	2	8.9
12/13/23	LAGRANGE	*	22	3-6	.500	0-1	.000	2-2	1.000	0	3	3	2.4	0	3	2	0	0	8	8.8
TOTAL			286	31-72	.431	1-17	.059	25-37	.676	1	23	24	2.4	12	43	27	0	3	88	8.8

CAREER HIGHS

CATEGORY	STAT	LATEST DATE	LATEST OPP.
Points	19	11/14/23	at Troy
Field Goals Made	8*	12/13/22	San Jose Stats
Field Goal Attempts	14*	12/11/20	at CSU Bakersfield
3-Point Field Goals Made	2*	12/02/22	Lincoln (CA)
3-Point Field Goal Attempts	14*	12/11/20	at CSU Bakersfield
Free Throws Made	8	11/14/23	at Troy
Free Throw Attempts	12*	03/07/19	San Diego
Rebounds	8*	03/08/19	Pacific
Assists	8	11/18/23	Alabama State
Blocks	2*	12/06/19	Long Beach State
Steals	4*	12/02/22	Lincoln (CA)

*at Santa Clara





+ Previous College: Came to Samford from Butler Community College ... averaged 5.0 points, 3.0 rebounds and 3.0 assists per game ... was a two-year starter at Butler.

+ High School: Attended nearby Hoover High School ... was a two-time member of the Class 7A Area 5 All-Area team ... was also a two-time member of the North All-Star team ... named to the Class 7A Finals All-Tournament team ... was a two-time team captain and helped lead her team to a pair of state titles.



2023-24 GAME-BY-GAME

DATE	OPPONENT	GS	MIN	FGM/A	%	3FG/A	%	FTM/A	%	OFF	DEF	TOT	AVG	PF	AST	T/O	BLK	STL	PTS	AVG
11/06/23	AUM		14	0-1	.000	0-0	.000	0-0	.000	0	3	3	3.0	0	3	3	0	0	0	0.0
11/18/23	ALABAMA ST.		8	0-0	.000	0-0	.000	2-4	.500	0	0	0	1.5	0	2	0	0	0	2	1.0
11/25/23	AT SO. MISS.		5	0-1	.000	0-1	.000	0-0	.000	0	1	1	1.3	0	0	0	0	0	0	0.7
11/30/23	USC UPSTATE		3	0-0	.000	0-0	.000	0-0	.000	0	1	1	1.3	0	1	0	0	0	0	0.5
12/10/23	AT ALABAMA		13	0-0	.000	0-0	.000	0-0	.000	0	2	2	1.4	0	0	2	0	0	0	0.4
12/13/23	LAGRANGE		7	0-1	.000	0-1	.000	0-0	.000	0	0	0	1.2	1	1	1	0	0	0	0.3
TOTAL			50	0-3	.000	0-2	.000	2-4	.500	0	7	7	1.2	1	7	6	0	0	2	0.3

UMALEN IIIG			
CATEGORY	STAT	DATE	OPPONENT
Points	2	11/18/23	Alabama State
Field Goals Made	0		
Field Goal Attempts	1 (tie)	12/13/23	LaGrange
3-Point Field Goals Made	0		
3-Point Field Goal Attempts	1 (tie)	12/13/23	LaGrange
Free Throws Made	2	11/18/23	Alabama State
Free Throw Attempts	4	11/18/23	Alabama State
Rebounds	3	11/06/23	AUM
Assists	3	11/06/23	AUM
Blocks	0		
Steals	0		





- Freshman (2022-23): Appeared in 25 games, starting 12... Averaged 9.8 points per game, 2.5 rebounds per game and 3.2 assists per game... Shot 35% from the field, 36% from three and 75% from the free throw line... Collected 32 steals... Scored in double figures 12 times... Scored a season-high 19 points at Jacksonville State on 11/30... Made her Bulldog debut against Miles on 11/20... First career start came at ETSU on 1/14.
- + High School: Prepped at Trinity Christian Academy...helped lead the Lions to four straight regional championships, including a district and state title run in 2020...earned multiple all-district, all-region, all-tournament and All-State honors, including being named Division II IA Miss Basketball following her senior year...scored 2,002 career points, averaging 15.9 points per game and shot 50.1 percent from the floor...added 34.2 percent shooting from three-point range, 562 career rebounds and career per-game averages of 4.5 rebounds, 2.3 assists and 2.4 steals...also lettered in volleyball and track and field.

2023-24 GAME-BY-GAME

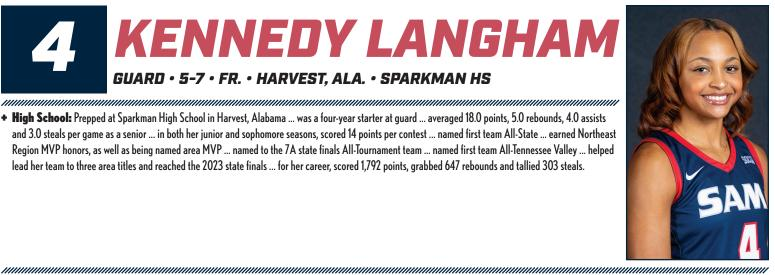
DATE	OPPONENT	GS	MIN	FGM/A	%	3FG/A	%	FTM/A	%	OFF	DEF	TOT	AVG	PF	AST	T/O	BLK	STL	PTS	AVG
11/06/23	AUM	*	21	2-3	.667	0-0	.000	0-0	.000	0	2	2	2.0	0	1	2	0	1	4	4.0
11/11/23	CENTRAL ARK.	*	35	6-11	.545	4-6	.667	8-9	.889	0	4	4	3.0	1	0	4	0	2	24	14.0
11/14/23	AT TROY	*	32	4-12	.333	2-5	.400	0-0	.000	3	1	4	3.3	2	2	5	0	0	10	12.7
11/18/23	ALABAMA ST.	*	26	5-8	.625	2-4	.500	0-0	.000	0	3	3	3.3	2	1	2	1	2	12	12.5
11/24/23	VS NORTH TEXAS	*	21	3-8	.375	3-5	.600	2-2	1.000	0	3	3	3.2	4	0	3	0	1	11	12.2
11/25/23	AT SO. MISS.	*	27	2-7	.286	2-4	.500	0-0	.000	0	2	2	3.0	2	2	2	0	2	6	11.2
11/30/23	USC UPSTATE	*	32	6-14	.429	4-11	.364	0-0	.000	1	6	7	3.6	1	2	4	0	0	16	11.9
12/03/23	JACKSONVILLE ST.	. *	30	3-11	.273	1-3	.333	1-2	.500	0	5	5	3.8	0	2	2	0	3	8	11.4
12/10/23	AT ALABAMA	*	26	4-14	.286	2-5	.400	3-3	1.000	0	1	1	3.4	1	0	2	0	0	13	11.6
12/13/23	LAGRANGE	*	17	3-6	.500	2-4	.500	2-2	1.000	0	4	4	3.5	3	5	1	0	0	10	11.4
TOTAL			267	38-94	.404	22-47	.468	16-18	.889	4	31	35	3.5	16	15	27	1	11	114	11.4

UANEEN IIIU			
CATEGORY	STAT	LATEST DATE	LATEST OPP.
Points	24	11/11/23	Central Arkansas
Field Goals Made	9	01/21/23	at Mercer
Field Goal Attempts	23	01/21/23	at Mercer
3-Point Field Goals Made	4 (tie)	11/30/23	USC Upstate
3-Point Field Goal Attempts	11	11/30/23	USC Upstate
Free Throws Made	8	11/11/23	Central Arkansas
Free Throw Attempts	9	11/11/23	Central Arkansas
Rebounds	8	02/18/23	Mercer
Assists	9	02/09/23	ETSU
Blocks	1	11/18/23	Alabama State
Steals	5	01/21/23	at Mercer





+ High School: Prepped at Sparkman High School in Harvest, Alabama ... was a four-year starter at guard ... averaged 18.0 points, 5.0 rebounds, 4.0 assists and 3.0 steals per game as a senior ... in both her junior and sophomore seasons, scored 14 points per contest ... named first team All-State ... earned Northeast Region MVP honors, as well as being named area MVP ... named to the 7A state finals All-Tournament team ... named first team All-Tennessee Valley ... helped lead her team to three area titles and reached the 2023 state finals ... for her career, scored 1,792 points, grabbed 647 rebounds and tallied 303 steals.



2023-24 GAME-BY-GAME

DATE	OPPONENT	GS	MIN	FGM/A	%	3FG/A	%	FTM/A	%	OFF	DEF	TOT	AVG	PF	AST	T/O	BLK	STL	PTS	AVG
11/06/23	AUM		17	2-5	.400	1-2	.500	1-2	.500	0	3	3	3.0	3	1	1	0	1	6	6.0
11/11/23	Central Ark.		19	0-2	.000.	0-1	.000	5-6	.833	0	0	0	1.5	2	0	2	0	0	5	5.5
11/14/23	at Troy		24	4-8	.500	0-2	.000	4-6	.667	1	5	6	3.0	1	3	1	0	0	12	7.7
11/18/23	Alabama St.		22	1-8	.125	0-1	.000	4-4	1.000	1	1	2	2.8	2	0	0	0	0	6	7.3
11/24/23	vs North Texas		23	1-5	.200	0-2	.000	4-8	.500	0	2	2	2.6	3	0	1	0	1	6	7.0
11/25/23	at Southern Mis	s.	21	1-6	.167	0-2	.000	0-0	.000	0	2	2	2.5	2	0	3	0	0	2	6.2
11/30/23	USC Upstate		15	1-4	.250	0-2	.000	0-0	.000	0	1	1	2.3	1	2	1	0	3	2	5.6
12/03/23	Jacksonville St.		23	3-7	.429	0-1	.000	0-0	.000	1	1	2	2.3	0	3	1	0	0	6	5.6
12/10/23	at Alabama		18	1-3	.333	0-1	.000	1-5	.200	0	0	0	2.0	0	1	2	0	1	3	5.3
12/13/23	LaGrange		19	1-2	.500	0-0	.000	4-6	.667	1	2	3	2.1	0	2	1	0	2	6	5.4
Total			201	15-50	.300	1-14	.071	23-37	.622	4	17	21	2.1	14	12	13	0	8	54	5.4

CATEGORY	STAT	DATE	OPPONENT
Points	12	11/14/23	at Troy
Field Goals Made	4	11/14/23	at Troy
Field Goal Attempts	8 (tie)	11/18/23	Alabama State
3-Point Field Goals Made	1	11/06/23	AUM
3-Point Field Goal Attempts	2 (tie)	11/30/23	USC Upstate
Free Throws Made	5	11/11/23	Central Arkansas
Free Throw Attempts	8	11/24/23	vs. North Texas
Rebounds	6	11/14/23	at Troy
Assists	3 (tie)	12/3/23	Jacksonville State
Blocks	0		
Steals	3	11/30/23	USC Upstate





+ RS-Freshman (2022-23): Appeared in 29 games, starting 6... Averaged 6.3 points per game, 3.4 rebounds and 1.4 assists per game... Shot 52% from the floor, 46% from three and 78% from the line... Collected 13 steals and 11 blocks... Scored in double figures five times... Scored a season-high 23 against Wofford on 1/28, the most by a freshman in the Kuhns era... Made her Bulldog debut at Vanderbilt on 11/10... First career start came against Wofford on 1/28.

+ Freshman (2021-22): Redshirted.

High School: Earned four varsity letters at Hebron Christian Academy ... averaged 9.0 points per game, also averaged 6.0 rebounds per game as well as registering 1.5 blocks per game ... had a total of 495 career rebounds, 657 career points and 95 career blocks ... in a region game against Lakeview Academy, posted a double-double with 19 points and 13 rebounds ... helped lead her team to a Regional Championship and Final Four appearance in 2019.



2023-24 GAME-BY-GAME

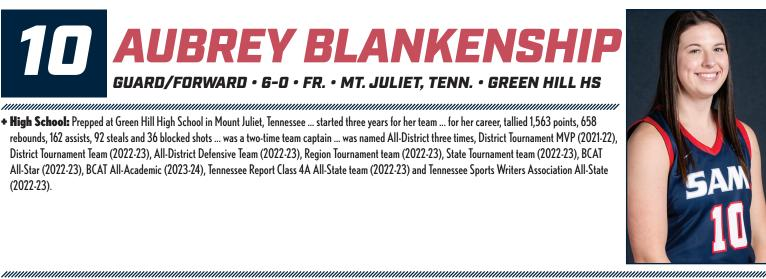
DATE	OPPONENT	GS	MIN	FGM/A	%	3FG/A	%	FTM/A	%	OFF	DEF	TOT	AVG	PF	AST	T/O	BLK	STL	PTS	AVG
11/06/23	AUM		19	6-7	.857	3-3	1.000	4-5	.800	0	3	3	3.0	2	2	0	0	1	19	19.0
11/11/23	Central Ark.		23	0-7	.000	0-3	.000	1-2	.500	0	4	4	3.5	4	0	1	0	1	1	10.0
11/14/23	at Troy	*	30	6-10	.600	1-4	.250	0-2	.000	0	6	6	4.3	2	1	2	0	0	13	11.0
11/18/23	Alabama St.	*	24	4-5	.800	1-1	1.000	2-2	1.000	2	5	7	5.0	0	0	1	3	2	11	11.0
11/24/23	vs North Texas	*	28	3-7	.429	0-1	.000	0-0	.000	1	0	1	4.2	2	2	1	0	0	6	10.0
11/25/23	at Southern Miss	s.*	31	4-11	.364	0-3	.000	0-0	.000	3	5	8	4.8	1	1	2	0	1	8	9.7
11/30/23	USC Upstate	*	24	4-11	.364	1-4	.250	3-4	.750	0	4	4	4.7	3	3	1	2	2	12	10.0
12/03/23	Jacksonville St.	*	33	1-2	.500	0-0	.000	2-2	1.000	2	5	7	5.0	2	5	2	0	1	4	9.3
12/10/23	at Alabama	*	27	2-6	.333	2-3	.667	0-0	.000	0	4	4	4.9	1	1	1	2	2	6	8.9
12/13/23	LaGrange	*	20	4-6	.667	0-0	.000	2-2	1.000	1	4	5	4.9	3	1	2	1	0	10	9.0
Total			259	34-72	.472	8-22	.364	14-19	.737	9	40	49	4.9	20	16	13	8	10	90	9.0

CATEGORY	STAT	DATE	OPPONENT
Points	23	01/28/23	Wofford
Field Goals Made	8	01/28/23	Wofford
Field Goal Attempts	11 (tie)	11/30/23	USC Upstate
3-Point Field Goals Made	3 (tie)	11/06/23	AUM
3-Point Field Goal Attempts	5	01/28/23	Wofford
Free Throws Made	7	01/07/23	UNC Greensboro
Free Throw Attempts	7	01/07/23	UNC Greensboro
Rebounds	9	01/28/23	Wofford
Assists	5	12/3/23	Jacksonville State
Blocks	3 (tie)	11/18/23	Alabama State
Steals	2 (tie)	12/10/23	at Alabama



UBREY BLANKENSHIP GUARD/FORWARD • 6-0 • FR. • MT. JULIET, TENN. • GREEN HILL HS

+ High School: Prepped at Green Hill High School in Mount Juliet, Tennessee ... started three years for her team ... for her career, tallied 1,563 points, 658 rebounds, 162 assists, 92 steals and 36 blocked shots ... was a two-time team captain ... was named All-District three times, District Tournament MVP (2021-22), District Tournament Team (2022-23), All-District Defensive Team (2022-23), Region Tournament team (2022-23), State Tournament team (2022-23), BCAT All-Star (2022-23), BCAT All-Academic (2023-24), Tennessee Report Class 4A All-State team (2022-23) and Tennessee Sports Writers Association All-State (2022-23).



2023-24 GAME-BY-GAME

DATE	OPPONENT	GS MIN	FGM//	%	3FG/A	%	FTM/A	%	OFF	DEF	TOT	AVG	PF	AST	T/0	BLK	STL	PTS	AVG
11/06/23	AUM	9	1-1	1.000	1.1	1.000	0-0	.000	0	0	0	0.0	0	0	0	0	0	3	3.0
11/14/23	AT TROY	4	0-0	.000	0-0	.000	0-0	.000	0	0	0	0.0	1	0	0	0	0	0	1.5
11/18/23	ALABAMA ST.	9	2-5	.400	1-2	.500	0-0	.000	1	2	3	1.0	2	0	1	0	1	5	2.7
11/24/23	VS NO. TEXAS	7	1-2	.500	1-1	1.000	0-0	.000	0	0	0	0.8	0	0	0	0	0	3	2.8
11/25/23	AT SO. MISS.	4	0-2	.000	0-1	.000	0-0	.000	0	0	0	0.6	0	0	0	0	0	0	2.2
11/30/23	USC UPSTATE	2	0-1	.000	0-1	.000	0-0	.000	0	1	1	0.7	0	0	0	0	0	0	1.8
12/03/23	JACKSONVILLE	ST. 7	0-1	.000	0-0	.000	0-0	.000	0	0	0	0.6	1	0	0	0	0	0	1.6
12/10/23	AT ALABAMA	8	1-2	.500	0-1	.000	1-1	1.000	0	1	1	0.6	1	1	2	0	1	3	1.8
12/13/23	LAGRANGE	19	2-7	.286	0-3	.000	3-4	.750	2	1	3	0.9	1	0	1	0	0	7	2.3
TOTAL		69	7-21	.333	3-10	.300	4-5	.800	3	5	8	0.9	6	1	4	0	2	21	2.3

UANEEN IIIG			
CATEGORY	STAT	DATE	OPPONENT
Points	7	12/13/23	LaGrange
Field Goals Made	2 (tie)	12/13/23	LaGrange
Field Goal Attempts	7	12/13/23	LaGrange
3-Point Field Goals Made	1 (tie)	11/24/23	vs. North Texas
3-Point Field Goal Attempts	3	12/13/23	LaGrange
Free Throws Made	3	12/13/23	LaGrange
Free Throw Attempts	4	12/13/23	LaGrange
Rebounds	3 (tie)	12/13/23	LaGrange
Assists	1	12/10/23	at Alabama
Blocks	0		
Steals	1 (tie)	12/10/23	at Alabama



SAMFORD WOMEN'S BASKETBALL

ARKANSAS



+ High School: Prepped at Palm Bay High School in Melbourne, Florida ... was a four-year starter for basketball and a two-year starter on the softball team ... hor her career, averaged 12.4 points, 3.8 assists and 2.2 steals per game ... had 20 points, five rebounds and four assists in a win over nationally-ranked Example Academy National.



2023-24 GAME-BY-GAME

DATE	OPPONENT	GS	MIN	FGM//	%	3FG//	%	FTM//	%	OFF	DEF	TOT	AVG	PF	AST	T/O	BLK	STL	PTS	AVG
11/06/23	AUM		10	1-3	.333	0-1	.000	2-2	1.000	0	0	0	0.0	0	1	0	0	1	4	4.0
11/18/23	ALABAMA ST.		2	0-1	.000	0-0	.000	1-2	.500	2	0	2	1.0	1	0	1	0	0	1	2.5
11/25/23	AT SO. MISS.		2	0-0	.000	0-0	.000	0-0	.000	0	0	0	0.7	0	0	0	0	0	0	1.7
12/10/23	AT ALABAMA		3	0-1	.000	0-1	.000	0-0	.000	0	0	0	0.5	0	0	1	0	0	0	1.3
12/13/23	LAGRANGE		14	4-5	.800	2-2	1.000	2-4	.500	0	4	4	1.2	1	2	2	0	0	12	3.4
TOTAL			31	5-10	.500	2-4	.500	5-8	.625	2	4	6	1.2	2	3	4	0	1	17	3.4

UAREERINU			
CATEGORY	STAT	DATE	OPPONENT
Points	12	12/13/23	LaGrange
Field Goals Made	4	12/13/23	LaGrange
Field Goal Attempts	5	12/13/23	LaGrange
3-Point Field Goals Made	2	12/13/23	LaGrange
3-Point Field Goal Attempts	2	12/13/23	LaGrange
Free Throws Made	2 (tie)	12/13/23	LaGrange
Free Throw Attempts	4	12/13/23	LaGrange
Rebounds	4	12/13/23	LaGrange
Assists	2	12/13/23	LaGrange
Blocks	0		
Steals	1	11/06/23	AUM



DIE STETSON GUARD • 5-7 • GR. • WATERFORD, VER. • AMERICAN

+ Previous Colleges: Played in 31 games, including 17 started at American University ... averaged 3.9 points, 1.6 rebounds and 1.1 assists per game ... during the 2022-23 season, tallied 120 points (4.3 ppg.), 50 rebounds (1.8 rpg.) and 35 assists (1.3 apg.).

+ High School: Prepped at Lutheran High School in Houston, Texas... Scored 2,230 career points, most in school history... Two-time Texas 4A Player of the Year... Three-time All-State selection... Played for the U19 Puerto Rican National Team. Played for St. Johnsbury Academy ... averaged 16.0 ppg, 5.0 rpg, 5.0 apg, and 3.0 steals per game while leading her team to the 2017-18 Division I state title ... three-time Gatorade Vermont Player of the Year (2017, 2018, 2019) ... three-time VT Basketball Coaches Association Player of the Year (2017, 2018, 2019) ... three-time VT Basketball Coaches Association Dream Dozen for Division I and II (2016, 2017, 2018) ... 2017, 2018 League Player of the Year ... 2017, 2018, 2019 Burlington Free Press Miss Basketball and Player of the Year ... three-time Caledonian Record Dream Dozen (2016, 2017, 2018) ... 2017, 2019 Caledonian Record Player of the Year ... 2017 USA Today High School Sports VT Player of the Year ... 2017 Northern New Hampshire and Northeast Kingdom Player of the Year.




2023-24 GAME-BY-GAME

DATE	OPPONENT	GS	MIN	FGM/A	%	3FG/A	%	FTM/A	%	OFF	DEF	TOT	AVG	PF	AST	T/O	BLK	STL	PTS	AVG
11/06/23	AUM	*	23	1-1	1.000	0-0	.000	0-0	.000	0	4	4	4.0	0	1	0	0	2	2	2.0
11/11/23	Central Ark.	*	32	4-8	.500	4-6	.667	0-0	.000	1	5	6	5.0	2	4	0	0	2	12	7.0
11/14/23	at Troy	*	28	0-3	.000	0-2	.000	0-0	.000	0	1	1	3.7	1	1	2	0	5	0	4.7
11/18/23	Alabama St.	*	22	2-5	.400	1-3	.333	1-2	.500	0	1	1	3.0	2	0	0	0	3	6	5.0
11/24/23	vs North Texas	*	33	4-8	.500	4-7	.571	0-0	.000	0	1	1	2.6	2	3	2	0	4	12	6.4
11/25/23	at Southern Miss	5.*	29	0-6	.000	0-4	.000	0-0	.000	1	3	4	2.8	3	2	6	1	2	0	5.3
11/30/23	USC Upstate	*	34	4-9	.444	4-8	.500	0-0	.000	1	1	2	2.7	2	1	4	0	0	12	6.3
12/03/23	Jacksonville St.	*	35	9-13	.692	6-7	.857	0-0	.000	0	1	1	2.5	3	0	1	0	0	24	8.5
12/10/23	at Alabama	*	28	3-7	.429	1-4	.250	0-0	.000	0	0	0	2.2	0	2	1	0	0	7	8.3
12/13/23	LaGrange	*	28	2-6	.333	1-5	.200	0-0	.000	1	3	4	2.4	1	2	1	0	2	5	8.0
Total			292	29-66	.439	21-46	.457	1-2	.500	4	20	24	2.4	16	16	17	1	20	80	8.0

CAREER HIGHS

CATEGORY	STAT	DATE	OPPONENT
Points	24	12/3/23	Jacksonville State
Field Goals Made	9	12/3/23	Jacksonville State
Field Goal Attempts	13	12/3/23	Jacksonville State
3-Point Field Goals Made	6	12/3/23	Jacksonville State
3-Point Field Goal Attempts	7 (tie)	12/3/23	Jacksonville State
Free Throws Made	2*	03/04/23	Navy
Free Throw Attempts	2 (tie)	11/18/23	Alabama State
Rebounds	6 (tie)	11/11/23	Central Arkansas
Assists	5*	01/28/23	Navy
Blocks	1 (tie)	11/25/23	at Southern Miss.
Steals	5	11/14/23	at Troy

* at American University



SA TARPL GUARD • 5-10 • SO. • GUNTER, TEXAS • GUNTER HS

+ Freshman (2022-23): Appeared in 30 games, staring all 30... Averaged 4.0 points per game, 2.4 rebounds and 0.9 assist per game... Shot 34% from the floor, 35% from three and 30% from the line... Scored a season-high 11 points against Northern Colorado on 12/21... Made her Bulldog debut and first career start in the season opener against Troy on 11/7.

+ High School: Prepped at Gunter High School in Gunter, Texas... Averaged 16.9 points per game while averaging 3.9 rebounds and 2.7 assists per game as a senior... Helped lead the Lady Tigers to 27-9 record and a District 11-3A title as a senior... As a junior, averaged 18.2 points per game while averaging 4.4 rebounds and 2.4 assist per game while leading Gunter to a 26-6 record and a regional final appearance for the first time since 2002... Scored over 1,000 points for the Lady Tigers... Was named the 11-3A Most Valuable Player, a Class 3A all-state selection by the Texas Association of Basketball Coaches and a 3A all-region and all-state choice by the Texas Girls Coaches Association both of her seasons at Gunter... Spent her freshmen and sophomore seasons at Allen High School in Allen, Texas... Was a state semifinalist during her freshman year at Allen.



2023-24 GAME-BY-GAME

OPPONENT	GS	MIN	FGM/A	%	3FG/A	%	FTM/A	%	OFF	DEF	TOT	AVG	PF	AST	T/0	BLK	STL	PTS	AVG
AUM	*	19	4-8	.500	0-1	.000	0-0	.000	0	3	3	3.0	0	1	2	0	1	8	8.0
Central Ark.	*	18	0-2	.000	0-2	.000	2-2	1.000	0	1	1	2.0	2	0	2	0	0	2	5.0
at Troy		10	0-3	.000	0-3	.000	0-0	.000	0	1	1	1.7	0	0	1	0	0	0	3.3
Alabama St.		17	0-2	.000	0-0	.000	0-0	.000	2	4	6	2.8	0	0	0	0	0	0	2.5
vs North Texas		12	0-1	.000	0-1	.000	0-0	.000	0	0	0	2.2	0	0	2	0	0	0	2.0
at Southern Mis	s.	9	0-2	.000	0-1	.000	0-0	.000	0	1	1	2.0	0	0	1	0	0	0	1.7
USC Upstate		13	0-2	.000	0-0	.000	0-0	.000	1	0	1	1.9	1	0	1	0	0	0	1.4
Jacksonville St.		4	0-1	.000	0-0	.000	0-0	.000	0	0	0	1.6	0	0	0	0	0	0	1.3
at Alabama		5	0-0	.000	0-0	.000	0-0	.000	0	0	0	1.4	0	0	0	0	1	0	1.1
LaGrange		9	0-2	.000	0-1	.000	0-2	.000	0	1	1	1.4	1	0	0	0	0	0	1.0
		116	4-23	.174	0-9	.000	2-4	.500	3	11	14	1.4	4	1	9	0	2	10	1.0
	AUM Central Ark. at Troy Alabama St. vs North Texas at Southern Mis USC Upstate Jacksonville St. at Alabama	AUM * Central Ark. * at Troy Alabama St. vs North Texas at Southern Miss. USC Upstate Jacksonville St. at Alabama	AUM*19Central Ark.*18at Troy10Alabama St.17vs North Texas12at Southern Miss.9USC Upstate13Jacksonville St.4at Alabama5LaGrange9	AUM * 19 4-8 Central Ark. * 18 0-2 at Troy 10 0-3 Alabama St. 17 0-2 vs North Texas 12 0-1 at Southern Miss. 9 0-2 USC Upstate 13 0-2 Jacksonville St. 4 0-1 at Alabama 5 0-0 LaGrange 9 0-2	AUM*194.8.500Central Ark.*180.2.000at Troy100.3.000Alabama St.170.2.000vs North Texas120.1.000at Southern Miss.90.2.000USC Upstate130.2.000Jacksonville St.40.1.000at Alabama50.0.000LaGrange90.2.000	AUM*194-8.5000.1Central Ark.*180-2.0000-2at Troy100-3.0000-3Alabama St.170-2.0000-0vs North Texas120-1.0000-1at Southern Miss.90-2.0000-0Jacksonville St.40-1.0000-0at Alabama50-0.0000-0	AUM*194-8.5000-1.000Central Ark.*180-2.0000-2.000at Troy100-3.0000-3.000Alabama St.170-2.0000-0.000vs North Texas120-1.0000-1.000at Southern Miss.90-2.0000-0.000USC Upstate130-2.0000-0.000Jacksonville St.40-1.0000-0.000at Alabama50-0.0000-0.000LaGrange90-2.0000-1.000	AUM * 19 4-8 .500 0-1 .000 0-0 Central Ark. * 18 0-2 .000 0-2 .000 2-2 at Troy 10 0-3 .000 0-3 .000 0-3 Alabama St. 17 0-2 .000 0-0 .000 0-0 vs North Texas 12 0-1 .000 0-1 .000 0-0 at Southern Miss. 9 0-2 .000 0-1 .000 0-0 USC Upstate 13 0-2 .000 0-0 .000 0-0 at Alabama 5 0-0 .000 0-0 .000 0-0 at Alabama 9 0-2 .000 0-0 .000 0-0	AUM * 19 4-8 .500 0-1 .000 0-0 .000 Central Ark. * 18 0-2 .000 0-2 .000 2-2 1.000 at Troy 10 0-3 .000 0-3 .000 0-0 .000 Alabama St. 17 0-2 .000 0-0 .000 0-0 .000 vs North Texas 12 0-1 .000 0-1 .000 0-0 .000 at Southern Miss. 9 0-2 .000 0-1 .000 0-0 .000 USC Upstate 13 0-2 .000 0-0 .000 0-0 .000 Jacksonville St. 4 0-1 .000 0-0 .000 0-0 .000 at Alabama 5 0-0 .000 0-0 .000 0-0 .000 LaGrange 9 0-2 .000 0-1 .000 0-2 .000	AUM * 19 4-8 .500 0.1 .000 0.0 .000 0 Central Ark. * 18 0-2 .000 0-2 .000 2.2 1.000 0 at Troy 10 0-3 .000 0-3 .000 0-0 .000 0 Alabama St. 17 0-2 .000 0-1 .000 0-0 .000 2 vs North Texas 12 0-1 .000 0-1 .000 0-0 .000 0 at Southern Miss. 9 0-2 .000 0-0 .000 0-0 .000 0 USC Upstate 13 0-2 .000 0-0 .000 0-0 .000 1 Jacksonville St. 4 0-1 .000 0-0 .000 0 .000 0 at Alabama 5 0-0 .000 0-0 .000 0 .000 0 LaGrange 9 0-2 .000 0-1 .000 0-2 .000 0	AUM * 19 4-8 .500 0-1 .000 0-0 .000 0 3 Central Ark. * 18 0-2 .000 0-2 .000 2-2 1.000 0 1 at Troy 10 0-3 .000 0-3 .000 0-3 .000 0-0 .000 0 1 Alabama St. 17 0-2 .000 0-0 .000 0-0 .000 2 4 vs North Texas 12 0-1 .000 0-1 .000 0-0 .000 0 0 0 at Southern Miss. 9 0-2 .000 0-1 .000 0-0 .000 0 1 0 Jacksonville St. 4 0-1 .000 0-0 .000 0-0 .000 0 0 Jacksonville St. 4 0-1 .000 0-0 .000 0-0 .000 0 0 Jacksonville St. 9 0-2 .000 0-0 .000 0-0 .000 0 <th< td=""><td>AUM * 19 4-8 .500 0-1 .000 0-0 .000 0 3 3 Central Ark. * 18 0-2 .000 0-2 .000 2-2 1.000 0 1 1 at Troy 10 0-3 .000 0-3 .000 0-0 .000 0 1 1 Alabama St. 17 0-2 .000 0-1 .000 0-0 .000 2 4 6 vs North Texas 12 0-1 .000 0-1 .000 0-0 .000 0 0 0 0 0 at Southern Miss. 9 0-2 .000 0-1 .000 0-0 .000 0 1 1 USC Upstate 13 0-2 .000 0-0 .000 0-0 .000 0 0 0 1 Jacksonville St. 4 0-1 .000 0-0 .000 0-0 .000 0 0 0 0 0 at Alabama 5</td><td>AUM * 19 4-8 .500 0-1 .000 0-0 .000 0 3 3 3.0 Central Ark. * 18 0-2 .000 0-2 .000 2-2 1.000 0 1 1 2.0 at Troy 10 0-3 .000 0-3 .000 0-3 .000 0-0 .000 0 1 1 2.0 Alabama St. 17 0-2 .000 0-0 .000 0-0 .000 2 4 6 2.8 vs North Texas 12 0-1 .000 0-1 .000 0-0 .000 0 0 0 2.2 4 6 2.8 vs North Texas 12 0-1 .000 0-1 .000 0-0 .000 0 0 0 2.2 at Southern Miss. 9 0-2 .000 0-1 .000 0-0 .000 0 1 1 2.0 USC Upstate 13 0-2 .000 0-0 .000 0.00</td></th<> <td>AUM * 19 4.8 .500 0.1 .000 0.0 .000 0 3 3 3.0 0 Central Ark. * 18 0-2 .000 0-2 .000 2.2 1.000 0 1 1 2.0 2 at Troy 10 0-3 .000 0-3 .000 0-0 .000 0 1 1 1.7 0 Alabama St. 17 0-2 .000 0-1 .000 0-0 .000 2 4 6 2.8 0 vs North Texas 12 0-1 .000 0-1 .000 0-0 .000 0 0 0 2.2 0 at Southern Miss. 9 0-2 .000 0-1 .000 0-0 .000 0 1 1 2.0 0 USC Upstate 13 0-2 .000 0-0 .000 0-0 .000 0 0 1 1 1 1 Jacksonville St. 4 0-1 .000 0-0<</td> <td>AUM * 19 4-8 .500 0-1 .000 0-0 .000 0 3 3 3.0 0 1 Central Ark. * 18 0-2 .000 0-2 .000 2-2 1.000 0 1 1 2.0 2 0 at Troy 10 0-3 .000 0-3 .000 0-0 .000 0 1 1 2.0 2 0 Alabama St. 17 0-2 .000 0-0 .000 0-0 .000 2 4 6 2.8 0 0 Alabama St. 17 0-2 .000 0-1 .000 0-0 .000 2 4 6 2.8 0 0 vs North Texas 12 0-1 .000 0-1 .000 0-0 .000 0 0 0 2.2 0 0 us Southern Miss. 9 0-2 .000 0-1 .000 0-0 .000 0 1 1 1 0 0</td> <td>AUM * 19 4.8 .500 0.1 .000 0.0 .000 0 3 3 3.0 0 1 2 Central Ark. * 18 0.2 .000 0.2 .000 2.2 1.000 0 1 1 2.0 2 0 2 at Troy 10 0.3 .000 0.3 .000 0.0 1 1 1 2.0 2 0 2 at Troy 10 0.3 .000 0.4 .000 0.0 1 1 1.7 0 0 1 Alabama St. 17 0.2 .000 0.0 .000 0.0 .000 2 4 6 2.8 0 0 0 vs North Texas 12 0.1 .000 0.1 .000 0.0 .000 0 0 0 2.2 0 0 2 4 6 2.8 0 0 0 1 1 2.0 0 0 2 0 2 0 <</td> <td>AUM * 19 4.8 .500 0.1 .000 0.0 .000 0 3 3 3.0 0 1 2 0 Central Ark. * 18 0.2 .000 0.2 .000 2.2 1.000 0 1 1 2.0 2 0 2 0 at Troy 10 0.3 .000 0.3 .000 0.0 1 1 1.7 0 0 1 0 Alabama St. 17 0.2 .000 0.4 .000 0.0 .000 2 4 6 2.8 0</td> <td>AUM * 19 4.8 .500 0.1 .000 0.0 .000 0 3 3 3.0 0 1 2 0 1 Central Ark. * 18 0.2 .000 0.2 .000 2.2 1.000 0 1 1 2.0 2 0 2 0 0 at Troy 10 0.3 .000 0.3 .000 0.0 .000 0 1 1 1.7 0 0 1 0 0 Alabama St. 17 0.2 .000 0.4 .000 0.0 .000 2 4 6 2.8 0<!--</td--><td>AUM * 19 4.8 .500 0.1 .000 0.0 .000 0 3 3 3.0 0 1 2 0 1 8 Central Ark. * 18 0.2 .000 0.2 .000 2.2 1.000 0 1 1 2.0 2 0 2 0 0 2 at Troy 10 0.3 .000 0.3 .000 0.0 1 1 1.7 0 0 1 0<</td></td>	AUM * 19 4-8 .500 0-1 .000 0-0 .000 0 3 3 Central Ark. * 18 0-2 .000 0-2 .000 2-2 1.000 0 1 1 at Troy 10 0-3 .000 0-3 .000 0-0 .000 0 1 1 Alabama St. 17 0-2 .000 0-1 .000 0-0 .000 2 4 6 vs North Texas 12 0-1 .000 0-1 .000 0-0 .000 0 0 0 0 0 at Southern Miss. 9 0-2 .000 0-1 .000 0-0 .000 0 1 1 USC Upstate 13 0-2 .000 0-0 .000 0-0 .000 0 0 0 1 Jacksonville St. 4 0-1 .000 0-0 .000 0-0 .000 0 0 0 0 0 at Alabama 5	AUM * 19 4-8 .500 0-1 .000 0-0 .000 0 3 3 3.0 Central Ark. * 18 0-2 .000 0-2 .000 2-2 1.000 0 1 1 2.0 at Troy 10 0-3 .000 0-3 .000 0-3 .000 0-0 .000 0 1 1 2.0 Alabama St. 17 0-2 .000 0-0 .000 0-0 .000 2 4 6 2.8 vs North Texas 12 0-1 .000 0-1 .000 0-0 .000 0 0 0 2.2 4 6 2.8 vs North Texas 12 0-1 .000 0-1 .000 0-0 .000 0 0 0 2.2 at Southern Miss. 9 0-2 .000 0-1 .000 0-0 .000 0 1 1 2.0 USC Upstate 13 0-2 .000 0-0 .000 0.00	AUM * 19 4.8 .500 0.1 .000 0.0 .000 0 3 3 3.0 0 Central Ark. * 18 0-2 .000 0-2 .000 2.2 1.000 0 1 1 2.0 2 at Troy 10 0-3 .000 0-3 .000 0-0 .000 0 1 1 1.7 0 Alabama St. 17 0-2 .000 0-1 .000 0-0 .000 2 4 6 2.8 0 vs North Texas 12 0-1 .000 0-1 .000 0-0 .000 0 0 0 2.2 0 at Southern Miss. 9 0-2 .000 0-1 .000 0-0 .000 0 1 1 2.0 0 USC Upstate 13 0-2 .000 0-0 .000 0-0 .000 0 0 1 1 1 1 Jacksonville St. 4 0-1 .000 0-0<	AUM * 19 4-8 .500 0-1 .000 0-0 .000 0 3 3 3.0 0 1 Central Ark. * 18 0-2 .000 0-2 .000 2-2 1.000 0 1 1 2.0 2 0 at Troy 10 0-3 .000 0-3 .000 0-0 .000 0 1 1 2.0 2 0 Alabama St. 17 0-2 .000 0-0 .000 0-0 .000 2 4 6 2.8 0 0 Alabama St. 17 0-2 .000 0-1 .000 0-0 .000 2 4 6 2.8 0 0 vs North Texas 12 0-1 .000 0-1 .000 0-0 .000 0 0 0 2.2 0 0 us Southern Miss. 9 0-2 .000 0-1 .000 0-0 .000 0 1 1 1 0 0	AUM * 19 4.8 .500 0.1 .000 0.0 .000 0 3 3 3.0 0 1 2 Central Ark. * 18 0.2 .000 0.2 .000 2.2 1.000 0 1 1 2.0 2 0 2 at Troy 10 0.3 .000 0.3 .000 0.0 1 1 1 2.0 2 0 2 at Troy 10 0.3 .000 0.4 .000 0.0 1 1 1.7 0 0 1 Alabama St. 17 0.2 .000 0.0 .000 0.0 .000 2 4 6 2.8 0 0 0 vs North Texas 12 0.1 .000 0.1 .000 0.0 .000 0 0 0 2.2 0 0 2 4 6 2.8 0 0 0 1 1 2.0 0 0 2 0 2 0 <	AUM * 19 4.8 .500 0.1 .000 0.0 .000 0 3 3 3.0 0 1 2 0 Central Ark. * 18 0.2 .000 0.2 .000 2.2 1.000 0 1 1 2.0 2 0 2 0 at Troy 10 0.3 .000 0.3 .000 0.0 1 1 1.7 0 0 1 0 Alabama St. 17 0.2 .000 0.4 .000 0.0 .000 2 4 6 2.8 0	AUM * 19 4.8 .500 0.1 .000 0.0 .000 0 3 3 3.0 0 1 2 0 1 Central Ark. * 18 0.2 .000 0.2 .000 2.2 1.000 0 1 1 2.0 2 0 2 0 0 at Troy 10 0.3 .000 0.3 .000 0.0 .000 0 1 1 1.7 0 0 1 0 0 Alabama St. 17 0.2 .000 0.4 .000 0.0 .000 2 4 6 2.8 0 </td <td>AUM * 19 4.8 .500 0.1 .000 0.0 .000 0 3 3 3.0 0 1 2 0 1 8 Central Ark. * 18 0.2 .000 0.2 .000 2.2 1.000 0 1 1 2.0 2 0 2 0 0 2 at Troy 10 0.3 .000 0.3 .000 0.0 1 1 1.7 0 0 1 0<</td>	AUM * 19 4.8 .500 0.1 .000 0.0 .000 0 3 3 3.0 0 1 2 0 1 8 Central Ark. * 18 0.2 .000 0.2 .000 2.2 1.000 0 1 1 2.0 2 0 2 0 0 2 at Troy 10 0.3 .000 0.3 .000 0.0 1 1 1.7 0 0 1 0<

CATEGORY	STAT	DATE	OPPONENT
Points	11	12/21/22	Northern Colo.
Field Goals Made	4 (tie)	11/06/23	AUM
Field Goal Attempts	11	01/26/23	Furman
3-Point Field Goals Made	3	01/26/23	Furman
3-Point Field Goal Attempts	9	01/26/23	Furman
Free Throws Made	2 (tie)	11/11/23	Central Arkansas
Free Throw Attempts	3	11/26/22	at UCF
Rebounds	6 (tie)	11/18/23	Alabama State
Assists	4	11/22/22	Talladega
Blocks	1	01/05/23	Western Caro.
Steals	3	12/21/22	Northern Colo.





+ Junior (2022-23): Appeared in 16 games, all off the bench... Averaged 1.8 per game, 2.6 rebounds per game and 0.4 assists... Shot 41% from the floor, 0% from three and 22% from the line... Collected three steals and two blocks... Scored a season-high six points at Furman on 2/25.


- + Sophomore (2021-22): Appeared in 22 games, all off the bench... Averaged 2.7 points while averaging 1.3 rebounds and 0.2 assist per game... Scored a season-best nine points at Iowa (11/11/21) and against Montevallo (11/14/2)... Pulled down five rebounds at Ole Miss (12/17/21)... Tallied two assists at Southern Miss (11/20/21).
- + Freshman (2020-21): Helped guide the Bulldogs to their second consecutive Southern Conference Regular Season Championship with an 11-2 record... Played in 12 games for the Bulldogs...Averaged 2.1 points and 2.9 rebounds per game in 10.1 minutes on the floor...Scored a career high six points twice versus Chattanooga and UNC-Greensboro.



2023-24 GAME-BY-GAME

DATE	OPPONENT	GS MIN	FGM//	%	3FG/A	%	FTM/A	%	OFF	DEF	TOT	AVG	PF	AST	T/O	BLK	STL	PTS	AVG
11/06/23	AUM	11	3-3	1.000	0-0	.000	0-0	.000	1	2	3	3.0	0	0	0	2	1	6	6.0
11/11/23	Central Ark.	14	0-0	.000	0-0	.000	2-4	.500	2	2	4	3.5	1	0	1	0	0	2	4.0
11/14/23	at Troy	20	4-4	1.000	0-0	.000	3-4	.750	2	6	8	5.0	2	1	0	0	1	11	6.3
11/18/23	Alabama St.	13	2-4	.500	0-0	.000	0-0	.000	2	4	6	5.3	4	0	4	0	0	4	5.8
11/24/23	vs North Texas	10	1-2	.500	0-0	.000	0-0	.000	0	2	2	4.6	4	0	2	0	1	2	5.0
11/25/23	at Southern Miss	. 15	1-6	.167	0-0	.000	2-2	1.000	3	4	7	5.0	2	1	0	1	0	4	4.8
11/30/23	USC Upstate	8	0-0	.000	0-0	.000	0-0	.000	0	0	0	4.3	1	0	0	0	0	0	4.1
12/03/23	Jacksonville St.	2	0-0	.000	0-0	.000	0-0	.000	0	0	0	3.8	1	0	0	0	0	0	3.6
12/10/23	at Alabama	16	1-4	.250	0-1	.000	0-0	.000	1	2	3	3.7	3	0	1	0	1	2	3.4
12/13/23	LaGrange	18	3-7	.429	0-1	.000	0-1	.000	3	2	5	3.8	2	0	2	0	3	6	3.7
Total		127	15-30	.500	0-2	.000	7-11	.636	14	24	38	3.8	20	2	10	3	7	37	3.7

CATEGORY	STAT	DATE	OPPONENT
Points	13	01/04/21	Birmingham-So.
Field Goals Made	6	01/04/21	Birmingham-So.
Field Goal Attempts	9	11/11/21	at Iowa
3-Point Field Goals Made	1	11/14/21	Montevallo
3-Point Field Goal Attempts	2	12/12/21	UAB
Free Throws Made	3 (tie)	11/14/23	at Troy
Free Throw Attempts	4 (tie)	11/14/23	at Troy
Rebounds	8 (tie)	11/14/23	at Troy
Assists	3	11/22/22	Talladega
Blocks	3	02/06/21	UNC Greensboro
Steals	3 (tie)	12/13/23	LaGrange





- + Junior (2022-23): Appeared in 21 games, all off the bench... Averaged 3.5 points per game, 2.4 rebounds per game and 0.5 assists per game... Shot 36% from the floor, 24% from three and 40% from the line... Collected 10 steals and one block.... Scored a season-high 10 points at UCF on 11/26 and at Western Carolina on 2/4... Made her Bulldog debut in the season opener against Troy on 11/7.
- + Evansville (2020-22): Appeared in 14 games, all off the bench for Evansville during the 2021-22 season... Averaged 1.3 points per game while averaging 0.7 rebounds and 0.1 assist per game... Had a season-best five points against Illinois State (1/9/22)... Appeared in 23 games, starting 9 for Evansville during the 2020-21 season... Averaged 6.3 points per game while averaging 3.6 rebounds per game and 0.7 steals per game... Scored a career-best 17 against Bradley (1/15/21)... Grabbed a career-best seven rebounds on four different occasions; most recently at Valparaiso (2/29/21).



EUEJ	- L 4 UAM		UT-	CAN																
DATE	OPPONENT	GS	MIN	FGM/A	%	3FG/A	%	FTM/A	%	OFF	DEF	TOT	AVG	PF	AST	T/O	BLK	STL	PTS	AVG
11/06/23	AUM		9	0-1	.000.	0-0	.000	1-2	.500	0	1	1	1.0	2	0	0	0	0	1	1.0
11/11/23	Central Ark.		3	0-0	.000.	0-0	.000	0-0	.000	0	0	0	0.5	0	0	0	0	1	0	0.5
11/14/23	at Troy		7	0-2	.000.	0-2	.000	0-0	.000	0	3	3	1.3	1	0	1	0	0	0	0.3
11/18/23	Alabama St.		12	1-4	.250	1-2	.500	4-4	1.000	0	1	1	1.3	1	0	2	0	0	7	2.0
11/24/23	vs North Texas		8	0-3	.000.	0-0	.000	0-0	.000	1	1	2	1.4	1	1	0	0	0	0	1.6
11/25/23	at Southern Miss	5.	9	2-3	.667	0-1	.000	0-0	.000	0	1	1	1.3	1	0	1	0	0	4	2.0
11/30/23	USC Upstate		6	0-2	.000.	0-1	.000	0-0	.000	0	0	0	1.1	1	0	0	0	0	0	1.7
12/10/23	at Alabama		5	0-0	.000.	0-0	.000	0-0	.000	1	2	3	1.4	1	0	1	0	0	0	1.5
12/13/23	LaGrange		11	1-4	.250	1-1	1.000	0-0	.000	0	3	3	1.6	0	0	0	0	1	3	1.7
Total			70	4-19	.211	2-7	.286	5-6	.833	2	12	14	1.6	8	1	5	0	2	15	1.7

CARFER HIGHS

STAT	DATE	OPPONENT
17*	01/15/21	Bradley
7*	01/15/21	Bradley
12	02/11/23	Chattanooga
2	11/26/22	at UCF
7	11/26/22	at UCF
4	11/18/23	Alabama State
4 (tie)	11/18/23	Alabama State
7	11/20/22	Miles
3*	01/21/21	at Illinois St.
1*	03/05/22	UNI
3	11/17/22	at Alabama A&M
	17* 7* 12 2 7 4 4 (tie) 7 3*	17* 01/15/21 7* 01/15/21 12 02/11/23 2 11/26/22 7 11/26/22 4 11/18/23 4 (tie) 11/18/23 7 11/20/22 3* 01/21/21 1* 03/05/22

* at Evansville





+ RS-Freshman (2022-23): Appeared in 29 games, all off the bench... Averaged 3.9 points per game, 2.9 rebounds per game and 0.0 assist per game... Shot 52% from the floor and 62% from the line... Collected nine steals and 25 blocks... Scored a season-high 12 points against Talladega on 11/22 and Birmingham-Southern on 12/30... Made her Bulldog debut in the season opener against Troy on 11/7.

+ Freshman (2021-22): Redshirted.

+ Vanderbilt (2020-21): Saw action in all eight games of her first collegiate season, making one start in the finale at Kentucky... Averaged 13.0 minutes played per game...Finished the season with 31 rebounds, 16 points, nine blocks and one steal...Posted a season-high six points with seven rebounds in the opener at Little Rock (Dec. 5)...Pulled down a season-high nine rebounds in the SEC opener against Alabama (Jan. 10) and had eight in the nonconference finale against Gardner-Webb (Dec. 20).

2023-24 GAME-BY-GAME

		_																		
DATE	OPPONENT	GS	MIN	FGM/A	%	3FG/A	%	FTM/A	%	OFF	DEF	TOT	AVG	PF	AST	T/0	BLK	STL	PTS	AVG
11/06/23	AUM	*	24	7-13	.538	0-0	.000	2-2	1.000	1	4	5	5.0	0	0	2	3	1	16	16.0
11/11/23	Central Ark.	*	24	1-5	.200	0-0	.000	5-10	.500	1	6	7	6.0	4	1	2	4	0	7	11.5
11/14/23	at Troy	*	15	0-3	.000	0-0	.000	0-2	.000	0	6	6	6.0	4	0	3	1	0	0	7.7
11/18/23	Alabama St.	*	20	3-10	.300	0-0	.000	3-5	.600	5	1	6	6.0	1	1	1	1	0	9	8.0
11/24/23	vs North Texas	*	22	3-8	.375	0-0	.000	3-7	.429	4	11	15	7.8	4	1	3	4	0	9	8.2
11/25/23	at Southern Mis	s.*	21	2-2	1.000	0-0	.000	1-2	.500	1	4	5	7.3	3	0	0	3	0	5	7.7
11/30/23	USC Upstate	*	32	4-9	.444	0-0	.000	3-7	.429	4	4	8	7.4	1	1	1	3	0	11	8.1
12/03/23	Jacksonville St.	*	34	4-9	.444	0-0	.000	1-2	.500	3	15	18	8.8	1	0	1	4	0	9	8.3
12/10/23	at Alabama	*	24	1-4	.250	0-0	.000	1-4	.250	5	5	10	8.9	3	0	2	2	0	3	7.7
12/13/23	LaGrange	*	16	3-5	.600	0-0	.000	3-4	.750	3	4	7	8.7	2	0	2	4	1	9	7.8
Total			232	28-68	.412	0-0	.000	22-45	.489	27	60	87	8.7	23	4	17	29	2	78	7.8

UANEEN IIIU			
CATEGORY	STAT	DATE	OPPONENT
Points	16	11/06/23	AUM
Field Goals Made	7	11/06/23	AUM
Field Goal Attempts	13	11/06/23	AUM
3-Point Field Goals Made	0	12/10/22	at Nebraska
3-Point Field Goal Attempts	0	12/10/22	at Nebraska
Free Throws Made	5	11/11/23	Central Arkansas
Free Throw Attempts	10	11/11/23	Central Arkansas
Rebounds	18	12/3/23	Jacksonville State
Assists	1 (tie)	11/30/23	USC Upstate
Blocks	6	01/26/23	Furman
Steals	1 (tie)	12/13/23	LaGrange











2023-24 Samford Women's Basketball Combined Team Statistics All games

Page 1/1 as of Dec 15, 2023

Game Records					Score by Periods									
Record	Overall	Home	Away	Neutral	Team	1st	2nd	3rd	4th	ОТ	тот			
ALL GAMES	7-3	6-0	1-2	0-1		177	128		161	0	606			
CONFERENCE	0-0	0-0	0-0	0-0	Samford	1//				0				
NON-CONFERENCE	7-3	6-0	1-2	0-1	Opponents	127	122	149	167	0	565			

Team Box Score

	Disver	Player				l I	3-Poi	3-Point		F-Throw		Rebounds										
NO.	Player	GP-GS	MIN	AVG	FG-FGA	FG%	3FG-3FGA	3FG%	FT-FTA	FT%	OFF	DEF	тот	AVG	PF	DQ	Α	то	BLK	STL	PTS	AVG
3	MARCHBANKS, Masyn	10-10	265:35	26.6	38-94	.404	22-47	.468	16-18	.889	4	31	35	3.5	16	0	15	27	1	11	114	11.4
5	HEIDGER, Carly	10-8	258:29	25.8	34-72	.472	8-22	.364	14-19	.737	9	40	49	4.9	20	0	16	13	8	10	90	9.0
1	PRITCHARD, Lexie	10-10	283:39	28.4	31-72	.431	1-17	.059	25-37	.676	1	23	24	2.4	12	0	43	27	0	3	88	8.8
12	STETSON, Sadie	10-10	290:17	29.0	29-66	.439	21-46	.457	1-2	.500	4	20	24	2.4	16	0	16	17	1	20	80	8.0
44	BOWMAN, Emily	10-10	231:59	23.2	28-68	.412	0-0	.000	22-45	.489	27	60	87	8.7	23	0	4	17	29	2	78	7.8
4	LANGHAM, Kennedy	10-0	198:11	19.8	15-50	.300	1-14	.071	23-37	.622	4	17	21	2.1	14	0	12	13	0	8	54	5.4
32	NELSON, Kiersten	10-0	128:43	12.9	15-30	.500	0-2	.000	7-11	.636	14	24	38	3.8	20	0	2	10	3	7	37	3.7
11	WALDON, Alonya	5-0	30:46	6.2	5-10	.500	2-4	.500	5-8	.625	2	4	6	1.2	2	0	3	4	0	1	17	3.4
10	BLANKENSHIP, Aubrey	9-0	70:29	7.8	7-21	.333	3-10	.300	4-5	.800	3	5	8	0.9	6	0	1	4	0	2	21	2.3
33	STEPHENS, Rylie	9-0	71:53	8.0	4-19	.211	2-7	.286	5-6	.833	2	12	14	1.6	8	0	1	5	0	2	15	1.7
20	TARPLEY, Alyssa	10-2	118:13	11.8	4-23	.174	0-9	.000	2-4	.500	3	11	14	1.4	4	0	1	9	0	2	10	1.0
2	KNIGHT, Jada	6-0	51:45	8.6	0-3	.000	0-2	.000	2-4	.500	0	7	7	1.2	1	0	7	6	0	0	2	0.3
Теа	im										21	28	49					6				
Tot	al	10	2000		210-528	.398	60-180	.333	126-196	.643	94	282	376	37.6	142	0	121	158	42	68	606	60.6
Op	ponents	10	2000		221-603	.367	47-184	.255	76-112	.679	117	255	372	37.2	180	2	112	153	29	67	565	56.5

Team Statistics

	SU	OPP
Scoring	606	565
Points per game	60.6	56.5
Scoring margin	+4.1	-
Field goals-att	210-528	221-603
Field goal pct	.398	.367
3 point fg-att	60-180	47-184
3-point FG pct	.333	.255
3-pt FG made per game	6.0	4.7
Free throws-att	126-196	76-112
Free throw pct	.643	.679
F-Throws made per game	12.6	7.6
Rebounds	376	372
Rebounds per game	37.6	37.2
Rebounding margin	+0.4	-
Assists	121	112
Assists per game	12.1	11.2
Turnovers	158	153
Turnovers per game	15.8	15.3
Turnover margin	-0.5	-
Assist/turnover ratio	0.8	0.7
Steals	68	67
Steals per game	6.8	6.7
Blocks	42	29
Blocks per game	4.2	2.9
Winning streak	1	-
Home win streak	6	-
Attendance	3304	5345
Home games-Avg/Game	6-551	3-1782
Neutral site-Avg/Game	-	1-1366

Team Results Date Opponent Score Att. 11/06/2023 W 78-51 1621 AUM 11/11/2023 W Central Ark. 65-62 306 11/14/2023 W 65-61 1721 at Troy 11/18/2023 Alabama St. W 69-47 303 11/24/2023 vs North Texas 59-71 1366 L 11/25/2023 1489 at Southern Miss. L 33-51 11/30/2023 USC Upstate W 57-52 471 Jacksonville St. 12/03/2023 W 65-51 339 12/10/2023 at Alabama L 39-69 2135 W 12/13/2023 LaGrange 76-50 264

