





	RAZORI	BACK	7		<u>www.Ar</u>	ka	nsas	Razo	Γ
				-24	SCHEDULE /	R	SULT	S	ı
	DATE .					TV SEC +	RESULT	93 59	-
			Bud		ALCORN STATE rena - Nolan Richardson Court	Vic	deo • Live Stat	s • Final Boo	k
	Nov. 10 Fayettevill	iīi le, Ark.		4 Walton A	GARDNER-WEBB rena - Nolan Richardson Court	SEC +	W deo • Live Stat	86 68 s • Final Book	-
	Nov. 13 Fayettevill	Mon le, Ark.		4 Walton A	OLD DOMINION rena - Nolan Richardson Court	SEC +	W deo • Live Stat	86 7 7 s • Final Book	k
	Nov. 17	Fri		4 Walton A	UNC GREENSBORO rena - Nolan Richardson Court	SEC +	deo • Live Stat	L 72 78	_
	rayetteviii	ic, Ain.		BAD B	OY MOWERS BATTLE 4 A	TLANT	S	3 - I Illai Dool	Ì
	Nov. 22 Paradise I	Wed sland, B			vs Stanford rial Arena	ESPNU Vio	20T W deo • Live Stat		1
	Nov. 23	Thurs	20/F	RV RV/RV	vs Memphis	ESPN	(Li C(L 79 84	1
	Nov. 24	Fri			vs North Carolina	ESPN2	deo • Live Stat	L 72 87	- 1
r.	Paradise I.	sland, B Wed		as Impe N 7/7	rial Arena DUKE	ESPN	<u>deo • Live Stat</u> W	<u>s • Final Bool</u> 80 7 5	<u>k</u>
	Fayettevill	le, Ark.	Bud	Walton A	rena - Nolan Richardson Court	Vic	deo • Live Stat		- '
	Dec. 4 Fayettevill	Mon le, Ark.		 Walton A	FURMAN rena - Nolan Richardson Court	SEC +	w deo • Live Stat	97 83 s • Final Book	•
	Dec. 9 Tulsa, Okl	Sat a. B01		_	VS Oklahoma RIMSON & GARDINAL GLASSIC	ESPN2	deo • Live Stat	L 70 79 Is • Final Book	
	Dec. 16	Sat	-		VS LIPSCOMB is Bank Arena	SEC +	deo • Live Stat	5:00 pm	k
	Dec. 21	Thurs	s -/-		ABILENE CHRISTIAN	SEC Ne	etwork	6:00 pm	
	Dec. 30	e, Ark. Sat			rena - Nolan Richardson Court UNC WILMINGTON	SEC No	<u>deo • Live Stat</u> e twork	4:00 pm	_
	Fayettevill Jan. 6	le, Ark. Sat		Walton A 	rena - Nolan Richardson Court AUBURN *	ESPN2	deo • Live Stat	s • Final Book 1:00 pm	<u>k</u> .
	Fayettevill Jan. 10	le, Ark. Wed		Walton A	rena - Nolan Richardson Court at Georgia *	ESPN2	deo • Live Stat		<u>k</u>
	Athens, G	a. Ste	gema	n Coliseu	ım	Vic	deo • Live Stat	s • Final Boo	<u>k</u>
		Sat Fla. Exa	ctech A		hen C. O'Connell Center - Billy Donovan C	ESPN ourt <u>Vi</u>	deo • Live Stat	3:00 pm s • Final Book	<u>k</u>
	Jan. 16 Fayettevill	Tues le, Ark.	<u> </u>	 Walton A	TEXAS A&M * rena - Nolan Richardson Court		e twork 8: (<u>deo • Live Stat</u>	<mark>00 pm</mark> <u>s • Final Bool</u>	<u>k</u> .
	Jan. 20 Fayettevill	Sat le, Ark.	- Bud		SOUTH CAROLINA * rena - Nolan Richardson Court	SEC No	e <mark>twork</mark> deo • Live Stat	Noon s • Final Book	k
	Jan. 24	Wed	-		at Ole Miss * Black Pavilion at Ole Miss	ESPN/		8:00 pm	•
	Jan. 27	Sat	-		KENTUCKY *	ESPN		5:00 pm	
	Jan. 31	Wed	-		rena - Nolan Richardson Court at Missouri *	SEC No	<u>deo • Live Stat</u> etwork	7:30 pm	•
	Feb. 3	, Mo. Sat		u Arena 	at LSU *	ESPN/2	<u>deo • Live Stat</u> 2	<u>s • Final Bool</u> 11:00 am	<u>k</u>
	Baton Rouge Feb. 10	e, La. Po Sat		avich Asse	nbly Center - Dale Brown/Sue Gunter Co GEORGIA *		deo • <u>Live Stat</u> etwork	s • Final Book 5:00 pm	<u>k</u> .
			Bud	Walton A	rena - Nolan Richardson Court TENNESSEE *		deo • Live Stat	s • Final Boo	<u>k</u>
	Fayettevill	le, Ark.	Bud	 Walton A	rena - Nolan Richardson Court	Vic	deo • Live Stat		<u>k</u>
	Feb. 17 Starkville	Sat , Miss.	Hun		liseum	ESPN/2	Z deo • Live Stat	1:00 pm <u>s • Final Bool</u>	<u>k</u>
	Feb. 20 Bryan-Co	Tues llege St		 Texas	at Texas A&M * Reed Arena	ESPN Vid	deo • Live Stat	1:00 pm s • Final Book	<u>[</u>
	Feb. 24	Sat	-		MISSOURI * rena - Nolan Richardson Court	ESPN/		11:00 am	- k
	Feb. 27	Tues	/-		VANDERBILT * rena - Nolan Richardson Court	SEC No	etwork	8:00 pm	_ !
	Mar. 2	Sat	-		at Kentucky *	CBS	deo • Live Stat	12:30 pm	2
	Lexington, Mar. 6	. Ky. R Wed		rena at C 	entral Bank Center - Cawood's Co LSU *		<u>deo • Live Stat</u> etwork	<u>s • Final Bool</u> 6:00 pm	<u>k</u>
	Fayettevill Mar. 9	le, Ark. Sat		Walton A	rena - Nolan Richardson Court at Alabama *	ESPN	deo • Live Stat	<u>s • Final Bool</u> 11:00 am	<u>k</u>
	Tuscaloos						deo • <u>Live Stat</u>		<u>k</u> !
	Mar. 13-17				SEC TOURNAMENT				
	Nashville,	Tenn.			rena Tournament 1st & 2nd		deo • Live Stat	s • Final Boo	k ·
	Mar. 21 &				Charlotte • Omaha Pittsb	urgh • :	Spokane	muhia	
	Mar. 22 &	24			Brooklyn • Indianapolis S NCAA REGIONALS	dit Lak(e city • Mei	IIPNIS	•
	Mar. 28 &				EAST: Boston • WEST: Los				١.
	Mar. 29 &	31			SOUTH: Dallas • MIDWEST:	vetroil			

Dec. 16, 2023 • Saturday • 5:00 pm (CT) • North Little Rock, Ark. • Simmons Bank Arena (18,000)

ARKANSAS RAZORBACKS

OVERALL 6-4 Eric Musselman (San Diego '87) 0-0 at UA: 101-46 (5th yr)

Collegiate: 211-80 (9th yr)

OVERALL

LIPSCOMB BISONS

7-5 Lennie Acuff (Shortei 0-0 at LU: 72-65 (5th yr) Lennie Acuff (Shorter College '88)

Career: 627-390 (34th vr)

TV: SEC PLUS Brett Dolan (PxP) Kikko Haydar (Analyst) **Watch ESPN** RADIO: Learfield Razorback Sports Network Chuck Barrett (PxP) Matt Zimmerman (Analyst)

Arkansas Gameday App SATELLITE RADIO: Sirius: 161 || XM: 190 SXM App/Online Channel <u>961</u>

MORE: Oklahoma Live Stats • Arkansas Media Guide

The Series

- This will be the third meeting between Arkansas and Lipscomb with the Razorbacks winning the previous two encounters.
- The first meeting was 19 years ago almost to the day on Dec. 20, 2004 in Bud Walton Arena. Arkansas won, 83-54, thanks to four Hogs in double figures including Jonathon Modica (16), Darian Townes (15), Olu Famutimi (15) and Ronnie Brewer (13). Stats across the board were pretty even except to key areas. Arkansas shot53.5% from the field compared to 36.4% by the Bisons and Lipscomb committed 21 turnovers with just eight Razorback steals
- The last meeting came in Coach Musselman's second year on Dec. 5, 2020 in Bud Walton Arena. The Razorbacks won 86-50 as Moses moody had 18 points (7-of-8 FG) and eight rebounds in just 24 minutes played. Once again, Arkansas had a better shooting percentage - 50% to 25.4% (15-of-59) – and Lipscomb was just 15-of27 (55.6%) at the line. Ahsan Asadullah led the Bisons with just 10 points.

Arkansas in North Little Rock

- · Arkansas is 17-10 all-time in North Little Rock and 13-10 Simmons Bank
- The arena in North Little Rock opened for the 1999-00 season but Arkansas did play in the city four times in the early history of the program, including the sixth game ever on Dec 31, 1923 versus North Little Rock HS.
- The Razorbacks have played in NLR in 21 of the last 22 years with a 20-year streak of playing in North Little Rock snapped in Dec. 2020 due to COVID. The only other year Arkansas did not play in NLR was the 2000-01 season. Arkansas is 79-21 when playing across the river in Little Rock, but have not

played there since Dec. 30, 1992. **ARK IN NORTH LITTLE ROCK:** at Simmons Bank Arena

Razorbacks in Simmons Bank Arena

•									
G/GS	FG	3PT	FT	REB	Α	T0	BLK	S	PTS
*/-	3-9	1-2	0-0	3-4 = 7	3	1	0	5	7
/	3-11	0-1	3-3	1-3 = 4	4	1	0	1	9
G/GS	FG	3PT	FT	REB	Α	T0	BLK	S	PTS
/	3-5	0-0	0-0	0-2 = 3	2	2	1	2	6
G/GS	FG	3PT	FT	REB	Α	T0	BLK	S	PTS
*/-	2-4	0-0	2-4	0-2 = 2	1	1	1	0	6
G/GS	FG	3PT	FT	REB	Α	T0	BLK	S	PTS
*/-	0-0	0-0	0-0	0-1 = 1	0	0	0	0	0
	*/- */* G/GS */* G/GS */- G/GS	*/- 3-9 */* 3-11 G/GS FG */* 3-5 G/GS FG */- 2-4 G/GS FG	*/- 3-9 1-2 */* 3-11 0-1 G/GS FG 3PT */* 3-5 0-0 G/GS FG 3PT */- 2-4 0-0 G/GS FG 3PT	*/- 3-9 1-2 0-0 */* 3-11 0-1 3-3 G/GS FG 3PT FT */* 3-5 0-0 0-0 G/GS FG 3PT FT */- 2-4 0-0 2-4 G/GS FG 3PT FT	*/- 3-9 1-2 0-0 3-4 = 7 */* 3-11 0-1 3-3 1-3 = 4 G/GS FG 3PT FT REB */* 3-5 0-0 0-0 0-2 = 3 G/GS FG 3PT FT REB */- 2-4 0-0 2-4 0-2 = 2 G/GS FG 3PT FT REB	*/- 3-9 1-2 0-0 3-4 = 7 3 */* 3-11 0-1 3-3 1-3 = 4 4 G/GS FG 3PT FT REB A */* 3-5 0-0 0-0 0-2 = 3 2 G/GS FG 3PT FT REB A */- 2-4 0-0 2-4 0-2 = 2 1 G/GS FG 3PT FT REB A	*/- 3-9 1-2 0-0 3-4 = 7 3 1 */* 3-11 0-1 3-3 1-3 = 4 4 1 G/GS FG 3PT FT REB A TO */* 3-5 0-0 0-0 0-2 = 3 2 2 G/GS FG 3PT FT REB A TO */- 2-4 0-0 2-4 0-2 = 2 1 1 G/GS FG 3PT FT REB A TO	*/- 3-9 1-2 0-0 3-4 = 7 3 1 0 */* 3-11 0-1 3-3 1-3 = 4 4 1 0 G/GS FG 3PT FT REB A TO BLK */* 3-5 0-0 0-0 0-2 = 3 2 2 1 G/GS FG 3PT FT REB A TO BLK */- 2-4 0-0 2-4 0-2 = 2 1 1 1 G/GS FG 3PT FT REB A TO BLK	*/- 3-9 1-2 0-0 3-4 = 7 3 1 0 5 */* 3-11 0-1 3-3 1-3 = 4 4 1 0 1 G/GS FG 3PT FT REB A TO BLK S */* 3-5 0-0 0-0 0-2 = 3 2 2 1 2 G/GS FG 3PT FT REB A TO BLK S */- 2-4 0-0 2-4 0-2 = 2 1 1 1 0 G/GS FG 3PT FT REB A TO BLK S

What a Difference Three Years Makes

- Despite playing each other just three short years ago, only one player on either roster is still around ... Arkansas senior Davonte Davis.
- Davis, then a freshman, played 15 minutes and was 2-of-2 from the field. In typical Devo fashion, he added three rebounds, an assist and a steal.

After Record Games Nov.; Now Just 3 Games in 21 Days

• Arkansas played a record eight games in November (8 games in 24 days to average 1 game every 3 days).

- · Arkansas will play just six games in the month of December or, more specifically, play six games in 27 days ... 1 game every 4.5 days.
- From its last game versus Oklahoma, Arkansas will only play three games in 21 days (Dec. 16, Dec. 21 and Dec. 30) ... or 1 game every seven days on
- After hosting UNCW on Dec. 30, Arkansas will have another week off before starting its SEC portion of the schedule on Jan. 6, 2024 versus Auburn.

SERIES II	NFO:	
OVERALL	ARK Leads	2-0
Home:	(ARK-OPP)	2-0
Away:	(ARK-OPP)	
Neutral:	(ARK-0PP)	
MACT DE	AENT MEETINA	

MOST RECENT MEETINGS:

12/20/04	W	83-54	Н
12/20/04 12/05/20	W	86-50	H H

1	5 2	3-24 NCAA ST COMPARISON BOLD = Leads Con		L
81.2	57th	Scoring Off.	80.3	73rd
76.4	288th	Scoring Def.	74.9	263rd
+4.8	177th	Scoring Margin	+5.4	166th
.467	106th	FG%	.479	54th
.423	159th	FG% Def.	.432	211th
.340	157th	3PT%	.360	85th
6.9	225th	3PT Made/Gm	9.2	46th
.350	272nd	3PT% Def.	.320	157th
28.4	3rd	FTA/Gm	17.8	256th
.715	156th	FT%	.734	91st
20.3	5th	FT Made/Gm	13.1	219th
37.0	170th	Reb./Gm	34.7	263rd
+2.2	166th	Reb. Margin	-2.9	289th
0.98	248th	A/TO Ratio	1.18	134th
11.8	278th	Assists/Gm	14.3	126th
+0.1	194th	TO Margin	+0.8	165th
12.2	222nd	TO Forced	13.0	161st
12.1	149th	TO/Gm	12.2	162nd
20.9	334th	Fouls/Gm	13.8	15th
7.0	2nd	Blocks/Gm	3.8	131st
6.1	257th	Steals/Gm	6.9	168th

ABOUT ARKANSAS

Location: Fayetteville, Ark. Enrollment: 32,140 Founded: 1871 Colors: Cardinal (PMS 201) and White Nickname: Razorhacks Conference: Southeastern (SEC) Chancellor: Dr. Charles F. Robinson (Houston '87) System Pres.: Dr. Donald R. Bobbitt (Arkansas '80) vice Chancellor/AD: Hunter Yurachek (Guilford '90) Faculty Rep.: Paul Adams (LSU '92) MBB Admin.: Clayton Hamilton (Arkansas '94) Arena (Capacity): Bud Walton Arena (19,2000



. Phoenix, Ariz. Il State Farm Stadium



NCAA FINAL FOUR

SEMIFINALS

CHAMPIONSHIP



ELITE **EIGHTS**

SWEET SIXTEENS AMERICANS

NCAA **50** BERTHS

NBA **DRAFT PICKS**





	HE RAZO	RBACK	S						Wing	Standing	MAX
No.	Name		Pos.	Yr.	Ht.	Wt.	Hometown	High School / Previous School	Span	Reach	Vertical
0	Khalif Battle	KAY-lif	G	Grad. Sr. (2)	6-5	185	Hillside, N.J.	Trenton Catholic / Temple	6' 4.5"	8′ 0′′	39.0"
1	Keyon Menifield Jr.	# Men-EE-field	G	So. (3)	6-1	150	Flint, Mich.	PHHoenix Prep (Ariz.) / Washington	6' 5.5"	8' 0.5"	41.5"
2	Trevon Brazile	Trev-In "Brazil"	F	R-So. (3)	6-10	220	Springfield, Mo.	Kickapoo HS / Missouri	7′ 2.5″	9' 0"	42.5"
3	El Ellis		G	Grad. Sr. (1)	6-3	180	Durham, N.C.	Quality Education Academy / Louisville	6' 4"	8' 0.5"	37.5"
4	Davonte "Devo" Dav	vis	G	Sr. (2)	6-4	185	Jacksonville, Ark.	Jacksonville HS	6' 7''	8′ 2′′	36.5"
5	Joseph Pinion	PIN -yun	G	So. (3)	6-5	190	Morrilton, Ark.	Morrilton HS	6' 6.5"	8′ 3.5″	39.0"
6	Layden Blocker		G	Fr. (4)	6-2	175	Little Rock, Ark.	Sunrise (Kan.) Christian Academy	6' 5.5"	8′ 1″	45.0"
7	Denijay Harris	Duh-nah-SHAY	F	Grad. Sr. (1)	6-7	200	Columbus, Miss.	Columbus HS / Southern Miss	6' 11.5"	8′ 7.5′′	40.5"
8	Chandler Lawson		F	Grad. Sr. (1)	6-8	210	Memphis, Tenn.	Wooddale HS / Memphis	7′ 7″	9' 4"	28.5"
10	Baye Fall	"BAY"	F	Fr. (4)	6-11	200	Dakar, Senegal	Accelerated Schools (Denver)	7′ 5″	9' 4"	34.5"
11	Jalen Graham		F	5th-Yr Sr. (1)	6-10	220	Phoenix, Ariz.	Mountain Pointe HS / Arizona State	7' 2.5"	9' 0"	36.5"
12	Tramon Mark	Truh-Mon	G	Jr. (3)	6-6	185	Dickinson, Texas	Dickinson HS / Houston	6' 8"	8′ 6″	36.0"
15	Makhi Mitchell	Ma- KI	F/C	Sr. (2)	6-10	240	Washington, D.C.	Woodrow Wilson HS / Rhode Island	7' 4"	9′ 0″	38.5"
21	Cade Arbogast		G	Grad. Sr. (1)	6-3	175	Concord, Calif.	De La Salle HS / Lane (Ore.) CC	6' 2.5"	8′ 0′′	29.0"
24	Jeremiah Davenpor	t	G	Grad. Sr. (1)	6-6	215	Cincinnati, Ohio	Hargrave (Va.) Military Acad. / Cincinnati	6' 9.5"	8′ 8″	36.0"
45	Lawson Blake		F	Jr. (2)	6-10	240	Fayetteville, Ark.	Fayetteville HS / Link Year (Mo.) Prep	6' 6.5"	8' 8.5"	31.0"

() - Number in parenthesis indicates total years of eligibility remaining including this season # - scheduled redshirt the 2023-24 season

Head Coach: Eric Musselman (San Diego, 1987)

Assistant Coach: Anthony Ruta (Arizona State, 2012) • pronounced ROO-tah

Assistant Coach: Keith Smart (Indiana, 1995)

Assistant Coach: Michael Musselman (San Diego, 2018) Assistant Coach: Todd Lee (South Dakota, 1986) Assistant Coach: Ronnie Brewer Jr. (Arkansas, 2015)

Director of Internal Operations: Riley Hall (Arkansas, 2016)

 $\textbf{Graduate Assistants:} \ \textbf{Alec Kagan \cdot Jackson Lee \cdot Matthew Musselman \cdot Tony Hall \cdot Austin Howard \cdot Reid Roberts \cdot Jonathan Steelman \cdot Joey White} \ \textbf{Alec Kagan \cdot Joey White} \ \textbf{Alec$

Assistant Dir. of Recruiting & Scouting: Blake Wetherington (Murray State, 2017)
Assistant Director for Basketball Operations: Caleb Cline (South Dakota, 2020)
Special Assistant to the Head Coach: Tommy Abdenour (Utah, 2012)
Coordinator of Creative Content: Ryan Witthoff (Florida State, 2022)
Senior Advisor to the Head Coach: Matt White (Boston Univ., 1993)
Head Athletic Trainer: Matt Townsend (Idaho, 2017)

Head Strength Coach: Dave Richardson (Louisiana-Monroe, 1989)



Khalif BATTLE
ARK: Food, Nutrition & Helath • Temple
'23: Adult & Organizational Devel.



Keyon MENIFIELD Jr.
Communications



Trevon BRAZILE Communications



EI ELLIS ARK: Arts & Sciences Louisville '23: Sport Management



Eric MUSSELMAN Head Coach



Anthony RUTA Assistant Coach



Keith SMART Assistant Coach



Davonte "Devo" DAVIS
Recreation & Sport Management



Joseph PINION Arts & Sciences



Layden BLOCKER
Arts & Sciences



Denijay HARRIS ARK: Arts & Sciences Southern Miss '23: Liberal Studies



Michael MUSSELMAN Assistant Coach



Todd LEE Assistant Coach



Ronnie BREWER Jr. Assistant Coach



Chandler LAWSON

ARK: Educational Studies • Memphis

'23: Interdisciplinary Studies



Baye FALL Arts & Sciences



Jalen GRAHAM Sociology



Tramon MARK Sociology



Riley HALL Dir. of Internal Ops



Blake WETHERINGTON Asst Dir. Scouting/Recruiting



Caleb CLINE Asst Dir. of Ops



Mahki MITCHELL Sociology



Cade ARBOGAST 2nd Degree: Arts & Sciences ARK '23: Communications



Jeremiah DAVENPORT ARK: Arts & Sciences • Cincy '23: Interdisciplinary Studies



Lawson BLAKE Exercise Sciences



Tommy ABDENOUR Special Asst. to the Head Coach



Ryan WITTHOFF Coord. of Creative Content



Matt WHITE Senior Advisor to Head Coach

Most Wins Among SEC/NCAA Since Muss Arrival

· Since Eric Musselman's arrival, Arkansas leads the SEC in overall wins (101), overall home wins (65) and third SEC home wins (27) while ranking 11th in the NCAA in overall wins (101). THRU 12/13/23

OVERALL	WINS	SEC ONL	Y WINS	OVERALL	HOME WINS	SEC HOME WINS			MOST WINS NCAA SINCE MU	ISS @ ARK
ARK	101	BAMA	49	ARK	65	BAMA	29		Gonzaga	129
BAMA	98	UK	49	UK	59	AUB	28		Houston	126
AUB	94	AUB	44	TENN	59	ARK	27		Kansas	120
TENN	94	TENN	44	AUB	57	UK	27		San Diego State	116
UK	89	ARK	41	BAMA	55	TENN	27		Baylor	113
MS ST	85	FLA	38	LSU	55	LSU	24		Liberty	110
A&M	83	A&M	36	MS ST	53	MS ST	23		Arizona	107
LSU	82	MS ST	35	A&M	51	FLA	23		Belmont	106
FLA	76	LSU	34	MIZ	49	A&M	20		UCLA	104
									Duke	104
	Arkansas, Houston, Gonzaga and UCLA are the only four teams								ARKANSAS	101
	to re	ach the N	CAA Swe	eet 16 in ea	ch of the las	st three se	asons		Purdue & Creighton	101

Sharing the Ball

- Arkansas had a total of 19 assists in three games at the Battle 4 Atlantis. In the last two games, Arkansas:
- ^ Had 17 assists (on 26 baskets) versus Duke.
- ^ Had 21 assists (on 37 baskets) versus Furman.
- ^ Only had eight assists (on 20 baskets) versus Oklahoma.
- · In Arkansas' six wins, the Razorbacks have double-digit assists five times and average 15.0/game In Arkansas' four losses, the Razorbacks has no double-digit assist games and average 7.0/game
- In the season opener, Arkansas had 20 assists versus Alcorn State.

1.000 Point Club

- Khalif Battle reached the 1,000-point mark after making his first shot vs Furman a 3-pointer with 16:07 left in the first half.
- **Dayonte Dayis** reached the 1.000-point mark in the Memphis game.
- Jeremiah Davenport reached the 1,000-point mark last season at Cincinnati.
- El Ellis, in his third year of Division I basketball, is just 83 points shy of 1,000 for his career.

Hogs 2nd in the NCAA in Blocked Shots

- Arkansas ranks 2nd in the NCAA in blocked shots (7.0 avg.).
- ^ Arkansas has had at least six blocked shots in seven times this season including three times with double-digit rejections.
- ^ The Hogs had 15 blocked shots in the Gardner-Webb game (5 by Trevon Brazile and 4 by Makhi Mitchell).
- The 15 rejections were the most by an Eric Musselman-coached college team, tying for the third-most in Razorback history and the most by the Razorbacks in 32 years.
- ^ Arkansas recorded 10 blocked shots in the win over Duke (6 by Chandler Lawson).
- ^ Arkansas recorded 10 blocked shots in the win over Furman (3 each by Chandler Lawson and Layden Blocker).
- ^ Brazile added four rejections versus Old Dominion.
- ^ Lawson had five blocked shots versus Stanford.
- Trevon Brazile and Chandler Lawson are tied for 4th in the SEC (61st NCAA) with 17 blocked shots ... They also rank 4th in the SEC (66th NCAA) in blocks per game (1.7).
- Makhi Mitchell is 12th in the SEC with 11 blocked shots.

Hogs Top 5 in the NCAA in Free Throw Attempts; FTA's Are A Muss Must

- · Arkansas has attempted at least 20 free throws in all 10 games this season and made at least 15 in all 10 games.
- ^ Arkansas ranks 3rd in the NCAA (1st in the SEC) in free throw attempts (28.4 avg.).
- ^ Arkansas ranks 5th in the NCAA (2nd in the SEC) in free throws made (20.3 avg.).
- ^ Muss' college teams have ranked among the NCAA top 20 in FTA in each of his first eight years.
- ^ Arkansas led the NCAA in FTA in 2021-22 and Nevada led the NCAA in free throws made (730) in 2015-16.
- · Below are Musselman's teams' ranking in the NCAA (first) and in their respective leagues (second) in the categories:

	'15-16	'16-17	'17-18	'18-19	'19-20	'20-21	'21-22	'22-23	'23-24	
FT Att	2 / 1	13 / 1	16 / 2	16 / 1	8 / 2	5 / 1	1 / 1	17 / 3	3/1	
FT Made	1 / 1	24 / 2	9 / 2	17 / 1	3 / 1	2 / 1	1 / 1	30 / 4	5/2	

INDIVIDUALLY

- · 2016-17 Jordan Caroline: 10th in NCAA in FT Att (251)
- 2017-18 Jordan Caroline: 8th in NCAA in FT Att (251)
- · 2019-20 Mason Jones led the NCAA in free throws made (233) and attempted (282)
- · 2020-21 Moses Moody ranked 2nd in the NCAA in free throws made (151) and attempted (186)
- 2021-22 Four Razorbacks ranked among the SEC top 15 in free throws made
- · 2022-23 Ricky Council IV ranked 11th in the NCAA in FT made and 18th in FT att

Battle's Has Led the Team on Scoring Six Times

• Khalif Battle has led the Razorbacks in scoring six times

THE FIRST FOUR TIMES:

- ^ Scored 21 points each time
- ^ Made five FG each time
- ^ Made three 3-pointers each time ^ Made eight FT each time
- THE FIFTH TIME (vs Furman):
- ^ Scored 25 points
- ^ Made seven FGs
- ^ Made four 3-pointers ^ Made seven FT
- THE SIXTH TIME (vs Oklahoma)
- Scored 13 points
- ^ Made two FGs
- ^ Made one 3-pointer
- ^ Made eight FT
- · He has led his team in scoring 31 times in his collegiate career, has scored 20-plus points 26 times and has scored in double figures 46 times.

Big Men Come up Big vs Oklahoma

- · Arkansas only had eight assists versus Oklahoma two from Makhi Mitchell and two from Jalen Graham,
- · Mitchell added two steals and three blocked shots.
- · Graham added two blocked shots



Suits & Sneakers Gala NWA 2023

- Under the direction of Danyelle Musselman and a goal of \$600,00, the MEN'S BASKETBALL PROGRAM HELPED RAISE \$842,000 for the AMERICAN CANCER SOCIETY (10/13/23).
- It was the third-straight year the Musselmans chaired the event.
- On Jan. 23, 2023, Danyelle Musselman, was presented the St. George Award by the American Cancer Society for her work as a philanthropic leader in the community and for helping raise over one million dollars with the Suits and Sneakers campaign in 2022-23. The St. George Award is one of the highest volunteer honors of the American Cancer Society.

HOGS HELP UNITED WAY

- · Arkansas hosted Purdue for a charity exhibition game on Oct. 28. The game was a sell out despite not part of the 2023-24 Arkansas season ticket package and all fans having to purchase a ticket for the game.
- On Dec. 4, during the Furman game, the athletics department presented a check for \$254,694 to Arkansas 211, part of the United Way, and will help those affected by tornadoes in Arkansas this past spring. Arkansas won the game, 81-77, in overtime versus the Boilermakers







TOP 100 GBB PLAYERS #61 TREVON BRAZILE #90 TRAMON MARK #93 DAVONTE DAVIS

PLAYER MISCELLANEOUS STATS

- Indicates played in some games but redshirted that season

LED HIS T	EAM IN	SCORI	NG (INC	LUDES T	TES)	
Player	19-20	20-21	21-22	22-23	23-24	Career
Battle	0	5	6 *	15	6	32
Brazile	•	-	0	2 *	0	2
Davenport	0	7	12	5	0	24
Davis ´		3	1	8	0	12
Ellis	JC	JC	5	21	1	27
Graham	0	0	3	4	0	7
Harris	RS	0	0	2	0	2
Mark		0	2 *	4	3	9
Mitchell	0	0	4	0	0	4

LED HIS T	FAM IN	RFROU	NDING	(INCIII	DFS TIF	(۲
Plaver	19-20	20-21	21-22	22-23	23-24	Career
Battle	0	4	1 *	5	0	10
Brazile	-	-	7	5 *	5	17
Davenport	0	3	10	11	0	24
Davis '	-	2	0	5	1	8
Ellis	JC	JC	0	0	0	0
Graham	0	6	8	2	1	17
Harris	RS	3	0	10	0	13
Lawson	4	0	0	5	0	9
Mark	-	1	0 *	1	1	3
Mitchell	0	2	15	12	2	31

LED HIS T	EAM IN	ASSIST	S (INC	LUDES TI	ES)	
Player	19-20	20-21	21-22	22-23	23-24	Career
Battle	1	3	0	4	0	8
Brazile		-	0	0	0	0
Davenport	0	2	2	5	0	9
Davis		6	10	8	4	28
Ellis	JC	JC	3	30	4	37
Graham	0	0	3	1	1	5
Harris	RS	0	1	0	0	1
Lawson	2	0	0	1	1	4
Mark	-	1	*	2	1	5
Mitchell	0	0	5	3	1	9

DOUBLE-F	IGURE S	CORIN	IG GAN	ES		
Player	19-20	20-21	21-22	22-23	23-24	Career
Battle	2	8	6 *	23	8	47
Blocker	-	-	-	-	1	1
Brazile	-	-	4	6 *	6	16
Davenport	0	12	23	13	1	49
Davis	-	14	13	19	4	50
Ellis	-	-	13	28	3	44
Graham	1	9	15	6	0	31
Harris	RS	1	3	14	0	17
Lawson	1	1	0	3	1	6
Mark	-	10	2 *	20	6	38
Mitchell	1	1	19	10	1	33
Pinion	-	-	-	3	0	3

DOUBLE F	IGURE R	REBOU	IDING (GAMES	;	
Player	19-20	20-21	21-22	22-23	23-24	Career
Battle	0	3	0 *	0	0	3
Brazile			1	2 *	3	6
Davenport	0	1	3	0	0	4
Davis '		0	0	3	1	4
Graham	0	3	1	0	0	4
Harris	RS	3	0	3	0	6
Lawson	1	0	0	1	1	3
Mitchell	0	1	10	3	1	15
DAMBIE						

DOUBLE	FIGURE A	SSIST	S GAM	ES		
				22-23	23-24	Career
<u>Player</u> Ellis	JC	JC	0	1		1

DOUBLE-D	OUBLES	3				
Player	19-20	20-21	21-22	22-23	23-24	Career
Battle	0	3	0 *	0	0	3
Brazile	-	-	0	2 *	3	5
Davenport	0	1	3	0	0	4
Davis	•	0	0	2	0	2
Ellis	JC	JC	0	1	0	1
Graham	0	3	1	0	0	4
Harris	RS	0	0	3	0	3
Lawson	1	0	0	0	0	1
Mitchell	0	1	7	2	1	11
TOIDI E-D	MIDI EC					

22-23 23-24 Career

Bench Warmers

- Arkansas has scored 50-plus points off the bench in each of the last two games.
- ^ 51 off the bench vs Furman
- ^ 53 off the bench vs Oklahoma
- Arkansas has also scored 49 bench points versus Alcorn State and 40 versus Gardner-Webb
- ARKANSAS RANKS 13th IN THE NCAA IN BENCH SCORING (34.50)
- Khalif Battle at 16.4 ppg accounts for half of the Razorbacks' bench points (34.5 ppg) this year as Arkansas.

Bank on Battle for Free Throws

- · Khalif Battle has played a key role in Arkansas ranking among the NCAA leaders in both free throw attempts and makes.
- He has made at least eight free throws in a game five times and had double-digit attempts three times.
 - ^ Battle has made AN SEC-BEST 65 free throws to rank 7th in the NCAA
- ^ Battle has gone to the line AN SEC-BEST 78 times to rank 10th in the NCAA
- Battle ranks 7th in the SEC in FT% at 83.3%.
- · Last season, Battle shot 89.9% from the line to rank 10th in the NCAA ... He is an 83.8% from the free throw line for his career.

On the Mark

- Tramon Mark is on the Jerry West Shooting Guard of the Year watch list and is living up to the hype so far.
- ^ He ranks 11th in the SEC in scoring (16.0 ppg).
- ^ He is shooting 54.2% from the field to rank 6th in the league.
- ^ Despite missing one game, he still ranks among the SEC top 10 in FG Made (52; 8th).
- PRIOR TO INJURY VS UNC.....
- Had 21-point effort versus UNC Greensboro despite rolling his ankle early in the game.
- NEXT TIME OUT, missed a career-high by one point vs Stanford with 25 points, going a career-best 12-of-15 form the line.
 - ^ Scored 19 of his 25 after halftime (11 in the seoned half and nine in the two overtimes)
- THEN, scored a career-high 34 in the loss to North Carolina
- ^ Scored 20 in the first half, making 8-of-8 from the field (2-of-2 3PT).
- Mark also made a career-high four 3-pointers, going 4-of-6, in the season-opening win over Alcorn.
- He is 42-of-67 (62.7%) shooting inside the 3-point line

Brazile Had 3 Double-Doubles in 4 Games (Stanford, Memphis and Duke)

- Trevon Brazile has posted five career double-doubles ... three in a recent four-game span (Stanford, Memphis and Duke).
- He ranks 3rd in the SEC in double-doubles with three.
- ^ Had 14 points and 17 rebounds in the double-overtime win over Stanford.
- ^ Added 13 points and 10 rebounds versus Memphis.
- ^ Tallied 19 points and 11 rebound in the win over Duke.
- The 17 boards vs Stanford were a career high and the most by an SEC player this season.
- · Brazile did a lot of his damage on the offensive end.
- ^ Had 8 offensive boards in the Stanford win
- ^ Had 7 offensive boards in the Memphis loss
- Brazile ranks second in the SEC in total rebounds (70) and 4th in the SEC in rebounds per game (7.8).
- ^ Brazile ranks 5th in the SEC in defensive rebounds (5.44).
- ^ Brazile ranks 8th in the SEC in offensive rebounds (2.33).

Brazile Named SEC Player of the Week; Gets Injured & Was Limited vs Oklahoma

- · Monday Dec. 4, was an eventful day for redshirt sophomore Trevon Brazile.
- First, Brazile was named SEC Player of the Week for his impressive performance in the Duke win.
- ^ Recorded a double-double with 19 points and 11 rebounds.
- ^ Made a career-high four 3-pointers and all 11 rebounds were on the defensive end to set a career high.
- ${\ensuremath{^{\circ}}}$ It was his third double-double in a four-game span (fifth of his career).
- ^ His final 3-pointer made was a basket with 2:16 left to put the Hogs up 12.
- ^ Was 4-of-5 from the field (2-of-3 from 3PT) with 11 points and six rebounds in the first half. In the second half, he was 2-of-4 (2-of-4 from 3PT) with five rebounds, eight points and both of his blocked shots.
- Later Monday, versus Furman, Brazile scored 13 points, making 2-of-3 from 3PT, before exiting the game with 2:41 left with a sprained ankle.
- ^ He did start the Oklahoma game and played 15:21. However, he only played 4:13 in the second half.
- ^ Finished with 0 points and just 1 rebound ... but he did have an assist and two steals.

Davis Reaches Milestone, Nearing Two Others

- Davonte Davis scored 15 points versus Memphis to give him 1,001 for his Razorback career. (NOW SITS AT 1.015)
- He became the 46th player to score 1,000 points in a Razorback uniform and the third in the Eric Musselman era, joining Mason Jones (1,146 points) and JD Notae (1,070 points).
- Davis has played 112 career games and is 19 games shy of entering the Razorback top 10 for game played. The record for games played is 139 by Lee Mayberry.
- Davis is 27 assists shy of entering the Razorback top 10. He has 276 for his career and #10 on the list is 303 by Gary Ervin (2007-08) and Keith Wilson (1987-89).

Long Arms of the Law

- Chandler Lawson, who has a 7-7 wingspan, has 15 of his 17 blocked shots over the last six games. Specifically, he
- ^ Had a then career-high five blocked shots versus Stanford.
 - the 5 blocked shots ties for 2nd-most by an SEC player this season.
- ^ Tallied a career-high six blocked shots versus Duke All-American Kyle Filipowski.
- THE 6 BLOCKED SHOTS TIES FOR 2ND-MOST BY AN SEC PLAYER THIS SEASON.
- ^ Had three blocked shots in the win over Furman.
- ^ BTW, in the charity exhibition vs Purdue, he had three blocked shots and three steals guarding reigning Player of the Year Zach Edev
- Lawson has 17 blocked shots in 10 games this season.
- ^ He only had 14 blocked shots as a freshman, 12 as a sophomore, 9 as a junior and 19 last season.

Give Me That ... Blocker Breaking Out

- · Layden Blocker has thrived the last six games.
- ^ First, he provided a big spark off the bench to help Arkansas beat Stanford at the Battle 4 Atlantis with 3 STEALS.
- ^ He started the next two games versus Memphis and North Carolina and HAD 3 STEALS VERSUS UNC.
- ^ Versus Duke, he as 3-of-3 from the field and had 2 STEALS.
- ^ Versus Furman, he had five rebounds and five assists with 3 BLOCKED SHOTS.

BREAKING OUT

- ^ In his first five games, had 13 points .. LAST FOUR GAMES, HAD 36 POINTS
- ^ In his first six games, had 7 rebounds ... LAST THREE GAMES HAD 10 REBOUNDS
- ^ In his first seven games, had 4 assists ... LAST TWO GAMES HAD FIVE ASSISTS

El Magnifico

- El Ellís led Arkansas to the win over Old Dominion, scoring 17 points with eight assists and ZERO TURNOVERS.
- ^ Only had two first-half points with five assists
- ^ Scored 15 second-half points (6-of-8 FG 1-of-1 3PT) with three assists.
- Ellis added 19 points all in the second half versus UNCG.
- ^ Granted he had a season-high 4 turnovers ... BUT he had only committed a total of 4 turnovers in the first three games.
- · Versus Duke, Ellis scored nine points and had six assists with ZERO TURNOVERS.
- ^ Ellis played all 20 minutes of the second half where he scored all nine of his points and had four of his six assists.
- · Ellis has a team-best 28 assists.
- · Ellis had a career-high six rebounds in the win over Gardner-Webb,

Mitchell Doubles Up vs ODU; Was +12 Versus Duke

- Makhi Mitchell recorded his 11th career double-double 3rd as a Razorback by getting 15 points and 10 rebounds versus Old Dominion,
- · Mitchell's 15 points tied his best point production as a Razorback and it was his 15th career game with double-digit rebounds.
- Versus Duke, Mitchell was +12 in just 9:30 played. He scored six points (3-of-3 shooting) and added an assist and a steal. He was the only Razorback to have a +/- in double digits.

11 #ProHogs on NBA Rosters

- · Arkansas had 11 players on NBA rosters including nine on the 15-man roster and two on two-way contracts.
- ^ 2023-24 season Patrick Beverley Anthony Black Ricky Council IV Daniel Gafford Isaiah Joe Moses Moody Bobby Portis Nick Smith Jr Jordan Walsh Stanley Umude Jaylin Williams
- The 11 players are the most Razorbacks that have been in the NBA in the same season. The previous best was nine players in the 1992-93 season and 1995-96 season.
- ^ 1992-93 season Scott Hastings Darrell Walker Alvin Robertson Joe Kleine Andrew Lang Todd Day Lee Mayberry Oliver Miller Isaiah Morris ^ 1995-96 season Alvin Robertson Joe Kleine Andrew Lang Todd Day Lee Mayberry Oliver Miller Corey Beck Clint McDaniel Corliss Williamson

TEAM MISCE	LLANEOUS	STATS
RECORD BREAKDOWN		
At Bud Walton Arena	2023-24: 4-1	Muss Era: 64-10
On The Road	2023-24: 0-0	Muss Era: 16-24
Neutral Site	2023-24: 1-3	Muss Era: 20-12
White "Razorbacks" Uni	2023-24: 2-0	Muss Era: 21-1 *
White '94 "Razorbacks" Uni	2023-24: 3-1	Muss Era: 26-8!
White "Hog" Uni	2023-24: 0-0	Muss Era: 16-4
White "Arkansas" Uni	2023-24: 0-0	Muss Era: 8-1
White "Hog A" Uni	2023-24: 0-0	Muss Era: 3-1
White "Slobbering Hog" Uni	2023-24: 1-0	Muss Era: 1-1
Pink "Arkansas" Uni	2023-24: 0-0	Muss Era: 1-0
Cardinal "Arkansas" Uni	2023-24: 0-1	Muss Era: 10-16
Cardinal "Razorbacks" Uni	2023-24: 0-1	Muss Era: 2-4
Cardinal Camo "Arkansas" Uni	2023-24: 0-0	Muss Era: 4-0 ^^
Cardinal "Hog" Uni	2023-24: 0-0	Muss Era: 5-3 +
Cardinal "Arkansas Razorbacks" Uni	2023-24: 0-0	Muss Era: 1-1
Cardinal "Slobbering Hog" Uni	2023-24: 0-0	Muss Era: 1-1
Cardinal '94 "Razorbacks" Uni		Muss Era: 1-3 ~
Anthracite Uni	2023-24: 0-0	Muss Era: 1-2
* L at Vandy '23 • ! L a ^ home W vs Fordham & Ole I		
liville ii va i vi ulialii a vie i		
AFUED II	11133 LL LJ · 11011	IC W V3 ICIIII ZZ
GENERAL		
When ARK controls tip	2023-24: 4-4	Muss Era: 66-23
When ARK controls tip When OPP controls tip	2023-24: 4-4 2023-24: 2-0	Muss Era: 66-23 Muss Era: 35-23
When ARK controls tip When OPP controls tip When ARK scores first	2023-24: 4-4 2023-24: 2-0 2023-24: 4-2	Muss Era: 66-23 Muss Era: 35-23 Muss Era: 59-18
When ARK controls tip When OPP controls tip	2023-24: 4-4 2023-24: 2-0	Muss Era: 66-23 Muss Era: 35-23
When ARK controls tip When OPP controls tip When ARK scores first When OPP scores first LEADS AND DEFICITS	2023-24: 4-4 2023-24: 2-0 2023-24: 4-2 2023-24: 2-2	Muss Era: 66-23 Muss Era: 35-23 Muss Era: 59-18 Muss Era: 42-28
When ARK controls tip When OPP controls tip When ARK scores first When OPP scores first LEADS AND DEFICITS Leading at the half	2023-24: 4-4 2023-24: 2-0 2023-24: 4-2 2023-24: 2-2 2023-24: 6-1	Muss Era: 66-23 Muss Era: 35-23 Muss Era: 59-18 Muss Era: 42-28 Muss Era: 78-10
When ARK controls tip When OPP controls tip When ARK scores first When OPP scores first LEADS AND DEFICITS Leading at the half • 2023-24: home: 5	2023-24: 4-4 2023-24: 2-0 2023-24: 4-2 2023-24: 2-2 2023-24: 6-1 -0 road: 0-0 no	Muss Era: 66-23 Muss Era: 35-23 Muss Era: 59-18 Muss Era: 42-28 Muss Era: 78-10 eutral 1-1
When ARK controls tip When OPP controls tip When ARK scores first When OPP scores first LEADS AND DEFICITS Leading at the half • 2023-24: home: 5 Trailing at the half	2023-24: 4-4 2023-24: 2-0 2023-24: 4-2 2023-24: 2-2 2023-24: 6-1 -0 road: 0-0 n 2023-24: 0-3	Muss Era: 66-23 Muss Era: 35-23 Muss Era: 59-18 Muss Era: 42-28 Muss Era: 78-10 eutral 1-1 Muss Era: 20-35
When ARK controls tip When OPP controls tip When ARK scores first When OPP scores first LEADS AND DEFICITS Leading at the half • 2023-24: home: 5 Trailing at the half • 2023-24: home: 0-	2023-24: 4-4 2023-24: 2-0 2023-24: 4-2 2023-24: 2-2 2023-24: 6-1 -0 road: 0-0 ne 2023-24: 0-3 -1 road: 0-0 ne	Muss Era: 66-23 Muss Era: 35-23 Muss Era: 59-18 Muss Era: 42-28 Muss Era: 78-10 eutral 1-1 Muss Era: 20-35 utral 0-2
When ARK controls tip When OPP controls tip When ARK scores first When OPP scores first LEADS AND DEFICITS Leading at the half • 2023-24: home: 5 Trailing at the half • 2023-24: home: 0	2023-24: 4-4 2023-24: 2-0 2023-24: 4-2 2023-24: 2-2 2023-24: 6-1 -0 road: 0-0 nr 2023-24: 0-3 1 road: 0-0 ne 2023-24: 0-0	Muss Era: 66-23 Muss Era: 35-23 Muss Era: 59-18 Muss Era: 42-28 Muss Era: 78-10 eutral 1-1 Muss Era: 20-35 utral 0-2 Muss Era: 2-1
When ARK controls tip When OPP controls tip When ARK scores first When OPP scores first LEADS AND DEFICITS Leading at the half • 2023-24: home: 5 Trailing at the half • 2023-24: home: 0- Tied at the half • 2023-24: home: 0-	2023-24: 4-4 2023-24: 2-0 2023-24: 4-2 2023-24: 2-2 2023-24: 6-1 -0 road: 0-0 ne 2023-24: 0-3 1 road: 0-0 ne 2023-24: 0-0	Muss Era: 66-23 Muss Era: 35-23 Muss Era: 59-18 Muss Era: 42-28 Muss Era: 78-10 eutral 1-1 Muss Era: 20-35 utral 0-2 Muss Era: 2-1 utral 0-2
When ARK controls tip When OPP controls tip When OPP controls tip When ARK scores first When OPP scores first LEADS AND DEFICITS Leading at the half • 2023-24: home: 0- Tied at the half • 2023-24: home: 0- Tied at the half • 2023-24: home: 0- 23-24 W/ 5:00 left Lead	2023-24: 4-4 2023-24: 2-0 2023-24: 4-2 2023-24: 2-2 2023-24: 2-2 2023-24: 0-3 1/ road: 0-0 / ne 2023-24: 0-0 0 / road: 0-0 / ne ting: 5-0 Trailing	Muss Era: 66-23 Muss Era: 35-23 Muss Era: 59-18 Muss Era: 42-28 Muss Era: 78-10 eutral 1-1 Muss Era: 20-35 utral 0-2 Muss Era: 2-1 utral 0-0 g: 1-4 Tied: 0-0
When ARK controls tip When OPP controls tip When ARK scores first When OPP scores first LEADS AND DEFICITS Leading at the half • 2023-24: home: 0 Trailing at the half • 2023-24: home: 0 Tied at the half • 2023-24: home: 0 '23-24 W/ 5:00 left • Muss Era	2023-24: 4-4 2023-24: 2-0 2023-24: 4-2 2023-24: 2-2 2023-24: 6-1 -0 road: 0-0 ne 2023-24: 0-3 -1 road: 0-0 ne 2023-24: 0-0 0 road: 0-0 me ting: 5-0 Trailing: 89-6 Trailing: 89-6 Trailing	Muss Era: 66-23 Muss Era: 35-23 Muss Era: 59-18 Muss Era: 42-28 Muss Era: 78-10 eutral 1-1 Muss Era: 20-35 utral 0-2 Muss Era: 2-1 utral 0-0 g: 10-38 Tied: 2-2
When ARK controls tip When OPP controls tip When OPP controls tip When ARK scores first When OPP scores first LEADS AND DEFICITS Leading at the half • 2023-24: home: 0- Trailing at the half • 2023-24: home: 0- '23-24 W/ 5:00 left • Muss Era '23-24 W/ 2:00 left Lead: '23-24 W/ 2:00 left Lead: '24-24 W/ 2:00 left Lead: '25-24 W/ 2	2023-24: 4-4 2023-24: 2-0 2023-24: 4-2 2023-24: 2-2 2023-24: 6-1 -0 road: 0-0 ne 2023-24: 0-3 -1 road: 0-0 ne 2023-24: 0-0 0 road: 0-0 Trailing: 89-6 Trailing: 5-0 Trailing:	Muss Era: 66-23 Muss Era: 35-23 Muss Era: 59-18 Muss Era: 42-28 Muss Era: 78-10 eutral 1-1 Muss Era: 20-35 utral 0-2 Muss Era: 2-1 utral 0-0 g: 10-38 Tied: 2-2 g: 0-4 Tied: 1-0
When ARK controls tip When OPP controls tip When OPP controls tip When ARK scores first When OPP scores first LEADS AND DEFICITS Leading at the half	2023-24: 4-4 2023-24: 2-0 2023-24: 4-2 2023-24: 2-2 2023-24: 0-0 / no 2023-24: 0-3 -1 / road: 0-0 / ne 2023-24: 0-0 0 / road: 0-0 / ne ing: 5-0 Trailing ing: 5-0 Trailing ing: 91-5 Trailing	Muss Era: 66-23 Muss Era: 35-23 Muss Era: 59-18 Muss Era: 42-28 Muss Era: 78-10 eutral 1-1 Muss Era: 20-35 utral 0-2 Muss Era: 2-1 utral 0-0 g: 10-38 Tied: 2-2 g: 0-4 Tied: 1-0 g: 8-37 Tied: 2-4
When ARK controls tip When OPP controls tip When OPP controls tip When ARK scores first When OPP scores first LEADS AND DEFICITS Leading at the half • 2023-24: home: 0 Trailing at the half • 2023-24: home: 0 Tied at the half • 2023-24: home: 0 '23-24 W/ 5:00 left Leac • Muss Era Lead • Muss Era Lead GMS decided by 1-to-5 pts	2023-24: 4-4 2023-24: 2-0 2023-24: 4-2 2023-24: 2-2 2023-24: 2-2 2023-24: 0-0 / ne 2023-24: 0-0 0 / road: 0-0 / ne 2023-24: 0-1 ling: 5-0 Trailing ling: 59-6 / Trailing 10: 59-5 / Trailing 2023-24: 2-1	Muss Era: 66-23 Muss Era: 35-23 Muss Era: 59-18 Muss Era: 78-10 eutral 1-1 Muss Era: 20-35 utral 0-2 Muss Era: 2-1 utral 0-0 g: 10-38 Tied: 2-2 g: 0-4 Tied: 1-0 g: 8-37 Tied: 2-4 Muss Era: 2-1
When ARK controls tip When OPP controls tip When OPP controls tip When ARK scores first When OPP scores first LEADS AND DEFICITS Leading at the half • 2023-24: home: 0- Trailing at the half • 2023-24: home: 0- Tied at the half • 2023-24: home: 0- '23-24 W/ 5:00 left • Muss Era Lead • Muss Era Lead GMS decided by 1-to-5 pts GMS decided by 6-to-10 pts	2023-24: 4-4 2023-24: 2-0 2023-24: 4-2 2023-24: 2-2 2023-24: 0-0 no 2023-24: 0-3 -1 road: 0-0 ne 2023-24: 0-0 0 road: 0-0 ne ting: 5-0 Trailing ing: 5-0 Trailing ing: 5-5 Trailing 2023-24: 2-1 2023-24: 2-1	Muss Era: 66-23 Muss Era: 35-23 Muss Era: 59-18 Muss Era: 42-28 Muss Era: 42-28 Muss Era: 20-35 utral 0-2 Muss Era: 2-1 utral 0-0 g: 1-4 Tied: 0-0 g: 10-38 Tied: 2-2 g: 0-4 Tied: 1-0 g: 8-37 Tied: 2-4 Muss Era: 21-17 Muss Era: 24-15
When ARK controls tip When OPP controls tip When OPP controls tip When ARK scores first When OPP scores first LEADS AND DEFICITS Leading at the half • 2023-24: home: 0 Trailing at the half • 2023-24: home: 0 Tied at the half • 2023-24: home: 0 '23-24 W/ 5:00 left Leac • Muss Era Lead • Muss Era Lead GMS decided by 1-to-5 pts	2023-24: 4-4 2023-24: 2-0 2023-24: 4-2 2023-24: 2-2 2023-24: 2-2 2023-24: 0-0 / ne 2023-24: 0-0 0 / road: 0-0 / ne 2023-24: 0-1 ling: 5-0 Trailing ling: 59-6 / Trailing 10: 59-5 / Trailing 2023-24: 2-1	Muss Era: 66-23 Muss Era: 35-23 Muss Era: 59-18 Muss Era: 42-28 Muss Era: 78-10 eutral 1-1 Muss Era: 20-35 utral 0-2 Muss Era: 2-1 utral 0-0 g: 10-38 Tied: 0-0 g: 10-38 Tied: 2-2 g: 0-4 Tied: 1-0 g: 8-37 Tied: 2-4 Muss Era: 21-17

2023-24: 0-0

2023-24: 1-4

2023-24: 3-0

2023-24: 2-0

2023-24: 0-0

2023-24·1-2

2023-24: 3-0

2023-24: 1-2

2023-24: 1-0

2023-24: 0-0

2023-24: 4-3

2023-24: 0-0

FG PCT

4-0

1-4

1-0

0-0

2023-24: 5-1

2023-24: 1-3

2023-24: 0-0

2023-24: 2-1

2023-24: 1-2

2023-24: 5-3

2023-24: 1-1

2023-24: 0-0

2023-24: 0-0

2023-24: 0-0

2023-24: 0-0

(32-2)

(55-30)

(14-13)

(0-1)

Muss Era: 19-20

Muss Era: 37-20

Muss Era: 28-6

Muss Era: 14-0

Muss Era: 3-0

Muss Era: 5-14

Muss Era: 41-20

Muss Era: 39-10

Muss Era: 24-2

Muss Era: 1-0

Muss Era: 49-23

Muss Era: 19-9

3FG PCT

Muss Era: 62-10

Muss Era: 35-33

Muss Era: 52-25 Muss Era: 52-22

Muss Era: 75-24

Muss Era: 26-4

Muss Era: 21-6

Muss Era: 18-16

Muss Era: 20-11

Muss Era: 16-9

Muss Era: 0-0

Muss Era: 4-3

0-0

4-0 (18-5)

1-3

(7-1)

1-1 (32-17)

(44-23)

OFFENSE

Scoring less than 70 points

1-2 Hogs in Double Figures

3 Hogs in Double Figures

4 Hogs in Double Figures

5-7 Hogs in Double Figures

8+ Hogs in Double Figures

(Muss Era)

(Muss Era)

(Muss Era)

Committing less than 15 TO 2023-24: 5-3

At least 1 Hog Scores 20+

29.9% or Worse (Muss Era)

Out-rebounded by opp.

Rebounds are even

Grabbing 10+ off reb

Forcing 15+ turnovers

BY MONTH In November

In December

In January

In February

In March

In April

REBOUNDING/TURNOVERSOut-rebounding opponent

2+ Hogs Score 20+ **SHOOTING PERCENTAGE**

50% or Better

49.9% - 40%

39.9% - 30%

Scoring 70-79 points

Scoring 80-89 points

Scoring 90-99 points

Scoring 100+ points

20 - DOING		SCE		<u>EOUS</u>	STA	12
20+ POIN 1 Player	19-20	NG GA 20-21	21-22	22-23	23-24	Career
Battle	0	4	5 *	12	5	26
Brazile	-	•	0	3 *	0	3
Davenport	0	1	6	2	0	9
Davis	-	1	1	2	0	4
Ellis	JC	JC	2	13	0	15
Graham Harris	O RS	0	0	1	0	1
Mark	-	2	1 *	3	3	9
	DOUBLE C		•		J	
30+/40+					22.24	Caraar
Player Battle	19- <u>20</u> 0/0	20-21 1/0	21-22 0/0 *	22-23 0/0	23-24 0/0	<u>Career</u> 1/0
Ellis	JC	JC	0/0	2/0	0/0	2/0
Mark	-	0/0	0/0 *	0/0	1/0	1/0
		-, -	-, -	-,-	., -	., -
1+/3+ THR	EE-POI	NTERS	MADE	IN A G	AME	
Player	19-20	20-21	21-22	22-23	23-24	Career
Battle	9/0	9/5	6/5 *	25/17	9/5	58/32
Brazile		-	10/0	5/3 *	8/1	23/4
Davenport	2/0	19/10	26/18	30/12	6/0	83/40
Davis		2/0	11/1	22/6	5/1	40/8
Ellis	JC	JC	21/6	26/10	5/0	52/16
Graham	0/0	0/0	1/0	0/0	0/0	1/0 13/0
Lawson Mark	1/0	4/0 13/0	0/0 3/0 *	6/0 24/1	2/0 4/2	13/0 44/3
mark Mitchell	0	0	7/0	1/0	0/0	8/0
Milichen Pinion	-	-	-	7/2	1/0	8/2
5+ REBOU	NDC IN	A CAN	E	.,_	., 5	٠, L
5+ REBOU Player	NDS IN 19-20	A GAM 20-21	21-22	22-23	23-24	Career
Player Battle	0	<u> 20-21</u> 8	2 *	10	23-24	22
Blocker	-	-	-	-	1	1
Brazile		-	16	6 *	6	28
Davenport	1	14	19	16	0	50
Davis	-	15	14	16	6	51
Ellis)C	Ĵζ	3	2	1	6
Graham Harris	6 RS	9 8	11 3	7 14	2	35 26
Harris Lawson	10	8 5	3	16	2	36
Lawson Mark	-		0 *	22	2	32
Mitchell	3	4	20	19	3	49
Pinion	-	-	-	Ĩ	Ō	i i
3+/5+ ASS	RISTS II	N A GA	MF			
Player	19-20	20-21	21-22	22.22	23-24	Career
				22-23		
Battle	1/0	5/2	0/0 *	6/1	1/1	
Battle Blocker	1/0	5/2	0/0 *	6/1	1/1 1/1	13/1 1/1
Battle Blocker Davenport		5/2 - 4/3	0/0 * - 2/0	6/1 - 8/3	1/1 1/1 1/0	13/1 1/1 14/6
Battle Blocker Davenport Davis	1/0 - 0/0 -	5/2 - 4/3 9/4	0/0 * - 2/0 18/6	6/1 - 8/3 18/4	1/1 1/1 1/0 4/2	13/1 1/1 14/6 49/16
Battle Blocker Davenport Davis Ellis	1/0 - 0/0 - JC	5/2 - 4/3 9/4 JC	0/0 * - 2/0 18/6 7/1	6/1 - 8/3 18/4 25/15	1/1 1/1 1/0 4/2 5/2	13/1 1/1 14/6 49/16 37/18
Battle Blocker Davenport Davis Ellis Graham	1/0 - 0/0 - JC 2/0	5/2 - 4/3 9/4 JC 0/0	0/0 * - 2/0 18/6 7/1 8/2	6/1 - 8/3 18/4 25/15 1/0	1/1 1/1 1/0 4/2 5/2 0/0	13/1 1/1 14/6 49/16 37/18 11/2
Battle Blocker Davenport Davis Ellis Graham Harris	1/0 - 0/0 - JC 2/0 RS	5/2 - 4/3 9/4 JC 0/0 0/0	0/0 * - 2/0 18/6 7/1 8/2 1/0	6/1 - 8/3 18/4 25/15 1/0 0/0	1/1 1/1 1/0 4/2 5/2 0/0 0/0	13/1 1/1 14/6 49/16 37/18 11/2 1/0
Battle Blocker Davenport Davis Ellis Graham	1/0 - 0/0 - JC 2/0	5/2 - 4/3 9/4 JC 0/0 0/0 1/1	0/0 * - 2/0 18/6 7/1 8/2	6/1 - 8/3 18/4 25/15 1/0 0/0 2/0	1/1 1/1 1/0 4/2 5/2 0/0	13/1 1/1 14/6 49/16 37/18 11/2 1/0 9/3
Battle Blocker Davenport Davis Ellis Graham Harris Lawson	1/0 - 0/0 - JC 2/0 RS	5/2 - 4/3 9/4 JC 0/0 0/0	0/0 * - 2/0 18/6 7/1 8/2 1/0 0/0	6/1 - 8/3 18/4 25/15 1/0 0/0	1/1 1/1 1/0 4/2 5/2 0/0 0/0 0/0	13/1 1/1 14/6 49/16 37/18 11/2 1/0
Battle Blocker Davenport Davis Ellis Graham Harris Lawson Mark	1/0 - 0/0 - JC 2/0 RS 6/2	5/2 - 4/3 9/4 JC 0/0 0/0 1/1 9/2	0/0 * - 2/0 18/6 7/1 8/2 1/0 0/0 4/0	6/1 - 8/3 18/4 25/15 1/0 0/0 2/0 10/4	1/1 1/1 1/0 4/2 5/2 0/0 0/0 0/0 1/0	13/1 1/1 14/6 49/16 37/18 11/2 1/0 9/3 24/6
Battle Blocker Davenport Davis Ellis Graham Harris Lawson Mark Mitchell	1/0 - 0/0 - JC 2/0 RS 6/2	5/2 - 4/3 9/4 JC 0/0 0/0 1/1 9/2	0/0 * - 2/0 18/6 7/1 8/2 1/0 0/0 4/0	6/1 - 8/3 18/4 25/15 1/0 0/0 2/0 10/4 4/0	1/1 1/0 4/2 5/2 0/0 0/0 0/0 1/0	13/1 1/1 14/6 49/16 37/18 11/2 1/0 9/3 24/6 9/2
Battle Blocker Davenport Davis Ellis Graham Harris Lawson Mark Mitchell Pinion 3+ BLOCK	1/0 - 0/0 - JC 2/0 RS 6/2	5/2 - 4/3 9/4 JC 0/0 0/0 1/1 9/2	2/0 18/6 7/1 8/2 1/0 0/0 4/0 5/2	6/1 - 8/3 18/4 25/15 1/0 0/0 2/0 10/4 4/0	1/1 1/1 1/0 4/2 5/2 0/0 0/0 0/0 1/0 0/0 0/0	13/1 1/1 14/6 49/16 37/18 11/2 1/0 9/3 24/6 9/2
Battle Blocker Davenport Davis Ellis Graham Harris Lawson Mark Mitchell Pinion 3+ BLOCK Brazile	1/0 - 0/0 - JC 2/0 RS 6/2 - 0 - 19-20	5/2 - 4/3 9/4 JC 0/0 0/0 1/1 9/2 0 - 20-21	0/0 * - 2/0 18/6 7/1 8/2 1/0 0/0 4/0 5/2 - 21-22 5 *	8/3 18/4 25/15 1/0 0/0 2/0 10/4 4/0 1/0	1/1 1/1 1/0 4/2 5/2 0/0 0/0 0/0 1/0 0/0 0/0	13/1 1/1 14/6 49/16 37/18 11/2 1/0 9/3 24/6 9/2 1/0
Battle Blocker Davenport Davis Ellis Graham Harris Lawson Mark Mitchell Pinion 3+ BLOCK Player Brazile Blocker	1/0 - 0/0 - JC 2/0 RS 6/2 - 0 - 0 19-20	5/2 -4/3 9/4 JC 0/0 0/0 1/1 9/2 0 - - - - -	0/0 * - 2/0 18/6 7/1 8/2 1/0 0/0 4/0 5/2 - 21-22 5 * -	6/1 - 8/3 18/4 25/15 1/0 0/0 2/0 10/4 4/0 1/0	1/1 1/1 1/0 4/2 5/2 0/0 0/0 0/0 1/0 0/0 0/0 23-24 2 1	13/1 1/1 14/6 49/16 37/18 11/2 1/0 9/3 24/6 9/2 1/0
Battle Blocker Davenport Davis Ellis Graham Harris Lawson Mark Mitchell Pinion 3 * BLOCK Player Brazile Blocker Graham	1/0 - 0/0 - JC 2/0 RS 6/2 - 0 - 19-20 - 2	5/2 - 4/3 9/4 JC 0/0 0/0 1/1 9/2 0 - 20-21 - 4	0/0 * - 2/0 18/6 7/1 8/2 1/0 0/0 4/0 5/2 - 21-22 5 * - 2	6/1 - 8/3 18/4 25/15 1/0 0/0 2/0 10/4 4/0 1/0 22-23 1	1/1 1/1 1/0 4/2 5/2 0/0 0/0 0/0 1/0 0/0 0/0 23-24 2	13/1 1/1 14/6 49/16 37/18 11/2 1/0 9/3 24/6 9/2 1/0 Career 8 1
Battle Blocker Davenport Davis Ellis Graham Harris Lawson Mark Mitchell Pinion 3 BLOCK Blayer Brazile Blocker Graham Lawson	1/0 -0/0 	5/2 - 4/3 9/4 JC 0/0 0/0 1/1 9/2 0 - - 20-21 - - 4 0	0/0 * - 2/0 18/6 7/1 8/2 1/0 0/0 4/0 5/2 - 21-22 5 * - 2 1	8/3 18/4 25/15 1/0 0/0 2/0 10/4 4/0 1/0 22-23 1 - 1 3	1/1 1/1 1/0 4/2 5/2 0/0 0/0 0/0 1/0 0/0 0/0 23-24 2 1 0 3	13/1 1/1 14/6 49/16 37/18 11/2 1/0 9/3 24/6 9/2 1/0 Career 8 1 9
Battle Blocker Davenport Davis Ellis Graham Harris Lawson Mark Mitchell Pinion 3 * BLOCK Player Brazile Blocker Graham Lawson Mitchell	1/0 - 0/0 - JC 2/0 RS 6/2 - 0 - 19-20 - 2	5/2 -4/3 9/4 JC 0/0 0/0 1/1 9/2 0 - - 20-21 - 4 0	0/0 * - 2/0 18/6 7/1 8/2 1/0 0/0 4/0 5/2 - 21-22 5 * - 2	6/1 - 8/3 18/4 25/15 1/0 0/0 2/0 10/4 4/0 1/0 22-23 1	1/1 1/1 1/0 4/2 5/2 0/0 0/0 0/0 1/0 0/0 0/0 23-24 2	13/1 1/1 14/6 49/16 37/18 11/2 1/0 9/3 24/6 9/2 1/0 Career 8 1
Battle Blocker Davenport Davis Ellis Graham Harris Lawson Mark Mitchell Pinion 3 * BLOCK Player Brazile Blocker Graham Lawson Mitchell 3 * STEAL	1/0 -/0 -/0 -/0 2/0 RS 6/2 -/0 0 -/19-20 -/2 0 0	5/2 -4/3 9/4 JC 0/0 0/0 1/1 9/2 0 - - 20-21 - - 4 0	0/0 * - 2/0 18/6 7/1 8/2 1/0 0/0 4/0 5/2 - 21-22 5 * - 2 1 6	6/1 8/3 18/4 25/15 1/0 0/0 2/0 10/4 4/0 1/0 22-23 1 - 1 3 6	1/1 1/1 1/0 4/2 5/2 0/0 0/0 0/0 1/0 0/0 0/0 23-24 2 1 0 3 2	13/1 1/1 14/6 49/16 37/18 11/2 1/0 9/3 24/6 9/2 1/0 Career 8 1 9 7
Battle Blocker Davenport Davis Ellis Graham Harris Lawson Mark Mitchell Pinion 3+ BLOCK Player Brazile Blocker Graham Lawson Mitchell 3+ STEAL	1/0 0/0 - JC 2/0 RS 6/2 - 0 - 19-20 - 2 0 0 SIN A 0 19-20 - 2 0 0 SIN A 0 19-20	5/2 -4/3 9/4 JC 0/0 0/0 1/1 9/2 0 - - - - 4 0 0 0	0/0 * - 2/0 18/6 7/1 8/2 1/0 0/0 4/0 5/2 - 21-22 5 * - 2 1 6	6/1 -8/3 18/4 25/15 1/0 0/0 2/0 10/4 4/0 1/0 22-23 1 - 1 3 6	1/1 1/1 1/0 4/2 5/2 0/0 0/0 0/0 0/0 0/0 0/0 0/0 0/0 0/0 0	13/1 1/1 14/6 49/16 37/18 11/2 1/0 9/3 24/6 9/2 1/0 Career 8 1 9 7 14
Battle Blocker Davenport Davis Ellis Graham Harris Lawson Mark Mitchell Pinion 3+ BLOCK Player Brazile Blocker Graham Lawson Mitchell 3+ STEAL Player Battle	1/0 -/0 -/0 -/0 -/0 -/0 -/0 -/0 -/0 -/0 -	5/2 -4/3 9/4 JC 0/0 0/0 1/1 9/2 0 - SAME 20-21 - 4 0 0 0 SAME 20-21 0	0/0 * -/0 18/6 7/1 8/2 1/0 0/0 4/0 5/2 - 21-22 5 * - 2 1 6	6/1 -8/3 18/4 25/15 1/0 0/0 2/0 10/4 4/0 1/0 22-23 1 -1 3 6	1/1 1/1 1/0 4/2 5/2 0/0 0/0 0/0 1/0 0/0 0/0 0/0 23-24 2 1 0 3 2	13/1 1/1 14/6 49/16 37/18 11/2 1/0 9/3 24/6 9/2 1/0 Career 8 1 9 7 14
Battle Blocker Davenport Davis Ellis Graham Harris Lawson Mark Mitchell Pinion 3+ BLOCK Player Brazile Blocker Graham Lawson Mitchell 3+ STEAL Blocker Blocker Blocker Blocker Blocker Blocker Blocker Blocker	1/0 0/0 2/0 RS 6/2 0 19-20 2 0 0 5 IN A G 19-20 0 0 5 IN A G	5/2 -4/3 9/4 JC 0/0 0/0 1/1 9/2 0	0/0 * - 2/0 18/6 7/1 8/2 1/0 0/0 4/0 5/2 - 21-22 5 * - 2 1 6	6/1 -8/3 18/4 25/15 1/0 0/0 2/0 10/4 4/0 1/0 22-23 1 -1 3 6	1/1 1/1 1/0 4/2 5/2 0/0 0/0 0/0 1/0 0/0 0/0 23-24 2 1 0 3 2	13/1 1/1 14/6 49/16 37/18 11/2 1/0 9/3 24/6 9/2 1/0 Career 8 1 9 7 14
Battle Blocker Davenport Davis Ellis Graham Harris Lawson Mark Mitchell Pinion 3+ BLOCK Player Brazile Blocker Graham Lawson Mitchell 3+ STEAL Player Battle Blocker Davenport	1/0 -/0 -/0 -/0 -/0 -/0 -/0 -/0 -/0 -/0 -	5/2 -4/3 9/4 JC 0/0 0/0 1/1 9/2 0 - SAME 20-21 - 4 0 0 0 SAME 20-21 0	0/0 * -/0 18/6 7/1 8/2 1/0 0/0 4/0 5/2 - 21-22 5 * - 2 1 6	6/1 -8/3 18/4 25/15 1/0 0/0 2/0 10/4 4/0 1/0 22-23 1 - 1 3 6	1/1 1/1 1/0 4/2 5/2 0/0 0/0 0/0 1/0 0/0 0/0 0/0 23-24 2 1 0 3 2	13/1 1/1 14/6 49/16 37/18 11/2 1/0 9/3 24/6 9/2 1/0 Career 8 1 9 7 14
Battle Blocker Davenport Davis Ellis Graham Harris Lawson Mark Mitchell Pinion 3+ BLOCK Player Brazile Blocker Graham Lawson Mitchell 3+ STEAL Blocker Blocker Blocker Blocker Blocker Blocker Blocker Blocker	1/0 -0/0 - JC 2/0 RS 6/2 - 0 19-20 - 2 0 0 5 IN A G 19-20 0 0	5/2 -4/3 9/4 JC 0/0 0/0 1/1 9/2 0 - - - 4 0 0 0 - - - - - - 20-21 0 0 0 0 0 0 - - - - - - - - - - - - -	0/0 * -/0 18/6 7/1 8/2 1/0 0/0 4/0 5/2 - 21-22 5 * - 2 1 6	6/1 -8/3 18/4 25/15 1/0 0/0 2/0 10/4 4/0 1/0 22-23 1 - 1 3 6	1/1 1/1 1/0 4/2 5/2 0/0 0/0 0/0 1/0 0/0 0/0 23-24 2 1 0 3 2	13/1 1/1 14/6 49/16 37/18 11/2 1/0 9/3 24/6 9/2 1/0 Career 8 1 9 7 14
Battle Blocker Davenport Davis Ellis Graham Harris Lawson Mark Mitchell Pinion 3+ BLOCK Player Brazile Blocker Graham Lawson Mitchell 3+ STEAL Player Battle Blocker Davenport Davenport	1/0 -0/0 - JC 2/0 RS 6/2 - 0 19-20 - 2 0 0 5 IN A (19-20) 0 - 19-20 0 - 0 - JC 19-20 - JC - JC - O - JC - O - O - O - O - O - O - O - O	5/2 -4/3 9/4 JC 0/0 1/1 9/2 0 - 20-21 - 4 0 0 - 20-21 - 20-21 0 - 20-21 0 - 20-21	0/0 * -2/0 18/6 7/1 8/2 1/0 0/0 4/0 5/2 - 21-22 5 * - 2 1 6 21-22 0 * - 1 3 0 2	6/1 -8/3 18/4 25/15 1/0 0/0 2/0 10/4 4/0 1/0 22-23 1 - 1 3 6 22-23 2 - 0 5 3 0	1/1 1/1 1/1 1/0 4/2 5/2 0/0 0/0 0/0 0/0 0/0 0/0 0/0 0/0 23-24 0 2 2 0 0 0 0 0	13/1 1/1 14/6 49/16 37/18 11/2 1/0 9/3 24/6 9/2 1/0 Career 8 1 9 7 14
Battle Blocker Davenport Davis Ellis Graham Harris Lawson Mark Mitchell Pinion 3+ BLOCK Player Brazile Blocker Graham Lawson Mitchell 3+ STEAL Player Davenport Davis Ellis Graham Harris	1/0 0/0 - JC 2/0 RS 6/2 - 0 19-20 - 2 0 0 5 IN A G 19-20 0 0 5 IN A G 19-20 0 0 19-20 19-20 19-20 19-20 19-20 19-20 19-20 19-20 19-20 19-20 19-20 19-20 19-20 19-20 19-20 19-20 19-20 19-20 19-20 19-20 19-20 19-20 19-20 19-20 19-20 19-20 19-20 19-20 19-20 19-20 19-20 19-20 19-20 19-20 19-20 19-20 19-20 19-20 19-20 19-20 19-20 19-20 19-20 19-20 19-20 19-20 19-20 19-20 19-20 19-20 19-20 19-20 19-20 19-20 19-20 19-20 19-20 19-20 19-20 19-20 19-20 19-20 19-20 19-20 19-20 19-20 19-20 19-20 19-20 19-20 19-20 19-20 19-20 19-20 19-20 19-20 19-20 19-20 19-20 19-20 19-20 19-20 19-20 19-20 19-20 19-20 19-20 19-20 19-20 19-20 19-20 19-20 19-20 19-20 19-20 19-20 19-20 19-20 19-20 19-20 19-20 19-20 19-20 19-20 19-20 19-20 19-20 19-20 19-20 19-20 19-20 19-20 19-20 19-20 19-20 19-20 19-20 19-20 19-20 19-20 19-20 19-20 19-20 19-20 19-20 19-20 19-20 19-20 19-20 19-20 19-20 19-20 19-20 19-20 19-20 19-20 19-20 19-20 19-20 19-20 19-20 19-20 19-20 19-20 19-20 19-20 19-20 19-20 19-20 19-20 19-20 19-20 19-20 19-20 19-20 19-20 19-20 19-20 19-20 19-20 19-20 19-20 19-20 19-20 19-20 19-20 19-20 19-20 19-20 19-20 19-20 19-20 19-20 19-20 19-20 19-20 19-20 19-20 19-20 19-20 19-20 19-20 19-20 19-20 19-20 19-20 19-20 19-20 19-20 19-20 19-20 19-20 19-20 19-20 19-20 19-20 19-20 19-20 19-20 19-20 19-20 19-20 19-20 19-20 19-20 19-20 19-20 19-20 19-20 19-20 19-20 19-20 19-20 19-20 19-20 19-20 19-20 19-20 19-20 19-20 19-20 19-20 19-20 19-20 19-20 19-20 19-20 19-20 19-20 19-20 19-20 19-20 19-20 19-20 19-20 19-20 19-20 19-20 19-20 19-20 19-20 19-20 19-20 19-20 19-20 19-20 19-20 19-20 19-20 19-20 19-20 19-20 19-20 19-20 19-20 19-20 19-20 19-20 19-20 19-20 19-20 19-20 19-20 19-20 19-20 19-20 19-20 19-20 19-20 19-20 19-20 19-20 19-20 19-20 19-20 19-20 19-20 19-20	5/2 -4/3 9/4 JC 0/0 0/0 1/1 9/2 0 - - - - 4 0 0 0 - - - - - 20-21 0 - - 20-21 0 - - 20-21 0 0 0 0 0 0 0 0 0 0 0 0 0 0 0 0 0 0 0	0/0 * -/0 18/6 7/1 8/2 1/0 0/0 4/0 5/2 - 21-22 5 * - 1 6 21-22 0 * - 1 3 0 2 0	6/1 -8/3 18/4 25/15 1/0 0/0 2/0 10/4 4/0 1/0 22-23 1 - 1 3 6 22-23 2 - 0 0 5 3 0 0	1/1 1/1 1/1 1/0 4/2 5/2 0/0 0/0 0/0 0/0 0/0 0/0 0/0 0 2 3 2 2 2 2 0 0 0 0 0 0 0 0 0 0 0 0	13/1 1//1 14/6 49/16 37/18 11/2 1/0 9/3 24/6 9/2 1/0 Career 8 1 9 7 14 Career 2 2 3 111 3 3
Battle Blocker Davenport Davis Ellis Graham Harris Lawson Mark Mitchell Pinion 3+ BLOCK Player Brazile Blocker Graham Lawson Mitchell Blocker Battle Blocker Davenport Davis Ellis Graham Harris Lawson	1/0 -0/0 - JC 2/0 RS 6/2 - 0 19-20 - 2 0 0 5 IN A (19-20) 0 - 19-20 0 - 0 - JC 19-20 - JC - JC - O - JC - O - O - O - O - O - O - O - O	5/2 -4/3 9/4 JC 0/0 0/0 1/1 9/2 0 - 20-21 - - 4 0 0 0 - 20-21 - - 20-21 0 - 20-21 0 - 20-21 0 - 20-21 0 0 0 0 0 0 0 0 0 0 0 0 0 0 0 0 0 0 0	0/0 * -/0 18/6 7/1 8/2 1/0 0/0 4/0 5/2 - 21-22 5 * - 2 1 6 21-22 0 * - 1 3 0 2 0 0	6/1 -8/3 18/4 25/15 1/0 0/0 2/0 10/4 4/0 1 1 3 6 22-23 2 - 0 5 3 0 0	1/1 1/1 1/0 4/2 5/2 0/0 0/0 0/0 0/0 0/0 0/0 0/0 2 3 2 1 0 3 2 2 0 0 0 0 0 0 0 0 0 0 0 0 0 0 0 0	13/1 1//1 14/6 49/16 37/18 11/2 1/0 9/3 24/6 9/2 1/0 Career 8 1 9 7 14 Career 2 2 3 3 11 3 3
Battle Blocker Davenport Davis Ellis Graham Harris Lawson Mark Mitchell Pinion 3 BLOCK Player Brazile Blocker Graham Lawson Mitchell 3 STEAL Player Battle Blocker Davenport Davis Ellis Graham Harris Lawson Mark	1/0 -0/0 -2/0 RS 6/2 -0 19-20 -2 0 0 19-20 0 -1 19-20 0 -1 19-20 0 -1 19-20 0 -1 19-20 0 -1 0 0 0 0 0 0 0 0 0 0 0 0 0	5/2 -4/3 9/4 JC 0/0 0/0 1/1 9/2 0 - 20-21 - 4 0 0 0 - 20-21 - 20-21 0 - 20-21 0 - 1 0 0 4	0/0 * 2/0 18/6 7/1 8/2 1/0 0/0 4/0 5/2 5 * 2 1 6 21-22 0 * 1 3 0 2 0 1 *	6/1 -8/3 18/4 25/15 1/0 0/0 2/0 10/4 4/0 1/0 22-23 1 - 1 3 6 22-23 2 - 0 5 3 0 0 0	1/1 1/1 1/1 1/0 4/2 5/2 0/0 0/0 0/0 0/0 0/0 0/0 0/0 23-24 2 1 0 2 2 2 0 0 0 0 0 0 0 0 0 0 0 0 0 0	13/1 1/1 14/6 49/16 37/18 11/2 1/0 9/3 24/6 9/2 1/0 Career 8 1 9 7 14 Career 2 2 2 3 11 3 3 1 1 9
Battle Blocker Davenport Davis Ellis Graham Harris Lawson Mitchell Pinion 3 BLOCK Player Brazile Blocker Graham Lawson Mitchell 3 STEAL Player Battle Blocker Davenport Davis Ellis Graham Harris Lawson Mitchell Mitchell Mitchell Mitchell	1/0 0/0 - JC 2/0 RS 6/2 - 0 19-20 - 2 0 0 5 IN A G 19-20 0 0 5 IN A G 19-20 0 0 19-20 19-20 19-20 19-20 19-20 19-20 19-20 19-20 19-20 19-20 19-20 19-20 19-20 19-20 19-20 19-20 19-20 19-20 19-20 19-20 19-20 19-20 19-20 19-20 19-20 19-20 19-20 19-20 19-20 19-20 19-20 19-20 19-20 19-20 19-20 19-20 19-20 19-20 19-20 19-20 19-20 19-20 19-20 19-20 19-20 19-20 19-20 19-20 19-20 19-20 19-20 19-20 19-20 19-20 19-20 19-20 19-20 19-20 19-20 19-20 19-20 19-20 19-20 19-20 19-20 19-20 19-20 19-20 19-20 19-20 19-20 19-20 19-20 19-20 19-20 19-20 19-20 19-20 19-20 19-20 19-20 19-20 19-20 19-20 19-20 19-20 19-20 19-20 19-20 19-20 19-20 19-20 19-20 19-20 19-20 19-20 19-20 19-20 19-20 19-20 19-20 19-20 19-20 19-20 19-20 19-20 19-20 19-20 19-20 19-20 19-20 19-20 19-20 19-20 19-20 19-20 19-20 19-20 19-20 19-20 19-20 19-20 19-20 19-20 19-20 19-20 19-20 19-20 19-20 19-20 19-20 19-20 19-20 19-20 19-20 19-20 19-20 19-20 19-20 19-20 19-20 19-20 19-20 19-20 19-20 19-20 19-20 19-20 19-20 19-20 19-20 19-20 19-20 19-20 19-20 19-20 19-20 19-20 19-20 19-20 19-20 19-20 19-20 19-20 19-20 19-20 19-20 19-20 19-20 19-20 19-20 19-20 19-20 19-20 19-20 19-20 19-20 19-20 19-20 19-20 19-20 19-20 19-20 19-20 19-20 19-20 19-20 19-20 19-20 19-20 19-20 19-20 19-20 19-20 19-20 19-20 19-20 19-20 19-20 19-20 19-20 19-20 19-20 19-20 19-20 19-20 19-20 19-20 19-20 19-20 19-20 19-20 19-20 19-20 19-20 19-20 19-20 19-20 19-20 19-20 19-20 19-20 19-20 19-20 19-20 19-20 19-20 19-20 19-20 19-20 19-20 19-20 19-20 19-20 19-20 19-20 19-20 19-20 19-20 19-20 19-20 19-20 19-20 19-20 19-20 19-20 19-20 19-20 19-20 19-20 19-20 19-20 19-20 19-20 19-20 19-20 19-20 19-20 19-20 19-20 19-20 19-20 19-20 19-20 19-20 19-20 19-20 19-20 19-20 19-20 19-20 19-20 19-20 19-20 19-20 19-20 19-20 19-20	5/2 -4/3 9/4 JC 0/0 0/0 1/1 9/2 0 - 20-21 - - 4 0 0 0 - 20-21 - - 20-21 0 - 20-21 0 - 20-21 0 - 20-21 0 0 0 0 0 0 0 0 0 0 0 0 0 0 0 0 0 0 0	0/0 * -/0 18/6 7/1 8/2 1/0 0/0 4/0 5/2 - 21-22 5 * - 2 1 6 21-22 0 * - 1 3 0 2 0 0	6/1 -8/3 18/4 25/15 1/0 0/0 2/0 10/4 4/0 1 1 3 6 22-23 2 - 0 5 3 0 0	1/1 1/1 1/0 4/2 5/2 0/0 0/0 0/0 0/0 0/0 0/0 0/0 2 3 2 1 0 3 2 2 0 0 0 0 0 0 0 0 0 0 0 0 0 0 0 0	13/1 1//1 14/6 49/16 37/18 11/2 1/0 9/3 24/6 9/2 1/0 Career 8 1 9 7 14 Career 2 2 3 3 11 3 3
Battle Blocker Davenport Davis Ellis Graham Harris Lawson Mitchell Pinion 3+ BLOCK Player Brazile Blocker Graham Lawson Mitchell 3+ STEAL Player Battle Blocker Davenport Davis Ellis Graham Harris Lawson Mitchell DUNKS	1/0 -0/0 - JC 2/0 RS 6/2 - 0 19-20 - 2 0 0 5 IN A C 19-20 0 - 19-20 0 - 19-20 0 - 19-20 0 - 0 - 0 - 0 - 0 - 0 - 0 - 0	5/2 -4/3 9/4 JC 0/0 1/1 9/2 0 - 20-21 - 4 0 0 - 20-21 0 - 20-21 0 - 20-21 0 - 20-21 0 - 20-21 0 0 0 0 0 0 0 0 0 0 0 0 0 0 0 0 0 0 0	0/0 *	6/1 -8/3 18/4 25/15 1/0 0/0 2/0 10/4 4/0 1/0 22-23 1 - 1 3 6 22-23 2 - 0 5 3 0 0 1 3 4	1/1 1/1 1/1 1/0 4/2 5/2 0/0 0/0 0/0 0/0 0/0 0/0 0/0 0/0 23-24 0 2 2 0 0 0 0 0 0 0 0 0 0 0 0 0 0 0 0	13/1 1//1 14/6 49/16 37/18 11/2 1/0 9/3 24/6 9/2 1/0 Career 8 1 9 7 14 Career 2 2 2 3 111 3 3 1 1 9 6
Battle Blocker Davenport Davenport Davis Ellis Graham Harris Lawson Mark Mitchell Pinion 3+ BLOCK Player Brazile Blocker Graham Lawson Mitchell 3+ STEAL Player Battle Blocker Davenport Davenport Davenport Davenport Lawson Mark Harris Lawson Mark Harris Lawson Mark Player DUNKS Player	1/0 0/0 - JC 2/0 RS 6/2 - 0 19-20 - 2 0 0 5 IN A G 19-20 0 - 19-20 0 - 19-20 0 - 19-20 0 - 19-20 0 - 19-20 0 - 19-20 0 - 19-20 0 0 - 19-20 0 0 - 19-20 0 0 0 0 0 0 0 0 0 0 0 0 0	5/2 -4/3 9/4 JC 0/0 0/0 1/1 9/2 0 - - - 4 0 0 0 - - - - - - - - - - - -	0/0 * - / / / / / / / / / / / / / / / / / / /	6/1 -8/3 18/4 25/15 1/0 0/0 2/0 10/4 4/0 1/0 22-23 1 - 1 3 6 22-23 2 - 0 0 1 3 4	1/1 1/1 1/1 1/0 4/2 5/2 0/0 0/0 0/0 0/0 0/0 0/0 0 0/0 2 3 2 2 2 0 0 0 0 0 0 0 0 0 0 0 0 0 0	13/1 1//1 14/6 49/16 37/18 11/2 9/3 24/6 9/2 1/0 Career 8 1 9 7 14 Career 2 2 3 3 11 3 3 3 1 1 9 6
Battle Blocker Davenport Davis Ellis Graham Harris Lawson Mark Mitchell Pinion 3+ BLOCK Player Brazile Blocker Graham Lawson Mitchell 3+ STEAL Blocker Davenport Davis Ellis Graham Harris Lawson Mitchell Dunks Player Battle Blocker Davenport Davenport Davis Ellis Graham Harris Lawson Mark Mitchell DUNKS Player Battle	1/0 - 0/0 - 0/0 - 0/0 RS 6/2 - 0 0 - 0 0 0 0 0 0 0 0 0 0 0 0 0 0 0	5/2 -4/3 9/4 JC 0/0 0/0 1/1 9/2 0 - 20-21 - 4 0 0 - 20-21 0 - 2 3 JC 0 4 0 0 20-21 NA	0/0 * -/0 18/6 7/1 8/2 1/0 0/0 4/0 5/2	6/1 -8/3 18/4 25/15 1/0 2/0 10/4 4/0 22-23 1 - 1 3 6 22-23 2 - 0 0 1 3 4 22-23 NA	1/1 1/1 1/1 1/0 4/2 5/2 0/0 0/0 0/0 0/0 0/0 0/0 0/0 0/0 0 0/0 0 0 0 0 0 0 0 0 0 0 0 0 0 0 0 0 0 0 0	13/1 1/1 14/6 49/16 37/18 11/2 1/0 9/3 24/6 9/2 1/0 Career 8 1 9 7 14 Career 2 2 3 11 3 3 1 1 9 6
Battle Blocker Davenport Davis Ellis Graham Harris Lawson Mitchell Pinion 3 * BLOCK Player Brazile Blocker Graham Lawson Mitchell 3 * STEAL Player Davis Ellis Graham Harris Lawson Mitchell JUNKS Player Battle Blocker Davis Blocker Blocker	1/0 -0/0 - JC 2/0 RS 6/2 - 0 - 19-20 - 2 0 0 - 19-20 - 0 - JC 1 RS 0 - 0 - 0 - 19-20 NA	5/2 -4/3 9/4 JC 0/0 0/0 1/1 9/2 0 - 20-21 - 4 0 0 - 20-21 0 - 2 3 JC 0 1 0 1 0 20-21 NA -	0/0 * -/0 18/6 7/1 8/2 1/0 0/0 4/0 0/0 4/0 5/2 21-22 5 * - 2 1 6 - 1 3 0 2 0 0 1 * 2 NA * -	6/1 -8/3 18/4 25/15 1/0 0/0 2/0 10/4 4/0 1/0 22-23 1 - 1 3 6 22-23 2 - 0 5 3 0 0 1 3 4	1/1 1/1 1/1 1/0 4/2 5/2 0/0 0/0 0/0 0/0 0/0 0/0 0/0 0 0/0 0 0 0 0 0 0 0 0 0 0 0 0 0 0 0 0 0 0 0	13/1 1/1 14/6 49/16 37/18 11/2 1/0 9/3 24/6 9/2 1/0 Career 8 1 9 7 14 Career 2 2 2 3 11 3 3 1 1 9 6
Battle Blocker Davenport Davis Ellis Graham Harris Lawson Mark Mitchell Pinion 3+ BLOCK Player Brazile Blocker Graham Lawson Mitchell 3+ STEAL Player Battle Blocker Davenport Davis Ellis Graham Harris Lawson Mark Mitchell DUNKS Player Battle Blocker Blocker Brazile	1/0 0/0 - JC 2/0 RS 6/2 - 0 19-20 - 2 0 0 5 IN A G 19-20 0 - 19-20 0 - 19-20 0 - 19-20 0 0 - 19-20 0 0 - 19-20 0 0 0 19-20 0 0 0 19-20 0 0 19-20 0 0 0 0 0 0 0 0 0 0 0 0 0	5/2 -4/3 9/4 JC 0/0 0/0 1/1 9/2 0 - - - 4 0 0 - - - - - - - 20-21 0 - - 20-21 0 - - 20-21 0 0 0 0 0 0 0 0 0 0 0 0 0 0 0 0 0 0 0	0/0 * - / / / / / / / / / / / / / / / / / / /	6/1 -8/3 18/4 25/15 1/0 2/0 10/4 4/0 1/0 22-23 1 - 1 3 6 22-23 2 - 0 0 1 3 6 22-23 2 - 1 3 4 22-23 NA 1 22-23 1 1 22-23 2 - 1 22-23 2 - 1 23-2 24-2 24-2 24-2 24-2 24-2 24-2 24-2 24-2 24-2 24-2 24-2 24-2 24-2 24-2 24-2 24-2 24-2 24-2 24-2 24-2 24-2 24-2 24-2 24-2 24-2 24-2 24-2 24-2 24-2 24-2 24-2 24-2 24-2 24-2 24-2 24-2 24-2 24-2 24-2 24-2 24-2 24-2 24-2 24-2 24-2 24-2 24-2 24-2 24-2 24-2 24-2 24-2 24-2 24-2 24-2 24-2 24-2 24-2 24-2 24-2 24-2 24-2 24-2 24-2 24-2 24-2 24-2 24-2 24-2 24-2 24-2 24-2 24-2 24-2 24-2 24-2 24-2 24-2 24-2 24-2 24-2 24-2 24-2 24-2 24-2 24-2 24-2 24-2 24-2 24-2 24-2 24-2 24-2 24-2 24-2 24-2 24-2 24-2 24-2 24-2 24-2 24-2 24-2 24-2 24-2 24-2 24-2 24-2 24-2 24-2 24-2 24-2 24-2 24-2 24-2 24-2 24-2 24-2 24-2 24-2 24-2 24-2 24-2 24-2 24-2 24-2 24-2 24-2 24-2 24-2 24-2 24-2 24-2 24-2 24-2 24-2 24-2 24-2 24-2 24-2 24-2 24-2 24-2 24-2 24-2 24-2 24-2 24-2 24-2 24-2 24-2 24-2 24-2 24-2 24-2 24-2 24-2 24-2 24-2 24-2 24-2 24-2 24-2 24-2 24-2 24-2 24-2 24-2 24-2 24-2 24-2 24-2 24-2 24-2 24-2 24-2 24-2 24-2 24-2 24-2 24-2 24-2 24-2 24-2 24-2 24-2 24-2 24-2 24-2 24-2 24-2 24-2 24-2 24-2 24-2 24-2 24-2 24-2 24-2 24-2 24-2 24-2 24-2 24-2 24-2 24-2 24-2 24-2 24-2 24-2 24-2 24-2 24-2 24-2 24-2 24-2 24-2 24-2 24-2 24-2 24-2 24-2 24-2 24-2 24-2 24-2 24-2 24-2 24-2 24-2 24-2 24-2 24-2 24-2 24-2 24-2 24-2 24-2 24-2 24-2 24-2 24-2 24-2 24-2 24-2 24-2 24-2 24-2 24-2 24-2 24-2 24-2 24-2 24-2 24-2 24-2 24-2 24-2 24-2 24-2 24-2 24-2 24-2 24-2 24-2 24-2 24-2 24-2 24-2 24-2 24-2 24-2 24-2 24-2 24-2 24-2 24-2 24-2 24-2 24-2 24-2 24-2 24-2 24-2 24-2 24-2 24-2 24-2 24-2 24-2 24-2 24-2 24-2 24-2 24-2 24-2 24-2 24-2 24-2 24-2 24-2 24-2 24-2 24-2 24-2 24-2 24-2 24-2 24-2 24-2	1/1 1/1 1/1 1/0 4/2 5/2 0/0 0/0 0/0 0/0 0/0 0/0 0/0 0 0/0 0 0 2 3 2 2 2 0 0 0 0 0 0 0 0 0 0 0 0	13/1 1//1 14/6 49/16 37/18 11/2 9/3 24/6 9/2 1/0 Career 8 1 9 7 14 Career 2 2 3 11 3 3 1 1 1 9 6
Battle Blocker Davenport Davenport Davis Ellis Graham Harris Lawson Mark Mitchell Pinion 3+ BLOCK Player Brazile Blocker Graham Lawson Mitchell 3+ STEAL Player Battle Blocker Davenport Davis Ellis Graham Harris Lawson Mark Mitchell Dunks Player Battle Blocker Davenport Davenport Davenport Davenport Davenport Davenport Davenport	1/0 0/0 - JC 2/0 RS 6/2 - 0 19-20 - 2 0 0 5 IN A G 19-20 - 2 0 0 - 2 0 - 2 0 0 - 2 0 0 - 2 0 0 - 2 0 0 - 2 0 0 - 0 - 0 0 - 0 0 - 0 0 - 0 0 - 0 0 - 0 0 - 0 0 - 0 0 - 0 0 - 0 0 - 0 0 - 0 0 0 - 0 0 0 0 0 0 0 0 0 0 0 0 0	5/2 -4/3 9/4 JC 0/0 0/0 1/1 9/2 0 - 20-21 - 4 0 0 - 23 JC 0 4 0 0 20-21 NA - NA	0/0 * -/0 18/6 7/1 8/2 1/0 0/0 4/0 5/2	6/1 -8/3 18/4 25/15 1/0 0/0 2/0 10/4 4/0 22-23 1 - 1 3 6 22-23 2 - 0 0 1 3 4 4 22-23 NA - 12 ** NA	1/1 1/1 1/0 4/2 5/2 0/0 0/0 0/0 0/0 0/0 0/0 0/0 23-24 0 2 0 0 0 0 0 0 0 23-24 1 1 3 2 0 0 0 0 0 0 0 0 0 0 0 0 0 0 0 0 0 0	13/1 1/1 14/6 49/16 37/18 11/2 1/0 9/3 24/6 9/2 1/0 Career 2 3 11 3 3 1 1 9 6 Career 2 3 1 1 9 6
Battle Blocker Davenport Davis Ellis Graham Harris Lawson Mitchell Pinion 3 * BLOCK Player Brazile Blocker Graham Lawson Mitchell 3 * STEAL Player Battle Blocker Davenport Davis Ellis Graham Harris Lawson Mitchell J * STEAL Player Davenport Davis Ellis Graham Harris Lawson Mark Mitchell Davenport Davis Player Battle Blocker Davenport Davis Davenport Davis	1/0 - 0/0 - 1/0 - 0/0 - 1/0 - 0/0 - 1/0 - 0/0 - 0/0 - 1/0 - 1/0 - 1/0 - 1/0 - 1/0 - 1/0 - 1/0 - 1/0 - 1/0 - 1/0 - 1/0 - 1/0 - 1/0 - 1/0 - 1/0 - 1/0 - 1/0 - 1/0 - 1/0 - 1/0 - 1/0 - 1/0 - 1/0 - 1/0 - 1/0 - 1/0 - 1/0 - 1/0 - 1/0 - 1/0 - 1/0 - 1/0 - 1/0 - 1/0 - 1/0 - 1/0 - 1/0 - 1/0 - 1/0 - 1/0 - 1/0 - 1/0 - 1/0 - 1/0 - 1/0 - 1/0 - 1/0 - 1/0 - 1/0 - 1/0 - 1/0 - 1/0 - 1/0 - 1/0 - 1/0 - 1/0 - 1/0 - 1/0 - 1/0 - 1/0 - 1/0 - 1/0 - 1/0 - 1/0 - 1/0 - 1/0 - 1/0 - 1/0 - 1/0 - 1/0 - 1/0 - 1/0 - 1/0 - 1/0 - 1/0 - 1/0 - 1/0 - 1/0 - 1/0 - 1/0 - 1/0 - 1/0 - 1/0 - 1/0 - 1/0 - 1/0 - 1/0 - 1/0 - 1/0 - 1/0 - 1/0 - 1/0 - 1/0 - 1/0 - 1/0 - 1/0 - 1/0 - 1/0 - 1/0 - 1/0 - 1/0 - 1/0 - 1/0 - 1/0 - 1/0 - 1/0 - 1/0 - 1/0 - 1/0 - 1/0 - 1/0 - 1/0 - 1/0 - 1/0 - 1/0 - 1/0 - 1/0 - 1/0 - 1/0 - 1/0 - 1/0 - 1/0 - 1/0 - 1/0 - 1/0 - 1/0 - 1/0 - 1/0 - 1/0 - 1/0 - 1/0 - 1/0 - 1/0 - 1/0 - 1/0 - 1/0 - 1/0 - 1/0 - 1/0 - 1/0 - 1/0 - 1/0 - 1/0 - 1/0 - 1/0 - 1/0 - 1/0 - 1/0 - 1/0 - 1/0 - 1/0 - 1/0 - 1/0 - 1/0 - 1/0 - 1/0 - 1/0 - 1/0 - 1/0 - 1/0 - 1/0 - 1/0 - 1/0 - 1/0 - 1/0 - 1/0 - 1/0 - 1/0 - 1/0 - 1/0 - 1/0 - 1/0 - 1/0 - 1/0 - 1/0 - 1/0 - 1/0 - 1/0 - 1/0 - 1/0 - 1/0 - 1/0 - 1/0 - 1/0 - 1/0 - 1/0 - 1/0 - 1/0 - 1/0 - 1/0 - 1/0 - 1/0 - 1/0 - 1/0 - 1/0 - 1/0 - 1/0 - 1/0 - 1/0 - 1/0 - 1/0 - 1/0 - 1/0 - 1/0 - 1/0 - 1/0 - 1/0 - 1/0 - 1/0 - 1/0 - 1/0 - 1/0 - 1/0 - 1/0 - 1/0 - 1/0 - 1/0 - 1/0 - 1/0 - 1/0 - 1/0 - 1/0 - 1/0 - 1/0 - 1/0 - 1/0 - 1/0 - 1/0 - 1/0 - 1/0 - 1/0 - 1/0 - 1/0 - 1/0 - 1/0 - 1/0 - 1/0 - 1/0 - 1/0 - 1/0 - 1/0 - 1/0 - 1/0 - 1/0 - 1/0 - 1/0 - 1/0 - 1/0 - 1/0 - 1/0 - 1/0 - 1/0 - 1/0 - 1/0 - 1/0 - 1/0 - 1/0 - 1/0 - 1/0 - 1/0 - 1/0 - 1/0 - 1/0 - 1/0 - 1/0 - 1/0 - 1/0 - 1/0 - 1/0 - 1/0 - 1/0 - 1/0 - 1/0 - 1/0 - 1/0 - 1/0 - 1/0 - 1/0 - 1/0 - 1/0 - 1/0 - 1/0 - 1/0 - 1/0 - 1/0 - 1/0 - 1/0 - 1/0 - 1/0 - 1/0 - 1/0 - 1/0 - 1/0 - 1/0 - 1/0 - 1/0 - 1/0 - 1/0 - 1/0 - 1/0 - 1/0 - 1/0 - 1/0 - 1/0 - 1/0 - 1/0 - 1/0 - 1/0 - 1/0 - 1/0 - 1/0 - 1/0 - 1/0 - 1/0 - 1/0 - 1/0 - 1/0 - 1/0 - 1/0 - 1/0 - 1/0 - 1/0 - 1/0 - 1/0 - 1/0 - 1/0 - 1/0 - 1/0 - 1/0 - 1/0 - 1/0 - 1/0 -	5/2 -4/3 9/4 JC 0/0 0/0 1/1 9/2 0 - 20-21 - 4 0 0 - 20-21 0 - 2 3 JC 0 1 0 1 0 20-21 NA 5	0/0 * 2/0 18/6 7/1 8/2 1/0 0/0 4/0 5/2 5 * 2 1 6 21-22 0 * - 1 3 0 2 0 1 * 2 21-22 NA NA NA 6	6/1 -8/3 18/4 25/15 1/0 2/0 10/4 4/0 1/0 22-23 1 - 1 3 6 22-23 2 - 0 5 3 0 0 1 22-23 2 - 1 2 - 1 2 - 1 2 - 1 2 - 1 2 - 1 2 - 1 2 - 1 2 - 1 - 1 - 2 - 2 - 2 - 2 - 2 - 2 - 2 - 2 - 2 - 2 - 2 - 2 - 2 - 2 - 2 - 2 - 2 - 2 - 2 - 2 - 2 - 2 - 2 - 2 - 2 - 2 - 2 - 2 - 2 - 2 - 2 - 2 - 2 - 2 - 2 - 2 - 2 - 2 - 2 - 2 - 2 - 2 - 2 - 2 - 2 - 2 - 2 - 2 - 3 - 3 - 3 - 3 - 3 - 3 - 4 - 4 - 4 - - - - - - - - - - - - -	1/1 1/1 1/1 1/0 4/2 5/2 0/0 0/0 0/0 0/0 0/0 0/0 0/0 0/0 0 0/0 0 0 0 0 0 0 0 0 0 0 0 0 0 0 0 0 0 0 0	13/1 1/1 14/6 49/16 37/18 11/2 1/0 9/3 24/6 9/2 1/0 Career 8 1 9 7 14 Career 2 2 2 3 11 3 3 1 1 9 6
Battle Blocker Davenport Davis Ellis Graham Harris Lawson Mark Mitchell Pinion 3+ BLOCK Player Brazile Blocker Graham Lawson Mitchell 3+ STEAL Player Battle Blocker Davenport Davis Ellis Craham Harris Lawson Mitchell DUNKS Player Battle Blocker Davenport Davis Ellis DunkS Player Battle Blocker Brazile Davenport Davis Ellis Davenport Davis Ellis	1/0 - 0/0 - JC 2/0 RS 6/2 - 0 - 19-20 - 2 0 0 - JC 1 RS 0 - 0 - JC 1 R	5/2 -4/3 9/4 JC 0/0 0/0 1/1 9/2 0 - 20-21 - 4 0 0 20-21 NA NA 5 JC	0/0 * - / / / / / / / / / / / / / / / / / / /	6/1 -8/3 18/4 25/15 1/0 0/0 2/0 10/4 4/0 1/0 22-23 1 -1 3 6 22-23 2 -0 5 3 0 0 1 3 4 4 22-23 NA 4 NA	1/1 1/1 1/1 1/0 4/2 5/2 0/0 0/0 0/0 0/0 0/0 0/0 0/0 0 0/0 0 0 0 0 0 0 0 0 0 0 0 0 0 0 0 0 0 0 0	13/1 1//1 14/6 49/16 37/18 11/2 1/0 9/3 24/6 9/2 1/0 Career 8 1 9 7 14 Career 2 2 3 11 3 3 1 1 9 6 Career 1 9 6
Battle Blocker Davenport Davis Ellis Graham Harris Lawson Mark Mitchell Pinion 3+ BLOCK Player Brazile Blocker Graham Lawson Mitchell 3+ STEAL Player Battle Blocker Davenport Davis Ellis Graham Harris Lawson Mark Davenport Davis Ellis Graham Battle Blocker Brazile Davenport Davis Ellis Graham Graham Harris Lawson Mark Davis Ellis Graham Blocker Brazile Davenport Davis Ellis Graham	1/0	5/2 -4/3 9/4 JC 0/0 0/0 1/1 9/2 0	0/0 * - / / / / / / / / / / / / / / / / / / /	6/1 -8/3 18/4 25/15 1/0 2/0 10/4 4/0 1/0 22-23 1 -1 3 6 22-23 2 -0 0 5 3 0 1 3 4 22-23 NA -1 12 * NA 4 NA 19	1/1 1/1 1/1 1/0 4/2 5/2 0/0 0/0 0/0 0/0 0/0 0/0 0/0 0/0 0 0/0 0 0 0 0 0 0 0 0 0 0 0 0 0 0 0 0 0 0 0	13/1 1/1 14/6 49/16 37/18 11/2 1/0 9/3 24/6 9/2 1/0 Career 8 1 9 7 14 Career 2 2 2 3 11 3 3 1 1 9 6 Career 1 3 2 1 0 1 0 1 0 1 0 1 0 1 0 1 0 1 0 1 0 1
Battle Blocker Davenport Davis Ellis Graham Harris Lawson Mark Mitchell Pinion 3+ BLOCK Player Brazile Blocker Graham Lawson Mitchell 3+ STEAL Player Battle Blocker Davenport Davis Ellis Craham Harris Lawson Mitchell DUNKS Player Battle Blocker Davenport Davis Ellis DunkS Player Battle Blocker Brazile Davenport Davis Ellis Davenport Davis Ellis	1/0 - 0/0 - JC 2/0 RS 6/2 - 0 - 19-20 - 2 0 0 - JC 1 RS 0 - 0 - JC 1 R	5/2 -4/3 9/4 JC 0/0 1/1 9/2 0 - 20-21 - 4 0 0 - 20-21 0 - 2 3 JC 0 1 0 4 0 - 20-21 NA NA 5 JC NA NA	0/0 * - / / / / / / / / / / / / / / / / / / /	6/1 -8/3 18/4 25/15 1/0 0/0 2/0 10/4 4/0 1/0 22-23 1 - 1 3 6 22-23 2 - 0 5 3 0 0 1 1 22-23 1 1 3 4 4 1 22-23 1 1 24-2 1 1 24-2 1 1 24-2 1 24-2 1 24-2 1 24-2 1 24-2 1 24-2 1 24-2 1 24-2 1 24-2 1 24-2 1 24-2 1 24-2 1 24-2 1 24-2 1 24-2 1 24-2 1 24-2 1 24-2 1 24-2 1 24-2 1 24-2 1 24-2 1 24-2 1 24-2 1 24-2 1 24-2 1 24-2 1 24-2 1 24-2 1 24-2 1 24-2 1 24-2 1 24-2 1 24-2 1 24-2 1 24-2 1 24-2 1 24-2 1 24-2 1 24-2 1 24-2 1 24-2 1 24-2 1 24-2 1 24-2 1 24-2 1 24-2 1 24-2 1 24-2 1 24-2 1 24-2 1 24-2 1 24-2 1 24-2 1 24-2 1 24-2 1 24-2 1 24-2 1 24-2 1 24-2 1 24-2 1 24-2 1 24-2 1 24-2 1 24-2 1 24-2 1 24-2 1 24-2 1 24-2 1 24-2 1 24-2 1 24-2 1 24-2 1 24-2 1 24-2 1 24-2 1 24-2 1 24-2 1 24-2 1 24-2 1 24-2 1 24-2 1 24-2 1 24-2 1 24-2 1 24-2 1 24-2 1 24-2 1 24-2 1 24-2 1 24-2 1 24-2 1 24-2 1 24-2 1 24-2 1 24-2 1 24-2 1 24-2 1 24-2 1 24-2 1 24-2 1 24-2 1 24-2 1 24-2 1 24-2 1 24-2 1 24-2 1 24-2 1 24-2 1 24-2 1 24-2 1 24-2 1 24-2 1 24-2 1 24-2 1 24-2 1 24-2 1 24-2 1 24-2 1 24-2 1 24-2 1 24-2 1 24-2 1 24-2 1 24-2 1 24-2 1 24-2 1 24-2 1 24-2 1 24-2 1 24-2 1 24-2 1 24-2 1 24-2 1 24-2 1 24-2 1 24-2 1 24-2 1 24-2 1 24-2 1 24-2 1 24-2 1 24-2 1 24-2 1 24-2 1 24-2 1 24-2 1 24-2 1 24-2 1 24-2 1 24-2 1 24-2 1 24-2 1 24-2 1 24-2 1 24-2 1 24-2 1 24-2 1 24-2 1 24-2 1 24-2 1 24-2 1 24-2 1 24-2 1 24-2 1 24-2 1 24-2 1 24-2 1 24-2 1 24-2 1 24-2 1 24-2 1 24-2 1 24-2 1 24-2 1 24-2 1 24-2 1 24-2 1 24-2 1 24-2 1 24-2 1 24-2 1 24-2 1 24-2 1 24-2 1 24-2 1 24-2 1 24-2 1 24-2 1 24-2 1 24-2 1 2 1 2 2 2 2 2 2 2 2 2 2 2 2 2 2 2 2	1/1 1/1 1/1 1/0 4/2 5/2 0/0 0/0 0/0 0/0 0/0 0/0 0/0 0/0 0 0/0 0 0 0 0 0 0 0 0 0 0 0 0 0 0 0 0 0 0 0	13/1 1//1 14/6 49/16 37/18 11/2 1/0 9/3 24/6 9/2 1/0 Career 8 1 9 7 14 Career 2 2 3 11 3 3 1 1 9 6 Career 1 2 3 1 1 9 6
Battle Blocker Davenport Davis Ellis Graham Harris Lawson Mark Mitchell Pinion 3 * BLOCK Player Brazile Blocker Graham Lawson Mitchell 3 * STEAL Player Battle Blocker Davenport Davis Ellis Graham Harris Lawson Mark Mitchell DUMKS Player Battle Blocker Graham Harris Lawson Mark Mitchell DUMKS Player Battle Blocker Brazile Davenport Davis Ellis Graham Harris	1/0 -0/0 -2/0 RS 6/2 -0 -19-20 2 0 0 19-20 0 19-20 NA NA NA RS	5/2 -4/3 9/4 JC 0/0 0/0 1/1 9/2 0 - 20-21 - 4 0 0 0 20-21 - 1 0 4 0 20-21 NA - NA 5 JC NA NA	0/0 * 2/0 18/6 7/1 8/2 1/0 0/0 4/0 5/2 5 * 2 1 6 21-22 0 * 1 3 0 2 0 1 * 2 NA * NA NA NA NA	6/1 -8/3 18/4 25/15 1/0 0/0 2/0 10/4 4/0 1/0 22-23 1 -1 3 6 22-23 2 -0 5 3 0 0 1 1 3 4 2 2 2 -0 1 1 3 4 4 9 1 9 9 9 9 9 9 9 9 9 9 9 9 9 9 9 9	1/1 1/1 1/1 1/0 4/2 5/2 0/0 0/0 0/0 0/0 0/0 0/0 0 0/0 2 2 3 2 2 0 0 0 0 0 0 0 0 0 0 0 0 0 0	13/1 1/1 14/6 49/16 37/18 11/2 1/0 9/3 24/6 9/2 1/0 Career 8 1 9 7 14 Career 2 2 2 3 11 3 3 1 1 9 6 Career 1 3 2 1 0 1 0 1 0 1 0 1 0 1 0 1 0 1 0 1 0 1

MOST IN A GAME 2023-24:

3 Brazile (Alcorn)

7 vs Alcorn

* - Indicates played some games but redshirted that season

2023 ACC-SEC CHALLENGE

Tuesday, November 28
Mississippi State at Georgia Tech
LSU at Syracuse
Notre Dame at South Carolina
Miami at Kentucky
Missouri at Pittsburgh
NC State at Ole Miss

Wednesday, November 29
Tennessee at North Carolina
Texas A&M at Virginia
Florida at Wake Forest
Boston College at Vanderbilt
Georgia at Florida State
Duke at Arkansas

Virginia Tech at Auburn

Clemson at Alabama

SEC: 7 ACC: 7

GT W, 67-59 SU W, 80-57

SC W, 65-53 UK W, 95-73 MIZ W, 71-64 OM W, 72-52

CLEM W, 85-77

UNC W, 100-92 UVA W, 59-47 WF W, 82-71 BC W, 80-62

UGA W, 68-66 **ARK W, 80-75** AUB W, 74-57



RAZORBACK CLASS OF 2024





Kingston, N.Y. || Sierra Canyon (Calif.) HS X @ElohimIsaiah • Instagram @isaiah elohim

Rivals	4 star	34 national	10 SG	NA
On3 Composite	4 star	41 national	10 SG	5 Calif.
247 Composite	4 star	41 national	10 SF	5 Calif.
247	4 star	42 national	10 SF	5 Calif.
0n3	4 star	45 national	10 SG	7 Calif.
ESPN	4 star	53 national	18 SF	4 Calif.

- •1 of 50 on the 2023-24 Jersey Mike's Naismith Trophy Boy's High School Player of the Year Preseason 50 watch list.
- For the 2025 NBA Draft, NBADraftRoom.com has him #11 among the shooting guards and the #49 pick in the Draft.
- Ranked the 34th-best prospect in the country by Rivals and is the 12th-highest-rated Razorback recruit by 247Composite at #41 (sixth-highest in the Musselman era).
- Participated in the 2021, '22 and '23 Pangos All-American Camps.
 Participated in the 2022 and 2023 NBPA Top 100 camps and the 2023 Damian Lillard Formula Zero Elite Camp.
- As a junior, he missed some time due to injury but averaged 16 points, 5 rebounds, and 3 assists per game for Sierra Canyon ... Member of the 17U Paul George Elite on the Nike EYBL circuit.
- Was the Los Angeles Daily News 2021 Freshman of the Year
 ... Averaged 19.3 points (on 56.0% field goal shooting), 5.3
 rebounds and 2.5 assists at Northridge (Calif.) Heritage Christian ... Led the Warriors to a 20-8 record and led the team in scoring ... Invited to the USA Men's U16 National Team minicamp this spring.



JALEN SHELLEY F || 6-9 || 185 Frisco, Texas || Link Academy (Mo.) X @JalenShelley • Instagram @jalenshelley10

ESPN	4 star	43 national	14 SF	3 Texas
Rivals	4 star	46 national	14 SF	NA
247 Composite	4 star	53 national	13 SF	3 Mo.
On3 Composite	4 star	55 national	17 SF	3 Mo.
On3	4 star	63 national	22 SF	3 Mo.
247	4 star	65 national	18 SF	3 Mo

- #43 on the 2024 Naismith Basketball Hall of Fame HoopHall Classic Elite Players list
- The ninth-highest-rated Razorback recruit by ESPN.com at #43 (sixth-highest in the Musselman era).
- In 2023, played in 21 games for Houston Hoops and Pro Skills on the Nike EYBL circuit ... Averaged 12.4 points, 5.5 rebounds and 2.0 assists ... At the Nike Peach Jam, averaged 10.2 points, 6.4 rebounds and 1.4 assists in five games.
- Attended Plano Prestonwood Christian HS as a junior and he helped lead them to a 26-6 record and win the TAPPS 6A state basketball championship ... Named first team 6A TAPPS All-State and second team All-Area by Dallas Morning News ... Averaged 18.3 points, 6.2 rebounds and 3.5 assists per game.
- As a sophomore and freshman, attended Frisco Lone Star HS ... Averaged 12.0 points and 4.6 rebounds as a sophomore.
- Also played wide receiver in football at Prestonwood and Frisco Lone Star.



2023-24 SEC PRESEASON HONORS

FIRST TEAM ALL-SEC - MEDIA

Grant Nelson (Alabama)

TREVON BRAZILE (ARKANSAS)

Johni Broome (Auburn) Justin Edwards (Kentucky) Tolu Smith (Mississippi State) Santiago Vescovi (Tennessee) Wade Taylor IV (Texas A&M)

SECOND TEAM ALL-SEC - MEDIA

Mark Sears (Alabama)

DAVONTE DAVIS (ARKANSAS)

Riley Kugel (Florida) Antonio Reeves (Kentucky) Zakai Zeigler (Tennessee)

"OF THE YEAR" HONORS - MEDIA

Player of the Year: Wade Taylor IV (Texas A&M)

TEAM FINISH - MEDIA

- 1. Tennessee
- 2. Texas A&M

3. ARKANSAS

- 4. Kentucky
- 5. Alabama
- 6. Auburn
- 7. Mississippi State
- 8. Florida
- 9. Missouri
- 10. Ole Miss
- 11. Vanderbilt 12. Georgia
- 13. LSU
- 14. South Carolina

FIRST TEAM ALL-SEC - COACHES

TREVON BRAZILE - ARKANSAS

Johni Broome - Auburn Riley Kugel - Florida Antonio Reeves - Kentucky Tolu Smith - Mississippi State Santiago Vescovi - Tennessee Zakai Zeigler - Tennessee Wade Taylor IV - Texas A&M

SECOND TEAM ALL-SEC - COACHES

Grant Nelson - Alabama Mark Sears - Alabama

DAVONTE DAVIS - ARKANSAS

Justin Edwards - Kentucky Matthew Murrell - Ole Miss Josiah-Jordan James - Tennessee Tyrece Radford - Texas A&M Tyrin Lawrence - Vanderbilt





ERIC MUSSELMAN LIVE RADIO SHOW

Once again, there will be 12 Arkansas basketball radio shows, all starting at 7 pm, at Sassy's Red House (Shows 1-2) Sassy's BBQ and Grille (Shows 3-12).

Monday, Oct. 30 Tuesday, Nov. 7 Tuesday, Nov. 14 Monday, Nov. 27 Monday, Dec. 11 Monday, Dec. 18

Monday, Jan. 8 Monday, Jan. 22 Monday, Jan. 29 Monday, Feb. 5 Monday, Feb. 12 Monday, Mar. 4

COURTSIDE WITH ERIC MUSSELMAN

There will be 10, 30-minute TV shows featuring head coach Eric Musselman and Chuck Barrett. Each show will air on Sunday as well as on HOGS+ Please check local listings for times and channels in your area.

Sunday, Jan. 7 Sunday, Jan. 14 Sunday, Jan. 21 Sunday, Jan. 28 Sunday, Feb. 4

Sunday, Feb. 11 Sunday, Feb. 18 Sunday, Feb 25 Sunday, Mar. 3 Sunday, Mar 10

ARKANSAS IN 2023-24 RANKINGS 🦱 🕕



THRU GAMES OF WED - I	DEC 13	NCA	9	y
TEAM IN THE NCAA/SEC	NCA	A SI	EC	NO.
Assist/Turnover Ratio (351 ranked)	251		2	0.98
Assists Per Game (351 ranked)	277	1	1	11.8
Bench Points per game (351 ranked)	13		3	34.5
Blocks Per Game (351 ranked)	2			7
Effective FG pct (351 ranked)	125		5	0.527
Fastbreak Points (351 ranked)	86		5	12.9
Field Goal Percentage (351 ranked)	107		3	46.7
Field Goal Percentage Defense (351 ranked)	160	_	1	42.3
Fouls Per Game (351 ranked)	336		4	20.9
Free Throw Attempts Per Game (351 ranked)	3			28.4
Free Throw Percentage (351 ranked)	156		3	71.5
Free Throws Made Per Game (351 ranked)	5		2	20.3
Rebound Margin (351 ranked)	165		9	2.2
Rebounds (Defensive) Per Game (351 ranked)	59		5	27.8
Rebounds (Offensive) Per Game (351 ranked)	284	_	3	9.2
Rebounds Per Game (351 ranked)	173		9	37
Scoring Defense (351 ranked)	285	_	3	76.4
Scoring Margin (351 ranked)	179	_	2	4.8
Scoring Offense (351 ranked)	57		5	81.2
Steals Per Game (351 ranked)	260		1	6.1
Three Point Attempts Per Game (351 ranked)	252 156	_	2	20.3
Three Point Percentage (351 ranked)			5	34
Three Point Percentage Defense (351 ranked)	267	_	0	35
Three Pointers Per Game (351 ranked)	228 196	-	1	6.9 0.1
Turnover Margin (350 ranked)	223	_	9	12.2
Turnovers Forced Per Game (351 ranked)	154		₃ 1	12.2
Turnovers Per Game (351 ranked) Winning Percentage (347 ranked)	154	_	2	60.0
Winning Percentage (347 ranked)	141	1	2	60.0
RAZORBACKS IN THE NCAA/SEC	PLAYER	NCAA	SEC	NO.
Assist/Turnover Ratio (348 ranked)				
Assists (346 ranked)				
Assists Per Game (349 ranked)				
Blocks (292 ranked)	Trevon Brazile	61	4	17
	Chandler Lawson	61	4	17
	Makhi Mitchell	194	12	11
Blocks Per Game (341 ranked)	Trevon Brazile	66	4	1.7
	Chandler Lawson	66	4	1.7

Assists Per Gairle (549 railkeu)				
Blocks (292 ranked)	Trevon Brazile	61	4	17
	Chandler Lawson	61	4	17
	Makhi Mitchell	194	12	11
Blocks Per Game (341 ranked)	Trevon Brazile	66	4	1.7
	Chandler Lawson	66	4	1.7
	Makhi Mitchell	232	15	1.1
Double Doubles (214 ranked)	Trevon Brazile	43	3	3
	Makhi Mitchell	214	9	1
Field Goal Attempts (338 ranked)				
Field Goal Percentage (349 ranked)	Tramon Mark	99	6	54.2
Field Goals (331 ranked)	Tramon Mark	268	8	52
Free Throw Attempts (342 ranked)	Khalif Battle	10	1	78
	Tramon Mark	281	13	42
Free Throw Percentage (347 ranked)	Khalif Battle	158	7	83.3
Free Throws (325 ranked)	Khalif Battle	7	1	65
	Tramon Mark	325	17	30
Minutes Per Game (350 ranked)	Davonte Davis	348	8	31:04
Points (343 ranked)	Khalif Battle	148	7	164
	Tramon Mark	308	10	144
Points Per Game (349 ranked)	Khalif Battle	172	9	16.4
	Tramon Mark	202	11	16
Rebounds (333 ranked)	Trevon Brazile	153	7	71
Rebounds (Defensive) Per Game (349 ranked)	Trevon Brazile	190	10	5
Rebounds (Offensive) Per Game (316 ranked)	Trevon Brazile	294	13	2.1
Rebounds Per Game (350 ranked)	Trevon Brazile	170	7	7.1
Steals (295 ranked)				
Steals Per Game (344 ranked)				
Three Point Attempts (327 ranked)				
Three Point Percentage (111 ranked)				
Three Pointers Per Game (334 ranked)	Khalif Battle	236	13	2.1
Total 3-point FGM (331 ranked)	Khalif Battle	192	7	21
Triple Doubles (2 ranked)				



2022-23 SEC STANDINGS

Thru Dec. 13, 2023

									_	_
	SEC	PCT.	HOME	AWAY	OVERALL	PCT.	HOME	ROAD	NEUTRAL	STRK
Ole Miss			-	-	9-0	1.000	7-0	2-0	0-0	W9
South Carolina			-	-	8-1	.889	4-0	1-1	3-0	W1
Mississippi State			-	-	8-2	.800	4-1	0-1	4-0	W2
Auburn			-	-	7-2	.778	3-0	0-1	4-1	W2
Kentucky			-	-	7-2	.778	6-1	1-0	0-1	W1
Missouri			-	-	7-3	.700	5-2	2-1	0-0	L1
Tennessee			-	-	7-3	.700	5-0	1-1	1-2	W3
Texas A&M			-	-	7-3	.700	3-1	2-1	2-1	L1
Alabama			-	-	6-3	.667	5-1	0-0	1-2	L1
Florida			-		6-3	.667	4-0	0-1	2-2	W2
Georgia			-	-	6-3	.667	5-0	1-0	0-3	W4
Arkansas			-		6-4	.600	5-1	0-0	1-3	LI
LSU			-	•	6-4	.600	4-2	0-1	2-1	W1
Vanderbilt			-	-	4-5	.444	4-3	0-0	0-2	L1

	AP (DEC.	11)	
1	Arizona (62)	8-0	1,574
2	Kansas	9-1	1,461
3	Purdue	9-1	1.424
4	Houston (1)	10-0	1,416
5	UConn	9-1	1,344
6	Baylor	9-0	1,239
7	Marquette	8-2	1,221
8	Creighton	8-1	1,073
9	NORTH CAROLINA	7-2	992
10	Gonzaga	7-2	860
11	OKLAHOMA	9-0	848
12		6-3	835
13	Clemson	9-0	746
14	KENTUCKY	7-2	677
15		7-2	622
16		7-2	589
17		9-1	522
18		8-1	503
19	Texas	7-2	451
20	James Madison	9-0	441
21	DUKE	6-3	315
	Virginia .	8-1	300
23		7-3	213
24	Miami (FL)	7-2	156
25	Northwestern	7-1	147

RECEIVING VOTES: Colorado 116, OLE MISS 86, TEXAS A&M 58, AUBURN 57, MEMPHIS 56, ALABAMA 43, Utah 25, lowa St. 20, Ohio St. 9, Providence 7, San Diego St. 7, TCU 6, Nevada 5, SOUTH CAPOLINA 3, Now Moving 2, Washington CAROLINA 3, New Mexico 2, Washington 2, Kansas St 1, Grand Canyon 1, Dayton 1, Saint Joseph's 1.

SEC SCHEDU	LE	
THURSDAY, DECEMBER 14	TV	TIME (CT)
Florida vs. East Caro (Lakeland, FL)	SEC	6:00 pm
SATURDAY, DECEMBER 16	TV	TIME (CT)
LSU vs. Texas (at Houston)	ESPN2	11:00 am
Alabama at Creighton	FOX	1:00 pm
Texas A&M vs. Houston (Houston)	ESPN2	1:30 pm
Charleston Southern at S. Carolina	SEC	2:30 pm
Kentucky vs. North Carolina (ATL)	CBS	4:30 pm
Arkansas vs. Lipscomb (NLR)	SECN+	5:00 pm
High Point at Georgia	SEC	4:30 pm
Vanderbilt vs. TX Tech (Fort Worth)	ESPN+	6:30 pm
Ole Miss vs. Cali (San Antonio)	SEC	7:30 pm
Tennessee vs. NC State (San Antonio)	ESPN2	10:00 pm
SUNDAY, DECEMBER 17	TV	TIME (CT)
Southern California at Auburn	ESPN	Noor
Miss St. vs. North Texas (Tupelo)	SECN+	3:00 pm
Mizzou vs. Seton Hall (Kansas City)	ESPN	4:00 pm
,		

_			
	COACHES (Do	ec. 11)	
1	Arizona (28)	8-0	796
2	Kansas (1)	9-1	739
3	Houston (3)	10-0	734
4	Purdue	9-1	712
5	UConn	9-1	675
6	Baylor	9-0	642
7	Marquette	8-2	614
8	Creighton	8-1	529
9	NORTH CAROLINA	7-2	486
10	TENNESSEE	6-3	462
11	Clemson	9-0	426
12	OKLAHOMA	9-0	422
13	Gonzaga	7-2	418
14	Florida Atlantic	7-2	359
15	KENTUCKY	7-2	317
16		7-2	288
17		8-1	261
18		9-1	238
19		6-3	194
20	James Madison	9-0	181
21	Virginia	8-1	160
22	Texas	7-2	148
	Wisconsin	7-3	92
24		7-2	82
25	OLE MISS	9-0	79

RECEIVING VOTES: Northwestern 68; TTEX-AS A&M 56; AUBURN 32; Colorado 31; ALA-BAMA 30; MEMPHIS 26; TCU 21; Iowa State 21; Ohio State 18; San Diego State 10; USC 8; Princeton 8; New Mexico 5; Grand Canyon 5; Utah 3; Cincinnati 2; Indiana 1; Drake 1

HOGS RANKING BY WEEK

WEEK	AP	COACH	NET
Preseason	14	14	No Poll
Nov. 13	14	14	No Poll
Nov. 20	20	RV (#26)	No Poll
Nov. 27	RV (#35)	RV (#43)	No Pol
Dec. 4	RV (#36)		117
Dec. 11			103
Dec. 18			
Dec. 25			
<u>Jan. 1</u>			
Jan. 8			
<u>Jan. 15</u>			
Jan. 22			
Jan. 29			
Feb. 5			
Feb. 12			
Feb. 19			
Feb. 26			
Mar 4			
Mar 11			
Apr. 8	No Poll		

					ARVANCAC IN THE PAR	•
ARKANSAS IN THE POLLS Ranking in AP Poll unless " * " indicating <u>only ranked</u> in the Coaches Poll						
As (Overall	Н	A	N	Last Meeting	Last Win
As #1	16-4	8-0	6-2	2-2	W, 97-79 vs #14 Georgetown @MEM (11/27/94)	Same
As #2	38-4	17-1	7-0	14-3	W, 76-72 vs #2 Duke @NCAA (4/4/94)	Same
As #3	29-5	13-0	10-5	6-0	W, 97-79 vs Tennessee (1/7/95)	Same
As #4 As #5	13-2 13-8	8-0 1-1	3-2 2-4	2-0 10-3	W, 94-71 at Missouri (12/3/94) L (OT), 95-93 vs #3 Kentucky @SEC (3/12/95)	Same 69-58 vs #20 Alabama @SEC (3/11/95)
AS #5	18-3	6-0	5-0	7-3	L. 89-78 vs #1 UCLA @NCAA (4/3/95)	75-68 vs #4 N. Carolina @NCAA (4/1/95)
As #7	18-1	4-0	7-0	7-1	W, 68-66 vs Auburn (3/4/95)	Same
As #8	9-10	6-1	1-5	2-4	L, 78-71 vs LSU @SEC (3/13/21)	70-64 vs Missouri @SEC (3/12/21)
As #9	27-7	7-1	6-2	15-4	L, 60-57 at LSU (12/28/22)	88-78 vs Oklahoma (12/10/22) @ Tulsa
As #10		11-1	2-1	7-2	W, 85-51 vs UNC Asheville (12/21/22)	Same
As #11	22-6	12-2	6-4	4-0	W, 99-58 vs San Jose St (12/03/22)	Same
As #12	22-9	11-0 12-1	8-5 3-5	2-4 3-0	L, 88-66 vs Oklahoma (12/11/21)	86-66 vs Charlotte (12/8/21)
As #13 As #14	18-6 32-6	16-1	3-3 8-2	3-0 8-3	L, 72-59 at #22 Auburn (1/7/23) L, 78-72 vs UNCG (11/17*23)	74-68 vs #20 Missouri (1/4/23) 86-77 vs Old Dominion (11/13/23)
As #15	16-6	4-2	9-2	3-2	L. 97-84 at Vanderbilt (1/14/23)	90-68 vs Tennessee State (11/17/00)
As #16	17-5	12-0	3-4	2-1	W, 93-80 vs UNI (11/17/21)	Same
As #17	18-9	5-0	5-2 *	***8-7	W, 69-78 vs #9 Duke @NCAA (3/26/22)	74-68 vs #1 Gonzaga @NCAA (3/24/22)
As #18		*10-4	8-4	2-1	W, 75-73 vs #6 Kentucky (2/26/22)	Same
As #19	16-7	8-2	3-3	5-2	L, 96-82 vs Ole Miss (1/17/15)	67-45 vs Wofford (11/9/07)
As #20 As #21	25-6 6-4	**11-0 3-0	0-1	***13-6 3-3	L, 87-72 vs #14 N. Carolina @Atlantis (11/24/23)	
AS #22	8-5	3-0 4-1	2-3	2-1	L, 87-78 vs #15 N. Carolina @NCAA (3/21/15) L, 78-77 at Auburn (1/6/18)	56-53 vs Wofford @NCAA (3/19/15) 84-79 (OT) vs Miss State @SEC (3/6/99)
As #23	7-1	5-0	2-1	0-0	W, 58-48 vs #16 Tennessee (2/19/22)	Same
As #24	7-1	4-0	3-0	0-1	L, 89-81 vs Hofstra @ NLR (12/18/21)	Same
As #25	6-3	6-0	0-3	0-1	W, 69-57 vs Ole Miss (01/21/23)	Same
TOT.	441-131	204-16	111-60	127-54	L, 87-72 vs #14 N. Carolina (11/24/23)	77-74 20T vs Stanford (11/22/23)
		ARKANSAS VERSUS THE POLLS Ranking in AP Poll unless * indicating only ranked in the Coaches Poll				
Vs			Ranki	ng in AF	P Poll unless * indicating only ranked in th	ne Coaches Poll
	Overall	Н	A	N	P Poll unless * indicating <u>only ranked</u> in th Last Meeting	ne Coaches Poll Last Win
Vs #1	3-11	1-2	A 0-2	N 2-7	Last Meeting W, 74-68 vs Gonzaga @NCAA (03/24/22)	<u>Last Win</u> Same
Vs #1 Vs #2	3-11 6-9	1-2 5-2	0-2 0-6	2-7 1-1	Last Meeting W, 74-68 vs Gonzaga @NCAA (03/24/22) L, 86-83 at Alabama (2/25/23)	Last Win
Vs #1 Vs #2 Vs #3	3-11 6-9 0-15	1-2 5-2 0-1	0-2 0-6 0-3	2-7 1-1 0-11	Last Meeting W, 74-68 vs Gonzaga @NCAA (03/24/22) L, 86-83 at Alabama (2/25/23) L, 81-72 vs Baylor @ NCAA (3/29/21)	Last Win Same Same
Vs #1 Vs #2 Vs #3 Vs #4	3-11 6-9 0-15 6-13	1-2 5-2 0-1 2-3	0-2 0-6 0-3 1-7	N 2-7 1-1 0-11 3-3	Last Meeting W, 74-68 vs Gonzaga @NCAA (03/24/22) L, 86-83 at Alabama (2/25/23) L, 81-72 vs Baylor @ NCAA (3/29/21) W, 72-71 vs Kansas @ NCAA (3/18/23)	Last Win Same Same Same
Vs #1 Vs #2 Vs #3 Vs #4 Vs #5	3-11 6-9 0-15 6-13 4-4	1-2 5-2 0-1 2-3 4-1	0-2 0-6 0-3	2-7 1-1 0-11 3-3 0-2	Last Meeting W, 74-68 vs Gonzaga @NCAA (03/24/22) L, 86-63 at Alabama (2/25/23) L, 81-72 vs Baylor @ NCAA (3/29/21) W, 72-71 vs Kansas @ NCAA (3/18/23) W, 74-71 vs Texas A&M (1/27/16)	Last Win Same Same
Vs #1 Vs #2 Vs #3 Vs #4	3-11 6-9 0-15 6-13 4-4 7-11	1-2 5-2 0-1 2-3	0-2 0-6 0-3 1-7 0-1	2-7 1-1 0-11 3-3 0-2 3-3	Last Meeting W, 74-68 vs Gonzaga @NCAA (03/24/22) L, 86-83 at Alabama (2/25/23) L, 81-72 vs Baylor @ NCAA (3/29/21) W, 72-71 vs Kansas @ NCAA (3/18/23)	Last Win Same Same Same
Vs #1 Vs #2 Vs #3 Vs #4 Vs #5 Vs #6 Vs #7 Vs #8	3-11 6-9 0-15 6-13 4-4 7-11 2-5 3-4	1-2 5-2 0-1 2-3 4-1 4-3 2-0 2-0	0-2 0-6 0-3 1-7 0-1 0-5 0-1 1-3	N 2-7 1-1 0-11 3-3 0-2 3-3 0-4 0-1	Last Meeting W, 74-68 vs Gonzaga @NCAA (03/24/22) L, 86-83 at Alabama (2/25/23) L, 81-72 vs Baylor @ NCAA (3/29/21) W, 72-71 vs Kansas @ NCAA (3/18/23) W, 74-71 vs Texas A&M (1/27/16) W, 75-73 vs Kentucky (2/26/22) W, 80-75 vs Duke *11/29/23) L, 82-65 vs Kentucky @SEC (3/12/17)	Last Win Same Same
Vs #1 Vs #2 Vs #3 Vs #4 Vs #5 Vs #6 Vs #7 Vs #8 Vs #9	3-11 6-9 0-15 6-13 4-4 7-11 2-5 3-4 2-6	1-2 5-2 0-1 2-3 4-1 4-3 2-0 2-0 0-0	0-2 0-6 0-3 1-7 0-1 0-5 0-1 1-3 1-4	N 2-7 1-1 0-11 3-3 0-2 3-3 0-4 0-1 1-2	Last Meeting W, 74-68 vs Gonzaga @NCAA (03/24/22) L, 86-63 at Alabama (2/25/23) L, 81-72 vs Baylor @ NCAA (3/29/21) W, 72-71 vs Kansas @ NCAA (3/18/23) W, 74-71 vs Texas A&M (1/27/16) W, 75-73 vs Kentucky (2/26/22) W, 80-75 vs Duke **11/29/23) L, 78-69 vs Unke @NCAA (3/26/22)	Last Win Same Same Same Same Same Same Same 88-61 vs Alabama (1/6/07) 91-82 vs Arizona @NCAA (4/2/94)
Vs #1 Vs #2 Vs #3 Vs #4 Vs #5 Vs #6 Vs #7 Vs #8 Vs #9 Vs #10	3-11 6-9 0-15 6-13 4-4 7-11 2-5 3-4 2-6 5-6	1-2 5-2 0-1 2-3 4-1 4-3 2-0 2-0 0-0 2-2	0-2 0-6 0-3 1-7 0-1 0-5 0-1 1-3 1-4 2-1	N 2-7 1-1 0-11 3-3 0-2 3-3 0-4 0-1 1-2 1-3	Last Meeting W, 74-68 vs Gonzaga @NCAA (03/24/22) L, 86-63 at Alabama (2/25/23) L, 81-72 vs Baylor @ NCAA (3/29/21) W, 72-71 vs Kansas @ NCAA (3/18/23) W, 74-71 vs Texas A&M (1/27/16) W, 75-73 vs Kentucky (2/26/22) W, 80-75 vs Duke *11/29/23) L, 82-65 vs Kentucky @SEC (3/12/17) L, 78-69 vs Duke @NCAA (3/26/22) L, 88-65 vs UConn @NCAA (03/23/23)	Last Win Same Same Same Same Same Same Same Same
Vs #1 Vs #2 Vs #3 Vs #4 Vs #5 Vs #6 Vs #7 Vs #8 Vs #9 Vs #10 Vs #11	3-11 6-9 0-15 6-13 4-4 7-11 2-5 3-4 2-6 5-6 5-8	1-2 5-2 0-1 2-3 4-1 4-3 2-0 2-0 0-0 2-2 2-2	0-2 0-6 0-3 1-7 0-1 0-5 0-1 1-3 1-4 2-1 1-4	N 2-7 1-1 0-11 3-3 0-2 3-3 0-4 0-1 1-2 1-3 2-2	Last Meeting W, 74-68 vs Gonzaga @NCAA (03/24/22) L, 86-63 at Alabama (2/25/23) L, 81-72 vs Baylor @ NCAA (3/29/21) W, 72-71 vs Kansas @ NCAA (3/18/23) W, 74-71 vs Texas A&M (1/271/6) W, 75-73 vs Kentucky (2/26/22) W, 80-75 vs Duke *11/29/23) L, 82-65 vs Kentucky @SEC (3/12/17) L, 78-69 vs Duke @NCAA (3/26/22) L, 88-65 vs UConn @NCAA (03/23/23) L (07), 79-76 vs Auburn (2/4/20)	Last Win Same Same Same Same Same Same Same Same
Vs #1 Vs #2 Vs #3 Vs #4 Vs #5 Vs #6 Vs #7 Vs #8 Vs #9 Vs #10 Vs #11 Vs #12	3-11 6-9 0-15 6-13 4-4 7-11 2-5 3-4 2-6 5-6 5-8 7-10	1-2 5-2 0-1 2-3 4-1 4-3 2-0 2-0 0-0 2-2 2-2 2-2	0-2 0-6 0-3 1-7 0-1 0-5 0-1 1-3 1-4 2-1 1-4 2-5	N 2-7 1-1 0-11 3-3 0-2 3-3 0-4 0-1 1-2 1-3 2-2 *3-3	Last Meeting W, 74-68 vs Gonzaga @NCAA (03/24/22) L, 86-83 at Alabama (2/25/23) L, 81-72 vs Baylor @ NCAA (3/29/21) W, 72-71 vs Kansas @ NCAA (3/18/23) W, 74-71 vs Texas A&M (1/27/16) W, 75-73 vs Kentucky (2/26/22) W, 80-75 vs Duke *11/29/23) L, 82-65 vs Kentucky @SEC (3/12/17) L, 78-69 vs Duke @NCAA (3/26/22) L, 88-65 vs UConn @NCAA (03/23/23) L (017), 79-76 vs Auburn (2/4/20) L, 75-57 at Tennessee (2/28/23)	Last Win Same Same
Vs #1 Vs #2 Vs #3 Vs #4 Vs #5 Vs #6 Vs #7 Vs #8 Vs #9 Vs #10 Vs #11 Vs #12 Vs #13	3-11 6-9 0-15 6-13 4-4 7-11 2-5 3-4 2-6 5-6 5-8 7-10 6-4	1-2 5-2 0-1 2-3 4-1 4-3 2-0 2-0 0-0 2-2 2-2 2-2 3-0	A 0-2 0-6 0-3 1-7 0-1 0-5 0-1 1-3 1-4 2-1 1-4 2-5 0-2	N 2-7 1-1 0-11 3-3 0-2 3-3 0-4 0-1 1-2 1-3 2-2 *3-3 3-2	Last Meeting W, 74-68 vs Gonzaga @NCAA (03/24/22) L, 86-83 at Alabama (2/25/23) L, 81-72 vs Baylor @ NCAA (3/29/21) W, 72-71 vs Kansas @ NCAA (3/18/23) W, 74-71 vs Texas A&M (1/27/16) W, 75-73 vs Kentucky (2/26/22) W, 80-75 vs Duke **11/29/23) L, 82-65 vs Kentucky @SEC (3/12/17) L, 78-69 vs Duke @NCAA (03/23/23) L (01), 79-76 vs Auburn (2/4/20) L, 75-77 at Tennessee (2/28/23) L, 78-74 at Tennessee (3/5/22)	Last Win Same Same Same Same Same Same Same 88-61 vs Alabama (1/6/07) 91-82 vs Arizona @NCAA (4/2/94) (01), 86-81 at Missouri (2/13/21) 104-93 vs Missouri (12/5/95) Same 87-85 vs Kentucky (1/14/14)
Vs #1 Vs #2 Vs #3 Vs #4 Vs #5 Vs #6 Vs #7 Vs #8 Vs #9 Vs #10 Vs #11 Vs #12	3-11 6-9 0-15 6-13 4-4 7-11 2-5 3-4 2-6 5-6 5-8 7-10	1-2 5-2 0-1 2-3 4-1 4-3 2-0 2-0 0-0 2-2 2-2 2-2	0-2 0-6 0-3 1-7 0-1 0-5 0-1 1-3 1-4 2-1 1-4 2-5	N 2-7 1-1 0-11 3-3 0-2 3-3 0-4 0-1 1-2 1-3 2-2 *3-3	Last Meeting W, 74-68 vs Gonzaga @NCAA (03/24/22) L, 86-83 at Alabama (2/25/23) L, 81-72 vs Baylor @ NCAA (3/29/21) W, 72-71 vs Kansas @ NCAA (3/18/23) W, 74-71 vs Texas A&M (1/27/16) W, 75-73 vs Kentucky (2/26/22) W, 80-75 vs Duke *11/29/23) L, 82-65 vs Kentucky @SEC (3/12/17) L, 78-69 vs Duke @NCAA (3/26/22) L, 88-65 vs UConn @NCAA (03/23/23) L (017), 79-76 vs Auburn (2/4/20) L, 75-57 at Tennessee (2/28/23)	Last Win Same Same
Vs #1 Vs #2 Vs #3 Vs #4 Vs #5 Vs #6 Vs #7 Vs #8 Vs #10 Vs #11 Vs #12 Vs #13 Vs #14 Vs #15 Vs #16	3-11 6-9 0-15 6-13 4-4 7-11 2-5 3-4 2-6 5-6 5-8 7-10 6-4 5-8 3-5 4-7	1-2 5-2 0-1 2-3 4-1 4-3 2-0 2-0 0-0 2-2 2-2 2-2 3-0 3-2 3-0 2-2	A 0-2 0-6 0-3 1-7 0-1 0-5 0-1 1-3 1-4 2-1 1-4 2-5 0-2 0-3 0-2	N 2-7 1-1 0-11 3-3 0-2 3-3 0-4 0-1 1-2 1-3 2-2 *3-3 3-2 2-3 0-3 2-1	Last Meeting W, 74-68 vs Gonzaga @NCAA (03/24/22) L, 86-83 at Alabama (2/25/23) L, 81-72 vs Baylor @ NCAA (3/29/21) W, 72-71 vs Kansas @ NCAA (3/18/23) W, 74-71 vs Texas A&M (1/27/16) W, 75-73 vs Kentucky (2/26/22) W, 80-75 vs Duke *11/29/23) L, 82-65 vs Kentucky @SEC (3/12/17) L, 78-69 vs Duke @NCAA (3/25/22) L, 88-65 vs UConn @NCAA (03/23/23) L (01), 79-76 vs Auburn (2/4/20) L, 75-57 at Tennessee (2/28/23) L, 78-74 at Tennessee (3/5/22) L, 87-78 vs N. Carolina @NCAA (3/21/15) W, 58-48 vs Tennessee (2/19/22)	Last Win Same Same
Vs #1 Vs #2 Vs #3 Vs #4 Vs #5 Vs #6 Vs #7 Vs #8 Vs #9 Vs #10 Vs #11 Vs #12 Vs #13 Vs #14 Vs #15 Vs #16 Vs #17	3-11 6-9 0-15 6-13 4-4 7-11 2-5 3-4 2-6 5-6 5-8 7-10 6-4 5-8 3-5 4-7 4-4	1-2 5-2 0-1 2-3 4-1 4-3 2-0 2-0 0-0 2-2 2-2 2-2 3-0 3-2 3-0 2-2 1-2	0-2 0-6 0-3 1-7 0-1 0-5 0-1 1-3 1-4 2-1 1-4 2-5 0-2 0-3 0-2 0-4 1-1	N 2-7 1-1 0-11 3-3 0-2 3-3 0-4 0-1 1-2 1-3 2-2 *3-3 3-2 2-3 0-3 2-1 2-1	Last Meeting W, 74-68 vs Gonzaga @NCAA (03/24/22) L, 86-83 at Alabama (2/25/23) L, 81-72 vs Baylor @ NCAA (3/29/21) W, 72-71 vs Hansas @ NCAA (3/18/23) W, 74-71 vs Texas A&M (1/27/16) W, 75-73 vs Kentucky (2/26/22) W, 80-75 vs Duke **11/29/23) L, 82-65 vs Kentucky @SEC (3/12/17) L, 78-69 vs Duke @NCAA (3/26/22) L, 88-65 vs UConn @NCAA (03/23/23) L (01), 79-76 vs Auburn (2/4/20) L, 75-77 at Tennessee (2/28/23) L, 78-74 at Tennessee (3/5/22) L, 87-72 vs North Carolina (11/24/24) L, 87-78 vs N. Carolina @NCAA (3/21/15) W, 58-48 vs Tennessee (2/19/22) L, 67-64 at Baylor (1/28/23)	Last Win Same Same
Vs #1 Vs #2 Vs #3 Vs #4 Vs #5 Vs #6 Vs #7 Vs #8 Vs #9 Vs #10 Vs #11 Vs #12 Vs #13 Vs #14 Vs #15 Vs #17 Vs #18	3-11 6-9 0-15 6-13 4-4 7-11 2-5 3-4 2-6 5-6 5-6 5-8 7-10 6-4 5-8 3-5 4-7 4-4 5-8	1-2 5-2 0-1 2-3 4-1 4-3 2-0 0-0 2-2 2-2 2-2 3-0 3-2 3-0 2-2 1-2	0-2 0-6 0-3 1-7 0-1 0-5 0-1 1-3 1-4 2-1 1-4 2-5 0-2 0-3 0-2 0-4 1-1 2-3	N 2-7 1-1 0-11 3-3 0-2 3-3 0-4 0-1 1-2 1-3 2-2 *3-3 3-2 2-3 0-3 2-1 2-1 2-3	Last Meeting W, 74-68 vs Gonzaga @NCAA (03/24/22) L, 86-83 at Alabama (2/25/23) W, 72-71 vs Baylor @ NCAA (3/29/21) W, 72-71 vs Kansas @ NCAA (3/18/23) W, 74-71 vs Texas A&M (1/27/16) W, 75-73 vs Kentucky (2/26/22) W, 80-75 vs Duke **11/29/23) L, 82-65 vs Kentucky @SEC (3/12/17) L, 78-69 vs Duke @NCAA (03/23/23) L, 071, 79-76 vs Auburn (2/4/20) L, 75-57 at Tennessee (2/82/3) L, 78-74 at Tennessee (3/5/22) L, 87-72 vs North Carolina (11/24/24) L, 87-78 vs N. Carolina @NCAA (3/21/15) W, 58-48 vs Tennessee (2/19/22) L, 67-64 at Baylor (1/28/23) L, 67-61 vs Texas A&M @SEC (3/10/23)	Last Win Same Same
Vs #1 Vs #2 Vs #3 Vs #4 Vs #5 Vs #6 Vs #7 Vs #10 Vs #11 Vs #12 Vs #15 Vs #16 Vs #17 Vs #18 Vs #18 Vs #19	3-11 6-9 0-15 6-13 4-4 7-11 2-5 3-4 2-6 5-6 5-8 7-10 6-4 5-8 3-5 4-7 4-4 5-8 8-4	1-2 5-2 0-1 2-3 4-1 4-3 2-0 0-0 2-2 2-2 2-2 3-0 3-2 3-0 2-2 1-2 1-2 3-1	0-2 0-6 0-3 1-7 0-1 0-5 0-1 1-3 1-4 2-1 1-4 2-5 0-2 0-2 0-4 1-1 2-3 3-1	2-7 1-1 0-11 3-3 0-2 3-3 0-4 0-1 1-2 1-3 2-2 2-3 3-3 3-2 2-3 2-1 2-1 2-3 2-2	Last Meeting W, 74-68 vs Gonzaga @NCAA (03/24/22) L, 86-63 at Alabama (2/25/23) L, 81-72 vs Baylor @ NCAA (3/29/21) W, 72-71 vs Kansas @ NCAA (3/29/21) W, 72-71 vs Kansas @ NCAA (3/18/23) W, 74-71 vs Texas A&M (1/27/16) W, 75-73 vs Kentucky (2/26/22) W, 80-75 vs Duke *11/29/23) L, 82-65 vs Kentucky @SEC (3/12/17) L, 78-69 vs Duke @NCAA (3/26/22) L, 88-65 vs UConn @NCAA (03/23/23) L (017), 79-76 vs Auburn (2/4/20) L, 75-57 at Tennessee (2/28/23) L, 78-74 at Tennessee (2/28/23) L, 87-78 vs N. Carolina @NCAA (3/21/15) W, 58-48 vs Tennessee (2/19/22) L, 67-61 vs Texas A&M @ECC (3/10/23) L, 79-70 vs Oklahoma @ Tulsa (12/9/23)	Last Win Same Same Same Same Same Same Same Same
Vs #1 Vs #2 Vs #3 Vs #4 Vs #5 Vs #6 Vs #10 Vs #11 Vs #15 Vs #15 Vs #16 Vs #17 Vs #18 Vs #17 Vs #18 Vs #17 Vs #18 Vs #19 Vs #18 Vs #19 Vs #17 Vs #18 Vs #19 Vs #17 Vs #18 Vs #19 Vs #19 V	3-11 6-9 0-15 6-13 4-4 7-11 2-5 3-4 2-6 5-6 5-8 7-10 6-4 5-8 3-5 4-7 4-4 5-8 8-4 11-5	1-2 5-2 0-1 2-3 4-1 4-3 2-0 0-0 2-2 2-2 2-2 3-0 3-2 3-0 2-2 1-2 1-2 3-1 5-2	0-2 0-6 0-3 1-7 0-1 0-5 0-1 1-3 1-4 2-1 1-4 2-5 0-2 0-3 0-2 0-3 3-1 1-2	2-7 1-1 0-11 3-3 0-2 3-3 0-4 0-1 1-2 1-3 2-2 *3-3 3-2 2-3 2-3 2-3 2-2 5-1	Last Meeting W, 74-68 vs Gonzaga @NCAA (03/24/22) L, 86-83 at Alabama (2/25/23) L, 81-72 vs Baylor @ NCAA (3/29/21) W, 72-71 vs Kansas @ NCAA (3/18/23) W, 74-71 vs Texas A&M (1/27/16) W, 75-73 vs Kentucky (2/26/22) W, 80-75 vs Duke *11/29/23) L, 82-65 vs Kentucky @SEC (3/12/17) L, 78-69 vs Duke @NCAA (3/26/22) L, 88-65 vs UConn @NCAA (3/26/22) L, 88-65 vs UConn @NCAA (3/25/22) L, 78-74 at Tennessee (2/28/23) L, 78-74 at Tennessee (3/5/22) L, 87-78 vs N. Carolina (11/24/24) L, 87-78 vs N. Carolina @NCAA (3/21/15) W, 58-48 vs Tennessee (2/19/22) L, 67-64 at Baylor (1/28/23) L, 67-61 vs Texas A&M @SEC (3/10/23) L, 67-61 vs Texas A&M @SEC (3/10/23) L, 74-68 vs Missouri (1/5/23) W, 74-68 vs Missouri (1/5/23)	Last Win Same Same
Vs #1 Vs #2 Vs #3 Vs #4 Vs #5 Vs #6 Vs #10 Vs #11 Vs #11 Vs #15 Vs #15 Vs #16 Vs #17 Vs #18 Vs #19	3-11 6-9 0-15 6-13 4-4 7-11 2-5 3-4 2-6 5-6 5-8 7-10 6-4 5-8 3-5 4-7 4-4 5-8 8-4	1-2 5-2 0-1 2-3 4-1 4-3 2-0 0-0 2-2 2-2 2-2 3-0 3-2 3-0 2-2 1-2 1-2 3-1	0-2 0-6 0-3 1-7 0-1 0-5 0-1 1-3 1-4 2-1 1-4 2-5 0-2 0-2 0-4 1-1 2-3 3-1	2-7 1-1 0-11 3-3 0-2 3-3 0-4 0-1 1-2 1-3 2-2 2-3 3-3 3-2 2-3 2-1 2-1 2-3 2-2	Last Meeting W, 74-68 vs Gonzaga @NCAA (03/24/22) L, 86-63 at Alabama (2/25/23) L, 81-72 vs Baylor @ NCAA (3/29/21) W, 72-71 vs Kansas @ NCAA (3/29/21) W, 72-71 vs Kansas @ NCAA (3/18/23) W, 74-71 vs Texas A&M (1/27/16) W, 75-73 vs Kentucky (2/26/22) W, 80-75 vs Duke *11/29/23) L, 82-65 vs Kentucky @SEC (3/12/17) L, 78-69 vs Duke @NCAA (3/26/22) L, 88-65 vs UConn @NCAA (03/23/23) L (017), 79-76 vs Auburn (2/4/20) L, 75-57 at Tennessee (2/28/23) L, 78-74 at Tennessee (2/28/23) L, 87-78 vs N. Carolina @NCAA (3/21/15) W, 58-48 vs Tennessee (2/19/22) L, 67-61 vs Texas A&M @ECC (3/10/23) L, 79-70 vs Oklahoma @ Tulsa (12/9/23)	Last Win Same Same Same Same Same Same Same Same
Vs #1 Vs #2 Vs #3 Vs #4 Vs #5 Vs #5 Vs #7 Vs #10 Vs #11 Vs #15 Vs #17 Vs #18 Vs #19 Vs #23 Vs #23 Vs #24 Vs #25 Vs	3-11 6-9 0-15 6-13 7-11 2-5 3-4 2-6 5-8 3-5-8 3-5-8 3-5-8 3-5-8 8-4 11-5-3 8-4 3-8	1-2 5-2 0-1 2-3 4-1 4-3 2-0 0-0 2-2 2-2 3-0 3-2 3-2 3-1 5-2 2-1 1-2 1-1 1-1	0-2 0-6 0-3 1-7 0-1 0-5 0-5 0-1 1-3 1-4 2-1 1-4 2-5 0-2 0-3 0-2 0-4 1-1 2-3 3-1-1 2-1 0-2 0-2 0-2 0-2 0-3 0-2 0-3 0-2 0-3 0-3 0-3 0-4 0-2 0-3 0-4 0-3 0-4 0-4 0-4 0-5 0-5 0-6 0-6 0-6 0-6 0-6 0-7 0-7 0-7 0-7 0-7 0-7 0-7 0-7 0-7 0-7	2-7 1-1 0-11 3-3 0-2 3-3 0-4 0-1 1-2 1-3 2-2 2-3 3-3 3-2 2-1 2-3 2-1 2-1 2-2 2-2 2-2 2-2 2-2 2-2 2-2 2-2	Last Meeting W, 74-68 vs Gonzaga @NCAA (03/24/22) L, 86-83 at Alabama (2/25/23) L, 81-72 vs Baylor @ NCAA (3/29/21) W, 72-71 vs Kansas @ NCAA (3/18/23) W, 74-71 vs Texas A&M (1/27/16) W, 75-73 vs Kentucky (2/26/22) W, 80-75 vs Duke **I1/29/23) L, 82-65 vs Kentucky @SEC (3/12/17) L, 78-69 vs Duke @NCAA (3/26/22) L, 88-65 vs UConn @NCAA (3/26/22) L, 78-74 at Tennessee (2/28/23) L, 78-74 at Tennessee (3/5/22) L, 87-72 vs North Carolina (1/24/24) L, 87-78 vs N. Carolina @NCAA (3/21/15) W, 58-48 vs Tennessee (2/19/22) L, 67-64 at Baylor (1/28/23) L, 79-70 vs Oklahoma @ Tulsa (12/9/23) W, 74-68 vs Missouri (1/5/23) W, 74-68 vs Missouri (1/5/23) W, 68-66 vs TX Tech @NCAA (3/21/21) L, 72-59 at #22 Auburn (1/7/23) L, 88-79 vs Kentucky (3/4/23)	Last Win Same Same
Vs #1 Vs #2 Vs #3 Vs #4 Vs #6 Vs #7 Vs #1 Vs #1 Vs #15 Vs #15 Vs #15 Vs #15 Vs #16 Vs #17 Vs #18 Vs #17 Vs #18 Vs	3-11 6-9 0-15 6-13 4-4 2-5 3-4 2-6 5-8 3-5-8 3-5-8 3-5-8 3-5-8 4-7 4-4 4-4 4-4 4-4 4-3 3-8 4-3 3-8 2-4	1-2 5-2 0-1 2-3 4-1 4-3 2-0 0-0 2-2 2-2 2-2 3-0 3-2 3-1 2-2 1-2 1-2 1-2 1-2 1-2 1-2 1-2 1-2 1	0-2 0-6 0-3 1-7 0-1 0-5 0-1 1-3 1-4 2-5 0-2 0-3 3-1 1-2 1-0 0-2 0-3 3-7	N 2-7 1-1 0-11 3-3 0-2 3-3 0-4 0-1 1-2 1-3 2-2 2-3 3-3 2-1 2-3 2-2 2-1 2-2 2-1 2-2 2-1 2-2 2-2	Last Meeting W, 74-68 vs Gonzaga @NCAA (03/24/22) L, 86-83 at Alabama (2/25/23) L, 81-72 vs Baylor @ NCAA (3/29/21) W, 72-71 vs Kansas @ NCAA (3/18/23) W, 74-71 vs Texas A&M (1/27/16) W, 75-73 vs Kentucky (2/26/22) W, 80-75 vs Duke **I1/29/23) L, 82-65 vs Kentucky @SEC (3/12/17) L, 78-69 vs Duke @NCAA (3/25/22) L, 88-65 vs UConn @NCAA (03/23/23) L (01), 79-76 vs Auburn (2/4/20) L, 75-57 at Tennessee (2/28/23) L, 78-74 at Tennessee (3/5/22) L, 87-78 vs N. Carolina @NCAA (3/21/15) W, 58-48 vs Tennessee (2/19/22) L, 67-64 at Baylor (1/28/23) L, 67-61 vs Texas A&M @SEC (3/10/23) L, 79-70 vs Oklahoma @ Tulsa (12/9/23) W, 74-68 vs Missouri (1/5/23) W, 68-66 vs TX Tech @NCAA (3/21/21) L, 72-59 at #12/2 Aluburn (1/7/23) L, 88-79 vs Kentucky (3/4/23) **L, 90-59 at Alabama (1/16/21)	Last Win Same Same Same
Vs #1 Vs #2 Vs #3 Vs #4 Vs #5 Vs #5 Vs #7 Vs #10 Vs #11 Vs #11 Vs #13 Vs #14 Vs #15 Vs #17 Vs #18 Vs #17 Vs #18 Vs #2 Vs #2 Vs #2 Vs #2 Vs #2 Vs #2	3-11 6-9 0-15 6-13 7-11 2-5 3-4 2-6 5-8 3-5-8 3-5-8 3-5-8 3-5-8 8-4 11-5-3 8-4 3-8	1-2 5-2 0-1 2-3 4-1 4-3 2-0 0-0 2-2 2-2 3-0 3-2 3-2 3-1 5-2 2-1 1-2 1-1 1-1	0-2 0-6 0-3 1-7 0-1 0-5 0-5 0-1 1-3 1-4 2-1 1-4 2-5 0-2 0-3 0-2 0-4 1-1 2-3 3-1-1 2-1 0-2 0-2 0-2 0-2 0-3 0-2 0-3 0-2 0-3 0-3 0-3 0-4 0-2 0-3 0-4 0-3 0-4 0-4 0-4 0-5 0-5 0-6 0-6 0-6 0-6 0-6 0-7 0-7 0-7 0-7 0-7 0-7 0-7 0-7 0-7 0-7	N 2-7 1-1 0-11 3-3 0-2 3-3 0-4 0-1 1-2 1-3 2-2 2-3 3-3 2-1 2-3 2-2 2-2 2-2 2-3 2-1 2-2 2-2 2-2 2-2 2-3 2-1 2-2 2-2 2-2 2-2 2-3 2-1 2-3 2-2 2-2 2-2 2-3 1-2 1-2 1-2 1-2 1-2 1-2 1-2 1-2	Last Meeting W, 74-68 vs Gonzaga @NCAA (03/24/22) L, 86-83 at Alabama (2/25/23) L, 81-72 vs Baylor @ NCAA (3/29/21) W, 72-71 vs Kansas @ NCAA (3/18/23) W, 74-71 vs Texas A&M (1/27/16) W, 75-73 vs Kentucky (2/26/22) W, 80-75 vs Duke **I1/29/23) L, 82-65 vs Kentucky @SEC (3/12/17) L, 78-69 vs Duke @NCAA (3/26/22) L, 88-65 vs UConn @NCAA (3/26/22) L, 78-74 at Tennessee (2/28/23) L, 78-74 at Tennessee (3/5/22) L, 87-72 vs North Carolina (1/24/24) L, 87-78 vs N. Carolina @NCAA (3/21/15) W, 58-48 vs Tennessee (2/19/22) L, 67-64 at Baylor (1/28/23) L, 79-70 vs Oklahoma @ Tulsa (12/9/23) W, 74-68 vs Missouri (1/5/23) W, 74-68 vs Missouri (1/5/23) W, 68-66 vs TX Tech @NCAA (3/21/21) L, 72-59 at #22 Auburn (1/7/23) L, 88-79 vs Kentucky (3/4/23)	Last Win Same Same

RANKED ARKANSAS VERSUS RANKED OPPONENT

Overall H A N 48-51 18-4 4-16 26-31 LAST TIME: #20 ARK vs #14 UNC - L_72-87 (11/29/23) LAST W: 74-68 v #20 MI2 (01/04/23)
LAST W at Home: #13 ARK v #20 MI2 - W, 74-68 (01/04/23)
LAST W on Road: #10 ARK at #18 BAMA - W, 86-80 (2/15/95)
LAST W vs Neutral: #9 ARK vs #17 AZTECS - W, 78-74 (ot) (11/23/22)

			LASI I	w vs ne	utral: #9 A	KK VS #11
L	AST TII	ME H	DGS W	ON /	S TOP	25
	• HON		• ROA		• NEUTR	AL •
#1:	Miss State		LSU	3/2/94	Georgetown	
#2:	NW (La) St		Baylor		Duke	4/4/94
#3:	Tennessee	1/7/95		1/4/95		12/30/94
#4:	Jackson St.		Missouri	12/03/94		3/2/78
#5:	Miss State	1/11/95	Tennessee	1/29/94	Alabama	3/11/95
#6:	Montevallo		UAB	1/27/90	N. Carolina	4/1/95
#7:	Auburn	3/4/95			Texas	3/24/90
#8	Montevallo	2/25/95	LSU	2/22/95	Missouri	3/12/21
#9:	Oklahoma	12/10/22			San Diego St.	
#10:	UNCA	12/21/22		2/15/95	Oral Roberts	3/27/21
#11:	San Jose St				Alabama St.	12/2/91
	Charlotte	12/7/21				12/26/97
	Missouri	01/04/23	S. Carolina		San Diego St	
	Old Dominion	11/13/23			St. John's	3/20/93
	Tenn State	11/27/00		1/31/98	LSU	03/11/22
#16:		11/17/21	S. Alabama		Tennessee	3/6/98
	SE Mo. State			2/6/93	Gonzaga	3/24/22
	Kentucky	2/26/22		2/22/22	VCU	11/18/07
		11/9/07	Wake Forest		N. Mexico St.	
#20:		2/27/21	LSU	1/2/99		11/22/23
	North Texas		••	(0-1)	Wofford	3/19/15
	Providence	1/23/99			Miss State	
	Tennessee	2/19/22		2/15/22	-	(0-1)
	Florida	2/16/21	Ole Miss	2/14/15	-	
#25:	lona	11/30/14		(0-1)	-	(0-1)

			(11			
25	LAST T	ME	OGS W	ON ${f V}$	🔕 TOP	25
AL •	• HO		• ROA		• NEUTR	
11/27/94	#1: Auburn	2/9/22		(0-2)	Gonzaga	3/124/22
4/4/94	#2: Florida	2/5/13	-	(0-6)	UCLA	3/16/78
12/30/94	#3:	(0-1)		(0-3)	-	(0-11)
3/2/78	#4: Oklahoma	12/30/08	Kentucky	2/9/94	Kansas	3/18/23
3/11/95	#5: Texas A&M	1/27/16	- '	(0-1)	-	(0-2)
4/1/95	#6: Kentucky	2/26/22		(0-5)	Duke	4/4/94
3/24/90	#7: Duke	11/29-23		(0-1)	-	(0-4)
3/12/21	#8 Alabama	1/6/07	Kentucky	1/25/92	-	(0-1)
. 11/23/22	#9:		Arizona	12/6/92	Arizona	4/2/94
3/27/21	#10: Florida	2/18/06	Missouri		LSU	3/11/00
12/2/91	#11: Missouri	12/5/95	Texas	2/1/79	Missouri	11/28/80
12/26/97	#12: Texas	2/6/82	LSU	(2-4)	Fresno St.	11/29/97
. 12/3/81	#13: Kentucky	1/14/14		(0-1)	Virginia	3/26/95
3/20/93	#14: Auburn	2/27/18		(0-3)	Georgetown	11/27/94
03/11/22	#15: Miss State	1/7/12		(0-2)	- '	(0-3)
3/6/98	#16: Tennessee	2/19/22		(0-4)	Florida	3/10/06
3/24/22	#17: Ole Miss	2/5/10	Kentucky	2/27/14	San Diego St	11/23/22
11/18/07	#18: Vanderbilt	3/1/08	Ole Miss	1/31/10	Vanderbilt	3/14/08
11/21/98	#19: Auburn	3/5/00	LSU	2/2/19	Alabama	3/21/91
11/22/23	#20: Missouri	1/05/23	Alabama	2/28/01	Marquette	3/16/96
3/19/15	#21: Texas A&M	2/17/18	S. Carolina	2/15/17	Texas Tech	3/21/21
3/6/99	#22: Kentucky	2/23/11		(0-1)	-	
(0-1)	#23: LSU	3/3/92	Texas	3/3/91	Florida	3/9/18
	#24: UAB	1/2/00		(0-1*)	Indiana *	3/21/08
(0-1)	#25: Vanderbilt	1/31/12	-	(0-0)	Syracuse	3/19/95

VERSUS 2023-24 OPPONENTS

NON-CONFERENCE

HON COM E	KLITCI	-				
School	Gms	Series Record	Н	A	N	Last Meeting
Abilene Christian	1	Arkansas Leads, 1-0	1-0			H - W, 85-72 (12/20/20)
Alcorn State	6	Arkansas Leads, 6-0	6-0			H - W, 93-59 (11/06/23)
Duke	5	Arkansas Leads, 3-2	1-0		2-2	H - W, 80-75 (11/29/23)
Furman	1	Arkansas Leads, 1-0	1-0			H - W, 97-83 (12/04/23)
Gardner-Webb	3	Arkansas Leads, 3-0	3-0			H - W, 86-68 (11/10/23)
Lipscomb	2	Arkansas Leads, 2-0	2-0	-	-	H - W, 86-50 (12/05/20
Memphis	22	Series Tied, 11-11	5-1	4-5	2-5	N - L, 84-79 (11/23/23) @Atlantis
Oklahoma	31	Arkansas Leads, 19-14	8-5	3-7	6-2	N - L, 79-70 (12/09/23) @Tulsa
North Carolina	11	Arkansas Trails, 3-8	0-0	0-0	3-8	N, L, 87-72 (11/24/23) @ Atlantis
UNC Greensboro	3	Arkansas Leads, 2-1	2-1			H - L, 78-72 (11/17/23)
UNC Wilmington		 FIRST MEETING • 				
Old Dominion	1	Arkansas Leads, 1-0	1-0	0-0	0-0	H - W, 86-77 (11/13/23)
Stanford	3	Arkansas Trails 1-2			1-2	N - W, 77-74 20T (11/23/23) @Atlantis

SOUTHEASTERN CONFERENCE

SUUTHEASTI	LKN C	UNI EKLINCE				
School	Gms	Series Record	Н	Α	N	Last Meeting
Alabama	68	Arkansas Leads, 36-32	20-7	8-23	8-2	A - L, 86-83 (02/25/23)
 SEC Only 	58	Series Tied, 29-29	20-7	8-21	1-1	
Auburn	59	Arkansas Leads, 38-21	23-5	13-15	2-1	N - W, 76-73 (03/09/23)
• SEC Only	58	Arkansas Leads, 38-20	<i>2</i> 3-5	13-15	2-0	
Florida	41	Arkansas Trails, 15-26	10-7	3-14	2-5	H - W, 84-65 (02/18/23)
• SEC Only	SAME					
Georgia	42	Arkansas Leads, 26-16	13-3	6-10	6-3	H - W, 97-65 (02/22/23)
• SEC Only	SAME					
Kentucky	48	Arkansas Trails, 14-34	8-9	5-15	1-10	H - L, 88-79 (03/04/23)
• SEC Only	43	Arkansas Trails, 14-29	8-9	5-13	1-8	
LSU	77	Arkansas Leads, 42-35	23-8	13-20	6-7	H - W, 60-40 (01/24/23)
 SEC Only 	68	Arkansas Leads, 38-30	<i>23-8</i>	12-19	3-3	
Ole Miss	85	Arkansas Leads, 52-33	18-11	10-20	24-2	H - W, 67-57 (01/21/23)
 SEC Only 	56	Arkansas Leads. 30-27	18-10	10-18	1-0	
Mississippi State	68	Arkansas Leads, 35-33	23-9	7-23	5-1	H - L, 70-64 (02/11/23)
• SEC Only	59	Arkansas Leads, 30-29	22-8	6-21	2-0	
Missouri	60	Arkansas Leads, 33-27	19-10	12-17	2-0	A - L, 76-79 (01/18/23)
• SEC Only	23	Arkansas Leads, 14-9	9-2	4-7	1-0	
South Carolina	38	Arkansas Leads, 23-15	12-5	8-8	3-2	A - W, 65-63 (02/04/23)
 SEC Only 	SAME					
Tennessee	47	Arkansas Trails, 22-25	12-4	4-16	6-5	A - L, 75-57 (02/28/23)
 SEC Only 	43	Arkansas Trails, 19-24	12-4	4-16	3-4	
Texas A&M	167	Arkansas Leads, 106-61	61-15	38-40	7-6	N - L, 67-61 (02/10/23)
• SEC Only	21	Arkansas Leads 11-10	9-1	2-7	0-2	
Vanderbilt	43	Arkansas Leads, 29-14	16-4	8-9	5-1	A - L, 97-84 (01/14/23)
 SEC Only 	41	Arkansas Leads 28-13	15-4	8-8	5-1	

AT THE SEC TOURNEY

Overall:	30-30
1st Rd:	4-10
2nd Rd:	2-2
Quarterfinal:	16-3
Semifinal:	7-9
Final:	1-6

RECORD BY OPPONENT

Opponent	Record	Last Meeting
Alabama	1-1	1995, W, 69-58 (Semis)
Auburn	2-0	2023, W, 76-73 (2nd)
Florida	2-5	2019, L, 66-50 (2nd)
Georgia	6-3	2015, W, 60-49 (Semis)
Kentucky	1-9	2017, L, 82-65 (Final)
LSU	3-3	2022, W, 79-67 (Semis)
Ole Miss	1-0	2017, W, 73-72 (Quart)
Mississippi State	2-0	2007, W, 81-72 (Semis)
Missouri	1-0	2021, W, 70-64 (Quart)
South Carolina	3-2	2018, W, 69-64 (2nd)
Tennessee	3-4	2018, L, 84-66 (Semis)
Texas A&M	0-2	2023, L, 67-61 (Quart)
Vanderbilt	5-1	2020, W, 86-73 (1st)





AT THE NCAA TOURNEY

Overall:	50-35
1st Rd:	19-8
2nd Rd:	12-10
Sweet 16:	8-6
Elite 8:	6-5
Final Four:	2-4
Championship:	1-1
- Regional/Final Consolations:	2-1

RECORD BY OPPONENT					
Opponent	Record	Last Meeting	Opponent F	Record	Last Meeting
Alabama	1-0	1991, W, 93-70 (Sweet 16)	Murray State	1-0	1992, W, 80-60 (1st)
Arizona	1-0	1994, W, 91-82 (Final 4)	Nebraska	1-0	1998. W, 74-65 (1st)
Arizona State	1-0	1991, W, 97-90 (2nd)	New Mexico State	1-0	2022, W, 53-48 (2nd)
Baylor	0-1	2021, L, 81-72 (Elite 8)	Notre Dame	1-0	1979, W, 71-69 (Final 4)
Bucknell	0-1	2006, L, 59-55 (1st)	North Carolina	2-4	2017, L, 72-65 (2nd)
Butler	0-1	2018, L, 79-62 (1st)	N.C. A&T	1-0	1994, W, 94-79 (1st)
Cal St-Fullerton	1-0	1979, W, 61-58 (Elite 8)	Oklahoma State	0-2	1958. L, 65-4 (Sweet 16)
Cincinnati	0-1	1958, L, 97-62 (Final 4 con)		1-0	2021, W, 72-70 (Sweet 16)
Colgate	1-0	2021, W, 85-68 (1st)	Oregon	1-0	1945, W, 79-76 (Elite 8)
Connecticut	0-1	2023, L, 88-65 (Sweet 16)	Oregon State	0-1	1949, L, 56-38 (Elite 8)
Dayton	1-0	1990, W, 86-84 (2nd)	Penn State	1-0	1996, W, 86-80 (1st)
Duke	1-2	2022, L, 78-69 (Elite 8)	Princeton	1-0	1990, W, 68-64 (1st)
Georgetown	1-1	2001, L, 63-61 (1st)	Purdue	1-0	1983, W, 78-68 (2nd)
Georgia State	1-0	1991, W, 117-76 (1st)	St. John's	1-1	1993, W, 80-74 (2nd)
Gonzaga	1-0	2022, W, 74-68 (Sweet 16)	Seton Hall	1-0	2017, W, 77-71 (1st)
Holy Cross	1-0	1993, W, 94-64 (1st)	Siena	1-0	1999, W, 94-80 (1st)
Illinois	1-0	2023, W, 73-74 (1st)	Southern Cal	0-1	2007, L, 77-60 (1st)
Indiana	1-0	2008, W, 86-72 (1st)	Syracuse	1-0	1995, W, 96-94 OT (2nd)
Indiana State	0-1	1979, L, 73-71 (Elite 8)	Texas	1-0	1990, W, 88-85 (Elite 8)
lowa	1-1	1999, L, 82-72 (2nd)	Texas Southern	1-0	1995, W, 79-78 (1st)
Kansas	1-1	2023, W, 72-71 (2nd)	Texas Tech	1-0	2021, W, 68-66 (2nd)
Kansas State	0-2	1982, L, 65-64 (2nd)	Tulsa	1-0	1994, W, 103-84 (Sweet 16
Kentucky	0-1	1979, L, 64-59 (Final 4)	UCLA	1-1	1995, L, 89-78 (Final)
LSU	0-1	1981, L, 75-56 (Sweet 16)	Utah	0-1	1998, L, 69-65 (2nd)
Louisville	2-2	1989, L, 93-74 (2nd)	Vermont	1-0	2022, W, 75-71 (1st)
Loyola-Marymou		1989, W, 120-101 (1st)	Villanova	0-1	1988, L, 82-74 (1st)
Marquette	1-0	1996, W, 65-56 (2nd)	Virginia	1-1	1995, W, 68-61 (Elite 8)
UMass	0-1	1996, L, 79-63 (Sweet 16)	Wake Forest	0-1	1977, L, 86-80 (1st)
Memphis	1-1	1995, W, 96-91 OT (Sweet 16)	Washington State	0-1	1941. L, 64-53 (Final 4)
Mercer	1-0	1981, W, 73-67 (1st)	Weber State	2-0	1980, W, 74-63 (2nd)
Miami (Fla.)	0-1	2000, L, 75-71 (1st)	Wofford	1-0	2015, W, 56-53 (2nd*)
Michigan	1-0	1994, W, 76-68 (Elite 8)	Wyoming	2-0	1949, W, 61-48 (Reg con)

2023-24







All-Defensive Team Honors



PATRICK BEVERLEY

- 11th Year in NBA
- · 3x NBA All-Defensive Team
- 2009 2nd RD/42nd overall

RICKY COUNCIL IV

- 1st Year in NBA
- · 2023-24 2-Way Free Agent



ISAIAH JOE

• 4th Year in NBA · 2020 - 2nd RD/49th overall





JORDAN WALSH

• 1st Year in NBA · 2023 - 2nd RD/38th overall



ANTHONY BLACK

- 1st Year in NBA
- T2nd Highest Hog NBA Pick
- 2023 1st RD/6th overall



DANIEL GAFFORD

- 5th Year in NBA
- · 2019 2nd RD/38th overall



MOSES MOODY

- 3rd Year in NBA
- 1st Hog to be "1 & Done"
- 2021 1st RD/14th Pick · 2022 NBA Champion



NICK SMITH JR.

- 1st Year in NBA
- · 2023 1st RD/27th overall



STANLEY UMUDE

- 2nd Year in NBA
- · 2022-23 Free Agent
- · 2023-24 Two-Way Contract



• 1st Year in NBA 2022 - 2nd RD/34th overall

First Round **Draft Picks**

AII-NBA **Selections**

NBA Champions

PROHOGS AROUND THE WORLD

Adrio Bailey #	BK Redstone Olomoucko (Czech)
Jaylen Barford	Lokomotiv (Russia)
Coty Clarke	Nagoya DD (Japan)
Jabril Durham	Start Lublin (Poland)
Courtney Fortson	Karhubasket (Finland)
Dusty Hannahs	Ironi Nes Ziona B.C. (Israel)
Delvon Johnson	Usti n/Labem (Czech Republic)
Joe Johnson	Triplets (USA BIG3)
Kamani Johnson #	Pacific Caesar (Indonesia)
Mason Jones #	Daçka Basketbol (Turkey)
Chris Lykes #	Denain Voltaire (France)
Daryl Macon	Shenzhen Leopards (China)
Rashad Madden	E.Netanya(Israel)
JD Notae #	Pallacanestro Trapani (Italy)
Michael Qualls	Metros (Dominican Republic)
Justin Smith #	Hapoel Holon B.C. (Israel)
Dustin Thomas	Szolnok (Hungary)
Trey Wade #	Start Lublin (Poland)
Jimmy Whitt #	Halcones de Obregon (Mexico)
Jalen Tate #	Hapoel Tel Aviv (Israel)
Charles Thomas	Olimpia Kings (Paraguay)
Au'Diese Toney #	Grand Rapids (G League)
Sonny Weems	Shanxi Loongs (China)







RIC MUSSELMAI ARKANSAS HEAD COACH San Diego, 1987

101-46 • 5th year as Arkansas head coach 211-80 • 9th year as collegiate head coach 503-291 • 14 seasons as professional head coach

- 1996 USBL Coach of the Year
- 2003 NBA Coach of the Year Runner-Up
- 2012 NBA D-League Coach of the Year
- 2016 Bleacher Report's Mountain West Coach of the Year
- 2017 USBWA District VIII Coach of the Year
- 2018 USBWA District VIII Coach of the Year
- 2018 NABC District 17 Coach of the Year
- 2018 Mountain West Coach of the Year
- 2021 Jim Phelan Coach of the Year Finalist
- 2021 Werner Ladder Naismith Coach of the Year Semifinalist
- 2021 Basketball Times Midlands District Coach of the Year

COLLEGIATE HEAD COACHING RECORD

Year	Overall	Conf	Finish Co	onf Tourn	NCAA/CBI Postseason	Final/Rank
2015-16	24-14	10-8	MW (T-4th)	1-1	5-1 • CBI Champion	/
2016-17	28-7	14-4	MW (1st)	3-0 *	0-1 • #12 seed NCAA 1st Rd	/
2017-18	29-8	15-3	MW (1st)	11	2-1 • #7 seed NCAA Sweet 16	24/20
2018-19	29-5	15-3	MW (1st)	11	0-1 • #7 seed NCAA 1st Rd	20/23
2019-20	20-12	7-11	SEC (T-10th)	1-0 +	Canceled	/
2020-21	25-7	13-4	SEC (2nd)	11	3-1 • #3 seed NCAA Elite 8	10/6
2021-22	28-9	13-5	SEC (4th)	11	3-1 • #4 seed NCAA Elite 8	17/8
2022-23	22-14	8-10	SEC (T-9th)	11	2-1 • #8 seed NCAA Sweet 16	/21
2023-24	6-4	0-0				
Total	211-80	95-48		10-6	15-7 (10-6 NCAA / 5-1 CBI)	
* - Tourn	ament ch	ampion /	+ - SEC Tourn	ey cancele	ed after Rd 1 due to COVID	

MUSSELMAN'S CAREER AS HEAD COACH

NOTE: Professional basketball DOES NOT count postseason toward season W-L record nor to head coach W-L record

Reg. Season

Year	Team	League	Record	Note for the Season	Div,/Conf. Finish	Postseason
1989-90	Rapid City	CBA	42-14	MOST WINS IN CBA	1st National Conf.	Finals (8-8) *
1991-92	Rapid City	CBA	37-19	2nd-most wins in CBA	1st National Conf.	Finals (9-7) *
1992-93	Rapid City	CBA	44-12	MOST WINS IN CBA	1st National Conf.	Conf. Finals (5-3) *
1993-94	Rapid City	CBA	37-19	MOST WINS IN CBA	1st National Conf.	Conf. Finals (5-5) *
1994-95	Rapid City	CBA	31-25	6th-most wins in CBA	5th National Conf.	Conf. 1st Rd (0-2) *
1995-96	Florida	CBA	41-15	MOST WINS IN CBA	1st National Conf.	Conf. Finals (5-3) *
1996-97	Florida	CBA	38-18	2nd-most wins in CBA	1st American Conf.	Finals (7-6) *
1995	Florida	USBL	25-2	MOST WINS IN USBL	1st Overall	Champion (1-0) *
1996	Florida	USBL	28-1	MOST WINS IN USBL	1st Southern Div.	Champion (3-0) *
2002-03	Golden State	NBA	38-44	6th Pacific Division	11th Western Conf.	
2003-04	Golden State	NBA	37-45	T4th Pacific Division	11th Western Conf.	
2006-07	Sacramento	NBA	33-49	5th Pacific Division	11th Western Conf.	
2010-11	Reno	D-League	34-16	2nd-most wins in NBADL	1st Western Conf.	Semifinals (2-3) *
2011-12	Los Angeles	D-League	38-12	MOST WINS IN NBADL	1st Western Conf.	Finals (5-2) *
2015-16	Nevada	NCAA	24-14	Led NCAA in FT Made	T-4th Mountain West	CBI Champion (5-1)
2016-17	Nevada	NCAA	28-7	NCAA: 13th FTA & A-TO ratio	1st Mountain West	#12 seed - NCAA 1st Rd (0-1)
2017-18	Nevada	NCAA	29-8	NCAA: 2nd A-TO/9th FTM	1st Mountain West	#7 seed - NCAA Sweet 16 (2-1)
2018-19	Nevada	NCAA	29-5	9th in NCAA in Scoring Margin	1st Mountain West	#7 seed - NCAA 1st Rd (0-1)
2019-20	Arkansas	NCAA	20-12	Led NCAA in 3Pt% Def	T-10th SEC	Canceled
2020-21	Arkansas	NCAA	25-7	NCAA: 2nd FTM/11th Scoring	2nd SEC	#3 seed - NCAA Elite 8 (3-1)
2021-22	Arkansas	NCAA	28-9	Led NCAA in FTM/FTA	4th SEC	#4 seed - NCAA Elite 8 (3-1)
2022-23	Arkansas	NCAA	22-14	NCAA: 14th BLKS/17th FTA	T-9th SEC	#8 seed - NCAA Sweet 16 (2-1)
2023-24	Arkansas	NCAA	6-4			
2010	Dominican Te	eam	5-1	Silver Medal Centrobasket Ch		
2011	Venezuelan 1	Team 💮	12-9	5th FIBA Americas Champion	•	
2012	Venezuelan 1	Team 💮	7-4	Silver Medal FIBA South Ame	rican Championship	

MUSSELMAN COMPOSITE COACHING RECORD Overall Conf Conf Tourn NCAA/CBI ALL POST COLLEGIATE 9th Yr 211-80 95-48 10-6 10-6 / 5-1 25-13 4 yrs 110-34 54-18 6-3 2-3 / 5-1 Nevada Arkansas 5th yr 101-46 41-30 4-3 8-3 / --PROFESSIONAL 14 Seasons 503-291 (50-39 Postseason *) 7 years 270-122 (39-34 Postseason*) 5 years Rapid City (27-25 Postseason *) 191-89 (12-9 Postseason *) Florida 79-33 2 years **USBL** 53-3 (4-0 Postseason *) 2 years (4-0 Postseason *) Florida 2 years 53-3 NBA 3 years 108-138 --Golden State 75-89 2 years 33-49 Sacramento 1 year D-League 72-28 (7-5 Postseason *) 2 years Reno 1 year 34-16 (2-3 Postseason *) Los Angeles 1 year 28-12 (5-2 Postseason *) INTERNATIONAL 3 Years 24-14 Dominican 1 years 5-1

19-13

Venezuelan 2 years

ML	JSSELM <i>i</i>	IN STOPS BY YE	AR
1988-89	General Mgr	Rapid City Thrillers	CBA
1989-90	Head Coach	Rapid City Thrillers	CBA
1990-91	Asst. Coach	Minnesota Timberwolves	NBA
1991-92	Head Coach	Rapid City Thrillers	CBA
1992-93	Head Coach	Rapid City Thrillers	CBA
1993-94	Head Coach	Rapid City Thrillers	CBA
1994-95	Head Coach	Rapid City Thrillers	CBA
Spring '95	Head Coach	Florida Sharks	USBL
1995-96	Head Coach	Florida Beachdogs	CBA
Spring '96	Head Coach	Florida Sharks	USBL
1996-97	Head Coach	Florida Beachdogs	CBA
1998-99	Asst. Coach	Orlando Magic	NBA
1999-00	Asst. Coach	Orlando Magic	NBA
2000-01	Asst. Coach	Atlanta Hawks	NBA
2001-02	Asst. Coach	Atlanta Hawks	NBA
2002-03	Head Coach	Golden State Warriors	NBA
2003-04	Head Coach	Golden State Warriors	NBA
2004-05	Asst. Coach	Memphis Grizzlies	NBA
2005-06	Asst. Coach	Memphis Grizzlies	NBA
2006-07	Head Coach	Sacramento Kings	NBA
2007-10	• DID N	OT COACH FOR 3 SEASONS •	
2010-11	Head Coach	Reno Bighorns	NBADL
2011-12	Head Coach	Los Angeles Defenders	NBADL
2012-13	Asst. Coach	Arizona State Sun Devils	NCAA
2013-14	Assoc. HC	Arizona State Sun Devils	NCAA
2014-15	Assoc. HC	LSU Tigers	NCAA
2015-16	Head Coach	Nevada Wolf Pack	NCAA
2016-17	Head Coach	Nevada Wolf Pack	NCAA
2017-18	Head Coach	Nevada Wolf Pack	NCAA
2018-19	Head Coach	Nevada Wolf Pack	NCAA
2019-20	Head Coach	Arkansas Razorbacks	NCAA
2020-21	Head Coach	Arkansas Razorbacks	NCAA
2021-22	Head Coach	Arkansas Razorbacks	NCAA
2022-23	Head Coach	Arkansas Razorbacks	NCAA
2023-24	Head Coach	Arkansas Razorbacks	NCAA

























^{* -} Note, professional basketball does not include playoff results in W-L record

^{^ -} Musselman's pro record including playoffs is 553-330

MUSSELMAN AT A GLANCE

- Was named Arkansas' 13th head men's basketball coach on April 7, 2019. He has 31 years of coaching experience including eight years as a collegiate head coach and 14 as a professional head coach.
- In his first eight years as a collegiate head coach, has won at least 20 games each season (24, 28, 29, 29, 20, 25, 28 and 22), advanced to all seven postseasons played (including six straight NCAA tournaments) and reached four NCAA Sweet 16's, including a Elite 8 appearances with the Hogs in both 2021 and '22.
- At Arkansas, produced four "one-and-dones," three first-round draft picks including two lottery picks, and six NBA draft picks. Overall, had at least one player drafted in five years straight: Cody Martin (2nd Rd, pick 36); Isaiah Joe (2nd Rd, pick 49); Moses Moody (1st Rd, pick 14); Jaylin Williams (2nd Rd, pick 34); Anthony Black (1st Rd, pick 6); Nick Smith Jr. (1st Rd, pick 27) and Jordan Walsh (2nd Rd, pick 38). Also, free agents Caleb Martin, Mason Jones and Stanley Umude have made NBA rosters.
- Defeated AP #1 Auburn an Gonzaga in 2022 and #1 NCAA seed Kansas n 2023.
- Prior to entering the collegiate head coaching ranks, was a head coach for seven professional teams, including two seasons with the Golden State Warriors (2002-04) and one with the Sacramento Kings (2006-07). He won over 550 games as a professional head coach with a combined pro winning percentage of .626 (553-330).
- Played collegiately at the University of San Diego and helped the Toreros to NCAA Tournament berths in 1984 and 1987. He was recipient of the program's Bugelli Leadership Award as a senior.
- Is married to Danyelle Sargent Musselman, who has worked at ESPN, Fox Sports and the NFL Network as a broadcaster. Has two sons, Michael and Matthew, and he and Danyelle have a daughter, Mariah.
- Musselman's father Bill was also an NBA head coach and they were the first father-son combination to become head coaches in the NBA.

MUSSELMAN DID YOU KNOWS

- Named General Manager of CBA's Rapid City Thrillers at age of 22. The next year, became head coach of the Thrillers at he age of 23, the youngest coach in CBA history.
- From 1990-1997, had 26 players called up to the NBA, the highest number in the league during that span.
- Is the only person in CBA history to coach in five league All-Star Games (1990, 1992, 1993, 1994, 1997)
- The first coach in professional basketball history to win 100 games by the age of 28.
- At the age of 37, named head coach of the Golden State Warriors and was the youngest head coach ever hired by an NBA team at the time.
- He and his father, Bill, were first father-son combination to both become head coaches in NBA history.
- In 2003, was runner-up to Gregg Popovich for NBA Coach of the Year Award voting (231 points, including 26 first-place votes).
- Is the CBA's third all-time winningest coach (270-122 in seven seasons) and the most successful coach (54-3 in two seasons) in the history of the United States Basketball League.
- Led CBA in scoring (116.7 ppg) in 192-93 and was 2nd in NBA in scoring (102.4 ppg) in 2002-03.
- Only needed 130 games to win his 100th game as a collegiate head coach. He was the 27th-fastest coach in NCAA history to reach 100 wins but was the ninth-fastest since 1970.
- In his first season at Arkansas (2020), the Razorbacks led the NCAA in 3-point field goal percentage defense while Arkansas led the NCAA in both free throws made and attempted in 2022.

Dyponent	MIISSELM	א עכ	ALL OP	PUNENTS
Abilene Christian			at	at Last
Air Force 7-0 7-0 0-0 03/05/19 Akron 1-0 1-0 0-0 02/2/2/28 Alabama 2-4 0-0 2-4 02/25/23 Arizona State 1-0 0-0 1-0 11/06/23 Arizona State 1-0 1-0 1-0 12/07/18 Auburn 4-2 0-0 4-2 03/09/23 Baylor 0-2 0-0 0-2 01/28/18 Baylor 0-2 0-0 0-2 01/28/18 Baylor 0-2 0-0 0-2 01/28/18 Buffalo 1-0 1-0 0-0 11/26/18 Brufalo 1-0 1-0 0-0 11/26/18 Buffalo 1-0 1-0 0-0 11/28/15 Buffalo 1-0 1-0 0-0 11/28/15 Cal State Fullerton 0-1 0-0 11/28/15 California Baptist 1-0 1-0 0-1 12/21/21 Cincinnati				
Alabama				
Alcorn State				
Arizona State Aubturn 4-2 0-0 4-2 03/09/23 Austin Peay 1-0 0-0 1-0 11/12/19 Baylor 0-2 0-0 0-2 01/28/23 Boise State 7-2 7-2 0-0 02/02/19 Bradley 2-0 1-0 1-0 1-0 11/25/16 BYU 1-0 1-0 1-0 1-0 11/25/16 BYU 1-0 1-0 0-1 11/26/18 California Baptist 1-0 1-0 0-0 11/28/15 California Baptist 1-0 1-0 0-0 11/28/15 Central Arkansas 2-0 0-0 2-0 12/01/21 Cincinnati 2-0 1-0 1-0 1-0 11/23/21 Coastal Carolina 1-0 1-0 1-0 1-0 11/23/21 Coolada Carolina 1-0 1-0 1-0 1-0 11/23/21 Coolada Carolina 1-0 1-0 1-0 1-0 11/22/22 Davidson 1-0 1-0 1-0 1-0 11/22/22 Davidson 1-0 1-0 1-0 1-0 11/12/2/23 Eastern Washington 1-0 1-0 1-0 1-0 12/12/215 Duke 1-1 0-0 1-1 0-0 12/12/15 Duke 1-1 0-0 1-1 1-0 0-0 12/12/15 Duke 1-1 0-0 1-1 11/29/23 Eastern Washington 1-0 1-0 1-0 1-0 12/12/25 Fresno Pacific 1-0 1-0 1-0 1-0 12/12/25 Fresno Pacific 1-0 1-0 1-0 1-0 12/09/15 Fresno State 6-3 6-3 0-0 02/23/19 Fruman 1-0 0-0 1-0 1-0 12/09/15 Furman 1-0 0-0 1-0 12/09/16 Gonzaga 1-0 0-0 1-0 12/12/17 Gonzaga 1-0 1-0 1-0 12/29/19 Gonzaga 1-0 1-0 0-0 11/28/12 Georgia 3-1 0-0 1-0 12/29/19 Furman 1-0 0-0 1-0 12/09/18 Gonzaga 1-0 0-0 1-0 11/28/12 Georgia Tech 1-0 0-0 1-0 11/28/12 Georgia Tech 1-0 0-0 1-0 11/28/12 Georgia Tech 1-0 0-0 1-0 11/28/18 Gonzaga 1-0 1-0 1-0 11/29/19 Gonzaga 1-0 1-0 1-0 1-0 11/29/19 Indiana 1-0 1-0 1-0 11/29/19 Indiana 1-0 1-0 1-0 1				
Auburn				
Austin Peay 1-0				
Boise State 7-2 7-2 0-0 02/02/19 Bradley 2-0 1-0 1-0 12/17/22 Buffalo 1-0 1-0 1-0 11/125/16 ByU 1-0 1-0 0-0 11/25/16 ByU 1-0 1-0 0-0 11/25/16 Cal State Fullerton 0-1 0-1 0-0 11/28/15 California Baptist 1-0 1-0 0-0 11/19/18 Central Arkansas 2-0 0-0 2-0 12/01/21 Charlotte 1-0 0-0 1-0 11/12/12 Cincinnati 2-0 1-0 1-0 11/23/12 Coastal Carolina 1-0 1-0 0-0 11/13/15 Colgate 1-0 0-0 1-0 03/19/21 Colorado State 7-1 7-1 0-0 03/23/23 Creighton 0-1 0-0 0-1 03/23/23 Creighton 0-1 0-0 0-1 03/23/23 Creighton 0-1 0-0 0-1 03/23/23 Creighton 1-0 1-0 0-0 11/21/17 Drake 1-0 1-0 0-0 11/21/17 Drake 1-0 1-0 0-0 11/21/17 Drake 1-0 1-0 0-0 12/12/15 Duke 1-1 0-0 1-0 11/12/22 Bastern Washington 1-0 1-0 0-0 12/12/15 Florida 3-2 0-1 3-1 02/18/23 Fordham 1-0 0-0 1-0 11/12/27 Florida 3-2 0-1 3-1 02/18/23 Georgia 3-1 0-0 3-1 02/21/23 Georgia 3-1 0-0 1-0 11/25/19 Grand Canyon 1-0 1-0 0-0 12/21/23 Georgia 3-1 0-0 3-1 02/21/23 Georgia 3-1 0-0 1-0 0-0 11/25/19 Grand Canyon 1-0 1-0 0-0 11/25/17 Indiana 1-0 0-0 1-0 03/16/23 Illinois State 1-0 0-0 1-0 03/16/23 Illinois State 1-0 0-0 1-0 03/16/17 Kansas 1-0 0-0 1-0 03/16/18 Csumbas 1-0 0-0 0-0 0-0 0-0 0-0 0-0 0-0 0-0 0-0 0-0 0-0 0-0 0-0 0-0 0-0 0-0 0-0 0-0 0-0 0-0 0-0 0-0 0-0 0-0 0-0 0-0 0-0 0-0 0-0 0-0 0-0 0-0 0-0 0-0 0-0 0-0 0-0 0-0 0-0 0-0 0-0 0-0 0-0 0-0 0-0 0-0 0-0 0-0 0-0 0-0 0-0 0-0 0-0 0-0 0				
Bradley 2-0 1-0 1-0 12/17/22 Buffalo 1-0 1-0 0-0 11/25/16 BYU 1-0 1-0 0-0 11/26/18 Cal State Fullerton 0-1 0-1 0-0 0-0 11/26/18 California Baptist 1-0 1-0 0-0 11/19/18 Central Arkansas 2-0 0-0 2-0 12/01/21 Charlotte 1-0 0-0 1-0 12/11/21 Cincinnati 2-0 1-0 1-0 1-0 11/23/21 Coastal Carolina 1-0 1-0 0-0 11/13/15 Colgate 1-0 0-0 1-0 03/19/21 Colorado State 7-1 7-1 0-0 02/02/19 Connecticut 0-1 0-0 0-1 03/23/23 Creighton 0-1 0-0 0-1 11/22/17 Davidson 1-0 1-0 0-0 12/12/15 Duke 1-1 0-0 1-1 11/29/23 Eastern Washington 1-0 1-0 0-0 03/21/16 Elon 1-0 0-0 1-0 12/12/15 Tersno Pacific 1-0 1-0 0-0 12/12/12 Fresno Pacific 1-0 1-0 0-0 12/09/15 Fresno State 6-3 6-3 0-0 02/23/19 Furman 1-0 0-0 1-0 12/09/15 Fresno State 6-3 6-3 0-0 02/23/19 Furman 1-0 0-0 1-0 11/12/22 Georgia Tech 1-0 0-0 1-0 11/25/19 Georgia 3-1 0-0 3-1 02/18/23 Georgia Tech 1-0 0-0 1-0 11/25/19 Grand Canyon 1-0 1-0 0-0 11/26/16 Gonzaga 1-0 0-0 1-0 10/24/17 Hofstra 0-1 0-0 0-1 12/28/21 Holy Names 1-0 1-0 0-0 11/28/17 Indiana 1-0 0-0 1-0 11/28/17 Indiana 1-0 0-0 1-0 11/28/17 Indiana 1-0 0-0 1-0 11/28/18 Loyola-Chicago 1-1 1-1 0-0 11/28/18 Mercer 1-0 0-0 1-0 11/23/23 Ole Mississippi Valley 1-0 0-0 1-0 11/23/23 Mississippi State 1-0 0-0 1-0 11/23/23 Montana State 1-0 1-0 0-0 1-0 11/23/23 Mississippi State 1-0 0-0 1-0 11/23/23 Montana State 1-0 1-0 0-0 11/15/19				
Buffalo 1-0 1-0 0-0 11/25/16 BYU 1-0 1-0 0-0 11/25/16 BYU 1-0 1-0 0-0 11/25/16 BYU 1-0 1-0 0-0 11/26/18 Cal State Fullerton 0-1 0-1 0-0 0-0 11/28/15 California Baptist 1-0 1-0 0-0 11/19/18 Central Arkansas 2-0 0-0 2-0 12/19/12 Charlotte 1-0 0-0 1-0 12/11/21 Cincinnati 2-0 1-0 1-0 11/23/21 Coastal Carolina 1-0 1-0 0-0 11/13/15 Colgate 1-0 0-0 1-0 03/19/21 Connecticut 0-1 0-0 0-1 03/23/23 Creighton 0-1 0-0 0-1 0/21/21/17 Craidson 1-0 1-0 0-0 11/12/17 Drake 1-0 1-0 0-0 11/12/17 Drake 1-1 0-0 1-1 11/29/23 Eastern Washington 1-0 1-0 0-0 12/12/17 Florida 3-2 0-1 3-1 02/18/23 Fordham 1-0 0-0 1-0 11/12/21/2 Fresno Pacific 1-0 1-0 0-0 12/09/15 Fresno State 6-3 6-3 0-0 02/23/19 Furman 1-0 0-0 1-0 11/12/23 Gardner-Webb 2-0 0-0 2-0 11/10/23 Georgia Tech 1-0 0-0 1-0 11/25/19 Grand Canyon 1-0 1-0 0-0 12/09/18 Gonzaga 1-0 0-0 1-0 12/08/18 Gonzaga 1-0 0-0 1-0 03/24/22 Hawai'i 1-1 1-1 0-0 11/28/19 Illinois State 1-0 1-0 0-0 11/28/19 Illinois State 1-0 1-0 0-0 11/28/19 Illinois State 1-0 1-0 0-0 11/28/18/23 Lipscomb 1-0 1-0 0-0 1-0 11/28/18 Little Rock 1-0 0-0 1-0 11/28/18 Loyola-Chicago 1-1 1-1 0-0 0-0 11/28/18 Mercer 1-0 0-0 1-0 11/28/18 Mersschusetts 1-0 0-0 1-0 11/28/18 Mersschusetts 1-0 0-0 1-0 11/28/18 Merschucky 3-2 0-0 3-2 03/04/23 Mississippi Valley 1-0 0-0 1-0 11/28/18 Merchucky 3-2 0-0 3-2 03/04/23 Montana State 1-0 0-0 1-0 11/28/18 Morehead State 2-1 0-0 0-0 1-0 11/23/23 Montana 2-0 1-0 0-0 1-0 11/23/23 Montana 2-0 1-0 0-0 1-0 11/23/23 Montana 2-0 1-0 0-0 1-0 03/19/21 Memphis 0-1 0-0 0-0 1-0 03/19/21 New Mexico State 1-0 0-0 1-0 00/19/19/19 New Mexico State 1-0 0-0 1-0 00/19/19/19		. –		
BYU 1-0 1-0 0-0 11/06/18 Cal State Fullerton 0-1 0-1 0-0 11/28/15 California Baptist 1-0 1-0 0-0 11/19/18 Central Arkansas 2-0 0-0 1-0 12/01/21 Charlotte 1-0 0-0 1-0 12/10/21 Cincinnati 2-0 1-0 1-0 11/23/21 Coastal Carolina 1-0 1-0 0-0 11/13/15 Colgate 1-0 0-0 1-0 03/23/23 Creighton 0-1 0-0 0-1 03/23/23 Creighton 0-1 0-0 0-1 11/22/22 Davidson 1-0 1-0 0-0 11/21/17 Drake 1-0 1-0 0-0 11/21/17 Drake 1-1 0-0 1-1 11/29/23 Eastern Washington 1-0 1-0 0-0 12/21/15 Forda 3-2 0-1 3-1 02/218/23 <				
California Baptist 1-0 1-0 0-0 11/19/18 Central Arkansas 2-0 0-0 2-0 12/01/21 Charlotte 1-0 0-0 1-0 11/20/21 Cincinnati 2-0 1-0 1-0 10/10 Coastal Carolina 1-0 1-0 0-0 11/13/15 Colgate 1-0 0-0 1-0 03/19/21 Colorado State 7-1 7-1 0-0 02/02/19 Connecticut 0-1 0-0 0-1 03/23/23 Creighton 0-1 0-0 0-1 11/22/22 Davidson 1-0 1-0 0-0 11/21/15 Duke 1-1 0-0 0-1 11/22/15 Duke 1-1 0-0 1-0 12/12/15 Furan 1-0 0-0 1-0 11/11/29/23 Eastern Washington 1-0 1-0 0-0 12/12/15 Fordham 1-0 0-0 1-0 11/11/12 <td></td> <td></td> <td></td> <td></td>				
Central Arkansas 2-0 0-0 2-0 12/01/21 Charlotte 1-0 0-0 1-0 12/11/21 Cincinnati 2-0 1-0 1-0 11/23/21 Coastal Carolina 1-0 1-0 0-0 01/13/15 Colgate 1-0 0-0 0-0 03/19/21 Colorado State 7-1 7-1 0-0 02/12/19 Connecticut 0-1 0-0 0-1 03/23/23 Creighton 0-1 0-0 0-1 11/22/22 Davidson 1-0 1-0 0-0 11/21/17 Drake 1-0 1-0 0-0 11/21/17 Drake 1-0 1-0 0-0 12/21/15 Duke 1-1 0-0 1-0 11/22/12 Elon 1-0 0-0 1-0 11/12/21 Fordad 3-2 0-1 3-1 02/21/25 Fordad 3-2 0-1 3-1 02/21/25 For	Cal State Fullerton	0-1	0-1	
Charlotte 1-0 0-0 1-0 12/11/21 Cincinnati 2-0 1-0 1-0 11/23/21 Coastal Carolina 1-0 1-0 0-0 11/13/15 Colgate 1-0 0-0 1-0 03/19/21 Colorado State 7-1 7-1 0-0 02/02/19 Connecticut 0-1 0-0 0-1 11/22/22 Davidson 1-0 1-0 0-0 11/21/17 Drake 1-0 1-0 0-0 11/21/17 Drake 1-1 0-0 1-1 11/29/23 Eastern Washington 1-0 1-0 0-0 12/21/21 Florida 3-2 0-1 3-1 02/21/21 Florida 3-2 0-1 3-1 02/18/23 Fordham 1-0 0-0 1-0 11/11/22 Fresno Pacific 1-0 1-0 0-0 12/09/15 Fresno State 6-3 6-3 0-0 02/21/19				
Cincinnati 2-0 1-0 1-0 11/23/21 Coastal Carolina 1-0 1-0 0-0 11/13/15 Colgate 1-0 0-0 1-0 03/19/21 Colorado State 7-1 7-1 0-0 02/02/19 Connecticut 0-1 0-0 0-1 03/23/23 Creighton 0-1 0-0 0-1 11/22/22 Davidson 1-0 1-0 0-0 11/21/17 Drake 1-0 1-0 0-0 12/12/15 Duke 1-1 0-0 0-1 11/29/23 Eastern Washington 1-0 1-0 0-0 03/21/16 Elon 1-0 0-0 1-0 11/11/22 Fordham 1-0 0-0 1-0 11/11/22 Fresno Pacific 1-0 1-0 0-0 12/09/15 Fresno State 6-3 6-3 0-0 02/23/19 Furnan 1-0 0-0 1-0 11/10/23				
Coastal Carolina 1-0 1-0 0-0 11/13/15 Colgate 1-0 0-0 1-0 03/19/21 Colorado State 7-1 7-1 0-0 02/02/19 Connecticut 0-1 0-0 0-1 03/23/23 Creighton 0-1 0-0 0-1 11/22/22 Davidson 1-0 1-0 0-0 11/21/17 Drake 1-0 1-0 0-0 12/12/15 Duke 1-1 0-0 1-1 11/29/23 Eastern Washington 1-0 1-0 0-0 03/21/16 Elon 1-0 0-0 1-0 12/21/21 Fordham 1-0 0-0 1-0 12/21/21 Fresno Pacific 1-0 1-0 0-0 12/09/15 Fresno State 6-3 6-3 0-0 02/23/19 Furman 1-0 0-0 1-0 12/09/15 Fresno State 6-3 6-3 0-0 02/21/19 <tr< td=""><td></td><td></td><td></td><td></td></tr<>				
Colgate 1-0 0-0 1-0 03/19/21 Colorado State 7-1 7-1 0-0 02/02/19 Connecticut 0-1 0-0 0-1 03/23/23 Creighton 0-1 0-0 0-1 11/22/22 Davidson 1-0 1-0 0-0 11/21/25 Duke 1-1 0-0 0-1 11/21/25 Eastern Washington 1-0 1-0 0-0 03/21/16 Elon 1-0 0-0 1-0 12/21/21 Florida 3-2 0-1 3-1 02/18/23 Fordham 1-0 0-0 1-0 11/11/22 Fresno Pacific 1-0 1-0 0-0 12/09/18 Fresno State 6-3 6-3 0-0 02/23/19 Furman 1-0 0-0 1-0 12/09/18 Georgia 3-1 0-0 1-0 11/10/23 Georgia 3-1 0-0 1-0 11/10/23 <				10 11/20/21
Connecticut 0-1 0-0 0-1 03/23/23 Creighton 0-1 0-0 0-1 11/22/22 Davidson 1-0 1-0 0-0 11/21/17 Drake 1-0 1-0 0-0 12/12/15 Duke 1-1 0-0 1-1 11/29/23 Eastern Washington 1-0 0-0 1-0 12/21/21 Florida 3-2 0-1 3-1 02/18/23 Fordham 1-0 0-0 1-0 11/11/22 Fresno Pacific 1-0 1-0 0-0 12/09/15 Fresno State 6-3 6-3 0-0 02/23/19 Furman 1-0 0-0 1-0 11/02/23 Georgia Tech 1-0 0-0 1-0 11/02/23 Georgia Tech 1-0 0-0 1-0 11/02/21/23 Georgia Tech 1-0 0-0 1-0 03/24/22 Hawai'i 1-1 1-1 0-0 11/25/19 <tr< td=""><td>Colgate</td><td>1-0</td><td>0-0</td><td>1-0 03/19/21</td></tr<>	Colgate	1-0	0-0	1-0 03/19/21
Creighton 0-1 0-0 0-1 11/22/22 Davidson 1-0 1-0 0-0 11/21/17 Drake 1-0 1-0 0-0 12/12/15 Duke 1-1 0-0 1-1 11/29/23 Eastern Washington 1-0 1-0 0-0 3/21/16 Elon 1-0 0-0 1-0 12/21/21 Florida 3-2 0-1 3-1 02/18/23 Fordham 1-0 0-0 1-0 11/11/22 Fresno Pacific 1-0 1-0 0-0 12/09/15 Fresno State 6-3 6-3 0-0 02/23/19 Furman 1-0 0-0 1-0 12/09/18 Fresno State 6-3 6-3 0-0 02/23/19 Furman 1-0 0-0 1-0 11/20/23 Georgia 3-1 0-0 1-0 11/25/19 Georgia Tech 1-0 0-0 1-0 11/25/19 Gr				
Davidson				
Drake 1-0 1-0 0-0 12/12/15 Duke 1-1 0-0 1-1 11/29/23 Eastern Washington 1-0 1-0 0-0 03/21/16 Elon 1-0 0-0 1-0 12/21/21 Florida 3-2 0-1 3-1 02/18/23 Fordham 1-0 0-0 1-0 11/10/25 Fresno Pacific 1-0 1-0 0-0 12/09/18/23 Fresno State 6-3 6-3 0-0 02/23/19 Furman 1-0 0-0 1-0 12/04/23 Georgia 3-1 0-0 1-0 12/204/23 Georgia Tech 1-0 0-0 1-0 11/25/19 Grand Canyon 1-0 1-0 1-0 12/29/18 Gonzaga 1-0 0-0 1-0 11/24/17 Hofstra 0-1 0-0 0-1 12/18/21 Holy Names 1-0 1-0 0-1 13/21/8/21		-		
Duke 1-1 0-0 1-1 11/29/23 Eastern Washington 1-0 1-0 0-0 03/21/16 Elon 1-0 0-0 1-0 12/21/21 Florida 3-2 0-1 3-1 02/18/23 Fordham 1-0 0-0 1-0 11/11/22 Fresno Pacific 1-0 1-0 0-0 12/09/15 Fresno State 6-3 6-3 0-0 02/23/19 Furman 1-0 0-0 1-0 12/09/23 Georgia 3-1 0-0 1-0 12/24/23 Georgia Tech 1-0 0-0 1-0 11/25/19 Grand Canyon 1-0 1-0 0-0 12/29/18 Gonzaga 1-0 0-0 1-0 03/24/22 Hawai'i 1-1 1-1 0-0 11/26/16 Holy Names 1-0 1-0 0-1 11/28/21 Holy Names 1-0 1-0 0-1 11/26/16				
Elon				
Florida 3-2			1-0	
Fordham 1-0 0-0 1-0 11/11/22 Fresno Pacific 1-0 1-0 0-0 12/09/15 Fresno State 6-3 6-3 0-0 02/23/19 Furman 1-0 0-0 1-0 12/04/23 Gardner-Webb 2-0 0-0 2-0 11/10/23 Georgia 3-1 0-0 3-1 02/21/23 Georgia Tech 1-0 0-0 1-0 11/25/19 Grand Canyon 1-0 1-0 0-0 1-0 12/09/18 Gonzaga 1-0 0-0 1-0 03/24/22 Hawai'i 1-1 1-1 0-0 11/24/17 Hofstra 0-1 0-0 0-1 12/18/21 Holy Names 1-0 1-0 0-0 11/30/15 Idaho 1-0 1-0 0-0 11/30/15 Idaho 1-0 1-0 0-0 11/29/17 Indiana 1-0 0-0 1-0 03/16/23 Illinois State 1-0 0-0 1-0 12/29/19 Iona 1-1 1-1 0-0 11/26/16 Iowa State 0-1 0-1 0-0 03/16/17 Kansas 1-0 0-0 1-0 3/218/23 Kansas State 1-0 0-0 1-0 12/05/20 Little Rock 1-0 0-0 1-0 12/05/20 Little Rock 1-0 0-0 1-0 12/05/20 Little Rock 1-0 0-0 1-0 11/28/18 LSU 6-4 0-0 6-4 01/24/23 Louisville 1-0 0-0 1-0 11/28/18 Loyola Marymount 1-0 1-0 0-0 11/16/18 Massachusetts 1-0 1-0 0-0 11/16/18 Massachusetts 1-0 1-0 0-0 11/12/12 Memphis 0-1 0-0 0-0 11/12/3/18 Mercer 1-0 0-0 1-0 11/23/18 Mississippi State 2-4 0-0 2-4 02/11/23 Mississippi State 1-0 1-0 0-0 11/12/3/23 Mississippi State 2-1 0-0 04/01/16 New Mexico 5-3 5-3 0-0 02/09/19 New Mexico State 1-0 0-0 1-0 00/19/12/20				
Fresno Pacific Fresno State Fre				
Fresno State				
Furman 1-0 0-0 1-0 12/04/23 Gardner-Webb 2-0 0-0 2-0 11/10/23 Georgia 3-1 0-0 3-1 02/21/23 Georgia Tech 1-0 0-0 1-0 11/25/19 Grand Canyon 1-0 1-0 0-0 12/09/18 Gonzaga 1-0 0-0 1-0 03/24/22 Hawai'i 1-1 1-1 0-0 11/24/17 Hofstra 0-1 0-0 0-1 12/18/21 Holy Names 1-0 1-0 0-0 11/24/17 Hofstra 0-1 0-0 0-1 12/18/21 Holy Names 1-0 1-0 0-1 11/24/17 Hofstra 0-1 0-0 0-1 11/30/15 Idaho 1-0 1-0 0-1 11/30/15 Idaho 1-0 1-0 0-1 11/30/15 Illinois 1-0 0-0 11/29/17 Imdiana 1-0 <td></td> <td></td> <td></td> <td></td>				
Georgia 3-1 0-0 3-1 02/21/23 Georgia Tech 1-0 0-0 1-0 11/25/19 Grand Canyon 1-0 1-0 0-0 12/09/18 Gonzaga 1-0 0-0 1-0 03/24/22 Hawai'i 1-1 1-1 0-0 01/24/17 Hofstra 0-1 0-0 0-1 12/18/21 Holy Names 1-0 1-0 0-0 11/30/15 Idaho 1-0 1-0 0-0 11/10/17 Illinois 1-0 0-0 1-0 03/16/23 Illinois State 1-0 0-0 1-0 03/16/23 Illinois State 1-0 0-0 1-0 12/29/19 Indiana 1-0 0-0 1-0 12/29/19 Indiana 1-0 0-0 1-0 11/26/16 Indiana 1-0 0-0 1-0 11/26/16 Indiana 1-0 0-0 1-0 11/26/16 Ka	Furman	1-0	0-0	1-0 12/04/23
Georgia Tech Grand Canyon Georgia Tech Grand Canyon Gonzaga Go				
Grand Canyon 1-0 1-0 0-0 12/09/18 Gonzaga 1-0 0-0 1-0 03/24/22 Hawai'i 1-1 1-1 0-0 11/24/17 Hofstra 0-1 0-0 0-1 12/18/21 Holy Names 1-0 1-0 0-0 11/30/15 Idaho 1-0 1-0 0-0 11/10/17 Illinois 1-0 0-0 1-0 03/16/23 Illinois State 1-0 1-0 0-0 11/29/17 Indiana 1-0 0-0 1-0 12/29/19 Iona 1-1 1-1 0-0 11/26/16 Iowa State 0-1 0-1 0-0 03/16/17 Kansas 1-0 0-0 1-0 12/29/19 Iona 1-1 1-1 0-0 11/26/16 Iowa State 1-0 0-0 1-0 3/218/23 Kansas State 1-0 0-0 1-0 3/218/23 Kansas State 1-0 0-0 1-0 11/02/21 Kentucky 3-2 0-0 3-2 03/04/23 Lipscomb • FIRST MEETING • Little Rock 1-0 0-0 1-0 12/05/20 Little Rock 1-0 0-0 1-0 12/05/20 Little Rock 1-0 0-0 1-0 11/26/18 LSU 6-4 0-0 6-4 01/24/23 Louisville 1-0 0-0 1-0 11/28/18 Loyola Marymount 1-0 1-0 0-0 11/16/18 Massachusetts 1-0 1-0 0-0 11/16/18 Mercer 1-0 0-0 2-0 11/09/21 Memphis 0-1 0-0 0-1 11/23/18 Mercer 1-0 0-0 2-0 11/09/21 Memphis 0-1 0-0 0-1 11/25/20 Mississippi Valley 1-0 0-0 1-0 11/25/20 Mississippi State 2-4 0-0 2-4 02/11/23 Montana 2-0 1-0 1-0 11/16/19 Montana State 1-0 1-0 0-0 11/16/19 Morehead State 2-1 2-1 0-0 04/01/16 New Mexico 5-3 5-3 0-0 02/09/19 New Mexico State 1-0 0-0 1-0 03/19/22				
Gonzaga 1-0 0-0 1-0 03/24/22 Hawai'i 1-1 1-1 0-0 11/24/17 Hofstra 0-1 0-0 0-1 12/18/21 Holy Names 1-0 1-0 0-0 0-1 13/01/5 Idaho 1-0 1-0 0-0 11/10/17 Illinois 1-0 0-0 1-0 03/16/23 Illinois State 1-0 1-0 0-0 11/29/17 Indiana 1-0 0-0 1-0 12/29/19 Iona 1-1 1-1 0-0 11/26/16 Iowa State 0-1 0-1 0-0 03/16/17 Kansas 1-0 0-0 1-0 3/218/23 Kansas State 1-0 0-0 1-0 11/02/21 Kentucky 3-2 0-0 3-2 03/04/23 Lipscomb 1-0 0-0 1-0 11/02/21 Kentucky 3-2 0-0 3-2 03/04/23 Lipscomb 1-0 0-0 1-0 12/04/21 Lipscomb 1-0 0-0 1-0 11/16/18 LSU 6-4 0-0 6-4 01/24/23 Louisville 1-0 0-0 1-0 11/28/18 Loyola Marymount 1-0 1-0 0-0 11/16/18 Massachusetts 1-0 1-0 0-0 11/12/3/18 Mercer 1-0 0-0 2-0 11/09/21 Memphis 0-1 0-0 0-1 11/23/28 Mississippi Valley 1-0 0-0 1-0 11/25/20 Mississippi State 2-4 0-0 2-4 02/11/23 Mississippi Valley 1-0 0-0 1-0 11/15/15 Morehead State 2-1 2-1 0-0 04/01/16 New Mexico 5-3 5-3 0-0 02/09/19 New Mexico State 1-0 0-0 1-0 03/19/22	Grand Canyon			
Hofstra				
Holy Names				
Idaho				
Illinois				
Illinois State				
Indiana				
Iowa State 0-1 0-1 0-0 03/16/17 Kansas 1-0 0-0 1-0 3/218/23 Kansas State 1-0 0-0 1-0 11/02/21 Kentucky 3-2 0-0 3-2 03/04/23 Lipscomb • FIRST MEETING • Little Rock 1-0 0-0 1-0 12/04/21 Lipscomb 1-0 0-0 1-0 12/05/20 Little Rock 1-0 1-0 0-0 11/6/18 LSU 6-4 0-0 6-4 01/24/23 Louisville 1-0 0-0 1-0 11/28/18 Loyola-Chicago 1-1 1-1 0-0 11/28/18 Loyola Marymount 1-0 1-0 0-0 11/28/18 Mercer 1-0 0-0 2-0 11/09/21 Memphis 0-1 0-0 0-1 11/23/23 Mississispipi State 2-4 0-0 2-4 02/11/23 Mississippi Valley 1-			0-0	1-0 12/29/19
Kansas 1-0 0-0 1-0 3/218/23 Kansas State 1-0 0-0 1-0 11/02/21 Kentucky 3-2 0-0 3-2 03/04/23 Lipscomb • FIRST MEETING • Little Rock 1-0 0-0 1-0 12/04/21 Lipscomb 1-0 0-0 1-0 12/05/20 Little Rock 1-0 1-0 0-0 11/16/18 LSU 6-4 0-0 6-4 01/24/23 Louisville 1-0 0-0 1-0 11/21/22 Loyola-Chicago 1-1 1-1 0-0 11/28/18 Loyola Marymount 1-0 1-0 0-0 11/28/18 Mercer 1-0 0-0 1-1/23/18 Mercer 1-0 0-0 2-0 11/23/18 Memphis 0-1 0-0 0-1 11/23/23 Ole Miss 4-0 0-0 2-4 02/11/23 Mississippi State 2-4 0-0				
Kansas State 1-0 0-0 1-0 11/02/21 Kentucky 3-2 0-0 3-2 03/04/23 Lipscomb • FIRST MEETING • Little Rock 1-0 0-0 1-0 12/04/21 Lipscomb 1-0 0-0 1-0 12/05/20 Little Rock 1-0 1-0 0-0 11/16/18 LSU 6-4 0-0 6-4 01/24/23 Louisville 1-0 0-0 1-0 11/21/22 Loyola-Chicago 1-1 1-1 0-0 11/28/18 Loyola Marymount 1-0 1-0 0-0 11/23/18 Mercer 1-0 0-0 2-0 11/23/18 Mercer 1-0 0-0 2-0 11/23/18 Memphis 0-1 0-0 0-1 11/23/23 Ole Miss 4-0 0-0 4-0 01/21/23 Mississisippi State 2-4 0-0 2-4 02/11/23 Mississippi Valley 1-0<				
Kentucky 3-2 0-0 3-2 03/04/23 Lipscomb • FIRST MEETING • Little Rock 1-0 0-0 1-0 12/04/21 Lipscomb 1-0 0-0 1-0 12/05/20 Little Rock 1-0 1-0 0-0 11/16/18 LSU 6-4 0-0 6-4 01/24/23 Louisville 1-0 0-0 1-0 11/21/22 Loyola-Chicago 1-1 1-1 0-0 11/28/18 Loyola Marymount 1-0 1-0 0-0 11/23/18 Mercer 1-0 0-0 2-0 11/23/18 Mercer 1-0 0-0 2-0 11/09/21 Memphis 0-1 0-0 0-1 11/23/23 Ole Miss 4-0 0-0 2-4 02/11/23 Mississispipi State 2-4 0-0 2-4 02/11/23 Montana 2-0 1-0 1-0 11/16/19 Montana State 1-0				
Lipscomb • FIRST MEETING • Little Rock 1-0 0-0 1-0 12/04/21 Lipscomb 1-0 0-0 1-0 12/05/20 Little Rock 1-0 1-0 0-0 11/16/18 LSU 6-4 0-0 6-4 01/24/23 Louisville 1-0 0-0 1-0 11/21/22 Loyola-Chicago 1-1 1-1 0-0 11/28/18 Loyola Marymount 1-0 1-0 0-0 11/14/16 Massachusetts 1-0 1-0 0-0 11/23/18 Mercer 1-0 0-0 2-0 11/09/21 Memphis 0-1 0-0 0-1 11/23/23 Ole Miss 4-0 0-0 4-0 01/21/23 Mississisippi State 2-4 0-0 2-4 02/11/23 Mississippi Valley 1-0 0-0 1-0 11/25/20 Missouri 6-3 0-0 6-3 01/04/23 Montana 2-				
Lipscomb 1-0 0-0 1-0 12/05/20 Little Rock 1-0 1-0 1-0 0-0 11/16/18 LSU 6-4 0-0 6-4 01/24/23 Louisville 1-0 0-0 1-0 11/21/22 Loyola-Chicago 1-1 1-1 0-0 11/28/18 Loyola Marymount 1-0 1-0 0-0 11/23/18 Mercer 1-0 0-0 2-0 11/23/18 Mercer 1-0 0-0 2-0 11/09/21 Memphis 0-1 0-0 0-1 11/23/23 Ole Miss 4-0 0-0 4-0 01/21/23 Mississippi State 2-4 0-0 2-4 02/11/23 Mississippi Valley 1-0 0-0 1-0 11/25/20 Missouri 6-3 0-0 6-3 01/04/23 Montana 2-0 1-0 1-0 11/16/19 Morehead State 1-0 1-0 0-0 01/1	Lipscomb	• FI		TING •
Little Rock 1-0 1-0 0-0 11/16/18 LSU 6-4 0-0 6-4 01/24/23 Louisville 1-0 0-0 1-0 11/21/22 Loyola-Chicago 1-1 1-1 0-0 11/28/18 Loyola Marymount 1-0 1-0 0-0 11/14/16 Massachusetts 1-0 1-0 0-0 11/23/18 Mercer 1-0 0-0 2-0 11/09/21 Memphis 0-1 0-0 0-1 11/23/23 Ole Miss 4-0 0-0 4-0 01/21/23 Mississippi State 2-4 0-0 2-4 02/11/23 Mississippi Valley 1-0 0-0 1-0 11/25/20 Missouri 6-3 0-0 6-3 01/04/23 Montana 2-0 1-0 1-0 11/16/19 Morehead State 1-0 1-0 0-0 11/15/15 Morehead State 2-1 2-1 0-0 04/01/16 <td></td> <td></td> <td></td> <td></td>				
LSU 6-4 0-0 6-4 01/24/23 Louisville 1-0 0-0 1-0 11/21/22 Loyola-Chicago 1-1 1-1 0-0 11/28/18 Loyola Marymount 1-0 1-0 0-0 11/14/16 Massachusetts 1-0 1-0 0-0 11/23/18 Mercer 1-0 0-0 2-0 11/09/21 Memphis 0-1 0-0 0-1 11/23/23 Ole Miss 4-0 0-0 4-0 01/21/23 Mississispipi State 2-4 0-0 2-4 02/11/23 Mississippi Valley 1-0 0-0 1-0 11/25/20 Missouri 6-3 0-0 6-3 01/04/23 Montana 2-0 1-0 1-0 11/16/19 Morehead State 1-0 1-0 0-0 11/15/15 Morehead State 2-1 2-1 0-0 04/01/16 New Mexico 5-3 5-3 0-0 02/09/19 <td></td> <td></td> <td></td> <td></td>				
Louisville 1-0 0-0 1-0 11/21/22 Loyola-Chicago 1-1 1-1 0-0 11/28/18 Loyola Marymount 1-0 1-0 0-0 11/14/16 Massachusetts 1-0 1-0 0-0 11/23/18 Mercer 1-0 0-0 2-0 11/09/21 Memphis 0-1 0-0 0-1 11/23/23 Ole Miss 4-0 0-0 4-0 01/21/23 Mississispipi State 2-4 0-0 2-4 02/11/23 Mississispipi Valley 1-0 0-0 1-0 11/25/20 Missouri 6-3 0-0 6-3 01/04/23 Montana 2-0 1-0 1-0 11/16/19 Morehead State 1-0 1-0 0-0 04/01/16 New Mexico 5-3 5-3 0-0 02/09/19 New Mexico State 1-0 0-0 1-0 03/19/22				
Loyola-Chicago 1-1 1-1 0-0 11/28/18 Loyola Marymount 1-0 1-0 0-0 11/14/16 Massachusetts 1-0 1-0 0-0 11/23/18 Mercer 1-0 0-0 2-0 11/09/21 Memphis 0-1 0-0 0-1 11/23/23 Ole Miss 4-0 0-0 4-0 01/21/23 Mississispipi State 2-4 0-0 2-4 02/11/23 Mississispipi Valley 1-0 0-0 1-0 11/25/20 Missouri 6-3 0-0 6-3 01/04/23 Montana 2-0 1-0 1-0 11/16/19 Morehead State 1-0 1-0 0-0 11/15/15 New Mexico 5-3 5-3 0-0 02/09/19 New Mexico State 1-0 0-0 1-0 03/19/22				
Massachusetts 1-0 1-0 0-0 11/23/18 Mercer 1-0 0-0 2-0 11/09/21 Memphis 0-1 0-0 0-1 11/23/23 Ole Miss 4-0 0-0 4-0 01/21/23 Mississispipi State 2-4 0-0 2-4 02/11/23 Mississispipi Valley 1-0 0-0 1-0 11/25/20 Missouri 6-3 0-0 6-3 01/04/23 Montana 2-0 1-0 1-0 11/16/19 Morehead State 1-0 1-0 0-0 11/15/15 New Mexico 5-3 5-3 0-0 02/09/19 New Mexico State 1-0 0-0 1-0 03/19/22		1-1	1-1	
Mercer 1-0 0-0 2-0 11/09/21 Memphis 0-1 0-0 0-1 11/23/23 Ole Miss 4-0 0-0 4-0 01/21/23 Mississispipi State 2-4 0-0 2-4 02/11/23 Mississispipi Valley 1-0 0-0 1-0 11/25/20 Missouri 6-3 0-0 6-3 01/04/23 Montana 2-0 1-0 1-0 11/16/19 Morehead State 1-0 1-0 0-0 11/15/15 Morehead State 2-1 2-1 0-0 04/01/16 New Mexico 5-3 5-3 0-0 02/09/19 New Mexico State 1-0 0-0 1-0 03/19/22				
Memphis 0-1 0-0 0-1 11/23/23 Ole Miss 4-0 0-0 4-0 01/21/23 Mississispipi State 2-4 0-0 2-4 02/11/23 Mississispipi Valley 1-0 0-0 1-0 11/25/20 Missouri 6-3 0-0 6-3 01/04/23 Montana 2-0 1-0 1-0 11/16/19 Morehead State 1-0 1-0 0-0 11/15/15 Morehead State 2-1 2-1 0-0 04/01/16 New Mexico 5-3 5-3 0-0 02/09/19 New Mexico State 1-0 0-0 1-0 03/19/22				
Ole Miss 4-0 0-0 4-0 01/21/23 Mississisppi State 2-4 0-0 2-4 02/11/23 Mississispipi Valley 1-0 0-0 1-0 11/25/20 Missouri 6-3 0-0 6-3 01/04/23 Montana 2-0 1-0 1-0 11/16/19 Morehead State 1-0 1-0 0-0 11/15/15 Morehead State 2-1 2-1 0-0 04/01/16 New Mexico 5-3 5-3 0-0 02/09/19 New Mexico State 1-0 0-0 1-0 03/19/22				
Mississippi State 2-4 0-0 2-4 02/11/23 Mississispipi Valley 1-0 0-0 1-0 11/25/20 Missouri 6-3 0-0 6-3 01/04/23 Montana 2-0 1-0 1-0 11/16/19 Morehead State 1-0 1-0 0-0 11/15/15 Morehead State 2-1 2-1 0-0 04/01/16 New Mexico 5-3 5-3 0-0 02/09/19 New Mexico State 1-0 0-0 1-0 03/19/22				
Mississippi Valley 1-0 0-0 1-0 11/25/20 Missouri 6-3 0-0 6-3 01/04/23 Montana 2-0 1-0 1-0 11/16/19 Montana State 1-0 1-0 0-0 11/15/15 Morehead State 2-1 2-1 0-0 04/01/16 New Mexico 5-3 5-3 0-0 02/09/19 New Mexico State 1-0 0-0 1-0 03/19/22				
Montana 2-0 1-0 1-0 11/16/19 Montana State 1-0 1-0 0-0 11/15/15 Morehead State 2-1 2-1 0-0 04/01/16 New Mexico 5-3 5-3 0-0 02/09/19 New Mexico State 1-0 0-0 1-0 03/19/22	Mississippi Valley			1-0 11/25/20
Montana State 1-0 1-0 0-0 11/15/15 Morehead State 2-1 2-1 0-0 04/01/16 New Mexico 5-3 5-3 0-0 02/09/19 New Mexico State 1-0 0-0 1-0 03/19/22				
Morehead State 2-1 2-1 0-0 04/01/16 New Mexico 5-3 5-3 0-0 02/09/19 New Mexico State 1-0 0-0 1-0 03/19/22				
New Mexico 5-3 5-3 0-0 02/09/19 New Mexico State 1-0 0-0 1-0 03/19/22				
New Mexico State 1-0 0-0 1-0 03/19/22				
North Carolina 0-1 0-0 0-1 11/24/23	New Mexico State	1-0	0-0	1-0 03/19/22
	North Carolina	0-1	0-0	0-1 11/24/23

MUSSELMA	N VS. A			
Opponent	Overall	at Nevada	at Arkansas	Last Meeting
North Dakota State	1-0	0-0	1-0	11/07/22
North Texas	2-0	0-0	2-0	11/29/20
Northern Iowa	1-0	0-0	1-0	11/17/21
Northern Kentucky	1-0	0-0	1-0	11/30/19
Oakland	1-0	1-0	0-0	11/23/16
Oklahoma	1-2	0-0	1-1	12/09/22
Oklahoma State	0-1	0-0	0-1	01/30/21
Old Dominion	1-0	0-0	1-0	11/13/23
Oral Roberts	2-0	0-0	2-0	03/27/21
Oregon State	1-1	1-1	0-0	11/18/16
Pacific	4-0	4-0	0-0	11/09/18
Penn	1-0	0-0	1-0	11/28/21
Portland State	1-0	1-0	0-0	11/25/15
Radford	1-0	1-0	0-0	12/17/17
Rhode Island	1-0	1-0	0-0	11/13/17
Rice	1-0	0-0	1-0	11/05/19
Saint Mary's	0-1	0-1	0-0	11/11/16
San Diego State	4-7	3-7	1-0	11/23/22
San Francisco	0-1	0-1	0-0	12/23/17
San Jose State	6-0	6-0	1-0	12/03/22
Santa Clara	2-0 3-1	2-0 0-0	0-0	11/15/17
South Carolina			3-1	02/04/23
South Dakota South Dakota State	1-0 2-0	0-0 1-0	1-0 1-0	11/22/19
Southern	1-0	0-0	1-0	11/16/22 1209/20
Southern Cal	1-0	1-0	0-0	12/01/18
Southern Illinois	1-0	1-0	0-0	12/22/17
Stanford	1-0	0-0	1-0	11/22/23
Tennessee	2-4	0-0	2-4	02/28/23
Texas	1-0	1-0	0-0	03/16/18
Texas A&M	4-5	0-0	4-5	03/10/23
Texas Tech	1-0	0-0	1-0	03/21/21
TCU	1-1	0-1	1-0	01/25/20
Texas Southern	1-0	0-0	1-0	11/19/19
Texas Tech	0-1	0-1	0-0	12/05/17
Towson	1-0	1-0	0-0	12/21/16
Troy	1-0	0-0	1-0	11/28/22
Tulsa	2-0	1-0	1-0	12/14/19
UC Davis	1-0	1-0	0-0	12/19/17
UC Irvine	2-0	2-0	0-0	12/02/17
UC Santa Barbara	1-0	1-0	0-0	12/22/16
UNC Asheville	1-0	0-0	1-0	12/21/22
UNC Greensboro	1-1	0-0	1-1	11/17/23
UNC Wilmington	• FIF	RST MEET	TING •	
UNLV	7-2	7-2	0-0	02/27/19
UT Arlington	1-0	0-0	1-0	12/02/20
Utah	1-0	1-0	0-0	12/29/18
Utah State	7-2	7-2	0-0	03/02/19
Valparaiso	1-0	0-0	1-0	12/21/19
Vanderbilt	3-2	0-0	3-2	01/04/22
Vermont	2-0	1-0	1-0	03/17/16
Washington	1-0	1-0	0-0	12/11/16
West Virginia	1-0	0-0	1-0	01/29/22
Western Kentucky	0-1	0-0	0-1	12/07/19
Wichita State	0-1	0-1	0-0	12/22/15
Wyoming	5-1	5-1	0-0	02/16/19
Totals	211-80	110-34	101-46)
LUI CORI MANAGE				
MUSSELMAN VS.	KONEER	FNCFS		

MUSSELMA	N V	S. CONFERE	NCES	3	
American Athletic	4-1	CAA	2-1	Ohio Valley	3-1
American East	2-0	C-USA	4-1	Pac-12	6-1
ACC	4-2	Horizon League	2-0	Patriot League	1-0
Atlantic Sun	2-0	Ind./Non D-1	2-0	SEC	44-34
Atlantic 10	4-0	lvy League	1-0	SoCon	3-1
Big East	0-2	MAAC	1-1	Southland	2-0
Big Sky	6-0	Mid-American	1-0	SWAC	4-0
Big South	5-0	MEAC	0-0	Summit League	6-0
Big Ten	2-0	Missouri Valley	8-2	Sun Belt	6-0
Big 12	7-8	Mountain West	62-21	WCC	9-2
Big West	5-2	Northeast	0-0	WAC	3-0

OVERALL:		REAKDOWN 211-8	0
- AT ARKANSA	ls	101-4	6
Home:	122-15	65-10 at Arkansa	S
Away:	50-43	16-24 at Arkansa	S
CONFEDENCE	F OALVEC.	20-12 at Arkansa 95-4	
LUNFEKENC! - AT ADKANS!	L GAMES:	95-4 41-3	וא
Home:	59-14	28-9 at Arkansa	S
Λωον	26-24	12-10 at Arkanca	٠.
VS RANKED TEA	MS: 14-23	AS RANKED TEAM:82-2	В
- AT ARKANSAS	12-20	- AT ARKANSAS44-1	5
Home:6-5	/ 6-5 at Ark	Home:	k
Away6-9	/ 4-7 at Ark	AS RANKED TEAM:82-2 - AT ARKANSAS44-1 Home:44-3 / 26-2 at Ai Away:15-11 / 3-5 at Ai Neutral:23-14 / 15-9 at Ai	k k
	RECORD BY	MONTH:	-
		26-4 at Arkansa	S
		21-6 at Arkansa	
January:	42-22	18-16 at Arkansa	S
February: March:	43-17 32-20	20-11 at Arkansa 16-9 at Arkansa	S
		0-0 at Arkansa	
WHEN LEADI	NG AT HALFT	TME: 163-1	4
at ∆rka	nsas	79-1	O II
WHEN TRAIL	ING AT HALF	TIME: 45-6	4
at Arka W hen tied	IISdS	20-3	1
at Arka	nsas	2 4-	1
OUT-REBOUI	IDING OPP:	132-2	0
at Arka	nsas	62-1	0
BEING OUT-F	REBOUNDED:	68-5 35-3	5
REBOUNDS A	RE EVEN:	11-	1
at Arka	nsas	Δ-	3
WHEN SCOR	NG FIRST:	125-3	6
at Arka	nsas	59-2 5 FIRST: 86-4	9
		5 FIK51: 86-4 42-2	
at Arka	nsas	12-1	ō
OVERTIME G	AMES:	11-	6
at Arka	nsas	5-	<u>.</u>
GAMES DECI at Arka	NED BY 1-5 P	TS: 45-3	, I
GAMES DECI	DED BY 6-10	PTS: 39-2	3
at Arka	nsas	24-1	5
GAMES DECI	DED BY 11-19	PTS: 65-1	╏
GAMES DECI	DFD RY 20-P	LUS PTS: 52-	Ř
at Arka	nsas	24-	4
SHOOTING 5	O PERCENT O	R BETTER: 70-	3
at Arka	nsas	32-	2
SHOOTING P	CT. BETTER T	HAN OPP: 175-1	4
SHOOTING P	CT. WORSE TI	HAN OPP: 35-6	<u> </u>
at Arka	nsas	15-3	7
SHOOTING P	CT. SAME AS	OPP: 1-	¦l
AL ALKO	C UDD BENCH	l: 105-1	١
at Arka	nsas	52-1	5 I
OUT-SCORED	BY OPP BEN	CH: 98-5	3
at Arka	nsas	45-2	
BENCH SCUR	ING EVEN:	8· 4	
MACT DA	NTC DV A	MUSSELMAN TEAM	il
142 Arkansas	Mississippi Vallev	State 11/25/20 W, 142-62	
138 LA D-Fenders	Erie BayHawks	02/06/12 W, 138-107	
135 LA D-Fenders	Stockton Kings	11/28/11 W, 135-103	
135 Sacramento 135 Golden State	Orlando Magic	02/28/07 W, 135-120 11/16/02 W 135-92	
133 Golden State	at Milwaukee Buc	ks 03/08/03 L, 133-138 (0)
122 IA D-Fondore	Rio Grande Valley	Vipers 12/05/11 W, 132-126	
132 LA D'TEHUEIS		rs 12/29/06 128-132 (01) [
128 Sacramento	Los Angeles Lakei	04/09/02 W 120 102 (01	
128 Sacramento 128 Golden State 127 LA D-Fenders	Utah Jazz Canton Charge	04/08/03 W, 128-102 01/30/12 W, 127-87	II
128 Sacramento 128 Golden State 127 LA D-Fenders 127 Reno	Los Angeles Lakei Utah Jazz Canton Charge Idaho Stampede	PID CITY (CBA) AND FLORIDA (USBL)	

<u>PLAYI</u>	<u>ER</u>	GAME HIGHS:
		MOST POINTS:
t Nevada:	45	Jordan Caroline at New Mexico 01/07/17
	40 37	Jordan Caroline at Colorado St 02/06/19 D.J. Fenner vs UNLV 02/08/17
	34	Margueze Coleman at Hawai'i 11/16/15
	33	Caleb Martin at Utah 12/29/18
	32	Marcus Marshall at Wyoming 01/14/17
	32 32	Marcus Marshall at Washington 12/11/16 Tyron Criswell vs Eastern Washington 03/21/16
	30	4x
: Arkansas:	41	Mason Jones vs Tulsa 12/14/19
	40	Mason Jones vs Auburn 02/04/20
	38 37	Mason Jones vs Miss State 02/15/20 Mason Jones vs Tennessee 02/26/20
	36	Mason Jones vs LSU 03/04/20
	34	Tramon Mark vs North Carolina 11/24/23
	34 34	Mason Jones vs South Carolina 01/29/20 Isaiah Joe at Ole Miss 01/11/20
	33	Isaiah Joe vs Texas Southern 11/19/19
	32	Mason Jones vs Rice 11/05/19
	31 31	Stanley Umude at Georgia 02/02/22 JD Notae at Texas A&M 01/08/22
	30	5x - Last: JD Notae vs Kentucky 02/26/22
		ason Jones vs Rice 11/05/19
		Joe & Mason Jones vs TX A&M 01/04/20 Jones vs Auburn 02/04/20
C Tourney: 2	8 Mose	s Moody vs LSU 03/13/20
CAA Tourney:	27, Jus	stin Smith vs Colgate 03/19/21
		Jones vs Tulsa 12/14/19 Joe at Ole Miss 01/11/20
eutral Site:	34, Tra	mon Mark vs North Carolina 11/24/23
anked Opp: 40	0 Maso	n Jones vs Auburn 02/04/20
		Moody (Bama, USC, TX A&M, LSU) t Ole Miss 01/11/20
inior: 41 Maso	on Jone	es vs Tulsa 12/14//19
enior+: 31 (2x)) Notae	at TX A&M and Umude at Georgia
	МО	ST FIELD GOALS MADE:
: Nevada:	17	Jordan Caroline at New Mexico 01/07/17
	13	Cody Martin vs Utah State 02/17/18
	12	Jordan Caroline at UNLV 02/25/17
	12 12	Cameron Oliver vs Eastern Washington 03/21/16 D.J. Fenner v UNLV 02/08/17
Arkansas:	14	Jimmy Whitt Jr. vs Vanderbilt 01/15/20
	13	Tramon Mark vs North Carolina 11/24/23
	12 12	Jalen Graham vs Florida 02/18/23
	12	Ricky Council IV vs Troy 11/28/22 Stanley Umude at Georgia 02/02/22
	12	Mason Jones vs Auburn 02/04/20
	12	Mason Jones vs Tulsa 12/14/19
	12	Mason Jones vs Rice 11/05/19
Mariada		ST 3-POINTERS MADE:
Nevada:	8 7	Marcus Marshall at UNLV 02/25/17 6x
: Arkansas:	8	Mason Jones at Texas A&M 03/07/20
. All Nations.	7	Isaiah Joe at Ole Miss 01/11/20
	6	5x - LAST: Stanley Umude at Missouri 02/15/22
	MOS	ST FREE THROWS MADE:
	15	Marcus Marshall vs Boise State 02/22/17
Nevada:		
Nevada:	15 15	Marqueze Coleman vs UNLV 01/23/16
Nevada:	15 15 14	Marqueze Coleman at Hawai'i 11/16/15
t Nevada:	15	
	15 14 14 18	Marqueze Coleman at Hawai'i 11/16/15 Jordan Caroline vs Rhode Island 11/13/17 Marcus Marshall at Wyoming 01/14/17 Mason Jones vs Miss State 02/15/20
	15 14 14 14 18 16	Marqueze Coleman at Hawai'i 11/16/15 Jordan Caroline vs Rhode Island 11/13/17 Marcus Marshall at Wyoming 01/14/17 Mason Jones vs Miss State 02/15/20 Moses Moody vs Alabama 02/24/21
	15 14 14 18 16 15	Marqueze Coleman at Hawai'i 11/16/15 Jordan Caroline vs Rhode Island 11/13/17 Marcus Marshall at Wyoming 01/14/17 Mason Jones vs Miss State 02/15/20 Moses Moody vs Alabama 02/24/21 Mason Jones vs South Carolina 01/29/20
	15 14 14 18 16 15 13 13	Marqueze Coleman at Hawai'i 11/16/15 Jordan Caroline vs Rhode Island 11/13/17 Marcus Marshall at Wyoming 01/14/17 Mason Jones vs Miss State 02/15/20 Moses Moody vs Alabama 02/24/21 Mason Jones vs South Carolina 01/29/20 Anthony Black at Auburn 01/07/23) JD Notae vs Kentucky 02/26/22
	15 14 14 18 16 15 13	Marqueze Coleman at Hawai'i 11/16/15 Jordan Caroline vs Rhode Island 11/13/17 Marcus Marshall at Wyoming 01/14/17 Mason Jones vs Miss State 02/15/20 Moses Moody vs Alabama 02/24/21 Mason Jones vs South Carolina 01/29/20 Anthony Black at Auburn 01/07/23) JD Notae vs Kentucky 02/26/22
	15 14 14 18 16 15 13 13	Marqueze Coleman at Hawai'i 11/16/15 Jordan Caroline vs Rhode Island 11/13/17 Marcus Marshall at Wyoming 01/14/17 Mason Jones vs Miss State 02/15/20 Moses Moody vs Alabama 02/24/21 Mason Jones vs South Carolina 01/29/20 Anthony Black at Auburn 01/07/23) JD Notae vs Kentucky 02/26/22
: Arkansas:	15 14 14 18 16 15 13 13 12	Marqueze Coleman at Hawai'i 11/16/15 Jordan Caroline vs Rhode Island 11/13/17 Marcus Marshall at Wyoming 01/14/17 Mason Jones vs Miss State 02/15/20 Moses Moody vs Alabama 02/24/21 Mason Jones vs South Carolina 01/29/20 Anthony Black at Auburn 01/07/23) JD Notae vs Kentucky 02/26/22 5x - Last Tramon Mark vs Stanford 11/22/23 MOST REBOUNDS: Cameron Oliver vs Fresno State 02/1/16
Arkansas:	15 14 14 18 16 15 13 13 12 24 21	Marqueze Coleman at Hawai'i 11/16/15 Jordan Caroline vs Rhode Island 11/13/17 Marcus Marshall at Wyoming 01/14/17 Mason Jones vs Miss State 02/15/20 Moses Moody vs Alabama 02/24/21 Mason Jones vs South Carolina 01/29/20 Anthony Black at Auburn 01/07/23 JD Notae vs Kentucky 02/26/22 5x - Last Tramon Mark vs Stanford 11/22/23 MOST REBOUNDS: Cameron Oliver vs Fresno State 02/1/16 Cameron Oliver at UNLV 02/20/16
Arkansas:	15 14 14 18 16 15 13 13 12 24 21 17	Marqueze Coleman at Hawai'i 11/16/15 Jordan Caroline vs Rhode Island 11/13/17 Marcus Marshall at Wyoming 01/14/17 Mason Jones vs Miss State 02/15/20 Moses Moody vs Alabama 02/24/21 Mason Jones vs South Carolina 01/29/20 Anthony Black at Auburn 01/07/23) JD Notae vs Kentucky 02/26/22 5x - Last Tramon Mark vs Stanford 11/22/23 MOST REBOUNDS: Cameron Oliver vs Fresno State 02/1/16 Cameron Oliver at UNLV 02/20/16 Cameron Oliver vs Colorado State 03/04/17
Arkansas: Nevada:	15 14 14 18 16 15 13 13 12 24 21 17 16	Marqueze Coleman at Hawai'i 11/16/15 Jordan Caroline vs Rhode Island 11/13/17 Marcus Marshall at Wyoming 01/14/17 Mason Jones vs Miss State 02/15/20 Moses Moody vs Alabama 02/24/21 Mason Jones vs South Carolina 01/29/20 Anthony Black at Auburn 01/07/23) JD Notae vs Kentucky 02/26/22 5x - Last Tramon Mark vs Stanford 11/22/23 MOST REBOUNDS: Cameron Oliver vs Fresno State 02/1/16 Cameron Oliver at UNLV 02/20/16 Cameron Oliver vs Colorado State 03/04/17 6x
Arkansas: Nevada:	15 14 14 18 16 15 13 13 12 24 21 17	Marqueze Coleman at Hawai'i 11/16/15 Jordan Caroline vs Rhode Island 11/13/17 Marcus Marshall at Wyoming 01/14/17 Mason Jones vs Miss State 02/15/20 Moses Moody vs Alabama 02/24/21 Mason Jones vs South Carolina 01/29/20 Anthony Black at Auburn 01/07/23) JD Notae vs Kentucky 02/26/22 5x - Last Tramon Mark vs Stanford 11/22/23 MOST REBOUNDS: Cameron Oliver vs Fresno State 02/1/16 Cameron Oliver at UNLV 02/20/16 Cameron Oliver vs Colorado State 03/04/17
Arkansas: Nevada:	15 14 14 18 16 15 13 13 12 24 21 17 16 17 16	Marqueze Coleman at Hawai'i 11/16/15 Jordan Caroline vs Rhode Island 11/13/17 Marcus Marshall at Wyoming 01/14/17 Mason Jones vs Miss State 02/15/20 Moses Moody vs Alabama 02/24/21 Mason Jones vs South Carolina 01/29/20 Anthony Black at Auburn 01/07/23) JD Notae vs Kentucky 02/26/22 5x - Last Tramon Mark vs Stanford 11/22/23 MOST REBOUNDS: Cameron Oliver vs Fresno State 02/1/16 Cameron Oliver at UNLV 02/20/16 Cameron Oliver vs Colorado State 03/04/17 6x Trevon Brazile vs Stanford (11/22/23) Justin Smith vs Oral Roberts 12/20/20 Jaylin Williams vs Tennessee 02/19/22
Arkansas: Nevada:	15 14 14 18 16 15 13 13 12 24 21 17 16 17 16 16	Marqueze Coleman at Hawai'i 11/16/15 Jordan Caroline vs Rhode Island 11/13/17 Marcus Marshall at Wyoming 01/14/17 Mason Jones vs Miss State 02/15/20 Moses Moody vs Alabama 02/24/21 Mason Jones vs South Carolina 01/29/20 Anthony Black at Auburn 01/07/23) JD Notae vs Kentucky 02/26/22 5x - Last Tramon Mark vs Stanford 11/22/23 MOST REBOUNDS: Cameron Oliver vs Fresno State 02/1/16 Cameron Oliver vs Colorado State 03/04/17 6x Trevon Brazile vs Stanford (11/22/23) Justin Smith vs Oral Roberts 12/20/20 Jaylin Williams vs Tennessee 02/19/22 Connor Vanover vs North Texas 11/28/20
Arkansas: Nevada:	15 14 14 18 16 15 13 13 12 24 21 17 16 16 16 15 15	Marqueze Coleman at Hawai'i 11/16/15 Jordan Caroline vs Rhode Island 11/13/17 Marcus Marshall at Wyoming 01/14/17 Mason Jones vs Miss State 02/15/20 Moses Moody vs Alabama 02/24/21 Mason Jones vs South Carolina 01/29/20 Anthony Black at Auburn 01/07/23) JD Notae vs Kentucky 02/26/22 5x - Last Tramon Mark vs Stanford 11/22/23 MOST REBOUNDS: Cameron Oliver at UNLY 02/20/16 Cameron Oliver at UNLY 02/20/16 Cameron Oliver vs Colorado State 03/04/17 6x Trevon Brazile vs Stanford (11/22/23) Justin Smith vs Oral Roberts 12/20/20 Jaylin Williams vs Tennessee 02/19/22 Connor Vanover vs North Texas 11/28/20 Jaylin Williams vs New Mexico St 03/19/22
Arkansas: Nevada:	15 14 14 18 16 15 13 13 12 24 21 17 16 17 16 16	Marqueze Coleman at Hawai'i 11/16/15 Jordan Caroline vs Rhode Island 11/13/17 Marcus Marshall at Wyoming 01/14/17 Mason Jones vs Miss State 02/15/20 Moses Moody vs Alabama 02/24/21 Mason Jones vs South Carolina 01/29/20 Anthony Black at Auburn 01/07/23) JD Notae vs Kentucky 02/26/22 5x - Last Tramon Mark vs Stanford 11/22/23 MOST REBOUNDS: Cameron Oliver vs Fresno State 02/1/16 Cameron Oliver vs Colorado State 03/04/17 6x Trevon Brazile vs Stanford (11/22/23) Justin Smith vs Oral Roberts 12/20/20 Jaylin Williams vs Tennessee 02/19/22 Connor Vanover vs North Texas 11/28/20
Arkansas: Nevada: Arkansas:	15 14 14 18 16 15 13 13 12 24 21 17 16 16 16 15 15 17 17 16 16 15 15 17 17 16 16 15 15 17 17 16 16 16 17 17 17 17 17 18 18 18 18 18 18 18 18 18 18 18 18 18	Marqueze Coleman at Hawai'i 11/16/15 Jordan Caroline vs Rhode Island 11/13/17 Marcus Marshall at Wyoming 01/4/17 Mason Jones vs Miss State 02/15/20 Moses Moody vs Alabama 02/24/21 Mason Jones vs South Carolina 01/29/20 Anthony Black at Auburn 01/07/23) JD Notae vs Kentucky 02/26/22 5x - Last Tramon Mark vs Stanford 11/22/23 MOST REBOUNDS: Cameron Oliver at UNLY 02/20/16 Cameron Oliver at UNLY 02/20/16 Cameron Oliver vs Colorado State 03/04/17 6x Trevon Brazile vs Stanford (11/22/23) Justin Smith vs Oral Roberts 12/20/20 Jaylin Williams vs Tennessee 02/19/22 Connor Vanover vs North Texas 11/28/20 Jaylin Williams vs New Mexico St 03/19/22 Jaylin Williams vs West Virginia 01/29/22 Jimmy Whitt Jr. vs LSU 03/04/20 vvon Brazile vs North Dakota State 11/07/22
Arkansas: Nevada: Arkansas:	15 14 14 18 16 15 13 13 13 12 24 21 17 16 16 15 15 17 17 17 17 17 17 17 17 17 17 17 17 17	Marqueze Coleman at Hawai'i 11/16/15 Jordan Caroline vs Rhode Island 11/13/17 Marcus Marshall at Wyoming 01/14/17 Mason Jones vs Miss State 02/15/20 Moses Moody vs Alabama 02/24/21 Mason Jones vs South Carolina 01/29/20 Anthony Black at Auburn 01/07/23) JD Notae vs Kentucky 02/26/22 5x - Last Tramon Mark vs Stanford 11/22/23 MOST REBOUNDS: Cameron Oliver vs Fresno State 02/11/16 Cameron Oliver vs UNLV 02/20/16 Cameron Oliver vs Colorado State 03/04/17 6x Trevon Brazile vs Stanford (11/22/23) Justin Smith vs Oral Roberts 12/20/20 Jaylin Williams vs New Mexico St 03/19/22 Jaylin Williams vs New Mexico St 03/19/22 Jaylin Williams vs New Mexico St 03/19/22 Jaylin Williams vs West Virginia 01/29/22 Jimmy Whitt Jr. vs LSU 03/04/20 vono Brazile vs North Dakota State 11/07/22 Jones vs Texas A&M 01/04/20
Arkansas: Nevada: Arkansas: Arkansas: Copener 6 NC Opener 6 NC	15 14 14 18 16 15 13 13 12 24 21 17 16 16 15 15 15 15 15 15 15 15 15 15 15 12 17 16 16 16 16 16 16 17 17 16 16 16 16 16 16 16 16 16 16 16 16 16	Marqueze Coleman at Hawai'i 11/16/15 Jordan Caroline vs Rhode Island 11/13/17 Marcus Marshall at Wyoming 01/14/17 Mason Jones vs Miss State 02/15/20 Moses Moody vs Alabama 02/24/21 Mason Jones vs South Carolina 01/29/20 Anthony Black at Auburn 01/07/23) JD Notae vs Kentucky 02/26/22 5x - Last Tramon Mark vs Stanford 11/22/23 MOST REBOUNDS: Cameron Oliver vs Fresno State 02/1/16 Cameron Oliver vs Fresno State 02/1/16 Cameron Oliver vs Colorado State 03/04/17 6x Trevon Brazile vs Stanford (11/22/23) Justin Smith vs Oral Roberts 12/20/20 Jaylin Williams vs Tennessee 02/19/22 Connor Vanover vs North Texas 11/28/20 Jaylin Williams vs West Virginia 01/29/22 Jaylin Williams vs New Mexico St 03/19/22 Jaylin Williams vs New Virginia 01/29/22 Jimmy Whitt Jr. vs LSU 03/04/20 illiams vs Texas A&M 01/04/20 illiams vs Tennessee 02/19/22
t Arkansas: t Nevada: t Arkansas: eason Opener EC Opener 6 N EC Game: 16 J EC Tourney: 11	15 14 14 18 16 15 13 13 12 24 21 17 16 16 15 15 15 15 15 15 17: 12 Tre 16 15 15 15 15 15 15 15 16 16 17 17 16 16 16 16 16 16 17 17 18 18 18 18 18 18 18 18 18 18 18 18 18	Marqueze Coleman at Hawai'i 11/16/15 Jordan Caroline vs Rhode Island 11/13/17 Marcus Marshall at Wyoming 01/14/17 Mason Jones vs Miss State 02/15/20 Moses Moody vs Alabama 02/24/21 Mason Jones vs South Carolina 01/29/20 Anthony Black at Auburn 01/07/23) JD Notae vs Kentucky 02/26/22 5x - Last Tramon Mark vs Stanford 11/22/23 MOST REBOUNDS: Cameron Oliver vs Fresno State 02/11/16 Cameron Oliver vs Fresno State 03/04/17 6x Trevon Brazile vs Stanford (11/22/23) Justin Smith vs Oral Roberts 12/20/20 Jaylin Williams vs New Mexico St 03/19/22 Jones vs Texas A&M 01/04/20
t Arkansas: t Nevada: t Arkansas: eason Opener EC Opener 6 N EC Game: 16 J EC Tourney: 11 CAA Tourney: CAA Tourney: ud Wallon: 17	15 14 18 16 15 13 13 12 24 21 17 16 16 15 15 15 15 15 15 15 15 15 15 15 15 15	Marqueze Coleman at Hawai'i 11/16/15 Jordan Caroline vs Rhode Island 11/13/17 Marcus Marshall at Wyoming 01/14/17 Mason Jones vs Miss State 02/15/20 Moses Moody vs Alabama 02/24/21 Mason Jones vs South Carolina 01/29/20 Anthony Black at Auburn 01/07/23) JD Notae vs Kentucky 02/26/22 5x - Last Tramon Mark vs Stanford 11/22/23 MOST REBOUNDS: Cameron Oliver vs Fresno State 02/1/16 Cameron Oliver vs Fresno State 02/1/16 Cameron Oliver vs Colorado State 03/04/17 6x Trevon Brazile vs Stanford (11/22/23) Justin Smith vs Oral Roberts 12/20/20 Jaylin Williams vs Tennessee 02/19/22 Connor Vanover vs North Texas 11/28/20 Jaylin Williams vs New Mexico St 03/19/22 Jimmy Whitt Jr. vs LSU 03/04/20 von Brazile vs North Dakota State 11/07/22 Jones vs Texas A&M 01/04/20 filliams vs Tennessee 02/19/22 Williams vs Tennessee 02/19/22 Williams vs Tennessee 02/19/22 Williams vs Tennessee 02/19/22 Williams vs New Mexico St 03/19/22 Smith vs Oral Roberts 12/20/20
EC Opener 6 M EC Game: 16 J EC Tourney: 11 CAA Tourney: ud Walton: 17 oad Game: 13	15 14 18 16 15 13 13 13 12 24 21 17 16 16 15 15 15 15 15 15 15 15 15 15 17 17 16 16 19 19 19 19 19 19 19 19 19 19 19 19 19	Marqueze Coleman at Hawai'i 11/16/15 Jordan Caroline vs Rhode Island 11/13/17 Marcus Marshall at Wyoming 01/4/17 Mason Jones vs Miss State 02/15/20 Moses Moody vs Alabama 02/24/21 Mason Jones vs South Carolina 01/29/20 Anthony Black at Auburn 01/07/23) JD Notae vs Kentucky 02/26/22 5x - Last Tramon Mark vs Stanford 11/22/23 MOST REBOUNDS: Cameron Oliver vs Fresno State 02/1/16 Cameron Oliver at UNLY 02/20/16 Cameron Oliver vs Colorado State 03/04/17 6x Trevon Brazile vs Stanford (11/22/23) Justin Smith vs Oral Roberts 12/20/20 Jaylin Williams vs Tennessee 02/19/22 Connor Vanover vs North Texas 11/28/20 Jaylin Williams vs New Mexico St 03/19/22 Jaylin Williams vs West Virginia 01/29/22 Jimmy Whitt Jr. vs LSU 03/04/20 ivon Brazile vs North Dakota State 11/07/22 Jones vs Texas A&M 01/04/20 illiams vs Tennessee 02/19/22 Williams vs LSU 03/11/22 lini Williams vs New Mexico St 03/19/22 Williams vs LSU 03/11/22 lini Williams vs New Mexico St 03/19/22 Smith vs Oral Roberts 12/20/20 Williams vs New Mexico St 03/19/22 Smith vs Oral Roberts 12/20/20 Williams t LSU 01/15/22
eason Openet EC Opener 6 N EC Game: 16 J EC Tourney: 11 CAA Tourney: 11 CAA Tourney: 12 dd Walton: 17 bed Game: 13 eutral Site: 13	15 14 18 16 15 13 13 12 24 21 17 16 15 15 15 15 15 15 15 15 15 15 15 15 15	Marqueze Coleman at Hawai'i 11/16/15 Jordan Caroline vs Rhode Island 11/13/17 Marcus Marshall at Wyoming 01/14/17 Mason Jones vs Miss State 02/15/20 Moses Moody vs Alabama 02/24/21 Mason Jones vs South Carolina 01/29/20 Anthony Black at Auburn 01/07/23) JD Notae vs Kentucky 02/26/22 5x - Last Tramon Mark vs Stanford 11/22/23 MOST REBOUNDS: Cameron Oliver vs Fresno State 02/11/16 Cameron Oliver vs UNLV 02/20/16 Cameron Oliver vs Colorado State 03/04/17 6x Trevon Brazile vs Stanford (11/22/23) Justin Smith vs Oral Roberts 12/20/20 Jaylin Williams vs Tennessee 02/19/22 Connor Vanover vs North Texas 11/28/20 Jaylin Williams vs New Mexico St 03/19/22 Jaylin Williams vs New Mexico St 03/19/22 Jones vs Texas A&M 01/04/20 vono Brazile vs North Dakota State 11/07/22 Jones vs Texas A&M 01/04/20 Villiams vs Tennessee 02/19/22 Williams vs Tennessee 02/19/22 Williams vs New Mexico St 03/19/22 Jimmy Whitt Jr. vs LSU 03/04/20 von Brazile vs North Dakota State 11/07/22 Jones vs Texas A&M 01/04/20 Williams vs New Mexico St 03/19/22 Smith vs Oral Roberts 12/20/20 Williams at LSU 01/15/22 Von Brazile vs Stanford 11/22/23
eason Opener 6 to Commercy 10 to Com	15 14 18 16 15 13 13 12 24 21 17 16 15 15 15 15 15 15 15 15 17 17 18 19 19 19 19 19 19 19 19 19 19 19 19 19	Marqueze Coleman at Hawai'i 11/16/15 Jordan Caroline vs Rhode Island 11/13/17 Marcus Marshall at Wyoming 01/4/17 Mason Jones vs Miss State 02/15/20 Moses Moody vs Alabama 02/24/21 Mason Jones vs South Carolina 01/29/20 Anthony Black at Auburn 01/07/23) JD Notae vs Kentucky 02/26/22 5x - Last Tramon Mark vs Stanford 11/22/23 MOST REBOUNDS: Cameron Oliver vs Fresno State 02/1/16 Cameron Oliver vs Colorado State 03/04/17 6x Trevon Brazile vs Stanford (11/22/23) Justin Smith vs Oral Roberts 12/20/20 Jaylin Williams vs Tennessee 02/19/22 Connor Vanover vs North Texas 11/28/20 Jaylin Williams vs New Mexico St 03/19/22 Jaylin Williams vs West Virginia 01/29/22 Julimy Whitt Jr. vs LSU 03/04/20 illiams vs Tennessee 02/19/22 Williams vs Ison Ostate 11/07/22 Williams vs Tennessee 02/19/22 Williams vs Tennessee 02/19/22 Williams vs Tennessee 02/19/22 Williams vs Tennessee 02/19/22 Williams vs Newt North Dakota State 11/07/22 Williams vs LSU 03/11/22 Williams vs LSU 03/19/22 Williams vs LSU 03/19/22 Williams vs New Mexico St 03/19/22 Williams vs New Rexico St 03/19/22 Williams vs Haronessee 02/19/22 dan Walsh at South Carolina 02/04/23
eason Opener C Opener 6 N C Tourney: 11 CAA Tourney: 21 Walton: 17 Joad Game: 13 eutral Site: anked Opp: 16 oph: 17 Trevu	15 14 14 18 16 15 13 13 12 12 17 16 15 15 15 15 15 15 Jaylin 17 Trevals Jaylin 17 Trevals Jaylin 20 Jaylin	Marqueze Coleman at Hawai'i 11/16/15 Jordan Caroline vs Rhode Island 11/13/17 Marcus Marshall at Wyoming 01/14/17 Mason Jones vs Miss State 02/15/20 Moses Moody vs Alabama 02/24/21 Mason Jones vs South Carolina 01/29/20 Anthony Black at Auburn 01/07/23) JD Notae vs Kentucky 02/26/22 5x - Last Tramon Mark vs Stanford 11/22/23 MOST REBOUNDS: Cameron Oliver vs Fresno State 02/1/16 Cameron Oliver vs Fresno State 02/1/16 Cameron Oliver vs Colorado State 03/04/17 6x Trevon Brazile vs Stanford (11/22/23) Justin Smith vs Oral Roberts 12/20/20 Jaylin Williams vs Tennessee 02/19/22 Connor Vanover vs North Texas 11/28/20 Jaylin Williams vs New Mexico St 03/19/22 Jaylin Williams vs New Mexico St 03/19/22 Jones vs Texas A&M 01/04/20 rilliams vs New Mexico St 03/19/22 Williams vs New Mexico St 03/19/22 Smith vs Oral Roberts 12/20/20 Williams vs New Mexico St 03/19/22 Smith vs Oral Roberts 12/20/20 Williams vs New Mexico St 03/19/22 Smith vs Oral Roberts 12/20/20 Williams vs LSU 03/11/22 In Williams vs New Mexico St 03/19/22 Smith vs Oral Roberts 12/20/20 Williams vs Tennessee 02/19/22 Williams vs Tennessee 02/19/22

at Nevada:	MO2	T OFFENSIVE REBOUNDS: AJ West at Pacific 11/21/15
	8	Cameron Oliver vs Fresno State 02/1/16
at Arkansas:	11 10	Justin Smith vs Oral Roberts 03/27/21 Justin Smith vs Oral Roberts 12/12/20
	8	Trevon Brazile vs Stanford 11/22/23
	7 6	Trevon Brazile vs Memphis 11/23/23 Au'Diese Toney vs Cincinnati 11/23/21
	6	Justin Smith vs UT Arlington 12/02/20
	6	Reggie Chaney at Missouri 02/08/20
		T DEFENSIVE REBOUNDS:
at Nevada:	16 14	Cameron Oliver vs Fresno State 02/1/16 Cameron Oliver vs Colorado State 03/04/17
	14	Cameron Oliver at Wyoming 0/14/17
	13	Cameron Oliver vs Colorado State 03/11/17
at Arkansas:	13 15	Cameron Oliver at Air Force 02/15/17 Jaylin Williams vs Tennessee 02/19/22
at /ii itanibas.	15	Jaylin Williams vs West Virginia 01/29/22
	14 14	Makhi Mitchell vs UNCG 12/06/22 Connor Vanover vs North Texas 11/28/20
	14	Jimmy Whitt Jr. vs LSU 03/04/20
	13 13	Jaylin Williams vs New Mexico St 03/19/22 Jaylin Williams at LSU 01/15/22
	IJ	MOST ASSISTS:
at Nevada:	11	Cody Martin vs BYU 11/06/18
	11	Cody Martin vs Colorado State 02/25/18
	11 10	Marqueze Coleman vs Holy Names 11/30/15 Cody Martin vs Little Rock 11/16/18
	10	Cody Martin vs Pacific 11/09/18
at Arkanasa:	10	Marcus Marshall vs Colorado State 03/04/17
at Arkansas:	11 10	Jalen Tate vs UCA 12/12/12 Jalen Tate vs Georgia 01/09/21
	9	Mason Jones at Olé Miss 01/11/20
	8	EIGHT TIMES LAST Davonte Davis vs Furman 12/04/23
		iah Joe vs Rice 11/05/19
		Harris vs Texas A&M 01/04/20 ate vs Georgia 01/09/21
		AST Anthony Black vs Auburn 03/09/23
		LAST JD Notae vs Gonzaga 03//24/22
		Tate vs Central Arkansas 12/12/12 Jones at Ole Miss 01/11/20
		Tate vs Oral Roberts 03/27/21
		last El Ellis 11/29/23 / Black vs Ole Miss, at TX A&M and vs UGA
Soph: 8 Davonto	e Dav	is vs Charlotte 12/07/21
		es at Ole Miss 01/11/20 e vs Central Arkansas 12/12/12
ocinior . Il ouici	ii iutt	
at Nevada:	5	MOST STEALS: Caleb Martin vs California Baptist 11/19/18
at morada.	5	Jordan Caroline at San Diego St 02/12/17
	5	Marqueze Coleman at New Mexico 12/30/15
		17.
at Arkansas:	4	JD Notae vs New Mexico St 03/19/22
at Arkansas:	8 7	JD Notae vs New Mexico St 03/19/22 JD Notae vs Mercer 11/09/21
at Arkansas:	8 7 7	JD Notae vs New Mexico St 03/19/22 JD Notae vs Mercer 11/09/21 JD Notae vs Vanderbilt 01/04/22
	8 7 7 6 5	JD Notae vs New Mexico St 03/19/22 JD Notae vs Mercer 11/09/21 JD Notae vs Vanderbilt 01/04/22 Jaylin Williams vs Texas A&M 01/22/22 10x: last Anthony Black at Kentucky 02/07/23
Season Opener	8 7 7 6 5 :7 JD	JD Notae vs New Mexico St 03/19/22 JD Notae vs Mercer 11/09/21 JD Notae vs Vanderbilt 01/04/22 Jaylin Williams vs Texas A&M 01/22/22 10x: last Anthony Black at Kentucky 02/07/23 Notae vs Mercer 11/09/21
Season Opener SEC Opener 3 M	8 7 7 6 5 : 7 JD	JD Notae vs New Mexico St 03/19/22 JD Notae vs Mercer 11/09/21 JD Notae vs Vanderbilt 01/04/22 Jaylin Williams vs Texas A&M 01/22/22 10x: last Anthony Black at Kentucky 02/07/23 Notae vs Mercer 11/09/21 Jones vs Texas A&M 01/04/20
Season Opener. SEC Opener 3 M SEC Game: 7 JD SEC Tourney: 4	8 7 7 6 5 : 7 JD lason Nota JD No	JD Notae vs New Mexico St 03/19/22 JD Notae vs Mercer 11/09/21 JD Notae vs Vanderbilt 01/04/22 Jaylin Williams vs Texas A&M 01/22/22 10x: last Anthony Black at Kentucky 02/07/23 Notae vs Mercer 11/09/21 Jones vs Texas A&M 01/04/20 e vs Vanderbilt 01/04/21 stae vs LSU 03/11/22 & Davis vs LSU 03/13/20
Season Opener SEC Opener 3 M SEC Game: 7 JD SEC Tourney: 4 NCAA Tourney: 8 Bud Walton: 7 J	8 7 7 6 5 : 7 JD lason Nota JD Not 8 JD I	JD Notae vs New Mexico St 03/19/22 JD Notae vs Mercer 11/09/21 JD Notae vs Vanderbilt 01/04/22 Jaylin Williams vs Texas A&M 01/22/22 10x: last Anthony Black at Kentucky 02/07/23 Notae vs Mercer 11/09/21 Jones vs Texas A&M 01/04/20 e vs Vanderbilt 01/04/21 stae vs LSU 03/11/22 & Davis vs LSU 03/13/20 Votae vs New Mexico St 03/019/22 a vs Mercer 11/09/21
Season Opener SEC Opener 3 M SEC Game: 7 JD SEC Tourney: 4 NCAA Tourney: Bud Walton: 7 J Road Game: 5 (8 7 7 6 5 : 7 JD lason Nota JD Not 8 JD I D Not 2x) la:	JD Notae vs New Mexico St 03/19/22 JD Notae vs Mercer 11/09/21 JD Notae vs Vanderbilt 01/04/22 Jaylin Williams vs Texas A&M 01/22/22 10x: last Anthony Black at Kentucky 02/07/23 Notae vs Mercer 11/09/21 Jones vs Texas A&M 01/04/20 e vs Vanderbilt 01/04/21 stae vs LSU 03/11/22 & Davis vs LSU 03/13/20 Votae vs New Mexico St 03/019/22 ae vs Mercer 11/09/21 st JD Notae at South Carolina
Season Opener 3 M SEC Gamer 7 JD SEC Tourney: 4 NCAA Tourney: Bud Walton: 7 Road Game: 5 (Neutral Site: 8	4 8 7 6 5 : 7 JD lason Nota JD Not 2x) la: JD No	JD Notae vs New Mexico St 03/19/22 JD Notae vs Mercer 11/09/21 JD Notae vs Vanderbilt 01/04/22 Jaylin Williams vs Texas A&M 01/22/22 10x: last Anthony Black at Kentucky 02/07/23 Notae vs Mercer 11/09/21 Jones vs Texas A&M 01/04/20 e vs Vanderbilt 01/04/21 stae vs LSU 03/11/22 & Davis vs LSU 03/13/20 Votae vs New Mexico St 03/019/22 ae vs Mercer 11/09/21 st JD Notae at South Carolina tae vs New Mexico St 03/019/22
Season Opener SEC Opener 3 M SEC Game: 7 JD SEC Tourney: 4 NCAA Tourney: Bud Walton: 7 J Road Game: 5 (Neutral Site: 8 Ranked Opp: 4 l Frosh: 5 (2x) An	4 8 7 6 5 : 7 JD lason Nota JD Not 2x) la: JD No Desi S thony	JD Notae vs New Mexico St 03/19/22 JD Notae vs Mercer 11/09/21 JD Notae vs Vanderbilt 01/04/22 Jaylin Williams vs Texas A&M 01/22/22 10x: last Anthony Black at Kentucky 02/07/23 Notae vs Mercer 11/09/21 Jones vs Texas A&M 01/04/20 e vs Vanderbilt 01/04/21 tale vs LSU 03/11/22 & Davis vs LSU 03/13/20 Notae vs New Mexico St 03/019/22 ae vs Mercer 11/09/21 st JD Notae at South Carolina tae vs New Mexico St 03/019/22 ills vs Auburn 02/04/20 / Black vs 01e Miss 01/21/23 / at UK 02/07/23
Season Opener 3 M SEC Opener 3 M SEC Game: 7 JD SEC Tourney: 4 NCAA Tourney: 9 Bud Walton: 7 J Road Game: 5 (i Neutral Site: 8 Ranked Opp: 4 I Frosh: 5 (2x) An Soph: 6 Jaylin V	8 7 7 6 5 : 7 JD lason Nota 8 JD I D Not 2x) la: JD No Desi S tthony Williar	JD Notae vs New Mexico St 03/19/22 JD Notae vs Mercer 11/09/21 JD Notae vs Vanderbilt 01/04/22 Jaylin Williams vs Texas A&M 01/22/22 10x: last Anthony Black at Kentucky 02/07/23 Notae vs Mercer 11/09/21 Jones vs Texas A&M 01/04/20 e vs Vanderbilt 01/04/21 stae vs LSU 03/11/22 & Davis vs LSU 03/13/20 Votae vs New Mexico St 03/019/22 ae vs Mercer 11/09/21 st JD Notae at South Carolina tae vs New Mexico St 03/019/22 ills vs Auburn 02/04/20 / Black vs Ole Miss 01/21/23 / at UK 02/07/23 ns vs Texas A&M 01/22/22
Season Opener SEC Opener 3 M SEC Game: 7 JD SEC Tourney: 4 NCAA Tourney: Bud Walton: 7 J Road Game: 5 (6 Neutral Sites Ranked Opp: 4 I Frosh: 5 (2x) An Soph: 6 Jaylin W Junior: 5 (5x) L	8 7 6 5 7 7 8 JD I Nota 3 JD Nota 9 JD Nota 1 JD No 1	JD Notae vs New Mexico St 03/19/22 JD Notae vs Mercer 11/09/21 JD Notae vs Vanderbilt 01/04/22 Jaylin Williams vs Texas A&M 01/22/22 10x: last Anthony Black at Kentucky 02/07/23 Notae vs Mercer 11/09/21 Jones vs Texas A&M 01/04/20 e vs Vanderbilt 01/04/21 stae vs LSU 03/11/22 & Davis vs LSU 03/13/20 Votae vs New Mexico St 03/019/22 ae vs Mercer 11/09/21 st JD Notae at South Carolina tae vs New Mexico St 03/019/22 ills vs Auburn 02/04/20 // Black vs Ole Miss 01/21/23 / at UK 02/07/23 ns vs Texas A&M 01/22/22 svonte Davis vs Bradley 12/17/22
Season Opener SEC Opener 3 M SEC Game: 7 JD SEC Tourney: 4 NCAA Tourney: Bud Walton: 7 J Road Game: 5 (6 Neutral Sites Ranked Opp: 4 I Frosh: 5 (2x) An Soph: 6 Jaylin W Junior: 5 (5x) L	8 JD Nota S JD Id S JD	JD Notae vs New Mexico St 03/19/22 JD Notae vs Mercer 11/09/21 JD Notae vs Vanderbilt 01/04/22 Jaylin Williams vs Texas A&M 01/22/22 10x: last Anthony Black at Kentucky 02/07/23 Notae vs Mercer 11/09/21 Jones vs Texas A&M 01/04/20 e vs Vanderbilt 01/04/21 stae vs LSU 03/11/22 & Davis vs LSU 03/13/20 Votae vs New Mexico St 03/019/22 ae vs Mercer 11/09/21 st JD Notae at South Carolina tae vs New Mexico St 03/019/22 ills vs Auburn 02/04/20 / Black vs Ole Miss 01/21/23 / at UK 02/07/23 ns vs Texas A&M 01/22/22 avonte Davis vs Bradley 12/17/22 vs New Mexico St 03/019/22
Season Opener SEC Opener 3 M SEC Game: 7 JD SEC Tourney: 4 NCAA Tourney: Bud Walton: 7 J Road Game: 5 (6 Neutral Sites Ranked Opp: 4 I Frosh: 5 (2x) An Soph: 6 Jaylin W Junior: 5 (5x) L	8 JD Nota S JD Id S JD	JD Notae vs New Mexico St 03/19/22 JD Notae vs Mercer 11/09/21 JD Notae vs Vanderbilt 01/04/22 Jaylin Williams vs Texas A&M 01/22/22 10x: last Anthony Black at Kentucky 02/07/23 Notae vs Mercer 11/09/21 Jones vs Texas A&M 01/04/20 e vs Vanderbilt 01/04/21 stae vs LSU 03/11/22 & Davis vs LSU 03/13/20 Votae vs New Mexico St 03/019/22 ae vs Mercer 11/09/21 st JD Notae at South Carolina tae vs New Mexico St 03/019/22 ills vs Auburn 02/04/20 // Black vs Ole Miss 01/21/23 / at UK 02/07/23 ns vs Texas A&M 01/22/22 svonte Davis vs Bradley 12/17/22
Season Opener SEC Opener 3 M SEC Game: 7 JD SEC Tourney: 4 NCAA Tourney: Bud Walton: 7 J Road Game: 5 (0 Neutral Sites Ranked Opp: 4 I Frosh: 5 (2x) An Soph: 6 Jaylin W Junior: 5 (5x) L Senior+: 8 JD N	4 8 7 7 6 5 : 7 JD lason Nota JD Not 8 JD I D Not Desi ODesi Sotae	JD Notae vs New Mexico St 03/19/22 JD Notae vs Mercer 11/09/21 JD Notae vs Vanderbilt 01/04/22 Jaylin Williams vs Texas A&M 01/22/22 10x: last Anthony Black at Kentucky 02/07/23 Notae vs Mercer 11/09/21 Jones vs Texas A&M 01/04/20 e vs Vanderbilt 01/04/21 tate vs LSU 03/11/22 & Davis vs LSU 03/13/20 Notae vs Mexico St 03/019/22 ae vs Mercer 11/09/21 st JD Notae at South Carolina tae vs New Mexico St 03/019/22 ills vs Auburn 02/04/20 y Black vs Ole Miss 01/21/23 at UK 02/07/23 ns vs Texas A&M 01/22/22 vs New Mexico St 03/019/22 IOST BLOCKED SHOTS: Cameron 01/ver vs Morehead State 04/01/16 Tx
Season Opener SEC Opener 3 M SEC Game: 7 JD SEC Tourney: 4 NCAA Tourney: Bud Walton: 7 J Road Game: 5 (0 Neutral Sites Ranked Opp: 4 I Frosh: 5 (2x) An Soph: 6 Jaylin W Junior: 5 (5x) L Senior+: 8 JD N	4 8 7 7 6 5 : 7 JD Rosta B JD I D Not 8 JD I D Not 2x) la: JD No Villiar ast Da otae v	JD Notae vs New Mexico St 03/19/22 JD Notae vs Mercer 11/09/21 JD Notae vs Vanderbilt 01/04/22 Jaylin Williams vs Texas A&M 01/22/22 10x: last Anthony Black at Kentucky 02/07/23 Notae vs Mercer 11/09/21 Jones vs Texas A&M 01/04/20 e vs Vanderbilt 01/04/21 stae vs LSU 03/11/22 & Davis vs LSU 03/13/20 votae vs New Mexico St 03/019/22 ae vs Mercer 11/09/21 st JD Notae at South Carolina tae vs New Mexico St 03/019/22 ills vs Auburn 02/04/20 v Black vs Ole Miss 01/21/23 / at UK 02/07/23 ns vs Texas A&M 01/22/22 avonte Davis vs Bradley 12/17/22 vs New Mexico St 03/019/22 IOST BLOCKED SHOTS: Cameron Oliver vs Morehead State 04/01/16 7x Makhel Mitchell vs Texas A&M 01/31/23
Season Opener SEC Opener 3 M SEC Game: 7 JD SEC Tourney: 4 NCAA Tourney: Bud Walton: 7 J Road Game: 5 (Neutral Site: 8. Ranked Opp: 4 Frosh: 5 (2x) An Soph: 6 Jaylin V Junior: 5 (5x) L Senior+: 8 JD N	4 8 7 7 6 5 : 7 JD Nota JD Not 8 JD I Not 2x) la: JD No Obesi S thony Williar ast Da otae M 6 5 7 6 6	JD Notae vs New Mexico St 03/19/22 JD Notae vs Mercer 11/09/21 JD Notae vs Vanderbilt 01/04/22 Jaylin Williams vs Texas A&M 01/22/22 10x: last Anthony Black at Kentucky 02/07/23 Notae vs Mercer 11/09/21 Jones vs Texas A&M 01/04/20 e vs Vanderbilt 01/04/21 tate vs LSU 03/11/22 & Davis vs LSU 03/13/20 Notae vs Mexico St 03/019/22 ae vs Mercer 11/09/21 st JD Notae at South Carolina tae vs New Mexico St 03/019/22 ills vs Auburn 02/04/20 y Black vs Ole Miss 01/21/23 / at UK 02/07/23 ns vs Texas A&M 01/22/22 vs New Mexico St 03/019/22 IOST BLOCKED SHOTS: Cameron 01/ver vs Morehead State 04/01/16 7x Makhel Mitchell vs Texas A&M 01/31/23 Chandler Lawson vs Duke (1/29/23) Connor Vanover vs North Texas 11/28/200
Season Opener SEC Opener 3 M SEC Game: 7 JD SEC Tourney: 4 NCAA Tourney: Bud Walton: 7 J Road Game: 5 (Neutral Site: 8. Ranked Opp: 4 Frosh: 5 (2x) An Soph: 6 Jaylin V Junior: 5 (5x) L Senior+: 8 JD N	4 8 7 7 6 5 5 : 7 JD Not 8 JD No Nota 8 JD No No Nota 8 JD No	JD Notae vs New Mexico St 03/19/22 JD Notae vs Mercer 11/09/21 JD Notae vs Wercer 11/09/21 JD Notae vs Vanderbilt 01/04/22 Jaylin Williams vs Texas A&M 01/22/22 10x: last Anthony Black at Kentucky 02/07/23 Notae vs Mercer 11/09/21 Jones vs Texas A&M 01/04/20 e vs Vanderbilt 01/04/21 stae vs LSU 03/11/22 & Davis vs LSU 03/13/20 Votae vs New Mexico St 03/019/22 ae vs Mercer 11/09/21 st JD Notae at South Carolina tae vs New Mexico St 03/019/22 ills vs Auburn 02/04/20 / Black vs Ole Miss 01/21/23 / at UK 02/07/23 ns vs Texas A&M 01/21/23 / at UK 02/07/23 ns vs Texas A&M 01/22/22 avonte Davis vs Bradley 12/17/22 vs New Mexico St 03/019/22 IOST BLOCKED SHOTS: Cameron Oliver vs Morehead State 04/01/16 7x Makhel Mitchell vs Texas A&M 01/31/23 Chandler Lawson vs Duke (1/29/23) Connor Vanover vs North Texas 11/28/200 SEVEN TIMES
Season Opener SEC Opener 3 M SEC Game: 7 JD SEC Tourney: 4 NCAA Tourney: Bud Walton: 7 J Road Game: 5 (7) Neutral Site: 8. Ranked Opp: 4 I Frosh: 5 (2x) An Soph: 6 Jaylin W Junior: 5 (5x) L Senior+: 8 JD N at Nevada: at Arkansas:	4 8 7 7 6 5 : 7 JD Nota JD Not	JD Notae vs New Mexico St 03/19/22 JD Notae vs Mercer 11/09/21 JD Notae vs Vanderbilt 01/04/22 Jaylin Williams vs Texas A&M 01/22/22 10x: last Anthony Black at Kentucky 02/07/23 Notae vs Mercer 11/09/21 Jones vs Texas A&M 01/04/20 e vs Vanderbilt 01/04/21 stae vs LSU 03/11/22 & Davis vs LSU 03/13/20 Votae vs New Mexico St 03/019/22 ae vs Mercer 11/09/21 st JD Notae at South Carolina tae vs New Mexico St 03/019/22 ills vs Auburn 02/04/20 // Black vs Ole Miss 01/21/23 / at UK 02/07/23 ns vs Texas A&M 01/22/22 vs New Mexico St 03/019/22 IOST BLOCKED SHOTS: Cameron 01iver vs Morehead State 04/01/16 7x Makhel Mitchell vs Texas A&M 01/31/23 Chandler Lawson vs Duke (1/29/23) Connor Vanover vs North Texas 11/28/200 SEVEN TIMES Last: Chandler Lawson vs Stanford 11/22/23
Season Opener SEC Opener 3 M SEC Game: 7 JD SEC Tourney: 4 NCAA Tourney: 9 Bud Walton: 7 J Road Game: 5 (Reutral Site: 8 Ranked Opp: 4 I Frosh: 5 (2x) An Junior: 5 (5x) L Senior+: 8 JD N at Nevada: at Arkansas: Season Opener SEC Opener: 3 J	4 8 7 7 6 5 : 7 JD lason Nota JD Not D Not 2x) la: JD No Obesi S 0 tale 0 6 5 7 6 6 5 : 7 6 6 5 : 7 6 6 5 : 7 5 : 7 5 5 5 5 7 6 6 6 5 7 6 6 6 7 6 7 6 7 6	JD Notae vs New Mexico St 03/19/22 JD Notae vs Mercer 11/09/21 JD Notae vs Wercer 11/09/21 JD Notae vs Vanderbilt 01/04/22 Jaylin Williams vs Texas A&M 01/22/22 10x: last Anthony Black at Kentucky 02/07/23 Notae vs Mercer 11/09/21 Jones vs Texas A&M 01/04/20 e vs Vanderbilt 01/04/21 stae vs LSU 03/11/22 & Davis vs LSU 03/13/20 Votae vs New Mexico St 03/019/22 ae vs Mercer 11/09/21 st JD Notae at South Carolina tae vs New Mexico St 03/019/22 ills vs Auburn 02/04/20 // Black vs Ole Miss 01/21/23 / at UK 02/07/23 ns vs Texas A&M 01/22/22 avonte Davis vs Bradley 12/17/22 vs New Mexico St 03/019/22 IOST BLOCKED SHOTS: Cameron Oliver vs Morehead State 04/01/16 7x Makhel Mitchell vs Texas A&M 01/31/23 Chandler Lawson vs Duke (1/29/23) Connor Vanover vs North Texas 11/28/200 SEVEN TIMES Last: Chandler Lawson vs Stanford 11/22/23 nnor Vanover vs Miss Valley 11/25/20 Williams at Mississippi State 12/29/21
Season Opener SEC Opener 3 M SEC Game: 7 JD SEC Tourney: 4 NCAA Tourney: Bud Walton: 7 J Road Game: 5 (i) Neutral Site: 8. Ranked Opp: 4 I Frosh: 5 (2x) An Soph: 6 Jaylin W Junior: 5 (5x) L Senior+: 8 JD N at Nevada: at Arkansas: Season Opener: 3 J SEC Opener: 3 J SEC Game: 7 Me	4 8 7 7 6 5 : 7 JD lason Nota JD Not 8 JD I D Not 2x) la: JD No De No De No De No Sthony Williar ast Da otae v	JD Notae vs New Mexico St 03/19/22 JD Notae vs Mercer 11/09/21 JD Notae vs Wercer 11/09/21 JD Notae vs Vanderbilt 01/04/22 Jaylin Williams vs Texas A&M 01/22/22 10x: last Anthony Black at Kentucky 02/07/23 Notae vs Mercer 11/09/21 Jones vs Texas A&M 01/04/20 e vs Vanderbilt 01/04/21 vtae vs LSU 03/11/22 & Davis vs LSU 03/13/20 Votae vs New Mexico St 03/019/22 ae vs Mercer 11/09/21 st JD Notae at South Carolina tae vs New Mexico St 03/019/22 ills vs Auburn 02/04/20 // Black vs Ole Miss 01/21/23 / at UK 02/07/23 ns vs Texas A&M 01/22/22 vs New Mexico St 03/019/22 IOST BLOCKED SHOTS: Cameron Oliver vs Morehead State 04/01/16 7x Makhel Mitchell vs Texas A&M 01/31/23 Chandler Lawson vs Duke (1/29/23) Connor Vanover vs North Texas 11/28/200 SEVEN TIMES Last: Chandler Lawson vs Stanford 11/22/23 nnor Vanover vs Miss Valley 11/25/20 Williams at Mississippi State 12/29/21 Mitchell vs Texas A&M 01/31/23
Season Opener 3 M SEC Opener 3 M SEC Opener 3 M SEC Game: 7 JD SEC Tourney: 4 NCAA Tourney: 4 NCAA Tourney: 4 M SEC Game: 5 (7 Neutral Site: 8. Ranked Opp: 4 Frosh: 5 (2x) An Soph: 6 Jaylin V Junior: 5 (5x) L Senior+: 8 JD N at Nevada: at Arkansas: Season Opener SEC Opener: 3 J SEC Game: 7 M SEC Game: 7 M SEC Gorney: 4 SEC Gurney: 4 SEC Gurney: 4 SEC Tourney: 4 SEC Tourney: 4 SEC Game: 7 M	4 8 7 7 6 5 5 7 JD lason Notas JD Not Response States of	JD Notae vs New Mexico St 03/19/22 JD Notae vs Mercer 11/09/21 JD Notae vs Wercer 11/09/21 JD Notae vs Vanderbilt 01/04/22 Jaylin Williams vs Texas A&M 01/22/22 10x: last Anthony Black at Kentucky 02/07/23 Notae vs Mercer 11/09/21 Jones vs Texas A&M 01/04/20 e vs Vanderbilt 01/04/21 stae vs LSU 03/11/22 & Davis vs LSU 03/13/20 Votae vs New Mexico St 03/019/22 ae vs Mercer 11/09/21 st JD Notae at South Carolina tae vs New Mexico St 03/019/22 ills vs Auburn 02/04/20 // Black vs Ole Miss 01/21/23 / at UK 02/07/23 ns vs Texas A&M 01/22/22 avonte Davis vs Bradley 12/17/22 vs New Mexico St 03/019/22 IOST BLOCKED SHOTS: Cameron Oliver vs Morehead State 04/01/16 7x Makhel Mitchell vs Texas A&M 01/31/23 Chandler Lawson vs Duke (1/29/23) Connor Vanover vs North Texas 11/28/200 SEVEN TIMES Last: Chandler Lawson vs Stanford 11/22/23 nnor Vanover vs Miss Valley 11/25/20 Williams at Mississippi State 12/29/21
Season Opener SEC Opener 3 M SEC Game: 7 JD SEC Tourney: 4 NCAA Tourney: Bud Walton: 7 J Road Game: 5 (i) Reutral Site: 8, Ranked Opp: 4 I Frosh: 5 (2x) An Soph: 6 Jaylin W Junior: 5 (5x) L Senior+: 8 JD N at Nevada: at Arkansas: Season Opener SEC Opener: 3 J SEC Game: 7 M SEC Tourney: 4 NCAA Tourney: Bud Walton: 6 C	4 8 7 7 6 5 : 7 JD Nota JD Not S JD No Desi S 7 6 6 5 7 6 6 5 5 : 3 Co Jaylin Skhel (3x) ks 3 JO Shel Shel Shel Shel Shel Shel Shel Shel	JD Notae vs New Mexico St 03/19/22 JD Notae vs Mercer 11/09/21 JD Notae vs Wercer 11/09/21 JD Notae vs Vanderbilt 01/04/22 Jaylin Williams vs Texas A&M 01/22/22 10x: last Anthony Black at Kentucky 02/07/23 Notae vs Mercer 11/09/21 Jones vs Texas A&M 01/04/20 e vs Vanderbilt 01/04/21 vitae vs LSU 03/11/22 & Davis vs LSU 03/13/20 Votae vs New Mexico St 03/019/22 ae vs Mercer 11/09/21 st JD Notae at South Carolina tae vs New Mexico St 03/019/22 ills vs Auburn 02/04/20 // Black vs Ole Miss 01/21/23 / at UK 02/07/23 ns vs Texas A&M 01/22/22 zvonte Davis vs Bradley 12/17/22 // S New Mexico St 03/019/22 IOST BLOCKED SHOTS: Cameron Oliver vs Morehead State 04/01/16 // X Makhel Mitchell vs Texas A&M 01/31/23 Chandler Lawson vs Duke (1/29/23) Connor Vanover vs North Texas 11/28/200 SEVEN TIMES Last: Chandler Lawson vs Stanford 11/22/23 nnor Vanover vs Miss Valley 11/25/20 Williams at Mississippi State 12/29/21 Mitchell vs Texas A&M 01/31/23 ast Makhi Mitchell & A. Black vs TX A&M 03/10/23 ast Makhi Mitchell & A. Black vs TX A&M 03/10/23 ast Makhi Mitchell & A. Black vs TX A&M 03/10/23 ese Moody vs Oral Roberts 03/27/21 r Vanover vs North Texas 11/28/20
Season Opener 3 M SEC Opener 3 M SEC Game: 7 JD SEC Tourney: 4 NCAA Tourney: 4 NCAA Tourney: 5 (CA) An Soph: 6 Jaylin V Junior: 5 (5x) L Senior+: 8 JD N at Nevada: at Arkansas: Season Opener 3 M SEC Game: 7 M SEC Tourney: 4 NCAA Tourney: 6 Road Game: 5 (CR) Road Game: 5 (CR) SEC Opener: 5 (CR) Road Game: 5 (CR)	4 8 7 7 6 5 5 7 JD Not 2 X) la: 3 JD Not 2 X) la: 4 JD Not 5 7 6 6 5 7 6 6 5 7 6 6 5 7 6 6 5 7 6 6 5 7 6 6 7 6 7	JD Notae vs New Mexico St 03/19/22 JD Notae vs Mercer 11/09/21 JD Notae vs Mercer 11/09/21 JD Notae vs Vanderbilt 01/04/22 Jaylin Williams vs Texas A&M 01/22/22 10x: last Anthony Black at Kentucky 02/07/23 Notae vs Mercer 11/09/21 Jones vs Texas A&M 01/04/20 e vs Vanderbilt 01/04/21 tae vs LSU 03/11/22 & Davis vs LSU 03/13/20 Votae vs New Mexico St 03/019/22 ae vs Mercer 11/09/21 st JD Notae at South Carolina tae vs New Mexico St 03/019/22 ills vs Auburn 02/04/20 // Black vs Ole Miss 01/21/23 / at UK 02/07/23 ms vs Texas A&M 01/22/22 vs New Mexico St 03/019/22 IOST BLOCKED SHOTS: Cameron Oliver vs Morehead State 04/01/16 7x Makhel Mitchell vs Texas A&M 01/31/23 Chandler Lawson vs Duke (1/29/23) Connor Vanover vs North Texas 11/28/200 SEVEN TIMES Last: Chandler Lawson vs Stanford 11/22/23 nnor Vanover vs Miss Valley 11/25/20 Williams at Mississippi State 12/29/21 Mitchell vs Texas A&M 03/12/23 ast Makhi Mitchell & A. Black vs TX A&M 03/10/23 ast Makhi Mitchell & A. Black vs TX A&M 03/10/23 ast Makhi Mitchell at Kentucky 02/07/23
Season Opener SEC Opener 3 M SEC Game: 7 JD SEC Tourney: 4 ROAD Game: 5 (I) Season Opener SEC Opener: 8 JD N JUNIOR: 5 (EX) AN Soph: 6 Jaylor At Nevada: at Arkansas: Season Opener SEC Opener: 3 J SEC Game: 7 M SEC Tourney: 4 NCAA Tourney: Bud Walton: 6 C Road Game: 5 (I) Road Road Road Road Road Road Road Road	4 8 7 7 6 5 : 7 JD lason Nota JD Not Desi Soloto Villiar ootae voor 1	JD Notae vs New Mexico St 03/19/22 JD Notae vs Mercer 11/09/21 JD Notae vs Mercer 11/09/21 JD Notae vs Vanderbilt 01/04/22 Jaylin Williams vs Texas A&M 01/22/22 10x: last Anthony Black at Kentucky 02/07/23 Notae vs Mercer 11/09/21 Jones vs Texas A&M 01/04/20 e vs Vanderbilt 01/04/21 stae vs LSU 03/11/22 & Davis vs LSU 03/13/20 Votae vs New Mexico St 03/019/22 ae vs Mercer 11/09/21 st JD Notae at South Carolina tae vs New Mexico St 03/019/22 ills vs Auburn 02/04/20 // Black vs Ole Miss 01/21/23 / at UK 02/07/23 ns vs Texas A&M 01/22/22 avonte Davis vs Bradley 12/17/22 vs New Mexico St 03/019/22 IOST BLOCKED SHOTS: Cameron Oliver vs Morehead State 04/01/16 7x Makhel Mitchell vs Texas A&M 01/31/23 Chandler Lawson vs Duke (1/29/23) Connor Vanover vs North Texas 11/28/200 SEVEN TIMES Last: Chandler Lawson vs Stanford 11/22/23 nord Vanover vs Miss Valley 11/25/20 Williams at Mississippi State 12/29/21 Mitchell vs Texas A&M 01/31/23 set Makhi Mitchell & A. Black vs TX A&M 03/10/23 set Makhi Mitchell & A. Black vs TX A&M 03/10/23 ts Makhel Mitchell at Kentucky 02/07/23 Last Chandler Lawson vs Stanford 11/22/23 Idat Chandler Lawson vs Stanford 11/22/23
Season Opener SEC Opener 3 M SEC Game: 7 JD SEC Tourney: 4 NCAA Tourney: Bud Walton: 7 J Road Game: 5 (i) Neutral Site: 8. Ranked Opp: 4 I Frosh: 5 (2x) An Solition of Jaylin V Junior: 5 (5x) L Senior+: 8 JD N at Nevada: at Arkansas: Season Opener: 3 J SEC Game: 7 M SEC Tourney: 4 NCAA Tourney: 4 NCAA Tourney: 4 NCAA Tourney: 6 Road Game: 5 (i) Neutral Site: 5 Ranked Opp: 6 Frosh: 4 Jaylin 1	4 8 7 7 6 5 5: 7 JD lasonn Nota JD No lason Nota JD No loso Solve Williar astae of 6 5 7 6 6 5 7 6 6 5 7 6 6 5 7 6 6 5 7 6 6 6 6	JD Notae vs New Mexico St 03/19/22 JD Notae vs Mercer 11/09/21 JD Notae vs Mercer 11/09/21 JD Notae vs Vanderbilt 01/04/22 Jaylin Williams vs Texas A&M 01/22/22 10x: last Anthony Black at Kentucky 02/07/23 Notae vs Mercer 11/09/21 Jones vs Texas A&M 01/04/20 e vs Vanderbilt 01/04/21 tae vs LSU 03/11/22 & Bavis vs LSU 03/13/20 Votae vs New Mexico St 03/019/22 ae vs Mercer 11/09/21 st JD Notae at South Carolina tae vs New Mexico St 03/019/22 ills vs Auburn 02/04/20 // Black vs Ole Miss 01/21/23 / at UK 02/07/23 ms vs Texas A&M 01/22/22 vs New Mexico St 03/019/22 IOST BLOCKED SHOTS: Cameron Oliver vs Morehead State 04/01/16 7x Makhel Mitchell vs Texas A&M 01/31/23 Chandler Lawson vs Duke (1/29/23) Connor Vanover vs North Texas 11/28/20 SEVEN TIMES Last: Chandler Lawson vs Stanford 11/22/23 nnor Vanover vs Miss Valley 11/25/20 Williams at Mississippi State 12/29/21 Mitchell vs Texas A&M 01/31/23 aes Moody vs Oral Roberts 03/27/21 r Vanover vs North Texas 17/28/20 st Makhel Mitchell & A. Black vs TX A&M 03/10/23 es Moody vs Oral Roberts 03/27/21 r Vanover vs North Texas 17/28/20 st Makhel Mitchell at Kentucky 02/07/23 ilast Chandler Lawson vs Stanford 11/22/23 ndler Lawson vs Duke (11/29/23) ms vs LSU 02/27/21
Season Opener SEC Opener 3 M SEC Game: 7 JD SEC Tourney: 4 NCAA Tourney: Bud Walton: 7 J Road Game: 5 (i) Reutral Sitie: 8 Ranked Opp: 4 I Frosh: 5 (2x) An Junior: 5 (5x) L Senior+: 8 JD N at Nevada: at Arkansas: Season Opener SEC Opener: 3 J SEC Game: 7 M NCAA Tourney: Bud Walton: 6 C Road Game: 6 (i) Neutral Sitie: 5 Ranked Opp: 6 Neutral Site: 5 Ranked Opp: 6 Neutral Site: 5 Ranked Opp: 6 Neutral Site: 5 Ronked Opp: 6 Ronger Op	4 8 7 7 7 6 5 : 7 JD lason Notac JD	JD Notae vs New Mexico St 03/19/22 JD Notae vs Mercer 11/09/21 JD Notae vs Mercer 11/09/21 JD Notae vs Vanderbilt 01/04/22 Jaylin Williams vs Texas A&M 01/22/22 10x: last Anthony Black at Kentucky 02/07/23 Notae vs Mercer 11/09/21 Jones vs Texas A&M 01/04/20 e vs Vanderbilt 01/04/21 stae vs LSU 03/11/22 & Davis vs LSU 03/13/20 Votae vs New Mexico St 03/019/22 ae vs Mercer 11/09/21 st JD Notae at South Carolina tae vs New Mexico St 03/019/22 ills vs Auburn 02/04/20 // Black vs Ole Miss 01/21/23 / at UK 02/07/23 ns vs Texas A&M 01/22/22 avonte Davis vs Bradley 12/17/22 vs New Mexico St 03/019/22 IOST BLOCKED SHOTS: Cameron Oliver vs Morehead State 04/01/16 7x Makhel Mitchell vs Texas A&M 01/31/23 Chandler Lawson vs Duke (1/29/23) Connor Vanover vs North Texas 11/28/200 SEVEN TIMES Last: Chandler Lawson vs Stanford 11/22/23 nord Vanover vs Miss Valley 11/25/20 Williams at Mississippi State 12/29/21 Mitchell vs Texas A&M 01/31/23 set Makhi Mitchell & A. Black vs TX A&M 03/10/23 set Makhi Mitchell & A. Black vs TX A&M 03/10/23 ts Makhel Mitchell at Kentucky 02/07/23 Last Chandler Lawson vs Stanford 11/22/23 Idat Chandler Lawson vs Stanford 11/22/23

I CAM	GAME HIGHS:		at Nevada:	OST FREE THROWS ATTEMPTED: 45 vs Morehead State 04/01/16
	MOST POINTS:		at nevada.	44 vs Rhode Island 11/13/17
at Nevada:	The state of the s	119-70		43 at Pacific 11/21/15 42 vs Tulsa 11/22/18
		110-87 108-57	at Arkansas	54 vs LSU 03/04/20
		105-104 (OT) 104-77		43 vs Alabama 02/24/21 40 vs South Carolina 01/29/20
		104-77 103-104 (20T)		39 at Missouri 02/08/20 37 vs Alcorn State 11/06/23
		102-92 101-75	P	EST FREE THROW PERCENTAGE:
		100-60	at Nevada:	.929 (13-14) vs Loyola-Chicago 03/22/18
it Arkansas:		142-62		.929 (13-14) at Cal State Fulerton 11/28/15
	100 vs Central Arkansas 12/12/12 W,	101-73 100-75	at Arkansas	.900 (18-20) at Pacific 11/18/17 1.000 (11-11) vs Duke 03/26/22
		99-58 99-73		.944 (17-18) vs Oklahoma 12/11/21 .944 (17-18) at LSU 01/08/20
	99 vs Georgia 01/09/21 W,	99-69		.929 (13-14) vs Mississippi State 02/02/21
	99 vs LSU 03/04/20 W, MOST FIELD GOALS MADE:	99-90		.923 (12-13) at South Carolina 03/02/21 .917 (11-12) vs South Dakota 11/22/19
it Nevada:	40 vs UMass 11/23/18			MOST REBOUNDS:
	40 vs Fresno State 12/09/15		at Nevada:	61 at Pacific 11/21/15
	40 vs Holy Names 11/30/15 38 vs San Jose State 0/09/19			60 vs Fresno Pacific 12/09/15 57 vs Fresno State 02/13/16
	38 vs UNLV 02/08/17			53 at UNLV 02/20/16
nt Arkansas	48 vs Mississippi Valley 11/25/20 40 at Georgia 02/02/22		at Arkansas	50 vs San Jose State 12/28/16 58 Oral Roberts 12/20/20
	40 vs Central Arkansas 12/01/21 40 vs Central Arkansas 12/12/20		at Ai vaiisas	58 vs Mississippi Valley 11/25/20
М	OST FIELD GOALS ATTEMPTED)•		54 vs Lipscomb 12/05/20 52 vs Stanford 11/22/23
at Nevada:	80 at UNLV 02/20/16			MOST OFFENSIVE REBOUNDS:
	77 vs Colorado State 02/25/18 75 at New Mexico 01/07/17		at Nevada:	25 at Pacific 11/21/15
	74 3x last vs Wyoming 01/03/18			19 vs Fresno Pacific 12/09/15 19 vs Fresno State 02/13/16
at Arkansas	86 vs Mississippi Valley 11/25/20 77 vs Oral Roberts 12/20/20			19 vs Florida 03/21/19
	76 vs Stanford 11/22/23		at Arkansas	24 vs Oral Roberts 12/20/20 21 vs Stanford 11/22/23
	76 at LSU 01/13/21 76 vs Central Arkansas 12/12/20			21 at Alabama 02/12/22
В	EST FIELD GOAL PERCENTAGE	•		20 at Texas A&M 01/08/22 20 vs Mississippi Valley 11/25/20
at Nevada:	.615 (40-65) vs UMass 11/23/18			MOST DEFENSIVE REBOUNDS:
	.597 (40-67) vs Fresno State 12/09/15 .597 (40-67) vs Holy Names 11/30/15		at Nevada:	43 vs Fresno State 02/13/16
	.593 (32-54) at Utah State 02/17/18			42 vs San Jose State 12/28/16 41 vs Fresno Pacific 12/09/15
at Arkansas:	.589 (33-56) vs Fresno State 01/31/18 .638 (37-58) vs Georgia 02/21/23			40 vs Little Rock 11/16/18
ic / ii italiodo.	.627 (32-51) at Kentucky 02/07/23		at Arkansas	44 vs Lipscomb 12/05/20 39 vs Gardner-Webb 11/10/23
	.627 (37-59) vs San Jose State 12/03/22 .607 (37-61) vs Furman 12/04/23			39 vs UNCG 12/06/22
	.593 (35-59) vs Oklahoma 12/12/22			38 vs Mississippi Valley 11/25/20 36 vs LSU 02/27/21
	.576 (34-59) vs Florida 02/18/23 .571 (36-63) at Vanderbilt 01/23/21			36 vs Valparaiso 12/21/19
	ST 3-POINT FIELD GOALS MAD	E:	at Nevada:	MOST ASSISTS: 29 vs Holy Names 11/30/15
at Nevada:	17 at Pacific 11/18/17 15 vs Pacific 11/09/18		at Nevaua.	27 at Santa Clara 11/15/17
	15 at Air Force 01/06/18			25 vs Illinois State 11/29/17 25 at New Mexico 01/07/17
	15 at Santa Clara 11/15/17 15 at New Mexico 01/07/17			24 vs UC Davis 12/19/17
at Arkansas	20 vs Mississippi Valley 11/25/20		at Arkansas	26 vs Georgia 02/21/23 26 vs Central Arkansas 12/12/20
	15 at Georgia 02/02/22 15 at South Carolina 03/02/21			26 vs Mississippi Valley 11/25/20
	14 at Texas A&M 03/07/20			23 at Georgia 02/02/22 23 vs Gardner-Webb 11/13/21
MOCT	13 vs Gardner-Webb 11/13/21	DTED.		22 vs San Jose State 12/03/22
at Nevada:	3-POINT FIELD GOALS ATTEMI 39 vs South Dakota State 12/15/18	PIED:		22 vs Central Arkansas 12/01/21 22 at Vanderbilt 01/23/21
	37 at Fesno State 01/12/19			MOST STEALS:
	37 vs San Jose State 02/21/18 34 vs San Jose State 01/09/19		at Nevada:	15 vs San Jose State 01/09/19
	34 at Pacific 11/18/17			15 vs Utah State 01/02/19 13 at New Mexico 12/30/15
at Arkansas	40 vs Mississippi Valley 11/25/20 34 vs Lipscomb 12/05/20			12 vs New Mexico 01/28/17
	33 at South Carolina 03/02/21		at Arkansas	16 vs Bradley 12/17/22 16 vs Central Arkansas 12/01/21
	33 vs Southern 12/09/20 32 at Texas A&M 03/07/20			15 vs UNC Asheville 12/21/22
BEST	3-POINT FIELD GOAL PERCENT	TAGE:		15 at Georgia Tech 11/25/19 14 vs South Dakota State 11/16/22
at Nevada:	.600 (6-10) vs Morehead State 03/30/1	6		14 vs Texas A&M 01/22/22 14 vs Auburn 02/04/20
	.588 (10-17) at Fresno State 12/27/17 .579 (11-19) vs Southern Ilinois 12/22/17	7		14 vs Rice 11/05/19
	.550 (11/20) vs Oakland 11/23/16			MOST BLOCKED SHOTS:
at Arkansas	.667 (6-9) vs TCU 01/25/20 .615 (8-13) vs San Joes State 12/03/22		at Nevada:	11 at Oregon State 12/05/15 10 at Wyoming 01/20/16
	.571 (12-21) vs Georgia 01/09/21			10 vs Holy Names 11/30/15
	.550 (11-20) vs Georgia 02/21/23 .536 (15-28) at Georgia 02/02/22			9 vs UNLV 03/08/18 9 at New Mexico 01/07/17
	.524 (11-21) at Missouri 02/15/22		at Arkansas	15 vs Gardner-Webb 11/10/23
at Novada:	MOST FREE THROWS MADE:			13 vs Texas A&M 01/31/23 11 vs Texas A&M 03/10/23
at Nevada:	39 vs Morehead State 04/01/16 36 vs Rhode Island 11/13/17			11 vs Alabama 02/24/21
	35 vs Tulsa 11/22/18			10 vs Furman 12/04/23 10 vs Duke 11/29/23
	31 at Wyoming 01/14/17			
at Arkansas	36 vs LSU 03/04/20			10 vs Elon 12/21/21 10 vs Texas Southern 11/19/19

	NUSS T	AMS I			ONFER	NCE ST	ATS	
	2015-16	2016-17	2017-18	-0.0 17		2020-21	2021-22	2022-23
A-Turnover Ratio	232 / 9	13/1	2/1	<u> 15/1</u>	140 / 4	103 / 2	110 / 4	208 / 11
Assists/Gm	220/9	32/1	27/2	75/3	226 / 10	80 / 4	116/7	192 / 8
Blocks/Gm	7/1	64/3	74/2	100/2	84/9	17/4	71/8	14/4
FG Pct	251 / 9	146 / 5	60/3	68 / 4	147 / 6	100 / 4	218 / 10	60/2
FG Pct Defense	28 / 2	120 / 7	140 / 4	42 / 3	169 / 12	70 / 5	58 / 4	94/7
FT Attempts	2/1	13 / 1	16 / 2	16/1	8/2	5/1	1/1	17/3
FT Made	1/1	24 / 2	9 2	17 / 1	3/1	2/1	1/1	30 / 4
FT Pct	43 / 2	159 / 6	66/2	167 / 6	102 / 6	68 / 4	32/1	247 / 10
Fouls/Gm	275 / 8	35/1	95/1	126/3	311 / 11	131 / 3	189 / 6	326 / 14
Def Reb/Gm	19/1	31/2	92/6	31/2	287 / 12	33 / 2	52/3	162 / 5
Off Reb/Gm	76/2	132/3	255 / 7	205/6	325 / 14	44/8	107 / 11	149 / 12
Total Rebs/Gm	18/1	41/1	171/6	72 / 4	322 / 14	18/2	50 / 5	146 / 10
Reb Margin	4/2	72/1	232 / 81	97/3	342/14	56/3	89/6	110/6
Scoring Defense	177 / 5	151/6	191/6	55/1	185 / 9	189 / 8	145 / 9	1113/6
Scoring Margin	117 / 5	39/1	27/1	9/1	70 / 4	24/1	53/5	77 / 5
Scoring Offense	113 / 5	37/1	18/2	28/1	56/5	11/2	50/4	119 / 4
Steals/Gm	98/3	262 / 8	174/6	172 / 4	41/1	48 / 4	72/8	28/3
3 Pt FG Att	176 / 8	37 / 2	29/2	51/2	115/5	26/3	105/7	340 / 14
3 PT FG/Game	323 / 11	33 / 2	31/3	74/3	143 / 4	169 / 5	279 / 11	342 / 14
3 PT FG Pct	314 / 11	42/1	26/2	155/6	175 / 5	198 / 7	320 / 11	315 / 12
3 Pt FG Defense	59/2	18/2	20/1	113 / 3	1/1	174 / 9	125 / 11	40/5
Turnover Margin	184/5	169/7	22/2	22/1	0/1	58/2	40 / 4	68/4
Turnovers Forced	154/5	306 / 10	191/6	127 / 3	29/1	52/7	40 / 4	56/3
Turnovers/Gm	208 / 7	26/2	4/1	13/1	47/1	151/3	133 / 4	212 / 10
W-L Pct	93/3	17 / 1	17/1	7/1	89 / 5	17 / 9	36/4	108/8
W L ful	73 3	11 / 1	11/1	1/1	07 J	11 4	30 / 4	100 / 0
					VERS	:		
at Nevada:	21 21			h 12/05	/17 03/30/16	:		
	20			ı State Acific 12)		
	20				03/11/16			
at Arkansas	21			01/18/2	3			
	21 20		ce 11/05		ate 11/16	/22		
	20			03/12/2		122		
	20			e 01/06				
	20			eay 12/0				
at Name day	20			FOU				
at Nevada:	38 30			tate 12/ co 01/0				
	30			co 12/3				
	28			e 03/02	, .			
at Arkansas	33 32			01/18/2: 02/08/2				
	30			lt 01/14,				
			ouri 01/		7/20			
	28		Xas A&	M 03/07	/20			
	28	at le						
	28				ше	ue .	. 1 A	410
OPPOI	28 NEN	IT (GAN	1E		HS (at A	rk):
OPPOI POINTS	28 NEN 99	IT (GAN orgia 0	1E 1)	HS (at A	rk):
	28 NEN	at Ge	GAN orgia 0	1E 1 2/29/20 t 01/14/)	HS (at A	rk):
	99 97 92 90	at Ge at Va at LS vs Cr	GAN orgia 0 nderbil U 01/13, eightor	1E 1 2/29/20 t 01/14/ /21 11/22/2) '23 ?2	HS (at A	rk):
	99 97 92 90 90	at Ge at Va at LS vs Cr at Ala	orgia Onderbil U 01/13, eightor abama	1E 1 2/29/20 t 01/14/ /21 n 11/22/2 01/16/21) '23 ?2	HS (at A	rk):
POINTS	99 97 92 90 90 90	at Ge at Va at LS vs Cr at Ala	GAN orgia O nderbil U 01/13, eightor abama U 03/0	1E 12/29/20 t 01/14/ /21 n 11/22/2 01/16/21) '23 22 I	HS (at A	rk):
	99 97 92 90 90	at Ge at Va at LS vs Cr at Ala vs LS at Ge	GAN orgia O nderbil U 01/13, eightor abama U 03/0	1E 12/29/20 t 01/14/ /21 n 11/22/2 01/16/2 4/20 2/29/20) '23 22 I	HS (at A	rk):
POINTS	99 97 92 90 90 90 38 34 32	at Ge at Va at LS vs Cr at Ala vs LS at Ge at LS vs Ok	orgia O nderbil U 01/13, eightor abama U 03/0, orgia O U 01/13,	1E 1 12/29/20 t 01/14/ /21 11/22/2 01/16/2 4/20 12/29/20 /21 3 12/10/2) 223 22 1)		at A	rk):
POINTS FG MADE	99 97 92 90 90 90 38 34 32 31	at Ge at Va at LS vs Cr at Ala vs LS at Ge at LS vs Ok 10x L	orgia Onderbil U 01/13, eightorabama U 03/04 orgia O U 01/13, lahoma	2/29/20 t 01/14/ /21 n 11/22/2 01/16/2 4/20 12/29/20 /21 a 12/10/3) 22 22 1) 22 03/23/23		at A	rk):
POINTS	99 97 92 90 90 90 38 34 32 31	at Ge at Va at LS vs Cr at Ala vs LS at Ge at LS vs Ok 10x L.	orgia Onderbil U 01/13, eightorabama U 03/04 orgia O U 01/13, ilahoma AST vs	2/29/20 t 01/14/ /21 n 11/22/2 01/16/2 4/20 12/29/20 /21 a 12/10/2 UConn 2/08/22) 223 22 1)) 22 03/23/23		at A	rk):
POINTS FG MADE	99 97 92 90 90 90 38 34 32 31	at Ge at Va at LS vs Cr at Ala vs LS at Ge at LS vs Ok 10x Le vs Au vs Te	orgia Onderbil U 01/13, eightorabama U 03/04 orgia O U 01/13, ilahoma AST vs	1E 1 12/29/20 t 01/14/ /21 11/22/2 01/16/2 4/20 12/29/20 /21 a 12/10/2 UConn 2/08/22 M 01/31/) 223 22 1)) 22 03/23/23		(at A	rk):
POINTS FG MADE	99 97 92 90 90 90 90 38 34 32 31 80 76 76 73	at Ge at Va at LS vs Cr at Ala vs LS at Ge at LS vs Ok 10x L vs Au vs Te vs LS vs Fu	orgia Onderbila	2/29/20 t 01/14/ /21 n 11/22/2 01/16/2: 4/20 2/29/20 /21 a 12/10/ UConn 2/08/22 M 01/31/ /27	22 22 1 22 0) 22 03/23/23 2 22 23		(at A	rk):
POINTS FG MADE FG ATTEMPTS	99 97 92 90 90 90 38 34 32 31 80 76 76 73	at Ge at Va at LS vs Cr at Ala vs LS at Ge at LS vs Ok 10x L vs Au vs Te vs LS vs Fu 4x LA	Orgia Onderbil U 01/13, eightor abama U 03/04 orgia O U 01/13, alahoma AST vs burn O xas A&I U 02/21 Irman	2/29/20 t 01/14/ /21 n 11/22/2 01/16/2 4/20 2/29/20 /21 a 12/10/ UConn 2/08/22 M 01/31/ /27 12/04/ SU 03/0	22 22 3 22 0 22 03/23/23 2 22 23 02/22	3		rk):
POINTS FG MADE	99 97 92 90 90 90 38 34 32 31 80 76 76 73 72	at Ge at Va at LS vs Cr at Ala vs LS at Ge at LS vs Ok 10x L. vs Au vs Te vs LS vs Fu 4x LA 8 (30-5	GAN orgia O nderbil U 01/13, eightor abama U 03/04 orgia O U 01/13, lahoma AST vs burn O ST vs L y vs U vs	12/29/20 t 01/14//21 n 11/22/2 01/16/2: 4/20 02/29/20 /21 a 12/10/2 UConn 12/08/22 M 01/31/ /27 12/04/ SU 03/0 Mississ	22 22 3 22 03/23/23 22 23 02/22 sippi Sta	3 te 02/15		rk):
POINTS FG MADE FG ATTEMPTS	99 97 92 90 90 90 90 38 34 32 31 80 76 76 73 72	at Ge at Va at LS vs Cri at Ala vs LS at Ge at LS vs Ok 10x L. vs Te vs LS vs Fu 4x LA B (30-5 5 (31-53)	GAN orgia O nderbil U 01/13, eightor abama U 03/0- orgia O U 01/13, lahoma AST vs U 02/21 rrman ST vs L 1) vs	ME 1 2/2/29/20 t 01/14/ /21 11/22/2 01/16/2 2/29/20 2/29/20 2/29/20 12/04/ 12/04/ SU 03// Mississ Creigh	22 22 3 22 03/23/23 22 23 23 23 22/22 3ippi Sta	3 te 02/15		rk):
POINTS FG MADE FG ATTEMPTS	99 97 90 90 90 90 38 34 32 31 80 76 76 73 72 588 578	at Ge at Va at LS vs Cr at Ala vs LS at Ge at LS vs Ok 10x L. vs Au vs Te vs LS vs Fu 4x LA 8 (30-5	GAN orgia C orgia C	AE 1/2/29/20/20/20/20/20/20/20/20/20/20/20/20/20/	22 22 3 22 03/23/23 22 23 02/22 sippi Sta	3 te 02/15 1/22 3		rk):
POINTS FG MADE FG ATTEMPTS	99 97 92 90 90 90 38 80 76 73 72 5.588 5.574 5.566	at Ge at Va at LS vs Crt At Ala vs LS at Ge at LS vs Ok 10x LL vs Au vs Te Vs LS vs Fu 4x LA 4x LA (32-566) (32-566) (32-566) (32-566) (32-566) (32-566) (32-566) (32-566) (32-566) (32-566) (32-566) (32-566) (32-566) (32-566) (32-566) (32-566) (32-566) (32-566) (32-566) (32-566) (32-566) (32-566) (32-566) (32-566) (32-566) (32-566) (32-566) (32-566) (32-566) (32-566) (32-566) (32-566) (32-566) (32-566) (32-566) (32-566) (32-566) (32-566) (32-566) (32-566) (32-566) (32-566) (32-566) (32-566) (32-566) (32-566) (32-566) (32-566) (32-566) (32-566) (32-566) (32-566) (32-566) (32-566) (32-566) (32-566) (32-566) (32-566) (32-566) (32-566) (32-566) (32-566) (32-566) (32-566) (32-566) (32-566) (32-566) (32-566) (32-566) (32-566) (32-566) (32-566) (32-566) (32-566) (32-566) (32-566) (32-566) (32-566) (32-566) (32-566) (32-566) (32-566) (32-566) (32-566) (32-566) (32-566) (32-566) (32-566) (32-566) (32-566) (32-566) (32-566) (32-566) (32-566) (32-566) (32-566) (32-566) (32-566) (32-566) (32-566) (32-566) (32-566) (32-566) (32-566) (32-566) (32-566) (32-566) (32-566) (32-566) (32-566) (32-566) (32-566) (32-566) (32-566) (32-566) (32-566) (32-566) (32-566) (32-566) (32-566) (32-566) (32-566) (32-566) (32-566) (32-566) (32-566) (32-566) (32-566) (32-566) (32-566) (32-566) (32-566) (32-566) (32-566) (32-566) (32-566) (32-566) (32-566) (32-566) (32-566) (32-566) (32-566) (32-566) (32-566) (32-566) (32-566) (32-566) (32-566) (32-566) (32-566) (32-566) (32-566) (32-566) (32-566) (32-566) (32-566) (32-566) (32-566) (32-566) (32-566) (32-566) (32-566) (32-566) (32-566) (32-566) (32-566) (32-566) (32-566) (32-566) (32-566) (32-566) (32-566) (32-566) (32-566) (32-566) (32-566) (32-566) (32-566) (32-566) (32-566) (32-566) (32-566) (32-566) (32-566) (32-566) (32-566) (32-566) (32-566) (32-566) (32-566) (32-566) (32-566) (32-566) (32-566) (32-566) (32-566) (32-566) (32-566) (32-566) (32-566) (32-566) (32-566) (32-566) (32-566) (32-566) (32-566) (32-566) (32-566) (32-566) (32-566) (32-566) (32-566) (32-566) (32-566) (32-566) (32-566) (32	GAN orgia 0 orgia 0 u Ot/13, eightor abama u O3/0- orgia 0 u Ot/13, lahoma AST vs ST vs L vs vs vs vs vs vs vs vs vs v	AE 1 2/29/20 2/21 11/22/2 4/20 1/2/2 2/2/29/20 2/2/29/20 2/21 12/08/22 12/08/22 12/04/ Mississ Creigh UConn Oklaho Georgi	22 22 22 22 22 23 22 23 22 23 22 23 22 23 22 23 22 23 22 23 23	te 02/15 1/22 3 3 1/22		rk):
FG MADE FG ATTEMPTS FG PCT	99 97 92 90 90 90 38 34 32 31 76 76 75 56 56 56 56 56 56 56 56 56 56 56 56 56	at Ge at Va at LS vs Cri at Ala vs LS at Ge at LS vs Ok 10x L. vs Au LS vs Tu LS vs Tu LS (30-5) (31-5) (32-5) (32-5) (31-5) (31-5) (31-5) (31-5) (31-5)	GAN orgia O orgia O u O1/13, eightor abama U 03/0- orgia O U 01/13, lahoma AST vs U 02/21 Irman vs ST vs L vs vs vs vs vs vs vs vs vs v	AE 1 2/29/20 2/29/20 1/21 11/22/2 4/20 2/29/20 2/2 2/3 12/04/ SU 03/ Mississ Creigh UConn Oklaho Georgi Texas A	22 22 3 22 03/23/23 22 23 02/22 23 02/22 03/23/2 ma 12/10 a 02/29/.	te 02/15 1/22 3 3 1/22		rk):
POINTS FG MADE FG ATTEMPTS	99 99 99 90 38 34 32 31 80 76 76 73 72 5.584 5.574 5.564 17	at Ge at Va at LS vs Crr at Ala vs LS at Ge at LS vs Ok 10x L. vs Au vs Te vs LS vs	GAN orgia 0 orgia 0	AE I 12/29/20 (2/29/20 1/21 1/21 1/21 1/21 1/21 1/21 1/21 1	22 22 3 22 03/23/23 2 22 3 23 223 322/22 3ippi Sta ton 11/22 03/23/2 4 02/29/ 4 & M 01/0 /17/21	te 02/15 1/22 3 3 1/22		rk):
FG MADE FG ATTEMPTS FG PCT	99 97 92 90 90 90 38 34 32 31 72 566 556 566 566 58	at Ge at Va at LS vs Cr. at Ala vs LS at Ge at LS vs Ok 10x L. vs Au vs Te. vs LS LS vs Fu LS (32-56 7 (38-67 (38-66 7 (38-66 7 (38-66 7 (38-66 7 (38-66 7 (38-66 7 (38-66 7 (38-66 7 (38-66 7 (38-66 7 (38-66 7 (38-66 7 (38-66 7 (38-66 7 (38-66 7 (38-66 7 (38-66 7 (38-66 7 (38-66 7 (38-66 7 (38-66 7 (38-66 7 (38-66 7 (38-66 7 (38-66 7 (38-66 7 (38-66 7 (38-66 7 (38-66 7 (38-66 7 (38-66 7 (38-66 7 (38-66 7 (38-66 7 (38-66 7 (38-66 7 (38-66 7 (38-66 7 (38-66 7 (38-66 7 (38-66 7 (38-66 7 (38-66 7 (38-66 7 (38-66 7 (38-66 7 (38-66 7 (38-66 7 (38-66 7 (38-66 7 (38-66 7 (38-66 7 (38-66 7 (38-66 7 (38-66 7 (38-66 7 (38-66 7 (38-66 7 (38-66 7 (38-66 7 (38-66 7 (38-66 7 (38-66 7 (38-66 7 (38-66 7 (38-66 7 (38-66 7 (38-66 7 (38-66 7 (38-66 7 (38-66 7 (38-66 7 (38-66 7 (38-66 7 (38-66 7 (38-66 7 (38-66 7 (38-66 7 (38-66 7 (38-66 7 (38-66 7 (38-66 7 (38-66 7 (38-66 7 (38-66 7 (38-66 7 (38-66 7 (38-66 7 (38-66 7 (38-66 7 (38-66 7 (38-66 7 (38-66 7 (38-66 7 (38-66 7 (38-66 7 (38-66 7 (38-66 7 (38-66 7 (38-66 7 (38-66 7 (38-66 7 (38-66 7 (38-66 7 (38-66 7 (38-66 7 (38-66 7 (38-66 7 (38-66 7 (38-66 7 (38-66 7 (38-66 7 (38-66 7 (38-66 7 (38-66 7 (38-66 7 (38-66 7 (38-66 7 (38-66 7 (38-66 7 (38-66 7 (38-66 7 (38-66 7 (38-66 7 (38-66 7 (38-66 7 (38-66 7 (38-66 7 (38-66 7 (38-66 7 (38-66 7 (38-66 7 (38-66 7 (38-66 7 (38-66 7 (38-66 7 (38-66 7 (38-66 7 (38-66 7 (38-66 7 (38-66 7 (38-66 7 (38-66 7 (38-66 7 (38-66 7 (38-66 7 (38-66 7 (38-66 7 (38-66 7 (38-66 7 (38-66 7 (38-66 7 (38-66 7 (38-66 7 (38-66 7 (38-66 7 (38-66 7 (38-66 7 (38-66 7 (38-66 7 (38-66 7 (38-66 7 (38-66 7 (38-66 7 (38-66 7 (38-66 7 (38-66 7 (38-66 7 (38-66 7 (38-66 7 (38-66 7 (38-66 7 (38-66 7 (38-66 7 (38-66 7 (38-66 7 (38-66 7 (38-66 7 (38-66 7 (38-66 7 (38-66 7 (38-66 7 (38-66 7 (38-66 7 (38-66 7 (38-66 7 (38-66 7 (38-66 7 (38-66 7 (38-66 7 (38-66 7 (38-66 7 (38-66 7 (38-66 7 (38-66 7 (38-66 7 (38-66 7 (38-66 7 (38-66 7 (38-66 7 (38-66 7 (38-66 7 (38-66 7 (38-66 7 (38-66 7 (38-66 7 (38-66 7 (38-66 7 (38-66 7 (38-66 7 (38-66 7 (38-66 7 (38-66 7 (38-66 7 (38-66 7 (GAN orgia 0 orgia 0	ME 1 12/29/20/20 10/16/2/ 11/22/2 10/16/2/ 12/29/20/ 12/29/20/ 12/20/ 12/20/ 12/20/ 12/20/ 12/20/ 12/20/ 12/20/ 12/20/ 12/20/ 12/20/ 12/20/ 12/20/ 12/20/ 12/20/ 12/20/ 12/20/ 12/20/ 12/20/ 12/20/ 12/20/ 12/20/ 12/20/ 12/20/ 12/20/ 12/20/ 12/20/ 12/20/ 12/20/ 12/20/ 12/20/ 12/20/ 12/20/ 12/20/ 12/20/ 12/20/ 12/20/ 12/20/ 12/20/ 12/20/ 12/20/ 12/20/ 12/20/ 12/20/ 12/20/ 12/20/ 12/20/ 12/20/ 12/20/ 12/20/ 12/20/ 12/20/ 12/20/ 12/20/ 12/20/ 12/20/ 12/20/ 12/20/ 12/20/ 12/20/ 12/20/ 12/20/ 12/20/ 12/20/ 12/20/ 12/20/ 12/20/ 12/20/ 12/20/ 12/20/ 12/20/ 12/20/ 12/20/ 12/20/ 12/20/ 12/20/ 12/20/ 12/20/ 12/20/ 12/20/ 12/20/ 12/20/ 12/20/ 12/20/ 12/20/ 12/20/ 12/20/ 12/20/ 12/20/ 12/20/ 12/20/ 12/20/ 12/20/ 12/20/ 12/20/ 12/20/ 12/20/ 12/20/ 12/20/ 12/20/ 12/20/ 12/20/ 12/20/ 12/20/ 12/20/ 12/20/ 12/20/ 12/20/ 12/20/ 12/20/ 12/20/ 12/20/ 12/20/ 12/20/ 12/20/ 12/20/ 12/20/ 12/20/ 12/20/ 12/20/ 12/20/ 12/20/ 12/20/ 12/20/ 12/20/ 12/20/ 12/20/ 12/20/ 12/20/ 12/20/ 12/20/ 12/20/ 12/20/ 12/20/ 12/20/ 12/20/ 12/20/ 12/20/ 12/20/ 12/20/ 12/20/ 12/20/ 12/20/ 12/20/ 12/20/ 12/20/ 12/20/ 12/20/ 12/20/ 12/20/ 12/20/ 12/20/ 12/20/ 12/20/ 12/20/ 12/20/ 12/20/ 12/20/ 12/20/ 12/20/ 12/20/ 12/20/ 12/20/ 12/20/ 12/20/ 12/20/ 12/20/ 12/20/ 12/20/ 12/20/ 12/20/ 12/20/ 12/20/ 12/20/ 12/20/ 12/20/ 12/20/ 12/20/ 12/20/ 12/20/ 12/20/ 12/20/ 12/20/ 12/20/ 12/20/ 12/20/ 12/20/ 12/20/ 12/20/ 12/20/ 12/20/ 12/20/ 12/20/ 12/20/ 12/20/ 12/20/ 12/20/ 12/20/ 12/20/ 12/20/ 12/20/ 12/20/ 12/20/ 12/20/ 12/20/ 12/20/ 12/20/ 12/20/ 12/20/ 12/20/ 12/20/ 12/20/ 12/20/ 12/20/ 12/20/ 12/20/ 12/20/ 12/20/ 12/20/ 12/20/ 12/20/ 12/20/ 12/20/ 12/20/ 12/20/ 12/20/ 12/20/ 12/20/ 12/20/ 12/20/ 12/20/ 12/20/ 12/20/ 12/20/ 12/20/ 12/20/ 12/20/ 12/20/ 12/20/ 12/20/ 12/20/ 12/20/ 12/20/ 12/20/ 12/20/ 12/20/ 12/20/ 12/20/ 10/20/ 10/20/ 10/20/ 10/20/ 10/20/ 10/20/ 10/20/ 10/20/ 10/20/ 10/20/ 10/20/ 10/20/ 10/20/ 10/20/ 10/20/ 10/20/ 10/20/ 10/20/ 10/20/ 10/20/ 10/20/ 10/20/ 10/20/ 10/20/ 10/20/ 10/20/ 10/20/ 10/20/ 10/20/ 10/20/ 10/20/ 10/20/ 10/20/ 10/20/ 10/20/ 10/20/	22 22 3 22 03/23/23 2 22 3 23 223 322/22 3ippi Sta ton 11/22 03/23/2 4 02/29/ 4 & M 01/0 /17/21	te 02/15 1/22 3 3 1/22		rk):
FG MADE FG ATTEMPTS FG PCT	28 NEN 99 97 92 90 90 90 38 34 32 31 80 76 73 72 5886 574 571 15 15	at Ge at Va at LS vs Cr. at Ala vs LS vs Cr. at Ala vs LS vs Ok 10x L. vs Te vs LS vs Ok 10x L. vs Te vs LS vs Fu vs Fu vs LS vs Fu vs Fu vs LS vs Fu vs Fu vs LS vs Fu vs Te vs LS vs Fu vs LS	GAN orgia C nderbil U 01/13, eightoro orgia C U 02/21 U 02/21 orgia C org	ME 12/29/20 t 01/14/21 t 01/14/21 1 11/22/2 4/20 22/29/20 4/20 22/29/20 4/20 1 21/20/20 4/20 1 21/20/20 4/20 1 21/20/20 4/20 1 21/20 4/20 1 21/20 4/20 1 21/20 4/20 1 21/20 4/20 1 21/20 4/20 1 21/20 4/20 1 21/20 4/20 1 21/20 4/20 1 21/20 1 21/20 4/20 1 21/20 1 21/20 1 21/20 1 21/20 1 21/20 1 21/20 1 21/20 1 21/20 1 21/20 1 21/20 1 21/20 1 21/20 1 21/20 1 21/20 1 21/20 1 21/20 1 21/20 1 21/20 1 21/20 1 21/20 1 21/20 1 21/20 1 21/20 1 21/20 1 21/20 1 21/20 1 21/20 1 21/20 1 21/20 1 21/20 1 21/20 1 21/20 1 21/20 1 21/20 1 21/20 1 21/20 1 21/20 1 21/20 1 21/20 1 21/20 1 21/20 1 21/20 1 21/20 1 21/20 1 21/20 1 21/20 1 21/20 1 21/20 1 21/20 1 21/20 1 21/20 1 21/20 1 21/20 1 21/20 1 21/20 1 21/20 1 21/20 1 21/20 1 21/20 1 21/20 1 21/20 1 21/20 1 21/20 1 21/20 1 21/20 1 21/20 1 21/20 1 21/20 1 21/20 1 21/20 1 21/20 1 21/20 1 21/20 1 21/20 1 21/20 1 21/20 1 21/20 1 21/20 1 21/20 1 21/20 1 21/20 1 21/20 1 21/20 1 21/20 1 21/20 1 21/20 1 21/20 1 21/20 1 21/20 1 21/20 1 21/20 1 21/20 1 21/20 1 21/20 1 21/20 1 21/20 1 21/20 1 21/20 1 21/20 1 21/20 1 21/20 1 21/20 1 21/20 1 21/20 1 21/20 1 21/20 1 21/20 1 21/20 1 21/20 1 21/20 1 21/20 1 21/20 1 21/20 1 21/20 1 21/20 1 21/20 1 21/20 1 21/20 1 21/20 1 21/20 1 21/20 1 21/20 1 21/20 1 21/20 1 21/20 1 21/20 1 21/20 1 21/20 1 21/20 1 21/20 1 21/20 1 21/20 1 21/20 1 21/20 1 21/20 1 21/20 1 21/20 1 21/20 1 21/20 1 21/20 1 21/20 1 21/20 1 21/20 1 21/20 1 21/20 1 21/20 1 21/20 1 21/20 1 21/20 1 21/20 1 21/20 1 21/20 1 21/20 1 21/20 1 21/20 1 21/20 1 21/20 1 21/20 1 21/20 1 21/20 1 21/20 1 21/20 1 21/20 1 21/20 1 21/20 1 21/20 1 21/20 1 21/20 1 21/20 1 21/20 1 21/20 1 21/20 1 21/20 1 21/20 1 21/20 1 21/20 1 21/20 1 21/20 1 21/20 1 21/20 1 21/20 1 21/20 1 21/20 1 21/20 1 21/20 1 21/20 1 21/20 1 21/20 1 21/20 1 21/20 1 21/20 1 21/20 1 21/20 1 21/20 1 21/20 1 21/20 1 21/20 1 21/20 1 21/20 1 21/20 1 21/20 1 21/20 1 21/20 1 21/20 1 21/20 1 21/20 1 21/20 1 21/20 1 21/20 1 21/20 1 21/20 1 21/20 1 21/20 1 21/20 1 21/20 1 21/20 1 21/20 1 21/20 1 21/20 1 21/20 1 21/20 1 21/20 1 21/20 1 21/20 1	22 22 22 303/23/25 22 23 23 22 23 23 22 23 24 25 27 27 28 29 20 27 27 27 27 27 27 27 27 27 27 27 27 27	te 02/15/22 3 3 3 3 2 2 2 0 2 9 9 2 2 2 0 9 9 2 2 2 0 1 2 2 2 2 2 2 2 2 2 2 2 2 2 2 2		rk):
FG MADE FG ATTEMPTS FG PCT 3 PT MADE	28 NEN 99 97 92 90 90 90 38 34 32 31 80 76 73 72 -588:574 -577 15 -566-56-6 17	at Ge at Va at LS vs Cr. at Ala vs LS vs Cr. at Ala vs LS vs Ok 10x L. vs Au vs Evs LS vs Fu As Ala 8 (30-5 5 (31-53 4 (31-54 4 (31-55 4 4 (31-55 2 1 4 (31-55 2 1 4 (31-55 2 1 4 (31-55 2 1 4 (31-55 2 1 4 (31-55 2 1 4 (31-55 2 1 4 (31-55 2 1 4 (31-55 2 1 4 (31-55 2 1 4 (31-55 2 1 4 (31-55 2 1 4 (31-55 2 1 4 (31-55 2 1 4 (31-55 2 1 4 (31-55 2 1 4 (31-55 2 1 4 (31-55 2 1 4 (31-55 2 1 4 (31-55 2 1 4 (31-55 2 1 4 (31-55 2 1 4 (31-55 2 1 4 (31-55 2 1 4 (31-55 2 1 4 (31-55 2 1 4 (31-55 2 1 4 (31-55 2 1 4 (31-55 2 1 4 (31-55 2 1 4 (31-55 2 1 4 (31-55 2 1 4 (31-55 2 1 4 (31-55 2 1 4 (31-55 2 1 4 (31-55 2 1 4 (31-55 2 1 4 (31-55 2 1 4 (31-55 2 1 4 (31-55 2 1 4 (31-55 2 1 4 (31-55 2 1 4 (31-55 2 1 4 (31-55 2 1 4 (31-55 2 1 4 (31-55 2 1 4 (31-55 2 1 4 (31-55 2 1 4 (31-55 2 1 4 (31-55 2 1 4 (31-55 2 1 4 (31-55 2 1 4 (31-55 2 1 4 (31-55 2 1 4 (31-55 2 1 4 (31-55 2 1 4 (31-55 2 1 4 (31-55 2 1 4 (31-55 2 1 4 (31-55 2 1 4 (31-55 2 1 4 (31-55 2 1 4 (31-55 2 1 4 (31-55 2 1 4 (31-55 2 1 4 (31-55 2 1 4 (31-55 2 1 4 (31-55 2 1 4 (31-55 2 1 4 (31-55 2 1 4 (31-55 2 1 4 (31-55 2 1 4 (31-55 2 1 4 (31-55 2 1 4 (31-55 2 1 4 (31-55 2 1 4 (31-55 2 1 4 (31-55 2 1 4 (31-55 2 1 4 (31-55 2 1 4 (31-55 2 1 4 (31-55 2 1 4 (31-55 2 1 4 (31-55 2 1 4 (31-55 2 1 4 (31-55 2 1 4 (31-55 2 1 4 (31-55 2 1 4 (31-55 2 1 4 (31-55 2 1 4 (31-55 2 1 4 (31-55 2 1 4 (31-55 2 1 4 (31-55 2 1 4 (31-55 2 1 4 (31-55 2 1 4 (31-55 2 1 4 (31-55 2 1 4 (31-55 2 1 4 (31-55 2 1 4 (31-55 2 1 4 (31-55 2 1 4 (31-55 2 1 4 (31-55 2 1 4 (31-55 2 1 4 (31-55 2 1 4 (31-55 2 1 4 (31-55 2 1 4 (31-55 2 1 4 (31-55 2 1 4 (31-55 2 1 4 (31-55 2 1 4 (31-55 2 1 4 (31-55 2 1 4 (31-55 2 1 4 (31-55 2 1 4 (31-55 2 1 4 (31-55 2 1 4 (31-55 2 1 4 (31-55 2 1 4 (31-55 2 1 4 (31-55 2 1 4 (31-55 2 1 4 (31-55 2 1 4 (31-55 2 1 4 (31-55 2 1 4 (31-55 2 1 4 (31-55 2 1 4 (31-55 2 1 4 (31-55 2 1 4 (31-55 2 1 4 (31-55 2 1 4 (31-55 2 1 4 (31-55 2 1 4 (31-55 2 1 4 (31-55 2 1 4 (31-55 2 1 4 (31-55 2 1 4 (31-55 2 1 4 (31-55 2 1 4 (31-55 2 1 4 (31-55 2 1 4 (31-55 2 1 4 (31-55 2 1 4 (31-55 2 1 4 (31-55 2 1 4 (31-55 2	GAN orgia (0 nderbi) u 01/13, eightor orgia (1 u 03/0- orgia (1 u 01/13, lahoma AST vs. burn (0 xas A&I vs. burn (0 ys. vs. sol) vs. ys. ys. to at	ME 12/29/20/20/20/20/20/20/20/20/20/20/20/20/20/) 23 22 1 22 22 23/23/23/23 23 23 23 23 23 23 23 24/22 25 26 27 27 28 29 29 20 21/21 21/21 21/21 21/21	tte 02/15/22/23 3 3 2 2 2 2 2 2 2 2 2 2 2 2 2 2 2		rk):
FG MADE FG ATTEMPTS FG PCT	28 NEN 99 97 92 90 90 90 90 38 34 32 31 80 76 73 72 .588 .588 .587 .571 .566 .567 .571 .561 .571 .571 .571 .571 .571 .571 .571 .571 .571 .571 .571 .571 .571 .571 .571 .571 .571 .571 .571 .571 .571 .571 .571 .571 .571 .571 .571 .571 .571 .571 .571 .571 .571 .571 .571 .571 .571 .571 .571 .571 .571 .571 .571 .571 .571 .571 .571 .571 .571 .571 .571 .571 .571 .571 .571 .571 .571 .571 .571 .571 .571 .571 .571 .571 .571 .571 .571 .571 .571 .571 .571 .571 .571 .571 .571 .571 .571 .571 .571 .571 .571 .571 .571 .571 .571 .571 .571 .571 .571 .571 .571 .571 .571 .571 .571 .571 .571 .571 .571 .571 .571 .571 .571 .571 .571 .571 .571 .571 .571 .571 .571 .571 .571 .571 .571 .571 .571 .571 .571 .571 .571 .571 .571 .571 .571 .571 .571 .571 .571 .571 .571 .571 .571 .571 .571 .571 .571 .571 .571 .571 .571 .571 .571 .571 .571 .571 .571 .571 .571 .571 .571 .571 .571 .571 .571 .571 .571 .571 .571 .571 .571 .571 .571 .571 .571 .571 .571 .571 .571 .571 .571 .571 .571 .571 .571 .571 .571 .571 .571 .571 .571 .571 .571 .571 .571 .571 .571 .571 .571 .571 .571 .571 .571 .571 .571 .571 .571 .571 .571 .571 .571 .571 .571 .571 .571 .571 .571 .571 .571 .571 .571 .571 .571 .571 .571 .571 .571 .571 .571 .571 .571 .571 .571 .571 .571 .571 .571 .571 .571 .571 .571 .571 .571 .571 .571 .571 .571 .571 .571 .571 .571 .571 .571 .571 .571 .571 .571 .571 .571 .571 .571 .571 .571 .571 .571 .571 .571 .571 .571 .571 .571 .571 .571 .571 .571 .571 .571 .571 .571 .571 .571 .571 .571 .571 .571 .571 .571 .571 .571 .571 .571 .571 .571 .571 .571 .571 .571 .571 .571 .571 .571 .571 .571 .571 .571 .571 .571 .571 .571 .571 .571 .571 .571 .571 .571 .571 .571 .571 .571 .571 .571 .571 .571 .571 .571 .571 .571 .571 .571 .571 .571 .571	at Ge at Va at LS vs Cr. at Ala de LS vs Cr. at Ala de LS vs Cr. at Ge at LS vs Cr. at Ge at LS vs LS	GAN orgia C orgia C	ME 12/29/20/20 t 01/14/21 t 01/14/20 1 11/22/2 (21 a 12/10/20 2/29/20 4/20 0 12/29/20 4/20 0 12/29/20 4/20 0 12/29/20 4/20 0 12/20/20 1 12/20 4/20 0 12/20 1 12/20 4/20 0 12/20 1 12/20 1 12/20 1 12/20 1 12/20 1 12/20 1 12/20 1 12/20 1 12/20 1 12/20 1 12/20 1 12/20 1 12/20 1 12/20 1 12/20 1 12/20 1 12/20 1 12/20 1 12/20 1 12/20 1 12/20 1 12/20 1 12/20 1 12/20 1 12/20 1 12/20 1 12/20 1 12/20 1 12/20 1 12/20 1 12/20 1 12/20 1 12/20 1 12/20 1 12/20 1 12/20 1 12/20 1 12/20 1 12/20 1 12/20 1 12/20 1 12/20 1 12/20 1 12/20 1 12/20 1 12/20 1 12/20 1 12/20 1 12/20 1 12/20 1 12/20 1 12/20 1 12/20 1 12/20 1 12/20 1 12/20 1 12/20 1 12/20 1 12/20 1 12/20 1 12/20 1 12/20 1 12/20 1 12/20 1 12/20 1 12/20 1 12/20 1 12/20 1 12/20 1 12/20 1 12/20 1 12/20 1 12/20 1 12/20 1 12/20 1 12/20 1 12/20 1 12/20 1 12/20 1 12/20 1 12/20 1 12/20 1 12/20 1 12/20 1 12/20 1 12/20 1 12/20 1 12/20 1 12/20 1 12/20 1 12/20 1 12/20 1 12/20 1 12/20 1 12/20 1 12/20 1 12/20 1 12/20 1 12/20 1 12/20 1 12/20 1 12/20 1 12/20 1 12/20 1 12/20 1 12/20 1 12/20 1 12/20 1 12/20 1 12/20 1 12/20 1 12/20 1 12/20 1 12/20 1 12/20 1 12/20 1 12/20 1 12/20 1 12/20 1 12/20 1 12/20 1 12/20 1 12/20 1 12/20 1 12/20 1 12/20 1 12/20 1 12/20 1 12/20 1 12/20 1 12/20 1 12/20 1 12/20 1 12/20 1 12/20 1 12/20 1 12/20 1 12/20 1 12/20 1 12/20 1 12/20 1 12/20 1 12/20 1 12/20 1 12/20 1 12/20 1 12/20 1 12/20 1 12/20 1 12/20 1 12/20 1 12/20 1 12/20 1 12/20 1 12/20 1 12/20 1 12/20 1 12/20 1 12/20 1 12/20 1 12/20 1 12/20 1 12/20 1 12/20 1 12/20 1 12/20 1 12/20 1 12/20 1 12/20 1 12/20 1 12/20 1 12/20 1 12/20 1 12/20 1 12/20 1 12/20 1 12/20 1 12/20 1 12/20 1 12/20 1 12/20 1 12/20 1 12/20 1 12/20 1 12/20 1 12/20 1 12/20 1 12/20 1 12/20 1 12/20 1 12/20 1 12/20 1 12/20 1 12/20 1 12/20 1 12/20 1 12/20 1 12/20 1 12/20 1 12/20 1 12/20 1 12/20 1 12/20 1 12/20 1 12/20 1 12/20 1 12/20 1 12/20 1 12/20 1 12/20 1 12/20 1 12/20 1 12/20 1 12/20 1 12/20 1 12/20 1 12/20 1 12/20 1 12/20 1 12/20 1 12/20 1 12/20 1 12/20 1 12/20 1 12/20 1 12/20 1 12/20 1 12/20 1 12/20 1 12/20 1 12/20 1 12/20 1 12/20 1 12/20 1 12) 23 22 22 1 0) 22 203/23/23 23 23 23 23 23 23 203/23/2 24 2003/23/2 28 20 02/29/ 28 29 01/21 21 1 1 2 1 2 1 2 1 2 1 2 1 2 1 2 1 2	tte 02/15/22/23 3 3 2 2 2 2 2 2 2 2 2 2 2 2 2 2 2		rk):
FG MADE FG ATTEMPTS FG PCT 3 PT MADE	28 NEN 99 97 92 90 90 90 38 34 32 31 80 76 73 72 -588:574 -577 15 -566-56-6 17	at Gee at Va at LS. Vs Cr at Ala vs LS at Ge at Vs Cr at Ala vs LS at Ge at LS vs Ok 10x L. Vs Au vs Au vs Cr at LS vs Fu As B (30-5 5 (31-53 6) (31-54 6) (32-54 6) (32-54 6) vs No at Ala at Ke 5x: L). Vs Mi	GAN orgia 0 nderbil u 01/13, bama u 03/0- orgia 0 u 01/13, lahoma AST vs L u 02/21 rman vs vs vs vs vs vs vs vs vs vs vs	ME 12/29/20/20/20/20/20/20/20/20/20/20/20/20/20/) 23 22 22 1 22 22 2 2 2 2 2 2 2 2 2 2 2	tte 02/15/22/23 3 3 2 2 2 2 2 2 2 2 2 2 2 2 2 2 2		rk):
FG MADE FG ATTEMPTS FG PCT 3 PT MADE	99 97 92 90 90 90 90 38 34 32 31 80 76 76 75 588 574 551 14 13 39 37	at Ge at Va at LS vs Cr. at Ala vs LS at Ge at LS at Ge at LS at Ge at LS vs Ok L0x L vs Au vs Te. vs Au at Ala at Ala at Ke 5x: L/ vs Mi	GAN orgia C onderbil U 01/13, bama U 03/0- orgia C u 01/13, lahoma AST vs. L u 01/13, lahoma ST vs. L u 01/13, burn 0 oz/2/ orman sT vs. L truman bu 02/2/ truman str vs. L truman bu 02/2/ truman str vs. L truman truman str vs. L truman str vs. L truman truman truman str vs. L truman truman	ME 12/29/20/20 t 01/14/21 t 01/14/20 1 11/22/2 (21 a 12/10/20 2/29/20 4/20 0 12/29/20 4/20 0 12/29/20 4/20 0 12/29/20 4/20 0 12/20/20 1 12/20 4/20 0 12/20 1 12/20 4/20 0 12/20 1 12/20 1 12/20 1 12/20 1 12/20 1 12/20 1 12/20 1 12/20 1 12/20 1 12/20 1 12/20 1 12/20 1 12/20 1 12/20 1 12/20 1 12/20 1 12/20 1 12/20 1 12/20 1 12/20 1 12/20 1 12/20 1 12/20 1 12/20 1 12/20 1 12/20 1 12/20 1 12/20 1 12/20 1 12/20 1 12/20 1 12/20 1 12/20 1 12/20 1 12/20 1 12/20 1 12/20 1 12/20 1 12/20 1 12/20 1 12/20 1 12/20 1 12/20 1 12/20 1 12/20 1 12/20 1 12/20 1 12/20 1 12/20 1 12/20 1 12/20 1 12/20 1 12/20 1 12/20 1 12/20 1 12/20 1 12/20 1 12/20 1 12/20 1 12/20 1 12/20 1 12/20 1 12/20 1 12/20 1 12/20 1 12/20 1 12/20 1 12/20 1 12/20 1 12/20 1 12/20 1 12/20 1 12/20 1 12/20 1 12/20 1 12/20 1 12/20 1 12/20 1 12/20 1 12/20 1 12/20 1 12/20 1 12/20 1 12/20 1 12/20 1 12/20 1 12/20 1 12/20 1 12/20 1 12/20 1 12/20 1 12/20 1 12/20 1 12/20 1 12/20 1 12/20 1 12/20 1 12/20 1 12/20 1 12/20 1 12/20 1 12/20 1 12/20 1 12/20 1 12/20 1 12/20 1 12/20 1 12/20 1 12/20 1 12/20 1 12/20 1 12/20 1 12/20 1 12/20 1 12/20 1 12/20 1 12/20 1 12/20 1 12/20 1 12/20 1 12/20 1 12/20 1 12/20 1 12/20 1 12/20 1 12/20 1 12/20 1 12/20 1 12/20 1 12/20 1 12/20 1 12/20 1 12/20 1 12/20 1 12/20 1 12/20 1 12/20 1 12/20 1 12/20 1 12/20 1 12/20 1 12/20 1 12/20 1 12/20 1 12/20 1 12/20 1 12/20 1 12/20 1 12/20 1 12/20 1 12/20 1 12/20 1 12/20 1 12/20 1 12/20 1 12/20 1 12/20 1 12/20 1 12/20 1 12/20 1 12/20 1 12/20 1 12/20 1 12/20 1 12/20 1 12/20 1 12/20 1 12/20 1 12/20 1 12/20 1 12/20 1 12/20 1 12/20 1 12/20 1 12/20 1 12/20 1 12/20 1 12/20 1 12/20 1 12/20 1 12/20 1 12/20 1 12/20 1 12/20 1 12/20 1 12/20 1 12/20 1 12/20 1 12/20 1 12/20 1 12/20 1 12/20 1 12/20 1 12/20 1 12/20 1 12/20 1 12/20 1 12/20 1 12/20 1 12/20 1 12/20 1 12/20 1 12/20 1 12/20 1 12/20 1 12/20 1 12/20 1 12/20 1 12/20 1 12/20 1 12/20 1 12/20 1 12/20 1 12/20 1 12/20 1 12/20 1 12/20 1 12/20 1 12/20 1 12/20 1 12/20 1 12/20 1 12/20 1 12/20 1 12/20 1 12/20 1 12/20 1 12/20 1 12/20 1 12/20 1 12/20 1 12/20 1 12/20 1 12/20 1 12	22 22 22 22 23 23 23 22 23 23	tte 02/15/22/23 3 3 2 2 2 2 2 2 2 2 2 2 2 2 2 2 2		rk):
FG MADE FG ATTEMPTS FG PCT 3 PT MADE	28 NEN 99 97 92 90 90 90 38 34 32 31 80 76 73 72 5886 574 571 15 15 15 14 13 39 37 33	at Ge at Va at LS vs Cr. at Ala test Six	GAN orgia C orgia C	12/29/20 22/29/20 21/29/20 21/29/20 21/29/20 22/29/20 22/29/20 22/29/20 23/20 23/2	22 22 22 22 22 22 23 223 223 223 223 22	tte 02/15/22/23 3 3 2 2 2 2 2 2 2 2 2 2 2 2 2 2 2		rk):

3 PT PCT
S91 (13-22)
S56 (10-18)
S38 (14-26) at Kentucky 02/09/21
FT MADE 34 at Missouri 02/08/20 30 at Missouri 01/18/23 29 at Vanderbilt 01/14/23 28 vs Missouri 01/02/21 FT ATTEMPTS 44 at Missouri 02/08/20 40 at Missouri 01/02/21 36 at Vanderbilt 01/14/23 39 vs Missouri 01/02/21 36 at Vanderbilt 01/14/23 36 vs Alabama 01/11/23 FT PCT 1.000 (13-13 at 01e Miss 01/26/22 1.000 (14-14) vs Florida 02/16/21 962 (25-26) at 01e Miss 01/12/0 950 (99-20) vs Texas A&M 01/12/0 950 (99-20) vs Texas A&M 01/12/22 947 (18-19) vs LSU 03/02/22 REBOUNDS 60 vs Auburn 02/08/22 53 at LSU 01/08/20 52 at Missouri 02/08/20 53 at LSU 01/08/20 54 vs Auburn 02/08/22 57 vs Missouri 01/02/21 DEF REB 24 vs Auburn 02/08/22 24 vs Auburn 02/08/22 25 vs LSU 03/02/22 DEF REB 41 vs Missouri 01/02/21 37 at Georgia Tech 11/25/19 36 vs Auburn 02/08/22 35 vs Kentucky 01/18/20 ASSISTS 22 vs UConn 03/23/23 18 at Tennessee 02/28/23 18 vs Cexas A&M 03/12/22 18 vs Oklahoma 12/11/21 18 at Kentucky 02/09/21 18 at Kentucky 02/09/21 18 at Missouri 01/18/23 STEALS 13 at Missouri 01/18/23
30 at Missouri OI/18/23 29 at Vanderbilt OI/14/23 28 vs Missouri OI/02/21 FT ATTEMPTS 44 at Missouri O2/08/20 40 at Missouri OI/02/21 36 at Vanderbilt OI/14/23 39 vs Missouri OI/02/21 36 at Vanderbilt OI/14/23 36 vs Alabama OI/11/23 FT PCT 1.000 (13-13 at OIe Miss OI/26/22 1.000 (14-14) vs Florida 02/16/21 962 (25-26) at OIe Miss OI/12/00 950 (19-20) vs Texas A&M 101/22/22 947 (18-19) vs LSU 03/02/22 REBOUNDS 60 vs Auburn 02/08/22 53 at LSU 01/08/20 52 at Missouri 02/08/20 51 vs Missouri 02/08/20 51 vs Missouri 01/02/21 OFF REB 24 vs Texas A&M 01/31/23 24 vs Auburn 02/08/22 23 at LSU 01/08/20 22 vs LSU 03/02/22 DEF REB 41 vs Missouri 01/02/21 DEF REB 41 vs Missouri 01/02/21 OFF REB 22 vs LSU 03/02/22 DEF REB 41 vs Missouri 01/02/21 ASSISTS 22 vs UConn 03/23/23 18 at Tennessee 02/28/23 18 vs Texas A&M 03/12/22 18 vs Oklahoma 12/11/21 18 at Kentucky 02/09/21 18 at Klabama 01/16/21 17 9x LAST vs Creighton 11/22/22 STEALS 13 at Missouri 01/18/23
29 at Vanderbilt Ol/14/23 28 vs Missouri Ol/02/21 FT ATTEMPTS 44 at Missouri Ol/02/21 40 at Missouri Ol/02/21 36 at Vanderbilt Ol/14/23 39 vs Missouri Ol/02/21 36 at Vanderbilt Ol/14/23 36 vs Alabama Ol/11/23 FT PCT 1.000 (13-13 at Ole Miss Ol/26/22 1.000 (14-14) vs Florida 02/16/21 962 (25-26) at Ole Miss Ol/16/21 962 (25-26) at Ole Miss Ol/16/21 960 (14-14) vs Florida 02/16/21 950 (19-20) vs Texas A&M Ol/12/22 947 (18-19) vs LSU 03/02/22 REBOUNDS 60 vs Auburn 02/08/22 52 at LSU 01/08/20 51 vs Missouri Ol/02/21 OFF REB 24 vs Texas A&M Ol/31/23 24 vs Auburn 02/08/22 23 at LSU 01/08/20 22 vs LSU 03/02/22 DEF REB 41 vs Missouri Ol/02/21 DEF REB 41 vs Missouri Ol/02/21 DEF REB 41 vs Missouri Ol/02/21 DEF REB 41 vs Missouri Ol/02/22 DEF REB 41 vs Missouri Ol/02/21 DEF REB 41 vs Missouri Ol/02/22 DEF REB 41 vs Missouri Ol/02/21 DEF REB 41 vs Oklahoma Ul/02/22 DEF REB 41 vs Oklahoma Ul/02/22 DEF REB 41 vs Oklahoma Ul/02/21 DEF REB 41 vs Missouri Ol/08/20 DEF REB 41 vs Texas A&M Ol/02/20 DEF REB 41
28
FT ATTEMPTS
40 at Missouri 01/18/23 39 vs Missouri 01/02/21 36 at Vanderbilt 01/14/23 36 vs Alabama 01/11/23 FT PCT 1.000 (13-13 at 01e Miss 01/26/22 1.000 (14-14) vs Florida 02/16/21 962 (25-26) at 01e Miss 01/12/02 950 (19-20) vs Texas A&M 101/22/22 947 (18-19) vs LSU 03/02/22 REBOUNDS 60 vs Auburn 02/08/22 53 at LSU 01/08/20 52 at Missouri 02/08/20 51 vs Missouri 01/02/21 OFF REB 24 vs Texas A&M 01/31/23 24 vs Auburn 02/08/22 23 at LSU 01/08/20 22 vs LSU 03/02/22 DEF REB 41 vs Missouri 01/02/21 DEF REB 41 vs Missouri 01/02/21 OFF REB 24 vs Missouri 01/02/21 OFF REB 41 vs Missouri 01/02/21 ASSISTS 22 vs UConn 03/23/23 18 at Tennessee 02/28/23 18 vs Texas A&M 03/12/22 18 vs Oklahoma 12/11/21 18 at Kentucky 02/09/21 18 at Kentucky 02/09/21 18 at Missouri 01/18/23 STEALS 13 at Missouri 01/18/23
39 vs Missouri 01/02/21 36 at Vanderbilt 01/14/23 36 vs Alabama 01/11/23 FT PCT 1.000 (13-13 at 01e Miss 01/26/22 1.000 (14-14) vs Florida 02/16/21 9.62 (25-26) at 01e Miss 01/11/20 9.50 (19-20) vs Texas A&M 01/12/22 9.47 (18-19) vs LSU 03/02/22 REBOUNDS 60 vs Auburn 02/08/22 52 at Missouri 02/08/20 51 vs Missouri 01/02/21 OFF REB 24 vs Texas A&M 01/31/23 24 vs Auburn 02/08/22 23 at LSU 01/08/20 22 vs LSU 03/02/22 DEF REB 41 vs Missouri 01/02/21 OFF REB 41 vs Missouri 01/02/21 OFF REB 41 vs Missouri 01/02/21 ASSISTS 22 vs UConn 03/23/23 18 at Tennessee 02/28/23 18 vs Texas A&M 03/12/2 18 vs Oklahoma 12/11/21 18 at Kentucky 02/09/21 18 at Alabama 01/16/21 17 9x LAST vs Creighton 11/22/22 STEALS 13 at Missouri 01/18/23
36 at Vanderbilt 01/14/23 36 vs Alabama 01/11/23 TFT PCT 1.000 (13-13 at 01e Miss 01/26/22 1.000 (14-14) vs Florida 02/16/21 9.62 (25-26) at 01e Miss 01/11/20 9.50 (19-20) vs Texas A&M 101/22/22 9.47 (18-19) vs LSU 03/02/22 REBOUNDS 60 vs Auburn 02/08/22 53 at LSU 01/08/20 52 at Missouri 02/08/20 51 vs Missouri 01/02/21 OFF REB 24 vs Texas A&M 01/31/23 24 vs Auburn 02/08/22 23 at LSU 01/08/20 22 vs LSU 03/02/22 DEF REB 41 vs Missouri 01/02/21 DEF REB 41 vs Missouri 01/02/21 OFF REB 41 vs Missouri 01/02/21 ASSISTS 22 vs UConn 03/23/23 18 at Tennessee 02/28/23 18 vs Texas A&M 03/12/22 18 vs Oklahoma 12/11/21 18 at Kentucky 02/09/21 18 at Alabama 01/16/21 17 9x LAST vs Creighton 11/22/22 STEALS 13 at Missouri 01/18/23
36 vs Alabama 01/11/23 FT PCT 1.000 (13-13 at 01e Miss 01/26/22 1.000 (14-14) vs Florida 02/16/21 962 (25-26) at 01e Miss 01/11/20 950 (19-20) vs Texas A&M 101/22/22 947 (18-19) vs LSU 03/02/22 REBOUNDS 60 vs Auburn 02/08/20 53 at LSU 01/08/20 52 at Missouri 01/02/21 OFF REB 24 vs Texas A&M 01/31/23 24 vs Auburn 02/08/20 22 vs LSU 03/02/22 DEF REB 41 vs Missouri 01/02/21 DEF REB 41 vs Missouri 01/02/21 37 at Georgia Tech 11/25/19 36 vs Auburn 02/08/22 35 vs Kentucky 01/18/20 ASSISTS 22 vs UConn 03/23/23 18 at Tennessee 02/28/23 18 vs Texas A&M 03/12/22 18 vs Oklahoma 12/11/21 18 at Kentucky 02/09/21 18 at Kentucky 02/09/21 18 at Kentucky 02/09/21 18 at Missouri 01/18/23 STEALS 13 at Missouri 01/18/23
FT PCT 1.000 (13-13 at 0le Miss 01/26/22 1.000 (14-14) vs Florida 02/16/21 9.62 (25-26) at 0le Miss 01/16/21 9.50 (19-20) vs Texas A&M 101/22/22 9.47 (18-19) vs LSU 03/02/22 FREBOUNDS 60 vs Auburn 02/08/22 53 at LSU 01/08/20 52 at Missouri 02/08/20 51 vs Missouri 01/02/21 OFF REB 24 vs Texas A&M 01/31/23 24 vs Auburn 02/08/22 23 at LSU 01/08/20 22 vs LSU 03/02/22 DEF REB 41 vs Missouri 01/02/21 37 at Georgia Tech 11/25/19 36 vs Auburn 02/08/22 35 vs Kentucky 01/18/20 4 vs House 10/18/20 4 vs Auburn 02/08/22 35 vs Kentucky 01/18/20 4 vs Auburn 02/08/22 35 vs Kentucky 01/18/20 4 vs Texas A&M 03/12/22 18 vs Texas A&M 03/12/22 18 vs Texas A&M 03/12/22 18 vs Oklahoma 12/11/21 18 at Kentucky 02/09/21 18 at Alabama 01/16/21 17 9x LAST vs Creighton 11/22/22 STEALS 13 at Missouri 01/18/23
1.000 (14-14) vs Florida 02/16/21 962 (25-26) at Ole Miss 01/11/20 950 (19-20) vs Texas A&M 101/22/22 947 (18-19) vs LSU 03/02/22 REBOUNDS 60 vs Auburn 02/08/22 53 at LSU 01/08/20 51 vs Missouri 02/08/20 51 vs Missouri 01/02/21 OFF REB 24 vs Texas A&M 01/31/23 24 vs Auburn 02/08/22 23 at LSU 01/08/20 22 vs LSU 03/02/22 DEF REB 41 vs Missouri 01/02/21 37 at Georgia Tech 11/25/19 36 vs Auburn 02/08/22 35 vs Kentucky 01/18/20 ASSISTS 22 vs UConn 03/23/23 18 at Tennessee 02/28/23 18 vs Texas A&M 03/12/2 18 vs Oklahoma 12/11/21 18 at Kentucky 02/09/21 18 at Alabama 01/16/21 17 9x LAST vs Creighton 11/22/22 STEALS 13 at Missouri 01/18/23
9.62 (25-26) at 0le Miss 01/11/20 9.50 (19-20) vs Texas A&M 101/22/22 9.47 (18-19) vs LSU 03/02/22 REBOUNDS
9.50 (19-20) vs Texas A&M 101/22/22 9.47 (18-19) vs LSU 03/02/22
947 (18-19) vs LSU 03/02/22
REBOUNDS
53 at LSU 01/08/20 52 at Missouri 02/08/20 53 vs Missouri 01/02/21 OFF REB 24 vs Texas A&M 01/31/23 24 vs Auburn 02/08/22 23 at LSU 01/08/20 22 vs LSU 03/02/22 DEF REB 41 vs Missouri 01/02/21 37 at Georgia Tech 11/25/19 36 vs Auburn 02/08/22 35 vs Kentucky 01/18/20 ASSISTS 22 vs UConn 03/23/23 18 vs Texas A&M 03/12/22 18 vs Oklahoma 12/11/21 18 at Kentucky 02/09/21 18 at Alabama 01/16/21 17 9x LAST vs Creighton 11/22/22 STEALS 13 at Missouri 01/18/23
52 at Missouri 02/08/20 51 vs Missouri 01/02/21 OFF REB 24 vs Texas A&M 01/31/23 24 vs Auburn 02/08/22 23 at LSU 01/08/20 22 vs LSU 03/02/22 DEF REB 41 vs Missouri 01/02/21 37 at Georgia Tech 11/25/19 36 vs Auburn 02/08/22 35 vs Kentucky 01/18/20 ASSISTS 22 vs UConn 03/23/23 18 at Tennessee 02/28/23 18 vs Texas A&M 03/12/22 18 vs Oklahoma 12/11/21 18 at Kentucky 02/09/21 18 at Kentucky 02/09/21 18 at Alabama 01/16/21 17 9x LAST vs Creighton 11/22/22 STEALS 13 at Missouri 01/18/23
STEALS S
OFF REB
24 vs Auburn 02/08/22 23 at LSU 01/08/20 22 vs LSU 03/02/22 DEF REB 41 vs Missouri 01/02/21 37 at Georgia Tech 11/25/19 36 vs Auburn 02/08/22 35 vs Kentucky 01/18/20 ASSISTS 22 vs UConn 03/23/23 18 at Tennessee 02/28/23 18 vs Texas A&M 03/12/22 18 vs Oklahoma 12/11/21 18 at Kentucky 02/09/21 18 at Alabama 01/16/21 17 9x LAST vs Creighton 11/22/22 STEALS 13 at Missouri 01/18/23
23 at LSU 01/08/20 22 vs LSU 03/02/22 DEF REB 41 vs Missouri 01/02/21 37 at Georgia Tech 11/25/19 36 vs Auburn 02/08/22 35 vs Kentucky 01/18/20 ASSISTS 22 vs UConn 03/23/23 18 at Tennessee 02/28/23 18 vs Texas A&M 03/12/22 18 vs Oklahoma 12/11/21 18 at Kentucky 02/09/21 18 at Alabama 01/16/21 17 9x LAST vs Creighton 11/22/22 STEALS 13 at Missouri 01/18/23
22 vs LSU 03/02/22 DEF REB 41 vs Missouri 01/02/21 37 at Georgia Tech 11/25/19 36 vs Auburn 02/08/22 35 vs Kentucky 01/18/20 ASSISTS 22 vs UConn 03/23/23 18 at Tennessee 02/28/23 18 vs Texas A&M 03/12/22 18 vs Oklahoma 12/11/21 18 at Kentucky 02/09/21 18 at Alabama 01/16/21 17 9x LAST vs Creighton 11/22/22 STEALS 13 at Missouri 01/18/23
DEF REB 41 vs Missouri 01/02/21 37 at Georgia Tech 11/25/19 36 vs Auburn 02/08/22 35 vs Kentucky 01/18/20 ASSISTS 22 vs UConn 03/23/23 18 at Tennessee 02/28/23 18 vs Texas A&M 03/12/22 18 vs Oklahoma 12/11/21 18 at Kentucky 02/09/21 18 at Alabama 01/16/21 17 9x LAST vs Creighton 11/22/22 STEALS 13 at Missouri 01/18/23
37 at Georgia Tech 11/25/19 36 vs Auburn 02/08/22 35 vs Kentucky 01/18/20 ASSISTS 22 vs UConn 03/23/23 18 at Tennessee 02/28/23 18 vs Texas A&M 03/12/22 18 vs Oklahoma 12/11/21 18 at Kentucky 02/09/21 18 at Alabama 01/16/21 17 9x LAST vs Creighton 11/22/22 STEALS 13 at Missouri 01/18/23
36 vs Auburn 02/08/22 35 vs Kentucky 01/18/20 ASSISTS 22 vs UConn 03/23/23 18 at Tennessee 02/28/23 18 vs Texas A&M 03/12/22 18 vs Oklahoma 12/11/21 18 at Kentucky 02/09/21 18 at Alabama 01/16/21 17 9x LAST vs Creighton 11/22/22 STEALS 13 at Missouri 01/18/23
35 vs Kentucky 01/18/20 ASSISTS 22 vs UConn 03/23/23 18 at Tennessee 02/28/23 18 vs Texas A&M 03/12/22 18 vs Oklahoma 12/11/21 18 at Kentucky 02/09/21 18 at Alabama 01/16/21 17 9x LAST vs Creighton 11/22/22 STEALS 13 at Missouri 01/18/23
ASSISTS 22 vs UConn 03/23/23 18 at Tennessee 02/28/23 18 vs Texas A&M 03/12/22 18 vs Oklahoma 12/11/21 18 at Kentucky 02/09/21 18 at Alabama 01/16/21 17 9x LAST vs Creighton 11/22/22 STEALS 13 at Missouri 01/18/23
18 at Tennessee 02/28/23 18 vs Texas A&M 03/12/22 18 vs Oklahoma 12/11/21 18 at Kentucky 02/09/21 18 at Alabama 01/16/21 17 9x LAST vs Creighton 11/22/22 STEALS 13 at Missouri 01/18/23
18 vs Texas A&M 03/12/22 18 vs Oklahoma 12/11/21 18 at Kentucky 02/09/21 18 at Alabama 01/16/21 17 9x LAST vs Creighton 11/22/22 STEALS 13 at Missouri 01/18/23
18 at Kentucky 02/09/21 18 at Alabama 01/16/21 17 9x LAST vs Creighton 11/22/22 STEALS 13 at Missouri 01/18/23
18 at Alabama 01/16/21 17 9x LAST vs Creighton 11/22/22 STEALS 13 at Missouri 01/18/23
17 9x LAST vs Creighton 11/22/22 STEALS 13 at Missouri 01/18/23
STEALS 13 at Missouri 01/18/23
12 vs Auburn 03/09/23
12 at Mississippi State 12/29/21
12 at Alabama 01/16/21
11 2x - LAST at Tennessee 02/28/23
BLOCKS 9 at Texas A&M 01/08/22
9 vs Auburn 01/20/21
9 at Tennessee 01/06/21
7 3x - LAST: at Auburn 01/07/23
TURNOVERS 30 vs Fordham 11/11/22
27 vs Bradley 12/17/22
27 vs Rice 11/05/19
26 vs Mississippi State 02/02/21
FOULS 35 vs LSU 03/04/20
33 vs South Carolina 01/29/20
32 vs Alabama 02/24/21
31 at Kentucky 02/07/23

ARK TEAM GAME LOWS (w/Muss):

AININ I E		OAME EOMO (M/Muss/
FEWEST PTS	53 v	s New Mexico State 03/19/22
		t Texas A&M 02/15/23
		it Tennessee 02/28/23
		it LSU 12/28/22
		rs Tennessee 02/19/22
		x LAST at Auburn 091/07/23
FEWEST FG		s New Mexico State 03/19/22
		t Tennessee 02/11/20
		rt Tennessee 02/28/23
		's UNCG 12/06/22
		s Tennessee 02/19/22
FEWEST FGA		's North Texas 11/12/19
	46 v	s Austin Peay 12/03/19
	48 v	s Mississippi State 02/11/23
		t Tennessee 02/28/23
		t Tennessee 02/11/20
		5x LAST vs Oklahoma 12/09/23
LOWEST FG%	.275 (1	
	.268 (1	
	.305 (1	8-59) vs Tennessee 02/19/22
		23-76) vs Stanford 11/22/23
		5-49) at Tennessee 02/11/20
FEWEST 3PT FG		rs South Carolina 01/18/22
		s Oral Roberts 03/27/21
		rs Florida 02/18/23
	2 V	s Alabama 01/11/23
	2 a	t Auburn 01/07/23
	2 V	rs San Diego State 11/23/22
	2 V	rs Fordham 11/11/22
EEWEAT A FAL		rs Mississippi State 02/02/21
FEWEST 3 FGA		t Kentucky 02/07/23
		's Oral Roberts 03/27/21
		rs TCU 01/25/20
		It Alabama 02/25/23
		rs Florida 02/18/23
	10 v	rs Alabama 01/11/23

LOWEST 3 PT%	.000	(0-11)	vs South Carolina 01/18/22
2011201 0 1 1 70	.111 (1-	100	vs Oral Roberts 03/27/21
	.125 (at Auburn 01/07/23
	.125 (vs Fordham 11/11/22
	.118 (2	(-1/) 2-22)	vs Mississippi State 02/02/21 vs Kansas State 11/22/21
FEWEST FT	4		a 02/02/22
TEWESTIT	4		oma State 01/30/21
	5	at LSU 12	/28/22
	6		sippi State 01/22/20
FEWEST FTA	7		a 02/02/22
	7 8		oma State 01/30/21 ss 01/26/22
	8		al Arkansas 12/12/20
LOWEST FT%	.471 (vs Southern 12/09/20
	.500		at Texas A&M 02/15/23
			at LSU 12/28/22
			vs Central Arkansas 12/01/21 vs Ole Miss 01/21/23
	.529 (vs South Dakota State 11/16/22
			vs Vanderbilt 01/15/20
FEWEST REBS	23		ıri 02/22/20
	24		Texas 11/12/19
	24	at LSU 01	
	25 25	v s Okian vs Duke (oma 12/09/23 13/26/22
	25		A&M 03/07/20
FEWEST OFF REB	2		uri 02/22/20
	3	vs New M	lexico State 03/19/22
	3	at LSU 01	
	3		a Tech 11/25/19
FEWEST DEF REB	4 15		: vs Georgia 02/21/23 : 03/23/23
LEMEST DEL KED	15		a 02/18/20
	17		oma 12/10/22
	17	vs Duke (03/26/22
	18		A&M 03/10/23
	18		cky 03/04/23 ssee 02/11/20
	18 18	vs TCU 01	
FEWEST ASSISTS	4		03/16/23)
	4		A&M 02/15/23
	4	vs Troy 11	
	6		Carolina 11/24/23
	6		ord 11/22/23 na 02/25/23
	6		ssee 02/11/20
FEWEST STEALS	0		Tech 03/21/21
	2	vs New M	lexico State 03/19/22
	2		ssee 01/06/21
	3		ominion 11/13/23 rbilt 01/14/23
	4		ST: vs North Carolina 11/24/23
FEWEST BLOCKS	0		na 02/12/22
	ĺ.	vs New M	lexico State 03/19/22
	1		Tech 03/21/21
	1		ia 01/09/21
	1		ern Kentucky 11/30/19 Carolina 01/29/20
	i		sippi State 02/15/20
	1		02/18/20
FEWEST TO	4		ominion 11/13/23
	5		lexico State 03/19/22
	5 5	vs North vs LSU 03	ern Iowa 11/17/21 8/04/20
	6		vs Kentucky 03/04/23
FOULS	6	vs Merce	r 11/09/21
	10	vs South	ern 12/09.20
	12	vs Old D	ominion 11/13/23
	12		a 02/18/23
	12		oma 12/10/22 sippi Valley 11/25/20
	12		

OPP GAME LOWS (w/Muss at ARK):

UPP U	AME LUVY 5 (W/MUSS at AKK).
FEWEST PTS	40 vs LSU 01/24/23
	43 vs Missouri 01/12/22
	43 vs Rice 11/05/19
	43 vs North Texas 11/12/19
	44 vs Southern 12/09/20
FEWEST FG	14 vs LSU 01/24/23
	14 vs Missouri 01/12/22
	15 vs Mississippi State 02/02/21
	15 vs Lipscomb 12/05/20
	16 vs Tennessee 02/19/22
	16 vs Rice 11/05/19
FEWEST FGA	44 vs Louisville 11/21/22
	45 vs Bradley 12/17/22
	45 vs Fordham 11/11/22
	45 vs Texas A&M 01/04/20
	46 at Florida 02/18/20
LOWEST FG%	.254 (15-59) vs Lipscomb 12/05/20
	.259 (14-54) vs LSU 01/24/23
	.271 (16-59) vs Tennessee 02/19/22
	.286 (18-63) vs Southern 12/09/20
	.286 (16-56) vs Rice 11/05/19

FEWEST 3PT FG	1	vs Texas A&M 03/10/23
	1	vs LSU 01/24/23 vs Ole Miss 01/27/21
	i	vs Southern 12/09/20
	2	9x - LAST: vs UNC Asheville 12/21/22
FEWEST 3 FGA	7	vs Mississippi State 02/15/20
	9 9	vs Alcorn State 11/06/023 vs LSU 01/24/23
	10	vs Texas A&M 03/10/23
	10	vs Duke 03/26/22
LOWEST 3 PT%		(1-116) vs Ole Miss 01/27/21
		(1-13) vs Southern 12/09/20 (2-25) vs Rice 11/05/19
		(1-10) vs Texas A&M 03/10/23
	.111 (1	
		2-18) vs San Diego State 11/23/22
FEWEST FT	3	(2-17) vs North Texas 11/12/19 vs Alabama 02/24/21
TEMESTIT	3	vs Mississippi Valley 11/25/20
	4	vs Old Dominion 11/13/23
	5 6	vs Elon 12/21/21 5x LAST vs Ole Miss 01/21/23
FEWEST FTA	3	vs Alabama 02/24/21
	5	vs Old Dominion 11/13/23
	6	vs Mississippi Valley 11/25/20
	9	vs Elon 12/21/21 vs Oklahoma 12/10/22
LOWEST FT%		(3-8) vs Alabama 02/24/21
		(6-13) vs Ole Miss 01/21/23
		(7-15) vs Central Arkansas 12/01/21
		(8-17) vs Auburn 02/08/22 (6-12) at LSU 12/28/22
	.500	(9-18) vs UNC Asheville 12/21/22
		(12-24) vs South Carolina 01/18/22
		(6-12) vs LSU 02/27/21 (9-18) at Indiana 12/29/19
FEWEST REBS	19	vs Auburn 03/09/23
	21	vs Charlotte 12/01/21
	22 23	vs Mercer 11/09/21
	23	at Missouri 01/18/23 vs Missouri 01/04/23
	25	vs Florida 02/18/23
FEWEST OFF REBS	4	vs Charlotte 12/01/21
	4	vs Mercer 11/09/21 vs Mississippi State 02/15/20
	4	vs Vanderbilt 01/15/20
FEWEST DEF REB	5	7x - LAST: vs New Mexico State 03/19/22
LEMESI DEL KED	ა 14	13 vs Auburn 03/09/23 vs Missouri 01/04/23
	16	at Missouri 01/18/23
	17	vs Florida 02/18/23
	17 18	vs Charlotte 12/01/21 3x LAST - vs San Jose State 12/03.22
FEWEST ASSISTS	4	vs Louisville 11/21/22
	5	at Baylor 01/28/.23
	5 6	vs Southern 12/09/20 vs Georgia 02/21/23
	6	vs LSU 01/24/23
	6	vs Florida 02/16/21
	6	at Ole Miss 01/11/20 at Missouri 02/08/20
FEWEST STEALS	0	vs Vanderbilt 01/15/20
	1	vs Vermont 03/19/22
	1	vs Cincinnati 11/23/21
	1	at Kentucky 02/09/21 at LSU 01/08/20
	2	3x: LAST vs Mississippi State 02/05/22
FEWEST BLKS	0	vs North Carolina 11/24/23
	0	vs Stanford 11/22/23 vs Gardner-Webb 11/10/23
	0	vs Fordham 11/11/22
	0	vs Hofstra 12/18/21
	0	vs Georgia 01/09/21 Southern 12/09/20
	0	vs North Texas 11/12/19
	0	vs Austin Peay 12/03/19
FEWEST TO	1	18x LAST: vs Furman 12/04/23
FEWEST TO	5 6	at Tennessee 01/06/21 vs Vermont 03/19/22
	7	vs Lipscomb 12/05/20
	8	at Baylor 01/28/.23
	8	at Auburn 01/07/23 vs LSU 02/27/21
FEWEST FOULS	12	at Tennessee 01/06/21
	12	vs Central Arkansas 12/12/20
	14	6x - LAST: at Georgia 02/02/22



MUSSELMAN MILESTONE COLLEGIATE WINS

OVERALL

1	11/13/15	vs Coastal Carolina (Honolulu, Hawaii)	73-56
100	01/24/19	Colorado State (Reno, Nev.)	100-60
200	02/07/23	at Kentucky (Lexington, Ky.)	88-73

AT ARKANSAS

1	11/05/19	Rice (Fayetteville, Ark.)	91-43
50	11/23/21	vs Cincinnati (Kansas City, Mo.)	73-67
100	11/29/23	vs #7 Duke (Fayetteville, Ark.)	80-75

MUSSELMAN PLAYERS OF NOTE CODY MARTIN

• Charlotte Hornets (Free Agent) • 2019-pres.

2x All-Mountain West (2018 and 2019)

CALEB MARTIN

NEVADA

NEVADA

- · Hornets (2019 2nd Rd / 36th pick) · Heat 2021-pres.
- 2x First Team All-America (2018 and 2019)

JORDAN CAROLINE

NEVADA **NEVADA**

NEVADA

• 3x First Team All-Mountain West (2018 and 2019)

CAM OLIVER

Rockets (2021 Free Agent)

Led Australian NBL in rebounding in 2020

JALEN HARRIS

• Toronto Raptors (2nd Rd / 59th pick) • 2020

ISAIAH JOE

ARKANSAS

- 76ers (2nd Rd 49th pick) 2020-22: Thunder 2022-pres. **MASON JONES** ARKANSAS
- · Rockets, 76ers & Lakers (2021 Free Agent)
- · 2020 All-American & 2020 SEC Player of the Year **ARKANSAS**

MOSES MOODY

- Golden State Warriors (1st Rd •14th pick) 2021
- 1st "one-and-done" in Arkansas history
- · 2021 All-American & 2021 SEC Freshman of the Year

JD NOTAF

- ARKANSAS • 2021 6th Man of the Year • Bleacher Report's National & SEC
- · 2022 All-American and consensus 1st team All-SEC

STANLEY UMUDE

ARKANSAS

ARKANSAS

ARKANSAS

ARKANSAS

ARKANSAS

ARKANSAS

- Detroit Pistons (2023 free agent)
- **JAYLIN WILLIAMS** • OKC Thunder (2nd Rd • 34th pick)
- 1st team All-SEC / Defensive All-SEC

ANTHONY BLACK

• Orlando Magic (1st Rd • 6th pick)

- · 2nd team All-SEC / SEC All-Freshman Team
- NICK SMITH JR.

· Charlotte Hornets (1st Rd · 27th pick)

JORDAN WALSH

· Boston Celtics (2nd Rd · 38th pick)

RICKY COUNCIL IV

- · Philadelphia 76ers (free agent)
- 2nd team All-SEC

IN HIS FIRST EIGHT YEARS AS A **COLLEGIATE HEAD COACH**

- » Twice led the NCAA in FT Made (2016 & 2022)
- Led the NCAA in FT Attempts (2022)
- Led the NCAA in 3-pt FG Pct Defense (2020)
- Ranked 1st (4x) or 2nd (3x) seven times in the league in FT Made
- Ranked 1st (5x) or 2nd (2x) seven times in the league in FT Attempts
- 8x Ranked among NCAA top 25 in FT Atts AND 7x in FT Made
- 4x Led the league in Scoring Margin (2017, '18, '19, '21)
- 4x Led the league in Fewest Turnovers (2017, '18, '19, '20)
- 3x Led the league in Overall W-L Percentage (2017, '18, '19)
- 3x Led the league in Assist-To-TO Ratio (2017, '18, '19)
- » 3x In NCAA top 20 in 3PTFG% Defense (2017, '18, '20)

OTHER TEAM HIGHLIGHTS

- 2nd in the NCAA in Assist-To-TO Ratio (2018)
- 2nd in the NCAA in Total Rebounds (2016)
- 2nd in the NCAA in Free Throws Made (2021)
- 3rd in the NCAA in Total Blocked Shots (2016)
- 4th in the NCAA in Rebound Margin (2016)
- » 4th in the NCAA in Fewest TO Per Gm (2018)

PLAYER HIGHLIGHTS

- No Players in the NBA in 8 yrs as college coach
 Ax Players led his league in 3-PT FG Made
- 3x Player led his league in points scored
- 4 All-Americans
 - (Caleb Martin 2x, Mason Jones. Moses Moody, JD Notae)
- » 21 All-Conference Honors

Scoring Below 50 Points:

Scoring 50-59 Points:

Scoring 60-69 Points:

Scoring 70-79 Points:

Scoring 80-89 Points:

Scoring 90-99 Points:

Scoring 100 or More Points:

- At Arkansas

- At Arkansas:

- At Arkansas

- At Arkansas

- At Arkansas

- At Arkansas ...

- At Arkansas

Home:..

Neutral:

Home:.

Neutral:

Home:..

Neutral:

Home:.

Away:

Neutral

Home.

Neutral:

Home:

Home:

Away:

Neutral:

Away:

Away:

Away:

Awav:

- » 7 All-Defensive Team Honors
- » 3 Conference Newcomers of the Year
- 3 Conference 6th Man Award
- » 2 Conference Players of the Year
- » 2 Conference Freshman of the Year

MUSSELMAN RECORD • POINTS SCORED

.0-0.

.0-0.

0-10

..1-2

4-8.

15-14.

.19-8.

17-5

11-3

.1-0.

.1-0..

» 1 Conference Defensive Player of the Year

0-0

.0-0

1-13

...1-5

24-25

. 16-14

75-29

. 37-18

70-8

.28-6

29-1

.14-0

<u>11-1</u>

.3-0

Neutral:.....

0-0 at Arkansas

0-0 at Arkansas

0-0 at Arkansas

0-0 at Arkansas

.0-5 at Arkansas

.1-0 at Arkansas

11-4 at Arkansas

.4-5 at Arkansas

.1-5 at Arkansas

22-5 at Arkansas

3-8 at Arkansas

15-5 at Arkansas

19-0 at Arkansas

5-4 at Arkansas

.4-2 at Arkansas

11-0 at Arkansas

.3-0 at Arkansas

0-0 at Arkansas

2-0 at Arkansas

.1-0 at Arkansas

0-0 at Arkansas

John Calipari, Kentucky .759 32 yrs 797-253 Chris Jans, Mississippi State 172-59 .745 8 yrs Darian DeVries, Drake 131-49 .728 6 yrs Thad Matta, Butler 461-174 .726 19 yrs

BEST WINNING PERCENTAGE

active NCAA Division I head coaches

(min 5 yrs • Division I wins - Thru Wed - Dec 13)

696-137

781-238

159-49

.836 25 yrs

.766 31 yrs

.764 7 yrs

1 Mark Few. Gonzaga

3 Brian Dutcher, San Diego St.

2 Bill Self, Kansas

ERIC MUSSELMAN, ARKANSAS 211-80 .725 9 yrs

- Tony Bennett, Virginia 418-159 .724 18 yrs
- 10 Chris Beard, Ole Miss 246-98 .715 12 yrs



MUSSELMAN RECORD • DOINTS ALLOWER

MO22FFI	<u>MAN KECUKU • PU</u>	IN 12 ALLUWED
Opponent Scor	es Below 50 Points:	12-0
- At Arkansas	10-0	10-0
Home:	10-0	9-0 at Arkansas
Awav:	1-0	0-0 at Arkansas
Neutral:	1-0	1-0 at Arkansas
Opponent Scor	es 50-59 Points:	40-1
- At Arkansas	•••••	22-0
Home:	28-1	17-0 at Arkansas
Away:	9-0	3-0 at Arkansas
	3-0	2-0 at Arkansas
Opponent Scor	es 60-69 Points:	77-11
- At Arkansas	es 60-69 Points:	33-5
Home:	47-0	22-0 at Arkansas
Awav:	13-6	2-4 at Arkansas
Neutral:	17-5	9-1 at Arkansas
	es 70-79 Points:	
- At Arkansas	•••••	29-18
Home:	31-8	14-7 at Arkansas
Awav:	1/-15	<i>(-</i> 8 at Arkansas
Neutral:	13-5	8-3 at Arkansas
Opponent Scor	es 80-89 Points:	19-27
- At Arkansas		6-17
Home:	8-5	3-3 at Arkansas
Away:	8-14	3-7 at Arkansas
	3-8	
Opponent Scor	es 90-99 Points:	2-8
- At Arkansas		1-5
поше		1-0 at HI kalisas
Away:	0-4	0-4 at Arkansas
Neutral:	0-2	0-1 at Arkansas
Opponent Scor	es 100 or More Poin	its: 1-2
 At Arkansas 		0-0
Home.	0-0	0-0 at Arkansas
	1-2	



@khalifmalikbattle

FULL BIO/STATS

G • 6-5 • 185 • Grad. Sr. (2) | Hillside, N.J. (Trenton Catholic / Temple)

Pronounced: KAY-lif

@khalifbattle24

Including 2023-24, has TWO years of collegiate eligibility
Graduated from Temple (Summer '23) - Adult & Organizational Development
Pursuing a second undergraduate degree from Arkansas in Food, Health & Nutrition
Born on June 24, 2000, in Hillside, N.J. • Son of Gary & Daniella Battle • Brother: Tyus played at Syracuse. Sister: GiGi

• In 2022-23, Battle averaged a team-best 17.9 points in 27 games, including 13 games with 20-plus points, and **ranked 10th in the NCAA in free throw percentage** ... In his collegiate career, Battle has played in 69 games (19 starts) and scored 871 points, averaging 12.6 points and 3.2 rebounds. He has shot 40.6% from the field, 35.4% from 3-point and 84.1% from the free throw line.

CAKFFK DOORFF-D	OORFF2	(3)
SOPHOMORE (at Temple)		(3)
01/26/21 • TULSA	22 pts	11 reb
02/21/21 • SOUTH FLORIDA	32 pts	10 reb
03/11/21 • vs South Florida	18 ntc	10 roh

IN THE RANKINGS		SEC	NCAA
FT Made	65	1st	7th
FT Att	78	1st	10th
3's Made	21	7th	192nd
FT%	.833	7th	158th
Scoring	16.4	9th	172nd

• Has led the team in scoring 6x ... In THE FIRST FOUR GAMES, he scored 21 points, made 5 FG, made 3 3's and made 8 FT .. IN THE FIFTH, he scored a season-high 25 with 7 FG, 4 3's and 7 FT.

2023-24 HIGHLIGHTS

- ALCORN: Led the team in scoring with 21 points (5-of-9 FG 3-of-6 3PT 8-of-9 FT) and tied for the team lead at +23.
- GWU: Once again, led the team in scoring with 21 points (5-of-9 FG 3-of-4 3PT 8-of-10 FT).
- MEMPHIS: Led the team with 21 points, making 3-of-4 3-pointers and going 8-of-11 at the line.
- DUKE: Led the team with 21 points and added five rebounds and five assists ... Scored 15 of his 21 in the second half including 13 during a 16-3 run to put the Hogs up 14.
- FURMAN: Reached 1,000 career points, making his first shot attempt a 3-pointer at 16:07 in the first half ... For the second-straight game, led the team in scoring with a season-high 25 points, making season highs in FG (7) and 3's (4) ... Scored 20 in the second half (5-of-8 FG; 3-of-5 3PT; 7-of-8 FT).
- OKLAHOMA: Led the team with 13 points, going 8-of-8 from the free throw line.

				K	HAL	.IF B	ATT	13	2023	3-24	GA	ME S	<u> 1/1</u>	TS										
Opponent	Date	GS	Min	FG	FGA	Pct	3FG	3A	Pct	FT	FTA	Pct	0	D	Tot	Avg	PF	F0	A	T0	Blk	StI	Pts	Avg
ALCORN	11/06/23		19	5	9	.556	3	6	.500	8	9	.889	1	2	3	3.0	3	0	2	3	0	0	21	21.0
GARDNER-WEBB	11/10/23		25	5	9	.556	3	4	.750	8	10	.800	0	4	4	3.5	1	0	1	0	0	0	21	21.0
OLD DOMINION	11/13/23		20	3	6	.500	2	3	.667	5	6	.833	0	2	2	3.0	2	0	1	1	0	0	13	18.3
UNC GREENSBORO	11/17/23		34	2	10	.200	1	6	.167	6	8	.750	0	6	6	3.8	3	0	2	2	0	0	11	16.5
vs Stanford	11/22/23		31	2	11	.182	1	4	.250	4	4	1.000	0	- 1	1	3.2	5	1	0	- 1	0	1	9	15.0
vs Memphis	11/23/23		30	5	8	.625	3	4	.750	8	11	.727	0	2	2	3.0	5	1	0	4	0	1	21	16.0
vs North Carolina	11/24/23		18	3	7	.429	0	3	.000	3	3	1.000	0	4	4	3.1	4	0	1	1	0	0	9	15.0
DUKE	11/29/23		31	5	13	.385	3	8	.375	8	11	.727	0	5	5	3.4	4	0	5	2	0	0	21	15.8
FURMAN	12/04/23		24	7	11	.636	4	7	.571	7	8	.875	0	1	1	3.1	3	0	1	0	0	1	25	16.8
vs Oklahoma	12/09/23		28	2	10	.200	1	4	.250	8	8	1.000	0	2	2	3.0	1	0	1	2	0	1	13	16.4
Totals		0	260	39	94	.415	21	49	.429	65	78	.833	1	29	30	3.0	31	2	14	16	0	4	164	16.4



BATTLE'S PERSONAL BESTS

POINT	S	
Season:	25	vs Furman (12/04/23)
Career:	32	vs South Florida (02/21/2
SEC:		

FG	MADE
_	_

Season: 7 vs Furman (12/04/23)

Career: 10 (2x) LAST vs Richmond (11/22/22)

FG ATTEMPTED

Season:	13	vs Duke (11/29/23)
Career:	22	vs South Florida (02/21/21)

3-POINT FG MADE

Season: 4 vs Furman (12/04/23)

Career: 6 vs Richmond (11/22/22)

3-PT FG ATTEMPTS

Season: 8 vs Duke (11/29/23)
Career: 14 at Tulsa (01/10/23)

FT MADE

Season: 8 (5x) LAST vs Oklahoma (12/09/23)
Career: 10 vs South Florida (02/21/21)

FT ATTEMPTED

Season: 11 (2x) LAST vs Duke (11/29/23)

Career: 12 vs South Florida (02/21/21)

REBOUNDS

Season: 6 vs UNC Greensboro (11/17/23)
Career: 11 vs Tulsa (01/26/21)
SFC:

ASSISTS

Season: 5 vs Duke (11/29/23)

Career: 6 vs UMES (12/20/22)

STEALS

Season: 1 (4x) LAST vs Oklahoma (12/09/23)
Career: 4 (2x) LAST vs UMES (12/20/22)

BLOCKED SHOTS

Season: -Career: 2 vs South Florida (03/11/21)

MINUTES

Season: 33:18 vs UNC Greensboro (11/17/23)

Career: 40:00 (3x) LAST vs Ole Miss (12/17/22)

	KHALIF BATTLE CAREER STATISTICS																								
Year	GP	GS	Min	Avg	FG	FGA	Pct	3FG	3FGA	Pct	FT	FTA	Pct	0ff	Def	Tot	Avg	PF	F0	Ast	TO	Blk	Stl	Pts	Avg
2019-20 (Butler)	24	0	262	10.9	25	75	.333	13	43	.302	9	14	.643	0	25	25	1.0	32	0	13	18	0	10	72	3.0
2020-21 (Temple) 11	4	346	31.5	51	146	.349	23	73	.315	40	50	.800	8	62	70	6.4	34	0	26	30	2	4	165	15.0
2021-22 (Temple) * 7	7	223	31.9	50	93	.538	21	43	.488	29	36	.806	3	24	27	3.9	16	0	7	15	0	3	150	21.4
2022-23 (Temple	27	8	869	32.2	155	378	.410	77	220	.350	97	108	.898	8	88	96	3.6	53	0	49	62	3	26	484	17.9
2023-24 (ARK)	10	0	260	26.0	39	94	.415	21	49	.429	65	78	.833	1	29	30	3.0	31	2	14	16	0	4	164	16.4
TOTAL	79	19	1960	24.8	320	786	.407	155	428	.362	240	286	.839	20	228	248	3.1	166	2	109	171	5	47	1035	13.1



F • 6-10 • 220 • R-So. (3) || Springfield, Mo. (Kickapoo HS / Missouri)

Pronounced: Trev-In "Brazil"



Including 2023-24, has THREE years of collegiate eligibility Major: Communications Born on Jan. 7, 2003, in Springfield, Mo. • The son of Phillip Brazile and Melissa Baldwin

•1 of 50 on the Jersey Mike's Naismith Player of the Year Trophy Watch List

- •1 of 20 on the Karl Malone Power Forward of the Year Watch List
- 2023-24 First Team Preseason All-SEC by media and coaches
- SEC PLAYER OF THE WEEK (Dec. 4) for his performance vs Duke.
- Only played nine games in 2022-23 before suffering a season-ending knee injury

IN THE RANKINGS		SEC	NCAA
Double-Doubles	3	3rd	43rd
Blocked Shots	17	4th	61st
Blocks/gm	1.70	4th	66th
Rebounds/gm	7.1	7th	170th
Def Rebs/gm	5.00	10th	190th

DID YOU KNOW:

- · His 17 rebounds vs Stanford are the most by an SEC player this season
- His 5 blocked shots vs GWU are T-2nd for most by an SEC player this season

TROPHY THE BASKETBALL HALL OF FAME

SOPHOMORE (at ARK)		(2)
11/07/22 • NORTH DAKOTA STATE	21 pts	12 reb
11/16/22 • SOUTH DAKOTA STATE	13 pts	10 reb

R-SOPHOMORE (at ARK)		(3)
11/22/23 • vs Stanford	# 14 pts	17 reb
11/23/23 • vs Memphis	# 13 pts	10 reb
11/29/23 • DUKE	19 pts	11 reb

- back-to-back games



BR	AZI	LE'S PERSONAL BESTS
POINT	S	
Season:	19	vs Duke (11/29/23)
Career:	23	vs San Jose State (12/03/22)
SEC:	11	at LSU (02/26/22)
FG MA	DE	
Season:	6	vs Duke (11/29/23)
Career:	8	vs San Jose State (12/03/22)
SEC:	5	at LSU (02/26/22)
FG AT	TEM	PTED
Season:	12	vs Stanford (11/22/23)

Season:	12	vs Stanford (11/22/23)
Career:	14 (2x)	LAST vs San Diego St (11/23/22)
SEC:	9	at LSU (02/26/22)

3-POINT FG MADE Season: vs Duke (11/29/23) vs Duke (11/29/23) Career: 4

	SEC:	1 (7x)	vs Georgia (03/05/22)
- 3	3-PT	FG AT	TEMPTS

vs Duke (11/29/23) vs San Diego State (11/23/22) Career: 8 at Georgia (02/02/22)

FT MADE

vs Stanford (11/22/23) LAST vs Stanford (11/22/23) vs Tennessee (02/22/22) Career: 6 (2x)

FT ATTEMPTED LAST vs Stanford (11/22/23) 6 (2x)

SEC:	8 (2x)	LAST vs San Jose St (12/03/22)
Career:	7	vs Ole Miss (03/09/22)
REBO	UNDS	

season:	17	vs Stanford (11/22/23)
Career:	17	vs Stanford (11/22/23)
SEC:	10	vs Georgia (03/05/22)

ASSISTS

Season:	2 (2x)	LAST vs Stanford (11/22/23)
Career:	3	vs Alabama (01/08/22)
SEC:	3	vs Alabama (01/08/22)

STEALS

Season: 2 (3x) LAST vs Oklahoma (12/09/23)
Career: 2 (8x) LAST vs Oklahoma (12/09/23) vs Texas A&M (01/15/22)

BLOCKED SHOTS

vs Gardner-Wehh (11/10/23) Season: Career: 6 vs Illinois (12/22/21) 4 (2x) vs Georgia (03/05/22)

MINUTES

Season: 45:52 vs Stanford (11/22/23) Career: 45:52 vs Stanford (11/22/23) 28:23 at LSU (02/26/22)

2023-24 HIGHLIGHTS

- GWU: Had 5 blocked shots, led the team in rebounds (7) and scored 10 points (4-of-4 FG, 1-of-1 3PT).
- ODU: Blocked four shots and scored 11 points 10 in the second half as he hit 2-of-4 from deep
- STANFORD: Had a career-high 17 rebounds (career-high eight offensive) and recorded his third career double-double, adding a season-high 14 points ... Made a 3-pointer to start second OT ... Was 6-of-6 at the free throw line ... Played a career-high 45:52.
- MEMPHIS: For the second consecutive game, recorded a double-double with 13 points and 10 rebounds (seven offensive).
- DUKE: For the third time in four games, had a double-double with 19 points and 11 rebounds ... Was 6-of-9 FG, making a career-high four 3-pointers ... All 11 rebounds were on the defensive end ... Added two blocked shots ... Hit a key 3-pointer with 2:16 left to put the Hogs up 12 ... Was later named SEC Player of the Week.

0	D-4-	00	M:	. го	FOA	D-4	250	24	D-4 -	FT	FTA	D-4			T-4	A	. DE	гο		ŦΛ	DII.	CHI .	D4-	Acces
Opponent	Date	GS	Min	FG	FGA	Pct	3FG	3A	Pct	- 11	FTA	Pct	U	ע	Tot	Avg	PF	FO	A	TO	Blk	Stl	Pts	Avg
ALCORN	11/06/23	*	22	4	5	.800	1	2	.500	4	4	1.000	1	5	6	6.0	0	0	0	- 1	0	1	13	13.0
GARDNER-WEBB	11/10/23	*	23	4	4	1.000	1	- 1	1.000	1	2	.500	- 1	6	7	6.5	4	0	0	3	5	0	10	11.5
OLD DOMINION	11/13/23	*	30	3	7	.429	2	4	.500	3	6	.500	2	2	4	5.7	3	0	2	2	4	1	11	11.3
UNC GREENSBORO	11/17/23	*	29	3	6	.500	1	4	.250	2	2	1.000	2	7	9	6.5	3	0	0	2	2	1	9	10.8
vs Stanford	11/22/23	*	45	3	12	.250	2	5	.400	6	6	1.000	8	9	17	8.6	2	0	2	2	0	2	14	11.4
vs Memphis	11/23/23	*	39	5	10	.500	1	3	.333	2	2	1.000	7	3	10	8.8	4	0	1	3	0	2	13	11.7
vs North Carolina	11/24/23	*	21	0	4	.000	0	- 1	.000	0	0	.000	0	2	2	7.9	3	0	1	3	2	0	0	10.0
DUKE	11/29/23	*	37	6	9	.667	4	7	.571	3	6	.500	0	11	11	8.3	3	0	0	2	2	0	19	11.1
FURMAN	12/04/23	*	27	5	8	.625	2	3	.667	1	1	1.000	0	4	4	7.8	0	0	0	0	2	0	13	11.3
vs Oklahoma	12/09/23	*	15	0	2	.000	0	- 1	.000	0	0	.000	0	1	- 1	7.1	3	0	1	1	0	2	0	10.2
Totals		10	288	33	67	.493	14	31	.452	22	29	.759	21	50	71	7.1	25	0	7	19	17	9	102	10.2

TREVON BRAZILE 2023-24 GAME STATS

								TRE	VON	BRAZ	LE CA	IREE:	STAT	ISTIC	S									
Year	GP	GS	Min	Avg	FG	FGA	Pct	3FG	3FGA	Pct	FT	FTA	Pct	Off	Def	Tot	Avg	PF F0	Ast	TO	Blk	Stl	Pts	Avg
2021-22 (MIZZOU	J) 24	22	507	21.1	57	105	.543	10	31	.323	27	46	.587	28	92	120	5.0	30 0	18	27	46	10	151	6.3
2022-23 (ARK)	* 9	0	243	27.0	37	77	.481	11	29	.379	21	31	.677	9	45	54	6.0	23 1	9	20	11	9	106	11.8
2023-24 (ARK)	10	10	288	28.8	33	67	.493	14	31	.452	22	29	.759	21	50	71	7.1	25 0	7	19	17	9	102	10.2
TOTAL	43	32	1038	24.1	127	249	.510	35	91	.385	70	106	.660	58	187	245	5.7	78 1	34	66	74	19	359	8.3

^{* -} Received a medical redshirt



@elellis3

G • 6-3 • 180 • Grad. Sr. (1) • Durham, N.C. (Quality Education Acad. / Louisville)



The 2023-24 season is his final year of eligibility • Graduated from Louisville (Spring '23) - Sport Management Pursuing a second undergraduate degree from Arkansas in Arts & Sciences Born on Dec. 18, 1999, in Durham, N.C. • Son of Elbert Ellis, Jr. and Tasha McArthur Dad (Elbert) was a six-time All-American track athlete at Pitt. Brothers: Deon McArthur, Mannie Ellis & Jeremiah Ellis

• Scored 843 points in two seasons at Louisville, including 565 last season ... Played two seasons at Tallahassee CC, two at Louisville.

• 2022-23 All-ACC Honorable Mention ... 2021-22 Runner-up for Sixth Man of the Year.

· Two-time JuCo All-American

CAREER DOUBLE-DOUBLES (1)

SENIOR (at UofL) 12/14/22 • WESTERN KENTUCKY 30 pts 10 ast

2023-24 HIGHLIGHTS

- **GWU:** Grabbed a **career-high six rebounds** and scored 13 points.
- ODU: Led Arkansas with 17 points, scoring 15 in the second half on 6-of-8 shooting ... Finished with eight assists and ZERO turnovers.
- UNCG: Scored 19 points, all in the second half, going 7-of-8 at the line.
- MEMPHIS: Led the team with three assists
- DUKE: Led the team with six assists and had zero turnovers ... Played all 20 minutes of the seocnd half and scored all nine of his points in the perios with four of his assists.

1	
	RAZORBACKS
	3
	AP
4	ATTRIBUTE US
	G _{RADUN} C.
	IS' DEDSONAL RESTS

:	111	IS' PERSONAL BESTS
POINT	S	
Season:	19	vs UNC Greensboro (11/17/23)

Career: 33 at Miami (FL) (02/11/23)

FG MADE

Season: 7 vs Old Dominion (11/13/23)

Career: 12 (2x) LAST at Miami (FL) (02/11/23)

FG ATTEMPTED

Season: 11 (2x) LAST vs Old Dominion (11/13/23)

Career: 20 (2x) LAST at Miami (FL) (02/11/23)

3-POINT FG MADE

vs UNC Greensboro (11/17/23) vs North Carolina (02/01/22) Career: 5

3-PT FG ATTEMPTS

Season: 5 vs UNC Greensboro (11/17/23)

Career: 11 (3x) LAST vs Appa State (11/15/22)

FT MADE

vs UNC Greensboro (11/17/23) at NC State (12/22/22) Season: Career: 10 SEC:

FT ATTEMPTED

Season: 8 vs UNC Greensboro (11/17/23)

Career: 11 (2x) LAST at NC State (12/22/22)

REBOUNDS

Season: 6 vs Gardner-Webb (11/10/23)

Career: 6 (3x) LAST vs Gardner-Webb (11/06/23)

SEC:

ASSISTS

Season: vs Old Dominion (11/13/23) vs Western Kentucky (12/14/22) Career: 10

STEALS

LAST vs Old Dominion (11/13/23) at Kentucky (12/31/22) Season: 1(3x)
Career: 4

BLOCKED SHOTS Season: 1 vs Duke (11/29/23)
Career: 1 (3x) LAST at Duke (11/29/23)

MINUTES

Season: 33:50 vs Old Dominion (11/13/23)

Career: 40:00 (4x) LAST at Clemson (01/11/23)

Opponent	Date	GS	Min	FG	FGA	Pct	3FG	3A	Pct	FT	FTA	Pct	0	D	Tot	Avg	PF	F0	A	TO	Blk	Stl	Pts	Avg
ALCORN	11/06/23	*	24	3	6	.500	1	4	.250	1	2	.500	0	0	0	0.0	2	0	4	3	0	1	8	8.0
GARDNER-WEBB	11/10/23	*	33	5	11	.455	1	3	.333	2	2	1.000	0	6	6	3.0	2	0	3	- 1	0	1	13	10.5
OLD DOMINION	11/13/23	*	34	7	11	.636	1	2	.500	2	4	.500	0	3	3	3.0	0	0	8	0	0	1	17	12.7
UNC GREENSBORO	11/17/23	*	30	5	10	.500	2	5	.400	7	8	.875	2	2	4	3.3	4	0	0	4	0	0	19	14.3
vs Stanford	11/22/23		6	0	4	.000	0	1	.000	0	0	.000	0	0	0	2.6	1	0	0	1	0	0	0	11.4
vs Memphis	11/23/23		13	0	3	.000	0	2	.000	0	0	.000	0	- 1	- 1	2.3	0	0	3	2	0	0	0	9.5
vs North Carolina	11/24/23		17	0	3	.000	0	- 1	.000	0	0	.000	0	2	2	2.3	0	0	0	0	1	0	0	8.1
DUKE	11/29/23	*	31	3	9	.333	0	2	.000	3	4	.750	0	3	3	2.4	1	0	6	0	1	0	9	8.3
FURMAN	12/04/23	*	11	1	4	.250	0	- 1	.000	1	2	.500	1	2	3	2.4	0	0	2	2	0	1	3	7.7
vs Oklahoma	12/09/23	*	8	1	4	.250	1	2	.500	2	2	1.000	0	0	0	2.2	0	0	0	2	0	0	5	7.4
Totals		7	207	25	65	.385	6	23	.261	18	24	.750	3	19	22	2.2	10	0	26	15	2	4	74	7.4

EL ELLIS 2023-24 GAME STATS

							EL	ELLE	CAR	EER N	CAA	DIVIS	ION I S	TATE	STICE	5								
Year	GP	GS	Min	Avg	FG	FGA	Pct	3FG	3FGA	Pct	FT	FTA	Pct	0ff	Def	Tot	Avg	PF F0	Ast	TO	Blk	Stl	Pts	Avg
2021-22 (UofL)	32	9	656	20.5	96	242	.397	41	114	.360	45	65	.692	6	55	61	1.9	47 0	51	45	0	12	278	8.7
2022-23 (UofL)	32	32	1150	35.9	189	461	.410	59	185	.319	128	158	.810	10	74	84	2.6	52 0	140	120	2	31	565	17.7
2023-24 (ARK)	10	7	207	20.7	25	65	.385	6	23	.261	18	24	.750	3	19	22	2.2	10 0	26	15	2	4	74	7.4
TOTAL	74	48	2013	27.2	310	768	.404	106	322	.329	191	247	.773	19	148	167	2.3	109 0	217	180	4	47	917	12.4

G • 6-4 • 185 • Sr. (2) || Jacksonville, Ark. (Jacksonville, HS)



@MrDevoBuckets

@devofor3

- 2023-24 2nd Team All-SEC by media and coaches
- 2023 SEC All-Defensive Team selection ... 3x SEC Academic Honor Roll ... Department's Honor Roll (3.0-3.49 GPA)
- THE ONLY RAZORBACK PLAY IN ARKANSAS' BACK-TO-BACK-TO-BACK SWEET 16 RUNS
- Just the ninth Razorback to reach 900+ points, 400+ rebounds, 200+ assists & 100+ steals in his Arkansas career

Including 2023-24, has TWO years of collegiate eligibility Major: Recreation & Sport Management Born on Sept. 24, 2001, in Jacksonville, Ark. The son Terrie Davis and grandson of Yvette Davis

DOUBLE-DOUBLES (2)

		•
JUNIOR		(2)
12/06/22 • UNC GREENSBORO	10 pts	10 reb
01/11/23 • ALABAMA	16 pts	10 reb

• His first 81 career games:

29-of-126 (.230) 2+ 3's made in a Gm: 10x

His last 31 games:

47-of-127 (.370) 2+ 3's made in a Gm: 13x

· Played his first 133 minutes this season (4+ gms) with ZERO turnovers ... only has 11 TO THIS YEAR and ranks 8th in the SEC in minutes (31:04).

2023-24 HIGHLIGHTS

- **ODU:** Scored a season-high 16 points
- UNCG: Had a season-high six rebounds with a team best three assists.
- STANFORD: Played a career-high 45:14 ... Hit two free throws with six seconds left to force the first overtime ... Had a steal late in the first overtime, was fouled and gave Arkansas a 3-point lead with four seconds left ... Led the team with three assists and added six rebounds.
- MEMPHIS: Eclipsed the 1,000-point plateau with a 3-pointer with 1.9 seconds left on the game ... Became the 46th Razorback to reach the milestone ... Finished with 15 points, going 3-of-7 from 3-point range.
- FURMAN: Had a "typical" Devo Davis game ... Was a team-best +15 ... Threatened a triple-double with 7 points, 8 assists (tying career high) and 10 rebounds (tying career high) with ZERO TURNOVERS in 37:37 minutes played.

					.10		7:1		404	, ,	<u> </u>		ш.											
Opponent	Date	GS	Min	FG	FGA	Pct	3FG	3A	Pct	FT	FTA	Pct	0	D	Tot	Avg	PF	F0	A	TO	Blk	StI	Pts	Avg
ALCORN	11/06/23	*	24	2	5	.400	1	3	.333	0	0	.000	2	3	5	5.0	3	0	5	0	0	1	5	5.0
GARDNER-WEBB	11/10/23	*	22	2	8	.250	0	4	.000	0	0	.000	0	5	5	5.0	2	0	2	0	0	1	4	4.5
OLD DOMINION	11/13/23	*	37	6	11	.545	1	4	.250	3	6	.500	2	3	5	5.0	0	0	2	0	0	1	16	8.3
UNC GREENSBORO	11/17/23	*	40	4	11	.364	0	4	.000	2	2	1.000	2	4	6	5.3	1	0	3	0	0	0	10	8.8
vs Stanford	11/22/23	*	45	3	14	.214	1	4	.250	3	6	.500	0	6	6	5.4	4	0	3	5	0	1	10	9.0
vs Memphis	11/23/23	*	38	5	14	.357	3	7	.429	2	2	1.000	0	3	3	5.0	3	0	1	3	0	0	15	10.0
vs North Carolina	11/24/23	*	23	0	0	.000	0	0	.000	0	0	.000	0	1	1	4.4	3	0	0	1	0	0	0	8.6
DUKE	11/29/23	*	22	1	3	.333	0	_ 1	.000	1	2	.500	1	2	3	4.3	0	0	2	2	0	1	3	7.9
FURMAN	12/04/23	*	38	2	5	.400	1	2	.500	2	2	1.000	1	9	10	4.9	4	0	8	0	0	0	7	7.8
vs Oklahoma	12/09/23	*	23	2	6	.333	0	1	.000	0	0	.000	3	1	4	4.8	3	0	0	0	0	1	4	7.4
Totals		10	312	27	77	.351	7	30	.233	13	20	.650	11	37	48	4.8	23	0	26	11	0	6	74	7.4

DAVONTE DAVIS 2023-24 GAME STATS



STS

	1:11	12. LEK2ANYT RE2
POINT	S	
Season:	16	vs Old Dominion (11/13/23)
Career:	26	vs Oklahoma (12/11/21)
SEC:	20	vs Georgia (01/09/21)

FG MADE vs Old Dominion (11/13/23) Season: Career: 9 (3x) LAST vs Kansas (03/18/23) vs Georgia (01/09/21)

EG ATTEMPTED

Season:	14 (2x)	LAST vs Memphis (11/23/23)
Career:	21	vs Oklahoma (12/11/21)
SEC.	18	at I SII (12/28/22)

3-POINT FG MADE

vs Memphis (11/23/23) Season: Career: 4 (4x) LAST at Texas A&M (02/15/23) 4 (3x) LAST at Texas A&M (02/15/23)

3-PT FG ATTEMPTS vs Memphis (11/23/23) Season:

10 (2x) LAST at Texas A&M (02/15/23) Career: 10 (2x) LAST at Texas A&M (02/15/23) FT MADE

3 (2x) Season:

LAST vs Stanford (11/22/23 at Texas A&M (01/08/22) Career: at Texas A&M (01/08/22)

FT ATTEMPTED

SEC:	10	at Texas A&M (01/08/22)
Career:	10	at Texas A&M (01/08/22)
3692011°	0 (ZX)	LAST VS SIGITIOTO (11/22/23)

REBOUNDS Season: 10

vs Furman (12/804/23) Career: 10 (4x) LAST vs Furman (12/04/23) vs Alabama (01/11/23) 10

ASSISTS

vs Furman (12/04/23) Season: Career: 8 (2x) LAST vs Furman (12/04/23) SFC: 7 (2x) LAST at Kentucky (02/07/23)

STEALS

1 (5x) LAST vs Duke (11/29/23) Season: Career: 5 (2x) LAST vs Bradley (12/17/22) vs Auburn (02/08/22)

BLOCKED SHOTS

Season:

Career: 2 vs Colgate (03/19/21) 1 (4x) LAST vs Alabama (01/11/23)

MINUTES

45:14 vs Stanford (11/22/23) 45:14 vs Stanford (11/22/23) 40:00 (2x) LAST at S. Carolina (02/04/23) Season: 45:14 Career: 45:14

								DA	VONT	E DAV	IS CA	REER	STATI	STICS	5										
Year	GP	GS	Min	Avg	FG	FGA	Pct	3FG	3FGA	Pct	FT	FTA	Pct	Off	Def	Tot	Avg	PF	F0	Ast	TO	Blk	Stl	Pts	Avg
2020-21	30	17	716	23.9	109	229	.476	2	13	.154	34	45	.756	36	98	134	4.5	70	0	64	48	5	35	254	8.5
2021-22	37	14	1021	27.6	114	266	.429	20	74	.270	58	82	.707	42	96	138	3.7	95	-1	102	67	0	35	306	8.3
2022-23	35	31	1157	33.1	144	347	.415	47	136	.346	46	64	.719	24	129	153	4.4	91	4	87	72	4	48	381	10.9
2023-24	10	10	312	31.2	27	77	.351	7	30	.233	13	20	.650	11	37	48	4.8	23	0	26	11	0	6	74	7.4
TOTAL	112	72	3206	28.6	394	919	.429	76	253	.300	151	211	.716	113	360	473	4.2	279	5	279	198	9	124	1015	9.1

G • 6-5 • 195 • So. (3) || Morrilton, Ark. (Morrilton HS)



@josephpinion1

Including 2023-24, has THREE years of collegiate eligibility Major: Arts & Sciences Born on Nov. 17, 2003, in Morrilton, Ark. The son of Craig and Gail Pinion

- Made the Department's Honor Roll (3.0-3.49 GPA) for Fall 2022.
- · Set two Razorback records last season:
- ^ Most Free Throw Attempts in a Season without a miss (7-of-7)
- ^ Most Minutes Played in a season without a turnover (148).
- Made his first 11 career free throw attempts (7-of-7 last year and his first four this tear) before missing his first attempt vs Gardner-Webb

2023-24 HIGHLIGHTS

- ALCORN: Had a career-high two steals
- OKLAHOMA: Had a productive five minutes with four points, a rebound, a steal and was +8.

								-11	40.40		٠,٠		41											
Opponent	Date	GS	Min	FG	FGA	Pct	3FG	3A	Pct	FT	FTA	Pct	0	D	Tot	Avg	PF	F0	A	T0	Blk	StI	Pts	Avg
ALCORN	11/06/23		12	1	3	.333	1	2	.500	4	4	1.000	0	1	1	1.0	0	0	0	0	1	2	7	7.0
GARDNER-WEBB	11/10/23		8	2	3	.667	0	0	.000	1	2	.500	0	0	0	0.5	0	0	0	0	1	0	5	6.0
OLD DOMINION	11/13/23		DNP																					
UNC GREENSBORO	11/17/23		3	0	1	.000	0	1	.000	0	0	.000	0	0	0	0.3	0	0	0	0	0	0	0	4.0
vs Stanford	11/22/23		3	0	0	.000	0	0	.000	0	0	.000	0	1	1	0.5	1	0	0	0	0	0	0	3.0
vs Memphis	11/23/23		0	0	0	.000	0	0	.000	0	0	.000	0	0	0	0.4	0	0	0	0	0	0	0	2.4
vs North Carolina	11/24/23		2	0	0	.000	0	0	.000	0	0	.000	0	0	0	0.3	1	0	0	0	0	0	0	2.0
DUKE	11/29/23		DNP																					
FURMAN	12/04/23		DNP																					
vs Oklahoma	12/09/23		5	1	3	.333	0	2	.000	2	3	.667	0	1	1	0.4	2	0	0	1	0	1	4	2.3
Totals		0	33	4	10	.400	1	5	.200	7	9	.778	0	3	3	0.4	4	0	0	1	2	3	16	2.3

JOSEPH PINION 2023-24 GAME STATS



PINION'S PERSONAL BESTS

DΩ	IN	ITS
	-	

vs Alcorn State (11/06/23) Season: Career: 13 (2x) LAST vs Ole Miss (01/21/23) 13 (2x) vs Ole Miss (01/21)

FG MADE

vs Gardner-Webb (11/10/23) Season: vs Ole Miss (01/21/23) Career: vs Ole Miss (01/21/23)

FG ATTEMPTED

Season: 3 (2x) LAST vs Gardner-Webb (11/10/23)
Career: 10 vs Ole Miss (01/21/23) vs Ole Miss (01/21/23) 10

3-POINT FG MADE

vs Alcorn State (11/06/23) Season: 1 Career: 3 (2x) LAST vs Ole Miss (01/21/23)
SEC: 3 (2x) LAST vs Ole Miss (01/21/23)

3-PT FG ATTEMPTS

vs Alcorn State (11/06/23) Season: Career: 6 (2x) LAST vs Ole Miss (01/21/23) 6 (2x) LAAST vs Ole Miss (01/21/23)

FT MADE

vs Alcorn State (11/06/23) Season: Career: 2 (3x) LAST vs Missouri (01/04/23) vs Missouri (01/04/23)

FT ATTEMPTED

vs Alcorn State (11/06/23) Season: LAST vs Missouri (01/04/23) vs Missouri (01/04/23) Career: 2 (3x)

REBOUNDS

LAST vs Oklahoma (12/09/23) Season: 1(3x) Career: 5 vs Ole Miss (01/21/23) vs Ole Miss (01/21/23)

ASSISTS Season:

Career: vs UNC Asheville (12/21/22) SEC: vs Kentucky (03/04/23) STEALS

Season:

vs Alcorn State (11/06/23) Career: 2 vs Alcorn State (11/06/23) LAST vs Kentucky (03/04/23) 1 (4x) **BLOCKED SHOTS**

Season: 1(2x)

LAST vs Gardner-Webb (11/10/23) Career: 1 (3x) LAST vs Gardner-Webb (11/10/23)
SEC: 1 vs Ole Miss (01/21/23)

MINUTES

Season: 12:36 vs Alcorn State (11/06/23)
Career: 27:28 vs Missouri (01/04/23) vs Missouri (01/04/23) 27:28

								JO	SEPH	PINIO	N CA	(रवव)	STATI	STICS	5										
Year	GP	GS	Min	Avg	FG	FGA	Pct	3FG	3FGA	Pct	FT	FTA	Pct	0ff	Def	Tot	Avg	PF	F0	Ast	TO	Blk	Stl	Pts	Avg
2022-23	24	0	144	6.0	21	45	.467	13	32	.406	7	7	1.000	4	11	15	0.6	20	0	3	0	1	6	62	2.6
2023-24	7	0	33	4.7	4	10	.400	1	5	.200	7	9	.778	0	3	3	0.4	4	0	0	1	2	3	16	2.3
TOTAL	33	0	181	5.5	25	57	.439	14	39	.359	14	16	.875	4	15	19	0.6	25	0	3	1	3	9	78	2.4

G • 6-2 • 180 • Fr. (4) || Little Rock, Ark. (Sunrise (Kan.) Christian Academy)



Including 2023-24, has FOUR years of collegiate eligibility
Major: Arts & Sciences
Born on July 2, 2005 in Memphis, Tenn.
Son of Lenard and Shrepre Blocker, Brothers: Landren and Langsten


• The seventh-highest high school prospect Arkansas has been signed by ESPN (#1 overall) ... Was #24 nationally by Rivals

BLOCKER IN THE LAST 5 GAMES: 8.4 ppg • 3.0 rpg • 15-of-24 FG (.625) • 8 assists, 6 TO • 4 Blocked Shots • 8 steals (1.6 avg)

2023-24 HIGHLIGHTS

- STANFORD: Had a breakout game, providing a spark off the bench and offensive rebounding ... Led the team with three teams ... Scored his first collegiate points ... Grabbed two rebonds (both offensive).
- MEMPHIS: Earned his first career start and responded with nine points and season-high three rebounds (all offensive).
- UNC: Drew his second straight start and once again came away with three steals ... Turned in his first double-digit scoring effort with 11 points (5-of-6 FT) ... Had a steal and breakaway dunk to end the first half for a 3-point Razorback lead .. Had two rebounds (both offensive).
- DUKE: Scored nine points, making all three of his field goal attempts ... Added two steals and grabbed his first three defensive rebounds.
- FURMAN: Had season-high in rebounds (5), assists (5) and blocked shots (3) ... Led the team at +11 in the second half and he was 3-of-3 from the field with four assists and two blocked shots.

				LA	YDE	N B	LOCI	(4)	202	3-2	4 G	AME	ST	MS										
Opponent	Date	GS	Min	FG	FGA	Pct	3FG	3A	Pct	FT	FTA	Pct	0	D	Tot	Avg	PF	F0	A	T0	Blk	StI	Pts	Avg
ALCORN	11/06/23		10	0	1	.000	0	1	.000	0	0	.000	0	0	0	0.0	5	1	1	1	0	1	0	0.0
GARDNER-WEBB	11/10/23	D	NP-III																					
OLD DOMINION	11/13/23		2	0	2	.000	0	1	.000	0	0	.000	0	0	0	0.0	0	0	0	0	0	0	0	0.0
UNC GREENSBORO	11/17/23		2	0	0	.000	0	0	.000	0	0	.000	0	0	0	0.0	0	0	0	0	0	0	0	0.0
vs Stanford	11/22/23		16	2	5	.400	0	0	.000	0	0	.000	2	0	2	0.5	1	0	0	0	0	3	4	1.0
vs Memphis	11/23/23	*	27	3	5	.600	0	0	.000	3	4	.750	3	0	3	1.0	4	0	1	0	0	0	9	2.6
vs North Carolina	11/24/23	*	28	3	6	.500	0	0	.000	5	6	.833	2	0	2	1.2	2	0	1	1	- 1	3	11	4.0
DUKE	11/29/23		22	3	3	1.000	0	0	.000	3	5	.600	0	3	3	1.4	3	0	1	4	0	2	9	4.7
FURMAN	12/04/23		24	4	5	.800	0	0	.000	1	4	.250	0	5	5	1.9	4	0	5	1	3	0	9	5.3
vs Oklahoma	12/09/23		18	2	3	.667	0	1	.000	3	4	.750	0	2	2	1.9	2	0	0	1	0	1	7	5.4
Totals		2	149	17	30	.567	0	3	.000	15	23	.652	7	10	17	1.9	21	1	9	8	4	10	49	5.4



BLO	CKER	'S PERSONAL BESTS
POINT	S	
Career:	11	vs North Carolina (11/24/23)
SEC:		
FG MA		= 400 400
Career: SEC:	4	vs Furman (12/04/23)
FG AT	FEMB	·FR
Career:	6	vs North Carolina (11/24/23)
SEC:	0	VS NOI LII Garonna (11/24/23)
3-POII	IT EG	MADE
Career:	10	
SEC:		
3-PT F	G ATT	EMPTS
Career:	1	vs Old Dominion (11/13/23)
SEC:		
FT MA	DE	
Career:	5	vs North Carolina (11/24/23)
SEC:		
FT AT		
Career: SEC:	6	vs North Carolina (11/24/23)
REBOL	INDS	
Career:	5 5	vs Furman (12/04/23)
SEC:	J	VS Fullilali (12/04/23)
ASSIS'	TS	
Career:	5	vs Furman (12/04/23)
SEC:		
STEAL	S	
Career:	3 (2x)	LAST vs North Carolina (11/24/23)
SEC:		
BLOCK		
Career:	3	vs Furman (12/04/23)
SEC:		
MINUT		N
Career: SEC:	28:38	vs North Carolina (11/24/23)

								LAY	DEN	BLOCK	KER C	AREE	R STAT	ISTIC	S									
Year	GP	GS	Min	Avg	FG	FGA	Pct	3FG	3FGA	Pct	FT.	FTA	Pct	0ff	Def	Tot	Avg	PF F0	Ast	TO	Blk	Stl	Pts	Avg
2023-24	9	2	149	16.6	17	30	.567	0	3	.000	15	23	.652	7	10	17	1.9	21 1	9	8	4	10	49	5.4

F • 6-7 • 200 • Grad. Sr. (1) || Columbus, Ga. (Columbus HS / Southern Miss)

Pronounced: Duh-nah-SHAY



@nijayyy

The 2023-24 season is his final year of collegiate eligibility Graduated from Southern Miss (Summer '23) - Liberal Studies Pursuing a second undergraduate degree from Arkansas in Arts & Sciences

Born on May 29, 2000, in Columbus, Miss. • Son of Desi and Denise Harris • Brothers: Devontess & Desi Jr.

- $\cdot \mbox{ Played three years at Southern Miss (82 games with 43 starts) and helped Southern Miss post \\$ a 28-5 record, win the Sun Belt regular-season title and earn an NIT berth in 2023
- · Was at Southwest Mississippi CC as a freshman but only payed two games before suffering an injury ... Only stayed at SW Mississippi for one semester before transferring to Southern Miss, where he took a medical redshirt in 2019-20.

CAREER DOUBLE-DOUBLES (3)

SENIOR (at Southern Miss)		(3)
01/26/23 • ARKANSAS STATE	11 pts	10 reb
02/24/23 • at Texas State	* 14 pts	10 reb
03/04/23 • vs South Alabama	* 18 pts	12 reb

* - Consecutive games

2023-24 HIGHLIGHTS

• ALCORN: Pulled down seven rebounds in 12 minutes played, going 3-of-6 from the line.

				DE	NIJ	AY	IAR	RIS	202	3-24	GA	ME	STA	TS										
Opponent	Date	GS	Min	FG	FGA	Pct	3FG	3A	Pct	FT	FTA	Pct	0	D	Tot	Avg	PF	F0	A	T0	Blk	StI	Pts	Avg
ALCORN	11/06/23		12	- 1	2	.500	0	0	.000	3	6	.500	3	4	7	7.0	- 1	0	2	2	0	0	5	5.0
GARDNER-WEBB	11/10/23		2	0	0	.000	0	0	.000	0	2	.000	0	0	0	3.5	0	0	1	1	0	0	0	2.5
OLD DOMINION	11/13/23		DNP																					
UNC GREENSBORO	11/17/23		DNP																					
vs Stanford	11/22/23		DNP																					
vs Memphis	11/23/23		DNP																					
vs North Carolina	11/24/23		0	0	0	.000	0	0	.000	0	0	.000	0	0	0	2.3	0	0	0	0	0	0	0	1.7
DUKE	11/29/23		DNP																					
FURMAN	12/04/23		DNP																					
vs Oklahoma	12/09/23		DNP																					
Totals		0	14	1	2	.500	0	0	.000	3	8	.375	3	4	7	2.3	1	0	3	3	0	0	5	1.7



HARRIS' PERSONAL BESTS

	_
POINT	S
	-

vs Alcorn State (11/06/23) at Arkansas State (01/23/23) Career: 22

FG MADE

vs Alcorn State (11/06/23) at Arkansas State (01/23/23) Career: 10

FG ATTEMPTED

vs Alcorn State (11/06/23) at Arkansas State (01/23/23) Career: 15

3-POINT FG MADE

Season: --Career: --

3-PT FG ATTEMPTS

Career: 1 (2x) LAST at Liberty (11/18/22)

FT MADE

Season: 3 vs Alcorn State (11/06/23)
Career: 5 (2x) LAST vs UTEP (02/19/22)

FT ATTEMPTED

vs Alcorn State (11/06/23) vs UAB (02/02/22) Season: 6
Career: 7

REBOUNDS

Season: 7 Career: 14 vs Alcorn State (11/06/23) vs Georgia Southern (02/18/23)

ASSISTS

vs Alcorn State (11/06/23) at Rice (02/26/22) Season: Career: 3

STEALS

Career: 3 vs UL Monroe (12/19/20)

BLOCKED SHOTS

Season: -Career: 1 (12x) LAST vs South Alabama (03/04/23)

MINUTES

Season: 11:55 vs Alcorn State (11/06/23)

Career: 37:35 vs South Alabama (03/04/23)

v	a		G	×
c	г	٢		
ა	L	l		

								DEN	IIJAY	HAR	ris ca	REER	STAT	<u>istic</u>	S										
Year	GP	GS	Min	Avg	FG	FGA	Pct	3FG	3FGA	Pct	FT	FTA	Pct	Off	Def	Tot	Avg	PF I	F0	Ast	TO	Blk	Stl	Pts	Avg
2020-21 (USM)	22	8	376	17.1	29	60	.483	0	1	.000	16	26	.615	31	66	97	4.4	25	0	9	21	2	13	74	3.4
2021-22 (USM)	32	13	458	14.3	36	78	.462	0	0	.000	20	34	.588	21	54	75	2.3	45	0	20	32	5	14	92	2.9
2022-23 (USM)	28	22	676	24.1	104	185	.562	0	1	.000	40	59	.678	52	107	159	5.7	33	0	17	44	5	16	248	8.9
2023-24 (ARK)	3	0	14	7.0	1	2	.500	0	0	.000	3	8	.375	3	4	7	3.5	1	0	3	3	0	0	5	2.5
TOTAL	84	43	1524	18.1	170	325	.523	0	1	.000	79	127	.622	107	231	338	4.0	104	0	49	100	12	43	419	5.0

F • 6-8 • 210 • Grad. Sr. (1) || Memphis, Tenn. (Wooddale HS / Memphis)

@chandlerlawson0

@chandlerlawson

2023-24 is his final year of collegiate eligibility • Graduated from Memphis (2023) - Interdisciplinary Studies Pursuing a second undergraduate degree from Arkansas in Arts & Sciences Born on Oct. 3, 2000, in Memphis, Tenn. • Son of Keelon & Dedra Lawson Brothers: K.J. (Memphis, Kansas, Tulane), Deric (Memphis, Kansas) & Jonathan (Memphis, Creighton). Sisters: Kristian & Daiyanas

- A four-time high school champion and has played in three NCAA Tournaments
- Played his first two seasons at Oregon before returning home to pay for the Memphis Tigers ... Has played 111 career games with 44 starts and scored 483 points with 398 rebounds.

CAREER DOUBLE-DOUBLES (1)

FRESHMAN (at Oregon)		(1)
01/18/20 • at Washington	16 pts	12 reb

N THE RANKINGS SEC NCAA 44th Blocked Shots 16 4th Blocks/gm 1.78 6th 63rd

· His 6 blocked shots vs Duke are the most by an SEC player this season

DID YOU KNOW:


- His 5 blocked shots vs Stanford are T-2nd for
- most by an SEC player this season
- · Arkansas is 5-1 with "CLaw" starting

2023-24 HIGHLIGHTS

- STANFORD: Had a career high in rebounds (13) and had a then career-high blocked shots (5) ... In the second half, had eight rebounds and four blocked shots ... Added nine points.
- MEMPHIS: Tied his season high with five points versus his former team.
- UNC: Led the team with two assists.
- DUKE: Was outstanding facing All-American Kyle Filipowski with a career-high six blocked shots ... Had seven points and eight rebounds.
- FURMAN: Had a career-high 19 points (8-of-10 FG; 1-of-2 3PT) with three blocked shots.

				411	1111			\sim			_	7.111			_									
Opponent	Date	GS	Min	FG	FGA	Pct	3FG	3A	Pct	FT	FTA	Pct	0	D	Tot	Avg	PF	F0	A	TO	Blk	Stl	Pts	Avg
ALCORN	11/06/23	*	7	0	0	.000	0	0	.000	2	2	1.000	1	- 1	2	2.0	0	0	0	1	0	1	2	2.0
GARDNER-WEBB	11/10/23	*	10	2	2	1.000	1	- 1	1.000	0	0	.000	1	2	3	2.5	4	0	0	0	0	- 1	5	3.5
OLD DOMINION	11/13/23	*	7	1	1	1.000	0	0	.000	0	0	.000	0	2	2	2.3	1	0	0	1	1	0	2	3.0
UNC GREENSBORO	11/17/23		10	0	0	.000	0	0	.000	0	0	.000	0	- 1	1	2.0	3	0	0	1	1	0	0	2.3
vs Stanford	11/22/23		36	4	7	.571	0	0	.000	1	2	.500	5	8	13	4.2	4	0	0	0	5	0	9	3.6
vs Memphis	11/23/23		10	2	4	.500	0	0	.000	1	2	.500	1	2	3	4.0	2	0	0	0	0	0	5	3.8
vs North Carolina	11/24/23		19	2	5	.400	0	- 1	.000	0	1	.000	1	2	3	3.9	3	0	2	1	0	0	4	3.9
DUKE	11/29/23	*	29	3	8	.375	0	0	.000	1	2	.500	3	5	8	4.4	4	0	1	1	6	1	7	4.3
FURMAN	12/04/23	*	18	8	10	.800	1	2	.500	2	2	1.000	1	2	3	4.2	1	0	1	1	3	1	19	5.9
vs Oklahoma	12/09/23	*	9	0	1	.000	0	0	.000	0	0	.000	0	0	0	3.8	1	0	0	0	1	1	0	5.3
Totals		6	155	22	38	.579	2	4	.500	7	11	.636	13	25	38	3.8	23	0	4	6	17	5	53	5.3

CHANDLER LAWSON 2023-24 GAME STATS



LAW	SON'S	PERSONA	L BESTS

POINT	S	
Season:	19	vs Furman (12/04/23)
Career:	19	vs Furman (12/04/23)
050		

FG MADE

Season: 8 vs Furman (12/04/23)

Career: 10 (2x) LAST vs Richmond (11/22/22)

FG ATTEMPTED

vs Furman (12/04/23) vs Washington (01/18/20) Season: 10 Career: 12

3-POINT FG MADE

Season: 1(2x)
Career: 3 LAST vs Furman (12/04/23) vs Houston (03/05/23)

3-PT FG ATTEMPTS vs Furman (12/04/23) vs Houston (03/05/23) Season: 2x Career: 3

FT MADE vs Alcorn State (11/06/23) vs Colorado (02/18/21) Season: Career: 5

FT ATTEMPTED LAST vs Furman (12/04/23) vs Colorado (02/18/21) Season: 2 (5x)
Career: 7

REBOUNDS Season: 13 Career: 13 SEC: vs Stanford (11/22/23) vs Stanford (11/22/23)

ASSISTS

vs North Carolina (11/24/23) LAST vs Washington (02/06/21) Season: Career: 5 (3)

STEALS

LAST vs Furman (12/04/23) LAST vs UCF (02/16/22) Season: 1(4x)
Career: 3

BLOCKED SHOTS

Season: 6
Career: 6 vs Duke (11/29/23) vs Duke (11/29/23)

MINUTES

vs Stanford (11/22/23) vs Southern Cal (01/23/20) Season: 35:55 Career: 44:51

								CHAI	IDLE	R LAW	<u>son c</u>	/ARI = 1	R STA	TIST	CS										
Year	GP	GS	Min	Avg	FG	FGA	Pct	3FG	3FGA	Pct	FT	FTA	Pct	0ff	Def	Tot	Avg	PF F	0	Ast	TO	Blk	Stl	Pts	Avg
2019-20 (ORE)	31	12	604	19.5	56	108	.519	1	1	1.000	26	40	.650	40	81	121	3.9	56	0	41	25	14	21	139	4.5
2020-21 (ORE)	28	8	507	18.1	50	98	.510	4	11	.364	18	36	.500	25	58	83	3.0	45	1	22	22	12	14	122	4.4
2021-22 (UM)	17	0	140	8.2	9	19	.474	0	2	.000	9	19	.474	8	29	37	2.2	12	0	8	7	9	7	27	1.6
2022-23 (UM)	35	24	683	19.5	68	120	.567	7	14	.500	32	52	.615	47	110	157	4.5	77	0	27	34	19	25	175	5.0
2023-24 (ARK)	10	6	155	15.5	22	38	.579	2	4	.500	7	11	.636	13	25	38	3.8	23	0	4	6	17	5	53	5.3
TOTAL	121	50	2089	17.3	205	383	.535	14	32	.438	92	158	.582	133	303	436	3.6	213	1	102	94	71	72	516	4.3

F • 6-11 • 200 • Fr. (4) || Dakar, Sengal (Accelerated Schools (Denver)



X @thebayefall21

Including 2023-24, has FOUR years of collegiate eligibility • Major: Arts & Sciences Born on Dec. 27, 2003 in Guidiawaye, Senegal Son of Malle Fall and Awa Ly • Brother. Take. Sister: Ndey. Speaks French, Wolof, English, Spanish, German & dialects Jola-Fonyi, Mandinka, Mandjak, Pulaar, Serer & Soninke

· 2023 McDonald's All-American ... Selected to play in the 2023 Nike Hoop Summit ... Played in the Grind Session All-Star Game

2023-24 HIGHLIGHTS

@3a4e_4all

- ALCORN: Had two blocked shots and two steals and added four rebounds
- GWU: Added two more blocked shots and four more rebounds, adding one steal
- UNC: Provided some energy off the bench int he first half with a rebound and a blocked shot ... Was +4 in his 3:03 played.

				BA	YE E	ALL	20	23-2	4 G/	AM E	ST	\TS											
Opponent	Date	GS Min	FG	FGA	Pct	3FG	3A	Pct	FT	FTA	Pct	0	D	Tot	Avg	PF	F0	A	TO	Blk	StI	Pts	Avg
ALCORN	11/06/23	9	1	2	.500	0	0	.000	2	6	.333	1	3	4	4.0	5	1	0	2	2	2	4	4.0
GARDNER-WEBB	11/10/23	10	0	0	.000	0	0	.000	0	2	.000	1	3	4	4.0	3	0	0	2	2	1	0	2.0
OLD DOMINION	11/13/23	DNP																					
UNC GREENSBORO	11/17/23	DNP																					
vs Stanford	11/22/23	DNP																					
vs Memphis	11/23/23	DNP																					
vs North Carolina	11/24/23	3	0	0	.000	0	0	.000	0	0	.000	0	1	1	3.0	0	0	0	0	1	0	0	1.3
DUKE	11/29/23	1	0	0	.000	0	0	.000	0	0	.000	1	0	1	2.5	0	0	0	0	0	0	0	1.0
FURMAN	12/04/23	DNP																					
vs Oklahoma	12/09/23	DNP																					
Totals		0 23	1	2	.500	0	0	.000	2	8	.250	3	7	10	2.5	8	1	0	4	5	3	4	1.0



-	ALL'S	PERSONAL BESTS
POINT	S	
Career:	4	vs Alcorn State (11/06/23)
SEC:		
FG MA	DE	
Career:	1	vs Alcorn State (11/06/23)
SEC:		
FG AT	TEMPT	FED
Career:	2	vs Alcorn State (11/06/23)
SEC:		
3-POII	NT FG	MADE
Career:		
SEC:		
3-PT I	FG ATT	TEMPTS
Career:		
SEC:		
FT MA	DE	
Career:	2	vs Alcorn State (11/06/23)
SEC:		
FT AT	TEMPT	FED
Career:	6	vs Alcorn State (11/06/23)
SEC:		
REBOU	JNDS	
Career:	4 (2x)	LAST vs Gardner-Webb (11/10/23)
SEC:		
ASSIS	TS	
Career:		
SEC:		
STEAL	.s	
Career:	2	vs Alcorn State (11/06/23)
SEC:		
BLOCE	(ED SI	
Career:	2 (2x)	LAST vs Gardner-Webb (11/10/23)
SEC:		
MINUT	ES	
_	9:35	vs Gardner-Webb (11/10/23)
Career:	9:33	42 Cal alici - Menn (11/10/23)
Career: SEC:	9:33	VS Gardiler-Menn (11/10/23)

F • 6-10 • 220 • 5th Yr Sr. (1) || Phoenix, Ariz. (Mountain Pointe HS / Arizona State)



@jalengrahamm

- Second team All-PAC 12 as a junior at Arizona State (2021-22).
- Joined the Razorback program for 2022-23 after playing three seasons at Arizona State
- Played in 31 games for the Razorbacks in 2022-23 and scored 161 points, making 74-of-113 field goals ... His season FG% of .655 (74-of-113) ranks 7th on the school's single-season list

2023-24 HIGHLIGHTS

Opponent ALCORN

GARDNER-WEBB

UNC GREENSBORO

vs Stanford

vs Memphis vs North Carolina

vs Oklahoma

FURMAN

Date 11/06/23

11/10/23 11/13/23

11/17/23

11/22/23 11/23/23

11/24/23

11/29/23 12/04/23

12/09/23

GS Min FG FGA

14

DNP-Inj

DNP-Inj DNP-Inj

DNP-Inj

- ALCORN: Led the team with eight rebounds (six defensive) in 13:58 played ... Only led the team in rebounding twice in 2022-23.
- OKLAHOMA: Had a strong showing with 8 points (4-of-5 FG) with five rebounds, two assists and two blocked shots.

JALEN GRAHAM 2023-24 GAME STATS

Pct .000

.000

.000 .000

.000

FT FTA

3A

Pct | 3FG

667

.000 .333

.800

Pct .000 .000

0 D Tot Avg | 8 8.0

PF FO

The 2023-24 season is his final year of collegiate eligibility
Major: Sociology
Born on April 4, 2001, in Le Grande, Ore.
The con Sucie Craham Prother: Dovin Twin Sister: Jonah

CAREER DOUBLE-DOUBLES (4) SOPHOMORE (at ASU) 01/25/21 • at Arizona State 14 pts 14 pts 11 reb 02/14/21 • at Oregon State 11 reb

11 pts 12 reb

JUNIOR (at ASU)		(1)
02/05/22 • UCLA	16 pts	10 reb

02/27/21 • WASHINGTON STATE



GRAHAM'S PERSONAL BESTS

PO	П	N	T	S	

LAST vs Oklahoma (12/09/23) vs Florida (02/18/23) Season: 8 (2x) Career: 26 vs Florida (02/18/23)

FG MADE

Avg 8.0

LAST vs Oklahoma (12/09/23) Season: 4 (2x) vs Florida (02/18/23) Career: 12

FG ATTEMPTED Season:

vs Alcorn State (11/06/23) Career: 15 vs Florida (02/18/23) vs Florida (02/18/23)

3-POINT FG MADE Season:

Career: 1 vs Oregon (02/17/22)

3-PT FG ATTEMPTS Season:

Career: 2 (2x) last vs Oregon (02/17/22) LAST vs Florida (02/18/23) FT MADE

Season:

Career: 6 (2x) last vs Stanford (03/05/22)

vs Florida (02/18/23) FT ATTEMPTED vs Alcorn State (11/06/23) last vs Stanford (03/05/22) at Auburn (01/07/23) Career: 8 (2x)

Season:

REBOUNDS

vs Alcorn State (11/06/23) Season:

vs Washington State (02/27/21) vs Florida (02/18/23) Career: 12

ASSISTS Season:

vs Oklahoma (12/09/23) Career: vs UCLA (02/05/22) vs Georgia (02/21/23) STEALS

Season: Career: 3 (3x)

at Kentucky (02/07/23 **BLOCKED SHOTS**

last at Southern Cal (01/24/22)

vs Oklahoma (12/09/23) Season: Career: 5 vs Colorado (11/08/19) at Alabama (02/25/23)

MINUTES

Season: 16:08 vs Oklahoma (12/09/23) Career: 39:36 vs UCLA (02051/22) 26:59 vs Florida (02/18/23)

								JA	LEN (RAHA	M CA	REER	STATI	STIC	5										
Year	GP	GS	Min	Avg	FG	FGA	Pct	3FG	3FGA	Pct	FT	FTA	Pct	0ff	Def	Tot	Avg	PF	FO	Ast	TO	Blk	Stl	Pts	Avg
2019-20 (ASU)	28	2	304	10.9	42	61	.689	0	0	.000	5	14	.357	34	43	77	2.8	49	0	11	21	29	6	89	3.2
2020-21 (ASU)	21	19	512	24.4	72	131	.550	0	1	.000	26	45	.578	37	69	106	5.0	68	4	9	27	34	9	170	8.1
2021-22 (ASU)	29	22	682	23.5	124	255	.486	1	18	.056	38	72	.528	35	97	132	4.6	85	2	50	52	27	23	287	9.9
2022-23 (ARK)	31	0	290	9.4	74	113	.655	0	3	.000	13	35	.371	23	47	70	2.3	38	0	14	35	14	12	161	5.2
2023-24 (ARK)	6	0	55	9.2	12	21	.571	0	0	.000	0	3	.000	7	12	19	3.2	7	0	2	0	3	1	24	4.0
TOTAL	115	43	1843	16.0	279	581	.480	1	22	.045	82	169	.485	136	268	404	3.5	247	6	86	135	107	51	641	5.6

THE BASKETBALL HALL OF FAME



Including 2023-24, has THREE years of collegiate eligibility Born on Sept. 30, 2001, in Nassau Bay, Texas • Son of Truitt and Vertresa Mark @tramonmark Brother: Ivery. Sister: Chloe

- •1 OF 20 ON THE JERRY WEST SHOOTING GUARD OF THE YEAR WATCH LIST
- NAMED TO THE FIVE-MAN BATTLE 4 ATLANTIS ALL-TOURNAMENT TEAM
- Played 76 games with 41 starts in two-plus seasons at Houston, seeing action in just seven games in 2021-22 due to a season-ending shoulder injury
- Played in all 32 games as a freshman, averaging 7.8 points and 3.0 rebounds, as the Cougars reached the NCAA Final Four
- · Last season, he started all 31 games and averaged 10.1 points and 4.9 rebounds as the top-seeded Cougars reached the NCAA Sweet 16 ... In fact, he scored a career-high 26 points versus Auburn to put Houston in the Sweet 16
- Was injured in the final minutes of the North Carolina game (after he had scored 34 points) ... Missed the Duke game but returned for the Furman game.

IN THE RANKINGS		SEC	NCAA	
Points Scored	144	10th		Despite missing one game
FG Made	52	8th		Despite missing one game
Points/gm	16.0	11th	202nd	
FG%	.542	6th	99th	
FT Att	42	13th		Despite missing one game

2023-24 HIGHLIGHTS

- ALCORN: Made a career-high four 3-pointers (4-of-6) with three assists and a season high 6 boards
- UNCG: Scored a season-best 21 points ... Tied his career-high with nine FG made and played a career-high 37:53.
- BATTLE 4 ATLANTIS: NAMED TO THE FIVE-MAN ALL-TOURNAMENT TEAM ... STANFORD: Just missed his career high with a teambest 25 points ... Made (12) and attempted (15) career highs at the free throw line ... Scored 19 of his 25 points in the second half and the overtimes ... Made a 3-pointer with 2:06 left in regulation to tie the game at 54 ... His layup with 19 seconds left proved to be the game winner ... Played a career-high 41:08 ... UNC: Scored a career-high 34 points, making a career-high 13 FG (13-of-17) and tied career-high with 4 3's made (4-of-6) ... Scored 20 in the first half, going 8-of-8 from the field (2-of-2 3PT) ... Also led the team with five rebounds.
- FURMAN: After missing the Duke game, came off the bench to play 26:27 ... Scored seven points with two assists and two steals.

				T	RAI	MON	MAR		2023	-24	GA	ME S	17.	TS										
Opponent	Date	GS	Min	FG	FGA	Pct	3FG	3A	Pct	FT	FTA	Pct	0	D	Tot	Avg	PF	F0	A	TO	Blk	Stl	Pts	Avg
ALCORN	11/06/23	*	21	6	8	.750	4	6	.667	0	0	.000	0	- 1	- 1	1.0	0	0	3	- 1	0	1	16	16.0
GARDNER-WEBB	11/10/23	*	27	6	12	.500	0	2	.000	2	4	.500	0	3	3	2.0	2	0	2	1	- 1	0	14	15.0
OLD DOMINION	11/13/23	*	21	2	7	.286	1	3	.333	2	2	1.000	0	6	6	3.3	4	0	1	0	0	0	7	12.3
UNC GREENSBORO	11/17/23	*	38	9	15	.600	0	2	.000	3	5	.600	0	2	2	3.0	3	0	1	2	0	3	21	14.5
vs Stanford	11/22/23	*	41	6	15	.400	1	4	.250	12	15	.800	0	1	1	2.6	4	0	1	1	0	1	25	16.6
vs Memphis	11/23/23	*	26	4	9	.444	0	2	.000	4	5	.800	0	1	1	2.3	3	0	0	- 1	0	1	12	15.8
vs North Carolina	11/24/23	*	33	13	17	.765	4	6	.667	4	7	.571	0	5	5	2.7	3	0	0	- 1	- 1	0	34	18.4
DUKE	11/29/23	D	NP-Inj																					
FURMAN	12/04/23		26	3	6	.500	0	2	.000	1	2	.500	0	3	3	2.8	3	0	2	4	- 1	2	7	17.0
vs Oklahoma	12/09/23	*	33	3	7	.429	0	2	.000	2	2	1.000	0	2	2	2.7	3	0	2	1	0	0	8	16.0
Totale		Q	266	52	06	5/12	10	20	2/15	30	12	71/	n	24	24	27	25	n	12	12	2	Ω	1///	16 N



M	ARK	'S PERSONAL BESTS
POINT	S	
Season:	34	vs North Carolina (11/24/23)
Career:	34	vs North Carolina (11/24/23)
SEC:		
FG MA	DE	
Season:	13	vs North Carolina (11/24/23)
Career:	13	vs North Carolina (11/24/23)
SEC:		

FG ATTEMPTED Season: 17 vs North Carolina (11/24/23)

Career: 17 (3x) LAST vs North Carolina (11/24/23)

Season: 4 (2x) LAST vs North Carolina (11/24/23)

Career: 4 (2x) LAST vs North Carolina (11/24/23) 3-PT FG ATTEMPTS

6 (2x) LAST vs North Carolina (11/24/23) 8 vs South Carolina (12/05/20) Career: 8

FT MADE vs Stanford (11/22/23 Career: 12 vs Stanford (11/23/23)

FT ATTEMPTED

vs Stanford (11/22/23) vs Stanford (11/22/23) Season: 15 Career: 15

REBOUNDS

Season: 6 vs Old Dominion 11/13/23
Career: 9 (4x) LAST vs Auburn (03/18/23)

ASSISTS

vs Alcorn State (11/06/23) vs Cincinnati (03/14/21) Season: Career: 7

STEALS

vs UNC Greensboro (11/17/23) vs Tulane (02/22/23) Career: 4

BLOCKED SHOTS

Season: 1(2x) LAST vs North Carolina (11/24/23)
Career: 2 (3x) LAST vs Tulsa (02/08/23)

MINUTES

Season: 41:08 vs Stanford (11/22/23)

Career: 41:08 vs Stanford (11/22/23)

								TR	<u>AMO</u>	N MAR	K CAL	REER	STATE	STICS	5										
Year	GP	GS	Min	Avg	FG	FGA	Pct	3FG	3FGA	Pct	FT	FTA	Pct	0ff	Def	Tot	Avg	PF	F0	Ast	TO	Blk	Stl	Pts	Avg
2020-21 (UH)	32	4	642	20.1	85	224	.379	19	73	.260	62	81	.765	24	71	95	3.0	55	1	55	37	5	30	251	7.8
2021-22 (UH) *	7	0	143	20.4	25	55	.455	5	18	.278	16	17	.941	3	14	17	2.4	17	0	17	10	2	10	71	10.1
2022-23 (UH)	37	37	1088	29.4	128	328	.390	29	119	.328	80	102	.784	47	134	181	4.9	71	1	67	45	15	39	375	10.1
2023-24 (ARK)	9	8	266	29.6	52	96	.542	10	29	.345	30	42	.714	0	24	24	2.7	25	0	12	12	3	8	144	16.0
TOTAL	85	49	2139	25.2	290	703	.413	63	239	.264	188	242	.777	74	243	317	3.7	168	2	151	104	25	87	831	9.8

F/C • 6-10 • 240 • 5th Yr Sr. (1) || Washington, D.C. (Woodrow Wilson HS / Rhode Island)



@thats khi


The 2023-24 season is his final year of collegiate eligibility Born on Jan. 31, 2000, in Washington, D.C. Son of Maria Mitchell • Has a twin brother (Makhel) that plays at Little Rock

- Joined the Razorback squad with his twin Makhel for 2022-23 after they played two seasons at Rhode Island and one at Maryland ... Makhel now plays at Little Rock ... Makhi Is the older of the
- · His season FG% of .662 (104-of-157) in 2022-23 ranks fourth on the Razorback single-season list ... Was 1 of 4 Hogs to play all 36 games in 2022-23 ... Started 31 games
- · Ranks 12th in the SEC with 11 blocked shots ... Is 9-of-11 from the field the last three games

2023-24 HIGHLIGHTS

- GWU: In 17 minutes, was a team-best +23 ... Had five points, five rebounds, two assists and four blocked shots.
- ODU: Played what Coach Muss said was his best all-around game at Arkansas ... Had a double-double (15 points and 10 rebounds) and was 6-of-7 from the field ... Mitchell's 15 points tied his best point production as a Razorback and it was his 11th career double-double and 15th career game with double-digit rebounds.
- DUKE: Led the team with a +12, making all three of his shots to scored six points ... Added three rebounds, an assist and a steal.
- OKLAHOMA: Led the team with six rebounds and three blocked shots while adding nine points (making a season-high 5-of-6 at the line), two steals and two assists.

CAREER DOUBLE-DO	JBLES	i (11)
SOPHOMORE (at URI)		(1)
12/02/20 • SETON HALL	11 pts	11 reb
JUNIOR (at URI)		(7)
11/12/21 • BRYANT	11 pts	18 reb
11/27//21 • GEORGIA STATE	10 pts	12 reb
12/13/21 • at Milwaukee	16 pts	10 reb
01/28/2 • at Dayton	12 pts	11 reb
02/05/22 • UMASS	13 pts	13 reb
02/12/22 • DAVIDSON	16 pts	11 reb
02/19/2 • at George Washington	13 pts	10 reb
SENIOR (at ARK)		(2)
12/06/22 • UNC GREENSBORO	13 pts	14 reb
02/18/23 • FLORIDA	10 pts	10 reb
5th-YR SENIOR (at ARK)		(1)
11/13/23 • OLD DOMINION	15 pts	11 reb



				M	AKHI M	IIT(911	= 11	202	3-24	I G	AME	STA	TS										
Opponent	Date	GS	Min	FG	FGA Pc	t 3	3FG	3A	Pct	FT	FTA	Pct	0	D	Tot	Avg	PF	F0	A	TO	Blk	StI	Pts	Avg
ALCORN	11/06/23		4	0	0 .00)	0	0	.000	0	0	.000	0	0	0	0.0	1	0	0	0	0	0	0	0.0
GARDNER-WEBB	11/10/23		17	1	2 .50)	0	0	.000	3	4	.750	1	4	5	2.5	1	0	2	- 1	4	0	5	2.5
OLD DOMINION	11/13/23		30	6	7 .85	7	0	0	.000	3	5	.600	3	7	10	5.0	1	0	1	0	1	0	15	6.7
UNC GREENSBORO	11/17/23		8	1	1 1.00)	0	0	.000	0	0	.000	0	0	0	3.8	4	0	- 1	2	1	0	2	5.5
vs Stanford	11/22/23	*	17	3	7 .42	9	0	0	.000	0	0	.000	2	1	3	3.6	0	0	0	1	0	1	6	5.6
vs Memphis	11/23/23	*	17	2	2 1.00)	0	0	.000	0	1	.000	0	2	2	3.3	4	0	1	2	2	0	4	5.3
vs North Carolina	11/24/23	*	11	2	5 .40)	0	0	.000	1	1	1.000	0	- 1	- 1	3.0	5	1	0	- 1	0	0	5	5.3
DUKE	11/29/23		10	3	3 1.00)	0	0	.000	0	0	.000	0	3	3	3.0	4	0	1	0	0	1	6	5.4
FURMAN	12/04/23		12	4	5 .80)	0	0	.000	0	0	.000	1	- 1	2	2.9	1	0	- 1	3	0	1	8	5.7
vs Oklahoma	12/09/23		27	2	3 .66		0	0	.000	5	6	.833	1	5	6	3.2	1	0	2	0	3	2	9	6.0
<u>Totals</u>		3	153	24	35 .68	<u> </u>	0	0	.000	12	17	.706	8	24	32	3.2	22	1	9	10	11	5	60	6.0

MAKHI'S PERSONAL BESTS POINTS vs Old Dominion (11/13/23) vs American Int'l (01/02/22) Season: at Vanderbilt (01/14/23) FG MADE vs Old Dominion (11/13/23) Season: last Am International (01/02/22) at Vanderbilt (01/14/23) Career: 7 (2x) FG ATTEMPTED vs Old Dominion (11/13/23) Season: Career: 12 at VCU (02/08/22) 3-POINT FG MADE Season: Career: 1 (8x) LAST at Vanderbilt (01/14/23) at Vanderbilt (01/14/23) 3-PT FG ATTEMPTS Season: **at Saint Joseph's (03/05/22)** at Vanderbilt (01/14/23) Career: FT MADE Season: vs George Mason (11/22/19) at Missouri (01/18/23) Career: FT ATTEMPTED vs Oklahoma (12/09/23) REBOUNDS vs Old Dominion (11/13/23) vs Bryant (11/21/21) at LSU (12/28/22) Season: Career: ASSISTS Season: LAST vs Oklahoma (12/09/23) Career: 8 at UMass (01/15/22) vs Georgia (02/21/23) STEALS Season: 2 vs Oklahoma (12/09/23) Career: 3 (5x) LAST vs UNCA (12/21/22) LAST vs Texas A&M (01/31/23) BLOCKED SHOTS vs Gardner-Webb (11/10/23) Season: **Career: 6** SEC: 3 (3x) vs Saint Louis (03/03/22) LAST vs Texas A&M (01/31/23) MINUTES

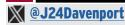
vs Old Dominion (11/13/23) Career: 30:39 at Geo Washington (02/19/22) at LSU (12/28/22)

Season: 29:25

35:53

								MA	KHI N	HITCHE	LL CA	Reer	R STAT	ISTIC	S										
Year	GP	GS	Min	Avg	FG	FGA	Pct	3FG	3FGA	Pct	FT	FTA	Pct	Off	Def	Tot	Avg	PF	FO I	Ast	TO	Blk	Stl	Pts	Avg
2019-20 (MD)	12	6	111	9.2	12	34	.353	0	0	.000	12	22	.545	10	29	39	3.3	19	0	2	8	8	2	36	3.0
2020-21 (URI)	7	2	112	16.1	12	26	.462	0	0	.000	17	28	.607	6	28	34	4.9	22	1	2	10	4	4	41	5.9
2021-22 (URI)	31	27	749	24.1	121	232	.522	7	23	.304	59	113	.522	50	175	225	7.3	91	2	48	87	43	30	308	9.9
2022-23 (ARK)	36	31	727	20.2	104	157	.662	1	1	1.000	43	66	.652	58	134	192	5.3	97	7	39	33	49	31	252	7.0
2023-24 (ARK)	10	3	153	15.3	24	35	.686	0	0	.000	12	17	.706	8	24	32	3.2	22	1	9	10	11	5	60	6.0
TOTAL	96	69	1852	19.3	273	484	.564	8	24	.333	143	246	.581	132	390	522	5.4	251	11	100	148	115	72	697	7.3

G • 6-6 • 215 • Grad Sr. (1) || Cincinnati, Ohio (Hargrave Military (Va.) Acad. / Cincinnati)



2023-24 is his final year of collegiate eligibility • Graduated from Cincinnati (2023) - Interdisciplinary Studies Pursuing a second undergraduate degree from Arkansas in Arts & Sciences
Born on Sept. 24, 1999, in Cincinnati, Ohio • Son of the late Darren Davenport and Sheila Davenport Brothers: Michael & Joshua. Sisters: Gabrielle, Naomi & Deborah.

@jaydav2x

2023-24 HIGHLIGHTS

- Comes to Arkansas after playing four seasons at Cincinnati ... For his career, he played 109 games with 61 starts and averaged 9.7 points (1,060 total) and 4.2 rebounds while shooting 34.7% (205-590) from 3-point range and 78.4% (145-185) from the free throw line
- · Comes from a basketball family with mother Sheila (Morehead State), father Darren (Alcorn State), brother Michael (St. Deborah (Northwest Florida, current) playing college basketball

• DUKE: Drew the start and scored six points thanks to a pair of 3-pointers late in the first half

... The second coming with 24 second left to give Arkansas a one-point lead. • OKLAHOMA: Scored a season-high 12 points, making two 3's and four FT.

CAREER DOUBLE-DOUBLES (4)

01/07/21 • at SMU	18 pts	10 reb
JUNIOR (at Cincy) 01/01/22 • TULANE 02/15/22 • MEMPHIS 02/23/22 • at UCF	19 pts 20 pts 150 pts	(3) 10 reb 11 reb 12 reb



			J	-11-	MIA	H DA	EW.	IPO	RT 2	028	-24	GAI	JE S	17	TS									
Opponent	Date	GS	Min	FG	FGA	Pct	3FG	3A	Pct	FT	FTA	Pct	0	D	Tot	Avg	PF	F0	A	T0	Blk	Stl	Pts	Avg
ALCORN	11/06/23		19	1	6	.167	1	6	.167	0	0	.000	2	1	3	3.0	1	0	3	0	1	0	3	3.0
GARDNER-WEBB	11/10/23		12	1	5	.200	1	3	.333	2	2	1.000	1	2	3	3.0	0	0	0	1	1	0	5	4.0
OLD DOMINION	11/13/23		13	1	4	.250	1	2	.500	0	0	.000	0	-1	- 1	2.3	0	0	0	0	0	0	3	3.7
UNC GREENSBORO	11/17/23	*	6	0	1	.000	0	1	.000	0	0	.000	0	0	0	1.8	1	0	0	0	2	0	0	2.8
vs Stanford	11/22/23	*	10	0	1	.000	0	1	.000	0	0	.000	0	0	0	1.4	1	0	0	1	0	0	0	2.2
vs Memphis	11/23/23	DN	IP-Inj																					
vs North Carolina	11/24/23		25	3	8	.375	1	5	.200	2	2	1.000	0	1	1	1.3	3	0	1	2	0	1	9	3.3
DUKE	11/29/23	*	15	2	4	.500	2	4	.500	0	0	.000	0	0	0	1.1	0	0	1	0	1	0	6	3.7
FURMAN	12/04/23	*	11	2	4	.500	0	2	.000	0	0	.000	0	0	0	1.0	1	0	1	0	1	1	4	3.8
vs Oklahoma	12/09/23		18	3	6	.500	2	5	.400	4	6	.667	0	1	- 1	1.0	1	0	0	1	0	1	12	4.7

DAVENPORT'S PERSONAL BESTS

4.14		_
POINT	S	
eacon.	12	

vs Oklahoma (12/09/23) vs Tulane (02/26/21) Career: 27

LAST vs Oklahoma (12/09/23) vs Tulane (02/26/21) Season: 3 (2x) Career: 10

FG ATTEMPTED

Season: 8 vs North Carolina (11/24/23)

Career: 16 (2x) LAST vs East Carolina (02/26/21)

3-POINT FG MADE

Season: 2 (3x) LAST vs Oklahoma (12/09/23)
Career: 7 (2x) LAST vs Tulsa (01/20/22)

3-PT FG ATTEMPTS

Season: 6 vs Alcorn State (11/06/23)
Career: 11 (2x) LAST vs Houston (03/11/22)

FT MADE

Season: 4 vs Oklahoma (12/09/23)

Career: 5 (6x) LAST vs Temple (02/20/22)

FT ATTEMPTED

vs Oklahoma (12/09/23) vs Tulane (01/01/22) Season: 6
Career: 9

REBOUNDS

Season: 3 (2x)

Career: 12 LAST vs Gardner-Webb (11/10/23) at UCF (02/23/22)

ASSISTS

Season: 3 vs Alcorn State (11/06/23)

Career: 6 (2x) LAST vs Louisville (11/23/22)

STEALS

LAST vs Furmasn (12/04/23) vs SMU (03/12/21) Season: 1(2x) Career: 4

BLOCKED SHOTS

Season: 2 vs UNC Greensboro (11/17/23)
Career: 2 (4x) LAST vs UNCG (11/17/23)

MINUTES

Season: 25:03 Career: 37:16 vs North Carolina (11/24/23) vs Vanderbilt (03/04/21)

							J	EREM	IAH	DAVEN	PORT	CAR	EER ST	ATIS	TICS										
Year	GP	GS	Min	Avg	FG	FGA	Pct	3FG	3FGA	Pct	FT	FTA	Pct	Off	Def	Tot	Avg	PF	F0	Ast	TO	Blk	Stl	Pts	Avg
2019-20 (UC)	18	0	122	6.8	10	30	.333	2	14	.143	13	17	.765	6	12	18	1.0	18	0	2	11	0	6	35	1.9
2020-21 (UC)	23	14	656	28.5	96	210	.457	48	127	.378	30	39	.769	29	86	115	5.0	42	0	39	42	3	19	270	11.7
2021-22 (UC)	32	32	861	26.9	144	366	.393	83	231	.359	58	76	.763	53	122	175	5.5	80	2	24	42	11	19	429	13.4
2022-23 (UC)	36	15	919	25.5	105	299	.351	72	218	.330	44	53	.830	38	113	151	4.2	60	2	53	24	11	27	326	9.1
2023-24 (ARK)	9	4	129	14.3	13	39	.333	8	29	.276	8	10	.800	3	6	9	1.0	8	0	6	5	6	3	42	4.7
TOTAL	110	65	2687	24.4	368	944	.390	213	619	.344	153	195	.785	129	339	468	4.3	208	4	124	124	31	74	1102	10.0

G • 6-3 • 175 • Grad. Sr. (1) || Concord, Calif. (De La Salle HS / Lane (Ore.) CC)



X @cadearbogast



2023-24 is his final year of collegiate eligibility Graduated from Arkansas (2023) - B.S. in Communications Pursuing a second undergraduate degree from Arkansas in Arts & Sciences Born on August 23, 2000, in Walnut Creek, Calif. • Son of Peter and Carol Arbogast • Sister: Rilev

- Third-year walkon ... Was on scholarship for the spring semester of 2022 ...
- · Named to the 2022-23 SEC Winter Academic Honor Roll

2021-22 (So.):

• Scored his first collegiate points - a 3-pointer (1:32 in the 2nd half) that blew the roof off Bud Walton Arena - in the San Jose State win.

2021-22 (So. at Arkansas):

· Came to Arkansas as a walkon but earned a scholarship on Jan. 21 (watch) ... Played in four games, including the NCAA second-round win over New Mexico State ... Grabbed three rebounds and added an assist in the win at Georgia.



								CAI	DE AR	BOGA	ST CA	सिववः	STAT	ISTIC	S										
Year	GP	GS	Min	Avg	FG	FGA	Pct	3FG	3FGA	Pct	FT	FTA	Pct	Off	Def	Tot	Avg	PF	F0	Ast	TO	Blk	StI	Pts	Avg
2021-22	4	0	3	0.8	0	4	.000	0	2	.000	0	0	.000	2	1	3	0.8	0	0	1	0	0	0	0	0.0
2022-23	8	0	11	1.4	1	4	.250	1	4	.250	0	0	.000	0	1	1	0.1	1	0	0	0	0	0	3	0.4
2023-24	2	0	4	2.0	0	2	.000	0	0	.000	0	0	.000	0	0	0	0.0	1	0	0	0	0	0	0	0.0
TOTAL	15	0	20	1.3	1	10	.100	1	6	.167	0	0	.000	2	2	4	0.3	2	0	1	0	0	0	3	0.2

45 Lawson Blake F • 6-10 • 240 • Jr. (2) || Fayetteville, Ark. (Link Year (Mo.) Prep)

FULL BIO/STATS

alawsonblake

Including 2023-24, has TWO years of collegiate eligibility Major: Exercise Science
Born on January 3, 2002, in San Antonio, Texas
Son of Larry and Allison Blake • Siblings: Carolina, Walker and Macey



- Third-year walkon
- Participated in the SEC Leadership Council in the summer of 2023.
- · Named to the SEC First-Year Academic Honor Roll (2021-22) and the 2022-23 SEC Winter Academic Honor Roll.
- Made the University's Chancellor's List (4.0 GPA) and the Department's Champions Honor Roll (4.0 GPA) for Fall 2022.

2023-24 (Junior):

• Grabbed a rebound and went 1-for-2 at the line versus Alcorn State

2022-23 (Sophomore):

· Played in nine games ... Scored his first career points in the win over Georgia, converting an old-fashion, 3-point play with 27 seconds left ... Grabbed his first career rebound in the win over Fordham ... Had a career-high two boards versus UNC Asheville.

2021-22 (Freshman):

· Made the team as a walkon ... Played in five games, including Arkansas' second-round NCAA Tournament win over New Mexico State.



								LA	WSOI	I BLAI	KE CAI	REER	STATI	STICS											
Year	GP	GS	Min	Avg	FG	FGA	Pct	3FG	3FGA	Pct	FT	FTA	Pct	0ff	Def	Tot	Avg	PF	F0	Ast	T0	Blk	Stl	Pts	Avg
2021-22	5	0	5	1.0	0	0	.000	0	0	.000	0	0	.000	0	0	0	0.0	0	0	0	0	0	0	0	0.0
2022-23	9	0	13	1.4	1	4	.250	0	0	.000	1	3	.333	1	3	4	0.4	1	0	0	1	0	0	3	0.3
2023-24	2	0	2	1.0	0	0	.000	0	0	.000	1	2	.500	0	1	1	0.5	0	0	0	0	0	0	1	0.5
TOTAL	16	0	20	1.3	1	4	.250	0	0	.000	2	5	.400	1	4	5	0.3	1	0	0	- 1	0	0	4	0.3

ARKANSAS RAZORBACKS

2023-24 SEASON RESULTS & LEADERS

RECORD:	OVERALL	HOME	AWAY	NEUTRAL
ALL GAMES	6-4	5-1	0-0	1-3
CONFERENCE	0-0	0-0	0-0	0-0
NON-CONFERENCE	6-4	5-1	0-0	1-3

DATE	TIME (CT)	RANK	OPPONENT	TV		RESULT	ATTEND	RECORD	(SEC)	HIGH POINTS	HIGH REBOUNDS
11/06/23	7:00 pm	14/14/	ALCORN	SEC Network Plus	W	93-59	19200	1-0		(21)Khalif Battle	(8)Jalen Graham
11/10/23	7:00 pm	14/14/	GARDNER-WEBB	SEC Network Plus	W	86-68	19200	2-0		(21)Khalif Battle	(7)Trevon Brazile
11/13/23	7:00 pm	14/14/	OLD DOMINION	SEC Network Plus	W	86-77	19200	3-0		(17)El Ellis	(10)Makhi Mitchell
11/17/23	7:00 pm	14/14/	UNC GREENSBORO	SEC Network Plus		72-78 L	19200	3-1		(21)Tramon Mark	(9)Trevon Brazile
11/22/23	7:30 pm	+ 20/RV/	vs Stanford	ESPNU	20T W	77-74	820	4-1		(25)Tramon Mark	(17)Trevon Brazile
11/23/23	5:00 pm	+ 20/RV RV/RV	/ vs Memphis	ESPN		79-84 L	982	4-2		(21)Khalif Battle	(10)Trevon Brazile
11/24/23	1:00 pm	+ 20/RV 14/14	vs North Carolina	ESPN2		72-87 L	1456	4-3		(34)Tramon Mark	(5)Tramon Mark
11/29/23	8:25 pm	% RV/RV 7/7	DUKE	ESPN	W	80-75	√ 20344	5-3		(21)Khalif Battle	(11)Trevon Brazile
12/04/23	7:00 pm	RV//	FURMAN	SEC Network Plus	W	97-83	19200	6-3		(25)Khalif Battle	(10)Davonte Davis
12/09/23	3:00 pm	@ RV/ 19/22	2 vs Oklahoma	ESPN2		70-79 L	17485	6-4		(13)Khalif Battle	(6)Makhi Mitchell

√ - Bud Wafton Arena Record

Home Games in CAPS | * - Southeastern Conference game | + Bad Boy Mowers Battle 4 Atlantis (Paradise Island, Bahamas - Imperial Arena) | % - SEC/ACC Challenge | @ - played in Tulsa, Okla. (BOK Center) | & - played in North Little Rock (Simmons Bank Arena) | ^ - SEC Tournament (Nashville, Tenn. - Bridgestone Arena) |

ATTENDANCE SUMMARY	GAMES	TOTALS	AVG/GAME
HOME	6	116344	19391
AWAY	0	0	0
NEUTRAL	4	20743	5186
TOTAL	10	137087	13709

ARKANSAS RAZORBACKS

2023-24 COMBINED REPORT

RECORD:	OVERALL	HOME	AWAY	NEUTRAL
ALL GAMES	6-4	5-1	0-0	1-3
CONFERENCE	0-0	0-0	0-0	0-0
NON-CONFERENCE	6-4	5-1	0-0	1-3

				• T	OTA	L •	•	3-P	TS •				• R	EB0	UND	5 •								
## Player	GP GS	Min	Avg	FG	FGA	Pct	3FG	FGA	Pct	FT	FTA	Pct	Off	Def	Tot	Avg	PF	FO	Α	TO	Blk	Stl	Pts	A۷
00 Khalif Battle	10 0	260	26.0	39	94	.415	21	49	.429	65	78	.833	1	29	30	3.0	31	2	14	16	0	4	164	16.4
12 Tramon Mark	9 8	266	29.6	52	96	.542	10	29	.345	30	42	.714	0	24	24	2.7	25	0	12	12	3	8	144	16.0
02 Trevon Brazile	10 10	288	28.8	33	67	.493	14	31	.452	22	29	.759	21	50	71	7.1	25	0	7	19	17	9	102	10.2
04 Davonte Davis	10 10	312	31.2	27	77	.351	7	30	.233	13	20	.650	11	37	48	4.8	23	0	26	11	0	6	74	7.4
03 El Ellis	10 7	207	20.7	25	65	.385	6	23	.261	18	24	.750	3	19	22	2.2	10	0	26	15	2	4	74	7.4
15 Makhi Mitchell	10 3	153	15.3	24	35	.686	0	0	.000	12	17	.706	8	24	32	3.2	22	1	9	10	11	5	60	6.0
06 Layden Blocker	9 2	149	16.6	17	30	.567	0	3	.000	15	23	.652	7	10	17	1.9	21	1	9	8	4	10	49	5.4
08 Chandler Lawson	n 10 6	155	15.5	22	38	.579	2	4	.500	7	11	.636	13	25	38	3.8	23	0	4	6	17	5	53	5.3
24 Jeremiah Davenp	ort 9 4	129	14.3	13	39	.333	8	29	.276	8	10	.800	3	6	9	1.0	8	0	6	5	6	3	42	4.7
11 Jalen Graham	6 0	55	9.2	12	21	.571	0	0	.000	0	3	.000	7	12	19	3.2	7	0	2	0	3	1	24	4.0
05 Joseph Pinion	7 0	33	4.7	4	10	.400	1	5	.200	7	9	.778	0	3	3	0.4	4	0	0	1	2	3	16	2.3
07 Denijay Harris	3 0	14	4.7	1	2	.500	0	0	.000	3	8	.375	3	4	7	2.3	1	0	3	3	0	0	5	1.7
10 Baye Fall	4 0	23	5.8	1	2	.500	0	0	.000	2	8	.250	3	7	10	2.5	8	1	0	4	5	3	4	1.0
45 Lawson Blake	2 0	2	1.0	0	0	.000	0	0	.000	1	2	.500	0	1	1	0.5	0	0	0	0	0	0	1	0.5
21 Cade Arbogast	2 0	4	2.0	0	2	.000	0	0	.000	0	0	.000	0	0	0	0.0	1	0	0	0	0	0	0	0.0
TEAM													12	27	39	3.9	0			11			0	
Razorbacks	10			270	578	.467	69	203	.340	203	284	.715	92	278	370	37.0	209	5	118	121	70	61	812	81.2
Opponents	10			259	612	.423	77	220	.350	169	243	.695	103	244	347	34.7	223	-	127	122	16	64	764	76.4

Team Statistics		ARK		OP	<u>P</u>
SCORING		812		764	1
Points per game		81.2		76.	4
Scoring margin		+4.8		-	
FIELD GOALS-ATT		270-57	8	259-6	512
Field goal pct		.467		.42	3
3 POINT FG-ATT		69-20	3	77-2	20
3-point FG pct		.340		.35	0
3-pt FG made per game		6.9		7.7	,
FREE THROWS-ATT		203-28	4	169-2	243
Free throw pct		.715		.69	5
F-Throws made per game		20.3		16.	9
REBOUNDS		370		347	7
Rebounds per game		37.0		34.	7
Rebounding margin		+2.3		-	
ASSISTS		118		127	7
Assists per game		11.8		12.	7
TURNOVERS		121		122	2
Turnovers per game		12.1		12.	2
Turnover margin		+0.1		-	
Assist/turnover ratio		1.0		1.0)
STEALS		61		64	
Steals per game		6.1		6.4	ļ
BLOCKS		70		16	
Blocks per game		7.0		1.6	5
ATTENDANCE		11634	4	1749	93
Home games-Avg/Game		6-1939	1	0-0)
Neutral site-Avg/Game		-		4-51	86
SCORE BY PERIODS:	1st	2nd	ОТ	OT2	Total
Arkansas	350	444	7	11	812
Opponents	328	421	7	8	764

		Ark.				
	Date	Rank	Opponent	Result	Score	Attend
	11/06/23	14/14	ALCORN	W	93-59	19200
	11/10/23	14/14	GARDNER-WEBB	W	86-68	19200
	11/13/23	14/14	OLD DOMINION	W	86-77	19200
	11/17/23	14/14	UNC GREENSBORO	L	72-78	19200
+	11/22/23	20/RV	vs Stanford	20T W	77-74	820
+	11/23/23	20/RV	vs Memphis	L	79-84	982
+	11/24/23	20/RV	vs #14/14 North Carolina	L	72-87	1456
%	11/29/23	RV/RV	#7/7 DUKE	W	80-75	J 20344
	12/04/23	RV/	FURMAN	W	97-83	19200
@	12/09/23	RV/	vs #19/22 Oklahoma	L	70-79	17485

ARKANSAS RAZORBACKS 2023-24 SEASON STATISTICS • ALL GAMES



RECORD:	OVERALL	HOME	AWAY	NEUTRAL
ALL GAMES	6-4	5-1	0-0	1-3
CONFERENCE	0-0	0-0	0-0	0-0
NON-CONFERENCE	6-4	5-1	0-0	1-3

NON-CONFERENCE	6-4		5-1	0-0	1-	3																			
					• 1	OTA	L •	•	3 - P T	· S				• R	EB0	UND)S •								
## Player	GP G	S	Min	Avg	FG	FGA	Pct	3FG	FGA	Pct	FT	FTA	Pct	Off	Def	Tot	Avg	PF	FΟ	Α	TO	Blk	St	Pts	Αvg
00 Khalif Battle	10	0	260	26.0	39	94	.415	21	49	.429	65	78	.833	1	29	30	3.0	31	2	14	16	0	4	164	16.4
12 Tramon Mark	9	8	266	29.6	52	96	.542	10	29	.345	30	42	.714	0	24	24	2.7	25	0	12	12	3	8	144	16.0
02 Trevon Brazile	10 1	0	288	28.8	33	67	.493	14	31	.452	22	29	.759	21	50	71	7.1	25	0	7	19	17	9	102	10.2
04 Davonte Davis	10 1	0	312	31.2	27	77	.351	7	30	.233	13	20	.650	11	37	48	4.8	23	0	26	11	0	6	74	7.4
03 El Ellis	10	7	207	20.7	25	65	.385	6	23	.261	18	24	.750	3	19	22	2.2	10	0	26	15	2	4	74	7.4
15 Makhi Mitchell	10	3	153	15.3	24	35	.686	0	0	.000	12	17	.706	8	24	32	3.2	22	1	9	10	11	5	60	6.0
06 Layden Blocker	9	2	149	16.6	17	30	.567	0	3	.000	15	23	.652	7	10	17	1.9	21	1	9	8	4	10	49	5.4
08 Chandler Lawson	10	6	155	15.5	22	38	.579	2	4	.500	7	11	.636	13	25	38	3.8	23	0	4	6	17	5	53	5.3
24 Jeremiah Davenpor	t 9	4	129	14.3	13	39	.333	8	29	.276	8	10	.800	3	6	9	1.0	8	0	6	5	6	3	42	4.7
11 Jalen Graham	6	0	55	9.2	12	21	.571	0	0	.000	0	3	.000	7	12	19	3.2	7	0	2	0	3	1	24	4.0
05 Joseph Pinion	7	0	33	4.7	4	10	.400	1	5	.200	7	9	.778	0	3	3	0.4	4	0	0	1	2	3	16	2.3
07 Denijay Harris	3	0	14	4.7	1	2	.500	0	0	.000	3	8	.375	3	4	7	2.3	1	0	3	3	0	0	5	1.7
10 Baye Fall	4	0	23	5.8	1	2	.500	0	0	.000	2	8	.250	3	7	10	2.5	8	1	0	4	5	3	4	1.0
45 Lawson Blake	2	0	2	1.0	0	0	.000	0	0	.000	1	2	.500	0	1	1	0.5	0	0	0	0	0	0	1	0.5
21 Cade Arbogast	2	0	4	2.0	0	2	.000	0	0	.000	0	0	.000	0	0	0	0.0	1	0	0	0	0	0	0	0.0
TEAM														12	27	39	3.9	0			11			0	
Arkansas	10				270	578	.467	69	203	.340	203	284	.715	92	278	370	37.0	209	_		121	70	61	812	81.2
Opponents	10				259	612	.423	77	220	.350	169	243	.695	103	244	347	34.7	223	-	127	122	16	64	764	76.4
SCORE BY PERIODS:	1st		2nd	OT	01		Total																		
Arkansas Opponents	350 328		444 421	7 7	1 ¹		812 764																		
DEADDALL DEDOLINGS	055		DEE	TOTAL																					

DEADBALL REBOUNDS: OFF DEF TOTAL Arkansas 48 5 53 Opponents 41 5 46

ARKANSAS RAZORBACKS

2023 BATTLE 4 ATLANTIS STATS

RECORD: OVERALL BATTLE 4 ATLANTIS 1-2



			• T	OTAL	•	• 3	-PT	S •				• R	EB0	UND	S •								
## Player	GP GS	Min Avg	FG	FGA	Pct	3FG	FGA	Pct	FT	FTA	Pct	Off	Def	Tot	Avg	PFI	FO	Α	TO	Blk	St	Pts	Avg
12 Tramon Mark	3 3	100 33.3	23	41	.561	5	12	.417	20	27	.741	0	7	7	2.3	10	0	1	3	1	2	71	23.7
00 Khalif Battle	3 0	79 26.3	10	26	.385	4	11	.364	15	18	.833	0	7	7	2.3	14	2	1	6	0	2	39	13.0
02 Trevon Brazile	3 3	105 35.0	8	26	.308	3	9	.333	8	8	1.000	15	14	29	9.7	9	0	4	8	2	4	27	9.0
04 Davonte Davis	3 3	106 35.3	8	28	.286	4	11	.364	5	8	.625	0	10	10	3.3	10	0	4	9	0	1	25	8.3
06 Layden Blocker	3 2	71 23.7	8	16	.500	0	0	.000	8	10	.800	7	0	7	2.3	7	0	2	1	1	6	24	8.0
08 Chandler Lawson	3 0	65 21.7	8	16	.500	0	1	.000	2	5	.400	7	12	19	6.3	9	0	2	1	5	0	18	6.0
15 Makhi Mitchell	3 3	45 15.0	7	14	.500	0	0	.000	1	2	.500	2	4	6	2.0	9	1	1	4	2	1	15	5.0
24 Jeremiah Davenpor	t 2 1	35 17.5	3	9	.333	1	6	.167	2	2	1.000	0	1	1	0.5	4	0	1	3	0	1	9	4.5
10 Baye Fall	1 0	3 3.0	0	0	.000	0	0	.000	0	0	.000	0	1	1	1.0	0	0	0	0	1	0	0	0.0
07 Denijay Harris	1 0	0.0	0	0	.000	0	0	.000	0	0	.000	0	0	0	0.0	0	0	0	0	0	0	0	0.0
05 Joseph Pinion	3 0	5 1.7	0	0	.000	0	0	.000	0	0	.000	0	1	1	0.3	2	0	0	0	0	0	0	0.0
03 El Ellis	3 0	36 12.0	0	10	.000	0	4	.000	0	0	.000	0	3	3	1.0	1	0	3	3	1	0	0	0.0
TEAM												9	12	21	7.0	0			5			0	
The Razorbacks	3		75	186	.403	17	54	.315	61	80	.763	40	72	112	37.3	75	3	19	43	13	17	228	76.0
Opponents	3		80	175	.457	23	68	.338	62	89	.697	34	74	108	36.0	67	-	41	42	7	17	245	81.7

 SCORE BY PERIODS:
 1st
 2nd
 0T
 0T2
 Total Arkansas

 Arkansas
 97
 113
 7
 11
 228

 Opponents
 97
 133
 7
 8
 245

DEADBALL REBOUNDS: OFF DEF TOTAL Arkansas 15 0 15 Opponents 16 1 17

2023-24 ARKANSAS RAZORBACKS GAME HIGHS AND LEADERS

Opponent	DATE	SCORE	RESULT	POINTS	REBOUNDS	ASSISTS	STEALS	BLOCKED SHOTS
ALCORN	11/06/23	93-59	W	21-Khalif Battle	8-Jalen Graham	5-Davonte Davis	2-Baye Fall Joseph Pinion	2-Baye Fall
GARDNER-WEBB	11/10/23	86-68	W	21-Khalif Battle	7-Trevon Brazile	3-El Ellis	1-El Ellis Davonte Davis Baye Fall Chandler Lawson	5-Trevon Brazile
OLD DOMINION	11/13/23	86-77	W	17-El Ellis	10-Makhi Mitchell	8-EI EIlis	1-El Ellis Davonte Davis Trevon Brazile	4-Trevon Brazile
UNC GREENSBORO	11/17/23	72-78	L	21-Tramon Mark	9-Trevon Brazile	3-Davonte Davis	3-Tramon Mark	2-Trevon Brazile Jeremiah Davenport
vs Stanford	11/22/23	77-74	WOT	25-Tramon Mark	17-Trevon Brazile	3-Davonte Davis	3-Layden Blocker	5-Chandler Lawson
vs Memphis	11/23/23	79-84	L	21-Khalif Battle	10-Trevon Brazile	3-El Ellis	2-Trevon Brazile	2-Makhi Mitchell
vs North Carolina	11/24/23	72-87	L	34-Tramon Mark	5-Tramon Mark	2-Chandler Lawson	3-Layden Blocker	2-Trevon Brazile
DUKE	11/29/23	80-75	W	21-Khalif Battle	11-Trevon Brazile	6-El Ellis	2-Layden Blocker	6-Chandler Lawson
FURMAN	12/04/23	97-83	W	25-Khalif Battle	10-Davonte Davis	8-Davonte Davis	2-Tramon Mark	3-Layden Blocker Chandler Lawson
vs Oklahoma	12/09/23	70-79	L	13-Khalif Battle	6-Makhi Mitchell	2-Makhi Mitchell Jalen Graham Tramon Mark	2-Makhi Mitchell Trevon Brazile	3-Makhi Mitchell

LED TEAM I		LED TEAM I (including		LED TEAM (includi	IN ASSISTS ing ties)	LED TEAM (includi	IN STEALS ng ties)	LED TEAM (includir	
Battle	6	Brazile	5	Ellis	4	Brazile	3	Brazile	4
Mark	3	Mitchell	2	Davis	4	Blocker	3	Lawson	3
Ellis	1	Graham	1	Lawson	1	Fall	2	Mitchell	2
		Mark	1	Mitchell	1	Ellis	2	Davenport	1
		Davis	1	Graham	1	Davis	2	Fall	1
				Mark	1	Mark	2	Blocker	1
						Pinion	1		
						Lawson	1		
						Mitchell	1		

2023-24 RAZORBACK GAME-BY-GAME STATISTICS

				• TC	TAL•		• 3-P	TRS •)				•	REBO	UNDS	•							
Opponent	Date	Score	W/L	FG	FGA	Pct	3FG	FGA	Pct	FT	FTA	Pct	Off	Def	Tot	Avg	PF	Α	TO	Blk	Stl	Pts	Avg
ALCORN	11/06/23	93-59	W	28	54	.519	12	30	.400	25	37	.676	14	30	44	44.Ŏ	22	20	15	4	10	93	93.0
GARDNER-WEBB	11/10/23	86-68	W	30	60	.500	7	18	.389	19	31	.613	7	39	46	45.0	20	11	10	15	4	86	89.5
OLD DOMINION	11/13/23	86-77	W	30	59	.508	8	19	.421	18	29	.621	8	27	35	41.7	12	15	4	6	3	86	88.3
UNC GREENSBORO	11/17/23	72-78	L	24	55	.436	4	23	.174	20	25	.800	6	24	30	38.8	22	7	13	6	4	72	84.2
vs Stanford	11/22/23	77-74	Wot	23	76	.303	5	19	.263	26	33	.788	21	31	52	41.4	23	6	13	5	9	77	82.8
vs Memphis	11/23/23	79-84	L	26	55	.473	7	18	.389	20	27	.741	13	20	33	40.0	25	7	18	2	4	79	82.2
vs North Carolina	11/24/23	72-87	L	26	55	.473	5	17	.294	15	20	.750	6	21	27	38.1	27	6	12	6	4	72	80.7
DUKE	11/29/23	80-75	W	26	53	.491	9	22	.409	19	30	.633	5	35	40	38.4	21	17	12	10	6	80	80.6
FURMAN	12/04/23	97-83	W	37	61	.607	8	19	.421	15	21	.714	6	32	38	38.3	19	21	11	10	7	97	82.4
vs Oklahoma	12/09/23	70-79	L	20	50	.400	4	18	.222	26	31	.839	6	19	25	37.0	18	8	13	6	10	70	81.2
Arkansas		812		270	578	.467	69	203	.340	203	284	.715	92	278	370	37.0	209	118	121	70	61	812	81.2
Opponents		764		259	612	.423	77	220	.350	169	243	.695	103	244	347	34.7	223	127	122	16	64	764	76.4

Games played: 10 Points/game: 81.2 FG Pct: 46.7 3FG Pct: 34.0 FT Pct: 71.5

Rebounds/game: 37.0 Assists/game: 11.8 Turnovers/game: 12.1 Assist/turnover ratio: 1.0 Steals/game: 6.1

Steals/game: 6.1 Blocks/game: 7.0

2023-24 OPPONENT GAME-BY-GAME STATISTICS

				• TC	TAL•		• 3-P	TRS •	•	ı			•	REBO	UNDS	•	ı	ı			1		
Opponent	Date	Score	W/L	FG	FGA	Pct	3FG	FGA	Pct	FT	FTA	Pct	Off	Def	Tot	Avg	PF	Α	TO	Blk	Stl	Pts	Avg
ALCORN	11/06/23	93-59	W	20	51	.392	3	9	.333	16	26	.615	7	19	26	26.Ŏ	27	7	16	3	7	59	59.Ŏ
GARDNER-WEBB	11/10/23	86-68	W	25	72	.347	6	23	.261	12	21	.571	11	29	40	33.0	19	14	10	0	9	68	63.5
OLD DOMINION	11/13/23	86-77	W	31	71	.437	11	24	.458	4	5	.800	12	27	39	35.0	22	14	10	1	3	77	68.0
UNC GREENSBORO	11/17/23	72-78	L	26	54	.481	9	24	.375	17	23	.739	5	27	32	34.2	22	15	10	1	8	78	70.5
vs Stanford	11/22/23	77-74	Wot	26	65	.400	9	30	.300	13	24	.542	12	34	46	36.6	23	16	19	0	4	74	71.2
vs Memphis	11/23/23	79-84	L	26	53	.491	8	24	.333	24	30	.800	9	15	24	34.5	20	14	13	7	10	84	73.3
vs North Carolina	11/24/23	72-87	L	28	57	.491	6	14	.429	25	35	.714	13	25	38	35.0	24	11	10	0	3	87	75.3
DUKE	11/29/23	80-75	W	24	67	.358	6	22	.273	21	31	.677	11	23	34	34.9	24	10	8	3	7	75	75.2
FURMAN	12/04/23	97-83	W	28	73	.384	12	32	.375	15	20	.750	15	20	35	34.9	20	15	11	1	7	83	76.1
vs Oklahoma	12/09/23	70-79	L	25	49	.510	7	18	.389	22	28	.786	8	25	33	34.7	22	11	15	0	6	79	76.4
Opponents		764		259	612	.423	77	220	.350	169	243	.695	103	244	347	34.7	223	127	122	16	64	764	76.4
Arkansas		812		270	578	.467	69	203	.340	203	284	.715	92	278	370	37.0	209	118	121	70	61	812	81.2

Games played: 10 Points/game: 76.4 FG Pct: 42.3 3FG Pct: 35.0 FT Pct: 69.5

Rebounds/game: 34.7 Assists/game: 12.7 Turnovers/game: 12.2 Assist/turnover ratio: 1.0 Steals/game: 6.4 Blocks/game: 1.6

ARKANSAS RAZORBACKS

2023-24 GAME-BY-GAME POINTS-ASSISTS-REBOUNDS

				0	2	3	4	5	06	07	08	10	11	12	15	21	24	45
Opponent	Date	Score	WL	Battle	Brazile	Ellis	Davis	Pinion	Blocker	Harris	Lawson	Fall	Graham	Mark	Mitchell	Arbogast	Davenport	Blake
ALCORN	11/06/23	93-59	W	21-3-2	13-6-0	8-0-4	5-5-5	7-1-0	0-0-1	5-7-2	2-2-0	4-4-0	8-8-0	16-1-3	0-0-0	0-0-0	3-3-3	1-1-0
GW	11/10/23	86-68	W	21-4-1	10-7-0	13-6-3	4-5-2	5-0-0	DNP	0-0-1	5-3-0	0-4-0	4-3-0	14-3-2	5-5-2	0-0-0	5-3-0	0-0-0
ODU	11/13/23	86-77	W	13-2-1	11-4-2	17-3-8	16-5-2	DNP	0-0-0	DNP	2-2-0	DNP	2-0-0	7-6-1	15-10-1	DNP	3-1-0	DNP
UNCG	11/17/23	72-78	L	11-6-2	9-9-0	19-4-0	10-6-3	0-0-0	0-0-0	DNP	0-1-0	DNP	DNP-Inj	21-2-1	2-0-1	DNP	0-0-0	DNP
vs STAN	11/22/23	77-74	WOT	9-1-0	14-17-2	0-0-0	10-6-3	0-1-0	4-2-0	DNP	9-13-0	DNP	DNP-Inj	25-1-1	6-3-0	DNP	0-0-0	DNP
vs MEM	11/23/23	79-84	L	21-2-0	13-10-1	0-1-3	15-3-1	0-0-0	9-3-1	DNP	5-3-0	DNP	DNP-Inj	12-1-0	4-2-1	DNP	DNP-Inj	DNP
vs UNC	11/24/23	72-87	L	9-4-1	0-2-1	0-2-0	0-1-0	0-0-0	11-2-1	0-0-0	4-3-2	0-1-0	DNP-Inj	34-5-0	5-1-0	DNP	9-1-1	DNP
DUKE	11/29/23	80-75	W	21-5-5	19-11-0	9-3-6	3-3-2	DNP	9-3-1	DNP	7-8-1	0-1-0	0-0-0	DNP-Inj	6-3-1	DNP	6-0-1	DNP
FURMAN	12/04/23	97-83	W	25-1-1	13-4-0	3-3-2	7-10-8	DNP	9-5-5	DNP	19-3-1	DNP	2-3-0	7-3-2	8-2-1	DNP	4-0-1	DNP
vs OU	12/09/23	70-79	L	13-2-1	0-1-1	5-0-0	4-4-0	4-1-0	7-2-0	DNP	0-0-0	DNP	8-5-2	8-2-2	9-6-2	DNP	12-1-0	DNP

ARKANSAS RAZORBACKS

2023-24 STARTING LINEUPS

Date	Opponent						1st SUB(S)	Outcome
Nov. 6	Alcorn	Ellis	Davis	Mark	Brazile	Lawson	Mitchell	W, 93-59
Nov 10	GWU	Ellis	Davis	Mark	Brazile	Lawson	Battle/Mitchell	W, 86-68
Nov 13	ODU	Ellis	Davis	Mark	Brazile	Lawson	Mitchell/Battle	W, 86-77
Nov 17	UNCG	Ellis	Davis	Mark	Brazile	Davenport	Battle	L, 72-78
Nov 22	Stanford	Davis	Mark	Davenport	Brazile	Mitchell	Lawson 2	OT W, 77-74
Nov 23	Memphis	Blocker	Davis	Mark	Brazile	Mitchell	Battle/Ellis	L, 79-84
Nov 24	UNC	Blocker	Davis	Mark	Brazile	Mitchell	Ellis/Battle	L, 72-87
Nov 29	DUKE	Ellis	Davis	Davenport	Brazile	Lawson	Battle	W, 80-75
Dec. 4	FURMAN	Ellis	Davis	Davenport	Brazile	Lawson	Battle	W, 97-83
Dec. 9	Oklahoma	Ellis	Davis	Mark	Brazile	Lawson	Battle	L, 70-79

ECORD B	Y LINEUP:					RECORD BY	STAR	TER
llis Ilis avis locker	Davis Davis Mark Davis	Mark Mark Davenport Mark	Brazile Davenport Brazile Brazile	Lawson Brazile Mitchell Mitchell	3-1 0-1 1-0 0-2	Davis Brazile Mark Ellis	10 10 8 7	6-4 6-4 4-4 5-2
llis	Davis	Davenport	Brazile	Lawson	2-0	Lawson Davenport Mitchell Blocker	6 4 3 2	5-1 3-1 1-2 0-2
						RECORD BY (includi		
						Battle Mitchell Lawson Ellis	8 3 1 2	5-3 3-0 1-0 0-2

ARKANSAS RAZORBACKS

2023-24 SPECIALTY STATS (ARKANSAS/OPPONENT)

	Pts Off	Pts In	2nd	Fast		Lead					Best Ark				Best Opp	Ark	Орр	
Opponent	TO	Paint	Chance	Break	Bench	Chng	Ties	Ark La	rgest Lea	1	Run	Oppl	argest Le	ad	Run	Led	Led	Gm Tied
ALCORN	22 /11	32 / 30	8/8	18 / 13	49 / 17	0	0	37	0:50	2nd	9-0		-	-	6-0	39:41		0:19
GARDNER-WEBB	11 / 15	36 / 36	7 / 14	16/8	40 / 19	7	6	26	4:30	2nd	9-0	8	16:25	1st	8-0	27:24	9:55	2:41
OLD DOMINION	18 / 5	44/ 32	15 / 16	9 / 21	33 / 40	1	1	14	5:06	2nd	10-0	3	17:35	1st	8-0	36:01	2:31	1:28
UNC GREENSBORO	8 / 16	30 / 32	7/7	14 / 6	13 / 27	1	2	2	19:42	1st	6-0	15	18:11	2nd	7-0	1:26	35:35	2:59
vs Stanford	12 / 10	32 / 30	21 /7	4/7	22 / 14	10	11	4	3:45	OT1	8-0	9	15:25	2nd	8-0	14:29	26:32	9:22
vs Memphis	10 / 27	20 / 32	14 / 14	4 / 15	26 / 22	14	9	5	5:20	1st	6-0	10	4:54	2nd	7-0	5:31	30:00	3:29
vs North Carolina	11 / 17	36 / 24	7 / 10	17 / 15	22 / 23	7	7	3	0:565	1st	8-0	15	1:26	2nd	9-0	4:09	33:44	2:07
DUKE	11 / 12	28 / 36	5 / 14	11 / 24	36 / 9	16	8	14	8:55	2nd	7-0	3	9:21	1st	6-0	25:20	7:42	6:58
FURMAN	15 / 10	52 / 30	6 / 12	23 / 16	51 / 24	6	2	20	9:18	2nd	12-0	3	17:42	1st	6-0	36:11	2:26	1:23
vs Oklahoma	16 / 13	26 / 36	8 / 13	13 / 4	53 / 27	6	7	4	14:20	1st	8-0	19	15:20	2nd	12-0	3:55	29:42	6:23

BOLD INDICATES SEASON HIGHS

BLACK BOX INDICATES LARGEST UA LEAD IN A LOSS RED BOX INDICATES LARGEST UA DEFICIT IN A WIN

AST TIME AN ARKANSAS PLAYER...

• SCORING •

Scored 30 Points: 34 Tramon Mark vs North Carolina (11/24/23)

Scored 40 Points: 40 Mason Jones vs Auburn (02/04/20) Scored 50 Points: 51 Rotnei Clarke vs. Alcorn State (11/13/09) RECORD: 51 Rotnei Clarke vs. Alcorn State (11/13/09)

• FIELD GOALS MADE •

Made 15 Field Goals: 15 (15-21) Rotnei Clarke vs. Alcorn State (11/13/09) Made 20 Field Goals: 20 (2-30) Dean Tolson vs. Texas A&M (03/02/74) RECORD: 20 (20-30) Dean Tolson vs. Texas A&M (03/02/74)

FIELD GOALS ATTEMPTED •

Attempted 20 Field Goals: 23 (9-23) Nick Smith Jr., at Alabama (02/25/23) Attempted 25 Field Goals: 26 (11-26) JD Notae vs Mercer (11/09/21) RECORD: 30 (20-30) Dean Tolson vs. Texas A&M (03/02/74)

FIELD GOAL PERCENTAGE

Shot 100% FG (Min. 8 att): 100% Moses Kingsley (8-8) at Missouri (01/12/16) RECORD (min 10 att): 100% Daryll Saulsberry (10-10) (01/14/75)

• 3-POINTERS MADE •

Made 7 3-pointers: 8 (8-11) Mason Jones at Texas A&M (03/07/20) Made 10 3-pointers: 10 (10-13) by Isaiah Joe vs. FIU (12/01/18) Made 11-Plus 3-pointers: 13 (13-17) by Rotnei Clarke vs. Alcorn State (11/13/09) RECORD: 13 (13-17) by Rotnei Clarke vs. Alcorn State (11/13/09) (SEC record)

3-POINTERS ATTEMPTED •

Attempted 15 3-Pointers: 15 (6-15) Isaiah Joe at Texas A&M (03/07/20) Attempted 20 3-Pointers: 24 (10-24) Pat Bradley vs. North Texas (12/30/98) RECORD: 24 (10-24) Pat Bradley vs. North Texas (12/30/98) (SEC record)

• FREE THROWS MADE •

Made 10 Free Throws: 12 Tramon Mark (12-15) vs Stanford (11/22/23) Made 15 Free Throws: 16 (16-19) Moses Moody vs Alabama (02/24/21)

Made 20 Plus Free Throws: 22 (22-24) Martin Terry vs. Texas A&M (01/22/72) RECORD: 22 (22-24) by Martin Terry vs. Texas A&M (01/22/72)

• FREE THROWS ATTEMPTED •

Attempted 15 Free Throws: 15 (12-15) Tramon Mark vs Stanford (11/22/23) Attempted 20 Free Throws: 21 (18-21) Moses Moody vs Alabama (02/24/21) Attempted 24 Plus Free Throws: 24 (22-24) Martin Terry vs. Texas A&M (01/22/72)

RECORD: 24 (22-24) Martin Terry vs. Texas A&M (01/22/72)

• FREE THROW PERCENTAGE •

Shot 100% FT (min 10 att): Chris Lykes (12-12) vs Elon (12/21/21) RECORD (min. 11 att): 9x - Best: Tommy Boyer (18-18) in 1963

REBOUNDS •

Grabbed 15-19 Rebounds: 17 Trevon Brazile vs Stanford (11/22/23)

Grabbed 20-Plus Rebounds: 23 Nick Davis vs. Jackson State (11/21/97)

RECORD: 23 by Nick Davis vs. Jackson State (11/21/97)

- Grabbed 10 Offensive Rebounds: 111 Justin Smith vs Oral Roberts (03/27/21)
- Grabbed 10 Defensive Rebounds: 14 Khi Mltchell & Devo Davis vs UNCG (12/06/22)

• ASSISTS •

Had 10 Assists: 10 by Jalen Tate vs Georgia (01/09/21)

Had 15 Assists: 15 by Dontell Jefferson vs. Portland State (11/18/05) RECORD: 15 by Dontell Jefferson vs. Portland State (11/18/05)

• STEALS •

Had 5 Steals: 5 Anthony Black vs UConn (03/23/23) Had 6-7 Steals: 6 Jaylin Williams vs Texas A&M (01/22/22) Had 8-9 Steals: 8 JD Notae vs New Mexico State (03/19/22) RECORD: 9 by Robert Shepard at Arizona (12/06/92)

BLOCKED SHOTS •

Had 5 Blocks: 5 Chandler Lawson vs Stanford (11/22/23)

Had 6-9 Blocks: 7 Makhel Mitchell vs Texas A&M (01/31/23)

Had 10 Blocks: 10 Steven Hill vs. Texas State (12/06/05)

RECORD: 10 Steven Hill vs. Texas St. (12/06/05) & Oliver Miller vs. Texas (02/04/90)

• TURNOVERS •

Committed 5-9 Turnovers: 6 Anthony Black at Tennessee (02/28/23) Committed 10 Plus Turnovers: 10 Courtney Fortson at South Carolina (02/21/09)

MINUTES PLAYED •

40 Minutes (Regulation): 40:00 Ricky Council IV vs Kansas (03/18/23)

40+ Min w/OT: 3 vs Stanford (11/22/23) - Brazile (45:52) - Davis (45:14) - Mark (41:08)

45+ Minutes: 2 vs Stanford (11/22/23) - Brazile (45:52) - Davis (45:14)

MISCELLANEOUS

2 Players Scored 20+ Pts In Same Game: Davonte Davis (25) & Ricky Council IV (21) vs Kansas (03/18/23)

3 Players Scored 20+ Pts in Same Game: at Alabama (02/25/23)

Nick Smith Jr. (24), Davonte Davis (21) and Ricky Council IV (20) 2 Players Scored 20+ Pts In Back-To-Back Gms: Nick Smith Jr. (26/24) & Ricky Council IV (22/20)

vs Georgia (02/21/23) and at Alabama (02/25/23) 2 Players Scored 20+ Pts In 3 Straight: Mason Jones (41/20/21) & Isaiah Joe (20/21/24)

vs Tulsa (12/14/19), Valpo (12/21/19) and Indiana (12/29/19)

8 Players Scored in Double Digits: Mississippi Valley State (11/25/20) Connor Vanover (25), Desi Sills (19), Moses Moody (16), Vance Jackson (15) Khalen Robinson (15), Justin Smith (13), JD Notae (13), Jalen Tate 12)

Scored 20 or More Points in Five-Plus Consecutive Games: (5) by Mason Jones 37, 26, 36, 30, 22 (02/26/20 to 03/11/20)

Scored 20 or More Points in 10-Plus Consecutive Games: (11) by Todd Day

20, 23, 26, 26, 22, 31, 23, 21, 27, 21, 20 (12/01/90 to 01/12/91)

Scored 30 or More Points in 3 Straight Games: Mason Jones (only Razorback)
34 vs. S. Carolina (01/29/20), 30 at Alabama (02/01/20), 40 vs Auburn (02/04/20)

Most Points in Back-To-Back Games: 82 by Martin Terry
35 at TCU (02/20/73) and 47 vs. SMU (02/24/73)

Consecutive Free Throws Made: 48 by Ricky Medlock (20 gms; 12/21/74 to 03/04/75)

Double-Double: Pts/Rebs: Trevon Brazile (194 & 11) vs Duke (11/29/23)

Double-Double: Pts/Assists: Jalen Tate (15 & 10) vs Georgia (01/09/21)

Two Players with Double-Double in Same Game: vs UNC Greensboro (12/06/22) Khi Mitchell (13 pts & 14 rebs) and Devo Davis (10 pts & 10 rebs)

5 Straight Double-Doubles: (7) Jaylin Williams 13 & 11 vs AUB); 22 & 10 at BAMs; 13 & 11 at MIZ; 13 & 16 vs TENN; 15 & 10 at FLA; 16 & 12 vs UK; 19 & 10 vs LSU

3+ Straight Double-Doubles in SEC: (5) Jaylin Williams (AUB/@Bama/@MIZ/TEN/@FLA/UK/LSU)
Most Consecutive Double-Doubles: 9 by Dean Tolson (1973-74) and 6 by Derek Hood (1998-99)

Three Players with Double-Double in Same Game: vs Alabama (01/16/10) – Marshawn Powell 18 pts, 10 rebs), Mike Washington (17 pts, 13 rebs) and Courtney Fortson (12 pts, 10 assists) Had 5-Plus Assists in 5-Plus Consecutive Games: (6) by Jalen Harris 11, 6, 10, 12, 7, 10 (11/21/81 thru 12/15/18)

Had 10 or More Assists in Back-to-Back Games: Jalen Harris
10 vs. FIU (12/01/18) and 12 at Colorado State (12/05/18)
Three-Plus Players with 5-Plus Assists in a Game: vs. Montana State (11/21/18)
Jalen Harris (11), Isaiah Joe (5) and Desi Sills (5)
Had 5 or More Steals in Back-to-Back Games: Ronnie Brewer

5 vs. Western Illinois (01/01/06) and 5 vs. Mississippi State (01/07/06)

LAST TIME AN OPPONENT PLAYER...

• SCORING •

Scored 30 Points: 30 RJ Davis vs North Carolina (11/24/23)

Scored 40 Points: 45 Jodie Meeks vs. Kentucky (02/14/09)

Scored 50 Points: 56 Oscar Robertson vs. Cincinnati (03/15/58) (most on record)

FIELD GOALS MADE

Made 15 Field Goals: 17 (17-24) Jodie Meeks vs. Kentucky (02/14/09)

Made 20 Field Goals: 21 Oscar Robertson vs. Cincinnati (03/15/58) (most on record)

FIELD GOALS ATTEMPTED •

Attempted 20 Field Goals: 20 (9-20) Matt Bradley (11/23/22)

Attempted 25 Field Goals: 28 (11-28) Devan Downey vs. South Carolina (02/17/10)

FIELD GOAL PERCENTAGE

Shot 100% FG (Min. 7 att): Adam Wing (8-8) vs. Evansville (12/08/15)

3-POINTERS MADE

Made 7 3-pointers: 7 (7-15) Tyler Hall vs. Montana State (11/21/18) Made 10 3-pointers: 10 (10-19) Lance Weems at Auburn (01/06/96)

3-POINTERS ATTEMPTED •

Attempted 15 3-pointers: 15 (7-15) Tyler Hall vs. Montana State (11/21/18) Attempted 20 3-pointers: 22 (5-22) Jeff Fryer vs. Loyola Marymount (03/16/89)

FREE THROWS MADE

Made 10 Free Throws: 10 (10-10) JP Pegues vs Furman (12/04/23)

Made 15 Free Throws: 15 (15-17) Keyontae Johnson at Florida (02/18/20)

FREE THROWS ATTEMPTED •

Attempted 15 Free Throws: 15 (12-15) Xavier Pinson (01/02/21) Attempted 20 Free Throws: 24 (18-24) Frank Williams vs. Illinois (12/08/01)

FREE THROW PERCENTAGE

Shot 100% FT (min 10 att): 10-10 JP Pegues vs Furman (12/04/23)

REBOUNDS •

Grabbed 15-19 Rebounds: 15 Henry Coleman III vs Texas A&M (01/31/23) Grabbed 20 Rebounds: 20 Antonio McDyess vs. Alabama (03/11/95)

• Grabbed 10 Offensive Rebounds: 11 Tyler Davis at Texas A&M (01/30/18)

• Grabbed 10 Defensive Rebounds: 10 Oscar Tshiebwe vs Kentucky (02/26/22)

ASSISTS •

Had 10 Assists: 11 Tremont Waters vs. LSU (01/12/19)

Had 13 Assists: 13 Chuck Evans at Mississippi State (01/27/93) (on record)

STEALS •

Had 5 Steals: 6 Alpha Diallo at Providence (03/19/19) Had 8 Steals: 8 Terry Conerway vs. Texas State (12/21/02)

BLOCKED SHOTS

Had 6-9 Blocks: 6 Johni Broome at Auburn (01/07/23) Had 10 Plus Blocks: 10 P.J. Roberson vs. Grambling State (11/26/11)

• TURNOVERS •

Committed 7-9 Turnovers: 7 Wendell Green Jr vs Auburn (02/08/22) Committed 10 Plus Turnovers: 12 Devin Gibson vs. UTSA (12/12/07)

AST TIME ARKANSAS HIGHS...

• SCORING •

Scored 100-119 Points: 101 at South Carolina (103/02/21)

Scored 120-Plus Points: 142 vs. Mississippi Valley State (11/25/20)

Scored 50 Points in 1st Half: 53 at Georgia (02/02/22)

Scored 50 Points in 2nd Half: 57 vs Furman (12/04/23)

Scored 60 or More Points in a Half: 61 (1st) vs. Miss Valley State (11/25/20)

Scored 70 or More Points in a Half: 71 (1st) vs. Alcorn (11/13/09)

Scored 80 or More Points in a Half: 81 (2nd) vs. Miss Valley State (11/2520) Most Points in a Half: 88 (2nd) vs. U.S. International (12/09/89)

FIELD GOALS MADE

Made 40 Field Goals: 40 (40-71) at Georgia (02/02/22) Made 50 Field Goals: 57 (57-99) vs. Troy (12/10/96)

RECORD: 68 (68-101) vs. U.S. International (12/09/89)

FIELD GOALS ATTEMPTED •

Attempted 80 Field Goals: 86 (48-86) vs Miss Valley State (11/25/20) Attempted 90 Field Goals: 99 (57-99) vs. Troy (12/10/96)

Attempted 100 Field Goals: 101 (68-101) vs. US International (12/09/89)

RECORD: 101 (68-101) vs. U.S. International (12/09/89)

• FIELD GOAL PERCENTAGE •

Shot 60% FG: 60.7 (37-61) vs Furman (12/04/23)

Shot 70% or Better FG: 72.7 (32-44) vs. Alabama State (12/21/83)

RECORD: 79.4 (27-34) vs. Texas Tech (1979)

• 3-POINTERS MADE •

Made 15 3-pointers: 15 (15-28) at Georgia (02/02/22)

Made 20 3-pointers: 20 (20-40) vs Miss Valley State (11/25/20)

RECORD: 21 (21-37) vs. Troy (12/10/96)

• 3-POINTERS ATTEMPTED •

Attempted 30 3-pointers: 33 (15-33) at South Carolina (02/03/21)

Attempted 40 3-pointers: 40 (20-40) vs Miss Valley State (11/25/20)

RECORD: 54 (19-54) vs. North Texas (12/30/98)

• 3-POINT PERCENTAGE •

Shot 50% 3PT FG (min. 15 att): 55.0 (11-22) vs Georgia (02/21/23)

Shot 60% or Better 3PT FG (min. 15 att): 61.1 (11-18) at Vanderbilt (03/06/19)

RECORD (min. 15 att): 66.7 (16-24) vs. Mississippi State (01/09/16)

• FREE THROWS MADE •

Made 20 Free Throws: 26 (26-33) vs Stanford (11/22/23)

Made 30 Free Throws: 36 (36-54) vs LSU (03/04/20) Made 40 Free Throws: 41 (41-49) at Kentucky (01/25/92)

RECORD: 48 (48-53) vs. Ole Miss (01/17/04)

FREE THROW ATTEMPTS

Attempted 40 Free Throws: 43 (27-43) vs Alabama (02/24/21)

Attempted 50 Free Throws: 54 (36-54) vs LSU (03/04/20)

Attempted 60 Free Throws: 65 vs. TCU (1955)

RECORD: 65 vs. TCU (1955)

• FREE THROW PERCENTAGE •

Shot 80% FT (min. 10 att): 80.8 (21-26) vs Kansas (03/18/23)

Shot 90% or Better FT (min. 10 att): 94.4 (17-18) vs. Oklahoma (12/11/21)

RECORD (min 10 att): 100 3x - Best 16-16 at Kentucky (02/27/14)

• REBOUNDS •

Grabbed 40 Rebounds: 40 vs Duke (11/29/23)

Grabbed 50 Rebounds: 52 vs Stanford (11/22/23)

Grabbed 55-Plus Rebounds: 58 vs Oral Roberts (12/20/20)

RECORD: 77 vs. Jackson State (01/22/02)

• ASSISTS •

Had 25 Assists: 26 vs Georgia (02/21/23)

Had 30 Assists: 32 vs. Jackson State (11/22/96)

Had 40 Assists: 40 vs. Troy (12/10/96)

RECORD: 47 vs. U.S. International (12/09/89)

• STEALS •

Had 15 Steals: 16 vs Bradley (12/17/22)

Had 20 Steals: 24 vs. Maryland-Eastern Shore (01/02/01)

Had 25 Steals: 26 vs. Louisiana-Monroe (11/25/00)

RECORD: 26 vs. Louisiana-Monroe (11/25/00)

BLOCKED SHOTS

Had 10 Blocks: 10 vs Furman (12/04/23) Had 13 Blocks: 13 vs Texas A&M (01/31/23)

Had 15 Blocks: 15 vs Gardner-Webb (11/10/23)

RECORD: 18 vs. Missouri (12/05/95)

MOST TURNOVERS

Had 25 Turnovers: 25 at South Carolina (02/21/09)

Had 30 Turnovers: 32 vs. Providence (11/16/07)

RECORD: 32 vs. Providence (11/16/07)

Committed 25 Fouls: 28 vs Missouri (01/02/21) Committed 30 Fouls: 33 at Missouri (01/18/23)

RECORD: 38 vs. Missouri (12/04/61)

.AST TIME ARKANSAS LOWS...

• SCORING •

Held to 40-45 Points: 43 at Florida (01/22/11)

Held to 46-49 Points: 46 at Mississippi State (02/09/16)

Held to 50-55 Points: 53 vs. New Mexico State (03/19/19)

Held to 56-59 Points: 57 at Tennessee (02/28/23) Held to 19 Points or Less in a Half: 19 (1st half) at LSU (12/28/22)

• FIELD GOALS •

Held to Below 20 Field Goals Made: 18 (18-54) vs UNC Greensboro (12/06/22

• FIELD GOAL PERCENTAGE •

Held to 20-29% FG: 27.5 (14-51) vs New Mexico State (03/19/22)

Held to 30-35% FG: .303 (23-76) vs Stanford (11/22/23)

3-POINTERS •

Did not Make a 3-pointer: 0 (0-1) vs South Carolina (01/18/22)

Held to 1-2 3-PT FG Made: 2 (2-16) at Auburn (01/07/23)

Attempted Single-Digit 3-pointers: 9 (4-9) at Kentucky (02/07/23)

• 3-POINT PERCENTAGE •

Shot 10% or Worse 3PT FG: 0.0 (0-11) vs South Carolina (01/18/22) Shot 11-19% 3PT FG: 19.0 (2-16) at Auburn (01/07/23)

FREE THROWS

Made Single Digit Free Throws: 6 (6-11) at Baylor (01/28/23) Attempted Single Digit Free Throws: 7 (4-7) at Georgia (02/02/22)

• FREE THROW PERCENTAGE •

Shot 40-49% FT: 47.1 (8-17) vs Southern (12/09/20)

Shot Below 40% FT: 26.7 (4-15) at Texas A&M (01/09/13)

• REBOUNDING •

Had 19 or Fewer Rebounds: 19 at Missouri (03/05/13) Had 20-25 Rebounds: 25 vs Oklahoma (12/10/22)

• ASSISTS •

Held to 6 Assists or less: 6 vs Stanford (11/22/23)

Had O Steals: vs Texas Tech (03/21/21) (only time on record)

Had 1 Steal: 1 vs Florida (03/09/18)

Had 2-3 Steals: 3 at Vanderbilt (01/14/23)

BLOCKED SHOTS

Had No Blocked Shots: 0 vs Missouri (1/23/19)

• FEWEST TURNOVERS •

Had 1-4 Turnovers: 4 vs Old Dominion (11/13/23)

Had 5 Turnovers: 5 vs New Mexico State (3/19/22)

FOULS •

Had Single Digit Fouls: 6 vs Mercer (11/09/21)

ARKANSAS IN OVERTIME...

Overall Record · Single OT Only 61-66 20T Only 9-2

• 30T Only

Played in a 30T game:

LAST TIME: Played in a Single OT game: 11/23/22 vs San Diego State Played in a 20T game: 11/22/23 vs Stanford

0-1

W, 78-74 (OT) W. 77-74 (2 OT) L, 90-84 (3 OT) 02/09/80 vs Houston

LAST TIME AN OPPONENT HIGHS...

• SCORING •

Scored 100 Points: 106 at Tennessee (01/15/19) Scored 110 Points: 117 at Ole Miss (12/10/73)

Scored 50 Points in 1st Half: 55 at Tennessee (01/15/19) Scored 50 Points in 2nd Half: 58 at Alabama (02/25/23)

Scored 60 or More Points in a Half: 63 (2nd half) at Vanderbilt (01/14/23)

• FIELD GOALS MADE •

Made 30 Field Goals: 31 (31-54) vs UConn (03/23/23) Made 40 Field Goals: 40 (40-68) by Texas (01/05/10) Made 45 Field Goals: 45 (45-80) vs. Pittsburgh (12/29/86)

• FIELD GOALS ATTEMPTED •

Attempted 70 Field Goals: 73 (28-72) vs Furman (12/04/23)

Attempted 80 Field Goals: 80 (30-80) by Auburn (02/08/22)

• FIELD GOAL PERCENTAGE •

Shot 60% FG: 61.1 (15-23) vs. Auburn (02/17/16) Shot 65% FG: 67.7 (4-65) vs. North Carolina (03/23/08) Shot 69% FG: 69.8 (37-53) at Auburn (01/14/95)

• 3-POINTERS MADE •

Made 15 3-pointers: 15 (15-36) at Alabama (01/16/21)

Made 17 3-pointers: 17 (17-37) vs UNI (11/17/21) - TIES RECORD BY OPP (3x)

• 3-POINTERS ATTEMPTED •

Attempted 30 3-pointers: 32 (12-32 vs Furman (12/04/23)

Attempted 35 3-pointers: 37 (17-7) vs UNI (11/17/21)

• 3-POINT PERCENTAGE •

Shot 50% 3PT FG (min 15 att): 53.3 (8-15) vs Texas A&M (03/12/22) Shot 60% or Better 3PT FG (min 15 att): 66.7 (12-18) at Tennessee (03/05/22)

• FREE THROWS •

Made 20 Free Throws: 21 (21-31) vs Duke (11/29/23)

Made 30 Free Throws: 30 (30-40) at Missouri (01/18/23) Made 40 Free Throws: 40 (40-50) vs. UMass (11/25/94)

• FREE THROW ATTEMPTS •

Attempted 35 Free Throws: 36 (29-36) at Vanderbilt (01/14/23) Attempted 40 Free Throws: 40 (30-40) at Missouri (01/18/23) Attempted 50 Free Throws: 50 (39-50) vs. South Carolina (03/11/04)

• FREE THROW PERCENTAGE •

Shot 80% FT (min. 10 att): .833 (25-30) at Alabama (02/25/23) Shot 90% or Better FT (min. 10 att): .950 (19-20) vs Texas A&M (01/22/22)

Shot 100% (min. 10 att): 1.000 (14-14) vs Florida (02/16/21)

REBOUNDING

Grabbed 45 Rebounds: 46 vs Stanford (11/22/23)

Grabbed 50 Rebounds: 51 vs Missouri (01/02/21) Grabbed 55-Plus Rebounds: 60 vs Auburn (02/08/22)

• Grabbed 20 Offensive Rebounds: 24 vs Texas A&M (01/31/23)

ASSISTS •

Had 25 Assists: 25 vs. Louisville (11/17/09) Had 30 Assists: 30 at UAB (01/27/90)

STEALS •

Had 15 Steals: 15 at LSU (02/24/10)

Had 18 Steals: 18 vs. Alcorn State (12/02/95)

BLOCKED SHOTS •

Had 10 Blocks: 10 at Tennessee (01/22/14) Had 13 Blocks: 13 at Mississippi State (01/14/10)

MOST TURNOVERS

Had 20 Turnovers: 22 vs Colgate (03/19/21) Had 25 Turnovers: 27 vs Bradley (12/17/22) Had 30 Turnovers: 30 vs. Fordham (11/11/22)

MOST ON RECORD: 42 vs. Grambling (12/31/00) and Bethune-Cookman (12/02/97)

FOULS •

Committed 30-plus Fouls: 32 vs Alabama (02/24/21) RECORD: 36 vs. Centenary (12/04/82)

LAST TIME AN OPPONENT LOWS

SCORING •

Held to 30-39 Points: 33 vs. Vanderbilt (01/12/13) Held to 40-45 Points: 40 vs LSU (01/24/23)

Held to 46-49 Points: 48 vs Fordham (11/11/22) Held to 50-55 Points: 50 vs Lipscomb (12/05/20)

Held to 56-59 Points: 5x LAST 58 vs UNC Greensboro (12/06/22)

Held Below 20 Points in 1st Half: 14 vs LSU (01/24/23)

Held Below 20 Points in 2nd Half: 18 vs Savannah State (12/12/13) No Opponent Player Scored in Double-Digits: vs LSU (01/24/23)

• FIELD GOAL PERCENTAGE •

Held to 21% or Worse FG: .2097 (13-62) vs. Jackson State (11/22/02) Held to 20-29% FG: .259 (14-54) vs LSU (01/24/23)

Held to 30-35% FG: .342 (26-76) vs Texas A&M (01/31/23)

• 3-POINTERS •

Did not Make a 3-pointer: 0 (0-10) by Mississippi State (02/07/15) Held to 13-PT FG Made: 1 (1-10) vs Texas A&M (03/10/23) Held to 2-3 3-PT FG Made: 2 (2-18) vs San Diego State (11/23/22)

• 3-POINT PERCENTAGE •

Shot 10% or Worse 3PT FG: 10.0 (1-10) vs Texas A&M (03/10/22) Shot 11-16% 3PT FG: 11.1 (1-9) vs LSU (01/24/23) Shot 17-19% 3PT FG: 19.0 (4-21) vs Florida (02/18/23)

• FREE THROWS •

Made 1-5 Free Throws: 4 (4-5) vs Old Dominion (11/13/23)

Made 6-9 Free Throws: 6 (6-12) at LSU (12/28/22)

• FREE THROW ATTEMPTS •

Attempted Single Digit Free Throws: 5 (4-5) vs Old Dominion (11/13/23)

• FREE THROW PERCENTAGE •

Shot Below 40% FT: 38.1 (8-21) vs. Texas State (12/22/18) Shot 40-49% FT: 46.2 (5-13) vs Ole Miss (01/21/23)

REBOUNDING

Had 19 or Fewer Rebounds: 19 vs Auburn (03/09/23) Had 20-25 Rebounds: 25 vs Florida (02/18/23)

ASSISTS •

Held 5 Assists or Fewer: 5 at Baylor (01/28/23)

• STEALS •

Had No Steals: 0 vs Vanderbilt (01/15/20) Had 1 Steal: 1 vs Cincinnati (11/23/21) Had 2 Steals: 2 vs Mississippi State (02/05/22)

BLOCKED SHOTS

Had No Blocked Shots: 0 vs Fordham (11/11/22)

FEWEST TURNOVERS

Had 0-5 Turnovers: 5 at Tennessee (01/06/21) Had 6-9 Turnovers: 8 at Baylor (01/28/23)

FOULS

Had Single Digit Fouls: 8 at Michigan (12/08/12) Committed 10-14 Fouls: 14 vs UNI (11/17/21)







22 37 47 93

46





Gardner-Webb

86

Alcorn 59 · 0-1

			Total	3-Ptr		Re	boun	ds							
##	Player		FG-FGA	FG-FGA	FT-FTA	Off	Def	Tot	PF	TP	Α	TO	Blk	Stl	Min
00	Stephen Byard	f	1-4	0-0	0-1	0	1	1	1	2	1	0	0	1	16
11	Rodrique Massenat	f	2-5	0-0	0-2	1	0	1	1	4	1	- 1	- 1	3	19
07	Alex Tsynkevich	С	3-3	0-0	1-2	- 1	0	1	4	7	0	1	0	0	18
02	Byron Joshua	g	3-11	1-3	5-6	0	- 1	1	4	12	2	4	0	0	23
10	Jeremiah Gambrell	g	6-8	2-3	3-5	0	2	2	0	17	0	- 1	0	- 1	28
01	Mike Pajeaud		1-3	0-0	3-4	3	4	7	3	5	0	2	0	1	18
03	Jalen Hawkins		3-8	0-2	1-1	0	2	2	1	7	2	3	0	0	23
04	Roderick Jones		1-4	0-1	0-1	0	3	3	4	2	0	0	0	0	13
05	Willie Anderson		0-2	0-0	0-0	0	- 1	1	4	0	0	2	0	0	10
09	Jalyke Gaines-Wyatt		0-3	0-0	3-4	0	0	0	2	3	0	- 1	0	0	10
14	Cameron Butler		0-0	0-0	0-0	0	2	2	0	0	0	0	0	0	6
20	Trevon Stoutermire		0-0	0-0	0-0	1	2	3	3	0	1	- 1	2	1	16
	Team					- 1	- 1	2							
	Totals		20-51	3-9	16-26	7	19	26	27	59	7	16	3	7	200
- 1	FG % 1st Half: 10-27 37.0%	5 2n	d half: 10	-24 41.	7% Gai	me:	20-51	3	9.2%					[Deadball

2nd half: 2-5 40.0% 2nd half: 15-23 65.2%

Game: 3-9 Game: 16-26

3FG % 1st Half: 1-4 FT % 1st Half: 1-3 Arkansas 93 · 1-0

25.0% 33.3%

			Total	3-Ptr		Re	boun	ds .							
##	Player		FG-FGA	FG-FGA	FT-FTA	Off	Def	Tot	PF	TP	Α	TO	Blk	Stl	Min
02	Trevon Brazile	f	4-5	1-2	4-4	1	5	6	0	13	0	1	0	1	22
08	Chandler Lawson	f	0-0	0-0	2-2	1	- 1	2	0	2	0	- 1	0	1	7
03	El Ellis	g	3-6	1-4	1-2	0	0	0	2	8	4	3	0	1	24
04	Davonte Davis	g	2-5	1-3	0-0	2	3	5	3	5	5	0	0	1	24
12	Tramon Mark	g	6-8	4-6	0-0	0	- 1	1	0	16	3	1	0	1	21
00	Khalif Battle		5-9	3-6	8-9	1	2	3	3	21	2	3	0	0	19
05	Joseph Pinion		1-3	1-2	4-4	0	- 1	1	0	7	0	0	- 1	2	12
06	Layden Blocker		0-1	0-1	0-0	0	0	0	5	0	- 1	- 1	0	1	10
07	Denijay Harris		1-2	0-0	3-6	3	4	7	1	5	2	2	0	0	12
10	Baye Fall		1-2	0-0	2-6	1	3	4	5	4	0	2	2	2	9
11	Jalen Graham		4-6	0-0	0-2	2	6	8	0	8	0	0	0	0	14
15	Makhi Mitchell		0-0	0-0	0-0	0	0	0	1	0	0	0	0	0	4
21	Cade Arbogast		0-1	0-0	0-0	0	0	0	1	0	0	0	0	0	2
24	Jeremiah Davenport		1-6	1-6	0-0	2	- 1	3	1	3	3	0	- 1	0	19
45	Lawson Blake		0-0	0-0	1-2	0	- 1	1	0	1	0	0	0	0	1
	Team					1	2	3				1			
	Totals		28-54	12-30	25-37	14	30	44	22	93	20	15	4	10	200

3FG % 1st Half: 6-15 40.0% 2nd half: 6-15 40.0% FT % 1st Half: 8-15 53.3% 2nd half: 17-22 77.3% Officials: Robert Felder, Wil Howard, Olandis Poole Technical fouls: Alcorn-None, Arkansas-TEAM.

FG % 1st Half: 16-27 59.3% 2nd half: 12-27 44.4%

Score by periods	1st	2nd	Total
Alcorn	22	37	59
Arkansas	46	47	93

40	- ۲
CC,	Γ
187	ı



Old Dominion #14/14 ARKANSAS

31 46 37

77 86

Off T/O 10 25



Chance 8 8



Fast Break 13 18



ALCORN ARK

Game: 28-54 51.9%

40.0% 67.6%

Paint 30 32

Game: 12-30 Game: 25-37

Old Dominion 77 · 1-2

Attendance: 19200

GAME 3

			Total	3-Ptr		Rel	boun	ds .							
##	Player		FG-FGA	FG-FGA	FT-FTA	Off	Def	Tot	PF	TP	Α	TO	Blk	Stl	Min
11	Dani Pounds	f	2-5	0-0	0-0	3	3	6	5	4	0	1	0	0	21
00	Vasean Allette	g	2-11	0-3	0-0	0	4	4	2	4	5	2	0	2	23
01	Jason Wade	g	0-2	0-1	0-0	2	0	2	3	0	0	0	0	- 1	18
02	Chaunce Jenkins	g	8-19	3-6	2-2	1	6	7	2	21	3	3	0	0	36
10	Tyrone Williams	g	3-8	1-2	1-2	2	3	5	0	8	1	- 1	0	0	21
03	Imo Essien		0-2	0-1	0-0	0	0	0	1	0	0	0	0	0	6
13	Devin Ceaser		8-12	2-3	0-0	0	3	3	2	18	1	0	0	0	15
15	R.J. Blakney		5-6	3-4	1-1	0	4	4	2	14	1	0	1	0	22
21	Leeroy Odiahi		1-1	0-0	0-0	3	1	4	4	2	0	1	0	0	19
55	Bryce Baker		2-5	2-4	0-0	0	1	1	1	6	3	- 1	0	0	19
	Team					1	2	3				1			
	Totals		31-71	11-24	4-5	12	27	39	22	77	14	10	1	3	200
3	FG % 1st Half: 13-34 FG % 1st Half: 3-11 FT % 1st Half: 2-3	27.3% 2r	nd half: 8	3-37 48.6 -13 61.5 2-2 100.0	5% Gai	me:	31-71 11-24 4-5	4	3.7% 5.8% 0.0%						Deadball Rebounds 1,1

Arkansas 86 · 3-0

			Total	3-Ptr		Re	boun	ds							
##	Player		FG-FGA	FG-FGA	FT-FTA	Off	Def	Tot	PF	TP	Α	TO	Blk	Stl	Min
02	Trevon Brazile	f	3-7	2-4	3-6	2	2	4	3	11	2	2	4	1	30
08	Chandler Lawson	f	1-1	0-0	0-0	0	2	2	1	2	0	- 1	1	0	7
03	El Ellis	g	7-11	1-2	2-4	0	3	3	0	17	8	0	0	1	34
04	Davonte Davis	g	6-11	1-4	3-6	2	3	5	0	16	2	0	0	1	37
12	Tramon Mark	g	2-7	1-3	2-2	0	6	6	4	7	1	0	0	0	21
00	Khalif Battle		3-6	2-3	5-6	0	2	2	2	13	1	- 1	0	0	20
06	Layden Blocker		0-2	0-1	0-0	0	0	0	0	0	0	0	0	0	2
11	Jalen Graham		1-3	0-0	0-0	0	0	0	1	2	0	0	0	0	6
15	Makhi Mitchell		6-7	0-0	3-5	3	7	10	1	15	1	0	1	0	30
24	Jeremiah Davenport		1-4	1-2	0-0	0	1	1	0	3	0	0	0	0	13
	Team					1	1	2							
	Totals		30-59	8-19	18-29	8	27	35	12	86	15	4	6	3	200
3	FG % 1st Half: 13-29 44.8% FG % 1st Half: 3-9 33.3% FT % 1st Half: 8-14 57.1%	2n	d half: 5-	7-30 56.1 -10 50.0)-15 66.1	0% Gar	me:	30-59 8-19 18-29	4	0.8% 2.1% 2.1%						Deadball lebounds 4,1

3FG % 1st Half: 3-9 33.3% 2nd half: 5-10 FT % 1st Half: 8-14 57.1% 2nd half: 10-15 50.0% 66.7% Officials: Owen Short, Chuck Jones, Joe Lindsey Technical fouls: Old Dominion-None. Arkansas-None Attendance: 19200

Score by periods	1st	2nd	Total
Old Dominion	31	46	77
Arkansas	37	49	86

Last FG - ODU 2nd-01:07, ARK 2nd-03:13. Largest lead - ODU by 3 1st-17:43, ARK by 14 1st-06:46. ODU led for 02:31. ARK led for 36:01. Game was tied for 01:28.

Score tied - 1 time. Lead changed - 1 time.

LA METHER TO	ar.	CONTRACT OF THE PERSON NAMED IN	200
- Charleston Co.	ш	NUTSTANCE	100
	-	ALC: NAME OF TAXABLE PARTY.	



#14/14 ARKANSAS

48 38

Gardner	Webb	68 •	1-1

			Total	3-Ptr		Re	boun	ds							
##	Player		FG-FGA	FG-FGA	FT-FTA	Off	Def	Tot	PF	TP	Α	TO	Blk	StI	Min
15	Cheickna Sissoko	f	4-7	0-0	2-2	2	4	6	1	10	1	0	0	1	16
00	Caleb Robinson	g	6-16	0-2	6-8	2	5	7	2	18	0	- 1	0	1	24
01	Julien Soumaoro	g	5-13	3-8	2-7	- 1	1	2	1	15	3	0	0	2	24
04	DQ Nicholas	g	1-9	0-2	1-3	0	5	5	2	3	3	- 1	0	- 1	26
13	Lucas Stieber	g	1-4	1-2	0-0	0	4	4	1	3	1	- 1	0	1	24
02	Brendan Mykalcio		3-8	0-1	0-0	1	2	3	2	6	0	- 1	0	0	14
03	Quest Aldridge		1-4	1-4	0-0	0	2	2	2	3	1	2	0	- 1	18
05	Ademide Badmus		0-1	0-0	0-0	- 1	0	- 1	4	0	1	- 1	0	- 1	10
08	Darryl Simmons II		1-6	0-3	1-1	0	2	2	0	3	1	- 1	0	- 1	14
14	Shahar Lazar		2-2	1-1	0-0	0	0	0	2	5	3	2	0	0	16
24	Isaiah Richards		1-2	0-0	0-0	0	2	2	2	2	0	0	0	0	14
	Team					4	2	6							
	Totals		25-72	6-23	12-21	11	29	40	19	68	14	10	0	9	200
	FG % 1st Half: 13-35	37.1% 2r	nd half: 12	-37 32.	1% Gai	me:	25-72	3	4.7%						Deadball
3	FG % 1st Half: 4-13	30.8% 2r	nd half: 2	-10 20.0	0% Gai	ne:	6-23	2	6.1%					F	tebounds
	FT % 1st Half: 6-11	54.5% 2r	nd half: 6	-10 60.0	0% Gai	ne:	12-21	5	7.1%						3

Arkansas 86 · 2-0

Deadball Rebounds

Deadball

Rebounds

17 49

			Total	3-Ptr	r Rebounds										
##	Player		FG-FGA	FG-FGA	FT-FTA	Off	Def	Tot	PF	TP	Α	TO	Blk	Stl	Min
02	Trevon Brazile	f	4-4	1-1	1-2	- 1	6	7	4	10	0	3	5	0	23
08	Chandler Lawson	f	2-2	1-1	0-0	- 1	2	3	4	5	0	0	0	- 1	10
03	El Ellis	g	5-11	1-3	2-2	0	6	6	2	13	3	- 1	0	- 1	33
04	Davonte Davis	g	2-8	0-4	0-0	0	5	5	2	4	2	0	0	- 1	22
12	Tramon Mark	g	6-12	0-2	2-4	0	3	3	2	14	2	- 1	- 1	0	27
00	Khalif Battle		5-9	3-4	8-10	0	4	4	- 1	21	- 1	0	0	0	25
05	Joseph Pinion		2-3	0-0	1-2	0	0	0	0	5	0	0	- 1	0	8
07	Denijay Harris		0-0	0-0	0-2	0	0	0	0	0	- 1	- 1	0	0	2
10	Baye Fall		0-0	0-0	0-2	- 1	3	4	3	0	0	2	2	- 1	10
11	Jalen Graham		2-3	0-0	0-1	- 1	2	3	- 1	4	0	0	- 1	0	8
15	Makhi Mitchell		1-2	0-0	3-4	- 1	4	5	- 1	5	2	- 1	4	0	17
21	Cade Arbogast		0-1	0-0	0-0	0	0	0	0	0	0	0	0	0	2
24	Jeremiah Davenport		1-5	1-3	2-2	- 1	2	3	0	5	0	- 1	- 1	0	12
45	Lawson Blake		0-0	0-0	0-0	0	0	0	0	0	0	0	0	0	1
	Team					- 1	2	3							
	Totals		30-60	7-18	19-31	7	39	46	20	86	11	10	15	4	200

FG % 1st Half: 16-31 51.6% 2nd half: 14-29 3FG % 1st Half: 4-9 44.4% 2nd half: 3-9 FT % 1st Half: 12-18 66.7% 2nd half: 7-13

Officials: Matt Jarman, Chris Ford, Todd Austin Technical fouls: Gardner-Webb-None. Arkansas-Makhi Mitchell. Attendance: 19200

Score by periods	1st	2nd	Total
Gardner-Webb	36	32	68
Arkansas	48	38	86

Last FG - GW 2nd-01:30, ARK 2nd-04:30. Largest lead - GW by 8 1st-16:25, ARK by 26 2nd-04:30. GW led for 09:55. ARK led for 27:24. Game was tied for 02:41.

Score tied - 6 times. Lead changed - 7 times.





UNC Greensboro #14/14 ARKANSAS

38 40 24 48 Nov. 17, 2023 • Fayetteville, Ark. • Bud Walton Arena

78 72



UNC Greensboro 78 · 2-1

			Total	3-Ptr		Re	boun	ds .							
##	Player		FG-FGA	FG-FGA	FT-FTA	Off	Def	Tot	PF	TP	Α	TO	Blk	Stl	Min
02	Mikeal Brown-Jones	f	6-8	1-1	4-6	0	2	2	2	17	1	1	0	0	28
12	Donovan Atwell	f	1-7	1-6	0-0	1	0	1	4	3	- 1	0	0	1	32
22	Jalen Breath	f	3-4	0-0	0-1	1	4	5	4	6	2	1	0	0	14
00	Keyshaun Langley	g	6-11	5-8	6-6	1	2	3	1	23	5	1	0	4	29
03	Kobe Langley	g	1-6	0-3	0-2	0	4	4	3	2	4	1	1	2	24
04	Mason So		0-0	0-0	0-0	0	0	0	0	0	0	0	0	0	1
20	Joryam Saizonou		3-8	1-2	5-6	0	5	5	0	12	- 1	4	0	0	26
24	Tim Ceaser		3-5	1-3	0-0	0	4	4	4	7	0	0	0	0	18
34	Domas Kauzonas		2-2	0-0	0-0	1	1	2	0	4	- 1	0	0	0	9
35	Akrum Ahemed		1-3	0-1	2-2	0	2	2	4	4	0	2	0	1	19
	Team					1	3	4							
	Totals		26-54	9-24	17-23	5	27	32	22	78	15	10	1	8	200
3	FG % 1st Half: 13-28 46.4% FG % 1st Half: 6-15 40.0% FT % 1st Half: 6-6 100.0%	2n	d half: 3	-26 50.0 -9 33.0 -17 64.1	3% Gai	ne:	26-54 9-24 17-23	3	8.1% 7.5% 3.9%						Deadball lebounds 4

Arkansas 72 · 3-1

FG % 1st Half: 10-27

3FG % 1st Half: 1-10

Arkansas

			Total	3-Ptr		Re	boun	ds							
##	Player		FG-FGA	FG-FGA	FT-FTA	Off	Def	Tot	PF	TP	Α	TO	Blk	Stl	Min
02	Trevon Brazile	f	3-6	1-4	2-2	2	7	9	3	9	0	2	2	1	29
03	El Ellis	g	5-10	2-5	7-8	2	2	4	4	19	0	4	0	0	30
04	Davonte Davis	g	4-11	0-4	2-2	2	4	6	1	10	3	0	0	0	40
12	Tramon Mark	g	9-15	0-2	3-5	0	2	2	3	21	- 1	2	0	3	38
24	Jeremiah Davenport	g	0-1	0-1	0-0	0	0	0	1	0	0	0	2	0	6
00	Khalif Battle		2-10	1-6	6-8	0	6	6	3	11	2	2	0	0	34
05	Joseph Pinion		0-1	0-1	0-0	0	0	0	0	0	0	0	0	0	3
06	Layden Blocker		0-0	0-0	0-0	0	0	0	0	0	0	0	0	0	2
08	Chandler Lawson		0-0	0-0	0-0	0	1	1	3	0	0	1	1	0	10
15	Makhi Mitchell		1-1	0-0	0-0	0	0	0	4	2	- 1	2	1	0	8
	Team					0	2	2							
	Totals		24-55	4-23	20-25	6	24	30	22	72	7	13	6	4	200

Game: 24-55

4-23 17.4%

80.0%

10.0% 2nd half: 3-13 23.1% 75.0% 2nd half: 17-21 81.0% FT % 1st Half: 3-4 Game: 20-25 Officials: Erroll Lewis,Rob Rorke,Anthony Jordan Technical fouls: UNC Greensboro-None. Arkansas-None. Attendance: 19200

37.0% 2nd half: 14-28 50.0%

Score by periods 1st 2nd Total UNC Greensboro 38 40 **78** 24 48 **72**

Last FG - UNCG 2nd-02:59. ARK 2nd-00:25. Largest lead - UNCG by 15 2nd-18:11, ARK by 2 1st-19:42. UNCG led for 35:35. ARK led for 01:26. Game was tied for 02:59.

Deadball Rebounds 3,1

Score tied - 2 times Lead changed - 1 time





74 | Stantord #20/RV ARKANSAS

22 37 7 11 77







37 42

Stanford 74 · 3-2

			Total	3-Ptr		Re	boun	ds							
##	Player		FG-FGA	FG-FGA	FT-FTA	Off	Def	Tot	PF	TP	Α	TO	Blk	Stl	Min
14	Spencer Jones	f	10-20	5-10	2-6	2	6	8	4	27	1	2	0	0	42
42	Maxime Raynaud	f	3-8	0-2	2-2	5	5	10	-1	8	2	5	0	0	39
01	Jared Bynum	g	5-16	1-5	2-3	1	4	5	3	13	8	3	0	0	42
02	Andrej Stojakovic	g	3-6	0-1	1-2	1	5	6	3	7	1	- 1	0	2	30
13	Michael Jones	g	1-5	1-5	2-4	0	3	3	5	5	- 1	0	0	1	36
10	Max Murrell		0-0	0-0	0-0	0	0	0	0	0	1	0	0	0	4
15	Benny Gealer		1-4	1-4	0-0	0	2	2	1	3	- 1	2	0	0	11
22	James Keefe		1-1	0-0	2-4	1	3	4	1	4	0	0	0	0	18
23	Brandon Angel		2-5	1-3	2-3	0	4	4	5	7	- 1	6	0	1	28
	Team					2	2	4							
	Totals		26-65	9-30	13-24	12	34	46	23	74	16	19	0	4	250

FG % 1st Half: 8-23 34.8% 2nd half: 14-28 50.0% OT: 4-14 28.6% Game: 26-65 40.0% 3FG % 1st Half: 3-11 FT % 1st Half: 1-3 27.3% 33.3% Game: 9-30 Game: 13-24

Arkansas 77 · 4-1

			lotal	3-Ptr		Rebounds									
##	Player		FG-FGA	FG-FGA	FT-FTA	Off	Def	Tot	PF	TP	Α	TO	Blk	Stl	Min
02	Trevon Brazile	f	3-12	2-5	6-6	8	9	17	2	14	2	2	0	2	45
15	Makhi Mitchell	f	3-7	0-0	0-0	2	- 1	3	0	6	0	- 1	0	1	17
04	Davonte Davis	g	3-14	1-4	3-6	0	6	6	4	10	3	5	0	1	45
12	Tramon Mark	g	6-15	1-4	12-15	0	1	1	4	25	1	- 1	0	1	41
24	Jeremiah Davenport	g	0-1	0-1	0-0	0	0	0	1	0	0	- 1	0	0	10
00	Khalif Battle		2-11	1-4	4-4	0	1	1	5	9	0	- 1	0	1	31
03	El Ellis		0-4	0-1	0-0	0	0	0	1	0	0	- 1	0	0	6
05	Joseph Pinion		0-0	0-0	0-0	0	1	1	1	0	0	0	0	0	3
06	Layden Blocker		2-5	0-0	0-0	2	0	2	1	4	0	0	0	3	16
08	Chandler Lawson		4-7	0-0	1-2	5	8	13	4	9	0	0	5	0	36
	Team					4	4	8				- 1			
	Totals		23-76	5-19	26-33	21	31	52	23	77	6	13	5	9	250

FG % 1st Half: 8-30 26.7% 2nd half: 10-32 31.3% 3FG % 1st Half: 1-8 12.5% 2nd half: 3-8 37.5% FT % 1st Half: 5-6 83.3% 2nd half: 14-19 73.7% OT: 5-14 OT: 1-3 OT: 7-8 35.7% 33.3% 87.5% Game: 23-76 Game: 5-19

Officials: Owen Shortt.Jeb Hartness.Tony Padilla

Technical fouls: Stanford-Brandon Angel. Arkansas-Trevon Brazile.

Attendance: 820

Score by periods	1st	2nd	OT	OT2	Total		In	Off	2nd	Fa
Stanford	20	39	7	8	74	Points	Paint	T/O	Chance	Bre
Arkansas	22	37	7	11	77	STAN ARK	30 32	10 16	23	2

Last FG - STAN OT2-00:45, ARK OT2-00:19. Largest lead - STAN by 9 2nd-15:25, ARK by 4 OT-03:45 STAN led for 26:13. ARK led for 14:25. Game was tied for tied for 09:22.







79 #20/RV ARKANSAS #14/14 North Carolina

38 34 35 52









Arkansas 72 · 4-3

GAME 7

		lotai	3-Ptr		. He	boun	as .							
##	Player	FG-FGA	FG-FGA	FT-FTA	Off	Def	Tot	PF	TP	Α	TO	Blk	Stl	Min
02	Trevon Brazile	0-4	0-1	0-0	0	2	2	3	0	1	3	2	0	21
15	Makhi Mitchell	2-5	0-0	1-1	0	1	1	5	5	0	- 1	0	0	11
04	Davonte Davis	0-0	0-0	0-0	0	1	1	3	0	0	- 1	0	0	23
06	Layden Blocker	3-6	0-0	5-6	2	0	2	2	11	1	- 1	1	3	28
12	Tramon Mark	13-17	4-6	4-7	0	5	5	3	34	0	1	1	0	33
00	Khalif Battle	3-7	0-3	3-3	0	4	4	4	9	- 1	- 1	0	0	18
03	El Ellis	0-3	0-1	0-0	0	2	2	0	0	0	0	1	0	17
05	Joseph Pinion	0-0	0-0	0-0	0	0	0	1	0	0	0	0	0	2
07	Denijay Harris	0-0	0-0	0-0	0	0	0	0	0	0	0	0	0	0+
08	Chandler Lawson	2-5	0-1	0-1	1	2	3	3	4	2	- 1	0	0	19
10	Baye Fall	0-0	0-0	0-0	0	1	1	0	0	0	0	1	0	3
24	Jeremiah Davenport	3-8	1-5	2-2	0	1	1	3	9	1	2	0	1	25
	Team				3	2	5				1			
	Totals	26-55	5-17	15-20	6	21	27	27	72	6	12	6	4	200

FG % 1st Half: 14-26 53.8% 2nd half: 12-29 41.4% Game: 26-55 47.3% Deadball Rebounds 3FG % 1st Half: 2-7 28.6% FT % 1st Half: 8-10 80.0% 28.6% 2nd half: 3-10 30.0% Game: 29.4% 2nd half: 7-10 70.0% Game: 15-20 75.0%

North Carolina 87 · 5-1

		Total	3-Ptr		. Re	boun	ds							
##	Player	FG-FGA	FG-FGA	FT-FTA	Off	Def	Tot	PF	TP	Α	TO	Blk	Stl	Min
05	Armando Bacot f	3-9	0-0	3-3	1	3	4	3	9	0	1	0	0	28
24	Jae'Lyn Withers f	2-5	0-1	1-2	2	3	5	3	5	0	0	0	0	16
55	Harrison Ingram f	5-10	0-2	3-5	2	8	10	3	13	6	2	0	2	40
02	Elliot Cadeau g	2-4	1-1	2-4	1	1	2	5	7	3	1	0	0	26
04	RJ Davis	9-18	2-5	10-10	0	2	2	3	30	2	1	0	1	35
07	Seth Trimble	4-5	2-2	2-4	1	3	4	4	12	0	1	0	0	25
08	Paxson Wojcik	2-5	1-3	0-0	0	0	0	2	5	0	2	0	0	19
13	Jalen Washington	1-1	0-0	4-7	2	3	5	1	6	0	1	0	0	11
	Team				4	2	6				1			
	Totals	28-57	6-14	25-35	13	25	38	24	87	11	10	0	3	200

Game: 28-57

Game: 6-14 Game: 25-35

Officials: Owen Shortt, Marquis Pettigrew, Jeb Hartness Technical fouls: Arkansas-None. North Carolina-None. Attendance: 1456

Score by periods	1st	2nd	Total
Arkansas	38	34	72
North Carolina	35	52	87

FG % 1st Half: 11-28 39.3% 2nd half: 17-29 58.6%

3FG % 1st Half: 2-7 28.6% 2nd half: 4-7 57.1% FT % 1st Half: 11-18 61.1% 2nd half: 14-17 82.4%

Last FG - ARK 2nd-01:12, UNC 2nd-00:30. Largest lead - ARK by 3 1st-00:58, UNC by 15 2nd-01:26. ARK led for 04:09. UNC led for 33:44. Game was tied for 02:07.

2nd Fast Chance Break 7 17

Deadball Rebounds

Score tied - 7 times. Lead changed - 7 times.



79 #20/RV ARKANSAS #RV/RV Mamphie #RV/RV Memphis

42 42

Nov. 23, 2023 • Paradise Island, Bahamas • Imperial Ar

Arkansas 79 · 4-2

			_ T	otal	3-Ptr		Re	boun	ds							
##	Player		FG	-FGA	FG-FGA	FT-FTA	Off	Def	Tot	PF	TP	Α	TO	Blk	StI	Min
02	Trevon Brazile		f 5	-10	1-3	2-2	7	3	10	4	13	1	3	0	2	39
15	Makhi Mitchell		f 2	2-2	0-0	0-1	0	2	2	4	4	- 1	2	2	0	17
04	Davonte Davis		5 5	-14	3-7	2-2	0	3	3	3	15	1	3	0	0	38
06	Layden Blocker		, (3-5	0-0	3-4	3	0	3	4	9	- 1	0	0	0	27
12	Tramon Mark		9 4	4-9	0-2	4-5	0	1	- 1	3	12	0	1	0	1	26
00	Khalif Battle		!	5-8	3-4	8-11	0	2	2	5	21	0	4	0	1	30
03	El Ellis		(0-3	0-2	0-0	0	1	- 1	0	0	3	2	0	0	13
05	Joseph Pinion		(0-0	0-0	0-0	0	0	0	0	0	0	0	0	0	0+
08	Chandler Lawson		2	2-4	0-0	1-2	1	2	3	2	5	0	0	0	0	10
	Team						2	6	8				3			
	Totals		26	6-55	7-18	20-27	13	20	33	25	79	7	18	2	4	200
	FG % 1st Half: 11-26 BFG % 1st Half: 4-10 FT % 1st Half: 11-14	40.0%	2nd ha 2nd ha 2nd ha	alf: 3	i-29 51.1 I-8 37.5 -13 69.2	5% Ga	me:	26-55 7-18 20-27	3	7.3% 8.9% 4.1%						Deadball lebounds 7

Memphis 84 · 5-0

			Total	3-Ptr		Re	boun	ds							
##	Player		FG-FGA	FG-FGA	FT-FTA	Off	Def	Tot	PF	TP	Α	TO	Blk	Stl	Min
03	Jordan Brown	f	2-2	0-0	1-2	0	0	0	2	5	0	3	0	0	12
08	David Jones	f	10-14	4-8	12-14	1	3	4	1	36	2	2	0	5	33
09	Caleb Mills	g	1-5	1-1	1-2	0	3	3	5	4	- 1	0	0	0	22
10	Jaykwon Walton	g	4-8	1-4	2-3	2	1	3	1	11	2	3	1	1	27
11	Jahvon Quinerly	g	0-6	0-5	6-6	0	1	1	2	6	4	0	0	0	27
01	Jayhlon Young		1-2	0-0	2-3	0	0	0	1	4	3	0	0	1	19
02	Nick Jourdain		5-5	2-2	0-0	2	1	3	2	12	0	1	2	0	20
04	Ashton Hardaway		1-1	0-0	0-0	0	1	1	3	2	- 1	1	1	1	10
05	Carl Cherenfant		0-1	0-1	0-0	0	1	1	0	0	0	1	0	1	2
23	Malcolm Dandridge		1-5	0-0	0-0	0	1	1	2	2	- 1	1	3	1	13
25	Jayden Hardaway		1-4	0-3	0-0	0	0	0	1	2	0	1	0	0	15
	Team					4	3	7							
	Totals		26-53	8-24	24-30	9	15	24	20	84	14	13	7	10	200
	Totals		26-53	8-24	24-30	9	15	24	20	84	14	13	7	10	20

FG % 1st Half: 15-32 46.9% 2nd half: 11-21 52.4% 3FG % 1st Half: 5-15 33.3% 2nd half: 3-9 33.3% FT % 1st Half: 7-9 77.8% 2nd half: 17-21 81.0% Game: 26-53 Game: 8-24 Game: 24-30 Officials: Marquis Pettigrew, Mike Roberts, Gary Maxwell Technical fouls: Arkansas-Layden Blocker; Trevon Brazile; Davonte Davis.

Memphis-None. Attendance: 982

Score by periods	1st	2nd	Total
Arkansas	37	42	79
Memphis	42	42	84

Off T/O 10 27 Chance Break 16 4 10 15 ARK MEM

Last FG - ARK OT-01:53, MEM OT-02:25. Largest lead - ARK by 5 1st-05:20, MEM by 10 2nd-04:54. ARK led for 06:31. MEM led for 35:00. Game was tied for 03:29.



75 #7/7 Duke #RV/RV ARKANSAS

32 43 75 33 47 80





Duke 75 · 5-2

			lotal	3-Ptr		. He	boun	ds .							
##	Player		FG-FGA	FG-FGA	FT-FTA	Off	Def	Tot	PF	TP	Α	TO	Blk	Stl	Min
25	Mark Mitchell	f	2-8	0-3	2-2	2	1	3	2	6	0	1	0	0	19
30	Kyle Filipowski	С	9-20	1-5	7-8	4	6	10	3	26	- 1	3	1	2	32
00	Jared McCain	g	1-7	1-3	2-4	3	7	10	2	5	2	0	0	2	32
03	Jeremy Roach	g	7-13	1-1	7-9	0	2	2	5	22	2	0	0	1	38
05	Tyrese Proctor	g	3-12	1-6	0-0	1	2	3	4	7	4	- 1	0	2	32
01	Caleb Foster		0-5	0-2	2-4	0	0	0	3	2	1	- 1	0	0	18
02	Jaylen Blakes		0-0	0-0	0-0	0	0	0	0	0	0	0	0	0	2
12	TJ Power		2-2	2-2	0-0	0	- 1	1	1	6	0	0	0	0	14
13	Sean Stewart		0-0	0-0	0-2	0	0	0	0	0	0	0	0	0	3
15	Ryan Young		0-0	0-0	1-2	0	1	1	4	1	0	1	2	0	9
21	Christian Reeves		0-0	0-0	0-0	0	0	0	0	0	0	0	0	0	1
	Team					1	3	4				- 1			
	Totals		24-67	6-22	21-31	11	23	34	24	75	10	8	3	7	200
	FG % 1st Half: 10-29 34.5%	2r	id half: 14	-38 36.8	3% Gai	me:	24-67	3	5.8%						Deadball

FG % 1st Half: 10-29 3FG % 1st Half: 4-12 FT % 1st Half: 8-13 34.5% 33.3% 61.5% 2nd half: 14-38 2nd half: 2-10 2nd half: 13-18

Arkansas 80 · 5-3

			Total	3-Ptr		Re	boun	ds							
##	Player		FG-FGA	FG-FGA	FT-FTA	Off	Def	Tot	PF	TP	Α	TO	Blk	Stl	Min
02	Trevon Brazile	f	6-9	4-7	3-6	0	11	11	3	19	0	2	2	0	37
08	Chandler Lawson	f	3-8	0-0	1-2	3	5	8	4	7	1	- 1	6	1	29
03	El Ellis	g	3-9	0-2	3-4	0	3	3	1	9	6	0	1	0	31
04	Davonte Davis	g	1-3	0-1	1-2	1	2	3	0	3	2	2	0	1	22
24	Jeremiah Davenport	g	2-4	2-4	0-0	0	0	0	0	6	1	0	1	0	15
00	Khalif Battle		5-13	3-8	8-11	0	5	5	4	21	5	2	0	0	31
06	Layden Blocker		3-3	0-0	3-5	0	3	3	3	9	1	4	0	2	22
10	Baye Fall		0-0	0-0	0-0	1	0	1	0	0	0	0	0	0	1
11	Jalen Graham		0-1	0-0	0-0	0	0	0	2	0	0	0	0	1	2
15	Makhi Mitchell		3-3	0-0	0-0	0	3	3	4	6	1	0	0	1	10
	Team					0	3	3				- 1			
	Totals		26-53	9-22	19-30	5	35	40	21	80	17	12	10	6	200

2nd half: 14-23 60.9% 3FG % 1st Half: 5-14 FT % 1st Half: 4-8 35.7% 2nd half: 4-8 50.0% 2nd half: 15-22 50.0% 68.2% Game: Game: 9-22 19-30

Officials: Steven Anderson, Doug Shows, Terry Oglesby Technical fouls: Duke-None. Arkansas-None. Attendance: 20344

Score by periods	1st	2nd	Total
Duke	32	43	75
Arkansas	33	47	80

Last FG - DU 2nd-00:27, ARK 2nd-02:16. Largest lead - DU by 3 1st-09:21, ARK by 14 2nd-08:55. DU led for 07:42. ARK led for 25:20. Game was tied for 06:58.







35 48 40 57

Dec. 4, 2023 • Fayetteville, Ark. • Bud Walton Arena





Player

El Ellis

12 Tramon Mark 00 Khalif Battle

Trevon Brazile

08 Chandler Lawson

Davonte Davis

Joseph Pinion Layden Blocker

Jalen Graham

Jeremiah Davenport

15 Makhi Mitchell

tals -- ARKANSAS #19/22 Oklahoma 37

0-1

0-0 1-2 0-1

0-2

0-2

0-1 0-0

0-0 2-5

Total 3-Ptr

FG-FGA

0-2

0-1

1-4 2-6 3-7 2-10

1-3 2-3 4-5

2-3 3-6

20-50

37 42

Dec. 9, 2023 • Tulsa, Okla. • BOK Center

FG-FGA FT-FTA Off Def Tot PF

0-0 0

0-0 2-2 0-0

2-2 8-8

2-3 3-4 0-0

5-6 4-6

4-18 26-31

Rebounds

70 84

A TO Blk Stl

0

0

TP

0

8 13

9

70 8

0

2

25 18

15

23

33 28

10 200

Furman 83 · 4-5

Arkansas 97 · 6-3

			Total	3-Ptr		Re	boun	ds							
##	Player		FG-FGA	FG-FGA	FT-FTA	Off	Def	Tot	PF	TP	Α	TO	Blk	Stl	Min
13	Garrett Hien	f	4-9	1-3	1-2	- 1	4	5	4	10	1	0	0	-1	30
15	Tyrese Hughey	f	2-2	1-1	0-0	1	1	2	4	5	2	0	0	0	14
24	Alex Williams	f	7-15	5-9	1-1	1	3	4	2	20	- 1	2	0	1	30
00	PJay Smith	g	1-6	1-3	0-0	0	1	1	1	3	3	1	0	0	19
01	JP Pegues	g	4-14	3-9	10-10	0	2	2	3	21	6	3	0	1	36
04	Ben VanderWal		2-5	0-2	2-4	1	0	- 1	0	6	0	0	0	0	11
11	Carter Whitt		6-16	1-4	1-2	0	4	4	3	14	2	1	0	3	29
12	Davis Molnar		2-4	0-1	0-1	4	2	6	1	4	0	2	1	1	23
21	Cooper Bowser		0-2	0-0	0-0	2	1	3	2	0	0	2	0	0	8
	Team					5	2	7							
	Totals		28-73	12-32	15-20	15	20	35	20	83	15	11	1	7	200
;	FG % 1st Half: 13-36 3FG % 1st Half: 8-18			5-37 40.5 -14 28.6			28-73 12-32		8.4% 7.5%						Deadball lebounds
	FT % 1st Half: 1-1	100.0% 2r	nd half: 14	I-19 73.7	7% Gai	me:	15-20	7	5.0%						3

FG % 1st Half: 13-36 36.1% 2nd half: 15-37 40.5% 3FG % 1st Half: 8-18 44.4% 2nd half: 4-14 28.6% FT % 1st Half: 1-10 100.0% 2nd half: 14-19 73.7% 38.4% 37.5% 75.0% Game: 28-73 Game: 12-32 Game: 15-20

FG % 1st Half: 8-27 3FG % 1st Half: 3-11 FT % 1st Half: 6-6

	rotaio			1 20 00								_		•	.01	
3	FG % 1st Half: 8-27 FG % 1st Half: 3-11 FT % 1st Half: 6-6	29.6% 27.3% 100.0%	2r	nd half: 12 nd half: 1 nd half: 20	-7 14.3	3% Gai		20-50 4-18 26-31	2	0.0% 2.2% 3.9%						Deadball lebound: 4
Ok	ahoma 79 · 9-0															
				Total	3-Ptr		Re	boun	ds							
##	Player			FG-FGA	FG-FGA	FT-FTA	Off	Def	Tot	PF	TP	Α	TO	Blk	Stl	Min
10	Sam Godwin		f	2-3	0-0	3-4	2	2	4	2	7	- 1	- 1	0	1	25
14	Jalon Moore		f	0-4	0-2	0-1	0	5	5	3	0	0	1	0	- 1	17
02	Javian McCollum		g	5-13	2-7	8-8	0	5	5	2	20	4	3	0	1	34
03	Otega Oweh		g	6-7	2-2	0-0	1	1	2	4	14	1	1	0	0	27
12	Milos Uzan		g	4-10	1-4	2-2	0	2	2	2	11	2	3	0	3	34
00	Le'Tre Darthard			3-5	1-2	0-1	0	1	1	1	7	2	1	0	0	22
01	John Hugley IV			2-3	0-0	3-4	2	2	4	2	7	0	2	0	0	16
04	Kaden Cooper			0-0	0-0	0-0	0	0	0	0	0	0	2	0	0	0+
05	Rivaldo Soares			3-4	1-1	6-8	1	6	7	5	13	1	- 1	0	0	25
11	Yaya Keita			0-0	0-0	0-0	0	0	0	0	0	0	0	0	0	0+
30	Jake Moser			0-0	0-0	0-0	0	0	0	0	0	0	0	0	0	0+
45	Luke Northweathe	r		0-0	0-0	0-0	0	0	0	0	0	0	0	0	0	0+
55	Reid Lovelace			0-0	0-0	0-0	0	0	0	1	0	0	0	0	0	0+
	Team						2	1	3							
	Totals			25-49	7-18	22-28	8	25	33	22	79	11	15	0	6	200

6 200 79 11 15 Game: 25-49 Game: 7-18 Game: 22-28 2nd half: 11-24 45.8% FG % 1st Half: 14-25 56.0% 51.0% 3FG % 1st Half: 1-6 16.7% 2nd half: 6-12 FT % 1st Half: 8-10 80.0% 2nd half: 14-18 50.0% 77.8% 38.9% 78.6%

Officials: K.B. Burdett Jr., Owen Shortt, Keith Kimble Technical fouls: Arkansas-Chandler Lawson; TEAM 2. Oklahoma-Rivaldo Soares Otega Oweh; Jalon Moore. Attendance: 14235

Score by periods	1st	2nd	Total		In	Off	
Arkansas	25	45	70	Points	Paint	T/O	CI
Oklahoma	37	42	79	ARK OU	26 36	16 13	

Last FG - ARK 2nd-00:05, OU 2nd-01:24. Largest lead - ARK by 4 1st-14:20, OU by 19 2nd-15:20. ARK led for 03:55. OU led for 29:42. Game was tied for 06:23.

			Total	3-Ptr		Re	boun	ds							
##	Player		FG-FGA	FG-FGA	FT-FTA	Off	Def	Tot	PF	TP	Α	TO	Blk	StI	Min
02	Trevon Brazile	f	5-8	2-3	1-1	0	4	4	0	13	0	0	2	0	27
08	Chandler Lawson	f	8-10	1-2	2-2	1	2	3	1	19	- 1	- 1	3	- 1	18
03	El Ellis	g	1-4	0-1	1-2	1	2	3	0	3	2	2	0	- 1	11
04	Davonte Davis	g	2-5	1-2	2-2	1	9	10	4	7	8	0	0	0	38
24	Jeremiah Davenport	g	2-4	0-2	0-0	0	0	0	1	4	- 1	0	1	1	11
00	Khalif Battle		7-11	4-7	7-8	0	1	- 1	3	25	- 1	0	0	1	24
06	Layden Blocker		4-5	0-0	1-4	0	5	5	4	9	5	1	3	0	24
11	Jalen Graham		1-3	0-0	0-0	2	1	3	2	2	0	0	0	0	9
12	Tramon Mark		3-6	0-2	1-2	0	3	3	3	7	2	4	1	2	26
15	Makhi Mitchell		4-5	0-0	0-0	1	1	2	1	8	- 1	3	0	- 1	12
	Team					0	4	4							
	Totals		37-61	8-19	15-21	6	32	38	19	97	21	11	10	7	200
3	FG % 1st Half: 18-30 60.0% FG % 1st Half: 3-9 33.3% FT % 1st Half: 1-2 50.0%	2r	nd half: 5	9-31 61.: -10 50.: I-19 73.	0% Gai	me:	37-61 8-19 15-21	4	0.7% 2.1% 1.4%						Deadball ebounds 4

Officials: Mike Nance, Bart Lenox, Don Daily Technical fouls: Furman-None. Arkansas-TEAM. Attendance: 19200

Score by periods	1st	2nd	Total
Furman	35	48	83
Arkansas	40	57	97

Last FG - FURMAN 2nd-00:52, ARK 2nd-00:08. Largest lead - FURMAN by 3 1st-17:42, ARK by 20 2nd-09:16. FURMAN led for 02:26. ARK led for 36:11. Game was tied for as tied for 01:23

2nd Fast Chance Break 12 16 6 23 In Paint 30 52 Points FURMAN ARK

Score tied - 7 times. Lead changed - 6 times