





2023-24 SCHEDULE / RESULTS OPPONENT RESULT • AULTIMERACI SEC + Nov. 6 14/14 --/-- ALCORN STATE Video Live Stats • Final Book 14/14 --/-- GARDNER-WEBB SEC + 86 68 Nov. 10 Fri Nov. 13 Mon 14/14 --/-- OLD DOMINION SEC + 86 77 Stats . Final Book Fri 14/14 --/-- UNC GREENSBORO SEC + L 72 78 **BAD BOY MOWERS BATTLE 4** <u>atlantis</u> Nov. 22 Wed 20/RV --/-- vs Stanford 20T W 77 74 Paradise Island, Bahamas II Imperial Arena Video • Live Stats • Final Book Nov. 23 Thurs 20/RV RV/RV vs Memphis **FSPN** L 79 84 Paradise Island, Bahamas || Imperial Arena Stats • Final Book 20/RV 14/14 vs North Carolina ESPN2 L 72 87 Fri Stats • Final Book Paradise Island, Bahamas || Imperial Arena **ESPN** W 80 75 Nov. 29 Wed RV/RV 7/7 DUKE Live Stats • Final Book --/-- FURMAN SEC + 7:00 pm e, Ark. || Bud Walton Arena - Nolan <u>re Stats • Final Book</u> 3:00 pm Sat --|-- --|-vs Oklahoma ESPN2 Stats • Final Book **vs LIPSCOMB** 5:00 pm Stats • Final Book Video • Li Dec. 21 Thurs --/-- --/--**ABILENE CHRISTIAN SEC Network** 6:00 pm Video • Live St tats • Final Book **SEC Network** Dec. 30 --/-- UNC WILMINGTON 6:00 pm Video • Live Stats • Final Book . Ark. --/-- AUBURN ESPN2 1:00 pm Video • Live Stats • Final Book 8:00 pm --/-- at Georgia * ESPN2/U Video • Live Stats • Final Book at Florida 4:00 pm urt Video • Live Stats • Final Book Jan. 16 --/-- TEXAS A&M SEC Network 8:00 pm ■ Video • Live Stats • Final Book **Jan. 20** Sat --/-- SOUTH CAROLINA **SEC Network** Noon ats • Final Book Video • Live --/-- at Ole Miss * Wed ESPN/2/U 8:00 pm ts • Fin --/-- KENTUCKY * **ESPN** 5:00 pm Video • Live Stats • Final Book 7:30 pm **Jan. 31** Wed --/-- at Missouri * **SEC Network** Video • Live Stats • Final Book --/-- at LSU * ESPN/2 11:00 am Video • Live Stats • Final Book **GEORGIA* SEC Network** 5:00 n Video • <u>Live Stats</u> • Final Book --/-- TENNESSEE * ESPN2 8:00 pm ts • Final Book at Mississippi State * 1:00 pm Feb. 17 ESPN/2 Stats • Final Book Video Feb. 20 Tues --/-- at Texas A&M * **ESPN** 1:00 pm Stats . Final Book Feb. 24 --/-- ** MISSOURI ** ESPN/2 11:00 am ts • Final Book Video Feb. 27 Tues --/-- **--/-- VANDERBILT * SEC Network** 8:00 pm Video • Live Stats • Final Book Mar. 2 12:30 pm --/-- at Kentucky CBS Video • Live Stats • Final Book --/-- --/-- LSU ' **SEC Network** 6:00 pm Video • <u>Live Stats</u> • Final Book Sat --/-- --/-- at Alabama ' Mar. 9 Sat **ESPN** 11:00 am Video • Live Stats • Final Book SEC TOURNAMENT Mar. 13-17 SEC TOURNAMENT Nashville, Tenn. || Bridgestone Arena Video • Live Stats • Final Book NCAA TOURNAMENT 1st & 2nd Rounds Charlotte • Omaha Pittsburgh • Spokane Brooklyn • Indianapolis Salt Lake City • Memphis Mar. 21 & 23 Mar. 22 & 24 NCAA REGIONALS Mar. 28 & 30 Mar. 29 & 31 EAST: Boston • WEST: Los Angeles SOUTH: Dallas • MIDWEST: Detroit **NCAA FINAL FOUR SEMIFINALS**

ISAS RAZORRACKS

GAME 9: ARKANSAS RAZORBACKS vs FURMAN PALADINS

Dec. 4, 2023 • Monday • 7:00 pm (CT) • Fayetteville, Ark. • Bud Walton Arena/Nolan Richardson Court (19,200)

#RV/RV ARKANSAS RAZORBACKS OVERALL 5:3 Fric Musselman (San Dieno '87)

5-3 Eric Musselman (San Diego '87) 0-0 at UA: 100-45 (5th yr)

Collegiate: 210-79 (9th yr)



FURMAN **Paladins**

4-4 Bob Richey (North Greenville '06) at Furman: 143-58 (7th yr)

TV: ESPN
Brett Dolan (PxP)
Manuale Watkins (Analyst)

RADIO: Learfield Razorback Sports Network
Chuck Barrett (PxP)
Matt Zimmerman (Analyst)
Arkansas Gameday App
SATELLITE RADIO:
SXM App/Online Channel 962

MORE: Arkansas Live Stats • Arkansas Media Guide

Career: Same MORE: Arkansas Live Stat

The Series

SEC

- This is the first meeting between Arkansas and Furman.
- However, this is the second time Arkansas has hosted a team from the Southern Conference this year as the Hogs fell to UNG Greensboro last month.

Muss Gets Win 100 at Arkansas

- With the win over Duke on Wednesday, Eric Musselman picked up his 100th career win at Arkansas.
- He is 100-45 in his fifth season and improves to 210-79 in his ninth year as a collegiate head coach.
- Other wins of note include
- Win #50 at Arkansas versus Cincinnati (and current Hog Jeremiah Davenport) in the Hall of Fame Classic Championship in Kansas City.
- Win #200 overall as a college coach at Kentucky last February.

Muss Big Wins in Four-Plus Years at Arkansas

- The win over #7 Arkansas was one of several big wins by the Razorbacks under Eric Musselman. In his career, Muss has 14 wins over ranked opponents ... 12 coming at Arkansas. At Arkansas, his is 6-5 versus ranked teams at home and 4-6 on neutral courts.
- Muss is 7-8 at Arkansas versus AP Top 10 teams. Arkansas was unranked in six of the seven wins.
- The following are Musselman's top 10 wins while at Arkansas.
- #1 Gonzaga (3/24/22) at San Francisco - #1 Auburn (2/8/22) at Favetteville W. 80-76 (OT) at Des Moines - #4 Kansas (3/18/23) W. 72-71 - #6 Kentucky (2/26/22) at Fayetteville W, 75-73 - #6 Alabama (2/25/21) at Fayetteville W. 81. 66 - #7 Duke (11/29/23) at Fayetteville W, 80-75 - #10 Missouri (2/13/21) at Columbia W. 85-81 (OT)
- The win over #7 Duke was just the second time Arkansas has even beaten the #7 team in the AP poll. BUT, it was the second-straight win for the Hogs vs #7, beating #7 Texas in Jan. 2009. Arkansas is now 2-5 vs #7 all time.

Duke Game (and Nov. 29) Had Added Meaning

- The Arkansas-Duke game on Nov. 29:
- ^ was part of the first SEC-ACC Challenge, which was tied, 7-7.
- ^ gave Arkansas a 3-2 advantage in an impressive series that included three meetings in NCAA games (Elite 8, Final Four and Championship game) and one in the Preseason NIT semifinal.
- This year is the 30th anniversary of Arkansas defeating Duke for the 1994 NCAA Championship.
- Also, the game date Nov. 29 was the 30th anniversary of the first game played at Bud Walton Arena, a 92-67 victory over Murray State. (Note: the actual dedication game for the Arena was Dec, 2 – a 120-68 win over Missouri.)

Mark on the Mend

- Tramon Mark was injured with 1:12 left in the Razorbacks' final game (vs. North Carolina) at the Battle 4 Atlantis. He fell on his back and was taken off the court on a stretcher. He had an MRI at a local hospital where it was determined there was no significant damage.
- He missed the Duke win but began working his way into drills on Saturday (Dec. 2).
- He was still named to the Battle 4 Atlantis All-Tournament team, scoring 25 in a win over Stanford and a career-high 34 prior to the injury vs UNC.

Milestone Countdowns

- Khalif Battle
- 3 points from 1,000 for his collegiate career.
- El Ellis 91 points from 1,000 for his collegiate career.

VS FURMAN:

UVERALL	(ARK-OPP)	0-0
Home:	(ARK-OPP)	
	(ARK-OPP)	
Neutral:	(ARK-OPP)	

ALL-TIME MEETINGS:

FIRST MEETING

s d d	1	3 2	3-24 NCAA ST COMPARISON (BOLD = Leads Con	- 3	*
u	80.6	75th	Scoring Off.	82.2	53rd
S	75.2	262nd	Scoring Def.	78.8	315th
	+5.4	167th	Scoring Margin	+3.5	195th
	.456	141st	FG%	.480	57th
	.420	151st	FG% Def.	.458	282nd
	.343	140th	3PT%	.314	245th
	7.1	205th	3PT Made/Gm	8.8	74th
	.341	242nd	3PT% Def.	.331	204th
n	29.0	5th	FTA/Gm	21.4	121st
S	.698	231st	FT%	.702	200th
	20.2	11th	FT Made/Gm	15.0	136th
_	38.4	108th	Reb./Gm	37.8	131st
	+3.4	129th	Reb. Margin	+2.9	143rd
d	0.92	260th	A/TO Ratio	1.25	99th
p	11.1	295th	Assists/Gm	18.1	17th
e	-0.1	210th	TO Margin	-2.2	302nd
C	12.0	225th	TO Forced	12.3	212th
t	12.1	160th	TO/Gm	14.5	300th
e. n	21.5	337th	Fouls/Gm	17.1	162nd
	6.8	_	Blocks/Gm	3.0	
	5.5	290th	Steals/Gm	8.1	79thj

<u>about arkansas</u>

Location: Fayetteville, Ark.
Enrollment: 32,140
Founded: 1871
Colors: Cardinal (PMS 201) and White
Nickname: Razorbacks
Conference: Southeastern (SEC)
Chancellor: Dr. Charles F. Robinson (Houston '87)
System Press: Dr. Donald R. Bobbitt (Arkansas '80)
Vice Chancellor/AD: Hunter Yurachek (Guilford '90)
Faculty Rep.: Paul Adams (LSU '92)
MBB Admin: Clayton Hamilton (Arkansas '94)



Phoenix, Ariz. | State Farm Stadium

Apr. 8



CHAMPIONSHIP

6 FINAL FOURS

11 ELITE EIGHTS

14 SWEET SIXTEENS

33 ALL AMERICANS

36 NCAA BERTHS

44 NBA DRAFT PICKS



Arena (Capacity): Bud Walton Arena (19,2000



	HE RAZO	PRBACK	S						Wing	Standing	MAX
No.	Name		Pos.	Yr.	Ht.	Wt.	Hometown	High School / Previous School	Span	Reach	Vertical
0	Khalif Battle	KAY-lif	G	Grad. Sr. (2)	6-5	185	Hillside, N.J.	Trenton Catholic / Temple	6' 4.5"	8′ 0′′	39.0"
1	Keyon Menifield Jr.	# Men-EE-field	G	So. (3)	6-1	150	Flint, Mich.	PHHoenix Prep (Ariz.) / Washington	6' 5.5"	8' 0.5''	41.5"
2	Trevon Brazile	Trev-In "Brazil"	F	R-So. (3)	6-10	220	Springfield, Mo.	Kickapoo HS / Missouri	7' 2.5"	9' 0"	42.5"
3	El Ellis		G	Grad. Sr. (1)	6-3	180	Durham, N.C.	Quality Education Academy / Louisville	6' 4''	8' 0.5"	37.5"
4	Davonte "Devo" Da	vis	G	Sr. (2)	6-4	185	Jacksonville, Ark.	Jacksonville HS	6' 7''	8′ 2′′	36.5"
5	Joseph Pinion	PIN -yun	G	Fr. (4)	6-5	190	Morrilton, Ark.	Morrilton HS	6' 6.5"	8′ 3.5″	39.0"
6	Layden Blocker		G	Fr. (4)	6-2	175	Little Rock, Ark.	Sunrise (Kan.) Christian Academy	6' 5.5"	8′ 1″	45.0"
7	Denijay Harris	Duh-nah-SHAY	F	Grad. Sr. (1)	6-7	200	Columbus, Miss.	Columbus HS / Southern Miss	6' 11.5"	8′ 7.5″	40.5"
8	Chandler Lawson		F	Grad. Sr. (1)	6-8	210	Memphis, Tenn.	Wooddale HS / Memphis	7' 7"	9' 4"	28.5"
10	Baye Fall	"BAY"	F	Fr. (4)	6-11	200	Dakar, Senegal	Accelerated Schools (Denver)	7′ 5″	9' 4"	34.5"
11	Jalen Graham		F	5th-Yr Sr. (1)	6-10	220	Phoenix, Ariz.	Mountain Pointe HS / Arizona State	7' 2.5"	9' 0"	36.5"
12	Tramon Mark	Truh-Mon	G	Jr. (3)	6-6	185	Dickinson, Texas	Dickinson HS / Houston	6' 8''	8' 6"	36.0"
15	Makhi Mitchell	Ma-KI	F/C	Sr. (2)	6-10	240	Washington, D.C.	Woodrow Wilson HS / Rhode Island	7' 4"	9′ 0″	38.5"
21	Cade Arbogast		G	Grad. Sr. (1)	6-3	175	Concord, Calif.	De La Salle HS / Lane (Ore.) CC	6' 2.5"	8′ 0′′	29.0"
24	Jeremiah Davenpor	t	G	Grad. Sr. (1)	6-6	215	Cincinnati, Ohio	Hargrave (Va.) Military Acad. / Cincinnati	6' 9.5"	8′ 8′′	36.0"
45	Lawson Blake		F	Jr. (2)	6-10	240	Fayetteville, Ark.	Fayetteville HS / Link Year (Mo.) Prep	6' 6.5"	8' 8.5"	31.0"

() - Number in parenthesis indicates total years of eligibility remaining including this season # - scheduled redshirt the 2023-24 season

Head Coach: Eric Musselman (San Diego, 1987)

Assistant Coach: Anthony Ruta (Arizona State, 2012) • pronounced ROO-tah

Assistant Coach: Keith Smart (Indiana, 1995)

Assistant Coach: Michael Musselman (San Diego, 2018) Assistant Coach: Todd Lee (South Dakota, 1986) Assistant Coach: Ronnie Brewer Jr. (Arkansas, 2015)

Director of Internal Operations: Riley Hall (Arkansas, 2016)

Graduate Assistants: Alec Kagan • Jackson Lee • Matthew Musselman • Tony Hall • Austin Howard • Reid Roberts • Jonathan Steelman • Joey White

Assistant Dir. of Recruiting & Scouting: Blake Wetherington (Murray State, 2017) Assistant Director for Basketball Operations: Caleb Cline (South Dakota, 2020) Special Assistant to the Head Coach: Tommy Abdenour (Utah, 2012) Coordinator of Creative Content: Ryan Witthoff (Florida State, 2022) Senior Advisor to the Head Coach: Matt White (Boston Univ., 1993) Head Athletic Trainer: Matt Townsend (Idaho, 2017) Head Strength Coach: Dave Richardson (Louisiana-Monroe, 1989)



Khalif BATTLE ARK: Food, Nutrition & Helath • Temple '23: Adult & Organizational Devel.



Keyon MENIFIELD Jr. Communications



Trevon BRAZILE Communications



EI ELLIS ARK: Arts & Sciences Louisville '23: Sport Management



Eric MUSSELMAN Head Coach



Anthony RUTA Assistant Coach



Keith SMART Assistant Coach



Davonte "Devo" DAVIS Recreation & Sport Management



Joseph PINION Arts & Sciences



Layden BLOCKER Arts & Sciences



Denijay HARRIS ARK: Arts & Sciences Southern Miss '23: Liberal Studies



Michael MUSSELMAN Assistant Coach



Todd LEE Assistant Coach



Ronnie BREWER Jr. Assistant Coach



Chandler LAWSON ARK: Educational Studies • Memphis '23: Interdisciplinary Studies



Baye FALL Arts & Sciences



Jalen GRAHAM Sociology



Tramon MARK Sociology



Riley HALL Dir. of Internal Ops



Blake WETHERINGTON Asst Dir. Scouting/Recruiting



Caleb CLINE Asst Dir. of Ops



Mahki MITCHELL Sociology



Cade ARBOGAST 2nd Degree: Arts & Sciences ARK '23: Communications



Jeremiah DAVENPORT ARK: Arts & Sciences • Cincy '23: Interdisciplinary Studies



Lawson BLAKE Exercise Sciences



Tommy ABDENOUR Special Asst. to the Head Coach



Ryan WITTHOFF Coord. of Creative Content



Matt WHITE Senior Advisor to Head Coach

Most Wins Among SEC/NCAA Since Muss Arrival

- Since Eric Musselman's arrival, Arkansas leads the SEC in overall wins (100), overall home wins (64) and third SEC home wins (27) while ranking 11th in the NCAA in overall wins (95). **THRU 12/02/23**

OVERALL	WINS	SEC ONL	Y WINS	OVERALL	HOME WINS	SEC HOM	IE WINS		MOST WINS NCAA SINC	E MUSS @ ARK
ARK	100	BAMA	49	ARK	64	BAMA	29		Gonzaga	127
BAMA	97	UK	49	UK	59	AUB	28		Houston	124
AUB	92	AUB	44	AUB	57	ARK	27		Kansas	118
TENN	91	TENN	44	TENN	56	UK	27		San Diego State	115
UK	88	ARK	41	BAMA	54	TENN	27		Baylor	111
MS ST	83	FLA	38	LSU	54	LSU	24		Liberty	110
A&M	82	A&M	36	MS ST	52	MS ST	23		Arizona	106
LSU	81	MS ST	35	A&M	50	FLA	23		UCLA	104
FLA/MIZ	74	LSU	34	MIZ	48	A&M	20		Belmont	104
									Duke	102
Arkansas, Houston, Gonzaga and UCLA are					d UCLA are th	ne only fo	ur teams	;	ARKANSAS	100
	to re	ach the N	CAA Swe	eet 16 in ea	ach of the las	st three se	asons		Southern Cal	100

$21^4 = (5^4+3^4+8^4)$... The Formula for Battle Leading the Team in Scoring

- Khalif Battle has led the Razorbacks in scoring four times this and each time was amazingly similar.
- ^ Scored 21 points each time
- ^ Made five FG each time
- ^ Made three 3-pointers each time
- ^ Made eight FT each time
- He has scored 84 points in the four games despite only taking 39 shots from the field.
- He has led his team in scoring 30 times in his collegiate career, has scored 20-plus points 25 times and has scored in double figures 45 times
- Thanks to his 15.8 ppg which ranks 13th in the SEC he accounts for half of the Razorbacks' bench points this year
 as Arkansas ranks 36th nationally in category at 30.12 ppg.

Hogs Top 10 in the NCAA in Free Throws; FTA's Are A Muss Must

- Arkansas has attempted at least 20 free throws in all eight games this season and made at least 15 eight times.
- ^ Arkansas ranks 5th in the NCAA (2nd in the SEC) in free throw attempts (29.0 avg.).
- ^ Arkansas ranks 11th in the NCAA (2nd in the SEC) in free throws made (20.2 avg.).
- ^ Muss' college teams have ranked among the NCAA top 20 in FTA in each of his first eight years.
- ^ Arkansas led the NCAA in FTA in 2021-22 and Nevada led the NCAA in free throws made (730) in 2015-16.
- · Below are Musselman's teams' ranking in the NCAA (first) and in their respective leagues (second) in the categories:

	'15- 1	16	'16 _'	-17	'17	-18	'18 _'	-19	'19	-20	'20	-21	'21	-22	'22-	23	'23	24	
FT Att	2 /	1	13	/ 1	16	/ 2	16	/ 1	8	/ 2	5	/ 1	1,	1	17 /	3	5 /	2	
FT Made	1 /	1	24	/ 2	9	2	17	<u>/ 1</u>	3	<u>/ 1</u>	2	/ 1	1.	/ 1	30 /	4	11	2	

INDIVIDUALLY

- 2016-17 Jordan Caroline: 10th in NCAA in FT Att (251)
- 2017-18 Jordan Caroline: 8th in NCAA in FT Att (251)
- \cdot 2019-20 Mason Jones led the NCAA in free throws made (233) and attempted (282)
- · 2020-21 Moses Moody ranked 2nd in the NCAA in free throws made (151) and attempted (186)
- 2021-22 Four Razorbacks ranked among the SEC top 15 in free throws made
- 2022-23 Ricky Council IV ranked 11th in the NCAA in FT made and 18th in FT att

Bank on Battle for Free Throws

- · Khalif Battle has played a key role in Arkansas ranking among the NCAA leaders in both free throw attempts and makes
- ^ He has gone to the line AN SEC-BEST 62 times to rank 12th in the NCAA
- ^ He has made AN SEC-BEST 50 free throws to also rank 10th in the NCAA
- Battle ranks 16th in the SEC on FT% at 80.6%.
- · Last season, Battle shot 89.9% from the line to rank 10th in the NCAA ... He is an 83.8% from the free throw line for his career.

Hogs 2nd in the NCAA in Blocked Shots

- Arkansas ranks 2nd in the NCAA in blocked shots (6.8 avg.).
- ^ Arkansas has had at least six blocked shots in five times this season including two times with double-digit rejections.
- ^ The Hogs had 15 blocked shots in the Gardner-Webb game (5 by Trevon Brazile and 4 by Makhi Mitchell).
- The 15 rejections were the most by an Eric Musselman-coached college team, tying for the third-most in Razorback history and the most by the Razorbacks in 32 years.
- ^ Arkansas recorded 10 blocked shots in the win over Duke (6 by Chandler Lawson).
- ^ Brazile added four rejections versus Old Dominion.
- ^ Lawson had five blocked shots versus Stanford.
- Trevon Brazile ranks 3rd in the SEC (35th NCAA) with 15 blocked shots ... He also ranks 3rd in the SEC (47th NCAA) in blocks per game (188)
- Chandler Lawson ranks 4th in the SEC with 13 blocked shots and Makhi Mitchell is 11th with eight.

Downing Duke

- The first half of the Duke game featured 16 lead changes and 8 ties,
- ^ Two of those lead changes came inside the final 1:42 when Jeremiah Davenport hit a 3-pointer to turn a 2-point deficit into a 1-point Razorback lead. Duke answered with a 3-pointer to go back up two. Davenport sank a second 3-pointer with 24 seconds left to give Arkansas 33-32 lead at the break.
- Arkansas scored the first four points of the second half and lead the final 20 minutes. Duke did trim its deficit to 1 on three occasions, the last being 44-43 with 14:12 left.
- ^ Arkansas then went on a 19-6 run over the next six minute to lead by 14 (63-49) with 8:55 left.
- Duke entered the game 21st in the NCAA in field goal percentage (50.7%) but the Razorbacks held the Blue Devils to just 35.8% shooting thanks to 10 blocked shots a career-high six from Chandler Lawson.
- Duke was also eighth in the NCAA in assist-to-turnover ratio, but only had 10 helpers with eight turnovers against the Hogs.



Suits & Sneakers Gala NWA 2023

- Under the direction of Danyelle Musselman and a goal of \$600,00, the MEN'S BASKET-BALL PROGRAM HELPED RAISE \$842,000 for the American Cancer Society on Oct. 13, 2023.
- It was the third-straight year the Musselmans chaired the event.
- On Jan. 23, 2023, **Danyelle Musselman**, was presented the **St. George Award** by the American Cancer Society for her work as a philanthropic leader in the community and for helping raise over one million dollars with the Suits and Sneakers campaign in 2022-23. The St. George Award is one of the highest volunteer honors of the American Cancer Society.







TOP 100 CBB PLAYERS
#61 TREVON BRAZILE
#90 TRAMON MARK
#93 DAVONTE DAVIS

ON ERIC MUSSELMAN...

Jeff Goodman

"He's an elite coach. He's a relentless worker, terrific X's and O's quy, and he's done it with different rosters."

ary Parrish

"Very impressive. I'll keep it simple: I think he's one of the best coaches in college basketball. I think what he's been able to do, first at Nevada and then at Arkansas, there's a lot of evidence to support that claim.

PLAYER MISCELLANEOUS STATS

- Indicates played in some games but redshirted that season

LED HIS T	EAM IN	SCORI	NG (INC	LUDES T	TES)	
Player	19-20	20-21	21-22	22-23	23-24	Career
Battle	0	5	6 *	15	4	30
Brazile		-	0	2 *	0	2
Davenport	0	7	12	5	0	24
Davis '		3	1	8	0	12
Ellis	JC	JC	5	21	1	27
Graham	0	0	3	4	0	7
Harris	RS	0	0	2	0	2
Mark		0	2 *	4	3	9
Mitchell	0	0	4	0	0	4

LED HIS T	EAM IN	REBOU	INDING	(INCLU	DES TIE	S)
Player	19-20	20-21	21-22	22-23	23-24	Career
Battle	0	4	*	5	0	10
Brazile		-	7	5 *	5	17
Davenport	0	3	10	11	0	24
Davis		2	0	5	0	7
Ellis	JC	JC	0	0	0	0
Graham	0	6	8	2	1	17
Harris	RS	3	0	10	0	13
Lawson	4	0	0	5	0	9
Mark		1	0 *	1	1	3
Mitchell	0	2	15	12	1	30
LEB IIIC T	CAM IN	- COLO	e and	LUDECT	EC)	

LED HIS T	EAM IN	assist	r s (inci	LUDES TI		
Player	19-20	20-21	21-22	22-23	23-24	Career
Battle	1	3	0	4	0	8
Brazile		-	0	0	0	0
Davenport	0	2	2	5	0	9
Davis	-	6	10	8	3	27
Ellis	JC	JC	3	30	4	37
Graham	0	0	3	1	0	4
Harris	RS	0	1	0	0	1
Lawson	2	0	0	1	1	4
Mark	-	1	*	2	0	4
Mitchell	0	0	5	3	0	8

DOUBLE-F	IGURE S	CORIN	IG GAN	ES		
Player	19-20	20-21	21-22	22-23	23-24	Career
Battle	2	8	6 *	23	6	45
Blocker		-	-	-	1	1
Brazile	-	-	4	6 *	5	15
Davenport	0	12	23	13	0	48
Davis	-	14	13	19	4	50
Ellis		-	13	28	3	44
Graham	1	9	15	6	0	31
Harris	RS	1	3	14	0	17
Lawson	1	1	0	3	0	5
Mark		10	2 *	20	6	38
Mitchell	1	1	19	10	1	33
Pinion	-	-	-	3	0	3
DAME						

DOUBLE F	IGURE R	REBOU	NDING (GAMES	;	
Player	19-20	20-21	21-22	22-23	23-24	Career
Battle	0	3	0 *	0	0	3
Brazile			1	2 *	3	6
Davenport	0	1	3	0	0	4
Davis '	-	0	0	3	0	3
Graham	0	3	1	0	0	4
Harris	RS	3	0	3	0	6
Lawson	1	0	0	1	1	3
Mitchell	0	- 1	10	3	1	15
DAUDI E E	ICUDE A	COLOT	C CAM	EØ.		

DOUBLE I	FIGURE A	SSIST	S GAMI	ES		
Player Ellis	19-20	20-21	21-22	22-23	23-24	Career
Ellis	JC	JC	0	1		1

DOUBLE-D	OUBLES	5				
Player	19-20	20-21	21-22	22-23	23-24	Career
Battle	0	3	0 *	0	0	3
Brazile	-	-	0	2 *	3	5
Davenport	0	1	3	0	0	4
Davis	•	0	0	2	0	2
Ellis	JC	JC	0	1	0	1
Graham	0	3	1	0	0	4
Harris	RS	0	0	3	0	3
Lawson	1	0	0	0	0	1
Mitchell	0	1	7	2	1	11
TDIDI E-DO	MIDI EC					

22-23 23-24 Career

Up Next ... Razorbacks Return to Tulsa

- While the leagues ended the SEC/Big 12 Challenge this year, Arkansas and Oklahoma will have its own Challenge when the Razorbacks play the third game of the neutral-site series versus the Oklahoma Sooners dubbed the Crimson and Cardinal Classic on Dec. 9 at the BOK Center in Tulsa, Okla.
- The Sooners won the first meeting, 88-66, and Arkansas prevailed last season, 88-78.
- The overall Arkansas and Oklahoma series includes 30 games dating back to the 1938-39 season. Arkansas owns a 17-13 advantage in the series, including a 6-1 record when the teams play on a neutral court. The teams' only meetings in Tulsa have come as part of this recent series.

ARKANSAS IN TULSA

- Arkansas is 11-18 all-time in the city of Tulsa and 1-1 in Tulsa's BOK Center with two games versus Oklahoma the past two years.
 OTHER TIMES ARKANSAS HAS PLAYED I TULSA:
- ^ Is 9-15 all-time at the University of Tulsa.
- ^ Is 1-2 all-time at Oral Roberts.
- ^ Is 1-0 vs Oklahoma State at Tulsa's Mabee Center.

On the Mark

- Tramon Mark is on the Jerry West Shooting Guard of the Year watch list and is living up to the hype so far.
- ^ He ranks 5th in the SEC in points scored (129) and 6th in points per game (18.4)
- ^ He is shooting 55.4% from the field to rank 7th in the league while shooting 40% from 3-point range.
- ^ He ranks 9th in the SEC in FT attempts (38) and 10th in FT made (27).
- IN THREE OF HIS LAST FOUR GAMES PRIOR TO INJURY.....
- Had 21-point effort versus UNC Greensboro despite rolling his ankle early in the game.
- NEXT TIME OUT, missed a career-high by one point vs Stanford with 25 points, going a career-best 12-of-15 form the line.
- ^ Scored 19 of his 25 after halftime (11 in the seoned half and nine in the two overtimes)
- THEN, scored a career-high 34 in the loss to North Carolina
- ^ Scored 20 in the first half, making 8-of-8 from the field (2-of-2 3PT).
- Mark also made a career-high four 3-pointers, going 4-of-6, in the season-opening win over Alcorn.
- He is 36-of-58 (62.1%) shooting inside the 3-point line

Brazile Goes Off(ensive) ... Had 3 Double-Doubles in Last 4 Games

- Trevon Brazile has posted five career double-doubles ... three in his last four games (Stanford, Memphis and Duke).
- ^ Had 14 points and 17 rebounds in the double-overtime win over Stanford.
- ^ Added 13 points and 10 rebounds versus Memphis.
- ^ Tallied 19 points and 11 rebound in the win over Duke.
- The 17 boards vs Stanford were a career high and the most by an SEC player this season.
- · Brazile has done a lot of his damage on the offensive end.
- ^ Had 8 offensive boards in the Stanford win
- ^ Had 7 offensive boards in the Memphis loss
- Brazile ranks second in the SEC in total rebounds (66) and fifth in the SEC in rebounds per game (8.2).
- ^ Brazile ranks 4th in the SEC in defensive rebounds (5.63).
- ^ Brazile ranks sixth in the SEC in offensive rebounds (2.63).

Brazile on Naismith National POY and Karl Malone Watch Lists

- Arkansas redshirt sophomore Trevon Brazile is 1 of 50 on the Jersey Mike's Naismith Player Of The Year watch list and 1 of 20 players on the initial Naismith Basketball Hall of Fame watch list for the 2024 Karl Malone Award.
- Brazile, who was voted preseason first team All-SEC, played just nine games last season before suffering a season-ending knee injury. He averaged 11.8 points, 6.0 rebounds and was the team's leading 3-point shooter at 37.9 percent (11-of-29). In his eight-plus games played, Brazile led the team in rebounding five times and blocked shots four times. He recorded his first two career double-doubles with 21 points and 12 rebounds versus North Dakota State and posting 13 and 10 versus South Dakota State. At the Maui Invitational, Brazile led Arkansas to an overtime win over San Diego State by scoring 20 points and grabbing nine rebounds. He scored 18 of his 20 after halftime, including 16 in the second half (4-of-7 FG 3-of-4 3PT 5-of-6 FT) and tied his career high with two steals, one coming with Arkansas down two with seven seconds left to set-up the game-tying basket. In his final full game played, Brazile scored 23 points in a win over San Jose State, making 8-of-9 shots from the field.

Mark on Jerry West Watch List

- Arkansas junior Tramon Mark was one of 20 players on the initial Naismith Basketball Hall of Fame watch list for the 2024 Jerry West Award.
- Mark is in his first year at Arkansas after being at Houston for the past three seasons. He started all 37 games for the Cougars
 last year and helped Houston reach the NCAA Sweet 16 in 2023-24 and the Final Four in 2020-21. Last season, he finished fourth
 on the team with 10.1 points per game and added 4.9 rebounds per contest. Mark ranked 11th in the AAC with a 77.6 free throw
 percentage.
- Mark was teammates at Houston with last year's Jerry West Award winner Marcus Sasser. Arkansas will face six players on this
 year's initial Jerry West Award watch list including Jeremy Roach (Duke), Riley Kugel (Florida), LJ Cryer (Houston), Antonio
 Reeves (Kentucky), Fletcher Loyer (Purdue) and Santiago Vescovi (Tennessee).

Davis Reaches Milestone, Nearing Two Others

- Davonte Davis scored 15 points versus Memphis to give him 1,001 for his Razorback career.
- He became the 46th player to score 1,000 points in a Razorback uniform and the third in the Eric Musselman era, joining Mason Jones (1,146 points) and JD Notae (1,070 points).
- Davis has played 110 career games and is 21 games shy of entering the Razorback top 10 for game played. The record for games played is 139 by Lee Mayberry.
- Davis is 33 assists shy of entering the Razorback top 10. He has 271 for his career and has averaged 84 assists per year his first three seasons.

El Magnifico

- El Ellis led Arkansas to the win over Old Dominion, scoring 17 points with eight assists and zero turnovers.
 - ^ Only had two first-half points with five assists
- ^ Scored 15 second-half points (6-of-8 FG 1-of-1 3PT) with three assists.

- Ellis added 19 points all in the second half versus UNCG.
- ^ Granted he had a season-high 4 turnovers ... BUT he had only committed a total of 4 turnovers in the first three games.
- Versus Duke, Ellis scored nine points and had six assists with zero turnovers.
- ^ Ellis played all 20 minutes of the second half where he scored all nine of his points and had four of his six assists.
- Ellis has a team-best 24 assists and ranks 9th in the SEC in assist-turnover ratio (2.18).
- Ellis had a career-high six rebounds in the win over Gardner-Webb,

Mitchell Doubles Up vs ODU; Was +12 Versus Duke

- Makhi Mitchell recorded his 11th career double-double 3rd as a Razorback by getting 15 points and 10 rebounds versus Old
- Mitchell's 15 points tied his best point production as a Razorback and it was his 15th career game with double-digit rebounds.
- Versus Duke, Mitchell was +12 in just 9:30 played. He scored six points (3-of-3 shooting) and added an assist and a steal. He was the only Razorback to have a +/- in double digits.

Long Arms of the Law

- · Chandler Lawson, who has a 7-7 wingspan, has set career highs in blocked shots in two of his last four games.
- ^ Had a then career-high five blocked shots versus Stanford.
- ^ Tallied a career-high six blocked shots versus Duke All-American Kyle Filipowski.
- ^ BTW, he had three blocked shots and three steals quarding reigning Player of the Year Zach Edey.
- Lawson has 13 blocked shots in 8 games this season.
- ^ He only had 14 blocked shots as a freshman, 12 as a sophomore, 9 as a junior and 19 last season.

Blocker Breaking Out

- · Layden Blocker has thrived the last four games.
- ^ First, he provided a big spark off the bench to help Arkansas beat Stanford at the Battle 4 Atlantis.
- ^ He started the next two games and played season highs in minutes versus Memphis (27) and North Carolina (28).
- ^ Versus Duke, he as 3-of-3 from the field, had his first three defensive rebounds.
- He has 8 steals over his last four games and 7 offensive rebounds.

A November to Remember

- For the first time in program history, Arkansas played eight games in the month of November. The previous most was seven last year and 2019-20 - Coach Muss' first year.
- The Nov. 6 opener versus Alcorn State was the second-earliest season opener in school history. The earliest opener came in 2019-20 versus Rice on Nov. 5 in Coach Muss' first year.
- Arkansas has played as many as six times in the month on 10 occasions.
- Arkansas is now 145-44 (.767) all-time in the month of November, including a 26-4 mark under Musselman.
- · Arkansas did not play in the month of November until the 1969-70 season and only played seven total games in the month over the next 10 years.
- Arkansas has played at least once in November dating back to the 1993-94 championship season when they beat Murray State, 93-62, on Nov. 29 in the first game ever played in Bud Walton Arena.

11 #ProHoas on NBA Rosters

· Arkancac had	1 players on NBA rosters including nine on the 15-man roster and two on two-way contra	ctc
· Al Kalisas Ilau	i biavers ou inda rosters includina inne ou the 13 mail roster and two on two way contra	CLS.

^ 2023-24 season Patrick Beverley	Anthony Black	Ricky Council IV	Daniel Gafford	Isaiah Joe
Moses Moody	Bobby Portis	Nick Smith Jr	Jordan Walsh	Stanley Umude
Jaylin Williams				

• The 11 players are the most Razorbacks that have been in the NBA in the same season. The previous best was nine players in the 1992-93 season and 1995-96 season.

^ 1992-93 season	Scott Hastings	Darrell Walker	Alvin Robertson	Joe Kleine	Andrew Lang
	Todd Day	Lee Mayberry	Oliver Miller	Isaiah Morris	
^ 1995-96 season	Alvin Robertson	Joe Kleine	Andrew Lang	Todd Day	Lee Mayberry
	Oliver Miller	Corey Beck	Clint McDaniel	Corliss Williamson	

TEAM MISCELLANEOUS STATS

RECORD BREAKDOWN		
At Bud Walton Arena	2023-24: 4-1	Muss Era: 64-10
On The Road	2023-24: 0-0	Muss Era: 16-24
Neutral Site	2023-24: 1-2	Muss Era: 20-11
White "Razorback" Uni	2023-24: 2-0	Muss Era: 21-1 *
White '94 "Razorback" Uni	2023-24: 3-1	Muss Era: 26-8!
White "Hog" Uni	2023-24: 0-0	Muss Era: 16-4
White "Arkansas" Uni	2023-24: 0-0	Muss Era: 8-1
White "Hog A" Uni	2023-24: 0-0	Muss Era: 3-1
White "Slobbering Hog" Uni	2023-24: 0-0	Muss Era: 0-1
Pink "Arkansas" Uni	2023-24: 0-0	Muss Era: 1-0
Cardinal "Arkansas" Uni	2023-24: 0-1	Muss Era: 10-16
Cardinal "Razorback" Uni	2023-24: 0-0	Muss Era: 2-3
Cardinal Camo "Arkansas" Uni	2023-24: 0-0	Muss Era: 4-0 ^^
Cardinal "Hog" Uni	2023-24: 0-0	Muss Era: 5-3 +
Cardinal "Arkansas Razorbacks" Uni	2023-24: 0-0	Muss Era: 1-1
Cardinal "Slobbering Hog" Uni	2023-24: 0-0	Muss Era: 1-1
Cardinal '94 "Razorback" Uni	2023-24: 0-1	Muss Era: 1-3 ~
Anthracite Uni	2023-24: 0-0	Muss Era: 1-2
* L at Vandy '23 • ! L a		
A home Wive Fordham C Ole	Micc '22-22 • ± hom	a III vc Tann 122

^ home W vs Fordham & Ole Miss '22-23 • + home W vs Tenn '22

GENERAL

When ARK controls tip	2023-24: 3-3	Muss Era: 65-22
When OPP controls tip	2023-24: 2-0	Muss Era: 35-23
When ARK scores first	2023-24: 3-2	Muss Era: 58-18
When OPP scores first	2023-24: 2-1	Muss Era: 42-27

LEADS AND DEFICITS

Leading at the half	2023-24: 5-1	Muss Era: 77-10					
• 2023-24: home: 4-0 road: 0-0 neutral 1-1							
Trailing at the half	2023-24: 0-2	Muss Era: 20-34					
• 2023-24: home: 0-1 road: 0-0 neutral 0-1							
Tied at the half	2023-24: 0-0	Muss Era: 2-1					
 2023-24: home: 0-0 road: 0-0 neutral 0-0 							
		401=: 100					

'23-24 W/ 5:00 left Leading: 4-0 | Trailing: 1-3 | Tied: 0-0 Leading: 88-6 | Trailing: 10-37 | Tied: 2-2 Muss Era **'23-24 W/ 2:00 left** Leading: 4-0 | Trailing: 0-3 | Tied: 1-0 Muss Era Leading: 90-5 | Trailing: 8-36 | Tied: 2-4

GMS decided by 1-to-5 pts **2023-24:** 2-1 Muss Era: 21-17 GMS decided by 6-to-10 pts 2023-24: 1-1 Muss Era: 24-14 GMS decided by 11 + pts 2023-24: 2-1 Muss Era: 55-10 2023-24: 0-0 Muss Era: 5-3 Overtime games

OFFENSE Scoring less than 70 points 2023-24: 0-0

coorning roos triair to pointe		=
Scoring 70-79 points	2023-24: 1-3	Muss Era: 37-19
Scoring 80-89 points	2023-24: 3-0	Muss Era: 28-6
Scoring 90-99 points	2023-24: 1-0	Muss Era: 13-0
Scoring 100+ points	2023-24: 0-0	Muss Era: 3-0
1-2 Hogs in Double Figures	2023-24: 1-1	Muss Era: 5-13
3 Hogs in Double Figures	2023-24: 2-0	Muss Era: 40-20
4 Hogs in Double Figures	2023-24: 1-2	Muss Era: 39-10
5-7 Hogs in Double Figures	2023-24: 1-0	Muss Era: 24-2
8+ Hogs in Double Figures	2023-24: 0-0	Muss Era: 1-0
At least 1 Hog Scores 20+	2023-24: 3-3	Muss Era: 48-23
2+ Hogs Score 20+	2023-24: 0-0	Muss Era: 19-9

SHOOTING PER	CENTAGE	FG I	PCT	3FG	PCT
50% or Better	(Muss Era)	3-0	(31-2)	0-0	(7-1)
49.9% - 40%	(Muss Era)	1-3	(55-29)	3-0	(17-5)
39.9% - 30%	(Muss Era)	1-0	(14-13)	1-1	(32-17)
29.9% or Worse	(Muss Era)	0-0	(0-1)	1-2	(44-22)

REBOUNDING/TURNOVERS

Out-rebounding opponent	2023-24: 4-1	Muss Era: 61-10
Out-rebounded by opp.	2023-24: 1-2	Muss Era: 35-32
Rebounds are even	2023-24: 0-0	Muss Era: 4-3
Grabbing 10+ off reb	2023-24: 2-1	Muss Era: 52-25
Forcing 15+ turnovers	2023-24: 1-1	Muss Era: 52-21
Committing less than 15 TO	2023-24: 4-2	Muss Era: 74-23

BY MONTH

In November	2023-24: 5-3	Muss Era: 26-4
In December	2023-24: 0-0	Muss Era: 20-5
In January	2023-24: 0-0	Muss Era: 18-16
In February	2023-24: 0-0	Muss Era: 20-1
In March	2023-24: 0-0	Muss Era: 16-9
In April	2023-24: 0-0	Muss Era: 0-0

PLAYER MISCELLANEOUS STATS 20+ POINT SCORING GAMES Player 19-20 20-21 21 Battle 0 4 5 Brazile 0 0 ٥ Davenport Davis 0 Ellis JC 13 15 Graham Harris Mark RS 0 30+/4 Career 1/0 <u>Player</u> Battle 0/0

0/0

0/0

2/0 0/0

0/0 1/0 2/0

Ellis

Mark

JC

JC 0/0

1+/3+ THR	EE-POI	NTERS	MADE	IN A G	AME	
Plaver	19-20	20-21	21-22	22-23	23-24	Career
Battle	9/0	9/5	6/5 *	25/17	7/4	56/31
	7/0	2/2		5/3 *		20/31
Brazile	2/0	10/10	10/0		7/1	22/4
Davenport	2/0	19/10	26/18	30/12	5/0	82/40
Davis		2/0	11/1	22/6	4/1	39/8
Ellis	JÇ	JÇ	21/6	26/10	4/0	51/16
Graham	0/0	0/0	1/0	0/0	0/0	1/0
Lawson	1/0	4/0	0/0	6/0	1/0	12/0
Mark	-	13/0	3/0 *	24/1	4/2	44/3
Mitchell	0	Ó	7/0	1/0	0/0	8/0
Pinion		•		7/2	1/0	8/2
5+ REBOU	NDS IN	A GAM	F	-,-	., •	٠, =
Player	19-20	20-21	21-22	22-23	23-24	Career
Battle	0	8	2 *	10	2	22
	-	-	16	6 *	6	28
Brazile						
Davenport	1	14	19	16	0 5	50
Davis		15	14	16		50
Ellis	Ĵζ)C	3	2	1	6
Graham	6	9	11	7	1	34
Harris	RS	8	3	14	1	26
Lawson	10	5	3	16	2	36
Mark	-	8	0 *	22	2	32
Mitchell	3	4	20	19	2	48
Pinion				Î.	Ō	î
3+/5+ ASS	LISTS II	N A GA	ME			
Player	19-20	20-21	21-22	22-23	23-24	Career
Battle	1/0	5/2	0/0 *	6/1	1/1	13/1
Davenport	0/0	4/3	2/0	8/3	1/0	14/6
Davis	-	9/4	18/6	18/4	3/1	48/15
Ellis	JC	JC	7/1	25/15	5/2	37/18
Graham	2/0	0/0	8/2	1/0	0/0	11/2
Harris	RS	0/0	1/0	0/0	0/0	1/0
Lawson	6/2	1/1	0/0	2/0	0/0	9/3
Mark		9/2	4/0	10/4	1/0	24/6
Mitchell	0	0	5/2	4/0	0/0	9/2
Pinion	-	-	-	1/0	0/0	1/0
3+ BLOCK		GAME				
Player	19-20	20-21	21-22	22-23	23-24	Career
Brazile	-	-	5 *	1	2	8
Graham	2	4	2	1	0	9
Lawson	0	0	1	3	2	6
Mitchell	0	0	6	6	1	13
3+ STEALS	S IN A G	AME			_	
Player	19-20	20-21	21-22	22-23	23-24	Career
Battle	0	0	0 *	2	0	
Blocker	-	·	-	-	2	2
Davenport	0	2	1	0	ō	3
Davis	-	3	3	5	Ö	11
	JC	ĴĊ	ő		ŏ	
Filis			2	3	0	3
	1	n		U	U	J
Graham	1	0			0	- 1
Graham Harris	RS	1	Ō	0	0	1
Ellis Graham Harris Lawson	RS 0	1	0	0	0	1
Graham Harris	RS	1	Ō	0		

DUNKS						
Player	19-20	20-21	21-22	22-23	23-24	Career
Battle	NA	NA	NA *	NA	1	1
Blocker		-	-	-	1	1
Brazile	-	-	NA	12 *	8	20
Davenport	NA	NA	NA	NA	0	0
Davis	-	5	6	4	0	15
Ellis	JC	JC	NA	NA	1	1
Graham	NA	NΑ	NA	19	2	21
Harris	RS	NA	NA	NA	0	0
Lawson	NA	NA	NA	NA	1	1
Mark		NA	NA *	NA	0	0
Mitchell	NA	NA	NA	25	2	27
Pinion	-	-	-	2	1	3

MOST IN A GAME 2023-24:

3 Brazile (Alcorn)

7 vs Alcorn

* - Indicates played some games but redshirted that season

2023 ACC-SEC CHALLENGE

Tuesday, November 28 Mississippi State at Georgia Tech LSU at Syracuse Notre Dame at South Carolina Miami at Kentucky Missouri at Pittsburgh NC State at Ole Miss

Wednesday, November 29 Tennessee at North Carolina Texas A&M at Virginia Florida at Wake Forest Boston College at Vanderbilt Georgia at Florida State Duke at Arkansas

Virginia Tech at Auburn

Clemson at Alabama

SEC: 7

GT W, 67-59 SU W. 80-57

ACC: 7

SC W, 65-53 UK W, 95-73 MIZ W, 71-64 OM W, 72-52

CLEM W, 85-77

UNC W, 100-92 UVA W. 59-47 WF W, 82-71 BC W, 80-62

UGA W, 68-66 ARK W, 80-75 AUB W, 74-57



RAZORBACK CLASS OF 2024



ISAIAH ELOHIM 6-6, 210, G

Kingston, N.Y. || Sierra Canyon (Calif.) HS X @ElohimIsaiah • Instagram @isaiah_elohim

Rivals	4 star	34 national	10 SG	NA
On3 Composite	4 star	41 national	10 SG	5 Calif.
247 Composite	4 star	41 national	10 SF	5 Calif.
247	4 star	42 national	10 SF	5 Calif.
0n3	4 star	45 national	10 SG	7 Calif.
ESPN	4 star	53 national	18 SF	4 Calif.

- •1 of 50 on the 2023-24 Jersey Mike's Naismith Trophy Boy's High School Player of the Year Preseason 50 watch list.
- For the 2025 NBA Draft, NBADraftRoom.com has him #11 among the shooting guards and the #49 pick in the Draft.
- Ranked the 34th-best prospect in the country by Rivals and is the 12th-highest-rated Razorback recruit by 247Composite at #41 (sixth-highest in the Musselman era).
- Participated in the 2021, '22 and '23 Pangos All-American Camps. Participated in the 2022 and 2023 NBPA Top 100 camps and the 2023 Damian Lillard Formula Zero Elite Camp.
- As a junior, he missed some time due to injury but averaged 16 points, 5 rebounds, and 3 assists per game for Sierra Canyon ... Member of the 17U Paul George Elite on the Nike EYBL circuit.
- Was the Los Angeles Daily News 2021 Freshman of the Year ... Averaged 19.3 points (on 56.0% field goal shooting), 5.3 rebounds and 2.5 assists at Northridge (Calif.) Heritage Christian ... Led the Warriors to a 20-8 record and led the team in scoring ... Invited to the USA Men's U16 National Team minicamp this spring.



JALEN SHELLEY F || 6-9 || 185 Frisco, Texas | Link Academy (Mo.) X @JalenShelley • Instagram @jalenshelley10

ESPN	4 star	43 national	14 SF	3 Texas
Rivals	4 star	46 national	14 SF	NA
247 Composite	4 star	53 national	13 SF	3 Mo.
On3 Composite	4 star	55 national	17 SF	3 Mo.
0n3	4 star	63 national	22 SF	3 Mo.
247	4 star	65 national	18 SF	3 Mo.

- #43 on the 2024 Naismith Basketball Hall of Fame HoopHall Classic Elite Players list
- The ninth-highest-rated Razorback recruit by ESPN.com at #43 (sixth-highest in the Musselman era).
- In 2023, played in 21 games for Houston Hoops and Pro Skills on the Nike EYBL circuit ... Averaged 12.4 points, 5.5 rebounds and 2.0 assists ... At the Nike Peach Jam. averaged 10.2 points, 6.4 rebounds and 1.4 assists in five games.
- Attended Plano Prestonwood Christian HS as a junior and he helped lead them to a 26-6 record and win the TAPPS 6A state basketball championship ... Named first team 6A TAPPS All-State and second team All-Area by Dallas Morning News ... Averaged 18.3 points, 6.2 rebounds and 3.5 assists per game.
- As a sophomore and freshman, attended Frisco Lone Star HS .. Averaged 12.0 points and 4.6 rebounds as a sophomore.
- Also played wide receiver in football at Prestonwood and Frisco Lone Star.



2023-24 SEC PRESEASON HONORS

FIRST TEAM ALL-SEC - MEDIA

Grant Nelson (Alabama)

TREVON BRAZILE (ARKANSAS)

Johni Broome (Auburn) Justin Edwards (Kentucky) Tolu Smith (Mississippi State) Santiago Vescovi (Tennessee) Wade Taylor IV (Texas A&M)

SECOND TEAM ALL-SEC - MEDIA

Mark Sears (Alabama)

DAVONTE DAVIS (ARKANSAS)

Riley Kugel (Florida) Antonio Reeves (Kentucky) Zakai Zeigler (Tennessee)

"OF THE YEAR" HONORS - MEDIA

Player of the Year: Wade Taylor IV (Texas A&M)

TEAM FINISH - MEDIA

- 1. Tennessee
- 2. Texas A&M

3. ARKANSAS

- 4. Kentucky
- 5. Alabama
- 6. Auburn
- 7. Mississippi State
- 8. Florida
- 9. Missouri
- 10. Ole Miss
- 11. Vanderbilt 12. Georgia
- 13. LSU
- 14. South Carolina

FIRST TEAM ALL-SEC - COACHES

TREVON BRAZILE - ARKANSAS

Johni Broome - Auburn Riley Kugel - Florida Antonio Reeves - Kentucky Tolu Smith - Mississippi State Santiago Vescovi - Tennessee Zakai Zeigler - Tennessee Wade Taylor IV - Texas A&M

SECOND TEAM ALL-SEC - COACHES

Grant Nelson - Alabama Mark Sears - Alabama

DAVONTE DAVIS - ARKANSAS

Justin Edwards - Kentucky Matthew Murrell - Ole Miss Josiah-Jordan James - Tennessee Tyrece Radford - Texas A&M Tyrin Lawrence - Vanderbilt





ERIC MUSSELMAN LIVE RADIO SHOW

Once again, there will be 12 Arkansas basketball radio shows, all starting at 7 pm, at Sassy's Red House (Shows 1-2) Sassy's BBQ and Grille (Shows 3-12).

Monday, Oct. 30 Tuesday, Nov. 7 Tuesday, Nov. 14 Monday, Nov. 27 Monday, Dec. 11 Monday, Dec. 18

Monday, Jan. 8 Monday, Jan. 22 Monday, Jan. 29 Monday, Feb. 5 Monday, Feb. 12 Monday, Mar. 4

COURTSIDE WITH ERIC MUSSELMAN

There will be 10, 30-minute TV shows featuring head coach Eric Musselman and Chuck Barrett, Each show will air on Sunday as well as on HOGS+ Please check local listings for times and channels in your area.

Sunday, Jan. 7 Sunday, Jan. 14 Sunday, Jan. 21 Sunday, Jan. 28 Sunday, Feb. 4

Sunday, Feb. 11 Sunday, Feb. 18 Sunday, Feb 25 Sunday, Mar. 3 Sunday, Mar 10

ARKANSAS IN 2023-24 RANKINGS (

Turnover Margin (351 ranked)

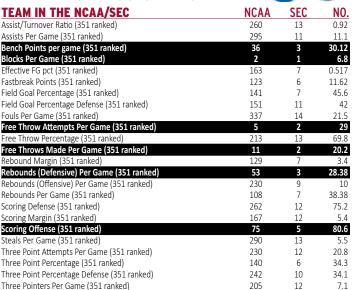
Turnovers Per Game (351 ranked)

Winning Percentage (345 ranked)

Triple Doubles (2 ranked)

Turnovers Forced Per Game (351 ranked)

THRU GAMES OF SAT - DEC 2



210

225

160

125

10

10

-0.1

12

12 1

62.5

RAZORBACKS IN THE NCAA/SEC	PLAYER	NCAA	SEC	NO.
Assist/Turnover Ratio (350 ranked)	El Ellis	138	9	2.18
Assists (332 ranked)	El Ellis	304	12	24
Assists Per Game (336 ranked)	El Ellis	336	16	3
Blocks (300 ranked)	Trevon Brazile	42	3	15
	Chandler Lawson	63	4	13
	Makhi Mitchell	227	12	8
Blocks Per Game (336 ranked)	Trevon Brazile	49	3	1.88
	Chandler Lawson	84	6	1.62
	Makhi Mitchell	243	15	1
Double Doubles (167 ranked)	Trevon Brazile	28	2	3
	Makhi Mitchell	167	8	1
Field Goal Attempts (344 ranked)				
Field Goal Percentage (348 ranked)	Tramon Mark	82	7	55.4
Field Goals (347 ranked)	Tramon Mark	149	5	46
Free Throw Attempts (321 ranked)	Khalif Battle	12	1	62
	Tramon Mark	192	9	38
Free Throw Percentage (349 ranked)	Khalif Battle	249	16	80.6
Free Throws (320 ranked)	Khalif Battle	10	1	50
	Tramon Mark	224	10	27
Minutes Per Game (349 ranked)	Davonte Davis	324	10	31:14
	Trevon Brazile	341	11	31:05
Points (341 ranked)	Tramon Mark	167	6	129
	Khalif Battle	186	8	126
Points Per Game (346 ranked)	Tramon Mark	85	5	18.4
	Khalif Battle	224	14	15.8
Rebounds (339 ranked)	Trevon Brazile	67	2	66
Rebounds (Defensive) Per Game (345 ranked)	Trevon Brazile	114	4	5.62
Rebounds (Offensive) Per Game (325 ranked)	Trevon Brazile	122	6	2.62
Rebounds Per Game (348 ranked)	Trevon Brazile	87	5	8.2
Steals (295 ranked)				
Steals Per Game (325 ranked)				
Three Point Attempts (315 ranked)				
Three Point Percentage (121 ranked)		252		
Three Pointers Per Game (321 ranked)	Khalif Battle	252	14	2
Total 3-point FGM (335 ranked)	Khalif Battle	219	7	16



2022-23 SEC STANDINGS

Thru Dec. 2, 2023

										_
	SEC	PCT.	HOME	AWAY	OVERALL	PCT.	HOME	ROAD	NEUTRAL	STRK
Ole Miss			-	-	7-0	1.000	6-0	1-0	0-0	W7
South Carolina			-	-	7-0	1.000	4-0	0-0	3-0	W7
Mississippi State			-	-	6-1	.857	3-0	0-1	3-0	L1
Auburn			-	-	5-1	.833	3-0	0-0	2-1	W5
Kentucky			-	-	6-2	.750	6-1	0-0	0-1	L1
Missouri			-	-	6-2	.750	4-2	2-0	0-0	W3
Texas A&M			-	-	6-2	.750	2-0	2-1	2-1	L1
Alabama			-	-	5-2	.714	4-1	0-0	1-1	L1
Arkansas					5-3	.625	4-1	0-0	1-2	W1
Georgia			-	-	5-3	.625	4-0	1-0	0-3	W3
LSU			-	-	5-3	.625	3-1	0-1	2-1	W1
Florida			-	-	4-3	.571	3-0	0-1	1-2	L2
Tennessee			-	-	4-3	.571	2-0	1-1	1-2	L3
Vanderbilt			-	-	4-4	.500	4-2	0-0	0-2	W1

	AP (NOV. 2	27)	
1	Purdue (60)	6-0	1572
2	Arizona (1)	6-0	1467
3	Marquette	5-1	1418
4	UConn (2)	6-0	1411
5	Kansas	5-1	1312
6	Houston	7-0	1289
7	DUKE	5-1	1194
8	Miami (FL)	5-0	1031
9	Baylor	6-0	1030
10	TENNESSEE	4-2	967
11	Gonzaga	4-1	964
12	KENTUCKY	5-1	727
13		5-1	664
14	TEXAS A&M	6-1	646
15	Creighton	5-1	613
16	Texas	5-1	571
17	NORTH CAROLINA	5-1	567
18		6-1	534
19	BYU	6-0	416
	Colorado State	6-0	330
21		6-0	309
22	James Madison	6-0	303
	ALABAMA	5-1	259
24		5-1	134
25	OKLAHOMA	6-0	120

RECEIVING VOTES: MEMPHIS 108, San Diego St. 102, Colorado 70, Ohio St. 67, TCU 66, Michigan St. 57, AUBURN 46, UCLA 24, Princeton 14, ARKANSAS 10, Florida St. 8, Iowa St. 8, Southern Cal 7, Liberty 7, Nevada 6, Clemson 6, Virginia 6, OLE MISS 5, Nebraska 4, SOUTH CAR-**OLINA 2**, Cincinnati 2, Kansas St 1, Bradley 1

SEC SCHEDU	LE	
SUNDAY, DECEMBER 3	TV	TIME
Auburn at Appalachian St.	ESPN2	Noon
Wichita St. at Missouri	ESPN2	2:00 pm
Southern at #21 Mississippi St.	SEC	3:00 pm
MONDAY, DECEMBER 4	TV	TIME
Arkansas St. at Alabama	SEC	7:00 pm
Furman at Arkansas	SECN+	7:00 pm
TUESDAY, DECEMBER 5		
George Mason at Tennessee	SECN+	5:30 pm
Merrimack at Florida	SECN+	6:00 pm
Georgia Tech at Georgia	SEC	6:30 pm
Mount St. Mary's at Ole Miss	SECN+	7:00 pm
WEDNESDAY, DECEMBER 6		
South Carolina at Clemson	ACC	7:00 pm
San Francisco at Vanderbilt	SECN+	7:00 pm
DePaul at Texas A&M	SEC	8:00 pm

	·		
	COACHES (NO	V. 27)	
1	Purdue (32)	6-0	800
2	Arizona	6-0	747
3	Marquette	5-1	703
4	UConn	6-0	700
5	Houston	7-0	681
6	Kansas	5-1	647
7	DUKE	5-1	594
8	Miami (FL)	5-0	542
9	Baylor	6-0	537
10	Gonzaga	4-1	483
11	TENNESSEE	4-2	462
12		5-1	373
	TEXAS A&M	6-1	326
14	Creighton	5-1	324
15		6-1	317
	NORTH CAROLINA	5-1	303
17	Florida Atlantic	5-1	287
18		5-1	201
19		6-0	187
	ALABAMA	5-1	157
21		6-0	132
	MISSISSIPPI STATE	6-0	125
23		6-0	109
24		5-1	99
25	Michigan State	3-3	66

Vs #18 5-8 8-3

Vs #19

Vs #20 11-5

Vs #22

Vs #23 3-8

Vs #24 2-4

Vs <u>#25</u>

TOT.

5-3 4-3 Vs #21

114-168

3-1 3-1

5-2 1-2 5-1

2-1 1-0 2-2

4-1

1-2

1-2 *0-1

*3-2 **58-37**

0-2 0 - 0

0 - 32-2

16-67

RECEIVING VOTES: MEMPHIS 63: Virginia 54: UCLA 46; TCU 45; San Diego State 45; OKLA-HOMA 44; Colorado 43; Ohio State 37; Clemson 27; AUBURN 26; Princeton 24; Nevada 11; Iowa State 11; USC 7; Liberty 6; Bradley 4; Cincinnati 2: ARKANSAS 2: FLORIDA 1.

HOGS RANKING BY WEEK

WEEK	AP	COACH	NET
Preseason	14	14	No Poll
Nov. 13	14	14	No Poll
Nov. 20	20	RV (#26)	No Poll
Nov. 27	RV (#35)	RV (#43)	No Pol
Dec. 4			
Dec. 11			
Dec. 18			
Dec. 25			
<u>Jan. 1</u>			
Jan. 8			
Jan. 15			
Jan. 22			
Jan. 29			
<u>Feb. 5</u>			
<u>Feb. 12</u>			
<u>Feb. 19</u>			
<u>Feb. 26</u>			
Mar 4			
Mar 11			
Apr. 8	No Poll		

ARKANSAS IN THE POLLS Ranking in AP Poll unless " * " indicating only ranked in the Coaches Poll **Overall** Last Meeting W, 97-79 vs #14 Georgetown @MEM (11/27/94) Last Win Same As #2 38-4 W, 76-72 vs #2 Duke @NCAA (4/4/94) Same 29-5 13-2 As #3 13-0 10-5 W, 97-79 vs Tennessee (1/7/95) Same As #4 As #5 W, 94-71 at Missouri (12/3/94) 13-8 1-1 10-3 L (OT), 95-93 vs #3 Kentucky @SEC (3/12/95) 69-58 vs #20 Alabama @SEC (3/11/95) As #6 As #7 18-3 6-0 7-3 L, 89-78 vs #1 UCLA @NCAA (4/3/95) 75-68 vs #4 N. Carolina @NCAA (4/1/95) 18-1 9-10 4-0 7-0 7-1 W, 68-66 vs Auburn (3/4/95) 70-64 vs Missouri @SEC (3/12/21) L, 78-71 vs LSU @SEC (3/13/21) As #8 6-1 1-5 2-4 L, 60-57 at LSU (12/28/22) W, 85-51 vs UNC Asheville (12/21/22) 27-7 20-4 22-6 88-78 vs Oklahoma (12/10/22) @ Tulsa 7-1 11-1 6-2 2-1 As #9 15-4 As #10 Same W, 99-58 vs San Jose St (12/03/22) As #11 12-2 4-0 6-4 Same 22-9 18-6 11-0 L. 88-66 vs Oklahoma (12/11/21) 86-66 vs Charlotte (12/8/21) As #12 8-5 As #13 3-0 74-68 vs #20 Missouri (1/4/23) 12-1 L, 72-59 at #22 Auburn (1/7/23) 32-6 16-1 L, 78-72 vs UNCG (11/17*23) 86-77 vs Old Dominion (11/13/23) As #14 8-2 8-3 As #15 16-6 4-2 9-2 L, 97-84 at Vanderbilt (1/14/23) 90-68 vs Tennessee State (11/17/00) 3-2 As #16 17-5 W, 93-80 vs UNI (11/17/21) As #17 18-9 5-0 W, 69-78 vs #9 Duke @NCAA (3/26/22) 74-68 vs #1 Gonzaga @NCAA (3/24/22) As #18 20-9 10-4 2-1 W, 75-73 vs #6 Kentucky (2/26/22) Same As #19 16-7 8-2 96-82 vs Ole Miss (1/17/15) 67-45 vs Wofford (11/9/07) As #20 25-6 11-0 1-0 13-6 L, 87-72 vs #14 N. Carolina @Atlantis (11/24/23) 77-74 20T vs Stanford (11/22/23) As #21 6-4 3-0 0-1 3-3 87-78 vs #15 N. Carolina @NCAA (3/21/15) 56-53 vs Wofford @NCAA (3/19/15) 84-79 (OT) vs Miss State @SEC (3/6/99) As #22 8-5 4-1 2-3 2-1 L, 78-77 at Auburn (1/6/18) W, 58-48 vs #16 Tennessee (2/19/22) As #23 7-1 5-0 2-1 0-0 Same As #24 7-1 4-0 3-0 0-1 L, 89-81 vs Hofstra @ NLR (12/18/21) As #25 W. 69-57 vs Ole Miss (01/21/2 204-16 111-60 127-54 L, 87-72 vs #14 N. Carolina (11/24/23) 77-74 20T vs Stanford (11/22/23) 441-131 ARKANSAS VERSUS THE POLLS Ranking in AP Poll unless * indicating only ranked in the Coaches Poll Overall Last Meeting Last Win Vs #1 W, 74-68 vs Gonzaga @NCAA (03/24/22) Same Vs #2 L, 86-83 at Alabama (2/25/23) L, 81-72 vs Baylor @ NCAA (3/29/21) Vs #3 0-15 0-3 Vs #4 6-13 2-3 1-7 3-3 W, 72-71 vs Kansas @ NCAA (3/18/23) Same 4-4 7-11 4-1 4-3 Vs #5 0-1 0-2 W, 74-71 vs Texas A&M (1/27/16) Same Vs #6 Vs #7 Vs #8 Vs #9 W, 75-73 vs Kentucky (2/26/22) W, 80-75 vs Duke *11/29/23) 0-5 3-3 Same 2-0 2-0 2-5 0-1 0-4 Same 3-4 2-6 L, 82-65 vs Kentucky @SEC (3/12/17) L, 78-69 vs Duke @NCAA (3/26/22) 88-61 vs Alabama (1/6/07) 91-82 vs Arizona @NCAA (4/2/94) 1-3 0-1 0-0 1-2 Vs #10 Vs #11 (OT), 86-81 at Missouri (2/13/21) 5-6 5-8 2-2 2-2 L, 88-65 vs UConn @NCAA (03/23/23) 2-1 1-3 2-2 L (OT), 79-76 vs Auburn (2/4/20) 104-93 vs Missouri (12/5/95) Vs #12 7-10 L, 75-57 at Tennessee (2/28/23) 2-2 2-5 *3-3 Same Vs #13 3-0 L, 78-74 at Tennessee (3/5/22) 6-4 0-2 3-2 87-85 vs Kentucky (1/14/14) Vs #14 5-8 3-2 0-3 L, 87-72 vs North Carolina (11/24/24) 91-82 vs Auburn (2/27/18) 2-3 Vs #15 3-5 3-0 0-2 0-3 L, 87-78 vs N. Carolina @NCAA (3/21/15) 98-88 vs Mississippi State (1/7/12) 2-2 1-2 1-2 Vs #16 4-7 0-4 W, 58-48 vs Tennessee (2/19/22) Same Vs #17 4-4 1-1 2-1 L, 67-64 at Baylor (1/28/23) (OT), 78-74 vs San Diego St (11/23/22)

RANKED ARKANSAS **VERSUS** RANKED OPPONENT

L, 67-61 vs Texas A&M @SEC (3/10/23)

W, 68-66 vs TX Tech @NCAA (3/21/21)

L, 72-59 at #22 Auburn (1/7/23)

L, 88-79 vs Kentucky (3/4/23) *L, 90-59 at Alabama (1/16/21) L, 62-56 at Texas A&M (2/15/16) W, 80-75 vs #7 Duke (11/29/23)

W, 90-89 at LSU (2/2/19) W, 74-68 vs Missouri (1/5/23)

LAST TIME: #20 ARK vs #14 UNC - L, 72-87 (11/29/23) LAST W: 74-68 v #20 MIZ (01/04/23) LAST W at Home: #13 ARK v #20 MIZ - W, 74-68 (01/04/23) LAST W on Road: #10 ARK at #18 BAMA - W, 86-68 (02/15/95) LAST W on Road: #10 ARK at #18 BAMA - W, 86-68 (02/15/95) 18-4 4-16 26-31

LAST W vs Neutral: #9 ARK vs #

	20101 11 10 110	acian ii > min 15 ii
LAST TIME H	OGS WON /	S TOP 25
• HOME •	- ROAD -	• NEUTRAL •
#1: Miss State 3/5/94		Georgetown 11/27/94
#2: NW (La) St 12/4/93		Duke 4/4/94
#3: Tennessee 1/7/95	Ole Miss 1/4/95	lowa 12/30/94
#4: Jackson St. 11/30/94		
	Tennessee 1/29/94	
#6: Montevallo 2/5/94		N. Carolina 4/1/95
#7: Auburn 3/4/95		Texas 3/24/90
#8 Montevallo 2/25/95		Missouri 3/12/21
		San Diego St. 11/23/22
#10: UNCA 12/21/22		Oral Roberts 3/27/21
#11: San Jose St 12/03/22		Alabama St. 12/2/91
#12: Charlotte 12/7/21	S. Carolina 3/2/21	St. Louis 12/26/97
#13: Missouri 01/04/23		San Diego St. 12/3/81
#14: Old Dominion 11/13/23		St. John's 3/20/93
		LSU 03/11/22
#16: UNI 11/17/21		Tennessee 3/6/98
#17: SE Mo. State 11/27/82	Florida 2/6/93	Gonzaga 3/24/22
#18: Kentucky 2/26/22		VCU 11/18/07
#19: Wofford 11/9/07		N. Mexico St. 11/21/98
#20: LSU 2/27/21	LSU 1/2/99	Stanford 11/22/23
#21: North Texas 12/05/00		Wofford 3/19/15
#22: Providence 1/23/99	Memphis 1/10/98	Miss State 3/6/99
	Missouri 2/15/22	(0-1)
#24: Florida 2/16/21	Ole Miss 2/14/15	-
#25: Iona 11/30/14	(0-1)	(0-1)

#	17	AZT	ECS - W, 7	78-74 (ot)	(11/23/22)			
			AST T	IME :	OGS W	V^N	S TOP	25
				ME •	• RO	AD •	 NEUTR 	
ļ		#1:	Auburn	2/9/22	-	(0-2)	Gonzaga	3/124/22
ļ		#2:	Florida	2/5/13	-	(0-6)	UCLA	3/16/78
ļ		#3:	-	(0-1)	-	(0-3)	-	(0-11)
}		#4:	Oklahoma	12/30/08	Kentucky	2/9/94	Kansas	3/18/23
j		#5:	Texas A&M	1/27/16		(0-1)	-	(0-2)
j		#6:	Kentucky	2/26/22	-	(0-5)	Duke	4/4/94
)		#7:	Duke	11/29-23	-	(0-1)	-	(0-4)
ı		#8	Alabama	1/6/07	Kentucky	1/25/92	-	(0-1)
2		#9:	-		Arizona		Arizona	4/2/94
ı		#10:	Florida		Missouri	2/13/21		3/11/00
ı		#11:	Missouri	12/5/95	Texas	2/1/79	Missouri	11/28/80
7			Texas	2/6/82	LSU	(2-4)	Fresno St.	11/29/97
ı		#13:	Kentucky	1/14/14	-	(0-1)	Virginia	3/26/95
}		#14:	Auburn	2/27/18	-	(0-3)	Georgetown	11/27/94
2		#15:	Miss State	1/7/12	-	(0-2)	-	(0-3)
}		#16:	Tennessee		-	(0-4)	Florida	3/10/06
2		#17:	Ole Miss	2/5/10	Kentucky	2/27/14	San Diego St	11/23/22
7		#18:	Vanderbilt	3/1/08	Ole Miss	1/31/10	Vanderbilt	3/14/08
}		#19:	Auburn	3/5/00	LSU	2/2/19	Alabama	3/21/91
}		#20:	Missouri	1/05/23	Alabama	2/28/01	Marquette	3/16/96
j		#21:	Texas A&M	2/17/18	S. Carolina	2/15/17	Texas Tech	3/21/21
)		#22:	Kentucky	2/23/11	-	(0-1)	-	
١		#23:	LSU	3/3/92	Texas	3/3/91	Florida	3/9/18
		#24:	UAB	1/2/00		(0-1*)	Indiana *	3/21/08
١		#25:	Vanderbilt	1/31/12		(0-0)	Syracuse	3/19/95

80-73 at Ole Miss (1-31-10)

(OT), 77-76 vs Kentucky (2/23/11)

<u>82-74 vs Vanderbilt (1/31/12)</u>

*86-72 vs Indiana @NCAA (3/21/08)

Same

Same

Same

Same

VERSUS 2023-24 OPPONENTS

NON-CONFERENCE

HON COM E		-				
School	Gms	Series Record	Н	Α	N	Last Meeting
Abilene Christian	1	Arkansas Leads, 1-0	1-0			H - W, 85-72 (12/20/20)
Alcorn State	6	Arkansas Leads, 6-0	6-0			H - W, 93-59 (11/06/23)
Duke	5	Arkansas Leads, 3-2	1-0		2-2	H - W, 80-75 (11/29/23)
Furman		• FIRST MEETING •				
Gardner-Webb	3	Arkansas Leads, 3-0	3-0			H - W, 86-68 (11/10/23)
Lipscomb	2	Arkansas Leads, 2-0	2-0			H - W, 86-50 (12/05/20
Memphis	22	Series Tied, 11-11	5-1	4-5	2-5	N - L, 84-79 (11/23/23)
Oklahoma	30	Arkansas Leads, 19-13	8-5	3-7	6-1	N - W, 88-78 (12/10/22) @Tulsa
North Carolina	11	Arkansas Trails, 3-8	0-0	0-0	3-8	N, L, 87-72 (11/24/23) @ Atlantis
UNC Greensboro	3	Arkansas Leads, 2-1	2-1			H - L, 78-72 (11/17/23)
UNC Wilmington		• FIRST MEETING •				
Old Dominion	1	Arkansas Leads, 1-0	1-0	0-0	0-0	H - W, 86-77 (11/13/23)
Stanford	3	Arkansas Trails 1-2			1-2	N - W, 77-74 20T (11/23/23) @
Bahamas						

SOUTHEASTERN CONFERENCE

School	Gms	Series Record	Н	A	N	Last Meeting
Alabama	68	Arkansas Leads, 36-32	20-7	8-23	8-2	A - L, 86-83 (02/25/23)
 SEC Only 	58	Series Tied, 29-29	20-7	8-21	1-1	
Auburn	59	Arkansas Leads, 38-21	23-5	13-15	2-1	N - W, 76-73 (03/09/23)
 SEC Only 	58	Arkansas Leads, 38-20	<i>23-5</i>	13-15	2-0	
Florida	41	Arkansas Trails, 15-26	10-7	3-14	2-5	H - W, 84-65 (02/18/23)
 SEC Only 	SAME					
Georgia	42	Arkansas Leads, 26-16	13-3	6-10	6-3	H - W, 97-65 (02/22/23)
• SEC Only	SAME					
Kentucky	48	Arkansas Trails, 14-34	8-9	5-15	1-10	H - L, 88-79 (03/04/23)
• SEC Only	43	Arkansas Trails, 14-29	8-9	5-13	1-8	
LSU	77	Arkansas Leads, 42-35	23-8	13-20	6-7	H - W, 60-40 (01/24/23)
 SEC Only 	68	Arkansas Leads, 38-30	23-8	12-19	3-3	
Ole Miss	85	Arkansas Leads, 52-33	18-11	10-20	24-2	H - W, 67-57 (01/21/23)
 SEC Only 	56	Arkansas Leads. 30-27	18-10	10-18	1-0	
Mississippi State	68	Arkansas Leads, 35-33	23-9	7-23	5-1	H - L, 70-64 (02/11/23)
 SEC Only 	59	Arkansas Leads, 30-29	22-8	6-21	2-0	
Missouri	60	Arkansas Leads, 33-27	19-10	12-17	2-0	A - L, 76-79 (01/18/23)
 SEC Only 	23	Arkansas Leads, 14-9	9-2	4-7	1-0	
South Carolina	38	Arkansas Leads, 23-15	12-5	8-8	3-2	A - W, 65-63 (02/04/23)
 SEC Only 	SAME					
Tennessee	47	Arkansas Trails, 22-25	12-4	4-16	6-5	A - L, 75-57 (02/28/23)
 SEC Only 	43	Arkansas Trails, 19-24	12-4	4-16	3-4	
Texas A&M	167	Arkansas Leads, 106-61	61-15	38-40	7-6	N - L, 67-61 (02/10/23)
 SEC Only 	21	Arkansas Leads 11-10	9-1	2-7	0-2	
Vanderbilt	43	Arkansas Leads, 29-14	16-4	8-9	5-1	A - L, 97-84 (01/14/23)
 SEC Only 	41	Arkansas Leads 28-13	15-4	8-8	5-1	

AT THE SEC TOURNEY

Overall:	. 30-30
1st Rd:	4-10
2nd Rd:	2-2
Quarterfinal:	16-3
Semifinal:	7-9
Final:	1-6

RECORD BY OPPONENT

Opponent	Record	Last Meeting
Alabama	1-1	1995, W, 69-58 (Semis)
Auburn	2-0	2023, W, 76-73 (2nd)
Florida	2-5	2019, L, 66-50 (2nd)
Georgia	6-3	2015, W, 60-49 (Semis)
Kentucky	1-9	2017, L, 82-65 (Final)
LSU	3-3	2022, W, 79-67 (Semis)
Ole Miss	1-0	2017, W, 73-72 (Quart)
Mississippi State	2-0	2007, W, 81-72 (Semis)
Missouri	1-0	2021, W, 70-64 (Quart)
South Carolina	3-2	2018, W, 69-64 (2nd)
Tennessee	3-4	2018, L, 84-66 (Semis)
Texas A&M	0-2	2023, L, 67-61 (Quart)
Vanderbilt	5-1	2020, W, 86-73 (1st)





AT THE NCAA TOURNEY

Overall:	50-35
1st Rd:	19-8
2nd Rd:	12-10
Sweet 16:	8-6
Elite 8:	6-5
Final Four:	2-4
Championship:	1-1
- Regional/Final Consolations:	2-1

		RECORD BY	OPPONEN	ΙT				
Opponent	Record	Last Meeting	Opponent F	Record	Last Meeting			
Alabama	1-0	1991, W, 93-70 (Sweet 16)	Murray State	1-0	1992, W, 80-60 (1st)			
Arizona	1-0	1994, W, 91-82 (Final 4)	Nebraska	1-0	1998. W, 74-65 (1st)			
Arizona State	1-0	1991, W, 97-90 (2nd)	New Mexico State	1-0	2022, W, 53-48 (2nd)			
Baylor	0-1	2021, L, 81-72 (Elite 8)	Notre Dame	1-0	1979, W, 71-69 (Final 4)			
Bucknell	0-1	2006, L, 59-55 (1st)	North Carolina	2-4	2017, L, 72-65 (2nd)			
Butler	0-1	2018, L, 79-62 (1st)	N.C. A&T	1-0	1994, W, 94-79 (1st)			
Cal St-Fullerton	1-0	1979, W, 61-58 (Elite 8)	Oklahoma State	0-2	1958. L, 65-4 (Sweet 16)			
Cincinnati	0-1	1958, L, 97-62 (Final 4 con)	Oral Roberts	1-0	2021, W, 72-70 (Sweet 16)			
Colgate	1-0	2021, W, 85-68 (1st)	Oregon	1-0	1945, W, 79-76 (Elite 8)			
Connecticut	0-1	2023, L, 88-65 (Sweet 16)	Oregon State	0-1	1949, L, 56-38 (Elite 8)			
Dayton	1-0	1990, W, 86-84 (2nd)	Penn State	1-0	1996, W, 86-80 (1st)			
Duke	1-2	2022, L, 78-69 (Elite 8)	Princeton	1-0	1990, W, 68-64 (1st)			
Georgetown	1-1	2001, L, 63-61 (1st)	Purdue	1-0	1983, W, 78-68 (2nd)			
Georgia State	1-0	1991, W, 117-76 (1st)	St. John's	1-1	1993, W, 80-74 (2nd)			
Gonzaga	1-0	2022, W, 74-68 (Sweet 16)	Seton Hall	1-0	2017, W, 77-71 (1st)			
Holy Cross	1-0	1993, W, 94-64 (1st)	Siena	1-0	1999, W, 94-80 (1st)			
Illinois	1-0	2023, W, 73-74 (1st)	Southern Cal	0-1	2007, L, 77-60 (1st)			
Indiana	1-0	2008, W, 86-72 (1st)	Syracuse	1-0	1995, W, 96-94 OT (2nd)			
Indiana State	0-1	1979, L, 73-71 (Elite 8)	Texas	1-0	1990, W, 88-85 (Elite 8)			
lowa	1-1	1999, L, 82-72 (2nd)	Texas Southern	1-0	1995, W, 79-78 (1st)			
Kansas	1-1	2023, W, 72-71 (2nd)	Texas Tech	1-0	2021, W, 68-66 (2nd)			
Kansas State	0-2	1982, L, 65-64 (2nd)	Tulsa	1-0	1994, W, 103-84 (Sweet 16			
Kentucky	0-1	1979, L, 64-59 (Final 4)	UCLA	1-1	1995, L, 89-78 (Final)			
LSU	0-1	1981, L, 75-56 (Sweet 16)	Utah	0-1	1998, L, 69-65 (2nd)			
Louisville	2-2	1989, L, 93-74 (2nd)	Vermont	1-0	2022, W, 75-71 (1st)			
Loyola-Marymoui		1989, W, 120-101 (1st)	Villanova	0-1	1988, L, 82-74 (1st)			
Marquette	1-0	1996, W, 65-56 (2nd)	Virginia	1-1	1995, W, 68-61 (Elite 8)			
UMass	0-1	1996, L, 79-63 (Sweet 16)	Wake Forest	0-1	1977, L, 86-80 (1st)			
Memphis	1-1	1995, W, 96-91 OT (Sweet 16)	Washington State	0-1	1941. L, 64-53 (Final 4)			
Mercer	1-0	1981, W, 73-67 (1st)	Weber State	2-0	1980, W, 74-63 (2nd)			
Miami (Fla.)	0-1	2000, L, 75-71 (1st)	Wofford	1-0	2015, W, 56-53 (2nd*)			
Michigan	1-0	1994, W, 76-68 (Elite 8)	Wyoming	2-0	1949, W, 61-48 (Reg con)			

2023-24







All-Defensive Team Honors



PATRICK BEVERLEY

- 11th Year in NBA
- · 3x NBA All-Defensive Team
- 2009 2nd RD/42nd overall

RICKY COUNCIL IV

• 1st Year in NBA

• 4th Year in NBA

9th Year in NBA

• 1st Year in NBA

· 2021 NBA Champion

· 2023-24 2-Way Free Agent

ISAIAH JOE

· 2020 - 2nd RD/49th overall

BOBBY PORTIS

• 2015 - 1st RD/22nd overall • 2023 Team USA Member

JORDAN WALSH

2023 - 2nd RD/38th overall



• 2023 - 1st RD/6th overall DANIEL GAFFORD

ANTHONY BLACK

• T2nd Highest Hog NBA Pick

• 5th Year in NBA

• 1st Year in NBA

· 2019 - 2nd RD/38th overall



MOSES MOODY

- 3rd Year in NBA
- 1st Hog to be "1 & Done"
- 2021 1st RD/14th Pick · 2022 NBA Champion



NICK SMITH JR.

- 1st Year in NBA
- · 2023 1st RD/27th overall



STANLEY UMUDE

- 2nd Year in NBA
- · 2022-23 Free Agent
- · 2023-24 Two-Way Contract



First Round **Draft Picks**

AII-NBA **Selections**

NBA Champions

PROHOGS AROUND THE WORLD

Adrio Bailey #	BK Redstone Olomoucko (Czech)
Jaylen Barford	Lokomotiv (Russia)
Coty Clarke	Nagoya DD (Japan)
Jabril Durham	Start Lublin (Poland)
Courtney Fortson	Karhubasket (Finland)
Dusty Hannahs	Ironi Nes Ziona B.C. (Israel)
Delvon Johnson	Usti n/Labem (Czech Republic)
Joe Johnson	Triplets (USA BIG3)
Kamani Johnson #	Pacific Caesar (Indonesia)
Mason Jones #	Daçka Basketbol (Turkey)
Chris Lykes #	Denain Voltaire (France)
Daryl Macon	Shenzhen Leopards (China)
Rashad Madden	E.Netanya(Israel)
JD Notae #	Pallacanestro Trapani (Italy)
Michael Qualls	Metros (Dominican Republic)
Justin Smith #	Hapoel Holon B.C. (Israel)
Dustin Thomas	Szolnok (Hungary)
Trey Wade #	Start Lublin (Poland)
Jimmy Whitt #	Halcones de Obregon (Mexico)
Jalen Tate #	Hapoel Tel Aviv (Israel)
Charles Thomas	Olimpia Kings (Paraguay)
Au'Diese Toney #	Grand Rapids (G League)
Sonny Weems	Shanxi Loongs (China)
# - Dlave	od for Erio Mussolman







ERIC MUSSELMAN ARKANSAS HEAD COACH San Diego, 1987

100-45 • 5th year as Arkansas head coach 210-79 • 9th year as collegiate head coach 503-291 • 14 seasons as professional head coach

- 1996 USBL Coach of the Year
- 2003 NBA Coach of the Year Runner-Up
- 2012 NBA D-League Coach of the Year
- 2016 Bleacher Report's Mountain West Coach of the Year
- 2017 USBWA District VIII Coach of the Year
- 2018 USBWA District VIII Coach of the Year
- 2018 NABC District 17 Coach of the Year
- 2018 Mountain West Coach of the Year
- 2021 Jim Phelan Coach of the Year Finalist
- 2021 Werner Ladder Naismith Coach of the Year Semifinalist
- 2021 Basketball Times Midlands District Coach of the Year

COLLEGIATE HEAD COACHING RECORD

Year	Overall	Conf	Finish Co	onf Tourn	NCAA/CBI Postseason	Final/Rank
2015-16	24-14	10-8	MW (T-4th)	1-1	5-1 • CBI Champion	/
2016-17	28-7	14-4	MW (1st)	3-0 *	0-1 • #12 seed NCAA 1st Rd	/
2017-18	29-8	15-3	MW (1st)	1-1	2-1 • #7 seed NCAA Sweet 16	24/20
2018-19	29-5	15-3	MW (1st)	1-1	0-1 • #7 seed NCAA 1st Rd	20/23
2019-20	20-12	7-11	SEC (T-10th)	1-0 +	Canceled	/
2020-21	25-7	13-4	SEC (2nd)	1-1	3-1 • #3 seed NCAA Elite 8	10/6
2021-22	28-9	13-5	SEC (4th)	1-1	3-1 • #4 seed NCAA Elite 8	17/8
2022-23	22-14	8-10	SEC (T-9th)	1-1	2-1 • #8 seed NCAA Sweet 16	/21
2023-24	5-3	0-0				
Total	210-79	95-48		10-6	15-7 (10-6 NCAA / 5-1 CBI))
* - Tourn	ament ch	ampion /	+ - SEC Tourn	ey cancel	ed after Rd 1 due to COVID	

MUSSELMAN'S CAREER AS HEAD COACH

NOTE: Professional basketball <u>DOES NOT</u> count postseason toward season W-L record nor to head coach W-L record

Reg. Season

Year	Team	League	Record	Note for the Season	Div,/Conf. Finish	Postseason
1989-90	Rapid City	CBA	42-14	MOST WINS IN CBA	1st National Conf.	Finals (8-8) *
1991-92	Rapid City	CBA	37-19	2nd-most wins in CBA	1st National Conf.	Finals (9-7) *
1992-93	Rapid City	CBA	44-12	MOST WINS IN CBA	1st National Conf.	Conf. Finals (5-3) *
1993-94	Rapid City	CBA	37-19	MOST WINS IN CBA	1st National Conf.	Conf. Finals (5-5) *
1994-95	Rapid City	CBA	31-25	6th-most wins in CBA	5th National Conf.	Conf. 1st Rd (0-2) *
1995-96	Florida	CBA	41-15	MOST WINS IN CBA	1st National Conf.	Conf. Finals (5-3) *
1996-97	Florida	CBA	38-18	2nd-most wins in CBA	1st American Conf.	Finals (7-6) *
1995	Florida	USBL	25-2	MOST WINS IN USBL	1st Overall	Champion (1-0) *
1996	Florida	USBL	28-1	MOST WINS IN USBL	1st Southern Div.	Champion (3-0) *
2002-03	Golden State	NBA	38-44	6th Pacific Division	11th Western Conf.	
2003-04	Golden State	NBA	37-45	T4th Pacific Division	11th Western Conf.	
2006-07	Sacramento	NBA	33-49	5th Pacific Division	11th Western Conf.	
2010-11	Reno	D-League	34-16	2nd-most wins in NBADL	1st Western Conf.	Semifinals (2-3) *
2011-12	Los Angeles	D-League	38-12	MOST WINS IN NBADL	1st Western Conf.	Finals (5-2) *
2015-16	Nevada	NCAA	24-14	Led NCAA in FT Made	T-4th Mountain West	CBI Champion (5-1)
2016-17	Nevada	NCAA	28-7	NCAA: 13th FTA & A-TO ratio	1st Mountain West	#12 seed - NCAA 1st Rd (0-1)
2017-18	Nevada	NCAA	29-8	NCAA: 2nd A-TO/9th FTM	1st Mountain West	#7 seed - NCAA Sweet 16 (2-1)
2018-19	Nevada	NCAA	29-5	9th in NCAA in Scoring Margin	1st Mountain West	#7 seed - NCAA 1st Rd (0-1)
2019-20	Arkansas	NCAA	20-12	Led NCAA in 3Pt% Def	T-10th SEC	Canceled
2020-21	Arkansas	NCAA	25-7	NCAA: 2nd FTM/11th Scoring	2nd SEC	#3 seed - NCAA Elite 8 (3-1)
2021-22	Arkansas	NCAA	28-9	Led NCAA in FTM/FTA	4th SEC	#4 seed - NCAA Elite 8 (3-1)
2022-23	Arkansas	NCAA	22-14	NCAA: 14th BLKS/17th FTA	T-9th SEC	#8 seed - NCAA Sweet 16 (2-1)
2023-24	Arkansas	NCAA	5-3			
2010	Dominican Te	am	5-1	Silver Medal Centrobasket Ch	ıampionship	
2011	Venezuelan T	eam	12-9	5th FIBA Americas Champion	ship	
					rican Championship	

MUSSELMAN COMPOSITE COACHING RECORD Overall Conf Conf Tourn NCAA/CBI ALL POST COLLEGIATE 9th Yr 210-78 95-48 10-6 10-6 / 5-1 25-13 4 yrs 110-34 54-18 6-3 2-3 / 5-1 13-7 Nevada Arkansas 5th yr 100-45 41-30 4-3 8-3 / --PROFESSIONAL 14 Seasons 503-291 (50-39 Postseason *) 7 years 270-122 (39-34 Postseason*) 5 years Rapid City (27-25 Postseason *) 191-89 (12-9 Postseason *) Florida 79-33 2 years **USBL** 53-3 (4-0 Postseason *) 2 years (4-0 Postseason *) Florida 2 years 53-3 NBA 3 years 108-138 --Golden State 75-89 2 years 1 year 33-49 Sacramento D-League 72-28 (7-5 Postseason *) 2 years Reno 1 year 34-16 (2-3 Postseason *) Los Angeles 1 year 28-12 (5-2 Postseason *) INTERNATIONAL 3 Years 24-14 Dominican 1 years 5-1 Venezuelan 2 years 19-13

^{^ -} Musselman's pro record including playoffs is 553-330

	•		
ML	JSSELM <i>i</i>	AN STOPS BY YE	AR
1988-89	General Mgr	Rapid City Thrillers	CBA
1989-90	Head Coach	Rapid City Thrillers	CBA
1990-91	Asst. Coach	Minnesota Timberwolves	NBA
1991-92	Head Coach	Rapid City Thrillers	CBA
1992-93	Head Coach	Rapid City Thrillers	CBA
1993-94	Head Coach	Rapid City Thrillers	CBA
1994-95	Head Coach	Rapid City Thrillers	CBA
Spring '95	Head Coach	Florida Sharks	USBL
1995-96	Head Coach	Florida Beachdogs	CBA
Spring '96	Head Coach	Florida Sharks	USBL
1996-97	Head Coach	Florida Beachdogs	CBA
1998-99	Asst. Coach	Orlando Magic	NBA
1999-00	Asst. Coach	Orlando Magic	NBA
2000-01	Asst. Coach	Atlanta Hawks	NBA
2001-02	Asst. Coach	Atlanta Hawks	NBA
2002-03	Head Coach	Golden State Warriors	NBA
2003-04	Head Coach	Golden State Warriors	NBA
2004-05	Asst. Coach	Memphis Grizzlies	NBA
2005-06	Asst. Coach	Memphis Grizzlies	NBA
2006-07	Head Coach	Sacramento Kings	NBA
2007-10	• DID N	OT COACH FOR 3 SEASONS •	
2010-11	Head Coach	Reno Bighorns	NBADL
2011-12	Head Coach	Los Angeles Defenders	NBADL
2012-13	Asst. Coach	Arizona State Sun Devils	NCAA
2013-14	Assoc. HC	Arizona State Sun Devils	NCAA
2014-15	Assoc. HC	LSU Tigers	NCAA
2015-16	Head Coach	Nevada Wolf Pack	NCAA
2016-17	Head Coach	Nevada Wolf Pack	NCAA
2017-18	Head Coach	Nevada Wolf Pack	NCAA
2018-19	Head Coach	Nevada Wolf Pack	NCAA
2019-20	Head Coach	Arkansas Razorbacks	NCAA
2020-21	Head Coach	Arkansas Razorbacks	NCAA
2021-22	Head Coach	Arkansas Razorbacks	NCAA
2022-23	Head Coach	Arkansas Razorbacks	NCAA
2023-24	Head Coach	Arkansas Razorbacks	NCAA





















^{* -} Note, professional basketball does not include playoff results in W-L record

MUSSELMAN AT A GLANCE

- Was named Arkansas' 13th head men's basketball coach on April 7, 2019. He has 31 years of coaching experience including eight years as a collegiate head coach and 14 as a professional head coach.
- In his first eight years as a collegiate head coach, has won at least 20 games each season (24, 28, 29, 29, 20, 25, 28 and 22), advanced to all seven postseasons played (including six straight NCAA tournaments) and reached four NCAA Sweet 16's, including a Elite 8 appearances with the Hogs in both 2021 and '22.
- At Arkansas, produced four "one-and-dones," three first-round draft picks including two lottery picks, and six NBA draft picks. Overall, had at least one player drafted in five years straight: Cody Martin (2nd Rd, pick 36); Isaiah Joe (2nd Rd, pick 49); Moses Moody (1st Rd, pick 14); Jaylin Williams (2nd Rd, pick 34); Anthony Black (1st Rd, pick 6); Nick Smith Jr. (1st Rd, pick 27) and Jordan Walsh (2nd Rd, pick 38). Also, free agents Caleb Martin, Mason Jones and Stanley Umude have made NBA rosters.
- Defeated AP #1 Auburn an Gonzaga in 2022 and #1 NCAA seed Kansas n 2023.
- Prior to entering the collegiate head coaching ranks, was a head coach for seven professional teams, including two seasons with the Golden State Warriors (2002-04) and one with the Sacramento Kings (2006-07). He won over 550 games as a professional head coach with a combined pro winning percentage of .626 (553-330).
- Played collegiately at the University of San Diego and helped the Toreros to NCAA Tournament berths in 1984 and 1987. He was recipient of the program's Bugelli Leadership Award as a senior.
- Is married to Danyelle Sargent Musselman, who has worked at ESPN, Fox Sports and the NFL Network as a broadcaster. Has two sons, Michael and Matthew, and he and Danyelle have a daughter, Mariah.
- Musselman's father Bill was also an NBA head coach and they were the first father-son combination to become head coaches in the NBA.

MUSSELMAN DID YOU KNOWS

- Named General Manager of CBA's Rapid City Thrillers at age of 22. The next year, became head coach of the Thrillers at he age of 23, the youngest coach in CBA history.
- From 1990-1997, had 26 players called up to the NBA, the highest number in the league during that span.
- Is the only person in CBA history to coach in five league All-Star Games (1990, 1992, 1993, 1994, 1997)
- The first coach in professional basketball history to win 100 games by the age of 28.
- At the age of 37, named head coach of the Golden State Warriors and was the youngest head coach ever hired by an NBA team at the time.
- He and his father, Bill, were first father-son combination to both become head coaches in NBA history.
- In 2003, was runner-up to Gregg Popovich for NBA Coach of the Year Award voting (231 points, including 26 first-place votes).
- Is the CBA's third all-time winningest coach (270-122 in seven seasons) and the most successful coach (54-3 in two seasons) in the history of the United States Basketball League.
- Led CBA in scoring (116.7 ppg) in 192-93 and was 2nd in NBA in scoring (102.4 ppg) in 2002-03.
- Only needed 130 games to win his 100th game as a collegiate head coach. He was the 27th-fastest coach in NCAA history to reach 100 wins but was the ninth-fastest since 1970.
- In his first season at Arkansas (2020), the Razorbacks led the NCAA in 3-point field goal percentage defense while Arkansas led the NCAA in both free throws made and attempted in 2022.

MUSSELMA	2V N	AII OR	PUNENTS
		at	at Last
Opponent Abilene Christian	Overall 1-0	Nevada O-O	Arkansas Meeting 1-0 12/20/20
Air Force	7-0	7-0	0-0 03/05/19
Akron	1-0	1-0	0-0 12/22/18
Alabama	2-4	0-0	2-4 02/25/23
Alcorn State	1-0	0-0	1-0 11/06/23
Arizona State	1-0 4-2	1-0 0-0	0-0 12/07/18 4-2 03/09/23
Auburn Austin Peay	1-0	0-0	1-0 11/12/19
Baylor	0-2	0-0	0-2 01/28/23
Boise State	7-2	7-2	0-0 02/02/19
Bradley	2-0	1-0	1-0 12/17/22
Buffalo	1-0	1-0	0-0 11/25/16
BYU	1-0	1-0	0-0 11/06/18
Cal State Fullerton	0-1	0-1	0-0 11/28/15
California Baptist Central Arkansas	1-0 2-0	1-0 0-0	0-0 11/19/18 2-0 12/01/21
Charlotte	1-0	0-0	1-0 12/11/21
Cincinnati	2-0	1-0	1-0 11/23/21
Coastal Carolina	1-0	1-0	0-0 11/13/15
Colgate	1-0	0-0	1-0 03/19/21
Colorado State	7-1	7-1	0-0 02/02/19
Connecticut	0-1	0-0	0-1 03/23/23
Creighton	0-1	0-0	0-1 11/22/22
Davidson Drake	1-0 1-0	1-0 1-0	0-0 11/21/17 0-0 12/12/15
Duke	1-1	0-0	1-1 11/29/23
Eastern Washington	1-0	1-0	0-0 03/21/16
Elon	1-0	0-0	1-0 12/21/21
Florida	3-2	0-1	3-1 02/18/23
Fordham	1-0	0-0	1-0 11/11/22
Fresno Pacific	1-0	1-0	0-0 12/09/15
Fresno State	6-3	6-3	0-0 02/23/19
Furman Gardner-Webb	2-0	RST MEE 0-0	2-0 11/10/23
Georgia	3-1	0-0	3-1 02/21/23
Georgia Tech	1-0	0-0	1-0 11/25/19
Grand Canyon	1-0	1-0	0-0 12/09/18
Gonzaga	1-0	0-0	1-0 03/24/22
Hawai'i	1-1	1-1	0-0 11/24/17
Hofstra	0-1	0-0	0-1 12/18/21
Holy Names	1-0	1-0	0-0 11/30/15
Illinois	1-0 1-0	1-0 0-0	0-0 11/10/17 1-0 03/16/23
Illinois State	1-0	1-0	0-0 11/29/17
Indiana	1-0	0-0	1-0 12/29/19
lona	1-1	1-1	0-0 11/26/16
Iowa State	0-1	0-1	0-0 03/16/17
Kansas	1-0	0-0	1-0 3/218/23
Kansas State	1-0	0-0	1-0 11/02/21
Kentucky	3-2	0-0 RST MEE	3-2 03/04/23
Little Rock	1-0	0-0	1-0 12/04/21
Lipscomb	1-0	0-0	1-0 12/05/20
Little Rock	1-0	1-0	0-0 11/16/18
LSU	6-4	0-0	6-4 01/24/23
Louisville	1-0	0-0	1-0 11/21/22
Loyola-Chicago	1-1	1-1	0-0 11/28/18
Loyola Marymount	1-0	1-0	0-0 11/14/16
Massachusetts Mercer	1-0 1-0	1-0 0-0	0-0 11/23/18 2-0 11/09/21
Memphis	0-1	0-0	2-0 11/09/21 0-1 11/23/23
Ole Miss	4-0	0-0	4-0 01/21/23
Mississippi State	2-4	0-0	2-4 02/11/23
Mississippi Valley	1-0	0-0	1-0 11/25/20
Missouri	6-3	0-0	6-3 01/04/23
Montana	2-0	1-0	1-0 11/16/19
Montana State	1-0	1-0	0-0 11/15/15
Morehead State	2-1	2-1	0-0 04/01/16
New Mexico New Mexico State	5-3 1-0	5-3 0-0	0-0 02/09/19 1-0 03/19/22
North Carolina	0-1	0-0	0-1 11/24/23
our onlin	U 1	0.0	0 1 11/27/23

MUSSELM	AN VS.	ALL OPI	PONEN	TS
Opponent	Overall	at	at Arkansas	Last
North Dakota State	1-0	0-0	1-0	11/07/22
North Texas	2-0	0-0	2-0	11/29/20
Northern Iowa	1-0	0-0	1-0	11/17/21
Northern Kentucky	1-0	0-0	1-0	11/30/19
Oakland	1-0	1-0	0-0	11/23/16
Oklahoma	1-1	0-0	1-1	12/10/22
Oklahoma State	0-1	0-0	0-1	01/30/21
Old Dominion	1-0	0-0	1-0	11/13/23
Oral Roberts	2-0	0-0	2-0	03/27/21
Oregon State	1-1	1-1	0-0	11/18/16
Pacific	4-0	4-0	0-0	11/09/18
Penn	1-0	0-0	1-0	11/28/21
Portland State	1-0	1-0	0-0	11/25/15
Radford	1-0	1-0	0-0	12/17/17
Rhode Island	1-0	1-0	0-0	11/13/17
Rice	1-0	0-0	1-0	11/05/19
Saint Mary's	0-1 4-7	0-1	0-0	11/11/16
San Diego State San Francisco	0-1	3-7 0-1	1-0 0-0	11/23/22 12/23/17
San Jose State	6-0	6-0	1-0	12/23/11
Santa Clara	2-0	2-0	0-0	11/15/17
South Carolina	3-1	0-0	3-1	02/04/23
South Dakota	1-0	0-0	1-0	11/22/19
South Dakota State	2-0	1-0	1-0	11/16/22
Southern	1-0	0-0	1-0	1209/20
Southern Cal	1-0	1-0	0-0	12/01/18
Southern Illinois	1-0	1-0	0-0	12/22/17
Stanford	1-0	0-0	1-0	11/22/23
Tennessee	2-4	0-0	2-4	02/28/23
Texas	1-0	1-0	0-0	03/16/18
Texas A&M	4-5	0-0	4-5	03/10/23
Texas Tech	1-0	0-0	1-0	03/21/21
TCU	1-1	0-1	1-0	01/25/20
Texas Southern	1-0	0-0	1-0	11/19/19
Texas Tech	0-1	0-1	0-0	12/05/17
Towson	1-0	1-0	0-0	12/21/16
Troy	1-0	0-0	1-0	11/28/22
Tulsa	2-0	1-0	1-0	12/14/19
UC Davis	1-0	1-0	0-0	12/19/17
UC Irvine	2-0	2-0	0-0	12/02/17
UC Santa Barbara	1-0	1-0	0-0	12/22/16
UNC Asheville	1-0	0-0	1-0	12/21/22
UNC Greensboro	1-1	0-0	1-1	11/17/23
UNC Wilmington	7-2	RST MEE 7-2	0-0	02/27/19
UNLV UT Arlington	1-0	0-0	1-0	12/02/20
Utah	1-0	1-0	0-0	12/29/18
Utah State	7-2	7-2	0-0	03/02/19
Valparaiso	1-0	0-0	1-0	12/21/19
Vanderbilt	3-2	0-0	3-2	01/04/22
Vermont	2-0	1-0	1-0	03/17/16
Washington	1-0	1-0	0-0	12/11/16
West Virginia	1-0	0-0	1-0	01/29/22
Western Kentucky	0-1	0-0	0-1	12/07/19
Wichita State	0-1	0-1	0-0	12/22/15
Wyoming	5-1	5-1	0-0	02/16/19
Totals	210-79	110-34	100-45	
MUCCEL MAN VC	CONFE	THORO		

MUSSELMA	N V	S. CONFERE	NCES	3	
American Athletic	4-1	CAA	2-1	Ohio Valley	3-1
American East	2-0	C-USA	4-1	Pac-12	6-1
ACC	4-2	Horizon League	2-0	Patriot League	1-0
Atlantic Sun	2-0	Ind./Non D-1	2-0	SEC	44-34
Atlantic 10	4-0	Ivy League	1-0	SoCon	2-1
Big East	0-2	MAAC	1-1	Southland	2-0
Big Sky	6-0	Mid-American	1-0	SWAC	4-0
Big South	5-0	MEAC	0-0	Summit League	6-0
Big Ten	2-0	Missouri Valley	8-2	Sun Belt	6-0
Big 12	7-7	Mountain West	62-21	WCC	9-2
Big West	5-2	Northeast	0-0	WAC	3-0

MUSSELMAN OVERALL:				210-79
- AT ARKANSA	S	••••••	•••••	100-45
Home: Away:	121-15		64-10 a	t Arkansas
Away: Neutral:	50 ⁻ 43 38-21		16-24 a 11-20 مارد	t Arkansas
CONFERENCE	GAMES:		LU II a	95-48
- AT ARKANSA	S		•••••	41-30
Home:	59-14		28-9 a	t Arkansas
Away:	36-34		13-19 a	t Arkansas
VS RANKED TEAN - AT ARKANSAS Home:	IS: 14-22	AS RANK	ED TEAM:	82-28
Home: 6-5 /	6-5 at Ark	Home:	44-3 /	26-2 at Ark
Away:2-9 /	2-8 at Ark	Away:	15-11	/ 3-5 at Ark
Neutral: 6-8 /	4-6 at Ark	Neutral:	23-14 /	15-9 at Ark
,	RECORD B			
November: December:				
January:				
February:	43-17		20-11 a	t Arkansas
March:				
April: WHEN LEADII	1-0	TIME.	0-0 a	Arkansas
at ∆rkai	nsas			78-10
WHEN TRAIL	ING AT HAL	FTIME:		45-63
at Arkai	nsas			20-34
WHEN TIED A	T HALFTIM nsas	E:		4-1
OUT-REBOUN	DING OPP	•••••		131-20
at Arka	nsas			61-10
BEING OUT-R	EBOUNDED	:		68-54
at Arkai REBOUNDS A	nsas	•••••		
at Arkai	nsas			11-4 4-3
WHEN SCORI	NG FIRST:			124-36
at Arkai	nsas			58-20
WHEN OPPON	IENT SCORE	ES FIRST	[:	86-43
ONE-DOCCEC	nsas		•••••	27-10
ONE-POSSES at Arka	SIUN GAME:	5 :		27-18 12-10
OVERTIME GA	AMES:			11-6
	nsas			
GAMES DECIL	DED BY 1-5 Insas			45-31
GAMES DECII	DED BY 6-10	PTS:	•••••	39-22
at Arkai	nsas			24-14
GAMES DECI	DED BY 11-19	PTS:		64-18
at Arkai GAMES DECII	nsas	DI IIC DT	······································	31-10 52-9
at Arka	nsas			24-4
SHOOTING 50	PERCENT	OR BET	ſER:	69-3
at Arka SHOOTING PO	nsas			31-2
SHOUTING PO	nsas	IHAN U	PP:	1/4-14 85-9
SHOOTING PO	CT. WORSE	THAN OF	P:	35-64
at Arka	nsas			15-36
SHOOTING PO	ST. SAME AS			
OUT-SCORING	G OPP BENC	:H:	***************************************	104-15
at Arkai	nsas			51-14
OUT-SCORED	BY OPP BE	NCH:		98-53
at Arkai BENCH SCOR	nsas ING EVEN:	••••••	••••••	45-29 8-1
MOST POI	NTS BY A	MUSS	ELMAN	TEAM
MOTE, MICCING CO	ME DECIME FROM	DADID CITY /C	DAY AND FLORE	DA /HCDL\
142 AFKANSAS 138 IAD-Fenders	MISSISSIPPI Vall Frie RavHawks	ey state	11/25/20 W, 02/06/12 W	14Z-6Z 138-107
135 LA D-Fenders	Stockton Kings		11/28/11 W.	135-103
142 Arkansas 138 LA D-Fenders 135 LA D-Fenders 135 Sacramento 135 Golden State 133 Golden State	Charlotte Bobca	its	02/28/07 W,	135-120
135 Golden State	Orlando Magic	uoke.	11/16/02 W,	135-92
133 Golden State 132 LA D-Fenders	at Milwaukee Bi Rio Grande Valle	ICKS ev Viners	U3/U8/U3 L, 12/05/11 W	132-138 (01) 132-126
A DUNIES DE LA COMPTENZA DE LA	Lee Appelee Lek	ers	12/29/06 L.	128-132 (OT)
128 Sacramento	LOS Allyeles Lak	V. V		
128 Sacramento 128 Golden State	Utah Jazz		04/08/03 W,	128-102
	Utah Jazz Canton Charge		04/08/03 W, 01/30/12 W, 12/01/10 W	128-102 127-87 127-117

	R	GAME HIGHS:
		MOST POINTS:
at Nevada:	45	Jordan Caroline at New Mexico 01/07/17
	40	Jordan Caroline at Colorado St 02/06/19
	37 34	D.J. Fenner vs UNLV 02/08/17 Marqueze Coleman at Hawai'i 11/16/15
	33	Caleb Martin at Utah 12/29/18
	32	Marcus Marshall at Wyoming 01/14/17
	32	Marcus Marshall at Washington 12/11/16
	32 30	Tyron Criswell vs Eastern Washington 03/21/16 4x
at Arkansas:	41	Mason Jones vs Tulsa 12/14/19
	40	Mason Jones vs Auburn 02/04/20
	38 37	Mason Jones vs Miss State 02/15/20 Mason Jones vs Tennessee 02/26/20
	36	Mason Jones vs LSU 03/04/20
	34	Tramon Mark vs North Carolina 11/24/23
	34 34	Mason Jones vs South Carolina 01/29/20 Isaiah Joe at Ole Miss 01/11/20
	33	Isaiah Joe vs Texas Southern 11/19/19
	32	Mason Jones vs Rice 11/05/19
	31 31	Stanley Umude at Georgia 02/02/22 JD Notae at Texas A&M 01/08/22
	30	5x - Last: JD Notae vs Kentucky 02/26/22
		Ison Jones vs Rice 11/05/19
SEC Opener 17 IS SEC Game: 40 Ma	alali ason	Joe & Mason Jones vs TX A&M 01/04/20 Jones vs Auburn 02/04/20
SEC Tourney: 28	Mose	s Moody vs LSU 03/13/20
		tin Smith vs Colgate 03/19/21 Jones vs Tulsa 12/14/19
		Joe at Ole Miss 01/11/20
Neutral Site: 34	4, Tra	mon Mark vs North Carolina 11/24/23
		n Jones vs Auburn 02/04/20 Moody (Bama, USC, TX A&M, LSU)
		t Ole Miss 01/11/20
		es vs Tulsa 12/14//19
Senior+: 31 (2x) f	Notae	at TX A&M and Umude at Georgia
	MO	ST FIELD GOALS MADE:
at Nevada:	17	Jordan Caroline at New Mexico 01/07/17
	13 12	Cody Martin vs Utah State 02/17/18 Jordan Caroline at UNLV 02/25/17
	12	Cameron Oliver vs Eastern Washington 03/21/16
	12	D.J. Fenner v UNLV 02/08/17
at Arkansas:	14	Jimmy Whitt Jr. vs Vanderbilt 01/15/20
	13 12	Tramon Mark vs North Carolina 11/24/23 Jalen Graham vs Florida 02/18/23
	12	Ricky Council IV vs Troy 11/28/22
	12	Stanley Umude at Georgia 02/02/22
	12 12	Mason Jones vs Auburn 02/04/20 Mason Jones vs Tulsa 12/14/19
	12	Mason Jones vs Rice 11/05/19
	MC	ST 3-POINTERS MADE:
at Nevada:	8	Marcus Marshall at UNLV 02/25/17
	7	6x
at Arkansas:	8 7	Mason Jones at Texas A&M 03/07/20 Isaiah Joe at Ole Miss 01/11/20
	6	5x - LAST: Stanley Umude at Missouri 02/15/22
	MO:	T FREE THROWS MADE:
at Nevada:	15	Marcus Marshall vs Boise State 02/22/17
	15	Marqueze Coleman vs UNLV 01/23/16
	15 14	Marqueze Coleman at Hawai'i 11/16/15 Jordan Caroline vs Rhode Island 11/13/17
	14	
		Marcus Marshall at Wyoming 01/14/1/
at Arkansas:	18	Marcus Marshall at Wyoming 01/14/17 Mason Jones vs Miss State 02/15/20
at Arkansas:	18 16	Mason Jones vs Miss State 02/15/20 Moses Moody vs Alabama 02/24/21
at Arkansas:	18 16 15	Mason Jones vs Miss State 02/15/20 Moses Moody vs Alabama 02/24/21 Mason Jones vs South Carolina 01/29/20
at Arkansas:	18 16	Mason Jones vs Miss State 02/15/20 Moses Moody vs Alabama 02/24/21
at Arkansas:	18 16 15 13	Mason Jones vs Miss State 02/15/20 Moses Moody vs Alabama 02/24/21 Mason Jones vs South Carolina 01/29/20 Anthony Black at Auburn 01/07/23)
at Arkansas:	18 16 15 13	Mason Jones vs Miss State 02/15/20 Moses Moody vs Alabama 02/24/21 Mason Jones vs South Carolina 01/29/20 Anthony Black at Auburn 01/07/23) JD Notae vs Kentucky 02/26/22 5x - Last Tramon Mark vs Stanford 11/22/23
at Arkansas: at Nevada:	18 16 15 13	Mason Jones vs Miss State 02/15/20 Moses Moody vs Alabama 02/24/21 Mason Jones vs South Carolina 01/29/20 Anthony Black at Auburn 01/07/23) JD Notae vs Kentucky 02/26/22 5x - Last Tramon Mark vs Stanford 11/22/23 MOST REBOUNDS: Cameron Oliver vs Fresno State 02/1/16
	18 16 15 13 13 12 24 21	Mason Jones vs Miss State 02/15/20 Moses Moody vs Alabama 02/24/21 Mason Jones vs South Carolina 01/29/20 Anthony Black at Auburn 01/07/23) JD Notae vs Kentucky 02/26/22 5x - Last Tramon Mark vs Stanford 11/22/23 MOST REBOUNDS: Cameron Oliver vs Fresno State 02/1/16 Cameron Oliver at UNLV 02/20/16
	18 16 15 13 13 12 24 21 17	Mason Jones vs Miss State 02/15/20 Moses Moody vs Alabama 02/24/21 Mason Jones vs South Carolina 01/29/20 Anthony Black at Auburn 01/07/23) JD Notae vs Kentucky 02/26/22 5x - Last Tramon Mark vs Stanford 11/22/23 MOST REBOUNDS: Cameron Oliver vs Fresno State 02/1/16 Cameron Oliver at UNLV 02/20/16 Cameron Oliver vs Colorado State 03/04/17
at Nevada:	18 16 15 13 13 12 24 21 17 16	Mason Jones vs Miss State 02/15/20 Moses Moody vs Alabama 02/24/21 Mason Jones vs South Carolina 01/29/20 Anthony Black at Auburn 01/07/23) JD Notae vs Kentucky 02/26/22 5x - Last Tramon Mark vs Stanford 11/22/23 MOST REBOUNDS: Cameron Oliver vs Fresno State 02/1/16 Cameron Oliver vs Colorado State 03/04/17 6x
at Nevada:	18 16 15 13 13 12 24 21 17 16 17	Mason Jones vs Miss State 02/15/20 Moses Moody vs Alabama 02/24/21 Mason Jones vs South Carolina 01/29/20 Anthony Black at Auburn 01/07/23) JD Notae vs Kentucky 02/26/22 5x - Last Tramon Mark vs Stanford 11/22/23 MOST REBOUNDS: Cameron Oliver vs Fresno State 02/1/16 Cameron Oliver at UNLV 02/20/16 Cameron Oliver vs Colorado State 03/04/17 6x Trevon Brazile vs Stanford (11/22/23) Justin Smith vs Oral Roberts 12/20/20
at Nevada:	18 16 15 13 13 12 24 21 17 16 17	Mason Jones vs Miss State 02/15/20 Moses Moody vs Alabama 02/24/21 Mason Jones vs South Carolina 01/29/20 Anthony Black at Auburn 01/07/23) JD Notae vs Kentucky 02/26/22 5x - Last Tramon Mark vs Stanford 11/22/23 MOST REBOUNDS: Cameron Oliver vs Fresno State 02/1/16 Cameron Oliver at UNLV 02/20/16 Cameron Oliver vs Colorado State 03/04/17 6x Trevon Brazile vs Stanford (11/22/23) Justin Smith vs Oral Roberts 12/20/20 Jaylin Williams vs Tennessee 02/19/22
at Nevada:	18 16 15 13 13 12 24 21 17 16 17 7 16	Mason Jones vs Miss State 02/15/20 Moses Moody vs Alabama 02/24/21 Mason Jones vs South Carolina 01/29/20 Anthony Black at Auburn 01/07/23) JD Notae vs Kentucky 02/26/22 5x - Last Tramon Mark vs Stanford 11/22/23 MOST REBOUNDS: Cameron Oliver vs Fresno State 02/1/16 Cameron Oliver at UNLV 02/20/16 Cameron Oliver vs Colorado State 03/04/17 6x Trevon Brazile vs Stanford (11/22/23) Justin Smith vs Oral Roberts 12/20/20 Jaylin Williams vs Tenessee 02/19/22 Connor Vanover vs North Texas 11/28/20
at Nevada:	18 16 15 13 13 12 24 21 17 16 17	Mason Jones vs Miss State 02/15/20 Moses Moody vs Alabama 02/24/21 Mason Jones vs South Carolina 01/29/20 Anthony Black at Auburn 01/07/23) JD Notae vs Kentucky 02/26/22 5x - Last Tramon Mark vs Stanford 11/22/23 MOST REBOUNDS: Cameron Oliver vs Fresno State 02/1/16 Cameron Oliver vs Colorado State 03/04/17 6x Trevon Brazile vs Stanford (11/22/23) Justin Smith vs Oral Roberts 12/20/20 Jaylin Williams vs Tennessee 02/19/22 Connor Vanover vs North Texas 11/28/20 Jaylin Williams vs New Mexico St 03/19/22
at Nevada: at Arkansas:	18 16 15 13 13 12 24 21 17 16 16 15 15 15	Mason Jones vs Miss State 02/15/20 Moses Moody vs Alabama 02/24/21 Mason Jones vs South Carolina 01/29/20 Anthony Black at Auburn 01/07/23) JD Notae vs Kentucky 02/26/22 5x - Last Tramon Mark vs Stanford 11/22/23 MOST REBOUNDS: Cameron Oliver vs Fresno State 02/1/16 Cameron Oliver at UNLV 02/20/16 Cameron Oliver vs Colorado State 03/04/17 6x Trevon Brazile vs Stanford (11/22/23) Justin Smith vs Oral Roberts 12/20/20 Jaylin Williams vs Tennessee 02/19/22 Connor Vanover vs North Texas 11/28/20 Jaylin Williams vs New Mexico St 03/19/22 Jaylin Williams vs West Virginia 01/29/22 Jimmy Williams vs West Virginia 01/29/22 Jimmy Williams vs West Virginia 01/29/22 Jimmy Williams vs West Virginia 01/29/22
at Nevada: at Arkansas: Season Opener:	18 16 15 13 13 12 24 21 17 16 17 16 16 15 15 15 15 15 17 17	Mason Jones vs Miss State 02/15/20 Moses Moody vs Alabama 02/24/21 Mason Jones vs South Carolina 01/29/20 Anthony Black at Auburn 01/07/23) JD Notae vs Kentucky 02/26/22 5x - Last Tramon Mark vs Stanford 11/22/23 MOST REBOUNDS: Cameron Oliver vs Fresno State 02/1/16 Cameron Oliver vs Colorado State 03/04/17 6x Trevon Brazile vs Stanford (11/22/23) Justin Smith vs Oral Roberts 12/20/20 Jaylin Williams vs Tennessee 02/19/22 Connor Vanover vs North Texas 11/28/20 Jaylin Williams vs New Mexico St 03/19/22 Jaylin Williams vs West Virginia 01/29/22 Jimmy Whitt Jr. vs LSU 03/04/20 von Brazile vs North Dakota State 11/07/22
at Nevada: at Arkansas: Season Opener: SEC Opener 6 M:	18 16 15 13 13 12 24 21 17 16 17 16 15 15 15 15 15 17 17 17 18	Mason Jones vs Miss State 02/15/20 Moses Moody vs Alabama 02/24/21 Mason Jones vs South Carolina 01/29/20 Anthony Black at Auburn 01/07/23) JD Notae vs Kentucky 02/26/22 5x - Last Tramon Mark vs Stanford 11/22/23 MOST REBOUNDS: Cameron Oliver vs Fresno State 02/1/16 Cameron Oliver at UNLV 02/20/16 Cameron Oliver vs Colorado State 03/04/17 6x Trevon Brazile vs Stanford (11/22/23) Justin Smith vs Oral Roberts 12/20/20 Jaylin Williams vs Tennessee 02/19/22 Connor Vanover vs North Texas 11/28/20 Jaylin Williams vs New Mexico St 03/19/22 Jaylin Williams vs West Virginia 01/29/22 Jimmy Williams vs West Virginia 01/29/22 Jimmy Williams vs West Virginia 01/29/22 Jimmy Williams vs West Virginia 01/29/22
at Nevada: at Arkansas: Season Opener: SEC Opener 6 M: SEC Game: 16 Jar SEC Tourney: 11 J	18 16 15 13 13 12 24 21 17 16 16 15 15 15 15 12 Tre ason sylin W	Mason Jones vs Miss State 02/15/20 Moses Moody vs Alabama 02/24/21 Mason Jones vs South Carolina 01/29/20 Anthony Black at Auburn 01/07/23) JD Notae vs Kentucky 02/26/22 5x - Last Tramon Mark vs Stanford 11/22/23 MOST REBOUNDS: Cameron Oliver vs Fresno State 02/1/16 Cameron Oliver vs Colorado State 03/04/17 6x Trevon Brazile vs Stanford (11/22/23) Justin Smith vs Oral Roberts 12/20/20 Jaylin Williams vs Tennessee 02/19/22 Connor Vanover vs North Texas 11/28/20 Jaylin Williams vs New Mexico St 03/19/22 Jaylin Williams vs West Virginia 01/29/22 Jamny Whitt Jr. vs LSU 03/04/20 von Brazile vs North Dakota State 11/07/22 Jones vs Texas A&M 01/04/20 Illiams vs Tennessee 02/19/22 Williams vs LSU 03/11/22
at Nevada: at Arkansas: Season Opener: SEC Opener 6 Ms SEC Game: 16 Ja SEC Tourney: 11 J	18 16 15 13 13 12 24 21 17 16 16 15 15 15 12 Tre 3 son 1 19 ylin W	Mason Jones vs Miss State 02/15/20 Moses Moody vs Alabama 02/24/21 Mason Jones vs South Carolina 01/29/20 Anthony Black at Auburn 01/07/23) JD Notae vs Kentucky 02/26/22 5x - Last Tramon Mark vs Stanford 11/22/23 MOST REBOUNDS: Cameron Oliver vs Fresno State 02/1/16 Cameron Oliver vs Colorado State 03/04/17 6x Trevon Brazile vs Stanford (11/22/23) Justin Smith vs Oral Roberts 12/20/20 Jaylin Williams vs Tennessee 02/19/22 Connor Vanover vs North Texas 11/28/20 Jaylin Williams vs West Virginia 01/29/22 Jaylin Williams vs West Virginia 01/29/22 Jimmy Whitt Jr. vs LSU 03/04/20 vono Brazile vs North Dakota State 11/07/22 Jones vs Texas A&M 01/04/20 Villiams vs Tennessee 02/19/22 Williams vs Tennessee 02/19/22 Williams vs Tennessee 02/19/22 Villiams vs Tennessee 02/19/22 Villiams vs Tennessee 02/19/22 Villiams vs Tennessee 02/19/22 Villiams vs New Mexico St 03/19/22
at Nevada: at Arkansas: Season Opener: SEC Opener 6 Mc SEC Game: 16 Ja SEC Tourney: 11 J NCAA Tourney: 11 Bud Walton: 17 JI Bud Walton: 17 JI	18 16 15 13 13 12 24 21 17 16 16 15 15 15 12 Tre 15 15 Tson yelin Waylin 5 Jayustin	Mason Jones vs Miss State 02/15/20 Moses Moody vs Alabama 02/24/21 Mason Jones vs South Carolina 01/29/20 Anthony Black at Auburn 01/07/23) JD Notae vs Kentucky 02/26/22 5x - Last Tramon Mark vs Stanford 11/22/23 MOST REBOUNDS: Cameron Oliver vs Fresno State 02/1/16 Cameron Oliver at UNLV 02/20/16 Cameron Oliver vs Colorado State 03/04/17 6x Trevon Brazile vs Stanford (11/22/23) Justin Smith vs Oral Roberts 12/20/20 Jaylin Williams vs Tennessee 02/19/22 Connor Vanover vs North Texas 11/28/20 Jaylin Williams vs New Mexico St 03/19/22 Jaylin Williams vs New Mexico St 03/19/22 Jimmy Whitt Jr. vs LSU 03/04/20 von Brazile vs North Dakota State 11/07/22 Jones vs Texas ASM 01/04/20 iilliams vs Tennessee 02/19/22 Williams vs Tennessee 02/19/22 Williams vs New Mexico St 03/19/22 Smith vs Oral Roberts 12/20/20
at Nevada: at Arkansas: Season Opener: SEC Opener 6 Ms SEC Game: 16 Ja SEC Tourney: 11 J NCAA Tourney: 18 Bud Walton: 17 J I Road Game: 13 J Neutral Site: 17 J Neu	18 16 15 13 13 12 24 21 17 16 16 15 15 15 15 12 Tresson , ylin W Jaylin W Jaylin W Y Tresy	Mason Jones vs Miss State 02/15/20 Moses Moody vs Alabama 02/24/21 Mason Jones vs South Carolina 01/29/20 Anthony Black at Auburn 01/07/23) JD Notae vs Kentucky 02/26/22 5x - Last Tramon Mark vs Stanford 11/22/23 MOST REBOUNDS: Cameron Oliver vs Fresno State 02/1/16 Cameron Oliver vs Colorado State 03/04/17 6x Trevon Brazile vs Stanford (11/22/23) Justin Smith vs Oral Roberts 12/20/20 Jaylin Williams vs Tennessee 02/19/22 Connor Vanover vs North Texas 11/28/20 Jaylin Williams vs West Virginia 01/29/22 Jaylin Williams vs West Virginia 01/29/22 Jaylin Williams vs West Virginia 01/29/22 Jaylin Williams vs Rest Virginia 01/29/22 Jimmy Whitt Jr. vs LSU 03/04/20 von Brazile vs North Dakota State 11/07/22 Jones vs Texas A&M 01/04/20 Williams vs Tennessee 02/19/22 Williams vs Tennessee 02/19/22 Sinth vs Oral Roberts 12/20/20 Williams vs New Mexico St 03/19/22 Smith vs Oral Roberts 12/20/20 Williams at LSU 01/15/22 on Brazile vs Stanford 11/22/23
at Nevada: at Arkansas: Season Opener: SEC Opener 6 M: SEC Game: 16 Ja SEC Tourney: 11. Bud Walton: 17 Ji Road Game: 13 J Meutral Site: 17. Ranked Opp: 16 A	18 16 15 13 13 12 24 21 17 16 17 16 15 15 15 12 Tresesson sylin Waylin Waylin Waylin Waylin Waylin Waylin Yaylin Yaylin Yaylin Yaylin Yaylin Yaylin Waylin W	Mason Jones vs Miss State 02/15/20 Moses Moody vs Alabama 02/24/21 Mason Jones vs South Carolina 01/29/20 Anthony Black at Auburn 01/07/23) JD Notae vs Kentucky 02/26/22 5x - Last Tramon Mark vs Stanford 11/22/23 MOST REBOUNDS: Cameron Oliver vs Fresno State 02/1/16 Cameron Oliver vs Colorado State 03/04/17 6x Trevon Brazile vs Stanford (11/22/23) Justin Smith vs Oral Roberts 12/20/20 Jaylin Williams vs Tennessee 02/19/22 Connor Vanover vs North Texas 11/28/20 Jaylin Williams vs New Mexico St 03/19/22 Jaylin Williams vs New Mexico St 03/19/22 Jaylin Williams vs West Virginia 01/29/22 Jimmy Whitt Jr. vs LSU 03/04/20 von Brazile vs North Dakota State 11/07/22 Jones vs Texas A&M 01/04/20 Williams vs LSU 03/11/22 in Williams vs New Mexico St 03/19/22 Smith vs Oral Roberts 12/20/20 Williams at LSU 01/5/22 on Brazile vs Stanford 11/22/23 Williams vs #16 Tennessee 02/19/22
at Nevada: at Arkansas: Season Opener: SEC Opener 6 M: SEC Game: 16 Ja SEC Tourney: 1! NCAA Tourney: 1! Bud Walton: 17 Ji Neutral Site: 17 Ranked Opp: 16. Frosh: 10 (6%) las	18 16 15 13 13 12 24 21 17 16 15 15 15 15 15 Tereson sylin V Vaylin V V V Vaylin V V V V V V V V V V V V V V V V V V V	Mason Jones vs Miss State 02/15/20 Moses Moody vs Alabama 02/24/21 Mason Jones vs South Carolina 01/29/20 Anthony Black at Auburn 01/07/23) JD Notae vs Kentucky 02/26/22 5x - Last Tramon Mark vs Stanford 11/22/23 MOST REBOUNDS: Cameron Oliver vs Fresno State 02/1/16 Cameron Oliver at UNLV 02/20/16 Cameron Oliver vs Colorado State 03/04/17 6x Trevon Brazile vs Stanford (11/22/23) Justin Smith vs Oral Roberts 12/20/20 Jaylin Williams vs Tennessee 02/19/22 Connor Vanover vs North Texas 11/28/20 Jaylin Williams vs New Mexico St 03/19/22 Jaylin Williams vs West Virginia 01/29/22 Jimmy Whitt Jr. vs LSU 03/04/20 von Brazile vs North Dakota State 11/07/22 Jones vs Texas ASM 01/04/20 iilliams vs LSU 03/11/22 iilliliams vs New Mexico St 03/19/22 Smith vs Oral Roberts 12/20/20 Williams vs LSU 03/11/22 ion Brazile vs Stanford 11/22/23 Williams vs 156 Tennessee 02/19/22 don Brazile vs Stanford 11/22/23 Williams vs #16 Tennessee 02/19/22 dan Walsha ts South Carolina 02/04/23
at Nevada: at Arkansas: Season Opener: SEC Opener 6 M: SEC Game: 16 Ja: SEC Tourney: 11. Bud Walton: 17 Ji Road Game: 13 J. Reutral Site: 17 Ranked Opp: 16 . Frosh: 10 (6x) las Soph: 17 Trevon Junior: 12 Mason	18 16 15 13 13 12 24 21 17 16 16 15 15 15 12 Tree 15 Jaylin W Jaylin W Jaylin W Jaylin to Jaylin	Mason Jones vs Miss State 02/15/20 Moses Moody vs Alabama 02/24/21 Moses Moody vs Alabama 02/24/21 Mason Jones vs South Carolina 01/29/20 Anthony Black at Auburn 01/07/23) JD Notae vs Kentucky 02/26/22 5x - Last Tramon Mark vs Stanford 11/22/23 MOST REBOUNDS: Cameron Oliver vs Fresno State 02/1/16 Cameron Oliver vs Colorado State 03/04/17 6x Trevon Brazile vs Stanford (11/22/23) Justin Smith vs Oral Roberts 12/20/20 Jaylin Williams vs Tennessee 02/19/22 Connor Vanover vs North Texas 11/28/20 Jaylin Williams vs New Mexico St 03/19/22 Jaylin Williams vs New Mexico St 03/19/22 Jimmy Whitt Jr. vs LSU 03/04/20 von Brazile vs North Dakota State 11/07/22 Jones vs Texas A&M 01/04/20 Williams vs LSU 03/11/22 Ini Williams vs New Mexico St 03/19/22 Smith vs Oral Roberts 12/20/20 Williams at LSU 01/5/22 on Brazile vs Stanford 11/22/23 Williams vs #16 Tennessee 02/19/22 dan Walsh at South Carolina 02/04/23 title vs Stanford 11/22/23 vs South Carolina 01/29/20
at Nevada: at Arkansas: Season Opener: SEC Opener 6 M: SEC Game: 16 Ja: SEC Tourney: 11. Bud Walton: 17 Ji Road Game: 13 J. Reutral Site: 17 Ranked Opp: 16 . Frosh: 10 (6x) las Soph: 17 Trevon Junior: 12 Mason	18 16 15 13 13 12 24 21 17 16 16 15 15 15 12 Tree 15 Jaylin W Jaylin W Jaylin W Jaylin to Jaylin	Mason Jones vs Miss State 02/15/20 Moses Moody vs Alabama 02/24/21 Mason Jones vs South Carolina 01/29/20 Anthony Black at Auburn 01/07/23) JD Notae vs Kentucky 02/26/22 5x - Last Tramon Mark vs Stanford 11/22/23 MOST REBOUNDS: Cameron Oliver vs Fresno State 02/1/16 Cameron Oliver vs Colorado State 03/04/17 6x Trevon Brazile vs Stanford (11/22/23) Justin Smith vs Oral Roberts 12/20/20 Jaylin Williams vs Tennessee 02/19/22 Connor Vanover vs North Texas 11/28/20 Jaylin Williams vs West Virginia 01/29/22 Jimmy Whitt Jr. vs LSU 03/04/20 von Brazile vs North Dakota State 11/07/22 Jones vs Texas A&M 01/04/20 Villiams vs Tennessee 02/19/22 Williams vs New Mexico St 03/19/22 Jones vs Texas A&M 01/04/20 Williams vs Tennessee 02/19/22 Williams vs Rennessee 02/19/22 Williams vs Tennessee 02/19/22 Williams vs Tennessee 02/19/22 Williams vs Tennessee 02/19/22 Williams st Stu 01/15/22 On Brazile vs Stanford 11/22/23 Williams vs #16 Tennessee 02/19/22 dan Walsh at South Carolina 02/04/23 zile vs Stanford 11/22/23

		T OFFENSIVE REBOUNDS:
at Nevada:	11 8	AJ West at Pacific 11/21/15 Cameron Oliver vs Fresno State 02/1/16
at Arkansas:	11 10	Justin Smith vs Oral Roberts 03/27/21 Justin Smith vs Oral Roberts 12/12/20
	8	Trevon Brazile vs Stanford 11/22/23
	7 6	Trevon Brazile vs Memphis 11/23/23 Au'Diese Toney vs Cincinnati 11/23/21
	6 6	Justin Smith vs UT Arlington 12/02/20 Reggie Chanev at Missouri 02/08/20
		T DEFENSIVE REBOUNDS:
at Nevada:	16 14	Cameron Oliver vs Fresno State 02/1/16 Cameron Oliver vs Colorado State 03/04/17
	14	Cameron Oliver at Wyoming 0/14/17
	13 13	Cameron Oliver vs Colorado State 03/11/17 Cameron Oliver at Air Force 02/15/17
at Arkansas:	15	Jaylin Williams vs Tennessee 02/19/22
	15 14	Jaylin Williams vs West Virginia 01/29/22 Makhi Mitchell vs UNCG 12/06/22
	14 14	Connor Vanover vs North Texas 11/28/20 Jimmy Whitt Jr. vs LSU 03/04/20
	13	Jaylin Williams vs New Mexico St 03/19/22
	13	Jaylin Williams at LSU 01/15/22 MOST ASSISTS:
at Nevada:	11	Cody Martin vs BYU 11/06/18
	11 11	Cody Martin vs Colorado State 02/25/18 Marqueze Coleman vs Holy Names 11/30/15
	10	Cody Martin vs Little Rock 11/16/18
	10 10	Cody Martin vs Pacific 11/09/18 Marcus Marshall vs Colorado State 03/04/17
at Arkansas:	11 10	Jalen Tate vs UCA 12/12/12 Jalen Tate vs Georgia 01/09/21
	9	Mason Jones at Ole Miss 01/11/20
	8 8	Anthony Black vs Georgia 02/22/23 Anthony Black at Texas A&M 02/15/23
	8 8	Anthony Black vs Ole Miss 01/21/23 JD Notae vs Kentucky 02/26/22
	8	Davonte Davis vs Charlotte 12/07/21 Jalen Tate at Vanderbilt 01/23/21
	8	Mason Jones vs Vanderbilt 01/15/20
Season Opener SEC Opener 5 J	:: 7 Isa Jalen I	iah Joe vs Rice 11/05/19 Harris vs Texas A&M 01/04/20
SEC Game: 10 J	alen T	ate vs Georgia 01/09/21 AST Anthony Black vs Auburn 03/09/23
NCAA Tourney:	6 (2x)	LAST JD Notae vs Gonzaga 03//24/22
		Tate vs Central Arkansas 12/12/12
	wason	Jones at Ole Miss 01/11/20
Neutral Site: 6	Jalen	Tate vs Oral Roberts 03/27/21
Neutral Site: 6 Ranked Opp: 6 Frosh: 8 (3x) Ar	Jalen 5 (3x) nthony	Tate vs Oral Roberts 03/27/21 last El Ellis 11/29/23 / Black vs Ole Miss, at TX A&M and vs UGA
Neutral Site: 6 Ranked Opp: 6 Frosh: 8 (3x) Ar Soph: 8 Davont Junior: 9 Maso	Jalen 5 (3x) nthony e Dav n Jone	Tate vs Oral Roberts 03/27/21 last EI Ellis 11/29/23 y Black vs Ole Miss, at TX A&M and vs UGA is vs Charlotte 12/07/21 es at Ole Miss 01/11/20
Neutral Site: 6 Ranked Opp: 6 Frosh: 8 (3x) Ar Soph: 8 Davont Junior: 9 Maso	Jalen 5 (3x) nthony e Dav n Jone	Tate vs Oral Roberts 03/27/21 last EI EIIis 11/29/23 y Black vs Ole Miss, at TX A&M and vs UGA is vs Charlotte 12/07/21 es at Ole Miss 01/11/20 vs Central Arkansas 12/12/12
Neutral Site: 6 Ranked Opp: 6 Frosh: 8 (3x) Ar Soph: 8 Davont Junior: 9 Maso	Jalen 5 (3x) nthony ie Dav n Jone n Tate	Tate vs Oral Roberts 03/27/21 last EI Ellis 11/29/23 y Black vs Ole Miss, at TX A&M and vs UGA is vs Charlotte 12/07/21 es at Ole Miss 01/11/20
Neutral Site: 6 Ranked Opp: 6 Frosh: 8 (3x) Ar Soph: 8 Davont Junior: 9 Maso Senior+: 11 Jale	Jalen 5 (3x) nthony e Dav n Jone n Tate	Tate vs Oral Roberts 03/27/21 last EI Ellis 11/29/23 Black vs Ole Miss, at TX A&M and vs UGA is vs Charlotte 12/07/21 es at Ole Miss 01/11/20 e vs Central Arkansas 12/12/12 MOST STEALS: Caleb Martin vs California Baptist 11/19/18 Jordan Caroline at San Diego St 02/12/17
Neutral Site: 6 Ranked Opp: 6 Frosh: 8 (3x) Ar Soph: 8 Davont Junior: 9 Maso Senior+: 11 Jale at Nevada:	Jalen 5 (3x) nthony te Dav n Jone n Tate 5 5 5 4	Tate vs Oral Roberts 03/27/21 last EI Ellis 11/29/23 y Black vs Ole Miss, at TX A&M and vs UGA is vs Charlotte 12/07/21 es at Ole Miss 01/11/20 vs Central Arkansas 12/12/12 MOST STEALS: Caleb Martin vs California Baptist 11/19/18 Jordan Caroline at San Diego St 02/12/17 Marqueze Coleman at New Mexico 12/30/15 17x
Neutral Site: 6 Ranked Opp: 6 Frosh: 8 (3x) Ar Soph: 8 Davont Junior: 9 Maso Senior+: 11 Jale	Jalen 5 (3x) nthony se Dav n Jone n Tate 5 5 5	Tate vs Oral Roberts 03/27/21 last EI Ellis 11/29/23 y Black vs Ole Miss, at TX A&M and vs UGA is vs Charlotte 12/07/21 es at Ole Miss 01/11/20 vs Central Arkansas 12/12/12 MOST STEALS: Caleb Martin vs California Baptist 11/19/18 Jordan Caroline at San Diego St 02/12/17 Marqueze Coleman at New Mexico 12/30/15 17x JD Notae vs New Mexico St 03/19/22
Neutral Site: 6 Ranked Opp: 6 Frosh: 8 (3x) Ar Soph: 8 Davont Junior: 9 Maso Senior+: 11 Jale at Nevada:	Jalen 5 (3x) nthony te Dav n Jone n Tate 5 5 5 4 8 7	Tate vs Oral Roberts 03/27/21 last EI EIIIs 11/29/23 Black vs Ole Miss, at TX A&M and vs UGA is vs Charlotte 12/07/21 es at Ole Miss 01/11/20 e vs Central Arkansas 12/12/12 MOST STEALS: Caleb Martin vs California Baptist 11/19/18 Jordan Caroline at San Diego St 02/12/17 Marqueze Coleman at New Mexico 12/30/15 17x JD Notae vs New Mexico St 03/19/22 JD Notae vs New Mexico St 03/19/22 JD Notae vs Vanderbilt 01/04/22
Neutral Site: 6 Ranked Opp: 6 Frosh: 8 (3x) Ar Soph: 8 Davont Junior: 9 Maso Senior+: 11 Jale at Nevada: at Arkansas:	Jalen 5 (3x) nthony te Dav n Jone n Tate 5 5 5 4 8 7 7 6 5	Tate vs Oral Roberts 03/27/21 last EI Ellis 11/29/23 Black vs Ole Miss, at TX A&M and vs UGA is vs Charlotte 12/07/21 es at 01e Miss 01/11/20 vs Central Arkansas 12/12/12 MOST STEALS: Caleb Martin vs California Baptist 11/19/18 Jordan Caroline at San Diego St 02/12/17 Marqueze Coleman at New Mexico 12/30/15 17x
Neutral Site: 6 Ranked Opp: 6 Ronked Opp: 6 Frosh: 8 (3x) Ar Soph: 8 Davont Junior: 9 Maso Senior+: 11 Jale at Nevada: at Arkansas:	Jalen 5 (3x) nthony te Dav n Jonn Tate 5 5 5 4 8 7 7 6 5 5 7 JD	Tate vs Oral Roberts 03/27/21 last EI Ellis 11/29/23 Black vs Ole Miss, at TX A&M and vs UGA is vs Charlotte 12/07/21 es at 01e Miss 01/11/20 e vs Central Arkansas 12/12/12 MOST STEALS: Caleb Martin vs California Baptist 11/19/18 Jordan Caroline at San Diego St 02/12/17 Marqueze Coleman at New Mexico 12/30/15 17x JD Notae vs New Mexico St 03/19/22 JD Notae vs Wercer 11/09/21 JD Notae vs Vanderbilt 01/04/22 Jaylin Williams vs Texas A&M 01/22/22 10x: last Anthony Black at Kentucky 02/07/23 Notae vs Mercer 11/09/21
Neutral Site: 6 Ranked Opp: 6 Roshed Opp: 6 Rosh: 8 Davont Junior: 9 Maso Senior+: 11 Jale at Nevada: at Arkansas: Season Opener SEC Opener 3 N SEC Game: 7 JE	Jalen 5 (3x) htthony e Dav n Jonn n Tate 5 5 5 4 8 7 7 6 5 7 7 6 5 7 Nason n Nota	Tate vs Oral Roberts 03/27/21 last EI Ellis 11/29/23 Black vs Ole Miss, at TX A&M and vs UGA is vs Charlotte 12/07/21 es at 01e Miss 01/11/20 vs Central Arkansas 12/12/12 MOST STEALS: Caleb Martin vs California Baptist 11/19/18 Jordan Caroline at San Diego St 02/12/17 Marqueze Coleman at New Mexico 12/30/15 17x
Neutral Site: 6 Ranked Opp: 6 Frosh: 8 (3x) Ar Soph: 8 Davont Junior: 9 Maso Senior+: 11 Jale at Nevada: at Arkansas: Season Opener SEC Opener 3 M SEC Game: 7 JE SEC Tourney: 4 NCAA Tourney: 4 NCAA Tourney: 7	Jalen 5 (3x) 1thony Le Dav n Jonn n Tate 5 5 5 4 8 7 7 6 5 7 7 6 5 7 7 8 JD Nota JD Nota 8 JD Nota	Tate vs Oral Roberts 03/27/21 last EI Ellis 11/29/23 Black vs Ole Miss, at TX A&M and vs UGA is vs Charlotte 12/07/21 es at Ole Miss 01/11/20 vs Central Arkansas 12/12/12 MOST STEALS: Caleb Martin vs California Baptist 11/19/18 Jordan Caroline at San Diego St 02/12/17 Marqueze Coleman at New Mexico 12/30/15 17x JD Notae vs New Mexico St 03/19/22 JD Notae vs New Mexico St 03/19/22 JD Notae vs Vanderbilt 01/04/22 Jaylin Williams vs Texas A&M 01/22/22 10x: last Anthony Black at Kentucky 02/07/23 Notae vs Mercer 11/09/21 Jones vs Texas A&M 01/04/20 e vs Vanderbilt 01/04/21 viae vs LSU 03/11/22 & Davis vs LSU 03/13/20 Votae vs New Mexico St 03/01/9/22
Neutral Site: 6 Ranked Opp: 6 Ranked Opp: 6 Rosh: 8 Davont Junior: 9 Maso Senior+: 11 Jale at Nevada: at Arkansas: Season Opener 3 N SEC Game: 7 JE SEC Tourney: 4 NCAA Tourney: 9 Road Game: 5 (Rosh) Rosh Rosh Rosh Rosh Rosh Rosh Rosh Rosh	Jalen 5 (3x) thony te Dav n Jonu n Tate 5 5 5 4 8 7 7 6 5 7 7 Mason O Nota JD Nota	Tate vs Oral Roberts 03/27/21 last EI Ellis 11/29/23 Black vs Ole Miss, at TX A&M and vs UGA is vs Charlotte 12/07/21 es at 01e Miss 01/11/20 evs Central Arkansas 12/12/12 MOST STEALS: Caleb Martin vs California Baptist 11/19/18 Jordan Caroline at San Diego St 02/12/17 Marqueze Coleman at New Mexico 12/30/15 17x JD Notae vs New Mexico St 03/19/22 JD Notae vs Vanderbilt 01/04/22 Jaylin Williams vs Texas A&M 01/22/22 10x: last Anthony Black at Kentucky 02/07/23 Notae vs Mexcer 11/09/21 Jones vs Texas A&M 01/04/20 e vs Vanderbilt 01/04/20 e vs Vanderbilt 01/04/20 e vs Vanderbilt 01/04/21 tate vs LSU 03/11/22 & Davis vs LSU 03/13/20 Notae vs New Mexico St 03/019/22 a e vs Mercer 11/09/21 st JD Notae at South Carolina
Neutral Site: 6 Ranked Opp: 6 Ranked Opp: 6 Rosh: 8 Davont Junior: 9 Maso Senior+: 11 Jale at Nevada: at Arkansas: Season Opener SEC Opener 3 M SEC Game: 7 JE SEC Tourney: 4 NCAA Tourney: Bud Walton: 7 J Road Game: 5 G Neutral Site: 8	Jalen 5 (3x) thony te Dav n Jonu n Tate 5 5 5 4 8 7 7 6 5 7 7 6 5 7 7 Bason D Nota JD Not 2x) la: JD No	Tate vs Oral Roberts 03/27/21 last EI Ellis 11/29/23 Black vs Ole Miss, at TX A&M and vs UGA is vs Charlotte 12/07/21 es at 01e Miss 01/11/20 vs Central Arkansas 12/12/12 MOST STEALS: Caleb Martin vs California Baptist 11/19/18 Jordan Caroline at San Diego St 02/12/17 Marqueze Coleman at New Mexico 12/30/15 17x JD Notae vs New Mexico St 03/19/22 JD Notae vs New Mexico St 03/19/22 JD Notae vs Vanderbilt 01/04/22 Jaylin Williams vs Texas A&M 01/22/22 10x: last Anthony Black at Kentucky 02/07/23 Notae vs Mercer 11/09/21 Jones vs Texas A&M 01/04/20 e vs Vanderbilt 01/04/21 viate vs LSU 03/11/22 & Davis vs LSU 03/13/20 Votae vs New Mexico St 03/019/22 ae vs Mercer 11/09/21 st JD Notae at South Carolina tae vs New Mexico St 03/019/22
Neutral Site: 6 Ranked Opp: 6 Frosh: 8 (3x) Ar Soph: 8 Davont Junior: 9 Maso Senior+: 11 Jale at Nevada: at Arkansas: Season Opener 3 M SEC Game: 7 JI SEC Tourney: 4 NCAA Tourney: 1 Road Game: 5 (Neutral Site: 8 Ranked Opp: 4 Frosh: 5 (2x) Ar Frosh: 5 (2x) Ar Frosh: 5 (2x) Ar	Jalen 5 (3x) thony the Dav n Jone n Tate 5 5 4 8 7 7 6 5 7 7 6 5 7 1 D Nota JD Not 8 JD I D Not (2x) la: JD No Desi S hthony	Tate vs Oral Roberts 03/27/21 last EI Ellis 11/29/23 Black vs Ole Miss, at TX A&M and vs UGA is vs Charlotte 12/07/21 es at 01e Miss 01/11/20 evs Central Arkansas 12/12/12 MOST STEALS: Caleb Martin vs California Baptist 11/19/18 Jordan Caroline at San Diego St 02/12/17 Marqueze Coleman at New Mexico 12/30/15 17x JD Notae vs New Mexico St 03/19/22 JD Notae vs New Greer 11/09/21 JD Notae vs Wanderbilt 01/04/22 Jaylin Williams vs Texas A&M 01/22/22 10x: last Anthony Black at Kentucky 02/07/23 Notae vs Mercer 11/09/21 Jones vs Texas A&M 01/04/20 e vs Vanderbilt 01/04/21 tate vs LSU 03/11/22 & Davis vs LSU 03/13/20 Votae vs New Mexico St 03/019/22 at vs Mercer 11/09/21 st JD Notae at South Carolina tae vs New Mexico St 03/019/22 illis vs Auburn 02/04/20 illis vs Auburn 02/04/20 illis vs Auburn 02/04/20
Neutral Site: 6 Ranked Opp: 6 Frosh: 8 (3x) Ar Soph: 8 Davont Junior: 9 Maso Senior+: 11 Jale at Nevada: at Arkansas: Season Opener SEC Opener 3 N SEC Game: 7 J SEC Tourney: 4 NCAA Tourney: Bud Walton: 7 J Road Game: 5 (Neutral Site: 8 Ranked Opp: 4 Frosh: 5 (2x) Ar Soph: 6 Jaylini Junior: 5 (5x) L	Jalen 5 (3x) hthony n Jone n Tate 5 5 5 4 8 7 7 6 5 7 7 6 5 7 7 JD Asson Nota JD Not S JD No Desi S DD Not Notin Tate Willian JD Not S JD No	Tate vs Oral Roberts 03/27/21 last EI Ellis 11/29/23 Black vs Ole Miss, at TX A&M and vs UGA is vs Charlotte 12/07/21 es at 01e Miss 01/11/20 vs Central Arkansas 12/12/12 MOST STEALS: Caleb Martin vs California Baptist 11/19/18 Jordan Caroline at San Diego St 02/12/17 Marqueze Coleman at New Mexico 12/30/15 17. JD Notae vs New Mexico St 03/19/22 JD Notae vs New Mexico St 03/19/22 JD Notae vs Mercer 11/09/21 JD Notae vs Mercer 11/09/21 JD Notae vs Mercer 11/09/21 JO Notae vs New Mexico St 03/019/22 ae vs Mercer 11/09/21 st JD Notae at South Carolina tae vs New Mexico St 03/019/22 aills vs Auburn 02/04/20 // Black vs Ole Miss 01/21/23 / at UK 02/07/23 https://www.weices.co.up.co.up/20/22 JO Notae vs New Mexico St 03/019/22
Neutral Site: 6 Ranked Opp: 6 Frosh: 8 (3x) Ar Soph: 8 Davont Junior: 9 Maso Senior+: 11 Jale at Nevada: at Arkansas: Season Opener SEC Opener 3 N SEC Game: 7 J SEC Tourney: 4 NCAA Tourney: Bud Walton: 7 J Road Game: 5 (Neutral Site: 8 Ranked Opp: 4 Frosh: 5 (2x) Ar Soph: 6 Jaylini Junior: 5 (5x) L	Jalen 5 (3x) https://doi.org/10.1001/j.ce/10	Tate vs Oral Roberts 03/27/21 last EI Ellis 11/29/23 Black vs Ole Miss, at Tx A&M and vs UGA is vs Charlotte 12/07/21 es at 01e Miss 01/11/20 vs Central Arkansas 12/12/12 MOST STEALS: Caleb Martin vs California Baptist 11/19/18 Jordan Caroline at San Diego St 02/12/17 Marqueze Coleman at New Mexico 12/30/15 17x JD Notae vs New Mexico St 03/19/22 JD Notae vs New Mexico St 03/19/22 JD Notae vs Wercer 11/09/21 JD Notae vs Vanderbilt 01/04/22 Jaylin Williams vs Texas A&M 01/22/22 10x: last Anthony Black at Kentucky 02/07/23 Notae vs Nercer 11/09/21 Jones vs Texas A&M 01/04/20 e vs Vanderbilt 01/04/21 vtae vs LSU 03/11/22 & Davis vs LSU 03/13/20 votae vs New Mexico St 03/019/22 ae vs Mercer 11/09/21 st JD Notae at South Carolina tae vs New Mexico St 03/019/22 ills vs Auburn 02/04/20 / Black vs Ole Miss 01/21/23 / at UK 02/07/23 ns vs Texas A&M 01/22/22 avonte Davis vs Bradley 12/17/22 vs New Mexico St 03/019/22
Neutral Site: 6 Ranked Opp: 6 Frosh: 8 (3x) Ar Soph: 8 Davont Junior: 9 Maso Senior+: 11 Jale at Nevada: at Arkansas: Season Opener SEC Opener 3 N SEC Game: 7 J SEC Tourney: 4 NCAA Tourney: Bud Walton: 7 J Road Game: 5 (Neutral Site: 8 Ranked Opp: 4 Frosh: 5 (2x) Ar Soph: 6 Jaylini Junior: 5 (5x) L	Jalen 5 (3x) https://doi.org/10.1001/j.ce/10	Tate vs Oral Roberts 03/27/21 last EI Ellis 11/29/23 Black vs Ole Miss, at TX A&M and vs UGA is vs Charlotte 12/07/21 es at 01e Miss 01/11/20 vs Central Arkansas 12/12/12 MOST STEALS: Caleb Martin vs California Baptist 11/19/18 Jordan Caroline at San Diego St 02/12/17 Marqueze Coleman at New Mexico 12/30/15 17. JD Notae vs New Mexico St 03/19/22 JD Notae vs New Mexico St 03/19/22 JD Notae vs Mercer 11/09/21 JD Notae vs Mercer 11/09/21 JD Notae vs Mercer 11/09/21 JO Notae vs New Mexico St 03/019/22 ae vs Mercer 11/09/21 st JD Notae at South Carolina tae vs New Mexico St 03/019/22 aills vs Auburn 02/04/20 // Black vs Ole Miss 01/21/23 / at UK 02/07/23 https://www.weices.co.up.co.up/20/22 JO Notae vs New Mexico St 03/019/22
Neutral Site: 6 Ranked Opp: 6 Frosh: 8 (3x) Ar Soph: 8 Davont Junior: 9 Maso Senior+: 11 Jale at Nevada: at Arkansas: Season Opener SEC Opener 3 M SEC Gamer: 7 M SEC Tourney: 4 NCAA Tourney: 7 Road Gamer: 5 (Neutral Site: 8 Ranked Opp: 4 Frosh: 5 (2x) Ar Soph: 6 Jaylin 1 Junior: 5 (5x) L Senior+: 8 JD N at Nevada:	Jalen (5 (3x) Jalen (6 (3x) Jalen (7 (3x) Ja	Tate vs Oral Roberts 03/27/21 last EI Ellis 11/29/23 Black vs Ole Miss, at TX A&M and vs UGA is vs Charlotte 12/07/21 es at 01e Miss 01/11/20 evs Central Arkansas 12/12/12 MOST STEALS: Caleb Martin vs California Baptist 11/19/18 Jordan Caroline at San Diego St 02/12/17 Marqueze Coleman at New Mexico 12/30/15 17x JD Notae vs New Mexico St 03/19/22 JD Notae vs New Gercer 11/09/21 JD Notae vs Wanderbilt 01/04/22 Jaylin Williams vs Texas A&M 01/22/22 Jones vs Texas A&M 01/24/20 e vs Vanderbilt 01/04/20 e vs Vanderbilt 01/04/20 e vs Vanderbilt 01/04/20 e vs Vanderbilt 01/04/21 st JD Notae vs New Mexico St 03/019/22 at vs Mercer 11/09/21 st JD Notae vs St 03/019/22 at vs Mercer 11/09/21 st JD Notae vs New Mexico St 03/019/22 at vs Mercer 11/09/21 st JD Notae at South Carolina tae vs New Mexico St 03/019/22 ills vs Auburn 02/04/20 (Black vs Ole Miss 01/21/23 / at UK 02/07/23 ns vs Texas A&M 01/22/22 evonte Davis vs Bradley 12/17/22 vs New Mexico St 03/019/22 IOST BLOCKED SHOTS: Cameron Oliver vs Morehead State 04/01/16
Neutral Site: 6 Ranked Opp: 6 Frosh: 8 (3x) Ar Soph: 8 Davont Junior: 9 Maso Senior+: 11 Jale at Nevada: at Arkansas: Season Opener SEC Opener 3 N SEC Game: 7 J SEC Tourney: 4 NCAA Tourney: Bud Walton: 7 J Road Game: 5 (Neutral Site: 8 Ranked Opp: 4 Frosh: 5 (2x) Ar Soph: 6 Jaylor Junior: 5 (5x) L Senior+: 8 JD N	Jalen 6 (3x) Jalen 6 (3x) Jalen 6 (3x) Jalen 6 (3x) Jane 6 (3x) Ja	Tate vs Oral Roberts 03/27/21 last EI Ellis 11/29/23 Black vs Ole Miss, at TX A&M and vs UGA is vs Charlotte 12/07/21 es at 01e Miss 01/11/20 vs Central Arkansas 12/12/12 MOST STEALS: Caleb Martin vs California Baptist 11/19/18 Jordan Caroline at San Diego St 02/12/17 Marqueze Coleman at New Mexico 12/30/15 17x JD Notae vs New Mexico St 03/19/22 JD Notae vs New Mexico St 03/19/22 JD Notae vs Wanderbilt 01/04/22 Jaylin Williams vs Texas A&M 01/22/22 10x: last Anthony Black at Kentucky 02/07/23 Notae vs Mercer 11/09/21 Jones vs Texas A&M 01/04/20 e vs Vanderbilt 01/04/21 stae vs LSU 03/11/22 & Davis vs LSU 03/13/20 Notae vs New Mexico St 03/019/22 ae vs Mercer 11/09/21 st JD Notae at South Carolina tae vs New Mexico St 03/019/22 ale vs Mexico St 03/019/22 ale vs Mexico St 03/019/22 alls vs Auburn 02/04/20 ys Black vs Ole Miss 01/21/23 / at UK 02/07/23 ns vs Texas A&M 01/22/22 syonte Davis vs Bradley 12/17/22 ys New Mexico St 03/019/22 IOST BLOCKED SHOTS: Cameron Oliver vs Morehead State 04/01/16 7x Makhel Mitchell vs Texas A&M 01/31/23 Chandler Lawson vs Duke (1/29/23)
Neutral Site: 6 Ranked Opp: 6 Frosh: 8 (3x) Ar Soph: 8 Davont Junior: 9 Maso Senior+: 11 Jale at Nevada: at Arkansas: Season Opener SEC Opener 3 M SEC Gamer: 7 M SEC Tourney: 4 NCAA Tourney: 7 Road Gamer: 5 (Neutral Site: 8 Ranked Opp: 4 Frosh: 5 (2x) Ar Soph: 6 Jaylin 1 Junior: 5 (5x) L Senior+: 8 JD N at Nevada:	Jalen (5 (3x)) 5 (3x) (1x) (3x) (3x) (3x) (3x) (3x) (3x) (3x) (3	Tate vs Oral Roberts 03/27/21 last EI Ellis 11/29/23 Black vs Ole Miss, at Tx A&M and vs UGA is vs Charlotte 12/07/21 es at 01e Miss 01/11/20 vs Central Arkansas 12/12/12 MOST STEALS: Caleb Martin vs California Baptist 11/19/18 Jordan Caroline at San Diego St 02/12/17 Marqueze Coleman at New Mexico 12/30/15 17x JD Notae vs New Mexico St 03/19/22 JD Notae vs New Mexico St 03/19/22 JD Notae vs Wercer 11/09/21 JD Notae vs Vanderbilt 01/04/22 Jaylin Williams vs Texas A&M 01/22/22 10x: last Anthony Black at Kentucky 02/07/23 Notae vs Nercer 11/09/21 Jones vs Texas A&M 01/04/20 e vs Vanderbilt 01/04/21 vtae vs LSU 03/11/22 & Davis vs LSU 03/13/20 votae vs New Mexico St 03/019/22 ae vs Mercer 11/09/21 st JD Notae at South Carolina tae vs New Mexico St 03/019/22 ills vs Auburn 02/04/20 / Black vs Ole Miss 01/21/23 / at UK 02/07/23 ns vs Texas A&M 01/22/22 avonte Davis vs Bradley 12/17/122 vs New Mexico St 03/019/22 IOST BLOCKED SHOTS: Cameron Oliver vs Morehead State 04/01/16 7x Makhel Mitchell vs Texas A&M 01/31/23
Neutral Site: 6 Ranked Opp: 6 Frosh: 8 (3x) Ar Soph: 8 Davont Junior: 9 Maso Senior+: 11 Jale at Nevada: at Arkansas: Season Opener SEC Opener 3 N SEC Game: 7 JE SEC Tourney: 4 NCAA Tourney: Bud Walton: 7 J Road Game: 5 (Neutral Site: 8 Ranked Opp: 4 Frosh: 5 (2x) Ar Soph: 6 Jaylini Junior: 5 (5x) L Senior+: 8 JD N at Nevada: at Arkansas:	Jalen (5 (3x) (3x) (3x) (3x) (3x) (3x) (3x) (3x)	Tate vs Oral Roberts 03/27/21 last EI Ellis 11/29/23 Black vs Ole Miss, at TX A&M and vs UGA is vs Charlotte 12/07/21 es at 01e Miss 01/11/20 ev Sc Central Arkansas 12/12/12 MOST STEALS: Caleb Martin vs California Baptist 11/19/18 Jordan Caroline at San Diego St 02/12/17 Marqueze Coleman at New Mexico 12/30/15 17x JD Notae vs New Mexico St 03/19/22 JD Notae vs New Mexico St 03/19/22 JD Notae vs Mercer 11/09/21 JD Notae vs Mercer 11/09/21 JD Notae vs Mercer 11/09/21 JOHOST STEALS: Onciae vs Mercer 11/09/21 JOHOST STEALS: LSU 03/11/22 & Davis vs LSU 03/13/20 Notae vs Mercer 11/09/21 JOHOST STEALS: LSU 03/11/22 & Davis vs LSU 03/13/20 Notae vs New Mexico St 03/019/22 ae vs Mercer 11/09/21 st JD Notae at South Carolina tae vs New Mexico St 03/019/22 ae vs Mercer 11/09/21 st JD Notae at South Carolina tae vs New Mexico St 03/019/22 alils vs Auburn 02/04/20 Black vs Ole Miss 01/21/23 / at UK 02/07/23 ms vs Texas A&M 01/22/22 svonte Davis vs Bradley 12/17/22 vs New Mexico St 03/019/22 IOST BLOCKED SHOTS: Cameron Oliver vs Morehead State 04/01/16 7x Makhel Mitchell vs Texas A&M 01/31/23 Chandler Lawson vs Duke (1/29/23) Connor Vanover vs North Texas 11/28/200 SEVEN TIMES Last: Chandler Lawson vs Stanford 11/22/23
Neutral Site: 6 Ranked Opp: 6 Frosh: 8 (3x) Ar Soph: 8 Davont Junior: 9 Maso Senior+: 11 Jale at Nevada: at Arkansas: Season Opener SEC Opener 3 N SEC Game: 7 JE SEC Tourney: 4 NCAA Tourney: Bud Walton: 7 J Road Game: 5 (2x) Ar Soph: 6 Jaylin J Junior: 5 (5x) L Senior+: 8 JD N at Nevada: at Arkansas:	Jalen of (3x) Ja	Tate vs Oral Roberts 03/27/21 last EI Ellis 11/29/23 Black vs Ole Miss, at TX A&M and vs UGA is vs Charlotte 12/07/21 es at 01e Miss 01/11/20 vs Central Arkansas 12/12/12 MOST STEALS: Caleb Martin vs California Baptist 11/19/18 Jordan Caroline at San Diego St 02/12/17 Marqueze Coleman at New Mexico 12/30/15 17x JD Notae vs New Mexico St 03/19/22 JD Notae vs Mercer 11/09/21 JD Notae vs Wenderbilt 01/04/22 Jaylin Williams vs Texas A&M 01/22/22 10x: last Anthony Black at Kentucky 02/07/23 Notae vs Nercer 11/09/21 Jones vs Texas A&M 01/04/20 e vs Vanderbilt 01/04/21 vate vs LSU 03/11/22 & Davis vs LSU 03/13/20 Votae vs New Mexico St 03/019/22 ae vs Mercer 11/09/21 st JD Notae at South Carolina tae vs New Mexico St 03/019/22 ills vs Auburn 02/04/20 r Black vs Ole Miss 01/21/23 / at UK 02/07/23 ns vs Texas A&M 01/22/22 avonte Davis vs Bradley 12/17/22 vs New Mexico St 03/019/22 IOST BLOCKED SHOTS: Cameron Oliver vs Morehead State 04/01/16 7x Makhel Mitchell vs Texas A&M 01/31/23 Chandler Lawson vs Duke (1/29/23) Connor Vanover vs North Texas 11/28/200 SEVEN TIMES Last: Chandler Lawson vs Stanford 11/22/23 norr Vanover vs Miss Valley 11/25/20 Williams at Mississippi State 12/29/21
Neutral Site: 6 Ranked Opp: 6 Ronked: 8 Davont Junior: 9 Maso Senior+: 11 Jale at Nevada: at Arkansas: Season Opener SEC Opener 3 N SEC Game: 7 JI SEC Tourney: 4 NCAA Tourney: Bud Walton: 7 J Road Game: 5 (Neutral Site: 8 Ranked Opp: 4 Frosh: 5 (2x) Ar Soph: 5 (2x) Ar Soph: 5 (3x) Ar Senior+: 8 JD N at Nevada: at Arkansas:	Jalen of (3x) Ja	Tate vs Oral Roberts 03/27/21 last EI Ellis 11/29/23 Black vs Ole Miss, at TX A&M and vs UGA is vs Charlotte 12/07/21 est of Die Miss 01/11/20 evs Central Arkansas 12/12/12 MOST STEALS: Caleb Martin vs California Baptist 11/19/18 Jordan Caroline at San Diego St 02/12/17 Marqueze Coleman at New Mexico 12/30/15 17x JD Notae vs New Mexico St 03/19/22 JD Notae vs Wencer 11/09/21 JD Notae vs Wanderbilt 01/04/22 Jaylin Williams vs Texas A&M 01/22/22 10x: last Anthony Black at Kentucky 02/07/23 Notae vs Mercer 11/09/21 Jones vs Texas A&M 01/04/20 e vs Vanderbilt 01/04/20 e vs Vanderbilt 01/04/21 state vs LSU 03/11/22 & Davis vs LSU 03/13/20 Votae vs New Mexico St 03/019/22 ate vs Mercer 11/09/21 st JD Notae at South Carolina tae vs New Mexico St 03/019/22 illis vs Abubrr 02/04/20 r/ Black vs Ole Miss 01/21/23 / at UK 02/07/23 ns vs Texas A&M 01/22/22 vs New Mexico St 03/019/22 IOST BLOCKED SHOTS: Cameron Oliver vs Morehead State 04/01/16 7x Makhel Mitchell vs Texas A&M 01/31/23 Chandler Lawson vs Duke (1/29/23) Connor Vanover vs Miss Valley 11/25/20
Neutral Site: 6 Ranked Opp: 6 Frosh: 8 (3x) Ar Soph: 8 Davont Junior: 9 Maso Senior+: 11 Jale at Nevada: at Arkansas: Season Opener SEC Opener 3 N SEC Game: 7 JE SEC Tourney: 4 NCAA Tourney: Bud Walton: 7 J Road Game: 5 (5x) L Senior+: 8 JD N at Nevada: at Arkansas: Season Opener SEC Game: 7 J SEC Tourney: 4 SEC Tourney: 4 SEC Game: 7 J SEC Game: 7	Jalen of (3x) last Dalackel of (3x) last Dal	Tate vs Oral Roberts 03/27/21 last EI Ellis 11/29/23 Black vs Ole Miss, at Tx A&M and vs UGA is vs Charlotte 12/07/21 es at 01e Miss 01/11/20 vs Central Arkansas 12/12/12 MOST STEALS: Caleb Martin vs California Baptist 11/19/18 Jordan Caroline at San Diego St 02/12/17 Marqueze Coleman at New Mexico 12/30/15 17x JD Notae vs New Mexico St 03/19/22 JD Notae vs Mercer 11/09/21 JD Notae vs Mercer 11/09/21 JD Notae vs Wanderbilt 01/04/22 Jaylin Williams vs Texas A&M 01/22/22 10x: last Anthony Black at Kentucky 02/07/23 Notae vs Nercer 11/09/21 Jones vs Texas A&M 01/04/20 e vs Vanderbilt 01/04/22 avanderbilt 01/04/21 st JD Notae at South Carolina tae vs New Mexico St 03/019/22 ale vs Mercer 11/09/21 st JD Notae at South Carolina tae vs New Mexico St 03/019/22 ale vs Mercer 11/09/21 st JD Notae at South Carolina tae vs New Mexico St 03/019/22 avonte Davis vs Bradley 12/17/22 vs New Mexico St 03/019/22 lost BLOCKED SHOTS: Cameron Oliver vs Morehead State 04/01/16 7x Makhel Mitchell vs Texas A&M 01/31/23 Chandler Lawson vs Duke (1/29/23) Connor Vanover vs North Texas 11/28/200 SEVEN TIMES Last: Chandler Lawson vs Stanford 11/22/23 mort Vanover vs Miss Valley 11/25/20 Williams at Mississippi State 12/29/21 Mitchell vs Texas A&M 01/31/23 ess Moody vs Oral Roberts 03/27/21
Neutral Site: 6 Ranked Opp: 6 Frosh: 8 (3x) Ar Soph: 8 Davont Junior: 9 Maso Senior+: 11 Jale at Nevada: at Arkansas: Season Opener SEC Opener 3 A SEC Game: 7 J SEC Tourney: 4 NCAA Tourney: Bud Walton: 7 J Road Game: 5 (0) Senior+: 8 JD N at Nevada: at Arkansas: Season Opener 3 A SEC Game: 7 M SEC Tourney: 4 NCAA Tourney: 4 NCAA Tourney: 5 SEC Game: 7 M SEC Tourney: 4 NCAA Tourney: 6 SEC Game: 7 M SEC Tourney: 4 NCAA Tourney: 6 SEC Game: 7 M SEC Tourney: 4 NCAA Tourney: 6 SEC Game: 7 M SEC Tourney: 4 NCAA Tourney: 6 SEC Game: 7 M SEC Tourney: 4 NCAA Tourney: 6 SEC Game: 7 M SEC Tourney: 4 NCAA Tourney: 6 SEC Game: 7 M SEC Tourney: 4 NCAA Tourney: 6 SEC Game: 7 M SEC Game: 7 M SEC Tourney: 6 SEC Game: 7 M S	Jalen 6 (3x) la 3 Co Jaylin (3x) la 3 Co Jayli	Tate vs Oral Roberts 03/27/21 last EI IIIs 11/29/23 Black vs Ole Miss, at TX A&M and vs UGA is vs Charlotte 12/07/21 es at Ole Miss 01/11/20 ev Scentral Arkansas 12/12/12 MOST STEALS: Caleb Martin vs California Baptist 11/19/18 Jordan Caroline at San Diego St 02/12/17 Marqueze Coleman at New Mexico 12/30/15 17x JD Notae vs New Mexico St 03/19/22 JD Notae vs Wanderbilt 01/04/22 Jaylin Williams vs Texas A&M 01/22/22 10x: last Anthony Black at Kentucky 02/07/23 Notae vs Mercer 11/09/21 Jones vs Texas A&M 01/04/20 e vs Vanderbilt 01/04/21 stae vs LSU 03/11/22 & Davis vs LSU 03/13/20 Notae vs New Mexico St 03/019/22 ate vs Mercer 11/09/21 st JD Notae at South Carolina tae vs New Mexico St 03/019/22 itli vs Abubrr 02/04/20 // Black vs Ole Miss 01/21/23 / at UK 02/07/23 ns vs Texas A&M 01/22/22 vs New Mexico St 03/019/22 itli vs Auburr 02/04/20 (r) Black vs Ole Miss 01/21/23 / at UK 02/07/23 ns vs Texas A&M 01/21/22 vs New Mexico St 03/019/22 IOST BLOCKED SHOTS: Cameron Oliver vs Morehead State 04/01/16 7x Makhel Mitchell vs Texas A&M 01/31/23 Chandler Lawson vs Duke (1/29/23) Connor Vanover vs North Texas 11/28/200 SEVEN TIMES Last: Chandler Lawson vs Stanford 11/22/23 annor Vanover vs Miss Valley 11/25/20 Williams at Mississippi State 12/29/21 Mitchell vs Texas A&M 01/31/23 ast Makhi Mitchell & A. Black vs TX A&M 03/10/23 ast Makhi Mitchell & A. Black vs TX A&M 03/10/23 ast Makhi Mitchell at Kentucky 02/07/23
Neutral Site: 6 Ranked Opp: 6 Frosh: 8 (3x) Ar Soph: 8 Davont Junior: 9 Maso Senior+: 11 Jale at Nevada: at Arkansas: Season Opener SEC Opener 3 N SEC Game: 7 JE SEC Tourney: 4 NCAA Tourney: Bud Walton: 7 J Road Game: 5 (2x) Ar Soph: 6 Jaylin' Junior: 5 (5x) L Senior+: 8 JD N at Nevada: at Arkansas: Season Opener SEC Opener: 3 N SEC Game: 7 M SEC Tourney: 4 ACAA Tourney: Bud Walton: 6 (2x) Ar SEC Tourney: 4 NCAA Tourney: Bud Walton: 6 (2x) Ar Neutral Site: 8 Ranked Opp: 4 NCAA Tourney: 8 Road Game: 5 (5x) L Senior+: 8 JD N SEC Tourney: 4 NCAA Tourney: 8 SEC Tourney: 6 Neutral Site: 8 Neutral Site:	Jalen (5 (3x) (3x) (3x) (3x) (3x) (3x) (3x) (3x)	Tate vs Oral Roberts 03/27/21 last EI Ellis 11/29/23 Black vs Ole Miss, at TX A&M and vs UGA is vs Charlotte 12/07/21 es at 01e Miss 01/11/20 ev Sc Central Arkansas 12/12/12 MOST STEALS: Caleb Martin vs California Baptist 11/19/18 Jordan Caroline at San Diego St 02/12/17 Marqueze Coleman at New Mexico 12/30/15 17x JD Notae vs New Mexico St 03/19/22 JD Notae vs New Mexico St 03/19/22 JD Notae vs Mercer 11/09/21 JD Notae vs Mercer 11/09/21 JD Notae vs Mercer 11/09/21 JO Notae vs New Mexico St 03/019/22 ae vs Mercer 11/09/21 st JD Notae at South Carolina tae vs New Mexico St 03/019/22 ills vs Auburn 02/04/20 JO J
Neutral Site: 6 Ranked Opp: 6 Ronker: 11 Jale Season Opener: 3 At Arkansas: Season Opener: 3 SEC Game: 7 SEC Game: 7 SEC Tourney: 4 NCAA Tourney: 4 Road Game: 5 Road Game: 5 Season Opener: 3 SEC Game: 7 SEC Tourney: 4 Road Game: 5 Road Game: 7 SEC	Jalen (5 (3x) Jalen (5 (2x) Ja	Tate vs Oral Roberts 03/27/21 last EI Ellis 11/29/23 Black vs Ole Miss, at TX A&M and vs UGA is vs Charlotte 12/07/21 est of Die Miss 01/11/20 evs Central Arkansas 12/12/12 MOST STEALS: Caleb Martin vs California Baptist 11/19/18 Jordan Caroline at San Diego St 02/12/17 Marqueze Coleman at New Mexico 12/30/15 17x JD Notae vs New Mexico St 03/19/22 JD Notae vs Wanderbilt 01/04/22 Jaylin Williams vs Texas A&M 01/22/22 10x: last Anthony Black at Kentucky 02/07/23 Notae vs Mercer 11/09/21 Jones vs Texas A&M 01/04/20 e vs Vanderbilt 01/04/21 tate vs LSU 03/11/22 & Davis vs LSU 03/13/20 Notae vs New Mexico St 03/019/22 ate vs Mercer 11/09/21 st JD Notae at South Carolina tae vs New Mexico St 03/019/22 ate vs Mercer 10/20/2/2 y Black vs Ole Miss 01/21/23 / at UK 02/07/23 ns vs Texas A&M 01/21/22 yrs New Mexico St 03/019/22 IOST BLOCKED SHOTS: Cameron Oliver vs Morehead State 04/01/16 7x Makhel Mitchell vs Texas A&M 01/31/23 Chandler Lawson vs Duke (1/29/23) Connor Vanover vs Miss Valley 11/25/20 Williams at Mississippi State 12/29/21 Mitchell vs Texas A&M 01/31/23 ast Makhi Mitchell & A. Black vs TX A&M 03/10/23 ast Makhi Mitchell & A. Black vs TX A&M 03/10/23 ast Makhi Mitchell at Kentucky 02/07/23 rlast Chandler Lawson vs Stanford 11/22/23 not st Chandler Lawson vs Oylor/23 st Makhel Mitchell at Kentucky 02/07/23 valest Chandler Lawson vs Stanford 11/22/23 mt vs LSU 02/27/21 ws Vs LSU 02/27/21
Neutral Site: 6 Ranked Opp: 6 Frosh: 8 (3x) Ar Soph: 8 Davont Junior: 9 Maso Senior+: 11 Jale at Nevada: at Arkansas: Season Opener SEC Opener 3 N SEC Game: 7 JE SEC Tourney: 4 NCAA Tourney: Bud Walton: 7 J Road Game: 5 (Neutral Site: 8 Ranked Opp: 4 Frosh: 5 (2x) Ar Soph: 6 Jaylon Junior: 5 (5x) L Senior+: 8 JD N at Nevada: at Arkansas: Season Opener SEC Opener: 3. SEC Game: 7 M SEC Tourney: 4 Neutral Site: 8 Ranked Opp: 6 Road Game: 5 (Routral Site: Roanked Opp: 6 Frosh: 4 Jaylin Soph: 6 Connon Junior: 3 (2x) la	Jalen of (3x) Ja	Tate vs Oral Roberts 03/27/21 last EI Ellis 11/29/23 Black vs Ole Miss, at TX A&M and vs UGA is vs Charlotte 12/07/21 es at 01e Miss 01/11/20 vs Central Arkansas 12/12/12 MOST STEALS: Caleb Martin vs California Baptist 11/19/18 Jordan Caroline at San Diego St 02/12/17 Marqueze Coleman at New Mexico 12/30/15 17x JD Notae vs New Mexico St 03/19/22 JD Notae vs Nercer 11/09/21 JD Notae vs Mencer 11/09/21 JO Notae vs Mercer 11/09/21 JO Notae vs New Mexico St 03/019/22 ae vs Mercer 11/09/21 st JD Notae at South Carolina tae vs New Mexico St 03/019/22 ills vs Auburn 02/04/20 yr Black vs Ole Miss 01/21/23 / at UK 02/07/23 ns vs Texas A&M 01/22/22 yr New Mexico St 03/019/22 IOST BLOCKED SHOTS: Cameron Oliver vs Morehead State 04/01/16 7x Makhel Mitchell vs Texas A&M 01/31/23 Chandler Lawson vs Duke (1/29/23) Connor Vanover vs North Texas 11/28/200 SEVEN TIMES Last: Chandler Lawson vs Stanford 11/22/23 mor Vanover vs Niss Valley 11/25/20 Williams at Mississippi State 12/29/21 Mitchell vs Texas A&M 01/31/23 st Makhel Mitchell & A. Black vs TX A&M 03/10/23 set Makhel Mitchell at Kentucky 02/07/23 Last Chandler Lawson vs Stanford 11/22/23 I olst Chandler Lawson vs Vstanford 11/22/23

			at Nevada:	45 vs Morehead State 04/01/16
	MOST POINTS:			44 vs Rhode Island 11/13/17
at Nevada:		I, 119-70 I, 110-87		43 at Pacific 11/21/15 42 vs Tulsa 11/22/18
	108 vs Holy Names 11/30/15 W	, 108-57	at Arkansas	54 vs LSU 03/04/20 43 vs Alabama 02/24/21
		I, 105-104 (OT) I, 104-77		40 vs South Carolina 01/29/20
	103 at Wyoming 01/24/18 L,	, 103-104 (20T)		39 at Missouri 02/08/20 37 vs Alcorn State 11/06/23
		I, 102-92 I, 101-75	R	BEST FREE THROW PERCENTAGE:
		I, 100-60	at Nevada:	.929 (13-14) vs Loyola-Chicago 03/22/18
nt Arkansas:		l, 142-62 l. 101-73		.929 (13-14) at Cal State Fulerton 11/28/15 .900 (18-20) at Pacific 11/18/17
	100 vs Central Arkansas 12/12/12 W	, 100-75	at Arkansas	1.000 (11-11) vs Duke 03/26/22
		I, 99-58 I, 99-73		.944 (17-18) vs Oklahoma 12/11/21 .944 (17-18) at LSU 01/08/20
		i, 99-69 i, 99-90		.929 (13-14) vs Mississippi State 02/02/21
	MOST FIELD GOALS MADE:	, 77 70		.923 (12-13) at South Carolina 03/02/21 .917 (11-12) vs South Dakota 11/22/19
nt Nevada:	40 vs UMass 11/23/18			MOST REBOUNDS:
	40 vs Fresno State 12/09/15 40 vs Holy Names 11/30/15		at Nevada:	61 at Pacific 11/21/15
	38 vs San Jose State 0/09/19			60 vs Fresno Pacific 12/09/15 57 vs Fresno State 02/13/16
at Arkansas	38 vs UNLV 02/08/17 48 vs Mississippi Valley 11/25/20			53 at UNLV 02/20/16
at Ai kalisas	40 at Georgia 02/02/22		at Arkansas	50 vs San Jose State 12/28/16 58 Oral Roberts 12/20/20
	40 vs Central Arkansas 12/01/21 40 vs Central Arkansas 12/12/20		at / ii ii aii aa	58 vs Mississippi Valley 11/25/20
М	OST FIELD GOALS ATTEMPTE	D:		54 vs Lipscomb 12/05/20 52 vs Stanford 11/22/23
at Nevada:	80 at UNLV 02/20/16			MOST OFFENSIVE REBOUNDS:
	77 vs Colorado State 02/25/18 75 at New Mexico 01/07/17		at Nevada:	25 at Pacific 11/21/15
	74 3x last vs Wyoming 01/03/18			19 vs Fresno Pacific 12/09/15 19 vs Fresno State 02/13/16
at Arkansas	86 vs Mississippi Valley 11/25/20 77 vs Oral Roberts 12/20/20			19 vs Florida 03/21/19
	76 vs Stanford 11/22/23		at Arkansas	24 vs Oral Roberts 12/20/20 21 vs Stanford 11/22/23
	76 at LSU 01/13/21 76 vs Central Arkansas 12/12/20			21 at Alabama 02/12/22
В	EST FIELD GOAL PERCENTAGE	E:		20 at Texas A&M 01/08/22 20 vs Mississippi Valley 11/25/20
at Nevada:	.615 (40-65) vs UMass 11/23/18 .597 (40-67) vs Fresno State 12/09/15			MOST DEFENSIVE REBOUNDS:
	.597 (40-67) vs Fresho state 12/09/15 .597 (40-67) vs Holy Names 11/30/15		at Nevada:	43 vs Fresno State 02/13/16
	.593 (32-54) at Utah State 02/17/18			42 vs San Jose State 12/28/16 41 vs Fresno Pacific 12/09/15
at Arkansas:	.589 (33-56) vs Fresno State 01/31/18 .638 (37-58) vs Georgia 02/21/23			40 vs Little Rock 11/16/18
	.627 (32-51) at Kentucky 02/07/23 .627 (37-59) vs San Jose State 12/03/22	,	at Arkansas	44 vs Lipscomb 12/05/20 39 vs Gardner-Webb 11/10/23
	.593 (35-59) vs Oklahoma 12/12/22	4		39 vs UNCG 12/06/22
	.576 (34-59) vs Florida 02/18/23 .571 (36-63) at Vanderbilt 01/23/21			36 vs LSU 02/27/21
	.569 (29-51) vs Louisville 11/21/22			36 vs Valparaiso 12/21/19
MO at Nevada:	ST 3-POINT FIELD GOALS MAI 17 at Pacific 11/18/17	DE:	at Nevada:	MOST ASSISTS: 29 vs Holy Names 11/30/15
at Nevaua.	15 vs Pacific 11/09/18			27 at Santa Clara 11/15/17
	15 at Air Force 01/06/18 15 at Santa Clara 11/15/17			25 vs Illinois State 11/29/17 25 at New Mexico 01/07/17
	15 at New Mexico 01/07/17			24 vs UC Davis 12/19/17
at Arkansas	20 vs Mississippi Valley 11/25/20 15 at Georgia 02/02/22		at Arkansas	26 vs Georgia 02/21/23 26 vs Central Arkansas 12/12/20
	15 at South Carolina 03/02/21			26 vs Mississippi Valley 11/25/20
	14 at Texas A&M 03/07/20 13 vs Gardner-Webb 11/13/21			23 vs Gardner-Webb 11/13/21
MOST	3-POINT FIELD GOALS ATTEM	PTFD:		22 vs San Jose State 12/03/22 22 vs Central Arkansas 12/01/21
at Nevada:	39 vs South Dakota State 12/15/18			22 at Vanderbilt 01/23/21
	37 at Fesno State 01/12/19 37 vs San Jose State 02/21/18			MOST STEALS:
	34 vs San Jose State 01/09/19		at Nevada:	15 vs San Jose State 01/09/19 15 vs Utah State 01/02/19
at Arkansas	34 at Pacific 11/18/17 40 vs Mississippi Valley 11/25/20			13 at New Mexico 12/30/15
at /II harisas	34 vs Lipscomb 12/05/20		at Arkansas	12 vs New Mexico 01/28/17 16 vs Bradley 12/17/22
	33 at South Carolina 03/02/21 33 vs Southern 12/09/20		ut Ai kulisus	16 vs Central Arkansas 12/01/21
	32 at Texas A&M 03/07/20			15 vs UNC Asheville 12/21/22 15 at Georgia Tech 11/25/19
	3-POINT FIELD GOAL PERCEN			14 vs South Dakota State 11/16/22
at Nevada:	.600 (6-10) vs Morehead State 03/30/ .588 (10-17) at Fresno State 12/27/17	16		14 vs Auburn 02/04/20
	.579 (11-19) vs Southern Ilinois 12/22/1	7		14 vs Rice 11/05/19
at Arkansas	.550 (11/20) vs Oakland 11/23/16 .667 (6-9) vs TCU 01/25/20		at Nevada:	MOST BLOCKED SHOTS: 11 at Oregon State 12/05/15
	.615 (8-13) vs San Joes State 12/03/22	2	at nevada.	10 at Wyoming 01/20/16
	.571 (12-21) vs Georgia 01/09/21 .550 (11-20) vs Georgia 02/21/23			10 vs Holy Names 11/30/15 9 vs UNLV 03/08/18
	.536 (15-28) at Georgia 02/02/22 .524 (11-21) at Missouri 02/15/22			9 at New Mexico 01/07/17
	MOST FREE THROWS MADE:		at Arkansas	15 vs Gardner-Webb 11/10/23 13 vs Texas A&M 01/31/23
at Nevada:	39 vs Morehead State 04/01/16			11 vs Texas A&M 03/10/23
	36 vs Rhode Island 11/13/17 35 vs Tulsa 11/22/18			11 vs Alabama 02/24/21 10 vs Duke 11/29/23
	35 VS Tulsa 11/22/18 31 at Wyoming 01/14/17			10 vs Elon 12/21/21
at Arkansas	36 vs LSU 03/04/20			10 vs Texas Southern 11/19/19
	29 vs Elon 12/21/21			
	28 vs West Virginia 01/29/22 28 at Missouri 02/08/20			

	IIIAA TI	-1116 1	I THE A	1011/0	AUFFRI	NAF AT	ITA	
					ONFER			1011 11
A-Turnover Ratio	2015-16 232 / 9	2016-17 13 / 1	2017-18 2/1	2018-19 15/1	2019-20 140 / 4	2020-21 103 / 2	2021-22 110 / 4	2022-23 208 / 11
Assists/Gm	220/9	32/1	27/2	75/3	226 / 10	80 / 4	116/7	192 / 8
Blocks/Gm	7/1	64/3	74/2	100/2	84/9	17/4	71/8	14/4
FG Pct	251/9	146 / 5	60/3	68/4	147 / 6	100/4	218 / 10	60/2
FG Pct Defense	28/2	120 / 7	140 / 4	42/3	169 / 12	70 / 5	58 / 4	94/7
FT Attempts	2/1	13 / 1	16 / 2	16 /1	8/2	5/1	1/1	17/3
FT Made	1/1	24 / 2	9 2	17/1	3/1	2/1	1/1	30 / 4
FT Pct	43 / 2 275 / 8	159/6 35/1	66 / 2 95 / 1	167 / 6 126 / 3	102 / 6 311 / 11	68 / 4	32 / 1 189 / 6	247 / 10
Fouls/Gm Def Reb/Gm	19/1	31/2	95/ 1 92/6	31/2	287 / 12	131 / 3 33 / 2	52/3	326 / 14 162 / 5
Off Reb/Gm	76/2	132/3	255/7	205/6	325 / 14	44/8	107 / 11	149 / 12
Total Rebs/Gm	18/1	41/1	171/6	72/4	322 / 14	18/2	50 / 5	146 / 10
Reb Margin	4/2	72/1	232 / 81	97/3	342 / 14	56/3	89/6	110/6
Scoring Defense	177 / 5	151 / 6	191 / 6	55/1	185 / 9	189 / 8	145 / 9	1113/6
Scoring Margin	117 / 5	39/1	27/1	9/1	70 / 4	24/1	53/5	77/5
Scoring Offense	113 / 5	37/1	18/2	28/1	56/5	11/2	50 / 4	119 / 4
Steals/Gm	98/3	262 / 8	174/6	172/4	41/1	48 / 4	72/8	28/3
3 Pt FG Att 3 PT FG/Game	176 / 8 323 / 11	37 / <u>2</u> 33 / 2	29 / 2 31 / 3	51/2 74/3	115 / 5 143 / 4	26 / 3 169 / 5	105 / 7 279 / 11	340 / 14 342 / 14
3 PT FG Pct	314 / 11	42/1	26/2	155/6	175 / 5	198 / 7	320 / 11	315 / 12
3 Pt FG Defense	59/2	18/2	20/1	113 / 3	1/1	174 / 9	125 / 11	40/5
Turnover Margin	184 / 5	169/7	22/2	22/1	9/1	58/2	40 / 4	68/4
Turnovers Forced	154/5	306 / 10	191/6	127 / 3	29/1	52/7	42/5	56/3
Turnovers/Gm	208 / 7	26/2	4/1	13/1	47 / 1	151/3	133 / 4	212 / 10
W-L Pct	93 / 3	17/1	17/1	7/1	89 / 5	17/2	36 / 4	108 / 8
		MOS	ST TU	RNO	VERS	:		
at Nevada:	21	at Te	kas Tecl	h 12/05	/17			
	21 20		oreneac esno Pa		03/30/16 /09/15)		
	20	at Sa	n Diego	State	03/11/16			
at Arkansas	21 21		ssouri ce 11/05		3			
	20	vs Sc	outh Da	kota St	ate 11/16	/22		
	20 20		issouri nnesse					
	20		ıstin Pe					
at Nevada:	38		10ST chita St					
ut nevadu.	30	at Ne	w Mexi	co 01/0	7/17			
	30 28		w Mexio ah Stato					
at Arkansas	33	at Mi	ssouri	01/18/23	3			
	32 30		ssouri (Inderbil					
	28 28	Misso	ouri 01/ xas A&I	02/21				
	20	at le	λαδ Ααι	VI U3/U1	/20			
OPPOI	VEN	IT (2Δ Ν	4F I	HIG	HS A	lat A	rk*
POINTS	99		orgia 0			113	αι Α	IN)•
	97	at Va	ndérbil	t 01/14/				
	92 90		U 01/13/ eighton		2			
	90	at Ala	abama (01/16/21				
FG MADE	90 38		U 03/04 orgia 0		1			
I O MADE	34	at LS	U Ó1/13/	21				
	32 31		lahoma AST vs I		22 03/23/23	2		
FG ATTEMPTS	80		burn 0			,		
	76	vs Te	xas A&N	A 01/31/				
	76 72		U 02/21 U 03/02					
	72	at So	uth Car	olina 0		10		
	72 72		ssissipp Iparais		y 11/25/2 19	.U		
FG PCT	.58	8 (30-5	1) vs	Mississ	ippi Sta		5/20	
		5 (31-53 1 (31-54			ton 11/22 03/23/2			
	.571	(32-56) vs	Oklaho	ma 12/10	0/22		
		7 (38-6) 4 (31-55			a 02/29/ I&M 01/0			
3 PT MADE	17	vs No	rthern	Iowa 11	/17/21	.,		
	15 15		abama (burn 12					
	14	at Ke	ntucky	02/09/				
3 PT ATT	13				na 12/11/			
J F I Al I	39 37		ssissip; irthern		y 11/25/2 /17/21	.U		
	33	vs Ala	abama	02/24/2	11			
	32 32		ıburn 07 ssouri (
				,				

3 PT PCT	.667 (12-18) at Tennessee 03/05/22
	.600 (6-10) vs Mississippi State 02/11/23
	.591 (13-22) vs Oklahoma 12/11/21
	.556 (10-18) at Vanderbilt 01/14/23 .538 (14-26) at Kentucky 02/09/21
FT MADE	.538 (14-26) at Kentucky 02/09/21 34 at Missouri 02/08/20
FT MADE	30 at Missouri 01/18/23
	29 at Vanderbilt 01/14/23
	28 vs Missouri 01/02/21
FT ATTEMPTS	44 at Missouri 02/08/20
I I AI I L MII 13	40 at Missouri 01/18/23
	39 vs Missouri 01/02/21
	36 at Vanderbilt 01/14/23
	36 vs Alabama 01/11/23
FT PCT	1.000 (13-13 at Ole Miss 01/26/22
11101	1.000 (14-14) vs Florida 02/16/21
	.962 (25-26) at Ole Miss 01/11/20
	.950 (19-20) vs Texas A&M 101/22/22
	.947 (18-19) vs LSU 03/02/22
REBOUNDS	60 vs Auburn 02/08/22
	53 at LSU 01/08/20
	52 at Missouri 02/08/20
	51 vs Missouri 01/02/21
OFF REB	24 vs Texas A&M 01/31/23
	24 vs Auburn 02/08/22
	23 at LSU 01/08/20
	22 vs LSU 03/02/22
DEF REB	41 vs Missouri 01/02/21
DEI 1125	37 at Georgia Tech 11/25/19
	36 vs Auburn 02/08/22
	35 vs Kentucky 01/18/20
ASSISTS	22 vs UConn 03/23/23
	18 at Tennessee 02/28/23
	18 vs Texas A&M 03/12/22
	18 vs Oklahoma 12/11/21
	18 at Kentucky 02/09/21
	18 at Alabama 01/16/21
	17 9x LAST vs Creighton 11/22/22
STEALS	13 at Missouri 01/18/23
	12 vs Auburn 03/09/23
	12 at Mississippi State 12/29/21
	12 at Alabama 01/16/21
	11 2x - LAST at Tennessee 02/28/23
BLOCKS	9 at Texas A&M 01/08/22
	9 vs Auburn 01/20/21
	9 at Tennessee 01/06/21
	7 3x - LAST: at Auburn 01/07/23
TURNOVERS	30 vs Fordham 11/11/22
	27 vs Bradley 12/17/22
	27 vs Rice 11/05/19
	26 vs Mississippi State 02/02/21
FOULS	35 vs LSU 03/04/20
	33 vs South Carolina 01/29/20
	32 vs Alabama 02/24/21
	31 at Kentucky 02/07/23

ARK TEAM GAME LOWS (w/Muss):

	(11) Inass)
FEWEST PTS	53 vs New Mexico State 03/19/22
	56 at Texas A&M 02/15/23
	57 at Tennessee 02/28/23
	57 at LSU 12/28/22
	58 vs Tennessee 02/19/22
	59 3x LAST at Auburn 091/07/23
FEWEST FG	14 vs New Mexico State 03/19/22
	15 at Tennessee 02/11/20
	18 at Tennessee 02/28/23
	18 vs UNCG 12/06/22
	18 vs Tennessee 02/19/22
FEWEST FGA	45 vs North Texas 11/12/19
	46 vs Austin Peay 12/03/19
	48 vs Mississippi State 02/11/23
	49 at Tennessee 02/28/23
	49 at Tennessee 02/11/20
	50 3x in 2022-23 - LAST vs Auburn 03/09/23
LOWEST FG%	.275 (14-51) vs New Mexico State 03/19/22
	.268 (19-71) vs Missouri 01/02/21
	.305 (18-59) vs Tennessee 02/19/22
	.303 (23-76) vs Stanford 11/22/23
	.306 (15-49) at Tennessee 02/11/20
FEWEST 3PT FG	0 vs South Carolina 01/18/22
	1 vs Oral Roberts 03/27/21
	2 vs Florida 02/18/23 2 vs Alabama 01/11/23 2 at Auburn 01/07/23 2 vs San Diego State 11/23/22 2 vs Fordham 1/11/22 2 vs Mississippi State 02/02/21
	2 vs Alabama 01/11/23
	2 at Auburn 01/07/23
	2 vs San Diego State 11/23/22
	2 vs Fordham 11/11/22
FEWEST 3 FGA	9 at Kentucky 02/07/23
	9 vs Oral Roberts 03/27/21
	9 vs TCU 01/25/20
	10 at Alabama 02/25/23
	10 vs Florida 02/18/23
	10 vs Alabama 01/11/23

LOWEST 3 PT%	.000 (0-11)	vs South Carolina 01/18/22
	.111 (1-9)	vs Oral Roberts 03/27/21
	.125 (2-16)	at Auburn 01/07/23
	.125 (2-16) .118 (2-17)	vs Fordham 11/11/22 vs Mississippi State 02/02/21
	.136 (3-22)	vs Kansas State 11/22/21
FEWEST FT		rgia 02/02/22
		homa State 01/30/21 12/28/22
		iissippi State 01/22/20
FEWEST FTA		rgia 02/02/22
		thoma State 01/30/21
		Miss 01/26/22 tral Arkansas 12/12/20
LOWEST FT%	.471 (8-17)	vs Southern 12/09/20
	.500 (7-14)	at Texas A&M 02/15/23
	.500 (5-10)	at LSU 12/28/22
	.500 (13-26) .529 (9-17)	vs Central Arkansas 12/01/21 vs Ole Miss 01/21/23
	.533 (8-15)	vs South Dakota State 11/16/22
	.533 (8-15)	vs Vanderbilt 01/15/20
FEWEST REBS	23 vs Miss	souri 02/22/20
		th Texas 11/12/19 01/08/20
		e 03/26/22
		ıs A&M 03/07/20
FEWEST OFF REB		Souri 02/22/20
		Mexico State 03/19/22 01/08/20
		rgia Tech 11/25/19
		ST: vs Georgia 02/21/23
FEWEST DEF REB		nn 03/23/23 ida 02/18/20
		ihoma 12/10/22
		e 03/26/22
		as A&M 03/10/23
		tucky 03/04/23 nessee 02/11/20
		01/25/20
FEWEST ASSISTS		ois 03/16/23)
		IS A&M 02/15/23
		11/28/22 th Carolina 11/24/23
	6 vs Sta	nford 11/22/23
		oama 02/25/23
FEWEST STEALS		nessee 02/11/20 as Tech 03/21/21
LEMESI SIENES	2 vs New	Mexico State 03/19/22
	2 at Tenr	nessee 01/06/21
		Dominion 11/13/23
		derbilt 01/14/23 .AST: vs North Carolina 11/24/23
FEWEST BLOCKS		oama 02/12/22
	1 vs New	Mexico State 03/19/22
		as Tech 03/21/21
		rgia 01/09/21 thern Kentucky 11/30/19
		th Carolina 01/29/20
	1 vs Miss	sissippi State 02/15/20
FEWFOT TO		ida 02/18/20
FEWEST TO		Dominion 11/13/23 Mexico State 03/19/22
		thern lowa 11/17/21
	5 vs LSU	03/04/20
		T vs Kentucky 03/04/23
FOULS		cer 11/09/21 thern 12/09.20
		Dominion 11/13/23
	12 vs Flor	ida 02/18/23
		ahoma 12/10/22 sissippi Valley 11/25/20

OPP GAME LOWS (w/Muss at APK)*

OFF G	AME LOWS (W/MUSS at ARR).
FEWEST PTS	40 vs LSU 01/24/23
	43 vs Missouri 01/12/22
	43 vs Rice 11/05/19
	43 vs North Texas 11/12/19
	44 vs Southern 12/09/20
FEWEST FG	14 vs LSU 01/24/23
	14 vs Missouri 01/12/22
	15 vs Mississippi State 02/02/21
	15 vs Lipscomb 12/05/20
	16 vs Tennessee 02/19/22
	16 vs Rice 11/05/19
FEWEST FGA	44 vs Louisville 11/21/22
	45 vs Bradley 12/17/22
	45 vs Fordham 11/11/22
	45 vs Texas A&M 01/04/20
	46 at Florida 02/18/20
LOWEST FG%	.254 (15-59) vs Lipscomb 12/05/20
	.259 (14-54) vs LSU 01/24/23
	.271 (16-59) vs Tennessee 02/19/22
	.286 (18-63) vs Southern 12/09/20
	.286 (16-56) vs Rice 11/05/19
	202 (14-49) ve Miccouri 01/12/22

FEWEST 3PT FG	1	vs Texas A&M 03/10/23
1211201 01 1 1 0	1	vs LSU 01/24/23
	1	vs 0le Miss 01/27/21 vs Southern 12/09/20
	2	9x - LAST: vs UNC Asheville 12/21/22
FEWEST 3 FGA	7 9	vs Mississippi State 02/15/20 vs Alcorn State 11/06/023
	9	vs LSU 01/24/23
	10 10	vs Texas A&M 03/10/23 vs Duke 03/26/22
LOWEST 3 PT%		(1-116) vs Ole Miss 01/27/21
		(1-13) vs Southern 12/09/20 (2-25) vs Rice 11/05/19
		(1-10) vs Texas A&M 03/10/23
	.111 (1 .111 (2	-9) vs LSU 01/24/23 2-18) vs San Diego State 11/23/22
	.118 (2-17) vs North Texas 11/12/19
		(2-16) vs Missouri 01/12/22 (2-16) vs Montana 11/16/19
FEWEST FT	3	vs Alabama 02/24/21
	3 4	vs Mississippi Valley 11/25/20 vs Old Dominion 11/13/23
	5 6	vs Elon 12/21/21
FEWEST FTA	3	5x LAST vs Ole Miss 01/21/23 vs Alabama 02/24/21
	5	vs Old Dominion 11/13/23 vs Mississippi Vallev 11/25/20
	6 9	vs Elon 12/21/21
LOWECT ETO/	9	vs 0klahoma 12/10/22
LOWEST FT%		(3-8) vs Alabama 02/24/21 (6-13) vs Ole Miss 01/21/23
		(7-15) vs Central Arkansas 12/01/21
		(8-17) vs Auburn 02/08/22 (6-12) at LSU 12/28/22
		(9-18) vs UNC Asheville 12/21/22
		(12-24) vs South Carolina 01/18/22 (6-12) vs LSU 02/27/21
FEWSOT BEDO	.500	(9-18) at Indiana 12/29/19
FEWEST REBS	19 21	vs Auburn 03/09/23 vs Charlotte 12/01/21
	22	vs Mercer 11/09/21
	23 23	at Missouri 01/18/23 vs Missouri 01/04/23
FEWEAT ASS DEDA	25	vs Florida 02/18/23
FEWEST OFF REBS	4	vs Charlotte 12/01/21 vs Mercer 11/09/21
	4	vs Mississippi State 02/15/20
	4 5	vs Vanderbilt 01/15/20 7x - LAST: vs New Mexico State 03/19/22
FEWEST DEF REB	S 14	13 vs Auburn 03/09/23
	16	vs Missouri 01/04/23 at Missouri 01/18/23
	17 17	vs Florida 02/18/23 vs Charlotte 12/01/21
		V3 CHAHOULE 12/01/21
	18	3x LAST - vs San Jose State 12/03.22
FEWEST ASSISTS	4	vs Louisville 11/21/22
FEWEST ASSISTS	_	
FEWEST ASSISTS	4 5 5 6	vs Louisville 11/21/22 at Baylor 01/28/.23 vs Southern 12/09/20 vs Georgia 02/21/23
FEWEST ASSISTS	4 5 5 6 6 6	vs Louisville 11/21/22 at Baylor 01/28/.23 vs Southern 12/09/20 vs Georgia 02/21/23 vs LSU 01/24/23 vs Florida 02/16/21
FEWEST ASSISTS	4 5 5 6 6 6 6	vs Louisville 11/21/22 at Baylor 01/28/23 vs Southern 12/09/20 vs Georgia 02/21/23 vs LSU 01/24/23 vs Florida 02/16/21 at 01e Miss 01/11/20
FEWEST STEALS	4 5 5 6 6 6	vs Louisville 11/21/22 at Baylor 01/28/.23 vs Southern 12/09/20 vs Georgia 02/21/23 vs LSU 01/24/23 vs Florida 02/16/21
	4 5 5 6 6 6 6 6 0	vs Louisville 11/21/22 at Baylor 01/28/23 vs Southern 12/09/20 vs Georgia 02/21/23 vs LSU 01/24/23 vs Florida 02/16/21 at Ole Miss 01/11/20 at Missouri 02/08/20 vs Vanderbilt 01/15/20 vs Vermont 03/19/22
	4 5 5 6 6 6 6 6 6	vs Louisville 11/21/22 at Baylor 01/28/23 vs Southern 12/09/20 vs Georgia 02/21/23 vs LSU 01/24/23 vs Florida 02/16/21 at 01e Miss 01/11/20 at Missouri 02/08/20 vs Vanderbilt 01/15/20
	4 5 6 6 6 6 6 7 1 1 1	vs Louisville 11/21/22 at Baylor 01/28/23 vs Southern 12/09/20 vs Georgia 02/21/23 vs LSU 01/24/23 vs Florida 02/16/21 at 01e Miss 01/11/20 at Missouri 02/08/20 vs Vanderbilt 01/15/20 vs Vermont 03/19/22 vs Cincinnati 11/23/21 at Kentucky 02/09/21 at LSU 01/08/20
	4 5 6 6 6 6 6 0 1 1	vs Louisville 11/21/22 at Baylor 01/28/23 vs Southern 12/09/20 vs Georgia 02/21/23 vs LSU 01/24/23 vs Florida 02/16/21 at 01e Miss 01/11/20 at Missouri 02/08/20 vs Vanderbilt 01/15/20 vs Vermont 03/19/22 vs Cincinnati 11/23/21 at Kentucky 02/09/21
FEWEST STEALS	4 5 5 6 6 6 6 6 6 6 7 1 1 1 1 2 0 0	vs Louisville 11/21/22 at Baylor 01/28/23 vs Southern 12/09/20 vs Georgia 02/21/23 vs LSU 01/24/23 vs Florida 02/16/21 at 01e Miss 01/11/20 at Missouri 02/08/20 vs Vanderbilt 01/15/20 vs Vermont 03/9/22 vs Cincinnati 11/23/21 at Kentucky 02/09/21 at LSU 01/08/20 3x: LAST vs Mississispip State 02/05/22 vs North Carolina 11/24/23 vs Stanford 11/22/23
FEWEST STEALS	4 5 5 6 6 6 6 6 6 6 1 1 1 1 2	vs Louisville 11/21/22 at Baylor 01/28/23 vs Southern 12/09/20 vs Georgia 02/21/23 vs LSU 01/24/23 vs Florida 02/16/21 at Ole Miss 01/11/20 at Missouri 02/08/20 vs Vanderbilt 01/15/20 vs Vermont 03/19/22 vs Cincinnati 11/23/21 at Kentucky 02/09/21 at LSU 01/08/20 3x: LAST vs Mississippi State 02/05/22 vs North Carolina 11/24/23
FEWEST STEALS	4 5 5 6 6 6 6 6 6 6 7 1 1 1 1 2 0 0 0 0 0 0 0 0 0 0	vs Louisville 11/21/22 at Baylor 01/28/23 vs Southern 12/09/20 vs Georgia 02/21/23 vs LSU 01/24/23 vs Florida 02/16/21 at Ole Miss 01/11/20 at Missouri 02/08/20 vs Vanderbilt 01/15/20 vs Vanderbilt 01/15/20 vs Vanderbilt 01/15/20 vs Vermont 03/19/22 vs Cincinnati 11/23/21 at LSU 01/08/20 3x: LAST vs Mississippi State 02/05/22 vs North Carolina 11/24/23 vs Gardner-Webb 11/10/23 vs Gardner-Webb 11/10/23 vs Fordham 11/1/122 vs Hofstra 12/18/21
FEWEST STEALS	4 5 5 6 6 6 6 6 6 6 6 6 0 1 1 1 1 2 0 0 0 0 0 0 0 0 0 0 0 0 0 0	vs Louisville 11/21/22 at Baylor 01/28/23 vs Southern 12/09/20 vs Georgia 02/21/23 vs LSU 01/24/23 vs Florida 02/16/21 at 01e Miss 01/11/20 at Missouri 02/08/20 vs Vanderbilt 01/15/20 vs Vanderbilt 01/15/20 vs Vermont 03/19/22 vs Vermont 03/19/22 vs Cincinnati 11/23/21 at Kentucky 02/09/21 at LSU 01/08/20 3x: LAST vs Mississippi State 02/05/22 vs North Carolina 11/24/23 vs Stanford 11/22/23 vs Gardner-Webb 11/10/23 vs Fordham 11/11/22 vs Hofstra 12/18/21 vs Georgia 01/09/21 Southern 12/09/20
FEWEST STEALS	4 5 5 6 6 6 6 6 6 7 1 1 1 1 2 0 0 0 0 0 0 0 0 0 0 0 0 0 0 0	vs Louisville 11/21/22 at Baylor 01/28/23 vs Southern 12/09/20 vs Georgia 02/21/23 vs LSU 01/24/23 vs Florida 02/16/21 at 0le Miss 01/11/20 at Missouri 02/08/20 vs Vanderbilt 01/15/20 vs Varmont 03/19/22 vs Cincinnati 11/23/21 at Kentucky 02/09/21 at LSU 01/08/20 3x: LAST vs Mississippi State 02/05/22 vs North Carolina 11/24/23 vs Gardner-Webb 11/10/23 vs Fordham 11/11/22 vs Hofstra 12/18/21 vs Georgia 01/09/21 Southern 12/09/20 vs North Texas 11/12/19
FEWEST STEALS FEWEST BLKS	4 5 5 6 6 6 6 6 6 6 7 1 1 1 1 2 0 0 0 0 0 0 0 0 0 0 0 0 0 0 0	vs Louisville 11/21/22 at Baylor 01/28/23 vs Southern 12/09/20 vs Georgia 02/21/23 vs LSU 01/24/23 vs Florida 02/16/21 at 01e Miss 01/11/20 at Missouri 02/08/20 vs Vanderbilt 01/15/20 vs Varmont 03/19/22 vs Vermont 03/19/22 vs Vermont 03/19/22 vs Vermont 03/19/21 at LSU 01/08/20 3x: LAST vs Mississispip State 02/05/22 vs North Carolina 11/24/23 vs Stanford 11/22/23 vs Gardner-Webb 11/10/23 vs Fordham 11/11/22 vs Hofstra 12/18/21 vs Georgia 01/09/21 Southern 12/09/20 vs North Texas 11/12/19 vs Austin Peay 12/03/19 17x LAST: vs UNCG 11/17/23
FEWEST STEALS	4 5 5 6 6 6 6 6 6 6 7 1 1 1 1 2 0 0 0 0 0 0 0 0 0 0 0 0 0 0 0	vs Louisville 11/21/22 at Baylor 01/28/23 vs Southern 12/09/20 vs Georgia 02/21/23 vs LSU 01/24/23 vs Florida 02/16/21 at 01e Miss 01/11/20 at Missouri 02/08/20 vs Vanderbilt 01/15/20 vs Vanderbilt 01/15/20 vs Vermont 03/19/22 vs Vermont 03/19/22 vs Vermont 03/19/22 vs Vermont 03/19/22 vs Vanderbilt 01/15/20 vs Vermont 03/19/22 vs Cincinnati 11/23/21 at Kentucky 02/09/21 at LSU 01/08/20 vs North Carolina 11/24/23 vs Stanford 11/22/23 vs Gardner-Webb 11/10/23 vs Fordham 11/11/22 vs Hofstra 12/18/21 vs Georgia 01/09/21 Southern 12/09/20 vs North Texas 11/12/19 vs Austin Peay 12/03/19 17x LAST: vs UNCG 11/17/23 at Tennessee 01/06/21
FEWEST STEALS FEWEST BLKS	4 5 5 6 6 6 6 6 0 1 1 1 1 2 0 0 0 0 0 0 0 0 0 0 0 0 0 0	vs Louisville 11/21/22 at Baylor 01/28/23 vs Southern 12/09/20 vs Georgia 02/21/23 vs LSU 01/24/23 vs Florida 02/16/21 at Ole Miss 01/11/20 at Missouri 02/08/20 vs Vermont 03/15/20 vs Vermont 03/15/20 vs Vermont 03/19/22 vs Cincinnati 11/23/21 at Kentucky 02/09/21 at LSU 01/08/20 33: LAST vs Mississispipi State 02/05/22 vs North Carolina 11/24/23 vs Gardner-Webb 11/10/23 vs Fordham 11/11/22 vs Hofstra 12/18/21 vs Georgia 01/09/21 Southern 12/09/20 vs North Teass 11/12/19 vs Austin Peay 12/03/19 17x LAST: vs UNCG 11/17/23 at Tennessee 01/06/21 vs Vermont 03/19/22 vs Lipscomb 12/05/20
FEWEST STEALS FEWEST BLKS	4 5 5 6 6 6 6 6 6 6 6 0 0 1 1 1 1 2 0 0 0 0 0 0 0 0 0 0 0 0 0	vs Louisville 11/21/22 at Baylor 01/28/23 vs Southern 12/09/20 vs Georgia 02/21/23 vs LSU 01/24/23 vs Florida 02/16/21 at 01e Miss 01/11/20 at Missouri 02/08/20 vs Vermont 03/19/22 vs Vermont 03/19/23 vs Cardner-Webb 11/24/23 vs Stanford 11/22/23 vs Gardner-Webb 11/10/23 vs Fordham 11/11/22 vs Hofstra 12/18/21 vs Georgia 01/09/21 Southern 12/09/20 vs North Texas 11/12/19 vs Austin Peay 12/03/19 17x LAST: vs UNCG 11/17/23 at Tennessee 01/06/21 vs Vermont 03/19/22 vs Lipscomb 12/05/20 at Baylor 01/28/23
FEWEST BLKS FEWEST TO	4 5 5 6 6 6 6 6 6 6 6 6 0 1 1 1 1 2 0 0 0 0 0 0 0 0 0 0 0 0 0 0	vs Louisville 11/21/22 at Baylor 01/28/23 vs Southern 12/09/20 vs Georgia 02/21/23 vs LSU 01/24/23 vs Florida 02/16/21 at Ole Miss 01/11/20 at Missouri 02/08/20 vs Vanderbilt 01/15/20 vs Vanderbilt 01/15/20 vs Varmont 03/19/22 vs Vermont 03/19/22 vs Vermont 03/19/22 vs Morth Carolina 11/24/23 vs Sanford 11/22/23 vs Gardner-Webb 11/10/23 vs Fordham 11/12/2 vs Hofstra 12/18/21 vs Georgia 01/09/21 Southern 12/09/20 vs North Texas 11/12/19 vs Austin Peay 12/03/19 17x LAST: vs UNCG 11/17/23 at Tennessee 01/06/21 vs Vermont 03/19/22 vs Lipscomb 12/05/20 at Baylor 01/28/23 at Auburn 01/07/23 vs LSU 02/27/21
FEWEST STEALS FEWEST BLKS	4 5 5 6 6 6 6 6 6 6 6 7 8 8 8 8	vs Louisville 11/21/22 at Baylor 01/28/23 vs Southern 12/09/20 vs Georgia 02/21/23 vs LSU 01/24/23 vs Florida 02/16/21 at 01e Miss 01/11/20 at Missouri 02/08/20 vs Vanderbilt 01/15/20 vs Vermont 03/19/22 vs Cincinnati 11/23/21 at Kentucky 02/09/21 at LSU 01/08/20 3x: LAST vs Mississispipi State 02/05/22 vs North Carolina 11/24/23 vs Sanford 11/22/23 vs Gardner-Webb 11/10/23 vs Fordham 11/11/22 vs Hofstra 12/18/21 vs Georgia 01/09/21 Southern 12/09/20 vs North Texas 11/12/19 vs Austin Peay 12/03/19 17x LAST: vs UNCG 11/17/23 at Tennessee 01/06/21 vs LSU 02/27/21 at Tennessee 01/06/21
FEWEST BLKS FEWEST TO	4 5 5 6 6 6 6 6 6 6 6 6 0 1 1 1 1 2 0 0 0 0 0 0 0 0 0 0 0 0 0 0	vs Louisville 11/21/22 at Baylor 01/28/23 vs Southern 12/09/20 vs Georgia 02/21/23 vs LSU 01/24/23 vs Florida 02/16/21 at Ole Miss 01/11/20 at Missouri 02/08/20 vs Vanderbilt 01/15/20 vs Vanderbilt 01/15/20 vs Varmont 03/19/22 vs Vermont 03/19/22 vs Vermont 03/19/22 vs Morth Carolina 11/24/23 vs Sanford 11/22/23 vs Gardner-Webb 11/10/23 vs Fordham 11/12/2 vs Hofstra 12/18/21 vs Georgia 01/09/21 Southern 12/09/20 vs North Texas 11/12/19 vs Austin Peay 12/03/19 17x LAST: vs UNCG 11/17/23 at Tennessee 01/06/21 vs Vermont 03/19/22 vs Lipscomb 12/05/20 at Baylor 01/28/23 at Auburn 01/07/23 vs LSU 02/27/21



MUSSELMAN MILESTONE COLLEGIATE WINS

OVERALL

1	11/13/15	vs Coastal Carolina (Honolulu, Hawaii)	73-56
100	01/24/19	Colorado State (Reno, Nev.)	100-60
200	02/07/23	at Kentucky (Lexington, Ky.)	88-73

AT ARKANSAS

1	11/05/19	Rice (Fayetteville, Ark.)	91-43
50	11/23/21	vs Cincinnati (Kansas City, Mo.)	73-67
100	11/29/23	vs #7 Duke (Fayetteville, Ark.)	80-75

MUSSELMAN PLAYERS OF NOTE CODY MARTIN

• Charlotte Hornets (Free Agent) • 2019-pres.

2x All-Mountain West (2018 and 2019)

CALEB MARTIN

NEVADA

NEVADA

- · Hornets (2019 2nd Rd / 36th pick) · Heat 2021-pres.
- 2x First Team All-America (2018 and 2019)

JORDAN CAROLINE

NEVADA

NEVADA

ARKANSAS

• 3x First Team All-Mountain West (2018 and 2019)

CAM OLIVER

NEVADA

- Led Australian NBL in rebounding in 2020
- **JALEN HARRIS**

Rockets (2021 Free Agent)

• Toronto Raptors (2nd Rd / 59th pick) • 2020

ISAIAH JOE

• 76ers (2nd Rd • 49th pick) 2020-22: Thunder 2022-pres. **MASON JONES** ARKANSAS

· Rockets, 76ers & Lakers (2021 Free Agent)

· 2020 All-American & 2020 SEC Player of the Year ARKANSAS

MOSES MOODY

• Golden State Warriors (1st Rd •14th pick) • 2021

· 1st "one-and-done" in Arkansas history

• 2021 All-American & 2021 SEC Freshman of the Year

JD NOTAE

• 2021 6th Man of the Year • Bleacher Report's National & SEC

· 2022 All-American and consensus 1st team All-SEC

STANLEY UMUDE

ARKANSAS

ARKANSAS

ARKANSAS

ARKANSAS

ARKANSAS

Away:

Neutral:

• Detroit Pistons (2023 free agent)

JAYLIN WILLIAMS

• OKC Thunder (2nd Rd • 34th pick)

• 1st team All-SEC / Defensive All-SEC

ANTHONY BLACK

• Orlando Magic (1st Rd • 6th pick)

· 2nd team All-SEC / SEC All-Freshman Team

NICK SMITH JR.

ARKANSAS · Charlotte Hornets (1st Rd · 27th pick)

JORDAN WALSH

• Boston Celtics (2nd Rd • 38th pick) **RICKY COUNCIL IV**

· Philadelphia 76ers (free agent)

2nd team All-SEC

IN HIS FIRST EIGHT YEARS AS A **COLLEGIATE HEAD COACH**

- » Twice led the NCAA in FT Made (2016 & 2022)
- Led the NCAA in FT Attempts (2022)
- Led the NCAA in 3-pt FG Pct Defense (2020)
- Ranked 1st (4x) or 2nd (3x) seven times in the league in FT Made
- Ranked 1st (5x) or 2nd (2x) seven times in the league in FT Attempts
- 8x Ranked among NCAA top 25 in FT Atts AND 7x in FT Made 4x - Led the league in Scoring Margin
- (2017, '18, '19, '21)
- 4x Led the league in Fewest Turnovers (2017, '18, '19, '20)
- 3x Led the league in Overall W-L Percentage (2017, '18, '19) 3x - Led the league in Assist-To-TO Ratio
- (2017, '18, '19) » 3x - In NCAA top 20 in 3PTFG% Defense (2017, '18, '20)

OTHER TEAM HIGHLIGHTS

- 2nd in the NCAA in Assist-To-TO Ratio (2018)
- 2nd in the NCAA in Total Rebounds (2016)
- 2nd in the NCAA in Free Throws Made (2021)
- 3rd in the NCAA in Total Blocked Shots (2016)
- » 4th in the NCAA in Rebound Margin (2016)
- » 4th in the NCAA in Fewest TO Per Gm (2018)

PLAYER HIGHLIGHTS

- No Players in the NBA in 8 yrs as college coach
 Ax Players led his league in 3-PT FG Made
- 3x Player led his league in points scored
- 4 All-Americans
 - (Caleb Martin 2x, Mason Jones. Moses Moody, JD Notae)
- » 21 All-Conference Honors

Scoring Below 50 Points:

At Arkansas

- 7 All-Defensive Team Honors
- » 3 Conference Newcomers of the Year
- 3 Conference 6th Man Award
- » 2 Conference Players of the Year
- » 2 Conference Freshman of the Year
- » 1 Conference Defensive Player of the Year

BEST WINNING PERCENTAGE

active NCAA Division I head coaches (min 5 yrs • Division I wins - Sat - Dec 2)

1	Mark Few, Gonzaga	694-135	.836	25 yrs
2	Brian Dutcher, San Diego St.	158-48	.767	7 yrs
3	Bill Self, Kansas	779-238	.766	31 yrs
4	John Calipari, Kentucky	796-253	.759	32 yrs
5	Chris Jans, Mississippi State	170-58	.746	8 yrs
6	ERIC MUSSELMAN, ARKANSAS	210-79	.727	9 yrs
7	Thad Matta, Butler	459-174	.725	19 yrs
8	Darian DeVries, Drake	129-49	.725	6 yrs
9	Tony Bennett, Virginia	417-159	.724	18 yrs
10	Bruce Pearle, Auburn	640-257	.713	29 yrs



MUSSELMAN RECORD • POINTS ALLOWED

Opponent Sco	res Below 50 Points:	12-0
- At Arkansas	10-0	10-0
Home:	10-0	9-0 at Arkansas
	1-0	
Neutral:	1-0	1-0 at Arkansas
Opponent Sco	res 50-59 Points:	40-1
- At Arkansas	•••••	22-0
Home:	28-1	17-0 at Arkansas
	9-0	
Neutral:	3-0	2-0 at Arkansas
Opponent Sco	res 60-69 Points:	77-11
- At Arkansas		33-5
Home:	47-0	22-0 at Arkansas
Away:	13-6	2-4 at Arkansas
	17-5	
Opponent Sco	res 70-79 Points:	61-27
- At Arkansas	•••••	29-17
Home:	31-8	14-7 at Arkansas
Away:	17-15	7-8 at Arkansas
Neutral:	13-4	8-2 at Arkansas
Opponent Sco	res 80-89 Points:	18-27
- At Arkansas		5-1/
Home:	7-5	2-3 at Arkansas
Away:	8-14	3-7 at Arkansas
Neutral:	3-8	0-7 at Arkansas
Opponent Sco	res 90-99 Points:	2-8
- At Arkansas	2-2	1-5
Home:	2-2	1-0 at Arkansas
Away:	0-4	0-4 at Arkansas
Neutral:	0-2	0-1 at Arkansas
Opponent Sco	res 100 or More Point	s: 1-2
 At Arkansas 		0-0
	0-0	
	1-2	
Neutral:	0-0	0-0 at Arkansas

MUSSELMAN RECORD • POINTS SCORED

0-0

.1-0 at Arkansas

0-0 at Arkansas

Home:	0-0	0-0 at Arkansas
Away:	0-0	0-0 at Arkansas
		0-0 at Arkansas
Scoring 50-	59 Points:	1-13
	s :	1-5
Home:	0-1	0-0 at Arkansas
Away:	0-10	0-5 at Arkansas
Neuṫral:	1-2	1-0 at Arkansas
Scoring 60-	69 Points:	24-25
	s	16-14
Home:	14-6	11-4 at Arkansas
		4-5 at Arkansas
Neutral:	4-8	1-5 at Arkansas
Scoring 70-	79 Points:	75-28
	S	37-17
Home:	41-7	22-5 at Arkansas
		3-8 at Arkansas
Neuṫral:	19-7	15-4 at Arkansas
Scoring 80-	89 Points:	70-8
- At Arkansas	S	28-6
Home:	42-0	19-0 at Arkansas
Away:	17-5	5-4 at Arkansas
		4-2 at Arkansas
Scoring 90-	99 Points:	28-1
- At Arkansas	5	13-0
Home:	18-0	10-0 at Arkansas
Away:	9-1	3-0 at Arkansas
		0-0 at Arkansas
Scoring 100	or More Points:	11-1
	5	3-0
Home:	7-0	2-0 at Arkansas



@khalifmalikbattle

@khalifbattle24

Including 2023-24, has TWO years of collegiate eligibility Graduated from Temple (Summer '23) - Adult & Organizational Development
Pursuing a second undergraduate degree from Arkansas in Food, Health & Nutrition
Born on June 24, 2000, in Hillside, N.J. • Son of Gary & Daniella Battle • Brother: Tyus played at Syracuse. Sister: GiGi

• In 2022-23, Battle averaged a team-best 17.9 points in 27 games, including 13 games with 20-plus points, and ranked 10th in the NCAA in free throw percentage ... In his collegiate career, Battle has played in 69 games (19 starts) and scored 871 points, averaging 12.6 points and 3.2 rebounds. He has shot 40.6% from the field, 35.4% from 3-point and 84.1% from the free throw line.

DOORFF-DO	NRFF2 (3)
SOPHOMORE (at Temple)	(
01/26/21 • TIII SA	22 nts 11

<u>(3)</u> l reb 32 pts 10 reb 18 pts 10 reb 02/21/21 • SOUTH FLORIDA 03/11/21 • vs South Florida

IN THE RANKINGS		SEC	NCAA
FT Made	50	1st	7th
FT Att	62	1st	7th
3's Made	16	7th	117th
FT%	.806	13th	247th
Scoring	15.8	13th	226th

· Has led the team in scoring 4x ... In ALL FOOUR GAMES, he has scored 21 points, made 5 FG, made 3 3's and made 8 FT

2023-24 HIGHLIGHTS

- ALCORN: Led the team in scoring with 21 points (5-of-9 FG 3-of-6 3PT 8-of-9 FT) and tied for the team lead at +23.
- **GWU:** Once again, led the team in scoring with 21 points (5-of-9 FG 3-of-4 3PT 8-of-10 FT).
- MEMPHIS: Led the team with 21 points, making 3-of-4 3-pointers and going 8-of-11 at the line.
- DUKE: Led the team with 21 points and added five rebounds and five assists ... Scored 15 of his 21 in the second half including 13 during a 16-3 run to put the Hogs up 14.

					iIA	.IF B	AIII	4-7	<u> 2023</u>	724	GA	ME S	1/:\	<u> 15</u>										
Opponent	Date	GS	Min	FG	FGA	Pct	3FG	3A	Pct	FT	FTA	Pct	0	D	Tot	Avg	PF	FO	A	T0	Blk	StI	Pts	Avg
ALCORN	11/06/23		19	5	9	.556	3	6	.500	8	9	.889	1	2	3	3.0	3	0	2	3	0	0	21	21.0
GARDNER-WEBB	11/10/23		25	5	9	.556	3	4	.750	8	10	.800	0	4	4	3.5	1	0	1	0	0	0	21	21.0
OLD DOMINION	11/13/23		20	3	6	.500	2	3	.667	5	6	.833	0	2	2	3.0	2	0	1	1	0	0	13	18.3
UNC GREENSBORO	11/17/23		34	2	10	.200	1	6	.167	6	8	.750	0	6	6	3.8	3	0	2	2	0	0	11	16.5
vs Stanford	11/22/23		31	2	11	.182	1	4	.250	4	4	1.000	0	1	1	3.2	5	1	0	1	0	1	9	15.0
vs Memphis	11/23/23		30	5	8	.625	3	4	.750	8	11	.727	0	2	2	3.0	5	1	0	4	0	1	21	16.0
vs North Carolina	11/24/23		18	3	7	.429	0	3	.000	3	3	1.000	0	4	4	3.1	4	0	1	1	0	0	9	15.0
DUKE	11/29/23		31	5	13	.385	3	8	.375	8	11	.727	0	5	5	3.4	4	0	5	2	0	0	21	15.8
Totals		0	208	30	73	.411	16	38	.421	50	62	.806	1	26	27	3.4	27	2	12	14	0	2	126	15.8



BATTLE'S PERSONAL BEST

٠,٠	_
POINT	S
0	21

Season: 21 (4x) LAST vs Duke (11/29/23)
Career: 32 vs South Florida (02/21/21)

FG MADE

Season: 5 (4x) LAST vs Duke (11/29/23)

Career: 10 (2x) LAST vs Richmond (11/22/22)

FG ATTEMPTED

vs Duke (11/29/23) Season: 13 vs South Florida (02/21/21) Career: 22

3-POINT FG MADE

Season: 3 (4x) LAST vs Duke (11/29/23)

Career: 6 vs Richmond (11/22/22)

3-PT FG ATTEMPTS

vs Duke (11/29/23) at Tulsa (01/10/23) Career: 14

FT MADE

Season: 8 (4x) vs Duke (11/29/23) Career: 10 vs South Florida (02/21/21)

FT ATTEMPTED

Season: 11 (2x) LAST vs Duke (11/29/23)
Career: 12 vs South Florida (02/21/21)

REBOUNDS

Season: 6
Career: 11 vs UNC Greensboro (11/17/23) vs Tulsa (01/26/21)

ASSISTS

Season: vs Duke (11/29/23) vs UMES (12/20/22) Career: 6

STEALS

Season: 1 (2x) LAST vs Memphis (11/23/23)

Career: 4 (2x) LAST vs UMES (12/20/22)

BLOCKED SHOTS

Season: -- Career: 2 vs South Florida (03/11/21)

MINUTES

Season: 33:18 vs UNC Greensboro (11/17/23) Career: 40:00 (3x) LAST vs Ole Miss (12/17/22)

								Ai	ALIF	BALL	LE CA	KEEK	SIAIL	<u> 51168</u>											
Year	GP	GS	Min	Avg	FG	FGA	Pct	3FG	3FGA	Pct	FT	FTA	Pct	Off	Def	Tot	Avg	PF	F0	Ast	TO	Blk	Stl	Pts	Avg
2019-20 (Butler)	24	0	262	10.9	25	75	.333	13	43	.302	9	14	.643	0	25	25	1.0	32	0	13	18	0	10	72	3.0
2020-21 (Temple)	11	4	346	31.5	51	146	.349	23	73	.315	40	50	.800	8	62	70	6.4	34	0	26	30	2	4	165	15.0
2021-22 (Temple)	* 7	7	223	31.9	50	93	.538	21	43	.488	29	36	.806	3	24	27	3.9	16	0	7	15	0	3	150	21.4
2022-23 (Temple	27	8	869	32.2	155	378	.410	77	220	.350	97	108	.898	8	88	96	3.6	53	0	49	62	3	26	484	17.9
2023-24 (ARK)	8	0	208	26.0	30	73	.411	16	38	.421	50	62	.806	1	26	27	3.4	27	2	12	14	0	2	126	15.8
TOTAL	77	19	1908	24.8	311	765	.407	150	417	.360	225	270	.833	20	225	245	3.2	162	2	107	169	5	45	997	12.9



F • 6-10 • 220 • R-So. (3) || Springfield, Mo. (Kickapoo HS / Missouri)

FORT RIO/21912

Pronounced: Trev-In "Brazil"



Including 2023-24, has THREE years of collegiate eligibility
Major: Communications
Born on Jan. 7, 2003, in Springfield, Mo. * The son of Phillip Brazile and Melissa Baldwin

© athetrevonbrazile

Siblings: Phillip Brazile II; Brittany Brazile; Reece Winn; Tamia Brazile; Mariah Fuller; Prince Fuller

- •1 of 50 on the Jersey Mike's Naismith Player of the Year Trophy Watch List
- •1 of 20 on the Karl Malone Power Forward of the Year Watch List
- 2023-24 First Team Preseason All-SEC by media and coaches
- Only played nine games in 2022-23 before suffering a season-ending knee injury

IN THE RANKINGS		SEC	NCAA
Double-Doubles	3	2nd	25th
Rebounds	66	2nd	48th
Blocked Shots	15	3rd	35th
Blocks/gm	1.88	3rd	47th
Rebounds/gm	8.2	5th	91st
Def Rebs/gm	5.62	5th	109th
Off Rebs/gm	2.62	6th	127th
Blocks/gm	1.66	5th	59th
FT%	818	10th	231st

2023-24 HIGHLIGHTS

3PT)



KARL MALONE AWARD

DOUBLE-DOUBLES (5)

SOPHOMORE (at ARK)		(2)
11/07/22 • NORTH DAKOTA STATE	21 pts	12 reb
11/16/22 • SOUTH DAKOTA STATE	13 pts	10 reb

R-SOPHOMORE (at ARK)		(3)
11/22/23 • vs Stanford	# 14 pts	17 reb
11/23/23 • vs Memphis	# 13 pts	10 reb
11/29/23 • DUKE	19 pts	11 reb
# - hack-to-hack games		

STANFORD: Had a career-high 17 rebounds (career-high eight offensive) and recorded his
third career double-double, adding a season-high 14 points ... Made a 3-pointer to start second OT ... Was 6-of-6 at the free throw line ... Played a career-high 45:52.

• GWU: Had 5 blocked shots, led the team in rebounds (7) and scored 10 points (4-of-4 FG, 1-of-1

• ODU: Blocked four shots and scored 11 points - 10 in the second half as he hit 2-of-4 from deep

- **MEMPHIS:** For the second consecutive game, **recorded a double-double** with 13 points and 10 rebounds (seven offensive).
- DUKE: For the third time in four games, had a double-double with 19 points and 11 rebounds ... Was 6-of-9 FG, making a career-high four 3-pointers ... All 11 rebounds were on the defensive end ... Added two blocked shots ... Hit a key 3-pointer with 2:16 left to put the Hogs up 12.

				TE	EV)N B	RAZ	143	202	3-24	G	AME	ST	ΠS										
Opponent	Date	GS	Min	FG	FGA	Pct	3FG	3A	Pct	FT	FTA	Pct	0	D	Tot	Avg	PF	FO	A	T0	Blk	Stl	Pts	Avg
ALCORN	11/06/23	*	22	4	5	.800	1	2	.500	4	4	1.000	1	5	6	6.0	0	0	0	1	0	1	13	13.0
GARDNER-WEBB	11/10/23	*	23	4	4	1.000	1	- 1	1.000	- 1	2	.500	1	6	7	6.5	4	0	0	3	5	0	10	11.5
OLD DOMINION	11/13/23	*	30	3	7	.429	2	4	.500	3	6	.500	2	2	4	5.7	3	0	2	2	4	1	11	11.3
UNC GREENSBORO	11/17/23	*	29	3	6	.500	1	4	.250	2	2	1.000	2	7	9	6.5	3	0	0	2	2	1	9	10.8
vs Stanford	11/22/23	*	45	3	12	.250	2	5	.400	6	6	1.000	8	9	17	8.6	2	0	2	2	0	2	14	11.4
vs Memphis	11/23/23	*	39	5	10	.500	1	3	.333	2	2	1.000	7	3	10	8.8	4	0	1	3	0	2	13	11.7
vs North Carolina	11/24/23	*	21	0	4	.000	0	- 1	.000	0	0	.000	0	2	2	7.9	3	0	1	3	2	0	0	10.0
DUKE	11/29/23	*	37	6	9	.667	4	7	.571	3	6	.500	0	11	11	8.3	3	0	0	2	2	0	19	11.1
Totals		8	246	28	57	.491	12	27	.444	21	28	.750	21	45	66	8.3	22	0	6	18	15	7	89	11.1



PDAZILE'S DEDSONAL DESTS

BR	AZIL	E'S PERSONAL BESTS
POINT	S	
Season:	19	vs Duke (11/29/23)
Career:	23	vs San Jose State (12/03/22)
SEC:	11	at LSU (02/26/22)
FG MA	DE	
Season:	6	vs Duke (11/29/23)
Career:	8	vs San Jose State (12/03/22)
SEC:	5	at LSU (02/26/22)
FG AT	TEMP	TED
Season:	12	vs Stanford (11/22/23)

Season:	12	vs Stanfor
Career:	14 (2x)	LAST vs S

3-PT FG ATTEMPTS

Career:	14 (2x)	LAST vs San Diego St (11/23/22)
SEC:	9	at LSU (02/26/22)
3-DO	NT FA	MARE

Season: 4 vs Duke (11/29/23) Career: 4 vs Duke (11/29/23) SEC: 1 (7x) vs Georgia (03/05/22)

 Season:
 7
 vs Duke (11/29/23)

 Career:
 8
 vs San Diego State (11/23/22)

 SEC:
 2
 at Georgia (02/02/22)

FT MADE

 Season:
 6
 vs Stanford (11/22/23)

 Career:
 6 (2x)
 LAST vs Stanford (11/22/23)

 SEC:
 3
 vs Tennessee (02/22/22)

FT ATTEMPTED Season: 6 (2x) LAST vs Stanford (11/22/23)

SEC:	8 (2x)	LAST vs San Jose St (12/03/22)
Career:	7	vs Ole Miss (03/09/22)
REBO	UNDS	

vs Stanford (11/22/23)

vs Alabama (01/08/22)

Season: 17 Career: 17

Career:	17	vs Stanford (11/22/23)
SEC:	10	vs Georgia (03/05/22)
ASSIS	TS	
Season:	2 (2x)	LAST vs Stanford (11/22/23)

Season: 2 (2x) Career: 3

 SEC:
 3
 vs Alabama (01/08/22)

 STEALS
 Season:
 2 (2x)
 LAST vs Memphis (11/23/23)

 Career:
 2 (6x)
 LAST vs Stanford (11/22/23)

SEC: 2 vs Texas A&M (01/15/22) BLOCKED SHOTS

 Season:
 5
 vs Gardner-Webb (11/10/23)

 Career:
 6
 vs Illinois (12/22/21)

 SEC:
 4 (2x)
 vs Georgia (03/05/22)

MINUTES

 Season:
 45:52
 vs Stanford (11/22/23)

 Career:
 45:52
 vs Stanford (11/22/23)

 SEC:
 28:23
 at LSU (02/26/22)

								TRE	VON	BRAZ	LE CA	REER	R STAT	ISTIC	S										
Year	GP	GS	Min	Avg	FG	FGA	Pct	3FG	3FGA	Pct	FT	FTA	Pct	0ff	Def	Tot	Avg	PF	F0	Ast	TO	Blk	StI	Pts	Avg
2021-22 (MIZZO	U) 24	22	507	21.1	57	105	.543	10	31	.323	27	46	.587	28	92	120	5.0	30	0	18	27	46	10	151	6.3
2022-23 (ARK)	* 9	0	243	27.0	37	77	.481	11	29	.379	21	31	.677	9	45	54	6.0	23	1	9	20	11	9	106	11.8
2023-24 (ARK)	8	8	246	30.8	28	57	.491	12	27	.444	21	28	.750	21	45	66	8.3	22	0	6	18	15	7	89	11.1
TOTAL	41	30	996	24.3	122	239	.510	33	87	.379	69	105	.657	58	182	240	5.9	75	- 1	33	65	72	17	346	8.4



@elellis3

G • 6-3 • 180 • Grad. Sr. (1) • Durham, N.C. (Quality Education Acad. / Louisville)



The 2023-24 season is his final year of eligibility • Graduated from Louisville (Spring '23) - Sport Management Pursuing a second undergraduate degree from Arkansas in Arts & Sciences Born on Dec. 18, 1999, in Durham, N.C. • Son of Elbert Ellis, Jr. and Tasha McArthur Dad (Elbert) was a six-time All-American track athlete at Pitt. Brothers: Deon McArthur, Mannie Ellis & Jeremiah Ellis

· Scored 843 points in two seasons at Louisville, including 565 last season ... Played two seasons at Tallahassee CC, two at Louisville.

DOUBLE-DOUBLES (1)

SENIOR (at UofL) (1) 12/14/22 • WESTERN KENTUCKY 30 pts 10 ast

- 2022-23 All-ACC Honorable Mention ... 2021-22 Runner-up for Sixth Man of the Year. Two-time JuCo All-American
- Ranks 8th in the SEC in assist/turnover ratio (2.18) and 9th in assists (24)

- GWU: Grabbed a career-high six rebounds and scored 13 points.
- ODU: Led Arkansas with 17 points, scoring 15 in the second half on 6-of-8 shooting ... Finished with eight assists and ZERO turnovers.
- UNCG: Scored 19 points, all in the second half, going 7-of-8 at the line.
- MEMPHIS: Led the team with three assists
- DUKE: Led the team with six assists and had zero turnovers ... Played all 20 minutes of the seocnd half and scored all nine of his points in the perios with four of his assists.

Opponent	Date	GS	Min	FG	FGA	Pct	3FG	3A	Pct	FT	FTA	Pct	0	D	Tot	Avg	PF	F0	A	T0	Blk	StI	Pts	Avg
ALCORN	11/06/23	*	24	3	6	.500	1	4	.250	1	2	.500	0	0	0	0.0	2	0	4	3	0	1	8	8.0
GARDNER-WEBB	11/10/23	*	33	5	11	.455	1	3	.333	2	2	1.000	0	6	6	3.0	2	0	3	- 1	0	1	13	10.5
OLD DOMINION	11/13/23	*	34	7	11	.636	1	2	.500	2	4	.500	0	3	3	3.0	0	0	8	0	0	1	17	12.7
UNC GREENSBORO	11/17/23	*	30	5	10	.500	2	5	.400	7	8	.875	2	2	4	3.3	4	0	0	4	0	0	19	14.3
vs Stanford	11/22/23		6	0	4	.000	0	- 1	.000	0	0	.000	0	0	0	2.6	1	0	0	- 1	0	0	0	11.4
vs Memphis	11/23/23		13	0	3	.000	0	2	.000	0	0	.000	0	1	1	2.3	0	0	3	2	0	0	0	9.5
vs North Carolina	11/24/23		17	0	3	.000	0	1	.000	0	0	.000	0	2	2	2.3	0	0	0	0	1	0	0	8.1
DUKE	11/29/23	*	31	3	9	.333	0	2	.000	3	4	.750	0	3	3	2.4	1	0	6	0	1	0	9	8.3
Totals		5	188	23	57	.404	5	20	.250	15	20	.750	2	17	19	2.4	10	0	24	11	2	3	66	8.3

EL ELLIS 2023-24 GAME STATS



 ICI D	FDC	DNAL	DECTE

	_	_	_	L
POIN	T	S		Ī
· • • • • • • • • • • • • • • • • • • •	•	٦,		
season	:	15	,	

vs UNC Greensboro (11/17/23) at Miami (FL) (02/11/23) Career: 33

FG MADE

Season: 7 vs Old Dominion (11/13/23)

Career: 12 (2x) LAST at Miami (FL) (02/11/23)

FG ATTEMPTED

Season: 11 (2x) LAST vs Old Dominion (11/13/23)

Career: 20 (2x) LAST at Miami (FL) (02/11/23)

3-POINT FG MADE

vs UNC Greensboro (11/17/23) vs North Carolina (02/01/22) Career: 5

3-PT FG ATTEMPTS

Season: 5 vs UNC Greensboro (11/17/23)

Career: 11 (3x) LAST vs Appa State (11/15/22)

FT MADE

vs UNC Greensboro (11/17/23) at NC State (12/22/22) Season: Career: 10 SEC:

FT ATTEMPTED

vs UNC Greensboro (11/17/23)

LAST at NC State (12/22/22) Season: 8
Career: 11 (2x)

REBOUNDS

 Season:
 6
 vs Gardner-Webb (11/10/23)

 Career:
 6 (3x)
 LAST vs Gardner-Webb (11/06/23)

 SEC:

ASSISTS Season:

vs Old Dominion (11/13/23) vs Western Kentucky (12/14/22) Career: 10

STEALS

LAST vs Old Dominion (11/13/23) at Kentucky (12/31/22) Season: 1(3x)
Career: 4

BLOCKED SHOTS Season: 1 vs Duke (11/29/23)
Career: 1 (3x) LAST at Duke (11/29/23)

MINUTES

Season: 33:50 vs Old Dominion (11/13/23)

Career: 40:00 (4x) LAST at Clemson (01/11/23)

							EL.	ELLIS	CAR	EER N	CAA I	DIVIS	ON I S	17.11	STICS	5									
Year	GP	GS	Min	Avg	FG	FGA	Pct	3FG	3FGA	Pct	FT	FTA	Pct	0ff	Def	Tot	Avg	PF	FO	Ast	TO	Blk	Stl	Pts	Avg
2021-22 (UofL)	32	9	656	20.5	96	242	.397	41	114	.360	45	65	.692	6	55	61	1.9	47	0	51	45	0	12	278	8.7
2022-23 (UofL)	32	32	1150	35.9	189	461	.410	59	185	.319	128	158	.810	10	74	84	2.6	52	0	140	120	2	31	565	17.7
2023-24 (ARK)	8	5	188	23.5	23	57	.404	5	20	.250	15	20	.750	2	17	19	2.4	10	0	24	11	2	3	66	8.3
TOTAL	72	46	1994	27.7	308	760	.405	105	319	.329	188	243	.774	18	146	164	2.3	109	0	215	176	4	46	909	12.6

G • 6-4 • 185 • Sr. (2) || Jacksonville, Ark. (Jacksonville, HS)



@MrDevoBuckets

@devofor3

- 2023-24 2nd Team All-SEC by media and coaches
- 2023 SEC All-Defensive Team selection ... 3x SEC Academic Honor Roll ... Department's Honor Roll (3.0-3.49 GPA)
- The only Razorback play in Arkansas' Back-to-Back-to-Back SWEET 16 runs.
- Just the ninth Razorback to reach 900+ points, 400+ rebounds, 200+ assists & 100+ steals in his Arkansas career

Including 2023-24, has TWO years of collegiate eligibility Major: Recreation & Sport Management Born on Sept. 24, 2001, in Jacksonville, Ark. The son Terrie Davis and grandson of Yvette Davis

DOUBLE-DOUBLES (2)

		•
JUNIOR		(2)
12/06/22 • UNC GREENSBORO	10 pts	10 reb
01/11/23 • ALABAMA	16 pts	10 reb

• His first 81 career games:

29-of-126 (.230) 2+ 3's in a Gm: 10x

His last 29 games:

46-of-124 (.371) 2+ 3's in a Gm: 13x


- · Played his first 133 minutes this season (4+ gms) with ZERO turnovers ... only has 11 TO and ranks 10th in the SEC in minutes (31:24)
- 9th in the SEC in minutes (31:14).

2023-24 HIGHLIGHTS

- **ODU:** Scored a season-high 16 points
- UNCG: Had a season-high six rebounds with a team best three assists.
- STANFORD: Played a career-high 45:14 ... Hit two free throws with six seconds left to force the first overtime ... Had a steal late in the first overtime, was fouled and gave Arkansas a 3-point lead with four seconds left ... Led the team with three assists and added six rebounds.
- MEMPHIS: Eclipsed the 1,000-point plateau with a 3-pointer with 1.9 seconds left on the game ... Became the 46th Razorback to reach the milestone ... Finished with 15 points, going 3-of-7 from 3-point range.

					.10		7.1	ш	707		٠.	TMI-TK	911.											
Opponent	Date	GS	Min	FG	FGA	Pct	3FG	3A	Pct	FT	FTA	Pct	0	D	Tot	Avg	PF	F0	A	TO	Blk	Stl	Pts	Avg
ALCORN	11/06/23	*	24	2	5	.400	1	3	.333	0	0	.000	2	3	5	5.0	3	0	5	0	0	1	5	5.0
GARDNER-WEBB	11/10/23	*	22	2	8	.250	0	4	.000	0	0	.000	0	5	5	5.0	2	0	2	0	0	1	4	4.5
OLD DOMINION	11/13/23	*	37	6	11	.545	1	4	.250	3	6	.500	2	3	5	5.0	0	0	2	0	0	1	16	8.3
UNC GREENSBORO	11/17/23	*	40	4	11	.364	0	4	.000	2	2	1.000	2	4	6	5.3	1	0	3	0	0	0	10	8.8
vs Stanford	11/22/23	*	45	3	14	.214	1	4	.250	3	6	.500	0	6	6	5.4	4	0	3	5	0	1	10	9.0
vs Memphis	11/23/23	*	38	5	14	.357	3	7	.429	2	2	1.000	0	3	3	5.0	3	0	1	3	0	0	15	10.0
vs North Carolina	11/24/23	*	23	0	0	.000	0	0	.000	0	0	.000	0	1	- 1	4.4	3	0	0	1	0	0	0	8.6
DUKE	11/29/23	*	22	1	3	.333	0	1	.000	1	2	.500	1	2	3	4.3	0	0	2	2	0	1	3	7.9
<u>Totals</u>		8	251	23	66	.348	6	27	.222	11	18	.611	7	27	34	4.3	16	0	18	11	0	5	63	7.9

DAVONTE DAVIS 2023-24 GAME STATS



DAVIS' PERSONAL BESTS

POINT	S		
Season:	16	vs Old Dominion (11/13/2	3)
Career:	26	vs Oklahoma (12/11/21))
SEC:	20	vs Georgia (01/09/21)	

FG MADE vs Old Dominion (11/13/23) Season: Career: 9 (3x) LAST vs Kansas (03/18/23) vs Georgia (01/09/21)

FG ATTEMPTED

 Season:
 14 (2x)
 LAST vs Memphis (11/23/23)

 Career:
 21
 vs Oklahoma (12/11/21)

 SEC:
 18
 at LSU (12/28/22)

3-POINT FG MADE

vs Memphis (11/23/23) Season: Career: 4 (4x) LAST at Texas A&M (02/15/23) 4 (3x) LAST at Texas A&M (02/15/23)

3-PT FG ATTEMPTS vs Memphis (11/23/23) Season:

Career: 10 (2x) LAST at Texas A&M (02/15/23) 10 (2x) LAST at Texas A&M (02/15/23)

FT MADE

LAST vs Stanford (11/22/23 3 (2x) Season: at Texas A&M (01/08/22) Career: at Texas A&M (01/08/22)

FT ATTEMPTED

LAST vs Stanford (11/22/23) Season: 6 (2x) Career: 10 at Texas A&M (01/08/22) at Texas A&M (01/08/22)

REBOUNDS Season: 6 (2x)

LAST vs Stanford (11/22/23) Career: 10 (3x) LAST vs Auburn (03/09/23) 10 vs Alabama (01/11/23)

ASSISTS Season:

vs Alcorn State (11/06/23) Career: vs Charlotte (12/07/21) 7 (2x) LAST at Kentucky (02/07/23)

STEALS

LAST vs Stanford (11/22/23) Season: Career: 5 (2x) LAST vs Bradley (12/17/22) vs Auburn (02/08/22)

BLOCKED SHOTS

Season:

Career: 2 vs Colgate (03/19/21) 1 (4x) LAST vs Alabama (01/11/23)

MINUTES

45:14 vs Stanford (11/22/23) 45:14 vs Stanford (11/22/23) 40:00 (2x) LAST at S. Carolina (02/04/23) Season: 45:14 45:14

								DA	VONT	E DAV	IS CA	REER	STATI	STIC	5										
Year	GP	GS	Min	Avg	FG	FGA	Pct	3FG	3FGA	Pct	FT	FTA	Pct	0ff	Def	Tot	Avg	PF	F0	Ast	TO	Blk	Stl	Pts	Avg
2020-21	30	17	716	23.9	109	229	.476	2	13	.154	34	45	.756	36	98	134	4.5	70	0	64	48	5	35	254	8.5
2021-22	37	14	1021	27.6	114	266	.429	20	74	.270	58	82	.707	42	96	138	3.7	95	1	102	67	0	35	306	8.3
2022-23	35	31	1157	33.1	144	347	.415	47	136	.346	46	64	.719	24	129	153	4.4	91	4	87	72	4	48	381	10.9
2023-24	8	8	251	31.4	23	66	.348	6	27	.222	11	18	.611	7	27	34	4.3	16	0	18	11	0	5	63	7.9
TOTAL	110	70	3145	28.6	390	908	.430	75	250	.300	149	209	.713	109	350	459	4.2	272	5	271	198	9	123	1004	9.1

G • 6-5 • 195 • So. (3) || Morrilton, Ark. (Morrilton HS)



@josephpinion1

Including 2023-24, has THREE years of collegiate eligibility Major: Arts & Sciences Born on Nov. 17, 2003, in Morrilton, Ark. The son of Craig and Gail Pinion

- Made the Department's Honor Roll (3.0-3.49 GPA) for Fall 2022.
- · Set two Razorback records last season:
- ^ Most Free Throw Attempts in a Season without a miss (7-of-7)
- ^ Most Minutes Played in a season without a turnover (148).
- Made his first 11 career free throw attempts (7-of-7 last year and his first four this tear) before missing his first attempt vs Gardner-Webb

2023-24 HIGHLIGHTS

• ALCORN: Had a career-high two steals

			J	<u>USE</u>	121	<u> </u>	UN.	2023	5-24	G.	IME S	<u> </u>	15										
Opponent	Date	GS Min	FG	FGA	Pct	3FG	3A	Pct	FT	FTA	Pct	0	D	Tot	Avg	PF	F0	A	TO	Blk	Stl	Pts	Avg
ALCORN	11/06/23	12	1	3	.333	1	2	.500	4	4	1.000	0	1	1	1.0	0	0	0	0	1	2	7	7.0
GARDNER-WEBB	11/10/23	8	2	3	.667	0	0	.000	1	2	.500	0	0	0	0.5	0	0	0	0	1	0	5	6.0
OLD DOMINION	11/13/23	DNP																					
UNC GREENSBORO	11/17/23	3	0	1	.000	0	1	.000	0	0	.000	0	0	0	0.3	0	0	0	0	0	0	0	4.0
vs Stanford	11/22/23	3	0	0	.000	0	0	.000	0	0	.000	0	- 1	1	0.5	1	0	0	0	0	0	0	3.0
vs Memphis	11/23/23	0	0	0	.000	0	0	.000	0	0	.000	0	0	0	0.4	0	0	0	0	0	0	0	2.4
vs North Carolina	11/24/23	2	0	0	.000	0	0	.000	0	0	.000	0	0	0	0.3	1	0	0	0	0	0	0	2.0
DUKE	11/29/23	DNP																					
Totals		0 28	3	7	.429	1	3	.333	5	6	.833	0	2	2	0.3	2	0	0	0	2	2	12	2.0

IACERII RINIAN 2022 24 CAME CTATO



PINION'S PERSONAL BESTS

PO	IN	TS

vs Alcorn State (11/06/23) Season: Career: 13 (2x) LAST vs Ole Miss (01/21/23) 13 (2x) vs Ole Miss (01/21/

FG MADE

vs Gardner-Webb (11/10/23) Season: vs Ole Miss (01/21/23) Career: vs Ole Miss (01/21/23)

FG ATTEMPTED

Season: 3 (2x) LAST vs Gardner-Webb (11/10/23)
Career: 10 vs Ole Miss (01/21/23) vs Ole Miss (01/21/23) vs Ole Miss (01/21/23) 10

3-POINT FG MADE

vs Alcorn State (11/06/23) Season: 1 Career: 3 (2x) LAST vs Ole Miss (01/21/23)
SEC: 3 (2x) LAST vs Ole Miss (01/21/23)

3-PT FG ATTEMPTS Season:

vs Alcorn State (11/06/23) Career: 6 (2x) LAST vs Ole Miss (01/21/23) 6 (2x) LAAST vs Ole Miss (01/21/23)

FT MADE Season:

vs Alcorn State (11/06/23) Career: 2 (3x) LAST vs Missouri (01/04/23) vs Missouri (01/04/23)

FT ATTEMPTED

vs Alcorn State (11/06/23) Season: LAST vs Missouri (01/04/23) vs Missouri (01/04/23) Career: 2 (3x)

REBOUNDS

LAST vs Stanford (11/22/23) Season: 1(2x) Career: 5 vs Ole Miss (01/21/23) vs Ole Miss (01/21/23)

ASSISTS Season:

Career: vs UNC Asheville (12/21/22) SEC: vs Kentucky (03/04/23) STEALS

vs Alcorn State (11/06/23) Season: vs Alcorn State (11/06/23) LAST vs Kentucky (03/04/23) Career: 2 1 (4x)

BLOCKED SHOTS Season: 1(2x)

LAST vs Gardner-Webb (11/10/23) Career: 1 (3x) LAST vs Gardner-Webb (11/10/23)
SEC: 1 vs Ole Miss (01/21/23)

MINUTES

Season: 12:36 vs Alcorn State (11/06/23)
Career: 27:28 vs Missouri (01/04/23) vs Missouri (01/04/23) 27:28

								JO	SEPH	PINIC	N CA	Reer	STATI	STICS	3										
Year	GP	GS	Min	Avg	FG	FGA	Pct	3FG	3FGA	Pct	FT	FTA	Pct	Off	Def	Tot	Avg	PF	F0	Ast	TO	Blk	Stl	Pts	Avg
2022-23	24	0	144	6.0	21	45	.467	13	32	.406	7	7	1.000	4	11	15	0.6	20	0	3	0	1	6	62	2.6
2023-24	6	0	28	4.7	3	7	.429	1	3	.333	5	6	.833	0	2	2	0.3	2	0	0	0	2	2	12	2.0
TOTAL	32	0	176	5.5	24	54	.444	14	37	.378	12	13	.923	4	14	18	0.6	23	0	3	0	3	8	74	2.3




Including 2023-24, has FOUR years of collegiate eligibility Major: Arts & Sciences Born on July 2, 2005 in Memphis, Tenn. Son of Lenard and Shrepre Blocker. Brothers: Landren and Langsten

• The seventh-highest high school prospect Arkansas has been signed by ESPN (#1 overall) ... Was #24 nationally by Rivals

2023-24 HIGHLIGHTS

- STANFORD: Had a breakout game, providing a spark off the bench and offensive rebounding ... Led the team with three teams ... Scored his first collegiate points ... Grabbed two rebonds (both offensive).
- MEMPHIS: Earned his first career start and responded with nine points and season-high three rebounds (all offensive).
- UNC: Drew his second straight start and once again came away with three steals ... Turned in his first double-digit scoring effort with 11 points (5-of-6 FT) ... Had a steal and breakaway dunk to end the first half for a 3-point Razorback lead .. Had two rebounds (both offensive).
- DUKE: Scored nine points, making all three of his field goal attempts ... Added two steals and grabbed his first three defensive rebounds.

				7.1	YDE	NΒ	LOC	(E)	202	3-2	4 G	AME	SII	1E	5									
Opponent	Date	GS M	lin	FG	FGA	Pct	3FG	3A	Pct	FT	FTA	Pct	0	D	Tot	Avg	PF	F0	A	T0	Blk	Stl	Pts	Avg
ALCORN	11/06/23		10	0	1	.000	0	1	.000	0	0	.000	0	0	0	0.0	5	1	1	1	0	1	0	0.0
GARDNER-WEBB	11/10/23	DNP-	-111																					
OLD DOMINION	11/13/23		2	0	2	.000	0	1	.000	0	0	.000	0	0	0	0.0	0	0	0	0	0	0	0	0.0
UNC GREENSBORO	11/17/23		2	0	0	.000	0	0	.000	0	0	.000	0	0	0	0.0	0	0	0	0	0	0	0	0.0
vs Stanford	11/22/23		16	2	5	.400	0	0	.000	0	0	.000	2	0	2	0.5	1	0	0	0	0	3	4	1.0
vs Memphis	11/23/23	*	27	3	5	.600	0	0	.000	3	4	.750	3	0	3	1.0	4	0	1	0	0	0	9	2.6
vs North Carolina	11/24/23	*	28	3	6	.500	0	0	.000	5	6	.833	2	0	2	1.2	2	0	1	1	- 1	3	11	4.0
DUKE	11/29/23		22	3	3 1	.000	0	0	.000	3	5	.600	0	3	3	1.4	3	0	1	4	0	2	9	4.7
Totals		2 1	07	11	22	.500	0	2	.000	11	15	.733	7	3	10	1.4	15	1	4	6	- 1	9	33	4.7



		R'S PERSONAL BESTS
POINT		
Career:	11	vs North Carolina (11/24/23)
SEC:		
FG MA		
Career:	3 (3x)	LAST vs Duke (11/29/23)
SEC:		
FG AT		
Career:	6	vs North Carolina (11/24/23)
SEC:		
3-POII	NT FG	MADE
Career:		
SEC:		
3-PT I	FG AT1	EMPTS
Career:	1	vs Old Dominion (11/13/23)
SEC:		
FT MA	DE	
Career:	5	vs North Carolina (11/24/23)
SEC:		
FT AT	TEMPT	ED
Career:	6	vs North Carolina (11/24/23)
SEC:		
REBOI	JNDS	
Career:	3 (2x)	LAST vs Duke (11/29/23)
SEC:	- ,,	(,,,
ASSIS	TS	
	1 (4x)	LAST vs Duke (11/29/23)
SEC:	. ,,	2.10.10.20.00 (,2.),2.0,
STEAL	.s	
Career:	3 (2x)	LAST vs North Carolina (11/24/23)
SEC:	O (EA)	End 13 Horai Galonia (11/E4/E3/
BLOCE	(ED SI	INTS
Career:	1	vs North Carolina (11/24/23)
SEC:		13 North Caronna (11/24/23)
MINUT	TEC	
Career:	28:38	vs North Carolina (11/24/23)
SEC:	20.30	VS MULLII CALVIIIIA (11/24/23)
JEU.		

								LAY	DEN	BLOCK	ER C	AREE	R STAT	ISTIC	S										
Year	GP	GS	Min	Avg	FG	FGA	Pct	3FG	3FGA	Pct	FT	FTA	Pct	0ff	Def	Tot	Avg	PF	F0	Ast	TO	Blk	Stl	Pts	Avg
2023-24	7	2	107	15.3	11	22	.500	0	2	.000	11	15	.733	7	3	10	1.4	15	1	4	6	1	9	33	4.7

Pronounced: Duh-nah-SHAY

F • 6-7 • 200 • Grad. Sr. (1) || Columbus, Ga. (Columbus HS / Southern Miss)

Ni_jayyy

@nijayyy

The 2023-24 season is his final year of collegiate eligibility Graduated from Southern Miss (Summer '23) - Liberal Studies Pursuing a second undergraduate degree from Arkansas in Arts & Sciences

Born on May 29, 2000, in Columbus, Miss. • Son of Desi and Denise Harris • Brothers: Devontess & Desi Jr.

- Played three years at Southern Miss (82 games with 43 starts) and helped Southern Miss post a 28-5 record, win the Sun Belt regular-season title and earn an NIT berth in 2023
- · Was at Southwest Mississippi CC as a freshman but only payed two games before suffering an injury ... Only stayed at SW Mississippi for one semester before transferring to Southern Miss, where he took a medical redshirt in 2019-20.

DOUBLE-DOUBLES (3)

SENIOR (at Southern Miss) 01/26/23 • ARKANSAS STATE (3) 10 reb 11 pts * 14 pts 02/24/23 • at Texas State 10 reb 03/04/23 • vs South Alabama * 18 pts 12 reb * - Consecutive games

2023-24 HIGHLIGHTS

• ALCORN: Pulled down seven rebounds in 12 minutes played, going 3-of-6 from the line.

				D	ENIJ	AY	AR	RIS	202	3-24	GA	ME	STA	TS										
Opponent	Date	GS	Min	FG	FGA	Pct	3FG	3A	Pct	FT	FTA	Pct	0	D	Tot	Avg	PF	F0	A	T0	Blk	StI	Pts	Avg
ALCORN	11/06/23		12	1	2	.500	0	0	.000	3	6	.500	3	4	7	7.0	1	0	2	2	0	0	5	5.0
GARDNER-WEBB	11/10/23		2	0	0	.000	0	0	.000	0	2	.000	0	0	0	3.5	0	0	1	1	0	0	0	2.5
OLD DOMINION	11/13/23		DNP																					
UNC GREENSBORO	11/17/23		DNP																					
vs Stanford	11/22/23		DNP																					
vs Memphis	11/23/23		DNP																					
vs North Carolina	11/24/23		0	0	0	.000	0	0	.000	0	0	.000	0	0	0	2.3	0	0	0	0	0	0	0	1.7
DUKE	11/29/23		DNP																					
Totals		0	14	1	2	.500	0	0	.000	3	8	.375	3	4	7	2.3	1	0	3	3	0	0	5	1.7



HARRIS' PERSONAL BESTS

		_
POI	NT	S

vs Alcorn State (11/06/23) at Arkansas State (01/23/23) Season: Career: 22

FG MADE

vs Alcorn State (11/06/23) at Arkansas State (01/23/23)

Career: 10

FG ATTEMPTED

vs Alcorn State (11/06/23) at Arkansas State (01/23/23) Career: 15

3-POINT FG MADE

Career: --

3-PT FG ATTEMPTS

Career: 1 (2x) LAST at Liberty (11/18/22)

FT MADE

Season: 3 vs Alcorn State (11/06/23)
Career: 5 (2x) LAST vs UTEP (02/19/22)

FT ATTEMPTED

vs Alcorn State (11/06/23) vs UAB (02/02/22) Season: 6
Career: 7

REBOUNDS vs Alcorn State (11/06/23) vs Georgia Southern (02/18/23)

Season: 7 Career: 14

ASSISTS

vs Alcorn State (11/06/23) at Rice (02/26/22) Season: Career: 3

STEALS

Career: 3 vs UL Monroe (12/19/20)

BLOCKED SHOTS

Season: -Career: 1 (12x) LAST vs South Alabama (03/04/23)

MINUTES

Season: 11:55 vs Alcorn State (11/06/23)

Career: 37:35 vs South Alabama (03/04/23)

	DENIJAY HARRIS CAREER STATISTICS																								
Year	GP	GS	Min	Avg	FG	FGA	Pct	3FG	3FGA	Pct	FT	FTA	Pct	Off	Def	Tot	Avg	PF	FO	Ast	TO	Blk	Stl	Pts	Avg
2020-21 (USM)	22	8	376	17.1	29	60	.483	0	1	.000	16	26	.615	31	66	97	4.4	25	0	9	21	2	13	74	3.4
2021-22 (USM)	32	13	458	14.3	36	78	.462	0	0	.000	20	34	.588	21	54	75	2.3	45	0	20	32	5	14	92	2.9
2022-23 (USM)	28	22	676	24.1	104	185	.562	0	1	.000	40	59	.678	52	107	159	5.7	33	0	17	44	5	16	248	8.9
2023-24 (ARK)	3	0	14	7.0	1	2	.500	0	0	.000	3	8	.375	3	4	7	3.5	1	0	3	3	0	0	5	2.5
TOTAL	84	43	1524	18.1	170	325	.523	0	1	.000	79	127	.622	107	231	338	4.0	104	0	49	100	12	43	419	5.0

F • 6-8 • 210 • Grad. Sr. (1) || Memphis, Tenn. (Wooddale HS / Memphis)

@chandlerlawson0

@chandlerlawson

2023-24 is his final year of collegiate eligibility • Graduated from Memphis (2023) - Interdisciplinary Studies Pursuing a second undergraduate degree from Arkansas in Arts & Sciences Born on Oct. 3, 2000, in Memphis, Tenn. • Son of Keelon & Dedra Lawson
Brothers: K.J. (Memphis, Kansas, Tulane), Deric (Memphis, Kansas) & Jonathan (Memphis, Creighton). Sisters: Kristian & Daiyanas

- A four-time high school champion and has played in three NCAA Tournaments
- Played his first two seasons at Oregon before returning home to pay for the Memphis Tigers ... Has played 111 career games with 44 starts and scored 483 points with 398 rebounds.

DOUBLE-DOUBLES	(1)
-----------------------	-----

FRESHMAN (at Oregon) (1) 01/18/20 • at Washington 16 pts 12 reb

N THE RANKINGS		SEC	NCAA
Blocked Shots	13	4th	52nd
Blocks/gm	1.62	6th	84th

2023-24 HIGHLIGHTS

- STANFORD: Had a career high in rebounds (13) and had a then career-high blocked shots (5) ... In the second half, had eight rebounds and four blocked shots ... Added nine points.
- MEMPHIS: Tied his season high with five points versus his former team.
- UNC: Led the team with two assists.
- DUKE: Was outstanding facing All-American Kyle Filipowski with a career-high six blocked shots ... Had seven points and eight rebounds.

				<u> </u>	100	LEK	LAW	5 U	<u>n 2u</u>	<u> 23-</u>	<u> 24 (</u>	9.1 M	<u> </u>	<i>I</i> :1	<u> </u>									
Opponent	Date	GS	Min	FG	FGA	Pct	3FG	3A	Pct	FT	FTA	Pct	0	D	Tot	Avg	PF	F0	A	TO	Blk	StI	Pts	Avg
ALCORN	11/06/23	*	7	0	0	.000	0	0	.000	2	2	1.000	1	- 1	2	2.0	0	0	0	- 1	0	1	2	2.0
GARDNER-WEBB	11/10/23	*	10	2	2	1.000	1	- 1	1.000	0	0	.000	1	2	3	2.5	4	0	0	0	0	1	5	3.5
OLD DOMINION	11/13/23	*	7	1	1	1.000	0	0	.000	0	0	.000	0	2	2	2.3	1	0	0	- 1	1	0	2	3.0
UNC GREENSBORO	11/17/23		10	0	0	.000	0	0	.000	0	0	.000	0	1	1	2.0	3	0	0	- 1	1	0	0	2.3
vs Stanford	11/22/23		36	4	7	.571	0	0	.000	1	2	.500	5	8	13	4.2	4	0	0	0	5	0	9	3.6
vs Memphis	11/23/23		10	2	4	.500	0	0	.000	1	2	.500	1	2	3	4.0	2	0	0	0	0	0	5	3.8
vs North Carolina	11/24/23		19	2	5	.400	0	1	.000	0	1	.000	1	2	3	3.9	3	0	2	1	0	0	4	3.9
DUKE	11/29/23	*	29	3	8	.375	0	0	.000	1	2	.500	3	5	8	4.4	4	0	- 1	- 1	6	1	7	4.3
Totals		4	128	14	27	.519	1	2	.500	5	9	.556	12	23	35	4.4	21	0	3	5	13	3	34	4.3



WEA	N/E	DEDR	DECTC

		-	ш
PO	П	17	S

vs Duke (11/29/23) vs South Florida (02/21/21) Season: Career: 32

FG MADE

Season: 3 vs Duke (11/29/23)

Career: 10 (2x) LAST vs Richmond (11/22/22)

FG ATTEMPTED

vs Duke (11/29/23) vs South Florida (02/21/21) Career: 22

3-POINT FG MADE

vs Gardner-Webb (11/10/23) vs Richmond (11/22/22) Career: 6

3-PT FG ATTEMPTS

Season: 1 (2x)
Career: 14 LAST vs North Carolina (11/24/23) at Tulsa (01/10/23)

FT MADE

vs Alcorn State (11/06/23) vs South Florida (02/21/21) Season: Career: 10 SEC:

FT ATTEMPTED

LAST vs Duke (11/29/23) vs South Florida (02/21/21) Season: 2 (3x)
Career: 12

REBOUNDS

Season: 13 Career: 13 SEC: vs Stanford (11/22/23) vs Stanford (11/22/23)

ASSISTS

Season: vs North Carolina (11/24/23) vs UMES (12/20/22) Career: 6

STEALS

Season: 1 (2x) LAST vs Gardner-Webb (11/10/23)
Career: 4 (2x) LAST vs UMES (12/20/22)

BLOCKED SHOTS Season: Career: vs Duke (11/29/23) vs Duke (11/29/23)

MINUTES

Season: 35:55 vs Stanford (11/22/23)

Career: 40:00 (3x) LAST vs Ole Miss (12/17/22)

	CHANDLER LAWSON CAREER STATISTICS																								
Year	GP	GS	Min	Avg	FG	FGA	Pct	3FG	3FGA	Pct	FT	FTA	Pct	Off	Def	Tot	Avg	PF	FO I	Ast	TO	Blk	Stl	Pts	Avg
2019-20 (ORE)	31	12	604	19.5	56	108	.519	1	1	1.000	26	40	.650	40	81	121	3.9	56	0	41	25	14	21	139	4.5
2020-21 (ORE)	28	8	507	18.1	50	98	.510	4	11	.364	18	36	.500	25	58	83	3.0	45	-1	22	22	12	14	122	4.4
2021-22 (UM)	17	0	140	8.2	9	19	.474	0	2	.000	9	19	.474	8	29	37	2.2	12	0	8	7	9	7	27	1.6
2022-23 (UM)	35	24	683	19.5	68	120	.567	7	14	.500	32	52	.615	47	110	157	4.5	77	0	27	34	19	25	175	5.0
2023-24 (ARK)	8	4	128	16.0	14	27	.519	1	2	.500	5	9	.556	12	23	35	4.4	21	0	3	5	13	3	34	4.3
TOTAL	119	48	2062	17.3	197	372	.530	13	30	.433	90	156	.577	132	301	433	3.6	211	1	101	93	67	70	497	4.2

F • 6-11 • 200 • Fr. (4) || Dakar, Sengal (Accelerated Schools (Denver)



X @thebayefall21

Including 2023-24, has FOUR years of collegiate eligibility • Major: Arts & Sciences Born on Dec. 27, 2003 in Guédiawaye, Senegal Son of Malle Fall and Awa Ly • Brother. Take. Sister: Ndey. Speaks French, Wolof, English, Spanish, German & dialects Jola-Fonyi, Mandinka, Mandjak, Pulaar, Serer & Soninke

· 2023 McDonald's All-American ... Selected to play in the 2023 Nike Hoop Summit ... Played in the Grind Session All-Star Game

2023-24 HIGHLIGHTS

@3a4e_4all

- ALCORN: Had two blocked shots and two steals and added four rebounds
- GWU: Added two more blocked shots and four more rebounds, adding one steal
- UNC: Provided some energy off the bench int he first half with a rebound and a blocked shot ... Was +4 in his 3:03 played.

					33.	VE E	ALL	20	<u> 23-2</u>	4 G	1 1/12	<u>ST</u> .	TS											
Opponent	Date	GS	Min	FG	FGA	Pct	3FG	3A	Pct	FT	FTA	Pct	0	D	Tot	Avg	PF	F0	A	TO	Blk	Stl	Pts	Avg
ALCORN	11/06/23		9	1	2	.500	0	0	.000	2	6	.333	1	3	4	4.0	5	1	0	2	2	2	4	4.0
GARDNER-WEBB	11/10/23		10	0	0	.000	0	0	.000	0	2	.000	1	3	4	4.0	3	0	0	2	2	1	0	2.0
OLD DOMINION	11/13/23		DNP																					
UNC GREENSBORO	11/17/23		DNP																					
vs Stanford	11/22/23		DNP																					
vs Memphis	11/23/23		DNP																					
vs North Carolina	11/24/23		3	0	0	.000	0	0	.000	0	0	.000	0	1	1	3.0	0	0	0	0	1	0	0	1.3
DUKE	11/29/23		1	0	0	.000	0	0	.000	0	0	.000	1	0	1	2.5	0	0	0	0	0	0	0	1.0
Totals		0	23	1	2	.500	0	0	.000	2	8	.250	3	7	10	2.5	8	1	0	4	5	3	4	1.0



-	ATTE	PERSONAL BESTS
POINT		FERSONAL DESIS
Career:	4	vs Alcorn State (11/06/23)
SEC:	•	10 /1100/11 01110 (11,00) 20,
FG MA	DE	
Career:	1	vs Alcorn State (11/06/23)
SEC:	•	15 Alcorn State (11/00/20)
	TEMPT	FD
Career:	2	vs Alcorn State (11/06/23)
SEC:	-	13 Alcorii State (11/00/25)
	NT FG	MADE
Career:		
SEC:		
	FG ATT	EMPTS
Career:	AII	
SEC:		
FT MA	DF	
Career:		vs Alcorn State (11/06/23)
SEC:	-	15 Albert State (11/00/20/
ET AT	TEMPT	FD
Career:	6	vs Alcorn State (11/06/23)
SEC:		10 /1100/11 01110 (11,00) 20,
REBOI	UNDS	
Career:	4 (2x)	LAST vs Gardner-Webb (11/10/23)
SEC:	- (=A)	EROT TO GUILDICE WESD (11) 10/20/
ASSIS	TS	
Career:		
SEC:		
STEAL	.s	
Career:	2	vs Alcorn State (11/06/23)
SEC:		
BLOCI	(ED SI	IOTS
Career:	2 (2x)	LAST vs Gardner-Webb (11/10/23)
SEC:	_ ,_,,	
MINUT	TES	
Career:	9:35	vs Gardner-Webb (11/10/23)
SEC:		

									BAYE	FALL	CARE	ER ST	ATIST	ICS										
Year	GP	GS	Min	Avg	FG	FGA	Pct	3FG	3FGA	Pct	FT	FTA	Pct	Off	Def	Tot	Avg	PF F0	Ast	T0	Blk	Stl	Pts	Avg
2023-24	4	0	23	5.8	1	2	.500	0	0	.000	2	8	.250	3	7	10	2.5	8 1	0	4	5	3	4	1.0

F • 6-10 • 220 • 5th Yr Sr. (1) || Phoenix, Ariz. (Mountain Pointe HS / Arizona State)



@jalengrahamm

• Second team All-PAC 12 as a junior at Arizona State (2021-22).

JALEN GRAHAM 2023-24 GAME STATS

Pct .000

.000

FT FTA

3A

Pct .000 .000

Tot Avg | PF F0 8 8.0 | 0 0

• Joined the Razorback program for 2022-23 after playing three seasons at Arizona State • Played in 31 games for the Razorbacks in 2022-23 and scored 161 points, making 74-of-113 field goals ... His season FG% of .655 (74-of-113) ranks 7th on the school's single-season list

2023-24 HIGHLIGHTS

Opponent ALCORN

GARDNER-WEBB OLD DOMINION

vs Stanford vs Memphis vs North Carolina

UNC GREENSBORO

• ALCORN: Led the team with eight rebounds (six defensive) in 13:58 played ... Only led the team in rebounding twice in 2022-23

Min | FG FGA

DNP-Inj

DNP-Inj DNP-Inj

DNP-Inj

Pct | 3FG

667

Date 11/06/23

11/10/23 11/13/23

11/17/23

11/22/23 11/23/23 11/24/23 11/29/23

The 2023-24 season is his final year of collegiate eligibility
Major: Sociology
Born on April 4, 2001, in Le Grande, Ore.
The son Susie Graham Brother: Devin Twin Sister: Jonah

DOUBLE-DOUBLES (4)

	- •	•
SOPHOMORE (at ASU)		(3)
01/25/21 • at Arizona State	14 pts	11 reb
02/14/21 • at Oregon State	14 pts	11 reb
02/27/21 • WASHINGTON STATE	11 pts	12 reb

JUNIOR (at ASU)		(1)
02/05/22 • UCLA	16 pts	10 reb



GRAHAM'S PERSONAL BESTS

POI	IN٦	rs

vs Alcorn State (11/06/23) vs Florida (02/18/23) Season: Career: 26 vs Florida (02/18/23)

FG MADE Season:

vs Alcorn State (11/06/23) vs Florida (02/18/23) Career: 12

FG ATTEMPTED Season:

vs Alcorn State (11/06/23) Career: 15 vs Florida (02/18/23) vs Florida (02/18/23)

3-POINT FG MADE

Season: Career: 1 vs Oregon (02/17/22)

3-PT FG ATTEMPTS

Season:

Career: 2 (2x) last vs Oregon (02/17/22) LAST vs Florida (02/18/23)

FT MADE Season:

Career: 6 (2x) last vs Stanford (03/05/22) vs Florida (02/18/23)

FT ATTEMPTED

vs Alcorn State (11/06/23) last vs Stanford (03/05/22) at Auburn (01/07/23) Season: Career: 8 (2x)

REBOUNDS

vs Alcorn State (11/06/23) Season:

vs Washington State (02/27/21) vs Florida (02/18/23) Career: 12

ASSISTS Season:

Career: vs UCLA (02/05/22) vs Georgia (02/21/23)

STEALS Season:

Career: 3 (3x) last at Southern Cal (01/24/22) at Kentucky (02/07/23

BLOCKED SHOTS

vs Gardner-Webb (11/10/23) Season: Career: 5 vs Colorado (11/08/19) at Alabama (02/25/23)

MINUTES

vs Alcorn State (11/06/23) Season: 13:58 Career: 39:36 vs UCLA (02051/22) vs Florida (02/18/23)

	JALEN GRAHAM CAREER STATISTICS																								
Year	GP	GS	Min	Avg	FG	FGA	Pct	3FG	3FGA	Pct	FT	FTA	Pct	0ff	Def	Tot	Avg	PF	FO	Ast	TO	Blk	Stl	Pts	Avg
2019-20 (ASU)	28	2	304	10.9	42	61	.689	0	0	.000	5	14	.357	34	43	77	2.8	49	0	11	21	29	6	89	3.2
2020-21 (ASU)	21	19	512	24.4	72	131	.550	0	1	.000	26	45	.578	37	69	106	5.0	68	4	9	27	34	9	170	8.1
2021-22 (ASU)	29	22	682	23.5	124	255	.486	1	18	.056	38	72	.528	35	97	132	4.6	85	2	50	52	27	23	287	9.9
2022-23 (ARK)	31	0	290	9.4	74	113	.655	0	3	.000	13	35	.371	23	47	70	2.3	38	0	14	35	14	12	161	5.2
2023-24 (ARK)	4	0	30	7.5	7	13	.538	0	0	.000	0	3	.000	3	8	11	2.8	4	0	0	0	1	1	14	3.5
TOTAL	113	43	1818	16.1	274	573	.478	1	22	.045	82	169	.485	132	264	396	3.5	244	6	84	135	105	51	631	5.6



Including 2023-24, has THREE years of collegiate eligibility Born on Sept. 30, 2001, in Nassau Bay, Texas • Son of Truitt and Vertresa Mark Brother: Ivery. Sister: Chloe

THE BASKETBALL HALL OF FAME



•1 of 20 on the Jerry West Shooting Guard of the Year Watch List

- Named to the five-man Battle 4 Atlantis All-Tournament Team
- Played 76 games with 41 starts in two-plus seasons at Houston, seeing action in just seven games in 2021-22 due to a season-ending shoulder injury
- Played in all 32 games as a freshman, averaging 7.8 points and 3.0 rebounds, as the Cougars reached the NCAA Final Four
- · Last season, he started all 31 games and averaged 10.1 points and 4.9 rebounds as the top-seeded Cougars reached the NCAA Sweet 16 ... In fact, he scored a career-high 26 points versus Auburn to put Houston in the Sweet 16
- Was injured in the final minutes of the North Carolina game (after he had scored 34 points) and missed the Duke game.

IN THE RANKINGS		SEC	NCAA
Points Scored	129	5th	101st
FG Made	46	5th	107th
Points/gm	18.4	6th	79th
FG%	.554	7th	82nd
FT Att	38	9th	141st
FT Made	27	10th	184h
FG Att	83	11th	276th

2023-24 HIGHLIGHTS

- ALCORN: Made a career-high four 3-pointers (4-of-6) with three assists and a season high 6 boards
- UNCG: Scored a season-best 21 points ... Tied his career-high with nine FG made and played a career-high 37:53.
- BATTLE 4 ATLANTIS: NAMED TO THE FIVE-MAN ALL-TOURNAMENT TEAM ... STANFORD: Just missed his career high with a teambest 25 points ... Made (12) and attempted (15) career highs at the free throw line ... Scored 19 of his 25 points in the second half and the overtimes ... Made a 3-pointer with 2:06 left in regulation to tie the game at 54 ... His layup with 19 seconds left proved to be the game winner .. Played a career-high 41:08 ... UNC: Scored a career-high 34 points, making a career-high 13 FG (13-of-17) and tied career-high with
- 4 3's made (4-of-6) ... Scored 20 in the first half, going 8-of-8 from the field (2-of-2 3PT) ... Also led the team with five rebounds.

					RAI	10N	MAR		2023	-24	GA	ME S	1//	S										
Opponent	Date	GS	Min	FG	FGA	Pct	3FG	3A	Pct	FT	FTA	Pct	0	D	Tot	Avg	PF	F0	A	TO	Blk	StI	Pts	Avg
ALCORN	11/06/23	*	21	6	8	.750	4	6	.667	0	0	.000	0	1	1	1.0	0	0	3	1	0	1	16	16.0
GARDNER-WEBB	11/10/23	*	27	6	12	.500	0	2	.000	2	4	.500	0	3	3	2.0	2	0	2	1	1	0	14	15.0
OLD DOMINION	11/13/23	*	21	2	7	.286	1	3	.333	2	2	1.000	0	6	6	3.3	4	0	1	0	0	0	7	12.3
UNC GREENSBORO	11/17/23	*	38	9	15	.600	0	2	.000	3	5	.600	0	2	2	3.0	3	0	1	2	0	3	21	14.5
vs Stanford	11/22/23	*	41	6	15	.400	1	4	.250	12	15	.800	0	1	1	2.6	4	0	1	1	0	1	25	16.6
vs Memphis	11/23/23	*	26	4	9	.444	0	2	.000	4	5	.800	0	1	1	2.3	3	0	0	1	0	1	12	15.8
vs North Carolina	11/24/23	*	33	13	17	.765	4	6	.667	4	7	.571	0	5	5	2.7	3	0	0	1	1	0	34	18.4
DUKE	11/29/23	DI	NP-Inj																					
Totals		7	207	46	83	.554	10	25	.400	27	38	.711	0	19	19	2.7	19	0	8	7	2	6	129	18.4



M	ARI	('S PERSONAL BESTS
POINT	S	
Season:	34	vs North Carolina (11/24/23)
•	0.4	N II A P MAINAINN

Career: 34 vs North Carolina (11/24/23) FG MADE

vs North Carolina (11/24/23) vs North Carolina (11/24/23) Season: 13 Career: 13

FG ATTEMPTED

Season: 17 vs North Carolina (11/24/23)

Career: 17 (3x) LAST vs North Carolina (11/24/23)

Season: 4 (2x) LAST vs North Carolina (11/24/23)

Career: 4 (2x) LAST vs North Carolina (11/24/23)

3-PT FG ATTEMPTS

LAST vs North Carolina (11/24/23) vs South Carolina (12/05/20) Season: 6 (2x)
Career: 8

FT MADE

vs Stanford (11/22/23 Season: Career: 12 SEC: vs Stanford (11/23/23)

FT ATTEMPTED

vs Stanford (11/22/23) vs Stanford (11/22/23) Season: 15 Career: 15

REBOUNDS

Season: 6 vs Old Dominion 11/13/23
Career: 9 (4x) LAST vs Auburn (03/18/23)

ASSISTS

vs Alcorn State (11/06/23) vs Cincinnati (03/14/21) Season: Career: 7

STEALS

vs UNC Greensboro (11/17/23) vs Tulane (02/22/23) Career: 4

BLOCKED SHOTS

Season: 1 (2x) LAST vs North Carolina (11/24/23)
Career: 2 (3x) LAST vs Tulsa (02/08/23)

MINUTES

Season: 41:08 vs Stanford (11/22/23)

Career: 41:08 vs Stanford (11/22/23)

TRAMON MARK CAREER STATISTICS																									
Year	GP	GS	Min	Avg	FG	FGA	Pct	3FG	3FGA	Pct	FT	FTA	Pct	Off	Def	Tot	Avg	PF	F0	Ast	TO	Blk	Stl	Pts	Avg
2020-21 (UH)	32	4	642	20.1	85	224	.379	19	73	.260	62	81	.765	24	71	95	3.0	55	1	55	37	5	30	251	7.8
2021-22 (UH) *	7	0	143	20.4	25	55	.455	5	18	.278	16	17	.941	3	14	17	2.4	17	0	17	10	2	10	71	10.1
2022-23 (UH)	37	37	1088	29.4	128	328	.390	29	119	.328	80	102	.784	47	134	181	4.9	71	1	67	45	15	39	375	10.1
2023-24 (ARK)	7	7	207	29.6	46	83	.554	10	25	.400	27	38	.711	0	19	19	2.7	19	0	8	7	2	6	129	18.4
TOTAL	83	48	2080	25.1	284	690	.412	63	235	.268	185	238	.777	74	238	312	3.8	162	2	147	99	24	85	816	9.8

F/C • 6-10 • 240 • 5th Yr Sr. (1) || Washington, D.C. (Woodrow Wilson HS / Rhode Island)

Pronounced: Ma-KI



The 2023-24 season is his final year of collegiate eligibility Major: Sociology Born on Jan. 31, 2000, in Washington, D.C.

Son of Maria Mitchell • Has a twin brother (Makhel) that plays at Little Rock

• Joined the Razorback squad with his twin Makhel for 2022-23 after they played two seasons at Rhode Island and one at Maryland ... Makhel now plays at Little Rock ... Makhi Is the older of the twins by two minutes.

• His season FG% of .662 (104-of-157) in 2022-23 ranks fourth on the Razorback single-season list ... Was 1 of 4 Hogs to play all 36 games in 2022-23 ... Started 31 games

DOUBLE-DOUBLES (11) SOPHOMORE (at 1181)

	,	7
SOPHOMORE (at URI)		(1)
12/02/20 • SETON HALL	11 pts	11 reb
JUNIOR (at URI)		(7)
11/12/21 • BRYANT	11 pts	18 reb
11/27//21 • GEORGIA STATE	10 pts	12 reb
12/13/21 • at Milwaukee	16 pts	10 reb
01/28/2 • at Dayton	12 pts	11 reb
02/05/22 • UMÁSS	13 pts	13 reb
02/12/22 • DAVIDSON	16 pts	11 reb
02/19/2 • at George Washington	13 pts	10 reb
SENIOR (at ARK)		(2)
12/06/22 • UNC GREENSBORO	13 pts	14 reb
02/18/23 • FLORIDA	10 pts	10 reb
5th-YR SENIOR (at ARK)		(1)
11/13/23 • OLD DOMINION	15 pts	11 reb

2023-24 HIGHLIGHTS • GWU: In 17 minutes, was a team-best +23 Had five points, five rebounds, two assists and four
blocked shots.
• ODU: Played what Coach Muss said was his best all-around game at Arkansas Had a double-double (15 points and 10 rebounds) and was 6-of-7 from the field Mitchell's 15 points tied

career game with double	-digit rebounds.
,	a +12, making all three of his shots to scored six points Added three
rehounds an assist and	

his best point production as a Razorback and it was his 11th career double-double and 15th

PAZORBACKS
MAKHI'S PERSONAL BESTS POINTS Cascar: 15 ye Old Deminion (11/12/22)

vs Old Dominion (11/13/23)

vs Old Dominion (11/13/23)

vs American Int'l (01/02/22) at Vanderbilt (01/14/23)

			OLO.	
			FG MA	DE
			Season:	6
			Career:	7 (2
			SEC:	4
			FG AT	TEN
tl	Pts	Avg	Season:	7
0	0	0.0	Career:	12
0	5	2.5	SEC:	7
Ö	15	6.7	3-POI	NT I
Ö	2	5.5	Season:	
1	6	5.6	Career:	1 (8
0	4	5.3	SEC:	1
Ö	5	5.3	3-PT	FG /
1	6	5.4	Season:	
÷	- 0	J.4	Carcore	2

Season:

last Am International (01/02/22) at Vanderbilt (01/14/23) **ATTEMPTED** vs Old Dominion (11/13/23) at VCU (02/08/22) POINT FG MADE eer: 1 (8x) LAST at Vanderbilt (01/14/23) at Vanderbilt (01/14/23) PT FG ATTEMPTS **at Saint Joseph's (03/05/22)** at Vanderbilt (01/14/23) Career: FT MADE vs Old Dominion (11/13/23 Season: vs George Mason (11/22/19) at Missouri (01/18/23) Career: 8 FT ATTEMPTED
 Season:
 5
 vs Old Dominion (11/13/23)

 Career:
 12 (2x)
 last vs G. Washington (01/22/22)

 SFC:
 6 (2x)
 LAST at Missouri (01/18/23)
 REBOUNDS vs Old Dominion (11/13/23) Season: vs Bryant (11/21/21) at LSU (12/28/22) Career: ASSISTS Season: vs Gardner-Webb (11/10/23) Career: 8 at UMass (01/15/22) vs Georgia (02/21/23) STEALS
 Season:
 1
 vs Old Dominion (11/13/23)

 Career:
 3 (5x)
 LAST vs UNCA (12/21/22)

 SEC:
 1 (3x)
 LAST vs Texas A&M (01/31/23)
 BLOCKED SHOTS vs Gardner-Webb (11/10/23) Season: **Career: 6** SEC: 3 (3x) vs Saint Louis (03/03/22) LAST vs Texas A&M (01/31/23) MINUTES Season: 29:25 vs Old Dominion (11/13/23) Career: 30:39 at Geo Washington (02/19/22)

at LSU (12/28/22)

35:53

MAKHI MITCHELL 2023-24 GAME STATS																								
Opponent	Date	GS	Min	FG	FGA	Pct	3FG	3A	Pct	FT	FTA	Pct	0	D	Tot	Avg	PF	F0	l A	TO	Blk	Stl	Pts	Avg
ALCORN	11/06/23		4	0	0	.000	0	0	.000	0	0	.000	0	0	0	0.0	1	0	0	0	0	0	0	0.0
GARDNER-WEBB	11/10/23		17	1	2	.500	0	0	.000	3	4	.750	1	4	5	2.5	1	0	2	- 1	4	0	5	2.5
OLD DOMINION	11/13/23		30	6	7	.857	0	0	.000	3	5	.600	3	7	10	5.0	1	0	1	0	1	0	15	6.7
UNC GREENSBORO	11/17/23		8	1	1	1.000	0	0	.000	0	0	.000	0	0	0	3.8	4	0	1	2	1	0	2	5.5
vs Stanford	11/22/23	*	17	3	7	.429	0	0	.000	0	0	.000	2	1	3	3.6	0	0	0	1	0	1	6	5.6
vs Memphis	11/23/23	*	17	2	2	1.000	0	0	.000	0	1	.000	0	2	2	3.3	4	0	1	2	2	0	4	5.3
vs North Carolina	11/24/23	*	11	2	5	.400	0	0	.000	1	1	1.000	0	1	1	3.0	5	1	0	1	0	0	5	5.3
DUKE	11/29/23		10	3	3	1.000	0	0	.000	0	0	.000	0	3	3	3.0	4	0	1	0	0	1	6	5.4
Totals		3	114	18	27	.667	0	0	.000	7	11	636	6	18	24	3.0	20	1	6	7	8	2	43	54

	MAKHI MITCHELL CAREER STATISTICS																								
Year	GP	GS	Min	Avg	FG	FGA	Pct	3FG	3FGA	Pct	FT	FTA	Pct	Off	Def	Tot	Avg	PF I	FO	Ast	TO	Blk	Stl	Pts	Avg
2019-20 (MD)	12	6	111	9.2	12	34	.353	0	0	.000	12	22	.545	10	29	39	3.3	19	0	2	8	8	2	36	3.0
2020-21 (URI)	7	2	112	16.1	12	26	.462	0	0	.000	17	28	.607	6	28	34	4.9	22	1	2	10	4	4	41	5.9
2021-22 (URI)	31	27	749	24.1	121	232	.522	7	23	.304	59	113	.522	50	175	225	7.3	91	2	48	87	43	30	308	9.9
2022-23 (ARK)	36	31	727	20.2	104	157	.662	1	1	1.000	43	66	.652	58	134	192	5.3	97	7	39	33	49	31	252	7.0
2023-24 (ARK)	8	3	114	14.3	18	27	.667	0	0	.000	7	11	.636	6	18	24	3.0	20	1	6	7	8	2	43	5.4
TOTAL	94	69	1813	19.3	267	476	.561	8	24	.333	138	240	.575	130	384	514	5.5	249	11	97	145	112	69	680	7.2

S G • 6-6 • 215 • Grad Sr. (1) || Cincinnati, Ohio (Hargrave Military (Va.) Acad. / Cincinnati



2023-24 is his final year of collegiate eligibility • Graduated from Cincinnati (2023) - Interdisciplinary Studies
Pursuing a second undergraduate degree from Arkansas in Arts & Sciences
Born on Sept. 24, 1999, in Cincinnati, Ohio • Son of the late Darren Davenport and Sheila Davenport
Brothers: Michael & Joshua. Sisters: Gabrielle, Naomi & Deborah.

• Comes to Arkansas after playing four seasons at Cincinnati ... For his career, he played 109 games with 61 starts and averaged 9.7 points (1,060 total) and 4.2 rebounds while shooting 34.7% (205-590) from 3-point range and 78.4% (145-185) from the free throw line

 Comes from a basketball family with mother Sheila (Morehead State), father Darren (Alcorn State), brother Michael (St. Deborah (Northwest Florida, current) playing college basketball

DOUBLE-DOUBLES (4)

SOPHOMORE (at Cincy) 01/07/21 • at SMU	18 pts	(1) 10 reb
JUNIOR (at Cincy) 01/01/22 • TULANE 02/15/22 • MEMPHIS 02/23/22 • at UCF	19 pts 20 pts 150 pts	(3) 10 reb 11 reb 12 reb



DAVENPORT'S PERSONAL BESTS

DAVE	M	UKI.2 LEK2ANAT RE21
POINT	S	
Season:	6	vs Duke (11/29/23)
Career:	27	vs Tulane (02/26/21)
SEC:		
FG MA	DE	
Season:	2	vs Duke (11/29/23)
Career:	10	vs Tulane (02/26/21)
SEC.		

Season:	6	vs Alcorn State (11/06/23)
Career:	16 (2x)	LAST vs East Carolina (02/26/21)
CEC.		

JLU.		
3-POII	NT FG	MADE
Season:		vs Duke (11/29/23)
Career:	7 (2x)	LAST vs Tulsa (01/20/22)
SEC:		
3-PT I	FG AT	TEMPTS

EG ATTEMPTED

Season:	ь	VS AICOTH State (11/06/23)
Career:	11 (2x)	LAST vs Houston (03/11/22)
SEC:		
FT MA	DE	

Season:	2	vs Gardner-Webb (11/10/23)								
Career:	5 (6x)	LAST vs Temple (02/20/22)								
SEC:		ŕ								
FT ATTEMPTED										

Season:	2	vs Gardner-Webb (11/10/23)
Career:	9	vs Tulane (01/01/22)
SEC:		

Season:	3 (2x)	LAST vs Gardner-Webb (11/10/23)
Career:	12	at UCF (02/23/22)
SEC:		
ASSIS	TS	
Season:	3	vs Alcorn State (11/06/23)
Career:	6 (2x)	LAST vs Louisville (11/23/22)

SEU.	
STEALS	
Season:	
Caraari A	ve CMII /02/12/21\

SEC:	VS 3MU (U3/12/21)
BLOCKED S	SHOTS

Season:	1 (2x)	LAST vs Duke (11/29/23)
Career:	2 (3x)	LAST vs Temple (03/10/23)
SEC:		

MINU	ES	
Season:	18:25	vs Alcorn State (11/06/23)
Career:	37:16	vs Vanderbilt (03/04/21)
SEC:		

2023-24 HIGHLIGHTS

• DUKE: Drew the start and scored six points thanks to a pair of 3-pointers late in the first half ... The second coming with 24 second left to give Arkansas a one-point lead.

	JEKEMIAH DAVENPUKI 2023-24 GAME SIAIS																							
Opponent	Date	GS	Min	FG	FGA	Pct	3FG	3A	Pct	FT	FTA	Pct	0	D	Tot	Avg	PF	F0	A	TO	Blk	Stl	Pts	Avg
ALCORN	11/06/23		19	1	6	.167	1	6	.167	0	0	.000	2	1	3	3.0	1	0	3	0	- 1	0	3	3.0
GARDNER-WEBB	11/10/23		12	1	5	.200	1	3	.333	2	2	1.000	1	2	3	3.0	0	0	0	- 1	1	0	5	4.0
OLD DOMINION	11/13/23		13	1	4	.250	1	2	.500	0	0	.000	0	1	- 1	2.3	0	0	0	0	0	0	3	3.7
UNC GREENSBORO	11/17/23	*	6	0	1	.000	0	1	.000	0	0	.000	0	0	0	1.8	1	0	0	0	2	0	0	2.8
vs Stanford	11/22/23	*	10	0	1	.000	0	- 1	.000	0	0	.000	0	0	0	1.4	1	0	0	1	0	0	0	2.2
vs Memphis	11/23/23	DN	P-Inj																					
vs North Carolina	11/24/23		25	3	8	.375	1	5	.200	2	2	1.000	0	1	- 1	1.3	3	0	1	2	0	1	9	3.3
DUKE	11/29/23	*	15	2	4	.500	2	4	.500	0	0	.000	0	0	0	1.1	0	0	1	0	1	0	6	3.7
Totals		3	100	8	29	.276	6	22	.273	4	4	1.000	3	5	8	1.1	6	0	5	4	5	1	26	3.7

IEDENIAU DAVENDODT 2022-24 CAME STATS

							J	EREM	IAH	DAVEN	PORT	CAR	EER ST	ATIS	TICS										
Year	GP	GS	Min	Avg	FG	FGA	Pct	3FG	3FGA	Pct	FT	FTA	Pct	Off	Def	Tot	Avg	PF	F0	Ast	TO	Blk	Stl	Pts	Avg
2019-20 (UC)	18	0	122	6.8	10	30	.333	2	14	.143	13	17	.765	6	12	18	1.0	18	0	2	11	0	6	35	1.9
2020-21 (UC)	23	14	656	28.5	96	210	.457	48	127	.378	30	39	.769	29	86	115	5.0	42	0	39	42	3	19	270	11.7
2021-22 (UC)	32	32	861	26.9	144	366	.393	83	231	.359	58	76	.763	53	122	175	5.5	80	2	24	42	11	19	429	13.4
2022-23 (UC)	36	15	919	25.5	105	299	.351	72	218	.330	44	53	.830	38	113	151	4.2	60	2	53	24	11	27	326	9.1
2023-24 (ARK)	6	2	85	14.2	6	25	.240	4	18	.222	4	4	1.000	3	5	8	1.3	6	0	4	4	4	1	20	3.3
TOTAL	107	63	2643	24.7	361	930	.388	209	608	.344	149	189	.788	129	338	467	4.4	206	4	122	123	29	72	1080	10.1

G • 6-3 • 175 • Grad. Sr. (1) || Concord, Calif. (De La Salle HS / Lane (Ore.) CC)



X @cadearbogast



2023-24 is his final year of collegiate eligibility
Graduated from Arkansas (2023) - B.S. in Communications
Pursuing a second undergraduate degree from Arkansas in Arts & Sciences
Born on August 23, 2000, in Walnut Creek, Calif. * Son of Peter and Carol Arbogast * Sister: Riley

- Third-year walkon ... Was on scholarship for the spring semester of 2022 ...
- · Named to the 2022-23 SEC Winter Academic Honor Roll

2021-22 (So.):

• Scored his first collegiate points - a 3-pointer (1:32 in the 2nd half) that blew the roof off Bud Walton Arena - in the San Jose State win.

2021-22 (So. at Arkansas):

• Came to Arkansas as a walkon but earned a scholarship on Jan. 21 (watch) ... Played in four games, including the NCAA second-round win over New Mexico State ... Grabbed three rebounds and added an assist in the win at Georgia.



								CAI	DE AR	BOGA	ST CA	सिववः	STAT	ISTIC	S										
Year	GP	GS	Min	Avg	FG	FGA	Pct	3FG	3FGA	Pct	FT	FTA	Pct	Off	Def	Tot	Avg	PF	F0	Ast	TO	Blk	StI	Pts	Avg
2021-22	4	0	3	0.8	0	4	.000	0	2	.000	0	0	.000	2	1	3	0.8	0	0	1	0	0	0	0	0.0
2022-23	8	0	11	1.4	1	4	.250	1	4	.250	0	0	.000	0	1	1	0.1	1	0	0	0	0	0	3	0.4
2023-24	2	0	4	2.0	0	2	.000	0	0	.000	0	0	.000	0	0	0	0.0	1	0	0	0	0	0	0	0.0
TOTAL	15	0	20	1.3	1	10	.100	1	6	.167	0	0	.000	2	2	4	0.3	2	0	1	0	0	0	3	0.2

45 LAWSON BLAKE F • 6-10 • 240 • Jr. (2) || Fayetteville, Ark. (Link Year (Mo.) Prep)

FULL BIO/STATS

X @lawsonblake_

Including 2023-24, has TWO years of collegiate eligibility
Maior: Exercise Science

Major: Exercise Science
Born on January 3, 2002, in San Antonio, Texas
Son of Larry and Allison Blake • Siblings: Carolina, Walker and Macey

@lawson.blake

Third-year walkon

- Participated in the SEC Leadership Council in the summer of 2023.
- · Named to the SEC First-Year Academic Honor Roll (2021-22) and the 2022-23 SEC Winter Academic Honor Roll.
- Made the University's Chancellor's List (4.0 GPA) and the Department's Champions Honor Roll (4.0 GPA) for Fall 2022.

2023-24 (Junior):

• Grabbed a rebound and went 1-for-2 at the line versus Alcorn State

2022-23 (Sophomore):

• Played in nine games ... Scored his first career points in the win over Georgia, converting an old-fashion, 3-point play with 27 seconds left ... Grabbed his first career rebound in the win over Fordham ... Had a career-high two boards versus UNC Asheville.

2021-22 (Freshman):

· Made the team as a walkon ... Played in five games, including Arkansas' second-round NCAA Tournament win over New Mexico State.



								LA	WSO	I BLAI	(E CA	REER	STATE	STICS	;										
Year	GP	GS	Min	Avg	FG	FGA	Pct	3FG	3FGA	Pct	FT	FTA	Pct	Off	Def	Tot	Avg	PF	F0	Ast	TO	Blk	Stl	Pts	Avg
2021-22	5	0	5	1.0	0	0	.000	0	0	.000	0	0	.000	0	0	0	0.0	0	0	0	0	0	0	0	0.0
2022-23	9	0	13	1.4	1	4	.250	0	0	.000	1	3	.333	1	3	4	0.4	1	0	0	1	0	0	3	0.3
2023-24	2	0	2	1.0	0	0	.000	0	0	.000	1	2	.500	0	1	1	0.5	0	0	0	0	0	0	1	0.5
TOTAL	16	0	20	1.3	1	4	.250	0	0	.000	2	5	.400	1	4	5	0.3	1	0	0	1	0	0	4	0.3

ARKANSAS RAZORBACKS

2023-24 SEASON RESULTS & LEADERS

RECORD:	OVERALL	HOME	AWAY	NEUTRAL
ALL GAMES	5-3	4-1	0-0	1-2
CONFERENCE	0-0	0-0	0-0	0-0
NON-CONFERENCE	53	4-1	0-0	1-2

DATE	TIME (CT)	RAN	K	OPPONENT	TV		RESULT	ATTEND	RECORD	(SEC)	HIGH POINTS	HIGH REBOUNDS
11/06/23	7:00 pm	14/14	/	ALCORN	SEC Network Plus	W	93-59	19200	1-0		(21)Khalif Battle	(8)Jalen Graham
11/10/23	7:00 pm	14/14	/	GARDNER-WEBB	SEC Network Plus	W	86-68	19200	2-0		(21)Khalif Battle	(7)Trevon Brazile
11/13/23	7:00 pm	14/14	/	OLD DOMINION	SEC Network Plus	W	86-77	19200	3-0		(17)El Ellis	(10)Makhi Mitchell
11/17/23	7:00 pm	14/14	/	UNC GREENSBORO	SEC Network Plus		72-78 L	19200	3-1		(21)Tramon Mark	(9)Trevon Brazile
11/22/23	7:30 pm	+ 20/RV	/	vs Stanford	ESPNU	20T W	77-74	820	4-1		(25)Tramon Mark	(17)Trevon Brazile
11/23/23	5:00 pm	+ 20/RV RV	/RV	vs Memphis	ESPN		79-84 L	982	4-2		(21)Khalif Battle	(10)Trevon Brazile
11/24/23	1:00 pm	+ 20/RV 14	/14	vs North Carolina	ESPN2		72-87 L	1456	4-3		(34)Tramon Mark	(5)Tramon Mark
11/29/23	8:25 pm	% RV/RV 7	/7	DUKE	ESPN	W	80-75	20344 √	5-3		(21)Khalif Battle	(11)Trevon Brazile

√ - Bud Walton Arena Record

Home Games in CAPS | * - Southeastern Conference game | + Bad Boy Mowers Battle 4 Atlantis (Paradise Island, Bahamas (Imperial Arena) | % - SEC/ACC Challenge | @ - played in Tulsa, Okla. (BOK Center) | & - played in North Little Rock (Simmons Bank Arena) | ^ - SEC Tournament (Nashville, Tenn. - Bridgestone Arena) |

ATTENDANCE SUMMARY	GAMES	TOTALS	AVG/GAME
HOME	5	97144	19429
AWAY	0	0	0
NEUTRAL	3	3258	1086
TOTAL	8	100402	12550

ARKANSAS RAZORBACKS

2023-24 COMBINED REPORT

RECORD:	OVERALL	HOME	AWAY	NEUTRAL
ALL GAMES	5-3	4-1	0-0	1-2
CONFERENCE	0-0	0-0	0-0	0-0
NON-CONFERENCE	5-3	4-1	0-0	1-2

						• T	OTA	L •	•	3-P	TS •				• R	EB0	UND	S •								
_##	Player	GP	GS	Min	Avg	FG	FGA	Pct	3FG	FGA	Pct	FT	FTA	Pct	Off	Def	Tot	Avg	PF	F0	Α	TO	Blk	Stl	Pts	<u>Av</u>
12	Tramon Mark	7	7	207	29.6	46	83	.554	10	25	.400	27	38	.711	0	19	19	2.7	19	0	8	7	2	6	129	18.4
0	Khalif Battle	8	0	208	26.0	30	73	.411	16	38	.421	50	62	.806	1	26	27	3.4	27	2	12	14	0	2	126	15.8
2	Trevon Brazile	8	8	246	30.8	28	57	.491	12	27	.444	21	28	.750	21	45	66	8.3	22	0	6	18	15	7	89	11.1
3	El Ellis	8	5	188	23.5	23	57	.404	5	20	.250	15	20	.750	2	17	19	2.4	10	0	24	11	2	3	66	8.3
4	Davonte Davis	8	8	251	31.4	23	66	.348	6	27	.222	11	18	.611	7	27	34	4.3	16	0	18	11	0	5	63	7.9
15	Makhi Mitchell	8	3	114	14.3	18	27	.667	0	0	.000	7	11	.636	6	18	24	3.0	20	1	6	7	8	2	43	5.4
6	Layden Blocker	7	2	107	15.3	11	22	.500	0	2	.000	11	15	.733	7	3	10	1.4	15	1	4	6	1	9	33	4.7
8	Chandler Lawson	8	4	128	16.0	14	27	.519	1	2	.500	5	9	.556	12	23	35	4.4	21	0	3	5	13	3	34	4.3
24		t 7	3	100	14.3	8	29	.276	6	22	.273	4	4	1.000	3	5	8	1.1	6	0	5	4	5	1	26	3.7
11	Jalen Graham	4	0	30	7.5	7	13	.538	0	0	.000	0	3	.000	3	8	11	2.8	4	0	0	0	1	1	14	3.5
	Joseph Pinion	6	0	28	4.7	3	7	.429	1	3	.333	5	6	.833	0	2	2	0.3	2	0	0	0	2	2	12	2.0
7	Denijay Harris	3	0	14	4.7	1	2	.500	0	0	.000	3	8	.375	3	4	7	2.3	1	0	3	3	0	0	5	1.7
10	Baye Fall	4	0	23	5.8	1	2	.500	0	0	.000	2	8	.250	3	7	10	2.5	8	1	0	4	5	3	4	1.0
45	Lawson Blake	2	0	2	1.0	0	0	.000	0	0	.000	1	2	.500	0	1	1	0.5	0	0	0	0	0	0	1	0.5
21	Cade Arbogast	2	0	4	2.0	0	2	.000	0	0	.000	0	0	.000	0	0	0	0.0	1	0	0	0	0	0	0	0.0
	TEAM														12	22	34	4.3	0			7			0	
	RAZORBACKS	8				213	467	.456	57	166	.343	162	232	.698	80	227	307	38.4	172	5	89	97	54	44	645	80.6
	Opponents	8				206	490	.420	58	170	.341	132	195	.677	80	199	279	34.9	181	-	101	96	15	51	602	75.2

Team Statistics		ARK		OP	<u>P</u>
SCORING		645		602	2
Points per game		80.6		75.	2
Scoring margin		+5.4		-	
FIELD GOALS-ATT		213-46	7	206-4	190
Field goal pct		.456		.42	0
3 POINT FG-ATT		57-16	6	58-1	70
3-point FG pct		.343		.34	1
3-pt FG made per game		7.1		7.3	}
FREE THROWS-ATT		162-23	2	132-1	195
Free throw pct		.698		.67	7
F-Throws made per game		20.3		16.	5
REBOUNDS		307		279	9
Rebounds per game		38.4		34.	9
Rebounding margin		+3.5		-	
ASSISTS		89		10 ⁴	_
Assists per game		11.1		12.	6
TURNOVERS		97		96	
Turnovers per game		12.1		12.	0
Turnover margin		-0.1		-	
Assist/turnover ratio		0.9		1.1	
STEALS		44		51	
Steals per game		5.5		6.4	ļ.
BLOCKS		54		15	5
Blocks per game		6.8		1.9	
ATTENDANCE		97144		325	8
Home games-Avg/Game		5-1942	29	0-0	
Neutral site-Avg/Game		-		3-10	86
SCORE BY PERIODS:	1st	2nd	ОТ	OT2	Total
Arkansas	285	342	7	11	645
Opponents	256	331	7	8	602

		Ark.				
	Date	Rank	Opponent	Result	Score	Attend
	11/06/23	14/14	ALCORN	W	93-59	19200
	11/10/23	14/14	GARDNER-WEBB	W	86-68	19200
	11/13/23	14/14	OLD DOMINION	W	86-77	19200
	11/17/23	14/14	UNC GREENSBORO	L	72-78	19200
+	11/22/23	20/RV	vs Stanford	20T W	77-74	820
+	11/23/23	20/RV	vs Memphis	L	79-84	982
+	11/24/23	20/RV	vs #14/14 North Carolina	L	72-87	1456
%	11/29/23	RV/RV	#7/7 DUKE	W	80-75	20344 √

^{* =} SEC game || + Bad Boy Mowers Battle 4 Atlantis (Paradise Island, Bahamas (Imperial Arena) || % - Big 12/SEC Challenge @ - played in Tulsa, Okla. (BOK Center) || & - played in North Little Rock (Simmons Bank Arena)

* - SEC Tournament (Nashville, Tenn. - Bridgestone Arena)

ARKANSAS RAZORBACKS 2023-24 SEASON STATISTICS • ALL GAMES



RECORD:	OVERALL	HOME	AWAY	NEUTRAL
ALL GAMES	5-3	4-1	0-0	1-2
CONFERENCE	0-0	0-0	0-0	0-0
NON-CONFERENCE	5-3	4-1	0-0	1-2

NON-CONFERENCE	5-3		4-1	0-0	17	2																			
					• T	OTA	L •	• ;	3 - P T	S •				• R	EB0	UND)S •								
## Player	GP (GS	Min	Avg	FG		Pct	3FG	FGA	Pct	FT	FTA	Pct	Off	Def	Tot	Avg	PF	FO	Α	TO	Blk	St	Pts	Αvg
12 Tramon Mark	7	7	207	29.6	46	83	.554	10	25	.400	27	38	.711	0	19	19	2.7	19	0	8	7	2	6	129	18.4
0 Khalif Battle	8	0	208	26.0	30	73	.411	16	38	.421	50	62	.806	1	26	27	3.4	27	2	12	14	0	2	126	15.8
2 Trevon Brazile	8	8	246	30.8	28	57	.491	12	27	.444	21	28	.750	21	45	66	8.3	22	0	6	18	15	7	89	11.1
3 El Ellis	8	5	188	23.5	23	57	.404	5	20	.250	15	20	.750	2	17	19	2.4	10	0	24	11	2	3	66	8.3
4 Davonte Davis	8	8	251	31.4	23	66	.348	6	27	.222	11	18	.611	7	27	34	4.3	16	0	18	11	0	5	63	7.9
15 Makhi Mitchell	8	3	114	14.3	18	27	.667	0	0	.000	7	11	.636	6	18	24	3.0	20	1	6	7	8	2	43	5.4
6 Layden Blocker	7	2	107	15.3	11	22	.500	0	2	.000	11	15	.733	7	3	10	1.4	15	1	4	6	1	9	33	4.7
8 Chandler Lawson	8	4	128	16.0	14	27	.519	1	2	.500	5	9	.556	12	23	35	4.4	21	0	3	5	13	3	34	4.3
24 Jeremiah Davenpor	t 7	3	100	14.3	8	29	.276	6	22	.273	4	4	1.000	3	5	8	1.1	6	0	5	4	5	1	26	3.7
11 Jalen Graham	4	0	30	7.5	7	13	.538	0	0	.000	0	3	.000	3	8	11	2.8	4	0	0	0	1	1	14	3.5
5 Joseph Pinion	6	0	28	4.7	3	7	.429	1	3	.333	5	6	.833	0	2	2	0.3	2	0	0	0	2	2	12	2.0
7 Denijay Harris	3	0	14	4.7	1	2	.500	0	0	.000	3	8	.375	3	4	7	2.3	1	0	3	3	0	0	5	1.7
10 Baye Fall	4	0	23	5.8	1	2	.500	0	0	.000	2	8	.250	3	7	10	2.5	8	1	0	4	5	3	4	1.0
45 Lawson Blake	2	0	2	1.0	0	0	.000	0	0	.000	1	2	.500	0	1	1	0.5	0	0	0	0	0	0	1	0.5
21 Cade Arbogast	2	0	4	2.0	0	2	.000	0	0	.000	0	0	.000	0	0	0	0.0	1	0	0	0	0	0	0	0.0
TEAM														12	22	34	4.3	0			7			0	
ARKANSAS	8				213	467	.456	57	166	.343	162	232	.698	80	227	307	38.4	172	5	89	97	54	44	645	80.6
Opponents	8				206	490	.420	58	170	.341	132	195	.677	80	199	279	34.9	181	-	101	96	15	51	602	75.2
SCORE BY PERIODS: Arkansas Opponents	1st 285 256		2nd 342 331	0T 7 7	OT 11 8	_ 	Total 645 602																		
DEADDALL DEDOLINDS	^		DEE	TOTAL																					

DEADBALL REBOUNDS: OFF DEF TOTAL Arkansas 40 5 45 Opponents 35 5 40

ARKANSAS RAZORBACKS

2023 BATTLE 4 ATLANTIS STATS

RECORD: OVERALL BATTLE 4 ATLANTIS 1-2



			• T	OTAL	•	• 3	-PT	S •				• R	EB0	UND	S •								
## Player	GP GS	Min Avg	FG	FGA	Pct	3FG I	FGA	Pct	FT	FTA	Pct	Off	Def	Tot	Avg	PFI	FO	Α	TO	Blk	St	Pts	Avg
12 Tramon Mark	3 3	100 33.3	23	41 .	561	5	12	.417	20	27	.741	0	7	7	2.3	10	0	1	3	1	2	71	23.7
00 Khalif Battle	3 0	79 26.3	10	26 .	385	4	11	.364	15	18	.833	0	7	7	2.3	14	2	1	6	0	2	39	13.0
02 Trevon Brazile	3 3	105 35.0	8	26 .	308	3	9	.333	8	8	1.000	15	14	29	9.7	9	0	4	8	2	4	27	9.0
04 Davonte Davis	3 3	106 35.3	8	28 .	286	4	11	.364	5	8	.625	0	10	10	3.3	10	0	4	9	0	1	25	8.3
06 Layden Blocker	3 2	71 23.7	8	16 .	500	0	0	.000	8	10	.800	7	0	7	2.3	7	0	2	1	1	6	24	8.0
08 Chandler Lawson	3 0	65 21.7	8	16 .	500	0	1	.000	2	5	.400	7	12	19	6.3	9	0	2	1	5	0	18	6.0
15 Makhi Mitchell	3 3	45 15.0	7	14 .	500	0	0	.000	1	2	.500	2	4	6	2.0	9	1	1	4	2	1	15	5.0
24 Jeremiah Davenpor	t 2 1	35 17.5	3	9.	333	1	6	.167	2	2	1.000	0	1	1	0.5	4	0	1	3	0	1	9	4.5
10 Baye Fall	1 0	3 3.0	0	0.	000	0	0	.000	0	0	.000	0	1	1	1.0	0	0	0	0	1	0	0	0.0
07 Denijay Harris	1 0	0.0	0	0.	000	0	0	.000	0	0	.000	0	0	0	0.0	0	0	0	0	0	0	0	0.0
05 Joseph Pinion	3 0	5 1.7	0	0.	000	0	0	.000	0	0	.000	0	1	1	0.3	2	0	0	0	0	0	0	0.0
03 El Ellis	3 0	36 12.0	0	10 .	000	0	4	.000	0	0	.000	0	3	3	1.0	1	0	3	3	1	0	0	0.0
TEAM												9	12	21	7.0	0			5			0	
The Razorbacks	3		75	186 .	403	17	54	.315	61	80	.763	40	72	112	37.3	75	3	19	43	13	17	228	76.0
Opponents	3		80	175 .	457	23	68	.338	62	89	.697	34	74	108	36.0	67	-	41	42	7	17	245	81.7

SCORE BY PERIODS:	1st	2nd	OT	0T2	Total
Arkansas	97	113	7	11	228
Opponents	97	133	7	8	245

DEADBALL REBOUNDS: OFF DEF TOTAL Arkansas 15 0 15 Opponents 16 1 17

2023-24 ARKANSAS RAZORBACKS GAME HIGHS AND LEADERS

Opponent	DATE	SCORE	RESULT	POINTS	REBOUNDS	ASSISTS	STEALS	BLOCKED SHOTS
ALCORN	11/06/23	93-59	W	21-Khalif Battle	8-Jalen Graham	5-Davonte Davis	2-Baye Fall Joseph Pinion	2-Baye Fall
GARDNER-WEBB	11/10/23	86-68	W	21-Khalif Battle	7-Trevon Brazile	3-El Ellis	1-El Ellis Davonte Davis Baye Fall Chandler Lawson	5-Trevon Brazile
OLD DOMINION	11/13/23	86-77	W	17-El Ellis	10-Makhi Mitchell	8-El Ellis	1-El Ellis Davonte Davis Trevon Brazile	4-Trevon Brazile
UNC GREENSBORO	11/17/23	72-78	L	21-Tramon Mark	9-Trevon Brazile	3-Davonte Davis	3-Tramon Mark	2-Trevon Brazile Jeremiah Davenport
vs Stanford	11/22/23	77-74	WOT	25-Tramon Mark	17-Trevon Brazile	3-Davonte Davis	3-Layden Blocker	5-Chandler Lawson
vs Memphis	11/23/23	79-84	L	21-Khalif Battle	10-Trevon Brazile	3-El Ellis	2-Trevon Brazile	2-Makhi Mitchell
vs North Carolina	11/24/23	72-87	L	34-Tramon Mark	5-Tramon Mark	2-Chandler Lawson	3-Layden Blocker	2-Trevon Brazile
DUKE	11/29/23	80-75	W	21-Khalif Battle	11-Trevon Brazile	6-El Ellis	2-Layden Blocker	6-Chandler Lawson

2023-24 RAZORBACK GAME-BY-GAME STATISTICS

				• TC	TAL•		• 3-P	TRS	•				•	REBO	UNDS	•							
Opponent	Date	Score	W/L	FG	FGA	Pct	3FG	FGA	Pct	FT	FTA	Pct	Off	Def	Tot	Avg	PF	Α	TO	Blk	Stl	Pts	Avg
ALCORN	11/06/23	93-59	W	28	54	.519	12	30	.400	25	37	.676	14	30	44	44.0	22	20	15	4	10	93	93.0
GARDNER-WEBB	11/10/23	86-68	W	30	60	.500	7	18	.389	19	31	.613	7	39	46	45.0	20	11	10	15	4	86	89.5
OLD DOMINION	11/13/23	86-77	W	30	59	.508	8	19	.421	18	29	.621	8	27	35	41.7	12	15	4	6	3	86	88.3
UNC GREENSBORO	11/17/23	72-78	L	24	55	.436	4	23	.174	20	25	.800	6	24	30	38.8	22	7	13	6	4	72	84.2
vs Stanford	11/22/23	77-74	Wot	23	76	.303	5	19	.263	26	33	.788	21	31	52	41.4	23	6	13	5	9	77	82.8
vs Memphis	11/23/23	79-84	L	26	55	.473	7	18	.389	20	27	.741	13	20	33	40.0	25	7	18	2	4	79	82.2
vs North Carolina	11/24/23	72-87	L	26	55	.473	5	17	.294	15	20	.750	6	21	27	38.1	27	6	12	6	4	72	80.7
DUKE	11/29/23	80-75	W	26	53	.491	9	22	.409	19	30	.633	5	35	40	38.4	21	17	12	10	6	80	80.6
Arkansas		645		213	467	.456	57	166	.343	162	232	.698	80	227	307	38.4	172	89	97	54	44	645	80.6
Opponents		602		206	490	.420	58	170	.341	132	195	.677	80	199	279	34.9	181	101	96	15	51	602	75.2

Games played: 8 Points/game: 80.6 FG Pct: 45.6 3FG Pct: 34.3 FT Pct: 69.8

Rebounds/game: 38.4 Assists/game: 11.1 Turnovers/game: 12.1 Assist/turnover ratio: 0.9

Steals/game: 5.5 Blocks/game: 6.8

2023-24 OPPONENT GAME-BY-GAME STATISTICS

				• TC	TAL•		• 3-P	TRS)	ı			•	REBO	UNDS	•	ı	ı			1		
Opponent	Date	Score	W/L	FG	FGA	Pct	3FG	FGA	Pct	FT	FTA	Pct	Off	Def	Tot	Avg	PF	Α	TO	Blk	Stl	Pts	Avg
ALCORN	11/06/23	93-59	W	20	51	.392	3	9	.333	16	26	.615	7	19	26	26.Ŏ	27	7	16	3	7	59	59.Ŏ
GARDNER-WEBB	11/10/23	86-68	W	25	72	.347	6	23	.261	12	21	.571	11	29	40	33.0	19	14	10	0	9	68	63.5
OLD DOMINION	11/13/23	86-77	W	31	71	.437	11	24	.458	4	5	.800	12	27	39	35.0	22	14	10	1	3	77	68.0
UNC GREENSBORO	11/17/23	72-78	L	26	54	.481	9	24	.375	17	23	.739	5	27	32	34.2	22	15	10	1	8	78	70.5
vs Stanford	11/22/23	77-74	Wot	26	65	.400	9	30	.300	13	24	.542	12	34	46	36.6	23	16	19	0	4	74	71.2
vs Memphis	11/23/23	79-84	L	26	53	.491	8	24	.333	24	30	.800	9	15	24	34.5	20	14	13	7	10	84	73.3
vs North Carolina	11/24/23	72-87	L	28	57	.491	6	14	.429	25	35	.714	13	25	38	35.0	24	11	10	0	3	87	75.3
DUKE	11/29/23	80-75	W	24	67	.358	6	22	.273	21	31	.677	11	23	34	34.9	24	10	8	3	7	75	75.2
Opponents		602		206	490	.420	58	170	.341	132	195	.677	80	199	279	34.9	181	101	96	15	51	602	75.2
Arkansas		645		213	467	.456	57	166	.343	162	232	.698	80	227	307	38.4	172	89	97	54	44	645	80.6

Games played: 8 Points/game: 75.2 FG Pct: 42.0 3FG Pct: 34.1 FT Pct: 67.7

Rebounds/game: 34.9 Assists/game: 12.6 Turnovers/game: 12.0 Assist/turnover ratio: 1.1 Steals/game: 6.4 Blocks/game: 1.9

ARKANSAS RAZORBACKS

2023-24 GAME-BY-GAME POINTS-ASSISTS-REBOUNDS

				0	2	3	4	5	06	07	08	10	11	12	15	21	24	45
Opponent	Date	Score	WL	Battle	Brazile	Ellis	Davis	Pinion	Blocker	Harris	Lawson	Fall	Graham	Mark	Mitchell	Arbogast	Davenport	Blake
ALCORN	11/06/23	93-59	W	21-3-2	13-6-0	8-0-4	5-5-5	7-1-0	0-0-1	5-7-2	2-2-0	4-4-0	8-8-0	16-1-3	0-0-0	0-0-0	3-3-3	1-1-0
GW	11/10/23	86-68	W	21-4-1	10-7-0	13-6-3	4-5-2	5-0-0	DNP	0-0-1	5-3-0	0-4-0	4-3-0	14-3-2	5-5-2	0-0-0	5-3-0	0-0-0
ODU	11/13/23	86-77	W	13-2-1	11-4-2	17-3-8	16-5-2	DNP	0-0-0	DNP	2-2-0	DNP	2-0-0	7-6-1	15-10-1	DNP	3-1-0	DNP
UNCG	11/17/23	72-78	L	11-6-2	9-9-0	19-4-0	10-6-3	0-0-0	0-0-0	DNP	0-1-0	DNP	DNP-Inj	21-2-1	2-0-1	DNP	0-0-0	DNP
vs STAN	11/22/23	77-74	WOT	9-1-0	14-17-2	0-0-0	10-6-3	0-1-0	4-2-0	DNP	9-13-0	DNP	DNP-Inj	25-1-1	6-3-0	DNP	0-0-0	DNP
vs MEM	11/23/23	79-84	L	21-2-0	13-10-1	0-1-3	15-3-1	0-0-0	9-3-1	DNP	5-3-0	DNP	DNP-Inj	12-1-0	4-2-1	DNP	DNP-Inj	DNP
vs UNC	11/24/23	72-87	L	9-4-1	0-2-1	0-2-0	0-1-0	0-0-0	11-2-1	0-0-0	4-3-2	0-1-0	DNP-Inj	34-5-0	5-1-0	DNP	9-1-1	DNP
DUKE	11/29/23	80-75	W	21-5-5	19-11-0	9-3-6	3-3-2	DNP	9-3-1	DNP	7-8-1	0-1-0	0-0-0	DNP-Inj	6-3-1	DNP	6-0-1	DNP

ARKANSAS RAZORBACKS

2023-24 STARTING LINEUPS

Date	Opponent						1st SUB(S)	Outcome
Nov. 6	Alcorn	Ellis	Davis	Mark	Brazile	Lawson	Mitchell	W, 93-59
Nov 10	GWU	Ellis	Davis	Mark	Brazile	Lawson	Battle/Mitchell	W, 86-68
Nov 13	ODU	Ellis	Davis	Mark	Brazile	Lawson	Mitchell/Battle	W, 86-77
Nov 17	UNCG	Ellis	Davis	Mark	Brazile	Davenport	Battle	L, 72-78
Nov 22	Stanford	Davis	Mark	Davenport	Brazile	Mitchell	Lawson 2	OT W, 77-74
Nov 23	Memphis	Blocker	Davis	Mark	Brazile	Mitchell	Battle/Ellis	L, 79-84
Nov 24	UNC	Blocker	Davis	Mark	Brazile	Mitchell	Ellis/Battle	L, 72-87
Nov 29	DUKE	Ellis	Davis	Davenport	Brazile	Lawson	Battle	W, 80-75

RECORD B	Y LINEUP:					RECORD BY	STAR	TER
Ellis	Davis	Mark	Brazile	Lawson	3-0	Davis	8	5-3
Ellis	Davis	Mark	Davenport	Brazile	0-1	Brazile	8	5-3
Davis	Mark	Davenport	Brazile	Mitchell	1-0	Mark	7	4-3
Blocker	Davis	Mark [']	Brazile	Mitchell	0-2	Ellis	5	4-1
Ellis	Davis	Davenport	Brazile	Lawson	1-0	Lawson	4	4-0
		,				Mitchell	3	1-2
•						Blocker	2	0-2
						Davenport	3	2-1
						RECORD BY	1ST S	UB
						(includi	ng ties	<u>s)</u>
						Battle	6	4-2
						Mitchell	3	3-0
						Lawson	1	1-0
						Ellis	2	0-2

ARKANSAS RAZORBACKS

2023-24 SPECIALTY STATS (ARKANSAS/OPPONENT)

	Pts Off	Pts In	2nd	Fast		Lead					Best Ark				Best Opp	Ark	Орр	
Opponent	TO	Paint	Chance	Break	Bench	Chng	Ties	Ark La	rgest Lead		Run	Opp L	argest Le	ad	Run	Led	Led	Gm Tied
ALCORN	22 / 11	32 / 30	8/8	18 / 13	49 / 17	0	0	37	0:50 2r	nd	9-0		-		6-0	39:41	-	0:19
GARDNER-WEBB	11 / 15	36 / 36	7 / 14	16/8	40 / 19	7	6	26	4:30 2r	nd	9-0	8	16:25	1st	8-0	27:24	9:55	2:41
OLD DOMINION	18 / 5	44/ 32	15 / 16	9 / 21	33 / 40	1	1	14	5:06 2r	nd	10-0	3	17:35	1st	8-0	36:01	2:31	1:28
UNC GREENSBORO	8 / 16	320 / 32	7/7	14/6	13 / 27	1	2	2	19:42 1	st	6-0	15	18:11	2nd	7-0	1:26	35:35	2:59
vs Stanford	12 / 10	32 / 30	21 / 7	4/7	22 / 14	10	11	4	3:45 0	T1	8-0	9	15:25	2nd	8-0	14:29	26:32	9:22
vs Memphis	10 / 27	20 / 32	14 / 14	4 / 15	26 / 22	14	9	5	5:20 1	st	6-0	10	4:54	2nd	7-0	5:31	30:00	3:29
vs North Carolina	11 / 17	36 / 24	7 / 10	17 / 15	22 / 23	7	7	3	0:565 1	st	8-0	15	1:26	2nd	9-0	4:09	33:44	2:07
DUKE	11 / 12	28 / 36	5/14	11 / 24	36/9	16	8	14	8:55 2r	nd	7-0	3	9:21	1st	6-0	25:20	7:42	6:58

INDICATES LARGEST LEADS / DEFICITS

BLACK INDICATES LARGEST UA LEAD IN A LOSS RED INDICATES
UA LARGEST DEFICITS
IN A WIN

AST TIME AN ARKANSAS PLAYER...

• SCORING •

Scored 30 Points: 34 Tramon Mark vs North Carolina (11/24/23)

Scored 40 Points: 40 Mason Jones vs Auburn (02/04/20) Scored 50 Points: 51 Rotnei Clarke vs. Alcorn State (11/13/09) RECORD: 51 Rotnei Clarke vs. Alcorn State (11/13/09)

• FIELD GOALS MADE •

Made 15 Field Goals: 15 (15-21) Rotnei Clarke vs. Alcorn State (11/13/09) Made 20 Field Goals: 20 (2-30) Dean Tolson vs. Texas A&M (03/02/74) RECORD: 20 (20-30) Dean Tolson vs. Texas A&M (03/02/74)

FIELD GOALS ATTEMPTED •

Attempted 20 Field Goals: 23 (9-23) Nick Smith Jr., at Alabama (02/25/23) Attempted 25 Field Goals: 26 (11-26) JD Notae vs Mercer (11/09/21) RECORD: 30 (20-30) Dean Tolson vs. Texas A&M (03/02/74)

FIELD GOAL PERCENTAGE

Shot 100% FG (Min. 8 att): 100% Moses Kingsley (8-8) at Missouri (01/12/16) RECORD (min 10 att): 100% Daryll Saulsberry (10-10) (01/14/75)

• 3-POINTERS MADE •

Made 7 3-pointers: 8 (8-11) Mason Jones at Texas A&M (03/07/20) Made 10 3-pointers: 10 (10-13) by Isaiah Joe vs. FIU (12/01/18) Made 11-Plus 3-pointers: 13 (13-17) by Rotnei Clarke vs. Alcorn State (11/13/09) RECORD: 13 (13-17) by Rotnei Clarke vs. Alcorn State (11/13/09) (SEC record)

3-POINTERS ATTEMPTED •

Attempted 15 3-Pointers: 15 (6-15) Isaiah Joe at Texas A&M (03/07/20) Attempted 20 3-Pointers: 24 (10-24) Pat Bradley vs. North Texas (12/30/98) RECORD: 24 (10-24) Pat Bradley vs. North Texas (12/30/98) (SEC record)

• FREE THROWS MADE •

Made 10 Free Throws: 12 Tramon Mark (12-15) vs Stanford (11/22/23) Made 15 Free Throws: 16 (16-19) Moses Moody vs Alabama (02/24/21)

Made 20 Plus Free Throws: 22 (22-24) Martin Terry vs. Texas A&M (01/22/72) RECORD: 22 (22-24) by Martin Terry vs. Texas A&M (01/22/72)

• FREE THROWS ATTEMPTED •

Attempted 15 Free Throws: 15 (12-15) Tramon Mark vs Stanford (11/22/23) Attempted 20 Free Throws: 21 (18-21) Moses Moody vs Alabama (02/24/21)

Attempted 24 Plus Free Throws: 24 (22-24) Martin Terry vs. Texas A&M (01/22/72) RECORD: 24 (22-24) Martin Terry vs. Texas A&M (01/22/72)

• FREE THROW PERCENTAGE •

Shot 100% FT (min 10 att): Chris Lykes (12-12) vs Elon (12/21/21) RECORD (min. 11 att): 9x - Best: Tommy Boyer (18-18) in 1963

REBOUNDS •

Grabbed 15-19 Rebounds: 17 Trevon Brazile vs Stanford (11/22/23)

Grabbed 20-Plus Rebounds: 23 Nick Davis vs. Jackson State (11/21/97)

RECORD: 23 by Nick Davis vs. Jackson State (11/21/97)

- Grabbed 10 Offensive Rebounds: 111 Justin Smith vs Oral Roberts (03/27/21)
- Grabbed 10 Defensive Rebounds: 14 Khi Mltchell & Devo Davis vs UNCG (12/06/22)

• ASSISTS •

Had 10 Assists: 10 by Jalen Tate vs Georgia (01/09/21)

Had 15 Assists: 15 by Dontell Jefferson vs. Portland State (11/18/05)

RECORD: 15 by Dontell Jefferson vs. Portland State (11/18/05)

• STEALS •

Had 5 Steals: 5 Anthony Black vs UConn (03/23/23) Had 6-7 Steals: 6 Jaylin Williams vs Texas A&M (01/22/22) Had 8-9 Steals: 8 JD Notae vs New Mexico State (03/19/22) RECORD: 9 by Robert Shepard at Arizona (12/06/92)

BLOCKED SHOTS •

Had 5 Blocks: 5 Chandler Lawson vs Stanford (11/22/23)

Had 6-9 Blocks: 7 Makhel Mitchell vs Texas A&M (01/31/23)

Had 10 Blocks: 10 Steven Hill vs. Texas State (12/06/05)

RECORD: 10 Steven Hill vs. Texas St. (12/06/05) & Oliver Miller vs. Texas (02/04/90)

• TURNOVERS •

Committed 5-9 Turnovers: 6 Anthony Black at Tennessee (02/28/23) Committed 10 Plus Turnovers: 10 Courtney Fortson at South Carolina (02/21/09)

MINUTES PLAYED •

40 Minutes (Regulation): 40:00 Ricky Council IV vs Kansas (03/18/23)

40+ Min w/OT: 3 vs Stanford (11/22/23) - Brazile (45:52) - Davis (45:14) - Mark (41:08)

45+ Minutes: 2 vs Stanford (11/22/23) - Brazile (45:52) - Davis (45:14)

MISCELLANEOUS

2 Players Scored 20+ Pts In Same Game: Davonte Davis (25) & Ricky Council IV (21) vs Kansas (03/18/23)

3 Players Scored 20+ Pts in Same Game: at Alabama (02/25/23) Nick Smith Jr. (24), Davonte Davis (21) and Ricky Council IV (20)

2 Players Scored 20+ Pts In Back-To-Back Gms: Nick Smith Jr. (26/24) & Ricky Council IV (22/20) vs Georgia (02/21/23) and at Alabama (02/25/23)

2 Players Scored 20+ Pts In 3 Straight: Mason Jones (41/20/21) & Isaiah Joe (20/21/24)

vs Tulsa (12/14/19), Valpo (12/21/19) and Indiana (12/29/19)

8 Players Scored in Double Digits: Mississippi Valley State (11/25/20) Connor Vanover (25), Desi Sills (19), Moses Moody (16), Vance Jackson (15) Khalen Robinson (15), Justin Smith (13), JD Notae (13), Jalen Tate 12)

Scored 20 or More Points in Five-Plus Consecutive Games: (5) by Mason Jones 37, 26, 36, 30, 22 (02/26/20 to 03/11/20)

Scored 20 or More Points in 10-Plus Consecutive Games: (11) by Todd Day

Scored 20 or More Points in 10-Plus Consecutive Games: (11) by Todd Day 20, 23, 26, 26, 22, 31, 23, 21, 27, 21, 20 (12/01/90 to 01/12/91)

Scored 30 or More Points in 3 Straight Games: Mason Jones (only Razorback) 34 vs. S. Carolina (01/29/20), 30 at Alabama (02/01/20), 40 vs Auburn (02/04/20)

Most Points in Back-To-Back Games: 82 by Martin Terry 35 at TCU (02/20/73) and 47 vs. SMU (02/24/73)

Consecutive Free Throws Made: 48 by Ricky Medlock (20 gms; 12/21/74 to 03/04/75)

Double-Double: Pts/Rebs: Trevon Brazilel (194 & 11) vs Duke (11/29/23)

Double-Double: Pts/Assists: Jalen Tatel (15 & 10) vs Georgia (01/09/21)

Two Players with Double-Double in Same Game: vs UNC Greensboro (12/06/22)

Khi Mitchell (13 pts & 14 rebs) and Devo Davis (10 pts & 10 rebs)

5 Straight Double-Doubles: (7) Jaylin Williams 13 & 11 vs AUB); 22 & 10 at BAMs; 13 & 11 at MIZ; 13 & 16 vs TENN; 15 & 10 at FLA; 16 & 12 vs UK; 19 & 10 vs LSU

3+ Straight Double-Doubles in SEC: (5) Jaylin Williams (AUB/@Bama/@MIZ/TEN/@FLA/UK/LSU)
Most Consecutive Double-Doubles: 9 by Dean Tolson (1973-74) and 6 by Derek Hood (1998-99) Three Players with Double-Double in Same Game: vs Alabama (01/16/10) – Marshawn Powell

18 pts, 10 rebs), Mike Washington (17 pts, 13 rebs) and Courtney Fortson (12 pts, 10 assists) Had 5-Plus Assists in 5-Plus Consecutive Games: (6) by Jalen Harris 11, 6, 10, 12, 7, 10 (11/21/81 thru 12/15/18)

Had 10 or More Assists in Back-to-Back Games: Jalen Harris
10 vs. FIU (12/01/18) and 12 at Colorado State (12/05/18)
Three-Plus Players with 5-Plus Assists in a Game: vs. Montana State (11/21/18)
Jalen Harris (11), Isaiah Joe (5) and Desi Sills (5)
Had 5 or More Steals in Back-to-Back Games: Ronnie Brewer

5 vs. Western Illinois (01/01/06) and 5 vs. Mississippi State (01/07/06)

LAST TIME AN OPPONENT PLAYER...

• SCORING •

Scored 30 Points: 30 RJ Davis vs North Carolina (11/24/23)

Scored 40 Points: 45 Jodie Meeks vs. Kentucky (02/14/09)

Scored 50 Points: 56 Oscar Robertson vs. Cincinnati (03/15/58) (most on record)

FIELD GOALS MADE

Made 15 Field Goals: 17 (17-24) Jodie Meeks vs. Kentucky (02/14/09)

Made 20 Field Goals: 21 Oscar Robertson vs. Cincinnati (03/15/58) (most on record)

FIELD GOALS ATTEMPTED •

Attempted 20 Field Goals: 20 (9-20) Matt Bradley (11/23/22)

Attempted 25 Field Goals: 28 (11-28) Devan Downey vs. South Carolina (02/17/10)

FIELD GOAL PERCENTAGE

Shot 100% FG (Min. 7 att): Adam Wing (8-8) vs. Evansville (12/08/15)

3-POINTERS MADE

Made 7 3-pointers: 7 (7-15) Tyler Hall vs. Montana State (11/21/18) Made 10 3-pointers: 10 (10-19) Lance Weems at Auburn (01/06/96)

3-POINTERS ATTEMPTED •

Attempted 15 3-pointers: 15 (7-15) Tyler Hall vs. Montana State (11/21/18) Attempted 20 3-pointers: 22 (5-22) Jeff Fryer vs. Loyola Marymount (03/16/89)

FREE THROWS MADE

Made 10 Free Throws: 10 (10-10) RJ Davis vs North Carolina (11/24/23) Made 15 Free Throws: 15 (15-17) Keyontae Johnson at Florida (02/18/20)

FREE THROWS ATTEMPTED •

Attempted 15 Free Throws: 15 (12-15) Xavier Pinson (01/02/21) Attempted 20 Free Throws: 24 (18-24) Frank Williams vs. Illinois (12/08/01)

FREE THROW PERCENTAGE

Shot 100% FT (min 10 att): 10-10 RJ Davis vs North Carolina (11/244/23)

REBOUNDS •

Grabbed 15-19 Rebounds: 15 Henry Coleman III vs Texas A&M (01/31/23) Grabbed 20 Rebounds: 20 Antonio McDyess vs. Alabama (03/11/95)

• Grabbed 10 Offensive Rebounds: 11 Tyler Davis at Texas A&M (01/30/18)

• Grabbed 10 Defensive Rebounds: 10 Oscar Tshiebwe vs Kentucky (02/26/22)

ASSISTS •

Had 10 Assists: 11 Tremont Waters vs. LSU (01/12/19)

Had 13 Assists: 13 Chuck Evans at Mississippi State (01/27/93) (on record)

STEALS •

Had 5 Steals: 6 Alpha Diallo at Providence (03/19/19) Had 8 Steals: 8 Terry Conerway vs. Texas State (12/21/02)

BLOCKED SHOTS

Had 6-9 Blocks: 6 Johni Broome at Auburn (01/07/23)

Had 10 Plus Blocks: 10 P.J. Roberson vs. Grambling State (11/26/11)

• TURNOVERS •

Committed 7-9 Turnovers: 7 Wendell Green Jr vs Auburn (02/08/22) Committed 10 Plus Turnovers: 12 Devin Gibson vs. UTSA (12/12/07)

AST TIME ARKANSAS HIGHS...

• SCORING •

Scored 100-119 Points: 101 at South Carolina (103/02/21)

Scored 120-Plus Points: 142 vs. Mississippi Valley State (11/25/20)

Scored 50 Points in 1st Half: 53 at Georgia (02/02/22)

Scored 50 Points in 2nd Half: 54 vs Georgia (02/21/23)

Scored 60 or More Points in a Half: 61 (1st) vs. Miss Valley State (11/25/20)

Scored 70 or More Points in a Half: 71 (1st) vs. Alcorn (11/13/09)

Scored 80 or More Points in a Half: 81 (2nd) vs. Miss Valley State (11/2520)

Most Points in a Half: 88 (2nd) vs. U.S. International (12/09/89)

FIELD GOALS MADE

Made 40 Field Goals: 40 (40-71) at Georgia (02/02/22) Made 50 Field Goals: 57 (57-99) vs. Troy (12/10/96)

RECORD: 68 (68-101) vs. U.S. International (12/09/89)

FIELD GOALS ATTEMPTED •

Attempted 80 Field Goals: 86 (48-86) vs Miss Valley State (11/25/20) Attempted 90 Field Goals: 99 (57-99) vs. Troy (12/10/96)

Attempted 100 Field Goals: 101 (68-101) vs. US International (12/09/89)

RECORD: 101 (68-101) vs. U.S. International (12/09/89)

• FIELD GOAL PERCENTAGE •

Shot 60% FG: 63.8 (37-58) vs Georgia (02/21/23)

Shot 70% or Better FG: 72.7 (32-44) vs. Alabama State (12/21/83)

RECORD: 79.4 (27-34) vs. Texas Tech (1979)

• 3-POINTERS MADE •

Made 15 3-pointers: 15 (15-28) at Georgia (02/02/22)

Made 20 3-pointers: 20 (20-40) vs Miss Valley State (11/25/20)

RECORD: 21 (21-37) vs. Troy (12/10/96)

• 3-POINTERS ATTEMPTED •

Attempted 30 3-pointers: 33 (15-33) at South Carolina (02/03/21)

Attempted 40 3-pointers: 40 (20-40) vs Miss Valley State (11/25/20)

RECORD: 54 (19-54) vs. North Texas (12/30/98)

• 3-POINT PERCENTAGE •

Shot 50% 3PT FG (min. 15 att): 55.0 (11-22) vs Georgia (02/21/23)

Shot 60% or Better 3PT FG (min. 15 att): 61.1 (11-18) at Vanderbilt (03/06/19)

RECORD (min. 15 att): 66.7 (16-24) vs. Mississippi State (01/09/16)

• FREE THROWS MADE •

Made 20 Free Throws: 26 (26-33) vs Stanford (11/22/23)

Made 30 Free Throws: 36 (36-54) vs LSU (03/04/20) Made 40 Free Throws: 41 (41-49) at Kentucky (01/25/92)

RECORD: 48 (48-53) vs. Ole Miss (01/17/04)

FREE THROW ATTEMPTS

Attempted 40 Free Throws: 43 (27-43) vs Alabama (02/24/21)

Attempted 50 Free Throws: 54 (36-54) vs LSU (03/04/20)

Attempted 60 Free Throws: 65 vs. TCU (1955)

RECORD: 65 vs. TCU (1955)

• FREE THROW PERCENTAGE •

Shot 80% FT (min. 10 att): 80.8 (21-26) vs Kansas (03/18/23)

Shot 90% or Better FT (min. 10 att): 94.4 (17-18) vs. Oklahoma (12/11/21)

RECORD (min 10 att): 100 3x - Best 16-16 at Kentucky (02/27/14)

• REBOUNDS •

Grabbed 40 Rebounds: 40 vs Duke (11/29/23)

Grabbed 50 Rebounds: 52 vs Stanford (11/22/23)

Grabbed 55-Plus Rebounds: 58 vs Oral Roberts (12/20/20)

RECORD: 77 vs. Jackson State (01/22/02)

• ASSISTS •

Had 25 Assists: 26 vs Georgia (02/21/23)

Had 30 Assists: 32 vs. Jackson State (11/22/96)

Had 40 Assists: 40 vs. Troy (12/10/96)

RECORD: 47 vs. U.S. International (12/09/89)

• STEALS •

Had 15 Steals: 16 vs Bradley (12/17/22)

Had 20 Steals: 24 vs. Maryland-Eastern Shore (01/02/01)

Had 25 Steals: 26 vs. Louisiana-Monroe (11/25/00)

RECORD: 26 vs. Louisiana-Monroe (11/25/00)

BLOCKED SHOTS

Had 10 Blocks: 10 vs Duke (11/29/23) Had 13 Blocks: 13 vs Texas A&M (01/31/23)

Had 15 Blocks: 15 vs Gardner-Webb (11/10/23)

RECORD: 18 vs. Missouri (12/05/95)

MOST TURNOVERS

Had 25 Turnovers: 25 at South Carolina (02/21/09)

Had 30 Turnovers: 32 vs. Providence (11/16/07)

RECORD: 32 vs. Providence (11/16/07)

Committed 25 Fouls: 28 vs Missouri (01/02/21)

Committed 30 Fouls: 33 at Missouri (01/18/23) RECORD: 38 vs. Missouri (12/04/61)

.AST TIME ARKANSAS LOWS...

• SCORING •

Held to 40-45 Points: 43 at Florida (01/22/11)

Held to 46-49 Points: 46 at Mississippi State (02/09/16)

Held to 50-55 Points: 53 vs. New Mexico State (03/19/19)

Held to 56-59 Points: 57 at Tennessee (02/28/23)

Held to 19 Points or Less in a Half: 19 (1st half) at LSU (12/28/22)

• FIELD GOALS •

Held to Below 20 Field Goals Made: 20 (20-63) vs UConn (03/23/23)

• FIELD GOAL PERCENTAGE •

Held to 20-29% FG: 27.5 (14-51) vs New Mexico State (03/19/22) Held to 30-35% FG: .303 (23-76) vs Stanford (11/22/23)

3-POINTERS •

Did not Make a 3-pointer: 0 (0-1) vs South Carolina (01/18/22)

Held to 1-2 3-PT FG Made: 2 (2-16) at Auburn (01/07/23) Attempted Single-Digit 3-pointers: 9 (4-9) at Kentucky (02/07/23)

• 3-POINT PERCENTAGE •

Shot 10% or Worse 3PT FG: 0.0 (0-11) vs South Carolina (01/18/22) Shot 11-19% 3PT FG: 19.0 (2-16) at Auburn (01/07/23)

FREE THROWS

Made Single Digit Free Throws: 6 (6-11) at Baylor (01/28/23) Attempted Single Digit Free Throws: 7 (4-7) at Georgia (02/02/22)

• FREE THROW PERCENTAGE •

Shot 40-49% FT: 47.1 (8-17) vs Southern (12/09/20)

Shot Below 40% FT: 26.7 (4-15) at Texas A&M (01/09/13)

• REBOUNDING •

Had 19 or Fewer Rebounds: 19 at Missouri (03/05/13) Had 20-25 Rebounds: 25 vs Oklahoma (12/10/22)

• ASSISTS •

Held to 6 Assists or less: 6 vs Stanford (11/22/23)

Had O Steals: vs Texas Tech (03/21/21) (only time on record)

Had 1 Steal: 1 vs Florida (03/09/18)

Had 2-3 Steals: 3 at Vanderbilt (01/14/23)

BLOCKED SHOTS

Had No Blocked Shots: 0 vs Missouri (1/23/19)

FEWEST TURNOVERS

Had 1-4 Turnovers: 4 vs Old Dominion (11/13/23)

Had 5 Turnovers: 5 vs New Mexico State (3/19/22)

FOULS •

Had Single Digit Fouls: 6 vs Mercer (11/09/21)

ARKANSAS IN OVERTIME...

Overall Record · Single OT Only 61-66

 20T Only 9-2 • 30T Only 0-1

LAST TIME:

Played in a 30T game:

Played in a Single OT game: 11/23/22 vs San Diego State Played in a 20T game:

11/22/23 vs Stanford 02/09/80 vs Houston

W, 78-74 (OT) W. 77-74 (2 OT) L, 90-84 (3 OT)

LAST TIME AN OPPONENT HIGHS...

• SCORING •

Scored 100 Points: 106 at Tennessee (01/15/19) Scored 110 Points: 117 at Ole Miss (12/10/73)

Scored 50 Points in 1st Half: 55 at Tennessee (01/15/19) Scored 50 Points in 2nd Half: 58 at Alabama (02/25/23)

Scored 60 or More Points in a Half: 63 (2nd half) at Vanderbilt (01/14/23)

• FIELD GOALS MADE •

Made 30 Field Goals: 31 (31-54) vs UConn (03/23/23) Made 40 Field Goals: 40 (40-68) by Texas (01/05/10) Made 45 Field Goals: 45 (45-80) vs. Pittsburgh (12/29/86)

• FIELD GOALS ATTEMPTED •

Attempted 70 Field Goals: 72 (27-72) at South Carolina (03/027/20) Attempted 80 Field Goals: 80 (30-80) by Auburn (02/08/22)

• FIELD GOAL PERCENTAGE •

Shot 60% FG: 61.1 (15-23) vs. Auburn (02/17/16) Shot 65% FG: 67.7 (4-65) vs. North Carolina (03/23/08) Shot 69% FG: 69.8 (37-53) at Auburn (01/14/95)

• 3-POINTERS MADE •

Made 15 3-pointers: 15 (15-36) at Alabama (01/16/21)

Made 17 3-pointers: 17 (17-37) vs UNI (11/17/21) - TIES RECORD BY OPP (3x)

• 3-POINTERS ATTEMPTED •

Attempted 30 3-pointers: 30 (9-30) vs Stanford (11/22/23)

Attempted 35 3-pointers: 37 (17-7) vs UNI (11/17/21)

• 3-POINT PERCENTAGE •

Shot 50% 3PT FG (min 15 att): 53.3 (8-15) vs Texas A&M (03/12/22) Shot 60% or Better 3PT FG (min 15 att): 66.7 (12-18) at Tennessee (03/05/22)

• FREE THROWS •

Made 20 Free Throws: 21 (21-31) vs Duke (11/29/23)

Made 30 Free Throws: 30 (30-40) at Missouri (01/18/23) Made 40 Free Throws: 40 (40-50) vs. UMass (11/25/94)

• FREE THROW ATTEMPTS •

Attempted 35 Free Throws: 36 (29-36) at Vanderbilt (01/14/23) Attempted 40 Free Throws: 40 (30-40) at Missouri (01/18/23) Attempted 50 Free Throws: 50 (39-50) vs. South Carolina (03/11/04)

• FREE THROW PERCENTAGE •

Shot 80% FT (min. 10 att): .833 (25-30) at Alabama (02/25/23) Shot 90% or Better FT (min. 10 att): .950 (19-20) vs Texas A&M (01/22/22) Shot 100% (min. 10 att): 1.000 (14-14) vs Florida (02/16/21)

• REBOUNDING •

Grabbed 45 Rebounds: 46 vs Stanford (11/22/23)

Grabbed 50 Rebounds: 51 vs Missouri (01/02/21) Grabbed 55-Plus Rebounds: 60 vs Auburn (02/08/22)

• Grabbed 20 Offensive Rebounds: 24 vs Texas A&M (01/31/23)

• ASSISTS •

Had 25 Assists: 25 vs. Louisville (11/17/09) Had 30 Assists: 30 at UAB (01/27/90)

• STEALS •

Had 15 Steals: 15 at LSU (02/24/10) Had 18 Steals: 18 vs. Alcorn State (12/02/95)

BLOCKED SHOTS

Had 10 Blocks: 10 at Tennessee (01/22/14) Had 13 Blocks: 13 at Mississippi State (01/14/10)

MOST TURNOVERS

Had 20 Turnovers: 22 vs Colgate (03/19/21) Had 25 Turnovers: 27 vs Bradley (12/17/22) Had 30 Turnovers: 30 vs. Fordham (11/11/22)

MOST ON RECORD: 42 vs. Grambling (12/31/00) and Bethune-Cookman (12/02/97)

• FOULS •

Committed 30-plus Fouls: 32 vs Alabama (02/24/21) **RECORD: 36 vs. Centenary (12/04/82)**

LAST TIME AN OPPONENT LOWS

• SCORING •

Held to 30-39 Points: 33 vs. Vanderbilt (01/12/13) Held to 40-45 Points: 40 vs LSU (01/24/23)

Held to 46-49 Points: 48 vs Fordham (11/11/22) Held to 50-55 Points: 50 vs Lipscomb (12/05/20)

Held to 56-59 Points: 5x LAST 58 vs UNC Greensboro (12/06/22)

Held Below 20 Points in 1st Half: 14 vs LSU (01/24/23)

Held Below 20 Points in 2nd Half: 18 vs Savannah State (12/12/13) No Opponent Player Scored in Double-Digits: vs LSU (01/24/23)

• FIELD GOAL PERCENTAGE •

Held to 21% or Worse FG: .2097 (13-62) vs. Jackson State (11/22/02)

Held to 20-29% FG: .259 (14-54) vs LSU (01/24/23)

Held to 30-35% FG: .342 (26-76) vs Texas A&M (01/31/23)

• 3-POINTERS •

Did not Make a 3-pointer: 0 (0-10) by Mississippi State (02/07/15) Held to 1 3-PT FG Made: 1 (1-10) vs Texas A&M (03/10/23) Held to 2-3 3-PT FG Made: 2 (2-18) vs San Diego State (11/23/22)

• 3-POINT PERCENTAGE •

Shot 10% or Worse 3PT FG: 10.0 (1-10) vs Texas A&M (03/10/22) Shot 11-16% 3PT FG: 11.1 (1-9) vs LSU (01/24/23) Shot 17-19% 3PT FG: 19.0 (4-21) vs Florida (02/18/23)

• FREE THROWS •

Made 1-5 Free Throws: 4 (4-5) vs Old Dominion (11/13/23)

Made 6-9 Free Throws: 6 (6-12) at LSU (12/28/22)

• FREE THROW ATTEMPTS •

Attempted Single Digit Free Throws: 5 (4-5) vs Old Dominion (11/13/23)

• FREE THROW PERCENTAGE •

Shot Below 40% FT: 38.1 (8-21) vs. Texas State (12/22/18) Shot 40-49% FT: 46.2 (5-13) vs Ole Miss (01/21/23)

• REBOUNDING •

Had 19 or Fewer Rebounds: 19 vs Auburn (03/09/23) Had 20-25 Rebounds: 25 vs Florida (02/18/23)

• ASSISTS •

Held 5 Assists or Fewer: 5 at Baylor (01/28/23)

• STEALS •

Had No Steals: 0 vs Vanderbilt (01/15/20) Had 1 Steal: 1 vs Cincinnati (11/23/21) Had 2 Steals: 2 vs Mississippi State (02/05/22)

BLOCKED SHOTS

Had No Blocked Shots: 0 vs Fordham (11/11/22)

• FEWEST TURNOVERS •

Had 0-5 Turnovers: 5 at Tennessee (01/06/21) Had 6-9 Turnovers: 8 at Baylor (01/28/23)

• FOULS •

Had Single Digit Fouls: 8 at Michigan (12/08/12) Committed 10-14 Fouls: 14 vs UNI (11/17/21)







37 47 93

22

46





Nov. 10, 2023 • Fayetteville, Ark. • Bud Walton Aren

68 Gardner-Webb #14/14 ARKANSAS

32 48 38 86

Alcorn 59 · 0-1

			Total	3-Ptr		Re	boun	ds							
##	Player		FG-FGA	FG-FGA	FT-FTA	Off	Def	Tot	PF	TP	Α	TO	Blk	Stl	Min
00	Stephen Byard	f	1-4	0-0	0-1	0	1	1	1	2	1	0	0	1	16
11	Rodrique Massenat	f	2-5	0-0	0-2	1	0	1	1	4	1	- 1	- 1	3	19
07	Alex Tsynkevich	С	3-3	0-0	1-2	- 1	0	1	4	7	0	1	0	0	18
02	Byron Joshua	g	3-11	1-3	5-6	0	- 1	1	4	12	2	4	0	0	23
10	Jeremiah Gambrell	g	6-8	2-3	3-5	0	2	2	0	17	0	- 1	0	- 1	28
01	Mike Pajeaud		1-3	0-0	3-4	3	4	7	3	5	0	2	0	1	18
03	Jalen Hawkins		3-8	0-2	1-1	0	2	2	1	7	2	3	0	0	23
04	Roderick Jones		1-4	0-1	0-1	0	3	3	4	2	0	0	0	0	13
05	Willie Anderson		0-2	0-0	0-0	0	- 1	1	4	0	0	2	0	0	10
09	Jalyke Gaines-Wyatt		0-3	0-0	3-4	0	0	0	2	3	0	- 1	0	0	10
14	Cameron Butler		0-0	0-0	0-0	0	2	2	0	0	0	0	0	0	6
20	Trevon Stoutermire		0-0	0-0	0-0	1	2	3	3	0	1	- 1	2	1	16
	Team					- 1	- 1	2							
	Totals		20-51	3-9	16-26	7	19	26	27	59	7	16	3	7	200
- 1	FG % 1st Half: 10-27 37.0%	5 2n	d half: 10	-24 41.	7% Gai	me:	20-51	3	9.2%					[Deadball

2nd half: 2-5 40.0% 2nd half: 15-23 65.2%

Game: 3-9 Game: 16-26

33.3% 61.5%

3FG % 1st Half: 1-4 FT % 1st Half: 1-3 Arkansas 93 · 1-0

25.0% 33.3%

			Total	3-Ptr		Re	boun	ds .							
##	Player		FG-FGA	FG-FGA	FT-FTA	Off	Def	Tot	PF	TP	Α	TO	Blk	Stl	Min
02	Trevon Brazile	f	4-5	1-2	4-4	1	5	6	0	13	0	1	0	1	22
08	Chandler Lawson	f	0-0	0-0	2-2	1	- 1	2	0	2	0	- 1	0	1	7
03	El Ellis	g	3-6	1-4	1-2	0	0	0	2	8	4	3	0	1	24
04	Davonte Davis	g	2-5	1-3	0-0	2	3	5	3	5	5	0	0	1	24
12	Tramon Mark	g	6-8	4-6	0-0	0	- 1	1	0	16	3	1	0	1	21
00	Khalif Battle		5-9	3-6	8-9	1	2	3	3	21	2	3	0	0	19
05	Joseph Pinion		1-3	1-2	4-4	0	- 1	1	0	7	0	0	- 1	2	12
06	Layden Blocker		0-1	0-1	0-0	0	0	0	5	0	- 1	- 1	0	1	10
07	Denijay Harris		1-2	0-0	3-6	3	4	7	1	5	2	2	0	0	12
10	Baye Fall		1-2	0-0	2-6	1	3	4	5	4	0	2	2	2	9
11	Jalen Graham		4-6	0-0	0-2	2	6	8	0	8	0	0	0	0	14
15	Makhi Mitchell		0-0	0-0	0-0	0	0	0	1	0	0	0	0	0	4
21	Cade Arbogast		0-1	0-0	0-0	0	0	0	1	0	0	0	0	0	2
24	Jeremiah Davenport		1-6	1-6	0-0	2	- 1	3	1	3	3	0	- 1	0	19
45	Lawson Blake		0-0	0-0	1-2	0	- 1	1	0	1	0	0	0	0	1
	Team					1	2	3				1			
	Totals		28-54	12-30	25-37	14	30	44	22	93	20	15	4	10	200

3FG % 1st Half: 6-15 40.0% 2nd half: 6-15 40.0% FT % 1st Half: 8-15 53.3% 2nd half: 17-22 77.3% Officials: Robert Felder, Wil Howard, Olandis Poole Technical fouls: Alcorn-None, Arkansas-TEAM,

FG % 1st Half: 16-27 59.3% 2nd half: 12-27 44.4%

Score by periods	1st	2nd	Total
Alcorn	22	37	59
Arkansas	46	47	93

	40	- ۲
0		Г
COOK	\mathbf{D}	ı
_	ъ.	ı
\mathbf{OD}	ш	L



Old Dominion #14/14 ARKANSAS

31 46 37 49 Nov. 13, 2023 • Fayetteville, Ark. • Bud Walton Arena

ALCORN ARK

Game: 28-54 51.9%

40.0% 67.6%

Paint 30 32

Game: 12-30 Game: 25-37

77 86

Off T/O 10 25



Chance 8 8



Fast Break 13 18

Deadball

Rebounds

17 49





UNC Greensboro 38 #14/14 ARKANSAS Nov. 17, 2023 • Fayetteville, Ark. • Bud Walton Aren

40 24 48

78 72



Old Dominion 77 · 1-2

Attendance: 19200

GAME 3

			IUlai	J-1 II		. 110	Douil	uo ,							
##	Player		FG-FGA	FG-FGA	FT-FTA	Off	Def	Tot	PF	TP	Α	TO	Blk	Stl	Min
11	Dani Pounds	f	2-5	0-0	0-0	3	3	6	5	4	0	1	0	0	21
00	Vasean Allette	g	2-11	0-3	0-0	0	4	4	2	4	5	2	0	2	23
01	Jason Wade	g	0-2	0-1	0-0	2	0	2	3	0	0	0	0	1	18
02	Chaunce Jenkins	g	8-19	3-6	2-2	1	6	7	2	21	3	3	0	0	36
10	Tyrone Williams	g	3-8	1-2	1-2	2	3	5	0	8	1	1	0	0	21
03	Imo Essien		0-2	0-1	0-0	0	0	0	1	0	0	0	0	0	6
13	Devin Ceaser		8-12	2-3	0-0	0	3	3	2	18	1	0	0	0	15
15	R.J. Blakney		5-6	3-4	1-1	0	4	4	2	14	1	0	1	0	22
21	Leeroy Odiahi		1-1	0-0	0-0	3	1	4	4	2	0	1	0	0	19
55	Bryce Baker		2-5	2-4	0-0	0	- 1	1	1	6	3	1	0	0	19
	Team					1	2	3				1			
	Totals		31-71	11-24	4-5	12	27	39	22	77	14	10	1	3	200
3	FG % 1st Half: 13-34 FG % 1st Half: 3-11 FT % 1st Half: 2-3	27.3% 2	nd half: 8	8-37 48.6 -13 61.5 2-2 100.0	5% Gai	me:	31-71 11-24 4-5	4	3.7% 5.8% 0.0%						Deadball Rebounds 1,1

Arkansas 86 · 3-0

			Total	3-Ptr		Re	boun	ds							
##	Player		FG-FGA	FG-FGA	FT-FTA	Off	Def	Tot	PF	TP	Α	TO	Blk	Stl	Min
02	Trevon Brazile	f	3-7	2-4	3-6	2	2	4	3	11	2	2	4	1	30
08	Chandler Lawson	f	1-1	0-0	0-0	0	2	2	1	2	0	- 1	1	0	7
03	El Ellis	g	7-11	1-2	2-4	0	3	3	0	17	8	0	0	1	34
04	Davonte Davis	g	6-11	1-4	3-6	2	3	5	0	16	2	0	0	1	37
12	Tramon Mark	g	2-7	1-3	2-2	0	6	6	4	7	1	0	0	0	21
00	Khalif Battle		3-6	2-3	5-6	0	2	2	2	13	1	- 1	0	0	20
06	Layden Blocker		0-2	0-1	0-0	0	0	0	0	0	0	0	0	0	2
11	Jalen Graham		1-3	0-0	0-0	0	0	0	1	2	0	0	0	0	6
15	Makhi Mitchell		6-7	0-0	3-5	3	7	10	1	15	1	0	1	0	30
24	Jeremiah Davenport		1-4	1-2	0-0	0	1	1	0	3	0	0	0	0	13
	Team					- 1	1	2							
	Totals		30-59	8-19	18-29	8	27	35	12	86	15	4	6	3	200
3	FG % 1st Half: 13-29 44.8% FG % 1st Half: 3-9 33.3% FT % 1st Half: 8-14 57.1%	2n	d half: 5-	7-30 56.1 -10 50.0)-15 66.1	0% Gar	me:	30-59 8-19 18-29	4	0.8% 2.1% 2.1%						Deadball lebounds 4,1

Officials: Owen Short, Chuck Jones, Joe Lindsey Technical fouls: Old Dominion-None. Arkansas-None Attendance: 19200

Score by periods	1st	2nd	Total
Old Dominion	31	46	77
Arkansas	37	49	86

Last FG - ODU 2nd-01:07, ARK 2nd-03:13. Largest lead - ODU by 3 1st-17:43, ARK by 14 1st-06:46. ODU led for 02:31. ARK led for 36:01. Game was tied for 01:28.

Score tied - 1 time. Lead changed - 1 time.

			Total	3-Ptr		Re	boun	ds							
##	Player		FG-FGA	FG-FGA	FT-FTA	Off	Def	Tot	PF	TP	Α	ТО	Blk	Stl	Min
15	Cheickna Sissoko	f	4-7	0-0	2-2	2	4	6	- 1	10	1	0	0	1	16
00	Caleb Robinson	g	6-16	0-2	6-8	2	5	7	2	18	0	- 1	0	1	24
01	Julien Soumaoro	g	5-13	3-8	2-7	- 1	1	2	1	15	3	0	0	2	24
04	DQ Nicholas	g	1-9	0-2	1-3	0	5	5	2	3	3	- 1	0	- 1	26
13	Lucas Stieber	g	1-4	1-2	0-0	0	4	4	- 1	3	- 1	- 1	0	- 1	24
02	Brendan Mykalcio		3-8	0-1	0-0	- 1	2	3	2	6	0	- 1	0	0	14
03	Quest Aldridge		1-4	1-4	0-0	0	2	2	2	3	1	2	0	- 1	18
05	Ademide Badmus		0-1	0-0	0-0	- 1	0	- 1	4	0	- 1	- 1	0	- 1	10
08	Darryl Simmons II		1-6	0-3	1-1	0	2	2	0	3	- 1	- 1	0	- 1	14
14	Shahar Lazar		2-2	1-1	0-0	0	0	0	2	5	3	2	0	0	16
24	Isaiah Richards		1-2	0-0	0-0	0	2	2	2	2	0	0	0	0	14
	Team					4	2	6							
	Totals		25-72	6-23	12-21	11	29	40	19	68	14	10	0	9	200

FG % 1st Half: 13-35 3FG % 1st Half: 4-13 FT % 1st Half: 6-11

Arkansas 86 · 2-0

Deadball Rebounds

			Total	3-Ptr		Re	boun	ds .							
##	Player		FG-FGA	FG-FGA	FT-FTA	Off	Def	Tot	PF	TP	Α	TO	Blk	Stl	Min
02	Trevon Brazile	f	4-4	1-1	1-2	- 1	6	7	4	10	0	3	5	0	23
08	Chandler Lawson	f	2-2	1-1	0-0	- 1	2	3	4	5	0	0	0	1	10
03	El Ellis	g	5-11	1-3	2-2	0	6	6	2	13	3	- 1	0	- 1	33
04	Davonte Davis	g	2-8	0-4	0-0	0	5	5	2	4	2	0	0	- 1	22
12	Tramon Mark	g	6-12	0-2	2-4	0	3	3	2	14	2	- 1	1	0	27
00	Khalif Battle		5-9	3-4	8-10	0	4	4	- 1	21	- 1	0	0	0	25
05	Joseph Pinion		2-3	0-0	1-2	0	0	0	0	5	0	0	1	0	8
07	Denijay Harris		0-0	0-0	0-2	0	0	0	0	0	1	- 1	0	0	2
10	Baye Fall		0-0	0-0	0-2	- 1	3	4	3	0	0	2	2	- 1	10
11	Jalen Graham		2-3	0-0	0-1	- 1	2	3	- 1	4	0	0	1	0	8
15	Makhi Mitchell		1-2	0-0	3-4	- 1	4	5	1	5	2	- 1	4	0	17
21	Cade Arbogast		0-1	0-0	0-0	0	0	0	0	0	0	0	0	0	2
24	Jeremiah Davenport		1-5	1-3	2-2	- 1	2	3	0	5	0	- 1	1	0	12
45	Lawson Blake		0-0	0-0	0-0	0	0	0	0	0	0	0	0	0	1
	Team					- 1	2	3							
	Totals		30-60	7-18	19-31	7	39	46	20	86	11	10	15	4	200

FG % 1st Half: 16-31 51.6% 2nd half: 14-29 3FG % 1st Half: 4-9 44.4% 2nd half: 3-9 FT % 1st Half: 12-18 66.7% 2nd half: 7-13

Officials: Matt Jarman, Chris Ford, Todd Austin Technical fouls: Gardner-Webb-None. Arkansas-Makhi Mitchell. Attendance: 19200

Score by periods	1st	2nd	Total
Gardner-Webb	36	32	68
Arkansas	48	38	86

Last FG - GW 2nd-01:30, ARK 2nd-04:30. Largest lead - GW by 8 1st-16:25, ARK by 26 2nd-04:30. GW led for 09:55. ARK led for 27:24. Game was tied for 02:41.

وأجالات

Score tied - 6 times. Lead changed - 7 times.

UNC Greensboro 78 · 2-1

			Total	3-Ptr		Re	boun	ds							
##	Player		FG-FGA	FG-FGA	FT-FTA	Off	Def	Tot	PF	TP	Α	TO	Blk	Stl	Min
02	Mikeal Brown-Jones	f	6-8	1-1	4-6	0	2	2	2	17	1	1	0	0	28
12	Donovan Atwell	f	1-7	1-6	0-0	1	0	- 1	4	3	- 1	0	0	1	32
22	Jalen Breath	f	3-4	0-0	0-1	1	4	5	4	6	2	1	0	0	14
00	Keyshaun Langley	g	6-11	5-8	6-6	1	2	3	1	23	5	1	0	4	29
03	Kobe Langley	g	1-6	0-3	0-2	0	4	4	3	2	4	1	1	2	24
04	Mason So		0-0	0-0	0-0	0	0	0	0	0	0	0	0	0	- 1
20	Joryam Saizonou		3-8	1-2	5-6	0	5	5	0	12	- 1	4	0	0	26
24	Tim Ceaser		3-5	1-3	0-0	0	4	4	4	7	0	0	0	0	18
34	Domas Kauzonas		2-2	0-0	0-0	- 1	1	2	0	4	- 1	0	0	0	9
35	Akrum Ahemed		1-3	0-1	2-2	0	2	2	4	4	0	2	0	1	19
	Team					1	3	4							
	Totals		26-54	9-24	17-23	5	27	32	22	78	15	10	1	8	200

FG % 1st Half: 13-28 3FG % 1st Half: 6-15 FT % 1st Half: 6-6

Arkansas 72 · 3-1

			Total	3-Ptr		Re	boun	ds							
##	Player		FG-FGA	FG-FGA	FT-FTA	Off	Def	Tot	PF	TP	Α	TO	Blk	Stl	Min
02	Trevon Brazile	f	3-6	1-4	2-2	2	7	9	3	9	0	2	2	1	29
03	El Ellis	g	5-10	2-5	7-8	2	2	4	4	19	0	4	0	0	30
04	Davonte Davis	g	4-11	0-4	2-2	2	4	6	1	10	3	0	0	0	40
12	Tramon Mark	g	9-15	0-2	3-5	0	2	2	3	21	- 1	2	0	3	38
24	Jeremiah Davenport	g	0-1	0-1	0-0	0	0	0	1	0	0	0	2	0	6
00	Khalif Battle		2-10	1-6	6-8	0	6	6	3	11	2	2	0	0	34
05	Joseph Pinion		0-1	0-1	0-0	0	0	0	0	0	0	0	0	0	3
06	Layden Blocker		0-0	0-0	0-0	0	0	0	0	0	0	0	0	0	2
08	Chandler Lawson		0-0	0-0	0-0	0	1	1	3	0	0	1	1	0	10
15	Makhi Mitchell		1-1	0-0	0-0	0	0	0	4	2	- 1	2	1	0	8
	Team					0	2	2							
	Totals		24-55	4-23	20-25	6	24	30	22	72	7	13	6	4	200

37.0% 2nd half: 14-28 50.0% 10.0% 2nd half: 3-13 23.1% 75.0% 2nd half: 17-21 81.0% Deadball Rebounds 3,1 FG % 1st Half: 10-27 Game: 24-55 43.6% 3FG % 1st Half: 1-10 4-23 17.4% FT % 1st Half: 3-4 Game: 20-25

Officials: Erroll Lewis,Rob Rorke,Anthony Jordan Technical fouls: UNC Greensboro-None. Arkansas-None. Attendance: 19200

Score by periods	1st	2nd	Total
UNC Greensboro	38	40	78
Arkaneae	24	48	72

Last FG - UNCG 2nd-02:59. ARK 2nd-00:25. Largest lead - UNCG by 15 2nd-18:11, ARK by 2 1st-19:42.
UNCG led for 35:35. ARK led for 01:26. Game was tied for 02:59.

Score tied - 2 times Lead changed - 1 time





Stanford #20/RV ARKANSAS

22 37 7 11 77







37 42

Stanford 74 · 3-2

			Total	3-Ptr		Re	boun	ds							
##	Player		FG-FGA	FG-FGA	FT-FTA	Off	Def	Tot	PF	TP	Α	TO	Blk	Stl	Min
14	Spencer Jones	f	10-20	5-10	2-6	2	6	8	4	27	1	2	0	0	42
42	Maxime Raynaud	f	3-8	0-2	2-2	5	5	10	-1	8	2	5	0	0	39
01	Jared Bynum	g	5-16	1-5	2-3	1	4	5	3	13	8	3	0	0	42
02	Andrej Stojakovic	g	3-6	0-1	1-2	1	5	6	3	7	1	- 1	0	2	30
13	Michael Jones	g	1-5	1-5	2-4	0	3	3	5	5	- 1	0	0	1	36
10	Max Murrell		0-0	0-0	0-0	0	0	0	0	0	1	0	0	0	4
15	Benny Gealer		1-4	1-4	0-0	0	2	2	1	3	- 1	2	0	0	11
22	James Keefe		1-1	0-0	2-4	1	3	4	1	4	0	0	0	0	18
23	Brandon Angel		2-5	1-3	2-3	0	4	4	5	7	- 1	6	0	1	28
	Team					2	2	4							
	Totals		26-65	9-30	13-24	12	34	46	23	74	16	19	0	4	250

FG % 1st Half: 8-23 34.8% 2nd half: 14-28 50.0% OT: 4-14 28.6% Game: 26-65 40.0% 3FG % 1st Half: 3-11 FT % 1st Half: 1-3 27.3% 33.3% Game: 9-30 Game: 13-24

Arkansas 77 · 4-1

			lotal	3-Ptr		Re	boun	ds į							
##	Player		FG-FGA	FG-FGA	FT-FTA	Off	Def	Tot	PF	TP	Α	TO	Blk	Stl	Min
02	Trevon Brazile	f	3-12	2-5	6-6	8	9	17	2	14	2	2	0	2	45
15	Makhi Mitchell	f	3-7	0-0	0-0	2	- 1	3	0	6	0	- 1	0	1	17
04	Davonte Davis	g	3-14	1-4	3-6	0	6	6	4	10	3	5	0	1	45
12	Tramon Mark	g	6-15	1-4	12-15	0	1	1	4	25	1	- 1	0	1	41
24	Jeremiah Davenport	g	0-1	0-1	0-0	0	0	0	1	0	0	- 1	0	0	10
00	Khalif Battle		2-11	1-4	4-4	0	1	1	5	9	0	- 1	0	1	31
03	El Ellis		0-4	0-1	0-0	0	0	0	1	0	0	- 1	0	0	6
05	Joseph Pinion		0-0	0-0	0-0	0	1	1	1	0	0	0	0	0	3
06	Layden Blocker		2-5	0-0	0-0	2	0	2	1	4	0	0	0	3	16
08	Chandler Lawson		4-7	0-0	1-2	5	8	13	4	9	0	0	5	0	36
	Team					4	4	8				- 1			
	Totals		23-76	5-19	26-33	21	31	52	23	77	6	13	5	9	250

 FG % 1st Half:
 8-30
 26.7%
 2nd half:
 10-32
 31.3%

 3FG % 1st Half:
 1-8
 12.5%
 2nd half:
 3-8
 37.5%

 FT % 1st Half:
 5-6
 83.3%
 2nd half:
 14-19
 73.7%
 OT: 5-14 OT: 1-3 OT: 7-8 35.7% 33.3% 87.5% Game: 23-76 Game: 5-19 Game: 26-33 78.8%

Officials: Owen Shortt.Jeb Hartness.Tony Padilla

Technical fouls: Stanford-Brandon Angel. Arkansas-Trevon Brazile.

Attendance: 820

Score by periods	1st	2nd	ОТ	OT2	Total]	In	Off
Stanford	20	39	7	8	74	Points	Paint	T/O
Arkansas	22	37	7	11	77	STAN ARK	30 32	10

Last FG - STAN OT2-00:45, ARK OT2-00:19. Largest lead - STAN by 9 2nd-15:25, ARK by 4 OT-03:45 STAN led for 26:13. ARK led for 14:25. Game was tied for tied for 09:22





#20/RV ARKANSAS #14/14 North Carolina

38 34 35 52





Arkansas 72 · 4-3

			lotal	3-Ptr		He	boun	ds .							
##	Player		FG-FGA	FG-FGA	FT-FTA	Off	Def	Tot	PF	TP	Α	TO	Blk	Stl	Min
02	Trevon Brazile	f	0-4	0-1	0-0	0	2	2	3	0	1	3	2	0	21
15	Makhi Mitchell	f	2-5	0-0	1-1	0	1	1	5	5	0	- 1	0	0	11
04	Davonte Davis	g	0-0	0-0	0-0	0	1	1	3	0	0	- 1	0	0	23
06	Layden Blocker	g	3-6	0-0	5-6	2	0	2	2	11	1	- 1	1	3	28
12	Tramon Mark	g	13-17	4-6	4-7	0	5	5	3	34	0	- 1	1	0	33
00	Khalif Battle		3-7	0-3	3-3	0	4	4	4	9	1	- 1	0	0	18
03	El Ellis		0-3	0-1	0-0	0	2	2	0	0	0	0	1	0	17
05	Joseph Pinion		0-0	0-0	0-0	0	0	0	1	0	0	0	0	0	2
07	Denijay Harris		0-0	0-0	0-0	0	0	0	0	0	0	0	0	0	0+
08	Chandler Lawson		2-5	0-1	0-1	1	2	3	3	4	2	- 1	0	0	19
10	Baye Fall		0-0	0-0	0-0	0	1	1	0	0	0	0	1	0	3
24	Jeremiah Davenport		3-8	1-5	2-2	0	1	1	3	9	1	2	0	1	25
	Team					3	2	5				1			
	Totals		26-55	5-17	15-20	6	21	27	27	72	6	12	6	4	200

FG % 1st Half: 14-26 53.8% Deadball Rebounds 3 2nd half: 12-29 41.4% Game: 26-55 3FG % 1st Half: 2-7 FT % 1st Half: 8-10 28.6% 2nd half: 3-10 30.0% Game: 80.0% 2nd half: 7-10 70.0% Game: 15-20 75.0%

North Carolina 87 · 5-1

		Total	3-Ptr		Re	boun	ds .							
##	Player	FG-FGA	FG-FGA	FT-FTA	Off	Def	Tot	PF	TP	Α	TO	Blk	Stl	Min
05	Armando Bacot f	3-9	0-0	3-3	1	3	4	3	9	0	- 1	0	0	28
24	Jae'Lyn Withers f	2-5	0-1	1-2	2	3	5	3	5	0	0	0	0	16
55	Harrison Ingram f	5-10	0-2	3-5	2	8	10	3	13	6	2	0	2	40
02	Elliot Cadeau g	2-4	1-1	2-4	1	- 1	2	5	7	3	1	0	0	26
04	RJ Davis g	9-18	2-5	10-10	0	2	2	3	30	2	1	0	1	35
07	Seth Trimble	4-5	2-2	2-4	1	3	4	4	12	0	1	0	0	25
08	Paxson Wojcik	2-5	1-3	0-0	0	0	0	2	5	0	2	0	0	19
13	Jalen Washington	1-1	0-0	4-7	2	3	5	1	6	0	1	0	0	11
	Team				4	2	6				1			
	Totals	28-57	6-14	25-35	13	25	38	24	87	11	10	0	3	200

FG % 1st Half: 11-28 39.3% 2nd half: 17-29 58.6% Game: 28-57 Deadball Rebounds 3FG % 1st Half: 2-7 28.6% 2nd half: 4-7 57.1% FT % 1st Half: 11-18 61.1% 2nd half: 14-17 82.4% Game: 6-14 Game: 25-35

Officials: Owen Shortt, Marquis Pettigrew, Jeb Hartness Technical fouls: Arkansas-None. North Carolina-None Attendance: 1456

Score by periods	1st	2nd	Total
Arkansas	38	34	72
North Carolina	35	52	87

Last FG - ARK 2nd-01:12, UNC 2nd-00:30. Largest lead - ARK by 3 1st-00:58, UNC by 15 2nd-01:26. ARK led for 04:09. UNC led for 33:44. Game was tied for 02:07.

Score tied - 7 times. Lead changed - 7 times.



79 #20/RV ARKANSAS #RV/RV Mamphie #RV/RV Memphis

42 42

Nov. 23, 2023 • Paradise Island, Bahamas • Imperial Ar

Arkansas 79 · 4-2

			Total	3-Ptr		Re	boun	ds							
##	Player		FG-FGA	FG-FGA	FT-FTA	Off	Def	Tot	PF	TP	Α	TO	Blk	Stl	Min
02	Trevon Brazile	f	5-10	1-3	2-2	7	3	10	4	13	1	3	0	2	39
15	Makhi Mitchell	f	2-2	0-0	0-1	0	2	2	4	4	1	2	2	0	17
04	Davonte Davis	g	5-14	3-7	2-2	0	3	3	3	15	1	3	0	0	38
06	Layden Blocker	g	3-5	0-0	3-4	3	0	3	4	9	1	0	0	0	27
12	Tramon Mark	g	4-9	0-2	4-5	0	1	1	3	12	0	1	0	1	26
00	Khalif Battle		5-8	3-4	8-11	0	2	2	5	21	0	4	0	1	30
03	El Ellis		0-3	0-2	0-0	0	1	1	0	0	3	2	0	0	13
05	Joseph Pinion		0-0	0-0	0-0	0	0	0	0	0	0	0	0	0	0+
08	Chandler Lawson		2-4	0-0	1-2	1	2	3	2	5	0	0	0	0	10
	Team					2	6	8				3			
	Totals		26-55	7-18	20-27	13	20	33	25	79	7	18	2	4	200
	FG % 1st Half: 11-26			-29 51.		ne:	26-55		7.3%						Deadbal

Memphis 84 · 5-0

GA FT-FTA 0 1-2 8 12-14	Off 0	Def 0	Tot 0	PF	TP	Α	TO	Blk	StI	
	0	0	0					DIK	Ott	Min
8 12-14			U	2	5	0	3	0	0	12
	- 1	3	4	1	36	2	2	0	5	33
1 1-2	0	3	3	5	4	- 1	0	0	0	22
4 2-3	2	1	3	1	11	2	3	1	1	27
5 6-6	0	1	1	2	6	4	0	0	0	27
0 2-3	0	0	0	1	4	3	0	0	1	19
2 0-0	2	1	3	2	12	0	1	2	0	20
0 0-0	0	1	1	3	2	- 1	1	1	1	10
1 0-0	0	1	1	0	0	0	1	0	1	2
0 0-0	0	1	1	2	2	- 1	1	3	1	13
3 0-0	0	0	0	1	2	0	1	0	0	15
	4	3	7							
24 24-30	9	15	24	20	84	14	13	7	10	200
	4 2-3 5 6-6 0 2-3 2 0-0 0 0-0 1 0-0 0 0-0 3 0-0	4 2-3 2 5 6-6 0 0 2-3 0 2 0-0 2 0 0-0 0 1 1 0-0 0 0 0-0 0 0 0-0 0 4	4 2-3 2 1 5 6-6 0 1 2-3 0 0 2 0-0 2 1 1 0-0 0 1 1 0-0 0 1 3 0-0 0 0 4 3	4 2-3 2 1 3 5 6-6 0 1 1 1 0 2-3 0 0 0 2 2-3 0 0 0 2 0-0 2 1 3 0 0-0 0 1 1 1 0-0 0 1 1 1 0-0 0 1 1 3 0-0 0 0 0 0 4 3 7	44 2.3 2 1 3 1 5 6-6 0 1 1 2 5 0 2.3 0 0 0 1 2 0-0 2 1 3 2 0 0-0 0 1 1 3 1 0-0 0 1 1 0 0 0-0 0 1 1 2 3 0-0 0 0 0 7	4 2-3 2 1 3 1 11 5 6-6 0 1 1 2 6 0 2-3 0 0 0 1 4 2 0-0 2 1 3 2 12 0 0-0 0 1 1 3 2 1 0-0 0 1 1 0 0 0 0 0 0 1 1 2 2 0-0 0 1 1 2 2 3 0-0 0 0 0 1 2	4 2.3 2 1 3 1 11 2 6 4 5 6 6 6 0 1 1 2 6 4 5 6 6 5 2 1 3 2 12 0 0 0 1 4 4 3 2 12 0 0 0 0 0 1 1 4 3 1 1 1 1 1 1 1 1 1 1 1 1 1 1 1 1	44 2-3 2 1 3 1 11 2 3 5 6-6 0 1 1 2 6 4 0 5 0 2-3 0 0 0 1 4 3 0 2 0-0 2 1 3 2 12 0 1 1 0-0 0 1 1 0 0 0 1 1 0-0 0 1 1 2 2 1 1 3 0-0 0 0 0 1 2 0 1 3 0-0 0 0 1 2 0 1	44	4

FG % 1st Half: 15-32 46.9% 2nd half: 11-21 52.4% 3FG % 1st Half: 5-15 33.3% 2nd half: 13-21 33.3% FT % 1st Half: 7-9 77.8% 2nd half: 17-21 81.0% Game: 26-53 Game: 8-24 Game: 24-30 Officials: Marquis Pettigrew, Mike Roberts, Gary Maxwell Technical fouls: Arkansas-Layden Blocker; Trevon Brazile; Davonte Davis. Memphis-None.

Score by periods	1st	2nd	Total
Arkansas	37	42	79
Memnhis	42	42	84

Off T/O 10 27 Chance Break 16 4 10 15 ARK MEM

Last FG - ARK OT-01:53, MEM OT-02:25. Largest lead - ARK by 5 1st-05:20, MEM by 10 2nd-04:54. ARK led for 06:31. MEM led for 35:00. Game was tied for 03:29.





75 #7/7 Duke #RV/RV ARKANSAS

32 43 75 33 47 80



Duke 75 · 5-2

Attendance: 982

			lotal	3-Ptr		He	boun	ds							
##	Player		FG-FGA	FG-FGA	FT-FTA	Off	Def	Tot	PF	TP	Α	TO	Blk	Stl	Min
25	Mark Mitchell	f	2-8	0-3	2-2	2	1	3	2	6	0	1	0	0	19
30	Kyle Filipowski	С	9-20	1-5	7-8	4	6	10	3	26	1	3	1	2	32
00	Jared McCain	g	1-7	1-3	2-4	3	7	10	2	5	2	0	0	2	32
03	Jeremy Roach	g	7-13	1-1	7-9	0	2	2	5	22	2	0	0	1	38
05	Tyrese Proctor	g	3-12	1-6	0-0	1	2	3	4	7	4	1	0	2	32
01	Caleb Foster		0-5	0-2	2-4	0	0	0	3	2	1	1	0	0	18
02	Jaylen Blakes		0-0	0-0	0-0	0	0	0	0	0	0	0	0	0	2
12	TJ Power		2-2	2-2	0-0	0	1	1	1	6	0	0	0	0	14
13	Sean Stewart		0-0	0-0	0-2	0	0	0	0	0	0	0	0	0	3
15	Ryan Young		0-0	0-0	1-2	0	1	1	4	1	0	1	2	0	9
21	Christian Reeves		0-0	0-0	0-0	0	0	0	0	0	0	0	0	0	- 1
	Team					1	3	4				1			
	Totals		24-67	6-22	21-31	11	23	34	24	75	10	8	3	7	200

FG % 1st Half: 10-29 3FG % 1st Half: 4-12 FT % 1st Half: 8-13 Game: 24-67 Game: 6-22 Game: 21-31 2nd half: 14-38 36.8% 2nd half: 2-10 2nd half: 13-18 20.0% 72.2%

Arkansas 80 · 5-3

		· IOIAI	. 5-1 11		. 110	Douil	uo .							
##	Player	FG-FGA	FG-FGA	FT-FTA	Off	Def	Tot	PF	TP	Α	TO	Blk	Stl	Min
02	Trevon Brazile f	6-9	4-7	3-6	0	11	11	3	19	0	2	2	0	37
08	Chandler Lawson f	3-8	0-0	1-2	3	5	8	4	7	- 1	- 1	6	1	29
03	El Ellis g	3-9	0-2	3-4	0	3	3	1	9	6	0	1	0	31
04	Davonte Davis g	1-3	0-1	1-2	1	2	3	0	3	2	2	0	1	22
24	Jeremiah Davenport g	2-4	2-4	0-0	0	0	0	0	6	1	0	1	0	15
00	Khalif Battle	5-13	3-8	8-11	0	5	5	4	21	5	2	0	0	31
06	Layden Blocker	3-3	0-0	3-5	0	3	3	3	9	1	4	0	2	22
10	Baye Fall	0-0	0-0	0-0	1	0	1	0	0	0	0	0	0	- 1
11	Jalen Graham	0-1	0-0	0-0	0	0	0	2	0	0	0	0	1	2
15	Makhi Mitchell	3-3	0-0	0-0	0	3	3	4	6	1	0	0	1	10
	Team				0	3	3				1			
	Totals	26-53	9-22	19-30	5	35	40	21	80	17	12	10	6	200

3FG % 1st Half: 5-14 FT % 1st Half: 4-8 35.7% 2nd half: 4-8 50.0% 2nd half: 15-22 50.0% 68.2% Game: Game: 9-22 19-30

Officials: Steven Anderson, Doug Shows, Terry Oglesby Technical fouls: Duke-None. Arkansas-None. Attendance: 20344

Score by periods	1st	2nd	Total
Duke	32	43	75
Arkansas	33	47	80

Last FG - DU 2nd-00:27, ARK 2nd-02:16. Largest lead - DU by 3 1st-09:21, ARK by 14 2nd-08:55. DU led for 07:42. ARK led for 25:20. Game was tied for 06:58.