



Men's Basketball

Contact: Hannah Jo Riley | hjriley@lipscomb.edu | 270-227-6485 (C) | Twitter: @LipscombMBB

2023-34 Lipscomb Schedule

OVERALL: 7-5 | ASUN: 0-0 | H: 4-0 | A: 1-4 | N: 2-1

No	ovember	
6	@ Wichita State	L, 59-76
8	@ Drake	L, 70-85
11	vs Asbury	W, 113-74
14	@ Tennessee Tech	W, 96-65
18	vs Alabama A&M	W, 106-81
24	vs UNC Asheville#	W, 86-75
25	vs Bowling Green#	L, 61-82
26	vs Wofford#	W, 85-78
29	vs Chattanooga	W, 82-68

December

2	@ UCF	L, 57-72
6	@Belmont	L, 72-71
10	vs Tennessee State	W, 78-71
16	@ Arkansas	5:00 PM
20	vs Bryan	7:00 PM
30	@ Florida State	3:00 PM

January

4	@ EKU	6:00 PM
6	@ Bellarmine	3:00 PM
13	vs Austin Peay	4:00 PM
18	vs Central Arkansas	7:00 PM
20	vs North Alabama	4:00 PM
25	@ FGCU	6:00 PM
27	@ Stetson	1:00 PM
31	@ UNF	6:00 PM

February

8	vs Queens	7:00 PM
10	vs Kennesaw State	4:00 PM
15	@ North Alabama	7:45 PM
17	@ Central Arkansas	3:30 PM
24	@ Austin Peay	4:15 PM
28	vs Bellarmine	7:00 PM

March

7:00 PM vs Eastern Kentucky

Game 13 - December 16 - Little Rock, Ark.



TIPOFF

- Lipscomb is in its 93rd season of basketball and 20th as a full ASUN member.
- The Bisons made it to the ASUN Semifinals last season.
- Jacob Ognacevic is Lipscomb's returning leading scorer. Last season, he scored at a 17.4 clip, second in the ASUN. He was a 2022-23 First Team All-ASUN honoree and 2023-24 Preseason All-ASUN Team member.
- The Bisons are without center Ahsan Asadullah for the first time in the last five years. Asadullah is Lipscomb's all-time rebounding leader and the ASUN all-time leading rebounder.
- The Bisons returned 11 athletes from last season, including three starters in Jacob Ognacevic, Derrin Boyd and Will Pruitt.
- Lipscomb added six to the roster this season by way of two transfers and four freshmen.
- The Bisons were picked to finish fifth in the Preseason ASUN Coaches Poll and third in the Preseason
- Head Coach Lennie Acuff is in his 34th year as a head coach and is in his 5th year at the helm of the Bisons program.
- Lipscomb has made it to one NCAA Tournament (2018).
- The Bisons have made the postseason for 12-consecutive seasons.

Last Game Starting Five













					F	3	3F	PT	F	Γ		Rebo	unds	;	E	Ball C	ontro	I	Sco	ring
Player	GP	GS	MIN/G	AVG	FG-FGA	FG%	3FG-FGA	3FG%	FT-FTA	FT%	OFF	DEF	TOT	AVG	AST	TO	BLK	STL	PTS	AVG
A] McGinnis	12	12	28.0	12.4	54-116	46.6	28-70	40.0	13-17	76.5	6	26	32	2.7	14	16	2	7	149	2.7
Cody Head	12	1	13.8	5.6	26-46	56.5	7-17	41.2	8-10	80.0	9	16	25	2.1	9	5	1	7	67	2.1
Owen McCormack	12	12	20.8	8.8	36-78	46.2	15-43	34.9	18-22	81.8	13	35	48	4.0	15	23	7	8	105	4.0
Joe Anderson	12	12	26.0	5.8	26-56	46.4	8-22	36.4	10-10	1.00	2	37	39	3.3	34	17	3	19	70	3.3
Will Pruitt	12	10	29.8	11.8	48-100	48.0	7-25	28.0	39-52	75.0	15	50	65	5.4	44	23	0	10	142	5.4

BYE-SONS

We are the "BYE-SONS" at Lipscomb. Don't confuse us with North Dakota State whey they are pronounced the "BYE-ZIN". Act like you are from the south.

The most commonly accepted plural of "bison" is bison, but at Lipscomb we are the BISONS with an S. The unabridged Oxford English dictionary includes Bisons as a proper usage.

RETURNING BISONS

Lipscomb returned starters Will Pruitt, Derrin Boyd and Jacob Ognacevic. Other contributing returners are AJ McGinnis, Grant Asman, Jack Ingold, Jason Montgomery and Hank Hutcheson.

The returning players contributed 62.6% of last year's scoring with Ognacevic leading last year's scoring with 583 total points.

Lipscomb's returning starters were last year's top three scorers and scored nearly 50% of the Bisons' points.

JO

lacob Ognacevic was a weapon for Lipscomb last year and was named 2023 ASUN Preseason All-Conference. Ognacevic earned Preseason All-ASUN honors after being named a 2022-23 ASUN First Team All-Conference member. The forward was also named 2022-23 NABC Second Team All-District after a breakout sophomore campaign. The Sheboygan, Wisconsin native led Lipscomb in scoring last season with 17.7 points per game, good for second in the ASUN last season. Always consistent, Ognacevic connected at a 67.7-percent clip which was a top-20 mark in the NCAA and the top mark in the ASUN. One of the most consistent scorers in the country, Ognacevic ranked 45th in the nation in total field goals (221) last season and shot 85.2-percent from the free throw line. In addition, he averaged 4.4 rebounds per game a season ago and added nine blocks and seven steals with 19 assists.

ACUFF FINDS SUCCESS

Last season was coach Acuff's most successful season at the helm of the Lipscomb program. For the first time in his tenure with the Bisons, Acuff achieved 20 wins and led the Bisons all the way to the ASUN Semifinal game where the squad lost to the eventual ASUN Champion, Kennesaw State.

A NEW ERA

In his fifth year at Lipscomb, head coach Lennie Acuff is coaching a team full of athletes that he recruited.

Lipscomb is without record-breaker Ahsan Asadullah for the first time since the 2018-19 season. Asadullah was the first person in ASUN history to score 1400 points, notch 800 rebounds and dish out 300 assists. He was an ASUN First Team Selection for three-consecutive seasons. Last season, he became the ASUN All-time Leading Rebounder with his 1.121st rebound.

TRANSFER ADDITIONS

Lipscomb added a pair of powerful transfers to the roster in Owen McCormack and Joe Anderson.

Center Owen McCormack comes from Presbyterian where he was the 22-23 Big South Scholar Athlete of the Year. He connected on 41 three-pointers as a big man. He led the blue hose in scoring and rebounding three times last seasons and assists eight times.

Anderson logged time in 29 games off the bench last season and averaged 4.7 points, 1.3 assists and 1.1 rebounds. The guard will make an immediate impact on the Lipscomb roster.

MR. 1000

Head coach Lennie Acuff coached his 1,000th career game last season against Jacksonville and got the win in dramatic fashion on a last-second three-pointer.

PRESEASON ACCOLADES

Ognacevic was named to the 2023-24 ASUN Preseason All-ASUN Team after being a First Team selection last season. The Bisons were picked to finish fifth in the ASUN Preseason Coaches Poll and third in the Preseason ASUN Media Poll.

HISTORY LESSON

Lipscomb University was established in 1891 by David Lipscomb and James A. Harding as the Nashville Bible School. Nearly 30 years later, the school was renamed David Lipscomb College after Lipscomb passed away.

In 1988, Lipscomb became known as David Lipscomb University, but in 1994, the "David" was legally dropped. The school joined the NCAA as a full member in 2004-05. Lipscomb is affiliated with the Churches of Christ

News & Notes

LIKE FATHER, LIKE SON

Hank Hutcheson, the son of Lipscomb Athletic Director Philip Hutcheston transferred from D-II Trevecca last season to don the same uniform that his dad did when he was a star at Lipscomb during the NAIA days. Philip was a member of the Bisons from 1986-1990 when he attracted national attention as he approached and broke college basketball's all-time scoring record, scoring 4,106 points during his career. Philip's record was broken four years later by fellow Bison John Pierce, whose record remains unbroken. Philip Hutcheson is in the NAIA Hall of Fame, Tenneseee Sports Hall of Fame and the Small College Basketball Hall of Fame. He was a four-time All-American and the 1990 NAIA Player of the Year and a two-time College Sports Information Director Academic Player of the Year. He graduated from Lipscomb with a 4.0.

There is another father-son duo in the program with head coach Lennie Acuff welcoming his son, Will Acuff to the staff this season as the Director of Basketball Operations. Will Acuff spent one season under his father as a graduate assistant at Lipscomb before becoming a high school head coach. He returned to the program this season for his second season with his father.

LET'S SCORE 4,000+

The top two all-time leading scorers in college basketball history (NCAA or NAIA) belong to the Lipscomb Bisons.

John Pierce is college basketball's all-time leading scorer with 4,230 career points and current Lipscomb AD Philip Hutcheson,

who concluded his career as the nation's all-time leading scorer, ranks second alltime with 4,106 career points.

The NCAA record for career points is held by LSU's "Pistol" Pete Maravich, who totaled 3,667 points.

HIGH OCTANE OFFENSE

Lipscomb has been efficient on the offenseive end to start the season. The Bisons lead the ASUN in field goal percentage (47.9%) and are tops in the conference in three point shooting as well. Lipscomb is third in the ASUN in three point percentage (36%) and third in three pointers per game (9.3).

NET RANKINGS

Lipscomb sits at 141 in the NET rankings. This is the highest ranking of any ASUN school, sitting well above the next school, who is Kennesaw State at 201.

NORTHERN CLASSIC

Over the Thanksgiving weekend, Lipscomb competed in the Northern Classic in Montreal, Canada. The Bisons went 2-1 on the week in an incredibly tough field, defeating both UNC Asheville, a 2023 NCAA Tournament Team and Wofford.

LAST TIME OUT

The Bisons are coming off a bounce back victory over Tennessee State at home. Lipscomb trailed at the half and used a strong second half and final five minutes of play to defeat the Tigers 78-71. Joe Anderson was particularly impressive with 15 points, two steals and five assists.

INJURY BUG

The injury bug has hit the Bisons hard at the end of this non-conference season. Lipscomb has been without its star, Jacob Ognacevic for the entirety of the non-conference season. Derrin Boyd suffered a hand injury against Belmont and will be out several weeks. Other key contributors have battled knocks throughout the season.


HOW THEY MATCHUP

LIPSCOMB		Arkansas
80.3	Points Per Game	81.2
5.4	Scoring Margin	4.8
348-726	FG Made-Attempted	270-578
47.9	FG %	46.7
36.0	3PT %	34.0
9.3	3PT Per Game	6.9
73.4	FT %	71.5
13.1	FT Per Game	20.3
34.7	Rebounds Per Game	37.0
-2.9	Rebounding Margin	2.3
14.3	Assists Per Game	11.8
12.2	Turnovers Per Game	12.1
0.8	Turnover Margin	0.1
1.2	Assist:TO Ratio	1.0
6.9	Steals Per Game	6.1
3.8	Blocks Per Game	7.0

Series History

Lipscomb trails the overall series 0-2





2023-24 Lipscomb Men's Basketball Roster

NO.	NAME	POS	YR	HT	WT	HOMETOWN (PREVIOUS SCHOOL)
0	AJ McGinnis	G	Jr.	6-4	177	Huntsville, Ala. / Cincinnati
1	Rylan Houck	F	Fr.	6-5	192	Oxford, Ala. / Oxford HS
2	Will Pruitt	G	Jr.	6-3	165	Mt. Juliet, Tenn. / Mt. Juliet HS
3	Logan Suber	G	Fr.	6-0	170	Frederickburg, Va. / Mt. Zion Prep Academy
4	Derrin Boyd	G	Gr.	6-3	210	Princeton, Ky. / Georgetown College
5	Cody Head	G	Fr.	6-3	170	Cleveland, Ohio / Lutheran East HS
10	Jack Ingold	G	Sr.	6-3	190	Charleston, W.V. / George Washington HS
11	Owen McCormack	С	Gr.	6-9	230	Advance, N.C. / Presbyterian
12	Paxton Davidson	G	Fr.	6-3	197	Mt. Juliet, Tenn. / Green Hill HS
13	Hank Hutcheson	F	Sr.	6-6	191	Brentwood, Tenn. / Trevecca
15	Dylan Faulkner	F	Fr.	6-9	215	Calhoun, Ga. / Calhoun HS
21	TJ Johnson	F	Fr.	6-6	203	Belton, Texas / Belton HS
22	Joe Anderson	G	Jr.	6-0	175	Maryville, Tenn. / Furman
24	Jason Montgomery	G	Gr.	6-5	200	St. Louis, Mo. / Drury University
33	Zach Lamey	G	Fr.	6-3	175	Birmingham, Ala. / Briarwood Christian HS
35	Grant Asman	С	So.	6-11	210	Kimberly, Wi. / Kimberly HS
41	Jacob Ognacevic	F	Jr.	6-8	220	Sheboygan, Wi. / Valparaiso

Coaching Staff

Head Coach: Lennie Acuff (5th season, Shorter College '88) Assistant Coaches: Roger Idstrom (10th season, Mars Hill '89),

Tyler Murray (5th season, Hampden-Sydney '08),

Vince Martin (1st season, Jacksonville)

Director of Ops Will Acuff

Director of Video Ops Peyton Mattingly



LENNIE ACUFF

Lennie Acuff was named the 19th head men's basketball coach at Lipscomb University on April 23, 2019.

With a 32-year storied coaching career, Acuff has established himself as a proven winner that was highlighted with his 600th career win in last year's ASUN tournament. A veteran to the industry, Acuff coached in his 1,000th career game this past season. Acuff was recently inducted as the National President of the NABC at the Final Four in Houston.

Acuff owns a career record of 620-384 career and a 65-60 record (44-36 in ASUN play) since arriving at Lipscomb. The most recent 2022-23 season marked Acuff's first 20-win season with the Bisons as he led Lipscomb to a 20-13 record (11-7 in ASUN play) and an ASUN Semifinal berth.

In the most recent season with the Bisons, Lipscomb had its most successful season to date under the direction of Acuff. The Bisons played a tough non-conference schedule that was highlighted by a win at Louisville. The Bisons also played a hard-fought game at Michigan and

fell at Notre Dame by just a point. Marquee non-conference victories in Allen Arena came when the Bisons defeated crosstown rival Belmont and when Lipscomb downed Navy. The Bisons picked up 11 wins in ASUN play, highlighted by victories at home against Eastern Kentucky and Liberty, who sat at the top of the conference. The Bisons ended its season on a three game winning streak to end the regular season before picking up an ASUN Quarterfinal win at Stetson. Lipscomb eventually fell to Kennesaw State in its ASUN Semifinal matchup at Kennesaw State, who went on to win the ASUN Tournament. Jacob Ognacevic emerged as one of the ASUN's top players during the season, earning First Team All-Conference honors after leading the conference in field goal percentage and ranking top-five in a number of statistical categories.

Acuff's third season at the helm, the Bisons experienced challenges brought on by injuries that plagued the team throughout the year. A November upset of Dayton University was the highlight of a difficult non-conference schedule that was made more challenging by the loss of three time ASUN all conference post player Ahsan Asadullah for a significant time with a knee injury. After finishing fourth in the ASUN eastern division, the Bisons knocked off North Florida in the first round of the conference tournament before seeing the year come to a hard fought loss at Liberty University.

In his second season at the helm of the Bisons, Acuff and company finished third in ASUN regular season play that condensed due complications with the Covid pandemic. After making the conference championship game the previous three years, Lipscomb was knocked out in the first round of the ASUN tournament with a loss to FGCU. In his first season leading the Bisons' program, Acuff guided a team that lost more than 7,700 career points and 3,000 career rebounds from the previous year to a birth in the ASUN championship game after being picked to finish fifth in the preseason poll. The 16 total wins in 2019-20 were the most by a first-year head coach in Lipscomb's NCAA Division I era.

Prior to arriving in Nashville, Acuff spent the previous 22 years as the head coach at The University of Alabama in Huntsville where he built the Chargers into a national power with a 437-214 overall record. Acuff is the all-time winningest coach in Gulf South Conference history as well as being at the top of the UAH career wins list. Acuff was honored as the GSC Coach of the Year a league record eight times and the NABC South Region coach of the year four times. Under Acuff, UAH won eight regular season championships and three GSC tournament titles and 11 NCAA tournament appearances.

Two of Acuff's trips to the NCAA tournament resulted in Elite Eight appearances as well as five births in the Sweet 16. The Chargers were ranked in the national polls for 44 consecutive weeks including a No. 2 national ranking in 2011-12. The programs consistent success was recognized when UAH was selected as the first NCAA Division II team to be invited to NCAA Division I NIT Season Tip-Off tournament which was highlighted by the Chargers upsetting North Texas in the opening round of the prestigious event.

Acuff was inducted to the Huntsville-Madsion County Athletic Hall of Fame in 2018 and was recently named to the UAH Athletic Hall of Fame that will be inducted in the fall of 2023.

Highly respected by his peers, Acuff has served on the National Association of Basketball Coaches Board of Directors for over a decade and is currently holds the title of First Vice President of the coaches association.

Prior to his time in Huntsville, Acuff was the head coach at Berry College in Rome, Georgia four seasons where he established Berry as a premier NAIA program. At the age of 25, he began his coaching career at Belhaven College in Jackson, Mississippi. While being the youngest head coach at a four-year college, his three year stint proved to be the rebirth of a struggling program.

Acuff graduated from Shorter College where he enjoyed an outstanding playing career that led to his induction into the Shorter College Athletic Hall of Fame. He stills holds school records for single game, season and career assists.

Get To Know The Bisons

2022-23 REWIND
2022-23 Record 20-13 2022-23 ASUN Record 11-7 2022-23 Home/Away/Neutral 13-2 /7-11 /0-0 2022-23 ASUN Finish 5th 2022-23 Letterwinners Returing/Lost 8/5 202-23 Starters Returning/Lost 3/2
Basketball Staff
Head CoachLennie Acuff (Shorter '88) Program NCAA Appearances
Nickname
Enrollment
Director of Athletics Philip Hutcheson Conference
Capacity
Instagram@LipscombBisons

Official Hashtag#HornsUp MBB Twitter@LipscombMBB MBB Instagram@LipscombMBB

ATHLETICS COMMUNICATIONS

Men's Basketball Contact.	Hannah Jo Riley
Cell Phone	270.227.6485
Email	hjriley@lipscomb.edu
Fax	615.966.5457
Address	.1 University Park Drive,
	Nashville, TN 37204

ROSTER INFORMATION (2022-23 STATS)

KU	RUSTER INFURMATION (2022-23 STATS)								
STA	STARTERS RETURNING (3)								
# 2 4 41 STA	Player Will Pruitt Derrin Boyd Jacob Ognacevic RTERS LOST [2]	HT 6-3 6-3 6-8	CL. Jr. Sr. Jr.	POS G G F	PPG 9.9 10.5 17.7	RPG 5.3 3.4 4.4			
# 23 33	Player	HT 6-10 6-7 RETU	Gr. Gr.	POS C F G (5)	PPG 6.8 6.6	RPG 5.9 4.8			
# 0 10 13	Player AJ McGinnis Jack Ingold Hank Hutcheson Jason Montgomery	HT 6-4 6-3 6-6	CL. Jr. Sr. Sr. Gr.	POS G G F	PPG 7.0 1.6 0.8 0.9 2.8	RPG 2.1 0.8 0.8 1.1 1.9			
# 3 5 11 15 22	Dylan Faulkner	HT 6-0 6-3 6-9 6-9 6-0 6-3	Fr. Jr.	POS G G C F G					

OTHER LETTERWINNERS LOST (3)

#	Player	HT	CL.	POS	PPG	RPG
3	Trae Benham	6-3	So.	G	6.6	2.8
11	Quincy Clark	6-2	So.	G	5.7	1.6
14	Tommy Murr	6-1	So.	G	3.3	1.2

Inside the Numbers

Lipscomb's record when:

Leading at the half:	ALL 5-1	ASUN O-O
Trailing at the half: Tied at the half:	3-3 0-0	0-0 0-0
In November: In December: In January: In February:	6-3 1-2 0-0 0-0	0-0 0-0 0-0
When scoring 90+ When scoring 80-89 When scoring 70-79 When scoring 60-69 When scoring 50-59	3-0 3-0 1-2 0-1 0-2	0-0 0-0 0-0 0-0
When allowing 90+ When allowing 80-89 When allowing 70-79 When allowing 60-69 When allowing 50-59	0-0 1-2 4-3 2-0 0-0	0-0 0-0 0-0 0-0
Outrebounded opponent: Outrebounded by opponent Same number of rebounds	4-1 2-4 1-0	0-0 0-0 0-0
Shoot higher % than opp. Shoot lower % than opp. Shoot same % as opp. Shoot 50% or higher Opp. shoot higher than 50%	7-0 0-5 0-0 4-0 0-1	0-0 0-0 0-0 0-0
Hit more FT than opponent: Hit less FT than opponent: Hit the same number	5-1 2-4 0-0	0-0 0-0 0-0
When hitting 7 or more 3pt When hitting 6 or less 3pt	5-3 2-2	0-0 0-0
Games decided by 5 or fewer In Overtime In Double Overtime	0-1 0-0 0-0	0-0 0-0 0-0
Games following a loss: Games following a win:	3-2 4-2	0-0 0-0
On Monday On Tuesday On Wednesday On Thursday On Friday On Saturday On Sunday	0-1 1-0 1-2 0-0 1-0 2-2 2-0	0-0 0-0 0-0 0-0 0-0 0-0
When committing Fewer turnovers than opponents More turnovers than opponents	5-2 2-2	0-0 0-0
Same number of turnovers	0-1	0-0
No players in double-figures One players in double-figures Two players in double-figures Three players in double-figures Four players in double-figures Five players in double-figures Six players in double-figures	0-0 0-0 0-5 0-0 4-0 3-0 0-0	0-0 0-0 0-0 0-0 0-0 0-0





STATISTIC RANKINGS

	STAT	NCAA	ASUN
Assist/Turnover Ratio	1.18	135	4
Assists Per Game	14.3	127	4
Bench Points Per Game	25.58	100	4
Blocks Per Game	3.8	132	3
Effective Field Goal Percentag	e 0.56	45	1
Fastbreak Points	9.92	184	6
Field Goal Percentage	47.9	58	1
Field Goal Percentage Defens	e 43.2	212	7
Fouls Per Game	13.8	16	2
Free Throw Attempts Per Gam	ne 17.8	255	5
Free Throw Percentage	73.4	89	5
Free Throws Made Per Game	13.1	217	4
Rebound Margin	-2.9	289	9
Defensive Rebounds Per Gam	e26.83	122	4
Offensive Rebounds Per Game	e 7.83	328	10
Rebounds Per Game	34.67	262	10
Scoring Defense	74.9	264	9
Scoring Margin	5.4	165	4
Scoring Offense	80.3	72	3
Steals Per Game	6.9	168	6
Three Point Attempts Per Gam	ne 25.7	62	5
Three Point Percentage	36.0	86	3
Three Point Percentage Defen	se32.0	148	5
Three Pointers Per Game	9.2	48	3
Turnover Margin	0.8	163	5
Turnovers Forced Per Game	13.0	161	6
Turnovers Per Game	12.2	162	5

INDIVIDUAL (ALL GAMES)

JOE ANDERSON	STAT	NCAA	ASUN
Assists	44	78	6
Steals Per Game	19	75	2

WILL PRUITT	STAT	NCAA	ASUN
Assists/Turnover Ratio	1.91	185	5
Assists	44	78	6
Assists Per Game	3.7	202	7
Double Doubles	1	211	11
Free Throw Attempts	52	106	2
Free Throws	39	116	3
Points	142	209	10
Rebounds	65	217	10

DERRIN BOYD	STAT	NCAA	ASUN
Field Goal Attempts	128	116	5
Field Goal Percentage	51.6	123	5
Field Goals	66	51	4
Free Throw Attempts	49	137	6
Free Throw Percentage	83.7	154	5
Free Throws	41	88	2
Points	190	45	3
Points per Game	17.3	112	4
Steals	14	285	13

AJ MCGINNIS	STAT	NCAA	ASUN
Field Goal Attempts	116	232	9
Field Goals	54	200	8
Points	149	252	9
Three Point Attempts	70	63	7
Three Pointers Per Game	2.33	150	7
Total 3-Point FGM	28	45	5



@CoachAcuff

Alma Mater: Shorter College (1988)

Voor-by-Voor Bosord

Year-by-Year Record				
Belhaven Colleg				
1990-91	14-19	.424		
1991-92	17-16	.486		
1992-93	21-12	.636		
3 yrs	52-47	.525		
Berry College				
1993-94	14-19	.424		
1994-95	11-19	.367		
1995-96	20-13	.606		
1996-97	21-13	.618		
4 yrs	66-64	.508		
,				
Alabama-Huntsvi		2.46		
1997-98	9-17	.346		
1998-99	15-12	.555		
1999-00	22-7	.759		
2000-01 2001-02	19-8 17-9	.704 .654		
2001-02	20-11	.645		
2002-03	20-11 14-13	.519		
2003-04	16-12	.571		
2005-06	22-8	.733		
2006-07	18-11	.621		
2007-08	13-15	.464		
2008-09	17-11	.607		
2009-10	23-7	.767		
2010-11	29-5	.853		
2011-12	29-4	.879		
2012-13	25-6	.806		
2013-14	15-13	.536		
2014-15	23-9	.719		
2015-16	25-8	.758		
2016-17	26-8	.765		
2017-18	16-12	.571		
2018-19	24-8 437-214	.750		
22 yrs	437-214	.671		
Lipscomb				
2019-20	16-16	.500		
2020-21	15-12	.555		
2021-22	14-19	.424		
2022-23	20-13	.650		
3 yr	65-60	.523		

• Fourth coach at Lipscomb since 1975



Standings	Overall	ASUN
Jacksonville	5-2	0-0
Stetson	5-2	0-0
Lipscomb	6-3	0-0
EKU	3-2	0-0
Kennesaw State	4-3	0-0
North Alabama	3-3	0-0
North Florida	4-4	0-0
Queens	4-4	0-0
Austin Peay	3-5	0-0
Bellarmine	2-6	0-0
FGCU	2-6	0-0
Central Arkansas	1-8	0-0

	ASUN Preseason Coaches / Media Poll									
	Coaches	Media								
1.	EKU (8)	140	1.	EKU (32)	552					
2.	FGCU	106	2.	Kennesaw State (6)	444					
3.	Stetson	105	3.	Lipscomb	432					
4.	Kennesaw State (1)	103	4.	FGCU (2)	382					
5.	Lipscomb	99	5.	Bellarmine	350					
6.	Bellarmine	81	6.	Stetson	334					
7.	North Alabama	74	7.	North Alabama	284					
8.	Austin Peay	71	8.	North Florida (4)	252					
9.	Jacksonville	51	9.	Queens	226					
10.	Queens	47	10.	Jacksonville	176					
11.	North Florida (1)	36	11.	Austin Peay (2)	170					
12.	Central Arkansas	23	12.	Central Arkansas	110					

30+ Points	2023-24	Career
Jacob Ognacevic	0	2
, 3		
20+ Points	2023-24	Career
Jacob Ognacevic	0	23
Will Pruitt	2	6
Derrin Boyd	4	9
AJ McGinnis	2	2
Joe Anderson	1	1
10+ Points	2023-24	Career
Jacob Ognacevic	0	48
Will Pruitt	6	39
Derrin Boyd	8	23
AJ McGinnis	8	18
Grant Asman	0	2
Owen McCormack	4	4
TJ Johnson	2	2
Jason Montgomery	1	1
Cody Head	3 1	3
Rylan Houck	·	1
Dylan Faulkner	4	4
Joe Anderson	2	2
10+ Rebounds	2023-24	Career
Will Pruitt	1	3
Jacob Ognacevic	0	1
Owen McCormack	1	1
5+ Assists	2023-24	Career
<u>5+ Assists</u> Will Pruitt	2023-24	<u>Career</u> 13
Will Pruitt	3	13
Will Pruitt AJ McGinnis	3 0	13 1
Will Pruitt AJ McGinnis Joe Anderson Rylan Houck	3 0 4 1	13 1 3 1
Will Pruitt AJ McGinnis Joe Anderson Rylan Houck 4+ 3-Pointers	3 0 4 1	13 1 3 1
Will Pruitt AJ McGinnis Joe Anderson Rylan Houck 4+ 3-Pointers Will Pruitt	3 0 4 1 2023-24	13 1 3 1 <u>Career</u> 3
Will Pruitt AJ McGinnis Joe Anderson Rylan Houck 4+ 3-Pointers Will Pruitt Jacob Ognacevic	3 0 4 1 2023-24 0 0	13 1 3 1 <i>Career</i> 3 3
Will Pruitt AJ McGinnis Joe Anderson Rylan Houck 4+ 3-Pointers Will Pruitt Jacob Ognacevic Derrin Boyd	3 0 4 1 2023-24 0 0	13 1 3 1 Career 3 3 4
Will Pruitt AJ McGinnis Joe Anderson Rylan Houck 4+ 3-Pointers Will Pruitt Jacob Ognacevic Derrin Boyd AJ McGinnis	3 0 4 1 2023-24 0 0 0 0 3	13 1 3 1 Career 3 3 4 7
Will Pruitt AJ McGinnis Joe Anderson Rylan Houck 4+ 3-Pointers Will Pruitt Jacob Ognacevic Derrin Boyd	3 0 4 1 2023-24 0 0	13 1 3 1 Career 3 3 4
Will Pruitt AJ McGinnis Joe Anderson Rylan Houck 4+ 3-Pointers Will Pruitt Jacob Ognacevic Derrin Boyd AJ McGinnis Grant Asman Joe Anderson	3 0 4 1 2023-24 0 0 0 0 3 0	13 1 3 1 Career 3 3 4 7 1
Will Pruitt AJ McGinnis Joe Anderson Rylan Houck 4+ 3-Pointers Will Pruitt Jacob Ognacevic Derrin Boyd AJ McGinnis Grant Asman Joe Anderson 3+ Steals	3 0 4 1 2023-24 0 0 0 0 3 0 1	13 1 3 1 Career 3 3 4 7 1
Will Pruitt AJ McGinnis Joe Anderson Rylan Houck 4+ 3-Pointers Will Pruitt Jacob Ognacevic Derrin Boyd AJ McGinnis Grant Asman Joe Anderson 3+ Steals Will Pruitt	3 0 4 1 2023-24 0 0 0 0 3 0 1 2023-24	13 1 3 1 <i>Career</i> 3 3 4 7 1 1 <i>Career</i> 6
Will Pruitt AJ McGinnis Joe Anderson Rylan Houck 4+ 3-Pointers Will Pruitt Jacob Ognacevic Derrin Boyd AJ McGinnis Grant Asman Joe Anderson 3+ Steals Will Pruitt Grant Asman	3 0 4 1 2023-24 0 0 0 3 0 1 2023-24 0 0	13 1 3 1 Career 3 3 4 7 1 1 Career 6 2
Will Pruitt AJ McGinnis Joe Anderson Rylan Houck 4+ 3-Pointers Will Pruitt Jacob Ognacevic Derrin Boyd AJ McGinnis Grant Asman Joe Anderson 3+ Steals Will Pruitt	3 0 4 1 2023-24 0 0 0 0 3 0 1 2023-24	13 1 3 1 <i>Career</i> 3 3 4 7 1 1 <i>Career</i> 6
Will Pruitt AJ McGinnis Joe Anderson Rylan Houck 4+ 3-Pointers Will Pruitt Jacob Ognacevic Derrin Boyd AJ McGinnis Grant Asman Joe Anderson 3+ Steals Will Pruitt Grant Asman	3 0 4 1 2023-24 0 0 0 3 0 1 2023-24 0 0	13 1 3 1 Career 3 3 4 7 1 1 Career 6 2
Will Pruitt AJ McGinnis Joe Anderson Rylan Houck 4+ 3-Pointers Will Pruitt Jacob Ognacevic Derrin Boyd AJ McGinnis Grant Asman Joe Anderson 3+ Steals Will Pruitt Grant Asman Derrin Boyd	3 0 4 1 2023-24 0 0 0 3 0 1 2023-24 0 0 2	13 1 3 1 Career 3 3 4 7 1 1 Career 6 2 3
Will Pruitt AJ McGinnis Joe Anderson Rylan Houck 4+ 3-Pointers Will Pruitt Jacob Ognacevic Derrin Boyd AJ McGinnis Grant Asman Joe Anderson 3+ Steals Will Pruitt Grant Asman Derrin Boyd	3 0 4 1 2023-24 0 0 0 3 0 1 2023-24 0 0 2 2023-24	13 1 3 1 Career 3 3 4 7 1 1 Career 6 2 3 Career
Will Pruitt AJ McGinnis Joe Anderson Rylan Houck 4+ 3-Pointers Will Pruitt Jacob Ognacevic Derrin Boyd AJ McGinnis Grant Asman Joe Anderson 3+ Steals Will Pruitt Grant Asman Derrin Boyd 3+ Blocks Jacob Ognacevic	3 0 4 1 2023-24 0 0 0 3 0 1 2023-24 0 0 2 2023-24	13 1 3 1 Career 3 3 4 7 1 1 Career 6 2 3 Career 1 2 1
Will Pruitt AJ McGinnis Joe Anderson Rylan Houck 4+ 3-Pointers Will Pruitt Jacob Ognacevic Derrin Boyd AJ McGinnis Grant Asman Joe Anderson 3+ Steals Will Pruitt Grant Asman Derrin Boyd 3+ Blocks Jacob Ognacevic Grant Asman	3 0 4 1 2023-24 0 0 0 3 0 1 2023-24 0 0 2 2023-24	13 1 3 1 Career 3 3 4 7 1 1 Career 6 2 3 Career 1 2
Will Pruitt AJ McGinnis Joe Anderson Rylan Houck 4+ 3-Pointers Will Pruitt Jacob Ognacevic Derrin Boyd AJ McGinnis Grant Asman Joe Anderson 3+ Steals Will Pruitt Grant Asman Derrin Boyd 3+ Blocks Jacob Ognacevic Grant Asman Owen McCormack	3 0 4 1 2023-24 0 0 0 3 0 1 2023-24 0 0 2 2023-24	13 1 3 1 Career 3 3 4 7 1 1 Career 6 2 3 Career 1 2 1 3
Will Pruitt AJ McGinnis Joe Anderson Rylan Houck 4+ 3-Pointers Will Pruitt Jacob Ognacevic Derrin Boyd AJ McGinnis Grant Asman Joe Anderson 3+ Steals Will Pruitt Grant Asman Derrin Boyd 3+ Blocks Jacob Ognacevic Grant Asman Owen McCormack Dylan Faulkner	3 0 4 1 2023-24 0 0 0 3 0 1 2023-24 0 0 2 2023-24 0 0 1 3	13 1 3 1 3 1 Career 3 3 4 7 1 1 Career 6 2 3 Career 1 2 1 3 Career
Will Pruitt AJ McGinnis Joe Anderson Rylan Houck 4+ 3-Pointers Will Pruitt Jacob Ognacevic Derrin Boyd AJ McGinnis Grant Asman Joe Anderson 3+ Steals Will Pruitt Grant Asman Derrin Boyd 3+ Blocks Jacob Ognacevic Grant Asman Owen McCormack Dylan Faulkner	3 0 4 1 2023-24 0 0 0 3 0 1 2023-24 0 0 2 2023-24	13 1 3 1 Career 3 3 4 7 1 1 Career 6 2 3 Career 1 2 1 3

TEAM COMBINED STATS

Game Records

Neutral Record Overall Home Away ALL GAMES 4-0 1-4 CONFERENCE 0-0 0-0 0-0 0-0 NON-CONFERENCE 7-5 1-4 4-0 2-1

Score by Periods

Team	1st	2nd	ОТ	тот
Lipscomb	463	501	0	964
Opponents	444	455	0	899

Team Box Score

	III BOX SCORE				Tota		3-Poi	n+	F-Thr	0W		Doho	ounds									
No.	Player	<u> </u>								-							_		B1 17			11/0
	•	GP-GS	MIN	AVG	FG-FGA	FG%	3FG-3FGA	3FG%	FT-FTA	FT%	OFF	DEF	TOT	AVG	PF	DQ	Α	то	BLK	STL	PTS	AVG
4	BOYD, Derrin	11-11	317:31	28.9	66-128	.516	17-44	.386	41-49	.837	5	37	42	3.8	20	1	15	24	1	14	190	17.3
0	MCGINNIS, A.J.	12-12	334:35	27.9	54-116	.466	28-70	.400	13-17	.765	6	26	32	2.7	18	0	14	16	2	7	149	12.4
2	PRUITT, Will	12-10	357:34	29.8	48-100	.480	7-25	.280	39-52	.750	15	50	65	5.4	22	0	44	23	0	10	142	11.8
11	MCCORMACK, Owen	12-12	248:41	20.7	36-78	.462	15-43	.349	18-22	.818	13	35	48	4.0	21	0	15	23	7	8	105	8.8
15	FAULKNER, Dylan	9-0	122:38	13.6	23-42	.548	0-2	.000	8-18	.444	11	28	39	4.3	10	0	5	6	18	6	54	6.0
22	ANDERSON, Joe	12-12	314:07	26.2	26-56	.464	8-22	.364	10-10	1.000	2	37	39	3.3	16	0	34	17	3	19	70	5.8
5	HEAD, Cody	12-1	167:36	14.0	26-46	.565	7-17	.412	8-10	.800	9	16	25	2.1	20	1	9	5	1	7	67	5.6
21	JOHNSON, TJ	12-0	151:36	12.6	20-49	.408	15-38	.395	5-6	.833	4	19	23	1.9	12	0	7	3	1	2	60	5.0
35	ASMAN, Grant	10-2	126:52	12.7	15-34	.441	4-16	.250	7-14	.500	7	17	24	2.4	7	0	10	8	3	7	41	4.1
24	MONTGOMERY, Jason	8-0	50:05	6.3	12-25	.480	6-14	.429	0-1	.000	2	1	3	0.4	2	0	2	2	2	0	30	3.8
1	HOUCK, Rylan	11-0	123:12	11.2	16-30	.533	0-3	.000	8-14	.571	4	16	20	1.8	5	0	12	2	5	2	40	3.6
12	DAVIDSON, Paxton	8-0	40:56	5.1	4-13	.308	4-12	.333	0-0	.000	1	8	9	1.1	5	0	2	6	2	1	12	1.5
13	HUTCHESON, Hank	7-0	32:46	4.7	2-6	.333	0-1	.000	0-1	.000	1	6	7	1.0	6	0	3	2	1	0	4	0.6
10	INGOLD, Jack	3-0	11:49	3.9	0-3	.000	0-1	.000	0-0	.000	0	0	0	0.0	1	0	0	1	0	0	0	0.0
Tea	ım										14	26	40					8				
Tot	al	12	2400		348-726	.479	111-308	.360	157-214	.734	94	322	416	34.7	165	2	172	146	46	83	964	80.3
Op	ponents	12	2400		336-777	.432	96-300	.320	131-186	.704	138	313	451	37.6	202	2	139	156	39	68	899	74.9

Team Statistics

	LIPS	OPF
Scoring	964	899
Points per game	80.3	74.9
Scoring margin	+5.4	-
Field goals-att	348-726	336-777
Field goal pct	.479	.432
3 point fg-att	111-308	96-300
3-point FG pct	.360	.320
3-pt FG made per game	9.3	8.0
Free throws-att	157-214	131-186
Free throw pct	.734	.704
F-Throws made per game	13.1	10.9
Rebounds	416	451
Rebounds per game	34.7	37.6
Rebounding margin	-2.9	
Assists	172	139
Assists per game	14.3	11.6
Turnovers	146	156
Turnovers per game	12.2	13.0
Turnover margin	+0.8	-
Assist/turnover ratio	1.2	0.9
Steals	83	68
Steals per game	6.9	5.7
Blocks	46	39
Blocks per game	3.8	3.3
Winning streak	1	
Home win streak	4	
Attendance	7095	19659
Home games-Avg/Game	4-1774	5-3932
Neutral site-Avg/Game	-	3-3933

Team Results

realli Nesults				
Date	Opponent		Score	Att.
11/06/2023	at Wichita St.	L	59-76	6286
11/08/2023	at Drake	L	70-85	3021
11/11/2023	Asbury	W	113-74	2179
11/14/2023	at Tennessee Tech	W	96-65	899
11/18/2023	Alabama A&M	W	106-81	823
11/24/2023	vs UNC Asheville	W	86-75	1700
11/25/2023	vs Bowling Green	L	61-82	6000
11/26/2023	vs Wofford	W	85-78	4100
11/29/2023	Chattanooga	w	82-68	2132
12/02/2023	at UCF	L	57-72	5152
12/06/2023	at Belmont	L	71-72	4301
12/10/2023	Tennessee St.	W	78-71	1961

ASUN ONLY STATS (Last Season)

Game Records Record Overall Home Away Neutral 4-5 4-5 ALL GAMES 11-7 7-2 0-0 CONFERENCE 11-7 7-2 0-0 NON-CONFERENCE 0-0 0-0 0-0

Score by Periods

,				
Team	1st	2nd	ОТ	тот
Lipscomb	604	705	47	1356
Opponents	583	662	49	1294

Team Box Score

	DI				Tota	I	3-Poii	nt	F-Thr	ow		Rebo	unds									
NO.	Player	GP-GS	MIN	AVG	FG-FGA	FG%	3FG-3FGA	3FG%	FT-FTA	FT%	OFF	DEF	тот	AVG	PF	DQ	Α	то	BLK	STL	PTS	AVG
41	OGNACEVIC, Jacob	18-18	507:12	28.2	120-196	.612	18-53	.340	71-79	.899	23	66	89	4.9	22	0	11	25	5	4	329	18.3
4	BOYD, Derrin	18-18	479:09	26.6	61-134	.455	21-55	.382	31-39	.795	5	52	57	3.2	31	0	26	29	6	14	174	9.7
2	PRUITT, Will	18-18	538:23	29.9	52-120	.433	20-52	.385	38-48	.792	12	73	85	4.7	31	0	57	22	6	15	162	9.0
0	MCGINNIS, A.J.	18-4	399:19	22.2	49-123	.398	36-83	.434	7-11	.636	3	36	39	2.2	23	0	15	21	2	10	141	7.8
23	ASADULLAH, Ahsan	18-18	402:20	22.4	53-107	.495	0-2	.000	8-24	.333	15	86	101	5.6	38	1	56	48	11	8	114	6.3
11	CLARK, Quincy	18-0	291:30	16.2	48-93	.516	2-8	.250	15-24	.625	6	27	33	1.8	20	0	32	24	3	14	113	6.3
32	SCHNER, Matthew	18-2	411:11	22.8	45-92	.489	12-32	.375	7-10	.700	24	60	84	4.7	25	0	28	16	5	12	109	6.1
3	BENHAM, Trae	18-12	298:10	16.6	36-100	.360	27-70	.386	2-2	1.000	14	32	46	2.6	16	0	5	8	0	3	101	5.6
14	MURR, Tommy	18-0	209:38	11.6	20-44	.455	6-13	.462	19-21	.905	2	19	21	1.2	18	0	13	11	0	7	65	3.6
35	ASMAN, Grant	16-0	135:56	8.5	15-40	.375	6-24	.250	7-8	.875	9	23	32	2.0	12	0	6	10	3	5	43	2.7
15	INGOLD, Jack	2-0	03:28	1.7	1-1	1.000	0-0	.000	0-0	.000	0	0	0	0.0	0	0	0	0	0	1	2	1.0
13	HUTCHESON, Hank	4-0	09:51	2.5	1-3	.333	0-1	.000	0-0	.000	0	0	0	0.0	1	0	1	0	0	1	2	0.5
24	MONTGOMERY, Jason	4-0	13:53	3.5	0-4	.000	0-1	.000	1-2	.500	0	1	1	0.3	0	0	1	2	0	0	1	0.3
Tea	m										22	34	56					11				
Tot	al	18	3700		501-1057	.474	148-394	.376	206-268	.769	135	509	644	35.8	237	1	251	227	41	94	1356	75.3
Ор	ponents	18	3700		482-1131	.426	149-459	.325	181-238	.761	156	440	596	33.1	258	2	197	196	55	127	1294	71.9

Team Statistics

	LIPS	OPI
Scoring	1356	1294
Points per game	75.3	71.9
Scoring margin	+3.4	-
Field goals-att	501-1057	482-1131
Field goal pct	.474	.426
3 point fg-att	148-394	149-459
3-point FG pct	.376	.325
3-pt FG made per game	8.2	8.3
Free throws-att	206-268	181-238
Free throw pct	.769	.761
F-Throws made per game	11.4	10.1
Rebounds	644	596
Rebounds per game	35.8	33.1
Rebounding margin	+2.7	
Assists	251	197
Assists per game	13.9	10.9
Turnovers	227	196
Turnovers per game	12.6	10.9
Turnover margin	-1.7	
Assist/turnover ratio	1.1	1.0
Steals	94	127
Steals per game	5.2	7.1
Blocks	41	55
Blocks per game	2.3	3.1
Winning streak	3	
Home win streak	1	
Attendance	14507	15788
Home games-Avg/Game	9-1612	9-1754
Neutral site-Avg/Game	-	0-0

Team Results

Date	Opponent		Score	Att.
12/30/2022	Stetson	Lot	80-86	1204
01/02/2023	at Liberty	L	48-77	2437
01/05/2023	North Ala.	w	86-62	1190
01/07/2023	at Jacksonville	L	44-51	1333
01/12/2023	at Austin Peay	w	87-65	958
01/14/2023	Austin Peay	W	86-72	0
01/19/2023	Eastern Ky.	w	75-62	1681
01/21/2023	Bellarmine	w	69-49	1939
01/26/2023	at Jacksonville St.	L	67-72	2744
01/28/2023	at Kennesaw St.	L	72-85	1879
02/02/2023	Queens (NC)	w	66-60	1418
02/04/2023	Liberty	w	69-64	3567
02/09/2023	at Central Ark.	w	93-81	1025
02/11/2023	at North Ala.	L	70-80	2700
02/16/2023	North Florida	Lot2	111-114	1782
02/18/2023	Jacksonville	W	62-59	1726
02/22/2023	at FGCU	w	73-64	2034
02/24/2023	at Stetson	Wot	98-91	678

TEAM GAME-BY-GAME

				Tota	I	3-Point	ers	Free the	rows		Rebo	ounds	5							
Opponent	Date	Score		FG-FGA	PCT	3FG-3FGA	PCT	FT-FTA	PCT	OFF	DEF	TOT	AVG	PF	Α	то	BLK	STL	PTS	AVG
at Wichita St.	11/06/2023	59-76	L	23-69	.333	9-37	.243	4-7	.571	10	23	33	33.0	15	15	9	6	9	59	59.0
at Drake	11/08/2023	70-85	L	27-57	.474	7-21	.333	9-12	.750	6	20	26	29.5	16	8	15	2	6	70	64.5
Asbury	11/11/2023	113-74	W	42-66	.636	16-33	.485	13-22	.591	6	34	40	33.0	14	23	8	6	5	113	80.7
at Tennessee Tech	11/14/2023	96-65	W	36-63	.571	12-27	.444	12-14	.857	5	30	35	33.5	8	20	6	2	8	96	84.5
Alabama A&M	11/18/2023	106-81	W	36-64	.563	18-32	.563	16-19	.842	7	24	31	33.0	18	26	15	7	10	106	88.8
vs UNC Asheville	11/24/2023	86-75	W	29-59	.492	3-14	.214	25-29	.862	14	26	40	34.2	18	10	16	3	5	86	88.3
vs Bowling Green	11/25/2023	61-82	L	25-63	.397	6-25	.240	5-11	.455	9	21	30	33.6	11	11	10	4	5	61	84.4
vs Wofford	11/26/2023	85-78	W	30-59	.508	10-25	.400	15-22	.682	3	24	27	32.8	14	10	8	5	8	85	84.5
Chattanooga	11/29/2023	82-68	W	30-61	.492	9-22	.409	13-17	.765	10	34	44	34.0	13	12	11	2	5	82	84.2
at UCF	12/02/2023	57-72	L	20-52	.385	9-24	.375	8-15	.533	4	27	31	33.7	14	13	20	2	9	57	81.5
at Belmont	12/06/2023	71-72	L	26-62	.419	6-29	.207	13-15	.867	12	25	37	34.0	13	11	15	1	7	71	80.5
Tennessee St.	12/10/2023	78-71	W	24-51	.471	6-19	.316	24-31	.774	8	34	42	34.7	11	13	13	6	6	78	80.3
Total		964		348-726	.479	111-308	.360	157-214	.734	94	322	416	34.7	165	172	146	46	83	964	80.3
Opponents		899		336-777	.432	96-300	.320	131-186	.704	138	313	451	37.6	202	139	156	39	68	899	74.9

Lipscomb Averages

Games Played	Points/ game	FG Pct	3FG Pct	FT Pct	Rebounds/ game	Assists/ game	Turnovers/ game	Assist/Turnover ratio	Steals/ game	Blocks/ game
12	80.3	47.9	36.0	73.4	34.7	14.3	12.2	1.2	6.9	3.8

OPPONENTS GAME-BY-GAME

				Tota	I	3-Pointe	ers	Free the	ows		Rebo	ounds	3							
Opponent	Date	Score		FG-FGA	PCT	3FG-3FGA	PCT	FT-FTA	PCT	OFF	DEF	TOT	AVG	PF	Α	то	BLK	STL	PTS	AVG
at Wichita St.	11/06/2023	59-76	L	31-65	.477	3-13	.231	11-17	.647	13	38	51	51.0	12	10	10	5	5	76	76.0
at Drake	11/08/2023	70-85	L	32-62	.516	9-25	.360	12-16	.750	10	26	36	43.5	15	13	13	2	5	85	80.5
Asbury	11/11/2023	113-74	W	24-62	.387	11-32	.344	15-21	.714	7	23	30	39.0	22	9	15	0	5	74	78.3
at Tennessee Tech	11/14/2023	96-65	W	25-66	.379	9-24	.375	6-8	.750	12	23	35	38.0	14	10	14	3	1	65	75.0
Alabama A&M	11/18/2023	106-81	W	29-69	.420	6-21	.286	17-27	.630	20	22	42	38.8	16	12	17	4	10	81	76.2
vs UNC Asheville	11/24/2023	86-75	W	27-73	.370	3-23	.130	18-24	.750	22	17	39	38.8	23	9	14	3	5	75	76.0
vs Bowling Green	11/25/2023	61-82	L	35-58	.603	10-18	.556	2-5	.400	2	33	35	38.3	14	14	11	2	6	82	76.9
vs Wofford	11/26/2023	85-78	W	30-63	.476	8-28	.286	10-11	.909	8	31	39	38.4	19	15	14	2	2	78	77.0
Chattanooga	11/29/2023	82-68	W	22-63	.349	12-35	.343	12-16	.750	10	22	32	37.7	19	13	9	7	5	68	76.0
at UCF	12/02/2023	57-72	L	27-67	.403	9-28	.321	9-13	.692	14	30	44	38.3	15	9	16	3	9	72	75.6
at Belmont	12/06/2023	71-72	L	28-59	.475	7-21	.333	9-12	.750	7	25	32	37.7	15	12	15	4	7	72	75.3
Tennessee St.	12/10/2023	78-71	W	26-70	.371	9-32	.281	10-16	.625	13	23	36	37.6	18	13	8	4	8	71	74.9
Total		899		336-777	.432	96-300	.320	131-186	.704	138	313	451	37.6	202	139	156	39	68	899	74.9
Lipscomb		964		348-726	.479	111-308	.360	157-214	.734	94	322	416	34.7	165	172	146	46	83	964	80.3

Opponents Averages

 ames layed	Points/ game	FG Pct	3FG Pct	FT Pct	Rebounds/ game	Assists/ game	Turnovers/ game	Assist/Turnover ratio	Steals/ game	Blocks/ game
12	74.9	43.2	32.0	70.4	37.6	11.6	13.0	0.9	5.7	3.3

POINTS-REBOUNDS-ASSISTS



2023-24 Lipscomb Men's Basketball Points-rebounds-assists All games

as	
약	
Dec	
: 14	P
, 2(age
23	1/1

Opponent	Date	Score		0 1 2 4 5 10 MCGINNIS,A HOUCK,RYLA PRUITT,WIL BOYD,DERRI HEAD,CODY INGOLD,JAC M	1 IOUCK,RYLA I	2 PRUITT,WIL B	4 OYD,DERRI	5 HEAD,CODY	10 INGOLD,JAC		12 DAVIDSON,P I	11 12 13 15 21 CCORMACK, DAVIDSON,P HUTCHESON, FAULKNER,D JOHNSON,T	15 FAULKNER,D	21 JOHNSC
at Wichita St.	11/06/2023	59-76	-	17-5-1	0-1-0	2-6-3	12-4-2	2-2-3	DNP		0-0-0	2-1-0	8-3-1	رب
at Drake	11/08/2023	70-85	_	26-6-1	0-0-0	7-4-2	16-2-1	0-0-0	DNP	9-4-0	DNP	DNP	DNP	6-1-1
Asbury	11/11/2023	113-74	\$	8-1-1	6-6-5	5-3-1	26-3-1	11-2-1	0-0-0	10-3-1	6-6-0	0-2-2	DNP	13
at Tennessee Tech	11/14/2023	96-65	\$	16-2-1	10-4-1	5-2-5	22-5-2	6-2-0	0-0-0	14-5-2	0-2-0	0-2-1	DNP	10-4-1
Alabama A&M	11/18/2023	106-81	\$	20-2-3	8-3-2	14-2-8	25-3-1	11-2-2	0-0-0	5-4-2	0-0-2	2-2-0	0-3-0	6
vs UNC Asheville	11/24/2023	86-75	\$	11-1-1	0-0-0	19-6-3	18-6-1	2-2-0	DNP	18-10-1	DNP	DNP	10-3-0	6
vs Bowling Green	11/25/2023	61-82	_	1-2-0	0-2-2	14-5-6	8-1-0	2-0-0	DNP	7-3-0	3-1-0	0-0-0	10-3-0	∞
vs Wofford	11/26/2023	85-78	\$	3-1-0	4-0-1	5-1-4	12-7-1	9-4-1	DNP	13-2-1	DNP	DNP	12-9-0	ω
Chattanooga	11/29/2023	82-68	\$	13-2-0	4-2-1	22-16-2	17-3-3	10-2-0	DNP	5-3-0	3-0-0	0-0-0	2-3-1	0
at UCF	12/02/2023	57-72	_	14-5-2	0-0-0	9-3-3	22-4-2	0-3-0	DNP	8-3-2	0-0-0	0-0-0	0-3-2	0-0-0
at Belmont	12/06/2023	71-72	_	7-2-1	DNP	21-9-4	12-4-1	9-1-1	DNP	7-5-2	0-0-0	DNP	2-3-1	ω
Tennessee St.	12/10/2023	78-71	\$	13-3-3	8-2-0	19-8-3	DNP	5-5-1	DNP	3-4-1	DNP	DNP	10-9-0	0-0-0
Opponent	Date	Score		ANDERSON I MONTGOMERY ASMAN GRAN	24	35	Ž							
at Wichita St.	11/06/2023	59-76	_	2-0-1	2-1-0	1-2-0								
at Drake	11/08/2023	70-85	_	2-5-2	DNP	4-1-1								
Asbury	11/11/2023	113-74	\$	7-3-5	12-1-2	9-5-3								
at Tennessee Tech	11/14/2023	96-65	\$	3-2-3	3-0-0	7-4-4								
Alabama A&M	11/18/2023	106-81	\$	7-2-5	6-0-0	2-2-1								
vs UNC Asheville	11/24/2023	86-75	\$	2-5-4	DNP	0-0-0								
vs Bowling Green	11/25/2023	61-82	_	2-4-1	0-0-0	6-1-0								
vs Wofford	11/26/2023	85-78	\$	24-3-1	DNP	DNP								
Chattanooga	11/29/2023	82-68	\$	2-2-5	0-0-0	4-4-0								
at UCF	12/02/2023	57-72	_	0-3-1	2-0-0	2-3-1								
at Belmont	12/06/2023	71-72	_	4-6-1	DNP	6-2-0								
Tennessee St.	12/10/2023	78-71	<	15-4-5	5-1-0	DNP								



SEASON/CAREER STATS

Summary

				Seaso	n Stati	stics								Career	Stati	stics				
Player	GP-GS	MIN/G	FG%	3FG%	FT%	R/G	A/G	STL	BLK	PTS/G	GP-GS	MIN/G	FG%	3FG%	FT%	R/G	A/G	STL	BLK	PTS/G
ANDERSON, Joe	12-12	26.2	.464	.364	1.000	3.3	2.8	19	3	5.8	84-14	14.2	.429	.399	.706	1.1	1.5	75	5	3.3
ASMAN, Grant	10-2	12.7	.441	.250	.500	2.4	1.0	7	3	4.1	47-2	9.6	.413	.250	.610	2.1	0.9	21	22	3.4
BOYD, Derrin	11-11	28.9	.516	.386	.837	3.8	1.4	14	1	17.3	44-44	27.8	.483	.392	.808	3.5	1.5	40	11	12.2
DAVIDSON, Paxton	8-0	5.1	.308	.333	.000	1.1	0.3	1	2	1.5	8-0	5.1	.308	.333	.000	1.1	0.3	1	2	1.5
FAULKNER, Dylan	9-0	13.6	.548	.000	.444	4.3	0.6	6	18	6.0	9-0	13.6	.548	.000	.444	4.3	0.6	6	18	6.0
HEAD, Cody	12-1	14.0	.565	.412	.800	2.1	0.8	7	1	5.6	12-1	14.0	.565	.412	.800	2.1	0.8	7	1	5.6
HOUCK, Rylan	11-0	11.2	.533	.000	.571	1.8	1.1	2	5	3.6	11-0	11.2	.533	.000	.571	1.8	1.1	2	5	3.6
HUTCHESON, Hank	7-0	4.7	.333	.000	.000	1.0	0.4	0	1	0.6	28-3	8.7	.289	.063	.750	1.0	0.5	11	2	1.4
INGOLD, Jack	3-0	3.9	.000	.000	.000	0.0	0.0	0	0	0.0	8-0	3.5	.500	.000	.000	0.5	0.0	1	0	1.0
JOHNSON, TJ	12-0	12.6	.408	.395	.833	1.9	0.6	2	1	5.0	12-0	12.6	.408	.395	.833	1.9	0.6	2	1	5.0
MCCORMACK, Owen	12-12	20.7	.462	.349	.818	4.0	1.3	8	7	8.8	130-84	21.9	.420	.322	.788	3.6	1.0	67	50	6.6
MCGINNIS, A.J.	12-12	27.9	.466	.400	.765	2.7	1.2	7	2	12.4	81-18	18.4	.396	.356	.673	1.7	0.8	34	6	7.0
MONTGOMERY, Jason	8-0	6.3	.480	.429	.000	0.4	0.3	0	2	3.8	47-20	15.7	.485	.440	.632	2.0	0.8	37	18	8.1
PRUITT, Will	12-10	29.8	.480	.280	.750	5.4	3.7	10	0	11.8	94-78	27.1	.459	.390	.771	4.8	2.6	78	17	9.0

Scoring

	Season Statistics Career Statistics															
Player	FG-FGA	FG%	3FG-3FGA	3FG%	FT-FTA	FT%	PTS	PTS/G	FG-FGA	FG%	3FG-3FGA	3FG%	FT-FTA	FT%	PTS	PTS/G
ANDERSON, Joe	26-56	.464	8-22	.364	10-10	1.000	70	5.8	100-233	.429	61-153	.399	12-17	.706	273	3.3
ASMAN, Grant	15-34	.441	4-16	.250	7-14	.500	41	4.1	57-138	.413	20-80	.250	25-41	.610	159	3.4
BOYD, Derrin	66-128	.516	17-44	.386	41-49	.837	190	17.3	188-389	.483	58-148	.392	101-125	.808	535	12.2
DAVIDSON, Paxton	4-13	.308	4-12	.333	0-0	.000	12	1.5	4-13	.308	4-12	.333	0-0	.000	12	1.5
FAULKNER, Dylan	23-42	.548	0-2	.000	8-18	.444	54	6.0	23-42	.548	0-2	.000	8-18	.444	54	6.0
HEAD, Cody	26-46	.565	7-17	.412	8-10	.800	67	5.6	26-46	.565	7-17	.412	8-10	.800	67	5.6
HOUCK, Rylan	16-30	.533	0-3	.000	8-14	.571	40	3.6	16-30	.533	0-3	.000	8-14	.571	40	3.6
HUTCHESON, Hank	2-6	.333	0-1	.000	0-1	.000	4	0.6	13-45	.289	1-16	.063	12-16	.750	39	1.4
INGOLD, Jack	0-3	.000	0-1	.000	0-0	.000	0	0.0	4-8	.500	0-1	.000	0-0	.000	8	1.0
JOHNSON, TJ	20-49	.408	15-38	.395	5-6	.833	60	5.0	20-49	.408	15-38	.395	5-6	.833	60	5.0
MCCORMACK, Owen	36-78	.462	15-43	.349	18-22	.818	105	8.8	296-704	.420	135-419	.322	130-165	.788	857	6.6
MCGINNIS, A.J.	54-116	.466	28-70	.400	13-17	.765	149	12.4	202-510	.396	126-354	.356	37-55	.673	567	7.0
MONTGOMERY, Jason	12-25	.480	6-14	.429	0-1	.000	30	3.8	144-297	.485	70-159	.440	24-38	.632	382	8.1
PRUITT, Will	48-100	.480	7-25	.280	39-52	.750	142	11.8	276-601	.459	104-267	.390	189-245	.771	845	9.0

Totals

lotais																
	Season Statistics								Career Statistics							
Player	O-REB	D-REB	TOTAL	PF	FO	Α	то	A/TO	O-REB	D-REB	TOTAL	PF	FO	Α	TO	A/TO
ANDERSON, Joe	2	37	39	16	0	34	17	2.0	10	85	95	79	0	128	52	2.5
ASMAN, Grant	7	17	24	7	0	10	8	1.3	29	69	98	34	0	40	39	1.0
BOYD, Derrin	5	37	42	20	1	15	24	0.6	15	138	153	75	1	65	68	1.0
DAVIDSON, Paxton	1	8	9	5	0	2	6	0.3	1	8	9	5	0	2	6	0.3
FAULKNER, Dylan	11	28	39	10	0	5	6	0.8	11	28	39	10	0	5	6	0.8
HEAD, Cody	9	16	25	20	1	9	5	1.8	9	16	25	20	1	9	5	1.8
HOUCK, Rylan	4	16	20	5	0	12	2	6.0	4	16	20	5	0	12	2	6.0
HUTCHESON, Hank	1	6	7	6	0	3	2	1.5	6	22	28	17	0	14	17	0.8
INGOLD, Jack	0	0	0	1	0	0	1	0.0	2	2	4	2	0	0	1	0.0
JOHNSON, TJ	4	19	23	12	0	7	3	2.3	4	19	23	12	0	7	3	2.3
MCCORMACK, Owen	13	35	48	21	0	15	23	0.7	162	308	470	307	9	130	155	0.8
MCGINNIS, A.J.	6	26	32	18	0	14	16	0.9	16	123	139	100	0	65	70	0.9
MONTGOMERY, Jason	2	1	3	2	0	2	2	1.0	36	56	92	55	1	38	39	1.0

LIPSCOMB GAME HIGHS

Lipscomb - Game Highs

Lipscomb - Game riigns			
POINTS	113		Asbury (11/11/2023)
	106		Alabama A&M (11/18/2023)
	96		at Tennessee Tech (11/14/2023)
	86		vs UNC Asheville (N) (11/24/2023)
	85		vs Wofford (N) (11/26/2023)
FIELD GOALS MADE	42		Asbury (11/11/2023)
	36		Alabama A&M (11/18/2023)
	36		at Tennessee Tech (11/14/2023)
FIELD GOAL ATTEMPTS	69		at Wichita St. (11/06/2023)
	66		Asbury (11/11/2023)
FIELD GOAL PERCENTAGE	.636	(42-66)	Asbury (11/11/2023)
	.571	(36-63)	at Tennessee Tech (11/14/2023)
3 PT FG MADE	18		Alabama A&M (11/18/2023)
	16		Asbury (11/11/2023)
3 PT FG ATTEMPTS	37		at Wichita St. (11/06/2023)
	33		Asbury (11/11/2023)
3 PT FG PERCENTAGE	.563	(18-32)	Alabama A&M (11/18/2023)
	.485	(16-33)	Asbury (11/11/2023)
FREE THROWS MADE	25		vs UNC Asheville (N) (11/24/2023)
	24		Tennessee St. (12/10/2023)
FREE THROW ATTEMPTS	31		Tennessee St. (12/10/2023)
	29		vs UNC Asheville (N) (11/24/2023)
FREE THROW PERCENTAGE	.867	(13-15)	at Belmont (12/06/2023)
	.862	(25-29)	vs UNC Asheville (N) (11/24/2023)
REBOUNDS	44		Chattanooga (11/29/2023)
	42		Tennessee St. (12/10/2023)
ASSISTS	26		Alabama A&M (11/18/2023)
	23		Asbury (11/11/2023)
STEALS	10		Alabama A&M (11/18/2023)
	9		at UCF (12/02/2023)
	9		at Wichita St. (11/06/2023)
BLOCKED SHOTS	7		Alabama A&M (11/18/2023)
	6		Tennessee St. (12/10/2023)
	6		Asbury (11/11/2023)
	6		at Wichita St. (11/06/2023)
TURNOVERS	20		at UCF (12/02/2023)
	16		vs UNC Asheville (N) (11/24/2023)
FOULS	18		vs UNC Asheville (N) (11/24/2023)
	18		Alabama A&M (11/18/2023)

INDIVIDUAL GAME HIGHS

Lipscomb - Individual Game Highs

Lipscomb - individual Game Highs			,
POINTS	26		Derrin Boyd vs Asbury (11/11/2023)
	26		A.J. McGinnis at Drake (11/08/2023)
	25		Derrin Boyd vs Alabama A&M (11/18/2023)
	24		Joe Anderson vs Wofford (N) (11/26/2023)
	22		Derrin Boyd at UCF (12/02/2023)
	22		Will Pruitt vs Chattanooga (11/29/2023)
	22		Derrin Boyd at Tennessee Tech (11/14/2023)
FIELD GOALS MADE	10		A.J. McGinnis at Drake (11/08/2023)
FIELD GOALS MADE	9		Derrin Boyd vs Alabama A&M (11/18/2023)
	1		Derrin Boyd vs Alabama Adm (11/10/2023)
FIELD COAL ATTEMPTS	9		
FIELD GOAL ATTEMPTS	15		Derrin Boyd vs Chattanooga (11/29/2023)
FIELD COAL DEDCENTAGE (v. l. E. v. d.)	15	(7.7)	A.J. McGinnis at Drake (11/08/2023)
FIELD GOAL PERCENTAGE (min 5 made)	1.000	(7-7)	Will Pruitt vs Bowling Green (N) (11/25/2023)
	1.000	(5-5)	Dylan Faulkner vs Wofford (N) (11/26/2023)
	1.000	(5-5)	Owen McCormack at Tennessee Tech (11/14/2023)
3 PT FG MADE	6		A.J. McGinnis vs Alabama A&M (11/18/2023)
	5		A.J. McGinnis at Wichita St. (11/06/2023)
3 PT FG ATTEMPTS	9		A.J. McGinnis vs Alabama A&M (11/18/2023)
	9		A.J. McGinnis at Wichita St. (11/06/2023)
3 PT FG PERCENTAGE (min 2 made)	.750	(3-4)	Derrin Boyd vs Asbury (11/11/2023)
	.667	(6-9)	A.J. McGinnis vs Alabama A&M (11/18/2023)
	.667	(2-3)	Owen McCormack at UCF (12/02/2023)
	.667	(2-3)	Will Pruitt at UCF (12/02/2023)
	.667	(2-3)	Will Pruitt vs Chattanooga (11/29/2023)
	.667	(2-3)	Owen McCormack vs Wofford (N) (11/26/2023)
	.667	(2-3)	Jason Montgomery vs Alabama A&M (11/18/2023)
	.667	(2-3)	TJ Johnson vs Alabama A&M (11/18/2023)
	.667	(2-3)	TJ Johnson vs Asbury (11/11/2023)
	.667	(2-3)	Owen McCormack vs Asbury (11/11/2023)
	.667	(2-3)	A.J. McGinnis vs Asbury (11/11/2023)
FREE THROWS MADE	11	(2 3)	Will Pruitt vs Tennessee St. (12/10/2023)
TREE TIMOWS PIADE	9		Derrin Boyd vs UNC Asheville (N) (11/24/2023)
FREE THROW ATTEMPTS	13		Will Pruitt vs Tennessee St. (12/10/2023)
FREE THROW ATTEMPTS	10		Derrin Boyd vs UNC Asheville (N) (11/24/2023)
EDEE THROW DEDCENTAGE (min 2 made)		(4.4)	
FREE THROW PERCENTAGE (min 3 made)	1.000	(4-4)	Joe Anderson vs Wofford (N) (11/26/2023)
	1.000	(4-4)	Derrin Boyd vs Wofford (N) (11/26/2023)
	1.000	(4-4)	Will Pruitt vs Alabama A&M (11/18/2023)
	1.000	(4-4)	Derrin Boyd vs Alabama A&M (11/18/2023)
	1.000	(4-4)	Derrin Boyd at Tennessee Tech (11/14/2023)
	1.000	(4-4)	Cody Head at Tennessee Tech (11/14/2023)
	1.000	(3-3)	Owen McCormack at Belmont (12/06/2023)
	1.000	(3-3)	Derrin Boyd vs Chattanooga (11/29/2023)
	1.000	(3-3)	Owen McCormack at Tennessee Tech (11/14/2023)
	1.000	(3-3)	A.J. McGinnis at Drake (11/08/2023)
REBOUNDS	16		Will Pruitt vs Chattanooga (11/29/2023)
	10		Owen McCormack vs UNC Asheville (N) (11/24/2023)
ASSISTS	8		Will Pruitt vs Alabama A&M (11/18/2023)
	6		Will Pruitt vs Bowling Green (N) (11/25/2023)
STEALS	4		Derrin Boyd at UCF (12/02/2023)
	3		Derrin Boyd vs Alabama A&M (11/18/2023)
BLOCKED SHOTS	4		Dylan Faulkner vs Tennessee St. (12/10/2023)
	4		Dylan Faulkner vs Alabama A&M (11/18/2023)
	4		Owen McCormack at Wichita St. (11/06/2023)

LIPSCOMB GAME LOWS

Lipscomb - Game Lows

Separate	Lipscomb - Game Lows			:
61	POINTS	1		at UCF (12/02/2023)
70		59		:
FIELD GOALS MADE		61		vs Bowling Green (N) (11/25/2023)
FIELD GOALS MADE		70		at Drake (11/08/2023)
FIELD GOAL ATTEMPTS		71		at Belmont (12/06/2023)
FIELD GOAL ATTEMPTS	FIELD GOALS MADE	20		at UCF (12/02/2023)
S2		23		at Wichita St. (11/06/2023)
Section Sect	FIELD GOAL ATTEMPTS	51		Tennessee St. (12/10/2023)
3 PT FG MADE 3 PT FG MADE 3 VS UNC Asheville (N) (11/24/2023) 6 Tennessee St. (12/10/2023) 6 VS Bowling Green (N) (11/25/2023) 7 VS Bowling Green (N) (11/25/2023) 8 PT FG ATTEMPTS 14 VS UNC Asheville (N) (11/24/2023) 8 PT FG PERCENTAGE 207 (6-29) 1214 OS UNC Asheville (N) (11/24/2023) 9 PT FG PERCENTAGE 207 (6-29) 1214 OS UNC Asheville (N) (11/24/2023) 13 PT FG PERCENTAGE 207 (6-29) 14 Belmont (12/06/2023) 15 VS Bowling Green (N) (11/25/2023) 16 VS Bowling Green (N) (11/25/2023) 17 VS Bowling Green (N) (11/25/2023) 18 PREE THROW ATTEMPTS 17 OS Bowling Green (N) (11/25/2023) 19 VS Bowling Green (N) (11/25/2023) 10 VS Bowling Green (N) (11/25/2023) 11 VS Bowling Green (N) (11/25/2023) 12 VS Wofford (N) (11/26/2023) 13 PT FG PERCENTAGE 15 ST		52		at UCF (12/02/2023)
3 PT FG MADE 3	FIELD GOAL PERCENTAGE	.333	(23-69)	at Wichita St. (11/06/2023)
Company		.385	(20-52)	at UCF (12/02/2023)
Belmont (12/06/2023) x5 Bowling Green (N) (11/25/2023) x5 Bo	3 PT FG MADE	3		vs UNC Asheville (N) (11/24/2023)
Section Sect		6		Tennessee St. (12/10/2023)
3 PT FG ATTEMPTS		6		at Belmont (12/06/2023)
19		6		vs Bowling Green (N) (11/25/2023)
3 PT FG PERCENTAGE	3 PT FG ATTEMPTS	14		vs UNC Asheville (N) (11/24/2023)
Care		19		Tennessee St. (12/10/2023)
### TREE THROWS MADE ### TREE THROW ATTEMPTS ### TREE THROW ATTEMPTS ### TREE THROW PERCENTAGE ### TREE THROW ATTEMPTS ### TREE THROW FIRE A	3 PT FG PERCENTAGE	.207	(6-29)	at Belmont (12/06/2023)
S		.214	(3-14)	vs UNC Asheville (N) (11/24/2023)
The first section of the fir	FREE THROWS MADE	4		at Wichita St. (11/06/2023)
11		5		vs Bowling Green (N) (11/25/2023)
A55 (5-11	FREE THROW ATTEMPTS	7		at Wichita St. (11/06/2023)
Section 2015		11		vs Bowling Green (N) (11/25/2023)
REBOUNDS 26 at Drake (11/08/2023) 27 vs Wofford (N) (11/26/2023) ASSISTS 8 at Drake (11/08/2023) 10 vs Wofford (N) (11/26/2023) vs UNC Asheville (N) (11/24/2023) vs UNC Asheville (N) (11/24/2023) STEALS 5 Chattanooga (11/29/2023) vs Bowling Green (N) (11/25/2023) vs UNC Asheville (N) (11/24/2023) Asbury (11/11/2023) Asbury (11/11/2023) BLOCKED SHOTS 1 at Belmont (12/06/2023) 1 at Belmont (12/06/2023) 2 at UCF (12/02/2023) Chattanooga (11/29/2023) at Tennessee Tech (11/14/2023) 1 at Tennessee Tech (11/14/2023) vs Wofford (N) (11/26/2023) vs Wofford (N) (11/26/2023) Asbury (11/11/2023) at Tennessee Tech (11/14/2023) FOULS 8 at Tennessee Tech (11/14/2023) Tennessee St. (12/10/2023) Tennessee St. (12/10/2023)	FREE THROW PERCENTAGE	.455	(5-11)	vs Bowling Green (N) (11/25/2023)
27		.533	(8-15)	at UCF (12/02/2023)
ASSISTS 8	REBOUNDS	26		at Drake (11/08/2023)
10		27		vs Wofford (N) (11/26/2023)
10	ASSISTS	8		at Drake (11/08/2023)
STEALS		10		vs Wofford (N) (11/26/2023)
5				-
5	STEALS	5		Chattanooga (11/29/2023)
S		1 :		
1				vs UNC Asheville (N) (11/24/2023)
2 at UCF (12/02/2023) 2 Chattanooga (11/29/2023) 2 at Tennessee Tech (11/14/2023) 3 at Drake (11/08/2023) TURNOVERS 6 at Tennessee Tech (11/14/2023) 8 vs Wofford (N) (11/26/2023) 8 Asbury (11/11/2023) FOULS 8 at Tennessee Tech (11/14/2023) 11 Tennessee St. (12/10/2023)		5		Asbury (11/11/2023)
Chattanooga (11/29/2023) at Tennessee Tech (11/14/2023) at Drake (11/08/2023) TURNOVERS 6 at Tennessee Tech (11/14/2023) vs Wofford (N) (11/26/2023) 8 vs Wofford (N) (11/26/2023) Asbury (11/11/2023) FOULS 8 at Tennessee Tech (11/14/2023) Tennessee St. (12/10/2023)	BLOCKED SHOTS	1		at Belmont (12/06/2023)
2 at Tennessee Tech (11/14/2023) 2 at Drake (11/08/2023) TURNOVERS 6 at Tennessee Tech (11/14/2023) vs Wofford (N) (11/26/2023) 8 Asbury (11/11/2023) FOULS 8 at Tennessee Tech (11/14/2023) Tennessee Tech (11/14/2023) Tennessee St. (12/10/2023)		2		at UCF (12/02/2023)
TURNOVERS 6 at Tennessee Tech (11/14/2023) 8 vs Wofford (N) (11/26/2023) Asbury (11/11/2023) Asbury (11/11/2023) FOULS 8 at Tennessee Tech (11/14/2023) Tennessee St. (12/10/2023) Tennessee St. (12/10/2023)		2		Chattanooga (11/29/2023)
TURNOVERS 6 at Tennessee Tech (11/14/2023) vs Wofford (N) (11/26/2023) Asbury (11/11/2023) FOULS 8 at Tennessee Tech (11/14/2023) Tennessee St. (12/10/2023)		2		at Tennessee Tech (11/14/2023)
8 vs Wofford (N) (11/26/2023) 8 Asbury (11/11/2023) FOULS 8 at Tennessee Tech (11/14/2023) 11 Tennessee St. (12/10/2023)		2		at Drake (11/08/2023)
8 Asbury (11/11/2023) FOULS 8 at Tennessee Tech (11/14/2023) 11 Tennessee St. (12/10/2023)	TURNOVERS	6		at Tennessee Tech (11/14/2023)
FOULS 8 at Tennessee Tech (11/14/2023) 11 Tennessee St. (12/10/2023)				vs Wofford (N) (11/26/2023)
11 Tennessee St. (12/10/2023)				÷
	FOULS	8		
11 vs Bowling Green (N) (11/25/2023)		11		
		11		vs Bowling Green (N) (11/25/2023)

OPPONENT GAME HIGHS

Opponent - Game Highs

Opponent - Game Highs			
POINTS	85		at Drake (11/08/2023)
	82		vs Bowling Green (N) (11/25/2023)
	81		Alabama A&M (11/18/2023)
	78		vs Wofford (N) (11/26/2023)
	76		at Wichita St. (11/06/2023)
FIELD GOALS MADE	35		vs Bowling Green (N) (11/25/2023)
	32		at Drake (11/08/2023)
FIELD GOAL ATTEMPTS	73		vs UNC Asheville (N) (11/24/2023)
	70		Tennessee St. (12/10/2023)
FIELD GOAL PERCENTAGE	.603	(35-58)	vs Bowling Green (N) (11/25/2023)
	.516	(32-62)	at Drake (11/08/2023)
3 PT FG MADE	12		Chattanooga (11/29/2023)
	11		Asbury (11/11/2023)
3 PT FG ATTEMPTS	35		Chattanooga (11/29/2023)
	32		Tennessee St. (12/10/2023)
	32		Asbury (11/11/2023)
3 PT FG PERCENTAGE	.556	(10-18)	vs Bowling Green (N) (11/25/2023)
	.375	(9-24)	at Tennessee Tech (11/14/2023)
FREE THROWS MADE	18		vs UNC Asheville (N) (11/24/2023)
	17		Alabama A&M (11/18/2023)
FREE THROW ATTEMPTS	27		Alabama A&M (11/18/2023)
	24		vs UNC Asheville (N) (11/24/2023)
FREE THROW PERCENTAGE	.909	(10-11)	vs Wofford (N) (11/26/2023)
	.750	(18-24)	vs UNC Asheville (N) (11/24/2023)
	.750	(12-16)	Chattanooga (11/29/2023)
	.750	(12-16)	at Drake (11/08/2023)
	.750	(9-12)	at Belmont (12/06/2023)
	.750	(6-8)	at Tennessee Tech (11/14/2023)
REBOUNDS	51		at Wichita St. (11/06/2023)
	44		at UCF (12/02/2023)
ASSISTS	15		vs Wofford (N) (11/26/2023)
	14		vs Bowling Green (N) (11/25/2023)
STEALS	10		Alabama A&M (11/18/2023)
	9		at UCF (12/02/2023)
BLOCKED SHOTS	7		Chattanooga (11/29/2023)
	5		at Wichita St. (11/06/2023)
TURNOVERS	17		Alabama A&M (11/18/2023)
	16		at UCF (12/02/2023)
FOULS	23		vs UNC Asheville (N) (11/24/2023)
	22		Asbury (11/11/2023)

OPPONENT INDIVIDUAL GAME HIGHS

Opponent - Individual Game Highs

Opponent - Individual Game Highs	,		
POINTS	36		Tucker DeVries at Drake (11/08/2023)
	33		Marcus Hill vs Bowling Green (N) (11/25/2023)
	28		Drew Pember vs UNC Asheville (N) (11/24/2023)
	20		Corey Tripp vs Wofford (N) (11/26/2023)
	20		Josh Banks vs UNC Asheville (N) (11/24/2023)
	20		Colby Rogers at Wichita St. (11/06/2023)
FIELD GOALS MADE	15		Marcus Hill vs Bowling Green (N) (11/25/2023)
	12		Tucker DeVries at Drake (11/08/2023)
FIELD GOAL ATTEMPTS	25		Josh Banks vs UNC Asheville (N) (11/24/2023)
	23		Marcus Hill vs Bowling Green (N) (11/25/2023)
FIELD GOAL PERCENTAGE (min 5 made)	.857	(6-7)	Isaac Abidde at Wichita St. (11/06/2023)
, , ,	.833	(5-6)	Sean Cusano vs Chattanooga (11/29/2023)
3 PT FG MADE	4	. ,	Jaylen Jones vs Tennessee St. (12/10/2023)
	4		Honor Huff vs Chattanooga (11/29/2023)
	4		Corey Tripp vs Wofford (N) (11/26/2023)
	4		DaJion Humphrey vs Bowling Green (N) (11/25/2023)
	4		Ashton Owens vs Asbury (11/11/2023)
3 PT FG ATTEMPTS	11		Josh Banks vs UNC Asheville (N) (11/24/2023)
31110 ATTEMITS	9		Christian Brown vs Tennessee St. (12/10/2023)
	9		Jaylen Jones vs Tennessee St. (12/10/2023)
	9		Honor Huff vs Chattanooga (11/29/2023)
	9		Corey Tripp vs Wofford (N) (11/26/2023)
3 PT FG PERCENTAGE (min 2 made)	-	(2.2)	
3 PT FG PERCENTAGE (min 2 made)	1.000	(2-2)	Malik Dia at Belmont (12/06/2023)
EDEE TUDOWS MADE	1.000	(2-2)	Conor Enright at Drake (11/08/2023)
FREE THROWS MADE	9		Tucker DeVries at Drake (11/08/2023)
	8		Dailin Smith vs Alabama A&M (11/18/2023)
	8		Dakota Walden vs Asbury (11/11/2023)
FREE THROW ATTEMPTS	12		Tucker DeVries at Drake (11/08/2023)
	10	.	Dailin Smith vs Alabama A&M (11/18/2023)
FREE THROW PERCENTAGE (min 3 made)	1.000	(5-5)	Josh Banks vs UNC Asheville (N) (11/24/2023)
	1.000	(4-4)	Jan Zidek vs Chattanooga (11/29/2023)
	1.000	(3-3)	Jaylin Sellers at UCF (12/02/2023)
	1.000	(3-3)	Ben McNew vs Asbury (11/11/2023)
REBOUNDS	11		Kenny Pohto at Wichita St. (11/06/2023)
	10		Quincy Ballard at Wichita St. (11/06/2023)
ASSISTS	6		Marcus Fitzgerald Jr. vs Tennessee St. (12/10/2023)
	6		Caleb Burgess vs UNC Asheville (N) (11/24/2023)
	6		Tucker DeVries at Drake (11/08/2023)
STEALS	3		Keishawn Davidson at Belmont (12/06/2023)
	3		Honor Huff vs Chattanooga (11/29/2023)
BLOCKED SHOTS	4		Sam Alexis vs Chattanooga (11/29/2023)
	2		EJ Bellinger vs Tennessee St. (12/10/2023)
	2		Cade Tyson at Belmont (12/06/2023)
	2		Marchelus Avery at UCF (12/02/2023)
	2		Drew Pember vs UNC Asheville (N) (11/24/2023)
	2		Quincy Ballard at Wichita St. (11/06/2023)
TURNOVERS	7		Drew Pember vs UNC Asheville (N) (11/24/2023)
	5		Sam Alexis vs Chattanooga (11/29/2023)
	5		Omari Peek vs Alabama A&M (11/18/2023)
	5		Harlond Beverly at Wichita St. (11/06/2023)
FOULS	5		Caleb Burgess vs UNC Asheville (N) (11/24/2023)
	5		Aden Slone vs Asbury (11/11/2023)

OPPONENT GAME LOWS

Opponent - Game Lows

Opponent - Game Lows			
POINTS	65		at Tennessee Tech (11/14/2023)
	68		Chattanooga (11/29/2023)
	71		Tennessee St. (12/10/2023)
	72		at Belmont (12/06/2023)
	72		at UCF (12/02/2023)
FIELD GOALS MADE	22		Chattanooga (11/29/2023)
	24		Asbury (11/11/2023)
FIELD GOAL ATTEMPTS	58		vs Bowling Green (N) (11/25/2023)
	59		at Belmont (12/06/2023)
FIELD GOAL PERCENTAGE	.349	(22-63)	Chattanooga (11/29/2023)
	.370	(27-73)	vs UNC Asheville (N) (11/24/2023)
3 PT FG MADE	3		vs UNC Asheville (N) (11/24/2023)
	3		at Wichita St. (11/06/2023)
3 PT FG ATTEMPTS	13		at Wichita St. (11/06/2023)
	18		vs Bowling Green (N) (11/25/2023)
3 PT FG PERCENTAGE	.130	(3-23)	vs UNC Asheville (N) (11/24/2023)
	.231		at Wichita St. (11/06/2023)
FREE THROWS MADE	2		vs Bowling Green (N) (11/25/2023)
	6		at Tennessee Tech (11/14/2023)
FREE THROW ATTEMPTS	5		vs Bowling Green (N) (11/25/2023)
	8		at Tennessee Tech (11/14/2023)
FREE THROW PERCENTAGE	.400	(2-5)	vs Bowling Green (N) (11/25/2023)
	.625	(10-16)	Tennessee St. (12/10/2023)
REBOUNDS	30		Asbury (11/11/2023)
	32		at Belmont (12/06/2023)
	32		Chattanooga (11/29/2023)
ASSISTS	9		at UCF (12/02/2023)
	9		vs UNC Asheville (N) (11/24/2023)
	9		Asbury (11/11/2023)
STEALS	1		at Tennessee Tech (11/14/2023)
	2		vs Wofford (N) (11/26/2023)
BLOCKED SHOTS	0		Asbury (11/11/2023)
	2		vs Wofford (N) (11/26/2023)
	2		vs Bowling Green (N) (11/25/2023)
TUDNOVERS	2		at Drake (11/08/2023)
TURNOVERS	8		Tennessee St. (12/10/2023)
Town 6	9		Chattanooga (11/29/2023)
FOULS	12		at Wichita St. (11/06/2023)
	14		vs Bowling Green (N) (11/25/2023)
	14		at Tennessee Tech (11/14/2023)

OVERALL LEADERS

Points

. 011	140			
##	Player	G	Pts	Pts/G
4	Boyd, Derrin	11	190	17.3
0	McGinnis, A.J.	12	149	12.4
2	Pruitt, Will	12	142	11.8
11	McCormack, Owen	12	105	8.8
22	Anderson, Joe	12	70	5.8
5	Head, Cody	12	67	5.6
21	Johnson, TJ	12	60	5.0
15	Faulkner, Dylan	9	54	6.0
35	Asman, Grant	10	41	4.1
1	Houck, Rylan	11	40	3.6
24	Montgomery, Jason	8	30	3.8
12	Davidson, Paxton	8	12	1.5
13	Hutcheson, Hank	7	4	0.6

Scoring Average

##	Player	G	Pts	Pts/G
4	Boyd, Derrin	11	190	17.3
0	McGinnis, A.J.	12	149	12.4
2	Pruitt, Will	12	142	11.8
11	McCormack, Owen	12	105	8.8
15	Faulkner, Dylan	9	54	6.0
22	Anderson, Joe	12	70	5.8
5	Head, Cody	12	67	5.6
21	Johnson, TJ	12	60	5.0
35	Asman, Grant	10	41	4.1
24	Montgomery, Jason	8	30	3.8
1	Houck, Rylan	11	40	3.6
12	Davidson, Paxton	8	12	1.5
13	Hutcheson, Hank	7	4	0.6

Field Goal Percentage

5 He 15 Fa 1 Ho 4 Bo	ayer ead, Cody ulkner, Dylan ouck, Rylan oyd, Derrin	26 23 16 66	46 42 30	.565 .548 .533
15 Fa 1 Ho 4 Bo	ulkner, Dylan buck, Rylan byd, Derrin	23 16	42 30	.548
1 Ho 4 Bo	ouck, Rylan oyd, Derrin	16	30	
4 Bo	oyd, Derrin			.533
	•	66	120	
			128	.516
2 Pr	uitt, Will	48	100	.480
24 M	ontgomery, Jason	12	25	.480
0 Mc	cGinnis, A.J.	54	116	.466
22 An	nderson, Joe	26	56	.464
11 M	cCormack, Owen	36	78	.462
35 As	man, Grant	15	34	.441
21 Jol	hnson, TJ	20	49	.408
13 Hu	utcheson, Hank	2	6	.333
12 Da	avidson, Paxton	4	13	.308

Field Goal Attempts

##	Player	G	Att	Att/G
4	Boyd, Derrin	11	128	11.6
0	McGinnis, A.J.	12	116	9.7
2	Pruitt, Will	12	100	8.3
11	McCormack, Owen	12	78	6.5
22	Anderson, Joe	12	56	4.7

Field Goals Made

##	Player	G	Made	Made/G
4	Boyd, Derrin	11	66	6.0
0	McGinnis, A.J.	12	54	4.5
2	Pruitt, Will	12	48	4.0
11	McCormack, Owen	12	36	3.0
22	Anderson, Joe	12	26	2.2



OVERALL LEADERS - PT 2

3-Point FG Percentage

##	Player	3FG	Att	Pct
24	Montgomery, Jason	6	14	.429
5	Head, Cody	7	17	.412
0	McGinnis, A.J.	28	70	.400
21	Johnson, TJ	15	38	.395
4	Boyd, Derrin	17	44	.386
22	Anderson, Joe	8	22	.364
11	McCormack, Owen	15	43	.349
12	Davidson, Paxton	4	12	.333
2	Pruitt, Will	7	25	.280
35	Asman, Grant	4	16	.250

3-Point FG Attempts

yer	G	Att	Att/G
Ginnis, A.J.	12	70	5.8
yd, Derrin	11	44	4.0
Cormack, Owen	12	43	3.6
nson, TJ	12	38	3.2
ıitt, Will	12	25	2.1
	yd, Derrin Cormack, Owen nson, TJ	yd, Derrin 11 Cormack, Owen 12 nson, TJ 12	yd, Derrin 11 44 Cormack, Owen 12 43 nson, TJ 12 38

3-Point FG Made

##	Player	G	Made	Made/G
0	McGinnis, A.J.	12	28	2.3
4	Boyd, Derrin	11	17	1.5
11	McCormack, Owen	12	15	1.3
21	Johnson, TJ	12	15	1.3
22	Anderson, Joe	12	8	0.7

Free Throw Percentage

	ree imow reitentage					
##	Player	Made	Att	Pct		
22	Anderson, Joe	10	10	1.000		
4	Boyd, Derrin	41	49	.837		
21	Johnson, TJ	5	6	.833		
11	McCormack, Owen	18	22	.818		
5	Head, Cody	8	10	.800		
0	McGinnis, A.J.	13	17	.765		
2	Pruitt, Will	39	52	.750		
1	Houck, Rylan	8	14	.571		
35	Asman, Grant	7	14	.500		
15	Faulkner, Dylan	8	18	.444		

Free Throw Attempts

##	Player	G	Att	Att/G
2	Pruitt, Will	12	52	4.3
4	Boyd, Derrin	11	49	4.5
11	McCormack, Owen	12	22	1.8
15	Faulkner, Dylan	9	18	2.0
0	McGinnis, A.J.	12	17	1.4

Free Throws Made

	, illions ridae			
##	Player	G	Made	Made/G
4	Boyd, Derrin	11	41	3.7
2	Pruitt, Will	12	39	3.3
11	McCormack, Owen	12	18	1.5
0	McGinnis, A.J.	12	13	1.1
22	Anderson, Joe	12	10	0.8

Rebounds

##	Player	G	Reb	Reb/G
2	Pruitt, Will	12	65	5.4
11	McCormack, Owen	12	48	4.0
4	Boyd, Derrin	11	42	3.8
15	Faulkner, Dylan	9	39	4.3
22	Anderson, Joe	12	39	3.3

Assists

##	Player	G	Ast	Ast/G
2	Pruitt, Will	12	44	3.7
22	Anderson, Joe	12	34	2.8
4	Boyd, Derrin	11	15	1.4
11	McCormack, Owen	12	15	1.3
0	McGinnis, A.J.	12	14	1.2

Rebounds Average

##	Player	G	Reb	Reb/G
2	Pruitt, Will	12	65	5.4
15	Faulkner, Dylan	9	39	4.3
11	McCormack, Owen	12	48	4.0
4	Boyd, Derrin	11	42	3.8
22	Anderson, Joe	12	39	3.3

Steals

##	Player	G	Stl	StI/G
22	Anderson, Joe	12	19	1.6
4	Boyd, Derrin	11	14	1.3
2	Pruitt, Will	12	10	0.8
11	McCormack, Owen	12	8	0.7
0	McGinnis, A.J.	12	7	0.6



OVERALL LEADERS - PT 3

Offensive Rebounds

##	Player	G	OReb	OReb/G
2	Pruitt, Will	12	15	1.3
11	McCormack, Owen	12	13	1.1
15	Faulkner, Dylan	9	11	1.2
5	Head, Cody	12	9	0.8
35	Asman, Grant	10	7	0.7

Defensive Rebounds

##	Player	G	DReb	DReb/G
2	Pruitt, Will	12	50	4.2
4	Boyd, Derrin	11	37	3.4
22	Anderson, Joe	12	37	3.1
11	McCormack, Owen	12	35	2.9
15	Faulkner, Dylan	9	28	3.1

Fouls

##	Player	G	PF	PF/G
2	Pruitt, Will	12	22	1.8
11	McCormack, Owen	12	21	1.8
4	Boyd, Derrin	11	20	1.8
5	Head, Cody	12	20	1.7
0	McGinnis, A.J.	12	18	1.5

Foul Outs

##	Player	G	FO
4	Boyd, Derrin	11	1
5	Head, Cody	12	1

Blocked Shots

##	Player	G	Blk	Blk/G
15	Faulkner, Dylan	9	18	2.0
11	McCormack, Owen	12	7	0.6
1	Houck, Rylan	11	5	0.5
22	Anderson, Joe	12	3	0.3
35	Asman, Grant	10	3	0.3

Minutes

##	Player	G	Min	Min/G
2	Pruitt, Will	12	358	29:48
0	McGinnis, A.J.	12	335	27:53
4	Boyd, Derrin	11	318	28:52
22	Anderson, Joe	12	314	26:11
11	McCormack, Owen	12	249	20:43

Turnovers

##	Player	G	то	TO/G
4	Boyd, Derrin	11	24	2.2
2	Pruitt, Will	12	23	1.9
11	McCormack, Owen	12	23	1.9
22	Anderson, Joe	12	17	1.4
0	McGinnis, A.J.	12	16	1.3





SEASON/CAREER HIGHS

POINTS

Season: 26 @ Drake 11/6/23 Career: 26 @ Drake 11/6/23

REBOUNDS

Season: 6 @ Drake 11/6/23 Career: 7 vs Central Arkansas 2/9/23

ASSISTS

Season: 3, 2X

Career: 5 vs Trevecca 12/5/22

BLOCKS

Season: 1, 2X Career: 1, 6X

STEALS

Season: 2 @ Drake 11/8/23 Career: 2, 6X

FIELD GOALS MADE

Season: 10 @ Drake 11/8/23 Career: 10 @ Drake 11/8/23

FIELD GOALS ATTEMPTED

Season: 15 @ Drake 11/8/23 Career: 16 vs North Florida 2/16/23

3-PT FIELD GOALS MADE

Season: 6 vs Alabama A&M 11/18/23 Career: 16 vs North Florida 2/16/23

3-PT FIELD GOALS ATTEMPTED

Season: 9, 2X

Career: 11 vs North Florida 2/16/23

FREE THROWS MADE

Season: 3 @ Drake 11/8/23 Career: 4 @ Chattanoota 11/23/22

FREE THROWS ATTEMPTED

Season: 3 @ Drake 11/8/23 Career: 4, 3X

QUICK FACTS

- Played his first season at UNCG before playing his sophomore season at Cincinnati. In his second year with the Bisons
- Competed in all 33 games last season with six starts
- Fourth on the team last season in total points (231), averaging 7.0 ppg
- Loggan 10 double-digit performances last season
- Averaged 22 points at 3.7 rebounds at Link Year Prep under head coach Adam Donyes
- His uncle played basketball for coach Acuff at the University of Alabama at Huntsville

2023-24 GAME-BY-GAME STATS

				Tota	al	3-Pointe	ers	Free ti	irows		Rebo	und	5							
Opponent	Date	GS	MIN	FG-FGA	PCT	3FG-3FGA	PCT	FT-FTA	PCT	OFF	DEF	тот	AVG	PF	Α	то	BLK	STL	PTS	AVG
at Wichita St.	11/06/2023	*	29:11	6-13	.462	5-9	.556	0-0	.000	2	3	5	5.0	2	1	3	0	1	17	17.0
at Drake	11/08/2023	*	35:53	10-15	.667	3-6	.500	3-3	1.000	1	5	6	5.5	3	1	0	1	2	26	21.5
Asbury	11/11/2023	*	18:02	3-4	.750	2-3	.667	0-0	.000	0	1	1	4.0	1	1	0	1	1	8	17.0
at Tennessee Tech	11/14/2023	*	30:44	6-11	.545	4-7	.571	0-0	.000	0	2	2	3.5	2	1	1	0	0	16	16.8
Alabama A&M	11/18/2023	*	22:45	7-11	.636	6-9	.667	0-0	.000	0	2	2	3.2	1	3	0	0	0	20	17.4
vs UNC Asheville	11/24/2023	*	31:32	5-10	.500	0-4	.000	1-2	.500	0	1	1	2.8	1	1	3	0	0	11	16.3
vs Bowling Green	11/25/2023	*	23:10	0-6	.000	0-3	.000	1-2	.500	1	1	2	2.7	0	0	0	0	0	1	14.1
vs Wofford	11/26/2023	*	17:13	1-5	.200	1-4	.250	0-0	.000	0	1	1	2.5	3	0	1	0	0	3	12.8
Chattanooga	11/29/2023	*	28:44	5-9	.556	2-5	.400	1-2	.500	0	2	2	2.4	1	0	1	0	1	13	12.8
at UCF	12/02/2023	*	33:47	6-12	.500	2-7	.286	0-0	.000	2	3	5	2.7	1	2	2	0	0	14	12.9
at Belmont	12/06/2023	*	30:23	3-11	.273	1-5	.200	0-0	.000	0	2	2	2.6	2	1	4	0	1	7	12.4
Tennessee St.	12/10/2023	*	33:12	2-9	.222	2-8	.250	7-8	.875	0	3	3	2.7	1	3	1	0	1	13	12.4
Totals		12	334:35	54-116	.466	28-70	.400	13-17	.765	6	26	32	2.7	18	14	16	2	7	149	12.4

Player Averages

	Games Played	Minutes/ game	Points/ game	FG Pct	3FG Pct	FT Pct	Rebounds/ game	Assists/ game	.,		Steals/ game	Blocks/ game
Γ	12	27.9	12.4	46.6	40.0	76.5	2.7	1.2	1.3	0.9	0.6	0.2

																				
				Field G	oals	3-Poi	nt	F-Thr	ows		Rebo	unds	1						Sco	ring
SEASON	TEAM	GP-GS	MIN/AVG	FG-FGA	FG%	3FG-3FGA	3FG%	FT-FTA	FT%	OFF	DEF	TOT	AVG	PF-FO	Α	то	BLK	STL	PTS	AVG
2020-21	UNCG	28-0	425/15.2	60-156	.385	41-122	.336	8-14	.571	4	30	34	1.2	28-0	13	17	1	12	169	6.0
2021-22	UC	8-0	40/5.0	7-22	.318	4-17	.235	0-0	.000	0	4	4	0.5	3-0	1	3	0	1	18	2.3
2022-23	Lips	33-6	689/20.9	81-216	.375	53-145	.366	16-24	.667	6	63	69	2.1	51-0	37	34	3	14	231	7.0
2023-24	Lips	12-12	335/27.9	54-116	.466	28-70	.400	13-17	.765	6	26	32	2.7	18-0	14	16	2	7	149	12.4
TOTAL FO	OR Lips	45-18	1024/22.7	135-332	.407	81-215	.377	29-41	.707	12	89	101	2.2	69-0	51	50	5	21	380	8.4
тот	AL	81-18	1488/18.4	202-510	.396	126-354	.356	37-55	.673	16	123	139	1.7	100-0	65	70	6	34	567	7.0



SEASON/CAREER HIGHS

POINTS

Season: 10 @ Tennessee Tech 11/14/23 Career: 10 @ Tennessee Tech 11/14/23

REBOUNDS

Season: 6 vs Asbury 11/11/23 Career: 6 vs Asbury 11/11/23

ASSISTS

Season: 5 vs Asbury 11/11/23 Career: 5 vs Asbury 11/11/23

BLOCK!

Season: 2 @ Tennessee Tech 11/14/23 Career: 2 @ Tennessee Tech 11/14/23

STEALS

Season: 1 @ Tennessee Tech 11/14/23 Career: 1 @ Tennessee Tech 11/14/23

FIELD GOALS MADE

Season: 5 @ Tennessee Tech 11/14/23 Career: 5 @ Tennessee Tech 11/14/23

FIELD GOALS ATTEMPTED

Season: 6 @ Tennessee Tech 11/14/23 Career: 6 @ Tennessee Tech 11/14/23

3-PT FIELD GOALS MADE

Season: N/A Career: N/A

3-PT FIELD GOALS ATTEMPTED

Season: 1, 2X Career: 1, 2X

FREE THROWS MADE

Season: 2, 2X Career: 2, 2X

FREE THROWS ATTEMPTED

Season: 4 vs Asbury 11/11/23 Career: 4 vs Asbury 11/11/23

QUICK FACTS

- Redshirted the 2022-23 season
- Prepped at Oxford HS under head coach Joel Vanmeter
- Three-time All-Region and All-District at Oxford HS
- Also recruited by Mercer, Wofford, Belmont, Samford and North Alabama

2023-24 GAME-BY-GAME STATS

				Tot	al	3-Pointe	ers	Free ti	nrows		Rebo	und	5							
Opponent	Date	GS	MIN	FG-FGA	PCT	3FG-3FGA	PCT	FT-FTA	PCT	OFF	DEF	тот	AVG	PF	Α	то	BLK	STL	PTS	AVG
at Wichita St.	11/06/2023		03:17	0-0	.000	0-0	.000	0-0	.000	0	1	1	1.0	0	0	0	0	0	0	0.0
at Drake	11/08/2023		00:04	0-0	.000	0-0	.000	0-0	.000	0	0	0	0.5	0	0	0	0	0	0	0.0
Asbury	11/11/2023		18:57	2-3	.667	0-1	.000	2-4	.500	1	5	6	2.3	1	5	1	0	0	6	2.0
at Tennessee Tech	11/14/2023		15:07	5-6	.833	0-0	.000	0-1	.000	0	4	4	2.8	0	1	0	2	1	10	4.0
Alabama A&M	11/18/2023		14:39	3-5	.600	0-1	.000	2-2	1.000	0	3	3	2.8	3	2	0	0	0	8	4.8
vs UNC Asheville	11/24/2023		09:35	0-2	.000	0-0	.000	0-0	.000	0	0	0	2.3	0	0	0	0	0	0	4.0
vs Bowling Green	11/25/2023		13:56	0-3	.000	0-0	.000	0-0	.000	2	0	2	2.3	0	2	0	0	0	0	3.4
vs Wofford	11/26/2023		15:01	2-5	.400	0-0	.000	0-0	.000	0	0	0	2.0	0	1	1	1	0	4	3.5
Chattanooga	11/29/2023		07:41	1-1	1.000	0-0	.000	2-3	.667	0	2	2	2.0	1	1	0	1	0	4	3.6
at UCF	12/02/2023		04:24	0-2	.000	0-1	.000	0-0	.000	0	0	0	1.8	0	0	0	0	0	0	3.2
Tennessee St.	12/10/2023		20:31	3-3	1.000	0-0	.000	2-4	.500	1	1	2	1.8	0	0	0	1	1	8	3.6
Totals		0	123:12	16-30	.533	0-3	.000	8-14	.571	4	16	20	1.8	5	12	2	5	2	40	3.6

Player Averages

Games Played	Minutes/ game	Points/ game	FG Pct	3FG Pct	FT Pct	Rebounds/ game	Assists/ game	Turnovers/ game	Assist/Turnover ratio	Steals/ game	Blocks/ game
11	11.2	3.6	53.3	0.0	57.1	1.8	1.1	0.2	6.0	0.2	0.5

		Field G	ioals	3-Poii	nt	F-Thr	ows	P	Rebo	unds	5			Scoring				
SEASON TEAM	GP-GS MIN/AVO	FG-FGA	FG%	3FG-3FGA	3FG%	FT-FTA	FT%	OFF	DEF	тот	AVG	PF-FO	Α	TO I	BLK	STL	PTS	AVG
2023-24 Lips	11-0 123/11.2	16-30	.533	0-3	.000	8-14	.571	4	16	20	1.8	5-0	12	2	5	2	40	3.6
TOTAL	11-0 123/11.2	16-30	.533	0-3	.000	8-14	.571	4	16	20	1.8	5-0	12	2	5	2	40	3.6

#2 - WILL PRUITT



SEASON/CAREER HIGHS

POINTS

Season: 22 vs Chattanooga 11/29/23 Career: 27 at Michigan 12/17/22

Season: 16 vs Chattanooga 11/29/23

Career: 16, 2X

ASSISTS

Season: 8 vs Alabama A&M 11/18/23 Career: 11 vs North Florida 2/16/23

BLOCKS

Season: N/A Career: N/A

Season: 2, 2X

Career: 4 vs Campbellsville-Harrodsburg 11/12/22

FIELD GOALS MADE

Season: 8 vs Chattanooga 11/29/23 Career: 8 vs Chattanooga 11/29/23

FIELD GOALS ATTEMPTED

Season: 13 vs Chattanooga 11/29/23 Career: 16 at Michigan 12/17/22

3-PT FIELD GOALS MADE

Season: 2 vs Chattanooga 11/29/23 Career: 5, 2X

3-PT FIELD GOALS ATTEMPTED

Season: 3, 2X

Career: 10 at Michigan 12/17/22

FREE THROWS MADE

Season: 7 vs UNC Asheville 11/23/24 Career: 9 vs Kennesaw State 1/22/22

FREE THROWS ATTEMPTED

Season: 8 vs UNC Asheville 11/23/24 Career: 12 vs Kennesaw State 1/22/22

QUICK FACTS

- Started in 32 games last season for Lipscomb and led the team in total minutes played (30.1 average)
- Had 137 defensive rebounds last season, the top returning rebounder for the Bisons
- Logged 18 double-digit point performances last season
- Went 70-for-87 from the free-throw line last season
- Shot 47.9% from the floor as a true freshman (23-48) and 45.8% from deep (11-24).
- Finalist for AAA Mr. Basketball as a senior at Mt. Juliet HS after averaging 21.3 ppg, 6.7 rpg and 5.2 apg. Was named Region MVP in 2020 and led the Bears to 3-straight District 9-AAA Championships.

2023-24 GAME-BY-GAME STATS

				Tota	al	3-Pointe	ers	Free tl	hrows		Rebo	unds	5							
Opponent	Date	GS	MIN	FG-FGA	PCT	3FG-3FGA	PCT	FT-FTA	PCT	OFF	DEF	тот	AVG	PF	Α	то	BLK	STL	PTS	AVG
at Wichita St.	11/06/2023		23:30	1-4	.250	0-2	.000	0-1	.000	1	5	6	6.0	0	3	1	0	0	2	2.0
at Drake	11/08/2023		34:11	3-12	.250	0-3	.000	1-2	.500	0	4	4	5.0	1	2	1	0	1	7	4.5
Asbury	11/11/2023	*	17:46	2-4	.500	0-2	.000	1-2	.500	0	3	3	4.3	3	1	0	0	0	5	4.7
at Tennessee Tech	11/14/2023	*	25:50	2-5	.400	1-2	.500	0-0	.000	0	2	2	3.8	2	5	1	0	0	5	4.8
Alabama A&M	11/18/2023	*	19:59	5-7	.714	0-1	.000	4-4	1.000	0	2	2	3.4	0	8	3	0	2	14	6.6
vs UNC Asheville	11/24/2023	*	33:50	6-11	.545	0-0	.000	7-8	.875	1	5	6	3.8	3	3	2	0	2	19	8.7
vs Bowling Green	11/25/2023	*	30:13	7-7	1.000	0-0	.000	0-1	.000	1	4	5	4.0	0	6	3	0	1	14	9.4
vs Wofford	11/26/2023	*	29:45	1-6	.167	1-4	.250	2-2	1.000	0	1	1	3.6	4	4	2	0	1	5	8.9
Chattanooga	11/29/2023	*	34:14	8-13	.615	2-3	.667	4-5	.800	4	12	16	5.0	3	2	2	0	0	22	10.3
at UCF	12/02/2023	*	31:50	2-7	.286	2-3	.667	3-7	.429	0	3	3	4.8	0	3	3	0	1	9	10.2
at Belmont	12/06/2023	*	38:40	7-13	.538	1-4	.250	6-7	.857	6	3	9	5.2	4	4	2	0	1	21	11.2
Tennessee St.	12/10/2023	*	37:47	4-11	.364	0-1	.000	11-13	.846	2	6	8	5.4	2	3	3	0	1	19	11.8
Totals		10	357:34	48-100	.480	7-25	.280	39-52	.750	15	50	65	5.4	22	44	23	0	10	142	11.8

Player Averages

Games Played	Minutes/ game	Points/ game	FG Pct	3FG Pct	FT Pct	Rebounds/ game	Assists/ game	Turnovers/ game	Assist/Turnover ratio	Steals/ game	Blocks/ game
12	29.8	11.8	48.0	28.0	75.0	5.4	3.7	1.9	1.9	0.8	0.0

				Field G	oals	3-Poi	nt	F-Thro	ws		Rebo	unds							Sco	ring
SEASON	TEAM	GP-GS	MIN/AVG	FG-FGA	FG%	3FG-3FGA	3FG%	FT-FTA	FT%	OFF	DEF	TOT	AVG	PF-FO	Α	то	BLK	STL	PTS	AVG
2020-21	Lips	17-3	227/13.3	23-48	.479	11-24	.458	7-15	.467	6	32	38	2.2	18-0	20	13	0	7	64	3.8
2021-22	Lips	33-33	1001/30.3	102-229	.445	45-119	.378	73-91	.802	22	154	176	5.3	67-1	86	64	8	25	322	9.8
2022-23	Lips	32-32	961/30.0	103-224	.460	41-99	.414	70-87	.805	33	137	170	5.3	60-0	94	42	9	36	317	9.9
2023-24	Lips	12-10	358/29.8	48-100	.480	7-25	.280	39-52	.750	15	50	65	5.4	22-0	44	23	0	10	142	11.8
ТОТ	AL	94-78	2546/27.1	276-601	.459	104-267	.390	189-245	.771	76	373	449	4.8	167-1	244	142	17	78	845	9.0



SEASON/CAREER HIGHS

POINTS

Season: 26 vs Asbury 11/11/23 Career: 26 vs Asbury 11/11/23

Season: 7 vs Wofford 11/26/23 Career: 9@ Louisville 12/20/22

Season: 3 vs Chattanooga 11/29/23 Career: 5 vs North Florida 2/16/23

Season: 1 @ Wichita State 11/6/23

Career: 2, 2X

Season: 3 vs Alabama A&M 11/18/23 Career: 3 vs Alabama A&M 11/18/23

FIELD GOALS MADE

Season: 9, 2X Career: 9, 2X

FIELD GOALS ATTEMPTED

Season: 15 vs Chattanooga 11/29/23 Career: 15 vs Chattanooga 11/29/23

3-PT FIELD GOALS MADE

Season: 3, 2X Career: 4, 2X

3-PT FIELD GOALS ATTEMPTED

Season: 7 vs Alabama A&M 11/18/23 Career: 7, 2X

FREE THROWS MADE

Season: 9 vs UNC Asheville 11/24/23 Career: 9 vs UNC Asheville 11/24/23

FREE THROWS ATTEMPTED

Season: 10 vs UNC Ashveille 11/24/23 Career: 10 vs UNC Ashveille 11/24/23

QUICK FACTS

- Second on the squad last season in total minutes played, field goals made, points and steals
- Recorded 16 double-digit performances last season with five 20+ point performances
- Guided Georgetown College to a 25-8 mark while starting all 33 games during the 2021-22 season.
- Two-time Mid-South Conference First Team member.
- 2022 Mid-South Conference Outstanding Player of the Tournament
- NAIA All-America Honorable mention in 2022
- Earned 2021 First Team All-MSC honors and named MSC Freshman of the Year
- Prepped at Caldwell County HS

2023-24 GAME-BY-GAME STATS


				Tota	al	3-Pointe	ers	Free t	hrows	ı	Rebo	und	5							
Opponent	Date	GS	MIN	FG-FGA	PCT	3FG-3FGA	PCT	FT-FTA	PCT	OFF	DEF	тот	AVG	PF	Α	то	BLK	STL	PTS	AVG
at Wichita St.	11/06/2023	*	27:52	5-12	.417	1-4	.250	1-2	.500	1	3	4	4.0	4	2	2	1	0	12	12.0
at Drake	11/08/2023	*	36:22	6-13	.462	1-3	.333	3-5	.600	1	1	2	3.0	4	1	4	0	1	16	14.0
Asbury	11/11/2023	*	20:22	9-10	.900	3-4	.750	5-6	.833	0	3	3	3.0	0	1	0	0	1	26	18.0
at Tennessee Tech	11/14/2023	*	26:52	8-14	.571	2-5	.400	4-4	1.000	1	4	5	3.5	0	2	1	0	2	22	19.0
Alabama A&M	11/18/2023	*	23:10	9-14	.643	3-7	.429	4-4	1.000	0	3	3	3.4	1	1	2	0	3	25	20.2
vs UNC Asheville	11/24/2023	*	27:13	4-11	.364	1-2	.500	9-10	.900	1	5	6	3.8	5	1	5	0	1	18	19.8
vs Bowling Green	11/25/2023	*	24:29	4-9	.444	0-4	.000	0-0	.000	0	1	1	3.4	2	0	0	0	0	8	18.1
vs Wofford	11/26/2023	*	34:28	4-9	.444	0-2	.000	4-4	1.000	0	7	7	3.9	1	1	3	0	0	12	17.4
Chattanooga	11/29/2023	*	30:40	6-15	.400	2-5	.400	3-3	1.000	1	2	3	3.8	1	3	2	0	2	17	17.3
at UCF	12/02/2023	*	35:09	7-11	.636	3-5	.600	5-7	.714	0	4	4	3.8	2	2	3	0	4	22	17.8
at Belmont	12/06/2023	*	30:54	4-10	.400	1-3	.333	3-4	.750	0	4	4	3.8	0	1	2	0	0	12	17.3
Totals		11	317:31	66-128	.516	17-44	.386	41-49	.837	5	37	42	3.8	20	15	24	1	14	190	17.3

Player Averages

	Games Played	game	Points/ game	FG Pct	3FG Pct	FT Pct	Rebounds/ game	Assists/ game	Turnovers/ game	Assist/Turnover ratio	Steals/ game	Blocks/ game
ı	11	28.9	17.3	51.6	38.6	83.7	3.8	1.4	2.2	0.6	1.3	0.1

				Field G	oals	3-Poii	nt	F-Thro	ws		Rebo	unds							Sco	ring
SEASON	I TEAM	GP-GS	MIN/AVG	FG-FGA	FG%	3FG-3FGA	3FG%	FT-FTA	FT%	OFF	DEF	TOT	AVG	PF-FO	Α	то	BLK	STL	PTS	AVG
2022-23	Lips	33-33	907/27.5	122-261	.467	41-104	.394	60-76	.789	10	101	111	3.4	55-0	50	44	10	26	345	10.5
2023-24	Lips	11-11	318/28.9	66-128	.516	17-44	.386	41-49	.837	5	37	42	3.8	20-1	15	24	1	14	190	17.3
ТОТ	AL	44-44	1224/27.8	188-389	.483	58-148	.392	101-125	.808	15	138	153	3.5	75-1	65	68	11	40	535	12.2

#5 - CODY HEAD



SEASON/CAREER HIGHS

POINTS

Season: 11, 2X Career: 11, 2X

REBOUND:

Season: 4 vs Wofford 11/26/23 Career: 4 vs Wofford 11/26/23

ASSISTS

Season: 3 @ Wichita State 11/6/23 Career: 3 @ Wichita State 11/6/23

BLOCKS

Season: 1 vs Alabama A&M 11/18/23 Career: 1 vs Alabama A&M 11/18/23

STEALS

Season: 2@ Tennessee Tech 11/14/23 Career: 2@ Tennessee Tech 11/14/23

FIELD GOALS MADE

Season: 5 vs Asbury 11/11/23 Career: 5 vs Asbury 11/11/23

FIELD GOALS ATTEMPTED

Season: 7 vs Asbury 11/11/23 Career: 7 vs Asbury 11/11/23

3-PT FIELD GOALS MADE

Season: 3 vs Alabama A&M 11/18/23 Career: 3 vs Alabama A&M 11/18/23

3-PT FIELD GOALS ATTEMPTED

Season: 5 vs Alabama A&M 11/18/23 Career: 5 vs Alabama A&M 11/18/23

FREE THROWS MADE

Season: 4 @ Tennessee Tech 11/14/23 Career: 4 @ Tennessee Tech 11/14/23

FREE THROWS ATTEMPTED

Season: 4@ Tennessee Tech 11/14/23 Career: 4@ Tennessee Tech 11/14/23

QUICK FACTS

- Freshman from Cleveland, Ohio
- State Champion and All-State member at Lutheran East

2023-24 GAME-BY-GAME STATS

				Tot	al	3-Point	ers	Free th	nrows		Rebo	unds	5							
Opponent	Date	GS	MIN	FG-FGA	PCT	3FG-3FGA	PCT	FT-FTA	PCT	OFF	DEF	тот	AVG	PF	Α	то	BLK	STL	PTS	AVG
at Wichita St.	11/06/2023		14:25	1-4	.250	0-2	.000	0-0	.000	1	1	2	2.0	0	3	0	0	0	2	2.0
at Drake	11/08/2023		03:29	0-0	.000	0-0	.000	0-0	.000	0	0	0	1.0	1	0	0	0	0	0	1.0
Asbury	11/11/2023		15:45	5-7	.714	1-3	.333	0-2	.000	1	1	2	1.3	2	1	0	0	0	11	4.3
at Tennessee Tech	11/14/2023		12:25	1-2	.500	0-0	.000	4-4	1.000	0	2	2	1.5	2	0	0	0	2	6	4.8
Alabama A&M	11/18/2023		16:18	3-6	.500	3-5	.600	2-2	1.000	1	1	2	1.6	1	2	1	1	1	11	6.0
vs UNC Asheville	11/24/2023		09:54	1-1	1.000	0-0	.000	0-0	.000	2	0	2	1.7	0	0	0	0	0	2	5.3
vs Bowling Green	11/25/2023		16:06	1-4	.250	0-0	.000	0-0	.000	0	0	0	1.4	2	0	1	0	0	2	4.9
vs Wofford	11/26/2023		18:32	4-6	.667	1-2	.500	0-0	.000	1	3	4	1.8	3	1	0	0	1	9	5.4
Chattanooga	11/29/2023		15:34	4-5	.800	1-1	1.000	1-1	1.000	1	1	2	1.8	2	0	0	0	1	10	5.9
at UCF	12/02/2023		11:13	0-1	.000	0-1	.000	0-0	.000	0	3	3	1.9	2	0	2	0	1	0	5.3
at Belmont	12/06/2023		12:39	4-5	.800	0-1	.000	1-1	1.000	0	1	1	1.8	5	1	0	0	0	9	5.6
Tennessee St.	12/10/2023	*	21:17	2-5	.400	1-2	.500	0-0	.000	2	3	5	2.1	0	1	1	0	1	5	5.6
Totals		1	167:36	26-46	.565	7-17	.412	8-10	.800	9	16	25	2.1	20	9	5	1	7	67	5.6

Player Averages

Games Played	Minutes/ game	Points/ game	e FG Pct Pct	3FG Pct	FT Pct	Rebounds/ game	Assists/ game	Turnovers/ game	Assist/Turnover ratio	Steals/ game	Blocks/ game
12	14.0	5.6	56.5	41.2	80.0	2.1	0.8	0.4	1.8	0.6	0.1

				Field G	ioals	3-Poi	nt	F-Thr	ows	F	Rebo	unds	5						Scoring
SEASON TE	EAM GP-	GS	MIN/AVG	FG-FGA	FG%	3FG-3FGA	3FG%	FT-FTA	FT%	OFF	DEF	тот	AVG	PF-FO	Α	TO I	BLK	STL	PTS AVG
2023-24 L	Lips 12	-1	168/14.0	26-46	.565	7-17	.412	8-10	.800	9	16	25	2.1	20-1	9	5	1	7	67 5.6
TOTAL	. 12	-1	168/14.0	26-46	.565	7-17	.412	8-10	.800	9	16	25	2.1	20-1	9	5	1	7	67 5.6

#11 - OWEN MCCORMACK

GR Center | 6-9 | 230 Advance, N.C. | Presbyterian



SEASON/CAREER HIGHS

POINTS

Season: 18 vs UNC Asheville 11/24/23 Career: 22 @ Hampton 2/27/21

REBOUNDS

Season: 10 vs UNC Asheville 11/24/23 Career: 12 @ The Citadel 12/22/20

ASSISTS

Season: 3 @ Wichita State 11/6/23 Career: 5 vs Winthrop 1/20/21

BLOCKS

Season: 4@ Wichita State 11/6/23 Career: 4@ Wichita State 11/6/23

STEALS

Season: 2, 2X Career: 3, 3X

FIELD GOALS MADE

Season: 8 vs UNC Asheville 11/24/23 Career: 8 vs UNC Asheville 11/24/23

FIELD GOALS ATTEMPTED

Season: 13 vs UNC Ashveille 11/24/23 Career: 13 vs UNC Ashveille 11/24/23

3-PT FIELD GOALS MADE

Season: 2,4X Career: 4,2X

3-PT FIELD GOALS ATTEMPTED

Season: 6, 2X

Career: 9 @ UAB 11/16/22

FREE THROWS MADE

Season: 3, 2X

Career: 7 vs Elon 12/15/22

FREE THROWS ATTEMPTED

Season: 5 vs Wofford 11/26/23 Career: 8 vs Elon 12/15/22

QUICK FACTS

- Transfer from Presbyterian
- 2022-23 Big South Men's Basketball Scholar Athlete of the Year
- Had 10 double-digit performances last season
- Connected on 41 triples last season
- 2022 Big South Men's Basketball Student-Athlete of the Year

2023-24 GAME-BY-GAME STATS

				Tot	al	3-Point	orc	Free t	hrows		Rebo	und	2							
Opponent	Date	GS	MIN	FG-FGA		3FG-3FGA		FT-FTA		OFF			-	PF	Α	то	BLK	STL	PTS	AVG
at Wichita St.	11/06/2023	*	24:23	2-7	.286	2-6	.333	0-0	.000	1	1	2	2.0	3	3	1	4	2	6	6.0
at Drake	11/08/2023	*	25:55	3-8	.375	1-5	.200	2-2	1.000	2	2	4	3.0	3	0	3	1	0	9	7.5
Asbury	11/11/2023	*	15:50	3-4	.750	2-3	.667	2-2	1.000	0	3	3	3.0	0	1	1	0	0	10	8.3
at Tennessee Tech	11/14/2023	*	20:26	5-5	1.000	1-1	1.000	3-3	1.000	0	5	5	3.5	0	2	1	0	0	14	9.8
Alabama A&M	11/18/2023	*	17:00	1-2	.500	1-1	1.000	2-2	1.000	2	2	4	3.6	1	2	1	0	1	5	8.8
vs UNC Asheville	11/24/2023	*	26:48	8-13	.615	0-3	.000	2-2	1.000	5	5	10	4.7	2	1	1	0	1	18	10.3
vs Bowling Green	11/25/2023	*	15:52	2-9	.222	2-6	.333	1-2	.500	1	2	3	4.4	1	0	2	1	0	7	9.9
vs Wofford	11/26/2023	*	22:14	4-7	.571	2-3	.667	3-5	.600	0	2	2	4.1	1	1	0	1	2	13	10.3
Chattanooga	11/29/2023	*	14:49	2-2	1.000	1-1	1.000	0-0	.000	0	3	3	4.0	3	0	2	0	0	5	9.7
at UCF	12/02/2023	*	21:38	3-7	.429	2-3	.667	0-0	.000	0	3	3	3.9	4	2	6	0	0	8	9.5
at Belmont	12/06/2023	*	22:38	2-9	.222	0-7	.000	3-3	1.000	2	3	5	4.0	0	2	4	0	2	7	9.3
Tennessee St.	12/10/2023	*	21:08	1-5	.200	1-4	.250	0-1	.000	0	4	4	4.0	3	1	1	0	0	3	8.8
Totals		12	248:41	36-78	.462	15-43	.349	18-22	.818	13	35	48	4.0	21	15	23	7	8	105	8.8

Player Averages

Games Played	Minutes/ game	Points/ game	FG Pct	3FG Pct	FT Pct	Rebounds/ game	Assists/ game	Turnovers/ game	Assist/Turnover ratio	Steals/ game	Blocks/ game	
12	20.7	8.8	46.2	34.9	81.8	4.0	1.3	1.9	0.7	0.7	0.6	l

				Field G	oals	3-Poi	nt	F-Thro	WS		Rebo	unds							Sco	ring
SEASON	TEAM	GP-GS	MIN/AVG	FG-FGA	FG%	3FG-3FGA	3FG%	FT-FTA	FT%	OFF	DEF	TOT	AVG	PF-FO	Α	то	BLK	STL	PTS	AVG
2019-20	Presb	32-18	530/16.6	54-131	.412	25-75	.333	19-25	.760	30	64	94	2.9	66-3	18	33	8	14	152	4.8
2020-21	Presb	22-22	680/30.9	72-164	.439	31-93	.333	33-45	.733	47	64	111	5.0	65-2	40	32	6	13	208	9.5
2021-22	Presb	32-2	526/16.4	51-126	.405	23-79	.291	20-26	.769	34	53	87	2.7	59-0	19	26	7	11	145	4.5
2022-23	Presb	32-30	866/27.1	83-205	.405	41-129	.318	40-47	.851	38	92	130	4.1	96-4	38	41	22	21	247	7.7
2023-24	Lips	12-12	249/20.7	36-78	.462	15-43	.349	18-22	.818	13	35	48	4.0	21-0	15	23	7	8	105	8.8
TOTAL FO	OR Lips	12-12	249/20.7	36-78	.462	15-43	.349	18-22	.818	13	35	48	4.0	21-0	15	23	7	8	105	8.8
тот	AL	130-84	2851/21.9	296-704	.420	135-419	.322	130-165	.788	162	308	470	3.6	307-9	130	155	50	67	857	6.6

#12 - PAXTON DAVIDSON

FR Guard | 6-3 | 197 Mt. Juliet, Tenn. | Green Hill HS



QUICK FACTS

- Redshirted the 2022-23 year
- From the same hometown as fellow Bison, Will Pruitt
- Two-time All-District selection at Green Hill HS
- Also named an All-Region player in high school

SEASON/CAREER HIGHS

POINTS

Season: 6 vs Asbury 11/11/23 Career: 6 vs Asbury 11/11/23

REBOUNDS

Season: 6 vs Asbury 11/11/23 Career: 6 vs Asbury 11/11/23

ASSISTS

Season: 2 vs Alabama A&M 11/18/23 Career: 2 vs Alabama A&M 11/18/23

BLOCKS

Season: 2 vs Asbury 11/11/23 Career: 2 vs Asbury 11/11/23

STEALS

Season: 1 vs Asbury 11/11/23 Career: 1 vs Asbury 11/11/23

FIELD GOALS MADE

Season: 2 vs Asbury 11/11/23 Career: 2 vs Asbury 11/11/23

FIELD GOALS ATTEMPTED

Season: 5 vs Asbury 11/11/23 Career: 5 vs Asbury 11/11/23

3-PT FIELD GOALS MADE

Season: 2 vs Asbury 11/11/23 Career: 2 vs Asbury 11/11/23

3-PT FIELD GOALS ATTEMPTED

Season: 4 vs Asbury 11/11/23 Career: 4 vs Asbury 11/11/23

FREE THROWS MADE

Season: N/A Career: N/A

FREE THROWS ATTEMPTED

Season: N/A Career: N/A

2023-24 GAME-BY-GAME STATS

				Tota	al	3-Pointe	ers	Free th	rows		Rebo	und	5							
Opponent	Date	GS	MIN	FG-FGA	PCT	3FG-3FGA	PCT	FT-FTA	PCT	OFF	DEF	тот	AVG	PF	A	то	BLK	STL	PTS	AVG
at Wichita St.	11/06/2023		02:09	0-1	.000	0-1	.000	0-0	.000	0	0	0	0.0	0	0	0	0	0	0	0.0
Asbury	11/11/2023		16:24	2-5	.400	2-4	.500	0-0	.000	0	6	6	3.0	2	0	2	2	1	6	3.0
at Tennessee Tech	11/14/2023		04:21	0-2	.000	0-2	.000	0-0	.000	1	1	2	2.7	1	0	0	0	0	0	2.0
Alabama A&M	11/18/2023		07:35	0-1	.000	0-1	.000	0-0	.000	0	0	0	2.0	2	2	3	0	0	0	1.5
vs Bowling Green	11/25/2023		05:09	1-2	.500	1-2	.500	0-0	.000	0	1	1	1.8	0	0	0	0	0	3	1.8
Chattanooga	11/29/2023		03:34	1-2	.500	1-2	.500	0-0	.000	0	0	0	1.5	0	0	1	0	0	3	2.0
at UCF	12/02/2023		01:37	0-0	.000	0-0	.000	0-0	.000	0	0	0	1.3	0	0	0	0	0	0	1.7
at Belmont	12/06/2023		00:07	0-0	.000	0-0	.000	0-0	.000	0	0	0	1.1	0	0	0	0	0	0	1.5
Totals		0	40:56	4-13	.308	4-12	.333	0-0	.000	1	8	9	1.1	5	2	6	2	1	12	1.5

Player Averages

Games Played		Points/ game	FG Pct	3FG Pct	FT Pct	Rebounds/ game	Assists/ game	Turnovers/ game	Assist/Turnover ratio	Steals/ game	Blocks/ game
	5.1	1.5	30.8	33.3	0.0	1.1	0.3	0.8	0.3	0.1	0.3

				Field G	ioals	3-Poir	nt	F-Thr	ows	Re	ebou	ınds						Sco	ring
SEASON TE	EAM GI	P-GS	MIN/AVG	FG-FGA	FG%	3FG-3FGA	3FG%	FT-FTA	FT%	OFF D	EF T	OT AVG	PF-FO	Α	TO E	3LK	STL	PTS	AVG
2023-24 L	ips 8	8-0	41/5.1	4-13	.308	4-12	.333	0-0	.000	1	8	9 1.1	5-0	2	6	2	1	12	1.5
TOTAL	8	8-0	41/5.1	4-13	.308	4-12	.333	0-0	.000	1	8	9 1.1	5-0	2	6	2	1	12	1.5



SEASON/CAREER HIGHS

POINTS

Season: 2, 2X Career: 2,4X

REBOUNDS

Career: 4 vs Trevecca 12/5/22

Season: 2 vs Asbury 11/11/23 Career: 2, 2X

Season: 1 vs Asbury 11/11/23 Career: 1 vs Asbury 11/11/23

Season: N/A Career: 1, 2X

FIELD GOALS MADE

Season: 1, 2X Career: 1, 3X

FIELD GOALS ATTEMPTED

Career: 3 vs Trevecca 12/5/22

3-PT FIELD GOALS MADE

Season: N/A Career: N/A

3-PT FIELD GOALS ATTEMPTED

Season: 1@ Tennessee Tech 11/14/23 Career: 2 vs Trevecca 12/5/22

FREE THROWS MADE

Season: N/A

Career: 2 vs Trevecca 12/5/22

FREE THROWS ATTEMPTED

Season: 1 @ Tennessee Tech 11/14/23 Career: 2 vs Trevecca 12/5/22

QUICK FACTS

- Son of Athletic Director Philip Hutcheson
- Played three seasons at Trevecca prior to coming to Lipscomb
- Prepped at Lipscomb Academy

2023-24 GAME-BY-GAME STATS

				Tot	al	3-Pointe	ers	Free th	rows		Rebo	und	5							
Opponent	Date	GS	MIN	FG-FGA	PCT	3FG-3FGA	PCT	FT-FTA	PCT	OFF	DEF	тот	AVG	PF	A	то	BLK	STL	PTS	AVG
at Wichita St.	11/06/2023		02:09	1-1	1.000	0-0	.000	0-0	.000	0	1	1	1.0	0	0	0	0	0	2	2.0
Asbury	11/11/2023		10:13	0-2	.000	0-0	.000	0-0	.000	1	1	2	1.5	4	2	0	1	0	0	1.0
at Tennessee Tech	11/14/2023		04:21	0-1	.000	0-1	.000	0-0	.000	0	2	2	1.7	0	1	0	0	0	0	0.7
Alabama A&M	11/18/2023		07:35	1-2	.500	0-0	.000	0-1	.000	0	2	2	1.8	2	0	2	0	0	2	1.0
vs Bowling Green	11/25/2023		05:09	0-0	.000	0-0	.000	0-0	.000	0	0	0	1.4	0	0	0	0	0	0	0.8
Chattanooga	11/29/2023		01:42	0-0	.000	0-0	.000	0-0	.000	0	0	0	1.2	0	0	0	0	0	0	0.7
at UCF	12/02/2023		01:37	0-0	.000	0-0	.000	0-0	.000	0	0	0	1.0	0	0	0	0	0	0	0.6
Totals		0	32:46	2-6	.333	0-1	.000	0-1	.000	1	6	7	1.0	6	3	2	1	0	4	0.6

Player Averages

Games Played	Minutes/ game	Points/ game	FG Pct	3FG Pct	FT Pct	Rebounds/ game	Assists/ game	Turnovers/ game	Assist/Turnover ratio	Steals/ game	Blocks/ game
7	4.7	0.6	33.3	0.0	0.0	1.0	0.4	0.3	1.5	0.0	0.1

				Field G	oals	3-Poi	nt	F-Th	ows	F	Rebo	und	5						Sco	ring
SEASON	TEAM	GP-GS	MIN/AVG	FG-FGA	FG%	3FG-3FGA	3FG%	FT-FTA	FT%	OFF	DEF	тот	AVG	PF-FO	Α	то	BLK	STL	PTS	AVG
2020-21	TNU	5-1	87/17.4	4-12	.333	0-3	.000	4-6	.667	2	5	7	1.4	4-0	2	5	0	3	12	2.4
2021-22	TNU	11-2	103/9.4	6-21	.286	1-9	.111	6-7	.857	0	10	10	0.9	5-0	6	10	1	6	19	1.7
2022-23	Lips	5-0	22/4.4	1-6	.167	0-3	.000	2-2	1.000	3	1	4	0.8	2-0	3	0	0	2	4	0.8
2023-24	Lips	7-0	33/4.7	2-6	.333	0-1	.000	0-1	.000	1	6	7	1.0	6-0	3	2	1	0	4	0.6
TOTAL FO	OR Lips	12-0	55/4.6	3-12	.250	0-4	.000	2-3	.667	4	7	11	0.9	8-0	6	2	1	2	8	0.7
ТОТ	AL	28-3	245/8.7	13-45	.289	1-16	.063	12-16	.750	6	22	28	1.0	17-0	14	17	2	11	39	1.4



SEASON/CAREER HIGHS

POINTS

Season: 12 vs Wofford 11/26/23 Career: 12 vs Wofford 11/26/23

REBOUNDS

Season: 9, 2X Career: 9, 2X

ASSISTS

Season: 2@ UCF 12/2/23 Career: 2@ UCF 12/2/23

BLOCKS

Season: 4, 2X Career: 4, 2X

STEALS

Season: 2, 3X Career: 2, 3X

FIELD GOALS MADE

Season: 5, 2X Career: 5, 2X

FIELD GOALS ATTEMPTED

Season: 11 @ Wichita State 11/6/23 Career: 11 @ Wichita State 11/6/23

3-PT FIELD GOALS MADE

Season: N/A Career: N/A

3-PT FIELD GOALS ATTEMPTED

Season: 2, 2X Career: 2, 2X

FREE THROWS MADE

Season: 4 vs UNC Asheville 11/24/23 Career: 4 vs UNC Asheville 11/24/23

FREE THROWS ATTEMPTED

Season: 7 vs Bowling Green 11/25/23 Career: 7 vs Bowling Green 11/25/23

QUICK FACTS

- Two-time All-State member and 4X All-Region selection at Calhoun HS
- All-time leader at Calhoun in points (1658), rebounds (1012) and Blocks (286)
- Also a state champion in both pole vault and high jump
- Holds his school record in pole vault for a freshman, sophomore and junior

2023-24 GAME-BY-GAME STATS

				Tot	al	3-Pointe	ers	Free th	irows		Rebo	und	5							
Opponent	Date	GS	MIN	FG-FGA	PCT	3FG-3FGA	PCT	FT-FTA	PCT	OFF	DEF	тот	AVG	PF	Α	то	BLK	STL	PTS	AVG
at Wichita St.	11/06/2023		17:19	4-11	.364	0-2	.000	0-0	.000	1	2	3	3.0	0	1	0	1	2	8	8.0
Alabama A&M	11/18/2023		09:01	0-1	.000	0-0	.000	0-0	.000	0	3	3	3.0	2	0	1	4	0	0	4.0
vs UNC Asheville	11/24/2023		10:39	3-4	.750	0-0	.000	4-5	.800	2	1	3	3.0	1	0	1	2	0	10	6.0
vs Bowling Green	11/25/2023		14:26	5-7	.714	0-0	.000	0-2	.000	2	1	3	3.0	1	0	1	2	2	10	7.0
vs Wofford	11/26/2023		17:46	5-5	1.000	0-0	.000	2-7	.286	2	7	9	4.2	2	0	1	3	2	12	8.0
Chattanooga	11/29/2023		13:11	1-5	.200	0-0	.000	0-0	.000	2	1	3	4.0	1	1	0	1	0	2	7.0
at UCF	12/02/2023		13:10	0-3	.000	0-0	.000	0-1	.000	0	3	3	3.9	2	2	1	1	0	0	6.0
at Belmont	12/06/2023		08:14	1-1	1.000	0-0	.000	0-0	.000	0	3	3	3.8	0	1	1	0	0	2	5.5
Tennessee St.	12/10/2023		18:52	4-5	.800	0-0	.000	2-3	.667	2	7	9	4.3	1	0	0	4	0	10	6.0
Totals		0	122:38	23-42	.548	0-2	.000	8-18	.444	11	28	39	4.3	10	5	6	18	6	54	6.0

Player Averages

Games Played	Minutes/ game	Points/ game	FG Pct	3FG Pct	FT Pct	Rebounds/ game	Assists/ game	Turnovers/ game	Assist/Turnover ratio	Steals/ game	Blocks/ game
9	13.6	6.0	54.8	0.0	44.4	4.3	0.6	0.7	0.8	0.7	2.0

				Field G	ioals	3-Poi	nt	F-Thr	ows	ı	Rebo	unds	5						Sco	ring
SEASON	TEAM	GP-GS	MIN/AVG	FG-FGA	FG%	3FG-3FGA	3FG%	FT-FTA	FT%	OFF	DEF	TOT	AVG	PF-FO	Α	ΤO	BLK	STL	PTS	AVG
2023-24	Lips	9-0	123/13.6	23-42	.548	0-2	.000	8-18	.444	11	28	39	4.3	10-0	5	6	18	6	54	6.0
TOTA	\L	9-0	123/13.6	23-42	.548	0-2	.000	8-18	.444	11	28	39	4.3	10-0	5	6	18	6	54	6.0

#21 - TJ JOHNSON



SEASON/CAREER HIGHS

POINTS

Season: 13 vs Asbury 11/11/23 Career: 13 vs Asbury 11/11/23

REBOUNDS

Season: 5 vs Alabama A&M 11/18/23 Career: 5 vs Alabama A&M 11/18/23

ASSISTS

Season: 2 vs Bowling Green 11/25/23 Career: 2 vs Bowling Green 11/25/23

BLOCKS

Season: 1 vs Alabama A&M 11/18/23 Career: 1 vs Alabama A&M 11/18/23

STEALS

Season: 1 @ Tennessee Tech 11/14/23 Career: 1 @ Tennessee Tech 11/14/23

FIELD GOALS MADE

Season: 5 vs Asbury 11/11/23 Career: 5 vs Asbury 11/11/23

FIELD GOALS ATTEMPTED

Season: 7, 2X Career: 7, 2X

3-PT FIELD GOALS MADE

Season: 2, 6X Career: 2, 6X

3-PT FIELD GOALS ATTEMPTED

Season: 6 vs Bowling Green 11/25/23 Career: 6 vs Bowling Green 11/25/23

FREE THROWS MADE

Season: 2, 2X Career: 2, 2X

FREE THROWS ATTEMPTED

Season: 2, 3X Career: 2, 3X

QUICK FACTS

- Redshirted the 2022-23 season
- 2022 District Champion at Belton HS
- 2X All-Region and All-District selection
- 2022 District MVP
- Belton HS All-Time leading scorer (2672)
- Also a district champion in baseball

2023-24 GAME-BY-GAME STATS

				Tota	ıl	3-Pointe	ers	Free ti	nrows		Rebo	unds	5							
Opponent	Date	GS	MIN	FG-FGA	PCT	3FG-3FGA	PCT	FT-FTA	PCT	OFF	DEF	тот	AVG	PF	Α	то	BLK	STL	PTS	AVG
at Wichita St.	11/06/2023		11:36	1-5	.200	1-4	.250	2-2	1.000	0	1	1	1.0	2	1	0	0	0	5	5.0
at Drake	11/08/2023		15:50	2-4	.500	2-4	.500	0-0	.000	1	0	1	1.0	0	1	0	0	0	6	5.5
Asbury	11/11/2023		15:47	5-6	.833	2-3	.667	1-2	.500	0	2	2	1.3	0	1	0	0	0	13	8.0
at Tennessee Tech	11/14/2023		15:29	4-7	.571	2-5	.400	0-0	.000	1	3	4	2.0	0	1	1	0	1	10	8.5
Alabama A&M	11/18/2023		18:29	2-4	.500	2-3	.667	0-0	.000	1	4	5	2.6	2	0	0	1	0	6	8.0
vs UNC Asheville	11/24/2023		14:21	2-4	.500	2-4	.500	0-0	.000	0	2	2	2.5	3	0	0	0	0	6	7.7
vs Bowling Green	11/25/2023		24:33	2-7	.286	2-6	.333	2-2	1.000	0	4	4	2.7	2	2	1	0	0	8	7.7
vs Wofford	11/26/2023		10:41	1-3	.333	1-3	.333	0-0	.000	0	0	0	2.4	0	1	0	0	0	3	7.1
Chattanooga	11/29/2023		06:42	0-1	.000	0-1	.000	0-0	.000	0	3	3	2.4	0	0	0	0	0	0	6.3
at UCF	12/02/2023		05:34	0-2	.000	0-1	.000	0-0	.000	0	0	0	2.2	1	0	0	0	1	0	5.7
at Belmont	12/06/2023		10:38	1-5	.200	1-4	.250	0-0	.000	1	0	1	2.1	0	0	0	0	0	3	5.5
Tennessee St.	12/10/2023		01:56	0-1	.000	0-0	.000	0-0	.000	0	0	0	1.9	2	0	1	0	0	0	5.0
Totals		0	151:36	20-49	.408	15-38	.395	5-6	.833	4	19	23	1.9	12	7	3	1	2	60	5.0

Player Averages

Games Played	Minutes/ game	Points/ game	FG Pct	3FG Pct	FT Pct	Rebounds/ game	Assists/ game	Turnovers/ game	Assist/Turnover ratio	Steals/ game	Blocks/ game
12	12.6	5.0	40.8	39.5	83.3	1.9	0.6	0.3	2.3	0.2	0.1

			Field C	Goals	3-Poi	nt	F-Thr	ows		Rebo	unds	5						Sco	ring
SEASON TEAM	GP-GS	MIN/AVG	FG-FGA	FG%	3FG-3FGA	3FG%	FT-FTA	FT%	OFF	DEF	тот	AVG	PF-FO	Α	ΤO	BLK	STL	PTS	AVG
2023-24 Lips	12-0	152/12.6	20-49	.408	15-38	.395	5-6	.833	4	19	23	1.9	12-0	7	3	1	2	60	5.0
TOTAL	12-0	152/12.6	20-49	.408	15-38	.395	5-6	.833	4	19	23	1.9	12-0	7	3	1	2	60	5.0

#22 - JOE ANDERSON



SEASON/CAREER HIGHS

POINTS

Season: 24 VS WOFFORD 11/26/23 Career: 24 VS WOFFORD 11/26/23

REBOUNDS

Season: 5, 2X Career: 5, 2X

ASSISTS

Season: 5,4X Career: 5,4X

BLOCKS

Season: 2 vs Asbury 11/11/23 Career: 2 vs Asbury 11/11/23

STEALS

Season: 2, 7X Career: 2, 7X

FIELD GOALS MADE

Season: 8 vs Wofford 11/26/23 Career: 8 vs Wofford 11/26/23

FIELD GOALS ATTEMPTED

Season: 13 vs Wofford 11/26/23 Career: 13 vs Wofford 11/26/23

3-PT FIELD GOALS MADE

Season: 4 vs Wofford 11/26/23 Career: 4 vs Wofford 11/26/23

3-PT FIELD GOALS ATTEMPTED

Season: 7 vs Wofford 11/26/23 Career: 7 vs Wofford 11/26/23

FREE THROWS MADE

Season: 4 vs Wofford 11/26/23 Career: 4 vs Wofford 11/26/23

FREE THROWS ATTEMPTED

Season: 4 vs Wofford 11/26/23 Career: 4 vs Wofford 11/26/23

QUICK FACTS

- Won a SoCon championship at Furman
- Three-time All-State selection in High School
- Three-time team MVP in High School
- Leading scorer and assister at Maryville HS

2023-24 GAME-BY-GAME STATS

				Tot	al	3-Point	ers	Free t	hrows		Rebo	und	5							
Opponent	Date	GS	MIN	FG-FGA	PCT	3FG-3FGA	PCT	FT-FTA	PCT	OFF	DEF	тот	AVG	PF	Α	ΤO	BLK	STL	PTS	AVG
at Wichita St.	11/06/2023	*	23:40	1-3	.333	0-2	.000	0-0	.000	0	0	0	0.0	2	1	1	0	2	2	2.0
at Drake	11/08/2023	*	34:46	1-3	.333	0-0	.000	0-0	.000	0	5	5	2.5	2	2	2	0	2	2	2.0
Asbury	11/11/2023	*	17:59	2-4	.500	1-1	1.000	2-2	1.000	0	3	3	2.7	0	5	3	2	1	7	3.7
at Tennessee Tech	11/14/2023	*	22:04	1-3	.333	1-2	.500	0-0	.000	0	2	2	2.5	1	3	0	0	1	3	3.5
Alabama A&M	11/18/2023	*	23:48	3-5	.600	1-1	1.000	0-0	.000	0	2	2	2.4	1	5	0	0	2	7	4.2
vs UNC Asheville	11/24/2023	*	33:35	0-3	.000	0-1	.000	2-2	1.000	0	5	5	2.8	3	4	3	1	1	2	3.8
vs Bowling Green	11/25/2023	*	13:20	1-3	.333	0-1	.000	0-0	.000	1	3	4	3.0	0	1	1	0	2	2	3.6
vs Wofford	11/26/2023	*	34:20	8-13	.615	4-7	.571	4-4	1.000	0	3	3	3.0	0	1	0	0	2	24	6.1
Chattanooga	11/29/2023	*	27:35	1-6	.167	0-4	.000	0-0	.000	0	2	2	2.9	1	5	1	0	1	2	5.7
at UCF	12/02/2023	*	21:01	0-3	.000	0-1	.000	0-0	.000	1	2	3	2.9	2	1	1	0	1	0	5.1
at Belmont	12/06/2023	*	25:49	2-2	1.000	0-0	.000	0-0	.000	0	6	6	3.2	2	1	0	0	2	4	5.0
Tennessee St.	12/10/2023	*	36:09	6-8	.750	1-2	.500	2-2	1.000	0	4	4	3.3	2	5	5	0	2	15	5.8
Totals		12	314:07	26-56	.464	8-22	.364	10-10	1.000	2	37	39	3.3	16	34	17	3	19	70	5.8


Player Averages

	Games Played	Minutes/ game	Points/ game	FG Pct	3FG Pct	FT Pct	Rebounds/ game	Assists/ game	Turnovers/ game	Assist/Turnover ratio	Steals/ game	Blocks/ game
I	12	26.2	5.8	46.4	36.4	100.0	3.3	2.8	1.4	2.0	1.6	0.3

				Field G	oals	3-Poir	nt	F-Th	rows	F	Rebo	und	5						Scor	ring
SEASON	TEAM	GP-GS	MIN/AVG	FG-FGA	FG%	3FG-3FGA	3FG%	FT-FTA	FT%	OFF	DEF	тот	AVG	PF-FO	Α	то	BLK	STL	PTS	AVG
2020-21	Furman	24-1	247/10.3	14-37	.378	7-25	.280	0-0	.000	1	13	14	0.6	31-0	26	14	0	18	35	1.5
2021-22	Furman	29-0	424/14.6	49-105	.467	38-81	.469	1-5	.200	7	24	31	1.1	22-0	37	13	1	29	137	4.7
2022-23	Furman	19-1	204/10.7	11-35	.314	8-25	.320	1-2	.500	0	11	11	0.6	10-0	31	8	1	9	31	1.6
2023-24	Lips	12-12	314/26.2	26-56	.464	8-22	.364	10-10	1.000	2	37	39	3.3	16-0	34	17	3	19	70	5.8
TOTAL F	OR Lips	12-12	314/26.2	26-56	.464	8-22	.364	10-10	1.000	2	37	39	3.3	16-0	34	17	3	19	70	5.8
TO	TAL	84-14	1189/14.2	100-233	.429	61-153	.399	12-17	.706	10	85	95	1.1	79-0	128	52	5	75	273	3.3

#24 - JASON MONTGOMERY

Gr Guard | 6-5 | 200 St. Louis, Mo. | Drury University



POINTS

Season: 12 vs Asbury 11/11/23 Career: 35 @ Mo-St. Louis 1/12/21

REBOUNDS

Season: 1, 3X

Career: 8 @ Mo-St. Louis 1/12/21

ASSISTS

Season: 2 vs Asbury 11/11/23 Career: 5 vs Rockhurts 1/16/21

BLOCKS

Season: 1, 2X Career: 2, 4X

STEALS

Season: N/A

Career: 4 vs Mo-St. Louis 2/6/21

FIELD GOALS MADE

Season: 5 vs Asbury 11/11/23 Career: 13 @ Mo-St Louis 1/12/21

FIELD GOALS ATTEMPTED

Season: 10 vs Asbury 11/11/23 Career: 26 @ Mo-St. Louis 1/12/21

3-PT FIELD GOALS MADE

Season: 2, 2X Career: 7, 2X

3-PT FIELD GOALS ATTEMPTED

Season: 6 vs Asbury 11/11/23 Career: 14 @ Mo-St. Louis 1/12/21

FREE THROWS MADE

Season: N/A

Career: 5 @ Southwest Baptist 3/3/21

FREE THROWS ATTEMPTED

Season: 1 vs Asbury 11/11/23 Career: 5 @ Southwest Baptist 3/3/21

QUICK FACTS

- Led Drury to the Conference Championship game his freshman year with upsets over the No. 2 and No. 3 seeds
- First-team All-State selection at Marquette High School
- Ranks third all-time in scoring, rebounding and blocks at Marquette High School

2023-24 GAME-BY-GAME STATS

				Tot	al	3-Point	ers	Free th	rows	ı	Rebo	und	5							
Opponent	Date	GS	MIN	FG-FGA	PCT	3FG-3FGA	PCT	FT-FTA	PCT	OFF	DEF	тот	AVG	PF	A	то	BLK	STL	PTS	AVG
at Wichita St.	11/06/2023		02:41	1-3	.333	0-2	.000	0-0	.000	1	0	1	1.0	0	0	0	0	0	2	2.0
Asbury	11/11/2023		12:45	5-10	.500	2-6	.333	0-1	.000	1	0	1	1.0	0	2	1	0	0	12	7.0
at Tennessee Tech	11/14/2023		04:21	1-1	1.000	1-1	1.000	0-0	.000	0	0	0	0.7	0	0	0	0	0	3	5.7
Alabama A&M	11/18/2023		09:23	2-3	.667	2-3	.667	0-0	.000	0	0	0	0.5	1	0	0	0	0	6	5.8
vs Bowling Green	11/25/2023		07:01	0-2	.000	0-0	.000	0-0	.000	0	0	0	0.4	1	0	0	0	0	0	4.6
Chattanooga	11/29/2023		03:34	0-1	.000	0-0	.000	0-0	.000	0	0	0	0.3	0	0	0	0	0	0	3.8
at UCF	12/02/2023		01:12	1-1	1.000	0-0	.000	0-0	.000	0	0	0	0.3	0	0	1	1	0	2	3.6
Tennessee St.	12/10/2023		09:08	2-4	.500	1-2	.500	0-0	.000	0	1	1	0.4	0	0	0	1	0	5	3.8
Totals		0	50:05	12-25	.480	6-14	.429	0-1	.000	2	1	3	0.4	2	2	2	2	0	30	3.8

Player Averages

Games Played	Minutes/ game	Points/ game	FG Pct	3FG Pct	FT Pct	Rebounds/ game	Assists/ game	Turnovers/ game	Assist/Turnover ratio	Steals/ game	Blocks/ game
8	6.3	3.8	48.0	42.9	0.0	0.4	0.3	0.3	1.0	0.0	0.3

				Field G	oals	3-Poir	nt	F-Thr	ows		Rebo	unds	5						Sco	ring
SEASON	TEAM	GP-GS	MIN/AVG	FG-FGA	FG%	3FG-3FGA	3FG%	FT-FTA	FT%	OFF	DEF	тот	AVG	PF-FO	Α	то	BLK	STL	PTS	AVG
2019-20	Drury	11-0	23/2.1	1-7	.143	1-6	.167	1-2	.500	0	3	3	0.3	3-0	2	0	0	1	4	0.4
2020-21	Drury	21-20	619/29.5	129-251	.514	62-130	.477	22-33	.667	34	44	78	3.7	49-1	31	35	14	34	342	16.3
2022-23	Lips	7-0	47/6.7	2-14	.143	1-9	.111	1-2	.500	0	8	8	1.1	1-0	3	2	2	2	6	0.9
2023-24	Lips	8-0	50/6.3	12-25	.480	6-14	.429	0-1	.000	2	1	3	0.4	2-0	2	2	2	0	30	3.8
TOTAL FO	R Lips	15-0	97/6.5	14-39	.359	7-23	.304	1-3	.333	2	9	11	0.7	3-0	5	4	4	2	36	2.4
TOTA	AL	47-20	739/15.7	144-297	.485	70-159	.440	24-38	.632	36	56	92	2.0	55-1	38	39	18	37	382	8.1



SEASON/CAREER HIGHS

POINTS

Season: 9 vs Asbury 11/11/23 Career: 14 vs Trevecca 12/5/22

REBOUNDS

Season: 5 vs Asbury 11/11/23

Career: 8 vs Campbellsville-Harrodsburg 11/12/22

ASSISTS

Season: 3 vs Asbury 11/11/23

Career: 3,3X

BLOCKS

Season: 1 vs Alabama A&M 11/18/23 Career: 4, vs Trevecca 12/5/22

STEALS

Season: 2 @ Wichita State 11/6/23 Career: 2 @ Wichita State 11/6/23

FIELD GOALS MADE

Season: 4 vs Asbury 11/11/23 Career: 5 vs Trevecca 12/5/22

FIELD GOALS ATTEMPTED

Season: 6, 2X Career: 8, 2X

3-PT FIELD GOALS MADE

Season: 1 vs Asbury 11/11/23 Career: 4 vs Trevecca 12/5/22

3-PT FIELD GOALS ATTEMPTED

Season: 3 @ Wichita State 11/6/23

Career: 5 vs Campbellsville-Harrodsburg 11/12/22

FREE THROWS MADE

Season: 2 vs Alabama A&M 11/18/23

Career: 3, 2X

FREE THROWS ATTEMPTED

Season: 4 vs Alabama A&M 11/18/23

Career: 6 vs Campbellsville-Harrodsburg 11/12/22

QUICK FACTS

- Competed in 30 games last season for the Bisons
- Led KHS to a 25-3 overall record, a No. 1 ranking in the state of Wisconsin and a state championship runner-up finish as a senior. They also dominated their conference by finishing 17-1.
- As a team captain, he helped KHS to back-to-back-to-back Fox Valley Association Conference titles and was named to the Fox Valley First Team All-Conference.
- In his final season, Asman averaged 15.1 points, 6.5 rebounds and 2.7 assists per game while also dropping in 35.8% from deep.
- Drained 48 percent of his shots from deep (39-of-80) while helping KHS to a 22-3 record as a junior.

2023-24 GAME-BY-GAME STATS

				Tot	al	3-Point	ers	Free th	rows		Rebo	unds	5							
Opponent	Date	GS	MIN	FG-FGA	PCT	3FG-3FGA	PCT	FT-FTA	PCT	OFF	DEF	тот	AVG	PF	Α	то	BLK	STL	PTS	AVG
at Wichita St.	11/06/2023	*	17:48	0-5	.000	0-3	.000	1-2	.500	0	2	2	2.0	2	0	1	0	2	1	1.0
at Drake	11/08/2023	*	13:30	2-2	1.000	0-0	.000	0-0	.000	0	1	1	1.5	2	1	3	0	0	4	2.5
Asbury	11/11/2023		13:57	4-6	.667	1-2	.500	0-1	.000	2	3	5	2.7	0	3	0	0	1	9	4.7
at Tennessee Tech	11/14/2023		16:18	3-6	.500	0-1	.000	1-2	.500	2	2	4	3.0	0	4	0	0	1	7	5.3
Alabama A&M	11/18/2023		06:24	0-1	.000	0-0	.000	2-4	.500	2	0	2	2.8	1	1	0	1	1	2	4.6
vs UNC Asheville	11/24/2023		02:33	0-0	.000	0-0	.000	0-0	.000	0	0	0	2.3	0	0	0	0	0	0	3.8
vs Bowling Green	11/25/2023		06:36	2-4	.500	1-3	.333	1-2	.500	0	1	1	2.1	2	0	1	1	0	6	4.1
Chattanooga	11/29/2023		12:00	1-1	1.000	0-0	.000	2-3	.667	1	3	4	2.4	0	0	1	0	0	4	4.1
at UCF	12/02/2023		17:48	1-3	.333	0-2	.000	0-0	.000	0	3	3	2.4	0	1	1	0	1	2	3.9
at Belmont	12/06/2023		19:58	2-6	.333	2-5	.400	0-0	.000	0	2	2	2.4	0	0	1	1	1	6	4.1
Totals		2	126:52	15-34	.441	4-16	.250	7-14	.500	7	17	24	2.4	7	10	8	3	7	41	4.1

Player Averages

Games Played	Minutes/ game	Points/ game	FG Pct	3FG Pct	FT Pct	Rebounds/ game	Assists/ game	Turnovers/ game	Assist/Turnover ratio	Steals/ game	Blocks/ game
10	12.7	4.1	44.1	25.0	50.0	2.4	1.0	0.8	1.3	0.7	0.3

				Field G	oals	3-Poi	nt	F-Thr	Throws Rebounds TA FT% OFF DEF TOT AV			5						Sco	ring	
SEASON	TEAM	GP-GS	MIN/AVG	FG-FGA	FG%	3FG-3FGA	3FG%	FT-FTA	FT%	OFF	DEF	тот	AVG	PF-FO	Α	то	BLK	STL	PTS	AVG
2021-22	Lips	7-0	91/13.0	12-34	.353	3-21	.143	6-8	.750	3	15	18	2.6	7-0	10	14	8	7	33	4.7
2022-23	Lips	30-0	232/7.7	30-70	.429	13-43	.302	12-19	.632	19	37	56	1.9	20-0	20	17	11	7	85	2.8
2023-24	Lips	10-2	127/12.7	15-34	.441	4-16	.250	7-14	.500	7	17	24	2.4	7-0	10	8	3	7	41	4.1
ТОТ	AL	47-2	450/9.6	57-138	.413	20-80	.250	25-41	.610	29	69	98	2.1	34-0	40	39	22	21	159	3.4

#41 - JACOB OGNACEVIC

SO Forward | 6-7 | 220 Sheboygan, Wi. | Valparaiso



SEASON/CAREER HIGHS

POINTS

Career: 35 vs Tennessee Wesleyan (12/19/21)

Career: 10 at College of Charleston (11/12/21)

Season:

Career: 2, 2 times

BLOCKS Season:

Career: 3 vs Kentucky Christian (11/28/21)

Career: 2 vs Judson [IL] (12/6/20)

FIELD GOALS MADE

Career: 12 vs Tennessee Wesleyan (12/19/21)

FIELD GOALS ATTEMPTED

Career: 15 (5X)

3-PT FIELD GOALS MADE

Career: 5 (3X)

3-PT FIELD GOALS ATTEMPTED

Season: Career: Same

FREE THROWS MADE

Career: 17 vs Birmingtham-Southern (11/9/21)

FREE THROWS ATTEMPTED

Career: 18 vs Birmingham-Southern (11/9/21)

QUICK FACTS

- Named First Team All-ASUN last season and a Preseason All-ASUN Member
- 2023 NABC Second Team All-District after averaging 17.7 PPG
- Set the program's Division I mark in a debut with 30 points behind a 17-18 night at the free throw line against last year.
- Transferred from Valpo where he was 1-of-4 Crusaiders to play in all 28 games last season, averaging 6.3 ppg and 2.0 rpg.
- The sharpshooter connected on 54.5% from the field (61-112) and 51.7% from deep (30-58) as a true freshman.
- Led the state of Wisconsin in scoring as a senior (39.4) and finished his prep career with 2,501 points 6th most in the state's
- Named to The AP All-State First Team following his senior season at Sheboygan Lutheran in 2019-20 while also earning Herald Times POY, All-Big East Conference POY and Wisconsin Basketball Coaches Association All-State First-Team.

2023-24 GAME-BY-GAME STATS

					Field G	oals	3-Poir	nt	F-Thro	ws		Rebo	unds							Sco	ring
SEASO	N T	EAM	GP-GS	MIN/AVG	FG-FGA	FG%	3FG-3FGA	3FG%	FT-FTA	FT%	OFF	DEF	TOT	AVG	PF-FO	Α	то	BLK	STL	PTS	AVG
2020-2	1 V	'ALPO	28-0	365/13.0	61-112	.545	30-58	.517	23-34	.676	18	37	55	2.0	25-0	5	14	4	4	175	6.3
2021-2	.2 I	Lips	32-9	610/19.1	120-219	.548	29-63	.460	88-116	.759	45	84	129	4.0	25-0	10	33	12	6	357	11.2
2022-2	!3 I	Lips	33-26	879/26.6	221-364	.607	26-88	.295	115-135	.852	47	99	146	4.4	41-0	19	44	9	7	583	17.7
TOTAL	FOR	Lips	65-35	1489/22.9	341-583	.585	55-151	.364	203-251	.809	92	183	275	4.2	66-0	29	77	21	13	940	14.5
T	OTAL	-	93-35	1853/19.9	402-695	.578	85-209	.407	226-285	.793	110	220	330	3.5	91-0	34	91	25	17	1115	12.0