





	RAZORE	BACK	'		<u>ww</u>	W.ALI	(a)	<u>ısa</u>	skaz	<u> 201</u>
		202	3	24	SCHED	ULE /	R =	SUL	TS	
	DATE	DAY	RK RAND AP/O	(OPP RAN Coach	K Opponent	77			LT • ALL TIME	S(ŒI)
	Nov. 6	Mon	14/14	4/	ALCORN STATE		EC +		W 93	59
	Nov. 10	e, Ark. Fri		Walton A 	rena - Nolan Richard GARDNER-WEBB		EC +	eo • Live S	tats • Final W 86	68
	Fayettevill				rena - Nolan Richar	dson Court	Vid		tats • Final	Book
	Nov. 13	Mon e. Ark. I		4 Walton A	OLD DOMINION rena - Nolan Richard		EC + ■ Vid		W 86 tats•Final	77 Book
	Nov. 17	Fri	_	4/	UNC GREENSBO		EC +		L 72	78
	Fayettevill	e, Ark.			rena - Nolan Richard				tats • Final	Book
	Nov. 22	Wed			OY MOWERS B vs Stanford		SPNU		W 20T 77	74
	Paradise Is								tats • Final	
	Nov. 23 Paradise Is				vs Memphis	E	SPN	oo a Livo S	L 79 tats • Final	84 Rook
	Nov. 24	Fri	-		vs North Caroli	na E	SPN2	EU - LIVE 3	L 72	87
	Paradise Is								tats • Final	
Ð	Nov. 29 Favettevill	Wed		V 7/7 Walton A	DUKE rena - Nolan Richard		SPN Vid		W 80 tats•Final	75 Book
	Dec. 4	Mon			FURMAN		EC +		W 97	83
					rena - Nolan Richard			eo • Live S	tats • Final	
	Dec. 9 Tulsa, Okla	Sat a. // BOK		- 19/22 er G	VS Oklahoma Rimson&Gardina		SPN2 Vid	eo • Live S	L 70 tats • Final	79 Book
	Dec. 16	Sat			vs LIPSCOMB	S	EC +		W 69	66
	Dec. 21				S Bank Arena ABILENE CHRIS	TIAN S			t <u>ats • Final</u> W 83	73
	Fayettevill	e, Ark.	Bud	Walton A	rena - Nolan Richar	dson Court	Vid	eo • Live S	tats • Final	Book
	Dec. 30 Favettevill	Sat e. Ark. I		 Walton A	UNC WILMINGTO rena - Nolan Richard		EC Ne		W 106 tats • Final	90 Book
	Jan. 6	Sat		25/24	AUBURN *	E	SPN2		L 51	83
	Fayettevill Jan. 10	e, Ark. Wed		Walton A 	rena - Nolan Richaro at Georgia *		Vid SPNU	eo • Live S	tats • Final L 66	<u>Book</u> 76
	Athens, G							eo • Live S	tats • Final	
	Jan. 13	Sat Ia Il Evac			at Florida * then C. O'Connell Center		SPN Wid	en • Live S	L 68	90 Book
	Jan. 16	Tues			TEXAS A&M *		EC Ne		W 78	77
	Fayettevill Jan. 20	e, Ark. Sat		Walton A RV/-	rena - Nolan Richard SOUTH CAROLIN		Vid EC Ne		tats • Final L 64	<u>Book</u> 77
					rena - Nolan Richard				tats • Final	
	Jan. 24	Wed			at Ole Miss * Black Pavilion at (SPNU	oo • Livo S	L 51 tats • Final	77 Rook
	Jan. 27	Sat		6/6	KENTUCKY *	E	SPN	CO - LIVE 3	L 57	63
		e, Ark. Wed			rena - Nolan Richar at Missouri *		Vid EC Ne		tats • Final	
	Jan. 31 Columbia,			 I Arena	at Missonii	<u> </u>			7:30 pı tats • Final	
	Feb. 3	Sat			at LSU * mbly Center - Dale Brow		SPN2	oo e Livo S	11:00 a tats • Final	
	Feb. 10	Sat		-	GEORGIA *		EC Ne		5:00 p	
					rena - Nolan Richard TENNESSEE *		<u>Vid</u> SPN2	eo • Live S	tats • Final	
					rena - Nolan Richard			eo • Live S	8:00 p <u>tats • Final</u>	
	Feb. 17 Starkville	Sat			at Mississippi S		SPNU	oo a Livo S	1:00 pr tats • Final	
	Feb. 20	Tues			at Texas A&M *	E	SPN	eo • Live 3	6:00 p	
				Texas 	Reed Arena		<u>Vid</u> SPN/2		tats • Final	
	Feb. 24 Fayettevill	Sat e, Ark.			MISSOURI * rena - Nolan Richard				11:00 a <u>tats • Final</u>	
	Feb. 27	Tues			VANDERBILT * rena - Nolan Richard	S		twork	8:00 p tats • Final	
	Mar. 2	Sat				-	BS VIO	eo • Live S	12:30 j	
	Lexington,	Ky. R	ирр Аг	rena at C	entral Bank Center ·				<u>lats • Final</u>	Book
	Mar. 6 Fayettevill	Wed e, Ark.		 Walton A	LSU * rena - Nolan Richar		EC Net		6:00 p <u>tats</u> • Final	
	Mar. 9	Sat			at Alabama *		SPN		11:00 a	
	Tuscaloos	a, Ala.	Cole	man Col	SEC TOUR!	IAMENT	Via	eo • <u>Live S</u>	<u>tats • Final</u>	BOOK
	Mar. 13-17				SEC TOURNAME					
	Nashville,	Tenn.				1-4 C 2-4-B			tats • Final	Book
	Mar. 21 &	23		NUAVA	TOURNAMENT Charlotte • Om					
	Mar. 22 &				Brooklyn • Indi	anapolis Sal	t Lake	City • M	emphis	
					NCAA REG	IONALS				
	Mar. 28 & Mar. 29 &				EAST: Boston • SOUTH: Dallas	WEST: Los An	geles			
	mui. £7 &	VI			NCAA FINA		vuVil			
	Apr. 6				SEMIFINALS	III TOOK				

lan. 31, 2024 • Wednesday • 7:30 pm (CT) • Columbia, Mo. • Mizzou Arena / Norm Stewart Court (15,061

ARKANSAS RAZORBACKS

OVERALL 10-10 Eric Musselman (San Diego '87) 1-6 at UA: 105-52 (5th yr)

Collegiate: 215-86 (9th yr)

Career: 83-62 (5th vr)



at Mizzou: 33-22 (2nd yr)

TV: ESPN Mike Morgan (PxP) Mark Wise (Analyst)

Natch ESPN

RADIO: Learfield Razorback Sports Network Chuck Barrett (PxP) Matt Zimmerman (Analyst) Arkansas Gameday App SATELLITE RADIO:

Sirius: 391 || XM: 391 SXM App/Online Channel <u>981</u>

MORE: Missouri Live Stats • Arkansas Media Guide

Versus Missouri

- This will be the 61st meeting between Arkansas and Missouri all time and the first of two this season. Since Missouri joined the SEC in 2012-13 the borders rivals have played 24 times.
- · Arkansas leads the all-time series, 33-27, and is 14-9 versus the Tigers since Mizzou joined the SEC ... Arkansas has won 6 of the last 8.
- · Missouri does hold a 17-12 advantage all-time when playing in CoMo, including a 7-4 mark in SEC games.

LAST YEAR

#13 Arkansas def #20 Missouri, 74-68 • 1/4/23 • Fayetteville, Ark.

- · Ricky Council IV scored 21 second-half points to lead Arkansas to a comefrom-behind win. Overall, he finished with 25 points, making 11-of-13 at the line with a season-best seven rebounds. Joseph Pinion provided a big spark off the bench, scoring a career-high 13 points..
- · Arkansas erased its largest deficit of the season (17 points; 25-8 with 9:31 in the first half) thanks in part to an 8-0 run to end the first half and a 10-4 run to start the second.

Missouri def #25 Arkansas, 79-76 • 1/18/23 • Columbia, Mo.

- With the game tied at 71 with one minute to play, Missouri went 8-of-8 at the line down the stretch to pull out a 79-76 victory over #25 Arkansas Wednesday night at Mizzou Arena.
- · Arkansas dominated many of the stats, most notably outrebounding the Tigers 42-23 thanks to nine from Makhi Mitchell. However, the Razorbacks committed 21 turnovers which led to the Tigers outscoring the Hogs 31-13 on points off turnovers.
- The Razorbacks led by 10 twice in the second half before a 10-0 run by Missouri tied the game at 67 with 2:28 left. Arkansas grabbed a couple of 2-point leads over the next minutes, including a 71-69 advantage after two Mitchell free throws with 1:13 left. Anthony Black kept the Razorbacks in striking distance with a layup and a 3-pointer before Sean East II sank two free throws with 2.8 seconds left to provide the final score.

Mark Returns; Brazile Misses Kentucky

- · Arkansas was without its leading scorer Tramon Mark at Ole Miss due to migraines. He returned for the Kentucky game and just missed a double-double with 11 points and eight rebounds.
- · The Razorbacks' leading rebounder Trevon Brazile missed the second half at Ole Miss with knee soreness. However, he still tied for the team lead with four rebounds in 12 minutes. He then missed the Kentucky game.

Notes From the Kentucky Game

- Arkansas got off a great start versus Kentucky and for the first time in SEC play, out-rebounded its opponent.
- ^ After not leading at any point in back-to-back games, Arkansas scored first, led by as many as 10 and took a 26-24 lead into halftime. Overall, Arkansas led for 25:28.
- ^ Arkansas held Kentucky to 1-of-15 shooting to start the game.
- ^ Despite scoring first, Arkansas lost but is 62-19 in the Muss era when scoring first and 7-3 this year.
- ^ Despite leading at halftime, Arkansas lost but is 78-11 in the Muss era when leading at the break and 9-2 this year.
- ^ Despite out-rebounding Kentucky, Arkansas lost but is 8-2 this year when out-rebounding its opponents and 65-11 in the Muss era.
- Kentucky entered the game as the NCAA leader in scoring (89.9) and 11th in FG% (.498). However, Arkansas held the Wildcats to just 63 points (dropping UK to 4th in the NCAA) and 36.5% shooting.
- ^ Despite holding UK to 63 points, Arkansas lost and is now 22-2 at home in the Muss era when holding opponents between 60-69 points and 48-1 at home when holding opponents below 70 points.

VS MI	ZZOI	J:		ALL	SEC
OVERAL	.L (/	ARK-C	PP)	33-27	14-9
				19-10	
				12-17	
				. 2-0	
Most	REC	EN.	Г МЕЕ	TINGS	:
03/03/18		L	77-67		A
01/23/19		W	72-60		Н
02/12/19		L	79-78		A
02/08/20		L	83-79		(OT) A
02/22/20		W	78-68		Н
01/02/21	-/12	L	81-68		Н
02/13/21	-/10	W	86-81		(OT) A
03/12/21	8/-	W	70-64	N (N	lashville)
01/12/22		W	87-43		Н
02/15/22	23/-	W	76-57		A
01/04/23		W	74-68		Н
01/18/23	25/-	L	79-76		A

22 24 NOAA CT

t S	1) ²	3-24 NCAA ST COMPARISON (BOLD = Leads Conf)	AT 🤇	
	75.3	160th	Scoring Off.	73.6	201st
,	76.8	296th	Scoring Def.		230th
3	_	264th	Scoring Margin		229th
	.438	227th	FG%	.448	
/ f	.424	114th	FG% Def.	.431	166th
)	.317	270th	3PT%	.324	238th
ı	6.2	299th	3PT Made/Gm	7.9	140th
)	.342	242nd	3PT% Def.	.335	213th
	25.9	5th	FTA/Gm		301st
S	.718	17th	FT%		24th
3	18.6	8th	FT Made/Gm		247th
	36.3	157th	Reb./Gm		326th
i i	-1.4	261st	Reb. Margin		327th
,	0.96	270th	A/TO Ratio		126th
	11.4	309th	Assists/Gm	13.3	180th
,	-1.4	283rd	TO Margin	+2.6	49th
	10.5	312th	TO Forced	13.6	80th
i	11.9	155th	TO/Gm	11.0	88th
'	19.3	312th	Fouls/Gm	19.1	304th
	6.7	2nd	Blocks/Gm	5.2	19th
1	5.2	319th	Steals/Gm	8.2	57th
3	31.1	16th	Bench Pts/Gm	19.9	190th



vs KENTUCKY



. Phoenix, Ariz. Il State Farm Stadium

Apr. 8

NAISMITH HALL OF FAMERS

CHAMPIONSHIP

FINAL FOURS ELITE **EIGHTS**

SWEET SIXTEENS AMERICANS

NCAA **50** BERTHS

NBA DRAFT PICKS 1995 NCAA



1	HE RAZO	RBACK	S						Wing	Standing	MAX
No.	Name		Pos.	Yr.	Ht.	Wt.	Hometown	High School / Previous School	Span	Reach	Vertical
0	Khalif Battle	KAY-lif	G	Grad. Sr. (2)	6-5	185	Hillside, N.J.	Trenton Catholic / Temple	6' 4.5"	8′ 0″	39.0"
1	Keyon Menifield Jr.	Men- EE -field	G	So. (3)	6-1	150	Flint, Mich.	PHHoenix Prep (Ariz.) / Washington	6' 5.5"	8' 0.5"	41.5"
2	Trevon Brazile	Trev-In "Brazil"	F	R-So. (3)	6-10	220	Springfield, Mo.	Kickapoo HS / Missouri	7' 2.5"	9' 0"	42.5"
3	El Ellis		G	Grad. Sr. (1)	6-3	180	Durham, N.C.	Quality Education Academy / Louisville	6' 4''	8' 0.5"	37.5"
4	Davonte "Devo" Dav	ris	G	Sr. (2)	6-4	185	Jacksonville, Ark.	Jacksonville HS	6' 7''	8′ 2″	36.5"
5	Joseph Pinion	PIN -yun	G	So. (3)	6-5	190	Morrilton, Ark.	Morrilton HS	6' 6.5"	8′ 3.5″	39.0"
6	Layden Blocker		G	Fr. (4)	6-2	175	Little Rock, Ark.	Sunrise (Kan.) Christian Academy	6' 5.5"	8′ 1″	45.0"
7	Denijay Harris	Duh-nah- SHAY	F	Grad. Sr. (1)	6-7	200	Columbus, Miss.	Columbus HS / Southern Miss	6' 11.5"	8′ 7.5″	40.5"
8	Chandler Lawson		F	Grad. Sr. (1)	6-8	210	Memphis, Tenn.	Wooddale HS / Memphis	7' 7"	9' 4"	28.5"
10	Baye Fall	"BAY"	F	Fr. (4)	6-11	200	Dakar, Senegal	Accelerated Schools (Denver)	7′ 5″	9' 4"	34.5"
11	Jalen Graham		F	5th-Yr Sr. (1)	6-10	220	Phoenix, Ariz.	Mountain Pointe HS / Arizona State	7' 2.5"	9' 0"	36.5"
12	Tramon Mark	Truh-Mon	G	Jr. (3)	6-6	185	Dickinson, Texas	Dickinson HS / Houston	6' 8''	8' 6"	36.0"
15	Makhi Mitchell	Ma- KI	F/C	Sr. (2)	6-10	240	Washington, D.C.	Woodrow Wilson HS / Rhode Island	7' 4"	9' 0"	38.5"
21	Cade Arbogast		G	Grad. Sr. (1)	6-3	175	Concord, Calif.	De La Salle HS / Lane (Ore.) CC	6' 2.5"	8′ 0′′	29.0"
24	Jeremiah Davenport		G	Grad. Sr. (1)	6-6	215	Cincinnati, Ohio	Hargrave (Va.) Military Acad. / Cincinnati	6' 9.5"	8' 8"	36.0"
45	Lawson Blake		F	Jr. (2)	6-10	240	Fayetteville, Ark.	Fayetteville HS / Link Year (Mo.) Prep	6' 6.5"	8' 8.5"	31.0"

() - Number in parenthesis indicates total years of eligibility remaining including this season

Head Coach: Eric Musselman (San Diego, 1987)

Assistant Coach: Anthony Ruta (Arizona State, 2012) • pronounced ROO-tah

Assistant Coach: Keith Smart (Indiana, 1995)

Assistant Coach: Michael Musselman (San Diego, 2018) Assistant Coach: Todd Lee (South Dakota, 1986)

Assistant Coach: Ronnie Brewer Jr. (Arkansas, 2015)
Director of Internal Operations: Riley Hall (Arkansas, 2016)

Graduate Assistants: Alec Kagan • Jackson Lee • Matthew Musselman • Tony Hall • Austin Howard • Reid Roberts • Jonathan Steelman • Joey White

Assistant Director for Basketball Operations: Caleb Cline (South Dakota, 2020)
Assistant Dir. of Recruiting & Scouting: Blake Wetherington (Murray State, 2017)
Senior Advisor to the Head Coach: Matt White (Boston Univ., 1993)
Special Assistant to the Head Coach: Tommy Abdenour (Utah, 2012)
Coordinator of Creative Content: Ryan Witthoff (Florida State, 2022)
Head Athletic Trainer: Matt Townsend (Idaho, 2017)
Head Strength Coach: Dave Richardson (Louisiana-Monroe, 1989)



Khalif BATTLE
ARK: Food, Nutrition & Helath • Temple
'23: Adult & Organizational Devel.



Keyon MENIFIELD Jr. Communications



Trevon BRAZILE
Communications



EI ELLIS
ARK: Arts & Sciences
Louisville '23: Sport Management



Eric MUSSELMAN Head Coach



Anthony RUTA Assistant Coach



Keith SMART Assistant Coach



Davonte "Devo" DAVIS
Recreation & Sport Management



Joseph PINION Arts & Sciences



Layden BLOCKER
Arts & Sciences



Denijay HARRIS ARK: Arts & Sciences Southern Miss '23: Liberal Studies



Michael MUSSELMAN Assistant Coach



Todd LEE Assistant Coach



Ronnie BREWER Jr. Assistant Coach



Chandler LAWSON
ARK: Educational Studies • Memphis
'23: Interdisciplinary Studies



Baye FALL Arts & Sciences



Jalen GRAHAM Sociology



Tramon MARK Sociology



Riley HALL Dir. of Internal Ops



Caleb CLINE Asst Dir. of Ops



Blake WETHERINGTON Asst Dir. Scouting/Recruiting



Mahki MITCHELL Sociology



Cade ARBOGAST 2nd Degree: Arts & Sciences ARK '23: Communications



Jeremiah DAVENPORT ARK: Arts & Sciences • Cincy '23: Interdisciplinary Studies



Lawson BLAKE Exercise Sciences



Matt WHITE Senior Advisor to Head Coach



Tommy ABDENOUR Special Asst. to the Head Coach



Ryan WITTHOFF Coord. of Creative Content

Most Wins Among SEC Since Muss Arrival

 Since Eric Musselman's arrival, Arkansas is among the SEC leaders in overall wins, overall home wins, total SEC wins, home SEC wins and neutral wins, while ranking among the NCAA leaders in overall wins and home wins as well. THRU 01/27/24

TOTAL W	/INS	TOTAL SI	EC WINS	HOME V	/INS	SEC HOM	IE WINS	NEUTRAL	WINS	MOST WINS IN NCAA AT HOME VEN	IUE
BAMA	106	BAMA	55	ARK	68	BAMA	33	BAMA	21	Houston (Fertitta Center)	73
ARK	105	UK	54	TENN	64	AUB	31	ARK	20	ARKANSAS (Bud Walton Arena)	68
AUB	103	AUB	49	AUB	64	TENN	30	MS ST	20	UAB (Bartow Arena)	68
TENN	102	TENN	49	UK	63	UK	30	TENN	17	Gonzaga (McCarthey Center)	67
UK	97	ARK	42	BAMA	60	ARK	28	AUB	17	Arizona (McKale Center)	67
MS ST	91	FLA	42	LSU	59	LSU	26	FLA	17	Kansas (Allen Fieldhouse)	67
A&M	88	A&M	39	MS ST	57	MS ST	26	LSU	16	Drake (Knapp Center)	67
LSU	87	MS ST	38	A&M	55	FLA	26	A&M	11	San Diego State (Viejas Arena)	66
FLA	84	LSU	37	UGA	54	A&M	22	MIZ/MISS	9	lowa/Illinois/Oregon	65

Arkansas, Houston, Gonzaga and UCLA are the only four teams to reach the NCAA Sweet 16 in each of the last three seasons

Overcoming Previous Tough Starts

- Arkansas has a history of tough starts in SEC play, only to turn the season around to reach three straight Sweet 16's, including two Flite 8's
- ^ 2020-21: Arkansas won its SEC opener, but **started SEC play 2-4**, including a 31-point loss at Alabama (90-59) for it fourth loss. After that, **Arkansas won its next 12 SEC games** including a victory over Missouri in the SEC Tournament. (NOTE: Arkansas lost at Oklahoma State during the 12-game SEC win streak as part of the SEC-Big 12 Challenge). Arkansas reached the Elite 8 before falling to eventual champion Baylor.
- ^ 2021-22: Arkansas **started 0-3** in SEC play before **winning its next 8 SEC games** (nine overall with a victory over West Virginia in the SEC-Big 12 Challenge). **and won 14 of its final 15 SEC games overall** (including a win over #1 Auburn). The only loss was a 68-67 setback at Alabama. Arkansas reached the Elite 8 after beating #1 overall seed Gonzaga in the Sweet 16. ^ 2022-23: Arkansas lost its SEC opener and **started 1-5 in SEC play**. Then, Arkansas won five straight SEC games (with a loss at Baylor in the SEC-Big 12 Challenge) and seven of nine to get to 8-7 in league play, Arkansas lost its final three SEC games (at #2 Alabama, at #12 Tennessee and vs #23 Kentucky). Arkansas beat Auburn in the SEC Tournament to help secure an NCAA berth and reached the Sweet 16 upsetting #1 seed Kansas in the second round before falling to eventual champion UConn.

Hogs 2nd in the NCAA in Blocked Shots

- Arkansas had 8 rejections at Ole Miss (thanks to three from Joseph Pinion) and 9 versus Kentucky (thanks to four from Makhi Mitchell) to jump from #3 to #2 in the NCAA rankings.
- After recording 9 blocked shots in the win vs Texas A&M, Arkansas jumped two spots to lead the NCAA in blocked shots (6.7 avg.). The Hogs only had three blocked shots versus South Carolina to slip back to 3rd in the NCAA but still led the SEC.
 In loses at Georgia and at Florida, Arkansas blocked seven and eight shots, respectively.
- Arkansas has had at least one player with 3 blocked shots in 12 of the 20 games and 6 of the 7 SEC games.
- Interestingly, ARKANSAS HAS NO PLAYERS IN THE NCAA TOP 130 NOR IN THE SEC TOP 6 but is the only team
 with 3 players among the SEC top 10 in blocked shots and four in the top 15.
- ^ Makhi Mitchell (3 blocks at both UGA and FLA with 4 vs UK, is 7th with 26 blocked shots and 7th at 1.3 blocks/gm.
- ^ Trevon Brazile ranks 9th in the SEC in total blocked shots (24) and 9th blocks per game (1.26).
- ^ Chandler Lawson ranks 9th in the SEC in total blocked shots (24) and 11th blocks/gm (1.20).
- $\mbox{^{\sc h}}$ Jalen Graham ranks 14th in the SEC with 0.94 blocked shots per game.
- · Arkansas has had at least six blocked shots in 13 games this season including three times with double-digit rejections.
- ^ The Hogs had 15 blocked shots in the Gardner-Webb game
- 5 blocked shots by Trevon Brazile and 4 by Makhi Mitchell.
- The 15 rejections were the most by an Eric Musselman-coached college team, T-3rd in Razorback history and the most by the Razorbacks in 32 years.
- ^ Arkansas recorded 10 blocked shots in the win over Duke (6 by Chandler Lawson).
- ^ **Arkansas recorded 10 blocked shots in the win over Furman** (3 each by Chandler Lawson and Layden Blocker).
- Lawson's six blocked shots versus Duke ties for 2nd-most by an SEC payer this season.
- With five rejections in a game, Brazil (vs GWU) & Lawson (Stanford) are tied for 4th-most by an SEC player this season.

Hogs Top 10 in the NCAA in Free Throw Attempts; FTA's Are A Muss Must

- Arkansas was just 4-of-8 at the free throw line versus Lipscomb and dropped from among the NCAA top 5 in FT made and FT
 attempts to a season-low top 15 (falling from 3rd to 13th in attempts and 5th to 14th in makes).
- ^ The 4 free throws made vs Lipscomb ties for the fewest by the Razorbacks in the Musselman era, making just 4-of-7 in a 99-73 win at Georgia (02/02/22) and making just 4-of-7 in an 81-77 loss at Oklahoma State (01/30/21).
- The Hogs returned to form by going 22-of-28 vs Abilene Christian and 33-of-43 vs UNCW.
- Arkansas was 31-of-40 at the line vs Texas A&M with the 31 makes ranking 6th-most by the Hogs in an SEC game.
- Arkansas attempted at least 20 free throws and made at least 15 free throws in 16 of 20 games this season.
- ^ Arkansas ranks 5th in the NCAA (FIRST in the SEC) in free throw attempts (25.9 avg.).
- ^ Arkansas ranks 6th in the NCAA (FIRST in the SEC) in free throws made (18.6 avg.).
- · Muss' college teams have ranked among the NCAA top 20 in FTA in each of his first eight years.
- ^ Arkansas led the NCAA in FTA in 2021-22 and Nevada led the NCAA in free throws made (730) in 2015-16.
- Below are Musselman's teams' ranking in the NCAA (first) and in their respective leagues (second) in the categories:

	'15	-16	'16·	·17	'17 _'	-18	'18 _'	-19	'19	-20	'20	-21	'21	-22	'22·	·23	'23 _'	-24	
FT Att	2	/ 1	13	/ 1	16	/ 2	16	/ 1	8	2	5	/ 1	1 /	/ 1	17 /	3	5/	1	
FT Made	1 /	1	24	2	9	2	17	/ 1	3	/ 1	2	/ 1	1	/ 1	30	4	6	1	

INDIVIDUALLY

- 2016-17 Jordan Caroline (Nevada): 10th in NCAA in FT Att (251)
- 2017-18 Jordan Caroline (Nevada): 8th in NCAA in FT Att (251)
- \cdot 2019-20 Mason Jones (Arkansas) led the NCAA in free throws made (233) and attempted (282)
- 2020-21 Moses Moody (Arkansas) ranked 2nd in the NCAA in free throws made (151) and attempted (186)
- 2021-22 Four Razorbacks ranked among the SEC top 15 in free throws made
- 2022-23 Ricky Council IV (Arkansas) ranked 11th in the NCAA in FT made and 18th in FT att



Suits & Sneakers Gala NWA 2023

- Under the direction of Danyelle Musselman and a goal of \$600,00, the MEN'S BASKETBALL PROGRAM HELPED RAISE \$842,000 for the AMERICAN CANCER SOCIETY (10/13/23).
- It was the third-straight year the Musselmans chaired the event.
- On Jan. 23, 2023, **Danyelle Musselman**, was presented the **St. George Award** by the American Cancer Society for her work as a philanthropic leader in the community and for helping raise over one million dollars with the Suits and Sneakers campaign in 2022-23. The St. George Award is one of the highest volunteer honors of the American Cancer Society.

HOGS HELP UNITED WAY

- Arkansas hosted Purdue for a charity exhibition game on Oct. 28. The game was a sell out despite not part of the 2023-24 Arkansas season ticket package and all fans having to purchase a ticket for the game.
- On Dec. 4, during the Furman game, the athletics department presented a check for \$254,694 to Arkansas 211, part of the United Way, and will help those affected by tornadoes in Arkansas this past spring.
 Arkansas won the game, 81-77, in overtime versus the Boilermakers.

RAZORBACK	REJECTIONS		
		Loador(s)	щ
Opponent Alcorn	Blocked Shots 4	Leader(s) Fall	
Gardner-Webb	15	Brazile	
Garaner-webb	15	Brazile Mitchell	5 4
		Fall	2
Old Dominion	6	Brazile	4
UNC Greensboro		Brazile	2
ONC GLEENSBOID	·	Davenport	2
Stanford	5	Lawson	5
Memphis	2	Mitchell	2
North Carolina	6	Brazile	2
Duke	10	Lawson	6
Furman	10	Lawson	3
		Blocker	3
		Brazile	3 2
Oklahoma	6	Mitchell	3
		Graham	2
Lipscomb	5	Graham	2
Abilene Christia	n 6	Lawson	2
		Graham	2
UNC Wilmington	5	Mitchell	2
Auburn	4	Brazile	3 3 3 2
Georgia	7	Mitchell	3
		Mark	3
Florida	8	Mitchell	3
		Graham	
Texas A&M	9	Mark	3
		Menifield	2
South Carolina	3	Three with	1
Ole Miss	8	Pinion	3
Kentucky	9	Mitchell	4
		Lawson	2

PLAYER MISCELLANEOUS STATS

* - Indicates played in some games but redshirted that season

LED HIS T	EAM IN	SCORI	NG (INC	LUDES T	TES)	
Player	19-20	20-21	21-22	22-23	23-24	Career
Battle	0	5	6 *	15	7	33
Blocker	-	-	-	-	1	1
Brazile	-	-	0	2 *	0	2
Davenport	0	7	12	5	0	24
Davis		3	1	8	0	12
Ellis	JC	JC	5	21	1	27
Graham	0	0	3	4	0	7
Harris	RS	0	0	2	0	2
Mark	-	0	2 *	4	8	14
Menifield	-	-	-	4	2	6
Mitchell	0	0	4	0	1	5

LED HIS T	EAM IN	REBOU	NDING	(INCLU	DES TIE	S)
Player	19-20	20-21	21-22	22-23	23-24	Career
Battle	0	4	*	5	1	11
Brazile	-	-	7	5 *	10	22
Davenport	0	3	10	11	0	24
Davis	-	2	0	5	2	9
Ellis	JC	JC	0	0	1	1
Graham	0	6	8	2	1	17
Harris	RS	3	0	10	0	13
Lawson	4	0	0	5	1	10
Mark	-	1	0 *	1	3	5
Mitchell	0	2	15	12	3	32
LEB IIIC T	- A M IN	A COLO	ER /INC	LUDEC T	IEC)	

LED HIS T	EAM IN	ASSIS	S (INC	LUDES TI	ES)	
Player	19-20	20-21	21-22	22-23	23-24	Career
Battle	1	3	0	4	0	8
Blocker	-	-	-	-	3	3
Brazile	-	-	0	0	0	0
Davenport	0	2	2	5	1	10
Davis	-	6	10	8	6	30
Ellis	JC	JC	3	30	5	38
Graham	0	0	3	1	1	5
Harris	RS	0	1	0	0	1
Lawson	2	0	0	1	2	5
Mark	-	1	1 *	2	4	8
Menifield	-	-	-	17	2	19
Mitchell	0	0	5	3	2	10

DOUBLE-I	FIGURE S	CORIN	IG GAN	IES		
Player	19-20	20-21	21-22	22-23	23-24	Career
Battle	2	8	6 *	23	10	49
Blocker	-	-	-	-	2	2
Brazile	-	-	4	6 *	8	18
Davenport	0	12	23	13	3	51
Davis	-	14	13	19	5	51
Ellis	-	-	13	28	4	45
Graham	1	9	15	6	2	33
Harris	RS	1	3	14	0	17
Lawson	1	1	0	3	1	6
Mark	-	10	2 *	20	14	46
Menifield	-	-	-	15	3	18
Mitchell	1	1	19	10	2	34
Pinion	-	-	-	3	2	5

DOORTE !	·IGURE R	ERON	IDING	GAMES						
Player	19-20	20-21	21-22	22-23	23-24	Career				
Battle	0	3	0 *	0	0	3				
Brazile			1	2 *	3	6				
Davenport	0	1	3	0	0	4				
Davis	-	0	0	3	1	4				
Graham	0	3	1	0	0	4				
Harris	RS	3	0	3	0	6				
Lawson	1	0	0	1	2	4				
Mark	-	0	0 *	0	1	1				
Mitchell	0	1	10	3	2	16				
DOUBLE FIGURE ASSISTS GAMES										

DOODEL	IOURE P	COLOIL	J UMIII			
Player	19-20	20-21	21-22	22-23	23-24	Career
Ellis	JC	JC	0	1	0	1

DOUBLE-D	OUBLES	5				
Player	19-20	20-21	21-22	22-23	23-24	Career
Battle	0	3	0 *	0	0	3
Brazile	•	•	0	2 *	3	5
Davenport	0	1	3	0	0	4
Davis	-	0	0	2	0	2
Ellis	JC	JC	0	1	0	1
Graham	0	3	1	0	0	4
Harris	RS	0	0	3	0	3
Lawson	1	0	0	0	0	1
Mark	-	0	0 *	0	1	1
Mitchell	0	1	7	2	2	12
TRIPLE-DO	DUBLES					
Player	19-20	20-21	21-22	22-23	23-24	Career

Bench Warmers

- ARKANSAS RANKS 16th IN THE NCAA (3rd in the SEC) IN BENCH SCORING (31.05 ppg)
- That number was bolstered in the Abilene Christian win as Arkansas scored 62 of its 83 points from the bench.
- Coach Muss teams (Nevada and Arkansas) are 107-19 when out-scoring opponents' bench.
- ^ Arkansas in the Muss era is 54-18 when out-scoring opponents' bench ... Five the losses have come this year: Memphis (54-18) • Oklahoma (51-27) • Florida (36-29) • South Carolina (22-17) • Ole Miss (29-15)
- · Arkansas has scored 40-plus points off the bench six times this season.
- 25 by Mark/18 by Battle/11 by Menifield ^ 62 of 83 pts vs ACU ^ 53 of 70 pts vs Oklahoma 13 by Battle/12 by Davenport
- ^ 51 of 97 pts vs Furman 25 by Battle
- ^ 49 of 93 pts vs Alcorn State 21 by Battle
- ^ 46 of 69 pts vs Lipscomb 17 by Mark/12 By Mitchell/11 by Graham
- ^ 40 of 86 pts vs Gardner-Webb 21 by Battle
- Khalif Battle who has been the sixth-man a team-best nine times and led the Hogs in scoring six times averages 11.5 ppg to account for a majority of the Razorbacks' bench points.
- · The 62 points off the bench vs Abilene Christian ties for the most by the Razorbacks in the Musselman era.
- ^ Arkansas also score 62 bench points in a 142-62 win over Mississippi Valley State in the 2020-21 opener.
- In the Musselman era, 5 of the top 6 bench scoring games have come this year.
- ^ The other time was when Arkansas scored 48 bench points in a win over Hofstra in 2020-21.

50% FG

Arkansas has shot at least 50% from the field in 7 times this season.

- · As a comparison, Arkansas only shot at least 50% from the field in
 - ^ 11 of 36 gms in 2022-23
 - ^ 7 of 37 gms in 2021-22
 - ^ 8 of 32 gms in 202-21
 - ^ 4 of 32 gms in 2019-20

Sharing the Ball Equals Success; Except for Loss at Ole Miss

- It seems simple but when Arkansas has good assist totals, the outcome is good.
- ^ However, in the losses at Ole Miss and Kentucky, Arkansas had 13 assists both games on 17 and 20 made baskets.
- In the season opener, Arkansas had 20 assists (on 28 baskets) versus Alcorn State.
- ^ had 17 assists (on 26 baskets) versus Duke.
- ^ had a season-high 21 assists (on 37 baskets) versus Furman.
- ^ had 17 assists (on 30 baskets) versus Lipscomb.
- ^ had 16 assists (on 33 baskets) versus UNCW.

Just a Minute ... or <u>20 ... or 40</u>

- · Arkansas has two of the top 20 players among the SEC in minutes played.
- ^ Tramon Mark 9th - 3121
- · In the double-overtime win over Stanford three Razorbacks played over 40 minutes including all 10 minutes of both overtimes - Trevon Brazile (45:22), Devo Davis (45:14) and Tramon Mark (41:08).
- Versus Texas A&M, Tramon Mark played all 40 minutes while scoring a career-high 35 points and making the game winner.
- GAMES A RAZORBACK PLAYED ALL 20 MINUTES IN A HALF (indicates which half)
- ^ Devo Davis 7 ODU (2) • UNCG (2) • Stanford (2 + all 10 in OT) • Memphis (2) • Furman (2) • ACU (2) • @UGA (2)
- ^ Tramon Mark 6 UNCG (2) • Duke (2) • ACU (2) • @UGA (2) • TXAM (1 AND 2)
- ^ El Ellis 2 UNCG (2) • Duke (2)
- ACU (2) UNCW (2) ^ Kevon Menifield 2
- ^ Trevon Brazile 1 Memphis (2)
- ^ Khalif Battle 1 Kentucky (2)

Mitchell Doubles Up Again; Was +12 Versus Duke

- Makhi Mitchell recorded his 11th career double-double 3rd as a Razorback by getting 15 points and 10 rebounds versus Old Dominion, Versus Kentucky, he had his second double-double of the season with 12 points and 13 rebounds.
 - ^ 15 points vs ODU tied his best point production as a Razorback.
- ^ 12 points and 13 rebounds vs Kentucky were his best in an SEC game as were his four blocked shots.
- ^ Also vs Kentucky, had career highs by going 8-of-10 at the free throw line
- Versus Duke, Mitchell was +12 in just 9:30 played. He scored six points (3-of-3 shooting) and added an assist and a steal. He was the only Razorback to have a +/- in double digits.
- Was 6-of-6 from the field in scoring 12 points with five rebounds in the Lipscomb win.

On the Mark; Has Led Team in Scoring 8x

- Tramon Mark is on the Jerry West Shooting Guard of the Year watch list and is living up to the billing.
 - ^ He has led the team in scoring eight times.
- ^ He leads the team and ranks 5th in the SEC in scoring (17.5 ppg).
- ^ He is shooting 50.7% from the field to rank 6th in the league.
- ^ Ranks 7th in the SEC in free throws attempted (100) and in free throws made (79).

PRIOR TO INJURY VS UNC.....

- ^ Had 21-point effort versus UNC Greensboro despite rolling his ankle early in the game.
- ^ NEXT, missed a then career-high by one point vs Stanford with 25 points, going a career-best 12-of-15 from the line.
- Scored 19 of his 25 vs Stanford after halftime (11 in the second half and nine in the two overtimes)
- ^ THEN, scored a career-high 34 in the loss to North Carolina
- Scored 20 in the first half, making 8-of-8 from the field (2-of-2 3PT).
- ^ Made the five-man All-Tournament Team despite Arkansas going 1-2 at the Battle for Atlantis
- AFTER THE INJURY VS UNC....
- ^ Missed the Duke game THEN Only scored a total of 15 points in the next two (7 vs Furman and 8 vs Oklahoma)
- THEN, OVER HIS LAST NINE
- 18.9 pts (170 tot) 9 in games double-digits 3 20-plus games including career-high 35 vs TXAM
- 5.2 rebs (47 tot) including his 1st career double-double with 11 vs ACU
- 40.7 3PT% (11-of-27) 84.5 FT% (49-of-58)
- 17 assists 11 blocked shots 9 steals

Tramon Turning It Up Non-Con vs SEC (team leader in bold)

	G	MIN	PPG	RPG	FG	321	F1	A221	10	BLK	SIL	
 Non-Con 	12	29.7	17.0	3.3	72-130 (55.4%)	16-37 (43.2%)	44-58 (75.9%)	18	16	5	9	
• SEC	6	34.0	18.3	5.2	35-81 (43.2%)	5-19 (26.3%)	35-42 (83.3%)	11	11	7	8	

When 35 Was Greater Than 41

- · In Arkansas' win over Texas A&M, two players from opposing team combined for 76 of the 155 points scored as Texas A&M's Wade Taylor IV had a career-high 41 points and Arkansas' Tramon Mark scored a career-high 35.
- ^ It was the most combined points by opposing players in Bud Walton Arena history. (Record for any Arkansas game was 78 with Martin Terry's 47 points vs SMU's Sammy Hervery's 31 in 1983. Previous Bud Walton record for combined points was 66 with Rotnei Clarke's 51 and Alcorn's Tony Eackles with 15.)
- Taylor did score 41, but he did so on 32 shot attempts (making 12 including 5 3's). He added six rebounds.
- · Mark's overall performance was slightly better than Wade's and ... after all ... Mark did make score Arkansas' final 9 points including the game winner with 1.1 seconds left. His 35 points came on just 15 shot attempts while adding five rebonds and three blocked shots. Mark did most of his damage at the free throw line, going 17-of-22.
- ^ 17 FT made ties for 5th all-time and ties for 2nd in SEC game
- ^ 22 FTA ties for 3rd all-time and ties the record for SEC game.
- It was Mark's second 30-point game this season, getting 34 in the loss to North Carolina in the Battle 4 Atlantis.

Mark Had Best Overall Game as a Razorback in Loss at UGA

- Tramon Mark is coming off his best overall game as a Razorback.
- At Georgia, Mark led the team in scoring (24 points), rebounds (7) and steals (3) while tying for the team lead in assists (3) and blocked shots (3) ... His 3 blocked shots are a career high and while both his 3 assists and 3 steals tied season highs
- He was 10-of-10 at the free throw line and is 1-of-5 Razorbacks to go at least 10-of-10 at the free throw line in an SEC game.
- He scored 18 of his points in the second half (going 8-of-8 at the line).

Brazile Had 3 Double-Doubles in 4-Game Span (Stanford, Memphis and Duke)

- Trevon Brazile has posted five career double-doubles ... three in a four-game span this year (Stanford, Memphis and Duke).
- He ranks 6th in the SEC in double-doubles with three.
- ^ Had 14 points and 17 rebounds in the double-overtime win over Stanford.
- ^ Added 13 points and 10 rebounds versus Memphis.
- ^ Tallied 19 points and 11 rebound in the win over Duke.
- The 17 boards vs Stanford are a career high and were the most by an SEC player this season (now 3rd most).
- Brazile did a lot of his rebounding on the offensive end in the double-doubles.
- ^ Had 8 offensive boards in the Stanford win
- ^ Had 7 offensive boards in the Memphis loss

Brazile Leads Team in Rebounds

- Trevon Brazile leads the team with 6.5 rebounds per game.
- ^ He has led the team in rebounding in 10 of 19 games.

Brazile Named SEC Player of the Week; Then Gets Injured That Day & Was Limited vs Oklahoma

- Monday Dec. 4, was an eventful day for redshirt sophomore Trevon Brazile.
- · First, Brazile was named SEC Player of the Week for his impressive performance in the Duke win.
- ^ Recorded a double-double with 19 points and 11 rebounds.
- ^ Made a career-high four 3-pointers and all 11 rebounds were on the defensive end to set a career high.
- ^ It was his third double-double in a four-game span (fifth of his career).
- ^ His final 3-pointer made was a basket with 2:16 left to put the Hogs up 12.
- ^ Was 4-of-5 from the field (2-of-3 from 3PT) with 11 points and six rebounds in the first half. In the second half, he was 2-of-4 (2-of-4 from 3PT) with five rebounds, eight points and both of his blocked shots.
- Later Monday, versus Furman, Brazile scored 13 points, making 2-of-3 from 3PT, before exiting the game with 2:41 left with a sprained ankle.
- ^ He did start the Oklahoma game and played 15:21. However, he only played 4:13 in the second half.
- ^ Finished with 0 points and just 1 rebound ... but he did have an assist and two steals.

Battle Has Led the Team in Scoring a 7x ... 6 off the Bench

- Khalif Battle:
- ^ Has come off the bench first a team-best nine times and Arkansas is 6-3 in those games but got his first start at Ole Miss.
- ^ Has led the Razorhacks in scoring seven times and Arkansas is 4-3 in those games (including Duke)

THE FIRST FOUR TIMES:	THE FIFTH TIME (vs Furman):	THE SIXTH TIME (vs Oklahoma)
^ Scored 21 points each time	^ Scored 25 points	^ Scored 13 points
^ Made five FG each time	^ Made seven FGs	^ Made two FGs
^ Made three 3-pointers each time	^ Made four 3-pointers	^ Made one 3-pointer
^ Made eight FT each time	^ Made seven FT	^ Made eight FT

- His seventh time to lead the team was in a loss at Ole Miss when he scored 11 points (2-of-9 FG, 6-of-7 FT) with two assists.
- He didn't lead the team in scoring vs Kentucky finishing with 11 and leading scorer had 12 but....
- ^ He had five rebounds his most in SEC action and had nine in his last two SEC games
- ^ He played a season-high 34:22 and, for the first time this season, played all 20 minutes of a half (the 2nd half)

Bank on Battle for Free Throws

- Khalif Battle has played a key role in Arkansas ranking among the NCAA leaders in both free throw attempts and makes.
- He has made at least eight free throws in a game five times and had double-digit attempts three times.
- ^ Battle has made 83 free throws to rank 6th in the SEC.
- ^ Battle has gone to the line 101 times to rank 5th in the SEC.
- Battle ranks 11th in the SEC in FT% at 82.2%.
- Last season, Battle shot 89.9% from the line to rank 10th in the NCAA ... He is an 84.0% from the free throw line for his career.

TEAM MISCELLANEOUS STATS

RECORD BREAKDOWN		
At Bud Walton Arena	2023-24: 7-4	Muss Era: 67-13
On The Road	2023-24: 0-3	Muss Era: 16-27
Neutral Site	2023-24: 2-3	Muss Era: 21-12
White "Razorbacks" Uni	2023-24: 2-0	Muss Era: 21-1 *
White '94 "Razorbacks" Uni	2023-24: 3-1	Muss Era: 26-8!
White "Hog" Uni	2023-24: 2-1	Muss Era: 18-5
White "Arkansas" Uni	2023-24: 2-0	Muss Era: 10-1
White "Hog A" Uni	2023-24: 0-1	Muss Era: 3-2
White "Slobbering Hog" Uni	2023-24: 1-1	Muss Era: 1-2
Pink "Arkansas" Uni	2023-24: 0-0	Muss Era: 1-0
Cardinal "Arkansas" Uni	2023-24: 0-1	Muss Era: 10-16
Cardinal "Razorbacks" Uni	2023-24: 0-2	Muss Era: 2-5
Cardinal Camo "Arkansas" Uni	2023-24: 0-0	Muss Era: 4-0 ^^
Cardinal "Hog" Uni	2023-24: 0-1	Muss Era: 5-4 +
Cardinal "Arkansas Razorbacks" Uni	2023-24: 0-0	Muss Era: 1-1
Cardinal "Slobbering Hog" Uni	2023-24: 0-1	Muss Era: 1-2
Cardinal '94 "Razorbacks" Uni	2023-24: 0-1	Muss Era: 1-3 ~
Anthracite Uni	2023-24: 0-0	Muss Era: 1-2
* L at Vandy '23 • ! L at		
A h W F C OI - I	1: 122 22	- III T 122

^ home W vs Fordham & Ole Miss '22-23 • + home W vs Tenn '22

GENERAL

When ARK controls tip	2023-24: 8-6	Muss Era: 70-25
When OPP controls tip	2023-24: 2-4	Muss Era: 35-27
When ARK scores first	2023-24: 7-3	Muss Era: 62-19
When OPP scores first	2023-24: 3-7	Muss Era: 43-33

LEADS AND DEFICITS

2023-24: 9-2 Muss Era: 82-11 Leading at the half • 2023-24: home: 7-1 | road: 0-0 | neutral 2-1 Trailing at the half 2023-24: 1-8 Muss Era: 21-40 • 2023-24: home: 1-1 | road: 0-3 | neutral 0-2

Tied at the half 2023-24: 0-0 Muss Era: 2-1 • 2023-24: home: 0-0 | road: 0-0 | neutral 0-0

'23-24 W/ 5:00 left Leading: 9-0 | Trailing: 1-10 | Tied: 0-0 Leading: 93-6 | Trailing: 10-44 | Tied: 2-2 Muss Era 23-24 W/ 2:00 left Leading: 9-0 | Trailing: 0-10 | Tied: 1-0 Muss Era Leading: 95-5 | Trailing: 8-43 | Tied: 2-4

GMS decided by 1-to-5 pts 2023-24: 4-1 Muss Era: 23-17 GMS decided by 6-to-10 pts 2023-24: 2-4 Muss Era: 25-17 GMS decided by 11 + pts 2023-24: 4-5 Muss Era: 57-15 2023-24: 0-0 Overtime games Muss Era: 5-3

Muss Era: 20-26

OFFENSE Scoring less than 70 points 2023-24: 1-6

Scoring 70-79 points	2023-24: 2-4	Muss Era: 38-20
Scoring 80-89 points	2023-24: 4-0	Muss Era: 29-6
Scoring 90-99 points	2023-24: 2-0	Muss Era: 14-0
Scoring 100+ points	2023-24: 1-0	Muss Era: 4-0
1-2 Hogs in Double Figures	2023-24: 2-5	Muss Era: 6-17
3 Hogs in Double Figures	2023-24: 5-2	Muss Era: 43-22
4 Hogs in Double Figures	2023-24: 1-3	Muss Era: 39-11
5-7 Hogs in Double Figures	2023-24: 2-0	Muss Era: 25-2
8+ Hogs in Double Figures	2023-24: 0-0	Muss Era: 1-0
At least 1 Hog Scores 20+	2023-24: 7-4	Muss Era: 52-24
2+ Hoas Score 20+	2023-24: 0-0	Muss Era: 19-9

SHOOTING PERCENTAGE **FG PCT 3FG PCT** 50% or Better (35-2)(Muss Era) 7-0 0-0 (7-1)49 9% - 40% (Muss Era) 1-5 (55-31)5-0 (19-5)39.9% - 30% (35-18)(Muss Era) 2-5 (15-18)29.9% or Worse (Muss Era) 0-0 (0-1)1-8 (44-28)

REBOUNDING/TURNOVERS

Out-rebounding opponent	2023-24: 8-2	Muss Era: 65-11
Out-rebounded by opp.	2023-24: 2-8	Muss Era: 36-38
Rebounds are even	2023-24: 0-0	Muss Era: 4-3
Grabbing 10+ off reb	2023-24: 3-3	Muss Era: 53-27
Forcing 15+ turnovers	2023-24: 1-2	Muss Era: 52-22
Committing less than 15 TO	2023-24: 8-8	Muss Era: 78-29

BY MONTH

In November	2023-24: 5-3	Muss Era: 26-4
In December	2023-24: 4-1	Muss Era: 24-6
In January	2023-24: 1-5	Muss Era: 19-2
In February	2023-24: 0-0	Muss Era: 20-1
In March	2023-24: 0-0	Muss Era: 16-9
In April	2023-24: 0-0	Muss Era: 0-0

PLAYER MISCELLANEOUS STATS 20+ POINT SCORING GAMES Career 26 <u>Player</u> Battle 19-20 20-21 21-22 5 * Brazile 0 0 3 Davenport 0 2 0 6 0 Davis FIlis J.C. JC 13 15 Graham 0 0 0 0 Mark 3 11 5 Menifield ORI 30+/40+ POINT GA 19-20 0/0 21-22 22-23 0/0 2/0 23-24 0/0 Career 1/0 2/0 Player Battle 20-21 1/0 0/0 Ellis JC JC 0/0 0/0 2/0 1/0 Mark Menifield 0/0 1+/3+ THREE-POIN 21-22 6/5 * 10/0 23-24 14/6 12/1 Career 63/33 27/4 19-20 20-21 9/5 22-23 25/17 Player Battle 9/0 Brazile 2/0 19/10 26/18 30/12 12/0 89/40 Davenport 2/0 JC 22/6 26/10 7/2 8/0 42/9 55/16 Davis 11/1 JC 21/6 Ellis Graham 0/0 0/0 1/0 0/0 0/0 1/0 Lawson Mark 4/0 13/0 6/0 24/1 5/0 10/3 16/0 50/4 1/0 0/0 3/0 0 Mitchell 0 7/0 1/0 0/0 8/0 25/20 10/2 21/18 7/2 4/2 3/0 Menifield Pinion 5+ REBOUNDS IN Player 19-20 20-21 22-23 10 23-24 3 Career 23 Battle Blocker 1 34 Brazile 16 50 Davenport 19 0 14 53 16 Davis 15 Ellis JC 6 38 11 Graham Harris RS 14 26 40 3 Lawson 10 16 22 Mark 36 Menifield 8 19 Mitchell 3 4 20 6 52 Pinion 1 1 3+/5+ ASS STS A GI 20-21 5/2 21-22 0/0 * 22-23 6/1 23-24 2/1 Player Battle Career 19-20 14/1 3/1 16/6 1/0 Blocker 3/1 3/0 Davenport 0/0 4/3 2/0 8/3 9/4 JC 18/4 25/15 6/3 5/2 51/17 37/18 18/6 7/1 JC Ellis Graham 2/0 0/0 8/2 1/0 0/0 11/2 Harris 0/0 1/0 0/0 0/0 1/0 1/0 10/3 6/2 1/1 2/0 Lawson Mark 10/4 4/0 9/2 4/0 27/6 Menifield 18/9 4/0 2/1 1/0 20/10 10/2 0 5/2 0 Mitchell 1/0 0/0 1/0 Pinion 3+ BLOCKS IN A G M = Player 19-20 20-21 22-23 Career Brazile Blocker Graham 2 0 9 Lawson 0 0 3 3 7 Mark 12 0 Mitchell 0 0 6 16 Pinion 0 1 3+ STEALS IN A 21-22 0 * 22-23 2 23-24 Career 2 2 <u>Player</u> Battle 19-20 20-21 0 0 Blocker Davenport 0 0 0 5 3 12 Davis JC. FIlis J.C. 0 0 3 0 Graham 0 0 2 Harris Ō Lawson 0 0 0 0 Mark Menifield 1 * 10 2 3 3 2 0 0 0 Mitchell 6 DUNKS 19-20 20-21 N A 22-23 N A 21-22 N A * 23-24 Career Player Battle NΑ Blocker Brazile NΑ 12 22 34 Davenport NA NA 0 0 Davis 6 16 Ellis JC JC NΑ NA Graham RS NA 0 Harris NA NA 0 Lawson NA NΑ NΑ Mark NA 25 2 28 Mitchell NΑ NA NA Pinion



SEC PLAYERS OF THE WEEK

Trevon Brazile Dec. 4, 2023 vs Duke

Double-Double (19 pts - 11 rebs) • Career-high 4 3-pointers

Keyon Menifield Jr. Jan. 1, 2024 vs UNCW

Career-high 32 points • 13-of-17 FT • 5 Assists • 4 Rebounds

Long Arms of the Law

- Chandler Lawson, who has a 7-7 wingspan, has 24 blocked shots this season.
- ^ Had a then career-high five blocked shots versus Stanford.
 - the 5 blocked shots ties for 4th-most by an SEC player this season.
- ^ Tallied a career-high six blocked shots versus Duke All-American Kyle Filipowski.
 - THE 6 BLOCKED SHOTS TIES FOR 2ND-MOST MOST BY AN SEC PLAYER THIS SEASON.
- ^ Had three blocked shots in the win over Furman.
- ^ BTW, in the charity exhibition vs Purdue, he had three blocked shots and three steals guarding reigning Player of the Year Zach Edev.
- Lawson has 24 blocked shots in 20 games this season, bettering any of his previous years' totals.
- ^ FR at Oregon (14) SO at Oregon (12) JR at Memphis (9) SR at Memphis (19) GradSR at Arkansas (24)

Graham Finding Groove

- · Jalen Graham did not travel to the Bahamas due to back spasms ... Since then ... THE LAST 11 GAMES, Graham:
- ^ Leads the team with 16 offensive rebounds
- ^ 2nd on the team in blocked shots with 14
- Has at least one blocked shot in 10 of his last 11 games
- ^ Scored 82 of his 98 points for the season

Blocker and Pinion Play Well in Losses

- Coach Musselman praised the efforts of Layden Blocker and Joseph Pinion in the loss at Florida and the two also had bright moments at Ole Miss.
- BLOCKER led the team with a career-high 14 points at Florida and led the team with three assists at Ole Miss.
- ^ He was a career-best 6-of-10 at the free throw line at Florida and added four rebounds and two steals.
- DID YOU KNOW ... Blocker is second on the team lead with 15 steals and has led the team in steals a team-best six times.
- ^ He was a team-best +7 in 5:27 played versus Kentucky..
- PINION scored a season-high 12 points at Florida and added 10 at 0le Miss.
- ^ In fact, he had only scored 16 total points in the first 16 games combined.
- ^ He tied a career-high by going 4-of-4 at the free throw line at Florida with his first assist of the year.
- ^ At Ole Miss, Pinion blocked a career-high three shots and had an SEC-best two assists.
- ^ Pinion likes facing Ole Miss. He scored a career-high 13 points vs the Rebels last season to add to his 10 this season.
 ^ IN SEC PLAY, Pinion 4-of-10 from 3-point range and 6-of-6 at the line.

Menifield Makes Debut versus Lipscomb; Was +38 in First Two Games; Leading Scorer 2x

- Arkansas sophomore guard Keyon Menifield Jr., was been granted a waiver by the NCAA (Dec. 15) and became immediately
 eligible allowing him to make his Razorback debut against Lipscomb at Simmons Bank Arena in North Little Rock. His eligibility
 was restored following the end of the Fall academic semester.
- Menifield came to Arkansas after being on the PAC-12 All-Freshman Team last season at the University of Washington. He has been with the Razorback program since the summer.
- Versus Lipscomb, Menifield played 18:52, had three rebounds and two assists.
- Versus Abilene Christian, Menifield played 28:19 including all 20 minutes of the second half and was a team-best +21
 as Arkansas erased a seven-point halftime deficit to win by 10. He scored all 11 of his points in the second half.
- Versus UNCW, Menifield was named SEC PLAYER OF THE WEEK after scoring a career-high 32 points ... Played 35:05 including all 20 minutes of the second half and was 1 of 2 Hogs in double-digits for plus/minus at +17 in the 16-point win.
- **Versus Auburn:** Led the team in scoring with 14 thanks to tynig a career-high with 4 3-pointers made. He also led the team with four assists (team had eight total).

Menifield Named SEC Player of the Week

- Arkansas sophomore guard Keyon Menifield Jr., was named the SEC Player of the Week after scoring a career-high 32 points in the win over UNC Wilmington last Saturday.
- Menifield was 8-of-14 from the field (including 3-of-7 from 3-point range) while connecting on 13-of-17 from the free throw line.
 In fact, he drew nine fouls while committing zero. He added five assists and four rebounds.
- Also, in a 16-point win, Menifield was one of just two Razorbacks with a plus/minus in double digits at +17.
- Menifield scored 17 of his 32 in the first half as Arkansas took a seven-point lead at the break, going 5-of-7 from the field (2-of-3 from deep) and making 5-of-8 from the line. He was the only Razorback to play all 20 minutes of the second half where he scored 15 points thank to making 8-of-9 at the line.
- Got his first start (in his third game) as a Razorback. It was his sixth career game with at least 20 points, five coming last season at Washington.
- This was the 18th time a Razorback has scored at least 30 points in a game (and the second time this season). Overall, it is the 139th time a Razorback has scored at least 30 points and Menifield is the 53rd Razorback to accomplish the feat.
- By scoring 30-plus points in just his third game as a Razorback, Menifield ties Ted Thompson for the quickest to 30 points in a Razorback uniform. Thompson scored 33 points in his third game (vs. Western Kentucky 12/3/1973).

RAZORBACK CLASS OF 2024



ISAIAH ELOHIM

6-6. 210. G Kingston, N.Y. Sierra Canyon HS (Calif.) X @ElohimIsaiah



Instagram @isaiah_elohim

Rivals	4 star	34 national	10 SG	
On3 Composite	4 star	41 national	10 SG	5 Calif.
247 Composite	4 star	41 national	10 SF	5 Calif.
247	4 star	42 national	10 SF	5 Calif.
0n3	4 star	45 national	10 SG	7 Calif.
ESPN	4 star	53 national	18 SF	4 Calif.

- •1 of 50 on the 2023-24 Jersey Mike's Naismith Trophy Boy's High School Player of the Year Preseason 50 watch list.
- · For the 2025 NBA Draft, NBADraftRoom.com has him #11 among the shooting guards and the #49 pick in the Draft.
- · Ranked the 34th-best prospect in the country by Rivals and is the 12th-highest-rated Razorback recruit by 247Composite at #41 (sixth-highest in the Musselman era).
- · Participated in the 2021, '22 and '23 Pangos All-American Camps.
- · Participated in the 2022 and 2023 NBPA Top 100 camps and the 2023 Damian Lillard Formula Zero Elite Camp.
- · As a junior, he missed some time due to injury but averaged 16 points, 5 rebounds, and 3 assists per game for Sierra Canyon ... Member of the 17U Paul George Elite on the Nike EYBL circuit.
- · Was the Los Angeles Daily News 2021 Freshman of the Year ... Averaged 19.3 points (on 56.0% field goal shooting), 5.3 rebounds and 2.5 assists at Northridge (Calif.) Heritage Christian ... Led the Warriors to a 20-8 record and led the team in scoring ... Invited to the USA Men's U16 National Team minicamp this spring.



JALEN SHELLEY

F || 6-9 || 185 Frisco, Texas Link Academy (Mo.) X @JalenShelley

Instagram @jalenshelley10

4 star 43 national 14 SF 4 star 46 national 14 SF e 4 star 53 national 13 SF te 4 star 55 national 17 SF 4 star 65 national 22 SF 4 star 65 national 18 SF	3 Texas
4 star 46 national 14 SF	
e 4 star 53 national 13 SF	3 Mo.
te 4 star 55 national 17 SF	3 Mo.
4 star 63 national 22 SF	3 Mo.
4 star 65 national 18 SF	3 Mo.

- #43 on the 2024 Naismith Basketball Hall of Fame HoopHall Classic Elite Players list
- The ninth-highest-rated Razorback recruit by ESPN.com at #43 (sixth-highest in the Mussel man era).
- In 2023, played in 21 games for Houston Hoops and Pro Skills on the Nike EYBL circuit ... Averaged 12.4 points, 5.5 rebounds and 2.0 assists . At the Nike Peach Jam, averaged 10.2 points, 6.4 rebounds and 1.4 assists in five games.
- Attended Plano Prestonwood Christian HS as a junior and he helped lead them to a 26-6 record and win the TAPPS 6A state basketball championship Named first team 6A TAPPS All-State and second team All-Area by Dallas Morning News ... Averaged 18.3 points, 6.2 rebounds and 3.5 assists per game.
- As a sophomore and freshman, attended Frisco Lone Star HS ... Averaged 12.0 points and 4.6 rebounds as a sophomore.

Also played wide receiver in football at Prestonwood and Frisco Lone Star.

ERIC



ERIC MUSSELMAN LIVE RADIO SHOW

Once again, there will be 12 Arkansas basketball radio shows, all starting at 7 pm, at Sassy's Red House (Shows 1-2) Sassy's BBQ and Grille (Shows 3-12).

Monday, Oct. 30
Tuesday, Nov. 7
Tuesday, Nov. 14
Monday, Nov. 27
Monday, Dec. 11
Monday, Dec. 18

Monday, Jan. 8 Monday, Jan. 22 Monday, Jan. 29 Monday, Feb. 5 Monday, Feb. 12 Monday, Mar. 4

COURTSIDE WITH ERIC MUSSELMAN

There will be 10, 30-minute TV shows featuring head coach Eric Musselman and Chuck Barrett, Each show will air on Sunday as well as on HOGS+ Please check local listings for times and channels in your area.

Sunday, Jan. 7 Sunday, Jan. 14 Sunday, Jan. 21 Sunday, Jan. 28 Sunday, Feb. 4

Sunday, Feb. 11 Sunday, Feb. 18 Sunday, Feb 25 Sunday, Mar. 3 Sunday, Mar 10

Steals Per Game (340 ranked) Three Point Attempts (340 ranked)

Total 3-point FGM (331 ranked) Triple Doubles (4 ranked)

Three Point Percentage (107 ranked)

Three Pointers Per Game (342 ranked)

ARKANSAS IN 2023-24 RANKINGS THRU GAMES OF - JAN 27



TEAM IN THE NCAA/SEC	NCAA	SEC	NO.
Assist/Turnover Ratio (351 ranked)	270	12	0.96
Assists Per Game (351 ranked)	309	12	11.4
Bench Points per game (351 ranked)	16	3	31.05
Blocks Per Game (351 ranked)	2	1	6.7
Effective FG pct (351 ranked)	270	12	0.492
Fastbreak Points (351 ranked)	121	7	11.25
Field Goal Percentage (351 ranked)	227	11	43.8
Field Goal Percentage Defense (351 ranked)	114	10	42.4
Fouls Per Game (351 ranked)	312	14	19.3
Free Throw Attempts Per Game (351 ranked)	5	1	25.9
Free Throw Percentage (351 ranked)	170	9	71.8
Free Throws Made Per Game (351 ranked)	8	1	18.6
Rebound Margin (351 ranked)	261	10	-1.4
Rebounds (Defensive) Per Game (351 ranked)	61	5	27.35
Rebounds (Offensive) Per Game (351 ranked)	284	14	8.95
Rebounds Per Game (351 ranked)	157	11	36.3
Scoring Defense (351 ranked)	296	13	76.8
Scoring Margin (351 ranked)	264	13	-1.6
Scoring Offense (351 ranked)	160	9	75.3
Steals Per Game (351 ranked)	319	13	5.2
Three Point Attempts Per Game (351 ranked)	278	14	19.6
Three Point Percentage (351 ranked)	270	11	31.7
Three Point Percentage Defense (351 ranked)	242	13	34.2
Three Pointers Per Game (351 ranked)	299	14	6.2
Turnover Margin (351 ranked)	283	13	-1.4
Turnovers Forced Per Game (351 ranked)	312	14	10.45
Turnovers Per Game (351 ranked)	155	10	11.9
Winning Percentage (350 ranked)	204	12	50

RAZORBACKS IN THE NCAA/SEC	PLAYER	NCAA	SEC	NO.
Assist/Turnover Ratio (350 ranked)				
Assists (336 ranked)				
Assists Per Game (343 ranked)				
Blocks (331 ranked)	Makhi Mitchell	139	7	26
	Trevon Brazile	164	9	24
	Chandler Lawson	164	9	24
Blocks Per Game (344 ranked)	Makhi Mitchell	138	7	1.3
	Trevon Brazile	148	9	1.26
	Chandler Lawson	174	11	1.2
	Jalen Graham	298	14	0.94
Double Doubles (432 ranked)	Trevon Brazile	183	7	3
,	Makhi Mitchell	280	13	2
	Tramon Mark	432	19	1
Field Goal Attempts (342 ranked)				
Field Goal Percentage (348 ranked)	Tramon Mark	111	6	50.7
Field Goals (345 ranked)	Tramon Mark	238	9	107
Free Throw Attempts (341 ranked)	Khalif Battle	132	5	101
	Tramon Mark	137	7	100
Free Throw Percentage (349 ranked)	Khalif Battle	169	11	82.2
- '	Tramon Mark	247	18	79
Free Throws (346 ranked)	Khalif Battle	99	6	83
	Tramon Mark	118	7	79
Minutes Per Game (350 ranked)				
Points (348 ranked)	Tramon Mark	195	8	314
Points Per Game (349 ranked)	Tramon Mark	107	5	17.4
Rebounds (350 ranked)	Trevon Brazile	303	14	124
Rebounds (Defensive) Per Game (349 ranked)	Trevon Brazile	222	8	4.79
Rebounds (Offensive) Per Game (347 ranked)				
Rebounds Per Game (349 ranked)	Trevon Brazile	248	14	6.5
Steals (339 ranked)				



2022-23 SEC STANDINGS

Thru Jan. 27

	SEC	PCT.	HOME	AWAY	OVERALL	PCT.	HOME	ROAD	NEUTRAL	STRK
Alabama	6-1	.857	4-0	2-1	14-6	.700	10-1	2-2	2-3	W2
Tennessee	5-1	.833	3-0	2-1	15-4	.790	11-0	2-2	2-2	W4
Auburn	5-2	.714	3-0	2-2	16-4	.800	10-0	2-3	4-1	L2
Kentucky	5-2	.714	3-0	2-2	15-4	.790	10-1	3-2	2-1	W1
South Carolina	5-2	.714	3-1	2-1	17-3	.850	11-1	3-2	3-0	W3
Florida	4-3	.571	3-1	1-2	14-6	.700	9-1	1-3	4-2	W3
Georgia	4-3	.571	2-1	2-2	14-6	.700	11-1	3-2	0-3	L1
Ole Miss	4-3	.571	3-0	1-3	17-3	.850	12-0	3-3	2-0	W2
LSU	3-4	.429	2-1	1-3	11-9	.550	8-3	1-4	2-2	L2
Mississippi State	3-4	.429	3-1	0-3	14-6	.700	8-2	0-4	6-0	W1
Texas A&M	3-4	.429	2-2	1-2	12-8	.600	7-3	3-3	2-2	L1
Arkansas	1-6	.143	1-3	0-3	10-10	.500	8-4	0-3	2-3	L3
Missouri	0-7	.000	0-3	0-4	8-12	.400	6-5	2-5	0-2	L7
Vanderbilt	0-6	.000	0-3	0-3	5-14	.263	5-7	0-4	0-3	L6

	AP (Jan. 2	29)	
1	UConn (48)	18-2	1559
2	Purdue (14)	19-2	1517
3	NORTH CAROLINA	17-3	1441
4	Houston (1)	18-2	1396
5	TENNESSEE	15-4	1328
6	Wisconsin	16-4	1135
7	DUKE	15-4	1066
8	Kansas	16-4	1051
9	Marquette	15-5	1025
10		15-4	1018
11	Arizona	15-5	915
12	Iowa State	16-4	869
13	Creighton	16-5	741
14	Illinois	15-5	717
15	Texas Tech	16-3	713
	AUBURN	16-4	631
17		18-2	596
18	Baylor	14-5	404
19	New Mexico	18-3	387
20	Florida Atlantic	17-4	321
21	Dayton	16-3	294
22	BYU	15-5	283
	OKLAHOMA	15-5	247
	ALABAMA	14-6	240
25	TCU	15-5	215

RECEIVING VOTES: SOUTH CAROLINA 108, San Diego St. 95, MEMPHIS 48, Northwestern 32, OLE MISS 30, Texas 10, Colorado St. 10, Saint Mary's 9, Indiana St 5, Boise St. 5, Richmond 4, Gonzaga 4, Virginia 3, McNeese St. 2, Appalachian St 1.

SEC SCHEDU	LE	
TUESDAY, JANUARY 30	TV	СТ
South Carolina at Tennessee	SEC	5:30 pm
Mississippi St. at Ole Miss	SEC	7:30 pm
WEDNESDAY, JANUARY 31	TV	СТ
Alabama at Georgia	SEC	5:30 pm
Florida at Kentucky	ESPN	7:00 pm
Arkansas at Missouri	SEC	7:30 pm
Vanderbilt at Auburn	ESPN2	8:00 pm
SATURDAY, FEBRUARY 3	TV	СТ
Arkansas at LSU	ESPN/2	11:00 am
South Carolina at Georgia	SEC	Noon
Missouri at Vanderbilt	SEC	2:30 pm
Florida at Texas A&M	ESPN2	3:00 pm
Auburn at Ole Miss	SEC	5:00 pm
Tennessee at Kentucky	ESPN	7:30 pm
Mississippi St. at Alabama	SEC	7:30 pm
TUESDAY, FEBRUARY 6	TV	СТ
Ole Miss at South Carolina	SEC	5:30 pm
Kentucky at Vanderbilt	SEC	7:30 pm
WEDNESDAY, FEBRUARY 7	TV	СТ
Alabama at Auburn	ESPN2	6:00 pm
LSU at Tennessee	SEC	6:00 pm
Texas A&M at Missouri	ESPN2	8:00 pm
Georgia at Mississippi St.	SEC	8:00 pm

	COACHES (Ja	n. 29)	
1	UConn (23)	18-2	766
2	Purdue (8)	19-2	746
3	NORTH CAROLINA	17-3	710
4	Houston	18-2	680
5	TENNESSEE	15-4	658
6	Wisconsin	16-4	593
7	DUKE	15-4	512
8	KENTUCKY	15-4	510
9	Kansas	16-4	503
10	Marquette	15-5	454
11	Iowa State	16-4	408
12	Arizona	15-5	405
13	Creighton	16-5	367
14	Illinois	15-5	359
15	Texas Tech	16-3	340
16	AUBURN	16-4	331
17	Utah State	18-2	258
18	. /	14-5	188
19	Dayton	16-3	166
20	New Mexico	18-3	162
21	BYU	15-5	159
	ALABAMA	14-6	147
23		17-4	122
24		15-5	106
25	TCU	15-5	99

RECEIVING VOTES: San Diego State 67; OLE MISS 57; SOUTH CAROLINA 10846; Gonzaga 38; **MEMPHIS 26**; Northwestern 23; Colorado State 14; Indiana State 13; Texas 11; Grand Canyon 9; Saint Mary's 5; Virginia 4; McNeese State 4; App State 4; Seton Hall 2; Cornell 2; Princeton 1;

HOGS RANKING BY WEEK

WEEK	AP	COACH	NET
Preseason	14	14	No Poll
Nov. 13	14	14	No Poll
Nov. 20	20	RV (#26)	No Poll
Nov. 27	RV (#35)	RV (#43)	No Pol
Dec. 4	RV (#36)		117
Dec. 11			103
Dec. 18			101
Dec. 25			96
<u>Jan. 1</u>			89
Jan. 8			105
Jan. 15			113
Jan. 22			118
Jan. 29			130
Feb. 5			
Feb. 12			
Feb. 19			
Feb. 26			
Mar 4			
Mar 11			
Apr. 8	No Poll		

					ARKANSAS IN THE POLL	S				
	- 4				Poll unless " * " indicating <u>only ranked</u> in					
	Overall 1	H	<u>A</u>	N	Last Meeting	Last Win				
As #1 As #2	16-4 38-4	8-0 17-1	6-2 7-0	2-2 14-3	W, 97-79 vs #14 Georgetown @MEM (11/27/94)	Same				
AS #2	29-5	13-0	10-5	6-0	W, 76-72 vs #2 Duke @NCAA (4/4/94) W, 97-79 vs Tennessee (1/7/95)	Same Same				
As #4	13-2	8-0	3-2	2-0	W, 94-71 at Missouri (12/3/94)	Same				
As #5	13-8	1-1	2-4	10-3	L (OT), 95-93 vs #3 Kentucky @SEC (3/12/95)	69-58 vs #20 Alabama @SEC (3/11/95)				
As #6	18-3	6-0	5-0	7-3	L, 89-78 vs #1 UCLA @NCAA (4/3/95)	75-68 vs #4 N. Carolina @NCAA (4/1/95				
As #7	18-1	4-0	7-0	7-1	W, 68-66 vs Auburn (3/4/95)	Same				
As #8	9-10	6-1	1-5	2-4	L, 78-71 vs LSU @SEC (3/13/21)	70-64 vs Missouri @SEC (3/12/21)				
As #9	27-7	7-1	6-2	15-4	L, 60-57 at LSU (12/28/22)	88-78 vs Oklahoma (12/10/22) @ Tulsa				
As #10 As #11	20-4 22-6	11-1 12-2	2-1 6-4	7-2 4-0	W, 85-51 vs UNC Asheville (12/21/22) W, 99-58 vs San Jose St (12/03/22)	Same Same				
As #12		11-0	8-5	2-4	L, 88-66 vs Oklahoma (12/11/21)	86-66 vs Charlotte (12/8/21)				
As #13		12-1	3-5	3-0	L, 72-59 at #22 Auburn (1/7/23)	74-68 vs #20 Missouri (1/4/23)				
As #14		16-1	8-2	8-3	L, 78-72 vs UNCG (11/17*23)	86-77 vs Old Dominion (11/13/23)				
As #15	16-6	4-2	9-2	3-2	L, 97-84 at Vanderbilt (1/14/23)	90-68 vs Tennessee State (11/17/00)				
As #16	17-5	12-0	3-4	2-1	W, 93-80 vs UNI (11/17/21)	Same				
As #17		5-0		***8-7	W, 69-78 vs #9 Duke @NCAA (3/26/22)	74-68 vs #1 Gonzaga @NCAA (3/24/22)				
As #18 As #19		*10-4 8-2	8-4 3-3	2-1 5-2	W, 75-73 vs #6 Kentucky (2/26/22)	Same 67-45 vs Wofford (11/0/07)				
AS #19 As #20		**11-0		***13-6	L, 96-82 vs Ole Miss (1/17/15) L, 87-72 vs #14 N. Carolina @Atlantis (11/24/23)	67-45 vs Wofford (11/9/07) 77-74 20T vs Stanford (11/22/23)				
As #21	6-4	3-0	0-1	3-3	L, 87-78 vs #15 N. Carolina @NCAA (3/21/15)					
As #22		4-1	2-3	2-1	L, 78-77 at Auburn (1/6/18)	84-79 (OT) vs Miss State @SEC (3/6/99)				
As #23		5-0	2-1	0-0	W, 58-48 vs #16 Tennessee (2/19/22)	Same				
As #24		4-0	3-0	0-1	L, 89-81 vs Hofstra @ NLR (12/18/21)	Same				
As #25		6-0	0-3	0-1	W, 69-57 vs Ole Miss (01/21/23)	Same				
TOT.	441-131	204-16			L, 87-72 vs #14 N. Carolina (11/24/23)	77-74 20T vs Stanford (11/22/23)				
			ARKANSAS VERSUS THE POLLS							
			Kankii	na in AP	' POU UNIESS * INGICATING ONLY TANKEG IN TR	e Coaches Poll				
Vs	Overall	Н	Kankii A	ng in Af N	PPoll unless * indicating <u>only ranked</u> in th Last Meeting	e Coaches Poll Last Win				
Vs #1	3-11	1-2	A 0-2	N 2-7	Last Meeting W, 74-68 vs Gonzaga @NCAA (03/24/22)					
Vs #1 Vs #2	3-11 6-9	1-2 5-2	0-2 0-6	2-7 1-1	Last Meeting W, 74-68 vs Gonzaga @NCAA (03/24/22) L, 86-83 at Alabama (2/25/23)	Last Win Same Same				
Vs #1 Vs #2 Vs #3	3-11 6-9 0-15	1-2 5-2 0-1	0-2 0-6 0-3	2-7 1-1 0-11	Last Meeting W, 74-68 vs Gonzaga @NCAA (03/24/22) L, 86-83 at Alabama (2/25/23) L, 81-72 vs Baylor @ NCAA (3/29/21)	Last Win Same Same				
Vs #1 Vs #2 Vs #3 Vs #4	3-11 6-9 0-15 6-13	1-2 5-2 0-1 2-3	0-2 0-6 0-3 1-7	N 2-7 1-1 0-11 3-3	Last Meeting W, 74-68 vs Gonzaga @NCAA (03/24/22) L, 86-83 at Alabama (2/25/23) L, 81-72 vs Baylor @ NCAA (3/29/21) W, 72-71 vs Kansas @ NCAA (3/18/23)	Last Win Same Same Same				
Vs #1 Vs #2 Vs #3 Vs #4 Vs #5	3-11 6-9 0-15 6-13 4-4	1-2 5-2 0-1 2-3 4-1	0-2 0-6 0-3 1-7 0-1	2-7 1-1 0-11 3-3 0-2	Last Meeting W, 74-68 vs Gonzaga @NCAA (03/24/22) L, 86-63 at Alabama (2/25/23) L, 81-72 vs Baylor @ NCAA (3/29/21) W, 72-71 vs Kansas @ NCAA (3/18/23) W, 74-71 vs Texas A&M (1/27/16)	Last Win Same Same				
Vs #1 Vs #2 Vs #3 Vs #4 Vs #5 Vs #6	3-11 6-9 0-15 6-13 4-4 7-12	1-2 5-2 0-1 2-3 4-1 4-4	0-2 0-6 0-3 1-7 0-1 0-5	N 2-7 1-1 0-11 3-3 0-2 3-3	Last Meeting W, 74-68 vs Gonzaga @NCAA (03/24/22) L, 86-63 at Alabama (2/25/23) L, 81-72 vs Baylor @NCAA (3/29/21) W, 72-71 vs Kansas @ NCAA (3/18/23) W, 74-71 vs Texas A&M (1/27/16) L, 63-57 vs Kentucky (1/27/24)	Last Win Same Same				
Vs #1 Vs #2 Vs #3 Vs #4 Vs #5	3-11 6-9 0-15 6-13 4-4	1-2 5-2 0-1 2-3 4-1	0-2 0-6 0-3 1-7 0-1	2-7 1-1 0-11 3-3 0-2	Last Meeting W, 74-68 vs Gonzaga @NCAA (03/24/22) L, 86-63 at Alabama (2/25/23) L, 81-72 vs Baylor @ NCAA (3/29/21) W, 72-71 vs Kansas @ NCAA (3/18/23) W, 74-71 vs Texas A&M (1/27/16)	Last Win Same Same				
Vs #1 Vs #2 Vs #3 Vs #4 Vs #5 Vs #6 Vs #7 Vs #8 Vs #9	3-11 6-9 0-15 6-13 4-4 7-12 2-5 3-4 2-6	1-2 5-2 0-1 2-3 4-1 4-4 2-0 2-0 0-0	0-2 0-6 0-3 1-7 0-1 0-5 0-1 1-3 1-4	N 2-7 1-1 0-11 3-3 0-2 3-3 0-4 0-1 1-2	Last Meeting W, 74-68 vs Gonzaga @NCAA (03/24/22) L, 86-83 at Alabama (2/25/23) W, 72-71 vs Baylor @ NCAA (3/29/21) W, 72-71 vs Kansas @ NCAA (3/18/23) W, 74-71 vs Texas A&M (1/27/16) L, 63-57 vs Kentucky (1/27/24) W, 80-75 vs Duke **11/29/23) L, 82-65 vs Kentucky @SEC (3/12/17) L, 78-69 vs Duke @NCAA (3/26/22)	Last Win Same Same				
Vs #1 Vs #2 Vs #3 Vs #4 Vs #5 Vs #6 Vs #7 Vs #8 Vs #9 Vs #10	3-11 6-9 0-15 6-13 4-4 7-12 2-5 3-4 2-6 5-6	1-2 5-2 0-1 2-3 4-1 4-4 2-0 2-0 0-0 2-2	0-2 0-6 0-3 1-7 0-1 0-5 0-1 1-3 1-4 2-1	N 2-7 1-1 0-11 3-3 0-2 3-3 0-4 0-1 1-2 1-3	Last Meeting W, 74-68 vs Gonzaga @NCAA (03/24/22) L, 86-63 at Alabama (2/25/23) L, 81-72 vs Baylor @ NCAA (3/29/21) W, 72-71 vs Kansas @ NCAA (3/18/23) W, 74-71 vs Texas A&M (1/27/16) L, 63-57 vs Kentucky (1/27/24) W, 80-75 vs Duke "11/29/23) L, 82-65 vs Kentucky @SEC (3/12/17) L, 78-69 vs Duke @NCAA (3/26/22) L, 88-65 vs UConn @NCAA (03/23/23)	Last Win Same Same Same Same 75-73 vs Kentucky (2/26/22) Same 88-61 vs Alabama (1/6/07) 91-82 vs Arizona @NCAA (4/2/94) (0T), 86-81 at Missouri (2/13/21)				
Vs #1 Vs #2 Vs #3 Vs #4 Vs #5 Vs #6 Vs #7 Vs #8 Vs #9 Vs #10 Vs #11	3-11 6-9 0-15 6-13 4-4 7-12 2-5 3-4 2-6 5-6 5-8	1-2 5-2 0-1 2-3 4-1 4-4 2-0 2-0 0-0 2-2 2-2	A 0-2 0-6 0-3 1-7 0-1 0-5 0-1 1-3 1-4 2-1 1-4	N 2-7 1-1 0-11 3-3 0-2 3-3 0-4 0-1 1-2 1-3 2-2	Last Meeting W, 74-68 vs Gonzaga @NCAA (03/24/22) L, 86-63 at Alabama (2/25/23) L, 81-72 vs Baylor @ NCAA (3/29/21) W, 72-71 vs Kansas @ NCAA (3/18/23) W, 74-71 vs Texas A&M (1/27/16) L, 63-57 vs Kentucky (1/27/24) W, 80-75 vs Duke **11/29/23) L, 82-65 vs Kentucky @SEC (3/12/17) L, 78-69 vs Duke @NCAA (3/26/22) L, 88-65 vs UConn @NCAA (03/23/23) L (07), 79-76 vs Auburn (2/4/20)	Last Win Same Same				
Vs #1 Vs #2 Vs #3 Vs #4 Vs #5 Vs #6 Vs #7 Vs #8 Vs #9 Vs #10 Vs #11 Vs #12	3-11 6-9 0-15 6-13 4-4 7-12 2-5 3-4 2-6 5-6 5-8 7-10	1-2 5-2 0-1 2-3 4-1 4-4 2-0 2-0 0-0 2-2 2-2 2-2	A 0-2 0-6 0-3 1-7 0-1 0-5 0-1 1-3 1-4 2-1 1-4 2-5	N 2-7 1-1 0-11 3-3 0-2 3-3 0-4 0-1 1-2 1-3 2-2 *3-3	Last Meeting W, 74-68 vs Gonzaga @NCAA (03/24/22) L, 86-83 at Alabama (2/25/23) L, 81-72 vs Baylor @ NCAA (3/29/21) W, 72-71 vs Kansas @ NCAA (3/18/23) W, 74-71 vs Texas A&M (1/21/16) L, 63-57 vs Kentucky (1/27/24) W, 80-75 vs Duke **11/29/23) L, 82-65 vs Kentucky @SEC (3/12/17) L, 78-69 vs Duke @NCAA (3/26/22) L, 88-65 vs UCon @NCAA (3/23/23) L (01), 79-76 vs Auburn (2/4/20) L, 75-57 at Tennessee (2/28/23)	Last Win Same Same Same Same 75-73 vs Kentucky (2/26/22) Same 88-61 vs Alabama (1/6/07) 91-82 vs Arizona @NCAA (4/2/94) (0T), 86-81 at Missouri (2/13/21) 104-93 vs Missouri (12/5/95) Same				
Vs #1 Vs #2 Vs #3 Vs #4 Vs #5 Vs #6 Vs #7 Vs #8 Vs #9 Vs #10 Vs #11 Vs #12 Vs #13	3-11 6-9 0-15 6-13 4-4 7-12 2-5 3-4 2-6 5-6 5-8 7-10 6-4	1-2 5-2 0-1 2-3 4-1 4-4 2-0 2-0 0-0 2-2 2-2 2-2 3-0	A 0-2 0-6 0-3 1-7 0-1 0-5 0-1 1-3 1-4 2-1 1-4 2-5 0-2	N 2-7 1-1 0-11 3-3 0-2 3-3 0-4 0-1 1-2 1-3 2-2 *3-3 3-2	Last Meeting W, 74-68 vs Gonzaga @NCAA (03/24/22) L, 86-83 at Alabama (2/25/23) W, 72-71 vs Baylor @ NCAA (3/29/21) W, 72-71 vs Kansas @ NCAA (3/18/23) W, 74-71 vs Texas A&M (1/27/16) L, 63-57 vs Kentucky (1/27/24) W, 80-75 vs Duke **11/29/23) L, 82-65 vs Kentucky @SEC (3/12/17) L, 78-69 vs Duke @NCAA (03/23/23) L (07), 79-76 vs Auburn (2/4/20) L, 75-77 at Tennessee (2/28/23) L, 78-74 at Tennessee (3/5/22)	Last Win Same Same				
Vs #1 Vs #2 Vs #3 Vs #4 Vs #5 Vs #6 Vs #7 Vs #8 Vs #9 Vs #10 Vs #11 Vs #12	3-11 6-9 0-15 6-13 4-4 7-12 2-5 3-4 2-6 5-6 5-8 7-10 6-4 5-8	1-2 5-2 0-1 2-3 4-1 4-4 2-0 2-0 0-0 2-2 2-2 2-2	A 0-2 0-6 0-3 1-7 0-1 0-5 0-1 1-3 1-4 2-1 1-4 2-5	N 2-7 1-1 0-11 3-3 0-2 3-3 0-4 0-1 1-2 1-3 2-2 *3-3	Last Meeting W, 74-68 vs Gonzaga @NCAA (03/24/22) L, 86-63 at Alabama (2/25/23) L, 81-72 vs Baylor @ NCAA (3/29/21) W, 72-71 vs Texas A&M (1/27/16) L, 63-57 vs Kentucky (1/27/24) W, 80-75 vs Duke *11/29/23) L, 78-69 vs Duke @NCAA (3/26/22) L, 88-65 vs UConn @NCAA (03/23/23) L (011), 79-76 vs Auburn (2/4/20) L, 75-57 at Tennessee (2/28/23) L, 78-74 tennessee (2/28/23) L, 88-77 vs North Carolina (11/24/24)	Last Win Same Same T5-73 vs Kentucky (2/26/22) Same 888-61 vs Alabama (1/6/07) 91-82 vs Arizona @NCAA (4/2/94) (0T), 86-81 at Missouri (2/13/21) 104-93 vs Missouri (12/5/95) Same 87-85 vs Kentucky (1/14/14) 91-82 vs Auburn (2/27/18)				
Vs #1 Vs #2 Vs #3 Vs #4 Vs #5 Vs #6 Vs #7 Vs #8 Vs #9 Vs #10 Vs #11 Vs #12 Vs #15 Vs #16	3-11 6-9 0-15 6-13 4-4 7-12 2-5 3-4 2-6 5-6 5-8 7-10 6-4	1-2 5-2 0-1 2-3 4-1 4-4 2-0 2-0 0-0 2-2 2-2 2-2 3-0 3-2 3-0 2-2	A 0-2 0-6 0-3 1-7 0-1 0-5 0-1 1-3 1-4 2-1 1-4 2-5 0-2 0-3 0-2	N 2-7 1-1 0-11 3-3 0-2 3-3 0-4 0-1 1-2 1-3 2-2 *3-3 3-2 2-3	Last Meeting W, 74-68 vs Gonzaga @NCAA (03/24/22) L, 86-83 at Alabama (2/25/23) W, 72-71 vs Baylor @ NCAA (3/29/21) W, 72-71 vs Kansas @ NCAA (3/18/23) W, 74-71 vs Texas A&M (1/27/16) L, 63-57 vs Kentucky (1/27/24) W, 80-75 vs Duke **11/29/23) L, 82-65 vs Kentucky @SEC (3/12/17) L, 78-69 vs Duke @NCAA (03/23/23) L (07), 79-76 vs Auburn (2/4/20) L, 75-77 at Tennessee (2/28/23) L, 78-74 at Tennessee (3/5/22)	Last Win Same Same				
Vs #1 Vs #2 Vs #3 Vs #4 Vs #5 Vs #6 Vs #7 Vs #8 Vs #9 Vs #10 Vs #11 Vs #15 Vs #14 Vs #15 Vs #16 Vs #17	3-11 6-9 0-15 6-13 4-4 7-12 2-5 3-4 2-6 5-6 5-8 7-10 6-4 5-8 3-5 4-7 4-4	1-2 5-2 0-1 2-3 4-1 4-4 2-0 2-0 0-0 2-2 2-2 2-2 3-0 3-2 3-0 2-2 1-2	0-2 0-6 0-3 1-7 0-1 0-5 0-1 1-3 1-4 2-1 1-4 2-5 0-2 0-3 0-2 0-4 1-1	N 2-7 1-1 0-11 3-3 0-2 3-3 0-4 0-1 1-2 1-3 2-2 *3-3 3-2 2-3 0-3 2-1 2-1	Last Meeting W, 74-68 vs Gonzaga @NCAA (03/24/22) L, 86-83 at Alabama (2/25/23) L, 81-72 vs Baylora @NCAA (3/29/21) W, 72-71 vs Hansas @NCAA (3/18/23) W, 74-71 vs Texas A&M (1/27/16) L, 63-57 vs Kentucky (1/27/24) W, 80-75 vs Duke *11/29/23) L, 82-65 vs Kentucky @SEC (3/12/17) L, 78-69 vs Duke @NCAA (3/26/22) L, 88-65 vs UConn @NCAA (03/23/23) L (01), 79-76 vs Auburn (2/4/20) L, 75-77 at Tennessee (2/28/23) L, 78-74 at Tennessee (3/5/22) L, 87-78 vs N. Carolina @NCAA (3/21/15) W, 58-48 vs Tennessee (2/19/22) L, 67-64 at Baylor (1/28/23)	Last Win Same Same				
Vs #1 Vs #2 Vs #3 Vs #4 Vs #5 Vs #6 Vs #7 Vs #8 Vs #10 Vs #11 Vs #12 Vs #14 Vs #15 Vs #16 Vs #17 Vs #18	3-11 6-9 0-15 6-13 4-4 7-12 2-5 3-4 2-6 5-6 5-8 7-10 6-4 5-8 3-5 4-7 4-4 5-8	1-2 5-2 0-1 2-3 4-1 4-4 2-0 2-0 0-0 2-2 2-2 2-2 3-0 3-2 3-0 2-2 1-2	0-2 0-6 0-3 1-7 0-1 0-5 0-1 1-3 1-4 2-1 1-4 2-5 0-2 0-3 0-2 0-4 1-1 2-3	N 2-7 1-1 0-11 3-3 0-2 3-3 0-4 0-1 1-2 1-3 2-2 *3-3 3-2 2-3 0-3 2-1 2-1 2-3	Last Meeting W, 74-68 vs Gonzaga @NCAA (03/24/22) L, 86-63 at Alabama (2/25/23) W, 72-71 vs Baylor @ NCAA (3/29/21) W, 72-71 vs Agnsas @ NCAA (3/8/23) W, 74-71 vs Texas A&M (1/27/16) L, 63-57 vs Kentucky (1/27/24) W, 80-75 vs Duke **11/29/23) L, 78-69 vs Duke @NCAA (03/23/23) L, 78-69 vs Duke @NCAA (03/23/23) L (01), 79-76 vs Auburn (2/4/20) L, 75-57 at Tennessee (2/5/22) L, 87-78 vs N. Carolina @NCAA (3/21/15) W, 58-48 vs Tennessee (2/19/22) L, 87-78 vs N. Carolina @NCAA (3/21/15) W, 58-48 vs Tennessee (2/19/22) L, 67-64 at Baylor (1/28/23) L, 67-64 at Baylor (1/28/23) L, 67-61 vs Texas A&M @SEC (3/10/23)	Last Win Same Same				
Vs #1 Vs #2 Vs #3 Vs #4 Vs #5 Vs #6 Vs #7 Vs #10 Vs #11 Vs #12 Vs #13 Vs #16 Vs #17 Vs #18 Vs #19 Vs #19	3-11 6-9 0-15 6-13 4-4 7-12 2-5 3-4 2-6 5-6 5-8 7-10 6-4 5-8 3-5 4-7 4-4 5-8 8-4	1-2 5-2 0-1 2-3 4-1 4-4 2-0 2-0 0-0 2-2 2-2 2-2 3-0 3-2 3-0 2-2 1-2 1-2 3-1	0-2 0-6 0-3 1-7 0-1 0-5 0-1 1-3 1-4 2-1 1-4 2-5 0-2 0-3 0-2 0-4 1-1 2-3 3-1	2-7 1-1 0-11 3-3 0-2 3-3 0-4 0-1 1-2 1-3 2-2 2-3 3-3 3-2 2-1 2-1 2-3 2-2	Last Meeting W, 74-68 vs Gonzaga @NCAA (03/24/22) L, 86-63 at Alabama (2/25/23) L, 81-72 vs Baylor @ NCAA (3/29/21) W, 72-71 vs Texas A&M (1/27/16) L, 63-57 vs Kentucky (1/27/24) W, 80-75 vs Duke "11/29/23) L, 78-69 vs Duke @NCAA (3/26/22) L, 88-65 vs Uconn @NCAA (03/23/23) L (011), 79-76 vs Auburn (2/4/20) L, 75-57 at Tennessee (2/28/23) L, 78-74 at Tennessee (2/28/23) L, 87-72 vs North Carolina (11/24/24) L, 87-78 vs N. Carolina @NCAA (3/21/15) W, 58-48 vs Tennessee (2/19/22) L, 67-64 vs Texas &M @SEE (3/10/23) L, 67-61 vs Texas &M @SEE (3/10/23) L, 79-70 vs Oklahoma @ Tulsa (12/9/23)	Last Win Same Same				
Vs #1 Vs #2 Vs #3 Vs #4 Vs #5 Vs #6 Vs #7 Vs #8 Vs #9 Vs #10 Vs #11 Vs #15 Vs #18 Vs #18 Vs #19	3-11 6-9 0-15 6-13 4-4 7-12 2-5 3-4 2-6 5-8 7-10 6-4 5-8 3-5 4-7 4-4 5-8 8-4	1-2 5-2 0-1 2-3 4-1 4-4 2-0 2-0 0-0 2-2 2-2 2-2 3-0 3-2 3-0 2-2 1-2 1-2 3-1 5-2	0-2 0-6 0-3 1-7 0-1 0-5 0-1 1-3 1-4 2-1 1-4 2-5 0-2 0-3 0-2 0-4 1-1 2-3 3-1 1-2	2-7 1-1 0-11 3-3 0-2 3-3 0-4 0-1 1-2 1-3 2-2 *3-3 3-2 2-3 2-3 2-1 2-3 2-2 5-1	Last Meeting W, 74-68 vs Gonzaga @NCAA (03/24/22) L, 86-83 at Alabama (2/25/23) L, 81-72 vs Baylor @ NCAA (3/29/21) W, 72-71 vs Kansas @ NCAA (3/18/23) W, 74-71 vs Texas A&M (1/27/16) L, 63-57 vs Kentucky (1/27/24) W, 80-75 vs Duke "11/29/23) L, 82-65 vs Eventucky @SEC (3/12/17) L, 78-69 vs Duke @NCAA (3/26/22) L, 88-65 vs UConn @NCAA (03/23/23) L (01), 79-76 vs Auburn (2/4/20) L, 75-57 at Tennessee (2/28/23) L, 78-74 at Tennessee (2/28/23) L, 78-74 at Tennessee (2/19/22) L, 87-78 vs N. Carolina @NCAA (3/21/15) W, 58-48 vs Tennessee (2/19/22) L, 67-64 at Baylor (1/28/23) L, 67-61 vs Texas &M @SEC (3/10/23) L, 79-70 vs Oklahoma @ Tulsa (12/9/23) W, 74-68 vs Missouri (1/5/23) W, 74-68 vs Missouri (1/5/23)	Last Win Same Same Same Same Same Same 75-73 vs Kentucky (2/26/22) Same 88-61 vs Alabama (1/6/07) 91-82 vs Arizona @NCAA (4/2/94) (0T), 86-81 at Missouri (2/13/21) 104-93 vs Missouri (1/5/95) Same 87-85 vs Kentucky (1/14/14) 91-82 vs Auburn (2/27/18) 98-88 vs Mississippi State (1/7/12) Same (0T), 78-74 vs San Diego St (11/23/22) 80-73 at Ole Miss (1-31-10) 90-89 at LSU (2/2/19) Same				
Vs #1 Vs #2 Vs #3 Vs #4 Vs #5 Vs #6 Vs #7 Vs #8 Vs #10 Vs #11 Vs #13 Vs #14 Vs #15 Vs #18 Vs #19 Vs #19 Vs #19 Vs #19 Vs #19 Vs #19 Vs #20 Vs #21	3-11 6-9 0-15 6-13 4-4 7-12 2-5 3-4 2-6 5-8 7-10 6-4 5-8 3-5 4-7 4-4 8-4 11-5 5-3	1-2 5-2 0-1 2-3 4-1 4-4 2-0 2-0 0-0 2-2 2-2 3-0 3-2 3-1 5-2 2-1	0-2 0-6 0-3 1-7 0-1 0-5 0-1 1-3 1-4 2-1 1-4 2-5 0-2 0-4 1-1 2-3 3-1 1-2 1-0	2-7 1-1 0-11 3-3 0-2 3-3 0-4 0-1 1-2 1-3 2-2 2-3 0-3 2-1 2-1 2-3 2-2 2-3 2-2 2-3 2-2 2-2 2-3 2-2 2-2	Last Meeting W, 74-68 vs Gonzaga @NCAA (03/24/22) L, 86-83 at Alabama (2/25/23) W, 72-71 vs Baylor @ NCAA (3/29/21) W, 72-71 vs Kansas @ NCAA (3/18/23) W, 74-71 vs Texas A&M (1/27/16) L, 63-57 vs Kentucky (1/27/24) W, 80-75 vs Duke **11/29/23) L, 82-65 vs Kentucky @SEC (3/12/17) L, 78-69 vs Duke @NCAA (03/23/23) L (07), 79-76 vs Auburn (2/4/20) L, 75-77 at Tennessee (2/28/23) L, 78-74 at Tennessee (2/28/23) L, 88-78 vs N. Carolina @NCAA (3/21/15) W, 58-48 vs Tennessee (2/19/22) L, 67-64 at Baylor (1/28/23) L, 79-70 vs Oklahoma @Tulsa (12/9/23) L, 79-70 vs Oklahoma @Tulsa (12/9/23) L, 79-70 vs Oklahoma @Tulsa (12/9/23) W, 74-68 vs Missouri (1/5/23) W, 68-66 vs TIX Tech @NCAA (3/21/21)	Last Win Same Same				
Vs #1 Vs #2 Vs #3 Vs #4 Vs #5 Vs #6 Vs #7 Vs #8 Vs #9 Vs #10 Vs #11 Vs #15 Vs #18 Vs #18 Vs #19	3-11 6-9 0-15 6-13 4-7 1-12 2-5 3-4 2-6 5-6 5-6 5-7 4-7 4-4 5-8 3-5 4-7 4-4 5-8 3-5 4-7 4-4 5-3	1-2 5-2 0-1 2-3 4-1 4-4 2-0 2-0 0-0 2-2 2-2 2-2 3-0 3-2 3-0 2-2 1-2 1-2 3-1 5-2	0-2 0-6 0-3 1-7 0-1 0-5 0-1 1-3 1-4 2-1 1-4 2-5 0-2 0-3 0-2 0-4 1-1 2-3 3-1 1-2	2-7 1-1 0-11 3-3 0-2 3-3 0-4 0-1 1-2 1-3 2-2 *3-3 3-2 2-3 2-3 2-1 2-3 2-2 5-1	Last Meeting W, 74-68 vs Gonzaga @NCAA (03/24/22) L, 86-83 at Alabama (2/25/23) W, 72-71 vs Baylor @ NCAA (3/29/21) W, 72-71 vs Agnsas @ NCAA (3/8/23) W, 74-71 vs Texas A&M (1/27/16) L, 63-57 vs Kentucky (1/27/24) W, 80-75 vs Duke "11/29/23) L, 88-65 vs Kentucky @SEC (3/12/17) L, 78-69 vs Duke @NCAA (03/23/23) L (01), 79-76 vs Auburn (2/4/20) L, 75-57 at Tennessee (2/89/23) L, 78-74 at Tennessee (3/5/22) L, 88-72 vs North Carolina (11/24/24) L, 87-78 vs N. Carolina @NCAA (3/21/15) W, 58-48 vs Tennessee (2/19/22) L, 67-64 at Baylor (1/28/23) L, 79-70 vs Oklahoma @ Tulsa (12/9/23) L, 79-70 vs Oklahoma @ Tulsa (12/9/23) W, 74-68 vs Missouri (1/5/23) W, 74-68 vs TX Tech @NCAA (3/21/21) L, 72-59 at Auburn (1/7/23)	Last Win Same Same Same Same Same Same 75-73 vs Kentucky (2/26/22) Same 88-61 vs Alabama (1/6/07) 91-82 vs Arizona @NCAA (4/2/94) (0T), 86-81 at Missouri (2/13/21) 104-93 vs Missouri (1/5/95) Same 87-85 vs Kentucky (1/14/14) 91-82 vs Auburn (2/27/18) 98-88 vs Mississippi State (1/7/12) Same (0T), 78-74 vs San Diego St (11/23/22) 80-73 at Ole Miss (1-31-10) 90-89 at LSU (2/2/19) Same				
Vs #1 Vs #2 Vs #3 Vs #45 Vs #6 Vs #6 Vs #7 Vs #8 Vs #10 Vs #11 Vs #12 Vs #14 Vs #15 Vs #18 Vs #19 Vs #22 Vs #22	3-11 6-9 0-15 6-13 4-4 7-12 2-5 3-4 2-6 5-6 5-8 7-10 6-4 5-8 3-5-8 8-4 11-5-3 8-4 11-5-3 3-8	1-2 5-2 0-1 2-3 4-1 4-4 2-0 2-0 0-0 2-2 2-2 2-2 3-0 3-2 3-1 5-2 2-1 4-1 1-2 1-2	0-2 0-6 0-3 1-7 0-1 0-5 0-1 1-3 1-4 2-1 1-4 2-5 0-2 0-3 0-2 0-4 1-1 2-3 3-1 1-2 1-0 0-2	2-7 1-1 0-11 3-3 0-2 3-3 0-4 0-1 1-2 1-3 2-2 2-3 3-3 3-2 2-1 2-3 2-2 2-3 2-2 2-1 2-1 2-2 2-2 2-2 2-2 2-2 2-2 2-2	Last Meeting W, 74-68 vs Gonzaga @NCAA (03/24/22) L, 86-83 at Alabama (2/25/23) L, 86-83 at Alabama (2/25/23) W, 72-71 vs Kansas @ NCAA (3/18/23) W, 74-71 vs Texas A&M (1/27/16) L, 63-57 vs Kentucky (1/27/24) W, 80-75 vs Duke "11/29/23) L, 82-65 vs Kentucky @SEC (3/12/17) L, 78-69 vs Duke @NCAA (3/26/22) L, 88-65 vs UConn @NCAA (3/26/22) L, 88-65 vs UConn @NCAA (3/24/20) L, 78-74 at Tennessee (2/28/23) L, 78-74 at Tennessee (3/5/22) L, 87-72 vs North Carolina (11/24/24) L, 87-78 vs N. Carolina @NCAA (3/21/15) W, 58-48 vs Tennessee (2/19/22) L, 67-64 at Baylor (1/28/23) L, 79-70 vs Oklahoma @ Tulsa (12/9/23) W, 74-68 vs Missouri (1/5/23) W, 74-68 vs Missouri (1/5/23) L, 72-59 at Auburn (1/7/23) L, 88-79 vs Kentucky (3/4/23)	Last Win Same Same				
Vs #1 Vs #2 Vs #3 Vs #4 Vs #6 Vs #7 Vs #8 Vs #1 Vs #15 Vs #15 Vs #17 Vs #18 Vs #19 Vs #18 Vs #19 Vs #20 Vs	3-11 6-9 0-15 6-13 4-4 7-12 2-5 3-4 2-6 5-8 7-10 6-4 5-8 3-5 4-7 4-4 4-7 4-4 5-8 8-4 11-5 5-3 3-8 4-3 3-8	1-2 5-2 0-1 2-3 4-1 4-4 2-0 2-0 0-0 2-2 2-2 3-0 3-2 3-2 3-1 5-2 2-1 1-2	0-2 0-6 0-3 1-7 0-1 0-5 0-1 1-3 1-4 2-1 1-4 2-5 0-2 0-3 0-2 0-4 1-1 1-2 1-2 0-2 0-2 0-3 0-2 0-2 0-3 0-2 0-3	N 2-7 1-1 0-11 3-3 0-2 3-3 0-4 0-1 1-2 1-3 2-2 2-3 3-3 3-2 2-1 2-3 2-2 2-1 2-2 0-0 2-2 2-1 2-2 2-2 2-2 3-3 2-1 2-2 2-2 3-3 2-1 2-2 3-3 2-1 2-2 3-3 3-1 2-2 3-3 3-3 3-3 3-2 3-3 3-2 3-3 3-2 3-2	Last Meeting W, 74-68 vs Gonzaga @NCAA (03/24/22) L, 86-83 at Alabama (2/25/23) W, 72-71 vs Baylor @ NCAA (3/29/21) W, 72-71 vs Agnsas @ NCAA (3/8/23) W, 74-71 vs Texas A&M (1/27/16) L, 63-57 vs Kentucky (1/27/24) W, 80-75 vs Duke "11/29/23) L, 88-65 vs Kentucky @SEC (3/12/17) L, 78-69 vs Duke @NCAA (03/23/23) L (01), 79-76 vs Auburn (2/4/20) L, 75-57 at Tennessee (2/89/23) L, 78-74 at Tennessee (3/5/22) L, 88-72 vs North Carolina (11/24/24) L, 87-78 vs N. Carolina @NCAA (3/21/15) W, 58-48 vs Tennessee (2/19/22) L, 67-64 at Baylor (1/28/23) L, 79-70 vs Oklahoma @ Tulsa (12/9/23) L, 79-70 vs Oklahoma @ Tulsa (12/9/23) W, 74-68 vs Missouri (1/5/23) W, 74-68 vs TX Tech @NCAA (3/21/21) L, 72-59 at Auburn (1/7/23)	Last Win Same Same Same Same Same Same 88-61 vs Alabama (1/6/07) 91-82 vs Arizona @NCAA (4/2/94) (0T), 86-81 at Missouri (2/3/21) 104-93 vs Missouri (1/5/5/5) Same 87-85 vs Kentucky (1/14/14) 91-82 vs Auburn (2/27/18) 98-88 vs Mississippi State (1/7/12) Same (0T), 78-74 vs San Diego St (11/23/22) 80-73 at Ole Miss (1-31-10) 90-89 at LSU (2/2/19) Same Same Same Same (0T), 77-76 vs Kentucky (2/23/11)				

RANKED ARKANSAS VERSUS RANKED OPPONENT

III H A N 18-4 4-16 26-31 LAST TIME: #20 ARK vs #14 UNC - L_72-87 (11/29/23) LAST W: 74-68 v #20 Miz (01/04/23)
LAST W at Home: #13 ARK v #20 Miz - W, 74-68 (01/04/23)
LAST W on Road: #10 ARK at #18 BAMA - W, 86-80 (2/15/95)
LAST W vs Neutral: #9 ARK vs #17 AZTECS - W, 78-74 (ot) (11/23/22)

LAST W on Road: #10 ARK at #.

LAST W on Road: #10 ARK at #.

LAST TIME HOGS WON AS TOP 25

- HOME - "ROAD - "NEUTRAL"

#1: Miss State 3/5/94 | LSU 3/2/94 | Georgetown 11/27/94

#2: NW (La) St 12/4/93 | Baylor 1/26/91 | Dad 1/4/95 lowa 12/03/94 SMU Jackson St. 11/30/94 Miss State 1/27/90 N. Carolina #7: #8 2/28/95 2/25/95 LSU 12/10/22 S. Carolina 2/22/95 #9: Oklaho #10: UNCA 1/21/95 | San Diego St. 2/15/95 Oral Roberts #11: San Jose St 12/03/22 S. Alabama 11/29/89 12/7/21 S. Carolina 01/04/23 S. Carolina 3/2/21 St. Louis 12/26/9 1/9/93 San Diego St. 12/3/8 2/13/93 St. John's 11/17/21 #17: SE Mo. State 11/27/82 2/22/22 VCU 11/9/07 #20: LSU 2/27/21 #21: North Texas 12/05/00 1/2/99 (0-1) 1/10/98 2/15/22 #22: Providence 1/23/99 #23: Tennessee 2/19/22 (0-1) Ole Miss 2/14/15

πII				(II/LJ/LL)			
	L	AST T	IME :	OGS W	77 NO	🕃 TOP	25
			ME •	• RO/		 NEUTR 	
	#1:	Auburn	2/9/22		(0-2)	Gonzaga	3/124/22
	#2:	Florida	2/5/13	-	(0-6)	UCLA	3/16/78
	#3:	-	(0-1)	-	(0-3)	-	(0-11)
	#4:	Oklahoma		Kentucky	2/9/94	Kansas	3/18/23
	#5:	Texas A&M	1/27/16	-	(0-1)		(0-2)
	#6:	Kentucky	2/26/22	-	(0-5)	Duke	4/4/94
	#7:	Duke	11/29-23		(0-1)		(0-4)
	#8	Alabama	1/6/07	Kentucky	1/25/92		(0-1)
	#9:	-		Arizona	12/6/92	Arizona	4/2/94
		Florida	2/18/06	Missouri	2/13/21	LSU	3/11/00
	#11:	Missouri	12/5/95	Texas	2/1/79		11/28/80
1		Texas	2/6/82	LSU	(2-4)	Fresno St.	11/29/97
		Kentucky			(0-1)	Virginia	3/26/95
		Auburn	2/27/18		(0-3)	Georgetown	11/27/94
		Miss State			(0-2)		(0-3)
		Tennessee			(0-4)	Florida	3/10/06
		Ole Miss	2/5/10	Kentucky	2/27/14	San Diego St	
1		Vanderbilt		Ole Miss	1/31/10	Vanderbilt	
		Auburn	3/5/00	LSU	2/2/19	Alabama	
		Missouri	1/05/23	Alabama	2/28/01	Marquette	
		Texas A&M		S. Carolina	2/15/17	Texas Tech	3/21/21
		Kentucky		-	(0-1)		
1		LSU	3/3/92	Texas	3/3/91	Florida	3/9/18
		UAB	1/2/00	-	(0-1*)	Indiana *	3/21/08
1	#25:	Vanderbilt	1/31/12	-	(0-0)	Syracuse	3/19/95

VERSUS 2023-24 OPPONENTS

NON-CONFERENCE

School	Gms	Series Record	Н	Α	N	Last Meeting
Abilene Christian	2	Arkansas Leads, 2-0	2-0			H - W, 83-73 (12/21/20)
Alcorn State	6	Arkansas Leads, 6-0	6-0			H - W, 93-59 (11/06/23)
Duke	5	Arkansas Leads, 3-2	1-0		2-2	H - W, 80-75 (11/29/23)
Furman	1	Arkansas Leads, 1-0	1-0			H - W, 97-83 (12/04/23)
Gardner-Webb	3	Arkansas Leads, 3-0	3-0			H - W, 86-68 (11/10/23)
Lipscomb	3	Arkansas Leads, 3-0	2-0		1-0	N - W, 69-66 (12/17/23) @ NLR
Memphis	22	Series Tied, 11-11	5-1	4-5	2-5	N - L, 84-79 (11/23/23) @Atlantis
Oklahoma	31	Arkansas Leads, 19-14	8-5	3-7	6-2	N - L, 79-70 (12/09/23) @Tulsa
North Carolina	11	Arkansas Trails, 3-8	0-0	0-0	3-8	N, L, 87-72 (11/24/23) @ Atlantis
UNC Greensboro	3	Arkansas Leads, 2-1	2-1			H - L, 78-72 (11/17/23)
UNC Wilmington	1	Arkansas Leads, 1-0	1-0			H, W, 106-90 (12/30/23)
Old Dominion	1	Arkansas Leads, 1-0	1-0	0-0	0-0	H - W, 86-77 (11/13/23)
Stanford	3	Arkansas Trails 1-2			1-2	N - W, 77-74 20T (11/23/23) @Atlantis

SOUTHEASTERN CONFERENCE

School	Gms	Series Record	Н	Α	N	Last Meeting
Alabama	68	Arkansas Leads, 36-32	20-7	8-23	8-2	A - L, 86-83 (02/25/23)
• SEC Only	58	Series Tied, 29-29	20-7	8-21	1-1	
Auburn	60	Arkansas Leads, 38-22	23-6	13-15	2-1	H - L, 83-51 (01/06/24)
• SEC Only	59	Arkansas Leads, 38-21	23-6	13-15	2-0	
Florida	42	Arkansas Trails, 15-27	10-7	3-15	2-5	A - L, 90-68 (01/13/24)
• SEC Only	SAME					
Georgia	43	Arkansas Leads, 26-17	13-3	6-11	6-3	A - L, 77-67 (01/10/24)
• SEC Only	SAME					
Kentucky	49	Arkansas Trails, 14-35	8-10	5-15	1-10	H - L, 63-57 (01/27/24)
• SEC Only	44	Arkansas Trails, 14-30	8-10	5-13	1-8	
LSU	77	Arkansas Leads, 42-35	23-8	13-20	6-7	H - W, 60-40 (01/24/23)
 SEC Only 	68	Arkansas Leads, 38-30	<i>23-8</i>	12-19	3-3	
Ole Miss	86	Arkansas Leads, 52-34	18-11	10-21		A - L, 51-77 (01/24/24)
• SEC Only	57	Arkansas Leads. 30-28	18-10	10-19	1-0	
Mississippi State	68	Arkansas Leads, 35-33	23-9	7-23	5-1	H - L, 70-64 (02/11/23)
• SEC Only	59	Arkansas Leads, 30-29	22-8	6-21	2-0	
Missouri	60	Arkansas Leads, 33-27	19-10	12-17		A - L, 76-79 (01/18/23)
• SEC Only	23	Arkansas Leads, 14-9	9-2	4-7	1-0	
South Carolina	39	Arkansas Leads, 23-16	12-6	8-8	3-2	H - L, 77-64 (01/20/24)
 SEC Only 	SAME					
Tennessee	47	Arkansas Trails, 22-25	12-4	4-16	6-5	A - L, 75-57 (02/28/23)
 SEC Only 	43	Arkansas Trails, 19-24	12-4	4-16	3-4	
Texas A&M	168	Arkansas Leads, 106-61	62-15	38-40	7-6	H - W, 78-77 (01/16/24)
 SEC Only 	22	Arkansas Leads 12-10	10-1	2-7	0-2	
Vanderbilt	43	Arkansas Leads, 29-14	16-4	8-9	5-1	A - L, 97-84 (01/14/23)
• SEC Only	41	Arkansas Leads 28-13	15-4	8-8	5-1	

AT THE SEC TOURNEY

Overall:	30-30
1st Rd:	4-10
2nd Rd:	2-2
Quarterfinal:	16-3
Semifinal:	7-9
Final:	1-6

RECORD BY OPPONENT

Opponent	Record	Last Meeting
Alabama	1-1	1995, W, 69-58 (Semis
Auburn	2-0	2023, W, 76-73 (2nd)
Florida	2-5	2019, L, 66-50 (2nd)
Georgia	6-3	2015, W, 60-49 (Semis
Kentucky	1-9	2017, L, 82-65 (Final)
LSU	3-3	2022, W, 79-67 (Semis
Ole Miss	1-0	2017, W, 73-72 (Quart)
Mississippi State	2-0	2007, W, 81-72 (Semis)
Missouri	1-0	2021, W, 70-64 (Quart)
South Carolina	3-2	2018, W, 69-64 (2nd)
Tennessee	3-4	2018, L, 84-66 (Semis)
Texas A&M	0-2	2023, L, 67-61 (Quart)
Vanderbilt	5-1	2020, W, 86-73 (1st)





AT THE NCAA TOURNEY

Overall:	50-35
1st Rd:	19-8
2nd Rd:	12-10
Sweet 16:	8-6
Elite 8:	6-5
Final Four:	2-4
Championship:	1-1
- Regional/Final Consolations:	2-1

DECORD BY ODDONENT

1992, W, 80-60 (1st) 1998. W, 74-65 (1st) 2022, W, 53-48 (2nd) 1979, W, 71-69 (Final 4) 2017, L, 72-65 (2nd) 1994, W, 94-79 (1st) 1958. L. 65-4 (Sweet 16)

2021, W, 72-70 (Sweet 16) 1945, W, 79-76 (Elite 8) 1949, L, 56-38 (Elite 8) 1996, W. 86-80 (1st) 1990, W, 68-64 (1st) 1983, W, 78-68 (2nd) 1993, W, 80-74 (2nd) 2017, W, 77-71 (1st) 1999, W, 94-80 (1st) 2007. L. 77-60 (1st) 1995, W, 96-94 OT (2nd) 1990, W, 88-85 (Elite 8) 1995, W, 79-78 (1st) 2021, W, 68-66 (2nd) 1994, W. 103-84 (Sweet 16) 1995, L, 89-78 (Final) 1998, L, 69-65 (2nd) 2022, W, 75-71 (1st) 1988. L. 82-74 (1st) 1995, W, 68-61 (Elite 8) 1977, L, 86-80 (1st) 1941. L, 64-53 (Final 4) 1980. W. 74-63 (2nd) 2015, W, 56-53 (2nd*) 1949, W, 61-48 (Reg con)

		RECORD BY	OPPONE	NT	
Opponent I	Record	Last Meeting	Opponent	Record	Last Meeting
Alabama	1-0	1991, W, 93-70 (Sweet 16)	Murray State	1-0	1992, W, 80-60
Arizona	1-0	1994, W, 91-82 (Final 4)	Nebraska	1-0	1998. W, 74-65
Arizona State	1-0	1991, W, 97-90 (2nd)	New Mexico State	1-0	2022, W, 53-48
Baylor	0-1	2021, L, 81-72 (Elite 8)	Notre Dame	1-0	1979, W, 71-69
Bucknell	0-1	2006, L, 59-55 (1st)	North Carolina	2-4	2017, L, 72-65
Butler	0-1	2018, L, 79-62 (1st)	N.C. A&T	1-0	1994, W, 94-79
Cal St-Fullerton	1-0	1979, W, 61-58 (Elite 8)	Oklahoma State	0-2	1958. L, 65-4 (
Cincinnati	0-1	1958, L, 97-62 (Final 4 con)	Oral Roberts	1-0	2021, W, 72-70
Colgate	1-0	2021, W, 85-68 (1st)	Oregon	1-0	1945, W, 79-76
Connecticut	0-1	2023, L, 88-65 (Sweet 16)	Oregon State	0-1	1949, L, 56-38
Dayton	1-0	1990, W, 86-84 (2nd)	Penn State	1-0	1996, W, 86-80
Duke	1-2	2022, L, 78-69 (Elite 8)	Princeton	1-0	1990, W, 68-64
Georgetown	1-1	2001, L, 63-61 (1st)	Purdue	1-0	1983, W, 78-68
Georgia State	1-0	1991, W, 117-76 (1st)	St. John's	1-1	1993, W, 80-74
Gonzaga	1-0	2022, W, 74-68 (Sweet 16)	Seton Hall	1-0	2017, W, 77-71 (
Holy Cross	1-0	1993, W, 94-64 (1st)	Siena	1-0	1999, W, 94-80
Illinois	1-0	2023, W, 73-74 (1st)	Southern Cal	0-1	2007, L, 77-60
Indiana	1-0	2008, W, 86-72 (1st)	Syracuse	1-0	1995, W, 96-94
Indiana State	0-1	1979, L, 73-71 (Elite 8)	Texas	1-0	1990, W, 88-85
lowa	1-1	1999, L, 82-72 (2nd)	Texas Southern	1-0	1995, W, 79-78
Kansas	1-1	2023, W, 72-71 (2nd)	Texas Tech	1-0	2021, W, 68-66
Kansas State	0-2	1982, L, 65-64 (2nd)	Tulsa	1-0	1994, W, 103-8
Kentucky	0-1	1979, L, 64-59 (Final 4)	UCLA	1-1	1995, L, 89-78
LSU	0-1	1981, L, 75-56 (Sweet 16)	Utah	0-1	1998, L, 69-65
Louisville	2-2	1989, L, 93-74 (2nd)	Vermont	1-0	2022, W, 75-71
Loyola-Marymoun	t 1-0	1989, W, 120-101 (1st)	Villanova	0-1	1988, L, 82-74 (
Marquette	1-0	1996, W, 65-56 (2nd)	Virginia	1-1	1995, W, 68-61
UMass	0-1	1996, L, 79-63 (Sweet 16)	Wake Forest	0-1	1977, L, 86-80
Memphis	1-1	1995, W, 96-91 OT (Sweet 16)	Washington State	0-1	1941. L, 64-53
Mercer	1-0	1981, W, 73-67 (1st)	Weber State	2-0	1980, W, 74-63
Miami (Fla.)	0-1	2000, L, 75-71 (1st)	Wofford	1-0	2015, W, 56-53
Michigan	1-0	1994, W, 76-68 (Elite 8)	Wyoming	2-0	1949, W, 61-48

2023-24



• 11th Year in NBA

1st Year in NBA

• 4th Year in NBA

9th Year in NBA

· 1st Year in NBA

· 2021 NBA Champion

· 3x NBA All-Defensive Team

ISAIAH JOE

· 2020 - 2nd RD/49th overall

BOBBY PORTIS

· 2015 - 1st RD/22nd overall · 2023 Team USA Member

JORDAN WALSH

2023 - 2nd RD/38th overall





ANTHONY BLACK

All-Defensive

Team Honors

- 1st Year in NBA
- T2nd Highest Hog NBA Pick
- 2023 1st RD/6th overall



DANIEL GAFFORD

- 5th Year in NBA
- · 2019 2nd RD/38th overall



MOSES MOODY

- 3rd Year in NBA
- 1st Hog to be "1 & Done"
- 2021 1st RD/14th Pick 2022 NBA Champion



NICK SMITH JR.

- 1st Year in NBA
- · 2023 1st RD/27th overall



STANLEY UMUDE

- 2nd Year in NBA
- · 2022-23 Free Agent
- · 2023-24 Two-Way Contract




First Round **Draft Picks**

AII-NBA **Selections**

NBA Champions

PROHOGS AROUND THE WORLD

F KUIIUUS F	ROUND THE WORLD
Adrio Bailey #	BK Redstone Olomoucko (Czech)
Jaylen Barford	Lokomotiv (Russia)
Coty Clarke	San-en NP (Japan)
Jabril Durham	Start Lublin (Poland)
Courtney Fortson	Karhubasket (Finland)
Dusty Hannahs	Ironi Nes Ziona B.C. (Israel)
Delvon Johnson	Usti n/Labem (Czech Republic)
Joe Johnson	Triplets (USA BIG3)
Kamani Johnson #	Pacific Caesar (Indonesia)
Mason Jones #	Stockton Kings (G League)
Chris Lykes #	Denain Voltaire (France)
Daryl Macon	Shenzhen Leopards (China)
Rashad Madden	NH Ostrava (Czech Republic)
JD Notae #	Pallacanestro Trapani (Italy)
Justin Smith #	Hapoel Holon B.C. (Israel)
Dustin Thomas	Szolnok (Hungary)
Trey Wade #	Start Lublin (Poland)
Jimmy Whitt #	Santa Cruz Warriors (G League)
Jalen Tate #	Leuven Bears (Belgium)
Charles Thomas	Regatas (Argentina)
Au'Diese Toney #	Grand Rapids Gold (G League)
Sonny Weems	Shanxi Loongs (China)
# - Playe	ed for Eric Musselman





RIC MUSSELMA San Diego, 1987

105-52 • 5th year as Arkansas head coach 215-86 • 9th year as collegiate head coach 503-291 • 14 seasons as professional head coach

- 1996 USBL Coach of the Year
- 2003 NBA Coach of the Year Runner-Up
- 2012 NBA D-League Coach of the Year
- 2016 Bleacher Report's Mountain West Coach of the Year
- 2017 USBWA District VIII Coach of the Year
- 2018 USBWA District VIII Coach of the Year
- 2018 NABC District 17 Coach of the Year
- 2018 Mountain West Coach of the Year
- 2021 Jim Phelan Coach of the Year Finalist
- 2021 Werner Ladder Naismith Coach of the Year Semifinalist
- 2021 Basketball Times Midlands District Coach of the Year

COLLEGIATE HEAD COACHING RECORD

Year	Overall	Conf	Finish Co	nf Tourn	NCAA/CBI Postseason	Final/Rank	
2015-16	24-14	10-8	MW (T-4th)	1-1	5-1 • CBI Champion	/	
2016-17	28-7	14-4	MW (1st)	3-0 *	0-1 • #12 seed NCAA 1st Rd	/	
2017-18	29-8	15-3	MW (1st)	1-1	2-1 • #7 seed NCAA Sweet 16	24/20	
2018-19	29-5	15-3	MW (1st)	1-1	0-1 • #7 seed NCAA 1st Rd	20/23	
2019-20	20-12	7-11	SEC (T-10th)	1-0 +	Canceled	/	
2020-21	25-7	13-4	SEC (2nd)	1-1	3-1 • #3 seed NCAA Elite 8	10/6	
2021-22	28-9	13-5	SEC (4th)	1-1	3-1 • #4 seed NCAA Elite 8	17/8	
2022-23	22-14	8-10	SEC (T-9th)	1-1	2-1 • #8 seed NCAA Sweet 16	/21	
2023-24	10-1	1-6					
Total	215-86	96-54		10-6	15-7 (10-6 NCAA / 5-1 CBI)		
* - Tourn	* - Tournament champion / + - SEC Tourney canceled after Rd 1 due to COVID						

MUSSELMAN'S CAREER AS HEAD COACH

NOTE: Professional basketball **DOES NOT** count postseason toward season W-L record nor to head coach W-L record

Rea. Season

					ney. seasuii	
Year	Team	League	Record	Note for the Season	Div,/Conf. Finish	Postseason
1989-90	Rapid City	CBA	42-14	MOST WINS IN CBA	1st National Conf.	Finals (8-8) *
1991-92	Rapid City	CBA	37-19	2nd-most wins in CBA	1st National Conf.	Finals (9-7) *
1992-93	Rapid City	CBA	44-12	MOST WINS IN CBA	1st National Conf.	Conf. Finals (5-3) *
1993-94	Rapid City	CBA	37-19	MOST WINS IN CBA	1st National Conf.	Conf. Finals (5-5) *
1994-95	Rapid City	CBA	31-25	6th-most wins in CBA	5th National Conf.	Conf. 1st Rd (0-2) *
1995-96	Florida	CBA	41-15	MOST WINS IN CBA	1st National Conf.	Conf. Finals (5-3) *
1996-97	Florida	CBA	38-18	2nd-most wins in CBA	1st American Conf.	Finals (7-6) *
1995	Florida	USBL	25-2	MOST WINS IN USBL	1st Overall	Champion (1-0) *
1996	Florida	USBL	28-1	MOST WINS IN USBL	1st Southern Div.	Champion (3-0) *
2002-03	Golden State	NBA	38-44	6th Pacific Division	11th Western Conf.	
2003-04	Golden State	NBA	37-45	T4th Pacific Division	11th Western Conf.	
2006-07	Sacramento	NBA	33-49	5th Pacific Division	11th Western Conf.	
2010-11	Reno	D-League	34-16	2nd-most wins in NBADL	1st Western Conf.	Semifinals (2-3) *
2011-12	Los Angeles	D-League	38-12	MOST WINS IN NBADL	1st Western Conf.	Finals (5-2) *
2015-16	Mayada	NOAA	24.14	Lad NOAA in PT Mada	T-4th Mountain West	CBI Champion (5-1)
2013-10	Nevada	NCAA	24-14	Led NCAA in FT Made	1-4tii Mouiitaiii west	CDI Cildilipioli (3-1)
2016-17	Nevada Nevada	NCAA NCAA	24-14 28-7	NCAA: 13th FTA & A-TO ratio	1st Mountain West	#12 seed - NCAA 1st Rd (0-1)
2016-17	Nevada	NCAA	28-7	NCAA: 13th FTA & A-TO ratio	1st Mountain West 1st Mountain West	#12 seed - NCAA 1st Rd (0-1)
2016-17 2017-18 2018-19	Nevada Nevada	NCAA NCAA	28-7 29-8	NCAA: 13th FTA & A-TO ratio NCAA: 2nd A-TO/9th FTM 9th in NCAA in Scoring Margin Led NCAA in 3Pt% Def	1st Mountain West 1st Mountain West	#12 seed - NCAA 1st Rd (0-1) #7 seed - NCAA Sweet 16 (2-1)
2016-17 2017-18 2018-19 2019-20	Nevada Nevada Nevada	NCAA NCAA NCAA	28-7 29-8 29-5	NCAA: 13th FTA & A-TO ratio NCAA: 2nd A-TO/9th FTM 9th in NCAA in Scoring Margin	1st Mountain West 1st Mountain West 1st Mountain West	#12 seed - NCAA 1st Rd (0-1) #7 seed - NCAA Sweet 16 (2-1) #7 seed - NCAA 1st Rd (0-1)
2016-17 2017-18 2018-19 2019-20 2020-21	Nevada Nevada Nevada Arkansas	NCAA NCAA NCAA NCAA	28-7 29-8 29-5 20-12	NCAA: 13th FTA & A-TO ratio NCAA: 2nd A-TO/9th FTM 9th in NCAA in Scoring Margin Led NCAA in 3Pt% Def	1st Mountain West 1st Mountain West 1st Mountain West T-10th SEC	#12 seed - NCAA 1st Rd (0-1) #7 seed - NCAA Sweet 16 (2-1) #7 seed - NCAA 1st Rd (0-1) Canceled
2016-17 2017-18 2018-19 2019-20 2020-21 2021-22	Nevada Nevada Nevada Arkansas Arkansas	NCAA NCAA NCAA NCAA NCAA	28-7 29-8 29-5 20-12 25-7	NCAA: 13th FTA & A-TO ratio NCAA: 2nd A-TO/9th FTM 9th in NCAA in Scoring Margin Led NCAA in 3Pt% Def NCAA: 2nd FTM/11th Scoring	1st Mountain West 1st Mountain West 1st Mountain West T-10th SEC 2nd SEC	#12 seed - NCAA 1st Rd (0-1) #7 seed - NCAA Sweet 16 (2-1) #7 seed - NCAA 1st Rd (0-1) Canceled #3 seed - NCAA Elite 8 (3-1)
2016-17 2017-18 2018-19 2019-20 2020-21 2021-22	Nevada Nevada Nevada Arkansas Arkansas	NCAA NCAA NCAA NCAA NCAA	28-7 29-8 29-5 20-12 25-7 28-9	NCAA: 13th FTA & A-TO ratio NCAA: 2nd A-TO/9th FTM 9th in NCAA in Scoring Margin Led NCAA in 3Pt% Def NCAA: 2nd FTM/11th Scoring Led NCAA in FTM/FTA	1st Mountain West 1st Mountain West 1st Mountain West T-10th SEC 2nd SEC 4th SEC	#12 seed - NCAA 1st Rd (0-1) #7 seed - NCAA Sweet 16 (2-1) #7 seed - NCAA 1st Rd (0-1) Canceled #3 seed - NCAA Elite 8 (3-1) #4 seed - NCAA Elite 8 (3-1)
2016-17 2017-18 2018-19 2019-20 2020-21 2021-22 2022-23	Nevada Nevada Nevada Arkansas Arkansas Arkansas	NCAA NCAA NCAA NCAA NCAA NCAA NCAA	28-7 29-8 29-5 20-12 25-7 28-9 22-14	NCAA: 13th FTA & A-TO ratio NCAA: 2nd A-TO/9th FTM 9th in NCAA in Scoring Margin Led NCAA in 3Pt% Def NCAA: 2nd FTM/11th Scoring Led NCAA in FTM/FTA	1st Mountain West 1st Mountain West 1st Mountain West T-10th SEC 2nd SEC 4th SEC T-9th SEC	#12 seed - NCAA 1st Rd (0-1) #7 seed - NCAA Sweet 16 (2-1) #7 seed - NCAA 1st Rd (0-1) Canceled #3 seed - NCAA Elite 8 (3-1) #4 seed - NCAA Elite 8 (3-1)
2016-17 2017-18 2018-19 2019-20 2020-21 2021-22 2022-23 2023-24	Nevada Nevada Nevada Arkansas Arkansas Arkansas Arkansas	NCAA NCAA NCAA NCAA NCAA NCAA NCAA	28-7 29-8 29-5 20-12 25-7 28-9 22-14 10-10	NCAA: 13th FTA & A-TO ratio NCAA: 2nd A-To/9th FTM 9th in NCAA in Scoring Margin Led NCAA in 3Pt% Def NCAA: 2nd FTM/11th Scoring Led NCAA in FTM/FTA NCAA: 14th BLKS/17th FTA	1st Mountain West 1st Mountain West 1st Mountain West T-10th SEC 2nd SEC 4th SEC T-9th SEC	#12 seed - NCAA 1st Rd (0-1) #7 seed - NCAA Sweet 16 (2-1) #7 seed - NCAA 1st Rd (0-1) Canceled #3 seed - NCAA Elite 8 (3-1) #4 seed - NCAA Elite 8 (3-1)
2016-17 2017-18 2018-19 2019-20 2020-21 2021-22 2022-23 2023-24 2010	Nevada Nevada Nevada Arkansas Arkansas Arkansas Arkansas Dominican Te	NCAA NCAA NCAA NCAA NCAA NCAA NCAA NCAA	28-7 29-8 29-5 20-12 25-7 28-9 22-14 10-10 5-1	NCAA: 13th FTA & A-TO ratio NCAA: 2nd A-TO/9th FTM 9th in NCAA in Scoring Margin Led NCAA in 3Pt% Def NCAA: 2nd FTM/11th Scoring Led NCAA in FTM/FTA NCAA: 14th BLKS/17th FTA	1st Mountain West 1st Mountain West 1st Mountain West T-10th SEC 2nd SEC 4th SEC T-9th SEC	#12 seed - NCAA 1st Rd (0-1) #7 seed - NCAA Sweet 16 (2-1) #7 seed - NCAA 1st Rd (0-1) Canceled #3 seed - NCAA Elite 8 (3-1) #4 seed - NCAA Elite 8 (3-1)

MUSSELMAN COMPOSITE COACHING RECORD Overall Conf Conf Tourn NCAA/CBI ALL POST COLLEGIATE 9th Yr 215-86 96-54 10-6 10-6 / 5-1 25-13 4 yrs 110-34 54-18 6-3 2-3 / 5-1 Nevada Arkansas 5th yr 105-52 42-36 4-3 8-3 / --PROFESSIONAL 14 Seasons 503-291 (50-39 Postseason *) 270-122 (39-34 Postseason*) 7 years Rapid City 5 years (27-25 Postseason *) 191-89 Florida 79-33 (12-9 Postseason *) 2 years **USBL** 53-3 (4-0 Postseason *) 2 years (4-0 Postseason *) Florida 2 years 53-3 NBA 108-138 --3 years Golden State 75-89 2 years 33-49 Sacramento 1 vear D-League 72-28 2 years (7-5 Postseason *) Reno 1 year 34-16 (2-3 Postseason *) Los Angeles 28-12 (5-2 Postseason *) 1 year INTERNATIONAL 3 Years 24-14 Dominican 1 years 5-1

19-13

^{^ -} Musselman's pro record including playoffs is 553-330

ML	<u> JSSELM</u>	<u>an Stops by Ye</u>	AR
1988-89	General Mgr	Rapid City Thrillers	CBA
1989-90	Head Coach	Rapid City Thrillers	CBA
1990-91	Asst. Coach	Minnesota Timberwolves	NBA
1991-92	Head Coach	Rapid City Thrillers	CBA
1992-93	Head Coach	Rapid City Thrillers	CBA
1993-94	Head Coach	Rapid City Thrillers	CBA
1994-95	Head Coach	Rapid City Thrillers	CBA
Spring '95	Head Coach	Florida Sharks	USBL
1995-96	Head Coach	Florida Beachdogs	CBA
Spring '96	Head Coach	Florida Sharks	USBL
1996-97	Head Coach	Florida Beachdogs	CBA
1998-99	Asst. Coach	Orlando Magic	NBA
1999-00	Asst. Coach	Orlando Magic	NBA
2000-01	Asst. Coach	Atlanta Hawks	NBA
2001-02	Asst. Coach	Atlanta Hawks	NBA
2002-03	Head Coach	Golden State Warriors	NBA
2003-04	Head Coach	Golden State Warriors	NBA
2004-05	Asst. Coach	Memphis Grizzlies	NBA
2005-06	Asst. Coach	Memphis Grizzlies	NBA
2006-07	Head Coach	Sacramento Kings	NBA
2007-10	• DID N	IOT COACH FOR 3 SEASONS •	
2010-11	Head Coach	Reno Bighorns	NBADL
2011-12	Head Coach	Los Angeles Defenders	NBADL
2012-13	Asst. Coach	Arizona State Sun Devils	NCAA
2013-14	Assoc. HC	Arizona State Sun Devils	NCAA
2014-15	Assoc. HC	LSU Tigers	NCAA
2015-16	Head Coach	Nevada Wolf Pack	NCAA
2016-17	Head Coach	Nevada Wolf Pack	NCAA
2017-18	Head Coach	Nevada Wolf Pack	NCAA
2018-19	Head Coach	Nevada Wolf Pack	NCAA
2019-20	Head Coach	Arkansas Razorbacks	NCAA
2020-21	Head Coach	Arkansas Razorbacks	NCAA
2021-22	Head Coach	Arkansas Razorbacks	NCAA
2022-23	Head Coach	Arkansas Razorbacks	NCAA
2023-24	Head Coach	Arkansas Razorbacks	NCAA























Venezuelan 2 years * - Note, professional basketball does not include playoff results in W-L record

MUSSELMAN AT A GLANCE

- Was named Arkansas' 13th head men's basketball coach on April 7, 2019. He has 31 years of coaching experience including eight years as a collegiate head coach and 14 as a professional head coach.
- In his first eight years as a collegiate head coach, has won at least 20 games each season (24, 28, 29, 29, 20, 25, 28 and 22), advanced to all seven postseasons played (including six straight NCAA tournaments) and reached four NCAA Sweet 16's, including a Elite 8 appearances with the Hogs in both 2021 and '22.
- At Arkansas, produced four "one-and-dones," three first-round draft picks including two lottery picks, and six NBA draft picks. Overall, had at least one player drafted in five years straight: Cody Martin (2nd Rd, pick 36); Isaiah Joe (2nd Rd, pick 49); Moses Moody (1st Rd, pick 14); Jaylin Williams (2nd Rd, pick 34); Anthony Black (1st Rd, pick 6); Nick Smith Jr. (1st Rd, pick 27) and Jordan Walsh (2nd Rd, pick 38). Also, free agents Caleb Martin, Mason Jones and Stanley Umude have made NBA rosters.
- Defeated AP #1 Auburn an Gonzaga in 2022 and #1 NCAA seed Kansas n 2023.
- Prior to entering the collegiate head coaching ranks, was a head coach for seven professional teams, including two seasons with the Golden State Warriors (2002-04) and one with the Sacramento Kings (2006-07). He won over 550 games as a professional head coach with a combined pro winning percentage of .626 (553-330).
- Played collegiately at the University of San Diego and helped the Toreros to NCAA Tournament berths in 1984 and 1987. He was recipient of the program's Bugelli Leadership Award as a senior.
- Is married to Danyelle Sargent Musselman, who has worked at ESPN, Fox Sports and the NFL Network as a broadcaster. Has two sons, Michael and Matthew, and he and Danyelle have a daughter, Mariah.
- Musselman's father Bill was also an NBA head coach and they were the first father-son combination to become head coaches in the NBA.

MUSSELMAN DID YOU KNOWS

- Named General Manager of CBA's Rapid City Thrillers at age of 22. The next year, became head coach of the Thrillers at he age of 23, the youngest coach in CBA history.
- From 1990-1997, had 26 players called up to the NBA, the highest number in the league during that span.
- Is the only person in CBA history to coach in five league All-Star Games (1990, 1992, 1993, 1994, 1997)
- The first coach in professional basketball history to win 100 games by the age of 28.
- At the age of 37, named head coach of the Golden State Warriors and was the youngest head coach ever hired by an NBA team at the time.
- He and his father, Bill, were first father-son combination to both become head coaches in NBA history.
- In 2003, was runner-up to Gregg Popovich for NBA Coach of the Year Award voting (231 points, including 26 first-place votes).
- Is the CBA's third all-time winningest coach (270-122 in seven seasons) and the most successful coach (54-3 in two seasons) in the history of the United States Basketball League.
- Led CBA in scoring (116.7 ppg) in 192-93 and was 2nd in NBA in scoring (102.4 ppg) in 2002-03.
- Only needed 130 games to win his 100th game as a collegiate head coach. He was the 27th-fastest coach in NCAA history to reach 100 wins but was the ninth-fastest since 1970.
- In his first season at Arkansas (2020), the Razorbacks led the NCAA in 3-point field goal percentage defense while Arkansas led the NCAA in both free throws made and attempted in 2022.

MUSSELMAN VS. ALL OPPONENTS					
		at	at Last		
Opponent Abilene Christian	Overall 2-0	Nevada O-O	Arkansas Meeting 2-0 12/20/20		
Air Force	7-0	7-0	0-0 03/05/19		
Akron	1-0	1-0	0-0 12/22/18		
Alabama	2-4	0-0	2-4 02/25/23		
Arizona State	1-0 1-0	0-0 1-0	1-0 11/06/23 0-0 12/07/18		
Auburn	4-3	0-0	4-3 01/06/24		
Austin Peay	1-0	0-0	1-0 11/12/19		
Baylor	0-2	0-0	0-2 01/28/23		
Boise State	7-2 2-0	7-2	0-0 02/02/19		
Bradley Buffalo	1-0	1-0 1-0	1-0 12/17/22 0-0 11/25/16		
BYU	1-0	1-0	0-0 11/06/18		
Cal State Fullerton	0-1	0-1	0-0 11/28/15		
California Baptist	1-0	1-0	0-0 11/19/18		
Central Arkansas	2-0	0-0	2-0 12/01/21		
Charlotte Cincinnati	1-0 2-0	0-0 1-0	1-0 12/11/21 1-0 11/23/21		
Coastal Carolina	1-0	1-0	0-0 11/13/15		
Colgate	1-0	0-0	1-0 03/19/21		
Colorado State	7-1	7-1	0-0 02/02/19		
Connecticut	0-1	0-0	0-1 03/23/23		
Creighton Davidson	0-1 1-0	0-0 1-0	0-1 11/22/22 0-0 11/21/17		
Drake	1-0	1-0	0-0 11/21/11		
Duke	1-1	0-0	1-1 11/29/23		
Eastern Washington	1-0	1-0	0-0 03/21/16		
Elon	1-0	0-0	1-0 12/21/21		
Florida Fordham	3-3 1-0	0-1 0-0	3-2 01/13/24 1-0 11/11/22		
Fresno Pacific	1-0	1-0	0-0 12/09/15		
Fresno State	6-3	6-3	0-0 02/23/19		
Furman	1-0	0-0	1-0 12/04/23		
Gardner-Webb	2-0	0-0	2-0 11/10/23		
Georgia Georgia Tech	3-2 1-0	0-0 0-0	3-2 01/10/24 1-0 11/25/19		
Grand Canyon	1-0	1-0	0-0 12/09/18		
Gonzaga	1-0	0-0	1-0 03/24/22		
Hawai'i	1-1	1-1	0-0 11/24/17		
Hofstra	0-1	0-0	0-1 12/18/21		
Holy Names Idaho	1-0 1-0	1-0 1-0	0-0 11/30/15 0-0 11/10/17		
Illinois	1-0	0-0	1-0 03/16/23		
Illinois State	1-0	1-0	0-0 11/29/17		
Indiana	1-0	0-0	1-0 12/29/19		
lona	1-1	1-1	0-0 11/26/16		
lowa State Kansas	0-1 1-0	0-1 0-0	0-0 03/16/17 1-0 3/218/23		
Kansas State	1-0	0-0	1-0 11/02/21		
Kentucky	3-3	0-0	3-3 01/27/24		
Lipscomb	2-0	0-0	2-0 12/16/23		
Little Rock	1-0	0-0	1-0 12/04/21		
Lipscomb Little Rock	1-0 1-0	0-0 1-0	1-0 12/05/20 0-0 11/16/18		
LSU	6-4	0-0	6-4 01/24/23		
Louisville	1-0	0-0	1-0 11/21/22		
Loyola-Chicago	1-1	1-1	0-0 11/28/18		
Loyola Marymount	1-0	1-0	0-0 11/14/16		
Massachusetts Mercer	1-0 1-0	1-0 0-0	0-0 11/23/18 2-0 11/09/21		
Memphis	0-1	0-0	0-1 11/23/23		
Ole Miss	4-1	0-0	4-1 01/24/24		
Mississippi State	2-4	0-0	2-4 02/11/23		
Mississippi Valley	1-0	0-0	1-0 11/25/20		
Missouri Montana	6-3 2-0	0-0 1-0	6-3 01/04/23 1-0 11/16/19		
Montana State	1-0	1-0	0-0 11/15/15		
Morehead State	2-1	2-1	0-0 04/01/16		
New Mexico	5-3	5-3	0-0 02/09/19		
New Mexico State	1-0	0-0	1-0 03/19/22		
North Carolina	0-1	0-0	0-1 11/24/23		

MUSSELM	AN VS.	ALL OPI	PONEN	TS
Opponent	Overall	at	at Arkansas	Last
North Dakota State	1-0	0-0	1-()	11/07/22
North Texas	2-0	0-0	2-0	11/29/20
Northern Iowa	1-0	0-0	1-0	11/17/21
Northern Kentucky	1-0	0-0	1-0	11/30/19
Oakland	1-0	1-0	0-0	11/23/16
Oklahoma	1-2	0-0	1-1	12/09/22
Oklahoma State	0-1	0-0	0-1	01/30/21
Old Dominion	1-0	0-0	1-0	11/13/23
Oral Roberts	2-0	0-0	2-0	03/27/21
Oregon State	1-1	1-1	0-0	11/18/16
Pacific	4-0	4-0	0-0	11/09/18
Penn Pertland State	1-0	0-0	1-0	11/28/21
Portland State Radford	1-0 1-0	1-0 1-0	0-0	11/25/15 12/17/17
Rhode Island	1-0	1-0	0-0	11/13/17
Rice	1-0	0-0	1-0	11/05/19
Saint Mary's	0-1	0-1	0-0	11/11/16
San Diego State	4-7	3-7	1-0	11/23/22
San Francisco	0-1	0-1	0-0	12/23/17
San Jose State	6-0	6-0	1-0	12/03/22
Santa Clara	2-0	2-0	0-0	11/15/17
South Carolina	3-2	0-0	3-2	01/20/24
South Dakota	1-0	0-0	1-0	11/22/19
South Dakota State	2-0	1-0	1-0	11/16/22
Southern	1-0	0-0	1-0	1209/20
Southern Cal	1-0	1-0	0-0	12/01/18
Southern Illinois	1-0	1-0	0-0	12/22/17
Stanford	1-0	0-0	1-0	11/22/23
Tennessee	2-4	0-0	2-4	02/28/23
Texas	1-0	1-0	0-0	03/16/18
Texas A&M	5-5	0-0	5-5	01/16/24
Texas Tech	1-0	0-0	1-0	03/21/21
TCU	1-1	0-1	1-0	01/25/20
Texas Southern	1-0 0-1	0-0	1-0	11/19/19 12/05/17
Texas Tech Towson	1-0	0-1 1-0	0-0	12/21/16
Troy	1-0	0-0	1-0	11/28/22
Tulsa	2-0	1-0	1-0	12/14/19
UC Davis	1-0	1-0	0-0	12/19/17
UC Irvine	2-0	2-0	0-0	12/02/17
UC Santa Barbara	1-0	1-0	0-0	12/22/16
UNC Asheville	1-0	0-0	1-0	12/21/22
UNC Greensboro	1-1	0-0	1-1	11/17/23
UNC Wilmington	1-0	0-0	1-0	12/30/23
UNLV	7-2	7-2	0-0	02/27/19
UT Arlington	1-0	0-0	1-0	12/02/20
Utah	1-0	1-0	0-0	12/29/18
Utah State	7-2	7-2	0-0	03/02/19
Valparaiso	1-0	0-0	1-0	12/21/19
Vanderbilt	3-2	0-0	3-2	01/04/22
Vermont	2-0	1-0	1-0	03/17/16
Washington	1-0	1-0	0-0	12/11/16
West Virginia	1-0	0-0	1-0	01/29/22
Western Kentucky	0-1	0-0	0-1	12/07/19
Wichita State	0-1 5-1	0-1 5-1	0-0	12/22/15 02/16/19
Wyoming Totals	215-86	110-34	105-52	
INTGIS	Z13-00	110-34	103-34	
MUSSELMAN VS.	CONEC	DENCEC		
TWUSSELWAN VS.	CUNIFEI	TENUES		

1					
MUSSELMA	N V	S. CONFERE	NCES	3	
American Athletic	4-1	CAA	3-1	Ohio Valley	3-1
American East	2-0	C-USA	4-1	Pac-12	6-1
ACC	4-2	Horizon League	2-0	Patriot League	1-0
Atlantic Sun	3-0	Ind./Non D-1	2-0	SEC	45-40
Atlantic 10	4-0	lvy League	1-0	SoCon	3-1
Big East	0-2	MAAC	1-1	Southland	2-0
Big Sky	6-0	Mid-American	1-0	SWAC	4-0
Big South	5-0	MEAC	0-0	Summit League	6-0
Big Ten	2-0	Missouri Valley	8-2	Sun Belt	6-0
Big 12	7-8	Mountain West	62-21	WCC	9-2
Big West	5-2	Northeast	0-0	WAC	4-0
	American Athletic American East ACC Atlantic Sun Atlantic 10 Big East Big Sky Big South Big Ten Big 12	American Athletic 4-1 American East 2-0 ACC 4-2 Atlantic Sun 3-0 Atlantic 10 4-0 Big East 0-2 Big Sky 6-0 Big South 5-0 Big Ten 2-0 Big 12 7-8	American Athletic 4-1 CAA American East 2-0 C-USA ACC 4-2 Horizon League Atlantic Sun 3-0 Ind./Non D-1 Atlantic 10 4-0 Ivy League Big East 0-2 MAAC Big Sky 6-0 Mid-American Big South 5-0 MEAC Big Ten 2-0 Missouri Valley Big 12 7-8 Mountain West	American Athletic 4-1 CAA 3-1 American East 2-0 C-USA 4-1 ACC 4-2 Horizon League 2-0 Atlantic Sun 3-0 Ind./Non D-1 2-0 Atlantic 10 4-0 Ivy League 1-0 Big East 0-2 MAAC 1-1 Big Sky 6-0 Mid-American 1-0 Big South 5-0 MEAC 0-0 Big Ten 2-0 Missouri Valley 8-2 Big 12 7-8 Mountain West 62-21	American East 2-0 C-USA 4-1 Pac-12 ACC 4-2 Horizon League 2-0 Patriot League Atlantic Sun 3-0 Ind./Non D-1 2-0 SEC Atlantic 10 4-0 Ivy League 1-0 SoCon Big East 0-2 MAAC 1-1 Southland Big Sky 6-0 Mid-American 1-0 SWAC Big South 5-0 MEAC 0-0 Summit League Big Ten 2-0 Missouri Valley 8-2 Sun Belt Big 12 7-8 Mountain West 62-21 WCC

BREAKDOWN 215-86							
105-52							
68-13 at Arkansas							
16-27 at Arkansas							
21-12 at Arkansas							
96-54 42-36							
28-12 at Arkansas							
14-24 at Arkansas							
AS DANKEN TEAM: 82-28							
AS RANKED TEAM:82-28 - AT ARKANSAS44-15							
Home:44-3 / 26-2 at Arl Away:15-11 / 3-5 at Arl Neutral:23-14 / 15-9 at Arl							
Away:15-11 / 3-5 at Ark							
Neutral:23-14 / 15-9 at Ark							
BY MONTH:							
26-4 at Arkansas							
24-6 at Arkansas 19-21 at Arkansas							
20-11 at Arkansas							
16-9 at Arkansas							
0-0 at Arkansas							
FTIME: 165-15							
82-1							
FTIME: 46-70							
21-40							
IE: 4-1							
135-21							
65-1							
): 69-60							
36-38							
REBOUNDS ARE EVEN: 11-4							
4-3							
WHEN SCORING FIRST: 128-37 at Arkansas							
WHEN OPPONENT SCORES FIRST: 87-49							
at Arkansas							
ONE DOCCECCION CAMEC. 20 10							
at Arkansas14-10							
OVERTIME GAMES: 11-6							
at Arkansas							
PTS: 47-31							
0 PTS: 40-25							
25-17							
9 PTS: 66-19							
33-1							
PLUS PTS: 52-11							
24-7 OR BETTER: 73-3							
OR BETTER. 75-3							
THAN OPP: 178-14							
89-9							
SHOOTING PCT. WORSE THAN OPP: 35-71							
THAN OPP: 35-71							
15-43							
15-43 S OPP: 1-1							
S OPP: 1-1 - 0-1 - 0-1 - 10-1							
S OPP: 1-1 - 0-1 - 0-1 - 10-1							
15-43 S OPP: 1-1							
15-43 S OPP:							
15-4: S OPP: 1- 							

	<u> </u>	HIO DI A MOO		1.1
	NOTE: MISSING SO	ME RESULTS FROM RAPID CITY	(CBA) AND FL	ORIDA (USBL)
142	Arkansas	Mississippi Valley State	11/25/20	W, 142-62
138	LA D-Fenders	Erie BayHawks	02/06/12	W, 138-107
135	LA D-Fenders	Stockton Kings	11/28/11	W, 135-103
135	Sacramento	Charlotte Bobcats	02/28/07	W, 135-120
135	Golden State	Orlando Magic	11/16/02	W, 135-92
133	Golden State	at Milwaukee Bucks	03/08/03	L, 133-138 (OT)
132	LA D-Fenders	Rio Grande Valley Vipers	12/05/11	W, 132-126
128	Sacramento	Los Angeles Lakers	12/29/06	L, 128-132 (OT)
128		Utah Jazz	04/08/03	W, 128-102
127	LA D-Fenders	Canton Charge	01/30/12	W, 127-87
127	Reno	Idaho Stampede	12/01/10	W, 127-117
126	Reno	Rio Grande Valley Vipers	004/20/11	L, 126-134

<u>PLAYI</u>	<u>ER</u>	GAME HIGHS:
		MOST POINTS:
at Nevada:	45	Jordan Caroline at New Mexico 01/07/17
	40	Jordan Caroline at Colorado St 02/06/19
	37	D.J. Fenner vs UNLV 02/08/17
	34	Marqueze Coleman at Hawai'i 11/16/15
	33	Caleb Martin at Utah 12/29/18
	32	Marcus Marshall at Wyoming 01/14/17
	32	Marcus Marshall at Washington 12/11/16
	32	Tyron Criswell vs Eastern Washington 03/21/16
	30	4x
at Arkansas:	41	Mason Jones vs Tulsa 12/14/19
	40	Mason Jones vs Auburn 02/04/20
	38	Mason Jones vs Miss State 02/15/20
	37	Mason Jones vs Tennessee 02/26/20
	36 35	Mason Jones vs LSU 03/04/20 Tramon Mark vs Texas A&M 01/16/24
	34	Tramon Mark vs North Carolina 11/24/23
	34	Mason Jones vs South Carolina 01/29/20
	34	Isaiah Joe at Ole Miss 01/11/20
	33	Isaiah Joe vs Texas Southern 11/19/19
	32	Keyon Menifield Jr. vs UNCW 12/30/23
	32	Mason Jones vs Rice 11/05/19
	31	Stanley Umude at Georgia 02/02/22
	31	JD Notae at Texas A&M 01/08/22
	30	
		ason Jones vs Rice 11/05/19
		Joe & Mason Jones vs TX A&M 01/04/20
		Jones vs Auburn 02/04/20
		es Moody vs LSU 03/13/20 stin Smith vs Colgate 03/19/21
		Jones vs Tulsa 12/14/19
		Joe at Ole Miss 01/11/20
		amon Mark vs North Carolina 11/24/23
		n Jones vs Auburn 02/04/20
		Moody (Bama, USC, TX A&M, LSU)
		t Ole Miss 01/11/20
		es vs Tulsa 12/14//19
Senior+: 31 (2x)	Notae	e at TX A&M and Umude at Georgia
	MO	ST FIELD GOALS MADE:
at Nevada:	17	Jordan Caroline at New Mexico 01/07/17
	13	Cody Martin vs Utah State 02/17/18

Jordan Caroline at UNLV 02/25/17 12 Cameron Oliver vs Eastern Washington 03/21/16 D.J. Fenner v UNLV 02/08/17 Jimmy Whitt Jr. vs Vanderbilt 01/15/

at Arkansas: Tramon Mark vs North Carolina 11/24/23 Jalen Graham vs Florida 02/18/23 Ricky Council IV vs Troy 11/28/22

Stanley Umude at Georgia 02/02/22 Mason Jones vs Auburn 02/04/20 Mason Jones vs Tulsa 12/14/19 Mason Jones vs Rice 11/05/19

MOST 3-POINTERS MADE: at Nevada: Marcus Marshall at UNLV 02/25/17 at Arkansas: Mason Jones at Texas A&M 03/07/20

Isaiah Joe at Ole Miss 01/11/20 5x - LAST: Stanley Umude at Missouri 02/15/22 **MOST FREE THROWS MADE:** at Nevada: Marcus Marshall vs Boise State 02/22/17 15 Marqueze Coleman vs UNLV 01/23/16 Marqueze Coleman at Hawai'i 11/16/15 14 Jordan Caroline vs Rhode Island 11/13/17

Marcus Marshall at Wyoming 01/14/17 Mason Jones vs Miss State 02/15/20 at Arkansas: Moses Moody vs Alabama 02/24/21 Mason Jones vs South Carolina 01/29/20 Keyon Menifield Jr. vs UNCW 12/30/23 15 **13** Anthony Black at Auburn 01/07/23) 13 JD Notae vs Kentucky 02/26/22

MOST REBOUNDS: at Nevada: Cameron Oliver vs Fresno State 02/1/16 Cameron Oliver at UNLV 02/20/16 Cameron Oliver vs Colorado State 03/04/17

Trevon Brazile vs Stanford (11/22/23) Justin Smith vs Oral Roberts 12/20/20 at Arkansas: 17 Jaylin Williams vs Tennessee 02/19/22

Connor Vanover vs North Texas 11/28/20 Jaylin Williams vs New Mexico St 03/19/22 Jaylin Williams vs West Virginia 01/29/22 Jimmy Whitt Jr. vs LSU 03/04/20

Season Opener: 12 Trevon Brazile vs North Dakota State 11/07/22 SEC Opener: 6 Mason Jones vs Texas A&M 01/04/20 SEC Game: 16 Jaylin Williams vs Tennessee 02/19/22

SEC Tourney: 11 Jaylin Williams vs LSU 03/11/22 NCAA Tourney: 15 Jaylin Williams vs New Mexico St 03/19/22 Bud Walton: 17 Justin Smith vs Oral Roberts 12/20/20 Road Game: 13 Jaylin Williams at LSU 01/15/22

Neutral Site: 17 Trevon Brazile vs Stanford 11/22/23 Ranked Opp: 16 Jaylin Williams vs #16 Tennessee 02/19/2 Frosh: 10 (6x) last Jordan Walsh at South Carolina 02/04/23 Sonh: 17 Trevon Brazile vs Stanford 11/22/23

Junior: 12 Mason Jones vs South Carolina 01/29/20 Senior+: 17 Justin Smith vs Oral Roberts 12/20/20

	MOS	T OFFENSIVE REBOUNDS:
at Nevada:	11	AJ West at Pacific 11/21/15
	8	Cameron Oliver vs Fresno State 02/1/16
at Arkansas:	11	Justin Smith vs Oral Roberts 03/27/21
	10	Justin Smith vs Oral Roberts 12/12/20
	8	Trevon Brazile vs Stanford 11/22/23
	7	Trevon Brazile vs Memphis 11/23/23
	6	Au'Diese Toney vs Cincinnati 11/23/21
	6	Justin Smith vs UT Arlington 12/02/20
	6	Reggie Chaney at Missouri 02/08/20
	MOS	T DEFENSIVE REBOUNDS:
at Nevada:	16	Cameron Oliver vs Fresno State 02/1/16
	14	Cameron Oliver vs Colorado State 03/04/17
	14	Cameron Oliver at Wyoming 0/14/17
	13	Cameron Oliver vs Colorado State 03/11/17
	13	Cameron Oliver at Air Force 02/15/17
at Arkansas:	15	Jaylin Williams vs Tennessee 02/19/22
	15	Jaylin Williams vs West Virginia 01/29/22
	14	Makhi Mitchell vs UNCG 12/06/22
	14	Connor Vanover vs North Texas 11/28/20
	14	Jimmy Whitt Jr. vs LSU 03/04/20
	13	Jaylin Williams vs New Mexico St 03/19/22
	13	Jaylin Williams at LSU 01/15/22
		MOST ASSISTS:
at Nevada:	11	Cody Martin vs BYU 11/06/18
	11	Cody Martin vs Colorado State 02/25/18
	11	Marqueze Coleman vs Holy Names 11/30/15
	10	Cody Martin vs Little Rock 11/16/18
	10	Cody Martin vs Pacific 11/09/18
	10	Marcus Marshall vs Colorado State 03/04/17
at Arkansas:	11	Jalen Tate vs UCA 12/12/12
	10	Jalen Tate vs Georgia 01/09/21
	9	Mason Jones at Ole Miss 01/11/20
	8	EIGHT TIMES
Cascan Ones	or: 7 lcc	LAST Davonte Davis vs Furman 12/04/23
		iah Joe vs Rice 11/05/19 Iarris vs Texas A&M 01/04/20
		ato vs Coorgia 01/09/21

SEC Game: 10 Jalen Tate vs Georgia 01/09/21 SEC Tourney: 6 (2x) LAST Anthony Black vs Auburn 03/09/23 NCAA Tourney: 6 (2x) LAST JD Notae vs Gonzaga 03//24/22 Bud Walton: 11 Jalen Tate vs Central Arkansas 12/12/12 Road Game: 9 Mason Jones at Ole Miss 01/11/20 Neutral Site: 6 Jalen Tate vs Oral Roberts 03/27/21 Ranked Opp: 6 (3x) last El Ellis 11/29/23 Frosh: 8 (3x) Anthony Black vs Ole Miss, at TX A&M and vs UGA

Soph: 8 Davonte Davis vs Charlotte 12/07/21 Junior: 9 Mason Jones at Ole Miss 01/11/20 Senior+: 11 Jalen Tate vs Central Arkansas 12/12/12

MOST STEALS: at Nevada: Caleb Martin vs California Baptist 11/19/18 Jordan Caroline at San Diego St 02/12/17 Marqueze Coleman at New Mexico 12/30/15 5 at Arkansas: JD Notae vs New Mexico St 03/19/22

JD Notae vs Mercer 11/09/21 JD Notae vs Vanderbilt 01/04/22 Jaylin Williams vs Texas A&M 01/22/22

5 10x: last Anthony Black at Kentucky 02/07/23 Season Opener: 7 JD Notae vs Mercer 11/09/21 SEC Opener 3 Mason Jones vs Texas A&M 01/04/20

SEC Game: 7 JD Notae vs Vanderbilt 01/04/21 SEC Tourney: 4 JD Notae vs LSU 03/11/22 & Davis vs LSU 03/13/20 NCAA Tourney: 8 JD Notae vs New Mexico St 03/019/22

Bud Walton: 7 JD Notae vs Mercer 11/09/21 Road Game: 5 (2x) last JD Notae at South Carolina Neutral Site: 8 JD Notae vs New Mexico St 03/019/22 Ranked Opp: 4 Desi Sills vs Auburn 02/04/20

Frosh: 5 (2x) Anthony Black vs Ole Miss 01/21/23 / at UK 02/07/23 Soph: 6 Jaylin Williams vs Texas A&M 01/22/22 Junior: 5 (5x) Last Davonte Davis vs Bradley 12/17/22

Senior+: 8 JD Notae vs New Mexico St 03/019/22

	N	OST BLOCKED SHOTS:
at Nevada:	6	Cameron Oliver vs Morehead State 04/01/16
	5	7x
at Arkansas:	7	Makhel Mitchell vs Texas A&M 01/31/23
	6	Chandler Lawson vs Duke (1/29/23)
	6	Connor Vanover vs North Texas 11/28/200
	5	SEVEN TIMES
		Last: Chandler Lawson vs Stanford 11/22/23

Season Opener: 3 Connor Vanover vs Miss Valley 11/25/20 SEC Opener: 3 Jaylin Williams at Mississippi State 12/29/21 SEC Game: 7 Makhel Mitchell vs Texas A&M 01/31/23 SEC Tourney: 4 (3x) last Makhi Mitchell & A. Black vs TX A&M 03/10/23

NCAA Tourney: 3 Moses Moody vs Oral Roberts 03/27/21

Bud Walton: 6 Connor Vanover vs North Texas 11/28/20 Road Game: 5 (2x) last Makhel Mitchell at Kentucky 02/07/23 Neutral Site: 5 (2x) last Chandler Lawson vs Stanford 11/22/23

Ranked Opp: 6 Chandler Lawson vs Duke (11/29/23) Frosh: 4 Jaylin Williams vs LSU 02/27/21

Soph: 6 Connor Vanover vs North Texas 11/28/20

Junior: 3 (3x) last Tramon Mark vs Texas A&M 01/16/24 03/13/21 Senior+: 7 Makhel Mitchell vs Texas A&M 01/31/23

<u>I LAM</u>		E HIGHS:		at Nevad
at Nevada:		DST POINTS: no State 12/09/15	W, 119-70	
at nevaud.	110 vs UMa	ss 11/23/18	W, 119-70 W, 110-87	l
		Names 11/30/15	W, 108-57	at Arkan
	105 at New 104 vs UNL	Mexico 01/07/17 V 02/08/17	W, 105-104 (OT) W, 104-77	
	103 at Wyo	ming 01/24/18	L, 103-104 (20T)	
		no State 01/31/18 / 02/28/18	W, 102-92	
		rado State 01/23/19	W, 101-75 W, 100-60	at Nevac
at Arkansas:	142 vs Miss	sissippi Valley 11/25/20	W, 142-62	
		CW 12/30/23 th Carolina 03/02/21	W, 106-90 W, 101-73	at Arkar
	100 vs Cen	tral Arkansas 12/12/12	W, 100-75	de / ii itali
		Jose State 12/03/22 rgia 02/02/22	W, 99-58 W. 99-73	
	99 vs Geo	rgia 01/09/21	W, 99-69	
		03/04/20	W, 99-90	
at Nevada:		ELD GOALS MAI Iss 11/23/18	JE.	at Neva
	40 vs Fres	no State 12/09/15		ut nevue
		Names 11/30/15 Jose State 0/09/19		
		V 02/08/17		
at Arkansas	48 vs Miss	sissippi Valley 11/25/20		at Arkan
	40 at Geo 40 vs Cen	rgia 02/02/22 tral Arkansas 12/01/21		
	40 vs Cen	tral Arkansas 12/12/20		l
nt Nevada:		OCALS ATTEM OC/20/16	PTED:	
dt Nevdud.		rado State 02/25/18		at Nevac
	75 at New	Mexico 01/07/17		
at Arkansas		vs Wyoming 01/03/18 sissippi Valley 11/25/20		-1.4.1
ייר עו עמווסק?	77 vs Oral	Roberts 12/20/20		at Arkan
		nford 11/22/23 01/13/21		
		tral Arkansas 12/12/20		
		GOAL PERCEN	TAGE:	
at Nevada:	.615 (40-65) .597 (40-67)		19/15	at Nevad
	.597 (40-67)			
	.593 (32-54)			
at Arkansas:	.589 (33-56)			at Arkan
	.627 (32-51)	at Kentucky 02/07/2	23	
	.627 (37-59) . 607 (37-61)	vs San Jose State 12 vs Furman 12/04/2		
	.593 (35-59)	vs Oklahoma 12/12/2		
	.576 (34-59) .571 (36-63)		21	
		T FIELD GOALS	MADE:	at Nevad
at Nevada:		fic 11/18/17 fic 11/09/18		
		orce 01/06/18		
		a Clara 11/15/17		at Arkar
at Arkansas		Mexico 01/07/17 sissippi Valley 11/25/20		
at Ai Ruiisus	15 at Geo	rgia 02/02/22		
		th Carolina 03/02/21 as A&M 03/07/20		
		dner-Webb 11/13/21		
		TELD GOALS AT	TEMPTED:	
			0	
	39 vs Sout	th Dakota State 12/15/1	8	at Nova
	39 vs Sout 37 at Fesn 37 vs San	th Dakota State 12/15/19 10 State 01/12/19 Jose State 02/21/18	8	at Neva
	39 vs Sout 37 at Fesn 37 vs San 34 vs San	th Dakota State 12/15/1 10 State 01/12/19 Jose State 02/21/18 Jose State 01/09/19	8	at Nevad
at Nevada:	39 vs Sout 37 at Fesn 37 vs San 34 vs San 34 at Pacit	th Dakota State 12/15/13 no State 01/12/19 Jose State 02/21/18 Jose State 01/09/19 fic 11/18/17		
at Nevada:	39 vs Sout 37 at Fesn 37 vs San 34 vs San 34 at Paci 40 vs Miss 34 vs Lips	th Dakota State 12/15/11 to State 01/12/19 Jose State 02/21/18 Jose State 01/09/19 fic 11/18/17 sissippi Valley 11/25/20 scomb 12/05/20		
at Nevada:	39 vs Sout 37 at Fesn 37 vs San 34 vs San 34 at Paci 40 vs Miss 34 vs Lips 33 at Sout 33 vs Sou	th Dakota State 12/15/1i o State 01/12/19 Jose State 02/21/18 Jose State 01/09/19 fic 11/18/17 sissippi Valley 11/25/20 comb 12/05/20 th Carolina 03/02/21 thern 12/09/20		
at Nevada: at Arkansas	39 vs Sout 37 at Fesn 37 vs San 34 vs San 34 at Paci 40 vs Miss 34 vs Lips 33 at Sout 33 vs Sou 32 at Texe	th Dakota State 12/15/1i o State 01/12/19 Jose State 02/21/18 Jose State 01/09/19 fic 11/18/17 sissippi Valley 11/25/20 comb 12/05/20 th Carolina 03/02/21 thern 12/09/20 as A&M 03/07/20		
at Nevada: at Arkansas BEST	39 vs Sout 37 at Fesn 37 vs San 34 vs San 34 vs Miss 40 vs Miss 34 vs Lips 33 at Sout 33 vs Sou 32 at Texe 3-POINT F	th Dakota State 12/15/16 o State 01/12/19 Jose State 02/21/18 Jose State 01/09/19 fic 11/18/17 sissippi Valley 11/25/20 comb 12/05/20 th Carolina 03/02/21 thern 12/09/20 as A&M 03/07/20 TIELD GOAL PER	CENTAGE:	
at Nevada: at Arkansas BEST	39 vs Sout 37 at Fesn 37 vs San 34 vs San 34 at Paci 40 vs Miss 34 vs Lips 33 at Sout 33 vs Sou 32 at Texe	th Dakota State 12/15/1i o State 01/12/19 Jose State 02/21/18 Jose State 01/09/19 fic 11/18/17 sissippi Valley 11/25/20 comb 12/05/20 th Carolina 03/02/21 thern 12/09/20 as A&M 03/07/20	CENTAGE: 03/30/16	
at Nevada: at Arkansas BEST	39 vs Sout 37 at Fesn 37 vs San 34 vs San 34 vs Lips 33 at Sout 33 vs Sou 32 at Texe 3-POINT F .600 (6-10) .588 (10-17) .579 (11-19)	th Dakota State 12/15/li o State 01/12/l9 Jose State 02/21/18 Jose State 02/21/18 Jose State 01/09/19 fic 11/18/17 sissippi Valley 11/25/20 ccomb 12/05/20 th Carolina 03/02/21 thern 12/09/20 as A&M 03/07/20 IELD GOAL PER vs Morehead State at Fresno State 12/2 vs Southern Ilinois	CENTAGE: 03/30/16 7/17	at Arkar
at Arkansas BEST at Nevada:	39 vs Sout 37 vs San 37 vs San 34 vs San 34 vs Lips 33 at Sou 32 at Texe 3-POINT F .600 (6-10) .588 (10-17) .579 (11-19) .550 (11/20)	th Dakota State 12/15/lio State 01/12/19 Jose State 02/21/18 Jose State 02/21/18 Jose State 02/21/18 Jose State 01/09/19 fice 11/18/17 sissispip Valley 11/25/20 ccomb 12/05/20 th Carolina 03/02/21 thern 12/09/20 s A&M 03/07/20 IELD GOAL PER vs Morehead State at Fresno State 12/2 vs Southern Illinois: vs 0akland 11/23/16	CENTAGE: 03/30/16 7/17	at Arkar
at Arkansas BEST at Nevada:	39 vs Sout 37 at Fesn 37 vs San 34 vs San 34 vs Lips 33 at Sout 33 vs Sou 32 at Texe 3-POINT F .600 (6-10) .588 (10-17) .579 (11-19)	th Dakota State 12/15/li o State 01/12/l9 Jose State 02/21/18 Jose State 02/21/18 Jose State 01/09/19 fic 11/18/17 sissippi Valley 11/25/20 ccomb 12/05/20 th Carolina 03/02/21 thern 12/09/20 as A&M 03/07/20 IELD GOAL PER vs Morehead State at Fresno State 12/2 vs Southern Ilinois	CENTAGE: 03/30/16 7/17 12/22/17	at Arkar
at Arkansas BEST at Nevada:	39 vs Sout 37 at Fesn 37 vs San 34 vs San 34 vs Lips 33 at Sout 33 vs Sou 32 at Texe 3-POINT F .600 (6-10) .588 (10-17) .579 (11-19) .550 (11/20) .667 (6-9) .615 (8-13) .571 (12-21)	th Dakota State 12/15/1io State 01/12/19 Jose State 02/21/18 Jose State 02/21/18 Jose State 02/21/18 Jose State 01/09/19 fice 11/18/17 sissippi Valley 11/25/20 ccomb 12/05/20 th Carolina 03/02/21 thern 12/09/20 as A&M 03/07/20 IELD GOAL PER vs Morehead State at Fresno State 12/2 vs Southern Ilinois: vs 0akland 11/23/16 vs TGU 01/25/20 vs San Joes State 12 vs Georgia 01/09/21	CENTAGE: 03/30/16 7/17 12/22/17	at Arkar
at Nevada: at Arkansas BEST at Nevada:	39 vs Sout 37 vs San 37 vs San 34 vs San 34 vs Lips 33 at Sou 32 at Texe 3-POINT F .600 (6-10) .588 (10-17) .579 (11-9) .550 (11/20) .667 (6-9) .615 (8-13) .571 (12-21) .550 (11-20)	th Dakota State 12/15/1io State 01/12/19 Jose State 02/21/18 Jose State 02/21/18 Jose State 02/21/18 Jose State 01/09/19 fice 11/18/17 sissippi Valley 11/25/20 ccomb 12/05/20 th Carolina 03/02/21 thern 12/09/20 as A&M 03/07/20 IELD GOAL PER vs Morehead State 12/2 vs Southern Ilinois: vs 0akland 11/23/16 vs TCU 01/25/20 vs San Joes State 12/2 vs Georgia 01/09/21 vs Georgia 02/21/23	CENTAGE: 03/30/16 7/17 12/22/17	at Arkar
at Nevada: at Arkansas	39 vs Sout 37 vs San 37 vs San 34 vs San 34 vs San 34 vs Lips 33 at Sou 32 at Texe 3-POINT F .600 (6-10) .588 (10-17) .579 (11-19) .667 (6-9) .615 (8-13) .571 (12-21) .550 (11-20)	th Dakota State 12/15/1io State 01/12/19 Jose State 02/21/18 Jose State 02/21/18 Jose State 02/21/18 Jose State 01/09/19 fice 11/18/17 sissippi Valley 11/25/20 ccomb 12/05/20 th Carolina 03/02/21 thern 12/09/20 as A&M 03/07/20 IELD GOAL PER vs Morehead State at Fresno State 12/2 vs Southern Ilinois: vs 0akland 11/23/16 vs TGU 01/25/20 vs San Joes State 12 vs Georgia 01/09/21	CENTAGE: 03/30/16 7/17 12/22/17	at Arkan
at Arkansas BEST at Nevada: at Arkansas	39 vs Sout 37 dt Fesn 37 vs San 34 vs San 34 vs Lips 33 dt Sout 33 vs Sou 32 dt Texe 3-POINT F 600 (6-10) .588 (10-17) .579 (11-19) .550 (11/20) .667 (6-9) .615 (8-13) .571 (12-21) .550 (11-20) MOST FRI 39 vs Mord 36 vs Rhod	th Dakota State 12/15/1io State 01/12/19 Jose State 02/21/18 Jose State 02/21/18 Jose State 02/21/18 Jose State 01/09/19 fic 11/18/17 sissippi Valley 11/25/20 scomb 12/05/20 th Carolina 03/02/21 thern 12/09/20 as A&M 03/07/20 IELD GOAL PER vs Morehead State at Fresno State 12/2 vs Southern Ilinois: vs 0akland 11/23/16 vs TCU 01/25/20 vs San Joes State 12 vs Georgia 01/09/21 vs Georgia 01/09/21 vs Georgia 01/09/21 eEE THROWS MA ehead State 04/01/16 de Island 11/13/17	CENTAGE: 03/30/16 7/17 12/22/17	at Arkan
at Arkansas BEST at Nevada: at Arkansas	39 vs Sout at Fesn 37 vs San 34 vs San 34 vs San 34 vs San 35 vs Sou 37 vs San 37 vs San 38 vs Sou 38 vs Sou 39 vs Mor 36 vs Rhoo 35 vs Tuls.	th Dakota State 12/15/1io State 01/12/19 Jose State 02/21/18 Jose State 02/21/18 Jose State 02/21/18 Jose State 01/09/19 fice 11/18/17 sissispipi Valley 11/25/20 ccomb 12/05/20 th Carolina 03/02/21 thern 12/09/20 s A&M 03/07/20 IELD GOAL PER vs Morehead State 12/2 vs Southern Ilinois vs 0akland 11/23/16 vs TCU 01/25/20 vs San Joes State 12/ vs Georgia 02/21/23 EE THROWS MA ehead State 04/01/16 de Island 11/13/17 a 11/22/18	CENTAGE: 03/30/16 7/17 12/22/17	at Arkar
BEST at Nevada: at Arkansas BEST at Nevada:	39 vs Sout at Fesn 37 vs San 34 vs San 34 vs Lips 33 at Sout 32 at Texe 38 (0-17) .579 (11-19) .550 (11/20) .667 (6-9) .615 (8-13) .571 (12-21) .550 (11/20) .500 (11/20) .500 (11/20) .500 (11/20) .500 (11/20) .500 (11/20) .500	th Dakota State 12/15/1io State 01/12/19 Jose State 02/21/18 Jose State 02/21/18 Jose State 02/21/18 Jose State 02/21/18 Jose State 01/09/19 fic 11/18/17 Sissippi Valley 11/25/20 ccomb 12/05/20 th Carolina 03/02/21 thern 12/09/20 as A&M 03/07/20 TELD GOAL PER vs Morehead State 12/2 vs Southern Ilinois vs Oakland 11/23/16 vs TCU 01/25/20 vs San Joes State 12 vs Georgia 01/09/21 vs Georgia 02/21/23 EE THROWS MA ehead State 04/01/16 de Island 11/13/17 a 11/22/18 ming 01/14/17 03/04/20	CENTAGE: 03/30/16 7/17 12/22/17	at Arkan
at Arkansas BEST at Nevada: at Arkansas	39 vs Sout at Fesn 37 vs San 34 vs San 34 vs San 34 vs San 34 vs Lips 33 at Sour 32 at Texe 3-POINT F .600 (6-10) .588 (10-17) .579 (11-19) .550 (11/20) .667 (6-9) .615 (8-13) .571 (12-21) .550 (11-20) .580 vs Rhor 35 vs Tuls 31 at Wyor 36 vs LSU	th Dakota State 12/15/1io State 01/12/19 Jose State 02/21/18 Jose State 02/21/18 Jose State 02/21/18 Jose State 02/21/18 Jose State 01/09/19 fice 11/18/17 sissispip Valley 11/25/20 ccomb 12/05/20 th Carolina 03/02/21 thern 12/09/20 s A&M 03/07/20 IELD GOAL PER vs Morehead State 12/2 vs Southern Illinois: vs 0akland 11/23/16 vs TCU 01/25/20 vs San Joes State 12/2 vs Georgia 01/09/21 vs Georgia 02/21/23 EE THROWS MA ehead State 04/01/16 de Island 11/13/17 a 11/22/18 ming 01/14/17 03/04/20 as A&M 01/16/24	CENTAGE: 03/30/16 7/17 12/22/17	at Arkan at Nevac
BEST at Nevada: at Arkansas BEST at Nevada:	39 vs Sout at Fesn 37 vs San 34 vs San 34 vs San 34 vs Lips 33 at Sout 32 at Texe 38 (0-17) .579 (11-19) .550 (11/20) .667 (6-9) .615 (8-13) .571 (12-21) .550 (11/20) .550 (11/20) .550 vs Tuls. 31 at Wyor 36 vs Rhoi 31 vs Texe 33 vs Unx 29 vs Elor	th Dakota State 12/15/1io State 01/12/19 Jose State 02/21/18 Jose State 02/21/18 Jose State 02/21/18 Jose State 02/21/18 Jose State 01/09/19 fic 11/18/17 Sissippi Valley 11/25/20 ccomb 12/05/20 th Carolina 03/02/21 thern 12/09/20 as A&M 03/07/20 TELD GOAL PER vs Morehead State 12/2 vs Southern Ilinois vs Oakland 11/23/16 vs TCU 01/25/20 vs San Joes State 12 vs Georgia 01/09/21 vs Georgia 02/21/23 EE THROWS MA ehead State 04/01/16 de Island 11/13/17 a 11/22/18 ming 01/14/17 03/04/20	CENTAGE: 03/30/16 7/17 12/22/17	at Arkan

## MOST FREE THROWS ATTEMPTED: at Nevada: 45 vs Morehead State 04/01/16 44 vs Rhode Island 11/13/17 43 at Pacific 11/21/15 42 vs Tulsa 11/22/18 at Arkansas 45 vs LSU 03/04/20 43 vs UNCW 12/30/23 43 vs Alabama 02/24/21 40 vs Texas A&M 01/16/24 40 vs Texas A&M 01/16/24 40 vs Texas A&M 01/16/24 40 vs South Carolina 01/29/20 ### BEST FREE THROW PERCENTAGE: at Nevada: 929 (13-14) vs Loyola-Chicago 03/22/18 929 (13-14) vs Loyola-Chicago 03/22/18 929 (13-14) vs Duke 03/26/22 944 (17-18) vs Duke 03/26/22 944 (17-18) vs Duke 03/26/22 944 (17-18) vs Oklahoma 12/11/21 943 (17-18) at LSU 01/08/20 929 (13-14) vs Mississippi State 02/02/21 923 (12-13) at South Carolina 03/02/21 923 (12-13) at South Carolina 03/02/21 921 (11-12) vs South Dakota 11/22/19 #### MOST REBOUNDS: at Nevada: 61 at Pacific 11/21/15 60 vs Fresno Pacific 12/09/15 57 vs Fresno State 02/13/16 53 at UNLV 02/20/16 50 vs San Jose State 12/28/16 at Arkansas 58 Oral Roberts 12/20/20 59 vs Mississippi Valley 11/25/20 59 vs Stanford 11/22/23 ################################	
43 at Pacific 11/21/15 42 vs Tulsa 11/22/18 at Arkansas 42 vs UkCW 12/30/23 43 vs UkCW 12/30/23 43 vs Alabama 02/24/21 40 vs Texas A&M 01/16/24 40 vs South Carolina 01/29/20 BEST FREE THROW PERCENTAGE: at Nevada: 929 (13-14) vs Loyola-Chicago 03/22/18 929 (13-14) vs Loyola-Chicago 03/22/18 929 (13-14) vs Loyola-Chicago 03/22/18 929 (13-14) vs Duke 03/26/22 34 (17-18) at Pacific 11/18/17 at Arkansas 1.000 (11-11) vs Duke 03/26/22 944 (17-18) vs Oklahoma 12/11/21 944 (17-18) at LSU 01/08/20 929 (13-14) vs Mississippi State 02/02/21 923 (12-13) at South Carolina 03/02/21 923 (12-13) at South Carolina 03/02/21 927 (11-12) vs South Dakota 11/22/19 WOST REBOUNDS: at Nevada: 61 at Pacific 11/21/15 60 vs Fresno Pacific 12/09/15 57 vs Fresno State 02/13/16 53 at UNLV 02/20/16 50 vs San Jose State 12/28/16 at Arkansas 58 Oral Roberts 12/20/20 58 vs Mississippi Valley 11/25/20 59 vs Stanford 11/22/23 WOST OFFENSIVE REBOUNDS:	
At Arkansas	
at Arkansas 54 vs LSU 03/04/20 43 vs UNCW 12/30/23 43 vs Alabama 02/24/21 40 vs Texas ASM 01/16/24 40 vs South Carolina 01/29/20 BEST FREE THROW PERCENTAGE: at Nevada: 929 (13-14) at Cal State Fulerton 11/28/15 990 (18-20) at Pacific 11/18/17 at Arkansas 1,000 (11-11) vs Duke 03/26/22 944 (17-18) vs Loyola-Chicago 03/26/22 944 (17-18) vs Duke 03/26/22 944 (17-18) at LSU 01/08/20 929 (13-14) vs Mississippi State 02/02/21 923 (12-13) at South Carolina 03/02/21 917 (11-12) vs South Dakota 11/22/19 MOST REBOUNDS: at Nevada: 61 at Pacific 11/21/15 60 vs Fresno Pacific 12/09/15 57 vs Fresno State 02/13/16 53 at UNLV 02/20/16 50 vs San Jose State 12/28/16 at Arkansas 58 Oral Roberts 12/20/20 58 vs Mississippi Valley 11/25/20 59 vs Sississippi Valley 11/25/20 50 vs Sississippi Valley 11/25/20 51 vs Stanford 11/22/23	
43 vs UNCW 12/30/23 43 vs Alabama 02/24/21 44 vs Texas A&M 01/16/24 40 vs South Carolina 01/29/20 BEST FREE THROW PERCENTAGE: at Nevada: 929 (13-14) vs Loyola-Chicago 03/22/18 929 (13-14) at Cal State Fulerton 11/28/15 900 (18-20) at Pacific 11/18/17 at Arkansas 1.000 (11-11) vs Duke 03/26/22 944 (17-18) at LSU 01/08/20 929 (13-14) vs Mississippi State 02/02/21 923 (12-13) at South Carolina 03/02/21 923 (12-13) at South Carolina 03/02/21 917 (11-12) vs South Dakota 11/22/19 MOST REBOUNDS: at Nevada: 61 at Pacific 11/21/15 60 vs Fresno Pacific 12/09/15 57 vs Fresno State 02/13/16 53 at UNLV 02/20/16 50 vs San Jose State 12/28/16 at Arkansas 58 Oral Roberts 12/20/20 58 vs Mississippi Valley 11/25/20 59 vs Stanford 11/22/23 MOST OFFENSIVE REBOUNDS:	
## ADVISION STEAD ## ADVISION ## AFRICAN STEAD ## AFRICAN STEAD STEAD ## AFRICAN STEAD ## AFRICAN STEAD STEAD STEAD ## AFRICAN STEAD STEA	
## Arkansas ## Ark	
BEST FREE THROW PERCENTAGE: at Nevada:	
at Nevada: 929 (13-14) vs Loyola-Chicago 03/22/18 929 (13-14) at Cal State Fulerton II/28/15 900 (18-20) at Pacific II/8/17 at Arkansas 1.000 (II-II) vs Duke 03/26/22 944 (I7-18) vs Oklahoma 12/II/21 944 (I7-18) at LSU 01/08/20 929 (13-14) vs Mississippi State 02/02/21 923 (12-13) at South Carolina 03/02/21 917 (II-12) vs South Dakota II/22/19 **MOST REBOUNDS:** at Nevada: 61 at Pacific II/21/15 60 vs Fresno Pacific 12/09/15 77 vs Fresno State 02/13/16 53 at UNLV 02/20/16 50 vs San Jose State 12/28/16 at Arkansas 58 Oral Roberts 12/20/20 58 vs Mississippi Valley II/25/20 vs Stanford 11/22/23 **MOST OFFENSIVE REBOUNDS:**	
929 (13-14) at Cai State Fulerton 11/28/15	
at Arkansas 1.000 (11-11) vs Duke 03/26/22 944 (17-18) vs Oklahoma 12/11/21 944 (17-18) at LSU 01/08/20 929 (13-14) vs Mississippi State 02/02/21 923 (12-13) at South Carolina 03/02/21 917 (11-12) vs South Dakota 11/22/19 MOST REBOUNDS: at Nevada: 61 at Pacific 11/21/15 60 vs Fresno Pacific 12/09/15 57 vs Fresno State 02/13/16 53 at UNLV 02/20/16 50 vs San Jose State 12/28/16 at Arkansas 58 Oral Roberts 12/20/20 58 vs Mississippi Valley 11/25/20 54 vs Lipscomb 12/05/20 55 vs Stanford 11/22/23 MOST OFFENSIVE REBOUNDS:	
944 (17-18) vs Oklahoma 12/11/21 944 (17-18) at LSU 01/08/20 929 (13-14) vs Mississippi State 02/02/21 923 (12-13) at South Carolina 03/02/21 917 (11-12) vs South Dakota 11/22/19 **MOST REBOUNDS:* at Nevada: 61 at Pacific 11/21/15 60 vs Fresno Pacific 12/09/15 57 vs Fresno State 02/13/16 53 at UNLV 02/20/16 50 vs San Jose State 12/28/16 at Arkansas 58 Oral Roberts 12/20/20 58 vs Mississippi Valley 11/25/20 54 vs Lipscomb 12/05/20 55 vs Stanford 11/22/23 **MOST OFFENSIVE REBOUNDS:**	
9.944 (17-18) at LSU 01/08/20 9.29 (13-14) vs Mississippi State 02/02/21 9.917 (11-12) vs South Dakota 11/22/19 **MOST REBOUNDS:* at Nevada: 61 at Pacific 11/21/15 60 vs Fresno Pacific 12/09/15 57 vs Fresno State 02/13/16 53 at UNLV 02/20/16 50 vs San Jose State 12/28/16 at Arkansas 58 0ral Roberts 12/20/20 58 vs Mississippi Valley 11/25/20 59 vs Stanford 11/22/23 **MOST OFFENSIVE REBOUNDS:**	
923 (12-13) at South Carolina 03/02/21 917 (11-12) vs South Dakota 11/22/19 **MOST REBOUNDS:** at Nevada: 61 at Pacific 11/21/15 60 vs Fresno Pacific 12/09/15 57 vs Fresno State 02/13/16 53 at UNLV 02/20/16 50 vs San Jose State 12/28/16 at Arkansas 58 Oral Roberts 12/20/20 58 vs Mississippi Valley 11/25/20 54 vs Lipscomb 12/05/20 55 vs Stanford 11/22/23 **MOST OFFENSIVE REBOUNDS:**	
917 (11-12) vs South Dakota 11/22/19	
## MOST REBOUNDS: at Nevada: 61	
at Nevada: 61 at Pacific 11/21/15 60 vs Fresno Pacific 12/09/15 57 vs Fresno State 02/13/16 53 at UNLV 02/20/16 50 vs San Jose State 12/28/16 at Arkansas 58 Oral Roberts 12/20/20 58 vs Mississippi Valley 11/25/20 59 vs Stanford 11/22/23 MOST OFFENSIVE REBOUNDS:	
60 vs Fresno Pacific 12/09/15 57 vs Fresno State 02/13/16 53 at UNLV 02/20/16 50 vs San Jose State 12/28/16 at Arkansas 58 Oral Roberts 12/20/20 58 vs Mississippi Valley 11/25/20 54 vs Lipscomb 12/05/20 52 vs Stanford 11/22/23 MOST OFFENSIVE REBOUNDS:	
53 at UNLV 02/20/16 50 vs San Jose State 12/28/16 at Arkansas 58 Oral Roberts 12/20/20 58 vs Mississippi Valley 11/25/20 54 vs Lipscomb 12/05/20 52 vs Stanford 11/22/23 MOST OFFENSIVE REBOUNDS:	
50 vs San Jose State 12/28/16 at Arkansas 58 Oral Roberts 12/20/20 58 vs Mississippi Valley 11/25/20 54 vs Lipscomb 12/05/20 52 vs Stanford 11/22/23 MOST OFFENSIVE REBOUNDS:	
at Arkansas 58 Oral Roberts 12/20/20 58 vs Mississippi Valley 11/25/20 54 vs Lipscomb 12/05/20 52 vs Stanford 11/22/23 MOST OFFENSIVE REBOUNDS:	
58 vs Mississippi Valley 11/25/20 54 vs Lipscomb 12/05/20 52 vs Stanford 11/22/23 MOST OFFENSIVE REBOUNDS:	
52 vs Stanford 11/22/23 MOST OFFENSIVE REBOUNDS:	
MOST OFFENSIVE REBOUNDS:	
at Nevada: 25 at Pacific 11/21/15	
19 vs Fresno Pacific 12/09/15	
19 vs Fresno State 02/13/16	
19 vs Florida 03/21/19 at Arkansas 24 vs Oral Roberts 12/20/20	
21 vs Stanford 11/22/23	
21 at Alabama 02/12/22	
20 at Texas A&M 01/08/22 20 vs Mississippi Valley 11/25/20	
MOST DEFENSIVE REBOUNDS:	
at Nevada: 43 vs Fresno State 02/13/16	
42 vs San Jose State 12/28/16	
41 vs Fresno Pacific 12/09/15	
at Arkansas 44 vs Lipscomb 12/05/20	
39 vs Gardner-Webb 11/10/23	
39 vs UNCG 12/06/22	
38 vs Mississippi Valley 11/25/20 36 vs LSU 02/27/21	
36 vs Valparaiso 12/21/19	
MOST ASSISTS:	
at Nevada: 29 vs Holy Names 11/30/15	
27 at Santa Clara 11/15/17 25 vs Illinois State 11/29/17	
25 at New Mexico 01/07/17	
24 vs UC Davis 12/19/17	
at Arkansas 26 vs Georgia 02/21/23	
26 vs Central Arkansas 12/12/20 26 vs Mississippi Valley 11/25/20	
23 at Georgia 02/02/22	
23 vs Gardner-Webb 11/13/21 22 vs San Jose State 12/03/22	
22 vs Central Arkansas 12/01/21	
22 at Vanderbilt 01/23/21	
MOST STEALS:	
at Nevada: 15 vs San Jose State 01/09/19 15 vs Utah State 01/02/19	
13 at New Mexico 12/30/15	
12 vs New Mexico 01/28/17	
at Arkansas 16 vs Bradley 12/17/22	
16 vs Central Arkansas 12/01/21 15 vs UNC Asheville 12/21/22	
15 at Georgia Tech 11/25/19	
14 vs South Dakota State 11/16/22	
14 vs Texas A&M 01/22/22 14 vs Auburn 02/04/20	
14 vs Texas A&M 01/22/22	
14 vs Texas A&M 01/22/22 14 vs Auburn 02/04/20 14 vs Rice 11/05/19 MOST BLOCKED SHOTS:	
14 vs Texas A&M 01/22/22 14 vs Auburn 02/04/20 14 vs Rice 11/05/19 MOST BLOCKED SHOTS: at Nevada: 11 at Oregon State 12/05/15	
14 vs Texas A&M 01/22/22 14 vs Auburn 02/04/20 14 vs Rice 11/05/19 MOST BLOCKED SHOTS: at Nevada: 11 at 0 regon State 12/05/15 10 at Wyoming 01/20/16	
14 vs Texas A&M 01/22/22 14 vs Auburn 02/04/20 14 vs Rice 11/05/19 MOST BLOCKED SHOTS: at Nevada: 11 at Oregon State 12/05/15	
14 vs Texas A&M 01/22/22 14 vs Auburn 02/04/20 14 vs Rice 11/05/19 MOST BLOCKED SHOTS: at Nevada: 11 at 0 regon State 12/05/15 10 at Wyoming 01/20/16 10 vs Holy Names 11/30/15 9 vs UNLV 03/08/18 9 at New Mexico 01/07/17	
14 vs Texas A&M 01/22/22 14 vs Auburn 02/04/20 14 vs Rice 11/05/19	
14 vs Texas A&M 01/22/22 14 vs Auburn 02/04/20 14 vs Rice 11/05/19 **MOST BLOCKED SHOTS:* at Nevada: 11 at Oregon State 12/05/15 10 at Wyoming 01/20/16 10 vs Holy Names 11/30/15 9 vs UNLV 03/08/18 9 at New Mexico 01/07/17 at Arkansas 15 vs Gardner-Webb 11/10/23 13 vs Texas A&M 01/31/23	
14 vs Texas A&M 01/22/22 14 vs Auburn 02/04/20 14 vs Rice 11/05/19 MOST BLOCKED SHOTS: at Nevada: 11 at 0 regon State 12/05/15 10 at Wyoming 01/20/16 10 vs Holy Names 11/30/15 9 vs UNLV 03/08/18 9 at New Mexico 01/07/17 at Arkansas 15 vs Gardner-Webb 11/10/23 13 vs Texas A&M 01/31/23 11 vs Alabama 02/24/21	
14 vs Texas A&M 01/22/22 14 vs Auburn 02/04/20 14 vs Rice 11/05/19 **MOST BLOCKED SHOTS:* at Nevada: 11 at 0 regon State 12/05/15 10 at Wyoming 01/20/16 10 vs Holy Names 11/30/15 9 vs UNLV 03/08/18 9 at New Mexico 01/07/17 at Arkansas 15 vs Gardner-Webb 11/10/23 13 vs Texas A&M 03/10/23 11 vs Fexas A&M 03/10/23 11 vs Fexas A&M 03/10/23 11 vs Furman 12/04/23	
14 vs Texas A&M 01/22/22 14 vs Auburn 02/04/20 14 vs Rice 11/05/19 MOST BLOCKED SHOTS: at Nevada: 11 at 0 regon State 12/05/15 10 at Wyoming 01/20/16 10 vs Holy Names 11/30/15 9 vs UNLV 03/08/18 9 at New Mexico 01/07/17 at Arkansas 15 vs Gardner-Webb 11/10/23 13 vs Texas A&M 01/31/23 11 vs Alabama 02/24/21	

	NUSS T	AMC II	I THE A	icaald	ONFER	NGE C	211	
					2019-20		AT 3 2021-22	2022-23
A-Turnover Ratio	232/9	13/1	2/1	15/1	140 / 4	103/2	110/4	208 / 11
Assists/Gm	220/9	32/1	27/2	75/3	226 / 10	80/4	116/7	192 / 8
Blocks/Gm	7/1	64/3	74 / 2	100/2	84/9	17/4	71/8	14/4
FG Pct	251 / 9	146 / 5	60/3	68 / 4	147 / 6	100 / 4	218 / 10	60/2
FG Pct Defense	28/2	120 / 7	140 / 4	42 / 3 16 / 1	169 / 12	70/5	58/4	94/7
FT Attempts FT Made	2/1 1/1	13 / 1 24 / 2	9 2	17 / 1	3/1	5/1 2/1	1/1	17 / 3 30 / 4
FT Pct	43/2	159/6	66/2	167 / 6	102/6	68/4	32/1	247 / 10
Fouls/Gm	275 / 8	35/1	95/1	126/3	311 / 11	131/3	189 / 6	326 / 14
Def Reb/Gm	19/1	31/2	92/6	31/2	287 / 12	33 / 2	52/3	162 / 5
Off Reb/Gm	76/2	132/3	255/7	205 / 6	325 / 14	44 / 8	107 / 11	149 / 12
Total Rebs/Gm Reb Margin	18/1	41 / 1 72 / 1	171 / 6 232 / 81	72 / 4	322 / 14 342 / 14	18 / 2 56 / 3	50 / 5 89 / 6	146 / 10 110 / 6
Scoring Defense	177 / 5	151/6	191/6	55/1	185 / 9	189 / 8	145 / 9	1113 / 6
Scoring Margin	117/5	39/1	27/1	9/1	70 / 4	24/1	53/5	77/5
Scoring Offense	113 / 5	37/1	18/2	28/1	56/5	11/2	50/4	119/4
Steals/Gm	98/3	262 8	174 / 6	172/4	41/1	48/4	72 / 8	28/3
3 Pt FG Att	176 / 8	37/2	29/2	51/2	115/5	26/3	105 / 7	340 / 14
3 PT FG/Game 3 PT FG Pct	323 / 11	33/2	31/3	74/3	143 / 4	169 / 5	279 / 11	342 / 14
3 Pt FG Defense	314 / 11 59 / 2	42/1 18/2	26 / 2 20 / 1	155 / 6 113 / 3	175/5	198 / 7 174 / 9	320 / 11 125 / 11	315 / 12 40 / 5
Turnover Margin	184 / 5	169/7	22/2	22/1	9/1	58/2	40 / 4	68/4
Turnovers Forced	154/5	306/10	191 / 6	127 / 3	29/1	52/7	42/5	56/3
Turnovers/Gm	208/7	26/2	4/1	13/1	47 / 1	151/3	133 / 4	212 / 10
W-L Pct	93 / 3	17/1	17/1	7/1	89 / 5	17/2	36 / 4	108 / 8
		MOS	T TU	IRNO	VERS	:		
at Nevada:	21 21		(as Tecl		/17 03/30/16	4		
	20	vs Fre	esno Pa	icific 12	/09/15	,		
at Arkansas	20 21		n Diego ssouri (03/11/16 3			
ut Ai kulisus	21	vs Ri	ce 11/05	5/19		100		
	20 20		ssouri		ate 11/16 1)/22		
	20 20		nnesse Istin Pe					
			10ST					
at Nevada:	38 30		chita St w Mexio					
	30	at Ne	w Mexi	co 12/3	0/15			
at Arkansas	28 33		ah State ssouri (
	32 30	at Mi	ssouri nderbil	02/08/2	20			
	28	Misso	ouri 01/	02/21				
	28	at le	xas A&I	M 03/0 <i>i</i>	//20			
OPPO	NFN	IT (2Δ Ν	4F I	HIG	HS.	lat A	rk*
POINTS	99		orgia 0			115	at A	ı n/•
	97 92		ndérbil J 01/13/		23			
	90	vs UN	ICW 12	/30/2				
	90 90		eighton abama (
	90	vs LS	U 03/04	1/20				
FG MADE	38 34		orgia 0 ıburn C					
	34	at LS	J 01/13/	/21				
FG ATTEMPTS	32 80		lahoma burn 02					
10	76	vs Te	xas A&N	vi 01/31/				
	76 74		U 02/21 xas A&		16/24			
EC DCT	73	vs Fu	rman 1	2/04/	23	t- 00/1	/20	
FG PCT		3 (30-5 ⁻ 5 (31-53			sippi Sta ton 11/22		720	
	.574	(31-54) vs	UConn	03/23/2 ma 12/10	3		
	.567	32-56) 38-67 (38	7) at	Georgi	a 02/29/	20		
3 PT MADE	.564 17) at		17/21	19/22		
J F I MIADE	15	at Ala	bama (01/16/2				
	15 14		burn 12 ntucky		21			
	13	5x: L/	AST vs (Oklahor	ma 12/11/			
3 PT ATT	39 37		ssissipp rthern		y 11/25/2 /17/21	.0		
	33	vs Ala	abama	02/24/2	21			
	32 32		rman 1 burn 02					
	32		ssouri (

3 PT PCT	.667 (12-18) at Tennessee 03/05/22
	.600 (6-10) vs Mississippi State 02/11/23
	.591 (13-22) vs Oklahoma 12/11/21
	.556 (10-18) at Vanderbilt 01/14/23
	.538 (14-26) at Kentucky 02/09/21
FT MADE	34 at Missouri 02/08/20
	30 at Missouri 01/18/23
	29 at Vanderbilt 01/14/23
	28 vs Missouri 01/02/21
FT ATTEMPTS	44 at Missouri 02/08/20
	40 at Missouri 01/18/23
	39 vs Missouri 01/02/21
	36 at Vanderbilt 01/14/23
	36 vs Alabama 01/11/23
FT PCT	1.000 (13-13 at Ole Miss 01/26/22
	1.000 (14-14) vs Florida 02/16/21
	.962 (25-26) at Ole Miss 01/11/20
	.950 (19-20) vs Texas A&M 101/22/22
	.947 (18-19) vs LSU 03/02/22
REBOUNDS	60 vs Auburn 02/08/22
NEDOUNDO	53 at LSU 01/08/20
	52 at Missouri 02/08/20
	51 vs Missouri 01/02/21
OFF REB	24 vs Texas A&M 01/31/23
OTTINED	24 vs Auburn 02/08/22
	23 at LSU 01/08/20
	22 vs LSU 03/02/22
DEF REB	
DEL KER	41 vs Missouri 01/02/21
	37 at Georgia Tech 11/25/19
	36 vs Auburn 02/08/22
ACCICTO	35 2x - LAST: vs Auburn 01/06/24
ASSISTS	22 vs UConn 03/23/23
	20 vs South Carolina 01/20/24
	18 at Tennessee 02/28/23
	18 vs Texas A&M 03/12/22
	18 vs Oklahoma 12/11/21
	18 at Kentucky 02/09/21
	18 at Alabama 01/16/21
STEALS	13 at Missouri 01/18/23
	12 vs Auburn 03/09/23
	12 at Mississippi State 12/29/21
	12 at Alabama 01/16/21
	11 2x - LAST at Tennessee 02/28/23
BLOCKS	9 at Texas A&M 01/08/22
	9 vs Auburn 01/20/21
	9 at Tennessee 01/06/21
	7 3x - LAST: at Auburn 01/07/23
TURNOVERS	30 vs Fordham 11/11/22
TOTHTOTERO	27 vs Bradley 12/17/22
	27 vs Rice 11/05/19
	26 vs Mississippi State 02/02/21
	35 vs LSU 03/04/20
EUIII C	
FOULS	22 vc Couth Carolina 01/20/20
FOULS	33 vs South Carolina 01/29/20
FOULS	33 vs South Carolina 01/29/20 32 vs Alabama 02/24/21 31 at Kentucky 02/07/23

ARK TEAM GAME LOWS (w/Muss):

/ 11111	
FEWEST PTS	51 at Ole Miss 01/24/24
	51 vs Auburn 01/06/24
	53 vs New Mexico State 03/19/22
	56 at Texas A&M 02/15/23
	57 vs Kentucky 01/27/24
	57 at Tennessee 02/28/23
	57 at LSU 12/28/22
FEWEST FG	14 vs New Mexico State 03/19/22
	15 at Tennessee 02/11/20
	18 vs Auburn 01/06/24
	18 at Tennessee 02/28/23
	18 vs UNCG 12/06/22
	18 vs Tennessee 02/19/22
FEWEST FGA	45 vs North Texas 11/12/19
	46 vs Austin Peay 12/03/19
	48 vs Mississippi State 02/11/23
	49 at Tennessee 02/28/23
	49 at Tennessee 02/11/20
LOWEST FOO!	50 5x LAST vs Oklahoma 12/09/23
LOWEST FG%	.275 (14-51) vs New Mexico State 03/19/22
	.268 (19-71) vs Missouri 01/02/21
	.305 (18-59) vs Tennessee 02/19/22
	.303 (23-76) vs Stanford 11/22/23
FEWERT ORT FR	.306 (15-49) at Tennessee 02/11/20
FEWEST 3PT FG	0 vs South Carolina 01/18/22 1 vs Oral Roberts 03/27/21
	2 vs Alabama 01/11/23
	2 at Auburn 01/07/23
	2 vs San Diego State 11/23/22
	2 vs Fordham 11/11/22
	2 vs Florida 02/18/23 2 vs Alabama 01/11/23 2 at Auburn 01/07/23 2 vs San Diego State 11/23/22 2 vs Fordham 11/11/22 2 vs Mississippi State 02/02/21
FEWEST 3 FGA	9 at Kentucky 02/07/23
TENESTSTOA	9 vs Oral Roberts 03/27/21
	9 vs TCU 01/25/20
	10 at Alabama 02/25/23
	10 vs Florida 02/18/23
	10 vs Mahama 01/11/23

	12 vs Mississippi Valley 11/25/20
	12 vs Florida 02/18/23 12 vs Oklahoma 12/10/22
	12 vs Old Dominion 11/13/23
FOULS	6 vs Mercer 11/09/21 10 vs Southern 12/09.20
	5 vs LSU 03/04/20
	5 vs New Mexico State 03/19/22 5 vs Northern Iowa 11/17/21
. EMEGI TO	5 vs South Carolina 01/20/24
FEWEST TO	1 at Florida 02/18/20 4 vs Old Dominion 11/13/23
	1 vs Mississippi State 02/15/20
	vs Northern Kentucky 11/30/19 vs South Carolina 01/29/20
	1 vs Georgia 01/09/21
	1 vs New Mexico State 03/19/22 1 vs Texas Tech 03/21/21
FEWEST BLOCKS	0 at Alabama 02/12/22
	3 vs Old Dominion 11/13/23 3 at Vanderbilt 01/14/23
	3 at Ole Miss 01/24/24
	vs New Mexico State 03/19/22 at Tennessee 01/06/21
	2 vs Abilene Christian 12/21/23
FEWEST STEALS	0 vs Texas Tech 03/21/21 1 vs Texas A&M 01/16/24
	6 at Tennessee 02/11/20
	6 vs Stanford 11/22/23 6 at Alabama 02/25/23
	6 vs North Carolina 11/24/23
	4 at Texas A&M 02/15/23 4 vs Troy 11/28/22
FEWEST ASSISTS	4 vs Illinois 03/16/23)
	18 at Tennessee 02/11/20 18 vs TCU 01/25/20
	18 vs Kentucky 03/04/23
	17 vs Duke 03/26/22 18 vs Texas A&M 03/10/23
	17 vs Oklahoma 12/10/22
LEMEST NET KER	15 vs UConn 03/23/23 15 at Florida 02/18/20
FEWEST DEF REB	4 3x - LAST: vs Georgia 02/21/23 15 vs UConn 03/23/23
	3 at Georgia Tech 11/25/19
	3 vs New Mexico State 03/19/22 3 at LSU 01/08/20
LETTER VIT KED	3 vs Texas A&M 01/168/24
FEWEST OFF REB	25 at Texas A&M 03/07/20 2 vs Missouri 02/22/20
	25 vs Duke 03/26/22
	24 at LSU 01/08/20 25 vs Oklahoma 12/09/23
	24 vs North Texas 11/12/19
FEWEST REBS	23 vs Missouri 02/22/20
	.500 (13-26) vs Central Arkansas 12/01/21 .529 (9-17) vs Ole Miss 01/21/23
	.500 (5-10) at LSU 12/28/22
	.500 (4-8) vs Lipscomb 12/16/23 .500 (7-14) at Texas A&M 02/15/23
LOWEST FT%	.471 (8-17) vs Southern 12/09/20
	8 at Ole Miss 01/26/22 8 vs Central Arkansas 12/12/20
	8 vs Lipscomb 12/16/23
LLWEST FIA	7 at Oklahoma State 01/30/21
FEWEST FTA	6 at Mississippi State 01/22/20 7 at Georgia 02/02/22
	5 at LSU 12/28/22
	4 at Georgia 02/02/22 4 at Oklahoma State 01/30/21
FEWEST FT	4 vs Lipscomb 12/16/23
	.118 (2-17) vs Mississippi State 02/02/21 .136 (3-22) vs Kansas State 11/22/21
	.125 (2-16) vs Fordham 11/11/22
	.125 (2-16) at Auburn 01/07/23
	.111 (1-9) vs Oral Roberts 03/27/21

OPP GAME LOWS (w/Muss at ARK):

<u> </u>		= = Ti O (ii) iiiuss ut Aitit).
FEWEST PTS	40	vs LSU 01/24/23
	43	vs Missouri 01/12/22
	43	vs Rice 11/05/19
	43	vs North Texas 11/12/19
	44	vs Southern 12/09/20
FEWEST FG	14	vs LSU 01/24/23
	14	vs Missouri 01/12/22
	15	vs Mississippi State 02/02/21
	15	vs Lipscomb 12/05/20
	16	vs Tennessee 02/19/22
	16	vs Rice 11/05/19
FEWEST FGA	44	vs Louisville 11/21/22
	45	vs Bradley 12/17/22
	45	vs Fordham 11/11/22
	45	vs Texas A&M 01/04/20
	46	at Florida 02/18/20

LOWEST FG%		(15-59) (14-54)	vs Lipscomb 12/05/20 vs LSU 01/24/23
		(16-59)	vs Tennessee 02/19/22
		(18-63)	vs Southern 12/09/20
FEWEST 3PT FG	1		vs Rice 11/05/19 A&M 03/10/23
	1	vs LSU 0	1/24/23
	1		iss 01/27/21 nern 12/09/20
	2		T: vs UNC Asheville 12/21/22
FEWEST 3 FGA	7		ssippi State 02/15/20
	9	vs LSU 0	rn State 11/06/023 11/24/23
	10	vs Texas	A&M 03/10/23
LOWEST 3 PT%	10		03/26/22 vs Ole Miss 01/27/21
LOWEST 3 FT70		(1-13)	vs Southern 12/09/20
	.080	(2-25)	vs Rice 11/05/19
	.100 .111 (1	(1-10) I-9)	vs Texas A&M 03/10/23 vs LSU 01/24/23
	.111 (2	2-18)	vs San Diego State 11/23/22
FEWEST FT			vs North Texas 11/12/19
LEMESI LI	3		ıma 02/24/21 ssippi Valley 11/25/20
	4	vs Old D	Oominion 11/13/23
	5	vs Elon 1	12/21/21 vs Ole Miss 01/21/23
FEWEST FTA	3		ma 02/24/21
	5	vs Old D	Oominion 11/13/23
	6 9		ssippi Valley 11/25/20 c omb 12/16/23
	9	vs Elon 1	
	9		ioma 12/10/22
LOWEST FT%		(3-8) (6-13)	vs Alabama 02/24/21 vs Ole Miss 01/21/23
		(7-15)	vs Central Arkansas 12/01/21
		(8-17)	vs Auburn 02/08/22
	.500	(6-12) (9-18)	at LSU 12/28/22 vs UNC Asheville 12/21/22
	.500	(12-24)	vs South Carolina 01/18/22
		(6-12)	vs LSU 02/27/21
FEWEST REBS	.500 19	(9-18) vs Aubiii	at Indiana 12/29/19 rn 03/09/23
TEMEST NEDS	21	vs Charle	otte 12/01/21
	22 23		er 11/09/21
	23		uri 01/18/23 ouri 01/04/23
	25	vs Florid	la 02/18/23
FEWEST OFF REBS	4		otte 12/01/21 er 11/09/21
	4		ssippi State 02/15/20
	4		erbilt 01/15/20
FEWEST DEF REBS	5 13		T: vs New Mexico State 03/19/22 rn 03/09/23
TEMEST DE MEDO	14	vs Misso	uri 01/04/23
	16 17		uri 01/18/23 Ia 02/18/23
	17	vs Charle	otte 12/01/21
	18		- vs San Jose State 12/03.22
FEWEST ASSISTS	4 5		ville 11/21/22 s A&M 01/16/24
	5		r 01/28/.23
	5		nern 12/09/20
FEWEST STEALS	<u>6</u> 0		T: vs Georgia 02/21/23 erbilt 01/15/20
. LLOI OILALD	1	vs Sout	h Carolina 01/20/24
	1		ont 03/19/22
	1		nnati 11/23/21 Icky 02/09/21
	1	at LSU 0	1/08/20
FEWEST BLKS	0		h Carolina 11/24/23 ford 11/22/23
	Ö		ner-Webb 11/10/23
	0		iam 11/11/22
	0		ra 12/18/21 gia 01/09/21
	0		n 12/09/20
	0		1 Texas 11/12/19
	0 1		n Peay 12/03/19 ST: vs South Carolina 01/20/24
FEWEST TO	2	vs Texas	s A&M 01/16/24
	5		essee 01/06/21
	6 7		ont 03/19/22 omb 12/05/20
	8	vs UNCV	N 12/30/23
	8 8		e ne Christian 12/21/23 r 01/28/.23
	8		r 01/28/.23 rn 01/07/23
FEWFOX TAX	8	vs LSU 0	02/27/21
FEWEST FOULS	12 12		essee 01/06/21 al Arkansas 12/12/20
	13	vs Lipsc	comb 12/16/23
	14		T: at Georgia 02/02/22



MUSSELMAN MILESTONE COLLEGIATE WINS

OVERALL

1	11/13/15	vs Coastal Carolina (Honolulu, Hawaii)	73-56
100	01/24/19	Colorado State (Reno, Nev.)	100-60
200	02/07/23	at Kentucky (Lexington, Ky.)	88-73

AT ARKANSAS

1	11/05/19	Rice (Fayetteville, Ark.)	91-43
50	11/23/21	vs Cincinnati (Kansas City, Mo.)	73-67
100	11/29/23	vs #7 Duke (Fayetteville, Ark.)	80-75

MUSSELMAN PLAYERS OF NOTE CODY MARTIN

• Charlotte Hornets (Free Agent) • 2019-pres.

2x All-Mountain West (2018 and 2019)

CALEB MARTIN

NEVADA

NEVADA

- · Hornets (2019 2nd Rd / 36th pick) · Heat 2021-pres.
- 2x First Team All-America (2018 and 2019)

JORDAN CAROLINE

NEVADA **NEVADA**

NEVADA

ARKANSAS

ARKANSAS

ARKANSAS

ARKANSAS

ARKANSAS

ARKANSAS

ARKANSAS

• 3x First Team All-Mountain West (2018 and 2019)

CAM OLIVER

Rockets (2021 Free Agent)

Led Australian NBL in rebounding in 2020

JALEN HARRIS • Toronto Raptors (2nd Rd / 59th pick) • 2020

ISAIAH JOE ARKANSAS • 76ers (2nd Rd • 49th pick) 2020-22: Thunder 2022-pres.

MASON JONES

· Rockets, 76ers & Lakers (2021 Free Agent)

· 2020 All-American & 2020 SEC Player of the Year

MOSES MOODY • Golden State Warriors (1st Rd •14th pick) • 2021

- 1st "one-and-done" in Arkansas history
- 2021 All-American & 2021 SEC Freshman of the Year

JD NOTAE

• 2021 6th Man of the Year • Bleacher Report's National & SEC

· 2022 All-American and consensus 1st team All-SEC

ARKANSAS

STANLEY UMUDE

• Detroit Pistons (2023 free agent)

JAYLIN WILLIAMS

• OKC Thunder (2nd Rd • 34th pick)

• 1st team All-SEC / Defensive All-SEC

ANTHONY BLACK

• Orlando Magic (1st Rd • 6th pick)

· 2nd team All-SEC / SEC All-Freshman Team

NICK SMITH JR.

· Charlotte Hornets (1st Rd · 27th pick)

JORDAN WALSH

• Boston Celtics (2nd Rd • 38th pick)

RICKY COUNCIL IV

· Philadelphia 76ers (free agent)

2nd team All-SEC

IN HIS FIRST EIGHT YEARS AS A **COLLEGIATE HEAD COACH**

- » Twice led the NCAA in FT Made (2016 & 2022)
- Led the NCAA in FT Attempts (2022)
- Led the NCAA in 3-pt FG Pct Defense (2020)
- Ranked 1st (4x) or 2nd (3x) seven times in the league in FT Made
- Ranked 1st (5x) or 2nd (2x) seven times in the league in FT Attempts
- 8x Ranked among NCAA top 25 in FT Atts AND 7x in FT Made 4x - Led the league in Scoring Margin
- (2017, '18, '19, '21) 4x - Led the league in Fewest Turnovers
- (2017, '18, '19, '20) 3x - Led the league in Overall W-L Percentage
- (2017, '18, '19) 3x - Led the league in Assist-To-TO Ratio (2017, '18, '19)
- » 3x In NCAA top 20 in 3PTFG% Defense (2017, '18, '20)

OTHER TEAM HIGHLIGHTS

- 2nd in the NCAA in Assist-To-TO Ratio (2018)
- 2nd in the NCAA in Total Rebounds (2016)
- 2nd in the NCAA in Free Throws Made (2021)
- 3rd in the NCAA in Total Blocked Shots (2016)
- » 4th in the NCAA in Rebound Margin (2016)
- » 4th in the NCAA in Fewest TO Per Gm (2018)

PLAYER HIGHLIGHTS

- No Players in the NBA in 8 yrs as college coach
 Ax Players led his league in 3-PT FG Made
- 3x Player led his league in points scored
- 4 All-Americans

(Caleb Martin 2x, Mason Jones. Moses Moody, JD Notae)

- » 21 All-Conference Honors
- 7 All-Defensive Team Honors
- » 3 Conference Newcomers of the Year
- 3 Conference 6th Man Award
- » 2 Conference Players of the Year
- » 2 Conference Freshman of the Year » 1 Conference Defensive Player of the Year

MUSSELMAN RECORD • POINTS SCORED

MOGOEEMINI	INLOUND	OHITO GOOKED
Scoring Below	v 50 Points:	0-0
- At Arkansas		0-0
Home:	0-0	0-0 0-0 at Arkansas
Away:	0-0	0-0 at Arkansas
Neutral:	0-0	0-0 at Arkansas
Scoring 50-59	9 Points:	1-16
- At Arkansas:		0-2 at Arkansas
Home:	0-3	0-2 at Arkansas
Away:	0-11	0-6 at Arkansas
Neutral:	1-2	1-0 at Arkansas
Scoring 60-6	9 Points:	25-28
- At Arkansas		18-17
Home:	14-7	11-5 at Arkansas
Away:	6-13	4-7 at Arkansas
		2-5 at Arkansas
Scoring 70-79	Points:	76-29
- At Arkansas		23-5 at Arkansas
Home:	42-7	23-5 at Arkansas
Away:	15-14	3-8 at Arkansas
Neutral:	19-8	15-5 at Arkansas
Scoring 80-8	9 Points:	71-8
 At Arkansas 		29-6
Home:	43-0	20-0 at Arkansas
Away:	17-5	5-4 at Arkansas
Neutral:	11-3	4-2 at Arkansas
Scoring 90-9	9 Points:	29-1
- At Arkansas		14-0
		11-0 at Arkansas
Away:	9-1	3-0 at Arkansas
Neutral:	1-0	0-0 at Arkansas
Scoring 100 o	r More Points	s: 12-1
- At Arkansas		4-0
		3-0 at Arkansas
		1-0 at Arkansas
Neutral:	1-0	0-0 at Arkansas

BEST WINNING PERCENTAGE

active NCAA Division I head coaches (min 5 yrs • Division I wins - Thru Jan 28

1	Mark Few, Gonzaga	703-140	.834	25 yrs
2	Brian Dutcher, San Diego St.	167-51	.766	7 yrs
3	Bill Self, Kansas	788-241	.766	31 yrs
4	John Calipari, Kentucky	805-255	.759	32 yrs
5	Chris Jans, Mississippi State	178-63	.739	8 yrs
6	Darian DeVries, Drake	139-52	.728	6 yrs
7	Thad Matta, Butler	467-179	.723	19 yrs
8	Tony Bennett, Virginia	425-163	.723	18 yrs
9	Chris Beard, Ole Miss	254-101	.715	12 yrs
10	Bruce Pearle, Auburn	651-260	.715	29 yrs
11	ERIC MUSSELMAN, ARKANSAS	215-86	.714	9 yrs



HANDLIA STRING • DANCER RAMIESSIIM

	<u>IAN KECUKU • PU</u>	
Opponent Score	s Below 50 Points:	12-0
- At Arkansas		10-0
Home:	10-0	9-0 at Arkansas
Away:	1-0	0-0 at Arkansas
Noutral:	1-0	1-0 at Arkansas
Opponent Score	s 50-59 Points:	40-1
- At Arkansas	•••••	22-0
Home:	28-1	17-0 at Arkansas
Away:	9-0	3-0 at Arkansas
Neutral:	3-0	2-0 at Arkansas
Opponent Score	s 60-69 Points:	78-12
At Arkansas	•••••	34-6
Home:	47-1	22-1 at Arkansas
Away:	13-6	2-4 at Arkansas
Neutral:	18-5	10-1 at Arkansas
Opponent Score	s 70-79 Points:	63-31
At Arkansas	•••••	31-21
Home:	33-9	16-8 at Arkansas
Away:	17-17	7-10 at Arkansas
Neutral:	13-5	8-3 at Arkansas
Opponent Score	s 80-89 Points:	19-28
At Arkansas	•••••	6-18
	8-6	
	8-14	
	3-8	
	s 90-99 Points:	
At Arkansas	•••••	2-6
Home:	3-2	2-0 at Arkansas
Away:	0-5 0-2	0-5 at Arkansas
Neutral:	0-2	0-1 at Arkansas
Opponent Score	s 100 or More Point	ts: 1-2
- At Arkansas		0-0
	0-0	
Away:	1-2	0-0 at Arkansas

.0-0.

0-0 at Arkansas



Including 2023-24, has TWO years of collegiate eligibility ... Graduated from Temple (Summer '23) - Adult & Organizational Development ... Pursuing a second undergraduate degree from Arkansas in Food, Health & Nutrition ... Born on June 24, 2000, in Hillside, N.J. ... Son of Gary & Daniella Battle ... Brother: Tyus played at Syracuse. Sister: GiG

• In 2022-23, Battle averaged a team-best 17.9 points in 27 games, including 13 games with 20-plus points, and ranked 10th in the NCAA in free throw percentage ... In his collegiate career, Battle has played in 69 games (19 starts) and scored 871 points, averaging 12.6 points and 3.2 rebounds. He has shot 40.6% from the field, 35.4% from 3-point and 84.1% from the free throw line.

AANFF	191
	(3)
22 pts	11 reb
32 pts	10 reb
18 pts	10 reb
	22 pts 32 pts

CADEED NAIRI E-NAIRI EC /3)

IN THE RANKINGS	No.	SEC
FT Att	101	5th
FT Made	83	6th
FT%	.822	11th

· Has led the team in scoring 7x ... In THE FIRST FOUR GAMES, he scored 21 points, made 5 FG, made 3 3's and made 8 FT .. IN THE FIFTH, he scored a season-high 25 with 7 FG. 4 3's and 7 FT.

2023-24 HIGHLIGHTS

- ALCORN: Led the team in scoring with 21 points (5-of-9 FG 3-of-6 3PT 8-of-9 FT) and tied for the team lead at +23.
- \bullet **GWU:** Once again, led the team in scoring with 21 points (5-of-9 FG \cdot 3-of-4 3PT \cdot 8-of-10 FT).
- MEMPHIS: Led the team with 21 points, making 3-of-4 3-pointers and going 8-of-11 at the line.
- DUKE: Led the team with 21 points and added five rebounds and five assists ... Scored 15 of his 21 in the second half including 13 during a 16-3 run to put the Hogs
- FURMAN: Reached 1,000 career points, making his first shot attempt a 3-pointer at 16:07 in the first half ... For the second-straight game, led the team in scoring with a season-high 25 points, making season highs in FG (7) and 3's (4) ... Scored 20 in the second half (5-of-8 FG, 3-of-5 3PT, 7-of-8 FT).
- OKLAHOMA: Led the team with 13 points, going 8-of-8 from the free throw line.
- ACU: Scored 18 points and added four rebounds ... Had 14 second-half points, making 3-of-4 from deep, as Arkansas erased a seven-point halftime deficit and Battle was +17 for the game.
- @ OLE MISS: Led the team with 11 points and tied for the team lead with four rebounds ... Added two assists.
- KENTUCKY: Scored 11 points, making a pair of 3-pointers, with two assists, a steal and a blocked shot.

					11.1	115 12		77	<u> </u>		0.1													
Opponent	Date	GS	Min	FG	FGA	Pct	3FG	3A	Pct	FT	FTA	Pct	0	D	Tot	Avg	PF	F0	A	TO	Blk	StI	Pts	Avg
ALCORN	11/06/23		19	5	9	.556	3	6	.500	8	9	.889	1	2	3	3.0	3	0	2	3	0	0	21	21.0
GARDNER-WEBB	11/10/23		25	5	9	.556	3	4	.750	8	10	.800	0	4	4	3.5	1	0	1	0	0	0	21	21.0
OLD DOMINION	11/13/23		20	3	6	.500	2	3	.667	5	6	.833	0	2	2	3.0	2	0	1	- 1	0	0	13	18.3
UNC GREENSBORO	11/17/23		34	2	10	.200	1	6	.167	6	8	.750	0	6	6	3.8	3	0	2	2	0	0	11	16.5
vs Stanford	11/22/23		31	2	11	.182	1	4	.250	4	4	1.000	0	1	1	3.2	5	1	0	1	0	1	9	15.0
vs Memphis	11/23/23		30	5	8	.625	3	4	.750	8	11	.727	0	2	2	3.0	5	1	0	4	0	1	21	16.0
vs North Carolina	11/24/23		18	3	7	.429	0	3	.000	3	3	1.000	0	4	4	3.1	4	0	1	- 1	0	0	9	15.0
DUKE	11/29/23		31	5	13	.385	3	8	.375	8	11	.727	0	5	5	3.4	4	0	5	2	0	0	21	15.8
FURMAN	12/04/23		24	7	11	.636	4	7	.571	7	8	.875	0	1	- 1	3.1	3	0	1	0	0	1	25	16.8
vs Oklahoma	12/09/23		28	2	10	.200	1	4	.250	8	8	1.000	0	2	2	3.0	1	0	1	2	0	1	13	16.4
vs Lipscomb	12/16/23		11	1	5	.200	0	2	.000	0	0	.000	0	2	2	2.9	2	0	0	1	0	0	2	15.1
ABILENE CHRISTIAN	12/21/23		27	5	8	.625	3	4	.750	5	6	.833	0	4	4	3.0	3	0	0	3	0	1	18	15.3
UNCW	12/30/23		7	0	5	.000	0	2	.000	2	2	1.000	0	1	1	2.8	0	0	1	0	0	1	2	14.3
AUBURN	01/06/24		17	1	4	.250	0	1	.000	2	4	.500	0	2	2	2.8	1	0	0	1	1	0	4	13.6
at Georgia	01/10/24		24	1	8	.125	1	4	.250	0	0	.000	0	1	- 1	2.7	3	0	3	- 1	0	1	3	12.9
at Florida	01/13/24		2	0	2	.000	0	1	.000	0	0	.000	0	1	1	2.6	1	0	0	0	0	0	0	12.1
TEXAS A&M	01/16/24		DNP																					
SOUTH CAROLINA	01/20/24		5	1	3	.333	1	2	.500	0	0	.000	0	0	0	2.4	0	0	0	0	0	0	3	11.5
at Ole Miss	01/24/24	*	27	2	9	.222	1	5	.200	6	7	.857	1	3	4	2.5	1	0	2	1	1	0	11	11.5
KENTUCKY	01/27/24	*	34	3	10	.300	2	6	.333	3	4	.750	1	4	5	2.6	2	0	2	1	1	1	11	11.5
Totals		2	414	53	148	.358	29	76	.382	83	101	.822	3	47	50	2.6	44	2	22	24	3	8	218	11.5

KHALIF BATTLE 2023-24 GAME STATS



BATTLE'S PERSONAL BESTS

POINT	S	
Season:	25	vs Furman (12/04/23)
Career:	32	vs South Florida (02/21/21)
SEC:	11 (2x)	LAST vs Kentucky (01/27/24)
SEC:	11 (2x)	LAST vs Kentucky (01/27/24)

FG MADE

Season: 7 vs Furman (12/04/23)

Career: 10 (2x) LAST vs Richmond (11/22/22) vs Kentucky (01/27/24) FG ATTEMPTED

vs Duke (11/29/23) vs South Florida (02/21/21) 13 Season: Career: 22 vs Kentucky (01/27/24) 3-POINT FG MADE

vs Furman (12/04/23) vs Richmond (11/22/22) Career: 6 vs Kentucky (01/27/24) 3-PT FG ATTEMPTS

vs Duke (11/29/23) at Tulsa (01/10/23) Career: 14 vs Kentucky (01/27/24) FT MADE

LAST vs Oklahoma (12/09/23) vs South Florida (02/21/21) at Ole Miss (01/24/24) 8 (5x) Career: 10 FT ATTEMPTED 11 (2x)

LAST vs Duke (11/29/23) vs South Florida (02/21/21) Career: 12 at Ole Miss (01/24/24) REBOUNDS vs UNC Greensboro (11/17/23) vs Tulsa (01/26/21) Season:

vs Kentucky (01/27/24) ASSISTS vs Duke (11/29/23) vs UMES (12/20/22) Season: Career: 6 at Georgia (01/10/24)

Career: 11

STEALS Season: 1 (8x) LAST vs Kentucky (01/27/24)
Career: 4 (2x) LAST vs UMES (12/20/22) LAST vs Kentucky (01/27/24) 1 (2x)

BLOCKED SHOTS Season: 1 (3x)
Career: 2 LAST at Ole Miss (01/24/24) vs South Florida (03/11/21) 1 (3x) LAST vs Kentucky (01/27/24) MINUTES

 Season:
 34:22
 vs Kentucky (01/27/24)

 Career:
 40:00 (3x) LAST vs Ole Miss (12/17/22)

 SEC:
 34:22
 vs Kentucky (01/27/24)

								Ai	ALIF	BALL	LE CA	KEEK	SIAIL	<u> 51168</u>)										
Year	GP	GS	Min	Avg	FG	FGA	Pct	3FG	3FGA	Pct	FT	FTA	Pct	Off	Def	Tot	Avg	PF	F0	Ast	TO	Blk	Stl	Pts	Avg
2019-20 (Butler	24	0	262	10.9	25	75	.333	13	43	.302	9	14	.643	0	25	25	1.0	32	0	13	18	0	10	72	3.0
2020-21 (Temple	e) 11	4	346	31.5	51	146	.349	23	73	.315	40	50	.800	8	62	70	6.4	34	0	26	30	2	4	165	15.0
2021-22 (Temple	e) * 7	7	223	31.9	50	93	.538	21	43	.488	29	36	.806	3	24	27	3.9	16	0	7	15	0	3	150	21.4
2022-23 (Templ	le) 27	8	869	32.2	155	378	.410	77	220	.350	97	108	.898	8	88	96	3.6	53	0	49	62	3	26	484	17.9
2023-24 (ARK)	19	2	414	21.8	53	148	.358	29	76	.382	83	101	.822	3	47	50	2.6	44	2	22	24	3	8	218	11.5
TOTAL	88	21	2114	24.0	334	840	.398	163	455	.358	258	309	.835	22	246	268	3.0	179	2	117	179	8	51	1089	12.4

G • 6-1 • 150 • So. (3) || Flint, Mich. (PHHoenix (Arz.) Prep / Washington)

Is a walkon for the 2023-24 season ... Has THREE years of collegiate eligibility remaining including this year ... Major: Communications ... Born on Feb. 23, 2003, in Beecher, Mich. ... Son of Keyon Menifield Sr. and Shamere Lundy • Brother: Keyonta. Sisters: Diondra and Serenity

- Played one season at Washington and was named the PAC-12 All-Freshman team ... His 1.87 assist-turnover ratio led all Pac-12 freshmen
- Missed the first 10 games ... Granted a waiver by the NCAA and became eligible to play starting the Dec. 16 game versus Lipscomb.

SEC PLAYER OF THE WEEK (Jan. 1) - scored a career-high 32 points in the win over UNCW.

- LIPSCOMB: Made his debut in a Razorback uniform at 11:46 in the first half ... Scored his first basket on an offensive put-back at 4:06 ... Added three rebounds and two assists with zero turnovers.
- ACU: Had 11 points and six rebounds ... Played all 20 minutes of the second half when he scored 11 points and had five rebounds to help Arkansas erase a seven-point halftime deficit ... Led the team with a +21 for the game.
- UNCW: Scored a career-high 32 points with five assists and four rebounds to be named SEC PLAYER OF THE WEEK ... Was 8-of-14 from the field (3-of-7 3PT) and with career-high in free throws made and attempts (13-of-17) ... 1 of 2 Razorbacks to have a plus/minus in double-digits at +17 in the 6-point win ... Scored 17 first-half points (5-of-7 FG • 2-of-3 3PT • 5-of-8 FT)..
- AUBURN: For the second straight game, led the team in scoring with 14 points while tying a career-high with four 3's made ... Added a team-high four assists.
- TEXAS A&M: Had two steals and a tied his career high with two blocked shots.

					44	1711				O-E-O		<u> </u>	113 6											
Opponent	Date	GS	Min	FG	FGA	Pct	3FG	3A	Pct	FT	FTA	Pct	0	D	Tot	Avg	PF	F0	A	T0	Blk	StI	Pts	Avg
ALCORN	11/06/23																							
GARDNER-WEBB	11/10/23																							
OLD DOMINION	11/13/23																							
UNC GREENSBORO	11/17/23																							
vs Stanford	11/22/23																							
vs Memphis	11/23/23																							
vs North Carolina	11/24/23																							
DUKE	11/29/23																							
FURMAN	12/04/23																							
vs Oklahoma	12/09/23																							
vs Lipscomb	12/16/23		19	1	3	.333	0	- 1	.000	0	0	.000	1	2	3	3.0	3	0	2	0	0	0	2	2.0
ABILENE CHRISTIAN	12/21/23		28	4	8	.500	0	3	.000	3	4	.750	1	5	6	4.5	1	0	2	4	0	0	11	6.5
UNCW	12/30/23	*	35	8	14	.571	3	7	.429	13	17	.765	1	3	4	4.3	0	0	5	3	0	0	32	15.0
AUBURN	01/06/24	*	32	5	15	.333	4	9	.444	0	3	.000	0	3	3	4.0	0	0	4	2	0	1	14	14.8
at Georgia	01/10/24	*	15	0	5	.000	0	2	.000	0	0	.000	0	0	0	3.2	1	0	1	1	0	1	0	11.8
at Florida	01/13/24		3	0	1	.000	0	0	.000	0	0	.000	0	0	0	2.7	0	0	0	0	0	0	0	9.8
TEXAS A&M	01/16/24		12	1	4	.250	1	2	.500	0	0	.000	0	1	1	2.4	4	0	2	0	2	1	3	8.9
SOUTH CAROLINA	01/20/24		2	1	2	.500	0	1	.000	0	0	.000	0	0	0	2.1	0	0	0	0	0	0	2	8.0
at Ole Miss	01/24/24	*	24	3	10	.300	1	3	.333	0	0	.000	0	1	1	2.0	1	0	1	1	0	1	7	7.9
KENTUCKY	01/27/24		DNP																					
Totals		4	170	23	62	.371	9	28	.321	16	24	.667	3	15	18	2.0	10	0	17	11	2	4	71	7.9

KEYON MENIFIELD JR. 2023-24 GAME STATS



MENIFIELD'S PERSONAL BESTS

M - V		ELV 3 PERSUNAL DESI
POINT	S	
Season:	32	vs UNC Wilmington (12/30/23)
Career:	32	vs UNC Wilmington (12/30/23)
SEC:	14	vs Auburn (01/06/24)

FG MADE vs UNC Wilmington (12/30/23) Season: vs Oregon (02/15/23) Career: 11 vs Auburn (01/06/24)

FG ATTEMPTED vs Auburn (01/06/24) Season: vs North Florida (11/11/22) Career: vs Auburn (01/06/24)

3-POINT FG MADE vs Auburn (01/06/24) Season: Career: 4 (3x) **LAST vs Auburn (01/06/24)** vs Auburn (01/06/24) SEC:

3-PT FG ATTEMPTSSeason: 9 vs Auburn (01/06/24) Career: 9 vs Auburn (01/06/24) vs Auburn (01/06/24)

FT MADE vs UNC Wilmington (12/30/23)
vs UNC Wilmington (12/30/23) Season: 13 Career: 13 SEC:

FT ATTEMPTED Season:

vs UNC Wilmington (12/30/23) vs UNC Wilmington (12/30/23) vs Auburn (01/06/24) Career: 17 SEC:

REBOUNDS Season:

vs Abilene Christian (12/21/23) Career: vs Oregon State (02/18/23) vs Auburn (01/06/24) ASSISTS

Season:

vs UNC Wilmington (12/30/23) at Arizona State (01/08/23) Career: 8 SEC: vs Auburn (01/06/24) STEALS

Season: 1(3x) LAST vs Texas A&M (01/16/24) **Career: 4** SEC: 1 (2x) vs Stanford (01/12/23) LAST vs Texas A&M (01/16/24) SEC:

BLOCKED SHOTS

vs Texas A&M 01/16/24 Season: LAST vs Texas A&M (01/16/24) vs Texas A&M 01/16/24 Career: 2 (2x)

MINUTES

Season: 35:05 vs UNC Wilmington (12/3 Career: 42:49 vs Oregon (02/15/23) vs UNC Wilmington (12/30/23) vs Auburn (01/06/24)

KEYON MENIFIELD CAREER STATISTICS																								
Year	GP	GS	Min	Avg	FG	FGA	Pct	3FG	3FGA	Pct	FT	FTA	Pct	0ff	Def	Tot	Avg	PF F0	As	t TO	Blk	Stl	Pts	Avg
2022-23 (WASH	32 (21	918	28.7	121	295	.410	35	106	.330	44	63	.698	23	69	92	2.9	40 0	9	9 53	7	36	321	10.0
2023-24 (ARK)	9	4	170	18.9	23	62	.371	9	28	.321	16	24	.667	3	15	18	2.0	10 0	1	7 11	2	4	71	7.9
TOTAL	41	25	1088	26.5	144	357	.403	44	134	.328	60	87	.690	26	84	110	2.7	50 0	11	64	9	40	392	9.6





Pronounced: Trev-In "Brazil"

Including 2023-24, has THREE years of collegiate eligibility ... Major: Communications ... Born on Jan. 7, 2003, in Springfield, Mo. ... The son of Phillip Brazile and Melissa Baldwin ... Siblings: Phillip Brazile II; Brittany Brazile; Reece Winn; Tamia Brazile; Mariah Fuller; Prince Fuller

- •1 of 50 on the Jersey Mike's Naismith Player of the Year Trophy Watch List
- 1 of 20 on the Karl Malone Power Forward of the Year Watch List
- 2023-24 First Team Preseason All-SEC by media and coaches
- SEC PLAYER OF THE WEEK (Dec. 4) for his performance vs Duke.
- Only played nine games in 2022-23 before suffering a season-ending knee injury

IN THE RANKINGS	No.	SEC
Double-Doubles	3	7th
Blocks/gm	1.26	9th
Blocked Shots	24	9th
Rebounds/gm	6.5	14th

- · Has made 57 baskets this year 40 of the 57 have come by either dunks (22) or 3-pointers (18).
- Has led the team in rebounding 10x

- GWU: Had 5 blocked shots, led the team in rebounds (7) and scored 10 points (4-of-4 FG, 1-of-1 3PT).
- ODU: Blocked four shots and scored 11 points 10 in the second half as he hit 2-of-4 from deep
- STANFORD: Had a career-high 17 rebounds (career-high eight offensive) and recorded his third career double-double, adding a season-high 14 points ... Made a 3-pointer to start second OT ... Was 6-of-6 at the free throw line ... Played a career-high 45:52.
- MEMPHIS: For the second consecutive game, recorded a double-double with 13 points and 10 rebounds (seven offensive).
- DUKE: For the third time in four games, had a double-double with 19 points and 11 rebounds ... Was 6-of-9 FG, making a career-high four 3-pointers ... All 11 rebounds were on the defensive end ... Added two blocked shots ... Hit a key 3-pointer with 2:16 left to put the Hogs up 12 ... Was later named SEC Player of the Week.




THE BASKETBALL HALL OF FAME

CAREER DOUBLE-DOUBLES (5)

_			
SOPHOMORE (at			(2)
11/07/22 • NORTH	DAKOTA STATE	21 pts	12 reb
11/16/22 • SOUTH	DAKOTA STATE	13 pts	10 reb

R-SOPHOMORE (at ARK)		(3)
11/22/23 • vs Stanford	# 14 pts	17 reb
11/23/23 • vs Memphis	# 13 pts	10 reb
11/29/23 • DUKE	19 pts	11 reb



.000

.000

.000

.750



BRAZILE'S PERSONAL BESTS

LAST vs Auburn (01/06/24)

	L
POINTS	

vs Duke (11/29/23) vs San Jose State (12/03/22) Season: Career: 23

11 (2x) FG MADE

vs Duke (11/29/23) vs San Jose State (12/03/22) Career: 8 LAST vs Auburn (01/06/24)

FG ATTEMPTED

 Season:
 12
 vs Stanford (11/22/23)

 Career:
 14 (2x) LAST vs San Diego St (11/23/22)

 SEC:
 9 (2x) LAST vs Auburn (01/06/24)

vs Duke (11/29/23) vs Duke (11/29/23) LAST vs Auburn (01/06/24) Career: 4

3-PT FG ATTEMPTS

vs Duke (11/29/23) vs San Diego State (11/23/22) Career: vs Auburn (01/06/24

FT MADE

Season: 6 (2x) LAST vs Teas A&M (01/16/24) Career: 6 (3x) LAST vs Texas A&M (01/16/24)
SEC: 6 vs Texas A&M (01/16/24)

FT ATTEMPTED

vs Texas A&M (01/16/21)

LAST vs Texas A&M (01/16/24) Season: 8 8 (2x) SEC: vs Texas A&M (01/16/24)

REBOUNDS

9.6 9.2

Season: 17 vs Stanford (11/22/23) vs Stanford (11/22/23) Career: 17 vs Georgia (03/05/22)

ASSISTS

LAST vs Stanford (11/22/23) vs Alabama (01/08/22) vs Alabama (01/08/22) 2 (2x) Season: Career: 3

STEALS

LAST vs Oklahoma (12/09/23) Season: 2 (3x) LAST vs Oklahoma (12/09/23)

Career: 2 (8x) LAST vs Oklahoma (12/09/23) vs Texas A&M (01/15/22)

BLOCKED SHOTS

Season: 5 Career: 6 vs Gardner-Webb (11/10/23) vs Illinois (12/22/21) 4 (2x) vs Georgia (03/05/22)

MINUTES

Season: 45:52 vs Stanford (11/22/23) **Career:** 45:52 vs Stanford (11/22/23) SEC: 34:20 vs Texas A&M (01/16/24)

								TRE	VON	BRAZ	ILE CA	R = = :	STAT	ISTIC	S										
Year	GP	GS	Min	Avg	FG	FGA	Pct	3FG	3FGA	Pct	FT	FTA	Pct	Off	Def	Tot	Avg	PF	F0	Ast	TO	Blk	Stl	Pts	Avg
2021-22 (MIZZO	U) 24	22	507	21.1	57	105	.543	10	31	.323	27	46	.587	28	92	120	5.0	30	0	18	27	46	10	151	6.3
2022-23 (ARK)	* 9	0	243	27.0	37	77	.481	11	29	.379	21	31	.677	9	45	54	6.0	23	1	9	20	11	9	106	11.8
2023-24 (ARK)	19	18	523	27.5	57	123	.463	18	52	.346	37	53	.698	33	91	124	6.5	39	1	10	35	24	14	169	8.9
TOTAL	52	40	1273	24.5	151	305	.495	39	112	.348	85	130	.654	70	228	298	5.7	92	2	37	82	81	24	426	8.2

5 6.7 6 6.7

4 6.5

2 0

0 0

01/16/24 01/20/24

01/24/24

01/27/24

25

.000

SOUTH CAROLINA

at Ole Miss

KENTUCKY Totals





G • 6-3 • 180 • Grad. Sr. (1) • Durham, N.C. (Quality Education Acad. / Louisville)

The 2023-24 season is his final year of eligibility ... Graduated from Louisville (Spring '23) - Sport Management ... Pursuing a second undergraduate degree from Arkansas in Arts & Sciences ... Born on Dec. 18, 1999, in Durham, N.C. • Son of Elbert Ellis, Jr. and Tasha McArthur ... Dad (Elbert) was a six-time All-American track athlete at Pitt. Brothers: Deon McArthur, Mannie Ellis & Jeremiah Ellis

- · Scored 843 points in two seasons at Louisville, including 565 last season ... Played two seasons at Tallahassee CC, two at Louisville.
- · 2022-23 All-ACC Honorable Mention ... 2021-22 Runner-up for Sixth Man of the Year.
- Two-time JuCo All-American
- On the Department's Honor Roll (3.0-3.49 GPA) for Fall 2023.

CAREER DOUBLE-DOUBLES (1)

SENIOR (at UofL)
12/14/22 • WESTERN KENTUCKY

30 pts 10 ast

2023-24 HIGHLIGHTS

- GWU: Grabbed a career-high six rebounds and scored 13 points.
- ODU: Led Arkansas with 17 points, scoring 15 in the second half on 6-of-8 shooting ... Finished with eight assists and ZERO turnovers.
- UNCG: Scored 19 points, all in the second half, going 7-of-8 at the line.
- MEMPHIS: Led the team with three assists.
- DUKE: Led the team with six assists and had zero turnovers ... Played all 20 minutes of the second half and scored all nine of his points in the period with four of his assists
- TEXAS A&M: Returned to the starting lineup and scored 15 points while tying his career high with six rebounds, which also tied for the team lead) ... Scored 8 of his 15 over a 4-minute span (11:19 to 7:25) then, at 6:03, assisted on a Devo Davis 3-pointer for a 10-point lead.



POINT	S
Caacan.	10

vs UNC Greensboro (11/17/23) at Miami (FL) (02/11/23) Career: 33 vs Texas A&M (01/16/24)

FG MADE

Season: 7 vs Old Dominion (11/13/23)

Career: 12 (2x) LAST at Miami (FL) (02/11/23) vs Texas A&M (01/16/24)

FG ATTEMPTED

 Season:
 11 (3x)
 LAST vs Texas A&M (01/16/24)

 Career:
 20 (2x)
 LAST at Miami (FL) (02/11/23)

 SEC:
 11
 vs Texas A&M (01/16/24)

3-POINT FG MADE

vs UNC Greensboro (11/17/23) **vs North Carolina (02/01/22)** LAST vs Kentucky (01/27/24) Career: 5

3-PT FG ATTEMPTS

 Season:
 5
 vs UNC Greensboro (11/17/23)

 Career:
 11 (3x)
 LAST vs Appa State (11/15/22)

 SEC:
 3
 vs Texas A&M (01/16/24)

FT MADE

vs Texas A&M (01/16/24) at NC State (12/22/22) Career: 10 vs Texas A&M (01/16/24)

FT ATTEMPTED

Season: 8 (2x) LAST vs Texas A&M (01/16/24)
Career: 11 (2x) LAST at NC State (12/22/22) vs Texas A&M (01/16/24)

REBOUNDS

 Season:
 6 (2x)
 LAST vs Texas A&M (01/16/24)

 Career:
 6 (4x)
 LAST vs Texas A&M (01/16/24)

 SEC:
 6
 vs Texas A&M (01/16/24)

ASSISTS

vs Old Dominion (11/13/23) vs Western Kentucky (12/14/22) LAST vs South Carolina (01/20/24) Season: Career: 10 SEC: 2 (2 (2x)

STEALS

LAST vs Old Dominion (11/13/23) at Kentucky (12/31/22) Season: 1(3x) Career: 4

BLOCKED SHOTS

Season: 1 (3x) LAST vs Kentucky (01/27/24)

Career: 1 (5x) LAST vs Kentucky (01/27/24) vs Kentucky (01/27/24)

MINUTES

 Season:
 33:50
 vs Old Dominion (11/13/23)

 Career:
 40:00 (4x) LAST at Clemson (01/11/23)

 SEC:
 31:22
 vs Texas A&M (01/16/24)

Opponent	Date	GS	Min	FG	FGA	Pct	3FG	3A	Pct	FT	FTA	Pct	0	D	Tot	Avg	PF	F0	A	TO	Blk	Stl	Pts	Avg
ALCORN	11/06/23	*	24	3	6	.500	1	4	.250	1	2	.500	0	0	0	0.0	2	0	4	3	0	1	8	8.0
GARDNER-WEBB	11/10/23	*	33	5	11	.455	1	3	.333	2	2	1.000	0	6	6	3.0	2	0	3	1	0	1	13	10.5
OLD DOMINION	11/13/23	*	34	7	11	.636	1	2	.500	2	4	.500	0	3	3	3.0	0	0	8	0	0	1	17	12.7
UNC GREENSBORO	11/17/23	*	30	5	10	.500	2	5	.400	7	8	.875	2	2	4	3.3	4	0	0	4	0	0	19	14.3
vs Stanford	11/22/23		6	0	4	.000	0	1	.000	0	0	.000	0	0	0	2.6	1	0	0	1	0	0	0	11.4
vs Memphis	11/23/23		13	0	3	.000	0	2	.000	0	0	.000	0	1	1	2.3	0	0	3	2	0	0	0	9.5
vs North Carolina	11/24/23		17	0	3	.000	0	1	.000	0	0	.000	0	2	2	2.3	0	0	0	0	1	0	0	8.1
DUKE	11/29/23	*	31	3	9	.333	0	2	.000	3	4	.750	0	3	3	2.4	1	0	6	0	1	0	9	8.3
FURMAN	12/04/23	*	11	1	4	.250	0	1	.000	1	2	.500	1	2	3	2.4	0	0	2	2	0	1	3	7.7
vs Oklahoma	12/09/23	*	8	1	4	.250	1	2	.500	2	2	1.000	0	0	0	2.2	0	0	0	2	0	0	5	7.4
vs Lipscomb	12/16/23		1	0	0	.000	0	0	.000	0	0	.000	0	0	0	2.0	0	0	0	0	0	0	0	6.7
ABILÉNE CHRISTIAN	12/21/23	*	4	0	1	.000	0	0	.000	0	0	.000	0	0	0	1.8	0	0	0	1	0	0	0	6.2
UNCW	12/30/23		10	1	3	.333	0	1	.000	2	2	1.000	0	2	2	1.8	1	0	0	0	0	0	4	6.0
AUBURN	01/06/24		7	0	2	.000	0	1	.000	0	0	.000	0	1	1	1.8	0	0	0	1	0	0	0	5.6
at Georgia	01/10/24		1	0	0	.000	0	0	.000	0	0	.000	0	0	0	1.7	0	0	0	0	0	0	0	5.2
at Florida	01/13/24		3	0	1	.000	0	0	.000	0	0	.000	0	0	0	1.6	1	0	0	0	0	0	0	4.9
TEXAS A&M	01/16/24	*	32	3	11	.273	1	3	.333	8	8	1.000	0	6	6	1.8	1	0	2	3	0	0	15	5.5
SOUTH CAROLINA	01/20/24	*	24	3	9	.333	1	2	.500	2	2	1.000	1	1	2	1.8	2	0	2	1	0	0	9	5.7
at Ole Miss	01/24/24		24	1	4	.250	0	2	.000	0	0	.000	1	2	3	1.9	0	0	1	2	0	0	2	5.5
KENTUCKY	01/27/24	*	32	3	10	.300	1	2	.500	0	0	.000	0	3	3	2.0	1	0	1	5	1	0	7	5.6
Totals		11	345	36	106	.340	9	34	.265	30	36	.833	5	34	39	2.0	16	0	32	28	3	4	111	5.6

EL ELLIS 2023-24 GAME STATS

							EL	ELLE	CAR	EER N	CAA I	DIVIS	ION I S	TATE	STICS	5									
Year	GP	GS	Min	Avg	FG	FGA	Pct	3FG	3FGA	Pct	FT	FTA	Pct	0ff	Def	Tot	Avg	PF	F0	Ast	TO	Blk	Stl	Pts	Avg
2021-22 (UofL)	32	9	656	20.5	96	242	.397	41	114	.360	45	65	.692	6	55	61	1.9	47	0	51	45	0	12	278	8.7
2022-23 (UofL)	32	32	1150	35.9	189	461	.410	59	185	.319	128	158	.810	10	74	84	2.6	52	0	140	120	2	31	565	17.7
2023-24 (ARK)	20	11	345	17.3	36	106	.340	9	34	.265	30	36	.833	5	34	39	2.0	16	0	32	28	3	4	111	5.6
TOTAL	84	52	2151	25.6	321	809	.397	109	333	.327	203	259	.784	21	163	184	2.2	115	0	223	193	5	47	954	11.4

10 reb

10 pts

16 pts 10 reb

DOUBLE-DOUBLES (2)

12/06/22 • UNC GREENSBORO

01/11/23 • ALABAMA

G • 6-4 • 185 • Sr. (2) || Jacksonville, Ark. (Jacksonville, HS)

Including 2023-24, has TWO years of collegiate eligibility ... Major: Recreation & Sport Management ... Born on Sept. 24, 2001, in Jacksonville, Ark. ... The son Terrie Davis and grandson of Yvette Davis

2023-24 Preseason 2nd Team All-SEC by media and coaches.

 2023 SEC All-Defensive Team selection ... 3x SEC Academic Honor Roll ... Department's Honor Roll (3.0-3 49 GPA)

• THE ONLY RAZORBACK PLAY IN ARKANSAS' BACK-TO-BACK-TO-BACK SWEET 16 RUNS.

• Just the ninth Razorback to reach 900+ points, 400+ rebounds, 200+ assists & 100+ steals in his Arkansas career

· Is 7 assists shy of a rare Razorback career triple – 1,000 pts, 500 rebs – 300 assists – that has only been accomplished by one other Hog – Todd Day.

1,061 pts 501 rebs 293 assists (needs 7 assists) Davis

2,395 pts 673 rebs 319 assists Day

• His first 81 career games:

• His last 39 games: 29-of-126 (.230) 2+ 3's made in a Gm: 10x

2+ 3's made in a Gm: 14x 51-of-143 (.357)

· Played his first 133 minutes this season (4+ gms) with ZERO turnovers ... only has 20 TURNOVERS THIS YEAR ... Has 111 games with ZERO TURNOVERS ... 9 of his 20 turnovers came in two games - Stanford (5) and Lipscomb (4).

2023-24 HIGHLIGHTS

- **ODU:** Scored a season-high 16 points
- UNCG: Had a season-high six rebounds with a team best three assists.
- STANFORD: Played a career-high 45:14 ... Hit two free throws with six seconds left to force the first overtime ... Had a steal late in the first overtime, was fouled and gave Arkansas a 3-point lead with four seconds left ... Led the team with three assists and added six rebounds.
- MEMPHIS: Eclipsed the 1,000-point plateau with a 3-pointer with 1.9 seconds left on the game ... Became the 46th Razorback to reach the milestone ... Finished with 15 points, going 3-of-7 from 3-point range.
- FURMAN: Had a "typical" Devo Davis game ... Was a team-best +15 ... Threatened a triple-double with 7 points, 8 assists (tying career high) and 10 rebounds (tying career high) with ZERO TURNOVERS in 37:37 minutes played.
- LIPSCOMB: Only scored four points, but hit a key jumper in the lane with 26 seconds left to provide what proved to be the final score (69-66).
- ACU: Only scored four points (4-of-4 FT) but Coach Muss bragged on his defense, especially when forced to play the "4" and guard the post ... Played all 20 minutes of the second half.
- UNCW: Stuffed the stat sheet with 14 points (making 3-of-5 3-pointers) with team highs in assists (6) and steals (3) while adding six rebounds ... 1 of 2 Hogs in double-digits in plus/minus with a team-best +21 in the 16-point win ... Down 4 in the first half, Davis made 3-straoght 3's over two minutes ... The last gave Arkansas a 1-point lead and the Hogs never trailed the rest of the game.

DAVONTE DAVIS 2022-24 CAME STATS

- TEXAS A&M: Led the team with a +10, scoring 7 points while tying for the team lead with six rebounds ... Did not commit a turnover in 32:37 played.
- SOUTH CAROLINA: Grabbed his 500th career rebound early in the second half.

				ע	AVU		D:V	Ю	<u> 2023</u>	724	<u> </u>	WE	<u> Ы.</u>	ЦЭ										
Opponent	Date	GS	Min	FG	FGA	Pct	3FG	3A	Pct	FT	FTA	Pct	0	D	Tot	Avg	PF	F0	A	TO	Blk	StI	Pts	Avg
ALCORN	11/06/23	*	24	2	5	.400	1	3	.333	0	0	.000	2	3	5	5.0	3	0	5	0	0	1	5	5.0
GARDNER-WEBB	11/10/23	*	22	2	8	.250	0	4	.000	0	0	.000	0	5	5	5.0	2	0	2	0	0	1	4	4.5
OLD DOMINION	11/13/23	*	37	6	11	.545	1	4	.250	3	6	.500	2	3	5	5.0	0	0	2	0	0	1	16	8.3
UNC GREENSBORO	11/17/23	*	40	4	11	.364	0	4	.000	2	2	1.000	2	4	6	5.3	1	0	3	0	0	0	10	8.8
vs Stanford	11/22/23	*	45	3	14	.214	1	4	.250	3	6	.500	0	6	6	5.4	4	0	3	5	0	1	10	9.0
vs Memphis	11/23/23	*	38	5	14	.357	3	7	.429	2	2	1.000	0	3	3	5.0	3	0	1	3	0	0	15	10.0
vs North Carolina	11/24/23	*	23	0	0	.000	0	0	.000	0	0	.000	0	- 1	1	4.4	3	0	0	- 1	0	0	0	8.6
DUKE	11/29/23	*	22	1	3	.333	0	1	.000	1	2	.500	1	2	3	4.3	0	0	2	2	0	1	3	7.9
FURMAN	12/04/23	*	38	2	5	.400	1	2	.500	2	2	1.000	1	9	10	4.9	4	0	8	0	0	0	7	7.8
vs Oklahoma	12/09/23	*	23	2	6	.333	0	1	.000	0	0	.000	3	1	4	4.8	3	0	0	0	0	1	4	7.4
vs Lipscomb	12/16/23	*	24	2	2	1.000	0	0	.000	0	0	.000	0	3	3	4.6	2	0	3	4	0	0	4	7.1
ABILENE CHRISTIAN	12/21/23	*	36	0	4	.000	0	0	.000	4	4	1.000	0	3	3	4.5	4	0	2	0	0	0	4	6.8
UNCW	12/30/23	*	36	5	7	.714	3	5	.600	1	2	.500	3	3	6	4.6	4	0	6	- 1	0	3	14	7.4
AUBURN	01/06/24		25	0	4	.000	0	2	.000	2	2	1.000	0	1	1	4.4	3	0	1	2	0	0	2	7.0
at Georgia	01/10/24	*	32	3	6	.500	0	2	.000	- 1	- 1	1.000	1	5	6	4.5	4	0	0	- 1	0	0	7	7.0
at Florida	01/13/24	*	12	0	- 1	.000	0	0	.000	0	0	.000	0	0	0	4.2	2	0	0	0	0	0	0	6.6
TEXAS A&M	01/16/24	*	33	3	6	.500	1	3	.333	0	0	.000	1	5	6	4.3	4	0	1	0	0	0	7	6.6
SOUTH CAROLINA	01/20/24	*	34	3	13	.231	0	4	.000	2	2	1.000	0	3	3	4.2	1	0	1	0	0	1	8	6.7
at Ole Miss	01/24/24	*	7	0	- 1	.000	0	0	.000	0	0	.000	0	0	0	4.0	0	0	0	- 1	0	0	0	6.3
KENTUCKY	01/27/24		DNP																					
Totals		18	551	43	121	.355	11	46	.239	23	31	.742	16	60	76	4.0	47	0	40	20	0	10	120	6.3



DAVIS' PERSONAL BESTS

POINT	S	
Season:	16	vs Old Dominion (11/13/23
Career:	26	vs Oklahoma (12/11/21)
SEC:	20	vs Georgia (01/09/21)

FG MADE vs Old Dominion (11/13/23 Season: Career: 9 (3x) LAST vs Kansas (03/18/23) vs Georgia (01/09/21)

FG ATTEMPTED

Season: 14 (2x) LAST vs Memphis	
Career: 21 vs Oklahoma (12/	(11/21)
SEC: 18 at LSU (12/28/22)	

3-POINT FG MADE

LAST vs UNC Wilmington (12/30/23) Season: 3 (2x) Career: 4 (4x) LAST at Texas A&M (02/15/23) 4 (3x) LAST at Texas A&M (02/15/23)

3-PT FG ATTEMPTSSeason: 7 vs Memphis (11/23/23)

Career:		LAST at Texas A&M (02/15/23)
SEC:	10 (2x)	LAST at Texas A&M (02/15/23)
ET MA	DE	

3 (2x) Season:

LAST vs Stanford (11/22/23) at Texas A&M (01/08/22) Career: 9 at Texas A&M (01/08/22)

FT ATTEMPTED

Season:	6 (2x)	LAST vs Stanford (11/22/23)
Career:	10	at Texas A&M (01/08/22)
SEC:	10	at Texas A&M (01/08/22)

REBOUNDS

vs Furman (12/804/23) Season: 10 Career: 10 (4x) LAST vs Furman (12/04/23) SEC: 10 vs Alabama (01/11/23)

ASSISTS

vs Furman (12/04/23) Season: 8 (2x) LAST vs Furman (12/04/23) Career: SFC: 7 (2x) LAST at Kentucky (02/07/23)

STEALS

vs UNC Wilmington (12/30/23) Season: Career: 5 (2x) LAST vs Bradley (12/17/22) SEC: vs Auburn (02/08/22)

BLOCKED SHOTS

Season:

Career: 2 vs Colgate (03/19/21) SEC: 1 (4x) LAST vs Alabama (01/11/23)

MINUTES

Season: 45:14 vs Stanford (11/22/23) **45:14** vs Stanford (11/22/23) 40:00 (2x) LAST at S. Carolina (02/04/23) 45:14 Career:

	DAVONTE DAVIS CAREER STATISTICS																								
Year	GP	GS	Min	Avg	FG	FGA	Pct	3FG	3FGA	Pct	FT	FTA	Pct	0ff	Def	Tot	Avg	PF	F0	Ast	TO	Blk	Stl	Pts	Avg
2020-21	30	17	716	23.9	109	229	.476	2	13	.154	34	45	.756	36	98	134	4.5	70	0	64	48	5	35	254	8.5
2021-22	37	14	1021	27.6	114	266	.429	20	74	.270	58	82	.707	42	96	138	3.7	95	1	102	67	0	35	306	8.3
2022-23	35	31	1157	33.1	144	347	.415	47	136	.346	46	64	.719	24	129	153	4.4	91	4	87	72	4	48	381	10.9
2023-24	19	18	551	29.0	43	121	.355	11	46	.239	23	31	.742	16	60	76	4.0	47	0	40	20	0	10	120	6.3
TOTAL	121	80	3445	28.5	410	963	.426	80	269	.297	161	222	.725	118	383	501	4.1	303	5	293	207	9	128	1061	8.8

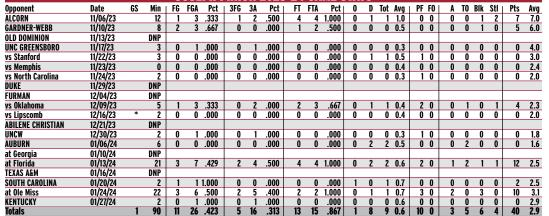
🧩 G • 6-5 • 195 • So. (3) || Morrilton, Ark. (Morrilton HS)

Including 2023-24, has THREE years of collegiate eligibility ... Major: Arts & Sciences ... Born on Nov. 17, 2003, in Morrilton, Ark. ... The son of Craig and Gail Pinion

- Made the Department's Honor Roll (3.0-3.49 GPA) for Fall 2022 and Fall 2023.
- · Set two Razorback records last season:
- ^ Most Free Throw Attempts in a Season without a miss (7-of-7)
- ^ Most Minutes Played in a season without a turnover (148).
- · Made his first 11 career free throw attempts (7-of-7 last year and his first four this tear) before missing his first attempt vs Gardner-Webb

2023-24 HIGHLIGHTS

- ALCORN: Had a career-high two steals
- OKLAHOMA: Had a productive five minutes with four points, a rebound, a steal and was +8.
- LIPSCOMB: Earned his first career start.
- @ FLORIDA: Played a then season-high 21:30 and was praised for his effort in the loss Scored a season-high 12 points, making two 3-pointers and a career-high tying 4-of-4 at the line Added an assist, a steal and a blocked shot
- @ OLE MISS: Played a season-high 21"44 and scored in double digits for the second time for the season with 10 points (making two 3's) ... Had a career-high three blocked shots and had an SEC-high two assists.



JOSEPH PINION 2023-24 GAME STATS



PINION'S PERSONAL BESTS

	ITS

Season: 12 at Florida (01/13/24) Career: 13 (2x) LAST vs Ole Miss (01/21/23) vs Ole Miss (01/21/2

13 (2x) FG MADE

LAST at Ole Miss (01/24/24) Season: 3 (2x) vs Ole Miss (01/21/23) Career: vs Ole Miss (01/21/23)

FG ATTEMPTED

at Florida (01/13/24) Season: Career: 10 vs Ole Miss (01/21/23) 10 vs Ole Miss (01/21/23)

3-POINT FG MADE

LAST at Ole Miss (01/24/24) Season: 2 (2x) Career: 3 (2x) LAST vs Ole Miss (01/21/23) 3 (2x) LAST vs Ole Miss (01/21/23)

3-PT FG ATTEMPTS Season: 5 LAST at Ole Miss (01/24/24)

6 (2x) LAAST vs Ole Miss (01/21/23) FT MADE Season: 4 (2x) LAST at Florida (01/13/24) Career: 4 (2x) LAST at Florida (01/13/23) SEC: 4 at Florida (01/13/24)

6 (2x) LAST vs Ole Miss (01/21/23)

FT ATTEMPTED Season: 4 (2x)

Career: 4 (4x) LAST at Florida (01/13/24) LAST at Florida (01/13/23) at Florida (01/13/24)

REBOUNDS

Career:

LAST at Florida (01/13/24) Season: 2 (2x) Career: 5 vs Ole Miss (01/21/23) vs Ole Miss (01/21/23)

ASSISTS

at Ole Miss (01/24/24) Season: vs UNC Asheville (12/21/22) Career: at Ole Miss (01/24/24)

STEALS

vs Alcorn State (11/06/23) Season: vs Alcorn State (11/06/23) LAST at Florida (01/13/24) Career: 2 1(4x) **BLOCKED SHOTS**

Season:

at Ole Miss (01/24/24) Career: 3 at Ole Miss (01/24/24) at Ole Miss (01/24/24)

MINUTES

Season: 21:44 at Ole Miss (01/24/24) Career: 27:28 vs Missouri (01/04/23) 27:28 vs Missouri (01/04/23)

	JOSEPH PINION CAREER STATISTICS																								
Year	GP	GS	Min	Avg	FG	FGA	Pct	3FG	3FGA	Pct	FT	FTA	Pct	0ff	Def	Tot	Avg	PF	F0	Ast	TO	Blk	Stl	Pts	Avg
2022-23	24	0	144	6.0	21	45	.467	13	32	.406	7	7	1.000	4	11	15	0.6	20	0	3	0	1	6	62	2.6
2023-24	14	1	90	6.4	11	26	.423	5	16	.313	13	15	.867	1	8	9	0.6	10	0	3	5	6	4	40	2.9
TOTAL	40	1	238	6.0	32	73	.438	18	50	.360	20	22	.909	5	20	25	0.6	31	0	6	5	7	10	102	2.6

G • 6-2 • 180 • Fr. (4) || Little Rock, Ark. (Sunrise (Kan.) Christian Academy)

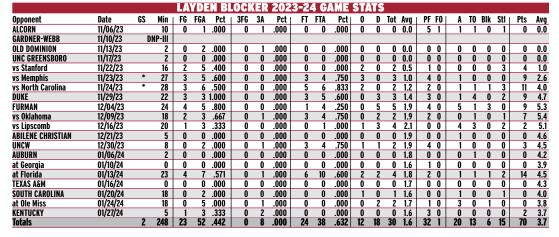
Including 2023-24, has FOUR years of collegiate eligibility ... Major: Arts & Sciences ... Born on July 2, 2005 in Memphis, Tenn. ... Son of Lenard and Shrepre Blocker ... Has twp brothers: Landren and Langsten

• The seventh-highest high school prospect Arkansas has been signed by ESPN (#1 overall) ... Was #24 nationally by Rivals

Second on the team lead with 15 steals and has led the team in steals 6 times

2023-24 HIGHLIGHTS

- STANFORD: Had a breakout game, providing a spark off the bench and offensive rebounding ... Led the team with three teams ... Scored his first collegiate points ... Grabbed two rebonds (both offensive).
- MEMPHIS: Earned his first career start and responded with nine points and season-high three rebounds (all offensive).
- UNC: Drew his second straight start and once again came away with three steals ... Turned in his first double-digit scoring effort with 11 points (5-of-6 FT) ... Had a steal and breakaway dunk to end the first half for a 3-point Razorback lead .. Had two rebounds (both offensive).
- DUKE: Scored nine points, making all three of his field goal attempts ... Added two steals and grabbed his first three defensive rebounds.
- FURMAN: Had season-high in rebounds (5), assists (5) and blocked shots (3) ... Led the team at +11 in the second half and he was 3-of-3 from the field with four assists and two blocked shots.
- @ FLORIDA: Led the team in scoring with a career-high 14 points (4-of7 FG and 6-of-10 FT) ... Added four rebounds, two steals and a blocked shot.
- @ OLE MISS: Led the team with three assists and added two rebounds and a blocked shot.





BLO	TCKE	R'S PERSONAL BESTS
POINT		
Career:	14	at Florida (01/13/24)
SEC:	14	at Florida (01/13/24)
FG MA	DE	
Career:	4 (2x)	LAST at Florida (01/13/24)
SEC:	4	at Florida (01/13/24)
FG AT	TEMP1	[ED
Career:	7	at Florida (01/13/24)
SEC:	7	at Florida (01/13/24)
3-POI	NT FG	MADE
Career:		
SEC:		
3-PT I	FG AT1	TEMPTS
Career:	1 (6x)	LAST at Ole Miss (01/24/24)
SEC:	1 (2x)	LAST at Ole Miss (01/24/24)
FT MA	DE	
Career:	6	at Florida (01/13/24)
SEC:	6	at Florida (01/13/24)
FT AT	TEMPT	
Career:	10	at Florida (01/13/24)
SEC:	10	at Florida (01/13/24)
REBOU	UNDS	
Career:	5	vs Furman (12/04/23)
SEC:	4	at Florida (01/13/24)
ASSIS		
Career:	5	vs Furman (12/04/23)
SEC:	3	at Ole Miss (01/24/24)
STEAL		
Career:	3 (2x)	LAST vs North Carolina (11/24/23)
SEC:	2	at Florida (01/13/24)
	KED SI	
Career:	3	vs Furman (12/04/23)
SEC:	1	at Ole Miss (01/24/24)
MINUT	ΓES	

Career: 28:38 vs North Carolina (11/24/23) SEC: 23:36 at Florida (01/13/24)

	LAYDEN BLOCKER CAREER STATISTICS																							
Year	GP	GS	Min	Avg	FG	FGA	Pct	3FG	3FGA	Pct	FT	FTA	Pct	0ff	Def	Tot	Avg	PF F0	Ast	T0	Blk	StI	Pts	Avg
2023-24	19	2	248	131	23	52	442	0	8	000	24	38	632	12	18	30	16	32 1	20	13	6	15	70	37



F • 6-7 • 200 • Grad. Sr. (1) || Columbus, Ga. (Columbus HS / Southern Miss)

Pronounced: Duh-nah-SHAY

The 2023-24 season is his final year of collegiate eligibility ... Graduated from Southern Miss (Summer '23) - Liberal Studies ... Pursuing a second undergraduate degree from Arkansas in Arts & Sciences ... Born on May 29, 2000, in Columbus, Miss. ... Son of Desi and Denise Harris ... Brothers: Devontess & Desi Jr.

- Played three years at Southern Miss (82 games with 43 starts) and helped Southern Miss post a 28-5 record, win the Sun Belt regular-season title and earn an NIT berth in 2023
- · Was at Southwest Mississippi CC as a freshman but only payed two games before suffering an injury ... Only stayed at SW Mississippi for one semester before transferring to Southern Miss, where he took a medical
- On the Department's AD Honor Roll (3.5-3.99 GPA) for Fall 2023.

CAREER DOUBLE-DOUBLES (3)

SENIOR (at Southern Miss)		(3)
01/26/23 • ARKANSAS STATE	11 pts	10 reb
02/24/23 • at Texas State	* 14 pts	10 reb
03/04/23 • vs South Alabama	* 18 pts	12 reb

* - Consecutive games

2023-24 HIGHLIGHTS

- ALCORN: Pulled down seven rebounds in 12 minutes played, going 3-of-6 from the line.
- @ OLE MISS: Recorded his first start as a Razorback and played a season-high 13:08 ... Scored two points and had a blocked shot.

				DE	NIJ	AY	AR	RIS	202	3-24	G	AME	STA	TS										
Opponent	Date	GS	Min	FG	FGA	Pct	3FG	3A	Pct	FT	FTA	Pct	0	D	Tot	Avg	PF	FO	A	TO	Blk	StI	Pts	Avg
ALCORN	11/06/23		12	- 1	2	.500	0	0	.000	3	6	.500	3	4	7	7.0	1	0	2	2	0	0	5	5.0
GARDNER-WEBB	11/10/23		2	0	0	.000	0	0	.000	0	2	.000	0	0	0	3.5	0	0	1	1	0	0	0	2.5
OLD DOMINION	11/13/23		DNP																					
UNC GREENSBORO	11/17/23		DNP																					
vs Stanford	11/22/23		DNP																					
vs Memphis	11/23/23		DNP																					
vs North Carolina	11/24/23		0	0	0	.000	0	0	.000	0	0	.000	0	0	0	2.3	0	0	0	0	0	0	0	1.7
DUKE	11/29/23		DNP																					
FURMAN	12/04/23		DNP																					
vs Oklahoma	12/09/23		DNP																					
vs Lipscomb	12/16/23		0	0	0	.000	0	0	.000	0	0	.000	0	0	0	1.8	0	0	0	0	0	0	0	1.3
ABILENE CHRISTIAN	12/21/23		DNP																					
UNCW	12/30/23		2	0	0	.000	0	0	.000	0	0	.000	0	0	0	1.4	0	0	0	0	0	0	0	1.0
AUBURN	01/06/24		3	0	1	.000	0	0	.000	0	0	.000	0	0	0	1.2	0	0	0	0	0	0	0	0.8
at Georgia	01/10/24		DNP																					
at Florida	01/13/24		4	0	0	.000	0	0	.000	0	0	.000	0	0	0	1.0	0	0	0	0	0	0	0	0.7
TEXAS A&M	01/16/24		DNP																					
SOUTH CAROLINA	01/20/24		1	0	0	.000	0	0	.000	0	0	.000	0	0	0	0.9	0	0	0	0	0	0	0	0.6
at Ole Miss	01/24/24	*	13	1	1	1.000	0	0	.000	0	0	.000	1	0	1	0.9	0	0	0	0	1	0	2	0.8
KENTUCKY	01/27/24		DNP																					
Totals		1	37	2	4	.500	0	0	.000	3	8	.375	4	4	8	0.9	1	0	3	3	1	0	7	0.8



HARRIS' PERSONAL BESTS

POI	NTS

vs Alcorn State (11/06/23) at Arkansas State (01/23/23) Season: Career: 22 at Ole Miss (01/24/24)

FG MADE

LAT at Ole Miss (01/24/24) at Arkansas State (01/23/23) Career: 10 at Ole Miss (01/24/24)

FG ATTEMPTED

vs Alcorn State (11/06/23) **at Arkansas State (01/23/23)** at Ole Miss (01/24/24) Season: 2 Career: 15

3-POINT FG MADE

Career: --

3-PT FG ATTEMPTS

Career: 1 (2x) LAST at Liberty (11/18/22)

FT MADE

Season: 3 vs Alcorn State (11/06/23)
Career: 5 (2x) LAST vs UTEP (02/19/22)

FT ATTEMPTED

vs Alcorn State (11/06/23) vs UAB (02/02/22) Season: 6
Career: 7

REBOUNDS Season:

vs Alcorn State (11/06/23) **vs Georgia Southern (02/18/23)** at Ole Miss (01/24/24) Career: 14

ASSISTS

vs Alcorn State (11/06/23) at Rice (02/26/22) Season: Career: 3

STEALS

Career: 3 vs UL Monroe (12/19/20)

BLOCKED SHOTS

Season: 1 at Ole Miss (01/24/24)

Career: 1 (13x) LAST at Ole Miss (01/24/24)

MINUTES

 Season:
 13:08
 at Ole Miss (01/24/24)

 Career:
 37:35
 vs South Alabama (03/04/23)

 SEC:
 13:08
 at Ole Miss (01/24/24)

DENIJAY HARRIS CAREER STATISTICS																									
Year	GP	GS	Min	Avg	FG	FGA	Pct	3FG	3FGA	Pct	FT	FTA	Pct	0ff	Def	Tot	Avg	PF	FO	Ast	TO	Blk	Stl	Pts	Avg
2020-21 (USM)	22	8	376	17.1	29	60	.483	0	- 1	.000	16	26	.615	31	66	97	4.4	25	0	9	21	2	13	74	3.4
2021-22 (USM)	32	13	458	14.3	36	78	.462	0	0	.000	20	34	.588	21	54	75	2.3	45	0	20	32	5	14	92	2.9
2022-23 (USM)	28	22	676	24.1	104	185	.562	0	1	.000	40	59	.678	52	107	159	5.7	33	0	17	44	5	16	248	8.9
2023-24 (ARK)	9	1	37	4.1	2	4	.500	0	0	.000	3	8	.375	4	4	8	0.9	1	0	3	3	1	0	7	0.8
TOTAL	91	44	1547	17.0	171	327	.523	0	1	.000	79	127	.622	108	231	339	3.7	104	0	49	100	13	43	421	4.6



F • 6-8 • 210 • Grad. Sr. (1) || Memphis, Tenn. (Wooddale HS / Memphis)

2023-24 is his final year of collegiate eligibility ... Graduated from Memphis (2023) - Interdisciplinary Studies ... Pursuing a second undergraduate degree from Arkansas in Arts & Sciences ... Born on Oct. 3, 2000, in Memphis, Tenn. ... Son of Keelon & Dedra Lawson ... Brothers: K.J. (Memphis, Kansas, Tulane), Deric (Memphis, Kansas) & Jonathan (Memphis, Creighton). Sisters: Kristian & Daiyanas

- A four-time high school champion and has played in three NCAA Tournaments
- Played his first two seasons at Oregon before returning home to pay for the Memphis Tigers ... Has played 111 career games with 44 starts and scored 483 points with 398 rebounds.
- On the Department's Honor Roll (3.0-3.49 GPA) for Fall 2023.

N THE RANKINGS	No.	SEC
Blocked Shots	24	9th
Blocks/gm	1.20	11th

CAREER DOUBLE-DOUBLES (1)

FRESHMAN (at Oregon)		(1)
01/18/20 • at Washington	16 pts	12 reb

DID YOU KNOW:

- · His 6 blocked shots vs Duke tie for 2nd-most by an SEC player this season
- His 5 blocked shots vs Stanford are T-4th for most by an SEC player this season

2023-24 HIGHLIGHTS • STANFORD: Had a career high in rebounds (13) and had a then career-high blocked shots (5) ... In the second half, had eight rebounds and four blocked shots Added nine points.

- MEMPHIS: Tied his season high with five points versus his former team.
- UNC: Led the team with two assists.
- DUKE: Was outstanding facing All-American Kyle Filipowski with a career-high six blocked shots ... Had seven points and eight rebounds.
- FURMAN: Had a career-high 19 points (8-of-10 FG; 1-of-2 3PT) with three blocked shots.
- ACU: Just missed a double with 10 rebounds and nine points ... Added two blocked shots ... Was +18 in the second half and +17 for the game.
- TEXAS A&M: Was second on the team with a +7 as he posted a season-high four assists with five rebounds.
- SOUTH CAROLINA: Led the team with seven rebounds and added a blocked shot.
- KENTUCKY: Pulled down seven rebounds and added two assists and two steals ... Also drained a 3-pointer.

				<u> </u>	10121-0	7.11	20	M EU			7.11			~								
Opponent	Date	GS	Min	FG	FGA Pct	3FG	3A	Pct	FT	FTA	Pct	0	D	Tot Av		F FO	A	T0	Blk	Stl	Pts	Avg
ALCORN	11/06/23	*	7	0	0 .000	0	0	.000	2	2	1.000	1	1	2 2.) (0 (0	- 1	0	1	2	2.0
GARDNER-WEBB	11/10/23	*	10	2	2 1.000	1	1	1.000	0	0	.000	1	2	3 2.	5 4	1 0	0	0	0	1	5	3.5
OLD DOMINION	11/13/23	*	7	1	1 1.000	0	0	.000	0	0	.000	0	2	22.	3 1	10	0	- 1	- 1	0	2	3.0
UNC GREENSBORO	11/17/23		10	0	0 .000	0	0	.000	0	0	.000	0	1	1 2.) 3	3 0	0	1	1	0	0	2.3
vs Stanford	11/22/23		36	4	7 .571	0	0	.000	1	2	.500	5	8	13 4.	2 4	10	0	0	5	0	9	3.6
vs Memphis	11/23/23		10	2	4 .500	0	0	.000	1	2	.500	1	2	3 4.) 2	20	0	0	0	0	5	3.8
vs North Carolina	11/24/23		19	2	5 .400	0	1	.000	0	1	.000	1	2	3 3.	9 3	3 0	2	1	0	0	4	3.9
DUKE	11/29/23	*	29	3	8 .375	0	0	.000	1	2	.500	3	5	8 4.	4 4	1 0	1	1	6	1	7	4.3
FURMAN	12/04/23	*	18	8	10 .800	1	2	.500	2	2	1.000	1	2	3 4.	2 1	10	1	- 1	3	1	19	5.9
vs Oklahoma	12/09/23	*	9	0	1 .000	0	0	.000	0	0	.000	0	0	0 3.	B 1	10	0	0	1	1	0	5.3
vs Lipscomb	12/16/23	*	7	2	3 .667	0	1	.000	0	0	.000	0	- 1	1 3.	5 (0 (0	0	0	0	4	5.2
ABILENE CHRISTIAN	12/21/23	*	24	4	6 .667	1	2	.500	0	0	.000	0	10	10 4	1 (0 (1	- 1	2	0	9	5.5
UNCW	12/30/23	*	10	1	2 .500	0	0	.000	1	3	.333	2	3	5 4.	2 2	20	1	0	- 1	0	3	5.3
AUBURN	01/06/24	*	13	1	4 .250	1	3	.333	0	0	.000	0	0	0 3.	9 2	2 0	0	2	0	1	3	5.1
at Georgia	01/10/24		2	0	1 .000	0	0	.000	0	0	.000	0	0	0 3.	6 (0 (0	1	0	0	0	4.8
at Florida	01/13/24		1	0	0 .000	0	0	.000	0	0	.000	0	0	0 3.	4 (0 (0	0	0	0	0	4.5
TEXAS A&M	01/16/24	*	27	1	1 1.000	0	0	.000	0	2	.000	0	5	5 3.	5 5	5 1	4	0	1	0	2	4.4
SOUTH CAROLINA	01/20/24	*	25	2	6 .333	0	1	.000	0	0	.000	1	6	7 3.	7 3	3 0	1	0	1	0	4	4.3
at Ole Miss	01/24/24	*	6	1	2 .500	0	0	.000	0	0	.000	0	0	0 3.	5 (0	0	0	0	1	2	4.2
KENTUCKY	01/27/24	*	26	2	5 .400	1	2	.500	0	0	.000	0	7	7 3.			2	1	2	0	5	4.3
Totals		14	296	36	68 .529	5	13	.385	8	16	.500	16	57	73 3.	7 38	3 1	13	11	24	7	85	4.3

CHANDLED LAWSON 2023-24 GAME STATE



LAWSON'S PERSONAL BESTS

	7.	-
PΟ	IN	TS

vs Furman (12/04/23) vs Furman (12/04/23) Season: 10 Career: SEC: 19 vs Kentucky (01/27/24)

FG MADE Season: 8 vs Furman (12/04/23)

Career: 10 (2x) LAST vs Richmond (11/22/22)

2 (2x) LAST vs Kentucky (01/27/24) FG ATTEMPTED

vs Furman (12/04/23) vs Washington (01/18/20) vs South Carolina (01/20/24) Season: 10 Career: 12

3-POINT FG MADE

LAST vs Kentucky (01/27/24) vs Houston (03/05/23) Career: 3 LAST vs Kentucky (01/27/24) 1 (2x)

3-PT FG ATTEMPTS

vs Auburn (01/06/24) vs Auburn (01/06/24) Career: 3 (2x) vs Auburn (01/06/24)

FT MADE

vs Alcorn State (11/06/23) vs Colorado (02/18/21) Season: Career: 5

FT ATTEMPTED

Season: 2 (6x)
Career: 7 LAST vs Texas A&M (01/16/24) vs Colorado (02/18/21) vs Texas A&M (01/16/24) REBOUNDS

Season: 13 **Career: 13** SEC: 7 (2 vs Stanford (11/22/23) vs Stanford (11/22/23) 7 (2x) LAST vs Kentucky (01/27/24)

ASSISTS

vs Texas A&M (01/16/24) **LAST vs Washington (02/06/21)** vs Texas A&M (01/16/24) Season: Career: 5 (3)

STEALS

LAST vs Auburn (01/06/24) LAST vs UCF (02/16/22) Season: 1(6x) Career: 3 vs Auburn (01/06/24)

BLOCKED SHOTS

Season: 6
Career: 6 vs Duke (11/29/23) vs Duke (11/29/23) vs Kentucky (01/27/24)

MINUTES

Season: 35:55 vs Stanford (11/22/23) Career: 44:51 vs Southern Cal (01/23/20) vs Texas A&M (01/16/24)

								CHAI	NDLE	R LAW	<u>son c</u>	/ARI = 1	R STA	TIST	CS										
Year	GP	GS	Min	Avg	FG	FGA	Pct	3FG	3FGA	Pct	FT	FTA	Pct	0ff	Def	Tot	Avg	PF I	F0	Ast	TO	Blk	Stl	Pts	Avg
2019-20 (ORE)	31	12	604	19.5	56	108	.519	1	1	1.000	26	40	.650	40	81	121	3.9	56	0	41	25	14	21	139	4.5
2020-21 (ORE)	28	8	507	18.1	50	98	.510	4	11	.364	18	36	.500	25	58	83	3.0	45	1	22	22	12	14	122	4.4
2021-22 (UM)	17	0	140	8.2	9	19	.474	0	2	.000	9	19	.474	8	29	37	2.2	12	0	8	7	9	7	27	1.6
2022-23 (UM)	35	24	683	19.5	68	120	.567	7	14	.500	32	52	.615	47	110	157	4.5	77	0	27	34	19	25	175	5.0
2023-24 (ARK)	20	14	296	14.8	36	68	.529	5	13	.385	8	16	.500	16	57	73	3.7	38	1	13	11	24	7	85	4.3
TOTAL	131	58	2230	17.0	219	413	.530	17	41	.415	93	163	.571	136	335	471	3.6	228	2	111	99	78	74	548	4.2



F • 6-11 • 200 • Fr. (4) || Dakar, Sengal (Accelerated Schools (Denver)

Including 2023-24, has FOUR years of collegiate eligibility ... Major: Arts & Sciences ... Born on Dec. 27, 2003 in Guédiawaye, Senegal ... Son of Malle Fall and Awa Ly • Brother. Take. Sister: Ndey ... SPEAKS 10 LANGUAGES/DIALCTS: French, Wolof, English, Spanish, German & dialects Jola-Fonyi, Mandinka, Mandjak, Pulaar, Serer & Soninke

• 2023 McDonald's All-American ... Selected to play in the 2023 Nike Hoop Summit ... Played in the Grind Session All-Star Game

2023-24 HIGHLIGHTS

- ALCORN: Had two blocked shots and two steals and added four rebounds
- GWU: Added two more blocked shots and four more rebounds, adding one steal
- UNC: Provided some energy off the bench int he first half with a rebound and a blocked shot ... Was +4 in his 3:03 played.

					BA	YE F	ALL	20	23-2	4 G/	AM =	STA	TS											
Opponent	Date	GS	Min	FG	FGA	Pct	3FG	3A	Pct	FT	FTA	Pct	0	D	Tot	Avg	PF	FO I	A	T0	Blk	Stl	Pts	Avg
ALCORN	11/06/23		9	1	2	.500	0	0	.000	2	6	.333	1	3	4	4.0	5	1	0	2	2	2	4	4.0
GARDNER-WEBB	11/10/23		10	0	0	.000	0	0	.000	0	2	.000	1	3	4	4.0	3	0	0	2	2	1	0	2.0
OLD DOMINION	11/13/23		DNP																					
UNC GREENSBORO	11/17/23		DNP																					
vs Stanford	11/22/23		DNP																					
vs Memphis	11/23/23		DNP																					
vs North Carolina	11/24/23		3	0	0	.000	0	0	.000	0	0	.000	0	1	- 1	3.0	0	0	0	0	1	0	0	1.3
DUKE	11/29/23		1	0	0	.000	0	0	.000	0	0	.000	1	0	- 1	2.5	0	0	0	0	0	0	0	1.0
FURMAN	12/04/23		DNP																					
vs Oklahoma	12/09/23		DNP																					
vs Lipscomb	12/16/23		DNP																					
ABILENE CHRISTIAN	12/21/23		DNP																					
UNCW	12/30/23		DNP																					
AUBURN	01/06/24		4	0	0	.000	0	0	.000	1	2	.500	0	0	0	2.0	0	0	0	0	0	0	1	1.0
at Georgia	01/10/24		DNP																					
at Florida	01/13/24		5	0	0	.000	0	0	.000	0	0	.000	0	0	0	1.7	2	0	0	0	0	0	0	0.8
TEXAS A&M	01/16/24		DNP																					
SOUTH CAROLINA	01/20/24		DNP																					
at Ole Miss	01/24/24		6	0	0	.000	0	0	.000	1	3	.333	1	0	1	1.6	0	0	0	1	0	0	1	0.9
KENTUCKY	01/27/24		DNP																					
Totals		0	38	1	2	.500	0	0	.000	4	13	.308	4	7	11	1.6	10	1	0	5	5	3	6	0.9



-	ATT LG	PERSONAL BESTS
POINT		FERSONAL DESIS
Career:	4	vs Alcorn State (11/06/23)
SEC:	1 (2x)	LAST at Ole Miss (01/24/24)
FG MA	_ , ,	2
Career:	1	vs Alcorn State (11/06/23)
SEC:		
FG AT	TEMP1	[ED
Career:	2	vs Alcorn State (11/06/23)
SEC:		
3-POI	NT FG	MADE
Career:		
SEC:		
3-PT	FG AT1	TEMPTS
Career:		
SEC:		
FT MA	DE	
Career:	2	vs Alcorn State (11/06/23)
Career: SEC:	2 1 (2x)	vs Alcorn State (11/06/23) at Ole Miss (01/24/24)
SEC:	1 (2x) TEMP 1	at Ole Miss (01/24/24) FED
SEC: FT AT Career:	1 (2x) TEMP1 6	at Ole Miss (01/24/24) TED vs Alcorn State (11/06/23)
SEC: FT AT Career: SEC:	1(2x) TEMP1 6 3	at Ole Miss (01/24/24) FED
SEC: FT AT Career: SEC: REBOU	1(2x) TEMP1 6 3 UNDS	at Ole Miss (01/24/24) FED vs Alcorn State (11/06/23) at Ole Miss (01/24/24)
SEC: FT AT Career: SEC: REBOU	1 (2x) TEMP1 6 3 UNDS 4 (2x)	at Ole Miss (01/24/24) FED vs Alcorn State (11/06/23) at Ole Miss (01/24/24) LAST vs Gardner-Webb (11/10/23)
SEC: FT AT Career: SEC: REBOI Career: SEC:	1 (2x) TEMP1 6 3 UNDS 4 (2x) 1	at Ole Miss (01/24/24) FED vs Alcorn State (11/06/23) at Ole Miss (01/24/24)
SEC: FT AT Career: SEC: REBOU Career: SEC: ASSIS	1 (2x) TEMP1 6 3 UNDS 4 (2x) 1	at Ole Miss (01/24/24) FED vs Alcorn State (11/06/23) at Ole Miss (01/24/24) LAST vs Gardner-Webb (11/10/23)
SEC: FT AT Career: SEC: REBOI Career: SEC: ASSIS Career:	1 (2x) TEMP1 6 3 UNDS 4 (2x) 1	at Ole Miss (01/24/24) FED vs Alcorn State (11/06/23) at Ole Miss (01/24/24) LAST vs Gardner-Webb (11/10/23)
SEC: FT AT Career: SEC: REBOI Career: SEC: ASSIS Career: SEC:	1 (2x) TEMP1 6 3 UNDS 4 (2x) 1 TS	at Ole Miss (01/24/24) FED vs Alcorn State (11/06/23) at Ole Miss (01/24/24) LAST vs Gardner-Webb (11/10/23)
SEC: FT AT Career: SEC: REBOU Career: SEC: ASSIS Career: SEC: SEC:	1(2x) TEMP1 6 3 UNDS 4(2x) 1 TS	at Ole Miss (01/24/24) TED vs Alcorn State (11/06/23) at Ole Miss (01/24/24) LAST vs Gardner-Webb (11/10/23) at Ole Miss (01/24/24)
SEC: FT AT Career: SEC: REBOU Career: SEC: ASSIS Career: SEC: STEAI Career:	1 (2x) TEMP1 6 3 UNDS 4 (2x) 1 TS	at Ole Miss (01/24/24) FED vs Alcorn State (11/06/23) at Ole Miss (01/24/24) LAST vs Gardner-Webb (11/10/23)
SEC: FT AT Career: SEC: REBOI Career: SEC: ASSIS Career: SEC: STEAI Career: SEC:	1(2x) TEMP1 6 3 UNDS 4 (2x) 1 TS	at Ole Miss (01/24/24) TED vs Alcorn State (11/06/23) at Ole Miss (01/24/24) LAST vs Gardner-Webb (11/10/23) at Ole Miss (01/24/24) vs Alcorn State (11/06/23)
SEC: FT AT Career: SEC: REBOI Career: SEC: ASSIS Career: SEC: STEAI Career: SEC: BLOCI	1(2x) TEMP1 6 3 UNDS 4 (2x) 1 TS (ED SI	at Ole Miss (01/24/24) TED vs Alcorn State (11/06/23) at Ole Miss (01/24/24) LAST vs Gardner-Webb (11/10/23) at Ole Miss (01/24/24) vs Alcorn State (11/06/23)
SEC: FT AT Career: SEC: REBOI Career: SEC: ASSIS Career: SEC: STEAI Career: SEC:	1(2x) TEMP1 6 3 UNDS 4 (2x) 1 TS	at Ole Miss (01/24/24) TED vs Alcorn State (11/06/23) at Ole Miss (01/24/24) LAST vs Gardner-Webb (11/10/23) at Ole Miss (01/24/24) vs Alcorn State (11/06/23)

vs Gardner-Webb (11/10/23) at Ole Miss (01/24/24)

MINUTES

Career: 9:35 SEC: 6:08

									BAYE	FALL	CARE	ER S1	ATIST	ICS										
Year	GP	GS	Min	Avg	FG	FGA	Pct	3FG	3FGA	Pct	FT	FTA	Pct	Off	Def	Tot	Avg	PF F0	Ast	TO	Blk	Stl	Pts	Avg
2023-24	7	0	38	5.4	1	2	.500	0	0	.000	4	13	.308	4	7	11	1.6	10 1	0	5	5	3	6	0.9



F • 6-10 • 220 • 5th Yr Sr. (1) || Phoenix, Ariz. (Mountain Pointe HS / Arizona State)

The 2023-24 season is his final year of collegiate eligibility ... Major: Sociology ... Born on April 4, 2001, in Le Grande, Ore. ... The son Susie Graham. Brother: Devin. Twin Sister:

- Second team All-PAC 12 as a junior at Arizona State (2021-22).
- · Joined the Razorback program for 2022-23 after playing three seasons at Arizona State
- Played in 31 games for the Razorbacks in 2022-23 and scored 161 points, making 74-of-113 field goals ... His season FG% of .655 (74-of-113) ranks 7th on the school's single-season list

SINCE MISSING TRIP TO BAHAMAS (back spasms) and being limited the next two ... THE LAST 11 GAMES:

- · Leads the team with 16 offensive rebounds
- · 2nd on the team in blocked shots with 14
- ^ Has at least one blocked shot in 10 of his last 11 games
- · Scored 82 of his 98 points for the season

CAREER DOUBLE-DOUBLES (4)

SOPHOMORE (at ASU)		(3)
01/25/21 • at Arizona State	14 pts	11 reb
02/14/21 • at Oregon State	14 pts	11 reb
02/27/21 • WASHINGTON STATE	11 pts	12 reb

JUNIOR (at ASU)		(1)
02/05/22 • UCLA	16 pts	10 reb

2023-24 HIGHLIGHTS

- ALCORN: Led the team with eight rebounds (six defensive) in 13:58 played ... Only led the team in rebounding twice in 2022-23.
- OKLAHOMA: Had a strong showing with 8 points (4-of-5 FG) with five rebounds, two assists and two blocked shots.
- LIPSCOMB: Had season highs in points (11), field goals made (5), field goals attempts-tied (6) and blocked shots (2) ... Was a team-best +8.
- ACU: Scored five of his seven points in the second half to help Arkansas in the come-from-behind win ... Added two blocked shots.
- UNCW: Scored a season-high 16 points (7-of-11 FG also season highs) with six rebounds (three offensive) and a blocked shot ... Played a season-high 26:58. • AUBURN: Got his first start as a Razorback ... Was the only Hog with a positive plus/minus (+1) in the 32-point loss ... Had four offensive rebounds - six total - and added two steals.
- @ FLORIDA: Scored 10 points for his third game in double figures this season and added two blocked shots.

				ALEN A			000				2.71	-									
			J	<u>alen g</u>	MALL		202	5-24	GA	ME	SIA	15									
Opponent	Date	GS Min	FG	FGA Pct	3FG	3A	Pct	FT	FTA	Pct	0	D	Tot Avg	PF	FO	A	T0	Blk	Stl	Pts	Avg
ALCORN	11/06/23	14	4	6 .667	0	0	.000	0	2	.000	2	6	8 8.0	0	0	0	0	0	0	8	8.0
GARDNER-WEBB	11/10/23	8	2	3 .667	0	0	.000	0	1	.000	1	2	3 5.5	1	0	0	0	1	0	4	6.0
OLD DOMINION	11/13/23	6	1	3 .333	0	0	.000	0	0	.000	0	0	0 3.7	1	0	0	0	0	0	2	4.7
UNC GREENSBORO	11/17/23	DNP-Inj																			
vs Stanford	11/22/23	DNP-Inj																			
vs Memphis	11/23/23	DNP-Inj																			
vs North Carolina	11/24/23	DNP-Inj																			
DUKE	11/29/23	2	0	1 .000	0	0	.000	0	0	.000	0	0	0 2.8	2	0	0	0	0	1	0	3.5
FURMAN	12/04/23	9	1	3 .333	0	0	.000	0	0	.000	2	- 1	3 2.8	2	0	0	0	0	0	2	3.2
vs Oklahoma	12/09/23	16	4	5 .800	0	0	.000	0	0	.000	2	3	5 3.2	1	0	2	0	2	0	8	4.0
vs Lipscomb	12/16/23	15	5	6 .833	0	0	.000	1	2	.500	0	1	1 2.9	2	0	1	1	2	0	11	5.0
ABILENE CHRISTIAN	12/21/23	13	2	2 1.000	0	0	.000	3	4	.750	2	1	3 2.9	2	0	0	2	2	0	7	5.3
UNCW	12/30/23	26	7	11 .636	0	0	.000	2	2	1.000	3	3	6 3.2	2	0	0	2	1	0	16	6.4
AUBURN	01/06/24	* 20	2	8 .250	0	0	.000	0	0	.000	4	2	6 3.5	2	0	0	0	0	2	4	6.2
at Georgia	01/10/24	12	4	8 .500	0	0	.000	1	6	.167	1	0	1 3.3	1	0	0	1	1	0	9	6.5
at Florida	01/13/24	21	4	8 .500	0	0	.000	2	4	.500	2	3	5 3.4	1	0	0	0	2	0	10	6.8
TEXAS A&M	01/16/24	4	0	0 .000	0	0	.000	0	0	.000	0	0	0 3.2	2	0	0	0	1	0	0	6.2
SOUTH CAROLINA	01/20/24	6	1	1 1.000	0	0	.000	1	2	.500	0	0	0 2.9	2	0	1	1	1	0	3	6.0
at Ole Miss	01/24/24	13	3	3 1.000	0	0	.000	0	2	.000	2	0	2 2.9	3	0	2	0	1	0	6	6.0
KENTUCKY	01/27/24	* 18	4	7 .571	0	0	.000	0	0	.000	0	2	2 2.8	4	0	0	2	1	1	8	6.1
Totals		2 203	44	75 .587	0	0	.000	10	25	.400	21	24	45 2.8	28	0	6	9	15	4	98	6.1



GRAHAM'S PERSONAL BESTS

POINTS

Season: 16 vs LINC Wilmington (12/30/23) Career: 26 vs Florida (02/18/23) vs Florida (02/18/23)

FG MADE

vs UNC Wilmington (12/30/23) Season: vs Florida (02/18/23) Career: 12 vs Florida (02/18/23)

FG ATTEMP TED

vs UNC Wilmington (12/30/23) Season: Career: 15 vs Florida (02/18/23) vs Florida (02/18/23)

3-POINT FG MADE Season: Career: 1 vs Oregon (02/17/22)

3-PT FG ATTEMPTS

Season:

Career: 2 (2x) last vs Oregon (02/17/22) LAST vs Florida (02/18/23)

FT MADE

vs Abilene Christian (12/21/23) Season: last vs Stanford (03/05/22) vs Florida (02/18/23) Career: 6 (2x)

FT ATTEMPTED Season:

vs Abilene Christian (12/21/23) last vs Stanford (03/05/22) at Auburn (01/07/23) Career: 8 (2x) REBOUNDS vs Alcorn State (11/06/23)

Season: Career: 12

vs Washington State (02/27/21) vs Florida (02/18/23) ASSISTS

2 (2x) Season:

LAST at Ole Miss (01/24/24) vs UCLA (02/05/22) Career: 2 (2x) LAST at Ole Miss (01/24/24) STEALS

Season:

Career: 3 (3x) last at Southern Cal (01/24/22) LAST vs Auburn (01/06/24) **BLOCKED SHOTS**

vs Auburn (01/06/24)

LAST at Florida (01/13/24) Season: 2 (4x) Career: 5 vs Colorado (11/08/19) at Alabama (02/25/23)

MINUTES

Season: 26:58 vs UNC Wilmington (12/30/23) Career: 39:36 vs UCLA (02051/22) 26:59 vs Florida (02/18/23)

								JA	LEN G	RAHA	M CA	REER	STATI	STICS	5										
Year	GP	GS	Min	Avg	FG	FGA	Pct	3FG	3FGA	Pct	FT	FTA	Pct	0ff	Def	Tot	Avg	PF I	FO	Ast	TO	Blk	Stl	Pts	Avg
2019-20 (ASU)	28	2	304	10.9	42	61	.689	0	0	.000	5	14	.357	34	43	77	2.8	49	0	11	21	29	6	89	3.2
2020-21 (ASU)	21	19	512	24.4	72	131	.550	0	1	.000	26	45	.578	37	69	106	5.0	68	4	9	27	34	9	170	8.1
2021-22 (ASU)	29	22	682	23.5	124	255	.486	1	18	.056	38	72	.528	35	97	132	4.6	85	2	50	52	27	23	287	9.9
2022-23 (ARK)	31	0	290	9.4	74	113	.655	0	3	.000	13	35	.371	23	47	70	2.3	38	0	14	35	14	12	161	5.2
2023-24 (ARK)	16	2	203	12.7	44	75	.587	0	0	.000	10	25	.400	21	24	45	2.8	28	0	6	9	15	4	98	6.1
TOTAL	125	45	1991	15.9	311	635	.490	1	22	.045	92	191	.482	150	280	430	3.4	268	6	90	144	119	54	715	5.7

Pronounced: Truh-Mon

Including 2023-24, has THREE years of collegiate eligibility ... Major: Sociology ... Born on Sept. 30, 2001, in Nassau Bay, Texas ... Son of Truitt and Vertresa Mark ... Brother: Ivery Sister: Chloe

- •1 OF 20 ON THE JERRY WEST SHOOTING GUARD OF THE YEAR WATCH LIST
- NAMED TO THE FIVE-MAN BATTLE 4 ATLANTIS ALL-TOURNAMENT TEAM
- Played 76 games with 41 starts in two-plus seasons at Houston (Only played 7 gms in 2021-22 due to a season-ending shoulder injury) ... Played in all 32 games as a freshman, averaging 7.8 points and 3.0 rebounds, as the Cougars reached the NCAA Final Four ... Last season, started all 31 games and averaged 10.1 points and 4.9 rebounds as the top-seeded Cougars reached the NCAA Sweet 16 ... In fact, he scored a career-high 26 points versus Auburn to put Houston in the Sweet 16

DOUBLE-DOUBLES (1) JUNIOR (at ARK) 12/21/23 • ABILENE CHRISTIAN

• Was injured in the final minutes of the North Carolina game (after he had scored 34 points) ... Missed the Duke game (later DNP at Ole Miss - migraine). HOWEVER, his last 9 games, averaging 18.9 ppg (170 pts) ... Shooting 40% from 3PT (11-27) ... Has 9 BLKS, 17 assists, 9 steals

IN THE SEC RANKINGS

6th in FG% (.507) 5th in PPG (17.4 avg) 9th in FG Made (107 - missed 2 gms) 7th in FT Made (79 - missed 2 gms)

2023-24 HIGHLIGHTS

- ALCORN: Made a career-high four 3-pointers (4-of-6) with three assists and a season high 6 boards
- UNCG: Scored a season-best 21 points ... Tied his career-high with nine FG made and played a career-high 37:53.
- BATTLE 4 ATLANTIS: NAMED TO THE FIVE-MAN ALL-TOURNAMENT TEAM ... STANFORD: Just missed his career high with a team-best 25 points ... Made (12) and attempted (15) career highs at the free throw line ... Scored 19 of his 25 points in the second half and the overtimes ... Made a 3-pointer with 2:06 left in regulation to tie the game at 54 ... His layup with 19 seconds left proved to be the game winner ... Played a career-high 41:08 ... UNC: Scored a then career-high 34 points, making a career-high 13 FG (13-of-17) and tied career-high with 4 3's made (4-of-6) ... Scored 20 in the first half, going 8-of-8 from the field (2-of-2 3PT) ... Also led the team with five rebounds.
- FURMAN: After missing the Duke game, came off the bench to play 26:27 ... Scored seven points with two assists and two steals.
- LIPSCOMB: Came off the bench and led the team with 17 points (15 in the first half) ... Made his first three 3's ... Added three rebounds and three assists.
- ACU: Recorded his first career double-double with 25 points and a career-high 11 rebounds (nine defensive and his first two offensive this season) ... Played all 20 minutes of the second half, scoring 17 points (7-of9 FG / 2-of-2 3PT) and grabbing seven rebounds, as Arkansas turned a seven-point halftime deficit into a 10-point win.
- UNCW: His solid game was lost in the shuffle of three other impressive performances ... Scored 18 points (5-of-8 FG / 1-of-2 3PT / 7-of-8 FT).
- @ GEORGIA: Produced his best overall game ... Led the team in scoring 24 points), rebounds (7) and steals (3) while tying for the team lead in assists (3) and blocked shots (3) ... His three blocked shots are a career high and while both his three assists and three steals tied season highs ... Was 10-of-10 at the free throw line and is 1 of 5 Razorbacks to go at least 10-of-10 at the free throw line in an SEC game ... Scored 18 of his points in the second half (going 8-of-8 at the line).
- TEXAS A&M: Had a career-high 35 points including the game winner with 1.1 seconds left to lead Arkansas to the win ... In fact, he scored all nine of Arkansas' final 9 points inside the final 3:43 ... Had career highs in free throws made (17) and attempted (22) ... The 17 FT made ties for 5th all-time in school history and ties for 2nd in SEC game ... The 22 FTA ties for 3rd all-time by a Razorback and ties the record for SEC game. ... Played all 40 minutes ... Tied his career-high with three blocked shots and added five rebounds.
- SOUTH CAROLINA: Led Arkansas with 18 points (2-of-3 3PT and 4-4 FT), 16 coming in the second half.
- KENTUCKY: Just missed a double-double with 11 points and eight rebounds (his 2nd-best total of the season) ... Led the team with three assists and had two steals.

TRAMON MARY 2022-24 CAME STATS

					14:11	IUN	$W^{\pm}V$	LV	<u> 2023</u>	-24	\cup	ME 5	<u> </u>											
Opponent	Date	GS	Min	FG	FGA	Pct	3FG	3A	Pct	FT	FTA	Pct	0	D	Tot	Avg	PF	F0	A	TO	Blk	Stl	Pts	Avg
ALCORN	11/06/23	*	21	6	8	.750	4	6	.667	0	0	.000	0	- 1	- 1	1.0	0	0	3	1	0	1	16	16.0
GARDNER-WEBB	11/10/23	*	27	6	12	.500	0	2	.000	2	4	.500	0	3	3	2.0	2	0	2	- 1	1	0	14	15.0
OLD DOMINION	11/13/23	*	21	2	7	.286	1	3	.333	2	2	1.000	0	6	6	3.3	4	0	1	0	0	0	7	12.3
UNC GREENSBORO	11/17/23	*	38	9	15	.600	0	2	.000	3	5	.600	0	2	2	3.0	3	0	1	2	0	3	21	14.5
vs Stanford	11/22/23	*	41	6	15	.400	1	4	.250	12	15	.800	0	1	1	2.6	4	0	1	1	0	1	25	16.6
vs Memphis	11/23/23	*	26	4	9	.444	0	2	.000	4	5	.800	0	1	1	2.3	3	0	0	1	0	1	12	15.8
vs North Carolina	11/24/23	*	33	13	17	.765	4	6	.667	4	7	.571	0	5	5	2.7	3	0	0	1	1	0	34	18.4
DUKE	11/29/23	D	NP-Inj																					
FURMAN	12/04/23		26	3	6	.500	0	2	.000	1	2	.500	0	3	3	2.8	3	0	2	4	1	2	7	17.0
vs Oklahoma	12/09/23	*	33	3	7	.429	0	2	.000	2	2	1.000	0	2	2	2.7	3	0	2	1	0	0	8	16.0
vs Lipscomb	12/16/23		31	6	12	.500	3	4	.750	2	2	1.000	0	3	3	2.7	3	0	3	2	1	0	17	16.1
ABILÉNE CHRISTIAN	12/21/23		35	9	14	.643	2	2	1.000	5	6	.833	2	9	11	3.5	2	0	2	2	0	0	25	16.9
UNCW	12/30/23	*	24	5	8	.625	1	2	.500	7	8	.875	1	- 1	2	3.3	5	1	1	0	1	1	18	17.0
AUBURN	01/06/24	*	29	3	8	.375	1	3	.333	3	4	.750	1	4	5	3.5	1	0	2	1	0	0	10	16.5
at Georgia	01/10/24	*	36	7	14	.500	0	4	.000	10	10	1.000	0	7	7	3.7	3	0	3	2	3	3	24	17.0
at Florida	01/13/24	*	30	6	14	.429	0	2	.000	0	0	.000	1	3	4	3.7	2	0	2	1	1	2	12	16.7
TEXAS A&M	01/16/24	*	40	8	15	.533	2	3	.667	17	22	.773	0	5	5	3.8	3	0	0	3	3	0	35	17.8
SOUTH CAROLINA	01/20/24	*	32	6	13	.462	2	3	.667	4	4	1.000	0	2	2	3.7	2	0	1	1	0	1	18	17.8
at Ole Miss	01/24/24	D	NP-III																					
KENTUCKY	01/27/24	*	37	5	17	.294	0	4	.000	1	2	.500	1	7	8	3.9	2	0	3	3	0	2	11	17.4
Totals		15	560	107	211	.507	21	56	.375	79	100	.790	6	65	71	3.9	48	1	29	27	12	17	314	17.4



11/1/	3/1/	 13.			

POINT	S	
Season:	35	vs Texas A&M (01/16/24)
Career:	35	vs Texas A&M (01/16/24
SEC:	35	vs Texas A&M (01/16/24)

FG MADE Season: 13

vs North Carolina (11/24/23) vs North Carolina (11/24/23) Career: 13 vs Texas A&M (01/16/24) SEC

FG ATTEMPTED

 Season:
 17 (2x)
 LAST vs Kentucky (01/27/24)

 Career:
 17 (4x)
 LAST vs Kentucky (01/27/24)

 SEC:
 17
 vs Kentucky (01/27/24)

3-POINT FG MADE

 Season:
 4 (2x)
 LAST vs North Carolina (11/24/23)

 Career:
 4 (2x)
 LAST vs North Carolina (11/24/23)

 SEC:
 2
 vs Texas A&M (01/16/24)

LAST vs North Carolina (11/24/23) vs South Carolina (12/05/20) at Georgia (01/10/24) **FT MADE** vs Texas A&M (01/16/24) vs Texas A&M (01/16/24) Career: 17 vs Texas A&M (01/16/24)

FT ATTEMP

Season: 22 Career: 22 vs Texas A&M (01/16/24) vs Texas A&M (01/16/24) vs Texas A&M (01/16/24)

REBOUNDS

Career: 8

vs Abilene Christian 12/21/23 Season: Career: 11 vs Abilene Christian 12/21/23 vs Kentucky (01/27/24)

ASSISTS

Season: 3 (4x)
Career: 7 LAST vs Kentucky (01/27/24) vs Cincinnati (03/14/21) 3 (2x) at Georgia (01/10/24)

STEALS

Season: 3 (3x)
Career: 4 LAST vs Kentucky (01/27/24) vs Tulane (02/22/23) at Georgia (01/10/24)

BLOCKED SHOTS

 Season:
 3 (2x)
 LAST vs Texas A&M (01/16/24)

 Career:
 3 (2x)
 LAST vs Texas A&M (01/16/24)

 SEC:
 3 (2x)
 LAST vs Texas A&M (01/16/24)

MINUTES

Season: 41:08 vs Stanford (11/22/23)

Career: 41:08 vs Stanford (11/22/23) 40:00 vs Texas A&M (01/16/24)

	I KAMUN MAKR CAKELK SIAIISIICS																								
Year	GP	GS	Min	Avg	FG	FGA	Pct	3FG	3FGA	Pct	FT	FTA	Pct	0ff	Def	Tot	Avg	PF	F0	Ast	TO	Blk	Stl	Pts	Avg
2020-21 (UH)	32	4	642	20.1	85	224	.379	19	73	.260	62	81	.765	24	71	95	3.0	55	1	55	37	5	30	251	7.8
2021-22 (UH) *	7	0	143	20.4	25	55	.455	5	18	.278	16	17	.941	3	14	17	2.4	17	0	17	10	2	10	71	10.1
2022-23 (UH)	37	37	1088	29.4	128	328	.390	29	119	.328	80	102	.784	47	134	181	4.9	71	1	67	45	15	39	375	10.1
2023-24 (ARK)	18	15	560	31.1	107	211	.507	21	56	.375	79	100	.790	6	65	71	3.9	48	1	29	27	12	17	314	17.4
TOTAL	94	56	2433	25.9	345	818	.422	74	266	.278	237	300	.790	80	284	364	3.9	191	3	168	119	34	96	1001	10.6

TRAMON MARY CAREER STATISTICS

^{* -} Received a medical redshirt

F/C • 6-10 • 240 • 5th Yr Sr. (1) || Washington, D.C. (Woodrow Wilson HS / Rhode Island)


The 2023-24 season is his final year of collegiate eligibility ... Major: Sociology ... Born on Jan. 31, 2000, in Washington, D.C. ... Son of Maria Mitchell ... Has a twin brother (Makhel) that plays at Little Rock

- Joined the Razorback squad with his twin Makhel for 2022-23 after they played two seasons at Rhode Island and one at Maryland ... Makhel now plays at Little Rock ... Makhi Is the older of the twins by two minutes.
- · His season FG% of .662 (104-of-157) in 2022-23 ranks fourth on the Razorback single-season list ... Was 1 of 4 Hogs to play all 36 games in 2022-23 ... Started 31 games
- Ranks 7th in the SEC with 26 blocked shots and 7th in blocks/gm at 1.30
- ^ Has 18 blocked shots over his last 11 games including four games with three rejections

- GWU: In 17 minutes, was a team-best +23 ... Had five points, five rebounds, two assists and four blocked shots.
- ODU: Had a double-double (15 points and 10 rebounds) and was 6-of-7 from the field ... Mitchell's 15 points tied his best point production as a Razorback and it was his 11th career double-double and 15th career game with double-digit rebounds.
- DUKE: Led the team with a +12, making all three of his shots to scored six points ... Added three rebounds, an assist and a steal.
- OKLAHOMA: Led the team with six rebounds and three blocked shots while adding nine points (making a season-high 5-of-6 at the line), two steals and two assists.
- LIPSCOMB: Was 6-of-6 from the field and scored 12 points ... Added five rebounds and a blocked shot.
- @ GEORGIA: Tied for the team lead with three assists and three blocked shots ... The three blocked shots additionally tied his career high for an SEC game.
- @ FLORIDA: Once again had three blocked shots to tie his SEC career high.
- KENTUCKY: Had his best overall game as a Razorback ... Recorded his second double-double of the season and 12th of his career with 12 points and 13 rebounds while adding four blocked shots, a steal and an assist ... Was 8-of-10 at the free throw line with the eight makes tying his career high and the 10 attempts were his most in an SEC game ... Also, his 12 points, 13 rebounds and four blocked shots were his most in an SEC game

<u>Opponent</u>	Date	GS	Min	FG	FGA	Pct	3FG	3A	Pct	FT	FTA	Pct	0	D	Tot	Avg	PF	FO	<u> </u>	TO_	Blk	StI	Pts	Avg
ALCORN	11/06/23		4	0	0	.000	0	0	.000	0	0	.000	0	0	0	0.0	1	0	0	0	0	0	0	0.0
GARDNER-WEBB	11/10/23		17	1	2	.500	0	0	.000	3	4	.750	1	4	5	2.5	1	0	2	1	4	0	5	2.5
OLD DOMINION	11/13/23		30	6	7	.857	0	0	.000	3	5	.600	3	7	10	5.0	1	0	- 1	0	1	0	15	6.7
UNC GREENSBORO	11/17/23		8	1	1	1.000	0	0	.000	0	0	.000	0	0	0	3.8	4	0	1	2	1	0	2	5.5
vs Stanford	11/22/23	*	17	3	7	.429	0	0	.000	0	0	.000	2	1	3	3.6	0	0	0	- 1	0	1	6	5.6
vs Memphis	11/23/23	*	17	2	2	1.000	0	0	.000	0	1	.000	0	2	2	3.3	4	0	- 1	2	2	0	4	5.3
vs North Carolina	11/24/23	*	11	2	5	.400	0	0	.000	1	1	1.000	0	1	- 1	3.0	5	1	0	- 1	0	0	5	5.3
DUKE	11/29/23		10	3	3	1.000	0	0	.000	0	0	.000	0	3	3	3.0	4	0	1	0	0	1	6	5.4
FURMAN	12/04/23		12	4	5	.800	0	0	.000	0	0	.000	1	1	2	2.9	1	0	1	3	0	1	8	5.7
vs Oklahoma	12/09/23		27	2	3	.667	0	0	.000	5	6	.833	1	5	6	3.2	1	0	2	0	3	2	9	6.0
vs Lipscomb	12/16/23		19	6	6	1.000	0	0	.000	0	0	.000	1	4	5	3.4	1	0	0	0	- 1	0	12	6.5
ABILÉNE CHRISTIAN	12/21/23		8	0	1	.000	0	0	.000	1	2	.500	0	3	3	3.3	3	0	1	2	- 1	0	1	6.1
UNCW	12/30/23		3	0	0	.000	0	0	.000	0	0	.000	0	1	1	3.2	1	0	0	1	2	0	0	5.6
AUBURN	01/06/24		9	1	3	.333	0	0	.000	0	0	.000	0	3	3	3.1	1	0	1	0	0	0	2	5.4
at Georgia	01/10/24	*	23	3	4	.750	0	0	.000	1	1	1.000	1	5	6	3.3	4	0	3	4	3	1	7	5.5
at Florida	01/13/24	*	23	0	3	.000	0	0	.000	0	0	.000	1	3	4	3.4	1	0	0	2	3	0	0	5.1
TEXAS A&M	01/16/24		3	0	0	.000	0	0	.000	0	0	.000	0	0	0	3.2	1	0	1	0	0	0	0	4.8
SOUTH CAROLINA	01/20/24		5	2	3	.667	0	0	.000	0	0	.000	0	1	1	3.1	3	0	1	1	0	0	4	4.8
at Ole Miss	01/24/24		12	2	4	.500	0	0	.000	0	0	.000	1	0	1	2.9	3	0	0	1	1	0	4	4.7
KENTUCKY	01/27/24		33	2	5	.400	0	0	.000	8	10	.800	4	9	13	3.5	0	0	1	1	4	1	12	5.1
Totals		5	291	40	64	.625	0	0	.000	22	30	.733	16	53	69	3.5	40	1	17	22	26	7	102	5.1

MAKHI MITCHELL 2023-24 GAME STATS



MAKHI'S PERSONAL BES

POINT	S	
Season:	15	vs Old Dominion (11/13/23)
Career:	19	vs American Int'l (01/02/22)
SEC:	12	vs Kentucky (01/27/24)

FG MADE vs Lipscomb (12/16/23) Season:

last Am International (01/02/22) Career: 7 (2x) at Vanderbilt (01/14/23) **FG ATTEMPTED**

vs Old Dominion (11/13/23) Season: at VCU (02/08/22) at Vanderbilt (01/14/23) 3-POINT FG MADE

Season:

Career: 1 (8x) LAST at Vanderbilt (01/14/23) at Vanderbilt (01/14/23)

3-PT FG ATTEMPTS Season:

Career:	3	at Saint Joseph's (03/05/22)
SEC:	1	at Vanderbilt (01/14/23)
FT MA	ĎΕ	V 1 1 (04/07/04)

vs Kentucky (01/27/24) Career: 8 (2x) LAST vs Kentucky (01/27/24)

vs Kentucky (01/27/24) FT ATTEMPTED

vs Kentucky (01/27/24) Season:

18

Career: 12 (2x) last vs G. Washington (01/22/22) vs Kentucky (01/27/24 REBOUNDS vs Kentucky (01/27/24) Season:

vs Bryant (11/21/21)

Career:

ASSISTS LAST vs Oklahoma (12/09/23) Season: Career: 8 at UMass (01/15/22) SEC vs Georgia (02/21/23)

STEALS

vs Oklahoma (12/09/2 Season: Career: 3 (5x) LAST vs UNCA (12/21/22) LAST vs Kentucky (01/27/24)

BLOCKED SHOTS

LAST vs Kentucky (01/27/24) Season: 4 (2x) Career: 6 vs Saint Louis (03/03/22) vs Kentucky (01/

MINUTES

Season: Career: 35:53 at LSU (12/28/22) 35:53 at LSU (12/28/22)

	MAKHI MITCHELL CAREER STATISTICS																								
Year	GP	GS	Min	Avg	FG	FGA	Pct	3FG	3FGA	Pct	FT	FTA	Pct	Off	Def	Tot	Avg	PF F) [Ast	TO	Blk	Stl	Pts	Avg
2019-20 (MD)	12	6	111	9.2	12	34	.353	0	0	.000	12	22	.545	10	29	39	3.3	19	דו	2	8	8	2	36	3.0
2020-21 (URI)	7	2	112	16.1	12	26	.462	0	0	.000	17	28	.607	6	28	34	4.9	22	1	2	10	4	4	41	5.9
2021-22 (URI)	31	27	749	24.1	121	232	.522	7	23	.304	59	113	.522	50	175	225	7.3	91	2	48	87	43	30	308	9.9
2022-23 (ARK)	36	31	727	20.2	104	157	.662	1	1	1.000	43	66	.652	58	134	192	5.3	97	7	39	33	49	31	252	7.0
2023-24 (ARK)	20	5	291	14.6	40	64	.625	0	0	.000	22	30	.733	16	53	69	3.5	40	1	17	22	26	7	102	5.1
TOTAL	106	71	1990	18.8	289	513	.563	8	24	.333	153	259	.591	140	419	559	5.3	269	1	108	160	130	74	739	7.0

18 pts

19 pts

20 pts 11 reb

150 pts 12 reb

(3)

10 reb

CAREER DOUBLE-DOUBLES (4)

SOPHOMORE (at Cincy)

01/07/21 • at SMU

JUNIOR (at Cincy) 01/01/22 • TULANE 02/15/22 • MEMPHIS

02/23/22 • at UCF

🥵 G • 6-6 • 215 • Grad Sr. (1) || Cincinnati, Ohio (Hargrave Military (Va.) Acad. / Cincinnati)

2023-24 is his final year of collegiate eligibility ... Graduated from Cincinnati (2023) - Interdisciplinary Studies ... Pursuing a second undergraduate degree from Arkansas in Arts & Sciences ... Born on Sept. 24, 1999, in Cincinnati, Ohio ... Son of the late Darren Davenport and Sheila Davenport ... Brothers: Michael & Joshua. Sisters: Gabrielle, Naomi & Deborah.

- · Comes to Arkansas after playing four seasons at Cincinnati ... For his career, he played 109 games with 61 starts and averaged 9.7 points (1,060 total) and 4.2 rebounds while shooting 34.7% (205-590) from 3-point range and 78.4% (145-185) from the free throw line
- · Comes from a basketball family with mother Sheila (Morehead State), father Darren (Alcorn State), brother Michael (St. Deborah (Northwest Florida, current) playing college basketball

• Arkansas is 5-2 with Davenport in the starting lineup

2023-24 HIGHLIGHTS

- DUKE: Drew the start and scored six points thanks to a pair of 3-pointers late in the first half ... The second coming with 24 second left to give Arkansas a one-point lead.
- OKLAHOMA: Scored 12 points, making two 3's and four free throws.
- LIPSCOMB: Had his best stat sheet stuffer game with nine points, four rebounds, three assists and two steals.
- @ GEORGIA: Tied his season high with four rebounds.
- @ FLORIDA: Earned the start and responded with a season-high 13 points, making a pair of 3-pointers and going 5-of-7 at the line ... Tied his season high with
- SOUTH CAROLINA: Scored eight points, a team-best seven in the first half to keep Arkansas in striking distance.

					W									-										
Opponent	Date	GS	Min	FG	FGA	Pct	3FG	3A	Pct	FT	FTA	Pct	0	D	Tot	Avg	PF	FO	A	T0	Blk	StI	Pts	Avg
ALCORN	11/06/23		19	1	6	.167	1	6	.167	0	0	.000	2	1	3	3.0	1	0	3	0	1	0	3	3.0
GARDNER-WEBB	11/10/23		12	1	5	.200	1	3	.333	2	2	1.000	1	2	3	3.0	0	0	0	- 1	1	0	5	4.0
OLD DOMINION	11/13/23		13	1	4	.250	1	2	.500	0	0	.000	0	1	1	2.3	0	0	0	0	0	0	3	3.7
UNC GREENSBORO	11/17/23	*	6	0	1	.000	0	1	.000	0	0	.000	0	0	0	1.8	1	0	0	0	2	0	0	2.8
vs Stanford	11/22/23	*	10	0	1	.000	0	1	.000	0	0	.000	0	0	0	1.4	1	0	0	1	0	0	0	2.2
vs Memphis	11/23/23	DI	(P-Inj																					
vs North Carolina	11/24/23		25	3	8	.375	1	5	.200	2	2	1.000	0	1	1	1.3	3	0	1	2	0	1	9	3.3
DUKE	11/29/23	*	15	2	4	.500	2	4	.500	0	0	.000	0	0	0	1.1	0	0	1	0	1	0	6	3.7
FURMAN	12/04/23	*	11	2	4	.500	0	2	.000	0	0	.000	0	0	0	1.0	1	0	1	0	1	1	4	3.8
vs Oklahoma	12/09/23		18	3	6	.500	2	5	.400	4	6	.667	0	1	1	1.0	1	0	0	1	0	1	12	4.7
vs Lipscomb	12/16/23	*	27	3	10	.300	2	6	.333	1	2	.500	2	2	4	1.3	1	0	3	1	0	2	9	5.1
ABILÉNE CHRISTIAN	12/21/23	*	5	0	2	.000	0	2	.000	0	0	.000	0	1	1	1.3	1	0	0	0	0	0	0	4.6
UNCW	12/30/23		4	1	2	.500	0	0	.000	0	0	.000	1	0	1	1.3	2	0	0	0	0	0	2	4.4
AUBURN	01/06/24		DNP																					
at Georgia	01/10/24		22	3	7	.429	1	5	.200	0	0	.000	1	3	4	1.5	2	0	1	0	0	0	7	4.6
at Florida	01/13/24	*	25	3	7	.429	2	3	.667	5	7	.714	0	0	0	1.4	1	0	3	0	0	1	13	5.2
TEXAS A&M	01/16/24		15	3	9	.333	2	6	.333	0	0	.000	0	1	1	1.3	2	0	0	1	1	0	8	5.4
OUTH CAROLINA	01/20/24		21	2	6	.333	1	4	.250	3	4	.750	1	0	1	1.3	3	0	1	1	0	0	8	5.6
at Ole Miss	01/24/24		16	1	5	.200	1	5	.200	0	0	.000	0	3	3	1.4	1	0	2	2	0	0	3	5.4
KENTUCKY	01/27/24		13	0	2	.000	0	2	.000	1	2	.500	0	0	0	1.3	0	0	0	0	0	0	1	5.2
Totals		7	277	29	89	.326	17	62	.274	18	25	.720	8	16	24	1.3	21	0	16	10	7	6	93	5.2

JEREMIAH DAVENPORT 2023-24 GAME STATS



DAVENPORT'S PERSONAL BESTS

POINT	S	
Season:	13	at Florida (01/13/24)
Career:	27	vs Tulane (02/26/21)
SEC:	13	at Florida (01/13/24)
FG MA	DE	
Season:	3 (4x)	LAST vs Texas A&M (01/16)

vs Tulane (02/26/21) Career: 10 LAST vs Texas A&M (01/16/24) 3 (3x) FG ATTEMPTED

Season:	10	vs Lipscomb (12/16/23)
Career:	16 (2x)	LAST vs East Carolina (02/26/21)
SEC:	9	vs Texas A&M (01/16/24)

3-POINT FG MADE LAST vs Texas A&M (01/16/24)

OLO. L	13 TONUS HUM (OI) TO/L I)	
3-PT FG	ATTEMPTS	
Season: 7	at Florida (01/13/24)	
Career: 11	(2x) LAST vs Houston (03/11/22)	

at Florida (01/13/24)

ET MADE

F 1 111/4		
Season:	5	at Florida (01/13/24)
Career:	5 (7x)	LAST at Florida (01/13/24)
SEC:	5	at Florida (01/13/24)

FT ATTEMPTED Season: 7 Career: 9 at Florida (01/13/24) vs Tulane (01/01/22) at Florida (01/13/24)

REBOUNDS Season: 4 (2x) LAST at Georgia (01/10/24) at UCF (02/23/22) Career: 12

ASSISTS

		LAST at Florida (01/13/24)
Career:	6 (2x)	LAST vs Louisville (11/23/22)
SEC:	3	at Florida (01/13/24)

at Georgia (01/10/24)

STEALS

Season:	2	vs Lipscomb (12/16/23)
Career:	4	vs SMU (03/12/21)
SEC:	1	at Florida (01/13/24)
DI AAI	/EB	CHOTC

Season:	2	VS UNC Greensdoro (11/11/23)
Career:	2 (4x)	LAST vs UNCG (11/17/23)
SEC:	1	vs Texas A&M (01/16/24)

vs Linecomh (12/16/23)

MINUTES

Jeason.	41.11	V3 LIPSCOIIID (12/10/23)
Career:	37:16	vs Vanderbilt (03/04/21)
SEC:	25:10	at Florida (01/13/24)

							-	13/13/	IIAH	DAVEN	<u> Port</u>	CAR	EER SI	<u>atis</u>	<u> </u>										
Year	GP	GS	Min	Avg	FG	FGA	Pct	3FG	3FGA	Pct	FT	FTA	Pct	Off	Def	Tot	Avg	PF	FO	Ast	TO	Blk	Stl	Pts	Avg
2019-20 (UC)	18	0	122	6.8	10	30	.333	2	14	.143	13	17	.765	6	12	18	1.0	18	0	2	11	0	6	35	1.9
2020-21 (UC)	23	14	656	28.5	96	210	.457	48	127	.378	30	39	.769	29	86	115	5.0	42	0	39	42	3	19	270	11.7
2021-22 (UC)	32	32	861	26.9	144	366	.393	83	231	.359	58	76	.763	53	122	175	5.5	80	2	24	42	11	19	429	13.4
2022-23 (UC)	36	15	919	25.5	105	299	.351	72	218	.330	44	53	.830	38	113	151	4.2	60	2	53	24	11	27	326	9.1
2023-24 (ARK)	18	7	277	15.4	29	89	.326	17	62	.274	18	25	.720	8	16	24	1.3	21	0	16	10	7	6	93	5.2
TOTAL	119	68	2835	23.8	384	994	.386	222	652	.340	163	210	.776	134	349	483	4.1	221	4	134	129	32	77	1153	9.7

G • 6-3 • 175 • Grad. Sr. (1) || Concord, Calif. (De La Salle HS / Lane (Ore.) CC)

@cadearbogast

@cadearbogast

2023-24 is his final year of collegiate eligibility Graduated from Arkansas (2023) - B.S. in Communications

Pursuing a second undergraduate degree from Arkansas in Arts & Sciences

Born on August 23, 2000, in Walnut Creek, Calif. • Son of Peter and Carol Arbogast • Sister: Riley

- Third-year walkon ... Was on scholarship for the spring semester of 2022
- · Named to the 2022-23 SEC Winter Academic Honor Roll ... On the Department's AD Honor Roll (3.5-3.99 GPA) for Fall 2023.

2022-23 (Jr.at Arkansas):

· Scored his first collegiate points - a 3-pointer (1:32 in the 2nd half) that blew the roof off Bud Walton Arena - in the San Jose State win.

2021-22 (So. at Arkansas):

- Came to Arkansas as a walkon but earned a scholarship on Jan. 21 (watch) ... Played in four games, including the NCAA second-round win over New Mexico State ... Grabbed three rebounds and added an assist in the win at Georgia.



	CADE ARBOGAST CAREER STATISTICS																								
Year	GP	GS	Min	Avg	FG	FGA	Pct	3FG	3FGA	Pct	FT	FTA	Pct	Off	Def	Tot	Avg	PF	F0	Ast	TO	Blk	Stl	Pts	Avg
2021-22	4	0	3	0.8	0	4	.000	0	2	.000	0	0	.000	2	1	3	0.8	0	0	1	0	0	0	0	0.0
2022-23	8	0	11	1.4	1	4	.250	1	4	.250	0	0	.000	0	1	- 1	0.1	1	0	0	0	0	0	3	0.4
2023-24	4	0	5	1.3	0	2	.000	0	0	.000	0	0	.000	0	0	0	0.0	1	0	0	0	0	0	0	0.0
TOTAL	17	0	21	1.2	1	10	.100	1	6	.167	0	0	.000	2	2	4	0.2	2	0	1	0	0	0	3	0.2

⋬ Lawson Blake

FULL BIO/STATS



X @lawsonblake

@lawson.blake

Including 2023-24, has TWO years of collegiate eligibility Major: Exercise Science

Born on January 3, 2002, in San Antonio, Texas Son of Larry and Allison Blake • Siblings: Carolina, Walker and Macey

· Third-year walkon

• Participated in the SEC Leadership Council in the summer of 2023.

Named to the SEC First-Year Academic Honor Roll (2021-22) and the 2022-23 SEC Winter Academic Honor Roll.

F • 6-10 • 240 • Jr. (2) || Fayetteville, Ark. (Link Year (Mo.) Prep)

• Made the University's Chancellor's List (4.0 GPA) and the Department's Champions Honor Roll (4.0 GPA) for Fall 2022 and Fall 2023.

2023-24 (Junior):

• Grabbed a rebound and went 1-for-2 at the line versus Alcorn State

2022-23 (Sophomore):

· Played in nine games ... Scored his first career points in the win over Georgia, converting an old-fashion, 3-point play with 27 seconds left ... Grabbed his first career rebound in the win over Fordham ... Had a career-high two boards versus UNC Asheville.

2021-22 (Freshman):

· Made the team as a walkon ... Played in five games, including Arkansas' second-round NCAA Tournament win over New Mexico State.



	LAWSON BLAKE CAREER STATISTICS																								
Year	GP	GS	Min	Avg	FG	FGA	Pct	3FG	3FGA	Pct	FT	FTA	Pct	0ff	Def	Tot	Avg	PF	F0	Ast	T0	Blk	Stl	Pts	Avg
2021-22	5	0	5	1.0	0	0	.000	0	0	.000	0	0	.000	0	0	0	0.0	0	0	0	0	0	0	0	0.0
2022-23	9	0	13	1.4	1	4	.250	0	0	.000	1	3	.333	1	3	4	0.4	1	0	0	1	0	0	3	0.3
2023-24	2	0	2	1.0	0	0	.000	0	0	.000	1	2	.500	0	1	1	0.5	0	0	0	0	0	0	1	0.5
TOTAL	16	0	20	1.3	1	4	.250	0	0	.000	2	5	.400	1	4	5	0.3	1	0	0	- 1	0	0	4	0.3

ARKANSAS RAZORBACKS

2023-24 SEASON RESULTS & LEADERS

RECORD:	OVERALL	HOME	AWAY	NEUTRAL
ALL GAMES	10-10	8-4	0-3	2-3
CONFERENCE	1-6	1-3	0-3	0-0
NON-CONFERENCE	9-4	7-1	0-0	2-3

DATE	TIME (CT)	RA	NK	OPPONENT	TV		RESULT	ATTEND	RECORD	(SEC)	HIGH POINTS	HIGH REBOUNDS
11/06/23	7:00 pm	14/14	/	ALCORN	SEC Network Plus	W	93-59	19200	1-0		(21)Khalif Battle	(8)Jalen Graham
11/10/23	7:00 pm	14/14	/	GARDNER-WEBB	SEC Network Plus	W	86-68	19200	2-0		(21)Khalif Battle	(7)Trevon Brazile
11/13/23	7:00 pm	14/14	/	OLD DOMINION	SEC Network Plus	W	86-77	19200	3-0		(17)El Ellis	(10)Makhi Mitchell
11/17/23	7:00 pm	14/14	/	UNC GREENSBORO	SEC Network Plus		72-78 L	19200	3-1		(21)Tramon Mark	(9)Trevon Brazile
11/22/23	7:30 pm	+ 20/RV	/	vs Stanford	ESPNU	20T W	77-74	820	4-1		(25)Tramon Mark	(17)Trevon Brazile
11/23/23	5:00 pm	+ 20/RV	RV/RV	vs Memphis	ESPN		79-84 L	982	4-2		(21)Khalif Battle	(10)Trevon Brazile
11/24/23	1:00 pm	+ 20/RV	14/14	vs North Carolina	ESPN2		72-87 L	1456	4-3		(34)Tramon Mark	(5)Tramon Mark
11/29/23	8:25 pm		7/7	DUKE	ESPN	W	80-75	√ 20344	5-3		(21)Khalif Battle	(11)Trevon Brazile
12/04/23	7:00 pm	RV/	/	FURMAN	SEC Network Plus	W	97-83	19200	6-3		(25)Khalif Battle	(10)Davonte Davis
12/09/23	3:00 pm	@ RV/	19/22	vs Oklahoma	ESPN2		70-79 L	17485	6-4		(13)Khalif Battle	(6)Makhi Mitchell
12/16/23	5:15 pm	&/	/	vs Lipscomb	SEC Network Plus	W	69-66	16361	7-4		(17)Tramon Mark	(6)Trevon Brazile
12/21/23	6:00 pm	/	/	ABILENE CHRISTIAN	SEC Network	W	83-73	19200	8-4		(25)Tramon Mark	(11)Tramon Mark
12/30/23	4:00 pm	/	/	UNCW	SEC Network	W	106-90	19200	9-4		(32)Keyon Menifield Jr.	(8)Trevon Brazile
01/06/24	1:00 pm	*/	25/24	AUBURN	ESPN2		51-83 L	19200	9-5	0-1	(14)Keyon Menifield Jr.	(7)Trevon Brazile
01/10/24	9:00 pm	*/	/	at Georgia	ESPNU		66-76 L	7820	9-6	0-2	(24)Tramon Mark	(7)Tramon Mark
01/13/24	4:00 pm	*/	/	at Florida	ESPN		68-90 L	10445	9-7	0-3	(14)Layden Blocker	(7)Trevon Brazile
01/16/24	8:00 pm	*/	/	TEXAS A&M	SEC Network	W	78-77	19200	10-7	1-3	(35)Tramon Mark	(6)Davonte Davis (6)El Ellis
01/20/24	12:00 pm	*/	RV/	SOUTH CAROLINA	SEC Network		64-77 L	19200	10-8	1-4	(18)Tramon Mark	(7)Chandler Lawson
01/24/24	8:00 pm	*/	RV/RV	at Ole Miss	ESPNU		51-77 L	8207	10-9	1-5	(11)Khalif Battle	(4)Trevon Brazile (4)Khalif Battle
01/27/24	5:00 pm	*/	6/6	KENTUCKY	ESPN		57-63 L	19200	10-10	1-6	(12)Makhi Mitchell	(13)Makhi Mitchell

√ - Bud Walton Arena Record

Home Games in CAPS | * - Southeastern Conference game | + Bad Boy Mowers Battle 4 Atlantis (Paradise Island, Bahamas - Imperial Arena) | % - SEC/ACC Challenge | @ - played in Tulsa, Okla. (BOK Center) | & - played in North Little Rock (Simmons Bank Arena) | ^ - SEC Tournament (Nashville, Tenn. - Bridgestone Arena) |

ATTENDANCE SUMMARY	GAMES	TOTALS	AVG/GAME
HOME	12	231544	19295
AWAY	3	26472	8824
NEUTRAL	5	37104	7421
TOTAL	20	295120	14756

ARKANSAS RAZORBACKS

2023-24 COMBINED REPORT

RECORD:	OVERALL	HOME	AWAY	NEUTRAL
ALL GAMES	10-10	8-4	0-3	2-3
CONFERENCE	1-6	1-3	0-3	0-0
NON-CONFERENCE	9-4	7-1	0-0	2-3

					• T	OTAI		• 3-PTS •				S • • REBOUNDS •					S •								
## Player	GP G	<u>s</u>	Min	Avg	FG	FGA	Pct	3FG	FGA	Pct	FT	FTA	Pct	Off	Def	Tot	Avg	PF I	FO	Α	TO	Blk	Stl	Pts	Avg
12 Tramon Mark	18 1	5	560	31.1	107	211	.507	21	56	.375	79	100	.790	6	65	71	3.9	48	1	29	27	12	17	314	17.4
0 Khalif Battle	19	2	414	21.8	53	148	.358	29	76	.382	83	101	.822	3	47	50	2.6	44	2	22	24	3	8	218	11.5
2 Trevon Brazile	19 1	8	523	27.5	57	123	.463	18	52	.346	37	53	.698	33	91	124	6.5	39	1	10	35	24	14	169	8.9
1 Keyon Menifield Jr.	9	4	170	18.9	23	62	.371	9	28	.321	16	24	.667	3	15	18	2.0	10	0	17	11	2	4	71	7.9
4 Davonte Davis	19 1	8	551	29.0	43	121	.355	11	46	.239	23	31	.742	16	60	76	4.0	47	0	40	20	0	10	120	6.3
11 Jalen Graham	16	2	203	12.7	44	75	.587	0	0	.000	10	25	.400	21	24	45	2.8	28	0	6	9	15	4	98	6.1
3 El Ellis	20 1	1	345	17.3	36	106	.340	9	34	.265	30	36	.833	5	34	39	2.0	16	0	32	28	3	4	111	5.6
24 Jeremiah Davenport	18	7	277	15.4	29	89	.326	17	62	.274	18	25	.720	8	16	24	1.3	21	0	16	10	7	6	93	5.2
15 Makhi Mitchell	20	5	291	14.6	40	64	.625	0	0	.000	22	30	.733	16	53	69	3.5	40	1	17	22	26	7	102	5.1
8 Chandler Lawson	20 1	4	296	14.8	36	68	.529	5	13	.385	8	16	.500	16	57	73	3.7	38	1	13	11	24	7	85	4.3
6 Layden Blocker	19	2	248	13.1	23	52	.442	0	8	.000	24	38	.632	12	18	30	1.6	32	1	20	13	6	15	70	3.7
5 Joseph Pinion	14	1	90	6.4	11	26	.423	5	16	.313	13	15	.867	1	8	9	0.6	10	0	3	5	6	4	40	2.9
10 Baye Fall	7	0	38	5.4	1	2	.500	0	0	.000	4	13	.308	4	7	11	1.6	10	1	0	5	5	3	6	0.9
7 Denijay Harris	9	1	37	4.1	2	4	.500	0	0	.000	3	8	.375	4	4	8	0.9	1	0	3	3	1	0	7	0.8
45 Lawson Blake	2	0	2	1.0	0	0	.000	0	0	.000	1	2	.500	0	1	1	0.5	0	0	0	0	0	0	1	0.5
21 Cade Arbogast	4	0	5	1.3	0	2	.000	0	0	.000	0	0	.000	0	0	0	0.0	1	0	0	0	0	0	0	0.0
TEAM														31	47	78	3.9	0			14			0	
Arkansas	20				505	1153	.438	124	391	.317	371	517	.718	179	547	726	36.3	385	8	228	237	134	103	1505	75.2
Opponents	20				539	1271	.424	154	450	.342	304	431	.705	227	525	752	37.6	414	-	261	209	53	127	1536	76.8

Ark.

Rank

14/14

11/06/23 14/14

11/10/23 14/14

11/17/23 14/14

+ 11/22/23 20/RV

+ 11/23/23 20/RV

Opponent

ALCORN

GARDNER-WEBB

UNC GREENSBORO

OLD DOMINION

vs Stanford

vs Memphis

Date

11/13/23

Team Statistics	ARK	OPP
SCORING	1505	1536
Points per game	75.2	76.8
Scoring margin	-1.5	-
FIELD GOALS-ATT	505-1153	539-1271
Field goal pct	.438	.424
3 POINT FG-ATT	124-391	154-450
3-point FG pct	.317	.342
3-pt FG made per game	6.2	7.7
FREE THROWS-ATT	371-517	304-431
Free throw pct	.718	.705
F-Throws made per game	18.6	15.2
REBOUNDS	726	752
Rebounds per game	36.3	37.6
Rebounding margin	-1.3	-
ASSISTS	228	261
Assists per game	11.4	13.1
TURNOVERS	237	209
Turnovers per game	11.9	10.5
Turnover margin	-1.4	-
Assist/turnover ratio	1.0	1.2
STEALS	103	127
Steals per game	5.2	6.4
BLOCKS	134	53
Blocks per game	6.7	2.7
ATTENDANCE	231544	63576
Home games-Avg/Game	12-19295	3-8824
Neutral site-Avg/Game	-	5-7421

1st

679

688

ОТ

7

7

2nd

808

833

OT2

11

8

Total

1505

1536

SCORE BY PERIODS:

Arkansas

Opponents

+	11/24/23	20/RV	vs #14/14 North Carolina	L	72-87	1456
%	11/29/23	RV/RV	#7/7 DUKE	W	80-75	√ 20344
	12/04/23	RV/	FURMAN	W	97-83	19200
@	12/09/23	RV/	vs #19/22 Oklahoma	L	70-79	17485
&	12/16/23	/	vs Lipscomb	W	69-66	16361
	12/21/23	/	ABILENE CHRISTIAN	W	83-73	19200
	12/30/23	/	UNCW	W	106-90	19200
*	01/06/24	/	#25/24 AUBURN	L	51-83	19200
*	01/10/24	/	at Georgia	L	66-76	7820
*	01/13/24	/	at Florida	L	68-90	10445
*	01/16/24	/	TEXAS A&M	W	78-77	19200
*	01/20/24	/	RV/ SOUTH CAROLINA	L	64-77	19200
*	01/24/24	/	at #RV/RV Ole Miss	L	51-77	8207
*	01/27/24	/	#6/6 KENTUCKY	L	57-63	19200
*.	- SEC game II +	. Pad Pay Me	✓ - BUD WALTON ARENA RE		na) % - Big 12/	SEC Challongo

Result

W

W

20T W

Score

93-59

86-68

86-77

72-78

77-74

79-84

Attend

19200

19200

19200

19200

820

982

^{: || +} Bad Boy Mowers Battle 4 Atlantis (Paradise Island, Bahamas (Imperial Arena) || % - Big 12/SEC Challi @ - played in Tulsa, Okla. (BOK Center) || & - played in North Little Rock (Simmons Bank Arena) ^ - SEC Tournament (Nashville, Tenn. - Bridgestone Arena)

ARKANSAS RAZORBACKS 2023-24 SEASON STATISTICS • ALL GAMES



RECORD: ALL GAMES CONFERENCE	0VERALL 10-10 1-6	HOME 8-4 1-3	AWAY 0-3 0-3	NEUT 2- 0-	3 0																9 6		~	
NON-CONFERENCE	9-4	7-1	0-0	2-	3																			
				• T	OTA		• 3	3 - P T	S •				• R	EB0	UND	S •								
## Player	GPGS	Min	Avq	FG	FGA		3FG		Pct	FT	FTA	Pct	Off	Def	Tot	Avg	PFI	FΟ	Α	то	Blk	St	Pts	Avg
12 Tramon Mark	18 15	560	31.1	107	211	.507	21	56	.375	79	100	.790	6	65	71	3.9	48	1	29	27	12	17	314	17.4
0 Khalif Battle	19 2	414	21.8	53	148	.358	29	76	.382	83	101	.822	3	47	50	2.6	44	2	22	24	3	8	218	11.5
2 Trevon Brazile	19 18	523	27.5	57	123	.463	18	52	.346	37	53	.698	33	91	124	6.5	39	1	10	35	24	14	169	8.9
1 Keyon Menifield	Jr. 9 4	170	18.9	23	62	.371	9	28	.321	16	24	.667	3	15	18	2.0	10	0	17	11	2	4	71	7.9
4 Davonte Davis	19 18	551	29.0	43	121	.355	11	46	.239	23	31	.742	16	60	76	4.0	47	0	40	20	0	10	120	6.3
11 Jalen Graham	16 2	203	12.7	44	75	.587	0	0	.000	10	25	.400	21	24	45	2.8	28	0	6	9	15	4	98	6.1
3 El Ellis	20 11	345	17.3	36	106	.340	9	34	.265	30	36	.833	5	34	39	2.0	16	0	32	28	3	4	111	5.6
24 Jeremiah Daveng	ort 18 7	277	15.4	29	89	.326	17	62	.274	18	25	.720	8	16	24	1.3	21	0	16	10	7	6	93	5.2
15 Makhi Mitchell	20 5	291	14.6	40	64	.625	0	0	.000	22	30	.733	16	53	69	3.5	40	1	17	22	26	7	102	5.1
8 Chandler Lawson	n 20 14	296	14.8	36	68	.529	5	13	.385	8	16	.500	16	57	73	3.7	38	1	13	11	24	7	85	4.3
6 Layden Blocker	19 2	248	13.1	23	52	.442	0	8	.000	24	38	.632	12	18	30	1.6	32	1	20	13	6	15	70	3.7
5 Joseph Pinion	14 1	90	6.4	11	26	.423	5	16	.313	13	15	.867	1	8	9	0.6	10	0	3	5	6	4	40	2.9
10 Baye Fall	7 0	38	5.4	1	2	.500	0	0	.000	4	13	.308	4	7	11	1.6	10	1	0	5	5	3	6	0.9
7 Denijay Harris	9 1	37	4.1	2	4	.500	0	0	.000	3	8	.375	4	4	8	0.9	1	0	3	3	1	0	7	0.8
45 Lawson Blake	2 0	2	1.0	0	0	.000	0	0	.000	1	2	.500	0	1	1	0.5	0	0	0	0	0	0	1	0.5
21 Cade Arbogast	4 0	5	1.3	0	2	.000	0	0	.000	0	0	.000	0	0	0	0.0	1	0	0	0	0	0	0	0.0
TEAM													31	47	78	3.9	0			14			0	
Arkansas	20			505	1153	.438	124	391	.317	371	517	.718	179	547	726	36.3	385	8	228	237	134	103	1505	75.2
Opponents	20			539	1271	.424	154	450	.342	304	431	.705	227	525	752	37.6	414	-	261	209	53	127	1536	76.8
SCORE BY PERIODS: Arkansas Opponents	1st 679 688	2nd 808 833	0T 7 7	OT 11 8	Ī.	Total 1505 1536																		
DEADBALL REBOUNDS: Arkansas Opponents	0FF 79 74	DEF 11 10	TOTAL 90 84																					

ARKANSAS RAZORBACKS

2023-24 STATISTICS • SEC GAMES ONLY

RECORD: SEC GAMES:	OVERALL 1-6	HOME 1-3	AWAY 0-3																				U	
				• T	OTAI	•	• 3	8 - P T	S •				• R	EB0	UND	5 •								
## Player	GPGS	Min	Avg	FG	FGA	Pct	3FG	FGA	Pct	FT	FTA	Pct	Off	Def	Tot	Avg	PF	FO	Α	TO	Blk	St	Pts	Avg
12 Tramon Mark	6 6	204	34.0	35	81	.432	5	19	.263	35	42	.833	3	28	31	5.2	13	0	11	11	7	8	110	18.3
2 Trevon Brazile	6 5	163	27.2	13	35	.371	3	17	.176	12	18	.667	6	29	35	5.8	8	0	1	11	5	4	41	6.8
24 Jeremiah Davenpo	ort 6 1	112	18.7	12	36	.333	7	25	.280	9	13	.692	2	7	9	1.5	9	0	7	4	1	1	40	6.7
11 Jalen Graham	72	94	13.4	18	35	.514	0	0	.000	4	14	.286	9	7	16	2.3	15	0	3	4	7	3	40	5.7
0 Khalif Battle	62	109	18.2	8	36	.222	5	19	.263	11	15	.733	2	11	13	2.2	8	0	7	4	3	2	32	5.3
5 Joseph Pinion	5 0	53	10.6	7	15	.467	4	10	.400	6	6	1.000	1	5	6	1.2	5	0	3	4	4	1	24	4.8
3 El Ellis	7 3	123	17.6	10	37	.270	3	10	.300	10	10	1.000	2	13	15	2.1	5	0	6	12	1	0	33	4.7
1 Keyon Menifield J	r. 63	88	14.7	10	37	.270	6	17	.353	0	3	.000	0	5	5	0.8	6	0	8	4	2	4	26	4.3
15 Makhi Mitchell	72	108	15.4	10	22	.455	0	0	.000	9	11	.818	7	21	28	4.0	13	0	7	9	11	2	29	4.1
4 Davonte Davis	6 5	143	23.8	9	31	.290	1	11	.091	5	5	1.000	2	14	16	2.7	14	0	3	4	0	1	24	4.0
6 Layden Blocker	70	66	9.4	5	17	.294	0	4	.000	6	10	.600	3	4	7	1.0	7	0	5	2	2	3	16	2.3
8 Chandler Lawson	75	100	14.3	7	19	.368	2	6	.333	0	2	.000	1	18	19	2.7	13	1	7	4	4	2	16	2.3
10 Baye Fall	3 0	15	5.0	0	0	.000	0	0	.000	2	5	.400	1	0	1	0.3	2	0	0	1	0	0	2	0.7
7 Denijay Harris	4 1	21	5.3	1	2	.500	0	0	.000	0	0	.000	1	0	1	0.3	0	0	0	0	1	0	2	0.5
21 Cade Arbogast	1 0	1	1.0	0	0	.000	0	0	.000	0	0	.000	0	0	0	0.0	0	0	0	0	0	0	0	0.0
TEAM													17	17	34	4.9	0			3			0	
Arkansas	7			145	403	.360	36	138	.261	109	154	.708	57	179	236	33.7	118	1	68	77	48	31	435	62.1
Opponents	7			198	454	.436	56	156	.359	91	125	.728	86	216	302	43.1	128	•	96	62	33	42	543	77.6

SCORE BY PERIODS:	1st	2nd	Tota
Arkansas	212	223	435
Opponents	250	293	543
DEADBALL REBOUNDS:	0FF	DEF	TOTA
Arkansas	25	3	28
Opponents	22	4	26

2023-24 RAZORBACK GAME-BY-GAME STATISTICS

				• TC	TAL•		• 3-P	TRS •)				•	REBO	UNDS	•							
<u>Opponent</u>	Date	Score	W/L	FG	FGA	Pct	3FG	FGA	Pct	FT	FTA	Pct	Off	Def	Tot	Avg	PF	A	<u>T0</u>	Blk	Stl	Pts	Avg
ALCORN	11/06/23	93-59	W	28	54	.519	12	30	.400	25	37	.676	14	30	44	44.0	22	20	15	4	10	93	93.0
GARDNER-WEBB	11/10/23	86-68	W	30	60	.500	7	18	.389	19	31	.613	7	39	46	45.0	20	11	10	15	4	86	89.5
OLD DOMINION	11/13/23	86-77	W	30	59	.508	8	19	.421	18	29	.621	8	27	35	41.7	12	15	4	6	3	86	88.3
UNC GREENSBORO	11/17/23	72-78	L	24	55	.436	4		.174	20	25	.800	6	24	30	38.8	22	7	13	6	4	72	84.2
vs Stanford	11/22/23	77-74	Wot	23	76	.303	5	19	.263	26	33	.788	21	31	52	41.4	23	6	13	5	9	77	82.8
vs Memphis	11/23/23	79-84	L	26	55	.473	7	18	.389	20	27	.741	13	20	33	40.0	25	7	18	2	4	79	82.2
vs North Carolina	11/24/23	72-87	L	26	55	.473	5	17	.294	15	20	.750	6	21	27	38.1	27	6	12	6	4	72	80.7
DUKE	11/29/23	80-75	W	26	53	.491	9	22	.409	19	30	.633	5	35	40	38.4	21	17	12	10	6	80	80.6
FURMAN	12/04/23	97-83	W	37	61	.607	8	19	.421	15	21	.714	6	32	38	38.3	19	21	11	10	7	97	82.4
vs Oklahoma	12/09/23	70-79	L	20	50	.400	4		.222	26	31	.839	6	19	25	37.0	18	8	13	6	10	70	81.2
vs Lipscomb	12/16/23	69-66	W	30	57	.526	5	15	.333	4	8	.500	8	27	35	36.8	14	17	14	5	4	69	80.1
ABILENE CHRISTIAN	12/21/23	83-73	W	27	52	.519	7	15	.467	22	28	.786	1	38	45	37.5	17	9	17	6	2	83	80.3
UNCW	12/30/23	106-90	W	33	63	.524	7	20	.350	33	43	.767	15	25	40	37.7	27	16	8	5	5	106	82.3
AUBURN	01/06/24	51-83	Ļ	18	58	.310	7	24	.292	8	15	.533	7	25	32	37.3	11	8	13	4	4	51	80.1
at Georgia	01/10/24	66-76	L	24	60	.400	3	21	.143	15	22	.682	10	29	39	37.4	22	11	15	1	6	66	79.1
at Florida	01/13/24	68-90	L	23	61	.377	5	15	.333	17	25	.680	9	22	31	37.0	16	8	9	8	8	68	78.4
TEXAS A&M	01/16/24	78-77	W	20	51	.392	[19	.368	31	40	.775	3	32	35	36.9	24	10	8	9	1	78	78.4
SOUTH CAROLINA	01/20/24	64-77	Ļ	23	62	.371	5	18	.278	13	16	.813	8	19	27	36.3	17	9	5	3	4	64	77.6
at Ole Miss	01/24/24	51-77	L	17	51	.333	5	22	.227	12	18	.667	9	19	28	35.9	13	13	14	8	3	51	76.2
KENTUCKY	01/27/24	57-63	L	20	60	.333	404	19	.211	13	18	.722	11	33	44	36.3	15	9	13	9	400	57	75.2
Arkansas		1505		505	1153	.438	124	391	.317	371	517	.718	179	547 505	726	36.3	385	228	237	134	103	1505	75.2
Opponents		1536		539	1271	.424	154	450	.342	304	431	.705	227	525	752	37.6	414	261	209	53	127	1536	76.8

Games played: 20 Points/game: 75.2 FG Pct: 43.8 3FG Pct: 31.7 FT Pct: 71.8

Rebounds/game: 36.3 Assists/game: 11.4 Turnovers/game: 11.9 Assist/turnover ratio: 1.0 Steals/game: 5.2 Blocks/game: 6.7

2023-24 OPPONENT GAME-BY-GAME STATISTICS

				• TC	TAL•		• 3-P	TRS)	ı				REBO	UNDS	•	ı	ı					
Opponent	Date	Score	W/L	FG	FGA	Pct	3FG	FGA	Pct	FT	FTA	Pct	Off	Def	Tot	Avg	PF	Α	TO	Blk	Stl	Pts	Avg
ALCORN	11/06/23	93-59	W	20	51	.392	3	9	.333	16	26	.615	7	19	26	26.Ŏ	27	7	16	3	7	59	59.Ŏ
GARDNER-WEBB	11/10/23	86-68	W	25	72	.347	6	23	.261	12	21	.571	11	29	40	33.0	19	14	10	0	9	68	63.5
OLD DOMINION	11/13/23	86-77	W	31	71	.437	11	24	.458	4	5	.800	12	27	39	35.0	22	14	10	1	3	77	68.0
UNC GREENSBORO	11/17/23	72-78	L	26	54	.481	9	24	.375	17	23	.739	5	27	32	34.2	22	15	10	1	8	78	70.5
vs Stanford	11/22/23	77-74	Wot	26	65	.400	9	30	.300	13	24	.542	12	34	46	36.6	23	16	19	0	4	74	71.2
vs Memphis	11/23/23	79-84	L	26	53	.491	8	24	.333	24	30	.800	9	15	24	34.5	20	14	13	7	10	84	73.3
vs North Carolina	11/24/23	72-87	L	28	57	.491	6	14	.429	25	35	.714	13	25	38	35.0	24	11	10	0	3	87	75.3
DUKE	11/29/23	80-75	W	24	67	.358	6	22	.273	21	31	.677	11	23	34	34.9	24	10	8	3	7	75	75.2
FURMAN	12/04/23	97-83	W	28	73	.384	12	32	.375	15	20	.750	15	20	35	34.9	20	15	11	1	7	83	76.1
vs Oklahoma	12/09/23	70-79	L	25	49	.510	7	18	.389	22	28	.786	8	25	33	34.7	22	11	15	0	6	79	76.4
vs Lipscomb	12/16/23	69-66	W	26	67	.388	7	30	.233	7	9	.778	12	22	34	34.6	13	10	9	1	8	66	75.5
ABILENE CHRISTIAN	12/21/23	83-73	W	28	72	.389	4	16	.250	13	20	.650	11	23	34	34.6	21	15	8	1	10	73	75.2
UNCW	12/30/23	106-90	W	28	66	.424	10	28	.357	24	34	.706	15	20	35	34.6	29	13	8	2	3	90	76.4
AUBURN	01/06/24	51-83	L	34	70	.486	7	18	.389	8	11	.727	11	35	46	35.4	14	16	7	5	5	83	76.9
at Georgia	01/10/24	66-76	L	25	60	.417	9	27	.333	17	22	.773	9	31	40	35.7	21	13	13	5	7	76	76.8
at Florida	01/13/24	68-90	L	33	67	.493	9	25	.360	15	20	.750	15	33	48	36.5	15	12	12	7	8	90	77.6
TEXAS A&M	01/16/24	78-77	W	24	74	.324	6	29	.207	23	33	.697	19	28	47	37.1	26	5	2	3	5	77	77.6
SOUTH CAROLINA	01/20/24	64-77	L	28	54	.519	9	18	.500	12	17	.706	8	31	39	37.2	16	20	10	1	1	77	77.6
at Ole Miss	01/24/24	51-77	L	31	66	.470	7	19	.368	8	10	.800	16	27	43	37.5	17	17	9	6	8	77	77.5
KENTUCKY	01/27/24	57-63	L	23	63	.365	9	20	.450	8	12	.667	8	31	39	37.6	19	13	9	6	8	63	76.8
Opponents		1536		539	1271	.424	154	450	.342	304	431	.705	227	525	752	37.6	414	261	209	53	127	1536	76.8
Arkansas		1505		505	1153	.438	124	391	.317	371	517	.718	179	547	726	36.3	385	228	237	134	103	1505	75.2

Games played: 20 Points/game: 76.8 FG Pct: 42.4 3FG Pct: 34.2 FT Pct: 70.5

Rebounds/game: 37.6 Assists/game: 13.1 Turnovers/game: 10.5 Assist/turnover ratio: 1.2 Steals/game: 6.4 Blocks/game: 2.7

2023-24 ARKANSAS RAZORBACKS GAME HIGHS AND LEADERS

Opponent	DATE	SCORE	RESULT	POINTS	REBOUNDS	ASSISTS	STEALS	BLOCKED SHOTS
ALCORN	11/06/23	93-59	W	21-Khalif Battle	8-Jalen Graham	5-Davonte Davis	2-Baye Fall Joseph Pinion	2-Baye Fall
GARDNER-WEBB	11/10/23	86-68	W	21-Khalif Battle	7-Trevon Brazile	3-El Ellis	1-El Ellis Davonte Davis Baye Fall Chandler Lawson	5-Trevon Brazile
OLD DOMINION	11/13/23	86-77	W	17-El Ellis	10-Makhi Mitchell	8-El Ellis	1-El Ellis Davonte Davis Trevon Brazile	4-Trevon Brazile
UNC GREENSBORO	11/17/23	72-78	L	21-Tramon Mark	9-Trevon Brazile	3-Davonte Davis	3-Tramon Mark	2-Trevon Brazile Jeremiah Davenport
vs Stanford	11/22/23	77-74	WOT	25-Tramon Mark	17-Trevon Brazile	3-Davonte Davis	3-Layden Blocker	5-Chandler Lawson
vs Memphis	11/23/23	79-84	L	21-Khalif Battle	10-Trevon Brazile	3-El Ellis	2-Trevon Brazile	2-Makhi Mitchell
vs North Carolina	11/24/23	72-87	L	34-Tramon Mark	5-Tramon Mark	2-Chandler Lawson	3-Layden Blocker	2-Trevon Brazile
DUKE	11/29/23	80-75	W	21-Khalif Battle	11-Trevon Brazile	6-El Ellis	2-Layden Blocker	6-Chandler Lawson
FURMAN	12/04/23	97-83	W	25-Khalif Battle	10-Davonte Davis	8-Davonte Davis	2-Tramon Mark	3-Layden Blocker Chandler Lawson
vs Oklahoma	12/09/23	70-79	L	13-Khalif Battle	6-Makhi Mitchell	2-Makhi Mitchell Jalen Graham Tramon Mark	2-Makhi Mitchell Trevon Brazile	3-Makhi Mitchell
vs Lipscomb	12/16/23	69-66	W	17-Tramon Mark	6-Trevon Brazile	4-Layden Blocker	2-Jeremiah Davenport Layden Blocker	2-Jalen Graham
ABILENE CHRISTIAN	12/21/23	83-73	W	25-Tramon Mark	11-Tramon Mark	2-Tramon Mark Davonte Davis Keyon Menifield Jr.	1-Trevon Brazile Khalif Battle	2-Jalen Graham Chandler Lawson
UNCW	12/30/23	106-90	W	32-Keyon Menifield Jr.	8-Trevon Brazile	6-Davonte Davis	3-Davonte Davis	2-Makhi Mitchell
AUBURN	01/06/24	51-83	L	14-Keyon Menifield Jr.	7-Trevon Brazile	4-Keyon Menifield Jr.	2-Jalen Graham	3-Trevon Brazile
at Georgia	01/10/24	66-76	L	24-Tramon Mark	7-Tramon Mark	3-Khalif Battle Makhi Mitchell Tramon Mark	3-Tramon Mark	3-Makhi Mitchell Tramon Mark
at Florida	01/13/24	68-90	L	14-Layden Blocker	7-Trevon Brazile	3-Jeremiah Davenport	2-Trevon Brazile Tramon Mark Layden Blocker	3-Makhi Mitchell
TEXAS A&M	01/16/24	78-77	W	35-Tramon Mark	6-El Ellis Davonte Davis	4-Chandler Lawson	1-Keyon Menifield Jr.	3-Tramon Mark
SOUTH CAROLINA	01/20/24	64-77	L	18-Tramon Mark	7-Chandler Lawson	2-El Ellis	1-Tramon Mark Layden Blocker Trevon Brazile Davonte Davis	1-Trevon Brazile Chandler Lawson Jalen Graham
at Ole Miss	01/24/24	51-77	L	11-Khalif Battle	4-Khalif Battle Trevon Brazile	3-Layden Blocker	1-Chandler Lawson Keyon Menifield Jr. Trevon Brazile	3-Joseph Pinion
KENTUCKY	01/27/24	57-63	L	12-Makhi Mitchell	13-Makhi Mitchell	3-Tramon Mark	2-Tramon Mark	4-Makhi Mitchell

LED I EAM IN	POINTS	LED IEAM	IN KEBS	LED IEAM IN	ASSISTS	LED IEAM IN	SIEALS	LED IEAM IN	BLKS
_(including	ties)	(includin	g ties)	(includin	g ties)	(including	ties)	(including	ties)
Mark	8	Brazile	10	Davis	6	Brazile	7	Brazile	6
Battle	7	Mitchell	3	Ellis	5	Blocker	6	Mitchell	6
Menifield	2	Mark	2	Mark	4	Mark	6	Lawson	5
Ellis	1	Davis	2	Menifield	2	Davis	4	Graham	3
Blocker	1	Lawson	1	Mitchell	2	Fall	2	Mark	2
Mitchell	1	Graham	1	Lawson	2	Ellis	2	Davenport	1
		Ellis	1	Blocker	2	Lawson	2	Fall	1
		Battle	1	Graham	1	Menifield	2	Blocker	1
				Battle	1	Davenport	1	Pinion	1
				Davenport	1	Pinion	1		
						Mitchell	1		
						Battle	1		
						Graham	1		

ARKANSAS RAZORBACKS

2023-24 GAME-BY-GAME POINTS-ASSISTS-REBOUNDS

				0	1	2	3	4	5	6	7	8	10	11	12	15	21	24	45
Opponent	Date	Score	WL	Battle	Menifield	Brazile	Ellis	Davis	Pinion	Blocker	Harris	Lawson	Fall	Graham	Mark	Mitchell	Arbogast	Davenport	Blake
ALCORN	11/06/23	93-59	W	21-3-2	-	13-6-0	8-0-4	5-5-5	7-1-0	0-0-1	5-7-2	2-2-0	4-4-0	8-8-0	16-1-3	0-0-0	0-0-0	3-3-3	1-1-0
GW	11/10/23	86-68	W	21-4-1	-	10-7-0	13-6-3	4-5-2	5-0-0	DNP	0-0-1	5-3-0	0-4-0	4-3-0	14-3-2	5-5-2	0-0-0	5-3-0	0-0-0
ODU	11/13/23	86-77	W	13-2-1	-	11-4-2	17-3-8	16-5-2	DNP	0-0-0	DNP	2-2-0	DNP	2-0-0	7-6-1	15-10-1	DNP	3-1-0	DNP
UNCG	11/17/23	72-78	L	11-6-2	-	9-9-0	19-4-0	10-6-3	0-0-0	0-0-0	DNP	0-1-0	DNP	DNP-Inj	21-2-1	2-0-1	DNP	0-0-0	DNP
vs STAN	11/22/23	77-74	WOT	9-1-0	-	14-17-2	0-0-0	10-6-3	0-1-0	4-2-0	DNP	9-13-0	DNP	DNP-Inj	25-1-1	6-3-0	DNP	0-0-0	DNP
vs MEM	11/23/23	79-84	L	21-2-0	-	13-10-1	0-1-3	15-3-1	0-0-0	9-3-1	DNP	5-3-0	DNP	DNP-Inj	12-1-0	4-2-1	DNP	DNP-Inj	DNP
vs UNC	11/24/23	72-87	L	9-4-1	-	0-2-1	0-2-0	0-1-0	0-0-0	11-2-1	0-0-0	4-3-2	0-1-0	DNP-Inj	34-5-0	5-1-0	DNP	9-1-1	DNP
DUKE	11/29/23	80-75	W	21-5-5	-	19-11-0	9-3-6	3-3-2	DNP	9-3-1	DNP	7-8-1	0-1-0	0-0-0	DNP-Inj	6-3-1	DNP	6-0-1	DNP
FURMAN	12/04/23	97-83	W	25-1-1	-	13-4-0	3-3-2	7-10-8	DNP	9-5-5	DNP	19-3-1	DNP	2-3-0	7-3-2	8-2-1	DNP	4-0-1	DNP
vs OU	12/09/23	70-79	L	13-2-1	-	0-1-1	5-0-0	4-4-0	4-1-0	7-2-0	DNP	0-0-0	DNP	8-5-2	8-2-2	9-6-2	DNP	12-1-0	DNP
vs LIP	12/16/23	69-66	W	2-2-0	2-3-2	6-6-1	0-0-0	4-3-3	0-0-0	2-4-4	0-0-0	4-1-0	DNP	11-1-1	17-3-3	12-5-0	DNP	9-4-3	DNP
ACU	12/21/23	83-73	W	18-4-0	11-6-2	8-4-0	0-0-0	4-3-2	DNP	0-0-1	DNP	9-10-1	DNP	7-3-0	25-11-2	1-3-1	DNP	0-1-0	DNP
UNCW	12/30/23	106-90	W	2-1-1	32-4-5	12-8-1	4-2-0	14-6-6	0-0-0	3-2-1	0-0-0	3-5-1	DNP	16-6-0	18-2-1	0-1-0	0-0-0	2-1-0	DNP
AUB	01/06/24	51-83	L	4-2-0	14-3-4	11-7-0	0-1-0	2-1-1	0-2-0	0-0-0	0-0-0	3-0-0	1-0-0	4-6-0	10-5-2	2-3-1	DNP	DNP	DNP
at UGA	01/10/24	66-76	L	3-1-3	0-0-1	9-6-0	0-0-0	7-6-0	DNP	0-0-0	DNP	0-0-0	DNP	9-1-0	24-7-3	7-6-3	DNP	7-4-1	DNP
at UF	01/13/24	68-90	L	0-1-0	0-0-0	7-7-1	0-0-0	0-0-0	12-2-1	14-4-1	0-0-0	0-0-0	0-0-0	10-5-0	12-4-2	0-4-0	0-0-0	13-0-3	DNP
TA&M	01/16/24	78-77	W	DNP	3-1-2	8-5-0	15-6-2	7-6-1	DNP	0-0-0	DNP	2-5-4	DNP	0-0-0	35-5-0	0-0-1	DNP-Inj	8-1-0	DNP
USC	01/20/24	64-77	L	3-0-0	2-0-0	3-6-0	9-2-2	8-3-1	2-1-0	0-1-1	0-0-0	4-7-1	DNP	3-0-1	18-2-1	4-1-1	DNP-Inj	8-1-1	DNP
at OM	01/24/24	51-77	L	11-4-2	7-1-1	3-4-0	2-3-1	0-0-0	10-1-2	0-2-3	2-1-0	2-0-0	1-1-0	6-2-2	DNP-III	4-1-0	DNP-Inj	3-3-2	DNP
UK	01/27/24	57-63	L	11-5-2	DNP	DNP	7-3-1	DNP	0-0-0	2-0-0	DNP	5-7-2	DNP	8-2-0	11-8-3	12-13-1	DNP	1-0-0	DNP

ARKANSAS RAZORBACKS

2023-24 STARTING LINEUPS

Date	Opponent						1st SUB(S)	Outcome
Nov. 6	Alcorn	Ellis	Davis	Mark	Brazile	Lawson	Mitchell	W, 93-59
Nov 10	GWU	Ellis	Davis	Mark	Brazile	Lawson	Battle/Mitchell	W, 86-68
Nov 13	ODU	Ellis	Davis	Mark	Brazile	Lawson	Mitchell/Battle	W, 86-77
Nov 17	UNCG	Ellis	Davis	Mark	Brazile	Davenport	Battle	L, 72-78
Nov 22	Stanford	Davis	Mark	Davenport	Brazile	Mitchell	Lawson 2	20T W, 77-74
Nov 23	Memphis	Blocker	Davis	Mark	Brazile	Mitchell	Battle/Ellis	L, 79-84
Nov 24	UNC	Blocker	Davis	Mark	Brazile	Mitchell	Ellis/Battle	L, 72-87
Nov 29	DUKE	Ellis	Davis	Davenport	Brazile	Lawson	Battle	W, 80-75
Dec. 4	FURMAN	Ellis	Davis	Davenport	Brazile	Lawson	Battle	W, 97-83
Dec. 9	Oklahoma	Ellis	Davis	Mark	Brazile	Lawson	Battle	L, 70-79
Dec. 16	Lipscomb	Davis	Pinion	Davenport	Brazile	Lawson	Mitchell/Mark	W, 69-66
Dec. 21	ACU	Ellis	Davis	Davenport	Brazile	Lawson	Mark	W, 83-73
Dec. 30	UNCW	Menifield	Davis	Mark	Brazile	Lawson	Battle/Graham/ Pinion/Harris/Ell	W, 106-90 is
Jan 6	AUB	Menifield	Mark	Brazile	Graham	Lawson	Davis	L, 51-83
Jan 10	@ UGA	Menifield	Davis	Mark	Brazile	Mitchell	Graham	L, 66-76
Jan 13	@ FLA	Mark	Davis	Davenport	Brazile	Mitchell	Graham	L, 68-90
Jan 16	TX A&M	Ellis	Davis	Mark	Brazile	Lawson	Menifield	W, 78-77
Jan. 20	S CAR	Ellis	Davis	Mark	Brazile	Lawson	Davenport/Graha	am L, 64-77
Jan. 24	@ OM	Menifield	Davis	Battle	Harris	Lawson	Mitchell	L, 51-77
Jan. 27	KENTUCKY	Ellis	Battle	Mark	Graham	Lawson	Mitchell	L, 57-63

RECORD BY I	LINEUP:					RECORD BY	STAR	TER
Ellis	Davis	Mark	Brazile	Lawson	4-2	Brazile	18	10-8
Ellis	Davis	Mark	Davenport	Brazile	0-1	Davis	18	10-8
Davis	Mark	Davenport	Brazile	Mitchell	1-0	Mark	15	6-9
Blocker	Davis	Mark	Brazile	Mitchell	0-2	Lawson	14	9-5
Ellis	Davis	Davenport	Brazile	Lawson	3-0	Ellis	11	7-4
Davis	Pinion	Davenport	Brazile	Lawson	1-0	Davenport	7	5-2
Menifield	Davis	Mark	Brazile	Lawson	1-0	Mitchell	5	1-4
Menifield	Mark	Brazile	Graham	Lawson	0-1	Menifield	4	1-3
Menifield	Davis	Mark	Brazile	Mitchell	0-1	Blocker	2	0-2
Mark	Davis	Davenport	Brazile	Mitchell	0-1	Graham	2	0-2
Menifield	Davis	Battle	Harris	Lawson	0-1	Pinion	-1	1-0
Ellis	Battle	Mark	Graham	Lawson	0-1	Battle	1	0-1
						Harris	1	0-1

RECORD BY	1ST S	UB
(includi	ing tie:	s)
Battle	9	6-3
Mitchell	6	5-1
Graham	4	1-3
Ellis	3	1-2
Mark	2	2-0
Lawson	1	1-0
Pinion	1	1-0
Harris	- 1	1-0
Davis	1	0-1
Menifield	1	1-0
Davenport	1	0-1

ARKANSAS RAZORBACKS

2023-24 SPECIALTY STATS (ARKANSAS/OPPONENT)

	Pts Off	Pts In	2nd	Fast		Lead			Best Ark		Best Opp	Ark	Орр	
<u>Opponent</u>	TO	<u>Paint</u>	Chance	Break	Bench	Chng	Ties	Ark Largest Lead	Run	Opp Largest Lead	Run	Led	Led	Gm Tied
ALCORN	22 / 11	32 / 30	8/8	18 / 13	49 / 17	0	0	37 0:50 2nd	9-0	<u>.</u>	6-0	39:41		0:19
GARDNER-WEBB	11 / 15	36 / 36	7 / 14	16/8	40 / 19	7	6	26 4:30 2nd	9-0	8 16:25 1st	8-0	27:24	9:55	2:41
OLD DOMINION	18 / 5	44 / 32	15 / 16	9 / 21	33 / 40	1	1	14 5:06 2nd	10-0	3 17:35 1st	8-0	36:01	2:31	1:28
UNC GREENSBORO	8 / 16	30 / 32	7/7	14 / 6	13 / 27	1	2	2 19:42 1st	6-0	15 18:11 2nd	7-0	1:26	35:35	2:59
vs Stanford	12 / 10	32 / 30	21 /7	4/7	22 / 14	10	11	4 3:45 OT1	8-0	9 15:25 2nd	8-0	14:29	26:32	9:22
vs Memphis	10 / 27	20 / 32	14 / 14	4 / 15	26 / 22	14	9	5 5:20 1st	6-0	10 4:54 2nd	7-0	5:31	30:00	3:29
vs North Carolina	11 / 17	36 / 24	7 / 10	17 / 15	22 / 23	7	7	3 0:565 1st	8-0	15 1:26 2nd	9-0	4:09	33:44	2:07
DUKE	11 / 12	28 / 36	5 / 14	11 / 24	36 / 9	16	8	14 8:55 2nd	7-0	3 9:21 1st	6-0	25:20	7:42	6:58
FURMAN	15 / 10	52 / 30	6 / 12	23 / 16	51 / 24	6	2	20 9:18 2nd	12-0	3 17:42 1st	6-0	36:11	2:26	1:23
vs Oklahoma	16 / 13	26 / 36	8 / 13	13 / 4	53 / 27	6	7	4 14:20 1st	8-0	19 15:20 2nd	12-0	3:55	29:42	6:23
vs Lipscomb	12/6	36 / 32	6 / 13	14/6	46 / 14	1	1	20 11:59 2nd	9-0	4 18:27 1st	17-0	37:09	1:44	1:07
ACU	7 / 16	38 / 40	9 / 19	7 / 15	62 / 23	6	5	13 2:22 2nd	10-0	9 19:45 2nd	10-0	25:52	9:53	4:15
UNCW	9/9	30 / 50	21 / 25	23 / 23	27 47	8	8	19 6:22 2nd	7-0	6 9:22 1st	7-0	30:26	4:29	5:05
AUBURN	6 / 10	18 / 48	4 / 13	7 / 17	9 / 46	6	6	6 14:44 1st	8-0	32 0:26 2nd	10-0	5:48	30:30	3:25
at Georgia	10 / 25	34 / 26	10/9	6 / 11	19 / 40	0	0		6-0	13 4:57 1st	12-0		39:02	0:58
at Florida	13 / 6	28 / 38	8 / 17	14 / 14	36 / 29	4	1	2 18:10 1st	7-0	25 1:03 2nd	13-0	1:37	37:08	1:15
TEXAS A&M	1 / 12	22 / 28	9/25	4 / 16	11/ 20	2	1	20 8:01 1st	9-0	1 0:07 2nd	7-0	38:07	0:06	1:48
SOUTH CAROLINA	8/4	32 / 38	14/5	8/7	22 / 17	0	0		6-0	19 10:03 2nd	8-0		39:19	0:41
at Ole Miss	4 / 22	20 / 38	11 / 17	2 / 12	29 / 15	0	0		5-0	29 2:05 2nd	10-0		39:39	0:21
KENTUCKY	5/12	30 / 28	10 / 5	11 / 12	15 / 20	5	3	6 14:44 1st	6-0	10 0:39 2nd	8-0	25:28	11:00	3:32

BOLD INDICATES SEASON HIGHS

BLACKBOX INDICATES LARGEST UA LEAD IN A LOSS RED BOX INDICATES
LARGEST UA DEFICIT
IN A WIN

AST TIME AN ARKANSAS PLAYER...

• SCORING •

Scored 30 Points: 35 Tramon Mark vs Texas A&M (01/16/24)

Scored 40 Points: 40 Mason Jones vs Auburn (02/04/20) Scored 50 Points: 51 Rotnei Clarke vs. Alcorn State (11/13/09) RECORD: 51 Rotnei Clarke vs. Alcorn State (11/13/09)

• FIELD GOALS MADE •

Made 15 Field Goals: 15 (15-21) Rotnei Clarke vs. Alcorn State (11/13/09) Made 20 Field Goals: 20 (2-30) Dean Tolson vs. Texas A&M (03/02/74) RECORD: 20 (20-30) Dean Tolson vs. Texas A&M (03/02/74)

FIELD GOALS ATTEMPTED •

Attempted 20 Field Goals: 23 (9-23) Nick Smith Jr., at Alabama (02/25/23) Attempted 25 Field Goals: 26 (11-26) JD Notae vs Mercer (11/09/21) RECORD: 30 (20-30) Dean Tolson vs. Texas A&M (03/02/74)

FIELD GOAL PERCENTAGE

Shot 100% FG (Min. 8 att): 100% Moses Kingsley (8-8) at Missouri (01/12/16) RECORD (min 10 att): 100% Daryll Saulsberry (10-10) (01/14/75)

• 3-POINTERS MADE •

Made 7 3-pointers: 8 (8-11) Mason Jones at Texas A&M (03/07/20) Made 10 3-pointers: 10 (10-13) by Isaiah Joe vs. FIU (12/01/18) Made 11-Plus 3-pointers: 13 (13-17) by Rotnei Clarke vs. Alcorn State (11/13/09) RECORD: 13 (13-17) by Rotnei Clarke vs. Alcorn State (11/13/09) (SEC record)

3-POINTERS ATTEMPTED •

Attempted 15 3-Pointers: 15 (6-15) Isaiah Joe at Texas A&M (03/07/20) Attempted 20 3-Pointers: 24 (10-24) Pat Bradley vs. North Texas (12/30/98) RECORD: 24 (10-24) Pat Bradley vs. North Texas (12/30/98) (SEC record)

• FREE THROWS MADE •

Made 10 Free Throws: 10 (10-10) Tramon Mark at Georgia (01/10/24) Made 15 Free Throws: 17 (17-22) Tramon Mark vs Texas A&M (01/16/24) Made 20 Plus Free Throws: 22 (22-24) Martin Terry vs. Texas A&M (01/22/72) RECORD: 22 (22-24) by Martin Terry vs. Texas A&M (01/22/72)

• FREE THROWS ATTEMPTED •

Attempted 15 Free Throws: 17 (13-17) Keyon Menifield Jr. vs UNCW (12/30/23) Attempted 20 Free Throws: 22 (17-22) Tramon Mark vs Texas A&M (01/16/24) Attempted 24 Plus Free Throws: 24 (22-24) Martin Terry vs. Texas A&M (01/22/72) RECORD: 24 (22-24) Martin Terry vs. Texas A&M (01/22/72)

• FREE THROW PERCENTAGE •

Shot 100% FT (min 10 att): Tramon Mark (10-10) at Georgia (01/10/24) RECORD (min. 11 att): 9x - Best: Tommy Boyer (18-18) in 1963

REBOUNDS •

Grabbed 15-19 Rebounds: 17 Trevon Brazile vs Stanford (11/22/23) Grabbed 20-Plus Rebounds: 23 Nick Davis vs. Jackson State (11/21/97)

RECORD: 23 by Nick Davis vs. Jackson State (11/21/97)

- Grabbed 10 Offensive Rebounds: 111 Justin Smith vs Oral Roberts (03/27/21)
- Grabbed 10 Defensive Rebounds: 14 Khi MItchell & Devo Davis vs UNCG (12/06/22)

• ASSISTS •

Had 10 Assists: 10 by Jalen Tate vs Georgia (01/09/21) Had 15 Assists: 15 by Dontell Jefferson vs. Portland State (11/18/05) RECORD: 15 by Dontell Jefferson vs. Portland State (11/18/05)

• STEALS •

Had 5 Steals: 5 Anthony Black vs UConn (03/23/23) Had 6-7 Steals: 6 Jaylin Williams vs Texas A&M (01/22/22) Had 8-9 Steals: 8 JD Notae vs New Mexico State (03/19/22) RECORD: 9 by Robert Shepard at Arizona (12/06/92)

BLOCKED SHOTS •

Had 5 Blocks: 5 Chandler Lawson vs Stanford (11/22/23)

Had 6-9 Blocks: 7 Makhel Mitchell vs Texas A&M (01/31/23) Had 10 Blocks: 10 Steven Hill vs. Texas State (12/06/05)

RECORD: 10 Steven Hill vs. Texas St. (12/06/05) & Oliver Miller vs. Texas (02/04/90)

• TURNOVERS •

Committed 5-9 Turnovers: 6 Anthony Black at Tennessee (02/28/23) Committed 10 Plus Turnovers: 10 Courtney Fortson at South Carolina (02/21/09)

MINUTES PLAYED •

40 Minutes (Regulation): 40:00 Ricky Council IV vs Kansas (03/18/23) 40+ Min w/OT: 3 vs Stanford (11/22/23) - Brazile (45:52) - Davis (45:14) - Mark (41:08) 45+ Minutes: 2 vs Stanford (11/22/23) - Brazile (45:52) - Davis (45:14)

MISCELLANEOUS

2 Players Scored 20+ Pts In Same Game: Davonte Davis (25) & Ricky Council IV (21) vs Kansas (03/18/23)

3 Players Scored 20+ Pts in Same Game: at Alabama (02/25/23) Nick Smith Jr. (24), Davonte Davis (21) and Ricky Council IV (20)

2 Players Scored 20+ Pts In Back-To-Back Gms: Nick Smith Jr. (26/24) & Ricky Council IV (22/20) vs Georgia (02/21/23) and at Alabama (02/25/23)

2 Players Scored 20+ Pts In 3 Straight: Mason Jones (41/20/21) & Isaiah Joe (20/21/24) vs Tulsa (12/14/19), Valpo (12/21/19) and Indiana (12/29/19)

8 Players Scored in Double Digits: Mississippi Valley State (11/25/20) Connor Vanover (25), Desi Sills (19), Moses Moody (16), Vance Jackson (15) Khalen Robinson (15), Justin Smith (13), JD Notae (13), Jalen Tate 12)

Scored 20 or More Points in Five-Plus Consecutive Games: (5) by Mason Jones 37, 26, 36, 30, 22 (02/26/20 to 03/11/20)

Scored 20 or More Points in 10-Plus Consecutive Games: (11) by Todd Day

20, 23, 26, 26, 22, 31, 23, 21, 27, 21, 20 (12/01/90 to 01/12/91)

Scored 30 or More Points in 3 Straight Games: Mason Jones (only Razorback)
34 vs. S. Carolina (01/29/20), 30 at Alabama (02/01/20), 40 vs Auburn (02/04/20)

Most Points in Back-To-Back Games: 82 by Martin Terry
35 at TCU (02/20/73) and 47 vs. SMU (02/24/73)

Consecutive Free Throws Made: 48 by Ricky Medlock (20 gms; 12/21/74 to 03/04/75)

Double-Double: Pts/Rebs: Tramon Mark (25 & 11) vs Abilene Christian (12/21/23)

Double-Double: Pts/Assists: Jalen Tate (15 & 10) vs Georgia (01/09/21)

Two Players with Double-Double in Same Game: vs UNC Greensboro (12/06/22)

Khi Mitchell (13 pts & 14 rebs) and Devo Davis (10 pts & 10 rebs) 5 Straight Double-Doubles: (7) Jaylin Williams 13 & 11 vs AUB); 22 & 10 at BAMs; 13 & 11 at MIZ; 13 & 16 vs TENN; 15 & 10 at FLA; 16 & 12 vs UK; 19 & 10 vs LSU

3+ Straight Double-Doubles in SEC: (5) Jaylin Williams (AUB/@Bama/@MIZ/TEN/@FLA/UK/LSU)
Most Consecutive Double-Doubles: 9 by Dean Tolson (1973-74) and 6 by Derek Hood (1998-99) Three Players with Double-Double in Same Game: vs Alabama (01/16/10) – Marshawn Powell

18 pts, 10 rebs), Mike Washington (17 pts, 13 rebs) and Courtney Fortson (12 pts, 10 assists) Had 5-Plus Assists in 5-Plus Consecutive Games: (6) by Jalen Harris 11, 6, 10, 12, 7, 10 (11/21/81 thru 12/15/18)

Had 10 or More Assists in Back-to-Back Games: Jalen Harris
10 vs. FIU (12/01/18) and 12 at Colorado State (12/05/18)
Three-Plus Players with 5-Plus Assists in a Game: vs. Montana State (11/21/18)
Jalen Harris (11), Isaiah Joe (5) and Desi Sills (5)
Had 5 or More Steals in Back-to-Back Games: Ronnie Brewer

5 vs. Western Illinois (01/01/06) and 5 vs. Mississippi State (01/07/06)

LAST TIME AN OPPONENT PLAYER...

• SCORING •

Scored 30 Points: 30 RJ Davis vs North Carolina (11/24/23) Scored 40 Points: 41 Wade Taylor IV vs Texas A&M (01/16/24)

Scored 50 Points: 56 Oscar Robertson vs. Cincinnati (03/15/58) (most on record)

FIELD GOALS MADE

Made 15 Field Goals: 17 (17-24) Jodie Meeks vs. Kentucky (02/14/09) Made 20 Field Goals: 21 Oscar Robertson vs. Cincinnati (03/15/58) (most on record)

FIELD GOALS ATTEMPTED •

Att 30 Field Goals: 32 (13-32) Wade Taylor IV vs Texas A&M (01/16/24) (record) Attempted 35 Field Goals: 36 Oscar Robertson vs. Cincinnati (03/15/58) (most on record)

FIELD GOAL PERCENTAGE

Shot 100% FG (Min. 7 att): Adam Wing (8-8) vs. Evansville (12/08/15)

3-POINTERS MADE

Made 7 3-pointers: 7 (7-15) Tyler Hall vs. Montana State (11/21/18) Made 10 3-pointers: 10 (10-19) Lance Weems at Auburn (01/06/96)

3-POINTERS ATTEMPTED •

Attempted 15 3-pointers: 15 (7-15) Tyler Hall vs. Montana State (11/21/18) Attempted 20 3-pointers: 22 (5-22) Jeff Fryer vs. Loyola Marymount (03/16/89)

FREE THROWS MADE

Made 10 Free Throws: 10 (10-13) Wade Taylor IV vs Texas A&M (01/16/24) Made 15 Free Throws: 15 (15-17) Keyontae Johnson at Florida (02/18/20)

FREE THROWS ATTEMPTED •

Attempted 15 Free Throws: 15 (9-15) Trazarien Whitevs UNCW (12/30/23) Attempted 20 Free Throws: 24 (18-24) Frank Williams vs. Illinois (12/08/01)

FREE THROW PERCENTAGE

Shot 100% FT (min 10 att): 10-10 JP Pegues vs Furman (12/04/23)

REBOUNDS •

Grabbed 15-19 Rebounds: 15 Henry Coleman III vs Texas A&M (01/31/23) Grabbed 20 Rebounds: 20 Antonio McDyess vs. Alabama (03/11/95)

• Grabbed 10 Offensive Rebounds: 11 Tyler Davis at Texas A&M (01/30/18)

• Grabbed 10 Defensive Rebounds: 10 Oscar Tshiebwe vs Kentucky (02/26/22)

ASSISTS •

Had 10 Assists: 11 Tremont Waters vs. LSU (01/12/19)

Had 13 Assists: 13 Chuck Evans at Mississippi State (01/27/93) (most on record)

STEALS •

Had 5 Steals: 6 Alpha Diallo at Providence (03/19/19) Had 8 Steals: 8 Terry Conerway vs. Texas State (12/21/02)

BLOCKED SHOTS

Had 6-9 Blocks: 6 Johni Broome at Auburn (01/07/23) Had 10 Plus Blocks: 10 P.J. Roberson vs. Grambling State (11/26/11)

TURNOVERS •

Committed 7-9 Turnovers: 7 Wendell Green Jr vs Auburn (02/08/22) Committed 10 Plus Turnovers: 12 Devin Gibson vs. UTSA (12/12/07)

AST TIME ARKANSAS HIGHS...

• SCORING •

Scored 100-119 Points: 106 UNCW (12/30/23)

Scored 120-Plus Points: 142 vs. Mississippi Valley State (11/25/20)

Scored 50 Points in 1st Half: 53 at Georgia (02/02/22)

Scored 50 Points in 2nd Half: 58 vs UNCW (12/30/23)

Scored 60 or More Points in a Half: 61 (1st) vs. Miss Valley State (11/25/20)

Scored 70 or More Points in a Half: 71 (1st) vs. Alcorn (11/13/09)

Scored 80 or More Points in a Half: 81 (2nd) vs. Miss Valley State (11/2520)

Most Points in a Half: 88 (2nd) vs. U.S. International (12/09/89)

FIELD GOALS MADE

Made 40 Field Goals: 40 (40-71) at Georgia (02/02/22) Made 50 Field Goals: 57 (57-99) vs. Troy (12/10/96)

RECORD: 68 (68-101) vs. U.S. International (12/09/89)

FIELD GOALS ATTEMPTED •

Attempted 80 Field Goals: 86 (48-86) vs Miss Valley State (11/25/20) Attempted 90 Field Goals: 99 (57-99) vs. Troy (12/10/96)

Attempted 100 Field Goals: 101 (68-101) vs. US International (12/09/89)

RECORD: 101 (68-101) vs. U.S. International (12/09/89)

• FIELD GOAL PERCENTAGE •

Shot 60% FG: 60.7 (37-61) vs Furman (12/04/23)

Shot 70% or Better FG: 72.7 (32-44) vs. Alabama State (12/21/83)

RECORD: 79.4 (27-34) vs. Texas Tech (1979)

• 3-POINTERS MADE •

Made 15 3-pointers: 15 (15-28) at Georgia (02/02/22)

Made 20 3-pointers: 20 (20-40) vs Miss Valley State (11/25/20)

RECORD: 21 (21-37) vs. Troy (12/10/96)

• 3-POINTERS ATTEMPTED •

Attempted 30 3-pointers: 33 (15-33) at South Carolina (02/03/21)

Attempted 40 3-pointers: 40 (20-40) vs Miss Valley State (11/25/20)

RECORD: 54 (19-54) vs. North Texas (12/30/98)

• 3-POINT PERCENTAGE •

Shot 50% 3PT FG (min. 15 att): 55.0 (11-22) vs Georgia (02/21/23)

Shot 60% or Better 3PT FG (min. 15 att): 61.1 (11-18) at Vanderbilt (03/06/19)

RECORD (min. 15 att): 66.7 (16-24) vs. Mississippi State (01/09/16)

• FREE THROWS MADE •

Made 20 Free Throws: 26 (26-33) vs Stanford (11/22/2

Made 30 Free Throws: 31 (31-40) vs Texas A&M (01/16/24)

Made 40 Free Throws: 41 (41-49) at Kentucky (01/25/92)

RECORD: 48 (48-53) vs. Ole Miss (01/17/04)

FREE THROW ATTEMPTS

Attempted 40 Free Throws: 40 (31-40) vs Texas A&M (01/16/24)

Attempted 50 Free Throws: 54 (36-54) vs LSU (03/04/20)

Attempted 60 Free Throws: 65 vs. TCU (1955)

RECORD: 65 vs. TCU (1955)

• FREE THROW PERCENTAGE •

Shot 80% FT (min. 10 att): 80.8 (21-26) vs Kansas (03/18/23)

Shot 90% or Better FT (min. 10 att): 94.4 (17-18) vs. Oklahoma (12/11/21)

RECORD (min 10 att): 100 3x - Best 16-16 at Kentucky (02/27/14)

• REBOUNDS •

Grabbed 40 Rebounds: 444 vs Kentucky (01/27/24)

Grabbed 50 Rebounds: 52 vs Stanford (11/22/23)

Grabbed 55-Plus Rebounds: 58 vs Oral Roberts (12/20/20)

RECORD: 77 vs. Jackson State (01/22/02)

• ASSISTS •

Had 25 Assists: 26 vs Georgia (02/21/23)

Had 30 Assists: 32 vs. Jackson State (11/22/96)

Had 40 Assists: 40 vs. Troy (12/10/96)

RECORD: 47 vs. U.S. International (12/09/89)

• STEALS •

Had 15 Steals: 16 vs Bradley (12/17/22)

Had 20 Steals: 24 vs. Maryland-Eastern Shore (01/02/01)

Had 25 Steals: 26 vs. Louisiana-Monroe (11/25/00)

RECORD: 26 vs. Louisiana-Monroe (11/25/00)

BLOCKED SHOTS

Had 10 Blocks: 10 vs Furman (12/04/23) Had 13 Blocks: 13 vs Texas A&M (01/31/23)

Had 15 Blocks: 15 vs Gardner-Webb (11/10/23)

RECORD: 18 vs. Missouri (12/05/95)

MOST TURNOVERS

Had 25 Turnovers: 25 at South Carolina (02/21/09)

Had 30 Turnovers: 32 vs. Providence (11/16/07)

RECORD: 32 vs. Providence (11/16/07)

Committed 25 Fouls: 28 vs Missouri (01/02/21) Committed 30 Fouls: 33 at Missouri (01/18/23)

RECORD: 38 vs. Missouri (12/04/61)

.AST TIME ARKANSAS LOWS...

• SCORING •

Held to 40-45 Points: 43 at Florida (01/22/11)

Held to 46-49 Points: 46 at Mississippi State (02/09/16)

Held to 50-55 Points: 51 at Ole Miss (01/24/24)

Held to 56-59 Points: 57 vs Kentucky (01/27/24) Held to 19 Points or Less in a Half: 19 (1st half) at LSU (12/28/22)

• FIELD GOALS •

Held to Below 20 Field Goals Made: 17 (17-51) at Ole Miss (01/24/24)

• FIELD GOAL PERCENTAGE •

Held to 20-29% FG: 27.5 (14-51) vs New Mexico State (03/19/22) Held to 30-35% FG: .333 (20-60) vs Kentucky (01/27/24)

3-POINTERS •

Did not Make a 3-pointer: 0 (0-1) vs South Carolina (01/18/22)

Held to 1-2 3-PT FG Made: 2 (2-16) at Auburn (01/07/23)

Attempted Single-Digit 3-pointers: 9 (4-9) at Kentucky (02/07/23)

• 3-POINT PERCENTAGE •

Shot 10% or Worse 3PT FG: 0.0 (0-11) vs South Carolina (01/18/22) Shot 11-19% 3PT FG: 19.0 (2-16) at Auburn (01/07/23)

FREE THROWS

Made 5 or Less Free Throws: 4 (4-8) vs Lipscomb (12/16/23)

Attempted Single Digit Free Throws: 7 (4-7) at Georgia (02/02/22)

• FREE THROW PERCENTAGE •

Shot 40-49% FT: 47.1 (8-17) vs Southern (12/09/20)

Shot Below 40% FT: 26.7 (4-15) at Texas A&M (01/09/13)

• REBOUNDING •

Had 19 or Fewer Rebounds: 19 at Missouri (03/05/13) Had 20-25 Rebounds: 25 vs Oklahoma (12/10/22)

• ASSISTS • Held to 6 Assists or less: 6 vs Stanford (11/22/23)

Had O Steals: vs Texas Tech (03/21/21) (only time on record)

Had 1 Steal: 1 vs Texas A&M (01/16/24)

Had 2-3 Steals: 3 at Vanderbilt (01/14/23)

BLOCKED SHOTS

Had No Blocked Shots: 0 vs Missouri (1/23/19)

• FEWEST TURNOVERS •

Had 1-4 Turnovers: 4 vs Old Dominion (11/13/23)

Had 5 Turnovers: 5 vs South Carolina 013/20/24)

FOULS •

Had Single Digit Fouls: 6 vs Mercer (11/09/21)

ARKANSAS IN OVERTIME...

Overall Record · Single OT Only 61-66

 20T Only 9-2 • 30T Only 0-1

LAST TIME:

Played in a 30T game:

Played in a Single OT game: 11/23/22 vs San Diego State Played in a 20T game:

11/22/23 vs Stanford 02/09/80 vs Houston

W, 78-74 (OT) W. 77-74 (2 OT) L, 90-84 (3 OT)

LAST TIME AN OPPONENT HIGHS...

• SCORING •

Scored 100 Points: 106 at Tennessee (01/15/19) Scored 110 Points: 117 at Ole Miss (12/10/73)

Scored 50 Points in 1st Half: 55 at Tennessee (01/15/19) Scored 50 Points in 2nd Half: 58 at Alabama (02/25/23)

Scored 60 or More Points in a Half: 63 (2nd half) at Vanderbilt (01/14/23)

• FIELD GOALS MADE •

Made 30 Field Goals: 31 (31-66) at Ole Miss (01/24/24)

Made 40 Field Goals: 40 (40-68) by Texas (01/05/10) Made 45 Field Goals: 45 (45-80) vs. Pittsburgh (12/29/86)

• FIELD GOALS ATTEMPTED •

Attempted 70 Field Goals: 74 (24-74) vs Texas A&M (01/16/24)

Attempted 80 Field Goals: 80 (30-80) by Auburn (02/08/22)

• FIELD GOAL PERCENTAGE •

Shot 60% FG: 61.1 (15-23) vs. Auburn (02/17/16) Shot 65% FG: 67.7 (4-65) vs. North Carolina (03/23/08) Shot 69% FG: 69.8 (37-53) at Auburn (01/14/95)

• 3-POINTERS MADE •

Made 15 3-pointers: 15 (15-36) at Alabama (01/16/21)

Made 17 3-pointers: 17 (17-37) vs UNI (11/17/21) - TIES RECORD BY OPP (3x)

• 3-POINTERS ATTEMPTED •

Attempted 30 3-pointers: 30 (7-30) vs Lipscomb (12/16/23)

Attempted 35 3-pointers: 37 (17-7) vs UNI (11/17/21)

• 3-POINT PERCENTAGE •

Shot 50% 3PT FG (min 15 att): 50.0 (9-18) vs South Carolina (01/20/24)

Shot 60% or Better 3PT FG (min 15 att): 66.7 (12-18) at Tennessee (03/05/22)

• FREE THROWS •

Made 20 Free Throws: 23 (23-33) vs Texas A&M (01/16/24)

Made 30 Free Throws: 30 (30-40) at Missouri (01/18/23) Made 40 Free Throws: 40 (40-50) vs. UMass (11/25/94)

• FREE THROW ATTEMPTS •

Attempted 35 Free Throws: 36 (29-36) at Vanderbilt (01/14/23) Attempted 40 Free Throws: 40 (30-40) at Missouri (01/18/23) Attempted 50 Free Throws: 50 (39-50) vs. South Carolina (03/11/04)

• FREE THROW PERCENTAGE •

Shot 80% FT (min. 10 att): .833 (25-30) at Alabama (02/25/23)

Shot 90% or Better FT (min. 10 att): .950 (19-20) vs Texas A&M (01/22/22)

Shot 100% (min. 10 att): 1.000 (14-14) vs Florida (02/16/21)

REBOUNDING

Grabbed 45 Rebounds: 47 vs Texas A&M (01/16/24)

Grabbed 50 Rebounds: 51 vs Missouri (01/02/21)

Grabbed 55-Plus Rebounds: 60 vs Auburn (02/08/22)

• Grabbed 20 Offensive Rebounds: 24 vs Texas A&M (01/31/23)

ASSISTS •

Had 25 Assists: 25 vs. Louisville (11/17/09)

Had 30 Assists: 30 at UAB (01/27/90)

STEALS •

Had 15 Steals: 15 at LSU (02/24/10)

Had 18 Steals: 18 vs. Alcorn State (12/02/95)

BLOCKED SHOTS •

Had 10 Blocks: 10 at Tennessee (01/22/14)

Had 13 Blocks: 13 at Mississippi State (01/14/10)

MOST TURNOVERS

Had 20 Turnovers: 22 vs Colgate (03/19/21) Had 25 Turnovers: 27 vs Bradley (12/17/22)

Had 30 Turnovers: 30 vs. Fordham (11/11/22)

MOST ON RECORD: 42 vs. Grambling (12/31/00) and Bethune-Cookman (12/02/97)

FOULS •

Committed 30-plus Fouls: 32 vs Alabama (02/24/21)

RECORD: 36 vs. Centenary (12/04/82)

LAST TIME AN OPPONENT LOWS

SCORING •

Held to 30-39 Points: 33 vs. Vanderbilt (01/12/13)

Held to 40-45 Points: 40 vs LSU (01/24/23)

Held to 46-49 Points: 48 vs Fordham (11/11/22) Held to 50-55 Points: 50 vs Lipscomb (12/05/20)

Held to 56-59 Points: 5x LAST 58 vs UNC Greensboro (12/06/22)

Held Below 20 Points in 1st Half: 14 vs LSU (01/24/23)

Held Below 20 Points in 2nd Half: 18 vs Savannah State (12/12/13)

No Opponent Player Scored in Double-Digits: vs LSU (01/24/23)

• FIELD GOAL PERCENTAGE •

Held to 21% or Worse FG: .2097 (13-62) vs. Jackson State (11/22/02)

Held to 20-29% FG: .259 (14-54) vs LSU (01/24/23)

Held to 30-35% FG: .324 (24-74) vs Texas A&M (01/16/24)

• 3-POINTERS •

Did not Make a 3-pointer: 0 (0-10) by Mississippi State (02/07/15) Held to 13-PT FG Made: 1 (1-10) vs Texas A&M (03/10/23)

Held to 2-3 3-PT FG Made: 2 (2-18) vs San Diego State (11/23/22)

• 3-POINT PERCENTAGE •

Shot 10% or Worse 3PT FG: 10.0 (1-10) vs Texas A&M (03/10/22) Shot 11-16% 3PT FG: 11.1 (1-9) vs LSU (01/24/23)

Shot 17-19% 3PT FG: 19.0 (4-21) vs Florida (02/18/23)

• FREE THROWS •

Made 1-5 Free Throws: 4 (4-5) vs Old Dominion (11/13/23)

Made 6-9 Free Throws: 6 (6-12) at LSU (12/28/22)

FREE THROW ATTEMPTS

Attempted Single Digit Free Throws: 9 (7-9) vs Lipscomb (12/16/23)

• FREE THROW PERCENTAGE •

Shot Below 40% FT: 38.1 (8-21) vs. Texas State (12/22/18)

Shot 40-49% FT: 46.2 (5-13) vs Ole Miss (01/21/23)

REBOUNDING

Had 19 or Fewer Rebounds: 19 vs Auburn (03/09/23) Had 20-25 Rebounds: 25 vs Florida (02/18/23)

• ASSISTS •

Held 5 Assists or Fewer: 5 vs Texas A&M (01/16/24)

• STEALS •

Had No Steals: 0 vs Vanderbilt (01/15/20)

Had 1 Steal: 1 vs South Carolina (01/20/24)

Had 2 Steals: 2 vs UNCW (12/30/23)

BLOCKED SHOTS •

Had No Blocked Shots: 0 vs Fordham (11/11/22)

FEWEST TURNOVERS

Had 0-2 Turnovers: 2 vs Texas A&M (01/16/24)

Had 3-5 Turnovers: 5 at Tennessee (01/06/21)

FOULS

Had Single Digit Fouls: 8 at Michigan (12/08/12) Committed 10-14 Fouls: 14 vs UNI (11/17/21)





Alcorn State #14/14 ARKANSAS Nov. 6, 2023 • Fayetteville, Ark. • Bud Walton Arena

22 37 46 47 93



Deadball Rebounds



68 Gardner-Webb #14/14 ARKANSAS Nov. 10, 2023 • Fayetteville, Ark. • Bud Walton Aren

36 32 48 38 86

Alcorn 59 · 0-1

			Total	3-Ptr		Re	boun	ds							
##	Player		FG-FGA	FG-FGA	FT-FTA	Off	Def	Tot	PF	TP	Α	TO	Blk	Stl	Min
00	Stephen Byard	f	1-4	0-0	0-1	0	1	1	1	2	1	0	0	1	16
11	Rodrique Massenat	f	2-5	0-0	0-2	1	0	1	1	4	1	- 1	- 1	3	19
07	Alex Tsynkevich	С	3-3	0-0	1-2	1	0	1	4	7	0	1	0	0	18
02	Byron Joshua	g	3-11	1-3	5-6	0	- 1	1	4	12	2	4	0	0	23
10	Jeremiah Gambrell	g	6-8	2-3	3-5	0	2	2	0	17	0	1	0	- 1	28
01	Mike Pajeaud		1-3	0-0	3-4	3	4	7	3	5	0	2	0	1	18
03	Jalen Hawkins		3-8	0-2	1-1	0	2	2	1	7	2	3	0	0	23
04	Roderick Jones		1-4	0-1	0-1	0	3	3	4	2	0	0	0	0	13
05	Willie Anderson		0-2	0-0	0-0	0	- 1	1	4	0	0	2	0	0	10
09	Jalyke Gaines-Wyatt		0-3	0-0	3-4	0	0	0	2	3	0	1	0	0	10
14	Cameron Butler		0-0	0-0	0-0	0	2	2	0	0	0	0	0	0	6
20	Trevon Stoutermire		0-0	0-0	0-0	1	2	3	3	0	1	1	2	1	16
	Team					1	- 1	2							
	Totals		20-51	3-9	16-26	7	19	26	27	59	7	16	3	7	200
	FG % 1st Half: 10-27 37.0	% 2n	d half: 10)-24 41.	7% Gai	me:	20-51	3	9.2%					[Deadball

2nd half: 2-5 40.0% 2nd half: 15-23 65.2%

Game: 3-9 Game: 16-26

33.3% 61.5%

3FG % 1st Half: 1-4 FT % 1st Half: 1-3 Arkansas 93 · 1-0

25.0% 33.3%

			Total	3-Ptr	Rebounds										
##	Player		FG-FGA	FG-FGA	FT-FTA	Off	Def	Tot	PF	TP	Α	TO	Blk	Stl	Min
02	Trevon Brazile	f	4-5	1-2	4-4	1	5	6	0	13	0	1	0	1	22
08	Chandler Lawson	f	0-0	0-0	2-2	1	- 1	2	0	2	0	- 1	0	1	7
03	El Ellis	g	3-6	1-4	1-2	0	0	0	2	8	4	3	0	1	24
04	Davonte Davis	g	2-5	1-3	0-0	2	3	5	3	5	5	0	0	1	24
12	Tramon Mark	g	6-8	4-6	0-0	0	- 1	1	0	16	3	1	0	1	21
00	Khalif Battle		5-9	3-6	8-9	1	2	3	3	21	2	3	0	0	19
05	Joseph Pinion		1-3	1-2	4-4	0	- 1	1	0	7	0	0	- 1	2	12
06	Layden Blocker		0-1	0-1	0-0	0	0	0	5	0	1	- 1	0	- 1	10
07	Denijay Harris		1-2	0-0	3-6	3	4	7	1	5	2	2	0	0	12
10	Baye Fall		1-2	0-0	2-6	1	3	4	5	4	0	2	2	2	9
11	Jalen Graham		4-6	0-0	0-2	2	6	8	0	8	0	0	0	0	14
15	Makhi Mitchell		0-0	0-0	0-0	0	0	0	1	0	0	0	0	0	4
21	Cade Arbogast		0-1	0-0	0-0	0	0	0	1	0	0	0	0	0	2
24	Jeremiah Davenport		1-6	1-6	0-0	2	- 1	3	1	3	3	0	- 1	0	19
45	Lawson Blake		0-0	0-0	1-2	0	- 1	1	0	- 1	0	0	0	0	1
	Team					1	2	3				1			
	Totals		28-54	12-30	25-37	14	30	44	22	93	20	15	4	10	200

3FG % 1st Half: 6-15 40.0% 2nd half: 6-15 40.0% FT % 1st Half: 8-15 53.3% 2nd half: 17-22 77.3% Officials: Robert Felder, Wil Howard, Olandis Poole Technical fouls: Alcorn-None, Arkansas-TEAM.

Score by periods	1st	2nd	Total
Alcorn	22	37	59
Arkansas	46	47	93

2nd	Total		In	Off	2nd	Fast	
37	59	Points	Paint	T/O	Chance	Break	Bench
47	93	ALCORN ARK	30 32	10 25	8	13 18	17 49

Game: 28-54 51.9%

Game: 12-30 Game: 25-37



Attendance: 19200



FG % 1st Half: 16-27 59.3% 2nd half: 12-27 44.4%



31 46 37 49

40.0% 67.6%

86





Deadball

Rebounds



2nd half: 14-29

UNC Greensboro 38 #14/14 ARKANSAS 24 48 Nov. 17, 2023 • Fayetteville, Ark. • Bud Walton Arena

Points GW ARK

40

78 72



Deadball Rebounds 3,1

Old Dominion 77 · 1-2

			Total	3-Ptr	Rebounds										
##	Player		FG-FGA	FG-FGA	FT-FTA	Off	Def	Tot	PF	TP	Α	TO	Blk	Stl	Min
11	Dani Pounds	f	2-5	0-0	0-0	3	3	6	5	4	0	1	0	0	21
00	Vasean Allette	g	2-11	0-3	0-0	0	4	4	2	4	5	2	0	2	23
01	Jason Wade	g	0-2	0-1	0-0	2	0	2	3	0	0	0	0	1	18
02	Chaunce Jenkins	g	8-19	3-6	2-2	1	6	7	2	21	3	3	0	0	36
10	Tyrone Williams	g	3-8	1-2	1-2	2	3	5	0	8	1	1	0	0	21
03	Imo Essien		0-2	0-1	0-0	0	0	0	1	0	0	0	0	0	6
13	Devin Ceaser		8-12	2-3	0-0	0	3	3	2	18	1	0	0	0	15
15	R.J. Blakney		5-6	3-4	1-1	0	4	4	2	14	1	0	1	0	22
21	Leeroy Odiahi		1-1	0-0	0-0	3	1	4	4	2	0	1	0	0	19
55	Bryce Baker		2-5	2-4	0-0	0	1	1	1	6	3	1	0	0	19
	Team					1	2	3				1			
	Totals		31-71	11-24	4-5	12	27	39	22	77	14	10	1	3	200
FG % 1st Half: 13-34 38.2% 2nd half: 18-37 48.6% Game: 31-71 43.7% Deadbal 3FG % 1st Half: 3-11 27.3% 2nd half: 8-13 61.5% Game: 11-24 45.8% Rebound FT % 1st Half: 2-3 66.7% 2nd half: 2-2 10.0% Game: 4-5 80.0% 1.11										Rebounds					

Arkansas 86 · 3-0

			Total	3-Ptr	1 1 1 1 1 1 1 1										
##	Player		FG-FGA	FG-FGA	FT-FTA	Off	Def	Tot	PF	TP	Α	TO	Blk	Stl	Min
02	Trevon Brazile	f	3-7	2-4	3-6	2	2	4	3	11	2	2	4	1	30
08	Chandler Lawson	f	1-1	0-0	0-0	0	2	2	1	2	0	- 1	1	0	7
03	El Ellis	g	7-11	1-2	2-4	0	3	3	0	17	8	0	0	1	34
04	Davonte Davis	g	6-11	1-4	3-6	2	3	5	0	16	2	0	0	1	37
12	Tramon Mark	g	2-7	1-3	2-2	0	6	6	4	7	1	0	0	0	21
00	Khalif Battle		3-6	2-3	5-6	0	2	2	2	13	1	- 1	0	0	20
06	Layden Blocker		0-2	0-1	0-0	0	0	0	0	0	0	0	0	0	2
11	Jalen Graham		1-3	0-0	0-0	0	0	0	1	2	0	0	0	0	6
15	Makhi Mitchell		6-7	0-0	3-5	3	7	10	1	15	1	0	1	0	30
24	Jeremiah Davenport		1-4	1-2	0-0	0	1	1	0	3	0	0	0	0	13
	Team					1	1	2							
	Totals		30-59	8-19	18-29	8	27	35	12	86	15	4	6	3	200
3	FG % 1st Half: 13-29 44.8% FG % 1st Half: 3-9 33.3% FT % 1st Half: 8-14 57.1%	d half: 5-	7-30 56.1 -10 50.0)-15 66.1	0% Gar	ne:	30-59 8-19 18-29	4	0.8% 2.1% 2.1%						Deadball lebounds 4,1	

Officials: Owen Short, Chuck Jones, Joe Lindsey Technical fouls: Old Dominion-None. Arkansas-None Attendance: 19200

Score by periods	1st	2nd	Total
Old Dominion	31	46	77
Arkansas	37	49	86

Last FG - ODU 2nd-01:07, ARK 2nd-03:13. Largest lead - ODU by 3 1st-17:43, ARK by 14 1st-06:46. ODU led for 02:31. ARK led for 36:01. Game was tied for 01:28.

Score tied - 1 time. Lead changed - 1 time.

Gardner-Webb 68 · 1-1

			Total	3-Ptr		Re	boun	ds							
##	Player		FG-FGA	FG-FGA	FT-FTA	Off	Def	Tot	PF	TP	A	TO	Blk	Stl	Min
15	Cheickna Sissoko	f	4-7	0-0	2-2	2	4	6	1	10	1	0	0	1	16
00	Caleb Robinson	g	6-16	0-2	6-8	2	5	7	2	18	0	- 1	0	1	24
01	Julien Soumaoro	g	5-13	3-8	2-7	1	1	2	1	15	3	0	0	2	24
04	DQ Nicholas	g	1-9	0-2	1-3	0	5	5	2	3	3	- 1	0	1	26
13	Lucas Stieber	g	1-4	1-2	0-0	0	4	4	1	3	1	- 1	0	1	24
02	Brendan Mykalcio		3-8	0-1	0-0	- 1	2	3	2	6	0	- 1	0	0	14
03	Quest Aldridge		1-4	1-4	0-0	0	2	2	2	3	1	2	0	1	18
05	Ademide Badmus		0-1	0-0	0-0	- 1	0	- 1	4	0	1	- 1	0	1	10
08	Darryl Simmons II		1-6	0-3	1-1	0	2	2	0	3	1	- 1	0	1	14
14	Shahar Lazar		2-2	1-1	0-0	0	0	0	2	5	3	2	0	0	16
24	Isaiah Richards		1-2	0-0	0-0	0	2	2	2	2	0	0	0	0	14
	Team					4	2	6							
	Totals		25-72	6-23	12-21	11	29	40	19	68	14	10	0	9	200
	FG % 1st Half: 13-35	37.1% 2	nd half: 12	-37 32.	4% Ga	me:	25-72	3	4.7%						Deadball
3	FG % 1st Half: 4-13	30.8% 2	nd half: 2	-10 20.0	0% Ga	me:	6-23	2	6.1%					F	Rebounds
	FT % 1st Half: 6-11	54.5% 2	nd half: 6	-10 60.0	0% Ga	me:	12-21	5	7.1%						3

Arkansas 86 · 2-0

			Total	3-Ptr											
##	Player		FG-FGA	FG-FGA	FT-FTA	Off	Def	Tot	PF	TP	Α	TO	Blk	Stl	Min
02	Trevon Brazile	f	4-4	1-1	1-2	1	6	7	4	10	0	3	5	0	23
08	Chandler Lawson	f	2-2	1-1	0-0	- 1	2	3	4	5	0	0	0	1	10
03	El Ellis	g	5-11	1-3	2-2	0	6	6	2	13	3	- 1	0	- 1	33
04	Davonte Davis	g	2-8	0-4	0-0	0	5	5	2	4	2	0	0	- 1	22
12	Tramon Mark	g	6-12	0-2	2-4	0	3	3	2	14	2	1	1	0	27
00	Khalif Battle		5-9	3-4	8-10	0	4	4	1	21	- 1	0	0	0	25
05	Joseph Pinion		2-3	0-0	1-2	0	0	0	0	5	0	0	1	0	8
07	Denijay Harris		0-0	0-0	0-2	0	0	0	0	0	- 1	- 1	0	0	2
10	Baye Fall		0-0	0-0	0-2	- 1	3	4	3	0	0	2	2	- 1	10
11	Jalen Graham		2-3	0-0	0-1	- 1	2	3	- 1	4	0	0	1	0	8
15	Makhi Mitchell		1-2	0-0	3-4	- 1	4	5	1	5	2	- 1	4	0	17
21	Cade Arbogast		0-1	0-0	0-0	0	0	0	0	0	0	0	0	0	2
24	Jeremiah Davenport		1-5	1-3	2-2	- 1	2	3	0	5	0	- 1	1	0	12
45	Lawson Blake		0-0	0-0	0-0	0	0	0	0	0	0	0	0	0	1
	Team					- 1	2	3							
	Totals		30-60	7-18	19-31	7	39	46	20	86	11	10	15	4	200

48.3%

Officials: Matt Jarman, Chris Ford, Todd Austin Technical fouls: Gardner-Webb-None. Arkansas-Makhi Mitchell. Attendance: 19200

3FG % 1st Half: 4-9 44.4% 2nd half: 3-9 33.3% FT % 1st Half: 12-18 66.7% 2nd half: 7-13 53.8%

FG % 1st Half: 16-31 51.6%

Score by periods	1st	2nd	Total
Gardner-Webb	36	32	68
Arkansas	48	38	86

Last FG - GW 2nd-01:30, ARK 2nd-04:30. Largest lead - GW by 8 1st-16:25, ARK by 26 2nd-04:30. GW led for 09:55. ARK led for 27:24. Game was tied for 02:41

وأجالات

Score tied - 6 times. Lead changed - 7 times.

UNC Greensboro 78 · 2-1

			Total	. 3-Ptr		Re	boun	ds .							
##	Player		FG-FGA	FG-FGA	FT-FTA	Off	Def	Tot	PF	TP	Α	TO	Blk	Stl	Min
02	Mikeal Brown-Jones	f	6-8	1-1	4-6	0	2	2	2	17	1	1	0	0	28
12	Donovan Atwell	f	1-7	1-6	0-0	1	0	1	4	3	- 1	0	0	1	32
22	Jalen Breath	f	3-4	0-0	0-1	1	4	5	4	6	2	1	0	0	14
00	Keyshaun Langley	g	6-11	5-8	6-6	1	2	3	1	23	5	1	0	4	29
03	Kobe Langley	g	1-6	0-3	0-2	0	4	4	3	2	4	1	1	2	24
04	Mason So		0-0	0-0	0-0	0	0	0	0	0	0	0	0	0	1
20	Joryam Saizonou		3-8	1-2	5-6	0	5	5	0	12	- 1	4	0	0	26
24	Tim Ceaser		3-5	1-3	0-0	0	4	4	4	7	0	0	0	0	18
34	Domas Kauzonas		2-2	0-0	0-0	1	1	2	0	4	1	0	0	0	9
35	Akrum Ahemed		1-3	0-1	2-2	0	2	2	4	4	0	2	0	1	19
	Team					1	3	4							
	Totals		26-54	9-24	17-23	5	27	32	22	78	15	10	1	8	200
FG % 1st Half: 13-28 46.4% 2nd half: 13-26 50.0% Game: 26-54 48.1% Deadball															
	FG % 1st Half: 6-15 40.0%			1-9 33.			9-24		7.5%					F	lebounds
	FT % 1st Half: 6-6 100.0%	2r	nd half: 11	-17 64.	7% Gai	me:	17-23	7	3.9%						4

46.4% 40.0% 100.0% 2nd half: 13-26 50.0% 2nd half: 3-9 33.3% 2nd half: 11-17 64.7% FG % 1st Half: 13-28 3FG % 1st Half: 6-15 FT % 1st Half: 6-6 Game: 26-54 Game: 9-24 Game: 17-23 48.1% 37.5% 73.9%

Arkansas 72 · 3-1

FG % 1st Half: 10-27

		lotal	3-Ptr		He	boun	ds .							
##	Player	FG-FGA	FG-FGA	FT-FTA	Off	Def	Tot	PF	TP	Α	TO	Blk	Stl	Min
02	Trevon Brazile	3-6	1-4	2-2	2	7	9	3	9	0	2	2	1	29
03	El Ellis g	5-10	2-5	7-8	2	2	4	4	19	0	4	0	0	30
04	Davonte Davis	4-11	0-4	2-2	2	4	6	1	10	3	0	0	0	40
12	Tramon Mark	9-15	0-2	3-5	0	2	2	3	21	- 1	2	0	3	38
24	Jeremiah Davenport	0-1	0-1	0-0	0	0	0	1	0	0	0	2	0	6
00	Khalif Battle	2-10	1-6	6-8	0	6	6	3	11	2	2	0	0	34
05	Joseph Pinion	0-1	0-1	0-0	0	0	0	0	0	0	0	0	0	3
06	Layden Blocker	0-0	0-0	0-0	0	0	0	0	0	0	0	0	0	2
08	Chandler Lawson	0-0	0-0	0-0	0	1	- 1	3	0	0	1	1	0	10
15	Makhi Mitchell	1-1	0-0	0-0	0	0	0	4	2	- 1	2	1	0	8
	Team				0	2	2							
	Totals	24-55	4-23	20-25	6	24	30	22	72	7	13	6	4	200

23.1%

Game: 24-55

Game: 20-25

4-23 17.4%

80.0%

3FG % 1st Half: 1-10 FT % 1st Half: 3-4 Officials: Erroll Lewis,Rob Rorke,Anthony Jordan Technical fouls: UNC Greensboro-None. Arkansas-None. Attendance: 19200

37.0% 2nd half: 14-28 50.0%

10.0% 2nd half: 3-13 23.1% 75.0% 2nd half: 17-21 81.0%

Score by periods	1st	2nd	Total
UNC Greensboro	38	40	78
Arkansas	24	48	72

Last FG - UNCG 2nd-02:59. ARK 2nd-00:25. Largest lead - UNCG by 15 2nd-18:11, ARK by 2 1st-19:42. UNCG led for 35:35. ARK led for 01:26. Game was tied for 02:59.

Score tied - 2 times Lead changed - 1 time.





34.8%

74 | Stantord #20/RV ARKANSAS

20 39 7 8 74 22 37 7 11 77



Game: 26-65 40.0%

37 42

Stanford 74 · 3-2

			Total	3-Ptr		Re	boun	ds							
##	Player		FG-FGA	FG-FGA	FT-FTA	Off	Def	Tot	PF	TP	Α	TO	Blk	Stl	Min
14	Spencer Jones	f	10-20	5-10	2-6	2	6	8	4	27	1	2	0	0	42
42	Maxime Raynaud	f	3-8	0-2	2-2	5	5	10	1	8	2	5	0	0	39
01	Jared Bynum	g	5-16	1-5	2-3	- 1	4	5	3	13	8	3	0	0	42
02	Andrej Stojakovic	g	3-6	0-1	1-2	- 1	5	6	3	7	- 1	- 1	0	2	30
13	Michael Jones	g	1-5	1-5	2-4	0	3	3	5	5	1	0	0	1	36
10	Max Murrell		0-0	0-0	0-0	0	0	0	0	0	- 1	0	0	0	4
15	Benny Gealer		1-4	1-4	0-0	0	2	2	1	3	1	2	0	0	11
22	James Keefe		1-1	0-0	2-4	- 1	3	4	1	4	0	0	0	0	18
23	Brandon Angel		2-5	1-3	2-3	0	4	4	5	7	- 1	6	0	1	28
	Team					2	2	4							
	Totals		26-65	9-30	13-24	12	34	46	23	74	16	19	0	4	250

2nd half: 14-28 50.0% OT: 4-14 28.6% 3FG % 1st Half: 3-11 FT % 1st Half: 1-3 27.3% 33.3% Game: 9-30 Game: 13-24

Arkansas 77 · 4-1

FG % 1st Half: 8-23

		Total	3-Ptr		Re	boun	ds							
##	Player	FG-FGA	FG-FGA	FT-FTA	Off	Def	Tot	PF	TP	Α	TO	Blk	Stl	Min
02	Trevon Brazile	3-12	2-5	6-6	8	9	17	2	14	2	2	0	2	45
15	Makhi Mitchell	3-7	0-0	0-0	2	- 1	3	0	6	0	- 1	0	1	17
04	Davonte Davis	3-14	1-4	3-6	0	6	6	4	10	3	5	0	1	45
12	Tramon Mark	6-15	1-4	12-15	0	1	1	4	25	1	1	0	1	41
24	Jeremiah Davenport	0-1	0-1	0-0	0	0	0	- 1	0	0	1	0	0	10
00	Khalif Battle	2-11	1-4	4-4	0	1	1	5	9	0	1	0	1	31
03	El Ellis	0-4	0-1	0-0	0	0	0	- 1	0	0	1	0	0	6
05	Joseph Pinion	0-0	0-0	0-0	0	1	1	1	0	0	0	0	0	3
06	Layden Blocker	2-5	0-0	0-0	2	0	2	- 1	4	0	0	0	3	16
08	Chandler Lawson	4-7	0-0	1-2	5	8	13	4	9	0	0	5	0	36
	Team				4	4	8				1			
	Totals	23-76	5-19	26-33	21	31	52	23	77	6	13	5	9	250

FG % 1st Half: 8-30 26.7% 2nd half: 10-32 31.3% 3FG % 1st Half: 1-8 12.5% 2nd half: 3-8 37.5% FT % 1st Half: 5-6 83.3% 2nd half: 14-19 73.7% OT: 5-14 OT: 1-3 OT: 7-8 35.7% 33.3% 87.5% Game: 23-76 Game: 5-19 Game: 26-33 78.8%

Officials: Owen Shortt.Jeb Hartness.Tony Padilla

Technical fouls: Stanford-Brandon Angel. Arkansas-Trevon Brazile.

Attendance: 820

Score by periods	1st	2nd	ОТ	OT2	Total]	In	Off
Stanford	20	39	7	8	74	Points	Paint	T/O
Arkansas	22	37	7	11	77	STAN ARK	30 32	10 16

Last FG - STAN OT2-00:45, ARK OT2-00:19. Largest lead - STAN by 9 2nd-15:25, ARK by 4 OT-03:45 STAN led for 26:13. ARK led for 14:25. Game was tied for tied for 09:22





72 #20/RV ARKANSAS #14/14 North Carolina

38 34 35 52







Deadball Rebounds

Deadball Rebounds



Arkansas 72 · 4-3

GAME 7

			IUlai	J-1 II		110	Douil	uo ,							
##	Player		FG-FGA	FG-FGA	FT-FTA	Off	Def	Tot	PF	TP	Α	TO	Blk	Stl	Min
02	Trevon Brazile	f	0-4	0-1	0-0	0	2	2	3	0	1	3	2	0	21
15	Makhi Mitchell	f	2-5	0-0	1-1	0	1	1	5	5	0	1	0	0	11
04	Davonte Davis	9	0-0	0-0	0-0	0	1	1	3	0	0	- 1	0	0	23
06	Layden Blocker	9	3-6	0-0	5-6	2	0	2	2	11	1	- 1	1	3	28
12	Tramon Mark	9	13-17	4-6	4-7	0	5	5	3	34	0	1	1	0	33
00	Khalif Battle		3-7	0-3	3-3	0	4	4	4	9	- 1	- 1	0	0	18
03	El Ellis		0-3	0-1	0-0	0	2	2	0	0	0	0	1	0	17
05	Joseph Pinion		0-0	0-0	0-0	0	0	0	1	0	0	0	0	0	2
07	Denijay Harris		0-0	0-0	0-0	0	0	0	0	0	0	0	0	0	0+
08	Chandler Lawson		2-5	0-1	0-1	1	2	3	3	4	2	- 1	0	0	19
10	Baye Fall		0-0	0-0	0-0	0	1	1	0	0	0	0	1	0	3
24	Jeremiah Davenport		3-8	1-5	2-2	0	1	1	3	9	- 1	2	0	- 1	25
	Team					3	2	5				1			
	Totals	1	26-55	5-17	15-20	6	21	27	27	72	6	12	6	4	200

FG % 1st Half: 14-26 53.8% BFG % 1st Half: 2-7 28.6% 2nd half: 12-29 41.4% 2nd half: 3-10 30.0% 2nd half: 7-10 70.0% Game: 26-55 47.3% 3FG % 1st Half: 2-7 28.6% FT % 1st Half: 8-10 80.0% Game: 29.4% Game: 15-20

North Carolina 87 · 5-1

			Total	3-Ptr		Re	boun	ds							
##	Player		FG-FGA	FG-FGA	FT-FTA	Off	Def	Tot	PF	TP	Α	TO	Blk	Stl	Min
05	Armando Bacot	f	3-9	0-0	3-3	1	3	4	3	9	0	- 1	0	0	28
24	Jae'Lyn Withers	f	2-5	0-1	1-2	2	3	5	3	5	0	0	0	0	16
55	Harrison Ingram	f	5-10	0-2	3-5	2	8	10	3	13	6	2	0	2	40
02	Elliot Cadeau	g	2-4	1-1	2-4	1	- 1	2	5	7	3	- 1	0	0	26
04	RJ Davis	g	9-18	2-5	10-10	0	2	2	3	30	2	1	0	1	35
07	Seth Trimble		4-5	2-2	2-4	1	3	4	4	12	0	- 1	0	0	25
08	Paxson Wojcik		2-5	1-3	0-0	0	0	0	2	5	0	2	0	0	19
13	Jalen Washington		1-1	0-0	4-7	2	3	5	1	6	0	- 1	0	0	11
	Team					4	2	6				- 1			
	Totals		28-57	6-14	25-35	13	25	38	24	87	11	10	0	3	200

Game: 28-57

Game: 6-14 Game: 25-35

Officials: Owen Shortt, Marquis Pettigrew, Jeb Hartness Technical fouls: Arkansas-None. North Carolina-None. Attendance: 1456

Score by periods	1st	2nd	Total
Arkansas	38	34	72
North Carolina	35	52	87

FG % 1st Half: 11-28 39.3% 2nd half: 17-29 58.6%

3FG % 1st Half: 2-7 28.6% 2nd half: 4-7 57.1% FT % 1st Half: 11-18 61.1% 2nd half: 14-17 82.4%

Last FG - ARK 2nd-01:12, UNC 2nd-00:30. Largest lead - ARK by 3 1st-00:58, UNC by 15 2nd-01:26. ARK led for 04:09. UNC led for 33:44. Game was tied for 02:07.

2nd Fast Chance Break 7 17 15

Score tied - 7 times. Lead changed - 7 times.



79 #20/RV ARKANSAS #RV/RV Mamphie #RV/RV Memphis

42 42

Nov. 23, 2023 • Paradise Island, Bahamas • Imperial Ar

Arkancac	70	. 4	•

			Total	3-Ptr		Re	boun	ds							
##	Player		FG-FGA	FG-FGA	FT-FTA	Off	Def	Tot	PF	TP	Α	TO	Blk	Stl	Min
02	Trevon Brazile	f	5-10	1-3	2-2	7	3	10	4	13	1	3	0	2	39
15	Makhi Mitchell	f	2-2	0-0	0-1	0	2	2	4	4	- 1	2	2	0	17
04	Davonte Davis	g	5-14	3-7	2-2	0	3	3	3	15	- 1	3	0	0	38
06	Layden Blocker	g	3-5	0-0	3-4	3	0	3	4	9	- 1	0	0	0	27
12	Tramon Mark	g	4-9	0-2	4-5	0	1	1	3	12	0	1	0	1	26
00	Khalif Battle		5-8	3-4	8-11	0	2	2	5	21	0	4	0	1	30
03	El Ellis		0-3	0-2	0-0	0	1	1	0	0	3	2	0	0	13
05	Joseph Pinion		0-0	0-0	0-0	0	0	0	0	0	0	0	0	0	0+
08	Chandler Lawson		2-4	0-0	1-2	1	2	3	2	5	0	0	0	0	10
	Team					2	6	8				3			
	Totals		26-55	7-18	20-27	13	20	33	25	79	7	18	2	4	200
	FG % 1st Half: 11-26	42.3% 2n	nd half: 15	-29 51.	7% Gai	ne:	26-55	4	7.3%						Deadball

Memphis 84 · 5-0

			Total	3-Ptr		Re	boun	ds							
##	Player		FG-FGA	FG-FGA	FT-FTA	Off	Def	Tot	PF	TP	Α	TO	Blk	Stl	Min
03	Jordan Brown	f	2-2	0-0	1-2	0	0	0	2	5	0	3	0	0	12
08	David Jones	f	10-14	4-8	12-14	1	3	4	1	36	2	2	0	5	33
09	Caleb Mills	g	1-5	1-1	1-2	0	3	3	5	4	1	0	0	0	22
10	Jaykwon Walton	g	4-8	1-4	2-3	2	1	3	1	11	2	3	1	1	27
11	Jahvon Quinerly	g	0-6	0-5	6-6	0	1	1	2	6	4	0	0	0	27
01	Jayhlon Young		1-2	0-0	2-3	0	0	0	1	4	3	0	0	1	19
02	Nick Jourdain		5-5	2-2	0-0	2	1	3	2	12	0	1	2	0	20
04	Ashton Hardaway		1-1	0-0	0-0	0	1	1	3	2	1	1	1	1	10
05	Carl Cherenfant		0-1	0-1	0-0	0	1	1	0	0	0	1	0	1	2
23	Malcolm Dandridge		1-5	0-0	0-0	0	1	1	2	2	1	1	3	1	13
25	Jayden Hardaway		1-4	0-3	0-0	0	0	0	1	2	0	1	0	0	15
	Team					4	3	7							
	Totals		26-53	8-24	24-30	9	15	24	20	84	14	13	7	10	200

FG % 1st Half: 15-32 46.9% 2nd half: 11-21 52.4% 3FG % 1st Half: 5-15 33.3% 2nd half: 3-9 33.3% FT % 1st Half: 7-9 77.8% 2nd half: 17-21 81.0% Game: 26-53 Game: 8-24 Game: 24-30 Officials: Marquis Pettigrew, Mike Roberts, Gary Maxwell Technical fouls: Arkansas-Layden Blocker; Trevon Brazile; Davonte Davis. Memphis-None.

Score by periods	1st	2nd	Total
Arkansas	37	42	79
Mamphia	12	12	0.1

Off T/O 10 27 Chance Break 16 4 10 15 ARK MEM

Last FG - ARK OT-01:53, MEM OT-02:25. Largest lead - ARK by 5 1st-05:20, MEM by 10 2nd-04:54. ARK led for 06:31. MEM led for 35:00. Game was tied for 03:29.





75 #7/7 Duke #RV/RV ARKANSAS

32 43 75 33 47 80







Duke 75 · 5-2

Attendance: 982

			lotal	3-Ptr		. He	boun	ds .							
##	Player		FG-FGA	FG-FGA	FT-FTA	Off	Def	Tot	PF	TP	Α	TO	Blk	Stl	Min
25	Mark Mitchell	f	2-8	0-3	2-2	2	1	3	2	6	0	1	0	0	19
30	Kyle Filipowski	С	9-20	1-5	7-8	4	6	10	3	26	- 1	3	1	2	32
00	Jared McCain	g	1-7	1-3	2-4	3	7	10	2	5	2	0	0	2	32
03	Jeremy Roach	g	7-13	1-1	7-9	0	2	2	5	22	2	0	0	1	38
)5	Tyrese Proctor	g	3-12	1-6	0-0	1	2	3	4	7	4	- 1	0	2	32
01	Caleb Foster		0-5	0-2	2-4	0	0	0	3	2	1	- 1	0	0	18
02	Jaylen Blakes		0-0	0-0	0-0	0	0	0	0	0	0	0	0	0	2
2	TJ Power		2-2	2-2	0-0	0	1	1	1	6	0	0	0	0	14
13	Sean Stewart		0-0	0-0	0-2	0	0	0	0	0	0	0	0	0	3
15	Ryan Young		0-0	0-0	1-2	0	1	1	4	1	0	- 1	2	0	9
21	Christian Reeves		0-0	0-0	0-0	0	0	0	0	0	0	0	0	0	1
	Team					1	3	4				1			
	Totals		24-67	6-22	21-31	11	23	34	24	75	10	8	3	7	200
-	FG % 1st Half: 10-29 34.5%	2n	d half: 14	-38 36.8	3% Gai	me:	24-67	3	5.8%					[Deadbal

FG % 1st Half: 10-29 3FG % 1st Half: 4-12 FT % 1st Half: 8-13 Game: 24-67 Game: 6-22 Game: 21-31 2nd half: 2-10 20.0% 2nd half: 13-18 72.2%

Arkansas 80 · 5-3

		· IOIAI	. 5-1 11		. 110	Douil	uo .							
##	Player	FG-FGA	FG-FGA	FT-FTA	Off	Def	Tot	PF	TP	Α	TO	Blk	Stl	Min
02	Trevon Brazile f	6-9	4-7	3-6	0	11	11	3	19	0	2	2	0	37
08	Chandler Lawson f	3-8	0-0	1-2	3	5	8	4	7	- 1	- 1	6	1	29
03	El Ellis g	3-9	0-2	3-4	0	3	3	1	9	6	0	1	0	31
04	Davonte Davis g	1-3	0-1	1-2	1	2	3	0	3	2	2	0	1	22
24	Jeremiah Davenport g	2-4	2-4	0-0	0	0	0	0	6	1	0	1	0	15
00	Khalif Battle	5-13	3-8	8-11	0	5	5	4	21	5	2	0	0	31
06	Layden Blocker	3-3	0-0	3-5	0	3	3	3	9	1	4	0	2	22
10	Baye Fall	0-0	0-0	0-0	1	0	1	0	0	0	0	0	0	- 1
11	Jalen Graham	0-1	0-0	0-0	0	0	0	2	0	0	0	0	1	2
15	Makhi Mitchell	3-3	0-0	0-0	0	3	3	4	6	1	0	0	1	10
	Team				0	3	3				1			
	Totals	26-53	9-22	19-30	5	35	40	21	80	17	12	10	6	200

3FG % 1st Half: 5-14 35.7% 2nd half: 4-8 FT % 1st Half: 4-8 50.0% 2nd half: 15-22 50.0% 68.2% Game: Game: 9-22 19-30

Officials: Steven Anderson, Doug Shows, Terry Oglesby Technical fouls: Duke-None. Arkansas-None. Attendance: 20344

Score by periods	1st	2nd	Total
Duke	32	43	75
Arkansas	33	47	80

Last FG - DU 2nd-00:27, ARK 2nd-02:16. Largest lead - DU by 3 1st-09:21, ARK by 14 2nd-08:55. DU led for 07:42. ARK led for 25:20. Game was tied for 06:58.





83 Furman #RV/-- ARKANSAS

35 48 40 57

Dec. 4, 2023 • Fayetteville, Ark. • Bud Walton Arena

97 97





RV/-- ARKANSAS

25 45 37 42 70 **84**

Furman 83 · 4-5

			Total	3-Ptr		Re	boun	ds							
#	# Player		FG-FGA	FG-FGA	FT-FTA	Off	Def	Tot	PF	TP	Α	TO	Blk	Stl	Min
1	з Garrett Hien	f	4-9	1-3	1-2	- 1	4	5	4	10	- 1	0	0	1	30
1	5 Tyrese Hughey	f	2-2	1-1	0-0	1	1	2	4	5	2	0	0	0	14
2	4 Alex Williams	f	7-15	5-9	1-1	- 1	3	4	2	20	- 1	2	0	- 1	30
C	o PJay Smith	g	1-6	1-3	0-0	0	1	- 1	1	3	3	1	0	0	19
C	JP Pegues	g	4-14	3-9	10-10	0	2	2	3	21	6	3	0	1	36
C	4 Ben VanderWal		2-5	0-2	2-4	-1	0	- 1	0	6	0	0	0	0	11
1	 Carter Whitt 		6-16	1-4	1-2	0	4	4	3	14	2	1	0	3	29
1	2 Davis Molnar		2-4	0-1	0-1	4	2	6	1	4	0	2	1	1	23
2	1 Cooper Bowser		0-2	0-0	0-0	2	1	3	2	0	0	2	0	0	8
	Team					5	2	7							
	Totals		28-73	12-32	15-20	15	20	35	20	83	15	11	1	7	200
	FG % 1st Half: 13-36 3FG % 1st Half: 8-18 FT % 1st Half: 1-1	44.4% 2		5-37 40.5 -14 28.6 1-19 73.7	6% Gai	ne:	28-73 12-32 15-20	3	8.4% 7.5% 5.0%						Deadball ebounds 3

Arkansas 97 · 6-3

			Total	3-Ptr		Re	boun	ds							
##	Player		FG-FGA	FG-FGA	FT-FTA	Off	Def	Tot	PF	TP	Α	TO	Blk	StI	Min
02	Trevon Brazile	f	5-8	2-3	1-1	0	4	4	0	13	0	0	2	0	27
08	Chandler Lawson	f	8-10	1-2	2-2	1	2	3	1	19	- 1	1	3	- 1	18
03	El Ellis	g	1-4	0-1	1-2	1	2	3	0	3	2	2	0	- 1	11
04	Davonte Davis	g	2-5	1-2	2-2	1	9	10	4	7	8	0	0	0	38
24	Jeremiah Davenport	g	2-4	0-2	0-0	0	0	0	1	4	- 1	0	1	- 1	11
00	Khalif Battle		7-11	4-7	7-8	0	1	1	3	25	- 1	0	0	- 1	24
06	Layden Blocker		4-5	0-0	1-4	0	5	5	4	9	5	1	3	0	24
11	Jalen Graham		1-3	0-0	0-0	2	1	3	2	2	0	0	0	0	9
12	Tramon Mark		3-6	0-2	1-2	0	3	3	3	7	2	4	1	2	26
15	Makhi Mitchell		4-5	0-0	0-0	1	1	2	1	8	- 1	3	0	1	12
	Team					0	4	4							
	Totals		37-61	8-19	15-21	6	32	38	19	97	21	11	10	7	200
3	FG % 1st Half: 18-30 60.0% FG % 1st Half: 3-9 33.3% FT % 1st Half: 1-2 50.0%	2r	nd half: 5	9-31 61.3 -10 50.0 I-19 73.3	0% Gar	ne:	37-61 8-19 15-21	4	0.7% 2.1% 1.4%						Deadball ebounds 4

Officials: Mike Nance, Bart Lenox, Don Daily Technical fouls: Furman-None. Arkansas-TEAM. Attendance: 19200

Score by periods	1st	2nd	Total
Furman	35	48	83
Arkaneae	40	57	97

Last FG - FURMAN 2nd-00:52, ARK 2nd-00:08. Largest lead - FURMAN by 3 1st-17:42, ARK by 20 2nd-09:16. FURMAN led for 02:26. ARK led for 36:11. Game was tied for is tied for 01:23

	In	Off	2nd	Fast	
Points	Paint	T/O	Chance	Break	Bench
FURMAN	30	10	12	16	24
ARK	52	15	6	23	51

Score tied - 2 times.





66 Lipscomb Arkansas

33 33 41 28

66 69





			Total	3-Ptr		Re	boun	ds							
##	Player		FG-FGA	FG-FGA	FT-FTA	Off	Def	Tot	PF	TP	Α	TO	Blk	Stl	Min
11	Owen McCormack		4-10	3-7	2-2	5	7	12	2	13	2	3	0	1	28
35	Grant Asman		1-4	1-4	0-0	0	1	1	0	3	1	0	0	0	16
00	A.J. McGinnis		3-12	0-6	4-4	2	2	4	2	10	0	0	0	0	26
02	Will Pruitt		7-13	1-3	0-0	0	5	5	5	15	3	3	0	2	36
22	Joe Anderson		5-8	1-2	0-0	0	3	3	0	11	3	1	0	4	36
01	Rylan Houck		2-2	0-0	0-0	1	0	1	2	4	0	0	0	0	14
05	Cody Head		2-6	1-1	1-3	1	0	1	2	6	0	1	0	1	15
15	Dylan Faulkner		0-2	0-1	0-0	0	1	1	0	0	0	0	0	0	7
21	TJ Johnson		1-4	0-3	0-0	0	2	2	0	2	1	0	0	0	13
24	Jason Montgomery		1-6	0-3	0-0	0	1	1	0	2	0	1	1	0	9
	Team					3	0	3							
	Totals		26-67	7-30	7-9	12	22	34	13	66	10	9	1	8	200
:	FG % 1st Half: 14-33 BFG % 1st Half: 5-16 FT % 1st Half: 0-0	31.3% 2	nd half: 2	-14 14.	.3% Ga	me: me: me:	26-67 7-30 7-9	2	8.8% 3.3% 7.8%						Deadball tebounds 3

Arkansas 69 • 7-4

			Total	3-Ptr		Re	boun	ds							
##	Player		FG-FGA	FG-FGA	FT-FTA	Off	Def	Tot	PF	TP	Α	TO	Blk	Stl	Min
02	Trevon Brazile	f	3-7	0-1	0-1	2	4	6	0	6	1	2	1	0	24
08	Chandler Lawson	f	2-3	0-1	0-0	0	1	1	0	4	0	0	0	0	7
04	Davonte Davis	g	2-2	0-0	0-0	0	3	3	2	4	3	4	0	0	24
05	Joseph Pinion	g	0-0	0-0	0-0	0	0	0	0	0	0	0	0	0	2
24	Jeremiah Davenport	g	3-10	2-6	1-2	2	2	4	1	9	3	1	0	2	27
00	Khalif Battle		1-5	0-2	0-0	0	2	2	2	2	0	1	0	0	11
01	Keyon Menifield Jr.		1-3	0-1	0-0	1	2	3	3	2	2	0	0	0	19
03	El Ellis		0-0	0-0	0-0	0	0	0	0	0	0	0	0	0	1
06	Layden Blocker		1-3	0-0	0-1	1	3	4	0	2	4	3	0	2	20
07	Denijay Harris		0-0	0-0	0-0	0	0	0	0	0	0	0	0	0	0+
11	Jalen Graham		5-6	0-0	1-2	0	1	1	2	11	1	1	2	0	15
12	Tramon Mark		6-12	3-4	2-2	0	3	3	3	17	3	2	1	0	31
15	Makhi Mitchell		6-6	0-0	0-0	1	4	5	1	12	0	0	1	0	19
	Team					1	2	3							
	Totals		30-57	5-15	4-8	8	27	35	14	69	17	14	5	4	200
	FG % 1st Half: 17-29 58.6% 3FG % 1st Half: 4-7 57.1% FT % 1st Half: 3-5 60.0%	2n	d half: 1	-8 12.	.4% Gai .5% Gai .3% Gai	me:	30-57 5-15 4-8	3	2.6% 3.3% 0.0%						Deadball ebounds 1,1

Officials: Michael Swoboda, Wil Howard, Joe Lindsey Fechnical fouls: Lipscomb-Owen McCormack. Arkansas-Davonte Davis. Attendance: 16361

Score by periods	1st	2nd	Total
Lipscomb	33	33	66
Arkansas	41	28	69

ast FG - LIPS 2nd-01:17. ARK 2nd-00:26. argest lead - LIPS by 4 1st-18:27, ARK by 20 2nd-11:59. LIPS led for 01:44. ARK led for 37:09. Game was tied for 01:07.

Off 2nd Fast T/O Chance Break 6 13 6 12 6 14 Points LIPS ARK

Score tied - 1 time. Lead changed - 1 time.

GAME 10

Dec. 9, 2023 • Tulsa, Okla. • BOK Center

#19/22 Oklahoma

Arkansas 70 · 6-4

			Total	3-Ptr		Re	boun	ds							
##	Player		FG-FGA	FG-FGA	FT-FTA	Off	Def	Tot	PF	TP	Α	TO	Blk	Stl	Min
02	Trevon Brazile	f	0-2	0-1	0-0	0	- 1	1	3	0	1	- 1	0	2	15
08	Chandler Lawson	f	0-1	0-0	0-0	0	0	0	1	0	0	0	- 1	- 1	9
03	El Ellis	g	1-4	1-2	2-2	0	0	0	0	5	0	2	0	0	8
04	Davonte Davis	g	2-6	0-1	0-0	3	- 1	4	3	4	0	0	0	- 1	23
12	Tramon Mark	g	3-7	0-2	2-2	0	2	2	3	8	2	- 1	0	0	33
00	Khalif Battle		2-10	1-4	8-8	0	2	2	1	13	- 1	2	0	- 1	28
05	Joseph Pinion		1-3	0-2	2-3	0	1	- 1	2	4	0	- 1	0	- 1	5
06	Layden Blocker		2-3	0-1	3-4	0	2	2	2	7	0	- 1	0	- 1	18
11	Jalen Graham		4-5	0-0	0-0	2	3	5	1	8	2	0	2	0	16
15	Makhi Mitchell		2-3	0-0	5-6	1	5	6	1	9	2	0	3	2	27
24	Jeremiah Davenport		3-6	2-5	4-6	0	1	- 1	1	12	0	1	0	- 1	18
	Team					0	- 1	- 1				4			
	Totals		20-50	4-18	26-31	6	19	25	18	70	8	13	6	10	200
	3FG % 1st Half: 3-11 2	27.3% 2r	nd half: 1	2-23 52.3 1-7 14.3 0-25 80.0	3% Gai	me:	20-50 4-18 26-31	2	0.0% 2.2% 3.9%						Deadbal lebound 4

Oklahoma 79 · 9-0

			Total	3-Ptr		Re	boun	ds							
##	Player		FG-FGA	FG-FGA	FT-FTA	Off	Def	Tot	PF	TP	Α	TO	Blk	Stl	Min
10	Sam Godwin	f	2-3	0-0	3-4	2	2	4	2	7	1	- 1	0	1	25
14	Jalon Moore	f	0-4	0-2	0-1	0	5	5	3	0	0	1	0	- 1	17
02	Javian McCollum	g	5-13	2-7	8-8	0	5	5	2	20	4	3	0	- 1	34
03	Otega Oweh	g	6-7	2-2	0-0	1	- 1	2	4	14	1	1	0	0	27
12	Milos Uzan	g	4-10	1-4	2-2	0	2	2	2	11	2	3	0	3	34
00	Le'Tre Darthard		3-5	1-2	0-1	0	- 1	1	1	7	2	1	0	0	22
01	John Hugley IV		2-3	0-0	3-4	2	2	4	2	7	0	2	0	0	16
04	Kaden Cooper		0-0	0-0	0-0	0	0	0	0	0	0	2	0	0	0+
05	Rivaldo Soares		3-4	1-1	6-8	1	6	7	5	13	1	- 1	0	0	25
11	Yaya Keita		0-0	0-0	0-0	0	0	0	0	0	0	0	0	0	0+
30	Jake Moser		0-0	0-0	0-0	0	0	0	0	0	0	0	0	0	0+
45	Luke Northweather		0-0	0-0	0-0	0	0	0	0	0	0	0	0	0	0+
55	Reid Lovelace		0-0	0-0	0-0	0	0	0	1	0	0	0	0	0	0+
	Team					2	- 1	3							
	Totals		25-49	7-18	22-28	8	25	33	22	79	11	15	0	6	200
	FG % 1st Half: 14-25 56.0%	2n	d half: 11	-24 45.8	3% Gai	me:	25-49	5	1.0%						Deadball
	FG % 1st Half: 1-6 16.7%			-12 50.0			7-18		3.9%					F	lebounds
	FT % 1st Half: 8-10 80.0%	2n	id half: 14	I-18 77.8	3% Gai	me:	22-28	7	3.6%						3

Officials: K.B. Burdett Jr., Owen Shortt, Keith Kimble

Technical fouls: Arkansas-Chandler Lawson; TEAM 2. Oklahoma-Rivaldo Soares; Otega Oweh; Jalon Moore.

Attendance: 14235

Score by periods	1st	2nd	Total		In	Off	2nd	Fast	
Arkansas	25	45	70	Points	Paint	T/O	Chance	Break	Be 5
Oklahoma	37	42	79	ARK OU	26 36	16	8 11	13 4	- 3

Last FG - ARK 2nd-00:05, OU 2nd-01:24. Largest lead - ARK by 4 1st-14:20, OU by 19 2nd-15:20. ARK led for 03:55. OU led for 29:42. Game was tied for 06:23.





Total 3.Ptr

Abilene Christian ARKANSAS

38 35 28 55

73 83



Abilene Christian 73 • 5-7

		Total	3-PU		Re	Douil	us							
##	Player	FG-FGA	FG-FGA	FT-FTA	Off	Def	Tot	PF	TP	Α	TO	Blk	Stl	Min
05	Cameron Steele f	3-5	1-1	0-0	0	4	4	2	7	0	0	0	2	20
23	Airion Simmons f	2-9	0-4	3-4	3	1	4	3	7	5	0	0	0	23
04	Kavion McClain	4-8	2-2	0-0	1	0	1	2	10	5	1	1	0	26
21	Hunter Jack Madden	3-11	1-5	1-3	0	6	6	2	8	3	1	0	1	35
24	Ali Abdou Dibba	8-17	0-2	2-3	1	0	1	0	18	0	1	0	1	30
00	JV Seat	0-0	0-0	0-0	0	0	0	2	0	0	2	0	1	5
03	Leonardo Bettiol	5-11	0-0	4-5	3	5	8	4	14	1	1	0	1	21
10	Nasir DeGruy	0-3	0-0	0-0	0	2	2	1	0	0	0	0	0	11
11	Ma'Shy Hill	0-0	0-0	0-0	0	0	0	1	0	0	1	0	1	2
22	Aidan Igiehon	1-3	0-0	0-1	1	1	2	1	2	0	1	0	1	8
25	Immanuel Allen	2-5	0-2	3-4	0	2	2	3	7	1	0	0	2	19
	Team				2	2	4							
	Totals	28-72	4-16	13-20	11	23	34	21	73	15	8	1	10	200

FG % 1st Half: 13-34 3FG % 1st Half: 3-7 FT % 1st Half: 6-9 38.2% 2nd half: 15-38 39.5% Game: 28-72 42.9% 66.7% 2nd half: 1-9 2nd half: 7-11 11.1% 63.6% Game: 4-16 Game: 13-20 25.0% 65.0%

Rebounds 1,1

Arkansas 83 • 8-4

			Iotai	3-Ptr		ке	Doun	as							
##	Player		FG-FGA	FG-FGA	FT-FTA	Off	Def	Tot	PF	TP	Α	TO	Blk	Stl	Min
02	Trevon Brazile	f	3-6	1-2	1-2	2	2	4	1	8	0	2	1	1	15
08	Chandler Lawson	f	4-6	1-2	0-0	0	10	10	0	9	1	1	2	0	24
03	El Ellis	g	0-1	0-0	0-0	0	0	0	0	0	0	1	0	0	4
04	Davonte Davis	g	0-4	0-0	4-4	0	3	3	4	4	2	0	0	0	36
24	Jeremiah Davenport	g	0-2	0-2	0-0	0	1	1	1	0	0	0	0	0	5
00	Khalif Battle		5-8	3-4	5-6	0	4	4	3	18	0	3	0	1	27
01	Keyon Menifield Jr.		4-8	0-3	3-4	1	5	6	1	11	2	4	0	0	28
06	Layden Blocker		0-0	0-0	0-0	0	0	0	0	0	1	0	0	0	5
11	Jalen Graham		2-2	0-0	3-4	2	1	3	2	7	0	2	2	0	13
12	Tramon Mark		9-14	2-2	5-6	2	9	11	2	25	2	2	0	0	35
15	Makhi Mitchell		0-1	0-0	1-2	0	3	3	3	1	1	2	1	0	8
	Team					0	0	0							
	Totals		27-52	7-15	22-28	7	38	45	17	83	9	17	6	2	200
	FG % 1st Half: 9-24 37.5%	2n	d half: 18	3-28 64.	.3% Gar	ne:	27-52	5	1.9%						Deadball

Game: 7-15 Game: 22-28

3FG % 1st Half: 2-6 33.3% 2nd half: 5-9 FT % 1st Half: 8-10 80.0% 2nd half: 14-18 Officials: Bharat Ramnanan,Patrick Evans,Anthony Jordan Fechnical fouls: Abilene Christian-None. Arkansas-None. Attendance: 19200

Score by periods	1st	2nd	Total
Abilene Christian	35	38	73
Arkansas	28	55	83

.ast FG - ACU 2nd-00:08, ARK 2nd-02:22. .argest lead - ACU by 9 2nd-19:45, ARK by 13 2nd-02:22. ACU led for 09:53. ARK led for 25:52. Game was tied for 04:15.

Chance 16 8

Score tied - 5 times. Lead changed - 6 times.





90 UNC Wilming ARKANSAS UNC Wilmington

42 48 48 58 90 106

Dec. 30, 2023 • Fayetteville, Ark. • Bud Walton Arena

UNCW 90 · 9-3

			Total	3-Ptr		Re	boun	ds							
##	Player		FG-FGA	FG-FGA	FT-FTA	Off	Def	Tot	PF	TP	Α	TO	Blk	StI	Min
21	Khamari McGriff	f	1-2	0-0	0-0	1	2	3	4	2	0	1	0	0	10
01	Donovan Newby	g	1-3	1-2	2-2	1	2	3	4	5	5	2	0	- 1	21
02	Shykeim Phillips	g	9-13	3-4	4-5	1	2	3	4	25	2	0	1	- 1	28
03	Maleeck Harden-Hayes	g	1-5	1-3	1-2	1	0	- 1	3	4	0	0	0	0	23
05	Noah Ross	g	1-2	1-1	4-4	0	0	0	5	7	0	0	0	0	13
00	KJ Jenkins		4-16	2-10	0-0	0	5	5	2	10	2	1	0	- 1	32
04	Nolan Hodge		1-2	0-1	2-4	1	2	3	2	4	- 1	1	0	0	14
13	Trazarien White		9-20	1-4	9-15	3	2	5	3	28	2	2	0	0	33
23	Eric Van Der Heijden		1-3	1-3	2-2	6	5	11	2	5	- 1	1	1	0	26
	Team					1	0	- 1							
	Totals		28-66	10-28	24-34	15	20	35	29	90	13	8	2	3	200

Arkansas 106 · 9-4

			Total	3-Ptr		Re	boun	ds							
##	Player		FG-FGA	FG-FGA	FT-FTA	Off	Def	Tot	PF	TP	Α	TO	Blk	StI	Min
02	Trevon Brazile	f	5-8	0-1	2-3	2	6	8	5	12	- 1	1	0	0	33
08	Chandler Lawson	f	1-2	0-0	1-3	2	3	5	2	3	- 1	0	1	0	10
01	Keyon Menifield Jr.	g	8-14	3-7	13-17	1	3	4	0	32	5	3	0	0	35
04	Davonte Davis	g	5-7	3-5	1-2	3	3	6	4	14	6	- 1	0	3	36
12	Tramon Mark	g	5-8	1-2	7-8	1	1	2	5	18	- 1	0	1	- 1	24
00	Khalif Battle		0-5	0-2	2-2	0	1	- 1	0	2	- 1	0	0	1	7
03	El Ellis		1-3	0-1	2-2	0	2	2	- 1	4	0	0	0	0	10
05	Joseph Pinion		0-1	0-1	0-0	0	0	0	1	0	0	0	0	0	2
06	Layden Blocker		0-2	0-1	3-4	1	1	2	4	3	- 1	0	0	0	8
07	Denijay Harris		0-0	0-0	0-0	0	0	0	0	0	0	0	0	0	2
11	Jalen Graham		7-11	0-0	2-2	3	3	6	2	16	0	2	1	0	26
15	Makhi Mitchell		0-0	0-0	0-0	0	- 1	- 1	1	0	0	1	2	0	3
21	Cade Arbogast		0-0	0-0	0-0	0	0	0	0	0	0	0	0	0	0+
24	Jeremiah Davenport		1-2	0-0	0-0	1	0	- 1	2	2	0	0	0	0	4
	Team					1	1	2							
	Totals		33-63	7-20	33-43	15	25	40	27	106	16	8	5	5	200
3	FG % 1st Half: 15-30 50.0% FG % 1st Half: 5-11 45.5% FT % 1st Half: 13-18 72.2%	2r	d half: 2	3-33 54.5 2-9 22.2 3-25 80.0	2% Gai	ne:	33-63 7-20 33-43	3	2.4% 5.0% 6.7%						Deadball lebounds 4,1

Officials: Lucas Santos, Vladimir Voyard=Tadal, Jason Baker Technical fouls: UNCW-None. Arkansas-Trevon Brazile. Attendance: 19200

Score by periods	1st	2nd	Total
UNCW	42	48	90
Arkansas	48	58	106

Last FG - UNCW 2nd-00:30, ARK 2nd-00:00. Largest lead - UNCW by 6 1st-09:22, ARK by 19 2nd-06:22. UNCW led for 04:29. ARK led for 30:26. Game was tied for 05:05.

Off 2nd Fast T/O Chance Break 9 20 23 9 18 23





66 ARKANSAS Georgia

24 42 34 42

76 76 l













Arkansas 66 • 9-6,0-2 SEC

~	turious 60 5 0,0 E 0E0														
			Total	3-Ptr		Re	boun	ds							
##	Player		FG-FGA	FG-FGA	FT-FTA	Off	Def	Tot	PF	TP	Α	TO	Blk	Stl	Min
02	Trevon Brazile	f	3-7	1-4	2-4	3	3	6	3	9	0	3	0	0	33
15	Makhi Mitchell	f	3-4	0-0	1-1	1	5	6	4	7	3	4	3	1	23
01	Keyon Menifield Jr.	g	0-5	0-2	0-0	0	0	0	1	0	1	1	0	1	15
04	Davonte Davis	g	3-6	0-2	1-1	1	5	6	4	7	0	1	0	0	32
12	Tramon Mark	g	7-14	0-4	10-10	0	7	7	3	24	3	2	3	3	36
00	Khalif Battle		1-8	1-4	0-0	0	1	1	3	3	3	- 1	0	1	24
03	El Ellis		0-0	0-0	0-0	0	0	0	0	0	0	0	0	0	1
06	Layden Blocker		0-0	0-0	0-0	0	0	0	1	0	0	0	0	0	0+
08	Chandler Lawson		0-1	0-0	0-0	0	0	0	0	0	0	- 1	0	0	2
11	Jalen Graham		4-8	0-0	1-6	1	0	1	1	9	0	- 1	1	0	12
24	Jeremiah Davenport		3-7	1-5	0-0	1	3	4	2	7	1	0	0	0	22
	Team					3	5	8				- 1			
	Totals		24-60	3-21	15-22	10	29	39	22	66	11	15	7	6	200
											Deadball Rebounds 2				

Georgia 76 · 12-3,2-0 SEC

				Total	3-Ptr		Re	boun	ds							
#	##	Player		FG-FGA	FG-FGA	FT-FTA	Off	Def	Tot	PF	TP	Α	TO	Blk	Stl	Min
1	10	RJ Sunahara	f	1-1	0-0	0-0	1	0	1	2	2	1	2	0	1	11
5	54	Russel Tchewa	С	3-5	0-0	0-0	2	6	8	5	6	1	3	0	0	21
(01	Jabri Abdur-Rahim	g	1-8	1-6	2-2	0	6	6	4	5	2	2	1	0	29
(03	Noah Thomasson	g	6-13	3-6	0-2	0	1	- 1	1	15	2	0	0	0	28
(04	Silas Demary Jr.	g	3-7	1-3	1-3	0	4	4	3	8	2	3	2	2	27
(00	Blue Cain		3-4	1-1	0-0	0	2	2	1	7	- 1	0	0	- 1	19
(05	Frank Anselem-Ibe		0-0	0-0	0-0	0	0	0	1	0	1	0	1	0	7
1	11	Justin Hill		6-13	3-7	4-5	0	3	3	0	19	2	- 1	0	1	24
1	15	RJ Melendez		1-5	0-4	8-8	3	2	5	0	10	1	- 1	0	1	21
2	23	Jalen DeLoach		1-4	0-0	2-2	1	2	3	4	4	0	- 1	1	1	13
		Team					2	5	7							
		Totals		25-60	9-27	17-22	9	31	40	21	76	13	13	5	7	200
	3	FG % 1st Half: 13-32 40.6% FG % 1st Half: 4-13 30.8% FT % 1st Half: 4-4 100.0%	2r	nd half: 5-	2-28 42.9 -14 35.3 3-18 72.3	7% Gar	ne:	25-60 9-27 17-22	3	1.7% 3.3% 7.3%						Deadball lebounds 2

Officials: Michael Roberts,Bart Lenox,Don Daily Technical fouls: Arkansas-None. Georgia-None. Attendance: 7820

Score by periods	1st	2nd	Total
Arkansas	24	42	66
Georgia	34	42	76

Last FG - ARK 2nd-02:45, UGA 2nd-01:03. Largest lead - ARK None, UGA by 13 1st-04:57. ARK led for 00:00. UGA led for 39:02. Game was tied for 00:58.

 Off
 2nd
 Fast

 T/O
 Chance
 Break
 Bench

 10
 7
 6
 19

 25
 9
 11
 40

Score tied - 0 times. Lead changed - 0 times.





83 #7/7 Auburn Arkansas ARKANSAS

37 46 30 21

Jan. 6, 2024 • Fayetteville, Ark. • Bud Walton Are

51

Aub.um 92 - 12 2 1 0 CEC

Au	Duili 63 · 12-2, 1-0 3EC														
			Total	3-Ptr		Re	boun	ds .							
##	Player		FG-FGA	FG-FGA	FT-FTA	Off	Def	Tot	PF	TP	Α	TO	Blk	Stl	Min
02	Jaylin Williams	f	5-9	1-3	0-0	0	3	3	0	11	1	1	0	0	24
04	Johni Broome	f	7-13	0-2	0-0	3	5	8	1	14	3	2	2	2	25
05	Chris Moore	f	0-1	0-0	0-0	1	0	1	0	0	0	2	0	1	14
01	Aden Holloway	g	2-9	1-4	0-0	1	4	5	1	5	0	0	0	0	21
12	Denver Jones	g	2-5	1-1	2-3	0	0	0	0	7	1	0	- 1	1	19
00	K.D. Johnson		2-8	0-2	2-2	0	2	2	2	6	2	- 1	0	1	20
03	Tre Donaldson		5-6	1-1	0-0	0	7	7	1	11	4	1	0	0	19
10	Chad Baker-Mazara		5-9	2-3	4-4	1	3	4	2	16	3	0	0	0	21
23	Addarin Scott		0-0	0-0	0-0	0	1	1	0	0	1	0	0	0	2
24	Lior Berman		1-2	0-1	0-0	0	- 1	1	1	2	- 1	0	0	0	7
31	Chaney Johnson		2-5	1-1	0-0	0	3	3	3	5	0	0	0	0	15
44	Dylan Cardwell		3-3	0-0	0-2	3	5	8	3	6	0	0	2	0	13
	Team					2	- 1	3							
	Totals		34-70	7-18	8-11	11	35	46	14	83	16	7	5	5	200

FG % 1st Half: 15-37 40.5% 2nd half: 19-33 57.6% 3FG % 1st Half: 2-10 20.0% 2nd half: 5-8 62.5% FT % 1st Half: 5-6 83.3% 2nd half: 3-5 60.0%

Arkansas 51 · 9-5,0-1 SEC

	Total	3-Ptr		Re	boun	ds į							
Player	FG-FGA	FG-FGA	FT-FTA	Off	Def	Tot	PF	TP	Α	TO	Blk	Stl	Min
Trevon Brazile	f 5-9	1-5	0-0	1	6	7	1	11	0	1	3	0	33
Chandler Lawson	f 1-4	1-3	0-0	0	0	0	2	3	0	2	0	- 1	13
Jalen Graham	f 2-8	0-0	0-0	4	2	6	2	4	0	0	0	2	20
Keyon Menifield Jr.	g 5-15	4-9	0-3	0	3	3	0	14	4	2	0	- 1	32
Tramon Mark	g 3-8	1-3	3-4	1	4	5	1	10	2	1	0	0	29
Khalif Battle	1-4	0-1	2-4	0	2	2	1	4	0	- 1	- 1	0	17
El Ellis	0-2	0-1	0-0	0	- 1	1	0	0	0	1	0	0	7
Davonte Davis	0-4	0-2	2-2	0	- 1	1	3	2	- 1	2	0	0	25
Joseph Pinion	0-0	0-0	0-0	0	2	2	0	0	0	2	0	0	6
Layden Blocker	0-0	0-0	0-0	0	0	0	0	0	0	- 1	0	0	2
Denijay Harris	0-1	0-0	0-0	0	0	0	0	0	0	0	0	0	3
Baye Fall	0-0	0-0	1-2	0	0	0	0	- 1	0	0	0	0	4
Makhi Mitchell	1-3	0-0	0-0	0	3	3	1	2	1	0	0	0	9
Team				1	- 1	2							
Totals	18-58	7-24	8-15	7	25	32	11	51	8	13	4	4	200
	Trevon Brazile Chandler Lawson Jalen Graham Keyon Menifield Jr. Tramon Mark Khalif Battle El Ellis Davonte Davis Joseph Pinion Layden Blocker Denijay Harris Baye Fall Makhi Mitchell Team	Trevon Brazile f 5-9 Chandler Lawson f 1-4 Jalen Graham f 2-8 Keyon Menifield Jr. g 5-15 Tramon Mark g 3-8 Khalif Battle 1-4 1-4 El Ellis 0-2 Davonte Davis 0-4 Joseph Pinion 0-0 0-0 Layden Blocker 0-0 0-0 Denijay Harris 0-1 0-1 Baye Fall 0-0 0-0 Makhi Mitchell 1-3 1-3 Team 1-3 1-3	Trevon Brazile f 5-9 1-5 Chandler Lawson f 1-4 1-3 Jalen Graham f 2-8 0-0 Keyon Menifield Jr. g 5-15 4-9 Tramorn Mark g 3-8 1-3 Khalif Battle 1-4 0-1 EI EIIIs Davonte Davis 0-2 0-1 Joseph Pinion 0-0 0-0 0-0 Layden Blocker 0-0 0-0 0-0 Denjiay Harris 0-1 0-0 Baye Fall Makhi Mitchell 1-3 0-0 Team 0-0 0-0 0-0	Trevon Brazile f 5-9 1-5 0-0 Chandler Lawson f 1-4 1-3 0-0 Jalen Graham f 2-8 0-0 0-0 Keyon Menifield Jr. g 5-15 4-9 0-3 Tramon Mark g 3-8 1-3 3-4 Khalif Battle 1-4 0-1 2-4 El Ellis 0-2 0-1 0-0 Davonte Davis 0-4 0-2 2-2 Joseph Pinion 0-0 0-0 0-0 Layden Blocker 0-0 0-0 0-0 Denjiay Harris 0-1 0-0 0-0 Baye Fall 0-0 0-0 1-2 Makhi Mitchell 1-3 0-0 0-0 Team	Trevon Brazile	Trevon Brazile 1 5-9 1-5 0-0 1 6 Chandler Lawson 1 1-4 1-3 0-0 0 0 0 Jalen Graham 1 2-8 0-0 0-0 4 2 2 Keyon Menifield Jr. 9 5-15 4-9 0-3 0 3 Tramon Mark 9 3-8 1-3 3-4 1 4 Khalif Battle 1-4 0-1 2-4 0 2 El Ellis 0-2 0-1 0-0 0 1 Davonte Davis 0-4 0-2 2-2 0 1 1 Joseph Pinion 0-0 0-0 0-0 0-0 0 2 Layden Blocker 0-0 0-0 0-0 0 0 Daye Fall 0-0 0-0 1-2 0 0 Baye Fall 0-0 0-0 1-2 0 0 3 Team	Trevon Brazile	Trevon Brazile f 5-9 1-5 0-0 1 6 7 1 Chandler Lawson f 1-4 1-3 0-0 0	Trevon Brazile	Trevon Brazile 1 5-9 1-5 0-0 1 6 7 1 11 0 Chandler Lawson 1 1-4 1-3 0-0 0 0 0 0 2 3 0 Lendral Flammar 1 2-8 0-0 0-0 4 2 6 2 4 0 0 6 0-0 4 2 6 2 4 0 0 6 0-0 4 2 6 2 4 0 0 6 0 0 0 0 0 0 0 0 0 0 0 0 0 0 0 0	Trevon Brazile	Trevon Brazile f 5-9 1-5 0-0 1 6 7 1 11 0 1 3 Chandler Lawson f 1-4 1-3 0-0 0 0 0 0 2 3 0 2 0 Jalen Graham f 2-8 0-0 0-0 4 2 6 2 4 0 0 0 0 Keyon Menifield Jr. g 5-15 4-9 0-3 0 3 3 0 14 4 2 0 0 Chandler Lawson Mark g 3-8 1-3 3-4 1 4 5 1 10 2 1 0 Chandler Lawson Mark g 3-8 1-3 3-4 1 4 5 1 10 2 1 0 Chandler Lawson Mark g 3-8 1-3 3-4 1 4 5 1 10 2 1 0 Chandler Lawson Mark g 3-8 1-3 3-4 1 1 5 1 10 2 1 0 Chandler Lawson Mark g 3-8 1-3 3-4 1 1 5 1 10 0 1 1 0 Chandler Lawson Mark g 3-8 1-3 3-4 1 1 1 0 0 0 0 1 1 0 Chandler Lawson Mark g 3-8 1-3 3-4 1 1 1 0 0 0 0 1 1 0 Chandler Lawson Mark g 3-8 1-3 3-4 1 1 1 1 0 0 0 0 1 1 0 Chandler Lawson Mark g 3-8 1-3 3-4 1 1 1 1 2 1 1 1 1 1 1 1 1 1 1 1 1 1 1	Trevon Brazile f 5-9 1-5 0-0 1 6 7 1 11 0 1 3 0 Chandler Lawson f 1-4 1-3 0-0 0 0 0 0 2 3 0 2 0 1 1 1 1 1 1 1 1 1 1 1 1 1 1 1 1 1

22.2% 33.3% 75.0% 3FG % 1st Half: 4-15 26.7% 2nd half: 3-9 FT % 1st Half: 2-7 28.6% 2nd half: 6-8 Game: 7-24 Game: 8-15

Officials: Chuck Jones,K.B. Burdett Jr.,Doug Shows Technical fouls: Auburn-Chad Baker-Mazara; Tre Donaldson. Arkansas-None Attendance: 19200

Score by periods	1st	2nd	Total
Auburn	37	46	83
Arkansas	30	21	51

2nd Chance 13 4 Points AUB ARK

Last FG - AUB 2nd-00:26, ARK 2nd-04:07. Largest lead - AUB by 32 2nd-00:26, ARK by 6 1st-14:44. AUB led for 30:30. ARK led for 06:05. Game was tied for 03:25.

Score tied - 6 times. Lead changed - 6 times.

GAME 16 ESPIT



33 35 46 44 68 90 **90**

Jan. 13, 2024 • Gainesville, Fla. • Exactech Arena



Arkansas 68 · 9-7.0-3 SEC

		Total	3-Ptr		Re	boun	ds							
##	Player	FG-FGA	FG-FGA	FT-FTA	Off	Def	Tot	PF	TP	Α	TO	Blk	Stl	Min
02	Trevon Brazile	3-10	1-4	0-0	- 1	6	7	- 1	7	- 1	3	0	2	26
15	Makhi Mitchell	0-3	0-0	0-0	1	3	4	1	0	0	2	3	0	23
04	Davonte Davis	0-1	0-0	0-0	0	0	0	2	0	0	0	0	0	12
12	Tramon Mark	6-14	0-2	0-0	1	3	4	2	12	2	- 1	- 1	2	30
24	Jeremiah Davenport	3-7	2-3	5-7	0	0	0	- 1	13	3	0	0	- 1	25
00	Khalif Battle	0-2	0-1	0-0	0	- 1	1	1	0	0	0	0	0	2
01	Keyon Menifield Jr.	0-1	0-0	0-0	0	0	0	0	0	0	0	0	0	3
03	El Ellis	0-1	0-0	0-0	0	0	0	1	0	0	0	0	0	3
05	Joseph Pinion	3-7	2-4	4-4	0	2	2	2	12	- 1	2	- 1	- 1	21
06	Layden Blocker	4-7	0-1	6-10	2	2	4	2	14	- 1	- 1	- 1	2	23
07	Denijay Harris	0-0	0-0	0-0	0	0	0	0	0	0	0	0	0	4
08	Chandler Lawson	0-0	0-0	0-0	0	0	0	0	0	0	0	0	0	1
10	Baye Fall	0-0	0-0	0-0	0	0	0	2	0	0	0	0	0	5
11	Jalen Graham	4-8	0-0	2-4	2	3	5	1	10	0	0	2	0	21
21	Cade Arbogast	0-0	0-0	0-0	0	0	0	0	0	0	0	0	0	1
	Team				2	2	4							
	Totals	23-61	5-15	17-25	9	22	31	16	68	8	9	8	8	200

FG % 1st Half: 12-31 38.7% 2nd half: 11-30 36.7% 3FG % 1st Half: 4-8 50.0% 2nd half: 1-7 14.3% FT % 1st Half: 5-11 45.5% 2nd half: 12-14 85.7% Game: 23-61 Game: 5-15 Game: 17-25 33.3% 68.0% Rebounds 4 1

Florida 90 · 11-5,1-2 SEC

##	Player		FG-FGA	FG-FGA	FT-FTA	Off	Def	Tot	PF	TP	Α	то	Blk	Stl	Min
04	Tyrese Samuel	f	8-13	1-3	0-0	4	7	11	1	17	- 1	3	- 1	1	28
03	Micah Handlogten	С	2-3	0-0	1-3	4	5	9	3	5	0	0	0	2	25
00	Zyon Pullin	g	4-10	2-4	5-7	1	3	4	0	15	8	- 1	0	- 1	33
01	Walter Clayton Jr.	g	5-10	1-3	0-0	0	3	3	2	11	2	5	0	0	24
05	Will Richard	g	4-13	3-10	2-2	0	2	2	2	13	- 1	- 1	2	1	27
02	Riley Kugel		8-14	2-3	2-2	2	3	5	2	20	0	- 1	1	2	26
10	Thomas Haugh		0-0	0-0	0-0	0	0	0	0	0	0	0	0	0	4
11	Denzel Aberdeen		0-0	0-0	0-0	0	0	0	0	0	0	0	0	0	6
12	Alex Klatsky		0-0	0-0	0-0	0	0	0	0	0	0	0	0	0	1
20	Jack May		0-1	0-1	0-0	1	0	- 1	1	0	0	- 1	0	- 1	1
21	Alex Condon		2-3	0-1	3-4	0	9	9	4	7	0	0	3	0	23
30	Kajus Kublickas		0-0	0-0	2-2	0	0	0	0	2	0	0	0	0	2
	Team					3	- 1	4							
	Totals		33-67	9-25	15-20	15	33	48	15	90	12	12	7	8	200

FG % 1st Half: 17-35 48.6% 2nd half: 16-32 50.0% 3FG % 1st Half: 4-10 40.0% 2nd half: 5-15 33.3% FT % 1st Half: 8-10 80.0% 2nd half: 7-10 70.0% 33.3% 70.0%

Officials: Rob Rorke, Wil Howard, Joe Lindsay Technical fouls: Arkansas-None. Florida-None. Attendance: 10445

Score by periods	1st	2nd	Total
Arkansas	33	35	68
Florida	46	44	90

Last FG - ARK 2nd-00:47, UF 2nd-01:03. Largest lead - ARK by 2 1st-18:10, UF by 25 2nd-01:03. ARK led for 01:37. UF led for 37:08. Game was tied for 01:15.

Score tied - 1 time. Lead changed - 4 times







32 45 16 32 78



RV/-- South Carolina

39 38

Texas A&M 77 · 10-7,1-3 SEC

			Total	3-Ptr		Re	boun	ds							
##	Player		FG-FGA	FG-FGA	FT-FTA	Off	Def	Tot	PF	TP	Α	TO	Blk	Stl	Min
10	Wildens Leveque	f	0-2	0-0	2-2	2	2	4	5	2	0	0	1	0	17
13	Solomon Washington	f	1-1	1-1	2-4	2	2	4	5	5	- 1	0	0	0	18
02	Hayden Hefner	g	0-6	0-3	3-4	1	- 1	2	1	3	0	0	0	0	8
04	Wade Taylor IV	g	13-32	5-14	10-13	0	6	6	4	41	1	0	0	2	39
23	Tyrece Radford	g	2-15	0-5	2-2	3	2	5	3	6	2	0	0	0	37
00	Jace Carter		1-5	0-3	3-4	2	5	7	3	5	1	0	0	2	25
05	Eli Lawrence		2-6	0-3	1-2	0	- 1	- 1	0	5	0	0	0	0	11
11	Andersson Garcia		5-5	0-0	0-2	5	7	12	3	10	0	0	2	1	36
35	Manny Obaseki		0-2	0-0	0-0	0	0	0	2	0	0	2	0	0	9
	Team					4	2	6							
	Totals		24-74	6-29	23-33	19	28	47	26	77	5	2	3	5	200

FG % 1st Half: 11-38 28.9% 2nd half: 13-36 36.1% 3FG % 1st Half: 1-15 6.7% 2nd half: 5-14 35.7% FT % 1st Half: 9-12 75.0% 2nd half: 14-21 66.7% Game: 24-74 32.4% Game: 6-29 20.7% Game: 23-33 69.7% Deadball Rebounds 9,3

Arkansas 78 · 10-7,1-3 SEC

			Total	3-Ptr		Re	boun	ds							
##	Player		FG-FGA	FG-FGA	FT-FTA	Off	Def	Tot	PF	TP	Α	TO	Blk	Stl	Min
02	Trevon Brazile	f	1-5	0-2	6-8	0	5	5	2	8	0	1	1	0	34
08	Chandler Lawson	f	1-1	0-0	0-2	0	5	5	5	2	4	0	1	0	27
03	El Ellis	g	3-11	1-3	8-8	0	6	6	1	15	2	3	0	0	32
04	Davonte Davis	g	3-6	1-3	0-0	1	5	6	4	7	- 1	0	0	0	33
12	Tramon Mark	g	8-15	2-3	17-22	0	5	5	3	35	0	3	3	0	40
01	Keyon Menifield Jr.		1-4	1-2	0-0	0	1	1	4	3	2	0	2	- 1	12
06	Layden Blocker		0-0	0-0	0-0	0	0	0	0	0	0	0	0	0	0+
11	Jalen Graham		0-0	0-0	0-0	0	0	0	2	0	0	0	1	0	4
15	Makhi Mitchell		0-0	0-0	0-0	0	0	0	1	0	1	0	0	0	3
24	Jeremiah Davenport		3-9	2-6	0-0	0	1	- 1	2	8	0	1	1	0	15
	Team					2	4	6							
	Totals		20-51	7-19	31-40	3	32	35	24	78	10	8	9	1	200
	FG % 1st Half: 14-26 53.8% FG % 1st Half: 5-10 50.0% FT % 1st Half: 13-14 92.9%	2r	id half: 2	-25 24.0 -9 22.2 -26 69.2	2% Gar	ne:	20-51 7-19 31-40	3	9.2% 6.8% 7.5%						Deadball lebounds 6

Officials: Olandis Poole, Doug Shows, Terry Oglesby Technical fouls: Texas A&M-None. Arkansas-Makhi Mitchell. Attendance: 19200

Score by periods	1st	2nd	Total
Texas A&M	32	45	77
Arkaneae	46	32	78

Last FG - TA&M 2nd-00:07. ARK 2nd-00:01. Largest lead - TA&M by 1 2nd-00:07, ARK by 20 1st-08:01. TA&M led for 00:00. ARK led for 38:06. Game was tied for 01:48.

	In	Off	2nd	Fast	
Points	Paint	T/O	Chance	Break	Bench
TA&M	28	12	21	16	20
ARK	22	1	5	4	11

Score tied - 1 time





51 ARKANSAS RV/RV Ole Miss

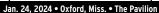
26 25 38 39











	_	_			
Arkansas	51	•	10-9,	1-5	SEC

			Total	3-Ptr		Re	boun	ds							
#	# Player		FG-FGA	FG-FGA	FT-FTA	Off	Def	Tot	PF	TP	Α	TO	Blk	Stl	Min
0	7 Denijay Harris	f	1-1	0-0	0-0	- 1	0	1	0	2	0	0	1	0	13
0	8 Chandler Lawson	f	1-2	0-0	0-0	0	0	0	0	2	0	0	0	1	6
0	Khalif Battle	g	2-9	1-5	6-7	1	3	4	1	11	2	- 1	1	0	27
0	Keyon Menifield Jr.	g	3-10	1-3	0-0	0	- 1	1	1	7	1	- 1	0	- 1	24
0	4 Davonte Davis	g	0-1	0-0	0-0	0		0	0	0	0	- 1	0	0	7
0	2 Trevon Brazile		0-1	0-1	3-4	1	3	4	0	3	0	3	0	1	12
0	3 El Ellis		1-4	0-2	0-0	1	2	3	0	2	1	2	0	0	24
0	5 Joseph Pinion		3-6	2-5	2-2	0	- 1	1	3	10	2	0	3	0	22
0	6 Layden Blocker		0-5	0-1	0-0	0	2	2	1	0	3	0	1	0	18
1	0 Baye Fall		0-0	0-0	1-3	1	0	1	0	- 1	0	- 1	0	0	6
1	Jalen Graham		3-3	0-0	0-2	2	0	2	3	6	2	0	1	0	13
1	5 Makhi Mitchell		2-4	0-0	0-0	1	0	1	3	4	0	- 1	1	0	12
2	4 Jeremiah Davenport		1-5	1-5	0-0	0	3	3	1	3	2	2	0	0	16
	Team					1	4	5				2			
	Totals		17-51	5-22	12-18	9	19	28	13	51	13	14	8	3	200
	FG % 1st Half: 8-21 38.1% 3FG % 1st Half: 2-8 25.0% FT % 1st Half: 8-9 88.9%	2r	d half: 3-	30 30.0 -14 21.4 -9 44.4	4% Gai	me:	17-51 5-22 12-18	2	3.3% 2.7% 6.7%						Deadball lebounds 4

Ole Miss 77 • 16-3,3-3 SEC

			Total	3-Ptr		Re	boun	ds							
##	Player		FG-FGA	FG-FGA	FT-FTA	Off	Def	Tot	PF	TP	Α	TO	Blk	Stl	Min
04	Jaemyn Brakefield	f	4-10	1-5	2-2	1	3	4	3	11	3	4	0	0	29
33	Moussa Cisse	С	1-2	0-0	0-0	4	3	7	3	2	- 1	0	0	2	16
05	Jaylen Murray	g	8-15	3-6	2-2	0	- 1	1	0	21	3	1	0	2	33
07	Allen Flanigan	g	5-12	0-2	0-0	1	10	11	2	10	3	- 1	0	2	26
11	Matthew Murrell	g	7-13	2-4	2-2	0	4	4	2	18	2	0	2	0	31
00	Brandon Murray		1-5	1-1	1-2	2	- 1	3	3	4	3	- 1	0	1	26
01	Austin Nunez		0-1	0-0	0-0	0	2	2	0	0	2	0	- 1	1	13
02	TJ Caldwell		1-2	0-0	0-0	0	- 1	1	0	2	0	0	0	0	4
03	Jamarion Sharp		4-4	0-0	1-2	4	1	5	3	9	0	1	3	0	17
25	Rashaud Marshall		0-1	0-0	0-0	0	0	0	1	0	0	0	0	0	3
30	Cole McGrath		0-1	0-1	0-0	0	0	0	0	0	0	0	0	0	1
55	Cam Brent		0-0	0-0	0-0	0	0	0	0	0	0	0	0	0	1
	Team					4	- 1	5				- 1			
	Totals		31-66	7-19	8-10	16	27	43	17	77	17	9	6	8	200
3	FG % 1st Half: 4-10 40	0.0% 2r	nd half: 3	-35 48.6 -9 33.0	3% Gar	ne:	31-66 7-19	3	7.0% 6.8%						Deadball ebounds
	FT % 1st Half: 6-8 75	5.0% 2r	nd half: 2	-2 100.0	0% Gar	ne:	8-10	8	0.0%						2

Officials: Robe Rorke, Vladimir Voyard-Tadal, Bart Lenox Technical fouls: Arkansas-None. Ole Miss-None. Attendance: 8207

Score by periods	1st	2nd	Total
Arkansas	26	25	51
Ole Miss	38	39	77

Last FG - ARK 2nd-00:27, OM 2nd-02:05. Largest lead - ARK None, OM by 29 2nd-02:05. ARK led for 00:00. OM led for 39:39. Game was tied for 00:21.

 Off T/O
 2nd Chance
 Fast Break Break
 Bench Bench 2

 4
 9
 2
 29

 22
 17
 12
 15





ARKANSAS

27 37

Jan. 20, 2024 • Fayetteville, Ark. • Bud Walton Arena



South Carolina 77 · 15-3,3-2 SEC

		Total	3-Ptr		Re	boun	ds							
##	Player	FG-FGA	FG-FGA	FT-FTA	Off	Def	Tot	PF	TP	Α	TO	Blk	StI	Min
02	B.J. Mack	6-10	3-4	3-5	1	8	9	1	18	3	0	0	0	24
30	Collin Murray-Boyles f	4-9	0-0	3-3	2	2	4	1	11	2	1	1	0	23
05	Meechie Johnson	2-7	2-3	2-3	0	7	7	1	8	2	2	0	0	32
12	Zachary Davis	5-8	0-1	2-2	1	3	4	4	12	0	1	0	0	26
55	Ta'lon Cooper	4-5	3-3	0-0	0	4	4	1	11	5	1	0	0	36
01	Jacobi Wright	2-7	1-5	0-0	0	0	0	3	5	5	0	0	0	27
04	Stephen Clark	0-0	0-0	1-2	2	2	4	3	1	- 1	1	0	0	13
15	Morris Ugusuk	2-4	0-2	1-2	0	0	0	1	5	0	1	0	0	9
33	Josh Gray	3-4	0-0	0-0	1	3	4	1	6	2	2	0	1	10
	Team				1	2	3				1			
	Totals	28-54	9-18	12-17	8	31	39	16	77	20	10	1	1	200

FG % 1st Half: 12-28 42.9% 2nd half: 16-26 61.5% 3FG % 1st Half: 5-12 41.7% 2nd half: 4-6 66.7% FT % 1st Half: 10-13 76.9% 2nd half: 2-4 50.0% Game: 28-54 Game: 9-18 Game: 12-17

Arkansas 64 · 10-8,1-4 SEC

			lotai	3-Ptr		. He	boun	as .							
##	Player		FG-FGA	FG-FGA	FT-FTA	Off	Def	Tot	PF	TP	Α	TO	Blk	StI	Min
02	Trevon Brazile	f	1-3	0-1	1-2	0	6	6	1	3	0	0	1	1	25
08	Chandler Lawson	f	2-6	0-1	0-0	1	6	7	3	4	- 1	0	1	0	25
03	El Ellis	g	3-9	1-2	2-2	1	1	2	2	9	2	- 1	0	0	24
04	Davonte Davis	g	3-13	0-4	2-2	0	3	3	1	8	- 1	0	0	- 1	34
12	Tramon Mark	g	6-13	2-3	4-4	0	2	2	2	18	- 1	- 1	0	1	32
00	Khalif Battle		1-3	1-2	0-0	0	0	0	0	3	0	0	0	0	5
01	Keyon Menifield Jr.		1-2	0-1	0-0	0	0	0	0	2	0	0	0	0	2
05	Joseph Pinion		1-1	0-0	0-0	1	0	1	0	2	0	0	0	0	2
06	Layden Blocker		0-2	0-0	0-0	1	0	1	0	0	- 1	0	0	1	18
07	Denijay Harris		0-0	0-0	0-0	0	0	0	0	0	0	0	0	0	1
11	Jalen Graham		1-1	0-0	1-2	0	0	0	2	3	1	1	1	0	6
15	Makhi Mitchell		2-3	0-0	0-0	0	1	1	3	4	- 1	1	0	0	5
24	Jeremiah Davenport		2-6	1-4	3-4	1	0	1	3	8	1	1	0	0	21
	Team					3	0	3							
	Totals		23-62	5-18	13-16	8	19	27	17	64	9	5	3	4	200

Game: 23-62 Game: 5-18 Game: 13-16

Officials: Lucas Santos, Mike Nance, Don Daily Technical fouls: South Carolina-None, Arkansas-None Attendance: 19200

Score by periods	1st	2nd	Total
South Carolina	39	38	77
Arkansas	27	37	64

Last FG - USC 2nd-00:29. ARK 2nd-00:04 Largest lead - USC by 19 2nd-10:03, ARK None. USC led for 39:19. ARK led for 00:00. Game was tied for 00:41. In Paint 38 32
 Off
 2nd
 Fast

 T/O
 Chance
 Break
 Bench

 4
 5
 7
 17

 8
 14
 8
 22





6/6 Kentucky ARKANSAS

24 39 26 31

63 57



Kentucky 63 · 15-4,5-2 SEC

		lotal	3-Ptr		. He	boun	as .							
##	Player	FG-FGA	FG-FGA	FT-FTA	Off	Def	Tot	PF	TP	Α	TO	Blk	Stl	Min
02	Aaron Bradshaw	0-1	0-0	0-0	1	2	3	3	0	1	0	0	0	12
04	Tre Mitchell	3-10	3-6	1-2	1	10	11	3	10	2	- 1	1	2	33
03	Adou Thiero	0-5	0-0	1-2	3	3	6	3	- 1	0	0	1	0	12
12	Antonio Reeves	9-20	4-8	2-3	0	4	4	2	24	- 1	3	0	2	37
21	D.J. Wagner	3-10	0-2	2-2	0	1	1	2	8	3	2	0	0	34
01	Justin Edwards	0-1	0-0	0-0	0	1	1	1	0	- 1	- 1	0	0	9
15	Reed Sheppard	5-12	2-3	2-3	0	4	4	2	14	5	- 1	1	4	35
33	Ugonna Onyenso	3-4	0-1	0-0	2	2	4	3	6	0	- 1	3	0	25
44	Zvonimir Ivisic	0-0	0-0	0-0	0	2	2	0	0	0	0	0	0	3
	Team				1	2	3							
	Totals	23-63	9-20	8-12	8	31	39	19	63	13	9	6	8	200

FG % 1st Half: 9-31 29.0% 2nd half: 14-32 43.8% Game: 23-63 36.5%

Arkansas 57 · 10-10,1-6 SEC

			lotal	3-Ptr		He	boun	as							
##	Player		FG-FGA	FG-FGA	FT-FTA	Off	Def	Tot	PF	TP	Α	TO	Blk	Stl	Min
08	Chandler Lawson	f	2-5	1-2	0-0	0	7	7	3	5	2	1	2	0	26
11	Jalen Graham	f	4-7	0-0	0-0	0	2	2	4	8	0	2	1	- 1	18
00	Khalif Battle	g	3-10	2-6	3-4	- 1	4	5	2	11	2	- 1	1	1	34
03	El Ellis	g	3-10	1-2	0-0	0	3	3	1	7	- 1	5	- 1	0	32
12	Tramon Mark	g	5-17	0-4	1-2	- 1	7	8	2	11	3	3	0	2	37
05	Joseph Pinion		0-1	0-1	0-0	0	0	0	0	0	0	0	0	0	2
06	Layden Blocker		1-3	0-2	0-0	0	0	0	3	2	0	0	0	0	5
15	Makhi Mitchell		2-5	0-0	8-10	4	9	13	0	12	- 1	- 1	4	1	33
24	Jeremiah Davenport		0-2	0-2	1-2	0	0	0	0	- 1	0	0	0	0	13
	Team					5	- 1	6							
	Totals		20-60	4-19	13-18	11	33	44	15	57	9	13	9	5	200

FG % 1st Half: 9-31 29.0% 2nd half: 11-29 37.9% 3FG % 1st Half: 2-10 20.0% 2nd half: 2-9 22.2% Game: 20-60 33.3% Game: 4-19 Rebounds FT % 1st Half: 6-9 66.7% 2nd half: 77.8% Game: 13-18 72.2%

Officials: Patrick Evans, Joe Lindsay, Chuck Jones Technical fouls: Kentucky-None. Arkansas-None. Attendance: 19200

Score by periods	1st	2nd	Total
Kentucky	24	39	63
Arkansas	26	31	57

Last FG - UK 2nd-01:27, ARK 2nd-00:01. Largest lead - UK by 10 2nd-00:39, ARK by 10 1st-09:32. UK led for 10:45. ARK led for 25:43. Game was tied for 03:32.

Paint 28 30

Score tied - 3 times. Lead changed - 5 times.