





2023-24 SCHEDULE / RESULTS RESULT • ALTENIES (ET) OPPONENT SEC + Nov. 6 14/14 --/-- ALCORN STATE 93 59 Video (Live Stats • Final Book 14/14 --/-- GARDNER-WEBB SEC + 86 68 Nov. 10 Fri Nov. 13 Mon 14/14 --/-- OLD DOMINION SEC + 86 77 Stats . Final Book Nov. 17 Fri 14/14 --/-- UNC GREENSBORO SEC + L 72 78 **BAD BOY MOWERS BATTLE 4 ATLANTIS** Nov. 22 Wed 20/RV --/-- vs Stanford W 20T 77 74 Paradise Island, Bahamas II Imperial Arena ive Stats • Final Book Nov. 23 Thurs 20/RV RV/RV vs Memphis **FSPN** L 79 84 Paradise Island, Bahamas || Imperial Arena itats • Final Book Fri 20/RV 14/14 vs North Carolina ESPN2 L 72 87 Paradise Island, Bahamas || Imperial Arena Stats • Final Book ESPN W 80 75 Nov. 29 Wed RV/RV 7/7 DUKE ive Stats • Final Book Mon RV/-- --/-- FURMAN SEC + 97 83 le, Ark. || Bud Walton Arena - Nolan ive Stats • Final Book RV/-- 19/22 vs Oklahoma Sat ESPN2 L 70 79 Tulsa, Okla, Il BOK Center **VS LIPSCOMB** W 69 66 Video • Live Stats • Final Dec. 21 Thurs --/-- --/--ABILENE CHRISTIAN **SEC Network** W 83 73 Video • Live Stats • Final Book W 106 90 Dec. 30 Sat --/-- UNC WILMINGTON SEC Network e. Ark. Video • Live Stats • Final Book --/-- 25/24 AUBURN ESPN2 L 51 83 Video • Live Stats • Final Book L 66 76 --/-- at Georgia ' **ESPNU** at Florida L 68 90 video • Live Stats • Final Book Jan. 16 --/-- TEXAS A&M **SEC Network** 78 77 Stats • Final Book Video • Live **Jan. 20** Sat --/-- RV/- SOUTH CAROLINA **SEC Network** L 64 77 Wed --/-- RV/RV at Ole Miss * **ESPNU** L 51 77 **Jan. 27** --/-- 6/6 KENTUCKY * **ESPN** L 57 63 SEC Network W 91 84 **Jan. 31** Wed --/-- at Missouri Video • Live Stats • Final Book --/-- at LSU ESPN2 L 74 95 Video • Live Stats • Final Book **GEORGIA* SEC Network** Video • Live Stats • Final Book --/-- TENNESSEE * ESPN2 8:00 pm ats • Final Book 1:00 pm Feb. 17 Sat at Mississippi State * **ESPNU** ts • Final Book Feb. 20 Tues --/-- at Texas A&M **ESPN** 6:00 pm Stats • Final Book Feb. 24 Sat --/-- MISSOURI * ESPN/2 11:00 am <u>ats • Final Book</u> Feb. 27 Tues --/-- **--/-- VANDERBILT * SEC Network** 8:00 pm Video • Live Stats • Final Book Mar. 2 --/-- at Kentucky CBS 12:30 pm Video • Live Stats • Final Book Mar. (LSU **SEC Network** 6:00 pm Video • Live Stats • Final Book Sat --/-- at Alabama Ala. || Coleman Colingue Mar. 9 Sat **ESPN** 11:00 am Video • Live Stats • Final Book SEC TOURNAMENT Mar. 13-17 SEC TOURNAMENT Nashville, Tenn. || Bridgestone Arena Video • Live Stats • Final Book NCAA TOURNAMENT 1st & 2nd Rounds Charlotte • Omaha Pittsburgh • Spokane Brooklyn • Indianapolis Salt Lake City • Memphis Mar. 21 & 23 Mar. 22 & 24 NCAA REGIONALS Mar. 28 & 30 Mar. 29 & 31 EAST: Boston • WEST: Los Angeles SOUTH: Dallas • MIDWEST: Detroit **NCAA FINAL FOUR**

GAME 23: ARKANSAS RAZORBACKS VS GEORGIA BULLDOGS Feb. 10, 2024 • Saturday • 5:00 pm (CT) • Fayetteville, Ark. • Bud Walton Arena/Nolan Richardson Court (19,200)

ARKANSAS RAZORBACKS

OVERALL

Eric Musselman (San Diego '87) 2-7 at UA: 106-53 (5th yr)

Collegiate: 216-87 (9th yr)



GEORGIA BULLDOGS

14-9 Mike White (Ole Miss '00) 4-6 at UGA: 30-25 ((2nd vr)

Career: 273-153 (13th vr)

TV: SEC NETWORK Mike Morgan (PxP) Joe Kleine (Analyst) RADIO: Learfield Razorback Sports Network

Chuck Barrett (PxP) Matt Zimmerman (Analyst) Arkansas Gameday App

SATELLITE RADIO: Sirius: 160 || XM: 190 SXM App/Online Channel <u>961</u>

Watch ESPN 📮

MORE: Arkansas Live Stats • Arkansas Media Guide

Versus Georgia

- Arkansas and Georgia have met on 43 previous occasions, all coming since the Razorbacks joined the SEC for the 1991-92 season. This is the second meeting between the programs this season as Georgia won, 76-66, on Jan.
- Arkansas leads the all-time series 26-17 versus the Bulldogs including a 13-3 mark in games played in Fayetteville.
- Arkansas has won 9 of the last 12, including six straight in Bud Walton Arena.

EARLIER THIS SEASON - UGA 76 - ARK 66 (Jan. 10, 2024 in Athens)

- Arkansas battled its way to get to within three points on three occasions late in the second half but a Silas DeMary Jr., 3-pointer with 1:03 left put Georgia up eight before closing out the Razorbacks for a 76-66 victory as the Bulldogs went 4-of-4 at the free throw line inside the final 30 seconds. Arkansas only scored 24 first-half points but rallied with 42 in the second half thanks to 18 points from Tramon Mark in the period. Mark finished
- with 24 points, going 10-of-10 at the free throw line, while leading the team in rebounds (7), assists (3), steals (3) and blocked shots (3). The team stats were even for the most part. Georgia was 25-of-60 from the
- field compared to Arkansas 24-of-60 and both teams attempted 22 fre throws, Georgia making 17 and Arkansas 15. However, Georgia was 9-of-2 from 3-point range and Arkansas was just 3-of-21.
- Georgia was led by Justin Hill's 19 points off the bench. Noah Thomasso added 15 and RJ Melendez had 10.

Mark Had Best Overall Game as a Razorback at UGA

- Tramon Mark played his best overall game as a Razorback at Georgia Mark led the team in scoring (24 points), rebounds (7) and steals (3 while tying for the team lead in assists (3) and blocked shots (3). ^ His 3 blocked shots are a career high
- ^ His 3 assists and 3 steals tied season highs
- He was 10-of-10 at the free throw line and is 1-of-5 Razorbacks to go a least 10-of-10 at the free throw line in an SEC game.
- He scored 18 of his points in the second half (going 8-of-8 at the line).

Hogs 2nd in the NCAA in Blocked Shots

- Arkansas had 8 rejections at Ole Miss (thanks to three from Josep Pinion) and 9 versus Kentucky (thanks to four from Makhi MItchell) t jump from #3 to #2 in the NCAA rankings. The Hogs have stayed at # after getting six at Missouri and getting just three at LSU.
- ^ Arkansas had 9 blocked shots in the win vs Texas A&M
- ^ In loses at Georgia and at Florida, Arkansas blocked seven and eigh shots, respectively.
- ^ Arkansas has had at least one player with 3 blocked shots in 13 of the 22 games and 7 of the 9 SEC games.
- Interestingly, ARKANSAS HAS NO PLAYERS IN THE NCAA TOP 14 NOR IN THE SEC TOP 6 IN BLOCKS/GM but is the only team wit four players in the top 15.
- ^ Makhi Mitchell (3 blocks at both UGA and FLA with 4 vs UK) is 9th with 2 blocked shots and 10th at 1.18 blocks/gm.
- ^ Trevon Brazile, who has missed three games, still ranks 11th in the SEC in total blocked shots (24) and 7th blocks per game (1.26).
- ^ Chandler Lawson ranks 11th in the SEC in total blocked shots (24) and 12th blocks/gm (1.09).
- ^ Jalen Graham ranks 15th in the SEC in total blocked shots (20) **BUT** is 12th with 1.11 blocked shots per game.
- Graham has a blocked shot in 12 of his last 13 games.
- Arkansas has had at least six blocked shots in 14 games this season including three times with double-digit rejections.
- ^ The Hogs had 15 blocked shots in the Gardner-Webb game
- 5 blocked shots by Trevon Brazile and 4 by Makhi Mitchell.

Home Away:	L (ARK-O ARK-O ARK-O	PP) 2 PP) 1 PP)	13-3 7-11	Same Same Same
MOST	REC	EN	L WEE.	TING:	S:
03/01/14		W	87-75		Н
01/06/15	23/-	W	79-75		A
03/14/15	21/-	W	60-49	N	(Nashville)
01/23/16		L	76-73 (0	T)	A
03/04/17		W	85-67		Н
01/23/18		W	80-77 (2	OT)	A
01/29/19		W	70-60		Н
02/29/20		L	99-89		A
01/09/21		W	99-69		Н
02/02/22		W	99-73		A
02/21/23		W	97-65		Н
01/10/24		L	76-66		A

ne	100	'2 :	3-24 NCAA ST	AT 🚄	
ee 27	12	هر	(BOLD = Leads Conf)		9
	75.9	133rd	Scoring Off.	75.9	131st
n	78.0	312th	Scoring Def.	73.7	232nd
	-2.0	272nd	Scoring Margin	+2.2	178th
_	.443	212th	FG%	.429	72nd
a. 3)	.430	155th	FG% Def.	.428	149th
,	.320	267th	3PT%	.352	116th
	6.0	306th	3PT Made/Gm	8.4	89th
at	.357	302nd	3PT% Def.	.319	90th
uı	26.2	5th	FTA/Gm	23.3	27th
	.720	154th	FT%	.726	129th
	18.9	5th	FT Made/Gm	16.9	24th
h	36.0	164th	Reb./Gm	36.4	139th
to ‡2	-0.9	241st	Reb. Margin	-1.8	273rd
+4	0.95	272nd	A/TO Ratio	1.04	218th
	11.5	304th	Assists/Gm	12.2	270th
ht	-1.2	274th	TO Margin	+0.5	165th
of	10.8	285th	TO Forced	12.1	173rd
	12.0	182nd	TO/Gm	11.7	138th
1 5 th	19.4	323rd	Fouls/Gm	17.0	184th
LII	6.5	2nd	Blocks/Gm	3.5	154th
26	5.5	294th	Steals/Gm	6.7	168th
in	30.8	13th	Bench Pts/Gm	29.8	52nd
111					



LAST TWO GAMES

1994 N<u>CAA</u>

Phoenix, Ariz. || State Farm Stadium

Apr. 8



SEMIFINALS

CHAMPIONSHIP

FINAL FOURS ELITE **EIGHTS**

SWEET SIXTEENS

ALL **MERICANS**

NCAA **50** BERTHS

NBA DRAFT PICKS

1995 NCAA **RUNNER-UP**



	HE RAZO	RBACK	S						Wing	Standing	MAX
No.	Name		Pos.	Yr.	Ht.	Wt.	Hometown	High School / Previous School	Span	Reach	Vertical
0	Khalif Battle	KAY-lif	G	Grad. Sr. (2)	6-5	185	Hillside, N.J.	Trenton Catholic / Temple	6' 4.5"	8′ 0″	39.0"
1	Keyon Menifield Jr.	Men- EE -field	G	So. (3)	6-1	150	Flint, Mich.	PHHoenix Prep (Ariz.) / Washington	6' 5.5"	8' 0.5"	41.5"
2	Trevon Brazile	Trev-In "Brazil"	F	R-So. (3)	6-10	220	Springfield, Mo.	Kickapoo HS / Missouri	7' 2.5"	9' 0"	42.5"
3	El Ellis		G	Grad. Sr. (1)	6-3	180	Durham, N.C.	Quality Education Academy / Louisville	6' 4''	8' 0.5"	37.5"
4	Davonte "Devo" Dav	ris	G	Sr. (2)	6-4	185	Jacksonville, Ark.	Jacksonville HS	6' 7''	8′ 2″	36.5"
5	Joseph Pinion	PIN -yun	G	So. (3)	6-5	190	Morrilton, Ark.	Morrilton HS	6' 6.5"	8′ 3.5″	39.0"
6	Layden Blocker		G	Fr. (4)	6-2	175	Little Rock, Ark.	Sunrise (Kan.) Christian Academy	6' 5.5"	8′ 1″	45.0"
7	Denijay Harris	Duh-nah-SHAY	F	Grad. Sr. (1)	6-7	200	Columbus, Miss.	Columbus HS / Southern Miss	6' 11.5"	8′ 7.5″	40.5"
8	Chandler Lawson		F	Grad. Sr. (1)	6-8	210	Memphis, Tenn.	Wooddale HS / Memphis	7' 7"	9' 4"	28.5"
10	Baye Fall	"BAY"	F	Fr. (4)	6-11	200	Dakar, Senegal	Accelerated Schools (Denver)	7′ 5″	9' 4"	34.5"
11	Jalen Graham		F	5th-Yr Sr. (1)	6-10	220	Phoenix, Ariz.	Mountain Pointe HS / Arizona State	7' 2.5"	9' 0"	36.5"
12	Tramon Mark	Truh-Mon	G	Jr. (3)	6-6	185	Dickinson, Texas	Dickinson HS / Houston	6' 8"	8' 6"	36.0"
15	Makhi Mitchell	Ma- KI	F/C	Sr. (2)	6-10	240	Washington, D.C.	Woodrow Wilson HS / Rhode Island	7' 4"	9' 0"	38.5"
21	Cade Arbogast		G	Grad. Sr. (1)	6-3	175	Concord, Calif.	De La Salle HS / Lane (Ore.) CC	6' 2.5"	8' 0"	29.0"
24	Jeremiah Davenport		G	Grad. Sr. (1)	6-6	215	Cincinnati, Ohio	Hargrave (Va.) Military Acad. / Cincinnati	6' 9.5"	8' 8''	36.0"
45	Lawson Blake		F	Jr. (2)	6-10	240	Fayetteville, Ark.	Fayetteville HS / Link Year (Mo.) Prep	6' 6.5"	8' 8.5"	31.0"

() - Number in parenthesis indicates total years of eligibility remaining including this season

Head Coach: Eric Musselman (San Diego, 1987)

Assistant Coach: Anthony Ruta (Arizona State, 2012) • pronounced ROO-tah

Assistant Coach: Keith Smart (Indiana, 1995)

Assistant Coach: Michael Musselman (San Diego, 2018) Assistant Coach: Todd Lee (South Dakota, 1986)

Assistant Coach: Ronnie Brewer Jr. (Arkansas, 2015)
Director of Internal Operations: Riley Hall (Arkansas, 2016)

Graduate Assistants: Alec Kagan • Jackson Lee • Matthew Musselman • Tony Hall • Austin Howard • Reid Roberts • Jonathan Steelman • Joey White

Assistant Director for Basketball Operations: Caleb Cline (South Dakota, 2020)
Assistant Dir. of Recruiting & Scouting: Blake Wetherington (Murray State, 2017)
Senior Advisor to the Head Coach: Matt White (Boston Univ., 1993)
Special Assistant to the Head Coach: Tommy Abdenour (Utah, 2012)
Coordinator of Creative Content: Ryan Witthoff (Florida State, 2022)
Head Athletic Trainer: Matt Townsend (Idaho, 2017)
Head Strength Coach: Dave Richardson (Louisiana-Monroe, 1989)



Khalif BATTLE
ARK: Food, Nutrition & Helath • Temple
'23: Adult & Organizational Devel.



Keyon MENIFIELD Jr. Communications



Trevon BRAZILE
Communications



EI ELLIS
ARK: Arts & Sciences
Louisville '23: Sport Management



Eric MUSSELMAN Head Coach



Anthony RUTA Assistant Coach



Keith SMART Assistant Coach



Davonte "Devo" DAVIS
Recreation & Sport Management



Joseph PINION Arts & Sciences



Layden BLOCKER
Arts & Sciences



Denijay HARRIS ARK: Arts & Sciences Southern Miss '23: Liberal Studies



Michael MUSSELMAN Assistant Coach



Todd LEE Assistant Coach



Ronnie BREWER Jr. Assistant Coach



Chandler LAWSON
ARK: Educational Studies • Memphis
'23: Interdisciplinary Studies



Baye FALL Arts & Sciences



Jalen GRAHAM Sociology



Tramon MARK Sociology



Riley HALL Dir. of Internal Ops



Caleb CLINE Asst Dir. of Ops



Blake WETHERINGTON Asst Dir. Scouting/Recruiting



Mahki MITCHELL Sociology



Cade ARBOGAST 2nd Degree: Arts & Sciences ARK '23: Communications



Jeremiah DAVENPORT ARK: Arts & Sciences • Cincy '23: Interdisciplinary Studies



Lawson BLAKE Exercise Sciences



Matt WHITE Senior Advisor to Head Coach



Tommy ABDENOUR Special Asst. to the Head Coach



Ryan WITTHOFF Coord. of Creative Content

Most Wins Among SEC Since Muss Arrival

 Since Eric Musselman's arrival, Arkansas is among the SEC leaders in overall wins, overall home wins, total SEC wins, home SEC wins and neutral wins, while ranking among the NCAA leaders in overall wins and home wins as well. THRU 02/07/24

TOTAL WINS		TOTAL SEC WINS		HOME W	HOME WINS		IE WINS	NEUTRAL WINS	
BAMA	108	BAMA	57	ARK	68	BAMA	34	BAMA	21
ARK	106	UK	55	AUB	66	AUB	33	ARK	20
AUB	106	AUB	52	TENN	65	TENN	31	MS ST	20
TENN	104	TENN	51	UK	63	UK	30	TENN	17
UK	98	ARK	43	BAMA	61	ARK	28	AUB	17
MS ST	92	FLA	43	LSU	60	LSU	27	FLA	17
A&M	90	A&M	41	MS ST	58	MS ST	27	LSU	16
LSU	88	MS ST	39	A&M	56	FLA	26	A&M	11
FLA	85	LSU	38	UGA	54	A&M	23	MIZ/MISS	9

Arkansas, Houston, Gonzaga and UCLA are the only four teams to reach the NCAA Sweet 16 in each of the last three seasons

- The 15 blocks were the most by a Muss-coached college team, T-3rd in Razorback history for a single game and the most by the Razorbacks in 32 years.
- ^ Arkansas recorded 10 blocked shots in the win over Duke (6 by Chandler Lawson).
- ^ Arkansas recorded 10 blocked shots in the win over Furman (3 each by Chandler Lawson and Layden Blocker).

Hogs Top 5 in the NCAA in Free Throw Attempts; FTA's Are A Muss Must

- Arkansas continues to rank among the NCAA best when it comes to both getting to the charity stripe and converting.
- · Arkansas attempted at least 20 free throws and made at least 15 free throws in 18 of 22 games this season.
- ^ Arkansas ranks 5th in the NCAA (FIRST in the SEC) in free throw attempts (26.2 avg.).
- ^ Arkansas ranks 5th in the NCAA (FIRST in the SEC) in free throws made (18.9 avg.).
- Arkansas was 31-of-40 at the line vs Texas A&M with the 31 makes ranking 6th-most by the Hogs in an SEC game.
- However, there was one game ironically a win Arkansas did not have success getting to the line. The Razorbacks were
 just 4-of-8 at the free throw line versus Lipscomb and dropped from among the NCAA top 5 in FT made and FT attempts to a
 season-low top 15 (falling from 3rd to 13th in attempts and 5th to 14th in makes).
- ^ The 4 free throws made vs Lipscomb ties for the fewest by the Razorbacks in the Musselman era, making just 4-of-7 in a 99-73 win at Georgia (02/02/22) and making just 4-of-7 in an 81-77 loss at Oklahoma State (01/30/21).
- The Hogs returned to form the next two games by going 22-of-28 vs Abilene Christian and 33-of-43 vs UNCW.
- Muss' college teams have ranked among the NCAA top 20 in FTA in each of his first eight years.
- ^ Arkansas led the NCAA in FTA in 2021-22 and Nevada led the NCAA in free throws made (730) in 2015-16.
- Below are Musselman's teams' ranking in the NCAA (first) and in their respective leagues (second) in the categories:

	'15 _'	-16	'16·	·17	'17·	·18	'18·	·19	'19 _'	-20	'20	-21	'21	-22	<u> '22</u> ·	23	'23	-24	
FT Att	2	1	13	/ 1	16	2	16	/ 1	8 /	2	5	/ 1	1 /	/ 1	17 /	3	5 /	/1	
FT Made	1/	1	24	2	9 /	2	17	1	3	/ 1	2	/ 1	1 /	/ 1	30	4	5	1	

INDIVIDUALLY

- 2016-17 Jordan Caroline (Nevada): 10th in NCAA in FT Att (251)
- 2017-18 Jordan Caroline (Nevada): 8th in NCAA in FT Att (251)
- · 2019-20 Mason Jones (Arkansas) led the NCAA in free throws made (233) and attempted (282)
- · 2020-21 Moses Moody (Arkansas) ranked 2nd in the NCAA in free throws made (151) and attempted (186)
- 2021-22 Four Razorbacks ranked among the SEC top 15 in free throws made
- · 2022-23 Ricky Council IV (Arkansas) ranked 11th in the NCAA in FT made and 18th in FT att

Bench Warmers

- ARKANSAS RANKS 13th IN THE NCAA (2nd in the SEC) IN BENCH SCORING (30.77 ppg)
- That number was bolstered in the Abilene Christian win as Arkansas scored 62 of its 83 points from the bench.
- Coach Muss teams (Nevada and Arkansas) are 108-19 when out-scoring opponents' bench.
- ^ Arkansas in the Muss era is 55-18 when out-scoring opponents' bench ... Five the losses have come this year:
 - Memphis (54-18) Oklahoma (51-27) Florida (36-29) South Carolina (22-17) Ole Miss (29-15)
- Arkansas has scored 40-plus points off the bench six times this season.
- ^ 62 of 83 pts vs ACU 25 by Mark/18 by Battle/11 by Menifield
- ^ 53 of 70 pts vs Oklahoma 13 by Battle/12 by Davenport
- ^ 51 of 97 pts vs Furman 25 by Battle
- ^ 49 of 93 pts vs Alcorn State 21 by Battle
- ^ 46 of 69 pts vs Lipscomb 17 by Mark/12 By Mitchell/11 by Graham
- ^ 40 of 86 pts vs Gardner-Webb 21 by Battle
- ^ 35 of 91 pts at Missouri 19 by Mitchell and 16 by Menifield
- The 62 points off the bench vs Abilene Christian ties for the most by the Razorbacks in the Musselman era.
- ^ Arkansas also score 62 bench points in a 142-62 win over Mississippi Valley State in the 2020-21 opener.
- In the Musselman era, 5 of the top 6 bench scoring games have come this year.
- ^ The other time was when Arkansas scored 48 bench points in a win over Hofstra in 2020-21.

50% FG

- Arkansas has shot at least 50% from the field in 8 times this season.
- ^ The Hogs shot 54.1% (33-of-61) at Missouri to snap a 7-game streak of shooting 40% or worse (and back-to-back games shooting 33.3%).
- · As a comparison, Arkansas only shot at least 50% from the field in
- ^ 11 of 36 gms in 2022-23
- ^ 7 of 37 gms in 2021-22
- ^ 8 of 32 gms in 202-21
- ^ 4 of 32 gms in 2019-20



Suits & Sneakers Gala NWA 2023

- Under the direction of Danyelle Musselman and a goal of \$600,00, the MEN'S BASKETBALL PROGRAM HELPED RAISE \$842,000 for the AMERICAN CANCER SOCIETY (10/13/23).
- It was the third-straight year the Musselmans chaired the event.
- On Jan. 23, 2023, **Danyelle Musselman**, was presented the **St. George Award** by the American Cancer Society for her work as a philanthropic leader in the community and for helping raise over one million dollars with the Suits and Sneakers campaign in 2022-23. The St. George Award is one of the highest volunteer honors of the American Cancer Society.

HOGS HELP UNITED WAY

- Arkansas hosted Purdue for a charity exhibition game on Oct. 28. The game was a sell out despite not part of the 2023-24 Arkansas season ticket package and all fans having to purchase a ticket for the game.
- On Dec. 4, during the Furman game, the athletics department presented a check for \$254,694 to Arkansas 211, part of the United Way, and will help those affected by tornadoes in Arkansas this past spring.
 Arkansas won the game, 81-77, in overtime versus the Boilermakers.

RAZORBACK	REJECTIONS		
Opponent	Blocked Shots	Leader(s)	#
Alcorn	4	Fall	2
Gardner-Webb	15	Brazile	5
		Mitchell	4
		Fall	2
Old Dominion	6	Brazile	4
UNC Greensboro	6	Brazile	2 2 5
Chamfand	-	Davenport	
vs Stanford	5	Lawson	
vs Memphis	2	Mitchell	2
vs North Carolin	· · · · · · · · · · · · · · · · · · ·	Brazile	2
Duke	10	Lawson	6
Furman	10	Lawson	3
		Blocker Brazile	3
vs Oklahoma	6	Mitchell	3 3 2
VS OKIAIIOIIIA	0	Graham	3
vs Lipscomb	5	Graham	2
Abilene Christia		Lawson	
Abilelle Cili IStidi		Graham	2
UNC Wilmington	5	Mitchell	2 2 3 3 3 2 3
Auburn	4	Brazile	3
at Georgia	7	Mitchell	3
at occigia	•	Mark	3
at Florida	8	Mitchell	3
		Graham	2
Texas A&M	9	Mark	3
		Menifield	2
South Carolina	3	Three with	1
at Ole Miss	8	Pinion	3
Kentucky	9	Mitchell	4
•		Lawson	2
at Missouri	6	Graham	2 3
		Mark	2
at LSU	3	Graham	2

PLAYER MISCELLANEOUS STATS

* - Indicates played in some games but redshirted that season

LED HIS 1	EAM IN	SCORI	NG (INC	CLUDES T	TES)	
Player	19-20	20-21	21-22	22-23	23-24	Career
Battle	0	5	6 *	15	7	33
Blocker	-	-	-	-	1	1
Brazile	-	-	0	2 *	0	2
Davenport	0	7	12	5	0	24
Davis		3	1	8	0	12
Ellis	JC	JC	5	21	1	27
Graham	0	0	3	4	0	7
Harris	RS	0	0	2	0	2
Mark	-	0	2 *	4	10	16
Menifield	-	-	-	4	2	6
Mitchell	0	0	4	0	1	5

LED HIS T	TEAM IN	REBOU	INDING	(INCLU	DES TIE	S)
Player	19-20	20-21	21-22	22-23	23-24	Career
Battle	0	4	*	5	1	11
Brazile	-	-	7	5 *	10	22
Davenport	0	3	10	11	0	24
Davis	-	2	0	5	2	9
Ellis	JC	JC	0	0	1	1
Graham	0	6	8	2	1	17
Harris	RS	3	0	10	0	13
Lawson	4	0	0	5	1	10
Mark	-	1	0 *	1	4	6
Mitchell	0	2	15	12	4	33
LEB IIIC		A COLO	EC (INC	LUDEC T	IEC)	

LED HIS T	EAM IN	ASSIST	S (INC	LUDES TI	ES)	
Player	19-20	20-21	21-22	22-23	23-24	Career
Battle	1	3	0	4	0	8
Blocker	-	-	-	-	3	3
Brazile	-	-	0	0	0	0
Davenport	0	2	2	5	1	10
Davis	-	6	10	8	6	30
Ellis	JC	JC	3	30	5	38
Graham	0	0	3	1	2	6
Harris	RS	0	1	0	0	1
Lawson	2	0	0	1	2	5
Mark	-	1	1 *	2	4	8
Menifield	-	-	-	17	2	19
Mitchell	0	0	5	3	3	11

DOUBLE-		CORIN		IES		
Player	19-20	20-21	21-22	22-23	23-24	Career
Battle	2	8	6 *	23	10	49
Blocker	-	-	-	-	2	2
Brazile	-	-	4	6 *	8	18
Davenport	0	12	23	13	3	51
Davis	-	14	13	19	5	51
Ellis	-	-	13	28	4	45
Graham	1	9	15	6	4	35
Harris	RS	1	3	14	0	17
Lawson	1	1	0	3	1	6
Mark	-	10	2 *	20	16	48
Menifield	-	-	-	15	4	19
Mitchell	1	1	19	10	4	36
Pinion	-	-	-	3	2	5

DOUBLE P	IGURE R	REBUU	ADING (GAMES		
Player	19-20	20-21	21-22	22-23	23-24	Career
Battle	0	3	0 *	0	0	3
Brazile			1	2 *	3	6
Davenport	0	1	3	0	0	4
Davis	-	0	0	3	1	4
Graham	0	3	1	0	0	4
Harris	RS	3	0	3	0	6
Lawson	1	0	0	1	2	4
Mark	-	0	0 *	0	1	1
Mitchell	0	1	10	3	3	17
DOUBLE F	IGURE A	SSIST	S GAM	ES		
Player	19-20	20-21	21-22	22-23	23-24	Career
Ellis	JC	JC	0	1	0	1

DOUBLE-D	OUBLES	5				
Player	19-20	20-21	21-22	22-23	23-24	Career
Battle	0	3	0 *	0	0	3
Brazile	-	•	0	2 *	3	5
Davenport	0	1	3	0	0	4
Davis	-	0	0	2	0	2
Ellis	JC	JC	0	1	0	1
Graham	Λ	3	1	Λ	Λ	1

TRIPLE-D	OUBLES					
Plaver	19-20	20-21	21-22	22-23	23-24	Career

Harris

Lawson

Mitchell

Sharing the Ball Equals Success; Except for Loss at Ole Miss

- It seems simple but when Arkansas has good assist totals, the outcome is good.
- ^ However, in the losses at Ole Miss and Kentucky, Arkansas had 13 assists both games on 17 and 20 made baskets.
- In the season opener, Arkansas had 20 assists (on 28 baskets) versus Alcorn State.
- ^ had 17 assists (on 26 baskets) versus Duke.
- ^ had a season-high 21 assists (on 37 baskets) versus Furman.
- ^ had 17 assists (on 30 baskets) versus Lipscomb.
- ^ had 16 assists (on 33 baskets) versus UNCW.
- ^ had 14 assists (on 33 baskets) at Missouri.

Just a Minute ... or 20 ... or 40

- · Arkansas has two of the top 20 players among the SEC in minutes played.
- ^ Tramon Mark 9th 31.51
- In the double-overtime win over Stanford three Razorbacks played over 40 minutes including all 10 minutes of both overtimes – Trevon Brazile (45:22), Devo Davis (45:14) and Tramon Mark (41:08).
- · Versus Texas A&M, Tramon Mark played all 40 minutes while scoring a career-high 35 points and making the game winner.
- GAMES A RAZORBACK PLAYED ALL 20 MINUTES IN A HALF (indicates which half)
 - ^ Devo Davis 7 ODU (2) UNCG (2) Stanford (2 + all 10 in OT) Memphis (2) Furman (2) ACU (2) @UGA (2)
 - ^ Tramon Mark 6 UNCG (2) Duke (2) ACU (2) @UGA (2) TXAM (1 AND 2)
 - ^ El Ellis 2 UNCG (2) Duke (2)
 - ^ Keyon Menifield 2 ACU (2) UNCW (2)
 - ^ Trevon Brazile 1 Memphis (2)
 - ^ Khalif Battle 1 Kentucky (2)

Graham Finding Groove

- · Jalen Graham has turned up his play of late.
- IN SEC PLAY, he leads the team in blocked shots (12) and is 2nd in both scoring (7.9 ppg) and steals (9)
- SINCE MISSING TRIP TO BAHAMAS (back spasms) and being limited the next two ... HOWEVER, over the last 13 games:
- ^ Leads the team with 18 offensive rebounds
- ^ Leads the team in blocked shots with 19
 - Has at least one blocked shot in 12 of his last 13 games
- ^ 2nd on the team in scoring (8.7), steals (9), FG made (50) and attempted (84)
- ^ AT MIZZOU: 13 points season-high four assists tied career highs with four steals and three blocked shots
- ^ AT LSU: scored a season-high 18 points and added two steals and two blocked shots

Mitchell Doubles Up vs UK and MIZ; Has Career Games in Process

Makhi Mitchell has 13 career double-doubles and three this year with two coming in each of his last two games. He played his
best overall game in the loss to Kentucky then bettered it the next time out in the win at Mizzou.

^ UK 12 pts 13 reb (4 off & 9 def) 2-5 FG 8-10 FT ^ @ MIZ 19 pts 14 reb (5 off & 9 def) 8-13 FG 3-4 FT

Notes from the double-doubles include:
 A 0 for the double doubl

- ^ 8 free throws made tied his career high
- ^ 19 points tied his career high
- ^ 8 field goals made are a career high
- ^ 14 rebounds were his second-best career effort (career-high is 18)
- ^ His 14 rebs (at MIZ) and 4 blocked shots (vs UK) are SEC career highs
- ^ Had 9 offensive rebs in last 2 gms, only had 12 in his first 19 gms
- ^ Mitchell is the first Hog to post at least 19 and 14 off the bench since Oliver Miller had 23 and 17 versus Minnesota Nov. 25, 1991. (HogStats)
- Mitchell missed a third-straight double-double at LSU but he did scored 10 points and had a team-best four assists.

1st 6 SEC Gms 2.83 ppg // 17 pts (8-17 FG • 1-1 FT) 2.5 rpg // 15 rebs (3 off • 12 def)
Last 3 SEC Gms 13.67 ppg // 41 pts (13-22 FG • 15-19 FT) 10.0 rpg // 30 rebs (9 off • 21 def)

Mark Really Returns at Mizzou, Stays Hot at LSU

- **Tramon Mark missed the Ole Miss game** due to migraines but returned to the lineup versus Kentucky. He was just "OK" but like a previous time he missed a game, he didn't fully return to form until later.
- In his return versus Kentucky, Mark was just 5-of-17 from the field for 11 points. However, he did have eight rebounds, three assists and two steals.
- ^ Then, at Missouri, Mark scored a team-high 22 points, going 8-of-13 from the field and 6-of-8 at the line with two blocked shots and three steals.
- ^ At LSU, he scored a team-best 20 points (7-of-13 FG \cdot 5-of-5 FT) and had a team-best six rebounds with two steals.
- Earlier this year, Mark was injured in the North Carolina game. He missed the next game (vs Duke) and was limited in his next two games versus Furman and Oklahoma, scoring single digits each game and combining for 15 pints (6-of-13 FG). After that, he scored 25 in a win over Lipscomb and has scored double digits in 10 straight including 25 versus Abilene Christian, 24 at Georgia, 35 versus Texas A&M and 22 at Mizzou.

On the Mark; Has Led Team in Scoring 10x

- Tramon Mark is on the Jerry West Shooting Guard of the Year watch list and is living up to the billing.
- ^ He has led the team in scoring 10 times.
- ^ He leads the team and ranks 5th in the SEC in scoring (17.8 ppg).
- ^ He is shooting 51.5% from the field to rank 6th in the league. (Mark only shot39% from the field last year at Houston.)
- ^ Ranks 7th in the SEC in free throws made (90) and 9th in field goals made (122) DESPITE MISSING TWO GAMES.

• PRIOR TO INJURY VS UNC.....

- ^ Had 21-point effort versus UNC Greensboro despite rolling his ankle early in the game.
- ^ NEXT, missed a then career-high by one point vs Stanford with 25 points, going a career-best 12-of-15 from the line.
- Scored 19 of his 25 vs Stanford after halftime (11 in the second half and nine in the two overtimes)
- ^ THEN, scored a career-high 34 in the loss to North Carolina
- Scored 20 in the first half, making 8-of-8 from the field (2-of-2 3PT).
- ^ Made the five-man All-Tournament Team despite Arkansas going 1-2 at the Battle for Atlantis
- AFTER THE INJURY VS UNC....
- ^ Missed the Duke game THEN Only scored a total of 15 points in the next two (7 vs Furman and 8 vs Oklahoma)

• THEN, OVER HIS LAST 11

- 19.27 pts (212 tot) 11 in games double-digits 5 20-plus games including career-high 35 vs TXAM
- 5.18 rebs (57 tot) including his 1st career double-double with 11 vs ACU
- 40 3PT% (12-of-30) 84.5 FT% (60-of-71)
- 18 assists 14 blocked shots 14 steals

Tramon Turning It Up Non-Con vs SEC

	G	MIN	PPG	RPG	FG	3PT	FT	ASST	TO	BLK	STL
 Non-Con 	12	29.7	17.0	3.3	72-130 (55.4%)	16-37 (43.2%)	44-58 (75.9%)	18	16	5	9
• SEC	8	34.0	19.0	5.1	50-107 (46.7%)	6-22 (27.3%)	46-55 (83.6%)	12	15	10	13

When 35 Was Greater Than 41

- In Arkansas' win over Texas A&M, two players from opposing team combined for 76 of the 155 points scored as Texas A&M's Wade Taylor IV had a career-high 41 points and Arkansas' Tramon Mark scored a career-high 35.
- ^ It was the most combined points by opposing players in Bud Walton Arena history. (Record for any Arkansas game was 78 with Martin Terry's 47 points vs SMU's Sammy Hervery's 31 in 1983. Previous Bud Walton record for combined points was 66 with Rotnei Clarke's 51 and Alcorn's Tony Eackles with 15.)
- Taylor did score 41, but he did so on 32 shot attempts (making 12 including 5 3's). He added six rebounds.
- Mark's overall performance was slightly better than Wade's and ... after all ... Mark did make score Arkansas' final 9 points including the game winner with 1.1 seconds left. His 35 points came on just 15 shot attempts while adding five rebonds and three blocked shots. Mark did most of his damage at the free throw line, going 17-of-22.
- ^ 17 FT made ties for 5th all-time and ties for 2nd in SEC game
- ^ 22 FTA ties for 3rd all-time and ties the record for SEC game.
- · It was Mark's second 30-point game this season, getting 34 in the loss to North Carolina in the Battle 4 Atlantis.

Long Arms of the Law

- Chandler Lawson, who has a 7-7 wingspan, has 24 blocked shots this season.
- ^ Had a then career-high five blocked shots versus Stanford.
- ^ Tallied a career-high six blocked shots versus Duke All-American Kyle Filipowski.
- ^ Had three blocked shots in the win over Furman.
- ^ BTW, in the charity exhibition vs Purdue, he had three blocked shots and three steals guarding reigning Player of
- Lawson has 24 blocked shots in 22 games this season, bettering any of his previous years' totals.
- ^ FR at Oregon (14) SO at Oregon (12) JR at Memphis (9) SR at Memphis (19) GradSR at Arkansas (24)

Blocker Brings It

- · Coach Musselman praised the efforts of Layden Blocker in the loss at Florida and he had bright moments at Ole Miss.
- BLOCKER led the team with a career-high 14 points at Florida and led the team with three assists at Ole Miss.
- ^ He was a career-best 6-of-10 at the free throw line at Florida and added four rebounds and two steals.
- ^ He was a team-best +7 in 5:27 played versus Kentucky.
- ^ At Mizzou, Blocker started, was 2-of-2 from the field and 5-of-6 at the line with three offensive rebounds.
- DID YOU KNOW ... Blocker is second on the team lead with 18 steals and has led the team in steals six times.

Menifield Makes Debut versus Lipscomb; Was +38 in First Two Games; Leading Scorer 2x

- Arkansas sophomore guard Keyon Menifield Jr., was been granted a waiver by the NCAA (Dec. 15) and became immediately
 eligible allowing him to make his Razorback debut against Lipscomb at Simmons Bank Arena in North Little Rock. His eligibility
 was restored following the end of the Fall academic semester.
- Menifield came to Arkansas after being on the PAC-12 All-Freshman Team last season at the University of Washington. He has been with the Razorback program since the summer.
- Versus Lipscomb, Menifield played 18:52, had three rebounds and two assists.
- Versus Abilene Christian, Menifield played 28:19 including all 20 minutes of the second half and was a team-best +21
 as Arkansas erased a seven-point halftime deficit to win by 10. He scored all 11 of his points in the second half.
- Versus UNCW, Menifield was named SEC PLAYER OF THE WEEK after scoring a career-high 32 points ... Played 35:05 –
 including all 20 minutes of the second half and was 1 of 2 Hogs in double-digits for plus/minus at +17 in the 16-point win.
- Versus Auburn: Led the team in scoring with 14 thanks to tynig a career-high with 4 3-pointers made. He also led the team
 with four assists (team had eight total).

Menifield Named SEC Player of the Week

- Arkansas sophomore guard Keyon Menifield Jr., was named the SEC Player of the Week after scoring a career-high 32 points in the win over UNC Wilmington last Saturday.
- Menifield was 8-of-14 from the field (including 3-of-7 from 3-point range) while connecting on 13-of-17 from the free throw line. In fact, he drew nine fouls while committing zero. He added five assists and four rebounds.
- Also, in a 16-point win, Menifield was one of just two Razorbacks with a plus/minus in double digits at +17.
- Menifield scored 17 of his 32 in the first half as Arkansas took a seven-point lead at the break, going 5-of-7 from the field (2-of-3 from deep) and making 5-of-8 from the line. He was the only Razorback to play all 20 minutes of the second half where he scored 15 points thank to making 8-of-9 at the line.
- Got his first start (in his third game) as a Razorback. It was his sixth career game with at least 20 points, five coming last season at Washington.
- This was the 18th time a Razorback has scored at least 30 points in a game (and the second time this season). Overall, it is the 139th time a Razorback has scored at least 30 points and Menifield is the 53rd Razorback to accomplish the feat,
- By scoring 30-plus points in just his third game as a Razorback, Menifield ties Ted Thompson for the quickest to 30 points in a Razorback uniform. Thompson scored 33 points in his third game (vs. Western Kentucky 12/3/1973).

Brazile Had 3 Double-Doubles in 4-Game Span (Stanford, Memphis and Duke)

- Trevon Brazile has posted five career double-doubles ... three in a four-game span this year (Stanford, Memphis and Duke).
- He ranks 6th in the SEC in double-doubles with three.
- ^ Had 14 points and 17 rebounds in the double-overtime win over Stanford.
- ^ Added 13 points and 10 rebounds versus Memphis.
- ^ Tallied 19 points and 11 rebound in the win over Duke.
- The 17 boards vs Stanford are a career high and were the most by an SEC player this season (now 3rd most).
- Brazile did a lot of his rebounding on the offensive end in the double-doubles.

TEAM MISCELLANEOUS STATS

		GLILLO
RECORD BREAKDOWN		
At Bud Walton Arena	2023-24: 7-4	Muss Era: 67-13
On The Road	2023-24: 1-4	Muss Era: 17-28
Neutral Site	2023-24: 2-3	Muss Era: 21-12
White "Razorbacks" Uni	2023-24: 2-0	Muss Era: 21-1 *
White '94 "Razorbacks" Uni	2023-24: 3-1	Muss Era: 26-8!
White "Hog" Uni	2023-24: 2-1	Muss Era: 18-5
White "Arkansas" Uni	2023-24: 2-0	Muss Era: 10-1
White "Hog A" Uni	2023-24: 0-1	Muss Era: 3-2
White "Slobbering Hog" Uni	2023-24: 1-1	Muss Era: 1-2
Pink "Arkansas" Uni	2023-24: 0-0	Muss Era: 1-0
Cardinal "Arkansas" Uni	2023-24: 0-2	Muss Era: 10-17
Cardinal "Razorbacks" Uni	2023-24: 0-2	Muss Era: 2-5
Cardinal Camo "Arkansas" Uni	2023-24: 0-0	Muss Era: 4-0 ^^
Cardinal "Hog" Uni	2023-24: 0-1	Muss Era: 5-4 +
Cardinal "Arkansas Razorbacks" Uni	2023-24: 1-0	Muss Era: 2-1
Cardinal "Slobbering Hog" Uni	2023-24: 0-1	Muss Era: 1-2
Cardinal '94 "Razorbacks" Uni	2023-24: 0-1	Muss Era: 1-3 ~
Anthracite Uni	2023-24: 0-0	Muss Era: 1-2
* L at Vandy '23 • ! L at		
A b W F C OI - I	1: 122 22	W T 122

^home W vs Fordham & Ole Miss '22-23 • +home W vs Tenn '22

-	_	••	_	_	-

When ARK wins tip	2023-24: 9-7	Muss Era: 71-26
When OPP wins tip	2023-24: 2-4	Muss Era: 35-27
When ARK scores first	2023-24: 7-4	Muss Era: 62-20
When OPP scores first	2023-24: 4-7	Muss Era: 44-33

LEADS AND DEFICITS

Muss Era

Leading at the half	2023-24: 10-2	Muss Era: 83-11		
• 2023-24: home: 7-1 road: 1-0 neutral 2-1				
Trailing at the half	2023-24: 1-9	Muss Era: 21-40		
• 2023-24: ho	ome: 1-1 road: 0-4 nei	utral 0-2		
Tied at the half	2023-24: 0-0	Muss Era: 2-1		
• 2023-24: home: 0-0 road: 0-0 neutral 0-0				
123-24 W/ 5:00 loft	Leading: 10-0 Trailir	ng: 1-11 Τίρα: Λ-Λ		

'23-24 W/ 2:00 left	Leading: 10-0 Trailin	g: 0-11 Tied: 1-0
 Muss Era 	Leading: 96-5 Trailin	g: 8-44 Tied: 2-4
GMS decided by 1-to-5	pts 2023-24: 4-1	Muss Era: 23-17
GMS decided by 6-to-10	pts 2023-24: 3-4	Muss Era: 26-17
GMS decided by 11 + pt	2023-24: 4-6	Muss Era: 57-16

Scoring less than 70 points 2023-24: 1-6

2023-24: 0-0

Leading: 94-6 | Trailing: 10-45 | Tied: 2-2

Muss Era: 5-3

OFFENSE

Overtime games

econing rece than to pointe		=
Scoring 70-79 points	2023-24: 2-5	Muss Era: 38-21
Scoring 80-89 points	2023-24: 4-0	Muss Era: 29-6
Scoring 90-99 points	2023-24: 3-0	Muss Era: 15-0
Scoring 100+ points	2023-24: 1-0	Muss Era: 4-0
1-2 Hogs in Double Figures	2023-24: 2-5	Muss Era: 6-17
3 Hogs in Double Figures	2023-24: 5-3	Muss Era: 43-23
4 Hogs in Double Figures	2023-24: 2-3	Muss Era: 40-11
5-7 Hogs in Double Figures	2023-24: 2-0	Muss Era: 25-2
8+ Hogs in Double Figures	2023-24: 0-0	Muss Era: 1-0
At least 1 Hog Scores 20+	2023-24: 8-5	Muss Era: 53-25
2+ Hogs Score 20+	2023-24: 0-0	Muss Era: 19-9

SHOOTING PERCENTAGE **FG PCT 3FG PCT** 50% or Better (36-2)(Muss Era) 8-0 1-0 (8-1)49 9% - 40% (Muss Fra) 1-6 (55-32)5-0 (19-5)39.9% - 30% (Muss Era) (35-18)2-5 (15-18)4-2 29.9% or Worse (Muss Era) 0-0 1-9 (44-29)

REBOUNDING/TURNOVERS

Out-rebounding opponent	2023-24: 9-2	Muss Era: 66-11
Out-rebounded by opp.	2023-24: 2-9	Muss Era: 36-39
Rebounds are even	2023-24: 0-0	Muss Era: 4-3
Grabbing 10+ off reb	2023-24: 4-3	Muss Era: 54-27
Forcing 15+ turnovers	2023-24: 2-2	Muss Era: 53-22
Committing less than 15 TO	2023-24: 8-9	Muss Era: 78-30

BY MONTH

in November	2023-24: 5-3	Muss Era: 26-4
In December	2023-24: 4-1	Muss Era: 24-6
In January	2023-24: 2-5	Muss Era: 20-2
In February	2023-24: 0-1	Muss Era: 20-12
In March	2023-24: 0-0	Muss Era: 16-9
In April	2023-24: 0-0	Muss Era: 0-0

PLAYER MISCELLANEOUS STATS 20+ POINT SCORING GAMES Career 26 Player Battle 19-20 20-21 21-22 Brazile 0 0 3 Davenport 0 6 0 Davis FIlis J.C. JC 13 15 Graham 0 0 0 0 Mark 3 13 5 Menifield ORI 30+/40+ POINT GA 19-20 0/0 22-23 0/0 2/0 23-24 0/0 Career 1/0 2/0 Player Battle 20-21 1/0 21-22 0/0 Ellis JC JC 0/0 0/0 2/0 1/0 Mark Menifield 0/0 1+/3+ THREE-POIN 23-24 15/6 12/1 Career 64/33 27/4 19-20 20-21 9/5 21-22 Player 22-23 25/17 Battle 6/5 * 10/0 9/0 Brazile 2/0 19/10 26/18 30/12 13/0 90/40 Davenport 2/0 JC 22/6 26/10 7/2 8/0 42/9 55/16 Davis 11/1 JC Ellis 21/6 Graham 0/0 0/0 0/0 0/0 1/0 4/0 13/0 6/0 24/1 6/0 11/3 17/0 Lawson 1/0 0/0 Mark 51/4 3/0 0 Mitchell 0 7/0 1/0 0/0 8/0 26/20 10/2 21/18 7/2 5/2 3/0 Menifield Pinion 5+ REBOUN Player 19-20 20-21 22-23 10 23-24 3 Career 23 Battle Blocker 1 Brazile 50 Davenport 19 16 0 53 14 3 Davis 15 16 Ellis JC 6 38 Graham 11 Harris RS 14 26 3 Lawson 10 40 22 Mark 37 Menifield 8 19 Mitchell 3 20 53 Pinion 0 1 1 3+/5+ ASS STS A GA 20-21 5/2 21-22 0/0 * 22-23 6/1 23-24 2/1 4/1 Player Battle Career 19-20 14/1 4/1 1/0 Blocker 3/0 0/0 4/3 2/0 8/3 16/6 Davenport 6/3 5/2 1/0 9/4 JC 18/4 25/15 51/17 37/18 18/6 7/1 JC Ellis Graham 2/0 0/0 8/2 1/0 12/2 Harris 0/0 1/0 0/0 0/0 1/0 10/3 6/2 1/1 2/0 Lawson Mark 10/4 4/0 9/2 4/0 27/6 Menifield 18/9 4/0 3/1 2/0 21/10 11/2 0 5/2 0 Mitchell 1/0 0/0 1/0 Pinion 3+ BLOCKS IN A G M = Player 19-20 20-21 21-22 22-23 Career Brazile Blocker Graham 2 10 Lawson 0 0 3 Mark 0 12 Mitchell 0 0 6 16 Pinion 0 1 3+ STEALS IN A 21-22 0 * 22-23 2 23-24 <u>Player</u> Battle 19-20 20-21 Career 0 0 Blocker 2 Davenport 0 0 0 12 Davis JC. FIlis J.C. 0 0 Graham 0 Harris n Lawson 0 0 0 0 Mark Menifield 11 3 3 2 0 0 0 Mitchell 6 DUNKS 19-20 20-21 N A 22-23 N A 21-22 N A * 23-24 Player Battle Career NΑ Blocker Brazile NΑ 12 22 34 Davenport NA NA 0 0 Davis 6 16 Ellis JC JC NΑ NA Graham RS NA Harris NA NA 0 0 Lawson NA NΑ NA Mark NA 25 5 32 Mitchell NΑ NA NA Pinion



Trevon Brazile

Dec. 4, 2023 vs Duke

Double-Double (19 pts - 11 rebs) • Career-high 4 3-pointers

Keyon Menifield Jr. Jan. 1, 2024 vs UNCW

Career-high 32 points • 13-of-17 FT • 5 Assists • 4 Rebounds

- ^ Had 8 offensive boards in the Stanford win
- ^ Had 7 offensive boards in the Memphis loss

Brazile Named SEC Player of the Week; Then Rolls Ankle & Was Limited vs Oklahoma

- Monday Dec. 4, was an eventful day for redshirt sophomore Trevon Brazile.
- First, Brazile was named SEC Player of the Week for his impressive performance in the Duke win.
- ^ Recorded a double-double with 19 points and 11 rebounds.
- ^ Made a career-high four 3-pointers and all 11 rebounds were on the defensive end to set a career high.
- ^ It was his third double-double in a four-game span (fifth of his career).
- ^ His final 3-pointer made was a basket with 2:16 left to put the Hogs up 12.
- ^ Was 4-of-5 from the field (2-of-3 from 3PT) with 11 points and six rebounds in the first half. In the second half, he was 2-of-4 (2-of-4 from 3PT) with five rebounds, eight points and both of his blocked shots.
- Later Monday, versus Furman, Brazile scored 13 points, making 2-of-3 from 3PT, before exiting the game with 2:41 left with a sprained ankle.
- ^ He did start the Oklahoma game and played 15:21. However, he only played 4:13 in the second half.
- ^ Finished with 0 points and just 1 rebound ... but he did have an assist and two steals.

Brazile Misses Third Game

• Brazile was experiencing some knee soreness and was game-time decision at Ole Miss. He played in the first half at Ole Miss but missed the second half with is knee. He subsequently missed the last three games as well (UK, at Mizzou, at LSU).

Battle Has Led the Team in Scoring a 7x ... 6 off the Bench

- Khalif Battle:
- ^ Has come off the bench first a team-best nine times and Arkansas is 6-3 in those games but got his first start at Ole Miss.
- ^ Has led the Razorbacks in scoring seven times and Arkansas is 4-3 in those games (including Duke).

THE FIRST FOUR TIMES:	THE FIFTH TIME (vs Furman):	THE SIXTH TIME (vs Oklahoma)
^ Scored 21 points each time	^ Scored 25 points	^ Scored 13 points
^ Made five FG each time	^ Made seven FGs	^ Made two FGs
^ Made three 3-pointers each time	^ Made four 3-pointers	^ Made one 3-pointer
^ Made eight FT each time	^ Made seven FT	^ Made eight FT

- · His seventh time to lead the team was in a loss at Ole Miss when he scored 11 points (2-of-9 FG, 6-of-7 FT) with two assists.
- He didn't lead the team in scoring vs Kentucky finishing with 11 and leading scorer had 12 but....
- ^ He had five rebounds his most in SEC action and had nine in his last two SEC games
- ^ He played a season-high 34:22 and, for the first time this season, played all 20 minutes of a half (the 2nd half)

Bank on Battle for Free Throws

- Khalif Battle has played a key role in Arkansas ranking among the NCAA leaders in both free throw attempts and makes.
- · He has made at least eight free throws in a game five times and had double-digit attempts three times.
- ^ Battle has made 83 free throws to rank 11th in the SEC.
- ^ Battle has gone to the line 101 times to rank 14th in the SEC.
- Battle ranks 13th in the SEC in FT% at 82.2%.
- · Last season, Battle shot 89.9% from the line to rank 10th in the NCAA ... He is an 84.0% from the free throw line for his career.

^{* -} Indicates played some games but redshirted that season

RAZORBACK CLASS OF 2024



ISAIAH ELOHIM

6-6, 210. G Kingston, N.Y. Sierra Canyon HS (Calif.) X @ElohimIsaiah Instagram @isaiah_elohim



Rivals	4 star	34 national	10 SG	
On3 Composite	4 star	41 national	10 SG	5 Calif.
247 Composite	4 star	41 national	10 SF	5 Calif.
247	4 star	42 national	10 SF	5 Calif.
0n3	4 star	45 national	10 SG	7 Calif.
ESPN	4 star	53 national	18 SF	4 Calif.

•1 of 50 on the 2023-24 Jersey Mike's Naismith Trophy Boy's High School Player of the Year Preseason 50 watch list.

- · For the 2025 NBA Draft, NBADraftRoom.com has him #11 among the shooting guards and the #49 nick in the Draft
- · Ranked the 34th-best prospect in the country by Rivals and is the 12th-highest-rated Razorback recruit by 247Composite at #41 (sixth-highest in the Musselman era).
- · Participated in the 2021, '22 and '23 Pangos All-American Camps.
- · Participated in the 2022 and 2023 NBPA Top 100 camps and the 2023 Damian Lillard Formula Zero Elite Camp.
- · As a junior, he missed some time due to injury but averaged 16 points, 5 rebounds, and 3 assists per game for Sierra Canyon ... Member of the 17U Paul George Elite on the Nike EYBL circuit.
- · Was the Los Angeles Daily News 2021 Freshman of the Year ... Averaged 19.3 points (on 56.0% field goal shooting), 5.3 rebounds and 2.5 assists at Northridge (Calif.) Heritage Christian ... Led the Warriors to a 20-8 record and led the team in scoring ... Invited to the USA Men's U16 National Team minicamp this spring.



JALEN SHELLEY

F || 6-9 || 185 Frisco, Texas Link Academy (Mo.) X @JalenShelley

Instagram @jalenshelley10

ESPN	4 star	43 national	14 SF	3 Texas
Rivals	4 star	46 national	14 SF	
247 Composite	4 star	53 national	13 SF	3 Mo.
On3 Composite	4 star	55 national	17 SF	3 Mo.
0n3	4 star	63 national	22 SF	3 Mo.
0n3 247	4 star	65 national	18 SF	3 Mo.

- #43 on the 2024 Naismith Basketball Hall of Fame HoopHall Classic Elite Players list
- The ninth-highest-rated Razorback recruit by ESPN.com at #43 (sixth-highest in the Mussel man era).
- In 2023, played in 21 games for Houston Hoops and Pro Skills on the Nike EYBL circuit ... Averaged 12.4 points, 5.5 rebounds and 2.0 assists . At the Nike Peach Jam, averaged 10.2 points, 6.4 rebounds and 1.4 assists in five games.
- Attended Plano Prestonwood Christian HS as a junior and he helped lead them to a 26-6 record and win the TAPPS 6A state basketball championship Named first team 6A TAPPS All-State and second team All-Area by Dallas Morning News ... Averaged 18.3 points, 6.2 rebounds and 3.5 assists per game.
- As a sophomore and freshman, attended Frisco Lone Star HS ... Averaged 12.0 points and 4.6 rebounds as a sophomore.

Also played wide receiver in football at Prestonwood and Frisco Lone Star.



ERIC MUSSELMAN LIVE RADIO SHOW

Once again, there will be 12 Arkansas basketball radio shows, all starting at 7 pm, at Sassy's Red House (Shows 1-2) Sassy's BBQ and Grille (Shows 3-12).

Monday, Oct. 30 Tuesday, Nov. 7 Tuesday, Nov. 14 Monday, Nov. 27 Monday, Dec. 11 Monday, Dec. 18

Monday, Jan. 8 Monday, Jan. 22 Monday, Jan. 29 Monday, Feb. 5 Monday, Feb. 12 Monday, Mar. 4



COURTSIDE WITH ERIC MUSSELMAN

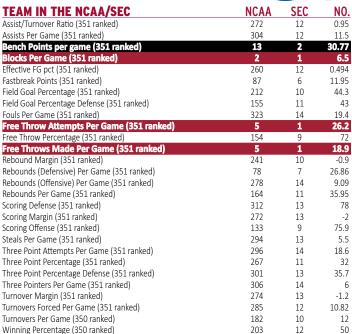
There will be 10, 30-minute TV shows featuring head coach Eric Musselman and Chuck Barrett, Each show will air on Sunday as well as on HOGS+ Please check local listings for times and channels in your area.

Sunday, Jan. 7 Sunday, Jan. 14 Sunday, Jan. 21 Sunday, Jan. 28 Sunday, Feb. 4

Sunday, Feb. 11 Sunday, Feb. 18 Sunday, Feb 25 Sunday, Mar. 3 Sunday, Mar 10

ARKANSAS IN 2023-24 RANKINGS

THRU GAMES OF - Feb 7



Turnover Margin (351 ranked)	2/4	1	.3	-1.2
Turnovers Forced Per Game (351 ranked)	285	1	2	10.82
Turnovers Per Game (350 ranked)	182	1	0	12
Winning Percentage (350 ranked)	203	1	2	50
RAZORBACKS IN THE NCAA/SEC	PLAYER	NCAA	SEC	NO.
Assist/Turnover Ratio (349 ranked)				
Assists (342 ranked)				
Assists Per Game (350 ranked)				
Blocks (340 ranked)	Makhi Mitchell	175	9	26
	Trevon Brazile	200	11	24
	Chandler Lawson	200	11	24
	Jalen Graham	304	15	20
Blocks Per Game (344 ranked)	Trevon Brazile	147	7	1.26
	Makhi Mitchell	169	10	1.18
	Jalen Graham	202	11	1.11
	Chandler Lawson	211	12	1.09
Double Doubles (486 ranked)	Makhi Mitchell	218	8	3
	Trevon Brazile	218	8	3
	Tramon Mark	486	22	1
Field Goal Attempts (346 ranked)				
Field Goal Percentage (349 ranked)	Tramon Mark	94	6	51.5
Field Goals (350 ranked)	Tramon Mark	226	9	122
Free Throw Attempts (341 ranked)	Tramon Mark	128	5	113
	Khalif Battle	209	14	101
Free Throw Percentage (349 ranked)	Khalif Battle	164	13	82.2
	Tramon Mark	230	19	79.6
Free Throws (350 ranked)	Tramon Mark	106	7	90
	Khalif Battle	150	11	83
Minutes Per Game (350 ranked)				
Points (348 ranked)	Tramon Mark	181	8	356
Points Per Game (350 ranked)	Tramon Mark	93	5	17.8
Rebounds (339 ranked)				
Rebounds (Defensive) Per Game (348 ranked)	Trevon Brazile	220	7	4.79
Rebounds (Offensive) Per Game (350 ranked)				
Rebounds Per Game (349 ranked)	Trevon Brazile	246	12	6.5
Steals (339 ranked)				
Steals Per Game (340 ranked)				
Three Point Attempts (340 ranked)				
Three Point Percentage (107 ranked)				
Three Pointers Per Game (342 ranked)				
Total 3-point FGM (331 ranked)				
Triple Doubles (4 ranked)				



2022-23 SEC STANDINGS

Thru Feb 7

									_	
	SEC	PCT.	HOME	AWAY	OVERALL	PCT.	HOME	ROAD	NEUTRAL	STRK
Alabama	8-2	.800	5-0	3-2	16-7	.696	11-1	3-3	2-3	L1
Auburn	8-2	.800	5-0	3-2	19-4	.826	12-0	2-3	4-1	W3
South Carolina	8-2	.800	4-1	4-1	20-3	.879	12-1	5-2	3-0	W6
Tennessee	7-2	.778	4-1	3-1	17-5	.773	12-1	2-2	2-2	W2
Kentucky	6-4	.600	3-2	3-2	16-6	.727	10-3	4-2	2-1	W1
Florida	5-4	.556	3-1	2-3	15-7	.682	9-1	2-4	4-2	L1
Texas A&M	5-4	.556	3-2	2-2	14-8	.636	8-3	4-3	2-2	W2
Ole Miss	5-5	.500	4-1	1-4	18-5	.783	13-1	3-4	2-0	L2
LSU	4-5	.444	3-1	1-4	12-10	.545	9-3	1-5	2-2	L1
Mississippi State	4-5	.444	4-1	0-4	15-7	.682	9-2	0-5	6-0	W1
Georgia	4-6	.444	2-3	2-3	14-9	.609	11-3	3-3	0-3	L4
Arkansas	2-7	.222	1-3	1-4	11-11	.500	8-4	1-4	2-3	L1
Vanderbilt	1-8	.111	1-4	0-4	6-16	.273	6-8	0-5	0-3	L1
Missouri	0-10	.000	0-5	0-5	8-15	.348	6-7	2-6	0-2	L10

	AP (Feb.	5)	
1	UConn (45)	20-2	1509
2	Purdue (16)	21-2	1479
3	NORTH CAROLINA	18-4	1352
4	Kansas	18-4	1322
5	Houston	19-3	1273
6	TENNESSEE	16-5	1211
7	Marquette	17-5	1173
8	Arizona	17-5	1077
9	DUKE	16-5	924
10	Illinois	17-5	893
11	Wisconsin	16-6	838
12	AUBURN	18-4	818
13	Baylor	16-5	730
14	Iowa State	16-5	700
15	SOUTH CAROLINA	19-3	564
16	ALABAMA	16-6	520
17	KENTUCKY	15-6	513
18	Dayton	18-3	493
19	Creighton	16-6	484
20	Florida Atlantic	18-4	431
21	BYU	16-5	425
22	Utah State	19-3	286
	Texas Tech	16-5	156
24	San Diego State	17-5	141
25	New Mexico	18-4	12

RECEIVING VOTES: Saint Mary's 73, TCU 72, Indiana St. 53, Boise St. 49, Colorado St. 43, Virginia 32, Texas 22, **OKLAHOMA** 17, OLE MISS 10, Washington St 6, MEM-PHIS 5, Appalachian St 4, Gonzaga 2, Grand Canyon 1, Michigan St. 1.

SEC SCHEDU	LE	
SATURDAY, FEBRUARY 10	TV	СТ
Alabama at LSU	ESPN/2	11:00 am
Vanderbilt at South Carolina	SEC	Noon
Auburn at Florida	SEC	2:30 pm
Gonzaga at Kentucky	CBS	3:00 pm
Georgia at Arkansas	SEC	5:00 pm
Tennessee at Texas A&M	ESPN	7:00 pm
Mississippi St. at Missouri	SEC	7:30 pm
TUESDAY, FEBRUARY 13	TV	СТ
Texas A&M at Vanderbilt	ESPNU	6:00 pm
LSU at Florida	SEC	7:00 pm
Ole Miss at Kentucky	ESPN	8:00 pm
WEDNESDAY, FEBRUARY 14	TV	СТ
South Carolina at Auburn	SEC	7:30 pm
Tennessee at Arkansas	ESPN2	8:00 pm
SATURDAY, FEBRUARY 17	TV	СТ
Texas A&M at Alabama	ESPN/2	11:00 am
Florida at Georgia	SEC	Noon
Arkansas at Mississippi St.	ESPNU	1:00 pm
LSU at South Carolina	SEC	2:30 pm
Kentucky at Auburn	ESPN	5:00 pm
Vanderbilt at Tennessee	SEC	5:00 pm
Missouri at Ole Miss	SEC	7:30 pm

	-		
	COACHES (F	eb. 5)	
1	UConn (25)	20-2	793
2	Purdue (7)	21-2	775
3	NORTH CAROLINA	18-4	710
4	Kansas	18-4	683
5	Houston	19-3	662
6	TENNESSEE	16-5	647
7	Marquette	17-5	573
8	Arizona	17-5	525
9	Wisconsin	16-6	505
10	DUKE	16-5	469
11	AUBURN	18-4	450
12	Illinois	17-5	430
13	Baylor	16-5	394
14	Iowa State	16-5	387
15	KENTUCKY	15-6	297
16	ALABAMA	16-6	285
17	Dayton	18-3	265
18	Creighton	16-6	261
19	BYU	16-5	234
20	SOUTH CAROLINA	19-3	221
21	Utah State	19-3	167
22	Florida Atlantic	18-4	161
	Texas Tech	16-5	133
24	San Diego State	17-5	68
25	New Mexico	18-4	60

RECEIVING VOTES: Saint Mary's 57; Indiana State 45; TCU 36; Colorado State 32; Virginia 17; **OKLAHOMA 12**; Grand Canyon 12; Northwestern 8; Boise State 7; Gonzaga 6; Texas 5; Michigan State 4; OLE MISS 2; App State 2.

HOGS RANKING BY WEEK

WEEK	AP	COACH	NET
Preseason	14	14	No Poll
Nov. 13	14	14	No Poll
Nov. 20	20	RV (#26)	No Poll
Nov. 27	RV (#35)	RV (#43)	No Pol
Dec. 4	RV (#36)		117
Dec. 11			103
Dec. 18			101
Dec. 25			96
Jan. 1			89
Jan. 8			105
Jan. 15			113
Jan. 22			118
Jan. 29			130
Feb. 5			131
Feb. 12			
Feb. 19			
Feb. 26			
Mar 4			
Mar 11			
Apr. 8	No Poll		

					ARKANSAS IN THE POLL	S
			Ranking		Poll unless " * " indicating <u>only ranked</u> in	
	Overall 1	H	A	N	Last Meeting	Last Win
As #1 As #2	16-4 38-4	8-0 17-1	6-2 7-0	2-2 14-3	W, 97-79 vs #14 Georgetown @MEM (11/27/94) W, 76-72 vs #2 Duke @NCAA (4/4/94)	Same Same
As #3	29-5	13-0	10-5	6-0	W, 97-79 vs Tennessee (1/7/95)	Same
As #4	13-2	8-0	3-2	2-0	W, 94-71 at Missouri (12/3/94)	Same
As #5	13-8	1-1	2-4	10-3	L (OT), 95-93 vs #3 Kentucky @SEC (3/12/95)	69-58 vs #20 Alabama @SEC (3/11/95)
As #6	18-3	6-0	5-0	7-3	L, 89-78 vs #1 UCLA @NCAA (4/3/95)	75-68 vs #4 N. Carolina @NCAA (4/1/95)
As #7	18-1	4-0	7-0	7-1	W, 68-66 vs Auburn (3/4/95)	Same
As #8 As #9	9-10 27-7	6-1 7-1	1-5 6-2	2-4 15-4	L, 78-71 vs LSU @SEC (3/13/21)	70-64 vs Missouri @SEC (3/12/21)
As #10		11-1	2-1	7-2	L, 60-57 at LSU (12/28/22) W, 85-51 vs UNC Asheville (12/21/22)	88-78 vs Oklahoma (12/10/22) @ Tulsa Same
As #11	22-6	12-2	6-4	4-0	W, 99-58 vs San Jose St (12/03/22)	Same
As #12	22-9	11-0	8-5	2-4	L, 88-66 vs Oklahoma (12/11/21)	86-66 vs Charlotte (12/8/21)
As #13	18-6	12-1	3-5	3-0	L, 72-59 at #22 Auburn (1/7/23)	74-68 vs #20 Missouri (1/4/23)
As #14		16-1	8-2	8-3	L, 78-72 vs UNCG (11/17*23)	86-77 vs Old Dominion (11/13/23)
As #15	16-6	4-2	9-2	3-2	L, 97-84 at Vanderbilt (1/14/23)	90-68 vs Tennessee State (11/17/00)
As #16 As #17	17-5 18-9	12-0 5-0	3-4 5-2	2-1 ****8-7	W, 93-80 vs UNI (11/17/21) W, 69-78 vs #9 Duke @NCAA (3/26/22)	Same 74-68 vs #1 Gonzaga @NCAA (3/24/22)
As #18		*10-4	8-4	2-1	W, 75-73 vs #6 Kentucky (2/26/22)	Same
As #19	16-7	8-2	3-3	5-2	L, 96-82 vs Ole Miss (1/17/15)	67-45 vs Wofford (11/9/07)
As #20	25-6	**11-0	1-0 *	****13-6	L, 87-72 vs #14 N. Carolina @Atlantis (11/24/23)	77-74 20T vs Stanford (11/22/23)
As #21	6-4	3-0	0-1	3-3	L, 87-78 vs #15 N. Carolina @NCAA (3/21/15)	
As #22		4-1	2-3	2-1	L, 78-77 at Auburn (1/6/18)	84-79 (OT) vs Miss State @SEC (3/6/99)
As #23 As #24	7-1 7-1	5-0 4-0	2-1 3-0	0-0 0-1	W, 58-48 vs #16 Tennessee (2/19/22) L, 89-81 vs Hofstra @ NLR (12/18/21)	Same Same
As #25		6-0	0-3	0-1	W, 69-57 vs Ole Miss (01/21/23)	Same
TOT.	441-131		111-60		L, 87-72 vs #14 N. Carolina (11/24/23)	77-74 20T vs Stanford (11/22/23)
				ABW	ANGAG WEDGILG THE B	ALLC
					ANSAS VERSUS THE P	
Ve	Overall	lш		ing in AF	Poll unless * indicating only ranked in the	ne Coaches Poll
	Overall 3-11	H 1-2	A	ing in AF N	P Poll unless * indicating only ranked in the Last Meeting	ne Coaches Poll Last Win
Vs Vs #1 Vs #2	Overall 3-11 6-9	H 1-2 5-2		ing in AF	Poll unless * indicating only ranked in the	ne Coaches Poll
Vs #1 Vs #2 Vs #3	3-11 6-9 0-15	1-2 5-2 0-1	0-2 0-6 0-3	ing in AF N 2-7 1-1 0-11	Poll unless * indicating only ranked in th Last Meeting W, 74-68 vs Gonzaga @NCAA (03/24/22) L, 86-83 at Alabama (2/25/23) L, 81-72 vs Baylor @ NCAA (3/29/21)	e Coaches Poll Last Win Same Same
Vs #1 Vs #2 Vs #3 Vs #4	3-11 6-9 0-15 6-13	1-2 5-2 0-1 2-3	0-2 0-6 0-3 1-7	ing in AF N 2-7 1-1 0-11 3-3	Poll unless * indicating only ranked in th Last Meeting W, 74-68 vs Gonzaga @NCAA (03/24/22) L, 86-83 at Alabama (2/25/23) L, 81-72 vs Baylor @ NCAA (3/29/21) W, 72-71 vs Kansas @ NCAA (3/18/23)	e Coaches Poll Last Win Same Same Same
Vs #1 Vs #2 Vs #3 Vs #4 Vs #5	3-11 6-9 0-15 6-13 4-4	1-2 5-2 0-1 2-3 4-1	0-2 0-6 0-3 1-7 0-1	ing in AF N 2-7 1-1 0-11 3-3 0-2	Poll unless * indicating only ranked in th Last Meeting W, 74-68 vs Gonzaga @NCAA (03/24/22) L, 86-83 at Alabama (2/25/23) L, 81-72 vs Baylor @ NCAA (3/29/21) W, 72-71 vs Kansas @ NCAA (3/18/23) W, 74-71 vs Texas A&M (1/27/16)	Last Win Same Same Same Same Same
Vs #1 Vs #2 Vs #3 Vs #4 Vs #5 Vs #6	3-11 6-9 0-15 6-13 4-4 7-12	1-2 5-2 0-1 2-3 4-1 4-4	0-2 0-6 0-3 1-7 0-1 0-5	ing in AF N 2-7 1-1 0-11 3-3 0-2 3-3	Poll unless * indicating only ranked in th Last Meeting W, 74-68 vs Gonzaga @NCAA (03/24/22) L, 86-63 at Alabama (2/25/23) L, 81-72 vs Baylor @ NCAA (3/29/21) W, 72-71 vs Kansas @ NCAA (3/18/23) W, 74-71 vs Texas A&M (1/27/16) L, 63-57 vs Kentucky (1/27/24)	Last Win Same Same Same Same Same Same Same Same
Vs #1 Vs #2 Vs #3 Vs #4 Vs #5 Vs #6 Vs #7	3-11 6-9 0-15 6-13 4-4	1-2 5-2 0-1 2-3 4-1	0-2 0-6 0-3 1-7 0-1	ing in AF N 2-7 1-1 0-11 3-3 0-2	Poll unless * indicating only ranked in th Last Meeting W, 74-68 vs Gonzaga @NCAA (03/24/22) L, 86-83 at Alabama (2/25/23) L, 81-72 vs Baylor @ NCAA (3/29/21) W, 72-71 vs Kansas @ NCAA (3/18/23) W, 74-71 vs Texas A&M (1/27/16) L, 63-57 vs Kentucky (1/27/24) W, 80-75 vs Duke *11/29/23)	Last Win Same Same Same Same Same Same Same Same
Vs #1 Vs #2 Vs #3 Vs #4 Vs #5 Vs #6 Vs #7 Vs #8 Vs #9	3-11 6-9 0-15 6-13 4-4 7-12 2-5	1-2 5-2 0-1 2-3 4-1 4-4 2-0 2-0 0-0	0-2 0-6 0-3 1-7 0-1 0-5 0-1 1-3 1-4	ing in AF N 2-7 1-1 0-11 3-3 0-2 3-3 0-4 0-1 1-2	Poll unless * indicating only ranked in th Last Meeting W, 74-68 vs Gonzaga @NCAA (03/24/22) L, 86-83 at Alabama (2/25/23) L, 81-72 vs Baylor @ NCAA (3/29/21) W, 72-71 vs Kansas @ NCAA (3/18/23) W, 74-71 vs Texas A&M (1/27/16) L, 63-57 vs Kentucky (1/27/24) W, 80-75 vs Duke *11/29/23) L, 82-65 vs Kentucky @SEC (3/12/17) L, 78-69 vs Duke @NCAA (3/26/22)	Last Win Same Same Same Same T5-73 vs Kentucky (2/26/22) Same 88-61 vs Alabama (1/6/07) 91-82 vs Arizona @NCAA (4/2/94)
Vs #1 Vs #2 Vs #3 Vs #4 Vs #5 Vs #6 Vs #7 Vs #8 Vs #9 Vs #10	3-11 6-9 0-15 6-13 4-4 7-12 2-5 3-4 2-6 5-6	1-2 5-2 0-1 2-3 4-1 4-4 2-0 2-0 0-0	0-2 0-6 0-3 1-7 0-1 0-5 0-1 1-3 1-4 2-1	ing in AF N 2-7 1-1 0-11 3-3 0-2 3-3 0-4 0-1 1-2 1-3	Poll unless * indicating only ranked in th Last Meeting W, 74-68 vs Gonzaga @NCAA (03/24/22) L, 86-83 at Alabama (2/25/23) W, 72-71 vs Baylor @ NCAA (3/29/21) W, 72-71 vs Kansas @ NCAA (3/18/23) W, 74-71 vs Texas A&M (1/27/16) L, 63-57 vs Kentucky (1/27/24) W, 80-75 vs Duke *11/29/23) L, 82-65 vs Kentucky @SEC (3/12/17) L, 78-69 vs Duke @NCAA (3/26/22) L, 88-65 vs UConn @NCAA (03/23/23)	Last Win Same Same Same Same Same Same Same Same
Vs #1 Vs #2 Vs #3 Vs #4 Vs #5 Vs #6 Vs #7 Vs #8 Vs #9 Vs #10 Vs #11	3-11 6-9 0-15 6-13 4-4 7-12 2-5 3-4 2-6 5-6 5-8	1-2 5-2 0-1 2-3 4-1 4-4 2-0 2-0 0-0 2-2 2-2	0-2 0-6 0-3 1-7 0-1 0-5 0-1 1-3 1-4 2-1 1-4	ing in AF N 2-7 1-1 0-11 3-3 0-2 3-3 0-4 0-1 1-2 1-3 2-2	Poll unless * indicating only ranked in the Last Meeting W, 74-68 vs Gonzaga @NCAA (03/24/22) L, 86-83 at Alabama (2/25/23) L, 81-72 vs Baylor @ NCAA (3/29/21) W, 72-71 vs Kansas @ NCAA (3/88/23) W, 74-71 vs Texas A&M (1/27/16) L, 63-57 vs Rentucky (1/27/24) W, 80-75 vs Duke *11/29/23 L, 82-65 vs Kentucky @SEC (3/12/17) L, 78-69 vs Duke @NCAA (3/26/22) L, 88-65 vs UConn @NCAA (03/23/23) L (07), 79-76 vs Auburn (2/4/20)	Last Win Same Some 8-61 vs Alabama (1/6/07) 91-82 vs Arizona @NCAA (4/2/94) (01), 86-81 at Missouri (2/13/21) 104-93 vs Missouri (12/5/95)
Vs #1 Vs #2 Vs #3 Vs #4 Vs #5 Vs #6 Vs #7 Vs #8 Vs #9 Vs #10 Vs #11 Vs #12	3-11 6-9 0-15 6-13 4-4 7-12 2-5 3-4 2-6 5-6 5-8 7-10	1-2 5-2 0-1 2-3 4-1 4-4 2-0 2-0 0-0 2-2 2-2 2-2	0-2 0-6 0-3 1-7 0-1 0-5 0-1 1-3 1-4 2-1 1-4 2-5	ing in AF N 2-7 1-1 0-11 3-3 0-2 3-3 0-4 0-1 1-2 1-3 2-2 *3-3	Poll unless * indicating only ranked in the Last Meeting W, 74-68 vs Gonzaga @NCAA (03/24/22) L, 86-83 at Alabama (2/25/23) L, 81-72 vs Baylor @ NCAA (3/29/21) W, 72-71 vs Kansas @ NCAA (3/18/23) W, 74-71 vs Texas A&M (1/27/16) L, 63-57 vs Kentucky (1/27/24) W, 80-75 vs Duke "11/29/23) L, 82-65 vs Kentucky @SEC (3/12/17) L, 78-69 vs Duke @NCAA (3/26/22) L, 88-65 vs UConn @NCAA (3/23/23) L (017), 79-76 vs Auburn (2/4/20) L, 75-57 at Tennessee (2/28/23)	Last Win Same Same Same Same Same Same Same Same 8-61 vs Alabama (1/6/07) 91-82 vs Arizona @NCAA (4/2/94) (01) 104-93 vs Missouri (12/13/21) 104-93 vs Missouri (12/5/95) Same
Vs #1 Vs #2 Vs #3 Vs #4 Vs #5 Vs #6 Vs #7 Vs #8 Vs #9 Vs #10 Vs #11	3-11 6-9 0-15 6-13 4-4 7-12 2-5 3-4 2-6 5-6 5-8	1-2 5-2 0-1 2-3 4-1 4-4 2-0 2-0 0-0 2-2 2-2	0-2 0-6 0-3 1-7 0-1 0-5 0-1 1-3 1-4 2-1 1-4	ing in AF N 2-7 1-1 0-11 3-3 0-2 3-3 0-4 0-1 1-2 1-3 2-2 *3-3 3-2	Poll unless * indicating only ranked in the Last Meeting W, 74-68 vs Gonzaga @NCAA (03/24/22) L, 86-83 at Alabama (2/25/23) L, 81-72 vs Baylor @ NCAA (3/29/21) W, 72-71 vs Kansas @ NCAA (3/18/23) W, 74-71 vs Texas A&M (1/27/16) L, 63-57 vs Kentucky (1/27/24) W, 80-75 vs Duke *11/29/23) L, 82-65 vs Kentucky @SEC (3/12/17) L, 78-69 vs Duke @NCAA (03/23/23) L (07), 79-76 vs Auburn (2/4/20) L, 75-77 at Tennessee (2/28/23) L, 78-74 at Tennessee (3/5/22)	Last Win Same Same Same Same Same 75-73 vs Kentucky (2/26/22) Same 88-61 vs Alabama (1/6/07) 91-82 vs Arizona @NCAA (4/2/94) (01), 86-81 at Missouri (2/13/21) 104-93 vs Missouri (12/5/95) Same 87-85 vs Kentucky (1/14/14)
Vs #1 Vs #2 Vs #3 Vs #4 Vs #5 Vs #6 Vs #7 Vs #8 Vs #9 Vs #10 Vs #11 Vs #12 Vs #13	3-11 6-9 0-15 6-13 4-4 7-12 2-5 3-4 2-6 5-6 5-8 7-10 6-4	1-2 5-2 0-1 2-3 4-1 4-4 2-0 2-0 0-0 2-2 2-2 2-2 3-0	0-2 0-6 0-3 1-7 0-1 0-5 0-1 1-3 1-4 2-1 1-4 2-5 0-2	ing in AF N 2-7 1-1 0-11 3-3 0-2 3-3 0-4 0-1 1-2 1-3 2-2 *3-3	Poll unless * indicating only ranked in the Last Meeting W, 74-68 vs Gonzaga @NCAA (03/24/22) L, 86-83 at Alabama (2/25/23) L, 81-72 vs Baylor @ NCAA (3/29/21) W, 72-71 vs Kansas @ NCAA (3/18/23) W, 74-71 vs Texas A&M (1/27/16) L, 63-57 vs Kentucky (1/27/24) W, 80-75 vs Duke "11/29/23) L, 82-65 vs Kentucky @SEC (3/12/17) L, 78-69 vs Duke @NCAA (3/26/22) L, 88-65 vs UConn @NCAA (3/23/23) L (017), 79-76 vs Auburn (2/4/20) L, 75-57 at Tennessee (2/28/23)	Last Win Same Same Same Same Same Same Same Same 8-61 vs Alabama (1/6/07) 91-82 vs Arizona @NCAA (4/2/94) (01) 104-93 vs Missouri (12/13/21) 104-93 vs Missouri (12/5/95) Same
Vs #1 Vs #2 Vs #3 Vs #4 Vs #5 Vs #6 Vs #7 Vs #8 Vs #9 Vs #10 Vs #11 Vs #12 Vs #15 Vs #16	3-11 6-9 0-15 6-13 4-4 7-12 2-5 3-4 2-6 5-6 5-8 7-10 6-4 5-8 3-5 4-7	1-2 5-2 0-1 2-3 4-1 4-4 2-0 2-0 0-0 2-2 2-2 2-2 3-0 3-2 3-0 2-2	A 0-2 0-6 0-3 1-7 0-1 0-5 0-1 1-3 1-4 2-1 1-4 2-5 0-2 0-3 0-2	ing in AF N 2-7 1-1 0-11 3-3 0-2 3-3 0-4 0-1 1-2 1-3 2-2 *3-3 0-3 2-1	Poll unless * indicating only ranked in the Last Meeting W, 74-68 vs Gonzaga @NCAA (03/24/22) L, 86-83 at Alabama (2/25/23) L, 81-72 vs Baylor @ NCAA (3/29/21) W, 72-71 vs Kansas @ NCAA (3/18/23) W, 74-71 vs Texas A&M (1/27/16) L, 63-57 vs Kentucky (1/27/24) W, 80-75 vs Duke "11/29/23) L, 82-65 vs Kentucky @SEC (3/12/17) L, 78-69 vs Duke @NCAA (3/26/22) L, 88-65 vs UConn @NCAA (3/23/23) L (017), 79-76 vs Auburn (2/4/20) L, 75-57 at Tennessee (3/5/22) L, 87-78 vs N. Carolina @NCAA (3/21/15) W, 58-48 vs Tennessee (2/19/22)	Last Win Same Same Same Same Same Same Same Same
Vs #1 Vs #2 Vs #3 Vs #4 Vs #5 Vs #6 Vs #7 Vs #8 Vs #9 Vs #10 Vs #11 Vs #13 Vs #14 Vs #15 Vs #16 Vs #17	3-11 6-9 0-15 6-13 4-4 7-12 2-5 3-4 2-6 5-6 5-8 7-10 6-4 5-8 3-5 4-7 4-4	1-2 5-2 0-1 2-3 4-1 4-4 2-0 2-0 0-0 2-2 2-2 2-2 3-0 3-2 3-0 2-2 1-2	A 0-2 0-6 0-3 1-7 0-1 1-3 1-4 2-5 0-2 0-3 0-2 0-4 1-1	ing in AF N 2-7 1-1 0-11 3-3 0-2 3-3 0-4 0-1 1-2 1-3 2-2 *3-3 2-1 2-1	Poll unless * indicating only ranked in the Last Meeting W, 74-68 vs Gonzaga @NCAA (03/24/22) L, 86-83 at Alabama (2/25/23) L, 81-72 vs Baylor @ NCAA (3/29/21) W, 72-71 vs Kansas @ NCAA (3/18/23) W, 74-71 vs Texas A&M (1/27/16) L, 63-57 vs Kentucky (1/27/24) W, 80-75 vs Duke **11/29/23) L, 82-65 vs Kentucky @SEC (3/12/17) L, 78-69 vs Duke @NCAA (3/26/22) L, 88-65 vs UConn @NCAA (03/23/23) L (01), 79-76 vs Auburn (2/4/20) L, 75-57 at Tennessee (2/28/23) L, 78-74 at Tennessee (3/5/22) L, 87-72 vs North Carolina @NCAA (3/21/15) W, 58-48 vs Tennessee (2/19/22) L, 67-64 at Baylor (1/28/23)	Last Win Same Same Same Same Same Same Same 8-61 vs Alabama (1/6/07) 91-82 vs Arizona @NCAA (4/2/94) (0T), 86-81 at Missouri (2/13/21) 104-93 vs Missouri (1/15/95) Same 87-85 vs Kentucky (1/14/14) 91-82 vs Auburn (2/27/18) 98-88 vs Mississippi State (1/7/12) Same (0T), 78-74 vs San Diego St (11/23/22)
Vs #1 Vs #2 Vs #3 Vs #4 Vs #5 Vs #6 Vs #7 Vs #8 Vs #10 Vs #11 Vs #12 Vs #14 Vs #15 Vs #15 Vs #17 Vs #18	3-11 6-9 0-15 6-13 4-4 7-12 2-5 3-4 2-6 5-6 5-8 7-10 6-4 5-8 3-5 4-7 4-4 5-8	1-2 5-2 0-1 2-3 4-1 4-4 2-0 2-0 0-0 2-2 2-2 2-2 3-0 3-2 3-0 2-2 1-2	0-2 0-6 0-3 1-7 0-1 0-5 0-1 1-3 1-4 2-1 1-4 2-5 0-2 0-3 0-2 0-4 1-1 2-3	ing in AF N 2-7 1-1 0-11 3-3 0-2 3-3 0-4 0-1 1-2 1-3 2-2 *3-3 3-2 2-3 0-3 2-1 2-1 2-3	Poll unless * indicating only ranked in the Last Meeting W, 74-68 vs Gonzaga @NCAA (03/24/22) L, 86-83 at Alabama (2/25/23) L, 81-72 vs Baylor @ NCAA (3/29/21) W, 72-71 vs Kansas @ NCAA (3/18/23) W, 74-71 vs Texas A&M (1/27/16) L, 63-57 vs Kentucky (1/27/24) W, 80-75 vs Duke **11/29/23) L, 82-65 vs Kentucky @SEC (3/12/17) L, 78-69 vs Duke @NCAA (03/23/23) L, 88-65 vs UConn @NCAA (03/23/23) L (0T), 79-76 vs Auburn (2/4/20) L, 75-57 at Tennessee (2/28/23) L, 78-74 at Tennessee (3/5/22) L, 87-72 vs North Carolina (11/24/24) L, 87-78 vs N. Carolina @NCAA (3/21/15) W, 58-48 vs Tennessee (2/19/22) L, 67-64 at Baylor (1/28/23) L, 67-61 vs Texas A&M @SEC (3/10/23)	Last Win Same Same Same Same 75-73 vs Kentucky (2/26/22) Same 88-61 vs Alabama (1/6/07) 91-82 vs Arizona @NCAA (4/2/94) (0T), 86-81 at Missouri (2/13/21) 104-93 vs Missouri (12/5/95) Same 87-85 vs Kentucky (1/14/14) 91-82 vs Auburn (2/27/18) 98-88 vs Mississippi State (1/7/12) Same (0T), 78-74 vs San Diego St (11/23/22) 80-73 at Ole Miss (1-31-10)
Vs #1 Vs #2 Vs #3 Vs #4 Vs #5 Vs #6 Vs #7 Vs #10 Vs #11 Vs #12 Vs #13 Vs #16 Vs #17 Vs #18 Vs #19	3-11 6-9 0-15 6-13 4-4 7-12 2-5 3-4 2-6 5-6 5-8 7-10 6-4 5-8 3-5 4-7 4-4 5-8 8-4	1-2 5-2 0-1 2-3 4-1 4-4 2-0 2-0 0-0 2-2 2-2 2-2 3-0 3-2 3-0 2-2 1-2 1-2	0-2 0-6 0-3 1-7 0-1 0-5 0-1 1-3 1-4 2-1 1-4 2-5 0-2 0-3 0-2 0-4 1-1 2-3 3-1	ing in AF N 2-7 1-1 0-11 3-3 0-2 3-3 0-4 0-1 1-2 1-3 2-2 2-3 0-3 2-1 2-1 2-3 2-2	Poll unless * indicating only ranked in the Last Meeting W, 74-68 vs Gonzaga @NCAA (03/24/22) L, 86-83 at Alabama (2/25/23) L, 81-72 vs Baylor @ NCAA (3/29/21) W, 72-71 vs Kansas @ NCAA (3/18/23) W, 74-71 vs Texas A&M (1/27/16) L, 63-57 vs Kentucky (1/27/24) W, 80-75 vs Duke *11/29/23) L, 82-65 vs Kentucky @SEC (3/12/17) L, 78-69 vs Duke *05/26/27) L, 78-69 vs Duke *05/23/23) L (01), 79-76 vs Auburn (2/4/20) L, 75-57 at Tennessee (2/28/23) L, 78-74 at Tennessee (3/5/22) L, 87-72 vs North Carolina (11/24/24) L, 87-78 vs N. Carolina @NCAA (3/21/15) W, 58-48 vs Tennessee (2/19/22) L, 67-64 at Baylor (1/28/23) L, 78-70 vs Texas A&M @SEC (3/10/23) L, 79-70 vs Texas A&M @SEC (3/10/23) L, 79-70 vs Os Oklahoma @ Tulsa (12/9/23)	Last Win Same Same Same Same Same Same Same Same
Vs #1 Vs #2 Vs #3 Vs #4 Vs #5 Vs #6 Vs #7 Vs #8 Vs #10 Vs #11 Vs #12 Vs #14 Vs #15 Vs #15 Vs #17 Vs #18	3-11 6-9 0-15 6-13 4-4 7-12 2-5 3-4 2-6 5-6 5-8 7-10 6-4 5-8 3-5 4-7 4-4 5-8 8-4	1-2 5-2 0-1 2-3 4-1 4-4 2-0 2-0 0-0 2-2 2-2 2-2 3-0 3-2 3-0 2-2 1-2	0-2 0-6 0-3 1-7 0-1 0-5 0-1 1-3 1-4 2-1 1-4 2-5 0-2 0-3 0-2 0-4 1-1 2-3	ing in AF N 2-7 1-1 0-11 3-3 0-2 3-3 0-4 0-1 1-2 1-3 2-2 *3-3 3-2 2-3 0-3 2-1 2-1 2-3	Poll unless * indicating only ranked in the Last Meeting W, 74-68 vs Gonzaga @NCAA (03/24/22) L, 86-83 at Alabama (2/25/23) L, 81-72 vs Baylor @ NCAA (3/29/21) W, 72-71 vs Kansas @ NCAA (3/18/23) W, 74-71 vs Texas A&M (1/27/16) L, 63-57 vs Kentucky (1/27/24) W, 80-75 vs Duke **11/29/23) L, 82-65 vs Kentucky @SEC (3/12/17) L, 78-69 vs Duke @NCAA (03/23/23) L, 88-65 vs UConn @NCAA (03/23/23) L (0T), 79-76 vs Auburn (2/4/20) L, 75-57 at Tennessee (2/28/23) L, 78-74 at Tennessee (3/5/22) L, 87-72 vs North Carolina (11/24/24) L, 87-78 vs N. Carolina @NCAA (3/21/15) W, 58-48 vs Tennessee (2/19/22) L, 67-64 at Baylor (1/28/23) L, 67-61 vs Texas A&M @SEC (3/10/23)	Last Win Same Same Same Same 75-73 vs Kentucky (2/26/22) Same 88-61 vs Alabama (1/6/07) 91-82 vs Arizona @NCAA (4/2/94) (0T), 86-81 at Missouri (2/13/21) 104-93 vs Missouri (12/5/95) Same 87-85 vs Kentucky (1/14/14) 91-82 vs Auburn (2/27/18) 98-88 vs Mississippi State (1/7/12) Same (0T), 78-74 vs San Diego St (11/23/22) 80-73 at Ole Miss (1-31-10)
Vs #1 Vs #2 Vs #3 Vs #4 Vs #5 Vs #5 Vs #7 Vs #10 Vs #10 Vs #15 Vs #16 Vs #17 Vs #18 Vs #19 Vs #22 Vs #22 Vs #22 Vs #22 Vs #22 Vs #22 Vs #3 Vs #3 Vs #4 Vs #5 Vs #4 Vs #4	3-11 6-9 0-15 6-13 4-4 2-5 3-4 2-6 5-8 3-5 4-7 4-4 5-8 8-4 11-5 3-3 4-3	1-2 5-2 0-1 2-3 4-1 4-4 2-0 0-0 2-2 2-2 2-2 3-0 3-2 3-1 2-2 1-2 3-1 4-1	0-2 0-6 0-3 1-7 0-1 0-5 0-1 1-3 1-4 2-5 0-2 0-3 0-2 0-4 1-1 2-3 3-1 1-2 1-0 0-2	ing in AF N 2-7 1-1 0-11 3-3 0-2 3-3 0-4 0-1 1-2 1-3 2-2 *3-3 3-2 2-3 2-1 2-1 2-2 0-0	Poll unless * indicating only ranked in the Last Meeting W, 74-68 vs Gonzaga @NCAA (03/24/22) L, 86-83 at Alabama (2/25/23) L, 81-72 vs Baylor @ NCAA (3/29/21) W, 72-71 vs Kansas @ NCAA (3/18/23) W, 74-71 vs Texas A&M (1/27/16) L, 63-57 vs Kentucky (1/27/24) W, 80-75 vs Duke *11/29/23) L, 82-65 vs Kentucky @SEC (3/12/17) L, 78-69 vs Duke @NCAA (03/26/22) L, 88-65 vs UConn @NCAA (03/23/23) L (0T), 79-76 vs Auburn (2/4/20) L, 75-77 at Tennessee (2/19/23) L, 78-74 at Tennessee (3/5/22) L, 87-78 vs N. Carolina @NCAA (3/21/15) W, 58-48 vs Tennessee (2/19/23) L, 67-64 at Baylor (1/28/23) L, 67-64 at Baylor (1/28/23) L, 79-70 vs Oklahoma @ Tulsa (12/9/23) W, 68-66 vs TX Tech @NCAA (3/21/21) L, 72-59 at Auburn (1/7/23) W, 68-66 vs TX Tech @NCAA (3/21/21) L, 72-59 at Auburn (1/7/23)	Last Win Same Same Same Same Same Same Same Same
Vs #1 Vs #2 Vs #4 Vs #4 Vs #6 Vs #7 Vs #1 Vs #1 Vs #15 Vs #15 Vs #15 Vs #15 Vs #15 Vs #2 Vs #3 Vs #3 Vs #4 Vs #4 V	3-11 6-9 0-15 6-13 4-4 7-12 2-5 3-4 2-6 5-8 3-5-6 5-8 3-5-7-10 6-4 5-8 8-4 11-5-3 3-8	1-2 5-2 0-1 2-3 4-1 4-4 2-0 2-0 0-0 2-2 2-2 3-0 3-2 3-1 1-2 1-2 1-1 1-1 1-1	0-2 0-6 0-3 1-7 0-1 0-5 0-1 1-3 1-4 2-5 0-2 0-3 0-2 0-4 1-1 2-3 3-1 1-2 1-0 0-2 0-3	ing in AP N 2-7 1-1 0-11 3-3 0-2 3-3 0-4 0-1 1-2 1-3 2-2 2-3 3-2 2-3 2-1 2-1 2-2 2-3 2-0 2-0 2-2	Poll unless * indicating only ranked in the Last Meeting W, 74-68 vs Gonzaga @NCAA (03/24/22) L, 86-83 at Alabama (2/25/23) L, 81-72 vs Baylor @ NCAA (3/29/21) W, 72-71 vs Kansas @ NCAA (3/18/23) W, 74-71 vs Texas A&M (1/27/16) L, 63-57 vs Kentucky (1/27/24) W, 80-75 vs Duke "11/29/23) L, 82-65 vs Kentucky @SEC (3/12/17) L, 78-69 vs Duke @NCAA (3/26/22) L, 78-76 vs Auburn (2/4/20) L, 75-57 at Tennessee (2/28/23) L, 78-77 at Tennessee (2/28/23) L, 78-78 vs North Carolina (11/24/24) L, 87-72 vs North Carolina (11/24/24) L, 87-78 vs N. Carolina @NCAA (3/21/15) W, 58-48 vs Tennessee (2/19/22) L, 67-64 at Baylor (1/28/23) L, 79-70 vs Oklahoma @ Tulsa (12/9/23) W, 74-68 vs Missouri (1/5/23) W, 68-66 vs TX Tech @NCAA (3/21/21) L, 72-59 at Auburn (1/7/23) L, 88-79 vs Kentucky (3/4/23)	Last Win Same Same Same Same Same Same Same Same
Vs #1 Vs #2 Vs #3 Vs #4 Vs #5 Vs #6 Vs #7 Vs #10 Vs #10 Vs #15 Vs #17 Vs #17 Vs #20 Vs	3-11 6-9 0-15 6-13 4-4 7-12 2-5 3-4 5-6 5-8 3-5 4-7 4-4 5-8 8-4 11-5 5-3 4-3 8-4 11-5 5-3 4-3 8-4 8-4 8-4	1-2 5-2 0-1 2-3 4-1 4-4 2-0 2-0 0-0 2-2 2-2 2-2 3-0 3-2 1-2 1-1 1-2 1-1 1-2	0-2 0-6 0-3 1-7 0-1 0-5 0-1 1-3 1-4 2-1 1-4 2-5 0-2 0-3 3-1 1-2 1-0 0-2 0-3 **O-2	ing in AFM N 2-7 1-1 0-11 3-3 0-2 3-3 0-4 0-1 1-2 1-3 2-2 2-3 3-2 2-1 2-1 2-2 5-1 2-2 2-2 2-2 2-2 2-2 2-2 2-2 2-1-1	Poll unless * indicating only ranked in the Last Meeting W, 74-68 vs Gonzaga @NCAA (03/24/22) L, 86-83 at Alabama (2/25/23) L, 81-72 vs Baylor @ NCAA (3/29/21) W, 72-71 vs Kansas @ NCAA (3/18/23) W, 74-71 vs Texas A&M (1/27/16) L, 63-57 vs Kentucky (1/27/24) W, 80-75 vs Duke "11/29/23) L, 82-65 vs Kentucky @SEC (3/12/17) L, 78-69 vs Duke @NCAA (3/26/22) L, 88-65 vs UConn @NCAA (3/26/22) L, 78-74 at Tennessee (2/28/23) L, 78-74 at Tennessee (3/5/22) L, 87-78 vs N. Carolina @NCAA (3/21/15) W, 58-48 vs Tennessee (2/19/22) L, 67-64 at Baylor (1/28/23) L, 67-61 vs Texas A&M @SEC (3/10/23) L, 79-70 vs Oklahoma @ Tulsa (12/9/23) W, 74-68 vs Missouri (1/5/23) W, 74-68 vs Missouri (1/5/23) W, 78-79 at Alabama (1/16/21) "L, 90-59 at Alabama (1/16/21)	Last Win Same Same Same Same Same Same Same Same
Vs #1 Vs #2 Vs #4 Vs #4 Vs #6 Vs #7 Vs #1 Vs #1 Vs #15 Vs #15 Vs #15 Vs #15 Vs #15 Vs #2 Vs #3 Vs #3 Vs #4 Vs #4 V	3-11 6-9 0-15 6-13 4-4 7-12 2-5 3-4 5-6 5-8 3-5 4-7 4-4 5-8 8-4 11-5 5-3 4-3 8-4 11-5 5-3 4-3 8-4 8-4 8-4	1-2 5-2 0-1 2-3 4-1 4-4 2-0 2-0 0-0 2-2 2-2 3-0 3-2 3-1 1-2 1-2 1-1 1-1 1-1	0-2 0-6 0-3 1-7 0-1 0-5 0-1 1-3 1-4 2-5 0-2 0-3 0-2 0-4 1-1 2-3 3-1 1-2 1-0 0-2 0-3	ing in AF 2-7 1-1 0-11 3-3 0-2 3-3 0-4 0-1 1-2 1-3 3-2 2-3 3-3 2-1 2-1 2	Poll unless * indicating only ranked in the Last Meeting W, 74-68 vs Gonzaga @NCAA (03/24/22) L, 86-83 at Alabama (2/25/23) L, 81-72 vs Baylor @ NCAA (3/29/21) W, 72-71 vs Kansas @ NCAA (3/18/23) W, 74-71 vs Texas A&M (1/27/16) L, 63-57 vs Kentucky (1/27/24) W, 80-75 vs Duke "11/29/23) L, 82-65 vs Kentucky @SEC (3/12/17) L, 78-69 vs Duke @NCAA (3/26/22) L, 78-76 vs Auburn (2/4/20) L, 75-57 at Tennessee (2/28/23) L, 78-77 at Tennessee (2/28/23) L, 78-78 vs North Carolina (11/24/24) L, 87-72 vs North Carolina (11/24/24) L, 87-78 vs N. Carolina @NCAA (3/21/15) W, 58-48 vs Tennessee (2/19/22) L, 67-64 at Baylor (1/28/23) L, 79-70 vs Oklahoma @ Tulsa (12/9/23) W, 74-68 vs Missouri (1/5/23) W, 68-66 vs TX Tech @NCAA (3/21/21) L, 72-59 at Auburn (1/7/23) L, 88-79 vs Kentucky (3/4/23)	Last Win Same Same Same Same Same Same Same Same

2-2 W, 68-60 VS 1X 1eCn @NCAA (3/21 0-0 L, 72-59 at Auburn (1/7/23) 2-2 L, 88-79 vs Kentucky (3/4/23) *1-1 *L, 90-59 at Alabama (1/16/21) 1-2 L, 83-51 vs Auburn (1/6/24) 40-65 L, 63-57 vs #6 Kentucky (1/27/24) Same *86-72 vs Indiana @NCAA (3/21/08) 82-74 vs Vanderbilt (1/31/12) 80-75 vs #7 Duke (11/29/23) RANKED ARKANSAS VERSUS RANKED OPPONENT

Overall H A N 48-51 18-4 4-16 26-31 LAST TIME: #20 ARK vs #14 UNC - L. 72-87 (11/29/23) LAST W: 74-68 v #20 MIZ (01/04/23)
LAST W at Home: #13 ARK v #20 MIZ - W, 74-68 (01/04/23)
LAST W on Road: #10 ARK at #18 BAMA - W, 86-80 (2/15/95)
LAST W vs Neutral: #9 ARK vs #17 AZTECS - W, 78-74 (ot) (11/23/22)

		Utrai: #9 AKK VS #1
LAST TIME H	DGS WON 🖪	STOP 25
• HOME •	- ROAD -	• NEUTRAL •
#1: Miss State 3/5/94	LSU 3/2/94	Georgetown 11/27/94
#2: NW (La) St 12/4/93	Baylor 1/26/91	Duke 4/4/94
#3: Tennessee 1/7/95	Ole Miss 1/4/95	lowa 12/30/94
#4: Jackson St. 11/30/94	Missouri 12/03/94	SMU 3/2/78
#5: Miss State 1/11/95	Tennessee 1/29/94	Alabama 3/11/95
#6: Montevallo 2/5/94	UAB 1/27/90	N. Carolina 4/1/95
#7: Auburn 3/4/95	Florida 2/28/95	Texas 3/24/90
#8 Montevallo 2/25/95	LSU 2/22/95	Missouri 3/12/21
#9: Oklahoma 12/10/22	S. Carolina 1/21/95	San Diego St. 11/23/22
#10: UNCA 12/21/22	Alabama 2/15/95	Oral Roberts 3/27/21
#11: San Jose St 12/03/22	S. Alabama 11/29/89	Alabama St. 12/2/91
#12: Charlotte 12/7/21	S. Carolina 3/2/21	St. Louis 12/26/97
#13: Missouri 01/04/23	S. Carolina 1/9/93	San Diego St. 12/3/81
#14: Old Dominion 11/13/23	Alabama 2/13/93	St. John's 3/20/93
#15: Tenn State 11/27/00	Miss State 1/31/98	LSU 03/11/22
#16: UNI 11/17/21	S. Alabama 12/30/91	Tennessee 3/6/98
#17: SE Mo. State 11/27/82	Florida 2/6/93	Gonzaga 3/24/22
#18: Kentucky 2/26/22	Florida 2/22/22	VCU 11/18/07
#19: Wofford 11/9/07	Wake Forest 12/23/98	N. Mexico St. 11/21/98
#20: LSU 2/27/21	LSU 1/2/99	Stanford 11/22/23
#21: North Texas 12/05/00	(0-1)	Wofford 3/19/15
#22: Providence 1/23/99		Miss State 3/6/99
#23: Tennessee 2/19/22	Missouri 2/15/22	(0-1)
#24: Florida 2/16/21	Ole Miss 2/14/15	-
#25: Iona 11/30/14	(0-1)	(0-1)

			. (,				
25	П	AST T	l≬l : ¦	OGS W	ON ${f v}$	🕃 TOP	25
AL •		• H0	ME •	• RO	AD•	 NEUTRA 	
11/27/94	#1:	Auburn	2/9/22	••	(0-2)	Gonzaga	3/124/22
4/4/94	#2:	Florida	2/5/13	-	(0-6)	UCLA	3/16/78
12/30/94	#3:	••	(0-1)		(0-3)	-	(0-11)
3/2/78	#4:	Oklahoma	12/30/08	Kentucky	2/9/94	Kansas	3/18/23
3/11/95	#5:	Texas A&M	1/27/16	- '	(0-1)	-	(0-2)
4/1/95	#6:	Kentucky	2/26/22		(0-5)	Duke	4/4/94
3/24/90	#7:	Duke	11/29-23		(0-1)		(0-4)
3/12/21	#8	Alabama	1/6/07	Kentucky	1/25/92		(0-1)
11/23/22	#9:			Arizona '	12/6/92	Arizona	4/2/94
3/27/21	#10:	Florida	2/18/06	Missouri	2/13/21	LSU	3/11/00
12/2/91	#11:	Missouri	12/5/95	Texas	2/1/79	Missouri	11/28/80
12/26/97	#12:	Texas	2/6/82	LSU	(2-4)	Fresno St.	11/29/97
. 12/3/81	#13:	Kentucky	1/14/14		(0-1)	Virginia	3/26/95
3/20/93		Auburn '	2/27/18		(0-3)	Georgetown	11/27/94
03/11/22	#15:	Miss State	1/7/12		(0-2)	. 1	(0-3)
3/6/98	#16:	Tennessee	2/19/22		(0-4)	Florida	3/10/06
3/24/22	#17:	Ole Miss	2/5/10	Kentucky	2/27/14	San Diego St	11/23/22
11/18/07	#18:	Vanderbilt	3/1/08	Ole Miss	1/31/10	Vanderbilt	3/14/08
11/21/98	#19:	Auburn	3/5/00	LSU	2/2/19	Alabama	3/21/91
11/22/23	#20:	Missouri	1/05/23	Alabama	2/28/01	Marquette	3/16/96
3/19/15	#21:	Texas A&M	2/17/18	S. Carolina	2/15/17	Texas Tech	3/21/21
3/6/99	#22:	Kentucky	2/23/11		(0-1)		
(0-1)	#23:	LSU	3/3/92	Texas	3/3/91	Florida	3/9/18
	#24:	UAB	1/2/00		(0-1*)	Indiana *	3/21/08
(0-1)	#25	Vanderbilt	1/31/12	-	(0-0)	Syracuse	3/19/95

VERSUS 2023-24 OPPONENTS

NON-CONFERENCE

HOIL COILLE		-				
School	Gms	Series Record	Н	Α	N	Last Meeting
Abilene Christian	2	Arkansas Leads, 2-0	2-0			H - W, 83-73 (12/21/20)
Alcorn State	6	Arkansas Leads, 6-0	6-0			H - W, 93-59 (11/06/23)
Duke	5	Arkansas Leads, 3-2	1-0		2-2	H - W, 80-75 (11/29/23)
Furman	1	Arkansas Leads, 1-0	1-0			H - W, 97-83 (12/04/23)
Gardner-Webb	3	Arkansas Leads, 3-0	3-0			H - W, 86-68 (11/10/23)
Lipscomb	3	Arkansas Leads, 3-0	2-0		1-0	N - W, 69-66 (12/17/23) @ NLR
Memphis	22	Series Tied, 11-11	5-1	4-5	2-5	N - L, 84-79 (11/23/23) @Atlantis
Oklahoma	31	Arkansas Leads, 19-14	8-5	3-7	6-2	N - L, 79-70 (12/09/23) @Tulsa
North Carolina	11	Arkansas Trails, 3-8	0-0	0-0	3-8	N, L, 87-72 (11/24/23) @ Atlantis
UNC Greensboro	3	Arkansas Leads, 2-1	2-1			H - L, 78-72 (11/17/23)
UNC Wilmington	1	Arkansas Leads, 1-0	1-0			H, W, 106-90 (12/30/23)
Old Dominion	1	Arkansas Leads, 1-0	1-0	0-0	0-0	H - W, 86-77 (11/13/23)
Stanford	3	Arkansas Trails 1-2			1-2	N - W, 77-74 20T (11/23/23) @Atlantis

SOUTHEASTERN CONFERENCE

School	Gms	Series Record	Н	Α	N	Last Meeting
Alabama	68	Arkansas Leads, 36-32	20-7	8-23	8-2	A - L, 86-83 (02/25/23)
 SEC Only 	58	Series Tied, 29-29	20-7	8-21	1-1	
Auburn	60	Arkansas Leads, 38-22	23-6	13-15	2-1	H - L, 83-51 (01/06/24)
 SEC Only 	59	Arkansas Leads, 38-21	23-6	13-15	2-0	
Florida	42	Arkansas Trails, 15-27	10-7	3-15	2-5	A - L, 90-68 (01/13/24)
 SEC Only 	SAME					
Coorgia	// 2	Arkaneae Loade 26-17	12_2	6-11	4.2	A - 1 77-67 (01/10/24)

· SEC UIIIY	SAME					
Georgia	43	Arkansas Leads, 26-17	13-3	6-11	6-3	A - L, 77-67 (01/10/24)
• SEC Only	SAME					
Kentucky	49	Arkansas Trails, 14-35	8-10	5-15	1-10	H - L, 63-57 (01/27/24)
 SEC Only 	44	Arkansas Trails, 14-30	8-10	5-13	1-8	
LSU	78	Arkansas Leads, 42-36	23-8	13-21	6-7	A - L, 95-74 (02/05/24)
 SEC Only 	69	Arkansas Leads, 38-31	23-8	12-20	3-3	
Ole Miss	86	Arkansas Leads, 52-34	18-11	10-21	24-2	A - L, 51-77 (01/24/24)
 SEC Only 	57	Arkansas Leads. 30-28	18-10	10-19	1-0	
Mississippi State	68	Arkansas Leads, 35-33	23-9	7-23	5-1	H - L, 70-64 (02/11/23)
• SEC Only	59	Arkansas Leads, 30-29	22-8	6-21	2-0	
Missouri	61	Arkansas Leads, 34-27	19-10	13-17	2-0	A - W, 91-84 (01/31/24)
 SEC Only 	24	Arkansas Leads, 15-9	9-2	5-7	1-0	
South Carolina	39	Arkansas Leads, 23-16	12-6	8-8	3-2	H - L, 77-64 (01/20/24)
 SEC Only 	SAME					
Tennessee	47	Arkansas Trails, 22-25	12-4	4-16	6-5	A - L, 75-57 (02/28/23)
 SEC Only 	43	Arkansas Trails, 19-24	12-4	4-16	3-4	
Texas A&M	168	Arkansas Leads, 106-61	62-15	38-40	7-6	H - W, 78-77 (01/16/24)
 SEC Only 	22	Arkansas Leads 12-10	10-1	2-7	0-2	
Vanderbilt	43	Arkansas Leads, 29-14	16-4	8-9	5-1	A - L, 97-84 (01/14/23)
 SEC Only 	41	Arkansas Leads 28-13	15-4	8-8	5-1	

AT THE SEC TOURNEY

Overall:	30-30
1st Rd:	4-10
2nd Rd:	2-2
Quarterfinal:	16-3
Semifinal:	7-9
Final:	1-6

RECORD BY OPPONENT

Opponent	Record	Last Meeting
Alabama	1-1	1995, W, 69-58 (Semis
Auburn	2-0	2023, W, 76-73 (2nd)
Florida	2-5	2019, L, 66-50 (2nd)
Georgia	6-3	2015, W, 60-49 (Semis)
Kentucky	1-9	2017, L, 82-65 (Final)
LSU	3-3	2022, W, 79-67 (Semis
Ole Miss	1-0	2017, W, 73-72 (Quart)
Mississippi State	2-0	2007, W, 81-72 (Semis)
Missouri	1-0	2021, W, 70-64 (Quart)
South Carolina	3-2	2018, W, 69-64 (2nd)
Tennessee	3-4	2018, L, 84-66 (Semis)
Texas A&M	0-2	2023, L, 67-61 (Quart)
Vanderbilt	5-1	2020, W, 86-73 (1st)





AT THE NCAA TOURNEY

Overall:	50-35
1st Rd:	19-8
2nd Rd:	12-10
Sweet 16:	8-6
Elite 8:	6-5
Final Four:	2-4
Championship:	1-1
- Regional/Final Consolations:	2-1

	RECORD BY OPPONENT								
Opponent	Record	Last Meeting	Opponent I	Record	Last Meeting				
Alabama	1-0	1991, W, 93-70 (Sweet 16)	Murray State	1-0	1992, W, 80-60 (1st)				
Arizona	1-0	1994, W, 91-82 (Final 4)	Nebraska	1-0	1998. W, 74-65 (1st)				
Arizona State	1-0	1991, W, 97-90 (2nd)	New Mexico State	1-0	2022, W, 53-48 (2nd)				
Baylor	0-1	2021, L, 81-72 (Elite 8)	Notre Dame	1-0	1979, W, 71-69 (Final 4)				
Bucknell	0-1	2006, L, 59-55 (1st)	North Carolina	2-4	2017, L, 72-65 (2nd)				
Butler	0-1	2018, L, 79-62 (1st)	N.C. A&T	1-0	1994, W, 94-79 (1st)				
Cal St-Fullerton	1-0	1979, W, 61-58 (Elite 8)	Oklahoma State	0-2	1958. L, 65-4 (Sweet 16)				
Cincinnati	0-1	1958, L, 97-62 (Final 4 con)	Oral Roberts	1-0	2021, W, 72-70 (Sweet 16)				
Colgate	1-0	2021, W, 85-68 (1st)	Oregon	1-0	1945, W, 79-76 (Elite 8)				
Connecticut	0-1	2023, L, 88-65 (Sweet 16)	Oregon State	0-1	1949, L, 56-38 (Elite 8)				
Dayton	1-0	1990, W, 86-84 (2nd)	Penn State	1-0	1996, W, 86-80 (1st)				
Duke	1-2	2022, L, 78-69 (Elite 8)	Princeton	1-0	1990, W, 68-64 (1st)				
Georgetown	1-1	2001, L, 63-61 (1st)	Purdue	1-0	1983, W, 78-68 (2nd)				
Georgia State	1-0	1991, W, 117-76 (1st)	St. John's	1-1	1993, W, 80-74 (2nd)				
Gonzaga	1-0	2022, W, 74-68 (Sweet 16)	Seton Hall	1-0	2017, W, 77-71 (1st)				
Holy Cross	1-0	1993, W, 94-64 (1st)	Siena	1-0	1999, W, 94-80 (1st)				
Illinois	1-0	2023, W, 73-74 (1st)	Southern Cal	0-1	2007, L, 77-60 (1st)				
Indiana	1-0	2008, W, 86-72 (1st)	Syracuse	1-0	1995, W, 96-94 OT (2nd)				
Indiana State	0-1	1979, L, 73-71 (Elite 8)	Texas	1-0	1990, W, 88-85 (Elite 8)				
lowa	1-1	1999, L, 82-72 (2nd)	Texas Southern	1-0	1995, W, 79-78 (1st)				
Kansas	1-1	2023, W, 72-71 (2nd)	Texas Tech	1-0	2021, W, 68-66 (2nd)				
Kansas State	0-2	1982, L, 65-64 (2nd)	Tulsa	1-0	1994, W, 103-84 (Sweet 16)				
Kentucky	0-1	1979, L, 64-59 (Final 4)	UCLA	1-1	1995, L, 89-78 (Final)				
LSU	0-1	1981, L, 75-56 (Sweet 16)	Utah	0-1	1998, L, 69-65 (2nd)				
Louisville	2-2	1989, L, 93-74 (2nd)	Vermont	1-0	2022, W, 75-71 (1st)				
Loyola-Marymoui		1989, W, 120-101 (1st)	Villanova	0-1	1988, L, 82-74 (1st)				
Marquette	1-0	1996, W, 65-56 (2nd)	Virginia	1-1	1995, W, 68-61 (Elite 8)				
UMass	0-1	1996, L, 79-63 (Sweet 16)	Wake Forest	0-1	1977, L, 86-80 (1st)				
Memphis	1-1	1995, W, 96-91 OT (Sweet 16)	Washington State		1941. L, 64-53 (Final 4)				
Mercer	1-0	1981, W, 73-67 (1st)	Weber State	2-0	1980, W, 74-63 (2nd)				
Miami (Fla.)	0-1	2000, L, 75-71 (1st)	Wofford	1-0	2015, W, 56-53 (2nd*)				
Michigan	1-0	1994, W, 76-68 (Elite 8)	Wyoming	2-0	1949, W, 61-48 (Reg con)				

2023-24







All-Defensive Team Honors



- 11th Year in NBA
- · 3x NBA All-Defensive Team
- 2009 2nd RD/42nd overall

RICKY COUNCIL IV

- 1st Year in NBA
- · 2023-24 2-Way Free Agent



ISAIAH JOE

· 2020 - 2nd RD/49th overall





· 2023 Team USA Member



JORDAN WALSH

• 1st Year in NBA 2023 - 2nd RD/38th overall



ANTHONY BLACK

- 1st Year in NBA
- T2nd Highest Hog NBA Pick
- 2023 1st RD/6th overall



DANIEL GAFFORD

- 5th Year in NBA
- · 2019 2nd RD/38th overall



MOSES MOODY

- 3rd Year in NBA
- 1st Hog to be "1 & Done"
- 2021 1st RD/14th Pick
- 2022 NBA Champion



NICK SMITH JR.

- 1st Year in NBA
- · 2023 1st RD/27th overall



STANLEY UMUDE

- 2nd Year in NBA
- · 2022-23 Free Agent
- · 2023-24 Two-Way Contract



1st Year in NBA 2022 - 2nd RD/34th overall

First Round **Draft Picks**

AII-NBA **Selections**

NBA Champions

PROHOGS AROUND THE WORLD

Adrio Bailey #	BK Redstone Olomoucko (Czech)
Jaylen Barford	Lokomotiv (Russia)
Coty Clarke	San-en NP (Japan)
Jabril Durham	Start Lublin (Poland)
Courtney Fortson	Karhubasket (Finland)
Dusty Hannahs	Ironi Nes Ziona B.C. (Israel)
Delvon Johnson	Usti n/Labem (Czech Republic)
Joe Johnson	Triplets (USA BIG3)
Kamani Johnson #	Pacific Caesar (Indonesia)
Mason Jones #	Stockton Kings (G League)
Chris Lykes #	Denain Voltaire (France)
Daryl Macon	Shenzhen Leopards (China)
Rashad Madden	NH Ostrava (Czech Republic)
JD Notae #	Pallacanestro Trapani (Italy)
Justin Smith #	Hapoel Holon B.C. (Israel)
Dustin Thomas	Szolnok (Hungary)
Trey Wade #	Start Lublin (Poland)
Jimmy Whitt #	Santa Cruz Warriors (G League)
Jalen Tate #	Leuven Bears (Belgium)
Charles Thomas	Regatas (Argentina)
Au'Diese Toney #	Grand Rapids Gold (G League)
Sonny Weems	Shanxi Loongs (China)
# - Dlaw	od for Erio Muscolman

- Played for Eric Musselman





ERIC MUSSELMAN ARKANSAS HEAD COACH San Diego, 1987

106-53 • 5th year as Arkansas head coach 216-87 • 9th year as collegiate head coach 503-291 • 14 seasons as professional head coach

- 1996 USBL Coach of the Year
- 2003 NBA Coach of the Year Runner-Up
- 2012 NBA D-League Coach of the Year
- 2016 Bleacher Report's Mountain West Coach of the Year
- 2017 USBWA District VIII Coach of the Year
- 2018 USBWA District VIII Coach of the Year
- 2018 NABC District 17 Coach of the Year
- 2018 Mountain West Coach of the Year
- 2021 Jim Phelan Coach of the Year Finalist
- 2021 Werner Ladder Naismith Coach of the Year Semifinalist
- 2021 Basketball Times Midlands District Coach of the Year

COLLEGIATE HEAD COACHING RECORD

Year	Overall	Conf	Finish Co	nf Tourn	NCAA/CBI Postseason	Final/Rank				
2015-16	24-14	10-8	MW (T-4th)	1-1	5-1 • CBI Champion	/				
2016-17	28-7	14-4	MW (1st)	3-0 *	0-1 • #12 seed NCAA 1st Rd	/				
2017-18	29-8	15-3	MW (1st)	11	2-1 • #7 seed NCAA Sweet 16	24/20				
2018-19	29-5	15-3	MW (1st)	11	0-1 • #7 seed NCAA 1st Rd	20/23				
2019-20	20-12	7-11	SEC (T-10th)	1-0 +	Canceled					
2020-21	25-7	13-4	SEC (2nd)	11	3-1 • #3 seed NCAA Elite 8	10/6				
2021-22	28-9	13-5	SEC (4th)	11	3-1 • #4 seed NCAA Elite 8	17/8				
2022-23	22-14	8-10	SEC (T-9th)	11	2-1 • #8 seed NCAA Sweet 16	/21				
2023-24	11-11	2-7								
Total	216-87	97-55		10-6	15-7 (10-6 NCAA / 5-1 CBI)					
* - Tourn	* - Tournament champion / + - SEC Tourney canceled after Rd 1 due to COVID									

MUSSELMAN'S CAREER AS HEAD COACH

NOTE: Professional basketball <u>DOES NOT</u> count postseason toward season W-L record nor to head coach W-L record

Reg. Season

					1109. 0000011		
Year	Team	League	Record	Note for the Season	Div,/Conf. Finish	Postseason	
1989-90	Rapid City	CBA	42-14	MOST WINS IN CBA	1st National Conf.	Finals (8-8) *	
1991-92	Rapid City	CBA	37-19	2nd-most wins in CBA	1st National Conf.	Finals (9-7) *	
1992-93	Rapid City	CBA	44-12	MOST WINS IN CBA	1st National Conf.	Conf. Finals (5-3) *	
1993-94	Rapid City	CBA	37-19	MOST WINS IN CBA	1st National Conf.	Conf. Finals (5-5) *	
1994-95	Rapid City	CBA	31-25	6th-most wins in CBA	5th National Conf.	Conf. 1st Rd (0-2) *	
1995-96		CBA	41-15	MOST WINS IN CBA	1st National Conf.	Conf. Finals (5-3) *	
1996-97	Florida	CBA	38-18	2nd-most wins in CBA	1st American Conf.	Finals (7-6) *	
1995	Florida	USBL	25-2	MOST WINS IN USBL	1st Overall	Champion (1-0) *	
1996	Florida	USBL	28-1	MOST WINS IN USBL	1st Southern Div.	Champion (3-0) *	
2002-03	Golden State	NBA	38-44	6th Pacific Division	11th Western Conf.		
2003-04	Golden State	NBA	37-45	T4th Pacific Division	11th Western Conf.		
2006-07	Sacramento	NBA	33-49	5th Pacific Division	11th Western Conf.		
2010-11	Reno	D-League	34-16	2nd-most wins in NBADL	1st Western Conf.	Semifinals (2-3) *	
2011-12	Los Angeles	D-League	38-12	MOST WINS IN NBADL	1st Western Conf.	Finals (5-2) *	
2015-16	Nevada	NCAA	24-14	Led NCAA in FT Made	T-4th Mountain West	CBI Champion (5-1)	
2016-17	Nevada	NCAA	28-7	NCAA: 13th FTA & A-TO ratio	1st Mountain West	#12 seed - NCAA 1st Rd (0-1)	
2017-18	Nevada	NCAA	29-8	NCAA: 2nd A-TO/9th FTM	1st Mountain West	#7 seed - NCAA Sweet 16 (2-1)	
2018-19	Nevada	NCAA	29-5	9th in NCAA in Scoring Margin	1st Mountain West	#7 seed - NCAA 1st Rd (0-1)	
2019-20	Arkansas	NCAA	20-12	Led NCAA in 3Pt% Def	T-10th SEC	Canceled	
2020-21	Arkansas	NCAA	25-7	NCAA: 2nd FTM/11th Scoring	2nd SEC	#3 seed - NCAA Elite 8 (3-1)	
2021-22	Arkansas	NCAA	28-9	Led NCAA in FTM/FTA	4th SEC	#4 seed - NCAA Elite 8 (3-1)	
2022-23	Arkansas	NCAA	22-14	NCAA: 14th BLKS/17th FTA	T-9th SEC	#8 seed - NCAA Sweet 16 (2-1)	
2023-24	Arkansas	NCAA	11-11				
2010	Dominican To	eam	5-1	Silver Medal Centrobasket Ch	nampionship		
2011	Venezuelan 1	Team .	12-9	5th FIBA Americas Championship			
2012	Venezuelan 1	Team .	7-4	Silver Medal FIBA South Ame	rican Championship		

MUSSELMAN COMPOSITE COACHING RECORD Overall Conf Conf Tourn NCAA/CBI ALL POST COLLEGIATE 9th Yr 216-87 97-55 10-6 10-6 / 5-1 25-13 4 yrs 110-34 54-18 6-3 2-3 / 5-1 Nevada Arkansas 5th yr 106-53 43-37 4-3 8-3 / --PROFESSIONAL 14 Seasons 503-291 (50-39 Postseason *) 7 years 270-122 (39-34 Postseason*) 5 years Rapid City (27-25 Postseason *) 191-89 (12-9 Postseason *) Florida 79-33 2 years **USBL** 53-3 (4-0 Postseason *) 2 years (4-0 Postseason *) Florida 2 years 53-3 NBA 3 years 108-138 --Golden State 75-89 2 years 33-49 Sacramento 1 year D-League 72-28 (7-5 Postseason *) 2 years Reno 1 year 34-16 (2-3 Postseason *) Los Angeles 1 year 28-12 (5-2 Postseason *) INTERNATIONAL 3 Years 24-14 Dominican 1 years 5-1

19-13

Venezuelan 2 years

ML	<u>JSSELM/</u>	<u>an Stops by Ye</u>	AR
1988-89	General Mgr	Rapid City Thrillers	CBA
1989-90	Head Coach	Rapid City Thrillers	CBA
1990-91	Asst. Coach	Minnesota Timberwolves	NBA
1991-92	Head Coach	Rapid City Thrillers	CBA
1992-93	Head Coach	Rapid City Thrillers	CBA
1993-94	Head Coach	Rapid City Thrillers	CBA
1994-95	Head Coach	Rapid City Thrillers	CBA
Spring '95	Head Coach	Florida Sharks	USBL
1995-96	Head Coach	Florida Beachdogs	CBA
Spring '96	Head Coach	Florida Sharks	USBL
1996-97	Head Coach	Florida Beachdogs	CBA
1998-99	Asst. Coach	Orlando Magic	NBA
1999-00	Asst. Coach	Orlando Magic	NBA
2000-01	Asst. Coach	Atlanta Hawks	NBA
2001-02	Asst. Coach	Atlanta Hawks	NBA
2002-03	Head Coach	Golden State Warriors	NBA
2003-04	Head Coach	Golden State Warriors	NBA
2004-05	Asst. Coach	Memphis Grizzlies	NBA
2005-06	Asst. Coach	Memphis Grizzlies	NBA
2006-07	Head Coach	Sacramento Kings	NBA
2007-10	• DID N	OT COACH FOR 3 SEASONS •	
2010-11	Head Coach	Reno Bighorns	NBADL
2011-12	Head Coach	Los Angeles Defenders	NBADL
2012-13	Asst. Coach	Arizona State Sun Devils	NCAA
2013-14	Assoc. HC	Arizona State Sun Devils	NCAA
2014-15	Assoc. HC	LSU Tigers	NCAA
2015-16	Head Coach	Nevada Wolf Pack	NCAA
2016-17	Head Coach	Nevada Wolf Pack	NCAA
2017-18	Head Coach	Nevada Wolf Pack	NCAA
2018-19	Head Coach	Nevada Wolf Pack	NCAA
2019-20	Head Coach	Arkansas Razorbacks	NCAA
2020-21	Head Coach	Arkansas Razorbacks	NCAA
2021-22	Head Coach	Arkansas Razorbacks	NCAA
2022-23	Head Coach	Arkansas Razorbacks	NCAA
2023-24	Head Coach	Arkansas Razorbacks	NCAA







 $^{^{}st}$ - Note, professional basketball does not include playoff results in W-L record

^{^ -} Musselman's pro record including playoffs is 553-330

MUSSELMAN AT A GLANCE

- Was named Arkansas' 13th head men's basketball coach on April 7, 2019. He has 31 years of coaching experience including eight years as a collegiate head coach and 14 as a professional head coach.
- In his first eight years as a collegiate head coach, has won at least 20 games each season (24, 28, 29, 29, 20, 25, 28 and 22), advanced to all seven postseasons played (including six straight NCAA tournaments) and reached four NCAA Sweet 16's, including a Elite 8 appearances with the Hogs in both 2021 and '22.
- At Arkansas, produced four "one-and-dones," three first-round draft picks including two lottery picks, and six NBA draft picks. Overall, had at least one player drafted in five years straight: Cody Martin (2nd Rd, pick 36); Isaiah Joe (2nd Rd, pick 49); Moses Moody (1st Rd, pick 14); Jaylin Williams (2nd Rd, pick 34); Anthony Black (1st Rd, pick 6); Nick Smith Jr. (1st Rd, pick 27) and Jordan Walsh (2nd Rd, pick 38). Also, free agents Caleb Martin, Mason Jones and Stanley Umude have made NBA rosters.
- Defeated AP #1 Auburn an Gonzaga in 2022 and #1 NCAA seed Kansas n 2023.
- Prior to entering the collegiate head coaching ranks, was a head coach for seven professional teams, including two seasons with the Golden State Warriors (2002-04) and one with the Sacramento Kings (2006-07). He won over 550 games as a professional head coach with a combined pro winning percentage of .626 (553-330).
- Played collegiately at the University of San Diego and helped the Toreros to NCAA Tournament berths in 1984 and 1987. He was recipient of the program's Bugelli Leadership Award as a senior.
- Is married to Danyelle Sargent Musselman, who has worked at ESPN, Fox Sports and the NFL Network as a broadcaster. Has two sons, Michael and Matthew, and he and Danyelle have a daughter, Mariah.
- Musselman's father Bill was also an NBA head coach and they were the first father-son combination to become head coaches in the NBA.

MUSSELMAN DID YOU KNOWS

- Named General Manager of CBA's Rapid City Thrillers at age of 22. The next year, became head coach of the Thrillers at he age of 23, the youngest coach in CBA history.
- From 1990-1997, had 26 players called up to the NBA, the highest number in the league during that span.
- the highest number in the league during that span.
 Is the only person in CBA history to coach in five league All-Star Games (1990, 1992, 1993, 1994, 1997)
- The first coach in professional basketball history to win 100 games by the age of 28.
- At the age of 37, named head coach of the Golden State Warriors and was the youngest head coach ever hired by an NBA team at the time.
- He and his father, Bill, were first father-son combination to both become head coaches in NBA history.
- In 2003, was runner-up to Gregg Popovich for NBA Coach of the Year Award voting (231 points, including 26 first-place votes).
- Is the CBA's third all-time winningest coach (270-122 in seven seasons) and the most successful coach (54-3 in two seasons) in the history of the United States Basketball League.
- Led CBA in scoring (116.7 ppg) in 192-93 and was 2nd in NBA in scoring (102.4 ppg) in 2002-03.
- Only needed 130 games to win his 100th game as a collegiate head coach. He was the 27th-fastest coach in NCAA history to reach 100 wins but was the ninth-fastest since 1970.
- In his first season at Arkansas (2020), the Razorbacks led the NCAA in 3-point field goal percentage defense while Arkansas led the NCAA in both free throws made and attempted in 2022.

MUSSELMA	N VS	ALL NPI	PUNENTS
Opponent	Overall	at Nevada	at Last Arkansas Meeting
Abilene Christian	2-0	0-0	2-0 12/20/20
Air Force	7-0	7-0	0-0 03/05/19
Akron Alabama	1-0 2-4	1-0 0-0	0-0 12/22/18 2-4 02/25/23
Alcorn State	1-0	0-0	1-0 11/06/23
Arizona State	1-0	1-0	0-0 12/07/18
Auburn	4-3	0-0	4-3 01/06/24
Austin Peay Baylor	1-0 0-2	0-0	1-0 11/12/19 0-2 01/28/23
Boise State	7-2	7-2	0-0 02/02/19
Bradley	2-0	1-0	1-0 12/17/22
Buffalo	1-0	1-0	0-0 11/25/16
BYU Cal State Fullerton	1-0 0-1	1-0 0-1	0-0 11/06/18 0-0 11/28/15
California Baptist	1-0	1-0	0-0 11/19/18
Central Arkansas	2-0	0-0	2-0 12/01/21
Charlotte	1-0	0-0	1-0 12/11/21
Cincinnati	2-0	1-0	1-0 11/23/21
Coastal Carolina Colgate	1-0 1-0	1-0 0-0	0-0 11/13/15 1-0 03/19/21
Colorado State	7-1	7-1	0-0 02/02/19
Connecticut	0-1	0-0	0-1 03/23/23
Creighton	0-1	0-0	0-1 11/22/22
Davidson	1-0	1-0	0-0 11/21/17
Drake Duke	1-0 1-1	1-0 0-0	0-0 12/12/15 1-1 11/29/23
Eastern Washington	1-0	1-0	0-0 03/21/16
Elon	1-0	0-0	1-0 12/21/21
Florida	3-3	0-1	3-2 01/13/24
Fordham France Pacific	1-0 1-0	0-0 1-0	1-0 11/11/22 0-0 12/09/15
Fresno Pacific Fresno State	6-3	6-3	0-0 12/09/15
Furman	1-0	0-0	1-0 12/04/23
Gardner-Webb	2-0	0-0	2-0 11/10/23
Georgia	3-2	0-0	3-2 01/10/24
Georgia Tech Grand Canyon	1-0 1-0	0-0 1-0	1-0 11/25/19 0-0 12/09/18
Gonzaga	1-0	0-0	1-0 03/24/22
Hawai'i	1-1	1-1	0-0 11/24/17
Hofstra	0-1	0-0	0-1 12/18/21
Holy Names Idaho	1-0 1-0	1-0 1-0	0-0 11/30/15 0-0 11/10/17
Illinois	1-0	0-0	1-0 03/16/23
Illinois State	1-0	1-0	0-0 11/29/17
Indiana	1-0	0-0	1-0 12/29/19
lona	1-1	1-1	0-0 11/26/16
lowa State Kansas	0-1 1-0	0-1 0-0	0-0 03/16/17 1-0 3/218/23
Kansas State	1-0	0-0	1-0 3/210/23
Kentucky	3-3	0-0	3-3 01/27/24
Lipscomb	2-0	0-0	2-0 12/16/23
Little Rock	1-0	0-0	1-0 12/04/21 1-0 12/05/20
Lipscomb Little Rock	1-0 1-0	0-0 1-0	0-0 11/16/18
LSU	6-5	0-0	6-5 02/03/24
Louisville	1-0	0-0	1-0 11/21/22
Loyola-Chicago	1-1	1-1	0-0 11/28/18
Loyola Marymount Massachusetts	1-0 1-0	1-0 1-0	0-0 11/14/16 0-0 11/23/18
Mercer	1-0	0-0	2-0 11/09/21
Memphis	0-1	0-0	0-1 11/23/23
Ole Miss	4-1	0-0	4-1 01/24/24
Mississippi State	1-0	0-0	2-4 02/11/23
Mississippi Valley Missouri	1-0 7-3	0-0 0-0	1-0 11/25/20 7-3 01/31/24
Montana	2-0	1-0	1-0 11/16/19
Montana State	1-0	1-0	0-0 11/15/15
Morehead State	2-1	2-1	0-0 04/01/16
New Mexico	5-3	5-3	0-0 02/09/19
New Mexico State North Carolina	1-0 0-1	0-0 0-0	1-0 03/19/22 0-1 11/24/23
	0.1	0 0	0 1 11/ <i>L</i> 4/ <i>L</i> 3

MUSSELM	AN VS.	ALL OPF	ONEN	TS
Opponent	Overall	at	at Arkansas	Last
North Dakota State	1-0	0-0	1-()	11/07/22
North Texas	2-0	0-0	2-0	11/29/20
Northern Iowa	1-0	0-0	1-0	11/17/21
Northern Kentucky	1-0	0-0	1-0	11/30/19
Oakland	1-0	1-0	0-0	11/23/16
Oklahoma	1-2	0-0	1-1	12/09/22
Oklahoma State	0-1	0-0	0-1	01/30/21
Old Dominion	1-0	0-0	1-0	11/13/23
Oral Roberts	2-0	0-0	2-0	03/27/21
Oregon State	1-1	1-1	0-0	11/18/16
Pacific	4-0	4-0	0-0	11/09/18
Penn	1-0	0-0	1-0	11/28/21
Portland State	1-0	1-0	0-0	11/25/15
Radford	1-0	1-0	0-0	12/17/17
Rhode Island	1-0	1-0	0-0	11/13/17
Rice	1-0	0-0	1-0	11/05/19
Saint Mary's	0-1 4-7	0-1	0-0	11/11/16
San Diego State San Francisco	0-1	3-7 0-1	1-0 0-0	11/23/22 12/23/17
San Jose State	6-0	6-0	1-0	12/23/11
Santa Clara	2-0	2-0	0-0	11/15/17
South Carolina	3-2	0-0	3-2	01/20/24
South Dakota	1-0	0-0	1-0	11/22/19
South Dakota State	2-0	1-0	1-0	11/16/22
Southern	1-0	0-0	1-0	1209/20
Southern Cal	1-0	1-0	0-0	12/01/18
Southern Illinois	1-0	1-0	0-0	12/22/17
Stanford	1-0	0-0	1-0	11/22/23
Tennessee	2-4	0-0	2-4	02/28/23
Texas	1-0	1-0	0-0	03/16/18
Texas A&M	5-5	0-0	5-5	01/16/24
Texas Tech	1-0	0-0	1-0	03/21/21
TCU	1-1	0-1	1-0	01/25/20
Texas Southern	1-0	0-0	1-0	11/19/19
Texas Tech	0-1	0-1	0-0	12/05/17
Towson	1-0	1-0	0-0	12/21/16
Troy	1-0	0-0	1-0	11/28/22
Tulsa	2-0	1-0	1-0	12/14/19
UC Davis	1-0	1-0	0-0	12/19/17
UC Irvine	2-0	2-0	0-0	12/02/17
UC Santa Barbara	1-0 1-0	1-0	0-0	12/22/16
UNC Asheville	1-0 1-1	0-0 0-0	1-0 1-1	12/21/22
UNC Wilmington	1-0	0-0	1-0	11/17/23
UNC Wilmington UNLV	7-2	7-2	0-0	12/30/23 02/27/19
UT Arlington	1-0	0-0	1-0	12/02/20
Utah	1-0	1-0	0-0	12/29/18
Utah State	7-2	7-2	0-0	03/02/19
Valparaiso	1-0	0-0	1-0	12/21/19
Vanderbilt	3-2	0-0	3-2	01/04/22
Vermont	2-0	1-0	1-0	03/17/16
Washington	1-0	1-0	0-0	12/11/16
West Virginia	1-0	0-0	1-0	01/29/22
Western Kentucky	0-1	0-0	0-1	12/07/19
Wichita State	0-1	0-1	0-0	12/22/15
Wyoming	5-1	5-1	0-0	02/16/19
Totals	216-87	110-34	106-53	
MIISSEI MAN VS	CUNEEL	DENCES		

MUSSELMA	N V	S. CONFERE	NCES	3	
American Athletic	4-1	CAA	3-1	Ohio Valley	3-1
American East	2-0	C-USA	4-1	Pac-12	6-1
ACC	4-2	Horizon League	2-0	Patriot League	1-0
Atlantic Sun	3-0	Ind./Non D-1	2-0	SEC	46-41
Atlantic 10	4-0	lvy League	1-0	SoCon	3-1
Big East	0-2	MAAC	1-1	Southland	2-0
Big Sky	6-0	Mid-American	1-0	SWAC	4-0
Big South	5-0	MEAC	0-0	Summit League	6-0
Big Ten	2-0	Missouri Valley	8-2	Sun Belt	6-0
Big 12	7-8	Mountain West	62-21	WCC	9-2
Big West	5-2	Northeast	0-0	WAC	4-0

OVERALL:		BREAKDOW		6-87	
- AT ARKANSAS					
Home:					
Away:					
Neutral:					
CONFERENCE G				7-55	
- AT ARKANSAS Home:					
Away:					
VC DANKEN TEAMS.		VC DVNKED	TEAM• \$	27-28	
VS RANKED TEAMS: - AT ARKANSAS Home:6-7 / 6-7 Away:2-9 / 2-8 Neutral:6-9 / 4-7	12-22	- AT ARKAN	SAS	44-15	
Home: 6-7 / 6-7	7 at Ark	Home:	44-3 / 26-2	at Ark	
Away:2-9 / 2-8	3 at Ark	Away:	15-11 / 3-5	at Ark	
Neutral:6-9 / 4-7	7 at Ark	Neutral:	23-14 / 15-9	at Ark	
R	ECORD I	BY MONTH:			
November:					
December:					
January:					
February:					
March:					
April: WHEN LEADING	AT HAL	ETIME-	U-U dl Afk	diisdS	
		FTIME:			
WHEN TRAILING	3 2 AT HAI	FTIMF•		03-11 16-71	
at Arkansa	S			.21-41	
WHEN TIED AT	HALFTIM	E:		4-1	
at Arkansa	s			2-1	
OUT-REBOUNDI	NG OPP:		13	86-21	
BEING OUT-REB	OUNDED):	6	9-61	
at Arkansas					
REBOUNDS ARE EVEN: 11-4 at Arkansas 4-3					
WHEN SCORING FIRST: 128-38					
at Arkansa	ς			62-22	
WHEN OPPONE	NT SCOR	ES FIRST:	8	8-49	
at Arkansa	s			<u> 44-31</u>	
ONE-POSSESSIO at Arkansa	ON GAME	S:	2	29-18	
		•••••			
OVERTIME GAM				11-6	
ak Autranaa	S				
at Arkansa	DV 4 E	DEC		5 5	
GAMES DECIDE	D BY 1-5	PTS:	- 4	17-31	
GAMES DECIDEI at Arkansa	D BY 1-5 s	PTS:		47-31 . 23-17	
GAMES DECIDEI at Arkansa GAMES DECIDEI	D BY 1-5 s D BY 6-1	PTS: 0 PTS:	4	47-31 23-17 11-25	
GAMES DECIDE at Arkansa GAMES DECIDE at Arkansa	D BY 1-5 s D BY 6-1 s	PTS: 0 PTS:	4	47-31 . 23-17 11-25 . 26-17	
GAMES DECIDE at Arkansa GAMES DECIDE at Arkansa	D BY 1-5 s D BY 6-16 s D BY 11-1	PTS: 0 PTS:	4	47-31 23-17 11-25 26-17 66-19	
GAMES DECIDE at Arkansa GAMES DECIDE at Arkansa GAMES DECIDE at Arkansa GAMES DECIDEI at Arkansa GAMES DECIDEI	D BY 1-5 s D BY 6-10 s D BY 11-1 s D BY 20-	PTS: 0 PTS: 9 PTS: PLUS PTS:	6	47-31 .23-17 11-25 .26-17 66-19 33-11	
GAMES DECIDE at Arkansa	D BY 1-5 S D BY 6-1 S D BY 11-1 S D BY 20- S	PTS: 0 PTS: 9 PTS: PLUS PTS:	6	47-31 .23-17 11-25 .26-17 66-19 33-11 52-12 24-8	
GAMES DECIDE at Arkansa GAMES DECIDE at Arkansa GAMES DECIDE at Arkansa GAMES DECIDE at Arkansa SHOOTING 50 P	D BY 1-5 S D BY 6-16 S D BY 11-1 S D BY 20- S PERCENT	PTS: 0 PTS: 9 PTS: PLUS PTS: OR BETTER	2 6 E	47-31 . 23-17 11-25 . 26-17 66-19 33-11 52-12 24-8 74-3	
GAMES DECIDE at Arkansa GAMES DECIDE at Arkansa GAMES DECIDE at Arkansa GAMES DECIDE at Arkansa SHOOTING 50 P at Arkansa	D BY 1-5 S D BY 6-1 S D BY 11-1 S D BY 20- S PERCENT	PTS: 0 PTS: 9 PTS: PLUS PTS: 0R BETTER	2 6 5	47-31 23-17 11-25 26-17 66-19 33-11 52-12 24-8 74-3 36-2	
GAMES DECIDE at Arkansa GAMES DECIDE at Arkansa GAMES DECIDE at Arkansa GAMES DECIDE at Arkansa SHOOTING 50 P at Arkansa SHOOTING PCT.	D BY 1-5 S D BY 6-1 S D BY 11-1 S D BY 20- S PERCENT S BETTER	PTS: 0 PTS: 9 PTS: PLUS PTS: OR BETTER	4 6 5 3:	47-31 . 23-17 11-25 . 26-17 66-19 33-11 52-12 24-8 74-3 36-2	
GAMES DECIDE at Arkansa GAMES DECIDE at Arkansa GAMES DECIDE at Arkansa GAMES DECIDE at Arkansa SHOOTING 50 P at Arkansa SHOOTING PCT. at Arkansa	D BY 1-5 S	PTS: 0 PTS: 9 PTS: PLUS PTS: OR BETTER THAN OPP	2 6 5 R:	47-31 .23-17 11-25 .26-17 66-19 33-11 52-12 24-8 74-3 36-2 79-14	
GAMES DECIDE at Arkansa GAMES DECIDE at Arkansa GAMES DECIDE at Arkansa GAMES DECIDE at Arkansa SHOOTING PCT. at Arkansa SHOOTING PCT.	D BY 1-5 S D BY 6-1 S D BY 11-1 S D BY 11-1 S D BY 20- S ERCENT S BETTER S WORSE	PTS: 0 PTS: 9 PTS: PLUS PTS: OR BETTER THAN OPP:	2 6 5 8:	47-31 .23-17 11-25 .26-17 66-19 33-11 52-12 24-8 74-3 36-2 79-14 90-9	
GAMES DECIDE at Arkansa GAMES DECIDE at Arkansa GAMES DECIDE at Arkansa GAMES DECIDE at Arkansa SHOOTING 50 P at Arkansa SHOOTING PCT. at Arkansa	D BY 1-5 S D BY 6-1 S D BY 11-1 S D BY 20- S EERCENT S BETTER S WORSE	PTS: 0 PTS: 9 PTS: PLUS PTS: OR BETTEF THAN OPP:	2 6 5 8:	47-31 .23-17 11-25 .26-17 66-19 33-11 52-12 24-8 74-3 36-2 79-14 90-9 5-72 .15-44	
GAMES DECIDE at Arkansa GAMES DECIDE at Arkansa GAMES DECIDE at Arkansa GAMES DECIDE at Arkansa SHOOTING 50 P at Arkansa SHOOTING PCT. at Arkansa SHOOTING PCT. at Arkansa	D BY 1-5 S D BY 6-1 S D BY 11-1 S D BY 20- S EERCENT S BETTER S WORSE S S S S S S S S S S S S S S S S S S	PTS: 0 PTS: 9 PTS: PLUS PTS: OR BETTEF THAN OPP: THAN OPP: S OPP:	2 6 5 2: 17	47-31 . 23-17 !1-25 . 26-17 :6-19 33-11 :52-12 24-8 74-3 36-2 '9-14 90-9 . 5-72 . 15-44	
GAMES DECIDE at Arkansa GAMES DECIDE at Arkansa GAMES DECIDEI at Arkansa GAMES DECIDEI at Arkansa SHOOTING 50 P at Arkansa SHOOTING PCT. at Arkansa SHOOTING PCT. at Arkansa SHOOTING PCT. at Arkansa	D BY 1-5 S D BY 6-16 S D BY 11-1 S D BY 20-5 EERCENT S BETTER S WORSE S SAME A	PTS: 0 PTS: 9 PTS: PLUS PTS: OR BETTER THAN OPP: THAN OPP: S OPP:	6 E: : 17	47-31 . 23-17 !1-25 . 26-17 :66-19 33-11 52-12 24-8 74-3 36-2 79-14 90-9 5-72 .15-44 1-1	
GAMES DECIDE at Arkansa GAMES DECIDE at Arkansa GAMES DECIDEI at Arkansa GAMES DECIDEI at Arkansa SHOOTING 50 P at Arkansa SHOOTING PCT. at Arkansa SHOOTING PCT. at Arkansa SHOOTING PCT. at Arkansa OUT-SCORING O	D BY 1-5 S D BY 6-16 S D BY 11-1 S D BY 20- S EFECENT S WORSE S SAME A S DPP BENO	PTS: O PTS: 9 PTS: PLUS PTS: OR BETTER THAN OPP: THAN OPP: S OPP:	2 6 5 17 3	47-31 23-17 11-25 26-17 66-19 33-11 52-12 24-8 74-3 36-2 '9-14 90-9 5-72 1.15-44 1-1 0-0 18-19	
GAMES DECIDE at Arkansa GAMES DECIDE at Arkansa GAMES DECIDEI at Arkansa GAMES DECIDEI at Arkansa SHOOTING 50 P at Arkansa SHOOTING PCT. at Arkansa SHOOTING PCT. at Arkansa SHOOTING PCT. at Arkansa OUT-SCORING O at Arkansa	D BY 1-5 S D BY 6-16 S D BY 11-1 S D BY 20- S ERCENT S WORSE S SAME A S S OPP BENO	PTS: O PTS: 9 PTS: PLUS PTS: OR BETTER THAN OPP: THAN OPP: S OPP: CH:	2 6 5 17 3	47-31 23-17 11-25 26-17 66-19 33-11 52-12 24-8 74-3 36-2 79-14 90-9 55-72 1.15-44 1-1 0-0 18-19 55-18	
GAMES DECIDE at Arkansa GAMES DECIDE at Arkansa GAMES DECIDEI at Arkansa GAMES DECIDEI at Arkansa SHOOTING 50 P at Arkansa SHOOTING PCT. at Arkansa SHOOTING PCT. at Arkansa SHOOTING PCT. at Arkansa OUT-SCORING O at Arkansa OUT-SCORED BY at Arkansa	D BY 1-5 S D BY 6-1 S D BY 11-1 S D BY 20- S S ERCENT S WORSE S S S PPP BENO S OPP BENO	PTS: O PTS: 9 PTS: PLUS PTS: OR BETTER THAN OPP: THAN OPP: S OPP: CH:	2 6 5 17 3	47-31 23-17 11-25 26-17 66-19 33-11 52-12 24-8 74-3 36-2 79-14 90-9 55-72 15-44 1-1 0-0 18-19 9-58 46-34	
GAMES DECIDE at Arkansa GAMES DECIDE at Arkansa GAMES DECIDEI at Arkansa GAMES DECIDEI at Arkansa SHOOTING 50 P at Arkansa SHOOTING PCT. at Arkansa SHOOTING PCT. at Arkansa SHOOTING PCT. at Arkansa OUT-SCORING O at Arkansa	D BY 1-5 S D BY 6-1 S D BY 11-1 S D BY 20- S S ERCENT S WORSE S S S PPP BENO S OPP BENO	PTS: O PTS: 9 PTS: PLUS PTS: OR BETTER THAN OPP: THAN OPP: S OPP: CH:	2 6 5 17 3	47-31 23-17 11-25 26-17 66-19 33-11 52-12 24-8 74-3 36-2 79-14 90-9 55-72 15-44 1-1 0-0 18-19 9-58 46-34	

		HIO DI A MOO		1111111
	NOTE: MISSING SO	ME RESULTS FROM RAPID CITY	(CBA) AND FL	ORIDA (USBL)
142	Arkansas	Mississippi Valley State	11/25/20	W, 142-62
138	LA D-Fenders	Erie BayHawks	02/06/12	W, 138-107
135	LA D-Fenders	Stockton Kings	11/28/11	W, 135-103
135	Sacramento	Charlotte Bobcats	02/28/07	W, 135-120
135	Golden State	Orlando Magic	11/16/02	W, 135-92
133	Golden State	at Milwaukee Bucks	03/08/03	L, 133-138 (OT)
132	LA D-Fenders	Rio Grande Valley Vipers	12/05/11	W, 132-126
128	Sacramento	Los Angeles Lakers	12/29/06	L, 128-132 (OT)
128	Golden State	Utah Jazz	04/08/03	W, 128-102
127	LA D-Fenders	Canton Charge	01/30/12	W, 127-87
127	Reno	Idaho Stampede	12/01/10	W, 127-117
126	Reno	Rio Grande Valley Vipers	004/20/11	L, 126-134

<u>PLAYI</u>	<u> </u>	GAME HIGHS:
		MOST POINTS:
at Nevada:	45	Jordan Caroline at New Mexico 01/07/17
	40	Jordan Caroline at Colorado St 02/06/19
	37	D.J. Fenner vs UNLV 02/08/17
	34	Marqueze Coleman at Hawai'i 11/16/15
	33	Caleb Martin at Utah 12/29/18
	32	Marcus Marshall at Wyoming 01/14/17
	32	Marcus Marshall at Washington 12/11/16
	32	Tyron Criswell vs Eastern Washington 03/21/16
	30	4x
at Arkansas:	41	Mason Jones vs Tulsa 12/14/19
	40	Mason Jones vs Auburn 02/04/20
	38	Mason Jones vs Miss State 02/15/20
	37	Mason Jones vs Tennessee 02/26/20
	36	Mason Jones vs LSU 03/04/20
	35	Tramon Mark vs Texas A&M 01/16/24
	34 34	Tramon Mark vs North Carolina 11/24/23 Mason Jones vs South Carolina 01/29/20
	34	Isaiah Joe at Ole Miss 01/11/20
	33	Isaiah Joe vs Texas Southern 11/19/19
	32	Keyon Menifield Jr. vs UNCW 12/30/23
	32	Mason Jones vs Rice 11/05/19
	31	Stanley Umude at Georgia 02/02/22
	31	JD Notae at Texas A&M 01/08/22
	30	5x - Last: JD Notae vs Kentucky 02/26/22
		ason Jones vs Rice 11/05/19
		Joe & Mason Jones vs TX A&M 01/04/20
		Jones vs Auburn 02/04/20
		es Moody vs LSU 03/13/20
		stin Smith vs Colgate 03/19/21
		Jones vs Tulsa 12/14/19
		Joe at Ole Miss 01/11/20 Amon Mark vs North Carolina 11/24/23
		on Jones vs Auburn 02/04/20
		Moody (Bama, USC, TX A&M, LSU)
		t Ole Miss 01/11/20
		es vs Tulsa 12/14//19
		e at TX A&M and Umude at Georgia
(20)		ST FIELD GOALS MADE:
at Nevada:	17	Jordan Caroline at New Mexico 01/07/17
at Nevaua.	13	Cody Martin vs Utah State 02/17/18
	12	Lordan Caroline at LINLY 02/25/17

Jordan Caroline at UNLV 02/25/17 12 Cameron Oliver vs Eastern Washington 03/21/16 D.J. Fenner v UNLV 02/08/17 Jimmy Whitt Jr. vs Vanderbilt 01/15/

at Arkansas: Tramon Mark vs North Carolina 11/24/23 Jalen Graham vs Florida 02/18/23 Ricky Council IV vs Troy 11/28/22

Stanley Umude at Georgia 02/02/22 Mason Jones vs Auburn 02/04/20 Mason Jones vs Tulsa 12/14/19

at Nevada:

MOST 3-POINTERS MADE: Marcus Marshall at UNLV 02/25/17

at Arkansas: Mason Jones at Texas A&M 03/07/20 Isaiah Joe at Ole Miss 01/11/20 5x - LAST: Stanley Umude at Missouri 02/15/22 **MOST FREE THROWS MADE:** at Nevada: Marcus Marshall vs Boise State 02/22/17

15 Marqueze Coleman vs UNLV 01/23/16 Marqueze Coleman at Hawai'i 11/16/15 14 Jordan Caroline vs Rhode Island 11/13/17 Marcus Marshall at Wyoming 01/14/17 Mason Jones vs Miss State 02/15/20 at Arkansas: Moses Moody vs Alabama 02/24/21 Mason Jones vs South Carolina 01/29/20 Keyon Menifield Jr. vs UNCW 12/30/23 15 **13** Anthony Black at Auburn 01/07/23) 13 JD Notae vs Kentucky 02/26/22

MOST REBOUNDS: at Nevada: Cameron Oliver vs Fresno State 02/1/16 Cameron Oliver at UNLV 02/20/16 17 Cameron Oliver vs Colorado State 03/04/17

Trevon Brazile vs Stanford (11/22/23) Justin Smith vs Oral Roberts 12/20/20 17 at Arkansas: Jaylin Williams vs Tennessee 02/19/22

Connor Vanover vs North Texas 11/28/20 Jaylin Williams vs New Mexico St 03/19/22 15 Jaylin Williams vs West Virginia 01/29/22 Jimmy Whitt Jr. vs LSU 03/04/20

Season Opener: 12 Trevon Brazile vs North Dakota State 11/07/22 SEC Opener: 6 Mason Jones vs Texas A&M 01/04/20 SEC Game: 16 Jaylin Williams vs Tennessee 02/19/22 SEC Tourney: 11 Jaylin Williams vs LSU 03/11/22

NCAA Tourney: 15 Jaylin Williams vs New Mexico St 03/19/22 Bud Walton: 17 Justin Smith vs Oral Roberts 12/20/20 Road Game: 14 Makhi Mitchell at Missouri 01/31/24 Neutral Site: 17 Trevon Brazile vs Stanford 11/22/23

Ranked Opp: 16 Jaylin Williams vs #16 Tennessee 02/19/2 Frosh: 10 (6x) last Jordan Walsh at South Carolina 02/04/23 Sonh: 17 Trevon Brazile vs Stanford 11/22/23

Junior: 12 Mason Jones vs South Carolina 01/29/20 Senior+: 17 Justin Smith vs Oral Roberts 12/20/20

	MOS	T OFFENSIVE REBOUNDS:
at Nevada:	11	AJ West at Pacific 11/21/15
at Nevaua.	8	Cameron Oliver vs Fresno State 02/1/16
at Arkansas:	11	Justin Smith vs Oral Roberts 03/27/21
at Ai Kalisas.	10	Justin Smith vs Oral Roberts 12/12/20
	8	Trevon Brazile vs Stanford 11/22/23
	7	Trevon Brazile vs Memphis 11/23/23
	6	Au'Diese Toney vs Cincinnati 11/23/21
	6	Justin Smith vs UT Arlington 12/02/20
	6	Reggie Chaney at Missouri 02/08/20
	MOS	T DEFENSIVE REBOUNDS:
at Nevada:	16	Cameron Oliver vs Fresno State 02/1/16
at morada.	14	Cameron Oliver vs Colorado State 03/04/17
	14	Cameron Oliver at Wyoming 0/14/17
	13	Cameron Oliver vs Colorado State 03/11/17
	13	Cameron Oliver at Air Force 02/15/17
at Arkansas:	15	Jaylin Williams vs Tennessee 02/19/22
at minarisas.	15	Jaylin Williams vs West Virginia 01/29/22
	14	Makhi Mitchell vs UNCG 12/06/22
	14	Connor Vanover vs North Texas 11/28/20
	14	Jimmy Whitt Jr. vs LSU 03/04/20
	13	Jaylin Williams vs New Mexico St 03/19/22
	13	Jaylin Williams at LSU 01/15/22
		MOST ASSISTS:
at Nevada:	11	Cody Martin vs BYU 11/06/18
	11	Cody Martin vs Colorado State 02/25/18
	11	Marqueze Coleman vs Holy Names 11/30/15
	10	Cody Martin vs Little Rock 11/16/18
	10	Cody Martin vs Pacific 11/09/18
	10	Marcus Marshall vs Colorado State 03/04/17
at Arkansas:	11	Jalen Tate vs UCA 12/12/12
	10	Jalen Tate vs Georgia 01/09/21
	9	Mason Jones at Ole Miss 01/11/20
	8	EIGHT TIMES
C O	7 !	LAST Davonte Davis vs Furman 12/04/23
		iah Joe vs Rice 11/05/19
		larris vs Texas A&M 01/04/20 ate vs Georgia 01/09/21
SEC Game: 10	Jaien L	are as deorgia divoars

SEC Game: 10 Jalen Tate vs Georgia 01/09/21 SEC Tourney: 6 (2x) LAST Anthony Black vs Auburn 03/09/23 NCAA Tourney: 6 (2x) LAST JD Notae vs Gonzaga 03//24/22 Bud Walton: 11 Jalen Tate vs Central Arkansas 12/12/12 Road Game: 9 Mason Jones at Ole Miss 01/11/20 Neutral Site: 6 Jalen Tate vs Oral Roberts 03/27/21

Ranked Opp: 6 (3x) last El Ellis 11/29/23 Frosh: 8 (3x) Anthony Black vs Ole Miss, at TX A&M and vs UGA Soph: 8 Davonte Davis vs Charlotte 12/07/21

Junior: 9 Mason Jones at Ole Miss 01/11/20 Senior+: 11 Jalen Tate vs Central Arkansas 12/12/12

MOST STEALS: at Nevada: Caleb Martin vs California Baptist 11/19/18 Jordan Caroline at San Diego St 02/12/17 5 Margueze Coleman at New Mexico 12/30/15 at Arkansas: JD Notae vs New Mexico St 03/19/22

JD Notae vs Mercer 11/09/21 JD Notae vs Vanderbilt 01/04/22 Jaylin Williams vs Texas A&M 01/22/22 5 10x: last Anthony Black at Kentucky 02/07/23 Season Opener: 7 JD Notae vs Mercer 11/09/21 SEC Opener 3 Mason Jones vs Texas A&M 01/04/20

SEC Game: 7 JD Notae vs Vanderbilt 01/04/21 SEC Tourney: 4 JD Notae vs LSU 03/11/22 & Davis vs LSU 03/13/20 NCAA Tourney: 8 JD Notae vs New Mexico St 03/019/22 Bud Walton: 7 JD Notae vs Mercer 11/09/21 Road Game: 5 (2x) last JD Notae at South Carolina

Neutral Site: 8 JD Notae vs New Mexico St 03/019/22 Ranked Opp: 4 Desi Sills vs Auburn 02/04/20

Frosh: 5 (2x) Anthony Black vs Ole Miss 01/21/23 / at UK 02/07/23 Soph: 6 Jaylin Williams vs Texas A&M 01/22/22 Junior: 5 (5x) Last Davonte Davis vs Bradley 12/17/22 Senior+: 8 JD Notae vs New Mexico St 03/019/22

MOST BLOCKED SHOTS:

at Nevada: Cameron Oliver vs Morehead State 04/01/16 at Arkansas: Makhel Mitchell vs Texas A&M 01/31/2 Chandler Lawson vs Duke (1/29/23) Connor Vanover vs North Texas 11/28/200 **SEVEN TIMES**

Last: Chandler Lawson vs Stanford 11/22/23 Season Opener: 3 Connor Vanover vs Miss Valley 11/25/20 SEC Opener: 3 Jaylin Williams at Mississippi State 12/29/21

SEC Game: 7 Makhel Mitchell vs Texas A&M 01/31/23 SEC Tourney: 4 (3x) last Makhi Mitchell & A. Black vs TX A&M 03/10/23

NCAA Tourney: 3 Moses Moody vs Oral Roberts 03/27/21 Bud Walton: 6 Connor Vanover vs North Texas 11/28/20 Road Game: 5 (2x) last Makhel Mitchell at Kentucky 02/07/23 Neutral Site: 5 (2x) last Chandler Lawson vs Stanford 11/22/23

Ranked Opp: 6 Chandler Lawson vs Duke (11/29/23) Frosh: 4 Jaylin Williams vs LSU 02/27/21

Soph: 6 Connor Vanover vs North Texas 11/28/20

Junior: 3 (3x) last Tramon Mark vs Texas A&M 01/16/24 03/13/21 Senior+: 7 Makhel Mitchell vs Texas A&M 01/31/23

TEAM	GAME HIGHS:		at Nevada:	OST FREE THROWS ATTEMPTED: 45 vs Morehead State 04/01/16
	MOST POINTS:		at Nevaua.	44 vs Rhode Island 11/13/17
at Nevada:		W, 119-70		43 at Pacific 11/21/15
		N, 110-87 N. 108-57	at Arkansas	42 vs Tulsa 11/22/18 54 vs LSU 03/04/20
	and the second of the second o	N, 105 37 N, 105-104 (OT)	at minanous	43 vs UNCW 12/30/23
		N, 104-77		43 vs Alabama 02/24/21 40 vs Texas A&M 01/16/24
		_, 103-104 (20T) N, 102-92		40 vs South Carolina 01/29/20
	101 at UNLV 02/28/18	N, 101-75	В	EST FREE THROW PERCENTAGE:
at Arkanaaa		N, 100-60	at Nevada:	.929 (13-14) vs Loyola-Chicago 03/22/18
at Arkansas:		N, 142-62 N, 106-90		.929 (13-14) at Cal State Fulerton 11/28/15 .900 (18-20) at Pacific 11/18/17
		N, 101-73	at Arkansas	1.000 (11-11) vs Duke 03/26/22
		N, 100-75 N, 99-58		.944 (17-18) vs Oklahoma 12/11/21 .944 (17-18) at LSU 01/08/20
		N, 99-73		.929 (13-14) vs Mississippi State 02/02/21
		N, 99-69 N, 99-90		.923 (12-13) at South Carolina 03/02/21 .917 (11-12) vs South Dakota 11/22/19
	MOST FIELD GOALS MADE:	,,,,,,		MOST REBOUNDS:
at Nevada:	40 vs UMass 11/23/18		at Nevada:	61 at Pacific 11/21/15
	40 vs Fresno State 12/09/15 40 vs Holy Names 11/30/15			60 vs Fresno Pacific 12/09/15 57 vs Fresno State 02/13/16
	38 vs San Jose State 0/09/19			57 VS FIESTIO State 02/13/16 53 at UNLV 02/20/16
at Arkanasa	38 vs UNLV 02/08/17 48 vs Mississippi Valley 11/25/20			50 vs San Jose State 12/28/16
at Arkansas	48 vs Mississippi Valley 11/25/20 40 at Georgia 02/02/22		at Arkansas	58 Oral Roberts 12/20/20 58 vs Mississippi Valley 11/25/20
	40 vs Central Arkansas 12/01/21			54 vs Lipscomb 12/05/20
N.	40 vs Central Arkansas 12/12/20 IOST FIELD GOALS ATTEMPTE	n.		52 vs Stanford 11/22/23
at Nevada:	80 at UNLV 02/20/16	D.		MOST OFFENSIVE REBOUNDS: 25 at Pacific 11/21/15
	77 vs Colorado State 02/25/18		at Nevada:	25 at Pacific 11/21/15 19 vs Fresno Pacific 12/09/15
	75 at New Mexico 01/07/17 74 3x last vs Wyoming 01/03/18			19 vs Fresno State 02/13/16
at Arkansas	86 vs Mississippi Valley 11/25/20		at Arkansas	19 vs Florida 03/21/19 24 vs Oral Roberts 12/20/20
	77 vs Oral Roberts 12/20/20		at Ai kaiisas	21 vs Stanford 11/22/23
	76 vs Stanford 11/22/23 76 at LSU 01/13/21			21 at Alabama 02/12/22 20 at Texas A&M 01/08/22
	76 vs Central Arkansas 12/12/20			20 vs Mississippi Valley 11/25/20
	BEST FIELD GOAL PERCENTAG	E:		MOST DEFENSIVE REBOUNDS:
at Nevada:	.615 (40-65) vs UMass 11/23/18 .597 (40-67) vs Fresno State 12/09/15		at Nevada:	43 vs Fresno State 02/13/16
	.597 (40-67) vs Holy Names 11/30/15			42 vs San Jose State 12/28/16 41 vs Fresno Pacific 12/09/15
	.593 (32-54) at Utah State 02/17/18 .589 (33-56) vs Fresno State 01/31/18			40 vs Little Rock 11/16/18
at Arkansas:	.638 (37-58) vs Georgia 02/21/23		at Arkansas	44 vs Lipscomb 12/05/20 39 vs Gardner-Webb 11/10/23
	.627 (32-51) at Kentucky 02/07/23	10		39 vs UNCG 12/06/22
	.627 (37-59) vs San Jose State 12/03/2 .607 (37-61) vs Furman 12/04/23	22		38 vs Mississippi Valley 11/25/20 36 vs LSU 02/27/21
	.593 (35-59) vs Oklahoma 12/12/22			36 vs Valparaiso 12/21/19
MO	.576 (34-59) vs Florida 02/18/23 ST 3-POINT FIELD GOALS MA	DE.		MOST ASSISTS:
at Nevada:	17 at Pacific 11/18/17	VL.	at Nevada:	29 vs Holy Names 11/30/15 27 at Santa Clara 11/15/17
	15 vs Pacific 11/09/18			25 vs Illinois State 11/29/17
	15 at Air Force 01/06/18 15 at Santa Clara 11/15/17			25 at New Mexico 01/07/17
	15 at New Mexico 01/07/17		at Arkansas	24 vs UC Davis 12/19/17 26 vs Georgia 02/21/23
at Arkansas	20 vs Mississippi Valley 11/25/20 15 at Georgia 02/02/22		ut /ii iiuiisus	26 vs Central Arkansas 12/12/20
	15 at South Carolina 03/02/21			26 vs Mississippi Valley 11/25/20 23 at Georgia 02/02/22
	14 at Texas A&M 03/07/20 13 vs Gardner-Webb 11/13/21			23 vs Gardner-Webb 11/13/21
TOOM	3-POINT FIELD GOALS ATTEN	ADTEN.		22 vs San Jose State 12/03/22 22 vs Central Arkansas 12/01/21
at Nevada:	39 vs South Dakota State 12/15/18	NF IED.		22 at Vanderbilt 01/23/21
	37 at Fesno State 01/12/19			MOST STEALS:
	37 vs San Jose State 02/21/18 34 vs San Jose State 01/09/19		at Nevada:	15 vs San Jose State 01/09/19
	34 at Pacific 11/18/17			15 vs Utah State 01/02/19 13 at New Mexico 12/30/15
at Arkansas	40 vs Mississippi Valley 11/25/20	_		12 vs New Mexico 01/28/17
	34 vs Lipscomb 12/05/20 33 at South Carolina 03/02/21		at Arkansas	16 vs Bradley 12/17/22 16 vs Central Arkansas 12/01/21
	33 vs Southern 12/09/20			15 vs UNC Asheville 12/21/22
DECT	32 at Texas A&M 03/07/20	ITACE.		15 at Georgia Tech 11/25/19 14 vs South Dakota State 11/16/22
at Nevada:	3-POINT FIELD GOAL PERCEN .600 (6-10) vs Morehead State 03/30			14 vs Texas A&M 01/22/22
at Nevada.	.588 (10-17) at Fresno State 12/27/17	710		14 vs Auburn 02/04/20 14 vs Rice 11/05/19
	.579 (11-19) vs Southern Ilinois 12/22/ .550 (11/20) vs Oakland 11/23/16	/ 17		MOST BLOCKED SHOTS:
at Arkansas	.667 (4-6) at Missouri 01/31/24		at Nevada:	11 at Oregon State 12/05/15
	.667 (6-9) vs TCU 01/25/20	22		10 at Wyoming 01/20/16
	.615 (8-13) vs San Joes State 12/03/2 .571 (12-21) vs Georgia 01/09/21	2.2		10 vs Holy Names 11/30/15 9 vs UNLV 03/08/18
	.550 (11-20) vs Georgia 02/21/23			9 at New Mexico 01/07/17
	MOST FREE THROWS MADE:		at Arkansas	15 vs Gardner-Webb 11/10/23
at Nevada:	39 vs Morehead State 04/01/16			13 vs Texas A&M 01/31/23 11 vs Texas A&M 03/10/23
	36 vs Rhode Island 11/13/17 35 vs Tulsa 11/22/18			11 vs Alabama 02/24/21
	31 at Wyoming 01/14/17			10 vs Furman 12/04/23 10 vs Duke 11/29/23
at Arkansas	36 vs LSU 03/04/20 31 vs Texas A&M 01/16/24			10 vs Elon 12/21/21
	31 vs Texas A&M 01/16/24 33 vs UNCW 12/30/23			10 vs Texas Southern 11/19/19
	29 vs Elon 12/21/21		I	
	20 ve Woot Virginia 01/20/22			
	28 vs West Virginia 01/29/22 28 at Missouri 02/08/20			

				1.				
	MUSS TE							
		2016-17		2018-19	2019-20	2020-21		2022-23
A-Turnover Ratio	232 / 9	13/1	2/1	<u>15/1</u>	140 / 4	103/2	110 / 4	208 / 11
Assists/Gm	220/9	32/1	27/2	75/3	226 / 10	80 / 4	116 / 7	192 / 8
Blocks/Gm	7/1	64/3	74/2	100 / 2	84/9	17/4	71/8	14/4
FG Pct	251 / 9	146 / 5	60/3	68/4	147 / 6	100 / 4	218 / 10	60/2
FG Pct Defense	28/2 2/1	120 / 7 13 / 1	140 / 4	42 / 3 16 / 1	169 / 12 8 / 2	70 / 5 5 / 1	58 / 4	94/7
FT Attempts FT Made	1/1	24 / 2	9 2	17 / 1	3/1	2/1	1/1	30/4
FT Pct	43/2	159/6	66/2	167/6	102/6	68/4	32/1	247 / 10
Fouls/Gm	275 / 8	35/1	95/1	126/3	311 / 11	131 / 3	189 / 6	326 / 14
Def Reb/Gm	19/1	31/2	92/6	31/2	287 / 12	33 / 2	52/3	162 / 5
Off Reb/Gm	76/2	132/3	255/7	205/6	325 / 14	44/8	107/11	149 / 12
Total Rebs/Gm	18/1	41/1	171/6	72/4	322 / 14	18/2	50/5	146 / 10
Reb Margin	4/2	72/1	232 / 81	97/3	342/14	56/3	89/6	110/6
Scoring Defense	177 / 5	151 / 6	191 / 6	55/1	185 / 9	189 / 8	145 / 9	1113 / 6
Scoring Margin	117 / 5	39/1	27/1	9/1	70 / 4	24/1	53/5	77 / 5
Scoring Offense	113 / 5	37/1	18/2	28/1	56/5	11/2	50/4	119 / 4
Steals/Gm	98/3	262 / 8	174 / 6	172 / 4	41/1	48/4	72/8	28/3
3 Pt FG Att	176 / 8	37/2	29/2	51/2	115 / 5	26/3	105 / 7	340 / 14
3 PT FG/Game	323 / 11	33 / 2	31/3	74/3	143 / 4	169 / 5	279 / 11	342 / 14
3 PT FG Pct	314 / 11	42/1	26/2	155 / 6	175 / 5	198 / 7	320 / 11	315 / 12
3 Pt FG Defense	59/2	18/2	20/1	113 / 3	1/1	174 / 9	125 / 11	40 / 5
<u>Furnover Margin</u>	184 / 5	169/7	22 / Z	127 / 9	9/1	58/2	40 / 4	68 / 4
Turnovers Forced		306 / 10	191/6	127 / 3	29/1	52 / 7	42/5	56/3
Turnovers/Gm N-L Pct	208 / 7 93 / 3	26/2 17/1	4/1 17/1	13/1	47 / 1 89 / 5	151 / 3 17 / 2	133 / 4	212 / 10 108 / 8
N-T LII	73 / 3	17/1	11/1	1/1	07 / J	17/2	36 / 4	100 / 0
					VERS	:		
at Nevada:	21 21			h 12/05,	/17 03/30/16	:		
	20			cific 12,		,		
	20			State				
at Arkansas	21 21		ssouri (ce 11/05	01/18/23 5/19	3			
	20	vs Sc	uth Da	kota St	ate 11/16	/22		
	20 20			03/12/2° e 01/06				
	20			ay 12/0				
				FOU				
at Nevada:	38 30			ate 12/2 co 01/0				
	30			co 12/30				
at Arkanana	28			e 03/02				
at Arkansas	33 32			01/18/23 02/08/2				
	30			t 01/14/	23			
	28 28	at Te	ouri 01/ xas A&I	02/21 VI 03/07	/20			
OPPO	NEN	IT (GAN	1E I	HIG	HS (at A	rk):
POINTS	99	at Ge	orgia 0	2/29/20)			,
	97 95		nderbil U 02/ 0	t 01/14/2	23			
	92 92		U 01/13/					
	90			1/13/2				
	90 90			/30/2 : 11/22/2				
	90	at Ala	abama (01/16/21				
FG MADE	90		U 03/04	1/20 2/29/20				
O MADE	38 34			2/29/20)1/06/ 2				
	34		J 01/13/					
FG ATTEMPTS	32 80			12/10/2 2/08/22				
TO ATTEMIT IS	76			л 01/31/				
	76		U 02/21		c /24			
	74 73			M 01/1 2/04/				
FG PCT	.588	3 (30-5	l) vs	Mississ	ippi Sta		/20	
		(31-53 (31-54)			on 11/22 03/23/2			
		(32-56) vs	Oklaho	ma 12/10			
3 PT MADE	17		rthern	lowa 11,	/17/21			
	15 15		ibama (burn 12	01/16/21 /30/20				
	14	at Ke	ntucky	02/09/2				
3 PT ATT	13				na 12/11/2			
) FI AII	39 37			oi vaile) Iowa 11,	/ 11/25/2 /17/21	U		
	33	vs Ala	abama	02/24/2	1			
	32 32			1 2/04/ 2 2/08/22				
	32 32			2/06/22)2/13/21				

3 PT PCT	.667 (12-18) at Tennessee 03/05/22
	.600 (6-10) vs Mississippi State 02/11/23
	.591 (13-22) vs Oklahoma 12/11/21
	.556 (10-18) at Vanderbilt 01/14/23 .538 (14-26) at Kentucky 02/09/21
FT MADE	34 at Missouri 02/08/20
FIMADE	30 at Missouri 01/18/23
	29 at Vanderbilt 01/14/23
	28 vs Missouri 01/02/21
FT ATTEMPTS	44 at Missouri 02/08/20
I I AI I L MII 13	40 at Missouri 01/18/23
	39 vs Missouri 01/02/21
	36 at Vanderbilt 01/14/23
	36 vs Alabama 01/11/23
FT PCT	1.000 (13-13 at Ole Miss 01/26/22
	1.000 (14-14) vs Florida 02/16/21
	.962 (25-26) at Ole Miss 01/11/20
	.950 (19-20) vs Texas A&M 101/22/22
	.947 (18-19) vs LSU 03/02/22
REBOUNDS	60 vs Auburn 02/08/22
	53 at LSU 01/08/20
	52 at Missouri 02/08/20
	51 vs Missouri 01/02/21
OFF REB	24 vs Texas A&M 01/31/23
	24 vs Auburn 02/08/22
	23 at LSU 01/08/20
	22 vs LSU 03/02/22
DEF REB	41 vs Missouri 01/02/21
	37 at Georgia Tech 11/25/19
	36 vs Auburn 02/08/22
	35 2x - LAST: vs Auburn 01/06/24
ASSISTS	22 vs UConn 03/23/23
	20 vs South Carolina 01/20/24
	18 at Tennessee 02/28/23
	18 vs Texas A&M 03/12/22
	18 vs Oklahoma 12/11/21
	18 at Kentucky 02/09/21
CTEALC	18 at Alabama 01/16/21
STEALS	13 at Missouri 01/18/23
	12 vs Auburn 03/09/23
	12 at Mississippi State 12/29/21
	12 at Alabama 01/16/21 11 2x - LAST at Tennessee 02/28/23
DIOCKC	
BLOCKS	9 at Texas A&M 01/08/22 9 vs Auburn 01/20/21
	9 vs Auburn 01/20/21 9 at Tennessee 01/06/21
	7 3x - LAST: at Auburn 01/07/23
TURNOVERS	30 vs Fordham 11/11/22
TURNUVERS	27 vs Bradley 12/17/22
	27 vs Rice 11/05/19
	26 vs Mississippi State 02/02/21
FOULS	35 vs LSU 03/04/20
IUULS	33 vs South Carolina 01/29/20
	32 Vs Alahama (12/24/21
	32 vs Alabama 02/24/21 31 at Kentucky 02/07/23

ARK TEAM GAME LOWS (w/Muss):


		I OAME LONG (W/Muss/
FEWEST PTS	51	at Ole Miss 01/24/24
	51	vs Auburn 01/06/24
	53	vs New Mexico State 03/19/22
	56	at Texas A&M 02/15/23
	57	vs Kentucky 01/27/24
	57	at Tennessee 02/28/23
	57	at LSU 12/28/22
FEWEST FG	14	vs New Mexico State 03/19/22
	15	at Tennessee 02/11/20
	18	vs Auburn 01/06/24
	18	at Tennessee 02/28/23
	18	vs UNCG 12/06/22
	18	vs Tennessee 02/19/22
FEWEST FGA	45	vs North Texas 11/12/19
	46	vs Austin Peay 12/03/19
	48	vs Mississippi State 02/11/23
	49	at Tennessee 02/28/23
	49	at Tennessee 02/11/20
	50	5x LAST vs Oklahoma 12/09/23
LOWEST FG%		(14-51) vs New Mexico State 03/19/22
		(19-71) vs Missouri 01/02/21
		(18-59) vs Tennessee 02/19/22
		3 (23-76) vs Stanford 11/22/23
		(15-49) at Tennessee 02/11/20
FEWEST 3PT FG	0	vs South Carolina 01/18/22
	1	vs Oral Roberts 03/27/21
	2	vs Florida 02/18/23
	2	vs Alabama 01/11/23
	2	at Auburn 01/07/23
	2	vs San Diego State 11/23/22
	2	vs Fordham 11/11/22
	2 2 2 2 2 2	vs Mississippi State 02/02/21
FEWEST 3 FGA		at Missouri 01/31/24
	9	at Kentucky 02/07/23
	9	vs Oral Roberts 03/27/21
	9	vs TCU 01/25/20
	10	3x LAST at Alabama 02/25/23

LOWEST 3 PT%	.000 (0-11) vs South Carolina 01/18/22
	.111 (1-9) vs Oral Roberts 03/27/21 .125 (2-16) at Auburn 01/07/23
	.125 (2-16) vs Fordham 11/11/22
	.118 (2-17) vs Mississippi State 02/02/21
FEWEST FT	.136 (3-22) vs Kansas State 11/22/21 4 vs Lipscomb 12/16/23
	4 at Georgia 02/02/22
	4 at Oklahoma State 01/30/21 5 at LSU 12/28/22
	6 at Mississippi State 01/22/20
FEWEST FTA	7 at Georgia 02/02/22
	7 at Oklahoma State 01/30/21 8 vs Lipscomb 12/16/23
	8 at Ole Miss 01/26/22
OWEST FTO	8 vs Central Arkansas 12/12/20
LOWEST FT%	.471 (8-17) vs Southern 12/09/20 .500 (4-8) vs Lipscomb 12/16/23
	.500 (7-14) at Texas A&M 02/15/23
	.500 (5-10) at LSU 12/28/22
	.500 (13-26) vs Central Arkansas 12/01/21 .529 (9-17) vs Ole Miss 01/21/23
FEWEST REBS	23 vs Missouri 02/22/20
	24 vs North Texas 11/12/19 24 at LSU 01/08/20
	25 vs Oklahoma 12/09/23
	25 vs Duke 03/26/22
FEWEST OFF REB	25 at Texas A&M 03/07/20 2 vs Missouri 02/22/20
TENTED OF RED	3 vs Texas A&M 01/168/24
	3 vs New Mexico State 03/19/22
	3 at LSU 01/08/20 3 at Georgia Tech 11/25/19
	4 3x - LAST: vs Georgia 02/21/23
FEWEST DEF REB	15 vs UConn 03/23/23
	15 at Florida 02/18/20 17 vs Oklahoma 12/10/22
	17 vs Duke 03/26/22
	18 vs Texas A&M 03/10/23
	18 vs Kentucky 03/04/23 18 at Tennessee 02/11/20
	18 vs TCU 01/25/20
FEWEST ASSISTS	4 vs Illinois 03/16/23) 4 at Texas A&M 02/15/23
	4 at Texas A&M 02/15/23 4 vs Troy 11/28/22
	6 vs North Carolina 11/24/23
	6 vs Stanford 11/22/23 6 at Alabama 02/25/23
	6 at Tennessee 02/11/20
FEWEST STEALS	0 vs Texas Tech 03/21/21
	1 vs Texas A&M 01/16/24 2 vs Abilene Christian 12/21/23
	2 vs New Mexico State 03/19/22
	2 at Tennessee 01/06/21
	3 at Ole Miss 01/24/24 3 vs Old Dominion 11/13/23
	3 at Vanderbilt 01/14/23
FEWEST BLOCKS	0 at Alabama 02/12/22
	1 vs New Mexico State 03/19/22 1 vs Texas Tech 03/21/21
	1 vs Georgia 01/09/21
	1 vs Northern Kentucky 11/30/19
	vs South Carolina 01/29/20 vs Mississippi State 02/15/20
	1 at Florida 02/18/20
FEWEST TO	4 vs Old Dominion 11/13/23 5 vs South Carolina 01/20/24
	5 vs New Mexico State 03/19/22
	5 vs Northern Iowa 11/17/21
EUIII C	5 vs LSU 03/04/20 6 vs Mercer 11/09/21
FOULS	6 vs Mercer 11/09/21 10 vs Southern 12/09.20
	12 vs Old Dominion 11/13/23
	12 vs Florida 02/18/23
	12 vs Oklahoma 12/10/22 12 vs Mississippi Valley 11/25/20
	in to mississippi valicy fifester

OPP GAME LOWS (w/Muss at ARK):

UPP UI	-7 I A I	L LUVY 3 (W/MUSS at AKK).
FEWEST PTS	40	vs LSU 01/24/23
	43	vs Missouri 01/12/22
	43	vs Rice 11/05/19
	43	vs North Texas 11/12/19
	44	vs Southern 12/09/20
FEWEST FG	14	vs LSU 01/24/23
	14	vs Missouri 01/12/22
	15	vs Mississippi State 02/02/21
	15	vs Lipscomb 12/05/20
	16	vs Tennessee 02/19/22
	16	vs Rice 11/05/19
FEWEST FGA	44	vs Louisville 11/21/22
	45	vs Bradley 12/17/22
	45	vs Fordham 11/11/22
	45	vs Texas A&M 01/04/20
	46	at Florida 02/18/20

LOWEST FG%	.254 (15-59) vs Lipscomb 12/05/20
	.259 (14-54) vs LSU 01/24/23 .271 (16-59) vs Tennessee 02/19/22
	.271 (16-59) vs Tennessee 02/19/22 .286 (18-63) vs Southern 12/09/20
FEWEST 3PT FG	.286 (16-56) vs Rice 11/05/19
LEMESI SLILA	1 vs Texas A&M 03/10/23 1 vs LSU 01/24/23
	1 vs Ole Miss 01/27/21 1 vs Southern 12/09/20
	1 vs Southern 12/09/20 2 9x - LAST: vs UNC Asheville 12/21/22
FEWEST 3 FGA	7 vs Mississippi State 02/15/20 9 vs Alcorn State 11/06/023
	9 vs Alcorn State 11/06/023 9 vs LSU 01/24/23
	10 vs Texas A&M 03/10/23 10 vs Duke 03/26/22
LOWEST 3 PT%	.063 (1-116) vs Ole Miss 01/27/21
	.077 (1-13) vs Southern 12/09/20 .080 (2-25) vs Rice 11/05/19
	.100 (1-10) vs Texas A&M 03/10/23
	.111 (1-9) vs LSU 01/24/23 .111 (2-18) vs San Diego State 11/23/22
	.118 (2-17) vs North Texas 11/12/19
FEWEST FT	3 vs Alabama 02/24/21 3 vs Mississippi Valley 11/25/20
	4 vs Old Dominion 11/13/23
	5 vs Elon 12/21/21 6 5x LAST vs Ole Miss 01/21/23
FEWEST FTA	3 vs Alabama 02/24/21 5 vs Old Dominion 11/13/23
	6 vs Mississippi Valley 11/25/20
	9 vs Lipscomb 12/16/23 9 vs Elon 12/21/21
	9 vs Oklahoma 12/10/22
LOWEST FT%	.375 (3-8) vs Alabama 02/24/21 .462 (6-13) vs Ole Miss 01/21/23
	.462 (6-13) vs Ole Miss 01/21/23 .467 (7-15) vs Central Arkansas 12/01/21
	.471 (8-17) vs Auburn 02/08/22 .500 (6-12) at LSU 12/28/22
	.500 (9-18) vs UNC Asheville 12/21/22
	.500 (12-24) vs South Carolina 01/18/22 .500 (6-12) vs LSU 02/27/21
	.500 (9-18) at Indiana 12/29/19
FEWEST REBS	19 vs Auburn 03/09/23 21 vs Charlotte 12/01/21
	22 vs Mercer 11/09/21
	23 at Missouri 01/18/23 23 vs Missouri 01/04/23
FEWERT OFF DEDC	25 vs Florida 02/18/23
FEWEST OFF REBS	4 vs Charlotte 12/01/21 4 vs Mercer 11/09/21
	4 vs Mississippi State 02/15/20 4 vs Vanderbilt 01/15/20
	5 8x - LAST: at LSU 02/03/24
FEWEST DEF REBS	13 vs Auburn 03/09/23 14 vs Missouri 01/04/23
	15 at Missouri 01/31/24
	16 at Missouri 01/18/23 17 vs Florida 02/18/23
	17 vs Charlotte 12/01/21
FEWEST ASSISTS	4 vs Louisville 11/21/22 5 vs Texas A&M 01/16/24
	5 at Baylor 01/28/.23
	5 vs Southern 12/09/20 6 5x - LAST: vs Georgia 02/21/23
FEWEST STEALS	0 vs Vanderbilt 01/15/20
	1 vs South Carolina 01/20/24 1 vs Vermont 03/19/22
	1 vs Cincinnati 11/23/21 1 at Kentucky 02/09/21
	1 at LSU 01/08/20
FEWEST BLKS	0 vs North Carolina 11/24/23 0 vs Stanford 11/22/23
	0 vs Gardner-Webb 11/10/23
	0 vs Fordham 11/11/22 0 vs Hofstra 12/18/21
	0 vs Georgia 01/09/21
	0 Southern 12/09/20 0 vs North Texas 11/12/19
	0 vs Austin Peay 12/03/19
FEWEST TO	2 vs Texas A&M 01/16/24
	5 at Tennessee 01/06/21 6 vs Vermont 03/19/22
	7 vs Lipscomb 12/05/20
	8 vs UNCW 12/30/23 8 vs Abilene Christian 12/21/23
	8 at Baylor 01/28/.23
	8 at Auburn 01/07/23 8 vs LSU 02/27/21
FEWEST FOULS	12 at Tennessee 01/06/21
	12 vs Central Arkansas 12/12/20 13 vs Lipscomb 12/16/23
	14 6x - LAST: at Georgia 02/02/22



MUSSELMAN MILESTONE COLLEGIATE WINS

OVERALL

1	11/13/15	vs Coastal Carolina (Honolulu, Hawaii)	73-56
100	01/24/19	Colorado State (Reno, Nev.)	100-60
200	02/07/23	at Kentucky (Lexington, Ky.)	88-73

AT ARKANSAS

1	11/05/19	Rice (Fayetteville, Ark.)	91-43
50	11/23/21	vs Cincinnati (Kansas City, Mo.)	73-67
100	11/29/23	vs #7 Duke (Fayetteville, Ark.)	80-75

MUSSELMAN PLAYERS OF NOTE CODY MARTIN

• Charlotte Hornets (Free Agent) • 2019-pres.

2x All-Mountain West (2018 and 2019)

CALEB MARTIN

NEVADA

NEVADA

- · Hornets (2019 2nd Rd / 36th pick) · Heat 2021-pres.
- 2x First Team All-America (2018 and 2019)

JORDAN CAROLINE

MASON JONES

NEVADA **NEVADA**

NEVADA

ARKANSAS

ARKANSAS

• 3x First Team All-Mountain West (2018 and 2019)

CAM OLIVER

Rockets (2021 Free Agent)

Led Australian NBL in rebounding in 2020

JALEN HARRIS • Toronto Raptors (2nd Rd / 59th pick) • 2020

ISAIAH JOE

• 76ers (2nd Rd • 49th pick) 2020-22: Thunder 2022-pres.

· Rockets, 76ers & Lakers (2021 Free Agent)

· 2020 All-American & 2020 SEC Player of the Year

MOSES MOODY ARKANSAS

- Golden State Warriors (1st Rd •14th pick) 2021
- 1st "one-and-done" in Arkansas history
- · 2021 All-American & 2021 SEC Freshman of the Year

JD NOTAF

- 2021 6th Man of the Year Bleacher Report's National & SEC
- · 2022 All-American and consensus 1st team All-SEC

STANLEY UMUDE

ARKANSAS ARKANSAS

- Detroit Pistons (2023 free agent)
- **JAYLIN WILLIAMS**
- OKC Thunder (2nd Rd 34th pick) 1st team All-SEC / Defensive All-SEC

ANTHONY BLACK

ARKANSAS

ARKANSAS

ARKANSAS

ARKANSAS

- Orlando Magic (1st Rd 6th pick)
- · 2nd team All-SEC / SEC All-Freshman Team

NICK SMITH JR.

· Charlotte Hornets (1st Rd · 27th pick)

JORDAN WALSH

• Boston Celtics (2nd Rd • 38th pick)

RICKY COUNCIL IV

· Philadelphia 76ers (free agent)

2nd team All-SEC

IN HIS FIRST EIGHT YEARS AS A **COLLEGIATE HEAD COACH**

- » Twice led the NCAA in FT Made (2016 & 2022)
- Led the NCAA in FT Attempts (2022)
- Led the NCAA in 3-pt FG Pct Defense (2020)
- Ranked 1st (4x) or 2nd (3x) seven times in the league in FT Made
- Ranked 1st (5x) or 2nd (2x) seven times in the league in FT Attempts
- 8x Ranked among NCAA top 25 in FT Atts AND 7x in FT Made
- 4x Led the league in Scoring Margin (2017, '18, '19, '21)
- 4x Led the league in Fewest Turnovers (2017, '18, '19, '20)
- 3x Led the league in Overall W-L Percentage (2017, '18, '19)
- 3x Led the league in Assist-To-TO Ratio (2017, '18, '19)
- » 3x In NCAA top 20 in 3PTFG% Defense (2017, '18, '20)

OTHER TEAM HIGHLIGHTS

- 2nd in the NCAA in Assist-To-TO Ratio (2018)
- 2nd in the NCAA in Total Rebounds (2016)
- 2nd in the NCAA in Free Throws Made (2021)
- 3rd in the NCAA in Total Blocked Shots (2016)
- » 4th in the NCAA in Rebound Margin (2016)
- » 4th in the NCAA in Fewest TO Per Gm (2018)

PLAYER HIGHLIGHTS

- No Players in the NBA in 8 yrs as college coach
 Ax Players led his league in 3-PT FG Made
- 3x Player led his league in points scored
- 4 All-Americans
 - (Caleb Martin 2x, Mason Jones. Moses Moody, JD Notae)
- » 21 All-Conference Honors
- 7 All-Defensive Team Honors
- » 3 Conference Newcomers of the Year
- 3 Conference 6th Man Award
- » 2 Conference Players of the Year
- » 2 Conference Freshman of the Year » 1 Conference Defensive Player of the Year

MUSSELMAN RECORD • POINTS SCORED

Scoring Belo	w 50 Points:	0-0
- At Arkansas	•••••	0-0 at Arkansas
Home:	0-0	0-0 at Arkansas
Away:	0-0	0-0 at Arkansas
Neutral:	0-0	0-0 at Arkansas
Scoring 50-5	59 Points:	1-16
 At Arkansas: 		1-8
Home:	0-3	0-2 at Arkansas
Away:	0-11	0-6 at Arkansas
Neutral:	1-2	0-6 at Arkansas 1-0 at Arkansas
Scoring 60-6	59 Points:	25-28 18-17 11-5 at Arkansas
- At Arkansas	•••••	18-17
Home:	14-7	11-5 at Arkansas
Awav:	6-13	4-7 at Arkansas
Neutral:	5-8	2-5 at Arkansas
Scoring 70-7	'9 Points:	76-30
- At Arkansas		38-19 23-5 at Arkansas
Home:	42-7	23-5 at Arkansas
Away:	15-15	3-9 at Arkansas
Neutral:	19-8	15-5 at Arkansas
Scoring 80-8	39 Points:	71-8
- At Arkansas		29-6
Home:	43-0	20-0 at Arkansas
Away:	17-5	5-4 at Arkansas
Neutral:	11-3	4-2 at Arkansas
Scoring 90-9	99 Points:	30-1
- At Arkansas	•••••	15-0
Home:	19-0	11-0 at Arkansas
		4-0 at Arkansas
Neutral:	1-0	0-0 at Arkansas
Scoring 100	or More Points:	12-1
- At Arkansas		4-0
Home:	8-0	3-0 at Arkansas
Away:	3-1	1-0 at Arkansas
Neutral:	1-0	0-0 at Arkansas

BEST WINNING PERCENTAGE

active NCAA Division I head coaches (min 5 yrs • Division I wins - Thru Jan 31

1	Mark Few, Gonzaga	705-141	.833	25 yrs
2	Bill Self, Kansas	790-242	.766	31 yrs
3	Brian Dutcher, San Diego St.	169-52	.765	7 yrs
4	John Calipari, Kentucky	806-257	.758	32 yrs
5	Chris Jans, Mississippi State	179-65	.734	8 yrs
6	Darian DeVries, Drake	141-53	.727	6 yrs
7	Tony Bennett, Virginia	428-163	.724	18 yrs
8	Thad Matta, Butler	468-180	.722	19 yrs
9	Bruce Pearle, Auburn	654-260	.716	29 yrs
9	ERIC MUSSELMAN, ARKANSAS	216-87	.713	9 yrs
10	Chris Beard, Ole Miss	255-103	.712	12 yrs



MIICCELMAN DECODD - DOINTC ALLOY

MUSSELMAN I	RECORD • POINTS ALLOWED
Opponent Scores Bel	ow 50 Points: 12-0
- At Arkansas	ow 50 Points: 12-0
Home:10-	U9-U at Arkansas
Away:1-	0 0-0 at Arkansas
Neutral:1-	01-0 at Arkansas
Opponent Scores 50	01-0 at Arkansas - 59 Points: 40-1
- At Arkansas	-59 Points: 40-1 22-0 -117-0 at Arkansas
Home:28-	-117-0 at Arkansas
Away:9-	03-0 at Arkansas
Neutral:3-	02-0 at Arkansas
Opponent Scores 60	-69 Points: 78-12
- At Arkansas	34-6
Home:47-	-122-1 at Arkansas
Away:13-	62-4 at Arkansas
Neutral:18-	510-1 at Arkansas
Opponent Scores 70-	79 Points: 63-31 31-21 9
- At Arkansas	31-21
Home:33-	916-8 at Arkansas
Away:17-1	77-10 at Arkansas
Neutral:13-	58-3 at Arkansas
Opponent Scores 80	-89 Points: 20-28
- AT AFKANSAS	
	63-4 at Arkansas
	44-7 at Arkansas
Neutral:3-	80-7 at Arkansas
Opponent Scores 90	-99 Points: 3-10
- At Arkansas	2-7
Home:3-	22-0 at Arkansas
Away:0-	60-6 at Arkansas
Neutral:0-	20-1 at Arkansas
Opponent Scores 100	or More Points: 1-2
- At Arkansas	0-0
	0 0-0 at Arkansas
Away:1-	2 0-0 at Arkansas

..0-0.

. 0-0 at Arkansas

Neutral:....



Including 2023-24, has TWO years of collegiate eligibility ... Graduated from Temple (Summer '23) - Adult & Organizational Development ... Pursuing a second undergraduate degree from Arkansas in Food, Health & Nutrition ... Born on June 24, 2000, in Hillside, N.J. ... Son of Gary & Daniella Battle ... Brother: Tyus played at Syracuse. Sister: GiGi

• In 2022-23, Battle averaged a team-best 17.9 points in 27 games, including 13 games with 20-plus points, and ranked 10th in the NCAA in free throw percentage ... In his collegiate career, Battle has played in 69 games (19 starts) and scored 871 points, averaging 12.6 points and 3.2 rebounds. He has shot 40.6% from the field, 35.4% from 3-point and 84.1% from the free throw line.

OUNTEN DOODER	DAADFFA	101
SOPHOMORE (at Temple)		(3)
01/26/21 • TULSA	22 pts	11 reb
02/21/21 • SOUTH FLORIDA	32 pts	10 reb
03/11/21 • vs South Florida	18 pts	10 reb

CAPEER DOURI F-DOURI FS (3)

IN THE RANKINGS	No.	SEC
FT Made	83	11th
FT Att	101	14th
FT%	.822	13th

· Has led the team in scoring 7x ... In THE FIRST FOUR GAMES, he scored 21 points, made 5 FG, made 3 3's and made 8 FT .. IN THE FIFTH, he scored a season-high 25 with 7 FG. 4 3's and 7 FT.

2023-24 HIGHLIGHTS

- ALCORN: Led the team in scoring with 21 points (5-of-9 FG 3-of-6 3PT 8-of-9 FT) and tied for the team lead at +23.
- \bullet **GWU:** Once again, led the team in scoring with 21 points (5-of-9 FG \bullet 3-of-4 3PT \bullet 8-of-10 FT).
- MEMPHIS: Led the team with 21 points, making 3-of-4 3-pointers and going 8-of-11 at the line.
- DUKE: Led the team with 21 points and added five rebounds and five assists ... Scored 15 of his 21 in the second half including 13 during a 16-3 run to put the Hogs
- FURMAN: Reached 1,000 career points, making his first shot attempt a 3-pointer at 16:07 in the first half ... For the second-straight game, led the team in scoring with a season-high 25 points, making season highs in FG (7) and 3's (4) ... Scored 20 in the second half (5-of-8 FG; 3-of-5 3PT; 7-of-8 FT).
- OKLAHOMA: Led the team with 13 points, going 8-of-8 from the free throw line.
- ACU: Scored 18 points and added four rebounds ... Had 14 second-half points, making 3-of-4 from deep, as Arkansas erased a seven-point halftime deficit and Battle was +17 for the game.
- @ OLE MISS: Led the team with 11 points and tied for the team lead with four rebounds ... Added two assists.
- KENTUCKY: Scored 11 points, making a pair of 3-pointers, with two assists, a steal and a blocked shot.
- @ MIZZOU: Hit two of the Hogs' four 3's and added two assists and two steals.

Opponent	Date	GS	Min	FG	FGA	Pct	3FG	3A	Pct	FT	FTA	Pct	0	D	Tot	Ava	PF	F0	A	TO	Blk	StI	Pts	Avg
ALCORN	11/06/23		19	5	9	.556	3	6	.500	8	9	.889	1	2	3	3.0	3	0	2	3	0	0	21	21.0
GARDNER-WEBB	11/10/23		25	5	9	.556	3	4	.750	8	10	.800	0	4	4	3.5	1	0	1	0	0	0	21	21.0
OLD DOMINION	11/13/23		20	3	6	.500	2	3	.667	5	6	.833	0	2	2	3.0	2	0	1	1	0	0	13	18.3
UNC GREENSBORO	11/17/23		34	2	10	.200	1	6	.167	6	8	.750	0	6	6	3.8	3	0	2	2	0	0	11	16.5
vs Stanford	11/22/23		31	2	11	.182	1	4	.250	4	4	1.000	0	1	1	3.2	5	1	0	1	0	1	9	15.0
vs Memphis	11/23/23		30	5	8	.625	3	4	.750	8	11	.727	0	2	2	3.0	5	1	0	4	0	1	21	16.0
vs North Carolina	11/24/23		18	3	7	.429	0	3	.000	3	3	1.000	0	4	4	3.1	4	0	1	1	0	0	9	15.0
DUKE	11/29/23		31	5	13	.385	3	8	.375	8	11	.727	0	5	5	3.4	4	0	5	2	0	0	21	15.8
FURMAN	12/04/23		24	7	11	.636	4	7	.571	7	8	.875	0	1	1	3.1	3	0	- 1	0	0	1	25	16.8
vs Oklahoma	12/09/23		28	2	10	.200	1	4	.250	8	8	1.000	0	2	2	3.0	1	0	1	2	0	1	13	16.4
vs Lipscomb	12/16/23		11	1	5	.200	0	2	.000	0	0	.000	0	2	2	2.9	2	0	0	1	0	0	2	15.1
ABILENE CHRISTIAN	12/21/23		27	5	8	.625	3	4	.750	5	6	.833	0	4	4	3.0	3	0	0	3	0	1	18	15.3
UNCW	12/30/23		7	0	5	.000	0	2	.000	2	2	1.000	0	1	1	2.8	0	0	1	0	0	1	2	14.3
AUBURN	01/06/24		17	1	4	.250	0	1_	.000	2	4	.500	0	2	2	2.8	1	0	0	_1	1	0	4	13.6
at Georgia	01/10/24		24	1	8	.125	1	4	.250	0	0	.000	0	1	1_	2.7	3	0	3	1	0	1	3	12.9
at Florida	01/13/24		2	0	2	.000	0	1_	.000	0	0	.000	0	1	1	2.6	1	0	0	0	0	0	0	12.1
TEXAS A&M	01/16/24		DNP																					
SOUTH CAROLINA	01/20/24		5	1	3	.333	1	2	.500	0	0	.000	0	0	0	2.4	0	0	0	0	0	0	3	11.5
at Ole Miss	01/24/24	*	27	2	9	.222	1	5	.200	6	7	.857	1	3	4	2.5	1	0	2	_1	1	0	11	11.5
KENTUCKY	01/27/24	*	34	3	10	.300	2	6	.333	3	4	.750	1	4	5	2.6	2	0	2	1	1	1	11	11.5
at Missouri	01/31/24	*	15	2	6	.333	2	2	1.000	0	0	.000	0	3	3	2.7	3	0	2	1	0	2	6	11.2
at LSU	02/03/24	*	9	0	3	.000	0	2	.000	0	0	.000	0	1	1	2.6	0	0	0	0	0	1	0	10.7
<u>Totals</u>		4	438	55	157	.350	31	80	.388	83	101	.822	3	51	54	2.6	47	2	24	25	3	11	224	10.7

KHALIF BATTLE 2023-24 GAME STATS



BATTLE'S PERSONAL BESTS

POINT	S	
Season:	25	vs Furman (12/04/23)
Career:	32	vs South Florida (02/21/21
CEC-	11 (2v)	LAST vs Kontucky (01/27/24)

FG MADE Season: 7 vs Furman (12/04/23)

Career: 10 (2x) LAST vs Richmond (11/22/22) vs Kentucky (01/27/24)

FG ATTEMPTED vs Duke (11/29/23) **vs South Florida (02/21/21)** vs Kentucky (01/27/24) 13 Season: Career: 22

3-POINT FG MADE vs Furman (12/04/23) vs Richmond (11/22/22) LAST at Missouri (01/31/24) Career: 6 3-PT FG ATTEMPTS

vs Duke (11/29/23) at Tulsa (01/10/23) Career: 14 vs Kentucky (01/27/24) FT MADE

LAST vs Oklahoma (12/09/23) vs South Florida (02/21/21) at Ole Miss (01/24/24) Season: 8 (5x) Career: 10 FT ATTEMPTED

LAST vs Duke (11/29/23) vs South Florida (02/21/21) Season: 11 (2x) Career: 12 at Ole Miss (01/24/24) REBOUNDS vs UNC Greensboro (11/17/23) vs Tulsa (01/26/21) Season:

vs Kentucky (01/27/24) ASSISTS Season:

Career: 11

vs Duke (11/29/23) vs UMES (12/20/22) Career: 6 at Georgia (01/10/24) STEALS at Missouri (01/31/24)

Career: 4 (2x) LAST vs UMES (12/20/22) at Missouri (01/31/24) BLOCKED SHOTS

Season: 1 (3x)
Career: 2 LAST at Ole Miss (01/24/24) vs South Florida (03/11/21) 1 (3x) LAST vs Kentucky (01/27/24)

MINUTES

 Season:
 34:22
 vs Kentucky (01/27/24)

 Career:
 40:00 (3x) LAST vs Ole Miss (12/17/22)

 SEC:
 34:22
 vs Kentucky (01/27/24)

								. (1)	ALIF	BATT	LE CA	<u> </u>	STATI	<u>STIUS</u>											
Year (GP (GS	Min	Avg	FG	FGA	Pct	3FG	3FGA	Pct	FT	FTA	Pct	0ff	Def	Tot	Avg	PF	F0	Ast	T0	Blk	Stl	Pts	Avg
2019-20 (Butler)	24	0	262	10.9	25	75	.333	13	43	.302	9	14	.643	0	25	25	1.0	32	0	13	18	0	10	72	3.0
2020-21 (Temple)	11	4	346	31.5	51	146	.349	23	73	.315	40	50	.800	8	62	70	6.4	34	0	26	30	2	4	165	15.0
2021-22 (Temple) *	7	7	223	31.9	50	93	.538	21	43	.488	29	36	.806	3	24	27	3.9	16	0	7	15	0	3	150	21.4
2022-23 (Temple)	27	8	869	32.2	155	378	.410	77	220	.350	97	108	.898	8	88	96	3.6	53	0	49	62	3	26	484	17.9
2023-24 (ARK)	21	4	438	20.9	55	157	.350	31	80	.388	83	101	.822	3	51	54	2.6	47	2	24	25	3	11	224	10.7
TOTAL	90 i	23	2138	23.8	336	849	.396	165	459	.359	258	309	.835	22	250	272	3.0	182	2	119	180	8	54	1095	12.2

Is a walkon for the 2023-24 season ... Has THREE years of collegiate eligibility remaining including this year ... Major: Communications ... Born on Feb. 23, 2003, in Beecher, Mich. ... Son of Keyon Menifield Sr. and Shamere Lundy • Brother: Keyonta. Sisters: Diondra and Serenity

- Played one season at Washington and was named the PAC-12 All-Freshman team ... His 1.87 assist-turnover ratio led all Pac-12 freshmen
- Missed the first 10 games ... Granted a waiver by the NCAA and became eligible to play starting the Dec. 16 game versus Lipscomb.

SEC PLAYER OF THE WEEK (Jan. 1) - scored a career-high 32 points in the win over UNCW.

• After six SEC games (including a DNP-CD) with just 12 points and 4 rebounds ... Scored 16 at Mizzou with three assists

- LIPSCOMB: Made his debut in a Razorback uniform at 11:46 in the first half ... Scored his first basket on an offensive put-back at 4:06 ... Added three rebounds and two assists with zero turnovers.
- ACU: Had 11 points and six rebounds ... Played all 20 minutes of the second half when he scored 11 points and had five rebounds to help Arkansas erase a seven-point halftime deficit ... Led the team with a +21 for the game.
- UNCW: Scored a career-high 32 points with five assists and four rebounds to be named SEC PLAYER OF THE WEEK ... Was 8-of-14 from the field (3-of-7 3PT) and with career-high in free throws made and attempts (13-of-17) ... 1 of 2 Razorbacks to have a plus/minus in double-digits at +17 in the 6-point win ... Scored 17 first-half points (5-of-7 FG • 2-of-3 3PT • 5-of-8 FT)...
- AUBURN: For the second straight game, led the team in scoring with 14 points while tying a career-high with four 3's made ... Added a team-high four assists.
- TEXAS A&M: Had two steals and a tied his career high with two blocked shots.
- @ MIZZOU: Scored 16 points, going 6-of-6 at the line, with three assists.

Opponent	Date	GS	Min	FG	FGA	Pct	3FG	3A	Pct	FT	FTA	Pct	0	D	Tot	Avg	PF	F0	A	T0	Blk	StI	Pts	Avg
ALCORN	11/06/23																							
GARDNER-WEBB	11/10/23																							
OLD DOMINION	11/13/23																							
UNC GREENSBORO	11/17/23		-																					
vs Stanford	11/22/23																							
vs Memphis	11/23/23		-																					
vs North Carolina	11/24/23		-																					
DUKE	11/29/23		-																					
FURMAN	12/04/23																							
vs Oklahoma	12/09/23		-																					
vs Lipscomb	12/16/23		19	- 1	3	.333	0	1	.000	0	0	.000	1	2	3	3.0	3	0	2	0	0	0	2	2.0
ABILENE CHRISTIAN	12/21/23		28	4	8	.500	0	3	.000	3	4	.750	1	5	6	4.5	1	0	2	4	0	0	11	6.5
UNCW	12/30/23	*	35	8	14	.571	3	7	.429	13	17	.765	1	3	4	4.3	0	0	5	3	0	0	32	15.0
AUBURN	01/06/24	*	32	5	15	.333	4	9	.444	0	3	.000	0	3	3	4.0	0	0	4	2	0	1	14	14.8
at Georgia	01/10/24	*	15	0	5	.000	0	2	.000	0	0	.000	0	0	0	3.2	1	0	1	- 1	0	1	0	11.8
at Florida	01/13/24		3	0	1	.000	0	0	.000	0	0	.000	0	0	0	2.7	0	0	0	0	0	0	0	9.8
TEXAS A&M	01/16/24		12	1	4	.250	1	2	.500	0	0	.000	0	1	1	2.4	4	0	2	0	2	1	3	8.9
SOUTH CAROLINA	01/20/24		2	1	2	.500	0	1	.000	0	0	.000	0	0	0	2.1	0	0	0	0	0	0	2	8.0
at Ole Miss	01/24/24	*	24	3	10	.300	1	3	.333	0	0	.000	0	- 1	- 1	2.0	1	0	1	- 1	0	1	7	7.9
KENTUCKY	01/27/24		DNP																					
at Missouri	01/31/24		32	4	11	.364	2	3	.667	6	6	1.000	0	2	2	2.0	0	0	3	1	0	0	16	8.7
at LSU	02/03/24		21	1_	5	.200	0	2	.000	2	3	.667	0	1	1	1.9	1	0	1	2	0	0	4	8.3
Totals		4	223	28	78	.359	11	33	.333	24	33	.727	3	18	21	1.9	11	0	21	14	2	4	91	8.3

KEYON MENIFIELD JR. 2023-24 GAME STATS



7.	ТΗ	ПН	н	R	П	₹.	य	77	П	100	ES	TC	

POINT	S	
Season:	32	vs UNC Wilmington (12/30/23)
Career:	32	vs UNC Wilmington (12/30/23)
SEC:	16	at Missouri (01/31/24)

FG MADE vs UNC Wilmington (12/30/23) Season: vs Oregon (02/15/23) Career: 11 vs Auburn (01/06/24)

FG ATTEMPTED vs Auburn (01/06/24) Season: vs North Florida (11/11/22) Career: vs Auburn (01/06/24)

3-POINT FG MADE vs Auburn (01/06/24) Season: Career: 4 (3x) **LAST vs Auburn (01/06/24)** vs Auburn (01/06/24) SEC: **3-PT FG ATTEMPTS**

vs Auburn (01/06/24) Season: Career: 9 vs Auburn (01/06/24) vs Auburn (01/06/24)

FT MADE vs UNC Wilmington (12/30/23) vs UNC Wilmington (12/30/23) at Missouri (01/31/24) Season: 13 Career: 13 SFC:

FT ATTEMPTED

vs UNC Wilmington (12/30/23) Season: vs UNC Wilmington (12/30/23) at Missouri (01/31/24) Career: 17 SEC: REBOUNDS

vs Abilene Christian (12/21/23)

at Arizona State (01/08/23)

Season:

Career: 8 vs Oregon State (02/18/23) vs Auburn (01/06/24) **ASSISTS** vs UNC Wilmington (12/30/23)

Season: Career: 8

SEC: vs Auburn (01/06/24) STEALS Season: 1(3x) LAST vs Texas A&M (01/16/24)

Career: 4 SEC: 1 (2x) vs Stanford (01/12/23) LAST vs Texas A&M (01/16/24) SEC: **BLOCKED SHOTS**

Season:

vs Texas A&M 01/16/24 LAST vs Texas A&M (01/16/24) vs Texas A&M 01/16/24 Career: 2 (2x) SEC:

MINUTES

vs UNC Wilmington (12/30/23) Season: Career: 42:49 vs Oregon (02/15/23) vs Auburn (01/06/24)

	KEYON MENIFIELD CAREER STATISTICS																							
Year	GP GS	S	Min	Avg	FG	FGA	Pct	3FG	3FGA	Pct	FT	FTA	Pct	0ff	Def	Tot	Avg	PF F0	As	t TO	Blk	Stl	Pts	Avg
2022-23 (WASH)	32 2	1	918	28.7	121	295	.410	35	106	.330	44	63	.698	23	69	92	2.9	40 0	99	53	7	36	321	10.0
2023-24 (ARK)	11 4	4	223	20.3	28	78	.359	11	33	.333	24	33	.727	3	18	21	1.9	11 0	2	1 14	2	4	91	8.3
TOTAL	43 25	5	1141	26.5	149	373	.399	46	139	.331	68	96	.708	26	87	113	2.6	51 0	120	67	9	40	412	9.6



Pronounced: Trev-In "Brazil"

Including 2023-24, has THREE years of collegiate eligibility ... Major: Communications ... Born on Jan. 7, 2003, in Springfield, Mo. ... The son of Phillip Brazile and Melissa Baldwin ... Siblings: Phillip Brazile II; Brittany Brazile; Reece Winn; Tamia Brazile; Mariah Fuller; Prince Fuller

- •1 of 50 on the Jersey Mike's Naismith Player of the Year Trophy Watch List
- 1 of 20 on the Karl Malone Power Forward of the Year Watch List
- 2023-24 First Team Preseason All-SEC by media and coaches
- SEC PLAYER OF THE WEEK (Dec. 4) for his performance vs Duke.
- Only played nine games in 2022-23 before suffering a season-ending knee injury

IN THE RANKINGS	No.	SEC	
Double-Doubles	3	8th	
Blocks/gm	1.26	7th	
Blocked Shots	24	11th	(Ha

las missed 3.5 gms)

Rebounds/gm 12th

- Has made 57 baskets this year 40 of the 57 have come by either dunks (22) or 3-pointers (18).
- Has led the team in rebounding 10x

- GWU: Had 5 blocked shots, led the team in rebounds (7) and scored 10 points (4-of-4 FG, 1-of-1 3PT).
- ODU: Blocked four shots and scored 11 points 10 in the second half as he hit 2-of-4 from deep
- STANFORD: Had a career-high 17 rebounds (career-high eight offensive) and recorded his third career double-double, adding a season-high 14 points ... Made a 3-pointer to start second OT ... Was 6-of-6 at the free throw line ... Played a career-high 45:52.
- MEMPHIS: For the second consecutive game, recorded a double-double with 13 points and 10 rebounds (seven offensive).
- DUKE: For the third time in four games, had a double-double with 19 points and 11 rebounds ... Was 6-of-9 FG, making a career-high four 3-pointers ... All 11 rebounds were on the defensive end ... Added two blocked shots ... Hit a key 3-pointer with 2:16 left to put the Hogs up 12 ... Was later named SEC Player of the Week.
- UNCW: Just missed a double-double with 12 points and eight rebounds.
- AUBURN: Had 11 points (with three dunks) and led the team with seven rebounds and three blocked shots.
- TEXAS A&M: Tied career highs in both free throws made (6) and attempts (8).
- @ OLE MISS: Only played the first half (12:04) but still tied for the team lead with four rebounds for the game.





CAREER DOUBLE-DOUBLES (5)

SOPHOMORE (at ARK)		(2)
11/07/22 • NORTH DAKOTA STATE	21 pts	12 reb
11/16/22 • SOUTH DAKOTA STATE	13 pts	10 reb

R-SOPHOMORE (at ARK)		(3)
11/22/23 • vs Stanford	# 14 pts	17 reb
11/23/23 • vs Memphis	# 13 pts	10 reb
11/29/23 • DUKE	19 pts	11 reb

- back-to-back games



BRAZILE'S PERSONAL BESTS

POINT	S	
Season:	19	vs Duke (11/29/23)
Career:	23	vs San Jose State (12/03/22)
SEC:	11 (2x)	LAST vs Auburn (01/06/24)

FG MADE

vs Duke (11/29/23) vs San Jose State (12/03/22) Career: 8 LAST vs Auburn (01/06/24)

FG ATTEMPTED

 Season:
 12
 vs Stanford (11/22/23)

 Career:
 14 (2x)
 LAST vs San Diego St (11/23/22)

 SEC:
 9 (2x)
 LAST vs Auburn (01/06/24)

3-POINT FG MADE

3-PT I	FG AT	TEMPTS
SEC:	1 (8x)	LAST vs Auburn (01/06/24)
Career:	4	vs Duke (11/29/23)
Season.	4	VS DUKE (11/29/23)

vs Duke (11/29/23) vs San Diego State (11/23/22) Career: 8 vs Auburn (01/06/24)

FT MADE

Season: 6 (2x) LAST vs Teas A&M (01/16/24) Career: 6 (3x) LAST vs Texas A&M (01/16/24)
SEC: 6 vs Texas A&M (01/16/24)

FT ATTEMPTED

Season:	8	vs lexas A&M (01/16/21)
SEC:	8 (2x)	LAST vs Texas A&M (01/16/24)
SEC:	8	vs Texas A&M (01/16/24)

REBOUNDS

Season:	17	vs Stanford (11/22/23)
Career:	17	vs Stanford (11/22/23)
SEC:	10	vs Georgia (03/05/22)

ASSISTS 2 (2x) Season:

LAST vs Stanford (11/22/23) vs Alabama (01/08/22) vs Alabama (01/08/22) Career:

STEALS

BLOCKED SHOTS

Season: 5 Career: 6 vs Gardner-Webb (11/10/23) vs Illinois (12/22/21) 4 (2x) vs Georgia (03/05/22)

MINUTES

 Season:
 45:52
 vs Stanford (11/22/23)

 Career:
 45:52
 vs Stanford (11/22/23)

 SEC:
 34:20
 vs Texas A&M (01/16/24)

Opponent	Date	GS	Min	FG	FGA Pct	3F	3 J		FT	FTA	Pct	0	D	Tot Avg	∣ PF FO	A	T0	Blk	Stl	Pts	Avg
ALCORN	11/06/23	*	22	4	5 .800		1 2	.500	4	4	1.000	1	5	6 6.0	0 0	0	- 1	0	1	13	13.0
GARDNER-WEBB	11/10/23	*	23	4	4 1.000		1	1.000	1	2	.500	1	6	7 6.5	4 0	0	3	5	0	10	11.5
OLD DOMINION	11/13/23	*	30	3	7 .429		2 4		3	6	.500	2	2	4 5.7	3 0	2	2	4	1	11	11.3
UNC GREENSBORO	11/17/23	*	29	3	6 .500		1 4	.250	2	2	1.000	2	7	9 6.5	3 0	0	2	2	1	9	10.8
vs Stanford	11/22/23	*	45	3	12 .250		? !		6	6	1.000	8	9	17 8.6	2 0	2	2	0	2	14	11.4
vs Memphis	11/23/23	*	39	5	10 .500		1 :	.333	2	2	1.000	7	3	10 8.8	4 0	1	3	0	2	13	11.7
vs North Carolina	11/24/23	*	21	0	4 .000	() '	.000	0	0	.000	0	2	2 7.9	3 0	1	3	2	0	0	10.0
DUKE	11/29/23	*	37	6	9 .667		1 7	.571	3	6	.500	0	11	11 8.3	3 0	0	2	2	0	19	11.1
FURMAN	12/04/23	*	27	5	8 .625		2 :		1	1	1.000	0	4	4 7.8	0 0	0	0	2	0	13	11.3
vs Oklahoma	12/09/23	*	15	0	2 .000) '	.000	0	0	.000	0	1	1 7.1	3 0	1	1	0	2	0	10.2
vs Lipscomb	12/16/23	*	24	3	7 .429	() '	.000	0	1	.000	2	4	6 7.0	0 0	1	2	1	0	6	9.8
ABILENE CHRISTIAN	12/21/23	*	15	3	6 .500		1 2	.500	1	2	.500	2	2	4 6.8	1 0	0	2	1	1	8	9.7
UNCW	12/30/23	*	33	5	8 .625	() '	.000	2	3	.667	2	6	8 6.8	5 1	1	1	0	0	12	9.8
AUBURN	01/06/24	*	33	5	9 .556		1 5		0	0	.000	1	6	7 6.9	1 0	0	1	3	0	11	9.9
at Georgia	01/10/24	*	33	3	7 .429		1 4	.250	2	4	.500	3	3	6 6.8	3 0	0	3	0	0	9	9.9
at Florida	01/13/24	*	26	3	10 .300		1 4	.250	0	0	.000	1	6	7 6.8	1 0	1	3	0	2	7	9.7
TEXAS A&M	01/16/24	*	34	1_	5 .200	(.000	6	8	.750	0	5	5 6.7	2 0	0	1	1	0	8	9.6
SOUTH CAROLINA	01/20/24	*	25	1	3 .333) '	.000	1	2	.500	0	6	6 6.7	1 0	0	0	1	1	3	9.2
at Ole Miss	01/24/24		12	0	1 .000) '	.000	3	4	.750	1	3	4 6.5	0 0	0	3	0	_1	3	8.9
KENTUCKY	01/27/24		(P-Inj																		
at Missouri	01/31/24		(P-Inj																		
at LSU	02/03/24		(P-Inj																		
Totals		18	523	57	123 .463	18	3 52	.346	37	53	.698	33	91	124 6.5	39 1	10	35	24	14	169	8.9

TREVON BRAZILE 2023-24 GAME STATS

	TREVON BRAZILE CAREER STATISTICS																							
Year	GP	GS	Min	Avg	FG	FGA	Pct	3FG	3FGA	Pct	FT	FTA	Pct	Off	Def	Tot	Avg	PF F0	Ast	TO	Blk	Stl	Pts	Avg
2021-22 (MIZZO	U) 24	22	507	21.1	57	105	.543	10	31	.323	27	46	.587	28	92	120	5.0	30 0	18	27	46	10	151	6.3
2022-23 (ARK)	* 9	0	243	27.0	37	77	.481	11	29	.379	21	31	.677	9	45	54	6.0	23 1	9	20	11	9	106	11.8
2023-24 (ARK)	19	18	523	27.5	57	123	.463	18	52	.346	37	53	.698	33	91	124	6.5	39 1	10	35	24	14	169	8.9
TOTAL	52	40	1273	24.5	151	305	.495	39	112	.348	85	130	.654	70	228	298	5.7	92 2	37	82	81	24	426	8.2





G • 6-3 • 180 • Grad. Sr. (1) • Durham, N.C. (Quality Education Acad. / Louisville)

The 2023-24 season is his final year of eligibility ... Graduated from Louisville (Spring '23) - Sport Management ... Pursuing a second undergraduate degree from Arkansas in Arts & Sciences ... Born on Dec. 18, 1999, in Durham, N.C. • Son of Elbert Ellis, Jr. and Tasha McArthur ... Dad (Elbert) was a six-time All-American track athlete at Pitt. Brothers: Deon McArthur, Mannie Ellis & Jeremiah Ellis

- · Scored 843 points in two seasons at Louisville, including 565 last season ... Played two seasons at Tallahassee CC, two at Louisville.
- · 2022-23 All-ACC Honorable Mention ... 2021-22 Runner-up for Sixth Man of the Year.
- Two-time JuCo All-American
- On the Department's Honor Roll (3.0-3.49 GPA) for Fall 2023.

CAREER DOUBLE-DOUBLES (1)

SENIOR (at UofL)
12/14/22 • WESTERN KENTUCKY 30 pts 10 ast

2023-24 HIGHLIGHTS

- GWU: Grabbed a career-high six rebounds and scored 13 points.
- ODU: Led Arkansas with 17 points, scoring 15 in the second half on 6-of-8 shooting ... Finished with eight assists and ZERO turnovers.
- UNCG: Scored 19 points, all in the second half, going 7-of-8 at the line.
- MEMPHIS: Led the team with three assists.
- DUKE: Led the team with six assists and had zero turnovers ... Played all 20 minutes of the second half and scored all nine of his points in the period with four of his assists
- TEXAS A&M: Returned to the starting lineup and scored 15 points while tying his career high with six rebounds, which also tied for the team lead) ... Scored 8 of his 15 over a 4-minute span (11:19 to 7:25) then, at 6:03, assisted on a Devo Davis 3-pointer for a 10-point lead.



	п	П	S		ч	7	7	a	$^{-1}$	П	п	-	•	æ	
- 4	ш	-	N 1	12	-		٠1	ш	l v I	ш		ы.	(~	

POINT	ΓS

vs UNC Greensboro (11/17/23) at Miami (FL) (02/11/23) Season: Career: 33 vs Texas A&M (01/16/24)

FG MADE

Season: 7 vs Old Dominion (11/13/23)

Career: 12 (2x) LAST at Miami (FL) (02/11/23)

vs Texas A&M (01/16/24)

FG ATTEMPTED

 Season:
 11 (3x)
 LAST vs Texas A&M (01/16/24)

 Career:
 20 (2x)
 LAST at Miami (FL) (02/11/23)

 SEC:
 11
 vs Texas A&M (01/16/24)

3-POINT FG MADE

vs UNC Greensboro (11/17/23) **vs North Carolina (02/01/22)** LAST vs Kentucky (01/27/24) Career: 5

3-PT FG ATTEMPTS

 Season:
 5
 vs UNC Greensboro (11/17/23)

 Career:
 11 (3x)
 LAST vs Appa State (11/15/22)

 SEC:
 3
 vs Texas A&M (01/16/24)

FT MADE

vs Texas A&M (01/16/24) at NC State (12/22/22) Career: 10 vs Texas A&M (01/16/24)

FT ATTEMPTED

Season: 8 (2x) LAST vs Texas A&M (01/16/24)
Career: 11 (2x) LAST at NC State (12/22/22) vs Texas A&M (01/16/24)

REBOUNDS

Season: 6 (2x) LAST vs Texas A&M (01/16/24)
Career: 6 (4x) LAST vs Texas A&M (01/16/24) vs Texas A&M (01/16/24)

ASSISTS

vs Old Dominion (11/13/23) vs Western Kentucky (12/14/22) LAST vs South Carolina (01/20/24) Season: Career: 10 SEC: 2 (

2 (2x) STEALS

LAST vs Old Dominion (11/13/23) at Kentucky (12/31/22) Season: 1(3x) Career: 4

BLOCKED SHOTS

Season: 1 (3x) LAST vs Kentucky (01/27/24)

Career: 1 (5x) LAST vs Kentucky (01/27/24) vs Kentucky (01/27/24)

MINUTES

 Season:
 33:50
 vs Old Dominion (11/13/23)

 Career:
 40:00 (4x) LAST at Clemson (01/11/23)

 SEC:
 31:22
 vs Texas A&M (01/16/24)

Opponent	Date	GS	Min	FG	FGA	Pct	3FG	3A	Pct	FT	FTA	Pct	0	D	Tot	Avg	PF	F0	A	TO	Blk	Stl	Pts	Avg
ALCORN	11/06/23	*	24	3	6	.500	1	4	.250	1	2	.500	0	0	0	0.0	2	0	4	3	0	1	8	8.0
GARDNER-WEBB	11/10/23	*	33	5	11	.455	1	3	.333	2	2	1.000	0	6	6	3.0	2	0	3	1	0	1	13	10.5
OLD DOMINION	11/13/23	*	34	7	11	.636	1	2	.500	2	4	.500	0	3	3	3.0	0	0	8	0	0	1	17	12.7
UNC GREENSBORO	11/17/23	*	30	5	10	.500	2	5	.400	7	8	.875	2	2	4	3.3	4	0	0	4	0	0	19	14.3
vs Stanford	11/22/23		6	0	4	.000	0	1	.000	0	0	.000	0	0	0	2.6	1	0	0	1	0	0	0	11.4
vs Memphis	11/23/23		13	0	3	.000	0	2	.000	0	0	.000	0	1	1	2.3	0	0	3	2	0	0	0	9.5
vs North Carolina	11/24/23		17	0	3	.000	0	1_	.000	0	0	.000	0	2	2	2.3	0	0	0	0	1	0	0	8.1
DUKE	11/29/23	*	31	3	9	.333	0	2	.000	3	4	.750	0	3	3	2.4	1	0	6	0	1	0	9	8.3
FURMAN	12/04/23	*	11	1	4	.250	0	1_	.000	1	2	.500	1	2	3	2.4	0	0	2	2	0	1	3	7.7
vs Oklahoma	12/09/23	*	8	1	4	.250	1	2	.500	2	2	1.000	0	0	0	2.2	0	0	0	2	0	0	5	7.4
vs Lipscomb	12/16/23		1	0	0	.000	0	0	.000	0	0	.000	0	0	0	2.0	0	0	0	0	0	0	0	6.7
ABILENE CHRISTIAN	12/21/23	*	4	0	1_	.000	0	0	.000	0	0	.000	0	0	0	1.8	0	0	0	1	0	0	0	6.2
UNCW	12/30/23		10	1_	3	.333	0	1_	.000	2	2	1.000	0	2	2	1.8	1	0	0	0	0	0	4	6.0
AUBURN	01/06/24		7	0	2	.000	0	1_	.000	0	0	.000	0	1	1	1.8	0	0	0	1	0	0	0	5.6
at Georgia	01/10/24		1	0	0	.000	0	0	.000	0	0	.000	0	0	0	1.7	0	0	0	0	0	0	0	5.2
at Florida	01/13/24		3	0	1_	.000	0	0	.000	0	0	.000	0	0	0	1.6	1	0	0	0	0	0	0	4.9
TEXAS A&M	01/16/24	*	32	3	11	.273	1	3	.333	8	8	1.000	0	6	6	1.8	1	0	2	3	0	0	15	5.5
SOUTH CAROLINA	01/20/24	*	24	3	9	.333	1	2	.500	2	2	1.000	1	1	2	1.8	2	0	2	1	0	0	9	5.7
at Ole Miss	01/24/24		24	1_	4	.250	0	2	.000	0	0	.000	1	2	3	1.9	0	0	1_	2	0	0	2	5.5
KENTUCKY	01/27/24	*	32	3	10	.300	1	2	.500	0	0	.000	0	3	3	2.0	1	0	1	5	1	0	7	5.6
at Missouri	01/31/24		DNP																					
at LSU	02/03/24		DNP																					
Totals		11	345	36	106	.340	9	34	.265	30	36	.833	5	34	39	2.0	16	0	32	28	3	4	111	5.6

EL ELLIS 2023-24 GAME STATS

							EL	ELLIS	CAR	EER N	CAA I	DIVIS	ION I S	TATE	STICS	5									
Year	GP	GS	Min	Avg	FG	FGA	Pct	3FG	3FGA	Pct	FT	FTA	Pct	0ff	Def	Tot	Avg	PF	F0	Ast	TO	Blk	StI	Pts	Avg
2021-22 (UofL)	32	9	656	20.5	96	242	.397	41	114	.360	45	65	.692	6	55	61	1.9	47	0	51	45	0	12	278	8.7
2022-23 (UofL)	32	32	1150	35.9	189	461	.410	59	185	.319	128	158	.810	10	74	84	2.6	52	0	140	120	2	31	565	17.7
2023-24 (ARK)	20	11	345	17.3	36	106	.340	9	34	.265	30	36	.833	5	34	39	2.0	16	0	32	28	3	4	111	5.6
TOTAL	84	52	2151	25.6	321	809	.397	109	333	.327	203	259	.784	21	163	184	2.2	115	0	223	193	5	47	954	11.4

10 reb

10 pts

16 pts 10 reb

DOUBLE-DOUBLES (2)

12/06/22 • UNC GREENSBORO

01/11/23 • ALABAMA

G • 6-4 • 185 • Sr. (2) || Jacksonville, Ark. (Jacksonville, HS)

Including 2023-24, has TWO years of collegiate eligibility ... Major: Recreation & Sport Management ... Born on Sept. 24, 2001, in Jacksonville, Ark. ... The son Terrie Davis and grandson of Yvette Davis

2023-24 Preseason 2nd Team All-SEC by media and coaches

 2023 SEC All-Defensive Team selection ... 3x SEC Academic Honor Roll ... Department's Honor Roll (3.0-3 49 GPA)

• THE ONLY RAZORBACK PLAY IN ARKANSAS' BACK-TO-BACK-TO-BACK SWEET 16 RUNS.

• Just the ninth Razorback to reach 900+ points, 400+ rebounds, 200+ assists & 100+ steals in his Arkansas career

· Is 7 assists shy of a rare Razorback career triple – 1,000 pts, 500 rebs – 300 assists – that has only been accomplished by one other Hog – Todd Day.

1,061 pts 501 rebs 293 assists (needs 7 assists) Davis

2+ 3's made in a Gm: 10x

2,395 pts 673 rebs 319 assists Day

• His first 81 career games:

• His last 39 games:

51-of-143 (.357)

2+ 3's made in a Gm: 14x

· Played his first 133 minutes this season (4+ gms) with ZERO turnovers ... only has 20 TURNOVERS THIS YEAR ... Has 111 games with ZERO TURNOVERS ... 9 of his 20 turnovers came in two games - Stanford (5) and Lipscomb (4).

2023-24 HIGHLIGHTS

29-of-126 (.230)

- ODU: Scored a season-high 16 points
- UNCG: Had a season-high six rebounds with a team best three assists.
- STANFORD: Played a career-high 45:14 ... Hit two free throws with six seconds left to force the first overtime ... Had a steal late in the first overtime, was fouled and gave Arkansas a 3-point lead with four seconds left ... Led the team with three assists and added six rebounds.
- MEMPHIS: Eclipsed the 1,000-point plateau with a 3-pointer with 1.9 seconds left on the game ... Became the 46th Razorback to reach the milestone ... Finished with 15 points, going 3-of-7 from 3-point range.
- FURMAN: Had a "typical" Devo Davis game ... Was a team-best +15 ... Threatened a triple-double with 7 points, 8 assists (tying career high) and 10 rebounds (tying career high) with ZERO TURNOVERS in 37:37 minutes played.
- LIPSCOMB: Only scored four points, but hit a key jumper in the lane with 26 seconds left to provide what proved to be the final score (69-66).
- ACU: Only scored four points (4-of-4 FT) but Coach Muss bragged on his defense, especially when forced to play the "4" and guard the post ... Played all 20 minutes of the second half.
- UNCW: Stuffed the stat sheet with 14 points (making 3-of-5 3-pointers) with team highs in assists (6) and steals (3) while adding six rebounds ... 1 of 2 Hogs in double-digits in plus/minus with a team-best +21 in the 16-point win ... Down 4 in the first half, Davis made 3-straoght 3's over two minutes ... The last gave Arkansas a 1-point lead and the Hogs never trailed the rest of the game.
- TEXAS A&M: Led the team with a +10, scoring 7 points while tying for the team lead with six rebounds ... Did not commit a turnover in 32:37 played.
- SOUTH CAROLINA: Grabbed his 500th career rebound early in the second half.

				D	<u>avo</u>	NTE	DAV	IS	<u> 2025</u>	-24	GA	ME S	<u> 1/.</u>	TS_										
Opponent	Date	GS	Min	FG	FGA	Pct	3FG	3A	Pct	FT	FTA	Pct	0	D	Tot	Avg	PF	F0	A	TO	Blk	Stl	Pts	Avg
ALCORN	11/06/23	*	24	2	5	.400	1	3	.333	0	0	.000	2	3	5	5.0	3	0	5	0	0	1	5	5.0
GARDNER-WEBB	11/10/23	*	22	2	8	.250	0	4	.000	0	0	.000	0	5	5	5.0	2	0	2	0	0	1	4	4.5
OLD DOMINION	11/13/23	*	37	6	11	.545	1	4	.250	3	6	.500	2	3	5	5.0	0	0	2	0	0	1	16	8.3
UNC GREENSBORO	11/17/23	*	40	4	11	.364	0	4	.000	2	2	1.000	2	4	6	5.3	1	0	3	0	0	0	10	8.8
vs Stanford	11/22/23	*	45	3	14	.214	1	4	.250	3	6	.500	0	6	6	5.4	4	0	3	5	0	1	10	9.0
vs Memphis	11/23/23	*	38	5	14	.357	3	7	.429	2	2	1.000	0	3	3	5.0	_	0	1	3	0	0	15	10.0
vs North Carolina	11/24/23	*	23	0	0	.000	0	0	.000	0	0	.000	0	1	1	4.4	3	0	0	1	0	0	0	8.6
DUKE	11/29/23	*	22	1	3	.333	0	_1_	.000	1	2	.500	1	2	3	4.3	0	0	2	2	0	1	3	7.9
FURMAN	12/04/23	*	38	2	5	.400	1	2	.500	2	2	1.000	1	9	10	4.9		0	8	0	0	0	7	7.8
vs Oklahoma	12/09/23	*	23	2	6	.333	0	1	.000	0	0	.000	3	1	4	4.8	3	0	0	0	0	1	4	7.4
vs Lipscomb	12/16/23	*	24	2	2 1	.000	0	0	.000	0	0	.000	0	3	3	4.6	2	0	3	4	0	0	4	7.1
ABILENE CHRISTIAN	12/21/23	*	36	0	4	.000	0	0	.000	4	4	1.000	0	3	3	4.5		0	2	0	0	0	4	6.8
UNCW	12/30/23	*	36	5	7	.714	3	5	.600	1	2	.500	3	3	6	4.6		0	6	1	0	3	14	7.4
AUBURN	01/06/24		25	0	4	.000	0	2	.000	2	2	1.000	0	1	1	4.4	3	0	1	2	0	0	2	7.0
at Georgia	01/10/24	*	32	3	6	.500	0	2	.000	1	- 1	1.000	1	5	6	4.5		0	0	1	0	0	7	7.0
at Florida	01/13/24	*	12	0	1	.000	0	0	.000	0	0	.000	0	0	0	4.2	2	0	0	0	0	0	0	6.6
TEXAS A&M	01/16/24	*	33	3	6	.500	1	3	.333	0	0	.000	1	5	6	4.3	4	0	1	0	0	0	7	6.6
SOUTH CAROLINA	01/20/24	*	34	3	13	.231	0	4	.000	2	2	1.000	0	3	3	4.2	1	0	1	0	0	1	8	6.7
at Ole Miss	01/24/24	*	7	0	- 1	.000	0	0	.000	0	0	.000	0	0	0	4.0	0	0	0	1	0	0	0	6.3
KENTUCKY	01/27/24																							
at Missouri	01/31/24																							
at LSU	02/03/24																							
Totals		18	551	43	121	.355	11	46	.239	23	31	.742	16	60	76	4.0	47	0	40	20	0	10	120	6.3



DAVIS' PERSONAL BESTS

OINT	S	
ason:	16	vs Old D
roore	26	ve Oklal

Ominion (11/13/23) homa (12/11/21) 20 vs Georgia (01/09/21)

FG MADE Season: 6

vs Old Dominion (11/13/23 Career: 9 (3x) LAST vs Kansas (03/18/23) vs Georgia (01/09/21)

FG ATTEMPTED

14 (2x) LAST vs Memphis (11/23/23) Season: vs Oklahoma (12/11/21) at LSU (12/28/22) Career: 21 18

3-POINT FG MADE

LAST vs UNC Wilmington (12/30/23) Season: 3 (2x) Career: 4 (4x) LAST at Texas A&M (02/15/23) 4 (3x) LAST at Texas A&M (02/15/23)

3-PT FG ATTEMPTS vs Memphis (11/23/23) Season:

10 (2x) LAST at Texas A&M (02/15/23) Career: 10 (2x) LAST at Texas A&M (02/15/23) FT MADE

LAST vs Stanford (11/22/23 3 (2x) Season: Career: 9 at Texas A&M (01/08/22) at Texas A&M (01/08/22)

FT ATTEMPTED

LAST vs Stanford (11/22/23) Season: 6 (2x) Career: 10 at Texas A&M (01/08/22) at Texas A&M (01/08/22) 10

REBOUNDS

vs Furman (12/804/23) Season: 10 Career: 10 (4x) LAST vs Furman (12/04/23) SEC 10 vs Alabama (01/11/23)

ASSISTS

vs Furman (12/04/23) Season: 8 (2x) LAST vs Furman (12/04/23) Career: SFC: 7 (2x) LAST at Kentucky (02/07/23)

STEALS

vs UNC Wilmington (12/30/23) Season: Career: 5 (2x) LAST vs Bradley (12/17/22) vs Auburn (02/08/22)

BLOCKED SHOTS

Season:

Career: 2 vs Colgate (03/19/21) 1 (4x) LAST vs Alabama (01/11/23)

SEC: MINUTES

Season: 45:14 vs Stanford (11/22/23) **45:14** vs Stanford (11/22/23) 40:00 (2x) LAST at S. Carolina (02/04/23) 45:14 Career:

								DA	VONT	E DAV	<u>is ca</u>	REER	<u>STATI</u>	<u>STIC:</u>	5										
Year	GP	GS	Min	Avg	FG	FGA	Pct	3FG	3FGA	Pct	FT	FTA	Pct	0ff	Def	Tot	Avg	PF	F0	Ast	TO	Blk	Stl	Pts	Avg
2020-21	30	17	716	23.9	109	229	.476	2	13	.154	34	45	.756	36	98	134	4.5	70	0	64	48	5	35	254	8.5
2021-22	37	14	1021	27.6	114	266	.429	20	74	.270	58	82	.707	42	96	138	3.7	95	1	102	67	0	35	306	8.3
2022-23	35	31	1157	33.1	144	347	.415	47	136	.346	46	64	.719	24	129	153	4.4	91	4	87	72	4	48	381	10.9
2023-24	19	18	551	29.0	43	121	.355	11	46	.239	23	31	.742	16	60	76	4.0	47	0	40	20	0	10	120	6.3
TOTAL	121	80	3445	28.5	410	963	.426	80	269	.297	161	222	.725	118	383	501	4.1	303	5	293	207	9	128	1061	8.8

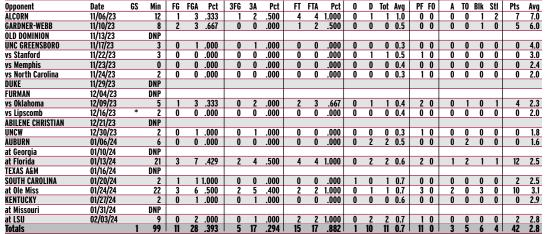
🧩 G • 6-5 • 195 • So. (3) || Morrilton, Ark. (Morrilton HS)

Including 2023-24, has THREE years of collegiate eligibility ... Major: Arts & Sciences ... Born on Nov. 17, 2003, in Morrilton, Ark. ... The son of Craig and Gail Pinion


- Made the Department's Honor Roll (3.0-3.49 GPA) for Fall 2022 and Fall 2023.
- · Set two Razorback records last season:
- ^ Most Free Throw Attempts in a Season without a miss (7-of-7)
- ^ Most Minutes Played in a season without a turnover (148).
- · Made his first 11 career free throw attempts (7-of-7 last year and his first four this tear) before missing his first attempt vs Gardner-Webb

2023-24 HIGHLIGHTS

- ALCORN: Had a career-high two steals
- OKLAHOMA: Had a productive five minutes with four points, a rebound, a steal and was +8.
- LIPSCOMB: Earned his first career start.
- @ FLORIDA: Played a then season-high 21:30 and was praised for his effort in the loss Scored a season-high 12 points, making two 3-pointers and a career-high tying 4-of-4 at the line Added an assist, a steal and a blocked shot
- @ OLE MISS: Played a season-high 21"44 and scored in double digits for the second time for the season with 10 points (making two 3's) ... Had a career-high three blocked shots and had an SEC-high two assists.



JOSEPH PINION 2023-24 GAME STATS



PINI	ON'S PER	SONAL	L BESTS

	TS

at Florida (01/13/24) 12 Season: Career: 13 (2x) LAST vs Ole Miss (01/21/23) vs Ole Miss (01/21/

13 (2x) FG MADE

LAST at Ole Miss (01/24/24) Season: 3 (2x) vs Ole Miss (01/21/23) Career: vs Ole Miss (01/21/23)

FG ATTEMPTED

at Florida (01/13/24) Season: Career: 10 vs Ole Miss (01/21/23) vs Ole Miss (01/21/23)

3-POINT FG MADE

LAST at Ole Miss (01/24/24) Season: 2 (2x) Career: 3 (2x) LAST vs Ole Miss (01/21/23) 3 (2x) LAST vs Ole Miss (01/21/23)

3-PT FG ATTEMPTS Season: 5 LAST at Ole Miss (01/24/24)

6 (2x) LAST vs Ole Miss (01/21/23) Career: 6 (2x) LAAST vs Ole Miss (01/21/23) FT MADE Season: 4 (2x) LAST at Florida (01/13/24)

Career: 4 (2x) LAST at Florida (01/13/23) SEC: 4 at Florida (01/13/24)

FT ATTEMPTED Season: 4 (2x)

Career: 4 (4x) LAST at Florida (01/13/24) LAST at Florida (01/13/23) at Florida (01/13/24)

REBOUNDS

LAST at Florida (01/13/24) Season: 2 (2x) Career: 5 vs Ole Miss (01/21/23) vs Ole Miss (01/21/23)

ASSISTS

at Ole Miss (01/24/24) Season: vs UNC Asheville (12/21/22) Career: at Ole Miss (01/24/24)

STEALS

vs Alcorn State (11/06/23) Season: vs Alcorn State (11/06/23) LAST at Florida (01/13/24) Career: 2 1(4x)

BLOCKED SHOTS

at Ole Miss (01/24/24) Season: Career: 3 at Ole Miss (01/24/24) at Ole Miss (01/24/24)

MINUTES

Season: 21:44 at Ole Miss (01/24/24) Career: 27:28 vs Missouri (01/04/23) 27:28 vs Missouri (01/04/23)

								JO	SEPH	PINIC	N CA	(रवव)	STATI	STICS	5										
Year	GP	GS	Min	Avg	FG	FGA	Pct	3FG	3FGA	Pct	FT	FTA	Pct	Off	Def	Tot	Avg	PF	F0	Ast	TO	Blk	Stl	Pts	Avg
2022-23	24	0	144	6.0	21	45	.467	13	32	.406	7	7	1.000	4	11	15	0.6	20	0	3	0	1	6	62	2.6
2023-24	15	1	99	6.6	11	28	.393	5	17	.294	15	17	.882	1	10	11	0.7	11	0	3	5	6	4	42	2.8
TOTAL	41	1	247	6.0	32	75	.427	18	51	.353	22	24	.917	5	22	27	0.7	32	0	6	5	7	10	104	2.5

G • 6-2 • 180 • Fr. (4) || Little Rock, Ark. (Sunrise (Kan.) Christian Academy)


Including 2023-24, has FOUR years of collegiate eligibility ... Major: Arts & Sciences ... Born on July 2, 2005 in Memphis, Tenn. ... Son of Lenard and Shrepre Blocker ... Has twp brothers: Landren and Langsten

• The seventh-highest high school prospect Arkansas has been signed by ESPN (#1 overall) ... Was #24 nationally by Rivals

Second on the team lead with 18 steals and has led the team in steals 6 times

2023-24 HIGHLIGHTS

- STANFORD: Had a breakout game, providing a spark off the bench and offensive rebounding ... Led the team with three teams ... Scored his first collegiate points ... Grabbed two rebonds (both offensive).
- MEMPHIS: Earned his first career start and responded with nine points and season-high three rebounds (all offensive).
- UNC: Drew his second straight start and once again came away with three steals ... Turned in his first double-digit scoring effort with 11 points (5-of-6 FT) ... Had a steal and breakaway dunk to end the first half for a 3-point Razorback lead .. Had two rebounds (both offensive).
- DUKE: Scored nine points, making all three of his field goal attempts ... Added two steals and grabbed his first three defensive rebounds.
- FURMAN: Had season-high in rebounds (5), assists (5) and blocked shots (3) ... Led the team at +11 in the second half and he was 3-of-3 from the field with four assists and two blocked shots.
- @ FLORIDA: Led the team in scoring with a career-high 14 points (4-of7 FG and 6-of-10 FT) ... Added four rebounds, two steals and a blocked shot.
- @ OLE MISS: Led the team with three assists and added two rebounds and a blocked shot.
- @ MIZZOU: Drew the start and responded with nine points, going 2-of-2 from the field and 5-of-6 at the line, with three offensive rebounds.
- @ LSU: Was a team-best -4, playing 25:07 in the 21-pont loss ... Tied SEC highs with three assists, two steals and 10 free throw attempts.



BLO	CKE	r'S PERSONAL BESTS
POINT	S	
Career:	14	at Florida (01/13/24)
SEC:	14	at Florida (01/13/24)
FG MA	DE	
Career:	4 (2x)	LAST at Florida (01/13/24)
SEC:	4	at Florida (01/13/24)
	TEMPT	
Career:		at Florida (01/13/24)
SEC:	7	at Florida (01/13/24)
	NT FG	MADE
Career:		
SEC:		
		EMPTS
Career:	2	vs Kentucky (01/27/24)
SEC:	2	vs Kentucky (01/27/24)
FT MA		
Career:	6	at Florida (01/13/24)
SEC:	6	at Florida (01/13/24)
	TEMPT	
Career:		LAST at LSU (02/03/24)
SEC:	10 (2x)	at LSU (02/03/24)
REBOU		
Career:		vs Furman (12/04/23)
SEC:	4	at Florida (01/13/24)
ASSIS		
Career:		vs Furman (12/04/23)
SEC:	3 (2x)	LAST at LSU (02/03/24)
STEAL		
Career:	3 (2x)	
SEC:	2 (2x)	LAST at LSU (02/03/24)
	(ED SI	
Career:	3	vs Furman (12/04/23)
SEC:	1	at Ole Miss (01/24/24)
MINUT		N 11 0 12 144 04 100
Career:	28:38	vs North Carolina (11/24/23)
SEC:	25:07	at LSU (02/03/24)

				7.3	11.	1/1	<u> </u>	440	1202	2-6	. U	: W -	ОШ	315										
Opponent	Date	GS	Min	FG	FGA	Pct	3FG	3A	Pct	FT	FTA	Pct	0	D	Tot	Avg	PF	F0	A	T0	Blk	Stl	Pts	Avg
ALCORN	11/06/23		10	0	1	.000	0	1	.000	0	0	.000	0	0	0	0.0	5	1	1	_ 1	0	1	0	0.0
GARDNER-WEBB	11/10/23	D	NP-III																					
OLD DOMINION	11/13/23		2	0	2	.000	0	1	.000	0	0	.000	0	0	0	0.0	0	0	0	0	0	0	0	0.0
UNC GREENSBORO	11/17/23		2	0	0	.000	0	0	.000	0	0	.000	0	0	0	0.0	0	0	0	0	0	0	0	0.0
vs Stanford	11/22/23		16	2	5	.400	0	0	.000	0	0	.000	2	0	2	0.5	1	0	0	0	0	3	4	1.0
vs Memphis	11/23/23	*	27	3	5	.600	0	0	.000	3	4	.750	3	0	3	1.0	4	0	1	0	0	0	9	2.6
vs North Carolina	11/24/23	*	28	3	6	.500	0	0	.000	5	6	.833	2	0	2	1.2	2	0	1	_ 1	- 1	3	11	4.0
DUKE	11/29/23		22	3	3	1.000	0	0	.000	3	5	.600	0	3	3	1.4	3	0	1	4	0	2	9	4.7
FURMAN	12/04/23		24	4	5	.800	0	0	.000	1	4	.250	0	5	5	1.9	4	0	5	1	3	0	9	5.3
vs Oklahoma	12/09/23		18	2	3	.667	0	1	.000	3	4	.750	0	2	2	1.9	2	0	0	_ 1	0	1	7	5.4
vs Lipscomb	12/16/23		20	1	3	.333	0	0	.000	0	1	.000	1	3	4	2.1	0	0	4	3	0	2	2	5.1
ABILENE CHRISTIAN	12/21/23		5	0	0	.000	0	0	.000	0	0	.000	0	0	0	1.9	0	0	1	0	0	0	0	4.6
UNCW	12/30/23		8	0	2	.000	0	1	.000	3	4	.750	1	- 1	2	1.9	4	0	1	0	0	0	3	4.5
AUBURN	01/06/24		2	0	0	.000	0	0	.000	0	0	.000	0	0	0	1.8	0	0	0	- 1	0	0	0	4.2
at Georgia	01/10/24		0	0	0	.000	0	0	.000	0	0	.000	0	0	0	1.6	1	0	0	0	0	0	0	3.9
at Florida	01/13/24		23	4	7	.571	0	1	.000	6	10	.600	2	2	4	1.8	2	0	1	_ 1	1	2	14	4.5
TEXAS A&M	01/16/24		0	0	0	.000	0	0	.000	0	0	.000	0	0	0	1.7	0	0	0	0	0	0	0	4.3
SOUTH CAROLINA	01/20/24		18	0	2	.000	0	0	.000	0	0	.000	1	0	1	1.6	0	0	1	0	0	1	0	4.0
at Ole Miss	01/24/24		18	0	5	.000	0	1	.000	0	0	.000	0	2	2	1.7	1	0	3	0	- 1	0	0	3.8
KENTUCKY	01/27/24		5	1	3	.333	0	2	.000	0	0	.000	0	0	0	1.6	3	0	0	0	0	0	2	3.7
at Missouri	01/31/24	*	29	2	2	1.000	0	0	.000	5	6	.833	3	0	3	1.7	2	0	2	3	0	1	9	4.0
at LSU	02/03/24	*	26	2	6	.333	0	0	.000	5	10	.500	1	2	3	1.7	2	0	3	1	0	2	9	4.2
Totals		4	303	27	60	.450	0	8	.000	34	54	.630	16	20	36	1.7	36	1	25	17	6	18	88	4.2

LAYDEN BLOCKER 2023-24 GAME STATS

								LAY	DEN I	BLOCK	ER C	AREE	R STAT	ISTIC	S									
Year	GP	GS	Min	Avg	FG	FGA	Pct	3FG	3FGA	Pct	FT.	FTA	Pct	Off	Def	Tot	Avg	PF FO	Ast	TO	Blk	Stl	Pts	Avg
2023-24	21	4	303	14.4	27	60	.450	0	8	.000	34	54	.630	16	20	36	1.7	36 1	25	17	6	18	88	4.2



Pronounced: Duh-nah-SHAY

The 2023-24 season is his final year of collegiate eligibility ... Graduated from Southern Miss (Summer '23) - Liberal Studies ... Pursuing a second undergraduate degree from Arkansas in Arts & Sciences ... Born on May 29, 2000, in Columbus, Miss. ... Son of Desi and Denise Harris ... Brothers: Devontess & Desi Jr.

- Played three years at Southern Miss (82 games with 43 starts) and helped Southern Miss post a 28-5 record, win the Sun Belt regular-season title and earn an NIT berth in 2023
- · Was at Southwest Mississippi CC as a freshman but only payed two games before suffering an injury ... Only stayed at SW Mississippi for one semester before transferring to Southern Miss, where he took a medical
- On the Department's AD Honor Roll (3.5-3.99 GPA) for Fall 2023.

CAREER DOUBLE-DOUBLES (3)

SENIOR (at Southern Miss)		(3)
01/26/23 • ARKANSAS STATE	11 pts	10 reb
02/24/23 • at Texas State	* 14 pts	10 reb
03/04/23 • vs South Alabama	* 18 pts	12 reb

* - Consecutive games

2023-24 HIGHLIGHTS

- ALCORN: Pulled down seven rebounds in 12 minutes played, going 3-of-6 from the line.
- @ OLE MISS: Recorded his first start as a Razorback and played a season-high 13:08 ... Scored two points and had a blocked shot.

Opponent	Date	GS	Min	FG	FGA	Pct	3FG	3A	Pct	FT	FTA	Pct	0	D	Tot	Avg	PF	F0	A	T0	Blk	StI	Pts	Avg
ALCORN	11/06/23		12	1	2	.500	0	0	.000	3	6	.500	3	4	7	7.0	1	0	2	2	0	0	5	5.0
GARDNER-WEBB	11/10/23		2	0	0	.000	0	0	.000	0	2	.000	0	0	0	3.5	0	0	1	1	0	0	0	2.5
OLD DOMINION	11/13/23		DNP																					
UNC GREENSBORO	11/17/23		DNP																					
vs Stanford	11/22/23		DNP																					
vs Memphis	11/23/23		DNP																					
vs North Carolina	11/24/23		0	0	0	.000	0	0	.000	0	0	.000	0	0	0	2.3	0	0	0	0	0	0	0	1.7
DUKE	11/29/23		DNP																					
FURMAN	12/04/23		DNP																					
vs Oklahoma	12/09/23		DNP																					
vs Lipscomb	12/16/23		0	0	0	.000	0	0	.000	0	0	.000	0	0	0	1.8	0	0	0	0	0	0	0	1.3
ABILÉNE CHRISTIAN	12/21/23		DNP																					
UNCW	12/30/23		2	0	0	.000	0	0	.000	0	0	.000	0	0	0	1.4	0	0	0	0	0	0	0	1.0
AUBURN	01/06/24		3	0	1	.000	0	0	.000	0	0	.000	0	0	0	1.2	0	0	0	0	0	0	0	0.8
at Georgia	01/10/24		DNP																					
at Florida	01/13/24		4	0	0	.000	0	0	.000	0	0	.000	0	0	0	1.0	0	0	0	0	0	0	0	0.7
TEXAS A&M	01/16/24		DNP																					
SOUTH CAROLINA	01/20/24		1	0	0	.000	0	0	.000	0	0	.000	0	0	0	0.9	0	0	0	0	0	0	0	0.6
at Ole Miss	01/24/24	*	13	1	1	1.000	0	0	.000	0	0	.000	1	0	- 1	0.9	0	0	0	0	- 1	0	2	0.8
KENTUCKY	01/27/24		DNP																					
at Missouri	01/31/24		0	0	0	.000	0	0	.000	0	0	.000	0	0	0	0.9	0	0	0	0	0	0	0	0.8
at LSU	02/03/24		11	0	0	.000	0	0	.000	0	0	.000	0	1	1	0.8	3	0	0	0	0	0	0	0.6
Totals		1	48	2	4	.500	0	0	.000	3	8	.375	4	5	9	0.8	4	0	3	3	1	0	7	0.6

DENIJAY HARRIS 2023-24 GAME STATS



HARRIS' PERSONAL BESTS

	ш	
POI	N.	TS

vs Alcorn State (11/06/23) at Arkansas State (01/23/23) Season: Career: 22 at Ole Miss (01/24/24)

FG MADE

LAT at Ole Miss (01/24/24) at Arkansas State (01/23/23) Career: 10 at Ole Miss (01/24/24)

FG ATTEMPTED

vs Alcorn State (11/06/23) **at Arkansas State (01/23/23)** at Ole Miss (01/24/24) Season: 2 Career: 15

3-POINT FG MADE

Career: --

3-PT FG ATTEMPTS

Career: 1 (2x) LAST at Liberty (11/18/22)

FT MADE

Season: 3 vs Alcorn State (11/06/23)
Career: 5 (2x) LAST vs UTEP (02/19/22)

FT ATTEMPTED

vs Alcorn State (11/06/23) vs UAB (02/02/22) Season: 6
Career: 7

REBOUNDS

vs Alcorn State (11/06/23) **vs Georgia Southern (02/18/23)** LAST at LSU (02/03/24) Season: **Career: 14** SEC: 1 (2 1 (2x)

ASSISTS

vs Alcorn State (11/06/23) at Rice (02/26/22) Season: Career: 3

STEALS

Career: 3 vs UL Monroe (12/19/20)

BLOCKED SHOTS

Season: 1 at Ole Miss (01/24/24)

Career: 1 (13x) LAST at Ole Miss (01/24/24)

MINUTES

 Season:
 13:08
 at Ole Miss (01/24/24)

 Career:
 37:35
 vs South Alabama (03/04/23)

 SEC:
 13:08
 at Ole Miss (01/24/24)

								DEN	IIJAY	HAR	ris ca	REE:	STAT	ISTIC	S										
Year	GP	GS	Min	Avg	FG	FGA	Pct	3FG	3FGA	Pct	FT	FTA	Pct	Off	Def	Tot	Avg	PF	F0	Ast	TO	Blk	Stl	Pts	Avg
2020-21 (USM)	22	8	376	17.1	29	60	.483	0	1	.000	16	26	.615	31	66	97	4.4	25	0	9	21	2	13	74	3.4
2021-22 (USM)	32	13	458	14.3	36	78	.462	0	0	.000	20	34	.588	21	54	75	2.3	45	0	20	32	5	14	92	2.9
2022-23 (USM)	28	22	676	24.1	104	185	.562	0	1	.000	40	59	.678	52	107	159	5.7	33	0	17	44	5	16	248	8.9
2023-24 (ARK)	11	1	48	4.4	2	4	.500	0	0	.000	3	8	.375	4	5	9	0.8	4	0	3	3	1	0	7	0.6
TOTAL	93	44	1558	16.8	171	327	.523	0	1	.000	79	127	.622	108	232	340	3.7	107	0	49	100	13	43	421	4.5

F • 6-8 • 210 • Grad. Sr. (1) || Memphis, Tenn. (Wooddale HS / Memphis)

2023-24 is his final year of collegiate eligibility ... Graduated from Memphis (2023) - Interdisciplinary Studies ... Pursuing a second undergraduate degree from Arkansas in Arts & Sciences ... Born on Oct. 3, 2000, in Memphis, Tenn. ... Son of Keelon & Dedra Lawson ... Brothers: K.J. (Memphis, Kansas, Tulane), Deric (Memphis, Kansas) & Jonathan (Memphis, Creighton). Sisters: Kristian & Daiyanas

- A four-time high school champion and has played in three NCAA Tournaments
- Played his first two seasons at Oregon before returning home to pay for the Memphis Tigers ... Has played 111 career games with 44 starts and scored 483 points with 398 rebounds.
- On the Department's Honor Roll (3.0-3.49 GPA) for Fall 2023.

CAREER DOUBLE-DO	UBLES	S (1)
FRESHMAN (at Oregon)		(1)
01/18/20 • at Washington	16 pts	12 reb


N THE RANKINGS	No.	SEC
Blocked Shots	24	11th
Blocks/am	1.09	12th

2023-24 HIGHLIGHTS

- STANFORD: Had a career high in rebounds (13) and had a then career-high blocked shots (5) ... In the second half, had eight rebounds and four blocked shots Added nine points.
- MEMPHIS: Tied his season high with five points versus his former team.
- UNC: Led the team with two assists.
- DUKE: Was outstanding facing All-American Kyle Filipowski with a career-high six blocked shots ... Had seven points and eight rebounds.
- FURMAN: Had a career-high 19 points (8-of-10 FG; 1-of-2 3PT) with three blocked shots.
- ACU: Just missed a double with 10 rebounds and nine points ... Added two blocked shots ... Was +18 in the second half and +17 for the game.
- TEXAS A&M: Was second on the team with a +7 as he posted a season-high four assists with five rebounds.
- SOUTH CAROLINA: Led the team with seven rebounds and added a blocked shot.
- KENTUCKY: Pulled down seven rebounds and added two assists and two steals ... Also drained a 3-pointer.

											_	7.111			$\overline{}$									
Opponent	Date	GS	Min	FG	FGA	Pct	3FG	3A	Pct	FT	FTA	Pct	0	D	Tot	Avg	PF	F0	A	T0	Blk	Stl	Pts	Avg
ALCORN	11/06/23	*	7	0	0	.000	0	0	.000	2	2	1.000	1	1	2	2.0	0	0	0	1	0	1	2	2.0
GARDNER-WEBB	11/10/23	*	10	2	2 1	.000	1	1	1.000	0	0	.000	1	2	3	2.5	4	0	0	0	0	1	5	3.5
OLD DOMINION	11/13/23	*	7	1	11	.000	0	0	.000	0	0	.000	0	2	2	2.3	1	0	0	1	- 1	0	2	3.0
UNC GREENSBORO	11/17/23		10	0	0	.000	0	0	.000	0	0	.000	0	1	1	2.0	3	0	0	1	1	0	0	2.3
vs Stanford	11/22/23		36	4	7	.571	0	0	.000	1	2	.500	5	8	13	4.2	4	0	0	0	5	0	9	3.6
vs Memphis	11/23/23		10	2	4	.500	0	0	.000	1	2	.500	1	2	3	4.0	2	0	0	0	0	0	5	3.8
vs North Carolina	11/24/23		19	2	5	.400	0	1	.000	0	1	.000	1	2	3	3.9	3	0	2	_1	0	0	4	3.9
DUKE	11/29/23	*	29	3	8	.375	0	0	.000	1	2	.500	3	5	8	4.4	4	0	1	1	6	1_	7	4.3
FURMAN	12/04/23	*	18	8	10	.800	1	2	.500	2	2	1.000	1	2	3	4.2	1	0	1	_1	3	1_	19	5.9
vs Oklahoma	12/09/23	*	9	0	1_	.000	0	0	.000	0	0	.000	0	0	0	3.8	1	0	0	0	1	1	0	5.3
vs Lipscomb	12/16/23	*	7	2	3	.667	0	1	.000	0	0	.000	0	1	1	3.5	0	0	0	0	0	0	4	5.2
ABILENE CHRISTIAN	12/21/23	*	24	4	6	.667	1	2	.500	0	0	.000	0	10	10	4.1	0	0	1	1	2	0	9	5.5
UNCW	12/30/23	*	10	1	2	.500	0	0	.000	1	3	.333	2	3	5	4.2	2	0	1_	0	1	0	3	5.3
AUBURN	01/06/24	*	13	1	4	.250	1	3	.333	0	0	.000	0	0	0	3.9	2	0	0	2	0	1_	3	5.1
at Georgia	01/10/24		2	0	1_	.000	0	0	.000	0	0	.000	0	0	0	3.6	0	0	0	_1	0	0	0	4.8
at Florida	01/13/24		1	0	0	.000	0	0	.000	0	0	.000	0	0	0	3.4	0	0	0	0	0	0	0	4.5
TEXAS A&M	01/16/24	*	27	1	11	.000	0	0	.000	0	2	.000	0	5	5	3.5	5	1	4	0	1	0	2	4.4
SOUTH CAROLINA	01/20/24	*	25	2	6	.333	0	1	.000	0	0	.000	1	6	7	3.7	3	0	1	0	1	0	4	4.3
at Ole Miss	01/24/24	*	6	1	2	.500	0	0	.000	0	0	.000	0	0	0	3.5	0	0	0	0	0	_1_	2	4.2
KENTUCKY	01/27/24	*	26	2	5	.400	1	2	.500	0	0	.000	0	7	7	3.7	3	0	2	_1	2	0	5	4.3
at Missouri	01/31/24	*	16	3	4	.750	0	0	.000	0	0	.000	2	1	3	3.6	0	0	0	0	0	0	6	4.3
at LSU	02/03/24	*	20	2	4	.500	1	1	1.000	1	4	.250	1	1	2	3.5	1	0	0	1	0	0	6	4.4
Totals		16	332	41	76	.539	6	14	.429	9	20	.450	19	59	78	3.5	39	1	13	12	24	7	97	4.4

CHANDLER LAWSON 2023-24 GAME STATS



LAWSON'S PERSONAL BESTS

		44
PO	IN	TS

vs Furman (12/04/23) vs Furman (12/04/23) Season: 10 Career: 19 SEC: 6 at Missouri (01/31/24)

FG MADE

 Season:
 8
 vs Furman (12/04/23)

 Career:
 10 (2x)
 LAST vs Richmond (11/22/22)

 SEC:
 3
 at Missouri (01/31/24)

FG ATTEMPTED

vs Furman (12/04/23) vs Washington (01/18/20) vs South Carolina (01/20/24) Season: 10 Career: 12

3-POINT FG MADE

LAST at LS (02/03/24) **vs Houston (03/05/23)** LAST at LS (02/03/24) Career: 3 1 (3x)

3-PT FG ATTEMPTS

vs Auburn (01/06/24) vs Auburn (01/06/24) Season: 3 Career: 3 (2x) vs Auburn (01/06/24)

FT MADE

vs Alcorn State (11/06/23) vs Colorado (02/18/21) Season: Career: 5

FT ATTEMPTED

Season: 2 (6x)
Career: 7 LAST vs Texas A&M (01/16/24) vs Colorado (02/18/21) vs Texas A&M (01/16/24)

REBOUNDS

Season: 13 **Career: 13** SEC: 7 (2 vs Stanford (11/22/23) vs Stanford (11/22/23) 7 (2x) LAST vs Kentucky (01/27/24)

ASSISTS

Season:

vs Texas A&M (01/16/24) **LAST vs Washington (02/06/21)** vs Texas A&M (01/16/24) Career: 5 (3)

STEALS

LAST vs Auburn (01/06/24) LAST vs UCF (02/16/22) Season: 1(6x) Career: 3 vs Auburn (01/06/24)

BLOCKED SHOTS

Season: 6
Career: 6 vs Duke (11/29/23) vs Duke (11/29/23) vs Kentucky (01/27/24)

MINUTES

Season: 35:55 vs Stanford (11/22/23) Career: 44:51 vs Southern Cal (01/23/20) vs Texas A&M (01/16/24)

								CHAI	IDLE	R LAW	<u>son c</u>	ARE:	R STA	TISTI	CS										
Year	GP	GS	Min	Avg	FG	FGA	Pct	3FG	3FGA	Pct	FT	FTA	Pct	0ff	Def	Tot	Avg	PF	F0	Ast	TO	Blk	Stl	Pts	Avg
2019-20 (ORE)	31	12	604	19.5	56	108	.519	1	1	1.000	26	40	.650	40	81	121	3.9	56	0	41	25	14	21	139	4.5
2020-21 (ORE)	28	8	507	18.1	50	98	.510	4	11	.364	18	36	.500	25	58	83	3.0	45	1	22	22	12	14	122	4.4
2021-22 (UM)	17	0	140	8.2	9	19	.474	0	2	.000	9	19	.474	8	29	37	2.2	12	0	8	7	9	7	27	1.6
2022-23 (UM)	35	24	683	19.5	68	120	.567	7	14	.500	32	52	.615	47	110	157	4.5	77	0	27	34	19	25	175	5.0
2023-24 (ARK)	22	16	332	15.1	41	76	.539	6	14	.429	9	20	.450	19	59	78	3.5	39	1	13	12	24	7	97	4.4
TOTAL	133	60	2266	17.0	224	421	.532	18	42	.429	94	167	.563	139	337	476	3.6	229	2	111	100	78	74	560	4.2

F • 6-11 • 200 • Fr. (4) || Dakar, Sengal (Accelerated Schools (Denver)

Including 2023-24, has FOUR years of collegiate eligibility ... Major: Arts & Sciences ... Born on Dec. 27, 2003 in Guédiawaye, Senegal ... Son of Malle Fall and Awa Ly • Brother. Take. Sister: Ndey ... SPEAKS 10 LANGUAGES/DIALCTS: French, Wolof, English, Spanish, German & dialects Jola-Fonyi, Mandinka, Mandjak, Pulaar, Serer & Soninke

• 2023 McDonald's All-American ... Selected to play in the 2023 Nike Hoop Summit ... Played in the Grind Session All-Star Game

2023-24 HIGHLIGHTS

- ALCORN: Had two blocked shots and two steals and added four rebounds
- GWU: Added two more blocked shots and four more rebounds, adding one steal
- UNC: Provided some energy off the bench int he first half with a rebound and a blocked shot ... Was +4 in his 3:03 played.

Opponent	Date	GS	Min	FG	FGA	Pct	3FG	3A	Pct	FT	FTA	Pct	0	D	Tot	Avg	PF	F0	A	T0	Blk	Stl	Pts	Avg
ALCORN	11/06/23		9	1	2	.500	0	0	.000	2	6	.333	1	3	4	4.0	5	1	0	2	2	2	4	4.0
GARDNER-WEBB	11/10/23		10	0	0	.000	0	0	.000	0	2	.000	1	3	4	4.0	3	0	0	2	2	1	0	2.0
OLD DOMINION	11/13/23		DNP																					
UNC GREENSBORO	11/17/23		DNP																					
vs Stanford	11/22/23		DNP																					
vs Memphis	11/23/23		DNP																					
vs North Carolina	11/24/23		3	0	0	.000	0	0	.000	0	0	.000	0	1	1	3.0	0	0	0	0	1	0	0	1.3
DUKE	11/29/23		1	0	0	.000	0	0	.000	0	0	.000	1	0	1	2.5	0	0	0	0	0	0	0	1.0
FURMAN	12/04/23		DNP																					
vs Oklahoma	12/09/23		DNP																					
vs Lipscomb	12/16/23		DNP																					
ABILÉNE CHRISTIAN	12/21/23		DNP																					
UNCW	12/30/23		DNP																					
AUBURN	01/06/24		4	0	0	.000	0	0	.000	1	2	.500	0	0	0	2.0	0	0	0	0	0	0	1	1.0
at Georgia	01/10/24		DNP																					
at Florida	01/13/24		5	0	0	.000	0	0	.000	0	0	.000	0	0	0	1.7	2	0	0	0	0	0	0	0.8
TEXAS A&M	01/16/24		DNP																					
SOUTH CAROLINA	01/20/24		DNP																					
at Ole Miss	01/24/24		6	0	0	.000	0	0	.000	1	3	.333	1	0	1	1.6	0	0	0	1	0	0	1	0.9
KENTUCKY	01/27/24		DNP																					
at Missouri	01/31/24		DNP																					
at LSU	02/03/24		DNP																					
Totals		0	38	1	2	500	0	0	000	4	13	308	4	7	11	16	10	1	0	5	5	3	6	0.9

BAYE FALL 2023-24 GAME STATS



		PERSONAL BESTS
POINT	_	
Career:	4	vs Alcorn State (11/06/23)
SEC:	1 (2x)	LAST at Ole Miss (01/24/24)
FG MA		
Career:	1	vs Alcorn State (11/06/23)
SEC:		
FG AT	TEMP1	
Career:	2	vs Alcorn State (11/06/23)
SEC:		
3-POI	NT FG	MADE
Career:		
SEC:		
3-PT I	FG AT1	TEMPTS
Career:		
SEC:		
FT MA	DE	
Career:	2	vs Alcorn State (11/06/23)
SEC:	1 (2x)	at Ole Miss (01/24/24)
FT AT	TEMPT	ED
Career:	6	vs Alcorn State (11/06/23)
SEC:	3	at Ole Miss (01/24/24)
REBOU	UNDS	
Career:	4 (2x)	LAST vs Gardner-Webb (11/10/23)
SEC:	1	at Ole Miss (01/24/24)
ASSIS	TS	
Career:		
SEC:		
STEAL	S	
Career:	2	vs Alcorn State (11/06/23)
SEC:	-	
	(ED SI	INTS
Career:	2 (2x)	
SEC:	- (LA)	EROT TO CATALICE WEDD (11/10/ES)
MINUT	FEE	
Career:	9:35	vs Gardner-Webb (11/10/23)
SEC:	6:08	at Ole Miss (01/24/24)
JLU.	0.00	at the Miss (01/24/24)

	BAYE FALL CAREER STATISTICS																							
Year	GP	GS	Min	Avg	FG	FGA	Pct	3FG	3FGA	Pct	FT	FTA	Pct	0ff	Def	Tot	Avg	PF F0	Ast	T0	Blk	Stl	Pts	Avg
2023-24	7	0	38	5.4	1	2	.500	0	0	.000	4	13	.308	4	7	11	1.6	10 1	0	5	5	3	6	0.9



FULL BIO/STATS

(3)

11 reb

12 reb

10 reb

14 pts

14 pts 11 reb

11 pts

16 pts

CAREER DOUBLE-DOUBLES (4)

SOPHOMORE (at ASU

JUNIOR (at ASU

02/05/22 • UCLA

01/25/21 • at Arizona State

02/14/21 • at Oregon State

02/27/21 • WASHINGTON STATE

F • 6-10 • 220 • 5th Yr Sr. (1) || Phoenix, Ariz. (Mountain Pointe HS / Arizona State)

The 2023-24 season is his final year of collegiate eligibility ... Major: Sociology ... Born on April 4, 2001, in Le Grande, Ore. ... The son Susie Graham. Brother: Devin. Twin Sister:

- Second team All-PAC 12 as a junior at Arizona State (2021-22).
- · Joined the Razorback program for 2022-23 after playing three seasons at Arizona State
- Played in 31 games for the Razorbacks in 2022-23 and scored 161 points, making 74-of-113 field goals ... His season FG% of .655 (74-of-113) ranks 7th on the school's single-season list

N THE RANKINGS	No.	SEC
Blocks/gm	1.11	11th
Blacked Shots	20	15+1

• IN SEC PLAY, Leads the team in blocked shots (12) • 2nd in both scoring (7.9 ppg) and steals (9) SINCE MISSING TRIP TO BAHAMAS (back spasms) and being limited the next two \dots **HOWEVER OVER THE LAST 13 GAMES:**

- · Leads the team with 18 offensive rebounds
- · Leads the team in blocked shots with 19
- ^ Has at least one blocked shot in 12 of his last 13 games
- 2nd on the team in scoring (8.7), steals (9), FG made (50) and attempted (84)

2023-24 HIGHLIGHTS

- ALCORN: Led the team with eight rebounds (six defensive) in 13:58 played ... Only led the team in rebounding twice in 2022-23.
- OKLAHOMA: Had a strong showing with 8 points (4-of-5 FG) with five rebounds, two assists and two blocked shots.
- LIPSCOMB: Had season highs in points (11), field goals made (5), field goals attempts-tied (6) and blocked shots (2) ... Was a team-best +8.
- ACU: Scored five of his seven points in the second half to help Arkansas in the come-from-behind win ... Added two blocked shots.
- UNCW: Scored a then season-high 16 points (7-of-11 FG also season highs) with six rebounds (three offensive) and a blocked shot ... Played a season-high 26:58.
- AUBURN: Got his first start as a Razorback ... Was the only Hog with a positive plus/minus (+1) in the 32-point loss ... Had four offensive rebounds six total and
- @ FLORIDA: Scored 10 points for his third game in double figures this season and added two blocked shots.
- @ MIZZOU: Played his best overall game as a Razorback ... Scored 13 points with four assists (his most as a Razorback), a career-high four steals and three blocked shots - tying his most in an SEC game.
- @ LSU: Had a season-high 18 points, going 8-of-14 from the field ... Played 30:27, his most as a Razorback, his ninth time to play 30-plus minutes in his career and first time since 2022 ... Eight field goals made was a season-high and his 14 attempts were one shy of his career high ... Added two steals and two blocked shots.

				J	ALE	N GR	7AH	M.	202	3-24	GA	MES	STA	TS										
Opponent	Date	GS	Min	FG	FGA	Pct	3FG	3A	Pct	FT	FTA	Pct	0	D	Tot	Avg	PF	F0	A	TO	Blk	Stl	Pts	Avg
ALCORN	11/06/23		14	4	6	.667	0	0	.000	0	2	.000	2	6	8	8.0	0	0	0	0	0	0	8	8.0
GARDNER-WEBB	11/10/23		8	2	3	.667	0	0	.000	0	1	.000	1	2	3	5.5	1	0	0	0	1	0	4	6.0
OLD DOMINION	11/13/23		6	1	3	.333	0	0	.000	0	0	.000	0	0	0	3.7	1	0	0	0	0	0	2	4.7
UNC GREENSBORO	11/17/23	DI	NP-Inj																					
vs Stanford	11/22/23		NP-Inj																					
vs Memphis	11/23/23		NP-Inj																					
vs North Carolina	11/24/23	DI	NP-Inj																					
DUKE	11/29/23		2	0	1	.000	0	0	.000	0	0	.000	0	0	0	2.8	2		0	0	0	1	0	3.5
FURMAN	12/04/23		9	1	3	.333	0	0	.000	0	0	.000	2	1	3	2.8	2	_	0	0	0	0	2	3.2
vs Oklahoma	12/09/23		16	4	5	.800	0	0	.000	0	0	.000	2	3	5	3.2	1	0	2	0	2	0	8	4.0
vs Lipscomb	12/16/23		15	5	6	.833	0	0	.000	1	2	.500	0	1	1	2.9	2	0	1	1_	2	0	11	5.0
ABILENE CHRISTIAN	12/21/23		13	2	2	1.000	0	0	.000	3	4	.750	2	1	3	2.9	2	-	0	2	2	0	7	5.3
UNCW	12/30/23		26	7	11	.636	0	0	.000	2	2	1.000	3	3	6	3.2	2	0	0	2	1	0	16	6.4
AUBURN	01/06/24	*	20	2	8	.250	0	0	.000	0	0	.000	4	2	6	3.5	2	_	0	0	0	2	4	6.2
at Georgia	01/10/24		12	4	8	.500	0	0	.000	1	6	.167	1	0	1	3.3	1	0	0	1_	1_	0	9	6.5
at Florida	01/13/24		21	4	8	.500	0	0	.000	2	4	.500	2	3	5	3.4	1	0	0	0	2	0	10	6.8
TEXAS A&M	01/16/24		4	0	0	.000	0	0	.000	0	0	.000	0	0	0	3.2	2	0	0	0	_1_	0	0	6.2
SOUTH CAROLINA	01/20/24		6	1	1	1.000	0	0	.000	1	2	.500	0	0	0	2.9	2	-	1	1_	1_	0	3	6.0
at Ole Miss	01/24/24		13	3	3		0	0	.000	0	2	.000	2	0	2	2.9	3	0	2	0	1	0	6	6.0
KENTUCKY	01/27/24	*	18	4	7	.571	0	0	.000	0	0	.000	0	2	2	2.8	4	0	0	2	1_	1	8	6.1
at Missouri	01/31/24	*	26	6	11	.545	0	0	.000	1	2	.500	1	0	1	2.7	5	1	4	3	3	4	13	6.5
at LSU	02/03/24	*	30	8	14	.571	0	1	.000	2	3	.667	1	3	4	2.8	3	0	1	2	2	2	18	7.2
<u>Totals</u>		4	259	58	100	.580	0	_1	.000	13	30	.433	23	27	50	2.8	36	1	11	14	20	10	129	7.2



BESTS

GR	4114	M'S PERSONAL
POINT		
Season:	18	at LSU (02/3/24)
Career:	26	vs Florida (02/18/23)
SEC:	26	vs Florida (02/18/23)
FG MA	DE	
Season:	8	at LSU (02/3/24)
Career:	12	vs Florida (02/18/23)
SEC:	12	vs Florida (02/18/23)
FG AT	TEM	PTED

at LSU (02/3/24) Season: Career: 15 vs Florida (02/18/23) vs Florida (02/18/23)

3-POINT FG MADE Season Career: 1 vs Oregon (02/17/22)

3-PT FG ATTEMPTS at LSU (02/3/24) Season: last vs Oregon (02/17/22) LAST at LSU (02/3/24) Career:

FT MADE vs Abilene Christian (12/21/23) Season: Career: 6 (2x)

last vs Stanford (03/05/22) vs Florida (02/18/23) FT ATTEMPTED vs Abilene Christian (12/21/23) Season: Career: 8 (2x)

last vs Stanford (03/05/22) at Auburn (01/07/23) REBOUNDS vs Alcorn State (11/06/23) Season: vs Washington State (02/27/21) vs Florida (02/18/23) Career: 12

ASSISTS at Missouri (01/31/24) Season: vs UCLA (02/05/22) Career: STEALS

Season:

at Missouri (01/31/24) Career: at Missouri (01/31/24) **BLOCKED SHOTS**

at Missouri (01/31/24)

at Missouri (01/31/24) Season: Career: 5 vs Colorado (11/08/19) LAST at Missouri (01/31/24) 3 (2x) **MINUTES**

Season: 30:27 at LSU (02/3/24) Career: 39:36 vs UCLA (02/05/22) 30:27 at LSU (02/3/24)

								JA	LEN (RAHA	M CA	REER	STATI	STICS	5										
Year	GP	GS	Min	Avg	FG	FGA	Pct	3FG	3FGA	Pct	FT	FTA	Pct	0ff	Def	Tot	Avg	PF	FO I	Ast	TO	Blk	Stl	Pts	Avg
2019-20 (ASU)	28	2	304	10.9	42	61	.689	0	0	.000	5	14	.357	34	43	77	2.8	49	0	11	21	29	6	89	3.2
2020-21 (ASU)	21	19	512	24.4	72	131	.550	0	1	.000	26	45	.578	37	69	106	5.0	68	4	9	27	34	9	170	8.1
2021-22 (ASU)	29	22	682	23.5	124	255	.486	1	18	.056	38	72	.528	35	97	132	4.6	85	2	50	52	27	23	287	9.9
2022-23 (ARK)	31	0	290	9.4	74	113	.655	0	3	.000	13	35	.371	23	47	70	2.3	38	0	14	35	14	12	161	5.2
2023-24 (ARK)	18	4	259	14.4	58	100	.580	0	1	.000	13	30	.433	23	27	50	2.8	36	1	11	14	20	10	129	7.2
TOTAL	127	47	2047	16.1	325	660	.492	1	23	.043	95	196	.485	152	283	435	3.4	276	7	95	149	124	60	746	5.9

Pronounced: Truh-Mon

Including 2023-24, has THREE years of collegiate eligibility ... Major: Sociology ... Born on Sept. 30, 2001, in Nassau Bay, Texas ... Son of Truitt and Vertresa Mark ... Brother: Iver Sister: Chloe

- •1 OF 20 ON THE JERRY WEST SHOOTING GUARD OF THE YEAR WATCH LIST
- NAMED TO THE FIVE-MAN BATTLE 4 ATLANTIS ALL-TOURNAMENT TEAM
- Played 76 games with 41 starts in two-plus seasons at Houston (Only played 7 gms in 2021-22 due to a season-ending shoulder injury) ... Played in all 32 games as a freshman as the Cougars reached the Final Four ... Last season, helped #1 seed Cougars reached the NCAA Sweet 16

DOUBLE-DOUBLES (1)

12/21/23 • ABILENE CHRISTIAN

• Was injured in the final minutes of the North Carolina game (after he had scored 34 points) ... Missed the Duke game (later DNP at Ole Miss - migraine). - HOWEVER, his last 11 games, averaging 19.3 ppg (212 pts) ... Shooting 40% from 3PT (12-30) ... Has 12 BLKS, 18 assists, 14 steals

IN THE SEC RANKINGS

6th in FG% (.515)

5th in PPG (17.8 avg) 9th in FG Made (122 - missed 2 gms) 6th in FT Made (90 - missed 2 gms)

• In SEC games ... Leads the team in scoring (19.0), def rebs (36), total rebs (51) and steals (13) ... 2nd in assists (12)

2023-24 HIGHLIGHTS

- ALCORN: Made a career-high four 3-pointers (4-of-6) with three assists and a season high 6 boards
- UNCG: Scored a season-best 21 points ... Tied his career-high with nine FG made and played a career-high 37:53.
- BATTLE 4 ATLANTIS: NAMED TO THE FIVE-MAN ALL-TOURNAMENT TEAM ... STANFORD: Just missed his career high with a team-best 25 points ... Made (12) and attempted (15) career highs at the free throw line ... Scored 19 of his 25 points in the second half and the overtimes ... Made a 3-pointer with 2:06 left in regulation to tie the game at 54 ... His layup with 19 seconds left proved to be the game winner ... Played a career-high 41:08 ... UNC: Scored a then career-high 34 points, making a career-high 13 FG (13-of-17) and tied career-high with 4 3's made (4-of-6) ... Scored 20 in the first half, going 8-of-8 from the field (2-of-2 3PT) ... Also led the team with five rebounds.
- FURMAN: After missing the Duke game, came off the bench to play 26:27 ... Scored seven points with two assists and two steals.
- LIPSCOMB: Came off the bench and led the team with 17 points (15 in the first half) ... Made his first three 3's ... Added three rebounds and three assists.
- ACU: Recorded his first career double-double with 25 points and a career-high 11 rebounds (nine defensive and his first two offensive this season) ... Played all 20 minutes of the second half, scoring 17 points (7-of9 FG / 2-of-2 3PT) and grabbing seven rebounds, as Arkansas turned a seven-point halftime deficit into a 10-point win.
- UNCW: His solid game was lost in the shuffle of three other impressive performances ... Scored 18 points (5-of-8 FG / 1-of-2 3PT / 7-of-8 FT).
- @ GEORGIA: Produced his best overall game ... Led the team in scoring 24 points), rebounds (7) and steals (3) while tying for the team lead in assists (3) and blocked shots (3) ... His three blocked shots are a career high and while both his three assists and three steals tied season highs ... Was 10-of-10 at the free throw line and is 1 of 5 Razorbacks to go at least 10-of-10 at the free throw line in an SEC game ... Scored 18 of his points in the second half (going 8-of-8 at the line).
- TEXAS A&M: Had a career-high 35 points including the game winner with 1.1 seconds left to lead Arkansas to the win ... In fact, he scored all nine of Arkansas' final 9 points inside the final 3:43 ... Had career highs in free throws made (17) and attempted (22) ... The 17 FT made ties for 5th all-time in school history and ties for 2nd in SEC game ... The 22 FTA ties for 3rd all-time by a Razorback and ties the record for SEC game. ... Played all 40 minutes ... Tied his career-high with three blocked shots and added five rebounds.
- SOUTH CAROLINA: Led Arkansas with 18 points (2-of-3 3PT and 4-4 FT), 16 coming in the second half.
- KENTUCKY: Just missed a double-double with 11 points and eight rebounds (his 2nd-best total of the season) ... Led the team with three assists and had two steals.
- @ MIZZOU: Led the team with 22 points (8-of-13 FG and 6-of-8 FT) ... Added three steals and two blocked shots ... With the Tigers making a charge, Markk scored 16 of his 22 in the second half with all four of his rebounds and two steals.
- @ LSU: Scored a team-high 20 points, going 7-fo-13 from the field and 5-of-5 at the line ... Also led the team with six rebounds and tied for the lead with two steals.

						CON.	7 7 7 .	1/4		9.4		ME 6												
				T	(44)	IUN	WE		<u> 2023</u>	-24	GA	ME S	1//	5										
Opponent	Date	GS	Min	FG	FGA	Pct	3FG	3A	Pct	FT	FTA	Pct	0	D	Tot	Avg	PF	F0	A	T0	Blk	StI	Pts	Avç
ALCORN	11/06/23	*	21	6	8	.750	4	6	.667	0	0	.000	0	- 1	- 1	1.0	0	0	3	1	0	1	16	16.0
GARDNER-WEBB	11/10/23	*	27	6	12	.500	0	2	.000	2	4	.500	0	3	3	2.0	2	0	2	1	1	0	14	15.0
OLD DOMINION	11/13/23	*	21	2	7	.286	1	3	.333	2	2	1.000	0	6	6	3.3	4	0	1	0	0	0	7	12.3
UNC GREENSBORO	11/17/23	*	38	9	15	.600	0	2	.000	3	5	.600	0	2	2	3.0	3	0	1	2	0	3	21	14.5
vs Stanford	11/22/23	*	41	6	15	.400	1	4	.250	12	15	.800	0	- 1	- 1	2.6	4	0	1	1	0	1	25	16.6
vs Memphis	11/23/23	*	26	4	9	.444	0	2	.000	4	5	.800	0	1	1	2.3	3	0	0	1	0	1	12	15.8
vs North Carolina	11/24/23	*	33	13	17	.765	4	6	.667	4	7	.571	0	5	5	2.7	3	0	0	- 1	1	0	34	18.4
DUKE	11/29/23	DI	NP-Inj																					
FURMAN	12/04/23		26	3	6	.500	0	2	.000	1	2	.500	0	3	3	2.8	3	0	2	4	- 1	2	7	17.0
vs Oklahoma	12/09/23	*	33	3	7	.429	0	2	.000	2	2	1.000	0	2	2	2.7	3	0	2	1	0	0	8	16.0
vs Lipscomb	12/16/23		31	6	12	.500	3	4	.750	2	2	1.000	0	3	3	2.7	3	0	3	2	- 1	0	17	16.1
ABILENE CHRISTIAN	12/21/23		35	9	14	.643	2	2	1.000	5	6	.833	2	9	11	3.5	2	0	2	2	0	0	25	16.9
UNCW	12/30/23	*	24	5	8	.625	1	2	.500	7	8	.875	1	1	2	3.3	5	1	1	0	1	1	18	17.0
AUBURN	01/06/24	*	29	3	8	.375	1	3	.333	3	4	.750	1	4	5	3.5	1	0	2	1	0	0	10	16.5
at Georgia	01/10/24	*	36	7	14	.500	0	4	.000	10	10	1.000	0	7	7	3.7	3	0	3	2	3	3	24	17.0
at Florida	01/13/24	*	30	6	14	.429	0	2	.000	0	0	.000	1	3	4	3.7	2	0	2	- 1	1	2	12	16.7
TEXAS A&M	01/16/24	*	40	8	15	.533	2	3	.667	17	22	.773	0	5	5	3.8	3	0	0	3	3	0	35	17.8
SOUTH CAROLINA	01/20/24	*	32	6	13	.462	2	3	.667	4	4	1.000	0	2	2	3.7	2	0	1	1	0	1	18	17.8
at Ole Miss	01/24/24	D	NP-III																					
KENTUCKY	01/27/24	*	37	5	17	.294	0	4	.000	1	2	.500	1	7	8	3.9	2	0	3	3	0	2	11	17.4
at Missouri	01/31/24	*	34	8	13	.615	0	0	.000	6	8	.750	0	4	4	3.9	4	0	1	3	2	3	22	17.7
at LSU	02/03/24	*	34	7	13	.538	1	3	.333	5	5	1.000	2	4	6	4.1	2	0	0	1	1	2	20	17.8
Totals		17	628	122	237	.515	22	59	.373	90	113	.796	8	73	81	4.1	54	1	30	31	15	22	356	17.8



MARK'S PERSONAL BESTS

POINT	S	
Season:	35	vs Texas
Career:	35	vs Texa

vs Texas A&M (01/16/24) vs Texas A&M (01/16/24) vs Texas A&M (01/16/24)

FG MADE

vs North Carolina (11/24/23) Season: 13 vs North Carolina (11/24/23) LAST at Missouri (01/31/24) Career: 13 8 (2x)

FG ATTEMPTED

 Season:
 17 (2x)
 LAST vs Kentucky (01/27/24)

 Career:
 17 (4x)
 LAST vs Kentucky (01/27/24)

 SEC:
 17
 vs Kentucky (01/27/24)

3-POINT FG MADE

 Season:
 4 (2x)
 LAST vs North Carolina (11/24/23)

 Career:
 4 (2x)
 LAST vs North Carolina (11/24/23)

 SEC:
 2
 vs Texas A&M (01/16/24)

3-PT FG ATTEMPTS Season: 6 (2x)

LAST vs North Carolina (11/24/23) vs South Carolina (12/05/20) at Georgia (01/10/24) Career: 8 FT MADE vs Texas A&M (01/16/24) vs Texas A&M (01/16/24) Season: 17 Career: 17 vs Texas A&M (01/16/24)

FT ATTEMP

Career: 22 SEC: vs Texas A&M (01/16/24) vs Texas A&M (01/16/24) vs Texas A&M (01/16/24)

REBOUNDS Season: 11

vs Abilene Christian 12/21/23 Career: 11 SEC: 8 vs Abilene Christian 12/21/23 vs Kentucky (01/27/24)

ASSISTS

Season: 3 (4x)
Career: 7 vs Cincinnati (03/14/21) 3 (2x) at Georgia (01/10/24) STEALS

LAST vs Kentucky (01/27/24)

Season: 3 (3x) Career: 4

LAST at Missouri (01/31/24) vs Tulane (02/22/23) 3 (2x) LAST at Missouri (01/31/24) BLOCKED SHOTS

 Season:
 3 (2x)
 LAST vs Texas A&M (01/16/24)

 Career:
 3 (2x)
 LAST vs Texas A&M (01/16/24)

 SEC:
 3 (2x)
 LAST vs Texas A&M (01/16/24)

MINUTES

Season: 41:08 vs Stanford (11/22/23)
Career: 41:08 vs Stanford (11/22/23) 40:00 vs Texas A&M (01/16/24)

								11/	THILL	V WATE	n cai	1-1-1	<u>SILATIE</u>)										
Year	GP	GS	Min	Avg	FG	FGA	Pct	3FG	3FGA	Pct	FT	FTA	Pct	Off	Def	Tot	Avg	PF	F0	Ast	TO	Blk	Stl	Pts	Avg
2020-21 (UH)	32	4	642	20.1	85	224	.379	19	73	.260	62	81	.765	24	71	95	3.0	55	1	55	37	5	30	251	7.8
2021-22 (UH) *	7	0	143	20.4	25	55	.455	5	18	.278	16	17	.941	3	14	17	2.4	17	0	17	10	2	10	71	10.1
2022-23 (UH)	37	37	1088	29.4	128	328	.390	29	119	.328	80	102	.784	47	134	181	4.9	71	1	67	45	15	39	375	10.1
2023-24 (ARK)	20	17	628	31.4	122	237	.515	22	59	.373	90	113	.796	8	73	81	4.1	54	1	30	31	15	22	356	17.8
TOTAL	96	58	2501	26.1	360	844	.427	75	269	.279	248	313	.792	82	292	374	3.9	197	3	169	123	37	101	1043	10.9

TRAMON MARY CAREER STATISTICS

F/C • 6-10 • 240 • 5th Yr Sr. (1) || Washington, D.C. (Woodrow Wilson HS / Rhode Island)

The 2023-24 season is his final year of collegiate eligibility ... Major: Sociology ... Born on Jan. 31, 2000, in Washington, D.C. ... Son of that plays at Little Rock

- Joined the Razorback squad with his twin Makhel for 2022-23 after they played two seasons at Rhode Island and one at Maryland ... Makhel now plays at Little Rock ... Makhi Is the older of the twins by two minutes.
- His season FG% of .662 (104-of-157) in 2022-23 ranks fourth on the Razorback single-season list ... Was 1 of 4 Hogs to play all 36 games in 2022-23 ... Started 31 games
- Ranks 9th in the SEC with 26 blocked shots and 10th in blocks/gm at 1.18
- ^ Has 18 blocked shots over his last 13 games including four games with three rejections
- Leads the team with 13 assists in SEC games

2023-24 HIGHLIGHTS

- GWU: In 17 minutes, was a team-best +23 ... Had five points, five rebounds, two assists and four blocked shots.
- ODU: Had a double-double (15 points and 10 rebounds) and was 6-of-7 from the field ... Mitchell's 15 points tied his best point production as a Razorback and it was his 11th career double-double and 15th career game with double-digit rebounds.
- DUKE: Led the team with a +12, making all three of his shots to scored six points ... Added three rebounds, an assist and a steal.
- OKLAHOMA: Led the team with six rebounds and three blocked shots while adding nine points (making a season-high 5-of-6 at the line), two steals and two assists.
- LIPSCOMB: Was 6-of-6 from the field and scored 12 points ... Added five rebounds and a blocked shot.
- @ GEORGIA: Tied for the team lead with three assists and three blocked shots ... The three blocked shots additionally tied his career high for an SEC game.
- @ FLORIDA: Once again had three blocked shots to tie his SEC career high.
- KENTUCKY: Played perhaps his best overall game as a Razorback (until topping it the next game) ... Recorded his second double-double of the season and 12th of his career with 12 points and 13 rebounds while adding four 8-of-10 at the free throw line with the eight makes tying his career high and the 10 attempts were his most in an SEC gal four blocked shots were his most in an SEC game
- @ MIZZOU: Had a career game (on his 24th birthday) in the win with his second-straight double-double (his first time to post double-doubles in back-to-back games) with 19 points and 14 rebounds ... Tied his career-high with 19 points while making a career-high eight field goals (entered the game with three dunks for the year and had four vs the Tigers) ... His 14 rebounds were his best in an SEC game while ranking as his second-best career total ... Helped Arkansas to a 19-point halftime lead with 14 points and eight rebounds ... Was the first Hog with at least 19 and 14 in a game since Oliver Miller (23 and 17) versus Minnesota (11/25/91).
- @ LSU: For the third straight game, scored in double figures with 10 points (3-of-4 FG / 4-of-4 FT) and led the team with four assists, tying his SEC high.

				M	M	I MII	CHE		202	3-24	l G	AME	ST/	ATS									
Opponent	Date	GS	Min	FG	FGA	Pct	3FG	3A	Pct	FT	FTA	Pct	0	D	Tot	Avg	PF FO	A	TO	Blk	StI	Pts	Avg
ALCORN	11/06/23		4	0	0	.000	0	0	.000	0	0	.000	0	0	0	0.0	1 0	0	0	0	0	0	0.0
GARDNER-WEBB	11/10/23		17	1	2	.500	0	0	.000	3	4	.750	- 1	4	5	2.5	1 0	2	1	4	0	5	2.5
OLD DOMINION	11/13/23		30	6	7	.857	0	0	.000	3	5	.600	3	7	10	5.0	1 0	1	0	1	0	15	6.7
UNC GREENSBORO	11/17/23		8	1	1	1.000	0	0	.000	0	0	.000	0	0	0	3.8	4 0	1	2	1	0	2	5.5
vs Stanford	11/22/23	*	17	3	7	.429	0	0	.000	0	0	.000	2	1	3	3.6	0 0	0	1	0	1	6	5.6
vs Memphis	11/23/23	*	17	2	2	1.000	0	0	.000	0	- 1	.000	0	2	2	3.3	4 0	1	2	2	0	4	5.3
vs North Carolina	11/24/23	*	11	2	5	.400	0	0	.000	1	1	1.000	0	1	- 1	3.0	5 1	0	1	0	0	5	5.3
DUKE	11/29/23		10	3	3	1.000	0	0	.000	0	0	.000	0	3	3	3.0	4 0	1	0	0	1	6	5.4
FURMAN	12/04/23		12	4	5	.800	0	0	.000	0	0	.000	1	1	2	2.9	1 0	1	3	0	1	8	5.7
vs Oklahoma	12/09/23		27	2	3	.667	0	0	.000	5	6	.833	1	5	6	3.2	1 0	2	0	3	2	9	6.0
vs Lipscomb	12/16/23		19	6	6	1.000	0	0	.000	0	0	.000	1	4	5	3.4	1 0	0	0	- 1	0	12	6.5
ABILENE CHRISTIAN	12/21/23		8	0	1	.000	0	0	.000	1	2	.500	0	3	3	3.3	3 0	1	2	1	0	1	6.1
UNCW	12/30/23		3	0	0	.000	0	0	.000	0	0	.000	0	1	1	3.2	1 0	0	1	2	0	0	5.6
AUBURN	01/06/24		9	1	3	.333	0	0	.000	0	0	.000	0	3	3	3.1	1 0	1	0	0	0	2	5.4
at Georgia	01/10/24	*	23	3	4	.750	0	0	.000	1	1	1.000	1	5	6	3.3	4 0	3	4	3	1	7	5.5
at Florida	01/13/24	*	23	0	3	.000	0	0	.000	0	0	.000	1	3	4	3.4	1 0	0	2	3	0	0	5.1
TEXAS A&M	01/16/24		3	0	0	.000	0	0	.000	0	0	.000	0	0	0	3.2	1 0	1	0	0	0	0	4.8
SOUTH CAROLINA	01/20/24		5	2	3	.667	0	0	.000	0	0	.000	0	- 1	- 1	3.1	3 0	1	- 1	0	0	4	4.8
at Ole Miss	01/24/24		12	2	4	.500	0	0	.000	0	0	.000	1	0	1	2.9	3 0	0	1	- 1	0	4	4.7
KENTUCKY	01/27/24		33	2	5	.400	0	0	.000	8	10	.800	4	9	13	3.5	0 0	1	1	4	1	12	5.1
at Missouri	01/31/24		34	8	13	.615	0	0	.000	3	4	.750	5	9	14	4.0	3 0	2	2	0	0	19	5.8
at LSU	02/03/24		29	3	4	.750	0	0	.000	4	4	1.000	0	3	3	3.9	3 0	4	2	0	1	10	6.0
Totals		5	354	51	81	.630	0	0	.000	29	38	.763	21	65	86	3.9	46 1	23	26	26	8	131	6.0

AREER DOUBLE-DO	UBLES	(13)		1	
PHOMORE (at URI)		(1)			The second second
/02/20 • SETON HALL	11 pts	11 reb			
JNIOR (at URI)		(7)			
12/21 • BRYANT	11 pts	18 reb	A)	-	0
27//21 • GEORGIA STATE	10 pts	12 reb			RAZORBACKS
/13/21 • at Milwaukee	16 pts	10 reb	1		
/28/2 • at Dayton	12 pts	11 reb	10	2	
2/05/22 • UMÁSS 2/12/22 • DAVIDSON	13 pts 16 pts	13 reb 11 reb			
2/19/2 • at George Washington	13 pts	10 reb	100		
ENIOR (at ARK)	,	(2)	- (1)		1000
/06/22 • UNC GREENSBORO	13 pts	14 reb	- 100	100	
2/18/23 • FLORIDA	10 pts	10 reb	- W	4	
h-YR SENIOR (at ARK)		(3)			
13/23 • OLD DOMINION	15 pts	11 reb		1	
/24/24 • KENTUCKY	# 12 pts	13 reb			AND THE RESERVE OF THE PARTY OF
/31/24 • at Missouri	# 19 pts	14 reb		6	
· back-to-back games					VI-I

POINT	S	
Season:	19	at Missouri (01/31/24)
Career:	19 (2x)	LAST at Missouri (01/31/24)
SEC:	19	at Missouri (01/31/24)

FG MA	DΕ	
Season:	8	at Missouri (01/31/24)
Career:	8	at Missouri (01/31/24)
SEC:	8	at Missouri (01/31/24)

FU AI			
Season:	13	at Missouri (01/31/24)	
Career:	13	at Missouri (01/31/24)	
CEO	40	1.11. 1.104/04/04/	

SEC:	13	at Missouri (01/31/24)
3-P0	INT FG	MADE
Season		

Career:	1 (8x)	LAST at Vanderbilt (01/14/23)
SEC:	1	at Vanderbilt (01/14/23)
2-DT	EG AT	TEMPTE

ET MA	DE	
SEC:	1	at Vanderbilt (01/14/23)
Career:	3	at Saint Joseph's (03/05/22)
Season:		

Season:	8	vs Kentucky (01/27/24)
Career:	8 (2x)	LAST vs Kentucky (01/27/24)
Season:	8	vs Kentucky (01/27/24)

FT AT	TEMPT	ED
Season:	10	vs Kentucky (01/27/24)
Career:	12 (2x)	last vs G. Washington (01/22/22)
Season:		vs Kentucky (01/27/24)
REBOL	JNDS	

at Missouri (01/31/24) vs Bryant (11/21/21)

SEC:	14	at Missouri (01/31/24)
ASSIS	STS	
Season:	3	at Georgia (01/10/24)
Career:	8	at UMass (01/15/22)
SEC:	4 (2x)	LAST at LSU (02/3/24)

Season: 14

STEAL	.S	
Season:	2	vs Oklahoma (12/09/23)
Career:	3 (5x)	LAST vs UNCA (12/21/22)
SEC:	1 (4x)	LAST vs Kentucky (01/27/24)

BLOCK	(ED S	HOTS
Season:	4 (2x)	LAST vs Kentucky (01/27/24)
Career:	6	vs Saint Louis (03/03/22)
SEC:	4	vs Kentucky (01/27/24)
MINUT	TES	

33:43 a	t Missouri (01/31/24)
	t LSU (12/28/22)
35:53 a	t LSU (12/28/22)
	35:53 a

	MAKHI MITCHELL CAREER STATISTICS																								
Year	GP	GS	Min	Avg	FG	FGA	Pct	3FG	3FGA	Pct	FT	FTA	Pct	0ff	Def	Tot	Avg	PF	F0	Ast	TO	Blk	Stl	Pts	Avg
2019-20 (MD)	12	6	111	9.2	12	34	.353	0	0	.000	12	22	.545	10	29	39	3.3	19	0	2	8	8	2	36	3.0
2020-21 (URI)	7	2	112	16.1	12	26	.462	0	0	.000	17	28	.607	6	28	34	4.9	22	1	2	10	4	4	41	5.9
2021-22 (URI)	31	27	749	24.1	121	232	.522	7	23	.304	59	113	.522	50	175	225	7.3	91	2	48	87	43	30	308	9.9
2022-23 (ARK)	36	31	727	20.2	104	157	.662	1	1	1.000	43	66	.652	58	134	192	5.3	97	7	39	33	49	31	252	7.0
2023-24 (ARK)	22	5	354	16.1	51	81	.630	0	0	.000	29	38	.763	21	65	86	3.9	46	1	23	26	26	8	131	6.0
TOTAL	108	71	2053	19.0	300	530	.566	8	24	.333	160	267	.599	145	431	576	5.3	275	11	114	164	130	75	768	7.1

18 pts

19 pts

20 pts 11 reb

150 pts 12 reb

(3)

10 reb

CAREER DOUBLE-DOUBLES (4)

SOPHOMORE (at Cincy)

01/07/21 • at SMU

JUNIOR (at Cincy) 01/01/22 • TULANE 02/15/22 • MEMPHIS

02/23/22 • at UCF

🥵 G • 6-6 • 215 • Grad Sr. (1) || Cincinnati, Ohio (Hargrave Military (Va.) Acad. / Cincinnati)

2023-24 is his final year of collegiate eligibility ... Graduated from Cincinnati (2023) - Interdisciplinary Studies ... Pursuing a second undergraduate degree from Arkansas in Arts & Sciences ... Born on Sept. 24, 1999, in Cincinnati, Ohio ... Son of the late Darren Davenport and Sheila Davenport ... Brothers: Michael & Joshua. Sisters: Gabrielle, Naomi & Deborah.

- · Comes to Arkansas after playing four seasons at Cincinnati ... For his career, he played 109 games with 61 starts and averaged 9.7 points (1,060 total) and 4.2 rebounds while shooting 34.7% (205-590) from 3-point range and 78.4% (145-185) from the free throw line
- · Comes from a basketball family with mother Sheila (Morehead State), father Darren (Alcorn State), brother Michael (St. Deborah (Northwest Florida, current) playing college basketball

• Arkansas is 5-2 with Davenport in the starting lineup

2023-24 HIGHLIGHTS

- DUKE: Drew the start and scored six points thanks to a pair of 3-pointers late in the first half ... The second coming with 24 second left to give Arkansas a one-point lead.
- OKLAHOMA: Scored 12 points, making two 3's and four free throws.
- LIPSCOMB: Had his best stat sheet stuffer game with nine points, four rebounds, three assists and two steals.
- @ GEORGIA: Tied his season high with four rebounds.
- @ FLORIDA: Earned the start and responded with a season-high 13 points, making a pair of 3-pointers and going 5-of-7 at the line ... Tied his season high with
- SOUTH CAROLINA: Scored eight points, a team-best seven in the first half to keep Arkansas in striking distance

Opponent	Date	GS	Min	FG	FGA	Pct	3FG	3A	Pct	FT	FTA	Pct	0	D	Tot	Avg	PF FC) /	\ T0	Blk	Stl	Pts	Avg
ALCORN	11/06/23		19	1	6	.167	1	6	.167	0	0	.000	2	1	3	3.0	1 0	1	3 0	1	0	3	3.0
GARDNER-WEBB	11/10/23		12	1	5	.200	1	3	.333	2	2	1.000	1	2	3	3.0	0 0	() 1	1	0	5	4.0
OLD DOMINION	11/13/23		13	1	4	.250	1	2	.500	0	0	.000	0	- 1	1	2.3	0 0) 0	0	0	3	3.7
UNC GREENSBORO	11/17/23	*	6	0	1	.000	0	1	.000	0	0	.000	0	0	0	1.8	1 0) 0	2	0	0	2.8
vs Stanford	11/22/23	*	10	0	1	.000	0	1	.000	0	0	.000	0	0	0	1.4	1 0) 1	0	0	0	2.2
vs Memphis	11/23/23	DI	NP-Inj																				
vs North Carolina	11/24/23		25	3	8	.375	1	5	.200	2	2	1.000	0	- 1	1	1.3	3 0		12	0	1	9	3.3
DUKE	11/29/23	*	15	2	4	.500	2	4	.500	0	0	.000	0	0	0	1.1	0 0		1 0	1	0	6	3.7
FURMAN	12/04/23	*	11	2	4	.500	0	2	.000	0	0	.000	0	0	0	1.0	1 0		1 0	1	1	4	3.8
vs Oklahoma	12/09/23		18	3	6	.500	2	5	.400	4	6	.667	0	1	1	1.0	1 0) 1	0	1	12	4.7
vs Lipscomb	12/16/23	*	27	3	10	.300	2	6	.333	1	2	.500	2	2	4	1.3	1 0		3 1	0	2	9	5.1
ABILÉNE CHRISTIAN	12/21/23	*	5	0	2	.000	0	2	.000	0	0	.000	0	1	1	1.3	1 0) 0	0	0	0	4.6
UNCW	12/30/23		4	1	2	.500	0	0	.000	0	0	.000	1	0	1	1.3	2 0) 0	0	0	2	4.4
AUBURN	01/06/24		DNP																				
at Georgia	01/10/24		22	3	7	.429	1	5	.200	0	0	.000	1	3	4	1.5	20		1 0	0	0	7	4.6
at Florida	01/13/24	*	25	3	7	.429	2	3	.667	5	7	.714	0	0	0	1.4	1 0		3 0	0	1	13	5.2
TEXAS A&M	01/16/24		15	3	9	.333	2	6	.333	0	0	.000	0	1	1	1.3	2 0	() 1	1	0	8	5.4
OUTH CAROLINA	01/20/24		21	2	6	.333	1	4	.250	3	4	.750	1	0	1	1.3	3 0		l 1	0	0	8	5.6
at Ole Miss	01/24/24		16	1	5	.200	1	5	.200	0	0	.000	0	3	3	1.4	1 0	2	2 2	0	0	3	5.4
KENTUCKY	01/27/24		13	0	2	.000	0	2	.000	1	2	.500	0	0	0	1.3	0 0	() 0	0	0	1	5.2
at Missouri	01/31/24		14	0	1	.000	0	1	.000	0	0	.000	0	3	3	1.4	4 0	() 2	1	0	0	4.9
at LSU	02/03/24		11	1	4	.250	1	3	.333	2	2	1.000	1	2	3	1.5	4 0		1 1	0	0	5	4.9
Totals		7	302	30	94	319	18	66	273	20	27	741	9	21	30	15	29 N	17	1 13	8	6	98	49

JEREMIAH DAVENPORT 2023-24 GAME STATS



DAVENPORT'S PERSONAL BESTS

7.1	71110	KI SI EKSUKAI
POIN'	TS .	
Season:	13	at Florida (01/13/24)
Career:	27	vs Tulane (02/26/21)
SEC:	13	at Florida (01/13/24)
FG M	ADE	
Coacon.	2 (Av)	A1/10) M2A acvoT av T2A I

LAST vs Texas A&M (01/16/24) **vs Tulane (02/26/21)** LAST vs Texas A&M (01/16/24) (01/16/24) 3 (4x) Career: 10 3 (3x)

FG ATTEMPTED

Season: 10 vs Lipscomb (12/16/23)

Career: 16 (2x) LAST vs East Carolina (02/26/21) vs Texas A&M (01/16/24)

3-POINT FG MADE

 Season:
 2 (6x)
 LAST vs Texas A&M (01/16/24)

 Career:
 7 (2x)
 LAST vs Tulsa (01/20/22)

 SEC:
 2
 vs Texas A&M (01/16/24)
 3-PT FG ATTEMPTS Season: 7 at Florida (01/13/24)
Career: 11 (2x) LAST vs Houston (03/11/22)

at Florida (01/13/24)

FT MADE Season: at Florida (01/13/24) **LAST at Florida (01/13/24)** at Florida (01/13/24)

Career: 5 (7x) SEC: 5 FT ATTEMPTED

at Florida (01/13/24) vs Tulane (01/01/22) Career: 9 at Florida (01/13/24) REBOUNDS

Season: 4 (2x) LAST at Georgia (01/10/24) at UCF (02/23/22) Career: 12 at Georgia (01/10/24) ASSISTS

Season:

LAST at Florida (01/13/24) LAST vs Louisville (11/23/22) Career: 6 (2x) at Florida (01/13/24)

STEALS

vs Lipscomb (12/16/23) vs SMU (03/12/21) at Florida (01/13/24) Career: 4

BLOCKED SHOTS

Season: 2 vs UNC Greensboro (11/17/23)
Career: 2 (4x) LAST vs UNCG (11/17/23) LAST at Missouri (01/31/24) 1 (2x)

MINUTES

Season: vs Lipscomb (12/16/23) vs Vanderbilt (03/04/21) Career: 37:16 25:10 at Florida (01/13/24)

							J	EREM	IAH	DAVEN	PORT	CARI	EER ST	ATIS	rics										
Year	GP	GS	Min	Avg	FG	FGA	Pct	3FG	3FGA	Pct	FT	FTA	Pct	Off	Def	Tot	Avg	PF	F0	Ast	TO	Blk	Stl	Pts	Avg
2019-20 (UC)	18	0	122	6.8	10	30	.333	2	14	.143	13	17	.765	6	12	18	1.0	18	0	2	11	0	6	35	1.9
2020-21 (UC)	23	14	656	28.5	96	210	.457	48	127	.378	30	39	.769	29	86	115	5.0	42	0	39	42	3	19	270	11.7
2021-22 (UC)	32	32	861	26.9	144	366	.393	83	231	.359	58	76	.763	53	122	175	5.5	80	2	24	42	11	19	429	13.4
2022-23 (UC)	36	15	919	25.5	105	299	.351	72	218	.330	44	53	.830	38	113	151	4.2	60	2	53	24	11	27	326	9.1
2023-24 (ARK)	20	7	302	15.1	30	94	.319	18	66	.273	20	27	.741	9	21	30	1.5	29	0	17	13	8	6	98	4.9
TOTAL	121	68	2860	23.6	385	999	.385	223	656	.340	165	212	.778	135	354	489	4.0	229	4	135	132	33	77	1158	9.6

FULL BIO/STATS

G • 6-3 • 175 • Grad. Sr. (1) || Concord, Calif. (De La Salle HS / Lane (Ore.) CC)

@cadearbogast

@cadearbogast

2023-24 is his final year of collegiate eligibility Graduated from Arkansas (2023) - B.S. in Communications

Pursuing a second undergraduate degree from Arkansas in Arts & Sciences

Born on August 23, 2000, in Walnut Creek, Calif. • Son of Peter and Carol Arbogast • Sister: Riley

- Third-year walkon ... Was on scholarship for the spring semester of 2022
- · Named to the 2022-23 SEC Winter Academic Honor Roll ... On the Department's AD Honor Roll (3.5-3.99 GPA) for Fall 2023.

2022-23 (Jr.at Arkansas):

· Scored his first collegiate points - a 3-pointer (1:32 in the 2nd half) that blew the roof off Bud Walton Arena - in the San Jose State win.

2021-22 (So. at Arkansas):

- Came to Arkansas as a walkon but earned a scholarship on Jan. 21 (watch) ... Played in four games, including the NCAA second-round win over New Mexico State ... Grabbed three rebounds and added an assist in the win at Georgia.



								CA	DE AR	BOGA	ST CA	Reer	STAT	STIC	S										
Year	GP	GS	Min	Avg	FG	FGA	Pct	3FG	3FGA	Pct	FT	FTA	Pct	Off	Def	Tot	Avg	PF	F0	Ast	TO	Blk	Stl	Pts	Avg
2021-22	4	0	3	0.8	0	4	.000	0	2	.000	0	0	.000	2	1	3	0.8	0	0	1	0	0	0	0	0.0
2022-23	8	0	11	1.4	1	4	.250	1	4	.250	0	0	.000	0	1	- 1	0.1	1	0	0	0	0	0	3	0.4
2023-24	6	0	5	0.8	0	2	.000	0	0	.000	0	0	.000	0	0	0	0.0	1	0	0	0	0	0	0	0.0
TOTAL	19	0	21	1.1	1	10	.100	1	6	.167	0	0	.000	2	2	4	0.2	2	0	1	0	0	0	3	0.2

⋬ Lawson Blake

FULL BIO/STATS



X @lawsonblake

@lawson.blake

Including 2023-24, has TWO years of collegiate eligibility Major: Exercise Science

Born on January 3, 2002, in San Antonio, Texas Son of Larry and Allison Blake • Siblings: Carolina, Walker and Macey

- · Third-year walkon
- Participated in the SEC Leadership Council in the summer of 2023.
- Named to the SEC First-Year Academic Honor Roll (2021-22) and the 2022-23 SEC Winter Academic Honor Roll.

F • 6-10 • 240 • Jr. (2) || Fayetteville, Ark. (Link Year (Mo.) Prep)

• Made the University's Chancellor's List (4.0 GPA) and the Department's Champions Honor Roll (4.0 GPA) for Fall 2022 and Fall 2023.

2023-24 (Junior):

• Grabbed a rebound and went 1-for-2 at the line versus Alcorn State

2022-23 (Sophomore):

· Played in nine games ... Scored his first career points in the win over Georgia, converting an old-fashion, 3-point play with 27 seconds left ... Grabbed his first career rebound in the win over Fordham ... Had a career-high two boards versus UNC Asheville.

2021-22 (Freshman):

· Made the team as a walkon ... Played in five games, including Arkansas' second-round NCAA Tournament win over New Mexico State.



								LA	WSOI	I BLAI	KE CAI	REER	STATI	STICS											
Year	GP	GS	Min	Avg	FG	FGA	Pct	3FG	3FGA	Pct	FT	FTA	Pct	0ff	Def	Tot	Avg	PF	F0	Ast	T0	Blk	Stl	Pts	Avg
2021-22	5	0	5	1.0	0	0	.000	0	0	.000	0	0	.000	0	0	0	0.0	0	0	0	0	0	0	0	0.0
2022-23	9	0	13	1.4	1	4	.250	0	0	.000	1	3	.333	1	3	4	0.4	1	0	0	1	0	0	3	0.3
2023-24	4	0	2	0.5	0	0	.000	0	0	.000	1	2	.500	0	1	1	0.3	0	0	0	0	0	0	1	0.3
TOTAL	18	0	20	1.1	1	4	.250	0	0	.000	2	5	.400	1	4	5	0.3	1	0	0	1	0	0	4	0.2

ARKANSAS RAZORBACKS

2023-24 SEASON RESULTS & LEADERS

RECORD:	OVERALL	HOME	AWAY	NEUTRAL
ALL GAMES	11-10	8-4	1-3	2-3
CONFERENCE	2-6	1-3	1-3	0-0
NON-CONFERENCE	9-4	7-1	0-0	2-3

DATE	TIME (CT)	R A	NK	OPPONENT	TV		RESULT	ATTEND	RECORD	(SEC)	HIGH POINTS	HIGH REBOUNDS
11/06/23	7:00 pm	14/14	/	ALCORN	SEC Network Plus	W	93-59	19200	1-0		(21)Khalif Battle	(8)Jalen Graham
11/10/23	7:00 pm	14/14	/	GARDNER-WEBB	SEC Network Plus	W	86-68	19200	2-0		(21)Khalif Battle	(7)Trevon Brazile
11/13/23	7:00 pm	14/14	/	OLD DOMINION	SEC Network Plus	W	86-77	19200	3-0		(17)El Ellis	(10)Makhi Mitchell
11/17/23	7:00 pm	14/14	/	UNC GREENSBORO	SEC Network Plus		72-78 L	19200	3-1		(21)Tramon Mark	(9)Trevon Brazile
11/22/23	7:30 pm	+ 20/RV	/	vs Stanford	ESPNU	20T W	77-74	820	4-1		(25)Tramon Mark	(17)Trevon Brazile
11/23/23	5:00 pm	+ 20/RV	RV/RV	vs Memphis	ESPN		79-84 L	982	4-2		(21)Khalif Battle	(10)Trevon Brazile
11/24/23	1:00 pm	+ 20/RV	14/14	vs North Carolina	ESPN2		72-87 L	1456	4-3		(34)Tramon Mark	(5)Tramon Mark
11/29/23	8:25 pm		7/7	DUKE	ESPN	W	80-75	√ 20344	5-3		(21)Khalif Battle	(11)Trevon Brazile
12/04/23	7:00 pm	RV/	/	FURMAN	SEC Network Plus	W	97-83	19200	6-3		(25)Khalif Battle	(10)Davonte Davis
12/09/23	3:00 pm	@ RV/	19/22	vs Oklahoma	ESPN2		70-79 L	17485	6-4		(13)Khalif Battle	(6)Makhi Mitchell
12/16/23	5:15 pm	&/	/	vs Lipscomb	SEC Network Plus	W	69-66	16361	7-4		(17)Tramon Mark	(6)Trevon Brazile
12/21/23	6:00 pm	/	/	ABILENE CHRISTIAN	SEC Network	W	83-73	19200	8-4		(25)Tramon Mark	(11)Tramon Mark
12/30/23	4:00 pm	/	/	UNCW	SEC Network	W	106-90	19200	9-4		(32)Keyon Menifield Jr.	(8)Trevon Brazile
01/06/24	1:00 pm	*/	25/24	AUBURN	ESPN2		51-83 L	19200	9-5	0-1	(14)Keyon Menifield Jr.	(7)Trevon Brazile
01/10/24	9:00 pm	*/	/	at Georgia	ESPNU		66-76 L	7820	9-6	0-2	(24)Tramon Mark	(7)Tramon Mark
01/13/24	4:00 pm	*/	/	at Florida	ESPN		68-90 L	10445	9-7	0-3	(14)Layden Blocker	(7)Trevon Brazile
01/16/24	8:00 pm	*/	/	TEXAS A&M	SEC Network	W	78-77	19200	10-7	1-3	(35)Tramon Mark	(6)Davonte Davis (6)El Ellis
01/20/24	12:00 pm	*/	RV/	SOUTH CAROLINA	SEC Network		64-77 L	19200	10-8	1-4	(18)Tramon Mark	(7)Chandler Lawson
01/24/24	8:00 pm	*/	RV/RV	at Ole Miss	ESPNU		51-77 L	8207	10-9	1-5	(11)Khalif Battle	(4)Trevon Brazile (4)Khalif Battle
01/27/24	5:00 pm	*/	6/6	KENTUCKY	ESPN		57-63 L	19200	10-10	1-6	(12)Makhi Mitchell	(13)Makhi Mitchell
01/31/24	7:30 pm	*/	/	at Missouri	SEC network	W	91-84	11020	11-10	2-6	(22)Tramon Mark	(14)Makhi Mitchell

√ - Bud Walton Arena Record

Home Games in CAPS | * - Southeastern Conference game | + Bad Boy Mowers Battle 4 Atlantis (Paradise Island, Bahamas - Imperial Arena) | % - SEC/ACC Challenge | @ - played in Tulsa, Okla. (BOK Center) | & - played in North Little Rock (Simmons Bank Arena) | ^ - SEC Tournament (Nashville, Tenn. - Bridgestone Arena) |

ATTENDANCE SUMMARY	GAMES	TOTALS	AVG/GAME
HOME	12	231544	19295
AWAY	4	37492	9373
NEUTRAL	5	37104	7421
TOTAL	21	306140	14578

ARKANSAS RAZORBACKS

2023-24 COMBINED REPORT

RECORD:	OVERALL	HOME	AWAY	NEUTRAL
ALL GAMES	11-11	8-4	1-4	2-3
CONFERENCE	2-7	1-3	1-4	0-0
NON-CONFERENCE	9-4	7-1	0-0	2-3

				• T	OTAI	•	•	3-P.	TS •				• R	EB0	UND	5 •								
## Player	GP GS	Min	Avg	FG	FGA	Pct	3FG	FGA	Pct	FT	FTA	Pct	Off	Def	Tot	Avg	PF I	FO	Α	TO	Blk	Stl	Pts	Avg
12 Tramon Mark	20 17	628	31.4	122	237	.515	22	59	.373	90	113	.796	8	73	81	4.1	54	1	30	31	15	22	356	17.8
0 Khalif Battle	21 4	438	20.9	55	157	.350	31	80	.388	83	101	.822	3	51	54	2.6	47	2	24	25	3	11	224	10.7
2 Trevon Brazile	19 18	523	27.5	57	123	.463	18	52	.346	37	53	.698	33	91	124	6.5	39	1	10	35	24	14	169	8.9
1 Keyon Menifield Jr.	11 4	223	20.3	28	78	.359	11	33	.333	24	33	.727	3	18	21	1.9	11	0	21	14	2	4	91	8.3
11 Jalen Graham	18 4	259	14.4	58	100	.580	0	1	.000	13	30	.433	23	27	50	2.8	36	1	11	14	20	10	129	7.2
4 Davonte Davis	19 18	551	29.0	43	121	.355	11	46	.239	23	31	.742	16	60	76	4.0	47	0	40	20	0	10	120	6.3
15 Makhi Mitchell	22 5	354	16.1	51	81	.630	0	0	.000	29	38	.763	21	65	86	3.9	46	1	23	26	26	8	131	6.0
3 El Ellis	20 11	345	17.3	36	106	.340	9	34	.265	30	36	.833	5	34	39	2.0	16	0	32	28	3	4	111	5.6
24 Jeremiah Davenport	20 7	302	15.1	30	94	.319	18	66	.273	20	27	.741	9	21	30	1.5	29	0	17	13	8	6	98	4.9
8 Chandler Lawson	22 16	332	15.1	41	76	.539	6	14	.429	9	20	.450	19	59	78	3.5	39	1	13	12	24	7	97	4.4
6 Layden Blocker	21 4	303	14.4	27	60	.450	0	8	.000	34	54	.630	16	20	36	1.7	36	1	25	17	6	18	88	4.2
5 Joseph Pinion	15 1	99	6.6	11	28	.393	5	17	.294	15	17	.882	1	10	11	0.7	11	0	3	5	6	4	42	2.8
10 Baye Fall	7 0	38	5.4	1	2	.500	0	0	.000	4	13	.308	4	7	11	1.6	10	1	0	5	5	3	6	0.9
7 Denijay Harris	11 1	48	4.4	2	4	.500	0	0	.000	3	8	.375	4	5	9	0.8	4	0	3	3	1	0	7	0.6
45 Lawson Blake	4 0	2	0.5	0	0	.000	0	0	.000	1	2	.500	0	1	1	0.3	0	0	0	0	0	0	1	0.3
21 Cade Arbogast	6 0	5	0.8	0	2	.000	0	0	.000	0	0	.000	0	0	0	0.0	1	0	0	0	0	0	0	0.0
TEAM													35	49	84	3.8	0			16			0	
The Hogs	22			562	1269	.443	131	410	.320	415	576	.720	200	591	791	36.0	426	9	252	264	143	121	1670	75.9
Opponents	22			595	1383	.430	176	493	.357	349	481	.726	243	566	809	36.8	462		291	238	63	141	1715	78.0

Team Statistics		ARK		OP	<u>P</u>
SCORING		1670		171	5
Points per game		75.9		78.	0
Scoring margin		-2.0		-	
FIELD GOALS-ATT		562-126	39	595-1	383
Field goal pct		.443		.43	0
3 POINT FG-ATT		131-41	0	176-4	193
3-point FG pct		.320		.35	7
3-pt FG made per game		6.0		8.0)
FREE THROWS-ATT		415-57	6	349-4	l81
Free throw pct		.720		.72	6
F-Throws made per game		18.9		15.	9
REBOUNDS		791		809	•
Rebounds per game		36.0		36.	8
Rebounding margin		-0.8		-	
ASSISTS		252		291	
Assists per game		11.5		13.	2
TURNOVERS		264		238	3
Turnovers per game		12.0		10.	8
Turnover margin		-1.2		-	
Assist/turnover ratio		1.0		1.2	<u> </u>
STEALS		121		141	1
Steals per game		5.5		6.4	ļ
BLOCKS		143		63	
Blocks per game		6.5		2.9)
ATTENDANCE		23154	4	8247	76
Home games-Avg/Game		12-1929	95	5-90	74
Neutral site-Avg/Game		-		5-74	21
SCORE BY PERIODS:	1st	2nd	ОТ	OT2	Total
Arkansas	756	896	7	11	1670
Opponents	761	939	7	8	1715

		Ark.				
	Date	Rank	Opponent	Result	Score	Attend
	11/06/23	14/14	ALCORN	W	93-59	19200
	11/10/23	14/14	GARDNER-WEBB	W	86-68	19200
	11/13/23	14/14	OLD DOMINION	W	86-77	19200
	11/17/23	14/14	UNC GREENSBORO	L	72-78	19200
+	11/22/23	20/RV	vs Stanford	20T W	77-74	820
+	11/23/23	20/RV	vs Memphis	L	79-84	982
+	11/24/23	20/RV	vs #14/14 North Carolina	L	72-87	1456
%	11/29/23	RV/RV	#7/7 DUKE	W	80-75	J 20344
	12/04/23	RV/	FURMAN	W	97-83	19200
@	12/09/23	RV/	vs #19/22 Oklahoma	L	70-79	17485
&	12/16/23	/	vs Lipscomb	W	69-66	16361
	12/21/23	/	ABILENE CHRISTIAN	W	83-73	19200
	12/30/23	/	UNCW	W	106-90	19200
*	01/06/24	/	#25/24 AUBURN	L	51-83	19200
*	01/10/24	/	at Georgia	L	66-76	7820
*	01/13/24	/	at Florida	L	68-90	10445
*	01/16/24	/	TEXAS A&M	W	78-77	19200
*	01/20/24	/	RV/ SOUTH CAROLINA	L	64-77	19200
*	01/24/24	/	at #RV/RV Ole Miss	L	51-77	8207
*	01/27/24	/	#6/6 KENTUCKY	L	57-63	19200
*	01/31/24	/	at Missouri	W	91-84	11020
*	02/03/24	/	at LSU	L	74-95	7880

^{* =} SEC game || + Bad Boy Mowers Battle 4 Atlantis (Paradise Island, Bahamas (Imperial Arena) || % - Big 12/SEC Challenge @ - played in Tulsa, Okla. (BOK Center) || & - played in North Little Rock (Simmons Bank Arena)

^ - SEC Tournament (Nashville, Tenn. - Bridgestone Arena)

ARKANSAS RAZORBACKS 2023-24 SEASON STATISTICS • ALL GAMES



RECORD:	OVERALL	HOME	AWAY	NEUTRAL
ALL GAMES	11-11	8-4	1-4	2-3
CONFERENCE	2-7	1-3	1-4	0-0
NON-CONFERENCE	9-4	7-1	0-0	2-3

HOH GOM ENERGE			• •	• •	- `	•																			
					• T	0 T A	L •	• ;	3 - P T	S •				• R	EB0	UND	S •								
## Player	GPG	SS	Min	Avg	FG	FGA	Pct	3FG	FGA	Pct	FT	FTA	Pct	Off	Def	Tot	Avg	PFI	FO	Α	TO	Blk	St	Pts	Avg
12 Tramon Mark	20 ′	17	628	31.4	122	237	.515	22	59	.373	90	113	.796	8	73	81	4.1	54	1	30	31	15	22	356	17.8
0 Khalif Battle	21	4	438	20.9	55	157	.350	31	80	.388	83	101	.822	3	51	54	2.6	47	2	24	25	3	11	224	10.7
2 Trevon Brazile	19 <i>′</i>	18	523	27.5	57	123	.463	18	52	.346	37	53	.698	33	91	124	6.5	39	1	10	35	24	14	169	8.9
1 Keyon Menifield Jr.	11	4	223	20.3	28	78	.359	11	33	.333	24	33	.727	3	18	21	1.9	11	0	21	14	2	4	91	8.3
11 Jalen Graham	18	4	259	14.4	58	100	.580	0	1	.000	13	30	.433	23	27	50	2.8	36	1	11	14	20	10	129	7.2
4 Davonte Davis		18	551	29.0	43	121	.355	11	46	.239	23	31	.742	16	60	76	4.0	47	0	40	20	0	10	120	6.3
15 Makhi Mitchell	22	5	354	16.1	51	81	.630	0	0	.000	29	38	.763	21	65	86	3.9	46	1	23	26	26	8	131	6.0
3 El Ellis	20	11		17.3	36	106	.340	9	34	.265	30	36	.833	5	34	39	2.0	16	0	32	28	3	4	111	5.6
24 Jeremiah Davenport	20	7	302	15.1	30	94	.319	18	66	.273	20	27	.741	9	21	30	1.5	29	0	17	13	8	6	98	4.9
8 Chandler Lawson	22 ′	16	332	15.1	41	76	.539	6	14	.429	9	20	.450	19	59	78	3.5	39	1	13	12	24	7	97	4.4
6 Layden Blocker	21	4	303	14.4	27	60	.450	0	8	.000	34	54	.630	16	20	36	1.7	36	1	25	17	6	18	88	4.2
5 Joseph Pinion	15	1	99	6.6	11	28	.393	5	17	.294	15	17	.882	1	10	11	0.7	11	0	3	5	6	4	42	2.8
10 Baye Fall	7	0	38	5.4	1	2	.500	0	0	.000	4	13	.308	4	7	11	1.6	10	1	0	5	5	3	6	0.9
7 Denijay Harris	11	1	48	4.4	2	4	.500	0	0	.000	3	8	.375	4	5	9	0.8	4	0	3	3	1	0	7	0.6
45 Lawson Blake	4	0	2	0.5	0	0	.000	0	0	.000	1	2	.500	0	1	1	0.3	0	0	0	0	0	0	1	0.3
21 Cade Arbogast	6	0	5	0.8	0	2	.000	0	0	.000	0	0	.000	0	0	0	0.0	1	0	0	0	0	0	0	0.0
TEAM														35	49	84	3.8	0			16			0	
Arkansas	22					1269	.443	131	410	.320	415	576	.720	200	591	791	36.0	426			264		121		75.9
Opponents	22				595	1383	.430	176	493	.357	349	481	.726	243	566	809	36.8	462	-	291	238	63	141	1715	78.0
SCORE BY PERIODS:	1st		2nd	OT	ОТ:	2	Total																		
Arkansas	756		896	7	11		1670																		
Opponents	761		939	7	8		1715																		

0FF 90 75 TOTAL 101 86 DEADBALL REBOUNDS: DEF 11 11 Arkansas **Opponents**

ARKANSAS RAZORBACKS

2023-24 STATISTICS • SEC GAMES ONLY

RECORD: SEC GAMES OVERALL HOME AWAY 2-7 1-3 1-4



	. •																					$\overline{}$	
			• T	OTAI		• 3	-PT	S •				• R	EB0	UND	S •								
GPGS	Min	Avg	FG	FGA	Pct	3FG	FGA	Pct	FT	FTA	Pct	Off	Def	Tot	Avg	PF F	0	Α	TO	Blk	St	Pts	Avg
8 8	272	34.0	50	107	.467	6	22	.273	46	55	.836	5	36	41	5.1	19	0	12	15	10	13	152	19.0
9 4	150	16.7	32	60	.533	0	1	.000	7	19	.368	11	10	21	2.3	23	1	8	9	12	9	71	7.9
6 5	163	27.2	13	35	.371	3	17	.176	12	18	.667	6	29	35	5.8	8	0	1	11	5	4	41	6.8
9 2	171	19.0	21	39	.538	0	0	.000	16	19	.842	12	33	45	5.0	19	0	13	13	11	3	58	6.4
8 3	141	17.6	15	53	.283	8	22	.364	8	12	.667	0	8	8	1.0	7	0	12	7	2	4	46	5.8
8 1	137	17.1	13	41	.317	8	29	.276	11	15	.733	3	12	15	1.9	17	0	8	7	2	1	45	5.6
8 4	133	16.6	10	45	.222	7	23	.304	11	15	.733	2	15	17	2.1	11	0	9	5	3	5	38	4.8
7 3	123	17.6	10	37	.270	3	10	.300	10	10	1.000	2	13	15	2.1	5	0	6	12	1	0	33	4.7
6 0	62	10.3	7	17	.412	4	11	.364	8	8	1.000	1	7	8	1.3	6	0	3	4	4	1	26	4.3
6 5	143	23.8	9	31	.290	1	11	.091	5	5	1.000	2	14	16	2.7	14	0	3	4	0	1	24	4.0
9 2	121	13.4	9	25	.360	0	4	.000	16	26	.615	7	6	13	1.4	11	0	10	6	2	6	34	3.8
9 7	136	15.1	12	27	.444	3	7	.429	1	6	.167	4	20	24	2.7	14	1	7	5	4	2	28	3.1
3 0	15	5.0	0	0	.000	0	0	.000	2	5	.400	1	0	1	0.3	2	0	0	1	0	0	2	0.7
6 1	32	5.3	1	2	.500	0	0	.000	0	0	.000	1	1	2	0.3	3	0	0	0	1	0	2	0.3
3 0	1	0.3	0	0	.000	0	0	.000	0	0	.000	0	0	0	0.0	0	0	0	0	0	0	0	0.0
2 0	0	0.0	0	0	.000	0	0	.000	0	0	.000	0	0	0	0.0	0	0	0	0	0	0	0	0.0
												21	19	40	4.4	0			5			0	
9			202	519	.389	43	157	.274	153	213	.718	78	223	301	33.4	159	2	92	104	57	49	600	66.7
9			254	566	.449	78	199	.392	136	175	.777	102	257	359	39.9	176	-	126	91	43	56	722	80.2
	8 8 9 4 6 5 9 2 8 3 8 1 8 4 7 3 6 0 6 5 9 2 9 7 3 0 6 1 3 0 2 0	8 8 272 9 4 150 6 5 163 9 2 171 8 3 141 8 1 137 8 4 133 7 3 123 6 0 62 6 5 143 9 2 121 9 7 136 3 0 15 6 1 32 3 0 1 2 0 0	8 8 272 34.0 9 4 150 16.7 6 5 163 27.2 9 2 171 19.0 8 3 141 17.6 8 1 137 17.1 8 4 133 16.6 7 3 123 17.6 6 0 62 10.3 6 5 143 23.8 9 2 121 13.4 9 7 136 15.1 3 0 15 5.0 6 1 32 5.3 3 0 1 0.3 2 0 0 0.0	GPGS Min Avg FG 8 8 272 34.0 50 9 4 150 16.7 32 6 5 163 27.2 13 9 2 171 19.0 21 8 3 141 17.6 15 8 1 137 17.1 13 8 4 133 16.6 10 7 3 123 17.6 10 6 0 62 10.3 7 6 5 143 23.8 9 9 2 121 13.4 9 9 7 136 15.1 12 3 0 15 5.0 0 6 1 32 5.3 1 3 0 1 0.3 0 2 0 0 0 0	GPGS Min Avg FG FGA 8 8 272 34.0 50 107 9 4 150 16.7 32 60 6 5 163 27.2 13 35 9 2 171 19.0 21 39 8 3 141 17.6 15 53 8 1 137 17.1 13 41 8 4 133 16.6 10 45 7 3 123 17.6 10 37 6 0 62 10.3 7 17 6 5 143 23.8 9 31 9 2 121 13.4 9 25 9 7 136 15.1 12 27 3 0 15 5.0 0 0 6 1 32 5.3 1	GPGS Min Avg FG FGA Pct 8 8 272 34.0 50 107 .467 9 4 150 16.7 32 60 .533 6 5 163 27.2 13 35 .371 9 2 171 19.0 21 39 .538 8 3 141 17.6 15 53 .283 8 1 137 17.1 13 41 .317 8 4 133 16.6 10 45 .222 7 3 123 17.6 10 37 .270 6 0 62 10.3 7 17 .412 6 5 143 23.8 9 31 .290 9 2 121 13.4 9 25 .360 9 7 136 15.1 12 <t< td=""><td>GPGS Min Avg FG FGA Pct 3FG 8 8 272 34.0 50 107 .467 6 9 4 150 16.7 32 60 .533 0 6 5 163 27.2 13 35 .371 3 9 2 171 19.0 21 39 .538 0 8 3 141 17.6 15 53 .283 8 8 1 137 17.1 13 41 .317 8 8 4 133 16.6 10 45 .222 7 7 3 123 17.6 10 37 .270 3 6 0 62 10.3 7 17 .412 4 6 5 143 23.8 9 31 .290 1 9 2 121</td><td>GPGS Min Avg FG FGA Pct 3FG FGA 8 8 272 34.0 50 107 .467 6 22 9 4 150 16.7 32 60 .533 0 1 6 5 163 27.2 13 35 .371 3 17 9 2 171 19.0 21 39 .538 0 0 8 3 141 17.6 15 53 .283 8 22 8 1 137 17.1 13 41 .317 8 29 8 4 133 16.6 10 45 .222 7 23 7 3 123 17.6 10 37 .270 3 10 6 0 62 10.3 7 17 .412 4 11 6 5</td><td>GPGS Min Avg FG FGA Pct 3FG FGA Pct 8 8 272 34.0 50 107 .467 6 22 .273 9 4 150 16.7 32 60 .533 0 1 .000 6 5 163 27.2 13 35 .371 3 17 .176 9 2 171 19.0 21 39 .538 0 0 .000 8 3 141 17.6 15 53 .283 8 22 .364 8 1 137 17.1 13 41 .317 8 29 .276 8 4 133 16.6 10 45 .222 7 23 .304 7 3 123 17.6 10 37 .270 3 10 .300 6 0</td><td>GPGS Min Avg FG FGA Pct 3FG FGA Pct FT 8 8 272 34.0 50 107 .467 6 22 .273 46 9 4 150 16.7 32 60 .533 0 1 .000 7 6 5 163 27.2 13 35 .371 3 17 .176 12 9 2 171 19.0 21 39 .538 0 0 .000 16 8 3 141 17.6 15 53 .283 8 22 .364 8 8 1 137 17.1 13 41 .317 8 29 .276 11 8 4 133 16.6 10 45 .222 7 23 .304 11 7 3 123 17.6 10</td><td>GPGS Min Avg FG FGA Pct 3FG FGA Pct FT FTA 8 8 272 34.0 50 107 .467 6 22 .273 46 55 9 4 150 16.7 32 60 .533 0 1 .000 7 19 6 5 163 27.2 13 35 .371 3 17 .176 12 18 9 2 171 19.0 21 39 .538 0 0 .000 16 19 8 3 141 17.6 15 53 .283 8 22 .364 8 12 8 1 137 17.1 13 41 .317 8 29 .276 11 15 8 4 133 16.6 10 45 .222 7 23 .304</td><td>GPGS Min Avg FG FGA Pct 3FG FGA Pct FT FTA Pct 8 8 272 34.0 50 107 .467 6 22 .273 46 55 .836 9 4 150 16.7 32 60 .533 0 1 .000 7 19 .368 6 5 163 27.2 13 35 .371 3 17 .176 12 18 .667 9 2 171 19.0 21 39 .538 0 0 .000 16 19 .842 8 3 141 17.6 15 53 .283 8 22 .364 8 12 .667 8 1 137 17.1 13 41 .317 8 29 .276 11 15 .733 8 4 133</td><td>GPGS Min Avg FG FGA Pct 3FG FGA Pct FT FTA Pct Off 8 8 272 34.0 50 107 .467 6 22 .273 46 55 .836 5 9 4 150 16.7 32 60 .533 0 1 .000 7 19 .368 11 6 5 163 27.2 13 35 .371 3 17 .176 12 18 .667 6 9 2 171 19.0 21 39 .538 0 0 .000 16 19 .842 12 8 3 141 17.6 15 53 .283 8 22 .364 8 12 .667 0 8 1 137 17.1 13 41 .317 8 29 .276 11</td><td>GPGS Min Avg FG FGA Pct 3FG FGA Pct FT FTA Pct Off Def 8 8 272 34.0 50 107 .467 6 22 .273 46 55 .836 5 36 9 4 150 16.7 32 60 .533 0 1 .000 7 19 .368 11 10 6 5 163 27.2 13 35 .371 3 17 .176 12 18 .667 6 29 9 2 171 19.0 21 39 .538 0 0 .000 16 19 .842 12 .33 8 3 141 17.6 15 53 .283 8 22 .364 8 12 .667 0 8 8 1 137 17.1 13</td><td>GPGS Min Avg FG FGA Pct 3FG FGA Pct FT FTA Pct Off Def Tot 8 8 272 34.0 50 107 .467 6 22 .273 46 55 .836 5 36 41 9 4 150 16.7 32 60 .533 0 1 .000 7 19 .368 11 10 21 6 5 163 27.2 13 35 .371 3 17 .176 12 18 .667 6 29 .35 9 2 171 19.0 21 39 .538 0 0 .000 16 19 .842 12 33 45 8 3 141 17.6 15 53 .283 8 22 .364 8 12 .667 0 8 8</td><td>GPGS Min Avg FG FGA Pct 3FG FGA Pct FT FTA Pct Off Def Tot Avg 8 8 272 34.0 50 107 .467 6 22 .273 46 55 .836 5 36 41 5.1 9 4 150 16.7 32 60 .533 0 1 .000 7 19 .368 11 10 21 23 6 5 163 27.2 13 35 .371 3 17 .176 12 18 .667 6 29 .35 5.8 9 2 171 19.0 21 39 .538 0 0 .000 16 19 .842 12 33 .45 5.0 8 3 141 17.6 15 53 .283 8 22 .364 8 12</td><td>GPGS Min Avg FG FGA Pct 3FG FGA Pct FT FTA Pct Off Def Tot Avg PFF 8 8 272 34.0 50 107 .467 6 22 .273 46 55 .836 5 36 41 5.1 19 9 4 150 16.7 32 60 .533 0 1 .000 7 19 .368 11 10 21 23 23 6 5 163 27.2 13 35 .371 3 17 .176 12 18 .667 6 29 35 5.8 8 9 2 171 19.0 21 39 .538 0 0 .000 16 19 .842 12 33 45 5.0 19 8 1 137 17.1 13 41 .317<!--</td--><td>GPGS Min Avg FG FGA Pct 3FG FGA Pct FT FTA Pct Off Def Tot Avg PFFO 8 8 272 34.0 50 107 .467 6 22 .273 46 55 .836 5 36 41 5.1 19 0 9 4 150 16.7 32 60 .533 0 1 .000 7 19 .368 11 10 21 23 23 1 6 5 163 27.2 13 35 .371 3 17 .176 12 18 .667 6 29 35 5.8 8 0 9 2 171 19.0 21 39 .538 0 0 .000 16 19 .842 12 33 45 5.0 19 0 8 1 137</td><td>GPGS Min Avg FG FGA Pct 3FG FGA Pct FT FTA Pct Off Def Tot Avg PFFO A 8 8 272 34.0 50 107 .467 6 22 .273 46 55 .836 5 36 41 5.1 19 0 12 9 4 150 16.7 32 60 .533 0 1 .000 7 19 .368 11 10 21 2.3 23 1 8 6 5 163 27.2 13 35 .371 3 17 .176 12 18 .667 6 29 35 5.8 8 0 1 .000 16 19 .842 12 33 45 5.0 19 0 13 8 1 137 17.1 13 41 .317 8</td><td>GPGS Min Avg FG FGA Pct 3FG FGA Pct FT FTA Pct Off Def Tot Avg PFFO A TO 8 8 272 34.0 50 107 .467 6 22 .273 46 55 .836 5 36 41 5.1 19 0 12 15 9 4 150 16.7 32 60 .533 0 1 .000 7 19 .368 11 10 21 2.3 23 1 8 9 6 5 163 27.2 13 35 .371 3 17 .176 12 18 .667 6 29 35 5.8 8 0 1 11 19 21 2.3 23 1 11 1 1 1 1 1 19 3 12 15 1.9 1</td><td>GPGS Min Avg FG FGA Pct 3FG FGA Pct FT FTA Pct Off Def Tot Avg PFFO A TO Blk 8 8 272 34.0 50 107 .467 6 22 .273 46 55 .836 5 36 41 5.1 19 0 12 15 10 9 4 150 16.7 32 60 .533 0 1 .000 7 19 .368 11 10 21 23 23 1 8 9 12 9 2 171 19.0 21 39 .538 0 0 .000 16 19 .842 12 .33 45 5.0 19 0 13 11 15 53 .283 8 22 .364 8 12 .667 0 8 8</td><td>GPGS Min Avg FG FGA Pct 3FG FGA Pct FT FTA Pct Off Def Tot Avg PFFO A TO Blk St 8 8 272 34.0 50 107 .467 6 22 .273 46 55 .836 5 36 41 5.1 19 0 12 15 10 13 9 4 150 16.7 32 60 .533 0 1 .000 7 19 .368 11 10 21 .23 23 1 8 9 12 9 6 5 163 27.2 13 35 .371 3 17 .176 12 18 .667 6 29 35 5.8 8 0 1 11 5 3 3 14 17.6 12 39 3 3 12</td><td>GPGS Min Avg FG FGA Pct 3FG FGA Pct FT FTA Pct Off Def Tot Avg PFFO A TO Blk St Pts 8 8 272 34.0 50 107 .467 6 22 .273 46 55 .836 5 36 41 5.1 19 0 12 15 10 13 152 9 4 150 16.7 32 60 .533 0 1 .000 7 19 .368 11 10 21 23 1 8 9 12 9 71 6 5 163 27.2 13 35 .371 3 17 .176 12 18 .667 6 29 35 5.8 8 0 1 11 5 3 3 12 15 5.0 19</td></td></t<>	GPGS Min Avg FG FGA Pct 3FG 8 8 272 34.0 50 107 .467 6 9 4 150 16.7 32 60 .533 0 6 5 163 27.2 13 35 .371 3 9 2 171 19.0 21 39 .538 0 8 3 141 17.6 15 53 .283 8 8 1 137 17.1 13 41 .317 8 8 4 133 16.6 10 45 .222 7 7 3 123 17.6 10 37 .270 3 6 0 62 10.3 7 17 .412 4 6 5 143 23.8 9 31 .290 1 9 2 121	GPGS Min Avg FG FGA Pct 3FG FGA 8 8 272 34.0 50 107 .467 6 22 9 4 150 16.7 32 60 .533 0 1 6 5 163 27.2 13 35 .371 3 17 9 2 171 19.0 21 39 .538 0 0 8 3 141 17.6 15 53 .283 8 22 8 1 137 17.1 13 41 .317 8 29 8 4 133 16.6 10 45 .222 7 23 7 3 123 17.6 10 37 .270 3 10 6 0 62 10.3 7 17 .412 4 11 6 5	GPGS Min Avg FG FGA Pct 3FG FGA Pct 8 8 272 34.0 50 107 .467 6 22 .273 9 4 150 16.7 32 60 .533 0 1 .000 6 5 163 27.2 13 35 .371 3 17 .176 9 2 171 19.0 21 39 .538 0 0 .000 8 3 141 17.6 15 53 .283 8 22 .364 8 1 137 17.1 13 41 .317 8 29 .276 8 4 133 16.6 10 45 .222 7 23 .304 7 3 123 17.6 10 37 .270 3 10 .300 6 0	GPGS Min Avg FG FGA Pct 3FG FGA Pct FT 8 8 272 34.0 50 107 .467 6 22 .273 46 9 4 150 16.7 32 60 .533 0 1 .000 7 6 5 163 27.2 13 35 .371 3 17 .176 12 9 2 171 19.0 21 39 .538 0 0 .000 16 8 3 141 17.6 15 53 .283 8 22 .364 8 8 1 137 17.1 13 41 .317 8 29 .276 11 8 4 133 16.6 10 45 .222 7 23 .304 11 7 3 123 17.6 10	GPGS Min Avg FG FGA Pct 3FG FGA Pct FT FTA 8 8 272 34.0 50 107 .467 6 22 .273 46 55 9 4 150 16.7 32 60 .533 0 1 .000 7 19 6 5 163 27.2 13 35 .371 3 17 .176 12 18 9 2 171 19.0 21 39 .538 0 0 .000 16 19 8 3 141 17.6 15 53 .283 8 22 .364 8 12 8 1 137 17.1 13 41 .317 8 29 .276 11 15 8 4 133 16.6 10 45 .222 7 23 .304	GPGS Min Avg FG FGA Pct 3FG FGA Pct FT FTA Pct 8 8 272 34.0 50 107 .467 6 22 .273 46 55 .836 9 4 150 16.7 32 60 .533 0 1 .000 7 19 .368 6 5 163 27.2 13 35 .371 3 17 .176 12 18 .667 9 2 171 19.0 21 39 .538 0 0 .000 16 19 .842 8 3 141 17.6 15 53 .283 8 22 .364 8 12 .667 8 1 137 17.1 13 41 .317 8 29 .276 11 15 .733 8 4 133	GPGS Min Avg FG FGA Pct 3FG FGA Pct FT FTA Pct Off 8 8 272 34.0 50 107 .467 6 22 .273 46 55 .836 5 9 4 150 16.7 32 60 .533 0 1 .000 7 19 .368 11 6 5 163 27.2 13 35 .371 3 17 .176 12 18 .667 6 9 2 171 19.0 21 39 .538 0 0 .000 16 19 .842 12 8 3 141 17.6 15 53 .283 8 22 .364 8 12 .667 0 8 1 137 17.1 13 41 .317 8 29 .276 11	GPGS Min Avg FG FGA Pct 3FG FGA Pct FT FTA Pct Off Def 8 8 272 34.0 50 107 .467 6 22 .273 46 55 .836 5 36 9 4 150 16.7 32 60 .533 0 1 .000 7 19 .368 11 10 6 5 163 27.2 13 35 .371 3 17 .176 12 18 .667 6 29 9 2 171 19.0 21 39 .538 0 0 .000 16 19 .842 12 .33 8 3 141 17.6 15 53 .283 8 22 .364 8 12 .667 0 8 8 1 137 17.1 13	GPGS Min Avg FG FGA Pct 3FG FGA Pct FT FTA Pct Off Def Tot 8 8 272 34.0 50 107 .467 6 22 .273 46 55 .836 5 36 41 9 4 150 16.7 32 60 .533 0 1 .000 7 19 .368 11 10 21 6 5 163 27.2 13 35 .371 3 17 .176 12 18 .667 6 29 .35 9 2 171 19.0 21 39 .538 0 0 .000 16 19 .842 12 33 45 8 3 141 17.6 15 53 .283 8 22 .364 8 12 .667 0 8 8	GPGS Min Avg FG FGA Pct 3FG FGA Pct FT FTA Pct Off Def Tot Avg 8 8 272 34.0 50 107 .467 6 22 .273 46 55 .836 5 36 41 5.1 9 4 150 16.7 32 60 .533 0 1 .000 7 19 .368 11 10 21 23 6 5 163 27.2 13 35 .371 3 17 .176 12 18 .667 6 29 .35 5.8 9 2 171 19.0 21 39 .538 0 0 .000 16 19 .842 12 33 .45 5.0 8 3 141 17.6 15 53 .283 8 22 .364 8 12	GPGS Min Avg FG FGA Pct 3FG FGA Pct FT FTA Pct Off Def Tot Avg PFF 8 8 272 34.0 50 107 .467 6 22 .273 46 55 .836 5 36 41 5.1 19 9 4 150 16.7 32 60 .533 0 1 .000 7 19 .368 11 10 21 23 23 6 5 163 27.2 13 35 .371 3 17 .176 12 18 .667 6 29 35 5.8 8 9 2 171 19.0 21 39 .538 0 0 .000 16 19 .842 12 33 45 5.0 19 8 1 137 17.1 13 41 .317 </td <td>GPGS Min Avg FG FGA Pct 3FG FGA Pct FT FTA Pct Off Def Tot Avg PFFO 8 8 272 34.0 50 107 .467 6 22 .273 46 55 .836 5 36 41 5.1 19 0 9 4 150 16.7 32 60 .533 0 1 .000 7 19 .368 11 10 21 23 23 1 6 5 163 27.2 13 35 .371 3 17 .176 12 18 .667 6 29 35 5.8 8 0 9 2 171 19.0 21 39 .538 0 0 .000 16 19 .842 12 33 45 5.0 19 0 8 1 137</td> <td>GPGS Min Avg FG FGA Pct 3FG FGA Pct FT FTA Pct Off Def Tot Avg PFFO A 8 8 272 34.0 50 107 .467 6 22 .273 46 55 .836 5 36 41 5.1 19 0 12 9 4 150 16.7 32 60 .533 0 1 .000 7 19 .368 11 10 21 2.3 23 1 8 6 5 163 27.2 13 35 .371 3 17 .176 12 18 .667 6 29 35 5.8 8 0 1 .000 16 19 .842 12 33 45 5.0 19 0 13 8 1 137 17.1 13 41 .317 8</td> <td>GPGS Min Avg FG FGA Pct 3FG FGA Pct FT FTA Pct Off Def Tot Avg PFFO A TO 8 8 272 34.0 50 107 .467 6 22 .273 46 55 .836 5 36 41 5.1 19 0 12 15 9 4 150 16.7 32 60 .533 0 1 .000 7 19 .368 11 10 21 2.3 23 1 8 9 6 5 163 27.2 13 35 .371 3 17 .176 12 18 .667 6 29 35 5.8 8 0 1 11 19 21 2.3 23 1 11 1 1 1 1 1 19 3 12 15 1.9 1</td> <td>GPGS Min Avg FG FGA Pct 3FG FGA Pct FT FTA Pct Off Def Tot Avg PFFO A TO Blk 8 8 272 34.0 50 107 .467 6 22 .273 46 55 .836 5 36 41 5.1 19 0 12 15 10 9 4 150 16.7 32 60 .533 0 1 .000 7 19 .368 11 10 21 23 23 1 8 9 12 9 2 171 19.0 21 39 .538 0 0 .000 16 19 .842 12 .33 45 5.0 19 0 13 11 15 53 .283 8 22 .364 8 12 .667 0 8 8</td> <td>GPGS Min Avg FG FGA Pct 3FG FGA Pct FT FTA Pct Off Def Tot Avg PFFO A TO Blk St 8 8 272 34.0 50 107 .467 6 22 .273 46 55 .836 5 36 41 5.1 19 0 12 15 10 13 9 4 150 16.7 32 60 .533 0 1 .000 7 19 .368 11 10 21 .23 23 1 8 9 12 9 6 5 163 27.2 13 35 .371 3 17 .176 12 18 .667 6 29 35 5.8 8 0 1 11 5 3 3 14 17.6 12 39 3 3 12</td> <td>GPGS Min Avg FG FGA Pct 3FG FGA Pct FT FTA Pct Off Def Tot Avg PFFO A TO Blk St Pts 8 8 272 34.0 50 107 .467 6 22 .273 46 55 .836 5 36 41 5.1 19 0 12 15 10 13 152 9 4 150 16.7 32 60 .533 0 1 .000 7 19 .368 11 10 21 23 1 8 9 12 9 71 6 5 163 27.2 13 35 .371 3 17 .176 12 18 .667 6 29 35 5.8 8 0 1 11 5 3 3 12 15 5.0 19</td>	GPGS Min Avg FG FGA Pct 3FG FGA Pct FT FTA Pct Off Def Tot Avg PFFO 8 8 272 34.0 50 107 .467 6 22 .273 46 55 .836 5 36 41 5.1 19 0 9 4 150 16.7 32 60 .533 0 1 .000 7 19 .368 11 10 21 23 23 1 6 5 163 27.2 13 35 .371 3 17 .176 12 18 .667 6 29 35 5.8 8 0 9 2 171 19.0 21 39 .538 0 0 .000 16 19 .842 12 33 45 5.0 19 0 8 1 137	GPGS Min Avg FG FGA Pct 3FG FGA Pct FT FTA Pct Off Def Tot Avg PFFO A 8 8 272 34.0 50 107 .467 6 22 .273 46 55 .836 5 36 41 5.1 19 0 12 9 4 150 16.7 32 60 .533 0 1 .000 7 19 .368 11 10 21 2.3 23 1 8 6 5 163 27.2 13 35 .371 3 17 .176 12 18 .667 6 29 35 5.8 8 0 1 .000 16 19 .842 12 33 45 5.0 19 0 13 8 1 137 17.1 13 41 .317 8	GPGS Min Avg FG FGA Pct 3FG FGA Pct FT FTA Pct Off Def Tot Avg PFFO A TO 8 8 272 34.0 50 107 .467 6 22 .273 46 55 .836 5 36 41 5.1 19 0 12 15 9 4 150 16.7 32 60 .533 0 1 .000 7 19 .368 11 10 21 2.3 23 1 8 9 6 5 163 27.2 13 35 .371 3 17 .176 12 18 .667 6 29 35 5.8 8 0 1 11 19 21 2.3 23 1 11 1 1 1 1 1 19 3 12 15 1.9 1	GPGS Min Avg FG FGA Pct 3FG FGA Pct FT FTA Pct Off Def Tot Avg PFFO A TO Blk 8 8 272 34.0 50 107 .467 6 22 .273 46 55 .836 5 36 41 5.1 19 0 12 15 10 9 4 150 16.7 32 60 .533 0 1 .000 7 19 .368 11 10 21 23 23 1 8 9 12 9 2 171 19.0 21 39 .538 0 0 .000 16 19 .842 12 .33 45 5.0 19 0 13 11 15 53 .283 8 22 .364 8 12 .667 0 8 8	GPGS Min Avg FG FGA Pct 3FG FGA Pct FT FTA Pct Off Def Tot Avg PFFO A TO Blk St 8 8 272 34.0 50 107 .467 6 22 .273 46 55 .836 5 36 41 5.1 19 0 12 15 10 13 9 4 150 16.7 32 60 .533 0 1 .000 7 19 .368 11 10 21 .23 23 1 8 9 12 9 6 5 163 27.2 13 35 .371 3 17 .176 12 18 .667 6 29 35 5.8 8 0 1 11 5 3 3 14 17.6 12 39 3 3 12	GPGS Min Avg FG FGA Pct 3FG FGA Pct FT FTA Pct Off Def Tot Avg PFFO A TO Blk St Pts 8 8 272 34.0 50 107 .467 6 22 .273 46 55 .836 5 36 41 5.1 19 0 12 15 10 13 152 9 4 150 16.7 32 60 .533 0 1 .000 7 19 .368 11 10 21 23 1 8 9 12 9 71 6 5 163 27.2 13 35 .371 3 17 .176 12 18 .667 6 29 35 5.8 8 0 1 11 5 3 3 12 15 5.0 19

SCORE BY PERIODS:	1st	2nd	Total
Arkansas	289	311	600
Opponents	323	399	722
DEADBALL REBOUNDS:	0FF	DEF	TOTAL
Arkansas	36	3	39
Opponents	23	5	28

2023-24 RAZORBACK GAME-BY-GAME STATISTICS

				• TC	TAL•		• 3-P	TRS •					•	REBO	UNDS	•							
Opponent	Date	Score	W/L	FG	FGA	Pct	3FG	FGA	Pct	FT	FTA	Pct	Off	Def	Tot	Avg	PF	Α	TO	Blk	Stl	Pts	Avg
ALCORN	11/06/23	93-59	W	28	54	.519	12	30	.400	25	37	.676	14	30	44	44.Ŏ	22	20	15	4	10	93	93.Õ
GARDNER-WEBB	11/10/23	86-68	W	30	60	.500	7	18	.389	19	31	.613	7	39	46	45.0	20	11	10	15	4	86	89.5
OLD DOMINION	11/13/23	86-77	W	30	59	.508	8	19	.421	18	29	.621	8	27	35	41.7	12	15	4	6	3	86	88.3
UNC GREENSBORO	11/17/23	72-78	L	24	55	.436	4	23	.174	20	25	.800	6	24	30	38.8	22	7	13	6	4	72	84.2
vs Stanford	11/22/23	77-74	Wot	23	76	.303	5	19	.263	26	33	.788	21	31	52	41.4	23	6	13	5	9	77	82.8
vs Memphis	11/23/23	79-84	L	26	55	.473	7	18	.389	20	27	.741	13	20	33	40.0	25	7	18	2	4	79	82.2
vs North Carolina	11/24/23	72-87	L	26	55	.473	5	17	.294	15	20	.750	6	21	27	38.1	27	6	12	6	4	72	80.7
DUKE	11/29/23	80-75	W	26	53	.491	9	22	.409	19	30	.633	5	35	40	38.4	21	17	12	10	6	80	80.6
FURMAN	12/04/23	97-83	W	37	61	.607	8	19	.421	15	21	.714	6	32	38	38.3	19	21	11	10	7	97	82.4
vs Oklahoma	12/09/23	70-79	L	20	50	.400	4	18	.222	26	31	.839	6	19	25	37.0	18	8	13	6	10	70	81.2
vs Lipscomb	12/16/23	69-66	W	30	57	.526	5	15	.333	4	8	.500	8	27	35	36.8	14	17	14	5	4	69	80.1
ABILENE CHRISTIAN	12/21/23	83-73	W	27	52	.519	7	15	.467	22	28	.786	7	38	45	37.5	17	9	17	6	2	83	80.3
UNCW	12/30/23	106-90	W	33	63	.524	7	20	.350	33	43	.767	15	25	40	37.7	27	16	8	5	5	106	82.3
AUBURN	01/06/24	51-83	L	18	58	.310	7	24	.292	8	15	.533	7	25	32	37.3	11	8	13	4	4	51	80.1
at Georgia	01/10/24	66-76	L	24	60	.400	3	21	.143	15	22	.682	10	29	39	37.4	22	11	15	7	6	66	79.1
at Florida	01/13/24	68-90	L	23	61	.377	5	15	.333	17	25	.680	9	22	31	37.0	16	8	9	8	8	68	78.4
TEXAS A&M	01/16/24	78-77	W	20	51	.392	7	19	.368	31	40	.775	3	32	35	36.9	24	10	8	9	1	78	78.4
SOUTH CAROLINA	01/20/24	64-77	L	23	62	.371	5	18	.278	13	16	.813	8	19	27	36.3	17	9	5	3	4	64	77.6
at Ole Miss	01/24/24	51-77	L	17	51	.333	5	22	.227	12	18	.667	9	19	28	35.9	13	13	14	8	3	51	76.2
KENTUCKY	01/27/24	57-63	L	20	60	.333	4	19	.211	13	18	.722	11	33	44	36.3	15	9	13	9	5	57	75.2
at Missouri	01/31/24	91-84	W	33	61	.541	4	6	.667	21	26	.808	12	23	35	36.2	21	14	15	6	10	91	76.0
at LSU	02/03/24	74-95	_ <u>L</u> _	24	55	.436	3	<u>13</u>	.231	23	33	.697	9	21	30	36.0	20	10	12	3_	8_	74	75. <u>9</u>
Arkansas		1670		562	1269	.443	131	410	.320	415	576	.720	200	591	791	36.0	426	252	264	143	121	1670	75.9
Opponents		1715		595	1383	.430	176	493	.357	349	481	.726	243	566	809	36.8	462	291	238	63	141	1715	78.0

Games played: 22 Points/game: 75.9 FG Pct: 44.3 3FG Pct: 32.0 FT Pct: 72.0

Rebounds/game: 36.0 Assists/game: 11.5 Turnovers/game: 12.0 Assist/turnover ratio: 1.0 Steals/game: 5.5 Blocks/game: 6.5

2023-24 OPPONENT GAME-BY-GAME STATISTICS

				• TC	TAL•		• 3-P	TRS •	,	ı				REBO	UNDS	•	ı	ı					
Opponent	Date	Score	W/L	FG	FGA	Pct	3FG	FGA	Pct	FT	FTA	Pct	Off	Def	Tot	Avg	PF	Α	TO	Blk	Stl	Pts	Avg
ALCORN	11/06/23	93-59	W	20	51	.392	3	9	.333	16	26	.615	7	19	26	26.Ŏ	27	7	16	3	7	59	59.Ŏ
GARDNER-WEBB	11/10/23	86-68	W	25	72	.347	6	23	.261	12	21	.571	11	29	40	33.0	19	14	10	0	9	68	63.5
OLD DOMINION	11/13/23	86-77	W	31	71	.437	11	24	.458	4	5	.800	12	27	39	35.0	22	14	10	1	3	77	68.0
UNC GREENSBORO	11/17/23	72-78	L	26	54	.481	9	24	.375	17	23	.739	5	27	32	34.2	22	15	10	1	8	78	70.5
vs Stanford	11/22/23	77-74	Wot	26	65	.400	9	30	.300	13	24	.542	12	34	46	36.6	23	16	19	0	4	74	71.2
vs Memphis	11/23/23	79-84	L	26	53	.491	8	24	.333	24	30	.800	9	15	24	34.5	20	14	13	7	10	84	73.3
vs North Carolina	11/24/23	72-87	L	28	57	.491	6	14	.429	25	35	.714	13	25	38	35.0	24	11	10	0	3	87	75.3
DUKE	11/29/23	80-75	W	24	67	.358	6	22	.273	21	31	.677	11	23	34	34.9	24	10	8	3	7	75	75.2
FURMAN	12/04/23	97-83	W	28	73	.384	12	32	.375	15	20	.750	15	20	35	34.9	20	15	11	1	7	83	76.1
vs Oklahoma	12/09/23	70-79	L	25	49	.510	7	18	.389	22	28	.786	8	25	33	34.7	22	11	15	0	6	79	76.4
vs Lipscomb	12/16/23	69-66	W	26	67	.388	7	30	.233	7	9	.778	12	22	34	34.6	13	10	9	1	8	66	75.5
ABILENE CHRISTIAN	12/21/23	83-73	W	28	72	.389	4	16	.250	13	20	.650	11	23	34	34.6	21	15	8	1	10	73	75.2
UNCW	12/30/23	106-90	W	28	66	.424	10	28	.357	24	34	.706	15	20	35	34.6	29	13	8	2	3	90	76.4
AUBURN	01/06/24	51-83	L	34	70	.486	7	18	.389	8	11	.727	11	35	46	35.4	14	16	7	5	5	83	76.9
at Georgia	01/10/24	66-76	L	25	60	.417	9	27	.333	17	22	.773	9	31	40	35.7	21	13	13	5	7	76	76.8
at Florida	01/13/24	68-90	L	33	67	.493	9	25	.360	15	20	.750	15	33	48	36.5	15	12	12	7	8	90	77.6
TEXAS A&M	01/16/24	78-77	W	24	74	.324	6	29	.207	23	33	.697	19	28	47	37.1	26	5	2	3	5	77	77.6
SOUTH CAROLINA	01/20/24	64-77	Ļ	28	54	.519	9	18	.500	12	17	.706	8	31	39	37.2	16	20	10	1	1	77	77.6
at Ole Miss	01/24/24	51-77	Ļ	31	66	.470	7	19	.368	8	10	.800	16	27	43	37.5	17	17	9	6	8	77	77.5
KENTUCKY	01/27/24	57-63	L	23	63	.365	9	20	.450	8	12	.667	8	31	39	37.6	19	13	9	6	8	63	76.8
at Missouri	01/31/24	91-84	W	27	59	.458	10	20	.500	20	22	.909	11	15	26	37.0	23	13	18	4	9	84	77.1
at LSU	02/03/24	74-95	L_	29	53	.547	12	23	.522	25	28	.893	5	26	31	36.8	25	17	11_	6	5_	95	78.0
Opponents		1715		595	1383	.430	176	493	.357	349	481	.726	243	566	809	36.8	462	291	238	63	141	1715	78.0
Arkansas		1670		562	1269	.443	131	410	.320	415	576	.720	200	591	791	36.0	426	252	264	143	121	1670	75.9

Games played: 22 Points/game: 78.0 FG Pct: 43.0 3FG Pct: 35.7 FT Pct: 72.6

Rebounds/game: 36.8 Assists/game: 13.2 Turnovers/game: 10.8 Assist/turnover ratio: 1.2 Steals/game: 6.4 Blocks/game: 2.9

2023-24 ARKANSAS RAZORBACKS GAME HIGHS AND LEADERS

Opponent	DATE	SCORE	RESULT	POINTS	REBOUNDS	ASSISTS	STEALS	BLOCKED SHOTS
ALCORN	11/06/23	93-59	W	21-Khalif Battle	8-Jalen Graham	5-Davonte Davis	2-Baye Fall Joseph Pinion	2-Baye Fall
GARDNER-WEBB	11/10/23	86-68	W	21-Khalif Battle	7-Trevon Brazile	3-El Ellis	1-El Ellis Davonte Davis Baye Fall Chandler Lawson	5-Trevon Brazile
OLD DOMINION	11/13/23	86-77	W	17-El Ellis	10-Makhi Mitchell	8-El Ellis	1-El Ellis Davonte Davis Trevon Brazile	4-Trevon Brazile
UNC GREENSBORO	11/17/23	72-78	L	21-Tramon Mark	9-Trevon Brazile	3-Davonte Davis	3-Tramon Mark	2-Trevon Brazile Jeremiah Davenport
vs Stanford	11/22/23	77-74	WOT	25-Tramon Mark	17-Trevon Brazile	3-Davonte Davis	3-Layden Blocker	5-Chandler Lawson
vs Memphis	11/23/23	79-84	L	21-Khalif Battle	10-Trevon Brazile	3-El Ellis	2-Trevon Brazile	2-Makhi Mitchell
vs North Carolina	11/24/23	72-87	L	34-Tramon Mark	5-Tramon Mark	2-Chandler Lawson	3-Layden Blocker	2-Trevon Brazile
DUKE	11/29/23	80-75	W	21-Khalif Battle	11-Trevon Brazile	6-El Ellis	2-Layden Blocker	6-Chandler Lawson
FURMAN	12/04/23	97-83	W	25-Khalif Battle	10-Davonte Davis	8-Davonte Davis	2-Tramon Mark	3-Layden Blocker Chandler Lawson
vs Oklahoma	12/09/23	70-79	L	13-Khalif Battle	6-Makhi Mitchell	2-Makhi Mitchell Jalen Graham Tramon Mark	2-Makhi Mitchell Trevon Brazile	3-Makhi Mitchell
vs Lipscomb	12/16/23	69-66	W	17-Tramon Mark	6-Trevon Brazile	4-Layden Blocker	2-Jeremiah Davenport Layden Blocker	2-Jalen Graham
ABILENE CHRISTIAN	12/21/23	83-73	W	25-Tramon Mark	11-Tramon Mark	2-Tramon Mark Davonte Davis Keyon Menifield Jr.	1-Trevon Brazile Khalif Battle	2-Jalen Graham Chandler Lawson
UNCW	12/30/23	106-90	W	32-Keyon Menifield Jr.	8-Trevon Brazile	6-Davonte Davis	3-Davonte Davis	2-Makhi Mitchell
AUBURN	01/06/24	51-83	L	14-Keyon Menifield Jr.	7-Trevon Brazile	4-Keyon Menifield Jr.	2-Jalen Graham	3-Trevon Brazile
at Georgia	01/10/24	66-76	L	24-Tramon Mark	7-Tramon Mark	3-Khalif Battle Makhi Mitchell Tramon Mark	3-Tramon Mark	3-Makhi Mitchell Tramon Mark
at Florida	01/13/24	68-90	L	14-Layden Blocker	7-Trevon Brazile	3-Jeremiah Davenport	2-Trevon Brazile Tramon Mark Layden Blocker	3-Makhi Mitchell
TEXAS A&M	01/16/24	78-77	W	35-Tramon Mark	6-El Ellis Davonte Davis	4-Chandler Lawson	1-Keyon Menifield Jr.	3-Tramon Mark
SOUTH CAROLINA	01/20/24	64-77	L	18-Tramon Mark	7-Chandler Lawson	2-El Ellis	1-Tramon Mark Layden Blocker Trevon Brazile Davonte Davis	1-Trevon Brazile Chandler Lawson Jalen Graham
at Ole Miss	01/24/24	51-77	L	11-Khalif Battle	4-Khalif Battle Trevon Brazile	3-Layden Blocker	1-Chandler Lawson Keyon Menifield Jr. Trevon Brazile	3-Joseph Pinion
KENTUCKY	01/27/24	57-63	L	12-Makhi Mitchell	13-Makhi Mitchell	3-Tramon Mark	2-Tramon Mark	4-Makhi Mitchell
at Missouri	01/31/24	91-84	W	22-Tramon Mark	14-Makhi Mitchell	4-Jalen Graham	4-Jalen Graham	3-Jalen Graham
at LSU	02/03/24	74-95	L	20-Tramon Mark	6-Tramon Mark	4-Makhi Mitchell	2-Layden Blocker Jalen Graham Tramon Mark	2-Jalen Graham

LED TEAM IN (including		LED TEAM (includin		LED TEAM IN (includin		LED TEAM IN		LED TEAM (includir	
Mark	9	Brazile	10	Davis	6	Brazile	7	Brazile	6
Battle	7	Mitchell	4	Ellis	5	Blocker	6	Mitchell	6
Menifield	2	Mark	2	Mark	4	Mark	6	Lawson	5
Ellis	1	Davis	2	Menifield	2	Davis	4	Graham	4
Blocker	1	Lawson	1	Mitchell	2	Fall	2	Mark	2
Mitchell	1	Graham	1	Lawson	2	Ellis	2	Davenport	1
		Ellis	1	Blocker	2	Lawson	2	Fall	1
		Battle	1	Graham	2	Menifield	2	Blocker	1
				Battle	1	Graham	2	Pinion	1
				Davenport	1	Davenport	1		
						Pinion	1		
						Mitchell	1		
						Battle	1		

ARKANSAS RAZORBACKS

2023-24 GAME-BY-GAME POINTS-ASSISTS-REBOUNDS

				0	1	2	3	4	5	6	7	8	10	11	12	15	21	24	45
Opponent	Date	Score	WL	Battle	Menifield	Brazile	Ellis	Davis	Pinion	Blocker	Harris	Lawson	Fall	Graham	Mark	Mitchell	Arbogast	Davenport	Blake
ALCORN	11/06/23	93-59	W	21-3-2	-	13-6-0	8-0-4	5-5-5	7-1-0	0-0-1	5-7-2	2-2-0	4-4-0	8-8-0	16-1-3	0-0-0	0-0-0	3-3-3	1-1-0
GW	11/10/23	86-68	W	21-4-1	-	10-7-0	13-6-3	4-5-2	5-0-0	DNP	0-0-1	5-3-0	0-4-0	4-3-0	14-3-2	5-5-2	0-0-0	5-3-0	0-0-0
ODU	11/13/23	86-77	W	13-2-1	-	11-4-2	17-3-8	16-5-2	DNP	0-0-0	DNP	2-2-0	DNP	2-0-0	7-6-1	15-10-1	DNP	3-1-0	DNP
UNCG	11/17/23	72-78	L	11-6-2	-	9-9-0	19-4-0	10-6-3	0-0-0	0-0-0	DNP	0-1-0	DNP	DNP-Inj	21-2-1	2-0-1	DNP	0-0-0	DNP
vs STAN	11/22/23	77-74	WOT	9-1-0	-	14-17-2	0-0-0	10-6-3	0-1-0	4-2-0	DNP	9-13-0	DNP	DNP-Inj	25-1-1	6-3-0	DNP	0-0-0	DNP
vs MEM	11/23/23	79-84	L	21-2-0	-	13-10-1	0-1-3	15-3-1	0-0-0	9-3-1	DNP	5-3-0	DNP	DNP-Inj	12-1-0	4-2-1	DNP	DNP-Inj	DNP
vs UNC	11/24/23	72-87	L	9-4-1	-	0-2-1	0-2-0	0-1-0	0-0-0	11-2-1	0-0-0	4-3-2	0-1-0	DNP-Inj	34-5-0	5-1-0	DNP	9-1-1	DNP
DUKE	11/29/23	80-75	W	21-5-5	-	19-11-0	9-3-6	3-3-2	DNP	9-3-1	DNP	7-8-1	0-1-0	0-0-0	DNP-Inj	6-3-1	DNP	6-0-1	DNP
FURMAN	12/04/23	97-83	W	25-1-1	-	13-4-0	3-3-2	7-10-8	DNP	9-5-5	DNP	19-3-1	DNP	2-3-0	7-3-2	8-2-1	DNP	4-0-1	DNP
vs OU	12/09/23	70-79	L	13-2-1	-	0-1-1	5-0-0	4-4-0	4-1-0	7-2-0	DNP	0-0-0	DNP	8-5-2	8-2-2	9-6-2	DNP	12-1-0	DNP
vs LIP	12/16/23	69-66	W	2-2-0	2-3-2	6-6-1	0-0-0	4-3-3	0-0-0	2-4-4	0-0-0	4-1-0	DNP	11-1-1	17-3-3	12-5-0	DNP	9-4-3	DNP
ACU	12/21/23	83-73	W	18-4-0	11-6-2	8-4-0	0-0-0	4-3-2	DNP	0-0-1	DNP	9-10-1	DNP	7-3-0	25-11-2	1-3-1	DNP	0-1-0	DNP
UNCW	12/30/23	106-90	W	2-1-1	32-4-5	12-8-1	4-2-0	14-6-6	0-0-0	3-2-1	0-0-0	3-5-1	DNP	16-6-0	18-2-1	0-1-0	0-0-0	2-1-0	DNP
AUB	01/06/24	51-83	L	4-2-0	14-3-4	11-7-0	0-1-0	2-1-1	0-2-0	0-0-0	0-0-0	3-0-0	1-0-0	4-6-0	10-5-2	2-3-1	DNP	DNP	DNP
at UGA	01/10/24	66-76	L	3-1-3	0-0-1	9-6-0	0-0-0	7-6-0	DNP	0-0-0	DNP	0-0-0	DNP	9-1-0	24-7-3	7-6-3	DNP	7-4-1	DNP
at UF	01/13/24	68-90	L	0-1-0	0-0-0	7-7-1	0-0-0	0-0-0	12-2-1	14-4-1	0-0-0	0-0-0	0-0-0	10-5-0	12-4-2	0-4-0	0-0-0	13-0-3	DNP
TA&M	01/16/24	78-77	W	DNP	3-1-2	8-5-0	15-6-2	7-6-1	DNP	0-0-0	DNP	2-5-4	DNP	0-0-0	35-5-0	0-0-1	DNP-Inj	8-1-0	DNP
USC	01/20/24	64-77	L	3-0-0	2-0-0	3-6-0	9-2-2	8-3-1	2-1-0	0-1-1	0-0-0	4-7-1	DNP	3-0-1	18-2-1	4-1-1	DNP-Inj	8-1-1	DNP
at OM	01/24/24	51-77	L	11-4-2	7-1-1	3-4-0	2-3-1	0-0-0	10-1-2	0-2-3	2-1-0	2-0-0	1-1-0	6-2-2	DNP-III	4-1-0	DNP-Inj	3-3-2	DNP
UK	01/27/24	57-63	L	11-5-2	DNP	DNP-Inj	7-3-1	-	0-0-0	2-0-0	DNP	5-7-2	DNP	8-2-0	11-8-3	12-13-1	DNP	1-0-0	DNP
at MIZ	01/31/24	91-84	W	6-3-2	16-2-3	DNP-Inj	DNP	-	DNP	9-3-2	0-0-0	6-3-0	DNP	13-1-4	22-4-1	19-14-2	0-0-0	0-3-0	0-0-0
at LSU	02/03/24	74-95	L	0-1-0	4-1-1	DNP-Inj	DNP		2-2-0	9-3-3	0-1-0	6-2-0	DNP	18-4-1	20-6-0	10-3-4	0-0-0	5-3-1	0-0-0

ARKANSAS RAZORBACKS

2023-24 STARTING LINEUPS

Date	Opponent						1st SUB(S)	Outcome
Nov. 6	Alcorn	Ellis	Davis	Mark	Brazile	Lawson	Mitchell	W, 93-59
Nov 10	GWU	Ellis	Davis	Mark	Brazile	Lawson	Battle/Mitchell	W, 86-68
Nov 13	ODU	Ellis	Davis	Mark	Brazile	Lawson	Mitchell/Battle	W, 86-77
	UNCG	Ellis	Davis	Mark	Brazile	Davenport	Battle	L, 72-78
Nov 22	Stanford	Davis	Mark	Davenport	Brazile	Mitchell	Lawson	20T W, 77-74
Nov 23	Memphis	Blocker	Davis	Mark	Brazile	Mitchell	Battle/Ellis	L, 79-84
Nov 24		Blocker	Davis	Mark	Brazile	Mitchell	Ellis/Battle	L, 72-87
Nov 29	DUKE	Ellis	Davis	Davenport	Brazile	Lawson	Battle	W, 80-75
Dec. 4		Ellis	Davis	Davenport	Brazile	Lawson	Battle	W, 97-83
Dec. 9	vs Okla	Ellis	Davis	Mark	Brazile	Lawson	Battle	L, 70-79
Dec. 16		Davis	Pinion	Davenport	Brazile	Lawson	Mitchell/Mark	W, 69-66
Dec. 21	ACU	Ellis	Davis	Davenport	Brazile	Lawson	Mark	W, 83-73
Dec. 30	UNCW	Menifield	Davis	Mark	Brazile	Lawson	Battle/Graham/ Pinion/Harris/Ell	W, 106-90 is
Jan 6	AUB	Menifield	Mark	Brazile	Graham	Lawson	Davis	L, 51-83
Jan 10	@ UGA	Menifield	Davis	Mark	Brazile	Mitchell	Graham	L, 66-76
Jan 13	@ FLA	Mark	Davis	Davenport	Brazile	Mitchell	Graham	L, 68-90
Jan 16	TX A&M	Ellis	Davis	Mark	Brazile	Lawson	Menifield	W, 78-77
Jan. 20	S CAR	Ellis	Davis	Mark	Brazile	Lawson	Davenport/Graha	
Jan. 24	@ OM	Menifield	Davis	Battle	Harris	Lawson	Mitchell	L, 51-77
Jan. 27	UK	Ellis	Battle	Mark	Graham	Lawson	Mitchell	L, 57-63
Jan. 31	@ MIZ	Blocker	Battle	Mark	Graham	Lawson	Mitchell	W, 91-84
Feb. 3	@ LSU	Blocker	Battle	Mark	Graham	Lawson	Mitchell	L, 74-95

RECORD BY	LINEUP (13)	:				RECORD BY	STAF	RTER
Ellis	Davis	Mark	Brazile	Lawson	4-2	Brazile	18	10-8
Ellis	Davis	Mark	Davenport	Brazile	0-1	Davis	18	10-8
Davis	Mark	Davenport	Brazile	Mitchell	1-0	Mark	17	7-10
Blocker	Davis	Mark	Brazile	Mitchell	0-2	Lawson	16	10-6
Ellis	Davis	Davenport	Brazile	Lawson	3-0	Ellis	11	7-4
Davis	Pinion	Davenport	Brazile	Lawson	1-0	Davenport	7	5-2
Menifield	Davis	Mark	Brazile	Lawson	1-0	Mitchell	5	1-4
Menifield	Mark	Brazile	Graham	Lawson	0-1	Menifield	4	1-3
Menifield	Davis	Mark	Brazile	Mitchell	0-1	Blocker	4	1-3
Mark	Davis	Davenport	Brazile	Mitchell	0-1	Graham	4	1-3
Menifield	Davis	Battle	Harris	Lawson	0-1	Pinion	- 1	1-0
Ellis	Battle	Mark	Graham	Lawson	0-1	Battle	3	1-2
Blocker	Battle	Mark	Graham	Lawson	1-1	Harris	1	0-1

RECORD BY	/ IST S	UB
(includ	ing ties	5)
Battle	9	6-3
Mitchell	8	6-2
Graham	4	1-3
Ellis	3	1-2
Mark	2	2-0
Lawson	1	1-0
Pinion	1	1-0
Harris	1	1-0
Davis	1	0-1
Menifield	1	1-0
Davenport	1	0-1

ARKANSAS RAZORBACKS

2023-24 SPECIALTY STATS (ARKANSAS/OPPONENT)

	Pts Off	Pts In	2nd	Fast		Lead			Best Ark	l	Best Opp	Ark	Орр	
<u>Opponent</u>	TO	<u>Paint</u>	Chance	<u>Break</u>	Bench	Chng	Ties	Ark Largest Lead	Run	Opp Largest Lead	Run	Led	Led	Gm Tied
ALCORN	22 / 11	32 / 30	8/8	18 / 13	49 / 17	0	0	37 0:50 2nd	9-0		6-0	39:41	-	0:19
GARDNER-WEBB	11 / 15	36 / 36	7 / 14	16/8	40 / 19	7	6	26 4:30 2nd	9-0	8 16:25 1st	8-0	27:24	9:55	2:41
OLD DOMINION	18 / 5	44 / 32	15 / 16	9 / 21	33 / 40	1	1	14 5:06 2nd	10-0	3 17:35 1st	8-0	36:01	2:31	1:28
UNC GREENSBORO	8 / 16	30 / 32	7/7	14 / 6	13 / 27	1	2	2 19:42 1st	6-0	15 18:11 2nd	7-0	1:26	35:35	2:59
vs Stanford	12 / 10	32 / 30	21 /7	4/7	22 / 14	10	11	4 3:45 OT1	8-0	9 15:25 2nd	8-0	14:29	26:32	9:22
vs Memphis	10 / 27	20 / 32	14 / 14	4 / 15	26 / 22	14	9	5 5:20 1st	6-0	10 4:54 2nd	7-0	5:31	30:00	3:29
vs North Carolina	11 / 17	36 / 24	7 / 10	17 / 15	22 / 23	7	7	3 0:565 1st	8-0	15 1:26 2nd	9-0	4:09	33:44	2:07
DUKE	11 / 12	28 / 36	5/14	11 / 24	36 / 9	16	8	14 8:55 2nd	7-0	3 9:21 1st	6-0	25:20	7:42	6:58
FURMAN	15 / 10	52 / 30	6 / 12	23 / 16	51 / 24	6	2	20 9:18 2nd	12-0	3 17:42 1st	6-0	36:11	2:26	1:23
vs Oklahoma	16 / 13	26 / 36	8 / 13	13 / 4	53 / 27	6	7	4 14:20 1st	8-0	19 15:20 2nd	12-0	3:55	29:42	6:23
vs Lipscomb	12 / 6	36 / 32	6 / 13	14/6	46 / 14	1	1	20 11:59 2nd	9-0	4 18:27 1st	17-0	37:09	1:44	1:07
ACU	7 / 16	38 / 40	9 / 19	7 / 15	62 / 23	6	5	13 2:22 2nd	10-0	9 19:45 2nd	10-0	25:52	9:53	4:15
UNCW	9/9	30 / 50	21 / 25	23 / 23	27 / 47	8	8	19 6:22 2nd	7-0	6 9:22 1st	7-0	30:26	4:29	5:05
AUBURN	6 / 10	18 / 48	4 / 13	7 / 17	9 / 46	6	6	6 14:44 1st	8-0	32 0:26 2nd	10-0	5:48	30:30	3:25
at Georgia	10 / 25	34 / 26	10/9	6 / 11	19 / 40	0	0		6-0	13 4:57 1st	12-0		39:02	0:58
at Florida	13 / 6	28 / 38	8 / 17	14 / 14	36 / 29	4	1	2 18:10 1st	7-0	25 1:03 2nd	13-0	1:37	37:08	1:15
TEXAS A&M	1 / 12	22 / 28	9/25	4 / 16	11/ 20	2	1	20 8:01 1st	9-0	1 0:07 2nd	7-0	38:07	0:06	1:48
SOUTH CAROLINA	8/4	32 / 38	14/5	8/7	22 / 17	0	0		6-0	19 10:03 2nd	8-0		39:19	0:41
at Ole Miss	4 / 22	20 / 38	11 / 17	2 / 12	29 / 15	0	0		5-0	29 2:05 2nd	10-0		39:39	0:21
KENTUCKY	5 / 12	30 / 28	10/5	11 / 12	15 / 20	5	3	6 14:44 1st	6-0	10 0:39 2nd	8-0	25:28	11:00	3:32
at Missouri	25 / 15	56 / 30	17 / 17	19 / 16	35 / 28	1	2	23 17:23 2nd	10-0	2 19:11 1st	6-0	37:18	0:19	2:23
at LSU	10 / 19	38 / 30	8/6	19 / 8	21 / 31	1	1	2 19:36 1st	7-0	28 2:01 2nd	10-0	1:39	37:08	1:13

BOLD INDICATES SEASON HIGHS

BLACKBOX INDICATES LARGEST UA LEAD IN A LOSS REDBOX INDICATES LARGEST UA DEFICIT IN A WIN

AST TIME AN ARKANSAS PLAYER...

• SCORING •

Scored 30 Points: 35 Tramon Mark vs Texas A&M (01/16/24)

Scored 40 Points: 40 Mason Jones vs Auburn (02/04/20) Scored 50 Points: 51 Rotnei Clarke vs. Alcorn State (11/13/09) RECORD: 51 Rotnei Clarke vs. Alcorn State (11/13/09)

• FIELD GOALS MADE •

Made 15 Field Goals: 15 (15-21) Rotnei Clarke vs. Alcorn State (11/13/09) Made 20 Field Goals: 20 (2-30) Dean Tolson vs. Texas A&M (03/02/74) RECORD: 20 (20-30) Dean Tolson vs. Texas A&M (03/02/74)

FIELD GOALS ATTEMPTED •

Attempted 20 Field Goals: 23 (9-23) Nick Smith Jr., at Alabama (02/25/23) Attempted 25 Field Goals: 26 (11-26) JD Notae vs Mercer (11/09/21) RECORD: 30 (20-30) Dean Tolson vs. Texas A&M (03/02/74)

FIELD GOAL PERCENTAGE

Shot 100% FG (Min. 8 att): 100% Moses Kingsley (8-8) at Missouri (01/12/16) RECORD (min 10 att): 100% Daryll Saulsberry (10-10) (01/14/75)

• 3-POINTERS MADE •

Made 7 3-pointers: 8 (8-11) Mason Jones at Texas A&M (03/07/20) Made 10 3-pointers: 10 (10-13) by Isaiah Joe vs. FIU (12/01/18) Made 11-Plus 3-pointers: 13 (13-17) by Rotnei Clarke vs. Alcorn State (11/13/09) RECORD: 13 (13-17) by Rotnei Clarke vs. Alcorn State (11/13/09) (SEC record)

3-POINTERS ATTEMPTED •

Attempted 15 3-Pointers: 15 (6-15) Isaiah Joe at Texas A&M (03/07/20) Attempted 20 3-Pointers: 24 (10-24) Pat Bradley vs. North Texas (12/30/98) RECORD: 24 (10-24) Pat Bradley vs. North Texas (12/30/98) (SEC record)

• FREE THROWS MADE •

Made 10 Free Throws: 10 (10-10) Tramon Mark at Georgia (01/10/24) Made 15 Free Throws: 17 (17-22) Tramon Mark vs Texas A&M (01/16/24) Made 20 Plus Free Throws: 22 (22-24) Martin Terry vs. Texas A&M (01/22/72) RECORD: 22 (22-24) by Martin Terry vs. Texas A&M (01/22/72)

• FREE THROWS ATTEMPTED •

Attempted 15 Free Throws: 17 (13-17) Keyon Menifield Jr. vs UNCW (12/30/23) Attempted 20 Free Throws: 22 (17-22) Tramon Mark vs Texas A&M (01/16/24) Attempted 24 Plus Free Throws: 24 (22-24) Martin Terry vs. Texas A&M (01/22/72) RECORD: 24 (22-24) Martin Terry vs. Texas A&M (01/22/72)

• FREE THROW PERCENTAGE •

Shot 100% FT (min 10 att): Tramon Mark (10-10) at Georgia (01/10/24) RECORD (min. 11 att): 9x - Best: Tommy Boyer (18-18) in 1963

REBOUNDS •

Grabbed 15-19 Rebounds: 17 Trevon Brazile vs Stanford (11/22/23) Grabbed 20-Plus Rebounds: 23 Nick Davis vs. Jackson State (11/21/97)

RECORD: 23 by Nick Davis vs. Jackson State (11/21/97)

- Grabbed 10 Offensive Rebounds: 111 Justin Smith vs Oral Roberts (03/27/21)
- Grabbed 10 Defensive Rebounds: 14 Khi Mltchell & Devo Davis vs UNCG (12/06/22)

• ASSISTS •

Had 10 Assists: 10 by Jalen Tate vs Georgia (01/09/21) Had 15 Assists: 15 by Dontell Jefferson vs. Portland State (11/18/05) RECORD: 15 by Dontell Jefferson vs. Portland State (11/18/05)

• STEALS •

Had 5 Steals: 5 Anthony Black vs UConn (03/23/23) Had 6-7 Steals: 6 Jaylin Williams vs Texas A&M (01/22/22) Had 8-9 Steals: 8 JD Notae vs New Mexico State (03/19/22) RECORD: 9 by Robert Shepard at Arizona (12/06/92)

BLOCKED SHOTS •

Had 5 Blocks: 5 Chandler Lawson vs Stanford (11/22/23)

Had 6-9 Blocks: 7 Makhel Mitchell vs Texas A&M (01/31/23) Had 10 Blocks: 10 Steven Hill vs. Texas State (12/06/05)

RECORD: 10 Steven Hill vs. Texas St. (12/06/05) & Oliver Miller vs. Texas (02/04/90)

• TURNOVERS •

Committed 5-9 Turnovers: 6 Anthony Black at Tennessee (02/28/23) Committed 10 Plus Turnovers: 10 Courtney Fortson at South Carolina (02/21/09)

MINUTES PLAYED •

40 Minutes (Regulation): 40:00 Ricky Council IV vs Kansas (03/18/23) 40+ Min w/OT: 3 vs Stanford (11/22/23) - Brazile (45:52) - Davis (45:14) - Mark (41:08) 45+ Minutes: 2 vs Stanford (11/22/23) - Brazile (45:52) - Davis (45:14)

MISCELLANEOUS

2 Players Scored 20+ Pts In Same Game: Davonte Davis (25) & Ricky Council IV (21) vs Kansas (03/18/23)

3 Players Scored 20+ Pts in Same Game: at Alabama (02/25/23) Nick Smith Jr. (24), Davonte Davis (21) and Ricky Council IV (20)

2 Players Scored 20+ Pts In Back-To-Back Gms: Nick Smith Jr. (26/24) & Ricky Council IV (22/20)

vs Georgia (02/21/23) and at Alabama (02/25/23)

2 Players Scored 20+ Pts In 3 Straight: Mason Jones (41/20/21) & Isaiah Joe (20/21/24) vs Tulsa (12/14/19), Valpo (12/21/19) and Indiana (12/29/19)

8 Players Scored in Double Digits: Mississippi Valley State (11/25/20) Connor Vanover (25), Desi Sills (19), Moses Moody (16), Vance Jackson (15) Khalen Robinson (15), Justin Smith (13), JD Notae (13), Jalen Tate 12)

Scored 20 or More Points in Five-Plus Consecutive Games: (5) by Mason Jones 37, 26, 36, 30, 22 (02/26/20 to 03/11/20)

Scored 20 or More Points in 10-Plus Consecutive Games: (11) by Todd Day

20, 23, 26, 26, 22, 31, 23, 21, 27, 21, 20 (12/01/90 to 01/12/91)

Scored 30 or More Points in 3 Straight Games: Mason Jones (only Razorback)
34 vs. S. Carolina (01/29/20), 30 at Alabama (02/01/20), 40 vs Auburn (02/04/20)

Most Points in Back-To-Back Games: 82 by Martin Terry
35 at TCU (02/20/73) and 47 vs. SMU (02/24/73)

Consecutive Free Throws Made: 48 by Ricky Medlock (20 gms; 12/21/74 to 03/04/75)

Double-Double: Pts/Rebs: Makhi Mitchell (19 & 14) at Missouri (01/31/24)

Double-Double: Pts/Assists: Jalen Tate (15 & 10) vs Georgia (01/09/21)

Two Players with Double-Double in Same Game: vs UNC Greensboro (12/06/22) Khi Mitchell (13 pts & 14 rebs) and Devo Davis (10 pts & 10 rebs)

5 Straight Double-Doubles: (7) Jaylin Williams 13 & 11 vs AUB); 22 & 10 at BAMs; 13 & 11 at MIZ; 13 & 16 vs TENN; 15 & 10 at FLA; 16 & 12 vs UK; 19 & 10 vs LSU

3+ Straight Double-Doubles in SEC: (5) Jaylin Williams (AUB/@Bama/@MIZ/TEN/@FLA/UK/LSU)
Most Consecutive Double-Doubles: 9 by Dean Tolson (1973-74) and 6 by Derek Hood (1998-99) Three Players with Double-Double in Same Game: vs Alabama (01/16/10) – Marshawn Powell

18 pts, 10 rebs), Mike Washington (17 pts, 13 rebs) and Courtney Fortson (12 pts, 10 assists) Had 5-Plus Assists in 5-Plus Consecutive Games: (6) by Jalen Harris 11, 6, 10, 12, 7, 10 (11/21/81 thru 12/15/18)

Had 10 or More Assists in Back-to-Back Games: Jalen Harris
10 vs. FIU (12/01/18) and 12 at Colorado State (12/05/18)
Three-Plus Players with 5-Plus Assists in a Game: vs. Montana State (11/21/18)
Jalen Harris (11), Isaiah Joe (5) and Desi Sills (5)
Had 5 or More Steals in Back-to-Back Games: Ronnie Brewer

5 vs. Western Illinois (01/01/06) and 5 vs. Mississippi State (01/07/06)

LAST TIME AN OPPONENT PLAYER...

• SCORING •

Scored 30 Points: 30 RJ Davis vs North Carolina (11/24/23) Scored 40 Points: 41 Wade Taylor IV vs Texas A&M (01/16/24)

Scored 50 Points: 56 Oscar Robertson vs. Cincinnati (03/15/58) (most on record)

FIELD GOALS MADE

Made 15 Field Goals: 17 (17-24) Jodie Meeks vs. Kentucky (02/14/09) Made 20 Field Goals: 21 Oscar Robertson vs. Cincinnati (03/15/58) (most on record)

FIELD GOALS ATTEMPTED •

Att 30 Field Goals: 32 (13-32) Wade Taylor IV vs Texas A&M (01/16/24) (record) Attempted 35 Field Goals: 36 Oscar Robertson vs. Cincinnati (03/15/58) (most on record)

FIELD GOAL PERCENTAGE

Shot 100% FG (Min. 7 att): Adam Wing (8-8) vs. Evansville (12/08/15)

3-POINTERS MADE

Made 7 3-pointers: 7 (7-15) Tyler Hall vs. Montana State (11/21/18) Made 10 3-pointers: 10 (10-19) Lance Weems at Auburn (01/06/96)

3-POINTERS ATTEMPTED •

Attempted 15 3-pointers: 15 (7-15) Tyler Hall vs. Montana State (11/21/18) Attempted 20 3-pointers: 22 (5-22) Jeff Fryer vs. Loyola Marymount (03/16/89)

FREE THROWS MADE

Made 10 Free Throws: 10 (10-10) Tamar Bates at Missouri (01/31/24) Made 15 Free Throws: 15 (15-17) Keyontae Johnson at Florida (02/18/20)

FREE THROWS ATTEMPTED •

Attempted 15 Free Throws: 15 (9-15) Trazarien Whitevs UNCW (12/30/23) Attempted 20 Free Throws: 24 (18-24) Frank Williams vs. Illinois (12/08/01)

FREE THROW PERCENTAGE

Shot 100% FT (min 10 att): 10-10 Tamar Bates at Missouri (01/31/24)

REBOUNDS •

Grabbed 15-19 Rebounds: 15 Henry Coleman III vs Texas A&M (01/31/23) Grabbed 20 Rebounds: 20 Antonio McDyess vs. Alabama (03/11/95)

• Grabbed 10 Offensive Rebounds: 11 Tyler Davis at Texas A&M (01/30/18)

• Grabbed 10 Defensive Rebounds: 10 Oscar Tshiebwe vs Kentucky (02/26/22)

ASSISTS •

Had 10 Assists: 11 Tremont Waters vs. LSU (01/12/19)

Had 13 Assists: 13 Chuck Evans at Mississippi State (01/27/93) (most on record)

STEALS •

Had 5 Steals: 6 Alpha Diallo at Providence (03/19/19) Had 8 Steals: 8 Terry Conerway vs. Texas State (12/21/02)

BLOCKED SHOTS

Had 6-9 Blocks: 6 Johni Broome at Auburn (01/07/23)

Had 10 Plus Blocks: 10 P.J. Roberson vs. Grambling State (11/26/11)

TURNOVERS •

Committed 7-9 Turnovers: 7 Wendell Green Jr vs Auburn (02/08/22) Committed 10 Plus Turnovers: 12 Devin Gibson vs. UTSA (12/12/07)

AST TIME ARKANSAS HIGHS...

• SCORING •

Scored 100-119 Points: 106 UNCW (12/30/23)

Scored 120-Plus Points: 142 vs. Mississippi Valley State (11/25/20)

Scored 50 Points in 1st Half: 53 at Georgia (02/02/22)

Scored 50 Points in 2nd Half: 58 vs UNCW (12/30/23)

Scored 60 or More Points in a Half: 61 (1st) vs. Miss Valley State (11/25/20) Scored 70 or More Points in a Half: 71 (1st) vs. Alcorn (11/13/09)

Scored 80 or More Points in a Half: 81 (2nd) vs. Miss Valley State (11/2520)

Most Points in a Half: 88 (2nd) vs. U.S. International (12/09/89)

FIELD GOALS MADE

Made 40 Field Goals: 40 (40-71) at Georgia (02/02/22) Made 50 Field Goals: 57 (57-99) vs. Troy (12/10/96)

RECORD: 68 (68-101) vs. U.S. International (12/09/89)

FIELD GOALS ATTEMPTED •

Attempted 80 Field Goals: 86 (48-86) vs Miss Valley State (11/25/20) Attempted 90 Field Goals: 99 (57-99) vs. Troy (12/10/96)

Attempted 100 Field Goals: 101 (68-101) vs. US International (12/09/89)

RECORD: 101 (68-101) vs. U.S. International (12/09/89)

• FIELD GOAL PERCENTAGE •

Shot 60% FG: 60.7 (37-61) vs Furman (12/04/23)

Shot 70% or Better FG: 72.7 (32-44) vs. Alabama State (12/21/83)

RECORD: 79.4 (27-34) vs. Texas Tech (1979)

• 3-POINTERS MADE •

Made 15 3-pointers: 15 (15-28) at Georgia (02/02/22)

Made 20 3-pointers: 20 (20-40) vs Miss Valley State (11/25/20)

RECORD: 21 (21-37) vs. Troy (12/10/96)

• 3-POINTERS ATTEMPTED •

Attempted 30 3-pointers: 33 (15-33) at South Carolina (02/03/21)

Attempted 40 3-pointers: 40 (20-40) vs Miss Valley State (11/25/20)

RECORD: 54 (19-54) vs. North Texas (12/30/98)

• 3-POINT PERCENTAGE •

Shot 50% 3PT FG (min. 15 att): 55.0 (11-22) vs Georgia (02/21/23)

Shot 60% or Better 3PT FG (min. 15 att): 61.1 (11-18) at Vanderbilt (03/06/19)

RECORD (min. 15 att): 66.7 (16-24) vs. Mississippi State (01/09/16)

• FREE THROWS MADE •

Made 20 Free Throws: 26 (21-26) at Missouri (01/31/24

Made 30 Free Throws: 31 (31-40) vs Texas A&M (01/16/24)

Made 40 Free Throws: 41 (41-49) at Kentucky (01/25/92)

RECORD: 48 (48-53) vs. Ole Miss (01/17/04)

FREE THROW ATTEMPTS

Attempted 40 Free Throws: 40 (31-40) vs Texas A&M (01/16/24)

Attempted 50 Free Throws: 54 (36-54) vs LSU (03/04/20)

Attempted 60 Free Throws: 65 vs. TCU (1955)

RECORD: 65 vs. TCU (1955)

• FREE THROW PERCENTAGE •

Shot 80% FT (min. 10 att): 80.8 (21-26) vs Kansas (03/18/23)

Shot 90% or Better FT (min. 10 att): 94.4 (17-18) vs. Oklahoma (12/11/21)

RECORD (min 10 att): 100 3x - Best 16-16 at Kentucky (02/27/14)

• REBOUNDS •

Grabbed 40 Rebounds: 444 vs Kentucky (01/27/24)

Grabbed 50 Rebounds: 52 vs Stanford (11/22/23)

Grabbed 55-Plus Rebounds: 58 vs Oral Roberts (12/20/20)

RECORD: 77 vs. Jackson State (01/22/02)

• ASSISTS •

Had 25 Assists: 26 vs Georgia (02/21/23)

Had 30 Assists: 32 vs. Jackson State (11/22/96)

Had 40 Assists: 40 vs. Troy (12/10/96)

RECORD: 47 vs. U.S. International (12/09/89)

• STEALS •

Had 15 Steals: 16 vs Bradley (12/17/22)

Had 20 Steals: 24 vs. Maryland-Eastern Shore (01/02/01)

Had 25 Steals: 26 vs. Louisiana-Monroe (11/25/00)

RECORD: 26 vs. Louisiana-Monroe (11/25/00)

BLOCKED SHOTS

Had 10 Blocks: 10 vs Furman (12/04/23) Had 13 Blocks: 13 vs Texas A&M (01/31/23)

Had 15 Blocks: 15 vs Gardner-Webb (11/10/23)

RECORD: 18 vs. Missouri (12/05/95)

MOST TURNOVERS

Had 25 Turnovers: 25 at South Carolina (02/21/09)

Had 30 Turnovers: 32 vs. Providence (11/16/07)

RECORD: 32 vs. Providence (11/16/07)

Committed 25 Fouls: 28 vs Missouri (01/02/21) Committed 30 Fouls: 33 at Missouri (01/18/23)

RECORD: 38 vs. Missouri (12/04/61)

.AST TIME ARKANSAS LOWS...

• SCORING •

Held to 40-45 Points: 43 at Florida (01/22/11)

Held to 46-49 Points: 46 at Mississippi State (02/09/16)

Held to 50-55 Points: 51 at Ole Miss (01/24/24)

Held to 56-59 Points: 57 vs Kentucky (01/27/24)

Held to 19 Points or Less in a Half: 19 (1st half) at LSU (12/28/22)

• FIELD GOALS •

Held to Below 20 Field Goals Made: 17 (17-51) at Ole Miss (01/24/24)

• FIELD GOAL PERCENTAGE •

Held to 20-29% FG: 27.5 (14-51) vs New Mexico State (03/19/22) Held to 30-35% FG: .333 (20-60) vs Kentucky (01/27/24)

3-POINTERS •

Did not Make a 3-pointer: 0 (0-1) vs South Carolina (01/18/22)

Held to 1-2 3-PT FG Made: 2 (2-16) at Auburn (01/07/23)

Attempted Single-Digit 3-pointers: 6 (4-6) at Missouri (01/31/24)

• 3-POINT PERCENTAGE •

Shot 10% or Worse 3PT FG: 0.0 (0-11) vs South Carolina (01/18/22) Shot 11-19% 3PT FG: 19.0 (2-16) at Auburn (01/07/23)

FREE THROWS

Made 5 or Less Free Throws: 4 (4-8) vs Lipscomb (12/16/23)

Attempted Single Digit Free Throws: 7 (4-7) at Georgia (02/02/22)

• FREE THROW PERCENTAGE •

Shot 40-49% FT: 47.1 (8-17) vs Southern (12/09/20)

Shot Below 40% FT: 26.7 (4-15) at Texas A&M (01/09/13)

• REBOUNDING •

Had 19 or Fewer Rebounds: 19 at Missouri (03/05/13)

Had 20-25 Rebounds: 25 vs Oklahoma (12/10/22)

• ASSISTS •

Held to 6 Assists or less: 6 vs Stanford (11/22/23)

Had O Steals: vs Texas Tech (03/21/21) (only time on record)

Had 1 Steal: 1 vs Texas A&M (01/16/24)

Had 2-3 Steals: 3 at Vanderbilt (01/14/23)

BLOCKED SHOTS

Had No Blocked Shots: 0 vs Missouri (1/23/19)

• FEWEST TURNOVERS •

Had 1-4 Turnovers: 4 vs Old Dominion (11/13/23)

Had 5 Turnovers: 5 vs South Carolina 013/20/24)

FOULS •

Had Single Digit Fouls: 6 vs Mercer (11/09/21)

ARKANSAS IN OVERTIME...

Overall Record · Single OT Only 61-66

 20T Only 9-2 • 30T Only 0-1

LAST TIME:

Played in a 30T game:

Played in a Single OT game: 11/23/22 vs San Diego State Played in a 20T game:

W, 78-74 (OT) 11/22/23 vs Stanford W. 77-74 (2 OT) L, 90-84 (3 OT) 02/09/80 vs Houston

LAST TIME AN OPPONENT HIGHS...

• SCORING •

Scored 100 Points: 106 at Tennessee (01/15/19) Scored 110 Points: 117 at Ole Miss (12/10/73)

Scored 50 Points in 1st Half: 55 at Tennessee (01/15/19) Scored 50 Points in 2nd Half: 56 at Missouri (01/31/24)

Scored 60 or More Points in a Half: 63 (2nd half) at Vanderbilt (01/14/23)

• FIELD GOALS MADE •

Made 30 Field Goals: 31 (31-66) at Ole Miss (01/24/24)

Made 40 Field Goals: 40 (40-68) by Texas (01/05/10) Made 45 Field Goals: 45 (45-80) vs. Pittsburgh (12/29/86)

• FIELD GOALS ATTEMPTED •

Attempted 70 Field Goals: 74 (24-74) vs Texas A&M (01/16/24)

Attempted 80 Field Goals: 80 (30-80) by Auburn (02/08/22)

• FIELD GOAL PERCENTAGE •

Shot 60% FG: 61.1 (15-23) vs. Auburn (02/17/16)

Shot 65% FG: 67.7 (4-65) vs. North Carolina (03/23/08)

Shot 69% FG: 69.8 (37-53) at Auburn (01/14/95)

• 3-POINTERS MADE •

Made 15 3-pointers: 15 (15-36) at Alabama (01/16/21)

Made 17 3-pointers: 17 (17-37) vs UNI (11/17/21) - TIES RECORD BY OPP (3x)

• 3-POINTERS ATTEMPTED •

Attempted 30 3-pointers: 30 (7-30) vs Lipscomb (12/16/23)

Attempted 35 3-pointers: 37 (17-7) vs UNI (11/17/21)

• 3-POINT PERCENTAGE •

Shot 50% 3PT FG (min 15 att): 52.2 (12-23) at LSU (02/03/24)

Shot 60% or Better 3PT FG (min 15 att): 66.7 (12-18) at Tennessee (03/05/22)

• FREE THROWS •

Made 20 Free Throws: 25 (25-28) at LSU (02/03/24)

Made 30 Free Throws: 30 (30-40) at Missouri (01/18/23)

Made 40 Free Throws: 40 (40-50) vs. UMass (11/25/94)

• FREE THROW ATTEMPTS •

Attempted 35 Free Throws: 36 (29-36) at Vanderbilt (01/14/23)

Attempted 40 Free Throws: 40 (30-40) at Missouri (01/18/23)

Attempted 50 Free Throws: 50 (39-50) vs. South Carolina (03/11/04)

• FREE THROW PERCENTAGE •

Shot 85% FT (min. 10 att): .89.3 (25-28) at LSU (02/03/24)

Shot 90% or Better FT (min. 10 att): .909 (20-22) at Missouri (01/31/24)

Shot 100% (min. 10 att): 1.000 (14-14) vs Florida (02/16/21)

REBOUNDING

Grabbed 45 Rebounds: 47 vs Texas A&M (01/16/24)

Grabbed 50 Rebounds: 51 vs Missouri (01/02/21)

Grabbed 55-Plus Rebounds: 60 vs Auburn (02/08/22)

• Grabbed 20 Offensive Rebounds: 24 vs Texas A&M (01/31/23)

ASSISTS •

Had 25 Assists: 25 vs. Louisville (11/17/09)

Had 30 Assists: 30 at UAB (01/27/90)

STEALS •

Had 15 Steals: 15 at LSU (02/24/10)

Had 18 Steals: 18 vs. Alcorn State (12/02/95)

BLOCKED SHOTS •

Had 10 Blocks: 10 at Tennessee (01/22/14)

Had 13 Blocks: 13 at Mississippi State (01/14/10)

MOST TURNOVERS

Had 20 Turnovers: 22 vs Colgate (03/19/21)

Had 25 Turnovers: 27 vs Bradley (12/17/22)

Had 30 Turnovers: 30 vs. Fordham (11/11/22)

MOST ON RECORD: 42 vs. Grambling (12/31/00) and Bethune-Cookman (12/02/97)

FOULS •

Committed 30-plus Fouls: 32 vs Alabama (02/24/21)

RECORD: 36 vs. Centenary (12/04/82)

LAST TIME AN OPPONENT LOWS

SCORING •

Held to 30-39 Points: 33 vs. Vanderbilt (01/12/13)

Held to 40-45 Points: 40 vs LSU (01/24/23)

Held to 46-49 Points: 48 vs Fordham (11/11/22) Held to 50-55 Points: 50 vs Lipscomb (12/05/20)

Held to 56-59 Points: 5x LAST 58 vs UNC Greensboro (12/06/22)

Held Below 20 Points in 1st Half: 14 vs LSU (01/24/23)

Held Below 20 Points in 2nd Half: 18 vs Savannah State (12/12/13) No Opponent Player Scored in Double-Digits: vs LSU (01/24/23)

• FIELD GOAL PERCENTAGE •

Held to 21% or Worse FG: .2097 (13-62) vs. Jackson State (11/22/02)

Held to 20-29% FG: .259 (14-54) vs LSU (01/24/23)

Held to 30-35% FG: .324 (24-74) vs Texas A&M (01/16/24)

• 3-POINTERS •

Did not Make a 3-pointer: 0 (0-10) by Mississippi State (02/07/15) Held to 13-PT FG Made: 1 (1-10) vs Texas A&M (03/10/23)

Held to 2-3 3-PT FG Made: 2 (2-18) vs San Diego State (11/23/22)

• 3-POINT PERCENTAGE •

Shot 10% or Worse 3PT FG: 10.0 (1-10) vs Texas A&M (03/10/22)

Shot 11-16% 3PT FG: 11.1 (1-9) vs LSU (01/24/23)

Shot 17-19% 3PT FG: 19.0 (4-21) vs Florida (02/18/23)

• FREE THROWS •

Made 1-5 Free Throws: 4 (4-5) vs Old Dominion (11/13/23)

Made 6-9 Free Throws: 6 (6-12) at LSU (12/28/22)

FREE THROW ATTEMPTS

Attempted Single Digit Free Throws: 9 (7-9) vs Lipscomb (12/16/23)

• FREE THROW PERCENTAGE •

Shot Below 40% FT: 38.1 (8-21) vs. Texas State (12/22/18)

Shot 40-49% FT: 46.2 (5-13) vs Ole Miss (01/21/23)

REBOUNDING

Had 19 or Fewer Rebounds: 19 vs Auburn (03/09/23)

Had 20-25 Rebounds: 25 vs Florida (02/18/23)

• ASSISTS •

Held 5 Assists or Fewer: 5 vs Texas A&M (01/16/24)

• STEALS •

Had No Steals: 0 vs Vanderbilt (01/15/20)

Had 1 Steal: 1 vs South Carolina (01/20/24)

Had 2 Steals: 2 vs UNCW (12/30/23)

BLOCKED SHOTS •

Had No Blocked Shots: 0 vs Fordham (11/11/22)

FEWEST TURNOVERS

Had 0-2 Turnovers: 2 vs Texas A&M (01/16/24)

Had 3-5 Turnovers: 5 at Tennessee (01/06/21)

FOULS

Had Single Digit Fouls: 8 at Michigan (12/08/12) Committed 10-14 Fouls: 14 vs UNI (11/17/21)





25.0% 33.3%

Alcorn State #14/14 ARKANSAS Nov. 6, 2023 • Fayetteville, Ark. • Bud Walton Arena

22 37 46 47 93



Deadball Rebounds



32

86

Alcorn 59 · 0-1

			Total	3-Ptr		Re	boun	ds							
##	Player		FG-FGA	FG-FGA	FT-FTA	Off	Def	Tot	PF	TP	Α	TO	Blk	Stl	Min
00	Stephen Byard	f	1-4	0-0	0-1	0	1	1	1	2	1	0	0	1	16
11	Rodrique Massenat	f	2-5	0-0	0-2	1	0	1	1	4	- 1	- 1	- 1	3	19
07	Alex Tsynkevich	С	3-3	0-0	1-2	1	0	1	4	7	0	1	0	0	18
02	Byron Joshua	g	3-11	1-3	5-6	0	- 1	1	4	12	2	4	0	0	23
10	Jeremiah Gambrell	g	6-8	2-3	3-5	0	2	2	0	17	0	1	0	- 1	28
01	Mike Pajeaud		1-3	0-0	3-4	3	4	7	3	5	0	2	0	1	18
03	Jalen Hawkins		3-8	0-2	1-1	0	2	2	1	7	2	3	0	0	23
04	Roderick Jones		1-4	0-1	0-1	0	3	3	4	2	0	0	0	0	13
05	Willie Anderson		0-2	0-0	0-0	0	- 1	1	4	0	0	2	0	0	10
09	Jalyke Gaines-Wyatt		0-3	0-0	3-4	0	0	0	2	3	0	1	0	0	10
14	Cameron Butler		0-0	0-0	0-0	0	2	2	0	0	0	0	0	0	6
20	Trevon Stoutermire		0-0	0-0	0-0	1	2	3	3	0	1	1	2	1	16
	Team					1	- 1	2							
	Totals		20-51	3-9	16-26	7	19	26	27	59	7	16	3	7	200
	FG % 1st Half: 10-27 37.0	% 2n	d half: 10)-24 41.	7% Gai	me:	20-51	3	9.2%					[Deadball

2nd half: 2-5 40.0% 2nd half: 15-23 65.2%

Game: 3-9 Game: 16-26

33.3% 61.5%

3FG % 1st Half: 1-4 FT % 1st Half: 1-3 Arkansas 93 · 1-0

			Total	3-Ptr		Re	boun	ds							
##	Player		FG-FGA	FG-FGA	FT-FTA	Off	Def	Tot	PF	TP	Α	TO	Blk	Stl	Min
02	Trevon Brazile	f	4-5	1-2	4-4	- 1	5	6	0	13	0	1	0	1	22
08	Chandler Lawson	f	0-0	0-0	2-2	1	- 1	2	0	2	0	- 1	0	1	7
03	El Ellis	g	3-6	1-4	1-2	0	0	0	2	8	4	3	0	1	24
04	Davonte Davis	g	2-5	1-3	0-0	2	3	5	3	5	5	0	0	- 1	24
12	Tramon Mark	g	6-8	4-6	0-0	0	- 1	1	0	16	3	1	0	1	21
00	Khalif Battle		5-9	3-6	8-9	1	2	3	3	21	2	3	0	0	19
05	Joseph Pinion		1-3	1-2	4-4	0	- 1	1	0	7	0	0	- 1	2	12
06	Layden Blocker		0-1	0-1	0-0	0	0	0	5	0	1	- 1	0	1	10
07	Denijay Harris		1-2	0-0	3-6	3	4	7	1	5	2	2	0	0	12
10	Baye Fall		1-2	0-0	2-6	1	3	4	5	4	0	2	2	2	9
11	Jalen Graham		4-6	0-0	0-2	2	6	8	0	8	0	0	0	0	14
15	Makhi Mitchell		0-0	0-0	0-0	0	0	0	1	0	0	0	0	0	4
21	Cade Arbogast		0-1	0-0	0-0	0	0	0	1	0	0	0	0	0	2
24	Jeremiah Davenport		1-6	1-6	0-0	2	- 1	3	1	3	3	0	1	0	19
45	Lawson Blake		0-0	0-0	1-2	0	- 1	1	0	1	0	0	0	0	1
	Team					1	2	3				1			
	Totals		28-54	12-30	25-37	14	30	44	22	93	20	15	4	10	200

3FG % 1st Half: 6-15 40.0% 2nd half: 6-15 40.0% FT % 1st Half: 8-15 53.3% 2nd half: 17-22 77.3% Officials: Robert Felder, Wil Howard, Olandis Poole Technical fouls: Alcorn-None, Arkansas-TEAM,

Score by periods	1st	2nd	Total
Alcorn	22	37	59
Arkansas	46	47	93

2nd	Total		In	Off	2nd	Fast	
37	59	Points	Paint	T/O	Chance	Break	Bench
47	93	ALCORN ARK	30 32	10 25	8	13 18	17 49

Game: 28-54 51.9%

Game: 12-30 Game: 25-37



Attendance: 19200



FG % 1st Half: 16-27 59.3% 2nd half: 12-27 44.4%



31 46 37 49

40.0% 67.6%

86





Deadball Rebounds

Deadball

Rebounds

Old Dominion 77 · 1-2

			Total	3-Ptr		Re	boun	ds .							
##	Player		FG-FGA	FG-FGA	FT-FTA	Off	Def	Tot	PF	TP	Α	TO	Blk	Stl	Min
11	Dani Pounds	f	2-5	0-0	0-0	3	3	6	5	4	0	1	0	0	21
00	Vasean Allette	g	2-11	0-3	0-0	0	4	4	2	4	5	2	0	2	23
01	Jason Wade	g	0-2	0-1	0-0	2	0	2	3	0	0	0	0	1	18
02	Chaunce Jenkins	g	8-19	3-6	2-2	1	6	7	2	21	3	3	0	0	36
10	Tyrone Williams	g	3-8	1-2	1-2	2	3	5	0	8	1	1	0	0	21
03	Imo Essien		0-2	0-1	0-0	0	0	0	1	0	0	0	0	0	6
13	Devin Ceaser		8-12	2-3	0-0	0	3	3	2	18	1	0	0	0	15
15	R.J. Blakney		5-6	3-4	1-1	0	4	4	2	14	1	0	1	0	22
21	Leeroy Odiahi		1-1	0-0	0-0	3	1	4	4	2	0	1	0	0	19
55	Bryce Baker		2-5	2-4	0-0	0	1	1	1	6	3	- 1	0	0	19
	Team					1	2	3				- 1			
	Totals		31-71	11-24	4-5	12	27	39	22	77	14	10	1	3	200
	FG % 1st Half: 13-34 3FG % 1st Half: 3-11 FT % 1st Half: 2-3	27.3% 2r	nd half: 8	3-37 48.6 -13 61.5 2-2 100.0	5% Gai	me:	31-71 11-24 4-5	4	3.7% 5.8% 0.0%						Deadball Rebounds 1,1

Arkansas 86 · 3-0

			Total	3-Ptr		Re	boun	ds į							
##	Player		FG-FGA	FG-FGA	FT-FTA	Off	Def	Tot	PF	TP	Α	TO	Blk	Stl	Min
02	Trevon Brazile	f	3-7	2-4	3-6	2	2	4	3	11	2	2	4	1	30
08	Chandler Lawson	f	1-1	0-0	0-0	0	2	2	1	2	0	- 1	1	0	7
03	El Ellis	g	7-11	1-2	2-4	0	3	3	0	17	8	0	0	1	34
04	Davonte Davis	g	6-11	1-4	3-6	2	3	5	0	16	2	0	0	- 1	37
12	Tramon Mark	g	2-7	1-3	2-2	0	6	6	4	7	1	0	0	0	21
00	Khalif Battle		3-6	2-3	5-6	0	2	2	2	13	1	- 1	0	0	20
06	Layden Blocker		0-2	0-1	0-0	0	0	0	0	0	0	0	0	0	2
11	Jalen Graham		1-3	0-0	0-0	0	0	0	1	2	0	0	0	0	6
15	Makhi Mitchell		6-7	0-0	3-5	3	7	10	1	15	1	0	1	0	30
24	Jeremiah Davenport		1-4	1-2	0-0	0	1	1	0	3	0	0	0	0	13
	Team					- 1	1	2							
	Totals		30-59	8-19	18-29	8	27	35	12	86	15	4	6	3	200

FG % 1st Half: 13-29 44.8% 2nd half: 17-30 56.7% Game: 30-59 3FG % 1st Half: 3-9 33.3% 2nd half: 5-10 50.0% FT % 1st Half: 8-14 57.1% 2nd half: 10-15 66.7% Game: 8-19 Game: 18-29

Officials: Owen Short, Chuck Jones, Joe Lindsey Technical fouls: Old Dominion-None. Arkansas-None. Attendance: 19200

Score by periods	1st	2nd	Total
Old Dominion	31	46	77
Arkansas	37	49	86

Last FG - ODU 2nd-01:07, ARK 2nd-03:13. Largest lead - ODU by 3 1st-17:43, ARK by 14 1st-06:46. ODU led for 02:31. ARK led for 36:01. Game was tied for 01:28.

Chance Break 14 21 15 9

Score tied - 1 time. Lead changed - 1 time.





68 Gardner-Webb #14/14 ARKANSAS Nov. 10, 2023 • Fayetteville, Ark. • Bud Walton Aren

48 38

Gardner-Webb 68 · 1-1

			Total	3-Ptr		Re	boun	ds							
##	Player		FG-FGA	FG-FGA	FT-FTA	Off	Def	Tot	PF	TP	Α	TO	Blk	StI	Min
15	Cheickna Sissoko	f	4-7	0-0	2-2	2	4	6	1	10	1	0	0	1	16
00	Caleb Robinson	g	6-16	0-2	6-8	2	5	7	2	18	0	- 1	0	1	24
01	Julien Soumaoro	g	5-13	3-8	2-7	- 1	1	2	- 1	15	3	0	0	2	24
04	DQ Nicholas	g	1-9	0-2	1-3	0	5	5	2	3	3	- 1	0	1	26
13	Lucas Stieber	g	1-4	1-2	0-0	0	4	4	- 1	3	1	- 1	0	1	24
02	Brendan Mykalcio		3-8	0-1	0-0	- 1	2	3	2	6	0	- 1	0	0	14
03	Quest Aldridge		1-4	1-4	0-0	0	2	2	2	3	1	2	0	- 1	18
05	Ademide Badmus		0-1	0-0	0-0	- 1	0	1	4	0	1	- 1	0	1	10
08	Darryl Simmons II		1-6	0-3	1-1	0	2	2	0	3	1	- 1	0	1	14
14	Shahar Lazar		2-2	1-1	0-0	0	0	0	2	5	3	2	0	0	16
24	Isaiah Richards		1-2	0-0	0-0	0	2	2	2	2	0	0	0	0	14
	Team					4	2	6							
	Totals		25-72	6-23	12-21	11	29	40	19	68	14	10	0	9	200
	FG % 1st Half: 13-35 FG % 1st Half: 4-13 FT % 1st Half: 6-11	30.8% 2r	nd half: 2	2-37 32.4 -10 20.4 -10 60.4	0% Gai	ne:	25-72 6-23 12-21	2	4.7% 6.1% 7.1%						Deadball lebounds 3

Arkansas 86 · 2-0

			Total	3-Ptr		Re	boun	ds							
##	Player		FG-FGA	FG-FGA	FT-FTA	Off	Def	Tot	PF	TP	Α	TO	Blk	Stl	Min
02	Trevon Brazile	f	4-4	1-1	1-2	1	6	7	4	10	0	3	5	0	23
08	Chandler Lawson	f	2-2	1-1	0-0	- 1	2	3	4	5	0	0	0	1	10
03	El Ellis	g	5-11	1-3	2-2	0	6	6	2	13	3	- 1	0	1	33
04	Davonte Davis	g	2-8	0-4	0-0	0	5	5	2	4	2	0	0	1	22
12	Tramon Mark	g	6-12	0-2	2-4	0	3	3	2	14	2	- 1	1	0	27
00	Khalif Battle		5-9	3-4	8-10	0	4	4	- 1	21	- 1	0	0	0	25
05	Joseph Pinion		2-3	0-0	1-2	0	0	0	0	5	0	0	1	0	8
07	Denijay Harris		0-0	0-0	0-2	0	0	0	0	0	- 1	- 1	0	0	2
10	Baye Fall		0-0	0-0	0-2	- 1	3	4	3	0	0	2	2	1	10
11	Jalen Graham		2-3	0-0	0-1	- 1	2	3	- 1	4	0	0	1	0	8
15	Makhi Mitchell		1-2	0-0	3-4	- 1	4	5	1	5	2	- 1	4	0	17
21	Cade Arbogast		0-1	0-0	0-0	0	0	0	0	0	0	0	0	0	2
24	Jeremiah Davenport		1-5	1-3	2-2	- 1	2	3	0	5	0	- 1	1	0	12
45	Lawson Blake		0-0	0-0	0-0	0	0	0	0	0	0	0	0	0	1
	Team					- 1	2	3							
	Totals		30-60	7-18	19-31	7	39	46	20	86	11	10	15	4	200

FG % 1st Half: 16-31 51.6% 2nd half: 14-29 48.3% 3FG % 1st Half: 4-9 44.4% 2nd half: 3-9 33.3% FT % 1st Half: 12-18 66.7% 2nd half: 7-13 53.8%

Officials: Matt Jarman, Chris Ford, Todd Austin Technical fouls: Gardner-Webb-None. Arkansas-Makhi Mitchell. Attendance: 19200

Score by periods	1st	2nd	Total
Gardner-Webb	36	32	68
Arkansas	48	38	86

Points GW ARK

Last FG - GW 2nd-01:30, ARK 2nd-04:30. Largest lead - GW by 8 1st-16:25, ARK by 26 2nd-04:30. GW led for 09:55. ARK led for 27:24. Game was tied for 02:41.

Score tied - 6 times. Lead changed - 7 times.





78 UNC Greensboro #14/14 ARKANSAS **UNC Greensboro**

38 40 24 48 Nov. 17, 2023 • Fayetteville, Ark. • Bud Walton Arena

78 72



UNC Greensboro 78 · 2-1

		Total	3-Ptr		Re	boun	ds į							
##	Player	FG-FGA	FG-FGA	FT-FTA	Off	Def	Tot	PF	TP	Α	TO	Blk	Stl	Min
02	Mikeal Brown-Jones f	6-8	1-1	4-6	0	2	2	2	17	1	1	0	0	28
12	Donovan Atwell f	1-7	1-6	0-0	1	0	- 1	4	3	- 1	0	0	1	32
22	Jalen Breath f	3-4	0-0	0-1	1	4	5	4	6	2	1	0	0	14
00	Keyshaun Langley g	6-11	5-8	6-6	1	2	3	1	23	5	1	0	4	29
03	Kobe Langley g	1-6	0-3	0-2	0	4	4	3	2	4	1	1	2	24
04	Mason So	0-0	0-0	0-0	0	0	0	0	0	0	0	0	0	- 1
20	Joryam Saizonou	3-8	1-2	5-6	0	5	5	0	12	- 1	4	0	0	26
24	Tim Ceaser	3-5	1-3	0-0	0	4	4	4	7	0	0	0	0	18
34	Domas Kauzonas	2-2	0-0	0-0	1	1	2	0	4	- 1	0	0	0	9
35	Akrum Ahemed	1-3	0-1	2-2	0	2	2	4	4	0	2	0	1	19
	Team				1	3	4							
	Totals	26-54	9-24	17-23	5	27	32	22	78	15	10	1	8	200

46.4% 2nd half: 13-26 50.0% 40.0% 2nd half: 3-9 33.3% 100.0% 2nd half: 11-17 64.7% FG % 1st Half: 13-28 3FG % 1st Half: 6-15 FT % 1st Half: 6-6

Arkansas 72 · 3-1

			Total	3-Ptr		Re	boun	ds							
##	Player		FG-FGA	FG-FGA	FT-FTA	Off	Def	Tot	PF	TP	Α	TO	Blk	Stl	Min
02	Trevon Brazile	f	3-6	1-4	2-2	2	7	9	3	9	0	2	2	1	29
03	El Ellis	g	5-10	2-5	7-8	2	2	4	4	19	0	4	0	0	30
04	Davonte Davis	g	4-11	0-4	2-2	2	4	6	1	10	3	0	0	0	40
12	Tramon Mark	g	9-15	0-2	3-5	0	2	2	3	21	- 1	2	0	3	38
24	Jeremiah Davenport	g	0-1	0-1	0-0	0	0	0	1	0	0	0	2	0	6
00	Khalif Battle		2-10	1-6	6-8	0	6	6	3	11	2	2	0	0	34
05	Joseph Pinion		0-1	0-1	0-0	0	0	0	0	0	0	0	0	0	3
06	Layden Blocker		0-0	0-0	0-0	0	0	0	0	0	0	0	0	0	2
08	Chandler Lawson		0-0	0-0	0-0	0	1	1	3	0	0	1	1	0	10
15	Makhi Mitchell		1-1	0-0	0-0	0	0	0	4	2	- 1	2	1	0	8
	Team					0	2	2							
	Totals		24-55	4-23	20-25	6	24	30	22	72	7	13	6	4	200

 FG % 1st Half:
 10-27
 37.0%
 2nd half:
 14-28
 50.0%
 Game:
 24-55
 43.6%

 3FG % 1st Half:
 1-10
 10.0%
 2nd half:
 3-13
 23.1%
 Game:
 4-23
 17.4%

 FT % 1st Half:
 3-4
 75.0%
 2nd half:
 17-21
 81.0%
 Game:
 20-25
 80.0%

Officials: Erroll Lewis,Rob Rorke,Anthony Jordan Technical fouls: UNC Greensboro-None. Arkansas-None. Attendance: 19200

Score by periods	1st	2nd	Total
UNC Greensboro	38	40	78
Arkaneae	24	48	72

Last FG - UNCG 2nd-02:59. ARK 2nd-00:25. Largest lead - UNCG by 15 2nd-18:11, ARK by 2 1st-19:42.
UNCG led for 35:35. ARK led for 01:26. Game was tied for 02:59.

Deadball Rebounds 3,1

Score tied - 2 times Lead changed - 1 time.





34.8%

74 | Stantord #20/RV ARKANSAS

20 39 7 8 74 22 37 7 11 77



Game: 26-65 40.0%

37 42

Stanford 74 · 3-2

			Total	3-Ptr		Re	boun	ds							
##	Player		FG-FGA	FG-FGA	FT-FTA	Off	Def	Tot	PF	TP	Α	TO	Blk	Stl	Min
14	Spencer Jones	f	10-20	5-10	2-6	2	6	8	4	27	1	2	0	0	42
42	Maxime Raynaud	f	3-8	0-2	2-2	5	5	10	1	8	2	5	0	0	39
01	Jared Bynum	g	5-16	1-5	2-3	- 1	4	5	3	13	8	3	0	0	42
02	Andrej Stojakovic	g	3-6	0-1	1-2	- 1	5	6	3	7	- 1	- 1	0	2	30
13	Michael Jones	g	1-5	1-5	2-4	0	3	3	5	5	1	0	0	1	36
10	Max Murrell		0-0	0-0	0-0	0	0	0	0	0	- 1	0	0	0	4
15	Benny Gealer		1-4	1-4	0-0	0	2	2	1	3	1	2	0	0	11
22	James Keefe		1-1	0-0	2-4	- 1	3	4	1	4	0	0	0	0	18
23	Brandon Angel		2-5	1-3	2-3	0	4	4	5	7	- 1	6	0	1	28
	Team					2	2	4							
	Totals		26-65	9-30	13-24	12	34	46	23	74	16	19	0	4	250

2nd half: 14-28 50.0% OT: 4-14 28.6% 3FG % 1st Half: 3-11 FT % 1st Half: 1-3 27.3% 33.3% Game: 9-30 Game: 13-24

Arkansas 77 · 4-1

FG % 1st Half: 8-23

		Total	3-Ptr											
##	Player	FG-FGA	FG-FGA	FT-FTA	Off	Def	Tot	PF	TP	Α	TO	Blk	Stl	Min
02	Trevon Brazile	3-12	2-5	6-6	8	9	17	2	14	2	2	0	2	45
15	Makhi Mitchell	3-7	0-0	0-0	2	- 1	3	0	6	0	- 1	0	1	17
04	Davonte Davis	3-14	1-4	3-6	0	6	6	4	10	3	5	0	1	45
12	Tramon Mark	6-15	1-4	12-15	0	1	1	4	25	1	1	0	1	41
24	Jeremiah Davenport	0-1	0-1	0-0	0	0	0	- 1	0	0	1	0	0	10
00	Khalif Battle	2-11	1-4	4-4	0	1	1	5	9	0	1	0	1	31
03	El Ellis	0-4	0-1	0-0	0	0	0	- 1	0	0	1	0	0	6
05	Joseph Pinion	0-0	0-0	0-0	0	1	1	1	0	0	0	0	0	3
06	Layden Blocker	2-5	0-0	0-0	2	0	2	- 1	4	0	0	0	3	16
08	Chandler Lawson	4-7	0-0	1-2	5	8	13	4	9	0	0	5	0	36
	Team				4	4	8				1			
	Totals	23-76	5-19	26-33	21	31	52	23	77	6	13	5	9	250

FG % 1st Half: 8-30 26.7% 2nd half: 10-32 31.3% 3FG % 1st Half: 1-8 12.5% 2nd half: 3-8 37.5% FT % 1st Half: 5-6 83.3% 2nd half: 14-19 73.7% OT: 5-14 OT: 1-3 OT: 7-8 35.7% 33.3% 87.5% Game: 23-76 Game: 5-19 Game: 26-33 78.8%

Officials: Owen Shortt.Jeb Hartness.Tony Padilla

Technical fouls: Stanford-Brandon Angel. Arkansas-Trevon Brazile.

Attendance: 820

Score by periods	1st	2nd	ОТ	OT2	Total]	In	Off
Stanford	20	39	7	8	74	Points	Paint	T/O
Arkansas	22	37	7	11	77	STAN ARK	30 32	10 16

Last FG - STAN OT2-00:45, ARK OT2-00:19. Largest lead - STAN by 9 2nd-15:25, ARK by 4 OT-03:45 STAN led for 26:13. ARK led for 14:25. Game was tied for tied for 09:22.



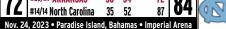


#20/RV ARKANSAS #14/14 North Carolina

34 35 52







Arkansas 72 · 4-3

GAME 7

			Total	3-Ptr		Re	boun	ds							
##	Player		FG-FGA	FG-FGA	FT-FTA	Off	Def	Tot	PF	TP	Α	TO	Blk	Stl	Min
02	Trevon Brazile	f	0-4	0-1	0-0	0	2	2	3	0	1	3	2	0	21
15	Makhi Mitchell	f	2-5	0-0	1-1	0	1	1	5	5	0	- 1	0	0	11
04	Davonte Davis	g	0-0	0-0	0-0	0	1	1	3	0	0	- 1	0	0	23
06	Layden Blocker	g	3-6	0-0	5-6	2	0	2	2	11	- 1	- 1	1	3	28
12	Tramon Mark	g	13-17	4-6	4-7	0	5	5	3	34	0	- 1	1	0	33
00	Khalif Battle		3-7	0-3	3-3	0	4	4	4	9	1	- 1	0	0	18
03	El Ellis		0-3	0-1	0-0	0	2	2	0	0	0	0	1	0	17
05	Joseph Pinion		0-0	0-0	0-0	0	0	0	1	0	0	0	0	0	2
07	Denijay Harris		0-0	0-0	0-0	0	0	0	0	0	0	0	0	0	0+
08	Chandler Lawson		2-5	0-1	0-1	1	2	3	3	4	2	- 1	0	0	19
10	Baye Fall		0-0	0-0	0-0	0	1	1	0	0	0	0	1	0	3
24	Jeremiah Davenport		3-8	1-5	2-2	0	1	1	3	9	- 1	2	0	- 1	25
	Team					3	2	5				- 1			
	Totals		26-55	5-17	15-20	6	21	27	27	72	6	12	6	4	200

2nd half: 12-29 41.4% Game: 26-55 47.3% 2nd half: 3-10 30.0% Game: 5-17 29.4% 2nd half: 7-10 70.0% Game: 15-20 75.0% FG % 1st Half: 14-26 53.8% Deadball Rebounds 3 3FG % 1st Half: 2-7 28.6% FT % 1st Half: 8-10 80.0%

North Carolina 87 · 5-1

		Total	3-Ptr		Rebound									
##	Player	FG-FGA	FG-FGA	FT-FTA	Off	Def	Tot	PF	TP	Α	TO	Blk	Stl	Min
05	Armando Bacot f	3-9	0-0	3-3	1	3	4	3	9	0	1	0	0	28
24	Jae'Lyn Withers f	2-5	0-1	1-2	2	3	5	3	5	0	0	0	0	16
55	Harrison Ingram f	5-10	0-2	3-5	2	8	10	3	13	6	2	0	2	40
02	Elliot Cadeau g	2-4	1-1	2-4	1	1	2	5	7	3	1	0	0	26
04	RJ Davis	9-18	2-5	10-10	0	2	2	3	30	2	1	0	1	35
07	Seth Trimble	4-5	2-2	2-4	1	3	4	4	12	0	- 1	0	0	25
08	Paxson Wojcik	2-5	1-3	0-0	0	0	0	2	5	0	2	0	0	19
13	Jalen Washington	1-1	0-0	4-7	2	3	5	1	6	0	1	0	0	11
	Team				4	2	6				1			
	Totals	28-57	6-14	25-35	13	25	38	24	87	11	10	0	3	200

Game: 28-57

Game: 6-14 Game: 25-35

Officials: Owen Shortt, Marquis Pettigrew, Jeb Hartness Technical fouls: Arkansas-None. North Carolina-None. Attendance: 1456

Score by periods	1st	2nd	Total
Arkansas	38	34	72
North Carolina	35	52	87

FG % 1st Half: 11-28 39.3% 2nd half: 17-29 58.6%

3FG % 1st Half: 2-7 28.6% 2nd half: 4-7 57.1% FT % 1st Half: 11-18 61.1% 2nd half: 14-17 82.4%

Last FG - ARK 2nd-01:12, UNC 2nd-00:30. Largest lead - ARK by 3 1st-00:58, UNC by 15 2nd-01:26. ARK led for 04:09. UNC led for 33:44. Game was tied for 02:07.

2nd Fast Chance Break 7 17

Deadball Rebounds

Score tied - 7 times. Lead changed - 7 times.





79 #20/RV ARKANSAS #RV/RV Mamphie #RV/RV Memphis

42 42

Nov. 23, 2023 • Paradise Island, Bahamas • Imperial Ar

Arkansas 79 · 4-2

			Total	3-Ptr		Re	boun	ds							
##	Player		FG-FGA	FG-FGA	FT-FTA	Off	Def	Tot	PF	TP	Α	TO	Blk	Stl	Min
02	Trevon Brazile	f	5-10	1-3	2-2	7	3	10	4	13	1	3	0	2	39
15	Makhi Mitchell	f	2-2	0-0	0-1	0	2	2	4	4	1	2	2	0	17
04	Davonte Davis	g	5-14	3-7	2-2	0	3	3	3	15	1	3	0	0	38
06	Layden Blocker	g	3-5	0-0	3-4	3	0	3	4	9	1	0	0	0	27
12	Tramon Mark	g	4-9	0-2	4-5	0	1	1	3	12	0	1	0	1	26
00	Khalif Battle		5-8	3-4	8-11	0	2	2	5	21	0	4	0	1	30
03	El Ellis		0-3	0-2	0-0	0	1	1	0	0	3	2	0	0	13
05	Joseph Pinion		0-0	0-0	0-0	0	0	0	0	0	0	0	0	0	0+
08	Chandler Lawson		2-4	0-0	1-2	1	2	3	2	5	0	0	0	0	10
	Team					2	6	8				3			
	Totals		26-55	7-18	20-27	13	20	33	25	79	7	18	2	4	200
1	FG % 1st Half: 11-26 42.3% 2nd half: 15-29 51.7% Game: 26-55 47.3% Deadball														

Memphis 84 · 5-0

			Total	3-Ptr	r Rebounds										
##	Player		FG-FGA	FG-FGA	FT-FTA	Off	Def	Tot	PF	TP	Α	TO	Blk	Stl	Min
03	Jordan Brown	f	2-2	0-0	1-2	0	0	0	2	5	0	3	0	0	12
08	David Jones	f	10-14	4-8	12-14	1	3	4	1	36	2	2	0	5	33
09	Caleb Mills	g	1-5	1-1	1-2	0	3	3	5	4	1	0	0	0	22
10	Jaykwon Walton	g	4-8	1-4	2-3	2	1	3	1	11	2	3	- 1	1	27
11	Jahvon Quinerly	g	0-6	0-5	6-6	0	1	1	2	6	4	0	0	0	27
01	Jayhlon Young		1-2	0-0	2-3	0	0	0	1	4	3	0	0	1	19
02	Nick Jourdain		5-5	2-2	0-0	2	1	3	2	12	0	1	2	0	20
04	Ashton Hardaway		1-1	0-0	0-0	0	1	1	3	2	1	1	- 1	1	10
05	Carl Cherenfant		0-1	0-1	0-0	0	1	1	0	0	0	1	0	1	2
23	Malcolm Dandridge		1-5	0-0	0-0	0	1	1	2	2	1	1	3	1	13
25	Jayden Hardaway		1-4	0-3	0-0	0	0	0	1	2	0	1	0	0	15
	Team					4	3	7							
	Totals		26-53	8-24	24-30	9	15	24	20	84	14	13	7	10	200
	FG % 1st Half: 15-32 46.9% BFG % 1st Half: 5-15 33.3% FT % 1st Half: 7-9 77.8%	2r	nd half: 3	-21 52.4 3-9 33.0 3-21 81.0	3% Gai	ne:	26-53 8-24 24-30	3	9.1% 3.3% 0.0%						Deadball lebounds 4,1

Officials: Marquis Pettigrew, Mike Roberts, Gary Maxwell Technical fouls: Arkansas-Layden Blocker; Trevon Brazile; Davonte Davis. Memphis-None. Attendance: 982

Score by periods	1st	2nd	Total
Arkansas	37	42	79
Momphie	12	12	8/1

Last FG - ARK OT-01:53, MEM OT-02:25. Largest lead - ARK by 5 1st-05:20, MEM by 10 2nd-04:54. ARK led for 06:31. MEM led for 35:00. Game was tied for 03:29.

Off T/O 10 27 Chance Break 16 4 10 15





75 #7/7 Duke #RV/RV ARKANSAS

32 43 75 33 47 80

ARK MEM





Duke 75 · 5-2

			lotai	3-Ptr		. He	boun	as .							
##	Player		FG-FGA	FG-FGA	FT-FTA	Off	Def	Tot	PF	TP	Α	TO	Blk	Stl	Min
25	Mark Mitchell	f	2-8	0-3	2-2	2	1	3	2	6	0	1	0	0	19
30	Kyle Filipowski	С	9-20	1-5	7-8	4	6	10	3	26	- 1	3	1	2	32
00	Jared McCain	g	1-7	1-3	2-4	3	7	10	2	5	2	0	0	2	32
03	Jeremy Roach	g	7-13	1-1	7-9	0	2	2	5	22	2	0	0	1	38
05	Tyrese Proctor	g	3-12	1-6	0-0	1	2	3	4	7	4	- 1	0	2	32
01	Caleb Foster		0-5	0-2	2-4	0	0	0	3	2	1	- 1	0	0	18
02	Jaylen Blakes		0-0	0-0	0-0	0	0	0	0	0	0	0	0	0	2
12	TJ Power		2-2	2-2	0-0	0	1	1	1	6	0	0	0	0	14
13	Sean Stewart		0-0	0-0	0-2	0	0	0	0	0	0	0	0	0	3
15	Ryan Young		0-0	0-0	1-2	0	1	1	4	1	0	- 1	2	0	9
21	Christian Reeves		0-0	0-0	0-0	0	0	0	0	0	0	0	0	0	1
	Team					1	3	4				- 1			
	Totals		24-67	6-22	21-31	11	23	34	24	75	10	8	3	7	200
	FG % 1st Half: 10-29 34.5%	2n	d half: 14	-38 36.8	3% Gar	me:	24-67	3	5.8%						Deadbal

FG % 1st Half: 10-29 3FG % 1st Half: 4-12 FT % 1st Half: 8-13 Game: 24-67 Game: 6-22 Game: 21-31 2nd half: 2-10 20.0% 2nd half: 13-18 72.2%

Arkansas 80 · 5-3

		· IOIAI	. 5-1 11		, i tebourius									
##	Player	FG-FGA	FG-FGA	FT-FTA	Off	Def	Tot	PF	TP	Α	TO	Blk	Stl	Min
02	Trevon Brazile f	6-9	4-7	3-6	0	11	11	3	19	0	2	2	0	37
08	Chandler Lawson f	3-8	0-0	1-2	3	5	8	4	7	- 1	- 1	6	1	29
03	El Ellis g	3-9	0-2	3-4	0	3	3	- 1	9	6	0	1	0	31
04	Davonte Davis g	1-3	0-1	1-2	1	2	3	0	3	2	2	0	1	22
24	Jeremiah Davenport g	2-4	2-4	0-0	0	0	0	0	6	1	0	1	0	15
00	Khalif Battle	5-13	3-8	8-11	0	5	5	4	21	5	2	0	0	31
06	Layden Blocker	3-3	0-0	3-5	0	3	3	3	9	1	4	0	2	22
10	Baye Fall	0-0	0-0	0-0	1	0	1	0	0	0	0	0	0	- 1
11	Jalen Graham	0-1	0-0	0-0	0	0	0	2	0	0	0	0	1	2
15	Makhi Mitchell	3-3	0-0	0-0	0	3	3	4	6	1	0	0	1	10
	Team				0	3	3				1			
	Totals	26-53	9-22	19-30	5	35	40	21	80	17	12	10	6	200

3FG % 1st Half: 5-14 35.7% 2nd half: 4-8 FT % 1st Half: 4-8 50.0% 2nd half: 15-22 50.0% 68.2% Game: Game: 9-22 19-30

Officials: Steven Anderson, Doug Shows, Terry Oglesby Technical fouls: Duke-None. Arkansas-None. Attendance: 20344

Score by periods	1st	2nd	Total
Duke	32	43	75
Arkansas	33	47	80

Last FG - DU 2nd-00:27, ARK 2nd-02:16. Largest lead - DU by 3 1st-09:21, ARK by 14 2nd-08:55. DU led for 07:42. ARK led for 25:20. Game was tied for 06:58.





83 Furman #RV/-- ARKANSAS

35 48 40 57

Dec. 4, 2023 • Fayetteville, Ark. • Bud Walton Arena

83 **97**





25 45

79

Furman 83 · 4-5

					Total	3-Ptr											
	##	Player			FG-FGA	FG-FGA	FT-FTA	Off	Def	Tot	PF	TP	Α	TO	Blk	StI	Min
	13	Garrett Hien		f	4-9	1-3	1-2	1	4	5	4	10	- 1	0	0	1	30
	15	Tyrese Hughey		f	2-2	1-1	0-0	1	- 1	2	4	5	2	0	0	0	14
	24	Alex Williams		f	7-15	5-9	1-1	1	3	4	2	20	- 1	2	0	- 1	30
	00	PJay Smith		g	1-6	1-3	0-0	0	- 1	1	1	3	3	1	0	0	19
	01	JP Pegues		g	4-14	3-9	10-10	0	2	2	3	21	6	3	0	1	36
	04	Ben VanderWal			2-5	0-2	2-4	1	0	1	0	6	0	0	0	0	-11
	11	Carter Whitt			6-16	1-4	1-2	0	4	4	3	14	2	1	0	3	29
	12	Davis Molnar			2-4	0-1	0-1	4	2	6	1	4	0	2	1	1	23
	21	Cooper Bowser			0-2	0-0	0-0	2	- 1	3	2	0	0	2	0	0	8
		Team						5	2	7							
		Totals			28-73	12-32	15-20	15	20	35	20	83	15	11	1	7	200
	31	FG % 1st Half: 13-36 FG % 1st Half: 8-18 FT % 1st Half: 1-1	36.1% 44.4% 100.0%	2r		5-37 40.5 -14 28.6 I-19 73.7	6% Gai	ne:	28-73 12-32 15-20	3	8.4% 7.5% 5.0%						Deadball ebounds 3

Arkansas 97 · 6-3

			Total	3-Ptr		Re	boun	ds							
##	Player		FG-FGA	FG-FGA	FT-FTA	Off	Def	Tot	PF	TP	Α	TO	Blk	StI	Min
02	Trevon Brazile	f	5-8	2-3	1-1	0	4	4	0	13	0	0	2	0	27
08	Chandler Lawson	f	8-10	1-2	2-2	1	2	3	1	19	- 1	1	3	- 1	18
03	El Ellis	g	1-4	0-1	1-2	1	2	3	0	3	2	2	0	- 1	11
04	Davonte Davis	g	2-5	1-2	2-2	1	9	10	4	7	8	0	0	0	38
24	Jeremiah Davenport	g	2-4	0-2	0-0	0	0	0	1	4	- 1	0	1	- 1	11
00	Khalif Battle		7-11	4-7	7-8	0	1	1	3	25	- 1	0	0	- 1	24
06	Layden Blocker		4-5	0-0	1-4	0	5	5	4	9	5	1	3	0	24
11	Jalen Graham		1-3	0-0	0-0	2	1	3	2	2	0	0	0	0	9
12	Tramon Mark		3-6	0-2	1-2	0	3	3	3	7	2	4	1	2	26
15	Makhi Mitchell		4-5	0-0	0-0	1	1	2	1	8	- 1	3	0	1	12
	Team					0	4	4							
	Totals		37-61	8-19	15-21	6	32	38	19	97	21	11	10	7	200
3	FG % 1st Half: 18-30 60.0% FG % 1st Half: 3-9 33.3% FT % 1st Half: 1-2 50.0%	2r	nd half: 5	9-31 61.3 -10 50.0 I-19 73.3	0% Gar	ne:	37-61 8-19 15-21	4	0.7% 2.1% 1.4%						Deadball ebounds 4

Officials: Mike Nance, Bart Lenox, Don Daily Technical fouls: Furman-None. Arkansas-TEAM Attendance: 19200

Score by periods	1st	2nd	Total
Furman	35	48	83
Arkaneae	40	57	97

Last FG - FURMAN 2nd-00:52, ARK 2nd-00:08. Largest lead - FURMAN by 3 1st-17:42, ARK by 20 2nd-09:16. FURMAN led for 02:26. ARK led for 36:11. Game was tied for is tied for 01:23

2nd Chance 12 6 Fast Break 16 23 Paint 30 52 Points FURMAN







33 33 41 28







				Total	3-Ptr		Re	boun	ds							
##	Player			FG-FGA	FG-FGA	FT-FTA	Off	Def	Tot	PF	TP	Α	TO	Blk	Stl	Min
11	Owen McCormack		f	4-10	3-7	2-2	5	7	12	2	13	2	3	0	1	28
35	Grant Asman		с	1-4	1-4	0-0	0	1	1	0	3	1	0	0	0	16
00	A.J. McGinnis		g	3-12	0-6	4-4	2	2	4	2	10	0	0	0	0	26
02	Will Pruitt		g	7-13	1-3	0-0	0	5	5	5	15	3	3	0	2	36
22	Joe Anderson		g	5-8	1-2	0-0	0	3	3	0	11	3	1	0	4	36
01	Rylan Houck			2-2	0-0	0-0	1	0	1	2	4	0	0	0	0	14
05	Cody Head			2-6	1-1	1-3	1	0	1	2	6	0	1	0	1	15
15	Dylan Faulkner			0-2	0-1	0-0	0	1	1	0	0	0	0	0	0	7
21	TJ Johnson			1-4	0-3	0-0	0	2	2	0	2	1	0	0	0	13
24	Jason Montgomery			1-6	0-3	0-0	0	1	1	0	2	0	1	1	0	9
	Team						3	0	3							
	Totals			26-67	7-30	7-9	12	22	34	13	66	10	9	1	8	200
	FG % 1st Half: 14-33 3FG % 1st Half: 5-16 FT % 1st Half: 0-0	31.3%	2n	d half: 2	-14 14	.3% Ga	me: me: me:	26-67 7-30 7-9	2	8.8% 3.3% 7.8%						Deadball tebound: 3

FG % 1st Half: 14-33 3FG % 1st Half: 5-16 FT % 1st Half: 0-0 Arkansas 69 • 7-4

		Total	3-Ptr		Re	boun	ds .							
##	Player	FG-FGA	FG-FGA	FT-FTA	Off	Def	Tot	PF	TP	Α	TO	Blk	Stl	Min
02	Trevon Brazile	3-7	0-1	0-1	2	4	6	0	6	1	2	1	0	24
08	Chandler Lawson	2-3	0-1	0-0	0	1	1	0	4	0	0	0	0	7
04	Davonte Davis	2-2	0-0	0-0	0	3	3	2	4	3	4	0	0	24
05	Joseph Pinion	0-0	0-0	0-0	0	0	0	0	0	0	0	0	0	2
24	Jeremiah Davenport	3-10	2-6	1-2	2	2	4	1	9	3	1	0	2	27
00	Khalif Battle	1-5	0-2	0-0	0	2	2	2	2	0	1	0	0	11
01	Keyon Menifield Jr.	1-3	0-1	0-0	1	2	3	3	2	2	0	0	0	19
03	El Ellis	0-0	0-0	0-0	0	0	0	0	0	0	0	0	0	1
06	Layden Blocker	1-3	0-0	0-1	1	3	4	0	2	4	3	0	2	20
07	Denijay Harris	0-0	0-0	0-0	0	0	0	0	0	0	0	0	0	0+
11	Jalen Graham	5-6	0-0	1-2	0	1	1	2	11	1	1	2	0	15
12	Tramon Mark	6-12	3-4	2-2	0	3	3	3	17	3	2	1	0	31
15	Makhi Mitchell	6-6	0-0	0-0	1	4	5	1	12	0	0	1	0	19
	Team				1	2	3							
	Totals	30-57	5-15	4-8	8	27	35	14	69	17	14	5	4	200

46.4% 12.5% 33.3%

Game: 30-57 Game: 5-15 Game: 4-8

52.6% 33.3% 50.0%

Officials: Michael Swoboda, Wil Howard, Joe Lindsey Fechnical fouls: Lipscomb-Owen McCormack. Arkansas-Davonte Davis. Attendance: 16361

Score by periods	1st	2nd	Total
Lipscomb	33	33	66
Arkansas	41	28	69

FG % 1st Half: 17-29 58.6% 2nd half: 13-28 3FG % 1st Half: 4-7 57.1% 2nd half: 1-8 FT % 1st Half: 3-5 60.0% 2nd half: 1-3

ast FG - LIPS 2nd-01:17. ARK 2nd-00:26. argest lead - LIPS by 4 1st-18:27, ARK by 20 2nd-11:59. LIPS led for 01:44. ARK led for 37:09. Game was tied for 01:07.

Off 2nd Fast T/O Chance Break 6 13 6 12 6 14 Points LIPS ARK

Deadball Rebounds 1,1

Score tied - 1 time. Lead changed - 1 time.

GAME 10

RV/-- ARKANSAS #19/22 Oklahoma

Dec. 9. 2023 • Tulsa.

37 42

Okla. • BOK Center

۸r	kan	000	70	6-4

			Total	3-Ptr		Rel	boun	ds							
##	Player		FG-FGA	FG-FGA	FT-FTA	Off	Def	Tot	PF	TP	Α	TO	Blk	Stl	Min
02	Trevon Brazile	f	0-2	0-1	0-0	0	1	1	3	0	1	1	0	2	15
08	Chandler Lawson	f	0-1	0-0	0-0	0	0	0	1	0	0	0	- 1	- 1	9
03	El Ellis	g	1-4	1-2	2-2	0	0	0	0	5	0	2	0	0	8
04	Davonte Davis	g	2-6	0-1	0-0	3	- 1	4	3	4	0	0	0	- 1	23
12	Tramon Mark	g	3-7	0-2	2-2	0	2	2	3	8	2	1	0	0	33
00	Khalif Battle		2-10	1-4	8-8	0	2	2	1	13	1	2	0	- 1	28
05	Joseph Pinion		1-3	0-2	2-3	0	1	- 1	2	4	0	1	0	- 1	5
06	Layden Blocker		2-3	0-1	3-4	0	2	2	2	7	0	- 1	0	- 1	18
11	Jalen Graham		4-5	0-0	0-0	2	3	5	1	8	2	0	2	0	16
15	Makhi Mitchell		2-3	0-0	5-6	1	5	6	1	9	2	0	3	2	27
24	Jeremiah Davenport		3-6	2-5	4-6	0	1	- 1	1	12	0	1	0	- 1	18
	Team					0	1	- 1				4			
	Totals		20-50	4-18	26-31	6	19	25	18	70	8	13	6	10	200
8	3FG % 1st Half: 3-11 2	7.3% 2	nd half:	2-23 52. I-7 14. I-25 80.	3% Ga	me:	20-50 4-18 26-31	2	0.0% 2.2% 3.9%						Deadbal Rebound 4

Oklahoma 79 · 9-0

			Total	3-Ptr		Re	boun	ds į							
##	Player		FG-FGA	FG-FGA	FT-FTA	Off	Def	Tot	PF	TP	Α	TO	Blk	Stl	Min
10	Sam Godwin	f	2-3	0-0	3-4	2	2	4	2	7	- 1	- 1	0	1	25
14	Jalon Moore	f	0-4	0-2	0-1	0	5	5	3	0	0	- 1	0	- 1	17
02	Javian McCollum	g	5-13	2-7	8-8	0	5	5	2	20	4	3	0	- 1	34
03	Otega Oweh	g	6-7	2-2	0-0	1	- 1	2	4	14	1	- 1	0	0	27
12	Milos Uzan	g	4-10	1-4	2-2	0	2	2	2	11	2	3	0	3	34
00	Le'Tre Darthard		3-5	1-2	0-1	0	- 1	1	1	7	2	- 1	0	0	22
01	John Hugley IV		2-3	0-0	3-4	2	2	4	2	7	0	2	0	0	16
04	Kaden Cooper		0-0	0-0	0-0	0	0	0	0	0	0	2	0	0	0+
05	Rivaldo Soares		3-4	1-1	6-8	1	6	7	5	13	1	- 1	0	0	25
11	Yaya Keita		0-0	0-0	0-0	0	0	0	0	0	0	0	0	0	0+
30	Jake Moser		0-0	0-0	0-0	0	0	0	0	0	0	0	0	0	0+
45	Luke Northweather		0-0	0-0	0-0	0	0	0	0	0	0	0	0	0	0+
55	Reid Lovelace		0-0	0-0	0-0	0	0	0	1	0	0	0	0	0	0+
	Team					2	1	3							
	Totals		25-49	7-18	22-28	8	25	33	22	79	11	15	0	6	200
	FG % 1st Half: 14-25 56.0%	2n	d half: 11	-24 45.	8% Ga	me:	25-49	5	1.0%						Deadball
	3FG % 1st Half: 1-6 16.7%	2n	id half: 6-	-12 50.		me:	7-18		8.9%					R	lebounds
	FT % 1st Half: 8-10 80.0%	2n	id half: 14	-18 77.	8% Ga	me:	22-28	7	8.6%						3

Officials: K.B. Burdett Jr., Owen Shortt, Keith Kimble

Technical fouls: Arkansas-Chandler Lawson; TEAM 2. Oklahoma-Rivaldo Soares; Otega Oweh; Jalon Moore.

Attendance: 14235

Score by periods	1st	2nd	Total
Arkansas	25	45	70
Oklahoma	37	42	79

In Paint 26 36 Off T/O 16 13

Last FG - ARK 2nd-00:05, OU 2nd-01:24. Largest lead - ARK by 4 1st-14:20, OU by 19 2nd-15:20. ARK led for 03:55. OU led for 29:42. Game was tied for 06:23.





Abilene Christian ARKANSAS

35 38 28 55

73 83



Abilene Christian 73 • 5-7

		Total	3-Ptr		Re	boun	ds							
##	Player	FG-FGA	FG-FGA	FT-FTA	Off	Def	Tot	PF	TP	Α	TO	Blk	Stl	Min
05	Cameron Steele f	3-5	1-1	0-0	0	4	4	2	7	0	0	0	2	20
23	Airion Simmons f	2-9	0-4	3-4	3	1	4	3	7	5	0	0	0	23
04	Kavion McClain g	4-8	2-2	0-0	1	0	1	2	10	5	1	1	0	26
21	Hunter Jack Madden g	3-11	1-5	1-3	0	6	6	2	8	3	1	0	1	35
24	Ali Abdou Dibba g	8-17	0-2	2-3	1	0	1	0	18	0	1	0	1	30
00	JV Seat	0-0	0-0	0-0	0	0	0	2	0	0	2	0	1	5
03	Leonardo Bettiol	5-11	0-0	4-5	3	5	8	4	14	1	1	0	1	21
10	Nasir DeGruy	0-3	0-0	0-0	0	2	2	1	0	0	0	0	0	11
11	Ma'Shy Hill	0-0	0-0	0-0	0	0	0	1	0	0	1	0	1	2
22	Aidan Igiehon	1-3	0-0	0-1	1	1	2	1	2	0	1	0	1	8
25	Immanuel Allen	2-5	0-2	3-4	0	2	2	3	7	1	0	0	2	19
	Team				2	2	4							
	Totals	28-72	4-16	13-20	11	23	34	21	73	15	8	1	10	200

FG % 1st Half: 13-34 3FG % 1st Half: 3-7 FT % 1st Half: 6-9 38.2% 2nd half: 15-38 39.5% Game: 28-72 42.9% 66.7% 2nd half: 2nd half: 1-9 7-11 11.1% 63.6% Game: 4-16 Game: 13-20 25.0% 65.0%

Arkansas 83 • 8-4

		Total	3-Ptr		Re	boun	ds							
##	Player	FG-FGA	FG-FGA	FT-FTA	Off	Def	Tot	PF	TP	Α	TO	Blk	Stl	Min
02	Trevon Brazile f	3-6	1-2	1-2	2	2	4	1	8	0	2	1	1	15
08	Chandler Lawson f	4-6	1-2	0-0	0	10	10	0	9	1	1	2	0	24
03	El Ellis g	0-1	0-0	0-0	0	0	0	0	0	0	1	0	0	4
04	Davonte Davis g	0-4	0-0	4-4	0	3	3	4	4	2	0	0	0	36
24	Jeremiah Davenport g	0-2	0-2	0-0	0	1	1	1	0	0	0	0	0	5
00	Khalif Battle	5-8	3-4	5-6	0	4	4	3	18	0	3	0	1	27
01	Keyon Menifield Jr.	4-8	0-3	3-4	1	5	6	1	11	2	4	0	0	28
06	Layden Blocker	0-0	0-0	0-0	0	0	0	0	0	1	0	0	0	5
11	Jalen Graham	2-2	0-0	3-4	2	1	3	2	7	0	2	2	0	13
12	Tramon Mark	9-14	2-2	5-6	2	9	11	2	25	2	2	0	0	35
15	Makhi Mitchell	0-1	0-0	1-2	0	3	3	3	1	1	2	1	0	8
	Team				0	0	0							
	Totals	27-52	7-15	22-28	7	38	45	17	83	9	17	6	2	200

FG % 1st Half: 9-24 37.5% 2nd half: 18-28 64.3% Game: 27-52 51.9% 3FG % 1st Half: 2-6 33.3% 2nd half: 5-9 FT % 1st Half: 8-10 80.0% 2nd half: 14-18 Game: 7-15 Game: 22-28 Rebounds 1,1

Officials: Bharat Ramnanan,Patrick Evans,Anthony Jordan Fechnical fouls: Abilene Christian-None. Arkansas-None. Attendance: 19200

Score by periods	1st	2nd	Total
Abilene Christian	35	38	73
Arkansas	28	55	83

.ast FG - ACU 2nd-00:08, ARK 2nd-02:22. .argest lead - ACU by 9 2nd-19:45, ARK by 13 2nd-02:22. ACU led for 09:53. ARK led for 25:52. Game was tied for 04:15.

Chance 16 8

Score tied - 5 times. Lead changed - 6 times.





90 UNC Wilming ARKANSAS UNC Wilmington

42 48 48 58 90 106

Dec. 30, 2023 • Fayetteville, Ark. • Bud Walton Arena

UNCW 90 · 9-3

			Total	3-Ptr		Re	boun	ds							
##	Player		FG-FGA	FG-FGA	FT-FTA	Off	Def	Tot	PF	TP	Α	TO	Blk	StI	Min
21	Khamari McGriff	f	1-2	0-0	0-0	1	2	3	4	2	0	1	0	0	10
01	Donovan Newby	g	1-3	1-2	2-2	1	2	3	4	5	5	2	0	- 1	21
02	Shykeim Phillips	g	9-13	3-4	4-5	1	2	3	4	25	2	0	1	- 1	28
03	Maleeck Harden-Hayes	g	1-5	1-3	1-2	1	0	- 1	3	4	0	0	0	0	23
05	Noah Ross	g	1-2	1-1	4-4	0	0	0	5	7	0	0	0	0	13
00	KJ Jenkins		4-16	2-10	0-0	0	5	5	2	10	2	1	0	- 1	32
04	Nolan Hodge		1-2	0-1	2-4	1	2	3	2	4	- 1	1	0	0	14
13	Trazarien White		9-20	1-4	9-15	3	2	5	3	28	2	2	0	0	33
23	Eric Van Der Heijden		1-3	1-3	2-2	6	5	11	2	5	- 1	1	1	0	26
	Team					1	0	- 1							
	Totals		28-66	10-28	24-34	15	20	35	29	90	13	8	2	3	200

Arkansas 106 · 9-4

			Total	3-Ptr		Re	boun	ds							
##	Player		FG-FGA	FG-FGA	FT-FTA	Off	Def	Tot	PF	TP	Α	TO	Blk	StI	Min
02	Trevon Brazile	f	5-8	0-1	2-3	2	6	8	5	12	- 1	1	0	0	33
08	Chandler Lawson	f	1-2	0-0	1-3	2	3	5	2	3	- 1	0	1	0	10
01	Keyon Menifield Jr.	g	8-14	3-7	13-17	1	3	4	0	32	5	3	0	0	35
04	Davonte Davis	g	5-7	3-5	1-2	3	3	6	4	14	6	- 1	0	3	36
12	Tramon Mark	g	5-8	1-2	7-8	1	1	2	5	18	- 1	0	1	- 1	24
00	Khalif Battle		0-5	0-2	2-2	0	1	- 1	0	2	- 1	0	0	1	7
03	El Ellis		1-3	0-1	2-2	0	2	2	- 1	4	0	0	0	0	10
05	Joseph Pinion		0-1	0-1	0-0	0	0	0	1	0	0	0	0	0	2
06	Layden Blocker		0-2	0-1	3-4	1	1	2	4	3	- 1	0	0	0	8
07	Denijay Harris		0-0	0-0	0-0	0	0	0	0	0	0	0	0	0	2
11	Jalen Graham		7-11	0-0	2-2	3	3	6	2	16	0	2	1	0	26
15	Makhi Mitchell		0-0	0-0	0-0	0	- 1	- 1	1	0	0	1	2	0	3
21	Cade Arbogast		0-0	0-0	0-0	0	0	0	0	0	0	0	0	0	0+
24	Jeremiah Davenport		1-2	0-0	0-0	1	0	- 1	2	2	0	0	0	0	4
	Team					1	1	2							
	Totals		33-63	7-20	33-43	15	25	40	27	106	16	8	5	5	200
3	FG % 1st Half: 15-30 50.0% FG % 1st Half: 5-11 45.5% FT % 1st Half: 13-18 72.2%	2	d half: 2	3-33 54.5 2-9 22.2 3-25 80.0	2% Gai	ne:	33-63 7-20 33-43	3	2.4% 5.0% 6.7%						Deadball lebounds 4,1

Officials: Lucas Santos, Vladimir Voyard=Tadal, Jason Baker Technical fouls: UNCW-None. Arkansas-Trevon Brazile. Attendance: 19200

Score by periods	1st	2nd	Total
UNCW	42	48	90
Arkansas	48	58	106

Last FG - UNCW 2nd-00:30, ARK 2nd-00:00. Largest lead - UNCW by 6 1st-09:22, ARK by 19 2nd-06:22. UNCW led for 04:29. ARK led for 30:26. Game was tied for 05:05.

Off 2nd Fast T/O Chance Break 9 20 23 9 18 23





66 ARKANSAS Georgia

24 42 34 42

76 l Jan. 10, 2024 • Athens, Ga. • Stegeman Coliseum









			Total	3-Ptr		Re	boun	ds							
##	Player		FG-FGA	FG-FGA	FT-FTA	Off	Def	Tot	PF	TP	Α	TO	Blk	Stl	Min
02	Trevon Brazile	f	3-7	1-4	2-4	3	3	6	3	9	0	3	0	0	33
15	Makhi Mitchell	f	3-4	0-0	1-1	1	5	6	4	7	3	4	3	1	23
01	Keyon Menifield Jr.	g	0-5	0-2	0-0	0	0	0	1	0	1	- 1	0	1	15
04	Davonte Davis	g	3-6	0-2	1-1	1	5	6	4	7	0	- 1	0	0	32
12	Tramon Mark	g	7-14	0-4	10-10	0	7	7	3	24	3	2	3	3	36
00	Khalif Battle		1-8	1-4	0-0	0	1	1	3	3	3	- 1	0	1	24
03	El Ellis		0-0	0-0	0-0	0	0	0	0	0	0	0	0	0	1
06	Layden Blocker		0-0	0-0	0-0	0	0	0	1	0	0	0	0	0	0+
08	Chandler Lawson		0-1	0-0	0-0	0	0	0	0	0	0	- 1	0	0	2
11	Jalen Graham		4-8	0-0	1-6	1	0	1	1	9	0	- 1	1	0	12
24	Jeremiah Davenport		3-7	1-5	0-0	1	3	4	2	7	1	0	0	0	22
	Team					3	5	8				- 1			
	Totals		24-60	3-21	15-22	10	29	39	22	66	11	15	7	6	200
	FG % 1st Half: 10-30 33.3%			-30 46.			24-60		0.0%						Deadball
	BFG % 1st Half: 1-6 16.7% FT % 1st Half: 3-8 37.5%			-15 13.0 -14 85.1			3-21 15-22		4.3% 8.2%					۲	Rebounds 2

Georgia 76 · 12-3,2-0 SEC

			Total	3-Ptr		Re	boun	ds							
##	Player		FG-FGA	FG-FGA	FT-FTA	Off	Def	Tot	PF	TP	Α	TO	Blk	Stl	Min
10	RJ Sunahara	f	1-1	0-0	0-0	1	0	1	2	2	1	2	0	1	11
54	Russel Tchewa	С	3-5	0-0	0-0	2	6	8	5	6	1	3	0	0	21
01	Jabri Abdur-Rahim	g	1-8	1-6	2-2	0	6	6	4	5	2	2	1	0	29
03	Noah Thomasson	g	6-13	3-6	0-2	0	- 1	1	1	15	2	0	0	0	28
04	Silas Demary Jr.	g	3-7	1-3	1-3	0	4	4	3	8	2	3	2	2	27
00	Blue Cain		3-4	1-1	0-0	0	2	2	1	7	1	0	0	1	19
05	Frank Anselem-Ibe		0-0	0-0	0-0	0	0	0	1	0	1	0	1	0	7
11	Justin Hill		6-13	3-7	4-5	0	3	3	0	19	2	- 1	0	1	24
15	RJ Melendez		1-5	0-4	8-8	3	2	5	0	10	1	- 1	0	1	21
23	Jalen DeLoach		1-4	0-0	2-2	1	2	3	4	4	0	- 1	1	1	13
	Team					2	5	7							
	Totals		25-60	9-27	17-22	9	31	40	21	76	13	13	5	7	200
3	FG % 1st Half: 13-32 40.6% FG % 1st Half: 4-13 30.8% FT % 1st Half: 4-4 100.0%	21	nd half: 5-	2-28 42.9 -14 35.1 3-18 72.1	7% Gar	ne:	25-60 9-27 17-22	3	1.7% 3.3% 7.3%						Deadball ebounds 2

Officials: Michael Roberts,Bart Lenox,Don Daily Technical fouls: Arkansas-None. Georgia-None. Attendance: 7820

Score by periods	1st	2nd	Total
Arkansas	24	42	66
Georgia	34	42	76

Last FG - ARK 2nd-02:45, UGA 2nd-01:03. Largest lead - ARK None, UGA by 13 1st-04:57. ARK led for 00:00. UGA led for 39:02. Game was tied for 00:58.

 Off
 2nd
 Fast

 T/O
 Chance
 Break
 Bench

 10
 7
 6
 19

 25
 9
 11
 40

Score tied - 0 times. Lead changed - 0 times.





83 #7/7 Auburn Arkansas

37 46 30 21

Jan. 6, 2024 • Fayetteville, Ark. • Bud Walton Are

51

Aub.um 92 - 12 2 1 0 CEC

Au	Duili 63 · 12-2, 1-0 3EC														
			Total	3-Ptr		Re	boun	ds .							
##	Player		FG-FGA	FG-FGA	FT-FTA	Off	Def	Tot	PF	TP	Α	TO	Blk	Stl	Min
02	Jaylin Williams	f	5-9	1-3	0-0	0	3	3	0	11	1	1	0	0	24
04	Johni Broome	f	7-13	0-2	0-0	3	5	8	1	14	3	2	2	2	25
05	Chris Moore	f	0-1	0-0	0-0	- 1	0	1	0	0	0	2	0	- 1	14
01	Aden Holloway	g	2-9	1-4	0-0	1	4	5	1	5	0	0	0	0	21
12	Denver Jones	g	2-5	1-1	2-3	0	0	0	0	7	1	0	1	1	19
00	K.D. Johnson		2-8	0-2	2-2	0	2	2	2	6	2	- 1	0	1	20
03	Tre Donaldson		5-6	1-1	0-0	0	7	7	1	11	4	1	0	0	19
10	Chad Baker-Mazara		5-9	2-3	4-4	1	3	4	2	16	3	0	0	0	21
23	Addarin Scott		0-0	0-0	0-0	0	1	1	0	0	1	0	0	0	2
24	Lior Berman		1-2	0-1	0-0	0	- 1	1	1	2	- 1	0	0	0	7
31	Chaney Johnson		2-5	1-1	0-0	0	3	3	3	5	0	0	0	0	15
44	Dylan Cardwell		3-3	0-0	0-2	3	5	8	3	6	0	0	2	0	13
	Team					2	1	3							
	Totals		34-70	7-18	8-11	11	35	46	14	83	16	7	5	5	200

FG % 1st Half: 15-37 40.5% 2nd half: 19-33 57.6% 3FG % 1st Half: 2-10 20.0% 2nd half: 5-8 62.5% FT % 1st Half: 5-6 83.3% 2nd half: 3-5 60.0%

Arkansas 51 · 9-5,0-1 SEC

		Total	3-Ptr		Re	boun	ds							
##	Player	FG-FGA	FG-FGA	FT-FTA	Off	Def	Tot	PF	TP	Α	TO	Blk	Stl	Min
02	Trevon Brazile	5-9	1-5	0-0	1	6	7	1	11	0	1	3	0	33
08	Chandler Lawson	1-4	1-3	0-0	0	0	0	2	3	0	2	0	1	13
11	Jalen Graham	2-8	0-0	0-0	4	2	6	2	4	0	0	0	2	20
01	Keyon Menifield Jr.	5-15	4-9	0-3	0	3	3	0	14	4	2	0	1	32
12	Tramon Mark	3-8	1-3	3-4	1	4	5	1	10	2	1	0	0	29
00	Khalif Battle	1-4	0-1	2-4	0	2	2	1	4	0	1	- 1	0	17
03	El Ellis	0-2	0-1	0-0	0	- 1	1	0	0	0	1	0	0	7
04	Davonte Davis	0-4	0-2	2-2	0	- 1	1	3	2	1	2	0	0	25
05	Joseph Pinion	0-0	0-0	0-0	0	2	2	0	0	0	2	0	0	6
06	Layden Blocker	0-0	0-0	0-0	0	0	0	0	0	0	1	0	0	2
07	Denijay Harris	0-1	0-0	0-0	0	0	0	0	0	0	0	0	0	3
10	Baye Fall	0-0	0-0	1-2	0	0	0	0	- 1	0	0	0	0	4
15	Makhi Mitchell	1-3	0-0	0-0	0	3	3	1	2	1	0	0	0	9
	Team				1	- 1	2							
	Totals	18-58	7-24	8-15	7	25	32	11	51	8	13	4	4	200

22.2% 33.3% 75.0% 3FG % 1st Half: 4-15 26.7% 2nd half: 3-9 FT % 1st Half: 2-7 28.6% 2nd half: 6-8 Game: 7-24 Game: 8-15

Officials: Chuck Jones,K.B. Burdett Jr.,Doug Shows Technical fouls: Auburn-Chad Baker-Mazara; Tre Donaldson. Arkansas-None Attendance: 19200

Score by periods	1st	2nd	Total
Auburn	37	46	83
Arkansas	30	21	51

2nd Chance 13 4

Last FG - AUB 2nd-00:26, ARK 2nd-04:07. Largest lead - AUB by 32 2nd-00:26, ARK by 6 1st-14:44. AUB led for 30:30. ARK led for 06:05. Game was tied for 03:25.

Score tied - 6 times. Lead changed - 6 times.

GAME 16 **3711**

68 ARKANSAS Florida

33 35 46 44

68 90 **90** Jan. 13, 2024 • Gainesville, Fla. • Exactech Arena



Arkansas 68 · 9-7.0-3 SEC

		Total	3-Ptr		Re	boun	ıds							
##	Player	FG-FGA	FG-FGA	FT-FTA	Off	Def	Tot	PF	TP	Α	TO	Blk	Stl	Min
02	Trevon Brazile	3-10	1-4	0-0	- 1	6	7	1	7	1	3	0	2	26
15	Makhi Mitchell	0-3	0-0	0-0	1	3	4	1	0	0	2	3	0	23
04	Davonte Davis	0-1	0-0	0-0	0	0	0	2	0	0	0	0	0	12
12	Tramon Mark	6-14	0-2	0-0	1	3	4	2	12	2	- 1	- 1	2	30
24	Jeremiah Davenport	3-7	2-3	5-7	0	0	0	1	13	3	0	0	- 1	25
00	Khalif Battle	0-2	0-1	0-0	0	- 1	- 1	1	0	0	0	0	0	2
01	Keyon Menifield Jr.	0-1	0-0	0-0	0	0	0	0	0	0	0	0	0	3
03	El Ellis	0-1	0-0	0-0	0	0	0	1	0	0	0	0	0	3
05	Joseph Pinion	3-7	2-4	4-4	0	2	2	2	12	1	2	- 1	- 1	21
06	Layden Blocker	4-7	0-1	6-10	2	2	4	2	14	1	- 1	- 1	2	23
07	Denijay Harris	0-0	0-0	0-0	0	0	0	0	0	0	0	0	0	4
08	Chandler Lawson	0-0	0-0	0-0	0	0	0	0	0	0	0	0	0	1
10	Baye Fall	0-0	0-0	0-0	0	0	0	2	0	0	0	0	0	5
11	Jalen Graham	4-8	0-0	2-4	2	3	5	1	10	0	0	2	0	21
21	Cade Arbogast	0-0	0-0	0-0	0	0	0	0	0	0	0	0	0	1
	Team				2	2	4							
	Totals	23-61	5-15	17-25	9	22	31	16	68	8	9	8	8	200

Game: 23-61 Game: 5-15 Game: 17-25 Rebounds 4 1

Florida 90 · 11-5,1-2 SEC

		Total	3-Ptr		Re	boun	ds							
##	Player	FG-FGA	FG-FGA	FT-FTA	Off	Def	Tot	PF	TP	Α	TO	Blk	Stl	Min
04	Tyrese Samuel f	8-13	1-3	0-0	4	7	11	1	17	- 1	3	- 1	1	28
03	Micah Handlogten c	2-3	0-0	1-3	4	5	9	3	5	0	0	0	2	25
00	Zyon Pullin g	4-10	2-4	5-7	1	3	4	0	15	8	- 1	0	1	33
01	Walter Clayton Jr. g	5-10	1-3	0-0	0	3	3	2	11	2	5	0	0	24
05	Will Richard g	4-13	3-10	2-2	0	2	2	2	13	- 1	- 1	2	1	27
02	Riley Kugel	8-14	2-3	2-2	2	3	5	2	20	0	- 1	- 1	2	26
10	Thomas Haugh	0-0	0-0	0-0	0	0	0	0	0	0	0	0	0	4
11	Denzel Aberdeen	0-0	0-0	0-0	0	0	0	0	0	0	0	0	0	6
12	Alex Klatsky	0-0	0-0	0-0	0	0	0	0	0	0	0	0	0	1
20	Jack May	0-1	0-1	0-0	1	0	1	1	0	0	- 1	0	1	1
21	Alex Condon	2-3	0-1	3-4	0	9	9	4	7	0	0	3	0	23
30	Kajus Kublickas	0-0	0-0	2-2	0	0	0	0	2	0	0	0	0	2
	Team				3	- 1	4							
	Totals	33-67	9-25	15-20	15	33	48	15	90	12	12	7	8	200

Officials: Rob Rorke, Wil Howard, Joe Lindsay Technical fouls: Arkansas-None. Florida-None. Attendance: 10445

1st 2nd Total 33 35 68 46 44 90 Score by periods

Last FG - ARK 2nd-00:47, UF 2nd-01:03. Largest lead - ARK by 2 1st-18:10, UF by 25 2nd-01:03. ARK led for 01:37. UF led for 37:08. Game was tied for 01:15.

Score tied - 1 time. Lead changed - 4 times







32 45 16 32 78



RV/-- South Carolina

39 38

Texas A&M 77 · 10-7,1-3 SEC

			Total	3-Ptr		Re	boun	ds							
##	Player		FG-FGA	FG-FGA	FT-FTA	Off	Def	Tot	PF	TP	Α	TO	Blk	Stl	Min
10	Wildens Leveque	f	0-2	0-0	2-2	2	2	4	5	2	0	0	1	0	17
13	Solomon Washington	f	1-1	1-1	2-4	2	2	4	5	5	1	0	0	0	18
02	Hayden Hefner	g	0-6	0-3	3-4	1	- 1	2	1	3	0	0	0	0	8
04	Wade Taylor IV	g	13-32	5-14	10-13	0	6	6	4	41	1	0	0	2	39
23	Tyrece Radford	g	2-15	0-5	2-2	3	2	5	3	6	2	0	0	0	37
00	Jace Carter		1-5	0-3	3-4	2	5	7	3	5	1	0	0	2	25
05	Eli Lawrence		2-6	0-3	1-2	0	- 1	- 1	0	5	0	0	0	0	11
11	Andersson Garcia		5-5	0-0	0-2	5	7	12	3	10	0	0	2	1	36
35	Manny Obaseki		0-2	0-0	0-0	0	0	0	2	0	0	2	0	0	9
	Team					4	2	6							
	Totals		24-74	6-29	23-33	19	28	47	26	77	5	2	3	5	200

FG % 1st Half: 11-38 28.9% 2nd half: 13-36 36.1% 3FG % 1st Half: 1-15 6.7% 2nd half: 5-14 35.7% FT % 1st Half: 9-12 75.0% 2nd half: 14-21 66.7% Deadball Rebounds 9,3

Arkansas 78 · 10-7,1-3 SEC

			Total	3-Ptr		Re	boun	ds							
##	Player		FG-FGA	FG-FGA	FT-FTA	Off	Def	Tot	PF	TP	Α	TO	Blk	StI	Min
02	Trevon Brazile	f	1-5	0-2	6-8	0	5	5	2	8	0	1	1	0	34
08	Chandler Lawson	f	1-1	0-0	0-2	0	5	5	5	2	4	0	1	0	27
03	El Ellis	g	3-11	1-3	8-8	0	6	6	1	15	2	3	0	0	32
04	Davonte Davis	g	3-6	1-3	0-0	-1	5	6	4	7	1	0	0	0	33
12	Tramon Mark	g	8-15	2-3	17-22	0	5	5	3	35	0	3	3	0	40
01	Keyon Menifield Jr.		1-4	1-2	0-0	0	1	1	4	3	2	0	2	- 1	12
06	Layden Blocker		0-0	0-0	0-0	0	0	0	0	0	0	0	0	0	0+
11	Jalen Graham		0-0	0-0	0-0	0	0	0	2	0	0	0	1	0	4
15	Makhi Mitchell		0-0	0-0	0-0	0	0	0	1	0	- 1	0	0	0	3
24	Jeremiah Davenport		3-9	2-6	0-0	0	- 1	- 1	2	8	0	1	1	0	15
	Team					2	4	6							
	Totals		20-51	7-19	31-40	3	32	35	24	78	10	8	9	1	200

FG % 1st Half: 14-26 53.8% 2nd half: 6-25 24.0% 3FG % 1st Half: 5-10 50.0% 2nd half: 2-9 22.2% FT % 1st Half: 13-14 92.9% 2nd half: 18-26 69.2%

Officials: Olandis Poole, Doug Shows, Terry Oglesby Technical fouls: Texas A&M-None. Arkansas-Makhi Mitchell. Attendance: 19200

Score by periods	1st	2nd	Total
Texas A&M	32	45	77
Arkansas	46	32	78

Last FG - TA&M 2nd-00:07. ARK 2nd-00:01. Largest lead - TA&M by 1 2nd-00:07, ARK by 20 1st-08:01. TA&M led for 00:00. ARK led for 38:06. Game was tied for 01:48.

	In	Off	2nd	Fast	
Points	Paint	T/O	Chance	Break	Bench
TA&M	28	12	21	16	20
ARK	22	1	5	4	11

Score tied - 1 time





51 ARKANSAS RV/RV Ole Miss

26 25 38 39 51







Jan. 24, 2024 • Oxford, Miss. • The Pavilion

Arkansas 51 · 10-9.1-5 SEC

			lotai	3-Ptr		. He	boun	as							
##	Player		FG-FGA	FG-FGA	FT-FTA	Off	Def	Tot	PF	TP	Α	TO	Blk	Stl	Min
07	Denijay Harris	f	1-1	0-0	0-0	1	0	1	0	2	0	0	1	0	13
08	Chandler Lawson	f	1-2	0-0	0-0	0	0	0	0	2	0	0	0	- 1	6
00	Khalif Battle	g	2-9	1-5	6-7	1	3	4	1	11	2	1	- 1	0	27
01	Keyon Menifield Jr.	g	3-10	1-3	0-0	0	- 1	1	1	7	- 1	- 1	0	- 1	24
04	Davonte Davis	g	0-1	0-0	0-0	0	0	0	0	0	0	1	0	0	7
02	Trevon Brazile		0-1	0-1	3-4	1	3	4	0	3	0	3	0	1	12
03	El Ellis		1-4	0-2	0-0	1	2	3	0	2	1	2	0	0	24
05	Joseph Pinion		3-6	2-5	2-2	0	- 1	- 1	3	10	2	0	3	0	22
06	Layden Blocker		0-5	0-1	0-0	0	2	2	1	0	3	0	- 1	0	18
10	Baye Fall		0-0	0-0	1-3	1	0	1	0	- 1	0	- 1	0	0	6
11	Jalen Graham		3-3	0-0	0-2	2	0	2	3	6	2	0	- 1	0	13
15	Makhi Mitchell		2-4	0-0	0-0	1	0	1	3	4	0	- 1	- 1	0	12
24	Jeremiah Davenport		1-5	1-5	0-0	0	3	3	1	3	2	2	0	0	16
	Team					1	4	5				2			
	Totals		17-51	5-22	12-18	9	19	28	13	51	13	14	8	3	200
				-30 30.0 -14 21.4			17-51 5-22		3.3% 2.7%						Deadball lebounds
				0 44			12 10		2 70/						4

Ole Miss 77 • 16-3,3-3 SEC

			Total	3-Ptr		Re	boun	ds							
##	Player		FG-FGA	FG-FGA	FT-FTA	Off	Def	Tot	PF	TP	Α	TO	Blk	Stl	Min
04	Jaemyn Brakefield	f	4-10	1-5	2-2	1	3	4	3	11	3	4	0	0	29
33	Moussa Cisse	С	1-2	0-0	0-0	4	3	7	3	2	1	0	0	2	16
05	Jaylen Murray	g	8-15	3-6	2-2	0	- 1	1	0	21	3	1	0	2	33
07	Allen Flanigan	g	5-12	0-2	0-0	1	10	11	2	10	3	- 1	0	2	26
11	Matthew Murrell	g	7-13	2-4	2-2	0	4	4	2	18	2	0	2	0	31
00	Brandon Murray		1-5	1-1	1-2	2	- 1	3	3	4	3	- 1	0	- 1	26
01	Austin Nunez		0-1	0-0	0-0	0	2	2	0	0	2	0	- 1	1	13
02	TJ Caldwell		1-2	0-0	0-0	0	- 1	1	0	2	0	0	0	0	4
03	Jamarion Sharp		4-4	0-0	1-2	4	1	5	3	9	0	1	3	0	17
25	Rashaud Marshall		0-1	0-0	0-0	0	0	0	1	0	0	0	0	0	3
30	Cole McGrath		0-1	0-1	0-0	0	0	0	0	0	0	0	0	0	1
55	Cam Brent		0-0	0-0	0-0	0	0	0	0	0	0	0	0	0	1
	Team					4	- 1	5				1			
	Totals		31-66	7-19	8-10	16	27	43	17	77	17	9	6	8	200
	FG % 1st Half: 14-31	45.2% 2	nd half: 17	-35 48.	6% Gai	me: 3	31-66	4	7.0%						eadball
3	BFG % 1st Half: 4-10	40.0% 2	nd half: 3	33.	3% Gai	me:	7-19	3	6.8%					R	ebounds
	FT % 1st Half: 6-8	75.0% 2	nd half: 2	2-2 100.	0% Gai	me:	8-10	8	0.0%						2

Officials: Robe Rorke, Vladimir Voyard-Tadal, Bart Lenox Technical fouls: Arkansas-None. Ole Miss-None. Attendance: 8207

Score by periods	1st	2nd	Total
Arkansas	26	25	51
Ole Miss	38	30	77

Last FG - ARK 2nd-00:27, OM 2nd-02:05. Largest lead - ARK None, OM by 29 2nd-02:05. ARK led for 00:00. OM led for 39:39. Game was tied for 00:21.

 Off T/O
 2nd Chance
 Fast Break Break
 Bench Bench 2

 4
 9
 2
 29

 22
 17
 12
 15





ARKANSAS

27 37

Jan. 20, 2024 • Fayetteville, Ark. • Bud Walton Arena

South Carolina 77 · 15-3,3-2 SEC

			Total	3-Ptr		Re	boun	ds							
##	Player		FG-FGA	FG-FGA	FT-FTA	Off	Def	Tot	PF	TP	Α	TO	Blk	Stl	Min
02	B.J. Mack	f	6-10	3-4	3-5	1	8	9	1	18	3	0	0	0	24
30	Collin Murray-Boyles	f	4-9	0-0	3-3	2	2	4	1	11	2	1	1	0	23
05	Meechie Johnson	g	2-7	2-3	2-3	0	7	7	1	8	2	2	0	0	32
12	Zachary Davis	g	5-8	0-1	2-2	1	3	4	4	12	0	1	0	0	26
55	Ta'lon Cooper	g	4-5	3-3	0-0	0	4	4	1	11	5	1	0	0	36
01	Jacobi Wright		2-7	1-5	0-0	0	0	0	3	5	5	0	0	0	27
04	Stephen Clark		0-0	0-0	1-2	2	2	4	3	1	- 1	1	0	0	13
15	Morris Ugusuk		2-4	0-2	1-2	0	0	0	1	5	0	1	0	0	9
33	Josh Gray		3-4	0-0	0-0	1	3	4	1	6	2	2	0	1	10
	Team					1	2	3				1			
	Totals		28-54	9-18	12-17	8	31	39	16	77	20	10	1	1	200

FG % 1st Half: 12-28 42.9% 3FG % 1st Half: 5-12 41.7% FT % 1st Half: 10-13 76.9% 2nd half: 16-26 61.5% 2nd half: 4-6 66.7% 2nd half: 2-4 50.0% Game: 28-54 Game: 9-18 Game: 12-17

Arkansas 64 · 10-8,1-4 SEC

			Total	3-Ptr		Re	boun	ds .							
##	Player		FG-FGA	FG-FGA	FT-FTA	Off	Def	Tot	PF	TP	Α	TO	Blk	Stl	Min
02	Trevon Brazile	f	1-3	0-1	1-2	0	6	6	1	3	0	0	1	1	25
08	Chandler Lawson	f	2-6	0-1	0-0	1	6	7	3	4	1	0	1	0	25
03	El Ellis	g	3-9	1-2	2-2	1	1	2	2	9	2	1	0	0	24
04	Davonte Davis	g	3-13	0-4	2-2	0	3	3	1	8	1	0	0	1	34
12	Tramon Mark	g	6-13	2-3	4-4	0	2	2	2	18	1	1	0	1	32
00	Khalif Battle		1-3	1-2	0-0	0	0	0	0	3	0	0	0	0	5
01	Keyon Menifield Jr.		1-2	0-1	0-0	0	0	0	0	2	0	0	0	0	2
05	Joseph Pinion		1-1	0-0	0-0	1	0	1	0	2	0	0	0	0	2
06	Layden Blocker		0-2	0-0	0-0	1	0	1	0	0	1	0	0	1	18
07	Denijay Harris		0-0	0-0	0-0	0	0	0	0	0	0	0	0	0	1
11	Jalen Graham		1-1	0-0	1-2	0	0	0	2	3	1	1	1	0	6
15	Makhi Mitchell		2-3	0-0	0-0	0	1	1	3	4	1	1	0	0	5
24	Jeremiah Davenport		2-6	1-4	3-4	1	0	1	3	8	1	1	0	0	21
	Team					3	0	3							
	Totals		23-62	5-18	13-16	8	19	27	17	64	9	5	3	4	200

Game: 23-62 Game: 5-18 Game: 13-16

Officials: Lucas Santos, Mike Nance, Don Daily Technical fouls: South Carolina-None, Arkansas-None Attendance: 19200

Score by periods	1st	2nd	Total
South Carolina	39	38	77
Arkansas	27	37	64

Last FG - USC 2nd-00:29, ARK 2nd-00:04. Largest lead - USC by 19 2nd-10:03, ARK None. USC led for 39:19. ARK led for 00:00. Game was tied for 00:41.

In Paint 38 32
 Off
 2nd
 Fast

 T/O
 Chance
 Break
 Bench

 4
 5
 7
 17

 8
 14
 8
 22





6/6 Kentucky ARKANSAS

24 39 26 31

USC

63 57

Jan. 27, 2024 • Fayetteville, Ark. • Bud Walton Arena

Kentucky 63 · 15-4,5-2 SEC

		lotai	3-Ptr		. He	boun	as .							
##	Player	FG-FGA	FG-FGA	FT-FTA	Off	Def	Tot	PF	TP	Α	TO	Blk	Stl	Min
02	Aaron Bradshaw	0-1	0-0	0-0	1	2	3	3	0	1	0	0	0	12
04	Tre Mitchell	3-10	3-6	1-2	1	10	11	3	10	2	- 1	1	2	33
03	Adou Thiero	0-5	0-0	1-2	3	3	6	3	1	0	0	1	0	12
12	Antonio Reeves	9-20	4-8	2-3	0	4	4	2	24	1	3	0	2	37
21	D.J. Wagner	3-10	0-2	2-2	0	1	1	2	8	3	2	0	0	34
01	Justin Edwards	0-1	0-0	0-0	0	1	1	1	0	1	- 1	0	0	9
15	Reed Sheppard	5-12	2-3	2-3	0	4	4	2	14	5	- 1	1	4	35
33	Ugonna Onyenso	3-4	0-1	0-0	2	2	4	3	6	0	- 1	3	0	25
44	Zvonimir Ivisic	0-0	0-0	0-0	0	2	2	0	0	0	0	0	0	3
	Team				1	2	3							
	Totals	23-63	9-20	8-12	8	31	39	19	63	13	9	6	8	200

FG % 1st Half: 9-31 29.0% 2nd half: 14-32 43.8% Game: 23-63

Arkansas 57 · 10-10,1-6 SEC

			lotai	3-Ptr		He	boun	as .							
##	Player		FG-FGA	FG-FGA	FT-FTA	Off	Def	Tot	PF	TP	Α	TO	Blk	Stl	Min
08	Chandler Lawson	f	2-5	1-2	0-0	0	7	7	3	5	2	1	2	0	26
11	Jalen Graham	f	4-7	0-0	0-0	0	2	2	4	8	0	2	1	1	18
00	Khalif Battle	g	3-10	2-6	3-4	1	4	5	2	11	2	- 1	1	1	34
03	El Ellis	g	3-10	1-2	0-0	0	3	3	1	7	1	5	1	0	32
12	Tramon Mark	g	5-17	0-4	1-2	1	7	8	2	11	3	3	0	2	37
05	Joseph Pinion		0-1	0-1	0-0	0	0	0	0	0	0	0	0	0	2
06	Layden Blocker		1-3	0-2	0-0	0	0	0	3	2	0	0	0	0	5
15	Makhi Mitchell		2-5	0-0	8-10	4	9	13	0	12	- 1	- 1	4	1	33
24	Jeremiah Davenport		0-2	0-2	1-2	0	0	0	0	1	0	0	0	0	13
	Team					5	1	6							
	Totals		20-60	4-19	13-18	11	33	44	15	57	9	13	9	5	200

FG % 1st Half: 9-31 29.0% 2nd half: 11-29 37.9% 3FG % 1st Half: 2-10 20.0% 2nd half: 2-9 22.2% Game: 20-60 33.3% Game: 4-19 Rebounds FT % 1st Half: 6-9 66.7% 2nd half: 77.8% Game: 13-18 72.2%

Officials: Patrick Evans, Joe Lindsay, Chuck Jones Technical fouls: Kentucky-None. Arkansas-None. Attendance: 19200

Score by periods	1st	2nd	Total
Kentucky	24	39	63
Arkansas	26	31	57

Last FG - UK 2nd-01:27, ARK 2nd-00:01. Largest lead - UK by 10 2nd-00:39, ARK by 10 1st-09:32. UK led for 10:45. ARK led for 25:43. Game was tied for 03:32.

Paint 28 30

Score tied - 3 times. Lead changed - 5 times.



Arkansas 91 · 11-10,2-6 SEC

			Total	3-Ptr		Re	boun	ds							
##	Player		FG-FGA	FG-FGA	FT-FTA	Off	Def	Tot	PF	TP	Α	TO	Blk	Stl	Min
08	Chandler Lawson	f	3-4	0-0	0-0	2	1	3	0	6	0	0	0	0	16
11	Jalen Graham	f	6-11	0-0	1-2	1	0	1	5	13	4	3	3	4	26
00	Khalif Battle	g	2-6	2-2	0-0	0	3	3	3	6	2	1	0	2	15
06	Layden Blocker	g	2-2	0-0	5-6	3	0	3	2	9	2	3	0	- 1	29
12	Tramon Mark	g	8-13	0-0	6-8	0	4	4	4	22	1	3	2	3	34
01	Keyon Menifield Jr.		4-11	2-3	6-6	0	2	2	0	16	3	1	0	0	32
15	Makhi Mitchell		8-13	0-0	3-4	5	9	14	3	19	2	2	0	0	34
24	Jeremiah Davenport		0-1	0-1	0-0	0	3	3	4	0	0	2	- 1	0	14
	Team					1	- 1	2							
	Totals		33-61	4-6	21-26	12	23	35	21	91	14	15	6	10	200

FG % 1st Half: 19-32 59.4% 2nd half: 14-29 48.3% 3FG % 1st Half: 3-4 75.0% 2nd half: 1-2 50.0% FT % 1st Half: 6-6 100.0% 2nd half: 15-20 75.0% Game: 33-61 54.1% Game: 4-6 66.7% Game: 21-26 80.8%

Missouri 84 · 8-13,0-8 SEC

		lotal	3-Ptr		Re	boun	ds							
##	Player	FG-FGA	FG-FGA	FT-FTA	Off	Def	Tot	PF	TP	Α	TO	Blk	Stl	Min
00	Jordan Butler f	1-2	0-1	2-2	1	2	3	1	4	0	0	0	0	12
35	Noah Carter f	2-5	2-3	0-0	1	1	2	3	6	0	1	1	- 1	16
02	Tamar Bates	9-18	1-3	10-10	2	- 1	3	1	29	3	6	0	5	39
10	Nick Honor	2-4	2-2	0-0	1	0	- 1	3	6	1	1	0	0	28
55	Sean East II	3-8	1-2	4-4	1	5	6	4	-11	7	6	1	0	36
04	Curt Lewis	2-6	1-2	1-2	1	0	- 1	3	6	0	1	0	0	14
14	Anthony Robinson II	3-7	2-5	2-2	0	0	0	3	10	1	0	0	3	20
23	Aidan Shaw	2-4	0-0	0-0	0	- 1	- 1	2	4	0	0	0	0	13
45	Mabor Majak	0-0	0-0	1-2	1	3	4	1	- 1	0	- 1	1	0	8
75	Connor Vanover	3-5	1-2	0-0	2	2	4	2	7	1	1	1	0	14
	Team				1	0	_ 1				1			
	Totals	27-59	10-20	20-22	11	15	26	23	84	13	18	4	9	200

FG % 1st Half: 9-28 32.1% 2nd half: 18-31 58.1% 3FG % 1st Half: 4-9 44.4% 2nd half: 6-11 54.5% FT % 1st Half: 6-6 100.0% 2nd half: 14-16 87.5% Deadball Rebounds 0,1 Game: 27-59 45.8% Game: 10-20 Game: 20-22

Officials: Olandis Poole, Jeffrey Anderson, K.B. Burdett Jr. Technical fouls: Arkansas-None. Missouri-None. Attendance: 11020

Score by periods	1st	2nd	Total
Arkansas	47	44	91
Missouri	28	56	84

Last FG - ARK 2nd-01:49, MIZ 2nd-00:07. Largest lead - ARK by 23 2nd-17:23, MIZ by 2 1st-19:11. ARK led for 37:18. MIZ led for 00:19. Game was tied for 02:23.

	In	Off	2nd	Fast	
Points	Paint	T/O	Chance	Break	Bench
ARK	56	25	15	19	35
MIZ	30	15	17	16	28

Score tied - 2 times. Lead changed - 1 time.



Arkansas 74 · 11-11,2-7 SEC

			Total	3-Ptr		Re	boun	ds							
##	Player		FG-FGA	FG-FGA	FT-FTA	Off	Def	Tot	PF	TP	Α	TO	Blk	StI	Min
08	Chandler Lawson	f	2-4	1-1	1-4	1	1	2	1	6	0	1	0	0	20
11	Jalen Graham	f	8-14	0-1	2-3	1	3	4	3	18	- 1	2	2	2	30
00	Khalif Battle	g	0-3	0-2	0-0	0	- 1	- 1	0	0	0	0	0	- 1	9
06	Layden Blocker	g	2-6	0-0	5-10	1	2	3	2	9	3	1	0	2	26
12	Tramon Mark	g	7-13	1-3	5-5	2	4	6	2	20	0	1	1	2	34
01	Keyon Menifield Jr.		1-5	0-2	2-3	0	- 1	- 1	1	4	- 1	2	0	0	21
05	Joseph Pinion		0-2	0-1	2-2	0	2	2	1	2	0	0	0	0	9
07	Denijay Harris		0-0	0-0	0-0	0	- 1	- 1	3	0	0	0	0	0	11
15	Makhi Mitchell		3-4	0-0	4-4	0	3	3	3	10	4	2	0	- 1	29
21	Cade Arbogast		0-0	0-0	0-0	0	0	0	0	0	0	0	0	0	0+
24	Jeremiah Davenport		1-4	1-3	2-2	1	2	3	4	5	- 1	1	0	0	11
45	Lawson Blake		0-0	0-0	0-0	0	0	0	0	0	0	0	0	0	0+
	Team					3	- 1	4				2			
	Totals		24-55	3-13	23-33	9	21	30	20	74	10	12	3	8	200
	FG % 1st Half: 11-28 39.3% FG % 1st Half: 1-7 14.3% FT % 1st Half: 7-9 77.8%	2n	d half: 2	3-27 48.1 2-6 33.0 3-24 66.1	3% Gar	me:	24-55 3-13 23-33	23	3.6% 3.1% 9.7%						Deadball lebounds 6

LSU 95 · 12-9.4-4 SEC

		Total	3-Ptr		Re	boun	ds							
##	Player	FG-FGA	FG-FGA	FT-FTA	Off	Def	Tot	PF	TP	Α	TO	Blk	StI	Min
13	Jalen Reed f	3-7	0-1	1-1	- 1	6	7	4	7	0	1	2	0	22
09	Will Baker c	9-11	4-5	3-3	0	2	2	0	25	- 1	0	1	0	33
00	Trae Hannibal g	2-2	0-0	2-2	0	6	6	3	6	4	0	0	2	30
02	Mike Williams III g	4-7	4-6	1-2	0	1	- 1	5	13	0	1	1	0	19
06	Jordan Wright g	1-6	1-2	10-11	2	4	6	2	13	6	2	1	0	29
03	Jalen Cook	5-8	3-5	7-7	0	3	3	3	20	3	1	0	2	20
05	Mwani Wilkinson	0-0	0-0	0-0	0	0	0	1	0	- 1	0	0	- 1	2
12	Hunter Dean	3-4	0-0	0-0	1	1	2	1	6	0	1	0	0	7
14	Trace Young	0-0	0-0	0-0	0	0	0	1	0	0	1	0	0	2
15	Tyrell Ward	1-5	0-2	1-2	0	- 1	1	2	3	2	2	1	0	17
20	Derek Fountain	1-2	0-1	0-0	0	0	0	3	2	0	1	0	0	17
25	Adam Benhayoune	0-1	0-1	0-0	0	0	0	0	0	0	0	0	0	2
	Team				1	2	3				1			
	Totals	29-53	12-23	25-28	5	26	31	25	95	17	11	6	5	200

FG % 1st Half: 15-24 62.5% 2nd half: 14-29 48.3% 3FG % 1st Half: 7-12 58.3% 2nd half: 5-11 45.5% FT % 1st Half: 8-11 72.7% 2nd half: 17-17 100.0%

Officials: Jason Baker,Wil Howard,Don Daily Technical fouls: Arkansas-TEAM. LSU-None. Attendance: 7880

Score by periods	1st	2nd	Total	1
Arkansas	30	44	74	
LSU	45	50	95	

Last FG - ARK 2nd-00:00, LSU 2nd-00:58. Largest lead - ARK by 2 1st-19:36, LSU by 28 2nd-02:01. ARK led for 01:39. LSU led for 37:08. Game was tied for 01:13.

Score tied - 1 time. Lead changed - 1 time.