





RAZOR	BACK	7		<u>www.A</u>	<u>rkan:</u>	sasRazo	
	20	23	24	SCHEDULE	/ RES	ULTS	Ī
DATE	DAY	ARK RAN AP/	K OPP RAN Coach	IK Opponent	TV	RESULT • [TILTIMES (GT)	1
Nov. 6	Mon Ne Ark		4 Walton A	ALCORN STATE Trena - Nolan Richardson Court	SEC +	W 93 59 • Live Stats • Final Book	
Nov. 10	Fri	14/1	4/	GARDNER-WEBB	SEC +	W 86 68	
Fayettevil Nov. 13	lle, Ark. Mon		Walton A 4	rena - Nolan Richardson Court OLD DOMINION	SEC +	• Live Stats • Final Book W 86 77	-
Fayettevil	le, Ark.	Bud	Walton A	rena - Nolan Richardson Court	Video	• Live Stats • Final Book	
Nov. 17 Fayettevil	liti lle, Ark.			UNC GREENSBORO rena - Nolan Richardson Court	SEC +	L 72 78 Live Stats • Final Book	
N 00	(OY MOWERS BATTLE 4			
				vs Stanford erial Arena	ESPNU Video	W 20T 77 74 Live Stats • Final Book	1
Nov. 23				vs Memphis	ESPN	L 79 84	
Nov. 24	Fri			erial Arena vs North Carolina	ESPN2	Live Stats • Final Book L 72 87	I
				erial Arena		• Live Stats • Final Book	
Nov. 29 Fayettevil	Wed le, Ark.		N 7/7 Walton A	rena - Nolan Richardson Court	ESPN Video	W 80 75 Live Stats • Final Book	
Dec. 4	Mon			FURMAN	SEC +	W 97 83	
Dec. 9	Sat			rena - Nolan Richardson Court vs Oklahoma	ESPN2	Live Stats • Final Book L 70 79	
Tulsa, Ok	<u>Ia. B0</u> Sat			RIMSON & CARDINAL CLASSIC	SEC +	• Live Stats • Final Book W 69 66	
Dec. 16 North Litt	tle Rock,	, Ark.		VS LIPSCOMB ns Bank Arena		W 69 66 Live Stats • Final Book	
Dec. 21			 Walton A	ABILENE CHRISTIAN rena - Nolan Richardson Court	SEC Netwo	ork W 83 73 • <u>Live Stats</u> • Final Book	
Dec. 30	Sat	-		UNC WILMINGTON	SEC Netw	ork W 106 90	
Jan. 6	sat			rena - Nolan Richardson Court AUBURN *	ESPN2	 Live Stats • Final Book L 51 83 	
Fayettevil Jan. 10	lle, Ark. Wed			rena - Nolan Richardson Court at Georgia *	Video •	• <u>Live Stats</u> • <u>Final Book</u> L 66 76	
Athens, C					Video	• Live Stats • Final Book	
Jan. 13 Gainesville,	Sat Fla. Exa		 - - rena at Ste _l	at Florida * phen C. O'Connell Center - Billy Donovar	ESPN n Court Video	L 68 90 Live Stats • Final Book •	
Jan. 16	Tues	-		TEXAS A&M *	SEC Netw	ork W 78 77	
Jan. 20	Sat			rena - Nolan Richardson Court SOUTH CAROLINA *	SEC Netwo	<u>• Live Stats • Final Book</u> ork L 64 77	
Fayettevil Jan. 24	lle, Ark. Wed			rena - Nolan Richardson Court at Ole Miss *	Video (Live Stats • Final Book L 51 77	7
Oxford, h	1iss. S	Sandy	and Johi	n Black Pavilion at Ole Miss	Video	• Live Stats • Final Book	
Jan. 27 Fayettevil	Sat Ile, Ark.	- Bud		KENTUCKY * rena - Nolan Richardson Court	ESPN Video	L 57 63 <u>Live Stats • Final Book</u>	
Jan. 31	Wed		 u Arena	at Missouri * - Norm Stewart Court	SEC Netwo	ork W 91 84 • Live Stats • Final Book	
Feb. 3	Sat	-		at LSU *	ESPN2	L 74 95	٠
Feb. 10	e, La. F Sat		avich Asse 	mbly Center - Dale Brown/Sue Gunter GEORGIA *	SEC Netwo		-
	lle, Ark. Wed			rena - Nolan Richardson Court		• Live Stats • Final Book	-
Feb. 14 Fayettevil		Bud	Walton A	TENNESSEE * rena - Nolan Richardson Court		L 63 92 • Live Stats • Final Book	
Feb. 17 Starkville	Sat . Miss.	 - Hum	 ophrev Ci	at Mississippi State * oliseum - Adkerson Court	ESPNU Video	1:00 pm • <u>Live Stats</u> • Final Book	١.
Feb. 20	Tues	-		at Texas A&M *	ESPN	6:00 pm	<u> </u>
Feb. 24	Sat	/-		Reed Arena - Gary Blair Court MISSOURI *	ESPN/2	 <u>Live Stats</u> • Final Book 11:00 am 	-
Fayettevil Feb. 27	lle, Ark. Tues		Walton A	rena - Nolan Richardson Court VANDERBILT *	SEC Netwo	<u>• Live Stats</u> • Final Book ork 8:00 pm	•
Fayettevil	le, Ark.	Bud	Walton A	rena - Nolan Richardson Court	Video	 Live Stats Final Book 	1
Mar. 2 Lexington	Sat , Ky. I		 rena at C	at Kentucky * Gentral Bank Center - Cawood's (CBS Court Video	12:30 pm • Live Stats • Final Book	
Mar. 6	Wed	/-		LSU *	SEC Netwo	ork 6:00 pm	
Mar. 9	Sat	/-			ESPN	 <u>Live Stats</u> • Final Book 11:00 am 	l
Tuscaloo	sa, Ala.	Cole	man Col	SEC TOURNAMENT	Video	• <u>Live Stats</u> • Final Book	
Mar. 13-1				SEC TOURNAMENT			
Nashville,	Tenn.					• Live Stats • Final Book]
Mar. 21 &	23		NOHA	TOURNAMENT 1st & 2n Charlotte • Omaha Pitts	burgh • Spo		
Mar. 22 8				Brooklyn • Indianapolis			
Mar. 28 8	30			NCAA REGIONALS EAST: Boston • WEST: Los	s Annolos		I
Mar. 29 8				SOUTH: Dallas • MIDWES	T: Detroit		•
				NCAA FINAL FOUR			l

@EricPMusselma

Feb. 17, 2024 • Saturday • 1:00 pm (CT) • Starkville, Miss. • Humphrey Coliseum/Adkerson Court (9,100)

ARKANSAS RAZORBACKS

OVERALL 12-12 Eric Musselman (San Diego '87)

3-8 at UA: 107-54 (5th yr)

Collegiate: 217-88 (9th yr)

Career: 180-65 (8th vr)



MISSISSIPPI STATE BULLDOGS

Chris Jans (Loras College '91) 5-6 at MSU: 37-21 (2nd yr)

E5F11 Kevin Fitzgerald (PxP) Daymeon Fishback (Analyst) Vatch ESPN RADIO: Learfield Razorback Sports Network Chuck Barrett (PxP) Matt Zimmerman (Analyst) Arkansas Gameday App SATELLITE RADIO: Sirius: 388 | XM: 388 SXM App/Online Channel 978

MORE: Miss State Live Stats • Arkansas Media Guide

30-29

. 22-8

35-33

..... 7-23 6-21

. 23-9...

SERIES INFO:

OVERALL ... (ARK-OPP)

Home: (ARK-OPP)

Away:..... (ARK-OPP) .

Versus Mississippi State

- Arkansas and Mississippi State have met on 68 previous occasions. Arkansas holds a slight 35-33 advantage all-time but is just 6-21 in Starkville. · Arkansas has lost four straight at The Hump with its last win there coming on Feb. 21, 2005. The #18 Hogs got 16 points from Rashad Madden, 14 from Michael Qualls and 13 from Bobby Portis to win, 65-61.
- · In a twist from last game where 7 of the last 11 regular-season games versus Tennessee were played in Knoxville, Mississippi State has had to come to Fayetteville in 8 of the last 13 meetings in the series.

Unlucky Scheduling For Hoas

· For the second time in three Saturdays, Arkansas will have to play a team that had a midweek bye prior to the Razorbacks coming to town. To add injury to insult, each time, Arkansas played the 8 pm on Wednesday prior to going on the road for an early Saturday game versus a team that had a bye. (Arkansas played at 11 am at LSU and plays at 1 pm at Miss State.)

Neutral: .. (ARK-OPP) 2-0 **MOST RECENT MEETINGS:** 18/-02/21/15 W 01/09/16 82-68 02/09/16 78-46 01/10/17 84-78 01/02/18 22/-78-75 02/16/19 77-67 01/22/20 77-70 02/15/20 78-77 02/20/21 61-45 12/29/21 L 81-69 02/05/22 W 63-55 02/11/23 L 70-64

'23-24 NCAA STAT COMPARISON

Scoring Off.

Scoring Def.

-3.0 | 282nd Scoring Margin +6.9 | 81st

FG%

FG% Def.

3PT%

3PT Made/Gm

3PT% Def.

FTA/Gm

FT%

FT Made/Gm

Reb./Gm

Reb. Margin

A/TO Ratio

Assists/Gm

TO Margin

TO Forced

TO/Gm

Fouls/Gm

Blocks/Gm

74.2 | 174th

67.4 | 61st

.448 | 174th

.404 | 30th

.316 | 187th

7.4 | 188th

.288 | 12th

21.2 | 82nd

.676 | 305th

14.4 | 141st

39.5 | 37th

+6.9 | 81st

1.15 | 151st

14.9 | 84th

-0.3 | 224th

12.6 | 132nd

13.0 | 265th

16.5 | 146th

3.4 | 181st

75.5 | 135th

78.4 | 321st

.445 | 195th

.437 | 186th

.322 | 256th

6.0 | 301st

.350 | 278th

25.7 | 7th .718 | 168th

18.5 | 8th

35.2 | 199th

-1.2 | 254th

0.93 | 287th

11.3 | 304th

-1.1 | 268th

11.0 | 271st

12.1 | 194th

19.2 | 313th

6.3 | 4th

Defending the 3 Better

- Entering the Georgia game, Arkansas was 302nd in the nation in 3-point defense (35.7%). Also, Arkansas opponents shot over 50% in back-to-back games and shot at least 45% in 4-of-the-previous-5.
- · However, the Razorbacks held Georgia to 4-of-18 (22.2%) and held Tennessee to 5-of-17 (29.4%). In the two games combined, the Bulldogs and Volunteers were 9-of-35 (25.7%).
- With that, Arkansas has jumped 24 spots in the NCAA rankings to 278th in 3-point percentage defense (35.0%).
- · Arkansas held Georgia to O-of-11 from 3-point range to start the game before the Bulldogs made their first triple with 2:17 left in the first half.
- · The five 3's by Tennessee ties for its fewest this season. Tennessee was just 2-of-10 in the first half with six-straight misses.
- Only Alcorn State (3 makes for 33.3%) and Abilene Christian (4 makes for 25%) have shot worse versus the Razorbacks.

I'll Take That

- · Arkansas ranks 255th in the NCAA and 13th in the SEC in steals with an Average of 5.9 per game.
- FIRST 7 SEC GAMES: Arkansas had 31 steals (4.4 average) LAST 4 SEC GAMES: Arkansas had 39 steals (9.75 average)
- ^ In its first seven SEC games Arkansas a high of eight steals at Florida and low of one in win over Texas A&M
- ^ Over the last three games, Arkansas had 10 steals at Missouri, eight at LSU, nine versus Georgia and a season-high 12 versus Tennessee,

Davis Reaches Milestones, Nearing Others

- Davonte Davis scored 15 points versus Memphis to give him 1,001 for his Razorback career.
- ^ Davis now sits at 1,073 points to pass both JD Notae and Daryl Macon at 1.070 points for 36th on the school's all-time list. Next are Jaylen Barford at 1,087, James Eldridge at 1,090, Alvin Robertson at 1,097 and Michael Qualls at 1,100.
- ^ Davis became the 46th player to score 1,000 points in a Razorback uniform and the third in the Eric Musselman era, joining Mason Jones (1146 points) and Notae
- Davis grabbed his 500th rebound versus South Carolina and got his 300th career assist versus Tennessee. Combined with his career points, Davis became just the 2nd Hog to reach career triple of: 1,000 pts, - 500 rebs - 300 assists

^The only Hogs to accomplish the feat are Davis and Todd Day. 1,073 pts 508 rebs 300 assists Davis 2,395 pts 673 rebs 319 assists Dav

1	5.9	255th	Steals/Gm	8.3	47th
١,	31.2	12th	Bench Pts/Gm	28.7	23rd
(6	180		IN SEC GAMES.
•		-		1	5th in Steals
t			33	П	1.9 avg (19 tot)
•	1	-	Canada Cara	ш	3 at UGA 2 at FLA
	14		12	ı	2 vs UK 3 at MIZ
			ON MADE	1	2 at LSU 3 vs UGA
	IAS	TEV	E GAMES • 13	R STF	3 vs UT
			CHINI CO		

1994 N<u>CAA</u>

Phoenix, Ariz, Il State Farm Stadium

Apr. 6 Apr. 8

NAISMITH HALL OF FAMERS

SEMIFINALS

CHAMPIONSHIP

FINAL FOURS ELITE **EIGHTS**

SWEET SIXTEENS

ALL **AMERICANS**

NCAA **50** BERTHS

NBA DRAFT PICKS





1	HE RAZO	RBACK	S						Wing	Standing	MAX
No.	Name		Pos.	Yr.	Ht.	Wt.	Hometown	High School / Previous School	Span	Reach	Vertical
0	Khalif Battle	KAY-lif	G	Grad. Sr. (2)	6-5	185	Hillside, N.J.	Trenton Catholic / Temple	6' 4.5"	8′ 0″	39.0"
1	Keyon Menifield Jr.	Men- EE -field	G	So. (3)	6-1	150	Flint, Mich.	PHHoenix Prep (Ariz.) / Washington	6' 5.5"	8' 0.5"	41.5"
2	Trevon Brazile	Trev-In "Brazil"	F	R-So. (3)	6-10	220	Springfield, Mo.	Kickapoo HS / Missouri	7' 2.5"	9' 0"	42.5"
3	El Ellis		G	Grad. Sr. (1)	6-3	180	Durham, N.C.	Quality Education Academy / Louisville	6' 4''	8' 0.5"	37.5"
4	Davonte "Devo" Dav	ris	G	Sr. (2)	6-4	185	Jacksonville, Ark.	Jacksonville HS	6' 7''	8′ 2″	36.5"
5	Joseph Pinion	PIN -yun	G	So. (3)	6-5	190	Morrilton, Ark.	Morrilton HS	6' 6.5"	8′ 3.5″	39.0"
6	Layden Blocker		G	Fr. (4)	6-2	175	Little Rock, Ark.	Sunrise (Kan.) Christian Academy	6' 5.5"	8′ 1″	45.0"
7	Denijay Harris	Duh-nah- SHAY	F	Grad. Sr. (1)	6-7	200	Columbus, Miss.	Columbus HS / Southern Miss	6' 11.5"	8′ 7.5″	40.5"
8	Chandler Lawson		F	Grad. Sr. (1)	6-8	210	Memphis, Tenn.	Wooddale HS / Memphis	7' 7"	9' 4"	28.5"
10	Baye Fall	"BAY"	F	Fr. (4)	6-11	200	Dakar, Senegal	Accelerated Schools (Denver)	7′ 5″	9' 4"	34.5"
11	Jalen Graham		F	5th-Yr Sr. (1)	6-10	220	Phoenix, Ariz.	Mountain Pointe HS / Arizona State	7' 2.5"	9' 0"	36.5"
12	Tramon Mark	Truh-Mon	G	Jr. (3)	6-6	185	Dickinson, Texas	Dickinson HS / Houston	6' 8''	8' 6"	36.0"
15	Makhi Mitchell	Ma- KI	F/C	Sr. (2)	6-10	240	Washington, D.C.	Woodrow Wilson HS / Rhode Island	7' 4"	9' 0"	38.5"
21	Cade Arbogast		G	Grad. Sr. (1)	6-3	175	Concord, Calif.	De La Salle HS / Lane (Ore.) CC	6' 2.5"	8′ 0′′	29.0"
24	Jeremiah Davenport		G	Grad. Sr. (1)	6-6	215	Cincinnati, Ohio	Hargrave (Va.) Military Acad. / Cincinnati	6' 9.5"	8' 8"	36.0"
45	Lawson Blake		F	Jr. (2)	6-10	240	Fayetteville, Ark.	Fayetteville HS / Link Year (Mo.) Prep	6' 6.5"	8' 8.5"	31.0"

() - Number in parenthesis indicates total years of eligibility remaining including this season

Head Coach: Eric Musselman (San Diego, 1987)

Assistant Coach: Anthony Ruta (Arizona State, 2012) • pronounced ROO-tah

Assistant Coach: Keith Smart (Indiana, 1995)

Assistant Coach: Michael Musselman (San Diego, 2018) Assistant Coach: Todd Lee (South Dakota, 1986)

Assistant Coach: Ronnie Brewer Jr. (Arkansas, 2015)
Director of Internal Operations: Riley Hall (Arkansas, 2016)

Graduate Assistants: Alec Kagan • Jackson Lee • Matthew Musselman • Tony Hall • Austin Howard • Reid Roberts • Jonathan Steelman • Joey White

Assistant Director for Basketball Operations: Caleb Cline (South Dakota, 2020)
Assistant Dir. of Recruiting & Scouting: Blake Wetherington (Murray State, 2017)
Senior Advisor to the Head Coach: Matt White (Boston Univ., 1993)
Special Assistant to the Head Coach: Tommy Abdenour (Utah, 2012)
Coordinator of Creative Content: Ryan Witthoff (Florida State, 2022)
Head Athletic Trainer: Matt Townsend (Idaho, 2017)
Head Strength Coach: Dave Richardson (Louisiana-Monroe, 1989)



Khalif BATTLE
ARK: Food, Nutrition & Helath • Temple
'23: Adult & Organizational Devel.



Keyon MENIFIELD Jr. Communications



Trevon BRAZILE
Communications



EI ELLIS
ARK: Arts & Sciences
Louisville '23: Sport Management



Eric MUSSELMAN Head Coach



Anthony RUTA Assistant Coach



Keith SMART Assistant Coach



Davonte "Devo" DAVIS
Recreation & Sport Management



Joseph PINION Arts & Sciences



Layden BLOCKER
Arts & Sciences



Denijay HARRIS ARK: Arts & Sciences Southern Miss '23: Liberal Studies



Michael MUSSELMAN Assistant Coach



Todd LEE Assistant Coach



Ronnie BREWER Jr. Assistant Coach



Chandler LAWSON
ARK: Educational Studies • Memphis
'23: Interdisciplinary Studies



Baye FALL Arts & Sciences



Jalen GRAHAM Sociology



Tramon MARK Sociology



Riley HALL Dir. of Internal Ops



Caleb CLINE Asst Dir. of Ops



Blake WETHERINGTON Asst Dir. Scouting/Recruiting



Mahki MITCHELL Sociology



Cade ARBOGAST 2nd Degree: Arts & Sciences ARK '23: Communications



Jeremiah DAVENPORT ARK: Arts & Sciences • Cincy '23: Interdisciplinary Studies



Lawson BLAKE Exercise Sciences



Matt WHITE Senior Advisor to Head Coach



Tommy ABDENOUR Special Asst. to the Head Coach



Ryan WITTHOFF Coord. of Creative Content

- Davis has played 123 career games and is 8 games shy of entering the Razorback top 10 for games played. The record for games played is 139 by Lee Mayberry. with 81 career starts, he is 10 shy of #10 on the UA list.
- Davis is 3 assists shy of entering the Razorback top 10. He has 300 for his career and #10 on the list is 303 by Gary Ervin (2007-08) and Keith Wilson (1987-89).

Hogs Slip to 4th in the NCAA in Blocked Shots (6.3 avg)

- In two of the last three games (at LSU and versus Tennessee), Arkansas only had three blocked shots in each game to drop the Razorbacks two spots in the NCAA rankings to fourth with an average of 6.3 per game. Also, with Kentucky's Ugonna Onyenso getting 10 blocked shots versus Ole Miss, Arkansas slipped to second in the SEC behind UK's 6.4 average.,
- $^{\circ}$ Games of note with high blocked shot totals in the SEC: 9 vs Kentucky // 9 vs Texas A&M // 8 at Ole Miss // 8 at Florida
- ^ Arkansas has had at least one player with 3 blocked shots in 14 of the 24 games and 8 of the 11 SEC games.
- Interestingly, ARKANSAS HAS NO PLAYERS IN THE NCAA TOP 145 NOR IN THE SEC TOP 7 IN BLOCKS but is the only team with four players in the top 20.
- ^ Makhi Mitchell (4 blocks vs UK an 3 each at UGA, at FLA& vs UGA) is 9th with 29 blocked shots and 10th at 1.21 blocks/gm.
- ^ Trevon Brazile, who has missed 5 games, still ranks 12th in the SEC in total blocked shots (24) and 8th blocks per game (1.26).
- ^ Chandler Lawson ranks 12th in the SEC in total blocked shots (24) and 14th blocks/gm (1.00).
- ^ Jalen Graham ranks 17th in the SEC in total blocked shots (21) BUT is 13th with 1.05 blocked shots per game.
- Arkansas has had at least six blocked shots in 15 games this season including three times with double-digit rejections.
- ^ The Hogs had 15 blocked shots in the Gardner-Webb game
- 5 blocked shots by Trevon Brazile and 4 by Makhi Mitchell.
- The 15 blocks were the most by a Muss-coached college team, T-3rd in Razorback history for a single game and the most by the Razorbacks in 32 years.
- ^ Arkansas recorded 10 blocked shots in the win over Duke (6 by Chandler Lawson).
- ^ Arkansas recorded 10 blocked shots in the win over Furman (3 each by Chandler Lawson and Layden Blocker).

Hogs Top 10 in the NCAA in Free Throw Attempts; FTA's Are A Muss Must

- Arkansas continues to rank among the NCAA best when it comes to both getting to the charity stripe and converting. However, Arkansas was just 11-of-15 at the line vs Tennessee to slip from 5th to 7th in free throw attempts and 5th to 8th in makes.
- Arkansas attempted at least 20 free throws 18x this season and made at least 15 free throws 18x this season.
- ^ Arkansas ranks 7th in the NCAA (FIRST in the SEC) in free throw attempts (25.7 avg.).
- ^ Arkansas ranks 8th in the NCAA (FIRST in the SEC) in free throws made (18.5 avg.).
- Arkansas was 31-of-40 at the line vs Texas A&M with the 31 makes ranking 6th-most by the Hogs in an SEC game.
- However, there was one game ironically a win Arkansas did not have success getting to the line. The Razorbacks were just 4-of-8 at the free throw line versus Lipscomb.
- ^ The 4 free throws made vs Lipscomb ties for the fewest by the Razorbacks in the Musselman era, making just 4-of-7 in a 99-73 win at Georgia (02/02/22) and making just 4-of-7 in an 81-77 loss at Oklahoma State (01/30/21).
- Muss' college teams have ranked among the NCAA top 20 in FTA in each of his first eight years.
- ^ Arkansas led the NCAA in FTA in 2021-22 and Nevada led the NCAA in free throws made (730) in 2015-16.
- · Below are Musselman's teams' ranking in the NCAA (first) and in their respective leagues (second) in the categories:

	'15-1	6	'16-	·17	'17 _'	-18	'18·	19	'19	-20	'20	-21	'21	-22	'22-	23	'23	-24	
FT Att	2 /	1	13	/ 1	16	/ 2	16	/ 1	8	2	5	/ 1	1,	/ 1	17 /	3	7 /	1	
FT Made	1 /	1	24	2	9 /	2	17	/ 1	3	/ 1	2	/ 1	1	/ 1	30	4	8	1	

INDIVIDUALLY

- 2016-17 Jordan Caroline (Nevada): 10th in NCAA in FT Att (251)
- 2017-18 Jordan Caroline (Nevada): 8th in NCAA in FT Att (251)
- 2019-20 Mason Jones (Arkansas) led the NCAA in free throws made (233) and attempted (282)
- · 2020-21 Moses Moody (Ar-ansas) ranked 2nd in the NCAA in free throws made (151) and attempted (186)
- 2021-22 Four Razorbacks ranked among the SEC top 15 in free throws made
- \cdot 2022-23 Ricky Council IV (Arkansas) ranked 11th in the NCAA in FT made and 18th in FT att

Bench Warmers

- ARKANSAS RANKS 12th IN THE NCAA (2nd in the SEC) IN BENCH SCORING (31.17 ppg)
- ^ That number was bolstered in the Abilene Christian win as Arkansas scored 62 of its 83 points from the bench.
- Coach Muss teams (Nevada and Arkansas) are 109-20 when out-scoring opponents' bench.
- ^ Arkansas in the Muss era is 56-19 when out-scoring opponents' bench ... 6 the 19 losses have come this year:
 - Memphis (54-18) Oklahoma (51-27) Florida (36-29) South Carolina (22-17) Ole Miss (29-15) Tennessee (27-22)
- · Arkansas has scored 40-plus points off the bench seven times this season.
- ^ 62 of 83 pts vs ACU 25 by Mark/18 by Battle/11 by Menifield
- ^ 53 of 70 pts vs Oklahoma 13 by Battle/12 by Davenport
- ^ 51 of 97 pts vs Furman 25 by Battle
- ^ 49 of 93 pts vs Alcorn State 21 by Battle
- ^ 46 of 69 pts vs Lipscomb ^ 42 of 78 pts vs Georgia 17 by Mark/12 By Mitchell/11 by Graham 15 by Menifield/14 by Mitchell/11 by Graham
- ^ 40 of 86 pts vs Gardner-Webb 21 by Battle
- The 62 points off the bench vs Abilene Christian ties for the most by the Razorbacks in the Musselman era.
- ^ Arkansas also score 62 bench points in a 142-62 win over Mississippi Valley State in the 2020-21 opener.
- In the Musselman era, 6 of the top 7 bench scoring games have come this year
- ^ The other time was when Arkansas scored 48 bench points in a win over Hofstra in 2020-21.

50% FG

- Arkansas has shot at least 50% from the field in 9 times this season.
- ^ The Hogs shot 54.1% (33-of-61) at Missouri to snap a **7-game streak of shooting 40% or worse (and back-to-back games shooting 33.3%)** and shot57.1% in the win over Georgia, including 73.37% in the second half.
- · As a comparison, Arkansas only shot at least 50% from the field in
- ^ 11 of 36 gms in 2022-23
- ^ 9 of 23 gms in 2023-24
- ^ 7 of 37 gms in 2021-22
- ^ 8 of 32 gms in 202-21 ^ 4 of 32 gms in 2019-20



Suits & Sneakers Gala NWA 2023

- Under the direction of Danyelle Musselman and a goal of \$600,00, the MEN'S BASKETBALL PROGRAM HELPED RAISE \$842,000 for the AMERICAN CANCER SOCIETY (10/13/23).
- It was the third-straight year the Musselmans chaired the event.
- On Jan. 23, 2023, **Danyelle Musselman**, was presented the **St. George Award** by the American Cancer Society for her work as a philanthropic leader in the community and for helping raise over one million dollars with the Suits and Sneakers campaign in 2022-23. The St. George Award is one of the highest volunteer honors of the American Cancer Society.

HOGS HELP UNITED WAY

- Arkansas hosted Purdue for a charity exhibition game on Oct. 28. The game was a sell out despite not part of the 2023-24 Arkansas season ticket package and all fans having to purchase a ticket for the game.
- On Dec. 4, during the Furman game, the athletics department presented a check for \$254,694 to Arkansas 211, part of the United Way, and will help those affected by tornadoes in Arkansas this past spring.
 Arkansas won the game, 81-77, in overtime versus the Boilermakers.

RAZORBACK REJECTIONS

	Blocked Shots	Leader(s)	#
Alcorn	4 15	Fall	2 5
Gardner-Webb	15	Brazile	
		Mitchell Fall	4 2
Old Dominion	6	Brazile	4
UNC Greensboro	6	Brazile	2
ONC Greensboro	Ů	Davenport	<u>2</u> 5
vs Stanford	5	Lawson	5
vs Memphis	2	Mitchell	2
vs North Carolin	a 6	Brazile	2 6
Duke	10	Lawson	6
Furman	10	Lawson	3
		Blocker	3
		Brazile	2
vs Oklahoma	6	Mitchell	3
		Graham	2
vs Lipscomb	5	Graham	2
Abilene Christia	n 6	Lawson	2
LINIC Wiles in a torr		Graham	
UNC Wilmington	5	Mitchell	
Auburn	<u>4</u>	Brazile	3
at Georgia	1	Mitchell Mark	3 3 2 2 2 2 2 2 2 3 3 3 3 3 2
at Florida	8	Mitchell	3
at i ioi iuu	·	Graham	2
Texas A&M	9	Mark	3
		Menifield	2
South Carolina	3	Three with	
at Ole Miss	8	Pinion	3
Kentucky	9	Mitchell	3 4 2 3 2 2 2 3 2
		Lawson	2
at Missouri	6	Graham	3
		Mark	2
at LSU	3	Graham	2
at Missouri	6	Mitchell	3
		Mark	2
Tennessee	3	Three with	1

PLAYER MISCELLANEOUS STATS

* - Indicates played in some games but redshirted that season

LED HIS T	EAM IN	SCORI	NG (INC	LUDES T	TES)	
Player	19-20	20-21	21-22	22-23	23-24	Career
Battle	0	5	6 *	15	7	33
Blocker	-	-	-	-	1	1
Brazile	-	-	0	2 *	0	2
Davenport	0	7	12	5	0	24
Davis		3	1	8	0	12
Ellis	JC	JC	5	21	2	28
Graham	0	0	3	4	0	7
Harris	RS	0	0	2	0	2
Mark	-	0	2 *	4	11	17
Menifield	-	-	-	4	3	7
Mitchell	0	0	4	0	1	5

LED HIS T	EAM IN	REBOU	NDING	(INCLU	DES TIE.	S)
Player	19-20	20-21	21-22	22-23	23-24	Career
Battle	0	4	1 *	5	1	11
Brazile	•	-	7	5 *	10	22
Davenport	0	3	10	11	0	24
Davis	•	2	0	5	2	9
Ellis	JC	JC	0	0	2	2
Graham	0	6	8	2	2	18
Harris	RS	3	0	10	0	13
Lawson	4	0	0	5	1	10
Mark	-	1	0 *	1	5	7
Mitchell	0	2	15	12	5	34
LEB HIC T	EAM IN	A COLO	e /INC	LUDEC T	(C)	

LED HIS T	EAM IN	assis'	TS (INC	LUDES TI	ES)	
Player	19-20	20-21	21-22	22-23	23-24	Career
Battle	1	3	0	4	0	8
Blocker	-	-	-	-	3	3
Brazile	-	-	0	0	0	0
Davenport	0	2	2	5	1	10
Davis	-	6	10	8	8	32
Ellis	JC	JC	3	30	6	39
Graham	0	0	3	1	2	6
Harris	RS	0	1	0	0	1
Lawson	2	0	0	1	2	5
Mark	-	1	*	2	4	8
Menifield	-	-	-	17	2	19
Mitchell	0	0	5	3	3	11

DOUBLE-I	FIGURE S	CORIN	IG GAN	IES		
Player	19-20	20-21	21-22	22-23	23-24	Career
Battle	2	8	6 *	23	10	49
Blocker	-	-	-	-	2	2
Brazile	-	-	4	6 *	8	18
Davenport	0	12	23	13	3	51
Davis	-	14	13	19	5	51
Ellis	-	-	13	28	5	46
Graham	1	9	15	6	5	36
Harris	RS	1	3	14	0	17
Lawson	1	1	0	3	1	6
Mark	-	10	2 *	20	18	50
Menifield	-	-	-	15	5	20
Mitchell	1	1	19	10	5	37
Pinion	-	-	-	3	2	5

DOUBLE P	IGURE R	REBUU	ADING :	GAMES		
Player	19-20	20-21	21-22	22-23	23-24	Career
Battle	0	3	0 *	0	0	3
Brazile			1	2 *	3	6
Davenport	0	1	3	0	0	4
Davis	-	0	0	3	1	4
Graham	0	3	1	0	0	4
Harris	RS	3	0	3	0	6
Lawson	1	0	0	1	2	4
Mark	-	0	0 *	0	1	1
Mitchell	0	1	10	3	3	17
DOUBLE F	IGURE /	SSIST	S GAM	ES		
Player	19-20	20-21	21-22	22-23	23-24	Career
Ellis	JC	JC	0	1	0	1

DOUBLE-D	OUBLES	3				
Player	19-20	20-21	21-22	22-23	23-24	Career
Battle	0	3	0 *	0	0	3
Brazile	•	-	0	2 *	3	5
Davenport	0	1	3	0	0	4
Davis	-	0	0	2	0	2
Ellis	JC	JC	0	1	0	1
Graham	0	3	1	0	0	4
Harris	RS	0	0	3	0	3
Lawson	1	0	0	0	0	1
Mark	-	0	0 *	0	1	1
Mitchell	0	1	7	2	3	13
TRIPLE-DO	DUBLES					
Player	19-20	20-21	21-22	22-23	23-24	Career

Just a Minute ... or 20 ... or 40

- Tramon Mark ranks eighth in the SEC in minutes at 31.68.
- ^ Mark played all 40 minutes in the win over Texas A&M
- ^ Davonte Davis played all 40 minutes versus Tennessee his 3rd career time to play all 40 minutes in an SEC game
- In the double-overtime win over Stanford three Razorbacks played over 40 minutes including all 10 minutes of both overtimes - Trevon Brazile (45:22), Devo Davis (45:14) and Tramon Mark (41:08).
- GAMES A RAZORBACK PLAYED ALL 20 MINUTES IN A HALF (indicates which half)
 - 9 ODU (2) UNCG (2) Stanford (2 + all 10 in OT) Memphis (2) FUR (2) ACU (2) @UGA (2) UT (1 AND 2) ^ Devo Davis
 - ^ Tramon Mark UNCG (2) • Duke (2) • ACU (2) • @UGA (2) • TXAM (1 AND 2) • UGA (2)
- ^ El Ellis UNCG (2) • Duke (2) • vs UGA (2) 3
- ^ Keyon Menifield 2 ACU (2) • UNCW (2) ^ Trevon Brazile Memphis (2) 1 ^ Khalif Battle 1 UK (2)

El Magnifico, Scored 15 in 2 of Hogs' 3 SEC Wins; 25 Points from 1,000

- El Ellis did not play in the win at Missouri nor the loss at LSU. However, he started in the recent Georgia win and played 37:24, including all 20 minutes of the second half.
- Vs UGA, he tied for the team lead in pts (15), rebs (5), assists (3) and steals (3) while making a season-high in 3-pointers (3).
- Ellis also scored 15 in the win over Texas A&M. He was just 3-of-11 from the field, but was 8-of-8 at the line.
- Ellis also came up huge in the win over Duke with nine points and six assists with zero turnovers.
- Ellis, who played two years of Junior College basketball and scored 862 points, is in his third and final year of NCAA Division I basketball. He scored 843 points in two years at Louisville and has 132 points this year at Arkansas to give him 975 for his NCAA career. He needs 25 points to reach 1,000 for his career.

On the Mark; Has Led Team in Scoring 11x

- Tramon Mark was on the Jerry West Shooting Guard of the Year watch list and lived up to the billing.
- ^ He has led the team in scoring 11 times.
- ^ He leads the team and ranks 5th in the SEC in scoring (17.3 ppg).
- ^ He is shooting 51.0% from the field to rank 7th in the league. (Mark only shot 39% from the field last year at Houston.)
- ^ Ranks 7th in the SEC in free throws made (97) and 8th in field goals made (130) DESPITE MISSING TWO GAMES.

• PRIOR TO INJURY VS UNC.....

- ^ Had 21-point effort versus UNC Greensboro despite rolling his ankle early in the game.
- ^ NEXT, missed a then career-high by one point vs Stanford with 25 points, going a career-best 12-of-15 from the line.
- Scored 19 of his 25 vs Stanford after halftime (11 in the second half and nine in the two overtimes)
- ^ THEN, scored a career-high 34 in the loss to North Carolina
- Scored 20 in the first half, making 8-of-8 from the field (2-of-2 3PT).
- ^ Made the five-man All-Tournament Team despite Arkansas going 1-2 at the Battle for Atlantis
- AFTER THE INJURY VS UNC....
- ^ Missed the Duke game THEN Only scored a total of 15 points in the next two games (7 vs Furman and 8 vs Oklahoma)

• THEN, OVER HIS LAST 13 ... 13 STRAIGHT IN DOUBLE DIGITS

- 18.23 pts (237 tot) 13 in games double-digits 5 20-plus games including career-high 35 vs TXAM
- 4.9 rebs (64 tot) including his 1st career double-double with 11 vs ACU
- 38.9 3PT% (14-of-36) 82.7 FT% (67-of-81)
- 21 assists 17 blocked shots 20 steals
- Has multiple steals in five straight, at least one in six straight and at least one in 9 of his last 11.
- · Has at least one blocked shot in four straight and 7 of his last 9.

Mark Making His Case for All-SEC

	G	MIN	PPG	RPG	FG	3PT	FT	ASST	TO	BLK	STL
 Non-Con 	12	29.7	17.0	3.3	72-130 (55.4%)	16-37 (43.2%)	44-58 (75.9%)	18	16	5	9
• SEC	10	33.0	17.7	4.8	58-125 (46.4%)	8-28 (28.6%)	53-65 (81.5%)	15	21	13	19

When 35 Was Greater Than 41

- · In Arkansas' win over Texas A&M, two players from opposing team combined for 76 of the 155 points scored as Texas A&M's Wade Taylor IV had a career-high 41 points and Arkansas' Tramon Mark scored a career-high 35.
- ^ It was the most combined points by opposing players in Bud Walton Arena history. (Record for any Arkansas game was 78 with Martin Terry's 47 points vs SMU's Sammy Hervery's 31 in 1983. Previous Bud Walton record for combined points was 66 with Rotnei Clarke's 51 and Alcorn's Tony Eackles with 15.)
- Taylor did score 41, but he did so on 32 shot attempts (making 12 including 5 3's). He added six rebounds.
- Mark's overall performance was slightly better than Wade's and ... after all ... Mark did make score Arkansas' final 9 points including the game winner with 1.1 seconds left. His 35 points came on just 15 shot attempts while adding five rebonds and three blocked shots. Mark did most of his damage at the free throw line, going 17-of-22.
- ^ 17 FT made ties for 5th all-time and ties for 2nd in SEC game
- ^ 22 FTA ties for 3rd all-time and ties the record for SEC game.
- · It was Mark's second 30-point game this season, getting 34 in the loss to North Carolina in the Battle 4 Atlantis.

Battle Has Led the Team in Scoring a 7x ... 6 off the Bench

- Khalif Battle:
- ^ Has come off the bench first a team-best nine times and Arkansas is 6-3 in those games but got his first start at Ole Miss.

^ Scored 13 points

^ Made one 3-pointer

^ Made two FGs

^ Made eight FT

^ Has led the Razorbacks in scoring seven times and Arkansas is 4-3 in those games (including Duke).

THE FIRST FOUR TIMES: THE FIFTH TIME (vs Furman): THE SIXTH TIME (vs Oklahoma)

- ^ Scored 21 points each time ^ Scored 25 points
- ^ Made seven FGs ^ Made five FG each time
- ^ Made four 3-pointers ^ Made three 3-pointers each time ^ Made eight FT each time ^ Made seven FT
- · His seventh time to lead the team was in a loss at Ole Miss when he scored 11 points (2-of-9 FG, 6-of-7 FT) with two assists.
- He didn't lead the team in scoring vs Kentucky finishing with 11 with leading scorer had 12 but....
- ^ He had five rebounds his most in SEC action and had nine in his last two SEC games ^ He played a season-high 34:22 and, for the first time this season, played all 20 minutes of a half (the 2nd half)

Bank on Battle for Free Throws

- · Khalif Battle has played a key role in Arkansas ranking among the NCAA leaders in both free throw attempts and makes.
- He has made at least eight free throws in a game five times and had double-digit attempts three times.
- ^ Battle has made 86 free throws to rank 10th in the SEC.
- ^ Battle has gone to the line 104 times to rank 15th in the SEC.
- Battle ranks 12th in the SEC in FT% at 82.7%.
- · Last season, Battle shot 89.9% from the line to rank 10th in the NCAA ... He is an 84.0% from the free throw line for his career.

Mitchell Doubles Up vs UK & MIZ; Has Career Games in Process

· Makhi Mitchell has 13 career double-doubles and three this year with two coming in back-to-back games. He played his best overall game in the loss to Kentucky then bettered it the next time out in the win at Mizzou.

^ UK 12 pts **13 reb** (4 off & 9 def) 2-5 FG 8-10 FT ^ @ MIZ 19 pts **14 reb** (5 off & 9 def) 8-13 FG 3-4 FT

Notes from the double-doubles include:

- ^ 8 free throws made tied his career high
- ^ 19 points tied his career high
- ^ 8 field goals made are a career high
- ^ 14 rebounds were his second-best career effort (career-high is 18)
- ^ His 14 rebs (at MIZ) and 4 blocked shots (vs UK) are SEC career highs
- ^ Had 9 offensive rebs in last 2 gms, only had 12 in his first 19 gms
- ^ Mitchell is the first Hog to post at least 19 and 14 off the bench since Oliver Miller had 23 and 17 versus Minnesota Nov. 25, 1991. (HogStats)

Mitchell Has Double-Digit Streak Stopped

- · Makhi Mitchell only scored one point in the loss to Tennessee. Prior to that, he had scored in double figures in a career-best, four-straight games including 12 vs Kentucky, 19 at Missouri, 10 at LSU and 14 versus Georgia.
- Over the four-game span, Mitchell had: 13.8 ppg • 8.8 rpg • 60.7 FG% • 80.8 FT% (21-26) • 8 AST • 7 BLK

Graham Finding Groove

Jalen Graham has turned up his play for the second half of the season.

SINCE MISSING TRIP TO BAHAMAS (back spasms) and being limited the next two ... Over the last 15 games (since Okla):

- ^ Leads the team with 20 offensive rebounds
- ^ Tied for the team lead in blocked shots with 20 Has at least one blocked shot in 13 of his last 15 games
- ^ 2nd on the team in scoring (8.7), steals (10), FG made (58) and attempted (100)
- ^ AT MIZZOU: 13 points season-high four assists tied career highs with four steals and three blocked shots
- ^ AT LSU: scored a season-high 18 points and added two steals and two blocked shots

Menifield Makes Debut versus Lipscomb; Was +38 in First Two Games; Leading Scorer 3x

- Arkansas sophomore quard Keyon Menifield Jr., was been granted a waiver by the NCAA (Dec. 15) and became immediately eligible allowing him to make his Razorback debut against Lipscomb at Simmons Bank Arena in North Little Rock. His eligibility was restored following the end of the Fall academic semester.
- · Menifield came to Arkansas after being on the PAC-12 All-Freshman Team last season at the University of Washington. He has been with the Razorback program since the summer.
- Versus Lipscomb. Menifield played 18:52, had three rebounds and two assists.
- Versus Abilene Christian, Menifield played 28:19 including all 20 minutes of the second half and was a team-best +21 as Arkansas erased a seven-point halftime deficit to win by 10. He scored all 11 of his points in the second half.
- Versus UNCW, Menifield was named SEC PLAYER OF THE WEEK after scoring a career-high 32 points ... Played 35:05 including all 20 minutes of the second half - and was 1 of 2 Hogs in double-digits for plus/minus at +17 in the 16-point win.
- Versus Auburn: Led the team in scoring with 14 thanks to tynig a career-high with 4 3-pointers made. He also led the team with four assists (team had eight total).
- Versus Georgia: Tied for the team lead with 15 points ... Scored 11 in the second half.

Menifield Named SEC Player of the Week

- Arkansas sophomore guard Keyon Menifield Jr., was named the SEC Player of the Week after scoring a career-high 32 points in the win over UNC Wilmington last Saturday.
- Menifield was 8-of-14 from the field (including 3-of-7 from 3-point range) while connecting on 13-of-17 from the free throw line. In fact, he drew nine fouls while committing zero. He added five assists and four rebounds.
- Also, in a 16-point win, Menifield was one of just two Razorbacks with a plus/minus in double digits at +17.
- Menifield scored 17 of his 32 in the first half as Arkansas took a seven-point lead at the break, going 5-of-7 from the field (2of-3 from deep) and making 5-of-8 from the line. He was the only Razorback to play all 20 minutes of the second half where he scored 15 points thanks to making 8-of-9 at the line.
- By scoring 30-plus points in just his third game as a Razorback, Menifield ties Ted Thompson for the quickest to 30 points in a Razorback uniform. Thompson scored 33 points in his third game (vs. Western Kentucky 12/3/1973).

Long Arms of the Law

- Chandler Lawson, who has a 7-7 wingspan, has 24 blocked shots this season.
- ^ Had a then career-high five blocked shots versus Stanford.
- ^ Tallied a career-high six blocked shots versus Duke All-American Kyle Filipowski.
- ^ Had three blocked shots in the win over Furman.
- ^ BTW, in the charity exhibition vs Purdue, he had three blocked shots and three steals guarding reigning Player of the Year Zach Edev.
- Lawson has 24 blocked shots in 22 games this season, bettering any of his previous years' totals.
- ^ FR at Oregon (14) SO at Oregon (12) JR at Memphis (9) SR at Memphis (19) GradSR at Arkansas (24)

TEAM MISCELLANEOUS STATS

RECORD BREAKDOWN		
At Bud Walton Arena	2023-24: 8-5	Muss Era: 68-14
On The Road	2023-24: 1-4	Muss Era: 17-28
Neutral Site	2023-24: 2-3	Muss Era: 21-12
White "Razorbacks" Uni	2023-24: 2-0	Muss Era: 21-1 *
White '94 "Razorbacks" Uni	2023-24: 3-1	Muss Era: 26-8!
White "Hog" Uni	2023-24: 2-1	Muss Era: 18-5
White "Arkansas" Uni	2023-24: 2-0	Muss Era: 10-1
White "Hog A" Uni	2023-24: 0-2	Muss Era: 3-3
White "Slobbering Hog" Uni	2023-24: 1-1	Muss Era: 1-2
White Rd "Arkansas Razorbacks"	2023-24: 1-0	Muss Era: 1-0
Pink "Arkansas" Uni	2023-24: 0-0	Muss Era: 1-0
Cardinal "Arkansas" Uni	2023-24: 0-2	Muss Era: 10-17
Cardinal "Razorbacks" Uni	2023-24: 0-2	Muss Era: 2-5
Cardinal Camo "Arkansas" Uni	2023-24: 0-0	Muss Era: 4-0 ^^
Cardinal "Hog" Uni	2023-24: 0-1	Muss Era: 5-4 +
Cardinal "Arkansas Razorbacks" Uni	2023-24: 1-0	Muss Era: 2-1
Cardinal "Slobbering Hog" Uni	2023-24: 0-1	Muss Era: 1-2
Cardinal '94 "Razorbacks" Uni	2023-24: 0-1	Muss Era: 1-3 ~
Anthracite Uni	2023-24: 0-0	Muss Era: 1-2
* L at Vandy '23 • ! L at	Baylor • ~ home W	' vs Fla '23

^ home W vs Fordham & Ole Miss '22-23 • + home W vs Tenn '22

CE	м	С	D	۸	
UE	N	Ę	٨	H	L

When ARK wins tip	2023-24: 9-7	Muss Era: 71-26
When OPP wins tip	2023-24: 3-5	Muss Era: 36-28
When ARK scores first	2023-24: 8-4	Muss Era: 63-20
When OPP scores first	2023-24: 4-8	Muss Era: 44-34

LEADS AND DEFICITS

2023-24: 11-2 Leading at the half Muss Era: 84-11 • 2023-24: home: 8-1 | road: 1-0 | neutral 2-1 2023-24: 1-10 Trailing at the half Muss Era: 21-41 • 2023-24: home: 1-2 | road: 0-4 | neutral 0-2 2023-24: 0-0 Muss Era: 2-1 Tied at the half • 2023-24: home: 0-0 | road: 0-0 | neutral 0-0 '23-24 W/ 5:00 left Leading: 11-0 | Trailing: 1-12 | Tied: 0-0 Leading: 95-6 | Trailing: 10-46 | Tied: 2-2 Muss Fra

'23-24 W/ 2:00 left Leading: 10-0 | Trailing: 1-12 | Tied: 1-0 Leading: 96-5 | Trailing: 9-45 | Tied: 2-4 Muss Era GMS decided by 1-to-5 pts 2023-24: 5-1 Muss Era: 24-17 GMS decided by 6-to-10 pts 2023-24: 3-4 Muss Era: 26-17 GMS decided by 11 + pts 2023-24: 4-7 Muss Era: 57-17

2023-24: 0-0

2022 24.17

Muss Era: 5-3

Overtime games **OFFENSE**

aconny less mail to points	2023-24: 1-1	MUSS Eld. 20-21
Scoring 70-79 points	2023-24: 3-5	Muss Era: 39-21
Scoring 80-89 points	2023-24: 4-0	Muss Era: 29-6
Scoring 90-99 points	2023-24: 3-0	Muss Era: 15-0
Scoring 100+ points	2023-24: 1-0	Muss Era: 4-0
1-2 Hogs in Double Figures	2023-24: 2-6	Muss Era: 6-18
3 Hogs in Double Figures	2023-24: 5-3	Muss Era: 43-23
4 Hogs in Double Figures	2023-24: 2-3	Muss Era: 40-11
5-7 Hogs in Double Figures	2023-24: 3-0	Muss Era: 26-2
8+ Hogs in Double Figures	2023-24: 0-0	Muss Era: 1-0
At least 1 Hog Scores 20+	2023-24: 8-5	Muss Era: 53-25
2+ Hogs Score 20+	2023-24: 0-0	Muss Era: 19-9

than 70 nainta

SHOOTING PER	CENTAGE	FG I	PCT	3FG	PCT
50% or Better	(Muss Era)	9-0	(37-2)	1-0	(8-1)
49.9% - 40%	(Muss Era)	1-6	(55-32)	5-0	(19-5)
39.9% - 30%	(Muss Era)	2-6	(15-19)	5-3	(36-19)
29 9% or Worse	(Muss Era)	0-0	(0-1)	1-9	(44-29)

REBOUNDING/TURNOVERS

Out-rebounding opponent	2023-24: 10-2	Muss Era: 6/-11
Out-rebounded by opp.	2023-24: 2-10	Muss Era: 36-40
Rebounds are even	2023-24: 0-0	Muss Era: 4-3
Grabbing 10+ off reb	2023-24: 4-3	Muss Era: 54-27
Forcing 15+ turnovers	2023-24: 2-2	Muss Era: 53-22
Committing less than 15 TO	2023-24: 9-9	Muss Era: 79-30

BY MONTH

In November	2023-24: 5-3	Muss Era: 26-4
In December	2023-24: 4-1	Muss Era: 24-6
In January	2023-24: 2-5	Muss Era: 20-21
In February	2023-24: 1-2	Muss Era: 21-13
In March	2023-24: 0-0	Muss Era: 16-9
In April	2023-24: 0-0	Muss Era: 0-0

20+ POINT				<u>EOUS</u>	STA	TS
للالات						
Player	19-20	20-21	21-22	22-23	23-24	Career
Battle	0	4	5 *	12 3 *	5 0	26
Brazile Davenport	0	1	0 6	2	0	3 9
Davis	-	i	1	2	Ö	4
Ellis	JC	JĊ	ż	13	ŏ	15
Graham	0	0	0	1	0	1
Harris	RS	0	0	1	0	1
Mark	-	2	1 *	3	7	13
Menifield	-	-	-	5	1	5
30+/40+ P	OINT S	CORIN	G GAMI	ES		
Player	19-20	20-21	21-22	22-23	23-24	Career
Battle	0/0	1/0	0/0 *	0/0	0/0	1/0
Ellis	JC	JC	0/0	2/0	0/0	2/0
Mark Menifield	-	0/0	0/0 *	0/0 0/0	2/0 1/0	2/0 1/0
Mellillelu				0/0	1/0	1/0
1+/3+ THR	EE-POI	NTERS	MADE	IN A G	AME	
Player	19-20	20-21	21-22	22-23	23-24	Career
Battle	9/0	9/5	6/5 *	25/17	16/6	65/33
Brazile	-	-	10/0	5/3 *	12/1	27/4
Davenport	2/0	19/10	26/18	30/12	14/0	91/40
Davis	-	2/0	11/1	22/6	8/2	43/9
Ellis	JC	JC	21/6	26/10	10/1	57/17
Graham	0/0	0/0	1/0	0/0	0/0	1/0
Lawson Mark	1/0	4/0 13/0	0/0 3/0 *	6/0 24/1	6/0 12/3	17/0 52/4
mark Mitchell	0	0	7/0	1/0	0/0	8/0
Menifield	-	-	-	21/18	7/2	28/20
Pinion	-	-	-	7/2	3/0	10/2
5+ REBOUI	NDS IN	A CAM	F	,-		-,-
Player	19-20	A GAM 20-21	21-22	22-23	23-24	Career
Battle	0	8	2 *	10	3	23
Blocker	-	-		-	1	1
Brazile	-	-	16	6 *	12	34
Davenport	1	14	19	16	0	50
Davis	-	15	14	16	8	53
Ellis	JC	JC	3	2	2	7
Graham	6	9	11	7	6	39
Harris	RS	8	3	14	1	26
Lawson	10	5 8	3 0 *	16	6	40
Mark Menifield		0	0 *	22 8	8 1	38 9
Mitchell	3	4	20	19	8	54
Pinion	-	-	-	í	ŏ	1
3+/5+ ASS	ISTS I	N A GA	ME			
Player	19-20	20-21	21-22	22-23	23-24	Career
Battle	1/0	5/2	0/0 *	6/1	2/1	14/1
Blocker				-	4/1	4/1
Davenport	0/0	4/3	2/0	8/3	3/0	16/6
Davis	-	9/4	18/6	18/4	8/3	53/17
Ellis	JC	JC	7/1	25/15	6/2	38/18
Graham	2/0	0/0	8/2	1/0	1/0	38/18 12/2
Graham Harris	2/0 RS	0/0 0/0	8/2 1/0	1/0 0/0	1/0 0/0	38/18 12/2 1/0
Graham Harris Lawson	2/0	0/0 0/0 1/1	8/2 1/0 0/0	1/0 0/0 2/0	1/0 0/0 1/0	38/18 12/2 1/0 10/3
Graham Harris Lawson Mark	2/0 RS	0/0 0/0	8/2 1/0	1/0 0/0 2/0 10/4	1/0 0/0 1/0 4/0	38/18 12/2 1/0 10/3 27/6
Graham Harris Lawson Mark Menifield	2/0 RS 6/2 -	0/0 0/0 1/1	8/2 1/0 0/0 4/0 *	1/0 0/0 2/0 10/4 18/9	1/0 0/0 1/0 4/0 3/1	38/18 12/2 1/0 10/3 27/6 21/10
Graham Harris Lawson Mark Menifield Mitchell	2/0 RS	0/0 0/0 1/1 9/2	8/2 1/0 0/0	1/0 0/0 2/0 10/4	1/0 0/0 1/0 4/0	38/18 12/2 1/0 10/3 27/6
Graham Harris Lawson Mark Menifield Mitchell Pinion	2/0 RS 6/2 - 0	0/0 0/0 1/1 9/2 - 0	8/2 1/0 0/0 4/0 *	1/0 0/0 2/0 10/4 18/9 4/0	1/0 0/0 1/0 4/0 3/1 2/0	38/18 12/2 1/0 10/3 27/6 21/10 11/2
Graham Harris Lawson Mark Menifield Mitchell Pinion 3+ BLOCKS	2/0 RS 6/2 - 0 -	0/0 0/0 1/1 9/2 - 0 -	8/2 1/0 0/0 4/0 * - 5/2 -	1/0 0/0 2/0 10/4 18/9 4/0 1/0	1/0 0/0 1/0 4/0 3/1 2/0	38/18 12/2 1/0 10/3 27/6 21/10 11/2 1/0
Graham Harris Lawson Mark Menifield Mitchell Pinion	2/0 RS 6/2 - 0	0/0 0/0 1/1 9/2 - 0	8/2 1/0 0/0 4/0 *	1/0 0/0 2/0 10/4 18/9 4/0	1/0 0/0 1/0 4/0 3/1 2/0 0/0 23-24	38/18 12/2 1/0 10/3 27/6 21/10 11/2 1/0
Graham Harris Lawson Mark Menifield Mitchell Pinion 3+ BLOCKS Player	2/0 RS 6/2 - 0 - 19-20	0/0 0/0 1/1 9/2 - 0 - FAME 20-21	8/2 1/0 0/0 4/0 * - 5/2 - 21-22 5 * -	1/0 0/0 2/0 10/4 18/9 4/0 1/0	1/0 0/0 1/0 4/0 3/1 2/0 0/0 23-24 3 1	38/18 12/2 1/0 10/3 27/6 21/10 11/2 1/0 Career 9
Graham Harris Lawson Mark Menifield Mitchell Pinion 3 BLOCKS Player Brazile Blocker Graham	2/0 RS 6/2 - 0 - 19-20 - 2	0/0 0/0 1/1 9/2 - 0 - GAME 20-21 - - 4	8/2 1/0 0/0 4/0 * - 5/2 - 21-22 5 * - 2	1/0 0/0 2/0 10/4 18/9 4/0 1/0 22-23 1 -	1/0 0/0 1/0 4/0 3/1 2/0 0/0 23-24 3 1	38/18 12/2 1/0 10/3 27/6 21/10 11/2 1/0 Career 9 1
Graham Harris Lawson Mark Menifield Mitchell Pinion 3 BLOCKS Player Brazile Blocker Graham Lawson	2/0 RS 6/2 - 0 - 19-20 - 2	0/0 0/0 1/1 9/2 - 0 - 20-21 - 4 0	8/2 1/0 0/0 4/0 * - 5/2 - 2 21-22 5 * - 2	1/0 0/0 2/0 10/4 18/9 4/0 1/0 22-23 1 - 1 3	1/0 0/0 1/0 4/0 3/1 2/0 0/0 23-24 3 1 1 3	38/18 12/2 1/0 10/3 27/6 21/10 11/2 1/0 Career 9 1 10 7
Graham Harris Lawson Mark Menifield Mitchell Pinion 3+ BLOCKS Player Brazile Blocker Graham Lawson Mark	2/0 RS 6/2 - 0 - 19-20 - 2 0	0/0 0/0 1/1 9/2 - 0 - 20-21 - 4 0 0	8/2 1/0 0/0 4/0 * - 5/2 - 21-22 5 * - 2 1 0 *	1/0 0/0 2/0 10/4 18/9 4/0 1/0 22-23 1 - 1 3 0	1/0 0/0 1/0 4/0 3/1 2/0 0/0 23-24 3 1 1 3 2	38/18 12/2 1/0 10/3 27/6 21/10 11/2 1/0 Career 9 1 10 7
Graham Harris Lawson Mark Menifield Mitchell Pinion 3 BLOCK Player Brazile Blocker Graham Lawson Mark Mitchell	2/0 RS 6/2 - 0 - 19-20 - 2 0 -	0/0 0/0 1/1 9/2 - 0 0 - 20-21 - 4 0 0	8/2 1/0 0/0 4/0 * - 5/2 - 2 1-22 5 * - 2 1 0 * 6	1/0 0/0 2/0 10/4 18/9 4/0 1/0 22-23 1 - 1 3 0 6	1/0 0/0 1/0 4/0 3/1 2/0 0/0 23-24 3 1 1 3 2	38/18 12/2 1/0 10/3 27/6 21/10 11/2 1/0 Career 9 1 10 7 7 12 17
Graham Harris Lawson Mark Menifield Mitchell Pinion 3+ BLOCK Player Brazile Blocker Graham Lawson Mark Mitchell Pinion	2/0 RS 6/2 - 0 - 19-20 - 2 0	0/0 0/0 1/1 9/2 - 0 - 20-21 - - 4 0 0	8/2 1/0 0/0 4/0 * - 5/2 - 21-22 5 * - 2 1 0 *	1/0 0/0 2/0 10/4 18/9 4/0 1/0 22-23 1 - 1 3 0	1/0 0/0 1/0 4/0 3/1 2/0 0/0 23-24 3 1 1 3 2	38/18 12/2 1/0 10/3 27/6 21/10 11/2 1/0 Career 9 1 10 7
Graham Harris Lawson Mark Menifield Mitchell Pinion 3+ BLOCKS Player Brazile Blocker Graham Lawson Mark Mitchell Pinion 3+ STEALS	2/0 RS 6/2 - 0 19-20 - 2 0 - 0	0/0 0/0 1/1 9/2 - 0 - 20-21 - - 4 0 0 0	8/2 1/0 0/0 4/0 * - 5/2 - 2 21-22 5 * - 2 1 0 * 6	1/0 0/0 2/0 10/4 18/9 4/0 1/0 22-23 1 - 1 3 0 6 0	1/0 0/0 1/0 4/0 3/1 2/0 0/0 23-24 3 1 1 3 2 5	38/18 12/2 1/0 10/3 27/6 21/10 11/2 1/0 Career 9 1 10 7 12 17
Graham Harris Lawson Mark Menifield Mitchell Pinion 3+ BLOCKS Player Brazile Blocker Graham Lawson Mark Mitchell Pinion 3+ STEALS Player	2/0 RS 6/2 - 0 - 19-20 - 2 0 - 2 0 -	0/0 0/0 1/1 9/2 - 0 - CAME 20-21 - 4 0 0 0	8/2 1/0 0/0 4/0 * - 5/2 - 2 1-22 0 * 6 -	1/0 0/0 2/0 10/4 18/9 4/0 1/0 22-23 1 - 1 3 0 6 0	1/0 0/0 1/0 4/0 3/1 2/0 0/0 23-24 3 1 1 3 2 5 1	38/18 12/2 1/0 10/3 27/6 21/10 11/2 1/0 Career 9 1 10 7 12 17 1
Graham Harris Lawson Mark Menifield Mitchell Pinion 3+ BLOCKS Player Brazile Blocker Graham Lawson Mark Mitchell Pinion 3+ STEALS Player Battle	2/0 RS 6/2 - 0 19-20 - 2 0 0 - 19-20 0	0/0 0/0 1/1 9/2 - 0 - - - - 4 0 0 0 - - - - - - - - - -	8/2 1/0 0/0 4/0 * - 5/2 - 21-22 5 * - 2 1 0 * 6 -	1/0 0/0 2/0 10/4 18/9 4/0 1/0 22-23 1 - 1 3 0 6 0	1/0 0/0 1/0 4/0 3/1 2/0 0/0 23-24 3 1 1 3 2 5 1	38/18 12/2 1/0 10/3 27/6 21/10 11/2 1/0 Career 9 1 10 7 12 17 1 Career 2
Graham Harris Lawson Mark Menifield Mitchell Pinion 3+ BLOCKS Player Brazile Blocker Graham Lawson Mark Mitchell Pinion 3+ STEALS Player Blocker	2/0 RS 6/2 - 0 19-20 - 2 0 - 0 - 0 - 19-20 0 -	0/0 0/0 1/1 9/2 - 0 - - - - 4 0 0 0 - - - - - - - - - -	8/2 1/0 0/0 4/0 * - 5/2 - 2 21-22 5 * - 2 1 0 * 6 -	1/0 0/0 2/0 10/4 18/9 4/0 1/0 22-23 1 - 1 3 0 6 0	1/0 0/0 1/0 4/0 3/1 2/0 0/0 23-24 3 1 1 3 2 5 1 1 2 2 5 1	38/18 12/2 1/0 10/3 27/6 21/10 11/2 1/0 Career 9 1 10 7 12 17 1 Career 2 2
Graham Harris Lawson Mark Menifield Mitchell Pinion 3+ BLOCKS Player Brazile Blocker Graham Lawson Mark Mitchell Pinion 3+ STEALS Player Battle Blocker Davenport	2/0 RS 6/2 - - 0 19-20 - 2 0 - 2 0 - 0 - 19-20 - 0 - 0 - - 19-20 - 0 - 0 - 0 - 0 - 0 - 0 - 0 - 0 - 0	0/0 0/0 1/1 9/2 - 0 - 20-21 - 4 0 0 0 - - - - - - - - - - - - - - -	8/2 1/0 0/0 4/0 * - 5/2 - 2 1 0 * 6 - 2 1-22 0 * -	1/0 0/0 2/0 10/4 18/9 4/0 1/0 22-23 1 - 1 3 0 6 0	1/0 0/0 1/0 4/0 3/1 2/0 0/0 23-24 3 1 1 3 2 5 1 2 2 5 1	38/18 12/2 1/0 10/3 27/6 21/10 11/2 1/0 Career 9 1 10 7 12 17 1 Career 2 2 3
Graham Harris Lawson Mark Menifield Mitchell Pinion 3+ BLOCKS Player Brazile Blocker Graham Lawson Mark Mitchell Pinion 3+ STEALS Player Battle Blocker Davenport Davis	2/0 RS 6/2 - - 0 19-20 - 2 0 - 2 0 - 0 - 19-20 - 0 - 2 0 - - 2 0 0 - - - - - - - -	0/0 0/0 1/1 9/2 - 0 0 - 4 0 0 0 0 - - - - 4 0 0 - - - -	8/2 1/0 0/0 4/0 * - 5/2 - 2 1 0 * 6 - 2 1-22 0 * - 1 3	1/0 0/0 2/0 10/4 18/9 4/0 1/0 22-23 1 - 1 3 0 6 0 0	1/0 0/0 1/0 4/0 3/1 2/0 0/0 23-24 3 1 1 3 2 5 1 2 2 3-1 2 3 1	38/18 12/2 1/0 10/3 27/6 21/10 11/2 1/0 Career 9 1 10 7 12 17 1 Career 2 2 3 12
Graham Harris Lawson Mark Menifield Mitchell Pinion 3+ BLOCKS Player Brazile Blocker Graham Lawson Mark Mitchell Pinion 3+ STEALS Player Battle Blocker Davenport Davis Ellis	2/0 RS 6/2 - - 0 19-20 - 2 0 - 2 0 - 0 - 19-20 0 - - - 2 0 0 - - - - - - - - - - -	0/0 0/0 1/1 9/2 - 0 0 - 20-21 - 4 0 0 0 0 - 20-21 0 -	8/2 1/0 0/0 4/0 * - 5/2 - 2 1 0 * 6 - 2 1-22 0 * -	1/0 0/0 2/0 10/4 18/9 4/0 1/0 22-23 1 - 1 3 0 6 0	1/0 0/0 1/0 4/0 3/1 2/0 0/0 23-24 3 1 1 3 2 5 1 2 2 5 1	38/18 12/2 1/0 10/3 27/6 21/10 11/2 1/0 Career 9 1 10 7 12 17 1 Career 2 2 3
Graham Harris Lawson Mark Menifield Mitchell Pinion 3+ BLOCKS Player Brazile Blocker Graham Lawson Mark Mitchell Pinion 3+ STEALS Player Battle Blocker Davenport Davis	2/0 RS 6/2 - - 0 19-20 - 2 0 - 2 0 - 0 - 19-20 - 0 - 2 0 - - 2 0 - - 2 0 - - - - -	0/0 0/0 1/1 9/2 - 0 0 - 4 0 0 0 0 - - - - 4 0 0 - - - -	8/2 1/0 0/0 4/0 * - 5/2 - 2 1 0 * 6 - 2 1-22 0 * - 1 3 0	1/0 0/0 2/0 10/4 18/9 4/0 1/0 22-23 1 1 3 0 6 0 0 22-23 2 - 0 0 5 3 0 0	1/0 0/0 1/0 4/0 3/1 2/0 0/0 23-24 3 1 1 3 2 5 1 2 5 1	38/18 12/2 1/0 10/3 27/6 21/10 11/2 1/0 Career 9 1 10 7 12 17 1 Career 2 2 3 12 4 4 1
Graham Harris Lawson Mark Menifield Mitchell Pinion 3+ BLOCKS Player Brazile Blocker Graham Lawson Mark Mitchell Pinion 3+ STEALS Player Battle Blocker Davis Core Davenport Davis Graham	2/0 RS 6/2 - - 0 19-20 - 2 0 - 0 - 19-20 0 - 0 - - - - - - - - - - - - - - -	0/0 0/0 1/1 9/2 - 0 0 - 20-21 - 4 0 0 0 - 20-21 0 - 20-21 0 -	8/2 1/0 0/0 4/0 * - 5/2 - 2 1 0 * 6 - 2 1-22 0 * - 1 3 0 0 0	1/0 0/0 2/0 10/4 18/9 4/0 1/0 22-23 1 - 1 3 0 6 0 22-23 2 - 0 5 3 0 0	1/0 0/0 1/0 1/0 3/1 2/0 0/0 23-24 3 1 1 3 2 5 1 1 23-24 0 0 1 1 1 0 0 0	38/18 12/2 1/0 10/3 27/6 21/10 11/2 1/0 Career 9 1 10 7 12 17 1 Career 2 3 12 4 4 1 1
Graham Harris Lawson Mark Menifield Mitchell Pinion 3+ BLOCKS Player Brazile Blocker Graham Lawson Mark Mitchell Pinion 3+ STEALS Player Battle Blocker Davis Caybon Blocker Davis Caybon Harris Lawson Mark	2/0 RS 6/2 - 0 19-20 - 2 0 - 0 19-20 0 - 0 - 0 - 19-20 0 - 0 - 19-20 0 - 0 - 19-20 0 - 19-20 0 - 19-20 0 - 19-20 0 0 0 0 0 0 0 0 0 0 0 0 0 0 0 0 0 0	0/0 0/0 1/1 9/2 - 0 - 20-21 - 4 0 0 0 - 20-21 - 20-21 - 3 JC 0	8/2 1/0 0/0 4/0 * 5/2 5 * 2 1 0 * 6 - 2 1 3 0 2 0 0 1 *	1/0 0/0 2/0 10/4 18/9 4/0 1/0 22-23 1 - 1 3 0 6 0 0 22-23 2 - 0 5 3 0 0	1/0 0/0 0/0 1/0 1/0 1/0 3/1 2/0 0/0 23-24 3 1 1 3 2 5 5 1 2 3 1 1 2 0 0 0 1 1 1 1 1 1 1 1 1 1 1 1 1 1	38/18 12/2 1/0 10/3 27/6 21/10 11/2 1/0 Career 9 1 10 7 12 17 1 Career 2 2 3 12 4 1 1 13
Graham Harris Lawson Mark Menifield Mitchell Pinion 3+ BLOCKS Player Brazile Blocker Graham Lawson Mark Mitchell Pinion 3+ STEALS Player Battle Blocker Davenport Davenport Davis Ellis Graham Harris Lawson Mark Menifield	2/0 RS 6/2 - - 0 19-20 - 2 0 - 0 - 0 - 19-20 - 0 - 0 - 19-20 - 0 - 0 - 19-20 - 0 - 0 - 0 - 0 - 0 - 0 - 0 - 0 - 0	0/0 0/0 1/1 9/2 - 0 - 20-21 - 4 0 0 0 - 22-21 0 - 20-21 0 - 3 JC 0 1 0 4	8/2 1/0 0/0 4/0 * - 5/2 - 2 1 0 * 6 - 2 1-22 0 * - 1 3 0 0 0 1 1 -	1/0 0/0 2/0 10/4 18/9 4/0 1/0 22-23 1 - 0 6 0 0 22-23 2 - 0 0 1 3 3 0 6 0	1/0 0/0 0/0 1/0 4/0 3/1 2/0 0/0 23-24 3 1 1 1 2 5 1 2 5 1 1 1 0 0 0 5	38/18 12/2 1/0 10/3 27/6 21/10 11/2 1/0 Career 9 1 10 7 12 17 1 Career 2 2 3 12 4 4 1 1 13 3
Graham Harris Lawson Mark Menifield Mitchell Pinion 3+ BLOCKS Player Brazile Blocker Graham Lawson Mark Mitchell Pinion 3+ STEALS Player Battle Blocker Davenport Davenport Davis Ellis Graham Harris Lawson Mark Menifield	2/0 RS 6/2 - 0 19-20 - 2 0 - 0 19-20 0 - 0 - 0 - 19-20 0 - 0 - 19-20 0 - 0 - 19-20 0 - 19-20 0 - 19-20 0 - 19-20 0 0 0 0 0 0 0 0 0 0 0 0 0 0 0 0 0 0	0/0 0/0 1/1 9/2 - 0 - 20-21 - 4 0 0 0 0 - 20-22 20-21 - 2 20-21 0 - 20-21 0 - 20-21 0 - 4 0 0 0 0 0 0 0 0 0 0 0 0 0 0 0 0 0	8/2 1/0 0/0 4/0 * 5/2 5 * 2 1 0 * 6 - 2 1 3 0 2 0 0 1 *	1/0 0/0 2/0 10/4 18/9 4/0 1/0 22-23 1 - 1 3 0 6 0 0 22-23 2 - 0 5 3 0 0	1/0 0/0 1/0 1/0 3/1 2/0 0/0 23-24 3 1 1 3 2 5 1 1 23-24 0 0 1 1 1 0 0 0	38/18 12/2 1/0 10/3 27/6 21/10 11/2 1/0 Career 9 1 10 7 12 17 1 Career 2 2 3 12 4 1 1 13
Graham Harris Lawson Mark Menifield Mitchell Pinion 3+ BLOCKS Player Brazile Blocker Graham Lawson Mark Mitchell Pinion 3+ STEALS Player Battle Blocker Davenport Davenport Davis Ellis Graham Harris Lawson Mark Menifield	2/0 RS 6/2 - - 0 19-20 - 2 0 - 0 - 0 - 19-20 - 0 - 0 - 19-20 - 0 - 0 - 19-20 - 0 - 0 - 0 - 0 - 0 - 0 - 0 - 0 - 0	0/0 0/0 1/1 9/2 - 0 - 20-21 - 4 0 0 0 - 22-21 0 - 20-21 0 - 3 JC 0 1 0 4	8/2 1/0 0/0 4/0 * - 5/2 - 2 1 0 * 6 - 2 1-22 0 * - 1 3 0 0 0 1 1 -	1/0 0/0 2/0 10/4 18/9 4/0 1/0 22-23 1 - 0 6 0 0 22-23 2 - 0 0 1 3 3 0 6 0	1/0 0/0 0/0 1/0 4/0 3/1 2/0 0/0 23-24 3 1 1 1 2 5 1 2 5 1 1 1 0 0 0 5	38/18 12/2 1/0 10/3 27/6 21/10 11/2 1/0 Career 9 1 10 7 12 17 1 Career 2 2 3 12 4 4 1 1 13 3
Graham Harris Lawson Mark Menifield Mitchell Pinion 3* BLOCKS Player Brazile Blocker Graham Lawson Mark Mitchell Pinion 3* STEALS Player Battle Blocker Davis Ellis Graham Harris Lawson Mark Mitchell Dunks	2/0 RS 6/2 - - 0 19-20 - 2 0 - 0 - 0 - 19-20 - 0 - 0 - 19-20 - 0 - 0 - 19-20 - 0 - 0 - 0 - 0 - 0 - 0 - 0 - 0 - 0	0/0 0/0 1/1 9/2 - 0 - 20-21 - 4 0 0 0 - 22-21 0 - 20-21 0 - 3 JC 0 1 0 4	8/2 1/0 0/0 4/0 * - 5/2 - 2 1 0 * 6 - 2 1-22 0 * - 1 3 0 0 0 1 1 -	1/0 0/0 2/0 10/4 18/9 4/0 1/0 22-23 1 - 0 6 0 0 22-23 2 - 0 0 1 3 3 0 6 0	1/0 0/0 0/0 1/0 4/0 3/1 2/0 0/0 23-24 3 1 1 1 2 5 1 2 5 1 1 1 0 0 0 5	38/18 12/2 1/0 10/3 27/6 21/10 11/2 1/0 Career 9 1 10 7 12 17 1 Career 2 2 3 12 4 4 1 1 13 3
Graham Harris Lawson Mark Menifield Mitchell Pinion 3+ BLOCKS Player Brazile Blocker Graham Lawson Mark Mitchell Pinion 3+ STEALS Player Daver Davis Ellis Graham Harris Lawson Mark Menifield Mitchell DUNKS Player	2/0 RS 6/2 - - 0 19-20 - 2 0 - 2 0 - 0 - 19-20 - 0 - - 2 0 - - - 2 0 - - - - - - -	0/0 0/0 0/0 1/1 9/2 - 0 0 - 20-21 - 4 0 0 0 0 - 20-21 - 20-21 0 - 20-21 0 0 - 0 0 0 0 0 0 0 0 0 0 0 0 0 0 0 0	8/2 1/0 0/0 4/0 * - 5/2 - 2 1 0 * 6 - 1 3 0 0 0 1 * - 2 1 0 *	1/0 0/0 2/0 10/4 18/9 4/0 1/0 22-23 1 1 3 0 6 0 0 22-23 2 - 0 5 3 0 0 1 3 3 4	1/0 0/0 0/0 1/0 4/0 3/1 2/0 0/0 23-24 3 1 1 3 2 5 1 1 23-24 0 0 2 0 0 0 0	38/18 12/2 1/0 10/3 27/6 21/10 11/2 1/0 Career 9 1 10 7 12 17 1 Career 2 2 3 12 4 4 1 1 13 3 6
Graham Harris Lawson Mark Menifield Mitchell Pinion 3+ BLOCKS Player Brazile Blocker Graham Lawson Mark Mitchell Pinion 3+ STEALS Player Battle Blocker Davenport Davis Ellis Graham Harris Lawson Mark Menifield Mitchell DUNKS Player Battle	2/0 RS 6/2 - - 0 19-20 - 2 0 - 2 0 - 2 0 - 0 - 2 0 - - 2 0 - - - 2 0 - - - -	0/0 0/0 0/0 1/1 9/2 - 0 0 - 20-21 - 4 0 0 0 0 - 20-21 0 - 20-21 0 0 - 20-21 0 0 - 20-21	8/2 1/0 0/0 4/0 * 5/2 5 2 1 0 * 6 - 2 1 3 0 2 0 1 * 1 2 1 2 1 2 2 1 2 2 2 1 3 2 2 2 2 3 2 3	1/0 0/0 2/0 10/4 18/9 4/0 1/0 22-23 1 1 3 0 6 0 0 22-23 2 - 0 0 1 3 3 4 22-23 NA	1/0 0/0 0/0 1/0 4/0 3/1 23-24 3 1 1 1 3 2 5 1 2 2 3-24 0 2 0 1 1 0 0 0 2 3-24 0 0 1 0 1 0 1 0 0 1 0 1 0 0 1 0 0 1 0 0 1 0 0 1 0 1 0 0 1 0	38/18 12/2 1/0 10/3 27/6 21/10 11/2 1/0 Career 9 1 10 7 12 17 1 Career 2 3 12 4 4 1 1 13 3 6 Career
Graham Harris Lawson Mark Menifield Mitchell Pinion 3+ BLOCKS Player Brazile Blocker Graham Lawson Mark Mitchell Pinion 3+ STEALS Player Battle Blocker Davenport Davis Ellis Graham Harris Lawson Mark Mitchell DUNKS Player Battle Blocker	2/0 RS 6/2 - 0 19-20 - 2 0 - 0 - 19-20 0 - 0 - 0 - 0 - 0 - 0 - 0 - 0 - 0 -	0/0 0/0 0/0 1/1 9/2 - 0 - 20-21 - 4 0 0 0 0 - 20-21 - 2 20-21 0 - 2 20-21 0 - 2 20-21 0 0 0 0 0 0 0 1 0 0 0 0 1 0 0 0 0 0 0	8/2 1/0 0/0 4/0 * - 5/2 - 2 1 0 * 6 - 2 1-22 0 * - 1 3 0 0 0 1 * - 2 0 1 2 1 0 1 2 1 2 1 1 2 1 2 1 2 1 2 1	1/0 0/0 2/0 10/4 18/9 4/0 1/0 22-23 1 1 3 0 6 0 0 22-23 2 0 5 3 0 0 1 1 3 3 0 4 4 9 1 9 1 9 1 9 1 9 1 9 1 9 1 9 1 9 1	1/0 0/0 0/0 1/0 4/0 3/1 1 1 1 2 2 5 1 1 1 2 2 0 0 1 1 1 0 0 0 5 2 3 1 1 1 0 2 0 0 0 0 0 0 0 0 0 0 0 0 0 0 0	38/18 12/2 1/0 10/3 27/6 21/10 11/2 1/0 Career 9 1 10 7 12 17 1 Career 2 2 3 12 4 4 1 1 13 3 6
Graham Harris Lawson Mark Menifield Mitchell Pinion 3+ BLOCKS Player Brazile Blocker Graham Lawson Mark Mitchell Pinion 3+ STEALS Player Battle Blocker Davis Graham Harris Lawson Mark Menifield Mitchell DUNKS Player Battle Blocker Brazile	2/0 RS 6/2 - - 0 19-20 - 2 0 - 2 0 - 2 0 - 0 - 2 0 - - 2 0 - - - 2 0 - - - -	0/0 0/0 0/0 1/1 9/2 - 0 - 20-21 - 4 0 0 0 0 - 2 20-21 - 2 3 JC 0 1 0 4 - 0 2 20-21 0 - 2 20-21 0 0 0 0 0 1 0 0 0 0 0 1 0 0 0 0 0 0 0	8/2 1/0 0/0 4/0 * - 5/2 - 2 1 0 * 6 - 2 1-22 0 * - 1 3 0 0 1 * - 2 0 1 1 2 0 1 1 1 1 1 1 1 1 1 1 1 1 1 1	1/0 0/0 2/0 10/4 18/9 4/0 1/0 22-23 1 - 1 3 0 6 0 0 22-23 2 - 0 0 5 3 3 4	1/0 0/0 0/0 1/0 4/0 3/1 2/0 0/0 2 3 1 1 1 3 2 5 5 1 2 2 3 0 0 0 0 0 0 0 0 0 0 0 0 0 0 0 0 0	38/18 12/2 1/0 10/3 27/6 21/10 11/2 1/0 Career 9 1 10 7 12 17 1 Career 2 2 3 12 4 1 1 13 3 6 Career 1 5 34 0
Graham Harris Lawson Mark Menifield Mitchell Pinion 3* BLOCKS Player Brazile Blocker Graham Lawson Mark Mitchell Pinion 3* STEALS Player Battle Blocker Davenport Davis Ellis Graham Harris Lawson Mark Mitchell DUNKS Player Battle Blocker Brazile Blocker Brazile Davenport Davis	2/0 RS 6/2 - - 0 19-20 - 2 0 - 2 0 - 2 0 - 0 - 2 0 - 0 - 2 0 - - 2 0 - - 0 - - 0 - 0	0/0 0/0 0/0 1/1 9/2 - - 0 - 20-21 - 4 0 0 0 0 - 2 20-21 0 - 2 3 JC 0 1 0 0 - 2 2 3 JC 0 1	8/2 1/0 0/0 4/0 * - 5/2 - 2 1 0 * 6 - 2 1-22 0 * - 1 3 0 0 0 1 * - 2 2 1 1 0 * - 2 1 1 0 * - 2 1 1 1 2 1 2 1 1 2 1 2 1 2 1 2 1 1 2 1 1 2 2 2 2 1 2 1 2 1 2 2 1 2 2 1 1 2 1 2 1 1 1 2 1	1/0 0/0 2/0 10/4 18/9 4/0 1/0 22-23 1 - 0 0 5 3 0 0 1 3 3 4 22-23 NA 1 2 ** 12 ** NA 4	1/0 0/0 0/0 0/0 1/0 4/0 3/1 2/0 0/0 23-24 3 1 1 1 2 5 1 1 0 0 5 0 0	38/18 12/2 1/0 10/3 27/6 21/10 11/2 1/0 Career 9 1 10 7 12 17 1 Career 2 3 12 4 4 1 1 13 3 6 Career 1 5 34 0 17
Graham Harris Lawson Mark Menifield Mitchell Pinion 3+ BLOCKS Player Brazile Blocker Graham Lawson Mark Mitchell Pinion 3+ STEALS Player Battle Blocker Davis Graham Harris Lawson Mark Menifield Mitchell DUNKS Player Battle Blocker Davis Boaven Boaven Boaven Brazile Daven Boaven B	2/0 RS 6/2 - 0 19-20 - 2 0 - 0 - 0 - 0 - 0 - 0 - 0 - 0 -	0/0 0/0 0/0 1/1 9/2 - 0 - 20-21 - 4 0 0 0 0 - 20-21 0 - 20-21 0 - 2 20-21 0 - 2 3 JC 0 0 4 - 0	8/2 1/0 0/0 4/0 * - 5/2 - 2 1 0 * 6 - 2 1 0 * 6 - 2 1 3 0 2 0 0 1 * - 2 2 1 0 * - 1 2 1 3 0 1 1 2 1 2 1 2 1 2 1 2 1 1 2 1 2 1 1 2 2 1 2 2 1 2 1 2 2 2 2 3 1 3 1	1/0 0/0 2/0 10/4 18/9 1/0 22-23 1 1 3 0 6 0 0 22-23 2 - 0 5 3 3 0 0 1 1 3 3 4 2 2 - 0 1 1 2 1 1 3 3 4 4 0 1 1 1 1 1 1 1 1 1 1 1 1 1 1 1 1 1	1/0 0/0 0/0 1/0 4/0 3/1 1 1 1 3 2 5 1 1 23-24 0 0 2 0 0 1 1 1 0 0 0 2 2 1 0 0 0 1 0 1	38/18 12/2 1/0 10/3 27/6 21/10 11/2 1/0 Career 9 1 10 7 12 17 1 Career 2 3 12 4 4 1 1 13 3 6 Career 1 5 34 0 17 1
Graham Harris Lawson Mark Menifield Mitchell Pinion 3+ BLOCKS Player Brazile Blocker Graham Lawson Mark Mitchell Pinion 3+ STEALS Player Battle Blocker Davenport Davis Ellis Graham Harris Lawson Mark Menifield Mitchell DUNKS Player Battle Blocker Davenport Davis Ellis Graham Harris Lawson Mark Menifield Mitchell DUNKS Player Battle Blocker Brazile Davenport Davis Ellis Graham	2/0 RS 6/2 0 19-20 - 2 0 - 0 - 19-20 0 - 0 - 1 RS 0 - 0 19-20 NA NA - J C NA	0/0 0/0 0/0 1/1 9/2 - 0 - 20-21 - 4 0 0 0 0 - 2- 20-21 - 2 3 JC 0 1 0 4 - 0 2 - 2 - 2 - 2 - 2 - 2 - 2 - 2 - 2 -	8/2 1/0 0/0 4/0 * - 5/2 - 2 1 0 * 6 - 2 1-22 0 * - 1 3 0 0 0 1 * - 2 NA * - NA NA NA	1/0 0/0 2/0 10/4 18/9 4/0 1/0 22-23 1 - 1 3 0 6 0 0 22-23 2 - 0 0 5 3 3 4 4 22-23 NA - 12 ** NA 4 NA 4 NA 19 Na Na 19 Na 19 Na Na Na Na Na Na Na Na Na Na Na Na Na	1/0 0/0 0/0 1/0 4/0 3/1 1 1 1 3 2 5 1 1 1 2 3 2 5 1 1 0 0 0 0 2 0 0 0 0 0 0 0 0 0 0 0 0 0	38/18 12/2 1/0 10/3 27/6 21/10 11/2 1/0 Career 9 1 10 7 12 17 1 Career 2 2 3 12 4 1 1 13 3 6 Career 1 5 34 0 17 1 32
Graham Harris Lawson Mark Menifield Mitchell Pinion 3 * BLOCKS Player Brazile Blocker Graham Lawson Mark Mitchell Pinion 3 * STEALS Player Battle Blocker Davenport Davenport Davis Ellis Graham Harris Lawson Mark Menifield Mitchell DUNKS Player Battle Blocker Davenport Davis Ellis Graham Harris Lawson Mark Menifield Mitchell DUNKS Player Battle Blocker Davenport Davis Ellis Graham Harris Lilis Graham Harris	2/0 RS 6/2 0 0 19-20 - 2 0 - 2 0 - 0 - 19-20 0 - JC 1 RS 0 - 0 19-20 NA JC NA RS	0/0 0/0 0/0 1/1 9/2 - - 0 - 20-21 - 4 0 0 0 - 2 20-21 0 - 2 3 JC 0 1 0 0 - 2 2 3 JC 0 1 0 0	8/2 1/0 0/0 4/0 * - 5/2 - 2 1 0 * 6 - 2 1-22 0 * - 1 3 0 0 1 * - 2 2 NA NA NA NA	1/0 0/0 2/0 10/4 18/9 4/0 1/0 22-23 1 - 1 3 0 6 0 0 22-23 2 - 0 0 1 3 3 4 22-23 NA 1 1 22-23 NA 1 1 22-23 NA 1 1 24-0 NA 1 1 24-0 NA 1 24-0 NA 1 24-0 NA 1 24-0 NA 1 24-0 NA 1 24-0 NA 1 24-0 NA 1 24-0 NA 1 1 24-0 NA 1 1 1 1 1 1 1 1 1 1 1 1 1 1 1 1 1 1	1/0 0/0 0/0 0/0 1/0 4/0 3/1 2/0 0/0 23-24 3 1 1 1 2 5 1 1 0 0 0 5 0 0 0 0 0 0 0 0 0 0 0 0 0	38/18 12/2 1/0 10/3 27/6 21/10 11/2 1/0 Career 9 1 10 7 12 17 1 Career 2 3 12 4 4 1 1 13 3 6 Career 1 5 34 0 17 1 32 0
Graham Harris Lawson Mark Menifield Mitchell Pinion 3+ BLOCKS Player Brazile Blocker Graham Lawson Mark Mitchell Pinion 3+ STEALS Player Battle Blocker Davis Graham Harris Lawson Mark Menifield Mitchell DUNKS Player Battle Blocker Brazile Davenport Davis Ellis Graham Harris Lawson Blocker Brazile Davenport Davis Battle Blocker Brazile Davenport Battle Blocker Brazile Davenport Battle Blocker Brazile Davenport Battle Blocker Brazile Davenport Brazile Davenport Davis Ellis Graham Harris Lawson	2/0 RS 6/2 - 0 - 0 - 19-20 - 0 - 0 - 19-20 NA - 0 - 0 NA - JC NA RS NA	0/0 0/0 0/0 1/1 9/2 - 0 - 20-21 - 4 0 0 0 0 - 20-21 0 - 2 20-21 0 - 2 3 JC 0 0 4 - 0 0 1 0 0 0 1 0 0 0 0 0 0 1 0 0 0 0 0	8/2 1/0 0/0 4/0 * 5/2 5 * 2 1 0 * 6 - 2 1 3 0 2 0 0 1 * - 2 2 1 3 0 2 0 0 1 * - 2 1 1 1 2 1 1 1 2 1 1 1 1 1 1 1 1 1 1	1/0 0/0 2/0 10/4 18/9 1/0 22-23 1 1 3 0 6 0 0 22-23 2 0 5 3 3 0 0 1 1 3 3 0 4 9 1 1 2 1 1 2 1 1 2 1 1 1 1 1 1 1 1 1 1	1/0 0/0 0/0 1/0 4/0 3/1 1 1 1 3 2 5 1 1 23-24 0 2 0 1 1 1 0 0 0 2 2 1 0 0 1 1 0 1 0 1	38/18 12/2 1/0 10/3 27/6 21/10 11/2 1/0 Career 9 1 10 7 12 17 1 Career 2 3 12 4 4 1 1 13 3 6 Career 1 5 34 0 17 1 32 0 6
Graham Harris Lawson Mark Menifield Mitchell Pinion 3 * BLOCKS Player Brazile Blocker Graham Lawson Mark Mitchell Pinion 3 * STEALS Player Battle Blocker Davenport Davenport Davis Ellis Graham Harris Lawson Mark Menifield Mitchell	2/0 RS 6/2 0 0 19-20 - 2 0 - 2 0 - 0 - 19-20 0 - JC 1 RS 0 - 0 19-20 NA JC NA RS	0/0 0/0 0/0 1/1 9/2 - - 0 - 20-21 - 4 0 0 0 - 2 20-21 0 - 2 3 JC 0 1 0 0 - 2 2 3 JC 0 1 0 0	8/2 1/0 0/0 4/0 * - 5/2 - 2 1 0 * 6 - 2 1-22 0 * - 1 3 0 0 1 * - 2 2 NA NA NA NA	1/0 0/0 2/0 10/4 18/9 4/0 1/0 22-23 1 - 1 3 0 6 0 0 22-23 2 - 0 0 1 3 3 4 22-23 NA 1 1 22-23 NA 1 1 22-23 NA 1 1 24-0 NA 1 1 24-0 NA 1 24-0 NA 1 24-0 NA 1 24-0 NA 1 24-0 NA 1 24-0 NA 1 24-0 NA 1 24-0 NA 1 1 24-0 NA 1 1 1 1 1 1 1 1 1 1 1 1 1 1 1 1 1 1	1/0 0/0 0/0 0/0 1/0 4/0 3/1 2/0 0/0 23-24 3 1 1 1 2 5 1 1 0 0 0 5 0 0 0 0 0 0 0 0 0 0 0 0 0	38/18 12/2 1/0 10/3 27/6 21/10 11/2 1/0 Career 9 1 10 7 12 17 1 Career 2 3 12 4 4 1 1 13 3 6 Career 1 5 34 0 17 1 32 0



Trevon Brazile

Dec. 4, 2023 vs Duke

Double-Double (19 pts - 11 rebs) • Career-high 4 3-pointers

Keyon Menifield Jr. Jan. 1, 2024 vs UNCW

Career-high 32 points • 13-of-17 FT • 5 Assists • 4 Rebounds

Blocker Brings It

- · Coach Musselman praised the efforts of Layden Blocker in the loss at Florida and he had bright moments at Ole Miss.
- BLOCKER led the team with a career-high 14 points at Florida and led the team with three assists at Ole Miss.
 - ^ He was a career-best 6-of-10 at the free throw line at Florida and added four rebounds and two steals.
 - ^ He was a team-best +7 in 5:27 played versus Kentucky.
- ^ At Mizzou, Blocker started, was 2-of-2 from the field and 5-of-6 at the line with three offensive rebounds.
- DID YOU KNOW ... Blocker is second on the team lead with 18 steals and has led the team in steals six times.

Brazile Had 3 Double-Doubles in 4-Game Span (Stanford, Memphis and Duke)

- Trevon Brazile has posted five career double-doubles ... three in a four-game span this year (Stanford, Memphis and Duke).
- He ranks 6th in the SEC in double-doubles with three.
- ^ Had 14 points and 17 rebounds in the double-overtime win over Stanford.
- ^ Added 13 points and 10 rebounds versus Memphis.
- ^ Tallied 19 points and 11 rebound in the win over Duke.
- The 17 boards vs Stanford are a career high and were the most by an SEC player this season (now 3rd most).
- Brazile did a lot of his rebounding on the offensive end in the double-doubles.
- ^ Had 8 offensive boards in the Stanford win
- ^ Had 7 offensive boards in the Memphis loss

Brazile Named SEC Player of the Week; Then Rolls Ankle & Was Limited vs Oklahoma

- Monday Dec. 4, was an eventful day for redshirt sophomore Trevon Brazile.
- First, Brazile was named SEC Player of the Week for his impressive performance in the Duke win.
 - ^ Recorded a double-double with 19 points and 11 rebounds.
- ^ Made a career-high four 3-pointers and all 11 rebounds were on the defensive end to set a career high.
- ^ It was his third double-double in a four-game span (fifth of his career).
- ^ His final 3-pointer made was a basket with 2:16 left to put the Hogs up 12.
- ^ Was 4-of-5 from the field (2-of-3 from 3PT) with 11 points and six rebounds in the first half. In the second half, he was 2-of-4 (2-of-4 from 3PT) with five rebounds, eight points and both of his blocked shots.
- Later Monday, versus Furman, Brazile scored 13 points, making 2-of-3 from 3PT, before exiting the game with 2:41 left with a sprained ankle.
- ^ He did start the Oklahoma game and played 15:21. However, he only played 4:13 in the second half.
- ^ Finished with 0 points and just 1 rebound ... but he did have an assist and two steals.

Brazile Misses Fifth Game

 Brazile was experiencing some knee soreness and was game-time decision at Ole Miss. He played in the first half at Ole Miss but missed the second half with is knee. He subsequently missed the last five games as well (UK, at Mizzou, at LSU, vs UGA nad vs UT.)

^{* -} Indicates played some games but redshirted that season

RAZORBACK CLASS OF 2024



ISAIAH ELOHIM

6-6, 210. G Kingston, N.Y. Sierra Canyon HS (Calif.) X @ElohimIsaiah Instagram @isaiah_elohim

ESPN



53 national 18 SF 4 Calif.

Rivals	4 star	34 national	10 SG	
On3 Composite	4 star	41 national	10 SG	5 Calif.
247 Composite	4 star	41 national	10 SF	5 Calif.
247	4 star	42 national	10 SF	5 Calif.
0n3	4 star	45 national	10 SG	7 Calif.

4 star

- •1 of 50 on the 2023-24 Jersey Mike's Naismith Trophy Boy's High School Player of the Year Preseason 50 watch list.
- · For the 2025 NBA Draft, NBADraftRoom.com has him #11 among the shooting guards and the #49 nick in the Draft
- Ranked the 34th-best prospect in the country by Rivals and is the 12th-highest-rated Razorback recruit by 247Composite at #41 (sixth-highest in the Musselman era).
- · Participated in the 2021, '22 and '23 Pangos All-American Camps.
- · Participated in the 2022 and 2023 NBPA Top 100 camps and the 2023 Damian Lillard Formula Zero Elite Camp.
- · As a junior, he missed some time due to injury but averaged 16 points, 5 rebounds, and 3 assists per game for Sierra Canyon ... Member of the 17U Paul George Elite on the Nike EYBL circuit.
- · Was the Los Angeles Daily News 2021 Freshman of the Year ... Averaged 19.3 points (on 56.0% field goal shooting), 5.3 rebounds and 2.5 assists at Northridge (Calif.) Heritage Christian ... Led the Warriors to a 20-8 record and led the team in scoring ... Invited to the USA Men's U16 National Team minicamp this spring.



JALEN SHELLEY

F || 6-9 || 185 Frisco, Texas Link Academy (Mo.) X @JalenShelley

Instagram @jalenshelley10

ESPN	4 star	43 national	14 SF	3 Texas
Rivals	4 star	46 national	14 SF	
247 Composite	4 star	53 national	13 SF	3 Mo.
On3 Composite	4 star	55 national	17 SF	3 Mo.
0n3	4 star	63 national	22 SF	3 Mo.
247	4 star	65 national	18 SF	3 Mo.
	ESPN Rivals 247 Composite 0n3 Composite 0n3 247	ESPN 4 star Rivals 4 star 247 Composite 4 star 0n3 Composite 4 star 0n3 4 star 247 4 star	Rivals 4 star 46 national 247 Composite 4 star 53 national 0n3 Composite 4 star 55 national 0n3 4 star 63 national	ESPN 4 star 43 national 14 SF Rivals 4 star 46 national 13 SF 247 Composite 4 star 53 national 13 SF 0n3 Composite 4 star 55 national 17 SF 0n3 4 star 63 national 22 SF 247 4 star 65 national 18 SF

- #43 on the 2024 Naismith Basketball Hall of Fame HoopHall Classic Elite Players list
- The ninth-highest-rated Razorback recruit by ESPN.com at #43 (sixth-highest in the Mussel man era).
- In 2023, played in 21 games for Houston Hoops and Pro Skills on the Nike EYBL circuit ... Averaged 12.4 points, 5.5 rebounds and 2.0 assists . At the Nike Peach Jam, averaged 10.2 points, 6.4 rebounds and 1.4 assists in five games.
- Attended Plano Prestonwood Christian HS as a junior and he helped lead them to a 26-6 record and win the TAPPS 6A state basketball championship Named first team 6A TAPPS All-State and second team All-Area by Dallas Morning News ... Averaged 18.3 points, 6.2 rebounds and 3.5 assists per game.
- As a sophomore and freshman, attended Frisco Lone Star HS ... Averaged 12.0 points and 4.6 rebounds as a sophomore.

Also played wide receiver in football at Prestonwood and Frisco Lone Star.



ERIC MUSSELMAN LIVE RADIO SHOW

Once again, there will be 12 Arkansas basketball radio shows, all starting at 7 pm, at Sassy's Red House (Shows 1-2) Sassy's BBQ and Grille (Shows 3-12).

Monday, Oct. 30 Tuesday, Nov. 7 Tuesday, Nov. 14 Monday, Nov. 27 Monday, Dec. 11 Monday, Dec. 18

Monday, Jan. 8 Monday, Jan. 22 Monday, Jan. 29 Monday, Feb. 5 Monday, Feb. 12 Monday, Mar. 4



COURTSIDE WITH ERIC MUSSELMAN

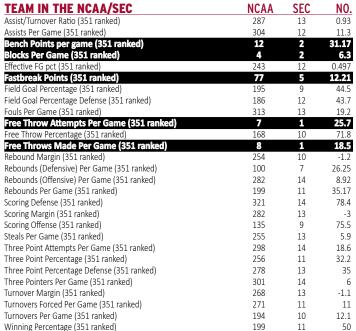
There will be 10, 30-minute TV shows featuring head coach Eric Musselman and Chuck Barrett, Each show will air on Sunday as well as on HOGS+ Please check local listings for times and channels in your area.

Sunday, Jan. 7 Sunday, Jan. 14 Sunday, Jan. 21 Sunday, Jan. 28 Sunday, Feb. 4

Sunday, Feb. 11 Sunday, Feb. 18 Sunday, Feb 25 Sunday, Mar. 3 Sunday, Mar 10

ARKANSAS IN 2023-24 RANKINGS

THRU GAMES OF - Feb 14



19	9 1	1	50
PLAYER	NCAA	SEC	NO.
Makhi Mitchell	159	9	29
Trevon Brazile	235	12	24
Chandler Lawson	235	12	24
Jalen Graham	310	17	21
Trevon Brazile	147	8	1.26
Makhi Mitchell	157	10	1.21
Jalen Graham	226	13	1.05
Chandler Lawson	239	14	1
Makhi Mitchell	238	8	3
Trevon Brazile	238	8	3
Tramon Mark	516	22	1
Tramon Mark	90	7	51
Tramon Mark	224	8	130
Tramon Mark	121	6	123
Khalif Battle	241	15	104
Khalif Battle	153	12	82.7
Tramon Mark	249	19	78.9
Tramon Mark	109	7	97
Khalif Battle	164	10	86
Tramon Mark	179	8	381
Tramon Mark	106	5	17.3
Trevon Brazile	212	6	4.79
Trevon Brazile	248	12	6.5
	PLAYER Makhi Mitchell Trevon Brazile Chandler Lawson Jalen Graham Trevon Brazile Makhi Mitchell Jalen Graham Chandler Lawson Makhi Mitchell Trevon Brazile Tramon Mark Tramon Mark Tramon Mark Tramon Mark Khalif Battle Khalif Battle Tramon Mark Trevon Brazile Trevon Brazile Trevon Brazile	PLAYER NCAA Makhi Mitchell 159 Trevon Brazile 235 Chandler Lawson 235 Jalen Graham 310 Trevon Brazile 147 Makhi Mitchell 157 Jalen Graham 226 Chandler Lawson 239 Makhi Mitchell 238 Trevon Brazile 238 Tramon Mark 516 Tramon Mark 90 Tramon Mark 224 Tramon Mark 121 Khalif Battle 241 Khalif Battle 153 Tramon Mark 121 Khalif Battle 153 Tramon Mark 109 Trevon Brazile 212 Trevon Brazile 248	PLAYER NCAA SEC

Three Pointers Per Game (342 ranked)

Total 3-point FGM (331 ranked)

Triple Doubles (4 ranked)



2022-23 SEC STANDINGS

Thru Feb 14

									_	_
	SEC	PCT.	HOME	AWAY	OVERALL	PCT.	HOME	ROAD	NEUTRAL	STRK
Alabama	9-2	.818	5-0	4-2	17-7	.708	11-1	4-3	2-3	W1
Auburn	9-3	.750	6-0	3-3	20-5	.800	13-0	3-4	4-1	W1
South Carolina	9-3	.750	5-1	4-2	21-4	.840	13-1	5-3	3-0	L1
Tennessee	8-3	.727	4-1	4-2	18-6	.750	12-1	5-3	2-2	W1
Florida	7-4	.636	5-1	2-3	17-7	.708	11-1	2-4	4-2	W2
Kentucky	7-4	.636	4-2	3-2	17-7	.708	11-4	4-2	2-1	W1
Texas A&M	6-5	.545	4-2	2-2	15-9	.625	9-3	4-4	2-2	L1
Ole Miss	5-6	.455	4-1	1-5	18-6	.750	13-1	3-5	2-0	L3
Mississippi State	5-6	.455	4-1	1-5	16-8	.667	9-2	1-6	6-0	W2
Georgia	4-7	.364	2-3	2-4	14-10	.584	11-3	3-4	0-3	L5
LSU	4-7	.364	3-2	1-5	12-12	.500	9-4	1-6	2-2	L3
Arkansas	3-8	.373	2-4	1-4	12-12	.500	9-5	1-4	2-3	LI
Vanderbilt	2-9	.182	2-4	0-5	7-17	.292	7-8	0-6	0-3	W1
Missouri	0-11	.000	0-6	0-5	8-16	.333	6-8	2-6	0-2	L11

	AP (Feb.	12)	
1	UConn (45)	22-2	1509
2	Purdue (16)	22-2	1480
2	Houston	21-3	1386
4	Marquette	18-5	1273
4 5	Arizona	19-5	1241
6	Kansas	19-5	1227
7	NORTH CAROLINA	19-5	1216
8	TENNESSEE	17-6	1033
9	DUKE	18-5	1025
10	Iowa State	18-5	969
11	SOUTH CAROLINA	21-3	921
12	Baylor	17-6	811
13	AÚBURN	19-5	799
14	Illinois	17-6	728
15		17-7	618
16	Dayton	19-4	425
17	Creighton	17-7	410
18	Saint Mary's	20-6	296
19	BYU	17-6	294
20	Wisconsin	16-8	249
21	Virginia	19-5	218
22		16-7	217
23	Indiana State	22-3	209
24		19-5	206
25	OKLAHOMA	18-6	178

RECEIVING VOTES: Utah St. 160, Colorado St. 145, Texas Tech 111, San Diego St. 84, Washington St 82, Clemson 57, Nevada 57, Gonzaga 50, New Mexico 27, FLORIDA 19, Michigan St. 17, EXAS A&M 16, Grand Canyon 13, OLE MISS 12, TCU 10, Texas 9, MEMPHIS 8, South Florida 7, Northwestern 2, UNC WILMINGTON 1.

SEC SCHEDU	Н0		
SATURDAY, FEBRUARY 17	TV	СТ	WEEK
Texas A&M at Alabama	ESPN	11:00 am	Preseason
Florida at Georgia	SEC	Noon	Nov. 13
Arkansas at Mississippi St.	ESPNU	1:00 pm	Nov. 20
LSU at South Carolina	SEC	2:30 pm	Nov. 27
Kentucky at Auburn Vanderbilt at Tennessee	ESPN SEC	5:00 pm 5:00 pm	Dec. 4
Missouri at Ole Miss	SEC	7:30 pm	Dec. 11
TUESDAY, FEBRUARY 20	TV	СТ	Dec. 18
Arkansas at Texas A&M	ESPN	6:00 pm	Dec. 25
Tennessee at Missouri	SEC	6:00 pm	Jan. 1
WEDNESDAY, FEBRUARY 21	TV	CT	Jan. 8
Florida at Alabama	ESPN2	6:00 pm	Jan. 15
Georgia at Vanderbilt	SEC	7:30 pm	Jan. 22
Kentucky at LSU Ole Miss at Mississippi St.	ESPN ESPN/2	8:00 pm 8:00 pm	Jan. 29
SATURDAY, FEBRUARY 24	TV	CT	Feb. 5
Missouri at Arkansas	ESPN/2		Feb. 12
Vanderbilt at Florida	SEC	Noon	Feb. 19
South Carolina at Ole Miss	SEC	2:30 pm	Feb. 26
Alabama at Kentucky Auburn at Georgia	CBS SEC	3:00 pm 5:00 pm	Mar 4
Texas A&M at Tennessee	ESPN	7:00 pm	Mar 11
Mississippi St. at LSU	SEC	8:30 pm	Apr. 8

COACHES (F	eb. 12)	
UConn (24)	22-2	792
	22-2	776
Houston	21-3	722
Marguette	18-5	647
NORTH CAROLINA	19-5	643
Arizona	19-5	642
Kansas	19-5	635
DUKE	18-5	529
TENNESSEE	17-6	524
Iowa State	18-5	510
SOUTH CAROLINA	21-3	475
AUBURN	19-5	421
Baylor	17-6	402
Illinois	17-6	356
ALABAMA	17-7	337
Creighton	17-7	242
BYU	17-6	202
Dayton	19-4	195
Saint Mary's	20-6	185
KENTUCKY	16-7	136
Wisconsin	16-8	117
OKLAHOMA	18-6	117
	19-5	109
		106
Colorado State	19-5	96
	UConn (24) Purdue (8) Houston Marquette NORTH CAROLINA Arizona Kansas DUKE TENNESSEE lowa State SOUTH CAROLINA AUBURN Baylor Illinois ALABAMA Creighton BYU Dayton Saint Mary's KENTUCKY Wisconsin UKLAHOMA Virginia Indiana State	Purdue (8) 22-2 Houston 21-3 Marquette 18-5 NORTH CAROLINA 19-5 Arizona 19-5 DUKE 18-5 TENNESSEE 17-6 lowa State 18-5 SOUTH CAROLINA 21-3 AUBURN 19-5 Baylor 17-6 Illinois 17-7 Creighton 17-7 BYU 17-6 Dayton 19-4 Saint Mary's 20-6 KENTUCKY 16-7 Wisconsin 16-8 UKLAHOMA 18-6 Virginia 19-5 Indiana State 22-3

RECEIVING VOTES: Utah St 94; Texas Tech 89; FAU 63; Clemson 38; Gonzaga 35; San Diego St 34; Nevada 27; TCU 20; Washington St 18; Grand Canyon 13; TEXAS A&M 9; New Mexico 8; FLORIDA 8; Northwestern 6; USF 5; Wake Forest 4; VCU 4; Michigan St 4; James Madison 3; Richmond 1; App State 1.

HOGS RANKING BY WEEK

WEEK	AP	COACH	NET
Preseason	14	14	No Poll
Nov. 13	14	14	No Poll
Nov. 20	20	RV (#26)	No Poll
Nov. 27	RV (#35)	RV (#43)	No Pol
Dec. 4	RV (#36)		117
Dec. 11			103
Dec. 18			101
Dec. 25			96
Jan. 1			89
Jan. 8			105
Jan. 15			113
Jan. 22			118
Jan. 29			130
Feb. 5			131
Feb. 12			128
Feb. 19			
Feb. 26			
Mar 4			
Mar 11			
Apr. 8	No Poll		

As H 16-4 8-0 6-2 2-2 W, 97-79 \ staft Georgetown @MEM (IU(27)94) Same		ARKANSAS IN THE POLLS Ranking in AP Poll unless " * " indicating only ranked in the Coaches Poll							
As #1 16-4 8-0 6-2 2-2 W, 97-79 vs #14 Georgelown @WEM (11/27/94) Same As #12 29-5 31-0 10-5 6-0 W, 97-79 vs #2 Duke @NCAA (4/4/94) Same	Δs	Overall		. 1					
As #B 29-5 13-0 10-5 6-0 W, 77-79 vs #2 Dukée @NCAA (4)/494 Same As #B 13-8 1-1 2-4 10-3 L(101), 95-79 vs #B Stentuckye @SEC (3712/95) 69-58 vs #20 Alabama @SEC (3/11/95) As #B 13-8 1-1 2-4 10-3 L(101), 95-79 vs #B Stentuckye @SEC (3/12/95) 69-58 vs #20 Alabama @SEC (3/11/95) As #B 9-10 6-1 1-5 2-4 L 78-71 vs SL0 @SEC (3/13/21) 70-64 vs Missouri @SEC (3/12/21) As #B 9-10 6-1 1-5 2-4 L 78-71 vs SL0 @SEC (3/13/21) 70-64 vs Missouri @SEC (3/12/21) As #B 9-10 6-1 1-5 2-4 L 78-71 vs SL0 @SEC (3/13/21) 70-64 vs Missouri @SEC (3/12/21) As #B 9-10 6-1 1-5 2-4 L 78-71 vs SL0 @SEC (3/13/21) 70-64 vs Missouri @SEC (3/12/21) As #B 9-10 6-1 1-5 2-4 L 78-71 vs SL0 @SEC (3/13/21) 70-64 vs Missouri @SEC (3/12/21) As #B 10 20-4 11-1 2-1 7-2 W, 85-51 vs UNC Asheville (12/21/22) Same As #B 22-9 11-0 8-5 2-4 L 88-66 vs Oklahoma (12/11/21) 74-68 vs #20 Missouri (14/23) As #B 13 8-6 12-1 3-5 3-0 L 72-59 at #22 Auburn (17/123) 74-68 vs #20 Missouri (14/23) As #B 15 16-6 4-2 9-2 3-2 L 9-784 at Vanderbilt (11/4/23) 90-68 vs Tennessee State (11/17/00) As #B 10 7-5 2-7 3-4 2-7 W, 75-78 vs #B Dukée @NCAA (3/26/22) Same As #17 8-9 5-0 5-2 2-1-98 W, 75-78 vs #B Dukée @NCAA (3/26/22) Same As #20 8-5 3-2 1-98 2-7 4-8 4-9 3-0 3-1 1-8 3-1 3-1 4-9 3-0 3-1 1-8 3-1 3-1 4-9 3-0 3-1 1-8 3-1							-		
As ## 13-2									
As #B 13-8		29-5	13-0	10-5	6-0		Same		
As ## 18-1	As #4	13-2	8-0	3-2	2-0	W, 94-71 at Missouri (12/3/94)	Same		
As ## 9-10						L (OT), 95-93 vs #3 Kentucky @SEC (3/12/95)	69-58 vs #20 Alabama @SEC (3/11/95)		
As ## 9-10 6-1 1-5 2-4 1, 78-71 vs ISU @SEC (3/13/21) As ## 9 27-7 7-1 6-2 15-4 1, 60-57 at ISU (12/28/22) As ## 10 20-4 11-1 2-1 6-2 15-4 1, 60-57 at ISU (12/28/22) As ## 11 22-6 12-2 6-4 4-0 W, 99-58 vs San Jose \$1 (12/03/22) As ## 11 22-6 12-2 6-14 8-0 W, 99-58 vs San Jose \$1 (12/03/22) As ## 12 22-9 11-0 8-5 2-4 1, 88-66 vs Oklahoma (12/11/21) As ## 13 18-6 12-1 3-5 3-0 1, 72-99 at #22 Abburn (17/23) As ## 13 18-6 12-1 3-5 3-0 1, 72-99 at #22 Abburn (17/23) As ## 13 16-6 18-2 8-3 1, 78-72 vs IMCG (11/17*23) As ## 15 16-6 4-2 9-2 3-2 1, 97-84 at Vanderbilt (11/14/23) As ## 16 17-5 12-0 3-4 2-1 W, 93-80 vs UMI (11/17/21) As ## 18-9 5-0 5-2 ****B-7 W, 69-78 vs ## 9 Duke @NCAA (3/6/22) As ## 18 20-9 ***B-7 *** B-7 *** B-									
As ## 27-7									
As #ii									
As ### 22-6									
As #12 22-9 11-0									
As ### 32-6 12-1 3-5 3-0 1, 72-59 at ##22 Auburn (1/7/23) 74-68 vs ##20 Missouri (1/4/23) As ### 4 32-6 16-1 8-2 8-3 1, 78-72 vs INICG (11/17*23) 86-77 vs Old Dominion (11/13/23) As ### 16-6 4-2 9-2 3-2 1, 79-78 4t 3t Vanderbril (1/14/23) 90-68 vs Tennessee State (11/17/00) As ### 17 18-9 5-0 5-2 77-87 vs ## 16 Ventucky (2/26/22) 5-40 74-68 vs ## 16 Donzaga @NCAA (3/24/22) As ### 20-9 710-4 8-4 2-1 W, 75-73 vs ## 16 Kentucky (2/26/22) 5-40 7-46 vs Will (11/17/21) As ### 20-9 710-4 8-4 2-1 W, 75-73 vs ## 16 Kentucky (2/26/22) 5-40 7-46 vs Will (11/17/21) As ### 20-9 710-4 8-4 2-1 W, 75-73 vs ## 16 Kentucky (2/26/22) 5-40 7-46 vs Wolfford (11/22/23) As ### 20-9 710-4 7-40 3-3 1, 87-77 vs 18 h Kentucky (2/26/22) 5-40 7-40 vs Stanford (11/22/23) As ### 20-9 7-40 3-3 1, 87-77 vs 18 h Kentucky (2/26/22) 5-40 7-4									
As #14 32-6 16-1 8-2 8-3 1, 78-72 vs UNCG (11/17-23) 86-77 vs Old Dominion (11/13/23) As #16 17-5 12-0 3-4 2-1 W, 78-84 vs Ald Vanderbilt (11/14/23) 90-68 vs Tennessee State (11/17/00) As #17 18-9 5-0 5-2 ***8-7 W, 69-78 vs #9 Duke @NCAA (3/26/22) 74-68 vs #1 Gonzaga @NCAA (3/24/22) As #18 20-9 10-4 8-4 2-1 W, 75-73 vs #6 Kentucky (2/26/22) Same As #19 16-7 8-2 3-3 5-2 1, 96-82 vs 0le Miss (1/17/15) G7-45 vs Wofford (11/9/07) As #12 25-6 ***11-0 1-0 *****15-1 1, 87-72 vs #14 N. Carolina @NCAA (3/21/15) 56-53 vs Wofford @NCAA (3/24/22) As #12 6-4 3-0 0-1 3-3 1, 87-87 vs #15 N. Carolina @NCAA (3/21/15) 56-53 vs Wofford @NCAA (3/9/15) As #122 8-5 4-1 2-3 2-1 1, 78-77 at Auburn (11/6/18) 84-79 (0T) vs Miss State @SEC (3/6/99) As #123 7-1 4-0 3-0 0-1 W, 69-57 vs 0le Miss (01/21/23) Same									
As #15 16-6			16-1						
As #17 18-9	As #15	16-6	4-2	9-2	3-2				
As #18 20-9 As #19 16-7 As #2 2-1 W, 75-73 vs #6 Kentucky (2/26/22) Same 67-45 vs Wofford (11/9/07) As #20 25-6 ***11-0 1-0****13-6 L, 87-72 vs #14 N. Carolina @Altantis (11/24/23) 77-74 20T vs Stanford (11/22/23) As #22 8-5 4-1 2-3 2-1 L, 78-77 at Auburn (1/6/18) 84-79 (0T) vs Miss State @SEC (3/6/99) As #23 7-1 4-0 3-0 0-1 L, 89-81 vs Hofstra @NEA (3/19/15) Same As #24 7-1 4-0 3-0 0-1 L, 89-81 vs Hofstra @NEA (3/19/21) Same As #25 6-3 6-0 0-3 0-1 W, 69-57 vs 10e Miss (01/21/23) Same As #25 6-3 3-0 0-1 L, 89-81 vs Hofstra @NEA (3/19/21) Same As #25 6-3 3-0 0-1 W, 69-57 vs 10e Miss (01/21/23) T7-74 20T vs Stanford (11/22/23) Vs	As #16					W, 93-80 vs UNI (11/17/21)			
As #19 16-7 As #20 25-6 ***11-0 1-0 ****13-6 L. 87-72 vs #14 N. Carolina @Atlantis (11/24/23) 77-74 201 vs Stanford (11/9/07) As #22 8-5 4-1 2-3 2-1 L. 78-77 at Auburn (1/6/18) 84-79 (0T) vs Misrs State @SEC (3/6/99) As #23 7-1 5-0 2-1 0-0 W. 58-48 vs #16 Tennessee (2/19/22) Same									
As #20 25-6 As #21 6-4 As #21 6-4 As #22 6-5 As #22 6-5 As #22 6-5 As #22 6-5 As #23 7-1 As #22 8-5 As #23 7-1 As #23 7-1 As #23 7-1 As #24 7-1 As #25 6-3 6-0 0-3 0-1 L, 89-81 vs. Hofstra @ NLR (12/18/21) Same As #25 6-3 6-0 0-3 0-1 L, 89-81 vs. Hofstra @ NLR (12/18/21) Same As #25 6-3 6-0 0-3 0-1 W, 69-57 vs. Dle Miss (01/21/23) Same As #25 6-3 6-0 0-3 0-1 W, 69-57 vs. Dle Miss (01/21/23) Same As #25 6-3 6-0 0-3 0-1 W, 69-57 vs. Dle Miss (01/21/23) Same As #25 6-3 6-0 0-3 0-1 W, 69-57 vs. Dle Miss (01/21/23) Same As #25 6-3 6-0 0-3 0-1 W, 69-57 vs. Dle Miss (01/21/23) Same As #25 6-3 6-0 0-3 0-1 W, 69-57 vs. Dle Miss (01/21/23) Same As #25 6-3 6-0 0-3 0-1 W, 69-57 vs. Dle Miss (01/21/23) Same As #25 6-3 6-0 0-3 0-1 W, 69-57 vs. Dle Miss (01/21/23) Same As #25 6-3 6-0 0-3 0-1 W, 74-71 vs. Faxas A&M (13/24/22) Same As #25 6-3 6-1 0-3 0-1 U, 89-83 as Alabama (21/25/23) Same As #25 6-3 6-1 0-3 0-1 U, 89-83 as Alabama (21/25/23) Same As #25 6-3 6-1 0-3 0-1 U, 89-63 vs. Duke #11/29/23) Same As #25 6-3 6-1 0-3 0-1 U, 89-63 vs. Duke #11/29/23) Same As #25 6-3 6									
As #21 6-4 As #22 8-5 4-1 2-3 2-1 L, 78-77 at Auburn (1/6/18) 84-79 (0T) vs Miss State @SEC (3/6/99) As #23 7-1 5-0 2-1 0-0 W, 58-48 vs #16 Tennessee (2/19/22) Same As #24 7-1 4-0 3-0 0-1 L, 89-81 vs Hofstra @ NLR (02/18/21) Same As #25 6-3 6-0 0-3 0-1 W, 69-57 vs 01e Miss (01/21/23) Same TOT. 441-131 204-16 111-60 127-54 L, 87-72 vs #14 N. Carolina (11/24/23) T7-74 20T vs Stanford (11/22/23) ARKAMSAS VERSUS THE POLLS Ranking in AP Poll unless * indicating only ranked in the Coaches Poll Same Same Same Vs #1 3-11 1-2 0-2 2-7 W, 74-68 vs Gonzaga @NCAA (03/24/22) Same Vs #3 0-15 0-1 0-3 0-11 L, 81-72 vs Baylor @ NCAA (3/29/21) Vs #4 6-13 2-3 1-7 3-3 W, 72-71 vs Kansas @ NCAA (3/18/23) Same Vs #5 4-4 4-1 0-1 0-2 W, 74-71 vs Evas A&M (1/27/16) Same Vs #6 7-12 4-4 0-5 3-3 L, 63-57 vs Kentucky (1/27/24) T5-73 vs Kentucky (2/26/22) Vs #7 2-5 2-0 0-1 0-4 W, 80-75 vs Duke *11/29/23) Same Vs #8 3-5 2-1 1-3 0-1 L, 92-63 vs Tennessee (2/18/23) Same Vs #10 5-6 2-2 2-1 1-3 L, 88-65 vs Uconn @NCAA (3/26/22) 91-82 vs Arizona @NCAA (4/2/94) Vs #10 5-6 2-2 2-1 1-3 L, 88-65 vs Uconn @NCAA (3/26/22) 91-82 vs Arizona @NCAA (4/2/94) Vs #11 5-8 2-2 1-4 2-2 L (0T), 79-76 vs Auburn (2/4/20) 104-93 vs Missouri (12/5/95) Vs #12 7-10 2-2 2-5 3-3 L, 75-57 at Tennessee (2/18/23) Same Vs #13 6-4 3-0 0-2 3-2 L, 78-78 vs N. Carolina @NCAA (3/21/15) 98-88 vs Mississipipi State (1/7/12) Vs #15 3-5 3-0 0-2 0-3 L, 87-78 vs N. Carolina @NCAA (3/21/15) 98-88 vs Mississipipi State (1/7/12) Vs #16 5-8 1-2 2-3 2-3 L, 67-64 vs Texas A&M @SEC (3/16/23) Same Vs #19 8-4 3-1 3-1 2-2 L, 67-64 vs Texas A&M @SEC (3/16/23) Same Vs #19 8-4 3-1 3-1 2-2 L, 67-64 vs Texas A&M @SEC (3/16/23) Same Vs #19 8-4									
As #22									
As #23									
As #24									
No. Series Seri									
Vs Overall H			6-0	0-3		W, 69-57 vs Ole Miss (01/21/23)	Same		
Vs Vs Vs Vs Vs Vs Vs Vs	TOT.	441-131	204-16	111-60	127-54	L, 87-72 vs #14 N. Carolina (11/24/23)	77-74 20T vs Stanford (11/22/23)		
Vs Vs Vs Vs Vs Vs Vs Vs			ARKANSAS VERSUS THE POLLS						
Vs #2 6-9 5-2 0-6 1-1 L, 86-83 at Alabama (2/25/23) Same Vs #3 0-15 0-1 0-3 0-11 L, 81-72 vs Baylor @ NCAA (3/29/21) Vs #4 6-13 2-3 1-7 3-3 W, 72-71 vs Kansas @ NCAA (3/18/23) Same Vs #5 4-4 4-1 0-1 0-2 W, 74-71 vs Evas A&M (1/27/16) Same Vs #6 7-12 4-4 0-5 3-3 L, 63-57 vs Kentucky (1/27/24) 75-73 vs Kentucky (2/26/22) Vs #7 2-5 2-0 0-1 0-4 W, 80-75 vs Duke *11/29/23) Same Vs #8 3-5 2-1 1-3 0-1 L, 92-63 vs Tennessee (2/14/24) 88-61 vs Alabama (1/6/07) Vs #9 2-6 0-0 1-4 1-2 L, 78-69 vs Duke @NCAA (3/26/22) 91-82 vs Arizona @NCAA (4/2/94) Vs #10 5-6 2-2 2-1 1-3 L, 88-65 vs Uconn @NCAA (3/26/22) 91-82 vs Arizona @NCAA (4/2/94) Vs #11 5-8 2-2 1-4 2-2 L (0T), 79-76 vs Auburn (2/4/20) 104-93 vs Missouri (12/5/95) Vs #12 7-10 2-2 2-5 *3-3 L, 75-77 at Tennessee (2/26/23) Same Vs #13 6-4 3-0 0-2 3-2 L, 78-74 at Tennessee (2/26/23) Same Vs #14 5-8 3-2 0-3 2-3 L, 87-72 vs North Carolina (11/24/24) 91-82 vs Auburn (2/27/18) Vs #15 3-5 3-0 0-2 0-3 L, 87-78 vs N. Carolina @NCAA (3/21/15) 98-88 vs Mississippi State (1/7/12) Vs #16 4-7 2-2 0-4 2-1 W, 58-48 vs Tennessee (2/19/22) Same Vs #17 4-4 1-2 1-1 2-1 L, 67-64 vs Texas A&M @SEC (3/10/23) Same Vs #18 5-8 1-2 2-3 2-3 L, 67-64 vs Texas A&M @SEC (3/10/23) Same Vs #19 8-4 3-1 3-1 2-2 L, 79-70 vs Oklahoma @ Tulsa (12/9/23) 90-89 at LSU (2/2/19) Vs #19 5-3 2-1 1-0 2-2 W, 68-66 vs TX Tech @NCAA (3/21/21) Same Vs #12 5-3 2-1 1-0 2-2 W, 68-66 vs TX Tech @NCAA (3/21/21) Same Vs #12 3-8 1-2 0-3 2-2 L, 88-79 vs Kentucky (3/4/23) Same				Rankii		Poll unless * indicating only ranked in th			
Vs #14 G-13 C-14 C-14 C-15 C-17 C-15				A	ng in AF N	Last Meeting	e Coaches Poll Last Win		
Vs #4 6-13 2-3 1-7 3-3 W, 72-71 vs Kansas @ NCAA (3/18/23) Same Vs #5 4-4 4-1 0-1 0-2 W, 74-71 vs Texas A&M (1/27/16) Same Vs #6 7-12 4-4 0-5 3-3 L, 63-57 vs Kentucky (1/27/24) 75-73 vs Kentucky (2/26/22) Vs #7 2-5 2-0 0-1 0-4 W, 80-75 vs Duke **I1/29/23) Same Vs #8 3-5 2-1 1-3 0-1 L, 92-63 vs Tennessee (2/14/24) 88-61 vs Alabama (1/6/07) Vs #9 2-6 0-0 1-4 1-2 L, 78-69 vs Duke @NCAA (3/26/22) 91-82 vs Arizona @NCAA (4/2/94) Vs #10 5-6 2-2 2-1 1-3 L, 88-65 vs UConn @NCAA (3/2/6/22) 91-82 vs Arizona @NCAA (4/2/94) Vs #11 5-8 2-2 1-4 2-2 L (0T), 79-76 vs Auburn (2/4/20) 104-93 vs Missouri (2/13/21) Vs #11 5-8 3-2 0-3 2-3 L, 75-57 at Tennessee (2/28/23) Same Vs #13 6-4 3-0 0-2 3-2 L, 78-74 at Tennessee (3/5/22) 87-85 vs Kentucky (1/4/14) Vs #14 5-8 3-2 0-3 2-3 L, 87-72 vs North Carolina (11/24/24) 91-82 vs Auburn (2/27/18) Vs #15 3-5 3-0 0-2 0-3 L, 87-78 vs N Carolina @NCAA (3/21/15) 98-88 vs Mississispip State (1/71/2) Vs #16 4-7 2-2 0-4 2-1 W, 58-48 vs Tennessee (2/19/22) Same Vs #17 4-4 1-2 1-1 2-1 L, 67-64 at Baylor (1/28/23) (0T), 78-74 vs San Diego St (11/23/22) Vs #18 5-8 1-2 2-3 2-3 L, 67-61 vs Texas A&M @SEC (3/10/23) 80-73 at 01e Miss (1-31-10) Vs #19 8-4 3-1 3-1 2-2 L, 79-70 vs Oklahoma @ Tulsa (12/9/23) 90-89 at LSU (2/2/19) Vs #12 5-3 2-1 1-0 2-2 W, 68-66 vs TX Tech @NCAA (3/21/21) Same Vs #12 5-3 2-1 1-0 2-2 W, 68-66 vs TX Tech @NCAA (3/21/21) Same Vs #12 5-3 2-1 1-0 2-2 W, 68-66 vs TX Tech @NCAA (3/21/21) Same Vs #12 3-8 1-2 0-3 2-2 L, 88-79 vs Kentucky (3/4/23) Same	Vs #1	3-11	1-2	A 0-2	ng in AF N 2-7	Last Meeting W, 74-68 vs Gonzaga @NCAA (03/24/22)	e Coaches Poll Last Win Same		
Vs #5	Vs #1 Vs #2	3-11 6-9	1-2 5-2	0-2 0-6	ng in AF N 2-7 1-1	Last Meeting W, 74-68 vs Gonzaga @NCAA (03/24/22) L, 86-83 at Alabama (2/25/23)	e Coaches Poll Last Win Same		
Vs #6 7-12	Vs #1 Vs #2 Vs #3	3-11 6-9 0-15	1-2 5-2 0-1	0-2 0-6 0-3	N 2-7 1-1 0-11	Last Meeting W, 74-68 vs Gonzaga @NCAA (03/24/22) L, 86-83 at Alabama (2/25/23) L, 81-72 vs Baylor @ NCAA (3/29/21)	e Coaches Poll Last Win Same Same 		
Vs #17	Vs #1 Vs #2 Vs #3 Vs #4	3-11 6-9 0-15 6-13	1-2 5-2 0-1 2-3	A 0-2 0-6 0-3 1-7	ng in AF N 2-7 1-1 0-11 3-3	Last Meeting W, 74-68 vs Gonzaga @NCAA (03/24/22) L, 86-83 at Alabama (2/25/23) L, 81-72 vs Baylor @ NCAA (3/29/21) W, 72-71 vs Kansas @ NCAA (3/18/23)	e Coaches Poll Last Win Same Same Same		
Vs #8 3-5 2-1 1-3 0-1 L, 92-63 vs Tennessee (2/14/24) 88-61 vs Alabama (1/6/07) Vs #9 2-6 0-0 1-4 1-2 L, 78-69 vs Duke @NCAA (3/26/22) 91-82 vs Arizona @NCAA (4/2/94) Vs #10 5-6 2-2 2-1 1-3 L, 88-65 vs UConn @NCAA (03/23/23) (OT), 86-81 at Missouri (2/13/21) Vs #11 5-8 2-2 1-4 2-2 L (0T), 79-76 vs Auburn (2/4/20) 104-93 vs Missouri (12/5/95) Vs #12 7-10 2-2 2-5 *3-3 L, 75-57 at Tennessee (2/28/23) Same Vs #13 6-4 3-0 0-2 3-2 L, 78-74 at Tennessee (3/5/22) 87-85 vs Kentucky (1/14/14) Vs #14 5-8 3-2 0-3 2-3 L, 87-72 vs North Carolina (11/24/24) 91-82 vs Auburn (2/27/18) Vs #15 3-5 3-0 0-2 0-3 L, 87-78 vs N Carolina @NCAA (3/21/15) 98-88 vs Mississispip State (1/71/2) Vs #16 4-7 2-2 0-4 2-1 W, 58-48 vs Tennessee (2/19/22) Same Vs #17 4-4 1-2 1-1 2-1 L, 67-64 at Baylor (1/28/23) (0T), 78-74 vs San Diego St (11/23/22) Vs #18 5-8 1-2 2-3 2-3 L, 67-61 vs Texas A&M @SEC (3/10/23) 80-73 at 01e Miss (1-31-10) Vs #19 8-4 3-1 3-1 2-2 L, 79-70 vs Oklahoma @ Tulsa (12/9/23) 90-89 at LSU (2/2/19) Vs #20 11-5 5-2 1-2 5-1 W, 74-68 vs Missouri (1/5/23) Same Vs #12 5-3 2-1 1-0 2-2 W, 68-66 vs TX Tech @NCAA (3/21/21) Same Vs #12 4-3 4-1 0-2 0-0 L, 72-59 at Auburn (1/7/23) Same Vs #19 3-8 1-2 0-3 2-2 L, 88-79 vs Kentucky (3/4/23) Same	Vs #1 Vs #2 Vs #3 Vs #4 Vs #5	3-11 6-9 0-15 6-13 4-4	1-2 5-2 0-1 2-3 4-1	0-2 0-6 0-3 1-7 0-1	N 2-7 1-1 0-11 3-3 0-2	Last Meeting W, 74-68 vs Gonzaga @NCAA (03/24/22) L, 86-63 at Alabama (2/25/23) L, 81-72 vs Baylor @ NCAA (3/29/21) W, 72-71 vs Kansas @ NCAA (3/18/23) W, 74-71 vs Texas A&M (1/27/16)	e Coaches Poll Last Win Same Same Same Same		
Vs #10 5-6 2-2 2-1 1-3 L, 88-65 vs UConn @NCAĀ (03/23/23) (0T), 86-81 at Missouri (2/13/21) (Vs #11 5-8 2-2 1-4 2-2 L (0T), 79-76 vs Auburn (2/4/20) (104-93 vs Missouri (12/5/95) (Vs #12 7-10 2-2 2-5 **3-3 L, 75-57 at Tennessee (2/28/23) (37 8-78 vs Mentucky (1/14/14) (Vs #13 6-4 3-0 0-2 3-2 L, 78-74 at Tennessee (2/28/23) (37 91-82 vs Auburn (2/27/18) (Vs #14 5-8 3-2 0-3 2-3 L, 87-72 vs North Carolina (1/124/24) (91-82 vs Auburn (2/27/18) (Vs #15 3-5 3-0 0-2 0-3 L, 87-78 vs N. Carolina @NCAA (3/21/15) (98-88 vs Mississippi State (1/7/12) (Vs #16 4-7 2-2 0-4 2-1 W, 58-48 vs Tennessee (2/19/22) (0T), 78-74 vs San Diego St (11/23/22) (Vs #18 5-8 1-2 2-3 2-3 L, 67-64 vs Texas A&M @SEC (3/10/23) (0T), 78-74 vs San Diego St (11/23/22) (Vs #19 8-4 3-1 3-1 2-2 L, 79-70 vs Oklahoma @ Tulsa (12/9/23) (90-89 at LSU (2/2/19) (Vs #120 11-5 5-2 1-2 5-1 W, 74-68 vs Missouri (17/2/3) (0T), 77-76 vs Kentucky (2/23/11) (Vs #123 3-8 1-2 0-3 2-2 L, 88-79 vs Kentucky (3/4/23) (0T), 77-76 vs Kentucky (2/23/11) (Vs #123 3-8 1-2 0-3 2-2 L, 88-79 vs Kentucky (3/4/23) (0T), 77-76 vs Kentucky (2/23/11) (97-76 vs Kentucky (2/23	Vs #1 Vs #2 Vs #3 Vs #4 Vs #5 Vs #6	3-11 6-9 0-15 6-13 4-4 7-12	1-2 5-2 0-1 2-3 4-1 4-4	0-2 0-6 0-3 1-7 0-1 0-5	N 2-7 1-1 0-11 3-3 0-2 3-3	Last Meeting W, 74-68 vs Gonzaga @NCAA (03/24/22) L, 86-83 at Alabama (2/25/23) L, 81-72 vs Baylor @NCAA (3/29/21) W, 72-71 vs Kansas @ NCAA (3/18/23) W, 74-71 vs Texas A&M (1/27/16) L, 63-57 vs Kentucky (1/27/24)	e Coaches Poll Last Win Same Same Same Same 75-73 vs Kentucky (2/26/22)		
Vs #11 5-8 2-2 1-4 2-2 L (0T), 79-76 vs Auburn (2/4/20) 104-93 vs Missouri (12/5/95) Vs #12 7-10 2-2 2-5 *3-3 L, 75-57 at Tennessee (2/78/23) Vs #13 6-4 3-0 0-2 3-2 L, 78-74 at Tennessee (2/78/23) Vs #14 5-8 3-2 0-3 2-3 L, 87-72 vs North Carolina (11/24/24) Vs #15 3-5 3-0 0-2 0-3 L, 87-78 vs N. Carolina @NCAA (3/21/15) Vs #16 4-7 2-2 0-4 2-1 W, 58-48 vs Tennessee (2/19/22) Vs #17 4-4 1-2 1-1 2-1 L, 67-64 vs Tennessee (2/19/23) Vs #18 5-8 1-2 2-3 2-3 L, 67-64 vs Texas A&M @SEC (3/10/23) Vs #18 5-8 1-2 2-3 2-3 L, 67-64 vs Texas A&M @SEC (3/10/23) Vs #19 8-4 3-1 3-1 2-2 L, 79-70 vs Oklahoma @ Tulsa (12/9/23) Vs #20 11-5 5-2 1-2 5-1 W, 74-68 vs Missouri (1/5/23) Vs #20 11-5 5-2 1-2 5-1 W, 74-68 vs Missouri (1/5/23) Vs #22 4-3 4-1 0-2 0-0 L, 72-59 at Auburn (1/7/23) Vs #23 3-8 1-2 0-3 2-2 L, 88-79 vs Kentucky (3/4/23) Same	Vs #1 Vs #2 Vs #3 Vs #4 Vs #5 Vs #6 Vs #7	3-11 6-9 0-15 6-13 4-4 7-12 2-5	1-2 5-2 0-1 2-3 4-1 4-4 2-0	0-2 0-6 0-3 1-7 0-1 0-5 0-1	ng in AF N 2-7 1-1 0-11 3-3 0-2 3-3 0-4	Last Meeting W, 74-68 vs Gonzaga @NCAA (03/24/22) L, 86-83 at Alabama (2/25/23) L, 81-72 vs Baylor @ NCAA (3/29/21) W, 72-71 vs Kansas NCAA (3/18/23) W, 74-71 vs Texas A&M (1/27/16) L, 63-57 vs Kentucky (1/27/24) W, 80-75 vs Duke **11/29/23)	e Coaches Poll Last Win Same Same Same Same T5-73 vs Kentucky (2/26/22) Same		
Vs #12 7-10 2-2 2-5 *3-3 L, 75-57 at Tennessee (2/28/23) Same Vs #13 6-4 3-0 0-2 3-2 L, 78-74 at Tennessee (3/5/22) 87-85 vs Kentucky (1/14/14) Vs #14 5-8 3-2 0-3 2-3 L, 87-72 vs North Carolina (11/24/24) 91-82 vs Auburn (2/27/18) Vs #15 3-5 3-0 0-2 0-3 L, 87-78 vs N Carolina @NCAA (3/21/15) Vs #16 4-7 2-2 0-4 2-1 W, 58-48 vs Tennessee (2/19/22) Same Vs #17 4-4 1-2 1-1 2-1 L, 67-64 at Baylor (1/28/23) (01), 78-74 vs San Diego St (11/23/22) Vs #18 5-8 1-2 2-3 2-3 L, 67-64 vs Texas A&M @SEC (3/10/23) 80-73 at 01e Miss (1-31-10) Vs #19 8-4 3-1 3-1 2-2 L, 79-70 vs Oklahoma @ Tulsa (12/9/23) 90-89 at LSU (2/2/19) Vs #20 11-5 5-2 1-2 5-1 W, 74-68 vs Missouri (1/5/23) Same Vs #21 5-3 2-1 1-0 2-2 W, 68-66 vs TX Tech @NCAA (3/21/21) Same Vs #22 3-3 4-1 0-2 0-0 L, 72-59 at Auburn (17/23) Same Vs #23 3-8 1-2 0-3 2-2 L, 88-79 vs Kentucky (3/4/23) Same	Vs #1 Vs #2 Vs #3 Vs #4 Vs #5 Vs #6 Vs #7 Vs #8 Vs #9	3-11 6-9 0-15 6-13 4-4 7-12 2-5 3-5 2-6	1-2 5-2 0-1 2-3 4-1 4-4 2-0 2-1 0-0	0-2 0-6 0-3 1-7 0-1 0-5 0-1 1-3 1-4	ng in AF N 2-7 1-1 0-11 3-3 0-2 3-3 0-4 0-1 1-2	Last Meeting W, 74-68 vs Gonzaga @NCAA (03/24/22) L, 86-63 at Alabama (2/25/23) L, 81-72 vs Baylor @ NCAA (3/29/21) W, 72-71 vs Kansas @ NCAA (3/18/23) W, 74-71 vs Texas A&M (1/27/16) L, 63-57 vs Kentucky (1/27/24) W, 80-75 vs Duke **11/29/23) L, 92-63 vs Tennessee (2/14/24) L, 78-69 vs Duke @NCAA (3/26/22)	e Coaches Poll Last Win Same Same Same Same 75-73 vs Kentucky (2/26/22) Same 88-61 vs Alabama (1/6/07) 91-82 vs Arizona @NCAA (4/2/94)		
Vs #13 6-4 3-0 0-2 3-2 L, 78-74 at Tennessee (3/5/22) 87-85 vs Kentucky (1/14/14) 91-82 vs Auburn (2/27/18) 91-82 vs Auburn (2/27/19) 91-82 vs Auburn (2/27/18) 91-82 vs Aubur	Vs #1 Vs #2 Vs #3 Vs #4 Vs #5 Vs #6 Vs #7 Vs #8 Vs #9 Vs #10	3-11 6-9 0-15 6-13 4-4 7-12 2-5 3-5 2-6 5-6	1-2 5-2 0-1 2-3 4-1 4-4 2-0 2-1 0-0 2-2	0-2 0-6 0-3 1-7 0-1 0-5 0-1 1-3 1-4 2-1	ng in AF N 2-7 1-1 0-11 3-3 0-2 3-3 0-4 0-1 1-2 1-3	Last Meeting W, 74-68 vs Gonzaga @NCAA (03/24/22) L, 86-63 at Alabama (2/25/23) L, 81-72 vs Baylor @ NCAA (3/29/21) W, 72-71 vs Kansas @ NCAA (3/8/23) W, 74-71 vs Texas A&M (1/27/16) L, 63-57 vs Kentucky (1/27/24) W, 80-75 vs Duke "11/29/23) L, 92-63 vs Tennessee (2/14/24) L, 78-69 vs Duke @NCAA (3/26/22) L, 88-65 vs UConn @NCAA (03/23/23)	E Coaches Poll Last Win Same Same Same Same 75-73 vs Kentucky (2/26/22) Same 88-61 vs Alabama (1/6/07) 91-82 vs Arizona @NCAA (4/2/94) (0T), 86-81 at Missouri (2/13/21)		
Vs #14 5-8 3-2 0-3 2-3 1, 87-72 vs North Carolina (11/24/24) 91-82 vs Auburn (2/27/18) Vs #15 3-5 3-0 0-2 0-3 1, 87-78 vs N. Carolina (9NCAA (3/21/15) 98-88 vs Mississippi State (1/7/12) Vs #16 4-7 2-2 0-4 2-1 W. 58-48 vs Tennessee (2/19/22) Same	Vs #1 Vs #2 Vs #3 Vs #4 Vs #5 Vs #6 Vs #7 Vs #8 Vs #9 Vs #10 Vs #11	3-11 6-9 0-15 6-13 4-4 7-12 2-5 3-5 2-6 5-6 5-8	1-2 5-2 0-1 2-3 4-1 4-4 2-0 2-1 0-0 2-2 2-2	0-2 0-6 0-3 1-7 0-1 0-5 0-1 1-3 1-4 2-1 1-4	ng in AF N 2-7 1-1 0-11 3-3 0-2 3-3 0-4 0-1 1-2 1-3 2-2	Last Meeting W, 74-68 vs Gonzaga @NCAA (03/24/22) L, 86-63 at Alabama (2/25/23) L, 81-72 vs Baylor @NCAA (3/29/21) W, 72-71 vs Kansas @ NCAA (3/18/23) W, 74-71 vs Texas A&M (1/27/16) L, 63-57 vs Kentucky (1/27/24) W, 80-75 vs Duke *11/29/23) L, 92-63 vs Tennessee (2/14/24) L, 78-69 vs Duke @NCAA (3/26/22) L, 78-69 vs UConn @NCAA (03/23/23) L (07), 79-76 vs Auburn (2/4/20)	e Coaches Poll Last Win Same Same Same Same Same T5-73 vs Kentucky (2/26/22) Same 88-61 vs Alabama (1/6/07) 91-82 vs Arizona @NCAA (4/2/94) (01), 86-81 at Missouri (2/13/21) 104-93 vs Missouri (12/5/95)		
Vs #15	Vs #1 Vs #2 Vs #3 Vs #4 Vs #5 Vs #6 Vs #7 Vs #8 Vs #9 Vs #10 Vs #11 Vs #12	3-11 6-9 0-15 6-13 4-4 7-12 2-5 3-5 2-6 5-6 5-8 7-10	1-2 5-2 0-1 2-3 4-1 4-4 2-0 2-1 0-0 2-2 2-2 2-2	0-2 0-6 0-3 1-7 0-1 0-5 0-1 1-3 1-4 2-1 1-4 2-5	ng in AF N 2-7 1-1 0-11 3-3 0-2 3-3 0-4 0-1 1-2 1-3 2-2 *3-3	Last Meeting W, 74-68 vs Gonzaga @NCAA (03/24/22) L, 86-83 at Alabama (2/25/23) L, 81-72 vs Baylor @ NCAA (3/29/21) W, 72-71 vs Kansas @ NCAA (3/18/23) W, 74-71 vs Texas A&M (1/27/16) L, 63-57 vs Kentucky (1/27/24) W, 80-75 vs Duke **11/29/23) L, 92-63 vs Tennessee (2/14/24) L, 78-69 vs Duke @NCAA (3/25/22) L, 88-65 vs UConn @NCAA (03/23/23) L (017), 79-76 vs Auburn (2/4/20) L, 75-57 at Tennessee (2/28/23)	E Coaches Poll Last Win Same Same Same Same 8 Same 8 Same 88-61 vs Alabama (1/6/07) 91-82 vs Arizona @NCAA (4/2/94) (0T), 86-81 at Missouri (2/13/21) 104-93 vs Missouri (12/5/95) Same		
Vs #16	Vs #1 Vs #2 Vs #3 Vs #4 Vs #5 Vs #6 Vs #7 Vs #8 Vs #9 Vs #10 Vs #11 Vs #12 Vs #12 Vs #13	3-11 6-9 0-15 6-13 4-4 7-12 2-5 3-5 2-6 5-6 5-8 7-10 6-4	1-2 5-2 0-1 2-3 4-1 4-4 2-0 2-1 0-0 2-2 2-2 2-2 3-0	0-2 0-6 0-3 1-7 0-1 0-5 0-1 1-3 1-4 2-1 1-4 2-5 0-2	ng in AF N 2-7 1-1 0-11 3-3 0-2 3-3 0-4 0-1 1-2 1-3 2-2 *3-3 3-2	Last Meeting W, 74-68 vs Gonzaga @NCAA (03/24/22) L, 86-63 at Alabama (2/25/23) L, 81-72 vs Baylor @ NCAA (3/29/21) W, 72-71 vs Texas A&M (1/27/16) L, 63-57 vs Kentucky (1/27/24) W, 80-75 vs Duke *11/29/23) L, 92-63 vs Tennessee (2/14/24) L, 78-69 vs Duke @NCAA (03/23/23) L, 07), 79-76 vs Auburn (2/4/20) L, 75-77 at Tennessee (2/28/23) L, 78-74 at Tennessee (3/5/22)	E Coaches Poll Last Win Same Same Same Same 75-73 vs Kentucky (2/26/22) Same 88-61 vs Alabama (1/6/07) 91-82 vs Arizona @NCAA (4/2/94) (0T), 86-81 at Missouri (2/13/21) 104-93 vs Missouri (12/5/95) Same 87-85 vs Kentucky (1/14/14)		
Vs #17	Vs #1 Vs #2 Vs #3 Vs #4 Vs #5 Vs #6 Vs #7 Vs #8 Vs #9 Vs #10 Vs #11 Vs #12 Vs #13 Vs #14	3-11 6-9 0-15 6-13 4-4 7-12 2-5 3-5 2-6 5-6 5-8 7-10 6-4 5-8	1-2 5-2 0-1 2-3 4-1 4-4 2-0 2-1 0-0 2-2 2-2 2-2 3-0 3-2	A 0-2 0-6 0-3 1-7 0-1 0-5 0-1 1-3 1-4 2-1 1-4 2-5 0-2 0-3	ng in AF N 2-7 1-1 0-11 3-3 0-2 3-3 0-4 0-1 1-2 1-3 2-2 *3-3 3-2 2-3	Last Meeting W, 74-68 vs Gonzaga @NCAA (03/24/22) L, 86-63 at Alabama (2/25/23) L, 81-72 vs Baylor @ NCAA (3/29/21) W, 72-71 vs Texas A&M (1/27/16) L, 63-57 vs Kentucky (1/27/24) W, 80-75 vs Duke "11/29/23) L, 78-69 vs Tennessee (2/14/24) L, 78-69 vs Duke @NCAA (3/26/22) L, 88-65 vs UConn @NCAA (03/23/23) L (017), 79-76 vs Auburn (2/4/20) L, 75-57 at Tennessee (2/28/23) L, 78-74 at Tennessee (2/58/23) L, 78-74 at Tennessee (3/5/22) L, 87-72 vs North Carolina (11/24/24)	E Coaches Poll Last Win Same Same Same Same 75-73 vs Kentucky (2/26/22) Same 88-61 vs Alabama (1/6/07) 91-82 vs Arizona @NCAA (4/2/94) (0T), 86-81 at Missouri (2/13/21) 104-93 vs Missouri (12/5/95) Same 87-85 vs Kentucky (1/14/14) 91-82 vs Auburn (2/27/18)		
Vs #18 5-8 1-2 2-3 2-3 L, 67-61 vs Texas A&M @SEC (3/10/23) 80-73 at 01e Miss (1-31-10) Vs #19 8-4 3-1 3-1 2-2 L, 79-70 vs Oklahoma @ Tulsa (12/9/23) 90-89 at LSU (2/2/19) Vs #20 11-5 5-2 1-2 5-1 W, 74-68 vs Missouri (1/5/23) Same Vs #21 5-3 2-1 1-0 2-2 W, 68-66 vs TX Tech @NCAA (3/21/21) Same Vs #22 4-3 4-1 0-2 0-0 L, 72-59 at Auburn (1/7/23) (0T), 77-76 vs Kentucky (2/23/11) Vs #23 3-8 1-2 0-3 2-2 L, 88-79 vs Kentucky (3/4/23) Same	Vs #1 Vs #2 Vs #3 Vs #4 Vs #5 Vs #6 Vs #7 Vs #8 Vs #9 Vs #10 Vs #11 Vs #12 Vs #14 Vs #15	3-11 6-9 0-15 6-13 4-4 7-12 2-5 3-5 2-6 5-6 5-8 7-10 6-4 5-8 3-5	1-2 5-2 0-1 2-3 4-1 4-4 2-0 2-1 0-0 2-2 2-2 2-2 3-0 3-2 3-0	A 0-2 0-6 0-3 1-7 0-1 0-5 0-1 1-3 1-4 2-1 1-4 2-5 0-2 0-3 0-2	ng in AF N 2-7 1-1 0-11 3-3 0-2 3-3 0-4 0-1 1-2 1-3 2-2 *3-3 3-2 2-3 0-3	Last Meeting W, 74-68 vs Gonzaga @NCAA (03/24/22) L, 86-63 at Alabama (2/25/23) L, 81-72 vs Baylor @ NCAA (3/29/21) W, 72-71 vs Kansas @ NCAA (3/18/23) W, 74-71 vs Texas A&M (1/27/16) L, 63-57 vs Kentucky (1/27/24) W, 80-75 vs Duke *11/29/23) L, 92-63 vs Tennessee (2/14/24) L, 78-69 vs Duke @NCAA (3/26/22) L, 88-65 vs UConn @NCAA (03/23/23) L (07), 79-76 vs Auburn (2/4/20) L, 75-57 at Tennessee (2/8/23) L, 78-74 at Tennessee (3/5/22) L, 87-72 vs North Carolina (11/24/24) L, 87-78 vs N. Carolina @NCAA (3/21/15)	E Coaches Poll Last Win Same Same Same Same Same Same Same 75-73 vs Kentucky (2/26/22) Same 88-61 vs Alabama (1/6/07) 91-82 vs Arizona @NCAA (4/2/94) (01), 86-81 at Missouri (2/13/21) 104-93 vs Missouri (12/5/95) Same 87-78-78 vs Kentucky (1/14/14) 91-82 vs Auburn (2/27/18) 98-88 vs Mississippi State (1/7/12)		
Vs #20 11-5 5-2 1-2 5-1 W, 74-68 vs Missouri (1/5/23) Same Vs #21 5-3 2-1 1-0 2-2 W, 68-66 vs TX Tech @NCAA (3/21/21) Same Vs #22 4-3 4-1 0-2 0-0 L, 72-59 at Auburn (1/7/23) (0T), 77-76 vs Kentucky (2/23/11) Vs #23 3-8 1-2 0-3 2-2 L, 88-79 vs Kentucky (3/4/23) Same	Vs #1 Vs #2 Vs #3 Vs #4 Vs #5 Vs #6 Vs #7 Vs #8 Vs #9 Vs #10 Vs #11 Vs #15 Vs #15 Vs #15 Vs #16	3-11 6-9 0-15 6-13 4-4 7-12 2-5 3-5 2-6 5-6 5-8 7-10 6-4 5-8 3-5 4-7	1-2 5-2 0-1 2-3 4-1 4-4 2-0 2-1 0-0 2-2 2-2 2-2 3-0 3-2 3-0 2-2	A 0-2 0-6 0-3 1-7 0-1 0-5 0-1 1-3 1-4 2-1 1-4 2-5 0-2 0-3 0-2	ng in AF N 2-7 1-1 0-11 3-3 0-2 3-3 0-4 0-1 1-2 1-3 2-2 *3-3 3-2 2-3 0-3 2-1	Last Meeting W, 74-68 vs Gonzaga @NCAA (03/24/22) L, 86-63 at Alabama (2/25/23) L, 81-72 vs Baylor @ NCAA (3/29/21) W, 72-71 vs Kansas @ NCAA (3/18/23) W, 74-71 vs Texas A&M (1/27/16) L, 63-57 vs Kentucky (1/27/24) W, 80-75 vs Duke **11/29/23) L, 92-63 vs Tennessee (2/14/24) L, 78-69 vs Duke @NCAA (3/25/22) L, 88-65 vs UConn @NCAA (3/25/22) L, 88-67 vs Auburn (2/4/20) L, 75-57 at Tennessee (2/28/23) L, 78-74 at Tennessee (3/5/22) L, 87-78 vs N. Carolina (11/24/24) L, 87-78 vs N. Carolina @NCAA (3/21/15) W, 58-48 vs Tennessee (2/19/22)	E Coaches Poll Last Win Same Same Same Same Same Same Same 88-61 vs Alabama (1/6/07) 91-82 vs Arizona @NCAA (4/2/94) (0T), 86-81 at Missouri (2/13/21) 104-93 vs Missouri (1/4/14) 91-82 vs Auburn (2/27/18) 98-88 vs Mentucky (1/4/14) 91-82 vs Auburn (2/27/18) 98-88 vs Mississispi State (1/7/12) Same		
Vs #21 5-3 2-1 1-0 2-2 W, 68-66 vs TX Tech @NCAA (3/21/21) Same Vs #22 4-3 4-1 0-2 0-0 L, 72-59 at Auburn (1/7/23) (0T), 77-76 vs Kentucky (2/23/11) Vs #23 3-8 1-2 0-3 2-2 L, 88-79 vs Kentucky (3/4/23) Same	Vs #1 Vs #2 Vs #3 Vs #4 Vs #5 Vs #6 Vs #7 Vs #10 Vs #11 Vs #15 Vs #15 Vs #17 Vs #17 Vs #18	3-11 6-9 0-15 6-13 4-4 7-12 2-5 3-5 2-6 5-6 5-8 7-10 6-4 5-8 3-5 4-7 4-4 5-8	1-2 5-2 0-1 2-3 4-1 4-4 2-0 2-1 0-0 2-2 2-2 2-2 3-0 3-2 3-0 2-2 1-2	A 0-2 0-6 0-3 1-7 0-1 0-5 0-1 1-3 1-4 2-1 1-4 2-5 0-2 0-3 0-2 0-4 1-1 2-3	ng in AP 2-7 1-1 0-11 3-3 0-2 3-3 0-4 0-1 1-2 1-3 3-2 2-2 2-3 3-3 2-1 2-1 2-3	Last Meeting W, 74-68 vs Gonzaga @NCAA (03/24/22) L, 86-63 at Alabama (2/25/23) L, 81-72 vs Baylor @ NCAA (3/29/21) W, 72-71 vs Texas A&M (1/27/16) L, 63-57 vs Kentucky (1/27/24) W, 80-75 vs Duke "11/29/23) L, 78-69 vs Duke @NCAA (3/26/22) L, 88-65 vs UConn @NCAA (03/23/23) L (01), 79-76 vs Auburn (2/4/20) L, 75-57 at Tennessee (2/78/23) L, 78-74 at Tennessee (2/78/22) L, 87-78 vs N. Carolina @NCAA (3/21/15) W, 58-48 vs Tennessee (2/19/22) L, 87-76 vs Auburn (2/4/20) L, 87-78 vs N. Carolina @NCAA (3/21/15) W, 58-48 vs Tennessee (2/19/22) L, 67-64 at Baylor (1/28/23) L, 67-64 vs Texas A&M @SEC (3/10/23)	E Coaches Poll Last Win Same Same Same Same 75-73 vs Kentucky (2/26/22) Same 88-61 vs Alabama (1/6/07) 91-82 vs Arizona @NCAA (4/2/94) (0T), 86-81 at Missouri (2/13/21) 104-93 vs Missouri (12/5/95) Same 87-85 vs Kentucky (1/14/14) 91-82 vs Auburn (2/27/18) 98-88 vs Mississippi State (1/7/12) Same (0T), 78-74 vs San Diego St (11/23/22) 80-73 at Ole Miss (1-31-10)		
Vs #22 4-3 4-1 0-2 0-0 L, 72-59 at Auburn (1/7/23) (0T), 77-76 vs Kentucky (2/23/11) Vs #23 3-8 1-2 0-3 2-2 L, 88-79 vs Kentucky (3/4/23) Same	Vs #1 Vs #2 Vs #3 Vs #4 Vs #5 Vs #6 Vs #7 Vs #10 Vs #11 Vs #15 Vs #16 Vs #18 Vs #18 Vs #19 Vs #19 Vs #19	3-11 6-9 0-15 6-13 4-4 7-12 2-5 3-5 2-6 5-8 7-10 6-4 5-8 3-5 4-7 4-4 5-8 8-4	1-2 5-2 0-1 2-3 4-1 4-4 2-0 2-1 0-0 2-2 2-2 2-2 3-0 3-2 3-0 2-2 1-2 1-2 3-1	0-2 0-6 0-3 1-7 0-1 0-5 0-1 1-3 1-4 2-1 1-4 2-5 0-2 0-3 0-2 0-4 1-1 2-3 3-1	ng in AF N 2-7 1-1 0-11 3-3 0-2 3-3 0-4 0-1 1-2 1-3 2-2 2-3 3-3 0-3 2-2 2-3 2-3 2-3 2-3 2-3 2-3 2	Last Meeting W, 74-68 vs Gonzaga @NCAA (03/24/22) L, 86-63 at Alabama (2/25/23) L, 81-72 vs Baylor @ NCAA (3/29/21) W, 72-71 vs Texas & MCAA (3/29/21) W, 72-71 vs Kansas @ NCAA (3/8/23) W, 74-71 vs Texas & MM (1/27/16) L, 63-57 vs Kentucky (1/27/24) W, 80-75 vs Duke "11/29/23) L, 92-63 vs Tennessee (2/14/24) L, 78-69 vs Duke @NCAA (3/26/22) L, 88-65 vs UConn @NCAA (03/23/23) L (07), 79-76 vs Auburn (2/4/20) L, 75-57 at Tennessee (2/28/23) L, 78-74 at Tennessee (2/28/23) L, 78-74 at Tennessee (2/19/22) L, 87-78 vs North Carolina (11/24/24) L, 87-78 vs N. Carolina @NCAA (3/21/15) W, 58-48 vs Tennessee (2/19/22) L, 67-64 vs Texas & M @SEE (3/10/23) L, 79-70 vs Oklahoma @ Tulsa (12/9/23)	E Coaches Poll Last Win Same Same Same Same Same Same Same 88-61 vs Alabama (1/6/07) 91-82 vs Arizona @NCAA (4/2/94) (01), 86-81 at Missouri (2/13/21) 104-93 vs Missouri (12/5/95) Same 87-85 vs Kentucky (1/14/14) 91-82 vs Auburn (2/27/18) 98-88 vs Mississippi State (1/7/12) Same (01), 78-74 vs San Diego St (11/23/22) 80-73 at 01e Miss (1-31-10) 90-89 at LSU (2/2/19)		
Vs #23 3-8 1-2 0-3 2-2 L, 88-79 vs Kentucky (3/4/23) Same	Vs #1 Vs #2 Vs #3 Vs #4 Vs #5 Vs #6 Vs #7 Vs #8 Vs #10 Vs #11 Vs #15 Vs #16 Vs #17 Vs #18 Vs #18 Vs #19 Vs	3-11 6-9 0-15 6-13 4-4 7-12 2-5 3-5 2-6 5-6 5-8 7-10 6-4 5-8 3-5 4-7 4-4 5-8 8-4 11-5	1-2 5-2 0-1 2-3 4-1 4-4 2-0 2-1 0-0 2-2 2-2 2-2 3-0 3-2 3-0 2-2 1-2 1-2 1-2 5-2	0-2 0-6 0-3 1-7 0-1 0-5 0-1 1-3 1-4 2-1 1-4 2-5 0-2 0-3 0-2 0-4 1-1 2-3 3-1 1-2	ng in AF N 2-7 1-1 0-11 3-3 0-2 3-3 0-4 0-1 1-2 1-3 2-2 2-3 3-2 2-3 2-1 2-1 2-3 2-5 2-5 2-5 2-7 3-3 3-2 2-7 3-3 3-2 2-7 3-3 3-2 2-7 3-3 3-2 2-7 3-3 3-3 3-2 3-3 3-3 3-2 3-3 3-2 3-3 3-2 3-3 3-2 2-3 3-3 3	Last Meeting W, 74-68 vs Gonzaga @NCAA (03/24/22) L, 86-63 at Alabama (2/25/23) L, 81-72 vs Baylor @ NCAA (3/29/21) W, 72-71 vs Kansas @ NCAA (3/89/23) W, 74-71 vs Texas A&M (1/27/16) L, 63-57 vs Kentucky (1/27/24) W, 80-75 vs Duke "11/29/23) L, 92-63 vs Tennessee (2/14/24) L, 78-69 vs Duke @NCAA (3/25/22) L, 88-65 vs UConn @NCAA (3/25/22) L, 88-65 vs UConn @NCAA (3/25/22) L, 78-74 at Tennessee (2/28/23) L, 78-74 at Tennessee (2/19/22) L, 87-78 vs N. Carolina (11/24/24) L, 87-78 vs N. Carolina @NCAA (3/21/15) W, 58-48 vs Tennessee (2/19/22) L, 67-64 at Baylor (1/28/23) L, 67-61 vs Texas A&M @SEC (3/10/23) L, 79-70 vs Oklahoma @ Tulsa (12/9/23) W, 74-68 vs Missouri (1/5/23)	E Coaches Poll Last Win Same Same Same Same Same Same Same 88-61 vs Alabama (1/6/07) 91-82 vs Arizona @NCAA (4/2/94) (0T), 86-81 at Missouri (2/13/21) 104-93 vs Missouri (12/5/95) Same 87-85 vs Kentucky (1/4/14) 91-82 vs Auburn (2/27/18) 98-88 vs Mississippi State (1/7/12) Same (0T), 78-74 vs San Diego St (11/23/22) 80-73 at Ole Miss (1-31-10) 90-89 at LSU (2/2/19) Same		
	Vs #1 Vs #2 Vs #3 Vs #4 Vs #5 Vs #6 Vs #7 Vs #8 Vs #10 Vs #11 Vs #12 Vs #16 Vs #17 Vs #18 Vs #19 Vs #20 Vs #21	3-11 6-9 0-15 6-13 4-4 7-12 2-5 3-5 2-6 5-8 7-10 6-4 5-8 3-5 4-7 4-4 8-4 11-5 5-3	1-2 5-2 0-1 2-3 4-1 4-4 2-0 2-1 0-0 2-2 2-2 2-2 3-0 3-2 3-0 2-2 1-2 1-2 1-2 1-2 1-2	0-2 0-6 0-3 1-7 0-1 0-5 0-1 1-3 1-4 2-1 1-4 2-5 0-2 0-3 0-2 0-4 1-1 1-2 1-2	ng in AP N 2-7 1-1 0-11 3-3 0-2 0-2 3-3 0-4 0-1 1-2 1-3 2-2 *3-3 0-3 2-1 2-1 2-1 2-1 2-2 2-2 2-2 2-2 2-2 2-2	Last Meeting W, 74-68 vs Gonzaga @NCAA (03/24/22) L, 86-63 at Alabama (2/25/23) L, 81-72 vs Baylor @ NCAA (3/29/21) W, 72-71 vs Hansas @ NCAA (3/18/23) W, 74-71 vs Texas A&M (1/27/16) L, 63-57 vs Kentucky (1/27/24) W, 80-75 vs Duke "11/29/23) L, 92-63 vs Tennessee (2/14/24) L, 78-69 vs Duke @NCAA (3/26/22) L, 88-65 vs UConn @NCAA (03/23/23) L (0T), 79-76 vs Auburn (2/4/20) L, 75-77 at Tennessee (2/28/23) L, 78-74 at Tennessee (2/28/23) L, 78-74 vs North Carolina (11/24/24) L, 87-78 vs N. Carolina @NCAA (3/21/15) W, 58-48 vs Tennessee (2/19/22) L, 67-64 at Baylor (1/28/23) L, 79-70 vs Oklahoma @ Tulsa (12/9/23) L, 79-70 vs Oklahoma @ Tulsa (12/9/23) W, 74-68 vs Missouri (1/5/23) W, 68-66 vs TX Tech @NCAA (3/21/21)	E Coaches Poll Last Win Same Same Same Same Same Same 88-61 vs Alabama (1/6/07) 91-82 vs Arizona @NCAA (4/2/94) (0T), 86-81 at Missouri (2/13/21) 104-93 vs Missouri (1/13/21) 104-93 vs Missouri (2/27/18) Same 87-85 vs Kentucky (1/14/14) 91-82 vs Auburn (2/27/18) 98-88 vs Kississippi State (1/7/12) Same (0T), 78-74 vs San Diego St (11/23/22) 80-73 at Ole Miss (1-31-10) 90-89 at LSU (2/2/19) Same Same		
Vs #24 2-4 1-2 *0-1 *1-1 *1 90-59 at Alahama (1/16/21) *86-72 vs Indiana @NCAA (2/21/08)	Vs #1 Vs #2 Vs #3 Vs #4 Vs #5 Vs #6 Vs #7 Vs #10 Vs #11 Vs #15 Vs #16 Vs #17 Vs #18 Vs #19 Vs #20 Vs #20	3-11 6-9 0-15 6-13 4-4 7-12 2-5 3-5 2-6 5-6 5-8 7-10 6-4 5-8 3-5 4-7 4-4 5-8 8-1 5-3	1-2 5-2 0-1 2-3 4-1 4-4 2-0 2-1 0-0 2-2 2-2 2-2 3-0 3-2 3-0 2-2 1-2 1-2 3-1 4-1	0-2 0-6 0-3 1-7 0-1 0-5 0-1 1-3 1-4 2-1 1-4 2-5 0-2 0-3 0-2 0-4 1-1 2-3 1-2 1-0 0-2	ng in AFP N 2-7 1-1 0-11 3-3 0-2 3-3 0-4 0-1 1-2 1-3 2-2 *3-3 3-2 2-3 0-3 2-1 2-1 2-1 2-2 0-0	Last Meeting W, 74-68 vs Gonzaga @NCAA (03/24/22) L, 86-63 at Alabama (2/25/23) L, 81-72 vs Baylor @ NCAA (3/29/21) W, 72-71 vs Hansas @ NCAA (3/18/23) W, 74-71 vs Texas A&M (1/27/16) L, 63-57 vs Kentucky (1/27/24) W, 80-75 vs Duke *11/29/23) L, 92-63 vs Tennessee (2/14/24) L, 78-69 vs Duke @NCAA (03/23/23) L (01), 79-76 vs Auburn (2/4/20) L, 78-76 at Tennessee (2/82/23) L, 78-77 vs North Carolina (11/24/24) L, 87-78 vs N. Carolina @NCAA (3/21/15) W, 58-48 vs Tennessee (2/19/22) L, 67-64 at Baylor (1/28/23) L, 79-70 vs Oklahoma @ Tulsa (12/9/23) L, 79-70 vs Oklahoma @ Tulsa (12/9/23) W, 68-66 vs TX Tech @NCAA (3/21/21) L, 72-59 at Auburn (1/7/23)	E Coaches Poll Last Win Same Same Same Same Same Same Same Same Same 88-61 vs Alabama (1/6/07) 91-82 vs Arizona @NCAA (4/2/94) (0T), 86-81 at Missouri (2/13/21) 104-93 vs Missouri (12/5/95) Same 87-85 vs Kentucky (1/14/14) 91-82 vs Auburn (2/27/18) 98-88 vs Mississippi State (1/7/12) Same (0T), 78-74 vs San Diego St (11/23/22) 80-73 at Ole Miss (1-31-10) 90-89 at LSU (2/2/19) Same Same Same Same Same Same Same Same		
Vs #25 4-6 *3-3 *0-1 1-2 L, 83-51 vs Auburn (1/6/24) 82-74 vs Vanderbilt (1/31/12)	Vs #1 Vs #2 Vs #3 Vs #4 Vs #5 Vs #6 Vs #7 Vs #8 Vs #10 Vs #11 Vs #15 Vs #16 Vs #17 Vs #17 Vs #17 Vs #17 Vs #2 Vs #2 Vs #2 Vs #22 Vs #22	3-11 6-9 0-15 6-13 4-4 7-12 2-5 3-5 2-6 5-6 5-6 5-8 7-10 6-4 5-8 3-5 8-4 1-5-8 8-4	1-2 5-2 0-1 2-3 4-1 4-4 2-0 2-1 0-0 2-2 2-2 3-0 3-2 3-2 3-1 5-2 1-2 1-1 1-2	0-2 0-6 0-3 1-7 0-1 0-5 0-1 1-3 1-4 2-1 1-4 2-5 0-2 0-3 0-2 0-4 1-1 2-3 3-1-1 2-3 0-2 0-2 0-2 0-2 0-2 0-2 0-3	ng in AF N 2-7 1-1 0-11 3-3 0-2 3-3 0-4 0-1 1-2 1-3 2-2 2-3 3-2 2-1 2-1 2	Last Meeting W, 74-68 vs Gonzaga @NCAA (03/24/22) L, 86-63 at Alabama (2/25/23) L, 81-72 vs Baylor @ NCAA (3/29/21) W, 72-71 vs Texas A&M (1/27/16) L, 63-57 vs Kentucky (1/27/24) W, 80-75 vs Duke "11/29/23) L, 78-69 vs Tennessee (2/14/24) L, 78-69 vs Duke @NCAA (3/26/22) L, 88-65 vs UConn @NCAA (03/23/23) L (017), 79-76 vs Auburn (2/4/20) L, 75-57 at Tennessee (2/28/23) L, 78-74 at Tennessee (2/28/23) L, 87-72 vs North Carolina (11/24/24) L, 87-78 vs N, Carolina @NCAA (3/21/15) W, 58-48 vs Tennessee (2/19/22) L, 67-64 at Baylor (1/28/23) L, 67-64 vs Lexas A&M @SEC (3/10/23) L, 79-70 vs Oklahoma @ Tulsa (12/9/23) W, 74-68 vs Missouri (1/5/23) L, 78-79 at Auburn (1/17/23) L, 88-79 vs Kentucky (3/4/23)	E Coaches Poll Last Win Same Same Same Same Same Same Same 88-61 vs Alabama (1/6/07) 91-82 vs Arizona @NCAA (4/2/94) (01), 86-81 at Missouri (2/13/21) 104-93 vs Missouri (12/5/95) Same 88-73 vs Kentucky (1/14/14) 91-82 vs Auburn (2/21/18) 98-88 vs Mississippi State (1/7/12) Same (01), 78-74 vs San Diego St (11/23/22) 80-73 at 01e Miss (1-31-10) 90-89 at LSU (2/2/19) Same (01), 77-76 vs Kentucky (2/23/11) Same		
TOT. 114-172 58-40 16-67 40-65 L, 92-63 vs #8 Tennessee (2/14/24) 80-75 vs #7 Duke (11/29/23)	Vs #1 Vs #2 Vs #3 Vs #4 Vs #5 Vs #6 Vs #7 Vs #8 Vs #10 Vs #11 Vs #15 Vs #15 Vs #16 Vs #17 Vs #22 Vs #22 Vs #22 Vs #22 Vs #22 Vs #22 Vs #22 Vs #22 Vs #22	3-11 6-9 0-15 6-13 4-4 7-12 2-5 3-5 5-6 5-8 7-10 6-4 5-8 3-5 4-7 4-4 5-8 8-4 0 11-5 11-5 13-8 14-3 18-3 18-3 18-3 18-3 18-3 18-3 18-3 18	1-2 5-2 0-1 2-3 4-1 4-4 2-0 2-1 0-0 2-2 2-2 2-2 3-0 3-2 3-1 1-2 1-2 1-2 1-1 1-2 1-1 1-2	0-2 0-6 0-3 1-7 0-1 0-5 0-1 1-3 1-4 2-1 1-4 2-5 0-2 0-3 3-1 1-2 1-0 0-2 0-3 3-1	ng in AF N 2-7 1-1 0-11 3-3 0-2 3-3 0-4 0-1 1-2 1-3 2-2 2-3 0-3 2-1 2-1 2-2 0-0 2-2 *1-1	Last Meeting W, 74-68 vs Gonzaga @NCAA (03/24/22) L, 86-63 at Alabama (2/25/23) L, 81-72 vs Baylor @ NCAA (3/29/21) W, 72-71 vs Kansas @ NCAA (3/29/21) W, 72-71 vs Kansas @ NCAA (3/18/23) W, 74-71 vs Texas A&M (1/27/16) L, 63-57 vs Kentucky (1/27/24) W, 80-75 vs Duke **11/29/23) L, 92-63 vs Tennessee (2/14/24) L, 78-69 vs Duke @NCAA (3/25/22) L, 88-65 vs UConn @NCAA (3/25/22) L, 88-76 vs Auburn (2/4/20) L, 75-57 at Tennessee (2/28/23) L, 78-74 at Tennessee (2/28/23) L, 78-74 at Tennessee (2/19/22) L, 87-78 vs N. Carolina (11/24/24) L, 87-78 vs N. Carolina @NCAA (3/21/15) W, 58-48 vs Tennessee (2/19/22) L, 67-64 at Baylor (1/28/23) L, 67-61 vs Texas A&M @SEC (3/10/23) L, 79-70 vs Oklahoma @ Tulsa (12/9/23) W, 74-68 vs Missouri (1/5/23) W, 68-66 vs TX Tech @NCAA (3/21/21) L, 72-59 at Aluburn (1/71/23) L, 88-79 vs Kentucky (3/4/23) **L, 90-59 at Alabama (1/16/21)	E Coaches Poll Last Win Same Same Same Same Same Same Same Same 88-61 vs Alabama (1/6/07) 91-82 vs Arizona @NCAA (4/2/94) (0T), 86-81 at Missouri (2/13/21) 104-93 vs Missouri (1/5/95) Same 87-85 vs Kentucky (1/4/14) 91-82 vs Auburn (2/27/18) 98-88 vs Mississippi State (1/7/12) Same (0T), 78-74 vs San Diego St (11/23/22) 80-73 at Ole Miss (1-31-10) 90-89 at LSU (2/2/19) Same Same COT), 77-76 vs Kentucky (2/23/11) Same *86-72 vs Indiana @NÇAA (3/21/08)		

RANKED ARKANSAS VERSUS RANKED OPPONENT

 Overall
 H
 A
 N

 48-51
 18-4
 4-16
 26-31
 LAST TIME: #20 ARK vs #14 UNC - L. 72-87 (11/29/23)
 LAST W at Home: #13 ARK v #20 MIZ - W, 74-68 (01/04/23)

 LAST W at Home: #13 ARK v #20 MIZ - W, 74-68 (01/04/23)
 LAST W or Road: #10 ARK at #18 BAMA - W, 86-80 (2/15/95)

 LAST W vs Neutral: #9 ARK vs #17 AZTECS - W, 78-74 (01) (11/23/22)

		LAST	W vs Ne	utral: #9 A	ikk vs #
LAST TIM	E HO	DGS W	ON 🔏	S TOP	25
• HOME	•	• ROA		• NEUTR	
#1: Miss State	3/5/94	LSU	3/2/94	Georgetown	11/27/94
#2: NW (La) St 1	2/4/93	Baylor	1/26/91	Duke	4/4/94
#3: Tennessee	1/7/95	Ole Miss	1/4/95	lowa	12/30/94
#4: Jackson St. 11	/30/94	Missouri	12/03/94	SMU	3/2/78
#5: Miss State	1/11/95	Tennessee	1/29/94	Alabama	3/11/95
#6: Montevallo	2/5/94	UAB	1/27/90	N. Carolina	4/1/95
#7: Auburn	3/4/95	Florida	2/28/95	Texas	3/24/90
#8 Montevallo 2	/25/95	LSU	2/22/95	Missouri	3/12/21
	2/10/22	S. Carolina	1/21/95	San Diego St.	. 11/23/22
#10: UNCA 12	2/21/22	Alabama	2/15/95	Oral Roberts	3/27/21
#11: San Jose St 12	/03/22	S. Alabama	11/29/89	Alabama St.	12/2/91
	12/7/21	S. Carolina	3/2/21		12/26/97
#13: Missouri 01	/04/23	S. Carolina	1/9/93	San Diego St	
#14: Old Dominion 11	1/13/23	Alabama	2/13/93	St. John's	
	/27/00	Miss State	1/31/98	LSU	03/11/22
	1/17/21	S. Alabama	12/30/91	Tennessee	3/6/98
		Florida	2/6/93	Gonzaga	3/24/22
	/26/22	Florida	2/22/22	VCU	11/18/07
	11/9/07	Wake Forest		N. Mexico St.	
		LSU	1/2/99	Stanford	11/22/23
#21: North Texas 12		-	(0-1)	Wofford	3/19/15
	23 99	Memphis	1/10/98	Miss State	
	2/19/22	Missouri	2/15/22	-	(0-1)
	2/16/21	Ole Miss	2/14/15	-	
#25: Iona 11	1/30/14	-	(0-1)	-	(0-1)

#	П	HLI	LUJ W, I	0 14 (01)	(11/23/22)			
		L	AST T	IME H	OGS W	77 NO	B TOP	25
				ME •	• RO/		• NEUTR	
ļ		#1:	Auburn	2/9/22		(0-2)		3/124/22
ļ		#2:	Florida	2/5/13		(0-6)	UCLA	3/16/78
ļ		#3:	-	(0-1)		(0-3)		(0-11)
}		#4:	Oklahoma	12/30/08	Kentucky	2/9/94	Kansas	3/18/23
j		#5:	Texas A&M	1/27/16	- '	(0-1)		(0-2)
;		#6:	Kentucky	2/26/22		(0-5)	Duke	4/4/94
)		#7:	Duke	11/29-23		(0-1)		(0-4)
1		#8	Alabama	1/6/07	Kentucky	1/25/92		(0-1)
2		#9:	-		Arizona	12/6/92	Arizona	4/2/94
1		#10:	Florida	2/18/06	Missouri	2/13/21	LSU	3/11/00
1		#11:	Missouri	12/5/95	Texas	2/1/79	Missouri	11/28/80
7		#12:	Texas	2/6/82	LSU	(2-4)	Fresno St.	11/29/97
1		#13:	Kentucky	1/14/14	-	(0-1)	Virginia	3/26/95
}		#14:	Auburn	2/27/18	-	(0-3)	Georgetown	11/27/94
2		#15:	Miss State	1/7/12		(0-2)	-	(0-3)
}		#16:	Tennessee	2/19/22	-	(0-4)	Florida	3/10/06
2		#17:	Ole Miss	2/5/10	Kentucky	2/27/14	San Diego S	11/23/22
7		#18:	Vanderbilt	3/1/08	Ole Miss	1/31/10	Vanderbilt	3/14/08
}			Auburn	3/5/00	LSU	2/2/19	Alabama	3/21/91
}		#20:	Missouri	1/05/23	Alabama	2/28/01	Marquette	3/16/96
j			Texas A&M		S. Carolina	2/15/17	Texas Tech	3/21/21
)		#22:	Kentucky	2/23/11	-	(0-1)		
)		#23:	LSU	3/3/92	Texas	3/3/91	Florida	3/9/18
			UAB	1/2/00	-	(0-1*)	Indiana *	3/21/08
)		#25:	Vanderbilt	1/31/12	-	(0-0)	Syracuse	3/19/95

VERSUS 2023-24 OPPONENTS

NON-CONFERENCE

School	Gms	Series Record	Н	Α	N	Last Meeting
Abilene Christian	2	Arkansas Leads, 2-0	2-0			H - W, 83-73 (12/21/20)
Alcorn State	6	Arkansas Leads, 6-0	6-0			H - W, 93-59 (11/06/23)
Duke	5	Arkansas Leads, 3-2	1-0		2-2	H - W, 80-75 (11/29/23)
Furman	1	Arkansas Leads, 1-0	1-0			H - W, 97-83 (12/04/23)
Gardner-Webb	3	Arkansas Leads, 3-0	3-0			H - W, 86-68 (11/10/23)
Lipscomb	3	Arkansas Leads, 3-0	2-0		1-0	N - W, 69-66 (12/17/23) @ NLR
Memphis	22	Series Tied, 11-11	5-1	4-5	2-5	N - L, 84-79 (11/23/23) @Atlantis
Oklahoma	31	Arkansas Leads, 19-14	8-5	3-7	6-2	N - L, 79-70 (12/09/23) @Tulsa
North Carolina	11	Arkansas Trails, 3-8	0-0	0-0	3-8	N, L, 87-72 (11/24/23) @ Atlantis
UNC Greensboro	3	Arkansas Leads, 2-1	2-1			H - L, 78-72 (11/17/23)
UNC Wilmington	1	Arkansas Leads, 1-0	1-0			H, W, 106-90 (12/30/23)
Old Dominion	1	Arkansas Leads, 1-0	1-0	0-0	0-0	H - W, 86-77 (11/13/23)
Stanford	3	Arkansas Trails 1-2			1-2	N - W, 77-74 20T (11/23/23) @Atlantis

SOUTHEASTERN CONFERENCE

School	Gms	Series Record	Н	A	N	Last Meeting
Alabama	68	Arkansas Leads, 36-32	20-7	8-23	8-2	A - L, 86-83 (02/25/23)
 SEC Only 	58	Series Tied, 29-29	20-7	8-21	1-1	
Auburn	60	Arkansas Leads, 38-22	23-6	13-15	2-1	H - L, 83-51 (01/06/24)
 SEC Only 	59	Arkansas Leads, 38-21	23-6	13-15	2-0	
Florida	42	Arkansas Trails, 15-27	10-7	3-15	2-5	A - L, 90-68 (01/13/24)
 SEC Only 	SAME					
Georgia	44	Arkansas Leads, 27-17	14-3	6-11	6-3	H - W, 78-75 (02/10/24)
• SEC Only	SAME					
Kentucky	49	Arkansas Trails, 14-35	8-10	5-15	1-10	H - L, 63-57 (01/27/24)
 SEC Only 	44	Arkansas Trails, 14-30	8-10	5-13	1-8	
LSU	78	Arkansas Leads, 42-36	23-8	13-21	6-7	A - L, 95-74 (02/05/24)
 SEC Only 	69	Arkansas Leads, 38-31	23-8	12-20	3-3	
Ole Miss	86	Arkansas Leads, 52-34	18-11	10-21	24-2	A - L, 51-77 (01/24/24)
 SEC Only 	57	Arkansas Leads. 30-28	18-10	10-19	1-0	
Mississippi State	68	Arkansas Leads, 35-33	23-9	7-23	5-1	H - L, 70-64 (02/11/23)
• SEC Only	59	Arkansas Leads, 30-29	22-8	6-21	2-0	
Missouri	61	Arkansas Leads, 34-27	19-10	13-17	2-0	A - W, 91-84 (01/31/24)
 SEC Only 	24	Arkansas Leads, 15-9	9-2	5-7	1-0	
South Carolina	39	Arkansas Leads, 23-16	12-6	8-8	3-2	H - L, 77-64 (01/20/24)
 SEC Only 	SAME					
Tennessee	48	Arkansas Trails, 22-26	12-5	4-16	6-5	H - L, 92-63 (02/14/24)
• SEC Only	44	Arkansas Trails, 19-25	12-5	4-16	3-4	
Texas A&M	168	Arkansas Leads, 106-61	62-15		7-6	H - W, 78-77 (01/16/24)
 SEC Only 	22	Arkansas Leads 12-10	10-1	2-7	0-2	

16-4 8-9

8-8

AT THE SEC TOURNEY

43

Arkansas Leads, 29-14

Arkansas Leads 28-13

Vanderbilt

UVELGII	ວບ⁻ວເ
1st Rd:	4-10
2nd Rd:	2-2
Quarterfinal:	16-3
Semifinal:	7-9
Final:	1-6

RECORD BY OPPONENT

Opponent	Record	Last Meeting
Alabama	1-1	1995, W, 69-58 (Semis)
Auburn	2-0	2023, W, 76-73 (2nd)
Florida	2-5	2019, L, 66-50 (2nd)
Georgia	6-3	2015, W, 60-49 (Semis
Kentucky	1-9	2017, L, 82-65 (Final)
LSU	3-3	2022, W, 79-67 (Semis
Ole Miss	1-0	2017, W, 73-72 (Quart)
Mississippi State	2-0	2007, W, 81-72 (Semis)
Missouri	1-0	2021, W, 70-64 (Quart)
South Carolina	3-2	2018, W, 69-64 (2nd)
Tennessee	3-4	2018, L, 84-66 (Semis)
Texas A&M	0-2	2023, L, 67-61 (Quart)
Vanderbilt	5-1	2020, W, 86-73 (1st)





AT THE NCAA TOURNEY

5-1 A - L, 97-84 (01/14/23)

Overall:	50-3
1st Rd:	
2nd Rd:	12-10
Sweet 16:	8-6
Elite 8:	6-5
Final Four:	2-4
Championship:	1-1
- Regional/Final Consolations:	2-1

DECORD BY ADDAMENT

	RECORD BY OPPONENT					
Opponent	Record	Last Meeting	Opponent F	Record	Last Meeting	
Alabama	1-0	1991, W, 93-70 (Sweet 16)	Murray State	1-0	1992, W, 80-60 (1st)	
Arizona	1-0	1994, W, 91-82 (Final 4)	Nebraska	1-0	1998. W, 74-65 (1st)	
Arizona State	1-0	1991, W, 97-90 (2nd)	New Mexico State	1-0	2022, W, 53-48 (2nd)	
Baylor	0-1	2021, L, 81-72 (Elite 8)	Notre Dame	1-0	1979, W, 71-69 (Final 4)	
Bucknell	0-1	2006, L, 59-55 (1st)	North Carolina	2-4	2017, L, 72-65 (2nd)	
Butler	0-1	2018, L, 79-62 (1st)	N.C. A&T	1-0	1994, W, 94-79 (1st)	
Cal St-Fullerton	1-0	1979, W, 61-58 (Elite 8)	Oklahoma State	0-2	1958. L, 65-4 (Sweet 16)	
Cincinnati	0-1	1958, L, 97-62 (Final 4 con)	Oral Roberts	1-0	2021, W, 72-70 (Sweet 16)	
Colgate	1-0	2021, W, 85-68 (1st)	Oregon	1-0	1945, W, 79-76 (Elite 8)	
Connecticut	0-1	2023, L, 88-65 (Sweet 16)	Oregon State	0-1	1949, L, 56-38 (Elite 8)	
Dayton	1-0	1990, W, 86-84 (2nd)	Penn State	1-0	1996, W, 86-80 (1st)	
Duke	1-2	2022, L, 78-69 (Elite 8)	Princeton	1-0	1990, W, 68-64 (1st)	
Georgetown	1-1	2001, L, 63-61 (1st)	Purdue	1-0	1983, W, 78-68 (2nd)	
Georgia State	1-0	1991, W, 117-76 (1st)	St. John's	1-1	1993, W, 80-74 (2nd)	
Gonzaga	1-0	2022, W, 74-68 (Sweet 16)	Seton Hall	1-0	2017, W, 77-71 (1st)	
Holy Cross	1-0	1993, W, 94-64 (1st)	Siena	1-0	1999, W, 94-80 (1st)	
Illinois	1-0	2023, W, 73-74 (1st)	Southern Cal	0-1	2007, L, 77-60 (1st)	
Indiana	1-0	2008, W, 86-72 (1st)	Syracuse	1-0	1995, W, 96-94 OT (2nd)	
Indiana State	0-1	1979, L, 73-71 (Elite 8)	Texas	1-0	1990, W, 88-85 (Elite 8)	
lowa	1-1	1999, L, 82-72 (2nd)	Texas Southern	1-0	1995, W, 79-78 (1st)	
Kansas	1-1	2023, W, 72-71 (2nd)	Texas Tech	1-0	2021, W, 68-66 (2nd)	
Kansas State	0-2	1982, L, 65-64 (2nd)	Tulsa	1-0	1994, W, 103-84 (Sweet 16)	
Kentucky	0-1	1979, L, 64-59 (Final 4)	UCLA	1-1	1995, L, 89-78 (Final)	
LSU	0-1	1981, L, 75-56 (Sweet 16)	Utah	0-1	1998, L, 69-65 (2nd)	
Louisville	2-2	1989, L, 93-74 (2nd)	Vermont	1-0	2022, W, 75-71 (1st)	
Loyola-Marymour		1989, W, 120-101 (1st)	Villanova	0-1	1988, L, 82-74 (1st)	
Marquette	1-0	1996, W, 65-56 (2nd)	Virginia	1-1	1995, W, 68-61 (Elite 8)	
UMass	0-1	1996, L, 79-63 (Sweet 16)	Wake Forest	0-1	1977, L, 86-80 (1st)	
Memphis	1-1	1995, W, 96-91 OT (Sweet 16)	Washington State	0-1	1941. L, 64-53 (Final 4)	
Mercer	1-0	1981, W, 73-67 (1st)	Weber State	2-0	1980, W, 74-63 (2nd)	
Miami (Fla.)	0-1	2000, L, 75-71 (1st)	Wofford	1-0	2015, W, 56-53 (2nd*)	
Michigan	1-0	1994, W, 76-68 (Elite 8)	Wyoming	2-0	1949, W, 61-48 (Reg con)	

2023-24



All-Star Game Appearances

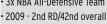
All-Defensive Team Honors

* - MUSSELMAN COACHED PLAYERS



PATRICK BEVERLEY

- 11th Year in NBA
- · 3x NBA All-Defensive Team





RICKY COUNCIL IV

2023-24 2-Way Free Agent



2020 - 2nd RD/49th overall



MOSES MOODY *

3rd Year in NBA 1st Hog to be "1 & Done" 2021 - 1st RD/14th Pick 2022 NBA Champion



NICK SMITH JR. *

1st Year in NBA · 2023 - 1st RD/27th overall



STANLEY UMUDE *

2nd Year in NBA

First Round

Draft Picks

2022-23 Free Agent · 2023-24 Two-Way Contract



Selections

ANTHONY BLACK *

· 1st Year in NBA

- · T2nd Highest Hog NBA Pick
- · 2023 1st RD/6th overall



DANIEL GAFFORD

- 5th Year in NBA
- 2019 2nd RD/38th overall



MASON JONES *

- · 3rd Year in NBA
- 2023-24 2-Way Free Agent



BOBBY PORTIS

- 9th Year in NBA
- · 2021 NBA Champion
- 2015 1st RD/22nd overall
- · 2023 Team USA Member



JORDAN WALSH*

- 1st Year in NBA
- 2023 2nd RD/38th overall



JAYLIN WILLIAMS *

- · 1st Year in NBA
- · 2022 2nd RD/34th overall



NBA Champions

PROHOGS AROUND THE WORLD

Adrio Bailey #	BK Redstone Olomoucko (Czech)
Jaylen Barford	Lokomotiv (Russia)
Coty Clarke	San-en NP (Japan)
Jabril Durham	Start Lublin (Poland)
Courtney Fortson	Karhubasket (Finland)
Dusty Hannahs	Ironi Nes Ziona B.C. (Israel)
Delvon Johnson	Usti n/Labem (Czech Republic)
Joe Johnson	Triplets (USA BIG3)
Kamani Johnson #	Pacific Caesar (Indonesia)
Chris Lykes #	Denain Voltaire (France)
Daryl Macon	Shenzhen Leopards (China)
Rashad Madden	NH Ostrava (Czech Republic)
JD Notae #	Pallacanestro Trapani (Italy)
Justin Smith #	Hapoel Holon B.C. (Israel)
Dustin Thomas	Szolnok (Hungary)
Trey Wade #	Start Lublin (Poland)
Jimmy Whitt #	Santa Cruz Warriors (G League)
Jalen Tate #	Leuven Bears (Belgium)
Charles Thomas	Regatas (Argentina)
Au'Diese Toney #	Grand Rapids Gold (G League)
Sonny Weems	Shanxi Loongs (China)
# - Musse	elman Coached Players





ERIC MUSSELMAN ARKANSAS HEAD COACH San Diego, 1987

107-54 • 5th year as Arkansas head coach 217-88 • 9th year as collegiate head coach 503-291 • 14 seasons as professional head coach

- 1996 USBL Coach of the Year
- 2003 NBA Coach of the Year Runner-Up
- 2012 NBA D-League Coach of the Year
- 2016 Bleacher Report's Mountain West Coach of the Year
- 2017 USBWA District VIII Coach of the Year
- 2018 USBWA District VIII Coach of the Year
- 2018 NABC District 17 Coach of the Year
- 2018 Mountain West Coach of the Year
- 2021 Jim Phelan Coach of the Year Finalist
- 2021 Werner Ladder Naismith Coach of the Year Semifinalist
- 2021 Basketball Times Midlands District Coach of the Year

COLLEGIATE HEAD COACHING RECORD

Year	Overall	Conf	Finish Co	nf Tourn	NCAA/CBI Postseason	Final/Rank
2015-16	24-14	10-8	MW (T-4th)	1-1	5-1 • CBI Champion	/
2016-17	28-7	14-4	MW (1st)	3-0 *	0-1 • #12 seed NCAA 1st Rd	/
2017-18	29-8	15-3	MW (1st)	1-1	2-1 • #7 seed NCAA Sweet 16	24/20
2018-19	29-5	15-3	MW (1st)	1-1	0-1 • #7 seed NCAA 1st Rd	20/23
2019-20	20-12	7-11	SEC (T-10th)	1-0 +	Canceled	/
2020-21	25-7	13-4	SEC (2nd)	1-1	3-1 • #3 seed NCAA Elite 8	10/6
2021-22	28-9	13-5	SEC (4th)	1-1	3-1 • #4 seed NCAA Elite 8	17/8
2022-23	22-14	8-10	SEC (T-9th)	1-1	2-1 • #8 seed NCAA Sweet 16	/21
2023-24	12-12	3-8				
Total	217-88	98-56		10-6	15-7 (10-6 NCAA / 5-1 CBI)	
* - Tourn	ament cha	mpion /	+ - SEC Tourne	ey cancelo	ed after Rd 1 due to COVID	

MUSSELMAN'S CAREER AS HEAD COACH

NOTE: Professional basketball <u>DOES NOT</u> count postseason toward season W-L record nor to head coach W-L record

Reg. Season

Year	Team	League	Record	Note for the Season	Div,/Conf. Finish	Postseason
1989-90	Rapid City	CBA	42-14	MOST WINS IN CBA	1st National Conf.	Finals (8-8) *
1991-92	Rapid City	CBA	37-19	2nd-most wins in CBA	1st National Conf.	Finals (9-7) *
1992-93	Rapid City	CBA	44-12	MOST WINS IN CBA	1st National Conf.	Conf. Finals (5-3) *
1993-94	Rapid City	CBA	37-19	MOST WINS IN CBA	1st National Conf.	Conf. Finals (5-5) *
1994-95	Rapid City	CBA	31-25	6th-most wins in CBA	5th National Conf.	Conf. 1st Rd (0-2) *
1995-96	Florida	CBA	41-15	MOST WINS IN CBA	1st National Conf.	Conf. Finals (5-3) *
1996-97	Florida	CBA	38-18	2nd-most wins in CBA	1st American Conf.	Finals (7-6) *
1995	Florida	USBL	25-2	MOST WINS IN USBL	1st Overall	Champion (1-0) *
1996	Florida	USBL	28-1	MOST WINS IN USBL	1st Southern Div.	Champion (3-0) *
2002-03	Golden State	NBA	38-44	6th Pacific Division	11th Western Conf.	
2003-04	Golden State	NBA	37-45	T4th Pacific Division	11th Western Conf.	
2006-07	Sacramento	NBA	33-49	5th Pacific Division	11th Western Conf.	
2010-11	Reno	D-League	34-16	2nd-most wins in NBADL	1st Western Conf.	Semifinals (2-3) *
2011-12	Los Angeles	D-League	38-12	MOST WINS IN NBADL	1st Western Conf.	Finals (5-2) *
2015-16	Nevada	NCAA	24-14	Led NCAA in FT Made	T-4th Mountain West	CBI Champion (5-1)
2016-17	Nevada	NCAA	28-7	NCAA: 13th FTA & A-TO ratio	1st Mountain West	#12 seed - NCAA 1st Rd (0-1)
2017-18	Nevada	NCAA	29-8	NCAA: 2nd A-TO/9th FTM	1st Mountain West	#7 seed - NCAA Sweet 16 (2-1)
2018-19	Nevada	NCAA	29-5	9th in NCAA in Scoring Margin	1st Mountain West	#7 seed - NCAA 1st Rd (0-1)
2019-20	Arkansas	NCAA	20-12	Led NCAA in 3Pt% Def	T-10th SEC	Canceled
2020-21	Arkansas	NCAA	25-7	NCAA: 2nd FTM/11th Scoring	2nd SEC	#3 seed - NCAA Elite 8 (3-1)
2021-22	Arkansas	NCAA	28-9	Led NCAA in FTM/FTA	4th SEC	#4 seed - NCAA Elite 8 (3-1)
2022-23	Arkansas	NCAA	22-14	NCAA: 14th BLKS/17th FTA	T-9th SEC	#8 seed - NCAA Sweet 16 (2-1)
2023-24	Arkansas	NCAA	12-12			
2010	Dominican To	eam	5-1	Silver Medal Centrobasket Ch	nampionship	
2011	Venezuelan 1	Team .	12-9	5th FIBA Americas Champion	ship	
2012	Venezuelan 1	Team .	7-4	Silver Medal FIBA South Ame	rican Championship	

MUSSELMAN COMPOSITE COACHING RECORD Overall Conf Conf Tourn NCAA/CBI ALL POST COLLEGIATE 9th Yr 217-88 98-56 10-6 10-6 / 5-1 25-13 4 yrs 110-34 54-18 6-3 2-3 / 5-1 Nevada Arkansas 5th yr 107-54 44-38 4-3 8-3 / --PROFESSIONAL 14 Seasons 503-291 (50-39 Postseason *) 7 years 270-122 (39-34 Postseason*) 5 years Rapid City (27-25 Postseason *) 191-89 (12-9 Postseason *) Florida 79-33 2 years **USBL** 53-3 (4-0 Postseason *) 2 years (4-0 Postseason *) Florida 2 years 53-3 NBA 3 years 108-138 --Golden State 75-89 2 years 33-49 Sacramento 1 year D-League 72-28 (7-5 Postseason *) 2 years Reno 1 year 34-16 (2-3 Postseason *) Los Angeles 1 year 28-12 (5-2 Postseason *) INTERNATIONAL 3 Years 24-14 Dominican 1 years 5-1 Venezuelan 2 years 19-13

^{^ -} Musselman's pro record including playoffs is 553-330

ML	JSSELM <i>i</i>	AN STOPS BY YI	EAR
1988-89	General Mor	Rapid City Thrillers	CBA
1989-90	Head Coach	Rapid City Thrillers	CBA
1990-91	Asst. Coach	Minnesota Timberwolves	NBA
1991-92	Head Coach	Rapid City Thrillers	CBA
1992-93	Head Coach	Rapid City Thrillers	CBA
1993-94	Head Coach	Rapid City Thrillers	CBA
1994-95	Head Coach	Rapid City Thrillers	CBA
Spring '95	Head Coach	Florida Sharks	USBL
1995-96	Head Coach	Florida Beachdogs	CBA
Spring '96	Head Coach	Florida Sharks	USBL
1996-97	Head Coach	Florida Beachdogs	CBA
1998-99	Asst. Coach	Orlando Magic	NBA
1999-00	Asst. Coach	Orlando Magic	NBA
2000-01	Asst. Coach	Atlanta Hawks	NBA
2001-02	Asst. Coach	Atlanta Hawks	NBA
2002-03	Head Coach	Golden State Warriors	NBA
2003-04	Head Coach	Golden State Warriors	NBA
2004-05	Asst. Coach	Memphis Grizzlies	NBA
2005-06	Asst. Coach	Memphis Grizzlies	NBA
2006-07	Head Coach	Sacramento Kings	NBA
2007-10	• DID N	OT COACH FOR 3 SEASONS •	
2010-11	Head Coach	Reno Bighorns	NBADL
2011-12	Head Coach	Los Angeles Defenders	NBADL
2012-13	Asst. Coach	Arizona State Sun Devils	NCAA
2013-14	Assoc. HC	Arizona State Sun Devils	NCAA
2014-15	Assoc. HC	LSU Tigers	NCAA
2015-16	Head Coach	Nevada Wolf Pack	NCAA
2016-17	Head Coach	Nevada Wolf Pack	NCAA
2017-18	Head Coach	Nevada Wolf Pack	NCAA
2018-19	Head Coach	Nevada Wolf Pack	NCAA
2019-20	Head Coach	Arkansas Razorbacks	NCAA
2020-21	Head Coach	Arkansas Razorbacks	NCAA
2021-22	Head Coach	Arkansas Razorbacks	NCAA
2022-23	Head Coach	Arkansas Razorbacks	NCAA
2023-24	Head Coach	Arkansas Razorbacks	NCAA

























^{* -} Note, professional basketball does not include playoff results in W-L record

MUSSELMAN AT A GLANCE

- Was named Arkansas' 13th head men's basketball coach on April 7, 2019. He has 31 years of coaching experience including eight years as a collegiate head coach and 14 as a professional head coach.
- In his first eight years as a collegiate head coach, has won at least 20 games each season (24, 28, 29, 29, 20, 25, 28 and 22), advanced to all seven postseasons played (including six straight NCAA tournaments) and reached four NCAA Sweet 16's, including a Elite 8 appearances with the Hogs in both 2021 and '22.
- At Arkansas, produced four "one-and-dones," three first-round draft picks including two lottery picks, and six NBA draft picks. Overall, had at least one player drafted in five years straight: Cody Martin (2nd Rd, pick 36); Isaiah Joe (2nd Rd, pick 49); Moses Moody (1st Rd, pick 14); Jaylin Williams (2nd Rd, pick 34); Anthony Black (1st Rd, pick 6); Nick Smith Jr. (1st Rd, pick 27) and Jordan Walsh (2nd Rd, pick 38). Also, free agents Caleb Martin, Mason Jones and Stanley Umude have made NBA rosters.
- Defeated AP #1 Auburn an Gonzaga in 2022 and #1 NCAA seed Kansas n 2023.
- Prior to entering the collegiate head coaching ranks, was a head coach for seven professional teams, including two seasons with the Golden State Warriors (2002-04) and one with the Sacramento Kings (2006-07). He won over 550 games as a professional head coach with a combined pro winning percentage of .626 (553-330).
- Played collegiately at the University of San Diego and helped the Toreros to NCAA Tournament berths in 1984 and 1987. He was recipient of the program's Bugelli Leadership Award as a senior.
- Is married to Danyelle Sargent Musselman, who has worked at ESPN, Fox Sports and the NFL Network as a broadcaster. Has two sons, Michael and Matthew, and he and Danyelle have a daughter, Mariah.
- Musselman's father Bill was also an NBA head coach and they were the first father-son combination to become head coaches in the NBA.

MUSSELMAN DID YOU KNOWS

- Named General Manager of CBA's Rapid City Thrillers at age of 22. The next year, became head coach of the Thrillers at he age of 23, the youngest coach in CBA history.
- From 1990-1997, had 26 players called up to the NBA, the highest number in the league during that span.
- Is the only person in CBA history to coach in five league All-Star Games (1990, 1992, 1993, 1994, 1997)
- The first coach in professional basketball history to win 100 games by the age of 28.
- At the age of 37, named head coach of the Golden State Warriors and was the youngest head coach ever hired by an NBA team at the time.
- He and his father, Bill, were first father-son combination to both become head coaches in NBA history.
- In 2003, was runner-up to Gregg Popovich for NBA Coach of the Year Award voting (231 points, including 26 first-place votes).
- Is the CBA's third all-time winningest coach (270-122 in seven seasons) and the most successful coach (54-3 in two seasons) in the history of the United States Basketball League.
- Led CBA in scoring (116.7 ppg) in 192-93 and was 2nd in NBA in scoring (102.4 ppg) in 2002-03.
- Only needed 130 games to win his 100th game as a collegiate head coach. He was the 27th-fastest coach in NCAA history to reach 100 wins but was the ninth-fastest since 1970.
- In his first season at Arkansas (2020), the Razorbacks led the NCAA in 3-point field goal percentage defense while Arkansas led the NCAA in both free throws made and attempted in 2022.

MUSSELMA	N VS	ALL OP	PUNENTS
Opponent	Overall	at Nevada	at Last Arkansas Meeting
Abilene Christian	2-0	0-0	2-0 12/20/20
Air Force	7-0	7-0	0-0 03/05/19
Akron Alabama	1-0 2-4	1-0 0-0	0-0 12/22/18 2-4 02/25/23
Alcorn State	1-0	0-0	1-0 11/06/23
Arizona State	1-0	1-0	0-0 12/07/18
Auburn	4-3	0-0	4-3 01/06/24
Austin Peay Baylor	1-0 0-2	0-0	1-0 11/12/19 0-2 01/28/23
Boise State	7-2	7-2	0-0 02/02/19
Bradley	2-0	1-0	1-0 12/17/22
Buffalo	1-0	1-0	0-0 11/25/16
BYU Cal State Fullerton	1-0 0-1	1-0 0-1	0-0 11/06/18 0-0 11/28/15
California Baptist	1-0	1-0	0-0 11/19/18
Central Arkansas	2-0	0-0	2-0 12/01/21
Charlotte	1-0	0-0	1-0 12/11/21
Cincinnati	2-0	1-0	1-0 11/23/21
Coastal Carolina Colgate	1-0 1-0	1-0 0-0	0-0 11/13/15 1-0 03/19/21
Colorado State	7-1	7-1	0-0 02/02/19
Connecticut	0-1	0-0	0-1 03/23/23
Creighton	0-1	0-0	0-1 11/22/22
Davidson	1-0	1-0	0-0 11/21/17
Drake Duke	1-0 1-1	1-0 0-0	0-0 12/12/15 1-1 11/29/23
Eastern Washington	1-0	1-0	0-0 03/21/16
Elon	1-0	0-0	1-0 12/21/21
Florida	3-3	0-1	3-2 01/13/24
Fordham France Pacific	1-0 1-0	0-0 1-0	1-0 11/11/22 0-0 12/09/15
Fresno Pacific Fresno State	6-3	6-3	0-0 12/09/15 0-0 02/23/19
Furman	1-0	0-0	1-0 12/04/23
Gardner-Webb	2-0	0-0	2-0 11/10/23
Georgia	4-2	0-0	4-2 02/10/24
Georgia Tech Grand Canyon	1-0 1-0	0-0 1-0	1-0 11/25/19 0-0 12/09/18
Gonzaga	1-0	0-0	1-0 03/24/22
Hawai'i	1-1	1-1	0-0 11/24/17
Hofstra	0-1	0-0	0-1 12/18/21
Holy Names Idaho	1-0 1-0	1-0 1-0	0-0 11/30/15 0-0 11/10/17
Illinois	1-0	0-0	1-0 03/16/23
Illinois State	1-0	1-0	0-0 11/29/17
Indiana	1-0	0-0	1-0 12/29/19
lona	1-1	1-1	0-0 11/26/16
lowa State Kansas	0-1 1-0	0-1 0-0	0-0 03/16/17 1-0 3/218/23
Kansas State	1-0	0-0	1-0 3/210/23
Kentucky	3-3	0-0	3-3 01/27/24
Lipscomb	2-0	0-0	2-0 12/16/23
Little Rock	1-0 1-0	0-0	1-0 12/04/21 1-0 12/05/20
Lipscomb Little Rock	1-0	0-0 1-0	1-0 12/05/20 0-0 11/16/18
LSU	6-5	0-0	6-5 02/03/24
Louisville	1-0	0-0	1-0 11/21/22
Loyola-Chicago	1-1	1-1	0-0 11/28/18
Loyola Marymount Massachusetts	1-0 1-0	1-0 1-0	0-0 11/14/16 0-0 11/23/18
Mercer	1-0	0-0	2-0 11/09/21
Memphis	0-1	0-0	0-1 11/23/23
Ole Miss	4-1	0-0	4-1 01/24/24
Mississippi State	2-4 1-0	0-0	2-4 02/11/23
Mississippi Valley Missouri	1-0 7-3	0-0 0-0	1-0 11/25/20 7-3 01/31/24
Montana	2-0	1-0	1-0 11/16/19
Montana State	1-0	1-0	0-0 11/15/15
Morehead State	2-1	2-1	0-0 04/01/16
New Mexico	5-3	5-3	0-0 02/09/19
New Mexico State North Carolina	1-0 0-1	0-0 0-0	1-0 03/19/22 0-1 11/24/23
	U I	0 0	0 1 11/L4/L3

MUSSELM	AN VS.	ALL OPF	ONEN	TS
Opponent	Overall	at	at Arkansas	Last Meeting
North Dakota State	1-0	0-0	1-()	11/07/22
North Texas	2-0	0-0	2-0	11/29/20
Northern Iowa	1-0	0-0	1-0	11/17/21
Northern Kentucky	1-0	0-0	1-0	11/30/19
Oakland	1-0	1-0	0-0	11/23/16
Oklahoma	1-2	0-0	1-1	12/09/22
Oklahoma State	0-1	0-0	0-1	01/30/21
Old Dominion	1-0	0-0	1-0	11/13/23
Oral Roberts	2-0	0-0	2-0	03/27/21
Oregon State	1-1	1-1	0-0	11/18/16
Pacific	4-0	4-0	0-0	11/09/18
Penn	1-0	0-0	1-0	11/28/21
Portland State	1-0	1-0	0-0	11/25/15
Radford	1-0	1-0	0-0	12/17/17
Rhode Island	1-0	1-0	0-0	11/13/17
Rice	1-0 0-1	0-0 0-1	1-0	11/05/19
Saint Mary's	4-7		0-0	11/11/16
San Diego State San Francisco	0-1	3-7 0-1	1-0 0-0	11/23/22 12/23/17
San Jose State	6-0	6-0	1-0	12/03/22
Santa Clara	2-0	2-0	0-0	11/15/17
South Carolina	3-2	0-0	3-2	01/20/24
South Dakota	1-0	0-0	1-0	11/22/19
South Dakota State	2-0	1-0	1-0	11/16/22
Southern	1-0	0-0	1-0	1209/20
Southern Cal	1-0	1-0	0-0	12/01/18
Southern Illinois	1-0	1-0	0-0	12/22/17
Stanford	1-0	0-0	1-0	11/22/23
Tennessee	2-5	0-0	2-5	02/14/24
Texas	1-0	1-0	0-0	03/16/18
Texas A&M	5-5	0-0	5-5	01/16/24
Texas Tech	1-0	0-0	1-0	03/21/21
TCU	1-1	0-1	1-0	01/25/20
Texas Southern	1-0	0-0	1-0	11/19/19
Texas Tech	0-1	0-1	0-0	12/05/17
Towson	1-0	1-0	0-0	12/21/16
Troy	1-0	0-0	1-0	11/28/22
Tulsa	2-0	1-0	1-0	12/14/19
UC Davis	1-0	1-0	0-0	12/19/17
UC Irvine	2-0 1-0	2-0 1-0	0-0	12/02/17 12/22/16
UC Santa Barbara UNC Asheville	1-0	0-0	1-0	12/21/22
UNC Greensboro	1-1	0-0	1-0 1-1	11/17/23
UNC Wilmington	1-0	0-0	1-0	12/30/23
UNLV	7-2	7-2	0-0	02/27/19
UT Arlington	1-0	0-0	1-0	12/02/20
Utah	1-0	1-0	0-0	12/29/18
Utah State	7-2	7-2	0-0	03/02/19
Valparaiso	1-0	0-0	1-0	12/21/19
Vanderbilt	3-2	0-0	3-2	01/04/22
Vermont	2-0	1-0	1-0	03/17/16
Washington	1-0	1-0	0-0	12/11/16
West Virginia	1-0	0-0	1-0	01/29/22
Western Kentucky	0-1	0-0	0-1	12/07/19
Wichita State	0-1	0-1	0-0	12/22/15
Wyoming	5-1	5-1	0-0	02/16/19
Totals	217-88	110-34	107-54	
MIISSFI MAN VS	CUNEEL	ENCES		

ı						
	MUSSELMA	N V	S. CONFERE	NCES	3	
	American Athletic	4-1	CAA	3-1	Ohio Valley	3-1
	American East	2-0	C-USA	4-1	Pac-12	6-1
	ACC	4-2	Horizon League	2-0	Patriot League	1-0
	Atlantic Sun	3-0	Ind./Non D-1	2-0	SEC	47-42
	Atlantic 10	4-0	Ivy League	1-0	SoCon	3-1
	Big East	0-2	MAAC	1-1	Southland	2-0
	Big Sky	6-0	Mid-American	1-0	SWAC	4-0
	Big South	5-0	MEAC	0-0	Summit League	6-0
	Big Ten	2-0	Missouri Valley	8-2	Sun Belt	6-0
	Big 12	7-8	Mountain West	62-21	WCC	9-2
	Big West	5-2	Northeast	0-0	WAC	4-0

MUSSELMAN RECORD I	BREAKDOWN 217-1	00
OVERALL: - AT ARKANSAS	217-8 107-	58 5/
Home:126-19		
Away:51-47		
Neutral:39-22		
CONFERENCE GAMES:	98-	56
CONFERENCE GAMES: - AT ARKANSAS	44-	38
10me:61-18	29-13 at Arkan:	sas
Away:37-38	15-25 at Arkan	sas
VS RANKED TEAMS: 14-26 - AT ARKANSAS12-23 - Home:6-8 6-8 at Ark - Away:2-9 2-8 at Ark - Neutral:6-9 4-7 at Ark	AS RANKED TEAM:82-	28
- AT ARKANSAS 12-23	- AT ARKANSAS44	-15 Arl
10111e0 0 / 0 0 dt AΓK Δwav: 2-9 / 2-8 at Δrk	Δwav* 15-11 / 3-5 at	Air Arl
Neutral:6-9 / 4-7 at Ark	Neutral:23-14 / 15-9 at	Ark
RECORD I	BY MONTH:	
November: 50-8	26-4 at Arkan:	
December:45-13		
January:44-27		
February: 44-19		
March:32-20		
April:1-0 WHEN LEADING AT HALI	ETIME	5d\$
MILN LEAVING AT MALI at Arkansas	FIIME: 167- 84	13 [-1
WHEN TRAILING AT HAL	FTIME: 46-	 72
at Arkansas	21-	42
WHEN TIED AT HALFTIM		
OUT-REBOUNDING OPP:	67 67	Z 7-1:
RFING OUT-REROUNDED	······································	62
BEING OUT-REBOUNDED at Arkansas	36-	4(
REBOUNDS ARE EVEN:	11	
at Arkansas		4-3
WHEN SCORING FIRST:	129-	_
at ArkansasWHEN OPPONENT SCOR	63.	-22
at Arkansas	44	-32
ONE-POSSESSION GAME at Arkansas	S: 30-	18
OVERTIME GAMES: at Arkansas		-6 5-3
GAMES DECIDED BY 1-5	PTS: 48-	3
at Arkansas	24	-17
GAMES DECIDED BY 6-10	0 PTS: 41-7	_
GAMES DECIDED BY 11-1		
at Arkansas	33	
GAMES DECIDED BY 20- at Arkansas		4-9
SHOOTING 50 PERCENT	OR BETTER: 75	-3
at Arkansas	3	7-2
SHOOTING PCT. BETTER	THAN OPP: 180-	14 1-0
SHOOTING PCT. WORSE	THΔN ΩΡΡ· 35-	73
at Arkansas	15 [.]	45
SHOOTING PCT. SAME As at Arkansas	(
OUT-SCORING OPP BENC		
at Arkansas OUT-SCORED BY OPP BE	56 ENCH: 99-	-19 58
at Arkansas	46·	-34
RENCH SCORING EVEN:	8	3- 1
DEMON SOURING EVEN.		
BENCH SCORING EVEN: at Arkansas		4-

	NOTE: MISSING SO	ME RESULTS FROM RAPID CITY	(CBA) AND FL	ORIDA (USBL)
142	Arkansas	Mississippi Valley State	11/25/20	W, 142-62
138	LA D-Fenders	Erie BayHawks	02/06/12	W, 138-107
135	LA D-Fenders	Stockton Kings	11/28/11	W, 135-103
135	Sacramento	Charlotte Bobcats	02/28/07	W. 135-120
135	Golden State	Orlando Magic	11/16/02	W. 135-92
133	Golden State	at Milwaukee Bucks	03/08/03	L. 133-138 (OT)
132	LA D-Fenders	Rio Grande Valley Vipers	12/05/11	W. 132-126
128	Sacramento	Los Angeles Lakers	12/29/06	L. 128-132 (OT)
128	Golden State	Utah Jazz	04/08/03	W. 128-102
127	LA D-Fenders	Canton Charge	01/30/12	W, 127-87
127	Reno	Idaho Stampede	12/01/10	W, 127-117
126	Reno	Rio Grande Valley Vipers	004/20/11	L, 126-134

<u>PLAYI</u>	<u>er</u>	GAME HIGHS:
		MOST POINTS:
at Nevada:	45	Jordan Caroline at New Mexico 01/07/17
	40	Jordan Caroline at Colorado St 02/06/19
	37	D.J. Fenner vs UNLV 02/08/17
	34	Margueze Coleman at Hawai'i 11/16/15
	33	Caleb Martin at Utah 12/29/18
	32	Marcus Marshall at Wyoming 01/14/17
	32	Marcus Marshall at Washington 12/11/16
	32	Tyron Criswell vs Eastern Washington 03/21/16
	30	4x
at Arkansas:	41	Mason Jones vs Tulsa 12/14/19
	40	Mason Jones vs Auburn 02/04/20
	38	Mason Jones vs Miss State 02/15/20
	37	Mason Jones vs Tennessee 02/26/20
	36	Mason Jones vs LSU 03/04/20
	35	Tramon Mark vs Texas A&M 01/16/24
	34	Tramon Mark vs North Carolina 11/24/23
	34 34	Mason Jones vs South Carolina 01/29/20 Isaiah Joe at Ole Miss 01/11/20
	33	Isaiah Joe vs Texas Southern 11/19/19
	32	Keyon Menifield Jr. vs UNCW 12/30/23
	32	Mason Jones vs Rice 11/05/19
	31	
	31	JD Notae at Texas A&M 01/08/22
	30	
Season Opener	: 32 M	ason Jones vs Rice 11/05/19
SEC Opener: 17	Isaiah	Joe & Mason Jones vs TX A&M 01/04/20
		Jones vs Auburn 02/04/20
		es Moody vs LSU 03/13/20
		stin Smith vs Colgate 03/19/21
		Jones vs Tulsa 12/14/19
		Joe at Ole Miss 01/11/20
		amon Mark vs North Carolina 11/24/23 In Jones vs Auburn 02/04/20
		Moody (Bama, USC, TX A&M, LSU)
		t Ole Miss 01/11/20
		es vs Tulsa 12/14//19
		e at TX A&M and Umude at Georgia
(2.1)		
at Navadar		ST FIELD GOALS MADE:
at Nevada:	17	Jordan Caroline at New Mexico 01/07/17

	ST FIELD GOALS MADE:
17	Jordan Caroline at New Mexico 01/07/
13	Cody Martin vs IItah State 02/17/18

Jordan Caroline at UNLV 02/25/17 12 Cameron Oliver vs Eastern Washington 03/21/16 D.J. Fenner v UNLV 02/08/17

at Arkansas: Jimmy Whitt Jr. vs Vanderbilt 01/15 Tramon Mark vs North Carolina 11/24/23 Jalen Graham vs Florida 02/18/23 Ricky Council IV vs Troy 11/28/22

Stanley Umude at Georgia 02/02/22 Mason Jones vs Auburn 02/04/20 Mason Jones vs Tulsa 12/14/19 Mason Jones vs Rice 11/05/19

MOST 3-POINTERS MADE: Marcus Marshall at UNLV 02/25/17

at Nevada: at Arkansas: Mason Jones at Texas A&M 03/07/20 Isaiah Joe at Ole Miss 01/11/20 5x - LAST: Stanley Umude at Missouri 02/15/22

MOST FREE THROWS MADE: at Nevada: Marcus Marshall vs Boise State 02/22/17 15 Marqueze Coleman vs UNLV 01/23/16 Marqueze Coleman at Hawai'i 11/16/15 Jordan Caroline vs Rhode Island 11/13/17

Marcus Marshall at Wyoming 01/14/17 Mason Jones vs Miss State 02/15/20 at Arkansas: Moses Moody vs Alabama 02/24/21 Mason Jones vs South Carolina 01/29/20 Keyon Menifield Jr. vs UNCW 12/30/23 15 **13** Anthony Black at Auburn 01/07/23) 13 JD Notae vs Kentucky 02/26/22

MOST REBOUNDS: at Nevada: Cameron Oliver vs Fresno State 02/1/16 Cameron Oliver at UNLV 02/20/16 Cameron Oliver vs Colorado State 03/04/17

Trevon Brazile vs Stanford (11/22/23) at Arkansas: Justin Smith vs Oral Roberts 12/20/20 Jaylin Williams vs Tennessee 02/19/22 Connor Vanover vs North Texas 11/28/20

Jaylin Williams vs New Mexico St 03/19/22 Jaylin Williams vs West Virginia 01/29/22 Jimmy Whitt Jr. vs LSU 03/04/20

Season Opener: 12 Trevon Brazile vs North Dakota State 11/07/22 SEC Opener: 6 Mason Jones vs Texas A&M 01/04/20 SEC Game: 16 Jaylin Williams vs Tennessee 02/19/22 SEC Tourney: 11 Jaylin Williams vs LSU 03/11/22

NCAA Tourney: 15 Jaylin Williams vs New Mexico St 03/19/22 Bud Walton: 17 Justin Smith vs Oral Roberts 12/20/20 Road Game: 14 Makhi Mitchell at Missouri 01/31/24

Neutral Site: 17 Trevon Brazile vs Stanford 11/22/23 Ranked Opp: 16 Jaylin Williams vs #16 Tennessee 02/19/2 Frosh: 10 (6x) last Úordan Walsh at South Carolina 02/04/23 Sonh: 17 Trevon Brazile vs Stanford 11/22/23

Junior: 12 Mason Jones vs South Carolina 01/29/20 Senior+: 17 Justin Smith vs Oral Roberts 12/20/20

at Nevada: 11 AJ West at Pacific 11/21/15
8 Cameron Oliver vs Fresno State 02/1/16
at Arkansas: 11 Justin Smith vs Oral Roberts 03/27/21
10 Justin Smith vs Oral Roberts 12/12/20
8 Trevon Brazile vs Stanford 11/22/23
7 Trevon Brazile vs Memphis 11/23/23
6 Au'Diese Toney vs Cincinnati 11/23/21
6 Justin Smith vs UT Arlington 12/02/20
6 Reggie Chaney at Missouri 02/08/20
MOST DEFENSIVE REBOUNDS:
at Nevada: 16 Cameron Oliver vs Fresno State 02/1/16
14 Cameron Oliver vs Colorado State 03/04/17
14 Cameron Oliver at Wyoming 0/14/17
13 Cameron Oliver vs Colorado State 03/11/17
13 Cameron Oliver at Air Force 02/15/17
at Arkansas: 15 Jaylin Williams vs Tennessee 02/19/22
15 Jaylin Williams vs West Virginia 01/29/22
14 Makhi Mitchell vs UNCG 12/06/22
14 Connor Vanover vs North Texas 11/28/20
14 Jimmy Whitt Jr. vs LSU 03/04/20
Jaylin Williams vs New Mexico St 03/19/22
13 Jaylin Williams at LSU 01/15/22
MOST ASSISTS:
et Nevada: 11 Cody Martin vs BYU 11/06/18
11 Cody Martin vs Colorado State 02/25/18
11 Marqueze Coleman vs Holy Names 11/30/15
10 Cody Martin vs Little Rock 11/16/18
10 Cody Martin vs Pacific 11/09/18
10 Marcus Marshall vs Colorado State 03/04/17
et Arkansas: 11 Jalen Tate vs UCA 12/12/12
10 Jalen Tate vs Georgia 01/09/21
9 Mason Jones at Olé Miss 01/11/20
8 EIGHT TIMES
LAST Davonte Davis vs Furman 12/04/23 Season Opener: 7 Isaiah Joe vs Rice 11/05/19
SEC Opener 5 Jalen Harris vs Texas A&M 01/04/20
SEC Game: 10 Jalen Tate vs Georgia 01/09/21

SEC Tourney: 6 (2x) LAST Anthony Black vs Auburn 03/09/23 NCAA Tourney: 6 (2x) LAST JD Notae vs Gonzaga 03//24/22 Bud Walton: 11 Jalen Tate vs Central Arkansas 12/12/12 Road Game: 9 Mason Jones at Ole Miss 01/11/20 Neutral Site: 6 Jalen Tate vs Oral Roberts 03/27/21 Ranked Opp: 6 (3x) last El Ellis 11/29/23 Frosh: 8 (3x) Anthony Black vs Ole Miss, at TX A&M and vs UGA

Soph: 8 Davonte Davis vs Charlotte 12/07/21 Junior: 9 Mason Jones at Ole Miss 01/11/20 Senior+: 11 Jalen Tate vs Central Arkansas 12/12/12

at Nevada:

MOST STEALS: Caleb Martin vs California Baptist 11/19/18 Jordan Caroline at San Diego St 02/12/17

Marqueze Coleman at New Mexico 12/30/15

at Arkansas: JD Notae vs New Mexico St 03/19/22 JD Notae vs Mercer 11/09/21 JD Notae vs Vanderbilt 01/04/22 Jaylin Williams vs Texas A&M 01/22/22

5 10x: last Anthony Black at Kentucky 02/07/23 Season Opener: 7 JD Notae vs Mercer 11/09/21 SEC Opener 3 Mason Jones vs Texas A&M 01/04/20 SEC Game: 7 JD Notae vs Vanderbilt 01/04/21 SEC Tourney: 4 JD Notae vs LSU 03/11/22 & Davis vs LSU 03/13/20

NCAA Tourney: 8 JD Notae vs New Mexico St 03/019/22 Bud Walton: 7 JD Notae vs Mercer 11/09/21 Road Game: 5 (2x) last JD Notae at South Carolina

Neutral Site: 8 JD Notae vs New Mexico St 03/019/22 Ranked Opp: 4 Desi Sills vs Auburn 02/04/20 Frosh: 5 (2x) Anthony Black vs Ole Miss 01/21/23 / at UK 02/07/23

Soph: 6 Jaylin Williams vs Texas A&M 01/22/22 Junior: 5 (5x) Last Davonte Davis vs Bradley 12/17/22 Senior+: 8 JD Notae vs New Mexico St 03/019/22

MOST BLOCKED SHOTS:

Cameron Oliver vs Morehead State 04/01/16 at Nevada: at Arkansas: Makhel Mitchell vs Texas A&M 01/31/2 Chandler Lawson vs Duke (1/29/23) Connor Vanover vs North Texas 11/28/200 SEVEN TIMES

Last: Chandler Lawson vs Stanford 11/22/23

Season Opener: 3 Connor Vanover vs Miss Valley 11/25/20 SEC Opener: 3 Jaylin Williams at Mississippi State 12/29/21 SEC Game: 7 Makhel Mitchell vs Texas A&M 01/31/23 SEC Tourney: 4 (3x) last Makhi Mitchell & A. Black vs TX A&M 03/10/23 NCAA Tourney: 3 Moses Moody vs Oral Roberts 03/27/21

Bud Walton: 6 Connor Vanover vs North Texas 11/28/20 Road Game: 5 (2x) last Makhel Mitchell at Kentucky 02/07/23 Neutral Site: 5 (2x) last Chandler Lawson vs Stanford 11/22/23

Ranked Opp: 6 Chandler Lawson vs Duke (11/29/23) Frosh: 4 Jaylin Williams vs LSU 02/27/21

Soph: 6 Connor Vanover vs North Texas 11/28/20

Junior: 3 (3x) last Tramon Mark vs Texas A&M 01/16/24 03/13/21 Senior+: 7 Makhel Mitchell vs Texas A&M 01/31/23

TEAM	GAME HIGHS:			OST FREE THROWS ATTEMPTED:
	MOST POINTS:		at Nevada:	45 vs Morehead State 04/01/16 44 vs Rhode Island 11/13/17
Nevada:		W, 119-70		43 at Pacific 11/21/15 42 vs Tulsa 11/22/18
		W, 110-87 W, 108-57	at Arkansas	54 vs LSU 03/04/20
	105 at New Mexico 01/07/17	W, 105-104 (OT)		43 vs UNCW 12/30/23 43 vs Alabama 02/24/21
		W, 104-77 L, 103-104 (20T)		40 vs Texas A&M 01/16/24
	102 vs Fresno State 01/31/18	W, 102-92	D	40 vs South Carolina 01/29/20
		W, 101-75 W, 100-60	at Nevada:	EST FREE THROW PERCENTAGE: .929 (13-14) vs Loyola-Chicago 03/22/18
ınsas:	142 vs Mississippi Valley 11/25/20	W, 142-62		.929 (13-14) at Cal State Fulerton 11/28/15
		W, 106-90 W, 101-73	at Arkansas	.900 (18-20) at Pacific 11/18/17 1.000 (11-11) vs Duke 03/26/22
		W, 100-75 W, 99-58		.944 (17-18) vs Oklahoma 12/11/21 .944 (17-18) at LSU 01/08/20
	99 at Georgia 02/02/22	W, 99-73		.929 (13-14) vs Mississippi State 02/02/21
		W, 99-69 W, 99-90		.923 (12-13) at South Carolina 03/02/21 .917 (11-12) vs South Dakota 11/22/19
a:	MOST FIELD GOALS MADE: 40 vs UMass 11/23/18		at Navada	MOST REBOUNDS:
u.	40 vs Fresno State 12/09/15		at Nevada:	61 at Pacific 11/21/15 60 vs Fresno Pacific 12/09/15
	40 vs Holy Names 11/30/15 38 vs San Jose State 0/09/19			57 vs Fresno State 02/13/16
	38 vs UNLV 02/08/17			53 at UNLV 02/20/16 50 vs San Jose State 12/28/16
as	48 vs Mississippi Valley 11/25/20 40 at Georgia 02/02/22		at Arkansas	58 Oral Roberts 12/20/20
	40 vs Central Arkansas 12/01/21			58 vs Mississippi Valley 11/25/20 54 vs Lipscomb 12/05/20
M	40 vs Central Arkansas 12/12/20 IOST FIELD GOALS ATTEMPTI	FD•		52 vs Stanford 11/22/23
IV.	80 at UNLV 02/20/16		at Nevada:	MOST OFFENSIVE REBOUNDS: 25 at Pacific 11/21/15
	77 vs Colorado State 02/25/18 75 at New Mexico 01/07/17		at nordad.	19 vs Fresno Pacific 12/09/15
	74 3x last vs Wyoming 01/03/18			19 vs Fresno State 02/13/16 19 vs Florida 03/21/19
sas	86 vs Mississippi Valley 11/25/20 77 vs Oral Roberts 12/20/20		at Arkansas	24 vs Oral Roberts 12/20/20
	76 vs Stanford 11/22/23			21 vs Stanford 11/22/23 21 at Alabama 02/12/22
	76 at LSU 01/13/21 76 vs Central Arkansas 12/12/20			20 at Texas A&M 01/08/22 20 vs Mississippi Valley 11/25/20
	EST FIELD GOAL PERCENTAG	GE:		MOST DEFENSIVE REBOUNDS:
a:	.615 (40-65) vs UMass 11/23/18 .597 (40-67) vs Fresno State 12/09/15		at Nevada:	43 vs Fresno State 02/13/16
	.597 (40-67) vs Holy Names 11/30/15			42 vs San Jose State 12/28/16 41 vs Fresno Pacific 12/09/15
	.593 (32-54) at Utah State 02/17/18 .589 (33-56) vs Fresno State 01/31/18			40 vs Little Rock 11/16/18
5:	.638 (37-58) vs Georgia 02/21/23		at Arkansas	44 vs Lipscomb 12/05/20 39 vs Gardner-Webb 11/10/23
	.627 (32-51) at Kentucky 02/07/23 .627 (37-59) vs San Jose State 12/03/	/22		39 vs UNCG 12/06/22 38 vs Mississippi Valley 11/25/20
	.607 (37-61) vs Furman 12/04/23 .593 (35-59) vs Oklahoma 12/12/22			36 vs LSU 02/27/21
	.576 (34-59) vs Florida 02/18/23			36 vs Valparaiso 12/21/19 MOST ASSISTS:
	ST 3-POINT FIELD GOALS MA	ADE:	at Nevada:	29 vs Holy Names 11/30/15
da:	15 vs Pacific 11/09/18			27 at Santa Clara 11/15/17 25 vs Illinois State 11/29/17
	15 at Air Force 01/06/18 15 at Santa Clara 11/15/17			25 at New Mexico 01/07/17
	15 at New Mexico 01/07/17		at Arkansas	24 vs UC Davis 12/19/17 26 vs Georgia 02/21/23
sas	20 vs Mississippi Valley 11/25/20 15 at Georgia 02/02/22		20 / 11 NOTIOUS	26 vs Central Arkansas 12/12/20
	15 at South Carolina 03/02/21			26 vs Mississippi Valley 11/25/20 23 at Georgia 02/02/22
	14 at Texas A&M 03/07/20 13 vs Gardner-Webb 11/13/21			23 vs Gardner-Webb 11/13/21 22 vs San Jose State 12/03/22
	3-POINT FIELD GOALS ATTE	MPTED:		22 vs Central Arkansas 12/01/21
:	39 vs South Dakota State 12/15/18 37 at Fesno State 01/12/19			22 at Vanderbilt 01/23/21 MOST STEALS:
	37 vs San Jose State 02/21/18		at Nevada:	15 vs San Jose State 01/09/19
	34 vs San Jose State 01/09/19 34 at Pacific 11/18/17			15 vs Utah State 01/02/19 13 at New Mexico 12/30/15
sas	40 vs Mississippi Valley 11/25/20			12 vs New Mexico 01/28/17
	34 vs Lipscomb 12/05/20 33 at South Carolina 03/02/21		at Arkansas	16 vs Bradley 12/17/22 16 vs Central Arkansas 12/01/21
	33 vs Southern 12/09/20 32 at Texas A&M 03/07/20			15 vs UNC Asheville 12/21/22
RFST	3-POINT FIELD GOAL PERCE	NTAGF:		15 at Georgia Tech 11/25/19 14 vs South Dakota State 11/16/22
da:	.600 (6-10) vs Morehead State 03/3			14 vs Texas A&M 01/22/22 14 vs Auburn 02/04/20
	.588 (10-17) at Fresno State 12/27/17 .579 (11-19) vs Southern Ilinois 12/22	2/17		14 vs Rice 11/05/19
	.550 (11/20) vs Oakland 11/23/16	-/ 11	LN :	MOST BLOCKED SHOTS:
as	.667 (4-6) at Missouri 01/31/24 .667 (6-9) vs TCU 01/25/20		at Nevada:	11 at Oregon State 12/05/15 10 at Wyoming 01/20/16
	.615 (8-13) vs San Joes State 12/03/	/22		10 vs Holy Names 11/30/15
	.571 (12-21) vs Georgia 01/09/21 .550 (11-20) vs Georgia 02/21/23			9 vs UNLV 03/08/18 9 at New Mexico 01/07/17
	MOST FREE THROWS MADE:		at Arkansas	15 vs Gardner-Webb 11/10/23
la:	39 vs Morehead State 04/01/16			13 vs Texas A&M 01/31/23 11 vs Texas A&M 03/10/23
	36 vs Rhode Island 11/13/17 35 vs Tulsa 11/22/18			11 vs Alabama 02/24/21
20000	31 at Wyoming 01/14/17			10 vs Furman 12/04/23 10 vs Duke 11/29/23
ansas	36 vs LSU 03/04/20 31 vs Texas A&M 01/16/24			10 vs Elon 12/21/21 10 vs Texas Southern 11/19/19
	33 vs UNCW 12/30/23 29 vs Elon 12/21/21			10 V3 10A03 30ULIICHI II/17/17
	28 vs West Virginia 01/29/22			
	28 at Missouri 02/08/20			

	NUSS TI	AMS I	N THE I	NCAA/C	ONFER	NCE S	ATS	
	2015-16	2016-17	2017-18	2018-19		2020-21	2021-22	2022-23
A-Turnover Ratio	232 / 9	13/1	2/1	<u>15/1</u>	140 / 4	103 / 2	110 / 4	208 / 11
Assists/Gm	220/9	32/1	27/2	75/3	226 / 10	80 / 4	116/7	192 / 8
Blocks/Gm FG Pct	251/9	64/ 3 146/5	74 / 2 60 / 3	100 / 2 68 / 4	84/9	17 / 4 100 / 4	71 / 8 218 / 10	14 / 4 60 / 2
FG Pct Defense	28/2	120 / 7	140 / 4	42/3	147 / 6 169 / 12	70 / 5	58 / 4	94/7
FT Attempts	2/1	13 / 1	16 / 2	16/1	8 / 2	5/1	1/1	17/3
FT Made	1/1	24 / 2		17/1	3/1	2/1	<u>i/i</u>	30/4
FT Pct	43/2	159/6	66/2	167 / 6	102/6	68/4	32/1	247 / 10
Fouls/Gm	275 / 8	35/1	95/1	126/3	311 / 11	131/3	189 / 6	326 / 14
Def Reb/Gm	19/1	31/2	92/6	31/2	287 / 12	33 / 2	52/3	162 / 5
Off Reb/Gm	76/2	132/3	255 / 7	205 / 6	325 / 14	44/8	107 / 11	149 / 12
Total Rebs/Gm	18/1	41/1	171/6	72 / 4	322 / 14	18/2	50 / 5	146 / 10
Reb Margin Scoring Defence	4/2 177/5	72 / 1 151 / 6	232 / 81	97 / 3 55 / 1	342/14	56 / 3 189 / 8	89 / 6 145 / 9	110 / 6 1113 / 6
Scoring Defense Scoring Margin	177 / 5 117 / 5	151 / 6 39 / 1	191 / 6 27 / 1	0/1	185 / 9 70 / 4	24/1	53/5	77/5
Scoring Offense	113/5	37/1	18/2	28/1	56/5	11/2	50/4	119/4
Steals/Gm	98/3	262 / 8	174 / 6	172 / 4	41/1	48/4	72 / 8	28/3
3 Pt FG Att	176 / 8	37/2	29/2	51/2	115/5	26/3	105/7	340 / 14
3 PT FG/Game	323 / 11	33/2	31/3	74/3	143 / 4	169/5	279 / 11	342 / 14
3 PT FG Pct	314 / 11	42/1	26/2	155 / 6	175 / 5	198/7	320 / 11	315 / 12
3 Pt FG Defense	59/2	18/2	20/1	113 / 3	1/1	174 / 9	125 / 11	40 / 5
Turnover Margin	184 / 5	169/7	22/2	22/1	9/1	58/ <u>2</u>	40 / 4	68 / 4
Turnovers Forced	154 / 5	306 / 10	191/6	127 / 3	29/1	52 / 7	42/5	56/3
Turnovers/Gm W-L Pct	208 / 7 93 / 3	26/2 17/1	4/I 17/1	13/1 7/1	47 / 1 89 / 5	151/3	133 / 4 36 / 4	212 / 10 108 / 8
WELFUL	73 / 3	17/1	II/I	1/1	89 / 5	17/2	30 / 4	100 / 0
at Nevada:	21		ST TU xas Tec		VERS	:		
at Nevaua.	21				03/30/10	6		
	20 20		esno Pa					
at Arkansas	21		issouri		<u>03/11/16</u> 3			
	21 20		ice 11/05		ate 11/16	(22		
	20	vs M	issouri	03/12/2	1) LL		
	20 20		ennesse ustin Pe					
			MOST					
at Nevada:	38		chita S					
	30 30		ew Mexi ew Mexi					
at Arkanasa	28		ah Stat					
at Arkansas	33 32		issouri issouri					
	30 28		anderbi ouri 01/		/23			
	28		exas A&		7/20			
<u> </u>						<u>HS</u>	at A	r k):
POINTS	99 97		eorgia 0 Inderbil					
	95	at L	SU 02/	03/24				
	92 92		ennesso SU 01/13/		14/24			
	90	at F	orida (1/13/2				
	90 90		NCW 12 eightor					
	90	at Al	abáma	01/16/2				
FG MADE	90 38		SU 03/04 Porgia 0)			
TOMADL	34	vs A	ubúrn (01/06/				
	34 33		iU 01/13, enness		114/24			
FG ATTEMPTS			ıburn 0					
	76 76		xas A&I SU 02/21		23			
	74		exas A8		16/24			
FG PCT	73	vs F (30-5	ırman 1		23 sippi Sta	to 02/1	:/20	
FUPUI		5 (31-5			sippi Sta ton 11/22		720	
		(31-54			03/23/2			
3 PT MADE	.571 17	(32-5) vs N	orthern		ma 12/1 /17/21	UJLL		
	15	at Al	abama	01/16/2				
	15 14		ıburn 12 Intucky		21			
2 DT 477	13	5x L/	AST vs C)klahon	na 12/11/			
3 PT ATT	39 37		ississip _i orthern		y 11/25/2 /17/21	:U		
	33	vs Al	abama	02/24/2	21			
	32 32		ırman 1 Jburn 0					
	32		ssouri (

3 PT PCT	.667 (12-18) at Tennessee 03/05/22
311101	.600 (6-10) vs Mississippi State 02/11/23
	.591 (13-22) vs Oklahoma 12/11/21
	.556 (10-18) at Vanderbilt 01/14/23
	.538 (14-26) at Kentucky 02/09/21
FT MADE	34 at Missouri 02/08/20
I I III/IDE	30 at Missouri 01/18/23
	29 at Vanderbilt 01/14/23
	28 vs Missouri 01/02/21
FT ATTEMPTS	44 at Missouri 02/08/20
TATTEMI 13	40 at Missouri 01/18/23
	39 vs Missouri 01/02/21
	36 at Vanderbilt 01/14/23
	36 vs Alabama 01/11/23
FT PCT	1.000 (13-13 at Ole Miss 01/26/22
IIICI	1.000 (13-13 at the Miss 01/20/22
	.962 (25-26) at Ole Miss 01/11/20
	.950 (19-20) vs Texas A&M 101/22/22
REBOUNDS	.947 (18-19) vs LSU 03/02/22 60 vs Auburn 02/08/22
KEBUUNDS	53 at LSU 01/08/20
	52 at Missouri 02/08/20
OFF RFR	51 vs Missouri 01/02/21
JFF KEB	24 vs Texas A&M 01/31/23
	24 vs Auburn 02/08/22
	23 at LSU 01/08/20
	22 vs LSU 03/02/22
DEF REB	41 vs Missouri 01/02/21
	37 at Georgia Tech 11/25/19
	36 vs Auburn 02/08/22
	35 2x - LAST: vs Auburn 01/06/24
ASSISTS	22 vs UConn 03/23/23
	20 vs South Carolina 01/20/24
	18 at Tennessee 02/28/23
	18 vs Texas A&M 03/12/22
	18 vs Oklahoma 12/11/21
	18 at Kentucky 02/09/21
	18 at Alabama 01/16/21
STEALS	13 at Missouri 01/18/23
	12 vs Auburn 03/09/23
	12 at Mississippi State 12/29/21
	12 at Alabama 01/16/21
	11 2x - LAST at Tennessee 02/28/23
BLOCKS	9 at Texas A&M 01/08/22
	9 vs Auburn 01/20/21
	9 at Tennessee 01/06/21
	7 3x - LAST: at Auburn 01/07/23
TURNOVERS	30 vs Fordham 11/11/22
	27 vs Bradlev 12/17/22
	27 vs Rice 11/05/19
	26 vs Mississippi State 02/02/21
FOULS	35 vs LSU 03/04/20
IOULS	33 vs South Carolina 01/29/20
	32 vs Alabama 02/24/21
	31 at Kentucky 02/07/23

ARK TEAM GAME LOWS	(w/Muss):	
---------------------------	-----------	--

	AM CAME LONG (W/Mus	<u> </u>
FEWEST PTS	51 at Ole Miss 01/24/24	
	51 vs Auburn 01/06/24	
	53 vs New Mexico State 03/19/22	
	56 at Texas A&M 02/15/23	
	57 vs Kentucky 01/27/24	
	57 at Tennessee 02/28/23	
	57 at LSU 12/28/22	
FEWEST FG	14 vs New Mexico State 03/19/22	
	15 at Tennessee 02/11/20	
	18 vs Auburn 01/06/24	
	18 at Tennessee 02/28/23	
	18 vs UNCG 12/06/22	
	18 vs Tennessee 02/19/22	
FEWEST FGA	45 vs North Texas 11/12/19	
	46 vs Austin Peay 12/03/19	
	48 vs Mississippi State 02/11/23	
	49 at Tennessee 02/28/23	
	49 at Tennessee 02/11/20	
	50 5x LAST vs Oklahoma 12/09/23	
LOWEST FG%	.275 (14-51) vs New Mexico State 03/19/22	
	.268 (19-71) vs Missouri 01/02/21	
	.305 (18-59) vs Tennessee 02/19/22	
	.303 (23-76) vs Stanford 11/22/23	
	.306 (15-49) at Tennessee 02/11/20	
FEWEST 3PT FG	0 vs South Carolina 01/18/22	
	1 vs Oral Roberts 03/27/21	
	2 vs Florida 02/18/23	
	2 vs Alabama 01/11/23	
	2 at Auburn 01/07/23	
	2 vs San Diego State 11/23/22	
	2 vs Fordham 11/11/22	
EFILIFOT O FOL	2 vs Florida 02/l8/23 2 vs Alabama 01/11/23 2 at Aluburn 01/07/23 2 vs San Diego State 11/23/22 2 vs Fordham 11/11/22 2 vs Mississippi State 02/02/21 6 at Missouri 01/31/24	
FEWEST 3 FGA		
	9 at Kentucky 02/07/23	
	9 vs Oral Roberts 03/27/21	
	9 vs TCU 01/25/20	
	10 3x LAST at Alabama 02/25/23	

LOWEST 3 PT%	.000 (0-11) vs S	South Carolina 01/18/22
2011201 01 170		Oral Roberts 03/27/21
		uburn 01/07/23
		ordham 11/11/22
		Mississippi State 02/02/21 Kansas State 11/22/21
FEWEST FT	4 vs Lipscomb	
	4 at Georgia 07	2/02/22
	4 at Oklahoma	State 01/30/21
	5 at LSU 12/28/ 6 at Mississipp	
FEWEST FTA	7 at Georgia 0	i State 01/22/20 2/02/22
TENEOTTIA		State 01/30/21
	8 vs Lipscomb	
	8 at Ole Miss 0	
LOWEST FT%		kansas 12/12/20 Southern 12/09/20
LOWESTITIO		Lipscomb 12/16/23
		exas A&M 02/15/23
		SU 12/28/22
		Central Arkansas 12/01/21
FEWEST REBS	.529 (9-17) vs (23 vs Missouri (0le Miss 01/21/23 12/22/20
TEWEST REDS	24 vs North Tex	
	24 at LSU 01/08,	
	25 vs Tennesse	
	25 vs Oklahom25 vs Duke 03/2	
	25 at Texas A&M	
FEWEST OFF REB	2 vs Missouri (
		M 01/168/24
		co State 03/19/22
	 3 at LSU 01/08, 3 at Georgia Te 	
		Georgia 02/21/23
FEWEST DEF REB	15 vs UConn 03,	
	15 at Florida 02	
	16 vs Tennesse	
	17 vs Oklahoma17 vs Duke 03/2	
FEWEST ASSISTS	4 vs Illinois 03	
	4 at Texas A&M	
	4 vs Troy 11/28/	
	6 vs North Ca 6 vs Stanford	rolina 11/24/23 11/22/23
	6 at Alabama (
	6 at Tennessee	02/11/20
FEWEST STEALS	0 vs Texas Tecl	
	1 vs Texas A&	
		Christian 12/21/23 co State 03/19/22
	2 at Tennessee	
	3 at Ole Miss	01/24/24
		nion 11/13/23
FEWEST BLOCKS	3 at Vanderbilt 0 at Alabama (
LEMEST DEOCKS		co State 03/19/22
	1 vs Texas Tecl	
	1 vs Georgia 0	
		Kentucky 11/30/19
		olina 01/29/20 i State 02/15/20
	1 at Florida 02	/18/20
FEWEST TO		nion 11/13/23
		rolina 01/20/24
	5 vs New Mexic5 vs Northern	co State 03/19/22 Jowa 11/17/21
	5 vs LSU 03/04	
FOULS	6 vs Mercer 11/	
	10 vs Southern	
		nion 11/13/23
	12 vs Florida 0212 vs Oklahoma	
		i Valley 11/25/20

OPP GAME LOWS (w/Muss at ARK):

<u> </u>	AIVIE EVITO (W/ Muss at ARR).
FEWEST PTS	40 vs LSU 01/24/23
	43 vs Missouri 01/12/22
	43 vs Rice 11/05/19
	43 vs North Texas 11/12/19
	44 vs Southern 12/09/20
FEWEST FG	14 vs LSU 01/24/23
	14 vs Missouri 01/12/22
	15 vs Mississippi State 02/02/21
	15 vs Lipscomb 12/05/20
	16 vs Tennessee 02/19/22
	16 vs Rice 11/05/19
FEWEST FGA	44 vs Louisville 11/21/22
	45 vs Bradley 12/17/22
	45 vs Fordham 11/11/22
	45 vs Texas A&M 01/04/20
	46 at Florida 02/18/20
LOWEST FG%	.254 (15-59) vs Lipscomb 12/05/20
	.259 (14-54) vs LSU 01/24/23
	.271 (16-59) vs Tennessee 02/19/22
	.286 (18-63) vs Southern 12/09/20
	.286 (16-56) vs Rice 11/05/19

FEWEST 3PT FG	1 vs Texas A&M 03/10/23
	1 vs LSU 01/24/23
	1 vs Ole Miss 01/27/21
	1 vs Southern 12/09/20 2 9x - LAST: vs UNC Asheville 12/21/22
FEWEST 3 FGA	2 9x - LAST: vs UNC Asheville 12/21/22 7 vs Mississippi State 02/15/20
TEWEST STOR	9 vs Alcorn State 11/06/023
	9 vs LSU 01/24/23
	10 vs Texas A&M 03/10/23
	10 vs Duke 03/26/22
LOWEST 3 PT%	.063 (1-116) vs Ole Miss 01/27/21
	.077 (1-13) vs Southern 12/09/20
	.080 (2-25) vs Rice 11/05/19
	.100 (1-10) vs Texas A&M 03/10/23 .111 (1-9) vs LSU 01/24/23
	.111 (2-18) vs San Diego State 11/23/22
	.118 (2-17) vs North Texas 11/12/19
FEWEST FT	3 vs Alabama 02/24/21
	3 vs Mississippi Valley 11/25/20
	4 vs Old Dominion 11/13/23
	5 vs Elon 12/21/21
FEWEST FTA	6 5x LAST vs Ole Miss 01/21/23 3 vs Alabama 02/24/21
ILWLSITIA	5 vs Old Dominion 11/13/23
	6 vs Mississippi Valley 11/25/20
	9 vs Lipscomb 12/16/23
	9 vs Elon 12/21/21
LOWEST ST.	9 vs Oklahoma 12/10/22
LOWEST FT%	.375 (3-8) vs Alabama 02/24/21
	.462 (6-13) vs Ole Miss 01/21/23 .467 (7-15) vs Central Arkansas 12/01/21
	.407 (7-15) VS Certital Arkansas 12/01/21
	.500 (6-12) at LSU 12/28/22
	.500 (9-18) vs UNC Asheville 12/21/22
	.500 (12-24) vs South Carolina 01/18/22
	.500 (6-12) vs LSU 02/27/21
FEWEST REBS	.500 (9-18) at Indiana 12/29/19 19 vs Auburn 03/09/23
LEMESI KEDS	21 vs Charlotte 12/01/21
	22 vs Mercer 11/09/21
	23 at Missouri 01/18/23
	23 vs Missouri 01/04/23
FEWEST OFF REBS	25 vs Florida 02/18/23 4 vs Charlotte 12/01/21
LEMEST OLL KEDS	4 vs Mercer 11/09/21
	4 vs Mississippi State 02/15/20
	4 vs Vanderbilt 01/15/20
	5 8x - LAST: at LSU 02/03/24
FEWEST DEF REBS	13 vs Auburn 03/09/23
	14 vs Missouri 01/04/23 15 at Missouri 01/31/24
	16 at Missouri 01/18/23
	17 vs Florida 02/18/23
-	17 vs Charlotte 12/01/21
FEWEST ASSISTS	4 vs Louisville 11/21/22
	5 vs Texas A&M 01/16/24 5 at Baylor 01/28/.23
	5 at Baylor 01/28/.23 5 vs Southern 12/09/20
	6 5x - LAST: vs Georgia 02/21/23
FEWEST STEALS	0 vs Vanderbilt 01/15/20
	1 vs South Carolina 01/20/24
	1 vs Vermont 03/19/22
	1 vs Cincinnati 11/23/21
	1 at Kentucky 02/09/21 1 at LSU 01/08/20
FEWEST BLKS	0 vs North Carolina 11/24/23
1211201 52110	0 vs Stanford 11/22/23
	0 vs Gardner-Webb 11/10/23
	0 vs Fordham 11/11/22
	0 vs Hofstra 12/18/21
	0 vs Georgia 01/09/21 0 Southern 12/09/20
	0 vs North Texas 11/12/19
	0 vs Austin Peay 12/03/19
	1 20x LAST: vs South Carolina 01/20/24
FEWEST TO	2 vs Texas A&M 01/16/24
	5 at Tennessee 01/06/21 6 vs Vermont 03/19/22
	7 vs Lipscomb 12/05/20
	8 vs UNCW 12/30/23
	8 vs Abilene Christian 12/21/23
	8 at Baylor 01/28/.23
	8 at Auburn 01/07/23
FEWEST FOULS	8 vs LSU 02/27/21 12 at Tennessee 01/06/21
I LWLST FUULS	12 vs Central Arkansas 12/12/20
	13 vs Lipscomb 12/16/23
	14 6x - LAST: at Georgia 02/02/22



MUSSELMAN MILESTONE COLLEGIATE WINS

OVERALL

1	11/13/15	vs Coastal Carolina (Honolulu, Hawaii)	73-56
100	01/24/19	Colorado State (Reno, Nev.)	100-60
200	02/07/23	at Kentucky (Lexington, Ky.)	88-73

AT ARKANSAS

1	11/05/19	Rice (Fayetteville, Ark.)	91-43
50	11/23/21	vs Cincinnati (Kansas City, Mo.)	73-67
100	11/29/23	vs #7 Duke (Fayetteville, Ark.)	80-75

MUSSELMAN PLAYERS OF NOTE

CODY MARTIN

NEVADA

- Charlotte Hornets (Free Agent) 2019-pres.
- 2x All-Mountain West (2018 and 2019)

CALEB MARTIN

NEVADA

- · Hornets (2019 2nd Rd / 36th pick) · Heat 2021-pres.
- 2x First Team All-America (2018 and 2019)

JORDAN CAROLINE

NEVADA **NEVADA**

• 3x First Team All-Mountain West (2018 and 2019)

CAM OLIVER

Rockets (2021 Free Agent)

Led Australian NBL in rebounding in 2020

JALEN HARRIS

• Toronto Raptors (2nd Rd / 59th pick) • 2020

ISAIAH JOE

ARKANSAS

NEVADA

- 76ers (2nd Rd 49th pick) 2020-22: Thunder 2022-pres. **MASON JONES** ARKANSAS
- Rockets, 76ers, Lakers & Kings (2021 Free Agent)
- · 2020 All-American & 2020 SEC Player of the Year

MOSES MOODY

• Golden State Warriors (1st Rd •14th pick) • 2021

- 1st "one-and-done" in Arkansas history
- 2021 All-American & 2021 SEC Freshman of the Year

JD NOTAE

ARKANSAS

- 2021 6th Man of the Year Bleacher Report's National & SEC
- · 2022 All-American and consensus 1st team All-SEC

STANLEY UMUDE • Detroit Pistons (2023 free agent)

ARKANSAS **ARKANSAS**

- **JAYLIN WILLIAMS**
- OKC Thunder (2nd Rd 34th pick)

1st team All-SEC / Defensive All-SEC **ANTHONY BLACK**

ARKANSAS

ARKANSAS

ARKANSAS

ARKANSAS

Neutral:

- Orlando Magic (1st Rd 6th pick)
- · 2nd team All-SEC / SEC All-Freshman Team

NICK SMITH JR.

· Charlotte Hornets (1st Rd · 27th pick)

JORDAN WALSH

· Boston Celtics (2nd Rd · 38th pick)

RICKY COUNCIL IV

· Philadelphia 76ers (free agent)

2nd team All-SEC

COLLEGIATE HEAD COACH

- » Twice led the NCAA in FT Made (2016 & 2022)
- Led the NCAA in FT Attempts (2022)
- Led the NCAA in 3-pt FG Pct Defense (2020)
- Ranked 1st (4x) or 2nd (3x) seven times in the league in FT Made
- Ranked 1st (5x) or 2nd (2x) seven times in the league in FT Attempts
- 8x Ranked among NCAA top 25 in FT Atts AND 7x in FT Made
- 4x Led the league in Scoring Margin (2017, '18, '19, '21)
- 4x Led the league in Fewest Turnovers (2017, '18, '19, '20)
- 3x Led the league in Overall W-L Percentage (2017, '18, '19) 3x - Led the league in Assist-To-TO Ratio
- (2017, '18, '19) » 3x - In NCAA top 20 in 3PTFG% Defense
- (2017, '18, '20)

OTHER TEAM HIGHLIGHTS

- 2nd in the NCAA in Assist-To-TO Ratio (2018)
- 2nd in the NCAA in Total Rebounds (2016)
- 2nd in the NCAA in Free Throws Made (2021)
- 3rd in the NCAA in Total Blocked Shots (2016)
- 4th in the NCAA in Rebound Margin (2016)
- » 4th in the NCAA in Fewest TO Per Gm (2018)

PLAYER HIGHLIGHTS

- No Players in the NBA in 8 yrs as college coach
 Ax Players led his league in 3-PT FG Made
- 3x Player led his league in points scored
- 4 All-Americans
 - (Caleb Martin 2x, Mason Jones. Moses Moody, JD Notae)
- » 21 All-Conference Honors

Scoring Below 50 Points:

- 7 All-Defensive Team Honors
- » 3 Conference Newcomers of the Year
- 3 Conference 6th Man Award
- » 2 Conference Players of the Year
- » 2 Conference Freshman of the Year

» 1 Conference Defensive Player of the Year

MUSSELMAN RECORD • POINTS SCORED

0-0

0-0 at Arkansas

Neutral:

Scoring Den	on so i onics.	0 0
 At Arkansas 	5	0-0
		0-0 at Arkansas
		0-0 at Arkansas
		0-0 at Arkansas
Scoring 50-		1-16
 At Arkansas 	5:	0-2 at Arkansas
Home:	0-3	0-2 at Arkansas
Away:	0-11	0-6 at Arkansas
<u> Neutral:</u>	1-2	1-0 at Arkansas
Scoring 60-	69 Points:	25-29
 At Arkansas 	5	18-18
Home:	14-8	11-6 at Arkansas
Away:	6-13	4-7 at Arkansas
Neutral:	5-8	2-5 at Arkansas
Scoring 70-	79 Points:	77-30
 At Arkansas 	5	39-19 24-5 at Arkansas
Home:	43-7	24-5 at Arkansas
Away:	15-15	3-9 at Arkansas
		15-5 at Arkansas
Scoring 80-		71-8
 At Arkansas 	5	29-6 20-0 at Arkansas
Home:	43-0	20-0 at Arkansas
Away:	17-5	5-4 at Arkansas
Neutral:	11-3	4-2 at Arkansas
	99 Points:	30-1
 At Arkansas 	5	15-0
Home:	19-0	11-0 at Arkansas
		4-0 at Arkansas
		0-0 at Arkansas
Scoring 100	or More Points:	12-1
 At Arkansas 	S	4-0
		3-0 at Arkansas
Away:	3-1	1-0 at Arkansas

BEST WINNING PERCENTAGE

active NCAA Division I head coaches (min 5 yrs • Division I wins - Thru Feb. 14

1	Mark Few, Gonzaga	706-141	.834	25 yrs
2	Bill Self, Kansas	791-243	.765	31 yrs
3	Brian Dutcher, San Diego St.	170-53	.762	7 yrs
4	John Calipari, Kentucky	807-258	.758	32 yrs
5	Chris Jans, Mississippi State	180-65	.735	8 yrs
6	Darian DeVries, Drake	143-53	.730	6 yrs
7	Tony Bennett, Virginia	429-164	.723	18 yrs
8	Thad Matta, Butler	469-181	.722	19 yrs
9	Bruce Pearle, Auburn	655-261	.715	29 yrs
9	ERIC MUSSELMAN, ARKANSAS	217-88	.711	9 yrs
10	Randy Bennett, Saint Mary's	527-214	.7111	23 yrs



MUSSELMAN RECORD • POINTS ALLOWER

	LEMAN NEGOND - I OI	
Opponent Sc	ores Below 50 Points:	12-0
- At Arkansas	•••••	10-0
Home:	10-0	9-0 at Arkansas
Away:	1-0	0-0 at Arkansas
Neutral:	1-0	1-0 at Arkansas
Opponent Sc	ores 50-59 Points:	40-1
- At Arkansas		22-0
Home:	28-1	17-0 at Arkansas
Away:	9-0	3-0 at Arkansas
Neutral:	3-0	2-0 at Arkansas
Opponent Sc	ores 60-69 Points:	78-12
- At Arkansas		34-6
Home:	47-1	22-1 at Arkansas
Away:	13-6	2-4 at Arkansas
Neutral:	18-5	10-1 at Arkansas
Opponent Sc	18-5 ores 70-79 Points:	64-31
- At Arkansas	ores 70-79 Points:	32-21
Home:	34-9	17-8 at Arkansas
Awav:		(-IU at Arkansas
Neutral:	13-5	8-3 at Arkansas
Opponent Sc	ores 80-89 Points:	20-28
- At Arkansas		7-18
Home:	8-6	3-4 at Arkansas
Away.	0-1/	1-7 at Arkancac
Neutral:	3-8	0-7 at Arkansas
Opponent Sc	3-8ores 90-99 Points:	3-11
 At Arkansas 		2-8
Home:	3-3	2-1 at Arkansas
Away:	0-6	0-6 at Arkansas
Neutral:	0-2	0-1 at Arkansas
Opponent Sc	ores 100 or More Point	s: 1-2
 At Arkansas 		0-0
Home:	0-0	0-0 at Arkansas
Away:	1-2	0-0 at Arkansas
Marchael	0.0	0.0 -1.4-1



Including 2023-24, has TWO years of collegiate eligibility ... Graduated from Temple (Summer '23) - Adult & Organizational Development ... Pursuing a second undergraduate degree from Arkansas in Food, Health & Nutrition ... Born on June 24, 2000, in Hillside, N.J. ... Son of Gary & Daniella Battle ... Brother: Tyus played at Syracuse. Sister: GiG

• In 2022-23, Battle averaged a team-best 17.9 points in 27 games, including 13 games with 20-plus points, and ranked 10th in the NCAA in free throw percentage ... In his collegiate career, Battle has played in 69 games (19 starts) and scored 871 points, averaging 12.6 points and 3.2 rebounds. He has shot 40.6% from the field, 35.4% from 3-point and 84.1% from the free throw line.

OARLLR DUUDLL	DAGATES	141
SOPHOMORE (at Temple)		(3)
01/26/21 • TULSA	22 pts	11 reb
02/21/21 • SOUTH FLORIDA	32 pts	10 reb
03/11/21 • vs South Florida	18 pts	10 reb

CADEED NAIRI E-NAIRI EC /3)

IN THE RANKINGS	No.	SEC
FT Made	86	10th
FT Att	104	15th
FT%	.827	12th

· Has led the team in scoring 7x ... In THE FIRST FOUR GAMES, he scored 21 points, made 5 FG, made 3 3's and made 8 FT .. IN THE FIFTH, he scored a season-high 25 with 7 FG. 4 3's and 7 FT.

2023-24 HIGHLIGHTS

- ALCORN: Led the team in scoring with 21 points (5-of-9 FG 3-of-6 3PT 8-of-9 FT) and tied for the team lead at +23.
- \bullet **GWU:** Once again, led the team in scoring with 21 points (5-of-9 FG \bullet 3-of-4 3PT \bullet 8-of-10 FT).
- MEMPHIS: Led the team with 21 points, making 3-of-4 3-pointers and going 8-of-11 at the line.
- DUKE: Led the team with 21 points and added five rebounds and five assists ... Scored 15 of his 21 in the second half including 13 during a 16-3 run to put the Hogs
- FURMAN: Reached 1,000 career points, making his first shot attempt a 3-pointer at 16:07 in the first half ... For the second-straight game, led the team in scoring with a season-high 25 points, making season highs in FG (7) and 3's (4) ... Scored 20 in the second half (5-of-8 FG; 3-of-5 3PT; 7-of-8 FT).
- OKLAHOMA: Led the team with 13 points, going 8-of-8 from the free throw line.
- ACU: Scored 18 points and added four rebounds ... Had 14 second-half points, making 3-of-4 from deep, as Arkansas erased a seven-point halftime deficit and Battle was +17 for the game.
- @ OLE MISS: Led the team with 11 points and tied for the team lead with four rebounds ... Added two assists.
- KENTUCKY: Scored 11 points, making a pair of 3-pointers, with two assists, a steal and a blocked shot.
- @ MIZZOU: Hit two of the Hogs' four 3's and added two assists and two steals.

					11.1.	<u> </u>			707			WI E	<u> </u>											
Opponent	Date	GS	Min	FG	FGA	Pct	3FG	3A	Pct	FT	FTA	Pct	0	D	Tot	Avg	PF	F0	A	TO	Blk	Stl	Pts	Avg
ALCORN	11/06/23		19	5	9	.556	3	6	.500	8	9	.889	1	2	3	3.0	3	0	2	3	0	0	21	21.0
GARDNER-WEBB	11/10/23		25	5	9	.556	3	4	.750	8	10	.800	0	4	4	3.5	1	0	1	0	0	0	21	21.0
OLD DOMINION	11/13/23		20	3	6	.500	2	3	.667	5	6	.833	0	2	2	3.0	2	0	1	- 1	0	0	13	18.3
UNC GREENSBORO	11/17/23		34	2	10	.200	1	6	.167	6	8	.750	0	6	6	3.8	3	0	2	2	0	0	11	16.5
vs Stanford	11/22/23		31	2	11	.182	1	4	.250	4	4	1.000	0	1	1	3.2	5	1	0	1	0	1	9	15.0
vs Memphis	11/23/23		30	5	8	.625	3	4	.750	8	11	.727	0	2	2	3.0	5	1	0	4	0	1	21	16.0
vs North Carolina	11/24/23		18	3	7	.429	0	3	.000	3	3	1.000	0	4	4	3.1	4	0	1	1	0	0	9	15.0
DUKE	11/29/23		31	5	13	.385	3	8	.375	8	11	.727	0	5	5	3.4	4	0	5	2	0	0	21	15.8
FURMAN	12/04/23		24	7	11	.636	4	7	.571	7	8	.875	0	1	1	3.1	3	0	1	0	0	1	25	16.8
vs Oklahoma	12/09/23		28	2	10	.200	1	4	.250	8	8	1.000	0	2	2	3.0	1	0	1	2	0	1	13	16.4
vs Lipscomb	12/16/23		11	1	5	.200	0	2	.000	0	0	.000	0	2	2	2.9	2	0	0	- 1	0	0	2	15.1
ABILÉNE CHRISTIAN	12/21/23		27	5	8	.625	3	4	.750	5	6	.833	0	4	4	3.0	3	0	0	3	0	1	18	15.3
UNCW	12/30/23		7	0	5	.000	0	2	.000	2	2	1.000	0	1	1	2.8	0	0	1	0	0	1	2	14.3
AUBURN	01/06/24		17	1	4	.250	0	1	.000	2	4	.500	0	2	2	2.8	1	0	0	1	1	0	4	13.6
at Georgia	01/10/24		24	1	8	.125	1	4	.250	0	0	.000	0	1	1	2.7	3	0	3	- 1	0	1	3	12.9
at Florida	01/13/24		2	0	2	.000	0	- 1	.000	0	0	.000	0	1	1	2.6	1	0	0	0	0	0	0	12.1
TEXAS A&M	01/16/24		DNP																					
SOUTH CAROLINA	01/20/24		5	1	3	.333	1	2	.500	0	0	.000	0	0	0	2.4	0	0	0	0	0	0	3	11.5
at Ole Miss	01/24/24	*	27	2	9	.222	1	5	.200	6	7	.857	1	3	4	2.5	1	0	2	- 1	1	0	11	11.5
KENTUCKY	01/27/24	*	34	3	10	.300	2	6	.333	3	4	.750	1	4	5	2.6	2	0	2	1	1	1	11	11.5
at Missouri	01/31/24	*	15	2	6	.333	2	2	1.000	0	0	.000	0	3	3	2.7	3	0	2	- 1	0	2	6	11.2
at LSU	02/03/24	*	9	0	3	.000	0	2	.000	0	0	.000	0	1	1	2.6	0	0	0	0	0	1	0	10.7
GEORGIA	02/10/24		3	0	1	.000	0	1	.000	0	0	.000	0	0	0	2.5	1	0	0	0	0	0	0	10.2
TENNESSEE	02/14/24		15	2	5	.400	1	3	.333	3	3	1.000	0	1	1	2.4	2	0	1	0	0	2	8	10.1
Totals	•	4	456	57	163	.350	32	84	.381	86	104	.827	3	52	55	2.4	50	2	25	25	3	13	232	10.1

KHALIF BATTLE 2023-24 GAME STATS



93	//	1	П	144	8	D)	В	D)	C	n	,	Λ	П	100	Н	G,	K	3	

POINT	S	
Season:	25	vs Furman (12/04
Career:	32	vs South Florid

)4/23) **ia (02/21/21)** 11 (2x) LAST vs Kentucky (01/27/24) FG MADE

Season: 7 vs Furman (12/04/23)

Career: 10 (2x) LAST vs Richmond (11/22/22) vs Kentucky (01/27/24) FG ATTEMPTED

Career: 22

13 Season:

vs Duke (11/29/23) vs South Florida (02/21/21) vs Kentucky (01/27/24) 3-POINT FG MADE

vs Furman (12/04/23) **vs Richmond (11/22/22)** LAST at Missouri (01/31/24) Career: 6 3-PT FG ATTEMPTS vs Duke (11/29/23) at Tulsa (01/10/23)

Career: 14

FT MADE LAST vs Oklahoma (12/09/23) vs South Florida (02/21/21) at Ole Miss (01/24/24) Season: 8 (5x) Career: 10

vs Kentucky (01/27/24)

FT ATTEMPTED

LAST vs Duke (11/29/23) vs South Florida (02/21/21) Season: 11 (2x) Career: 12 at Ole Miss (01/24/24)

REBOUNDS

vs UNC Greensboro (11/17/23) vs Tulsa (01/26/21) Season: Career: 11 vs Kentucky (01/27/24) ASSISTS

Season:

vs Duke (11/29/23) vs UMES (12/20/22) Career: 6 at Georgia (01/10/24) STEALS

Season: 2 (2x) LAST vs Tennessee (02/14/24) Career: 4 (2x) LAST vs UMES (12/20/22)

2 (2x) LAST vs Tennessee (02/14/24) BLOCKED SHOTS

Season: 1 (3x)
Career: 2 LAST at Ole Miss (01/24/24) vs South Florida (03/11/21) 1 (3x) LAST vs Kentucky (01/27/24)

MINUTES

 Season:
 34:22
 vs Kentucky (01/27/24)

 Career:
 40:00 (3x) LAST vs Ole Miss (12/17/22)

 SEC:
 34:22
 vs Kentucky (01/27/24)

								Ai	ALIF	BALL	LE CA	KEEK	SIAIL	<u> 51165</u>)										
Year	GP	GS	Min	Avg	FG	FGA	Pct	3FG	3FGA	Pct	FT	FTA	Pct	0ff	Def	Tot	Avg	PF	F0	Ast	TO	Blk	Stl	Pts	Avg
2019-20 (Butler) 24	0	262	10.9	25	75	.333	13	43	.302	9	14	.643	0	25	25	1.0	32	0	13	18	0	10	72	3.0
2020-21 (Templ	e) 11	4	346	31.5	51	146	.349	23	73	.315	40	50	.800	8	62	70	6.4	34	0	26	30	2	4	165	15.0
2021-22 (Templ	e) * 7	7	223	31.9	50	93	.538	21	43	.488	29	36	.806	3	24	27	3.9	16	0	7	15	0	3	150	21.4
2022-23 (Temp	le) 27	8	869	32.2	155	378	.410	77	220	.350	97	108	.898	8	88	96	3.6	53	0	49	62	3	26	484	17.9
2023-24 (ARK)	23	4	456	19.8	57	163	.350	32	84	.381	86	104	.827	3	52	55	2.4	50	2	25	25	3	13	232	10.1
TOTAL	92	23	2156	23.4	338	855	.395	166	463	.359	261	312	.837	22	251	273	3.0	185	2	120	180	8	56	1103	12.0

G • 6-1 • 150 • So. (3) || Flint, Mich. (PHHoenix (Arz.) Prep / Washington)

Pronounced: Men-EE-Field

Is a walkon for the 2023-24 season ... Has THREE years of collegiate eligibility remaining including this year ... Major: Communications ... Born on Feb. 23, 2003, in Beecher, Mich. ... Son of Keyon Menifield Sr. and Shamere Lundy • Brother: Keyonta. Sisters: Diondra and Serenity

- Played one season at Washington and was named the PAC-12 All-Freshman team ... His 1.87 assist-turnover ratio led all Pac-12 freshmen
- Missed the first 10 games ... Granted a waiver by the NCAA and became eligible to play starting the Dec. 16 game versus Lipscomb.

SEC PLAYER OF THE WEEK (Jan. 1) - scored a career-high 32 points in the win over UNCW.

- LIPSCOMB: Made his debut in a Razorback uniform at 11:46 in the first half ... Scored his first basket on an offensive put-back at 4:06 ... Added three rebounds and two assists with zero turnovers.
- ACU: Had 11 points and six rebounds ... Played all 20 minutes of the second half when he scored 11 points and had five rebounds to help Arkansas erase a seven-point halftime deficit ... Led the team with a +21 for the game.
- UNCW: Scored a career-high 32 points with five assists and four rebounds to be named SEC PLAYER OF THE WEEK ... Was 8-of-14 from the field (3-of-7 3PT) and with career-high in free throws made and attempts (13-of-17) ... 1 of 2 Razorbacks to have a plus/minus in double-digits at +17 in the 6-point win ... Scored 17 first-half points (5-of-7 FG • 2-of-3 3PT • 5-of-8 FT)...
- AUBURN: For the second straight game, led the team in scoring with 14 points while tying a career-high with four 3's made ... Added a team-high four assists.
- TEXAS A&M: Had two steals and a tied his career high with two blocked shots.
- @ MIZZOU: Scored 16 points, going 6-of-6 at the line, with three assists.
- GEORGIA: Tied for the team lead with 15 points and added four rebounds ... Scored 11 of his 15 in the second half ... Also tied for team lead with a +8 .

			K	EYO	N R	1311	FIEL	D J	R. 2	023	-24	GAN	IE S	i/A	TS									
Opponent	Date	GS	Min	FG	FGA	Pct	3FG	3A	Pct	FT	FTA	Pct	0	D	Tot	Avg	PF	F0	A	TO	Blk	StI	Pts	Avg
ALCORN	11/06/23																							
GARDNER-WEBB	11/10/23																							
OLD DOMINION	11/13/23																							
UNC GREENSBORO	11/17/23																							
vs Stanford	11/22/23																							
vs Memphis	11/23/23																							
vs North Carolina	11/24/23																							
DUKE	11/29/23																							
FURMAN	12/04/23																							
vs Oklahoma	12/09/23																							
vs Lipscomb	12/16/23		19	1	3	.333	0	1	.000	0	0	.000	1	2	3	3.0	3	0	2	0	0	0	2	2.0
ABILENE CHRISTIAN	12/21/23		28	4	8	.500	0	3	.000	3	4	.750	1	5	6	4.5	1	0	2	4	0	0	11	6.5
UNCW	12/30/23	*	35	8	14	.571	3	7	.429	13	17	.765	1	3	4	4.3	0	0	5	3	0	0	32	15.0
AUBURN	01/06/24	*	32	5	15	.333	4	9	.444	0	3	.000	0	3	3	4.0	0	0	4	2	0	1	14	14.8
at Georgia	01/10/24	*	15	0	5	.000	0	2	.000	0	0	.000	0	0	0	3.2	1	0	1	1	0	1	0	11.8
at Florida	01/13/24		3	0	1	.000	0	0	.000	0	0	.000	0	0	0	2.7	0	0	0	0	0	0	0	9.8
TEXAS A&M	01/16/24		12	1	4	.250	1	2	.500	0	0	.000	0	1	- 1	2.4	4	0	2	0	2	1	3	8.9
SOUTH CAROLINA	01/20/24		2	1	2	.500	0	1	.000	0	0	.000	0	0	0	2.1	0	0	0	0	0	0	2	8.0
at Ole Miss	01/24/24	*	24	3	10	.300	1	3	.333	0	0	.000	0	1	- 1	2.0	1	0	1	- 1	0	1	7	7.9
KENTUCKY	01/27/24		DNP																					
at Missouri	01/31/24		32	4	11	.364	2	3	.667	6	6	1.000	0	2	2	2.0	0	0	3	1	0	0	16	8.7
at LSU	02/03/24		21	1	5	.200	0	2	.000	2	3	.667	0	1	1	1.9	1	0	1	2	0	0	4	8.3
GEORGIA	02/10/24		30	6	11	.545	1	5	.200	2	2	1.000	1	3	4	2.1	3	0	1	5	1	1	15	8.8
TENNESSEE	02/14/24		14	2	7	.286	1	3	.333	0	0	.000	0	4	4	2.2	3	0	0	2	1	0	5	8.5
Totals		4	267	36	96	.375	13	41	.317	26	35	.743	4	25	29	2.2	17	0	22	21	4	5	111	8.5



 41	ПН	TŦ	1	ব	ы	क	R	יי	Λ	100	13	-(3	

		THE STREET
POINT	S	
Season:	32	vs UNC Wilmington (12/30/23)
Career:	32	vs UNC Wilmington (12/30/23)
SEC:	16	at Missouri (01/31/24)

FG MADE vs UNC Wilmington (12/30/23) Season: Career: 11 vs Oregon (02/15/23)

vs Auburn (01/06/24) **FG ATTEMPTED** vs Auburn (01/06/24) Season: vs North Florida (11/11/22) Career:

vs Auburn (01/06/24) 3-POINT FG MADE vs Auburn (01/06/24) Season: Career: 4 (3x) **LAST vs Auburn (01/06/24)** vs Auburn (01/06/24) SEC:

3-PT FG ATTEMPTSSeason: 9 vs Auburn (01/06/24) Career: 9 vs Auburn (01/06/24) vs Auburn (01/06/24) FT MADE

vs UNC Wilmington (12/30/23) vs UNC Wilmington (12/30/23) at Missouri (01/31/24) Season: 13 Career: 13 SFC:

FT ATTEMPTED Season:

vs UNC Wilmington (12/30/23) vs UNC Wilmington (12/30/23) at Missouri (01/31/24) Career: 17 SEC: REBOUNDS

Season:

vs Abilene Christian (12/21/23) Career: 8 vs Oregon State (02/18/23) 4 (2x) LAST vs Tennessee (02/14/24) ASSISTS vs UNC Wilmington (12/30/23)

Season: Career: 8

SEC:

SEC: vs Auburn (01/06/24) STEALS Season: 1(3x) LAST vs Texas A&M (01/16/24) vs Stanford (01/12/23) LAST vs Georgia (02/10/24) **Career: 4** SEC: 1 (3x)

at Arizona State (01/08/23)

BLOCKED SHOTS

vs Texas A&M 01/16/24 Season: Career: 2 (2x) LAST vs Texas A&M (01/16/24)
SEC: 2 vs Texas A&M 01/16/24

MINUTES

Season: 35:05 vs UNC Wilmington (12/3 Career: 42:49 vs Oregon (02/15/23) vs UNC Wilmington (12/30/23) vs Auburn (01/06/24)

								KEY	<u>on m</u>	ENIEL:	LD C	AREE	R STAT	ISTIC	S										
Year	GP	GS	Min	Avg	FG	FGA	Pct	3FG	3FGA	Pct	FT	FTA	Pct	0ff	Def	Tot	Avg	PF FC	A	st	TO	Blk	Stl	Pts	Avg
2022-23 (WASH) 32	21	918	28.7	121	295	.410	35	106	.330	44	63	.698	23	69	92	2.9	40 (9	99	53	7	36	321	10.0
2023-24 (ARK)	13	4	267	20.5	36	96	.375	13	41	.317	26	35	.743	4	25	29	2.2	17 (22	21	4	5	111	8.5
TOTAL	45	25	1185	26.3	157	391	.402	48	147	.327	70	98	.714	27	94	121	2.7	57 (1	21	74	11	41	432	9.6





CAREER DOUBLE-DOUBLES (5)

SOPHOMORE (at ARK)

11/07/22 • NORTH DAKOTA STATE

11/16/22 • SOUTH DAKOTA STATE

R-SOPHOMORE (at ARK) 11/22/23 • vs Stanford

11/23/23 • vs Memphis

11/29/23 • DUKE

- back-to-back games

Pronounced: Trev-In "Brazil"

(2)

12 reb

17 reb

10 reb

13 pts 10 reb

14 pts

13 pts

19 pts 11 reb

Including 2023-24, has THREE years of collegiate eligibility ... Major: Communications ... Born on Jan. 7, 2003, in Springfield, Mo. ... The son of Phillip Brazile and Melissa Baldwin ... Siblings: Phillip Brazile II; Brittany Brazile; Reece Winn; Tamia Brazile; Mariah Fuller; Prince Fuller

- •1 of 50 on the Jersey Mike's Naismith Player of the Year Trophy Preseason Watch List
- •1 of 20 on the Karl Malone Power Forward of the Year Preseason Watch List
- 2023-24 First Team Preseason All-SEC by media and coaches
- SEC PLAYER OF THE WEEK (Dec. 4) for his performance vs Duke.
- Only played nine games in 2022-23 before suffering a season-ending knee injury

IN THE RANKINGS	No.	SEC	
Double-Doubles	3	8th	
Blocks/gm	1.26	8th	
Blocked Shots	24	12th	(Has missed 5.5 gms)
Rebounds/gm	6.5	12th	,

- · Has made 57 baskets this year 40 of the 57 have come by either dunks (22) or 3-pointers (18).
- Has led the team in rebounding 10x

- GWU: Had 5 blocked shots, led the team in rebounds (7) and scored 10 points (4-of-4 FG, 1-of-1 3PT).
- ODU: Blocked four shots and scored 11 points 10 in the second half as he hit 2-of-4 from deep
- STANFORD: Had a career-high 17 rebounds (career-high eight offensive) and recorded his third career double-double, adding a season-high 14 points ... Made a 3-pointer to start second OT ... Was 6-of-6 at the free throw line ... Played a career-high 45:52.
- MEMPHIS: For the second consecutive game, recorded a double-double with 13 points and 10 rebounds (seven offensive).
- DUKE: For the third time in four games, had a double-double with 19 points and 11 rebounds ... Was 6-of-9 FG, making a career-high four 3-pointers ... All 11 rebounds were on the defensive end ... Added two blocked shots ... Hit a key 3-pointer with 2:16 left to put the Hogs up 12 ... Was later named SEC Player of the
- UNCW: Just missed a double-double with 12 points and eight rebounds.
- AUBURN: Had 11 points (with three dunks) and led the team with seven rebounds and three blocked shots.
- TEXAS A&M: Tied career highs in both free throws made (6) and attempts (8).
- @ OLE MISS: Only played the first half (12:04) but still tied for the team lead with four rebounds for the game.

				TR	EVO	ON B	RAZ	1 2	202	3-24	G	AME	ST	TS										
Opponent	Date	GS	Min	FG	FGA	Pct	3FG	3A	Pct	FT	FTA	Pct	0	D	Tot	Avg	PF	F0	A	T0	Blk	Stl	Pts	Avg
ALCORN	11/06/23	*	22	4	5	.800	1	2	.500	4	4	1.000	1	5	6	6.0	0	0	0	- 1	0	1	13	13.0
GARDNER-WEBB	11/10/23	*	23	4	4	1.000	1	1	1.000	1	2	.500	1	6	7	6.5	4	0	0	3	5	0	10	11.5
OLD DOMINION	11/13/23	*	30	3	7	.429	2	4	.500	3	6	.500	2	2	4	5.7	3	0	2	2	4	1	11	11.3
UNC GREENSBORO	11/17/23	*	29	3	6	.500	1	4	.250	2	2	1.000	2	7	9	6.5	3	0	0	2	2	1	9	10.8
vs Stanford	11/22/23	*	45	3	12	.250	2	5	.400	6	6	1.000	8	9	17	8.6	2	0	2	2	0	2	14	11.4
vs Memphis	11/23/23	*	39	5	10	.500	1	3	.333	2	2	1.000	7	3	10	8.8	4	0	1	3	0	2	13	11.7
vs North Carolina	11/24/23	*	21	0	4	.000	0	- 1	.000	0	0	.000	0	2	2	7.9	3	0	1	3	2	0	0	10.0
DUKE	11/29/23	*	37	6	9	.667	4	7	.571	3	6	.500	0	11	11	8.3	3	0	0	2	2	0	19	11.1
FURMAN	12/04/23	*	27	5	8	.625	2	3	.667	1	1	1.000	0	4	4	7.8	0	0	0	0	2	0	13	11.3
vs Oklahoma	12/09/23	*	15	0	2	.000	0	1	.000	0	0	.000	0	1	1	7.1	3	0	1	1	0	2	0	10.2
vs Lipscomb	12/16/23	*	24	3	7	.429	0	- 1	.000	0	- 1	.000	2	4	6	7.0	0	0	1	2	1	0	6	9.8
ABILENE CHRISTIAN	12/21/23	*	15	3	6	.500	1	2	.500	1	2	.500	2	2	4	6.8	1	0	0	2	1	1	8	9.7
UNCW	12/30/23	*	33	5	8	.625	0	1	.000	2	3	.667	2	6	8	6.8	5	1	1	1	0	0	12	9.8
AUBURN	01/06/24	*	33	5	9	.556	1	5	.200	0	0	.000	1	6	7	6.9	1	0	0	1	3	0	11	9.9
at Georgia	01/10/24	*	33	3	7	.429	1	4	.250	2	4	.500	3	3	6	6.8	3	0	0	3	0	0	9	9.9
at Florida	01/13/24	*	26	3	10	.300	1	4	.250	0	0	.000	1	6	7	6.8	1	0	1	3	0	2	7	9.7
TEXAS A&M	01/16/24	*	34	1	5	.200	0	2	.000	6	8	.750	0	5	5	6.7	2	0	0	1	1	0	8	9.6
SOUTH CAROLINA	01/20/24	*	25	1	3	.333	0	1	.000	1	2	.500	0	6	6	6.7	1	0	0	0	1_	1	3	9.2
at Ole Miss	01/24/24		12	0	1	.000	0	1	.000	3	4	.750	1	3	4	6.5	0	0	0	3	0	1	3	8.9
KENTUCKY	01/27/24		IP-Inj																					
at Missouri	01/31/24		IP-Inj																					
at LSU	02/03/24		IP-Inj																					
GEORGIA	02/10/24		IP-Inj																					
TENNESSEE	02/14/24		IP-Inj																					
Totals		18	523	57	123	.463	18	52	.346	37	53	.698	33	91	124	6.5	39	1	10	35	24	14	169	8.9



BRAZILE'S PERSONAL BESTS

LAST vs Auburn (01/06/24)

POI	NT:	5

vs Duke (11/29/23) vs San Jose State (12/03/22) Season: Career: 23

11 (2x) FG MADE

vs Duke (11/29/23) vs San Jose State (12/03/22) Career: 8 LAST vs Auburn (01/06/24)

FG ATTEMPTED

 Season:
 12
 vs Stanford (11/22/23)

 Career:
 14 (2x)
 LAST vs San Diego St (11/23/22)

 SEC:
 9 (2x)
 LAST vs Auburn (01/06/24)

3-POINT FG MADE

vs Duke (11/29/23) Career: 4 vs Duke (11/29/23) LAST vs Auburn (01/06/24)

3-PT FG ATTEMPTS

vs Duke (11/29/23) vs San Diego State (11/23/22) Career:

vs Auburn (01/06/24

FT MADE

Season: 6 (2x) LAST vs Teas A&M (01/16/24) Career: 6 (3x) LAST vs Texas A&M (01/16/24)
SEC: 6 vs Texas A&M (01/16/24)

FT ATTEMPTED

8 vs Texas A&M (01/16/21) 8 (2x) LAST vs Texas A&M (01/16/24) SEC:

vs Texas A&M (01/16/24)

REBOUNDS

vs Stanford (11/22/23) vs Stanford (11/22/23) Season: 17 Career: 17 SEC: 10 vs Georgia (03/05/22)

ASSISTS

LAST vs Stanford (11/22/23) vs Alabama (01/08/22) vs Alabama (01/08/22) 2 (2x) Season:

Career: 3

STEALS Season: 2 (3x) LAST vs Oklahoma (12/09/23)

Career: 2 (8x) LAST vs Oklahoma (12/09/23)

vs Texas A&M (01/15/22) BLOCKED SHOTS

Season: 5 Career: 6 vs Gardner-Webb (11/10/23) vs Illinois (12/22/21) 4 (2x) vs Georgia (03/05/22)

MINUTES

Season: 45:52 vs Stanford (11/22/23) **Career:** 45:52 vs Stanford (11/22/23) SEC: 34:20 vs Texas A&M (01/16/24)

								TR	VON	BRAZ	ILE C <i>i</i>	REE	R STAT	ISTIC	S										
Year	GP	GS	Min	Avg	FG	FGA	Pct	3FG	3FGA	Pct	FT	FTA	Pct	0ff	Def	Tot	Avg	PF	F0	Ast	TO	Blk	Stl	Pts	Avg
2021-22 (MIZZ	OU) 24	22	507	21.1	57	105	.543	10	31	.323	27	46	.587	28	92	120	5.0	30	0	18	27	46	10	151	6.3
2022-23 (ARK) * 9	0	243	27.0	37	77	.481	11	29	.379	21	31	.677	9	45	54	6.0	23	1	9	20	11	9	106	11.8
2023-24 (ARK) 19	18	523	27.5	57	123	.463	18	52	.346	37	53	.698	33	91	124	6.5	39	1	10	35	24	14	169	8.9
TOTAL	52	40	1273	24.5	151	305	.495	39	112	.348	85	130	.654	70	228	298	5.7	92	2	37	82	81	24	426	8.2





G • 6-3 • 180 • Grad. Sr. (1) • Durham, N.C. (Quality Education Acad. / Louisville)

The 2023-24 season is his final year of eligibility ... Graduated from Louisville (Spring '23) - Sport Management ... Pursuing a second undergraduate degree from Arkansas in Arts & Sciences ... Born on Dec. 18, 1999, in Durham, N.C. • Son of Elbert Ellis, Jr. and Tasha McArthur ... Dad (Elbert) was a six-time All-American track athlete at Pitt. Brothers: Deon McArthur, Mannie Ellis & Jeremiah Ellis

- · Scored 843 points in two seasons at Louisville, including 565 last season ... Played two seasons at Tallahassee CC, two at Louisville.
- · 2022-23 All-ACC Honorable Mention ... 2021-22 Runner-up for Sixth Man of the Year.
- Two-time JuCo All-American
- On the Department's Honor Roll (3.0-3.49 GPA) for Fall 2023.

CAREER DOUBLE-DOUBLES (1)

SENIOR (at UofL)
12/14/22 • WESTERN KENTUCKY 30 pts 10 ast

2023-24 HIGHLIGHTS

- GWU: Grabbed a career-high six rebounds and scored 13 points.
- ODU: Led Arkansas with 17 points, scoring 15 in the second half on 6-of-8 shooting ... Finished with eight assists and ZERO turnovers.
- UNCG: Scored 19 points, all in the second half, going 7-of-8 at the line.
- MEMPHIS: Led the team with three assists.
- DUKE: Led the team with six assists and had zero turnovers ... Played all 20 minutes of the second half and scored all nine of his points in the period with four of his assists
- TEXAS A&M: Returned to the starting lineup and scored 15 points while tying his career high with six rebounds, which also tied for the team lead) ... Scored 8 of his 15 over a 4-minute span (11:19 to 7:25) then, at 6:03, assisted on a Devo Davis 3-pointer for a 10-point lead.
- GEORGIA: Tied for the team lead in points (15), rebounds (5), assists (3) and steals (3) ... Played a season-high 37:24 ... His assists were a SEC-high and, after entering the game with four steals for the season, had a season-high three steals versus the Bulldogs ... Scored 10 of his 15 in the second half, going 4-of-6 from the field and 2-of-4 from 3-point while collecting all three of his steals ... After going down one, drained a 3-pointer with 1:42 left to put the Hogs back on top.



C' DE	I RESTS	

DINT	S	
ason:	19	

vs UNC Greensboro (11/17/23) at Miami (FL) (02/11/23) Career: 33 15 (2x) LAST vs Georgia (02/10/24)

FG MADE

 Season:
 7
 vs Old Dominion (11/13/23)

 Career:
 12 (2x) LAST at Miami (FL) (02/11/23)

 SEC:
 6
 vs Georgia (02/10/24)

FG ATTEMPTED

 Season:
 11 (4x)
 LAST vs Georgia (02/10/24)

 Career:
 20 (2x)
 LAST at Miami (FL) (02/11/23)

 SEC:
 11 (2x)
 LAST vs Georgia (02/10/24)

3-POINT FG MADE

vs Georgia (02/10/24) **vs North Carolina (02/01/22)** vs Georgia (02/10/24) Career: 5 3-PT FG ATTEMPTS

 Season:
 6
 vs Georgia (02/10/24)

 Career:
 11 (3x)
 LAST vs Appa State (11/15/22)

 SEC:
 6
 vs Georgia (02/10/24)
 FT MADE

vs Texas A&M (01/16/24) at NC State (12/22/22) Career: 10 vs Texas A&M (01/16/24)

FT ATTEMPTED

Season: 8 (2x) LAST vs Texas A&M (01/16/24)
Career: 11 (2x) LAST at NC State (12/22/22) vs Texas A&M (01/16/24)

REBOUNDS

Season: 6 (2x) LAST vs Texas A&M (01/16/24) LAST vs Texas A&M (01/16/24) Career: 6 (4x) SEC: 6 vs Texas A&M (01/16/24)

ASSISTS Season:

vs Old Dominion (11/13/23) vs Western Kentucky (12/14/22) Career: 10 vs Georgia (02/10/24)

STEALS

vs Georgia (02/10/24) at Kentucky (12/31/22) Career: 4 vs Georgia (02/10/24)

BLOCKED SHOTS

Season: 1 (3x)

Career: 1 (5x) LAST vs Kentucky (01/27/24) **LAST vs Kentucky (01/27/24)** vs Kentucky (01/27/24)

MINUTES

 Season:
 37:24
 vs Georgia (02/10/24)

 Career:
 40:00 (4x) LAST at Clemson (01/11/23)

 SEC:
 37:24
 vs Georgia (02/10/24)

Opponent	Date	GS	Min	FG	FGA	Pct	3FG	3A	Pct	FT	FTA	Pct	0	D	Tot	Avg	PF	FO	A	TO	Blk	Stl	Pts	Avg
ALCORN	11/06/23	*	24	3	6	.500	1	4	.250	1	2	.500	0	0	0	0.0	2	0	4	3	0	1	8	8.0
GARDNER-WEBB	11/10/23	*	33	5	11	.455	1	3	.333	2	2	1.000	0	6	6	3.0	2	0	3	1	0	1	13	10.5
OLD DOMINION	11/13/23	*	34	7	11	.636	1	2	.500	2	4	.500	0	3	3	3.0	0	0	8	0	0	1	17	12.7
UNC GREENSBORO	11/17/23	*	30	5	10	.500	2	5	.400	7	8	.875	2	2	4	3.3	4	0	0	4	0	0	19	14.3
vs Stanford	11/22/23		6	0	4	.000	0	1	.000	0	0	.000	0	0	0	2.6	1	0	0	1	0	0	0	11.4
vs Memphis	11/23/23		13	0	3	.000	0	2	.000	0	0	.000	0	- 1	- 1	2.3	0	0	3	2	0	0	0	9.5
vs North Carolina	11/24/23		17	0	3	.000	0	1	.000	0	0	.000	0	2	2	2.3	0	0	0	0	1	0	0	8.1
DUKE	11/29/23	*	31	3	9	.333	0	2	.000	3	4	.750	0	3	3	2.4	1	0	6	0	_ 1	0	9	8.3
FURMAN	12/04/23	*	11	- 1	4	.250	0	1	.000	1	2	.500	1	2	3	2.4	0	0	2	2	0	1	3	7.7
vs Oklahoma	12/09/23	*	8	1	4	.250	1	2	.500	2	2	1.000	0	0	0	2.2	0	0	0	2	0	0	5	7.4
vs Lipscomb	12/16/23		1	0	0	.000	0	0	.000	0	0	.000	0	0	0	2.0	0	0	0	0	0	0	0	6.7
ABILÉNE CHRISTIAN	12/21/23	*	4	0	1	.000	0	0	.000	0	0	.000	0	0	0	1.8	0	0	0	1	0	0	0	6.2
UNCW	12/30/23		10	1	3	.333	0	1	.000	2	2	1.000	0	2	2	1.8	- 1	0	0	0	0	0	4	6.0
AUBURN	01/06/24		7	0	2	.000	0	1	.000	0	0	.000	0	- 1	1	1.8	0	0	0	1	0	0	0	5.6
at Georgia	01/10/24		1	0	0	.000	0	0	.000	0	0	.000	0	0	0	1.7	0	0	0	0	0	0	0	5.2
at Florida	01/13/24		3	0	1	.000	0	0	.000	0	0	.000	0	0	0	1.6	1	0	0	0	0	0	0	4.9
TEXAS A&M	01/16/24	*	32	3	11	.273	1	3	.333	8	8	1.000	0	6	6	1.8	1	0	2	3	0	0	15	5.5
SOUTH CAROLINA	01/20/24	*	24	3	9	.333	1	2	.500	2	2	1.000	1	- 1	2	1.8	2	0	2	- 1	0	0	9	5.7
at Ole Miss	01/24/24		24	1	4	.250	0	2	.000	0	0	.000	1	2	3	1.9	0	0	1	2	0	0	2	5.5
KENTUCKY	01/27/24	*	32	3	10	.300	1	2	.500	0	0	.000	0	3	3	2.0	1	0	1	5	1	0	7	5.6
at Missouri	01/31/24		DNP																					
at LSU	02/03/24		DNP																					
GEORGIA	02/10/24	*	37	6	11	.545	3	6	.500	0	0	.000	0	5	5	2.1	1	0	3	1	0	3	15	6.0
TENNESSEE	02/14/24	*	20	2	5	.400	2	4	.500	0	0	.000	2	0	2	2.1	0	0	1	3	0	2	6	6.0
Totals		13	402	44	122	.361	14	44	.318	30	36	.833	7	39	46	2.1	17	0	36	32	3	9	132	6.0

EL ELLIS 2023-24 GAME STATS

							EL.	ELL	CAR	EER N	CAA I	DIVIS	ION I S	TATE	STICS	3									
Year	GP	GS	Min	Avg	FG	FGA	Pct	3FG	3FGA	Pct	FT	FTA	Pct	0ff	Def	Tot	Avg	PF	F0	Ast	TO	Blk	Stl	Pts	Avg
2021-22 (UofL)	32	9	656	20.5	96	242	.397	41	114	.360	45	65	.692	6	55	61	1.9	47	0	51	45	0	12	278	8.7
2022-23 (UofL)	32	32	1150	35.9	189	461	.410	59	185	.319	128	158	.810	10	74	84	2.6	52	0	140	120	2	31	565	17.7
2023-24 (ARK)	22	13	402	18.3	44	122	.361	14	44	.318	30	36	.833	7	39	46	2.1	17	0	36	32	3	9	132	6.0
TOTAL	86	54	2208	25.7	329	825	.399	114	343	.332	203	259	.784	23	168	191	2.2	116	0	227	197	5	52	975	11.3

10 reb

10 pts

16 pts 10 reb

DOUBLE-DOUBLES (2)

G • 6-4 • 185 • Sr. (2) || Jacksonville, Ark. (Jacksonville, HS)

Including 2023-24, has TWO years of collegiate eligibility ... Major: Recreation & Sport Management ... Born on Sept. 24, 2001, in Jacksonville, Ark. ... The son Terrie Davis and grandson of Yvette Davis

2023-24 Preseason 2nd Team All-SEC by media and coaches.

 2023 SEC All-Defensive Team selection ... 3x SEC Academic Honor Roll ... Department's Honor Roll (3.0-3 49 GPA)

• THE ONLY RAZORBACK PLAY IN ARKANSAS' BACK-TO-BACK-TO-BACK SWEET 16 RUNS.

• Just the ninth Razorback to reach 900+ points, 400+ rebounds, 200+ assists & 100+ steals in his Arkansas career

 Accomplished a rare Razorback career triple - 1,000 pts, 500 rebs - 300 assists - that has only been accomplished by one other Hog - Todd Day. 1,073 pts 508 rebs 300 assists **Davis**

2,395 pts 673 rebs 319 assists Day

• His first 81 career games:

made 2+ 3's made in a Gm: 10x 29-of-126 (.230)

• His last 40 games:

made 2+ 3's made in a Gm: 14x 52-of-146 (.356)

12/06/22 • UNC GREENSBORO

01/11/23 • ALABAMA

Played his first 133 minutes this season (4+ gms) with ZERO turnovers ... only has 21 THIS YEAR ... 9 of his 21 came in 2 gms - Stanford (5) and Lipscomb (4).

2023-24 HIGHLIGHTS

- ODU: Scored a season-high 16 points
- UNCG: Had a season-high six rebounds with a team best three assists.
- STANFORD: Played a career-high 45:14 ... Hit two free throws with six seconds left to force the first overtime ... Had a steal late in the first overtime, was fouled and gave Arkansas a 3-point lead with four seconds left ... Led the team with three assists and added six rebounds.
- MEMPHIS: ECLIPSED THE 1,000-POINT PLATEAU with a 3-pointer with 1.9 seconds left on the game ... Became the 46th Razorback to reach the milestone ... Finished with 15 points, going 3-of-7 from 3-point range.
- FURMAN: Had a "typical" Devo Davis game ... Was a team-best +15 ... Threatened a triple-double with 7 points, 8 assists (tying career high) and 10 rebounds (tying career high) with ZERO TURNOVERS in 37:37 minutes played.
- LIPSCOMB: Only scored four points, but hit a key jumper in the lane with 26 seconds left to provide what proved to be the final score (69-66).
- ACU: Only scored four points (4-of-4 FT) but Coach Muss bragged on his defense, especially when forced to play the "4" and guard the post ... Played all 20 minutes of the second half
- UNCW: Stuffed the stat sheet with 14 points (making 3-of-5 3-pointers) with team highs in assists (6) and steals (3) while adding six rebounds ... 1 of 2 Hogs in double-digits in plus/minus with a team-best +21 in the 16-point win ... Down 4 in the first half, Davis made 3-straoght 3's over two minutes ... The last gave Arkansas a 1-point lead and the Hogs never trailed the rest of the game.
- TEXAS A&M: Led the team with a +10, scoring 7 points while tying for the team lead with six rebounds ... Did not commit a turnover in 32:37 played.
- SOUTH CAROLINA: GRABBED HIS 500TH CAREER REBOUND early in the second half.
- GEORGIA: Played 34:34 off the bench and tied for the team lead with a +8 ... Tied for the team lead with three assists ... Added four rebounds and two steals.

DAVONTE DAVIS 2022-24 CAME STATS

• TENNESSEE: Led the team with four assists ... His fourth helper gave him HIS 300TH CAREER ASSIST to put him in elite Razorback company.

				ע	AVU	JII E	7.1	12	2 U23	724	UA	WI-C	11 A	19										
Opponent	Date	GS	Min	FG	FGA	Pct	3FG	3A	Pct	FT	FTA	Pct	0	D	Tot	Avg	PF	F0	A	TO	Blk	Stl	Pts	Avg
ALCORN	11/06/23	*	24	2	5	.400	1	3	.333	0	0	.000	2	3	5	5.0	3	0	5	0	0	1	5	5.0
GARDNER-WEBB	11/10/23	*	22	2	8	.250	0	4	.000	0	0	.000	0	5	5	5.0	2	0	2	0	0	1	4	4.5
OLD DOMINION	11/13/23	*	37	6	11	.545	1	4	.250	3	6	.500	2	3	5	5.0	0	0	2	0	0	1	16	8.3
UNC GREENSBORO	11/17/23	*	40	4	11	.364	0	4	.000	2	2	1.000	2	4	6	5.3	1	0	3	0	0	0	10	8.8
vs Stanford	11/22/23	*	45	3	14	.214	1	4	.250	3	6	.500	0	6	6	5.4	4	0	3	5	0	1	10	9.0
vs Memphis	11/23/23	*	38	5	14	.357	3	7	.429	2	2	1.000	0	3	3	5.0	3		1	3	0	0	15	10.0
vs North Carolina	11/24/23	*	23	0	0	.000	0	0	.000	0	0	.000	0	- 1	1	4.4	3	0	0	1	0	0	0	8.6
DUKE	11/29/23	*	22	1	3	.333	0	1	.000	1	2	.500	1	2	3	4.3	0	0	2	2	0	1	3	7.9
FURMAN	12/04/23	*	38	2	5	.400	1	2	.500	2	2	1.000	1	9	10	4.9	4		8	0	0	0	7	7.8
vs Oklahoma	12/09/23	*	23	2	6	.333	0	1	.000	0	0	.000	3	1	4	4.8	3	0	0	0	0	1	4	7.4
vs Lipscomb	12/16/23	*	24	2	2 1	.000	0	0	.000	0	0	.000	0	3	3	4.6	2	0	3	4	0	0	4	7.1
ABILENE CHRISTIAN	12/21/23	*	36	0	4	.000	0	0	.000	4	4	1.000	0	3	3	4.5	4	0	2	0	0	0	4	6.8
UNCW	12/30/23	*	36	5	7	.714	3	5	.600	1	2	.500	3	3	6	4.6	4	0	6	1	0	3	14	7.4
AUBURN	01/06/24		25	0	4	.000	0	2	.000	2	2	1.000	0	1	1	4.4	3	0	1	2	0	0	2	7.0
at Georgia	01/10/24	*	32	3	6	.500	0	2	.000	1	- 1	1.000	1	5	6	4.5	4	0	0	- 1	0	0	7	7.0
at Florida	01/13/24	*	12	0	1	.000	0	0	.000	0	0	.000	0	0	0	4.2	2	0	0	0	0	0	0	6.6
TEXAS A&M	01/16/24	*	33	3	6	.500	1	3	.333	0	0	.000	1	5	6	4.3	4	0	1	0	0	0	7	6.6
SOUTH CAROLINA	01/20/24	*	34	3	13	.231	0	4	.000	2	2	1.000	0	3	3	4.2	1	0	1	0	0	1	8	6.7
at Ole Miss	01/24/24	*	7	0	1	.000	0	0	.000	0	0	.000	0	0	0	4.0	0	0	0	1	0	0	0	6.3
KENTUCKY	01/27/24																							
at Missouri	01/31/24																							
at LSU	02/03/24																							
GEORGIA	02/10/24		35	1	11	.000	1	1	1.000	1	2	.500	1	3	4	4.0	2	0	3	1	0	2	4	6.2
TENNESSEE	02/14/24	*	40	4	9	.444	0	2	.000	0	0	.000	1	2	3	4.0	3	0	4	0	0	2	8	6.3
Totals		19	626	48	131	.366	12	49	.245	24	33	.727	18	65	83	4.0	52	0	47	21	0	14	132	6.3



DAVIS' PERSONAL BESTS

POINT	S	
Season:	16	vs Old Dominion (11/13/23)
Career:	26	vs Oklahoma (12/11/21)
SEC:	20	vs Georgia (01/09/21)

FG MA	DE	
eason:	6	vs Old Dominion (11/13/23)
areer:	9 (3x)	LAST vs Kansas (03/18/23)
EC:	9	vs Georgia (01/09/21)

FG ATTEMPTED

Season:	14 (2x)	LAST vs Memphis (11/23/23)
Career:	21	vs Oklahoma (12/11/21)
SEC:	18	at LSU (12/28/22)

3-POINT FG MADE

LAST vs UNC Wilmington (12/30/23) Season: 3 (2x) Career: 4 (4x) LAST at Texas A&M (02/15/23) 4 (3x) LAST at Texas A&M (02/15/23)

3-PT FG ATTEMPTSSeason: 7 vs Memphis (11/23/23)

Career:	10 (2x)	LAST at Texas A&M (02/15/23)
SEC:	10 (2x)	LAST at Texas A&M (02/15/23)
ET MA	DE	

Season:	3 (2x)	LAST vs Stanford (11/22/23)
Career:	9	at Texas A&M (01/08/22)
SEC:	9	at Texas A&M (01/08/22)

FT ATTEMPTED

Season:	6 (2x)	LAST vs Stanford (11/22/23)
Career:	10	at Texas A&M (01/08/22)
SEC:	10	at Texas A&M (01/08/22)

REBOUNDS

Season:	10	vs Furman (12/804/23)
Career:	10 (4x)	LAST vs Furman (12/04/23)
SEC:	10	vs Alabama (01/11/23)

ASSISTS

Season:	8	vs Furman (12/04/23)
Career:	8 (2x)	LAST vs Furman (12/04/23)
SEC:	7 (2x)	LAST at Kentucky (02/07/23)

ST

Sea

EAL	.5	
ason:	3	vs UNC Wilmington (12/30/23)
reer:	5 (2x)	LAST vs Bradley (12/17/22)

SEC vs Auburn (02/08/22) **BLOCKED SHOTS**

eason:		
reer:	2	

vs Colgate (03/19/21) 1 (4x) LAST vs Alabama (01/11/23)

SEC MINUTES

Season:		Stanford (11/22/23)
Career:	45:14 v	s Stanford (11/22/23)
SEC:	40:00 (3x)	LAST vs Tennessee (02/14/24)

								DA	VONT	E DAV	<u>is ca</u>	REER	<u>STATI</u>	STIC:	5										
Year	GP	GS	Min	Avg	FG	FGA	Pct	3FG	3FGA	Pct	FT	FTA	Pct	0ff	Def	Tot	Avg	PF	F0	Ast	TO	Blk	StI	Pts	Avg
2020-21	30	17	716	23.9	109	229	.476	2	13	.154	34	45	.756	36	98	134	4.5	70	0	64	48	5	35	254	8.5
2021-22	37	14	1021	27.6	114	266	.429	20	74	.270	58	82	.707	42	96	138	3.7	95	1	102	67	0	35	306	8.3
2022-23	35	31	1157	33.1	144	347	.415	47	136	.346	46	64	.719	24	129	153	4.4	91	4	87	72	4	48	381	10.9
2023-24	21	19	626	29.8	48	131	.366	12	49	.245	24	33	.727	18	65	83	4.0	52	0	47	21	0	14	132	6.3
TOTAL	123	81	3520	28.6	415	973	.427	81	272	.298	162	224	.723	120	388	508	4.1	308	5	300	208	9	132	1073	8.7

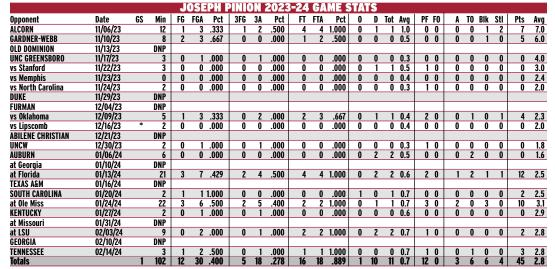
🧩 G • 6-5 • 195 • So. (3) || Morrilton, Ark. (Morrilton HS)

Including 2023-24, has THREE years of collegiate eligibility ... Major: Arts & Sciences ... Born on Nov. 17, 2003, in Morrilton, Ark. ... The son of Craig and Gail Pinion

- Made the Department's Honor Roll (3.0-3.49 GPA) for Fall 2022 and Fall 2023.
- · Set two Razorback records last season:
- ^ Most Free Throw Attempts in a Season without a miss (7-of-7)
- ^ Most Minutes Played in a season without a turnover (148).
- · Made his first 11 career free throw attempts (7-of-7 last year and his first four this tear) before missing his first attempt vs Gardner-Webb

2023-24 HIGHLIGHTS

- ALCORN: Had a career-high two steals
- OKLAHOMA: Had a productive five minutes with four points, a rebound, a steal and was +8.
- LIPSCOMB: Earned his first career start.
- @ FLORIDA: Played a then season-high 21:30 and was praised for his effort in the loss Scored a season-high 12 points, making two 3-pointers and a career-high tying 4-of-4 at the line Added an assist, a steal and a blocked shot
- @ OLE MISS: Played a season-high 21"44 and scored in double digits for the second time for the season with 10 points (making two 3's) ... Had a career-high three blocked shots and had an SEC-high two assists.





PINION'S PERSONAL BESTS

	TS

at Florida (01/13/24) Season: Career: 13 (2x) LAST vs Ole Miss (01/21/23) vs Ole Miss (01/21/2

13 (2x) FG MADE

LAST at Ole Miss (01/24/24) Season: 3 (2x) vs Ole Miss (01/21/23) Career: vs Ole Miss (01/21/23)

FG ATTEMPTED

at Florida (01/13/24) Season: Career: 10 vs Ole Miss (01/21/23) vs Ole Miss (01/21/23)

3-POINT FG MADE

LAST at Ole Miss (01/24/24) Season: 2 (2x) Career: 3 (2x) LAST vs Ole Miss (01/21/23) 3 (2x) LAST vs Ole Miss (01/21/23)

3-PT FG ATTEMPTS Season: 5 LAST at Ole Miss (01/24/24)

6 (2x) LAST vs Ole Miss (01/21/23) Career: 6 (2x) LAAST vs Ole Miss (01/21/23) FT MADE LAST at Florida (01/13/24) Season: 4(2x)

Career: 4 (2x) LAST at Florida (01/13/23) SEC: 4 at Florida (01/13/24) FT ATTEMPTED Season: 4 (2x)

Career: 4 (4x) LAST at Florida (01/13/24) LAST at Florida (01/13/23) at Florida (01/13/24)

REBOUNDS

LAST at Florida (01/13/24) Season: 2 (2x) Career: 5 vs Ole Miss (01/21/23) vs Ole Miss (01/21/23)

ASSISTS

at Ole Miss (01/24/24) Season: vs UNC Asheville (12/21/22) Career: at Ole Miss (01/24/24)

STEALS

vs Alcorn State (11/06/23) Season: vs Alcorn State (11/06/23) LAST at Florida (01/13/24) Career: 2 1(4x)

BLOCKED SHOTS

at Ole Miss (01/24/24) Season: Career: 3 at Ole Miss (01/24/24) at Ole Miss (01/24/24)

MINUTES

Season: 21:44 at Ole Miss (01/24/24) Career: 27:28 vs Missouri (01/04/23) 27:28 vs Missouri (01/04/23)

								JO	SEPH	PINIO	N CA	सम्बद्ध	STATI	STICS											
Year	GP	GS	Min	Avg	FG	FGA	Pct	3FG	3FGA	Pct	FT	FTA	Pct	Off	Def	Tot	Avg	PF	FO I	Ast	TO	Blk	Stl	Pts	Avg
2022-23	24	0	144	6.0	21	45	.467	13	32	.406	7	7	1.000	4	11	15	0.6	20	0	3	0	1	6	62	2.6
2023-24	16	1	102	6.4	12	30	.400	5	18	.278	16	18	.889	1	10	11	0.7	12	0	3	6	6	4	45	2.8
TOTAL	42	1	250	6.0	33	77	.429	18	52	.346	23	25	.920	5	22	27	0.6	33	0	6	6	7	10	107	2.5

G • 6-2 • 180 • Fr. (4) || Little Rock, Ark. (Sunrise (Kan.) Christian Academy)

Including 2023-24, has FOUR years of collegiate eligibility ... Major: Arts & Sciences ... Born on July 2, 2005 in Memphis, Tenn. ... Son of Lenard and Shrepre Blocker ... Has twp brothers: Landren and Langsten

• The seventh-highest high school prospect Arkansas has been signed by ESPN (#1 overall) ... Was #24 nationally by Rivals

2023-24 HIGHLIGHTS

- STANFORD: Had a breakout game, providing a spark off the bench and offensive rebounding ... Led the team with three teams ... Scored his first collegiate points ... Grabbed two rebonds (both offensive).
- MEMPHIS: Earned his first career start and responded with nine points and season-high three rebounds (all offensive).
- UNC: Drew his second straight start and once again came away with three steals ... Turned in his first double-digit scoring effort with 11 points (5-of-6 FT) ... Had a steal and breakaway dunk to end the first half for a 3-point Razorback lead .. Had two rebounds (both offensive).
- DUKE: Scored nine points, making all three of his field goal attempts ... Added two steals and grabbed his first three defensive rebounds.
- FURMAN: Had season-high in rebounds (5), assists (5) and blocked shots (3) ... Led the team at +11 in the second half and he was 3-of-3 from the field with four assists and two blocked shots.
- @ FLORIDA: Led the team in scoring with a career-high 14 points (4-of7 FG and 6-of-10 FT) ... Added four rebounds, two steals and a blocked shot.
- @ OLE MISS: Led the team with three assists and added two rebounds and a blocked shot.
- @ MIZZOU: Drew the start and responded with nine points, going 2-of-2 from the field and 5-of-6 at the line, with three offensive rebounds.
- @ LSU: Was a team-best -4, playing 25:07 in the 21-pont loss ... Tied SEC highs with three assists, two steals and 10 free throw attempts.



BLO	CKE	r'S PERSONAL BESTS
POINT	S	
Career:	14	at Florida (01/13/24)
SEC:	14	at Florida (01/13/24)
FG MA	DE	
Career:	4 (2x)	LAST at Florida (01/13/24)
SEC:	4	at Florida (01/13/24)
	TEMPT	
Career:		at Florida (01/13/24)
SEC:	7	at Florida (01/13/24)
	NT FG	MADE
Career:		
SEC:		
		EMPTS
Career:	2	vs Kentucky (01/27/24)
SEC:	2	vs Kentucky (01/27/24)
FT MA		
Career:	6	at Florida (01/13/24)
SEC:	6	at Florida (01/13/24)
	TEMPT	
Career:		LAST at LSU (02/03/24)
SEC:	10 (2x)	at LSU (02/03/24)
REBOU		
Career:		vs Furman (12/04/23)
SEC:	4	at Florida (01/13/24)
ASSIS		
Career:		vs Furman (12/04/23)
SEC:	3 (2x)	LAST at LSU (02/03/24)
STEAL		
Career:	3 (2x)	
SEC:	2 (2x)	LAST at LSU (02/03/24)
	(ED SI	
Career:	3	vs Furman (12/04/23)
SEC:	1	at Ole Miss (01/24/24)
MINUT		N 11 0 12 144 104 100
Career:	28:38	vs North Carolina (11/24/23)
SEC:	25:07	at LSU (02/03/24)

Opponent	Date	GS	Min	FG	FGA	Pct	3FG	3A	Pct	FT	FTA	Pct	0	D	Tot	Avg	PF	F0	A	TO	Blk	StI	Pts	Avg
ALCORN	11/06/23		10	0	1	.000	0	1	.000	0	0	.000	0	0	0	0.0	5	1	1	1	0	1	0	0.0
GARDNER-WEBB	11/10/23	D	NP-III																					
OLD DOMINION	11/13/23		2	0	2	.000	0	1	.000	0	0	.000	0	0	0	0.0	0	0	0	0	0	0	0	0.0
UNC GREENSBORO	11/17/23		2	0	0	.000	0	0	.000	0	0	.000	0	0	0	0.0	0	0	0	0	0	0	0	0.0
vs Stanford	11/22/23		16	2	5	.400	0	0	.000	0	0	.000	2	0	2	0.5	- 1	0	0	0	0	3	4	1.0
vs Memphis	11/23/23	*	27	3	5	.600	0	0	.000	3	4	.750	3	0	3	1.0	4	0	1	0	0	0	9	2.6
vs North Carolina	11/24/23	*	28	3	6	.500	0	0	.000	5	6	.833	2	0	2	1.2	2	0	1	1	1	3	11	4.0
DUKE	11/29/23		22	3	3 1	1.000	0	0	.000	3	5	.600	0	3	3	1.4	3	0	1	4	0	2	9	4.7
FURMAN	12/04/23		24	4	5	.800	0	0	.000	1	4	.250	0	5	5	1.9	4	0	5	1	3	0	9	5.3
vs Oklahoma	12/09/23		18	2	3	.667	0	1	.000	3	4	.750	0	2	2	1.9	2	0	0	1	0	1	7	5.4
vs Lipscomb	12/16/23		20	1	3	.333	0	0	.000	0	1	.000	- 1	3	4	2.1	0	0	4	3	0	2	2	5.1
ABILÉNE CHRISTIAN	12/21/23		5	0	0	.000	0	0	.000	0	0	.000	0	0	0	1.9	0	0	1	0	0	0	0	4.6
UNCW	12/30/23		8	0	2	.000	0	1	.000	3	4	.750	1	1	2	1.9	4	0	1	0	0	0	3	4.5
AUBURN	01/06/24		2	0	0	.000	0	0	.000	0	0	.000	0	0	0	1.8	0	0	0	1	0	0	0	4.2
at Georgia	01/10/24		0	0	0	.000	0	0	.000	0	0	.000	0	0	0	1.6	1	0	0	0	0	0	0	3.9
at Florida	01/13/24		23	4	7	.571	0	1	.000	6	10	.600	2	2	4	1.8	2	0	1	1	- 1	2	14	4.5
TEXAS A&M	01/16/24		0	0	0	.000	0	0	.000	0	0	.000	0	0	0	1.7	0	0	0	0	0	0	0	4.3
SOUTH CAROLINA	01/20/24		18	0	2	.000	0	0	.000	0	0	.000	1	0	1	1.6	0	0	1	0	0	1	0	4.0
at Ole Miss	01/24/24		18	0	5	.000	0	1	.000	0	0	.000	0	2	2	1.7	1	0	3	0	1	0	0	3.8
KENTUCKY	01/27/24		5	1	3	.333	0	2	.000	0	0	.000	0	0	0	1.6	3	0	0	0	0	0	2	3.7
at Missouri	01/31/24	*	29	2	2 1	1.000	0	0	.000	5	6	.833	3	0	3	1.7	2	0	2	3	0	1	9	4.0
at LSU	02/03/24	*	26	2	6	.333	0	0	.000	5	10	.500	1	2	3	1.7	2	0	3	1	0	2	9	4.2
GEORGIA	02/10/24	*	7	1	2	.500	0	1	.000	0	0	.000	- 1	0	1	1.7	- 1	0	0	1	0	0	2	4.1
TENNESSEE	02/14/24		9	0	3	.000	0	0	.000	1	2	.500	0	0	0	1.6	0	0	0	0	0	1	1	4.0
Totals		5	319	28	65	.431	0	9	.000	35	56	.625	17	20	37	1.6	37	1	25	18	6	19	91	4.0

LAYDEN BLOCKER 2023-24 GAME STATS

								LAY	DEN	BLOCK	KER C	AREE	R STAT	ISTIC	S									
Year	GP	GS	Min	Avg	FG	FGA	Pct	3FG	3FGA	Pct	FT	FTA	Pct	0ff	Def	Tot	Avg	PF F0	Ast	T0	Blk	Stl	Pts	Avg
2023-24	23	5	319	13.9	28	65	.431	0	9	.000	35	56	.625	17	20	37	1.6	37 1	25	18	6	19	91	4.0



F • 6-7 • 200 • Grad. Sr. (1) || Columbus, Ga. (Columbus HS / Southern Miss) Pronounced: Duh-nah-SHAY

The 2023-24 season is his final year of collegiate eligibility ... Graduated from Southern Miss (Summer '23) - Liberal Studies ... Pursuing a second undergraduate degree from Arkansas in Arts & Sciences ... Born on May 29, 2000, in Columbus, Miss. ... Son of Desi and Denise Harris ... Brothers: Devontess & Desi Jr.

- Played three years at Southern Miss (82 games with 43 starts) and helped Southern Miss post a 28-5 record, win the Sun Belt regular-season title and earn an NIT berth in 2023
- · Was at Southwest Mississippi CC as a freshman but only payed two games before suffering an injury ... Only stayed at SW Mississippi for one semester before transferring to Southern Miss, where he took a medical
- On the Department's AD Honor Roll (3.5-3.99 GPA) for Fall 2023.

CAREER DOUBLE-DOUBLES (3)

SENIOR (at Southern Miss)		(3)
01/26/23 • ARKANSAS STATE	11 pts	10 reb
02/24/23 • at Texas State	* 14 pts	10 reb
03/04/23 • vs South Alabama	* 18 pts	12 reb

* - Consecutive games

2023-24 HIGHLIGHTS

- ALCORN: Pulled down seven rebounds in 12 minutes played, going 3-of-6 from the line.
- @ OLE MISS: Recorded his first start as a Razorback and played a season-high 13:08 ... Scored two points and had a blocked shot.

Opponent	Date	GS	Min	FG	FGA	Pct	3FG	3A	Pct	FT	FTA	Pct	0	D	Tot	Avg	PF	F0	A	T0	Blk	StI	Pts	Avg
ALCORN	11/06/23		12	1	2	.500	0	0	.000	3	6	.500	3	4	7	7.0	1	0	2	2	0	0	5	5.0
GARDNER-WEBB	11/10/23		2	0	0	.000	0	0	.000	0	2	.000	0	0	0	3.5	0	0	1	1	0	0	0	2.5
OLD DOMINION	11/13/23		DNP																					
UNC GREENSBORO	11/17/23		DNP																					
vs Stanford	11/22/23		DNP																					
vs Memphis	11/23/23		DNP																					
vs North Carolina	11/24/23		0	0	0	.000	0	0	.000	0	0	.000	0	0	0	2.3	0	0	0	0	0	0	0	1.7
DUKE	11/29/23		DNP																					
FURMAN	12/04/23		DNP																					
vs Oklahoma	12/09/23		DNP																					
vs Lipscomb	12/16/23		0	0	0	.000	0	0	.000	0	0	.000	0	0	0	1.8	0	0	0	0	0	0	0	1.3
ABILÉNE CHRISTIAN	12/21/23		DNP																					
UNCW	12/30/23		2	0	0	.000	0	0	.000	0	0	.000	0	0	0	1.4	0	0	0	0	0	0	0	1.0
AUBURN	01/06/24		3	0	1	.000	0	0	.000	0	0	.000	0	0	0	1.2	0	0	0	0	0	0	0	0.8
at Georgia	01/10/24		DNP																					
at Florida	01/13/24		4	0	0	.000	0	0	.000	0	0	.000	0	0	0	1.0	0	0	0	0	0	0	0	0.7
TEXAS A&M	01/16/24		DNP																					
SOUTH CAROLINA	01/20/24		1	0	0	.000	0	0	.000	0	0	.000	0	0	0	0.9	0	0	0	0	0	0	0	0.6
at Ole Miss	01/24/24	*	13	1	1	1.000	0	0	.000	0	0	.000	1	0	1	0.9	0	0	0	0	1	0	2	0.8
KENTUCKY	01/27/24		DNP																					
at Missouri	01/31/24		0	0	0	.000	0	0	.000	0	0	.000	0	0	0	0.9	0	0	0	0	0	0	0	0.8
at LSU	02/03/24		11	0	0	.000	0	0	.000	0	0	.000	0	1	1	0.8	3	0	0	0	0	0	0	0.6
GEORGIA	02/10/24		DNP																					
TENNESSEE	02/14/24		DNP																					
Totals		1	48	2	4	.500	0	0	.000	3	8	.375	4	5	9	0.8	4	0	3	3	1	0	7	0.6

DENIJAY HARRIS 2023-24 GAME STATS



HARRIS' PERSONAL BESTS

	ш	140	Ц
POI	N	rs	;

vs Alcorn State (11/06/23) at Arkansas State (01/23/23) Season: Career: 22 at Ole Miss (01/24/24)

FG MADE

LAT at Ole Miss (01/24/24) at Arkansas State (01/23/23) Career: 10 at Ole Miss (01/24/24)

FG ATTEMPTED

vs Alcorn State (11/06/23) at Arkansas State (01/23/23) at Ole Miss (01/24/24) Season: 2 Career: 15

3-POINT FG MADE

Career: --

3-PT FG ATTEMPTS

Career: 1 (2x) LAST at Liberty (11/18/22)

FT MADE

Season: 3 vs Alcorn State (11/06/23)
Career: 5 (2x) LAST vs UTEP (02/19/22)

FT ATTEMPTED

vs Alcorn State (11/06/23) vs UAB (02/02/22) Season: 6
Career: 7

REBOUNDS

vs Alcorn State (11/06/23) **vs Georgia Southern (02/18/23)** LAST at LSU (02/03/24) Season: **Career: 14** SEC: 1 (2 1 (2x)

ASSISTS

vs Alcorn State (11/06/23) at Rice (02/26/22) Season: Career: 3

STEALS

Career: 3 vs UL Monroe (12/19/20)

BLOCKED SHOTS

Season: 1 at Ole Miss (01/24/24)

Career: 1 (13x) LAST at Ole Miss (01/24/24)

MINUTES

 Season:
 13:08
 at Ole Miss (01/24/24)

 Career:
 37:35
 vs South Alabama (03/04/23)

 SEC:
 13:08
 at Ole Miss (01/24/24)

								DEN	IIJAY	HAR	ris ca	R1==R	STAT	<u>istic</u>	S										
Year	GP	GS	Min	Avg	FG	FGA	Pct	3FG	3FGA	Pct	FT	FTA	Pct	0ff	Def	Tot	Avg	PF	F0	Ast	TO	Blk	Stl	Pts	Avg
2020-21 (USM)	22	8	376	17.1	29	60	.483	0	1	.000	16	26	.615	31	66	97	4.4	25	0	9	21	2	13	74	3.4
2021-22 (USM)	32	13	458	14.3	36	78	.462	0	0	.000	20	34	.588	21	54	75	2.3	45	0	20	32	5	14	92	2.9
2022-23 (USM)	28	22	676	24.1	104	185	.562	0	1	.000	40	59	.678	52	107	159	5.7	33	0	17	44	5	16	248	8.9
2023-24 (ARK)	11	1	48	4.4	2	4	.500	0	0	.000	3	8	.375	4	5	9	0.8	4	0	3	3	1	0	7	0.6
TOTAL	93	44	1558	16.8	171	327	.523	0	1	.000	79	127	.622	108	232	340	3.7	107	0	49	100	13	43	421	4.5



FULL BIO/STATS

F • 6-8 • 210 • Grad. Sr. (1) || Memphis, Tenn. (Wooddale HS / Memphis)

2023-24 is his final year of collegiate eligibility ... Graduated from Memphis (2023) - Interdisciplinary Studies ... Pursuing a second undergraduate degree from Arkansas in Arts & Sciences ... Born on Oct. 3, 2000, in Memphis, Tenn. ... Son of Keelon & Dedra Lawson ... Brothers: K.J. (Memphis, Kansas, Tulane), Deric (Memphis, Kansas) & Jonathan (Memphis, Creighton). Sisters: Kristian & Daiyanas

- A four-time high school champion and has played in three NCAA Tournaments
- Played his first two seasons at Oregon before returning home to pay for the Memphis Tigers ... Has played 111 career games with 44 starts and scored 483 points with 398 rebounds.
- On the Department's Honor Roll (3.0-3.49 GPA) for Fall 2023.


CAREER DOUBLE-DOUB	BLES (1)
FRESHMAN (at Oregon)	(1)
01/18/20 • at Washington 16	6 pts 12 r	eb

N THE RANKINGS	No.	SEC
Blocked Shots	24	12th
Blocks/am	1.00	14th

2023-24 HIGHLIGHTS

- STANFORD: Had a career high in rebounds (13) and had a then career-high blocked shots (5) ... In the second half, had eight rebounds and four blocked shots Added nine points.
- MEMPHIS: Tied his season high with five points versus his former team.
- UNC: Led the team with two assists.
- DUKE: Was outstanding facing All-American Kyle Filipowski with a career-high six blocked shots ... Had seven points and eight rebounds.
- FURMAN: Had a career-high 19 points (8-of-10 FG; 1-of-2 3PT) with three blocked shots.
- ACU: Just missed a double with 10 rebounds and nine points ... Added two blocked shots ... Was +18 in the second half and +17 for the game.
- TEXAS A&M: Was second on the team with a +7 as he posted a season-high four assists with five rebounds.
- SOUTH CAROLINA: Led the team with seven rebounds and added a blocked shot.
- KENTUCKY: Pulled down seven rebounds and added two assists and two steals ... Also drained a 3-pointer.

				GH/	INDLER	LAW	SO	N 20	23-2	24 (GAM	E ST	/Δι	S									
Opponent	Date	GS	Min	FG	FGA Pct	3FG	3A	Pct	FT	FTA	Pct	0	D	Tot A	/q	PF	FO I	A	T0	Blk	StI	Pts	Avg
ALCORN	11/06/23	*	7	0	0 .000	0	0	.000	2	2	1.000	1	1	2 2	.Ó	0	0	0	1	0	1	2	2.0
GARDNER-WEBB	11/10/23	*	10	2	2 1.000	1	1	1.000	0	0	.000	1	2	3 2	.5	4	0	0	0	0	1	5	3.5
OLD DOMINION	11/13/23	*	7	1	1 1.000	0	0	.000	0	0	.000	0	2	2 2	.3	1	0	0	1	1	0	2	3.0
UNC GREENSBORO	11/17/23		10	0	0 .000	0	0	.000	0	0	.000	0	1	1 2	.0	3	0	0	1	1	0	0	2.3
vs Stanford	11/22/23		36	4	7 .571	0	0	.000	- 1	2	.500	5	8	13 4	.2	4	0	0	0	5	0	9	3.6
vs Memphis	11/23/23		10	2	4 .500	0	0	.000	1	2	.500	1	2		.0	2	0	0	0	0	0	5	3.8
vs North Carolina	11/24/23		19	2	5 .400	0	- 1	.000	0	1	.000	1	2	3 3	.9	3	0	2	1	0	0	4	3.9
DUKE	11/29/23	*	29	3	8 .375	0	0	.000	1	2	.500	3	5	8 4	.4	4	0	1	1	6	1	7	4.3
FURMAN	12/04/23	*	18	8	10 .800	1	2	.500	2	2	1.000	1	2	3 4	.2	1	0	1	1	3	1	19	5.9
vs Oklahoma	12/09/23	*	9	0	1 .000	0	0	.000	0	0	.000	0	0	0 3	.8	1	0	0	0	1	1	0	5.3
vs Lipscomb	12/16/23	*	7	2	3 .667	0	1	.000	0	0	.000	0	1	1 3	.5	0	0	0	0	0	0	4	5.2
ABILENE CHRISTIAN	12/21/23	*	24	4	6 .667	1	2	.500	0	0	.000	0	10	10 4	.1	0	0	1	1	2	0	9	5.5
UNCW	12/30/23	*	10	1	2 .500	0	0	.000	1	3	.333	2	3	5 4	.2	2	0	1	0	1	0	3	5.3
AUBURN	01/06/24	*	13	1	4 .250	1	3	.333	0	0	.000	0	0	0 3	.9	2	0	0	2	0	1	3	5.1
at Georgia	01/10/24		2	0	1 .000	0	0	.000	0	0	.000	0	0	0 3	.6	0	0	0	1	0	0	0	4.8
at Florida	01/13/24		1	0	0 .000	0	0	.000	0	0	.000	0	0	0 3	.4	0	0	0	0	0	0	0	4.5
TEXAS A&M	01/16/24	*	27	1	1 1.000	0	0	.000	0	2	.000	0	5	5 3	.5	5	1	4	0	1	0	2	4.4
SOUTH CAROLINA	01/20/24	*	25	2	6 .333	0	1	.000	0	0	.000	1	6	7 3	.7	3	0	1	0	1	0	4	4.3
at Ole Miss	01/24/24	*	6	1	2 .500	0	0	.000	0	0	.000	0	0	0 3	.5	0	0	0	0	0	1	2	4.2
KENTUCKY	01/27/24	*	26	2	5 .400	1	2	.500	0	0	.000	0	7		.7	3	0	2	1	2	0	5	4.3
at Missouri	01/31/24	*	16	3	4 .750	0	0	.000	0	0	.000	2	1	3 3	.6	0	0	0	0	0	0	6	4.3
at LSU	02/03/24	*	20	2	4 .500	1	1	1.000	1	4	.250	1	1		.5	1	0	0	1	0	0	6	4.4
GEORGIA	02/10/24	*	7	2	2 1.000	0	0	.000	0	0	.000	0	0		.4	3	0	0	0	0	0	4	4.4
TENNESSEE	02/14/24	*	13	0	2 .000	0	0	.000	2	2	1.000	2	0		.3	2	0	0	0	0	1	2	4.3
Totals		18	352	43	80 .538	6	14	.429	11	22	.500	21	59	80 3	.3	44	1	13	12	24	8	103	4.3



VSON'S PERSONAL BESTS

		-	ш
PO	П	17	S

vs Furman (12/04/23) vs Furman (12/04/23) Season: 10 Career: 19 SEC: 6 at Missouri (01/31/24)

FG MADE

 Season:
 8
 vs Furman (12/04/23)

 Career:
 10 (2x)
 LAST vs Richmond (11/22/22)

 SEC:
 3
 at Missouri (01/31/24)

FG ATTEMPTED

vs Furman (12/04/23) vs Washington (01/18/20) vs South Carolina (01/20/24) Season: 10 Career: 12

3-POINT FG MADE

LAST at LS (02/03/24) vs Houston (03/05/23) LAST at LS (02/03/24) Career: 3 1 (3x) 3-PT FG ATTEMPTS

vs Auburn (01/06/24) vs Auburn (01/06/24) Career: 3 (2x) vs Auburn (01/06/24)

FT MADE

Season: 2 (2x) LAST vs Tennessee (02/14/24) vs Colorado (02/18/21) Career: 5 vs Tennessee (02/14/24

FT ATTEMPTED

at LSU (02/03/24) Career: 7 vs Colorado (02/18/21) at LSU (02/03/24) REBOUNDS

Season: 13 **Career: 13** SEC: 7 (2 vs Stanford (11/22/23) vs Stanford (11/22/23) 7 (2x) LAST vs Kentucky (01/27/24) ASSISTS

Season:

vs Texas A&M (01/16/24) **LAST vs Washington (02/06/21)** vs Texas A&M (01/16/24) Career: 5 (3)

STEALS Season: 1(8x)

LAST vs Tennessee (02/14/24) LAST vs UCF (02/16/22) Career: 3 1 (3x) LAST vs Tennessee (02/14/24)

BLOCKED SHOTS

Season: 6 Career: 6 SEC: 2 vs Duke (11/29/23) vs Duke (11/29/23) vs Kentucky (01/27/24)

MINUTES

Season: 35:55 vs Stanford (11/22/23) Career: 44:51 vs Southern Cal (01/23/20) vs Texas A&M (01/16/24)

								CHAI	IDLE	R LAW	<u>son c</u>	/ARI = 1	R STA	<u>Tisti</u>	<u>CS</u>										
Year	GP	GS	Min	Avg	FG	FGA	Pct	3FG	3FGA	Pct	FT	FTA	Pct	Off	Def	Tot	Avg	PF	F0	Ast	TO	Blk	Stl	Pts	Avg
2019-20 (ORE)	31	12	604	19.5	56	108	.519	1	1	1.000	26	40	.650	40	81	121	3.9	56	0	41	25	14	21	139	4.5
2020-21 (ORE)	28	8	507	18.1	50	98	.510	4	11	.364	18	36	.500	25	58	83	3.0	45	1	22	22	12	14	122	4.4
2021-22 (UM)	17	0	140	8.2	9	19	.474	0	2	.000	9	19	.474	8	29	37	2.2	12	0	8	7	9	7	27	1.6
2022-23 (UM)	35	24	683	19.5	68	120	.567	7	14	.500	32	52	.615	47	110	157	4.5	77	0	27	34	19	25	175	5.0
2023-24 (ARK)	24	18	352	14.7	43	80	.538	6	14	.429	11	22	.500	21	59	80	3.3	44	1	13	12	24	8	103	4.3
TOTAL	135	62	2286	16.9	226	425	.532	18	42	.429	96	169	.568	141	337	478	3.5	234	2	111	100	78	75	566	4.2

F • 6-11 • 200 • Fr. (4) || Dakar, Sengal (Accelerated Schools (Denver)

Including 2023-24, has FOUR years of collegiate eligibility ... Major: Arts & Sciences ... Born on Dec. 27, 2003 in Guédiawaye, Senegal ... Son of Malle Fall and Awa Ly • Brother. Take. Sister: Ndey ... SPEAKS 10 LANGUAGES/DIALCTS: French, Wolof, English, Spanish, German & dialects Jola-Fonyi, Mandinka, Mandjak, Pulaar, Serer & Soninke

• 2023 McDonald's All-American ... Selected to play in the 2023 Nike Hoop Summit ... Played in the Grind Session All-Star Game

2023-24 HIGHLIGHTS

- ALCORN: Had two blocked shots and two steals and added four rebounds
 GWU: Added two more blocked shots and four more rebounds, adding one steal
- UNC: Provided some energy off the bench int he first half with a rebound and a blocked shot ... Was +4 in his 3:03 played.

Opponent	Date	GS Mir	F	G FGA	Pct	3FG	3A	Pct	FT	FTA	Pct	0	D	Tot	Avg	PF	F0	A	T0	Blk	StI	Pts	Avg
ALCORN	11/06/23	9	1	1 2	.500	0	0	.000	2	6	.333	1	3	4	4.0	5	1	0	2	2	2	4	4.0
GARDNER-WEBB	11/10/23	10		0 0	.000	0	0	.000	0	2	.000	1	3	4	4.0	3	0	0	2	2	1	0	2.0
OLD DOMINION	11/13/23	DNI	'																				
UNC GREENSBORO	11/17/23	DNI	,																				
vs Stanford	11/22/23	DNI																					
vs Memphis	11/23/23	DNI	'																				
vs North Carolina	11/24/23			0 0	.000	0	0	.000	0	0	.000	0	1	1	3.0	0	0	0	0	1	0	0	1.3
DUKE	11/29/23			0 0	.000	0	0	.000	0	0	.000	1	0	1	2.5	0	0	0	0	0	0	0	1.0
FURMAN	12/04/23	DNI	1																				
vs Oklahoma	12/09/23	DNI	,																				
vs Lipscomb	12/16/23	DNI	'																				
ABILÉNE CHRISTIAN	12/21/23	DNI	'																				
UNCW	12/30/23	DNI	'																				
AUBURN	01/06/24	- 4		0 0	.000	0	0	.000	1	2	.500	0	0	0	2.0	0	0	0	0	0	0	1	1.0
at Georgia	01/10/24	DNI	1																				
at Florida	01/13/24			0 0	.000	0	0	.000	0	0	.000	0	0	0	1.7	2	0	0	0	0	0	0	0.8
TEXAS A&M	01/16/24	DNI																					
SOUTH CAROLINA	01/20/24	DNI	'																				
at Ole Miss	01/24/24		1	0 0	.000	0	0	.000	1	3	.333	1	0	1	1.6	0	0	0	1	0	0	1	0.9
KENTUCKY	01/27/24	DNI																					
at Missouri	01/31/24	DNI	1																				
at LSU	02/03/24	DNI	,																				
GEORGIA	02/10/24	DNI	1																				
TENNESSEE	02/14/24			0 0	.000	0	0	.000	1	2	.500	1	0	1	1.5	0	0	0	0	0	0	1	0.9
Totals		0 47		1 2	.500	0	0	.000	5	15	.333	5	7	12	1.5	10	1	0	5	5	3	7	0.9

BAYE FALL 2023-24 GAME STATS



	ALL'S	PERSONAL BESTS
POINT	_	
Career:	4	vs Alcorn State (11/06/23)
SEC:	1 (3x)	LAST vs Tennessee (02/14/24)
FG MA	DE	
Career:	1	vs Alcorn State (11/06/23)
SEC:		
FG AT	TEMP1	
Career:	2	vs Alcorn State (11/06/23)
SEC:		
3-POI	NT FG	MADE
Career:		
SEC:		
3-PT I	FG AT1	TEMPTS
Career:		
SEC:		
FT MA	DE	
Career:	2	vs Alcorn State (11/06/23)
SEC:	1 (3x)	LAST vs Tennessee (02/14/24)
FT AT	TEMPT	red .
Career:	6	vs Alcorn State (11/06/23)
SEC:	3	at Ole Miss (01/24/24)
REBOU	UNDS	
Career:	4 (2x)	LAST vs Gardner-Webb (11/10/23)
SEC:		
JLU.	1 (2x)	LAST vs Tennessee (02/14/24)
ASSIS	_ ` '	LAST vs Tennessee (02/14/24)
ASSIS	_ ` '	LAST vs Tennessee (02/14/24)
ASSIS Career:	_ ` '	LAST vs Tennessee (02/14/24)
ASSIS Career: SEC:	TS 	LAST vs Tennessee (02/14/24)
	TS 	LAST vs Tennessee (02/14/24) vs Alcorn State (11/06/23)
ASSIS Career: SEC: STEAI Career:	TS .S	
ASSIS Career: SEC: STEAI Career: SEC:	TS .S	vs Alcorn State (11/06/23)
ASSIS Career: SEC: STEAI Career: SEC:	TS .S 2	vs Alcorn State (11/06/23)
ASSIS Career: SEC: STEAI Career: SEC: BLOCI Career:	TS .S 2 (ED SI	vs Alcorn State (11/06/23)
ASSIS Career: SEC: STEAI Career: SEC: BLOCI Career: SEC:	TS	vs Alcorn State (11/06/23)
ASSIS Career: SEC: STEAI Career: SEC: BLOCI Career: SEC: MINUT	TS	vs Alcorn State (11/06/23) HOTS LAST vs Gardner-Webb (11/10/23)
ASSIS Career: SEC: STEAI Career: SEC: BLOCI	TS	vs Alcorn State (11/06/23)

									BAYE	FALL	CARE	ER ST	ATIST	ICS										
Year	GP	GS	Min	Avg	FG	FGA	Pct	3FG	3FGA	Pct	FT	FTA	Pct	0ff	Def	Tot	Avg	PF F0	Ast	TO	Blk	Stl	Pts	Avg
2023-24	8	0	42	5.3	1	2	.500	0	0	.000	5	15	.333	5	7	12	1.5	10 1	0	5	5	3	7	0.9



FULL BIO/STATS

F • 6-10 • 220 • 5th Yr Sr. (1) || Phoenix, Ariz. (Mountain Pointe HS / Arizona State)

The 2023-24 season is his final year of collegiate eligibility ... Major: Sociology ... Born on April 4, 2001, in Le Grande, Ore. ... The son Susie Graham. Brother: Devin. Twin Sister:

- Second team All-PAC 12 as a junior at Arizona State (2021-22).
- Joined the Razorback program for 2022-23 after playing three seasons at Arizona State
- Played in 31 games for the Razorbacks in 2022-23 and scored 161 points, making 74-of-113 field goals ... His season FG% of .655 (74-of-113) ranks 7th on the school's single-season list

N THE RANKINGS	No.	SEC
Blocks/gm	1.05	13th
Blocked Shots	21	17th

CAKEEK DUUBLE-DU	UBLE	(4)
SOPHOMORE (at ASU)		(3)
01/25/21 • at Arizona State	14 pts	11 reb
02/14/21 • at Oregon State	14 pts	11 reb
02/27/21 • WASHINGTON STATE	11 pts	12 reb
JUNIOR (at ASU)		(1)
02/05/22 • UCLA	16 pts	10 reb

AAREER RAURIE RAURIEC //\

SINCE MISSING TRIP TO BAHAMAS (back spasms) and being limited the next two ... Over the last 15 games (since Okla):

- ^ Leads the team with 20 offensive rebounds
- ^ Tied for the team lead in blocked shots with 20 Has at least one blocked shot in 13 of his last 15 games
- ^ 2nd on the team in scoring (8.8), steals (10), FG made (58) and attempted (100)
- ^ AT MIZZOU: 13 points season-high four assists tied career highs with four steals and three blocked shots
- ^ AT LSU: scored a season-high 18 points and added two steals and two blocked shots

2023-24 HIGHLIGHTS

- ALCORN: Led the team with eight rebounds (six defensive) in 13:58 played ... Only led the team in rebounding twice in 2022-23.
- OKLAHOMA: Had a strong showing with 8 points (4-of-5 FG) with five rebounds, two assists and two blocked shots.
- LIPSCOMB: Had season highs in points (11), field goals made (5), field goals attempts-tied (6) and blocked shots (2) ... Was a team-best +8.
- ACU: Scored five of his seven points in the second half to help Arkansas in the come-from-behind win ... Added two blocked shots.
- UNCW: Scored a then season-high 16 points (7-of-11 FG also season highs) with six rebounds (three offensive) and a blocked shot ... Played a season-high 26:58.
- AUBURN: Got his first start as a Razorback ... Was the only Hog with a positive plus/minus (+1) in the 32-point loss ... Had four offensive rebounds six total and added two steals
- @ FLORIDA: Scored 10 points for his third game in double figures this season and added two blocked shots.
- @ MIZZOU: Played his best overall game as a Razorback ... Scored 13 points with four assists (his most as a Razorback), a career-high four steals and three blocked shots - tying his most in an SEC game.
- @ LSU: Had a season-high 18 points, going 8-of-14 from the field ... Played 30:27, his most as a Razorback, his ninth time to play 30-plus minutes in his career and first time since 2022 ... Eight field goals made was a season-high and his 14 attempts were one shy of his career high ... Added two steals and two blocked shots.
- GEORGIA: Played a key role in Arkansas leading by five at halftime ... Led the team with 10 points in the period, finishing with 11.

				J	41.5	N GR	7.1 i / .	W	<u> 202:</u>	-24	GA	ME S	<u> </u>	TS_										
Opponent	Date	GS	Min	FG	FGA	Pct	3FG	3A	Pct	FT	FTA	Pct	0	D	Tot	Avg	PF	F0	A	TO	Blk	Stl	Pts	Avg
ALCORN	11/06/23		14	4	6	.667	0	0	.000	0	2	.000	2	6	8	8.0	0	0	0	0	0	0	8	8.0
GARDNER-WEBB	11/10/23		8	2	3	.667	0	0	.000	0	1	.000	1	2	3	5.5	1	0	0	0	1	0	4	6.0
OLD DOMINION	11/13/23		6	1	3	.333	0	0	.000	0	0	.000	0	0	0	3.7	1	0	0	0	0	0	2	4.7
UNC GREENSBORO	11/17/23	DN	IP-Inj																					
vs Stanford	11/22/23	DN	IP-Inj																					
vs Memphis	11/23/23		IP-Inj																					
vs North Carolina	11/24/23	DN	IP-Inj																					
DUKE	11/29/23		2	0	1	.000	0	0	.000	0	0	.000	0	0	0	2.8	2	0	0	0	0	1	0	3.5
FURMAN	12/04/23		9	1	3	.333	0	0	.000	0	0	.000	2	1	3	2.8	2	0	0	0	0	0	2	3.2
vs Oklahoma	12/09/23		16	4	5	.800	0	0	.000	0	0	.000	2	3	5	3.2	1	0	2	0	2	0	8	4.0
vs Lipscomb	12/16/23		15	5	6	.833	0	0	.000	1	2	.500	0	1	1	2.9	2	0	1	1	2	0	11	5.0
ABILENE CHRISTIAN	12/21/23		13	2	2		0	0	.000	3	4	.750	2	1	3	2.9	2	0	0	2	2	0	7	5.3
UNCW	12/30/23		26	7	11	.636	0	0	.000	2	2	1.000	3	3	6	3.2	2	0	0	2	1	0	16	6.4
AUBURN	01/06/24	*	20	2	8	.250	0	0	.000	0	0	.000	4	2	6	3.5	2	0	0	0	0	2	4	6.2
at Georgia	01/10/24		12	4	8	.500	0	0	.000	1	6	.167	1	0	1	3.3	1	0	0	_1_	_1	0	9	6.5
at Florida	01/13/24		21	4	8	.500	0	0	.000	2	4	.500	2	3	5	3.4	1	0	0	0	2	0	10	6.8
TEXAS A&M	01/16/24		4	0	0	.000	0	0	.000	0	0	.000	0	0	0	3.2	2	0	0	0	1	0	0	6.2
SOUTH CAROLINA	01/20/24		6	1_	1	1.000	0	0	.000	1	2	.500	0	0	0	2.9	2	0	1_	1	1	0	3	6.0
at Ole Miss	01/24/24		13	3	3	1.000	0	0	.000	0	2	.000	2	0	2	2.9	3	0	2	0	_1	0	6	6.0
KENTUCKY	01/27/24	*	18	4	7	.571	0	0	.000	0	0	.000	0	2	2	2.8	4	0	0	2	_1_	1	8	6.1
at Missouri	01/31/24	*	26	6	11	.545	0	0	.000	1	2	.500	1	0	1	2.7	5	1	4	3	3	4	13	6.5
at LSU	02/03/24	*	30	8	14	.571	0	_1_	.000	2	3	.667	1	3	4	2.8	3	0	1_	2	2	2	18	7.2
GEORGIA	02/10/24		14	4	7	.571	0	0	.000	3	6	.500	1	2	3	2.8	1	0	0	0	0	0	11	7.4
TENNESSEE	02/14/24	*	23	4	9	.444	0	0	.000	0	1	.000	1	6	7	3.0	3	0	2	2	1	1	8	7.4
Totals		5	296	66	116	.569	0	1	.000	16	37	.432	25	35	60	3.0	40	1	13	16	21	11	148	7.4



ESTS

GR	AHA	M'S PERSONAL BI
POINT	S	
Season:	18	at LSU (02/3/24)
Career:	26	vs Florida (02/18/23)
SEC:	26	vs Florida (02/18/23)
FG MA	DE	
Season:	8	at LSU (02/3/24)
Career:	12	vs Florida (02/18/23)
SEC:	12	vs Florida (02/18/23)
FG AT	TEM	PTED

FG AI		
Season:	14	at LSU (02/3/24)
Career:	15	vs Florida (02/18/23)
SEC:	15	vs Florida (02/18/23)

JLU.	IJ	V3 1 101 1uu (02/10/23)
3-POI	NT FG	MADE
Season:		
Career:	1	vs Oregon (02/17/22)

3-DT FG ATTEMPTS

Season:	1	at LSU (02/3/24)
Career:	2 (2x)	last vs Oregon (02/17/22)
SEC:	1 (3x)	LAST at LSÚ (02/3/24)

FT MA	DE	
Season:	3	vs Abilene Christian (12/21/23)
Career:	6 (2x)	last vs Stanford (03/05/22)
SEC:	2	vs Florida (02/18/23)

FI AI	i emp i	EV
Season:	4	vs Abilene Christian (12/21/23)
Career:	8 (2x)	last vs Stanford (03/05/22)
SEC:	5	at Auburn (01/07/23)
REBOU	JNDS	
Season:	8	vs Alcorn State (11/06/23)
Caraari	12	ve Wachington State (02/27/2)

Career.	14	vs washington state (vz/zi/zi
SEC:	7	vs Florida (02/18/23)
ASSIS	TS	
Season:	4	at Missouri (01/31/24)
Career:	6	vs UCLA (02/05/22)
SEC:	4	at Missouri (01/31/24)

STEAL	.s	
Season:	4	at Missouri (01/31/24)
Career:	4	at Missouri (01/31/24)
SEC:	4	at Missouri (01/31/24)
DI OCI	(EN	CHUTC

Season:	3	at Missouri (01/31/24)
Career:	5	vs Colorado (11/08/19)
SEC:	3 (2x)	LAST at Missouri (01/31/24)
MINIT	EE	

Season:	30:27	at LSU (02/3/24)
Career:	39:36	vs UCLA (02/05/22)
SEC:	30:27	at LSU (02/3/24)

JALEN GRAHAM CAREEK STATISTICS																									
Year	GP	GS	Min	Avg	FG	FGA	Pct	3FG	3FGA	Pct	FT	FTA	Pct	0ff	Def	Tot	Avg	PF F	0	Ast	TO	Blk	Stl	Pts	Avg
2019-20 (ASU)	28	2	304	10.9	42	61	.689	0	0	.000	5	14	.357	34	43	77	2.8	49	0	11	21	29	6	89	3.2
2020-21 (ASU)	21	19	512	24.4	72	131	.550	0	1	.000	26	45	.578	37	69	106	5.0	68	4	9	27	34	9	170	8.1
2021-22 (ASU)	29	22	682	23.5	124	255	.486	1	18	.056	38	72	.528	35	97	132	4.6	85	2	50	52	27	23	287	9.9
2022-23 (ARK)	31	0	290	9.4	74	113	.655	0	3	.000	13	35	.371	23	47	70	2.3	38	0	14	35	14	12	161	5.2
2023-24 (ARK)	20	5	296	14.8	66	116	.569	0	1	.000	16	37	.432	25	35	60	3.0	40	1	13	16	21	11	148	7.4
TOTAL	129	48	2084	16.2	333	676	.493	1	23	.043	98	203	.483	154	291	445	3.4	280	7	97	151	125	61	765	5.9

Pronounced: Truh-Mon

Including 2023-24, has THREE years of collegiate eligibility ... Major: Sociology ... Born on Sept. 30, 2001, in Nassau Bay, Texas ... Son of Truitt and Vertresa Mark ... Brother: Ivery Sister: Chloe

- •1 OF 20 ON THE JERRY WEST SHOOTING GUARD OF THE YEAR PRESEASON WATCH LIST
- NAMED TO THE FIVE-MAN BATTLE 4 ATLANTIS ALL-TOURNAMENT TEAM
- Played 76 games with 41 starts in two-plus seasons at Houston (Only played 7 gms in 2021-22 due to a season-ending shoulder injury) ... Played in all 32 games as a freshman as the Cougars reached the Final Four ... Last season, helped #1 seed Cougars reached the NCAA Sweet 16

DOUBLE-DOUBLES (1)

12/21/23 • ABILENE CHRISTIAN

• Was injured in the final minutes of the North Carolina game (after he had scored 34 points) ... Missed the Duke game (later DNP at Ole Miss - migraine). - HOWEVER, his last 13 games, averaging 18.2 ppg (237 pts) ... Shooting 38.8% from 3PT (14-36) ... Has 17 BLKS, 21 assists, 20 steals

IN THE SEC RANKINGS

5th in PPG (17.3 avg) 7th in FG% (.510) 8th in FG Made (130 - missed 2 gms) 7th in FT Made (97 - missed 2 gms) • In SEC games ... 5th in steals (190) 6th in scoring (17.7) 9th in BLKS (1.3) 15th in FT% (.815)

2023-24 HIGHLIGHTS • ALCORN: Made a career-high four 3-pointers (4-of-6) with three assists and a season high 6 boards

- UNCG: Scored a season-best 21 points ... Tied his career-high with nine FG made and played a career-high 37:53.
- BATTLE 4 ATLANTIS: NAMED TO THE FIVE-MAN ALL-TOURNAMENT TEAM ... STANFORD: Just missed his career high with a team-best 25 points ... Made (12) and attempted (15) career highs at the free throw line ... Scored 19 of his 25 points in the second half and the overtimes ... Made a 3-pointer with 2:06 left in regulation to tie the game at 54 ... His layup with 19 seconds left proved to be the game winner ... Played a career-high 41:08 ... UNC: Scored a then career-high 34 points, making a career-high 13 FG (13-of-17) and tied career-high with 4 3's made (4-of-6) ... Scored 20 in the first half, going 8-of-8 from the field (2-of-2 3PT) ... Also led the team with five rebounds.
- FURMAN: After missing the Duke game, came off the bench to play 26:27 ... Scored seven points with two assists and two steals.
- LIPSCOMB: Came off the bench and led the team with 17 points (15 in the first half) ... Made his first three 3's ... Added three rebounds and three assists.
- ACU: Recorded his first career double-double with 25 points and a career-high 11 rebounds (nine defensive and his first two offensive this season) ... Played all 20 minutes of the second half, scoring 17 points (7-of9 FG / 2-of-2 3PT) and grabbing seven rebounds, as Arkansas turned a seven-point halftime deficit into a 10-point win.
- UNCW: His solid game was lost in the shuffle of three other impressive performances ... Scored 18 points (5-of-8 FG / 1-of-2 3PT / 7-of-8 FT).
- @ GEORGIA: Produced his best overall game ... Led the team in scoring 24 points), rebounds (7) and steals (3) while tying for the team lead in assists (3) and blocked shots (3) ... His three blocked shots are a career high and while both his three assists and three steals tied season highs ... Was 10-of-10 at the free throw line and is 1 of 5 Razorbacks to go at least 10-of-10 at the free throw line in an SEC game ... Scored 18 of his points in the second half (going 8-of-8 at the line).
- TEXAS A&M: Had a career-high 35 points including the game winner with 1.1 seconds left to lead Arkansas to the win ... In fact, he scored all nine of Arkansas' final 9 points inside the final 3:43 ... Had career highs in free throws made (17) and attempted (22) ... The 17 FT made ties for 5th all-time in school history and ties for 2nd in SEC game ... The 22 FTA ties for 3rd all-time by a Razorback and ties the record for SEC game. ... Played all 40 minutes ... Tied his career-high with three blocked shots and added five rebounds.
- SOUTH CAROLINA: Led Arkansas with 18 points (2-of-3 3PT and 4-4 FT), 16 coming in the second half.
- KENTUCKY: Just missed a double-double with 11 points and eight rebounds (his 2nd-best total of the season) ... Led the team with three assists and had two steals.
- @ MIZZOU: Led the team with 22 points (8-of-13 FG and 6-of-8 FT) ... Added three steals and two blocked shots ... With the Tigers making a charge, Markk scored 16 of his 22 in the second half with all four of his rebounds and two steals.
- @ LSU: Scored a team-high 20 points, going 7-fo-13 from the field and 5-of-5 at the line ... Also led the team with six rebounds and tied for the lead with two steals.
- GEORGIA: Scored 13 points, 11 in the second half, and tied for the team lead with five rebounds and three steals (tying a season high) ... Added two assists and two steals ... Scored seven pints inside the final seven minutes with a rebound, assist and a steal.

TRAMON MARK 2023-24 GAME STATS

					11.		111-11				<u></u>			_										
Opponent	Date	GS	Min	FG	FGA	Pct	3FG	3A	Pct	FT	FTA	Pct	0	D	Tot	Avg	PF	F0	A	TO	Blk	StI	Pts	Avg
ALCORN	11/06/23	*	21	6	8	.750	4	6	.667	0	0	.000	0	- 1	- 1	1.0	0	0	3	1	0	1	16	16.0
GARDNER-WEBB	11/10/23	*	27	6	12	.500	0	2	.000	2	4	.500	0	3	3	2.0	2	0	2	1	1	0	14	15.0
OLD DOMINION	11/13/23	*	21	2	7	.286	1	3	.333	2	2	1.000	0	6	6	3.3	4	0	1	0	0	0	7	12.3
UNC GREENSBORO	11/17/23	*	38	9	15	.600	0	2	.000	3	5	.600	0	2	2	3.0	3	0	1	2	0	3	21	14.5
vs Stanford	11/22/23	*	41	6	15	.400	1	4	.250	12	15	.800	0	1	1	2.6	4	0	1	1	0	1	25	16.6
vs Memphis	11/23/23	*	26	4	9	.444	0	2	.000	4	5	.800	0	1	1	2.3	3	0	0	1	0	1	12	15.8
vs North Carolina	11/24/23	*	33	13	17	.765	4	6	.667	4	7	.571	0	5	5	2.7	3	0	0	1	1	0	34	18.4
DUKE	11/29/23	D	NP-Inj																					
FURMAN	12/04/23		26	3	6	.500	0	2	.000	1	2	.500	0	3	3	2.8	3	0	2	4	1	2	7	17.0
vs Oklahoma	12/09/23	*	33	3	7	.429	0	2	.000	2	2	1.000	0	2	2	2.7	3	0	2	1	0	0	8	16.0
vs Lipscomb	12/16/23		31	6	12	.500	3	4	.750	2	2	1.000	0	3	3	2.7	3	0	3	2	1	0	17	16.1
ABILÉNE CHRISTIAN	12/21/23		35	9	14	.643	2	2	1.000	5	6	.833	2	9	11	3.5	2	0	2	2	0	0	25	16.9
UNCW	12/30/23	*	24	5	8	.625	1	2	.500	7	8	.875	1	- 1	2	3.3	5	1	1	0	1	1	18	17.0
AUBURN	01/06/24	*	29	3	8	.375	1	3	.333	3	4	.750	1	4	5	3.5	1	0	2	1	0	0	10	16.5
at Georgia	01/10/24	*	36	7	14	.500	0	4	.000	10	10	1.000	0	7	7	3.7	3	0	3	2	3	3	24	17.0
at Florida	01/13/24	*	30	6	14	.429	0	2	.000	0	0	.000	1	3	4	3.7	2	0	2	1	1	2	12	16.7
TEXAS A&M	01/16/24	*	40	8	15	.533	2	3	.667	17	22	.773	0	5	5	3.8	3	0	0	3	3	0	35	17.8
SOUTH CAROLINA	01/20/24	*	32	6	13	.462	2	3	.667	4	4	1.000	0	2	2	3.7	2	0	1	1	0	1	18	17.8
at Ole Miss	01/24/24	D	NP-III																					
KENTUCKY	01/27/24	*	37	5	17	.294	0	4	.000	1	2	.500	1	7	8	3.9	2	0	3	3	0	2	11	17.4
at Missouri	01/31/24	*	34	8	13	.615	0	0	.000	6	8	.750	0	4	4	3.9	4	0	1	3	2	3	22	17.7
at LSU	02/03/24	*	34	7	13	.538	1	3	.333	5	5	1.000	2	4	6	4.1	2	0	0	1	1	2	20	17.8
GEORGIA	02/10/24	*	39	4	8	.500	0	0	.000	5	8	.625	0	5	5	4.1	1	0	2	2	2	3	13	17.6
TENNESSEE	02/14/24	*	28	4	10	.400	2	6	.333	2	2	1.000	0	2	2	4.0	4	0	1	4	1	3	12	17.3
Totals		19	695	130	255	.510	24	65	.369	97	123	.789	8	80	88	4.0	59	1	33	37	18	28	381	17.3



MARK'S PERSONAL BESTS

POINT	S	
Season:	35	vs Texas A&M (01/16/24)
Career:	35	vs Texas A&M (01/16/24
SEC:	35	vs Texas A&M (01/16/24)

FG MADE

Season:	13	vs North Carolina (11/24/23)
Career:	13	vs North Carolina (11/24/23)
SEC:	8 (2x)	LAST at Missouri (01/31/24)

FG ATTEMPTED

 Season:
 17 (2x)
 LAST vs Kentucky (01/27/24)

 Career:
 17 (4x)
 LAST vs Kentucky (01/27/24)

 SEC:
 17
 vs Kentucky (01/27/24)

3-POINT FG MADE

 Season:
 4 (2x)
 LAST vs North Carolina (11/24/23)

 Career:
 4 (2x)
 LAST vs North Carolina (11/24/23)

 SEC:
 2
 vs Texas A&M (01/16/24)

3-PT FG ATTEMPTS Season: 6 (2x) LAST vs North Carolina (11/24/23) vs South Carolina (12/05/20)

ourcer.	•	13 30utii ouroiiiu (iL/03/L0/
SEC:	4	at Georgia (01/10/24)
FT MA	DE	
Season:	17	vs Texas A&M (01/16/24)
Career:	17	vs Texas A&M (01/16/24)
SEC:	17	vs Texas A&M (01/16/24)

FT ATTEMPTED

Season:	22	vs Texas A&M (01/16/24)
Career:	22	vs Texas A&M (01/16/24)
SEC:	2	vs Texas A&M (01/16/24)

REBOUNDS

Season:	Ш	vs adilene unfistian iz/zi/z3
Career:	11	vs Abilene Christian 12/21/23
SEC:	8	vs Kentucky (01/27/24)

ASSISTS

Season: 3 (4x)
Career: 7 LAST vs Kentucky (01/27/24) vs Cincinnati (03/14/21) 3 (2x) at Georgia (01/10/24)

STEALS

Season: 3 (5x)
Career: 4 LAST vs Tennessee (02/14/24) vs Tulane (02/22/23) 3 (4x) LAST vs Tennessee (02/14/24)

BLOCKED SHOTS

 Season:
 3 (2x)
 LAST vs Texas A&M (01/16/24)

 Career:
 3 (2x)
 LAST vs Texas A&M (01/16/24)

 SEC:
 3 (2x)
 LAST vs Texas A&M (01/16/24)

MINUTES

Season: 41:08 vs Stanford (11/22/23)

Career: 41:08 vs Stanford (11/22/23) 40:00 vs Texas A&M (01/16/24)

I KAMUN MARN CAREER STATISTICS																									
Year	GP	GS	Min	Avg	FG	FGA	Pct	3FG	3FGA	Pct	FT	FTA	Pct	0ff	Def	Tot	Avg	PF	F0	Ast	TO	Blk	Stl	Pts	Avg
2020-21 (UH)	32	4	642	20.1	85	224	.379	19	73	.260	62	81	.765	24	71	95	3.0	55	1	55	37	5	30	251	7.8
2021-22 (UH) *	7	0	143	20.4	25	55	.455	5	18	.278	16	17	.941	3	14	17	2.4	17	0	17	10	2	10	71	10.1
2022-23 (UH)	37	37	1088	29.4	128	328	.390	29	119	.328	80	102	.784	47	134	181	4.9	71	1	67	45	15	39	375	10.1
2023-24 (ARK)	22	19	695	31.6	130	255	.510	24	65	.369	97	123	.789	8	80	88	4.0	59	1	33	37	18	28	381	17.3
TOTAL	98	60	2568	26.2	368	862	.427	77	275	.280	255	323	.789	82	299	381	3.9	202	3	172	129	40	107	1068	10.9

TRAMON MARY CAREER STATISTICS

F/C • 6-10 • 240 • 5th Yr Sr. (1) || Washington, D.C. (Woodrow Wilson HS / Rhode Island)

The 2023-24 season is his final year of collegiate eligibility ... Major: Sociology ... Born on Jan. 31, 2000, in Washington, D.C. ... Son of that plays at Little Rock

- Joined the Razorback squad with his twin Makhel for 2022-23 after they played two seasons at Rhode Island and one at Maryland ... Makhel now plays at Little Rock ... Makhi Is the older of the twins by two minutes.
- His season FG% of .662 (104-of-157) in 2022-23 ranks fourth on the Razorback single-season list ... Was 1 of 4 Hogs to play all 36 games in 2022-23 ... Started 31 games
- FOR THE FIRST TIME IN HIS CAREER: Has SCORED DOUBLE-DIGITS IN FOUR STRAIGHT (UK to UGA) thanks to going 21-of-26 at the free throw line with 35 rebounds and seven blocked shots
- Ranks 9th in the SEC with 29 blocked shots and 8th in blocks/gm at 1.26
- ^ Has 21 blocked shots over his last 15 games including five games with three rejections

2023-24 HIGHLIGHTS

- GWU: In 17 minutes, was a team-best +23 ... Had five points, five rebounds, two assists and four blocked shots.
- ODU: Had a double-double (15 points and 10 rebounds) and was 6-of-7 from the field ... Mitchell's 15 points tied his best point production as a Razorback and it was his 11th career double-double and 15th career game with double-digit rebounds.
- DUKE: Led the team with a +12, making all three of his shots to scored six points.
- OKLAHOMA: Led the team with six rebounds and three blocked shots while adding nine points (making a season-high 5-of-6 at the line), two steals and two assists.
- LIPSCOMB: Was 6-of-6 from the field and scored 12 points ... Added five rebounds and a blocked shot.
- @ GEORGIA: Tied for the team lead with three assists and three blocked shots.
- @ FLORIDA: Once again had three blocked shots.
- KENTUCKY: Played perhaps his best overall game as a Razorback (until topping it the next game) ... Recorded his second double-double of the season and 12th of his career with 12 points and 13 rebounds while
- adding four blocked shots, a steal and an assist ... Was 8-of-10 at the free throw line with the eight makes tying his care in an SEC game ... Also, his 12 points, 13 rebounds and four blocked shots were his most in an SEC game
- @ MIZZOU: Had a career game (on his 24th birthday) in the win with his second-straight double-double (his first ti games) with 19 points and 14 rebounds ... Tied his career-high with 19 points while making a career-high eight field for the year and had four vs the Tigers) ... His 14 rebounds were his best in an SEC game while ranking as his second-best career total ... Helped Arkansas to a 19-point halftime lead with 14 points and eight rebounds ... Was the first Hog with at least 19 and 14 in a game since Oliver Miller (23 and 17) versus Minnesota (11/25/91).
- @ LSU: For the third straight game, scored in double figures with 10 points (3-of-4 FG / 4-of-4 FT) and led the team with four assists, tying his SEC high.
- GEORGIA: Pumped in 14 (4-of-6 FG and 6-of-8 FT) with three blocked shots while tying for the team lead with five rebonds ... Scored 10 in the second half (3-of-3 FG) ... INSIDE THE FINAL THREE MINUTES, hit a layup to put Arkansas up one (69-68) with 2:26 left, assisted on a 3-pointer to put Arkansas up two (72-70), made a layup with 54 seconds left to put Arkansas up two (74-72) and got a defensive rebounds then hit two free throws for a five-point Arkansas lead (77-72).

				MA	M	I MI	CHE		202	3-24	G	AME	ST	ATS									
Opponent	Date	GS	Min	FG	FGA	Pct	3FG	3A	Pct	FT	FTA	Pct	0	D	Tot	Avg	PF FO	A	T0	Blk	StI	Pts	Avg
ALCORN	11/06/23		4	0	0	.000	0	0	.000	0	0	.000	0	0	0	0.0	1 0	0	0	0	0	0	0.0
GARDNER-WEBB	11/10/23		17	1	2	.500	0	0	.000	3	4	.750	1	4	5	2.5	1 0	2	1	4	0	5	2.5
OLD DOMINION	11/13/23		30	6	7	.857	0	0	.000	3	5	.600	3	7	10	5.0	1 0	1	0	1	0	15	6.7
UNC GREENSBORO	11/17/23		8	1	1	1.000	0	0	.000	0	0	.000	0	0	0	3.8	4 0	1	2	1	0	2	5.5
vs Stanford	11/22/23	*	17	3	7	.429	0	0	.000	0	0	.000	2	1	3	3.6	0 0	0	- 1	0	1	6	5.6
vs Memphis	11/23/23	*	17	2	2	1.000	0	0	.000	0	- 1	.000	0	2	2	3.3	4 0	1	2	2	0	4	5.3
vs North Carolina	11/24/23	*	11	2	5	.400	0	0	.000	1	1	1.000	0	- 1	1	3.0	5 1	0	- 1	0	0	5	5.3
DUKE	11/29/23		10	3	3	1.000	0	0	.000	0	0	.000	0	3	3	3.0	4 0	1	0	0	1	6	5.4
FURMAN	12/04/23		12	4	5	.800	0	0	.000	0	0	.000	1	- 1	2	2.9	1 0	1	3	0	1	8	5.7
vs Oklahoma	12/09/23		27	2	3	.667	0	0	.000	5	6	.833	1	5	6	3.2	1 0	2	0	3	2	9	6.0
vs Lipscomb	12/16/23		19	6	6	1.000	0	0	.000	0	0	.000	1	4	5	3.4	1 0	0	0	1	0	12	6.5
ABILENE CHRISTIAN	12/21/23		8	0	1	.000	0	0	.000	1	2	.500	0	3	3	3.3	3 0	1	2	1_	0	1	6.1
UNCW	12/30/23		3	0	0	.000	0	0	.000	0	0	.000	0	1	1	3.2	1 0	0	1	2	0	0	5.6
AUBURN	01/06/24		9	1	3	.333	0	0	.000	0	0	.000	0	3	3	3.1	1 0	1	0	0	0	2	5.4
at Georgia	01/10/24	*	23	3	4	.750	0	0	.000	1	1	1.000	1	5	6	3.3	4 0	3	4	3	1_	7	5.5
at Florida	01/13/24	*	23	0	3	.000	0	0	.000	0	0	.000	1	3	4	3.4	1 0	0	2	3	0	0	5.1
TEXAS A&M	01/16/24		3	0	0	.000	0	0	.000	0	0	.000	0	0	0	3.2	1 0	1	0	0	0	0	4.8
SOUTH CAROLINA	01/20/24		5	2	3	.667	0	0	.000	0	0	.000	0	1	1	3.1	3 0	1	1	0	0	4	4.8
at Ole Miss	01/24/24		12	2	4	.500	0	0	.000	0	0	.000	1	0	1	2.9	3 0	0	1	1_	0	4	4.7
KENTUCKY	01/27/24		33	2	5	.400	0	0	.000	8	10	.800	4	9	13	3.5	0 0	1	1	4	_1_	12	5.1
at Missouri	01/31/24		34	8	13	.615	0	0	.000	3	4	.750	5	9	14	4.0	3 0	2	2	0	0	19	5.8
at LSU	02/03/24		29	3	4	.750	0	0	.000	4	4	1.000	0	3	3	3.9	3 0	4	2	0	1	10	6.0
GEORGIA	02/10/24		25	4	6	.667	0	0	.000	6	8	.750	1	4	5	4.0	2 0	1	1	3	0	14	6.3
TENNESSEE	02/14/24		11	0	1	.000	0	0	.000	1	2	.500	1	0	_1	3.8	1 0	0	0	0	0	1_	6.1
Totals		5	390	55	88	.625	0	0	.000	36	48	.750	23	69	92	3.8	49 1	24	27	29	8	146	6.1

	ounced:				100	
.C Son of Maria Mitchell Has a tw	in brother ((Makhel)		- 3	2010	7
CAREER DOUBLE-DO	UBLES	(13)			13	7
SOPHOMORE (at URI)		(1)			100	
12/02/20 • SETON HALL	11 pts	11 reb		-		
JUNIOR (at URI) 11/12/21 • BRYANT 11/27/21 • GEORGIA STATE	11 pts 10 pts	(7) 18 reb 12 reb	1		PLAZOR	RBACKS
12/13/21 • at Milwaukee 01/28/2 • at Dayton 02/05/22 • UMASS	16 pts 12 pts 13 pts	10 reb 11 reb 13 reb	١			
02/12/22 • DAVIDSON 02/19/2 • at George Washington	16 pts 13 pts	11 reb 10 reb	J			
SENIOR (at ARK) 12/06/22 • UNC GREENSBORO 02/18/23 • FLORIDA	13 pts 10 pts	(2) 14 reb 10 reb			4	V
5th-YR SENIOR (at ARK) 11/13/23 • OLD DOMINION 01/24/24 • KENTUCKY 01/31/24 • at Missouri	15 pts # 12 pts # 19 pts	11 reb 13 reb 14 reb			1	w //
# - back-to-back games	·			- 9		THE STATE OF THE S
ng his career high and the 10 atten	npts were	his most				4
his first time to post double-doub ight field goals (entered the gam						()

MAKHI'S PERSONAL BESTS

POINT	S	
Season:	19	at Missouri (01/31/24)
Career:	19 (2x)	LAST at Missouri (01/31/24)
CEC.	10	at Miccouri (01/21/24)

FG MA	UΕ	
Season:	8	at Missouri (01/31/24)
Career:	8	at Missouri (01/31/24)
SEC:	8	at Missouri (01/31/24)

FG AT	TEM	IPTED
Season:	13	at Missouri (01/31/24)
Career:	13	at Missouri (01/31/24)
CEC.	12	at Miccouri (01/21/24)

3-POI	NT FG	MADE
Season:		
Career:	1 (8x)	LAST at Vanderbilt (01/14/23)
SEC:	1	at Vanderbilt (01/14/23)

3-PT FG ATTEMPTS Season: **at Saint Joseph's (03/05/22)** at Vanderbilt (01/14/23)

OLO.	•	at fanacibile (oi) i i/Lo)
FT MA	DE	
Season:	8	vs Kentucky (01/27/24)
•	0 /0 1	TARE W. L. L. CONTROLS

Career: 8 (2x) LAST vs Kentucky (01/27/24) vs Kentucky (01/27/24) FT ATTEMPTED

Season:	10	vs Kentucky (01/27/24)
Career:	12 (2x)	last vs G. Washington (01/22/22)
Season:	10	vs Kentucky (01/27/24)
REBOL	JNDS	
Season:	14	at Missouri (01/31/24)

vs Bryant (11/21/21) at Missouri (01/31/24)

ASSIS	TS	
Season:	3	at Georgia (01/10/24)
Career:	8	at UMass (01/15/22)
SEC:	4 (2x)	LAST at LSIL (02/3/24)

Career: 18

STEAL	.5	
Season:	2	vs Oklahoma (12/09/23)
Career:	3 (5x)	LAST vs UNCA (12/21/22)
SEC:	1 (4x)	LAST vs Kentucky (01/27/24)

BLOCK	KED S	HOTS
Season:	4 (2x)	LAST vs Kentucky (01/27/24)
Career:	6	vs Saint Louis (03/03/22)
SEC:	4	vs Kentucky (01/27/24)
MINUT	ES	

		at Missouri (01/31/24)
Career:	35:53	at LSU (12/28/22)
SEC:	35:53	at LSU (12/28/22)

	MAKHI MITCHELL CAREER STATISTICS																								
Year	GP	GS	Min	Avg	FG	FGA	Pct	3FG	3FGA	Pct	FT	FTA	Pct	Off	Def	Tot	Avg	PF F) [Ast	TO	Blk	Stl	Pts	Avg
2019-20 (MD)	12	6	111	9.2	12	34	.353	0	0	.000	12	22	.545	10	29	39	3.3	19 () [2	8	8	2	36	3.0
2020-21 (URI)	7	2	112	16.1	12	26	.462	0	0	.000	17	28	.607	6	28	34	4.9	22	1	2	10	4	4	41	5.9
2021-22 (URI)	31	27	749	24.1	121	232	.522	7	23	.304	59	113	.522	50	175	225	7.3	91	2	48	87	43	30	308	9.9
2022-23 (ARK)	36	31	727	20.2	104	157	.662	1	1	1.000	43	66	.652	58	134	192	5.3	97	7	39	33	49	31	252	7.0
2023-24 (ARK)	24	5	390	16.3	55	88	.625	0	0	.000	36	48	.750	23	69	92	3.8	49	1	24	27	29	8	146	6.1
TOTAL	110	71	2089	19.0	304	537	.566	8	24	.333	167	277	.603	147	435	582	5.3	278 1	1	115	165	133	75	783	7.1

(1) 10 reb

(3) 10 reb

18 pts

19 pts

20 pts 11 reb

150 pts 12 reb

CAREER DOUBLE-DOUBLES (4)

SOPHOMORE (at Cincy)

01/07/21 • at SMU

JUNIOR (at Cincy) 01/01/22 • TULANE 02/15/22 • MEMPHIS

02/23/22 • at UCF

G • 6-6 • 215 • Grad Sr. (1) || Cincinnati, Ohio (Hargrave Military (Va.) Acad. / Cincinnati)

2023-24 is his final year of collegiate eligibility ... Graduated from Cincinnati (2023) - Interdisciplinary Studies ... Pursuing a second undergraduate degree from Arkansas in Arts & Sciences ... Born on Sept. 24, 1999, in Cincinnati, Ohio ... Son of the late Darren Davenport and Sheila Davenport ... Brothers: Michael & Joshua. Sisters: Gabrielle, Naomi & Deborah.

- Comes to Arkansas after playing four seasons at Cincinnati ... For his career, he played 109 games with 61 starts and averaged 9.7 points (1,060 total) and 4.2 rebounds while shooting 34.7% (205-590) from 3-point range and 78.4% (145-185) from the free throw line
- Comes from a basketball family with mother Sheila (Morehead State), father Darren (Alcorn State), brother Michael (St. Deborah (Northwest Florida, current) playing college basketball


• Arkansas is 6-2 with Davenport in the starting lineup

2023-24 HIGHLIGHTS

- DUKE: Drew the start and scored six points thanks to a pair of 3-pointers late in the first half ... The second coming with 24 second left to give Arkansas a one-point lead.
- OKLAHOMA: Scored 12 points, making two 3's and four free throws.
- LIPSCOMB: Had his best stat sheet stuffer game with nine points, four rebounds, three assists and two steals.
- @ GEORGIA: Tied his season high with four rebounds.
- @ FLORIDA: Earned the start and responded with a season-high 13 points, making a pair of 3-pointers and going 5-of-7 at the line ... Tied his season high with three assists
- SOUTH CAROLINA: Scored eight points, a team-best seven in the first half to keep Arkansas in striking distance.

Opponent	Date	GS	Min	FG	FGA	Pct	3FG	3A	Pct	FT	FTA	Pct	0	D	Tot	Avg	PF I	F0	A	T0	Blk	StI	Pts	Avg
ALCORN	11/06/23		19	1	6	.167	1	6	.167	0	0	.000	2	1	3	3.0	1	0	3	0	1	0	3	3.0
GARDNER-WEBB	11/10/23		12	1	5	.200	1	3	.333	2	2	1.000	1	2	3	3.0	0	0	0	1	1	0	5	4.0
OLD DOMINION	11/13/23		13	1	4	.250	1	2	.500	0	0	.000	0	1	- 1	2.3	0	0	0	0	0	0	3	3.7
UNC GREENSBORO	11/17/23	*	6	0	1	.000	0	1	.000	0	0	.000	0	0	0	1.8	1	0	0	0	2	0	0	2.8
vs Stanford	11/22/23	*	10	0	1	.000	0	1	.000	0	0	.000	0	0	0	1.4	1	0	0	- 1	0	0	0	2.2
vs Memphis	11/23/23	DI	NP-Inj																					
vs North Carolina	11/24/23		25	3	8	.375	1	5	.200	2	2	1.000	0	1	1	1.3	3	0	1	2	0	1	9	3.3
DUKE	11/29/23	*	15	2	4	.500	2	4	.500	0	0	.000	0	0	0	1.1	0	0	1	0	1	0	6	3.7
FURMAN	12/04/23	*	11	2	4	.500	0	2	.000	0	0	.000	0	0	0	1.0	1	0	- 1	0	1	1	4	3.8
vs Oklahoma	12/09/23		18	3	6	.500	2	5	.400	4	6	.667	0	1	1	1.0	1	0	0	1	0	1	12	4.7
vs Lipscomb	12/16/23	*	27	3	10	.300	2	6	.333	1	2	.500	2	2	4	1.3	1	0	3	1	0	2	9	5.1
ABILÉNE CHRISTIAN	12/21/23	*	5	0	2	.000	0	2	.000	0	0	.000	0	1	1	1.3	1	0	0	0	0	0	0	4.6
UNCW	12/30/23		4	1	2	.500	0	0	.000	0	0	.000	1	0	1	1.3	2	0	0	0	0	0	2	4.4
AUBURN	01/06/24		DNP																					
at Georgia	01/10/24		22	3	7	.429	1	5	.200	0	0	.000	1	3	4	1.5	2	0	1	0	0	0	7	4.6
at Florida	01/13/24	*	25	3	7	.429	2	3	.667	5	7	.714	0	0	0	1.4	1	0	3	0	0	1	13	5.2
TEXAS A&M	01/16/24		15	3	9	.333	2	6	.333	0	0	.000	0	1	1	1.3	2	0	0	- 1	1	0	8	5.4
OUTH CAROLINA	01/20/24		21	2	6	.333	1	4	.250	3	4	.750	1	0	- 1	1.3	3	0	- 1	1	0	0	8	5.6
at Ole Miss	01/24/24		16	1	5	.200	1	5	.200	0	0	.000	0	3	3	1.4	1	0	2	2	0	0	3	5.4
KENTUCKY	01/27/24		13	0	2	.000	0	2	.000	1	2	.500	0	0	0	1.3	0	0	0	0	0	0	1	5.2
at Missouri	01/31/24		14	0	1	.000	0	1	.000	0	0	.000	0	3	3	1.4	4	0	0	2	1	0	0	4.9
at LSU	02/03/24		11	1	4	.250	1	3	.333	2	2	1.000	1	2	3	1.5	4	0	1	1	0	0	5	4.9
GEORGIA	02/10/24	*	3	0	0	.000	0	0	.000	0	0	.000	0	0	0	1.4	0	0	0	1	0	0	0	4.7
TENNESSEE	02/14/24		20	3	5	.600	2	4	.500	0	0	.000	0	0	0	1.4		0	0	1	0	0	8	4.8
Totals		8	325	33	99	.333	20	70	.286	20	27	.741	9	21	30	1.4	30	0	17	15	8	6	106	4.8

JEREMIAH DAVENPORT 2023-24 GAME STATS



DAVENPORT'S PERSONAL BESTS

7.11		NI 3 PERSUNAL
POINT	S	
Season:	13	at Florida (01/13/24)
Career:	27	vs Tulane (02/26/21)
SEC:	13	at Florida (01/13/24)
FG MA	DE	
Season:	3 (4x)	LAST vs Texas A&M (01/16/24
Caroore	10	ve Tulano (02/26/21)

Career:	10	vs Tulane (02/26/21)
SEC:	3 (3x)	LAST vs Texas A&M (01/16/24)
EC AT	TEMP'	TEN

Season:	10	vs Lipscomb (12/16/23)
Career:	16 (2x)	LAST vs East Carolina (02/26/21)
SEC:	9	vs Texas A&M (01/16/24)
3-POI	NT FG	MADE

Season:	2 (7x)	LAST vs Tennessee (02/14/24)
Career:	7 (2x)	LAST vs Tulsa (01/20/22)
SEC:	2 (2x)	LAST vs Tennessee (02/14/24)
3-DT	EG ATT	FMDTS

Season:	7	at Florida (01/13/24)		
Career:	11 (2x)	LAST vs Houston (03/11/22)		
SEC:	7	at Florida (01/13/24)		
ET MADE				

- 1 1112				
Season:	5	at Florida (01/13/24)		
Career:	5 (7x)	LAST at Florida (01/13/24)		
SEC:	5	at Florida (01/13/24)		
FT ATTEMPTED				

Jeasuii.	1	at 1 101 lua (01/13/24)
Career:	9	vs Tulane (01/01/22)
SEC:	7	at Florida (01/13/24)
REBOU	JNDS	
Cascon.	1 (2v)	LAST at Georgia (01/10/2)

Season:	4 (2x)	LAST at Georgia (01/10/24)			
Career:	12	at UCF (02/23/22)			
SEC:	4	at Georgia (01/10/24)			
ASSISTS					

Season:	3 (3X)	LAST at Florida (UI/I3/24)
Career:	6 (2x)	LAST vs Louisville (11/23/22)
SEC:	3	at Florida (01/13/24)
STEAL	.S	
Season:	2	vs Lipscomb (12/16/23)
Career:	4	vs SMU (03/12/21)
SEC.	1	at Florida (01/13/24)

LU.		at 11011ua (01/13/24)
BLOCK	(ED SI	IOTS
eason:	2	vs UNC Greensboro (11/17/23)
areer:	2 (4x)	LAST vs UNCG (11/17/23)
EC:	1 (2x)	LAST at Missouri (01/31/24)

· · · · · · · · · · · · · · · · · · ·	= \¬~,	=no: 15 01100 (11/11/=0/
SEC:	1 (2x)	LAST at Missouri (01/31/24)
MINUT	ES	
Season:	27:11	vs Lipscomb (12/16/23) vs Vanderbilt (03/04/21)
Career:	37:16	vs Vanderbilt (03/04/21)
SEC:	25:10	at Florida (01/13/24)

							J	EREM	IAH	DAVEN	PORT	CARI	ER ST	ATIS	TICS										
Year	GP	GS	Min	Avg	FG	FGA	Pct	3FG	3FGA	Pct	FT	FTA	Pct	Off	Def	Tot	Avg	PF	F0	Ast	TO	Blk	Stl	Pts	Avg
2019-20 (UC)	18	0	122	6.8	10	30	.333	2	14	.143	13	17	.765	6	12	18	1.0	18	0	2	11	0	6	35	1.9
2020-21 (UC)	23	14	656	28.5	96	210	.457	48	127	.378	30	39	.769	29	86	115	5.0	42	0	39	42	3	19	270	11.7
2021-22 (UC)	32	32	861	26.9	144	366	.393	83	231	.359	58	76	.763	53	122	175	5.5	80	2	24	42	11	19	429	13.4
2022-23 (UC)	36	15	919	25.5	105	299	.351	72	218	.330	44	53	.830	38	113	151	4.2	60	2	53	24	11	27	326	9.1
2023-24 (ARK)	22	8	325	14.8	33	99	.333	20	70	.286	20	27	.741	9	21	30	1.4	30	0	17	15	8	6	106	4.8
TOTAL	123	69	2883	23.4	388	1004	.386	225	660	.341	165	212	.778	135	354	489	4.0	230	4	135	134	33	77	1166	9.5

FULL BIO/STATS

G • 6-3 • 175 • Grad. Sr. (1) || Concord, Calif. (De La Salle HS / Lane (Ore.) CC)

@cadearbogast

@cadearbogast

2023-24 is his final year of collegiate eligibility Graduated from Arkansas (2023) - B.S. in Communications

Pursuing a second undergraduate degree from Arkansas in Arts & Sciences

Born on August 23, 2000, in Walnut Creek, Calif. • Son of Peter and Carol Arbogast • Sister: Riley

- Third-year walkon ... Was on scholarship for the spring semester of 2022
- · Named to the 2022-23 SEC Winter Academic Honor Roll ... On the Department's AD Honor Roll (3.5-3.99 GPA) for Fall 2023.

2022-23 (Jr.at Arkansas):

· Scored his first collegiate points - a 3-pointer (1:32 in the 2nd half) that blew the roof off Bud Walton Arena - in the San Jose State win.

2021-22 (So. at Arkansas):

- Came to Arkansas as a walkon but earned a scholarship on Jan. 21 (watch) ... Played in four games, including the NCAA second-round win over New Mexico State ... Grabbed three rebounds and added an assist in the win at Georgia.



								CA	DE AR	RBOGA	ST CA	Reer	STAT	ISTIC	S										
Year	GP	GS	Min	Avg	FG	FGA	Pct	3FG	3FGA	Pct	FT	FTA	Pct	Off	Def	Tot	Avg	PF	F0	Ast	TO	Blk	Stl	Pts	Avg
2021-22	4	0	3	0.8	0	4	.000	0	2	.000	0	0	.000	2	1	3	0.8	0	0	1	0	0	0	0	0.0
2022-23	8	0	11	1.4	1	4	.250	1	4	.250	0	0	.000	0	1	- 1	0.1	1	0	0	0	0	0	3	0.4
2023-24	6	0	5	0.8	0	2	.000	0	0	.000	0	0	.000	0	0	0	0.0	1	0	0	0	0	0	0	0.0
TOTAL	19	0	21	1.1	1	10	.100	1	6	.167	0	0	.000	2	2	4	0.2	2	0	1	0	0	0	3	0.2

⋘ LAWSON BLAKE

FULL BIO/STATS



X @lawsonblake

@lawson.blake

F • 6-10 • 240 • Jr. (2) || Fayetteville, Ark. (Link Year (Mo.) Prep)

Including 2023-24, has TWO years of collegiate eligibility Major: Exercise Science

Born on January 3, 2002, in San Antonio, Texas Son of Larry and Allison Blake • Siblings: Carolina, Walker and Macey

· Third-year walkon

- Participated in the SEC Leadership Council in the summer of 2023.
- Named to the SEC First-Year Academic Honor Roll (2021-22) and the 2022-23 SEC Winter Academic Honor Roll.
- Made the University's Chancellor's List (4.0 GPA) and the Department's Champions Honor Roll (4.0 GPA) for Fall 2022 and Fall 2023.

2023-24 (Junior):

• Grabbed a rebound and went 1-for-2 at the line versus Alcorn State

2022-23 (Sophomore):

· Played in nine games ... Scored his first career points in the win over Georgia, converting an old-fashion, 3-point play with 27 seconds left ... Grabbed his first career rebound in the win over Fordham ... Had a career-high two boards versus UNC Asheville.

2021-22 (Freshman):

· Made the team as a walkon ... Played in five games, including Arkansas' second-round NCAA Tournament win over New Mexico State.



								LA	WSON	I BLAI	KE CAI	REER	STATI:	STICS	3										
Year	GP	GS	Min	Avg	FG	FGA	Pct	3FG	3FGA	Pct	FT	FTA	Pct	0ff	Def	Tot	Avg	PF	F0	Ast	TO	Blk	Stl	Pts	Avg
2021-22	5	0	5	1.0	0	0	.000	0	0	.000	0	0	.000	0	0	0	0.0	0	0	0	0	0	0	0	0.0
2022-23	9	0	13	1.4	1	4	.250	0	0	.000	1	3	.333	1	3	4	0.4	1	0	0	1	0	0	3	0.3
2023-24	4	0	2	0.5	0	0	.000	0	0	.000	1	2	.500	0	1	1	0.3	0	0	0	0	0	0	1	0.3
TOTAL	18	0	20	1.1	1	4	.250	0	0	.000	2	5	.400	1	4	5	0.3	1	0	0	1	0	0	4	0.2

ARKANSAS RAZORBACKS

2023-24 SEASON RESULTS & LEADERS

RECORD:	OVERALL	HOME	AWAY	NEUTRAL
ALL GAMES	12-12	9-5	1-4	2-3
CONFERENCE	3-8	2-4	1-4	0-0
NON-CONFERENCE	9-4	7-1	0-0	2-3

DATE	TIME (CT)	R A	NK	OPPONENT	TV		RESULT	ATTEND	RECORD	(SEC)	HIGH POINTS	HIGH REBOUNDS
11/06/23	7:00 pm	14/14	/	ALCORN	SEC Network Plus	W	93-59	19200	1-0		(21)Khalif Battle	(8)Jalen Graham
11/10/23	7:00 pm	14/14	/	GARDNER-WEBB	SEC Network Plus	W	86-68	19200	2-0		(21)Khalif Battle	(7)Trevon Brazile
11/13/23	7:00 pm	14/14	/	OLD DOMINION	SEC Network Plus	W	86-77	19200	3-0		(17)El Ellis	(10)Makhi Mitchell
11/17/23	7:00 pm	14/14	/	UNC GREENSBORO	SEC Network Plus		72-78 L	19200	3-1		(21)Tramon Mark	(9)Trevon Brazile
11/22/23	7:30 pm	+ 20/RV	/	vs Stanford	ESPNU	20T W	77-74	820	4-1		(25)Tramon Mark	(17)Trevon Brazile
11/23/23	5:00 pm	+ 20/RV	RV/RV	vs Memphis	ESPN		79-84 L	982	4-2		(21)Khalif Battle	(10)Trevon Brazile
11/24/23	1:00 pm	+ 20/RV	14/14	vs North Carolina	ESPN2		72-87 L	1456	4-3		(34)Tramon Mark	(5)Tramon Mark
11/29/23	8:25 pm	% RV/RV	7/7	DUKE	ESPN	W	80-75	√ 20344	5-3		(21)Khalif Battle	(11)Trevon Brazile
12/04/23	7:00 pm	RV/	/	FURMAN	SEC Network Plus	W	97-83	19200	6-3		(25)Khalif Battle	(10)Davonte Davis
12/09/23	3:00 pm	@ RV/	19/22	vs Oklahoma	ESPN2		70-79 L	17485	6-4		(13)Khalif Battle	(6)Makhi Mitchell
12/16/23	5:15 pm	&/	/	vs Lipscomb	SEC Network Plus	W	69-66	16361	7-4		(17)Tramon Mark	(6)Trevon Brazile
12/21/23	6:00 pm	/	/	ABILENE CHRISTIAN	SEC Network	W	83-73	19200	8-4		(25)Tramon Mark	(11)Tramon Mark
12/30/23	4:00 pm	/	/	UNCW	SEC Network	W	106-90	19200	9-4		(32)Keyon Menifield Jr.	(8)Trevon Brazile
01/06/24	1:00 pm	*/	25/24	AUBURN	ESPN2		51-83 L	19200	9-5	0-1	(14)Keyon Menifield Jr.	(7)Trevon Brazile
01/10/24	9:00 pm	*/	/	at Georgia	ESPNU		66-76 L	7820	9-6	0-2	(24)Tramon Mark	(7)Tramon Mark
01/13/24	4:00 pm	*/	/	at Florida	ESPN		68-90 L	10445	9-7	0-3	(14)Layden Blocker	(7)Trevon Brazile
01/16/24	8:00 pm	*/	/	TEXAS A&M	SEC Network	W	78-77	19200	10-7	1-3	(35)Tramon Mark	(6)Davonte Davis (6)El Ellis
01/20/24	12:00 pm	*/	RV/	SOUTH CAROLINA	SEC Network		64-77 L	19200	10-8	1-4	(18)Tramon Mark	(7)Chandler Lawson
01/24/24	8:00 pm	*/	RV/RV	at Ole Miss	ESPNU		51-77 L	8207	10-9	1-5	(11)Khalif Battle	(4)Trevon Brazile (4)Khalif Battle
01/27/24	5:00 pm	*/	6/6	KENTUCKY	ESPN		57-63 L	19200	10-10	1-6	(12)Makhi Mitchell	(13)Makhi Mitchell
01/31/24	7:30 pm	*/	/	at Missouri	SEC network	W	91-84	11020	11-10	2-6	(22)Tramon Mark	(14)Makhi Mitchell
02/03/24	11:00 am	*/	/	at LSU	ESPN2		74-95 L	7880	11-11	2-7	(20)Tramon Mark	(6)Tramon Mark
02/10/24	5:00 pm	*/	/	GEORGIA	SEC Network	W	78-75	19200	12-11	3-7	(15)Keyon Menifield Jr. (15)El Ellis	(5)Tramon Mark (5)El Ellis (5)Makhi Mitchell
02/14/24	8:00 pm	*/	8/9	TENNESSEE	ESPN2		63-92 L	19200	12-12	3-8	(12)Tramon Mark	(7)Jalen Graham

√ - Bud Walton Arena Record

Home Games in CAPS | * - Southeastern Conference game | + Bad Boy Mowers Battle 4 Atlantis (Paradise Island, Bahamas - Imperial Arena) | % - SEC/ACC Challenge | @ - played in Tulsa, Okla. (BOK Center) | & - played in North Little Rock (Simmons Bank Arena) | ^ - SEC Tournament (Nashville, Tenn. - Bridgestone Arena) |

ATTENDANCE SUMMARY	GAMES	TOTALS	AVG/GAME
HOME	14	269944	19282
AWAY	5	45372	9074
NEUTRAL	5	37104	7421
TOTAL	24	352420	14684

ARKANSAS RAZORBACKS

2023-24 COMBINED REPORT

RECORD:	OVERALL	HOME	AWAY	NEUTRAL
ALL GAMES	12-12	9-5	1-4	2-3
CONFERENCE	3-8	2-4	1-4	0-0
NON-CONFERENCE	9-4	7-1	0-0	2-3

						• T	OTAI	. •	•	3-P	rs •				• R	EB0	UND	S •								
## Player		GP (3S	Min	Avg	FG	FGA	Pct	3FG	FGA	Pct	FT	FTA	Pct	Off	Def	Tot	Avg	PF	FO	Α	TO	Blk	Stl	Pts	Avg
12 Tramo	n Mark	22	19	695	31.6	130	255	.510	24	65	.369	97	123	.789	8	80	88	4.0	59	1	33	37	18	28	381	17.3
0 Khalif	Battle	23	4	456	19.8	57	163	.350	32	84	.381	86	104	.827	3	52	55	2.4	50	2	25	25	3	13	232	10.1
2 Trevoi	n Brazile	19	18	523	27.5	57	123	.463	18	52	.346	37	53	.698	33	91	124	6.5	39	1	10	35	24	14	169	8.9
1 Keyon	Menifield Jr.	13	4	267	20.5	36	96	.375	13	41	.317	26	35	.743	4	25	29	2.2	17	0	22	21	4	5	111	8.5
11 Jalen	Graham	20	5	296	14.8	66	116	.569	0	1	.000	16	37	.432	25	35	60	3.0	40	1	13	16	21	11	148	7.4
4 Davon	ite Davis	21	19	626	29.8	48	131	.366	12	49	.245	24	33	.727	18	65	83	4.0	52	0	47	21	0	14	132	6.3
15 Makhi	Mitchell	24	5	390	16.3	55	88	.625	0	0	.000	36	48	.750	23	69	92	3.8	49	1	24	27	29	8	146	6.1
3 El Ellis	S	22	13	402	18.3	44	122	.361	14	44	.318	30	36	.833	7	39	46	2.1	17	0	36	32	3	9	132	6.0
24 Jerem	iah Davenport	22	8	325	14.8	33	99	.333	20	70	.286	20	27	.741	9	21	30	1.4	30	0	17	15	8	6	106	4.8
8 Chanc	ller Lawson	24	18	352	14.7	43	80	.538	6	14	.429	11	22	.500	21	59	80	3.3	44	1	13	12	24	8	103	4.3
6 Layde	n Blocker	23	5	319	13.9	28	65	.431	0	9	.000	35	56	.625	17	20	37	1.6	37	1	25	18	6	19	91	4.0
5 Josep	h Pinion	16	1	102	6.4	12	30	.400	5	18	.278	16	18	.889	1	10	11	0.7	12	0	3	6	6	4	45	2.8
10 Baye I	Fall	8	0	42	5.3	1	2	.500	0	0	.000	5	15	.333	5	7	12	1.5	10	1	0	5	5	3	7	0.9
7 Denija	y Harris	11	1	48	4.4	2	4	.500	0	0	.000	3	8	.375	4	5	9	0.8	4	0	3	3	1	0	7	0.6
45 Lawso	n Blake	4	0	2	0.5	0	0	.000	0	0	.000	1	2	.500	0	1	1	0.3	0	0	0	0	0	0	1	0.3
21 Cade	Arbogast	6	0	5	8.0	0	2	.000	0	0	.000	0	0	.000	0	0	0	0.0	1	0	0	0	0	0	0	0.0
TEAM															36	51	87	3.6	0	_		18			0	
ARKA	NSAS	24				612	1376	.445	144	447	.322	443	617	.718	214	630	844	35.2	461	9	271	291	152	142	1811	75.5
Oppor	nents	24				654	1495	.437	185	528	.350	389	528	.737	259	613	872	36.3	496		315	264	69	155	1882	78.4

opponontonini 21	L				
Team Statistics		ARK		OP	Р
SCORING		1811		188	2
Points per game		75.5		78.	4
Scoring margin		-3.0		-	
FIELD GOALS-ATT		612-137	76	654-1	495
Field goal pct		.445		.43	
3 POINT FG-ATT		144-44	7	185-5	528
3-point FG pct		.322		.35	
3-pt FG made per game		6.0		7.7	
FREE THROWS-ATT		443-61	7	389-5	
Free throw pct		.718		.73	
F-Throws made per game		18.5		16.	
REBOUNDS		844		872	
Rebounds per game		35.2		36.	3
Rebounding margin		-1.2		-	
ASSISTS		271		31	
Assists per game		11.3		13.	
TURNOVERS		291		264	-
Turnovers per game		12.1		11.	0
Turnover margin		-1.1		-	
Assist/turnover ratio		0.9		1.2	
STEALS		142		15	
Steals per game		5.9		6.5	
BLOCKS		152		69	
Blocks per game		6.3		2.9	
ATTENDANCE		26994		8247	
Home games-Avg/Game		14-1928	32	5-90	
Neutral site-Avg/Game		-		5-74	21
SCORE BY PERIODS:	1st	2nd	OT	OT2	Total
Arkansas	830	963	7	11	1811
Opponents	836	1031	7	8	1882

Date Rank Opponent Result Score 11/06/23 14/14 ALCORN W 93-59 11/10/23 14/14 GARDNER-WEBB W 86-68 11/13/23 14/14 OLD DOMINION W 86-77 11/17/23 14/14 UNC GREENSBORO L 72-78 + 11/22/23 20/RV vs Stanford 20T W 77-74 + 11/23/23 20/RV vs Memphis L 79-84 + 11/24/23 20/RV vs #14/14 North Carolina L 72-87	Attend 19200 19200 19200 19200 820
11/10/23 14/14 GARDNER-WEBB W 86-68 11/13/23 14/14 OLD DOMINION W 86-77 11/17/23 14/14 UNC GREENSBORO L 72-78 + 11/22/23 20/RV vs Stanford 20T W 77-74 + 11/23/23 20/RV vs Memphis L 79-84	19200 19200 19200 820
11/13/23 14/14 OLD DOMINION W 86-77 11/17/23 14/14 UNC GREENSBORO L 72-78 + 11/22/23 20/RV vs Stanford 20T W 77-74 + 11/23/23 20/RV vs Memphis L 79-84	19200 19200 820
11/17/23 14/14 UNC GREENSBORO L 72-78 + 11/22/23 20/RV vs Stanford 20T W 77-74 + 11/23/23 20/RV vs Memphis L 79-84	19200 820
+ 11/22/23 20/RV vs Stanford 20T W 77-74 + 11/23/23 20/RV vs Memphis L 79-84	820
+ 11/23/23 20/RV vs Memphis L 79-84	
	000
+ 11/24/23 20/RV vs #14/14 North Carolina I 72-87	982
· II/ET/EU EV/ITT TO // ITT/ ITT/ ITT/ ITT/ ITT/ ITT/	1456
% 11/29/23 RV/RV #7/7 DUKE W 80-75	√ 20344
12/04/23 RV/ FURMAN W 97-83	19200
@ 12/09/23 RV/ vs #19/22 Oklahoma L 70-79	17485
& 12/16/23/ vs Lipscomb W 69-66	16361
12/21/23/ ABILENE CHRISTIAN W 83-73	19200
12/30/23/ UNCW W 106-90	19200
* 01/06/24/ #25/24 AUBURN L 51-83	19200
* 01/10/24/ at Georgia L 66-76	7820
* 01/13/24/ at Florida L 68-90	10445
* 01/16/24/ TEXAS A&M W 78-77	19200
* 01/20/24/ RV/ SOUTH CAROLINA L 64-77	19200
* 01/24/24/ at #RV/RV Ole Miss L 51-77	8207
* 01/27/24/ #6/6 KENTUCKY L 57-63	19200
* 01/31/24/ at Missouri W 91-84	11020
* 02/03/24/ at LSU L 74-95	7880
* 02/10/24/ GEORGIA W 78-75	19200
* 02/14/24 #8/9 TENNESSEE L 63-92	19200

ARKANSAS RAZORBACKS 2023-24 SEASON STATISTICS • ALL GAMES

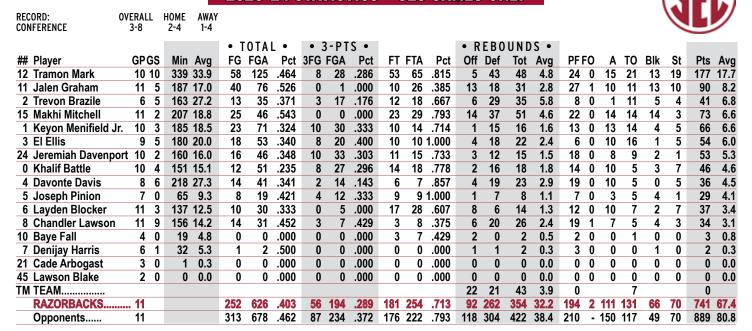


RECORD:	OVERALL	HOME	AWAY	NEUTRAL
ALL GAMES	12-12	9-5	1-4	2-3
CONFERENCE	3-8	2-4	1-4	0-0
NON-CONFERENCE	9-4	7-1	0-0	2-3

NON COM ENERGE	, ,			0 0	2 3	'																			
					• T	0 T A I	L •	• ;	3 - P T	· S •				• R	EB0	UND	S •								
## Player	GPG	S	Min	Avg	FG	FGA	Pct	3FG	FGA	Pct	FT	FTA	Pct	Off	Def	Tot	Avg	PFI	FO	Α	TO	Blk	St	Pts	Avg
12 Tramon Mark	22 1	9	695	31.6	130	255	.510	24	65	.369	97	123	.789	8	80	88	4.0	59	1	33	37	18	28	381	17.3
0 Khalif Battle	23	4	456	19.8	57	163	.350	32	84	.381	86	104	.827	3	52	55	2.4	50	2	25	25	3	13	232	10.1
2 Trevon Brazile	19 1	8	523	27.5	57	123	.463	18	52	.346	37	53	.698	33	91	124	6.5	39	1	10	35	24	14	169	8.9
1 Keyon Menifield Jr.	13	4	267	20.5	36	96	.375	13	41	.317	26	35	.743	4	25	29	2.2	17	0	22	21	4	5	111	8.5
11 Jalen Graham	20	5	296	14.8	66	116	.569	0	1	.000	16	37	.432	25	35	60	3.0	40	1	13	16	21	11	148	7.4
4 Davonte Davis	21 1	9	626	29.8	48	131	.366	12	49	.245	24	33	.727	18	65	83	4.0	52	0	47	21	0	14	132	6.3
15 Makhi Mitchell	24	5	390	16.3	55	88	.625	0	0	.000	36	48	.750	23	69	92	3.8	49	1	24	27	29	8	146	6.1
3 El Ellis	22 1	3	402	18.3	44	122	.361	14	44	.318	30	36	.833	7	39	46	2.1	17	0	36	32	3	9	132	6.0
24 Jeremiah Davenport	22	8	325	14.8	33	99	.333	20	70	.286	20	27	.741	9	21	30	1.4	30	0	17	15	8	6	106	4.8
8 Chandler Lawson	24 1	8	352	14.7	43	80	.538	6	14	.429	11	22	.500	21	59	80	3.3	44	1	13	12	24	8	103	4.3
6 Layden Blocker	23	5	319	13.9	28	65	.431	0	9	.000	35	56	.625	17	20	37	1.6	37	1	25	18	6	19	91	4.0
5 Joseph Pinion	16	1	102	6.4	12	30	.400	5	18	.278	16	18	.889	1	10	11	0.7	12	0	3	6	6	4	45	2.8
10 Baye Fall	8	0	42	5.3	1	2	.500	0	0	.000	5	15	.333	5	7	12	1.5	10	1	0	5	5	3	7	0.9
7 Denijay Harris	11	1	48	4.4	2	4	.500	0	0	.000	3	8	.375	4	5	9	0.8	4	0	3	3	1	0	7	0.6
45 Lawson Blake	4	0	2	0.5	0	0	.000	0	0	.000	1	2	.500	0	1	1	0.3	0	0	0	0	0	0	1	0.3
21 Cade Arbogast	6	0	5	0.8	0	2	.000	0	0	.000	0	0	.000	0	0	0	0.0	1	0	0	0	0	0	0	0.0
TEAM														36	51	87	3.6	0			18			0	
ARKANSAS	24				612 ′	1376	.445	144	447	.322	443	617	.718	214	630	844	35.2	461	9	271	291	152	142	1811	75.5
Opponents	24				654 <i>′</i>	1495	.437	185	528	.350	389	528	.737	259	613	872	36.3	496	- :	315	264	69	155	1882	78.4
SCORE BY PERIODS:	1st	2	2nd	OT	OT2	<u>.</u>	Total																		
	830		963	7	11		1811																		
Opponents	836	1	031	7	8		1882																		

ARKANSAS RAZORBACKS

2023-24 STATISTICS • SEC GAMES ONLY



SCORE BY PERIODS: 1st Total 2nd Arkansas 363 378 741 889 **Opponents** 398 491 0FF TOTAL **DEADBALL REBOUNDS:** DEF Arkansas 45 48 **Opponents** 28 33

DEADBALL REBOUNDS:

Arkansas

Opponents

0FF

99

DEF

11

11

TOTAL

110 91

2023-24 RAZORBACK GAME-BY-GAME STATISTICS

				• TC	TAL•		• 3-P	TRS •	•				•	REBO	UNDS	•							
Opponent	Date	Score	W/L	FG	FGA	Pct	3FG	FGA	Pct	FT	FTA		Off	Def	Tot	Avg		A	TO	Blk	Stl	Pts	Avg
ALCORN	11/06/23	93-59	W	28	54	.519	12	30	.400	25	37	.676	14	30	44	44.0	22	20	15	4	10	93	93.0
GARDNER-WEBB	11/10/23	86-68	W	30	60	.500	7	18	.389	19	31	.613	7	39	46	45.0	20	11	10	15	4	86	89.5
OLD DOMINION	11/13/23	86-77	W	30	59	.508	8	19	.421	18	29	.621	8	27	35	41.7	12	15	4	6	3	86	88.3
UNC GREENSBORO	11/17/23	72-78	L	24	55	.436	4	23	.174	20	25	.800	6	24	30	38.8	22	7	13	6	4	72	84.2
vs Stanford	11/22/23	77-74	Wot	23	76	.303	5	19	.263	26	33	.788	21	31	52	41.4	23	6	13	5	9	77	82.8
vs Memphis	11/23/23	79-84	L	26	55	.473	7	18	.389	20	27	.741	13	20	33	40.0	25	7	18	2	4	79	82.2
vs North Carolina	11/24/23	72-87	L	26	55	.473	5	17	.294	15	20	.750	6	21	27	38.1	27	6	12	6	4	72	80.7
DUKE	11/29/23	80-75	W	26	53	.491	9	22	.409	19	30	.633	5	35	40	38.4	21	17	12	10	6	80	80.6
FURMAN	12/04/23	97-83	W	37	61	.607	8	19	.421	15	21	.714	6	32	38	38.3	19	21	11	10	7	97	82.4
vs Oklahoma	12/09/23	70-79	L	20	50	.400	4	18	.222	26	31	.839	6	19	25	37.0	18	8	13	6	10	70	81.2
vs Lipscomb	12/16/23	69-66	W	30	57	.526	5	15	.333	4	8	.500	8	27	35	36.8	14	17	14	5	4	69	80.1
ABILENE CHRISTIAN	12/21/23	83-73	W	27	52	.519	7	15	.467	22	28	.786	7	38	45	37.5	17	9	17	6	2	83	80.3
UNCW	12/30/23	106-90	W	33	63	.524	7	20	.350	33	43	.767	15	25	40	37.7	27	16	8	5	5	106	82.3
AUBURN	01/06/24	51-83	Ļ	18	58	.310	7	24	.292	8	15	.533	7	25	32	37.3	11	8	13	4	4	51	80.1
at Georgia	01/10/24	66-76	L	24	60	.400	3	21	.143	15	22	.682	10	29	39	37.4	22	11	15	7	6	66	79.1
at Florida	01/13/24	68-90	L	23	61	.377	5	15	.333	17	25	.680	9	22	31	37.0	16	8	9	8	8	68	78.4
TEXAS A&M	01/16/24	78-77	W	20	51	.392	7	19	.368	31	40	.775	3	32	35	36.9	24	10	8	9	1	78	78.4
SOUTH CAROLINA	01/20/24	64-77	Ŀ	23	62	.371	5	18	.278	13	16	.813	8	19	27	36.3	17	9	5	3	4	64	77.6
at Ole Miss	01/24/24	51-77	Ļ	17	51	.333	5	22	.227	12	18	.667	9	19	28	35.9	13	13	14	8	3	51	76.2
KENTUCKY	01/27/24	57-63	Ļ	20	60	.333	4	19	.211	13	18	.722	11	33	44	36.3	15	9	13	9	5	57	75.2
at Missouri	01/31/24	91-84	W	33	61	.541	4	6	.667	21	26	.808	12	23	35	36.2	21	14	15	6	10	91	76.0
at LSU	02/03/24	74-95	L	24	55	.436	3	13	.231	23	33	.697	9	21	30	36.0	20	10	12	3	8	74	75.9
GEORGIA	02/10/24	78-75	W	28	49	.571	5	14	.357	17	26	.654	5	23	28	35.6	15	10	12	6	9	78	76.0
TENNESSEE	02/14/24	63-92	L	22	58	.379	8	23	.348	11	15	.733	9	16	25	35.2	20	9	15	3	12	63	75.5
Arkansas		1811		612	1376	.445	144	447	.322	443	617	.718	214	630	844	35.2	461	271	291	152	142	1811	75.5
Opponents		1882		654	1495	.437	185	528	.350	389	528	.737	259	613	872	36.3	496	315	264	69	155	1882	78.4

Games played: 24 Points/game: 75.5 FG Pct: 44.5 3FG Pct: 32.2 FT Pct: 71.8

Rebounds/game: 35.2 Assists/game: 11.3 Turnovers/game: 12.1 Assist/turnover ratio: 0.9 Steals/game: 5.9 Blocks/game: 6.3

2023-24 OPPONENT GAME-BY-GAME STATISTICS

				• T(OTAL •		• 3-P	TRS •)	ı				REBO	UNDS	•	ı	ı				ı	
<u>Opponent</u>	Date	Score	W/L	FG	FGA	Pct	3FG	FGA	Pct	FT	FTA	Pct	Off	Def	Tot	Avg	PF	Α	TO	Blk	Stl	Pts	Avg
ALCORN	11/06/23	93-59	W	20	51	.392	3	9	.333	16	26	.615	7	19	26	26.Ŏ	27	7	16	3	7	59	59.Ŏ
GARDNER-WEBB	11/10/23	86-68	W	25	72	.347	6	23	.261	12	21	.571	11	29	40	33.0	19	14	10	0	9	68	63.5
OLD DOMINION	11/13/23	86-77	W	31	71	.437	11	24	.458	4	5	.800	12	27	39	35.0	22	14	10	1	3	77	68.0
UNC GREENSBORO	11/17/23	72-78	L	26	54	.481	9	24	.375	17	23	.739	5	27	32	34.2	22	15	10	1	8	78	70.5
vs Stanford	11/22/23	77-74	Wot	26	65	.400	9	30	.300	13	24	.542	12	34	46	36.6	23	16	19	0	4	74	71.2
vs Memphis	11/23/23	79-84	L	26	53	.491	8	24	.333	24	30	.800	9	15	24	34.5	20	14	13	7	10	84	73.3
vs North Carolina	11/24/23	72-87	L	28	57	.491	6	14	.429	25	35	.714	13	25	38	35.0	24	11	10	0	3	87	75.3
DUKE	11/29/23	80-75	W	24	67	.358	6	22	.273	21	31	.677	11	23	34	34.9	24	10	8	3	7	75	75.2
FURMAN	12/04/23	97-83	W	28	73	.384	12	32	.375	15	20	.750	15	20	35	34.9	20	15	11	1	7	83	76.1
vs Oklahoma	12/09/23	70-79	L	25	49	.510	7	18	.389	22	28	.786	8	25	33	34.7	22	11	15	0	6	79	76.4
vs Lipscomb	12/16/23	69-66	W	26	67	.388	7	30	.233	7	9	.778	12	22	34	34.6	13	10	9	1	8	66	75.5
ABILENE CHRISTIAN	12/21/23	83-73	W	28	72	.389	4	16	.250	13	20	.650	11	23	34	34.6	21	15	8	1	10	73	75.2
UNCW	12/30/23	106-90	W	28	66	.424	10	28	.357	24	34	.706	15	20	35	34.6	29	13	8	2	3	90	76.4
AUBURN	01/06/24	51-83	L	34	70	.486	7	18	.389	8	11	.727	11	35	46	35.4	14	16	7	5	5	83	76.9
at Georgia	01/10/24	66-76	Ļ	25	60	.417	9	27	.333	17	22	.773	9	31	40	35.7	21	13	13	5	7	76	76.8
at Florida	01/13/24	68-90	L	33	67	.493	9	25	.360	15	20	.750	15	33	48	36.5	15	12	12	7	8	90	77.6
TEXAS A&M	01/16/24	78-77	W	24	74	.324	6	29	.207	23	33	.697	19	28	47	37.1	26	5	2	3	5	77	77.6
SOUTH CAROLINA	01/20/24	64-77	Ļ	28	54	.519	9	18	.500	12	17	.706	8	31	39	37.2	16	20	10	1	1	77	77.6
at Ole Miss	01/24/24	51-77	L	31	66	.470	1	19	.368	8	10	.800	16	27	43	37.5	17	17	9	6	8	77	77.5
KENTUCKY	01/27/24	57-63	L	23	63	.365	9	20	.450	8	12	.667	8	31	39	37.6	19	13	9	6	8	63	76.8
at Missouri	01/31/24	91-84	W	27	59	.458	10	20	.500	20	22	.909	11	15	26	37.0	23	13	18	4	9	84	77.1
at LSU	02/03/24	74-95	L	29	53	.547	12	23	.522	25	28	.893	5	26	31	36.8	25	17	11	6	5	95	78.0
GEORGIA	02/10/24	78-75	W	26	54	.481	4	18	.222	19	23	.826	8	19	27	36.3	17	10	14	2	5	75	77.8
TENNESSEE	02/14/24	63-92	L	33	58	.569	5	1/	.294	21	24	.875	8	28	36	36.3	17	14	12	4	9	92	78.4
Opponents		1882		654	1495	.437	185		.350	389	528	.737	259	613	872	36.3	496	315	264	69	155	1882	78.4
Arkansas		1811		612	1376	.445	144	447	.322	443	617	.718	214	630	844	35.2	461	271	291	152	142	1811	75.5

Games played: 24 Points/game: 78.4 FG Pct: 43.7 3FG Pct: 35.0 FT Pct: 73.7

Rebounds/game: 36.3 Assists/game: 13.1 Turnovers/game: 11.0 Assist/turnover ratio: 1.2 Steals/game: 6.5 Blocks/game: 2.9

2023-24 ARKANSAS RAZORBACKS GAME HIGHS AND LEADERS

Opponent	DATE	SCORE	RESULT	POINTS	REBOUNDS	ASSISTS	STEALS	BLOCKED SHOTS
ALCORN	11/06/23	93-59	W	21-Khalif Battle	8-Jalen Graham	5-Davonte Davis	2-Baye Fall Joseph Pinion	2-Baye Fall
GARDNER-WEBB	11/10/23	86-68	W	21-Khalif Battle	7-Trevon Brazile	3-El Ellis	1-El Ellis Davonte Davis Baye Fall Chandler Lawson	5-Trevon Brazile
OLD DOMINION	11/13/23	86-77	W	17-El Ellis	10-Makhi Mitchell	8-El Ellis	1-El Ellis Davonte Davis Trevon Brazile	4-Trevon Brazile
UNC GREENSBORO	11/17/23	72-78	L	21-Tramon Mark	9-Trevon Brazile	3-Davonte Davis	3-Tramon Mark	2-Trevon Brazile Jeremiah Davenport
vs Stanford	11/22/23	77-74	WOT	25-Tramon Mark	17-Trevon Brazile	3-Davonte Davis	3-Layden Blocker	5-Chandler Lawson
vs Memphis	11/23/23	79-84	L	21-Khalif Battle	10-Trevon Brazile	3-El Ellis	2-Trevon Brazile	2-Makhi Mitchell
vs North Carolina	11/24/23	72-87	L	34-Tramon Mark	5-Tramon Mark	2-Chandler Lawson	3-Layden Blocker	2-Trevon Brazile
DUKE	11/29/23	80-75	W	21-Khalif Battle	11-Trevon Brazile	6-El Ellis	2-Layden Blocker	6-Chandler Lawson
FURMAN	12/04/23	97-83	W	25-Khalif Battle	10-Davonte Davis	8-Davonte Davis	2-Tramon Mark	3-Layden Blocker Chandler Lawson
vs Oklahoma	12/09/23	70-79	L	13-Khalif Battle	6-Makhi Mitchell	2-Makhi Mitchell Jalen Graham Tramon Mark	2-Makhi Mitchell Trevon Brazile	3-Makhi Mitchell
vs Lipscomb	12/16/23	69-66	W	17-Tramon Mark	6-Trevon Brazile	4-Layden Blocker	2-Jeremiah Davenport Layden Blocker	2-Jalen Graham
ABILENE CHRISTIAN	12/21/23	83-73	W	25-Tramon Mark	11-Tramon Mark	2-Tramon Mark Davonte Davis Keyon Menifield Jr.	1-Trevon Brazile Khalif Battle	2-Jalen Graham Chandler Lawson
UNCW	12/30/23	106-90	W	32-Keyon Menifield Jr.	8-Trevon Brazile	6-Davonte Davis	3-Davonte Davis	2-Makhi Mitchell
AUBURN	01/06/24	51-83	L	14-Keyon Menifield Jr.	7-Trevon Brazile	4-Keyon Menifield Jr.	2-Jalen Graham	3-Trevon Brazile
at Georgia	01/10/24	66-76	L	24-Tramon Mark	7-Tramon Mark	3-Khalif Battle Makhi Mitchell Tramon Mark	3-Tramon Mark	3-Makhi Mitchell Tramon Mark
at Florida	01/13/24	68-90	L	14-Layden Blocker	7-Trevon Brazile	3-Jeremiah Davenport	2-Trevon Brazile Tramon Mark Layden Blocker	3-Makhi Mitchell
TEXAS A&M	01/16/24	78-77	W	35-Tramon Mark	6-El Ellis Davonte Davis	4-Chandler Lawson	1-Keyon Menifield Jr.	3-Tramon Mark
SOUTH CAROLINA	01/20/24	64-77	L	18-Tramon Mark	7-Chandler Lawson	2-El Ellis	1-Tramon Mark Layden Blocker Trevon Brazile Davonte Davis	1-Trevon Brazile Chandler Lawson Jalen Graham
at Ole Miss	01/24/24	51-77	L	11-Khalif Battle	4-Khalif Battle Trevon Brazile	3-Layden Blocker	1-Chandler Lawson Keyon Menifield Jr. Trevon Brazile	3-Joseph Pinion
KENTUCKY	01/27/24	57-63	L	12-Makhi Mitchell	13-Makhi Mitchell	3-Tramon Mark	2-Tramon Mark	4-Makhi Mitchell
at Missouri	01/31/24	91-84	W	22-Tramon Mark	14-Makhi Mitchell	4-Jalen Graham	4-Jalen Graham	3-Jalen Graham
at LSU	02/03/24	74-95	L	20-Tramon Mark	6-Tramon Mark	4-Makhi Mitchell	2-Layden Blocker Jalen Graham Tramon Mark	2-Jalen Graham
GEORGIA	02/10/24	78-75	W	15-EI Ellis Keyon Menifield Jr.	5-Makhi Mitchell El Ellis Tramon Mark	3-EI Ellis Davonte Davis	3-Tramon Mark El Ellis	3-Makhi Mitchell
TENNESSEE	02/14/24	63-92	L	12-Tramon Mark	7-Jalen Graham	4-Davonte Davis	3-Tramon Mark	1-Keyon Menifield Jr. Jalen Graham Tramon Mark

LED TEAM IN (including		LED TEAM (includin		LED TEAM IN (includin		LED TEAM IN (including		LED TEAM (includin	
Mark	11	Brazile	10	Davis	8	Mark	8	Mitchell	7
Battle	7	Mitchell	5	Ellis	6	Brazile	7	Brazile	6
Menifield	3	Mark	3	Mark	4	Blocker	6	Lawson	5
Ellis	2	Graham	2	Menifield	2	Davis	4	Graham	5
Blocker	1	Davis	2	Mitchell	2	Ellis	3	Mark	3
Mitchell	1	Ellis	2	Lawson	2	Fall	2	Davenport	1
		Lawson	1	Blocker	2	Lawson	2	Fall	1
		Battle	1	Graham	2	Menifield	2	Blocker	1
				Battle	1	Graham	2	Pinion	1
				Davenport	1	Davenport	1	Menifield	1
						Pinion	1		
						Mitchell	1		
						Battle	1		

ARKANSAS RAZORBACKS

2023-24 GAME-BY-GAME POINTS-ASSISTS-REBOUNDS

				0	1	2	3	4	5	6	7	8	10	11	12	15	21	24	45
Opponent	Date	Score	WL	Battle	Menifield	Brazile	Ellis	Davis	Pinion	Blocker	Harris	Lawson	Fall	Graham	Mark	Mitchell	Arbogast	Davenport	Blake
ALCORN	11/06/23	93-59	W	21-3-2	-	13-6-0	8-0-4	5-5-5	7-1-0	0-0-1	5-7-2	2-2-0	4-4-0	8-8-0	16-1-3	0-0-0	0-0-0	3-3-3	1-1-0
GW	11/10/23	86-68	W	21-4-1	-	10-7-0	13-6-3	4-5-2	5-0-0	DNP	0-0-1	5-3-0	0-4-0	4-3-0	14-3-2	5-5-2	0-0-0	5-3-0	0-0-0
ODU	11/13/23	86-77	W	13-2-1	-	11-4-2	17-3-8	16-5-2	DNP	0-0-0	DNP	2-2-0	DNP	2-0-0	7-6-1	15-10-1	DNP	3-1-0	DNP
UNCG	11/17/23	72-78	L	11-6-2	-	9-9-0	19-4-0	10-6-3	0-0-0	0-0-0	DNP	0-1-0	DNP	DNP-Inj	21-2-1	2-0-1	DNP	0-0-0	DNP
vs STAN	11/22/23	77-74	WOT	9-1-0	-	14-17-2	0-0-0	10-6-3	0-1-0	4-2-0	DNP	9-13-0	DNP	DNP-Inj	25-1-1	6-3-0	DNP	0-0-0	DNP
vs MEM	11/23/23	79-84	L	21-2-0	-	13-10-1	0-1-3	15-3-1	0-0-0	9-3-1	DNP	5-3-0	DNP	DNP-Inj	12-1-0	4-2-1	DNP	DNP-Inj	DNP
vs UNC	11/24/23	72-87	L	9-4-1	-	0-2-1	0-2-0	0-1-0	0-0-0	11-2-1	0-0-0	4-3-2	0-1-0	DNP-Inj	34-5-0	5-1-0	DNP	9-1-1	DNP
DUKE	11/29/23	80-75	W	21-5-5	-	19-11-0	9-3-6	3-3-2	DNP	9-3-1	DNP	7-8-1	0-1-0	0-0-0	DNP-Inj	6-3-1	DNP	6-0-1	DNP
FURMAN	12/04/23	97-83	W	25-1-1	-	13-4-0	3-3-2	7-10-8	DNP	9-5-5	DNP	19-3-1	DNP	2-3-0	7-3-2	8-2-1	DNP	4-0-1	DNP
vs OU	12/09/23	70-79	L	13-2-1	-	0-1-1	5-0-0	4-4-0	4-1-0	7-2-0	DNP	0-0-0	DNP	8-5-2	8-2-2	9-6-2	DNP	12-1-0	DNP
vs LIP	12/16/23	69-66	W	2-2-0	2-3-2	6-6-1	0-0-0	4-3-3	0-0-0	2-4-4	0-0-0	4-1-0	DNP	11-1-1	17-3-3	12-5-0	DNP	9-4-3	DNP
ACU	12/21/23	83-73	W	18-4-0	11-6-2	8-4-0	0-0-0	4-3-2	DNP	0-0-1	DNP	9-10-1	DNP	7-3-0	25-11-2	1-3-1	DNP	0-1-0	DNP
UNCW	12/30/23	106-90	W	2-1-1	32-4-5	12-8-1	4-2-0	14-6-6	0-0-0	3-2-1	0-0-0	3-5-1	DNP	16-6-0	18-2-1	0-1-0	0-0-0	2-1-0	DNP
AUB	01/06/24	51-83	L	4-2-0	14-3-4	11-7-0	0-1-0	2-1-1	0-2-0	0-0-0	0-0-0	3-0-0	1-0-0	4-6-0	10-5-2	2-3-1	DNP	DNP	DNP
at UGA	01/10/24	66-76	L	3-1-3	0-0-1	9-6-0	0-0-0	7-6-0	DNP	0-0-0	DNP	0-0-0	DNP	9-1-0	24-7-3	7-6-3	DNP	7-4-1	DNP
at UF	01/13/24	68-90	L	0-1-0	0-0-0	7-7-1	0-0-0	0-0-0	12-2-1	14-4-1	0-0-0	0-0-0	0-0-0	10-5-0	12-4-2	0-4-0	0-0-0	13-0-3	DNP
TA&M	01/16/24	78-77	W	DNP	3-1-2	8-5-0	15-6-2	7-6-1	DNP	0-0-0	DNP	2-5-4	DNP	0-0-0	35-5-0	0-0-1	DNP-Inj	8-1-0	DNP
USC	01/20/24	64-77	L	3-0-0	2-0-0	3-6-0	9-2-2	8-3-1	2-1-0	0-1-1	0-0-0	4-7-1	DNP	3-0-1	18-2-1	4-1-1	DNP-Inj	8-1-1	DNP
at OM	01/24/24	51-77	L	11-4-2	7-1-1	3-4-0	2-3-1	0-0-0	10-1-2	0-2-3	2-1-0	2-0-0	1-1-0	6-2-2	DNP-III	4-1-0	DNP-Inj	3-3-2	DNP
UK	01/27/24	57-63	L	11-5-2	DNP	DNP-Inj	7-3-1		0-0-0	2-0-0	DNP	5-7-2	DNP	8-2-0	11-8-3	12-13-1	DNP	1-0-0	DNP
at MIZ	01/31/24	91-84	W	6-3-2	16-2-3	DNP-Inj	DNP		DNP	9-3-2	0-0-0	6-3-0	DNP	13-1-4	22-4-1	19-14-2	0-0-0	0-3-0	0-0-0
at LSU	02/03/24	74-95	L	0-1-0	4-1-1	DNP-Inj	DNP		2-2-0	9-3-3	0-1-0	6-2-0	DNP	18-4-1	20-6-0	10-3-4	0-0-0	5-3-1	0-0-0
UGA	02/10/24	78-75	W	0-0-0	15-4-1	DNP-Inj	15-5-3	4-4-3	DNP	2-1-0	DNP	4-0-0	DNP	11-3-0	13-5-2	14-5-1	DNP	0-0-0	DNP
UT	02/14/24	63-92	L	8-1-1	5-4-0	DNP-Inj	6-2-1	8-3-4	3-0-0	1-0-0	DNP	2-2-0	1-1-0	8-7-2	12-2-1	1-1-0	DNP	8-0-0	DNP

ARKANSAS RAZORBACKS

2023-24 STARTING LINEUPS

Date	Opponent						1st SUB(S)	Outcome
Nov. 6	Alcorn	Ellis	Davis	Mark	Brazile	Lawson	Mitchell	W, 93-59
Nov 10	GWU	Ellis	Davis	Mark	Brazile	Lawson	Battle/Mitchell	W, 86-68
Nov 13	ODU	Ellis	Davis	Mark	Brazile	Lawson	Mitchell/Battle	W, 86-77
Nov 17	UNCG	Ellis	Davis	Mark	Brazile	Davenport	Battle	L, 72-78
Nov 22	Stanford	Davis	Mark	Davenport	Brazile	Mitchell	Lawson 2	20T W, 77-74
Nov 23	Memphis	Blocker	Davis	Mark	Brazile	Mitchell	Battle/Ellis	L, 79-84
Nov 24		Blocker	Davis	Mark	Brazile	Mitchell	Ellis/Battle	L, 72-87
Nov 29	DUKE	Ellis	Davis	Davenport	Brazile	Lawson	Battle	W, 80-75
Dec. 4		Ellis	Davis	Davenport	Brazile	Lawson	Battle	W, 97-83
Dec. 9	vs Okla	Ellis	Davis	Mark	Brazile	Lawson	Battle	L, 70-79
Dec. 16	vs Lip	Davis	Pinion	Davenport	Brazile	Lawson	Mitchell/Mark	W, 69-66
Dec. 21	ACU	Ellis	Davis	Davenport	Brazile	Lawson	Mark	W, 83-73
Dec. 30	UNCW	Menifield	Davis	Mark	Brazile	Lawson	Battle/Graham/ Pinion/Harris/Ell	W, 106-90 is
Jan 6	AUB	Menifield	Mark	Brazile	Graham	Lawson	Davis	L, 51-83
Jan 10	@ UGA	Menifield	Davis	Mark	Brazile	Mitchell	Graham	L, 66-76
Jan 13	@ FLA	Mark	Davis	Davenport	Brazile	Mitchell	Graham	L, 68-90
Jan 16	TX A&M	Ellis	Davis	Mark	Brazile	Lawson	Menifield	W, 78-77
Jan. 20	S CAR	Ellis	Davis	Mark	Brazile	Lawson	Davenport/Graha	am L, 64-77
Jan. 24	@ OM	Menifield	Davis	Battle	Harris	Lawson	Mitchell	L, 51-77
Jan. 27	UK	Ellis	Battle	Mark	Graham	Lawson	Mitchell	L, 57-63
Jan. 31	@ MIZ	Blocker	Battle	Mark	Graham	Lawson	Mitchell	W, 91-84
Feb. 3	@ LSU	Blocker	Battle	Mark	Graham	Lawson	Mitchell	L, 74-95
Feb. 10	UGA	Blocker	Ellis	Mark	Davenport	Lawson	Davis	W, 78-75
Feb. 14	TENN	Ellis	Davis	Mark	Graham	Lawson	Menifield	L, 63-92

RECORD BY	LINEUP (15):				
Ellis	Davis	Mark	Brazile	Lawson	4-2
Ellis	Davis	Mark	Davenport	Brazile	0-1
Davis	Mark	Davenport	Brazile	Mitchell	1-0
Blocker	Davis	Mark	Brazile	Mitchell	0-2
Ellis	Davis	Davenport	Brazile	Lawson	3-0
Davis	Pinion	Davenport	Brazile	Lawson	1-0
Menifield	Davis	Mark	Brazile	Lawson	1-0
Menifield	Mark	Brazile	Graham	Lawson	0-1
Menifield	Davis	Mark	Brazile	Mitchell	0-1
Mark	Davis	Davenport	Brazile	Mitchell	0-1
Menifield	Davis	Battle	Harris	Lawson	0-1
Ellis	Battle	Mark	Graham	Lawson	0-1
Blocker	Battle	Mark	Graham	Lawson	1-1
Blocker	Ellis	Mark	Davenport	Lawson	1-0
Ellis	Davis	Mark	Graham	Lawson	0-1

RECORD BY	STAR	TER
Davis	19	10-9
Mark	19	8-11
Lawson	18	11-7
Brazile	18	10-8
Ellis	13	8-5
Davenport	8	6-2
Mitchell	5	1-4
Blocker	5	2-3
Menifield	4	1-3
Graham	4	1-3
Pinion	1	1-0
Battle	3	1-2
Harris	1	0-1
RECORD BY	1ST S	SUB
(includi	ing tie	s)
Battle	9	6-3
Mitchell	8	6-2
Graham	4	1-3
Ellis	3	1-2
Mark	2	2-0
Menifield	2	1-1
Davis	2	1-1
Lawson	1	1-0
Pinion	1	1-0
Harris	1	1-0
Davenport	1	0-1

ARKANSAS RAZORBACKS

2023-24 SPECIALTY STATS (ARKANSAS/OPPONENT)

	Pts Off	Pts In	2nd	Fast		Lead					Best Ark				Best Opp	Ark	Орр	
<u>Opponent</u>	TO	<u>Paint</u>	Chance	Break	Bench	Chng	Ties	Ark La	<u>rgest Leac</u>	1	Run	Oppi	<u>.argest Le</u>	ad	Run	Led	Led	Gm Tied
ALCORN	22 / 11	32 / 30	8/8	18 / 13	49 / 17	0	0	37	0:50	2nd	9-0		-		6-0	39:41	-	0:19
GARDNER-WEBB	11 / 15	36 / 36	7 / 14	16/8	40 / 19	7	6	26	4:30	2nd	9-0	8	16:25	1st	8-0	27:24	9:55	2:41
OLD DOMINION	18 / 5	44 / 32	15 / 16	9 / 21	33 / 40	1	1	14	5:06	2nd	10-0	3	17:35	1st	8-0	36:01	2:31	1:28
UNC GREENSBORO	8 / 16	30 / 32	7/7	14/6	13 / 27	1	2	2	19:42	1st	6-0	15	18:11	2nd	7-0	1:26	35:35	2:59
vs Stanford	12 / 10	32 / 30	21 /7	4/7	22 / 14	10	11	4	3:45	OT1	8-0	9	15:25	2nd	8-0	14:29	26:32	9:22
vs Memphis	10 / 27	20 / 32	14 / 14	4 / 15	26 / 22	14	9	5	5:20	1st	6-0	10	4:54	2nd	7-0	5:31	30:00	3:29
vs North Carolina	11 / 17	36 / 24	7 / 10	17 / 15	22 / 23	7	7	3	0:565	1st	8-0	15	1:26	2nd	9-0	4:09	33:44	2:07
DUKE	11 / 12	28 / 36	5 / 14	11 / 24	36 / 9	16	8	14	8:55	2nd	7-0	3	9:21	1st	6-0	25:20	7:42	6:58
FURMAN	15 / 10	52 / 30	6 / 12	23 / 16	51 / 24	6	2	20	9:18	2nd	12-0	3	17:42	1st	6-0	36:11	2:26	1:23
vs Oklahoma	16 / 13	26 / 36	8 / 13	13 / 4	53 / 27	6	7	4	14:20	1st	8-0	19	15:20	2nd	12-0	3:55	29:42	6:23
vs Lipscomb	12/6	36 / 32	6 / 13	14 / 6	46 / 14	1	1	20	11:59	2nd	9-0	4	18:27	1st	17-0	37:09	1:44	1:07
ACU	7 / 16	38 / 40	9 / 19	7 / 15	62 / 23	6	5	13	2:22	2nd	10-0	9	19:45	2nd	10-0	25:52	9:53	4:15
UNCW	9/9	30 / 50	21 / 25	23 / 23	27 47	8	8	19	6:22	2nd	7-0	6	9:22	1st	7-0	30:26	4:29	5:05
AUBURN	6 / 10	18 / 48	4 / 13	7 / 17	9 / 46	6	6	6	14:44	1st	8-0	32	0:26	2nd	10-0	5:48	30:30	3:25
at Georgia	10 / 25	34 / 26	10/9	6 / 11	19 / 40	0	0	-	-		6-0	13	4:57	1st	12-0	-	39:02	0:58
at Florida	13 / 6	28 / 38	8 / 17	14 / 14	36 / 29	4	1	2	18:10	1st	7-0	25	1:03	2nd	13-0	1:37	37:08	1:15
TEXAS A&M	1 / 12	22 / 28	9/25	4 / 16	11/ 20	2	1	20	8:01	1st	9-0	1	0:07	2nd	7-0	38:07	0:06	1:48
SOUTH CAROLINA	8/4	32 / 38	14/5	8/7	22 / 17	0	0		-	-	6-0	19	10:03	2nd	8-0		39:19	0:41
at Ole Miss	4 / 22	20 / 38	11 / 17	2 / 12	29 / 15	0	0		-		5-0	29	2:05	2nd	10-0		39:39	0:21
KENTUCKY	5/12	30 / 28	10 / 5	11 / 12	15 / 20	5	3	6	14:44	1st	6-0	10	0:39	2nd	8-0	25:28	11:00	3:32
at Missouri	25 / 15	56 / 30	17 / 17	19 / 16	35 / 28	1	2	23	17:23	2nd	10-0	2	19:11	1st	6-0	37:18	0:19	2:23
at LSU	10 / 19	38 / 30	8/6	19/8	21 / 31	1	1	2	19:36	1st	7-0	28	2:01	2nd	10-0	1:39	37:08	1:13
GEORGIA	21/8	42 / 44	9 / 11	19 / 15	44 / 20	10	15	12	17:38	1st	10-0	4	15:07	1st	8-0	25:45	7:05	7:45
TENNESSEE	12 / 27	22 / 48	8 / 12	11 / 14	27 22	6	1	4	18:43	1st	6-0	32	1:56	2nd	9-0	3:46	35:27	0:47

BOLD INDICATES SEASON HIGHS BLACKBOX INDICATES LARGEST UA LEAD IN A LOSS RED BOX INDICATES LARGEST UA DEFICIT IN A WIN

AST TIME AN ARKANSAS PLAYER...

• SCORING •

Scored 30 Points: 35 Tramon Mark vs Texas A&M (01/16/24)

Scored 40 Points: 40 Mason Jones vs Auburn (02/04/20) Scored 50 Points: 51 Rotnei Clarke vs. Alcorn State (11/13/09) RECORD: 51 Rotnei Clarke vs. Alcorn State (11/13/09)

• FIELD GOALS MADE •

Made 15 Field Goals: 15 (15-21) Rotnei Clarke vs. Alcorn State (11/13/09) Made 20 Field Goals: 20 (2-30) Dean Tolson vs. Texas A&M (03/02/74) RECORD: 20 (20-30) Dean Tolson vs. Texas A&M (03/02/74)

FIELD GOALS ATTEMPTED •

Attempted 20 Field Goals: 23 (9-23) Nick Smith Jr., at Alabama (02/25/23) Attempted 25 Field Goals: 26 (11-26) JD Notae vs Mercer (11/09/21) RECORD: 30 (20-30) Dean Tolson vs. Texas A&M (03/02/74)

FIELD GOAL PERCENTAGE

Shot 100% FG (Min. 8 att): 100% Moses Kingsley (8-8) at Missouri (01/12/16) RECORD (min 10 att): 100% Daryll Saulsberry (10-10) (01/14/75)

• 3-POINTERS MADE •

Made 7 3-pointers: 8 (8-11) Mason Jones at Texas A&M (03/07/20) Made 10 3-pointers: 10 (10-13) by Isaiah Joe vs. FIU (12/01/18) Made 11-Plus 3-pointers: 13 (13-17) by Rotnei Clarke vs. Alcorn State (11/13/09) RECORD: 13 (13-17) by Rotnei Clarke vs. Alcorn State (11/13/09) (SEC record)

3-POINTERS ATTEMPTED •

Attempted 15 3-Pointers: 15 (6-15) Isaiah Joe at Texas A&M (03/07/20) Attempted 20 3-Pointers: 24 (10-24) Pat Bradley vs. North Texas (12/30/98) RECORD: 24 (10-24) Pat Bradley vs. North Texas (12/30/98) (SEC record)

• FREE THROWS MADE •

Made 10 Free Throws: 10 (10-10) Tramon Mark at Georgia (01/10/24) Made 15 Free Throws: 17 (17-22) Tramon Mark vs Texas A&M (01/16/24) Made 20 Plus Free Throws: 22 (22-24) Martin Terry vs. Texas A&M (01/22/72) RECORD: 22 (22-24) by Martin Terry vs. Texas A&M (01/22/72)

• FREE THROWS ATTEMPTED •

Attempted 15 Free Throws: 17 (13-17) Keyon Menifield Jr. vs UNCW (12/30/23) Attempted 20 Free Throws: 22 (17-22) Tramon Mark vs Texas A&M (01/16/24) Attempted 24 Plus Free Throws: 24 (22-24) Martin Terry vs. Texas A&M (01/22/72) RECORD: 24 (22-24) Martin Terry vs. Texas A&M (01/22/72)

• FREE THROW PERCENTAGE •

Shot 100% FT (min 10 att): Tramon Mark (10-10) at Georgia (01/10/24) RECORD (min. 11 att): 9x - Best: Tommy Boyer (18-18) in 1963

REBOUNDS •

Grabbed 15-19 Rebounds: 17 Trevon Brazile vs Stanford (11/22/23) Grabbed 20-Plus Rebounds: 23 Nick Davis vs. Jackson State (11/21/97)

RECORD: 23 by Nick Davis vs. Jackson State (11/21/97)

- Grabbed 10 Offensive Rebounds: 111 Justin Smith vs Oral Roberts (03/27/21)
- Grabbed 10 Defensive Rebounds: 14 Khi MItchell & Devo Davis vs UNCG (12/06/22)

• ASSISTS •

Had 10 Assists: 10 by Jalen Tate vs Georgia (01/09/21) Had 15 Assists: 15 by Dontell Jefferson vs. Portland State (11/18/05) RECORD: 15 by Dontell Jefferson vs. Portland State (11/18/05)

• STEALS •

Had 5 Steals: 5 Anthony Black vs UConn (03/23/23) Had 6-7 Steals: 6 Jaylin Williams vs Texas A&M (01/22/22) Had 8-9 Steals: 8 JD Notae vs New Mexico State (03/19/22) RECORD: 9 by Robert Shepard at Arizona (12/06/92)

BLOCKED SHOTS •

Had 5 Blocks: 5 Chandler Lawson vs Stanford (11/22/23)

Had 6-9 Blocks: 7 Makhel Mitchell vs Texas A&M (01/31/23) Had 10 Blocks: 10 Steven Hill vs. Texas State (12/06/05)

RECORD: 10 Steven Hill vs. Texas St. (12/06/05) & Oliver Miller vs. Texas (02/04/90)

• TURNOVERS •

Committed 5-9 Turnovers: 6 Anthony Black at Tennessee (02/28/23) Committed 10 Plus Turnovers: 10 Courtney Fortson at South Carolina (02/21/09)

MINUTES PLAYED •

40 Minutes (Regulation): 40:00 Ricky Council IV vs Kansas (03/18/23) 40+ Min w/OT: 3 vs Stanford (11/22/23) - Brazile (45:52) - Davis (45:14) - Mark (41:08) 45+ Minutes: 2 vs Stanford (11/22/23) - Brazile (45:52) - Davis (45:14)

MISCELLANEOUS

2 Players Scored 20+ Pts In Same Game: Davonte Davis (25) & Ricky Council IV (21) vs Kansas (03/18/23)

3 Players Scored 20+ Pts in Same Game: at Alabama (02/25/23) Nick Smith Jr. (24), Davonte Davis (21) and Ricky Council IV (20)

2 Players Scored 20+ Pts In Back-To-Back Gms: Nick Smith Jr. (26/24) & Ricky Council IV (22/20) vs Georgia (02/21/23) and at Alabama (02/25/23)

2 Players Scored 20+ Pts In 3 Straight: Mason Jones (41/20/21) & Isaiah Joe (20/21/24) vs Tulsa (12/14/19), Valpo (12/21/19) and Indiana (12/29/19)

8 Players Scored in Double Digits: Mississippi Valley State (11/25/20) Connor Vanover (25), Desi Sills (19), Moses Moody (16), Vance Jackson (15) Khalen Robinson (15), Justin Smith (13), JD Notae (13), Jalen Tate 12)

Scored 20 or More Points in Five-Plus Consecutive Games: (5) by Mason Jones 37, 26, 36, 30, 22 (02/26/20 to 03/11/20)

Scored 20 or More Points in 10-Plus Consecutive Games: (11) by Todd Day

20, 23, 26, 26, 22, 31, 23, 21, 27, 21, 20 (12/01/90 to 01/12/91)

Scored 30 or More Points in 3 Straight Games: Mason Jones (only Razorback)
34 vs. S. Carolina (01/29/20), 30 at Alabama (02/01/20), 40 vs Auburn (02/04/20)

Most Points in Back-To-Back Games: 82 by Martin Terry
35 at TCU (02/20/73) and 47 vs. SMU (02/24/73)

Consecutive Free Throws Made: 48 by Ricky Medlock (20 gms; 12/21/74 to 03/04/75)

Double-Double: Pts/Rebs: Makhi Mitchell (19 & 14) at Missouri (01/31/24)

Double-Double: Pts/Assists: Jalen Tate (15 & 10) vs Georgia (01/09/21)

Two Players with Double-Double in Same Game: vs UNC Greensboro (12/06/22) Khi Mitchell (13 pts & 14 rebs) and Devo Davis (10 pts & 10 rebs)

5 Straight Double-Doubles: (7) Jaylin Williams 13 & 11 vs AUB); 22 & 10 at BAMs; 13 & 11 at MIZ; 13 & 16 vs TENN; 15 & 10 at FLA; 16 & 12 vs UK; 19 & 10 vs LSU

3+ Straight Double-Doubles in SEC: (5) Jaylin Williams (AUB/@Bama/@MIZ/TEN/@FLA/UK/LSU)
Most Consecutive Double-Doubles: 9 by Dean Tolson (1973-74) and 6 by Derek Hood (1998-99) Three Players with Double-Double in Same Game: vs Alabama (01/16/10) – Marshawn Powell

18 pts, 10 rebs), Mike Washington (17 pts, 13 rebs) and Courtney Fortson (12 pts, 10 assists) Had 5-Plus Assists in 5-Plus Consecutive Games: (6) by Jalen Harris 11, 6, 10, 12, 7, 10 (11/21/81 thru 12/15/18)

Had 10 or More Assists in Back-to-Back Games: Jalen Harris
10 vs. FIU (12/01/18) and 12 at Colorado State (12/05/18)
Three-Plus Players with 5-Plus Assists in a Game: vs. Montana State (11/21/18)
Jalen Harris (11), Isaiah Joe (5) and Desi Sills (5)
Had 5 or More Steals in Back-to-Back Games: Ronnie Brewer

5 vs. Western Illinois (01/01/06) and 5 vs. Mississippi State (01/07/06)

LAST TIME AN OPPONENT PLAYER...

• SCORING •

Scored 30 Points: 30 RJ Davis vs North Carolina (11/24/23) Scored 40 Points: 41 Wade Taylor IV vs Texas A&M (01/16/24)

Scored 50 Points: 56 Oscar Robertson vs. Cincinnati (03/15/58) (most on record)

FIELD GOALS MADE

Made 15 Field Goals: 17 (17-24) Jodie Meeks vs. Kentucky (02/14/09) Made 20 Field Goals: 21 Oscar Robertson vs. Cincinnati (03/15/58) (most on record)

FIELD GOALS ATTEMPTED •

Att 30 Field Goals: 32 (13-32) Wade Taylor IV vs Texas A&M (01/16/24) (record) Attempted 35 Field Goals: 36 Oscar Robertson vs. Cincinnati (03/15/58) (most on record)

FIELD GOAL PERCENTAGE

Shot 100% FG (Min. 7 att): Adam Wing (8-8) vs. Evansville (12/08/15)

3-POINTERS MADE

Made 7 3-pointers: 7 (7-15) Tyler Hall vs. Montana State (11/21/18) Made 10 3-pointers: 10 (10-19) Lance Weems at Auburn (01/06/96)

3-POINTERS ATTEMPTED •

Attempted 15 3-pointers: 15 (7-15) Tyler Hall vs. Montana State (11/21/18) Attempted 20 3-pointers: 22 (5-22) Jeff Fryer vs. Loyola Marymount (03/16/89)

FREE THROWS MADE

Made 10 Free Throws: 11 (11-12) Justin Hill vs Georgia (02/10/24) Made 15 Free Throws: 15 (15-17) Keyontae Johnson at Florida (02/18/20)

FREE THROWS ATTEMPTED •

Attempted 15 Free Throws: 15 (9-15) Trazarien Whitevs UNCW (12/30/23) Attempted 20 Free Throws: 24 (18-24) Frank Williams vs. Illinois (12/08/01)

FREE THROW PERCENTAGE

Shot 100% FT (min 10 att): 10-10 Tamar Bates at Missouri (01/31/24)

REBOUNDS •

Grabbed 15-19 Rebounds: 15 Henry Coleman III vs Texas A&M (01/31/23) Grabbed 20 Rebounds: 20 Antonio McDyess vs. Alabama (03/11/95)

• Grabbed 10 Offensive Rebounds: 11 Tyler Davis at Texas A&M (01/30/18)

• Grabbed 10 Defensive Rebounds: 10 Oscar Tshiebwe vs Kentucky (02/26/22)

ASSISTS •

Had 10 Assists: 11 Tremont Waters vs. LSU (01/12/19)

Had 13 Assists: 13 Chuck Evans at Mississippi State (01/27/93) (most on record)

STEALS •

Had 5 Steals: 6 Alpha Diallo at Providence (03/19/19) Had 8 Steals: 8 Terry Conerway vs. Texas State (12/21/02)

BLOCKED SHOTS

Had 6-9 Blocks: 6 Johni Broome at Auburn (01/07/23)

Had 10 Plus Blocks: 10 P.J. Roberson vs. Grambling State (11/26/11)

TURNOVERS •

Committed 7-9 Turnovers: 7 Wendell Green Jr vs Auburn (02/08/22) Committed 10 Plus Turnovers: 12 Devin Gibson vs. UTSA (12/12/07)

AST TIME ARKANSAS HIGHS...

• SCORING •

Scored 100-119 Points: 106 UNCW (12/30/23)

Scored 120-Plus Points: 142 vs. Mississippi Valley State (11/25/20)

Scored 50 Points in 1st Half: 53 at Georgia (02/02/22)

Scored 50 Points in 2nd Half: 58 vs UNCW (12/30/23)

Scored 60 or More Points in a Half: 61 (1st) vs. Miss Valley State (11/25/20) Scored 70 or More Points in a Half: 71 (1st) vs. Alcorn (11/13/09)

Scored 80 or More Points in a Half: 81 (2nd) vs. Miss Valley State (11/2520)

Most Points in a Half: 88 (2nd) vs. U.S. International (12/09/89)

FIELD GOALS MADE

Made 40 Field Goals: 40 (40-71) at Georgia (02/02/22) Made 50 Field Goals: 57 (57-99) vs. Troy (12/10/96)

RECORD: 68 (68-101) vs. U.S. International (12/09/89)

FIELD GOALS ATTEMPTED •

Attempted 80 Field Goals: 86 (48-86) vs Miss Valley State (11/25/20) Attempted 90 Field Goals: 99 (57-99) vs. Troy (12/10/96)

Attempted 100 Field Goals: 101 (68-101) vs. US International (12/09/89)

RECORD: 101 (68-101) vs. U.S. International (12/09/89)

• FIELD GOAL PERCENTAGE •

Shot 60% FG: 60.7 (37-61) vs Furman (12/04/23)

Shot 70% or Better FG: 72.7 (32-44) vs. Alabama State (12/21/83)

RECORD: 79.4 (27-34) vs. Texas Tech (1979)

• 3-POINTERS MADE •

Made 15 3-pointers: 15 (15-28) at Georgia (02/02/22)

Made 20 3-pointers: 20 (20-40) vs Miss Valley State (11/25/20)

RECORD: 21 (21-37) vs. Troy (12/10/96)

• 3-POINTERS ATTEMPTED •

Attempted 30 3-pointers: 33 (15-33) at South Carolina (02/03/21)

Attempted 40 3-pointers: 40 (20-40) vs Miss Valley State (11/25/20)

RECORD: 54 (19-54) vs. North Texas (12/30/98)

• 3-POINT PERCENTAGE •

Shot 50% 3PT FG (min. 15 att): 55.0 (11-22) vs Georgia (02/21/23)

Shot 60% or Better 3PT FG (min. 15 att): 61.1 (11-18) at Vanderbilt (03/06/19)

RECORD (min. 15 att): 66.7 (16-24) vs. Mississippi State (01/09/16)

• FREE THROWS MADE •

Made 20 Free Throws: 26 (21-26) at Missouri (01/31/24

Made 30 Free Throws: 31 (31-40) vs Texas A&M (01/16/24)

Made 40 Free Throws: 41 (41-49) at Kentucky (01/25/92)

RECORD: 48 (48-53) vs. Ole Miss (01/17/04)

FREE THROW ATTEMPTS

Attempted 40 Free Throws: 40 (31-40) vs Texas A&M (01/16/24)

Attempted 50 Free Throws: 54 (36-54) vs LSU (03/04/20)

Attempted 60 Free Throws: 65 vs. TCU (1955)

RECORD: 65 vs. TCU (1955)

• FREE THROW PERCENTAGE •

Shot 80% FT (min. 10 att): 80.8 (21-26) vs Kansas (03/18/23)

Shot 90% or Better FT (min. 10 att): 94.4 (17-18) vs. Oklahoma (12/11/21)

RECORD (min 10 att): 100 3x - Best 16-16 at Kentucky (02/27/14)

• REBOUNDS •

Grabbed 40 Rebounds: 444 vs Kentucky (01/27/24)

Grabbed 50 Rebounds: 52 vs Stanford (11/22/23)

Grabbed 55-Plus Rebounds: 58 vs Oral Roberts (12/20/20)

RECORD: 77 vs. Jackson State (01/22/02)

• ASSISTS •

Had 25 Assists: 26 vs Georgia (02/21/23)

Had 30 Assists: 32 vs. Jackson State (11/22/96)

Had 40 Assists: 40 vs. Troy (12/10/96)

RECORD: 47 vs. U.S. International (12/09/89)

• STEALS •

Had 15 Steals: 16 vs Bradley (12/17/22)

Had 20 Steals: 24 vs. Maryland-Eastern Shore (01/02/01)

Had 25 Steals: 26 vs. Louisiana-Monroe (11/25/00)

RECORD: 26 vs. Louisiana-Monroe (11/25/00)

BLOCKED SHOTS

Had 10 Blocks: 10 vs Furman (12/04/23) Had 13 Blocks: 13 vs Texas A&M (01/31/23)

Had 15 Blocks: 15 vs Gardner-Webb (11/10/23)

RECORD: 18 vs. Missouri (12/05/95)

MOST TURNOVERS

Had 25 Turnovers: 25 at South Carolina (02/21/09)

Had 30 Turnovers: 32 vs. Providence (11/16/07)

RECORD: 32 vs. Providence (11/16/07)

Committed 25 Fouls: 28 vs Missouri (01/02/21) Committed 30 Fouls: 33 at Missouri (01/18/23)

RECORD: 38 vs. Missouri (12/04/61)

.AST TIME ARKANSAS LOWS...

• SCORING •

Held to 40-45 Points: 43 at Florida (01/22/11)

Held to 46-49 Points: 46 at Mississippi State (02/09/16)

Held to 50-55 Points: 51 at Ole Miss (01/24/24)

Held to 56-59 Points: 57 vs Kentucky (01/27/24)

Held to 19 Points or Less in a Half: 19 (1st half) at LSU (12/28/22)

• FIELD GOALS •

Held to Below 20 Field Goals Made: 17 (17-51) at Ole Miss (01/24/24)

• FIELD GOAL PERCENTAGE •

Held to 20-29% FG: 27.5 (14-51) vs New Mexico State (03/19/22)

Held to 30-35% FG: .333 (20-60) vs Kentucky (01/27/24)

3-POINTERS •

Did not Make a 3-pointer: 0 (0-1) vs South Carolina (01/18/22)

Held to 1-2 3-PT FG Made: 2 (2-16) at Auburn (01/07/23)

Attempted Single-Digit 3-pointers: 6 (4-6) at Missouri (01/31/24)

• 3-POINT PERCENTAGE •

Shot 10% or Worse 3PT FG: 0.0 (0-11) vs South Carolina (01/18/22) Shot 11-19% 3PT FG: 19.0 (2-16) at Auburn (01/07/23)

FREE THROWS

Made 5 or Less Free Throws: 4 (4-8) vs Lipscomb (12/16/23)

Attempted Single Digit Free Throws: 7 (4-7) at Georgia (02/02/22)

• FREE THROW PERCENTAGE •

Shot 40-49% FT: 47.1 (8-17) vs Southern (12/09/20) Shot Below 40% FT: 26.7 (4-15) at Texas A&M (01/09/13)

• REBOUNDING • Had 19 or Fewer Rebounds: 19 at Missouri (03/05/13)

Had 20-25 Rebounds: 25 vs Oklahoma (12/10/22)

• ASSISTS •

Held to 6 Assists or less: 6 vs Stanford (11/22/23)

Had O Steals: vs Texas Tech (03/21/21) (only time on record)

Had 1 Steal: 1 vs Texas A&M (01/16/24)

Had 2-3 Steals: 3 at Vanderbilt (01/14/23)

BLOCKED SHOTS

Had No Blocked Shots: 0 vs Missouri (1/23/19)

• FEWEST TURNOVERS •

Had 1-4 Turnovers: 4 vs Old Dominion (11/13/23)

Had 5 Turnovers: 5 vs South Carolina 013/20/24)

FOULS •

Had Single Digit Fouls: 6 vs Mercer (11/09/21)

ARKANSAS IN OVERTIME...

Overall Record · Single OT Only 61-66

 20T Only 9-2 • 30T Only 0-1

LAST TIME:

Played in a 30T game:

Played in a Single OT game: 11/23/22 vs San Diego State Played in a 20T game:

11/22/23 vs Stanford 02/09/80 vs Houston

W, 78-74 (OT) W. 77-74 (2 OT) L, 90-84 (3 OT)

LAST TIME AN OPPONENT HIGHS...

• SCORING •

Scored 100 Points: 106 at Tennessee (01/15/19) Scored 110 Points: 117 at Ole Miss (12/10/73)

Scored 50 Points in 1st Half: 55 at Tennessee (01/15/19)
Scored 50 Points in 2nd Half: 56 at Missouri (01/31/24)

Scored 60 or More Points in a Half: 63 (2nd half) at Vanderbilt (01/14/23)

• FIELD GOALS MADE •

Made 30 Field Goals: 33 (33-58) vs Tennessee (02/14/24)

Made 40 Field Goals: 40 (40-68) by Texas (01/05/10) Made 45 Field Goals: 45 (45-80) vs. Pittsburgh (12/29/86)

• FIELD GOALS ATTEMPTED •

Attempted 70 Field Goals: 74 (24-74) vs Texas A&M (01/16/24)

Attempted 80 Field Goals: 80 (30-80) by Auburn (02/08/22)

• FIELD GOAL PERCENTAGE •

Shot 60% FG: 61.1 (15-23) vs. Auburn (02/17/16)

Shot 65% FG: 67.7 (4-65) vs. North Carolina (03/23/08)

Shot 69% FG: 69.8 (37-53) at Auburn (01/14/95)

• 3-POINTERS MADE •

Made 15 3-pointers: 15 (15-36) at Alabama (01/16/21)

Made 17 3-pointers: 17 (17-37) vs UNI (11/17/21) - TIES RECORD BY OPP (3x)

• 3-POINTERS ATTEMPTED •

Attempted 30 3-pointers: 30 (7-30) vs Lipscomb (12/16/23)

Attempted 35 3-pointers: 37 (17-7) vs UNI (11/17/21)

• 3-POINT PERCENTAGE •

Shot 50% 3PT FG (min 15 att): 52.2 (12-23) at LSU (02/03/24)

Shot 60% or Better 3PT FG (min 15 att): 66.7 (12-18) at Tennessee (03/05/22)

• FREE THROWS •

Made 20 Free Throws: 21 (21-24) vs Tennessee (02/14/24)

Made 30 Free Throws: 30 (30-40) at Missouri (01/18/23) Made 40 Free Throws: 40 (40-50) vs. UMass (11/25/94)

• FREE THROW ATTEMPTS •

Attempted 35 Free Throws: 36 (29-36) at Vanderbilt (01/14/23)

Attempted 40 Free Throws: 40 (30-40) at Missouri (01/18/23) Attempted 50 Free Throws: 50 (39-50) vs. South Carolina (03/11/04)

• FREE THROW PERCENTAGE •

Shot 85% FT (min. 10 att): .875 (21-24) vs Tennessee (02/14/24)

Shot 90% or Better FT (min. 10 att): .909 (20-22) at Missouri (01/31/24)

Shot 100% (min. 10 att): 1.000 (14-14) vs Florida (02/16/21)

• REBOUNDING •

Grabbed 45 Rebounds: 47 vs Texas A&M (01/16/24)

Grabbed 50 Rebounds: 51 vs Missouri (01/02/21)

Grabbed 55-Plus Rebounds: 60 vs Auburn (02/08/22)

• Grabbed 20 Offensive Rebounds: 24 vs Texas A&M (01/31/23)

• ASSISTS •

Had 25 Assists: 25 vs. Louisville (11/17/09)

Had 30 Assists: 30 at UAB (01/27/90)

• STEALS •

Had 15 Steals: 15 at LSU (02/24/10)

Had 18 Steals: 18 vs. Alcorn State (12/02/95)

• BLOCKED SHOTS •

Had 10 Blocks: 10 at Tennessee (01/22/14)

Had 13 Blocks: 13 at Mississippi State (01/14/10)

MOST TURNOVERS

Had 20 Turnovers: 22 vs Colgate (03/19/21) Had 25 Turnovers: 27 vs Bradley (12/17/22)

Had 30 Turnovers: 30 vs. Fordham (11/11/22)

MOST ON RECORD: 42 vs. Grambling (12/31/00) and Bethune-Cookman (12/02/97)

• FOULS •

Committed 30-plus Fouls: 32 vs Alabama (02/24/21)

RECORD: 36 vs. Centenary (12/04/82)

LAST TIME AN OPPONENT LOWS

SCORING •

Held to 30-39 Points: 33 vs. Vanderbilt (01/12/13)

Held to 40-45 Points: 40 vs LSU (01/24/23)

Held to 46-49 Points: 48 vs Fordham (11/11/22)

Held to 50-55 Points: 50 vs Lipscomb (12/05/20)

Held to 56-59 Points: 5x LAST 58 vs UNC Greensboro (12/06/22)

Held Below 20 Points in 1st Half: 14 vs LSU (01/24/23)

Held Below 20 Points in 2nd Half: 18 vs Savannah State (12/12/13) No Opponent Player Scored in Double-Digits: vs LSU (01/24/23)

• FIELD GOAL PERCENTAGE •

Held to 21% or Worse FG: .2097 (13-62) vs. Jackson State (11/22/02)

Held to 20-29% FG: .259 (14-54) vs LSU (01/24/23)

Held to 30-35% FG: .324 (24-74) vs Texas A&M (01/16/24)

• 3-POINTERS •

Did not Make a 3-pointer: 0 (0-10) by Mississippi State (02/07/15) Held to 1 3-PT FG Made: 1 (1-10) vs Texas A&M (03/10/23)

Held to 2-3 3-PT FG Made: 2 (2-18) vs San Diego State (11/23/22)

• 3-POINT PERCENTAGE •

Shot 10% or Worse 3PT FG: 10.0 (1-10) vs Texas A&M (03/10/22)

Shot 11-16% 3PT FG: 11.1 (1-9) vs LSU (01/24/23)

Shot 17-19% 3PT FG: 19.0 (4-21) vs Florida (02/18/23)

• FREE THROWS •

Made 1-5 Free Throws: 4 (4-5) vs Old Dominion (11/13/23)

Made 6-9 Free Throws: 6 (6-12) at LSU (12/28/22)

• FREE THROW ATTEMPTS •

Attempted Single Digit Free Throws: 9 (7-9) vs Lipscomb (12/16/23)

• FREE THROW PERCENTAGE •

Shot Below 40% FT: 38.1 (8-21) vs. Texas State (12/22/18)

Shot 40-49% FT: 46.2 (5-13) vs Ole Miss (01/21/23)

REBOUNDING •

Had 19 or Fewer Rebounds: 19 vs Auburn (03/09/23) Had 20-25 Rebounds: 25 vs Florida (02/18/23)

a colora

• ASSISTS •

Held 5 Assists or Fewer: 5 vs Texas A&M (01/16/24)

• STEALS •

Had No Steals: 0 vs Vanderbilt (01/15/20)

Had 1 Steal: 1 vs South Carolina (01/20/24)

Had 2 Steals: 2 vs UNCW (12/30/23)

BLOCKED SHOTS •

Had No Blocked Shots: 0 vs Fordham (11/11/22)

• FEWEST TURNOVERS •

Had 0-2 Turnovers: 2 vs Texas A&M (01/16/24)

Had 3-5 Turnovers: 5 at Tennessee (01/06/21)

• FOULS •

Had Single Digit Fouls: 8 at Michigan (12/08/12) Committed 10-14 Fouls: 14 vs UNI (11/17/21)





25.0% 33.3%

Alcorn State #14/14 ARKANSAS Nov. 6, 2023 • Fayetteville, Ark. • Bud Walton Arena

22 37 46 47 93



Deadball Rebounds



32

86

Alcorn 59 · 0-1

			Total	3-Ptr		Re	boun	ds							
##	Player		FG-FGA	FG-FGA	FT-FTA	Off	Def	Tot	PF	TP	Α	TO	Blk	Stl	Min
00	Stephen Byard	f	1-4	0-0	0-1	0	1	1	1	2	1	0	0	1	16
11	Rodrique Massenat	f	2-5	0-0	0-2	1	0	1	1	4	- 1	- 1	- 1	3	19
07	Alex Tsynkevich	С	3-3	0-0	1-2	1	0	1	4	7	0	1	0	0	18
02	Byron Joshua	g	3-11	1-3	5-6	0	- 1	1	4	12	2	4	0	0	23
10	Jeremiah Gambrell	g	6-8	2-3	3-5	0	2	2	0	17	0	1	0	- 1	28
01	Mike Pajeaud		1-3	0-0	3-4	3	4	7	3	5	0	2	0	1	18
03	Jalen Hawkins		3-8	0-2	1-1	0	2	2	1	7	2	3	0	0	23
04	Roderick Jones		1-4	0-1	0-1	0	3	3	4	2	0	0	0	0	13
05	Willie Anderson		0-2	0-0	0-0	0	- 1	1	4	0	0	2	0	0	10
09	Jalyke Gaines-Wyatt		0-3	0-0	3-4	0	0	0	2	3	0	1	0	0	10
14	Cameron Butler		0-0	0-0	0-0	0	2	2	0	0	0	0	0	0	6
20	Trevon Stoutermire		0-0	0-0	0-0	1	2	3	3	0	1	1	2	1	16
	Team					1	- 1	2							
	Totals		20-51	3-9	16-26	7	19	26	27	59	7	16	3	7	200
	FG % 1st Half: 10-27 37.0	% 2n	d half: 10)-24 41.	7% Gai	me:	20-51	3	9.2%					[Deadball

2nd half: 2-5 40.0% 2nd half: 15-23 65.2%

Game: 3-9 Game: 16-26

33.3% 61.5%

3FG % 1st Half: 1-4 FT % 1st Half: 1-3 Arkansas 93 · 1-0

			Total	3-Ptr		Re	boun	ds							
##	Player		FG-FGA	FG-FGA	FT-FTA	Off	Def	Tot	PF	TP	Α	TO	Blk	Stl	Min
02	Trevon Brazile	f	4-5	1-2	4-4	- 1	5	6	0	13	0	1	0	1	22
08	Chandler Lawson	f	0-0	0-0	2-2	1	- 1	2	0	2	0	- 1	0	1	7
03	El Ellis	g	3-6	1-4	1-2	0	0	0	2	8	4	3	0	1	24
04	Davonte Davis	g	2-5	1-3	0-0	2	3	5	3	5	5	0	0	1	24
12	Tramon Mark	g	6-8	4-6	0-0	0	- 1	1	0	16	3	1	0	1	21
00	Khalif Battle		5-9	3-6	8-9	1	2	3	3	21	2	3	0	0	19
05	Joseph Pinion		1-3	1-2	4-4	0	- 1	1	0	7	0	0	- 1	2	12
06	Layden Blocker		0-1	0-1	0-0	0	0	0	5	0	1	- 1	0	- 1	10
07	Denijay Harris		1-2	0-0	3-6	3	4	7	1	5	2	2	0	0	12
10	Baye Fall		1-2	0-0	2-6	1	3	4	5	4	0	2	2	2	9
11	Jalen Graham		4-6	0-0	0-2	2	6	8	0	8	0	0	0	0	14
15	Makhi Mitchell		0-0	0-0	0-0	0	0	0	1	0	0	0	0	0	4
21	Cade Arbogast		0-1	0-0	0-0	0	0	0	1	0	0	0	0	0	2
24	Jeremiah Davenport		1-6	1-6	0-0	2	- 1	3	1	3	3	0	- 1	0	19
45	Lawson Blake		0-0	0-0	1-2	0	- 1	1	0	- 1	0	0	0	0	1
	Team					1	2	3				1			
	Totals		28-54	12-30	25-37	14	30	44	22	93	20	15	4	10	200

3FG % 1st Half: 6-15 40.0% 2nd half: 6-15 40.0% FT % 1st Half: 8-15 53.3% 2nd half: 17-22 77.3% Officials: Robert Felder, Wil Howard, Olandis Poole Technical fouls: Alcorn-None, Arkansas-TEAM,

Score by periods	1st	2nd	Total
Alcorn	22	37	59
Arkansas	46	47	93

2nd	Total		In	Off	2nd	Fast	
37	59	Points	Paint	T/O	Chance	Break	Bench
47	93	ALCORN ARK	30 32	10 25	8	13 18	17 49

Game: 28-54 51.9%

Game: 12-30 Game: 25-37



Attendance: 19200



FG % 1st Half: 16-27 59.3% 2nd half: 12-27 44.4%



31 46 37 49

40.0% 67.6%

86





Deadball Rebounds

Deadball

Rebounds

Old Dominion 77 · 1-2

			Total	3-Ptr		Re	boun	ds .							
##	Player		FG-FGA	FG-FGA	FT-FTA	Off	Def	Tot	PF	TP	Α	TO	Blk	Stl	Min
11	Dani Pounds	f	2-5	0-0	0-0	3	3	6	5	4	0	1	0	0	21
00	Vasean Allette	g	2-11	0-3	0-0	0	4	4	2	4	5	2	0	2	23
01	Jason Wade	g	0-2	0-1	0-0	2	0	2	3	0	0	0	0	1	18
02	Chaunce Jenkins	g	8-19	3-6	2-2	1	6	7	2	21	3	3	0	0	36
10	Tyrone Williams	g	3-8	1-2	1-2	2	3	5	0	8	1	1	0	0	21
03	Imo Essien		0-2	0-1	0-0	0	0	0	1	0	0	0	0	0	6
13	Devin Ceaser		8-12	2-3	0-0	0	3	3	2	18	1	0	0	0	15
15	R.J. Blakney		5-6	3-4	1-1	0	4	4	2	14	1	0	1	0	22
21	Leeroy Odiahi		1-1	0-0	0-0	3	1	4	4	2	0	1	0	0	19
55	Bryce Baker		2-5	2-4	0-0	0	- 1	1	1	6	3	- 1	0	0	19
	Team					1	2	3				1			
	Totals		31-71	11-24	4-5	12	27	39	22	77	14	10	1	3	200
									Deadball Rebounds 1,1						

Arkansas 86 · 3-0

			Total	3-Ptr		Rebounds									
##	Player		FG-FGA	FG-FGA	FT-FTA	Off	Def	Tot	PF	TP	Α	TO	Blk	Stl	Min
02	Trevon Brazile	f	3-7	2-4	3-6	2	2	4	3	11	2	2	4	1	30
08	Chandler Lawson	f	1-1	0-0	0-0	0	2	2	1	2	0	- 1	1	0	7
03	El Ellis	g	7-11	1-2	2-4	0	3	3	0	17	8	0	0	1	34
04	Davonte Davis	g	6-11	1-4	3-6	2	3	5	0	16	2	0	0	1	37
12	Tramon Mark	g	2-7	1-3	2-2	0	6	6	4	7	1	0	0	0	21
00	Khalif Battle		3-6	2-3	5-6	0	2	2	2	13	1	- 1	0	0	20
06	Layden Blocker		0-2	0-1	0-0	0	0	0	0	0	0	0	0	0	2
11	Jalen Graham		1-3	0-0	0-0	0	0	0	1	2	0	0	0	0	6
15	Makhi Mitchell		6-7	0-0	3-5	3	7	10	1	15	1	0	1	0	30
24	Jeremiah Davenport		1-4	1-2	0-0	0	1	1	0	3	0	0	0	0	13
	Team					1	1	2							
	Totals		30-59	8-19	18-29	8	27	35	12	86	15	4	6	3	200

FG % 1st Half: 13-29 44.8% 2nd half: 17-30 56.7% Game: 30-59 3FG % 1st Half: 3-9 33.3% 2nd half: 5-10 50.0% FT % 1st Half: 8-14 57.1% 2nd half: 10-15 66.7% Game: 8-19 Game: 18-29

Officials: Owen Short, Chuck Jones, Joe Lindsey Technical fouls: Old Dominion-None. Arkansas-None. Attendance: 19200

Score by periods	1st	2nd	Total
Old Dominion	31	46	77
Arkansas	37	49	86

Last FG - ODU 2nd-01:07, ARK 2nd-03:13. Largest lead - ODU by 3 1st-17:43, ARK by 14 1st-06:46. ODU led for 02:31. ARK led for 36:01. Game was tied for 01:28.

Chance Break 14 21 15 9

Score tied - 1 time. Lead changed - 1 time.





68 Gardner-Webb #14/14 ARKANSAS Nov. 10, 2023 • Fayetteville, Ark. • Bud Walton Aren

48 38

Gardner-Webb 68 · 1-1

			Total	3-Ptr		Re	boun	ds							
##	Player		FG-FGA	FG-FGA	FT-FTA	Off	Def	Tot	PF	TP	Α	TO	Blk	Stl	Min
15	Cheickna Sissoko	f	4-7	0-0	2-2	2	4	6	- 1	10	1	0	0	1	16
00	Caleb Robinson	g	6-16	0-2	6-8	2	5	7	2	18	0	- 1	0	- 1	24
01	Julien Soumaoro	g	5-13	3-8	2-7	- 1	1	2	- 1	15	3	0	0	2	24
04	DQ Nicholas	g	1-9	0-2	1-3	0	5	5	2	3	3	- 1	0	- 1	26
13	Lucas Stieber	g	1-4	1-2	0-0	0	4	4	- 1	3	1	- 1	0	- 1	24
02	Brendan Mykalcio		3-8	0-1	0-0	- 1	2	3	2	6	0	- 1	0	0	14
03	Quest Aldridge		1-4	1-4	0-0	0	2	2	2	3	1	2	0	- 1	18
05	Ademide Badmus		0-1	0-0	0-0	- 1	0	1	4	0	1	- 1	0	- 1	10
08	Darryl Simmons II		1-6	0-3	1-1	0	2	2	0	3	1	- 1	0	- 1	14
14	Shahar Lazar		2-2	1-1	0-0	0	0	0	2	5	3	2	0	0	16
24	Isaiah Richards		1-2	0-0	0-0	0	2	2	2	2	0	0	0	0	14
	Team					4	2	6							
	Totals		25-72	6-23	12-21	11	29	40	19	68	14	10	0	9	200
	FG % 1st Half: 13-35 37.1% 2nd half: 12-37 32.4% Game: 25-72 34.7% Deadball														

Arkansas 86 · 2-0

			Total	3-Ptr											
##	Player		FG-FGA	FG-FGA	FT-FTA	Off	Def	Tot	PF	TP	Α	TO	Blk	Stl	Min
02	Trevon Brazile	f	4-4	1-1	1-2	1	6	7	4	10	0	3	5	0	23
08	Chandler Lawson	f	2-2	1-1	0-0	- 1	2	3	4	5	0	0	0	1	10
03	El Ellis	g	5-11	1-3	2-2	0	6	6	2	13	3	- 1	0	- 1	33
04	Davonte Davis	g	2-8	0-4	0-0	0	5	5	2	4	2	0	0	1	22
12	Tramon Mark	g	6-12	0-2	2-4	0	3	3	2	14	2	- 1	1	0	27
00	Khalif Battle		5-9	3-4	8-10	0	4	4	- 1	21	- 1	0	0	0	25
05	Joseph Pinion		2-3	0-0	1-2	0	0	0	0	5	0	0	1	0	8
07	Denijay Harris		0-0	0-0	0-2	0	0	0	0	0	- 1	- 1	0	0	2
10	Baye Fall		0-0	0-0	0-2	- 1	3	4	3	0	0	2	2	1	10
11	Jalen Graham		2-3	0-0	0-1	- 1	2	3	- 1	4	0	0	1	0	8
15	Makhi Mitchell		1-2	0-0	3-4	- 1	4	5	1	5	2	- 1	4	0	17
21	Cade Arbogast		0-1	0-0	0-0	0	0	0	0	0	0	0	0	0	2
24	Jeremiah Davenport		1-5	1-3	2-2	- 1	2	3	0	5	0	- 1	1	0	12
45	Lawson Blake		0-0	0-0	0-0	0	0	0	0	0	0	0	0	0	1
	Team					- 1	2	3							
	Totals		30-60	7-18	19-31	7	39	46	20	86	11	10	15	4	200

FG % 1st Half: 16-31 51.6% 2nd half: 14-29 48.3% 3FG % 1st Half: 4-9 44.4% 2nd half: 3-9 33.3% FT % 1st Half: 12-18 66.7% 2nd half: 7-13 53.8% Officials: Matt Jarman, Chris Ford, Todd Austin

Technical fouls: Gardner-Webb-None. Arkansas-Makhi Mitchell. Attendance: 19200

Score by periods	1st	2nd	Total
Gardner-Webb	36	32	68
Arkansas	48	38	86

Points GW ARK

Last FG - GW 2nd-01:30, ARK 2nd-04:30. Largest lead - GW by 8 1st-16:25, ARK by 26 2nd-04:30. GW led for 09:55. ARK led for 27:24. Game was tied for 02:41.

Score tied - 6 times. Lead changed - 7 times.





78 UNC Greensboro #14/14 ARKANSAS **UNC Greensboro**

38 40 24 48

78 72



UNC Greensboro 78 · 2-1

		Total	3-Ptr		Rebounds									
##	Player	FG-FGA	FG-FGA	FT-FTA	Off	Def	Tot	PF	TP	Α	TO	Blk	Stl	Min
02	Mikeal Brown-Jones f	6-8	1-1	4-6	0	2	2	2	17	1	1	0	0	28
12	Donovan Atwell f	1-7	1-6	0-0	- 1	0	-1	4	3	- 1	0	0	1	32
22	Jalen Breath f	3-4	0-0	0-1	1	4	5	4	6	2	1	0	0	14
00	Keyshaun Langley g	6-11	5-8	6-6	1	2	3	1	23	5	1	0	4	29
03	Kobe Langley g	1-6	0-3	0-2	0	4	4	3	2	4	1	1	2	24
04	Mason So	0-0	0-0	0-0	0	0	0	0	0	0	0	0	0	1
20	Joryam Saizonou	3-8	1-2	5-6	0	5	5	0	12	- 1	4	0	0	26
24	Tim Ceaser	3-5	1-3	0-0	0	4	4	4	7	0	0	0	0	18
34	Domas Kauzonas	2-2	0-0	0-0	1	1	2	0	4	- 1	0	0	0	9
35	Akrum Ahemed	1-3	0-1	2-2	0	2	2	4	4	0	2	0	- 1	19
	Team				1	3	4							
	Totals	26-54	9-24	17-23	5	27	32	22	78	15	10	1	8	200

46.4% 2nd half: 13-26 50.0% 40.0% 2nd half: 3-9 33.3% 100.0% 2nd half: 11-17 64.7% FG % 1st Half: 13-28 3FG % 1st Half: 6-15 FT % 1st Half: 6-6

Arkansas 72 · 3-1

FG % 1st Half: 10-27

			Total	3-Ptr		Re	boun	ds							
##	Player		FG-FGA	FG-FGA	FT-FTA	Off	Def	Tot	PF	TP	Α	TO	Blk	Stl	Min
02	Trevon Brazile	f	3-6	1-4	2-2	2	7	9	3	9	0	2	2	1	29
03	El Ellis	g	5-10	2-5	7-8	2	2	4	4	19	0	4	0	0	30
04	Davonte Davis	g	4-11	0-4	2-2	2	4	6	1	10	3	0	0	0	40
12	Tramon Mark	g	9-15	0-2	3-5	0	2	2	3	21	- 1	2	0	3	38
24	Jeremiah Davenport	g	0-1	0-1	0-0	0	0	0	1	0	0	0	2	0	6
00	Khalif Battle		2-10	1-6	6-8	0	6	6	3	11	2	2	0	0	34
05	Joseph Pinion		0-1	0-1	0-0	0	0	0	0	0	0	0	0	0	3
06	Layden Blocker		0-0	0-0	0-0	0	0	0	0	0	0	0	0	0	2
08	Chandler Lawson		0-0	0-0	0-0	0	1	1	3	0	0	1	1	0	10
15	Makhi Mitchell		1-1	0-0	0-0	0	0	0	4	2	- 1	2	1	0	8
	Team					0	2	2							
	Totals		24-55	4-23	20-25	6	24	30	22	72	7	13	6	4	200

77.0% 2nd half: 14-28 50.0% Game: 24-55 43.6% 10.0% 2nd half: 3-13 23.1% Game: 4-23 17.4% 75.0% 2nd half: 17-21 81.0% Game: 20-25 80.0% 3FG % 1st Half: 1-10 FT % 1st Half: 3-4

Officials: Erroll Lewis,Rob Rorke,Anthony Jordan Technical fouls: UNC Greensboro-None. Arkansas-None. Attendance: 19200

Score by periods	181	2na	Total
UNC Greensboro	38	40	78
Arkansas	24	48	72

Last FG - UNCG 2nd-02:59. ARK 2nd-00:25. Largest lead - UNCG by 15 2nd-18:11, ARK by 2 1st-19:42.
UNCG led for 35:35. ARK led for 01:26. Game was tied for 02:59.

Deadball Rebounds 3,1

Score tied - 2 times Lead changed - 1 time.





74 | Stantord #20/RV ARKANSAS

FG % 1st Half: 8-23 34.8% 2nd half: 14-28 50.0% OT: 4-14 28.6%

20 39 7 8 74 22 37 7 11 77



Game: 26-65 40.0%

37 42

Stanford 74 · 3-2

			Total	3-Ptr		Re	boun	ds							
##	Player		FG-FGA	FG-FGA	FT-FTA	Off	Def	Tot	PF	TP	Α	TO	Blk	Stl	Min
14	Spencer Jones	f	10-20	5-10	2-6	2	6	8	4	27	1	2	0	0	42
42	Maxime Raynaud	f	3-8	0-2	2-2	5	5	10	1	8	2	5	0	0	39
01	Jared Bynum	g	5-16	1-5	2-3	- 1	4	5	3	13	8	3	0	0	42
02	Andrej Stojakovic	g	3-6	0-1	1-2	- 1	5	6	3	7	- 1	- 1	0	2	30
13	Michael Jones	g	1-5	1-5	2-4	0	3	3	5	5	1	0	0	1	36
10	Max Murrell		0-0	0-0	0-0	0	0	0	0	0	- 1	0	0	0	4
15	Benny Gealer		1-4	1-4	0-0	0	2	2	1	3	1	2	0	0	11
22	James Keefe		1-1	0-0	2-4	- 1	3	4	1	4	0	0	0	0	18
23	Brandon Angel		2-5	1-3	2-3	0	4	4	5	7	- 1	6	0	1	28
	Team					2	2	4							
	Totals		26-65	9-30	13-24	12	34	46	23	74	16	19	0	4	250

3FG % 1st Half: 3-11 FT % 1st Half: 1-3 27.3% 33.3%

Arkansas 77 · 4-1

		Total	3-Ptr											
##	Player	FG-FGA	FG-FGA	FT-FTA	Off	Def	Tot	PF	TP	Α	TO	Blk	Stl	Min
02	Trevon Brazile	3-12	2-5	6-6	8	9	17	2	14	2	2	0	2	45
15	Makhi Mitchell	3-7	0-0	0-0	2	- 1	3	0	6	0	- 1	0	1	17
04	Davonte Davis	3-14	1-4	3-6	0	6	6	4	10	3	5	0	1	45
12	Tramon Mark	6-15	1-4	12-15	0	1	1	4	25	1	1	0	1	41
24	Jeremiah Davenport	0-1	0-1	0-0	0	0	0	- 1	0	0	1	0	0	10
00	Khalif Battle	2-11	1-4	4-4	0	1	1	5	9	0	1	0	1	31
03	El Ellis	0-4	0-1	0-0	0	0	0	- 1	0	0	1	0	0	6
05	Joseph Pinion	0-0	0-0	0-0	0	1	1	1	0	0	0	0	0	3
06	Layden Blocker	2-5	0-0	0-0	2	0	2	- 1	4	0	0	0	3	16
08	Chandler Lawson	4-7	0-0	1-2	5	8	13	4	9	0	0	5	0	36
	Team				4	4	8				1			
	Totals	23-76	5-19	26-33	21	31	52	23	77	6	13	5	9	250

FG % 1st Half: 8-30 26.7% 2nd half: 10-32 31.3% 3FG % 1st Half: 1-8 12.5% 2nd half: 3-8 37.5% FT % 1st Half: 5-6 83.3% 2nd half: 14-19 73.7% OT: 5-14 OT: 1-3 OT: 7-8 Game: 23-76 Game: 5-19 Game: 26-33 78.8%

Officials: Owen Shortt.Jeb Hartness.Tony Padilla

Technical fouls: Stanford-Brandon Angel. Arkansas-Trevon Brazile.

Attendance: 820

Score by periods	1st	2nd	ОТ	OT2	Total]	In	Off
Stanford	20	39	7	8	74	Points	Paint	T/O
Arkansas	22	37	7	11	77	STAN ARK	30 32	10 16

Last FG - STAN OT2-00:45, ARK OT2-00:19. Largest lead - STAN by 9 2nd-15:25, ARK by 4 OT-03:45 STAN led for 26:13. ARK led for 14:25. Game was tied for tied for 09:22.



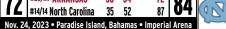


79 #20/RV ARKANSAS #14/14 North Carolina

34 35 52







Arkansas 72 · 4-3

GAME 7

			Total	3-Ptr		Rebounds									
##	Player		FG-FGA	FG-FGA	FT-FTA	Off	Def	Tot	PF	TP	Α	TO	Blk	Stl	Min
02	Trevon Brazile	f	0-4	0-1	0-0	0	2	2	3	0	1	3	2	0	21
15	Makhi Mitchell	f	2-5	0-0	1-1	0	1	1	5	5	0	- 1	0	0	11
04	Davonte Davis	g	0-0	0-0	0-0	0	1	1	3	0	0	- 1	0	0	23
06	Layden Blocker	g	3-6	0-0	5-6	2	0	2	2	11	- 1	- 1	1	3	28
12	Tramon Mark	g	13-17	4-6	4-7	0	5	5	3	34	0	- 1	1	0	33
00	Khalif Battle		3-7	0-3	3-3	0	4	4	4	9	1	- 1	0	0	18
03	El Ellis		0-3	0-1	0-0	0	2	2	0	0	0	0	1	0	17
05	Joseph Pinion		0-0	0-0	0-0	0	0	0	1	0	0	0	0	0	2
07	Denijay Harris		0-0	0-0	0-0	0	0	0	0	0	0	0	0	0	0+
08	Chandler Lawson		2-5	0-1	0-1	1	2	3	3	4	2	- 1	0	0	19
10	Baye Fall		0-0	0-0	0-0	0	1	1	0	0	0	0	1	0	3
24	Jeremiah Davenport		3-8	1-5	2-2	0	1	1	3	9	- 1	2	0	- 1	25
	Team					3	2	5				- 1			
	Totals		26-55	5-17	15-20	6	21	27	27	72	6	12	6	4	200

FG % 1st Half: 14-26 53.8% 2nd half: 12-29 41.4% 3FG % 1st Half: 2-7 28.6% 2nd half: 3-10 30.0% FT % 1st Half: 8-10 80.0% 2nd half: 7-10 70.0% Game: 26-55 47.3% Deadball Rebounds 3 Game: 5-17 29.4% Game: 15-20 75.0%

North Carolina 87 · 5-1

		Total	3-Ptr		Re	boun	ds							
##	Player	FG-FGA	FG-FGA	FT-FTA	Off	Def	Tot	PF	TP	Α	TO	Blk	Stl	Min
05	Armando Bacot	3-9	0-0	3-3	1	3	4	3	9	0	- 1	0	0	28
24	Jae'Lyn Withers	2-5	0-1	1-2	2	3	5	3	5	0	0	0	0	16
55	Harrison Ingram	5-10	0-2	3-5	2	8	10	3	13	6	2	0	2	40
02	Elliot Cadeau	2-4	1-1	2-4	1	1	2	5	7	3	- 1	0	0	26
04	RJ Davis	9-18	2-5	10-10	0	2	2	3	30	2	1	0	1	35
07	Seth Trimble	4-5	2-2	2-4	1	3	4	4	12	0	- 1	0	0	25
08	Paxson Wojcik	2-5	1-3	0-0	0	0	0	2	5	0	2	0	0	19
13	Jalen Washington	1-1	0-0	4-7	2	3	5	1	6	0	- 1	0	0	11
	Team				4	2	6				1			
	Totals	28-57	6-14	25-35	13	25	38	24	87	11	10	0	3	200

Game: 28-57

Game: 6-14 Game: 25-35

Officials: Owen Shortt, Marquis Pettigrew, Jeb Hartness Technical fouls: Arkansas-None. North Carolina-None. Attendance: 1456

Score by periods	1st	2nd	Total
Arkansas	38	34	72
North Carolina	35	52	87

FG % 1st Half: 11-28 39.3% 2nd half: 17-29 58.6%

3FG % 1st Half: 2-7 28.6% 2nd half: 4-7 57.1% FT % 1st Half: 11-18 61.1% 2nd half: 14-17 82.4%

Last FG - ARK 2nd-01:12, UNC 2nd-00:30. Largest lead - ARK by 3 1st-00:58, UNC by 15 2nd-01:26. ARK led for 04:09. UNC led for 33:44. Game was tied for 02:07.

2nd Fast Chance Break 7 17 10 15

Deadball Rebounds

Score tied - 7 times. Lead changed - 7 times.





79 #20/RV ARKANSAS #RV/RV Mamphie #RV/RV Memphis

42 42

Nov. 23, 2023 • Paradise Island, Bahamas • Imperial Ar



Arkansas 79 · 4-2

			Total	3-Ptr	1										
##	Player		FG-FGA	FG-FGA	FT-FTA	Off	Def	Tot	PF	TP	Α	TO	Blk	Stl	Min
02	Trevon Brazile	f	5-10	1-3	2-2	7	3	10	4	13	1	3	0	2	39
15	Makhi Mitchell	f	2-2	0-0	0-1	0	2	2	4	4	1	2	2	0	17
04	Davonte Davis	g	5-14	3-7	2-2	0	3	3	3	15	1	3	0	0	38
06	Layden Blocker	g	3-5	0-0	3-4	3	0	3	4	9	1	0	0	0	27
12	Tramon Mark	g	4-9	0-2	4-5	0	1	1	3	12	0	1	0	1	26
00	Khalif Battle		5-8	3-4	8-11	0	2	2	5	21	0	4	0	1	30
03	El Ellis		0-3	0-2	0-0	0	1	1	0	0	3	2	0	0	13
05	Joseph Pinion		0-0	0-0	0-0	0	0	0	0	0	0	0	0	0	0+
08	Chandler Lawson		2-4	0-0	1-2	1	2	3	2	5	0	0	0	0	10
	Team					2	6	8				3			
	Totals		26-55	7-18	20-27	13	20	33	25	79	7	18	2	4	200
1	FG % 1st Half: 11-26 42.3% 2nd half: 15-29 51.7% Game: 26-55 47.3% Deadball														

Memphis 84 · 5-0

			Total	3-Ptr											
##	Player		FG-FGA	FG-FGA	FT-FTA	Off	Def	Tot	PF	TP	Α	TO	Blk	Stl	Min
03	Jordan Brown	f	2-2	0-0	1-2	0	0	0	2	5	0	3	0	0	12
08	David Jones	f	10-14	4-8	12-14	1	3	4	1	36	2	2	0	5	33
09	Caleb Mills	g	1-5	1-1	1-2	0	3	3	5	4	- 1	0	0	0	22
10	Jaykwon Walton	g	4-8	1-4	2-3	2	1	3	1	11	2	3	1	1	27
11	Jahvon Quinerly	g	0-6	0-5	6-6	0	1	- 1	2	6	4	0	0	0	27
01	Jayhlon Young		1-2	0-0	2-3	0	0	0	1	4	3	0	0	1	19
02	Nick Jourdain		5-5	2-2	0-0	2	1	3	2	12	0	1	2	0	20
04	Ashton Hardaway		1-1	0-0	0-0	0	1	- 1	3	2	- 1	- 1	1	1	10
05	Carl Cherenfant		0-1	0-1	0-0	0	1	- 1	0	0	0	1	0	1	2
23	Malcolm Dandridge		1-5	0-0	0-0	0	1	- 1	2	2	- 1	1	3	1	13
25	Jayden Hardaway		1-4	0-3	0-0	0	0	0	1	2	0	1	0	0	15
	Team					4	3	7							
	Totals		26-53	8-24	24-30	9	15	24	20	84	14	13	7	10	200
	FG % 1st Half: 15-32 46.9% BFG % 1st Half: 5-15 33.3% FT % 1st Half: 7-9 77.8%	2r	nd half: 3	-21 52. 3-9 33. 3-21 81.	3% Gai	me:	26-53 8-24 24-30	3	9.1% 3.3% 0.0%						Deadball lebounds 4,1

Officials: Marquis Pettigrew, Mike Roberts, Gary Maxwell Technical fouls: Arkansas-Layden Blocker; Trevon Brazile; Davonte Davis. Memphis-None. Attendance: 982

Score by periods	1st	2nd	Total
Arkansas	37	42	79
Memphie	42	42	84

Off T/O 10 27 Chance Break
16 4
10 15 ARK MEM

Last FG - ARK OT-01:53, MEM OT-02:25. Largest lead - ARK by 5 1st-05:20, MEM by 10 2nd-04:54. ARK led for 06:31. MEM led for 35:00. Game was tied for 03:29.





75 #7/7 Duke #RV/RV ARKANSAS

32 43 75 33 47 80







Duke 75 · 5-2

			lotal	3-Ptr		Hebounds									
##	Player		FG-FGA	FG-FGA	FT-FTA	Off	Def	Tot	PF	TP	Α	TO	Blk	Stl	Min
25	Mark Mitchell	f	2-8	0-3	2-2	2	1	3	2	6	0	1	0	0	19
30	Kyle Filipowski	С	9-20	1-5	7-8	4	6	10	3	26	1	3	1	2	32
00	Jared McCain	g	1-7	1-3	2-4	3	7	10	2	5	2	0	0	2	32
03	Jeremy Roach	g	7-13	1-1	7-9	0	2	2	5	22	2	0	0	1	38
05	Tyrese Proctor	g	3-12	1-6	0-0	1	2	3	4	7	4	1	0	2	32
01	Caleb Foster		0-5	0-2	2-4	0	0	0	3	2	1	1	0	0	18
02	Jaylen Blakes		0-0	0-0	0-0	0	0	0	0	0	0	0	0	0	2
12	TJ Power		2-2	2-2	0-0	0	1	1	1	6	0	0	0	0	14
13	Sean Stewart		0-0	0-0	0-2	0	0	0	0	0	0	0	0	0	3
15	Ryan Young		0-0	0-0	1-2	0	1	1	4	1	0	- 1	2	0	9
21	Christian Reeves		0-0	0-0	0-0	0	0	0	0	0	0	0	0	0	1
	Team					1	3	4				1			
	Totals		24-67	6-22	21-31	11	23	34	24	75	10	8	3	7	200
	FG % 1st Half: 10-29 34.5%	2n	d half: 14	-38 36.8	3% Gai	me:	24-67	3	5.8%						Deadball

FG % 1st Half: 10-29 3FG % 1st Half: 4-12 FT % 1st Half: 8-13 Game: 24-67 Game: 6-22 Game: 21-31 2nd half: 2-10 20.0% 2nd half: 13-18 72.2%

Arkansas 80 · 5-3

		· IOIAI	. 5-1 11		. 110	Douil	uo .							
##	Player	FG-FGA	FG-FGA	FT-FTA	Off	Def	Tot	PF	TP	Α	TO	Blk	Stl	Min
02	Trevon Brazile f	6-9	4-7	3-6	0	11	11	3	19	0	2	2	0	37
08	Chandler Lawson f	3-8	0-0	1-2	3	5	8	4	7	- 1	- 1	6	1	29
03	El Ellis g	3-9	0-2	3-4	0	3	3	- 1	9	6	0	1	0	31
04	Davonte Davis g	1-3	0-1	1-2	1	2	3	0	3	2	2	0	1	22
24	Jeremiah Davenport g	2-4	2-4	0-0	0	0	0	0	6	1	0	1	0	15
00	Khalif Battle	5-13	3-8	8-11	0	5	5	4	21	5	2	0	0	31
06	Layden Blocker	3-3	0-0	3-5	0	3	3	3	9	1	4	0	2	22
10	Baye Fall	0-0	0-0	0-0	1	0	1	0	0	0	0	0	0	- 1
11	Jalen Graham	0-1	0-0	0-0	0	0	0	2	0	0	0	0	1	2
15	Makhi Mitchell	3-3	0-0	0-0	0	3	3	4	6	1	0	0	1	10
	Team				0	3	3				1			
	Totals	26-53	9-22	19-30	5	35	40	21	80	17	12	10	6	200

3FG % 1st Half: 5-14 35.7% 2nd half: 4-8 FT % 1st Half: 4-8 50.0% 2nd half: 15-22 50.0% 68.2% Game: 9-22 Game: 19-30

Officials: Steven Anderson, Doug Shows, Terry Oglesby Technical fouls: Duke-None. Arkansas-None. Attendance: 20344

Score by periods	1st	2nd	Total
Duke	32	43	75
Arkansas	33	47	80

Last FG - DU 2nd-00:27, ARK 2nd-02:16. Largest lead - DU by 3 1st-09:21, ARK by 14 2nd-08:55. DU led for 07:42. ARK led for 25:20. Game was tied for 06:58.





83 Furman #RV/-- ARKANSAS

35 48 40 57

Dec. 4, 2023 • Fayetteville, Ark. • Bud Walton Arena

97 97





25 45 37 42 Tulsa, Okla. • BOK Center

70 **84**

Furman 83 · 4-5

			Total	3-Ptr		Re	boun	ds							
#	# Player		FG-FGA	FG-FGA	FT-FTA	Off	Def	Tot	PF	TP	Α	TO	Blk	Stl	Min
1	з Garrett Hien	f	4-9	1-3	1-2	- 1	4	5	4	10	- 1	0	0	1	30
1	5 Tyrese Hughey	f	2-2	1-1	0-0	1	1	2	4	5	2	0	0	0	14
2	4 Alex Williams	f	7-15	5-9	1-1	- 1	3	4	2	20	- 1	2	0	- 1	30
C	o PJay Smith	g	1-6	1-3	0-0	0	1	- 1	1	3	3	1	0	0	19
C	JP Pegues	g	4-14	3-9	10-10	0	2	2	3	21	6	3	0	1	36
C	4 Ben VanderWal		2-5	0-2	2-4	1	0	- 1	0	6	0	0	0	0	11
1	 Carter Whitt 		6-16	1-4	1-2	0	4	4	3	14	2	1	0	3	29
1	2 Davis Molnar		2-4	0-1	0-1	4	2	6	1	4	0	2	1	1	23
2	1 Cooper Bowser		0-2	0-0	0-0	2	1	3	2	0	0	2	0	0	8
	Team					5	2	7							
	Totals		28-73	12-32	15-20	15	20	35	20	83	15	11	1	7	200
	FG % 1st Half: 13-36 3FG % 1st Half: 8-18 FT % 1st Half: 1-1	44.4% 2		5-37 40.5 -14 28.6 1-19 73.7	6% Gai	ne:	28-73 12-32 15-20	3	8.4% 7.5% 5.0%						Deadball ebounds 3

Arkansas 97 · 6-3

			Total	3-Ptr											
##	Player		FG-FGA	FG-FGA	FT-FTA	Off	Def	Tot	PF	TP	Α	TO	Blk	StI	Min
02	Trevon Brazile	f	5-8	2-3	1-1	0	4	4	0	13	0	0	2	0	27
08	Chandler Lawson	f	8-10	1-2	2-2	1	2	3	1	19	- 1	1	3	- 1	18
03	El Ellis	g	1-4	0-1	1-2	1	2	3	0	3	2	2	0	- 1	11
04	Davonte Davis	g	2-5	1-2	2-2	1	9	10	4	7	8	0	0	0	38
24	Jeremiah Davenport	g	2-4	0-2	0-0	0	0	0	1	4	- 1	0	1	- 1	11
00	Khalif Battle		7-11	4-7	7-8	0	1	1	3	25	- 1	0	0	- 1	24
06	Layden Blocker		4-5	0-0	1-4	0	5	5	4	9	5	1	3	0	24
11	Jalen Graham		1-3	0-0	0-0	2	1	3	2	2	0	0	0	0	9
12	Tramon Mark		3-6	0-2	1-2	0	3	3	3	7	2	4	1	2	26
15	Makhi Mitchell		4-5	0-0	0-0	1	1	2	1	8	- 1	3	0	1	12
	Team					0	4	4							
	Totals		37-61	8-19	15-21	6	32	38	19	97	21	11	10	7	200
3	FG % 1st Half: 18-30 60.0% FG % 1st Half: 3-9 33.3% FT % 1st Half: 1-2 50.0%	2r	nd half: 5	9-31 61.3 -10 50.0 I-19 73.3	0% Gar	ne:	37-61 8-19 15-21	4	0.7% 2.1% 1.4%						Deadball ebounds 4

Officials: Mike Nance, Bart Lenox, Don Daily Technical fouls: Furman-None. Arkansas-TEAM. Attendance: 19200

Score by periods	1st	2nd	Total
Furman	35	48	83
Arkaneae	40	57	97

Last FG - FURMAN 2nd-00:52, ARK 2nd-00:08. Largest lead - FURMAN by 3 1st-17:42, ARK by 20 2nd-09:16. FURMAN led for 02:26. ARK led for 36:11. Game was tied for is tied for 01:23

	In	Off	2nd	Fast	
Points	Paint	T/O	Chance	Break	Bench
FURMAN	30	10	12	16	24
ARK	52	15	6	23	51

Score tied - 2 times. Lead changed - 6 times







33 33 41 28







			Total	3-Ptr		Re	boun	ds							
##	Player		FG-FGA	FG-FGA	FT-FTA	Off	Def	Tot	PF	TP	Α	TO	Blk	Stl	Min
11	Owen McCormack		f 4-10	3-7	2-2	5	7	12	2	13	2	3	0	1	28
35	Grant Asman		c 1-4	1-4	0-0	0	1	1	0	3	1	0	0	0	16
00	A.J. McGinnis		g 3-12	0-6	4-4	2	2	4	2	10	0	0	0	0	26
02	Will Pruitt		g 7-13	1-3	0-0	0	5	5	5	15	3	3	0	2	36
22	Joe Anderson		g 5-8	1-2	0-0	0	3	3	0	11	3	1	0	4	36
01	Rylan Houck		2-2	0-0	0-0	1	0	1	2	4	0	0	0	0	14
05	Cody Head		2-6	1-1	1-3	1	0	1	2	6	0	1	0	1	15
15	Dylan Faulkner		0-2	0-1	0-0	0	1	1	0	0	0	0	0	0	7
21	TJ Johnson		1-4	0-3	0-0	0	2	2	0	2	1	0	0	0	13
24	Jason Montgomery		1-6	0-3	0-0	0	1	1	0	2	0	1	1	0	9
	Team					3	0	3							
	Totals		26-67	7-30	7-9	12	22	34	13	66	10	9	1	8	200
:	FG % 1st Half: 14-33 BFG % 1st Half: 5-16 FT % 1st Half: 0-0	31.3%	2nd half: 2	2-14 14	.3% Ga	me: me: me:	26-67 7-30 7-9	2	8.8% 3.3% 7.8%	·					eadball ebounds 3

Arkansas 69 • 7-4

			Total	3-Ptr		. Rel	boun	ds .							
##	Player		FG-FGA	FG-FGA	FT-FTA	Off	Def	Tot	PF	TP	Α	TO	Blk	Stl	Min
02	Trevon Brazile	f	3-7	0-1	0-1	2	4	6	0	6	1	2	1	0	24
08	Chandler Lawson	f	2-3	0-1	0-0	0	1	1	0	4	0	0	0	0	7
04	Davonte Davis	g	2-2	0-0	0-0	0	3	3	2	4	3	4	0	0	24
05	Joseph Pinion	g	0-0	0-0	0-0	0	0	0	0	0	0	0	0	0	2
24	Jeremiah Davenport	g	3-10	2-6	1-2	2	2	4	1	9	3	1	0	2	27
00	Khalif Battle		1-5	0-2	0-0	0	2	2	2	2	0	1	0	0	11
01	Keyon Menifield Jr.		1-3	0-1	0-0	1	2	3	3	2	2	0	0	0	19
03	El Ellis		0-0	0-0	0-0	0	0	0	0	0	0	0	0	0	1
06	Layden Blocker		1-3	0-0	0-1	1	3	4	0	2	4	3	0	2	20
07	Denijay Harris		0-0	0-0	0-0	0	0	0	0	0	0	0	0	0	0+
11	Jalen Graham		5-6	0-0	1-2	0	1	1	2	11	1	1	2	0	15
12	Tramon Mark		6-12	3-4	2-2	0	3	3	3	17	3	2	1	0	31
15	Makhi Mitchell		6-6	0-0	0-0	1	4	5	1	12	0	0	1	0	19
	Team					1	2	3							
	Totals		30-57	5-15	4-8	8	27	35	14	69	17	14	5	4	200
	3FG % 1st Half: 4-7 5	7.1% 2r	d half: 1	-8 12.			30-57 5-15 4-8	3	2.6% 3.3% 60.0%						Deadball ebounds 1,1

Officials: Michael Swoboda, Wil Howard, Joe Lindsey Fechnical fouls: Lipscomb-Owen McCormack. Arkansas-Davonte Davis. Attendance: 16361

Score by periods	1st	2nd	Total
Lipscomb	33	33	66
Arkansas	41	28	69

ast FG - LIPS 2nd-01:17. ARK 2nd-00:26. argest lead - LIPS by 4 1st-18:27, ARK by 20 2nd-11:59. LIPS led for 01:44. ARK led for 37:09. Game was tied for 01:07.

Off 2nd Fast T/O Chance Break 6 13 6 12 6 14 Points LIPS ARK

Score tied - 1 time. Lead changed - 1 time.

GAME 10

	70	RV/ ARKANSAS
	10	#19/22 Oklahoma
-		Dec. 9. 2023 •

Arr	tansas 70 · 6-4														
			Total	3-Ptr		Rel	boun	ds							
##	Player		FG-FGA	FG-FGA	FT-FTA	Off	Def	Tot	PF	TP	Α	TO	Blk	Stl	Min
02	Trevon Brazile	f	0-2	0-1	0-0	0	- 1	1	3	0	- 1	- 1	0	2	15
08	Chandler Lawson	f	0-1	0-0	0-0	0	0	0	1	0	0	0	1	- 1	9
03	El Ellis	g	1-4	1-2	2-2	0	0	0	0	5	0	2	0	0	8
04	Davonte Davis	g	2-6	0-1	0-0	3	- 1	4	3	4	0	0	0	- 1	23
12	Tramon Mark	g	3-7	0-2	2-2	0	2	2	3	8	2	- 1	0	0	33
00	Khalif Battle		2-10	1-4	8-8	0	2	2	1	13	- 1	2	0	- 1	28
05	Joseph Pinion		1-3	0-2	2-3	0	1	1	2	4	0	- 1	0	- 1	5
06	Layden Blocker		2-3	0-1	3-4	0	2	2	2	7	0	1	0	- 1	18
11	Jalen Graham		4-5	0-0	0-0	2	3	5	1	8	2	0	2	0	16
15	Makhi Mitchell		2-3	0-0	5-6	1	5	6	1	9	2	0	3	2	27
24	Jeremiah Davenport		3-6	2-5	4-6	0	1	1	1	12	0	1	0	- 1	18
	Team					0	- 1	1				4			
	Totals		20-50	4-18	26-31	6	19	25	18	70	8	13	6	10	200

2nd half: 12-23 52.2% Game: 20-50 40.0% 2nd half: 1-7 14.3% Game: 4-18 22.2% 2nd half: 20-25 80.0% Game: 26-31 83.9%

Oklahoma 79 · 9-0

			Total	3-Ptr		Re	boun	ds							
##	Player		FG-FGA	FG-FGA	FT-FTA	Off	Def	Tot	PF	TP	Α	TO	Blk	Stl	Min
10	Sam Godwin	f	2-3	0-0	3-4	2	2	4	2	7	1	- 1	0	1	25
14	Jalon Moore	f	0-4	0-2	0-1	0	5	5	3	0	0	- 1	0	- 1	17
02	Javian McCollum	g	5-13	2-7	8-8	0	5	5	2	20	4	3	0	- 1	34
03	Otega Oweh	g	6-7	2-2	0-0	1	- 1	2	4	14	- 1	- 1	0	0	27
12	Milos Uzan	g	4-10	1-4	2-2	0	2	2	2	11	2	3	0	3	34
00	Le'Tre Darthard		3-5	1-2	0-1	0	- 1	1	1	7	2	- 1	0	0	22
01	John Hugley IV		2-3	0-0	3-4	2	2	4	2	7	0	2	0	0	16
04	Kaden Cooper		0-0	0-0	0-0	0	0	0	0	0	0	2	0	0	0+
05	Rivaldo Soares		3-4	1-1	6-8	1	6	7	5	13	1	1	0	0	25
11	Yaya Keita		0-0	0-0	0-0	0	0	0	0	0	0	0	0	0	0+
30	Jake Moser		0-0	0-0	0-0	0	0	0	0	0	0	0	0	0	0+
45	Luke Northweather		0-0	0-0	0-0	0	0	0	0	0	0	0	0	0	0+
55	Reid Lovelace		0-0	0-0	0-0	0	0	0	1	0	0	0	0	0	0+
	Team					2	1_	3							
	Totals		25-49	7-18	22-28	8	25	33	22	79	11	15	0	6	200
	G % 1st Half: 14-25 56.0%	2n	d half: 11	-24 45.	3% Gai	me:	25-49	5	1.0%						Deadball
	G % 1st Half: 1-6 16.7%			12 50.			7-18		8.9%					F	lebounds
	FT % 1st Half: 8-10 80.0%	2n	id half: 14	-18 77.	3% Gai	me:	22-28	7	8.6%						3

Officials: K.B. Burdett Jr., Owen Shortt, Keith Kimble

Olikolas, R.B., Buldett Br., Ower Shortt, Reith Hilling Technical fouls: Arkansas-Chandler Lawson; TEAM 2. Oklahoma-Rivaldo Soares; Otega Oweh; Jalon Moore. Attendance: 14235

core by periods	1st	2nd	Total
Arkansas	25	45	70
Oklahoma	37	42	79

Last FG - ARK 2nd-00:05, OU 2nd-01:24. Largest lead - ARK by 4 1st-14:20, OU by 19 2nd-15:20. ARK led for 03:55. OU led for 29:42. Game was tied for 06:23.





Total 3.Ptr

Abilene Christian ARKANSAS

38 35 28 55

73 83



Abilene Christian 73 • 5-7

		Total	3-F U		IVE	Douil	us							
##	Player	FG-FGA	FG-FGA	FT-FTA	Off	Def	Tot	PF	TP	Α	TO	Blk	Stl	Min
05	Cameron Steele f	3-5	1-1	0-0	0	4	4	2	7	0	0	0	2	20
23	Airion Simmons f	2-9	0-4	3-4	3	1	4	3	7	5	0	0	0	23
04	Kavion McClain g	4-8	2-2	0-0	1	0	1	2	10	5	1	1	0	26
21	Hunter Jack Madden g	3-11	1-5	1-3	0	6	6	2	8	3	1	0	1	35
24	Ali Abdou Dibba g	8-17	0-2	2-3	1	0	1	0	18	0	1	0	1	30
00	JV Seat	0-0	0-0	0-0	0	0	0	2	0	0	2	0	1	5
03	Leonardo Bettiol	5-11	0-0	4-5	3	5	8	4	14	1	1	0	1	21
10	Nasir DeGruy	0-3	0-0	0-0	0	2	2	1	0	0	0	0	0	11
11	Ma'Shy Hill	0-0	0-0	0-0	0	0	0	1	0	0	1	0	1	2
22	Aidan Igiehon	1-3	0-0	0-1	1	1	2	1	2	0	1	0	1	8
25	Immanuel Allen	2-5	0-2	3-4	0	2	2	3	7	1	0	0	2	19
	Team				2	2	4							
	Totals	28-72	4-16	13-20	11	23	34	21	73	15	8	1	10	200

FG % 1st Half: 13-34 3FG % 1st Half: 3-7 FT % 1st Half: 6-9 38.2% 2nd half: 15-38 39.5% Game: 28-72 42.9% 66.7% 2nd half: 2nd half: 1-9 7-11 11.1% 63.6% Game: 4-16 Game: 13-20 25.0% 65.0%

Arkansas 83 • 8-4

		Total	3-Ptr		Re	boun	ds							
##	Player	FG-FGA	FG-FGA	FT-FTA	Off	Def	Tot	PF	TP	Α	TO	Blk	Stl	Min
02	Trevon Brazile f	3-6	1-2	1-2	2	2	4	1	8	0	2	1	1	15
08	Chandler Lawson f	4-6	1-2	0-0	0	10	10	0	9	1	1	2	0	24
03	El Ellis g	0-1	0-0	0-0	0	0	0	0	0	0	1	0	0	4
04	Davonte Davis g	0-4	0-0	4-4	0	3	3	4	4	2	0	0	0	36
24	Jeremiah Davenport g	0-2	0-2	0-0	0	1	1	1	0	0	0	0	0	5
00	Khalif Battle	5-8	3-4	5-6	0	4	4	3	18	0	3	0	1	27
01	Keyon Menifield Jr.	4-8	0-3	3-4	1	5	6	1	11	2	4	0	0	28
06	Layden Blocker	0-0	0-0	0-0	0	0	0	0	0	1	0	0	0	5
11	Jalen Graham	2-2	0-0	3-4	2	1	3	2	7	0	2	2	0	13
12	Tramon Mark	9-14	2-2	5-6	2	9	11	2	25	2	2	0	0	35
15	Makhi Mitchell	0-1	0-0	1-2	0	3	3	3	1	1	2	1	0	8
	Team				0	0	0							
	Totals	27-52	7-15	22-28	7	38	45	17	83	9	17	6	2	200

64.3%

Game: 27-52

51.9%

3FG % 1st Half: 2-6 33.3% 2nd half: 5-9 FT % 1st Half: 8-10 80.0% 2nd half: 14-18 Game: 7-15 Game: 22-28 Officials: Bharat Ramnanan,Patrick Evans,Anthony Jordan Fechnical fouls: Abilene Christian-None. Arkansas-None. Attendance: 19200

Score by periods	1st	2nd	Total
Abilene Christian	35	38	73
Arkansas	28	55	83

FG % 1st Half: 9-24 37.5% 2nd half: 18-28

.ast FG - ACU 2nd-00:08, ARK 2nd-02:22. .argest lead - ACU by 9 2nd-19:45, ARK by 13 2nd-02:22. ACU led for 09:53. ARK led for 25:52. Game was tied for 04:15.

Chance 16 8

Rebounds 1,1

Score tied - 5 times. Lead changed - 6 times.





90 UNC Wilming ARKANSAS UNC Wilmington

42 48 48 58 90 106

Dec. 30, 2023 • Fayetteville, Ark. • Bud Walton Arena

UNCW 90 · 9-3

			Total	3-Ptr		Re	boun	ds							
##	Player		FG-FGA	FG-FGA	FT-FTA	Off	Def	Tot	PF	TP	Α	TO	Blk	StI	Min
21	Khamari McGriff	f	1-2	0-0	0-0	- 1	2	3	4	2	0	1	0	0	10
01	Donovan Newby	g	1-3	1-2	2-2	1	2	3	4	5	5	2	0	- 1	21
02	Shykeim Phillips	g	9-13	3-4	4-5	1	2	3	4	25	2	0	1	- 1	28
03	Maleeck Harden-Hayes	g	1-5	1-3	1-2	1	0	- 1	3	4	0	0	0	0	23
05	Noah Ross	g	1-2	1-1	4-4	0	0	0	5	7	0	0	0	0	13
00	KJ Jenkins		4-16	2-10	0-0	0	5	5	2	10	2	1	0	- 1	32
04	Nolan Hodge		1-2	0-1	2-4	1	2	3	2	4	- 1	1	0	0	14
13	Trazarien White		9-20	1-4	9-15	3	2	5	3	28	2	2	0	0	33
23	Eric Van Der Heijden		1-3	1-3	2-2	6	5	11	2	5	- 1	1	1	0	26
	Team					1	0	- 1							
	Totals		28-66	10-28	24-34	15	20	35	29	90	13	8	2	3	200

Arkansas 106 · 9-4

	Total 3-Ptr Rebounds														
##	Player		FG-FGA	FG-FGA	FT-FTA	Off	Def	Tot	PF	TP	Α	TO	Blk	StI	Min
02	Trevon Brazile	f	5-8	0-1	2-3	2	6	8	5	12	- 1	1	0	0	33
08	Chandler Lawson	f	1-2	0-0	1-3	2	3	5	2	3	- 1	0	1	0	10
01	Keyon Menifield Jr.	g	8-14	3-7	13-17	1	3	4	0	32	5	3	0	0	35
04	Davonte Davis	g	5-7	3-5	1-2	3	3	6	4	14	6	- 1	0	3	36
12	Tramon Mark	g	5-8	1-2	7-8	1	1	2	5	18	- 1	0	1	- 1	24
00	Khalif Battle		0-5	0-2	2-2	0	1	- 1	0	2	- 1	0	0	1	7
03	El Ellis		1-3	0-1	2-2	0	2	2	- 1	4	0	0	0	0	10
05	Joseph Pinion		0-1	0-1	0-0	0	0	0	1	0	0	0	0	0	2
06	Layden Blocker		0-2	0-1	3-4	1	1	2	4	3	- 1	0	0	0	8
07	Denijay Harris		0-0	0-0	0-0	0	0	0	0	0	0	0	0	0	2
11	Jalen Graham		7-11	0-0	2-2	3	3	6	2	16	0	2	1	0	26
15	Makhi Mitchell		0-0	0-0	0-0	0	- 1	- 1	1	0	0	1	2	0	3
21	Cade Arbogast		0-0	0-0	0-0	0	0	0	0	0	0	0	0	0	0+
24	Jeremiah Davenport		1-2	0-0	0-0	1	0	- 1	2	2	0	0	0	0	4
	Team					1	1	2							
	Totals		33-63	7-20	33-43	15	25	40	27	106	16	8	5	5	200
3	FG % 1st Half: 15-30 50.0% FG % 1st Half: 5-11 45.5% FT % 1st Half: 13-18 72.2%	2r	d half: 2	3-33 54.5 2-9 22.2 3-25 80.0	2% Gai	ne:	33-63 7-20 33-43	3	2.4% 5.0% 6.7%						Deadball lebounds 4,1

Officials: Lucas Santos, Vladimir Voyard=Tadal, Jason Baker Technical fouls: UNCW-None. Arkansas-Trevon Brazile. Attendance: 19200

Score by periods	1st	2nd	Total
UNCW	42	48	90
Arkansas	48	58	106

Last FG - UNCW 2nd-00:30, ARK 2nd-00:00. Largest lead - UNCW by 6 1st-09:22, ARK by 19 2nd-06:22. UNCW led for 04:29. ARK led for 30:26. Game was tied for 05:05.

Off 2nd Fast T/O Chance Break 9 20 23 9 18 23





66 ARKANSAS Georgia

24 42 34 42

76 l









			Total	3-Ptr		Re	boun	ds							
##	Player		FG-FGA	FG-FGA	FT-FTA	Off	Def	Tot	PF	TP	Α	TO	Blk	Stl	Min
02	Trevon Brazile	f	3-7	1-4	2-4	3	3	6	3	9	0	3	0	0	33
15	Makhi Mitchell	f	3-4	0-0	1-1	1	5	6	4	7	3	4	3	1	23
01	Keyon Menifield Jr.	g	0-5	0-2	0-0	0	0	0	- 1	0	1	- 1	0	- 1	15
04	Davonte Davis	g	3-6	0-2	1-1	1	5	6	4	7	0	- 1	0	0	32
12	Tramon Mark	g	7-14	0-4	10-10	0	7	7	3	24	3	2	3	3	36
00	Khalif Battle		1-8	1-4	0-0	0	1	1	3	3	3	- 1	0	1	24
03	El Ellis		0-0	0-0	0-0	0	0	0	0	0	0	0	0	0	1
06	Layden Blocker		0-0	0-0	0-0	0	0	0	1	0	0	0	0	0	0+
08	Chandler Lawson		0-1	0-0	0-0	0	0	0	0	0	0	- 1	0	0	2
11	Jalen Graham		4-8	0-0	1-6	1	0	1	1	9	0	- 1	1	0	12
24	Jeremiah Davenport		3-7	1-5	0-0	1	3	4	2	7	1	0	0	0	22
	Team					3	5	8				1			
	Totals		24-60	3-21	15-22	10	29	39	22	66	11	15	7	6	200
3	FG % 1st Half: 10-30 33.3% FG % 1st Half: 1-6 16.7% FT % 1st Half: 3-8 37.5%	2r	nd half: 2	-30 46. -15 13. -14 85.	3% Gai	me:	24-60 3-21 15-22	1	0.0% 4.3% 8.2%						Deadball lebounds 2
	11 /0 13t 11dil. 3*0 31.3/0	21	iu ricul. 12	17 00.	r /o Gai	110.	10.22	. 0	0.2 /0						

Georgia 76 · 12-3,2-0 SEC

			Total	3-Ptr		Re	boun	ds							
##	Player		FG-FGA	FG-FGA	FT-FTA	Off	Def	Tot	PF	TP	Α	TO	Blk	Stl	Min
10	RJ Sunahara	f	1-1	0-0	0-0	1	0	1	2	2	1	2	0	1	11
54	Russel Tchewa	С	3-5	0-0	0-0	2	6	8	5	6	1	3	0	0	21
01	Jabri Abdur-Rahim	g	1-8	1-6	2-2	0	6	6	4	5	2	2	1	0	29
03	Noah Thomasson	g	6-13	3-6	0-2	0	- 1	1	1	15	2	0	0	0	28
04	Silas Demary Jr.	g	3-7	1-3	1-3	0	4	4	3	8	2	3	2	2	27
00	Blue Cain		3-4	1-1	0-0	0	2	2	1	7	- 1	0	0	1	19
05	Frank Anselem-Ibe		0-0	0-0	0-0	0	0	0	1	0	1	0	1	0	7
11	Justin Hill		6-13	3-7	4-5	0	3	3	0	19	2	- 1	0	1	24
15	RJ Melendez		1-5	0-4	8-8	3	2	5	0	10	1	- 1	0	1	21
23	Jalen DeLoach		1-4	0-0	2-2	1	2	3	4	4	0	- 1	1	1	13
	Team					2	5	7							
	Totals		25-60	9-27	17-22	9	31	40	21	76	13	13	5	7	200
3	FG % 1st Half: 13-32 40.6% FG % 1st Half: 4-13 30.8% FT % 1st Half: 4-4 100.0%	2r	nd half: 5-	-28 42.9 -14 35.1 -18 72.1	7% Gar	ne:	25-60 9-27 17-22	3	1.7% 3.3% 7.3%						eadball ebounds 2

Officials: Michael Roberts,Bart Lenox,Don Daily Technical fouls: Arkansas-None. Georgia-None. Attendance: 7820

Score by periods	1st	2nd	Total
Arkansas	24	42	66
Georgia	34	42	76

Last FG - ARK 2nd-02:45, UGA 2nd-01:03. Largest lead - ARK None, UGA by 13 1st-04:57. ARK led for 00:00. UGA led for 39:02. Game was tied for 00:58.

 Off
 2nd
 Fast

 T/O
 Chance
 Break
 Bench

 10
 7
 6
 19

 25
 9
 11
 40

Score tied - 0 times. Lead changed - 0 times.

GAME 14 esen 🗓 (



83 #7/7 Auburn Arkansas

37 46 30 21 51

			Total	3-Ptr		Re	boun	ds							
##	Player		FG-FGA	FG-FGA	FT-FTA	Off	Def	Tot	PF	TP	Α	TO	Blk	Stl	Min
02	Jaylin Williams	f	5-9	1-3	0-0	0	3	3	0	11	1	1	0	0	24
04	Johni Broome	f	7-13	0-2	0-0	3	5	8	1	14	3	2	2	2	25
05	Chris Moore	f	0-1	0-0	0-0	1	0	1	0	0	0	2	0	1	14
01	Aden Holloway	g	2-9	1-4	0-0	1	4	5	1	5	0	0	0	0	21
12	Denver Jones	g	2-5	1-1	2-3	0	0	0	0	7	1	0	1	- 1	19
00	K.D. Johnson		2-8	0-2	2-2	0	2	2	2	6	2	- 1	0	- 1	20
03	Tre Donaldson		5-6	1-1	0-0	0	7	7	1	11	4	1	0	0	19
10	Chad Baker-Mazara		5-9	2-3	4-4	1	3	4	2	16	3	0	0	0	21
23	Addarin Scott		0-0	0-0	0-0	0	- 1	1	0	0	1	0	0	0	2
24	Lior Berman		1-2	0-1	0-0	0	- 1	1	1	2	- 1	0	0	0	7
31	Chaney Johnson		2-5	1-1	0-0	0	3	3	3	5	0	0	0	0	15
44	Dylan Cardwell		3-3	0-0	0-2	3	5	8	3	6	0	0	2	0	13
	Team					2	- 1	3							
	Totals		34-70	7-18	8-11	11	35	46	14	83	16	7	5	5	200

Arkansas 51 · 9-5,0-1 SEC

			Total	3-Ptr		Re	boun	ds							
##	Player		FG-FGA	FG-FGA	FT-FTA	Off	Def	Tot	PF	TP	Α	TO	Blk	Stl	Min
02	Trevon Brazile	f	5-9	1-5	0-0	1	6	7	1	11	0	1	3	0	33
08	Chandler Lawson	f	1-4	1-3	0-0	0	0	0	2	3	0	2	0	1	13
11	Jalen Graham	f	2-8	0-0	0-0	4	2	6	2	4	0	0	0	2	20
01	Keyon Menifield Jr.	g	5-15	4-9	0-3	0	3	3	0	14	4	2	0	1	32
12	Tramon Mark	g	3-8	1-3	3-4	1	4	5	1	10	2	1	0	0	29
00	Khalif Battle		1-4	0-1	2-4	0	2	2	1	4	0	- 1	- 1	0	17
03	El Ellis		0-2	0-1	0-0	0	- 1	1	0	0	0	- 1	0	0	7
04	Davonte Davis		0-4	0-2	2-2	0	- 1	1	3	2	- 1	2	0	0	25
05	Joseph Pinion		0-0	0-0	0-0	0	2	2	0	0	0	2	0	0	6
06	Layden Blocker		0-0	0-0	0-0	0	0	0	0	0	0	- 1	0	0	2
07	Denijay Harris		0-1	0-0	0-0	0	0	0	0	0	0	0	0	0	3
10	Baye Fall		0-0	0-0	1-2	0	0	0	0	- 1	0	0	0	0	4
15	Makhi Mitchell		1-3	0-0	0-0	0	3	3	1	2	1	0	0	0	9
	Team					1	- 1	2							
	Totals		18-58	7-24	8-15	7	25	32	11	51	8	13	4	4	200
	FOOT AND MALE AS A COUNTY OF THE COUNTY OF T														

FG % 1st Half: 12-31 38.7% 2nd half: 6-27 3FG % 1st Half: 4-15 26.7% 2nd half: 3-9 FT % 1st Half: 2-7 28.6% 2nd half: 6-8 22.2% 33.3% 75.0% Game: 18-58 Game: 7-24 Game: 8-15

Officials: Chuck Jones,K.B. Burdett Jr., Doug Shows Technical fouls: Auburn-Chad Baker-Mazara; Tre Donaldson. Arkansas-None. Attendance: 19200

Score by periods	1st	2nd	Total		In	Off	2nd
Auburn	37	46	83	Points AUB	Paint	T/O	Chan
Arkansas	30	21	51	ARK	48 18	12 6	13 4

Last FG - AUB 2nd-00:26, ARK 2nd-04:07. Largest lead - AUB by 32 2nd-00:26, ARK by 6 1st-14:44. AUB led for 30:30. ARK led for 06:05. Game was tied for 03:25.

Score tied - 6 times. Lead changed - 6 times.

68 90





68 ARKANSAS Florida

33 35 46 44

Jan. 13, 2024 • Gainesville, Fla. • Exactech Arena



			Total	3-Ptr		Re	boun	ds							
##	Player		FG-FGA	FG-FGA	FT-FTA	Off	Def	Tot	PF	TP	Α	TO	Blk	Stl	Min
02	Trevon Brazile	f	3-10	1-4	0-0	- 1	6	7	- 1	7	- 1	3	0	2	26
15	Makhi Mitchell	f	0-3	0-0	0-0	1	3	4	1	0	0	2	3	0	23
04	Davonte Davis	g	0-1	0-0	0-0	0	0	0	2	0	0	0	0	0	12
12	Tramon Mark	g	6-14	0-2	0-0	1	3	4	2	12	2	- 1	- 1	2	30
24	Jeremiah Davenport	g	3-7	2-3	5-7	0	0	0	- 1	13	3	0	0	- 1	25
00	Khalif Battle		0-2	0-1	0-0	0	- 1	1	1	0	0	0	0	0	2
01	Keyon Menifield Jr.		0-1	0-0	0-0	0	0	0	0	0	0	0	0	0	3
03	El Ellis		0-1	0-0	0-0	0	0	0	1	0	0	0	0	0	3
05	Joseph Pinion		3-7	2-4	4-4	0	2	2	2	12	1	2	- 1	- 1	21
06	Layden Blocker		4-7	0-1	6-10	2	2	4	2	14	- 1	- 1	- 1	2	23
07	Denijay Harris		0-0	0-0	0-0	0	0	0	0	0	0	0	0	0	4
08	Chandler Lawson		0-0	0-0	0-0	0	0	0	0	0	0	0	0	0	1
10	Baye Fall		0-0	0-0	0-0	0	0	0	2	0	0	0	0	0	5
11	Jalen Graham		4-8	0-0	2-4	2	3	5	1	10	0	0	2	0	21
21	Cade Arbogast		0-0	0-0	0-0	0	0	0	0	0	0	0	0	0	1
	Team					2	2	4							
	Totals	Т	23-61	5-15	17-25	9	22	31	16	68	8	9	8	8	200

Game: 23-61 Game: 5-15 Game: 17-25 Rebounds 4 1

Florida 90 · 11-5,1-2 SEC

		Total	3-Ptr		Re	boun	ds							
##	Player	FG-FGA	FG-FGA	FT-FTA	Off	Def	Tot	PF	TP	Α	TO	Blk	Stl	Min
04	Tyrese Samuel f	8-13	1-3	0-0	4	7	11	- 1	17	- 1	3	- 1	1	28
03	Micah Handlogten c	2-3	0-0	1-3	4	5	9	3	5	0	0	0	2	25
00	Zyon Pullin g	4-10	2-4	5-7	1	3	4	0	15	8	- 1	0	- 1	33
01	Walter Clayton Jr. g	5-10	1-3	0-0	0	3	3	2	11	2	5	0	0	24
05	Will Richard g	4-13	3-10	2-2	0	2	2	2	13	1	- 1	2	- 1	27
02	Riley Kugel	8-14	2-3	2-2	2	3	5	2	20	0	- 1	- 1	2	26
10	Thomas Haugh	0-0	0-0	0-0	0	0	0	0	0	0	0	0	0	4
11	Denzel Aberdeen	0-0	0-0	0-0	0	0	0	0	0	0	0	0	0	6
12	Alex Klatsky	0-0	0-0	0-0	0	0	0	0	0	0	0	0	0	1
20	Jack May	0-1	0-1	0-0	1	0	1	- 1	0	0	- 1	0	1	1
21	Alex Condon	2-3	0-1	3-4	0	9	9	4	7	0	0	3	0	23
30	Kajus Kublickas	0-0	0-0	2-2	0	0	0	0	2	0	0	0	0	2
	Team				3	- 1	4							
	Totals	33-67	9-25	15-20	15	33	48	15	90	12	12	7	8	200

Officials: Rob Rorke, Wil Howard, Joe Lindsay Technical fouls: Arkansas-None. Florida-None. Attendance: 10445

Score by periods	1st	2nd	rotai
Arkansas	33	35	68
Florida	46	44	90

Last FG - ARK 2nd-00:47, UF 2nd-01:03. Largest lead - ARK by 2 1st-18:10, UF by 25 2nd-01:03. ARK led for 01:37. UF led for 37:08. Game was tied for 01:15.

Score tied - 1 time. Lead changed - 4 times







32 45 16 32 78



RV/-- South Carolina ARKANSAS

39 38

Texas A&M 77 · 10-7,1-3 SEC

			Total	3-Ptr		Re	boun	ds							
##	Player		FG-FGA	FG-FGA	FT-FTA	Off	Def	Tot	PF	TP	Α	TO	Blk	Stl	Min
10	Wildens Leveque	f	0-2	0-0	2-2	2	2	4	5	2	0	0	1	0	17
13	Solomon Washington	f	1-1	1-1	2-4	2	2	4	5	5	1	0	0	0	18
02	Hayden Hefner	g	0-6	0-3	3-4	1	- 1	2	1	3	0	0	0	0	8
04	Wade Taylor IV	g	13-32	5-14	10-13	0	6	6	4	41	1	0	0	2	39
23	Tyrece Radford	g	2-15	0-5	2-2	3	2	5	3	6	2	0	0	0	37
00	Jace Carter		1-5	0-3	3-4	2	5	7	3	5	1	0	0	2	25
05	Eli Lawrence		2-6	0-3	1-2	0	- 1	- 1	0	5	0	0	0	0	11
11	Andersson Garcia		5-5	0-0	0-2	5	7	12	3	10	0	0	2	1	36
35	Manny Obaseki		0-2	0-0	0-0	0	0	0	2	0	0	2	0	0	9
	Team					4	2	6							
	Totals		24-74	6-29	23-33	19	28	47	26	77	5	2	3	5	200

FG % 1st Half: 11-38 28.9% 2nd half: 13-36 36.1% 3FG % 1st Half: 1-15 6.7% 2nd half: 5-14 35.7% FT % 1st Half: 9-12 75.0% 2nd half: 14-21 66.7% Deadball Rebounds 9,3 Game: 24-74 32.4%

Arkansas 78 · 10-7,1-3 SEC

			Total	3-Ptr		Re	boun	ds							
##	Player		FG-FGA	FG-FGA	FT-FTA	Off	Def	Tot	PF	TP	Α	TO	Blk	Stl	Min
02	Trevon Brazile	f	1-5	0-2	6-8	0	5	5	2	8	0	1	1	0	34
08	Chandler Lawson	f	1-1	0-0	0-2	0	5	5	5	2	4	0	1	0	27
03	El Ellis	g	3-11	1-3	8-8	0	6	6	1	15	2	3	0	0	32
04	Davonte Davis	g	3-6	1-3	0-0	- 1	5	6	4	7	- 1	0	0	0	33
12	Tramon Mark	g	8-15	2-3	17-22	0	5	5	3	35	0	3	3	0	40
01	Keyon Menifield Jr.		1-4	1-2	0-0	0	1	1	4	3	2	0	2	- 1	12
06	Layden Blocker		0-0	0-0	0-0	0	0	0	0	0	0	0	0	0	0+
11	Jalen Graham		0-0	0-0	0-0	0	0	0	2	0	0	0	1	0	4
15	Makhi Mitchell		0-0	0-0	0-0	0	0	0	1	0	- 1	0	0	0	3
24	Jeremiah Davenport		3-9	2-6	0-0	0	1	- 1	2	8	0	1	1	0	15
	Team					2	4	6							
	Totals		20-51	7-19	31-40	3	32	35	24	78	10	8	9	1	200
3	FG % 1st Half: 14-26 53.8% FG % 1st Half: 5-10 50.0% FT % 1st Half: 13-14 92.9%	2r	nd half: 2	-25 24.0 -9 22.2 -26 69.2	2% Gar	ne:	20-51 7-19 31-40	3	9.2% 6.8% 7.5%						Deadball ebounds 6

Officials: Olandis Poole, Doug Shows, Terry Oglesby Technical fouls: Texas A&M-None. Arkansas-Makhi Mitchell. Attendance: 19200

Score by periods	1st	2nd	Total
Texas A&M	32	45	77
Arkansas	46	32	78

Last FG - TA&M 2nd-00:07. ARK 2nd-00:01. Largest lead - TA&M by 1 2nd-00:07, ARK by 20 1st-08:01. TA&M led for 00:00. ARK led for 38:06. Game was tied for 01:48.

	In	Off	2nd	Fast	
Points	Paint	T/O	Chance	Break	Bench
TA&M	28	12	21	16	20
ARK	22	1	5	4	11

Score tied - 1 time





51 ARKANSAS RV/RV Ole Miss

26 25 38 39

Jan. 24, 2024 • Oxford, Miss. • The Pavilion

51 77









29.0% 2nd half: 14-32

6/6 Kentucky ARKANSAS

24 39 26 31

In Paint 38 32

63 57



 Off
 2nd
 Fast

 T/O
 Chance
 Break
 Bench

 4
 5
 7
 17

 8
 14
 8
 22

Arkansas 51 · 10-9.1-5 SEC

			Total 3-Ptr Rebounds												
##	Player		FG-FGA	FG-FGA	FT-FTA	Off	Def	Tot	PF	TP	Α	TO	Blk	Stl	Min
07	Denijay Harris	f	1-1	0-0	0-0	1	0	1	0	2	0	0	- 1	0	13
08	Chandler Lawson	f	1-2	0-0	0-0	0	0	0	0	2	0	0	0	1	6
00	Khalif Battle	g	2-9	1-5	6-7	1	3	4	1	11	2	1	1	0	27
01	Keyon Menifield Jr.	g	3-10	1-3	0-0	0	- 1	1	1	7	1	- 1	0	- 1	24
04	Davonte Davis	g	0-1	0-0	0-0	0	0	0	0	0	0	1	0	0	7
02	Trevon Brazile		0-1	0-1	3-4	1	3	4	0	3	0	3	0	1	12
03	El Ellis		1-4	0-2	0-0	1	2	3	0	2	1	2	0	0	24
05	Joseph Pinion		3-6	2-5	2-2	0	- 1	1	3	10	2	0	3	0	22
06	Layden Blocker		0-5	0-1	0-0	0	2	2	1	0	3	0	- 1	0	18
10	Baye Fall		0-0	0-0	1-3	1	0	1	0	1	0	- 1	0	0	6
11	Jalen Graham		3-3	0-0	0-2	2	0	2	3	6	2	0	- 1	0	13
15	Makhi Mitchell		2-4	0-0	0-0	1	0	1	3	4	0	- 1	- 1	0	12
24	Jeremiah Davenport		1-5	1-5	0-0	0	3	3	1	3	2	2	0	0	16
	Team					1	4	5				2			
	Totals		17-51	5-22	12-18	9	19	28	13	51	13	14	8	3	200
	FG % 1st Half: 8-21	38.1% 2r	nd half: 9	-30 30.0	0% Gai	me:	17-51	3	3.3%					[Deadball
3	FG % 1st Half: 2-8	25.0% 2r	nd half: 3	-14 21.4	4% Gai	me:	5-22	2	2.7%					P	ebounds
	FT % 1st Half: 8-9	88 9% 21	nd half: 4	L-9 44 a	1% Gar	me.	12-18	6	6.7%						4

Ole Miss 77 • 16-3,3-3 SEC

			Total	3-Ptr		Re	boun	ds							
##	Player		FG-FGA	FG-FGA	FT-FTA	Off	Def	Tot	PF	TP	Α	TO	Blk	Stl	Min
04	Jaemyn Brakefield	f	4-10	1-5	2-2	1	3	4	3	11	3	4	0	0	29
33	Moussa Cisse	С	1-2	0-0	0-0	4	3	7	3	2	- 1	0	0	2	16
05	Jaylen Murray	g	8-15	3-6	2-2	0	- 1	1	0	21	3	1	0	2	33
07	Allen Flanigan	g	5-12	0-2	0-0	1	10	11	2	10	3	- 1	0	2	26
11	Matthew Murrell	g	7-13	2-4	2-2	0	4	4	2	18	2	0	2	0	31
00	Brandon Murray		1-5	1-1	1-2	2	- 1	3	3	4	3	- 1	0	- 1	26
01	Austin Nunez		0-1	0-0	0-0	0	2	2	0	0	2	0	1	1	13
02	TJ Caldwell		1-2	0-0	0-0	0	- 1	1	0	2	0	0	0	0	4
03	Jamarion Sharp		4-4	0-0	1-2	4	- 1	5	3	9	0	1	3	0	17
25	Rashaud Marshall		0-1	0-0	0-0	0	0	0	1	0	0	0	0	0	3
30	Cole McGrath		0-1	0-1	0-0	0	0	0	0	0	0	0	0	0	1
55	Cam Brent		0-0	0-0	0-0	0	0	0	0	0	0	0	0	0	1
	Team					4	- 1	5				1			
	Totals		31-66	7-19	8-10	16	27	43	17	77	17	9	6	8	200
				-35 48.6 -9 33.0			31-66 7-19		7.0% 6.8%						eadball
				-2 100.0			8-10		0.0%						2

Officials: Robe Rorke, Vladimir Voyard-Tadal, Bart Lenox Technical fouls: Arkansas-None. Ole Miss-None. Attendance: 8207

Score by periods	1st	2nd	Total
Arkansas	26	25	51
Ole Mice	38	30	77

Last FG - ARK 2nd-00:27, OM 2nd-02:05. Largest lead - ARK None, OM by 29 2nd-02:05. ARK led for 00:00. OM led for 39:39. Game was tied for 00:21.

 Off T/O
 2nd Chance
 Fast Break Break
 Bench Bench 2

 4
 9
 2
 29

 22
 17
 12
 15





Jan. 20, 2024 • Fayetteville, Ark. • Bud Walton Aren

27 37

South Carolina 77 · 15-3,3-2 SEC

			Total	3-Ptr		Re	boun	ds							
##	Player		FG-FGA	FG-FGA	FT-FTA	Off	Def	Tot	PF	TP	Α	TO	Blk	Stl	Min
02	B.J. Mack	f	6-10	3-4	3-5	1	8	9	1	18	3	0	0	0	24
30	Collin Murray-Boyles	f	4-9	0-0	3-3	2	2	4	1	11	2	1	1	0	23
05	Meechie Johnson	g	2-7	2-3	2-3	0	7	7	1	8	2	2	0	0	32
12	Zachary Davis	g	5-8	0-1	2-2	1	3	4	4	12	0	1	0	0	26
55	Ta'lon Cooper	g	4-5	3-3	0-0	0	4	4	1	11	5	1	0	0	36
01	Jacobi Wright		2-7	1-5	0-0	0	0	0	3	5	5	0	0	0	27
04	Stephen Clark		0-0	0-0	1-2	2	2	4	3	1	1	1	0	0	13
15	Morris Ugusuk		2-4	0-2	1-2	0	0	0	1	5	0	1	0	0	9
33	Josh Gray		3-4	0-0	0-0	1	3	4	1	6	2	2	0	1	10
	Team					1	2	3				1			
	Totals		28-54	9-18	12-17	8	31	39	16	77	20	10	1	1	200

FG % 1st Half: 12-28 42.9% 2nd half: 16-26 61.5% 3FG % 1st Half: 5-12 41.7% 2nd half: 4-6 66.7% FT % 1st Half: 10-13 76.9% 2nd half: 2-4 50.0% Game: 28-54 Game: 9-18 Game: 12-17

Arkansas 64 · 10-8,1-4 SEC

			Total	3-Ptr		Re	boun	ds .							
##	Player		FG-FGA	FG-FGA	FT-FTA	Off	Def	Tot	PF	TP	Α	TO	Blk	StI	Min
02	Trevon Brazile	f	1-3	0-1	1-2	0	6	6	1	3	0	0	1	1	25
08	Chandler Lawson	f	2-6	0-1	0-0	1	6	7	3	4	- 1	0	1	0	25
03	El Ellis	g	3-9	1-2	2-2	1	1	2	2	9	2	1	0	0	24
04	Davonte Davis	g	3-13	0-4	2-2	0	3	3	1	8	- 1	0	0	1	34
12	Tramon Mark	g	6-13	2-3	4-4	0	2	2	2	18	- 1	1	0	1	32
00	Khalif Battle		1-3	1-2	0-0	0	0	0	0	3	0	0	0	0	5
01	Keyon Menifield Jr.		1-2	0-1	0-0	0	0	0	0	2	0	0	0	0	2
05	Joseph Pinion		1-1	0-0	0-0	1	0	1	0	2	0	0	0	0	2
06	Layden Blocker		0-2	0-0	0-0	1	0	1	0	0	- 1	0	0	1	18
07	Denijay Harris		0-0	0-0	0-0	0	0	0	0	0	0	0	0	0	1
11	Jalen Graham		1-1	0-0	1-2	0	0	0	2	3	1	1	1	0	6
15	Makhi Mitchell		2-3	0-0	0-0	0	1	1	3	4	- 1	1	0	0	5
24	Jeremiah Davenport		2-6	1-4	3-4	1	0	1	3	8	1	1	0	0	21
	Team					3	0	3							
	Totals		23-62	5-18	13-16	8	19	27	17	64	9	5	3	4	200

Game: 23-62 Game: 5-18 Game: 13-16

Officials: Lucas Santos, Mike Nance, Don Daily Technical fouls: South Carolina-None, Arkansas-None Attendance: 19200

Score by periods	1st	2nd	Total
South Carolina	39	38	77
Arkansas	27	37	64

Last FG - USC 2nd-00:29, ARK 2nd-00:04. Largest lead - USC by 19 2nd-10:03, ARK None. USC led for 39:19. ARK led for 00:00. Game was tied for 00:41.

Kentucky 63 · 15-4,5-2 SEC

		Total	3-Ptr		Re	boun	ds .							
##	Player	FG-FGA	FG-FGA	FT-FTA	Off	Def	Tot	PF	TP	Α	TO	Blk	Stl	Min
02	Aaron Bradshaw	0-1	0-0	0-0	- 1	2	3	3	0	1	0	0	0	12
04	Tre Mitchell	3-10	3-6	1-2	- 1	10	11	3	10	2	- 1	1	2	33
03	Adou Thiero	0-5	0-0	1-2	3	3	6	3	- 1	0	0	1	0	12
12	Antonio Reeves	9-20	4-8	2-3	0	4	4	2	24	- 1	3	0	2	37
21	D.J. Wagner	3-10	0-2	2-2	0	1	1	2	8	3	2	0	0	34
01	Justin Edwards	0-1	0-0	0-0	0	1	1	1	0	- 1	- 1	0	0	9
15	Reed Sheppard	5-12	2-3	2-3	0	4	4	2	14	5	- 1	1	4	35
33	Ugonna Onyenso	3-4	0-1	0-0	2	2	4	3	6	0	- 1	3	0	25
44	Zvonimir Ivisic	0-0	0-0	0-0	0	2	2	0	0	0	0	0	0	3
	Team				1	2	3							
	Totals	23-63	9-20	8-12	8	31	39	19	63	13	9	6	8	200

43.8%

Game: 23-63

Arkansas 57 · 10-10,1-6 SEC

FG % 1st Half: 9-31

			Total	3-Ptr		Rel	boun	ds							
##	Player		FG-FGA	FG-FGA	FT-FTA	Off	Def	Tot	PF	TP	Α	TO	Blk	Stl	Min
08	Chandler Lawson	f	2-5	1-2	0-0	0	7	7	3	5	2	- 1	2	0	26
11	Jalen Graham	f	4-7	0-0	0-0	0	2	2	4	8	0	2	- 1	1	18
00	Khalif Battle	g	3-10	2-6	3-4	1	4	5	2	11	2	- 1	1	1	34
03	El Ellis	g	3-10	1-2	0-0	0	3	3	1	7	- 1	5	- 1	0	32
12	Tramon Mark	g	5-17	0-4	1-2	1	7	8	2	11	3	3	0	2	37
05	Joseph Pinion		0-1	0-1	0-0	0	0	0	0	0	0	0	0	0	2
06	Layden Blocker		1-3	0-2	0-0	0	0	0	3	2	0	0	0	0	5
15	Makhi Mitchell		2-5	0-0	8-10	4	9	13	0	12	- 1	- 1	4	1	33
24	Jeremiah Davenport		0-2	0-2	1-2	0	0	0	0	- 1	0	0	0	0	13
	Team					5	1	6							
	Totals		20-60	4-19	13-18	11	33	44	15	57	9	13	9	5	200

FG % 1st Half: 9-31 29.0% 2nd half: 11-29 37.9% 3FG % 1st Half: 2-10 20.0% 2nd half: 2-9 22.2% Game: 4-19 21.1% Rebounds FT % 1st Half: 6-9 66.7% 2nd half: 7-9 77.8% Game: 13-18 72.2%

Officials: Patrick Evans, Joe Lindsay, Chuck Jones Technical fouls: Kentucky-None. Arkansas-None. Attendance: 19200

Score by periods	1st	2nd	Total
Kentucky	24	39	63
Arkansas	26	31	57

Last FG - UK 2nd-01:27, ARK 2nd-00:01. Largest lead - UK by 10 2nd-00:39, ARK by 10 1st-09:32. UK led for 10:45. ARK led for 25:43. Game was tied for 03:32.

Score tied - 3 times. Lead changed - 5 times.







47 44 28 56





Feb. 3, 2024 • Baton Rouge, La. • Maravich Center

74 ARK ARKANSAS 30 44 45 50 74 95 **95**

Arkansas 91 · 11-10,2-6 SEC

			Total	3-Ptr		Re	boun	ds							
##	Player		FG-FGA	FG-FGA	FT-FTA	Off	Def	Tot	PF	TP	Α	TO	Blk	Stl	Min
08	Chandler Lawson	f	3-4	0-0	0-0	2	1	3	0	6	0	0	0	0	16
11	Jalen Graham	f	6-11	0-0	1-2	1	0	1	5	13	4	3	3	4	26
00	Khalif Battle	g	2-6	2-2	0-0	0	3	3	3	6	2	1	0	2	15
06	Layden Blocker	g	2-2	0-0	5-6	3	0	3	2	9	2	3	0	1	29
12	Tramon Mark	g	8-13	0-0	6-8	0	4	4	4	22	1	3	2	3	34
01	Keyon Menifield Jr.		4-11	2-3	6-6	0	2	2	0	16	3	1	0	0	32
15	Makhi Mitchell		8-13	0-0	3-4	5	9	14	3	19	2	2	0	0	34
24	Jeremiah Davenport		0-1	0-1	0-0	0	3	3	4	0	0	2	1	0	14
	Team					1	1	2							
	Totals		33-61	4-6	21-26	12	23	35	21	91	14	15	6	10	200
3	FG % 1st Half: 19-32 59.4% BFG % 1st Half: 3-4 75.0% FT % 1st Half: 6-6 100.0%	2r	nd half: 1	1-29 48.0 1-2 50.0 3-20 75.0	0% Gai	ne:	33-61 4-6 21-26	6	4.1% 6.7% 0.8%						Deadball lebounds 5

Game: 27-59 Game: 10-20 Game: 20-22

Jan. 31, 2024 • Colur

Missouri 84 · 8-13,0-8 SEC

			Total	3-Ptr		Re	boun	ds							
##	Player		FG-FGA	FG-FGA	FT-FTA	Off	Def	Tot	PF	TP	Α	TO	Blk	Stl	Min
00	Jordan Butler	f	1-2	0-1	2-2	1	2	3	1	4	0	0	0	0	12
35	Noah Carter	f	2-5	2-3	0-0	1	- 1	2	3	6	0	1	- 1	- 1	16
02	Tamar Bates	g	9-18	1-3	10-10	2	- 1	3	1	29	3	6	0	5	39
10	Nick Honor	g	2-4	2-2	0-0	1	0	- 1	3	6	- 1	1	0	0	28
55	Sean East II	g	3-8	1-2	4-4	1	5	6	4	11	7	6	1	0	36
04	Curt Lewis		2-6	1-2	1-2	1	0	1	3	6	0	- 1	0	0	14
14	Anthony Robinson II		3-7	2-5	2-2	0	0	0	3	10	1	0	0	3	20
23	Aidan Shaw		2-4	0-0	0-0	0	- 1	1	2	4	0	0	0	0	13
45	Mabor Majak		0-0	0-0	1-2	1	3	4	1	- 1	0	- 1	1	0	8
75	Connor Vanover		3-5	1-2	0-0	2	2	4	2	7	- 1	1	1	0	14
	Team					1	0	1				1			
	Totals		27-59	10-20	20-22	11	15	26	23	84	13	18	4	9	200

FG % 1st Half: 9-28 32.1% 2nd half: 18-31 58.1% 3FG % 1st Half: 4-9 44.4% 2nd half: 6-11 54.5% FT % 1st Half: 6-6 100.0% 2nd half: 14-16 87.5% Officials: Olandis Poole, Jeffrey Anderson, K.B. Burdett Jr. Technical fouls: Arkansas-None. Missouri-None. Attendance: 11020

Score by periods	1st	2nd	Total
Arkansas	47	44	91
Missouri	28	56	84

Last FG - ARK 2nd-01:49, MIZ 2nd-00:07. Largest lead - ARK by 23 2nd-17:23, MIZ by 2 1st-19:11. ARK led for 37:18. MIZ led for 00:19. Game was tied for 02:23.

Off T/O 25 15 2nd Fast Chance Break 15 19 17 16 Bench 35 28

Score tied - 2 times. Lead changed - 1 time.








3-Ptr

29 34 44

Rebounds



Deadball Rebounds 0,1



Georgia 75 · 14-10,4-7 SEC

GAME 23

##	Player		FG-FGA	FG-FGA	FT-FTA	Off	Def	Tot	PF	TP	Α	ТО	Blk	Stl	Min
54	Russel Tchewa	С	3-4	0-0	4-5	3	1	4	4	10	3	6	0	0	24
01	Jabri Abdur-Rahim	g	2-6	0-4	0-0	0	2	2	2	4	1	3	1	- 1	30
03	Noah Thomasson	g	2-8	0-3	0-0	0	3	3	2	4	0	0	0	0	24
04	Silas Demary Jr.	g	7-10	1-1	4-5	0	0	0	2	19	3	1	1	2	29
11	Justin Hill	g	3-6	1-1	11-12	0	0	0	1	18	3	2	0	0	27
00	Blue Cain		1-6	1-5	0-0	0	2	2	1	3	0	0	0	1	20
05	Frank Anselem-Ibe		0-0	0-0	0-0	0	0	0	0	0	0	0	0	0	4
13	Dylan James		3-6	1-2	0-0	2	1	3	1	7	0	0	0	0	14
15	RJ Melendez		1-4	0-2	0-0	0	4	4	1	2	0	0	0	- 1	16
23	Jalen DeLoach		4-4	0-0	0-1	1	3	4	3	8	0	2	0	0	12
	Team					2	3	5							
	Totals		26-54	4-18	19-23	8	19	27	17	75	10	14	2	5	200
										Deadball ebounds 1					

Arkansas 78 · 12-11,3-7 SEC

			Total	3-Ptr		Re	boun	ds							
##	Player		FG-FGA	FG-FGA	FT-FTA	Off	Def	Tot	PF	TP	Α	TO	Blk	Stl	Min
08	Chandler Lawson	f	2-2	0-0	0-0	0	0	0	3	4	0	0	0	0	7
03	El Ellis	g	6-11	3-6	0-0	0	5	5	1	15	3	1	0	3	37
06	Layden Blocker	g	1-2	0-1	0-0	1	0	1	1	2	0	1	0	0	7
12	Tramon Mark	g	4-8	0-0	5-8	0	5	5	1	13	2	2	2	3	39
24	Jeremiah Davenport	g	0-0	0-0	0-0	0	0	0	0	0	0	1	0	0	3
00	Khalif Battle		0-1	0-1	0-0	0	0	0	1	0	0	0	0	0	3
01	Keyon Menifield Jr.		6-11	1-5	2-2	1	3	4	3	15	1	5	1	1	30
04	Davonte Davis		1-1	1-1	1-2	1	3	4	2	4	3	1	0	2	35
11	Jalen Graham		4-7	0-0	3-6	1	2	3	1	11	0	0	0	0	14
15	Makhi Mitchell		4-6	0-0	6-8	1	4	5	2	14	- 1	1	3	0	25
	Team					0	1	1							
	Totals		28-49	5-14	17-26	5	23	28	15	78	10	12	6	9	200
	FG % 1st Half: 14-30 46.7% FG % 1st Half: 2-6 33.3% FT % 1st Half: 4-6 66.7%	2r	d half: 3	-19 73.1 -8 37.5 -20 65.0	5% Gai	ne:	28-49 5-14 17-26	3	7.1% 5.7% 5.4%						Deadball ebounds 6

Officials: Rob Rorke, Owen Shortt, Steven Anderson Technical fouls: Georgia-None. Arkansas-None. Attendance: 19200

Score by periods	1st	2nd	Total
Georgia	29	46	75
Arkansas	34	44	78

Last FG - UGA 2nd-01:18, ARK 2nd-00:54. Largest lead - UGA by 4 1st-15:07, ARK by 12 2nd-17:38. UGA led for 07:05. ARK led for 25:10. Game was tied for 07:45.

Chance Break 11 15 7 19

Score tied - 15 times. Lead changed - 10 times

Ark	ansas /4 · 11-11,2-/ SEC														
			Total	3-Ptr		Re	boun	ds							
##	Player		FG-FGA	FG-FGA	FT-FTA	Off	Def	Tot	PF	TP	Α	TO	Blk	Stl	Min
08	Chandler Lawson	f	2-4	1-1	1-4	1	- 1	2	1	6	0	1	0	0	20
11	Jalen Graham	f	8-14	0-1	2-3	- 1	3	4	3	18	- 1	2	2	2	30
00	Khalif Battle	g	0-3	0-2	0-0	0	- 1	1	0	0	0	0	0	- 1	9
06	Layden Blocker	g	2-6	0-0	5-10	1	2	3	2	9	3	- 1	0	2	26
12	Tramon Mark	g	7-13	1-3	5-5	2	4	6	2	20	0	1	1	2	34
01	Keyon Menifield Jr.		1-5	0-2	2-3	0	- 1	1	1	4	- 1	2	0	0	21
05	Joseph Pinion		0-2	0-1	2-2	0	2	2	1	2	0	0	0	0	9
07	Denijay Harris		0-0	0-0	0-0	0	- 1	1	3	0	0	0	0	0	- 11
15	Makhi Mitchell		3-4	0-0	4-4	0	3	3	3	10	4	2	0	- 1	29
21	Cade Arbogast		0-0	0-0	0-0	0	0	0	0	0	0	0	0	0	0+
24	Jeremiah Davenport		1-4	1-3	2-2	1	2	3	4	5	- 1	1	0	0	11
45	Lawson Blake		0-0	0-0	0-0	0	0	0	0	0	0	0	0	0	0+
	Team					3	1	4				2			
	Totals		24-55	3-13	23-33	9	21	30	20	74	10	12	3	8	200
31	FG % 1st Half: 11-28 39.3% FG % 1st Half: 1-7 14.3% FT % 1st Half: 7-9 77.8%	2n	d half: 2	3-27 48. 2-6 33. 3-24 66.	3% Gai	me:	24-55 3-13 23-33	2	3.6% 3.1% 9.7%						Deadball lebound: 6

LSU 95 · 12-9.4-4 SEC

	0 00 12 0,4 4 020														
			Total	3-Ptr		Re	boun	ds							
##	Player		FG-FGA	FG-FGA	FT-FTA	Off	Def	Tot	PF	TP	Α	TO	Blk	StI	Min
13	Jalen Reed	f	3-7	0-1	1-1	1	6	7	4	7	0	1	2	0	22
09	Will Baker	С	9-11	4-5	3-3	0	2	2	0	25	1	0	1	0	33
00	Trae Hannibal	g	2-2	0-0	2-2	0	6	6	3	6	4	0	0	2	30
02	Mike Williams III	g	4-7	4-6	1-2	0	1	- 1	5	13	0	1	1	0	19
06	Jordan Wright	g	1-6	1-2	10-11	2	4	6	2	13	6	2	1	0	29
03	Jalen Cook		5-8	3-5	7-7	0	3	3	3	20	3	- 1	0	2	20
05	Mwani Wilkinson		0-0	0-0	0-0	0	0	0	1	0	1	0	0	- 1	2
12	Hunter Dean		3-4	0-0	0-0	1	1	2	1	6	0	- 1	0	0	7
14	Trace Young		0-0	0-0	0-0	0	0	0	1	0	0	1	0	0	2
15	Tyrell Ward		1-5	0-2	1-2	0	1	- 1	2	3	2	2	1	0	17
20	Derek Fountain		1-2	0-1	0-0	0	0	0	3	2	0	1	0	0	17
25	Adam Benhayoune		0-1	0-1	0-0	0	0	0	0	0	0	0	0	0	2
	Team					1	2	3				1			
	Totals		29-53	12-23	25-28	5	26	31	25	95	17	11	6	5	200
			d half: 14	-29 48.0			29-53		4.7%						Deadball
				-11 45.5			12-23		2.2%					F	lebounds
	FT % 1st Half: 8-11 72.	7% 2n	d half: 17	-17 100.0	0% Gai	ne:	25-28	8	9.3%						1

Officials: Jason Baker,Wil Howard,Don Daily Technical fouls: Arkansas-TEAM. LSU-None Attendance: 7880

Score by periods	1st	2nd	Total	1	In
Arkansas	30	44	74	Points	Paint
LSU	45	50	95	ARK LSU	38 30

Last FG - ARK 2nd-00:00, LSU 2nd-00:58. Largest lead - ARK by 2 1st-19:36, LSU by 28 2nd-02:01. ARK led for 01:39. LSU led for 37:08. Game was tied for 01:13. Score tied - 1 time. Lead changed - 1 time.

92 63

GAME 24 FT 2



92 8/9 Tennessee ARKANSAS

46 46 40 23 Feb. 14, 2024 • Fayetteville, Ark. • Bud Walton Arena



Tennessee 92 · 18-6.8-3 SEC

		Total	3-Ptr		Re	boun	ds .							
##	Player	FG-FGA	FG-FGA	FT-FTA	Off	Def	Tot	PF	TP	Α	TO	Blk	Stl	Min
00	Jonas Aidoo f	11-14	0-0	1-1	3	9	12	1	23	0	3	0	0	31
03	Dalton Knecht g	7-14	1-3	7-10	1	3	4	2	22	2	2	3	2	32
05	Zakai Zeigler g	4-8	1-3	0-0	1	2	3	1	9	6	3	0	2	29
25	Santiago Vescovi g	0-3	0-3	4-4	2	4	6	2	4	2	- 1	0	0	28
30	Josiah-Jordan James g	4-7	1-4	3-3	0	3	3	2	12	0	0	0	1	25
01	Freddie Dilione V	0-0	0-0	0-0	0	0	0	1	0	2	1	0	1	4
02	Jordan Gainey	6-8	2-3	3-3	0	1	1	2	17	- 1	- 1	0	2	18
11	Tobe Awaka	1-1	0-0	1-1	0	4	4	2	3	0	- 1	1	- 1	9
12	Cade Phillips	0-0	0-0	0-0	1	1	2	0	0	0	0	0	0	6
15	Jahmai Mashack	0-2	0-1	2-2	0	- 1	1	3	2	1	0	0	0	15
43	Cameron Carr	0-1	0-0	0-0	0	0	0	1	0	0	0	0	0	3
	Team				0	0	0							
	Totals	33-58	5-17	21-24	8	28	36	17	92	14	12	4	9	200

FG % 1st Half: 19-35 3FG % 1st Half: 2-10 FT % 1st Half: 6-7 54.3% 20.0% 85.7% 2nd half: 14-23 60.9% 2nd half: 3-7 42.9% 2nd half: 15-17 88.2%

Arkansas 63 · 12-12,3-8 SEC

			Total	3-Ptr											
##	Player		FG-FGA	FG-FGA	FT-FTA	Off	Def	Tot	PF	TP	Α	TO	Blk	Stl	Min
08	Chandler Lawson	f	0-2	0-0	2-2	2	0	2	2	2	0	0	0	1	13
11	Jalen Graham	f	4-9	0-0	0-1	1	6	7	3	8	2	2	1	1	23
03	El Ellis	g	2-5	2-4	0-0	2	0	2	0	6	1	3	0	2	20
04	Davonte Davis	g	4-9	0-2	0-0	1	2	3	3	8	4	0	0	2	40
12	Tramon Mark	g	4-10	2-6	2-2	0	2	2	4	12	1	4	1	3	28
00	Khalif Battle		2-5	1-3	3-3	0	1	1	2	8	1	0	0	2	15
01	Keyon Menifield Jr.		2-7	1-3	0-0	0	4	4	3	5	0	2	1	0	14
05	Joseph Pinion		1-2	0-1	1-1	0	0	0	1	3	0	- 1	0	0	3
06	Layden Blocker		0-3	0-0	1-2	0	0	0	0	1	0	0	0	1	9
10	Baye Fall		0-0	0-0	1-2	1	0	1	0	1	0	0	0	0	4
15	Makhi Mitchell		0-1	0-0	1-2	1	0	1	- 1	1	0	0	0	0	11
24	Jeremiah Davenport		3-5	2-4	0-0	0	0	0	1	8	0	- 1	0	0	20
	Team					1	1	2				2			
	Totals		22-58	8-23	11-15	9	16	25	20	63	9	15	3	12	200

Officials: Olandis Poole, Joe Lindsey, Doug Shows Technical fouls: Tennessee-None. Arkansas-None. Attendance: 19200

FG % 1st Half: 14-27 51.9% 2nd half: 8-31 3FG % 1st Half: 6-13 46.2% 2nd half: 2-10 FT % 1st Half: 6-7 85.7% 2nd half: 5-8

Score by periods	1st	2nd	Total
Tennessee	46	46	92
Arkansas	40	23	63

Last FG - UT 2nd-01:56, ARK 2nd-00:16. Largest lead - UT by 32 2nd-01:56, ARK by 4 1st-16:43. UT led for 35:27. ARK led for 03:46. Game was tied for 00:47.

2nd Fast Chance Break 12 14 4 11