backs.com







	O N RAZORI	BACK	7		www.Ai	<mark>rkansasR</mark>	azor
		202		24	SCHEDULE	RESULTS	
	DATE	DAY A	RK RANI AP/	(OPP RAN Coach	K Opponent	TV RESULT • [1]	LTIMES(OT)
	Nov. 6	Mon le Ark	<u> </u>	4 - - Walton A	ALCORN STATE rena - Nolan Richardson Court	SEC + W Video • Live Stats •	93 59 Final Book
	Nov. 10	Fri		4/	GARDNER-WEBB	SEC + W	86 68
					rena - Nolan Richardson Court	Video • Live Stats •	
	Nov. 13 Fayettevill	MON le, Ark.		4 Walton A	OLD DOMINION rena - Nolan Richardson Court	SEC + W Video • Live Stats •	86 77 Final Book
	Nov. 17	Fri		4/	UNC GREENSBORO	SEC + L	72 78
	Fayetteviii	ie, Ark.			rena - Nolan Richardson Court OY MOWERS BATTLE 4 A	Video • Live Stats • I	rinai Book
	Nov. 22	Wed			vs Stanford		77 74
					rial Arena	Video • Live Stats • I	
	Nov. 23 Paradise I				vs Memphis rial Arena	Video • Live Stats •	79 84 Final Book
	Nov. 24	Fri			vs North Carolina	ESPN2 L	72 87
b	Paradise I. Nov. 29	sland, B Wed	-	<u>is Impe</u> V 7/7	<u>Prial Arena</u> DUKE	Video • Live Stats • I	80 75
9					rena - Nolan Richardson Court	Video • Live Stats •	•• ••
	Dec. 4	Mon	,	 Walton A	FURMAN rena - Nolan Richardson Court	SEC + W Video • Live Stats •	97 83
	Dec. 9	Sat		- 19/22	vs Oklahoma	ESPN2 L	70 79
	Tulsa, Okl				RIMSON & CARDINAL GLASSIC	Video • Live Stats •	
	Dec. 16 North Litt	Sat le Rock,		 Simmor	VS LIPSCOMB as Bank Arena	SEC + W Video • Live Stats •	69 66 Final Book
	Dec. 21	Thurs			ABILENE CHRISTIAN	SEC Network W	83 73
	Dec. 30	e, Ark. Sat		Walton A 	rena - Nolan Richardson Court UNC WILMINGTON	SEC Network W	106 90
	Fayettevill	le, Ark.	Bud	Walton A	rena - Nolan Richardson Court	Video • Live Stats •	Final Book
	Jan. 6 Fayettevill	Sat le, Ark.		,	AUBURN * rena - Nolan Richardson Court	Video • Live Stats •	51 83 Final Book
	Jan. 10	Wed			at Georgia *	ESPNU L	66 76
	Athens, G Jan. 13	a. _{II} Ste Sat		n Colisei 	at Florida *	Video • Live Stats • I	68 90
	Gainesville, I	Fla. Exac	ctech Ar	ena at Step	ohen C. O'Connell Center - Billy Donovan (Court Video • Live Stats •	Final Book
	Jan. 16 Fayettevill	Tues le, Ark.	<u> </u>		TEXAS A&M * rena - Nolan Richardson Court	SEC Network W Video • Live Stats •	78 77 Final Book
	Jan. 20	Sat		_	SOUTH CAROLINA *	SEC Network L	64 77
	Jan. 24	Wed			rena - Nolan Richardson Court at Ole Miss *	Video • Live Stats • L	51 77
	Oxford, M Jan. 27	iss. S Sat			Black Pavilion at Ole Miss KENTUCKY *	Video • Live Stats • ESPN	Final Book 57 63
			- Bud	-,-	rena - Nolan Richardson Court	Video • Live Stats •	
	Jan. 31	Wed Mo. II		 ı Arena	at Missouri * - Norm Stewart Court	SEC Network W Video • Live Stats •	91 84 Final Book
	Feb. 3	Sat			at LSU *	ESPN2 L	74 95
	Feb. 10	e, La. Pe Sat		avich Asse 	mbly Center - Dale Brown/Sue Gunter C GEORGIA *	ourt <u>Video • Live Stats • I</u> SEC Network W	78 75
	Fayettevill	le, Ark.	Bud	Walton A	rena - Nolan Richardson Court	Video • Live Stats •	Final Book
	Feb. 14 Fayettevill	Wed le, Ark.	 Bud		TENNESSEE * rena - Nolan Richardson Court	Video • Live Stats •	63 92 Final Book
	Feb. 17	Sat		nbrov C	at Mississippi State *	ESPNU L Video • Live Stats •	67 71
	Feb. 20	Tues		/	at Texas A&M *	ESPN 6:0	00 pm
	Bryan-Co Feb. 24	llege St Sat	ation, 	Texas	Reed Arena - Gary Blair Court MISSOURI *	Video • Live Stats • IESPN2 11:	<u>Final Book</u> 00 am
	Fayettevill	le, Ark.	Bud	Walton A	rena - Nolan Richardson Court	Video • Live Stats •	Final Book
	Feb. 27 Favettevill	Tues e. Ark.		 Walton A	VANDERBILT * rena - Nolan Richardson Court	SEC Network 8:0	00 pm Final Book
	Mar. 2	Sat			at Kentucky *	CBS 12:	:30 pm
	Mar. 6	. Ky. R Wed		rena at C 	entral Bank Center - Cawood's Co		<u>Final Book</u> DO pm
	Fayettevill		Bud	Walton A	rena - Nolan Richardson Court	Video • Live Stats •	Final Book
	Mar. 9 Tuscaloos	Sat a, Ala.		 man Col	at Alabama * iseum	Video • Live Stats •	00 am Final Book
			Ī		SEC TOURNAMENT		
	Mar. 13-17 Nashville,		Bridge	estone A	SEC TOURNAMENT	Video • Live Stats •	Final Book
	onvine,	. v.ann []			TOURNAMENT 1st & 2nd		Dovn
	Mar. 21 &				Charlotte • Omaha Pittsb	urgh • Spokane	•
	Mar. 22 &	24			Brooklyn • Indianapolis S	ait Lake City • Memph	
	Mar. 28 &	30			NCAA REGIONALS EAST: Boston • WEST: Los	Angeles	
	Mar. 29 &	31			SOUTH: Dallas • MIDWEST:	Detroit	
					NCAA EINAI EOUD		

Feb. 20, 2024 • Tuesday • 6:00 pm (CT) • Bryan-College Station, Texas. • Reed Arena/Gary Blair Court (12,989

ARKANSAS RAZORBACKS OVERALL 12-13 Eric Musselman (San Diego '87)

3-9 at UA: 107-554 (5th yr)

Collegiate: 217-89 (9th yr)

OVERALL 15-10

TEXAS A&M AGGIES

Buzz Williams (Oklahoma City '94) 6-6 at A&M: 89-57 (5th yr)

Career: 342-212 (17th yr)

TV: ESPN Karl Ravech (PxP) Jimmy Dykes (Analyst) Marty Smith (Reporter) Watch ESPN 📮 **RADIO: Learfield Razorback Sports Network** Chuck Barrett (PxP) Matt Zimmerman (Analyst) Arkansas Gamedav A SATELLITE RADIO: SiriusXM Sirius/XM: 382 • APP: 977 Westwood One Radio Troy Cardy and Tom Crean W

Versus Texas A&M

- Texas A&M is Arkansas' most common opponent and the series dates back to the Razorbacks' first season of basketball (1923-24).
- · Arkansas and Texas A&M have met on 168 previous occasions and are meeting for the second of two times this year. The next closest, mostcommon Razorback opponents are Texas and SMU, each at 155 games.
- The Razorbacks own a 107-61 advantage in the series. The 107 wins are the most wins for Arkansas versus an opponent.
- However, since A&M joined the SEC for the 2012-13 season, Arkansas owns a slight 12-10 advantage in the series. The home team has been dominant in the series since A&M joined the SEC with Arkansas holding a 10-1 advantage in Bud Walton Arena while the Aggies own a 7-2 advantage in games played at Reed Arena.

Earlier This Season: ARK: 78 - A&M 77 (Jan. 6 @ Bud)

· Wade Taylor IV, who scored 41 points by going 13-of-32 from the field, hit a 3-pointer with 7.8 seconds left to give Texas A&M its only lead in the game, 77-76. But, after an Aggie timeout, Tramon Mark took the inbounds pass, drove to left side of the SEC logo in the lane, pulled up and sank a jumpe with 1.1 seconds left for a 78-77 Razorback victory at Bud Walton Arena.

^ The 76 points were the most combined points by opposing player: in Bud Walton Arena history. (Record for any Arkansas game was 78 with Martin Terry's 47 points vs SMU's Sammy Hervery's 31 in 1983. Previous Bud Walton record for combined points was 66 with Rotne Clarke's 51 and Alcorn's Tony Eackles with 15.)

• Arkansas was up 20 in the first half and led by 14 at halftime. Texas A&N steadily worked the deficit down to three (60-57) to set up an exciting finish Mark's game-winner gave him a career-high 35 points, bettering his 34-point performance versus North Carolina at the Battle 4 Atlantis. Mark was 8-of-15 from the field (2-of-3 from 3-point) and had career highs in free throws made (17) and attempts (22). He added five rebounds and tied his career-high with three blocked shots.

^ 17 FT made ties for 5th all-time and ties for 2nd in SEC game ^ 22 FTA ties for 3rd all-time and ties the record for SEC game. Overall, there were a combined 73 free throws (ARK 31-40 and A&M 23-33).

Defending the 3 Better

- Entering the Georgia game, Arkansas was 302nd in the nation in 3-poin defense (35.7%). Also, Arkansas opponents shot over 50% in back-to-back games and shot at least 45% in 4-of-the-previous-5.
- · However, the last three games, the Razorbacks held their opponents to a combined 13-of-50 (26.0%).
- ^ UGA 4-of-18 (22.2%) UT 5-of-17 (29.4%) MSU 4-15 (26.7%)
- With that, Arkansas has jumped 34 spots in the NCAA rankings to 268th in 3-point percentage defense (34.8%).
- · Arkansas held Georgia to 0-of-11 from 3-point range to start the game before the Bulldogs made their first triple with 2:17 left in the first half.
- The five 3's by Tennessee ties for its fewest this season. Tennessee was just 2-of-10 in the first half with six-straight misses.
- · Mississippi State was just 1-of-5 in the first half (3-of-10 in the second).

I'll Take That

- · Arkansas ranks 262nd in the NCAA and 13th in the SEC in steals with an Average of 5.84 per game but has gotten better the last five games.
- FIRST 7 SEC GAMES: Arkansas had 31 steals (4.4 average) LAST 5 SEC GAMES: Arkansas had 43 steals (8.6 average) ^ In its first seven SEC games Arkansas a high of eight steals at Florida and low of one in win over Texas A&M.
- ^ Over the last five games. Arkansas had 10 steals at Missouri, eight at LSU. nine versus Georgia and a season-high 12 versus Tennessee,

Home Away:	L (/ : (/	ARK-0 ARK-0 ARK-0	PP) PP) PP)	107-61 62-15 38-40	10-1 2-7
				7-6	.0-2
			I MEE	TINGS:	
02/17/18	-/21	W	94-75		Н
01/05/19		W	73-71		A
02/23/19		L	87-80		Н
01/04/20		W	69-59		Н
03/07/20		L	77-69		A
03/06/21	12/-	W	87-80		Н
01/08/22		L	86-81		A
01/22/22		W	76-73		(OT) H
03/12/22	15/-	L	82-64	N	(Tampa)
01/31/23		W	81-70		H
02/15/23	-/25	Ľ	62-56		A
03/10/23	-/18	ī	67-61	N (Na	shville)

78-77

01/16/24

r	1	,'2: •	3-24 NCAA ST COMPARISON (BOLD = Leads Conf)	AT J	M
3	75.1	145th	Scoring Off.	74.2	176th
	78.1	318th	Scoring Def.	69.4	107th
i	-3.0	281st	Scoring Margin	+4.8	127th
1	.445	189th	FG%	.400	333rd
	.439	195th	FG% Def.	.418	81st
S	.317	286th	3PT%	.273	346th
<u>}</u>	5.9	309th	3PT Made/Gm	6.6	255th
S	.348	268th	3PT% Def.	.343	239th
	25.4	9th	FTA/Gm	23.8	20th
	.719	168th	FT%	.701	239th
	18.3	8th	FT Made/Gm	16.47	31st
	34.8	227th	Reb./Gm	42.9	3rd
t	-1.8	268th	Reb. Margin	+4.8	127th
(0.94	283rd	A/TO Ratio	1.13	162nd
	11.2	306th	Assists/Gm	11.1	314th
)	-0.8	247th	TO Margin	+1.7	81st
	11.1	260th	TO Forced	11.5	222nd
)	12.0	184th	TO/Gm	9.8	24th
9	19.4	328th	Fouls/Gm	16.3	126th
	6.3	2nd	Blocks/Gm	2.9	245th
S	5.8	262nd	Steals/Gm	7.3	102nd
	30.9	12th	Bench Pts/Gm	19.2	187th





Phoenix, Ariz, Il State Farm Stadium

Apr. 6 Apr. 8

NAISMITH HALL OF FAMERS

NCAA FINAL FOUR

SEMIFINALS

CHAMPIONSHIP

FINAL FOURS **ELITE EIGHTS**

SWEET SIXTEENS

ALL **AMERICANS**

NCAA **50** BERTHS

NBA DRAFT PICKS





	HE RAZO	RBACK	S						Wing	Standing	MAX
No.	Name		Pos.	Yr.	Ht.	Wt.	Hometown	High School / Previous School	Span	Reach	Vertical
0	Khalif Battle	KAY-lif	G	Grad. Sr. (2)	6-5	185	Hillside, N.J.	Trenton Catholic / Temple	6' 4.5"	8′ 0″	39.0"
1	Keyon Menifield Jr.	Men- EE -field	G	So. (3)	6-1	150	Flint, Mich.	PHHoenix Prep (Ariz.) / Washington	6' 5.5"	8' 0.5"	41.5"
2	Trevon Brazile	Trev-In "Brazil"	F	R-So. (3)	6-10	220	Springfield, Mo.	Kickapoo HS / Missouri	7' 2.5"	9' 0"	42.5"
3	El Ellis		G	Grad. Sr. (1)	6-3	180	Durham, N.C.	Quality Education Academy / Louisville	6' 4''	8' 0.5"	37.5"
4	Davonte "Devo" Dav	ris	G	Sr. (2)	6-4	185	Jacksonville, Ark.	Jacksonville HS	6' 7''	8′ 2″	36.5"
5	Joseph Pinion	PIN -yun	G	So. (3)	6-5	190	Morrilton, Ark.	Morrilton HS	6' 6.5"	8′ 3.5″	39.0"
6	Layden Blocker		G	Fr. (4)	6-2	175	Little Rock, Ark.	Sunrise (Kan.) Christian Academy	6' 5.5"	8′ 1″	45.0"
7	Denijay Harris	Duh-nah-SHAY	F	Grad. Sr. (1)	6-7	200	Columbus, Miss.	Columbus HS / Southern Miss	6' 11.5"	8′ 7.5″	40.5"
8	Chandler Lawson		F	Grad. Sr. (1)	6-8	210	Memphis, Tenn.	Wooddale HS / Memphis	7' 7"	9' 4"	28.5"
10	Baye Fall	"BAY"	F	Fr. (4)	6-11	200	Dakar, Senegal	Accelerated Schools (Denver)	7′ 5″	9' 4"	34.5"
11	Jalen Graham		F	5th-Yr Sr. (1)	6-10	220	Phoenix, Ariz.	Mountain Pointe HS / Arizona State	7' 2.5"	9' 0"	36.5"
12	Tramon Mark	Truh-Mon	G	Jr. (3)	6-6	185	Dickinson, Texas	Dickinson HS / Houston	6' 8''	8' 6"	36.0"
15	Makhi Mitchell	Ma- KI	F/C	Sr. (2)	6-10	240	Washington, D.C.	Woodrow Wilson HS / Rhode Island	7' 4"	9' 0"	38.5"
21	Cade Arbogast		G	Grad. Sr. (1)	6-3	175	Concord, Calif.	De La Salle HS / Lane (Ore.) CC	6' 2.5"	8' 0"	29.0"
24	Jeremiah Davenport		G	Grad. Sr. (1)	6-6	215	Cincinnati, Ohio	Hargrave (Va.) Military Acad. / Cincinnati	6' 9.5"	8' 8"	36.0"
45	Lawson Blake		F	Jr. (2)	6-10	240	Fayetteville, Ark.	Fayetteville HS / Link Year (Mo.) Prep	6' 6.5"	8' 8.5"	31.0"

() - Number in parenthesis indicates total years of eligibility remaining including this season

Head Coach: Eric Musselman (San Diego, 1987)

Assistant Coach: Anthony Ruta (Arizona State, 2012) • pronounced ROO-tah

Assistant Coach: Keith Smart (Indiana, 1995)

Assistant Coach: Michael Musselman (San Diego, 2018) Assistant Coach: Todd Lee (South Dakota, 1986)

Assistant Coach: Ronnie Brewer Jr. (Arkansas, 2015)
Director of Internal Operations: Riley Hall (Arkansas, 2016)

Graduate Assistants: Alec Kagan • Jackson Lee • Matthew Musselman • Tony Hall • Austin Howard • Reid Roberts • Jonathan Steelman • Joey White

Assistant Director for Basketball Operations: Caleb Cline (South Dakota, 2020)
Assistant Dir. of Recruiting & Scouting: Blake Wetherington (Murray State, 2017)
Senior Advisor to the Head Coach: Matt White (Boston Univ., 1993)
Special Assistant to the Head Coach: Tommy Abdenour (Utah, 2012)
Coordinator of Creative Content: Ryan Witthoff (Florida State, 2022)
Head Athletic Trainer: Matt Townsend (Idaho, 2017)
Head Strength Coach: Dave Richardson (Louisiana-Monroe, 1989)



Khalif BATTLE
ARK: Food, Nutrition & Helath • Temple
'23: Adult & Organizational Devel.



Keyon MENIFIELD Jr. Communications



Trevon BRAZILE
Communications



EI ELLIS
ARK: Arts & Sciences
Louisville '23: Sport Management



Eric MUSSELMAN Head Coach



Anthony RUTA Assistant Coach



Keith SMART Assistant Coach



Davonte "Devo" DAVIS
Recreation & Sport Management



Joseph PINION Arts & Sciences



Layden BLOCKER
Arts & Sciences



Denijay HARRIS ARK: Arts & Sciences Southern Miss '23: Liberal Studies



Michael MUSSELMAN Assistant Coach



Todd LEE Assistant Coach



Ronnie BREWER Jr. Assistant Coach



Chandler LAWSON
ARK: Educational Studies • Memphis
'23: Interdisciplinary Studies



Baye FALL Arts & Sciences



Jalen GRAHAM Sociology



Tramon MARK Sociology



Riley HALL Dir. of Internal Ops



Caleb CLINE Asst Dir. of Ops



Blake WETHERINGTON Asst Dir. Scouting/Recruiting



Mahki MITCHELL Sociology



Cade ARBOGAST 2nd Degree: Arts & Sciences ARK '23: Communications



Jeremiah DAVENPORT ARK: Arts & Sciences • Cincy '23: Interdisciplinary Studies



Lawson BLAKE Exercise Sciences



Matt WHITE Senior Advisor to Head Coach



Tommy ABDENOUR Special Asst. to the Head Coach



Ryan WITTHOFF Coord. of Creative Content

Hogs Back to 2nd in the NCAA in Blocked Shots (6.3 avg)

- Arkansas has ranked second in the NCAA and atop the SEC in blocked shot a good portion of the season and sits at #2 again after getting six blocked shots at Mississippi State.
- ^ Arkansas slipped to 4th nationally and 2nd in the SEC after getting a combined six three each game at LSU and vs UT.
- Games of note with high blocked shot totals in the SEC: 9 vs Kentucky // 9 vs Texas A&M // 8 at Ole Miss // 8 at Florida
- ^ Arkansas has had at least one player with 3 blocked shots in 14 of the 25 games and 8 of the 12 SEC games.
- Interestingly, ARKANSAS HAS NO PLAYERS IN THE NCAA TOP 145 NOR IN THE SEC TOP 7 IN BLOCKS but is the
 only team with four players in the top 20 in total and five among the top20 in blocks per game.
- ^ Makhi Mitchell (4 blocks vs UK 3 each at UGA, at FLA & vs UGA) is 8th with 31 blocked shots and 9th at 1.24 blocks/gm.
- ^ Trevon Brazile, who has missed 6 games, still ranks 13th in the SEC in total blocked shots (24) and 8th blocks per game (1.26).
- ^ Chandler Lawson ranks 11th in the SEC in total blocked shots (25) and 13th blocks/gm (1.00).
- ^ Jalen Graham ranks 17th in the SEC in total blocked shots (21) BUT is 12th with 1.05 blocked shots per game.
- ^ Tramon Mark, who has 15 blocks in 11 SEC games, ranks 18th in the SEC overall with 0.87 blocks per game.
- · Arkansas has had at least six blocked shots in 16 games this season including three times with double-digit rejections.
- ^ The Hogs had 15 blocked shots in the Gardner-Webb game
- 5 blocked shots by Trevon Brazile and 4 by Makhi Mitchell.
- The 15 blocks were the most by a Muss-coached college team, T-3rd in Razorback history for a single game and the most by the Razorbacks in 32 years.
- ^ Arkansas recorded 10 blocked shots in the win over Duke (6 by Chandler Lawson).
- ^ Arkansas recorded 10 blocked shots in the win over Furman (3 each by Chandler Lawson and Layden Blocker).

Hogs Top 10 in the NCAA in Free Throw Attempts; FTA's Are A Muss Must

- Arkansas continues to rank among the NCAA best when it comes to both getting to the charity stripe and converting. However,
 Arkansas was just 11-of-15 at the line vs Tennessee and, two game later, was just 14-of-19 at Mississippi State to slip from 5th
 to 9th in free throw attempts and 5th to 8th in makes.
- Arkansas attempted at least 20 free throws 18x this season and made at least 15 free throws 18x this season.
- ^ Arkansas ranks 9th in the NCAA (FIRST in the SEC) in free throw attempts (25.4 avg.).
- ^ Arkansas ranks 8th in the NCAA (FIRST in the SEC) in free throws made (18.3 avg.).
- Arkansas was 31-of-40 at the line vs Texas A&M with the 31 makes ranking 6th-most by the Hogs in an SEC game.
- However, there was one game ironically a win Arkansas did not have success getting to the line. The Razorbacks were just 4-of-8 at the free throw line versus Lipscomb.
- ^ The 4 free throws made vs Lipscomb ties for the fewest by the Razorbacks in the Musselman era, making just 4-of-7 in a 99-73 win at Georgia (02/02/22) and making just 4-of-7 in an 81-77 loss at Oklahoma State (01/30/21).
- Muss' college teams have ranked among the NCAA top 20 in FTA in each of his first eight years.
- ^ Arkansas led the NCAA in FTA in 2021-22 and Nevada led the NCAA in free throws made (730) in 2015-16.
- · Below are Musselman's teams' ranking in the NCAA (first) and in their respective leagues (second) in the categories:

	'15-16	'16-17	'17-18	'18-19	'19-20	'20-21	'21-22	'22 -2 3	'23 - 24	
FT Att	2 / 1	13 / 1	16 / 2	16 / 1	8 / 2	5 / 1	1/1	17 / 3	9/1	
FT Made	1 / 1	24 / 2	9 / 2	17 / 1	3 / 1	2 / 1	1/1	30 / 4	8/1	

INDIVIDUALLY

- 2016-17 Jordan Caroline (Nevada): 10th in NCAA in FT Att (251)
- 2017-18 Jordan Caroline (Nevada): 8th in NCAA in FT Att (251)
- · 2019-20 Mason Jones (Arkansas) led the NCAA in free throws made (233) and attempted (282)
- · 2020-21 Moses Moody (Ar-ansas) ranked 2nd in the NCAA in free throws made (151) and attempted (186)
- 2021-22 Four Razorbacks ranked among the SEC top 15 in free throws made
- 2022-23 Ricky Council IV (Arkansas) ranked 11th in the NCAA in FT made and 18th in FT att

Bench Warmers

- Coach Musselman has always like to have scoring punch off the bench. Most notably, in year two at Arkansas, JD Notae was second on the team in scoring and he was named National and SEC Sixth Man of the Year. Earlier this year, Khalif Battle was that person but recently, Makhi Mitchell has taken up the banner.
- ARKANSAS RANKS 12th IN THE NCAA (2nd in the SEC) IN BENCH SCORING (30.92 ppg)
- ^ That number was bolstered in the Abilene Christian win as Arkansas scored 62 of its 83 points from the bench.
- Coach Muss teams (Nevada and Arkansas) are 109-21 when out-scoring opponents' bench.
- Arkansas in the Muss era is 56-20 when out-scoring opponents' bench ... 7 the 20 losses have come this year:
 Memphis (54-18) · Oklahoma (51-27) · Florida (36-29) · South Carolina (22-17) · Ole Miss (29-15) · Tennessee (27-22) · Miss State (25-11)
- Arkansas has scored 40-plus points off the bench seven times this season.
- ^ 62 of 83 pts vs ACU 25 by Mark/18 by Battle/11 by Menifield
- ^ 53 of 70 pts vs Oklahoma 13 by Battle/12 by Davenport
- ^ 51 of 97 pts vs Furman 25 by Battle
- ^ 49 of 93 pts vs Alcorn State 21 by Battle
- ^ 46 of 69 pts vs Lipscomb 17 by Mark/12 By Mitchell/11 by Graham
- ^ 42 of 78 pts vs Georgia 15 by Menifield/14 by Mitchell/11 by Graham
- ^ 40 of 86 pts vs Gardner-Webb 21 by Battle
- · The 62 points off the bench vs Abilene Christian ties for the most by the Razorbacks in the Musselman era.
- ^ Arkansas also score 62 bench points in a 142-62 win over Mississippi Valley State in the 2020-21 opener.
- In the Musselman era, 6 of the top 7 bench scoring games have come this year.
- ^ The other time was when Arkansas scored 48 bench points in a win over Hofstra in 2020-21.

50% FG

- Arkansas has shot at least 50% from the field in 9 times this season.
- ^ The Hogs shot 54.1% (33-of-61) at Missouri to snap a 7-game streak of shooting 40% or worse (and back-to-back games shooting 33.3%) and shot 57.1% in the win over Georgia, including 73.37% in the second half.
- · As a comparison, Arkansas only shot at least 50% from the field in
- ^ 11 of 36 gms in 2022-23
- ^ 9 of 25 gms in 2023-24
- ^ 7 of 37 gms in 2021-22
- ^ 8 of 32 gms in 202-21
- ^ 4 of 32 gms in 2019-20



Suits & Sneakers Gala NWA 2023

- Under the direction of Danyelle Musselman and a goal of \$600,00, the MEN'S BASKETBALL PROGRAM HELPED RAISE \$842,000 for the AMERICAN CANCER SOCIETY (10/13/23).
- It was the third-straight year the Musselmans chaired the event.

HOGS HELP UNITED WAY

- Arkansas hosted Purdue for a charity exhibition game on Oct. 28. The game was a sell out despite not part of the 2023-24 Arkansas season ticket package and all fans having to purchase a ticket for the game.
- On Dec. 4, during the Furman game, the athletics department presented a check for \$254,694 to Arkansas 211, part of the United Way, and will help those affected by tornadoes in Arkansas this past spring.
 Arkansas won the game, 81-77, in overtime versus the Boilermakers.

RAZORBACK REJECTIONS # **Opponent** Blocked Shots Leader(s) 2 Fall Brazile **Gardner-Webb** 15 **5 4** 2 Mitchell Fall Old Dominion 6 **Brazile** 4 **UNC Greensboro** 6 Brazile 2 Davenport vs Stanford 5 5 Lawson vs Memphis Mitchell 2 vs North Carolina 2 6 Brazile 10 6 Duke Lawson 3 **Furman** 10 Lawson **3** 2 **Blocker** Brazile **3** 2 vs Oklahoma 6 Mitchell Graham vs Lipscomb 5 Graham 2 Abilene Christian 2 6 Lawson Graham **UNC Wilmington** Mitchell 2 Auburn 4 **Brazile** 3 Mitchell at Georgia 7 3 3 Mark at Florida 8 Mitchell 3 Graham 2 Texas A&M 9 3 Mark 2 Menifield South Carolina 3 Three with 1 at Ole Miss 8 **Pinion** 3 9 4 Kentucky Mitchell 2 Lawson at Missouri 6 **Graham** 3 Mark at I SII 3 Graham 2 Georgia Mitchell 3 6 Mark Tennessee 3 Three with at Miss State 6 Mitchell 2 Mark

PLAYER MISCELLANEOUS STATS

* - Indicates played in some games but redshirted that season

LED HIS T	EAM IN	SCORI	NG (INC	LUDES T	TES)	
Player	19-20	20-21	21-22	22-23	23-24	Career
Battle	0	5	6 *	15	7	33
Blocker	-	-	-	-	1	1
Brazile	-	-	0	2 *	0	2
Davenport	0	7	12	5	0	24
Davis		3	1	8	0	12
Ellis	JC	JC	5	21	2	28
Graham	0	0	3	4	0	7
Harris	RS	0	0	2	0	2
Mark	-	0	2 *	4	11	17
Menifield	-	-	-	4	3	7
Mitchell	0	0	4	0	2	6

LEB IIIC T	CARCINI	DEDAU	MINIMA	AMCLL	DEC TIE	C)
LED HIS T						
Player	19-20	20-21	21-22	22-23	23-24	Career
Battle	0	4	1 *	5	1	11
Brazile	-	-	7	5 *	10	22
Davenport	0	3	10	11	0	24
Davis	-	2	0	5	2	9
Ellis	JC	JC	0	0	2	2
Graham	0	6	8	2	2	18
Harris	RS	3	0	10	0	13
Lawson	4	0	0	5	1	10
Mark	-	1	0 *	1	5	7
Mitchell	0	2	15	12	6	35

LED HIS T	TEAM IN	ASSIS 1	S (INC	LUDES TI	ES)	
Player	19-20	20-21	21-22	22-23	23-24	Career
Battle	1	3	0	4	0	8
Blocker	-	-	-	-	3	3
Brazile	-	-	0	0	0	0
Davenport	0	2	2	5	1	10
Davis	-	6	10	8	9	33
Ellis	JC	JC	3	30	6	39
Graham	0	0	3	1	2	6
Harris	RS	0	1	0	0	1
Lawson	2	0	0	1	2	5
Mark	-	1	1 *	2	4	8
Menifield	-	-	-	17	2	19
Mitchell	0	0	5	3	3	11

DOUBLE-	FIGURE S	CORIN	IG GAN	IES		
Player	19-20	20-21	21-22	22-23	23-24	Career
Battle	2	8	6 *	23	11	50
Blocker	-	-	-	-	2	2
Brazile	-	-	4	6 *	8	18
Davenport	0	12	23	13	3	51
Davis	-	14	13	19	5	51
Ellis	-	-	13	28	5	46
Graham	1	9	15	6	5	36
Harris	RS	1	3	14	0	17
Lawson	1	1	0	3	1	6
Mark	-	10	2 *	20	18	50
Menifield	-	-	-	15	5	20
Mitchell	1	1	19	10	6	38
Pinion	-	-	-	3	2	5

DOUBLE F	IGURE R	EBOUR	IDING	GAMES	;	
Player	19-20	20-21	21-22	22-23	23-24	Career
Battle	0	3	0 *	0	0	3
Brazile			1	2 *	3	6
Davenport	0	1	3	0	0	4
Davis	-	0	0	3	1	4
Graham	0	3	1	0	0	4
Harris	RS	3	0	3	0	6
Lawson	1	0	0	1	2	4
Mark	-	0	0 *	0	1	1
Mitchell	0	1	10	3	3	17
DAHDLE	CHDE A	CCICT	C CAM	EC		

DOURTE	FIGURE A	SSIST	S GAMI	ES		
Player	19-20	20-21	21-22	22-23	23-24	Career
Ellis	JC	JC	0	1	0	1

DOUBLE-D	OUBLES	5				
Player	19-20	20-21	21-22	22-23	23-24	Career
Battle	0	3	0 *	0	0	3
Brazile	-	-	0	2 *	3	5
Davenport	0	1	3	0	0	4
Davis	-	0	0	2	0	2
Ellis	JC	JC	0	1	0	1
Graham	0	3	1	0	0	4
Harris	RS	0	0	3	0	3
Lawson	1	0	0	0	0	1
Mark	-	0	0 *	0	1	1
Mitchell	0	1	7	2	3	13
TRIPLE-DO	NIIRI FS					

Player

19-20 20-21 21-22 22-23 23-24 Career

Just a Minute ... or 20 ... or 40

- Tramon Mark ranks 10th in the SEC in minutes at 31.49.
- ^ Mark played all 40 minutes in the win over Texas A&M
- ^ Davonte Davis played all 40 minutes versus Tennessee his 3rd career time to play all 40 minutes in an SEC game
- · In the double-overtime win over Stanford three Razorbacks played over 40 minutes including all 10 minutes of both overtimes - Trevon Brazile (45:22), Devo Davis (45:14) and Tramon Mark (41:08).
- GAMES A RAZORBACK PLAYED ALL 20 MINUTES IN A HALF (indicates which half)

9 ODU (2) • UNCG (2) • Stanford (2 + all 10 in OT) • Memphis (2) • FUR (2) • ACU (2) • @UGA (2) • UT (1 AND 2) ^ Devo Davis

^ Tramon Mark UNCG (2) • Duke (2) • ACU (2) • @UGA (2) • TXAM (1 AND 2) • UGA (2)

^ FI FIlis 4 UNCG (2) • Duke (2) • vs UGA (2) • at Miss State (2nd)

^ Keyon Menifield 2 ACU (2) • UNCW (2) ^ Trevon Brazile Memphis (2) 1 ^ Khalif Battle 1 UK (2)

Mitchell Makes Amends; Back on Double-Digit Bus Thanks to Career High

- Makhi Mitchell only scored one point in the loss to Tennessee. Prior to that, he had scored in double figures in a career-best, four-straight games including 12 vs Kentucky, then career-high 19 at Missouri, 10 at LSU and 14 versus Georgia.
- ^ Over that four-game span, Mitchell had: 13.8 ppg • 8.8 rpg • 60.7 FG% • 80.8 FT% (21-26) • 8 AST • 7 BLK Mitchell shook off that 1-ponit game versus Tennessee to score a career-high 21 points at Mississippi State with nine rebounds.
- ^ He was 8-of-12 from the field and 5-of-5 at the line ... The 8 FG made ties his career high
- ^ Scored 15 of his 21 in the second half, making all five FT, with six of his nine rebounds and both blocked shots
- Mitchell made several critical plays in the second half at Miss State, including:
- ^ FIRST, with 12:28 left, he converted an old-fashioned 3-point play to tie the game at 46
- ^ SECOND, he blocked a shot and made a layup to put the Hogs up two, 48-46
- ^ THIRD, with the score tied at 48, Mitchell recorded a steal, but the Razorbacks could not capitalize
- ^ FOURTH, with 3:42 left in the game, Mitchell made two free throws to knot the game at 59
- ^ FIFTH, Mitchell had a dunk to square the game at 61.
- ^ SIXTH, with 2:12 left, Mitchell grabbed an offensive rebound and made the putback for a 63-61 Arkansas lead.

Mitchell Doubles Up in Back-to-Back Games vs UK & MIZ

· Makhi Mitchell has 13 career double-doubles and three this year with two coming in back-to-back games. He played his best overall game in the loss to Kentucky then bettered it the next time out in the win at Mizzou.

^ UK 12 pts 13 reb (4 off & 9 def) 2-5 FG 8-10 FT ^ @ MIZ 19 pts **14 reb** (5 off & 9 def) 8-13 FG 3-4 FT

Notes from the double-doubles include:

- ^ 8 free throws made tied his career high
- ^ 19 points tied his then career high (before getting 21 at Miss State)
- ^ 8 field goals made are a career high (and later tied at Miss State)
- ^ 14 rebounds were his second-best career effort (career-high is 18)
- ^ His 14 rebs (at MIZ) and 4 blocked shots (vs UK) are SEC career highs
- ^ At Mizzou, Mitchell became the first Hog to post at least 19 and 14 off the bench since Oliver Miller had 23 and 17 versus Minnesota Nov. 25, 1991. (HogStats)

Davenport Rebounds

- · Jeremiah Davenport started in the Georgia win, but only played three minutes with zero stats. He did play 20 minutes versus Tennessee and scored eight points but had zero rebounds.
- Davenport bounced back at Mississippi State to grab a season-high five rebounds, including three offensive.
- ^ All four of his points came on two of his free throws
- First, his putback came with 8:08 left to tie the game, 51-51
- Second, his two free throws came with 6:56 left to get the Hogs to within one, 54-53
- ^ Prior to Miss State, Davenport only had 30 rebounds for the season

El Magnifico, Scored 15 in 2 of Hogs' 3 SEC Wins; 17 Points from 1,000

- El Ellis did not play in the win at Missouri nor the loss at LSU. However, he started in the recent Georgia win and played 37:24, including all 20 minutes of the second half. He also played all 20 minutes of the second half in a start at Miss State.
- ^ OVER THE LAST SEVEN GAMES, Ellis has scored 15 points twice (Texas A&M and Georgia) and shooting 40% (8-of-20) from 3-point range while playing over 24 minutes each game.
- Vs UGA, he tied for the team lead in pts (15), rebs (5), assists (3) and steals (3) while making a season-high in 3-pointers (3).
- Ellis also scored 15 in the win over Texas A&M. He was just 3-of-11 from the field, but was 8-of-8 at the line.
- At Miss State, Ellis scored eight points, including four clutch points down the stretch, and led the team with four assists.
- Ellis also came up huge in the win over **Duke** with nine points and six assists with zero turnovers.
- · Ellis, who played two years of Junior College basketball and scored 862 points, is in his third and final year of NCAA Division I basketball. He scored 843 points in two years at Louisville and has 140 points this year at Arkansas to give him 983 for his NCAA career. He needs 17 points to reach 1,000 for his career.

Davis Reaches Milestones, Nearing Others

- Davonte Davis scored 15 points versus Memphis in the Bahamas to give him 1,001 for his Razorback career.
- ^ Davis now sits at 1,081 points for 36th on the school's all-time list. Next are Jaylen Barford at 1,087, James Eldridge at 1,090, Alvin Robertson at 1,097 and Michael Qualls at 1,100.
- ^ Davis became the 46th player to score 1.000 points in a Razorback uniform and the third in the Eric Musselman era, joining Mason Jones (1,146 points) and Notae.
- Davis grabbed his 500th rebound versus South Carolina and got his 300th career assist versus Tennessee. Combined with his career points, Davis became just the 2nd Hog to reach career triple of:

1,000 pts, - 500 rebs - 300 assists

^The only Hogs to accomplish the feat are Davis and Todd Dav.

Davis 1,081 pts 508 rebs 300 assists 2,395 pts 673 rebs 319 assists Dav

- Davis has played 124 career games and is 7 games shy of entering the Razorback top 10 for games played. The record for games played is 139 by Lee Mayberry, with 81 career starts, he is 10 shy of #10 on the UA list.
- Davis is 3 assists shy of entering the Razorback top 10. He has 300 for his career and #10 on the list is 303 by Gary Ervin (2007-08) and Keith Wilson (1987-89).

On the Mark; Has Led Team in Scoring 11x

- · Tramon Mark was on the Jerry West Shooting Guard of the Year watch list and lived up to the billing
- ^ He has led the team in scoring 11 times.
- ^ He leads the team and ranks 6th in the SEC in scoring (16.8 ppg).
- ^ He is shooting 50.4% from the field to rank 7th in the league. (Mark only shot 39% from the field last year at Houston.)
- ^ Ranks 8th in the SEC in free throws made (98) and 10th in field goals made (132) DESPITE MISSING TWO GAMES.

• PRIOR TO INJURY VS UNC.....

- ^ Had 21-point effort versus UNC Greensboro despite rolling his ankle early in the game.
- ^ NEXT, missed a then career-high by one point vs Stanford with 25 points, going a career-best 12-of-15 from the line.
- Scored 19 of his 25 vs Stanford after halftime (11 in the second half and nine in the two overtimes)
- ^ THEN, scored a career-high 34 in the loss to North Carolina
- Scored 20 in the first half, making 8-of-8 from the field (2-of-2 3PT).
- ^ Made the five-man All-Tournament Team despite Arkansas going 1-2 at the Battle for Atlantis
- AFTER THE INJURY VS UNC....
- ^ Missed the Duke game THEN Only scored a total of 15 points in the next two games (7 vs Furman and 8 vs Oklahoma)

• MARK'S STREAK IN DOUBLE FIGURES ENDS AT 13 GAMES AT MISS STATE

- Tramon Mark scored in double figures in 13 straight games but had his streak snapped at Mississippi State.
- ^ Mark battled foul trouble and only played 27:27 before fouling out with 3:35 left (only played 9:37 in the second half)
- ^ Was just 2-of-7 from the field but 1-of-3 from 3-point and scored six points with two blocked shots.
- During the 13-game Streak, Mark's numbers were:
- 18.23 pts (237 tot) 13 in games double-digits 5 20-plus games including career-high 35 vs TXAM
- 4.9 rebs (64 tot) including his 1st career double-double with 11 vs ACU
- 38.9 3PT% (14-of-36) 82.7 FT% (67-of-81)
- 21 assists 17 blocked shots 20 steals
- Had multiple steals in five straight, at least one in six straight and at least one in 9 of his last 11.
- · Had at least one blocked shot in four straight and 7 of his last 9.

Mark Making His Case for All-SEC

	Ğ	MIN	PPG	RPG	FG	3PT	FT	ASST	TO	BLK	STL
 Non-Con 	12	29.7	17.0	3.3	72-130 (55.4%)	16-37 (43.2%)	44-58 (75.9%)	18	16	5	9
• SEC	11	33.4	16.6	4.6	60-132 (45.6%)	9-31 (29.0%)	54-66 (81.8%)	15	23	15	20

Battle Has Led the Team in Scoring a 7x ... 6 off the Bench

- Khalif Battle has started five games and he scored double figures in three (11 at Ole Miss, 11 vs Kentucky and 18 at Miss State).
- Khalif Battle
- ^ Has come off the bench first a team-best nine times and Arkansas is 6-3 in those games but got his first start at Ole Miss.
- ^ Has led the Razorbacks in scoring seven times and Arkansas is 4-3 in those games (including Duke).

THE SIXTH TIME (vs Oklahoma) THE FIRST FOUR TIMES: THE FIFTH TIME (vs Furman): ^ Scored 25 points

- ^ Scored 21 points each time
- ^ Made five FG each time
- ^ Made three 3-pointers each time
- ^ Made eight FT each time
- ^ Made seven FGs
- ^ Made four 3-pointers
- ^ Made seven FT
- ^ Scored 13 points
 - ^ Made two FGs ^ Made one 3-pointer
 - ^ Made eight FT
- · His seventh time to lead the team was in a loss at Ole Miss when he scored 11 points (2-of-9 FG, 6-of-7 FT) with two assists.
- He didn't lead the team in scoring vs Kentucky finishing with 11 with leading scorer having 12 but....
- ^ He had five rebounds his most in SEC action and had nine in his last two SEC games
- ^ He played a season-high 34:22 and, for the first time this season, played all 20 minutes of a half (the 2nd half)
- · He didn't lead the team in scoring at Miss State finishing with 18 with leading scorer having 21 but....
- ^ Scored an SEC-best 21 points and he tied his season-high with 7 FG made
- ^ Played 34:09, his 2nd-most minutes played this season

Bank on Battle for Free Throws

- · Khalif Battle has played a role in Arkansas ranking among the NCAA leaders in both free throw attempts and makes.
- He has made at least eight free throws in a game five times and had double-digit attempts three times.
- ^ Battle has made 90 free throws to rank 10th in the SEC.
- ^ Battle has gone to the line 110 times to rank 14th in the SEC.
- Battle ranks 14th in the SEC in FT% at 81.8%.
- · Last season, Battle shot 89.9% from the line to rank 10th in the NCAA ... He is an 84.0% from the free throw line for his career.

Long Arms of the Law

- Chandler Lawson, who has a 7-7 wingspan, has 25 blocked shots this season.
- ^ Had a then career-high five blocked shots versus Stanford.
- ^ Tallied a career-high six blocked shots versus Duke All-American Kyle Filipowski.
- ^ Had three blocked shots in the win over Furman.
- ^ BTW, in the charity exhibition vs Purdue, he had three blocked shots and three steals guarding reigning Player of the Year Zach Edev.
- Lawson has 25 blocked shots in 25 games this season, bettering any of his previous years' totals.
- ^ FR at Oregon (14) SO at Oregon (12) JR at Memphis (9) SR at Memphis (19) GradSR at Arkansas (25)

Graham Was Finding Groove Before Going On 2nd Stint on IL

- · Jalen Graham has turned up his play for the second half of the season.
- · However, he is missing his second stint with injuries this year. Earlier, this season, he had back spasms. Versus Tennessee, Graham injured his shoulder in the first half and returned to play in the second half. However, the injury forced him to miss the game at Mississippi State.
- AFTER MISSING TRIP TO BAHAMAS (back spasms) and being limited the next two ... Over a 15-game span (since Okla):
- ^ Tied for the team lead in blocked shots with 20 Has at least one blocked shot in 13 of his last 15 games
- ^ 2nd on the team in scoring (8.7), steals (10), FG made (58) and attempted (100)
- ^ AT MIZZOU: 13 points season-high four assists tied career highs with four steals and three blocked shots
- ^ AT LSU: scored a season-high 18 points and added two steals and two blocked shots

TEAM MISCELLANEOUS STATS

RECORD BREAKDOWN		
At Bud Walton Arena	2023-24: 8-5	Muss Era: 68-14
On The Road	2023-24: 1-5	Muss Era: 17-29
Neutral Site	2023-24: 2-3	Muss Era: 21-12
White "Razorbacks" Uni	2023-24: 2-0	Muss Era: 21-1 *
White '94 "Razorbacks" Uni	2023-24: 3-1	Muss Era: 26-8!
White "Hog" Uni	2023-24: 2-1	Muss Era: 18-5
White "Arkansas" Uni	2023-24: 2-0	Muss Era: 10-1
White "Hog A" Uni	2023-24: 0-2	Muss Era: 3-3
White "Slobbering Hog" Uni	2023-24: 1-1	Muss Era: 1-2
White Rd "Arkansas Razorbacks"	2023-24: 1-0	Muss Era: 1-0
Pink "Arkansas" Uni	2023-24: 0-0	Muss Era: 1-0
Cardinal "Arkansas" Uni	2023-24: 0-2	Muss Era: 10-17
Cardinal "Razorbacks" Uni	2023-24: 0-2	Muss Era: 2-5
Cardinal Camo "Arkansas" Uni	2023-24: 0-0	Muss Era: 4-0 ^^
Cardinal "Hog" Uni	2023-24: 0-1	Muss Era: 5-4 +
Cardinal "Arkansas Razorbacks" Uni	2023-24: 1-1	Muss Era: 2-2
Cardinal "Slobbering Hog" Uni	2023-24: 0-1	Muss Era: 1-2
Cardinal '94 "Razorbacks" Uni	2023-24: 0-1	Muss Era: 1-3 ~
Anthracite Uni	2023-24: 0-0	Muss Era: 1-2
* L at Vandy '23 • ! L at ^ home W vs Fordham & Ole N	Baylor • ~ home Wiss '22-23 • + home	V vs Fla '23 e W vs Tenn '22

GENERAL

When ARK wins tip When OPP wins tip	2023-24: 9-8 2023-24: 3-5	Muss Era: 71-27 Muss Era: 36-28
When ARK scores first When OPP scores first	2023-24: 8-5 2023-24: 4-8	Muss Era: 63-21 Muss Era: 44-34

LEADS AND DEFICITS						
Leading at the half	2023-24: 11-2	Muss Era: 84-11				
• 2023-24: home: 8-1 road: 1-0 neutral 2-1						
Trailing at the half	2023-24: 1-11	Muss Era: 21-41				
• 2023-24: ho	• 2023-24: home: 1-2 road: 0-5 neutral 0-2					
Tied at the half	2023-24: 0-0	Muss Era: 2-1				
• 2023-24: home: 0-0 road: 0-0 neutral 0-0						
'23-24 W/ 5:00 left	Leading: 11-0 Trailir	ng: 1-13 Tied: 0-0				
• Muss Era	Leading: 95-6 Trailir	ng: 10-47 Tied: 2-2				

LJ LT III L.OU ICIL	Leading. 10 0 11 an	111g. 1 12 11cu. 1 1
 Muss Era 	Leading: 96-5 Trail	ing: 9-45 Tied: 2-5
GMS decided by 1-to-5	ots 2023-24: 5-2	Muss Era: 24-18
GMS decided by 6-to-10	pts 2023-24: 3-4	Muss Era: 26-17
GMS decided by 11 + pts	2023-24: 4-7	Muss Era: 57-17
Overtime games	2023-24: 0-0	Muss Era: 5-3

Scoring less than 70 points 2023-24. 1-8

123-24 W/ 2:00 left | Leading: 10-0 | Trailing: 1-12 | Tied: 1-1

OFFENSE

acorning iesa triuir ro points	LULU LT. I U	muss Liu. Lo Lo
Scoring 70-79 points	2023-24: 3-5	Muss Era: 39-21
Scoring 80-89 points	2023-24: 4-0	Muss Era: 29-6
Scoring 90-99 points	2023-24: 3-0	Muss Era: 15-0
Scoring 100+ points	2023-24: 1-0	Muss Era: 4-0
1-2 Hogs in Double Figures	2023-24: 2-7	Muss Era: 6-19
3 Hogs in Double Figures	2023-24: 5-3	Muss Era: 43-23
4 Hogs in Double Figures	2023-24: 2-3	Muss Era: 40-11
5-7 Hogs in Double Figures	2023-24: 3-0	Muss Era: 26-2
8+ Hogs in Double Figures	2023-24: 0-0	Muss Era: 1-0
At least 1 Hog Scores 20+	2023-24: 8-6	Muss Era: 53-26
2+ Hoas Score 20+	2023-24: 0-0	Muss Era: 19-9

SHOOTING PER	CENTAGE	16 I	<u> </u>	316	PCI
50% or Better	(Muss Era)	9-0	(37-2)	1-0	(8-1)
49.9% - 40%	(Muss Era)	1-7	(55-33)	5-0	(19-5)
39.9% - 30%	(Muss Era)	2-6	(15-19)	5-3	(36-19)
29.9% or Worse	(Muss Era)	0-0	(0-1)	1-10	(44-30

REBOUNDING/TURNOVERS

out-repounding opponent	2023-24: 10-2	MUSS Era: 67-11
Out-rebounded by opp.	2023-24: 2-11	Muss Era: 36-41
Rebounds are even	2023-24: 0-0	Muss Era: 4-3
Grabbing 10+ off reb	2023-24: 4-3	Muss Era: 54-27
Forcing 15+ turnovers	2023-24: 2-2	Muss Era: 53-22
Committing less than 15 TO	2023-24: 9-10	Muss Era: 79-31

BY MONTH

In November	2023-24: 5-3	Muss Era: 26-4
In December	2023-24: 4-1	Muss Era: 24-6
In January	2023-24: 2-5	Muss Era: 20-21
In February	2023-24: 1-3	Muss Era: 21-14
In March	2023-24: 0-0	Muss Era: 16-9
In April	2023-24: 0-0	Muss Era: 0-0

PLAY		SCE		<u>EOUS</u>	STA	<u>TS</u>
20+ POINT Player	19-20	NG GA 20-21	21-22	22-23	23-24	Caree
Battle	0	4	5 *	12	5	26
Brazile	-	-	0	3 *	0	3
Davenport	0	1	6	2	0	9
Davis	-	1	1	2	0	4
Ellis	JC)C	2	13	0	15
Graham	0	0	0	1	0	1
Harris Mark	RS	0 2	0 1 *	3	0 7	1 13
Mark Menifield		-	- 1.*	5 5	í	5
Mitchell	0	0	0	0	i	1
30+/40+ F			G GAMI		22.24	C
Player Battle	19-20 0/0	20-21 1/0	21-22 0/0 *	22-23 0/0	23-24 0/0	Caree 1/0
Ellis	JC	JC	0/0	2/0	0/0	2/0
Mark	JC -	0/0	0/0	0/0	2/0	2/0
Menifield	-	-	-	0/0	1/0	1/0
1+/3+ THR	EE-POI	NTERS	MADE	IN A G	AME	
Player	19-20	20-21	21-22	22-23	23-24	Caree
Battle	9/0	9/5	6/5 *	25/17	16/6	65/3
Brazile	-	-	10/0	5/3 *	12/1	27/4
Davenport	2/0	19/10	26/18	30/12	14/0	91/40
Davis	-	2/0	11/1	22/6	9/2	44/9
Ellis	JC	JC	21/6	26/10	10/1	57/17
Graham	0/0	0/0	1/0	0/0	0/0	1/0
Lawson	1/0	4/0	0/0	6/0	6/0	17/0
Mark	_	13/0	3/0 *	24/1	13/3	53/4
Mitchell Menifield	0	0	7/0	1/0 21/18	0/0 7/2	8/0 28/2
Menifiela Pinion	-	-	-	7/2	3/0	10/2
5+ REBOU	NDS IN	A GAM	F	.,,_	3,0	.0, 2
Player	19-20	20-21	21-22	22-23	23-24	Caree
Battle	0	8	2 *	10	3	23
Blocker	-	-		-	1	1
Brazile	-	-	16	6 *	12	34
Davenport	1	14	19	16	1	51
Davis [']	-	15	14	16	8	53
Ellis	JC	JC	3	2	2	7
Graham	6	9	11	7	6	39
Harris	RS	8	3	14	1	26
awson	10	5	3	16	7	41
Mark	-	8	0 *	22	8	38
Menifield	-	-	-	8	1	9
Mitchell Pinion	3	4	20	19 1	9	55 1
	TORE I			'		'
3+/5+ ASS Player	19-20	N A GA 20-21	ME 21-22	22-23	23-24	Caree
Battle	1/0	5/2	0/0 *	6/1	2/1	14/1
Blocker	-	-	-	-	4/1	4/1
Davenport	0/0	4/3	2/0	8/3	3/0	16/6
Davis	-	9/4	18/6	18/4	9/3	54/17
Ellis	JC	JC	7/1	25/15	6/2	38/18
Graham	2/0	0/0 0/0	8/2	1/0 0/0	1/0	12/2
Harris Lawson	RS 6/2	1/1	1/0 0/0	2/0	0/0 1/0	1/0 10/3
Mark	- 6/2	9/2	4/0 *	10/4	4/0	27/6
Menifield	-	-	-	18/9	3/1	21/10
Mitchell	0	0	5/2	4/0	2/0	11/2
Pinion	-	-	-	1/0	0/0	1/0
3+ BLOCK		GAME				
Player	19-20	20-21	21-22	22-23	23-24	Caree
Brazile	-	-	5 *	1 -	3 1	9 1
Blocker Graham	2	4	2	1	i	10
awson .	0	0	1	3	3	7
Mark	-	Ö	0 *	0	2	12
Mitchell	0	Ö	6	6	5	17
Pinion	-	-	-	ō	1	1
24 STEAL	S IN A G	AME				
NAME OF TAXABLE PARTY.	19-20	20-21	21-22	22-23	23-24	Caree
			0 *	2	0	2
Player	0	0	0 -		2	2
Player Battle	-	0	-	-		
Player Battle Blocker Davenport		2	1	0	0	3
Player Battle Blocker Davenport Davis	- 0 -	2	1 3	- 0 5	0	12
Player Battle Blocker Davenport Davis Ellis	- 0 - JC	2 3 JC	1 3 0	- 0 5 3	0 1 1	12 4
Player Battle Blocker Davenport Davis Ellis Graham	- 0 - JC 1	2 3 JC 0	1 3 0 2	0 5 3 0	0 1 1 1	12 4 4
Player Battle Blocker Davenport Davis Ellis Graham Harris	- 0 - JC 1 RS	2 3 JC 0	1 3 0 2 0	- 0 5 3 0	0 1 1 1 0	12 4 4 1
Player Battle Blocker Davenport Davis Ellis Graham Harris Lawson	- 0 - JC 1	2 3 JC 0 1	1 3 0 2 0	0 5 3 0 0	0 1 1 1 0 0	12 4 4 1
Player Battle Blocker Davenport Davis Ellis Graham Harris Lawson	- 0 - JC 1 RS	2 3 JC 0	1 3 0 2 0	0 5 3 0 0 1	0 1 1 1 0	12 4 4 1 1 13
Player Battle Blocker Oavenport Davis Ellis Graham Harris Lawson Mark	- 0 - JC 1 RS 0	2 3 JC 0 1 0 4	1 3 0 2 0	0 5 3 0 0	0 1 1 1 0 0	12 4 4 1
Player Battle Blocker Davenport Davis Ellis Graham Harris Aawson Mark Menifield	- 0 - JC 1 RS 0 -	2 3 JC 0 1 0 4	1 3 0 2 0 0 1*	0 5 3 0 0 1 3 3	0 1 1 1 0 0 5	12 4 4 1 1 13 3
Player Battle Blocker Davis Clis Clis Clis Clas Clas Clas Clas Clas Clas Clas Cla	- 0 - JC 1 RS 0 -	2 3 JC 0 1 0 4	1 3 0 2 0 0 1*	0 5 3 0 0 1 3 3	0 1 1 1 0 0 5	12 4 4 1 1 13 3 6
Player Battle Blocker Davenport Davis Ellis Graham Harris Lawson Mark Menifield Mitchell DUNKS Player	- 0 - JC 1 RS 0 - -	2 3 JC 0 1 0 4 -	1 3 0 2 0 0 1*	0 5 3 0 0 1 3 3 4	0 1 1 1 0 0 5	12 4 4 1 1 13 3 6
Player Battle Blocker Davenport Davis Ellis Graham Harris Lawson Mark Menifield Mitchell DUNKS Player Battle	- 0 - JC 1 RS 0 0	2 3 JC 0 1 0 4 - 0	1 3 0 2 0 0 1 1 - 2	0 5 3 0 0 1 1 3 3 4	0 1 1 1 0 0 5 0 5	12 4 4 1 1 13 3 6
Player Battle Blocker Davenport Davis Cliis Graham Harris Lawson Mark Menifield Mitchell DUNKS Player Battle Blocker Brazile	- 0 - JC 1 RS 0 0	2 3 JC 0 1 0 4 - 0	- 1 3 0 2 0 0 0 1 * - 2 2 1-22 NA * - NA	- 0 5 3 0 0 1 1 3 3 4 - 12 *	0 1 1 1 0 0 5 0 5	12 4 4 1 1 13 3 6 Caree 1 5
Player Battle Blocker Davenport Davis Cliis Graham Harris Lawson Mark Menifield Mitchell DUNKS Player Battle Blocker Brazile	- 0 - JC 1 RS 0 0	2 3 JC 0 1 0 4 - 0	- 1 3 0 2 0 0 0 1 * - 2 2 1-22 NA * - NA NA	- 0 5 3 0 0 1 3 3 4 22-23 NA	0 1 1 1 0 0 5 0 5 0 23-24 1 5 22 0	12 4 4 1 1 13 3 6 Caree 1 5 34 0
Player Battle Blocker Davenport Davis Ellis Graham Harris Awson Wark Menifield Mitchell DUNKS Player Battle Blocker Brazile Davenport	0 - JC 1 RS 0 - - 0	2 3 JC 0 1 0 4 - 0 0 20-21 NA - NA 5	- 1 3 0 2 0 0 1 * - 2 2 21-22 NA * - NA NA 6	- 0 5 3 0 0 1 3 3 4 22-23 NA - 12 * NA 4	0 1 1 1 0 0 5 0 5 0 23-24 1 5 22 0 2	12 4 4 1 1 13 3 6 Caree 1 5 34 0 17
Player Battle Blocker Davenport Davis Cllis Graham Harris Lawson Mark Menifield Mitchell DUNKS Player Battle Blocker Brazile Davenport Davis Cllis	- O - JC 1 RS O O - O - O - O - O - O - O - O -	2 3 JC 0 1 0 4 - 0 0 VI NA	- 1 3 0 2 0 0 1 * - 2 2 21-22 NA * - NA NA 6 NA	22-23 NA - 12 * NA 4	0 1 1 1 0 0 5 0 23-24 1 5 22 0 2	12 4 1 1 13 3 6 Caree 1 5 34 0 17 1
Player Battle Blocker Davenport Davis Ellis Graham Harris Lawson Mark Menifield Mitchell DUNKS Player Battle Blocker Brazile Davis Ellis Graham	- O - JC 1 RS O O - O - O - O - O - O - O - O -	2 3 JC 0 1 0 4 - 0	- 1 3 0 2 0 0 1 * - 2 2 1-22 NA * - NA NA 6 NA NA	- 0 5 3 0 0 1 1 3 3 4 22-23 NA - 12 * NA 4 NA 19	0 1 1 1 0 0 5 0 23-24 1 5 22 0 2 1 13	12 4 1 1 13 3 6 Caree 1 5 34 0 17 1 32
Player Battle Battle Davenport Davis Ellis Graham Harris Awson Wark Menifield Mitchell DUNKS Player Battle Blocker Brazile Davenport Davis Ellis Graham Harris	- O - JC 1 RS 0 O 0 NA NA - JC NA RS	2 3 JC 0 1 0 4 - 0 0 20-21 NA	- 1 3 0 2 0 0 1 * - 2 2	- 0 5 3 0 0 0 1 3 3 4 22-23 NA - 12 * NA 4 NA 4 NA	0 1 1 1 0 0 5 0 5 0 23-24 1 5 22 0 2 1 1 13 0	12 4 4 1 1 13 3 6 Caree 1 5 34 0 17 1 32 0
Player Battle Blocker Davenport Davis Cllis Graham Harris Lawson Mark Menifield Mitchell DUNKS Player Battle Blocker Brazile Davenport Davis Cllis Graham Harris Lawson	- O - JC 1 19-20 NA NA - JC NA RS NA	- 2 3 JC 0 1 0 4 - 0 0 0 0 0 0 0 0 0 0 0 0 0 0 0 0 0	-1 1 3 0 2 0 0 0 1 * -2 2 1-22 NA * -NA NA NA NA NA NA	- 0 5 3 0 0 0 1 1 3 3 4 22-23 NA - 12 * NA 4 NA 19 NA NA	0 1 1 1 0 0 5 0 2 2-24 1 5 22 0 2 1 1 3 0 6	12 4 1 1 13 3 6 Caree 1 5 34 0 17 1 32 0 6
3+ STEALS Player Battle Blocker Davenport Davis Ellis Graham Harris Lawson Mark Menifield Mitchell DUNKS Player Battle Blocker Brazile Davenport Davis Ellis Graham Harris Lawson Mark Mitchell	- O - JC 1 RS 0 O 0 NA NA - JC NA RS	2 3 JC 0 1 0 4 - 0 0 20-21 NA	- 1 3 0 2 0 0 1 * - 2 2	- 0 5 3 0 0 0 1 3 3 4 22-23 NA - 12 * NA 4 NA 4 NA	0 1 1 1 0 0 5 0 5 0 23-24 1 5 22 0 2 1 1 13 0	12 4 1 1 13 3 6 Caree 1 5 34 0 17 1 32 0





Trevon Brazile

Dec. 4, 2023 vs Duke

Double-Double (19 pts - 11 rebs) • Career-high 4 3-pointers

Kevon Menifield Jr. Jan. 1, 2024 vs UNCW

Career-high 32 points • 13-of-17 FT • 5 Assists • 4 Rebounds

Brazile Misses Sixth Game

- · Brazile was experiencing some knee soreness and was game-time decision at Ole Miss.
- ^ He played in the first half at Ole Miss but missed the second half with is knee.
- ^ He subsequently has missed the last six games as well (UK, at Mizzou, at LSU, vs UGA, vs UT and at Miss State.)

Brazile Had 3 Double-Doubles in 4-Game Span (Stanford, Memphis and Duke)

- Trevon Brazile has posted five career double-doubles ... three in a four-game span this year (Stanford, Memphis and Duke).
- He ranks 6th in the SEC in double-doubles with three.
- ^ Had 14 points and 17 rebounds in the double-overtime win over Stanford.
- ^ Added 13 points and 10 rebounds versus Memphis.
- ^ Tallied 19 points and 11 rebound in the win over Duke.
- The 17 boards vs Stanford are a career high and were the most by an SEC player this season (now 3rd most).
- Brazile did a lot of his rebounding on the offensive end in the double-doubles.
 - ^ Had 8 offensive boards in the Stanford win
 - ^ Had 7 offensive boards in the Memphis loss

Brazile Named SEC Player of the Week; Then Rolls Ankle & Was Limited vs Oklahoma

- Monday Dec. 4, was an eventful day for redshirt sophomore Trevon Brazile.
- First, Brazile was named SEC Player of the Week for his impressive performance in the Duke win.
- ^ Recorded a double-double with 19 points and 11 rebounds.
- ^ Made a career-high four 3-pointers and all 11 rebounds were on the defensive end to set a career high.
- ^ It was his third double-double in a four-game span (fifth of his career).
- ^ His final 3-pointer made was a basket with 2:16 left to put the Hogs up 12.
- ^ Was 4-of-5 from the field (2-of-3 from 3PT) with 11 points and six rebounds in the first half. In the second half, he was 2-of-4 (2-of-4 from 3PT) with five rebounds, eight points and both of his blocked shots.
- Later Monday, versus Furman, Brazile scored 13 points, making 2-of-3 from 3PT, before exiting the game with 2:41 left with a sprained ankle.
- ^ He did start the Oklahoma game and played 15:21. However, he only played 4:13 in the second half.
- ^ Finished with 0 points and just 1 rebound ... but he did have an assist and two steals.

Menifield Makes Debut versus Lipscomb; Was +38 in First Two Games; Leading Scorer 3x

- Arkansas sophomore guard Keyon Menifield Jr., was been granted a waiver by the NCAA (Dec. 15) and became immediately
 eligible allowing him to make his Razorback debut against Lipscomb at Simmons Bank Arena in North Little Rock. His eligibility
 was restored following the end of the Fall academic semester.
- Menifield came to Arkansas after being on the PAC-12 All-Freshman Team last season at the University of Washington. He has been with the Razorback program since the summer.
- Versus Lipscomb, Menifield played 18:52, had three rebounds and two assists.
- Versus Abilene Christian, Menifield played 28:19 including all 20 minutes of the second half and was a team-best +21
 as Arkansas erased a seven-point halftime deficit to win by 10. He scored all 11 of his points in the second half.
- Versus UNCW, Menifield was named SEC PLAYER OF THE WEEK after scoring a career-high 32 points ... Played 35:05 –
 including all 20 minutes of the second half and was 1 of 2 Hogs in double-digits for plus/minus at +17 in the 16-point win.
- **Versus Auburn:** Led the team in scoring with 14 thanks to tynig a career-high with 4 3-pointers made. He also led the team with four assists (team had eight total).
- Versus Georgia: Tied for the team lead with 15 points ... Scored 11 in the second half.

Menifield Named SEC Player of the Week

- Arkansas sophomore guard Keyon Menifield Jr., was named the SEC Player of the Week after scoring a career-high 32 points in the win over UNC Wilmington last Saturday.
- Menifield was 8-of-14 from the field (including 3-of-7 from 3-point range) while connecting on 13-of-17 from the free throw line.
 In fact, he drew nine fouls while committing zero. He added five assists and four rebounds.
- Also, in a 16-point win, Menifield was one of just two Razorbacks with a plus/minus in double digits at +17.
- Menifield scored 17 of his 32 in the first half as Arkansas took a seven-point lead at the break, going 5-of-7 from the field (2-of-3 from deep) and making 5-of-8 from the line. He was the only Razorback to play all 20 minutes of the second half where he scored 15 points thanks to making 8-of-9 at the line.
- By scoring 30-plus points in just his third game as a Razorback, Menifield ties Ted Thompson for the quickest to 30 points in a Razorback uniform. Thompson scored 33 points in his third game (vs. Western Kentucky 12/3/1973).

Blocker Brings It

- · Coach Musselman praised the efforts of Layden Blocker in the loss at Florida and he had bright moments at Ole Miss.
- BLOCKER led the team with a career-high 14 points at Florida and led the team with three assists at Ole Miss.
- ^ He was a career-best 6-of-10 at the free throw line at Florida and added four rebounds and two steals.
- ^ He was a team-best +7 in 5:27 played versus Kentucky.
- ^ At Mizzou, Blocker started, was 2-of-2 from the field and 5-of-6 at the line with three offensive rebounds.
- · DID YOU KNOW ... Blocker is second on the team lead with 19 steals and has led the team in steals six times.

RAZORBACK CLASS OF 2024



ISAIAH ELOHIM

6-6, 210. G Kingston, N.Y. Sierra Canyon HS (Calif.) X @ElohimIsaiah Instagram @isaiah_elohim

ESPN



Rivals	4 star	34 national	10 SG	
On3 Composite	4 star	41 national	10 SG	5 Calif.
247 Composite	4 star	41 national	10 SF	5 Calif.
247	4 star	42 national	10 SF	5 Calif.
0n3	4 star	45 national	10 SG	7 Calif.

•1 of 50 on the 2023-24 Jersey Mike's Naismith Trophy Boy's High School Player of the Year Preseason 50 watch list.

4 star 53 national 18 SF 4 Calif.

- · For the 2025 NBA Draft, NBADraftRoom.com has him #11 among the shooting guards and the #49 nick in the Draft
- Ranked the 34th-best prospect in the country by Rivals and is the 12th-highest-rated Razorback recruit by 247Composite at #41 (sixth-highest in the Musselman era).
- · Participated in the 2021, '22 and '23 Pangos All-American Camps.
- · Participated in the 2022 and 2023 NBPA Top 100 camps and the 2023 Damian Lillard Formula Zero Elite Camp.
- · As a junior, he missed some time due to injury but averaged 16 points, 5 rebounds, and 3 assists per game for Sierra Canyon ... Member of the 17U Paul George Elite on the Nike EYBL circuit.
- · Was the Los Angeles Daily News 2021 Freshman of the Year ... Averaged 19.3 points (on 56.0% field goal shooting), 5.3 rebounds and 2.5 assists at Northridge (Calif.) Heritage Christian ... Led the Warriors to a 20-8 record and led the team in scoring ... Invited to the USA Men's U16 National Team minicamp this spring.



JALEN SHELLEY

F || 6-9 || 185 Frisco, Texas Link Academy (Mo.) X @JalenShelley

Instagram @jalenshelley10

ESPN	4 star	43 national	14 SF	3 Texas
Rivals	4 star	46 national	14 SF	
247 Composite	4 star	53 national	13 SF	3 Mo.
On3 Composite	4 star	55 national	17 SF	3 Mo.
0n3 247	4 star	63 national	22 SF	3 Mo.
247	4 star	65 national	18 SF	3 Mo.

- #43 on the 2024 Naismith Basketball Hall of Fame HoopHall Classic Elite Players list
- The ninth-highest-rated Razorback recruit by ESPN.com at #43 (sixth-highest in the Mussel man era).
- In 2023, played in 21 games for Houston Hoops and Pro Skills on the Nike EYBL circuit ... Averaged 12.4 points, 5.5 rebounds and 2.0 assists . At the Nike Peach Jam, averaged 10.2 points, 6.4 rebounds and 1.4 assists in five games.
- Attended Plano Prestonwood Christian HS as a junior and he helped lead them to a 26-6 record and win the TAPPS 6A state basketball championship Named first team 6A TAPPS All-State and second team All-Area by Dallas Morning News ... Averaged 18.3 points, 6.2 rebounds and 3.5 assists per game.
- As a sophomore and freshman, attended Frisco Lone Star HS ... Averaged 12.0 points and 4.6 rebounds as a sophomore.

Also played wide receiver in football at Prestonwood and Frisco Lone Star.

ERIC

ERIC MUSSELMAN LIVE RADIO SHOW

Once again, there will be 12 Arkansas basketball radio shows, all starting at 7 pm, at Sassy's Red House (Shows 1-2) Sassy's BBQ and Grille (Shows 3-12).

Monday, Oct. 30 Tuesday, Nov. 7 Tuesday, Nov. 14 Monday, Nov. 27 Monday, Dec. 11 Monday, Dec. 18

Monday, Jan. 8 Monday, Jan. 22 Monday, Jan. 29 Monday, Feb. 5 Monday, Feb. 12 Monday, Mar. 4



COURTSIDE WITH ERIC MUSSELMAN

There will be 10, 30-minute TV shows featuring head coach Eric Musselman and Chuck Barrett, Each show will air on Sunday as well as on HOGS+ Please check local listings for times and channels in your area.

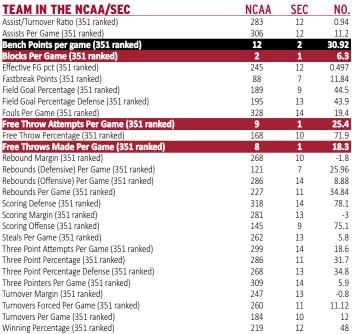
Sunday, Jan. 7 Sunday, Jan. 14 Sunday, Jan. 21 Sunday, Jan. 28 Sunday, Feb. 4

Sunday, Feb. 11 Sunday, Feb. 18 Sunday, Feb. 25 Sunday, Mar. 3 Sunday, Mar 10

Triple Doubles (4 ranked)

ARKANSAS IN 2023-24 RANKINGS

THRU GAMES OF - Feb 17

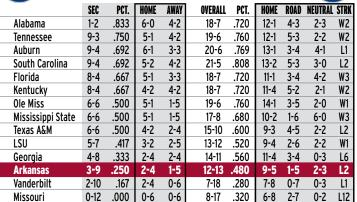


Winning Percentage (351 ranked)	219	1	2	48
RAZORBACKS IN THE NCAA/SEC	PLAYER	NCAA	SEC	NO.
Assist/Turnover Ratio (349 ranked)				
Assists (342 ranked)				
Assists Per Game (350 ranked)				
Blocks (345 ranked)	Makhi Mitchell	149	8	31
	Chandler Lawson	238	11	25
	Trevon Brazile	265	13	24
	Jalen Graham	345	17	21
Blocks Per Game (350 ranked)	Trevon Brazile	145	8	1.26
	Makhi Mitchell	148	9	1.24
	Jalen Graham	223	12	1.05
	Chandler Lawson	242	13	1
	Tramon Mark	343	18	0.87
Double Doubles (537 ranked)	Makhi Mitchell	254	9	3
	Trevon Brazile	254	9	3
	Tramon Mark	537	22	1
Field Goal Attempts (342 ranked)				
Field Goal Percentage (350 ranked)	Tramon Mark	104	7	50.4
Field Goals (345 ranked)	Tramon Mark	273	10	132
Free Throw Attempts (346 ranked)	Tramon Mark	144	7	124
	Khalif Battle	240	14	110
Free Throw Percentage (349 ranked)	Khalif Battle	162	14	81.8
	Tramon Mark	238	18	79
Free Throws (344 ranked)	Tramon Mark	123	8	98
	Khalif Battle	169	10	90
Minutes Per Game (350 ranked)				
Points (349 ranked)	Tramon Mark	216	9	387
Points Per Game (350 ranked)	Tramon Mark	126	6	16.8
Rebounds (346 ranked)			_	
Rebounds (Defensive) Per Game (348 ranked)	Trevon Brazile	211	5	4.79
Rebounds (Offensive) Per Game (349 ranked)				
Rebounds Per Game (350 ranked)	Trevon Brazile	246	12	
6.5Steals (339 ranked)				
Steals Per Game (340 ranked)				
Three Point Attempts (340 ranked)				
Three Point Percentage (107 ranked)				
Three Pointers Per Game (342 ranked)				
Total 3-point FGM (331 ranked)				



2022-23 SEC STANDINGS

Thru Feb 17



AP (Feb. 19)

COACHES (Feb. 19)

As #25

SEC SCHEDULE TUESDAY, FEBRUARY 20 CT 6:00 pm Arkansas at Texas A&M **ESPN** Tennessee at Missouri SEC 6:00 pm WEDNESDAY, FEBRUARY 21 T۷ CT 6:00 pm Florida at Alabama FSPN2 SEC Georgia at Vanderbill 7:30 pm ESPN 8:00 pm Kentucky at LSU Ole Miss at Mississippi St. ESPN/2 8:00 pm SATURDAY, FEBRUARY 24 CT 11:00 am lissouri at Arkansas ESPN/2 Vanderhilt at Florida SEC Noon 2:30 pm SEC South Carolina at Ole Miss Alabama at Kentucky CBS 3:00 pm Auburn at Georgia SEC 5:00 pm 7:00 pm Texas A&M at Tennessee **ESPN** Mississippi St. at LSU SEC 8:30 pm

110	~~	D 4 14	II/IIIA		WFFK
	-	UAN	IK I M 12	UV	WILLK

H0	GS RANKI	NG BY WEI	EK
WEEK	AP	COACH	NET
Preseason	14	14	No Poll
Nov. 13	14	14	No Poll
Nov. 20	20	RV (#26)	No Poll
Nov. 27	RV (#35)	RV (#43)	No Pol
Dec. 4	RV (#36)		117
Dec. 11			103
Dec. 18			101
Dec. 25			96
Jan. 1			89
Jan. 8			105
Jan. 15			113
Jan. 22			118
Jan. 29			130
Feb. 5			131
Feb. 12			128
Feb. 19			135
Feb. 26			
Mar 4			
Mar 11			_
Apr. 8	No Poll		

ARKANSAS IN THE POLLS Ranking in AP Poll unless " * " indicating only ranked in the Coaches Poll **Overall** Last Meeting W, 97-79 vs #14 Georgetown @MEM (11/27/94) Last Win As #1 Same As #2 38-4 W, 76-72 vs #2 Duke @NCAA (4/4/94) Same 29-5 13-2 As #3 10-5 W, 97-79 vs Tennessee (1/7/95) Same As #4 W, 94-71 at Missouri (12/3/94) As #5 13-8 1-1 10-3 L (OT), 95-93 vs #3 Kentucky @SEC (3/12/95) 69-58 vs #20 Alabama @SEC (3/11/95) As #6 18-3 6-0 7-3 L, 89-78 vs #1 UCLA @NCAA (4/3/95) 75-68 vs #4 N. Carolina @NCAA (4/1/95) 18-1 9-10 As #7 4-0 7-0 7-1 W, 68-66 vs Auburn (3/4/95) Same 70-64 vs Missouri @SEC (3/12/21) L, 78-71 vs LSU @SEC (3/13/21) As #8 6-1 1-5 2-4 L, 60-57 at LSU (12/28/22) W, 85-51 vs UNC Asheville (12/21/22) 88-78 vs Oklahoma (12/10/22) @ Tulsa 27-7 20-4 7-1 11-1 6-2 2-1 As #9 15-4 As #10 Same 22-6 W, 99-58 vs San Jose St (12/03/22) 12-2 4-0 Same 6-4

As #11 L. 88-66 vs Oklahoma (12/11/21) 22-9 11-0 86-66 vs Charlotte (12/8/21) 8-5 As #12 18-6 3-0 74-68 vs #20 Missouri (1/4/23) As #13 12-1 L, 72-59 at #22 Auburn (1/7/23) L, 78-72 vs UNCG (11/17*23) 86-77 vs Old Dominion (11/13/23) As #14 32-6 16-1 8-2 8-3 As #15 16-6 4-2 9-2 3-2 L, 97-84 at Vanderbilt (1/14/23) 90-68 vs Tennessee State (11/17/00) 17-5 W, 93-80 vs UNI (11/17/21) As #16 As #17 18-9 5-0 W, 69-78 vs #9 Duke @NCAA (3/26/22) 74-68 vs #1 Gonzaga @NCAA (3/24/22) As #18 20-9 10-4 2-1 W, 75-73 vs #6 Kentucky (2/26/22) Same As #19 8-2 96-82 vs Ole Miss (1/17/15) 67-45 vs Wofford (11/9/07) As #20 25-6 11-0 1-0 13-6 87-72 vs #14 N. Carolina @Atlantis (11/24/23) 77-74 20T vs Stanford (11/22/23) As #21 6-4 3-0 0-1 3-3 87-78 vs #15 N. Carolina @NCAA (3/21/15) 56-53 vs Wofford @NCAA (3/19/15) 84-79 (OT) vs Miss State @SEC (3/6/99) As #22 8-5 4-1 2-3 2-1 L, 78-77 at Auburn (1/6/18) W, 58-48 vs #16 Tennessee (2/19/22) As #23 7-1 5-0 2-1 0-0 Same L, 89-81 vs Hofstra @ NLR (12/18/21) As #24 7-1 4-0 3-0 0-1 Same

5 6-3 6-0 0-3 0-1 W, 69-57 vs 0le Miss (01/21/23)
441-131 204-16 111-60 127-54 L, 87-72 vs #14 N. Carolina (11/24/23)

77-74 20T vs Stanford (11/22/23)

	ARKANSAS VERSUS THE POLLS Ranking in AP Poll unless * indicating only ranked in the Coaches Poll							
Vs	Overall	Н	A	N	Last Meeting	Last Win		
Vs #1	3-11	1-2	0-2	2-7	W, 74-68 vs Gonzaga @NCAA (03/24/22)	Same		
Vs #2	6-9	5-2	0-6	1-1	L, 86-83 at Alabama (2/25/23)	Same		
Vs #3	0-15	0-1	0-3		L, 81-72 vs Baylor @ NCAA (3/29/21)			
Vs #4	6-13	2-3	1-7	3-3	W, 72-71 vs Kansas @ NCAA (3/18/23)	Same		
Vs #5	4-4	4-1	0-1		W, 74-71 vs Texas A&M (1/27/16)	Same		
Vs #6	7-12	4-4	0-5		L, 63-57 vs Kentucky (1/27/24)	75-73 vs Kentucky (2/26/22)		
Vs #7	2-5	2-0	0-1		W, 80-75 vs Duke *11/29/23)	Same		
Vs #8	3-5	2-1	1-3		L, 92-63 vs Tennessee (2/14/24)	88-61 vs Alabama (1/6/07)		
Vs #9	2-6	0-0	1-4		L, 78-69 vs Duke @NCAA (3/26/22)	91-82 vs Arizona @NCAA (4/2/94)		
Vs #10		2-2	2-1		L, 88-65 vs UConn @NCAA (03/23/23)	(OT), 86-81 at Missouri (2/13/21)		
Vs #11	5-8	2-2	1-4		L (OT), 79-76 vs Auburn (2/4/20)	104-93 vs Missouri (12/5/95)		
Vs #12		2-2	2-5		L, 75-57 at Tennessee (2/28/23)	Same		
Vs #13		3-0	0-2		L, 78-74 at Tennessee (3/5/22)	87-85 vs Kentucky (1/14/14)		
Vs #14		3-2	0-3		L, 87-72 vs North Carolina (11/24/24)	91-82 vs Auburn (2/27/18)		
Vs #15		3-0	0-2		L, 87-78 vs N. Carolina @NCAA (3/21/15)	98-88 vs Mississippi State (1/7/12)		
Vs #16		2-2	0-4		W, 58-48 vs Tennessee (2/19/22)	Same		
Vs #17		1-2	1-1		L, 67-64 at Baylor (1/28/23)	(OT), 78-74 vs San Diego St (11/23/22)		
Vs #18		1-2	2-3		L, 67-61 vs Texas A&M @SEC (3/10/23)	80-73 at Ole Miss (1-31-10)		
Vs #19		3-1	3-1		L, 79-70 vs Oklahoma @ Tulsa (12/9/23)	90-89 at LSU (2/2/19)		
Vs #20		5-2	1-2		W, 74-68 vs Missouri (1/5/23)	Same		
Vs #21		2-1	1-0	2-2		Same		
Vs #22		4-1	0-2		L, 72-59 at Auburn (1/7/23)	(OT), 77-76 vs Kentucky (2/23/11)		
Vs #23		1-2	0-3		L, 88-79 vs Kentucky (3/4/23)	Same		
Vs #24		1-2	*0-1	*1-1	*L, 90-59 at Alabama (1/16/21)	*86-72 vs Indiana @NCAA (3/21/08)		
Vs #25		*3-3	*0-1		L, 83-51 vs Auburn (1/6/24)	82-74 vs Vanderbilt (1/31/12)		
TOT.	114-172	58-40	16-67	40-65	L, 92-63 vs #8 Tennessee (2/14/24)	80-75 vs #7 Duke (11/29/23)		

RANKED ARKANSAS VERSUS RANKED OPPONENT

LAST TIME: #20 ARK vs #14 UNC - L, 72-87 (11/29/23) LAST W: 74-68 v #20 M/Z (01/04/23) LAST W at Home: #13 ARK v #20 M/Z - W, 74-68 (01/04/23) LAST W on Road: #10 ARK at #18 BAMA - W, 86-80 (2/15/95) LAST W vs Neutral: #9 ARK vs #17 AZTECS - W, 78-74 (01) (11/23/22) 48-51 18-4 4-16 26-31

ENSI II V3 NGUGIGI. π7 ANN V						
LAST TIME H	OGS WON 🛭	S TOP 25				
• HOME •	- ROAD -	• NEUTRAL •				
#1: Miss State 3/5/94	LSU 3/2/94	Georgetown 11/27/94				
#2: NW (La) St 12/4/93	Baylor 1/26/91	Duke 4/4/94				
#3: Tennessee 1/7/95		lowa 12/30/94				
#4: Jackson St. 11/30/94	Missouri 12/03/94	SMU 3/2/78				
#5: Miss State 1/11/95						
#6: Montevallo 2/5/94	UAB 1/27/90	N. Carolina 4/1/95				
#7: Auburn 3/4/95	Florida 2/28/95	Texas 3/24/90				
#8 Montevallo 2/25/95		Missouri 3/12/21				
#9: Oklahoma 12/10/22		San Diego St. 11/23/22				
#10: UNCA 12/21/22	Alabama 2/15/95	Oral Roberts 3/27/21				
#11: San Jose St 12/03/22						
#12: Charlotte 12/7/21						
#13: Missouri 01/04/23		San Diego St. 12/3/81				
#14: Old Dominion 11/13/23		St. John's 3/20/93				
#15: Tenn State 11/27/00		LSU 03/11/22				
#16: UNI 11/17/21		Tennessee 3/6/98				
#17: SE Mo. State 11/27/82		Gonzaga 3/24/22				
#18: Kentucky 2/26/22		VCU 11/18/07				
#19: Wofford 11/9/07		N. Mexico St. 11/21/98				
#17. Wolford 11/7/07 #20: LSU 2/27/21	LSU 1/2/99	Stanford 11/22/23				
#20: LSU 2/21/21 #21: North Texas 12/05/00						
#22: Providence 1/23/99		Miss State 3/6/99				
#23: Tennessee 2/19/22	Missouri 2/15/22	(0-1)				
#24: Florida 2/16/21	Ole Miss 2/14/15					
#25: Iona 11/30/14	(0-1)	(0-1)				

#4: Oklahoma 12/30/08 Kentucky 2/9/94 Kansas 3/18/2 #5: Texas A&M 1/2716 (0-1) (0-2) #6: Kentucky 2/26/22 (0-5) Duke 4/4/9 #7: Duke 11/29-23 (0-1) (0-4) #8 Alabama 1/6/07 Kentucky 1/25/92 (0-1) #10: Florida 2/18/06 Missouri 2/13/21 LSU 3/11/0 #11: Missouri 12/5/95 Texas 2/1/79 Missouri 11/28/8 #12: Texas 2/6/82 LSU (2-4) Fresno St. 11/29/9 #13: Kentucky 1/14/14 (0-1) Virignia 3/26/9 #14: Auburn 2/27/18 (0-3) Georgetown 11/27/9 #15: Miss State 1/7/12 (0-2) (0-3)	 	, .		(, ==, ==,			
- HOME - - ROAD - - NEUTRAL -		AST T	MEH	OGS W	ON ${f V}$	& TOP	25
#2: Florida 2/5/13 - (0-6) UCLA 3/16/71 #3: - (0-1) - (0-3) - (0-1) #4: Oklahoma 12/30/08 Kentucky 2/9/94 Kansas 3/10/27 #6: Kentucky 2/26/22 - (0-5) Duke 4/4/9 #7: Duke 11/29-23 - (0-1) - (0-2) #8 Alabama 1/6/07 Kentucky 1/25/92 - (0-1) #9: - 4/20/23 - (0-1) - (0-4) #10: Florida 2/18/06 Missouri 2/12/3/2 ISIU 3/11/0 #11: Missouri 12/5/95 Texas 2/1/79 Missouri 11/28/9 #12: Texas 2/6/82 ISIU (2-4) Fresno St. 11/29/9 #13: Kentucky 1/14/14 - (0-1) Wirginia 3/26/9 #14: Auburn 2/27/18 - (0-3) Georgetown 11/2/9 #15: Miss State 1/7/12 - (0-2) Georgetown 11/2/9 #16: Tennessee 2/19/22 - (0-4) Florida 3/10/0 #17: Ole Miss 2/5/10 Kentucky 2/27/14 San Diego St 10/23/2 #17: Ole Miss 2/5/10 Kentucky 2/27/19 Kanderbiit 3/14/0 #18: Vanderbiit 3/19/08 ISIU 2/2/19 Kanderbiit 3/19/0 #20: Missouri 1/05/23 Alabama 3/2/8/01 Marquette 3/16/9		• H0	ME •	• RO	AD •	 NEUTRA 	AL •
#3: — (0-1) — (0-3) — (0-1) #4: Oklahoma 1/2/016 — (0-1) — (0-2) #5: Texas &M 1/27/16 — (0-1) — (0-2) #7: Duke 11/29-23 — (0-1) — (0-4) #7: Duke 11/29-23	#1:	Auburn	2/9/22	-			
##: Oklahoma 12/30/08 Kentucky 2/9/94 Kansas 3/18/2 ##: Iteras A&M 1/271/6 (0-1) (0-2) ##: Duke 11/29-23 (0-5) Duke 4/4/9 ##: Duke 11/29-23 (0-1) (0-1) (0-1) ##: Missouri 2/18/06 Missouri 2/13/21 LSU 3/11/00 ##10: Florida 2/18/06 Missouri 2/13/21 LSU 3/11/00 ##11: Missouri 12/5/95 Terass 2/1/79 Missouri 11/28/8 ##12: Teras 2/6/82 LSU (2-4) Fresno St. 11/29/9 ##14: Auburn 2/27/8 (0-3) Gregoroum 11/27/9 ##16: Tennessee 2/19/22 (0-4) Florida 3/10/0 ##16: Tennessee 2/19/22 (0-4) Florida 3/10/0 ##16: Tennessee 2/19/22 (0-4) Florida 3/10/0 ##18: Massouri 1/28/8 (0-3) Gregoroum 1/27/9 ##19: Auburn 3/5/00 LSU 2/27/14 San Diego St 11/28/2 ##19: Auburn 3/5/00 LSU 2/27/19 Alabama 3/21/9 ##20: Missouri 1/05/23 Alabama 2/28/01 Marquette 3/16/9	#2:	Florida	2/5/13		(0-6)	UCLA	3/16/78
#5: Texas A&M \ \(\) \ \ \ \ \ \ \ \ \ \ \ \ \ \ \ \	#3:	-	(0-1)	-	(0-3)	-	(0-11
#6: Kentucky 2/26/22 (0-5) Duke 4/4/9 #7: Duke 11/29-23 (0-1) (0-4) #8 Alabama 1/6/07 Kentucky 1/25/92 (0-1) #10: Florida 2/18/06 Missouri 2/15/12 ISIU 3/11/0 #11: Missouri 12/5/95 Texas 2/1/79 Missouri 11/28/9 #12: Texas 2/6/82 ISIU (2-4) Fresno St. 11/28/9 #13: Kentucky 1/4/4 (0-1) Missouri 11/28/9 #14: Auburn 2/27/18 (0-3) Georgetown 11/28/9 #15: Miss State 1/1/12 (0-2) Georgetown 11/28/9 #15: Miss State 1/1/12 (0-3) Georgetown 11/28/9 #16: Tennessee 2/19/22 (0-4) Florida 3/10/0 #18: Vanderbiit 3/19/08 Ole Miss 1/31/10 Vanderbiit 3/14/09 #19: Auburn 3/5/00 ISIU 2/2/19 Alabama 3/21/9 #20: Missouri 1/05/23 Alabama 2/28/01 Marquette 3/16/9				Kentucky	2/9/94	Kansas	3/18/23
##: Duke 11/29-23 (0-1) (0-1) (0-4) ##: Duke 11/29-24 Arizona 12/6/92 Ariz	#5:	Texas A&M	1/27/16		(0-1)	-	(0-2
#8 Alabama 1/6/07 Kentucky 1/25/92 - (0-1 #9: - 1/25/92 krizona 1/2/9/2 krizona 4/2/9 krizona 1/2/9/2 krizona 4/2/9 krizona 1/2/9/2 krizona 4/2/9 krizona 1/2/9/9 krizona 1/2/9/9/9/1/2/9/9/2/9/9/2/9/9/9/2/9/9/9/9	#6:	Kentucky	2/26/22	-	(0-5)	Duke	4/4/9
#9: —	#7:	Duke	11/29-23		(0-1)	-	(0-4
#10: Florida 2/18/06 Missouri 2/13/21 LSU 3/11/0 #11: Missouri 12/5/95 Texas 2/1/79 Missouri 11/28/8 #12: Lexas 2/6/82 LSU (2-4) Fresno St. 11/29/9 #13: Kentucky 1/14/14 (0-1) Virginia 3/26/9 #15: Miss State 1/7/12 (0-3) Georgetown 11/27/9 #15: Miss State 1/7/12 (0-3) Georgetown 11/27/9 #16: Tennessee 2/19/22 (0-4) Florida 3/10/0 #17: 10e Miss 2/5/10 Kentucky 2/27/14 San Diego St 11/23/2 #18: Vanderbiit 3/1/08 Ole Miss 1/31/10 Vanderbiit 3/14/0 #19: Auburn 3/5/00 LSU 2/2/19 Alabama 3/21/9 #20: Missouri 1/05/23 Alabama 2/28/01 Marquette 3/16/9	#8	Alabama	1/6/07	Kentucky	1/25/92	-	(0-1
#11: Missouri 12/5/95 Texas 2/1/79 Missouri 11/28/0 #12: Texas 2/6/82 LSU (2-0) Fresno St. 11/29/9 #13: Kentucky 1/14/14 (0-1) Virginia 3/26/9 #15: Miss State 1/7/12 (0-3) Georgetown 11/27/9 #15: Miss State 1/7/12 (0-4) Florida 3/10/0 #16: Tennessee 2/19/22 (0-4) Florida 3/10/0 #16: Tennessee 2/19/22 (0-4) Florida 3/10/0 #18: Vanderbiit 3/19/0 Glebis St. 3/13/10 Vanderbiit 3/14/0 #19: Auburn 3/5/00 LSU 2/2/19 Alabama 3/21/9 #19: Auburn 3/5/00 LSU 2/2/19 Alabama 3/21/9 #16: Missouri 1/05/23 Alabama 2/28/01 Marquette 3/16/9 #16: Missouri 1/05/23 Missouri 2/28/01 Marquette 3/16/9 #16: Missouri 1/05/23 Missouri 2/28/01 Marquette 3/16/9 Missouri 1/05/23 Missouri 1/05/23 Missouri 1/05/24 Mi	#9:			Arizona	12/6/92	Arizona	4/2/9
#12: Texas 2/6/82 LSU (2-4) Fresno St. 11/29/9 #13: Kentucky 1/14/14 - (0-1) Virginia 3/26/9 #14: Auburn 2/27/18 (0-3) Georgetown 11/27/9 #15: Miss State 1/1/12 (0-2) (0-3) #16: Tennessee 2/19/22 (0-4) Florida 3/10/0 #17: Miss 2/5/10 Kentucky 2/27/14 San Diepio St 11/23/2 #18: Vanderbilt 3/19/0 #18: Vanderbilt 3/19/0 LSU 2/2/19 Alabama 3/21/0 #20: Missouri 1/05/23 Alabama 2/28/01 Marquette 3/16/9	#10:	Florida	2/18/06	Missouri	2/13/21	LSU	3/11/00
#12: Texas 2/6/82 LSU (2-4) Fresno St. 11/29/9 #13: Kentucky 1/14/14 - (0-1) Virginia 3/26/9 #14: Auburn 2/27/18 (0-3) Georgetown 11/27/9 #15: Miss State 1/1/12 (0-2) (0-3) #16: Tennessee 2/19/22 (0-4) Florida 3/10/0 #17: Miss 2/5/10 Kentucky 2/27/14 San Diepio St 11/23/2 #18: Vanderbilt 3/19/0 #18: Vanderbilt 3/19/0 LSU 2/2/19 Alabama 3/21/0 #20: Missouri 1/05/23 Alabama 2/28/01 Marquette 3/16/9	#11:	Missouri	12/5/95	Texas	2/1/79	Missouri	11/28/80
#14: Auburn 2/27/18 (0-3) Georgetown 11/27/9 #15: Miss State 1/7/12 (0-2) (0-3) #16: Tennessee 2/19/22 (0-4) Florida 3/10/0 #17: Ole Miss 2/5/10 Kentucky 2/27/14 San Diego St 11/3/2 #18: Vanderbilt 3/1/08 Ole Miss 1/31/10 Vanderbilt 3/14/0 #19: Auburn 3/5/00 LSU 2/2/19 Alabama 3/2/9 #20: Missouri 1/05/23 Alabama 2/28/01 Marquette 3/16/9	#12:	Texas	2/6/82	LSU		Fresno St.	11/29/97
#14: Auburn 2/27/18 (0-3) Georgetown 11/27/9 #15: Miss State 1/7/12 (0-2) (0-3) #16: Tennessee 2/19/22 (0-4) Florida 3/10/0 #17: Ole Miss 2/5/10 Kentucky 2/27/14 San Diego St 11/3/2 #18: Vanderbilt 3/1/08 Ole Miss 1/31/10 Vanderbilt 3/14/0 #19: Auburn 3/5/00 LSU 2/2/19 Alabama 3/2/9 #20: Missouri 1/05/23 Alabama 2/28/01 Marquette 3/16/9	#13:	Kentucky	1/14/14		(0-1)	Virginia	3/26/9
#16: Tennessee 2/19/22 (0-4) Florida 3/10/0 #17: Ole Miss 2/5/10 Kentucky 2/27/14 San Diego St 10/23/2 #18: Vanderbilt 3/1/00 Gle Miss 1/31/10 Vanderbilt 3/14/0 #19: Auburn 3/5/00 LSU 2/2/19 Alabama 3/21/9 #20: Missouri 1/05/23 Alabama 2/28/01 Marquette 3/16/9					(0-3)		
#17: Ole Miss 2/5/10 Kentucky 2/27/14 San Diego St 11/23/2 #18: Vanderbiit 3/1/08 Ole Miss 1/31/10 Vanderbiit 3/14/0 #19: Auburn 3/5/00 LSU 2/2/19 Alabama 3/21/9 #20: Missouri 1/05/23 Alabama 2/28/01 Marquette 3/16/9	#15:	Miss State	1/7/12		(0-2)	. 1	(0-3
#17: Ole Miss 2/5/10 Kentucky 2/27/14 San Diego St 11/23/2 #18: Vanderbiit 3/1/08 Ole Miss 1/31/10 Vanderbiit 3/14/0 #19: Auburn 3/5/00 LSU 2/2/19 Alabama 3/21/9 #20: Missouri 1/05/23 Alabama 2/28/01 Marquette 3/16/9	#16:	Tennessee	2/19/22	-	(0-4)	Florida	3/10/0
#18: Vanderbilt 3/1/08				Kentucky			
#19: Auburn 3/5/00 LSU 2/2/19 Alabama 3/21/9 #20: Missouri 1/05/23 Alabama 2/28/01 Marquette 3/16/90	#18:	Vanderbilt					
#20: Missouri 1/05/23 Alabama 2/28/01 Marquette 3/16/9	#19:	Auburn		LSU			
#21: Texas A&M 2/17/18 S. Carolina 2/15/17 Texas Tech 3/21/2	#20:	Missouri		Alabama			
					2/15/17		3/21/2
#22: Kentucky 2/23/11 (0-1)	#22:	Kentucky		-		-	
#23: LSU 3/3/92 Texas 3/3/91 Florida 3/9/1				Texas		Florida	3/9/10
							3/21/01
				-			3/19/9

VERSUS 2023-24 OPPONENTS

NON-CONFERENCE

School	Gms	Series Record	Н	Α	N	Last Meeting
Abilene Christian	2	Arkansas Leads, 2-0	2-0			H - W, 83-73 (12/21/20)
Alcorn State	6	Arkansas Leads, 6-0	6-0			H - W, 93-59 (11/06/23)
Duke	5	Arkansas Leads, 3-2	1-0		2-2	H - W, 80-75 (11/29/23)
Furman	1	Arkansas Leads, 1-0	1-0			H - W, 97-83 (12/04/23)
Gardner-Webb	3	Arkansas Leads, 3-0	3-0			H - W, 86-68 (11/10/23)
Lipscomb	3	Arkansas Leads, 3-0	2-0		1-0	N - W, 69-66 (12/17/23) @ NLR
Memphis	22	Series Tied, 11-11	5-1	4-5	2-5	N - L, 84-79 (11/23/23) @Atlantis
Oklahoma	31	Arkansas Leads, 19-14	8-5	3-7	6-2	N - L, 79-70 (12/09/23) @Tulsa
North Carolina	11	Arkansas Trails, 3-8	0-0	0-0	3-8	N, L, 87-72 (11/24/23) @ Atlantis
UNC Greensboro	3	Arkansas Leads, 2-1	2-1			H - L, 78-72 (11/17/23)
UNC Wilmington	1	Arkansas Leads, 1-0	1-0			H, W, 106-90 (12/30/23)
Old Dominion	1	Arkansas Leads, 1-0	1-0	0-0	0-0	H - W, 86-77 (11/13/23)
Stanford	3	Arkansas Trails 1-2			1-2	N - W, 77-74 20T (11/23/23) @Atlantis

SOUTHEASTERN CONFERENCE

O O THE MOTERN CONTRACTOR						
School	Gms	Series Record	Н	A	N	Last Meeting
Alabama	68	Arkansas Leads, 36-32	20-7	8-23	8-2	A - L, 86-83 (02/25/23)
 SEC Only 	58	Series Tied, 29-29	20-7	8-21	1-1	
Auburn	60	Arkansas Leads, 38-22	23-6	13-15	2-1	H - L, 83-51 (01/06/24)
 SEC Only 	59	Arkansas Leads, 38-21	23-6	13-15	2-0	
Florida	42	Arkansas Trails, 15-27	10-7	3-15	2-5	A - L, 90-68 (01/13/24)
 SEC Only 	SAME					
Georgia	44	Arkansas Leads, 27-17	14-3	6-11	6-3	H - W, 78-75 (02/10/24)
• SEC Only	SAME					
Kentucky	49	Arkansas Trails, 14-35	8-10	5-15	1-10	H - L, 63-57 (01/27/24)
• SEC Only	44	Arkansas Trails, 14-30	8-10	5-13	1-8	
LSU	78	Arkansas Leads, 42-36	23-8	13-21	6-7	A - L, 95-74 (02/05/24)
 SEC Only 	69	Arkansas Leads, 38-31	23-8	12-20	3-3	
Ole Miss	86	Arkansas Leads, 52-34	18-11	10-21	24-2	A - L, 51-77 (01/24/24)
• SEC Only	57	Arkansas Leads. 30-28	18-10	10-19	1-0	
Mississippi State	69	Arkansas Leads, 35-34	23-9	7-24	5-1	A - L, 77-67 (02/18/24)
• SEC Only	60	Series Tied, 30-30	22-8	6-22	2-0	
Missouri	61	Arkansas Leads, 34-27	19-10	13-17	2-0	A - W, 91-84 (01/31/24)
 SEC Only 	24	Arkansas Leads, 15-9	9-2	5-7	1-0	
South Carolina	39	Arkansas Leads, 23-16	12-6	8-8	3-2	H - L, 77-64 (01/20/24)
• SEC Only	SAME					
Tennessee	48	Arkansas Trails, 22-26	12-5	4-16	6-5	H - L, 92-63 (02/14/24)
• SEC Only	44	Arkansas Trails, 19-25	12-5	4-16	3-4	
Texas A&M	168	Arkansas Leads, 106-6		38-40	7-6	H - W, 78-77 (01/16/24)
• SEC Only	22	Arkansas Leads 12-10	10-1	2-7	0-2	
Vanderbilt	43	Arkansas Leads, 29-14	16-4	8-9	5-1	A - L, 97-84 (01/14/23)
• SEC Only	41	Arkansas Leads 28-13	15-4	8-8	5-1	

AT THE SEC TOURNEY

Overaii:	30-31
1st Rd:	4-10
2nd Rd:	2-2
Quarterfinal:	16-3
Semifinal:	7-9
Final:	1-6

RECORD BY OPPONENT

Opponent	Record	Last Meeting
Alabama	1-1	1995, W, 69-58 (Semis
Auburn	2-0	2023, W, 76-73 (2nd)
Florida	2-5	2019, L, 66-50 (2nd)
Georgia	6-3	2015, W, 60-49 (Semis)
Kentucky	1-9	2017, L, 82-65 (Final)
LSU	3-3	2022, W, 79-67 (Semis
Ole Miss	1-0	2017, W, 73-72 (Quart)
Mississippi State	2-0	2007, W, 81-72 (Semis)
Missouri	1-0	2021, W, 70-64 (Quart)
South Carolina	3-2	2018, W, 69-64 (2nd)
Tennessee	3-4	2018, L, 84-66 (Semis)
Texas A&M	0-2	2023, L, 67-61 (Quart)
Vanderbilt	5-1	2020, W, 86-73 (1st)





AT THE NCAA TOURNEY

Overall:	50-35
1st Rd:	19-8
2nd Rd:	12-10
Sweet 16:	8-6
Elite 8:	6-5
Final Four:	2-4
Championship:	1-1
- Regional/Final Consolations:	2-1

RECORD BY OPPONENT Record Last Meeting

		KECOKD DI	OFFUN
Opponent	Record	Last Meeting	Opponent
Alabama	1-0	1991, W, 93-70 (Sweet 16)	Murray State
Arizona	1-0	1994, W, 91-82 (Final 4)	Nebraska
Arizona State	1-0	1991, W, 97-90 (2nd)	New Mexico S
Baylor	0-1	2021, L, 81-72 (Elite 8)	Notre Dame
Bucknell	0-1	2006, L, 59-55 (1st)	North Carolin
Butler	0-1	2018, L, 79-62 (1st)	N.C. A&T
Cal St-Fullerton	1-0	1979, W, 61-58 (Elite 8)	Oklahoma Sta
Cincinnati	0-1	1958, L, 97-62 (Final 4 con)	Oral Roberts
Colgate	1-0	2021, W, 85-68 (1st)	Oregon
Connecticut	0-1	2023, L, 88-65 (Sweet 16)	Oregon State
Dayton	1-0	1990, W, 86-84 (2nd)	Penn State
Duke	1-2	2022, L, 78-69 (Elite 8)	Princeton
Georgetown	1-1	2001, L, 63-61 (1st)	Purdue
Georgia State	1-0	1991, W, 117-76 (1st)	St. John's
Gonzága	1-0	2022, W, 74-68 (Sweet 16)	Seton Hall
Holy Cross	1-0	1993, W, 94-64 (1st)	Siena
Illinois	1-0	2023, W, 73-74 (1st)	Southern Cal
Indiana	1-0	2008, W, 86-72 (1st)	Syracuse
Indiana State	0-1	1979, L, 73-71 (Elite 8)	Texas
lowa	1-1	1999, L, 82-72 (2nd)	Texas Southe
Kansas	1-1	2023, W, 72-71 (2nd)	Texas Tech
Kansas State	0-2	1982, L, 65-64 (2nd)	Tulsa
Kentucky	0-1	1979, L, 64-59 (Final 4)	UCLA
LSU	0-1	1981, L, 75-56 (Sweet 16)	Utah
Louisville	2-2	1989, L, 93-74 (2nd)	Vermont
Loyola-Marymoui	nt 1-0	1989, W, 120-101 (1st)	Villanova
Marquette	1-0	1996, W, 65-56 (2nd)	Virginia
UMass	0-1	1996, L, 79-63 (Sweet 16)	Wake Forest
Memphis	1-1	1995, W, 96-91 OT (Sweet 16)	Washington S
Mercer	1-0	1981, W, 73-67 (1st)	Weber State
Miami (Fla.)	0-1	2000. L. 75-71 (1st)	Wofford
Michigan	1-0	1994, W, 76-68 (Elite 8)	Wvomina
	. •	,, 23 (£.11.0 0)	,9

1992, W, 80-60 (1st) 1998. W, 74-65 (1st) 1-0 1-0 xico State 1-0 2022, W, 53-48 (2nd) 1979, W, 71-69 (Final 4) 1-0 2-4 2017, L, 72-65 (2nd) 1-0 1994, W, 94-79 (1st) arolina na State 1958, L. 65-4 (Sweet 16) 0-2 1-0 2021, W, 72-70 (Sweet 16) 1945, W, 79-76 (Elite 8) 1949, L, 56-38 (Elite 8) 1-0 1996, W. 86-80 (1st) 1-0 1983. W. 78-68 (2nd) 1993, W, 80-74 (2nd) 2017, W, 77-71 (1st) 1999, W, 94-80 (1st) 1-0 rn Cal 2007. L. 77-60 (1st) 1995, W, 96-94 OT (2nd) 1990, W, 88-85 (Elite 8) 1-0 1-0 1995, W, 79-78 (1st) 2021, W, 68-66 (2nd) 1-0 1-0 1-0 1994, W. 103-84 (Sweet 16) 1995, L, 89-78 (Final) 0-1 1998. L. 69-65 (2nd) 2022, W, 75-71 (1st) 0-1 1988. L. 82-74 (1st) 1995, W, 68-61 (Elite 8) 1977, L, 86-80 (1st) 0-1 ton State 0-1 1941. L, 64-53 (Final 4)

1980. W. 74-63 (2nd)

2015, W, 56-53 (2nd*) 2-0 1949, W, 61-48 (Reg con)

2-0

2023-24





All-Defensive Team Honors

ANTHONY BLACK *

· T2nd Highest Hog NBA Pick

DANIEL GAFFORD

2019 - 2nd RD/38th overall

MASON JONES *

· 2023 - 1st RD/6th overall

· 1st Year in NBA

* - MUSSELMAN COACHED PLAYERS



PATRICK BEVERLEY

- 11th Year in NBA
- · 3x NBA All-Defensive Team



- 2023-24 2-Way Free Agent



ISAIAH JOE *

4th Year in NBA 2020 - 2nd RD/49th overall



MOSES MOODY *

- 3rd Year in NBA 1st Hog to be "1 & Done" · 2021 - 1st RD/14th Pick
- 2022 NBA Champion



NICK SMITH JR. *

1st Year in NBA · 2023 - 1st RD/27th overall



STANLEY UMUDE

- 2nd Year in NBA
- 2022-23 Free Agent

· 2023-24 Two-Way Contract



· 3rd Year in NBA

5th Year in NBA

• 2023-24 2-Way Free Agent



KINGS

BOBBY PORTIS

- 9th Year in NBA
- · 2021 NBA Champion
- 2015 1st RD/22nd overall
- · 2023 Team USA Member



JORDAN WALSH*

- 1st Year in NBA
- 2023 2nd RD/38th overall



JAYLIN WILLIAMS *

- 1st Year in NBA
- 2022 2nd RD/34th overall

First Round **Draft Picks**

AII-NBA **Selections**

NBA Champions

PROHOGS AROUND THE WORLD Adrio Railev # RK Redstone Olomoucko (Czech)

Adrio Bailey #	BK Redstone Olomoucko (Czech)
Jaylen Barford	Lokomotiv (Russia)
Coty Clarke	San-en NP (Japan)
Jabril Durham	Start Lublin (Poland)
Courtney Fortson	Karhubasket (Finland)
Dusty Hannahs	Ironi Nes Ziona B.C. (Israel)
Delvon Johnson	Usti n/Labem (Czech Republic)
Joe Johnson	Triplets (USA BIG3)
Kamani Johnson #	Pacific Caesar (Indonesia)
Chris Lykes #	Denain Voltaire (France)
Daryl Macon	Shenzhen Leopards (China)
Rashad Madden	NH Ostrava (Czech Republic)
JD Notae #	Pallacanestro Trapani (Italy)
Justin Smith #	Hapoel Holon B.C. (Israel)
Dustin Thomas	Szolnok (Hungary)
Trey Wade #	Start Lublin (Poland)
Jimmy Whitt #	Santa Cruz Warriors (G League)
Jalen Tate #	Leuven Bears (Belgium)
Charles Thomas	Regatas (Argentina)
Au'Diese Toney #	Grand Rapids Gold (G League)
Sonny Weems	Shanxi Loongs (China)
# - Musse	elman Coached Players





RIC MUSSELMAI ARKANSAS HEAD COACH San Diego, 1987

107-55 • 5th year as Arkansas head coach 217-89 • 9th year as collegiate head coach 503-291 • 14 seasons as professional head coach

- 1996 USBL Coach of the Year
- 2003 NBA Coach of the Year Runner-Up
- 2012 NBA D-League Coach of the Year
- 2016 Bleacher Report's Mountain West Coach of the Year
- 2017 USBWA District VIII Coach of the Year
- 2018 USBWA District VIII Coach of the Year
- 2018 NABC District 17 Coach of the Year
- 2018 Mountain West Coach of the Year
- 2021 Jim Phelan Coach of the Year Finalist
- 2021 Werner Ladder Naismith Coach of the Year Semifinalist
- 2021 Basketball Times Midlands District Coach of the Year

COLLEGIATE HEAD COACHING RECORD

Year	Overall	Conf	Finish Co	nf Tourn	NCAA/CBI Postseason	Final/Rank
2015-16	24-14	10-8	MW (T-4th)	1-1	5-1 • CBI Champion	/
2016-17	28-7	14-4	MW (1st)	3-0 *	0-1 • #12 seed NCAA 1st Rd	/
2017-18	29-8	15-3	MW (1st)	1-1	2-1 • #7 seed NCAA Sweet 16	24/20
2018-19	29-5	15-3	MW (1st)	1-1	0-1 • #7 seed NCAA 1st Rd	20/23
2019-20	20-12	7-11	SEC (T-10th)	1-0 +	Canceled	/
2020-21	25-7	13-4	SEC (2nd)	1-1	3-1 • #3 seed NCAA Elite 8	10/6
2021-22	28-9	13-5	SEC (4th)	1-1	3-1 • #4 seed NCAA Elite 8	17/8
2022-23	22-14	8-10	SEC (T-9th)	1-1	2-1 • #8 seed NCAA Sweet 16	/21
2023-24	12-13	3-9				
Total	217-89	98-57		10-6	15-7 (10-6 NCAA / 5-1 CBI)	
* - Tourn	* - Tournament champion / + - SEC Tourney canceled after Rd 1 due to COVID					

MUSSELMAN'S CAREER AS HEAD COACH

NOTE: Professional basketball DOES NOT count postseason toward season W-L record nor to head coach W-L record

Reg. Season

					1109. 0000011	
Year	Team	League	Record	Note for the Season	Div,/Conf. Finish	Postseason
1989-90	Rapid City	CBA	42-14	MOST WINS IN CBA	1st National Conf.	Finals (8-8) *
1991-92	Rapid City	CBA	37-19	2nd-most wins in CBA	1st National Conf.	Finals (9-7) *
1992-93	Rapid City	CBA	44-12	MOST WINS IN CBA	1st National Conf.	Conf. Finals (5-3) *
1993-94	Rapid City	CBA	37-19	MOST WINS IN CBA	1st National Conf.	Conf. Finals (5-5) *
1994-95	Rapid City	CBA	31-25	6th-most wins in CBA	5th National Conf.	Conf. 1st Rd (0-2) *
1995-96	Florida	CBA	41-15	MOST WINS IN CBA	1st National Conf.	Conf. Finals (5-3) *
1996-97	Florida	CBA	38-18	2nd-most wins in CBA	1st American Conf.	Finals (7-6) *
1995	Florida	USBL	25-2	MOST WINS IN USBL	1st Overall	Champion (1-0) *
1996	Florida	USBL	28-1	MOST WINS IN USBL	1st Southern Div.	Champion (3-0) *
2002-03	Golden State	NBA	38-44	6th Pacific Division	11th Western Conf.	
2003-04	Golden State	NBA	37-45	T4th Pacific Division	11th Western Conf.	
2006-07	Sacramento	NBA	33-49	5th Pacific Division	11th Western Conf.	
2010-11	Reno	D-League	34-16	2nd-most wins in NBADL	1st Western Conf.	Semifinals (2-3) *
2011-12	Los Angeles	D-League	38-12	MOST WINS IN NBADL	1st Western Conf.	Finals (5-2) *
2015-16	Nevada	NCAA	24-14	Led NCAA in FT Made	T-4th Mountain West	CBI Champion (5-1)
2016-17	Nevada	NCAA	28-7	NCAA: 13th FTA & A-TO ratio	1st Mountain West	#12 seed - NCAA 1st Rd (0-1)
2017-18	Nevada	NCAA	29-8	NCAA: 2nd A-TO/9th FTM	1st Mountain West	#7 seed - NCAA Sweet 16 (2-1)
2018-19	Nevada	NCAA	29-5	9th in NCAA in Scoring Margin	1st Mountain West	#7 seed - NCAA 1st Rd (0-1)
2019-20	Arkansas	NCAA	20-12	Led NCAA in 3Pt% Def	T-10th SEC	Canceled
2020-21	Arkansas	NCAA	25-7	NCAA: 2nd FTM/11th Scoring	2nd SEC	#3 seed - NCAA Elite 8 (3-1)
2021-22	Arkansas	NCAA	28-9	Led NCAA in FTM/FTA	4th SEC	#4 seed - NCAA Elite 8 (3-1)
2022-23	Arkansas	NCAA	22-14	NCAA: 14th BLKS/17th FTA	T-9th SEC	#8 seed - NCAA Sweet 16 (2-1)
2023-24	Arkansas	NCAA	12-13			
2010	Dominican To	eam	5-1	Silver Medal Centrobasket Ch	nampionship	
2011	Venezuelan 1	Team .	12-9	5th FIBA Americas Champion		
2012	Venezuelan 1	Team .	7-4	Silver Medal FIBA South Ame	rican Championship	

MUSSELMAN COMPOSITE COACHING RECORD Overall Conf Conf Tourn NCAA/CBI ALL POST COLLEGIATE 9th Yr 217-89 98-57 10-6 10-6 / 5-1 25-13 4 yrs 110-34 54-18 6-3 2-3 / 5-1 Nevada Arkansas 5th yr 107-55 44-39 4-3 8-3 / --PROFESSIONAL 14 Seasons 503-291 (50-39 Postseason *) 7 years 270-122 (39-34 Postseason*) 5 years Rapid City (27-25 Postseason *) 191-89 (12-9 Postseason *) Florida 79-33 2 years **USBL** 53-3 (4-0 Postseason *) 2 years (4-0 Postseason *) Florida 2 years 53-3 NBA 3 years 108-138 --Golden State 75-89 2 years 33-49 Sacramento 1 year D-League 72-28 (7-5 Postseason *) 2 years Reno 1 year 34-16 (2-3 Postseason *) Los Angeles 1 year 28-12 (5-2 Postseason *) INTERNATIONAL 3 Years 24-14 Dominican 1 years 5-1 Venezuelan 2 years 19-13

MUCCELMAN CTODE DV VEAD

^{^ -} Musselman's pro record including playoffs is 553-330

ML	<u>JSSELM</u>	<u>an Stops by Ye</u>	AR
1988-89	General Mgr	Rapid City Thrillers	CBA
1989-90	Head Coach	Rapid City Thrillers	CBA
1990-91	Asst. Coach	Minnesota Timberwolves	NBA
1991-92	Head Coach	Rapid City Thrillers	CBA
1992-93	Head Coach	Rapid City Thrillers	CBA
1993-94	Head Coach	Rapid City Thrillers	CBA
1994-95	Head Coach	Rapid City Thrillers	CBA
Spring '95	Head Coach	Florida Sharks	USBL
1995-96	Head Coach	Florida Beachdogs	CBA
Spring '96	Head Coach	Florida Sharks	USBL
1996-97	Head Coach	Florida Beachdogs	CBA
1998-99	Asst. Coach	Orlando Magic	NBA
1999-00	Asst. Coach	Orlando Magic	NBA
2000-01	Asst. Coach	Atlanta Hawks	NBA
2001-02	Asst. Coach	Atlanta Hawks	NBA
2002-03	Head Coach	Golden State Warriors	NBA
2003-04	Head Coach	Golden State Warriors	NBA
2004-05	Asst. Coach	Memphis Grizzlies	NBA
2005-06	Asst. Coach	Memphis Grizzlies	NBA
2006-07	Head Coach	Sacramento Kings	NBA
2007-10	• DID N	IOT COACH FOR 3 SEASONS •	
2010-11	Head Coach	Reno Bighorns	NBADL
2011-12	Head Coach	Los Angeles Defenders	NBADL
2012-13	Asst. Coach	Arizona State Sun Devils	NCAA
2013-14	Assoc. HC	Arizona State Sun Devils	NCAA
2014-15	Assoc. HC	LSU Tigers	NCAA
2015-16	Head Coach	Nevada Wolf Pack	NCAA
2016-17	Head Coach	Nevada Wolf Pack	NCAA
2017-18	Head Coach	Nevada Wolf Pack	NCAA
2018-19	Head Coach	Nevada Wolf Pack	NCAA
2019-20	Head Coach	Arkansas Razorbacks	NCAA
2020-21	Head Coach	Arkansas Razorbacks	NCAA
2021-22	Head Coach	Arkansas Razorbacks	NCAA
2022-23	Head Coach	Arkansas Razorbacks	NCAA
2023-24	Head Coach	Arkansas Razorbacks	NCAA

























^{* -} Note, professional basketball does not include playoff results in W-L record

MUSSELMAN AT A GLANCE

- Was named Arkansas' 13th head men's basketball coach on April 7, 2019. He has 31 years of coaching experience including eight years as a collegiate head coach and 14 as a professional head coach.
- In his first eight years as a collegiate head coach, has won at least 20 games each season (24, 28, 29, 29, 20, 25, 28 and 22), advanced to all seven postseasons played (including six straight NCAA tournaments) and reached four NCAA Sweet 16's, including a Elite 8 appearances with the Hogs in both 2021 and '22.
- At Arkansas, produced four "one-and-dones," three first-round draft picks including two lottery picks, and six NBA draft picks. Overall, had at least one player drafted in five years straight: Cody Martin (2nd Rd, pick 36); Isaiah Joe (2nd Rd, pick 49); Moses Moody (1st Rd, pick 14); Jaylin Williams (2nd Rd, pick 34); Anthony Black (1st Rd, pick 6); Nick Smith Jr. (1st Rd, pick 27) and Jordan Walsh (2nd Rd, pick 38). Also, free agents Caleb Martin, Mason Jones and Stanley Umude have made NBA rosters.
- Defeated AP #1 Auburn an Gonzaga in 2022 and #1 NCAA seed Kansas n 2023.
- Prior to entering the collegiate head coaching ranks, was a head coach for seven professional teams, including two seasons with the Golden State Warriors (2002-04) and one with the Sacramento Kings (2006-07). He won over 550 games as a professional head coach with a combined pro winning percentage of .626 (553-330).
- Played collegiately at the University of San Diego and helped the Toreros to NCAA Tournament berths in 1984 and 1987. He was recipient of the program's Bugelli Leadership Award as a senior.
- Is married to Danyelle Sargent Musselman, who has worked at ESPN, Fox Sports and the NFL Network as a broadcaster. Has two sons, Michael and Matthew, and he and Danyelle have a daughter, Mariah.
- Musselman's father Bill was also an NBA head coach and they were the first father-son combination to become head coaches in the NBA.

MUSSELMAN DID YOU KNOWS

- Named General Manager of CBA's Rapid City Thrillers at age of 22. The next year, became head coach of the Thrillers at he age of 23, the youngest coach in CBA history.
- From 1990-1997, had 26 players called up to the NBA, the highest number in the league during that span.
- Is the only person in CBA history to coach in five league All-Star Games (1990, 1992, 1993, 1994, 1997)
- The first coach in professional basketball history to win 100 games by the age of 28.
- At the age of 37, named head coach of the Golden State Warriors and was the youngest head coach ever hired by an NBA team at the time.
- He and his father, Bill, were first father-son combination to both become head coaches in NBA history.
- In 2003, was runner-up to Gregg Popovich for NBA Coach of the Year Award voting (231 points, including 26 first-place votes).
- Is the CBA's third all-time winningest coach (270-122 in seven seasons) and the most successful coach (54-3 in two seasons) in the history of the United States Basketball League.
- Led CBA in scoring (116.7 ppg) in 192-93 and was 2nd in NBA in scoring (102.4 ppg) in 2002-03.
- Only needed 130 games to win his 100th game as a collegiate head coach. He was the 27th-fastest coach in NCAA history to reach 100 wins but was the ninth-fastest since 1970.
- In his first season at Arkansas (2020), the Razorbacks led the NCAA in 3-point field goal percentage defense while Arkansas led the NCAA in both free throws made and attempted in 2022.

MUSSELMA	27.47	ALL OR	PONENTS
		at	at Last
Opponent Abilene Christian	Overall 2-0	Nevada O-O	Arkansas Meeting 2-0 12/20/20
Air Force	7-0	7-0	0-0 03/05/19
Akron	1-0	1-0	0-0 12/22/18
Alabama Alabam State	2-4 1-0	0-0 0-0	2-4 02/25/23 1-0 11/06/23
Arizona State	1-0	1-0	0-0 12/07/18
Auburn	4-3	0-0	4-3 01/06/24
Austin Peay	1-0	0-0	1-0 11/12/19
Baylor	0-2	0-0	0-2 01/28/23
Boise State Bradley	7-2 2-0	7-2 1-0	0-0 02/02/19 1-0 12/17/22
Buffalo	1-0	1-0	0-0 11/25/16
BYU	1-0	1-0	0-0 11/06/18
Cal State Fullerton	0-1	0-1	0-0 11/28/15
California Baptist	1-0	1-0	0-0 11/19/18
Central Arkansas Charlotte	2-0 1-0	0-0	2-0 12/01/21 1-0 12/11/21
Cincinnati	2-0	1-0	1-0 11/23/21
Coastal Carolina	1-0	1-0	0-0 11/13/15
Colgate	1-0	0-0	1-0 03/19/21
Colorado State	7-1	7-1	0-0 02/02/19
Connecticut Creighton	0-1 0-1	0-0	0-1 03/23/23 0-1 11/22/22
Davidson	1-0	1-0	0-0 11/21/17
Drake	1-0	1-0	0-0 12/12/15
Duke	1-1	0-0	1-1 11/29/23
Eastern Washington	1-0	1-0	0-0 03/21/16
Elon Florida	1-0 3-3	0-0 0-1	1-0 12/21/21 3-2 01/13/24
Fordham	1-0	0-0	1-0 11/11/22
Fresno Pacific	1-0	1-0	0-0 12/09/15
Fresno State	6-3	6-3	0-0 02/23/19
Furman	1-0	0-0	1-0 12/04/23
Gardner-Webb Georgia	2-0 4-2	0-0	2-0 11/10/23 4-2 02/10/24
Georgia Tech	1-0	0-0	1-0 11/25/19
Grand Canyon	1-0	1-0	0-0 12/09/18
Gonzaga	1-0	0-0	1-0 03/24/22
Hawai'i Hofstra	1-1 0-1	1-1 0-0	0-0 11/24/17 0-1 12/18/21
Holy Names	1-0	1-0	0-0 11/30/15
Idaho	1-0	1-0	0-0 11/10/17
Illinois	1-0	0-0	1-0 03/16/23
Illinois State	1-0	1-0	0-0 11/29/17
Indiana	1-0 1-1	0-0	1-0 12/29/19
lona Iowa State	0-1	1-1 0-1	0-0 11/26/16 0-0 03/16/17
Kansas	1-0	0-0	1-0 3/218/23
Kansas State	1-0	0-0	1-0 11/02/21
Kentucky	3-3	0-0	3-3 01/27/24
Little Rock	2-0 1-0	0-0 0-0	2-0 12/16/23 1-0 12/04/21
Lipscomb	1-0	0-0	1-0 12/04/21 1-0 12/05/20
Little Rock	1-0	1-0	0-0 11/16/18
LSU	6-5	0-0	6-5 02/03/24
Louisville	1-0	0-0	1-0 11/21/22
Loyola-Chicago Loyola Marymount	1-1 1-0	1-1 1-0	0-0 11/28/18 0-0 11/14/16
Massachusetts	1-0	1-0	0-0 11/23/18
Mercer	1-0	0-0	2-0 11/09/21
Memphis	0-1	0-0	0-1 11/23/23
Ole Miss	4-1	0-0	4-1 01/24/24
Mississippi State Mississippi Valley	2-5 1-0	0-0 0-0	2-5 02/18/24 1-0 11/25/20
Mississippi valley Missouri	7-3	0-0	7-3 01/31/24
Montana	2-0	1-0	1-0 11/16/19
Montana State	1-0	1-0	0-0 11/15/15
Morehead State	2-1	2-1	0-0 04/01/16
New Mexico New Mexico State	5-3 1-0	5-3 0-0	0-0 02/09/19 1-0 03/19/22
North Carolina	0-1	0-0	1-0 03/19/22 0-1 11/24/23
our onlin	V 1		0 . II/L-I/L3

MUSSELM	AN VS.	ALL OPF	ONEN	TS
Opponent	Overall	at	at Arkansas	Last
North Dakota State	1-0	0-0	1-()	11/07/22
North Texas	2-0	0-0	2-0	11/29/20
Northern Iowa	1-0	0-0	1-0	11/17/21
Northern Kentucky	1-0	0-0	1-0	11/30/19
Oakland	1-0	1-0	0-0	11/23/16
Oklahoma	1-2	0-0	1-1	12/09/22
Oklahoma State	0-1	0-0	0-1	01/30/21
Old Dominion	1-0	0-0	1-0	11/13/23
Oral Roberts	2-0	0-0	2-0	03/27/21
Oregon State	1-1	1-1	0-0	11/18/16
Pacific	4-0	4-0	0-0	11/09/18
Penn	1-0	0-0	1-0	11/28/21
Portland State	1-0	1-0	0-0	11/25/15
Radford	1-0	1-0	0-0	12/17/17
Rhode Island Rice	1-0 1-0	1-0 0-0	0-0 1-0	11/13/17 11/05/19
Saint Mary's	0-1	0-0	0-0	11/11/16
San Diego State	4-7	3-7	1-0	11/23/22
San Francisco	0-1	0-1	0-0	12/23/17
San Jose State	6-0	6-0	1-0	12/03/22
Santa Clara	2-0	2-0	0-0	11/15/17
South Carolina	3-2	0-0	3-2	01/20/24
South Dakota	1-0	0-0	1-0	11/22/19
South Dakota State	2-0	1-0	1-0	11/16/22
Southern	1-0	0-0	1-0	1209/20
Southern Cal	1-0	1-0	0-0	12/01/18
Southern Illinois	1-0	1-0	0-0	12/22/17
Stanford	1-0	0-0	1-0	11/22/23
Tennessee	2-5	0-0	2-5	02/14/24
Texas	1-0	1-0	0-0	03/16/18
Texas A&M	5-5	0-0	5-5	01/16/24
Texas Tech	1-0	0-0	1-0	03/21/21
TCU	1-1	0-1	1-0	01/25/20
Texas Southern	1-0 0-1	0-0	1-0 0-0	11/19/19 12/05/17
Texas Tech Towson	1-0	0-1 1-0	0-0	12/21/16
Troy	1-0	0-0	1-0	11/28/22
Tulsa	2-0	1-0	1-0	12/14/19
UC Davis	1-0	1-0	0-0	12/19/17
UC Irvine	2-0	2-0	0-0	12/02/17
UC Santa Barbara	1-0	1-0	0-0	12/22/16
UNC Asheville	1-0	0-0	1-0	12/21/22
UNC Greensboro	1-1	0-0	1-1	11/17/23
UNC Wilmington	1-0	0-0	1-0	12/30/23
UNLV	7-2	7-2	0-0	02/27/19
UT Arlington	1-0	0-0	1-0	12/02/20
Utah	1-0	1-0	0-0	12/29/18
Utah State	7-2	7-2	0-0	03/02/19
Valparaiso	1-0	0-0	1-0	12/21/19
Vanderbilt	3-2	0-0	3-2	01/04/22
Vermont	2-0	1-0	1-0	03/17/16
Washington	1-0	1-0	0-0	12/11/16
West Virginia	1-0	0-0	1-0	01/29/22
Western Kentucky	0-1	0-0	0-1	12/07/19
Wichita State	0-1	0-1	0-0	12/22/15
Wyoming	5-1	5-1	0-0	02/16/19
Totals	217-89	110-34	107-55	1
MIISSEI MAN VS	CUNEEL	PENCES		

ı						
	MUSSELMA	N V	S. CONFERE	NCES	3	
	American Athletic	4-1	CAA	3-1	Ohio Valley	3-1
	American East	2-0	C-USA	4-1	Pac-12	6-1
	ACC	4-2	Horizon League	2-0	Patriot League	1-0
	Atlantic Sun	3-0	Ind./Non D-1	2-0	SEC	47-43
	Atlantic 10	4-0	Ivy League	1-0	SoCon	3-1
	Big East	0-2	MAAC	1-1	Southland	2-0
	Big Sky	6-0	Mid-American	1-0	SWAC	4-0
	Big South	5-0	MEAC	0-0	Summit League	6-0
	Big Ten	2-0	Missouri Valley	8-2	Sun Belt	6-0
	Big 12	7-8	Mountain West	62-21	WCC	9-2
	Big West	5-2	Northeast	0-0	WAC	4-0
ı					1	

OVERALL:	IN KECUKU	<u>Breakdow</u>	
OVLINALL.			217-89
- AT ARKANS	AS	•••••	107-55
			.69-14 at Arkansas
			.17-29 at Arkansas
			<u>. 21-12 at Arkansas</u>
CONFERENC	E GAMES:		98-56
			44-38
			.29-13 at Arkansas
Away:	37-38		.15-25 at Arkansas
VS RANKED TEA	MS: 14-26	AS RANKED	TEAM:82-28 SAS44-15
- AT ARKANSA	S12-23	- AT ARKAN	SAS44-15
Home:6-8	3 / 6-8 at Ark	Home:	44-3 / 26-2 at Arl 15-11 / 3-5 at Arl 23-14 / 15-9 at Arl
Away:2-9	9 / 2-8 at Ark	Away:	15-11 / 3-5 at Arl
Neutral:6-9	9 / 4-7 at Ark	Neutral:	23-14 / 15-9 at Ari
		BY MONTH:	
			. 26-4 at Arkansas
			24-6 at Arkansas
			.20-21 at Arkansas
			. 21-14 at Arkansas
			16-9 at Arkansas
April:	1-0		0-0 at Arkansas
WHEN LEAD	ING AT HAL	FTIME:	167-15
at Ark	ansas		84-1
WHEN TRAII	LING AT HAL	.FTIME:	46-73
at Ark	ansas		21-43
WHEN TIED	AT HALFTIM	IE:	4-
at Ark	ansas		2-
OUT-REBOU	NDING OPP:		137-2
at Ark	ansas		67-1
BEING OUT-	REBOUNDED):	69-63
at Ark	ansas		36-4
REBOUNDS	ARE EVEN:		11-4
at Ark	ansas		4-3
WHEN SCOR	ING FIRST:		129-39
at Ark	ansas		63-23
WHEN OPPO	NENT SCOR	ES FIRST:	88-50
at Ark	ansas		44-32
ONE-POSSE:	SSION GAME	S:	30-18 15-10
			15-10
OVERTIME O			11-6
at Ark	ansas	•••••	5-3
	IDED BY 1-5	PTS:	10-22
GAMES DEC			40-32
GAMES DEC at Ark			24-18
GAMES DEC at Ark GAMES DEC	IDED BY 6-1	O PTS:	24-18 41-2 5
GAMES DEC at Ark GAMES DEC at Ark	IDED BY 6-1	O PTS:	24-18 41-25 26-1
GAMES DEC at Ark GAMES DEC at Ark GAMES DEC	IDED BY 6-1 ansas IDED BY 11-1	0 PTS: 9 PTS:	24-18 41-25 26-17 66-19
GAMES DEC at Ark GAMES DEC at Ark GAMES DEC at Ark	IDED BY 6-1 ansas IDED BY 11-1 ansas	0 PTS: 9 PTS:	24-18 41-25 26-1 66-19
GAMES DEC at Ark GAMES DEC at Ark GAMES DEC at Ark GAMES DEC	IDED BY 6-1 ansas IDED BY 11-1 ansas IDED BY 20-	O PTS: 9 PTS: PLUS PTS:	24-18 41-25 26-1 66-19 33-1
GAMES DEC at Ark GAMES DEC at Ark GAMES DEC at Ark GAMES DEC at Ark	IDED BY 6-1 ansas IDED BY 11-1 ansas IDED BY 20- ansas	O PTS: 9 PTS: ·PLUS PTS:	24-18 41-25 41-25 66-19 66-19 52-13
GAMES DEC at Ark GAMES DEC at Ark GAMES DEC at Ark GAMES DEC at Ark SHOOTING 5	IDED BY 6-1 ansas IDED BY 11-1 ansas IDED BY 20- ansas	O PTS: 9 PTS: PLUS PTS: OR BETTER	24-16 41-25 26-1 66-19 33-1 52-13 24-0
GAMES DEC at Ark GAMES DEC at Ark GAMES DEC at Ark GAMES DEC at Ark SHOOTING 5	IDED BY 6-1 ansas IDED BY 11-1 ansas IDED BY 20- ansas	O PTS: 9 PTS: PLUS PTS:	24-16 41-25 26-1 66-19 33-1 52-13 24-0 R: 75-3
GAMES DEC at Ark SHOOTING E at Ark SHOOTING F	IDED BY 6-1 ansas IDED BY 11-1 ansas IDED BY 20- ansas O PERCENT ansas	O PTS: 9 PTS: PLUS PTS: OR BETTER	24-16 41-25 26-17 66-19 33-1 52-13 24-6 17 18: 75-3
GAMES DEC at Ark SHOOTING F at Ark	IDED BY 6-1 ansas IDED BY 11-1 ansas IDED BY 20- ansas 50 PERCENT ansas	O PTS: 9 PTS: PLUS PTS: OR BETTER	24-18 41-25 26-1 66-19 33-1 52-13 24-9 8: 75-3 37-7 : 180-14
GAMES DEC at Ark GAMES DEC at Ark GAMES DEC at Ark GAMES DEC at Ark SHOOTING F at Ark SHOOTING F at Ark SHOOTING F	IDED BY 6-1 ansas IDED BY 11-1 ansas IDED BY 20- ansas 60 PERCENT ansas PCT. BETTER ansas	O PTS: 9 PTS: PLUS PTS: OR BETTER THAN OPP:	24-16 41-25 26-1 66-19 33-1 52-13 24-9 8: 75-3 37-7 : 180-14
GAMES DEC at Ark GAMES DEC at Ark GAMES DEC at Ark GAMES DEC at Ark SHOOTING E at Ark SHOOTING F at Ark SHOOTING F at Ark	IDED BY 6-1 ansas IDED BY 11-1 ansas IDED BY 20- ansas GO PERCENT ansas PCT. BETTER ansas PCT. WORSE	O PTS: 9 PTS: PLUS PTS: OR BETTER THAN OPP:	24-16 41-25 26-1 66-19 33-1 52-13 24-9 18: 75-3 37-3 180-14 35-74
GAMES DEC at Ark GAMES DEC at Ark GAMES DEC at Ark GAMES DEC at Ark SHOOTING F at Ark SHOOTING F at Ark SHOOTING F	IDED BY 6-1 ansas IDED BY 11-1 ansas IDED BY 20- ansas FO PERCENT ansas PCT. BETTER ansas PCT. WORSE ansas PCT. WORSE	O PTS: 9 PTS: PLUS PTS: OR BETTER THAN OPP: THAN OPP: S OPP:	24-18 41-25 41-25 26-1 66-19 33-1 52-13 24-9 1: 180-14 31-1 35-14 31-1 31-1 31-1 31-1 31-1
GAMES DEC at Ark GAMES DEC at Ark GAMES DEC at Ark GAMES DEC at Ark SHOOTING E at Ark SHOOTING F at Ark SHOOTING F at Ark	IDED BY 6-1 ansas IDED BY 11-1 ansas IDED BY 20- ansas 50 PERCENT ansas PCT. BETTER ansas PCT. WORSE ansas Ansas	O PTS: 9 PTS: PLUS PTS: OR BETTER THAN OPP: THAN OPP:	24-18 41-25 41-25 66-19 33-1 52-13 24-6 19 1-35-74 15-46 1-1 0-6
GAMES DEC at Ark GAMES DEC at Ark GAMES DEC at Ark GAMES DEC at Ark SHOOTING E at Ark SHOOTING F at Ark SHOOTING F at Ark	IDED BY 6-1 ansas IDED BY 11-1 ansas IDED BY 20- ansas 50 PERCENT ansas PCT. BETTER ansas PCT. WORSE ansas Ansas	O PTS: 9 PTS: PLUS PTS: OR BETTER THAN OPP: THAN OPP:	24-18 41-25 41-25 66-19 33-1 52-13 24-6 19 1-35-74 15-46 1-1 0-6
GAMES DEC at Ark GAMES DEC at Ark GAMES DEC at Ark GAMES DEC at Ark SHOOTING E at Ark SHOOTING F at Ark SHOOTING F at Ark SHOOTING F at Ark OUT-SCORIN	IDED BY 6-1 ansas IDED BY 11-1 ansas IDED BY 20- ansas 50 PERCENT ansas PCT. BETTER ansas PCT. WORSE ansas PCT. SAME A ansas IGOPP BEN	O PTS: 9 PTS: PLUS PTS: OR BETTER THAN OPP: THAN OPP: S OPP:	24-18 41-25 26-11 66-19 33-1 52-13 24-6 1: 75-3 37-2 1: 180-14 91-5 35-74 15-46 1- 00-0-2
GAMES DEC at Ark GAMES DEC at Ark GAMES DEC at Ark GAMES DEC at Ark SHOOTING E at Ark SHOOTING F at Ark SHOOTING F at Ark OUT-SCORIN at Ark	IDED BY 6-1 ansas IDED BY 11-1 ansas IDED BY 20- ansas 50 PERCENT ansas PCT. BETTER ansas PCT. WORSE ansas PCT. SAME A ansas IG OPP BEN ansas	O PTS: 9 PTS: PLUS PTS: OR BETTER THAN OPP: THAN OPP: S OPP: CH:	24-18 41-25 26-11 66-19 33-1 52-13 24-6 19-1 15-46 1-1 109-2 199-58
GAMES DEC at Ark GAMES DEC at Ark GAMES DEC at Ark GAMES DEC at Ark SHOOTING F at Ark SHOOTING F at Ark SHOOTING F at Ark OUT-SCORIM OUT-SCORIM at Ark	IDED BY 6-1 ansas IDED BY 11-1 ansas IDED BY 20- ansas 50 PERCENT ansas PCT. BETTER ansas PCT. WORSE ansas ICCT. SAME A ansas	O PTS: 9 PTS: PLUS PTS: OR BETTER THAN OPP: THAN OPP: S OPP: CH:	24-18 41-25 26-11 66-19 33-1 52-13 24-6 19 15-44 1-1 09-0 109-2 99-58 46-34
GAMES DEC at Ark GAMES DEC at Ark GAMES DEC at Ark GAMES DEC at Ark SHOOTING E at Ark SHOOTING F at Ark SHOOTING F at Ark OUT-SCORIM OUT-SCORIM at Ark OUT-SCORE at Ark	IDED BY 6-1 ansas IDED BY 11-1 ansas IDED BY 20- ansas 50 PERCENT ansas PCT. BETTER ansas PCT. WORSE ansas IG OPP BEN ansas DBY OPP BEN ansas D BY OPP BI ansas RING EVEN:	O PTS: 9 PTS: PLUS PTS: OR BETTER THAN OPP: THAN OPP: S OPP: CH:	24-18 41-25 26-17 66-19 33-1 52-13 24-6 18: 75-3 37-2 18: 180-14 91-5 35-74 15-46 1- 09-0 109-2 99-58 46-34
GAMES DEC at Ark GAMES DEC at Ark GAMES DEC at Ark GAMES DEC at Ark SHOOTING E at Ark SHOOTING F at Ark SHOOTING F at Ark OUT-SCORIM OUT-SCORIM at Ark OUT-SCORIM E AT ARK OUT-SCORIM AT ARK OUT	IDED BY 6-1 ansas IDED BY 11-1 ansas IDED BY 20- ansas 50 PERCENT ansas PCT. BETTER ansas PCT. WORSE ansas IG OPP BEN ansas DBY OPP BIN ansas D BY OPP BIN ansas RING EVEN:	O PTS: 9 PTS: PLUS PTS: OR BETTER THAN OPP: THAN OPP: S OPP: CH:	24-18 41-25 26-11 66-19 33-1 52-13 24-6 19 15-14 15-14 1-1 109-2 109-58 46-34

	NOTE: MISSING SOME RESULTS FROM RAPID CITY (CBA) AND FLORIDA (USBL)					
	NATE: WI99ING 90	ME KESULIS FRUM KAPID CITY		OKINA (A2RT)		
142	Arkansas	Mississippi Valley State	11/25/20	W, 142-62		
138	LA D-Fenders	Erie BayHawks	02/06/12	W, 138-107		
135	LA D-Fenders	Stockton Kings	11/28/11	W, 135-103		
135	Sacramento	Charlotte Bobcats	02/28/07	W, 135-120		
	Golden State	Orlando Magic	11/16/02	W, 135-92		
133	Golden State	at Milwaukee Bucks	03/08/03	L, 133-138 (OT)		
132	LA D-Fenders	Rio Grande Valley Vipers	12/05/11	W, 132-126		
128	Sacramento	Los Angeles Lakers	12/29/06	L, 128-132 (OT)		
128	Golden State	Utah Jazz	04/08/03	W, 128-102		
127	LA D-Fenders	Canton Charge	01/30/12	W, 127-87		
127	Reno	Idaho Stampede	12/01/10	W, 127-117		
126	Reno	Rio Grande Valley Vipers	004/20/11	L, 126-134		

PLAYE	R	GAME HIGHS:
		MOST POINTS:
at Nevada:	45	Jordan Caroline at New Mexico 01/07/17
	40	Jordan Caroline at Colorado St 02/06/19
	37	D.J. Fenner vs UNLV 02/08/17
	34	Marqueze Coleman at Hawai'i 11/16/15
	33	Caleb Martin at Utah 12/29/18
	32	Marcus Marshall at Wyoming 01/14/17
	32	Marcus Marshall at Washington 12/11/16
	32	Tyron Criswell vs Eastern Washington 03/21/16
1.1.1	30	4x
at Arkansas:	41	Mason Jones vs Tulsa 12/14/19
	40 38	Mason Jones vs Auburn 02/04/20 Mason Jones vs Miss State 02/15/20
	36 37	Mason Jones vs Tennessee 02/26/20
	36	Mason Jones vs LSU 03/04/20
	35	Tramon Mark vs Texas A&M 01/16/24
	34	Tramon Mark vs North Carolina 11/24/23
	34	Mason Jones vs South Carolina 01/29/20
	34	Isaiah Joe at Ole Miss 01/11/20
	33	Isaiah Joe vs Texas Southern 11/19/19
	32	Keyon Menifield Jr. vs UNCW 12/30/23
	32 31	Mason Jones vs Rice 11/05/19 Stanley Umude at Georgia 02/02/22
	31	JD Notae at Texas A&M 01/08/22
	30	5x - Last: JD Notae vs Kentucky 02/26/22
Season Opener		ason Jones vs Rice 11/05/19
		Joe & Mason Jones vs TX A&M 01/04/20
		Jones vs Auburn 02/04/20
		s Moody vs LSU 03/13/20
		stin Smith vs Colgate 03/19/21
		Jones vs Tulsa 12/14/19
		Joe at Ole Miss 01/11/20
		nmon Mark vs North Carolina 11/24/23 n Jones vs Auburn 02/04/20
		n Jones vs Audurn 02/04/20 Moody (Bama, USC, TX A&M, LSU)
		t Ole Miss 01/11/20
		es vs Tulsa 12/14//19
		at TX A&M and Umude at Georgia
		ST FIELD GOALS MADE:
at Nevada:	17	Jordan Caroline at New Mexico 01/07/17
at Hevada.	13	Cody Martin vs Utah State 02/17/18
	12	Jordan Caroline at UNLV 02/25/17
	12	Cameron Oliver vs Eastern Washington 03/21/16
	12	D.J. Fenner v UNLV 02/08/17
at Arkansas:	14	Jimmy Whitt Jr. vs Vanderbilt 01/15/20
	40	T 14 1 11 11 0 11 44 104 100

Jimmy Whitt Jr. vs Vanderbilt 01/15/20 Tramon Mark vs North Carolina 11/24/23 Jalen Graham vs Florida 02/18/23 Ricky Council IV vs Troy 11/28/22 Stanley Umude at Georgia 02/02/22 Mason Jones vs Auburn 02/04/20 Mason Jones vs Tulsa 12/14/19 Mason Jones vs Rice 11/05/19

MOST 3-POINTERS MADE: at Nevada: Marcus Marshall at UNLV 02/25/17 at Arkansas: Mason Jones at Texas A&M 03/07/20 Isaiah Joe at Ole Miss 01/11/20 5x - LAST: Stanley Umude at Missouri 02/15/22 **MOST FREE THROWS MADE:**

	15	Marqueze Coleman vs UNLV 01/23/16
	15	Marqueze Coleman at Hawai'i 11/16/15
	14	Jordan Caroline vs Rhode Island 11/13/17
	14	Marcus Marshall at Wyoming 01/14/17
at Arkansas:	18	Mason Jones vs Miss State 02/15/20
	16	Moses Moody vs Alabama 02/24/21
	15	Mason Jones vs South Carolina 01/29/20
	13	Keyon Menifield Jr. vs UNCW 12/30/23
	13	Anthony Black at Auburn 01/07/23)
	13	JD Notae vs Kentucky 02/26/22

		MOST REBOUNDS:
at Nevada:	24	Cameron Oliver vs Fresno State 02/1/16
	21	Cameron Oliver at UNLV 02/20/16
	17	Cameron Oliver vs Colorado State 03/04/17
	16	6x
at Arkansas:	17	Trevon Brazile vs Stanford (11/22/23)

Justin Smith vs Oral Roberts 12/20/20 Jaylin Williams vs Tennessee 02/19/22 Connor Vanover vs North Texas 11/28/20 16 15

Jaylin Williams vs New Mexico St 03/19/22 15 Jaylin Williams vs West Virginia 01/29/22 Jimmy Whitt Jr. vs LSU 03/04/20 Season Opener: 12 Trevon Brazile vs North Dakota State 11/07/22

SEC Opener: 6 Mason Jones vs Texas A&M 01/04/20 SEC Game: 16 Jaylin Williams vs Tennessee 02/19/22 SEC Tourney: 11 Jaylin Williams vs LSU 03/11/22 NCAA Tourney: 15 Jaylin Williams vs New Mexico St 03/19/22 Bud Walton: 17 Justin Smith vs Oral Roberts 12/20/20

Road Game: 14 Makhi Mitchell at Missouri 01/31/24 Neutral Site: 17 Trevon Brazile vs Stanford 11/22/23 Ranked Opp: 16 Jaylin Williams vs #16 Tennessee 02/19/2 Frosh: 10 (6x) last Jordan Walsh at South Carolina 02/04/23

Soph: 17 Trevon Brazile vs Stanford 11/22/23 Junior: 12 Mason Jones vs South Carolina 01/29/20 Senior+: 17 Justin Smith vs Oral Roberts 12/20/20

	MOS	T OFFENSIVE REBOUNDS:
at Nevada:	- 11	AJ West at Pacific 11/21/15
	8	Cameron Oliver vs Fresno State 02/1/16
at Arkansas:	11	Justin Smith vs Oral Roberts 03/27/21
	10	Justin Smith vs Oral Roberts 12/12/20
	8	Trevon Brazile vs Stanford 11/22/23
	7	Trevon Brazile vs Memphis 11/23/23
	6	Au'Diese Toney vs Cincinnati 11/23/21
	6 6	Justin Smith vs UT Arlington 12/02/20
	0	Reggie Chaney at Missouri 02/08/20
		T DEFENSIVE REBOUNDS:
at Nevada:	16	Cameron Oliver vs Fresno State 02/1/16
	14	Cameron Oliver vs Colorado State 03/04/17
	14	Cameron Oliver at Wyoming 0/14/17
	13	Cameron Oliver vs Colorado State 03/11/17
	13	Cameron Oliver at Air Force 02/15/17
at Arkansas:	15	Jaylin Williams vs Tennessee 02/19/22
	15	Jaylin Williams vs West Virginia 01/29/22
	14	Makhi Mitchell vs UNCG 12/06/22
	14	Connor Vanover vs North Texas 11/28/20
	14 13	Jimmy Whitt Jr. vs LSU 03/04/20 Jaylin Williams vs New Mexico St 03/19/22
	13	Jaylin Williams at LSU 01/15/22
	IJ	
		MOST ASSISTS:
at Nevada:	11	Cody Martin vs BYU 11/06/18
	11	Cody Martin vs Colorado State 02/25/18
	11	Marqueze Coleman vs Holy Names 11/30/15
	10	Cody Martin vs Little Rock 11/16/18
	10	Cody Martin vs Pacific 11/09/18
	10	Marcus Marshall vs Colorado State 03/04/17
at Arkansas:	11	Jalen Tate vs UCA 12/12/12
	10 9	Jalen Tate vs Georgia 01/09/21 Mason Jones at Ole Miss 01/11/20
	8	EIGHT TIMES
	0	LAST Davonte Davis vs Furman 12/04/23
Season Onene	r: 7 Isa	iah Joe vs Rice 11/05/19
		Harris vs Texas A&M 01/04/20
		ate vs Georgia 01/09/21

SEC Game: 10 Jalen Tate vs Georgia 01/09/21 SEC Tourney: 6 (2x) LAST Anthony Black vs Auburn 03/09/23 NCAA Tourney: 6 (2x) LAST JD Notae vs Gonzaga 03//24/22 Bud Walton: II Jalen Tate vs Central Arkansas 12/12/12 Road Game: 9 Mason Jones at Ole Miss 01/11/20 Neutral Site: 6 Jalen Tate vs Oral Roberts 03/27/21

Ranked Opp: 6 (3x) last El Ellis 11/29/23 Frosh: 8 (3x) Anthony Black vs Ole Miss, at TX A&M and vs UGA Soph: 8 Davonte Davis vs Charlotte 12/07/21 Junior: 9 Mason Jones at Ole Miss 01/11/20 Senior+: 11 Jalen Tate vs Central Arkansas 12/12/12

		MOST STEALS:
at Nevada:	5	Caleb Martin vs California Baptist 11/19/18
	5	Jordan Caroline at San Diego St 02/12/17
	5	Marqueze Coleman at New Mexico 12/30/15
	4	17x
at Arkansas:	8	JD Notae vs New Mexico St 03/19/22
	7	ID Notae vs Mercer 11/09/21

JD Notae vs Mercer 11/09/21 JD Notae vs Vanderbilt 01/04/22 Jaylin Williams vs Texas A&M 01/22/22 5 10x: last Anthony Black at Kentucky 02/07/23 Season Opener: 7 JD Notae vs Mercer 11/09/21

Season Openier. 7 JD Notae vs Nercen 17/09/21 SEC Opener 3 Mason Jones vs Texas A&M 01/04/20 SEC Game: 7 JD Notae vs Vanderbilt 01/04/21 SEC Tourney: 4 JD Notae vs LSU 03/11/22 & Davis vs LSU 03/13/20 NCAA Tourney: 8 JD Notae vs New Mexico St 03/019/22 Bud Walton: 7 JD Notae vs Mercen 11/09/21 Road Game: 5 (2x) last JD Notae at South Carolina

Neutral Site: 8 JD Notae vs New Mexico St 03/019/22 Ranked Opp: 4 Desi Sills vs Auburn 02/04/20 Frosh: 5 (2x) Anthony Black vs Ole Miss 01/21/23 / at UK 02/07/23

Soph: 6 Jaylin Williams vs Texas A&M 01/22/22

Junior: 5 (5x) Last Davonte Davis vs Bradley 12/17/22 Senior+: 8 JD Notae vs New Mexico St 03/019/22

	N	NOST BLOCKED SHOTS:
at Nevada:	6	Cameron Oliver vs Morehead State 04/01/16
	5	7x
at Arkansas:	7	Makhel Mitchell vs Texas A&M 01/31/23
	6	Chandler Lawson vs Duke (1/29/23)
	6	Connor Vanover vs North Texas 11/28/200
	5	SEVEN TIMES
		Last: Chandler Lawson vs Stanford 11/22/23

Season Opener: 3 Connor Vanover vs Miss Valley 11/25/20 SEC Opener: 3 Jaylin Williams at Mississippi State 12/29/21 SEC Game: 7 Makhel Mitchell vs Texas A&M 01/31/23 SEC Game: 7 Makhel Mitchell vs Texas A&M 01/31/23 SEC Tourney: 4 (3x) last Makhi Mitchell & A. Black vs TX A&M 03/10/23 NCAA Tourney: 3 Moses Moody vs Oral Roberts 03/27/21 Bud Walton: 6 Connor Vanover vs North Texas 11/28/20 Road Game: 5 (2x) last Makhel Mitchell at Kentucky 02/07/23 Neutral Site: 5 (2x) last Chandler Lawson vs Stanford 11/22/23

Ranked Opp: 6 Chandler Lawson vs Duke (11/29/23) Frosh: 4 Jaylin Williams vs LSU 02/27/21 Soph: 6 Connor Vanover vs North Texas 11/28/20

Junior: 3 (3x) last Tramon Mark vs Texas A&M 01/16/24 03/13/21 Senior+: 7 Makhel Mitchell vs Texas A&M 01/31/23

## New March 120/19 W. 187-00 W. 187-0	TEAM	GAME HIGHS:			OST FREE THROWS ATTEMPTED:
10 o s UMAS 18/23/18				at Nevada:	
168 st loty Names 17,0015 w, 100-51 w, 100-10, 101 w w, 100-	at Nevada:				
105 at New Mexico 04/00/17 104 vs MINV 02/06/07 105 vs Fremo State 05/07/08 105 vs Fremo State 05/07/08 105 vs Colorado State 01/02/19 106 vs UNCW 12/30/23 107 vs Colorado State 01/02/19 107 vs Scoth Cardina 03/07/19 108 vs Scoth Cardina 03/07/19 109 vs Scoth Cardina 03/07/19 100 vs Scoth Cardina 03/07/19				at Arkansas	
10 12 14 15 16 17 17 18 18 18 18 18 18		105 at New Mexico 01/07/17	W, 105-104 (OT)		
102 vs Fresso Sate 01/3/18 N. 100-75 100 vs Colorado Sate 01/2/18 N. 100-75 100 vs Colorado Sate 01/2/2/2 N. 100-75 100 vs Colorado Sate 01/2/2/2 N. 100-75 101 vs Colorado Sate 01/2/2/2 N. 100-75 102 vs San Jose Sate 12/2/2/2 N. 100-75 103 vs Central Africans 21/2/1/2 N. 100-75 104 vs Central Africans 21/2/2 N. 100-75 105 vs Central Africans 21/2/2 N. 100-75 105 vs Central Africans 21/2/2 N. 100-75 106 vs Central Africans 21/2/2 N. 100-75 107 vs San Jose Sate 12/3/2 Vs. 199-73 108 vs San Jose Sate 12/3/2 Vs. 199-73 109 vs San Jose Sate 12/3/2 N. 100-75 109 vs San Jose Sate 12/3/2 N. 100-75 100 vs San Jose Sate 12/2/2 N. 100-75 100 vs San Jose Sate 12/2/3 11 Africans 3 So vs San Jose Sate 12/2/3 11 Africans 3 So vs San Jose Sate 12/2/3 11 Africans 3 So vs San					40 vs Texas A&M 01/16/24
## Nevedac		102 vs Fresno State 01/31/18	W, 102-92	D	
A Harmass 1-2 vs Mississippi Valley INC-2/O vs Mid-19 vs					
10	t Arkansas:	142 vs Mississippi Valley 11/25/20	W, 142-62		.929 (13-14) at Cal State Fulerton 11/28/15
99 vs San Jose State 12/00/22 99 vs San Jose State 12/00/22 1 vs Seorgia 0/00/20 2 vs Seorgia				at Arkansas	
9 9 at Georgia (20/02/2 W. 99-90 9) vs. ISU 030/02/0 W. 99-90 99 vs. ISU 030/02/0 W. 99-90 15.00 (20/02/2 W. 99-90 vs. ISU 030/02/0 W. 99-90 15.00 (20/02/2 W. 99-90 vs. ISU 030/02/0 W. 99-90 vs. ISU 0					
WOST FIELD GOALS MADE: VI Nevodo: 40 vs IMASS IT(27)8 40 vs Fresno State (1999)5 40 vs IMASS IT(27)8 40 vs Holy Names IT(20)8 40 vs Holy Names IT(20)8 40 vs Holy Names IT(20)8 40 vs Holy Names IT(20)8 40 vs Holy Names IT(20)8 41 Arkansas Vs IMAN CORDITO 40 vs Central Arkansas IC(20) 40 vs Central Arkansas IC(20) 40 vs Central Arkansas IC(20) 40 vs Central Arkansas IC(20) 40 vs Central Arkansas IC(20) 40 vs Central Arkansas IC(20) 40 vs Central Arkansas IC(20) 40 vs Central Arkansas IC(20) 40 vs Central Arkansas IC(20) 40 vs Central Arkansas IC(20) 40 vs Standrod IT(22)23 41 Arkansas 40 vs IMASS IC(20) 40 vs Standrod IT(22)23 41 Arkansas 40 vs IMASS IC(20) 40 vs Standrod IT(22)23 41 Arkansas 40 vs IMASS IC(20) 40 vs IMASS IC		99 at Georgia 02/02/22	W, 99-73		.929 (13-14) vs Mississippi State 02/02/21
## Nevada: 40 vs JMass IIZ/3/8 ## A vi Sun Jose State (20/97)5 ## A vi Sun Jose State (20/97)5 ## A vi San Jose State (20/97)6 ## A vi Sun Jose State (20/97)6 ## A vi Sun San Jose State (20/97)6 ## A vi Sun San Jose State (20/97)6 ## A vi Sun Jose State (20/97)6 ##					
40 vs Fresno Sate 12/09/15 40 vs Holy Annes 11/30/15 38 vs San Jose State 10/09/19 38 vs San Jose State 10/09/19 38 vs San Sas State 10/09/19 39 vs San Jose State 12/09/15 40 vs Central Afrainsas 27/12/10 41 vs Central Afrainsas 27/12/10 42 vs Central Afrainsas 27/12/10 43 vs Central Afrainsas 27/12/10 45 vs Central Afrainsas 27/12/10 46 vs Central Afrainsas 27/12/10 47 vs Central Afrainsas 27/12/10 48 vs Central Afrainsas 27/12/10 49 vs Central Afrainsas 27/12/10 40 vs Central Afrainsas 27/12/10 40 vs Central Afrainsas 27/12/10 40 vs Central Afrainsas 27/12/10 41 vs Central Afrainsas 27/12/10 41 vs Central Afrainsas 27/12/10 41 Afrainsas 27 vs San Jose State 27/13/16 41 vs Vs Central Afrainsas 27/12/10 41 vs Stanford 11/22/23 41 darkansas 27 vs Central Afrainsas 27/12/10 41 vs Stanford 11/22/23 42 vs Stanford 11/22/23 43 vs Stanford 11/22/23 44 vs Lipscomb 27/12/2 45 vs Central Afrainsas 12/12/20 45 vs Central Afrainsas 12/12/20 46 vs Stanford 11/22/23 47 vs Central Afrainsas 12/12/20 40 vs Stanford 11/22/23 41 darkansas 27 vs Stanford 11/22/23 42 vs Stanford 11/22/23 43 vs Stanford 11/22/23 44 vs Fresno State 27/97/16 45 vs Stanford 11/22/23 46 (37-59) vs San Jose State 12/09/15 47 vs Central Afrainsas 12/12/20 48 vs Fresno State 27/19/16 48 vs Fresno State 27/19/16 49 vs Fresno State 27/19/16 49 vs Fresno State 27/19/16 40 vs Fresno State 27/19/16 41 vs Fresno State 27/19/16 42 vs Fresno State 27/19/16 43 vs Fresno State 27/19/16 44 vs Fresno State 27/19/16 45 vs Fresno State 27/19/19 46 vs Fresno State 27/19/16 47 vs Fresno State 27/19/16 48 vs Fresno State 27/19/16 49 vs Fresno State 27/19/16 40 vs Fresno State 27/19/16 40 vs Fresno State 27/19/16 41 vs Fre	t Navadar				
40 vs Holy Names 1/30/15 38 vs UNU 0/20/80/7 38 vs UNU 0/20/80/7 40 at Georgia 0/20/222 40 vs Central Africansas 20/220 41 vs Central Africansas 20/220 42 vs Central Africansas 20/220 43 vs Central Africansas 20/220 44 vs Central Africansas 20/220 55 vs Stanford 1/22/223 56 vs Stanford 1/22/23 57 vs Stanford 1/22/23 58 vs Stanford 1/22/23 59 vs Stanford 1/2	it Nevdud.			at Nevada:	
14 Arkansas 8 4 vs UNU 20/09/T 4 of cerciple 20/02/22 4 of vs (Central Arkansas 20/02/1 4 of cerciple 20/02/22 4 of vs (Central Arkansas 20/02/1 4 of vs Central Arkansas 20/02/1 5 of at UNU 20/20/16 7 vs Colorado State 02/25/18 7 of at New Mexico 0/09/07/1 7 of vs Central Arkansas 20/02/1 2 of at New Mexico 0/09/07/1 7 of vs Central Arkansas 20/02/1 2 of at New Mexico 0/09/07/1 7 of vs Central Arkansas 20/20/0 2 of at USU 00/03/2 of at Office of at					57 vs Fresno State 02/13/16
## Arkansas 48 vs Mississipp Valley II/55/20					
40 vs Central Arkansas 12/0/20 47 vs Colorado State 02/25/8 77 vs Colorado State 02/25/8 13 x last vs Wyorimog 0/003/8 14 Arkansas 60 vs Mississippi Valley II/25/20 76 vs Stanford II/22/23 76 at LSU 0/03/21 76 vs Central Arkansas 12/02/20 77 vs Oral Roberts 12/02/20 78 vs Central Arkansas 12/02/20 8EST FIELD GOAL PERCENTAGE: 61 do-65 vs Usiness II/23/8 597 (40-67) vs Prices State 12/03/15 597 (40-67) vs Prices State 12/03/18 61 Arkansas 6.63 (37-58) vs Georgia 02/21/23 62 (79-79) vs Fordid 02/18/23 63 (37-58) vs Georgia 02/21/23 64 Arkansas 7.5 (40-67) vs Individual 12/02/22 65 (60-65) vs Usiness II/03/18 61 Arkansas 7.5 (40-67) vs Prices State 12/03/18 61 Arkansas 7.5 (40-67) vs Prices State 12/03/18 61 Arkansas 8.6 (40-67) vs Individual 12/02/22 62 (79-79) vs Fordid 02/18/23 63 (79-58) vs Georgia 02/21/23 64 Arkansas 7.5 (40-67) vs Individual 12/02/22 65 (60-67) vs Usinessippi Vs Individual 12/02/22 65 (60-67) vs Individual 12/02/22 65 (60-67	at Arkansas			at Arkansas	58 Oral Roberts 12/20/20
## MOST FIELD GOALS ATTEMPTED: at Nevada: ## Nevada: ## Nost OfFrenSive REBOUNDS: ## No		40 vs Central Arkansas 12/01/21			
at Nevada: 80 at UNIV 02/20/16 75 at New Mexico (01/07/17 75 to Solorado State 02/25/18 75 at New Mexico (01/07/17 76 vs Stanford (11/22/23 76 vs Stanford (11/22/23 76 vs Stanford (11/22/23 76 vs Stanford (11/22/23 77 vs Central Arkansas (21/22/20 78 vs Central Arkansas (21/22/20 79 vs Central Arkansas (21/23/20 79 vs Central Arkansas (21/23/20 70 vs Central Arkansas (21/23/20 71 vs Central Arkansas (21/23/20 72 vs Central Arkansas (21/23/20 73 vs Central Arkansas (21/23/20 74 vs Central Arkansas (21/23/20 75 vs Central Arkansas (21/23/20/23 75 vs Central Arkansas (21/23/23/23/23/23/23/23/23/23/23/23/23/23/	M		ED.		
77 vs Colorado State (02/25/8		80 at UNLV 02/20/16	LU.	at Nevada:	
74 3x last vs Wyoming 01/03/18 at Arkansas 8x 6x ws Mississippi Valley IV25/20 75 vs Cantrol Arkansas 12/12/20 76 vs Stanford 11/22/23 76 at 150 01/32/21 77 vs Centrol Arkansas 12/12/20 8BEST FIELD GOAL PERCENTAGE: at Nevada: .655 404-657 vs Umass 11/23/18 .597 404-67 vs "Terson State 12/09/15 .598 435-59 vs "Terson State 12/09/15 .598 435-59 vs "Terson State 12/09/16 .599 435-79 vs "Terson State 12/09/16 .599 435-59 vs "Terson State 12/09/12 .576 435-99 vs "Terson State 12/09/12 .576 435-99 vs "Terson State 12/09/12 .576 435-99 vs "Terson State 12/09/12 .577 445-67 vs "Terson State 12/09/12 .578 44 kransas 2x "Terson State 12/09/12 .578 44 kransas 2x "Terson State 12/09/12 .578 45 kransas 2x "Terson State 12/09/12 .578 47 47 47 47 47 47 47 47 47 47 47 47 47				at nevada.	19 vs Fresno Pacific 12/09/15
at Arkansas 86 v sMississippi Valley IUS/2007 76 vs Stanford 11/22/23 76 st Stanford 11/22/23 76 st Stanford 11/22/23 21 at Lasu Ask Mol/08/22 21 vs Stanford 11/22/23 22 vs Stanford 11/22/23 21 at Lasu Ask Mol/08/22 22 vs Stanford 11/22/23 21 at Lasu Ask Mol/08/22 22 vs Stanford 11/22/23 21 at Lasu Ask Mol/08/22 22 vs Stanford 11/22/23 22 vs Stanford 11/22/23 22 vs Stanford 11/22/23 21 at Lasu Ask Mol/08/22 22 vs Stanford 11/22/23 22 vs Stanford 11/22/23 22 vs Stanford 11/22/23 23 vs Stanford 11/22/23 24 vs Stanford 11/22/23 25		74 3x last vs Wyoming 01/03/18			
76 vs Stanford 11/22/23 76 vs Central Arkansas 12/12/20 77 vs Central Arkansas 12/12/20 78 BEST FIELD GOAL PERCENTAGE: at Nevada:	at Arkansas			at Arkansas	24 vs Oral Roberts 12/20/20
## Nevada:		76 vs Stanford 11/22/23			
## Nevada: ## Sp7 (40-67) vs Fresno State (209/15					
at Nevada:			GE:		
Sprice S	at Nevada:		5	at Nevada:	43 vs Fresno State 02/13/16
399 (33-56) x Fresno State 0/13/18 at Arkansas: 6.38 (37-58) x S Georgia 0/27/23 x Kentucky 0/20/723 x Gz (32-51) at Kentucky 0/20/723 x S Gz (32-59) x S Gandner-Webb 11/10/23 x S Gz (32-59) x S Gandner-Webb 11/10/23 x S Gz (32-59) x S Oklahoma 12/12/22 x S Gz (32-59) x S Gz (32-59) x S Oklahoma 12/12/22 x S Gz (32-59) x S Gz (32-59) x S Oklahoma 12/12/22 x S Gz (32-59) x S		.597 (40-67) vs Holy Names 11/30/15			
at Arkansas: 6.38 (37-58) vs Georgia 02/21/23 6.27 (32-59) vs San Jose State 12/03/22 5.50 (37-59) vs San Jose State 12/03/22 5.51 (324-59) vs Oklahoma 12/12/22 5.51 (324-59) vs Oklahoma 12/12/22 5.51 (324-59) vs Florida 02/16/23 at Nevada: 17 at Pacific 11/18/17 15 vs Pacific 11/18/17 15 vs Pacific 11/18/17 15 vs Pacific 10/09/18 15 at Santa Clara 11/15/17 15 vs Pacific 10/09/18 15 at Santa Clara 11/15/17 15 at New Mexic 01/09/17 16 at Santa Clara 11/15/17 17 at New Mexic 01/09/17 18 at Arkansas 20 vs Mississippi Valley 11/25/20 15 at South Carolina 03/02/22 15 at South Carolina 03/02/22 15 at South Carolina 03/02/20 15 at South Santa Oklara 11/15/18 17 at Fenso State 01/12/19 18 at Arkansas 20 vs Mississippi Valley 11/25/20 19 at Revada: 39 vs South Dakota State 12/15/18 18 at Fenso State 01/12/19 18 at Arkansas 40 vs Mississippi Valley 11/25/20 26 vs Central Arkansas 12/12/20 27 vs Central Arkansas 12/12/20 28 vs Central Arkansas 12/12/20 29 vs Central Arkansas 12/12/20 20 vs Central Arkansas 12/12/20 21 vs Send-one-Webb 11/13/21 22 vs Send-one-Webb 11/13/21 23 vs Souther-Webb 11/13/21 24 vs Central Arkansas 12/12/20 25 vs Central Arkansas 12/12/20 26 vs Mississippi Valley 11/25/20 27 vs Central Arkansas 12/12/20 28 vs Central Arkansas 12/12/20 29 vs Central Arkansas 12/12/20 20 vs Central Arkansas 12/12/20 21 vs Central Arkansas 12/12/20 22 vs Central Arkansas 12/12/20 23 vs Central Arkansas 12/12/20 24 vs Central Arkansas 12/12/20 25 vs Central Arkansas 12/12/20 26 vs Mississippi Valley 11/25/20 26 vs Mississippi Valley 11/25/20 27 vs Central Arkansas 12/12/20 28 vs Central Arkansas 12/12/20 29 vs Central Arkansas 12/12/20 20 vs Central Arkansas 12/12/20 21 vs Central Arkansas 12/12/20 22 vs Central Arkansas 12/12/20 23 vs Central Arkansas 12/12/20 24 vs Central Arkansas 12/12/20 25 vs Central Arkansas 12/12/20 26 vs Central Arkansas 12/12/20 27 vs Central Arkansas 12/12/20 28 vs Central Arkansas 12/12/20 29 vs Central Arkansas 12/12/20 20 vs Central Arkansas 12/12/20 21 vs Central Arkansas 12/12/20 22 vs					40 vs Little Rock 11/16/18
. 627 (37-59)	at Arkansas:	.638 (37-58) vs Georgia 02/21/23		at Arkansas	
.607 (37-6) vs Purman 12/04/23 593 (35-9) vs Oklahoma 12/12/12 576 (34-59) vs Florida 02/18/23 MOST 3-POINT FIELD GOALS MADE: at Nevada: 17 at Pacific II/18/17 15 at New Mexico 01/07/17 15 at Santa Clara II/15/17 15 at New Mexico 01/07/17 16 at Ceorgia 02/02/22 17 at Ecorgia 02/02/22 18 at South Carolina 03/02/21 19 at Texas A&M 03/07/20 19 vs South Dakota State 12/15/18 17 at Fesno State 01/02/19 18 thevada: 39 vs South Dakota State 12/15/18 18 thevada: 39 vs South Dakota State 12/15/18 18 thevada: 39 vs South Carolina 03/02/21 18 thevada: 40 vs Mississippi Valley II/25/20 20 at Texas A&M 03/07/20 21 at Vanderbilt 01/23/21 22 vs San Jose State 01/09/19 23 at South Carolina 03/02/21 24 thevada: 50 vs Brade 02/18/18 25 vs San Jose State 01/09/19 26 vs Seardine Verbbil II/3/21 27 at Arkansas 26 vs Georgia 02/21/22 28 vs Central Arkansas 12/01/21 29 vs South Dakota State 12/15/18 37 at Fesno State 01/09/19 34 theyada: 5 vs San Jose State 01/09/19 35 vs Tusta II/18/17 36 vs State 01/09/19 37 at New Mexico 01/23/17 38 vs Sunderbilt 01/23/21 39 vs Southern 12/09/20 31 vs New Mexico 01/23/17 30 vs Brobel ead State 03/30/16 31 vs Seardine Verbbilt/13/21 32 vs New Mexico 01/07/17 34 theyada: 5 vs San Jose State 01/09/19 35 vs Sunderbilt 01/23/21 36 vs Red Mexico 01/07/17 37 vs San Jose State 01/09/19 38 theyada: 3 vs New Mexico 01/09/19 39 theyada: 4 vs Red 01/09/19 30 theyada: 4 vs Red 01/09/19 31 theyada: 5 vs Red 01/09/19 32 theyada: 4 vs Red 01/09/19 33 vs New Mexico 01/09/19 34 theyada: 5 vs San Jose State 01/09/19 35 vs Sunderbilt 01/23/21 36 vs Sandoe State 01/09/19 36 theyada: 4 vs San Jose State 01/09/19 37 theyada: 4 vs San Jose State 01/09/19 38 theyad			3/22		
## Nost 3-Point Field Goals Made: at Nevada: If at Pacific II/IB/I7					36 vs LSU 02/27/21
at Nevada: 17 al Pacific II/9I/T					
15			ADE:	at Nevada:	29 vs Holy Names 11/30/15
15 at Air Force 01/06/18 15 at Santa Clara 11/15/17 15 at New Mexico 01/07/17 16 at New Mexico 01/07/17 17 at Air New Mexico 01/07/17 18 at Air New Mexico 01/07/17 19 at Air New Mexico 01/07/17 19 at Sergia O2/02/22 19 at South Carolina 03/02/21 19 at Sergia O2/02/22 20 vs Central Arkansas 12/15/20 21 at Nevada: 22 vs San Jose State 12/03/22 22 vs San Jose State 12/03/22 23 at Very Sergia O2/02/22 24 vs Central Arkansas 12/01/21 25 at Nevada: 26 vs Georgia 02/02/22 27 vs Central Arkansas 12/01/21 28 at Nevada: 39 vs South Dakota State 12/15/18 31 at Nevada: 31 vs Sexas A&M 03/07/20 32 at Texas A&M 03/07/20 33 at South Carolina 03/02/21 33 vs Southern 12/09/20 33 at South Carolina 03/02/21 34 vs Lipscomb 12/05/20 35 at Texas A&M 03/07/20 36 vs Rhode Island 11/23/16 37 vs Cardlar Arkansas 12/01/21 38 vs Cardlar Arkansas 12/01/21 39 vs Southern 12/09/20 30 at Newada: 30 vs Southern 12/09/20 31 at Newada: 31 vs Texas A&M 03/07/20 32 vs Sexas A&M 03/07/20 33 vs Southern 12/09/20 34 Arkansas 16 vs Brader 12/17/17 35 vs Cardlar Arkansas 12/01/21 36 vs Rhode Island 11/23/17 37 vs San Jose State 12/03/22 39 vs Most San Jose State 12/03/22 30 vs San Jose State 10/09/19 31 at Newada: 31 vs Texas A&M 03/07/20 32 vs San Jose State 12/03/22 33 vs Sexas A&M 03/07/20 34 Arkansas 16 vs Brader 12/17/12 35 vs San Jose State 12/09/20 36 vs Rhode Island 11/13/17 37 vs San Jose State 12/03/22 39 vs Most San Jose State 12/03/22 30 vs Brader 12/17/17 30 vs Data Arkansas 16/02/19 31 vs Texas A&M 03/07/20 32 vs Brader 12/17/17 33 vs San Jose State 12/03/22 34 vs Brader 12/17/17 35 vs San Jose State 12/03/22 36 vs Brader 12/17/17 37 vs San Jose State 12/03/22 39 vs Brader 12/17/17 30 vs Data Arkansas 16 vs Brader 12/17/17 31 vs Alabama 12/17/17 32 vs San Jose State 12/17/17 33 vs San Jose State 12/17/17 34 v	at Nevaua.				
15					25 at New Mexico 01/07/17
20 vs Mississippi Valley II/25/20 15 at South Carolina 03/02/21 14 at Texas A&M 03/07/20 15 at South Carolina 03/02/21 16 at Texas A&M 03/07/20 17 at Texas A&M 03/07/20 18 vs Gardner-Webb II/3/21 MOST 3-POINT FIELD GOALS ATTEMPTED: 21 at Nevada: 39 vs South Dakota State 12/15/18 22 vs Central Arkansas 12/12/22 23 vs Central Arkansas 12/10/21 24 vs Central Arkansas 12/10/21 25 at Vanderbit 01/23/21 26 vs Central Arkansas 12/10/21 27 vs Central Arkansas 12/10/21 28 at Nevada: 15 vs San Jose State 01/09/19 29 at Arkansas 40 vs Mississippi Valley II/25/20 29 at Exas A&M 03/07/20 20 at Texas A&M 03/07/20 21 at Arkansas 40 vs Mississippi Valley II/25/20 21 at Nevada: 15 vs San Jose State 01/09/19 21 at Nevada: 15 vs San Jose State 01/09/19 22 at Nevada: 15 vs San Jose State 01/09/19 23 at South Carolina 03/02/21 24 vs Lipscomb 12/05/20 25 at Texas A&M 03/07/20 26 at Texas A&M 03/07/20 27 at Texas A&M 03/07/20 28 at Nevada: 6.00 (6-10) vs Morehead State 03/30/16 29 vs South Dakota State 11/16/22 20 vs Central Arkansas 12/12/22 21 at Vanderbit 01/23/21 22 vs Central Arkansas 12/10/21 22 vs Central Arkansas 12/10/21 23 vs Central Arkansas 12/10/21 24 vs New Mexico 01/28/17 25 vs Utah State 01/09/19 26 vs New Mexico 01/28/17 27 at Arkansas 16 vs Bradley 12/17/22 28 to New Mexico 01/28/17 29 vs South Dakota State 11/16/22 29 vs Central Arkansas 12/10/20 20 to State 12/03/22 21 to Vs Rederita Arkansas 12/12/12/2 22 vs Central Arkansas 12/12/12/2 23 vs Central Arkansas 12/12/12/2 24 vs Central Arkansas 12/12/12/2 25 vs New Mexico 01/28/17 26 vs Rederita Arkansas 12/12/12/2 27 vs Central Arkansas 12/12/12/2 28 vs New Mexico 01/28/17 29 vs Subth Carolina 03/02/21 29 vs South Carolina 03/02/21 29 vs South Carolina 03/02/21 20 vs Rederita Arkansas 12/12/20 21 vs Rederita Arkansas 12/12/17/20 22 vs Central Arkansas 12/12/12/2 23 vs New Mexico 01/28/17 24 vs Revada: 15 vs Revada: 16 vs Revada: 16 vs Revada: 16 vs Revad		15 at New Mexico 01/07/17		at Arkansas	
15 at South Carolina 03/02/21 4 at Texas A&M 03/07/20 13 vs Gardner-Webb 11/13/21 23 st Georgia 02/02/22 23 vs Gardner-Webb 11/13/21 24 vs Gardner-Webb 11/13/21 25 vs Central Arkansas 12/01/21 22 vs Central Arkansas 12/01/21 25 vs Central Arkansas 12/01/21 27 vs Central Arkansas 12/01/21 28 vs San Jose State 07/02/19 29 vs San Jose State 07/02/19 29 vs Mississippi Valley 11/25/20 20 at Pacas A&M 03/07/20 20 at Pacas A&	at Arkansas	20 vs Mississippi Valley 11/25/20		at /ii kansas	26 vs Central Arkansas 12/12/20
MOST 3-POINT FIELD GOALS ATTEMPTED: 22		15 at South Carolina 03/02/21			
MOST 3-POINT FIELD GOALS ATTEMPTED: at Nevada: 39 vs South Dakota State 12/15/18 37 vs San Jose State 01/12/19 34 vs San Jose State 01/12/19 34 vs San Jose State 01/09/19 34 at Pacific 11/18/17 34 vs San Jose State 01/09/19 35 at Pacific 11/18/17 37 vs Mississippi Valley 11/25/20 38 vs Southern 12/05/20 39 vs Southern 12/05/20 31 vs Southern 12/09/20 32 at Texas A&M 03/07/20 33 vs Southern 12/09/20 32 at Texas A&M 03/07/20 35 vs Southern 12/09/20 35 at Georgia Tech 11/25/19 36 deorgia Tech 11/25/19 37 vs South Dakota State 11/16/22 38 deorgia Tech 11/25/19 39 vs South Dakota State 11/16/22 30 deorgia Tech 11/25/19 30					
## Arkansas ## Fesno State 01/12/19 ## 37 vs San Jose State 01/12/19 ## 34 vs San Jose State 01/12/19 ## 34 vs San Jose State 01/09/19 ## 34 at Pacific 11/18/17 ## 34 vs Mississippi Valley 11/25/20 ## 33 at South Carolina 03/02/21 ## 33 vs Southern 12/09/20 ## 32 at Texas A&M 03/07/20 ## BEST 3-POINT FIELD GOAL PERCENTAGE: ## at Nevada: 600 (6-10) vs Morehead State 03/30/16 ## 35 vs Utlan State 12/12/17 ## 35 vs Texas A&M 03/07/20 ## 36 vs Bradley 12/17/22 ## 37 vs Love Mexico 01/28/17 ## 34 Arkansas ## 16 vs Bradley 12/17/22 ## 35 vs Central Arkansas 16 vs Bradley 12/17/22 ## 35 vs Central Arkansas 16 vs Bradley 12/17/22 ## 36 vs Central Arkansas 16 vs Bradley 12/17/22 ## 37 vs South Dakota State 11/16/22 ## 37 vs Southern 11/05/19 ## 34 Nevada: 16 vs Bradley 12/17/22 ## 35 vs Central Arkansas 16 vs Bradley 12/17/22 ## 34 Arkansas 16 vs Bradley 12/17/22 ## 35 vs Central Arkansas 16 vs Bradley 12/17/22 ## 34 Kewada: 15 vs South Dakota State 11/16/22 ## 35 vs Duthern 11/25/19 ## 34 Nevada: 15 vs South Oscaria Arkansas 16 vs Bradley 12/17/22 ## 34 Kewada: 16 vs Bradley 12/17/22 ## 34 Kewada: 17 vs Seas A&M 01/22/12 ## 35 vs Texas A&M 01/22/12 ## 35 vs Texas A&M 01/16/24 ## 36 vs Rhode Island 11/13/17 ## 36 vs Rhode Island 11/13/17 ## 37 vs Texas A&M 01/16/24 ## 37 vs UNCW 12/30/23 ## 36 vs Elvas A&M 01/16/24 ## 37 vs Duke 11/29/23 ## 36 vs Elvas A&M 01/16/24 ## 37 vs Duke 11/29/23 ## 37 vs Duke 11/29/23 ## 37 vs Texas A&M 01/16/24 ## 37 vs Duke 11/29/23 ## 37 vs Texas A&M 01/16/24 ## 37 vs Duke 11/29/23 ## 37 vs Texas A&M 01/16/24 ## 37 vs Duke 11/29/23 ## 37 vs Texas A&M 01/16/24 ## 37 vs Duke 11/29/23 ## 37 vs Texas A&M 01/16/24 ## 37 vs Duke 11/29/23 ## 37 vs Texas A&M 01/16/24 ## 37 vs Duke 11/29/23 ## 37 vs Texas A&M 01/16/24 ## 37 vs Duke 11/29/23 ## 36 vs Elvas A&M 01/16/24 ## 37 vs Duke 11/29/23 ## 37 vs Texas A&M 01/16/24 ## 37 vs Te	MOST	3-POINT FIELD GOALS ATTE	MPTED:		22 vs Central Arkansas 12/01/21
at Arkansas 40 vs Mississippi Valley 11/25/20 33 at Southern 12/05/20 33 at Southern 12/09/20 33 at Southern 12/09/20 34 at Pacific 11/8/17 35 vs Utah State 01/02/19 35 at Arkansas 40 vs Mississippi Valley 11/25/20 36 at South Carolina 03/02/21 37 at Arkansas 16 vs Bradley 12/17/22 38 at Southern 12/09/20 39 at Texas A&M 03/07/20 30 at Southern 12/09/20 31 vs Southern 12/09/20 32 at Texas A&M 03/07/20 33 at Southern 12/09/20 34 treas A&M 03/07/20 35 at Georgia Tech 11/25/19 36 vs Butlern 11/05/22 37 at Arkansas 16 vs Bradley 12/17/22 38 at Georgia Tech 11/25/19 39 vs Morehead State 03/30/16 30 (6-70 (4-6) at Missouri 01/31/24 30 (6-70 (4-6) at Missouri 01/31/24 30 (6-70 (6-9) vs TCU 01/25/20 31 vs Georgia 01/09/21 32 at Nevada: 11 at Oregon State 12/05/15 38 t Nevada: 11 at Oregon State 12/05/15 39 vs UNCW 12/30/23 30 vs Rhode Island 11/13/17 30 vs Rhode Island 11/13/17 31 vs Texas A&M 01/16/24 32 vs Lexas A&M 01/16/24 33 vs UNCW 12/30/23 34 t Arkansas 36 vs LSU 03/04/20 31 vs Texas A&M 01/16/24 33 vs UNCW 12/30/23 34 t Arkansas 36 vs LSU 03/04/20 31 vs Texas A&M 01/16/24 33 vs UNCW 12/30/23 34 t Arkansas 36 vs LSU 03/04/20 31 vs Texas A&M 01/16/24 33 vs UNCW 12/30/23 34 t Arkansas 36 vs LSU 03/04/20 35 vs LSU 03/04/20 36 vs Rhode Island 11/13/17 37 vs Texas A&M 01/16/24 38 vs UNCW 12/30/23 39 vs UNCW 12/30/23 30 vs Expas A&M 01/16/24 31 vs Texas A&M 01/16/24 32 vs Expas A&M 01/16/24 33 vs UNCW 12/30/23 34 t Arkansas 36 vs LSU 03/04/20 35 vs Texas A&M 01/16/24 36 vs LSU 03/04/20 37 vs Texas A&M 01/16/24 38 vs UNCW 12/30/23 39 vs West Viriginia 01/29/22	at Nevada:				
34 at Pacific 11/18/17 34 vs Lipscomb 12/05/20 35 at South Carolina 03/02/21 36 vs Southern 12/09/20 37 at South Carolina 03/02/21 38 vs Southern 12/09/20 39 at South Carolina 03/07/20 30 at South Carolina 03/07/20 31 vs Roman State 12/27/17 32 vs New Mexico 01/28/17 33 vs Southern 12/09/20 35 at Flexas A&M 03/07/20 36 (6-10) vs Morehead State 03/30/16 37 (1-2) vs Outhern Ilinois 12/22/17 38 vs Tulsa 11/22/10 vs Outhern Ilinois 12/22/17 39 vs Tulsa 11/22/10 vs Outhern Ilinois 12/22/17 39 vs Tulsa 11/22/10 vs Georgia 01/09/21 30 vs Southern Ilinois 12/22/17 31 at Arkansas 30 (6-10) vs Morehead State 03/30/16 31 vs Texas A&M 03/07/20 32 vs Rhode Island 11/13/17 35 vs Tulsa 11/22/18 31 at Wyoming 01/14/17 35 vs Tulsa 11/22/18 31 vs Texas A&M 01/16/24 33 vs UNCW 12/30/23 34 t Arkansas 35 vs Lusa 11/22/18 36 vs LsU 03/04/20 31 vs Texas A&M 01/16/24 33 vs UNCW 12/30/23 34 vs West Viriginia 01/29/22		37 vs San Jose State 02/21/18		at Nevada:	
at Arkansas					
33 at South Carolina 03/02/21 33 vs Southern 12/09/20 32 at Texas A&M 03/07/20 BEST 3-POINT FIELD GOAL PERCENTAGE: at Nevada:	at Arkansas	40 vs Mississippi Valley 11/25/20			
33 vs Southern 12/09/20 32 at Texas A&M 03/07/20 BEST 3-POINT FIELD GOAL PERCENTAGE: at Nevada:				at Arkansas	
BEST 3-POINT FIELD GOAL PERCENTAGE: at Nevada:		33 vs Southern 12/09/20			15 vs UNC Asheville 12/21/22
at Nevada: .600 (6·10) vs Morehead State 03/30/16 .588 (10·17) at Fresno State 12/27/17 .579 (11·19) vs Southern Ilinois 12/22/17 .550 (11/20) vs Oakland 11/23/16 at Arkansas .667 (4·6) at Missouri 01/31/24 .667 (6·9) vs TCU 01/25/20 .615 (8·19) vs Georgia 01/09/21 .571 (12·21) vs Georgia 01/09/21 .550 (11·20) vs Georgia 02/21/23 at Nevada: 39 vs Morehead State 04/01/16 30 vs San Ose State 12/03/22 .571 (12·21) vs Georgia 02/21/23 at Nevada: 10 at Wyoming 01/20/16 10 vs Holy Names 11/30/15 9 vs UNLW 03/08/18 9 at New Mexico 01/07/17 at Arkansas 15 vs Gardner-Webb 11/10/23 13 vs Texas A&M 01/16/24 33 vs UNCW 12/30/23 10 vs Furman 12/04/23 10 vs Furman 12/04/23 10 vs Duke 11/29/23 10 vs Duke 11/29/23 10 vs Duke 11/29/23 10 vs Texas Southern 11/19/19	RFST		NTAGE.		
14 VS Rice 11/05/19		.600 (6-10) vs Morehead State 03/3	30/16		14 vs Texas A&M 01/22/22
.550 (11/20) vs Oakland 11/23/16 at Arkansas .667 (4-6) at Missouri 01/31/24 .667 (6-9) vs TCU 01/25/20 .615 (8-13) vs San Joes State 12/03/22 .571 (12-21) vs Georgia 01/09/21 .550 (11-20) vs Georgia 02/21/23 at Nevada: 11 at Oregon State 12/05/15 10 vs Holy Names 11/30/15 9 vs UNLV 03/08/18 9 at New Mexico 01/07/17 at Arkansas 15 vs Gardner-Webb 11/10/23 13 vs Texas A&M 01/31/23 14 vs Texas A&M 01/31/23 15 vs Tulsa 11/22/18 10 vs Fardner-Webb 11/10/23 11 vs Texas A&M 01/31/23 12 vs Texas A&M 01/31/23 13 vs Texas A&M 01/31/23 14 vs Texas A&M 01/31/23 15 vs Texas A&M 01/31/23 16 vs Texas A&M 01/31/23 17 vs Texas A&M 01/31/23 18 vs Texas A&M 01/31/23 19 vs Texas A&M 01/31/23 10 vs Texas A&M 01/31/23					
10 at Wyoming 01/20/16		.550 (11/20) vs Oakland 11/23/16	2/11		
6/15 (8-13) vs San Joes State 12/03/22 vs Georgia 01/09/21 ys Georgia 01/09/21 ys Georgia 02/21/23 **MOST FREE THROWS MADE:** at Nevada: 39 vs Morehead State 04/01/6 36 vs Rhode Island 11/13/17 35 vs Tulsa 11/22/18 31 at Wyoming 01/14/17 35 vs Suss A&M 01/16/24 31 vs Texas A&M 01/16/24 33 vs UNCW 12/30/23 31 vs Texas A&M 01/16/24 33 vs UNCW 12/30/23 32 vs Elon 12/21/21 32 vs Elon 12/21/21 32 vs West Virginia 01/29/22	at Arkansas			at Nevada:	
.550 (11-20) vs Georgia 02/21/23 MOST FREE THROWS MADE: at Nevada: 39 vs Morehead State 04/01/16 36 vs Rhode Island 11/13/17 35 vs Tulsa 11/22/18 31 at Wyoming 01/14/17 at Arkansas 36 vs LSU 03/04/20 31 vs Texas A&M 01/16/24 33 vs UNCW 12/30/23 29 vs Elon 12/21/21 28 vs West Virginia 01/29/22		.615 (8-13) vs San Joes State 12/03	3/22		10 vs Holy Names 11/30/15
MOST FREE THROWS MADE: at Arkansas 15 vs Gardner-Webb 11/10/23 39 vs Morehead State 04/01/16 36 vs Rhode Island 11/13/17 35 vs Tulsa 11/22/18 10 vs Evass A&M 03/10/23 11 vs Texas A&M 03/10/23 11 vs Alabama 02/24/21 10 vs Furman 12/04/23 10 vs Evast A&M 03/10/23 11 vs Texas A&M 03/10/23 11 vs Alabama 02/24/21 10 vs Furman 12/04/23 10 vs Evast Southern 11/19/19 10 vs Evast Southern 11/19/19 10 vs Texas Southern 11/19/19 10 vs Texas Southern 11/19/19 11/19/19/19 11/19/19/19 11/19/19 11/19/19 11/19/19 11/19/19 11/1					
1			:	at Arkansas	15 vs Gardner-Webb 11/10/23
35 Vs Rilode Island II/13/17 35 Vs Tulsa II/22/18 36 vs LSU 03/04/20 37 vs Texas ASM 01/16/24 38 vs UNCW 12/30/23 39 vs Elon 12/21/21 29 vs West Virginia 01/29/22	at Nevada:				
at Arkansas 36 vs LSU 03/04/20 10 vs Duke 11/29/23 10 vs Eton 12/21/21 10 vs Texas Southern 11/19/19 29 vs Eton 12/21/21 20 vs West Viriginia 01/29/22					11 vs Alabama 02/24/21
31 vs Texas AEM 01/16/24 33 vs UNCW 12/30/23 29 vs Elon 12/21/21 28 vs West Viriginia 01/29/22	at Arkaneae	31 at Wyoming 01/14/17			10 vs Duke 11/29/23
29 vs Elon 12/21/21 28 vs West Virginia 01/29/22	at ALKAHSAS	31 vs Texas A&M 01/16/24			
28 vs West Virginia 01/29/22					To toke oouthern in D/D/D

	NUSS TI	AMS I	N THE I	NCAA/C	ONFER	NCE S	ATS	
	2015-16	2016-17	2017-18	2018-19		2020-21	2021-22	2022-23
A-Turnover Ratio	232 / 9	13/1	2/1	<u>15/1</u>	140 / 4	103 / 2	110 / 4	208 / 11
Assists/Gm	220/9	32/1	27/2	75/3	226 / 10	80 / 4	116/7	192 / 8
Blocks/Gm FG Pct	251/9	64/ 3 146/5	74 / 2 60 / 3	100 / 2 68 / 4	84/9	17 / 4 100 / 4	71 / 8 218 / 10	14 / 4 60 / 2
FG Pct Defense	28/2	120 / 7	140 / 4	42/3	147 / 6 169 / 12	70 / 5	58 / 4	94/7
FT Attempts	2/1	13 / 1	16 / 2	16/1	8 / 2	5/1	1/1	17/3
FT Made	1/1	24 / 2		17/1	3/1	2/1	<u>i/i</u>	30/4
FT Pct	43/2	159/6	66/2	167 / 6	102/6	68/4	32/1	247 / 10
Fouls/Gm	275 / 8	35/1	95/1	126/3	311 / 11	131/3	189 / 6	326 / 14
Def Reb/Gm	19/1	31/2	92/6	31/2	287 / 12	33 / 2	52/3	162 / 5
Off Reb/Gm	76/2	132 / 3	255 / 7	205 / 6	325 / 14	44/8	107 / 11	149 / 12
Total Rebs/Gm	18/1	41/1	171/6	72 / 4	322 / 14	18/2	50 / 5	146 / 10
Reb Margin Scoring Defence	4/2 177/5	72 / 1 151 / 6	232 / 81 191 / 6	97 / 3 55 / 1	342 / 14 185 / 9	56 / 3 189 / 8	89 / 6 145 / 9	110 / 6 1113 / 6
Scoring Defense Scoring Margin	177 / 5 117 / 5	39/1	27/1	0/1	70 / 4	24/1	53/5	77/5
Scoring Offense	113/5	37/1	18/2	28/1	56/5	11/2	50/4	119 / 4
Steals/Gm	98/3	262 / 8	174 / 6	172 / 4	41/1	48/4	72 / 8	28/3
3 Pt FG Att	176 / 8	37/2	29/2	51/2	115/5	26/3	105/7	340 / 14
3 PT FG/Game	323 / 11	33/2	31/3	74/3	143 / 4	169/5	279 / 11	342 / 14
3 PT FG Pct	314 / 11	42/1	26/2	155 / 6	175 / 5	198 / 7	320 / 11	315 / 12
3 Pt FG Defense	59/2	18/2	20/1	113/3	1/1	174 / 9	125 / 11	40 / 5
Turnover Margin	184 / 5	169/7	22/2	22/1	9/1	58/ <u>2</u>	40 / 4	68 / 4
Turnovers Forced	154 / 5	306 / 10	191/6	127 / 3	29/1	52 / 7	42/5	56/3
Turnovers/Gm W-L Pct	208 / 7 93 / 3	26/2 17/1	4/I 17/1	13/1 7/1	47 / 1 89 / 5	151/3	133 / 4 36 / 4	212 / 10 108 / 8
WELFUL	73 / 3	17/1	11/1	1/1	89 / 5	17/2	30 / 4	100 / 0
at Nevada:	21		ST TU xas Tec		VERS	:		
at Nevaua.	21				03/30/10	6		
	20 20		esno Pa					
at Arkansas	21		issouri		<u>03/11/16</u> 3			
	21 20		ice 11/05		ate 11/16	(22		
	20	vs M	lissouri	03/12/2	1) LL		
	20 20		ennesse ustin Pe					
			MOST					
at Nevada:	38		ichita Si					
	30 30		ew Mexi ew Mexi					
at Arkanasa	28		ah Stat					
at Arkansas	33 32		issouri issouri					
	30 28		anderbi ouri 01/		/23			
	28		exas A&		7/20			
<u> </u>						<u>HS</u>	at A	r k):
POINTS	99 97		eorgia 0 Inderbil					
	95	at L	SU 02/	03/24				
	92 92		enness SU 01/13/		14/24			
	90	at F	lorida (1/13/2				
	90 90		NCW 12 eightor					
	90	at Al	abáma	01/16/2				
FG MADE	90 38		SU 03/04 eorgia 0)			
TOMADL	34	vs A	ubúrn (01/06/				
	34 33		SU 01/13, enness		114/24			
FG ATTEMPTS	80	vs Ai	uburn 0	2/08/22	<u> </u>			
	76 76		exas A&I SU 02/21		23			
	74		exas A8		16/24			
FG PCT	73		urman 1			to 02/10	:/20	
וטינו		8 (30-5 5 (31-5			sippi Sta ton 11/22		ηLU	
		(31-54			03/23/2			
3 PT MADE	17	(32-5) vs N	orthern		ma 12/1 /17/21	UJLL		
	15	at Al	abama	01/16/2				
	15 14		uburn 12 entucky		21			
2 DT 477	13	5x L/	AST vs C)klahon	na 12/11/			
3 PT ATT	39 37		ississip _i orthern		y 11/25/2 /17/21	:U		
	33	vs Al	abama	02/24/2	21			
	32 32		urman 1 uburn 0					
	32		issouri (

3 PT PCT	.667 (12-18) at Tennessee 03/05/22
311101	.600 (6-10) vs Mississippi State 02/11/23
	.591 (13-22) vs Oklahoma 12/11/21
	.556 (10-18) at Vanderbilt 01/14/23
	.538 (14-26) at Kentucky 02/09/21
FT MADE	34 at Missouri 02/08/20
I I III/IDE	30 at Missouri 01/18/23
	29 at Vanderbilt 01/14/23
	28 vs Missouri 01/02/21
FT ATTEMPTS	44 at Missouri 02/08/20
TATTEMI 13	40 at Missouri 01/18/23
	39 vs Missouri 01/02/21
	36 at Vanderbilt 01/14/23
	36 vs Alabama 01/11/23
FT PCT	1.000 (13-13 at Ole Miss 01/26/22
IIICI	1.000 (13-13
	.962 (25-26) at Ole Miss 01/11/20
	.950 (19-20) vs Texas A&M 101/22/22
REBOUNDS	.947 (18-19) vs LSU 03/02/22 60 vs Auburn 02/08/22
KEBUUNDS	53 at LSU 01/08/20
	52 at Missouri 02/08/20
OFF RFR	51 vs Missouri 01/02/21
JFF KEB	24 vs Texas A&M 01/31/23
	24 vs Auburn 02/08/22
	23 at LSU 01/08/20
	22 vs LSU 03/02/22
DEF REB	41 vs Missouri 01/02/21
	37 at Georgia Tech 11/25/19
	36 vs Auburn 02/08/22
	35 2x - LAST: vs Auburn 01/06/24
ASSISTS	22 vs UConn 03/23/23
	20 vs South Carolina 01/20/24
	18 at Tennessee 02/28/23
	18 vs Texas A&M 03/12/22
	18 vs Oklahoma 12/11/21
	18 at Kentucky 02/09/21
	18 at Alabama 01/16/21
STEALS	13 at Missouri 01/18/23
	12 vs Auburn 03/09/23
	12 at Mississippi State 12/29/21
	12 at Alabama 01/16/21
	11 2x - LAST at Tennessee 02/28/23
BLOCKS	9 at Texas A&M 01/08/22
	9 vs Auburn 01/20/21
	9 at Tennessee 01/06/21
	7 3x - LAST: at Auburn 01/07/23
TURNOVERS	30 vs Fordham 11/11/22
	27 vs Bradlev 12/17/22
	27 vs Rice 11/05/19
	26 vs Mississippi State 02/02/21
FOULS	35 vs LSU 03/04/20
IOULS	33 vs South Carolina 01/29/20
	32 vs Alabama 02/24/21
	31 at Kentucky 02/07/23

ARK TEAM GAME LOWS


		OAME LONG (W/MUSS).
FEWEST PTS		t Ole Miss 01/24/24
		s Auburn 01/06/24
		s New Mexico State 03/19/22
		Texas A&M 02/15/23
		s Kentucky 01/27/24
		Tennessee 02/28/23
		t LSU 12/28/22
FEWEST FG		s New Mexico State 03/19/22
		Tennessee 02/11/20
		s Auburn 01/06/24
		Tennessee 02/28/23
		s UNCG 12/06/22
		s Tennessee 02/19/22
FEWEST FGA		s North Texas 11/12/19
		s Austin Peay 12/03/19
		s Mississippi State 02/11/23
		Tennessee 02/28/23
		Tennessee 02/11/20
	50 5	x LAST vs Oklahoma 12/09/23
LOWEST FG%		-51) vs New Mexico State 03/19/22
		7-71) vs Missouri 01/02/21
		3-59) vs Tennessee 02/19/22
		23-76) vs Stanford 11/22/23
	.306 (15	
FEWEST 3PT FG		s South Carolina 01/18/22
		s Oral Roberts 03/27/21
	2 vs	s Florida 02/18/23
	2 vs	s Alabama 01/11/23
	2 at	Auburn 01/07/23
	2 vs	s San Diego State 11/23/22
	2 vs	s Fordham 11/11/22
		s Mississippi State 02/02/21
FEWEST 3 FGA		t Missouri 01/31/24
		Kentucky 02/07/23
		oral Roberts 03/27/21
		s TCU 01/25/20
	10 3)	c LAST at Alabama 02/25/23

LOWEST 3 PT%	.000 (0-11)	vs South Carolina 01/18/22
LOWEST STITM	.111 (1-9)	vs Oral Roberts 03/27/21
	.125 (2-16)	at Auburn 01/07/23
	.125 (2-16)	vs Fordham 11/11/22
	.118 (2-17) .136 (3-22)	vs Mississippi State 02/02/21 vs Kansas State 11/22/21
FEWEST FT		comb 12/16/23
	4 at Georg	gia 02/02/22
	4 at Oklah	noma State 01/30/21
	5 at LSU 13 6 at Missis	
FEWEST FTA		ssippi State 01/22/20 gia 02/02/22
	7 at Oklah	ioma State 01/30/21
		comb 12/16/23
		liss 01/26/22 ral Arkansas 12/12/20
LOWEST FT%	.471 (8-17)	vs Southern 12/09/20
	.500 (4-8)	vs Lipscomb 12/16/23
	.500 (7-14)	at Texas A&M 02/15/23
	.500 (5-10) .500 (13-26)	at LSU 12/28/22 vs Central Arkansas 12/01/21
	.529 (9-17)	vs Ole Miss 01/21/23
FEWEST REBS	23 vs Misso	ouri 02/22/20
		1 Texas 11/12/19
	24 at LSU 0 25 vs Tenn	
		lessee 02/14/24 homa 12/09/23
		03/26/22
		A&M 03/07/20
FEWEST OFF REB		ouri 02/22/20
		s A&M 01/168/24 Mexico State 03/19/22
	3 at LSU C	
		gia Tech 11/25/19
FEWERT DEE DED		T: vs Georgia 02/21/23
FEWEST DEF REB		ın 03/23/23 da 02/18/20
		essee 02/14/24
	17 vs Oklah	noma 12/10/22
FEWERT ACCIONS		03/26/22
FEWEST ASSISTS		is 03/16/23) : A&M 02/15/23
	4 vs Troy	
		h Carolina 11/24/23
		ford 11/22/23
		ama 02/25/23 essee 02/11/20
FEWEST STEALS		s Tech 03/21/21
	1 vs Texa	s A&M 01/16/24
		ene Christian 12/21/23
		Mexico State 03/19/22 essee 01/06/21
	3 at Ole N	Miss 01/24/24
		Dominion 11/13/23
FEWEST BLOCKS		erbilt 01/14/23 ama 02/12/22
LEME21 BLOCK2		Mexico State 03/19/22
		s Tech 03/21/21
		gia 01/09/21
		nern Kentucky 11/30/19
		h Carolina 01/29/20 ssippi State 02/15/20
	1 at Florid	da 02/18/20
FEWEST TO	4 vs Old I	Dominion 11/13/23
		th Carolina 01/20/24
		Mexico State 03/19/22 nern Iowa 11/17/21
		03/04/20
FOULS	6 vs Merce	er 11/09/21
		hern 12/09.20
		Dominion 11/13/23 da 02/18/23
		aa uz/18/23 noma 12/10/22
		ssippi Valley 11/25/20

OPP GAME LOWS (w/Muss at ARK):

<u> </u>	AIVIE EVITO (W/ Muss at ARR).
FEWEST PTS	40 vs LSU 01/24/23
	43 vs Missouri 01/12/22
	43 vs Rice 11/05/19
	43 vs North Texas 11/12/19
	44 vs Southern 12/09/20
FEWEST FG	14 vs LSU 01/24/23
	14 vs Missouri 01/12/22
	15 vs Mississippi State 02/02/21
	15 vs Lipscomb 12/05/20
	16 vs Tennessee 02/19/22
	16 vs Rice 11/05/19
FEWEST FGA	44 vs Louisville 11/21/22
	45 vs Bradley 12/17/22
	45 vs Fordham 11/11/22
	45 vs Texas A&M 01/04/20
	46 at Florida 02/18/20
LOWEST FG%	.254 (15-59) vs Lipscomb 12/05/20
	.259 (14-54) vs LSU 01/24/23
	.271 (16-59) vs Tennessee 02/19/22
	.286 (18-63) vs Southern 12/09/20
	.286 (16-56) vs Rice 11/05/19

FEWEST 3PT FG	1 vs Texas A&M 03/10/23
	1 vs LSU 01/24/23
	1 vs Ole Miss 01/27/21
	1 vs Southern 12/09/20 2 9x - LAST: vs UNC Asheville 12/21/22
FEWEST 3 FGA	2 9x - LAST: vs UNC Asheville 12/21/22 7 vs Mississippi State 02/15/20
TEWEST STOR	9 vs Alcorn State 11/06/023
	9 vs LSU 01/24/23
	10 vs Texas A&M 03/10/23
	10 vs Duke 03/26/22
LOWEST 3 PT%	.063 (1-116) vs Ole Miss 01/27/21
	.077 (1-13) vs Southern 12/09/20
	.080 (2-25) vs Rice 11/05/19
	.100 (1-10) vs Texas A&M 03/10/23 .111 (1-9) vs LSU 01/24/23
	.111 (2-18) vs San Diego State 11/23/22
	.118 (2-17) vs North Texas 11/12/19
FEWEST FT	3 vs Alabama 02/24/21
	3 vs Mississippi Valley 11/25/20
	4 vs Old Dominion 11/13/23
	5 vs Elon 12/21/21
FEWEST FTA	6 5x LAST vs Ole Miss 01/21/23 3 vs Alabama 02/24/21
ILWLSITIA	5 vs Old Dominion 11/13/23
	6 vs Mississippi Valley 11/25/20
	9 vs Lipscomb 12/16/23
	9 vs Elon 12/21/21
LOWEST ST.	9 vs Oklahoma 12/10/22
LOWEST FT%	.375 (3-8) vs Alabama 02/24/21
	.462 (6-13) vs Ole Miss 01/21/23 .467 (7-15) vs Central Arkansas 12/01/21
	.407 (7-15) VS Certital Arkansas 12/01/21
	.500 (6-12) at LSU 12/28/22
	.500 (9-18) vs UNC Asheville 12/21/22
	.500 (12-24) vs South Carolina 01/18/22
	.500 (6-12) vs LSU 02/27/21
FEWEST REBS	.500 (9-18) at Indiana 12/29/19 19 vs Auburn 03/09/23
LEMESI KEDS	21 vs Charlotte 12/01/21
	22 vs Mercer 11/09/21
	23 at Missouri 01/18/23
	23 vs Missouri 01/04/23
FEWEST OFF REBS	25 vs Florida 02/18/23 4 vs Charlotte 12/01/21
LEMEST OLL KEDS	4 vs Mercer 11/09/21
	4 vs Mississippi State 02/15/20
	4 vs Vanderbilt 01/15/20
	5 8x - LAST: at LSU 02/03/24
FEWEST DEF REBS	13 vs Auburn 03/09/23
	14 vs Missouri 01/04/23 15 at Missouri 01/31/24
	16 at Missouri 01/18/23
	17 vs Florida 02/18/23
-	17 vs Charlotte 12/01/21
FEWEST ASSISTS	4 vs Louisville 11/21/22
	5 vs Texas A&M 01/16/24 5 at Baylor 01/28/.23
	5 at Baylor 01/28/.23 5 vs Southern 12/09/20
	6 5x - LAST: vs Georgia 02/21/23
FEWEST STEALS	0 vs Vanderbilt 01/15/20
	1 vs South Carolina 01/20/24
	1 vs Vermont 03/19/22
	1 vs Cincinnati 11/23/21
	1 at Kentucky 02/09/21 1 at LSU 01/08/20
FEWEST BLKS	0 vs North Carolina 11/24/23
1211201 52110	0 vs Stanford 11/22/23
	0 vs Gardner-Webb 11/10/23
	0 vs Fordham 11/11/22
	0 vs Hofstra 12/18/21
	0 vs Georgia 01/09/21 0 Southern 12/09/20
	0 vs North Texas 11/12/19
	0 vs Austin Peay 12/03/19
	1 20x LAST: vs South Carolina 01/20/24
FEWEST TO	2 vs Texas A&M 01/16/24
	5 at Tennessee 01/06/21 6 vs Vermont 03/19/22
	7 vs Lipscomb 12/05/20
	8 vs UNCW 12/30/23
	8 vs Abilene Christian 12/21/23
	8 at Baylor 01/28/.23
	8 at Auburn 01/07/23
FEWEST FOULS	8 vs LSU 02/27/21 12 at Tennessee 01/06/21
I LWL31 FUUL3	12 vs Central Arkansas 12/12/20
	13 vs Lipscomb 12/16/23
	14 6x - LAST: at Georgia 02/02/22



MUSSELMAN MILESTONE COLLEGIATE WINS

OVERALL

1	11/13/15	vs Coastal Carolina (Honolulu, Hawaii)	73-56
100	01/24/19	Colorado State (Reno, Nev.)	100-60
200	02/07/23	at Kentucky (Lexington, Ky.)	88-73

AT ARKANSAS

1	11/05/19	Rice (Fayetteville, Ark.)	91-43
50	11/23/21	vs Cincinnati (Kansas City, Mo.)	73-67
100	11/29/23	vs #7 Duke (Fayetteville, Ark.)	80-75

MUSSELMAN PLAYERS OF NOTE CODY MARTIN

· Charlotte Hornets (Free Agent) · 2019-pres.

2x All-Mountain West (2018 and 2019)

CALEB MARTIN

NEVADA

NEVADA

NEVADA

ARKANSAS

NEVADA

- · Hornets (2019 2nd Rd / 36th pick) · Heat 2021-pres.
- 2x First Team All-America (2018 and 2019)

JORDAN CAROLINE

NEVADA • 3x First Team All-Mountain West (2018 and 2019)

CAM OLIVER

Rockets (2021 Free Agent)

Led Australian NBL in rebounding in 2020

JALEN HARRIS

• Toronto Raptors (2nd Rd / 59th pick) • 2020

ISAIAH JOE

• 76ers (2nd Rd • 49th pick) 2020-22: Thunder 2022-pres. **MASON JONES** ARKANSAS

- Rockets, 76ers, Lakers & Kings (2021 Free Agent)
- · 2020 All-American & 2020 SEC Player of the Year ARKANSAS

MOSES MOODY

- Golden State Warriors (1st Rd •14th pick) 2021
- 1st "one-and-done" in Arkansas history
- · 2021 All-American & 2021 SEC Freshman of the Year

JD NOTAF

• 2021 6th Man of the Year • Bleacher Report's National & SEC

- · 2022 All-American and consensus 1st team All-SEC

STANLEY UMUDE

ARKANSAS

- Detroit Pistons (2023 free agent) **JAYLIN WILLIAMS**
- OKC Thunder (2nd Rd 34th pick)

1st team All-SEC / Defensive All-SEC **ANTHONY BLACK**

ARKANSAS

ARKANSAS

ARKANSAS

ARKANSAS

ARKANSAS

- Orlando Magic (1st Rd 6th pick)
- 2nd team All-SEC / SEC All-Freshman Team

NICK SMITH JR.

· Charlotte Hornets (1st Rd · 27th pick)

JORDAN WALSH

· Boston Celtics (2nd Rd · 38th pick)

RICKY COUNCIL IV

- · Philadelphia 76ers (free agent)
- 2nd team All-SEC

IN HIS FIRST EIGHT YEARS AS A **COLLEGIATE HEAD COACH**

- » Twice led the NCAA in FT Made (2016 & 2022)
- Led the NCAA in FT Attempts (2022)
- Led the NCAA in 3-pt FG Pct Defense (2020)
- Ranked 1st (4x) or 2nd (3x) seven times in the league in FT Made
- Ranked 1st (5x) or 2nd (2x) seven times in the league in FT Attempts
- 8x Ranked among NCAA top 25 in FT Atts AND 7x in FT Made
- 4x Led the league in Scoring Margin (2017, '18, '19, '21)
- 4x Led the league in Fewest Turnovers (2017, '18, '19, '20)
- 3x Led the league in Overall W-L Percentage (2017, '18, '19) 3x - Led the league in Assist-To-TO Ratio
- (2017, '18, '19) » 3x - In NCAA top 20 in 3PTFG% Defense (2017, '18, '20)

OTHER TEAM HIGHLIGHTS

- 2nd in the NCAA in Assist-To-TO Ratio (2018)
- 2nd in the NCAA in Total Rebounds (2016)
- 2nd in the NCAA in Free Throws Made (2021)
- 3rd in the NCAA in Total Blocked Shots (2016)
- » 4th in the NCAA in Rebound Margin (2016)
- » 4th in the NCAA in Fewest TO Per Gm (2018)

PLAYER HIGHLIGHTS

- No Players in the NBA in 8 yrs as college coach
 Ax Players led his league in 3-PT FG Made
- 3x Player led his league in points scored
- 4 All-Americans
 - (Caleb Martin 2x, Mason Jones. Moses Moody, JD Notae)
- » 21 All-Conference Honors

Scoring Below 50 Points:

Scoring 50-59 Points:

Scoring 60-69 Points:

Scoring 70-79 Points:

Scoring 80-89 Points:

Scoring 90-99 Points:

Scoring 100 or More Points:

- At Arkansas

- At Arkansas

- At Arkansas

- At Arkansas

· At Arkansas

- At Arkansas:

- At Arkansas

Home:..

Neutral:

Home:..

Away. Neutral:

Home.

Awav:

Neutral:

Home.

Away:

Neutral:

Home:

Away:

Neutral:

Home:

Neutral:

Home:

Away:

Neutral

Away:

- » 7 All-Defensive Team Honors
- » 3 Conference Newcomers of the Year
- 3 Conference 6th Man Award
- » 2 Conference Players of the Year
- » 2 Conference Freshman of the Year

MUSSELMAN RECORD • POINTS SCORED

.0-0.

.0-0.

0-11

.6-14.

5-8

15-15

19-8

.11-3.

.10-1..

....1-0..

3-1.

» 1 Conference Defensive Player of the Year

0-0

.0-0

1-16

...1-8 .0-2 at Arkansas

25-30

.. 18-19

77-30

.39-19

29-6

30-1

..15-0

12-1

..4-0

Away:

Neutral:.

0-0 at Arkansas

0-0 at Arkansas

0-0 at Arkansas

.0-6 at Arkansas

.1-0 at Arkansas

11-6 at Arkansas

4-8 at Arkansas

.2-5 at Arkansas

24-5 at Arkansas

.3-9 at Arkansas

15-5 at Arkansas

20-0 at Arkansas

.5-4 at Arkansas

4-2 at Arkansas

11-0 at Arkansas

4-0 at Arkansas

0-0 at Arkansas

3-0 at Arkansas

.1-0 at Arkansas

0-0 at Arkansas

BEST WINNING PERCENTAGE

active NCAA Division I head coaches (min 5 yrs • Division I wins - Thru Feb. 18

1	Mark Few, Gonzaga	708-141	.834	25 yrs
2	Bill Self, Kansas	792-243	.765	31 yrs
3	Brian Dutcher, San Diego St.	171-53	.763	7 yrs
4	John Calipari, Kentucky	808-258	.758	32 yrs
5	Chris Jans, Mississippi State	181-65	.736	8 yrs
6	Darian DeVries, Drake	144-53	.731	6 yrs
7	Tony Bennett, Virginia	430-164	.724	18 yrs
8	Thad Matta, Butler	469-182	.720	19 yrs
9	Bruce Pearle, Auburn	655-262	.714	29 yrs
10	Randy Bennett, Saint Mary's	528-214	.712	23 yrs
11	Chris Beard, Ole Miss	256-104	.711	12 yrs
12	ERIC MUSSELMAN, ARKANSAS	217-89	.709	9 yrs
13	Tom Izzo, Michigan State	704-289	.709	29 yrs



MUSSELMAN RECORD • POINTS ALLOWER

Opponent Scores Below 50 Points:	12-0
- At Arkansas	10-0
Home:10-0	9-0 at Arkansas
Away:1-01-0	0-0 at Arkansas
Neutral:1-01-0	1-0 at Arkansas
Neutral: 1-0. 1-0. Opponent Scores 50-59 Points:	40-1
- At Arkansas	22-0
Home:28-1	17-0 at Arkansas
Away:9-09	3-0 at Arkansas
Neutral:3-0	2-0 at Arkansas
Opponent Scores 60-69 Points: - At Arkansas	78-12
- At Arkansas	34-6
Home:47-1	22-1 at Arkansas
Away:13-6	2-4 at Arkansas
Neutral:18-5	10-1 at Arkansas
Opponent Scores 70-79 Points:	64-32
- At Arkansas	32-22
Home:34-9	17-8 at Arkansas
Away:17-18	
Neutral:13-5	8-3 at Arkansas
Opponent Scores 80-89 Points: - At Arkansas	20-28
- At Arkansas	7-18
Home:8-6	3-4 at Arkansas
Away:9-14	4-7 at Arkansas
Neutral:3-8	0-7 at Arkansas
Opponent Scores 90-99 Points:	3-11
- At Arkansas	2-8
Home:3-3	2-1 at Arkansas
Away:0-6	
Neutral:0-2	
Opponent Scores 100 or More Point	s: 1-2
- At Arkansas	0-0
Home:0-0	0-0 at Arkancac

0-0 at Arkansas

0-0 at Arkansas



Pronounced: KAV-lif

Including 2023-24, has TWO years of collegiate eligibility ... Graduated from Temple (Summer '23) - Adult & Organizational Development ... Pursuing a second undergraduate degree from Arkansas in Food, Health & Nutrition ... Born on June 24, 2000, in Hillside, N.J. ... Son of Gary & Daniella Battle ... Brother: Tyus played at Syracuse. Sister: GiGi

• In 2022-23, Battle averaged a team-best 17.9 points in 27 games, including 13 games with 20-plus points, and **ranked 10th in the NCAA in free throw percentage** ... In his collegiate career, Battle has played in 69 games (19 starts) and scored 871 points, averaging 12.6 points and 3.2 rebounds. He has shot 40.6% from the field, 35.4% from 3-point and 84.1% from the free throw line.

OWNTEN DOODLE	DAADITA	191
SOPHOMORE (at Temple)		(3)
01/26/21 • TULSA	22 pts	11 reb
02/21/21 • SOUTH FLORIDA	32 pts	10 reb
03/11/21 • vs South Florida	18 pts	10 reb

CADEED NAIRI E-NAIRI EC /3)

IN THE RANKINGS	No.	SEC
FT Made	90	10th
FT Att	110	154th
FT%	.818	14th

• Has led the team in scoring 7x ... In THE FIRST FOUR GAMES, he scored 21 points, made 5 FG, made 3 3's and made 8 FT .. IN THE FIFTH, he scored a season-high 25 with 7 FG. 4 3's and 7 FT.

2023-24 HIGHLIGHTS

- ALCORN: Led the team in scoring with 21 points (5-of-9 FG 3-of-6 3PT 8-of-9 FT) and tied for the team lead at +23.
- \bullet **GWU:** Once again, led the team in scoring with 21 points (5-of-9 FG \bullet 3-of-4 3PT \bullet 8-of-10 FT).
- MEMPHIS: Led the team with 21 points, making 3-of-4 3-pointers and going 8-of-11 at the line.
- DUKE: Led the team with 21 points and added five rebounds and five assists ... Scored 15 of his 21 in the second half including 13 during a 16-3 run to put the Hogs up 14.
- FURMAN: Reached 1,000 career points, making his first shot attempt a 3-pointer at 16:07 in the first half ... For the second-straight game, led the team in scoring with a season-high 25 points, making season highs in FG (7) and 3's (4) ... Scored 20 in the second half (5-of-8 FG; 3-of-5 3PT; 7-of-8 FT).
- OKLAHOMA: Led the team with 13 points, going 8-of-8 from the free throw line.
- ACU: Scored 18 points and added four rebounds ... Had 14 second-half points, making 3-of-4 from deep, as Arkansas erased a seven-point halftime deficit and Battle was +17 for the game.
- @ OLE MISS: Led the team with 11 points and tied for the team lead with four rebounds ... Added two assists.
- KENTUCKY: Scored 11 points, making a pair of 3-pointers, with two assists, a steal and a blocked shot.
- @ MIZZOU: Hit two of the Hogs' four 3's and added two assists and two steals.
- @ MISS STATE: Scored an SEC best 18 points, going 7-of-13 from the field and 4-of-6 at the line ... The 7 field goals made and 13 attempts not only were SEC bests, but tied his overall season bests as well ... Played 34:09.

KHALIF RATTLE 2023-24 GAME STATS

	RIALIF DATTLE 2023-24 VAME STATS																							
Opponent	Date	GS	Min	FG	FGA	Pct	3FG	3A	Pct	FT	FTA	Pct	0	D	Tot	Avg	PF	FO	A	TO	Blk	Stl	Pts	Avg
ALCORN	11/06/23		19	5	9	.556	3	6	.500	8	9	.889	1	2	3	3.0	3	0	2	3	0	0	21	21.0
GARDNER-WEBB	11/10/23		25	5	9	.556	3	4	.750	8	10	.800	0	4	4	3.5	1	0	1	0	0	0	21	21.0
OLD DOMINION	11/13/23		20	3	6	.500	2	3	.667	5	6	.833	0	2	2	3.0	2	0	1	1	0	0	13	18.3
UNC GREENSBORO	11/17/23		34	2	10	.200	1	6	.167	6	8	.750	0	6	6	3.8	3	0	2	2	0	0	11	16.5
vs Stanford	11/22/23		31	2	11	.182	1	4	.250	4	4	1.000	0	1	1	3.2	5	1	0	1	0	1	9	15.0
vs Memphis	11/23/23		30	5	8	.625	3	4	.750	8	11	.727	0	2	2	3.0	5	1	0	4	0	1	21	16.0
vs North Carolina	11/24/23		18	3	7	.429	0	3	.000	3	3	1.000	0	4	4	3.1	4	0	1	1	0	0	9	15.0
DUKE	11/29/23		31	5	13	.385	3	8	.375	8	11	.727	0	5	5	3.4	4	0	5	2	0	0	21	15.8
FURMAN	12/04/23		24	7	11	.636	4	7	.571	7	8	.875	0	- 1	- 1	3.1	3	0	1	0	0	1	25	16.8
vs Oklahoma	12/09/23		28	2	10	.200	1	4	.250	8	8	1.000	0	2	2	3.0	1	0	1	2	0	1	13	16.4
vs Lipscomb	12/16/23		11	1	5	.200	0	2	.000	0	0	.000	0	2	2	2.9	2	0	0	1	0	0	2	15.1
ABILÉNE CHRISTIAN	12/21/23		27	5	8	.625	3	4	.750	5	6	.833	0	4	4	3.0	3	0	0	3	0	1	18	15.3
UNCW	12/30/23		7	0	5	.000	0	2	.000	2	2	1.000	0	1	1	2.8	0	0	1	0	0	1	2	14.3
AUBURN	01/06/24		17	1	4	.250	0	1	.000	2	4	.500	0	2	2	2.8	1	0	0	1	1	0	4	13.6
at Georgia	01/10/24		24	1	8	.125	1	4	.250	0	0	.000	0	- 1	- 1	2.7	3	0	3	1	0	1	3	12.9
at Florida	01/13/24		2	0	2	.000	0	- 1	.000	0	0	.000	0	1	1	2.6	1	0	0	0	0	0	0	12.1
TEXAS A&M	01/16/24		DNP																					
SOUTH CAROLINA	01/20/24		5	1	3	.333	1	2	.500	0	0	.000	0	0	0	2.4	0	0	0	0	0	0	3	11.5
at Ole Miss	01/24/24	*	27	2	9	.222	1	5	.200	6	7	.857	1	3	4	2.5	1	0	2	1	1	0	11	11.5
KENTUCKY	01/27/24	*	34	3	10	.300	2	6	.333	3	4	.750	1	4	5	2.6	2	0	2	1	1	1	11	11.5
at Missouri	01/31/24	*	15	2	6	.333	2	2	1.000	0	0	.000	0	3	3	2.7	3	0	2	1	0	2	6	11.2
at LSU	02/03/24	*	9	0	3	.000	0	2	.000	0	0	.000	0	1	1	2.6	0	0	0	0	0	1	0	10.7
GEORGIA	02/10/24		3	0	1	.000	0	- 1	.000	0	0	.000	0	0	0	2.5	1	0	0	0	0	0	0	10.2
TENNESSEE	02/14/24		15	2	5	.400	1	3	.333	3	3	1.000	0	1	1	2.4	2	0	1	0	0	2	8	10.1
at Mississippi St.	02/17/24	*	34	7	13	.538	0	4	.000	4	6	.667	0	2	2	2.4	5	1	2	0	0	0	18	10.4
Totals		5	490	64	176	.364	32	88	.364	90	110	.818	3	54	57	2.4	55	3	27	25	3	13	250	10.4



BATTLE'S PERSONAL BESTS

• /•	ш.	L 3 FERSUNAL DES
POINT	'S	
Season:	25	vs Furman (12/04/23)
Career:	32	vs South Florida (02/21/21)

Total (22/17/24)

FG MADE

Season: 7 (2x) LAST at Mississippi State (02/17/24)

Career: 10 (2x) LAST vs Richmond (11/22/22)

 Career:
 10 (2x)
 LAST vs Richmond (11/22/22)

 SEC:
 7
 at Mississippi State (02/17/24)

 FG ATTEMPTED

 Season:
 4
 vs Furman (12/04/23)

 Career:
 6
 vs Richmond (11/22/22)

 SEC:
 2 (2x)
 LAST at Missouri (01/31/24)

 3-PT FG ATTEMPTS

Season: 8 vs Duke (11/29/23) Career: 14 at Tulsa (01/10/23) SEC: 6 vs Kentucky (01/27/24) FT MADE

 Season:
 8 (5x)
 LAST vs Oklahoma (12/09/23)

 Career:
 10
 vs South Florida (02/21/21)

 SEC:
 6
 at Ole Miss (01/24/24)

ri Ai	I EMP	I EV
Season:	11 (2x)	LAST vs Duke (11/29/23)
Career:	12	vs South Florida (02/21/21)
SEC:	7	at Ole Miss (01/24/24)
REBOL	JNDS	

Career:	11	vs Tulsa (01/26/21)
SEC:	5	vs Kentucky (01/27/24)
ASSIS	TS	

vs LINC Greenshoro (11/17/23)

Season: 6

 Season:
 5
 vs Duke (11/29/23)

 Career:
 6
 vs UMES (12/20/22)

 SEC:
 3
 at Georgia (01/10/24)

 Season:
 2 (2x)
 LAST vs Tennessee (02/14/24)

 Career:
 4 (2x)
 LAST vs UMES (12/20/22)

 SEC:
 2 (2x)
 LAST vs Tennessee (02/14/24)

 BLOCKED SHOTS

 Season:
 1 (3x)
 LAST at Ole Miss (01/24/24)

 Career:
 2
 vs South Florida (03/11/21)

 SEC:
 1 (3x)
 LAST vs Kentucky (01/27/24)

	RMALIF BAITLE CAREER STATISTICS																								
Year	GP	GS	Min	Avg	FG	FGA	Pct	3FG	3FGA	Pct	FT	FTA	Pct	0ff	Def	Tot	Avg	PF	FO	Ast	TO	Blk	Stl	Pts	Avg
2019-20 (Butler)	24	0	262	10.9	25	75	.333	13	43	.302	9	14	.643	0	25	25	1.0	32	0	13	18	0	10	72	3.0
2020-21 (Temple) 11	4	346	31.5	51	146	.349	23	73	.315	40	50	.800	8	62	70	6.4	34	0	26	30	2	4	165	15.0
2021-22 (Temple)* 7	7	223	31.9	50	93	.538	21	43	.488	29	36	.806	3	24	27	3.9	16	0	7	15	0	3	150	21.4
2022-23 (Temple	e) 27	8	869	32.2	155	378	.410	77	220	.350	97	108	.898	8	88	96	3.6	53	0	49	62	3	26	484	17.9
2023-24 (ARK)	24	5	490	20.4	64	176	.364	32	88	.364	90	110	.818	3	54	57	2.4	55	3	27	25	3	13	250	10.4
TOTAL	93	24	2190	23.5	345	868	.397	166	467	.355	265	318	.833	22	253	275	3.0	190	3	122	180	8	56	1121	12.1

G • 6-1 • 150 • So. (3) || Flint, Mich. (PHHoenix (Arz.) Prep / Washington)

Is a walkon for the 2023-24 season ... Has THREE years of collegiate eligibility remaining including this year ... Major: Communications ... Born on Feb. 23, 2003, in Beecher, Mich. ... Son of Keyon Menifield Sr. and Shamere Lundy • Brother: Keyonta. Sisters: Diondra and Serenity

- Played one season at Washington and was named the PAC-12 All-Freshman team ... His 1.87 assist-turnover ratio led all Pac-12 freshmen
- Missed the first 10 games ... Granted a waiver by the NCAA and became eligible to play starting the Dec. 16 game versus Lipscomb.

SEC PLAYER OF THE WEEK (Jan. 1) - scored a career-high 32 points in the win over UNCW.

- LIPSCOMB: Made his debut in a Razorback uniform at 11:46 in the first half ... Scored his first basket on an offensive put-back at 4:06 ... Added three rebounds and two assists with zero turnovers.
- ACU: Had 11 points and six rebounds ... Played all 20 minutes of the second half when he scored 11 points and had five rebounds to help Arkansas erase a seven-point halftime deficit ... Led the team with a +21 for the game.
- UNCW: Scored a career-high 32 points with five assists and four rebounds to be named SEC PLAYER OF THE WEEK ... Was 8-of-14 from the field (3-of-7 3PT) and with career-high in free throws made and attempts (13-of-17) ... 1 of 2 Razorbacks to have a plus/minus in double-digits at +17 in the 6-point win ... Scored 17 first-half points (5-of-7 FG • 2-of-3 3PT • 5-of-8 FT)...
- AUBURN: For the second straight game, led the team in scoring with 14 points while tying a career-high with four 3's made ... Added a team-high four assists.
- TEXAS A&M: Had two steals and a tied his career high with two blocked shots.
- @ MIZZOU: Scored 16 points, going 6-of-6 at the line, with three assists.
- GEORGIA: Tied for the team lead with 15 points and added four rebounds ... Scored 11 of his 15 in the second half ... Also tied for team lead with a +8 .

Opponent Date GS Min FG FGA Pct 3FG 3A Pct FT FTA Pct O D Tot Avg PF FO A TO BIk Sti Pts Avg																								
Opponent	Date	GS	Min	FG	FGA	Pct	3FG	3A	Pct	FT	FTA	Pct	0	D	Tot	Avg	PF	F0	A	TO	Blk	StI	Pts	Avg
ALCORN	11/06/23																							
GARDNER-WEBB	11/10/23																							
OLD DOMINION	11/13/23																							
UNC GREENSBORO	11/17/23																							
vs Stanford	11/22/23																							
vs Memphis	11/23/23																							
vs North Carolina	11/24/23																							
DUKE	11/29/23																							
FURMAN	12/04/23																							
vs Oklahoma	12/09/23		-																					
vs Lipscomb	12/16/23		19	1	3	.333	0	1	.000	0	0	.000	1	2	3	3.0	3	0	2	0	0	0	2	2.0
ABILENE CHRISTIAN	12/21/23		28	4	8	.500	0	3	.000	3	4	.750	1	5	6	4.5	1	0	2	4	0	0	11	6.5
UNCW	12/30/23	*	35	8	14	.571	3	7	.429	13	17	.765	1	3	4	4.3	0	0	5	3	0	0	32	15.0
AUBURN	01/06/24	*	32	5	15	.333	4	9	.444	0	3	.000	0	3	3	4.0	0	0	4	2	0	1	14	14.8
at Georgia	01/10/24	*	15	0	5	.000	0	2	.000	0	0	.000	0	0	0	3.2	1	0	1	1	0	1	0	11.8
at Florida	01/13/24		3	0	1	.000	0	0	.000	0	0	.000	0	0	0	2.7	0	0	0	0	0	0	0	9.8
TEXAS A&M	01/16/24		12	1	4	.250	1	2	.500	0	0	.000	0	1	- 1	2.4	4	0	2	0	2	1	3	8.9
SOUTH CAROLINA	01/20/24		2	1	2	.500	0	1	.000	0	0	.000	0	0	0	2.1	0	0	0	0	0	0	2	8.0
at Ole Miss	01/24/24	*	24	3	10	.300	1	3	.333	0	0	.000	0	1	1	2.0	1	0	1	1	0	1	7	7.9
KENTUCKY	01/27/24		DNP																					
at Missouri	01/31/24		32	4	11	.364	2	3	.667	6	6	1.000	0	2	2	2.0	0	0	3	1	0	0	16	8.7
at LSU	02/03/24		21	1	5	.200	0	2	.000	2	3	.667	0	1	1	1.9	1	0	1	2	0	0	4	8.3
GEORGIA	02/10/24		30	6	11	.545	1	5	.200	2	2	1.000	1	3	4	2.1	3	0	1	5	1	1	15	8.8
TENNESSEE	02/14/24		14	2	7	.286	1	3	.333	0	0	.000	0	4	4	2.2	3	0	0	2	1	0	5	8.5
at Mississippi St.	02/17/24		4	0	0	.000	0	0	.000	0	0	.000	0	0	0	2.1	0	0	0	0	0	0	0	7.9
Totals		4	271	36	96	.375	13	41	.317	26	35	.743	4	25	29	2.1	17	0	22	21	4	5	111	7.9

KEYON MENIFIELD JR. 2023-24 GAME STATS



7	H	т	н	н	1	ব	n	45	14	77	Π	D	143	TS

- 11		TED O I LINGUINAL BLOID
POINT	S	
Season:	32	vs UNC Wilmington (12/30/23)
Career:	32	vs UNC Wilmington (12/30/23)
SEC:	16	at Missouri (01/31/24)

FG MADE

Season:	8	vs UNC Wilmington (12/30/23)
Career:	11	vs Oregon (02/15/23)
SEC-	5	vs Auhurn (01/06/24)

FG ATTEMPTED

Season:	15	vs Auburn (01/06/24)
Career:	21	vs North Florida (11/11/22)
SEC:	15	vs Auburn (01/06/24)
3-POI	NT FO	MADE

vs Auburn (01/06/24) Season: Career: 4 (3x) LAST vs Auburn (01/06/24) SEC: 4 vs Auburn (01/06/24)

3-PT FG ATTEMPTS vs Auburn (01/06/24) Season: Career: 9 vs Auburn (01/06/24) vs Auburn (01/06/24)

FT MADE

Season:	13	vs UNC Wilmington (12/30/23)
Career:	13	vs UNC Wilmington (12/30/23)
SEC:	6	at Missouri (01/31/24)

FT ATTEMPTED

Season:	17	vs UNC Wilmington (12/30/23)
Career:	17	vs UNC Wilmington (12/30/23)
SEC:	6	at Missouri (01/31/24)

REBOUNDS

Season:	6	vs Abilene Christian (12/21/23)
Career:	8	vs Oregon State (02/18/23)
SEC:	4 (2x)	LAST vs Tennessee (02/14/24)

ASSISTS Season:

Season:	5	vs UNC Wilmington (12/30/23)
Career:	8	at Arizona State (01/08/23)
SEC:	4	vs Auburn (01/06/24)
STEAL	LS	

Season: 1(3x) LAST vs Texas A&M (01/16/24) vs Stanford (01/12/23) LAST vs Georgia (02/10/24) **Career: 4** SEC: 1(3x) SEC:

BLOCKED SHOTS

vs Texas A&M 01/16/24 Season: Career: 2 (2x) LAST vs Texas A&M (01/16/24)
SEC: 2 vs Texas A&M 01/16/24

MINUTES

Season: 35:05 vs UNC Wilmington (12/30/23) Career: 42:49 vs Oregon (02/15/23) vs Auburn (01/06/24)

								KEY	<u>on m</u>	ENIFIE	ELD C	AREE	<u>r stat</u>	<u> ISTIC</u>	S									
Year	GP	GS	Min	Avg	FG	FGA	Pct	3FG	3FGA	Pct	FT	FTA	Pct	0ff	Def	Tot	Avg	PF FC	As	t TO	Blk	Stl	Pts	Avg
2022-23 (WASH) 32	21	918	28.7	121	295	.410	35	106	.330	44	63	.698	23	69	92	2.9	40 C	9	9 53	7	36	321	10.0
2023-24 (ARK)	14	4	271	19.4	36	96	.375	13	41	.317	26	35	.743	4	25	29	2.1	17 C	2	2 21	4	5	111	7.9
TOTAL	46	25	1189	25.8	157	391	.402	48	147	.327	70	98	.714	27	94	121	2.6	57 C	12	1 74	11	41	432	9.4





SOPHOMORE (at ARK)

11/07/22 • NORTH DAKOTA STATE

11/16/22 • SOUTH DAKOTA STATE

R-SOPHOMORE (at ARK) 11/22/23 • vs Stanford

11/23/23 • vs Memphis

- back-to-back games

11/29/23 • DUKE

Pronounced: Trev-In "Brazil"

Including 2023-24, has THREE years of collegiate eligibility ... Major: Communications ... Born on Jan. 7, 2003, in Springfield, Mo. ... The son of Phillip Brazile and Melissa Baldwin ... Siblings: Phillip Brazile II; Brittany Brazile; Reece Winn; Tamia Brazile; Mariah Fuller; Prince Fuller

- 1 of 50 on the Jersey Mike's Naismith Player of the Year Trophy Preseason Watch List
- •1 of 20 on the Karl Malone Power Forward of the Year Preseason Watch List
- 2023-24 First Team Preseason All-SEC by media and coaches
- SEC PLAYER OF THE WEEK (Dec. 4) for his performance vs Duke.
- Only played nine games in 2022-23 before suffering a season-ending knee injury

IN THE RANKINGS	No.	SEC	
Double-Doubles	3	9th	
Blocks/gm	1.26	8th	
Blocked Shots	24	13th	(Has
Rebounds/gm	6.5	12th	

· Has made 57 baskets this year 40 of the 57 have come by either dunks (22) or 3-pointers (18).

missed 6.5 gms)

• Has led the team in rebounding 10x

- GWU: Had 5 blocked shots, led the team in rebounds (7) and scored 10 points (4-of-4 FG, 1-of-1 3PT).
- ODU: Blocked four shots and scored 11 points 10 in the second half as he hit 2-of-4 from deep
- STANFORD: Had a career-high 17 rebounds (career-high eight offensive) and recorded his third career double-double, adding a season-high 14 points ... Made a 3-pointer to start second OT ... Was 6-of-6 at the free throw line ... Played a career-high 45:52.
- MEMPHIS: For the second consecutive game, recorded a double-double with 13 points and 10 rebounds (seven offensive).
- DUKE: For the third time in four games, had a double-double with 19 points and 11 rebounds ... Was 6-of-9 FG, making a career-high four 3-pointers ... All 11 rebounds were on the defensive end ... Added two blocked shots ... Hit a key 3-pointer with 2:16 left to put the Hogs up 12 ... Was later named SEC Player of the
- UNCW: Just missed a double-double with 12 points and eight rebounds.
- AUBURN: Had 11 points (with three dunks) and led the team with seven rebounds and three blocked shots.
- TEXAS A&M: Tied career highs in both free throws made (6) and attempts (8).
- @ OLE MISS: Only played the first half (12:04) but still tied for the team lead with four rebounds for the game.

				TR	EV	ON B	RAZ	1	202	3-24	l G	AME	ST	TS	,									
Opponent	Date	GS	Min	FG	FGA	Pct	3FG	3A	Pct	FT	FTA	Pct	0	D	Tot	Avg	PF	F0	A	TO	Blk	Stl	Pts	Avg
ALCORN	11/06/23	*	22	4	5	.800	1	2	.500	4	4	1.000	1	5	6	6.0	0	0	0	1	0	1	13	13.0
GARDNER-WEBB	11/10/23	*	23	4	4	1.000	1	1	1.000	1	2	.500	1	6	7	6.5	4	0	0	3	5	0	10	11.5
OLD DOMINION	11/13/23	*	30	3	7	.429	2	4	.500	3	6	.500	2	2	4	5.7	3	0	2	2	4	1	11	11.3
UNC GREENSBORO	11/17/23	*	29	3	6	.500	1	4	.250	2	2	1.000	2	7	9	6.5	3	0	0	2	2	1	9	10.8
vs Stanford	11/22/23	*	45	3	12	.250	2	5	.400	6	6	1.000	8	9	17	8.6	2	0	2	2	0	2	14	11.4
vs Memphis	11/23/23	*	39	5	10	.500	1	3	.333	2	2	1.000	7	3	10	8.8	4	0	1	3	0	2	13	11.7
vs North Carolina	11/24/23	*	21	0	4	.000	0	1	.000	0	0	.000	0	2	2	7.9	3	0	1	3	2	0	0	10.0
DUKE	11/29/23	*	37	6	9	.667	4	7	.571	3	6	.500	0	11	11	8.3	3	0	0	2	2	0	19	11.1
FURMAN	12/04/23	*	27	5	8	.625	2	3	.667	1	1	1.000	0	4	4	7.8	0	0	0	0	2	0	13	11.3
vs Oklahoma	12/09/23	*	15	0	2	.000	0	1	.000	0	0	.000	0	1	1	7.1	3	0	1	1	0	2	0	10.2
vs Lipscomb	12/16/23	*	24	3	7	.429	0	1	.000	0	- 1	.000	2	4	6	7.0	0	0	1	2	1	0	6	9.8
ABILÉNE CHRISTIAN	12/21/23	*	15	3	6	.500	1	2	.500	1	2	.500	2	2	4	6.8	1	0	0	2	1	1	8	9.7
UNCW	12/30/23	*	33	5	8	.625	0	1	.000	2	3	.667	2	6	8	6.8	5	1	1	- 1	0	0	12	9.8
AUBURN	01/06/24	*	33	5	9	.556	1	5	.200	0	0	.000	1	6	7	6.9	1	0	0	1	3	0	11	9.9
at Georgia	01/10/24	*	33	3	7	.429	1	4	.250	2	4	.500	3	3	6	6.8	3	0	0	3	0	0	9	9.9
at Florida	01/13/24	*	26	3	10	.300	1	4	.250	0	0	.000	1	6	7	6.8	1	0	1	3	0	2	7	9.7
TEXAS A&M	01/16/24	*	34	1	5	.200	0	2	.000	6	8	.750	0	5	5	6.7	2	0	0	1	1	0	8	9.6
SOUTH CAROLINA	01/20/24	*	25	1	3	.333	0	1	.000	1	2	.500	0	6	6	6.7	1	0	0	0	1	1	3	9.2
at Ole Miss	01/24/24		12	0	1	.000	0	1	.000	3	4	.750	1	3	4	6.5	0	0	0	3	0	1	3	8.9
KENTUCKY	01/27/24		(P-Inj																					
at Missouri	01/31/24	DI	(P-Inj																					
at LSU	02/03/24		(P-Inj																					
GEORGIA	02/10/24		(P-Inj																					
TENNESSEE	02/14/24	DI	(P-Inj																					
at Mississippi St.	02/17/24		(P-Inj																					
Totals		18	523	57	123	.463	18	52	.346	37	53	.698	33	91	124	6.5	39	1	10	35	24	14	169	8.9



BRAZILE'S PERSONAL BESTS

LAST vs Auburn (01/06/24)

	7117-1
ı	POINTS

vs Duke (11/29/23) vs San Jose State (12/03/22) Season: Career: 23

11 (2x) FG MADE

vs Duke (11/29/23) vs San Jose State (12/03/22) Career: 8 LAST vs Auburn (01/06/24)

FG ATTEMPTED

 Season:
 12
 vs Stanford (11/22/23)

 Career:
 14 (2x)
 LAST vs San Diego St (11/23/22)

 SEC:
 9 (2x)
 LAST vs Auburn (01/06/24)

vs Duke (11/29/23) **vs Duke (11/29/23)** LAST vs Auburn (01/06/24) Career: 4

3-PT FG ATTEMPTS

vs Duke (11/29/23) vs San Diego State (11/23/22) Career: 8 vs Auburn (01/06/24

FT MADE

Season: 6 (2x) LAST vs Teas A&M (01/16/24) Career: 6 (3x) LAST vs Texas A&M (01/16/24)
SEC: 6 vs Texas A&M (01/16/24)

FT ATTEMPTED

8 vs Texas A&M (01/16/21) 8 (2x) LAST vs Texas A&M (01/16/24) Season: 8 SEC: vs Texas A&M (01/16/24)

REBOUNDS Season: 17

vs Stanford (11/22/23) vs Stanford (11/22/23) Career: 17 SEC: 10 vs Georgia (03/05/22) ASSISTS

Season:

LAST vs Stanford (11/22/23) vs Alabama (01/08/22) vs Alabama (01/08/22) 2 (2x) Career: 3

STEALS

LAST vs Oklahoma (12/09/23) Season: 2 (3x) LAST vs Oklahoma (12/09/23)

Career: 2 (8x) LAST vs Oklahoma (12/09/23) vs Texas A&M (01/15/22)

BLOCKED SHOTS

Season: 5 Career: 6 vs Gardner-Webb (11/10/23) vs Illinois (12/22/21) 4 (2x) vs Georgia (03/05/22)

MINUTES

Season: 45:52 vs Stanford (11/22/23) **Career:** 45:52 vs Stanford (11/22/23) SEC: 34:20 vs Texas A&M (01/16/24)

								TRE	VON	BRAZ	ILE CA	Ree	STAT	ISTIC	S									
Year	GP	GS	Min	Avg	FG	FGA	Pct	3FG	3FGA	Pct	FT	FTA	Pct	Off	Def	Tot	Avg	PF F0	Ast	TO	Blk	Stl	Pts	Avg
2021-22 (MIZZO	U) 24	22	507	21.1	57	105	.543	10	31	.323	27	46	.587	28	92	120	5.0	30 0	18	27	46	10	151	6.3
2022-23 (ARK)	* 9	0	243	27.0	37	77	.481	11	29	.379	21	31	.677	9	45	54	6.0	23 1	9	20	11	9	106	11.8
2023-24 (ARK)	19	18	523	27.5	57	123	.463	18	52	.346	37	53	.698	33	91	124	6.5	39 1	10	35	24	14	169	8.9
TOTAL	52	40	1273	24.5	151	305	.495	39	112	.348	85	130	.654	70	228	298	5.7	92 2	37	82	81	24	426	8.2





G • 6-3 • 180 • Grad. Sr. (1) • Durham, N.C. (Quality Education Acad. / Louisville)

The 2023-24 season is his final year of eligibility ... Graduated from Louisville (Spring '23) - Sport Management ... Pursuing a second undergraduate degree from Arkansas in Arts & Sciences ... Born on Dec. 18, 1999, in Durham, N.C. • Son of Elbert Ellis, Jr. and Tasha McArthur ... Dad (Elbert) was a six-time All-American track athlete at Pitt. Brothers: Deon McArthur, Mannie Ellis & Jeremiah Ellis

- · Scored 843 points in two seasons at Louisville, including 565 last season ... Played two seasons at Tallahassee CC, two at Louisville.
- · 2022-23 All-ACC Honorable Mention ... 2021-22 Runner-up for Sixth Man of the Year.
- Two-time JuCo All-American
- On the Department's Honor Roll (3.0-3.49 GPA) for Fall 2023.

CAREER DOUBLE-DOUBLES (1)

SENIOR (at UofL)
12/14/22 • WESTERN KENTUCKY 30 pts 10 ast

• After not playing (coaches decision) at Mizzou and at LSU), Ellis has started the last three games 29 points (5-of-11 from 3-point range) with eight assist and five steals.

2023-24 HIGHLIGHTS

- GWU: Grabbed a career-high six rebounds and scored 13 points.
- ODU: Led Arkansas with 17 points, scoring 15 in the second half on 6-of-8 shooting ... Finished with eight assists and ZERO turnovers.
- UNCG: Scored 19 points, all in the second half, going 7-of-8 at the line.
- MEMPHIS: Led the team with three assists
- DUKE: Led the team with six assists and had zero turnovers ... Played all 20 minutes of the second half and scored all nine of his points in the period with four of his assists
- TEXAS A&M: Returned to the starting lineup and scored 15 points while tying his career high with six rebounds, which also tied for the team lead) ... Scored 8 of his 15 over a 4-minute span (11:19 to 7:25) then, at 6:03, assisted on a Devo Davis 3-pointer for a 10-point lead.
- GEORGIA: Tied for the team lead in points (15), rebounds (5), assists (3) and steals (3) ... Played a season-high 37:24 ... His assists were a SEC-high and, after entering the game with four steals for the season, had a season-high three steals versus the Bulldogs ... Scored 10 of his 15 in the second half, going 4-of-6 from the field and 2-of-4 from 3-point while collecting all three of his steals ... After going down one, drained a 3-pointer with 1:42 left to put the Hogs back on top.
- @ MISS STATE: Led the team with four assists, which was also his best total in an SEC game.

						7,77		<u>''</u>	<u> </u>															
Opponent	Date	GS	Min	FG	FGA	Pct	3FG	3A	Pct	FT	FTA	Pct	0	D	Tot	Avg	PF	F0	A	TO	Blk	Stl	Pts	Avg
ALCORN	11/06/23	*	24	3	6	.500	1	4	.250	- 1	2	.500	0	0	0	0.0	2	0	4	3	0	1	8	8.0
GARDNER-WEBB	11/10/23	*	33	5	11	.455	1	3	.333	2	2	1.000	0	6	6	3.0	2	0	3	1	0	1	13	10.5
OLD DOMINION	11/13/23	*	34	7	11	.636	1	2	.500	2	4	.500	0	3	3	3.0	0	0	8	0	0	1	17	12.7
UNC GREENSBORO	11/17/23	*	30	5	10	.500	2	5	.400	7	8	.875	2	2	4	3.3	4	0	0	4	0	0	19	14.3
vs Stanford	11/22/23		6	0	4	.000	0	- 1	.000	0	0	.000	0	0	0	2.6	1	0	0	1	0	0	0	11.4
vs Memphis	11/23/23		13	0	3	.000	0	2	.000	0	0	.000	0	1	1	2.3	0	0	3	2	0	0	0	9.5
vs North Carolina	11/24/23		17	0	3	.000	0	- 1	.000	0	0	.000	0	2	2	2.3	0	0	0	0	1	0	0	8.1
DUKE	11/29/23	*	31	3	9	.333	0	2	.000	3	4	.750	0	3	3	2.4	1	0	6	0	1	0	9	8.3
FURMAN	12/04/23	*	11	1	4	.250	0	1	.000	1	2	.500	1	2	3	2.4	0	0	2	2	0	1	3	7.7
vs Oklahoma	12/09/23	*	8	1	4	.250	1	2	.500	2	2	1.000	0	0	0	2.2	0	0	0	2	0	0	5	7.4
vs Lipscomb	12/16/23		1	0	0	.000	0	0	.000	0	0	.000	0	0	0	2.0	0	0	0	0	0	0	0	6.7
ABILENE CHRISTIAN	12/21/23	*	4	0	1	.000	0	0	.000	0	0	.000	0	0	0	1.8	0	0	0	- 1	0	0	0	6.2
UNCW	12/30/23		10	1	3	.333	0	1	.000	2	2	1.000	0	2	2	1.8	1	0	0	0	0	0	4	6.0
AUBURN	01/06/24		7	0	2	.000	0	1	.000	0	0	.000	0	1	1	1.8	0	0	0	1	0	0	0	5.6
at Georgia	01/10/24		1	0	0	.000	0	0	.000	0	0	.000	0	0	0	1.7	0	0	0	0	0	0	0	5.2
at Florida	01/13/24		3	0	1	.000	0	0	.000	0	0	.000	0	0	0	1.6	1	0	0	0	0	0	0	4.9
TEXAS A&M	01/16/24	*	32	3	11	.273	1	3	.333	8	8	1.000	0	6	6	1.8	1	0	2	3	0	0	15	5.5
SOUTH CAROLINA	01/20/24	*	24	3	9	.333	1	2	.500	2	2	1.000	1	1	2	1.8	2	0	2	1	0	0	9	5.7
at Ole Miss	01/24/24		24	1	4	.250	0	2	.000	0	0	.000	1	2	3	1.9	0	0	1	2	0	0	2	5.5
KENTUCKY	01/27/24	*	32	3	10	.300	1	2	.500	0	0	.000	0	3	3	2.0	1	0	1	5	1	0	7	5.6
at Missouri	01/31/24		DNP																					
at LSU	02/03/24		DNP																					
GEORGIA	02/10/24	*	37	6	11	.545	3	6	.500	0	0	.000	0	5	5	2.1	1	0	3	1	0	3	15	6.0
TENNESSEE	02/14/24	*	20	2	5	.400	2	4	.500	0	0	.000	2	0	2	2.1	0	0	1	3	0	2	6	6.0
at Mississippi St.	02/17/24	*	35	3	6	.500	0	1	.000	2	4	.500	0	1	1	2.0	0	0	4	1	0	0	8	6.1
Totals		14	437	47	128	.367	14	45	.311	32	40	.800	7	40	47	2.0	17	0	40	33	3	9	140	6.1

EL ELLIS 2023-24 GAME STATS



7	77-1-17	7.1	 CTC

	TS	

vs UNC Greensboro (11/17/23) at Miami (FL) (02/11/23) Season: Career: 33 15 (2x) LAST vs Georgia (02/10/24)

FG MADE

Season: 7 vs Old Dominion (11/13/23)

Career: 12 (2x) LAST at Miami (FL) (02/11/23)

vs Georgia (02/10/24)

FG ATTEMPTED

 Season:
 11 (4x)
 LAST vs Georgia (02/10/24)

 Career:
 20 (2x)
 LAST at Miami (FL) (02/11/23)

 SEC:
 11 (2x)
 LAST vs Georgia (02/10/24)

3-POINT FG MADE

vs Georgia (02/10/24) **vs North Carolina (02/01/22)** vs Georgia (02/10/24) Career: 5

3-PT FG ATTEMPTS

Season: 6 vs Georgia (02/10/24)

Career: 11 (3x) LAST vs Appa State (11/15/22) vs Georgia (02/10/24)

FT MADE

vs Texas A&M (01/16/24) at NC State (12/22/22) Career: 10 vs Texas A&M (01/16/24)

FT ATTEMPTED

Season: 8 (2x) LAST vs Texas A&M (01/16/24)
Career: 11 (2x) LAST at NC State (12/22/22) vs Texas A&M (01/16/24)

REBOUNDS

LAST vs Texas A&M (01/16/24) LAST vs Texas A&M (01/16/24) Season: 6 (2x) Career: 6 (4x)
SEC: 6

ASSISTS

vs Texas A&M (01/16/24) vs Old Dominion (11/13/23) vs Western Kentucky (12/14/22) at Mississippi State (02/17/24)

Season: Career: 10

STEALS vs Georgia (02/10/24) at Kentucky (12/31/22) Career: 4

vs Georgia (02/10/24) BLOCKED SHOTS Season: 1(3x) Career: 1(5x) LAST vs Kentucky (01/27/24) **LAST vs Kentucky (01/27/24)**

MINUTES

 Season:
 37:24
 vs Georgia (02/10/24)

 Career:
 40:00 (4x) LAST at Clemson (01/11/23)

 SEC:
 37:24
 vs Georgia (02/10/24)

vs Kentucky (01/27/24)

							EL	ELLE	CAR	EER N	CAA I	DIVIS	ION I S	MATE	STICS	;									
Year	GP	GS	Min	Avg	FG	FGA	Pct	3FG	3FGA	Pct	FT	FTA	Pct	Off	Def	Tot	Avg	PF	FO	Ast	TO	Blk	Stl	Pts	Avg
2021-22 (UofL)	32	9	656	20.5	96	242	.397	41	114	.360	45	65	.692	6	55	61	1.9	47	0	51	45	0	12	278	8.7
2022-23 (UofL)	32	32	1150	35.9	189	461	.410	59	185	.319	128	158	.810	10	74	84	2.6	52	0	140	120	2	31	565	17.7
2023-24 (ARK)	23	14	437	19.0	47	128	.367	14	45	.311	32	40	.800	7	40	47	2.0	17	0	40	33	3	9	140	6.1
TOTAL	87	55	2243	25.8	332	831	.400	114	344	.331	205	263	.779	23	169	192	2.2	116	0	231	198	5	52	983	11.3

10 reb

10 pts

16 pts 10 reb

G • 6-4 • 185 • Sr. (2) || Jacksonville, Ark. (Jacksonville, HS)

Including 2023-24, has TWO years of collegiate eligibility ... Major: Recreation & Sport Management ... Born on Sept. 24, 2001, in Jacksonville, Ark. ... The son Terrie Davis and grandson of Yvette Davis

- 2023-24 Preseason 2nd Team All-SEC by media and coaches.
- 2023 SEC All-Defensive Team selection ... 3x SEC Academic Honor Roll ... Department's Honor Roll (3.0-3 49 GPA)
- THE ONLY RAZORBACK PLAY IN ARKANSAS' BACK-TO-BACK-TO-BACK SWEET 16 RUNS.
- Just the ninth Razorback to reach 900+ points, 400+ rebounds, 200+ assists & 100+ steals in his Arkansas career
- Accomplished a rare Razorback career triple 1,000 pts, 500 rebs 300 assists that has only been accomplished by one other Hog Todd Day. 1,081 pts 508 rebs 300 assists **Davis**

2,395 pts 673 rebs 319 assists Day

• His first 81 career games:

29-of-126 (.230) made 2+ 3's made in a Gm: 10x • His last 41 games:

54-of-149 (.362)

made 2+ 3's made in a Gm: 15x

DOUBLE-DOUBLES (2)

12/06/22 • UNC GREENSBORO

01/11/23 • ALABAMA

• Played his first 133 minutes this season (4+ gms) with ZERO turnovers ... only has 22 THIS YEAR ... 9 of his 21 came in 2 gms - Stanford (5) & Lipscomb (4).

2023-24 HIGHLIGHTS

- ODU: Scored a season-high 16 points
- UNCG: Had a season-high six rebounds with a team best three assists.
- STANFORD: Played a career-high 45:14 ... Hit two free throws with six seconds left to force the first overtime ... Had a steal late in the first overtime, was fouled and gave Arkansas a 3-point lead with four seconds left ... Led the team with three assists and added six rebounds.
- MEMPHIS: ECLIPSED THE 1,000-POINT PLATEAU with a 3-pointer with 1.9 seconds left on the game ... Became the 46th Razorback to reach the milestone ... Finished with 15 points, going 3-of-7 from 3-point range.
- FURMAN: Had a "typical" Devo Davis game ... Was a team-best +15 ... Threatened a triple-double with 7 points, 8 assists (tying career high) and 10 rebounds (tying career high) with ZERO TURNOVERS in 37:37 minutes played.
- LIPSCOMB: Only scored four points, but hit a key jumper in the lane with 26 seconds left to provide what proved to be the final score (69-66).
- ACU: Only scored four points (4-of-4 FT) but Coach Muss bragged on his defense, especially when forced to play the "4" and guard the post ... Played all 20 minutes of the second half.
- UNCW: Stuffed the stat sheet with 14 points (making 3-of-5 3-pointers) with team highs in assists (6) and steals (3) while adding six rebounds ... 1 of 2 Hogs in double-digits in plus/minus with a team-best +21 in the 16-point win ... Down 4 in the first half, Davis made 3-straoght 3's over two minutes ... The last gave Arkansas a 1-point lead and the Hogs never trailed the rest of the game.
- TEXAS A&M: Led the team with a +10, scoring 7 points while tying for the team lead with six rebounds ... Did not commit a turnover in 32:37 played.
- SOUTH CAROLINA: GRABBED HIS 500TH CAREER REBOUND early in the second half.
- GEORGIA: Played 34:34 off the bench and tied for the team lead with a +8 ... Tied for the team lead with three assists ... Added four rebounds and two steals.

DAVONTE DAVIS 2023-24 GAME STATS

• TENNESSEE: Led the team with four assists ... His fourth helper gave him HIS 300TH CAREER ASSIST to put him in elite Razorback company.

				ני	<u>.VU</u>		7:1	6	<u> CULJ</u>	44	UA	WI- C	11:											
Opponent	Date	GS	Min	FG	FGA	Pct	3FG	3A	Pct	FT	FTA	Pct	0	D	Tot	Avg	PF	F0	A	TO	Blk	Stl	Pts	Avg
ALCORN	11/06/23	*	24	2	5	.400	1	3	.333	0	0	.000	2	3	5	5.0	3	0	5	0	0	1	5	5.0
GARDNER-WEBB	11/10/23	*	22	2	8	.250	0	4	.000	0	0	.000	0	5	5	5.0	2	0	2	0	0	1	4	4.5
OLD DOMINION	11/13/23	*	37	6	11	.545	1	4	.250	3	6	.500	2	3	5	5.0	0	0	2	0	0	1	16	8.3
UNC GREENSBORO	11/17/23	*	40	4	11	.364	0	4	.000	2	2	1.000	2	4	6	5.3	1	0	3	0	0	0	10	8.8
vs Stanford	11/22/23	*	45	3	14	.214	1	4	.250	3	6	.500	0	6	6	5.4	4	0	3	5	0	1	10	9.0
vs Memphis	11/23/23	*	38	5	14	.357	3	7	.429	2	2	1.000	0	3	3	5.0	3	0	1	3	0	0	15	10.0
vs North Carolina	11/24/23	*	23	0	0	.000	0	0	.000	0	0	.000	0	1	1	4.4	3	0	0	1	0	0	0	8.6
DUKE	11/29/23	*	22	1	3	.333	0	1_	.000	1	2	.500	1	2	3	4.3	0	0	2	2	0	1	3	7.9
FURMAN	12/04/23	*	38	2	5	.400	1	2	.500	2	2	1.000	1	9	10	4.9	4	0	8	0	0	0	7	7.8
vs Oklahoma	12/09/23	*	23	2	6	.333	0	1	.000	0	0	.000	3	1	4	4.8	3	0	0	0	0	1	4	7.4
vs Lipscomb	12/16/23	*	24	2	2 1	.000	0	0	.000	0	0	.000	0	3	3	4.6	2	0	3	4	0	0	4	7.1
ABILENE CHRISTIAN	12/21/23	*	36	0	4	.000	0	0	.000	4	4	1.000	0	3	3	4.5	4	0	2	0	0	0	4	6.8
UNCW	12/30/23	*	36	5	7	.714	3	5	.600	1	2	.500	3	3	6	4.6	4	0	6	1	0	3	14	7.4
AUBURN	01/06/24		25	0	4	.000	0	2	.000	2	2	1.000	0	1	1	4.4	3	0	1	2	0	0	2	7.0
at Georgia	01/10/24	*	32	3	6	.500	0	2	.000	1	1_	1.000	1	5	6	4.5	4	0	0	_1_	0	0	7	7.0
at Florida	01/13/24	*	12	0	1_	.000	0	0	.000	0	0	.000	0	0	0	4.2	2	0	0	0	0	0	0	6.6
TEXAS A&M	01/16/24	*	33	3	6	.500	1	3	.333	0	0	.000	1	5	6	4.3	4	0	1	0	0	0	7	6.6
SOUTH CAROLINA	01/20/24	*	34	3	13	.231	0	4	.000	2	2	1.000	0	3	3	4.2	1	0	1	0	0	1	8	6.7
at Ole Miss	01/24/24	*	7	0	1_	.000	0	0	.000	0	0	.000	0	0	0	4.0	0	0	0	_1_	0	0	0	6.3
KENTUCKY	01/27/24																							
at Missouri	01/31/24																							
at LSU	02/03/24																							
GEORGIA	02/10/24		35	1	11	.000	1	1	1.000	1	2	.500	1	3	4	4.0	2	0	3	1	0	2	4	6.2
TENNESSEE	02/14/24	*	40	4	9	.444	0	2	.000	0	0	.000	1	2	3	4.0	3	0	4	0	0	2	8	6.3
at Mississippi St.	02/17/24	*	25	3	6	.500	2	3	.667	0	1_	.000	0	0	0	3.8	3	0	0	_1_	0	0	8	6.4
Totals		20	651	51	137	.372	14	52	.269	24	34	.706	18	65	83	3.8	55	0	47	22	0	14	140	6.4



DAVIS' PERSONAL BESTS

POINT	S	
Season:	16	vs Old Dominion (11/13/23
Career:	26	vs Oklahoma (12/11/21)
SEC:	20	vs Georgia (01/09/21)

·G MA	DE	
eason:	6	vs Old Dominion (11/13/23)
areer:	9 (3x)	LAST vs Kansas (03/18/23)
EC:	9	vs Georgia (01/09/21)

FG ATTEMPTED

Season:	14 (2x)	LAST vs Memphis (11/23/23)
Career:	21	vs Oklahoma (12/11/21)
SEC:	18	at LSU (12/28/22)

3-POINT FG MADE

Season:	3 (2x)	LAST vs UNC Wilmington (12/30/23)
Career:	4 (4x)	LAST at Texas A&M (02/15/23)
SEC:	4 (3x)	LAST at Texas A&M (02/15/23)

3-PT FG ATTEMPTS vs Memphis (11/23/23) Season:

Career:		LAST at Texas A&M (02/15/23)
SEC:	10 (2x)	LAST at Texas A&M (02/15/23)
ET MA	DE	

Season:	3 (2x)	LAST vs Stanford (11/22/23)
Career:	9	at Texas A&M (01/08/22)
SEC:	9	at Texas A&M (01/08/22)

FT ATTEMPTED

Season:	6 (2x)	LAST vs Stanford (11/22/23)
Career:	10	at Texas A&M (01/08/22)
SEC:	10	at Texas A&M (01/08/22)

REBOUNDS

Season:	10	vs Furman (12/804/23)
Career:	10 (4x)	LAST vs Furman (12/04/23)
SEC:	10	vs Alabama (01/11/23)

ASSISTS

Season:	8	vs Furman (12/04/23)
Career:	8 (2x)	LAST vs Furman (12/04/23)
SEC:	7 (2x)	LAST at Kentucky (02/07/23)

STEALS

ason:	3	vs UNC Wilmington (12/30/23)
reer:	5 (2x)	LAST vs Bradley (12/17/22)
): :	5	vs Auburn (02/08/22)

SEC **BLOCKED SHOTS**

Season:	
Caroor•	2

areer:	2	vs Colgate (03/19/21)
C:	1 (4x)	LAST vs Alabama (01/11/23

MINUTES

Season:	45:14	vs Stanford (11/22/23)
Career:	45:14	vs Stanford (11/22/23)
SEC:	40:00	(3x) LAST vs Tennessee (02/14/24)

DAVONTE DAVIS CAREER STATISTICS																									
Year	GP	GS	Min	Avg	FG	FGA	Pct	3FG	3FGA	Pct	FT	FTA	Pct	Off	Def	Tot	Avg	PF	FO I	Ast	TO	Blk	Stl	Pts	Avg
2020-21	30	17	716	23.9	109	229	.476	2	13	.154	34	45	.756	36	98	134	4.5	70	0	64	48	5	35	254	8.5
2021-22	37	14	1021	27.6	114	266	.429	20	74	.270	58	82	.707	42	96	138	3.7	95	1	102	67	0	35	306	8.3
2022-23	35	31	1157	33.1	144	347	.415	47	136	.346	46	64	.719	24	129	153	4.4	91	4	87	72	4	48	381	10.9
2023-24	22	20	651	29.6	51	137	.372	14	52	.269	24	34	.706	18	65	83	3.8	55	0	47	22	0	14	140	6.4
TOTAL	124	82	3545	28.6	418	979	.427	83	275	.302	162	225	.720	120	388	508	4.1	311	5	300	209	9	132	1081	8.7

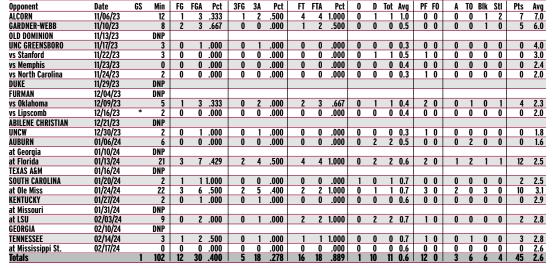
🧩 G • 6-5 • 195 • So. (3) || Morrilton, Ark. (Morrilton HS)

Including 2023-24, has THREE years of collegiate eligibility ... Major: Arts & Sciences ... Born on Nov. 17, 2003, in Morrilton, Ark. ... The son of Craig and Gail Pinion

- Made the Department's Honor Roll (3.0-3.49 GPA) for Fall 2022 and Fall 2023.
- · Set two Razorback records last season:
- ^ Most Free Throw Attempts in a Season without a miss (7-of-7)
- ^ Most Minutes Played in a season without a turnover (148).
- · Made his first 11 career free throw attempts (7-of-7 last year and his first four this tear) before missing his first attempt vs Gardner-Webb

2023-24 HIGHLIGHTS

- ALCORN: Had a career-high two steals
- OKLAHOMA: Had a productive five minutes with four points, a rebound, a steal and was +8.
- LIPSCOMB: Earned his first career start.
- @ FLORIDA: Played a then season-high 21:30 and was praised for his effort in the loss Scored a season-high 12 points, making two 3-pointers and a career-high tying 4-of-4 at the line Added an assist, a steal and a blocked shot
- @ OLE MISS: Played a season-high 21"44 and scored in double digits for the second time for the season with 10 points (making two 3's) ... Had a career-high three blocked shots and had an SEC-high two assists.



JOSEPH PINION 2023-24 GAME STATS



PINION'S PERSONAL BESTS

	ITS

Season: 12 at Florida (01/13/24) Career: 13 (2x) LAST vs Ole Miss (01/21/23) vs Ole Miss (01/21/2

13 (2x) FG MADE

LAST at Ole Miss (01/24/24) Season: 3 (2x) vs Ole Miss (01/21/23) Career: vs Ole Miss (01/21/23)

FG ATTEMPTED

at Florida (01/13/24) Season: Career: 10 vs Ole Miss (01/21/23) 10 vs Ole Miss (01/21/23)

3-POINT FG MADE

LAST at Ole Miss (01/24/24) Season: 2 (2x) Career: 3 (2x) LAST vs Ole Miss (01/21/23) 3 (2x) LAST vs Ole Miss (01/21/23)

3-PT FG ATTEMPTS Season: 5 LAST at Ole Miss (01/24/24)

6 (2x) LAST vs Ole Miss (01/21/23) Career: 6 (2x) LAAST vs Ole Miss (01/21/23) FT MADE LAST at Florida (01/13/24) Season: 4(2x)

Career: 4 (2x) LAST at Florida (01/13/23) SEC: 4 at Florida (01/13/24)

FT ATTEMPTED Season: 4 (2x)

Career: 4 (4x) LAST at Florida (01/13/24) LAST at Florida (01/13/23) at Florida (01/13/24)

REBOUNDS LAST at Florida (01/13/24) Season: 2 (2x) Career: 5 vs Ole Miss (01/21/23) vs Ole Miss (01/21/23)

ASSISTS Season:

at Ole Miss (01/24/24) vs UNC Asheville (12/21/22) Career: at Ole Miss (01/24/24)

STEALS

vs Alcorn State (11/06/23) Season: vs Alcorn State (11/06/23) LAST at Florida (01/13/24) Career: 2 1(4x)

BLOCKED SHOTS

at Ole Miss (01/24/24) Season: Career: 3 at Ole Miss (01/24/24) at Ole Miss (01/24/24)

MINUTES

Season: 21:44 at Ole Miss (01/24/24) Career: 27:28 vs Missouri (01/04/23) 27:28 vs Missouri (01/04/23)

	JOSEPH PINION CAREER STATISTICS																								
Year	GP	GS	Min	Avg	FG	FGA	Pct	3FG	3FGA	Pct	FT	FTA	Pct	Off	Def	Tot	Avg	PF	F0	Ast	TO	Blk	Stl	Pts	Avg
2022-23	24	0	144	6.0	21	45	.467	13	32	.406	7	7	1.000	4	11	15	0.6	20	0	3	0	1	6	62	2.6
2023-24	16	1	102	6.4	12	30	.400	5	18	.278	16	18	.889	1	10	11	0.7	12	0	3	6	6	4	45	2.8
TOTAL	42	1	250	6.0	33	77	.429	18	52	.346	23	25	.920	5	22	27	0.6	33	0	6	6	7	10	107	2.5

G • 6-2 • 180 • Fr. (4) || Little Rock, Ark. (Sunrise (Kan.) Christian Academy)

Including 2023-24, has FOUR years of collegiate eligibility ... Major: Arts & Sciences ... Born on July 2, 2005 in Memphis, Tenn. ... Son of Lenard and Shrepre Blocker ... Has twp brothers: Landren and Langsten

• The seventh-highest high school prospect Arkansas has been signed by ESPN (#1 overall) ... Was #24 nationally by Rivals

2023-24 HIGHLIGHTS

- STANFORD: Had a breakout game, providing a spark off the bench and offensive rebounding ... Led the team with three teams ... Scored his first collegiate points ... Grabbed two rebonds (both offensive).
- MEMPHIS: Earned his first career start and responded with nine points and season-high three rebounds (all offensive).
- UNC: Drew his second straight start and once again came away with three steals ... Turned in his first double-digit scoring effort with 11 points (5-of-6 FT) ... Had a steal and breakaway dunk to end the first half for a 3-point Razorback lead .. Had two rebounds (both offensive).
- DUKE: Scored nine points, making all three of his field goal attempts ... Added two steals and grabbed his first three defensive rebounds.
- FURMAN: Had season-high in rebounds (5), assists (5) and blocked shots (3) ... Led the team at +11 in the second half and he was 3-of-3 from the field with four assists and two blocked shots.
- @ FLORIDA: Led the team in scoring with a career-high 14 points (4-of7 FG and 6-of-10 FT) ... Added four rebounds, two steals and a blocked shot.
- @ OLE MISS: Led the team with three assists and added two rebounds and a blocked shot.
- @ MIZZOU: Drew the start and responded with nine points, going 2-of-2 from the field and 5-of-6 at the line, with three offensive rebounds.
- @ LSU: Was a team-best -4, playing 25:07 in the 21-pont loss ... Tied SEC highs with three assists, two steals and 10 free throw attempts.



POINT Career:	_	at Florida (01/13/24)
SEC:	14	at Florida (01/13/24)
FG M/		1407 (7) 14 40404040
Career:	4 (2x)	LAST at Florida (01/13/24)
SEC:	4	at Florida (01/13/24)
	TEMP1	
Career:	7	at Florida (01/13/24)
SEC:	7	at Florida (01/13/24)
	NT FG	MADE
Career:		
SEC:	-	
		EMPTS
Career:		vs Kentucky (01/27/24)
SEC:	2	vs Kentucky (01/27/24)
FT MA		
Career:	6	at Florida (01/13/24)
SEC:	6	at Florida (01/13/24)
FT AT	TEMPT	
Career:		LAST at LSU (02/03/24)
SEC:	10 (2x)	at LSU (02/03/24)
REBO	UNDS	
Career:		vs Furman (12/04/23)
SEC:	4	at Florida (01/13/24)
ASSIS		
Career:	5	vs Furman (12/04/23)
SEC:	3 (2x)	LAST at LSU (02/03/24)
STEAI	LS	
Career:	3 (2x)	LAST vs North Carolina (11/24/23
SEC:	2 (2x)	LAST at LSU (02/03/24)
BLOCI	KED SI	IOTS
Career:	3	vs Furman (12/04/23)
SEC:	1	at Ole Miss (01/24/24)
MINU1	ΓES	
Career:		vs North Carolina (11/24/23)
SEC:	25:07	at LSU (02/03/24)

				7.		11 11				<u> </u>		-1111	CIL.	44										
Opponent	Date	GS	Min	FG	FGA	Pct	3FG	3A	Pct	FT	FTA	Pct	0	D	Tot	Avg	PF	F0	A	TO	Blk	StI	Pts	Avg
ALCORN	11/06/23		10	0	- 1	.000	0	1	.000	0	0	.000	0	0	0	0.0	5	1	- 1	1	0	1	0	0.0
GARDNER-WEBB	11/10/23	D	NP-III																					
OLD DOMINION	11/13/23		2	0	2	.000	0	1	.000	0	0	.000	0	0	0	0.0	0	0	0	0	0	0	0	0.0
UNC GREENSBORO	11/17/23		2	0	0	.000	0	0	.000	0	0	.000	0	0	0	0.0	0	0	0	0	0	0	0	0.0
vs Stanford	11/22/23		16	2	5	.400	0	0	.000	0	0	.000	2	0	2	0.5	- 1	0	0	0	0	3	4	1.0
vs Memphis	11/23/23	*	27	3	5	.600	0	0	.000	3	4	.750	3	0	3	1.0	4	0	1	0	0	0	9	2.6
vs North Carolina	11/24/23	*	28	3	6	.500	0	0	.000	5	6	.833	2	0	2	1.2	2	0	- 1	1	1	3	11	4.0
DUKE	11/29/23		22	3	3	1.000	0	0	.000	3	5	.600	0	3	3	1.4	3	0	1	4	0	2	9	4.7
FURMAN	12/04/23		24	4	5	.800	0	0	.000	1	4	.250	0	5	5	1.9	4	0	5	1	3	0	9	5.3
vs Oklahoma	12/09/23		18	2	3	.667	0	- 1	.000	3	4	.750	0	2	2	1.9	2	0	0	1	0	1	7	5.4
vs Lipscomb	12/16/23		20	1	3	.333	0	0	.000	0	1	.000	1	3	4	2.1	0	0	4	3	0	2	2	5.1
ABILENE CHRISTIAN	12/21/23		5	0	0	.000	0	0	.000	0	0	.000	0	0	0	1.9	0	0	1	0	0	0	0	4.6
UNCW	12/30/23		8	0	2	.000	0	- 1	.000	3	4	.750	1	1	2	1.9	4	0	- 1	0	0	0	3	4.5
AUBURN	01/06/24		2	0	0	.000	0	0	.000	0	0	.000	0	0	0	1.8	0	0	0	1	0	0	0	4.2
at Georgia	01/10/24		0	0	0	.000	0	0	.000	0	0	.000	0	0	0	1.6	1	0	0	0	0	0	0	3.9
at Florida	01/13/24		23	4	7	.571	0	- 1	.000	6	10	.600	2	2	4	1.8	2	0	- 1	1	1	2	14	4.5
TEXAS A&M	01/16/24		0	0	0	.000	0	0	.000	0	0	.000	0	0	0	1.7	0	0	0	0	0	0	0	4.3
SOUTH CAROLINA	01/20/24		18	0	2	.000	0	0	.000	0	0	.000	1	0	1	1.6	0	0	1	0	0	1	0	4.0
at Ole Miss	01/24/24		18	0	5	.000	0	1	.000	0	0	.000	0	2	2	1.7	1	0	3	0	1	0	0	3.8
KENTUCKY	01/27/24		5	1	3	.333	0	2	.000	0	0	.000	0	0	0	1.6	3	0	0	0	0	0	2	3.7
at Missouri	01/31/24	*	29	2	2		0	0	.000	5	6	.833	3	0	3	1.7	2	0	2	3	0	1	9	4.0
at LSU	02/03/24	*	26	2	6	.333	0	0	.000	5	10	.500	1	2	3	1.7	2	0	3	1	0	2	9	4.2
GEORGIA	02/10/24	*	7	1	2	.500	0	1	.000	0	0	.000	1	0	1	1.7	1	0	0	1	0	0	2	4.1
TENNESSEE	02/14/24		9	0	3	.000	0	0	.000	1	2	.500	0	0	0	1.6	0	0	0	0	0	1	1	4.0
at Mississippi St.	02/17/24		3	0	2	.000	0	2	.000	0	0	.000	0	0	0	1.5	2	0	0	0	0	0	0	3.8
Totals		5	322	28	67	.418	0	11	.000	35	56	.625	17	20	37	1.5	39	1	25	18	6	19	91	3.8

LAYDEN BLOCKER 2023-24 GAME STATS



Pronounced: Duh-nah-SHAY

The 2023-24 season is his final year of collegiate eligibility ... Graduated from Southern Miss (Summer '23) - Liberal Studies ... Pursuing a second undergraduate degree from Arkansas in Arts & Sciences ... Born on May 29, 2000, in Columbus, Miss. ... Son of Desi and Denise Harris ... Brothers: Devontess & Desi Jr.

- Played three years at Southern Miss (82 games with 43 starts) and helped Southern Miss post a 28-5 record, win the Sun Belt regular-season title and earn an NIT berth in 2023
- · Was at Southwest Mississippi CC as a freshman but only payed two games before suffering an injury ... Only stayed at SW Mississippi for one semester before transferring to Southern Miss, where he took a medical
- On the Department's AD Honor Roll (3.5-3.99 GPA) for Fall 2023.

CAREER DOUBLE-DOUBLES (3)

SENIOR (at Southern Miss)		(3)
01/26/23 • ARKANSAS STATE	11 pts	10 reb
02/24/23 • at Texas State	* 14 pts	10 reb
03/04/23 • vs South Alabama	* 18 pts	12 reb

* - Consecutive games

2023-24 HIGHLIGHTS

- ALCORN: Pulled down seven rebounds in 12 minutes played, going 3-of-6 from the line.
- @ OLE MISS: Recorded his first start as a Razorback and played a season-high 13:08 ... Scored two points and had a blocked shot.

				٠,٠	1/10	/:1	I:U	16	<u> LUL</u>	<u> </u>	U.	W	<u> ЭЦ</u>											
Opponent	Date	GS	Min	FG	FGA	Pct	3FG	3A	Pct	FT	FTA	Pct	0	D	Tot	Avg	PF	F0	A	TO	Blk	Stl	Pts	Avg
ALCORN	11/06/23		12	1	2	.500	0	0	.000	3	6	.500	3	4	7	7.0	1	0	2	2	0	0	5	5.0
GARDNER-WEBB	11/10/23		2	0	0	.000	0	0	.000	0	2	.000	0	0	0	3.5	0	0	1	- 1	0	0	0	2.5
OLD DOMINION	11/13/23		DNP																					
UNC GREENSBORO	11/17/23		DNP																					
vs Stanford	11/22/23		DNP																					
vs Memphis	11/23/23		DNP																					
vs North Carolina	11/24/23		0	0	0	.000	0	0	.000	0	0	.000	0	0	0	2.3	0	0	0	0	0	0	0	1.7
DUKE	11/29/23		DNP																					
FURMAN	12/04/23		DNP																					
vs Oklahoma	12/09/23		DNP																					
vs Lipscomb	12/16/23		0	0	0	.000	0	0	.000	0	0	.000	0	0	0	1.8	0	0	0	0	0	0	0	1.3
ABILÉNE CHRISTIAN	12/21/23		DNP																					
UNCW	12/30/23		2	0	0	.000	0	0	.000	0	0	.000	0	0	0	1.4	0	0	0	0	0	0	0	1.0
AUBURN	01/06/24		3	0	1	.000	0	0	.000	0	0	.000	0	0	0	1.2	0	0	0	0	0	0	0	0.8
at Georgia	01/10/24		DNP																					
at Florida	01/13/24		4	0	0	.000	0	0	.000	0	0	.000	0	0	0	1.0	0	0	0	0	0	0	0	0.7
TEXAS A&M	01/16/24		DNP																					
SOUTH CAROLINA	01/20/24		1	0	0	.000	0	0	.000	0	0	.000	0	0	0	0.9	0	0	0	0	0	0	0	0.6
at Ole Miss	01/24/24	*	13	1	1	1.000	0	0	.000	0	0	.000	1	0	1	0.9	0	0	0	0	- 1	0	2	0.8
KENTUCKY	01/27/24		DNP																					
at Missouri	01/31/24		0	0	0	.000	0	0	.000	0	0	.000	0	0	0	0.9			0	0	0	0	0	0.8
at LSU	02/03/24		11	0	0	.000	0	0	.000	0	0	.000	0	1	1	0.8	3	0	0	0	0	0	0	0.6
GEORGIA	02/10/24		DNP																					
TENNESSEE	02/14/24		DNP																					
at Mississippi St.	02/17/24		DNP																					
Totals		1	48	2	4	.500	0	0	.000	3	8	.375	4	5	9	0.8	4	0	3	3	1	0	7	0.6

DENLIAV HADDIS 2023-24 GAME STATS



HARRIS' PERSONAL BESTS

	ш		Ц
POI	N.	TS	5

vs Alcorn State (11/06/23) at Arkansas State (01/23/23) Season: Career: 22 at Ole Miss (01/24/24)

FG MADE

LAT at Ole Miss (01/24/24) at Arkansas State (01/23/23) Career: 10 at Ole Miss (01/24/24)

FG ATTEMPTED

vs Alcorn State (11/06/23) **at Arkansas State (01/23/23)** at Ole Miss (01/24/24) Season: 2 Career: 15

3-POINT FG MADE

Career: --

3-PT FG ATTEMPTS

Career: 1 (2x) LAST at Liberty (11/18/22)

FT MADE

Season: 3 vs Alcorn State (11/06/23)
Career: 5 (2x) LAST vs UTEP (02/19/22)

FT ATTEMPTED

vs Alcorn State (11/06/23) vs UAB (02/02/22) Season: 6
Career: 7

REBOUNDS

vs Alcorn State (11/06/23) **vs Georgia Southern (02/18/23)** LAST at LSU (02/03/24) Season: **Career: 14** SEC: 1 (2 1 (2x)

ASSISTS

vs Alcorn State (11/06/23) at Rice (02/26/22) Season: Career: 3

STEALS

Career: 3 vs UL Monroe (12/19/20)

BLOCKED SHOTS

Season: 1 at Ole Miss (01/24/24)

Career: 1 (13x) LAST at Ole Miss (01/24/24)

MINUTES

 Season:
 13:08
 at Ole Miss (01/24/24)

 Career:
 37:35
 vs South Alabama (03/04/23)

 SEC:
 13:08
 at Ole Miss (01/24/24)

								DEN	IIJAY	HAR	ris ca	सिववः	STAT	ISTIC	S										
Year	GP	GS	Min	Avg	FG	FGA	Pct	3FG	3FGA	Pct	FT	FTA	Pct	Off	Def	Tot	Avg	PF	F0	Ast	TO	Blk	Stl	Pts	Avg
2020-21 (USM)	22	8	376	17.1	29	60	.483	0	1	.000	16	26	.615	31	66	97	4.4	25	0	9	21	2	13	74	3.4
2021-22 (USM)	32	13	458	14.3	36	78	.462	0	0	.000	20	34	.588	21	54	75	2.3	45	0	20	32	5	14	92	2.9
2022-23 (USM)	28	22	676	24.1	104	185	.562	0	1	.000	40	59	.678	52	107	159	5.7	33	0	17	44	5	16	248	8.9
2023-24 (ARK)	11	1	48	4.4	2	4	.500	0	0	.000	3	8	.375	4	5	9	0.8	4	0	3	3	1	0	7	0.6
TOTAL	93	44	1558	16.8	171	327	.523	0	1	.000	79	127	.622	108	232	340	3.7	107	0	49	100	13	43	421	4.5



F • 6-8 • 210 • Grad. Sr. (1) || Memphis, Tenn. (Wooddale HS / Memphis)

2023-24 is his final year of collegiate eligibility ... Graduated from Memphis (2023) - Interdisciplinary Studies ... Pursuing a second undergraduate degree from Arkansas in Arts & Sciences ... Born on Oct. 3, 2000, in Memphis, Tenn. ... Son of Keelon & Dedra Lawson ... Brothers: K.J. (Memphis, Kansas, Tulane), Deric (Memphis, Kansas) & Jonathan (Memphis, Creighton). Sisters: Kristian & Daiyanas

- A four-time high school champion and has played in three NCAA Tournaments
- Played his first two seasons at Oregon before returning home to pay for the Memphis Tigers ... Has played 111 career games with 44 starts and scored 483 points with 398 rebounds.
- On the Department's Honor Roll (3.0-3.49 GPA) for Fall 2023.

CAREER DOUBLE-DO	UBLES	S (1)
FRESHMAN (at Oregon)		(1)
01/18/20 • at Washington	16 pts	12 reb

N THE RANKINGS	No.	SEC
Blocked Shots	25	11th
Blocks/gm	1.00	13th

2023-24 HIGHLIGHTS

- STANFORD: Had a career high in rebounds (13) and had a then career-high blocked shots (5) ... In the second half, had eight rebounds and four blocked shots Added nine points.
- MEMPHIS: Tied his season high with five points versus his former team.
- UNC: Led the team with two assists.
- DUKE: Was outstanding facing All-American Kyle Filipowski with a career-high six blocked shots ... Had seven points and eight rebounds.
- FURMAN: Had a career-high 19 points (8-of-10 FG; 1-of-2 3PT) with three blocked shots.
- ACU: Just missed a double with 10 rebounds and nine points ... Added two blocked shots ... Was +18 in the second half and +17 for the game.
- TEXAS A&M: Was second on the team with a +7 as he posted a season-high four assists with five rebounds.
- SOUTH CAROLINA: Led the team with seven rebounds and added a blocked shot.
- KENTUCKY: Pulled down seven rebounds and added two assists and two steals ... Also drained a 3-pointer.
- @ MISS STATE: Had six rebounds, two assists and a blocked shot

				4114	11141111	- /					4.111			_									
Opponent	Date	GS	Min	FG	FGA Pct	3FG	3A	Pct	FT	FTA	Pct	0	D	Tot	Avg	PF	F0	A	TO	Blk	Stl	Pts	Avg
ALCORN	11/06/23	*	7	0	0 .000	0	0	.000	2	2	1.000	1	1	2	2.0	0	0	0	1	0	1	2	2.0
GARDNER-WEBB	11/10/23	*	10	2	2 1.000	1	1	1.000	0	0	.000	1	2	3	2.5	4	0	0	0	0	1	5	3.5
OLD DOMINION	11/13/23	*	7	1	1 1.000	0	0	.000	0	0	.000	0	2	2	2.3	1	0	0	1	1	0	2	3.0
UNC GREENSBORO	11/17/23		10	0	0 .000	0	0	.000	0	0	.000	0	1	1	2.0	3	0	0	1	1	0	0	2.3
vs Stanford	11/22/23		36	4	7 .571	0	0	.000	1	2	.500	5	8	13	4.2	4	0	0	0	5	0	9	3.6
vs Memphis	11/23/23		10	2	4 .500	0	0	.000	1	2	.500	1	2	3	4.0	2	0	0	0	0	0	5	3.8
vs North Carolina	11/24/23		19	2	5 .400	0	- 1	.000	0	- 1	.000	1	2	3	3.9	3	0	2	1	0	0	4	3.9
DUKE	11/29/23	*	29	3	8 .375	0	0	.000	1	2	.500	3	5	8	4.4	4	0	1	1	6	1	7	4.3
FURMAN	12/04/23	*	18	8	10 .800	1	2	.500	2	2	1.000	1	2	3	4.2	1	0	1	1	3	1	19	5.9
vs Oklahoma	12/09/23	*	9	0	1 .000	0	0	.000	0	0	.000	0	0	0	3.8	1	0	0	0	1	1	0	5.3
vs Lipscomb	12/16/23	*	7	2	3 .667	0	- 1	.000	0	0	.000	0	1	1	3.5	0	0	0	0	0	0	4	5.2
ABILENE CHRISTIAN	12/21/23	*	24	4	6 .667	1	2	.500	0	0	.000	0	10	10	4.1	0	0	1	- 1	2	0	9	5.5
UNCW	12/30/23	*	10	1	2 .500	0	0	.000	1	3	.333	2	3	5	4.2	2	0	1	0	1	0	3	5.3
AUBURN	01/06/24	*	13	1	4 .250	1	3	.333	0	0	.000	0	0	0	3.9	2	0	0	2	0	1	3	5.1
at Georgia	01/10/24		2	0	1 .000	0	0	.000	0	0	.000	0	0	0	3.6	0	0	0	1	0	0	0	4.8
at Florida	01/13/24		1	0	0 .000	0	0	.000	0	0	.000	0	0	0	3.4	0	0	0	0	0	0	0	4.5
TEXAS A&M	01/16/24	*	27	1	1 1.000	0	0	.000	0	2	.000	0	5	5	3.5	5	1	4	0	1	0	2	4.4
SOUTH CAROLINA	01/20/24	*	25	2	6 .333	0	1	.000	0	0	.000	1	6	7	3.7	3	0	1	0	1	0	4	4.3
at Ole Miss	01/24/24	*	6	1	2 .500	0	0	.000	0	0	.000	0	0	0	3.5	0	0	0	0	0	1	2	4.2
KENTUCKY	01/27/24	*	26	2	5 .400	1	2	.500	0	0	.000	0	7	7	3.7	3	0	2	1	2	0	5	4.3
at Missouri	01/31/24	*	16	3	4 .750	0	0	.000	0	0	.000	2	1	3	3.6	0	0	0	0	0	0	6	4.3
at LSU	02/03/24	*	20	2	4 .500	1	1	1.000	1	4	.250	1	1	2	3.5	1	0	0	1	0	0	6	4.4
GEORGIA	02/10/24	*	7	2	2 1.000	0	0	.000	0	0	.000	0	0	0	3.4	3	0	0	0	0	0	4	4.4
TENNESSEE	02/14/24	*	13	0	2 .000	0	0	.000	2	2	1.000	2	0	2	3.3	2	0	0	0	0	1	2	4.3
at Mississippi St.	02/17/24	*	20	1	3 .333	0	0	.000	0	0	.000	1	5	6	3.4	2	0	2	0	1	1	2	4.2
Totals		19	372	44	83 .530	6	14	.429	11	22	.500	22	64	86	3.4	46	1	15	12	25	9	105	4.2

CHANDLER LAWSON 2023-24 GAME STATS



LAWSON'S PERSONAL BESTS

		4
PO	IN	T۶

vs Furman (12/04/23) vs Furman (12/04/23) Season: 10 Career: 19 SEC: 6 at Missouri (01/31/24)

FG MADE

 Season:
 8
 vs Furman (12/04/23)

 Career:
 10 (2x)
 LAST vs Richmond (11/22/22)

 SEC:
 3
 at Missouri (01/31/24)

FG ATTEMPTED

vs Furman (12/04/23) vs Washington (01/18/20) vs South Carolina (01/20/24) Season: 10 Career: 12

3-POINT FG MADE

LAST at LS (02/03/24) vs Houston (03/05/23) LAST at LS (02/03/24) Career: 3 1 (3x)

3-PT FG ATTEMPTS

Season: 3 vs Auburn (01/06/24)
Career: 3 (2x) vs Auburn (01/06/24) vs Auburn (01/06/24)

FT MADE

Season: 2 (2x)
Career: 5 LAST vs Tennessee (02/14/24) vs Colorado (02/18/21) vs Tennessee (02/14/24

FT ATTEMPTED

at LSU (02/03/24) vs Colorado (02/18/21) Career: 7 at LSU (02/03/24)

REBOUNDS

Season: 13 **Career: 13** SEC: 7 (2 vs Stanford (11/22/23) vs Stanford (11/22/23) 7 (2x) LAST vs Kentucky (01/27/24)

ASSISTS Season:

vs Texas A&M (01/16/24) **LAST vs Washington (02/06/21)** vs Texas A&M (01/16/24) Career: 5 (3)

STEALS

Season: 1(8x) LAST vs Tennessee (02/14/24) LAST vs UCF (02/16/22) Career: 3 1 (3x) LAST vs Tennessee (02/14/24)

BLOCKED SHOTS

Season: 6
Career: 6 vs Duke (11/29/23) vs Duke (11/29/23) vs Kentucky (01/27/24)

MINUTES

Season: 35:55 vs Stanford (11/22/23) Career: 44:51 vs Southern Cal (01/23/20) vs Texas A&M (01/16/24)

								CHAI	IDLE	R LAW	<u>son c</u>	ARE	R STA	<u>TISTI</u>	CS										
Year	GP	GS	Min	Avg	FG	FGA	Pct	3FG	3FGA	Pct	FT	FTA	Pct	0ff	Def	Tot	Avg	PF	F0	Ast	TO	Blk	Stl	Pts	Avg
2019-20 (ORE)	31	12	604	19.5	56	108	.519	1	1	1.000	26	40	.650	40	81	121	3.9	56	0	41	25	14	21	139	4.5
2020-21 (ORE)	28	8	507	18.1	50	98	.510	4	11	.364	18	36	.500	25	58	83	3.0	45	1	22	22	12	14	122	4.4
2021-22 (UM)	17	0	140	8.2	9	19	.474	0	2	.000	9	19	.474	8	29	37	2.2	12	0	8	7	9	7	27	1.6
2022-23 (UM)	35	24	683	19.5	68	120	.567	7	14	.500	32	52	.615	47	110	157	4.5	77	0	27	34	19	25	175	5.0
2023-24 (ARK)	25	19	372	14.9	44	83	.530	6	14	.429	11	22	.500	22	64	86	3.4	46	1	15	12	25	9	105	4.2
TOTAL	136	63	2306	17.0	227	428	.530	18	42	.429	96	169	.568	142	342	484	3.6	236	2	113	100	79	76	568	4.2



F • 6-11 • 200 • Fr. (4) || Dakar, Sengal (Accelerated Schools (Denver)


Including 2023-24, has FOUR years of collegiate eligibility ... Major: Arts & Sciences ... Born on Dec. 27, 2003 in Guédiawaye, Senegal ... Son of Malle Fall and Awa Ly • Brother. Take. Sister: Ndey ... SPEAKS 10 LANGUAGES/DIALCTS: French, Wolof, English, Spanish, German & dialects Jola-Fonyi, Mandinka, Mandjak, Pulaar, Serer & Soninke

• 2023 McDonald's All-American ... Selected to play in the 2023 Nike Hoop Summit ... Played in the Grind Session All-Star Game

2023-24 HIGHLIGHTS

- ALCORN: Had two blocked shots and two steals and added four rebounds
- GWU: Added two more blocked shots and four more rebounds, adding one steal
 UNC: Provided some energy off the bench int he first half with a rebound and a blocked shot ... Was +4 in his 3:03 played.
 @ MISS STATE: Had a blocked shot and altered two in 2:46 played.

					D A	VE E	ALL	20.	23-2	A C	M 7 I -	CT.	Te											
0	D-4-	00	M:					_					75	_	T-4	A	. DE	FΛ		ΤΛ	DII.	CTI	D4-	
Opponent	Date	GS	Min	FG	FGA	Pct	3FG	3A	Pct	FT	FTA	Pct	U	D	101	Avg		F0	A	_	Blk	StI	Pts	Avg
ALCORN	11/06/23		9	1	2	.500	0	0	.000	2	6_	.333	1	3	4	4.0	5		0	2	2	2	4	4.0
GARDNER-WEBB	11/10/23		10	0	0	.000	0	0	.000	0	2	.000	1	3	4	4.0	3	0	0	2	2	1	0	2.0
OLD DOMINION	11/13/23		DNP														_							
UNC GREENSBORO	11/17/23		DNP																					
vs Stanford	11/22/23		DNP																					
vs Memphis	11/23/23		DNP																					
vs North Carolina	11/24/23		3	0	0	.000	0	0	.000	0	0	.000	0	1	1	3.0	0	0	0	0	1	0	0	1.3
DUKE	11/29/23		1	0	0	.000	0	0	.000	0	0	.000	1	0	1	2.5	0	0	0	0	0	0	0	1.0
FURMAN	12/04/23		DNP																					
vs Oklahoma	12/09/23		DNP																					
vs Lipscomb	12/16/23		DNP																					
ABILÉNE CHRISTIAN	12/21/23		DNP																					
UNCW	12/30/23		DNP																					
AUBURN	01/06/24		4	0	0	.000	0	0	.000	1	2	.500	0	0	0	2.0	0	0	0	0	0	0	1	1.0
at Georgia	01/10/24		DNP																					
at Florida	01/13/24		5	0	0	.000	0	0	.000	0	0	.000	0	0	0	1.7	2	0	0	0	0	0	0	0.8
TEXAS A&M	01/16/24		DNP																					
SOUTH CAROLINA	01/20/24		DNP																					
at Ole Miss	01/24/24		6	0	0	.000	0	0	.000	1	3	.333	1	0	1	1.6	0	0	0	1	0	0	1	0.9
KENTUCKY	01/27/24		DNP																					
at Missouri	01/31/24		DNP																					
at LSU	02/03/24		DNP																					
GEORGIA	02/10/24		DNP																					
TENNESSEE	02/14/24		4	0	0	.000	0	0	.000	1	2	.500	1	0	1	1.5	0	0	0	0	0	0	1	0.9
at Mississippi St.	02/17/24		3	Ō	0	.000	0	0	.000	0	0	.000	0	0	0	1.3	0	0	0	1	1	0	0	0.8
Totals	V=, 11/ E 1	0	45	1	2	500	Ŏ	Õ	000	5	15	333	5	7	12	13	10		Ô	6	6	3	7	0.8



	ALL'S	PERSONAL BESTS
POINT	'S	
Career:	4	vs Alcorn State (11/06/23)
SEC:	1 (3x)	LAST vs Tennessee (02/14/24)
FG M	\DE	
Career:	1	vs Alcorn State (11/06/23)
SEC:		
FG AT	TEMP1	TED .
Career:	2	vs Alcorn State (11/06/23)
SEC:		
3-POI	NT FG	MADE
Career:		
SEC:		
3-PT	FG AT1	TEMPTS
Career:		
SEC:		
FT MA	DE	
Career:	2	vs Alcorn State (11/06/23)
SEC:	1 (3x)	LAST vs Tennessee (02/14/24)
FT AT	TEMPT	TED
Career:	6	vs Alcorn State (11/06/23)
SEC:	3	at Ole Miss (01/24/24)
REBO	UNDS	
Career:	4 (2x)	LAST vs Gardner-Webb (11/10/23)
SEC:	1 (2x)	LAST vs Tennessee (02/14/24)
ASSIS	TS	
Career:		
SEC:		
STEAL	LS	
Career:	2	vs Alcorn State (11/06/23)
SEC:		
BLOCI	KED SI	HOTS
BLOCI Career:	KED SI 2 (2x)	HOTS LAST vs Gardner-Webb (11/10/23)
Career:	2 (2x)	LAST vs Gardner-Webb (11/10/23)
Career: SEC:	2 (2x)	LAST vs Gardner-Webb (11/10/23)
Career: SEC: MINU	2 (2x) 1 TES	LAST vs Gardner-Webb (11/10/23) at Mississippi State (02/17/24)

									BAYE	FALL	CARE	ER ST	ATIST	ICS										
Year	GP	GS	Min	Avg	FG	FGA	Pct	3FG	3FGA	Pct	FT	FTA	Pct	Off	Def	Tot	Avg	PF F0	Ast	T0	Blk	Stl	Pts	Avg
2023-24	9	0	45	5.0	1	2	.500	0	0	.000	5	15	.333	5	7	12	1.3	10 1	0	6	6	3	7	0.8



16 pts 10 reb

F • 6-10 • 220 • 5th Yr Sr. (1) || Phoenix, Ariz. (Mountain Pointe HS / Arizona State)

The 2023-24 season is his final year of collegiate eligibility ... Major: Sociology ... Born on April 4, 2001, in Le Grande, Ore. ... The son Susie Graham. Brother: Devin. Twin Sister:

- Second team All-PAC 12 as a junior at Arizona State (2021-22).
- · Joined the Razorback program for 2022-23 after playing three seasons at Arizona State
- Played in 31 games for the Razorbacks in 2022-23 and scored 161 points, making 74-of-113 field goals ... His season FG% of .655 (74-of-113) ranks 7th on the school's single-season list

N THE RANKINGS	No.	SEC
Blocks/gm	1.05	12th
Dlacked Chata	21	17+h

CAREER DOUBLE-DOUBLES (4)

SOPHOMORE (at ASU)		(3)
01/25/21 • at Arizona State	14 pts	11 reb
02/14/21 • at Oregon State	14 pts	11 reb
02/27/21 • WASHINGTON STATE	11 pts	12 reb
HIMIAD (-4 TOR)		/11

02/05/22 • UCLA

2023-24 HIGHLIGHTS

- ALCORN: Led the team with eight rebounds (six defensive) in 13:58 played ... Only led the team in rebounding twice in 2022-23
- OKLAHOMA: Had a strong showing with 8 points (4-of-5 FG) with five rebounds, two assists and two blocked shots.
- LIPSCOMB: Had season highs in points (11), field goals made (5), field goals attempts-tied (6) and blocked shots (2) ... Was a team-best +8.
- ACU: Scored five of his seven points in the second half to help Arkansas in the come-from-behind win ... Added two blocked shots.
- UNCW: Scored a then season-high 16 points (7-of-11 FG also season highs) with six rebounds (three offensive) and a blocked shot ... Played a season-high 26:58.
- AUBURN: Got his first start as a Razorback ... Was the only Hog with a positive plus/minus (+1) in the 32-point loss ... Had four offensive rebounds six total and added two steals.
- @ FLORIDA: Scored 10 points for his third game in double figures this season and added two blocked shots.
- @ MIZZOU: Played his best overall game as a Razorback ... Scored 13 points with four assists (his most as a Razorback), a career-high four steals and three blocked shots - tying his most in an SEC game.
- @ LSU: Had a season-high 18 points, going 8-of-14 from the field ... Played 30:27, his most as a Razorback, his ninth time to play 30-plus minutes in his career and first time since 2022 ... Eight field goals made was a season-high and his 14 attempts were one shy of his career high ... Added two steals and two blocked shots.
- GEORGIA: Played a key role in Arkansas leading by five at halftime ... Led the team with 10 points in the period, finishing with 11.

													_										
Opponent	Date	GS Min	FG	FGA	Pct	3FG	3A	Pct	FT	FTA	Pct	0	D	Tot	Avg	PF	F0	A	TO	Blk	Stl	Pts	Avg
ALCORN	11/06/23	14	4	6.	.667	0	0	.000	0	2	.000	2	6	8	8.0	0	0	0	0	0	0	8	8.0
GARDNER-WEBB	11/10/23	8	2	3 .	.667	0	0	.000	0	1	.000	1	2	3	5.5	1	0	0	0	1	0	4	6.0
OLD DOMINION	11/13/23	6	1	3.	333	0	0	.000	0	0	.000	0	0	0	3.7	1	0	0	0	0	0	2	4.7
UNC GREENSBORO	11/17/23	DNP-Inj																					
vs Stanford	11/22/23	DNP-Inj																					
vs Memphis	11/23/23	DNP-Inj																					
vs North Carolina	11/24/23	DNP-Inj																					
DUKE	11/29/23	2	0	1.	000	0	0	.000	0	0	.000	0	0	0	2.8	2	0	0	0	0	1	0	3.5
FURMAN	12/04/23	9	1	3.	.333	0	0	.000	0	0	.000	2	- 1	3	2.8	2	0	0	0	0	0	2	3.2
vs Oklahoma	12/09/23	16	4	5.	800	0	0	.000	0	0	.000	2	3	5	3.2	1	0	2	0	2	0	8	4.0
vs Lipscomb	12/16/23	15	5	6.	833	0	0	.000	1	2	.500	0	- 1	- 1	2.9	2	0	1	1	2	0	11	5.0
ABILÉNE CHRISTIAN	12/21/23	13	2	2 1.	000	0	0	.000	3	4	.750	2	- 1	3	2.9	2	0	0	2	2	0	7	5.3
UNCW	12/30/23	26	7	11 .	636	0	0	.000	2	2	1.000	3	3	6	3.2	2	0	0	2	1	0	16	6.4
AUBURN	01/06/24	* 20	2	8.	250	0	0	.000	0	0	.000	4	2	6	3.5	2	0	0	0	0	2	4	6.2
at Georgia	01/10/24	12	4	8.	500	0	0	.000	1	6	.167	1	0	- 1	3.3	1	0	0	1	- 1	0	9	6.5
at Florida	01/13/24	21	4	8.	500	0	0	.000	2	4	.500	2	3	5	3.4	1	0	0	0	2	0	10	6.8
TEXAS A&M	01/16/24	4	0	0.	000	0	0	.000	0	0	.000	0	0	0	3.2	2	0	0	0	- 1	0	0	6.2
SOUTH CAROLINA	01/20/24	6	1	1 1.	000	0	0	.000	1	2	.500	0	0	0	2.9	2	0	1	- 1	- 1	0	3	6.0
at Ole Miss	01/24/24	13	3	3 1.	000	0	0	.000	0	2	.000	2	0	2	2.9	3	0	2	0	- 1	0	6	6.0
KENTUCKY	01/27/24	* 18	4	7	.571	0	0	.000	0	0	.000	0	2	2	2.8	4	0	0	2	- 1	1	8	6.1
at Missouri	01/31/24	* 26	6	11 .	545	0	0	.000	1	2	.500	1	0	1	2.7	5	1	4	3	3	4	13	6.5
at LSU	02/03/24	* 30	8	14	.571	0	1	.000	2	3	.667	1	3	4	2.8	3	0	1	2	2	2	18	7.2
GEORGIA	02/10/24	14	4	7	.571	0	0	.000	3	6	.500	1	2	3	2.8	1	0	0	0	0	0	11	7.4
TENNESSEE	02/14/24	* 23	4	9.	444	0	0	.000	0	1	.000	1	6	7	3.0	3	0	2	2	- 1	1	8	7.4
at Mississippi St.	02/17/24	DNP-Inj																					
Totals		5 296	66	116 .	569	0	1	.000	16	37	.432	25	35	60	3.0	40	1	13	16	21	11	148	7.4

JALEN GRAHAM 2023-24 GAME STATS



GRAHAM'S PERSONAL BESTS

POINT	S	
eason:	18	

at LSU (02/3/24) vs Florida (02/18/23) Career: 26 vs Florida (02/18/23)

FG MADE Season:

at LSU (02/3/24) vs Florida (02/18/23) Career: 12 vs Florida (02/18/23)

FG ATTEMPTED

at LSU (02/3/24) Season: Career: 15 vs Florida (02/18/23) vs Florida (02/18/23)

3-POINT FG MADE

Season: Career: 1 vs Oregon (02/17/22)

3-PT FG ATTEMPTS Season:

at LSU (02/3/24) last vs Oregon (02/17/22) LAST at LSU (02/3/24) Career:

FT MADE

vs Abilene Christian (12/21/23) Season: last vs Stanford (03/05/22) vs Florida (02/18/23) Career: 6 (2x)

FT ATTEMPTED

vs Abilene Christian (12/21/23) Season: last vs Stanford (03/05/22) at Auburn (01/07/23) Career: 8 (2x)

REBOUNDS

vs Alcorn State (11/06/23) Season: vs Washington State (02/27/21) vs Florida (02/18/23) Career: 12

ASSISTS

at Missouri (01/31/24) Season: Career: vs UCLA (02/05/22)

STEALS

at Missouri (01/31/24) Season: at Missouri (01/31/24) Career: at Missouri (01/31/24)

BLOCKED SHOTS

at Missouri (01/31/24) Season: Career: 5 vs Colorado (11/08/19) LAST at Missouri (01/31/24) 3 (2x)

MINUTES

Season: 30:27 at LSU (02/3/24) Career: 39:36 vs UCLA (02/05/22) 30:27 at LSU (02/3/24)

								JA	LEN (RAHA	<u>im ca</u>	REER	<u>STATI</u>	<u>STICS</u>	5										
Year	GP	GS	Min	Avg	FG	FGA	Pct	3FG	3FGA	Pct	FT	FTA	Pct	Off	Def	Tot	Avg	PF	F0	Ast	TO	Blk	Stl	Pts	Avg
2019-20 (ASU)	28	2	304	10.9	42	61	.689	0	0	.000	5	14	.357	34	43	77	2.8	49	0	11	21	29	6	89	3.2
2020-21 (ASU)	21	19	512	24.4	72	131	.550	0	1	.000	26	45	.578	37	69	106	5.0	68	4	9	27	34	9	170	8.1
2021-22 (ASU)	29	22	682	23.5	124	255	.486	1	18	.056	38	72	.528	35	97	132	4.6	85	2	50	52	27	23	287	9.9
2022-23 (ARK)	31	0	290	9.4	74	113	.655	0	3	.000	13	35	.371	23	47	70	2.3	38	0	14	35	14	12	161	5.2
2023-24 (ARK)	20	5	296	14.8	66	116	.569	0	1	.000	16	37	.432	25	35	60	3.0	40	1	13	16	21	11	148	7.4
TOTAL	129	48	2084	16.2	333	676	.493	1	23	.043	98	203	.483	154	291	445	3.4	280	7	97	151	125	61	765	5.9

Pronounced: Truh-Mon

Including 2023-24, has THREE years of collegiate eligibility ... Major: Sociology ... Born on Sept. 30, 2001, in Nassau Bay, Texas ... Son of Truitt and Vertresa Mark ... Brother: Ivery Sister: Chloe

- •1 OF 20 ON THE JERRY WEST SHOOTING GUARD OF THE YEAR PRESEASON WATCH LIST
- NAMED TO THE FIVE-MAN BATTLE 4 ATLANTIS ALL-TOURNAMENT TEAM
- Played 76 games with 41 starts in two-plus seasons at Houston (Only played 7 gms in 2021-22 due to a season-ending shoulder injury) ... Played in all 32 games as a freshman as the Cougars reached the Final Four ... Last season, helped #1 seed Cougars reached the NCAA Sweet 16

DOUBLE-DOUBLES (1)

12/21/23 • ABILENE CHRISTIAN

- Was injured in the final minutes vs North Carolina (after he had scored 34 points) ... Has missed two games Duke (lower back) and at Ole Miss (migraine).
- Only scored six points at Miss State to snap a streak of 13 games in double figures, averaged 18.2 ppg, shot 38.8% from 3PT
- IN HIS LAST 14 GAMES: 19 BLKS, 21 assists, 21 steals

IN THE SEC RANKINGS

6th in PPG (16.8 avg) 7th in FG% (.504) 8th in FT Made (98 - missed 2 gms) 10th in FG Made (132 - missed 2 gms) • In SEC games ... 5th in steals (1.82) 8th in BLKS (1.36) 10th in scoring (16.64) 12th in FG% (.455) 15th in FT% (.818)

- ALCORN: Made a career-high four 3-pointers (4-of-6) with three assists and a season high 6 hoards
- UNCG: Scored a season-best 21 points ... Tied his career-high with nine FG made and played a career-high 37:53.
- BATTLE 4 ATLANTIS: NAMED TO THE FIVE-MAN ALL-TOURNAMENT TEAM ... STANFORD: Just missed his career high with a team-best 25 points ... Made (12) and attempted (15) career highs at the free throw line ... Scored 19 of his 25 points in the second half and the overtimes ... Made a 3-pointer with 2:06 left in regulation to tie the game at 54 ... His layup with 19 seconds left proved to be the game winner ... Played a career-high 41:08 ... UNC: Scored a then career-high 34 points, making a career-high 13 FG (13-of-17) and tied career-high with 4 3's made (4-of-6) ... Scored 20 in the first half, going 8-of-8 from the field (2-of-2 3PT) ... Also led the team with five rebounds.
- FURMAN: After missing the Duke game, came off the bench to play 26:27 ... Scored seven points with two assists and two steals.
- LIPSCOMB: Came off the bench and led the team with 17 points (15 in the first half) ... Made his first three 3's ... Added three rebounds and three assists.
- ACU: Recorded his first career double-double with 25 points and a career-high 11 rebounds (nine defensive and his first two offensive this season) ... Played all 20 minutes of the second half, scoring 17 points (7-of9 FG / 2-of-2 3PT) and grabbing seven rebounds, as Arkansas turned a seven-point halftime deficit into a 10-point win.
- UNCW: His solid game was lost in the shuffle of three other impressive performances ... Scored 18 points (5-of-8 FG / 1-of-2 3PT / 7-of-8 FT).
- @ GEORGIA: Produced his best overall game ... Led the team in scoring 24 points), rebounds (7) and steals (3) while tying for the team lead in assists (3) and blocked shots (3) ... His three blocked shots are a career high and while both his three assists and three steals tied season highs ... Was 10-of-10 at the free throw line and is 1 of 5 Razorbacks to go at least 10-of-10 at the free throw line in an SEC game ... Scored 18 of his points in the second half (going 8-of-8 at the line).
- TEXAS A&M: Had a career-high 35 points including the game winner with 1.1 seconds left to lead Arkansas to the win ... In fact, he scored all nine of Arkansas' final 9 points inside the final 3:43 ... Had career highs in free throws made (17) and attempted (22) ... The 17 FT made ties for 5th all-time in school history and ties for 2nd in SEC game ... The 22 FTA ties for 3rd all-time by a Razorback and ties the record for SEC game. ... Played all 40 minutes ... Tied his career-high with three blocked shots and added five rebounds.
- SOUTH CAROLINA: Led Arkansas with 18 points (2-of-3 3PT and 4-4 FT), 16 coming in the second half.
- KENTUCKY: Just missed a double-double with 11 points and eight rebounds (his 2nd-best total of the season) ... Led the team with three assists and had two steals. • @ MIZZOU: Led the team with 22 points (8-of-13 FG and 6-of-8 FT) ... Added three steals and two blocked shots ... With the Tigers making a charge, Markk scored 16
- of his 22 in the second half with all four of his rebounds and two steals.
- @ LSU: Scored a team-high 20 points, going 7-fo-13 from the field and 5-of-5 at the line ... Also led the team with six rebounds and tied for the lead with two steals.
- GEORGIA: Scored 13 points, 11 in the second half, and tied for the team lead with five rebounds and three steals (tying a season high) ... Added two assists and two steals ... Scored seven pints inside the final seven minutes with a rebound, assist and a steal.

TDAMON MADE 2022-24 GAME STATS

					14:11	TO N	111-11	111	<u> 2023</u>		\mathbf{U}	ME 9	<u>ш.,</u>	0										
Opponent	Date	GS	Min	FG	FGA	Pct	3FG	3A	Pct	FT	FTA	Pct	0	D	Tot	Avg	PF	F0	A	TO	Blk	Stl	Pts	Avg
ALCORN	11/06/23	*	21	6	8	.750	4	6	.667	0	0	.000	0	1	1	1.0	0	0	3	1	0	1	16	16.0
GARDNER-WEBB	11/10/23	*	27	6	12	.500	0	2	.000	2	4	.500	0	3	3	2.0	2	0	2	1	- 1	0	14	15.0
OLD DOMINION	11/13/23	*	21	2	7	.286	1	3	.333	2	2	1.000	0	6	6	3.3	4	0	1	0	0	0	7	12.3
UNC GREENSBORO	11/17/23	*	38	9	15	.600	0	2	.000	3	5	.600	0	2	2	3.0	3	0	1	2	0	3	21	14.5
vs Stanford	11/22/23	*	41	6	15	.400	1	4	.250	12	15	.800	0	1	1	2.6	4	0	1	1	0	1	25	16.6
vs Memphis	11/23/23	*	26	4	9	.444	0	2	.000	4	5	.800	0	1	1	2.3	3	0	0	1	0	1	12	15.8
vs North Carolina	11/24/23	*	33	13	17	.765	4	6	.667	4	7	.571	0	5	5	2.7	3	0	0	1	1	0	34	18.4
DUKE	11/29/23	DI	NP-Inj																					
FURMAN	12/04/23		26	3	6	.500	0	2	.000	1	2	.500	0	3	3	2.8	3	0	2	4	- 1	2	7	17.0
vs Oklahoma	12/09/23	*	33	3	7	.429	0	2	.000	2	2	1.000	0	2	2	2.7	3	0	2	1	0	0	8	16.0
vs Lipscomb	12/16/23		31	6	12	.500	3	4	.750	2	2	1.000	0	3	3	2.7	3	0	3	2	1	0	17	16.1
ABILENE CHRISTIAN	12/21/23		35	9	14	.643	2	2	1.000	5	6	.833	2	9	11	3.5	2	0	2	2	0	0	25	16.9
UNCW	12/30/23	*	24	5	8	.625	1	2	.500	7	8	.875	1	1	2	3.3	5	1	1	0	1	1	18	17.0
AUBURN	01/06/24	*	29	3	8	.375	1	3	.333	3	4	.750	1	4	5	3.5	1	0	2	- 1	0	0	10	16.5
at Georgia	01/10/24	*	36	7	14	.500	0	4	.000	10	10	1.000	0	7	7	3.7	3	0	3	2	3	3	24	17.0
at Florida	01/13/24	*	30	6	14	.429	0	2	.000	0	0	.000	1	3	4	3.7	2	0	2	1	1	2	12	16.7
TEXAS A&M	01/16/24	*	40	8	15	.533	2	3	.667	17	22	.773	0	5	5	3.8	3	0	0	3	3	0	35	17.8
SOUTH CAROLINA	01/20/24	*	32	6	13	.462	2	3	.667	4	4	1.000	0	2	2	3.7	2	0	1	1	0	1	18	17.8
at Ole Miss	01/24/24	D	NP-III																					
KENTUCKY	01/27/24	*	37	5	17	.294	0	4	.000	1	2	.500	1	7	8	3.9	2	0	3	3	0	2	11	17.4
at Missouri	01/31/24	*	34	8	13	.615	0	0	.000	6	8	.750	0	4	4	3.9	4	0	1	3	2	3	22	17.7
at LSU	02/03/24	*	34	7	13	.538	1	3	.333	5	5	1.000	2	4	6	4.1	2	0	0	1	1	2	20	17.8
GEORGIA	02/10/24	*	39	4	8	.500	0	0	.000	5	8	.625	0	5	5	4.1	1	0	2	2	2	3	13	17.6
TENNESSEE	02/14/24	*	28	4	10	.400	2	6	.333	2	2	1.000	0	2	2	4.0	4	0	1	4	1	3	12	17.3
at Mississippi St.	02/17/24	*	28	2	7	.286	1	3	.333	1	1	1.000	0	3	3	4.0	5	1	0	2	2	1	6	16.8
Totals		20	723	132	262	.504	25	68	.368	98	124	.790	8	83	91	4.0	64	2	33	39	20	29	387	16.8



	-111	NO I LICONIAL D
POINT	S	
Season:	35	vs Texas A&M (01/16/24)
Career:	35	vs Texas A&M (01/16/24
SEC:	35	vs Texas A&M (01/16/24)

FG MADE

vs North Carolina (11/24/23) Season: 13 vs North Carolina (11/24/23) LAST at Missouri (01/31/24) Career: 13 8 (2x)

FG ATTEMPTED

 Season:
 17 (2x)
 LAST vs Kentucky (01/27/24)

 Career:
 17 (4x)
 LAST vs Kentucky (01/27/24)

 SEC:
 17
 vs Kentucky (01/27/24)

3-POINT FG MADE

Season: 4 (2x) LAST vs North Carolina (11/24/23)

Career: 4 (2x) LAST vs North Carolina (11/24/23) vs Texas A&M (01/16/24)

3-PT FG ATTEMPTS Season:

LAST vs North Carolina (11/24/23) vs South Carolina (12/05/20) at Georgia (01/10/24) Career: 8 FT MADE vs Texas A&M (01/16/24) vs Texas A&M (01/16/24) 17 Career: 17 vs Texas A&M (01/16/24)

FT ATTEMP

Season: 22 Career: 22 vs Texas A&M (01/16/24) vs Texas A&M (01/16/24) vs Texas A&M (01/16/24)

REBOUNDS

vs Abilene Christian 12/21/23 Season: Career: 11 vs Abilene Christian 12/21/23 vs Kentucky (01/27/24)

ASSISTS Season: 3 (4x)
Career: 7

LAST vs Kentucky (01/27/24) vs Cincinnati (03/14/21) 3 (2x) at Georgia (01/10/24)

STEALS

Season: 3 (5x)
Career: 4 LAST vs Tennessee (02/14/24) vs Tulane (02/22/23) 3 (4x) LAST vs Tennessee (02/14/24)

BLOCKED SHOTS

 Season:
 3 (2x)
 LAST vs Texas A&M (01/16/24)

 Career:
 3 (2x)
 LAST vs Texas A&M (01/16/24)

 SEC:
 3 (2x)
 LAST vs Texas A&M (01/16/24)

MINUTES

Season: 41:08 vs Stanford (11/22/23)

Career: 41:08 vs Stanford (11/22/23) 40:00 vs Texas A&M (01/16/24)

									AWU	V WAY	N GAI	KEEK.	<u> Stati</u>	<u> </u>)										
Year	GP	GS	Min	Avg	FG	FGA	Pct	3FG	3FGA	Pct	FT	FTA	Pct	Off	Def	Tot	Avg	PF	F0	Ast	TO	Blk	Stl	Pts	Avg
2020-21 (UH)	32	4	642	20.1	85	224	.379	19	73	.260	62	81	.765	24	71	95	3.0	55	1	55	37	5	30	251	7.8
2021-22 (UH) *	7	0	143	20.4	25	55	.455	5	18	.278	16	17	.941	3	14	17	2.4	17	0	17	10	2	10	71	10.1
2022-23 (UH)	37	37	1088	29.4	128	328	.390	29	119	.328	80	102	.784	47	134	181	4.9	71	1	67	45	15	39	375	10.1
2023-24 (ARK)	23	20	723	31.4	132	262	.504	25	68	.368	98	124	.790	8	83	91	4.0	64	2	33	39	20	29	387	16.8
TOTAL	99	61	2596	26.2	370	869	.426	78	278	.281	256	324	.790	82	302	384	3.9	207	4	172	131	42	108	1074	10.8

Pronounced: Ma-KI

F/C • 6-10 • 240 • 5th Yr Sr. (1) || Washington, D.C. (Woodrow Wilson HS / Rhode Island)

The 2023-24 season is his final year of collegiate eligibility ... Major: Sociology ... Born on Jan. 31, 2000, in Washington, D.C. ... Son of Maria Mitchell ... Has a twin brother (Makhel) that plays at Little Rock

- Joined the Razorback squad with his twin Makhel for 2022-23 after they played two seasons at Rhode Island and one at Maryland ... Makhel now plays at Little Rock ... Makhi Is the older of the twins by two minutes.
- His season FG% of .662 (104-of-157) in 2022-23 ranks fourth on the Razorback single-season list ... Was 1 of 4 Hogs to play all 36 games in 2022-23 ... Started 31 games
- FOR THE FIRST TIME IN HIS CAREER: SCORED DOUBLE-DIGITS IN FOUR STRAIGHT (UK to UGA) thanks to going 21-of-26 at the free throw line with 35 rebounds and seven blocked shots
- ^ After scoring 1 point vs Tennessee ... bounced back with a career-high 21 points at Miss State.
- Ranks 8th in the SEC with 31 blocked shots and 9th in blocks/gm at 1.24
 Has 23 blocked shots over his last 16 games including five games with three rejections

2023-24 HIGHLIGHTS

- GWU: In 17 minutes, was a team-best +23 ... Had five points, five rebounds, two assists and four blocked shots.
- **ODU:** Had a **double-double (15 points and 10 rebounds)** and was 6-of-7 from the field ... Mitchell's 15 points tied his best point production as a Razorback and it was his 11th career double-double and 15th career game with double-digit rebounds.
- DUKE: Led the team with a +12, making all three of his shots to scored six points.
- OKLAHOMA: Led the team with six rebounds and three blocked shots while adding nine points (making a season-high 5-of-6 at the line), two steals and two assists.
- LIPSCOMB: Was 6-of-6 from the field and scored 12 points ... Added five rebounds and a blocked shot.
- @ GEORGIA: Tied for the team lead with three assists and three blocked shots.
- @ FLORIDA: Once again had three blocked shots.
- KENTUCKY: Recorded his second double-double of the season and 12th of his career with 12 points and 13

 rebounds while adding four blocked shots, a steal and an assist ... Was 8-of-10 at the free throw line with the eight makes tying his career high and the 10 attempt were his most in an SEC game ... Also, his 12 points, 13 rebounds and four blocked shots were his most in an SEC game
- @ MIZZOU: Had a career game (on his 24th birthday) in the win with his second-straight double-double (his first time to post double-doubles in back-to-back games) with 19 points and 14 rebounds ... Tied his career-high with 19 points while making a career-high eight field goals (entered the game with three dunks for the year and had four vs the Tigers) ... His 14 rebounds were his best in an SEC game while ranking as his second-best career total ... Helped Arkansas to a 19-point halftime lead with 14 points and eight rebounds ... Was the first Hog with at least 19 and 14 in a game since Oliver Miller (23 & 17) versus Minnesota (11/25/91).
- @ LSU: For the third straight game, scored in double figures with 10 points (3-of-4 FG / 4-of-4 FT) and led the team with four assists, tying his SEC high.
 GEORGIA: Pumped in 14 (4-of-6 FG and 6-of-8 FT) with three blocked shots while tying for the team lead with five rebonds ... Scored 10 in the second half (3-of-3 FG) ... INSIDE THE FINAL THREE MINUTES, hit a layup to put Arkansas up one (69-68) with 2:26 left, assisted on a 3-pointer to put Arkansas up two (72-70),
- made a layup with 54 seconds left to put Arkansas up two (74-72) and got a defensive rebounds then hit two free throws for a five-point Arkansas lead (77-72).

 @ MISS STATE: Scored a career-high 21 points at Mississippi State with nine rebounds ... Was 8-of-12 from the field and 5-of-5 at the line ... The 8 FG made ties his career high ... Scored 15 of his 21 in the second half ... With six of his nine rebounds and both blocked shots ... Made several critical plays in the second half ... With 12:28 left, he converted an old-fashioned 3-point play to tie the game at 46 ... Blocked a shot and made a layup to put the Hogs up two, 48-46 ... With the score tied at 48, Mitchell recorded a steal ... With 3:42 left in the game, Mitchell made two free throws to knot the game at 59 ... Had a dunk to square the game at 61 ... With 2:12 left, Mitchell grabbed an offensive rebound and made the putback for a 63-61 Arkansas lead.

MAKUI MITCHELL 2022-24 GAME STATS

				W	111	V	G11	177	404	<u>9-6</u>	. U	: 1 // -	<u>эц</u>	76	1									
Opponent	Date	GS	Min	FG	FGA	Pct	3FG	3A	Pct	FT	FTA	Pct	0	D	Tot	Avg	PF	FO	A	TO	Blk	Stl	Pts	Avg
ALCORN	11/06/23		4	0	0	.000	0	0	.000	0	0	.000	0	0	0	0.0	1	0	0	0	0	0	0	0.0
GARDNER-WEBB	11/10/23		17	1	2	.500	0	0	.000	3	4	.750	1	4	5	2.5	1	0	2	1	4	0	5	2.5
OLD DOMINION	11/13/23		30	6	7	.857	0	0	.000	3	5	.600	3	7	10	5.0	1	0	1	0	1	0	15	6.7
UNC GREENSBORO	11/17/23		8	1	1	1.000	0	0	.000	0	0	.000	0	0	0	3.8	4	0	1	2	1	0	2	5.5
vs Stanford	11/22/23	*	17	3	7	.429	0	0	.000	0	0	.000	2	1	3	3.6	0	0	0	1	0	1	6	5.6
vs Memphis	11/23/23	*	17	2	2	1.000	0	0	.000	0	1	.000	0	2	2	3.3	4	0	1	2	2	0	4	5.3
vs North Carolina	11/24/23	*	11	2	5	.400	0	0	.000	- 1	1	1.000	0	1	1	3.0	5	1	0	1	0	0	5	5.3
DUKE	11/29/23		10	3	3	1.000	0	0	.000	0	0	.000	0	3	3	3.0	4	0	1	0	0	1	6	5.4
FURMAN	12/04/23		12	4	5	.800	0	0	.000	0	0	.000	1	1	2	2.9	1	0	1	3	0	1	8	5.7
vs Oklahoma	12/09/23		27	2	3	.667	0	0	.000	5	6	.833	1	5	6	3.2	1	0	2	0	3	2	9	6.0
vs Lipscomb	12/16/23		19	6	6		0	0	.000	0	0	.000	1	4	5	3.4	1	0	0	0	1	0	12	6.5
ABILENE CHRISTIAN	12/21/23		8	0	1	.000	0	0	.000	1	2	.500	0	3	3	3.3	3	0	1	2	1	0	1_	6.1
UNCW	12/30/23		3	0	0	.000	0	0	.000	0	0	.000	0	1	1	3.2	1	0	0	1	2	0	0	5.6
AUBURN	01/06/24		9	1	3	.333	0	0	.000	0	0	.000	0	3	3	3.1	1	0	1	0	0	0	2	5.4
at Georgia	01/10/24	*	23	3	4	.750	0	0	.000	1	1	1.000	1	5	6	3.3	4	0	3	4	3	1	7_	5.5
at Florida	01/13/24	*	23	0	3	.000	0	0	.000	0	0	.000	1	3	4	3.4	1	0	0	2	3	0	0	5.1
TEXAS A&M	01/16/24		3	0	0	.000	0	0	.000	0	0	.000	0	0	0	3.2	1	0	1	0	0	0	0	4.8
SOUTH CAROLINA	01/20/24		5	2	3	.667	0	0	.000	0	0	.000	0	1	1	3.1	3	0	1	1	0	0	4	4.8
at Ole Miss	01/24/24		12	2	4	.500	0	0	.000	0	0	.000	1	0	1	2.9	3	0	0	1	_1_	0	4	4.7
KENTUCKY	01/27/24		33	2	5	.400	0	0	.000	8	10	.800	4	9	13	3.5	0	0	1	_1_	4	1	12	5.1
at Missouri	01/31/24		34	8	13	.615	0	0	.000	3	4	.750	5	9	14	4.0	3	0	2	2	0	0	19	5.8
at LSU	02/03/24		29	3	4	.750	0	0	.000	4	4	1.000	0	3	3	3.9	3	0	4	2	0	1	10	6.0
GEORGIA	02/10/24		25	4	6	.667	0	0	.000	6	8	.750	1	4	5	4.0	2	0	1	1	3	0	14	6.3
TENNESSEE	02/14/24		11	0	1	.000	0	0	.000	1	2	.500	1	0	1	3.8	1	0	0	0	0	0	1	6.1
at Mississippi St.	02/17/24		22	8	12	.667	0	1	.000	5	5	1.000	4	5	9	4.0	5	1	1	1	2	2	21	6.7
Totals		5	412	63	100	.630	0	1	.000	41	53	.774	27	74	101	4.0	54	2	25	28	31	10	167	6.7

CAREER DOUBLE-DO	UBLES	(13)	
SOPHOMORE (at URI)		(1)	
2/02/20 • SETON HALL	11 pts	11 reb	
JUNIOR (at URI)		(7)	
1/12/21 • BRYANT	11 pts	18 reb	
1/27//21 • GEORGIA STATE	10 pts	12 reb	
2/13/21 • at Milwaukee	16 pts	10 reb	
01/28/2 • at Dayton	12 pts	11 reb	
)2/05/22 • UMÁSS	13 pts		
)2/12/22 • DAVIDSON	16 pts	11 reb	
02/19/2 • at George Washington	13 pts	10 reb	
SENIOR (at ARK)		(2)	
2/06/22 • UNC GREENSBORO	13 pts	14 reb	
02/18/23 • FLORIDA	10 pts	10 reb	
5th-YR SENIOR (at ARK)		(3)	
1/13/23 • OLD DOMINION	15 pts	11 reb	
01/24/24 • KENTUCKY	# 12 pts	13 reb	
01/31/24 • at Missouri	# 19 pts	14 reb	
‡ - back-to-back games			
•			
ht makes tying his career high	and the 10 a	attempts	

RAZDREACKS 5
AT ATT
MAKHI'S PERSONAL BESTS

POINT	5	
Season:	21	at Mississippi State (02/17/24)
Career:	21	at Mississippi State (02/17/24)
SEC:	21	at Mississinni State (02/17/24)

FG MADE

 Season:
 8 (2x)
 LAST at Mississippi State (02/17/24)

 Career:
 8 (2x)
 LAST at Mississippi St (02/17/24)

 SEC:
 8 (2x)
 LAST at Mississippi State (02/17/24)

FG ATTEMPTED

Season: 13 at Missouri (01/31/24)

Career: 13 at Missouri (01/31/24)

SEC: 13 at Missouri (01/31/24)

3-POINT FG MADE

Season: -
Career: 1 (8x) LAST at Vanderbilt (01/14/23)

SEC: 1 at Vanderbilt (01/14/23)

3-PT FG ATTEMPTS

Season: -Career: 3 at Saint Joseph's (03/05/22)
SEC: 1 (2x) LAST at Mississippi State (02/17/24)

FT MADE

 Season:
 8
 vs Kentucky (01/27/24)

 Career:
 8 (2x)
 LAST vs Kentucky (01/27/24)

 Season:
 8
 vs Kentucky (01/27/24)

FT ATTEMPTED

 Season:
 10
 vs Kentucky (01/27/24)

 Career:
 12 (2x)
 last vs G. Washington (01/22/22)

 Season:
 10
 vs Kentucky (01/27/24)

 REBOUNDS
 Season:
 14

 Season:
 14
 at Missouri (01/31/24)

vs Bryant (11/21/21)

Career: 18 SEC: 14

ASSISTS
Season: 3 at Georgia (01/10/24)
Career: 8 at UMass (01/15/22)
SEC: 4 (2x) LAST at LSU (02/3/24)

STEALS

 Season:
 2 (2x)
 LAST at Mississippi State (02/17/24)

 Career:
 3 (5x)
 LAST vs UNCA (12/21/22)

 SEC:
 2
 at Mississippi State (02/17/24)

BLOCKED SHOTS

 Season:
 4 (2x)
 LAST vs Kentucky (01/27/24)

 Career:
 6
 vs Saint Louis (03/03/22)

 SEC:
 4
 vs Kentucky (01/27/24)

MINUTES

Season: 33:43 at Missouri (01/31/24) **Career: 35:53 at LSU (12/28/22)**SEC: 35:53 at LSU (12/28/22)

								MA	KHI N	IITCHE	LL CA	सिववः	STAT	ISTIC	S										
Year	GP	GS	Min	Avg	FG	FGA	Pct	3FG	3FGA	Pct	FT	FTA	Pct	Off	Def	Tot	Avg	PF	FO I	Ast	TO	Blk	Stl	Pts	Avg
2019-20 (MD)	12	6	111	9.2	12	34	.353	0	0	.000	12	22	.545	10	29	39	3.3	19	0	2	8	8	2	36	3.0
2020-21 (URI)	7	2	112	16.1	12	26	.462	0	0	.000	17	28	.607	6	28	34	4.9	22	1	2	10	4	4	41	5.9
2021-22 (URI)	31	27	749	24.1	121	232	.522	7	23	.304	59	113	.522	50	175	225	7.3	91	2	48	87	43	30	308	9.9
2022-23 (ARK)	36	31	727	20.2	104	157	.662	1	1	1.000	43	66	.652	58	134	192	5.3	97	7	39	33	49	31	252	7.0
2023-24 (ARK)	25	5	412	16.5	63	100	.630	0	1	.000	41	53	.774	27	74	101	4.0	54	2	25	28	31	10	167	6.7
TOTAL	111	71	2111	19.0	312	549	.568	8	25	.320	172	282	.610	151	440	591	5.3	283	12	116	166	135	77	804	7.2

G • 6-6 • 215 • Grad Sr. (1) || Cincinnati, Ohio (Hargrave Military (Va.) Acad. / Cincinnati)

2023-24 is his final year of collegiate eligibility ... Graduated from Cincinnati (2023) - Interdisciplinary Studies ... Pursuing a second undergraduate degree from Arkansas in Arts & Sciences ... Born on Sept. 24, 1999, in Cincinnati, Ohio ... Son of the late Darren Davenport and Sheila Davenport ... Brothers: Michael & Joshua. Sisters: Gabrielle, Naomi & Deborah.

- · Comes to Arkansas after playing four seasons at Cincinnati ... For his career, he played 109 games with 61 starts and averaged 9.7 points (1,060 total) and 4.2 rebounds while shooting 34.7% (205-590) from 3-point range and 78.4% (145-185) from the free throw line
- · Comes from a basketball family with mother Sheila (Morehead State), father Darren (Alcorn State), brother Michael (St. Deborah (Northwest Florida, current) playing college basketball

CAREER DOUBLE-DOUBLES (4)

SUPPOMUKE (at cilicy)		(1)
01/07/21 • at SMU	18 pts	10 reb
Oli Oli Li at Silio	io pts	10 100
JUNIOR (at Cincy)		(3)
01/01/22 • TULANE	19 pts	10 reb
02/15/22 • MEMPHIS	20 pts	11 reb
02/23/22 • at UCF	150 pts	12 reb
,, ·· · · · ·	.cc pto	

2023-24 HIGHLIGHTS

- DUKE: Drew the start and scored six points thanks to a pair of 3-pointers late in the first half ... The second coming with 24 second left to give Arkansas a one-point lead.
- OKLAHOMA: Scored 12 points, making two 3's and four free throws.
- LIPSCOMB: Had his best stat sheet stuffer game with nine points, four rebounds, three assists and two steals.
- . @ GEORGIA: Tied his season high with four rebounds.
- @ FLORIDA: Earned the start and responded with a season-high 13 points, making a pair of 3-pointers and going 5-of-7 at the line ... Tied his season high with three assists.
- SOUTH CAROLINA: Scored eight points, a team-best seven in the first half to keep Arkansas in striking distance.
- @ MISS STATE: Had five rebounds, his best a Razorback, including three offensive ... All four points came off offensive boards, a putback and later two free throws

Opponent	Date	GS	Min	FG	FGA	Pct	3FG	3A	Pct	FT	FTA	Pct	0	D	Tot	Avg	PF	F0	A	T0	Blk	StI	Pts	Avg
ALCORN	11/06/23		19	1	6	.167	1	6	.167	0	0	.000	2	1	3	3.0	1	0	3	0	1	0	3	3.0
GARDNER-WEBB	11/10/23		12	1	5	.200	1	3	.333	2	2	1.000	1	2	3	3.0	0	0	0	1	1	0	5	4.0
OLD DOMINION	11/13/23		13	1	4	.250	1	2	.500	0	0	.000	0	- 1	1	2.3	0	0	0	0	0	0	3	3.7
UNC GREENSBORO	11/17/23	*	6	0	1	.000	0	1	.000	0	0	.000	0	0	0	1.8	1	0	0	0	2	0	0	2.8
vs Stanford	11/22/23	*	10	0	1	.000	0	1	.000	0	0	.000	0	0	0	1.4	1	0	0	- 1	0	0	0	2.2
vs Memphis	11/23/23	DI	(P-Inj																					
vs North Carolina	11/24/23		25	3	8	.375	1	5	.200	2	2	1.000	0	1	1	1.3	3	0	1	2	0	1	9	3.3
DUKE	11/29/23	*	15	2	4	.500	2	4	.500	0	0	.000	0	0	0	1.1	0	0	1	0	1	0	6	3.7
FURMAN	12/04/23	*	11	2	4	.500	0	2	.000	0	0	.000	0	0	0	1.0	1	0	1	0	- 1	1	4	3.8
vs Oklahoma	12/09/23		18	3	6	.500	2	5	.400	4	6	.667	0	1	1	1.0	1	0	0	1	0	1	12	4.7
vs Lipscomb	12/16/23	*	27	3	10	.300	2	6	.333	- 1	2	.500	2	2	4	1.3	1	0	3	1	0	2	9	5.1
ABILENE CHRISTIAN	12/21/23	*	5	0	2	.000	0	2	.000	0	0	.000	0	- 1	- 1	1.3	1	0	0	0	0	0	0	4.6
UNCW	12/30/23		4	1	2	.500	0	0	.000	0	0	.000	1	0	1	1.3	2	0	0	0	0	0	2	4.4
AUBURN	01/06/24		DNP																					
at Georgia	01/10/24		22	3	7	.429	1	5	.200	0	0	.000	1	3	4	1.5	2	0	1	0	0	0	7	4.6
at Florida	01/13/24	*	25	3	7	.429	2	3	.667	5	7	.714	0	0	0	1.4	1	0	3	0	0	1	13	5.2
TEXAS A&M	01/16/24		15	3	9	.333	2	6	.333	0	0	.000	0	1	1	1.3	2	0	0	1	1	0	8	5.4
OUTH CAROLINA	01/20/24		21	2	6	.333	1	4	.250	3	4	.750	1	0	- 1	1.3	3	0	1	1	0	0	8	5.6
at Ole Miss	01/24/24		16	1	5	.200	1	5	.200	0	0	.000	0	3	3	1.4	1	0	2	2	0	0	3	5.4
KENTUCKY	01/27/24		13	0	2	.000	0	2	.000	1	2	.500	0	0	0	1.3	0	0	0	0	0	0	1	5.2
at Missouri	01/31/24		14	0	1	.000	0	- 1	.000	0	0	.000	0	3	3	1.4	4	0	0	2	- 1	0	0	4.9
at LSU	02/03/24		11	1	4	.250	1	3	.333	2	2	1.000	1	2	3	1.5	4	0	1	- 1	0	0	5	4.9
GEORGIA	02/10/24	*	3	0	0	.000	0	0	.000	0	0	.000	0	0	0	1.4	0	0	0	1	0	0	0	4.7
TENNESSEE	02/14/24		20	3	5	.600	2	4	.500	0	0	.000	0	0	0	1.4	1	0	0	1	0	0	8	4.8
at Mississippi St.	02/17/24		26	1	6	.167	0	3	.000	2	2	1.000	3	2	5	1.5	3	0	1	0	0	0	4	4.8
Totals		8	351	34	105	.324	20	73	.274	22	29	.759	12	23	35	1.5	33	0	18	15	8	6	110	4.8

JEREMIAH DAVENPORT 2023-24 GAME STATS



DAVENPORT'S PERSONAL BESTS

7.1	111111	KI JI EKJUMA
POINT	S	
Season:	13	at Florida (01/13/24)
Career:	27	vs Tulane (02/26/21)
SEC:	13	at Florida (01/13/24)
FG MA	DE	
Cancan.	2 (14)	LACT vs Toyas ACM (01/16

LAST vs Texas A&M (01/16/24) **vs Tulane (02/26/21)** LAST vs Texas A&M (01/16/24) (01/16/24) 3 (4x) Career: 10 3 (3x) FG ATTEMPTED

Season:	10	vs Lipscomb (12/16/23)
Career:	16 (2x)	LAST vs East Carolina (02/26/21)
SEC:	9	vs Texas A&M (01/16/24)

3-POINT FG MADE

season:	Z (1X)	LAST VS Tennessee (UZ/14/24)
Career:	7 (2x)	LAST vs Tulsa (01/20/22)
SEC:	2 (2x)	LAST vs Tennessee (02/14/24)

3-PT FG ATTEMPTS

at Florida (01/13/24) **LAST vs Houston (03/11/22)** Career: 11 (2x) at Florida (01/13/24)

FT MADE

Season:	5	at Florida (01/13/24)
Career:	5 (7x)	LAST at Florida (01/13/24)
SEC:	5	at Florida (01/13/24)

FT ATTEMPTED at Florida (01/13/24)

Career:	9	vs Tulane (01/01/22)
SEC:	7	at Florida (01/13/24)
REBOU	JNDS	
Season:	5	at Mississippi State (02/17/24)
Career:	12	at UCF (02/23/22)

Career: 12

SEC:	5	at Mississippi State (02/17/24)
ASSI	STS	
Cascan	· 3 (3v)	LAST at Florida (01/13/24)

Career: 6 (2x) LAST vs Louisville (11/23/22)

DEU.	J	dt F1011ud (01/13/24)
STEA	LS	
Season:	2	vs Lipscomb (12/16/23)
·		CMII (02/12/21)

at Florida (01/13/24)

BLOCKED SHOTS Season: 2 vs UNC Greensboro (11/17/23)

Career: 2 (4x) LAST vs UNCG (11/17/23) LAST at Missouri (01/31/24) 1 (2x)

MINUTES

Season.	41.11	VS LIPSCUITO (12/10/23)
Career:	37:16	vs Vanderbilt (03/04/21)
SEC:	25:10	at Florida (01/13/24)

	JEREMIAH DAVENPORT CAREER STATISTICS																								
Year	GP	GS	Min	Avg	FG	FGA	Pct	3FG	3FGA	Pct	FT	FTA	Pct	Off	Def	Tot	Avg	PF	F0	Ast	TO	Blk	Stl	Pts	Avg
2019-20 (UC)	18	0	122	6.8	10	30	.333	2	14	.143	13	17	.765	6	12	18	1.0	18	0	2	11	0	6	35	1.9
2020-21 (UC)	23	14	656	28.5	96	210	.457	48	127	.378	30	39	.769	29	86	115	5.0	42	0	39	42	3	19	270	11.7
2021-22 (UC)	32	32	861	26.9	144	366	.393	83	231	.359	58	76	.763	53	122	175	5.5	80	2	24	42	11	19	429	13.4
2022-23 (UC)	36	15	919	25.5	105	299	.351	72	218	.330	44	53	.830	38	113	151	4.2	60	2	53	24	11	27	326	9.1
2023-24 (ARK)	23	8	351	15.3	34	105	.324	20	73	.274	22	29	.759	12	23	35	1.5	33	0	18	15	8	6	110	4.8
TOTAL	124	69	2909	23.5	389	1010	.385	225	663	.339	167	214	.780	138	356	494	4.0	233	4	136	134	33	77	1170	9.4

G • 6-3 • 175 • Grad. Sr. (1) || Concord, Calif. (De La Salle HS / Lane (Ore.) CC)

@cadearbogast

@cadearbogast

2023-24 is his final year of collegiate eligibility Graduated from Arkansas (2023) - B.S. in Communications

Pursuing a second undergraduate degree from Arkansas in Arts & Sciences

Born on August 23, 2000, in Walnut Creek, Calif. • Son of Peter and Carol Arbogast • Sister: Riley

- Third-year walkon ... Was on scholarship for the spring semester of 2022
- · Named to the 2022-23 SEC Winter Academic Honor Roll ... On the Department's AD Honor Roll (3.5-3.99 GPA) for Fall 2023.

2022-23 (Jr.at Arkansas):

· Scored his first collegiate points - a 3-pointer (1:32 in the 2nd half) that blew the roof off Bud Walton Arena - in the San Jose State win.

2021-22 (So. at Arkansas):

- Came to Arkansas as a walkon but earned a scholarship on Jan. 21 (watch) ... Played in four games, including the NCAA second-round win over New Mexico State ... Grabbed three rebounds and added an assist in the win at Georgia.



	CADE ARBOGAST CAREER STATISTICS																								
Year	GP	GS	Min	Avg	FG	FGA	Pct	3FG	3FGA	Pct	FT	FTA	Pct	Off	Def	Tot	Avg	PF	F0	Ast	TO	Blk	Stl	Pts	Avg
2021-22	4	0	3	0.8	0	4	.000	0	2	.000	0	0	.000	2	1	3	0.8	0	0	1	0	0	0	0	0.0
2022-23	8	0	11	1.4	1	4	.250	1	4	.250	0	0	.000	0	1	- 1	0.1	1	0	0	0	0	0	3	0.4
2023-24	6	0	5	0.8	0	2	.000	0	0	.000	0	0	.000	0	0	0	0.0	1	0	0	0	0	0	0	0.0
TOTAL	19	0	21	1.1	1	10	.100	1	6	.167	0	0	.000	2	2	4	0.2	2	0	1	0	0	0	3	0.2

⋬ Lawson Blake

FULL BIO/STATS



F • 6-10 • 240 • Jr. (2) || Fayetteville, Ark. (Link Year (Mo.) Prep)

X @lawsonblake @lawson.blake Including 2023-24, has TWO years of collegiate eligibility Major: Exercise Science

Born on January 3, 2002, in San Antonio, Texas Son of Larry and Allison Blake • Siblings: Carolina, Walker and Macey

- · Third-year walkon
- Participated in the SEC Leadership Council in the summer of 2023.
- Named to the SEC First-Year Academic Honor Roll (2021-22) and the 2022-23 SEC Winter Academic Honor Roll.
- Made the University's Chancellor's List (4.0 GPA) and the Department's Champions Honor Roll (4.0 GPA) for Fall 2022 and Fall 2023.

2023-24 (Junior):

• Grabbed a rebound and went 1-for-2 at the line versus Alcorn State

2022-23 (Sophomore):

· Played in nine games ... Scored his first career points in the win over Georgia, converting an old-fashion, 3-point play with 27 seconds left ... Grabbed his first career rebound in the win over Fordham ... Had a career-high two boards versus UNC Asheville.

2021-22 (Freshman):

· Made the team as a walkon ... Played in five games, including Arkansas' second-round NCAA Tournament win over New Mexico State.



	LAWSON BLAKE CAREER STATISTICS																								
Year	GP	GS	Min	Avg	FG	FGA	Pct	3FG	3FGA	Pct	FT	FTA	Pct	Off	Def	Tot	Avg	PF	F0	Ast	TO	Blk	Stl	Pts	Avg
2021-22	5	0	5	1.0	0	0	.000	0	0	.000	0	0	.000	0	0	0	0.0	0	0	0	0	0	0	0	0.0
2022-23	9	0	13	1.4	1	4	.250	0	0	.000	1	3	.333	1	3	4	0.4	1	0	0	1	0	0	3	0.3
2023-24	4	0	2	0.5	0	0	.000	0	0	.000	1	2	.500	0	1	1	0.3	0	0	0	0	0	0	1	0.3
TOTAL	18	0	20	1.1	1	4	.250	0	0	.000	2	5	.400	1	4	5	0.3	1	0	0	1	0	0	4	0.2

ARKANSAS RAZORBACKS

2023-24 SEASON RESULTS & LEADERS

RECORD:	OVERALL	HOME	AWAY	NEUTRAL
ALL GAMES	12-13	9-5	1-5	2-3
CONFERENCE	3-9	2-4	1-5	0-0
NON-CONFERENCE	9-4	7-1	0-0	2-3

DATE	TIME (CT)		N K	OPPONENT	TV		RESULT	ATTEND	RECORD	(SEC)	HIGH POINTS	HIGH REBOUNDS
11/06/23	7:00 pm	14/14	/	ALCORN	SEC Network Plus	W	93-59	19200	1-0		(21)Khalif Battle	(8)Jalen Graham
11/10/23	7:00 pm	14/14	/	GARDNER-WEBB	SEC Network Plus	W	86-68	19200	2-0		(21)Khalif Battle	(7)Trevon Brazile
11/13/23	7:00 pm	14/14	/	OLD DOMINION	SEC Network Plus	W	86-77	19200	3-0		(17)El Ellis	(10)Makhi Mitchell
11/17/23	7:00 pm	14/14	/	UNC GREENSBORO	SEC Network Plus		72-78 L	19200	3-1		(21)Tramon Mark	(9)Trevon Brazile
11/22/23	7:30 pm	+ 20/RV	/	vs Stanford	ESPNU	20T W	77-74	820	4-1		(25)Tramon Mark	(17)Trevon Brazile
11/23/23	5:00 pm	+ 20/RV	RV/RV	vs Memphis	ESPN		79-84 L	982	4-2		(21)Khalif Battle	(10)Trevon Brazile
11/24/23	1:00 pm	+ 20/RV	14/14	vs North Carolina	ESPN2		72-87 L	1456	4-3		(34)Tramon Mark	(5)Tramon Mark
11/29/23	8:25 pm	% RV/RV	7/7	DUKE	ESPN	W	80-75	√ 20344	5-3		(21)Khalif Battle	(11)Trevon Brazile
12/04/23	7:00 pm	RV/	/	FURMAN	SEC Network Plus	W	97-83	19200	6-3		(25)Khalif Battle	(10)Davonte Davis
12/09/23	3:00 pm	@ RV/	19/22	vs Oklahoma	ESPN2		70-79 L	17485	6-4		(13)Khalif Battle	(6)Makhi Mitchell
12/16/23	5:15 pm	&/	/	vs Lipscomb	SEC Network Plus	W	69-66	16361	7-4		(17)Tramon Mark	(6)Trevon Brazile
12/21/23	6:00 pm	/	/	ABILENE CHRISTIAN	SEC Network	W	83-73	19200	8-4		(25)Tramon Mark	(11)Tramon Mark
12/30/23	4:00 pm	/	/	UNCW	SEC Network	W	106-90	19200	9-4		(32)Keyon Menifield Jr.	(8)Trevon Brazile
01/06/24	1:00 pm	*/	25/24	AUBURN	ESPN2		51-83 L	19200	9-5	0-1	(14)Keyon Menifield Jr.	(7)Trevon Brazile
01/10/24	9:00 pm	*/	/	at Georgia	ESPNU		66-76 L	7820	9-6	0-2	(24)Tramon Mark	(7)Tramon Mark
01/13/24	4:00 pm	*/	/	at Florida	ESPN		68-90 L	10445	9-7	0-3	(14)Layden Blocker	(7)Trevon Brazile
01/16/24	8:00 pm	*/	/	TEXAS A&M	SEC Network	W	78-77	19200	10-7	1-3	(35)Tramon Mark	(6)Davonte Davis (6)El Ellis
01/20/24	12:00 pm	*/	RV/	SOUTH CAROLINA	SEC Network		64-77 L	19200	10-8	1-4	(18)Tramon Mark	(7)Chandler Lawson
01/24/24	8:00 pm	*/	RV/RV	at Ole Miss	ESPNU		51-77 L	8207	10-9	1-5	(11)Khalif Battle	(4)Trevon Brazile (4)Khalif Battle
01/27/24	5:00 pm		6/6	KENTUCKY	ESPN		57-63 L	19200	10-10	1-6	(12)Makhi Mitchell	(13)Makhi Mitchell
01/31/24	7:30 pm	*/	/	at Missouri	SEC network	W	91-84	11020	11-10	2-6	(22)Tramon Mark	(14)Makhi Mitchell
02/03/24	11:00 am		/	at LSU	ESPN2		74-95 L	7880	11-11	2-7	(20)Tramon Mark	(6)Tramon Mark
02/10/24	5:00 pm	*/	/	GEORGIA	SEC Network	W	78-75	19200	12-11	3-7	(15)Keyon Menifield Jr. (15)El Ellis	(5)Tramon Mark (5)El Ellis (5)Makhi Mitchell
02/14/24	8:00 pm	*/	8/9	TENNESSEE	ESPN2		63-92 L	19200	12-12	3-8	(12)Tramon Mark	(7)Jalen Graham
02/17/24	1:00 pm	*/	/	at Mississippi St.	ESPNU		67-71 L	9219	12-13	3-9	(21)Makhi Mitchell	(9)Makhi Mitchell

√ - Bud Walton Arena Record

Home Games in CAPS | * - Southeastern Conference game | + Bad Boy Mowers Battle 4 Atlantis (Paradise Island, Bahamas - Imperial Arena) | % - SEC/ACC Challenge | @ - played in Tulsa, Okla. (BOK Center) | & - played in North Little Rock (Simmons Bank Arena) | ^ - SEC Tournament (Nashville, Tenn. - Bridgestone Arena) |

ATTENDANCE SUMMARY	GAMES	TOTALS	AVG/GAME
HOME	14	269944	19282
AWAY	6	54591	9098
NEUTRAL	5	37104	7421
TOTAL	25	361639	14466

ARKANSAS RAZORBACKS

2023-24 COMBINED REPORT

RECORD:	OVERALL	HOME	AWAY	NEUTRAL
ALL GAMES	12-13	9-5	1-5	2-3
CONFERENCE	3-9	2-4	1-5	0-0
NON-CONFERENCE	9-4	7-1	0-0	2-3

						• T	OTAI	. •	•	3-P	rs •				• R	EB0	UND	S •								
##	Player	GP	GS	Min	Avg	FG	FGA	Pct	3FG	FGA	Pct	FT	FTA	Pct	Off	Def	Tot	Avg	PF	FO	Α	TO	Blk	Stl	Pts	Avg
12	Tramon Mark	23	20	723	31.4	132	262	.504	25	68	.368	98	124	.790	8	83	91	4.0	64	2	33	39	20	29	387	16.8
0	Khalif Battle	24	5	490	20.4	64	176	.364	32	88	.364	90	110	.818	3	54	57	2.4	55	3	27	25	3	13	250	10.4
2	Trevon Brazile	19	18	523	27.5	57	123	.463	18	52	.346	37	53	.698	33	91	124	6.5	39	1	10	35	24	14	169	8.9
1	Keyon Menifield Jr.	14	4	271	19.4	36	96	.375	13	41	.317	26	35	.743	4	25	29	2.1	17	0	22	21	4	5	111	7.9
11	Jalen Graham	20	5	296	14.8	66	116	.569	0	1	.000	16	37	.432	25	35	60	3.0	40	1	13	16	21	11	148	7.4
15	Makhi Mitchell	25	5	412	16.5	63	100	.630	0	1	.000	41	53	.774	27	74	101	4.0	54	2	25	28	31	10	167	6.7
4	Davonte Davis	22	20	651	29.6	51	137	.372	14	52	.269	24	34	.706	18	65	83	3.8	55	0	47	22	0	14	140	6.4
3	El Ellis	23	14	437	19.0	47	128	.367	14	45	.311	32	40	.800	7	40	47	2.0	17	0	40	33	3	9	140	6.1
24	Jeremiah Davenport	23	8	351	15.3	34	105	.324	20	73	.274	22	29	.759	12	23	35	1.5	33	0	18	15	8	6	110	4.8
8	Chandler Lawson	25	19	372	14.9	44	83	.530	6	14	.429	11	22	.500	22	64	86	3.4	46	1	15	12	25	9	105	4.2
6	Layden Blocker	24	5	322	13.4	28	67	.418	0	11	.000	35	56	.625	17	20	37	1.5	39	1	25	18	6	19	91	3.8
5	Joseph Pinion	17	1	102	6.0	12	30	.400	5	18	.278	16	18	.889	1	10	11	0.6	12	0	3	6	6	4	45	2.6
10	Baye Fall	9	0	45	5.0	1	2	.500	0	0	.000	5	15	.333	5	7	12	1.3	10	1	0	6	6	3	7	0.8
7	Denijay Harris	11	1	48	4.4	2	4	.500	0	0	.000	3	8	.375	4	5	9	8.0	4	0	3	3	1	0	7	0.6
45	Lawson Blake	4	0	2	0.5	0	0	.000	0	0	.000	1	2	.500	0	1	1	0.3	0	0	0	0	0	0	1	0.3
21	Cade Arbogast	6	0	5	8.0	0	2	.000	0	0	.000	0	0	.000	0	0	0	0.0	1	0	0	0	0	0	0	0.0
	TEAM														36	52	88	3.5	0			20			0	
	Arkansas	25				637	1431	.445	147	464	.317	457	636	.719	222	649	871	34.8	486	12	281	299	158	146	1878	75.1
	Opponents	25				678	1545	.439	189	543	.348	408	560	.729	276	638	914	36.6	516	-	325	278	72	158	1953	78.1

Team Statistics		ARK		OP	<u>P</u>
SCORING		1878		195	3
Points per game		75.1		78.	1
Scoring margin		-3.0		-	
FIELD GOALS-ATT		637-143	31	678-1	545
Field goal pct		.445		.43	9
3 POINT FG-ATT		147-46	4	189-5	543
3-point FG pct		.317		.34	8
3-pt FG made per game		5.9		7.6	6
FREE THROWS-ATT		457-63	6	408-5	560
Free throw pct		.719		.72	9
F-Throws made per game		18.3		16.	3
REBOUNDS		871		914	4
Rebounds per game		34.8		36.	6
Rebounding margin		-1.7		-	
ASSISTS		281		32	5
Assists per game		11.2		13.	0
TURNOVERS		299		278	3
Turnovers per game		12.0		11.	1
Turnover margin		-0.8		-	
Assist/turnover ratio		0.9		1.2	<u>)</u>
STEALS		146		158	3
Steals per game		5.8		6.3	3
BLOCKS		158		72	
Blocks per game		6.3		2.9)
ATTENDANCE		269944	1	9169	95
Home games-Avg/Game		14-1928	32	6-90	98
Neutral site-Avg/Game		-		5-74	21
SCORE BY PERIODS:	1st	2nd	ОТ	OT2	<u>Total</u>
Arkansas	859	1001	7	11	1878
Opponents	870	1068	7	8	1953

		Ark.				
	Date	Rank	Opponent	Result	Score	Attend
	11/06/23	14/14	ALCORN	W	93-59	19200
	11/10/23	14/14	GARDNER-WEBB	W	86-68	19200
	11/13/23	14/14	OLD DOMINION	W	86-77	19200
	11/17/23	14/14	UNC GREENSBORO	L	72-78	19200
+	11/22/23	20/RV	vs Stanford	20T W	77-74	820
+	11/23/23	20/RV	vs Memphis	L	79-84	982
+	11/24/23	20/RV	vs #14/14 North Carolina	L	72-87	1456
%	11/29/23	RV/RV	#7/7 DUKE	W	80-75	J 20344
	12/04/23	RV/	FURMAN	W	97-83	19200
@	12/09/23	RV/	vs #19/22 Oklahoma	L	70-79	17485
&	12/16/23	/	vs Lipscomb	W	69-66	16361
	12/21/23	/	ABILENE CHRISTIAN	W	83-73	19200
	12/30/23	/	UNCW	W	106-90	19200
*	01/06/24	/	#25/24 AUBURN	L	51-83	19200
*	01/10/24	/	at Georgia	L	66-76	7820
*	01/13/24	/	at Florida	L	68-90	10445
*	01/16/24	/	TEXAS A&M	W	78-77	19200
*	01/20/24	/	RV/ SOUTH CAROLINA	L	64-77	19200
*	01/24/24	/	at #RV/RV Ole Miss	L	51-77	8207
*	01/27/24	/	#6/6 KENTUCKY	L	57-63	19200
*	01/31/24	/	at Missouri	W	91-84	11020
*	02/03/24	/	at LSU	L	74-95	7880
*	02/10/24	/	GEORGIA	W	78-75	19200
*	02/14/24	/	#8/9 TENNESSEE	L	63-92	19200
*	02/17/24	/	at Mississippi St.	L	67-71	9219

ARKANSAS RAZORBACKS 2023-24 SEASON STATISTICS • ALL GAMES



RECORD:	OVERALL	HOME	AWAY	NEUTRAL
ALL GAMES	12-13	9-5	1-5	2-3
CONFERENCE	3-9	2-4	1-5	0-0
NON-CONFERENCE	9-4	7-1	0-0	2-3

				• T	0 T A I	L •	• 1	3 - P T	S •				• R	EB0	UND	S •								
## Player	GPGS	Min	Avg		FGA	Pct	3FG	FGA	Pct	FT	FTA	Pct	Off	Def	Tot	Avg	PF	FO	Α	TO	Blk	St	Pts	Avg
12 Tramon Mark	23 20	723	31.4	132	262	.504	25	68	.368	98	124	.790	8	83	91	4.0	64	2	33	39	20	29	387	16.8
0 Khalif Battle	24 5	490	20.4	64	176	.364	32	88	.364	90	110	.818	3	54	57	2.4	55	3	27	25	3	13	250	10.4
2 Trevon Brazile	19 18	523	27.5	57	123	.463	18	52	.346	37	53	.698	33	91	124	6.5	39	1	10	35	24	14	169	8.9
1 Keyon Menifield Jr.	14 4	271	19.4	36	96	.375	13	41	.317	26	35	.743	4	25	29	2.1	17	0	22	21	4	5	111	7.9
11 Jalen Graham	20 5	296	14.8	66	116	.569	0	1	.000	16	37	.432	25	35	60	3.0	40	1	13	16	21	11	148	7.4
15 Makhi Mitchell	25 5	412	16.5	63	100	.630	0	1	.000	41	53	.774	27	74	101	4.0	54	2	25	28	31	10	167	6.7
4 Davonte Davis	22 20	651	29.6	51	137	.372	14	52	.269	24	34	.706	18	65	83	3.8	55	0	47	22	0	14	140	6.4
3 El Ellis	23 14	437	19.0	47	128	.367	14	45	.311	32	40	.800	7	40	47	2.0	17	0	40	33	3	9	140	6.1
24 Jeremiah Davenport	t 23 8	351	15.3	34	105	.324	20	73	.274	22	29	.759	12	23	35	1.5	33	0	18	15	8	6	110	4.8
8 Chandler Lawson	25 19	372	14.9	44	83	.530	6	14	.429	11	22	.500	22	64	86	3.4	46	1	15	12	25	9	105	4.2
6 Layden Blocker	24 5	322	13.4	28	67	.418	0	11	.000	35	56	.625	17	20	37	1.5	39	1	25	18	6	19	91	3.8
5 Joseph Pinion	17 1	102	6.0	12	30	.400	5	18	.278	16	18	.889	1	10	11	0.6	12	0	3	6	6	4	45	2.6
10 Baye Fall	9 0	45	5.0	1	2	.500	0	0	.000	5	15	.333	5	7	12	1.3	10	1	0	6	6	3	7	0.8
7 Denijay Harris	11 1	48	4.4	2	4	.500	0	0	.000	3	8	.375	4	5	9	0.8	4	0	3	3	1	0	7	0.6
45 Lawson Blake	4 0	2	0.5	0	0	.000	0	0	.000	1	2	.500	0	1	1	0.3	0	0	0	0	0	0	1	0.3
21 Cade Arbogast	6 0	5	0.8	0	2	.000	0	0	.000	0	0	.000	0	0	0	0.0	1	0	0	0	0	0	0	0.0
TEAM													36	52	88	3.5	0			20			0	
Arkansas	25			637	1431	.445	147	464	.317	457	636	.719	222	649	871	34.8	486	12 :	281	299	158	146	1878	75.1
Opponents	25			678	1545	.439	189	543	.348	408	560	.729	276	638	914	36.6	516	- ;	325	278	72	158	1953	78.1
SCORE BY PERIODS:	1st	2nd	OT	0Т2		Total																		
Arkansas	859	1001	7	11		1878																		
Opponents	870	1068	7	8		1953																		

DEADBALL REBOUNDS: TOTAL 112 94 Arkansas 101 11 **Opponents** 11

ARKANSAS RAZORBACKS

2023-24 STATISTICS • SEC GAMES ONLY



IL HUITOH MUIN		001	UUT	- 00	.02	. 700	·	٠.	00	V-7	-	.0.0	v	70	٠.	7.0		•					.00	
11 Jalen Graham	11 5	187	17.0	40	76	.526	0	1	.000	10	26	.385	13	18	31	2.8	27	1	10	11	13	10	90	8.2
15 Makhi Mitchell	12 2	229	19.1	33	58	.569	0	1	.000	28	34	.824	18	42	60	5.0	27	1	15	15	16	5	94	7.8
2 Trevon Brazile	6 5	163	27.2	13	35	.371	3	17	.176	12	18	.667	6	29	35	5.8	8	0	1	11	5	4	41	6.8
3 El Ellis	10 6	215	21.5	21	59	.356	8	21	.381	12	14	.857	4	19	23	2.3	6	0	14	17	1	5	62	6.2
1 Keyon Menifield Jr.	11 3	189	17.2	23	71	.324	10	30	.333	10	14	.714	1	15	16	1.5	13	0	13	14	4	5	66	6.0
0 Khalif Battle	11 5	185	16.8	19	64	.297	8	31	.258	18	24	.750	2	18	20	1.8	19	1	12	5	3	7	64	5.8
24 Jeremiah Davenport	11 2	186	16.9	17	52	.327	10	36	.278	13	17	.765	6	14	20	1.8	21	0	9	9	2	1	57	5.2
4 Davonte Davis	9 7	243	27.0	17	47	.362	4	17	.235	6	8	.750	4	19	23	2.6	22	0	10	6	0	5	44	4.9
5 Joseph Pinion	8 0	65	8.1	8	19	.421	4	12	.333	9	9	1.000	1	7	8	1.0	7	0	3	5	4	1	29	3.6
6 Layden Blocker	12 3	140	11.7	10	32	.313	0	7	.000	17	28	.607	8	6	14	1.2	14	0	10	7	2	7	37	3.1
8 Chandler Lawson	12 10	176	14.7	15	34	.441	3	7	.429	3	8	.375	7	25	32	2.7	21	1	9	5	5	4	36	3.0
10 Baye Fall	5 0	22	4.4	0	0	.000	0	0	.000	3	7	.429	2	0	2	0.4	2	0	0	2	1	0	3	0.6
7 Denijay Harris	6 1	32	5.3	1	2	.500	0	0	.000	0	0	.000	1	1	2	0.3	3	0	0	0	1	0	2	0.3
21 Cade Arbogast	3 0	1	0.3	0	0	.000	0	0	.000	0	0	.000	0	0	0	0.0	0	0	0	0	0	0	0	0.0
45 Lawson Blake	20	0	0.0	0	0	.000	0	0	.000	0	0	.000	0	0	0	0.0	0	0	0	0	0	0	0	0.0
TEAM													22	22	44	3.7	0			9			0	
Razorbacks	12			277	681	.407	59	211	.280	195	273	.714	100	281	381	31.8	219	5	121	139	72	74	808	67.3
Opponents	12			337	728	.463	91	249	.365	195	254	.768	135	329	464	38.7	230	-	160	131	52	73	960	80.0

SCORE BY PERIODS:	1st	2nd	Total
Arkansas	392	416	808
Opponents	432	528	960
DEADBALL REBOUNDS:	0FF	DEF	TOTAL
Arkansas	47	3	50
Opponents	31	5	36

2023-24 RAZORBACK GAME-BY-GAME STATISTICS

				• TC	TAL•		• 3-P	TRS)	• REBOUNDS •													
Opponent	Date	Score	W/L	FG	FGA	Pct	3FG		Pct	FT	FTA	Pct	Off	Def	Tot	Avg	PF	Α	TO	Blk	Stl	Pts	Avg
ALCORN	11/06/23	93-59	W	28	54	.519	12	30	.400	25	37	.676	14	30	44	44.0	22	20	15	4	10	93	93.0
GARDNER-WEBB	11/10/23	86-68	W	30	60	.500	7	18	.389	19	31	.613	7	39	46	45.0	20	11	10	15	4	86	89.5
OLD DOMINION	11/13/23	86-77	W	30	59	.508	8	19	.421	18	29	.621	8	27	35	41.7	12	15	4	6	3	86	88.3
UNC GREENSBORO	11/17/23	72-78	L	24	55	.436	4	23	.174	20	25	.800	6	24	30	38.8	22	7	13	6	4	72	84.2
vs Stanford	11/22/23	77-74	Wot	23	76	.303	5	19	.263	26	33	.788	21	31	52	41.4	23	6	13	5	9	77	82.8
vs Memphis	11/23/23	79-84	L	26	55	.473	7	18	.389	20	27	.741	13	20	33	40.0	25	7	18	2	4	79	82.2
vs North Carolina	11/24/23	72-87	L	26	55	.473	5		.294	15	20	.750	6	21	27	38.1	27	6	12	6	4	72	80.7
DUKE	11/29/23	80-75	W	26	53	.491	9	22	.409	19	30	.633	5	35	40	38.4	21	17	12	10	6	80	80.6
FURMAN	12/04/23	97-83	W	37	61	.607	8	19	.421	15	21	.714	6	32	38	38.3	19	21	11	10	7	97	82.4
vs Oklahoma	12/09/23	70-79	L	20	50	.400	4	18	.222	26	31	.839	6	19	25	37.0	18	8	13	6	10	70	81.2
vs Lipscomb	12/16/23	69-66	W	30	57	.526	5	15	.333	4	8	.500	8	27	35	36.8	14	17	14	5	4	69	80.1
ABILENE CHRISTIAN	12/21/23	83-73	W	27	52	.519	7	15	.467	22	28	.786	7	38	45	37.5	17	9	17	6	2	83	80.3
UNCW	12/30/23	106-90	W	33	63	.524	7	20	.350	33	43	.767	15	25	40	37.7	27	16	8	5	5	106	82.3
AUBURN	01/06/24	51-83	L	18	58	.310	7	24	.292	8	15	.533	7	25	32	37.3	11	8	13	4	4	51	80.1
at Georgia	01/10/24	66-76	L	24	60	.400	3	21	.143	15	22	.682	10	29	39	37.4	22	11	15	7	6	66	79.1
at Florida	01/13/24	68-90	L	23	61	.377	5	15	.333	17	25	.680	9	22	31	37.0	16	8	9	8	8	68	78.4
TEXAS A&M	01/16/24	78-77	W	20	51	.392	7	19	.368	31	40	.775	3	32	35	36.9	24	10	8	9	1	78	78.4
SOUTH CAROLINA	01/20/24	64-77	L	23	62	.371	5	18	.278	13	16	.813	8	19	27	36.3	17	9	5	3	4	64	77.6
at Ole Miss	01/24/24	51-77	L	17	51	.333	5	22	.227	12	18	.667	9	19	28	35.9	13	13	14	8	3	51	76.2
KENTUCKY	01/27/24	57-63	L	20	60	.333	4	19	.211	13	18	.722	11	33	44	36.3	15	9	13	9	5	57	75.2
at Missouri	01/31/24	91-84	W	33	61	.541	4	6	.667	21	26	.808	12	23	35	36.2	21	14	15	6	10	91	76.0
at LSU	02/03/24	74-95	L	24	55	.436	3	13	.231	23	33	.697	9	21	30	36.0	20	10	12	3	8	74	75.9
GEORGIA	02/10/24	78-75	W	28	49	.571	5	14	.357	17	26	.654	5	23	28	35.6	15	10	12	6	9	78	76.0
TENNESSEE	02/14/24	63-92	L	22	58	.379	8	23	.348	11	15	.733	9	16	25	35.2	20	9	15	3	12	63	75.5
<u>at Mississippi St.</u>	02/17/24	67-71	_L_	25	55	.455	3	17_	.176	14	19	.737	8	19	27	34.8	25	10	8_	6_	4	67	<u>75.1</u>
Arkansas		1878		637	1431	.445	147	464	.317	457	636	.719	222	649	871	34.8	486	281	299	158	146	1878	75.1
Opponents		1953		678	1545	.439	189	543	.348	408	560	.729	276	638	914	36.6	516	325	278	72	158	1953	78.1

Games played: 25 Points/game: 75.1 FG Pct: 44.5 3FG Pct: 31.7 FT Pct: 71.9

Rebounds/game: 34.8 Assists/game: 11.2 Turnovers/game: 12.0 Assist/turnover ratio: 0.9

Steals/game: 5.8 Blocks/game: 6.3

2023-24 OPPONENT GAME-BY-GAME STATISTICS

	· TOTAL • · · · · · · · · · · · · · · · · · ·							• REBOUNDS •															
Opponent	Date	Score	W/L	FG	FGA	Pct	3FG	FGA	Pct	FT	FTA	Pct	Off	Def	Tot	Avg	PF	Α	TO	Blk	Stl	Pts	Avg
ALCORN	11/06/23	93-59	W	20	51	.392	3	9	.333	16	26	.615	7	19	26	26.Ŏ	27	7	16	3	7	59	59.Ŏ
GARDNER-WEBB	11/10/23	86-68	W	25	72	.347	6	23	.261	12	21	.571	11	29	40	33.0	19	14	10	0	9	68	63.5
OLD DOMINION	11/13/23	86-77	W	31	71	.437	11	24	.458	4	5	.800	12	27	39	35.0	22	14	10	1	3	77	68.0
UNC GREENSBORO	11/17/23	72-78	L	26	54	.481	9	24	.375	17	23	.739	5	27	32	34.2	22	15	10	1	8	78	70.5
vs Stanford	11/22/23	77-74	Wot	26	65	.400	9	30	.300	13	24	.542	12	34	46	36.6	23	16	19	0	4	74	71.2
vs Memphis	11/23/23	79-84	L	26	53	.491	8	24	.333	24	30	.800	9	15	24	34.5	20	14	13	7	10	84	73.3
vs North Carolina	11/24/23	72-87	L	28	57	.491	6	14	.429	25	35	.714	13	25	38	35.0	24	11	10	0	3	87	75.3
DUKE	11/29/23	80-75	W	24	67	.358	6	22	.273	21	31	.677	11	23	34	34.9	24	10	8	3	7	75	75.2
FURMAN	12/04/23	97-83	W	28	73	.384	12	32	.375	15	20	.750	15	20	35	34.9	20	15	11	1	7	83	76.1
vs Oklahoma	12/09/23	70-79	L	25	49	.510	7	18	.389	22	28	.786	8	25	33	34.7	22	11	15	0	6	79	76.4
vs Lipscomb	12/16/23	69-66	W	26	67	.388	7	30	.233	7	9	.778	12	22	34	34.6	13	10	9	1	8	66	75.5
ABILENE CHRISTIAN	12/21/23	83-73	W	28	72	.389	4	16	.250	13	20	.650	11	23	34	34.6	21	15	8	1	10	73	75.2
UNCW	12/30/23	106-90	W	28	66	.424	10	28	.357	24	34	.706	15	20	35	34.6	29	13	8	2	3	90	76.4
AUBURN	01/06/24	51-83	L	34	70	.486	7	18	.389	8	11	.727	11	35	46	35.4	14	16	7	5	5	83	76.9
at Georgia	01/10/24	66-76	L	25	60	.417	9	27	.333	17	22	.773	9	31	40	35.7	21	13	13	5	7	76	76.8
at Florida	01/13/24	68-90	L	33	67	.493	9	25	.360	15	20	.750	15	33	48	36.5	15	12	12	7	8	90	77.6
TEXAS A&M	01/16/24	78-77	W	24	74	.324	6	29	.207	23	33	.697	19	28	47	37.1	26	5	2	3	5	77	77.6
SOUTH CAROLINA	01/20/24	64-77	L	28	54	.519	9	18	.500	12	17	.706	8	31	39	37.2	16	20	10	1	1	77	77.6
at Ole Miss	01/24/24	51-77	L	31	66	.470	7	19	.368	8	10	.800	16	27	43	37.5	17	17	9	6	8	77	77.5
KENTUCKY	01/27/24	57-63	L	23	63	.365	9	20	.450	8	12	.667	8	31	39	37.6	19	13	9	6	8	63	76.8
at Missouri	01/31/24	91-84	W	27	59	.458	10	20	.500	20	22	.909	11	15	26	37.0	23	13	18	4	9	84	77.1
at LSU	02/03/24	74-95	L	29	53	.547	12	23	.522	25	28	.893	5	26	31	36.8	25	17	11	6	5	95	78.0
GEORGIA	02/10/24	78-75	W	26	54	.481	4	18	.222	19	23	.826	8	19	27	36.3	17	10	14	2	5	75	77.8
TENNESSEE	02/14/24	63-92	L	33	58	.569	5	17	.294	21	24	.875	8	28	36	36.3	17	14	12	4	9	92	78.4
at Mississippi St.	02/17/24	67-71	<u> L </u>	24	50	.480	4	15	.267	19	32	.594	17	25	42	36.6	20	10	14	3	3	71	<u> 78.1</u>
Opponents		1953		678	1545	.439	189	543	.348	408	560	.729	276	638	914	36.6	516	325	278	72	158	1953	78.1
Arkansas		1878		637	1431	.445	147	464	.317	457	636	.719	222	649	871	34.8	486	281	299	158	146	1878	75.1

Games played: 25 Points/game: 78.1 FG Pct: 43.9 3FG Pct: 34.8 FT Pct: 72.9

Rebounds/game: 36.6 Assists/game: 13.0 Turnovers/game: 11.1 Assist/turnover ratio: 1.2 Steals/game: 6.3 Blocks/game: 2.9

2023-24 ARKANSAS RAZORBACKS GAME HIGHS AND LEADERS

Opponent	DATE	SCORE	RESULT	POINTS	REBOUNDS	ASSISTS	STEALS	BLOCKED SHOTS
ALCORN	11/06/23	93-59	W	21-Khalif Battle	8-Jalen Graham	5-Davonte Davis	2-Baye Fall Joseph Pinion	2-Baye Fall
GARDNER-WEBB	11/10/23	86-68	W	21-Khalif Battle	7-Trevon Brazile	3-El Ellis	1-El Ellis Davonte Davis Baye Fall Chandler Lawson	5-Trevon Brazile
OLD DOMINION	11/13/23	86-77	W	17-El Ellis	10-Makhi Mitchell	8-El Ellis	1-El Ellis Davonte Davis Trevon Brazile	4-Trevon Brazile
UNC GREENSBORO	11/17/23	72-78	L	21-Tramon Mark	9-Trevon Brazile	3-Davonte Davis	3-Tramon Mark	2-Trevon Brazile Jeremiah Davenport
vs Stanford	11/22/23	77-74	WOT	25-Tramon Mark	17-Trevon Brazile	3-Davonte Davis	3-Layden Blocker	5-Chandler Lawson
vs Memphis	11/23/23	79-84	L	21-Khalif Battle	10-Trevon Brazile	3-El Ellis	2-Trevon Brazile	2-Makhi Mitchell
vs North Carolina	11/24/23	72-87	L	34-Tramon Mark	5-Tramon Mark	2-Chandler Lawson	3-Layden Blocker	2-Trevon Brazile
DUKE	11/29/23	80-75	W	21-Khalif Battle	11-Trevon Brazile	6-El Ellis	2-Layden Blocker	6-Chandler Lawson
FURMAN	12/04/23	97-83	W	25-Khalif Battle	10-Davonte Davis	8-Davonte Davis	2-Tramon Mark	3-Layden Blocker Chandler Lawson
vs Oklahoma	12/09/23	70-79	L	13-Khalif Battle	6-Makhi Mitchell	2-Makhi Mitchell Jalen Graham Tramon Mark	2-Makhi Mitchell Trevon Brazile	3-Makhi Mitchell
vs Lipscomb	12/16/23	69-66	W	17-Tramon Mark	6-Trevon Brazile	4-Layden Blocker	2-Jeremiah Davenport Layden Blocker	2-Jalen Graham
ABILENE CHRISTIAN	12/21/23	83-73	W	25-Tramon Mark	11-Tramon Mark	2-Tramon Mark Davonte Davis Keyon Menifield Jr.	1-Trevon Brazile Khalif Battle	2-Jalen Graham Chandler Lawson
UNCW	12/30/23	106-90	W	32-Keyon Menifield Jr.	8-Trevon Brazile	6-Davonte Davis	3-Davonte Davis	2-Makhi Mitchell
AUBURN	01/06/24	51-83	L	14-Keyon Menifield Jr.	7-Trevon Brazile	4-Keyon Menifield Jr.	2-Jalen Graham	3-Trevon Brazile
at Georgia	01/10/24	66-76	L	24-Tramon Mark	7-Tramon Mark	3-Khalif Battle Makhi Mitchell Tramon Mark	3-Tramon Mark	3-Makhi Mitchell Tramon Mark
at Florida	01/13/24	68-90	L	14-Layden Blocker	7-Trevon Brazile	3-Jeremiah Davenport	2-Trevon Brazile Tramon Mark Layden Blocker	3-Makhi Mitchell
TEXAS A&M	01/16/24	78-77	W	35-Tramon Mark	6-El Ellis Davonte Davis	4-Chandler Lawson	1-Keyon Menifield Jr.	3-Tramon Mark
SOUTH CAROLINA	01/20/24	64-77	L	18-Tramon Mark	7-Chandler Lawson	2-El Ellis	1-Tramon Mark Layden Blocker Trevon Brazile Davonte Davis	1-Trevon Brazile Chandler Lawson Jalen Graham
at Ole Miss	01/24/24	51-77	L	11-Khalif Battle	4-Khalif Battle Trevon Brazile	3-Layden Blocker	1-Chandler Lawson Keyon Menifield Jr. Trevon Brazile	3-Joseph Pinion
KENTUCKY	01/27/24	57-63	L	12-Makhi Mitchell	13-Makhi Mitchell	3-Tramon Mark	2-Tramon Mark	4-Makhi Mitchell
at Missouri	01/31/24	91-84	W	22-Tramon Mark	14-Makhi Mitchell	4-Jalen Graham	4-Jalen Graham	3-Jalen Graham
at LSU	02/03/24	74-95	L	20-Tramon Mark	6-Tramon Mark	4-Makhi Mitchell	2-Layden Blocker Jalen Graham Tramon Mark	2-Jalen Graham
GEORGIA	02/10/24	78-75	W	15-El Ellis Keyon Menifield Jr.	5-Makhi Mitchell El Ellis Tramon Mark	3-El Ellis Davonte Davis	3-Tramon Mark El Ellis	3-Makhi Mitchell
TENNESSEE	02/14/24	63-92	L	12-Tramon Mark	7-Jalen Graham	4-Davonte Davis	3-Tramon Mark	1-Keyon Menifield Jr. Jalen Graham Tramon Mark
at Mississippi St.	02/17/24	67-71	L	21-Makhi Mitchell	9-Makhi Mitchell	4-El Ellis	2-Makhi Mitchell	2-Makhi Mitchell Tramon Mark

s)	(including ties)
-8	Mitchell 8
7	Brazile 6
6	Lawson 5
4	Graham 5
3	Mark 4
2	Davenport 1
2	Fall 1
2	Blocker 1
2	Pinion 1
2	Menifield 1
1	
1	
1	
	8 7 6

ARKANSAS RAZORBACKS

2023-24 GAME-BY-GAME POINTS-ASSISTS-REBOUNDS

				0	1	2	3	4	5	6	7	8	10	11	12	15	21	24	45
Opponent	Date	Score	WL	Battle	Menifield	Brazile	Ellis	Davis	Pinion	Blocker	Harris	Lawson	Fall	Graham	Mark	Mitchell	Arbogast	Davenport	Blake
ALCORN	11/06/23	93-59	W	21-3-2	-	13-6-0	8-0-4	5-5-5	7-1-0	0-0-1	5-7-2	2-2-0	4-4-0	8-8-0	16-1-3	0-0-0	0-0-0	3-3-3	1-1-0
GW	11/10/23	86-68	W	21-4-1	-	10-7-0	13-6-3	4-5-2	5-0-0	DNP	0-0-1	5-3-0	0-4-0	4-3-0	14-3-2	5-5-2	0-0-0	5-3-0	0-0-0
ODU	11/13/23	86-77	W	13-2-1	-	11-4-2	17-3-8	16-5-2	DNP	0-0-0	DNP	2-2-0	DNP	2-0-0	7-6-1	15-10-1	DNP	3-1-0	DNP
UNCG	11/17/23	72-78	L	11-6-2	-	9-9-0	19-4-0	10-6-3	0-0-0	0-0-0	DNP	0-1-0	DNP	DNP-Inj	21-2-1	2-0-1	DNP	0-0-0	DNP
vs STAN	11/22/23	77-74	WOT	9-1-0	-	14-17-2	0-0-0	10-6-3	0-1-0	4-2-0	DNP	9-13-0	DNP	DNP-Inj	25-1-1	6-3-0	DNP	0-0-0	DNP
vs MEM	11/23/23	79-84	L	21-2-0	-	13-10-1	0-1-3	15-3-1	0-0-0	9-3-1	DNP	5-3-0	DNP	DNP-Inj	12-1-0	4-2-1	DNP	DNP-Inj	DNP
vs UNC	11/24/23	72-87	L	9-4-1	-	0-2-1	0-2-0	0-1-0	0-0-0	11-2-1	0-0-0	4-3-2	0-1-0	DNP-Inj	34-5-0	5-1-0	DNP	9-1-1	DNP
DUKE	11/29/23	80-75	W	21-5-5	-	19-11-0	9-3-6	3-3-2	DNP	9-3-1	DNP	7-8-1	0-1-0	0-0-0	DNP-Inj	6-3-1	DNP	6-0-1	DNP
FURMAN	12/04/23	97-83	W	25-1-1	-	13-4-0	3-3-2	7-10-8	DNP	9-5-5	DNP	19-3-1	DNP	2-3-0	7-3-2	8-2-1	DNP	4-0-1	DNP
vs OU	12/09/23	70-79	L	13-2-1	-	0-1-1	5-0-0	4-4-0	4-1-0	7-2-0	DNP	0-0-0	DNP	8-5-2	8-2-2	9-6-2	DNP	12-1-0	DNP
vs LIP	12/16/23	69-66	W	2-2-0	2-3-2	6-6-1	0-0-0	4-3-3	0-0-0	2-4-4	0-0-0	4-1-0	DNP	11-1-1	17-3-3	12-5-0	DNP	9-4-3	DNP
ACU	12/21/23	83-73	W	18-4-0	11-6-2	8-4-0	0-0-0	4-3-2	DNP	0-0-1	DNP	9-10-1	DNP	7-3-0	25-11-2	1-3-1	DNP	0-1-0	DNP
UNCW	12/30/23	106-90	W	2-1-1	32-4-5	12-8-1	4-2-0	14-6-6	0-0-0	3-2-1	0-0-0	3-5-1	DNP	16-6-0	18-2-1	0-1-0	0-0-0	2-1-0	DNP
AUB	01/06/24	51-83	L	4-2-0	14-3-4	11-7-0	0-1-0	2-1-1	0-2-0	0-0-0	0-0-0	3-0-0	1-0-0	4-6-0	10-5-2	2-3-1	DNP	DNP	DNP
at UGA	01/10/24	66-76	L	3-1-3	0-0-1	9-6-0	0-0-0	7-6-0	DNP	0-0-0	DNP	0-0-0	DNP	9-1-0	24-7-3	7-6-3	DNP	7-4-1	DNP
at UF	01/13/24	68-90	L	0-1-0	0-0-0	7-7-1	0-0-0	0-0-0	12-2-1	14-4-1	0-0-0	0-0-0	0-0-0	10-5-0	12-4-2	0-4-0	0-0-0	13-0-3	DNP
TA&M	01/16/24	78-77	W	DNP	3-1-2	8-5-0	15-6-2	7-6-1	DNP	0-0-0	DNP	2-5-4	DNP	0-0-0	35-5-0	0-0-1	DNP-Inj	8-1-0	DNP
USC	01/20/24	64-77	L	3-0-0	2-0-0	3-6-0	9-2-2	8-3-1	2-1-0	0-1-1	0-0-0	4-7-1	DNP	3-0-1	18-2-1	4-1-1	DNP-Inj	8-1-1	DNP
at OM	01/24/24	51-77	L	11-4-2	7-1-1	3-4-0	2-3-1	0-0-0	10-1-2	0-2-3	2-1-0	2-0-0	1-1-0	6-2-2	DNP-III	4-1-0	DNP-Inj	3-3-2	DNP
UK	01/27/24	57-63	L	11-5-2	DNP	DNP-Inj	7-3-1	-	0-0-0	2-0-0	DNP	5-7-2	DNP	8-2-0	11-8-3	12-13-1	DNP	1-0-0	DNP
at MIZ	01/31/24	91-84	W	6-3-2	16-2-3	DNP-Inj	DNP	-	DNP	9-3-2	0-0-0	6-3-0	DNP	13-1-4	22-4-1	19-14-2	0-0-0	0-3-0	0-0-0
at LSU	02/03/24	74-95	L	0-1-0	4-1-1	DNP-Inj	DNP	-	2-2-0	9-3-3	0-1-0	6-2-0	DNP	18-4-1	20-6-0	10-3-4	0-0-0	5-3-1	0-0-0
UGA	02/10/24	78-75	W	0-0-0	15-4-1	DNP-Inj	15-5-3	4-4-3	DNP	2-1-0	DNP	4-0-0	DNP	11-3-0	13-5-2	14-5-1	DNP	0-0-0	DNP
UT	02/14/24	63-92	L	8-1-1	5-4-0	DNP-Inj	6-2-1	8-3-4	3-0-0	1-0-0	DNP	2-2-0	1-1-0	8-7-2	12-2-1	1-1-0	DNP	8-0-0	DNP
at MSU	02/17/24	67-71	L	18-2-2	0-0-0	DNP-INJ	8-1-4	8-0-0	0-0-0	0-0-0	DNP	2-6-2	0-0-0	DNP-INJ	6-3-0	21-9-1	DNP	4-5-1	DNP

ARKANSAS RAZORBACKS

2023-24 STARTING LINEUPS

Date	Opponent						1st SUB(S)	Outcome
Nov. 6	Alcorn	Ellis	Davis	Mark	Brazile	Lawson	Mitchell	W, 93-59
Nov 10	GWU	Ellis	Davis	Mark	Brazile	Lawson	Battle/Mitchell	W, 86-68
Nov 13	ODU	Ellis	Davis	Mark	Brazile	Lawson	Mitchell/Battle	W, 86-77
	UNCG	Ellis	Davis	Mark	Brazile	Davenport	Battle	L, 72-78
	Stanford	Davis	Mark	Davenport	Brazile	Mitchell		20T W, 77-74
	Memphis	Blocker	Davis	Mark	Brazile	Mitchell	Battle/Ellis	L, 79-84
Nov 24		Blocker	Davis	Mark	Brazile	Mitchell	Ellis/Battle	L, 72-87
Nov 29		Ellis	Davis	Davenport	Brazile	Lawson	Battle	W, 80-75
	FUR	Ellis	Davis	Davenport	Brazile	Lawson	Battle	W, 97-83
	vs Okla	Ellis	Davis	Mark	Brazile	Lawson	Battle	L, 70-79
Dec. 16		Davis	Pinion	Davenport	Brazile	Lawson	Mitchell/Mark	W, 69-66
Dec. 21		Ellis	Davis	Davenport	Brazile	Lawson	Mark	W, 83-73
Dec. 30	UNCW	Menifield	Davis	Mark	Brazile	Lawson	Battle/Graham/ Pinion/Harris/Ell	W, 106-90 lis
Jan 6	AUB	Menifield	Mark	Brazile	Graham	Lawson	Davis	L, 51-83
Jan 10	@ UGA	Menifield	Davis	Mark	Brazile	Mitchell	Graham	L, 66-76
Jan 13	@ FLA	Mark	Davis	Davenport	Brazile	Mitchell	Graham	L, 68-90
Jan 16	TX A&M	Ellis	Davis	Mark	Brazile	Lawson	Menifield	W, 78-77
Jan. 20	S CAR	Ellis	Davis	Mark	Brazile	Lawson	Davenport/Graha	am L, 64-77
Jan. 24	@ OM	Menifield	Davis	Battle	Harris	Lawson	Mitchell	L, 51-77
Jan. 27	UK	Ellis	Battle	Mark	Graham	Lawson	Mitchell	L, 57-63
Jan. 31		Blocker	Battle	Mark	Graham	Lawson	Mitchell	W, 91-84
Feb. 3	@ LSU	Blocker	Battle	Mark	Graham	Lawson	Mitchell	L, 74-95
Feb. 10		Blocker	Ellis	Mark	Davenport	Lawson	Davis	W, 78-75
Feb. 14	TENN	Ellis	Davis	Mark	Graham	Lawson	Menifield	L, 63-92
FEB. 17	@ MSU	Ellis	Battle	Davis	Mark	Lawson	Menifield	L, 67-71

ING L	NEUP3							
RECORD BY	LINEUP (16):					RECORD BY	STAF	RTER
Ellis	Davis	Mark	Brazile	Lawson	4-2	Davis	20	10-10
Ellis	Davis	Mark	Davenport	Brazile	0-1	Mark	20	8-12
Davis	Mark	Davenport	Brazile	Mitchell	1-0	Lawson	19	11-8
Blocker	Davis	Mark	Brazile	Mitchell	0-2	Brazile	18	10-8
Ellis	Davis	Davenport	Brazile	Lawson	3-0	Ellis	14	8-6
Davis	Pinion	Davenport	Brazile	Lawson	1-0	Davenport	8	6-2
Menifield	Davis	Mark	Brazile	Lawson	1-0	Mitchell	5 5	1-4
Menifield	Mark	Brazile	Graham	Lawson	0-1	Blocker		2-3
Menifield	Davis	Mark	Brazile	Mitchell	0-1	Battle	4	1-3
Mark	Davis	Davenport	Brazile	Mitchell	0-1	Menifield	4	1-3
Menifield	Davis	Battle	Harris	Lawson	0-1	Graham	4	1-3
Ellis	Battle	Mark	Graham	Lawson	0-1	Pinion	1	1-0
Blocker	Battle	Mark	Graham	Lawson	1-1	Harris	1	0-1
Blocker	Ellis	Mark	Davenport	Lawson	1-0			
Ellis	Davis	Mark	Graham	Lawson	0-1	RECORD BY		
Ellis	Battle	Davis	Mark	Lawson	0-1	(includ		
						Battle	9	6-3
						Mitchell	8	6-2
						Graham	4	1-3
						Menifield	3	1-2
						Ellis	3 3 2	1-2
						Mark		2-0
						Davis	2	1-1
						Lawson	- 1	1-0

6-2 1-3 1-2 1-2 2-0 1-1 1-0 1-0 0-1

Davis Lawson Pinion Davenport

ARKANSAS RAZORBACKS

2023-24 SPECIALTY STATS (ARKANSAS/OPPONENT)

	Pts Off	Pts In	2nd	Fast		Lead				Best Ark			Best Opp	Ark	Орр	
<u>Opponent</u>	TO	Paint	Chance	Break	Bench	Chng	Ties	Ark Larges	st Lead	Run	Opp L	.argest Lead	Run	Led	Led	Gm Tied
ALCORN	22 / 11	32 / 30	8/8	18 / 13	49 / 17	0	0	37 0	:50 2nd	9-0	-		6-0	39:41		0:19
GARDNER-WEBB	11 / 15	36 / 36	7 / 14	16/8	40 / 19	7	6	26 4	:30 2nd	9-0	8	16:25 1	t 8-0	27:24	9:55	2:41
OLD DOMINION	18 / 5	44 / 32	15 / 16	9 / 21	33 / 40	1	1	14 5	:06 2nd	10-0	3	17:35 1	t 8-0	36:01	2:31	1:28
UNC GREENSBORO	8 / 16	30 / 32	7/7	14 / 6	13 / 27	1	2	2 1	9:42 1st	6-0	15	18:11 2n	d 7-0	1:26	35:35	2:59
vs Stanford	12 / 10	32 / 30	21 /7	4/7	22 / 14	10	11	4 3	:45 OT1	8-0	9	15:25 2n	8-0	14:29	26:32	9:22
vs Memphis	10 / 27	20 / 32	14 / 14	4 / 15	26 / 22	14	9	5 5	i:20 1st	6-0	10	4:54 2n	d 7-0	5:31	30:00	3:29
vs North Carolina	11 / 17	36 / 24	7 / 10	17 / 15	22 / 23	7	7	3 0	:565 1st	8-0	15	1:26 2n	d 9-0	4:09	33:44	2:07
DUKE	11 / 12	28 / 36	5 / 14	11 / 24	36 / 9	16	8	14 8	:55 2nd	7-0	3	9:21 1:	t 6-0	25:20	7:42	6:58
FURMAN	15 / 10	52 / 30	6 / 12	23 / 16	51 / 24	6	2	20 9	:18 2nd	12-0	3	17:42 1:	t 6-0	36:11	2:26	1:23
vs Oklahoma	16 / 13	26 / 36	8 / 13	13 / 4	53 / 27	6	7	4 1	4:20 1st	8-0	19	15:20 2n	d 12-0	3:55	29:42	6:23
vs Lipscomb	12/6	36 / 32	6 / 13	14 / 6	46 / 14	1	1	20 1	1:59 2nd	9-0	4	18:27 1	t 17-0	37:09	1:44	1:07
ACU	7 / 16	38 / 40	9 / 19	7 / 15	62 / 23	6	5	13 2	:22 2nd	10-0	9	19:45 2n	10-0	25:52	9:53	4:15
UNCW	9/9	30 / 50	21 / 25	23 / 23	27 47	8	8	19 6	:22 2nd	7-0	6	9:22 1:		30:26	4:29	5:05
AUBURN	6 / 10	18 / 48	4 / 13	7 / 17	9 / 46	6	6	6 1	4:44 1st	8-0	32	0:26 2n	d 10-0	5:48	30:30	3:25
at Georgia	10 / 25	34 / 26	10/9	6 / 11	19 / 40	0	0			6-0	13	4:57 1:	t 12-0		39:02	0:58
at Florida	13 / 6	28 / 38	8 / 17	14 / 14	36 / 29	4	1		8:10 1st	7-0	25	1:03 2n		1:37	37:08	1:15
TEXAS A&M	1 / 12	22 / 28	9/ 25	4 / 16	11/ 20	2	1	20 8	:01 1st	9-0	1	0:07 2n	d 7 - 0	38:07	0:06	1:48
SOUTH CAROLINA	8/4	32 / 38	14/5	8/7	22 / 17	0	0			6-0	19	10:03 2n	d 8-0		39:19	0:41
at Ole Miss	4 / 22	20 / 38	11 / 17	2 / 12	29 / 15	0	0			5-0	29	2:05 2n			39:39	0:21
KENTUCKY	5 / 12	30 / 28	10/5	11 / 12	15 / 20	5	3	6 1	4:44 1st	6-0	10	0:39 2n	d 8-0	25:28	11:00	3:32
at Missouri	25 / 15	56 / 30	17 / 17	19 / 16	35 / 28	1	2	23 1	7:23 2nd	10-0	2	19:11 1:	t 6-0	37:18	0:19	2:23
at LSU	10 / 19	38 / 30	8/6	19 / 8	21 / 31	1	1	2 1	9:36 1st	7-0	28	2:01 2n	d 10-0	1:39	37:08	1:13
GEORGIA	21/8	42 / 44	9 / 11	19 / 15	44 / 20	10	15	12 1	7:38 1st	10-0	4	15:07 1:	t 8-0	25:45	7:05	7:45
TENNESSEE	12 / 27	22 / 48	8 / 12	11 / 14	27 / 22	6	1	4 1	8:43 1st	6-0	32	1:56 2n	d 9-0	3:46	35:27	0:47
at Mississippi St	10 / 11	30 / 40	8 / 13	3/5	25 / 11	5	9	4 1	9:07 1st	7-0	8	14:46 1	t 10-0	2:52	30:38	6:30

BOLD INDICATES SEASON HIGHS BLACKBOX INDICATES LARGEST UA LEAD IN A LOSS RED BOX INDICATES LARGEST UA DEFICIT IN A WIN

AST TIME AN ARKANSAS PLAYER...

• SCORING •

Scored 30 Points: 35 Tramon Mark vs Texas A&M (01/16/24)

Scored 40 Points: 40 Mason Jones vs Auburn (02/04/20) Scored 50 Points: 51 Rotnei Clarke vs. Alcorn State (11/13/09) RECORD: 51 Rotnei Clarke vs. Alcorn State (11/13/09)

• FIELD GOALS MADE •

Made 15 Field Goals: 15 (15-21) Rotnei Clarke vs. Alcorn State (11/13/09) Made 20 Field Goals: 20 (2-30) Dean Tolson vs. Texas A&M (03/02/74) RECORD: 20 (20-30) Dean Tolson vs. Texas A&M (03/02/74)

FIELD GOALS ATTEMPTED •

Attempted 20 Field Goals: 23 (9-23) Nick Smith Jr., at Alabama (02/25/23) Attempted 25 Field Goals: 26 (11-26) JD Notae vs Mercer (11/09/21) RECORD: 30 (20-30) Dean Tolson vs. Texas A&M (03/02/74)

FIELD GOAL PERCENTAGE

Shot 100% FG (Min. 8 att): 100% Moses Kingsley (8-8) at Missouri (01/12/16) RECORD (min 10 att): 100% Daryll Saulsberry (10-10) (01/14/75)

• 3-POINTERS MADE •

Made 7 3-pointers: 8 (8-11) Mason Jones at Texas A&M (03/07/20) Made 10 3-pointers: 10 (10-13) by Isaiah Joe vs. FIU (12/01/18) Made 11-Plus 3-pointers: 13 (13-17) by Rotnei Clarke vs. Alcorn State (11/13/09) RECORD: 13 (13-17) by Rotnei Clarke vs. Alcorn State (11/13/09) (SEC record)

3-POINTERS ATTEMPTED •

Attempted 15 3-Pointers: 15 (6-15) Isaiah Joe at Texas A&M (03/07/20) Attempted 20 3-Pointers: 24 (10-24) Pat Bradley vs. North Texas (12/30/98) RECORD: 24 (10-24) Pat Bradley vs. North Texas (12/30/98) (SEC record)

• FREE THROWS MADE •

Made 10 Free Throws: 10 (10-10) Tramon Mark at Georgia (01/10/24) Made 15 Free Throws: 17 (17-22) Tramon Mark vs Texas A&M (01/16/24) Made 20 Plus Free Throws: 22 (22-24) Martin Terry vs. Texas A&M (01/22/72) RECORD: 22 (22-24) by Martin Terry vs. Texas A&M (01/22/72)

• FREE THROWS ATTEMPTED •

Attempted 15 Free Throws: 17 (13-17) Keyon Menifield Jr. vs UNCW (12/30/23) Attempted 20 Free Throws: 22 (17-22) Tramon Mark vs Texas A&M (01/16/24) Attempted 24 Plus Free Throws: 24 (22-24) Martin Terry vs. Texas A&M (01/22/72) RECORD: 24 (22-24) Martin Terry vs. Texas A&M (01/22/72)

• FREE THROW PERCENTAGE •

Shot 100% FT (min 10 att): Tramon Mark (10-10) at Georgia (01/10/24) RECORD (min. 11 att): 9x - Best: Tommy Boyer (18-18) in 1963

REBOUNDS •

Grabbed 15-19 Rebounds: 17 Trevon Brazile vs Stanford (11/22/23) Grabbed 20-Plus Rebounds: 23 Nick Davis vs. Jackson State (11/21/97)

RECORD: 23 by Nick Davis vs. Jackson State (11/21/97)

- Grabbed 10 Offensive Rebounds: 111 Justin Smith vs Oral Roberts (03/27/21)
- Grabbed 10 Defensive Rebounds: 14 Khi MItchell & Devo Davis vs UNCG (12/06/22)

• ASSISTS •

Had 10 Assists: 10 by Jalen Tate vs Georgia (01/09/21) Had 15 Assists: 15 by Dontell Jefferson vs. Portland State (11/18/05) RECORD: 15 by Dontell Jefferson vs. Portland State (11/18/05)

• STEALS •

Had 5 Steals: 5 Anthony Black vs UConn (03/23/23) Had 6-7 Steals: 6 Jaylin Williams vs Texas A&M (01/22/22) Had 8-9 Steals: 8 JD Notae vs New Mexico State (03/19/22) RECORD: 9 by Robert Shepard at Arizona (12/06/92)

BLOCKED SHOTS •

Had 5 Blocks: 5 Chandler Lawson vs Stanford (11/22/23)

Had 6-9 Blocks: 7 Makhel Mitchell vs Texas A&M (01/31/23) Had 10 Blocks: 10 Steven Hill vs. Texas State (12/06/05)

RECORD: 10 Steven Hill vs. Texas St. (12/06/05) & Oliver Miller vs. Texas (02/04/90)

• TURNOVERS •

Committed 5-9 Turnovers: 6 Anthony Black at Tennessee (02/28/23) Committed 10 Plus Turnovers: 10 Courtney Fortson at South Carolina (02/21/09)

MINUTES PLAYED •

40 Minutes (Regulation): 40:00 Ricky Council IV vs Kansas (03/18/23) 40+ Min w/OT: 3 vs Stanford (11/22/23) - Brazile (45:52) - Davis (45:14) - Mark (41:08) 45+ Minutes: 2 vs Stanford (11/22/23) - Brazile (45:52) - Davis (45:14)

MISCELLANEOUS

2 Players Scored 20+ Pts In Same Game: Davonte Davis (25) & Ricky Council IV (21) vs Kansas (03/18/23)

3 Players Scored 20+ Pts in Same Game: at Alabama (02/25/23) Nick Smith Jr. (24), Davonte Davis (21) and Ricky Council IV (20)

2 Players Scored 20+ Pts In Back-To-Back Gms: Nick Smith Jr. (26/24) & Ricky Council IV (22/20) vs Georgia (02/21/23) and at Alabama (02/25/23)

2 Players Scored 20+ Pts In 3 Straight: Mason Jones (41/20/21) & Isaiah Joe (20/21/24) vs Tulsa (12/14/19), Valpo (12/21/19) and Indiana (12/29/19)

8 Players Scored in Double Digits: Mississippi Valley State (11/25/20) Connor Vanover (25), Desi Sills (19), Moses Moody (16), Vance Jackson (15) Khalen Robinson (15), Justin Smith (13), JD Notae (13), Jalen Tate 12)

Scored 20 or More Points in Five-Plus Consecutive Games: (5) by Mason Jones 37, 26, 36, 30, 22 (02/26/20 to 03/11/20)

Scored 20 or More Points in 10-Plus Consecutive Games: (11) by Todd Day

20, 23, 26, 26, 22, 31, 23, 21, 27, 21, 20 (12/01/90 to 01/12/91)

Scored 30 or More Points in 3 Straight Games: Mason Jones (only Razorback)
34 vs. S. Carolina (01/29/20), 30 at Alabama (02/01/20), 40 vs Auburn (02/04/20)

Most Points in Back-To-Back Games: 82 by Martin Terry
35 at TCU (02/20/73) and 47 vs. SMU (02/24/73)

Consecutive Free Throws Made: 48 by Ricky Medlock (20 gms; 12/21/74 to 03/04/75)

Double-Double: Pts/Rebs: Makhi Mitchell (19 & 14) at Missouri (01/31/24)

Double-Double: Pts/Assists: Jalen Tate (15 & 10) vs Georgia (01/09/21)

Two Players with Double-Double in Same Game: vs UNC Greensboro (12/06/22)

Khi Mitchell (13 pts & 14 rebs) and Devo Davis (10 pts & 10 rebs)

5 Straight Double-Doubles: (7) Jaylin Williams 13 & 11 vs AUB); 22 & 10 at BAMs; 13 & 11 at MIZ; 13 & 16 vs TENN; 15 & 10 at FLA; 16 & 12 vs UK; 19 & 10 vs LSU

3+ Straight Double-Doubles in SEC: (5) Jaylin Williams (AUB/@Bama/@MIZ/TEN/@FLA/UK/LSU)
Most Consecutive Double-Doubles: 9 by Dean Tolson (1973-74) and 6 by Derek Hood (1998-99) Three Players with Double-Double in Same Game: vs Alabama (01/16/10) – Marshawn Powell

18 pts, 10 rebs), Mike Washington (17 pts, 13 rebs) and Courtney Fortson (12 pts, 10 assists) Had 5-Plus Assists in 5-Plus Consecutive Games: (6) by Jalen Harris 11, 6, 10, 12, 7, 10 (11/21/81 thru 12/15/18)

Had 10 or More Assists in Back-to-Back Games: Jalen Harris
10 vs. FIU (12/01/18) and 12 at Colorado State (12/05/18)
Three-Plus Players with 5-Plus Assists in a Game: vs. Montana State (11/21/18)
Jalen Harris (11), Isaiah Joe (5) and Desi Sills (5)
Had 5 or More Steals in Back-to-Back Games: Ronnie Brewer

5 vs. Western Illinois (01/01/06) and 5 vs. Mississippi State (01/07/06)

LAST TIME AN OPPONENT PLAYER...

• SCORING •

Scored 30 Points: 30 RJ Davis vs North Carolina (11/24/23) Scored 40 Points: 41 Wade Taylor IV vs Texas A&M (01/16/24)

Scored 50 Points: 56 Oscar Robertson vs. Cincinnati (03/15/58) (most on record)

FIELD GOALS MADE

Made 15 Field Goals: 17 (17-24) Jodie Meeks vs. Kentucky (02/14/09) Made 20 Field Goals: 21 Oscar Robertson vs. Cincinnati (03/15/58) (most on record)

FIELD GOALS ATTEMPTED •

Att 30 Field Goals: 32 (13-32) Wade Taylor IV vs Texas A&M (01/16/24) (record) Attempted 35 Field Goals: 36 Oscar Robertson vs. Cincinnati (03/15/58) (most on record)

FIELD GOAL PERCENTAGE

Shot 100% FG (Min. 7 att): Adam Wing (8-8) vs. Evansville (12/08/15)

3-POINTERS MADE

Made 7 3-pointers: 7 (7-15) Tyler Hall vs. Montana State (11/21/18) Made 10 3-pointers: 10 (10-19) Lance Weems at Auburn (01/06/96)

3-POINTERS ATTEMPTED •

Attempted 15 3-pointers: 15 (7-15) Tyler Hall vs. Montana State (11/21/18) Attempted 20 3-pointers: 22 (5-22) Jeff Fryer vs. Loyola Marymount (03/16/89)

FREE THROWS MADE

Made 10 Free Throws: 11 (11-12) Justin Hill vs Georgia (02/10/24) Made 15 Free Throws: 15 (15-17) Keyontae Johnson at Florida (02/18/20)

FREE THROWS ATTEMPTED •

Attempted 15 Free Throws: 15 (9-15) Trazarien Whitevs UNCW (12/30/23) Attempted 20 Free Throws: 24 (18-24) Frank Williams vs. Illinois (12/08/01)

FREE THROW PERCENTAGE

Shot 100% FT (min 10 att): 10-10 Tamar Bates at Missouri (01/31/24)

REBOUNDS •

Grabbed 15-19 Rebounds: 15 Henry Coleman III vs Texas A&M (01/31/23) Grabbed 20 Rebounds: 20 Antonio McDyess vs. Alabama (03/11/95)

• Grabbed 10 Offensive Rebounds: 11 Tyler Davis at Texas A&M (01/30/18)

• Grabbed 10 Defensive Rebounds: 10 Oscar Tshiebwe vs Kentucky (02/26/22)

ASSISTS •

Had 10 Assists: 11 Tremont Waters vs. LSU (01/12/19)

Had 13 Assists: 13 Chuck Evans at Mississippi State (01/27/93) (most on record)

STEALS •

Had 5 Steals: 6 Alpha Diallo at Providence (03/19/19) Had 8 Steals: 8 Terry Conerway vs. Texas State (12/21/02)

BLOCKED SHOTS

Had 6-9 Blocks: 6 Johni Broome at Auburn (01/07/23) Had 10 Plus Blocks: 10 P.J. Roberson vs. Grambling State (11/26/11)

TURNOVERS •

Committed 7-9 Turnovers: 7 Wendell Green Jr vs Auburn (02/08/22) Committed 10 Plus Turnovers: 12 Devin Gibson vs. UTSA (12/12/07)

AST TIME ARKANSAS HIGHS...

• SCORING •

Scored 100-119 Points: 106 UNCW (12/30/23)

Scored 120-Plus Points: 142 vs. Mississippi Valley State (11/25/20)

Scored 50 Points in 1st Half: 53 at Georgia (02/02/22)

Scored 50 Points in 2nd Half: 58 vs UNCW (12/30/23)

Scored 60 or More Points in a Half: 61 (1st) vs. Miss Valley State (11/25/20)

Scored 70 or More Points in a Half: 71 (1st) vs. Alcorn (11/13/09) Scored 80 or More Points in a Half: 81 (2nd) vs. Miss Valley State (11/2520)

Most Points in a Half: 88 (2nd) vs. U.S. International (12/09/89)

FIELD GOALS MADE

Made 40 Field Goals: 40 (40-71) at Georgia (02/02/22) Made 50 Field Goals: 57 (57-99) vs. Troy (12/10/96)

RECORD: 68 (68-101) vs. U.S. International (12/09/89)

FIELD GOALS ATTEMPTED •

Attempted 80 Field Goals: 86 (48-86) vs Miss Valley State (11/25/20) Attempted 90 Field Goals: 99 (57-99) vs. Troy (12/10/96)

Attempted 100 Field Goals: 101 (68-101) vs. US International (12/09/89)

RECORD: 101 (68-101) vs. U.S. International (12/09/89)

• FIELD GOAL PERCENTAGE •

Shot 60% FG: 60.7 (37-61) vs Furman (12/04/23)

Shot 70% or Better FG: 72.7 (32-44) vs. Alabama State (12/21/83)

RECORD: 79.4 (27-34) vs. Texas Tech (1979)

• 3-POINTERS MADE •

Made 15 3-pointers: 15 (15-28) at Georgia (02/02/22)

Made 20 3-pointers: 20 (20-40) vs Miss Valley State (11/25/20)

RECORD: 21 (21-37) vs. Troy (12/10/96)

• 3-POINTERS ATTEMPTED •

Attempted 30 3-pointers: 33 (15-33) at South Carolina (02/03/21)

Attempted 40 3-pointers: 40 (20-40) vs Miss Valley State (11/25/20)

RECORD: 54 (19-54) vs. North Texas (12/30/98)

• 3-POINT PERCENTAGE •

Shot 50% 3PT FG (min. 15 att): 55.0 (11-22) vs Georgia (02/21/23)

Shot 60% or Better 3PT FG (min. 15 att): 61.1 (11-18) at Vanderbilt (03/06/19)

RECORD (min. 15 att): 66.7 (16-24) vs. Mississippi State (01/09/16)

• FREE THROWS MADE •

Made 20 Free Throws: 26 (21-26) at Missouri (01/31/24

Made 30 Free Throws: 31 (31-40) vs Texas A&M (01/16/24)

Made 40 Free Throws: 41 (41-49) at Kentucky (01/25/92)

RECORD: 48 (48-53) vs. Ole Miss (01/17/04)

FREE THROW ATTEMPTS

Attempted 40 Free Throws: 40 (31-40) vs Texas A&M (01/16/24)

Attempted 50 Free Throws: 54 (36-54) vs LSU (03/04/20)

Attempted 60 Free Throws: 65 vs. TCU (1955)

RECORD: 65 vs. TCU (1955)

• FREE THROW PERCENTAGE •

Shot 80% FT (min. 10 att): 80.8 (21-26) vs Kansas (03/18/23) Shot 90% or Better FT (min. 10 att): 94.4 (17-18) vs. Oklahoma (12/11/21)

RECORD (min 10 att): 100 3x - Best 16-16 at Kentucky (02/27/14)

• REBOUNDS •

Grabbed 40 Rebounds: 444 vs Kentucky (01/27/24)

Grabbed 50 Rebounds: 52 vs Stanford (11/22/23)

Grabbed 55-Plus Rebounds: 58 vs Oral Roberts (12/20/20)

RECORD: 77 vs. Jackson State (01/22/02)

• ASSISTS •

Had 25 Assists: 26 vs Georgia (02/21/23)

Had 30 Assists: 32 vs. Jackson State (11/22/96)

Had 40 Assists: 40 vs. Troy (12/10/96)

RECORD: 47 vs. U.S. International (12/09/89)

• STEALS •

Had 15 Steals: 16 vs Bradley (12/17/22)

Had 20 Steals: 24 vs. Maryland-Eastern Shore (01/02/01)

Had 25 Steals: 26 vs. Louisiana-Monroe (11/25/00)

RECORD: 26 vs. Louisiana-Monroe (11/25/00)

BLOCKED SHOTS

Had 10 Blocks: 10 vs Furman (12/04/23) Had 13 Blocks: 13 vs Texas A&M (01/31/23)

Had 15 Blocks: 15 vs Gardner-Webb (11/10/23)

RECORD: 18 vs. Missouri (12/05/95)

MOST TURNOVERS

Had 25 Turnovers: 25 at South Carolina (02/21/09)

Had 30 Turnovers: 32 vs. Providence (11/16/07)

RECORD: 32 vs. Providence (11/16/07)

FOULS •

Committed 25 Fouls: 25 at Mississippi State (02/17/24) Committed 30 Fouls: 33 at Missouri (01/18/23)

RECORD: 38 vs. Missouri (12/04/61)

.AST TIME ARKANSAS LOWS...

• SCORING •

Held to 40-45 Points: 43 at Florida (01/22/11)

Held to 46-49 Points: 46 at Mississippi State (02/09/16)

Held to 50-55 Points: 51 at Ole Miss (01/24/24)

Held to 56-59 Points: 57 vs Kentucky (01/27/24)

Held to 19 Points or Less in a Half: 19 (1st half) at LSU (12/28/22)

• FIELD GOALS •

Held to Below 20 Field Goals Made: 17 (17-51) at Ole Miss (01/24/24)

• FIELD GOAL PERCENTAGE •

Held to 20-29% FG: 27.5 (14-51) vs New Mexico State (03/19/22)

Held to 30-35% FG: .333 (20-60) vs Kentucky (01/27/24)

3-POINTERS

Did not Make a 3-pointer: 0 (0-1) vs South Carolina (01/18/22)

Held to 1-2 3-PT FG Made: 2 (2-16) at Auburn (01/07/23)

Attempted Single-Digit 3-pointers: 6 (4-6) at Missouri (01/31/24)

• 3-POINT PERCENTAGE •

Shot 10% or Worse 3PT FG: 0.0 (0-11) vs South Carolina (01/18/22) Shot 11-19% 3PT FG: 19.0 (2-16) at Auburn (01/07/23)

FREE THROWS

Made 5 or Less Free Throws: 4 (4-8) vs Lipscomb (12/16/23)

Attempted Single Digit Free Throws: 7 (4-7) at Georgia (02/02/22)

• FREE THROW PERCENTAGE •

Shot 40-49% FT: 47.1 (8-17) vs Southern (12/09/20)

Shot Below 40% FT: 26.7 (4-15) at Texas A&M (01/09/13)

• REBOUNDING •

Had 19 or Fewer Rebounds: 19 at Missouri (03/05/13) Had 20-25 Rebounds: 25 vs Oklahoma (12/10/22)

• ASSISTS •

Held to 6 Assists or less: 6 vs Stanford (11/22/23)

Had O Steals: vs Texas Tech (03/21/21) (only time on record)

Had 1 Steal: 1 vs Texas A&M (01/16/24)

Had 2-3 Steals: 3 at Vanderbilt (01/14/23)

BLOCKED SHOTS

Had No Blocked Shots: 0 vs Missouri (1/23/19)

• FEWEST TURNOVERS •

Had 1-4 Turnovers: 4 vs Old Dominion (11/13/23)

Had 5 Turnovers: 5 vs South Carolina 013/20/24)

FOULS •

Had Single Digit Fouls: 6 vs Mercer (11/09/21)

ARKANSAS IN OVERTIME...

Overall Record · Single OT Only 61-66

 20T Only 9-2 • 30T Only 0-1

LAST TIME:

Played in a 30T game:

Played in a Single OT game: 11/23/22 vs San Diego State Played in a 20T game:

11/22/23 vs Stanford 02/09/80 vs Houston

W, 78-74 (OT) W. 77-74 (2 OT) L, 90-84 (3 OT)

LAST TIME AN OPPONENT HIGHS...

• SCORING •

Scored 100 Points: 106 at Tennessee (01/15/19) Scored 110 Points: 117 at Ole Miss (12/10/73)

Scored 50 Points in 1st Half: 55 at Tennessee (01/15/19) Scored 50 Points in 2nd Half: 56 at Missouri (01/31/24)

Scored 60 or More Points in a Half: 63 (2nd half) at Vanderbilt (01/14/23)

• FIELD GOALS MADE •

Made 30 Field Goals: 33 (33-58) vs Tennessee (02/14/24)

Made 40 Field Goals: 40 (40-68) by Texas (01/05/10) Made 45 Field Goals: 45 (45-80) vs. Pittsburgh (12/29/86)

• FIELD GOALS ATTEMPTED •

Attempted 70 Field Goals: 74 (24-74) vs Texas A&M (01/16/24)

Attempted 80 Field Goals: 80 (30-80) by Auburn (02/08/22)

• FIELD GOAL PERCENTAGE •

Shot 60% FG: 61.1 (15-23) vs. Auburn (02/17/16)

Shot 65% FG: 67.7 (4-65) vs. North Carolina (03/23/08)

Shot 69% FG: 69.8 (37-53) at Auburn (01/14/95)

• 3-POINTERS MADE •

Made 15 3-pointers: 15 (15-36) at Alabama (01/16/21)

Made 17 3-pointers: 17 (17-37) vs UNI (11/17/21) - TIES RECORD BY OPP (3x)

• 3-POINTERS ATTEMPTED •

Attempted 30 3-pointers: 30 (7-30) vs Lipscomb (12/16/23)

Attempted 35 3-pointers: 37 (17-7) vs UNI (11/17/21)

• 3-POINT PERCENTAGE •

Shot 50% 3PT FG (min 15 att): 52.2 (12-23) at LSU (02/03/24)

Shot 60% or Better 3PT FG (min 15 att): 66.7 (12-18) at Tennessee (03/05/22)

• FREE THROWS •

Made 20 Free Throws: 21 (21-24) vs Tennessee (02/14/24)

Made 30 Free Throws: 30 (30-40) at Missouri (01/18/23) Made 40 Free Throws: 40 (40-50) vs. UMass (11/25/94)

• FREE THROW ATTEMPTS •

Attempted 35 Free Throws: 36 (29-36) at Vanderbilt (01/14/23)

Attempted 40 Free Throws: 40 (30-40) at Missouri (01/18/23)

Attempted 50 Free Throws: 50 (39-50) vs. South Carolina (03/11/04)

• FREE THROW PERCENTAGE •

Shot 85% FT (min. 10 att): .875 (21-24) vs Tennessee (02/14/24)

Shot 90% or Better FT (min. 10 att): .909 (20-22) at Missouri (01/31/24)

Shot 100% (min. 10 att): 1.000 (14-14) vs Florida (02/16/21)

REBOUNDING

Grabbed 45 Rebounds: 47 vs Texas A&M (01/16/24)

Grabbed 50 Rebounds: 51 vs Missouri (01/02/21)

Grabbed 55-Plus Rebounds: 60 vs Auburn (02/08/22)

• Grabbed 20 Offensive Rebounds: 24 vs Texas A&M (01/31/23)

ASSISTS •

Had 25 Assists: 25 vs. Louisville (11/17/09)

Had 30 Assists: 30 at UAB (01/27/90)

STEALS •

Had 15 Steals: 15 at LSU (02/24/10)

Had 18 Steals: 18 vs. Alcorn State (12/02/95)

BLOCKED SHOTS •

Had 10 Blocks: 10 at Tennessee (01/22/14)

Had 13 Blocks: 13 at Mississippi State (01/14/10)

MOST TURNOVERS

Had 20 Turnovers: 22 vs Colgate (03/19/21) Had 25 Turnovers: 27 vs Bradley (12/17/22)

Had 30 Turnovers: 30 vs. Fordham (11/11/22)

MOST ON RECORD: 42 vs. Grambling (12/31/00) and Bethune-Cookman (12/02/97)

FOULS •

Committed 30-plus Fouls: 32 vs Alabama (02/24/21)

RECORD: 36 vs. Centenary (12/04/82)

LAST TIME AN OPPONENT LOWS

SCORING •

Held to 30-39 Points: 33 vs. Vanderbilt (01/12/13)

Held to 40-45 Points: 40 vs LSU (01/24/23)

Held to 46-49 Points: 48 vs Fordham (11/11/22)

Held to 50-55 Points: 50 vs Lipscomb (12/05/20)

Held to 56-59 Points: 5x LAST 58 vs UNC Greensboro (12/06/22)

Held Below 20 Points in 1st Half: 14 vs LSU (01/24/23)

Held Below 20 Points in 2nd Half: 18 vs Savannah State (12/12/13) No Opponent Player Scored in Double-Digits: vs LSU (01/24/23)

• FIELD GOAL PERCENTAGE •

Held to 21% or Worse FG: .2097 (13-62) vs. Jackson State (11/22/02)

Held to 20-29% FG: .259 (14-54) vs LSU (01/24/23)

Held to 30-35% FG: .324 (24-74) vs Texas A&M (01/16/24)

• 3-POINTERS •

Did not Make a 3-pointer: 0 (0-10) by Mississippi State (02/07/15) Held to 13-PT FG Made: 1 (1-10) vs Texas A&M (03/10/23)

Held to 2-3 3-PT FG Made: 2 (2-18) vs San Diego State (11/23/22)

• 3-POINT PERCENTAGE •

Shot 10% or Worse 3PT FG: 10.0 (1-10) vs Texas A&M (03/10/22)

Shot 11-16% 3PT FG: 11.1 (1-9) vs LSU (01/24/23)

Shot 17-19% 3PT FG: 19.0 (4-21) vs Florida (02/18/23)

• FREE THROWS •

Made 1-5 Free Throws: 4 (4-5) vs Old Dominion (11/13/23)

Made 6-9 Free Throws: 6 (6-12) at LSU (12/28/22)

FREE THROW ATTEMPTS

Attempted Single Digit Free Throws: 9 (7-9) vs Lipscomb (12/16/23)

• FREE THROW PERCENTAGE •

Shot Below 40% FT: 38.1 (8-21) vs. Texas State (12/22/18)

Shot 40-49% FT: 46.2 (5-13) vs Ole Miss (01/21/23)

REBOUNDING

Had 19 or Fewer Rebounds: 19 vs Auburn (03/09/23)

Had 20-25 Rebounds: 25 vs Florida (02/18/23)

• ASSISTS •

Held 5 Assists or Fewer: 5 vs Texas A&M (01/16/24)

• STEALS •

Had No Steals: 0 vs Vanderbilt (01/15/20)

Had 1 Steal: 1 vs South Carolina (01/20/24)

Had 2 Steals: 2 vs UNCW (12/30/23)

BLOCKED SHOTS •

Had No Blocked Shots: 0 vs Fordham (11/11/22)

FEWEST TURNOVERS

Had 0-2 Turnovers: 2 vs Texas A&M (01/16/24)

Had 3-5 Turnovers: 5 at Tennessee (01/06/21)

FOULS

Had Single Digit Fouls: 8 at Michigan (12/08/12) Committed 10-14 Fouls: 14 vs UNI (11/17/21)





Alcorn State #14/14 ARKANSAS Nov. 6, 2023 • Fayetteville, Ark. • Bud Walton Arena

22 37 46 47





Deadball

Rebounds



68

Gardner-Webb #14/14 ARKANSAS 32

86



Alcorn 59 · 0-1

			Total	3-Ptr		Re	boun	ds							
##	Player		FG-FGA	FG-FGA	FT-FTA	Off	Def	Tot	PF	TP	Α	TO	Blk	Stl	Min
00	Stephen Byard	f	1-4	0-0	0-1	0	- 1	1	1	2	1	0	0	1	16
11	Rodrique Massenat	f	2-5	0-0	0-2	1	0	- 1	1	4	1	1	- 1	3	19
07	Alex Tsynkevich	С	3-3	0-0	1-2	- 1	0	1	4	7	0	1	0	0	18
02	Byron Joshua	g	3-11	1-3	5-6	0	- 1	- 1	4	12	2	4	0	0	23
10	Jeremiah Gambrell	g	6-8	2-3	3-5	0	2	2	0	17	0	1	0	- 1	28
0.	Mike Pajeaud		1-3	0-0	3-4	3	4	7	3	5	0	2	0	- 1	18
03	Jalen Hawkins		3-8	0-2	1-1	0	2	2	1	7	2	3	0	0	23
04	Roderick Jones		1-4	0-1	0-1	0	3	3	4	2	0	0	0	0	13
05	Willie Anderson		0-2	0-0	0-0	0	- 1	1	4	0	0	2	0	0	10
09	Jalyke Gaines-Wyatt		0-3	0-0	3-4	0	0	0	2	3	0	- 1	0	0	10
14	Cameron Butler		0-0	0-0	0-0	0	2	2	0	0	0	0	0	0	6
20	Trevon Stoutermire		0-0	0-0	0-0	- 1	2	3	3	0	- 1	- 1	2	- 1	16
	Team					- 1	- 1	2							
	Totals		20-51	3-9	16-26	7	19	26	27	59	7	16	3	7	200
	FG % 1st Half: 10-27 37.0% 3FG % 1st Half: 1-4 25.0% FT % 1st Half: 1-3 33.3%	2r	d half: 2	0-24 41. 2-5 40. 5-23 65.	0% Gai	me:	20-51 3-9 16-26	3	9.2% 3.3% 1.5%						Deadball lebounds 4

3FG % 1st Half: 1-4 FT % 1st Half: 1-3 Arkansas 93 · 1-0

			Total	3-Ptr		Re	boun	ds							
##	Player		FG-FGA	FG-FGA	FT-FTA	Off	Def	Tot	PF	TP	Α	TO	Blk	Stl	Min
02	Trevon Brazile	f	4-5	1-2	4-4	- 1	5	6	0	13	0	1	0	1	22
08	Chandler Lawson	f	0-0	0-0	2-2	1	- 1	2	0	2	0	- 1	0	1	7
03	El Ellis	g	3-6	1-4	1-2	0	0	0	2	8	4	3	0	1	24
04	Davonte Davis	g	2-5	1-3	0-0	2	3	5	3	5	5	0	0	- 1	24
12	Tramon Mark	g	6-8	4-6	0-0	0	- 1	1	0	16	3	1	0	1	21
00	Khalif Battle		5-9	3-6	8-9	1	2	3	3	21	2	3	0	0	19
05	Joseph Pinion		1-3	1-2	4-4	0	- 1	1	0	7	0	0	- 1	2	12
06	Layden Blocker		0-1	0-1	0-0	0	0	0	5	0	1	- 1	0	1	10
07	Denijay Harris		1-2	0-0	3-6	3	4	7	1	5	2	2	0	0	12
10	Baye Fall		1-2	0-0	2-6	1	3	4	5	4	0	2	2	2	9
11	Jalen Graham		4-6	0-0	0-2	2	6	8	0	8	0	0	0	0	14
15	Makhi Mitchell		0-0	0-0	0-0	0	0	0	1	0	0	0	0	0	4
21	Cade Arbogast		0-1	0-0	0-0	0	0	0	1	0	0	0	0	0	2
24	Jeremiah Davenport		1-6	1-6	0-0	2	- 1	3	1	3	3	0	1	0	19
45	Lawson Blake		0-0	0-0	1-2	0	- 1	1	0	1	0	0	0	0	1
	Team					1	2	3				1			
	Totals		28-54	12-30	25-37	14	30	44	22	93	20	15	4	10	200

3FG % 1st Half: 6-15 40.0% 2nd half: 6-15 40.0% FT % 1st Half: 8-15 53.3% 2nd half: 17-22 77.3% Officials: Robert Felder, Wil Howard, Olandis Poole Technical fouls: Alcorn-None, Arkansas-TEAM,

Score by periods	1st	2nd	Total
Alcorn	22	37	59
Arkansas	46	47	93

2nd	Total		In	Off	2nd	Fast	
37	59	Points	Paint	T/O	Chance	Break	Bench
47	93	ALCORN ARK	30 32	10 25	8	13 18	17 49

Game: 28-54 51.9%

40.0% 67.6%

Game: 12-30 Game: 25-37



Attendance: 19200



FG % 1st Half: 16-27 59.3% 2nd half: 12-27 44.4%



31 46







Old Dominion 77 · 1-2

			Total	3-Ptr		Re	boun	ds .							
##	Player		FG-FGA	FG-FGA	FT-FTA	Off	Def	Tot	PF	TP	Α	TO	Blk	Stl	Min
11	Dani Pounds	f	2-5	0-0	0-0	3	3	6	5	4	0	1	0	0	21
00	Vasean Allette	g	2-11	0-3	0-0	0	4	4	2	4	5	2	0	2	23
01	Jason Wade	g	0-2	0-1	0-0	2	0	2	3	0	0	0	0	1	18
02	Chaunce Jenkins	g	8-19	3-6	2-2	1	6	7	2	21	3	3	0	0	36
10	Tyrone Williams	g	3-8	1-2	1-2	2	3	5	0	8	1	1	0	0	21
03	Imo Essien		0-2	0-1	0-0	0	0	0	1	0	0	0	0	0	6
13	Devin Ceaser		8-12	2-3	0-0	0	3	3	2	18	1	0	0	0	15
15	R.J. Blakney		5-6	3-4	1-1	0	4	4	2	14	1	0	1	0	22
21	Leeroy Odiahi		1-1	0-0	0-0	3	1	4	4	2	0	1	0	0	19
55	Bryce Baker		2-5	2-4	0-0	0	1	1	1	6	3	- 1	0	0	19
	Team					1	2	3				1			
	Totals		31-71	11-24	4-5	12	27	39	22	77	14	10	1	3	200
3	FG % 1st Half: 13-34 FG % 1st Half: 3-11 FT % 1st Half: 2-3	27.3% 2	nd half: 8	3-37 48.6 -13 61.5 2-2 100.0	5% Gai	me:	31-71 11-24 4-5	4	3.7% 5.8% 0.0%						Deadball lebounds 1,1

Arkansas 86 · 3-0

			Total	3-Ptr		Re	boun	ds							
##	Player		FG-FGA	FG-FGA	FT-FTA	Off	Def	Tot	PF	TP	Α	TO	Blk	Stl	Min
02	Trevon Brazile	f	3-7	2-4	3-6	2	2	4	3	11	2	2	4	1	30
08	Chandler Lawson	f	1-1	0-0	0-0	0	2	2	1	2	0	- 1	1	0	7
03	El Ellis	g	7-11	1-2	2-4	0	3	3	0	17	8	0	0	1	34
04	Davonte Davis	g	6-11	1-4	3-6	2	3	5	0	16	2	0	0	1	37
12	Tramon Mark	g	2-7	1-3	2-2	0	6	6	4	7	1	0	0	0	21
00	Khalif Battle		3-6	2-3	5-6	0	2	2	2	13	1	- 1	0	0	20
06	Layden Blocker		0-2	0-1	0-0	0	0	0	0	0	0	0	0	0	2
11	Jalen Graham		1-3	0-0	0-0	0	0	0	1	2	0	0	0	0	6
15	Makhi Mitchell		6-7	0-0	3-5	3	7	10	1	15	1	0	1	0	30
24	Jeremiah Davenport		1-4	1-2	0-0	0	1	1	0	3	0	0	0	0	13
	Team					1	1	2							
	Totals		30-59	8-19	18-29	8	27	35	12	86	15	4	6	3	200
3	FG % 1st Half: 13-29 44.8% 8FG % 1st Half: 3-9 33.3% FT % 1st Half: 8-14 57.1%	2r	nd half: 5	7-30 56.1 -10 50.0)-15 66.1	0% Gar	me:	30-59 8-19 18-29	4	0.8% 2.1% 2.1%						Deadball lebounds 4,1

Officials: Owen Short, Chuck Jones, Joe Lindsey Technical fouls: Old Dominion-None. Arkansas-None. Attendance: 19200

Score by periods	1st	2nd	Total
Old Dominion	31	46	77
Arkansas	37	49	86

Last FG - ODU 2nd-01:07, ARK 2nd-03:13. Largest lead - ODU by 3 1st-17:43, ARK by 14 1st-06:46. ODU led for 02:31. ARK led for 36:01. Game was tied for 01:28.

Chance Break 14 21 15 9

Score tied - 1 time. Lead changed - 1 time.





48 38

Gardner-	-Webb	68 •	1-1
----------	-------	------	-----

			Total	3-Ptr		Re	boun	ds							
##	Player		FG-FGA	FG-FGA	FT-FTA	Off	Def	Tot	PF	TP	Α	TO	Blk	StI	Min
15	Cheickna Sissoko	f	4-7	0-0	2-2	2	4	6	1	10	1	0	0	1	16
00	Caleb Robinson	g	6-16	0-2	6-8	2	5	7	2	18	0	- 1	0	1	24
01	Julien Soumaoro	g	5-13	3-8	2-7	- 1	1	2	1	15	3	0	0	2	24
04	DQ Nicholas	g	1-9	0-2	1-3	0	5	5	2	3	3	- 1	0	1	26
13	Lucas Stieber	g	1-4	1-2	0-0	0	4	4	1	3	1	- 1	0	1	24
02	Brendan Mykalcio		3-8	0-1	0-0	- 1	2	3	2	6	0	- 1	0	0	14
03	Quest Aldridge		1-4	1-4	0-0	0	2	2	2	3	1	2	0	- 1	18
05	Ademide Badmus		0-1	0-0	0-0	- 1	0	- 1	4	0	1	- 1	0	- 1	10
08	Darryl Simmons II		1-6	0-3	1-1	0	2	2	0	3	1	- 1	0	- 1	14
14	Shahar Lazar		2-2	1-1	0-0	0	0	0	2	5	3	2	0	0	16
24	Isaiah Richards		1-2	0-0	0-0	0	2	2	2	2	0	0	0	0	14
	Team					4	2	6							
	Totals		25-72	6-23	12-21	11	29	40	19	68	14	10	0	9	200
3	FG % 1st Half: 13-35 FG % 1st Half: 4-13 FT % 1st Half: 6-11	30.8% 2r	nd half: 2	2-37 32.4 -10 20.4 -10 60.4	0% Gai	me:	25-72 6-23 12-21	2	4.7% 6.1% 7.1%						Deadball lebounds 3

Arkansas 86 · 2-0

			Total	3-Ptr	Rebounds										
##	Player		FG-FGA	FG-FGA	FT-FTA	Off	Def	Tot	PF	TP	Α	TO	Blk	Stl	Min
02	Trevon Brazile	f	4-4	1-1	1-2	1	6	7	4	10	0	3	5	0	23
08	Chandler Lawson	f	2-2	1-1	0-0	- 1	2	3	4	5	0	0	0	1	10
03	El Ellis	g	5-11	1-3	2-2	0	6	6	2	13	3	- 1	0	- 1	33
04	Davonte Davis	g	2-8	0-4	0-0	0	5	5	2	4	2	0	0	- 1	22
12	Tramon Mark	g	6-12	0-2	2-4	0	3	3	2	14	2	- 1	1	0	27
00	Khalif Battle		5-9	3-4	8-10	0	4	4	- 1	21	- 1	0	0	0	25
05	Joseph Pinion		2-3	0-0	1-2	0	0	0	0	5	0	0	1	0	8
07	Denijay Harris		0-0	0-0	0-2	0	0	0	0	0	- 1	- 1	0	0	2
10	Baye Fall		0-0	0-0	0-2	- 1	3	4	3	0	0	2	2	1	10
11	Jalen Graham		2-3	0-0	0-1	- 1	2	3	- 1	4	0	0	1	0	8
15	Makhi Mitchell		1-2	0-0	3-4	- 1	4	5	- 1	5	2	- 1	4	0	17
21	Cade Arbogast		0-1	0-0	0-0	0	0	0	0	0	0	0	0	0	2
24	Jeremiah Davenport		1-5	1-3	2-2	- 1	2	3	0	5	0	- 1	1	0	12
45	Lawson Blake		0-0	0-0	0-0	0	0	0	0	0	0	0	0	0	1
	Team					- 1	2	3							
	Totals		30-60	7-18	19-31	7	39	46	20	86	11	10	15	4	200

FG % 1st Half: 16-31 51.6% 2nd half: 14-29 48.3% 3FG % 1st Half: 4-9 44.4% 2nd half: 3-9 33.3% FT % 1st Half: 12-18 66.7% 2nd half: 7-13 53.8%

Officials: Matt Jarman, Chris Ford, Todd Austin Technical fouls: Gardner-Webb-None. Arkansas-Makhi Mitchell. Attendance: 19200

Score by periods	1st	2nd	Total
Gardner-Webb	36	32	68
Arkansas	48	38	86

Points GW ARK

Last FG - GW 2nd-01:30, ARK 2nd-04:30. Largest lead - GW by 8 1st-16:25, ARK by 26 2nd-04:30. GW led for 09:55. ARK led for 27:24. Game was tied for 02:41.

Score tied - 6 times. Lead changed - 7 times.





78 UNC Greensboro #14/14 ARKANSAS **UNC Greensboro**

38 40 24 48 Nov. 17, 2023 • Fayetteville, Ark. • Bud Walton Arena

78 72



UNC Greensboro 78 · 2-1

			Total	3-Ptr		Re	boun	ds į							
##	Player		FG-FGA	FG-FGA	FT-FTA	Off	Def	Tot	PF	TP	Α	TO	Blk	Stl	Min
02	Mikeal Brown-Jones	f	6-8	1-1	4-6	0	2	2	2	17	1	1	0	0	28
12	Donovan Atwell	f	1-7	1-6	0-0	1	0	1	4	3	- 1	0	0	1	32
22	Jalen Breath	f	3-4	0-0	0-1	1	4	5	4	6	2	1	0	0	14
00	Keyshaun Langley	g	6-11	5-8	6-6	1	2	3	1	23	5	1	0	4	29
03	Kobe Langley	g	1-6	0-3	0-2	0	4	4	3	2	4	1	1	2	24
04	Mason So		0-0	0-0	0-0	0	0	0	0	0	0	0	0	0	1
20	Joryam Saizonou		3-8	1-2	5-6	0	5	5	0	12	- 1	4	0	0	26
24	Tim Ceaser		3-5	1-3	0-0	0	4	4	4	7	0	0	0	0	18
34	Domas Kauzonas		2-2	0-0	0-0	1	1	2	0	4	- 1	0	0	0	9
35	Akrum Ahemed		1-3	0-1	2-2	0	2	2	4	4	0	2	0	1	19
	Team					1	3	4							
	Totals		26-54	9-24	17-23	5	27	32	22	78	15	10	1	8	200
	FG % 1st Half: 13-28 46.4%	2n	nd half: 13	-26 50.	0% Gai	ne:	26-54	4	8.1%						Deadball
	FG % 1st Half: 6-15 40.0%			1-9 33.			9-24		7.5%					F	lebounds
	FT % 1st Half: 6-6 100.0%	2n	nd half: 11	-17 64.	7% Gai	me:	17-23	7	3.9%						4

46.4% 2nd half: 13-26 50.0% 40.0% 2nd half: 3-9 33.3% 100.0% 2nd half: 11-17 64.7% FG % 1st Half: 13-28 3FG % 1st Half: 6-15 FT % 1st Half: 6-6

Arkansas 72 · 3-1

			Total	3-Ptr		Re	boun	ds							
##	Player		FG-FGA	FG-FGA	FT-FTA	Off	Def	Tot	PF	TP	Α	TO	Blk	Stl	Min
02	Trevon Brazile	f	3-6	1-4	2-2	2	7	9	3	9	0	2	2	1	29
03	El Ellis	g	5-10	2-5	7-8	2	2	4	4	19	0	4	0	0	30
04	Davonte Davis	g	4-11	0-4	2-2	2	4	6	1	10	3	0	0	0	40
12	Tramon Mark	g	9-15	0-2	3-5	0	2	2	3	21	- 1	2	0	3	38
24	Jeremiah Davenport	g	0-1	0-1	0-0	0	0	0	1	0	0	0	2	0	6
00	Khalif Battle		2-10	1-6	6-8	0	6	6	3	11	2	2	0	0	34
05	Joseph Pinion		0-1	0-1	0-0	0	0	0	0	0	0	0	0	0	3
06	Layden Blocker		0-0	0-0	0-0	0	0	0	0	0	0	0	0	0	2
08	Chandler Lawson		0-0	0-0	0-0	0	1	1	3	0	0	1	1	0	10
15	Makhi Mitchell		1-1	0-0	0-0	0	0	0	4	2	- 1	2	1	0	8
	Team					0	2	2							
	Totals		24-55	4-23	20-25	6	24	30	22	72	7	13	6	4	200

Game: 24-55 43.6% 4-23 17.4% Game: 20-25 80.0%

Officials: Erroll Lewis,Rob Rorke,Anthony Jordan Technical fouls: UNC Greensboro-None. Arkansas-None. Attendance: 19200

Score by periods	1st	2nd	Total
UNC Greensboro	38	40	78
Arkaneae	2/	48	72

Last EG - LINCG 2nd-02:59 ARK 2nd-00:25 Largest lead - UNCG by 15 2nd-18:11, ARK by 2 1st-19:42.
UNCG led for 35:35. ARK led for 01:26. Game was tied for 02:59.

Deadball Rebounds 3,1

Score tied - 2 times. Lead changed - 1 time.





34.8%

74 | Stantord #20/RV ARKANSAS

20 39 7 8 74 22 37 7 11 77



Game: 26-65 40.0%

37 42

Stanford 74 · 3-2

			Total	3-Ptr		Rebounds									
##	Player		FG-FGA	FG-FGA	FT-FTA	Off	Def	Tot	PF	TP	Α	TO	Blk	Stl	Min
14	Spencer Jones	f	10-20	5-10	2-6	2	6	8	4	27	1	2	0	0	42
42	Maxime Raynaud	f	3-8	0-2	2-2	5	5	10	1	8	2	5	0	0	39
01	Jared Bynum	g	5-16	1-5	2-3	- 1	4	5	3	13	8	3	0	0	42
02	Andrej Stojakovic	g	3-6	0-1	1-2	- 1	5	6	3	7	- 1	- 1	0	2	30
13	Michael Jones	g	1-5	1-5	2-4	0	3	3	5	5	1	0	0	1	36
10	Max Murrell		0-0	0-0	0-0	0	0	0	0	0	- 1	0	0	0	4
15	Benny Gealer		1-4	1-4	0-0	0	2	2	1	3	1	2	0	0	11
22	James Keefe		1-1	0-0	2-4	- 1	3	4	1	4	0	0	0	0	18
23	Brandon Angel		2-5	1-3	2-3	0	4	4	5	7	- 1	6	0	1	28
	Team					2	2	4							
	Totals		26-65	9-30	13-24	12	34	46	23	74	16	19	0	4	250

2nd half: 14-28 50.0% OT: 4-14 28.6% 3FG % 1st Half: 3-11 FT % 1st Half: 1-3 27.3% 33.3% Game: 9-30 Game: 13-24

Arkansas 77 · 4-1

FG % 1st Half: 8-23

		Total	3-Ptr	tr Rebounds										
##	Player	FG-FGA	FG-FGA	FT-FTA	Off	Def	Tot	PF	TP	Α	TO	Blk	Stl	Min
02	Trevon Brazile	3-12	2-5	6-6	8	9	17	2	14	2	2	0	2	45
15	Makhi Mitchell	3-7	0-0	0-0	2	- 1	3	0	6	0	- 1	0	1	17
04	Davonte Davis	3-14	1-4	3-6	0	6	6	4	10	3	5	0	1	45
12	Tramon Mark	6-15	1-4	12-15	0	1	1	4	25	1	1	0	1	41
24	Jeremiah Davenport	0-1	0-1	0-0	0	0	0	- 1	0	0	1	0	0	10
00	Khalif Battle	2-11	1-4	4-4	0	1	1	5	9	0	1	0	1	31
03	El Ellis	0-4	0-1	0-0	0	0	0	- 1	0	0	1	0	0	6
05	Joseph Pinion	0-0	0-0	0-0	0	1	1	1	0	0	0	0	0	3
06	Layden Blocker	2-5	0-0	0-0	2	0	2	- 1	4	0	0	0	3	16
08	Chandler Lawson	4-7	0-0	1-2	5	8	13	4	9	0	0	5	0	36
	Team				4	4	8				1			
	Totals	23-76	5-19	26-33	21	31	52	23	77	6	13	5	9	250

FG % 1st Half: 8-30 26.7% 2nd half: 10-32 31.3% 3FG % 1st Half: 1-8 12.5% 2nd half: 3-8 37.5% FT % 1st Half: 5-6 83.3% 2nd half: 14-19 73.7% OT: 5-14 OT: 1-3 OT: 7-8 35.7% 33.3% 87.5% Game: 23-76 Game: 5-19 Game: 26-33 78.8%

Officials: Owen Shortt.Jeb Hartness.Tony Padilla

Technical fouls: Stanford-Brandon Angel. Arkansas-Trevon Brazile.

Attendance: 820

Score by periods	1st	2nd	ОТ	OT2	Total]	In	Off
Stanford	20	39	7	8	74	Points	Paint	T/O
Arkansas	22	37	7	11	77	STAN ARK	30 32	10 16

Last FG - STAN OT2-00:45, ARK OT2-00:19. Largest lead - STAN by 9 2nd-15:25, ARK by 4 OT-03:45 STAN led for 26:13. ARK led for 14:25. Game was tied for tied for 09:22



72 #20/RV ARKANSAS #14/14 North Carolina

38 34 35 52









Arkansas 72 · 4-3

GAME 7

		· IOIai	. 5-1 11		i rebourius									
##	Player	FG-FGA	FG-FGA	FT-FTA	Off	Def	Tot	PF	TP	Α	TO	Blk	Stl	Min
02	Trevon Brazile f	0-4	0-1	0-0	0	2	2	3	0	1	3	2	0	21
15	Makhi Mitchell f	2-5	0-0	1-1	0	1	1	5	5	0	- 1	0	0	11
04	Davonte Davis	0-0	0-0	0-0	0	1	1	3	0	0	- 1	0	0	23
06	Layden Blocker	3-6	0-0	5-6	2	0	2	2	11	1	- 1	1	3	28
12	Tramon Mark	13-17	4-6	4-7	0	5	5	3	34	0	1	1	0	33
00	Khalif Battle	3-7	0-3	3-3	0	4	4	4	9	- 1	- 1	0	0	18
03	El Ellis	0-3	0-1	0-0	0	2	2	0	0	0	0	1	0	17
05	Joseph Pinion	0-0	0-0	0-0	0	0	0	1	0	0	0	0	0	2
07	Denijay Harris	0-0	0-0	0-0	0	0	0	0	0	0	0	0	0	0+
08	Chandler Lawson	2-5	0-1	0-1	1	2	3	3	4	2	- 1	0	0	19
10	Baye Fall	0-0	0-0	0-0	0	1	1	0	0	0	0	1	0	3
24	Jeremiah Davenport	3-8	1-5	2-2	0	1	1	3	9	1	2	0	1	25
	Team				3	2	5				1			
	Totals	26-55	5-17	15-20	6	21	27	27	72	6	12	6	4	200

FG % 1st Half: 14-26 53.8% 2nd half: 12-29 41.4% FG % 1st Half: 2-7 28.6% 2nd half: 3-10 30.0% FT % 1st Half: 8-10 80.0% 2nd half: 7-10 70.0% Game: 26-55 47.3% Deadball Rebounds 3FG % 1st Half: 2-7 28.6% FT % 1st Half: 8-10 80.0% Game: 29.4% Game: 15-20

North Carolina 87 · 5-1

		Total	3-Ptr		Re	boun	ds							
##	Player	FG-FGA	FG-FGA	FT-FTA	Off	Def	Tot	PF	TP	Α	TO	Blk	Stl	Min
05	Armando Bacot	3-9	0-0	3-3	1	3	4	3	9	0	- 1	0	0	28
24	Jae'Lyn Withers	2-5	0-1	1-2	2	3	5	3	5	0	0	0	0	16
55	Harrison Ingram	5-10	0-2	3-5	2	8	10	3	13	6	2	0	2	40
02	Elliot Cadeau	2-4	1-1	2-4	1	1	2	5	7	3	- 1	0	0	26
04	RJ Davis	9-18	2-5	10-10	0	2	2	3	30	2	1	0	1	35
07	Seth Trimble	4-5	2-2	2-4	1	3	4	4	12	0	- 1	0	0	25
08	Paxson Wojcik	2-5	1-3	0-0	0	0	0	2	5	0	2	0	0	19
13	Jalen Washington	1-1	0-0	4-7	2	3	5	1	6	0	- 1	0	0	11
	Team				4	2	6				1			
	Totals	28-57	6-14	25-35	13	25	38	24	87	11	10	0	3	200

Game: 28-57

Game: 6-14 Game: 25-35

Officials: Owen Shortt, Marquis Pettigrew, Jeb Hartness Technical fouls: Arkansas-None. North Carolina-None. Attendance: 1456

Score by periods	1st	2nd	Total
Arkansas	38	34	72
North Carolina	35	52	87

FG % 1st Half: 11-28 39.3% 2nd half: 17-29 58.6%

3FG % 1st Half: 2-7 28.6% 2nd half: 4-7 57.1% FT % 1st Half: 11-18 61.1% 2nd half: 14-17 82.4%

Last FG - ARK 2nd-01:12, UNC 2nd-00:30. Largest lead - ARK by 3 1st-00:58, UNC by 15 2nd-01:26. ARK led for 04:09. UNC led for 33:44. Game was tied for 02:07.

Deadball Rebounds

Score tied - 7 times. Lead changed - 7 times.





79 #20/RV ARKANSAS #RV/RV Mamphie #RV/RV Memphis

42 42

Nov. 23, 2023 • Paradise Island, Bahamas • Imperial Ar

Arkansas 79 · 4-2

			Total	3-Ptr		Re	boun	ds							
##	Player		FG-FGA	FG-FGA	FT-FTA	Off	Def	Tot	PF	TP	Α	TO	Blk	Stl	Min
02	Trevon Brazile	f	5-10	1-3	2-2	7	3	10	4	13	1	3	0	2	39
15	Makhi Mitchell	f	2-2	0-0	0-1	0	2	2	4	4	1	2	2	0	17
04	Davonte Davis	g	5-14	3-7	2-2	0	3	3	3	15	1	3	0	0	38
06	Layden Blocker	g	3-5	0-0	3-4	3	0	3	4	9	1	0	0	0	27
12	Tramon Mark	g	4-9	0-2	4-5	0	1	1	3	12	0	1	0	1	26
00	Khalif Battle		5-8	3-4	8-11	0	2	2	5	21	0	4	0	1	30
03	El Ellis		0-3	0-2	0-0	0	1	1	0	0	3	2	0	0	13
05	Joseph Pinion		0-0	0-0	0-0	0	0	0	0	0	0	0	0	0	0+
08	Chandler Lawson		2-4	0-0	1-2	1	2	3	2	5	0	0	0	0	10
	Team					2	6	8				3			
	Totals		26-55	7-18	20-27	13	20	33	25	79	7	18	2	4	200
FG % 1st Half: 11-26 42.3% 2nd half: 15-29 51.7% Game: 26-55 47.3% Deadbal															

Memphis 84 · 5-0

			Total	3-Ptr											
##	Player		FG-FGA	FG-FGA	FT-FTA	Off	Def	Tot	PF	TP	Α	TO	Blk	StI	Min
03	Jordan Brown	f	2-2	0-0	1-2	0	0	0	2	5	0	3	0	0	12
08	David Jones	f	10-14	4-8	12-14	1	3	4	1	36	2	2	0	5	33
09	Caleb Mills	g	1-5	1-1	1-2	0	3	3	5	4	1	0	0	0	22
10	Jaykwon Walton	g	4-8	1-4	2-3	2	1	3	1	11	2	3	1	1	27
11	Jahvon Quinerly	g	0-6	0-5	6-6	0	1	1	2	6	4	0	0	0	27
01	Jayhlon Young		1-2	0-0	2-3	0	0	0	1	4	3	0	0	1	19
02	Nick Jourdain		5-5	2-2	0-0	2	1	3	2	12	0	1	2	0	20
04	Ashton Hardaway		1-1	0-0	0-0	0	1	1	3	2	1	1	1	1	10
05	Carl Cherenfant		0-1	0-1	0-0	0	1	1	0	0	0	1	0	1	2
23	Malcolm Dandridge		1-5	0-0	0-0	0	1	1	2	2	1	1	3	1	13
25	Jayden Hardaway		1-4	0-3	0-0	0	0	0	1	2	0	1	0	0	15
	Team					4	3	7							
	Totals		26-53	8-24	24-30	9	15	24	20	84	14	13	7	10	200
3	FG % 1st Half: 15-32 46.9% FG % 1st Half: 5-15 33.3% FT % 1st Half: 7-9 77.8%	2r	nd half: 3	-21 52. -9 33. -21 81.	3% Gai	ne:	26-53 8-24 24-30	3	9.1% 3.3% 0.0%						Deadball lebounds 4,1

Officials: Marquis Pettigrew, Mike Roberts, Gary Maxwell Technical fouls: Arkansas-Layden Blocker; Trevon Brazile; Davonte Davis. Memphis-None. Attendance: 982

Score by periods	1st	2nd	Total
Arkansas	37	42	79
Momphia	12	12	9/1

Off T/O 10 27 Chance Break 16 4 10 15 ARK MEM

Last FG - ARK OT-01:53, MEM OT-02:25. Largest lead - ARK by 5 1st-05:20, MEM by 10 2nd-04:54. ARK led for 06:31. MEM led for 35:00. Game was tied for 03:29.

75 #7/7 Duke #RV/RV ARKANSAS **GAME 8**





32 43 75 33 47 80 Nov. 29, 2023 • Fayetteville, Ark. • Bud Walton Arena





Duke 75 · 5-2

			lotai	3-Ptr		. He	boun	as .							
##	Player		FG-FGA	FG-FGA	FT-FTA	Off	Def	Tot	PF	TP	Α	TO	Blk	Stl	Min
25	Mark Mitchell	f	2-8	0-3	2-2	2	1	3	2	6	0	1	0	0	19
30	Kyle Filipowski	С	9-20	1-5	7-8	4	6	10	3	26	1	3	1	2	32
00	Jared McCain	g	1-7	1-3	2-4	3	7	10	2	5	2	0	0	2	32
03	Jeremy Roach	g	7-13	1-1	7-9	0	2	2	5	22	2	0	0	1	38
05	Tyrese Proctor	g	3-12	1-6	0-0	1	2	3	4	7	4	- 1	0	2	32
01	Caleb Foster		0-5	0-2	2-4	0	0	0	3	2	1	- 1	0	0	18
02	Jaylen Blakes		0-0	0-0	0-0	0	0	0	0	0	0	0	0	0	2
12	TJ Power		2-2	2-2	0-0	0	1	1	1	6	0	0	0	0	14
13	Sean Stewart		0-0	0-0	0-2	0	0	0	0	0	0	0	0	0	3
15	Ryan Young		0-0	0-0	1-2	0	1	1	4	1	0	- 1	2	0	9
21	Christian Reeves		0-0	0-0	0-0	0	0	0	0	0	0	0	0	0	1
	Team					1	3	4				- 1			
	Totals		24-67	6-22	21-31	11	23	34	24	75	10	8	3	7	200
FG % 1st Half: 10-29 34.5% 2nd half: 14-38 36.8% Game: 24-67 35.8% Deadball															

FG % 1st Half: 10-29 3FG % 1st Half: 4-12 FT % 1st Half: 8-13 Game: 24-67 Game: 6-22 Game: 21-31 2nd half: 2-10 20.0% 2nd half: 13-18 72.2%

Arkansas 80 · 5-3

		· IOIAI	. อ-คแ		neboullus I									
##	Player	FG-FGA	FG-FGA	FT-FTA	Off	Def	Tot	PF	TP	Α	TO	Blk	Stl	Min
02	Trevon Brazile f	6-9	4-7	3-6	0	11	11	3	19	0	2	2	0	37
08	Chandler Lawson f	3-8	0-0	1-2	3	5	8	4	7	- 1	1	6	1	29
03	El Ellis g	3-9	0-2	3-4	0	3	3	1	9	6	0	1	0	31
04	Davonte Davis g	1-3	0-1	1-2	1	2	3	0	3	2	2	0	1	22
24	Jeremiah Davenport g	2-4	2-4	0-0	0	0	0	0	6	1	0	1	0	15
00	Khalif Battle	5-13	3-8	8-11	0	5	5	4	21	5	2	0	0	31
06	Layden Blocker	3-3	0-0	3-5	0	3	3	3	9	1	4	0	2	22
10	Baye Fall	0-0	0-0	0-0	1	0	1	0	0	0	0	0	0	- 1
11	Jalen Graham	0-1	0-0	0-0	0	0	0	2	0	0	0	0	1	2
15	Makhi Mitchell	3-3	0-0	0-0	0	3	3	4	6	1	0	0	1	10
	Team				0	3	3				1			
	Totals	26-53	9-22	19-30	5	35	40	21	80	17	12	10	6	200

3FG % 1st Half: 5-14 35.7% 2nd half: 4-8 FT % 1st Half: 4-8 50.0% 2nd half: 15-22 50.0% 68.2% Game: Game: 9-22 19-30

Officials: Steven Anderson, Doug Shows, Terry Oglesby Technical fouls: Duke-None. Arkansas-None. Attendance: 20344

Score by periods	1st	2nd	Total
Duke	32	43	75
Arkansas	33	47	80

Last FG - DU 2nd-00:27, ARK 2nd-02:16. Largest lead - DU by 3 1st-09:21, ARK by 14 2nd-08:55. DU led for 07:42. ARK led for 25:20. Game was tied for 06:58.





83 Furman #RV/-- ARKANSAS

35 48 40 57

97 97

Dec. 4, 2023 • Fayetteville, Ark. • Bud Walton Arena



#19/22 Oklahoma

25 45

79

Furman 83 · 4-5

			Total	3-Ptr		Rebounds									
##	Player		FG-FGA	FG-FGA	FT-FTA	Off	Def	Tot	PF	TP	Α	TO	Blk	StI	Min
13	Garrett Hien	f	4-9	1-3	1-2	1	4	5	4	10	- 1	0	0	1	30
15	Tyrese Hughey	f	2-2	1-1	0-0	1	1	2	4	5	2	0	0	0	14
24	Alex Williams	f	7-15	5-9	1-1	1	3	4	2	20	- 1	2	0	1	30
00	PJay Smith	g	1-6	1-3	0-0	0	1	- 1	1	3	3	1	0	0	19
01	JP Pegues	g	4-14	3-9	10-10	0	2	2	3	21	6	3	0	1	36
04	Ben VanderWal		2-5	0-2	2-4	1	0	- 1	0	6	0	0	0	0	11
11	Carter Whitt		6-16	1-4	1-2	0	4	4	3	14	2	1	0	3	29
12	Davis Molnar		2-4	0-1	0-1	4	2	6	1	4	0	2	- 1	1	23
21	Cooper Bowser		0-2	0-0	0-0	2	1	3	2	0	0	2	0	0	8
	Team					5	2	7							
	Totals		28-73	12-32	15-20	15	20	35	20	83	15	11	1	7	200

FG % 1st Half: 13-36 36.1% 3FG % 1st Half: 8-18 44.4% FT % 1st Half: 1-1 100.0% 2nd half: 15-37 40.5% 2nd half: 4-14 28.6% 2nd half: 14-19 73.7% Game: 28-73 38.4% 37.5% Deadball Rebounds Game: 12-32 Game: 15-20 75.0%

Arkansas 97 · 6-3

			rotar	3-Ptr		Hebounds									
##	Player		FG-FGA	FG-FGA	FT-FTA	Off	Def	Tot	PF	TP	Α	TO	Blk	Stl	Min
02	Trevon Brazile	f	5-8	2-3	1-1	0	4	4	0	13	0	0	2	0	27
08	Chandler Lawson	f	8-10	1-2	2-2	- 1	2	3	1	19	- 1	1	3	- 1	18
03	El Ellis	9	1-4	0-1	1-2	- 1	2	3	0	3	2	2	0	1	11
04	Davonte Davis	9	2-5	1-2	2-2	1	9	10	4	7	8	0	0	0	38
24	Jeremiah Davenport	9	2-4	0-2	0-0	0	0	0	1	4	1	0	1	- 1	11
00	Khalif Battle		7-11	4-7	7-8	0	1	- 1	3	25	- 1	0	0	- 1	24
06	Layden Blocker		4-5	0-0	1-4	0	5	5	4	9	5	1	3	0	24
11	Jalen Graham		1-3	0-0	0-0	2	1	3	2	2	0	0	0	0	9
12	Tramon Mark		3-6	0-2	1-2	0	3	3	3	7	2	4	1	2	26
15	Makhi Mitchell		4-5	0-0	0-0	1	1	2	1	8	1	3	0	- 1	12
	Team					0	4	4							
	Totals	T	37-61	8-19	15-21	6	32	38	19	97	21	11	10	7	200

FG % 1st Half: 18-30 60.0% 2nd half: 19-31 61.3% 3FG % 1st Half: 3-9 33.3% 2nd half: 5-10 50.0% FT % 1st Half: 1-2 50.0% 2nd half: 14-19 73.7%

Officials: Mike Nance, Bart Lenox, Don Daily Technical fouls: Furman-None. Arkansas-TEAM Attendance: 19200

Score by periods	1st	2nd	Total
Furman	35	48	83
Arkansas	40	57	97

Last FG - FURMAN 2nd-00:52, ARK 2nd-00:08. Largest lead - FURMAN by 3 1st-17:42, ARK by 20 2nd-09:16. FURMAN led for 02:26. ARK led for 36:11. Game was tied for is tied for 01:23

2nd Chance 12 6 Fast Break 16 23 Paint 30 52 Points FURMAN





66 Lipscomb Arkansas

33 33 41 28

66 69







			Total	3-Ptr		Re	boun	ds							
##	Player		FG-FGA	FG-FGA	FT-FTA	Off	Def	Tot	PF	TP	Α	TO	Blk	Stl	Min
11	Owen McCormack	f	4-10	3-7	2-2	5	7	12	2	13	2	3	0	1	28
35	Grant Asman	c	1-4	1-4	0-0	0	1	1	0	3	1	0	0	0	16
00	A.J. McGinnis	g	3-12	0-6	4-4	2	2	4	2	10	0	0	0	0	26
02	Will Pruitt	g	7-13	1-3	0-0	0	5	5	5	15	3	3	0	2	36
22	Joe Anderson	g	5-8	1-2	0-0	0	3	3	0	11	3	1	0	4	36
01	Rylan Houck		2-2	0-0	0-0	1	0	1	2	4	0	0	0	0	14
05	Cody Head		2-6	1-1	1-3	1	0	1	2	6	0	1	0	1	15
15	Dylan Faulkner		0-2	0-1	0-0	0	1	1	0	0	0	0	0	0	7
21	TJ Johnson		1-4	0-3	0-0	0	2	2	0	2	1	0	0	0	13
24	Jason Montgomery		1-6	0-3	0-0	0	1	1	0	2	0	1	1	0	9
	Team					3	0	3							
	Totals	П	26-67	7-30	7-9	12	22	34	13	66	10	9	1	8	200

35.3% 14.3% 77.8%

Game: Game: Game:

FG % 1st Half: 14-33 3FG % 1st Half: 5-16 FT % 1st Half: 0-0 Arkansas 69 • 7-4

			Total	3-Ptr		Re	boun	ds							
##	Player		FG-FGA	FG-FGA	FT-FTA	Off	Def	Tot	PF	TP	Α	TO	Blk	Stl	Min
02	Trevon Brazile	f	3-7	0-1	0-1	2	4	6	0	6	1	2	1	0	24
08	Chandler Lawson	f	2-3	0-1	0-0	0	1	1	0	4	0	0	0	0	7
04	Davonte Davis	g	2-2	0-0	0-0	0	3	3	2	4	3	4	0	0	24
05	Joseph Pinion	g	0-0	0-0	0-0	0	0	0	0	0	0	0	0	0	2
24	Jeremiah Davenport	g	3-10	2-6	1-2	2	2	4	1	9	3	1	0	2	27
00	Khalif Battle		1-5	0-2	0-0	0	2	2	2	2	0	1	0	0	11
01	Keyon Menifield Jr.		1-3	0-1	0-0	1	2	3	3	2	2	0	0	0	19
03	El Ellis		0-0	0-0	0-0	0	0	0	0	0	0	0	0	0	1
06	Layden Blocker		1-3	0-0	0-1	1	3	4	0	2	4	3	0	2	20
07	Denijay Harris		0-0	0-0	0-0	0	0	0	0	0	0	0	0	0	0+
11	Jalen Graham		5-6	0-0	1-2	0	1	1	2	11	1	1	2	0	15
12	Tramon Mark		6-12	3-4	2-2	0	3	3	3	17	3	2	1	0	31
15	Makhi Mitchell		6-6	0-0	0-0	1	4	5	1	12	0	0	1	0	19
	Team					1	2	3							
	Totals		30-57	5-15	4-8	8	27	35	14	69	17	14	5	4	200
	FG % 1st Half: 17-29 58.6% 3FG % 1st Half: 4-7 57.1% FT % 1st Half: 3-5 60.0%	2n	d half: 1	-8 12.	.5% Gar	ne: ne: ne:	30-57 5-15 4-8	3	2.6% 3.3% 60.0%						Deadball ebounds 1,1

FG % 1st Half: 17-29 58.6% 2nd half: 13-28 3FG % 1st Half: 4-7 57.1% 2nd half: 1-8 FT % 1st Half: 3-5 60.0% 2nd half: 1-3 46.4% 12.5% 33.3% Officials: Michael Swoboda, Wil Howard, Joe Lindsey Fechnical fouls: Lipscomb-Owen McCormack. Arkansas-Davonte Davis. Attendance: 16361

Score by periods	1st	2nd	Total
Lipscomb	33	33	66
Arkansas	41	28	69

ast FG - LIPS 2nd-01:17. ARK 2nd-00:26. argest lead - LIPS by 4 1st-18:27, ARK by 20 2nd-11:59. LIPS led for 01:44. ARK led for 37:09. Game was tied for 01:07.

Off 2nd Fast T/O Chance Break 6 13 6 12 6 14 Points LIPS ARK

Score tied - 1 time. Lead changed - 1 time.



RV/-- ARKANSAS

Dec. 9, 2023 • Tulsa,

37 42

Okla. • BOK Center

Arkansas 70 · 6-4

			Total	3-Ptr	Rebounds										
##	Player		FG-FGA	FG-FGA	FT-FTA	Off	Def	Tot	PF	TP	Α	TO	Blk	Stl	Min
02	Trevon Brazile	f	0-2	0-1	0-0	0	- 1	1	3	0	- 1	- 1	0	2	15
08	Chandler Lawson	f	0-1	0-0	0-0	0	0	0	1	0	0	0	1	- 1	9
03	El Ellis	g	1-4	1-2	2-2	0	0	0	0	5	0	2	0	0	8
04	Davonte Davis	g	2-6	0-1	0-0	3	1	4	3	4	0	0	0	- 1	23
12	Tramon Mark	g	3-7	0-2	2-2	0	2	2	3	8	2	- 1	0	0	33
00	Khalif Battle		2-10	1-4	8-8	0	2	2	1	13	- 1	2	0	- 1	28
05	Joseph Pinion		1-3	0-2	2-3	0	- 1	- 1	2	4	0	- 1	0	- 1	5
06	Layden Blocker		2-3	0-1	3-4	0	2	2	2	7	0	- 1	0	- 1	18
11	Jalen Graham		4-5	0-0	0-0	2	3	5	1	8	2	0	2	0	16
15	Makhi Mitchell		2-3	0-0	5-6	1	5	6	1	9	2	0	3	2	27
24	Jeremiah Davenport		3-6	2-5	4-6	0	- 1	1	1	12	0	- 1	0	- 1	18
	Team					0	- 1	1				4			
	Totals		20-50	4-18	26-31	6	19	25	18	70	8	13	6	10	200

Oklahoma 79 · 9-0

			Total	3-Ptr		Rebounds									
##	Player		FG-FGA	FG-FGA	FT-FTA	Off	Def	Tot	PF	TP	Α	TO	Blk	Stl	Min
10	Sam Godwin	f	2-3	0-0	3-4	2	2	4	2	7	1	1	0	1	25
14	Jalon Moore	f	0-4	0-2	0-1	0	5	5	3	0	0	- 1	0	- 1	17
02	Javian McCollum	g	5-13	2-7	8-8	0	5	5	2	20	4	3	0	- 1	34
03	Otega Oweh	g	6-7	2-2	0-0	1	1	2	4	14	1	- 1	0	0	27
12	Milos Uzan	g	4-10	1-4	2-2	0	2	2	2	11	2	3	0	3	34
00	Le'Tre Darthard		3-5	1-2	0-1	0	1	1	1	7	2	- 1	0	0	22
01	John Hugley IV		2-3	0-0	3-4	2	2	4	2	7	0	2	0	0	16
04	Kaden Cooper		0-0	0-0	0-0	0	0	0	0	0	0	2	0	0	0+
05	Rivaldo Soares		3-4	1-1	6-8	1	6	7	5	13	1	1	0	0	25
11	Yaya Keita		0-0	0-0	0-0	0	0	0	0	0	0	0	0	0	0+
30	Jake Moser		0-0	0-0	0-0	0	0	0	0	0	0	0	0	0	0+
45	Luke Northweather		0-0	0-0	0-0	0	0	0	0	0	0	0	0	0	0+
55	Reid Lovelace		0-0	0-0	0-0	0	0	0	1	0	0	0	0	0	0+
	Team					2	1	3							
	Totals		25-49	7-18	22-28	8	25	33	22	79	11	15	0	6	200

FG % 1st Half: 14-25 56.0% 2nd half: 11-24 45.8% 3FG % 1st Half: 1-6 16.7% 2nd half: 6-12 50.0% FT % 1st Half: 8-10 80.0% 2nd half: 14-18 77.8%

Officials: K.B. Burdett Jr., Owen Shortt, Keith Kimble

Technical fouls: Arkansas-Chandler Lawson; TEAM 2. Oklahoma-Rivaldo Soares; Otega Oweh; Jalon Moore.

Attendance: 14235

Score by periods	1st	2nd	Total
Arkansas	25	45	70
Oklahoma	37	42	79
	•		•

In Paint 26 36 Off T/O 16 13

Last FG - ARK 2nd-00:05, OU 2nd-01:24. Largest lead - ARK by 4 1st-14:20, OU by 19 2nd-15:20. ARK led for 03:55. OU led for 29:42. Game was tied for 06:23.





Abilene Christian ARKANSAS

35 38 28 55

73 83



Abilene Christian 73 • 5-7

		Total	3-Ptr		Rebounds									
##	Player	FG-FGA	FG-FGA	FT-FTA	Off	Def	Tot	PF	TP	Α	TO	Blk	Stl	Min
05	Cameron Steele f	3-5	1-1	0-0	0	4	4	2	7	0	0	0	2	20
23	Airion Simmons f	2-9	0-4	3-4	3	1	4	3	7	5	0	0	0	23
04	Kavion McClain g	4-8	2-2	0-0	1	0	1	2	10	5	1	1	0	26
21	Hunter Jack Madden g	3-11	1-5	1-3	0	6	6	2	8	3	1	0	1	35
24	Ali Abdou Dibba g	8-17	0-2	2-3	1	0	1	0	18	0	1	0	1	30
00	JV Seat	0-0	0-0	0-0	0	0	0	2	0	0	2	0	1	5
03	Leonardo Bettiol	5-11	0-0	4-5	3	5	8	4	14	1	1	0	1	21
10	Nasir DeGruy	0-3	0-0	0-0	0	2	2	1	0	0	0	0	0	11
11	Ma'Shy Hill	0-0	0-0	0-0	0	0	0	1	0	0	1	0	1	2
22	Aidan Igiehon	1-3	0-0	0-1	1	1	2	1	2	0	1	0	1	8
25	Immanuel Allen	2-5	0-2	3-4	0	2	2	3	7	1	0	0	2	19
	Team				2	2	4							
	Totals	28-72	4-16	13-20	11	23	34	21	73	15	8	1	10	200

FG % 1st Half: 13-34 3FG % 1st Half: 3-7 FT % 1st Half: 6-9 38.2% 2nd half: 15-38 39.5% Game: 28-72 42.9% 66.7% 2nd half: 2nd half: 1-9 7-11 11.1% 63.6% Game: 4-16 Game: 13-20 25.0% 65.0%

Arkansas 83 • 8-4

		Total	3-Ptr		Rebounds									
##	Player	FG-FGA	FG-FGA	FT-FTA	Off	Def	Tot	PF	TP	Α	TO	Blk	Stl	Min
02	Trevon Brazile f	3-6	1-2	1-2	2	2	4	1	8	0	2	1	1	15
08	Chandler Lawson f	4-6	1-2	0-0	0	10	10	0	9	1	1	2	0	24
03	El Ellis g	0-1	0-0	0-0	0	0	0	0	0	0	1	0	0	4
04	Davonte Davis g	0-4	0-0	4-4	0	3	3	4	4	2	0	0	0	36
24	Jeremiah Davenport g	0-2	0-2	0-0	0	1	1	1	0	0	0	0	0	5
00	Khalif Battle	5-8	3-4	5-6	0	4	4	3	18	0	3	0	1	27
01	Keyon Menifield Jr.	4-8	0-3	3-4	1	5	6	1	11	2	4	0	0	28
06	Layden Blocker	0-0	0-0	0-0	0	0	0	0	0	1	0	0	0	5
11	Jalen Graham	2-2	0-0	3-4	2	1	3	2	7	0	2	2	0	13
12	Tramon Mark	9-14	2-2	5-6	2	9	11	2	25	2	2	0	0	35
15	Makhi Mitchell	0-1	0-0	1-2	0	3	3	3	1	1	2	1	0	8
	Team				0	0	0							
	Totals	27-52	7-15	22-28	7	38	45	17	83	9	17	6	2	200

FG % 1st Half: 9-24 37.5% 2nd half: 18-28 64.3% Game: 27-52 51.9% 3FG % 1st Half: 2-6 FT % 1st Half: 8-10 33.3% 2nd half: 5-9 80.0% 2nd half: 14-18 Game: 7-15 Game: 22-28 Rebounds 1,1

Officials: Bharat Ramnanan,Patrick Evans,Anthony Jordan Fechnical fouls: Abilene Christian-None. Arkansas-None. Attendance: 19200

Score by periods	1st	2nd	Total
Abilene Christian	35	38	73
Arkansas	28	55	83

.ast FG - ACU 2nd-00:08, ARK 2nd-02:22. .argest lead - ACU by 9 2nd-19:45, ARK by 13 2nd-02:22. ACU led for 09:53. ARK led for 25:52. Game was tied for 04:15.

Chance 16 8 ACU ARK

Score tied - 5 times. Lead changed - 6 times.





90 UNC Wilming ARKANSAS UNC Wilmington

42 48 48 58 90 106

Dec. 30, 2023 • Fayetteville, Ark. • Bud Walton Arena

UNCW 90 · 9-3

			Total	3-Ptr		Rebounds									
##	Player		FG-FGA	FG-FGA	FT-FTA	Off	Def	Tot	PF	TP	Α	TO	Blk	StI	Min
21	Khamari McGriff	f	1-2	0-0	0-0	1	2	3	4	2	0	1	0	0	10
01	Donovan Newby	g	1-3	1-2	2-2	1	2	3	4	5	5	2	0	- 1	21
02	Shykeim Phillips	g	9-13	3-4	4-5	1	2	3	4	25	2	0	1	- 1	28
03	Maleeck Harden-Hayes	g	1-5	1-3	1-2	1	0	- 1	3	4	0	0	0	0	23
05	Noah Ross	g	1-2	1-1	4-4	0	0	0	5	7	0	0	0	0	13
00	KJ Jenkins		4-16	2-10	0-0	0	5	5	2	10	2	1	0	- 1	32
04	Nolan Hodge		1-2	0-1	2-4	1	2	3	2	4	- 1	1	0	0	14
13	Trazarien White		9-20	1-4	9-15	3	2	5	3	28	2	2	0	0	33
23	Eric Van Der Heijden		1-3	1-3	2-2	6	5	11	2	5	- 1	1	1	0	26
	Team					1	0	- 1							
	Totals		28-66	10-28	24-34	15	20	35	29	90	13	8	2	3	200

Arkansas 106 · 9-4

			Total	3-Ptr		Re	boun	ds							
##	Player		FG-FGA	FG-FGA	FT-FTA	Off	Def	Tot	PF	TP	Α	TO	Blk	StI	Min
02	Trevon Brazile	f	5-8	0-1	2-3	2	6	8	5	12	- 1	- 1	0	0	33
08	Chandler Lawson	f	1-2	0-0	1-3	2	3	5	2	3	- 1	0	1	0	10
01	Keyon Menifield Jr.	g	8-14	3-7	13-17	1	3	4	0	32	5	3	0	0	35
04	Davonte Davis	g	5-7	3-5	1-2	3	3	6	4	14	6	- 1	0	3	36
12	Tramon Mark	g	5-8	1-2	7-8	1	1	2	5	18	- 1	0	1	- 1	24
00	Khalif Battle		0-5	0-2	2-2	0	1	- 1	0	2	- 1	0	0	1	7
03	El Ellis		1-3	0-1	2-2	0	2	2	- 1	4	0	0	0	0	10
05	Joseph Pinion		0-1	0-1	0-0	0	0	0	1	0	0	0	0	0	2
06	Layden Blocker		0-2	0-1	3-4	1	1	2	4	3	- 1	0	0	0	8
07	Denijay Harris		0-0	0-0	0-0	0	0	0	0	0	0	0	0	0	2
11	Jalen Graham		7-11	0-0	2-2	3	3	6	2	16	0	2	1	0	26
15	Makhi Mitchell		0-0	0-0	0-0	0	- 1	- 1	1	0	0	1	2	0	3
21	Cade Arbogast		0-0	0-0	0-0	0	0	0	0	0	0	0	0	0	0+
24	Jeremiah Davenport		1-2	0-0	0-0	1	0	- 1	2	2	0	0	0	0	4
	Team					1	1	2							
	Totals		33-63	7-20	33-43	15	25	40	27	106	16	8	5	5	200
3	FG % 1st Half: 15-30 50.0% FG % 1st Half: 5-11 45.5% FT % 1st Half: 13-18 72.2%	2	d half: 2	3-33 54.5 2-9 22.2 3-25 80.0	2% Gai	ne:	33-63 7-20 33-43	3	2.4% 5.0% 6.7%						Deadball lebounds 4,1

Officials: Lucas Santos, Vladimir Voyard=Tadal, Jason Baker Technical fouls: UNCW-None. Arkansas-Trevon Brazile. Attendance: 19200

Score by periods	1st	2nd	Total
UNCW	42	48	90
Arkansas	48	58	106

Last FG - UNCW 2nd-00:30, ARK 2nd-00:00. Largest lead - UNCW by 6 1st-09:22, ARK by 19 2nd-06:22. UNCW led for 04:29. ARK led for 30:26. Game was tied for 05:05.

Off 2nd Fast T/O Chance Break 9 20 23 9 18 23





66 ARKANSAS Georgia

24 42 34 42 76













~	tunious 00 5 0,0 E 0E0														
			Total	3-Ptr		Rel	boun	ds							
##	Player		FG-FGA	FG-FGA	FT-FTA	Off	Def	Tot	PF	TP	Α	TO	Blk	Stl	Min
02	Trevon Brazile	f	3-7	1-4	2-4	3	3	6	3	9	0	3	0	0	33
15	Makhi Mitchell	f	3-4	0-0	1-1	1	5	6	4	7	3	4	3	1	23
01	Keyon Menifield Jr.	g	0-5	0-2	0-0	0	0	0	1	0	1	1	0	1	15
04	Davonte Davis	g	3-6	0-2	1-1	1	5	6	4	7	0	1	0	0	32
12	Tramon Mark	g	7-14	0-4	10-10	0	7	7	3	24	3	2	3	3	36
00	Khalif Battle		1-8	1-4	0-0	0	1	1	3	3	3	- 1	0	1	24
03	El Ellis		0-0	0-0	0-0	0	0	0	0	0	0	0	0	0	1
06	Layden Blocker		0-0	0-0	0-0	0	0	0	1	0	0	0	0	0	0+
08	Chandler Lawson		0-1	0-0	0-0	0	0	0	0	0	0	- 1	0	0	2
11	Jalen Graham		4-8	0-0	1-6	1	0	1	1	9	0	- 1	1	0	12
24	Jeremiah Davenport		3-7	1-5	0-0	1	3	4	2	7	1	0	0	0	22
	Team					3	5	8				- 1			
	Totals		24-60	3-21	15-22	10	29	39	22	66	11	15	7	6	200
3	FG % 1st Half: 10-30 33.3% FG % 1st Half: 1-6 16.7% FT % 1st Half: 3-8 37.5%	2n	d half: 2	1-30 46.1 -15 13.1 2-14 85.1	3% Gai	ne:	24-60 3-21 15-22	1	0.0% 4.3% 8.2%						Deadball Rebounds 2

Georgia 76 · 12-3,2-0 SEC

			Total	3-Ptr		Re	boun	ds							
##	Player		FG-FGA	FG-FGA	FT-FTA	Off	Def	Tot	PF	TP	Α	TO	Blk	Stl	Min
10	RJ Sunahara	f	1-1	0-0	0-0	1	0	1	2	2	1	2	0	1	11
54	Russel Tchewa	С	3-5	0-0	0-0	2	6	8	5	6	1	3	0	0	21
01	Jabri Abdur-Rahim	g	1-8	1-6	2-2	0	6	6	4	5	2	2	1	0	29
03	Noah Thomasson	g	6-13	3-6	0-2	0	1	1	1	15	2	0	0	0	28
04	Silas Demary Jr.	g	3-7	1-3	1-3	0	4	4	3	8	2	3	2	2	27
00	Blue Cain		3-4	1-1	0-0	0	2	2	1	7	- 1	0	0	1	19
05	Frank Anselem-Ibe		0-0	0-0	0-0	0	0	0	1	0	1	0	1	0	7
11	Justin Hill		6-13	3-7	4-5	0	3	3	0	19	2	- 1	0	1	24
15	RJ Melendez		1-5	0-4	8-8	3	2	5	0	10	1	1	0	1	21
23	Jalen DeLoach		1-4	0-0	2-2	1	2	3	4	4	0	- 1	1	1	13
	Team					2	5	7							
	Totals		25-60	9-27	17-22	9	31	40	21	76	13	13	5	7	200
	EG 9/ 1 at Half: 12 22 40 69/	2	d half- 10	00 40	00/ Go	ma:	າະ ຄາ		1 70/						Doodball

Officials: Michael Roberts,Bart Lenox,Don Daily Technical fouls: Arkansas-None. Georgia-None. Attendance: 7820

Score by periods	1st	2nd	Total
Arkansas	24	42	66
Georgia	34	42	76

Last FG - ARK 2nd-02:45, UGA 2nd-01:03. Largest lead - ARK None, UGA by 13 1st-04:57. ARK led for 00:00. UGA led for 39:02. Game was tied for 00:58.

 2nd
 Fast

 Chance
 Break
 Bench

 7
 6
 19

 9
 11
 40

Score tied - 0 times. Lead changed - 0 times.





83 #7/7 Auburn Arkansas ARKANSAS

37 46 30 21

Jan. 6, 2024 • Fayetteville, Ark. • Bud Walton Are

51

Aubum 65 12-2,1-6 SEC															
			Total	3-Ptr		Re	boun	ds							
##	Player		FG-FGA	FG-FGA	FT-FTA	Off	Def	Tot	PF	TP	Α	TO	Blk	Stl	Min
02	Jaylin Williams	f	5-9	1-3	0-0	0	3	3	0	11	1	1	0	0	24
04	Johni Broome	f	7-13	0-2	0-0	3	5	8	1	14	3	2	2	2	25
05	Chris Moore	f	0-1	0-0	0-0	1	0	1	0	0	0	2	0	1	14
01	Aden Holloway	g	2-9	1-4	0-0	1	4	5	1	5	0	0	0	0	21
12	Denver Jones	g	2-5	1-1	2-3	0	0	0	0	7	1	0	1	1	19
00	K.D. Johnson		2-8	0-2	2-2	0	2	2	2	6	2	- 1	0	1	20
03	Tre Donaldson		5-6	1-1	0-0	0	7	7	1	11	4	1	0	0	19
10	Chad Baker-Mazara		5-9	2-3	4-4	1	3	4	2	16	3	0	0	0	21
23	Addarin Scott		0-0	0-0	0-0	0	- 1	1	0	0	1	0	0	0	2
24	Lior Berman		1-2	0-1	0-0	0	- 1	1	1	2	- 1	0	0	0	7
31	Chaney Johnson		2-5	1-1	0-0	0	3	3	3	5	0	0	0	0	15
44	Dylan Cardwell		3-3	0-0	0-2	3	5	8	3	6	0	0	2	0	13
	Team					2	1	3							
	Totals		34-70	7-18	8-11	11	35	46	14	83	16	7	5	5	200
	FG % 1st Half: 15-37 FG % 1st Half: 2-10 FT % 1st Half: 5-6	20.0% 2	nd half: 5	9-33 57. 5-8 62. 3-5 60.	5% Gai	me:	34-70 7-18 8-11	3	8.6% 8.9% 2.7%						Deadball lebounds 2

Arkansas 51 · 9-5,0-1 SEC

			Total	3-Ptr		Re	boun	ds							
##	Player		FG-FGA	FG-FGA	FT-FTA	Off	Def	Tot	PF	TP	Α	TO	Blk	Stl	Min
02	Trevon Brazile	f	5-9	1-5	0-0	1	6	7	1	11	0	1	3	0	33
08	Chandler Lawson	f	1-4	1-3	0-0	0	0	0	2	3	0	2	0	1	13
11	Jalen Graham	f	2-8	0-0	0-0	4	2	6	2	4	0	0	0	2	20
01	Keyon Menifield Jr.	g	5-15	4-9	0-3	0	3	3	0	14	4	2	0	1	32
12	Tramon Mark	g	3-8	1-3	3-4	1	4	5	1	10	2	1	0	0	29
00	Khalif Battle		1-4	0-1	2-4	0	2	2	1	4	0	- 1	- 1	0	17
03	El Ellis		0-2	0-1	0-0	0	- 1	1	0	0	0	- 1	0	0	7
04	Davonte Davis		0-4	0-2	2-2	0	- 1	1	3	2	- 1	2	0	0	25
05	Joseph Pinion		0-0	0-0	0-0	0	2	2	0	0	0	2	0	0	6
06	Layden Blocker		0-0	0-0	0-0	0	0	0	0	0	0	- 1	0	0	2
07	Denijay Harris		0-1	0-0	0-0	0	0	0	0	0	0	0	0	0	3
10	Baye Fall		0-0	0-0	1-2	0	0	0	0	- 1	0	0	0	0	4
15	Makhi Mitchell		1-3	0-0	0-0	0	3	3	1	2	1	0	0	0	9
	Team					1	1	2							
	Totals		18-58	7-24	8-15	7	25	32	11	51	8	13	4	4	200
31	FG % 1st Half: 12-31 38.7 FG % 1st Half: 4-15 26.7 FT % 1st Half: 2-7 28.6	% 2n	d half: 3	-27 22.3 3-9 33.3 3-8 75.0	3% Gai	me:	18-58 7-24 8-15	2	1.0% 9.2% 3.3%						Deadball lebounds 5,1

Officials: Chuck Jones,K.B. Burdett Jr., Doug Shows Technical fouls: Auburn-Chad Baker-Mazara; Tre Donaldson. Arkansas-None. Attendance: 19200

Score by periods	1st	2nd	Total		In	Off	2nd	Fast	
Auburn	37	46	83	Points	Paint	T/O	Chance	Break	В
Arkansas	30	21	51	AUB ARK	48 18	12 6	13 4	7	

Last FG - AUB 2nd-00:26, ARK 2nd-04:07. Largest lead - AUB by 32 2nd-00:26, ARK by 6 1st-14:44. AUB led for 30:30. ARK led for 06:05. Game was tied for 03:25.

Score tied - 6 times. Lead changed - 6 times.

9 68 90 Jan. 13, 2024 • Gainesville, Fla. • Exactech Arena

ESPIT

GAME 16

68 ARKANSAS Florida 33 35

46 44

Rebounds 4,1

Arkansas 68 · 9-7.0-3 SEC

			Total	3-Ptr		Re	boun	ds							
##	Player		FG-FGA	FG-FGA	FT-FTA	Off	Def	Tot	PF	TP	Α	TO	Blk	Stl	Min
02	Trevon Brazile	f	3-10	1-4	0-0	- 1	6	7	1	7	- 1	3	0	2	26
15	Makhi Mitchell	f	0-3	0-0	0-0	1	3	4	1	0	0	2	3	0	23
04	Davonte Davis	g	0-1	0-0	0-0	0	0	0	2	0	0	0	0	0	12
12	Tramon Mark	g	6-14	0-2	0-0	1	3	4	2	12	2	- 1	- 1	2	30
24	Jeremiah Davenport	g	3-7	2-3	5-7	0	0	0	- 1	13	3	0	0	- 1	25
00	Khalif Battle		0-2	0-1	0-0	0	- 1	1	1	0	0	0	0	0	2
01	Keyon Menifield Jr.		0-1	0-0	0-0	0	0	0	0	0	0	0	0	0	3
03	El Ellis		0-1	0-0	0-0	0	0	0	1	0	0	0	0	0	3
05	Joseph Pinion		3-7	2-4	4-4	0	2	2	2	12	- 1	2	- 1	1	21
06	Layden Blocker		4-7	0-1	6-10	2	2	4	2	14	1	- 1	- 1	2	23
07	Denijay Harris		0-0	0-0	0-0	0	0	0	0	0	0	0	0	0	4
08	Chandler Lawson		0-0	0-0	0-0	0	0	0	0	0	0	0	0	0	1
10	Baye Fall		0-0	0-0	0-0	0	0	0	2	0	0	0	0	0	5
11	Jalen Graham		4-8	0-0	2-4	2	3	5	1	10	0	0	2	0	21
21	Cade Arbogast		0-0	0-0	0-0	0	0	0	0	0	0	0	0	0	1
	Team					2	2	4							
	Totals		23-61	5-15	17-25	9	22	31	16	68	8	9	8	8	200
	FG % 1st Half: 12-31 38.7			-30 36.			23-61		7.7%						Deadball
	FG % 1st Half: 4-8 50.0			-7 14.3			5-15		3.3%					В	ebounds
	FT % 1st Half: 5-11 45.5	% 2n	d half: 12	-14 85.7	7% Gai	ne:	17-25	6	8.0%						4,1

Florida 90 · 11-5,1-2 SEC

		Total	3-Ptr											
##	Player	FG-FGA	FG-FGA	FT-FTA	Off	Def	Tot	PF	TP	Α	TO	Blk	Stl	Min
04	Tyrese Samuel f	8-13	1-3	0-0	4	7	11	1	17	1	3	- 1	1	28
03	Micah Handlogten c	2-3	0-0	1-3	4	5	9	3	5	0	0	0	2	25
00	Zyon Pullin g	4-10	2-4	5-7	1	3	4	0	15	8	- 1	0	- 1	33
01	Walter Clayton Jr. g	5-10	1-3	0-0	0	3	3	2	- 11	2	5	0	0	24
05	Will Richard g	4-13	3-10	2-2	0	2	2	2	13	1	- 1	2	- 1	27
02	Riley Kugel	8-14	2-3	2-2	2	3	5	2	20	0	- 1	- 1	2	26
10	Thomas Haugh	0-0	0-0	0-0	0	0	0	0	0	0	0	0	0	4
11	Denzel Aberdeen	0-0	0-0	0-0	0	0	0	0	0	0	0	0	0	6
12	Alex Klatsky	0-0	0-0	0-0	0	0	0	0	0	0	0	0	0	1
20	Jack May	0-1	0-1	0-0	1	0	1	1	0	0	- 1	0	- 1	1
21	Alex Condon	2-3	0-1	3-4	0	9	9	4	7	0	0	3	0	23
30	Kajus Kublickas	0-0	0-0	2-2	0	0	0	0	2	0	0	0	0	2
	Team				3	- 1	4							
	Totals	33-67	9-25	15-20	15	33	48	15	90	12	12	7	8	200

det Oud Tatal

Officials: Rob Rorke, Wil Howard, Joe Lindsay Technical fouls: Arkansas-None. Florida-None. Attendance: 10445

Casus bu mariada

Score by periods	ısı	2na	Iotai
Arkansas	33	35	68
Florida	46	44	90

Last FG - ARK 2nd-00:47, UF 2nd-01:03. Largest lead - ARK by 2 1st-18:10, UF by 25 2nd-01:03. ARK led for 01:37. UF led for 37:08. Game was tied for 01:15.







32 45 16 32 78



RV/-- South Carolina

39 38

Texas A&M 77 · 10-7,1-3 SEC

			Total	3-Ptr		Re	boun	ds							
##	Player		FG-FGA	FG-FGA	FT-FTA	Off	Def	Tot	PF	TP	Α	TO	Blk	Stl	Min
10	Wildens Leveque	f	0-2	0-0	2-2	2	2	4	5	2	0	0	1	0	17
13	Solomon Washington	f	1-1	1-1	2-4	2	2	4	5	5	- 1	0	0	0	18
02	Hayden Hefner	g	0-6	0-3	3-4	1	1	2	1	3	0	0	0	0	8
04	Wade Taylor IV	g	13-32	5-14	10-13	0	6	6	4	41	- 1	0	0	2	39
23	Tyrece Radford	g	2-15	0-5	2-2	3	2	5	3	6	2	0	0	0	37
00	Jace Carter		1-5	0-3	3-4	2	5	7	3	5	- 1	0	0	2	25
05	Eli Lawrence		2-6	0-3	1-2	0	1	- 1	0	5	0	0	0	0	11
11	Andersson Garcia		5-5	0-0	0-2	5	7	12	3	10	0	0	2	1	36
35	Manny Obaseki		0-2	0-0	0-0	0	0	0	2	0	0	2	0	0	9
	Team					4	2	6							
	Totals		24-74	6-29	23-33	19	28	47	26	77	5	2	3	5	200
3	FG % 1st Half: 11-38 28.9% FG % 1st Half: 1-15 6.7% FT % 1st Half: 9-12 75.0%	2r	nd half: 5	-36 36. -14 35. -21 66.	7% Gai	me:	24-74 6-29 23-33	2	2.4% 0.7% 9.7%						Deadball lebounds 9,3

FG % 1st Half: 11-38 28.9% 2nd half: 13-36 36.1% 3FG % 1st Half: 1-15 6.7% 2nd half: 5-14 35.7% FT % 1st Half: 9-12 75.0% 2nd half: 14-21 66.7% Game: 24-74 32.4%

Arkansas 78 · 10-7,1-3 SEC

			Total	3-Ptr		Re	boun	ds							
##	Player		FG-FGA	FG-FGA	FT-FTA	Off	Def	Tot	PF	TP	Α	TO	Blk	StI	Min
02	Trevon Brazile	f	1-5	0-2	6-8	0	5	5	2	8	0	1	1	0	34
08	Chandler Lawson	f	1-1	0-0	0-2	0	5	5	5	2	4	0	1	0	27
03	El Ellis	g	3-11	1-3	8-8	0	6	6	1	15	2	3	0	0	32
04	Davonte Davis	g	3-6	1-3	0-0	1	5	6	4	7	1	0	0	0	33
12	Tramon Mark	g	8-15	2-3	17-22	0	5	5	3	35	0	3	3	0	40
01	Keyon Menifield Jr.		1-4	1-2	0-0	0	1	1	4	3	2	0	2	- 1	12
06	Layden Blocker		0-0	0-0	0-0	0	0	0	0	0	0	0	0	0	0+
11	Jalen Graham		0-0	0-0	0-0	0	0	0	2	0	0	0	1	0	4
15	Makhi Mitchell		0-0	0-0	0-0	0	0	0	1	0	- 1	0	0	0	3
24	Jeremiah Davenport		3-9	2-6	0-0	0	- 1	- 1	2	8	0	1	1	0	15
	Team					2	4	6							
	Totals		20-51	7-19	31-40	3	32	35	24	78	10	8	9	1	200

FG % 1st Half: 14-26 53.8% 2nd half: 6-25 24.0% 3FG % 1st Half: 5-10 50.0% 2nd half: 2-9 22.2% FT % 1st Half: 13-14 92.9% 2nd half: 18-26 69.2% Game: 20-51 39.2% Game: 7-19 36.8% Game: 31-40 77.5%

Officials: Olandis Poole, Doug Shows, Terry Oglesby Technical fouls: Texas A&M-None. Arkansas-Makhi Mitchell. Attendance: 19200

Score by periods	1st	2nd	Total
Texas A&M	32	45	77
Arkansas	46	32	78

Last FG - TA&M 2nd-00:07. ARK 2nd-00:01. Largest lead - TA&M by 1 2nd-00:07, ARK by 20 1st-08:01. TA&M led for 00:00. ARK led for 38:06. Game was tied for 01:48.

Chance Break 21 16 5 4 Bench 20 11 Points TA&M

Score tied - 1 time





ARKANSAS

27 37

South Carolina 77 · 15-3,3-2 SEC

		Total	3-Ptr		Re	boun	ds .							
##	Player	FG-FGA	FG-FGA	FT-FTA	Off	Def	Tot	PF	TP	Α	TO	Blk	StI	Min
02	B.J. Mack f	6-10	3-4	3-5	1	8	9	1	18	3	0	0	0	24
30	Collin Murray-Boyles f	4-9	0-0	3-3	2	2	4	1	11	2	1	1	0	23
05	Meechie Johnson g	2-7	2-3	2-3	0	7	7	1	8	2	2	0	0	32
12	Zachary Davis g	5-8	0-1	2-2	1	3	4	4	12	0	1	0	0	26
55	Ta'lon Cooper g	4-5	3-3	0-0	0	4	4	1	11	5	1	0	0	36
01	Jacobi Wright	2-7	1-5	0-0	0	0	0	3	5	5	0	0	0	27
04	Stephen Clark	0-0	0-0	1-2	2	2	4	3	1	1	1	0	0	13
15	Morris Ugusuk	2-4	0-2	1-2	0	0	0	1	5	0	1	0	0	9
33	Josh Gray	3-4	0-0	0-0	1	3	4	1	6	2	2	0	1	10
	Team				1	2	3				1			
	Totals	28-54	9-18	12-17	8	31	39	16	77	20	10	1	1	200

FG % 1st Half: 12-28 42.9% 3FG % 1st Half: 5-12 41.7% FT % 1st Half: 10-13 76.9% 2nd half: 16-26 61.5% 2nd half: 4-6 66.7% 2nd half: 2-4 50.0% Game: 28-54 Game: 9-18 Game: 12-17

Arkansas 64 · 10-8,1-4 SEC

			lotal	3-Ptr		. He	boun	ds .							
##	Player		FG-FGA	FG-FGA	FT-FTA	Off	Def	Tot	PF	TP	Α	TO	Blk	Stl	Min
02	Trevon Brazile	f	1-3	0-1	1-2	0	6	6	1	3	0	0	1	1	25
08	Chandler Lawson	f	2-6	0-1	0-0	1	6	7	3	4	- 1	0	1	0	25
03	El Ellis	g	3-9	1-2	2-2	1	1	2	2	9	2	1	0	0	24
04	Davonte Davis	g	3-13	0-4	2-2	0	3	3	1	8	- 1	0	0	1	34
12	Tramon Mark	g	6-13	2-3	4-4	0	2	2	2	18	- 1	1	0	1	32
00	Khalif Battle		1-3	1-2	0-0	0	0	0	0	3	0	0	0	0	5
01	Keyon Menifield Jr.		1-2	0-1	0-0	0	0	0	0	2	0	0	0	0	2
05	Joseph Pinion		1-1	0-0	0-0	1	0	1	0	2	0	0	0	0	2
06	Layden Blocker		0-2	0-0	0-0	1	0	1	0	0	- 1	0	0	1	18
07	Denijay Harris		0-0	0-0	0-0	0	0	0	0	0	0	0	0	0	1
11	Jalen Graham		1-1	0-0	1-2	0	0	0	2	3	- 1	1	1	0	6
15	Makhi Mitchell		2-3	0-0	0-0	0	1	1	3	4	- 1	1	0	0	5
24	Jeremiah Davenport		2-6	1-4	3-4	1	0	1	3	8	1	1	0	0	21
	Team					3	0	3							
	Totals		23-62	5-18	13-16	8	19	27	17	64	9	5	3	4	200

Game: 23-62 Game: 5-18 Game: 13-16

Officials: Lucas Santos, Mike Nance, Don Daily Technical fouls: South Carolina-None, Arkansas-None Attendance: 19200

Score by periods	1st	2nd	Total
South Carolina	39	38	77
Arkansas	27	37	64

Last FG - USC 2nd-00:29, ARK 2nd-00:04. Largest lead - USC by 19 2nd-10:03, ARK None. USC led for 39:19. ARK led for 00:00. Game was tied for 00:41.

In Paint 38 32
 Off
 2nd
 Fast

 T/O
 Chance
 Break
 Bench

 4
 5
 7
 17

 8
 14
 8
 22





51 ARKANSAS RV/RV Ole Miss

26 25 38 39

Jan. 24, 2024 • Oxford, Miss. • The Pavilion

51 77 l







6/6 Kentucky ARKANSAS

24 39 26 31

USC ARK

63 57



Arkansas 51 · 10-9.1-5 SEC

	,		Total	3-Ptr		Re	boun	ds							
#	# Player		FG-FGA	FG-FGA	FT-FTA	Off	Def	Tot	PF	TP	Α	ТО	Blk	Stl	Min
0	7 Denijay Harris	f	1-1	0-0	0-0	1	0	1	0	2	0	0	1	0	13
0	8 Chandler Lawson	f	1-2	0-0	0-0	0	0	0	0	2	0	0	0	1	6
0	0 Khalif Battle	g	2-9	1-5	6-7	1	3	4	1	11	2	1	1	0	27
0	 Keyon Menifield Jr. 	g	3-10	1-3	0-0	0	- 1	1	1	7	- 1	- 1	0	- 1	24
0	4 Davonte Davis	g	0-1	0-0	0-0	0	0	0	0	0	0	1	0	0	7
0	2 Trevon Brazile		0-1	0-1	3-4	1	3	4	0	3	0	3	0	1	12
0	3 El Ellis		1-4	0-2	0-0	1	2	3	0	2	1	2	0	0	24
0	5 Joseph Pinion		3-6	2-5	2-2	0	- 1	1	3	10	2	0	3	0	22
0	6 Layden Blocker		0-5	0-1	0-0	0	2	2	1	0	3	0	1	0	18
1			0-0	0-0	1-3	1	0	1	0	- 1	0	- 1	0	0	6
1			3-3	0-0	0-2	2	0	2	3	6	2	0	1	0	13
1	5 Makhi Mitchell		2-4	0-0	0-0	1	0	1	3	4	0	- 1	1	0	12
2	4 Jeremiah Davenport		1-5	1-5	0-0	0	3	3	1	3	2	2	0	0	16
	Team					1	4	5				2			
	Totals		17-51	5-22	12-18	9	19	28	13	51	13	14	8	3	200
	FG % 1st Half: 8-21 38.1% 3FG % 1st Half: 2-8 25.0% FT % 1st Half: 8-9 88.9%	2r	nd half: 3	-30 30. -14 21. -9 44.	4% Gai	me:	17-51 5-22 12-18	2	3.3% 2.7% 6.7%						Deadball Rebounds 4

Ole Miss 77 • 16-3,3-3 SEC

Player Jaemyn Brakefield Moussa Cisse Jaylen Murray		FG-FGA 4-10	FG-FGA 1-5		Off	Def	Tot	PF	TP	Α	TO	DII.	CHI	
Moussa Cisse		4-10	1.5				100		- !!	А	TO	Blk	Stl	Min
			1-3	2-2	1	3	4	3	11	3	4	0	0	29
Landana Marianana		1-2	0-0	0-0	4	3	7	3	2	- 1	0	0	2	16
Jaylen Wurray		8-15	3-6	2-2	0	- 1	1	0	21	3	1	0	2	33
Allen Flanigan		5-12	0-2	0-0	1	10	11	2	10	3	- 1	0	2	26
Matthew Murrell		7-13	2-4	2-2	0	4	4	2	18	2	0	2	0	31
Brandon Murray		1-5	1-1	1-2	2	- 1	3	3	4	3	- 1	0	1	26
Austin Nunez		0-1	0-0	0-0	0	2	2	0	0	2	0	- 1	1	13
TJ Caldwell		1-2	0-0	0-0	0	- 1	- 1	0	2	0	0	0	0	4
Jamarion Sharp		4-4	0-0	1-2	4	- 1	5	3	9	0	1	3	0	17
Rashaud Marshall		0-1	0-0	0-0	0	0	0	1	0	0	0	0	0	3
Cole McGrath		0-1	0-1	0-0	0	0	0	0	0	0	0	0	0	1
Cam Brent		0-0	0-0	0-0	0	0	0	0	0	0	0	0	0	1
Team					4	1	5				1			
Totals		31-66	7-19	8-10	16	27	43	17	77	17	9	6	8	200
G % 1st Half: 14-31 G % 1st Half: 4-10 T % 1st Half: 6-8	40.0%	2nd half: 3	3-9 33.0	3% Gar	ne:	7-19	3	6.8%						Deadball lebounds 2
	Matthew Murrell Brandon Murray Austin Nunez TJ Caldwell Jamarion Sharp Rashaud Marshall Cole McGrath Cam Brent Team Totals 3 % 1st Half: 14-31 3 % 1st Half: 4-10	Matthew Murrell Brandon Murray Austin Nunez TJ Caldwell Jamarion Sharp Rashaud Marshall Cole McGrath Cam Brent Team Totals 3 % 1st Half: 14-31 45.2% 2 3 % 1st Half: 4-10 40.0% 2	Matthew Murrell g 7-13 Brandon Murray 1-5 Austin Nunez 0-1 TJ Caldwell 1-2 Jamarion Sharp 4-4 Rashaud Marshall 0-1 Cole McGrath 0-1 Cam Brent 0-0 Team Totals 3% 1st Half: 14-31 45.2% 2nd half: 17 3 % 1st Half: 4-10 40.0% 2nd half: 51	Matthew Murrell 9 7-13 2-4 Brandon Murray 1-5 1-1 Austin Nunez 0-1 0-0 TJ Caldwell 1-2 0-0 Jamarion Sharp 4-4 0-0 Rashaud Marshall 0-1 0-1 0-1 Cole McGrath 0-1 0-1 0-1 Cam Brent 0-0 0-0 Team Totals 3-6 7-19 3-% 1st Half: 14-31 45.2% 2nd half: 17-35 48.1 3-% 1st Half: 4-10 40.0% 2nd half: 3-9 33.3	Matthew Murrell 9 7-13 2-4 2-2 Brandon Murray 1-5 1-1 1-2 Austin Nunez 0-1 0-0 0-0 TJ Caldwell 1-2 0-0 0-0 TJ Caldwell 1-2 0-0 0-0 Damarion Sharp 4-4 0-0 1-2 Rashaud Marshall 0-1 0-1 0-0 Cole McGrath 0-1 0-1 0-0 Cam Brent 0-0 0-0 0-0 Team Totals 3% 1st Haif: 14-31 45.2% 2nd haif: 17-35 48.6% Gar 3 % 1st Haif: 4-10 40.0% 2nd haif: 3-9 33.3% Gar	Matthew Murrell 9 7-13 2-4 2-2 0 Drandom Murray 1-5 1-1 1-2 2 Austin Nunez 0-1 0-0 0-0 0 TJ Caldwell 1-2 0-0 0-0 0 Jamarion Sharp 4-4 0-0 1-2 4 Rashaud Marshall 0-1 0-0 0-0 0 Cole McGrath 0-1 0-1 0-0 0 0 Cam Brent 0-0 0-0 0-0 0 0 0 Team 3% 1st Half: 14-31 45.2% 2nd half: 17-35 48.6% Game: 3 3% 1st Half: 4-10 40.0% 2nd half: 3-9 33.3% Game: 3	Matthew Murrell 9 7-13 2-4 2-2 0 4 8 1 2 3 1 4 2 2 1 0 4 4 1 1 1 5 1 1 1 1 2 2 1 1 4 2 1 1 1 1 2 2 1 1 1 1	Matthew Murrell 9 7-13 2-4 2-2 0 4 4 Brandon Murray 1-5 1-1 1-2 2 1 3 Judstin Nunez 0-1 0-0 0-0 0 2 2 TJ Caldwell 1-2 0-0 0-0 0 0 1 1 Jamarion Sharp 4-4 0-0 1-2 4 1 5 Rashaud Marshall 0-1 0-0 0-0 0 0 0 0 Colam Brent 0-0 0-0 0-0 0 0 0 0 Team 3% 1st Half: 14-31 45.2% 2nd half: 17-35 48.6% Game: 31-66 31-66 7-19 8-10 16 27 43 3% 1st Half: 14-31 45.2% 2nd half: 3-9 33.3% Game: 31-66 7-19 30 30 Game: 31-66 7-19 30 30 Game: 31-66 7-19 30 30 30 30 30	Matthew Murrell 9 7-13 2-4 2-2 0 4 4 2 Brandon Murray 1-5 1-1 1-2 2 1 3 2 4 2 2 0 4 2 2 0 0 0 0 0 2 2 0 0 0 0 0 2 2 0 0 0 0 0 1 1 0 0 0 0 1 1 0 0 0 1 1 0 0 0 1 1 0 0 0 0 1 1 0	Matthew Murrell 9 7-13 2-4 2-2 0 4 4 2 18 Brandon Muray 11-5 1-1 1-2 2 1 3 3 4 Austin Nunez 0-1 0-0 0-0 0 0 2 2 0 0 TJ Caldwell 1-2 0-0 0-0 0 0 1 1 0 2 Jamarion Sharp 4-4 0-0 1-2 4 1 5 3 9 Rashaud Marshall 0-1 0-0 0-0 0 0 0 1 1 0	Matthew Murrell 9 7-13 2-4 2-2 0 4 4 2 18 2 Brandon Muray 1-5 1-1 1-2 2 1 3 4 3 4 3 4 3 4 3 4 3 4 3 4 3 4 3 4 0 0 0 0 2 2 0	Matthew Murrell 9 7-13 2-4 2-2 0 4 4 2 18 2 0 Drandon Murray 1-5 1-1 1-2 2 1 3 3 4 3 1 Austin Nunez 0-1 0-0 0-0 0 2 2 0 0 2 0 TJ Caldwell 1-2 0-0 0-0 0 0 1 1 0 2 0 0 2 0	Matthew Murrell 9 7-13 2-4 2-2 0 4 4 2 18 2 0 2 Brandon Murray 1-5 1-1 1-2 2 1 3 3 1 0 1 0 0 0 2 2 0 0 2 0 0 2 0 0 2 0	Matthew Murrell 9 7-13 2-4 2-2 0 4 4 2 18 2 0 2 0 2 0 2 0 2 0 2 0 2 0 2 0 1 1 0 2 0 0 0 2 2 1 0

Officials: Robe Rorke, Vladimir Voyard-Tadal, Bart Lenox Technical fouls: Arkansas-None. Ole Miss-None. Attendance: 8207

Score by periods	1st	2nd	Total
Arkansas	26	25	51
Ole Miss	38	39	77

Last FG - ARK 2nd-00:27, OM 2nd-02:05. Largest lead - ARK None, OM by 29 2nd-02:05. ARK led for 00:00. OM led for 39:39. Game was tied for 00:21.

 Off T/O
 2nd Chance
 Fast Break Break
 Bench Bench 2

 4
 9
 2
 29

 22
 17
 12
 15

Kentucky 63 · 15-4,5-2 SEC

		lotai	3-Ptr		. He	boun	as .							
##	Player	FG-FGA	FG-FGA	FT-FTA	Off	Def	Tot	PF	TP	Α	TO	Blk	Stl	Min
02	Aaron Bradshaw	0-1	0-0	0-0	1	2	3	3	0	1	0	0	0	12
04	Tre Mitchell	3-10	3-6	1-2	1	10	11	3	10	2	- 1	1	2	33
03	Adou Thiero	0-5	0-0	1-2	3	3	6	3	1	0	0	1	0	12
12	Antonio Reeves	9-20	4-8	2-3	0	4	4	2	24	1	3	0	2	37
21	D.J. Wagner	3-10	0-2	2-2	0	1	1	2	8	3	2	0	0	34
01	Justin Edwards	0-1	0-0	0-0	0	1	1	1	0	1	- 1	0	0	9
15	Reed Sheppard	5-12	2-3	2-3	0	4	4	2	14	5	- 1	1	4	35
33	Ugonna Onyenso	3-4	0-1	0-0	2	2	4	3	6	0	- 1	3	0	25
44	Zvonimir Ivisic	0-0	0-0	0-0	0	2	2	0	0	0	0	0	0	3
	Team				1	2	3							
	Totals	23-63	9-20	8-12	8	31	39	19	63	13	9	6	8	200

FG % 1st Half: 9-31 29.0% 2nd half: 14-32 43.8% Game: 23-63 36.5%

Arkansas 57 · 10-10,1-6 SEC

			lotal	3-Ptr		He	boun	as							
##	Player		FG-FGA	FG-FGA	FT-FTA	Off	Def	Tot	PF	TP	Α	TO	Blk	Stl	Min
08	Chandler Lawson	f	2-5	1-2	0-0	0	7	7	3	5	2	1	2	0	26
11	Jalen Graham	f	4-7	0-0	0-0	0	2	2	4	8	0	2	1	- 1	18
00	Khalif Battle	g	3-10	2-6	3-4	- 1	4	5	2	11	2	- 1	1	1	34
03	El Ellis	g	3-10	1-2	0-0	0	3	3	1	7	- 1	5	- 1	0	32
12	Tramon Mark	g	5-17	0-4	1-2	- 1	7	8	2	11	3	3	0	2	37
05	Joseph Pinion		0-1	0-1	0-0	0	0	0	0	0	0	0	0	0	2
06	Layden Blocker		1-3	0-2	0-0	0	0	0	3	2	0	0	0	0	5
15	Makhi Mitchell		2-5	0-0	8-10	4	9	13	0	12	- 1	- 1	4	1	33
24	Jeremiah Davenport		0-2	0-2	1-2	0	0	0	0	1	0	0	0	0	13
	Team					5	- 1	6							
	Totals		20-60	4-19	13-18	11	33	44	15	57	9	13	9	5	200

FG % 1st Half: 9-31 3FG % 1st Half: 2-10 29.0% 2nd half: 11-29 37.9% Game: 20-60 33.3% 20.0% 2nd half: 2-9 22.2% Game: 4-19 Rebounds FT % 1st Half: 6-9 66.7% 2nd half: 77.8% Game: 13-18 72.2%

Officials: Patrick Evans, Joe Lindsay, Chuck Jones Technical fouls: Kentucky-None. Arkansas-None. Attendance: 19200

Score by periods	1st	2nd	Total
Kentucky	24	39	63
Arkansas	26	31	57

Last FG - UK 2nd-01:27, ARK 2nd-00:01. Largest lead - UK by 10 2nd-00:39, ARK by 10 1st-09:32. UK led for 10:45. ARK led for 25:43. Game was tied for 03:32.

Score tied - 3 times. Lead changed - 5 times.







47 44 28 56





Feb. 3, 2024 • Baton Rouge, La. • Maravich Center

74 ARK ARKANSAS 30 44 45 50 95

Arkansas 91 · 11-10,2-6 SEC

			Total	3-Ptr		Re	boun	ds							
##	Player		FG-FGA	FG-FGA	FT-FTA	Off	Def	Tot	PF	TP	Α	TO	Blk	Stl	Min
08	Chandler Lawson	f	3-4	0-0	0-0	2	1	3	0	6	0	0	0	0	16
11	Jalen Graham	f	6-11	0-0	1-2	1	0	1	5	13	4	3	3	4	26
00	Khalif Battle	g	2-6	2-2	0-0	0	3	3	3	6	2	1	0	2	15
06	Layden Blocker	g	2-2	0-0	5-6	3	0	3	2	9	2	3	0	1	29
12	Tramon Mark	g	8-13	0-0	6-8	0	4	4	4	22	1	3	2	3	34
01	Keyon Menifield Jr.		4-11	2-3	6-6	0	2	2	0	16	3	1	0	0	32
15	Makhi Mitchell		8-13	0-0	3-4	5	9	14	3	19	2	2	0	0	34
24	Jeremiah Davenport		0-1	0-1	0-0	0	3	3	4	0	0	2	1	0	14
	Team					1	1	2							
	Totals		33-61	4-6	21-26	12	23	35	21	91	14	15	6	10	200
3	FG % 1st Half: 19-32 59.4% BFG % 1st Half: 3-4 75.0% FT % 1st Half: 6-6 100.0%	2r	nd half: 1	1-29 48.0 1-2 50.0 3-20 75.0	0% Gai	ne:	33-61 4-6 21-26	6	4.1% 6.7% 0.8%						Deadball lebounds 5

Missouri 84 · 8-13,0-8 SEC

			Total	3-Ptr		Re	boun	ds							
##	Player		FG-FGA	FG-FGA	FT-FTA	Off	Def	Tot	PF	TP	Α	TO	Blk	Stl	Min
00	Jordan Butler	f	1-2	0-1	2-2	- 1	2	3	1	4	0	0	0	0	12
35	Noah Carter	f	2-5	2-3	0-0	1	1	2	3	6	0	1	1	- 1	16
02	Tamar Bates	g	9-18	1-3	10-10	2	1	3	1	29	3	6	0	5	39
10	Nick Honor	g	2-4	2-2	0-0	1	0	1	3	6	- 1	- 1	0	0	28
55	Sean East II	g	3-8	1-2	4-4	- 1	5	6	4	11	7	6	1	0	36
04	Curt Lewis		2-6	1-2	1-2	1	0	1	3	6	0	- 1	0	0	14
14	Anthony Robinson II		3-7	2-5	2-2	0	0	0	3	10	1	0	0	3	20
23	Aidan Shaw		2-4	0-0	0-0	0	- 1	1	2	4	0	0	0	0	13
45	Mabor Majak		0-0	0-0	1-2	1	3	4	1	- 1	0	- 1	1	0	8
75	Connor Vanover		3-5	1-2	0-0	2	2	4	2	7	1	1	1	0	14
	Team					- 1	0	1				1			
	Totals		27-59	10-20	20-22	11	15	26	23	84	13	18	4	9	200

FG % 1st Half: 9-28 32.1% 2nd half: 18-31 58.1% 3FG % 1st Half: 4-9 44.4% 2nd half: 6-11 54.5% FT % 1st Half: 6-6 100.0% 2nd half: 14-16 87.5% Game: 27-59 Game: 10-20 Game: 20-22

Officials: Olandis Poole, Jeffrey Anderson, K.B. Burdett Jr. Technical fouls: Arkansas-None. Missouri-None. Attendance: 11020

Score by periods	1st	2nd	Total
Arkansas	47	44	91
Missouri	28	56	84

Last FG - ARK 2nd-01:49, MIZ 2nd-00:07. Largest lead - ARK by 23 2nd-17:23, MIZ by 2 1st-19:11. ARK led for 37:18. MIZ led for 00:19. Game was tied for 02:23.

	In	Off	2nd	Fast	
Points	Paint	T/O	Chance	Break	Bench
ARK	56	25	15	19	35
MIZ	30	15	17	16	28

Score tied - 2 times. Lead changed - 1 time.







29 34 44 Feb. 10, 2024 • Fayetteville, Ark. • Bud Walton Arena







Rebounds

Deadball Rebounds 0,1



GAME 23

		Total	J-P11		. ne	Doun	us .							
##	Player	FG-FGA	FG-FGA	FT-FTA	Off	Def	Tot	PF	TP	Α	TO	Blk	Stl	Min
54	Russel Tchewa c	3-4	0-0	4-5	3	1	4	4	10	3	6	0	0	24
01	Jabri Abdur-Rahim g	2-6	0-4	0-0	0	2	2	2	4	1	3	1	1	30
03	Noah Thomasson g	2-8	0-3	0-0	0	3	3	2	4	0	0	0	0	24
04	Silas Demary Jr. g	7-10	1-1	4-5	0	0	0	2	19	3	1	1	2	29
11	Justin Hill g	3-6	1-1	11-12	0	0	0	1	18	3	2	0	0	27
00	Blue Cain	1-6	1-5	0-0	0	2	2	1	3	0	0	0	1	20
05	Frank Anselem-Ibe	0-0	0-0	0-0	0	0	0	0	0	0	0	0	0	4
13	Dylan James	3-6	1-2	0-0	2	1	3	1	7	0	0	0	0	14
15	RJ Melendez	1-4	0-2	0-0	0	4	4	1	2	0	0	0	1	16
23	Jalen DeLoach	4-4	0-0	0-1	1	3	4	3	8	0	2	0	0	12
	Team				2	3	5							
	Totals	26-54	4-18	19-23	8	19	27	17	75	10	14	2	5	200

FG % 1st Half: 10-28 35.7% 2nd half: 16-26 61.5% 3FG % 1st Half: 1-12 FT % 1st Half: 8-10 8.3% 80.0% 2nd half: 3-6 2nd half: 11-13

Arkansas 78 · 12-11,3-7 SEC

			Total	3-Ptr		Re	boun	ds							
##	Player		FG-FGA	FG-FGA	FT-FTA	Off	Def	Tot	PF	TP	Α	TO	Blk	Stl	Min
08	Chandler Lawson	f	2-2	0-0	0-0	0	0	0	3	4	0	0	0	0	7
03	El Ellis	g	6-11	3-6	0-0	0	5	5	1	15	3	1	0	3	37
06	Layden Blocker	g	1-2	0-1	0-0	1	0	1	1	2	0	1	0	0	7
12	Tramon Mark	g	4-8	0-0	5-8	0	5	5	1	13	2	2	2	3	39
24	Jeremiah Davenport	g	0-0	0-0	0-0	0	0	0	0	0	0	1	0	0	3
00	Khalif Battle		0-1	0-1	0-0	0	0	0	1	0	0	0	0	0	3
01	Keyon Menifield Jr.		6-11	1-5	2-2	1	3	4	3	15	1	5	1	1	30
04	Davonte Davis		1-1	1-1	1-2	1	3	4	2	4	3	1	0	2	35
11	Jalen Graham		4-7	0-0	3-6	1	2	3	1	-11	0	0	0	0	14
15	Makhi Mitchell		4-6	0-0	6-8	1	4	5	2	14	1	1	3	0	25
	Team					0	1	1							
	Totals		28-49	5-14	17-26	5	23	28	15	78	10	12	6	9	200

FG % 1st Half: 14-30 46.7% 2nd half: 14-19 73.7% 3FG % 1st Half: 2-6 33.3% 2nd half: 3-8 37.5% FT % 1st Half: 4-6 66.7% 2nd half: 13-20 65.0%

Officials: Rob Rorke, Owen Shortt, Steven Anderson Technical fouls: Georgia-None. Arkansas-None. Attendance: 19200

Score by periods	1st	2nd	Total
Georgia	29	46	75
Arkansas	34	44	78

Last FG - UGA 2nd-01:18, ARK 2nd-00:54. Largest lead - UGA by 4 1st-15:07, ARK by 12 2nd-17:38. UGA led for 07:05. ARK led for 25:10. Game was tied for 07:45.

Chance Break 11 15 7 19

Score tied - 15 times. Lead changed - 10 times

Arkaneae 74 • 11-11 2-7 SEC

			Total	3-Ptr		Re	boun	ds							
##	Player		FG-FGA	FG-FGA	FT-FTA	Off	Def	Tot	PF	TP	Α	TO	Blk	StI	Min
08	Chandler Lawson	f	2-4	1-1	1-4	1	1	2	1	6	0	1	0	0	20
11	Jalen Graham	f	8-14	0-1	2-3	1	3	4	3	18	1	2	2	2	30
00	Khalif Battle	g	0-3	0-2	0-0	0	1	1	0	0	0	0	0	- 1	9
06	Layden Blocker	g	2-6	0-0	5-10	1	2	3	2	9	3	- 1	0	2	26
12	Tramon Mark	g	7-13	1-3	5-5	2	4	6	2	20	0	1	1	2	34
01	Keyon Menifield Jr.		1-5	0-2	2-3	0	- 1	1	1	4	1	2	0	0	21
05	Joseph Pinion		0-2	0-1	2-2	0	2	2	1	2	0	0	0	0	9
07	Denijay Harris		0-0	0-0	0-0	0	- 1	1	3	0	0	0	0	0	- 11
15	Makhi Mitchell		3-4	0-0	4-4	0	3	3	3	10	4	2	0	- 1	29
21	Cade Arbogast		0-0	0-0	0-0	0	0	0	0	0	0	0	0	0	0+
24	Jeremiah Davenport		1-4	1-3	2-2	1	2	3	4	5	1	1	0	0	11
45	Lawson Blake		0-0	0-0	0-0	0	0	0	0	0	0	0	0	0	0+
	Team					3	1	4				2			
	Totals		24-55	3-13	23-33	9	21	30	20	74	10	12	3	8	200
3	FG % 1st Half: 11-28 39.3% FG % 1st Half: 1-7 14.3%	2r	nd half: 2	3-27 48. 2-6 33.	3% Gai	ne:	24-55 3-13	2	3.6%						Deadball Rebounds 6
	FT % 1st Half: 7-9 77.8%	2r	nd half: 16	6-24 66.7	7% Gai	me:	23-33	6	9.7%						ь

LSU 95 · 12-9.4-4 SEC

			Total	3-Ptr		Re	boun	ds							
##	Player		FG-FGA	FG-FGA	FT-FTA	Off	Def	Tot	PF	TP	Α	TO	Blk	StI	Min
13	Jalen Reed	f	3-7	0-1	1-1	1	6	7	4	7	0	1	2	0	22
09	Will Baker	С	9-11	4-5	3-3	0	2	2	0	25	- 1	0	- 1	0	33
00	Trae Hannibal	g	2-2	0-0	2-2	0	6	6	3	6	4	0	0	2	30
02	Mike Williams III	g	4-7	4-6	1-2	0	1	- 1	5	13	0	- 1	1	0	19
06	Jordan Wright	g	1-6	1-2	10-11	2	4	6	2	13	6	2	1	0	29
03	Jalen Cook		5-8	3-5	7-7	0	3	3	3	20	3	- 1	0	2	20
05	Mwani Wilkinson		0-0	0-0	0-0	0	0	0	1	0	1	0	0	- 1	2
12	Hunter Dean		3-4	0-0	0-0	1	1	2	1	6	0	- 1	0	0	7
14	Trace Young		0-0	0-0	0-0	0	0	0	1	0	0	1	0	0	2
15	Tyrell Ward		1-5	0-2	1-2	0	1	- 1	2	3	2	2	1	0	17
20	Derek Fountain		1-2	0-1	0-0	0	0	0	3	2	0	1	0	0	17
25	Adam Benhayoune		0-1	0-1	0-0	0	0	0	0	0	0	0	0	0	2
	Team					1	2	3				- 1			
	Totals		29-53	12-23	25-28	5	26	31	25	95	17	11	6	5	200
	FG % 1st Half: 15-24 62.59	% 2n	nd half: 14	-29 48.	3% Ga	me: :	29-53	5	4.7%						Deadball
	FG % 1st Half: 7-12 58.3°			-11 45.			12-23		2.2%					F	Rebounds
	FT % 1st Half: 8-11 72.79	% 2n	nd half: 17	-17 100.0	0% Ga	me: 2	25-28	8	9.3%						1

Officials: Jason Baker,Wil Howard,Don Daily Technical fouls: Arkansas-TEAM. LSU-None Attendance: 7880

Score by periods	1st	2nd	Total
Arkansas	30	44	74
LSU	45	50	95

Last FG - ARK 2nd-00:00, LSU 2nd-00:58. Largest lead - ARK by 2 1st-19:36, LSU by 28 2nd-02:01. ARK led for 01:39. LSU led for 37:08. Game was tied for 01:13. Off T/O 10 19

Score tied - 1 time. Lead changed - 1 time.

GAME 24 F11 2



92 8/9 Tennessee ARKANSAS Feb. 14, 2024 • Fayetteville, Ark. • Bud Walton Arena

46 46 40 23

92 63



Tennessee 92 · 18-6.8-3 SEC

		Total	3-Ptr		Re	boun	ds							
##	Player	FG-FGA	FG-FGA	FT-FTA	Off	Def	Tot	PF	TP	Α	TO	Blk	Stl	Min
00	Jonas Aidoo	11-14	0-0	1-1	3	9	12	1	23	0	3	0	0	31
03	Dalton Knecht	7-14	1-3	7-10	1	3	4	2	22	2	2	3	2	32
05	Zakai Zeigler	4-8	1-3	0-0	1	2	3	1	9	6	3	0	2	29
25	Santiago Vescovi	0-3	0-3	4-4	2	4	6	2	4	2	- 1	0	0	28
30	Josiah-Jordan James	4-7	1-4	3-3	0	3	3	2	12	0	0	0	- 1	25
01	Freddie Dilione V	0-0	0-0	0-0	0	0	0	1	0	2	- 1	0	1	4
02	Jordan Gainey	6-8	2-3	3-3	0	1	1	2	17	- 1	- 1	0	2	18
11	Tobe Awaka	1-1	0-0	1-1	0	4	4	2	3	0	- 1	1	- 1	9
12	Cade Phillips	0-0	0-0	0-0	1	1	2	0	0	0	0	0	0	6
15	Jahmai Mashack	0-2	0-1	2-2	0	1	1	3	2	- 1	0	0	0	15
43	Cameron Carr	0-1	0-0	0-0	0	0	0	- 1	0	0	0	0	0	3
	Team				0	0	0							
	Totals	33-58	5-17	21-24	8	28	36	17	92	14	12	4	9	200

FG % 1st Half: 19-35 3FG % 1st Half: 2-10 FT % 1st Half: 6-7 54.3% 20.0% 85.7% 2nd half: 14-23 60.9% 2nd half: 3-7 42.9% 2nd half: 15-17 88.2% Game: 33-58 Game: 5-17 Game: 21-24

Arkansas 63 · 12-12,3-8 SEC

			Total	3-Ptr		Re	boun	ds į							
##	Player		FG-FGA	FG-FGA	FT-FTA	Off	Def	Tot	PF	TP	Α	TO	Blk	Stl	Min
08	Chandler Lawson	f	0-2	0-0	2-2	2	0	2	2	2	0	0	0	1	13
11	Jalen Graham	f	4-9	0-0	0-1	1	6	7	3	8	2	2	1	1	23
03	El Ellis	g	2-5	2-4	0-0	2	0	2	0	6	1	3	0	2	20
04	Davonte Davis	g	4-9	0-2	0-0	1	2	3	3	8	4	0	0	2	40
12	Tramon Mark	g	4-10	2-6	2-2	0	2	2	4	12	1	4	1	3	28
00	Khalif Battle		2-5	1-3	3-3	0	1	1	2	8	1	0	0	2	15
01	Keyon Menifield Jr.		2-7	1-3	0-0	0	4	4	3	5	0	2	1	0	14
05	Joseph Pinion		1-2	0-1	1-1	0	0	0	1	3	0	- 1	0	0	3
06	Layden Blocker		0-3	0-0	1-2	0	0	0	0	- 1	0	0	0	1	9
10	Baye Fall		0-0	0-0	1-2	1	0	1	0	1	0	0	0	0	4
15	Makhi Mitchell		0-1	0-0	1-2	- 1	0	1	- 1	1	0	0	0	0	11
24	Jeremiah Davenport		3-5	2-4	0-0	0	0	0	1	8	0	- 1	0	0	20
	Team					- 1	1	2				2			
	Totals		22-58	8-23	11-15	9	16	25	20	63	9	15	3	12	200

FG % 1st Half: 14-27 51.9% 2nd half: 8-31 3FG % 1st Half: 6-13 46.2% 2nd half: 2-10 FT % 1st Half: 6-7 85.7% 2nd half: 5-8

Officials: Olandis Poole, Joe Lindsey, Doug Shows Technical fouls: Tennessee-None. Arkansas-None. Attendance: 19200

Score by periods	1st	2nd	Total
Tennessee	46	46	92
Arkansas	40	23	63

Last FG - UT 2nd-01:56, ARK 2nd-00:16. Largest lead - UT by 32 2nd-01:56, ARK by 4 1st-16:43. UT led for 35:27. ARK led for 03:46. Game was tied for 00:47.

2nd Chance 12 4



Arkansas 67 · 12-13,3-9 SEC

			Total	3-Ptr		Rel	boun	ds į							
##	Player		FG-FGA	FG-FGA	FT-FTA	Off	Def	Tot	PF	TP	Α	TO	Blk	Stl	Min
08	Chandler Lawson	f	1-3	0-0	0-0	1	5	6	2	2	2	0	1	1	20
00	Khalif Battle	g	7-13	0-4	4-6	0	2	2	5	18	2	0	0	0	34
03	El Ellis	g	3-6	0-1	2-4	0	1	1	0	8	4	- 1	0	0	35
04	Davonte Davis	g	3-6	2-3	0-1	0	0	0	3	8	0	1	0	0	25
12	Tramon Mark	g	2-7	1-3	1-1	0	3	3	5	6	0	2	2	1	28
01	Keyon Menifield Jr.		0-0	0-0	0-0	0	0	0	0	0	0	0	0	0	4
05	Joseph Pinion		0-0	0-0	0-0	0	0	0	0	0	0	0	0	0	0+
06	Layden Blocker		0-2	0-2	0-0	0	0	0	2	0	0	0	0	0	3
10	Baye Fall		0-0	0-0	0-0	0	0	0	0	0	0	1	1	0	3
15	Makhi Mitchell		8-12	0-1	5-5	4	5	9	5	21	1	- 1	2	2	22
24	Jeremiah Davenport		1-6	0-3	2-2	3	2	5	3	4	1	0	0	0	26
	Team					0	1	1				2			
	Totals		25-55	3-17	14-19	8	19	27	25	67	10	8	6	4	200

Mississippi St. 71 · 17-8,6-6 SEC

		Total	3-Ptr		Re	boun	ds							
##	Player	FG-FGA	FG-FGA	FT-FTA	Off	Def	Tot	PF	TP	Α	TO	Blk	Stl	Min
01	Tolu Smith III f	2-6	0-0	4-7	4	4	8	4	8	0	4	2	0	22
04	Cameron Matthews f	6-7	0-1	5-10	4	6	10	4	17	3	3	1	0	37
03	Shakeel Moore g	3-3	1-1	2-2	- 1	2	3	1	9	1	- 1	0	- 1	32
05	Shawn Jones, Jr. g	2-3	0-0	3-4	2	1	3	2	7	2	1	0	0	23
13	Josh Hubbard g	6-18	3-10	4-5	0	3	3	4	19	3	0	0	0	29
00	D.J. Jeffries	0-0	0-0	0-0	0	0	0	0	0	0	0	0	0	3
10	Dashawn Davis	2-5	0-1	0-1	0	3	3	0	4	0	- 1	0	2	19
12	KeShawn Murphy	2-7	0-2	0-0	3	4	7	1	4	1	2	0	0	20
15	Jimmy Bell Jr.	1-1	0-0	1-3	2	2	4	4	3	0	2	0	0	15
	Team				1	0	1							
	Totals	24-50	4-15	19-32	17	25	42	20	71	10	14	3	3	200

 FG % 1st Half:
 13-26
 50.0%
 2nd half:
 11-24
 45.8%
 Game:
 24-50
 48.0%
 Deadbit

 3FG % 1st Half:
 1-5
 20.0%
 2nd half:
 3-10
 30.0%
 Game:
 4-15
 26.7%
 Reboun

 FT % 1st Half:
 7-12
 58.3%
 2nd half:
 12-20
 60.0%
 Game:
 19-32
 59.4%
 3

Officials: Jason Baker,Patrick Evans,Terry Oglesby Technical fouls: Arkansas-None. Mississippi St.-None. Attendance: 9219

Score by periods	1st	2nd	Total
Arkansas	29	38	67
Mississippi St.	34	37	71

Last FG - ARK 2nd-01:07, MSU 2nd-00:58. Largest lead - ARK by 4 1st-19:07, MSU by 8 1st-14:46. ARK led for 02:52. MSU led for 30:38. Game was tied for 06:30. | In Off 2nd Fast | Points Paint T/O Chance Break Bench ARK 30 10 8 3 25 | MSU 40 11 13 5 11

Score tied - 9 times. Lead changed - 5 times.