backs.com







	Q RAZ	ZORBA	E	7		www	.Ar	kans	sasl	Razo	1
		۲.	202			SCHEDUI	Ŧ.	RES	ULT	S	
	DATE		DAY AR	K RANK AP/C	OPP RAN Oach	K Opponent		TV	RESULT •	ALTIMES (C	<u>)</u>
	Nov. 6		Mon Ark. I		 Walton A	ALCORN STATE rena - Nolan Richardson	Court	SEC +	W Live Stats	93 5 • Final Boo	
	Nov. 1	0	Fri	14/14	·-/	GARDNER-WEBB		SEC +	W	86 6	8
	Nov. 1	_	Mon		Walton A 	rena - Nolan Richardson OLD DOMINION	Court	SEC +	Live Stats	• Final Boo 86 7	=
						rena - Nolan Richardson	Court	Video •		• Final Boo	- /
	Nov. 1 Fayett		iri , Ark.		 Walton A	UNC GREENSBORO rena - Nolan Richardson	Court	SEC + Video •		• Final Boo	_
	N 0	2	w			OY MOWERS BATT	LE 4 A		w	77 7	
	Nov. 2 Paradi		Wed land, Ba			vs Stanford rial Arena		ESPNU Video		207 77 7 • Final Boo	
	Nov. 2	_				vs Memphis		ESPN Vidoo 4		L 79 8 • Final Boo	
	Nov. 2		Fri			rial Arena vs North Carolina		ESPN2	Live Stats	L 72 8	= (
-	Paradi Nov. 2	_	land, Ba Wed		s Impe V 7/7	rial Arena DUKE		Video •	Live Stats W	• Final Boo	= -
						rena - Nolan Richardson	Court			• Final Boo	•
	Dec. 4		Mon	<u> </u>	 Walton A	FURMAN rena - Nolan Richardson	Court	SEC +	W Live State	97 8: • Final Boo	•
	Dec. 9		Sat	-	19/22	vs Oklahoma		ESPN2		L 70 7	_ `
	Tulsa, Dec. 1		. <u> BOK</u> Sat		er <u>G</u> /	RIMSON & CARDINAL CL VS LIPSCOMB	ASSIG	Video •	Live Stats	• Final Boo 69 6	
	North	Little	Rock,	Ark.	Simmor	s Bank Arena		<u>Video</u>	Live Stats	• Final Boo	k
	Dec. 2 Fayett		Thurs , Ark.	<u> </u>		ABILENE CHRISTIAN rena - Nolan Richardson	Court	SEC Netwo		83 7 • Final Boo	٠.
	Dec. 3	80	Sat			UNC WILMINGTON		SEC Netwo	rk W	106 9	0
	Jan. 6		Sat			rena - Nolan Richardson AUBURN *	Court	ESPN2	Live Stats	• Final Boo L 51 8	_ ,
	Fayett Jan. 1		, <i>Ark.</i> Wed		Walton A	rena - Nolan Richardson at Georgia *	Court	Video •	Live Stats	• Final Boo	
	Athen	s, Ga	. Ste		1 Colise	ım		Video	Live Stats	• Final Boo	k
	Jan. 1 Gainesv		Sat a. Exac		 ena at Step	at Florida * hen C. O'Connell Center - Billy	Donovan C	ESPN ourt <u>Video</u> •	Live Stats	L 68 9 • Final Boo	•
	Jan. 1		Tues	<u> </u>		TEXAS A&M *	Count	SEC Netwo		78 7	•
	Jan. 2		Sat		RV/-	rena - Nolan Richardson SOUTH CAROLINA *	Court	SEC Netwo		<u>• Final Boo</u> L 64 7	_
	Fayett Jan. 2		<u>, Ark. </u> Wed			rena - Nolan Richardson at Ole Miss *	Court	Video •	Live Stats	• Final Boo L 51 7	=
	Oxfor	d, Mi	s. Sá	ndy a	nd Johr	Black Pavilion at Ole M	liss	Video	Live Stats	• Final Boo	k
	Jan. 2 Fayett		Sat . Ark.	<u> </u>	6/6 Walton A	KENTUCKY * rena - Nolan Richardson	Court	ESPN Video	Live Stats	L 57 6 <u>• Final Boo</u>	•
	Jan. 3		Wed			at Missouri * Norm Stewart Court		SEC Netwo		91 8 • Final Boo	•
	Feb. 3		Sat			at LSU *		ESPN2		L 74 9	5
	Baton F Feb. 10		La. Pe Sat		vich Asse	mbly Center - Dale Brown/Sue GEORGIA *	Gunter Co	urt <u>Video •</u> SEC Netwo		• Final Boo	_
	Fayett	eville	Ark.	Bud	Walton A	rena - Nolan Richardson	Court	Video •	Live Stats	• Final Boo	k
	Feb. 14		Wed Ark.	 Bud		TENNESSEE * rena - Nolan Richardson	Court	ESPN2 Video		L 63 9 • Final Boo	
	Feb. 1	7 ville	Sat Miss II	 	 nbrev Co	at Mississippi State diseum - Adkerson Cou) * /	ESPNU Video		• Final Boo	1
	Feb. 2	0	Tues			at Texas A&M *		ESPN	W	78 7	1
	Bryan Feb. 2		ege Sta Sat			Reed Arena - Gary Blai MISSOURI *	r Court	Video •	Live Stats W	• Final Boo	_
	Fayett	eville	, Ark.			rena - Nolan Richardson VANDERBILT *	Court	Video •		• Final Boo	<u>k</u>
	Feb. 2		Tues , Ark.	Bud I	Walton A	rena - Nolan Richardson	Court			8:00 pm • Final Boo	<u>k</u> -
	Mar. 2		Sat Kv. II Re			at Kentucky * entral Bank Center - Caw	rood's Cor	CBS vrt Video		12:30 pm • Final Boo	k
	Mar. 6	,	Wed			LSU *		SEC Netwo	rk	6:00 pm	
	Mar. 9		Sat			rena - Nolan Richardson at Alabama *	Court	ESPN		 Final Bool 11:00 am 	<u>K</u>
					man Col	iseum	ENT			• Final Boo	k
	Mar. 1	3-17				SEC TOURNAMENT	14/1				١.
			enn.		estone A	rena	C 24		Live Stats	• Final Boo	
	Mar. 2	187	23		NUAA	TOURNAMENT 1st Charlotte • Omaha			kane		•
	Mar. 2					Brooklyn • Indiana	polis Sa			phis	
	Mar. 2	2 5	30			NCAA REGION EAST: Boston • WES		Ingeloc			
	Mar. 2					SOUTH: Dallas • MI	DWEST:	Detroit			ļ
	_	_									

VANDERBILT COMMODORES

Feb. 27, 2024 • Tuesday • 8:00 am (CT) • Fayetteville, Ark. • Bud Walton Arena/Nolan Richardson Court (19,200)

ARKANSAS RAZORBACKS

OVERALL 14-13 Eric Musselman (San Diego '87) 5-9 at UA: 109-554 (5th yr)

Collegiate: 219-89 (9th yr)



VANDERBILT COMMODORES

Jerry Stackhouse (North Carolina '99) at Vandy: 68-89 (5th yr)

Career: Same

TV: SEC NETWORK Dave Neal (PxP) Jon Sunvold (Analyst)

Watch ESPN 📮 **RADIO: Learfield Razorback Sports Network**

Chuck Barrett (PxP) Matt Zimmerman (Analyst) <u>Arkansas Gameday App</u>

SATELLITE RADIO: SiriusXM Sirius: 374 || XM: 374 SXM App/Online Channel SEC Radio - 374

MORE: Arkansas Live Stats • Arkansas Media Guide

Versus Vanderbilt

- This will be the 54th meeting between Arkansas and Vanderbilt. All but 12 have come since Arkansas joined the SEC.
- The Razorbacks own a 39-14 advantage in the series, including a 28-13 margin in SEC meetings.
- Arkansas is 16-4 versus the Commodores in Fayetteville, including a 15-4 mark in SEC games. Vanderbilt has won two straight in the series but Arkansas has won 11 of the last 14 games.
- In an SEC scheduling quirk, over the last 13 meetings with the Commodores, seven have been at Bud Walton Arena.

Zero Love From the SEC

- · KHALIF BATTLE WAS NAMED THE SEC PLAYER OF THE WEEK helping the Razorbacks go 2-0 thanks to his 42-point performance versus Missouri and scoring 15 at Texas A&M. For the week, he averaged 28.5 points, 5.0 rebounds and was 23-of-24 from the free throw line.
- · Battle's 42 points were the most by an SEC player this season and seventhmost by a Razorback all time. He was just the third Razorback to score at least 40 points in an SEC game, falling one point shy of Todd Day's school record for points in SEC game 43 at LSU in 1992.) Battle was 14-of-14 at the free throw line, the best effort in a league game ever by a Razorback and 1-of-5 Hogs to go at least 14-of-14 at the line in a game all time. He additionally set career highs with 11 field goals made, 14 free throws made and 14 free throws attempted while tying a career high with six 3-pointers made and his six rebounds tied his season high.
- In the first half versus Mizzou and Arkansas down 2, Battle scored a team-best nine points in a 14-7 run to put the Hogs up five. In the second half with Arkansas down three, Battle scored 19 in a 24-10 run to put the Hogs up 11. In the run, he had back-to-back 3's to turn a 1-point Arkansas lead into a 7-point lead and capped the run with a 4-point play (making a 3-pointer and free throw).
- To start the week, Battle scored 15 in the win at Texas A&M, going 9-of-10 a the line. He added four rebounds and tied his season high with two steals He scored 10 of his 15 in the first half to help the Razorbacks lead, 35-31, a the break. Eight of those 10 points came during an 18-6 run. To close the game, Battle went 5-of-6 at the line inside the final 1:15 to secure the win.

Defending the 3 Better

- · Entering the Georgia game, Arkansas was 302nd in the nation in 3-poin defense (35.7%). Also, Arkansas opponents shot over 50% in back-to-back games and shot at least 45% in 4-of-the-previous-5.
- However, the last five games, the Razorbacks held their opponents to a combined 18-of-69 (26.1%). NOTE: In Muss' first year at Arkansas (2019-20), the Hogs led the NCAA in 3PT% defense at 27.2%. UGA 4-of-18 (22.2%) UT 5-of-17 (29.4%) MSII 4-15 (26.7%)

A&M 6-of-20 (30.0%) MIZ 5-19 (26.3%)

- · With that, Arkansas has jumped 69 spots in the NCAA rankings in four games to 233rd in 3-point percentage defense (34.4%).
- Arkansas held Georgia to 0-of-11 from 3-point range to start the game before the Bulldogs made their first triple with 2:17 left in the first half.
- The five 3's by Tennessee ties for its fewest this season. Tennessee was just 2-of-10 in the first half with six-straight misses.


I'll Take That

- Arkansas ranks 265th in the NCAA and 13th in the SEC in steals with an Average of 5.8 per game but has gotten better the last seven games.
- FIRST 7 SEC GAMES: Arkansas had 31 steals (4.4 average) **LAST 7 SEC GAMES:** Arkansas has 54 steals (7.7 average)
- ^ Arkansas has jumped 54 spots in the NCAA rankings for steals over the last six games, going from 319th to 265th.

VS VA	NDY	:		ALL	SEC
OVERAL	L (ARK-()PP)	39-14	28-13
Home	: (ARK-()PP)	.16-4	15-4
					8-8
Neutr	al: (/	ARK-()PP)	5-1	5-1
MOST	REC	EN	T MEE	TING	S:
01/10/15	23/-	W	82-70		Н.
01/05/16		W	90-85		(OT) H
01/24/17		W	71-70		Δ
02/07/17		Ï.	72-59		Ĥ
03/11/17		W	76-62	N	(Nashville)
02/10/18		w	72-54		(Hushville)
					П
02/05/19		W	69-66		Н
03/06/19		W	84-48		A
01/15/20		W	75-55		Н.
03/11/20		W	86-73	N	(Nashville)
01/23/21		W	92-71		A
01/04/22		L	75-74		Н
01/14/23		L	97-84		A

122-24 NCAA CTAT

1	2	3-24 NCAA ST COMPARISON (BOLD = Leads Conf)	AT \	∇
75.7	118th	Scoring Off.	661	 324th
77.7	312th	Scoring Def.	74.4	254th
			_	
-2.0		Scoring Margin	-8.3	
.444		FG%	.390	346th
.434	166th	FG% Def.	.454	286th
.319	271st	3PT%	.286	343rd
6.0	306th	3PT Made/Gm	6.9	233rd
.344	233rd	3PT% Def.	.379	345th
26.1	5th	FTA/Gm	20.3	125th
.729	127th	FT%	.701	245th
19.0	4th	FT Made/Gm	14.3	149th
34.9	215th	Reb./Gm	34.4	246th
-1.7	266th	Reb. Margin	-2.6	302nd
0.98	262nd	A/TO Ratio	0.89	311th
11.4	297th	Assists/Gm	9.5	348th
-0.6	240th	TO Margin	0.0	196th
11.1	260th	TO Forced	10.6	289th
11.7	156th	TO/Gm	10.6	75th
19.8	334th	Fouls/Gm	14.9	29th
6.4	3rd	Blocks/Gm	3.0	239th
5.8	265th	Steals/Gm	6.0	230th
30.8		Bench Pts/Gm		239th





Phoenix, Ariz, Il State Farm Stadium

Apr. 6 Apr. 8

NAISMITH HALL OF FAMERS

NCAA FINAL FOUR

SEMIFINALS

CHAMPIONSHIP

FINAL FOURS **ELITE EIGHTS**

SWEET SIXTEENS AMERICANS

NCAA **50** BERTHS

NBA DRAFT PICKS





1	HE RAZO	RBACK	S						Wing	Standing	MAX
No.	Name		Pos.	Yr.	Ht.	Wt.	Hometown	High School / Previous School	Span	Reach	Vertical
0	Khalif Battle	KAY-lif	G	Grad. Sr. (2)	6-5	185	Hillside, N.J.	Trenton Catholic / Temple	6' 4.5"	8′ 0″	39.0"
1	Keyon Menifield Jr.	Men- EE -field	G	So. (3)	6-1	150	Flint, Mich.	PHHoenix Prep (Ariz.) / Washington	6' 5.5"	8' 0.5"	41.5"
2	Trevon Brazile	Trev-In "Brazil"	F	R-So. (3)	6-10	220	Springfield, Mo.	Kickapoo HS / Missouri	7' 2.5"	9' 0"	42.5"
3	El Ellis		G	Grad. Sr. (1)	6-3	180	Durham, N.C.	Quality Education Academy / Louisville	6' 4''	8' 0.5"	37.5"
4	Davonte "Devo" Dav	ris	G	Sr. (2)	6-4	185	Jacksonville, Ark.	Jacksonville HS	6' 7''	8′ 2″	36.5"
5	Joseph Pinion	PIN -yun	G	So. (3)	6-5	190	Morrilton, Ark.	Morrilton HS	6' 6.5"	8′ 3.5″	39.0"
6	Layden Blocker		G	Fr. (4)	6-2	175	Little Rock, Ark.	Sunrise (Kan.) Christian Academy	6' 5.5"	8′ 1″	45.0"
7	Denijay Harris	Duh-nah- SHAY	F	Grad. Sr. (1)	6-7	200	Columbus, Miss.	Columbus HS / Southern Miss	6' 11.5"	8′ 7.5″	40.5"
8	Chandler Lawson		F	Grad. Sr. (1)	6-8	210	Memphis, Tenn.	Wooddale HS / Memphis	7' 7"	9' 4"	28.5"
10	Baye Fall	"BAY"	F	Fr. (4)	6-11	200	Dakar, Senegal	Accelerated Schools (Denver)	7′ 5″	9' 4"	34.5"
11	Jalen Graham		F	5th-Yr Sr. (1)	6-10	220	Phoenix, Ariz.	Mountain Pointe HS / Arizona State	7' 2.5"	9' 0"	36.5"
12	Tramon Mark	Truh-Mon	G	Jr. (3)	6-6	185	Dickinson, Texas	Dickinson HS / Houston	6' 8''	8' 6"	36.0"
15	Makhi Mitchell	Ma- KI	F/C	Sr. (2)	6-10	240	Washington, D.C.	Woodrow Wilson HS / Rhode Island	7' 4"	9' 0"	38.5"
21	Cade Arbogast		G	Grad. Sr. (1)	6-3	175	Concord, Calif.	De La Salle HS / Lane (Ore.) CC	6' 2.5"	8′ 0′′	29.0"
24	Jeremiah Davenport		G	Grad. Sr. (1)	6-6	215	Cincinnati, Ohio	Hargrave (Va.) Military Acad. / Cincinnati	6' 9.5"	8' 8"	36.0"
45	Lawson Blake		F	Jr. (2)	6-10	240	Fayetteville, Ark.	Fayetteville HS / Link Year (Mo.) Prep	6' 6.5"	8' 8.5"	31.0"

() - Number in parenthesis indicates total years of eligibility remaining including this season

Head Coach: Eric Musselman (San Diego, 1987)

Assistant Coach: Anthony Ruta (Arizona State, 2012) • pronounced ROO-tah

Assistant Coach: Keith Smart (Indiana, 1995)

Assistant Coach: Michael Musselman (San Diego, 2018) Assistant Coach: Todd Lee (South Dakota, 1986)

Assistant Coach: Ronnie Brewer Jr. (Arkansas, 2015)
Director of Internal Operations: Riley Hall (Arkansas, 2016)

Graduate Assistants: Alec Kagan • Jackson Lee • Matthew Musselman • Tony Hall • Austin Howard • Reid Roberts • Jonathan Steelman • Joey White

Assistant Director for Basketball Operations: Caleb Cline (South Dakota, 2020)
Assistant Dir. of Recruiting & Scouting: Blake Wetherington (Murray State, 2017)
Senior Advisor to the Head Coach: Matt White (Boston Univ., 1993)
Special Assistant to the Head Coach: Tommy Abdenour (Utah, 2012)
Coordinator of Creative Content: Ryan Witthoff (Florida State, 2022)
Head Athletic Trainer: Matt Townsend (Idaho, 2017)
Head Strength Coach: Dave Richardson (Louisiana-Monroe, 1989)



Khalif BATTLE
ARK: Food, Nutrition & Helath • Temple
'23: Adult & Organizational Devel.



Keyon MENIFIELD Jr. Communications



Trevon BRAZILE
Communications



EI ELLIS
ARK: Arts & Sciences
Louisville '23: Sport Management



Eric MUSSELMAN Head Coach



Anthony RUTA Assistant Coach



Keith SMART Assistant Coach



Davonte "Devo" DAVIS
Recreation & Sport Management



Joseph PINION Arts & Sciences



Layden BLOCKER
Arts & Sciences



Denijay HARRIS ARK: Arts & Sciences Southern Miss '23: Liberal Studies



Michael MUSSELMAN Assistant Coach



Todd LEE Assistant Coach



Ronnie BREWER Jr. Assistant Coach



Chandler LAWSON
ARK: Educational Studies • Memphis
'23: Interdisciplinary Studies



Baye FALL Arts & Sciences



Jalen GRAHAM Sociology



Tramon MARK Sociology



Riley HALL Dir. of Internal Ops



Caleb CLINE Asst Dir. of Ops



Blake WETHERINGTON Asst Dir. Scouting/Recruiting



Mahki MITCHELL Sociology



Cade ARBOGAST 2nd Degree: Arts & Sciences ARK '23: Communications



Jeremiah DAVENPORT ARK: Arts & Sciences • Cincy '23: Interdisciplinary Studies



Lawson BLAKE Exercise Sciences



Matt WHITE Senior Advisor to Head Coach



Tommy ABDENOUR Special Asst. to the Head Coach



Ryan WITTHOFF Coord. of Creative Content

- ^ Lowlights in its first seven SEC games: A high of eight steals at Florida and low of one in win over Texas A&M.
- ^ Highlights over the last six games: 10 steals at Missouri, eight at LSU, nine versus Georgia and a season-high 12 versus Tennessee.

Did You Know...

 After its 88-73 win over Mizzou Saturday, head coach Eric Musselman is a combined 71-0 all-time and 35-0 at Arkansas when scoring at least 80 points in a game. Specifically, when scoring between 80-89 points, Muss is 44-0 all time at home and 21-0 at Arkansas at home

Hogs "Slip"00 to 3rd in the NCAA in Blocked Shots (6.4 avg)

- Arkansas has ranked second in the NCAA and atop the SEC in blocked shot a good portion of the season. However, the Razorbacks slipped to 3rd nationally and a tie for first in the SEC after getting just two blocked shots versus Mizzou.
- High blocked shot totals in the SEC: 9 vs UK // 9 vs A&M // 8 at A&M // 8 at Ole Miss // 8 at FLA // 7 at UGA
- ullet Arkansas has had at least one player with 3 blocked shots in 15 of the 27 games and 9 of the 14 SEC games.
- Interestingly, ARKANSAS HAS NO PLAYERS IN THE NCAA TOP 130 NOR IN THE SEC TOP 6 IN BLOCKS.
- ^ Makhi Mitchell (4 blocks vs UK & at A&M 3 each at UGA, at FLA & vs UGA) is 7th with 35 blocked shots and 7th at 1.30/gm.
- ^ Chandler Lawson ranks 11th in the SEC in total blocked shots (27) and 12th blocks/gm (1.00).
- ^ Tramon Mark, who has 17 blocks in 13 SEC games, ranks 8th in league games (1.31) and 13th in all games (0.9).
- ^ NOTE: Due to missing games for injury, Trevon Brazile nor Jalen Graham do not qualify for NCAA/SEC stats. HOWEVER...
- Brazile would rank 12th in the SEC in total blocked shots (24) and 8th blocks per game (1.26).
- Graham would rank 14th in the SEC in total blocked shots (21) BUT his 1.05 blocked shots per game would rank 11th.
- · Arkansas has had at least six blocked shots in 17 games this season including three times with double-digit rejections.
- ^ The Hogs had 15 blocked shots in the Gardner-Webb game
- 5 blocked shots by Trevon Brazile and 4 by Makhi Mitchell.
- The 15 blocks were the most by a Muss-coached college team, T-3rd in Razorback history for a single game and the most by the Razorbacks in 32 years.
- ^ Arkansas recorded 10 blocked shots in the win over Duke (6 by Chandler Lawson).
- ^ Arkansas recorded 10 blocked shots in the win over Furman (3 each by Chandler Lawson and Layden Blocker).

Hogs Top 10 in the NCAA in Free Throw Attempts; FTA's Are A Muss Must

- In each of the last two games, Arkansas has gone 28-of-34 at the free throw line.
- ^ In fact, 4 of the top-8, most makes by the Razorbacks in the Muss era have come this year:

1. 36 vs LSU 03/04/20 **2. 33 vs UNCW 12/30/23 3. 31 vs Texas A&M 01/16/24**

- 4. vs Elon 12/21/21 **T5. 28 (2x THIS SEASON) at A&M 02/20/24 and vs Missouri 02/24/24**
- Arkansas attempted at least 20 free throws 20x this season and made at least 15 free throws 20x this season.
- ^ Arkansas ranks 5th in the NCAA (FIRST in the SEC) in free throw attempts (26.1 avg.).
- ^ Arkansas ranks 4th in the NCAA (FIRST in the SEC) in free throws made (19.0 avg.).
- However, there was one game a win Arkansas did not have success getting to the line. The Razorbacks were just 4-of-8
 at the free throw line versus Lipscomb.
- ^ The 4 free throws made vs Lipscomb ties for the fewest by the Razorbacks in the Musselman era, making just 4-of-7 in a 99-73 win at Georgia (02/02/22) and making just 4-of-7 in an 81-77 loss at Oklahoma State (01/30/21).
- Muss' college teams have ranked among the NCAA top 20 in FTA in each of his first eight years.
- ^ Arkansas led the NCAA in FTA in 2021-22 and Nevada led the NCAA in free throws made (730) in 2015-16.
- · Below are Musselman's teams' ranking in the NCAA (first) and in their respective leagues (second) in the categories:

	'15 _'	-16	'16·	·17	'17·	-18	'18·	19	'19	-20	'20	-21	'21-22	'22-23	'23-24	
FT Att	2	/ 1	13	/ 1	16	/ 2	16	/ 1	8	2	5	/ 1	1/1	17 / 3	5/1	
FT Made	1 /	1	24	/ 2	9 /	2	17	/ 1	3	/ 1	2	/ 1	1/1	30 / 4	4/1	

INDIVIDUALLY

- 2016-17 Jordan Caroline (Nevada): 10th in NCAA in FT Att (251)
- 2017-18 Jordan Caroline (Nevada): 8th in NCAA in FT Att (251)
- \cdot 2019-20 Mason Jones (Arkansas) led the NCAA in free throws made (233) and attempted (282)
- 2020-21 Moses Moody (Ar-ansas) ranked 2nd in the NCAA in free throws made (151) and attempted (186)
- 2021-22 Four Razorbacks ranked among the SEC top 15 in free throws made
- 2022-23 Ricky Council IV (Arkansas) ranked 11th in the NCAA in FT made and 18th in FT att

Bench Warmers

- Coach Musselman has always like to have scoring punch off the bench. Most notably, in year two at Arkansas, JD Notae was second on the team in scoring and he was named National and SEC Sixth Man of the Year. Earlier this year, Khalif Battle was that person but recently, Makhi Mitchell has taken up the banner.
- ARKANSAS RANKS 13th IN THE NCAA (2nd in the SEC) IN BENCH SCORING (30.78 ppg)
- ^ That number was bolstered in the Abilene Christian win as Arkansas scored 62 of its 83 points from the bench.
- Coach Muss teams (Nevada and Arkansas) are 111-21 when out-scoring opponents' bench.
- Arkansas in the Muss era is 58-20 when out-scoring opponents' bench ... 7 the 20 losses have come this year:
 Memphis (54-18) · Oklahoma (51-27) · Florida (36-29) · South Carolina (22-17) · Ole Miss (29-15) · Tennessee (27-22) · Miss State (25-11)
- Arkansas has scored 40-plus points off the bench seven times this season.

^ 62 of 83 pts vs ACU 25 by Mark/18 by Battle/11 by Menifield

^ 53 of 70 pts vs Oklahoma 13 by Battle/12 by Davenport

^ 51 of 97 pts vs Furman 25 by Battle ^ 49 of 93 pts vs Alcorn State 21 by Battle

^ 40 of 86 pts vs Gardner-Webb 21 by Battle

- The 62 points off the bench vs Abilene Christian ties for the most by the Razorbacks in the Musselman era.
- ^ Arkansas also score 62 bench points in a 142-62 win over Mississippi Valley State in the 2020-21 opener.
- In the Musselman era, 6 of the top 7 bench scoring games have come this year
- ^ The other time was when Arkansas scored 48 bench points in a win over Hofstra in 2020-21.

Just a Minute ... or 20 ... or 40

- Tramon Mark ranks 9th in the SEC in minutes at 31.83.
- ^ Mark played all 40 minutes in the win over Texas A&M



Suits & Sneakers Gala NWA 2023

- Under the direction of Danyelle Musselman and a goal of \$600,00, the MEN'S BASKETBALL PROGRAM HELPED RAISE \$842,000 for the AMERICAN CANCER SOCIETY (10/13/23).
- It was the third-straight year the Musselmans chaired the event.

HOGS HELP UNITED WAY

- Arkansas hosted Purdue for a charity exhibition game on Oct. 28. The game was a sell out despite not part of the 2023-24 Arkansas season ticket package and all fans having to purchase a ticket for the game.
- On Dec. 4, during the Furman game, the athletics department presented a check for \$254,694 to Arkansas 211, part of the United Way, and will help those affected by tornadoes in Arkansas this past spring.
 Arkansas won the game, 81-77, in overtime versus the Boilermakers.

RAZORBACK REJECTIONS # **Opponent Blocked Shots** Leader(s) 2 Alcorn Fall Brazile **Gardner-Webb** 15 **5 4** 2 Mitchell Fall Old Dominion 6 **Brazile** 4 **UNC Greensboro** 6 Brazile 2 Davenport vs Stanford 5 5 Lawson vs Memphis Mitchell 2 vs North Carolina 2 6 Brazile 10 6 Duke Lawson 3 **Furman** 10 Lawson **3** 2 **Blocker** Brazile **3** 2 vs Oklahoma 6 Mitchell Graham vs Lipscomb 5 Graham 2 Abilene Christian Lawson 2 6 Graham UNC Wilmington Mitchell 2 Auburn 4 **Brazile** 3 Mitchell at Georgia 7 3 3 Mark at Florida 8 Mitchell 3 Graham 2 Texas A&M 9 3 Mark 2 Menifield South Carolina 3 Three with 1 at Ole Miss 8 **Pinion** 3 9 Mitchell 4 Kentucky 2 Lawson at Missouri 6 **Graham** 3 Mark at I SII 3 Graham 2 Georgia Mitchell 3 6 2 Mark Tennessee 3 Three with 1 at Miss State 6 Mitchell 2 Mark 2 Mitchell at Texas A&M R 4 Lawson 2 Missouri Two with 1

PLAYER MISCELLANEOUS STATS

* - Indicates played in some games but redshirted that season

LED HIS T	EAM IN	SCORI	NG (INC	TIIDES T	IFS)	
Player	19-20	20-21	21-22	22-23	23-24	Career
Battle	0	5	6 *	15	8	34
Blocker	-	-	-	-	1	1
Brazile	-	-	0	2 *	0	2
Davenport	0	7	12	5	0	24
Davis		3	1	8	0	12
Ellis	JC	JC	5	21	2	28
Graham	0	0	3	4	0	7
Harris	RS	0	0	2	0	2
Mark	-	0	2 *	4	12	18
Menifield	-	-	-	4	3	7
Mitchell	0	0	4	0	2	6

LED HIS T	EAM IN	REBOU	NDING	(INCLUI	DES TIE	S)
Player	19-20	20-21	21-22	22-23	23-24	Career
Battle	0	4	1 *	5	1	11
Brazile	-	-	7	5 *	10	22
Davenport	0	3	10	11	0	24
Davis	-	2	0	5	3	10
Ellis	JC	JC	0	0	2	2
Graham	0	6	8	2	2	18
Harris	RS	3	0	10	0	13
Lawson	4	0	0	5	1	10
Mark	-	1	0 *	1	5	7
Mitchell	0	2	15	12	7	36

LED HIS T	EAM IN	ASSIST	S (INC	LUDES TI	ES)	
Player	19-20	20-21	21-22	22-23	23-24	Career
Battle	1	3	0	4	0	8
Blocker	-	-	-	-	3	3
Brazile	-	-	0	0	0	0
Davenport	0	2	2	5	1	10
Davis	-	6	10	8	10	34
Ellis	JC	JC	3	30	6	39
Graham	0	0	3	1	2	6
Harris	RS	0	1	0	0	1
Lawson	2	0	0	1	2	5
Mark	-	1	1 *	2	5	9
Menifield	-	-	-	17	2	19
Mitchell	0	0	5	3	3	11

DOUBLE-I	FIGURE S	CORIN	IG GAN	IES		
Player	19-20	20-21	21-22	22-23	23-24	Career
Battle	2	8	6 *	23	13	52
Blocker	-	-	-	-	2	2
Brazile	-	-	4	6 *	8	18
Davenport	0	12	23	13	3	51
Davis	-	14	13	19	5	51
Ellis	-	-	13	28	5	46
Graham	1	9	15	6	5	36
Harris	RS	1	3	14	0	17
Lawson	1	1	0	3	1	6
Mark	-	10	2 *	20	20	52
Menifield	-	-	-	15	5	20
Mitchell	1	1	19	10	8	40
Pinion	-	-	-	3	2	5

DOUBLE F	IGURE R	REBOUL	IDING	GAMES	5	
Player	19-20	20-21	21-22	22-23	23-24	Career
Battle	0	3	0 *	0	0	3
Brazile			1	2 *	3	6
Davenport	0	1	3	0	0	4
Davis	-	0	0	3	1	4
Graham	0	3	1	0	0	4
Harris	RS	3	0	3	0	6
Lawson	1	0	0	1	2	4
Mark	-	0	0 *	0	1	1
Mitchell	0	1	10	3	4	18

DOUBLE I	FIGURE A	SSIST	S GAMI	ES		
Player	19-20	20-21	21-22	22-23	23-24	Career
Ellis	JC	JC	0	1	0	1

DOUBLE-D	Alibie	•				
Player	19-20	20-21	21-22	22-23	23-24	Career
Battle	0	3	0 *	0	<u> </u>	3
Brazile	-	-	0	2 *	3	5
Davenport	0	1	3	-0	õ	4
Davis	-	0	0	2	Ō	2
Ellis	JC	JC	0	1	0	1
Graham	0	3	1	0	0	4
Harris	RS	0	0	3	0	3
Lawson	1	0	0	0	0	1
Mark	-	0	0 *	0	1	1
Mitchell	0	1	7	2	4	14

TRIPLE-DOUBLESPlayer 19-20 20-21 21-22 22-23 23-24 Career

- ^ Davonte Davis played all 40 minutes versus Tennessee his 3rd career time to play all 40 minutes in an SEC game
- In the **double-overtime win over Stanford three Razorbacks played over 40 minutes** including all 10 minutes of both overtimes Trevon Brazile (45:22), Devo Davis (45:14) and Tramon Mark (41:08).

GAMES A RAZORBACK PLAYED ALL 20 MINUTES IN A HALF (indicates which half)

^ Devo Davis 10 ODU (2) • UNCG (2) • Stanford (2 + all 10 in OT) • Memphis (2) • FUR (2) • ACU (2) • @UGA (2) • UT (1 AND 2)

MIZ (2)

^ Tramon Mark 8 UNCG (2) • Duke (2) • ACU (2) • @UGA (2) • TXAM (1 AND 2) • UGA (2) • @TXAM (2)

^ El Ellis 4 UNCG (2) • Duke (2) • vs UGA (2) • at Miss State (2nd)

^ Keyon Menifield 2 ACU (2) • UNCW (2) ^ Khalif Battle 2 UK (2) • MIZ (2) ^ Trevon Brazile 1 Memphis (2)

Brazile Returns; Graham and Menifield Getting Close

- Trevon Brazile returned to the floor versus Missouri after an eight-game absence. Jalen Graham was available versus Missouri in an emergency situation and Keyon Menifield Jr., continues to be day-to-day.
- Brazile was experiencing some knee soreness and was game-time decision at Ole Miss.
 - ^ He played in the first half at Ole Miss but missed the second half with is knee.
- ^ He subsequently has missed the last 8 games (vs UK, at MIZ, at LSU, vs UGA, vs UT, at Miss State, at A&M & vs MIZ)
- Graham injured his should during the Tennessee game. He return after the injury but has been sidelined the last three games.
- · Menifield missed the second half of the Mississippi State game with a groin injury and missed each of the last two games.

On the Mark; Has Led Team in Scoring 12x

- · Tramon Mark was on the Jerry West Shooting Guard of the Year watch list and lived up to the billing.
- ^ He has led the team in scoring 12 times.
- ^ He leads the team and ranks 8th in the SEC in scoring (16.9 ppg).
- ^ He is shooting 50.2% from the field to rank 6th in the league. (Mark only shot 39% from the field last year at Houston.)
 ^ Ranks 8th in the SEC in free throws made (108) and 9th in field goals made (143) DESPITE MISSING TWO GAMES.

• IMPRESSIVE RUN EARLY IN THE SEASON.....

- ^ Had 21-point effort versus UNC Greensboro despite rolling his ankle early in the game.
- ^ NEXT, missed a then career-high by one point vs Stanford with 25 points, going a career-best 12-of-15 from the line.
 - Scored 19 of his 25 vs Stanford after halftime (11 in the second half and nine in the two overtimes)
- ^ THEN, scored a career-high 34 in the loss to North Carolina
- Scored 20 in the first half, making 8-of-8 from the field (2-of-2 3PT).
- ^ Made the five-man All-Tournament Team despite Arkansas going 1-2 at the Battle for Atlantis
- AFTER THE INJURY VS UNC....
- ^ Missed the Duke game THEN Only scored a total of 15 points in the next two games (7 vs Furman and 8 vs Oklahoma)

• MARK'S STREAK IN DOUBLE FIGURES ENDS AT 13 GAMES AT MISS STATE Then Gets 26 at A&M

- Tramon Mark scored in double figures in 13 straight games but had his streak snapped at Mississippi State.
- ^ Mark battled foul trouble and only played 27:27 before fouling out with 3:35 left (only played 9:37 in the second half)
- Main value from the field and correct value with two blocked chats.
- ^ Was just 2-of-7 from the field and scored six points with two blocked shots.
- During the 13-game Streak, Mark's numbers were:
- 18.23 ppg 13 in games double-digits 5 20-plus point games including career-high 35 vs TXAM
- 4.9 rebs (64 tot) including his 1st career double-double with 11 vs ACU
- 38.9 3PT% (14-of-36) 82.7 FT% (67-of-81)
- 21 assists 17 blocked shots 20 steals
- Mark has restarted the streak by scoring 26 at Texas A&M and 10 versus Mizzou.
- ^ Scored 26 points at Texas A&M, going 8-of-10 at the line. Added six rebounds and a season-high five assists
- Scored 22 of his 26 in the second half, 7-of-12 FG and 6-of-7 FT
- ^ Scored 10 points vs Missouri. Made two 3-pointers while adding seven rebounds and three assists.

Battle Has Led the Team in Scoring a 8x ... 6 off the Bench

- Khalif Battle has started 7 games and he scored double figures in 5 (11 at OM, 11 vs UK, 18 at MSU, 15 at A&M, 42 vs MIZ).
- ^ Came off the bench first a team-best nine times and Arkansas is 6-3 in those games.
- ^ Has led the Razorbacks in scoring eight times and Arkansas is 5-3 in those games (including Duke)

has led the hazorbacks in scoring eight times and rinkinsus is 5 5 in those games (medaling bake).					
THE FIRST FOUR TIMES:	THE FIFTH TIME (vs Furman):	THE SIXTH TIME (vs Oklahoma)			
^ Scored 21 points each time	^ Scored 25 points	^ Scored 13 points			
^ Made five FG each time	^ Made seven FGs	^ Made two FGs			
^ Made three 3-pointers each time	^ Made four 3-pointers	^ Made one 3-pointer			
^ Made eight FT each time	^ Made seven FT	^ Made eight FT			

- His seventh time to lead the team was in a loss at Ole Miss when he scored 11 points (2-of-9 FG, 6-of-7 FT) with two assists.
- He didn't lead the team in scoring vs Kentucky finishing with 11 with leading scorer having 12 but....
- ^ He had five rebounds and for the first time this season, played all 20 minutes of a half (2nd half)
- · He didn't lead the team in scoring at Miss State finishing with 18 with leading scorer having 21 but....

^ Scored an then SEC-best 18 points

- His eight time to lead the team in scoring was versus Missouri with a career-high 42 points to earn SEC Player of the Week.
- ^ 42 points is the most by an SEC player this season and 2nd-most by a Hog in an SEC game all-time.
- ^ Was career-best 14-of-14 at the free throw line, had career-high 11 FG made, tied career-high with 6 3's made
- ^ Tied season high with six rebounds.

Bank on Battle for Free Throws

- Khalif Battle has played a role in Arkansas ranking among the NCAA leaders in both free throw attempts and makes.
- He has made at least eight free throws in a game seven times and had double-digit attempts five times.
- ^ Battle has made 113 free throws to rank 6th in the SEC.
- ^ Battle has gone to the line 134 times to rank 8th in the SEC.
- Battle ranks 8th in the SEC in FT% at 84.3%.
- · Last season, Battle shot 89.9% from the line to rank 10th in the NCAA ... He is an 84.0% from the free throw line for his career.

Davis Reaches Milestones, Nearing Others, Ranks in UA 35th in Pts & 8th in Assists

- Davonte Davis scored 15 points versus Memphis in the Bahamas to give him 1,001 for his Razorback career.
- ^ Davis now sits at 1,089 points for 35th on the school's all-time list.
- Next: James Eldridge at 1,090, Alvin Robertson at 1,097, Michael Qualls at 1,100, Rashad Madden at 1,106, Brandon Dean at 1,130
- ^ Davis became the 46th player to score 1,000 points in a Razorback uniform and the third in the Eric Musselman era, joining Mason Jones (1,146 points in two seasons) and JD Notae (1,070 in two seasons).
- With six assists versus Missouri, Davis moved into the Razorback top 10. He has 306 for his career to rank 9th.
 Next: Todd Day at 319 and Alvin Robertson at 341.
 Davis grabbed his 500th rebound versus South Carolina and got his 300th career assist versus Tennessee. Combined
- with his career points, Davis became just the 2nd Hog to reach career triple of:

1,000 pts, - 500 rebs - 300 assists

^The only Hogs to accomplish the feat are Davis and Todd Day.

Davis 1,089 pts 515 rebs 306 assists
Day 2,395 pts 673 rebs 319 assists

- Davis has played 126 career games and is 5 games shy of entering the Razorback top 10 for games played. The record for games played is 139 by Lee Mayberry with 81 career starts, he is 10 shy of #10 on the UA list.
- ALL-TIME REBOUNDS AMONG UA "GUARDS": 1,015 Sidney Moncrief 673 Todd Day 517 DAVONTE DAVIS (HogStats)

Devo Doing Devo

- Many times, Davonte Davis makes a huge impact in wins without scoring.
- Versus Missouri, he only scored 8 points (2-of-4 FG, 4-of-4 FT) but he led the team with nine rebounds and six assists.
- Other "Devo" games this year: Alcorn (5 pts, 5 reb, 5 assists) Furman (7 pts, 10 reb, 8 assists) UNCW (14 pts, 6 reb, 6 assists)

Mitchell Makes Amends; Back on Double-Digit Bus Thanks to Consecutive Career Highs

- Makhi Mitchell only scored one point in the loss to Tennessee. PRIOR TO THAT, he had scored in double figures in a career-best, four-straight games including 12 vs Kentucky, then career-high 19 at Missouri, 10 at LSU and 14 vs Georgia.

 ^ Over that four-game span, Mitchell had: 13.8 ppg 8.8 rpg 60.7 FG% 80.8 FT% (21-26) 8 AST 7 BLK
- Mitchell shook off that 1-point game versus Tennessee with BACK-TO-BACK CAREER GAMES (at Miss State and at A&M)
- ^ Scored a then career-high 21 points at Miss State with nine rebounds.
- He was 8-of-12 from the field and 5-of-5 at the line ... The 8 FG made tied his career high
- Scored 15 of his 21 in the second half, making all five FT, with six of his nine rebounds and both blocked shots
- ^ Scored a career-high 22 points at Texas A&M with 13 rebounds.
- Set career highs for free throws made (10) and attempted (12) and tied his SEC career high for blocked shots (4).
- Scored 13 of his 22 in the first half
- ^ "Only" scored 13 with six rebounds in the win versus Missouri, but he added three assists
- OVER THE LAST EIGHT GAMES (including a 1-point, 1-rebound game vs Tennessee):
- ^ Seven games in double figures and three double-doubles AVERAGING: 14.0 pts & 8.0 rebs
- ^ Shooting 60.3% from the field (35-58) and 82.4% from the line (42-51) with 13 blocked shots

Long Arms of the Law

- · Chandler Lawson, who has a 7-7 wingspan, has 27 blocked shots this season.
- ^ Had a then career-high five blocked shots versus Stanford.
- ^ Tallied a career-high six blocked shots versus Duke All-American Kyle Filipowski.
- ^ Had three blocked shots in the win over Furman.
- ^ BTW, in the charity exhibition vs Purdue, he had three blocked shots and three steals guarding reigning Player of the Year Zach Edey.
- Lawson has 27 blocked shots in 27 games this season, bettering any of his previous years' totals.
- ^ FR at Oregon (14) SO at Oregon (12) JR at Memphis (9) SR at Memphis (19) GradSR at Arkansas (27)

Blocker Brings It ... Team's Hottest 3-Point Shooter Last Two Game

- · Coach Musselman praised the efforts of Layden Blocker in the loss at Florida and he had bright moments at Ole Miss.
- BLOCKER led the team with a career-high 14 points at Florida and led the team with three assists at Ole Miss.
- ^ He was a career-best 6-of-10 at the free throw line at Florida and added four rebounds and two steals.
- ^ He was a team-best +7 in 5:27 played versus Kentucky.
- ^ At Mizzou, Blocker started, was 2-of-2 from the field and 5-of-6 at the line with three offensive rebounds.
- DID YOU KNOW ... Blocker is second on the team lead with 21 steals and has led the team in steals 7 times.
- After starting the season 0-of-11 from 3-point range ..
- ^ Made his 1st career 3-pointer at Texas A&M and was 1-of-2 for the game
- ^ Next time out, also went 1-of-2 from deep.

Davenport Rebounds

- Jeremiah Davenport started in the Georgia win, but only played three minutes with zero stats. He did play 20 minutes versus Tennessee and scored eight points but had zero rebounds.
- · Davenport has 8 rebounds his last two games (at MSU and at A&M). Prior to that, he had just 30 boards for the season.
- At Mississippi State, grabbed a season-high five rebounds, including three offensive.
- ^ All four of his points came on two of his free throws: First, his putback came with 8:08 left to tie the game, 51-51 ... Second, his two free throws came with 6:56 left to get the Hogs to within one, 54-53
- At Texas A&M, had three rebounds (two offensive) with nine points and two steals.
- ^ Only made one 3-pointer (1-of-6) but, after being the 1st sub at 17:29, his one triple came at 17:03 for the Hogs' first points.
- Versus Missouri, had three rebounds with five points.

El Magnifico, Scored 15 in 2 of Hogs' SEC Wins; 11 Points from 1,000

- El Ellis did not play in the win at Missouri nor the loss at LSU. However, he started in the recent Georgia win and played 37:24, including all 20 minutes of the second half. He also played all 20 minutes of the second half in a start at Miss State.
- Vs UGA, he tied for the team lead in pts (15), rebs (5), assists (3) and steals (3) while making a season-high in 3-pointers (3).
- Ellis also scored 15 in the win over Texas A&M. He was just 3-of-11 from the field, but was 8-of-8 at the line.
- At Miss State, Ellis scored eight points, including four clutch points down the stretch, and led the team with four assists.
- $\bullet \ \, \text{Ellis also came up huge in the win over } \textbf{Duke} \ \text{with nine points and six assists with zero turnovers}. \\$
- Ellis, who played two years of Junior College basketball and scored 862 points, is in his third and final year of NCAA Division I basketball. He scored 843 points in two years at Louisville and has 140 points this year at Arkansas to give him 983 for his NCAA career. He needs 11 points to reach 1,000 for his career.

TEAM MISCELLANEOUS STATS

RECORD BREAKDOWN		
At Bud Walton Arena	2023-24: 9-5	Muss Era: 69-14
On The Road	2023-24: 2-5	Muss Era: 18-29
Neutral Site	2023-24: 2-3	Muss Era: 21-12
White "Razorbacks" Uni	2023-24: 2-0	Muss Era: 21-1 *
White '94 "Razorbacks" Uni	2023-24: 3-1	Muss Era: 26-8!
White "Hog" Uni	2023-24: 2-1	Muss Era: 18-5
White "Arkansas" Uni	2023-24: 2-0	Muss Era: 10-1
White "Hog A" Uni	2023-24: 0-2	Muss Era: 3-3
White "Slobbering Hog" Uni	2023-24: 1-1	Muss Era: 1-2
White Rd "Arkansas Razorbacks"	2023-24: 2-0	Muss Era: 2-0
Pink "Arkansas" Uni	2023-24: 0-0	Muss Era: 1-0
Cardinal "Arkansas" Uni	2023-24: 0-2	Muss Era: 10-17
Cardinal "Razorbacks" Uni	2023-24: 0-2	Muss Era: 2-5
Cardinal Camo "Arkansas" Uni	2023-24: 0-0	Muss Era: 4-0 ^^
Cardinal "Hog" Uni	2023-24: 1-1	Muss Era: 6-4 +
Cardinal "Arkansas Razorbacks" Uni	2023-24: 1-1	Muss Era: 2-2
Cardinal "Slobbering Hog" Uni	2023-24: 0-1	Muss Era: 1-2
Cardinal '94 "Razorbacks" Uni	2023-24: 0-1	Muss Era: 1-3 ~
Anthracite Uni	2023-24: 0-0	Muss Era: 1-2
* L at Vandy '23 • ! L at		
A home Wive Fordham S Ole N	licc '22-22 • ± hom/	1 M/ vc Tonn 122

"Lat vandy 23 • !Lat Baylor •	~ nome w vs ria 23
^ home W vs Fordham & Ole Miss '22-23	 + home W vs Tenn '22

r	С	м	С		A	
v	r	м	г	ĸ	ш	

When ARK wins tip When OPP wins tip	2023-24: 10-8 2023-24: 4-5	Muss Era: 72-27 Muss Era: 37-28
When ARK scores first	2023-24: 8-5	Muss Era: 63-21
When OPP scores first	2023-24: 6-8	Muss Era: 46-34

When OPP scores first 2023-24: 6-8 Muss Era: 46-34

LEADS AND DEFICITS

Leading at the half 2023-24: 13-2 Muss Era: 85-11

• 2023-24: home: 9-1 | road: 2-0 | neutral 2-1

Trailing at the half 2023-24: 1-11 Muss Era: 21-41

• 2023-24: home: 1-2 | road: 0-5 | neutral 0-2

Tied at the half 2023-24: 0-0 Muss Era: 2-1
• 2023-24: home: 0-0 | road: 0-0 | neutral 0-0
• 23-24 W/ 5:00 left Leading: 13-0 | Trailing: 1-13 | Tied: 0-0

 '23-24 W/ 2:00 left
 Leading: 12-0 | Trailing: 1-12 | Tied: 1-1

 • Muss Era
 Leading: 98-5 | Trailing: 9-45 | Tied: 2-5

 GMS decided by 1-to-5 pts
 2023-24: 5-2
 Muss Era: 24-18

 GMS decided by 6-to-10 pts
 2023-24: 4-4
 Muss Era: 27-17

 GMS decided by 11 + pts
 2023-24: 5-7
 Muss Era: 58-17

2023-24: 0-0

Leading: 97-6 | Trailing: 10-47 | Tied: 2-2

Muss Era: 5-3

OFFENSE

Overtime games

Muss Fra

Scoring less than 70 points 2023-24: 1-8 Muss Era: 20-28 Scoring 70-79 points 2023-24: 4-5 Muss Era: 40-21 Scoring 80-89 points 2023-24: 5-0 Muss Era: 30-6 Scoring 90-99 points 2023-24: 3-0 Muss Era: 15-0 Scoring 100+ points 2023-24: 1-0 Muss Era: 4-0 1-2 Hogs in Double Figures **2023-24:** 2-7 **Muss Era:** 6-19 3 Hogs in Double Figures **2023-24:** 7-3 Muss Era: 45-23 4 Hogs in Double Figures 2023-24: 2-3 Muss Era: 40-11 5-7 Hogs in Double Figures 2023-24· 3-0 Muss Era: 26-2 8+ Hogs in Double Figures **2023-24:** 0-0 Muss Era: 1-0 At least 1 Hog Scores 20+ 2023-24: 10-6 Muss Era: 55-26 2+ Hogs Score 20+ 2023-24: 1-0 Muss Era: 20-9

SHOOTING PER	CENTAGE	FG I	PCT	3FG	PCT
50% or Better	(Muss Era)	9-0	(37-2)	1-0	(8-1)
49.9% - 40%	(Muss Era)	2-7	(56-33)	6-0	(20-5)
39.9% - 30%	(Muss Era)	3-6	(16-19)	5-3	(36-19)
29 9% or Worse	(Muss Era)	0-0	(0-1)	2-10	(45-30)

REBOUNDING/TURNOVERS

out-repounding opponent	2023-24: 11-2	MUSS ELG: 00-11
Out-rebounded by opp.	2023-24: 3-11	Muss Era: 37-41
Rebounds are even	2023-24: 0-0	Muss Era: 4-3
Grabbing 10+ off reb	2023-24: 5-3	Muss Era: 55-27
Forcing 15+ turnovers	2023-24: 2-2	Muss Era: 53-22
Committing less than 15 TO	2023-24: 11-10	Muss Era: 81-31
Committing less than 15-10	2023-24: 11-10	Muss Era: 81-31

BY MONTH

In November	2023-24: 5-3	Muss Era: 26-4
In December	2023-24: 4-1	Muss Era: 24-6
In January	2023-24: 2-5	Muss Era: 20-21
In February	2023-24: 3-3	Muss Era: 23-14
In March	2023-24: 0-0	Muss Era: 16-9
In April	2023-24: 0-0	Muss Era: 0-0

PLAY	ER MI	SCE	LAN	EOUS	STA	TS
20+ POINT			MES			
Player	19-20	20-21	21-22	22-23	23-24	Career
Battle	0	4	5 * 0	12 3 *	6 0	27
Brazile Davenport	0	1	6	2	0	3 9
Davis	-	1	1	2	0	4
Ellis Graham	O JC	JC O	2	13 1	0	15 1
Harris	RS	Ö	Ö	i	0	i
Mark	-	2	1 *	3	8	14
Menifield Mitchell	0	0	0	5 0	1	5 2
30+/40+		CORIN		FS	_	
Player	19-20	20-21	21-22	22-23	23-24	Career
Battle	0/0	1/0	0/0 *	0/0	1/1	2/1
Ellis Mark	JC -	JC 0/0	0/0 0/0 *	2/0 0/0	0/0 2/0	2/0 2/0
Menifield	-	-	-	0/0	1/0	1/0
1+/3+ THR				IN A G		
Player	19-20	20-21	21-22	22-23	23-24	Career
Battle Blocker	9/0	9/5 -	6/5 * -	25/17	17/7 2/0	66/34 2/0
Brazile	-	-	10/0	5/3 *	12/1	27/4
Davenport	2/0	19/10	26/18	30/12	16/0	93/40
Davis Ellis	JC	2/0 JC	11/1 21/6	22/6 26/10	9/2 10/1	44/9 57/17
Graham	0/0	0/0	1/0	0/0	0/0	1/0
Lawson Mark	1/0	4/0 13/0	0/0 3/0 *	6/0 24/1	6/0	17/0 55/4
mark Mitchell	0	13/0 0	7/0	1/0	15/3 0/0	55/4 8/0
Menifield	-	-	-	21/18	7/2	28/20
Pinion	-	•	-	7/2	3/0	10/2
5+ REBOU		A GAM		22.22	22.27	
<u>Player</u> Battle	19-20 0	20-21 8	21-22 2 *	22-23 10	23-24 4	Career 24
Blocker	-	-	-	-	1	1
Brazile	-	- 14	16	6 *	12	34
Davenport Davis	1 -	14 15	19 14	16 16	1 9	51 54
Ellis	JC	JC	3	2	2	7
Graham Harris	6 RS	9	11 3	7 14	6 1	39
Harris Lawson	10	8 5	3	16	8	26 42
Mark	-	8	0 *	22	10	40
		•	·	-		
Menifield	-	-	-	8 19	1	9 57
mark Menifield Mitchell Pinion		4	20	8 19 1	1 11 0	9 57 1
Menifield Mitchell	-	4 - N A GA	-	19	11	57
Menifield Mitchell Pinion 3+/5+ ASS Player	3 - SISTS II 19-20	4 - N A GA 20-21	- 20 - ME 21-22	19 1 22-23	11 0 23-24	57 1 Career
Menifield Mitchell Pinion 3+/5+ ASS Player Battle	3 SISTS II	4 - N A GA	- 20 - ME	19 1	11 0 23-24 2/1	57 1 <u>Career</u> 14/1
Menifield Mitchell Pinion 3+/5+ ASS Player Battle Blocker	- 3 - SISTS II 19-20 1/0	- 4 - N A GA 20-21 5/2 - 4/3	- 20 - ME 21-22	19 1 22-23 6/1 - 8/3	23-24 2/1 4/1 3/0	57 1 <u>Career</u> 14/1 4/1 16/6
Menifield Mitchell Pinion 3+/5+ ASS Player Battle Blocker Davenport Davis	- 3 - 19-20 1/0 - 0/0	- 4 - 20-21 5/2 - 4/3 9/4	- 20 - ME 21-22 0/0 * - 2/0 18/6	19 1 22-23 6/1 - 8/3 18/4	23-24 2/1 4/1 3/0 10/4	57 1 Career 14/1 4/1 16/6 55/18
Menifield Mitchell Pinion 3+/5+ ASS Player Battle Blocker Davenport Davis Ellis	- 3 - 19-20 1/0 - 0/0 - JC	- 4 - N A GA 20-21 5/2 - 4/3 9/4 JC	20 - ME 21-22 0/0 * - 2/0 18/6 7/1	19 1 22-23 6/1 - 8/3 18/4 25/15	23-24 2/1 4/1 3/0 10/4 6/2	57 1 Career 14/1 4/1 16/6 55/18 38/18
Menifield Mitchell Pinion 3*/5* ASS Player Battle Blocker Davenport Davis Ellis Graham Harris	- 3 - 19-20 1/0 - 0/0 - JC 2/0 RS	- 4 - 20-21 5/2 - 4/3 9/4 JC 0/0 0/0	- 20 - ME 21-22 0/0 * - 2/0 18/6 7/1 8/2 1/0	19 1 22-23 6/1 - 8/3 18/4 25/15 1/0 0/0	23-24 2/1 4/1 3/0 10/4 6/2 1/0 0/0	57 1 1 2 14/1 4/1 16/6 55/18 38/18 12/2 1/0
Menifield Mitchell Pinion 3+/5+ ASS Player Battle Blocker Davenport Davis Ellis Graham Harris Lawson	- 3 - 19-20 1/0 - 0/0 - JC 2/0	- 4 - 20-21 5/2 - 4/3 9/4 JC 0/0 0/0 1/1	20 - ME 21-22 0/0 * - 2/0 18/6 7/1 8/2 1/0 0/0	19 1 22-23 6/1 - 8/3 18/4 25/15 1/0 0/0 2/0	23-24 2/1 4/1 3/0 10/4 6/2 1/0 0/0 1/0	57 1 1 2 14/1 4/1 16/6 55/18 38/18 12/2 1/0 10/3
Menifield Mitchell Pinion 3*/5* AS: Player Battle Blocker Davenport Davis Ellis Graham Harris Lawson Mark	- 3 - 19-20 1/0 - 0/0 - JC 2/0 RS	- 4 - 20-21 5/2 - 4/3 9/4 JC 0/0 0/0	- 20 - ME 21-22 0/0 * - 2/0 18/6 7/1 8/2 1/0	19 1 22-23 6/1 - 8/3 18/4 25/15 1/0 0/0	23-24 2/1 4/1 3/0 10/4 6/2 1/0 0/0 1/0 6/1	57 1 1 2 14/1 4/1 16/6 55/18 38/18 12/2 1/0
Menifield Mitchell Pinion 3*/5* AS: Player Battle Blocker Davenport Davis Ellis Graham Harris Lawson Mark Menifield Mitchell	- 3 - 19-20 1/0 - 0/0 - JC 2/0 RS	- 4 - 20-21 5/2 - 4/3 9/4 JC 0/0 0/0 1/1 9/2 - 0	20 21-22 0/0 * 2/0 18/6 7/1 8/2 1/0 0/0 4/0 * - 5/2	22-23 6/1 - 8/3 18/4 25/15 1/0 0/0 2/0 10/4 18/9 4/0	23-24 2/1 4/1 3/0 10/4 6/2 1/0 0/0 1/0 6/1 3/1 3/0	57 1 1 2 14/1 4/1 16/6 55/18 38/18 12/2 1/0 10/3 29/7 21/10 12/2
Menifield Mitchell Pinion 3*/5* AS: Player Battle Blocker Davenport Davis Ellis Graham Harris Lawson Mark Menifield Mitchell Pinion	3 19-20 1/0 - 0/0 - JC 2/0 RS 6/2 - 0	- 4 - 20-21 5/2 - 4/3 9/4 JC 0/0 0/0 1/1 9/2 - 0	20 - 21-22 0/0 * - 2/0 18/6 7/1 8/2 1/0 0/0 4/0 *	22-23 6/1 - 8/3 18/4 25/15 1/0 0/0 2/0 10/4 18/9	23-24 2/1 4/1 3/0 10/4 6/2 1/0 0/0 1/0 6/1 3/1	Career 14/1 4/1 16/6 55/18 38/18 12/2 1/0 10/3 29/7 21/10
Menifield Mitchell Pinion 3*/5* ASS Player Battle Blocker Davenport Davis Ellis Graham Harris Lawson Mark Menifield Mitchell Pinion 3* BLOCKS	3 - 19-20 1/0 - 0/0 - JC 2/0 RS 6/2 - 0	- 4 - 20-21 5/2 - 4/3 9/4 JC 0/0 0/0 1/1 9/2 - 0 - 5AME	20 20 21-22 0/0 * 2/0 18/6 7/1 8/2 1/0 0/0 4/0 * 5/2	22-23 6/1 - 8/3 18/4 25/15 1/0 0/0 2/0 10/4 18/9 4/0 1/0	23-24 2/1 4/1 3/0 10/4 6/2 1/0 0/0 1/0 6/1 3/1 3/0 0/0	57 1 1 4/1 16/6 55/18 38/18 12/2 1/0 10/3 29/7 21/10 12/2 1/0
Menifield Mitchell Pinion 3-/5+ AS Player Battle Blocker Davenport Davis Ellis Graham Harris Lawson Mark Menifield Mitchell Pinion 3+ BLOCK Player	3 19-20 1/0 - 0/0 - JC 2/0 RS 6/2 - 0	- 4 - 20-21 5/2 - 4/3 9/4 JC 0/0 0/0 1/1 9/2 - 0	20 21-22 0/0 * 2/0 18/6 7/1 8/2 1/0 0/0 4/0 * - 5/2	22-23 6/1 - 8/3 18/4 25/15 1/0 0/0 2/0 10/4 18/9 4/0	23-24 2/1 4/1 3/0 10/4 6/2 1/0 0/0 1/0 6/1 3/1 3/0	57 1 14/1 4/1 16/6 55/18 38/18 12/2 1/0 10/3 29/7 21/10 12/2
Menifield Mitchell Pinion 3*/5* ASS Player Battle Blocker Davis Ellis Graham Harris Lawson Mark Menifield Mitchell Pinion 3* BLOCKS Player Brazile Blocker	3 - 19-20 1/0 - 0/0 - JC 2/0 RS 6/2 - - 0 0 - 19-20	- 4 - 20-21 5/2 - 4/3 9/4 JC 0/0 0/0 1/1 9/2 - 0 - 20-21	20 - 20 - 21-22 0/0 * - 2/0 18/6 7/1 8/2 1/0 0/0 4/0 * - 5/2 - 21-22 5 * -	22-23 6/1 - 8/3 18/4 25/15 1/0 0/0 2/0 10/4 18/9 4/0 1/0	23-24 2/1 4/1 3/0 10/4 6/2 1/0 0/0 1/0 6/1 3/1 3/0 0/0 23-24 3 1	57 1 14/1 4/1 16/6 55/18 38/18 12/2 1/0 10/3 29/7 21/10 12/2 1/0 Career 9
Menifield Mitchell Pinion 3-/5+ AS Player Battle Blocker Davenport Davis Ellis Graham Harris Lawson Mark Menifield Mitchell Pinion 3- BLOCK Player Brazile Blocker Graham	3 - 19-20 1/0 - 0/0 - JC 2/0 RS 6/2 0 - 19-20	- 4 - 20-21 5/2 - 4/3 9/4 JC 0/0 0/0 1/1 9/2 - 0 - 20-21 - 4	20 21-22 0/0 * 2/0 18/6 7/1 8/2 1/0 0/0 4/0 * 5/2 21-22 5 * 2	19 1 22-23 6/1 - 8/3 18/4 25/15 1/0 0/0 2/0 10/4 18/9 4/0 1/0	23-24 2/1 3/0 10/4 6/2 1/0 0/0 1/0 6/1 3/1 3/0 0/0 23-24 3 1	57 1 Career 14/1 4/1 16/6 55/18 38/18 12/2 1/0 10/3 29/7 21/10 12/2 1/0 Career 9 1
Menifield Mitchell Pinion 3*/5+ AS: Player Battle Blocker Davenport Davis Ellis Graham Harris Lawson Mark Menifield Mitchell Pinion 3* BLOCK: Player Brazile Blocker Graham Lawson	3 - 19-20 1/0 - 0/0 - JC 2/0 RS 6/2 - - 0 0 - 19-20	- 4 - 20-21 5/2 - 4/3 9/4 JC 0/0 0/0 1/1 9/2 - 0 - 20-21	20 - 20 - 21-22 0/0 * - 2/0 18/6 7/1 8/2 1/0 0/0 4/0 * - 5/2 - 21-22 5 * -	22-23 6/1 - 8/3 18/4 25/15 1/0 0/0 2/0 10/4 18/9 4/0 1/0	23-24 2/1 4/1 3/0 10/4 6/2 1/0 0/0 1/0 6/1 3/1 3/0 0/0 23-24 3 1	57 1 14/1 4/1 16/6 55/18 38/18 12/2 1/0 10/3 29/7 21/10 12/2 1/0 Career 9
Menifield Mitchell Pinion 3 - / 5 + AS Player Battle Blocker Davenport Davis Ellis Graham Harris Lawson Mark Menifield Mitchell Pinion 3 + BLOCK Player Brazile Blocker Graham Lawson Mark Mitchell Mitchell Mitchell Mitchell Mitchell Mitchell Mitchell	3 - 19-20 1/0 - 0/0 - JC 2/0 RS 6/2 0 - 19-20	- 4 - 20-21 5/2 - 4/3 9/4 JC 0/0 0/0 1/1 9/2 - 0 20-21 4 0 0	20 20 21-22 20/0 * 2/0 18/6 7/1 8/2 1/0 0/0 4/0 * 5/2 - 21-22 5 * 2 1	19 1 22-23 6/1 - - 8/3 18/4 25/15 1/0 2/0 10/4 18/9 4/0 1/0 22-23 1 - 1 3 0 6	23-24 2/1 4/1 3/0 10/4 6/2 1/0 0/0 1/0 6/1 3/1 3/0 0/0 23-24 3 1 1 3 2 6	57 1 Career 14/1 4/1 16/6 55/18 38/18 12/2 1/0 10/3 29/7 21/10 12/2 1/0 Career 9 1 10 7
Menifield Mitchell Pinion 3*/5* ASS Player Battle Blocker Davenport Davis Ellis Graham Harris Lawson Mark Menifield Mitchell Pinion 3* BLOCK Player Brazile Blocker Graham Lawson Mark Mitchell Pinion	3 - 19-20 1/0 - 0/0 - JC 2/0 RS 6/2 - 0 - 0 - 2 0 0 - 0 - 2 0 - 0 - 0 - 0	- 4 - 20-21 5/2 - 4/3 9/4 JC O/O 0/0 1/1 9/2 - 0 	20 21-22 0/0 * - 2/0 18/6 7/1 8/2 1/0 0/0 4/0 * - 5/2 - 21-22 5 * - 2 1 0 *	19 1 22-23 6/1 - 8/3 18/4 25/15 1/0 0/0 2/0 10/4 18/9 4/0 1/0 22-23 1 - 1 3 0	23-24 2/1 4/1 3/0 10/4 6/2 1/0 0/0 1/0 0/0 1/0 0/0 23-24 3 1 1 3 2	Career 14/1 4/1 16/6 55/18 38/18 12/2 1/0 10/3 29/7 21/10 12/2 1/0 Career 9 1 10 7 12
Menifield Mitchell Pinion 3*/5* ASS Player Battle Blocker Davenport Davis Ellis Graham Harris Lawson Mark Menifield Mitchell Pinion 3* BLOCK Player Brazile Blocker Graham Lawson Mark Mitchell Pinion 3* SLOCK Player Brazile Blocker Graham Lawson Mark Mitchell Pinion 3* STEALS	3 - 3 - 3 - 3 - 3 - 3 - 3 - 3 - 3 - 3 -	- 4 - 20-21 5/2 - 4/3 9/4 JC 0/0 0/0 1/1 9/2 - 0 - 5AME 20-21 - 4 0 0 0	20 21-22 0/0 * - 2/0 18/6 7/1 8/2 1/0 0/0 4/0 * - 5/2 - 21-22 5 * - 2 1 0 0 * 6 - -	19 1 22-23 6/1 - - 8/3 18/4 25/15 1/0 2/0 10/4 18/9 4/0 1/0 22-23 1 - 1 3 0 6	11 0 23-24 2/1 4/1 10/4 6/2 1/0 0/0 1/0 0/0 1/0 0/0 23-24 3 1 1 3 2 6 1	57 1 Career 14/1 4/1 16/6 55/18 38/18 12/2 1/0 10/3 29/7 21/10 12/2 1/0 Career 9 1 10 7 12 12 18
Menifield Mitchell Pinion 3*/5* ASS Player Battle Blocker Davis Ellis Graham Harris Lawson Mark Menifield Mitchell Pinion 3* BLOCKS Player Brazile Blocker Graham Lawson Mark Mitchell Pinion 3* STEAL Player	3 - 3 - 3 - 3 - 3 - 3 - 3 - 3 - 3 - 3 -	- 4 - 20-21 5/2 - 4/3 9/4 JC 0/0 0/0 1/1 9/2 - 0 0 	20 - 21-22 0/0 * - 2/0 18/6 7/1 8/2 1/0 0/0 4/0 * - 5/2 - 2 1-22 5 * - 2 1 0 * 6 - 21-22	22-23 6/1 -8/3 18/4 25/15 1/0 0/0 2/0 10/4 18/9 4/0 1/0 22-23 1 -1 0 6 0	11 0 23-24 2/1 4/1 10/4 6/2 1/0 0/0 1/0 6/1 3/1 3/1 3/1 1 1 3 2 6 1	Career 14/1 4/1 16/6 55/18 38/18 12/2 1/0 10/3 29/7 21/10 12/2 1/0 Career 9 1 10 7 7 12 18 1 Career Career 10 7 7 12 18 1 1 Career 10 10 10 10 10 10 10 10 10 10 10 10 10
Menifield Mitchell Pinion 3*/5* ASS Player Battle Blocker Davenport Davis Ellis Graham Harris Lawson Mark Menifield Mitchell Pinion 3* BLOCK Player Brazile Blocker Graham Lawson Mark Mitchell Pinion 3* STEAL Player Blattle	3 - 3 - 3 - 3 - 3 - 3 - 3 - 3 - 3 - 3 -	-4 -20-21 5/2 -4/3 9/4 JC 0/0 0/0 1/1 9/2 -0 - 	20 - 21-22 0/0 * - 2/0 18/6 7/1 8/2 1/0 0/0 4/0 * - 5/2 - 2 1 0 * 6 - 21-22 0 * - 2	19 1 22-23 6/1 - 8/3 18/4 25/15 1/0 2/0 10/4 18/9 4/0 1/0 22-23 1 - 1 3 0 6 0	11 0 23-24 2/1 4/1 3/0 10/4 6/2 1/0 6/1 3/0 0/0 1/0 0/0 23-24 3 1 1 3 2 6 1	57 1 Career 14/1 4/1 16/6 55/18 38/18 12/2 1/0 10/3 29/7 21/10 12/2 1/0 Career 9 1 10 7 12 18 1 1 Career 2 2
Menifield Mitchell Pinion 3*/5* ASS Player Battle Blocker Davis Ellis Graham Harris Lawson Mark Menifield Mitchell Pinion 3* BLOCKS Player Brazile Blocker Graham Lawson Mark Mitchell Pinion 3* STEAL Player Battle Blocker Davenport	3 - 3 - 3 - 3 - 3 - 3 - 3 - 3 - 3 - 3 -	- 4 - 20-21 - 5/2 - 4/3 - 9/4 - JC - 0/0 0/0 0/0 1/1 9/2 - 0 0	20 20 21-22 0/0 * 2/0 18/6 7/1 8/2 1/0 0/0 4/0 * 21-22 5 * 2 1 0 * 6 2 21-22 0 * 1	22-23 6/1 -8/3 18/4 25/15 1/0 0/0 2/0 10/4 18/9 4/0 1/0 22-23 1 -1 3 0 6 0	11 0 23-24 2/1 4/1 10/2 10/4 6/2 1/0 0/0 1/0 3/1 3/1 3/1 3/1 3/1 2 6 1 1 2 2 6 2	Career 14/1 4/1 16/6 55/18 38/18 12/2 1/0 10/3 29/7 21/10 12/2 1/0 Career 9 1 10 7 12 18 1 Career 2 2 3
Menifield Mitchell Pinion 3*/5* ASS Player Battle Blocker Davenport Davis Ellis Graham Harris Lawson Mark Menifield Mitchell Pinion 3* BLOCK Player Brazile Blocker Graham Lawson Mark Mitchell Pinion 3* STEAL Player Blattle Blocker Davenport Davis	3 - 3 - 19-20 1/0 - 0/0 - 19-20 - 0 - 0 - 0 - 0 - 0 - 0 - 0 - 0 - 0	- 4 20-21 5/2 - 4/3 9/4 JC O/O 0/O 1/1 9/2 - 0 	20 - 21-22 0/0 * - 2/0 18/6 7/1 8/2 1/0 0/0 4/0 * - 5/2 - 2 1 1 0 * 6 - 2 1-22 0 * - 1 3	22-23 6/1 - - 8/3 18/4 25/15 1/0 0/0 2/0 1/0 18/9 4/0 1/0 22-23 1 - 1 3 0 6 0	11 0 23-24 2/1 4/1 10/4 6/2 1/0 0/0 0/0 0/0 3/1 3/0 0/0 0/0 23-24 1 1 23-24 0 2 0 1	57 1 Career 14/1 4/1 16/6 55/18 38/18 12/2 1/0 10/3 29/7 21/10 12/2 1/0 Career 9 1 10 7 12 18 1 Career 2 2 3 3 12
Menifield Mitchell Pinion 3*/5* ASS Player Battle Blocker Davis Ellis Graham Harris Lawson Mark Menifield Mitchell Pinion 3* BLOCKS Player Brazile Blocker Graham Lawson Mark Mitchell Pinion 3* STEAL Player Battle Blocker Graham Lawson Mark Mitchell Pinion 3* STEAL Player Battle Blocker Davenport Davis Ellis Graham	3 - 3 - 3 - 3 - 3 - 3 - 3 - 3 - 3 - 3 -	- 4 - 20-21 - 5/2 - 4/3 - 9/4 - JC - 0/0 0/0 1/1 9/2 - 0 	20 20 21-22 20/0 * 2/0 18/6 7/1 8/2 1/0 0/0 4/0 * 21-22 5 * 2 1 0 * 6 2 21-22 0 * 2 1 3 0 2 2	22-23 6/1 -8/3 18/4 25/15 1/0 0/0 2/0 10/4 18/9 4/0 1/0 22-23 1 -1 3 0 6 0 0 22-23 2 -0 5 3 3	11 0 23-24 2/1 4/1 10/4 6/2 1/0 0/0 1/0 3/1 3/1 3/0 2 6 6 1 1 23-24 0 2 0 1 1	Career 14/1 4/1 16/6 55/18 38/18 12/2 1/0 10/3 29/7 21/10 12/2 1/0 10 1/2 18 1 1 Career 9 1 10 7 12 18 1 Career 2 2 3 12 4 4
Menifield Mitchell Pinion 3*/5* ASS Player Battle Blocker Davenport Davis Ellis Graham Harris Lawson Mark Menifield Mitchell Pinion 3* BLOCK Player Brazile Blocker Graham Lawson Mark Mitchell Pinion 3* STEAL Player Blocker Davis Ellis Blocker Davis Blocker Davis Ellis Blocker Blocker Davis Ellis Blocker Blocker Davis Ellis Blocker Blocker Davis Ellis Blocker Bl	3 - 3 - 3 - 3 - 3 - 3 - 3 - 3 - 3 - 3 -	- 4 - 20-21 - 5/2 - 4/3 - 9/4 - JC - 0/0 0 1/1 - 9/2 - 0 	20 - 20 - 21-22 0/0 * - 2/0 18/6 7/1 8/2 1/0 0/0 4/0 * - 5/2 - 2 1 1 0 * 6 - 21-22 0 * - 1 3 0 2 2 0	22-23 6/1 - - 8/3 18/4 25/15 1/0 0/0 2/0 10/4 18/9 4/0 1/0 22-23 1 - 1 3 0 6 0	11 0 23-24 2/1 4/1 10/4 6/2 1/0 0/0 0/0 0/0 0/0 3/1 3/0 0/0 0/0 1/0 23-24 0 2 0 1 1	Career 14/1 4/1 16/6 55/18 38/18 12/2 1/0 10/3 29/7 21/10 12/2 1/0 Career 9 1 10 7 12 18 1 1 Career 2 2 3 12 4 4 4 1
Menifield Mitchell Pinion 3*/5+ ASS Player Battle Blocker Davenport Davis Ellis Graham Harris Lawson Mark Menifield Mitchell Pinion 3* BLOCK Player Brazile Blocker Graham Lawson Mark Mitchell Pinion 3* STEAL Player Battle Blocker Davenport Davis Ellis Graham Harris Lawson	3 - 3 - 3 - 3 - 3 - 3 - 3 - 3 - 3 - 3 -	- 4 - 20-21 - 5/2 - 4/3 - 9/4 - JC - 0/0 0/0 1/1 9/2 - 0 	20 20 21-22 20/0 * 2/0 18/6 7/1 8/2 1/0 0/0 4/0 * 21-22 5 * 2 1 0 * 6 2 21-22 0 * 2 1 3 0 2 2	22-23 6/1 -8/3 18/4 25/15 1/0 0/0 2/0 10/4 18/9 4/0 1/0 22-23 1 -1 3 0 6 0 0 22-23 2 -0 5 3 3	11 0 23-24 2/1 4/1 10/4 6/2 1/0 0/0 1/0 3/1 3/1 3/0 2 6 6 1 1 23-24 0 2 0 1 1	Career 14/1 4/1 16/6 55/18 38/18 12/2 1/0 10/3 29/7 21/10 12/2 1/0 10 1/2 18 1 1 Career 9 1 10 7 12 18 1 Career 2 2 3 12 4 4
Menifield Mitchell Pinion 3*/5* ASS Player Battle Blocker Davenport Davis Ellis Graham Harris Lawson Mark Menifield Mitchell Pinion 3* BLOCK Player Brazile Blocker Graham Lawson Mark Mitchell Pinion 3* STEALS Player Battle Blocker Davenport Davenport Davis Ellis Graham Harris Lawson Mark Menifield	3 - 3 - 3 - 3 - 3 - 3 - 3 - 3 - 3 - 3 -	-4 4 - 20-21 5/2 - 4/3 9/4 JC 0/0 0/0 1/1 9/2 - 0 4 0 0 0 4 0 0 0	20 - 20 - 21-22 0/0 * - 2/0 18/6 7/1 8/2 1/0 0/0 4/0 * - 5/2 - 2 1 0 * 6 - 21-22 0 * - 1 3 0 0 2 0 0 1 *	22-23 6/1 - - 8/3 18/4 25/15 1/0 0/0 2/0 10/4 18/9 4/0 1/0 22-23 1 - 1 3 0 6 0 0 22-23 2 - 0 0 0 1 1 3 0 0 0 1 1 1 1 1 1 1 1 1 1 1	11 0 23-24 2/1 4/1 10/4 6/2 1/0 0/0 1/0 0/0 0/0 3/1 3/0 0/0 0/0 1 1 3 2 2 6 1 1 2 3-24 0 2 0 1 0 1 0 1 0 1 0 0 0 0 1 0 0 0 0 0	57 1 Career 14/1 4/1 16/6 55/18 38/18 12/2 1/0 10/3 29/7 21/10 12/2 1/0 Career 9 1 10 7 12 18 1 Career 2 2 3 12 4 4 1 1 13 3
Menifield Mitchell Pinion 3*/5* ASS Player Battle Blocker Davenport Davis Ellis Graham Harris Lawson Mark Menifield Mitchell Pinion 3* BLOCK Player Brazile Blocker Graham Lawson Mark Mitchell Pinion 3* STEALS Player Battle Blocker Davenport Davis Ellis Graham Lawson Mark Mitchell Pinion 3* STEALS Player Battle Blocker Davenport Davis Ellis Graham Harris Lawson Mark Menifield Mitchell	3 - 3 - 3 - 3 - 3 - 3 - 3 - 3 - 3 - 3 -	- 4 - 20-21 - 5/2 - 4/3 - 9/4 - JC - 0/0 0/0 1/1 9/2 - 0 	20 21-22 0/0 * - 2/0 18/6 7/1 8/2 1/0 0/0 4/0 * - 5/2 - 21-22 0 * - 1 3 0 2 0 0 0 0	22-23 6/1 -8/3 18/4 25/15 1/0 0/0 2/0 0/0 10/4 18/9 4/0 1/0 1/0 22-23 1 -1 0 6 0 0 22-23 2 -0 0 5 3 0 0 1 3 0 0 1 3 0 0 1 3 0 0 0 0 0 0 0	11 0 23-24 2/1 4/1 10/4 6/2 1/0 0/0 0/0 1/0 3/1 1 1 3 2 6 1 2 2 0 1 2 1 0 0 1 0 0 0 0 0 0 0 0 0 0	Career 14/1 4/1 16/6 55/18 38/18 12/2 1/0 10/3 29/7 21/10 12/2 1/0 Career 9 1 10 7 12 18 1
Menifield Mitchell Pinion 3*/5+ ASS Player Battle Blocker Davenport Davis Ellis Graham Harris Lawson Mark Menifield Mitchell Pinion 3* BLOCK: Player Brazile Blocker Graham Lawson Mark Mitchell Pinion 3* STEALS Player Bayer Bayer Bayer Bayer Davenport Davis Ellis Graham Harris Lawson Mark Mitchell Pinion 3* STEALS Player Bayer Davenport Davis Ellis Graham Harris Lawson Mark Menifield Mitchell DUNKS	3 - 3 - 3 - 3 - 3 - 3 - 3 - 3 - 3 - 3 -	- 4 - 20-21 - 5/2 - 4/3 - 9/4 - JC - 0/0 0 0/0 - 1/1 - 9/2 - 0 	20 20 21-22 0/0 * 2/0 18/6 7/1 8/2 1/0 0/0 4/0 * 5/2 - 21-22 0 * 21-22 0 * 2 0 * 2 0 0 1 * 2 0 0 1 * 2 0 0 1 * 2 0 0 1 * 2 0 0 1 * 2 0 0 1 * 2 0 0 1 * 2 0 0 1 * 2 0 0 0 1 * 2 0 0 0 1 * 2 0 0 0 1 * 2 0 0 0 1 * 2 0 0 0 1 * 2 0 0 0 1 * 2 0 0 0 0 1 * 2 0 0 0 0 1 * 2 0 0 0 0 1 * 2 0 0 0 0 1 * 2 0 0 0 0 1 * 2 0 0 0 0 1 * 2 0 0 0 0 0 0 0 0 0 0 0 0 0 0 0 0 0 0	22-23 6/1 -8/3 18/4 25/15 1/0 0/0 2/0 10/4 18/9 4/0 1/0 22-23 1 -3 0 6 0 0 22-23 2 -0 0 5 3 0 0 1 3 3 0 4 4 4 4 4 4 4 4 4 4 5 1 6 6 6 6 7 8 9 9 9 9 9 9 9 9 9 9 9 9 9 9 9 9 9 9	11 0 23-24 2/1 4/1 10/4 6/2 1/0 0/0 0/0 23-24 3 1 1 1 3 2 6 6 1 2 0 0 1 0 0 0 0 0 0 0 0 0 0 0 0 0 0 0	Career 14/1 4/1 16/6 55/18 38/18 12/2 1/0 10/3 29/7 21/10 12/2 1/0 Career 9 1 10 7 7 12 18 1
Menifield Mitchell Mitchell Pinion 3*/5* ASS Player Battle Blocker Davenport Davis Ellis Graham Harris Lawson Mark Menifield Mitchell Pinion 3* BLOCKS Player Brazile Blocker Graham Lawson Mark Mitchell Pinion 3* STEAL Player Battle Blocker Graham Lawson Mark Mitchell Pinion 3* STEAL Player Davenport Davis Ellis Graham Harris Lawson Mark Menifield Mitchell DUNKS Player	3 - 3 - 3 - 3 - 3 - 3 - 3 - 3 - 3 - 3 -	- 4 - 20-21 - 5/2 - 4/3 - 9/4 - JC - 0/0 0/0 0/0 1/1 9/2 - 0 	20 20 21-22 20/0 * 2/0 18/6 7/1 8/2 1/0 0/0 4/0 * 5/2 - 2 1-22 5 * 2 1 0 * 6 - 2 1 3 0 2 0 0 1 * 2 2 0 2 21-22 21-	22-23 6/1 -8/3 18/4 25/15 1/0 0/0 2/0 10/4 18/9 4/0 1/0 22-23 1 -1 0 6 0 0 22-23 2 -0 5 3 3 4 0 1 1 3 3 4 4 25/15 1 1 3 4 4 5 1 1 1 1 1 1 1 1 1 1 1 1 1 1 1 1 1	11 0 23-24 2/1 4/1 10/4 6/2 1/0 0/0 1/0 0/0 0/0 3/1 3/0 0/0 0/0 1 1 3 2 2 6 1 1 2 3-24 0 2 0 1 0 1 0 1 0 1 0 0 0 0 1 0 0 0 0 0	57 1 Career 14/1 4/1 16/6 55/18 38/18 12/2 1/0 10/3 29/7 21/10 12/2 1/0 Career 9 1 10 7 12 18 1 Career 2 2 3 12 4 4 1 1 13 3
Menifield Mitchell Pinion 3*/5* ASS Player Battle Blocker Davenport Davis Ellis Graham Harris Lawson Mark Menifield Mitchell Pinion 3* BLOCK Player Brazile Blocker Graham Lawson Mark Mitchell Pinion 3* STEAL Player Battle Blocker Davenport Davis Ellis Graham Harris Lawson Mark Mitchell Pinion 3* STEAL Player Battle Blocker Davenport Davis Ellis Graham Harris Lawson Mark Menifield Mitchell DUNKS Player Battle Blocker	3 - 3 - 3 - 3 - 3 - 3 - 3 - 3 - 3 - 3 -	- 4 - 20-21 - 5/2 - 4/3 - 9/4 - JC - 0/0 0 0/0 - 1/1 - 9/2 - 0 	20 21-22 0/0 * - 2/0 18/6 7/1 8/2 1/0 0/0 4/0 * - 5/2 - 2 1 0 * 6 - 2 1-22 0 * 1 3 0 2 0 0 1 * 2 NA * - 2	22-23 6/1 -8/3 18/4 25/15 1/0 0/0 2/0 10/4 18/9 4/0 1/0 22-23 1 -3 0 6 0 0 22-23 2 -0 5 3 3 4 0 0 1 3 3 4 4 4 5 1 1 1 1 1 1 1 1 1 1 1 1 1 1 1 1	11 0 23-24 2/1 4/1 10/4 6/2 1/0 0/0 0/0 2 3/1 1 1 3 3/1 3/0 1/0 6/1 3/1 3/1 3/0 1/0 6/1 3/1 1 1 0 0 0 0 0 0 0 0 0 0 0 0 0 0 0 0 1 0 0 1 0 0 1 0 0 0 0 1 0	Career 1 1 1 1 1 1 1 1 1 1 1 1 1 1 1 1 1 1
Menifield Mitchell Mitchell Pinion 3*/5* ASS Player Battle Blocker Davenport Davis Ellis Graham Harris Lawson Mark Menifield Mitchell Pinion 3* BLOCKS Player Brazile Blocker Graham Lawson Mark Mitchell Pinion 3* STEAL Player Battle Blocker Davenport Davis Ellis Graham Harris Lawson Mark Mitchell Pinion 3* STEAL Player Battle Blocker Davenport Davis Ellis Graham Harris Lawson Mark Menifield Mitchell DUNKS Player Battle Blocker Brazile	3 - 3 - 3 - 3 - 3 - 3 - 3 - 3 - 3 - 3 -	- 4 - 20-21 - 5/2 - 4/3 - 9/4 - JC - 0/0 - 1/1 - 9/2 - 0 4 - 0 - 0 	20 20 21-22 0/0 * 21-22 5 * 2 1 0 * 6 - 2 21-22 0 0 * 2 21-22 0 * 2 21-22 NA * NA	22-23 6/1 -8/3 18/4 25/15 1/0 0/0 2/0 10/4 18/9 4/0 1/0 22-23 1 -1 3 0 6 0 0 22-23 2 -0 0 5 3 3 4 4 0 22-23 2 -1 0 1 3 3 4 4 4 4 4 4 5 5 5 5 6 6 7 7 8 7 8 8 8 8 8 9 8 9 9 9 9 9 9 9 9 9	11 0 23-24 2/1 4/1 10/4 6/2 10/0 10/0 10/0 10/0 10/0 23-24 3 1 1 23-24 0 1 1 0 0 5 0 2 2 2 2 2 0 1 1 1 5 2 2 2 2 0 1 1 1 0 0 5 0	Career 14/1 4/1 16/6 55/18 38/18 12/2 1/0 10/3 29/7 21/10 12/2 1/0 10/3 18 1 1 1
Menifield Mitchell Pinion 3*/5* ASS Player Battle Blocker Davenport Davis Ellis Graham Harris Lawson Mark Menifield Mitchell Pinion 3* BLOCK Player Brazile Blocker Graham Lawson Mark Mitchell Pinion 3* STEALS Player Battle Blocker Davenport Davis Ellis Graham Lawson Mark Mitchell Pinion 1* STEALS Player Battle Blocker Davenport Davis Ellis Graham Harris Lawson Mark Menifield Mitchell DUNKS Player Battle Blocker Brazile Blocker Brazile Blocker Davenport	3 - 3 - 3 - 3 - 3 - 3 - 3 - 3 - 3 - 3 -	- 4 - 20-21 - 5/2 - 4/3 - 9/4 - JC - 0/0 0 0/0 - 1/1 - 9/2 - 0 	20 21-22 0/0 * - 2/0 18/6 7/1 8/2 1/0 0/0 4/0 * - 5/2 - 2 1 0 * 6 - 2 1-22 0 * 1 3 0 2 0 0 1 * 2 NA * - 2	22-23 6/1 -8/3 18/4 25/15 1/0 0/0 2/0 10/4 18/9 4/0 1/0 22-23 1 -3 0 6 0 0 22-23 2 -0 5 3 3 4 0 0 1 3 3 4 4 4 5 1 1 1 1 1 1 1 1 1 1 1 1 1 1 1 1	11 0 23-24 2/1 4/1 10/4 6/2 1/0 0/0 0/0 2 3/1 1 1 3 3/1 3/0 1/0 6/1 3/1 3/1 3/0 1/0 6/1 3/1 1 1 0 0 0 0 0 0 0 0 0 0 0 0 0 0 0 0 1 0 0 1 0 0 1 0 0 0 0 1 0	Career 1 1 1 1 1 1 1 1 1 1 1 1 1 1 1 1 1 1
Menifield Mitchell Pinion 3*/5* ASS Player Battle Blocker Davenport Davis Ellis Graham Harris Lawson Mark Menifield Mitchell Pinion 3* BLOCK Player Brazile Blocker Graham Lawson Mark Mitchell Pinion 3* STEAL Player Battle Blocker Davenport Davis Ellis Graham Harris Lawson Mark Mitchell Pinion 3* STEAL Player Battle Blocker Davenport Davis Ellis Graham Harris Lawson Mark Menifield Mitchell DUNKS Player Battle Blocker Brazile Duenport Davis Ellis DUNKS Player Battle Blocker Brazile Davenport Davis Ellis Duvis Blocker Brazile Davenport Davis Ellis	3 - 3 - 3 - 3 - 3 - 3 - 3 - 3 - 3 - 3 -	- 4 20-21 5/2 - 4/3 9/4 JC 0/0 0/0 1/1 9/2 - 0 - 20-21 - 4 0 0 0 - 2 3 JC 0 0 1 0 4 - 0 0 1 0 0 4 - 0 0 1 0 0 0 0 0 0 0 0 0 0 0 0 0 0 0 0	20 - 20 - 21-22 0/0 * - 2/0 18/6 7/1 8/2 1/0 0/0 4/0 * - 5/2 - 2 1 0 * - 2 1 3 0 0 0 1 * - 2 2 1-22 NA * - NA NA 6 NA	22-23 6/1 -8/3 18/4 25/15 1/0 0/0 2/0 10/4 18/9 4/0 1/0 22-23 1 -1 3 0 6 0 0 22-23 2 -0 0 5 3 3 4 4 0 22-23 2 -1 0 1 3 3 4 4 4 4 4 4 4 4 5 5 5 1 8 4 8 4 8 4 8 4 8 4 8 8 8 8 8 8 8 8 8	11 0 23-24 2/1 4/1 10/4 6/2 10/0 10/0 10/0 10/0 10/0 10/0 23-24 3 1 1 3 2 6 1 1 0 0 2 0 1 1 1 0 0 2 2 0 1 1 5 2 2 0 2 1 1 5 2 1	Career 14/1 4/1 16/6 55/18 38/18 12/2 1/0 10/3 29/7 21/10 12/2 1/0 10/3 18 1 1 1 1 1 3 3 6 Career 1 5 344 0 17 1
Menifield Mitchell Pinion 3*/5* ASS Player Battle Blocker Davenport Davis Ellis Graham Harris Lawson Mark Menifield Mitchell Pinion 3* BLOCK Player Brazile Blocker Graham Lawson Mark Mitchell Pinion 3* STEALS Player Battle Blocker Davenport Davis Ellis Graham Harris Lawson Mark Mitchell Pinion 3* STEALS Player Battle Blocker Davenport Davis Ellis Graham Harris Lawson Mark Menifield Mitchell DUNKS Player Battle Blocker Brazile Davenport Davis Ellis Graham Harris Lawson Mark Menifield Mitchell DUNKS Player Battle Blocker Brazile Davenport Davis Ellis Graham Harris Lawson Mark Menifield Mitchell DUNKS Player Battle Blocker Brazile Davenport Davis Ellis Graham	3 - 3 - 3 - 3 - 3 - 3 - 3 - 3 - 3 - 3 -	- 4 - 20-21 5/2 - 4/3 9/4 JC 0/0 0/0 0/0 1/1 9/2 - 0 	20 20 21-22 0/0 * 21-22 1/0 0 * 21-22 5 * 21-22 0 * 21-22 0 * 21-22 0 * 21-22 NA * NA	22-23 6/1 -8/3 18/4 25/15 1/0 0/0 2/0 10/4 18/9 4/0 1/0 22-23 1 -1 3 0 6 0 0 22-23 2 -0 0 5 3 0 0 1 3 3 4 4 4 4 4 4 4 4 4 4 4 4 4 4 4 4 4	11 0 23-24 2/1 4/1 3/0 10/4 6/2 1/0 0/0 1/0 0/0 1/0 0/0 23-24 3 3 1 1 3 2 6 1 23-24 0 0 2 0 1 1 1 0 0 5 5 0 23-24 1 5 22 0 1 1 1 1 0 0 5 1	Career 14/1 4/1 16/6 55/18 38/18 12/2 1/0 10/3 29/7 21/10 12/2 1/0 Career 9 1 10 7 12 18 1 1 Career 2 2 3 12 4 4 4 1 1 13 3 6 Career 1 5 5 34 4 0 17 1 32
Menifield Mitchell Pinion 3*/5* ASS Player Battle Blocker Davenport Davis Ellis Graham Harris Lawson Mark Menifield Mitchell Pinion 3* BLOCK Player Brazile Blocker Graham Lawson Mark Mitchell Pinion 3* STEAL Player Battle Blocker Davenport Davis Ellis Graham Harris Lawson Mark Mitchell Pinion 3* STEAL Player Battle Blocker Davenport Davis Ellis Graham Harris Lawson Mark Menifield Mitchell DUNKS Player Battle Blocker	3 - 3 - 3 - 3 - 3 - 3 - 3 - 3 - 3 - 3 -	- 4 20-21 5/2 - 4/3 9/4 JC 0/0 0/0 1/1 9/2 - 0 - 20-21 - 4 0 0 0 - 2 3 JC 0 0 1 0 4 - 0 0 1 0 0 4 - 0 0 1 0 0 0 0 0 0 0 0 0 0 0 0 0 0 0 0	20 - 20 - 21-22 0/0 * - 2/0 18/6 7/1 8/2 1/0 0/0 4/0 * - 5/2 - 2 1 0 * - 2 1 3 0 0 0 1 * - 2 2 1-22 NA * - NA NA 6 NA	22-23 6/1 -8/3 18/4 25/15 1/0 0/0 2/0 10/4 18/9 4/0 1/0 22-23 1 -1 3 0 6 0 0 22-23 2 -0 0 5 3 3 4 4 0 22-23 2 -1 0 1 3 3 4 4 4 4 4 4 4 4 5 5 5 1 8 4 8 4 8 4 8 4 8 4 8 8 8 8 8 8 8 8 8	11 0 23-24 2/1 4/1 10/4 6/2 10/0 10/0 10/0 10/0 10/0 10/0 23-24 3 1 1 3 2 6 1 1 0 0 2 0 1 1 1 0 0 2 2 0 1 1 5 2 2 0 2 1 1 5 2 1	Career 14/1 4/1 16/6 55/18 38/18 12/2 1/0 10/3 29/7 21/10 12/2 1/0 10/2 18 1 1 13 3 6 Career 1 5 344 0 177 1
Menifield Mitchell Pinion 3*/5+ AS: Player Battle Blocker Davenport Davis Ellis Graham Harris Lawson Mark Menifield Mitchell Pinion 3* BLOCK: Player Brazile Blocker Graham Lawson Mark Mitchell Pinion 3* STEAL: Player Battle Blocker Davenport Davis Ellis Graham Harris Lawson Mark Menifield Mitchell Pinion 3* STEAL: Player Battle Blocker Davenport Davis Ellis Graham Harris Lawson Mark Menifield Mitchell Blocker Brazile Davenport Davis Ellis Graham Harris Lawson Mark Harris Lawson Mark	3 - 3 - 3 - 3 - 3 - 3 - 3 - 3 - 3 - 3 -	- 4 - 20-21 5/2 - 4/3 9/4 JC 0/0 0/0 1/1 9/2 - 0 - 20-21 - 4 0 0 0 - 20-21 - 2 3 JC 0 1 0 0 0 0 0 0 0 0 0 0 0 0 0	20 21-22 0/0 * - 2/0 18/6 7/1 8/2 1/0 0/0 4/0 * - 5/2 - 2 1 0 * 6 - 2 1-22 0 * - 1 3 0 2 0 0 1 * - 2 2 1-22 NA * - NA	22-23 6/1 -8/3 18/4 25/15 1/0 0/0 2/0 10/4 18/9 4/0 1/0 22-23 1 -1 3 0 6 0 0 22-23 2 -0 0 5 3 0 0 1 3 3 4 4 4 4 1 8 1 8 1 8 1 9 1 9 1 9 1 9 1 8 1 8 1 8	11 0 23-24 2/1 4/1 3/0 10/4 6/2 1/0 0/0 1/0 0/0 1/0 0/0 23-24 0 2 23-24 0 2 2 0 1 1 1 0 0 5 0 23-24 1 5 22 0 0 2 1 1 1 0 0 5 5	Career 1 1 1 1 1 1 1 1 1 1 1 1 1 1 1 1 1 1
Menifield Mitchell Pinion 3*/5* ASS Player Battle Blocker Davenport Davis Ellis Graham Harris Lawson Mark Menifield Mitchell Pinion 3* BLOCK Player Brazile Blocker Graham Lawson Mark Mitchell Pinion 3* STEAL Player Battle Blocker Davenport Davis Ellis Graham Harris Lawson Mark Menifield Mitchell Pinion 3* STEAL Player Battle Blocker Davenport Davis Ellis Graham Harris Lawson Mark Menifield Mitchell DUNKS Player Battle Blocker Brazile Davenport Davis Ellis Graham Harris Lawson Blocker Brazile Davenport Davis Ellis Graham Harris Lawson	3 - 3 - 3 - 3 - 3 - 3 - 3 - 3 - 3 - 3 -	- 4 - 20-21 - 5/2 - 4/3 - 9/4 - JC - 0/0 - 1/1 - 9/2 - 0 	20 - 20 - 21-22 0/0 * - 2/0 18/6 7/1 8/2 1/0 0/0 4/0 * - 5/2 - 2 1 1 0 * 6 - 2 1 3 0 0 2 1 * - 2 2 1 -	22-23 6/1 -8/3 18/4 25/15 1/0 0/0 2/0 0/0 10/4 18/9 4/0 1/0 1/0 22-23 1 -1 3 0 6 0 0 22-23 2 -0 0 5 3 3 4 4 22-23 NA -12 **NA -12 **NA -12 **NA -19 NA -19 NA -10 NA -10 NA -10 NA -10 NA -10 NA -10 NA -10 NA -10 NA -10 N	11 0 23-24 2/1 4/1 10/4 6/2 10/0 10/0 10/0 10/0 10/0 23-24 3 1 1 3 2 6 1 1 0 0 5 0 2 23-24 1 5 5 22 0 2 1 13 0 6	Career 14/1 4/1 16/6 55/18 38/18 12/2 1/0 10/3 29/7 21/10 12/2 1/0 12/2 1/0 12/2 1/0 1/2 18 1 1 13 3 6 Career 1 5 34 0 17 1 32 0 6

* - Indicates played some games but redshirted that season



Trevon Brazile Dec. 4, 2023 vs Duke

Double-Double (19 pts - 11 rebs) • Career-high 4 3-pointers

Keyon Menifield Jr. Jan. 1, 2024 vs UNCW

Career-high 32 points • 13-of-17 FT • 5 Assists • 4 Rebounds

Khalif Battle Feb. 26, 2024 vs A&M & MIZ

Career-high 42 pts vs Mizzou & 15 pts at A&M • 28.5 ppg • 5.0 rpg • 23-of-24 FT

Brazile Had 3 Double-Doubles in 4-Game Span (Stanford, Memphis and Duke)

- Trevon Brazile has posted five career double-doubles ... three in a four-game span this year (Stanford, Memphis and Duke).
- He ranks 6th in the SEC in double-doubles with three.
- ^ Had 14 points and 17 rebounds in the double-overtime win over Stanford.
- ^ Added 13 points and 10 rebounds versus Memphis.
- ^ Tallied 19 points and 11 rebound in the win over Duke.
- The 17 boards vs Stanford are a career high and were the most by an SEC player this season (now 3rd most).
- Brazile did a lot of his rebounding on the offensive end in the double-doubles.
- ^ Had 8 offensive boards in the Stanford win
- ^ Had 7 offensive boards in the Memphis loss

Brazile Named SEC Plaver of the Week; Then Rolls Ankle & Was Limited vs Oklahoma

- Monday Dec. 4, was an eventful day for redshirt sophomore Trevon Brazile.
- First, Brazile was named SEC Player of the Week for his impressive performance in the Duke win.
- ^ Recorded a double-double with 19 points and 11 rebounds.
- ^ Made a career-high four 3-pointers and all 11 rebounds were on the defensive end to set a career high.
- ^ It was his third double-double in a four-game span (fifth of his career).
- Later Monday, versus Furman, Brazile scored 13 points, making 2-of-3 from 3PT, before exiting the game with 2:41 left with a sprained ankle ... He did start the Oklahoma game and played 15:21. However, he only played 4:13 in the second half ... Finished with 0 points and just 1 rebound.

Graham Was Finding Groove Before Going On 2nd Stint on IL

- · Jalen Graham has turned up his play for the second half of the season.
- However, he is missing his second stint with injuries this year. Earlier, this season, he had back spasms. Versus Tennessee,
 Graham injured his shoulder in the first half and returned to play in the second half. However, the injury forced him
 to miss the game at Mississippi State.
- AFTER MISSING TRIP TO BAHAMAS (back spasms) and being limited the next two ... Over a 15-game span (since Okla):
- ^ Tied for the team lead in blocked shots with 20 Has at least one blocked shot in 13 of his last 15 games
- ^ 2nd on the team in scoring (8.7), steals (10), FG made (58) and attempted (100)
- ^ AT MIZZOU: 13 points season-high four assists tied career highs with four steals and three blocked shots
- ^ AT LSU: scored a season-high 18 points and added two steals and two blocked shots

Menifield Makes Debut versus Lipscomb; Was +38 in First Two Games; Leading Scorer 3x

- Arkansas sophomore guard Keyon Menifield Jr., was been granted a waiver by the NCAA (Dec. 15) and became immediately
 eligible allowing him to make his Razorback debut against Lipscomb at Simmons Bank Arena in North Little Rock. His eligibility
 was restored following the end of the Fall academic semester.
- Menifield came to Arkansas after being on the PAC-12 All-Freshman Team last season at the University of Washington. He has been with the Razorback program since the summer.
- Versus Lipscomb, Menifield played 18:52, had three rebounds and two assists.
- Versus Abilene Christian, Menifield played 28:19 including all 20 minutes of the second half and was a team-best +21
 as Arkansas erased a seven-point halftime deficit to win by 10. He scored all 11 of his points in the second half.
- Versus UNCW, Menifield was named SEC PLAYER OF THE WEEK after scoring a career-high 32 points ... Played 35:05 –
 including all 20 minutes of the second half and was 1 of 2 Hogs in double-digits for plus/minus at +17 in the 16-point win.
- **Versus Auburn: Led the team in scoring with 14** thanks to tynig a career-high with 4 3-pointers made. He also led the team with four assists (team had eight total).
- Versus Georgia: Tied for the team lead with 15 points ... Scored 11 in the second half.

Menifield Named SEC Player of the Week

- Arkansas sophomore guard Keyon Menifield Jr., was named the SEC Player of the Week after scoring a career-high 32 points in the win over UNC Wilmington last Saturday.
- Menifield was 8-of-14 from the field (including 3-of-7 from 3-point range) while connecting on 13-of-17 from the free throw line. In fact, he drew nine fouls while committing zero. He added five assists and four rebounds.
- Menifield scored 17 of his 32 in the first half, going 5-of-7 from the field (2-of-3 from deep) and making 5-of-8 from the line. He was the only Razorback to play all 20 minutes of the second half where he scored 15 points, making 8-of-9 at the line.
- By scoring 30-plus points in just his third game as a Razorback, Menifield ties Ted Thompson for the quickest to 30 points in a Razorback uniform. Thompson scored 33 points in his third game (vs. Western Kentucky 12/3/1973).

RAZORBACK CLASS OF 2024



ISAIAH ELOHIM

6-6. 210. G Kingston, N.Y. Sierra Canyon HS (Calif.) X @ElohimIsaiah Instagram @isaiah_elohim

247



10 SF 5 Calif.

Rivals	4 star	34 national	10 SG	
On3 Composite	4 star	41 national	10 SG	5 Calif.
247 Composite	4 star	41 national	10 SF	5 Calif.

4 star

season 50 watch list.

0n3 45 national 10 SG 7 Calif. 4 star ESPN 4 star 53 national 18 SF 4 Calif. •1 of 50 on the 2023-24 Jersey Mike's Naismith Trophy Boy's High School Player of the Year Pre-

42 national

- · For the 2025 NBA Draft, NBADraftRoom.com has him #11 among the shooting guards and the #49 pick in the Draft.
- · Ranked the 34th-best prospect in the country by Rivals and is the 12th-highest-rated Razorback recruit by 247Composite at #41 (sixth-highest in the Musselman era).
- · Participated in the 2021, '22 and '23 Pangos All-American Camps.
- · Participated in the 2022 and 2023 NBPA Top 100 camps and the 2023 Damian Lillard Formula Zero Elite Camp.
- · As a junior, he missed some time due to injury but averaged 16 points, 5 rebounds, and 3 assists per game for Sierra Canyon ... Member of the 17U Paul George Elite on the Nike EYBL circuit.
- · Was the Los Angeles Daily News 2021 Freshman of the Year ... Averaged 19.3 points (on 56.0% field goal shooting), 5.3 rebounds and 2.5 assists at Northridge (Calif.) Heritage Christian ... Led the Warriors to a 20-8 record and led the team in scoring ... Invited to the USA Men's U16 National Team minicamp this spring.



JALEN SHELLEY

F || 6-9 || 185 Frisco, Texas Link Academy (Mo.) X @JalenShelley

Instagram @jalenshelley10

ESPN Rivals 247 Composite 0n3 Composite 0n3 247	4 star	43 national	14 SF	3 Texas
Rivals	4 star	46 national	14 SF	
247 Composite	4 star	53 national	13 SF	3 Mo.
On3 Composite	4 star	55 national	17 SF	3 Mo.
0n3	4 star	63 national	22 SF	3 Mo.
247	4 star	65 national	18 SF	3 Mo.

- #43 on the 2024 Naismith Basketball Hall of Fame HoopHall Classic Elite Players list
- The ninth-highest-rated Razorback recruit by ESPN.com at #43 (sixth-highest in the Mussel man era).
- In 2023, played in 21 games for Houston Hoops and Pro Skills on the Nike EYBL circuit ... Averaged 12.4 points, 5.5 rebounds and 2.0 assists . At the Nike Peach Jam, averaged 10.2 points, 6.4 rebounds and 1.4 assists in five games.
- Attended Plano Prestonwood Christian HS as a junior and he helped lead them to a 26-6 record and win the TAPPS 6A state basketball championship Named first team 6A TAPPS All-State and second team All-Area by Dallas Morning News ... Averaged 18.3 points, 6.2 rebounds and 3.5 assists per game.
- As a sophomore and freshman, attended Frisco Lone Star HS ... Averaged 12.0 points and 4.6 rebounds as a sophomore.

Also played wide receiver in football at Prestonwood and Frisco Lone Star



ERIC MUSSELMAN LIVE RADIO SHOW

Once again, there will be 12 Arkansas basketball radio shows, all starting at 7 pm, at Sassy's Red House (Shows 1-2) Sassy's BBQ and Grille (Shows 3-12).

Monday, Oct. 30 Tuesday, Nov. 7 Tuesday, Nov. 14 Monday, Nov. 27 Monday, Dec. 11 Monday, Dec. 18

Monday, Jan. 8 Monday, Jan. 22 Monday, Jan. 29 Monday, Feb. 5 Monday, Feb. 12 Monday, Mar. 4



COURTSIDE WITH ERIC MUSSELMAN

There will be 10, 30-minute TV shows featuring head coach Eric Musselman and Chuck Barrett, Each show will air on Sunday as well as on HOGS+ Please check local listings for times and channels in your area.

Sunday, Jan. 7 Sunday, Jan. 14 Sunday, Jan. 21 Sunday, Jan. 28 Sunday, Feb. 4

Sunday, Feb. 11 Sunday, Feb. 18 Sunday, Feb. 25 Sunday, Mar. 3 Sunday, Mar 10

ARKANSAS IN 2023-24 RANKINGS THRU GAMES OF - Feb 25



TEAM IN THE NCAA/SEC	NCAA	SEC	NO.
Assist/Turnover Ratio (351 ranked)	262	12	0.98
Assists Per Game (351 ranked)	297	12	11.4
Bench Points per game (351 ranked)	13	2	30.78
Blocks Per Game (351 ranked)	3	1	6.2
Effective FG pct (351 ranked)	244	12	0.496
Fastbreak Points (351 ranked)	91	7	11.7
Field Goal Percentage (351 ranked)	195	9	44.4
Field Goal Percentage Defense (351 ranked)	166	9	43.4
Fouls Per Game (351 ranked)	334	14	19.8
Free Throw Attempts Per Game (351 ranked)	5	1	26.1
Free Throw Percentage (351 ranked)	127	8	72.9
Free Throws Made Per Game (351 ranked)	4	1	19
Rebound Margin (351 ranked)	266	10	-1.7
Rebounds (Defensive) Per Game (351 ranked)	111	7	26.07
Rebounds (Offensive) Per Game (351 ranked)	286	14	8.89
Rebounds Per Game (351 ranked)	215	11	34.96
Scoring Defense (351 ranked)	312	12	77.7
Scoring Margin (351 ranked)	267	12	-2
Scoring Offense (351 ranked)	118	8	75.7
Steals Per Game (350 ranked)	265	13	5.8
Three Point Attempts Per Game (351 ranked)	299	14	18.7
Three Point Percentage (351 ranked)	271	12	31.9
Three Point Percentage Defense (351 ranked)	233	13	34.4
Three Pointers Per Game (351 ranked)	306	14	6
Turnover Margin (351 ranked)	240	13	-0.6
Turnovers Forced Per Game (351 ranked)	260	11	11.04
Turnovers Per Game (351 ranked)	156	10	11.7
Winning Percentage (351 ranked)	180	11	51.9

Winning Percentage (351 ranked)	180	1	1	51.9
RAZORBACKS IN THE NCAA/SEC_	PLAYER	NCAA	SEC	NO.
Assist/Turnover Ratio (350 ranked)				
Assists (349 ranked)				
Assists Per Game (345 ranked)				
Blocks (346 ranked)	Makhi Mitchell	134	7	35
	Chandler Lawson	234	11	27
	Trevon Brazile	306	16	24
Blocks Per Game (343 ranked)	Makhi Mitchell	135	7	1.3
	Chandler Lawson	233	12	1
	Tramon Mark	331	16	0.88
Double Doubles (563 ranked)	Makhi Mitchell	196	7	4
	Trevon Brazile	276	10	3
	Tramon Mark	563	23	1
Field Goal Attempts (346 ranked)				
Field Goal Percentage (349 ranked)	Tramon Mark	101	6	50.2
Field Goals (342 ranked)	Tramon Mark	273	9	143
Free Throw Attempts (346 ranked)	Tramon Mark	131	6	138
	Khalif Battle	145	8	134
Free Throw Percentage (350 ranked)	Khalif Battle	103	8	84.3
	Tramon Mark	271	18	78.3
Free Throws (346 ranked)	Khalif Battle	89	6	113
	Tramon Mark	112	8	108
Minutes Per Game (350 ranked)			_	
Points (344 ranked)	Tramon Mark	205	9	423
Points Per Game (348 ranked)	Tramon Mark	129	8	
16.9Rebounds (343 ranked)				
Rebounds (Defensive) Per Game (349 ranked)				
Rebounds (Offensive) Per Game (348 ranked)				
Rebounds Per Game (349 ranked)				
Steals (339 ranked)				

Steals Per Game (337 ranked)

Three Point Attempts (345 ranked)

Three Point Percentage (92 ranked) Three Pointers Per Game (349 ranked)

Total 3-point FGM (345 ranked)

Triple Doubles (5 ranked)



2022-23 SEC STANDINGS

Thru Feb 24

										_
	SEC	PCT.	HOME	AWAY	OVERALL	PCT.	HOME	ROAD	NEUTRAL	STRK
Alabama	11-3	.786	7-0	4-3	19-8	.704	13-1	4-4	2-3	L1
Tennessee	11-3	.786	6-1	5-2	21-6	.778	13-1	6-3	2-2	W4
Auburn	10-4	.714	6-1	4-3	21-6	.778	13-1	4-4	4-1	W1
South Carolina	10-4	.714	5-2	5-2	22-5	.815	13-2	6-3	3-0	W1
Florida	9-5	.643	6-1	3-4	19-8	.704	12-1	3-5	4-2	W1
Kentucky	9-5	.643	5-2	4-3	19-8	.704	12-4	5-3	2-1	W1
Mississippi State	8-6	.571	6-1	2-5	19-8	.704	11-2	2-6	6-0	W5
LSU	6-8	.429	4-3	2-5	14-13	.519	10-5	2-6	2-2	L1
Ole Miss	6-8	.429	5-2	1-6	19-8	.704	14-2	3-6	2-0	L2
Texas A&M	6-8	.429	4-3	2-5	15-12	.556	9-4	4-6	2-2	L4
Arkansas	5-9	.357	3-4	2-5	14-13	.519	10-5	2-5	2-3	W2
Georgia	5-9	.357	2-5	3-4	15-12	.556	11-5	4-4	0-3	L1
Vanderbilt	2-12	.143	2-5	0-7	7-20	.259	7-9	0-8	0-3	L3
Missouri	0-14	.000	0-7	0-7	8-19	.296	6-9	2-8	0-2	L14

_			
	AP (Feb. 7	26)	
1	Houston (53)	24-3	1540
2	Purdue (4)	25-3	1460
3	UConn (5)	25-3	1459
4	TENNESSEE	21-6	1338
5	Marquette	21-6	1243
6	Arizona	21-6	1188
7	Kansas	21-6	1156
8	Iowa State	21-6	1155
9	NORTH CAROLINA	21-6	1130
10	DUKE	21-6	976
11	AUBURN	21-6	862
12	Creighton	20-8	783
13	Illinois	20-7	726
14	ALABAMA	19-8	695
15	Baylor	19-8	689
16	KENTUCKY	19-8	649
17	Saint Mary's	23-6	646
18		22-5	471
19	Washington State	21-7	361
20	San Diego State	21-7	305
21	Dayton	21-5	261
22	Utah State	22-5	207
23	Gonzaga	22-6	184
24	FLORIDA	19-8	140
25	South Florida	21-5	127

RECEIVING VOTES: BYU 92, Texas Tech 65, Clemson 45, TCU 45, Wake Forest 44, Wisconsin 42, Nevada 25, Colorado St. 20, Arizona St 17, New Mexico 10, FAU 8, OKLAHOMA 19, Nebraska 7, MISS STATE 5, Washington 4, App St 3, Northwestern 1, Boise St. 1, Mc-Neese St. 1, Indiana St 1, Loyola Chicago 1.

		•	
SEC SCHEDU	LE		
TUESDAY, FEBRUARY 27	TV		C.
Kentucky at Mississippi St.	ESPN	6:00	
Georgia at LSU	SEC	6:00	
Vanderbilt at Arkansas	SEC	8:00	pn
WEDNESDAY, FEBRUARY 28	TV		C.
Missouri at Florida	SEC	5:30	
Auburn at Tennessee	ESPN2	6:00	
South Carolina at Texas A&M	SEC	7:30	
Alabama at Ole Miss	ESPN2	8:00	pn
SATURDAY, MARCH 2	TV		C.
Florida at South Carolina	ESPN/SEC	: 11:00	an
Arkansas at Kentucky		12:30	
LSU at Vanderbilt	SEC	2:30	
Mississippi St. at Auburn	ESPN2	3:00	
Texas A&M at Georgia	SEC	5:00	
Tennessee at Alabama	ESPN	7:00	
Ole Miss at Missouri	SEC	7:30	pn

	COACHES (F	eb. 26)	
1	Houston (25)	24-3	791
2	UConn (3)	25-3	756
3	Purdue (4)	25-3	755
4	TENNESSEE	21-6	698
5	Marquette	21-6	616
6	Iowa State	21-6	605
7	Arizona	21-6	597
8	NORTH CAROLINA	21-6	589
9	Kansas	21-6	582
10	DUKE	21-6	461
11	AUBURN	21-6	426
12	Creighton	20-8	412
13	ALABAMA	19-8	372
14	Baylor	19-8	353
15	KENTUCKY	19-8	351
16	Illinois	20-7	348
17	Saint Mary's	23-6	332
18	SOUTH CAROLINA	22-5	214
19	San Diego State	21-7	153
20	Dayton	21-5	152
21	Washington State	21-7	149
22	Gonzaga	22-6	132
23	Utah State	22-5	114
24	FLORIDA	19-8	98
25	South Florida	21-5	57

RECEIVING VOTES: BYU 53; Wake Forest 51; TCU 36; Texas Tech 35; Wisconsin 20; OKLAHOMA 19; Clemson 15; Nevada 14; Virginia 10; Nebraska 8; App State 8; Seton Hall 7; Northwestern 3; Loyola Chicago 3; James Madison 2; Indiana State 2; Boise State 1.

HOGS RANKING BY WEEK

WEEK	AP	COACH	NET
Preseason	14	14	No Poll
Nov. 13	14	14	No Poll
Nov. 20	20	RV (#26)	No Poll
Nov. 27	RV (#35)	RV (#43)	No Pol
Dec. 4	RV (#36)		117
Dec. 11			103
Dec. 18			101
Dec. 25			96
Jan. 1			89
Jan. 8			105
Jan. 15			113
Jan. 22			118
Jan. 29			130
Feb. 5			131
Feb. 12			128
Feb. 19			136
Feb. 26			121
Mar 4			
Mar 11			
Apr. 8	No Poll		

			D(-!		ARKANSAS IN THE POLL	
A	N				Poll unless " * " indicating <u>only ranked</u> in	
As #1	Overall 16-4	H 8-0	A 6-2	<u>N</u> 2-2	Last Meeting W, 97-79 vs #14 Georgetown @MEM (11/27/94)	Last Win Same
As #2	38-4	17-1	7-0	14-3	W, 76-72 vs #2 Duke @NCAA (4/4/94)	Same
As #3	29-5	13-0	10-5	6-0	W, 97-79 vs Tennessee (1/7/95)	Same
As #4	13-2	8-0	3-2	2-0	W, 94-71 at Missouri (12/3/94)	Same
As #5	13-8	1-1	2-4	10-3	L (OT), 95-93 vs #3 Kentucky @SEC (3/12/95)	69-58 vs #20 Alabama @SEC (3/11/95)
As #6	18-3	6-0	5-0	7-3	L, 89-78 vs #1 UCLA @NCAA (4/3/95)	75-68 vs #4 N. Carolina @NCAA (4/1/95)
As #7	18-1	4-0	7-0	7-1	W, 68-66 vs Auburn (3/4/95)	Same
As #8 As #9	9-10 27-7	6-1 7-1	1-5 6-2	2-4 15-4	L, 78-71 vs LSU @SEC (3/13/21) L, 60-57 at LSU (12/28/22)	70-64 vs Missouri @SEC (3/12/21) 88-78 vs Oklahoma (12/10/22) @ Tulsa
As #10		11-1	2-1	7-2	W, 85-51 vs UNC Asheville (12/21/22)	Same
As #11	22-6	12-2	6-4	4-0	W, 99-58 vs San Jose St (12/03/22)	Same
As #12	22-9	11-0	8-5	2-4	L, 88-66 vs Oklahoma (12/11/21)	86-66 vs Charlotte (12/8/21)
As #13	18-6	12-1	3-5	3-0	L, 72-59 at #22 Auburn (1/7/23)	74-68 vs #20 Missouri (1/4/23)
As #14	32-6	16-1	8-2	8-3	L, 78-72 vs UNCG (11/17*23)	86-77 vs Old Dominion (11/13/23)
As #15	16-6	4-2	9-2	3-2	L, 97-84 at Vanderbilt (1/14/23)	90-68 vs Tennessee State (11/17/00)
As #16 As #17	17-5 18-9	12-0 5-0	3-4 5-2 *	2-1 ***8-7	W, 93-80 vs UNI (11/17/21) W, 69-78 vs #9 Duke @NCAA (3/26/22)	Same 74-68 vs #1 Gonzaga @NCAA (3/24/22)
As #18	20-9	*10-4	8-4	2-1	W, 75-73 vs #6 Kentucky (2/26/22)	Same
As #19	16-7	8-2	3-3	5-2	L, 96-82 vs Ole Miss (1/17/15)	67-45 vs Wofford (11/9/07)
As #20	25-6	**11-0	1-0 ***	***13-6		77-74 20T vs Stanford (11/22/23)
As #21	6-4	3-0	0-1	3-3	L, 87-78 vs #15 N. Carolina @NCAA (3/21/15)	
As #22	8-5	4-1	2-3	2-1	L, 78-77 at Auburn (1/6/18)	84-79 (OT) vs Miss State @SEC (3/6/99)
As #23	7-1	5-0 4-0	2-1	0-0 0-1	W, 58-48 vs #16 Tennessee (2/19/22)	Same
As #24 As #25	7-1 6-3	6-0	3-0 0-3	0-1 0-1	L, 89-81 vs Hofstra @ NLR (12/18/21) W, 69-57 vs Ole Miss (01/21/23)	Same Same
	441-131				L, 87-72 vs #14 N. Carolina (11/24/23)	77-74 20T vs Stanford (11/22/23)
					ANSAS VERSUS THE P	
			Rankii		Poll unless * indicating only ranked in th	
	Overall	H	A	ng in AP N	Poll unless * indicating <u>only ranked</u> in th Last Meeting	e Coaches Poll Last Win
Vs #1	3-11	1-2	A 0-2	ng in AF N 2-7	Poll unless * indicating only ranked in the Last Meeting W, 74-68 vs Gonzaga @NCAA (03/24/22)	e Coaches Poll Last Win Same
Vs #1 Vs #2	3-11 6-9	1-2 5-2	0-2 0-6	ng in AF N 2-7 1-1	Poll unless * indicating only ranked in the Last Meeting W, 74-68 vs Gonzaga @NCAA (03/24/22) L, 86-83 at Alabama (2/25/23)	e Coaches Poll Last Win
Vs #1 Vs #2 Vs #3	3-11 6-9 0-15	1-2 5-2 0-1	0-2 0-6 0-3	ng in AF N 2-7 1-1 0-11	Poll unless * indicating only ranked in th Last Meeting W, 74-68 vs Gonzaga @NCAA (03/24/22) L, 86-83 at Alabama (2/25/23) L, 81-72 vs Baylor @ NCAA (3/29/21)	e Coaches Poll Last Win Same Same
Vs #1 Vs #2	3-11 6-9	1-2 5-2	0-2 0-6	ng in AF N 2-7 1-1	Poll unless * indicating o <u>nly ranked</u> in th Last Meeting W, 74-68 vs Gonzaga @NCAA (03/24/22) L, 86-83 at Alabama (2/25/23) L, 81-72 vs Baylor @ NCAA (3/29/21) W, 72-71 vs Kansas @ NCAA (3/18/23)	e Coaches Poll Last Win Same
Vs #1 Vs #2 Vs #3 Vs #4 Vs #5 Vs #6	3-11 6-9 0-15 6-13 4-4 7-12	1-2 5-2 0-1 2-3 4-1 4-4	0-2 0-6 0-3 1-7 0-1 0-5	N 2-7 1-1 0-11 3-3	Poll unless * indicating only ranked in th Last Meeting W, 74-68 vs Gonzaga @NCAA (03/24/22) L, 86-83 at Alabama (2/25/23) L, 81-72 vs Baylor @ NCAA (3/29/21) W, 72-71 vs Kansas @ NCAA (3/18/23) W, 74-71 vs Texas A&M (1/27/16) L, 63-57 vs Kentucky (1/27/24)	e Coaches Poll Last Win Same Same Same
Vs #1 Vs #2 Vs #3 Vs #4 Vs #5 Vs #6 Vs #7	3-11 6-9 0-15 6-13 4-4 7-12 2-5	1-2 5-2 0-1 2-3 4-1 4-4 2-0	0-2 0-6 0-3 1-7 0-1 0-5 0-1	ng in AF N 2-7 1-1 0-11 3-3 0-2 3-3 0-4	Poll unless * indicating only ranked in th Last Meeting W, 74-68 vs Gonzaga @NCAA (03/24/22) L, 86-63 at Alabama (2/25/23) L, 81-72 vs Baylor @ NCAA (3/29/21) W, 72-71 vs Kansas @ NCAA (3/18/23) W, 74-71 vs Texas A&M (1/27/16) L, 63-57 vs Kentucky (1/27/24) W, 80-75 vs Duke *11/29/23)	e Coaches Poll Last Win Same Same Same Same T5-73 vs Kentucky (2/26/22) Same
Vs #1 Vs #2 Vs #3 Vs #4 Vs #5 Vs #6 Vs #7 Vs #8	3-11 6-9 0-15 6-13 4-4 7-12 2-5 3-5	1-2 5-2 0-1 2-3 4-1 4-4 2-0 2-1	0-2 0-6 0-3 1-7 0-1 0-5 0-1 1-3	ng in AF N 2-7 1-1 0-11 3-3 0-2 3-3 0-4 0-1	Poll unless * indicating only ranked in th Last Meeting W, 74-68 vs Gonzaga @NCAA (03/24/22) L, 86-83 at Alabama (2/25/23) L, 81-72 vs Baylor @ NCAA (3/29/21) W, 72-71 vs Kansas @ NCAA (3/18/23) W, 74-71 vs Texas A&M (1/27/16) L, 63-57 vs Kentucky (1/27/24) W, 80-75 vs Duke *11/29/23) L, 92-63 vs Tennessee (2/14/24)	e Coaches Poll Last Win Same Same Same Same Same Same 8- Same
Vs #1 Vs #2 Vs #3 Vs #4 Vs #5 Vs #6 Vs #7 Vs #8 Vs #9	3-11 6-9 0-15 6-13 4-4 7-12 2-5 3-5 2-6	1-2 5-2 0-1 2-3 4-1 4-4 2-0 2-1 0-0	0-2 0-6 0-3 1-7 0-1 0-5 0-1 1-3 1-4	ng in AF N 2-7 1-1 0-11 3-3 0-2 3-3 0-4 0-1 1-2	Poll unless * indicating only ranked in th Last Meeting W, 74-68 vs Gonzaga @NCAA (03/24/22) L, 86-83 at Alabama (2/25/23) L, 81-72 vs Baylor @ NCAA (3/29/21) W, 72-71 vs Kansas @ NCAA (3/18/23) W, 74-71 vs Texas A&M (1/27/16) L, 63-57 vs Kentucky (1/27/24) W, 80-75 vs Duke *11/29/23) L, 92-63 vs Tennessee (2/14/24) L, 78-69 vs Duke @NCAA (3/26/22)	e Coaches Poll Last Win Same Same Same Same 75-73 vs Kentucky (2/26/22) Same 88-61 vs Alabama (1/6/07) 91-82 vs Arizona @NCAA (4/2/94)
Vs #1 Vs #2 Vs #3 Vs #4 Vs #5 Vs #6 Vs #7 Vs #8 Vs #9 Vs #10	3-11 6-9 0-15 6-13 4-4 7-12 2-5 3-5 2-6 5-6	1-2 5-2 0-1 2-3 4-1 4-4 2-0 2-1 0-0 2-2	0-2 0-6 0-3 1-7 0-1 0-5 0-1 1-3 1-4 2-1	ng in AF N 2-7 1-1 0-11 3-3 0-2 3-3 0-4 0-1 1-2 1-3	Poll unless * indicating only ranked in th Last Meeting W, 74-68 vs Gonzaga @NCAA (03/24/22) L, 86-83 at Alabama (2/25/23) L, 81-72 vs Baylor @ NCAA (3/29/21) W, 72-71 vs Kansas @ NCAA (3/18/23) W, 74-71 vs Texas A&M (1/27/16) L, 63-57 vs Kentucky (1/27/24) W, 80-75 vs Duke *11/29/23) L, 78-69 vs Duke @NCAA (3/26/22) L, 88-65 vs UConn @NCAA (03/23/23)	e Coaches Poll Last Win Same Same Same Same 75-73 vs Kentucky (2/26/22) Same 88-61 vs Alabama (1/6/07) 91-82 vs Arizona @NCAA (4/2/94) (0T), 86-81 at Missouri (2/13/21)
Vs #1 Vs #2 Vs #3 Vs #4 Vs #5 Vs #6 Vs #7 Vs #8 Vs #9 Vs #10 Vs #11	3-11 6-9 0-15 6-13 4-4 7-12 2-5 3-5 2-6	1-2 5-2 0-1 2-3 4-1 4-4 2-0 2-1 0-0 2-2 2-2	0-2 0-6 0-3 1-7 0-1 0-5 0-1 1-3 1-4 2-1 1-4	ng in AF N 2-7 1-1 0-11 3-3 0-2 3-3 0-4 0-1 1-2 1-3 2-2	Poll unless * indicating only ranked in the Last Meeting N, 74-68 vs Gonzaga @NCAA (03/24/22) L, 86-63 at Alabama (2/25/23) L, 81-72 vs Baylor @ NCAA (3/29/21) W, 72-71 vs Kansas @ NCAA (3/18/23) W, 72-71 vs Texas A&M (1/27/16) L, 63-57 vs Kentucky (1/27/24) W, 80-75 vs Duke *11/29/23) L, 92-63 vs Tennessee (2/14/24) L, 78-69 vs Duke MCAA (3/26/22) L, 88-65 vs UConn @NCAA (03/23/23) L (07), 79-76 vs Auburn (2/4/20)	e Coaches Poll Last Win Same Same Same Same 75-73 vs Kentucky (2/26/22) Same 88-61 vs Alabama (1/6/07) 91-82 vs Arizona @NCAA (4/2/94) (0T), 86-81 at Missouri (2/13/21) 104-93 vs Missouri (12/5/95)
Vs #1 Vs #2 Vs #3 Vs #4 Vs #5 Vs #6 Vs #7 Vs #8 Vs #9 Vs #10	3-11 6-9 0-15 6-13 4-4 7-12 2-5 3-5 2-6 5-6 5-8	1-2 5-2 0-1 2-3 4-1 4-4 2-0 2-1 0-0 2-2	0-2 0-6 0-3 1-7 0-1 0-5 0-1 1-3 1-4 2-1	ng in AF N 2-7 1-1 0-11 3-3 0-2 3-3 0-4 0-1 1-2 1-3	Poll unless * indicating only ranked in th Last Meeting W, 74-68 vs Gonzaga @NCAA (03/24/22) L, 86-83 at Alabama (2/25/23) L, 81-72 vs Baylor @ NCAA (3/29/21) W, 72-71 vs Kansas @ NCAA (3/18/23) W, 74-71 vs Texas A&M (1/27/16) L, 63-57 vs Kentucky (1/27/24) W, 80-75 vs Duke "11/29/23) L, 92-63 vs Tennessee (2/14/24) L, 78-69 vs Duke @NCAA (3/26/22) L, 88-65 vs UConn @NCAA (3/26/23) L (01), 79-76 vs Auburn (2/4/20) L, 75-57 at Tennessee (2/28/23)	e Coaches Poll Last Win Same Same Same Same Same 8 Same 8 Same 88-61 vs Alabama (1/6/07) 91-82 vs Arizona @NCAA (4/2/94) (0T), 86-81 at Missouri (2/13/21) 104-93 vs Missouri (12/5/95) Same
Vs #1 Vs #2 Vs #3 Vs #4 Vs #5 Vs #6 Vs #7 Vs #8 Vs #9 Vs #10 Vs #11 Vs #12	3-11 6-9 0-15 6-13 4-4 7-12 2-5 3-5 2-6 5-6 5-8 7-10	1-2 5-2 0-1 2-3 4-1 4-4 2-0 2-1 0-0 2-2 2-2 2-2 3-0 3-2	0-2 0-6 0-3 1-7 0-1 0-5 0-1 1-3 1-4 2-1 1-4 2-5	ng in AF N 2-7 1-1 0-11 3-3 0-2 3-3 0-4 0-1 1-2 1-3 2-2 *3-3	Poll unless * indicating only ranked in the Last Meeting N, 74-68 vs Gonzaga @NCAA (03/24/22) L, 86-63 at Alabama (2/25/23) L, 81-72 vs Baylor @ NCAA (3/29/21) W, 72-71 vs Kansas @ NCAA (3/18/23) W, 72-71 vs Texas A&M (1/27/16) L, 63-57 vs Kentucky (1/27/24) W, 80-75 vs Duke *11/29/23) L, 92-63 vs Tennessee (2/14/24) L, 78-69 vs Duke MCAA (3/26/22) L, 88-65 vs UConn @NCAA (03/23/23) L (07), 79-76 vs Auburn (2/4/20)	e Coaches Poll Last Win Same Same Same Same 75-73 vs Kentucky (2/26/22) Same 88-61 vs Alabama (1/6/07) 91-82 vs Arizona @NCAA (4/2/94) (0T), 86-81 at Missouri (2/13/21) 104-93 vs Missouri (12/5/95)
Vs #1 Vs #2 Vs #3 Vs #4 Vs #5 Vs #6 Vs #7 Vs #8 Vs #9 Vs #10 Vs #11 Vs #12 Vs #13 Vs #14 Vs #15	3-11 6-9 0-15 6-13 4-4 7-12 2-5 3-5 2-6 5-8 7-10 6-4 5-8 3-5	1-2 5-2 0-1 2-3 4-1 4-4 2-0 2-1 0-0 2-2 2-2 2-2 3-0 3-2 3-0	A 0-2 0-6 0-3 1-7 0-1 0-5 0-1 1-3 1-4 2-1 1-4 2-5 0-2 0-3 0-2	ng in AF N 2-7 1-1 0-11 3-3 0-2 3-3 0-4 0-1 1-2 1-3 2-2 *3-3 3-2 2-3 0-3	Poll unless * indicating only ranked in the Last Meeting N, 74-68 vs Gonzaga @NCAA (03/24/22) L, 86-83 at Alabama (2/25/23) L, 81-72 vs Baylor @ NCAA (3/29/21) W, 72-71 vs Kansas @ NCAA (3/18/23) W, 74-71 vs Texas A&M (1/27/16) L, 63-57 vs Kentucky (1/27/24) W, 80-75 vs Duke *11/29/23) L, 92-63 vs Tennessee (2/14/24) L, 78-69 vs Duke @NCAA (3/26/22) L, 88-65 vs UConn @NCAA (03/23/23) L (07), 79-76 vs Auburn (2/4/20) L, 75-57 at Tennessee (3/5/22) L, 87-72 vs North Carolina (11/24/24) L, 87-72 vs North Carolina (11/24/24) L, 87-78 vs N. Carolina @NCAA (3/21/15)	e Coaches Poll Last Win Same Same Same
Vs #1 Vs #2 Vs #3 Vs #4 Vs #5 Vs #6 Vs #7 Vs #8 Vs #9 Vs #10 Vs #11 Vs #12 Vs #13 Vs #14 Vs #15 Vs #16	3-11 6-9 0-15 6-13 4-4 7-12 2-5 3-5 2-6 5-6 5-8 7-10 6-4 5-8 3-5 4-7	1-2 5-2 0-1 2-3 4-1 4-4 2-0 2-1 0-0 2-2 2-2 2-2 3-0 3-2 3-0 2-2	A 0-2 0-6 0-3 1-7 0-1 0-5 0-1 1-3 1-4 2-1 1-4 2-5 0-2 0-3 0-2	ng in AF N 2-7 1-1 0-11 3-3 0-2 3-3 0-4 0-1 1-2 1-3 2-2 *3-3 3-2 2-3 0-3 2-1	Poll unless * indicating only ranked in the Last Meeting W, 74-68 vs Gonzaga @NCAA (03/24/22) L, 86-83 at Alabama (2/25/23) L, 81-72 vs Baylor @ NCAA (3/29/21) W, 72-71 vs Kansas @ NCAA (3/18/23) W, 74-71 vs Texas A&M (1/27/16) L, 63-57 vs Kentucky (1/27/24) W, 80-75 vs Duke "11/29/23) L, 92-63 vs Tennessee (2/14/24) L, 78-69 vs Duke @NCAA (3/26/22) L, 78-69 vs Duke @NCAA (3/25/23) L (017, 79-76 vs Auburn (2/4/20) L, 75-57 at Tennessee (3/5/22) L, 87-78 vs Notth Carolina (11/24/24) L, 87-78 vs N. Carolina @NCAA (3/21/15) W, 58-48 vs Tennessee (2/19/22)	Last Win Same Same Same Same Same Same Same Same
Vs #1 Vs #2 Vs #3 Vs #4 Vs #5 Vs #6 Vs #7 Vs #8 Vs #9 Vs #10 Vs #11 Vs #12 Vs #13 Vs #14 Vs #15 Vs #16 Vs #17	3-11 6-9 0-15 6-13 4-4 7-12 2-5 3-5 2-6 5-8 7-10 6-4 5-8 3-5 4-7 4-4	1-2 5-2 0-1 2-3 4-1 4-4 2-0 2-1 0-0 2-2 2-2 2-2 3-0 3-2 3-0 2-2 1-2	A 0-2 0-6 0-3 1-7 0-1 0-5 0-1 1-3 1-4 2-1 1-4 2-5 0-2 0-3 0-2 0-4 1-1	ng in AF N 2-7 1-1 0-11 3-3 0-2 3-3 0-4 0-1 1-2 1-3 2-2 *3-3 3-2 2-3 0-3 2-1 2-1	Poll unless * indicating only ranked in the Last Meeting W, 74-68 vs Gonzaga @NCAA (03/24/22) L, 86-83 at Alabama (2/25/23) L, 81-72 vs Baylor @ NCAA (3/29/21) W, 72-71 vs Kansas @ NCAA (3/18/23) W, 74-71 vs Texas A&M (1/27/16) L, 63-57 vs Kentucky (1/27/24) W, 80-75 vs Duke "11/29/23) L, 92-63 vs Tennessee (2/14/24) L, 78-69 vs Duke @NCAA (3/26/22) L, 88-65 vs UConn @NCAA (03/26/22) L, 175-57 at Tennessee (2/28/23) L, 78-74 at Tennessee (3/5/22) L, 87-78 vs N. Carolina @NCAA (3/21/15) W, 58-48 vs Tennessee (2/19/22) L, 67-64 at Baylor (1/28/23)	Last Win Same Same Same Same Same Same 88-61 vs Alabama (1/6/07) 91-82 vs Arizona @NCAA (4/2/94) (0T), 86-81 at Missouri (2/13/21) 104-93 vs Missouri (1/15/95) Same 87-85 vs Kentucky (1/14/14) 91-82 vs Auburn (2/27/18) 98-88 vs Mississippi State (1/7/12) Same (0T), 78-74 vs San Diego St (11/23/22)
Vs #1 Vs #2 Vs #3 Vs #4 Vs #5 Vs #6 Vs #7 Vs #10 Vs #11 Vs #12 Vs #14 Vs #15 Vs #17 Vs #18	3-11 6-9 0-15 6-13 4-4 7-12 2-5 3-5 2-6 5-8 7-10 6-4 5-8 3-5 4-7 4-4 5-8	1-2 5-2 0-1 2-3 4-1 4-4 2-0 2-1 0-0 2-2 2-2 2-2 3-0 3-2 3-0 2-2 1-2	A 0-2 0-6 0-3 1-7 0-1 0-5 0-1 1-3 1-4 2-1 1-4 2-5 0-2 0-3 0-2 0-4 1-1 2-3	ng in AF N 2-7 1-1 0-11 3-3 0-2 3-3 0-4 0-1 1-2 1-3 2-2 3-3 3-2 2-1 2-1 2-3	Poll unless * indicating only ranked in the Last Meeting N, 74-68 vs Gonzaga @NCAA (03/24/22) L, 86-83 at Alabama (2/25/23) L, 81-72 vs Baylor @ NCAA (3/29/21) W, 72-71 vs Kansas @ NCAA (3/89/23) W, 72-71 vs Texas A&M (1/27/16) L, 63-57 vs Kentucky (1/27/24) W, 80-75 vs Duke *11/29/23) L, 92-63 vs Tennessee (2/14/24) L, 78-69 vs Duke @NCAA (3/26/22) L, 88-65 vs UConn @NCAA (3/23/23) L (01), 79-76 vs Auburn (2/4/20) L, 75-57 at Tennessee (2/28/23) L, 78-74 at Tennessee (2/28/23) L, 87-72 vs North Carolina (11/24/24) L, 87-78 vs N. Carolina @NCAA (3/21/15) W, 58-48 vs Tennessee (2/19/22) L, 67-64 at Baylor (1/28/23) L, 67-64 vs Texas A&M @SEC (3/10/23)	Last Win Same Same Same Same Same Same Same Same
Vs #1 Vs #2 Vs #3 Vs #4 Vs #5 Vs #6 Vs #7 Vs #10 Vs #11 Vs #12 Vs #14 Vs #15 Vs #17 Vs #18 Vs #19	3-11 6-9 0-15 6-13 4-4 7-12 2-5 3-5 2-6 5-8 7-10 6-4 5-8 3-5 4-7 4-4 5-8 8-4	1-2 5-2 0-1 2-3 4-1 4-4 2-0 2-1 0-0 2-2 2-2 2-2 3-0 3-2 3-0 2-2 1-2 1-2 3-1	0-2 0-6 0-3 1-7 0-1 0-5 0-1 1-3 1-4 2-1 1-4 2-5 0-2 0-3 0-2 0-4 1-1 2-3 3-1	ng in AF N 2-7 1-1 0-11 3-3 0-2 3-3 0-4 0-1 1-2 1-3 2-2 2-3 3-3 0-3 2-2 2-3 2-3 2-3 2-3 2-3 2-3 2	Poll unless * indicating only ranked in the Last Meeting W, 74-68 vs Gonzaga @NCAA (03/24/22) L, 81-72 vs Baylor @ NCAA (3/29/21) W, 72-71 vs Kansas @ NCAA (3/29/21) W, 72-71 vs Texas A&M (1/27/16) L, 63-57 vs Kentucky (1/27/24) W, 80-75 vs Duke *11/29/23) L, 92-63 vs Tennessee (2/14/24) L, 78-69 vs Duke @NCAA (3/26/22) L, 88-65 vs UConn @NCAA (03/23/23) L (07), 79-76 vs Auburn (2/4/20) L, 75-57 at Tennessee (3/5/22) L, 78-74 at Tennessee (3/5/22) L, 87-72 vs North Carolina (11/24/24) L, 87-78 vs N. Carolina @NCAA (3/21/15) W, 58-48 vs Tennessee (2/19/22) L, 67-64 at Baylor (1/28/23) L, 79-70 vs Oklahoma @ Tulsa (12/9/23) L, 79-70 vs Oklahoma @ Tulsa (12/9/23)	Last Win Same Same Same Same
Vs #1 Vs #2 Vs #3 Vs #4 Vs #5 Vs #6 Vs #7 Vs #10 Vs #11 Vs #12 Vs #14 Vs #15 Vs #17 Vs #18	3-11 6-9 0-15 6-13 4-4 7-12 2-5 3-5 2-6 5-8 7-10 6-4 5-8 3-5 4-7 4-4 5-8	1-2 5-2 0-1 2-3 4-1 4-4 2-0 2-1 0-0 2-2 2-2 2-2 3-0 3-2 3-0 2-2 1-2	A 0-2 0-6 0-3 1-7 0-1 0-5 0-1 1-3 1-4 2-1 1-4 2-5 0-2 0-3 0-2 0-4 1-1 2-3	ng in AF N 2-7 1-1 0-11 3-3 0-2 3-3 0-4 0-1 1-2 1-3 2-2 *3-3 3-2 2-3 0-3 2-1 2-1 2-3 2-5-1	Poll unless * indicating only ranked in the Last Meeting W, 74-68 vs Gonzaga @NCAA (03/24/22) L, 86-83 at Alabama (2/25/23) L, 81-72 vs Baylor @ NCAA (3/29/21) W, 72-71 vs Kansas @ NCAA (3/18/23) W, 74-71 vs Texas A&M (1/27/16) L, 63-57 vs Kentucky (1/27/24) W, 80-75 vs Duke "11/29/23) L, 92-63 vs Tennessee (2/14/24) L, 78-69 vs Duke @NCAA (3/26/22) L, 78-69 vs Duke @NCAA (3/26/22) L, 78-75 vs Auburn (2/4/20) L, 75-57 at Tennessee (2/28/23) L, 78-74 at Tennessee (3/5/22) L, 87-78 vs N. Carolina @NCAA (3/21/15) W, 58-48 vs Tennessee (2/19/22) L, 67-64 at Baylor (1/28/23) L, 67-64 vs Dkas A&M @SEC (3/10/23) L, 79-70 vs Oklahoma @ Tulsa (12/9/23) W, 74-68 vs Missouri (1/5/23)	Last Win Same Same Same Same Same Same Same Same
Vs #1 Vs #2 Vs #3 Vs #4 Vs #5 Vs #6 Vs #7 Vs #10 Vs #11 Vs #15 Vs #15 Vs #15 Vs #16 Vs #17 Vs #18 Vs #19 Vs #19 Vs #20	3-11 6-9 0-15 6-13 4-4 7-12 2-5 3-5 2-6 5-8 7-10 6-4 5-8 3-5 4-7 4-4 5-8 8-4 11-5	1-2 5-2 0-1 2-3 4-1 4-4 2-0 2-1 0-0 2-2 2-2 2-2 3-0 3-2 3-0 3-2 1-2 1-2 1-2 1-2	0-2 0-6 0-3 1-7 0-1 0-5 0-1 1-3 1-4 2-1 1-4 2-5 0-2 0-3 0-2 0-4 1-1 2-3 3-1 1-2	ng in AF N 2-7 1-1 0-11 3-3 0-2 3-3 0-4 0-1 1-2 1-3 2-2 2-3 3-3 0-3 2-2 2-3 2-3 2-3 2-3 2-3 2-3 2	Poll unless * indicating only ranked in the Last Meeting W, 74-68 vs Gonzaga @NCAA (03/24/22) L, 81-72 vs Baylor @ NCAA (3/29/21) W, 72-71 vs Kansas @ NCAA (3/29/21) W, 72-71 vs Texas A&M (1/27/16) L, 63-57 vs Kentucky (1/27/24) W, 80-75 vs Duke *11/29/23) L, 92-63 vs Tennessee (2/14/24) L, 78-69 vs Duke @NCAA (3/26/22) L, 88-65 vs UConn @NCAA (03/23/23) L (07), 79-76 vs Auburn (2/4/20) L, 75-57 at Tennessee (3/5/22) L, 78-74 at Tennessee (3/5/22) L, 87-72 vs North Carolina (11/24/24) L, 87-78 vs N. Carolina @NCAA (3/21/15) W, 58-48 vs Tennessee (2/19/22) L, 67-64 at Baylor (1/28/23) L, 79-70 vs Oklahoma @ Tulsa (12/9/23) L, 79-70 vs Oklahoma @ Tulsa (12/9/23)	Last Win Same Same Same Same
Vs #1 Vs #2 Vs #4 Vs #4 Vs #6 Vs #7 Vs #1 Vs #1	3-11 6-9 0-15 6-13 4-4 7-12 2-5 3-5 2-6 5-8 3-5 5-8 3-5 4-4 5-8 8-4 11-5-3 8-4 11-5-3 3-8	1-2 5-2 0-1 2-3 4-1 4-4 2-0 2-1 0-0 2-2 2-2 3-0 3-2 2-2 1-2 1-2 3-1 5-2 1-1 1-2	0-2 0-6 0-3 1-7 0-1 0-5 0-1 1-3 1-4 2-1 1-4 2-5 0-2 0-3 0-2 0-4 1-1 1-2 1-2 0-2 0-3	ng in AF N 2-7 1-1 0-11 3-3 0-2 3-3 0-4 0-1 1-2 1-3 2-2 2-3 3-2 2-1 2-1 2	Poll unless * indicating only ranked in the Last Meeting N, 74-68 vs Gonzaga @NCAA (03/24/22) L, 86-83 at Alabama (2/25/23) L, 81-72 vs Baylor @ NCAA (3/29/21) W, 72-71 vs Kansas @ NCAA (3/89/23) W, 72-71 vs Texas A&M (1/27/16) L, 63-57 vs Kentucky (1/27/24) W, 80-75 vs Duke *11/29/23) L, 92-63 vs Tennessee (2/14/24) L, 78-69 vs Duke @NCAA (3/26/22) L, 78-57 at Tennessee (2/18/23) L, 78-74 at Tennessee (3/5/22) L, 87-72 vs North Carolina (11/24/24) L, 87-72 vs North Carolina (11/24/24) L, 87-78 vs N. Carolina @NCAA (3/21/15) W, 58-48 vs Tennessee (2/19/22) L, 67-64 vs Texas &M @SEC (3/10/23) L, 79-70 vs Oklahoma @ Tulsa (12/9/23) W, 74-68 vs Missouri (1/5/23) W, 74-68 vs Missouri (1/5/23) W, 68-66 vs TX Tech @NCAA (3/21/21) L, 72-59 at Auburn (1/723) L, 88-79 vs Kentucky (3/4/23)	Last Win Same Same Same Same Same Same Same 75-73 vs Kentucky (2/26/22) Same 88-61 vs Alabama (1/6/07) 91-82 vs Arizona @NCAA (4/2/94) (0T), 86-81 at Missouri (2/13/21) 104-93 vs Missouri (12/5/95) Same 87-85 vs Kentucky (1/14/14) 91-82 vs Auburn (2/27/18) 98-88 vs Mississippi State (1/7/12) Same (0T), 78-74 vs San Diego St (11/23/22) 80-73 at 01e Miss (1-31-10) 90-89 at LSU (2/2/19) Same Same (0T), 77-76 vs Kentucky (2/23/11) Same
VS #1 VS #4 VS #4 VS #4 VS #4 VS #6 VS #7 VS #8 VS #1 VS WS	3-11 6-9 0-15 6-13 4-4 2-5 3-5 2-6 5-8 3-5 5-8 3-5 4-7 4-4 5-8 4-4 11-5 3-8 4-3 3-8 4-3 2-4	1-2 5-2 0-1 2-3 4-1 4-4 2-0 2-1 0-0 2-2 2-2 2-2 3-0 3-2 3-1 5-2 2-1 4-1 1-2	0-2 0-6 0-3 1-7 0-1 0-5 0-1 1-3 1-4 2-1 1-4 2-5 0-2 0-3 3-1 1-2 1-0 2-3 3-1 1-2 1-0 3-1 3-1 1-2 1-1 2-3 3-1 1-2 1-1 3-1 1-2 1-1 1-2 1-2 1-2 1-2 1-2 1-2 1-2 1	ng in AF 2-7 1-1 1-1 3-3 0-2 3-3 0-4 0-1 1-2 1-3 2-2 3-3 3-2 2-3 0-3 2-1 2-1 2-2 5-1 2-2 0-0 2-2 *1-1	Poll unless * indicating only ranked in the Last Meeting W, 74-68 vs Gonzaga @NCAA (03/24/22) L, 86-83 at Alabama (2/25/23) L, 81-72 vs Baylor @ NCAA (3/29/21) W, 72-71 vs Kansas @ NCAA (3/18/23) W, 74-71 vs Texas A&M (1/27/16) L, 63-57 vs Kentucky (1/27/24) W, 80-75 vs Duke "11/29/23) L, 92-63 vs Tennessee (2/14/24) L, 78-69 vs Duke @NCAA (03/23/23) L (01), 79-76 vs Auburn (2/4/20) L, 75-57 at Tennessee (2/28/23) L, 78-74 at Tennessee (3/5/22) L, 87-72 vs North Carolina (11/24/24) L, 87-78 vs N. Carolina @NCAA (3/21/15) W, 58-48 vs Tennessee (2/19/22) L, 67-64 at Baylor (1/28/23) L, 79-70 vs Oklahoma @ Nulsa (12/9/23) W, 74-68 vs Missouri (1/5/23) W, 74-68 vs Missouri (1/5/23) W, 72-59 at Auburn (1/7/23) L, 88-79 vs Kentucky (3/4/23) "L, 89-79 vs Kentucky (3/4/23) "L, 90-59 at Alabama (1/16/21)	Last Win Same Same Same Same Same Same Same Same
Vs #1 Vs #2 Vs #4 Vs #4 Vs #6 Vs #7 Vs #1 Vs #1	3-11 6-9 0-15 6-13 4-4 7-12 2-5 3-5 2-6 5-8 3-5 5-8 3-5 4-4 5-8 8-4 11-5-3 8-4 11-5-3 3-8	1-2 5-2 0-1 2-3 4-1 4-4 2-0 2-1 0-0 2-2 2-2 3-0 3-2 2-2 1-2 1-2 3-1 5-2 1-1 1-2	0-2 0-6 0-3 1-7 0-1 0-5 0-1 1-3 1-4 2-1 1-4 2-5 0-2 0-3 0-2 0-4 1-1 1-2 1-2 0-2 0-3	ng in AF N 2-7 1-1 0-11 3-3 0-2 3-3 0-4 0-1 1-2 1-3 2-2 3-3 3-2 2-3 0-3 2-1 2-1 2-2 0-0 2-2 1-1 1-2 1-1 1-2 1-1 1-2 1-1 1-2 1-1 1-2 1-1 1-2 1-1 1-2 1-1 1-2 1-1 1-2 1-1 1-2 1-1 1-2	Poll unless * indicating only ranked in the Last Meeting N, 74-68 vs Gonzaga @NCAA (03/24/22) L, 86-83 at Alabama (2/25/23) L, 81-72 vs Baylor @ NCAA (3/29/21) W, 72-71 vs Kansas @ NCAA (3/89/23) W, 72-71 vs Texas A&M (1/27/16) L, 63-57 vs Kentucky (1/27/24) W, 80-75 vs Duke *11/29/23) L, 92-63 vs Tennessee (2/14/24) L, 78-69 vs Duke @NCAA (3/26/22) L, 78-57 at Tennessee (2/18/23) L, 78-74 at Tennessee (3/5/22) L, 87-72 vs North Carolina (11/24/24) L, 87-72 vs North Carolina (11/24/24) L, 87-78 vs N. Carolina @NCAA (3/21/15) W, 58-48 vs Tennessee (2/19/22) L, 67-64 vs Texas &M @SEC (3/10/23) L, 79-70 vs Oklahoma @ Tulsa (12/9/23) W, 74-68 vs Missouri (1/5/23) W, 74-68 vs Missouri (1/5/23) W, 68-66 vs TX Tech @NCAA (3/21/21) L, 72-59 at Auburn (1/723) L, 88-79 vs Kentucky (3/4/23)	Last Win Same Same Same Same Same Same Same 75-73 vs Kentucky (2/26/22) Same 88-61 vs Alabama (1/6/07) 91-82 vs Arizona @NCAA (4/2/94) (0T), 86-81 at Missouri (2/13/21) 104-93 vs Missouri (12/5/95) Same 87-85 vs Kentucky (1/14/14) 91-82 vs Auburn (2/27/18) 98-88 vs Mississippi State (1/7/12) Same (0T), 78-74 vs San Diego St (11/23/22) 80-73 at 01e Miss (1-31-10) 90-89 at LSU (2/2/19) Same Same (0T), 77-76 vs Kentucky (2/23/11) Same

RANKED ARKANSAS VERSUS RANKED OPPONENT

 Overall
 H
 A
 N

 48-51
 18-4
 4-16
 26-31
 LAST TIME: #120 ARK vs #14 UNC - L, 72-87 (11/29/23) LAST W: 74-68 v #20 MIZ (01/04/23)
LAST W at Home: #13 ARK v #20 MIZ - W, 74-68 (01/04/23)
LAST W on Road: #10 ARK at #18 BAMA - W, 86-80 (2/15/95)
LAST W vs Neutral: #9 ARK vs #17 AZTECS - W, 78-74 (01) (11/23/22)

		utidi: #9 AKN VS #1
LAST TIME H	DGS WON 🖪	S TOP 25
• HOME •	- ROAD -	• NEUTRAL •
	LSU 3/2/94	Georgetown 11/27/94
#2: NW (La) St 12/4/93	Baylor 1/26/91	Duke 4/4/94
#3: Tennessee 1/7/95	Ole Miss 1/4/95	lowa 12/30/94
#4: Jackson St. 11/30/94	Missouri 12/03/94	SMU 3/2/78
#5: Miss State 1/11/95	Tennessee 1/29/94	Alabama 3/11/95
#6: Montevallo 2/5/94	UAB 1/27/90	N. Carolina 4/1/95
#7: Auburn 3/4/95	Florida 2/28/95	Texas 3/24/90
#8 Montevallo 2/25/95	LSU 2/22/95	Missouri 3/12/21
#9: Oklahoma 12/10/22	S. Carolina 1/21/95	San Diego St. 11/23/22
#10: UNCA 12/21/22	Alabama 2/15/95	Oral Roberts 3/27/21
#11: San Jose St 12/03/22	S. Alabama 11/29/89	Alabama St. 12/2/91
#12: Charlotte 12/7/21	S. Carolina 3/2/21	St. Louis 12/26/97
#13: Missouri 01/04/23	S. Carolina 1/9/93	San Diego St. 12/3/81
#14: Old Dominion 11/13/23	Alabama 2/13/93	St. John's 3/20/93
#15: Tenn State 11/27/00	Miss State 1/31/98	LSU 03/11/22
#16: UNI 11/17/21	S. Alabama 12/30/91	Tennessee 3/6/98
#17: SE Mo. State 11/27/82	Florida 2/6/93	Gonzaga 3/24/22
#18: Kentucky 2/26/22	Florida 2/22/22	VCU 11/18/07
#19: Wofford 11/9/07	Wake Forest 12/23/98	N. Mexico St. 11/21/98
#20: LSU 2/27/21	LSU 1/2/99	Stanford 11/22/23
#21: North Texas 12/05/00	(0-1)	Wofford 3/19/15
#22: Providence 1/23/99	Memphis 1/10/98	Miss State 3/6/99
#23: Tennessee 2/19/22	Missouri 2/15/22	(0-1)
#24: Florida 2/16/21	Ole Miss 2/14/15	-
#25: Iona 11/30/14	(0-1)	(0-1)

			(,	(11			
AL - HOME - 2/9/24 #1: Auburn 2/9/25 - (0-2)	25	LAST T	ME	OGS W	ON ∨	& TOP	25
44/94	AL •		ME •				
12/50/94	11/27/94	#1: Auburn	2/9/22		(0-2)	Gonzaga	3/124/22
37/178	4/4/94	#2: Florida	2/5/13		(0-6)	UCLA	3/16/78
3/11/95	12/30/94	#3:	(0-1)	-	(0-3)	-	(0-11)
41/95	3/2/78	#4: Oklahoma	12/30/08	Kentucky	2/9/94	Kansas	3/18/23
3/24/90	3/11/95	#5: Texas A&M	1/27/16	- '	(0-1)	-	(0-2)
3/12/21	4/1/95	#6: Kentucky	2/26/22		(0-5)	Duke	4/4/94
11/23/22	3/24/90	#7: Duke	11/29-23		(0-1)	-	(0-4)
3/27/21	3/12/21	#8 Alabama	1/6/07	Kentucky	1/25/92	-	(0-1)
12/2/91	. 11/23/22	#9:		Arizona	12/6/92	Arizona	4/2/94
12/26/97	3/27/21	#10: Florida	2/18/06	Missouri	2/13/21	LSU	3/11/00
1.72/3/61	12/2/91	#11: Missouri	12/5/95	Texas	2/1/79	Missouri	11/28/80
3/20/93	12/26/97	#12: Texas	2/6/82	LSU	(2-4)	Fresno St.	11/29/97
13/11/22 #15: Miss State 1/7/12 (0-2) (0-3)	. 12/3/81	#13: Kentucky	1/14/14		(0-1)	Virginia	3/26/95
3/6/98	3/20/93	#14: Auburn	2/27/18		(0-3)	Georgetown	11/27/94
3/24/22	03/11/22	#15: Miss State	1/7/12		(0-2)	- '	(0-3)
11/14/98	3/6/98	#16: Tennessee	2/19/22		(0-4)	Florida	3/10/06
11/21/98	3/24/22	#17: Ole Miss	2/5/10	Kentucky	2/27/14	San Diego St	11/23/22
11/22/23 #20: Missouri 1/05/23 Alabama 2/28/01 Marquette 3/16/96	11/18/07	#18: Vanderbilt	3/1/08	Ole Miss	1/31/10	Vanderbilt	3/14/08
3/19/15	11/21/98	#19: Auburn	3/5/00	LSU	2/2/19	Alabama	3/21/91
3/6/99	11/22/23	#20: Missouri	1/05/23	Alabama	2/28/01	Marquette	3/16/96
(0-1) #23: LSU 3/3/92 Texas 3/3/91 Florida 3/9/18 #24: UAB 1/2/00 (0-1*) Indiana * 3/21/08	3/19/15	#21: Texas A&M	2/17/18	S. Carolina	2/15/17	Texas Tech	3/21/21
#24: UAB 1/2/00 (0-1*) Indiana * 3/21/08	3/6/99	#22: Kentucky	2/23/11		(0-1)	-	
#24: UAB 1/2/00 (0-1*) Indiana * 3/21/08	(0-1)	#23: LSU		Texas	3/3/91	Florida	3/9/18
(0-1) #25: Vanderbilt 1/31/12 (0-0) Syracuse 3/19/95		#24: UAB			(0-1*)	Indiana *	3/21/08
	(0-1)	#25: Vanderbilt	1/31/12		(0-0)	Syracuse	3/19/95

VERSUS 2023-24 OPPONENTS

NON-CONFERENCE

School	Gms	Series Record	Strk	Н	Α	N	Last Meeting
Abilene Christian	2	Arkansas Leads, 2-0	W2	2-0			H - W, 83-73 (12/21/20)
Alcorn State	6	Arkansas Leads, 6-0	W6	6-0			H - W, 93-59 (11/06/23)
Duke	5	Arkansas Leads, 3-2	W1	1-0		2-2	H - W, 80-75 (11/29/23)
Furman	1	Arkansas Leads, 1-0	W1	1-0			H - W, 97-83 (12/04/23)
Gardner-Webb	3	Arkansas Leads, 3-0	W3	3-0			H - W, 86-68 (11/10/23)
Lipscomb	3	Arkansas Leads, 3-0	W3	2-0		1-0	N - W, 69-66 (12/17/23) @ NLR
Memphis	22	Series Tied, 11-11	L2	5-1	4-5	2-5	N - L, 84-79 (11/23/23) @Atlantis
Oklahoma	31	Arkansas Leads, 19-14	L1	8-5	3-7	6-2	N - L, 79-70 (12/09/23) @Tulsa
North Carolina	11	Arkansas Trails, 3-8	L5	0-0	0-0	3-8	N, L, 87-72 (11/24/23) @ Atlantis
UNC Greensboro	3	Arkansas Leads, 2-1	L1	2-1			H - L, 78-72 (11/17/23)
UNC Wilmington	1	Arkansas Leads, 1-0	W1	1-0			H, W, 106-90 (12/30/23)
Old Dominion	1	Arkansas Leads, 1-0	W1	1-0	0-0	0-0	H - W, 86-77 (11/13/23)
Stanford	3	Arkansas Trails 1-2	W1			1-2	N - W, 77-74 20T (11/23/23) @Atlantis

SOUTHEASTERN CONFERENCE

School	Gms	Series Record	Strk	Н	A	N	Last Meeting
Alabama	68	Arkansas Leads, 36-32	L3	20-7	8-23	8-2	A - L, 86-83 (02/25/23)
 SEC Only 	58	Series Tied, 29-29		20-7	8-21	1-1	
Auburn	60	Arkansas Leads, 38-22	L1	23-6	13-15	2-1	H - L, 83-51 (01/06/24)
 SEC Only 	59	Arkansas Leads, 38-21		23-6	13-15	2-0	
Florida	42	Arkansas Trails, 15-27	L1	10-7	3-15	2-5	A - L, 90-68 (01/13/24)
 SEC Only 	SAME						
Georgia	44	Arkansas Leads, 27-17	W1	14-3	6-11	6-3	H - W, 78-75 (02/10/24)
• SEC Only	SAME						
Kentucky	49	Arkansas Trails, 14-35	L2	8-10	5-15	1-10	H - L, 63-57 (01/27/24)
• SEC Only	44	Arkansas Trails, 14-30		8-10	5-13	1-8	
LSU	78	Arkansas Leads, 42-36	L1	23-8	13-21	6-7	A - L, 95-74 (02/05/24)
 SEC Only 	69	Arkansas Leads, 38-31		23-8	12-20	3-3	
Ole Miss	86	Arkansas Leads, 52-34	L1	18-11	10-21	24-2	A - L, 51-77 (01/24/24)
 SEC Only 	57	Arkansas Leads. 30-28		18-10	10-19	1-0	
Mississippi State	69	Arkansas Leads, 35-34	L2	23-9	7-24	5-1	A - L, 77-67 (02/18/24)
 SEC Only 	60	Series Tied, 30-30		22-8	6-22	2-0	
Missouri	62	Arkansas Leads, 35-27	W2	19-10	13-17	2-0	A - W, 91-84 (01/31/24)
 SEC Only 	25	Arkansas Leads, 16-9		9-2	5-7	1-0	
South Carolina	39	Arkansas Leads, 23-16	L1	12-6	8-8	3-2	H - L, 77-64 (01/20/24)
 SEC Only 	SAME						
Tennessee	48	Arkansas Trails, 22-26	L1	12-5	4-16	6-5	H - L, 92-63 (02/14/24)
 SEC Only 	44	Arkansas Trails, 19-25		12-5	4-16	3-4	
Texas A&M	169	Arkansas Leads, 108-61	W2	62-15	39-40	7-6	A - W, 78-71 (02/20/24)
 SEC Only 	23	Arkansas Leads 13-10		10-1	3-7	0-2	
Vanderbilt	43	Arkansas Leads, 29-14	L2	16-4	8-9	5-1	A - L, 97-84 (01/14/23)
• SEC Only	41	Arkansas Leads 28-13		15-4	8-8	5-1	

AT THE SEC TOURNEY

Overall:	30-31
1st Rd:	4-10
2nd Rd:	2-2
Quarterfinal:	16-3
Semifinal:	7-9
Final:	1-6

RECORD BY OPPONENT

Opponent	Record	Last Meeting
Alabama	1-1	1995, W, 69-58 (Semis)
Auburn	2-0	2023, W, 76-73 (2nd)
Florida	2-5	2019, L, 66-50 (2nd)
Georgia	6-3	2015, W, 60-49 (Semis)
Kentucky	1-9	2017, L, 82-65 (Final)
LSU	3-3	2022, W, 79-67 (Semis)
Ole Miss	1-0	2017, W, 73-72 (Quart)
Mississippi State	2-0	2007, W, 81-72 (Semis)
Missouri	1-0	2021, W, 70-64 (Quart)
South Carolina	3-2	2018, W, 69-64 (2nd)
Tennessee	3-4	2018, L, 84-66 (Semis)
Texas A&M	0-2	2023, L, 67-61 (Quart)
Vanderbilt	5-1	2020, W, 86-73 (1st)





AT THE NCAA TOURNEY

Overall:	50-3
1st Rd:	
2nd Rd:	12-10
Sweet 16:	8-6
Elite 8:	6-5
Final Four:	2-4
Championship:	1-1
- Regional/Final Consolations:	2-1

RECORD BY OPPONENT Record Last Meeting

1992, W, 80-60 (1st) 1998, W. 74-65 (1st)

2022, W, 53-48 (2nd) 1979, W, 71-69 (Final 4) 2-4 2017, L, 72-65 (2nd) 1-0 1994, W, 94-79 (1st)

1958. L. 65-4 (Sweet 16) 2021, W, 72-70 (Sweet 16) 1945, W, 79-76 (Elite 8) 1949, L, 56-38 (Elite 8)

1996, W. 86-80 (1st)

1983. W. 78-68 (2nd) 1993, W, 80-74 (2nd) 2017, W, 77-71 (1st) 1999, W, 94-80 (1st)

2007. L. 77-60 (1st) 1995, W, 96-94 OT (2nd) 1990, W, 88-85 (Elite 8) 1995, W, 79-78 (1st) 2021, W, 68-66 (2nd)

1994, W. 103-84 (Sweet 16) 1995, L, 89-78 (Final)

1998. L. 69-65 (2nd) 2022, W, 75-71 (1st)

1988. L. 82-74 (1st)

1995, W, 68-61 (Elite 8) 1977, L, 86-80 (1st)

1941. L, 64-53 (Final 4) 1980. W. 74-63 (2nd)

2015, W, 56-53 (2nd*) 1949. W. 61-48 (Rea con)

		KECOKD BY OPPO	UNEN	۱I.
Opponent	Record	Last Meeting Opponen	it R	lecord
Alabama	1-0	1991, W, 93-70 (Sweet 16) Murray S	tate	1-0
Arizona	1-0	1994, W, 91-82 (Final 4) Nebraska	a	1-0
Arizona State	1-0		ico State	
Baylor	0-1	2021, L, 81-72 (Elite 8) Notre Da	me	1-0
Bucknell	0-1	2006, L, 59-55 (1st) North Ca	rolina	2-4
Butler	0-1	2018, L, 79-62 (1st) N.C. A&T		1-0
Cal St-Fullerton	1-0	1979, W, 61-58 (Elite 8) Oklahom		0-2
Cincinnati	0-1	1958, L, 97-62 (Final 4 con) Oral Rob	erts	1-0
Colgate	1-0	2021, W, 85-68 (1st) Oregon		1-0
Connecticut	0-1	2023, L, 88-65 (Sweet 16) Oregon S	itate	0-1
Dayton	1-0	1990, W, 86-84 (2nd) Penn Sta		1-0
Duke	1-2	2022, L, 78-69 (Elite 8) Princeto	n	1-0
Georgetown	1-1	2001, L, 63-61 (1st) Purdue		1-0
Georgia State	1-0	1991, W, 117-76 (1st) St. John'		1-1
Gonzaga	1-0	2022, W, 74-68 (Sweet 16) Seton Ha	III	1-0
Holy Cross	1-0	1993, W, 94-64 (1st) Siena		1-0
Illinois	1-0	2023, W, 73-74 (1st) Southerr	ı Cal	0-1
Indiana	1-0	2008, W, 86-72 (1st) Syracuse	!	1-0
Indiana State	0-1	1979, L, 73-71 (Elite 8) Texas		1-0
lowa	1-1	1999, L, 82-72 (2nd) Texas So		1-0
Kansas	1-1	2023, W, 72-71 (2nd) Texas Te	ch	1-0
Kansas State	0-2	1982, L, 65-64 (2nd) Tulsa		1-0
Kentucky	0-1	1979, L, 64-59 (Final 4) UCLA		1-1
LSU	0-1	1981, L, 75-56 (Sweet 16) Utah		0-1
Louisville	2-2	1989, L, 93-74 (2nd) Vermont		1-0
Loyola-Marymour		1989, W, 120-101 (1st) Villanova	ı	0-1
Marquette	1-0	1996, W, 65-56 (2nd) Virginia		1-1
UMass	0-1	1996, L, 79-63 (Sweet 16) Wake For		0-1
Memphis	1-1		ton State	
Mercer	1-0	1981, W, 73-67 (1st) Weber St	ate	2-0
Miami (Fla.)	0-1	2000, L, 75-71 (1st) Wofford		1-0
Michigan	1-0	1994 W. 76-68 (Flite 8) Wyoming		2-0

2023-24 **4HOC**

NBA Draft Selections All-Star Game Appearances **Team Honors**

* - MUSSELMAN COACHED PLAYERS



PATRICK BEVERLEY

- 11th Year in NBA
- · 3x NBA All-Defensive Team
- · 2009 2nd RD/42nd overall





ISAIAH JOE *

4th Year in NBA 2020 - 2nd RD/49th overall



MOSES MOODY *

- 3rd Year in NBA 1st Hog to be "1 & Done" · 2021 - 1st RD/14th Pick
- 2022 NBA Champion



NICK SMITH JR. *

1st Year in NBA · 2023 - 1st RD/27th overall



STANLEY UMUDE

- 2nd Year in NBA
- 2022-23 Free Agent

First Round

Draft Picks



ANTHONY BLACK *

- · 1st Year in NBA
- · T2nd Highest Hog NBA Pick
- · 2023 1st RD/6th overall



DANIEL GAFFORD

- 5th Year in NBA
- 2019 2nd RD/38th overall



MASON JONES *

- · 3rd Year in NBA
- 2023-24 2-Way Free Agent



BOBBY PORTIS

- 9th Year in NBA
- 2021 NBA Champion
- 2015 1st RD/22nd overall
- · 2023 Team USA Member



JORDAN WALSH*

- 1st Year in NBA
- 2023 2nd RD/38th overall



JAYLIN WILLIAMS *

- 2nd Year in NBA
- 2022 2nd RD/34th overall

Champions



Selections

NBA

PROHOGS AROUND THE WORLD

Adrio Bailey #	BK Redstone Olomoucko (Czech)
Jaylen Barford	Lokomotiv (Russia)
Coty Clarke	San-en NP (Japan)
Jabril Durham	Start Lublin (Poland)
Courtney Fortson	Karhubasket (Finland)
Dusty Hannahs	Ironi Nes Ziona B.C. (Israel)
Delvon Johnson	Usti n/Labem (Czech Republic)
Joe Johnson	Triplets (USA BIG3)
Kamani Johnson #	Pacific Caesar (Indonesia)
Chris Lykes #	Denain Voltaire (France)
Daryl Macon	Shenzhen Leopards (China)
Rashad Madden	NH Ostrava (Czech Republic)
JD Notae #	Pallacanestro Trapani (Italy)
Justin Smith #	Hapoel Holon B.C. (Israel)
Dustin Thomas	Szolnok (Hungary)
Trey Wade #	Start Lublin (Poland)
Jimmy Whitt #	Santa Cruz Warriors (G League)
Jalen Tate #	Leuven Bears (Belgium)
Charles Thomas	Regatas (Argentina)
Au'Diese Toney #	Grand Rapids Gold (G League)
Sonny Weems	Shanxi Loongs (China)

- Musselman Coached Players





ERIC MUSSELMAN ARKANSAS HEAD COACH San Diego, 1987

109-55 • 5th year as Arkansas head coach 219-89 • 9th year as collegiate head coach 503-291 • 14 seasons as professional head coach

- 1996 USBL Coach of the Year
- 2003 NBA Coach of the Year Runner-Up
- 2012 NBA D-League Coach of the Year
- 2016 Bleacher Report's Mountain West Coach of the Year
- 2017 USBWA District VIII Coach of the Year
- 2018 USBWA District VIII Coach of the Year
- 2018 NABC District 17 Coach of the Year
- 2018 Mountain West Coach of the Year
- 2021 Jim Phelan Coach of the Year Finalist
- 2021 Werner Ladder Naismith Coach of the Year Semifinalist
- 2021 Basketball Times Midlands District Coach of the Year

COLLEGIATE HEAD COACHING RECORD

Year	Overall	Conf	Finish Co	nf Tourn	NCAA/CBI Postseason	Final/Rank		
2015-16	24-14	10-8	MW (T-4th)	1-1	5-1 • CBI Champion	/		
2016-17	28-7	14-4	MW (1st)	3-0 *	0-1 • #12 seed NCAA 1st Rd	/		
2017-18	29-8	15-3	MW (1st)	1-1	2-1 • #7 seed NCAA Sweet 16	24/20		
2018-19	29-5	15-3	MW (1st)	1-1	0-1 • #7 seed NCAA 1st Rd	20/23		
2019-20	20-12	7-11	SEC (T-10th)	1-0 +	Canceled	/		
2020-21	25-7	13-4	SEC (2nd)	1-1	3-1 • #3 seed NCAA Elite 8	10/6		
2021-22	28-9	13-5	SEC (4th)	1-1	3-1 • #4 seed NCAA Elite 8	17/8		
2022-23	22-14	8-10	SEC (T-9th)	1-1	2-1 • #8 seed NCAA Sweet 16	/21		
2023-24	14-13	5-9						
Total	219-89	100-57		10-6	15-7 (10-6 NCAA / 5-1 CBI)			
* - Tourn	* - Tournament champion / + - SEC Tourney canceled after Rd 1 due to COVID							

MUSSELMAN'S CAREER AS HEAD COACH

NOTE: Professional basketball <u>DOES NOT</u> count postseason toward season W-L record nor to head coach W-L record

Reg. Season

Year	Team	League	Record	Note for the Season	Div,/Conf. Finish	Postseason
1989-90	Rapid City	CBA	42-14	MOST WINS IN CBA	1st National Conf.	Finals (8-8) *
1991-92	Rapid City	CBA	37-19	2nd-most wins in CBA	1st National Conf.	Finals (9-7) *
1992-93	Rapid City	CBA	44-12	MOST WINS IN CBA	1st National Conf.	Conf. Finals (5-3) *
1993-94	Rapid City	CBA	37-19	MOST WINS IN CBA	1st National Conf.	Conf. Finals (5-5) *
1994-95	Rapid City	CBA	31-25	6th-most wins in CBA	5th National Conf.	Conf. 1st Rd (0-2) *
1995-96	Florida	CBA	41-15	MOST WINS IN CBA	1st National Conf.	Conf. Finals (5-3) *
1996-97	Florida	CBA	38-18	2nd-most wins in CBA	1st American Conf.	Finals (7-6) *
1995	Florida	USBL	25-2	MOST WINS IN USBL	1st Overall	Champion (1-0) *
1996	Florida	USBL	28-1	MOST WINS IN USBL	1st Southern Div.	Champion (3-0) *
2002-03	Golden State	NBA	38-44	6th Pacific Division	11th Western Conf.	
2003-04	Golden State	NBA	37-45	T4th Pacific Division	11th Western Conf.	
2006-07	Sacramento	NBA	33-49	5th Pacific Division	11th Western Conf.	
2010-11	Reno	D-League	34-16	2nd-most wins in NBADL	1st Western Conf.	Semifinals (2-3) *
2011-12	Los Angeles	D-League	38-12	MOST WINS IN NBADL	1st Western Conf.	Finals (5-2) *
2015-16	Nevada	NCAA	24-14	Led NCAA in FT Made	T-4th Mountain West	CBI Champion (5-1)
2016-17	Nevada	NCAA	28-7	NCAA: 13th FTA & A-TO ratio	1st Mountain West	#12 seed - NCAA 1st Rd (0-1)
2017-18	Nevada	NCAA	29-8	NCAA: 2nd A-TO/9th FTM	1st Mountain West	#7 seed - NCAA Sweet 16 (2-1)
2018-19	Nevada	NCAA	29-5	9th in NCAA in Scoring Margin	1st Mountain West	#7 seed - NCAA 1st Rd (0-1)
2019-20	Arkansas	NCAA	20-12	Led NCAA in 3Pt% Def	T-10th SEC	Canceled
2020-21	Arkansas	NCAA	25-7	NCAA: 2nd FTM/11th Scoring	2nd SEC	#3 seed - NCAA Elite 8 (3-1)
2021-22	Arkansas	NCAA	28-9	Led NCAA in FTM/FTA	4th SEC	#4 seed - NCAA Elite 8 (3-1)
2022-23	Arkansas	NCAA	22-14	NCAA: 14th BLKS/17th FTA	T-9th SEC	#8 seed - NCAA Sweet 16 (2-1)
2023-24	Arkansas	NCAA	14-13			
2010	Dominican Te	eam	5-1	Silver Medal Centrobasket Ch	nampionship	
2011	Venezuelan 1	Team 💮	12-9	5th FIBA Americas Champion	•	
2012	Venezuelan 1	Team 💮	7-4	Silver Medal FIBA South Ame	rican Championship	

MUSSELMAN COMPOSITE COACHING RECORD Overall Conf Conf Tourn NCAA/CBI ALL POST COLLEGIATE 9th Yr 219-89 100-57 10-6 10-6 / 5-1 25-13 4 yrs 110-34 54-18 6-3 2-3 / 5-1 Nevada Arkansas 5th yr 109-55 46-39 4-3 8-3 / --PROFESSIONAL 14 Seasons 503-291 (50-39 Postseason *) 7 years 270-122 (39-34 Postseason*) 5 years Rapid City (27-25 Postseason *) 191-89 (12-9 Postseason *) Florida 79-33 2 years **USBL** 53-3 (4-0 Postseason *) 2 years (4-0 Postseason *) Florida 2 years 53-3 NBA 3 years 108-138 --Golden State 75-89 2 years 33-49 Sacramento 1 year D-League 72-28 (7-5 Postseason *) 2 years Reno 1 year 34-16 (2-3 Postseason *) Los Angeles 1 year 28-12 (5-2 Postseason *) INTERNATIONAL 3 Years 24-14 Dominican 1 years 5-1

19-13

Venezuelan 2 years

ML	JSSELM <i>i</i>	AN STOPS BY YI	EAR
1988-89	General Mor	Rapid City Thrillers	CBA
1989-90	Head Coach	Rapid City Thrillers	CBA
1990-91	Asst. Coach	Minnesota Timberwolves	NBA
1991-92	Head Coach	Rapid City Thrillers	CBA
1992-93	Head Coach	Rapid City Thrillers	CBA
1993-94	Head Coach	Rapid City Thrillers	CBA
1994-95	Head Coach	Rapid City Thrillers	CBA
Spring '95	Head Coach	Florida Sharks	USBL
1995-96	Head Coach	Florida Beachdogs	CBA
Spring '96	Head Coach	Florida Sharks	USBL
1996-97	Head Coach	Florida Beachdogs	CBA
1998-99	Asst. Coach	Orlando Magic	NBA
1999-00	Asst. Coach	Orlando Magic	NBA
2000-01	Asst. Coach	Atlanta Hawks	NBA
2001-02	Asst. Coach	Atlanta Hawks	NBA
2002-03	Head Coach	Golden State Warriors	NBA
2003-04	Head Coach	Golden State Warriors	NBA
2004-05	Asst. Coach	Memphis Grizzlies	NBA
2005-06	Asst. Coach	Memphis Grizzlies	NBA
2006-07	Head Coach	Sacramento Kings	NBA
2007-10	• DID N	OT COACH FOR 3 SEASONS •	
2010-11	Head Coach	Reno Bighorns	NBADL
2011-12	Head Coach	Los Angeles Defenders	NBADL
2012-13	Asst. Coach	Arizona State Sun Devils	NCAA
2013-14	Assoc. HC	Arizona State Sun Devils	NCAA
2014-15	Assoc. HC	LSU Tigers	NCAA
2015-16	Head Coach	Nevada Wolf Pack	NCAA
2016-17	Head Coach	Nevada Wolf Pack	NCAA
2017-18	Head Coach	Nevada Wolf Pack	NCAA
2018-19	Head Coach	Nevada Wolf Pack	NCAA
2019-20	Head Coach	Arkansas Razorbacks	NCAA
2020-21	Head Coach	Arkansas Razorbacks	NCAA
2021-22	Head Coach	Arkansas Razorbacks	NCAA
2022-23	Head Coach	Arkansas Razorbacks	NCAA
2023-24	Head Coach	Arkansas Razorbacks	NCAA

























 $^{^{}st}$ - Note, professional basketball does not include playoff results in W-L record

^{^ -} Musselman's pro record including playoffs is 553-330

MUSSELMAN AT A GLANCE

- Was named Arkansas' 13th head men's basketball coach on April 7, 2019. He has 31 years of coaching experience including eight years as a collegiate head coach and 14 as a professional head coach.
- In his first eight years as a collegiate head coach, has won at least 20 games each season (24, 28, 29, 29, 20, 25, 28 and 22), advanced to all seven postseasons played (including six straight NCAA tournaments) and reached four NCAA Sweet 16's, including a Elite 8 appearances with the Hogs in both 2021 and '22.
- At Arkansas, produced four "one-and-dones," three first-round draft picks including two lottery picks, and six NBA draft picks. Overall, had at least one player drafted in five years straight: Cody Martin (2nd Rd, pick 36); Isaiah Joe (2nd Rd, pick 49); Moses Moody (1st Rd, pick 14); Jaylin Williams (2nd Rd, pick 34); Anthony Black (1st Rd, pick 6); Nick Smith Jr. (1st Rd, pick 27) and Jordan Walsh (2nd Rd, pick 38). Also, free agents Caleb Martin, Mason Jones and Stanley Umude have made NBA rosters.
- Defeated AP #1 Auburn an Gonzaga in 2022 and #1 NCAA seed Kansas n 2023.
- Prior to entering the collegiate head coaching ranks, was a head coach for seven professional teams, including two seasons with the Golden State Warriors (2002-04) and one with the Sacramento Kings (2006-07). He won over 550 games as a professional head coach with a combined pro winning percentage of .626 (553-330).
- Played collegiately at the University of San Diego and helped the Toreros to NCAA Tournament berths in 1984 and 1987. He was recipient of the program's Bugelli Leadership Award as a senior.
- Is married to Danyelle Sargent Musselman, who has worked at ESPN, Fox Sports and the NFL Network as a broadcaster. Has two sons, Michael and Matthew, and he and Danyelle have a daughter, Mariah.
- Musselman's father Bill was also an NBA head coach and they were the first father-son combination to become head coaches in the NBA.

MUSSELMAN DID YOU KNOWS

- Named General Manager of CBA's Rapid City Thrillers at age of 22. The next year, became head coach of the Thrillers at he age of 23, the youngest coach in CBA history.
- From 1990-1997, had 26 players called up to the NBA, the highest number in the league during that span.
- Is the only person in CBA history to coach in five league All-Star Games (1990, 1992, 1993, 1994, 1997)
- The first coach in professional basketball history to win 100 games by the age of 28.
- At the age of 37, named head coach of the Golden State Warriors and was the youngest head coach ever hired by an NBA team at the time.
- He and his father, Bill, were first father-son combination to both become head coaches in NBA history.
- In 2003, was runner-up to Gregg Popovich for NBA Coach of the Year Award voting (231 points, including 26 first-place votes).
- Is the CBA's third all-time winningest coach (270-122 in seven seasons) and the most successful coach (54-3 in two seasons) in the history of the United States Basketball League.
- Led CBA in scoring (116.7 ppg) in 192-93 and was 2nd in NBA in scoring (102.4 ppg) in 2002-03.
- Only needed 130 games to win his 100th game as a collegiate head coach. He was the 27th-fastest coach in NCAA history to reach 100 wins but was the ninth-fastest since 1970.
- In his first season at Arkansas (2020), the Razorbacks led the NCAA in 3-point field goal percentage defense while Arkansas led the NCAA in both free throws made and attempted in 2022.

MUSSELMA	27 11	ALL OP	PONENTS
Opponent	Overall	at Nevada	at Last Arkansas Meeting
Abilene Christian	2-0	0-0	2-0 12/20/20
Air Force Akron	7-0 1-0	7-0 1-0	0-0 03/05/19 0-0 12/22/18
Alabama	2-4	0-0	2-4 02/25/23
Alcorn State	1-0	0-0	1-0 11/06/23
Arizona State	1-0 4-3	1-0 0-0	0-0 12/07/18 4-3 01/06/24
Auburn Austin Peay	1-0	0-0	1-0 11/12/19
Baylor	0-2	0-0	0-2 01/28/23
Boise State Bradley	7-2 2-0	7-2	0-0 02/02/19 1-0 12/17/22
Buffalo	1-0	1-0 1-0	0-0 11/25/16
BYU	1-0	1-0	0-0 11/06/18
California Pantist	0-1	0-1	0-0 11/28/15
California Baptist Central Arkansas	1-0 2-0	1-0 0-0	0-0 11/19/18 2-0 12/01/21
Charlotte	1-0	0-0	1-0 12/11/21
Cincinnati	2-0	1-0	1-0 11/23/21
Coastal Carolina Colgate	1-0 1-0	1-0 0-0	0-0 11/13/15 1-0 03/19/21
Colorado State	7-1	7-1	0-0 02/02/19
Connecticut	0-1	0-0	0-1 03/23/23
Creighton Davidson	0-1 1-0	0-0 1-0	0-1 11/22/22 0-0 11/21/17
Drake	1-0	1-0	0-0 12/12/15
Duke	1-1	0-0	1-1 11/29/23
Eastern Washington	1-0	1-0	0-0 03/21/16
Elon Florida	1-0 3-3	0-0 0-1	1-0 12/21/21 3-2 01/13/24
Fordham	1-0	0-0	1-0 11/11/22
Fresno Pacific	1-0	1-0	0-0 12/09/15
Fresno State Furman	6-3 1-0	6-3 0-0	0-0 02/23/19 1-0 12/04/23
Gardner-Webb	2-0	0-0	2-0 11/10/23
Georgia	4-2	0-0	4-2 02/10/24
Georgia Tech Grand Canyon	1-0 1-0	0-0 1-0	1-0 11/25/19 0-0 12/09/18
Gonzaga	1-0	0-0	1-0 03/24/22
Hawai'i	1-1	1-1	0-0 11/24/17
Hofstra Holy Names	0-1	0-0	0-1 12/18/21
Holy Names Idaho	1-0 1-0	1-0 1-0	0-0 11/30/15 0-0 11/10/17
Illinois	1-0	0-0	1-0 03/16/23
Illinois State	1-0	1-0	0-0 11/29/17
Indiana Iona	1-0 1-1	0-0 1-1	1-0 12/29/19 0-0 11/26/16
Iowa State	0-1	0-1	0-0 03/16/17
Kansas	1-0	0-0	1-0 3/218/23
Kansas State Kentucky	1-0 3-3	0-0 0-0	1-0 11/02/21 3-3 01/27/24
Lipscomb	2-0	0-0	2-0 12/16/23
Little Rock	1-0	0-0	1-0 12/04/21
Lipscomb	1-0	0-0	1-0 12/05/20
Little Rock LSU	1-0 6-5	1-0 0-0	0-0 11/16/18 6-5 02/03/24
Louisville	1-0	0-0	1-0 11/21/22
Loyola-Chicago	1-1	1-1	0-0 11/28/18
Loyola Marymount Massachusetts	1-0 1-0	1-0 1-0	0-0 11/14/16 0-0 11/23/18
Mercer	1-0	0-0	2-0 11/09/21
Memphis	0-1	0-0	0-1 11/23/23
Ole Miss Mississippi State	4-1 2-5	0-0	4-1 01/24/24 2-5 02/18/24
Mississippi State Mississippi Valley	1-0	0-0 0-0	1-0 11/25/20
Missouri	8-3	0-0	8-3 02/24/24
Montana	2-0	1-0	1-0 11/16/19
Montana State Morehead State	1-0 2-1	1-0 2-1	0-0 11/15/15 0-0 04/01/16
New Mexico	5-3	5-3	0-0 02/09/19
New Mexico State	1-0	0-0	1-0 03/19/22
North Carolina	0-1	0-0	0-1 11/24/23

MUSSELMA	N VS. A	ALL OPP		TS
Opponent	Overall	at Nevada	at Arkansas	Last Meeting
North Dakota State	1-0	0-0	1-0	11/07/22
North Texas	2-0	0-0	2-0	11/29/20
Northern Iowa	1-0	0-0	1-0	11/17/21
Northern Kentucky	1-0	0-0	1-0	11/30/19
Oakland	1-0	1-0	0-0	11/23/16
Oklahoma	1-2	0-0	1-1	12/09/22
Oklahoma State	0-1	0-0	0-1	01/30/21
Old Dominion	1-0	0-0	1-0	11/13/23
Oral Roberts	2-0	0-0	2-0	03/27/21
Oregon State	1-1	1-1	0-0	11/18/16
Pacific	4-0	4-0	0-0	11/09/18
Penn	1-0	0-0	1-0	11/28/21
Portland State	1-0	1-0	0-0	11/25/15
Radford	1-0	1-0	0-0	12/17/17
Rhode Island	1-0	1-0	0-0	11/13/17
Rice	1-0	0-0	1-0	11/05/19
Saint Mary's	0-1	0-1	0-0	11/11/16
San Diego State	4-7	3-7	1-0	11/23/22
San Francisco	0-1	0-1	0-0	12/23/17
San Jose State	6-0	6-0	1-0	12/03/22
Santa Clara	2-0	2-0	0-0	11/15/17
South Carolina	3-2	0-0	3-2	01/20/24
South Dakota	1-0	0-0	1-0	11/22/19
South Dakota State	2-0	1-0	1-0	11/16/22
Southern	1-0 1-0	0-0 1-0	1-0 0-0	1209/20 12/01/18
Southern Illinois	1-0	1-0	0-0	12/22/17
Stanford	1-0	0-0	1-0	11/22/23
Tennessee	2-5	0-0	2-5	02/14/24
Texas	1-0	1-0	0-0	03/16/18
Texas A&M	6-5	0-0	6-5	02/20/24
Texas Tech	1-0	0-0	1-0	03/21/21
TCU	1-1	0-1	1-0	01/25/20
Texas Southern	1-0	0-0	1-0	11/19/19
Texas Tech	0-1	0-1	0-0	12/05/17
Towson	1-0	1-0	0-0	12/21/16
Troy	1-0	0-0	1-0	11/28/22
Tulsa	2-0	1-0	1-0	12/14/19
UC Davis	1-0	1-0	0-0	12/19/17
UC Irvine	2-0	2-0	0-0	12/02/17
UC Santa Barbara	1-0	1-0	0-0	12/22/16
UNC Asheville	1-0	0-0	1-0	12/21/22
UNC Greensboro	1-1	0-0	1-1	11/17/23
UNC Wilmington	1-0	0-0	1-0	12/30/23
UNLV	7-2	7-2	0-0	02/27/19
UT Arlington	1-0	0-0	1-0	12/02/20
Utah	1-0	1-0	0-0	12/29/18
Utah State	7-2	7-2	0-0	03/02/19
Valparaiso	1-0	0-0	1-0	12/21/19
Vanderbilt	3-2	0-0	3-2	01/04/22
Vermont	2-0	1-0	1-0	03/17/16
Washington	1-0	1-0	0-0	12/11/16
West Virginia	1-0	0-0	1-0	01/29/22
Western Kentucky	0-1	0-0	0-1	12/07/19
Wichita State	0-1	0-1	0-0	12/22/15
Wyoming	5-1	5-1	0-0	02/16/19
Totals	219-89	110-34	109-55)
AUIOOFI WAYAYAY				
MUSSELMAN VS. (CONFER	ENCES		

ı						
	MUSSELMA	3				
	American Athletic	4-1	CAA	3-1	Ohio Valley	3-1
	American East	2-0	C-USA	4-1	Pac-12	6-1
	ACC	4-2	Horizon League	2-0	Patriot League	1-0
	Atlantic Sun	3-0	Ind./Non D-1	2-0	SEC	49-43
	Atlantic 10	4-0	lvy League	1-0	SoCon	3-1
	Big East	0-2	MAAC	1-1	Southland	2-0
	Big Sky	6-0	Mid-American	1-0	SWAC	4-0
	Big South	5-0	MEAC	0-0	Summit League	6-0
	Big Ten	2-0	Missouri Valley	8-2	Sun Belt	6-0
	Big 12	7-8	Mountain West	62-21	WCC	9-2
	Big West	5-2	Northeast	0-0	WAC	4-0

	BREAKDOWN	
OVERALL:		219-89
- AT ARKANSAS		109-5
Home:127-19	70-1	4 at Arkansa
Away: 52-48		
Neutral:39-22		<u> 2 at Arkansa</u>
CONFERENCE GAMES:		100-56
- AT ARKANSAS		
Home:62-18		
Away:38-38	16-2	<u>5 at Arkansa</u>
VS RANKED TEAMS: 14-26 - AT ARKANSAS12-23	AS RANKED TEAI	M:82-28
- AT ARKANSAS12-23	- AT ARKANSAS	44-1
Home:6-8 / 6-8 at Ark Away:2-9 / 2-8 at Ark Neutral:6-9 / 4-7 at Ark	Home: 44	1-3 / 26-2 at Ar
Away:2-9 / 2-8 at Ark	Away:1	5-11 / 3-5 at Ar
Neutral:6-9 / 4-7 at Ark	Neutral:23	-14 / 15-9 at Ar
	BY MONTH:	
November: 50-8		
December:45-13		
January:44-27		
February: 46-20		
March:32-20		
April:1-01-0	0-	<u>U at Arkansa</u>
WHEN LEADING AT HAL	FTIME:	169-1
at Arkansas		86-1
WHEN TRAILING AT HA	LFTIME:	46-73
at Arkansas		21-43
WHEN TIED AT HALFTIN	AE:	4-
at Arkansas		<u></u> 2-
OUT-REBOUNDING OPP		138-2
at Arkansas		68-1
BEING OUT-REBOUNDE	D:	70-6
at Arkansas		37-4
REBOUNDS ARE EVEN:		11-4
at Arkansas		
WHEN SCORING FIRST:		129-39
at Arkansas WHEN OPPONENT SCOF	FC FIRCT.	03-Z
WHEN UPPUNENT SCUP	E2 LIK21:	90-30
at Arkansas	-c.	20 10
ONE-POSSESSION GAMI at Arkansas	£5:	3U-18
OVERTIME GAMES:	•••••	11-6
at Arkansas		11-0
GAMES DECIDED BY 1-5	DTC.	48-32
dames decided by 1-5 at Arkansas	PIS:	48-37
		24-18
ALLIES BESIDED BY 4 4	A DEC	
		42-25
at Arkansas		42-2!
at Arkansas -GAMES DECIDED BY 11	19 PTS:	42-25 27-1 67-19
at Arkansas GAMES DECIDED BY 11- at Arkansas	19 PTS:	42-25 27-1 67-19
at Arkansas GAMES DECIDED BY 11- at Arkansas GAMES DECIDED BY 20	I9 PTS: -PLUS PTS:	42-2! 27-1 67-19 34-1 52-13
at Arkansas GAMES DECIDED BY 11- at Arkansas GAMES DECIDED BY 20 at Arkansas	19 PTS: -PLUS PTS:	42-2! 27-1 67-1! 34-1 52-1:
at Arkansas GAMES DECIDED BY 11- at Arkansas GAMES DECIDED BY 20 at Arkansas SHOOTING 50 PERCENT	19 PTS: -PLUS PTS:	42-2! 27-1 67-19 34-1 52-13 24-
at Arkansas GAMES DECIDED BY 11- at Arkansas GAMES DECIDED BY 20 at Arkansas SHOOTING 50 PERCENT at Arkansas	19 PTS: -PLUS PTS: T OR BETTER:	42-2! 27-1 67-19 34-1 52-13 24-1 75-3
at Arkansas GAMES DECIDED BY 11- at Arkansas GAMES DECIDED BY 20 at Arkansas SHOOTING 50 PERCENT at Arkansas SHOOTING PCT. BETTEF	19 PTS: -PLUS PTS: TOR BETTER:	42-2! 27-1 67-1! 34-1 52-1; 75-; 37-
at Arkansas	19 PTS: -PLUS PTS: TOR BETTER: R THAN OPP:	42-2! 67-1! 67-1: 34-1 52-1: 75-: 37- 182-14
at Arkansas	19 PTS: -PLUS PTS: TOR BETTER: R THAN OPP: THAN OPP:	42-2! 67-19 34-1 52-13 24-1 75-3 182-14 93-1 35-74
at Arkansas	19 PTS: -PLUS PTS: T OR BETTER: R THAN OPP: THAN OPP:	42-29 27-1 67-19 34-1 52-13 24-1 75-3 37-1 182-14 93-1 35-74
at Arkansas	19 PTS: -PLUS PTS: T OR BETTER: R THAN OPP: THAN OPP:	42-29 27-1 67-19 34-1 52-13 24- 75-3 37- 182-14 93- 35-74 15-4
at Arkansas	19 PTS: -PLUS PTS: T OR BETTER: R THAN OPP: THAN OPP: US OPP:	42-25
at Arkansas	19 PTS: -PLUS PTS: T OR BETTER: R THAN OPP: THAN OPP: US OPP:	42-25
at Arkansas	19 PTS: -PLUS PTS: T OR BETTER: R THAN OPP: THAN OPP: LS OPP:	42-25
at Arkansas	19 PTS: -PLUS PTS: T OR BETTER: R THAN OPP: THAN OPP: LS OPP: CH: ENCH:	42-2527-1 67-1934-1 52-1137- 182-1493-115-440-1111-258-299-58
GAMES DECIDED BY 11- at Arkansas	19 PTS: -PLUS PTS: T OR BETTER: T THAN OPP: THAN OPP: US OPP: CH: ENCH:	42-29 27-1 67-19 34-1 52-11 75-3 37-1 182-14 93-1 15-4 1- 111-2 58-2 99-58 46-3
at Arkansas	19 PTS: -PLUS PTS: T OR BETTER: T THAN OPP: THAN OPP: US OPP: CH: ENCH:	42-2!

Mississippi Valley State 11/25/20 W, 142-62

100	LA D I CHUCIS	Life Dayilana	0L/00/1L	11, 100 101
135	LA D-Fenders	Stockton Kings	11/28/11	W, 135-103
135	Sacramento	Charlotte Bobcats	02/28/07	W, 135-120
135	Golden State	Orlando Magic	11/16/02	W, 135-92
133	Golden State	at Milwaukee Bucks	03/08/03	L, 133-138 (01
132	LA D-Fenders	Rio Grande Valley Vipers	12/05/11	W, 132-126
128	Sacramento	Los Angeles Lakers	12/29/06	L, 128-132 (OT
128	Golden State	Utah Jázz	04/08/03	W, 128-102
127	LA D-Fenders	Canton Charge	01/30/12	W, 127-87
127	Reno	Idaho Stampede	12/01/10	W. 127-117

126 Reno

Rio Grande Valley Vipers 004/20/11 L, 126-134

PLAYER GAME HIGHS:

		OAME IIIOIIO.				
		MOST POINTS:				
at Nevada:	45	Jordan Caroline at New Mexico 01/07/17				
	40	Jordan Caroline at Colorado St 02/06/19				
	37	D.J. Fenner vs UNLV 02/08/17				
	34	Margueze Coleman at Hawai'i 11/16/15				
	33	Caleb Martin at Utah 12/29/18				
	32	Marcus Marshall at Wyoming 01/14/17				
	32	Marcus Marshall at Washington 12/11/16				
	32	Tyron Criswell vs Eastern Washington 03/21/16				
	30	4x				
at Arkansas:	42	Khalif Battle vs Missouri 02/24/24				
	41	Mason Jones vs Tulsa 12/14/19				
	40	Mason Jones vs Auburn 02/04/20				
	38	Mason Jones vs Miss State 02/15/20				
	37	Mason Jones vs Tennessee 02/26/20				
	36	Mason Jones vs LSU 03/04/20				
	35	Tramon Mark vs Texas A&M 01/16/24				
	34	Tramon Mark vs North Carolina 11/24/23				
	34	Mason Jones vs South Carolina 01/29/20				
	34	Isaiah Joe at Ole Miss 01/11/20				
	33 32	Isaiah Joe vs Texas Southern 11/19/19				
	32	Keyon Menifield Jr. vs UNCW 12/30/23 Mason Jones vs Rice 11/05/19				
	31	Stanley Umude at Georgia 02/02/22				
	31	JD Notae at Texas A&M 01/08/22				
	30					
Season Onene		ason Jones vs Rice 11/05/19				
		Joe & Mason Jones vs TX A&M 01/04/20				
		if Battle vs Missouri 02/24/20				
		s Moody vs LSU 03/13/20				
		stin Smith vs Colgate 03/19/21				
		ilif Battle vs Missouri 02/24/20				
	Road Game: 34 Isaiah Joe at Ole Miss 01/11/20					
Neutral Site:	34, Tra	mon Mark vs North Carolina 11/24/23				
Ranked Opp: 4	40 Maso	n Jones vs Auburn 02/04/20				
Frosh: 28 (4x) Moses Moody (Bama, USC, TX A&M, LSU)						
	Soph: 34 Isaiah Joe at Ole Miss 01/11/20					
		es vs Tulsa 12/14//19				
Senior+: 42, Khalif Battle vs Missouri 02/24/20						

	MC	OST FIELD GOALS MADE:
at Nevada:	17	Jordan Caroline at New Mexico 01/07/17
	13	Cody Martin vs Utah State 02/17/18
	12	Jordan Caroline at UNLV 02/25/17
	12	Cameron Oliver vs Eastern Washington 03/21/16
	12	D.J. Fenner v UNLV 02/08/17
at Arkansas:	14	Jimmy Whitt Jr. vs Vanderbilt 01/15/20
	13	Tramon Mark vs North Carolina 11/24/23
	12	Jalen Graham vs Florida 02/18/23
	12	Ricky Council IV vs Troy 11/28/22
	12	Stanley Umude at Georgia 02/02/22
	12	Mason Jones vs Auburn 02/04/20
	12	Mason Jones vs Tulsa 12/14/19
	12	Mason Jones vs Rice 11/05/19
	M	OST 3-POINTERS MADE:
at Nevada:	8	Marcus Marshall at UNLV 02/25/17

	- 1	6X
at Arkansas:	8	Mason Jones at Texas A&M 03/07/20
	7	Isaiah Joe at Ole Miss 01/11/20
	6	6x - LAST: Khalif Battle vs Missouri 02/24
	MOS	ST FREE THROWS MADE:
at Nevada:	15	Marcus Marshall vs Boise State 02/22/17
	15	Marqueze Coleman vs UNLV 01/23/16
	15	Marqueze Coleman at Hawai'i 11/16/15
	14	Jordan Caroline vs Rhode Island 11/13/17
	14	Marcus Marshall at Wyoming 01/14/17
at Arkansas:	18	Mason Jones vs Miss State 02/15/20
	17	Tramon Mark vs Texas A&M 01/16/24
	16	Moses Moody vs Alabama 02/24/21

14	Kildili Dattie VS MISSOUTI UZ/Z4/Z4
	MOST REBOUNDS:
24	Cameron Oliver vs Fresno State 02/1/16
21	Cameron Oliver at UNLV 02/20/16

Mason Jones vs South Carolina 01/29/20

	41	Callieron onver at only 02/20/10
	17	Cameron Oliver vs Colorado State 03/04/17
	16	6x
kansas:	17	Trevon Brazile vs Stanford (11/22/23)
naiisas.	17	HEVOII DI AZHE VS Stalliol L (11/22/23)
Nalisas.	17	Justin Smith vs Oral Roberts 12/20/20

Connor Vanover vs North Texas 11/28/20 Jaylin Williams vs New Mexico St 03/19/22 15 Jaylin Williams vs West Virginia 01/29/22 Jimmy Whitt Jr. vs LSU 03/04/20

Season Opener: 12 Trevon Brazile vs North Dakota State 11/07/22 SEC Opener: 6 Mason Jones vs Texas A&M 01/04/20 SEC Game: 16 Jaylin Williams vs Tennessee 02/19/22 SEC Tourney: 11 Jaylin Williams vs LSU 03/11/22

at Nevada:

at Ar

NCAA Tourney: 15 Jaylin Williams vs New Mexico St 03/19/22 Bud Walton: 17 Justin Smith vs Oral Roberts 12/20/20

Road Game: 14 Makhi Mitchell at Missouri 01/31/24 Neutral Site: 17 Trevon Brazile vs Stanford 11/22/23 Ranked Opp: 16 Jaylin Williams vs #16 Tennessee 02/19/2 Frosh: 10 (6x) last Jordan Walsh at South Carolina 02/04/23 Soph: 17 Trevon Brazile vs Stanford 11/22/23

Junior: 12 Mason Jones vs South Carolina 01/29/20 Senior+: 17 Justin Smith vs Oral Roberts 12/20/20

	MOS	T OFFENSIVE REBOUNDS:
at Nevada:	11	AJ West at Pacific 11/21/15
	8	Cameron Oliver vs Fresno State 02/1/16
at Arkansas:	11	Justin Smith vs Oral Roberts 03/27/21
	10	Justin Smith vs Oral Roberts 12/12/20
	8	Trevon Brazile vs Stanford 11/22/23
	7	Trevon Brazile vs Memphis 11/23/23
	6	Au'Diese Toney vs Cincinnati 11/23/21
	6 6	Justin Smith vs UT Arlington 12/02/20 Reggie Chaney at Missouri 02/08/20
		33
		T DEFENSIVE REBOUNDS:
at Nevada:	16	Cameron Oliver vs Fresno State 02/1/16
	14	Cameron Oliver vs Colorado State 03/04/17
	14	Cameron Oliver at Wyoming 0/14/17
	13	Cameron Oliver vs Colorado State 03/11/17
	13	Cameron Oliver at Air Force 02/15/17
at Arkansas:	15	Jaylin Williams vs Tennessee 02/19/22
	15	Jaylin Williams vs West Virginia 01/29/22
	14 14	Makhi Mitchell vs UNCG 12/06/22 Connor Vanover vs North Texas 11/28/20
	14	Jimmy Whitt Jr. vs LSU 03/04/20
	13	Jaylin Williams vs New Mexico St 03/19/22
	13	Jaylin Williams at LSU 01/15/22
		MOST ASSISTS:
at Nevada:	11	Cody Martin vs BYU 11/06/18
	11	Cody Martin vs Colorado State 02/25/18
	11	Margueze Coleman vs Holy Names 11/30/15
	10	Cody Martin vs Little Rock 11/16/18
	10	Cody Martin vs Pacific 11/09/18
	10	Marcus Marshall vs Colorado State 03/04/17
at Arkansas:	11	Jalen Tate vs UCA 12/12/12
	10	Jalen Tate vs Georgia 01/09/21
	9	Mason Jones at Ole Miss 01/11/20
	8	EIGHT TIMES
	7.1	LAST Davonte Davis vs Furman 12/04/23
		iah Joe vs Rice 11/05/19 Iarris vs Texas A&M 01/04/20

SEC Game: 10 Jalen Tate vs Georgia 01/09/21 SEC Tourney: 6 (2x) LAST Anthony Black vs Auburn 03/09/23 NCAA Tourney: 6 (2x) LAST JD Notae vs Gonzaga 03//24/22 Bud Walton: 11 Jalen Tate vs Central Arkansas 12/12/12 Road Game: 9 Mason Jones at Ole Miss 01/11/20 Neutral Site: 6 Jalen Tate vs Oral Roberts 03/27/21

Ranked Opp: 6 (3x) last El Ellis 11/29/23 Frosh: 8 (3x) Anthony Black vs Ole Miss, at TX A&M and vs UGA Soph: 8 Davonte Davis vs Charlotte 12/07/21 Junior: 9 Mason Jones at Ole Miss 01/11/20 Senior+: 11 Jalen Tate vs Central Arkansas 12/12/12

		MOST STEALS:
at Nevada:	5	Caleb Martin vs California Baptist 11/19/18
	5	Jordan Caroline at San Diego St 02/12/17
	5	Margueze Coleman at New Mexico 12/30/15
	4	17x
at Arkansas:	8	JD Notae vs New Mexico St 03/19/22
	7	JD Notae vs Mercer 11/09/21

JD Notae vs Vanderbilt 01/04/22 Jaylin Williams vs Texas A&M 01/22/22 5 10x: last Anthony Black at Kentucky 02/07/23 Season Opener: 7 JD Notae vs Mercer 11/09/21 SEC Opener 3. Mason Jones vs Texas A&M 01/04/20 SEC Game: 7 JD Notae vs Vanderbilt 01/04/21 SEC Tourney: 4 JD Notae vs LSU 03/11/22 & Davis vs LSU 03/13/20

NCAA Tourney: 8 JD Notae vs New Mexico St 03/019/22 Bud Walton: 7 JD Notae vs Mercer 11/09/21 Road Game: 5 (2x) last JD Notae at South Carolina

Neutral Site: 8 JD Notae vs New Mexico St 03/019/22 Ranked Opp: 4 Desi Sills vs Auburn 02/04/20 Frosh: 5 (2x) Anthony Black vs Ole Miss 01/21/23 / at UK 02/07/23

Soph: 6 Jaylin Williams vs Texas A&M 01/22/22 Junior: 5 (5x) Last Davonte Davis vs Bradley 12/17/22 Senior+: 8 JD Notae vs New Mexico St 03/019/22

	M	IOST BLOCKED SHOTS:	
t Nevada:	6	Cameron Oliver vs Morehead State 04/01/16	
	5	7x	
t Arkansas:	7	Makhel Mitchell vs Texas A&M 01/31/23	
	6	Chandler Lawson vs Duke (1/29/23)	
	6	Connor Vanover vs North Texas 11/28/200	
	5	SEVEN TIMES	

Last: Chandler Lawson vs Stanford 11/22/23 Season Opener: 3 Connor Vanover vs Miss Valley 11/25/20 SEC Opener: 3 Jaylin Williams at Mississippi State 12/29/21

SEC Game: 7 Makhel Mitchell vs Texas A&M 01/31/23 SEC Tourney: 4 (3x) last Makhi Mitchell & A. Black vs TX A&M 03/10/23 NCAA Tourney: 3 Moses Moody vs Oral Roberts 03/27/21

Bud Walton: 6 (2x) last Chandler Lawson vs Duke (11/29/23) Road Game: 5 (2x) last Makhel Mitchell at Kentucky 02/07/23 Neutral Site: 5 (2x) last Chandler Lawson vs Stanford 11/22/23

Ranked Opp: 6 Chandler Lawson vs Duke (11/29/23) Frosh: 4 Jaylin Williams vs LSU 02/27/21

Soph: 6 Connor Vanover vs North Texas 11/28/20

Junior: 3 (3x) last Tramon Mark vs Texas A&M 01/16/24 03/13/21 Senior+: 7 Makhel Mitchell vs Texas A&M 01/31/23

TEAM	GAME HIGHS:		at Nevada:	OST FREE THROWS ATTEMPTED: 45 vs Morehead State 04/01/16
	MOST POINTS:		dt Nevdud.	45 VS More flead State 04/01/16 44 vs Rhode Island 11/13/17
at Nevada:	119 vs Fresno State 12/09/15	W, 119-70		43 at Pacific 11/21/15
	110 vs UMass 11/23/18	W, 110-87	at Arkanaaa	42 vs Tulsa 11/22/18 54 vs LSU 03/04/20
	108 vs Holy Names 11/30/15 105 at New Mexico 01/07/17	W, 108-57 W, 105-104 (OT)	at Arkansas	54 vs LSU 03/04/20 43 vs UNCW 12/30/23
	104 vs UNLV 02/08/17	W, 104-77		43 vs Alabama 02/24/21
	103 at Wyoming 01/24/18	L, 103-104 (20T)		40 vs Texas A&M 01/16/24 40 vs South Carolina 01/29/20
	102 vs Fresno State 01/31/18 101 at UNLV 02/28/18	W, 102-92 W, 101-75	В	EST FREE THROW PERCENTAGE:
	100 vs Colorado State 01/23/19	W, 100-60	at Nevada:	.929 (13-14) vs Loyola-Chicago 03/22/18
at Arkansas:	142 vs Mississippi Valley 11/25/20	W, 142-62 W. 106-90		.929 (13-14) at Cal State Fulerton 11/28/15
	106 vs UNCW 12/30/23 101 at South Carolina 03/02/21	W, 101-73	at Arkansas	.900 (18-20) at Pacific 11/18/17 1.000 (11-11) vs Duke 03/26/22
	100 vs Central Arkansas 12/12/12 99 vs San Jose State 12/03/22	W, 100-75		.944 (17-18) vs Oklahoma 12/11/21
	99 vs San Jose State 12/03/22 99 at Georgia 02/02/22	W, 99-58 W, 99-73		.944 (17-18) at LSU 01/08/20 .929 (13-14) vs Mississippi State 02/02/21
	99 vs Georgia 01/09/21	W, 99-69		.923 (12-13) at South Carolina 03/02/21
	99 vs LSU 03/04/20 MOST FIELD GOALS MADE:	W, 99-90		.917 (11-12) vs South Dakota 11/22/19
at Nevada:	40 vs UMass 11/23/18		at Nevada:	MOST REBOUNDS: 61 at Pacific 11/21/15
	40 vs Fresno State 12/09/15		at Nevada.	60 vs Fresno Pacific 12/09/15
	40 vs Holy Names 11/30/15 38 vs San Jose State 0/09/19			57 vs Fresno State 02/13/16
	38 vs UNLV 02/08/17			53 at UNLV 02/20/16 50 vs San Jose State 12/28/16
at Arkansas	48 vs Mississippi Valley 11/25/20		at Arkansas	58 Oral Roberts 12/20/20
	40 at Georgia 02/02/22 40 vs Central Arkansas 12/01/21			58 vs Mississippi Valley 11/25/20 54 vs Lipscomb 12/05/20
	40 vs Central Arkansas 12/12/20			52 vs Stanford 11/22/23
	OST FIELD GOALS ATTEMPT	ED:		MOST OFFENSIVE REBOUNDS:
at Nevada:	80 at UNLV 02/20/16 77 vs Colorado State 02/25/18		at Nevada:	25 at Pacific 11/21/15
	75 at New Mexico 01/07/17			19 vs Fresno Pacific 12/09/15 19 vs Fresno State 02/13/16
	74 3x last vs Wyoming 01/03/18			19 vs Florida 03/21/19
at Arkansas	86 vs Mississippi Valley 11/25/20 77 vs Oral Roberts 12/20/20		at Arkansas	24 vs Oral Roberts 12/20/20
	76 vs Stanford 11/22/23			21 vs Stanford 11/22/23 21 at Alabama 02/12/22
	76 at LSU 01/13/21 76 vs Central Arkansas 12/12/20			20 at Texas A&M 01/08/22
В	EST FIELD GOAL PERCENTA	GE:		20 vs Mississippi Valley 11/25/20
at Nevada:	.615 (40-65) vs UMass 11/23/18		at Nevada:	MOST DEFENSIVE REBOUNDS: 43 vs Fresno State 02/13/16
	.597 (40-67) vs Fresno State 12/09/15 .597 (40-67) vs Holy Names 11/30/15	5	ut nevada.	42 vs San Jose State 12/28/16
	.597 (40-67) vs Holy Names 11/30/15 .593 (32-54) at Utah State 02/17/18			41 vs Fresno Pacific 12/09/15
	.589 (33-56) vs Fresno State 01/31/18	1	at Arkansas	40 vs Little Rock 11/16/18 44 vs Lipscomb 12/05/20
at Arkansas:	.638 (37-58) vs Georgia 02/21/23 .627 (32-51) at Kentucky 02/07/23			39 vs Gardner-Webb 11/10/23
	.627 (37-59) vs San Jose State 12/03	/22		39 vs UNCG 12/06/22 38 vs Mississippi Valley 11/25/20
	.607 (37-61) vs Furman 12/04/23 .593 (35-59) vs Oklahoma 12/12/22			36 vs LSU 02/27/21
	.576 (34-59) vs Florida 02/18/23			36 vs Valparaiso 12/21/19
MO	ST 3-POINT FIELD GOALS M	ADE:	at Nevada:	MOST ASSISTS: 29 vs Holy Names 11/30/15
at Nevada:	17 at Pacific 11/18/17		at Nevada.	27 at Santa Clara 11/15/17
	15 vs Pacific 11/09/18 15 at Air Force 01/06/18			25 vs Illinois State 11/29/17
	15 at Santa Clara 11/15/17			25 at New Mexico 01/07/17 24 vs UC Davis 12/19/17
at Arkansas	15 at New Mexico 01/07/17 20 vs Mississippi Valley 11/25/20		at Arkansas	26 vs Georgia 02/21/23
at Ai valisas	15 at Georgia 02/02/22			26 vs Central Arkansas 12/12/20 26 vs Mississippi Valley 11/25/20
	15 at South Carolina 03/02/21 14 at Texas A&M 03/07/20			23 at Georgia 02/02/22
	13 vs Gardner-Webb 11/13/21			23 vs Gardner-Webb 11/13/21 22 vs San Jose State 12/03/22
MOST	3-POINT FIELD GOALS ATTE	MPTED:		22 vs Central Arkansas 12/01/21
at Nevada:	39 vs South Dakota State 12/15/18			22 at Vanderbilt 01/23/21
	37 at Fesno State 01/12/19 37 vs San Jose State 02/21/18		at Marra day	MOST STEALS:
	34 vs San Jose State 01/09/19		at Nevada:	15 vs San Jose State 01/09/19 15 vs Utah State 01/02/19
	34 at Pacific 11/18/17			13 at New Mexico 12/30/15
at Arkansas	40 vs Mississippi Valley 11/25/20 34 vs Lipscomb 12/05/20		at Arkansas	12 vs New Mexico 01/28/17 16 vs Bradley 12/17/22
	33 at South Carolina 03/02/21		dt Al Kdli5d5	16 vs Central Arkansas 12/01/21
	33 vs Southern 12/09/20 32 at Texas A&M 03/07/20			15 vs UNC Asheville 12/21/22
RECT	3-POINT FIELD GOAL PERCE	NTAGE.		15 at Georgia Tech 11/25/19 14 vs South Dakota State 11/16/22
at Nevada:	.600 (6-10) vs Morehead State 03/3			14 vs Texas A&M 01/22/22
	.588 (10-17) at Fresno State 12/27/17			14 vs Auburn 02/04/20 14 vs Rice 11/05/19
	.579 (11-19) vs Southern Illinois 12/2 .550 (11/20) vs Oakland 11/23/16	22/17		MOST BLOCKED SHOTS:
at Arkansas	.667 (4-6) at Missouri 01/31/24		at Nevada:	11 at Oregon State 12/05/15
	.667 (6-9) vs TCU 01/25/20	/aa		10 at Wyoming 01/20/16
	.615 (8-13) vs San Jose State 12/03 .571 (12-21) vs Georgia 01/09/21	122		10 vs Holy Names 11/30/15 9 vs UNLV 03/08/18
	.550 (11-20) vs Georgia 02/21/23			9 at New Mexico 01/07/17
	MOST FREE THROWS MADE	:	at Arkansas	15 vs Gardner-Webb 11/10/23
at Nevada:	39 vs Morehead State 04/01/16			13 vs Texas A&M 01/31/23 11 vs Texas A&M 03/10/23
	36 vs Rhode Island 11/13/17 35 vs Tulsa 11/22/18			11 vs Alabama 02/24/21
	31 at Wyoming 01/14/17			10 vs Furman 12/04/23 10 vs Duke 11/29/23
at Arkansas	36 vs LSU 03/04/20			10 vs Elon 12/21/21
	31 vs Texas A&M 01/16/24 33 vs UNCW 12/30/23			10 vs Texas Southern 11/19/19
	29 vs Elon 12/21/21			
	28 4x LAST vs Missouri 02/24/24	L	1	

	JIICC TI	AMC II	I TUE I	icaa <i>l</i> c	ONFER	NGE C	PTATE	
	2015-16	2016-17	2017-18	2018-19		2020-21	2021-22	2022-23
A-Turnover Ratio	232/9	13/1	2/1	15/1	140 / 4	103/2	110/4	208 / 11
Assists/Gm	220/9	32/1	27/2	75/3	226 / 10	80/4	116/7	192 / 8
Blocks/Gm	7/1	64/3	74/2	100/2	84/9	17/4	71/8	14/4
FG Pct FG Pct Defense	251 / 9 28 / 2	146 / 5 120 / 7	60 / 3 140 / 4	68 / 4 42 / 3	147 / 6 169 / 12	100 / 4 70 / 5	218 / 10 58 / 4	60 / 2 94 / 7
FT Attempts	2/1	13 / 1	16 / 2	16/1	107 / 12	5/1	1/1	17/3
FT Made	1/1	24 / 2	9/2	17/1	3/1	2/1	<u>i/i</u>	30/4
FT Pct	43/2	159/6	66/2	167 / 6	102/6	68/4	32/1	247 / 10
Fouls/Gm	275 / 8	35/1	95/1	126/3	311 / 11	131 / 3	189 / 6	326 / 14
Def Reb/Gm Off Reb/Gm	76/2	31 / Z 132 / 3	92 6 255 7	31 / 2 205 / 6	287 / 12 325 / 14	33 / Z 44 / 8	52 / 3 107 / 11	162 / 5 149 / 12
Total Rebs/Gm	18/1	41/1	171/6	72/4	322 / 14	18/2	50 / 5	146 / 10
Reb Margin	4/2	72/1	232 / 81	97/3	342/14	56/3	89/6	110/6
Scoring Defense	177 / 5	151/6	191/6	55/1	185 / 9	189 / 8	145 / 9	1113 / 6
Scoring Margin	117 / 5	39/1	27/1	9/1	70 / 4	24/1	53/5	77 / 5
Scoring Offense Steals/Gm	113 / 5 98 / 3	37 / 1 262 / 8	18 / Z 174 / 6	28 / 1 172 / 4	56 / 5 41 / 1	11 / Z 48 / 4	50 / 4 72 / 8	119 / 4 28 / 3
3 Pt FG Att	176 / 8	37 / 2	29/2	51/2	115/5	26/3	105 / 7	340 / 14
3 PT FG/Game	323 / 11	33/2	31/3	74/3	143 / 4	169 / 5	279 / 11	342 / 14
3 PT FG Pct	314 / 11	42/1	26/2	155/6	175/5	198 / 7	320 / 11	315 / 12
3 Pt FG Defense	59/2	18/2	20/1	113 / 3	1/1	174 / 9	125 / 11	40 / 5
Turnover Margin Turnovers Forced	184 / 5 154 / 5	169 / 7 306 / 10	22 / 2 191 / 6	22 / 1 127 / 3	9/1 29/1	58 / 2 52 / 7	40 / 4 42 / 5	68 / 4 56 / 3
Turnovers/Gm	154 / 5 208 / 7	26/2	191/6 4/1	13/1	47/1	52 / 1 151 / 3	133 / 4	212/10
W-L Pct	93/3	17/1	17/1	7/1	89/5	17/2	36/4	108 / 8
		MOS	T TI	IDNO	VERS			
at Nevada:	21	at Tex	as Tec	h 12/05	/17	-		
	21 20			l State Icific 12	03/30/10 /09/15	5		
-4 4-1	20	at Sa	n Diego	State	03/11/16			
at Arkansas	21 21		ssouri ce 11/05	01/18/23 5/19	3			
	20 20			kota St 03/12/2	ate 11/16 1	/22		
	20 20	at Te	nnesse	e 01/06	/21			
	20			ay 12/0 FOU				
at Nevada:	38 30			ate 12/3				
	30			co 12/30	.,			
at Arkansas	28 33			e 03/02 01/18/23				
at / ii iiaii oao	32	at Mi	ssouri	02/08/2	20			
	30 28	Misso	ouri 01/					
	28	at le	xas A&I	M 03/07	/20			
<u> </u>	NEN	IT (BAN	1E I	HIG	HS	lat A	rk):
POINTS	99	at Ge	orgia 0	2/29/20)		ut A	,•
	97 95		naerbii U 02/ (t 01/14/ 03/24	23			
	92 92		nnesse U 01/13/	ee 02/1	14/24			
	90	at Flo	orida O	1/13/2				
	90 90			: /30/2 : 11/22/2				
	90 90	at Ala	bama	01/16/21				
FG MADE	38		U 03/04 orgia 0	1/20 2/29/20)			
	34 34	vs Au		01/06/				
	33	vs Te	nnesse	e 02/				
FG ATTEMPTS	80 76			2/08/22 M 01/31/				
	76	vs LS	U 02/21	/27				
	74 73			M 01/1 12/04/				
FG PCT	.58	8 (30-5 5 (31-53	l) vs	Mississ	ippi Sta ton 11/22		5/20	
	.574	1 (31-54) vs	UConn	03/23/2	3		
3 PT MADE	.571 17	(32-56 vs No		Oklaho Iowa 11	ma 12/1 /17/21)/22		
O I I MADE	15	at Ala	bama	01/16/21				
	15 14		burn 12 ntucky	:/30/20 02/09/:	21			
2 DT ATT	13	5x LA	ST vs C	klahon	na 12/11/			
3 PT ATT	39 37	vs No	rthern	Iowa 11		.U		
	33 32			02/24/2 1 2/04/				
	32	vs Au	burn 0	2/08/22				
l	32	at Mis	ssouri (02/13/21				

3 PT PCT	.667 (12-18) at Tennessee 03/05/22
	.600 (6-10) vs Mississippi State 02/11/23
	.591 (13-22) vs Oklahoma 12/11/21
	.556 (10-18) at Vanderbilt 01/14/23
	.538 (14-26) at Kentucky 02/09/21
FT MADE	34 at Missouri 02/08/20
	30 at Missouri 01/18/23
	29 at Vanderbilt 01/14/23
	28 vs Missouri 01/02/21
FT ATTEMPTS	44 at Missouri 02/08/20
	40 at Missouri 01/18/23
	39 at Texas A&M 02/20/24
	39 vs Missouri 01/02/21
	36 at Vanderbilt 01/14/23
FT PCT	36 vs Alabama 01/11/23
FIPCI	1.000 (13-13 at Ole Miss 01/26/22
	1.000 (14-14) vs Florida 02/16/21
	.962 (25-26) at Ole Miss 01/11/20
	.950 (19-20) vs Texas A&M 101/22/22
REBOUNDS	.947 (18-19) vs LSU 03/02/22 60 vs Auburn 02/08/22
KEBOUNDS	53 at LSU 01/08/20
	52 at Missouri 02/08/20
	51 vs Missouri 01/02/21
OFF REB	24 vs Texas A&M 01/31/23
OII KLD	24 vs Auburn 02/08/22
	23 at LSU 01/08/20
	22 vs LSU 03/02/22
DEF REB	41 vs Missouri 01/02/21
DEI NED	37 at Georgia Tech 11/25/19
	36 vs Auburn 02/08/22
	35 2x - LAST: vs Auburn 01/06/24
ASSISTS	22 vs UConn 03/23/23
71001010	20 vs South Carolina 01/20/24
	18 at Tennessee 02/28/23
	18 vs Texas A&M 03/12/22
	18 vs Oklahoma 12/11/21
	18 at Kentucky 02/09/21
	18 at Alabama 01/16/21
STEALS	13 at Missouri 01/18/23
	12 vs Auburn 03/09/23
	12 at Mississippi State 12/29/21
	12 at Alabama 01/16/21
	11 2x - LAST at Tennessee 02/28/23
BLOCKS	9 at Texas A&M 01/08/22
	9 vs Auburn 01/20/21
	9 at Tennessee 01/06/21
	7 3x - LAST: at Auburn 01/07/23
TURNOVERS	30 vs Fordham 11/11/22
	27 vs Bradley 12/17/22
	27 vs Rice 11/05/19
	26 vs Mississippi State 02/02/21
FOULS	35 vs LSU 03/04/20
	33 vs South Carolina 01/29/20
	32 vs Alabama 02/24/21
	31 at Kentucky 02/07/23

ARK TEAM GAME LOWS (w/Muss):

State Stat	ANN II	<u>.AM U</u>	AML LUMS (W/MUSS).
53	FEWEST PTS	51 at 01	e Miss 01/24/24
56 at Texas A&M 02/15/23 57 vs Kentucky 01/27/24 57 at Tennessee 02/28/23 57 at LSU 12/28/22 FEWEST FG 14 vs New Mexico State 03/19/22 15 at Tennessee 02/11/20 18 vs Auburn 01/06/24 18 at Tennessee 02/18/23 18 vs UNCG 12/06/22 18 vs Tennessee 02/19/22 FEWEST FGA 45 vs North Texas 11/12/19 46 vs Austin Peay 12/03/19 48 vs Mississippi State 02/11/23 49 at Tennessee 02/18/23 49 at Tennessee 02/18/23 49 at Tennessee 02/18/23 25 ts LAST vs Oklahoma 12/09/23 LOWEST FGW 275 (14-51) vs New Mexico State 03/19/22 268 (19-71) vs Missouri 01/02/21 305 (18-59) vs Tennessee 02/11/20 50 5x LAST vs Oklahoma 12/09/23 275 (14-51) vs New Mexico State 03/19/22 268 (19-71) vs Missouri 01/02/21 305 (18-59) vs Tennessee 02/11/20 FEWEST 3PT FG 0 vs South Carolina 01/18/22 2 vs Florida 02/18/23 2 vs Alabama 01/11/23 2 vs San Diego State 11/23/22 2 vs Sordham 11/11/22 2 vs Sississippi State 02/02/21 FEWEST 3 FGA 6 at Missouri 01/31/24 9 vs Oral Roberts 03/27/21 9 vs Oral Roberts 03/27/21		51 vs Au	ıburn 01/06/24
57		53 vs Ne	w Mexico State 03/19/22
57		56 at Tex	(as A&M 02/15/23
FEWEST FG 14 vs New Mexico State 03/19/22 at Tennessee 02/11/20 vs Auburn 01/06/24 18 at Tennessee 02/18/23 18 vs UNCG 12/06/22 18 vs UNCG 12/06/22 18 vs Tennessee 02/19/22 18 vs Tennessee 02/19/22 18 vs Tennessee 02/19/22 18 vs Tennessee 02/19/22 19 vs Tennessee 02/19/22 19 vs Morth Texas 11/12/19 19 19 19 19 19 19 19 19 19 19 19 19 1		57 vs Ke	entucky 01/27/24
FEWEST FG 14 vs New Mexico State 03/19/22 at Tennessee 02/11/20 vs Auburn 01/06/24 18 at Tennessee 02/28/23 vs UNCG 12/06/22 vs Fernessee 02/29/22 18 vs Sennessee 02/29/22 2 vs North Texas 11/12/19 46 vs Austin Peay 12/03/19 48 vs Mississippi State 02/11/23 49 at Tennessee 02/12/23 49 at Tennessee 02/12/23 49 at Tennessee 02/12/20 50 5x LAST vs Oklahoma 12/09/23 25 (14-51) vs New Mexico State 03/19/22 268 (19-71) vs Missouri 01/02/21 305 (18-59) vs Tennessee 02/11/20 305 (18-59) vs Tennessee 02/11/20 2 vs Fordhan 11/12/23 306 (15-49) at Tennessee 02/11/20 2 vs Fordhan 12/09/23 2 vs Alabama 01/11/23 2 vs San Diego State 11/23/22 vs South Carolina 01/18/22 2 vs Fordham 11/11/22 2 vs Fordham 11/11/22 2 vs Mississippi State 02/02/21 4 Missouri 01/31/24 4 at Kentucky 02/07/23 9 vs Oral Roberts 03/27/21 9 vs Oral Roberts 03/2			nnessee 02/28/23
15			J 12/28/22
18	FEWEST FG		w Mexico State 03/19/22
18			nnessee 02/11/20
18			ıburn 01/06/24
18			
FEWEST FGA 45 vs North Texas 11/12/19 46 vs Austin Peay 12/03/19 48 vs Mississippi State 02/11/23 49 at Tennessee 02/28/23 49 at Tennessee 02/11/20 50 5x LAST vs Oklahoma 12/09/23 LOWEST FG% 275 (14-51) vs New Mexico State 03/19/22 268 (19-71) vs Missouri 01/02/21 305 (18-59) vs Tennessee 02/11/20 FEWEST 3PT FG 0 vs South Carolina 01/18/22 1 vs Oral Roberts 03/27/21 2 vs Florida 02/18/23 2 vs Alabama 01/11/23 2 vs San Diego State 11/23/22 2 vs Fordham 11/11/22 2 vs Fordham 11/11/22 2 vs Mississippi State 02/02/21 FEWEST 3 FGA 6 at Missouri 01/31/24 9 at Kentucky 02/07/23 9 vs Oral Roberts 03/27/21 9 vs Oral Roberts 03/27/21		18 vs UN	ICG 12/06/22
46 vs Austin Peay 12/03/19 48 vs Mississippi State 02/11/23 49 at Tennessee 02/28/23 49 at Tennessee 02/28/23 49 at Tennessee 02/11/20 50 5x LAST vs Oklahoma 12/09/23 LOWEST FG% 275 (14-51) vs New Mexico State 03/19/22 268 (19-71) vs Missouri 01/02/21 305 (18-59) vs Tennessee 02/19/22 303 (23-76) vs Stanford 11/22/23 306 (15-49) at Tennessee 02/11/20 FEWEST 3PT FG 0 vs South Carolina 01/18/22 1 vs Oral Roberts 03/27/21 2 vs Florida 02/18/23 2 vs Alabama 01/11/23 2 vs San Diego State 11/23/22 2 vs Fordham 11/11/22 2 vs Mississippi State 02/02/21 FEWEST 3 FGA 6 at Missouri 01/31/24 9 at Kentucky 02/07/23 9 vs Oral Roberts 03/27/21 9 vs TCU 01/25/20			
48 vs Mississippi State 02/11/23 49 at Tennessee 02/28/23 49 at Tennessee 02/11/20 50 5x LAST vs Oklahoma 12/09/23 LOWEST FG% .275 (14-51) vs New Mexico State 03/19/22 .305 (18-59) vs Tennessee 02/19/22 .303 (23-76) vs Stanford 11/22/23 .306 (15-49) at Tennessee 02/11/20 FEWEST 3PT FG 0 vs South Carolina 01/18/22 1 vs Oral Roberts 03/27/21 2 vs Florida 02/18/23 2 vs Alabama 01/11/23 2 at Auburn 01/07/23 2 vs Son Diego State 11/23/22 2 vs Fordham 11/11/22 2 vs Fordham 11/11/22 2 vs Fordham 11/11/22 2 vs Fordham 11/11/23 4 at Kentucky 02/07/23 9 vs Oral Roberts 03/27/21 9 vs Oral Roberts 03/27/21	FEWEST FGA		
49			stin Peay 12/03/19
49 at Tennessee 02/11/20 50		48 vs Mi	ssissippi State 02/11/23
Toward Standard			
275 (14-51)			
.268 (19-71) vs Missouri 01/02/21 .305 (18-59) vs Tennessee 02/19/22 .303 (23-76) vs Stanford 11/22/23 .306 (15-49) at Tennessee 02/11/20 FEWEST 3PT FG 0 vs South Carolina 01/18/22 1 vs Soral Roberts 03/27/21 2 vs Florida 02/18/23 2 vs Alabama 01/11/23 2 vs Alabama 01/11/23 2 vs San Diego State 11/23/22 2 vs Fordham 11/11/22 2 vs Mississippi State 02/02/21 FEWEST 3 FGA 6 at Missouri 01/31/24 9 at Kentucky 02/07/23 9 vs Oral Roberts 03/27/21 9 vs TCU 01/25/20			
.305 (18-59) vs Tennessee 02/19/22 .303 (23-76) vs Stanford 11/22/23 .306 (15-49) at Tennessee 02/11/20 FEWEST 3PT FG 0 vs South Carolina 01/18/22 1 vs Gral Roberts 03/27/21 2 vs Florida 02/18/23 2 vs Alabama 01/11/23 2 at Auburn 01/07/23 2 vs San Diego State 11/23/22 2 vs Fordham 11/11/22 2 vs Mississippi State 02/02/21 FEWEST 3 FGA 6 at Missouri 01/31/24 9 at Kentucky 02/07/23 9 vs Oral Roberts 03/27/21 9 vs TCU 01/25/20	LOWEST FG%		
.303 (23-76) vs Stanford 11/2z/23 .306 (15-49) at Tennessee 02/11/20 FEWEST 3PT FG 0 vs South Carolina 01/18/22 1 vs Oral Roberts 03/27/21 2 vs Florida 02/18/23 2 vs Alabama 01/11/23 2 at Auburn 01/07/23 2 vs San Diego State 11/23/22 2 vs Fordham 11/11/2 2 vs Mississippi State 02/02/21 FEWEST 3 FGA 6 at Missouri 01/31/24 9 vs Oral Roberts 03/27/21 9 vs TCU 01/25/20			vs Missouri 01/02/21
306 (I5-49) at Tennessee 02/II/20 FEWEST 3PTFG 0 vs South Carolina 01/I8/22 1 vs Oral Roberts 03/27/21 2 vs Florida 02/18/23 2 vs Alabama 01/I1/23 2 vs Alabama 01/I1/23 2 vs San Diego State 11/23/22 2 vs Fordham 11/I1/22 2 vs Wississippi State 02/02/21 FEWEST 3 FGA 6 at Missouri 01/31/24 4 at Kentucky 02/07/23 9 vs Oral Roberts 03/27/21 9 vs TCU 01/25/20			
FEWEST 3PT FG 0 vs South Carolina 01/18/22 vs Oral Roberts 03/27/21 vs Florida 02/18/23 vs Alabama 01/11/23 at Auburn 01/07/23 2 vs San Diego State 11/23/22 vs Fordham 11/11/22 vs Mississippi State 02/02/21 FEWEST 3 FGA 6 at Missouri 01/31/24 at Kentucky 02/07/23 vs Oral Roberts 03/27/21 vs TCU 01/25/20		.303 (23-7)	
1 vs Oral Roberts 03/27/21 2 vs Florida 02/18/23 2 vs Alabama 01/11/23 2 at Auburn 01/07/23 2 vs San Diego State 11/23/22 2 vs Fordham 11/11/22 2 vs Mississippi State 02/02/21 FEWEST 3 FGA 6 at Missouri 01/31/24 9 vs Oral Roberts 03/27/21 9 vs TCU 01/25/20			
2 vs Florida 02/18/23 2 vs Alabama 01/11/23 2 at Auburn 01/07/23 2 vs San Diego State 11/23/22 2 vs Fordham 11/11/22 2 vs Mississippi State 02/02/21 FEWEST 3 FGA 6 at Missouri 01/31/24 9 at Kentucky 02/07/23 9 vs Oral Roberts 03/27/21 9 vs TCU 01/25/20	FEWEST 3PT FG		
9 at Kentucky 02/07/23 9 vs Oral Roberts 03/27/21 9 vs TCU 01/25/20			
9 at Kentucky 02/07/23 9 vs Oral Roberts 03/27/21 9 vs TCU 01/25/20		2 vs Flo	
9 at Kentucky 02/07/23 9 vs Oral Roberts 03/27/21 9 vs TCU 01/25/20		2 vs Ala	
9 at Kentucky 02/07/23 9 vs Oral Roberts 03/27/21 9 vs TCU 01/25/20		2 at Au	
9 at Kentucky 02/07/23 9 vs Oral Roberts 03/27/21 9 vs TCU 01/25/20		2 vs Sa	
9 at Kentucky 02/07/23 9 vs Oral Roberts 03/27/21 9 vs TCU 01/25/20		2 vs Fo	
9 at Kentucky 02/07/23 9 vs Oral Roberts 03/27/21 9 vs TCU 01/25/20		2 vs Mi	
9 vs Oral Roberts 03/27/21 9 vs TCU 01/25/20	FEWEST 3 FGA		
9 vs TCU 01/25/20		9 at Ke	
10 3x LAST at Alabama 02/25/23			
		10 3x LA	ST at Alabama 02/25/23

LUMECT 3 DAU/	000 (0-11) vs South Carolina 01/10/22
LOWEST 3 PT%	.000 (0-11) vs South Carolina 01/18/22 .111 (1-9) vs Oral Roberts 03/27/21
	.125 (2-16) at Auburn 01/07/23
	.125 (2-16) vs Fordham 11/11/22
	.118 (2-17) vs Mississippi State 02/02/21
FEWEST FT	.136 (3-22) vs Kansas State 11/22/21 4 vs Lipscomb 12/16/23
LEMESILI	4 at Georgia 02/02/22
	4 at Oklahoma State 01/30/21
	5 at LSU 12/28/22
FEWERT ETA	6 at Mississippi State 01/22/20
FEWEST FTA	7 at Georgia 02/02/22 7 at Oklahoma State 01/30/21
	8 vs Lipscomb 12/16/23
	8 at Ole Miss 01/26/22
	8 vs Central Arkansas 12/12/20
LOWEST FT%	.471 (8-17) vs Southern 12/09/20
	.500 (4-8) vs Lipscomb 12/16/23 .500 (7-14) at Texas A&M 02/15/23
	.500 (714) at 18x8 A&W 02/13/23
	.500 (13-26) vs Central Arkansas 12/01/21
	.529 (9-17) vs Ole Miss 01/21/23
FEWEST REBS	23 vs Missouri 02/22/20
	24 vs North Texas 11/12/19 24 at LSU 01/08/20
	25 vs Tennessee 02/14/24
	25 vs Oklahoma 12/09/23
	25 vs Duke 03/26/22
	25 at Texas A&M 03/07/20
FEWEST OFF REB	2 vs Missouri 02/22/20
	3 vs Texas A&M 01/168/24 3 vs New Mexico State 03/19/22
	3 at LSU 01/08/20
	3 at Georgia Tech 11/25/19
	4 3x - LAST: vs Georgia 02/21/23
FEWEST DEF REB	15 vs UConn 03/23/23
	15 at Florida 02/18/20
	16 vs Tennessee 02/14/24 17 vs Oklahoma 12/10/22
	17 vs Duke 03/26/22
FEWEST ASSISTS	4 vs Illinois 03/16/23)
	4 at Texas A&M 02/15/23
	4 vs Troy 11/28/22
	6 vs North Carolina 11/24/23
	6 vs Stanford 11/22/23 6 at Alabama 02/25/23
	6 at Tennessee 02/11/20
FEWEST STEALS	0 vs Texas Tech 03/21/21
	1 vs Texas A&M 01/16/24
	2 vs Abilene Christian 12/21/23
	2 vs New Mexico State 03/19/22
	2 at Tennessee 01/06/21 3 at Ole Miss 01/24/24
	3 vs Old Dominion 11/13/23
	3 at Vanderbilt 01/14/23
FEWEST BLOCKS	0 at Alabama 02/12/22
	1 vs New Mexico State 03/19/22
	1 vs Texas Tech 03/21/21
	1 vs Georgia 01/09/21 1 vs Northern Kentucky 11/30/19
	1 vs South Carolina 01/29/20
	1 vs Mississippi State 02/15/20
	1 at Florida 02/18/20
FEWEST TO	4 vs Old Dominion 11/13/23
	5 vs Missouri 02/24/24
	5 vs South Carolina 01/20/24 5 vs New Mexico State 03/19/22
	5 vs Northern Iowa 11/17/21
	5 vs LSU 03/04/20
FOULS	6 vs Mercer 11/09/21
	10 vs Southern 12/09.20
	12 vs Old Dominion 11/13/23
	12 vs Florida 02/18/23 12 vs Oklahoma 12/10/22
	12 vs Mississippi Valley 11/25/20
	12 13 mississippi valley H/Lo/LO
OPP GA	ME LOWS (w/Muss at ARK):
	40 vs LSU 01/24/23
FEWEST PTS	

OPP G	AME LOWS (w/Muss at ARK):
FEWEST PTS	40 vs LSU 01/24/23
	43 vs Missouri 01/12/22
	43 vs Rice 11/05/19
	43 vs North Texas 11/12/19
	44 vs Southern 12/09/20
FEWEST FG	14 vs LSU 01/24/23
	14 vs Missouri 01/12/22
	15 vs Mississippi State 02/02/21
	15 vs Lipscomb 12/05/20
	16 vs Tennessee 02/19/22
	16 vs Rice 11/05/19
FEWEST FGA	44 vs Louisville 11/21/22
	45 vs Bradley 12/17/22
	45 vs Fordham 11/11/22
	45 vs Texas A&M 01/04/20
	46 at Florida 02/18/20
LOWEST FG%	.254 (15-59) vs Lipscomb 12/05/20
	.259 (14-54) vs LSU 01/24/23
	.271 (16-59) vs Tennessee 02/19/22
	.286 (18-63) vs Southern 12/09/20
	.286 (16-56) vs Rice 11/05/19

FEWEST 3PT F6 1 vs Texas A&M 03/10/23 1 vs Ole Miss 01/27/21 1 vs Own Miss 01/27/21 1 vs Southern 12/09/20 2 9v LSU 01/24/23 1 vs University of Miss 01/27/21 2 vs Mississippi State 02/15/20 9 vs LSU 01/24/23 1 vs Duke 03/26/22			
1	FEWEST 3PT FG		
1			
FEWEST 3 FGA 7 vs Mississippi State 02/15/20 vs Duce 03/6/22 10 vs Duce 03/6/24 10 vs Duce 03/6/22 10 vs Duce 03/6/24 10 vs Duc		1	vs Southern 12/09/20
P vs Alcorn State 11/06/023 9 vs LSU 01/24/23 10 vs Texas A&M 03/10/23 10 vs Duke 03/26/22 10 vs Duke 03/26/23 11 (1-9) vs LSU 01/24/23 13 (2-17) vs North Texas 11/12/19 13 vs Alabama 02/24/21 13 vs Mississispi Valley 11/25/20 4 vs 01d Dominion 11/13/23 15 vs Elon 12/21/21 5 vs Elon 12/21/21 5 vs Old Dominion 11/13/23 15 vs Did Dominion 11/13/24 15 vs Did Dominion 11/13/23 15 vs Did Domin	EEMECT 3 ECV		
10	LEMESI 2 LOW		
10		-	
LOWEST 3 PT%			
	LOWEST 3 PT%		
100 (f-10)			
III (-!-9)			
Time Texas Time Texas Time Texas Time Texas Time Texas Time Texas Time T		.111 (1	-9) vs LSU 01/24/23
FEWEST FT 3 vs Alabama 02/24/21 vs Mississippi Valley II/25/20 vs Eion 12/21/21 6 5x LAST vs Ole Miss 01/21/23 7s vs Eion 12/21/21 7s vs Alabama 02/24/21 vs Old Dominion 11/13/23 7s vs Alabama 02/24/21 vs Old Dominion 11/13/23 7s vs Mississippi Valley II/25/20 ys Lipscomb 12/16/23 9 vs Eion 12/21/21 9s vs Old Dominion 11/13/23 7s Mississippi Valley II/25/20 ys Lipscomb 12/16/23 9s vs Eion 12/21/21 9s vs Old Missouri 01/02/22 1de Cerial Afac (7-15) vs Central Arkansas 12/01/21 Afac (6-13) vs Ole Miss 01/21/23 Afac (7-15) vs Central Arkansas 12/01/21 Afac (6-13) vs Ole Miss 01/21/23 1de Cerial Arkansas 12/01/21 Afac (7-15) vs Central Arkansas 12/01/21 Afac (6-13) vs Ole Miss 01/21/23 1de Cerial Arkansas 12/01/21 Afac (6-13) vs Ole Miss 01/21/23 1de Cerial Arkansas 12/01/21 Afac (6-13) vs Ole Miss 01/21/23 1de Cerial Arkansas 12/01/21 Afac (6-13) vs Ole Missouri 01/08/23 1de Cerial Afac (6-13) vs Ole Missouri 01/08/23 1de Cerial Arkansas 12/01/21 2de Vs Mercer 11/09/21 2de Missouri 01/18/23 2de Vs Missouri 01/18/23 2de Vs Missouri 01/18/23 2de Vs Missouri 01/08/23 2de Vs Missouri 01/08/24 2de Vs Missouri 01/08/24 2de Vs Missouri 01/08/24 2de Vs Missouri 01/08/24 2de Vs Missouri 01/08/20 2de Vs Alabama 01/08/24 2de Vs Missouri 01/08/23 2de Vs Missouri 01/08/23 2de Vs Missouri 01/08/23 2de Vs Missouri 01/08/24 2de Vs Missouri 01/08/24 2de Vs Missouri 01/08/24 2de Vs Missouri 01/08/23 2de Vs Missouri 01/08/24 2de Vs Missouri 01/08/23 2de Albumori 01/08/24 2de Vs Missouri 01/08/			
Section 17.5	FEWEST FT		vs Alabama 02/24/21
FEWEST FTA 5			vs Mississippi Valley 11/25/20
FEWEST FTA 3		-	
S			5x LAST vs Ole Miss 01/21/23
6	FEWEST FTA		
Section 12/21/21 Section 12/21/22 Section 12/21/23 Section			
DWEST FTW			
LOWEST FT% .375 (3-8)		-	
### ### ##############################	LOWEST FT%	.375	(3-8) vs Alabama 02/24/21
.471 (8-17) vs Auburn 02/08/22 .500 (6-12) at LSU 12/28/22 .500 (9-18) vs UNC Asheville 12/21/22 .500 (9-18) vs SUNC Asheville 12/21/21 .500 (9-18) vs LSU 02/27/21 .500 (9-18) at Indiana 12/29/19 FEWEST REBS 19 vs Auburn 03/09/23 21 vs Charlotte 12/01/21 22 vs Mercer 11/09/21 23 at Missouri 01/04/23 23 vs Missouri 01/04/23 25 vs Florida 02/18/23 FEWEST OFF REBS 4 vs Charlotte 12/01/21 4 vs Mississippi State 02/15/20 4 vs Vanderbilt 01/15/20 5 8x - LAST: at LSU 02/03/24 FEWEST DEF REBS 13 vs Auburn 03/09/23 15 at Missouri 01/04/23 16 at Missouri 01/04/23 17 vs Florida 02/18/23 17 vs Florida 02/18/23 17 vs Florida 02/18/23 17 vs Florida 02/18/23 17 vs Scharlotte 12/01/21 FEWEST ASSISTS 4 vs Louisville 11/21/22 vs Texas A&M 01/16/24 at Baylor 01/28/23 5 vs Southern 12/09/20 6 6x - LAST: vs Missouri 02/24/24 FEWEST STEALS 0 vs Vanderbilt 01/15/20 1 vs Vermont 03/19/22 1 vs Cincinnati 11/23/21 1 at Kentucky 02/09/21 1 at LSU 01/08/20 FEWEST BLKS 0 vs Vanderbilt 01/15/20 vs Fordham 11/11/22 0 vs Georgia 01/09/21 0 vs Georgia 01/09/21 0 vs Georgia 01/09/21 0 vs Georgia 01/09/20 FEWEST TO 2 vs Texas A&M 01/16/24 at Tennessee 01/06/21 c vs Vermont 03/19/22 vs Lipscomb 12/05/20 8 vs Missouri 02/24/24 FEWEST FOULS 12 at Tennessee 01/06/21 vs Vermont 03/19/22 vs Lipscomb 12/05/20 8 vs Missouri 02/24/24 FEWEST FOULS 12 at Tennessee 01/06/21 vs Last rensessee 01/06/21 vs Central Arkansas 12/12/20			
SOO (9-18) vs UNC Asheville 12/21/22 SOO (12-24) vs South Carolina 01/18/22 SOO (6-12) vs LSU 02/27/21 SOO (9-18) at Indiana 12/29/19 SOO (9-18) SO		.471	(8-17) vs Auburn 02/08/22
SOU (12-24) vs South Carolina 01/18/22 SOU (6-12) vs LSU 02/27/21 SOU (6-18) at Indiana 12/29/19 SOU (6-18) at Indiana 12/29/29 SOU (6-18) at Indiana 12/29		.500	(6-12) at LSU 12/28/22
500 (6-12) vs LSU 02/27/21		.500	(12-24) vs South Carolina 01/18/22
FEWEST REBS 19 vs Auburn 03/09/23 21 vs Charlotte 12/01/21 22 vs Mercer 11/09/21 23 at Missouri 01/04/23 25 vs Florida 02/18/23 FEWEST OFF REBS 4 vs Charlotte 12/01/21 4 vs Mercer 11/09/21 4 vs Mercer 11/09/21 4 vs Mercer 11/09/21 4 vs Mercer 11/09/21 5 8x - LAST: at LSU 02/03/24 FEWEST DEF REBS 13 vs Auburn 03/09/23 15 at Missouri 01/04/23 15 at Missouri 01/04/23 16 at Missouri 01/18/23 17 vs Florida 02/18/23 17 vs Charlotte 12/01/21 FEWEST ASSISTS 4 vs Louisville 11/21/22 5 vs Texas A&M 01/16/24 5 at Baylor 01/28/23 5 vs Southern 12/09/20 6 6x - LAST: vs Missouri 02/24/24 FEWEST STEALS 0 vs Vanderbilt 01/15/20 1 vs Vermont 03/19/22 1 vs Cincinnati 11/23/21 1 at Kentucky 02/09/21 1 at LSU 01/08/20 FEWEST BLKS 0 vs North Carolina 01/20/24 FEWEST BLKS 0 vs North Carolina 11/24/23 0 vs Fordham 11/11/22 0 vs Hofstra 12/18/21 0 vs Georgia 01/09/21 0 Southern 12/09/20 0 vs North Texas 11/12/19 0 vs Austin Peay 12/03/19 1 20x LAST: vs South Carolina 01/20/24 FEWEST TO 2 vs Texas A&M 01/16/24 at Tennessee 01/06/21 cs vs Vermont 03/19/22 7 vs Lipscomb 12/05/20 8 vs Missouri 02/24/24 8 vs UNCW 12/30/23 8 at Auburn 01/07/23 8 vs LSU 02/27/21 FEWEST FOULS 12 at Tennessee 01/06/21 vs Lopscomb 12/16/23		.500	(6-12) vs LSU 02/27/21
21 vs Charlotte 12/01/21 22 vs Mercer 11/09/21 23 at Missouri 01/04/23 23 vs Missouri 01/04/23 25 vs Florida 02/18/23 FEWEST OFF REBS 4 vs Charlotte 12/01/21 4 vs Mercer 11/09/21 4 vs Mississispipi State 02/15/20 4 vs Vanderbilt 01/15/20 5 8x - LAST: at LSU 02/03/24 FEWEST DEF REBS 13 vs Auburn 03/09/23 14 vs Missouri 01/04/23 15 at Missouri 01/04/23 15 at Missouri 01/18/23 17 vs Florida 02/18/23 17 vs Charlotte 12/01/21 FEWEST ASSISTS 4 vs Louisville 11/21/22 5 vs Texas A&M 01/16/24 5 at Baylor 01/28/23 5 vs Southern 12/09/20 6 6x - LAST: vs Missouri 02/24/24 FEWEST STEALS 0 vs Vanderbilt 01/15/20 1 vs South Carolina 01/20/24 1 vs Vermont 03/19/22 1 vs Cincinnati 11/23/21 1 at LSU 01/08/20 FEWEST BLKS 0 vs North Carolina 11/24/23 0 vs Sardner-Webb 11/10/23 0 vs Gardner-Webb 11/10/23 0 vs Fordham 11/12/2 0 vs Hofstra 12/18/21 0 vs Gerdner-Webb 11/10/23 0 vs Gordner 12/09/20 6 vs North Texas 11/12/19 0 vs Austin Peay 12/03/19 1 20x LAST: vs South Carolina 01/20/24 FEWEST TO 2 vs Texas A&M 01/16/24 at Tennessee 01/06/21 6 vs Vermont 03/19/22 7 vs Lipscomb 12/05/20 8 vs Missouri 02/24/24 FEWEST FOULS 12 at Tennessee 01/06/21 8 vs Missouri 02/24/24 8 vs UNCW 12/30/23 8 at Auburn 01/07/23 8 vs LSU 02/27/21 FEWEST FOULS 12 at Tennessee 01/06/21 9 vs Lapscomb 12/16/23	FFWFST RFRS		
23 at Missouri 01/04/23 25 vs Florida 02/18/23 FEWEST OFF REBS 4 vs Charlotte 12/01/21 4 vs Mercer 11/09/21 4 vs Mercer 11/09/21 4 vs Mississippi State 02/15/20 5 8x - LAST: at LSU 02/03/24 FEWEST DEF REBS 13 vs Auburn 03/09/23 15 at Missouri 01/04/23 15 at Missouri 01/18/23 17 vs Florida 02/18/23 17 vs Florida 02/18/23 17 vs Scharlotte 12/01/21 FEWEST ASSISTS 4 vs Louisville 11/21/22 5 vs Texas A&M 01/16/24 5 at Baylor 01/28/23 5 vs Southern 12/09/20 6 6x - LAST: vs Missouri 02/24/24 FEWEST STEALS 0 vs Vanderbilt 01/15/20 1 vs Southern 12/09/20 6 6x - LAST: vs Missouri 02/24/24 FEWEST STEALS 0 vs Vanderbilt 01/15/20 1 vs Vermont 03/19/22 1 vs Cincinnati 11/23/21 1 at Kentucky 02/09/21 1 at LSU 01/08/20 FEWEST BLKS 0 vs Morth Carolina 01/20/24 vs Segria 01/09/21 0 vs Gardner-Webb 11/10/23 vs Fordham 11/11/22 0 vs Hofstra 12/18/21 0 vs Georgia 01/09/21 0 Southern 12/09/20 0 vs North Texas 11/12/19 0 vs Austin Peay 12/03/19 1 20x LAST: vs South Carolina 01/20/24 FEWEST TO 2 vs Texas A&M 01/16/24 at Tennessee 01/06/21 vs Vermont 03/19/22 vs Uscomb 12/05/20 8 vs Missouri 02/24/24 8 vs UNCW 12/30/23 8 vs Abilene Christian 12/21/23 at Auburn 01/07/23 8 vs LSU 02/27/21 FEWEST FOULS 12 at Tennessee 01/06/21 vs Last Tennessee 01/06/21 vs Central Arkansas 12/12/20 vs Lipscomb 12/16/23	TEWEST REDS		
23			
FEWEST OFF REBS 4			
4 vs Mercer 11/09/21 4 vs Mississippi State 02/15/20 4 vs Vanderbilt 01/15/20 5 8x - LAST: at LSU 02/03/24 FEWEST DEF REBS 13 vs Auburn 03/09/23 14 vs Missouri 01/04/23 15 at Missouri 01/31/24 16 at Missouri 01/18/23 17 vs Florida 02/18/23 17 vs Florida 02/18/23 18 vs Louisville 11/21/22 5 vs Texas A&M 01/16/24 19 southern 12/09/20 6 6x - LAST: vs Missouri 02/24/24 FEWEST STEALS 0 vs Vanderbilt 01/15/20 1 vs South Carolina 01/20/24 1 vs Cincinnati 11/23/21 1 at Kentucky 02/09/21 1 at LSU 01/08/20 FEWEST BLKS 0 vs North Carolina 11/24/23 0 vs Stanford 11/22/23 0 vs Gardner-Webb 11/10/23 0 vs Fordham 11/11/22 0 vs Hofstra 12/18/21 0 vs Georgia 01/09/21 0 Southern 12/09/20 0 vs North Texas 11/12/19 0 vs Austin Peay 12/03/19 1 20x LAST: vs South Carolina 01/20/24 FEWEST TO 2 vs Texas A&M 01/16/24 at Tennessee 01/06/21 cs vs Vermont 03/19/22 7 vs Lipscomb 12/05/20 8 vs Missouri 02/24/24 8 vs UNCW 12/30/23 8 at Auburn 01/07/23 8 at Baylor 01/28/23 1 at Tennessee 01/06/21 1 vs Central Arkansas 12/12/20 1 vs Lipscomb 12/16/23	FEWENT OFF DEDO		
4 vs Mississippi State 02/15/20 4 vs Vanderbilt 01/15/20 5 8x - LAST: at LSU 02/03/24 FEWEST DEF REBS 13 vs Auburn 03/09/23 14 vs Missouri 01/04/23 15 at Missouri 01/13/124 16 at Missouri 01/18/23 17 vs Florida 02/18/23 17 vs Charlotte 12/01/21 FEWEST ASSISTS 4 vs Louisville 11/21/22 5 vs Texas A&M 01/16/24 5 at Baylor 01/28/23 5 vs Southern 12/09/20 6 6x - LAST: vs Missouri 02/24/24 FEWEST STEALS 0 vs Vanderbilt 01/15/20 1 vs South Carolina 01/20/24 1 vs Vermont 03/19/22 1 vs Cincinnati 11/23/21 1 at Kentucky 02/09/21 1 at LSU 01/08/20 FEWEST BLKS 0 vs North Carolina 11/24/23 0 vs Sanford 11/22/23 0 vs Sanford 11/22/23 0 vs Southern 12/09/20 0 vs Hofstra 12/18/21 0 vs Georgia 01/09/21 0 Southern 12/09/20 0 vs North Texas 11/12/19 0 vs Austin Peay 12/03/19 1 20x LAST: vs South Carolina 01/20/24 FEWEST TO 2 vs Texas A&M 01/16/24 at Tennessee 01/06/21 cv S Urcwn 10/30/23 8 vs Missouri 02/24/24 8 vs UNCW 12/30/23 8 vs Missouri 02/24/24 8 vs UNCW 12/30/23 8 at Auburn 01/07/23 8 vs LSU 02/27/21 FEWEST FOULS 12 at Tennessee 01/06/21 vs Central Arkansas 12/12/20 vs Lentral Arkansas 12/12/20 vs Lentral Arkansas 12/12/20	FEMEST OFF KERS		
S		4	vs Mississippi State 02/15/20
FEWEST DEF REBS 13 vs Auburn 03/09/23 15 at Missouri 01/04/23 16 at Missouri 01/18/23 17 vs Florida 02/18/23 17 vs Florida 02/18/23 18 vs Charlotte 12/01/21 FEWEST ASSISTS 4 vs Louisville 11/21/22 2 vs Texas A&M 01/16/24 3 ta Baylor 01/28/23 5 vs Southern 12/09/20 6 6x - LAST: vs Missouri 02/24/24 FEWEST STEALS 0 vs Vanderbilt 01/15/20 1 vs South Carolina 01/20/24 1 vs Vermont 03/19/22 1 vs Cincinnati 11/23/21 1 at Kentucky 02/09/21 1 at LSU 01/08/20 FEWEST BLKS 0 vs North Carolina 11/24/23 0 vs Stanford 11/22/23 0 vs Gardner-Webb 11/10/23 0 vs Fordham 11/11/22 0 vs Hofstra 12/18/21 0 vs Georgia 01/09/21 0 vs North Texas 11/12/19 0 vs Austin Peay 12/03/19 1 20x LAST: vs South Carolina 01/20/24 FEWEST TO 2 vs Texas A&M 01/16/24 at Tennessee 01/06/21 6 vs Vermont 03/19/22 7 vs Lipscomb 12/05/20 8 vs Missouri 02/24/24 8 vs UNCW 12/30/23 8 at Auburn 01/07/23 8 vs LSU 02/27/21 FEWEST FOULS 12 at Tennessee 01/06/21 vs Lopscomb 12/16/23			
15	FEWEST DEF REBS		
16			
To Vs Charlotte 12/01/2 TEWEST ASSISTS 4 Vs Louisville 11/21/22 Vs Texas A&M 01/16/24 St ABM 91/01/28/23 St Southern 12/09/20 GK - LAST: Vs Missouri 02/24/24 TeWEST STEALS O Vs Vanderbilt 01/15/20 Vs South Carolina 01/20/24 Vs Vermont 03/19/22 Vs Cincinnati 11/23/21 St ABM 01/12/21 St ABM 01/12/21 ST ABM 01/12/23 ST ABM 01/12/23 O VS North Carolina 11/24/23 O VS Stanford 11/22/23 O VS Gardner-Webb 11/10/23 O VS Gardner-Webb 11/10/23 O VS Fordham 11/11/22 O VS HOFSTR 12/18/21 O VS Georgia 01/09/21 O VS North Texas 11/12/19 O VS AUSTIN Peay 12/03/19 O VS AUSTIN Peay 12/03/19 O VS AUSTIN Peay 12/03/19 O VS Vermont 03/19/22 O VS Vermont 03/19/22 O VS Vermont 03/19/22 O VS Vermont 03/19/22 O VS VERMONT 03/19/22 O VS VERM			
FEWEST ASSISTS 4 vs Louisville 11/21/22 vs Texas ASM 01/16/24 at Baylor 01/28/.23 vs Southern 12/09/20 6 6x - LAST: vs Missouri 02/24/24 FEWEST STEALS 0 vs Vanderbilt 01/15/20 1 vs South Carolina 01/20/24 1 vs Vermont 03/19/22 1 vs Cincinnati 11/23/21 1 at Kentucky 02/09/21 1 at LSU 01/08/20 1 at LSU 01/08/20 2			
5 vs Texas A&M OI/16/24 5 at Baylor OI/28/23 5 vs Southern 12/09/20 6 6x - LAST: vs Missouri O2/24/24 FEWEST STEALS 0 vs Vanderbilt OI/15/20 1 vs Vermont 03/9/22 1 vs Vermont 03/9/22 1 vs Cincinnati 11/23/21 1 at Kentucky 02/09/21 1 at LSU OI/08/20 FEWEST BLKS 0 vs North Carolina 11/24/23 0 vs Stanford 11/22/23 0 vs Gardner-Webb 11/10/23 0 vs Fordham 11/12/2 0 vs Hofstra 12/18/21 0 vs Georgia OI/09/21 0 southern 12/09/20 0 vs North Texas 11/12/19 0 vs Austin Peay 12/03/19 1 20x LAST: vs South Carolina 01/20/24 FEWEST TO 2 vs Texas A&M OI/16/24 at Tennessee OI/06/21 6 vs Vermont 03/19/22 7 vs Lipscomb 12/05/20 8 vs Missouri 02/24/24 8 vs UNCW 12/30/23 8 at Baylor 01/28/.23 8 at Auburn 01/07/23 8 vs LSU 02/27/21 FEWEST FOULS 12 at Tennessee 01/06/21 vs Lagrand 12 at Tennessee OI/06/21 vs Central Arkansas 12/12/20 vs Lipscomb 12/16/23	PEWEST ASSISTS		
5 vs Southern 12/09/20 6 6x - LAST: vs Missouri 02/24/24 FEWEST STEALS 0 vs Vanderbilt 01/15/20 1 vs South Carolina 01/20/24 1 vs Vermont 03/19/22 1 vs Cincinnati 11/23/21 1 at Kentucky 02/09/21 1 at LSU 01/08/20 FEWEST BLKS 0 vs North Carolina 11/24/23 0 vs Stanford 11/22/23 0 vs Gardner-Webb 11/10/23 0 vs Fordham 11/11/22 0 vs Hofstra 12/18/21 0 vs Georgia 01/09/21 0 Southern 12/09/20 0 vs North Texas 11/12/19 0 vs Austin Peay 12/03/19 1 20x LAST: vs South Carolina 01/20/24 FEWEST TO 2 vs Texas A&M 01/16/24 1 at Tennessee 01/06/21 2 vs Lipscomb 12/05/20 8 vs Missouri 02/24/24 8 vs UNCW 12/30/23 8 vs Abilene Christian 12/21/23 at Baylor 01/28/.23 at Auburn 01/07/23 8 vs LSU 02/27/21 FEWEST FOULS 12 at Tennessee 01/06/21 vs Central Arkansas 12/12/20 13 vs Lipscomb 12/16/23	TEMEST ASSISTS	5	vs Texas A&M 01/16/24
FEWEST STEALS 0 vs Vanderbilt 01/15/20 1 vs South Carolina 01/20/24 1 vs South Carolina 01/20/24 1 vs Vernont 03/19/22 1 vs Cincinnati 11/23/21 1 at LSU 01/08/20 1 at LSU 01/08/20 1 at LSU 01/08/20 1 o vs Morth Carolina 11/24/23 0 vs Morth Carolina 11/24/23 0 vs Southern 11/22/23 0 vs Fordham 11/11/22 0 vs Fordham 11/11/22 0 vs Hofstra 12/18/21 0 vs Georgia 01/09/21 0 Southern 12/09/20 0 vs Morth Texas 11/12/19 0 vs Austin Peay 12/03/19 1 20x LAST: vs South Carolina 01/20/24 FEWEST TO 2 vs Texas A&M 01/16/24 at Tennessee 01/06/21 6 vs Vermont 03/19/22 7 vs Lipscomb 12/05/20 8 vs Missouri 02/24/24 8 vs UNCW 12/30/23 8 at Auburn 01/07/23 8 at Auburn 01/07/23 8 vs LSU 02/27/21 FEWEST FOULS 12 at Tennessee 01/06/21 vs Central Arkansas 12/12/20 vs Lipscomb 12/16/23			
1 vs South Carolina 01/20/24 1 vs Vermont 03/19/22 1 vs Cincinnati 11/23/21 1 at Kentucky 02/09/21 1 at LSU 01/08/20 FEWEST BLKS 0 vs North Carolina 11/24/23 0 vs Gardner-Webb 11/10/23 0 vs Fordham 11/12/23 0 vs Fordham 11/11/22 0 vs Hofstra 12/18/21 0 vs Georgia 01/09/21 0 southern 12/09/20 0 vs North Texas 11/12/19 0 vs Austin Peay 12/03/19 1 20x LAST: vs South Carolina 01/20/24 FEWEST TO 2 vs Texas A&M 01/16/24 5 at Tennessee 01/06/21 6 vs Vermont 03/19/22 7 vs Lipscomb 12/05/20 8 vs Missouri 02/24/24 8 vs UNCW 12/30/23 8 vs Abilene Christian 12/21/23 8 at Auburn 01/07/23 8 vs LSU 02/27/21 FEWEST FOULS 1 at Tennessee 01/06/21 1 vs Central Arkansas 12/12/20 13 vs Lipscomb 12/16/23			6x - LAST: vs Missouri 02/24/24
1 vs Vermont 03/19/22 1 vs Cincinnati 11/23/21 1 at Kentucky 02/09/21 1 at LSU 01/08/20 FEWEST BLKS	FEWEST STEALS	0	vs Vanderbilt 01/15/20
1		-	
Tewest blue		1	vs Cincinnati 11/23/21
FEWEST BLKS O vs North Carolina 11/24/23 O vs Stanford 11/22/23 O vs Gardner-Webb 11/10/23 O vs Fordham 11/11/22 O vs Fordham 11/11/22 O vs Hofstra 12/18/21 O vs Georgia 01/09/21 O Southern 12/09/20 O vs North Texas 11/12/19 O vs Austin Peay 12/03/19 O vs LAST: vs South Carolina 01/20/24 O vs Texas A&M 01/16/24 O vs Vermont 03/19/22 O vs Vermont 03/19/22 O vs Vermont 03/19/22 O vs Uncw 102/24/24 O vs LSU 02/27/21 O O vs LSU 02/27/21 O vs LSU 02/27/21 O vs Central Arkansas 12/12/20 O vs Lipscomb 12/16/23 O vs Lipscomb 12/16/23 O O vs Lipscomb 12/16/23 O O O O O O O O O			
0 vs Gardner-Webb 11/10/23 0 vs Fordham 11/11/22 0 vs Hofstra 12/18/21 0 vs Georgia 01/09/21 0 southern 12/09/20 0 vs North Texas 11/12/19 0 vs Austin Peay 12/03/19 1 20x LAST: vs South Carolina 01/20/24 FEWEST TO 2 vs Texas A&M 01/16/24 5 at Tennessee 01/06/21 6 vs Vermont 03/19/22 7 vs Lipscomb 12/05/20 8 vs Missouri 02/24/24 8 vs UNCW 12/30/23 8 vs Abilene Christian 12/21/23 8 at Baylor 01/28/23 8 at Auburn 01/07/23 8 vs LSU 02/27/21 FEWEST FOULS 12 at Tennessee 01/06/21 vs Central Arkansas 12/12/20 13 vs Lipscomb 12/16/23	FEWEST BLKS	0	vs North Carolina 11/24/23
0 vs Fordham 1/11/22 0 vs Hofstra 12/18/21 0 vs Georgia 01/09/21 0 southern 12/09/20 0 vs North Texas 11/12/19 0 vs Austin Peay 12/03/19 1 20x LAST: vs South Carolina 01/20/24 FEWEST TO 2 vs Texas A&M 01/16/24 5 at Tennessee 01/06/21 6 vs Vermont 03/19/22 7 vs Lipscomb 12/05/20 8 vs Missouri 02/24/24 8 vs UNCW 12/30/23 8 vs Misene Christian 12/21/23 at Baylor 01/28/23 at Auburn 01/07/23 8 vs LSU 02/27/21 FEWEST FOULS 12 at Tennessee 01/06/21 12 vs Central Arkansas 12/12/20 13 vs Lipscomb 12/16/23			
0 vs Hofstra 12/18/21 0 vs Georgia 01/09/21 0 Southern 12/09/20 0 vs North Texas 11/12/19 0 vs Austin Peay 12/03/19 1 20x LAST: vs South Carolina 01/20/24 FEWEST TO 2 vs Texas A&M 01/16/24 at Tennessee 01/06/21 6 vs Vermont 03/19/22 7 vs Lipscomb 12/05/20 8 vs Missouri 02/24/24 vs UNCW 12/30/23 8 vs Abilene Christian 12/21/23 at Baylor 01/28/.23 at Auburn 01/07/23 8 vs LSU 02/27/21 FEWEST FOULS 12 at Tennessee 01/06/21 vs Central Arkansas 12/12/20 vs Central Arkansas 12/12/20			
0 Southern 12/09/20 0 vs North Texas 11/12/19 0 vs Austin Peay 12/03/19 1 20x LAST: vs South Carolina 01/20/24 FEWEST TO 2 vs Texas A&M 01/16/24 5 at Tennessee 01/06/21 6 vs Vermont 03/19/22 7 vs Lipscomb 12/05/20 8 vs Missouri 02/24/24 8 vs UNCW 12/30/23 8 vs Abilene Christian 12/21/23 8 at Baylor 01/28/23 8 at Auburn 01/07/23 8 vs LSU 02/27/21 FEWEST FOULS 12 at Tennessee 01/06/21 12 vs Central Arkansas 12/12/20 13 vs Lipscomb 12/16/23			vs Hofstra 12/18/21
0 vs North Texas 11/12/19 0 vs Austin Peay 12/03/19 1 20x LAST: vs South Carolina 01/20/24 FEWEST TO 2 vs Texas A&M 01/16/24 5 at Tennessee 01/06/21 6 vs Vermont 03/19/22 7 vs Lipscomb 12/05/20 8 vs Missouri 02/24/24 8 vs UNCW 12/30/23 8 vs Abilene Christian 12/21/23 at Baylor 01/28/23 at Auburn 01/07/23 8 vs LSU 02/27/21 FEWEST FOULS 12 at Tennessee 01/06/21 12 vs Central Arkansas 12/12/20 13 vs Lipscomb 12/16/23			
1		0	vs North Texas 11/12/19
FEWEST TO 2 vs Texas A&M 01/16/24 5 at Tennessee 01/06/21 6 vs Vermont 03/19/22 7 vs Lipscomb 12/05/20 8 vs Missouri 02/24/24 8 vs UNCW 12/30/23 8 vs Abilene Christian 12/21/23 8 at Baylor 01/28/23 8 at Auburn 01/07/23 8 vs LSU 02/27/21 FEWEST FOULS 12 at Tennessee 01/06/21 12 vs Central Arkansas 12/12/20 13 vs Lipscomb 12/16/23			vs Austin Peay 12/03/19 20x LAST: vs South Carolina 01/20/24
6 vs Vermont 03/19/22 7 vs Lipscomb 12/16/23 8 vs Missouri 02/24/24 8 vs UNCW 12/30/23 8 vs Abilene Christian 12/21/23 8 at Baylor 01/28/.23 8 at Auburn 01/07/23 8 vs LSU 02/27/21 FEWEST FOULS 12 at Tennessee 01/06/21 12 vs Central Arkansas 12/12/20 13 vs Lipscomb 12/16/23	FEWEST TO	2	vs Texas A&M 01/16/24
7 vs Lipscomb 12/05/20 8 vs Missouri 02/24/24 8 vs UNCW 12/30/23 8 vs Abilene Christian 12/21/23 8 at Baylor 01/28/23 8 at Auburn 01/07/23 8 vs LSU 02/27/21 FEWEST FOULS 12 at Tennessee 01/06/21 12 vs Central Arkansas 12/12/20 13 vs Lipscomb 12/16/23			
8 vs Missouri 02/24/24 8 vs UNCW 12/30/23 8 vs Abilene Christian 12/21/23 8 at Baylor 01/28/23 8 at Auburn 01/07/23 8 vs LSU 02/27/21 FEWEST FOULS 12 at Tennessee 01/06/21 12 vs Central Arkansas 12/12/20 13 vs Lipscomb 12/16/23			
8 vs Abilene Christian 12/21/23 8 at Baylor 01/28/23 8 at Auburn 01/07/23 8 vs LSU 02/27/21 FEWEST FOULS 12 at Tennessee 01/06/21 12 vs Central Arkansas 12/12/20 13 vs Lipscomb 12/16/23		8	vs Missouri 02/24/24
8 at Baylor 01/28/.23 8 at Auburn 01/07/23 8 vs LSU 02/27/21 FEWEST FOULS 12 at Tennessee 01/06/21 12 vs Central Arkansas 12/12/20 vs Lipscomb 12/16/23			
8 vs LSU 02/27/21 FEWEST FOULS 12 at Tennessee 01/06/21 12 vs Central Arkansas 12/12/20 13 vs Lipscomb 12/16/23		8	at Baylor 01/28/.23
FEWEST FOULS 12 at Tennessee 01/06/21 12 vs Central Arkansas 12/12/20 13 vs Lipscomb 12/16/23			
13 vs Lipscomb 12/16/23	FEWEST FOULS		at Tennessee 01/06/21
		12	vs Central Arkansas 12/12/20



MUSSELMAN MILESTONE COLLEGIATE WINS

OVERALL

1	11/13/15	vs Coastal Carolina (Honolulu, Hawaii)	73-56
100	01/24/19	Colorado State (Reno, Nev.)	100-60
200	02/07/23	at Kentucky (Lexington, Ky.)	88-73

AT ARKANSAS

1	11/05/19	Rice (Fayetteville, Ark.)	91-43
50	11/23/21	vs Cincinnati (Kansas City, Mo.)	73-67
100	11/29/23	vs #7 Duke (Fayetteville, Ark.)	80-75

MUSSELMAN PLAYERS OF NOTE

CODY MARTIN

NEVADA

- Charlotte Hornets (Free Agent) 2019-pres.
- 2x All-Mountain West (2018 and 2019)

CALEB MARTIN

NEVADA

- · Hornets (2019 2nd Rd / 36th pick) · Heat 2021-pres.
- 2x First Team All-America (2018 and 2019)

JORDAN CAROLINE

NEVADA

- 3x First Team All-Mountain West (2018 and 2019)
- **CAM OLIVER**

Rockets (2021 Free Agent)

NEVADA

 Led Australian NBL in rebounding in 2020 **JALEN HARRIS**

• Toronto Raptors (2nd Rd / 59th pick) • 2020

NEVADA

ISAIAH JOE

ARKANSAS • 76ers (2nd Rd • 49th pick) 2020-22: Thunder 2022-pres.

- **MASON JONES** ARKANSAS
- Rockets, 76ers, Lakers & Kings (2021 Free Agent)
- · 2020 All-American & 2020 SEC Player of the Year **MOSES MOODY ARKANSAS**

• Golden State Warriors (1st Rd •14th pick) • 2021

- 1st "one-and-done" in Arkansas history
- 2021 All-American & 2021 SEC Freshman of the Year

JD NOTAF

- 2021 6th Man of the Year Bleacher Report's National & SEC
- · 2022 All-American and consensus 1st team All-SEC

STANLEY UMUDE

ARKANSAS ARKANSAS

- Detroit Pistons (2023 free agent) **JAYLIN WILLIAMS**
- OKC Thunder (2nd Rd 34th pick)

1st team All-SEC / Defensive All-SEC **ANTHONY BLACK**

ARKANSAS

ARKANSAS

ARKANSAS

ARKANSAS

Neutral:.

- Orlando Magic (1st Rd 6th pick)
- · 2nd team All-SEC / SEC All-Freshman Team

NICK SMITH JR.

· Charlotte Hornets (1st Rd · 27th pick)

JORDAN WALSH

• Boston Celtics (2nd Rd • 38th pick)

RICKY COUNCIL IV

· Philadelphia 76ers (free agent)

2nd team All-SEC

IN HIS FIRST EIGHT YEARS AS A **COLLEGIATE HEAD COACH**

- » Twice led the NCAA in FT Made (2016 & 2022)
- Led the NCAA in FT Attempts (2022)
- Led the NCAA in 3-pt FG Pct Defense (2020)
- Ranked 1st (4x) or 2nd (3x) seven times in the league in FT Made
- Ranked 1st (5x) or 2nd (2x) seven times in the league in FT Attempts
- 8x Ranked among NCAA top 25 in FT Atts AND 7x in FT Made
- 4x Led the league in Scoring Margin (2017, '18, '19, '21)
- 4x Led the league in Fewest Turnovers (2017, '18, '19, '20)
- 3x Led the league in Overall W-L Percentage (2017, '18, '19)
- 3x Led the league in Assist-To-TO Ratio (2017, '18, '19)
- » 3x In NCAA top 20 in 3PTFG% Defense (2017, '18, '20)

OTHER TEAM HIGHLIGHTS

- 2nd in the NCAA in Assist-To-TO Ratio (2018)
- 2nd in the NCAA in Total Rebounds (2016)
- 2nd in the NCAA in Free Throws Made (2021)
- 3rd in the NCAA in Total Blocked Shots (2016)
- » 4th in the NCAA in Rebound Margin (2016)
- » 4th in the NCAA in Fewest TO Per Gm (2018)

PLAYER HIGHLIGHTS

- No Players in the NBA in 8 yrs as college coach
 Ax Players led his league in 3-PT FG Made
- 3x Player led his league in points scored
- 4 All-Americans
 - (Caleb Martin 2x, Mason Jones. Moses Moody, JD Notae)
- » 21 All-Conference Honors
- 7 All-Defensive Team Honors
- » 3 Conference Newcomers of the Year
- 3 Conference 6th Man Award
- » 2 Conference Players of the Year
- » 2 Conference Freshman of the Year » 1 Conference Defensive Player of the Year

MUSSELMAN RECORD • POINTS SCORED

	low 50 Points:	0-0
- At Arkansa	as	0-0
	0-0	
	0-0	
Neutral:	0-0	0-0 at Arkansas
Scoring 50	-59 Points:	1-16
- At Arkansa	as: 0-3	1-8
Home:	0-3	0-2 at Arkansas
Away:	0-11	0-6 at Arkansas
	1-2	1-0 at Arkansas
Scoring 60	-69 Points:	25-30
- At Arkansa	15	18-19
Home:	14-8	11-6 at Arkansas
Away:	6-14	4-8 at Arkansas
	5-8	2-5 at Arkansas
Scoring 70	-79 Points:	78-30
- At Arkansa	s	40-19
Home:	as43-7	24-5 at Arkansas
Away:	16-15	4-9 at Arkansas
Neutral:	19-8	15-5 at Arkansas
	-89 Points:	72-8
	as	30-6
Home:	44-0	21-0 at Arkansas
	17-5	
Neutral:	11-3	4-2 at Arkansas
Scoring 90	-99 Points:	30-1
- At Arkansa	ıs	15-0
Home.	19-0	11-0 at Arkansas
Awav:	10-1	4-0 at Arkansas
Neutral:	1-0	0-0 at Arkansas
Scoring 100	0 or More Points:	12-1
	1S	4-0
Home.	8-0	
,		

.1-0..

0-0 at Arkansas

Neutral:

BEST WINNING PERCENTAGE

active NCAA Division I head coaches (min 5 yrs • Division I wins - Thru Feb. 25

1	Mark Few, Gonzaga	710-141	.834	25 yrs
2	Bill Self, Kansas	793-243	.765	31 yrs
3	Brian Dutcher, San Diego St.	172-54	.761	7 yrs
4	John Calipari, Kentucky	809-259	.757	32 yrs
5	Chris Jans, Mississippi State	183-65	.738	8 yrs
6	Darian DeVries, Drake	145-54	.729	6 yrs
7	Tony Bennett, Virginia	430-166	.721	18 yrs
8	Thad Matta, Butler	469-184	.718	19 yrs
9	Bruce Pearle, Auburn	656-262	.715	29 yrs
10	Randy Bennett, Saint Mary's	530-214	.712	23 yrs
11	ERIC MUSSELMAN, ARKANSAS	219-89	.711	9 yrs
12	Tom Izzo, Michigan State	704-291	.708	29 yrs
13	Chris Beard, Ole Miss	256-106	.707	12 yrs



MUSSELMAN RECORD • POINTS ALLOWED

MOSSELMAN REGURD - LOINIS AFFORED							
Opponent So	cores Below 50 Points:	12-0					
- At Arkansas	10-0	10-0					
Home:	10-0	9-0 at Arkansas					
Away:	1-0	0-0 at Arkansas					
Neutral:	1-0	1-0 at Arkansas					
Opponent So	cores 50-59 Points: 28-1	40-1					
- At Arkansas	5	22-0					
Home:	28-1	17-0 at Arkansas					
Awav:	9-0	3-0 at Arkansas					
Neutral:	3-0	2-0 at Arkansas					
Opponent So	cores 60-69 Points:	78-12					
- At Arkansas	5	34-6					
Home:	47-1	22-1 at Arkansas					
Awav:	13-6	2-4 at Arkansas					
Neutral:	18-5	10-1 at Arkansas					
Opponent So	cores 70-79 Points: 535-9	66-32					
- At Arkansas	5	34-22					
Home:	35-9	18-8 at Arkansas					
Awav:	18-18	8-11 at Arkansas					
Neutral:	13-5	8-3 at Arkansas					
Opponent So	cores 80-89 Points:	20-28					
 At Arkansas 	·	7-18					
Home:	8-6	3-4 at Arkansas					
Away:	9-14	4-7 at Arkansas					
Neutral:	3-8	0-7 at Arkansas					
Opponent So	3-8 cores 90-99 Points:	3-11					
- At Arkansas	3-33-3	2-8					
Home:	3-3	2-1 at Arkansas					
Away:	0-6	0-6 at Arkansas					
Neutral:	0-2	0-1 at Arkansas					
Opponent So	cores 100 or More Points	s: 1-2					
 At Arkansas 	5	0-0					
	0-0						
Away:	1-2	0-0 at Arkansas					

G • 6-5 • 185 • Grad. Sr. (2) || Hillside, N.J. (Trenton Catholic / Temple)

Including 2023-24, has TWO years of collegiate eligibility ... Graduated from Temple (Summer '23) - Adult & Organizational Development ... Pursuing a second undergraduate degree from Arkansas in Food, Health & Nutrition ... Born on June 24, 2000, in Hillside, N.J. ... Son of Gary & Daniella Battle ... Brother: Tyus played at Syracuse. Sister: GiG

• In 2022-23, Battle averaged a team-best 17.9 points in 27 games, including 13 games with 20-plus points, and ranked 10th in the NCAA in free throw percentage.

IN THE RANKINGS	No.	SEC
FT Made	113	6th
FT Att	134	8th
FT%	.843	8th

CAKEEK DANRIE-	DANRES	(5)
SOPHOMORE (at Temple)		(3)
01/26/21 • TULSA	22 pts	11 reb
02/21/21 • SOUTH FLORIDA	32 pts	10 reb
03/11/21 • vs South Florida	18 pts	10 reb

ARRED BAHDLE BAHDLES (A)

- NAMED THE SEC PLAYER OF THE WEEK (FEB. 26) as the graduate senior helped the Razorbacks go 2-0 thanks. Battle had a career-high 42-point performance versus Missouri and scored 15 points in the win at Texas A&M. For the week, Battle averaged 28.5 points, 5.0 rebounds and was 23-of-24 from the free throw line.
- Has led the team in scoring 8x ... In THE FIRST FOUR GAMES, he scored 21 points, made 5 FG, made 3 3's and made 8 FT ... IN THE FIFTH, he scored a season-high 25 with 7 FG. 4 3's and 7 FT.
- In seven starts, scored double-figures 5x, including three straight games (18 at Miss State, 15 at A&M and career-high 42 vs Missouri)

2023-24 HIGHLIGHTS

- ALCORN: Led the team in scoring with 21 points (5-of-9 FG 3-of-6 3PT 8-of-9 FT) and tied for the team lead at +23.
- **GWU:** Once again, led the team in scoring with 21 points (5-of-9 FG 3-of-4 3PT 8-of-10 FT).
- MEMPHIS: Led the team with 21 points, making 3-of-4 3-pointers and going 8-of-11 at the line.
- DUKE: Led the team with 21 points ... Added five rebounds and five assists ... Scored 15 of his 21 in the second half including 13 during a 16-3 run.
 FURMAN: Reached 1,000 career points, making his first shot attempt a 3-pointer at 16:07 in the first half ... For the second-straight game, led the team in scoring with a season-high 25 points, making season highs in FG (7) and 3's (4) ... Scored 20 in the second half (5-of-8 FG, 3-of-5 3PT, 7-of-8 FT).
- OKLAHOMA: Led the team with 13 points, going 8-of-8 from the free throw line.
- ACU: Scored 18 points ... Had 14 second-half points, making 3-of-4 from deep, as Arkansas erased a seven-point halftime deficit ... Was +17 for the game.
- @ OLE MISS: Led the team with 11 points and tied for the team lead with four rebounds ... Added two assists.
- KENTUCKY: Scored 11 points, making a pair of 3-pointers, with two assists, a steal and a blocked shot.
- @ MIZZOU: Hit two of the Hogs' four 3's and added two assists and two steals.
- @ MISS STATE: Scored an SEC best 18 points, going 7-of-13 from the field and 4-of-6 at the line ... The 7 field goals made and 13 attempts not only were SEC bests, but tied his overall season bests as well ... Played 34:09.
- SEC PLAYER OF THE WEEK: averaged 28.5 points, 5.0 rebounds and was 23-of-24 from the free throw line ... @ TEXAS A&M: Was just 3-of-15 from the field but scored 15 points, going 9-of-10 at the line ... The 9 makes were a then season-high and the 10 attempts were a then SEC best ... Added two steals, tying a season high, and played a season-high 35:12 minutes ... Scored 10 of his 15 points in the first half ... Went 5-of-6 at the line inside the final 1:15 to secure the win ... MIZZOU: Scored a career-high 42 points (the most by an SEC player this season, 2nd-most my a Hog in an SEC game and seventh-most by a Razorback all time ... Was 14-of-14 at the free throw line, the best effort in a league game ever by a Razorback and 1-of-5 Hogs to go at least 14-of-14 at the line in a game all time ... Set career highs with 11 field goals made, 14 free throws made and 14 free throws attempted while tying a career-high with six 3-pointers made and his six rebounds tied his season high ... In the first half, scored a team-best nine points in a 14-7 run to put the Hogs up five ... In the second half, scored 19 in a 24-10 run to put the Hogs up 11. In the run, he had back-to-back 3's to turn a 1-point Arkansas lead into a 7-point lead and capped the run with a 4-point play.

				K	HAL	IF B	ATT	LE.	2023	-24	GA	ME S	1/:\	S										
Opponent	Date	GS	Min	FG	FGA	Pct	3FG	3A	Pct	FT	FTA	Pct	0	D	Tot	Ava	PF	F0	l A	T0	Blk	StI	Pts	Ava
ALCORN	11/06/23		19	5	9	.556	3	6	.500	8	9	.889	1	2	3	3.Ó	3	0	2	3	0	0	21	21.0
GARDNER-WEBB	11/10/23		25	5	9	.556	3	4	.750	8	10	.800	0	4	4	3.5	1	0	1	0	0	0	21	21.0
OLD DOMINION	11/13/23		20	3	6	.500	2	3	.667	5	6	.833	0	2	2	3.0	2	0	1	1	0	0	13	18.3
UNC GREENSBORO	11/17/23		34	2	10	.200	1	6	.167	6	8	.750	0	6	6	3.8	3	0	2	2	0	0	11	16.5
vs Stanford	11/22/23		31	2	11	.182	1	4	.250	4	4	1.000	0	1	1	3.2	5	1	0	- 1	0	1	9	15.0
vs Memphis	11/23/23		30	5	8	.625	3	4	.750	8	11	.727	0	2	2	3.0	5	1	0	4	0	1	21	16.0
vs North Carolina	11/24/23		18	3	7	.429	0	3	.000	3	3	1.000	0	4	4	3.1	4	0	1	1	0	0	9	15.0
DUKE	11/29/23		31	5	13	.385	3	8	.375	8	11	.727	0	5	5	3.4	4	0	5	2	0	0	21	15.8
FURMAN	12/04/23		24	7	11	.636	4	7	.571	7	8	.875	0	1	- 1	3.1	3	0	1	0	0	1	25	16.8
vs Oklahoma	12/09/23		28	2	10	.200	1	4	.250	8	8	1.000	0	2	2	3.0	1	0	1	2	0	1	13	16.4
vs Lipscomb	12/16/23		11	1	5	.200	0	2	.000	0	0	.000	0	2	2	2.9	2	0	0	1	0	0	2	15.1
ABILENE CHRISTIAN	12/21/23		27	5	8	.625	3	4	.750	5	6	.833	0	4	4	3.0	3	0	0	3	0	1	18	15.3
UNCW	12/30/23		7	0	5	.000	0	2	.000	2	2	1.000	0	1_	1_	2.8	0	0	1	0	0	1	2	14.3
AUBURN	01/06/24		17	1	4	.250	0	1	.000	2	4	.500	0	2	2	2.8	1	0	0	1	1	0	4	13.6
at Georgia	01/10/24		24	1	8	.125	1	4	.250	0	0	.000	0	_1_	1_	2.7	3	0	3	1	0	1	3	12.9
at Florida	01/13/24		2	0	2	.000	0	1	.000	0	0	.000	0	1_	1_	2.6	1	0	0	0	0	0	0	12.1
TEXAS A&M	01/16/24		DNP																					
SOUTH CAROLINA	01/20/24		5	1	3	.333	1	2	.500	0	0	.000	0	0	0	2.4	0	0	0	0	0	0	3	11.5
at Ole Miss	01/24/24	*	27	2	9	.222	1	5	.200	6	7	.857	1_	3	4	2.5	1	0	2	1	1	0	11	11.5
KENTUCKY	01/27/24	*	34	3	10	.300	2	6	.333	3	4	.750	1_	4	5	2.6	2	0	2	1	1	1	11	11.5
at Missouri	01/31/24	*	15	2	6	.333	2	2	1.000	0	0	.000	0	3	3	2.7	3	0	2	1	0	2	6	11.2
at LSU	02/03/24	*	9	0	3	.000	0	2	.000	0	0	.000	0	1	1_	2.6	0	0	0	0	0	1	0	10.7
GEORGIA	02/10/24		3	0	1	.000	0	1	.000	0	0	.000	0	0	0	2.5	1	0	0	0	0	0	0	10.2
TENNESSEE	02/14/24		15	2	5	.400	1	3	.333	3	3	1.000	0	1_	1_	2.4	2	0	1	0	0	2	8	10.1
at Mississippi St.	02/17/24	*	34	7	13	.538	0	4	.000	4	6	.667	0	2	2	2.4	5	1	2	0	0	0	18	10.4
at Texas A&M	02/20/24	*	35	3	15	.200	0	3	.000	9	10	.900	_1_	3	4	2.4	4	0	2	1	0	2	15	10.6
MISSOURI	02/24/24	*	38	11	15	.733	6	10	.600	14	14	1.000	0	6	6	2.6	0	0	_ 1	0	0	1	42	11.8
Totals		7	563	78	206	.379	38	101	.376	113	134	.843	4	63	67	2.6	59	3	30	26	3	16	307	11.8



BATTLE'S PERSONAL BESTS

POINT	'S	
Season:	42	vs Missouri (02/24/24)
Career:	42	vs Missouri (02/24/24)
SEC:	42	vs Missouri (02/24/24)

FG MADE vs Missouri (02/24/24) vs Missouri (02/24/24) Season: Career: 11 vs Missouri (02/24/24) FG ATTEMPTED

Season: 15 (2x) LAST vs Missouri (02/24/24) vs South Florida (02/21/21) LAST vs Missouri (02/24/24) Career: 22 3-POINT FG MADE

Season: 6 vs Missouri (02/24/24)

Career: 6 (2x) LAST vs Missouri (02/24/24) vs Missouri (02/24/24) 3-PT FG ATTEMPTS

vs Missouri (02/24/24) at Tulsa (01/10/23) Career: 14 vs Missouri (02/24/24) FT MADE vs Missouri (02/24/24) Season: **vs Missouri (02/24/24)** vs Missouri (02/24/24) Career: 14 SEC: 14

FT ATTEMPTED vs Missouri (02/24/24) vs Missouri (02/24/24) Season: Career: 14 vs Missouri (02/24/24)

REBOUNDS Season: 6 (2x)
Career: 11 LAST vs Missouri (02/24/24) vs Tulsa (01/26/21) vs Missouri (02/24/24)

ASSISTS vs Duke (11/29/23) vs UMES (12/20/22) Season: Career: 6 at Georgia (01/10/24) STEALS

LAST at Texas A&M (02/20/24) Career: 4 (2x) LAST vs UMES (12/20/22) 2 (3x) LAST at Texas A&M (02/20/24) BLOCKED SHOTS

Season: 1(3x)
Career: 2 LAST at Ole Miss (01/24/24) vs South Florida (03/11/21) 1 (3x) LAST vs Kentucky (01/27/24) MINUTES

Season: 37:34 at Texas A&M (02/20/24) **Career:** 40:00 (3x) LAST vs Ole Miss (12/17/22) SEC: 37:34 at Texas A&M (02/20/24)

	MALIF BALLLE CAREER STATISTICS																								
Year	GP	GS	Min	Avg	FG	FGA	Pct	3FG	3FGA	Pct	FT	FTA	Pct	Off	Def	Tot	Avg	PF F	0	Ast	TO	Blk	Stl	Pts	Avg
2019-20 (Butler)	24	0	262	10.9	25	75	.333	13	43	.302	9	14	.643	0	25	25	1.0	32	0	13	18	0	10	72	3.0
2020-21 (Temple) 11	4	346	31.5	51	146	.349	23	73	.315	40	50	.800	8	62	70	6.4	34	0	26	30	2	4	165	15.0
2021-22 (Temple)* 7	7	223	31.9	50	93	.538	21	43	.488	29	36	.806	3	24	27	3.9	16	0	7	15	0	3	150	21.4
2022-23 (Templ	e) 27	8	869	32.2	155	378	.410	77	220	.350	97	108	.898	8	88	96	3.6	53	0	49	62	3	26	484	17.9
2023-24 (ARK)	26	7	563	21.7	78	206	.379	38	101	.376	113	134	.843	4	63	67	2.6	59	3	30	26	3	16	307	11.8
TOTAL	95	26	2263	23.8	359	898	.400	172	480	.358	288	342	.842	23	262	285	3.0	194	3	125	181	8	59	1178	12.41

G • 6-1 • 150 • So. (3) || Flint, Mich. (PHHoenix (Arz.) Prep / Washington)

Is a walkon for the 2023-24 season ... Has THREE years of collegiate eligibility remaining including this year ... Major: Communications ... Born on Feb. 23, 2003, in Beecher, Mich. ... Son of Keyon Menifield Sr. and Shamere Lundy • Brother: Keyonta. Sisters: Diondra and Serenity

- Played one season at Washington and was named the PAC-12 All-Freshman team ... His 1.87 assist-turnover ratio led all Pac-12 freshmen
- Missed the first 10 games ... Granted a waiver by the NCAA and became eligible to play starting the Dec. 16 game versus Lipscomb.

SEC PLAYER OF THE WEEK (Jan. 1) - scored a career-high 32 points in the win over UNCW.

- LIPSCOMB: Made his debut in a Razorback uniform at 11:46 in the first half ... Scored his first basket on an offensive put-back at 4:06 ... Added three rebounds and two assists with zero turnovers.
- ACU: Had 11 points and six rebounds ... Played all 20 minutes of the second half when he scored 11 points and had five rebounds to help Arkansas erase a seven-point halftime deficit ... Led the team with a +21 for the game.
- UNCW: Scored a career-high 32 points with five assists and four rebounds to be named SEC PLAYER OF THE WEEK ... Was 8-of-14 from the field (3-of-7 3PT) and with career-high in free throws made and attempts (13-of-17) ... 1 of 2 Razorbacks to have a plus/minus in double-digits at +17 in the 6-point win ... Scored 17 first-half points (5-of-7 FG • 2-of-3 3PT • 5-of-8 FT)...
- AUBURN: For the second straight game, led the team in scoring with 14 points while tying a career-high with four 3's made ... Added a team-high four assists.
- TEXAS A&M: Had two steals and a tied his career high with two blocked shots.
- @ MIZZOU: Scored 16 points, going 6-of-6 at the line, with three assists.
- GEORGIA: Tied for the team lead with 15 points and added four rebounds ... Scored 11 of his 15 in the second half ... Also tied for team lead with a +8 .

REYUN MENIFIELD JK. 2023-24 GAME STATS																							
Opponent	Date	GS Min	FG	FGA	Pct	3FG	3A	Pct	FT	FTA	Pct	0	D	Tot	Avg	PF	F0	A	TO	Blk	StI	Pts	Avg
ALCORN	11/06/23																						
GARDNER-WEBB	11/10/23																						
OLD DOMINION	11/13/23	-																					
UNC GREENSBORO	11/17/23	-																					
vs Stanford	11/22/23	-																					
vs Memphis	11/23/23	-																					
vs North Carolina	11/24/23																						
DUKE	11/29/23																						
FURMAN	12/04/23	-																					
vs Oklahoma	12/09/23	-																					
vs Lipscomb	12/16/23	19	1	3	.333	0	1	.000	0	0	.000	1	2	3	3.0	3	0	2	0	0	0	2	2.0
ABILENE CHRISTIAN	12/21/23	28	4	8	.500	0	3	.000	3	4	.750	1	5	6	4.5	1	0	2	4	0	0	11	6.5
UNCW	12/30/23	* 35	8	14	.571	3	7	.429	13	17	.765	1	3	4	4.3	0	0	5	3	0	0	32	15.0
AUBURN	01/06/24	* 32	5	15	.333	4	9	.444	0	3	.000	0	3	3	4.0	0	0	4	2	0	1	14	14.8
at Georgia	01/10/24	* 15	0	5	.000	0	2	.000	0	0	.000	0	0	0	3.2	1	0	1	1	0	1	0	11.8
at Florida	01/13/24	3	0	1	.000	0	0	.000	0	0	.000	0	0	0	2.7	0	0	0	0	0	0	0	9.8
TEXAS A&M	01/16/24	12	1	4	.250	1	2	.500	0	0	.000	0	1	- 1	2.4	4	0	2	0	2	1	3	8.9
SOUTH CAROLINA	01/20/24	2	1	2	.500	0	- 1	.000	0	0	.000	0	0	0	2.1	0	0	0	0	0	0	2	8.0
at Ole Miss	01/24/24	* 24	3	10	.300	1	3	.333	0	0	.000	0	1	- 1	2.0	1	0	1	- 1	0	1	7	7.9
KENTUCKY	01/27/24	DNP																					
at Missouri	01/31/24	32	4	11	.364	2	3	.667	6	6	1.000	0	2	2	2.0	0	0	3	1	0	0	16	8.7
at LSU	02/03/24	21	1	5	.200	0	2	.000	2	3	.667	0	1	1	1.9	1	0	1	2	0	0	4	8.3
GEORGIA	02/10/24	30	6	11	.545	1	5	.200	2	2	1.000	1	3	4	2.1	3	0	1	5	1	1	15	8.8
TENNESSEE	02/14/24	14	2	7	.286	1	3	.333	0	0	.000	0	4	4	2.2	3	0	0	2	1	0	5	8.5
at Mississippi St.	02/17/24	4	0	0	.000	0	0	.000	0	0	.000	0	0	0	2.1	0	0	0	0	0	0	0	7.9
at Texas A&M	02/20/24	DNP-Inj																					
MISSOURI	02/24/24	DNP-Inj																					
Totals		4 271	36	96	.375	13	41	.317	26	35	.743	4	25	29	2.1	17	0	22	21	4	5	111	7.9

VEVON MENICIFIN ID 2022-24 CAME STATS



 41	ПН	TŦ	1	ব	ы	क	R	יי	Λ	100	13	-(3	

		THE STATE OF
POINT	S	
Season:	32	vs UNC Wilmington (12/30/23)
Career:	32	
SEC:	16	at Missouri (01/31/24)

FG MADE

Season:	8	vs UNC Wilmington (12/30/23)
Career:	11	vs Oregon (02/15/23)
SEC:	5	vs Auburn (01/06/24)

FG ATTEMPTED vs Auburn (01/06/24) Season: 15

Career:	21	vs North Florida (11/11/22)
SEC:	15	vs Auburn (01/06/24)
3-POI	NT FG	MADE

vs Auburn (01/06/24) Season: Career: 4 (3x) LAST vs Auburn (01/06/24) SEC: 4 vs Auburn (01/06/24)

3-PT I	FG	ATTEMPTS
Season:	9	vs Auburn (01/06/24)
Career:	9	vs Auburn (01/06/24)
SEC:	9	vs Auburn (01/06/24)

FT MADE

Season:	13	vs UNC Wilmington (12/30/23)
Career:	13	vs UNC Wilmington (12/30/23)
SEC:	6	at Missouri (01/31/24)

FT ATTEMPTED

36920II.	1/	VS UNC WIIIIIIIIqt011 (12/30/23)
Career:	17	vs UNC Wilmington (12/30/23)
SEC:	6	at Missouri (01/31/24)
REBO	UNDS	

Season:	6	vs Abilene Christian (12/21/23)
Career:	8	vs Oregon State (02/18/23)
SEC:	4 (2x)	LAST vs Tennessee (02/14/24)

ASSISTS Season: 5

Career:	8	at Arizona State (01/08/23)
SEC:	4	vs Auburn (01/06/24)
STEAL	LS	

vs UNC Wilmington (12/30/23)

Season: 1(3x) LAST vs Texas A&M (01/16/24) vs Stanford (01/12/23) LAST vs Georgia (02/10/24) **Career: 4** SEC: 1 (3x)

BLOCKED SHOTS

vs Texas A&M 01/16/24 Season: Career: 2 (2x) LAST vs Texas A&M (01/16/24)
SEC: 2 vs Texas A&M 01/16/24

MINUTES

Season: 35:05 vs UNC Wilmington (12/30/23) Career: 42:49 vs Oregon (02/15/23) vs Auburn (01/06/24)

KEYON MENIFIELD CAREER STATISTICS																									
Year	GP	GS	Min	Avg	FG	FGA	Pct	3FG	3FGA	Pct	FT	FTA	Pct	0ff	Def	Tot	Avg	PF	F0	Ast	TO	Blk	Stl	Pts	Avg
2022-23 (WASH) 32	21	918	28.7	121	295	.410	35	106	.330	44	63	.698	23	69	92	2.9	40	0	99	53	7	36	321	10.0
2023-24 (ARK)	14	4	271	19.4	36	96	.375	13	41	.317	26	35	.743	4	25	29	2.1	17	0	22	21	4	5	111	7.9
TOTAL	46	25	1189	25.8	157	391	.402	48	147	.327	70	98	.714	27	94	121	2.6	57	0	121	74	11	41	432	9.4



X@trevonbrazile2 **@thetrevonbrazile**

Pronounced: Trev-In "Brazil"

(2)

12 reb

17 reb

10 reb

13 pts 10 reb

14 pts

13 pts

19 pts 11 reb

CAREER DOUBLE-DOUBLES (5)

SOPHOMORE (at ARK)

11/07/22 • NORTH DAKOTA STATE

11/16/22 • SOUTH DAKOTA STATE

R-SOPHOMORE (at ARK) 11/22/23 • vs Stanford

11/23/23 • vs Memphis

- back-to-back games

11/29/23 • DUKE

Including 2023-24, has THREE years of collegiate eligibility ... Major: Communications ... Born on Jan. 7, 2003, in Springfield, Mo. ... The son of Phillip Brazile and Melissa Baldwin ... Siblings: Phillip Brazile II; Brittany Brazile; Reece Winn; Tamia Brazile; Mariah Fuller; Prince Fuller

- 1 of 50 on the Jersey Mike's Naismith Player of the Year Trophy Preseason Watch List
- •1 of 20 on the Karl Malone Power Forward of the Year Preseason Watch List
- 2023-24 First Team Preseason All-SEC by media and coaches
- SEC PLAYER OF THE WEEK (Dec. 4) for his performance vs Duke.
- Only played nine games in 2022-23 before suffering a season-ending knee injury

IN THE RANKINGS	No.	SEC	NO LONGER QUALIFIES SINE HE MISSED 8 GAMES, BUT
Double-Doubles	3	10th	
Blocks/gm	1.26	8th	
Blocked Shots	24	15th	(Missed 8.5 gms)
Rebounds/gm	6.5	12th	

- Has made 57 baskets this year 40 of the 57 have come by either dunks (22) or 3-pointers (18).
- Has led the team in rebounding 10x

- GWU: Had 5 blocked shots, led the team in rebounds (7) and scored 10 points (4-of-4 FG, 1-of-1 3PT).
- ODU: Blocked four shots and scored 11 points 10 in the second half as he hit 2-of-4 from deep
- STANFORD: Had a career-high 17 rebounds (career-high eight offensive) and recorded his third career double-double, adding a season-high 14 points ... Made a 3-pointer to start second OT ... Was 6-of-6 at the free throw line ... Played a career-high 45:52.
- MEMPHIS: For the second consecutive game, recorded a double-double with 13 points and 10 rebounds (seven offensive).
- DUKE: For the third time in four games, had a double-double with 19 points and 11 rebounds ... Was 6-of-9 FG, making a career-high four 3-pointers ... All 11 rebounds were on the defensive end ... Added two blocked shots ... Hit a key 3-pointer with 2:16 left to put the Hogs up 12 ... Was later named SEC Player of the
- UNCW: Just missed a double-double with 12 points and eight rebounds.
- AUBURN: Had 11 points (with three dunks) and led the team with seven rebounds and three blocked shots.
- TEXAS A&M: Tied career highs in both free throws made (6) and attempts (8).
- @ OLE MISS: Only played the first half (12:04) but still tied for the team lead with four rebounds for the game.

					11	\mathbf{u}	Wille	17.	LUL	<u> </u>	• •	: W =	<u>эц</u>	16	'									
Opponent	Date		Min _I	FG	FGA	Pct	3FG	3A	Pct	FT	FTA	Pct	0	D	Tot	Avg	PF	F0	A	TO	Blk	Stl	Pts	Avg
ALCORN	11/06/23	*	22	4	5	.800	1	2	.500	4	4	1.000	1	5	6	6.0	0	0	0	1	0	1	13	13.0
GARDNER-WEBB	11/10/23	*	23	4	4	1.000	1	- 1	1.000	1	2	.500	1	6	7	6.5	4	0	0	3	5	0	10	11.5
OLD DOMINION	11/13/23	*	30	3	7	.429	2	4	.500	3	6	.500	2	2	4	5.7	3	0	2	2	4	1	11	11.3
UNC GREENSBORO	11/17/23	*	29	3	6	.500	1	4	.250	2	2	1.000	2	7	9	6.5	3	0	0	2	2	1	9	10.8
vs Stanford	11/22/23	*	45	3	12	.250	2	5	.400	6	6	1.000	8	9	17	8.6	2	0	2	2	0	2	14	11.4
vs Memphis	11/23/23	*	39	5	10	.500	1	3	.333	2	2	1.000	7	3	10	8.8	4		1	3	0	2	13	11.7
vs North Carolina	11/24/23	*	21	0	4	.000	0	- 1	.000	0	0	.000	0	2	2	7.9	3	0	1	3	2	0	0	10.0
DUKE	11/29/23	*	37	6	9	.667	4	7	.571	3	6	.500	0	11	11	8.3	3	0	0	2	2	0	19	11.1
FURMAN	12/04/23	*	27	5	8	.625	2	3	.667	1	1	1.000	0	4	4	7.8	0	0	0	0	2	0	13	11.3
vs Oklahoma	12/09/23	*	15	0	2	.000	0	1	.000	0	0	.000	0	1	1	7.1	3	0	1	1	0	2	0	10.2
vs Lipscomb	12/16/23	*	24	3	7	.429	0	- 1	.000	0	1	.000	2	4	6	7.0	0	0	1	2	1	0	6	9.8
ABILÉNE CHRISTIAN	12/21/23	*	15	3	6	.500	1	2	.500	1	2	.500	2	2	4	6.8	1	0	0	2	1	1	8	9.7
UNCW	12/30/23	*	33	5	8	.625	0	- 1	.000	2	3	.667	2	6	8	6.8	5	1	1	- 1	0	0	12	9.8
AUBURN	01/06/24	*	33	5	9	.556	1	5	.200	0	0	.000	1	6	7	6.9	1	0	0	- 1	3	0	11	9.9
at Georgia	01/10/24	*	33	3	7	.429	1	4	.250	2	4	.500	3	3	6	6.8	3	0	0	3	0	0	9	9.9
at Florida	01/13/24	*	26	3	10	.300	1	4	.250	0	0	.000	1	6	7	6.8	1	0	1	3	0	2	7	9.7
TEXAS A&M	01/16/24	*	34	1	5	.200	0	2	.000	6	8	.750	0	5	5	6.7	2	0	0	- 1	1	0	8	9.6
SOUTH CAROLINA	01/20/24	*	25	1	3	.333	0	- 1	.000	1	2	.500	0	6	6	6.7	1	0	0	0	1	1	3	9.2
at Ole Miss	01/24/24		12	0	1	.000	0	- 1	.000	3	4	.750	1	3	4	6.5	0	0	0	3	0	1	3	8.9
KENTUCKY	01/27/24	DNP	'-Inj																					
at Missouri	01/31/24	DNP	-Inj																					
at LSU	02/03/24	DNP	-Ini																					
GEORGIA	02/10/24	DNP	'-Inj																					
TENNESSEE	02/14/24	DNP	-Inj																					
at Mississippi St.	02/17/24	DNP	-Inj																					
at Texas A&M	02/20/24	DNP	-Inj																					
MISSOURI	02/24/24		4	0	0	.000	0	0	.000	0	0	.000	0	0	0	6.2	1	0	0	0	0	0	0	8.5
Totals		18	527	57	123	.463	18	52	.346	37	53	.698	33	91	124	6.2	40	1	10	35	24	14	169	8.5

TDEVON RDAZII E 2023-24 GAME STATS



BRAZILE'S PERSONAL BESTS

LAST vs Auburn (01/06/24)

	717	38
POINTS		
	Λ.	

vs Duke (11/29/23) vs San Jose State (12/03/22) Career: 23

11 (2x) FG MADE

vs Duke (11/29/23) vs San Jose State (12/03/22)

Career: 8 LAST vs Auburn (01/06/24)

FG ATTEMPTED

 Season:
 12
 vs Stanford (I1/22/23)

 Career:
 14 (2x)
 LAST vs San Diego St (11/23/22)

 SEC:
 9 (2x)
 LAST vs Auburn (01/06/24)

3-POINT FG MADE

vs Duke (11/29/23) **vs Duke (11/29/23)** LAST vs Auburn (01/06/24) Career: 4

3-PT FG ATTEMPTS

vs Duke (11/29/23) vs San Diego State (11/23/22) Career: 8 vs Auburn (01/06/24

FT MADE

Season: 6 (2x) LAST vs Teas A&M (01/16/24) Career: 6 (3x) LAST vs Texas A&M (01/16/24)
SEC: 6 vs Texas A&M (01/16/24)

FT ATTEMPTED

8 vs Texas A&M (01/16/21) 8 (2x) LAST vs Texas A&M (01/16/24) Season: 8 SEC: vs Texas A&M (01/16/24)

REBOUNDS

Season: 17 vs Stanford (11/22/23) vs Stanford (11/22/23) Career: 17 SEC: 10 vs Georgia (03/05/22) ASSISTS

2 (2x) Season:

LAST vs Stanford (11/22/23) vs Alabama (01/08/22) vs Alabama (01/08/22) Career: 3

STEALS

LAST vs Oklahoma (12/09/23) Season: 2 (3x) LAST vs Oklahoma (12/09/23)

Career: 2 (8x) LAST vs Oklahoma (12/09/23) vs Texas A&M (01/15/22)

BLOCKED SHOTS

Season: 5 Career: 6 vs Gardner-Webb (11/10/23) vs Illinois (12/22/21) 4 (2x) vs Georgia (03/05/22)

MINUTES

Season: 45:52 vs Stanford (11/22/23) **Career:** 45:52 vs Stanford (11/22/23) SEC: 34:20 vs Texas A&M (01/16/24)

								TRE	VON	BRAZ	ILE CA	Ree	STAT	ISTIC	S										
Year	GP	GS	Min	Avg	FG	FGA	Pct	3FG	3FGA	Pct	FT	FTA	Pct	Off	Def	Tot	Avg	PF I	F0	Ast	TO	Blk	Stl	Pts	Avg
2021-22 (MIZZOU	24	22	507	21.1	57	105	.543	10	31	.323	27	46	.587	28	92	120	5.0	30	0	18	27	46	10	151	6.3
2022-23 (ARK) *	9	0	243	27.0	37	77	.481	11	29	.379	21	31	.677	9	45	54	6.0	23	1	9	20	11	9	106	11.8
2023-24 (ARK)	20	18	527	26.4	57	123	.463	18	52	.346	37	53	.698	33	91	124	6.2	40	1	10	35	24	14	169	8.5
TOTAL	53	40	1277	24.1	151	305	.495	39	112	.348	85	130	.654	70	228	298	5.6	93	2	37	82	81	24	426	8.0





G • 6-3 • 180 • Grad. Sr. (1) • Durham, N.C. (Quality Education Acad. / Louisville)

The 2023-24 season is his final year of eligibility ... Graduated from Louisville (Spring '23) - Sport Management ... Pursuing a second undergraduate degree from Arkansas in Arts & Sciences ... Born on Dec. 18, 1999, in Durham, N.C. • Son of Elbert Ellis, Jr. and Tasha McArthur ... Dad (Elbert) was a six-time All-American track athlete at Pitt. Brothers: Deon McArthur, Mannie Ellis & Jeremiah Ellis

- · Scored 843 points in two seasons at Louisville, including 565 last season ... Played two seasons at Tallahassee CC, two at Louisville.
- · 2022-23 All-ACC Honorable Mention ... 2021-22 Runner-up for Sixth Man of the Year.
- Two-time JuCo All-American
- On the Department's Honor Roll (3.0-3.49 GPA) for Fall 2023.

CAREER DOUBLE-DOUBLES (1)

SENIOR (at UofL)
12/14/22 • WESTERN KENTUCKY 30 pts 10 ast

2023-24 HIGHLIGHTS

- GWU: Grabbed a career-high six rebounds and scored 13 points.
- ODU: Led Arkansas with 17 points, scoring 15 in the second half on 6-of-8 shooting ... Finished with eight assists and ZERO turnovers.
- UNCG: Scored 19 points, all in the second half, going 7-of-8 at the line.
- MEMPHIS: Led the team with three assists.
- DUKE: Led the team with six assists and had zero turnovers ... Played all 20 minutes of the second half and scored all nine of his points in the period with four of his assists
- TEXAS A&M: Returned to the starting lineup and scored 15 points while tying his career high with six rebounds, which also tied for the team lead) ... Scored 8 of his 15 over a 4-minute span (11:19 to 7:25) then, at 6:03, assisted on a Devo Davis 3-pointer for a 10-point lead.
- GEORGIA: Tied for the team lead in points (15), rebounds (5), assists (3) and steals (3) ... Played a season-high 37:24 ... His assists were a SEC-high and, after entering the game with four steals for the season, had a season-high three steals versus the Bulldogs ... Scored 10 of his 15 in the second half, going 4-of-6 from the field and 2-of-4 from 3-point while collecting all three of his steals ... After going down one, drained a 3-pointer with 1:42 left to put the Hogs back on top.
- @ MISS STATE: Led the team with four assists, which was also his best total in an SEC game.

					- 3	9 4 9	112 4	UZ	<u>5"24</u>	UA	ME	SIAL	2											
Opponent	Date	GS	Min	FG	FGA	Pct	3FG	3A	Pct	FT	FTA	Pct	0	D	Tot	Avg	PF	FO	A	TO	Blk	Stl	Pts	Avg
ALCORN	11/06/23	*	24	3	6	.500	1	4	.250	1	2	.500	0	0	0	0.0	2	0	4	3	0	1	8	8.0
GARDNER-WEBB	11/10/23	*	33	5	11	.455	1	3	.333	2	2	1.000	0	6	6	3.0	2	0	3	1	0	1	13	10.5
OLD DOMINION	11/13/23	*	34	7	11	.636	1	2	.500	2	4	.500	0	3	3	3.0	0	0	8	0	0	1	17	12.7
UNC GREENSBORO	11/17/23	*	30	5	10	.500	2	5	.400	7	8	.875	2	2	4	3.3	4	0	0	4	0	0	19	14.3
vs Stanford	11/22/23		6	0	4	.000	0	1	.000	0	0	.000	0	0	0	2.6	1	0	0	1	0	0	0	11.4
vs Memphis	11/23/23		13	0	3	.000	0	2	.000	0	0	.000	0	1	1	2.3	0	0	3	2	0	0	0	9.5
vs North Carolina	11/24/23		17	0	3	.000	0	- 1	.000	0	0	.000	0	2	2	2.3	0	0	0	0	1	0	0	8.1
DUKE	11/29/23	*	31	3	9	.333	0	2	.000	3	4	.750	0	3	3	2.4	1	0	6	0	1	0	9	8.3
FURMAN	12/04/23	*	11	1	4	.250	0	1	.000	1	2	.500	- 1	2	3	2.4	0	0	2	2	0	1	3	7.7
vs Oklahoma	12/09/23	*	8	1	4	.250	1	2	.500	2	2	1.000	0	0	0	2.2	0	0	0	2	0	0	5	7.4
vs Lipscomb	12/16/23		1	0	0	.000	0	0	.000	0	0	.000	0	0	0	2.0	0	0	0	0	0	0	0	6.7
ABILÉNE CHRISTIAN	12/21/23	*	4	0	1	.000	0	0	.000	0	0	.000	0	0	0	1.8	0	0	0	1	0	0	0	6.2
UNCW	12/30/23		10	1	3	.333	0	1	.000	2	2	1.000	0	2	2	1.8	1	0	0	0	0	0	4	6.0
AUBURN	01/06/24		7	0	2	.000	0	1	.000	0	0	.000	0	1	1	1.8	0	0	0	1	0	0	0	5.6
at Georgia	01/10/24		- 1	0	0	.000	0	0	.000	0	0	.000	0	0	0	1.7	0	0	0	0	0	0	0	5.2
at Florida	01/13/24		3	0	1	.000	0	0	.000	0	0	.000	0	0	0	1.6	1	0	0	0	0	0	0	4.9
TEXAS A&M	01/16/24	*	32	3	11	.273	1	3	.333	8	8	1.000	0	6	6	1.8	- 1	0	2	3	0	0	15	5.5
SOUTH CAROLINA	01/20/24	*	24	3	9	.333	1	2	.500	2	2	1.000	1	1	2	1.8	2	0	2	1	0	0	9	5.7
at Ole Miss	01/24/24		24	1	4	.250	0	2	.000	0	0	.000	1	2	3	1.9	0	0	1	2	0	0	2	5.5
KENTUCKY	01/27/24	*	32	3	10	.300	1	2	.500	0	0	.000	0	3	3	2.0	- 1	0	1	5	- 1	0	7	5.6
at Missouri	01/31/24		DNP																					
at LSU	02/03/24		DNP																					
GEORGIA	02/10/24	*	37	6	11	.545	3	6	.500	0	0	.000	0	5	5	2.1	- 1	0	3	1	0	3	15	6.0
TENNESSEE	02/14/24	*	20	2	5	.400	2	4	.500	0	0	.000	2	0	2	2.1	0	0	1	3	0	2	6	6.0
at Mississippi St.	02/17/24	*	35	3	6	.500	0	1	.000	2	4	.500	0	_1	1	2.0	0	0	4	1	0	0	8	6.1
at Texas A&M	02/20/24	*	26	0	3	.000	0	1	.000	1	2	.500	0	1	1	2.0	3	0	1	1	0	0	1	5.9
MISSOURI	02/24/24	*	24	2	5	.400	0	3	.000	1	2	.500	0	0	0	1.9	5	1	1	2	0	1	5	5.8
Totals		16	487	49	136	.360	14	49	.286	34	44	.773	7	41	48	1.9	25	1	42	36	3	10	146	5.8

EL ELLIS 2022-24 GAME STATS



ELLIS' PERSONAL BESTS

POINTS	

vs UNC Greensboro (11/17/23) at Miami (FL) (02/11/23) Season: Career: 33 15 (2x) LAST vs Georgia (02/10/24)

FG MADE

 Season:
 7
 vs Old Dominion (11/13/23)

 Career:
 12 (2x)
 LAST at Miami (FL) (02/11/23)

 SEC:
 6
 vs Georgia (02/10/24)

FG ATTEMPTED

 Season:
 11 (4x)
 LAST vs Georgia (02/10/24)

 Career:
 20 (2x)
 LAST at Miami (FL) (02/11/23)

 SEC:
 11 (2x)
 LAST vs Georgia (02/10/24)

3-POINT FG MADE

vs Georgia (02/10/24) **vs North Carolina (02/01/22)** vs Georgia (02/10/24) Career: 5

3-PT FG ATTEMPTS

 Season:
 6
 vs Georgia (02/10/24)

 Career:
 11 (3x)
 LAST vs Appa State (11/15/22)

 SEC:
 6
 vs Georgia (02/10/24)

FT MADE

vs Texas A&M (01/16/24) at NC State (12/22/22) Career: 10 vs Texas A&M (01/16/24)

FT ATTEMPTED

Season: 8 (2x) LAST vs Texas A&M (01/16/24)
Career: 11 (2x) LAST at NC State (12/22/22) vs Texas A&M (01/16/24)

REBOUNDS

Season: 6 (2x) LAST vs Texas A&M (01/16/24) LAST vs Texas A&M (01/16/24) Career: 6 (4x) SEC: 6 vs Texas A&M (01/16/24)

ASSISTS

vs Old Dominion (11/13/23) vs Western Kentucky (12/14/22) at Mississippi State (02/17/24) Season: Career: 10

STEALS

vs Georgia (02/10/24) at Kentucky (12/31/22) Career: 4

vs Georgia (02/10/24) BLOCKED SHOTS

Season: 1(3x) Career: 1(5x) LAST vs Kentucky (01/27/24) **LAST vs Kentucky (01/27/24)** vs Kentucky (01/27/24)

MINUTES

 Season:
 37:24
 vs Georgia (02/10/24)

 Career:
 40:00 (4x) LAST at Clemson (01/11/23)

 SEC:
 37:24
 vs Georgia (02/10/24)

							EL.	ELLIS	CAR	EER N	CAA I	DIVIS	ION I S	17.11	STICS	;									
Year	GP	GS	Min	Avg	FG	FGA	Pct	3FG	3FGA	Pct	FT	FTA	Pct	0ff	Def	Tot	Avg	PF	F0	Ast	TO	Blk	Stl	Pts	Avg
2021-22 (UofL)	32	9	656	20.5	96	242	.397	41	114	.360	45	65	.692	6	55	61	1.9	47	0	51	45	0	12	278	8.7
2022-23 (UofL)	32	32	1150	35.9	189	461	.410	59	185	.319	128	158	.810	10	74	84	2.6	52	0	140	120	2	31	565	17.7
2023-24 (ARK)	25	16	487	19.5	49	136	.360	14	49	.286	34	44	.773	7	41	48	1.9	25	1	42	36	3	10	146	5.8
TOTAL	89	57	2293	25.8	334	839	.398	114	348	.328	207	267	.775	23	170	193	2.2	124	1	233	201	5	53	989	11.1

10 reb

10 pts

16 pts 10 reb

DOUBLE-DOUBLES (2)

G • 6-4 • 185 • Sr. (2) || Jacksonville, Ark. (Jacksonville, HS)

Including 2023-24, has TWO years of collegiate eligibility ... Major: Recreation & Sport Management ... Born on Sept. 24, 2001, in Jacksonville, Ark. ... The son Terrie Davis and grandson of Yvette Davis

2023-24 Preseason 2nd Team All-SEC by media and coaches.

• 2023 SEC All-Defensive Team selection ... 3x SEC Academic Honor Roll ... Department's Honor Roll (3.0-3.49 GPA)

THE ONLY RAZORBACK PLAY IN ARKANSAS' BACK-TO-BACK-TO-BACK SWEET 16 RUNS.

• Just the ninth Razorback to reach 900+ points, 400+ rebounds, 200+ assists & 100+ steals

 Accomplished a rare Razorback career triple - 1,000 pts, 500 rebs - 300 assists - that has only been accomplished by one other Hog - Todd Day.

1,089 pts 517 rebs 306 assists 9th on the UA all-time assists list (next: Todd Day 319)

2,395 pts Day 673 rebs

• All-time Rebounds among UA "GUARDS": 1,015 Sidney Moncrief • 673 Todd Day • 517 DAVONTE DAVIS • Darrell Walker (G) • 452 Ronnie Brewer (HogStats)

Davis' first 81 career games:

• Davis' last 43 games: made 2+ 3's made in a Gm: 10x

54-of-153 (.353) made 2+ 3's made in a Gm: 15x

01/11/23 • ALABAMA

12/06/22 • UNC GREENSBORO

29-of-126 (.230) 2023-24 HIGHLIGHTS

• ODU: Scored a season-high 16 points

• UNCG: Had a season-high six rebounds with a team best three assists.

• STANFORD: Played a career-high 45:14 ... Hit two free throws with six seconds left to force the first overtime ... Had a steal late in the first overtime, was fouled and gave Arkansas a 3-point lead with four seconds left ... Led the team with three assists and added six rebounds.

• MEMPHIS: ECLIPSED THE 1,000-POINT PLATEAU with a 3-pointer with 1.9 seconds left on the game ... Became the 46th Razorback to reach the milestone ... Finished with 15 points, going 3-of-7 from 3-point range.

• FURMAN: Had a "typical" Devo Davis game ... Was a team-best +15 ... Threatened a triple-double with 7 points, 8 assists (tying career high) and 10 rebounds (tying career high) with ZERO TURNOVERS in 37:37 minutes played.

• LIPSCOMB: Only scored four points, but hit a key jumper in the lane with 26 seconds left to provide what proved to be the final score (69-66).

• ACU: Only scored four points (4-of-4 FT) but Coach Muss bragged on his defense, especially when forced to play the "4" and guard the post ... Played all 20 minutes of the second half

• UNCW: Stuffed the stat sheet with 14 points (making 3-of-5 3-pointers) with team highs in assists (6) and steals (3) while adding six rebounds ... 1 of 2 Hogs in double-digits in plus/minus with a team-best +21 in the 16-point win ... Down 4 in the first half, Davis made 3-straoght 3's over two minutes ... The last gave Arkansas a 1-point lead and the Hogs never trailed the rest of the game.

• TEXAS A&M: Led the team with a +10, scoring 7 points while tying for the team lead with six rebounds ... Did not commit a turnover in 32:37 played.

• SOUTH CAROLINA: GRABBED HIS 500TH CAREER REBOUND early in the second half.


• GEORGIA: Played 34:34 off the bench and tied for the team lead with a +8 ... Tied for the team lead with three assists ... Added four rebounds and two steals.

DAVONTE DAVIS 2022-24 CAME STATS

• TENNESSEE: Led the team with four assists ... His fourth helper gave him HIS 300TH CAREER ASSIST to put him in elite Razorback company.

• MIZZOU: Only scored eight points but lead the team in rebnounds (9) and assists (6).

ALCORN 11/06/23 * 24 2 5 .400 1 3 .333 0 0 0 .000 2 3 5 5.0 3 0 5 0 0 1 5 5.0 ARRINER-WEBB 11/10/23 * 22 2 8 .250 0 4 .000 0 0 .000 0 5 5 5.0 2 0 2 0 0 1 4 4 .50 10D DOMINION 11/13/23 * 37 6 11 5.54 1 4 .250 3 6 .500 2 3 5 5.0 0 0 2 0 0 1 1 6 8.3 UNC GREENSBORO 11/17/23 * 40 4 11 .364 0 4 .000 2 2 1.000 2 4 6 5.3 1 0 3 0 0 0 1 0 8.4 VS Stanford 11/22/23 * 45 3 14 .214 1 4 .250 3 6 .500 0 6 6 5.4 4 0 3 5 0 1 1 0 9.0 VS Memphis 11/23/23 * 38 5 14 .357 3 7 .429 2 2 1.000 0 3 3 5.0 3 0 1 3 0 0 1 0 15 10.1 VS North Carolina 11/24/23 * 23 0 0 .000 0 0 .000 0 0 .000 0 1 1 4.4 3 0 0 1 0 0 0 0 8 8.4 DUKE 11/29/23 * 22 1 3 .333 0 1 .000 1 2 .500 1 2 .3 4.3 0 0 2 2 0 1 1 3 .75 FURMAN 12/04/23 * 38 2 5 .400 1 2 .500 2 2 1.000 1 9 10 4.9 4 0 8 0 0 0 0 7 7 7.4 VS OKIahoma 12/09/23 * 23 2 6 .333 0 1 .000 0 0 .000 0 1 .000 1 9 10 4.9 4 0 8 0 0 0 0 7 7 7.4 VS OKIAhoma 12/10/23 * 36 0 4 .000 0 0 .000 0 0 .000 0 0 .3 3 4.6 2 0 3 4 0 0 0 0 4 7. ABILERE CHRISTIAN 12/10/23 * 36 0 4 .000 0 0 .000 0 0 .000 0 1 1 4.4 3 0 0 1 0 0 0 4 7. ABILERE CHRISTIAN 12/10/23 * 36 0 0 4 .000 0 0 .000 0 1 1 1 4.4 3 0 1 2 0 0 0 0 0 0 4 6.1 UNCW 12/30/23 * 36 5 7 7.71 3 5 .600 1 2 .500 1 2 .3 4.3 0 0 1 0 0 0 0 0 0 0 0 0 0 0 0 0 0 0 0					ע	AVU	NIE	7:A	ШЭ	<u> 2023</u>	724	U.	IME) I A	12										
ARDUNE HURGERES 11/10/23 * 22 2 8 250 0 4 .000 0 0.000 1 5 5 5.0 2 0 2 0 0 1 4 4.5 0.0 0.0 0.0 0.0 0 0 5 5 5.0 2 0 2 0 0 1 1 4 4.5 0.0 0.0 0.0 0.0 0 0 5 5 5.0 2 0 2 0 0 1 1 6 8.5 0.0 0.0 0.0 0.0 0.0 0 0 0 0 0 0 0 0 0	Opponent				FG	FGA		3FG	3A		FT	FTA		0	D	Tot	Avg	PF F) 1	١.	TO B	lk	StI	Pts	Avg
OLD DOMINION 11/13/23 * 37 6 11 .545 1 4 .250 3 6 .500 2 3 5 .50 0 0 2 0 0 1 16 8.3 UNC GREENSBORO 11/17/23 * 40 4 11 .364 0 4 .000 2 2 1.000 2 4 6 5.3 1 0	ALCORN	11/06/23	*	24	2	5	.400	1	3	.333	0	0	.000	2	3	5	5.0	3 0		5	0	0	1	5	5.0
UNC GREENSBORO 11/17/23 * 40 4 11 .364 0 4 .000 2 2 1.000 2 4 6 6 .5.3 1 0 3 0 0 0 10 8.1 vs Stanford 11/22/23 * 45 3 14 .214 1 4 .250 3 6 .500 0 6 6 5.4 4 0 3 5 0 1 10 9.1 vs Memphis 11/22/23 * 38 5 14 .357 3 7 .429 2 2 1.000 0 3 3 5.0 3 0 1 3 0 0 1 5 10.1 vs North Carolina 11/24/23 * 23 0 0 .000 0 0 .000 0 0 .000 0 1 1 4.4 3 0 0 1 0 0 0 8.1 DUKE 11/29/23 * 22 1 3 .333 0 1 .000 1 2 .500 1 2 3 4.3 0 0 2 2 0 1 3 7 7. vs Oklahoma 12/04/23 * 38 2 5 .400 1 2 .500 2 2 1.000 1 9 10 4.9 4 0 8 0 0 0 7 7. vs Oklahoma 12/09/23 * 23 2 6 .333 0 1 .000 0 0 .000 0 3 1 4 4.8 3 0 0 0 0 1 4 7. vs Lipscomb 12/16/23 * 24 2 2 1.000 0 0 .000 0 0 .000 0 3 3 4.6 2 0 3 4 0 0 0 4 7. ABILENE CHRISTIAN 12/21/23 * 36 0 4 .000 0 0 .000 0 4 4 .1000 0 3 3 4.6 2 0 3 4 0 0 0 4 4 7. ABILENE CHRISTIAN 12/21/23 * 36 0 4 .000 0 2 .000 2 2 1.000 0 3 3 4.6 2 0 0 3 4 0 0 0 4 6.3 WINCW 12/30/23 * 36 5 7 .714 3 5 .600 1 2 .500 3 3 6 4.6 4 0 6 1 0 3 14 7.4 AUBURN 01/06/24 25 0 4 .000 0 2 .000 2 2 .000 2 2 .000 0 1 1 4.4 4 3 0 1 2 0 0 0 7 7 7. AUBURN 01/06/24 * 32 3 6 .500 0 2 .000 2 2 .000 1 1 5 6 4.5 4 0 0 1 0 0 0 7 7 7. EVENTAL OF A CONTROL	GARDNER-WEBB	11/10/23	*	22	2	8	.250	0	4	.000	0	0	.000	0	5	5	5.0	2 0	1 2	2	0	0	1	4	4.5
VS Stanford 11/22/23 * 45 3 14 .214 1 4 .250 3 6 .500 0 6 6 5.4 4 0 3 5 0 1 10 9.0 VS Memphis 11/23/23 * 38 5 14 .357 3 7 .429 2 2 1.000 0 3 3 5.0 1 0 0 15 10.0 VS Morth Carolina 11/24/23 * 23 0 0 .000 0 0 .000 0 0 .000 0 1 1 4.4 3 0 0 1 0 0 0 8.4 DUKE 11/29/23 * 22 1 3 .333 0 1 .000 1 2 .500 1 2 3 4.3 0 0 2 2 0 1 3 7.5 FURMAN 12/04/23 * 38 2 5 .400 1 2 .500 2 2 1.000 1 9 10 4.9 4 0 8 0 0 0 7 7 7.6 VS Oklahoma 12/09/23 * 23 2 6 .333 0 1 .000 0 0 .000 3 3 4.6 2 0 3 4 0 0 4 7. VS Lipscomb 12/16/23 * 24 2 2 1.000 0 0 .000 0 0 .000 3 3 4.6 2 0 3 4 0 0 4 7. ABILERE CHRISTIAN 12/21/23 * 36 0 4 .000 0 0 .000 4 4 1.000 0 3 3 4.6 2 0 3 4 0 0 4 7. ABILERE CHRISTIAN 12/23/23 * 36 5 7 .714 3 5 .600 1 2 .500 3 3 6 4.6 4 0 6 1 0 3 14 7. ABILURN 01/06/24 25 0 4 .000 0 2 .000 1 1 1.000 0 1 1 4.4 3 0 1 2 0 0 2 7.6 AT FIRMAN 01/06/24 * 32 3 6 .500 0 2 .000 1 1 1.000 0 1 5 6 4.5 4 0 0 1 0 0 7 7.6 SOUTH CAROLINA 01/10/24 * 32 3 6 .500 1 3 .333 0 0 .000 0 0 .000 0 0 0 0 0 0 0	OLD DOMINION				6	11		1	4		3	6	.500	2	3	5		0 0	1 2	2	0	0	1	16	8.3
VS Memphis 11/23/23 * 38 5 14 .357 3 7 .429 2 2 1.000 0 3 3 5.0 3 0 1 3 0 0 15 10.0 VS North Carolina 11/24/23 * 23 0 0 .000 0 0 .000 0 0 1 1 4.4 3 0 0 1 0 0 0 0 0 0 0	UNC GREENSBORO	11/17/23	*	40	4	11	.364	0	4	.000	2	2	1.000	2	4	6	5.3	1 0		3	0	0	0	10	8.8
VS NOrth Carolina 11/24/23 * 23 0 0 0.000 0 0 0.000 0 1 1 1 4.4 3 0 0 1 0 0 0 8.6 DUKE 11/29/23 * 22 1 3 .333 0 1 .000 1 2 .500 1 2 3 4.3 0 0 2 2 0 1 3 7.5 FIRMAN 12/04/23 * 38 2 5 .400 1 2 .500 1 2 .300 1 9 10 4.9 4 0 8 0 0 0 7 7.5 VS Oklahoma 12/09/23 * 23 2 6 .333 0 1 .000 0 0 .000 3 1 4 4.8 3 0 0 0 0 0 1 4 7.4 VS Lipscomb 12/16/23 * 24 2 2 1.000 0 0 .000 0 0 .000 0 3 3 4.6 2 0 3 4 0 0 0 4 7.4 BBILENE CHRISTIAN 12/21/23 * 36 0 4 .000 0 0 .000 4 4 1.000 0 3 3 4.5 4 0 2 0 0 4 4.7 AUBURN 12/30/23 * 36 5 7 .714 3 5 .600 1 2 .500 1 2 .500 1 3 4.8 O 0 0 0 1 1 4 7.4 AUBURN 01/06/24 25 0 4 .000 0 2 .000 2 2 1.000 0 1 1 4.4 3 0 0 0 0 0 4 7. AUBURN 01/06/24 25 0 4 .000 0 2 .000 1 2 .500 1 3 4.5 O 0 0 0 1 2 .000 2 2 1.000 0 1 1 4.4 3 0 0 0 0 0 0 0 0 0 0 0 0 0 0 0 0 0 0 0	vs Stanford	11/22/23	*	45	3	14	.214	1	4	.250	3	6	.500	0	6	6	5.4	4 0	;	3	5	0	1	10	9.0
DUKE 11/29/23 * 22 1 3 333 0 1 .000 1 2 .500 1 2 3 4.3 0 0 2 2 0 1 3 7.5 FURMAN 12/09/23 * 38 2 5 .400 1 2 .500 2 2 1.000 1 9 10 4.9 4 0 8 0 <t< td=""><td>vs Memphis</td><td></td><td></td><td></td><td>5</td><td>14</td><td></td><td>3</td><td>7</td><td></td><td>2</td><td>2</td><td></td><td>0</td><td>3</td><td>3</td><td>5.0</td><td></td><td></td><td>1</td><td>3</td><td>0</td><td>0</td><td>15</td><td>10.0</td></t<>	vs Memphis				5	14		3	7		2	2		0	3	3	5.0			1	3	0	0	15	10.0
FURMAN 12/04/23 * 38 2 5 .400 1 2 .500 2 2 1.000 1 9 10 4.9 4 0 8 0 0 0 7 7.1 **SOKIAhoma** 12/09/23 * 23 2 6 .333 0 1 .000 0 0 .000 3 1 4 4.8 3 0 0 0 0 1 4 7. **SUBSCOMD** 12/16/23 * 24 2 2 1.000 0 0 .000 0 0 .000 0 3 3 4.6 2 0 3 4 0 0 4 7. **ABILENE CHRISTIAN** 12/21/23 * 36 0 4 .000 0 0 .000 4 4 1.000 0 3 3 4.5 4 0 2 0 0 0 4 6.6 **UNCW** 12/30/23 * 36 5 7 .714 3 5 .600 1 2 .500 3 3 6 4.6 4 0 6 1 0 3 14 7. **AUBURN** 01/16/24 25 0 4 .000 0 2 .000 2 2 1.000 0 1 1 4.4 3 0 1 2 0 0 2 7. **AUBURN** 01/16/24 * 32 3 6 .500 0 2 .000 1 1 1 1.000 1 5 6 4.5 4 0 0 1 0 0 7 7. **AT FIORIDA O1/16/24 * 32 3 6 .500 0 2 .000 1 1 1 1.000 1 5 6 4.5 4 0 0 1 0 0 7 7. **AT FIORIDA O1/16/24 * 33 3 3 6 .500 0 2 .000 0 1 1 0.000 0 0 0.000 0 0 0 0 0 0	vs North Carolina	11/24/23	*	23	0	0	.000	0	0	.000	0	0	.000	0	1	- 1	4.4	3 0	()	1	0	0	0	8.6
vs Oklahoma 12/09/23 * 23 2 6 .333 0 1 .000 0 .000 3 1 4 4.8 3 0 <	DUKE	11/29/23	*	22	1	3	.333	0	- 1	.000	1	2	.500	1	2	3	4.3	0 0	1 2	2	2	0	1	3	7.9
VS LIPSCOMD 12/16/23 * 24 2 2 1.000 0 0 .000 0 0 .000 0 3 3 4 .6 2 0 3 4 0 0 0 4 7. ABILERE CHRISTIAN 12/21/23 * 36 0 4 .000 0 0 .000 4 4 1.000 0 3 3 4.5 4 0 2 0 0 0 4 6.1 UNCW 12/30/23 * 36 5 7 7.14 3 5 .600 1 2 .500 0 3 3 6 4.6 4 0 6 1 0 3 14 7. AUBURN 01/06/24 25 0 4 .000 0 2 .000 2 2 1.000 0 1 1 4.4 3 0 1 2 0 0 0 2 7.0 at Georgia 01/10/24 * 32 3 6 .500 0 2 .000 1 1 1.000 1 5 6 4.5 4 0 0 1 0 0 7 7 7.6 TEXAS AEM 01/16/24 * 33 3 6 .500 1 3 .333 0 0 .000 1 5 6 4.3 4 0 1 0 0 0 7 7 6.6 SOUTH CAROLINA 01/20/24 * 34 3 13 .231 0 4 .000 2 2 1.000 0 3 3 4.2 1 0 1 0 0 1 8 6.3 at Ole Miss 01/24/24 * 7 0 1 .000 0 0 .000 0 0 .000 0 0 3 3 4.2 1 0 1 0 0 1 8 6.3 at Ole Miss 01/24/24 * 7 0 1 .000 0 0 .000 0 0 .000 0 0 0 0 0 0	FURMAN		*		2	5		1	2	.500	2	2	1.000	1	9	10	4.9	4 0	1	В	0	0	0	7	7.8
ABILÉNE CHRISTIAN 12/21/23 * 36 0 4 .000 0 0 .000 4 4 1.000 0 3 3 4.5 4 0 2 0 0 0 4 6.8 UNCW 12/30/23 * 36 5 7 .714 3 5 .600 1 2 .500 3 3 6 4.6 4 0 6 1 0 3 14 7.7 ABUBURN 01/06/24 25 0 4 .000 0 2 .000 2 2 1.000 0 1 1 4.4 3 0 1 2 0 0 2 2 7. AT Georgia 01/10/24 * 32 3 6 .500 0 2 .000 1 1 1.000 1 5 6 4.5 4 0 0 1 0 0 7 7 7. AT FIORIDA 01/13/24 * 12 0 1 .000 0 0 .000 0 0 .000 0 0 0 0 0 0	vs Oklahoma	12/09/23	*		2	6	.333	0	- 1	.000	0	0	.000	3	1	4	4.8	3 0	()	0	0	1	4	7.4
NOTE THE CHRISTIAN 12/21/23 * 36 0 4 4 .000 0 0 0 0 0 0 0 0 0 0 0 0 0 1 1 4.4 3 0 0 1 2 0 0 0 4 4 0.00 1 2 .000 1 1 1 .000 1 1 2 .000 0 1 1 1 4.4 3 0 0 1 2 0 0 0 2 .00 1 2 .00 1 1 1 4.4 3 0 0 1 2 0 0 0 2 .00 1 2 .00 1 1 1 .00 1 1 2 .00 0 0 1 1 1 4.4 3 0 0 1 2 0 0 0 2 .00 1 2 .00 1 1 1 4.4 3 0 0 1 2 0 0 0 0 0 0 0 0 0 0 0 0 0 0 0 0	vs Lipscomb	12/16/23	*	24	2	2	1.000	0	0	.000	0	0	.000	0	3	3	4.6	2 0		3	4	0	0	4	7.1
AUBURN 01/06/24 25 0 4 .000 0 2 .000 2 2 1.000 0 1 1 4.4 3 0 1 2 0 0 2 7.0 at Georgia 01/10/24 32 3 6 .500 0 2 .000 1 1 1.000 1 5 6 4.5 4 0 0 1 0 0 7 7.1 at Georgia 01/3/24 12 0 1 .000 0 0 .000 0 0 0 .000 0 0 4.2 2 0 0 0 0 0 0 6.4 term of the term of					0	4			0		4	4		0	3	3	4.5	4 0	1	2	0	0	0	4	6.8
at Georgia	UNCW	12/30/23	*	36	5	7	.714	3	5	.600	1	2	.500	3	3	6	4.6	4 0	- (6	1	0	3	14	7.4
at Florida	AUBURN				0	4		0	2		2	2		0	1	1		3 0		1	2	0	0		7.0
AT PICHAS ABM 01/16/24 * 33 3 6 .500 1 3 .333 0 0 .000 1 5 6 4.3 4 0 1 0 0 0 7 6.5 000 1 0 0 0 0 0 0 0 0 0 0 0 0 0 0 0 0	at Georgia			32	3	6		0	2		1	- 1	1.000	1	5	6	4.5		()	1	0	0	7	7.0
SOUTH CAROLINA 01/20/24 * 34 3 13 .231 0 4 .000 2 2 1.000 0 3 3 4.2 1 0 1 0 0 1 8 6.1 at 01e Miss 01/24/24 * 7 0 1 .000 0 0 .000 0 0 .000 0 0 .000 0 0 .00 0 0 0 0 0 0 0 0 0 0 0 0 0 0 0 0 6.3 st. S	at Florida	01/13/24	*	12	0	1	.000	0	0	.000	0	0	.000	0	0	0	4.2	2 0	()	0	0	0	0	6.6
SUDIT CARDILINA 01/24/24 * 7 0 1 .000 0 0 .000 0 0 .000 0 0 0 4.0 0 0 0	TEXAS A&M	01/16/24	*	33	3	6	.500	1	3	.333	0	0	.000	1	5	6	4.3	4 0		1	0	0	0	7	6.6
At the miss of 1/24/24	SOUTH CAROLINA			34	3	13		0	4		2	2	1.000	0	3	3	4.2	1 0		1	0	0	1	8	6.7
at Missouri 01/31/24 at LSU 02/03/24 at LSU 02/10/24 35 1 1 1.000 1 1 1 1.000 1 2 .500 1 3 4 4.0 2 0 3 1 0 2 4 6.2 at Mississippi St. 02/14/24 * 40 4 9 .444 0 2 .000 0 0 .000 1 2 3 4.0 3 0 4 0 0 2 8 6.3 at Mississippi St. 02/17/24 * 25 3 6 .500 2 3 .667 0 1 .000 0 0 0 3.8 3 0 0 1 0 0 8 6.4 at Texas A&M 02/20/24 * 7 0 0 .000 0 0 0.000 0 0 0.000 0 0 3.6 3 0 0 2 0 0 0 6.4 MISSOURI 02/24/24 * 34 2 8 .250 0 4 .000 4 .000 4 1.000 2 7 9 3.8 4 0 6 2 1 1 8 6.5	at Ole Miss	01/24/24	*	7	0	1	.000	0	0	.000	0	0	.000	0	0	0	4.0	0 0	()	1	0	0	0	6.3
at LSU 02/03/24 GEORGIA 02/10/24 35 1 11.000 1 1.000 1 2.500 1 3 4 4.0 2 0 3 1 0 2 4 6.2 TENNESSEE 02/14/24 4 40 4 9.444 0 2.000 0 0.000 1 2 3 4.0 3 0 4 0 0 2 8 6.3 at Mississippi St. 02/17/24 * 25 3 6.500 2 3 .667 0 1.000 0 0 3.8 3 0 0 1 0 0 8 6.4 at Texas A&M 02/20/24 * 7 0 0.000 0 0.000 0 0.000 0 0 3.6 3 0 0 2 0 0 0 6. MISSOURI 02/24/24 * 34 2 8 .250 0 4 .000 4 4 1.000 2 7 9 3.8 4 0 6 2 1 1 8 6.2	KENTUCKY	01/27/24																							
GEORGIA 02/10/24 35 1 1 1.000 1 1 1.000 1 2 .500 1 3 4 4.0 2 0 3 1 0 2 4 6.2 TENNESSEE 02/14/24 * 40 4 9 .444 0 2 .000 0 0.000 1 2 3 4 0 0 2 8 6.3 at Mississippi St. 02/17/24 * 25 3 6 .500 2 3 .667 0 1 .000 0 0 3.8 3 0 0 1 0 8 6.2 at Texas A&M 02/20/24 * 7 0 0 0 0 0 0 0 3.6 3 0 0 2 0 0 6.3 MISSOURI 02/24/24 * 34 2 8 .250 0 4 0.00 2 <t< td=""><td>at Missouri</td><td></td><td></td><td></td><td></td><td></td><td></td><td></td><td></td><td></td><td></td><td></td><td></td><td></td><td></td><td></td><td></td><td></td><td></td><td></td><td></td><td></td><td></td><td></td><td></td></t<>	at Missouri																								
TENNESSEE 02/14/24 * 40 4 9 .444 0 2 .000 0 0 .000 1 2 3 4.0 3 0 4 0 0 2 8 6.3 at Mississippi St. 02/17/24 * 25 3 6 .500 2 3 .667 0 1 .000 0 0 0 3.8 3 0 0 1 0 0 8 6.4 at Texas A&M 02/20/24 * 7 0 0 .000 0 0 0 0 0 0 0 0 0 0 0 0 0 0	at LSU	02/03/24																							
TENRESSEE 02/14/24 * 40 4 7 .444 0 2 .000 0 0 .000 1 2 3 4.0 3 0 4 0 0 2 6 6.3 at Texas A&M 02/20/24 * 7 0 0 .000 0 0 .000 0 0 .000 0 0 3.6 3 0 0 2 0 0 0 6. MISSOURI 02/24/24 * 34 2 8 .250 0 4 .000 4 4 1.000 2 7 9 3.8 4 0 6 2 1 1 8 6.2	GEORGIA	02/10/24		35	1	1	1.000	1	- 1	1.000	1	2	.500	1	3	4	4.0	2 0	- 3	3	1	0	2	4	6.2
at Texas A&M	TENNESSEE		*		4	9		0	2	.000	0	0	.000	1	2	3	4.0	3 0	4	4	0	0	2	8	6.3
ALTERISTRAIN 02/20/24 * 34 2 8 .250 0 4 .000 4 4 1.000 2 7 9 3.8 4 0 6 2 1 1 8 6.7	at Mississippi St.	02/17/24	*	25	3	6	.500	2	3	.667	0	- 1	.000	0	0	0	3.8	3 0	()	1	0	0	8	6.4
	at Texas A&M		*	7	0	0		0	0	.000	0	0		0	0	0		3 0) _	2	0	0	0	6.1
Totals 22 692 53 145 .366 14 56 .250 28 38 .737 20 72 92 3.8 62 0 53 26 1 15 148 6.2		02/24/24																				1	1		6.2
	Totals		22	692	53	145	.366	14	56	.250	28	38	.737	20	72	92	3.8	62 0	53	3 7	26	1	15	148	6.2



DAVIS' PERSONAL BESTS

UIRI	3	
ason:	16	vs Old
EAAE.	26	ue Ole

d Dominion (11/13/23) Oklahoma (12/11/21) vs Georgia (01/09/21)

FG MADE Season: 6

vs Old Dominion (11/13/23 Career: 9 (3x) LAST vs Kansas (03/18/23) vs Georgia (01/09/21)

FG ATTEMPTED

14 (2x) LAST vs Memphis (11/23/23)
21 vs Oklahoma (12/11/21)
18 at LSU (12/28/22) Season: Career: 21

3-POINT FG MADE

LAST vs UNC Wilmington (12/30/23) Season: 3 (2x) Career: 4 (4x) LAST at Texas A&M (02/15/23) 4 (3x) LAST at Texas A&M (02/15/23)

3-PT FG ATTEMPTS

vs Memphis (11/23/23) Season: 10 (2x) LAST at Texas A&M (02/15/23) Career: 10 (2x) LAST at Texas A&M (02/15/23)

FT MADE

LAST vs Stanford (11/22/23 3 (2x) Season: at Texas A&M (01/08/22) Career: at Texas A&M (01/08/22)

FT ATTEMPTED

LAST vs Stanford (11/22/23) Season: 6 (2x) Career: 10 at Texas A&M (01/08/22) at Texas A&M (01/08/22)

REBOUNDS

vs Furman (12/804/23) Season: Career: 10 (4x) LAST vs Furman (12/04/23) 10 vs Alabama (01/11/23)

ASSISTS

vs Furman (12/04/23) Season: 8 (2x) LAST vs Furman (12/04/23) Career: SFC: 7 (2x) LAST at Kentucky (02/07/23)

STEALS

vs UNC Wilmington (12/30/23) Season: LAST vs Bradley (12/17/22) Career: 5 (2x) vs Auburn (02/08/22)

BLOCKED SHOTS

Season:

Career: 2 vs Colgate (03/19/21) 1 (4x) LAST vs Alabama (01/11/23)

MINUTES

Season: 45:14 vs Stanford (11/22/23)

Career:	4 vs Stanford (11/22/23)
SEC:	0 (3x) LAST vs Tennessee (02/14/24)

								DA	VONT	E DAV	is ca	REER	<u>STATI</u>	<u>STIC:</u>	5										
Year	GP	GS	Min	Avg	FG	FGA	Pct	3FG	3FGA	Pct	FT	FTA	Pct	0ff	Def	Tot	Avg	PF	F0	Ast	TO	Blk	Stl	Pts	Avg
2020-21	30	17	716	23.9	109	229	.476	2	13	.154	34	45	.756	36	98	134	4.5	70	0	64	48	5	35	254	8.5
2021-22	37	14	1021	27.6	114	266	.429	20	74	.270	58	82	.707	42	96	138	3.7	95	1	102	67	0	35	306	8.3
2022-23	35	31	1157	33.1	144	347	.415	47	136	.346	46	64	.719	24	129	153	4.4	91	4	87	72	4	48	381	10.9
2023-24	24	22	692	28.8	53	145	.366	14	56	.250	28	38	.737	20	72	92	3.8	62	0	53	26	1	15	148	6.2
TOTAL	126	84	3586	28.5	420	987	.426	83	279	.297	166	229	.725	122	395	517	4.1	318	5	306	213	10	133	1089	8.6

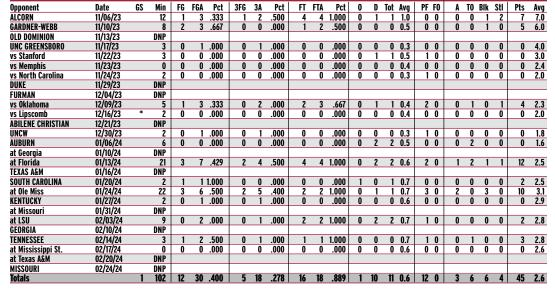
🧩 G • 6-5 • 195 • So. (3) || Morrilton, Ark. (Morrilton HS)

Including 2023-24, has THREE years of collegiate eligibility ... Major: Arts & Sciences ... Born on Nov. 17, 2003, in Morrilton, Ark. ... The son of Craig and Gail Pinion


- Made the Department's Honor Roll (3.0-3.49 GPA) for Fall 2022 and Fall 2023.
- · Set two Razorback records last season:
- ^ Most Free Throw Attempts in a Season without a miss (7-of-7)
- ^ Most Minutes Played in a season without a turnover (148).
- · Made his first 11 career free throw attempts (7-of-7 last year and his first four this tear) before missing his first attempt vs Gardner-Webb

2023-24 HIGHLIGHTS

- ALCORN: Had a career-high two steals
- OKLAHOMA: Had a productive five minutes with four points, a rebound, a steal and was +8.
- LIPSCOMB: Earned his first career start.
- @ FLORIDA: Played a then season-high 21:30 and was praised for his effort in the loss Scored a season-high 12 points, making two 3-pointers and a career-high tying 4-of-4 at the line Added an assist, a steal and a blocked shot
- @ OLE MISS: Played a season-high 21"44 and scored in double digits for the second time for the season with 10 points (making two 3's) ... Had a career-high three blocked shots and had an SEC-high two assists.



JOSEPH PINION 2023-24 GAME STATS



PINI	ON'S PER	SONA	L BESTS

	TS

at Florida (01/13/24) 12 Season: Career: 13 (2x) LAST vs Ole Miss (01/21/23) vs Ole Miss (01/21/

13 (2x) FG MADE

LAST at Ole Miss (01/24/24) Season: 3 (2x) vs Ole Miss (01/21/23) Career: vs Ole Miss (01/21/23)

FG ATTEMPTED

at Florida (01/13/24) Season: Career: 10 vs Ole Miss (01/21/23) vs Ole Miss (01/21/23)

3-POINT FG MADE

LAST at Ole Miss (01/24/24) Season: 2 (2x) Career: 3 (2x) LAST vs Ole Miss (01/21/23) 3 (2x) LAST vs Ole Miss (01/21/23)

3-PT FG ATTEMPTS Season: 5 LAST at Ole Miss (01/24/24)

6 (2x) LAST vs Ole Miss (01/21/23) Career: 6 (2x) LAAST vs Ole Miss (01/21/23)

FT MADE

Season: 4 (2x) LAST at Florida (01/13/24) Career: 4 (2x) LAST at Florida (01/13/23) SEC: 4 at Florida (01/13/24)

FT ATTEMPTED

Season: 4 (2x)

Career: 4 (4x) LAST at Florida (01/13/24) LAST at Florida (01/13/23) at Florida (01/13/24) REBOUNDS

Season: 2 (2x)

LAST at Florida (01/13/24) Career: 5 vs Ole Miss (01/21/23) vs Ole Miss (01/21/23) **ASSISTS**

Season: Career:

at Ole Miss (01/24/24) STEALS vs Alcorn State (11/06/23) Season: vs Alcorn State (11/06/23) LAST at Florida (01/13/24) Career: 2

at Ole Miss (01/24/24)

vs UNC Asheville (12/21/22)

1(4x)

BLOCKED SHOTS at Ole Miss (01/24/24) Season: Career: 3 at Ole Miss (01/24/24) at Ole Miss (01/24/24)

MINUTES

Season: 21:44 at Ole Miss (01/24/24) Career: 27:28 vs Missouri (01/04/23) 27:28 vs Missouri (01/04/23)

								JO	<u>SEPH</u>	PINIC	N CA	REER	STATI	<u>STICS</u>	;										
Year	GP	GS	Min	Avg	FG	FGA	Pct	3FG	3FGA	Pct	FT	FTA	Pct	Off	Def	Tot	Avg	PF	F0	Ast	TO	Blk	Stl	Pts	Avg
2022-23	24	0	144	6.0	21	45	.467	13	32	.406	7	7	1.000	4	11	15	0.6	20	0	3	0	- 1	6	62	2.6
2023-24	16	1	102	6.4	12	30	.400	5	18	.278	16	18	.889	1	10	11	0.7	12	0	3	6	6	4	45	2.8
TOTAL	42	1	250	6.0	33	77	.429	18	52	.346	23	25	.920	5	22	27	0.6	33	0	6	6	7	10	107	2.5

G • 6-2 • 180 • Fr. (4) || Little Rock, Ark. (Sunrise (Kan.) Christian Academy)

Including 2023-24, has FOUR years of collegiate eligibility ... Major: Arts & Sciences ... Born on July 2, 2005 in Memphis, Tenn. ... Son of Lenard and Shrepre Blocker ... Has twp brothers: Landren and Langsten

- The seventh-highest high school prospect Arkansas has been signed by ESPN (#1 overall) ... Was #24 nationally by Rivals
- · Missed his first 11 3-pointers before making his first at Texas A&M ... Added another versus Missouri ... is 2-of-4 from deep over last two games.

2023-24 HIGHLIGHTS

- STANFORD: Had a breakout game, providing a spark off the bench and offensive rebounding ... Led the team with three teams ... Scored his first collegiate points ... Grabbed two rebonds (both offensive).
- MEMPHIS: Earned his first career start and responded with nine points and season-high three rebounds (all offensive).
- UNC: Drew his second straight start and once again came away with three steals ... Turned in his first double-digit scoring effort with 11 points (5-of-6 FT) ... Had a steal and breakaway dunk to end the first half for a 3-point Razorback lead .. Had two rebounds (both offensive).
- DUKE: Scored nine points, making all three of his field goal attempts ... Added two steals and grabbed his first three defensive rebounds.
- FURMAN: Had season-high in rebounds (5), assists (5) and blocked shots (3) ... Led the team at +11 in the second half and he was 3-of-3 from the field with four assists and two blocked shots.
- @ FLORIDA: Led the team in scoring with a career-high 14 points (4-of7 FG and 6-of-10 FT) ... Added four rebounds, two steals and a blocked shot.
- @ OLE MISS: Led the team with three assists and added two rebounds and a blocked shot.
- @ MIZZOU: Drew the start and responded with nine points, going 2-of-2 from the field and 5-of-6 at the line, with three offensive rebounds.
- **@ LSU:** Was a team-best -4, playing 25:07 in the 21-pont loss ... Tied SEC highs with three assists, two steals and 10 free throw attempts.
- @ TEXAS A&M: Made his first career 3-pointer (entered the game 0-of-11) ... Added three rebounds (two offensive) with two assists and two steals ... Led the team with a +17 in 23:01 played.

				LA	YDE	N BI	LOCI	(=8	202	3-2	4 G/	AME	STA	TS										
Opponent	Date	GS	Min	FG	FGA	Pct	3FG	3A	Pct	FT	FTA	Pct	0	D	Tot	Avg	PF	F0	A	T0	Blk	StI	Pts	Avg
ALCORN	11/06/23		10	0	1	.000	0	1	.000	0	0	.000	0	0	0	0.0	5	1	1	1	0	1	0	0.0
GARDNER-WEBB	11/10/23	DN	IP-III																					
OLD DOMINION	11/13/23		2	0	2	.000	0	1	.000	0	0	.000	0	0	0	0.0	0	0	0	0	0	0	0	0.0
UNC GREENSBORO	11/17/23		2	0	0	.000	0	0	.000	0	0	.000	0	0	0	0.0	0	0	0	0	0	0	0	0.0
vs Stanford	11/22/23		16	2	5	.400	0	0	.000	0	0	.000	2	0	2	0.5	1	0	0	0	0	3	4	1.0
vs Memphis	11/23/23	*	27	3	5	.600	0	0	.000	3	4	.750	3	0	3	1.0	4	0	1	0	0	0	9	2.6
vs North Carolina	11/24/23	*	28	3	6	.500	0	0	.000	5	6	.833	2	0	2	1.2	2	0	1	1	_1	3	11	4.0
DUKE	11/29/23		22	3	3	1.000	0	0	.000	3	5	.600	0	3	3	1.4	3	0	1	4	0	2	9	4.7
FURMAN	12/04/23		24	4	5	.800	0	0	.000	1	4	.250	0	5	5	1.9	4	0	5	_1	3	0	9	5.3
vs Oklahoma	12/09/23		18	2	3	.667	0	1_	.000	3	4	.750	0	2	2	1.9	2	0	0	_1	0	1	7	5.4
vs Lipscomb	12/16/23		20	1_	3	.333	0	0	.000	0	1_	.000	1_	3	4	2.1	0	0	4	3	0	2	2	5.1
ABILENE CHRISTIAN	12/21/23		5	0	0	.000	0	0	.000	0	0	.000	0	0	0	1.9	0	0	1	0	0	0	0	4.6
UNCW	12/30/23		8	0	2	.000	0	1_	.000	3	4	.750	1	1_	2	1.9	4	0	1	0	0	0	3	4.5
AUBURN	01/06/24		2	0	0	.000	0	0	.000	0	0	.000	0	0	0	1.8	0	0	0	1	0	0	0	4.2
at Georgia	01/10/24		0	0	0	.000	0	0	.000	0	0	.000	0	0	0	1.6	1	0	0	0	0	0	0	3.9
at Florida	01/13/24		23	4		.571	0	_1_	.000	6	10	.600	2	2	4	1.8	2	0	1	_1	_1_	2	14	4.5
TEXAS A&M	01/16/24		0	0	0	.000	0	0	.000	0	0	.000	0	0	0	1.7	0	0	0	0	0	0	0	4.3
SOUTH CAROLINA	01/20/24		18	0	2	.000	0	0	.000	0	0	.000	1	0	1	1.6	0	0	1	0	0	1	0	4.0
at Ole Miss	01/24/24		18	0	5	.000	0	_1_	.000	0	0	.000	0	2	2	1.7	1	0	3	0	_1_	0	0	3.8
KENTUCKY	01/27/24		5	1	3	.333	0	2	.000	0	0	.000	0	0	0	1.6	3	0	0	0	0	0	2	3.7
at Missouri	01/31/24	*	29	2	2	1.000	0	0	.000	5	6	.833	3	0	3	1.7	2	0	2	3	0	1	9	4.0
at LSU	02/03/24	*	26	2	6	.333	0	0	.000	5	10	.500	1_	2	3	1.7	2	0	3	_1	0	2	9	4.2
GEORGIA	02/10/24	*	7	1_	2	.500	0	1_	.000	0	0	.000	1_	0	1	1.7	1	0	0	_1	0	0	2	4.1
TENNESSEE	02/14/24		9	0	3	.000	0	0	.000	1	2	.500	0	0	0	1.6	0	0	0	0	0	1	1_	4.0
at Mississippi St.	02/17/24		3	0	2	.000	0	2	.000	0	0	.000	0	0	0	1.5	2	0	0	0	0	0	0	3.8
at Texas A&M	02/20/24		23	2	5	.400	1	2	.500	0	0	.000	2	1	3	1.6	4		2	1	1	2	5	3.8
MISSOURI	02/24/24		10	_1	3	.333	1_	2	.500	1	2	.500	1	0	1	1.6	3	0	0	0	0	0	4	3.8
<u>Totals</u>		5	355	31	75	.413	2	15	.133	36	58	.621	20	21	41	1.6	46	1	27	19	7	21	100	3.8



- 1		
BLO	CKE	r'S PERSONAL BESTS
POINT	S	
Career:	14	at Florida (01/13/24)
SEC:	14	at Florida (01/13/24)
FG MA	DE	
Career:	4 (2x)	LAST at Florida (01/13/24)
SEC:	4	at Florida (01/13/24)
FG AT	TEMPT	ED
Career:	7	at Florida (01/13/24)
SEC:	7	at Florida (01/13/24)
3-POI	NT FG	MADE
Career:	1 (2x)	LAST vs Missouri (02/24/24)
SEC:	1 (2x)	LAST vs Missouri (02/24/24)
3-PT	FG ATT	EMPTS
Career:	2 (4x)	LAST vs Missouri (02/24/24)
SEC:	2 (4x)	LAST vs Missouri (02/24/24)
FT MA	DE	
Career:	6	at Florida (01/13/24)
SEC:	6	at Florida (01/13/24)
FT AT	TEMPT	ED
Career:	10 (2x)	LAST at LSU (02/03/24)
SEC:	10 (2x)	at LSU (02/03/24)
REBOU	UNDS	
Career:	5	vs Furman (12/04/23)
SEC:	4	at Florida (01/13/24)
ASSIS	TS	
Career:	5	vs Furman (12/04/23)
SEC:	3 (2x)	LAST at LSU (02/03/24)
STEAL	.s	
Career:	3 (2x)	LAST vs North Carolina (11/24/23)
SEC:	2 (3x)	LAST at Texas A&M (02/20/24)
BLOCI	(ED SI	IOTS
Career:	3	vs Furman (12/04/23)
SEC:	1 (2x)	LAST at Texas A&M (02/20/24)
MINUT	TES .	
-		

Career: 28:38 vs North Carolina (11/24/23) SEC: 25:07 at LSU (02/03/24)

LAYDEN BLOCKER CAREER STATISTICS																								
Year	GP	GS	Min	Avg	FG	FGA	Pct	3FG	3FGA	Pct	FT	FTA	Pct	Off	Def	Tot	Avg	PF F0	Ast	T0	Blk	Stl	Pts	Avg
2023-24																		46 1						

2023-24 HIGHLIGHTS



F • 6-7 • 200 • Grad. Sr. (1) || Columbus, Ga. (Columbus HS / Southern Miss)

Pronounced: Duh-nah-SHAY

The 2023-24 season is his final year of collegiate eligibility ... Graduated from Southern Miss (Summer '23) - Liberal Studies ... Pursuing a second undergraduate degree from Arkansas in Arts & Sciences ... Born on May 29, 2000, in Columbus, Miss. ... Son of Desi and Denise Harris ... Brothers: Devontess & Desi Jr.

- Played three years at Southern Miss (82 games with 43 starts) and helped Southern Miss post a 28-5 record, win the Sun Belt regular-season title and earn an NIT berth in 2023
- · Was at Southwest Mississippi CC as a freshman but only payed two games before suffering an injury ... Only stayed at SW Mississippi for one semester before transferring to Southern Miss, where he took a medical
- On the Department's AD Honor Roll (3.5-3.99 GPA) for Fall 2023.

CAREER DOUBLE-DOUBLES (3)

SENIOR (at Southern Miss)		(3)
01/26/23 • ARKANSAS STATE	11 pts	10 reb
02/24/23 • at Texas State	* 14 pts	10 reb
03/04/23 • vs South Alabama	* 18 pts	12 reb

* - Consecutive games

• ALCORN: Pulled down seven rebounds in 12 minutes played, going 3-of-6 from the line.	
• @ OF MISS: Recorded his first start as a Razorback and played a season-high 13:08. Scored two points and had a h	locked shot

Opponent	Date	GS	Min	FG	FGA	Pct	3FG	3A	Pct	FT	FTA	Pct	0	D	Tot	Avg	PF	F0	A	T0	Blk	StI	Pts	Avg
ALCORN	11/06/23		12	1	2	.500	0	0	.000	3	6	.500	3	4	7	7.0	1	0	2	2	0	0	5	5.0
GARDNER-WEBB	11/10/23		2	0	0	.000	0	0	.000	0	2	.000	0	0	0	3.5	0	0	1	1	0	0	0	2.5
OLD DOMINION	11/13/23		DNP																					
UNC GREENSBORO	11/17/23	[DNP																					
vs Stanford	11/22/23		DNP																					
vs Memphis	11/23/23	[DNP																					
vs North Carolina	11/24/23		0	0	0	.000	0	0	.000	0	0	.000	0	0	0	2.3	0	0	0	0	0	0	0	1.7
DUKE	11/29/23		DNP																					
FURMAN	12/04/23		DNP																					
vs Oklahoma	12/09/23	[DNP																					
vs Lipscomb	12/16/23		0	0	0	.000	0	0	.000	0	0	.000	0	0	0	1.8	0	0	0	0	0	0	0	1.3
ABILÉNE CHRISTIAN	12/21/23		DNP																					
UNCW	12/30/23		2	0	0	.000	0	0	.000	0	0	.000	0	0	0	1.4	0	0	0	0	0	0	0	1.0
AUBURN	01/06/24		3	0	1	.000	0	0	.000	0	0	.000	0	0	0	1.2	0	0	0	0	0	0	0	0.8
at Georgia	01/10/24		DNP																					
at Florida	01/13/24		4	0	0	.000	0	0	.000	0	0	.000	0	0	0	1.0	0	0	0	0	0	0	0	0.7
TEXAS A&M	01/16/24		DNP																					
SOUTH CAROLINA	01/20/24		1	0	0	.000	0	0	.000	0	0	.000	0	0	0	0.9	0	0	0	0	0	0	0	0.6
at Ole Miss	01/24/24	*	13	1	1	1.000	0	0	.000	0	0	.000	1	0	1	0.9	0	0	0	0	1	0	2	0.8
KENTUCKY	01/27/24		DNP																					
at Missouri	01/31/24		0	0	0	.000	0	0	.000	0	0	.000	0	0	0	0.9	0	0	0	0	0	0	0	0.8
at LSU	02/03/24		11	0	0	.000	0	0	.000	0	0	.000	0	1	1	0.8	3	0	0	0	0	0	0	0.6
GEORGIA	02/10/24	[DNP																					
TENNESSEE	02/14/24		DNP																					
at Mississippi St.	02/17/24	- [DNP																					
at Texas A&M	02/20/24		DNP																					
MISSOURI	02/24/24	[DNP																					
Totals		1	48	2	4	.500	0	0	.000	3	8	.375	4	5	9	0.8	4	0	3	3	1	0	7	0.6

DENIJAY HARRIS 2023-24 GAME STATS



HARRIS' PERSONAL BESTS

	ш	
PO	IN	TS

Season:	5	vs Alcorn State (11/06/23)
Career:	22	at Arkansas State (01/23/23)
SEC.	2	at Ole Miss (01/24/24)

FG MADE

Season:	1 (2x)	LAT at Ole Miss (01/24/24)
Career:	10	at Arkansas State (01/23/23)
SEC:	1	at Ole Miss (01/24/24)

FG ATTEMPTED

Season:	2	VS AICOTN State (II/U6/23)
Career:	15	at Arkansas State (01/23/23)
SFC:	1 (2x)	at Ole Miss (01/24/24)

3-POINT FG MADE

Season:	
Career:	
SEC.	

3-PT FG ATTEMPTS

Jeason.			
Career:	1 (2x)	LAST at Liberty (11/18/22)	

FT MADE

Season:	3	vs Alcorn State (11/06/23)
Career:	5 (2x)	LAST vs UTEP (02/19/22)

FT ATTEMPTED

Season:	6	vs Alcorn State (11/06/23)
Career:	7	vs UAB (02/02/22)
CEC.		

REBOUNDS

Season:	1	VS AICORN STATE (11/U6/23)
Career:	14	vs Georgia Southern (02/18/23)
SEC:	1 (2x)	LAST at LSU (02/03/24)

ASSISTS

Season:	2	vs Alcorn State (11/06/23)
Career:	3	at Rice (02/26/22)

SEC: STEALS

Juguri.			
Career:	3	vs UL Monroe	(12/19/20)

BLOCKED SHOTS

Season: 1 at Ole Miss (01/24/24)

Career: 1 (13x) LAST at Ole Miss (01/24/24)

MIRU	ES		
Season.	13:08	at Ole Miss (01/24/24	١

Career:	37:35	vs South Alabama (03/04/23)
SEC:	13:08	at Ole Miss (01/24/24)

	DENIJAY HARRIS CAREER STATISTICS																								
Year	GP	GS	Min	Avg	FG	FGA	Pct	3FG	3FGA	Pct	FT	FTA	Pct	0ff	Def	Tot	Avg	PF	F0	Ast	TO	Blk	Stl	Pts	Avg
2020-21 (USM)	22	8	376	17.1	29	60	.483	0	1	.000	16	26	.615	31	66	97	4.4	25	0	9	21	2	13	74	3.4
2021-22 (USM)	32	13	458	14.3	36	78	.462	0	0	.000	20	34	.588	21	54	75	2.3	45	0	20	32	5	14	92	2.9
2022-23 (USM)	28	22	676	24.1	104	185	.562	0	1	.000	40	59	.678	52	107	159	5.7	33	0	17	44	5	16	248	8.9
2023-24 (ARK)	11	1	48	4.4	2	4	.500	0	0	.000	3	8	.375	4	5	9	0.8	4	0	3	3	1	0	7	0.6
TOTAL	93	44	1558	16.8	171	327	.523	0	1	.000	79	127	.622	108	232	340	3.7	107	0	49	100	13	43	421	4.5

F • 6-8 • 210 • Grad. Sr. (1) || Memphis, Tenn. (Wooddale HS / Memphis)

2023-24 is his final year of collegiate eligibility ... Graduated from Memphis (2023) - Interdisciplinary Studies ... Pursuing a second undergraduate degree from Arkansas in Arts & Sciences ... Born on Oct. 3, 2000, in Memphis, Tenn. ... Son of Keelon & Dedra Lawson ... Brothers: K.J. (Memphis, Kansas, Tulane), Deric (Memphis, Kansas) & Jonathan (Memphis, Creighton). Sisters: Kristian & Daiyanas

- A four-time high school champion and has played in three NCAA Tournaments
- Played his first two seasons at Oregon before returning home to pay for the Memphis Tigers ... Has played 111 career games with 44 starts and scored 483 points with 398 rebounds.
- On the Department's Honor Roll (3.0-3.49 GPA) for Fall 2023.


CAREER DOUBLE-DO	UBLE S	S (1)
FRESHMAN (at Oregon)	16 -4-	(1)
01/18/20 • at Washington	16 pts	12 reb

N THE RANKINGS	No.	SEC
Blocked Shots	27	11h
Blocks/am	1.00	12th

2023-24 HIGHLIGHTS

- STANFORD: Had a career high in rebounds (13) and had a then career-high blocked shots (5) ... In the second half, had eight rebounds and four blocked shots Added nine points.
- MEMPHIS: Tied his season high with five points versus his former team.
- UNC: Led the team with two assists.
- DUKE: Was outstanding facing All-American Kyle Filipowski with a career-high six blocked shots ... Had seven points and eight rebounds.
- FURMAN: Had a career-high 19 points (8-of-10 FG; 1-of-2 3PT) with three blocked shots.
- ACU: Just missed a double with 10 rebounds and nine points ... Added two blocked shots ... Was +18 in the second half and +17 for the game.
- TEXAS A&M: Was second on the team with a +7 as he posted a season-high four assists with five rebounds.
- SOUTH CAROLINA: Led the team with seven rebounds and added a blocked shot.
- KENTUCKY: Pulled down seven rehounds and added two assists and two steals. Also drained a 3-pointer • @ MISS STATE: Had six rebounds, two assists and a blocked shot. • @ TEXAS A&M: Did not score (0-of-1 FG) but, in 19:52, had five rebonds, two assists and two blocked shots.

				eH/.	NDLER	LAW	SO	N 20	23-2	24 (e A M	: ST	Αι	S							
Opponent	Date	GS	Min	FG	FGA Pct	3FG	3A	Pct	FT	FTA	Pct	0	D	Tot Avg	PF FO	A	TO	Blk	Stl	Pts	Avg
ALCORN	11/06/23	*	7	0	0 .000	0	0	.000	2	2	1.000	1	1	2 2.0	0 0	0	1	0	1	2	2.0
GARDNER-WEBB	11/10/23	*	10	2	2 1.000	1	1	1.000	0	0	.000	1	2	3 2.5	4 0	0	0	0	1	5	3.5
OLD DOMINION	11/13/23	*	7	1	1 1.000	0	0	.000	0	0	.000	0	2	2 2.3	1 0	0	1	1	0	2	3.0
UNC GREENSBORO	11/17/23		10	0	0 .000	0	0	.000	0	0	.000	0	1	1 2.0	3 0	0	- 1	1	0	0	2.3
vs Stanford	11/22/23		36	4	7 .571	0	0	.000	1	2	.500	5	8	13 4.2	4 0	0	0	5	0	9	3.6
vs Memphis	11/23/23		10	2	4 .500	0	0	.000	1	2	.500	1	2	3 4.0	20	0	0	0	0	5	3.8
vs North Carolina	11/24/23		19	2	5 .400	0	1	.000	0	1	.000	1	2	3 3.9	3 0	2	_1	0	0	4	3.9
DUKE	11/29/23	*	29	3	8 .375	0	0	.000	1	2	.500	3	5	8 4.4	4 0	1	_1	6	1	7	4.3
FURMAN	12/04/23	*	18	8	10 .800	1	2	.500	2	2	1.000	1	2	3 4.2	1 0	1	_1	3	1_	19	5.9
vs Oklahoma	12/09/23	*	9	0	1 .000	0	0	.000	0	0	.000	0	0	0 3.8	1 0	0	0	1	1	0	5.3
vs Lipscomb	12/16/23	*	7	2	3 .667	0	1	.000	0	0	.000	0	1_	1 3.5	0 0	0	0	0	0	4	5.2
ABILENE CHRISTIAN	12/21/23	*	24	4	6 .667	1	2	.500	0	0	.000	0	10	10 4.1	0 0	1	_1	2	0	9	5.5
UNCW	12/30/23	*	10	1	2 .500	0	0	.000	1	3	.333	2	3	5 4.2	2 0	1	0	1	0	3	5.3
AUBURN	01/06/24	*	13	1	4 .250	1	3	.333	0	0	.000	0	0	0 3.9	2 0	0	2	0	1	3	5.1
at Georgia	01/10/24		2	0	1 .000	0	0	.000	0	0	.000	0	0	0 3.6	0 0	0	1	0	0	0_	4.8
at Florida	01/13/24		1_	0	0 .000	0	0	.000	0	0	.000	0	0	0 3.4	0 0	0	0	0	0	0	4.5
TEXAS A&M	01/16/24	*	27	1	1 1.000	0	0	.000	0	2	.000	0	5	5 3.5	5 1	4	0	1	0	2	4.4
SOUTH CAROLINA	01/20/24	*	25	2	6 .333	0	1	.000	0	0	.000	1	6	7 3.7	3 0	1	0	1	0	4	4.3
at Ole Miss	01/24/24	*	6	1	2 .500	0	0	.000	0	0	.000	0	0	0 3.5	0 0	0	0	0	1_	2	4.2
KENTUCKY	01/27/24	*	26	2	5 .400	1	2	.500	0	0	.000	0	7	7 3.7	3 0	2	_1	2	0	5	4.3
at Missouri	01/31/24	*	16	3	4 .750	0	0	.000	0	0	.000	2	1_	3 3.6	0 0	0	0	0	0	6	4.3
at LSU	02/03/24	*	20	2	4 .500	1	1	1.000	1	4	.250	1	1	2 3.5	1 0	0	1	0	0	6	4.4
GEORGIA	02/10/24	*	7	2	2 1.000	0	0	.000	0	0	.000	0	0	0 3.4	3 0	0	0	0	0	4	4.4
TENNESSEE	02/14/24	*	13	0	2 .000	0	0	.000	2	2	1.000	2	0	2 3.3	2 0	0	0	0	1	2	4.3
at Mississippi St.	02/17/24	*	20	1	3 .333	0	0	.000	0	0	.000	1	5	6 3.4	2 0	2	0	_1	_1_	2	4.2
at Texas A&M	02/20/24	*	20	0	1 .000	0	0	.000	0	0	.000	0	5	5 3.5	3 0	2	0	2	0	0	4.0
MISSOURI	02/24/24	*	10	0	2 .000	0	0	.000	1	2	.500	0	1	1 3.4	0 0	1	0	0	0	1	3.9
Totals		21	402	44	86 .512	6	14	.429	12	24	.500	22	70	92 3.4	49 1	18	12	27	9	106	3.9



LAWSON'S PERSONAL BESTS

		_	Щ
PΟ	IN	T	S

vs Furman (12/04/23) vs Furman (12/04/23) Season: 19 Career: 19 SEC: 6 at Missouri (01/31/24)

FG MADE

Season: 8 vs Furman (12/04/23)

Career: 10 (2x) LAST vs Richmond (11/22/22)

at Missouri (01/31/24)

FG ATTEMPTED

vs Furman (12/04/23) Season: 10 vs Washington (01/18/20) vs South Carolina (01/20/24) Career: 12

3-POINT FG MADE

LAST at LS (02/03/24) vs Houston (03/05/23) Career: 3 LAST at LS (02/03/24) 1 (3x) 3-PT FG ATTEMPTS

Season: 3 vs Auburn (01/06/24)
Career: 3 (2x) vs Auburn (01/06/24) vs Auburn (01/06/24)

FT MADE

Season: 2 (2x) LAST vs Tennessee (02/14/24) Career: 5 vs Colorado (02/18/21) vs Tennessee (02/14/24

FT ATTEMPTED

at LSU (02/03/24) Season: vs Colorado (02/18/21) Career: 7 at LSU (02/03/24) REBOUNDS

Season: 13 **Career: 13** SEC: 7 (2 vs Stanford (11/22/23) vs Stanford (11/22/23) 7 (2x) LAST vs Kentucky (01/27/24)

ASSISTS

Season: Career: 5 (3)

vs Texas A&M (01/16/24) **LAST vs Washington (02/06/21)** vs Texas A&M (01/16/24)

STEALS

Season: 1(8x) LAST vs Tennessee (02/14/24) Career: 3 LAST vs UCF (02/16/22) 1 (3x) LAST vs Tennessee (02/14/24)

BLOCKED SHOTS

Season: 6
Career: 6 vs Duke (11/29/23) vs Duke (11/29/23) 2 (2x) LAST at Texas A&M (02/20/24)

MINUTES

Season: 35:55 vs Stanford (11/22/23) Career: 44:51 vs Southern Cal (01/23/20) vs Texas A&M (01/16/24)

								CHAI	NDLE	R LAW	SON (ARE	R STA	TISTI	CS										
Year	GP	GS	Min	Avg	FG	FGA	Pct	3FG	3FGA	Pct	FT	FTA	Pct	0ff	Def	Tot	Avg	PF I	FO	Ast	TO	Blk	Stl	Pts	Avg
2019-20 (ORE)	31	12	604	19.5	56	108	.519	1	1	1.000	26	40	.650	40	81	121	3.9	56	0	41	25	14	21	139	4.5
2020-21 (ORE)	28	8	507	18.1	50	98	.510	4	11	.364	18	36	.500	25	58	83	3.0	45	1	22	22	12	14	122	4.4
2021-22 (UM)	17	0	140	8.2	9	19	.474	0	2	.000	9	19	.474	8	29	37	2.2	12	0	8	7	9	7	27	1.6
2022-23 (UM)	35	24	683	19.5	68	120	.567	7	14	.500	32	52	.615	47	110	157	4.5	77	0	27	34	19	25	175	5.0
2023-24 (ARK)	27	21	402	14.9	44	86	.512	6	14	.429	12	24	.500	22	70	92	3.4	49	1	18	12	27	9	106	3.9
TOTAL	138	65	2336	16.9	227	431	.527	18	42	.429	97	171	.567	142	348	490	3.6	239	2	116	100	81	76	569	4.1

F • 6-11 • 200 • Fr. (4) || Dakar, Sengal (Accelerated Schools (Denver)

Including 2023-24, has FOUR years of collegiate eligibility ... Major: Arts & Sciences ... Born on Dec. 27, 2003 in Guédiawaye, Senegal ... Son of Malle Fall and Awa Ly • Brother. Take. Sister: Ndey ... SPEAKS 10 LANGUAGES/DIALCTS: French, Wolof, English, Spanish, German & dialects Jola-Fonyi, Mandinka, Mandjak, Pulaar, Serer & Soninke

• 2023 McDonald's All-American ... Selected to play in the 2023 Nike Hoop Summit ... Played in the Grind Session All-Star Game

2023-24 HIGHLIGHTS

- ALCORN: Had two blocked shots and two steals and added four rebounds
- GWU: Added two more blocked shots and two steals and added from reporting one steal
 UNC: Provided some energy off the bench int he first half with a rebound and a blocked shot ... Was +4 in his 3:03 played.
 @ MISS STATE: Had a blocked shot and altered two in 2:46 played.

						we e		90		4 6	171-	0	-											
								_	23-2			STA												
Opponent	Date	GS	Min	FG	FGA	Pct	3FG	3A	Pct	FT	FTA	Pct	0	D	Tot	Avg		F0	<i> </i>				Pts	Avg
ALCORN	11/06/23		9	1	2	.500	0	0	.000	2	6	.333	1	3	4	4.0	5	1	(2	2	4	4.0
GARDNER-WEBB	11/10/23		10	0	0	.000	0	0	.000	0	2	.000	1	3	4	4.0	3	0		2	2	1_	0	2.0
OLD DOMINION	11/13/23		DNP																					
UNC GREENSBORO	11/17/23		DNP																					
vs Stanford	11/22/23		DNP																					
vs Memphis	11/23/23		DNP																					
vs North Carolina	11/24/23		3	0	0	.000	0	0	.000	0	0	.000	0	1	1	3.0	0	0	(0	1	0	0	1.3
DUKE	11/29/23		1	0	0	.000	0	0	.000	0	0	.000	1	0	1	2.5	0	0	(0	0	0	0	1.0
FURMAN	12/04/23		DNP																					
vs Oklahoma	12/09/23		DNP																					
vs Lipscomb	12/16/23		DNP																					
ABILÉNE CHRISTIAN	12/21/23		DNP																					
UNCW	12/30/23		DNP																					
AUBURN	01/06/24		4	0	0	.000	0	0	.000	1	2	.500	0	0	0	2.0	0	0	0	0	0	0	1	1.0
at Georgia	01/10/24		DNP																					
at Florida	01/13/24		5	0	0	.000	0	0	.000	0	0	.000	0	0	0	1.7	2	0	0	0	0	0	0	0.8
TEXAS A&M	01/16/24		DNP																					
SOUTH CAROLINA	01/20/24		DNP																					
at Ole Miss	01/24/24		6	0	0	.000	0	0	.000	1	3	.333	1	0	1	1.6	0	0	0	1	0	0	1	0.9
KENTUCKY	01/27/24		DNP																					
at Missouri	01/31/24		DNP																					
at LSU	02/03/24		DNP																					
GEORGIA	02/10/24		DNP																					
TENNESSEE	02/14/24		4	0	0	.000	0	0	.000	1	2	.500	1	0	1	1.5	0	0	(0	0	0	1	0.9
at Mississippi St.	02/17/24		3	0	0	.000	0	0	.000	0	0	.000	0	0	0	1.3	0	0	0	1	1	0	0	0.8
at Texas A&M	02/20/24		DNP																					
MISSOURI	02/24/24		DNP																					
Totals		0	45	1	2	.500	0	0	.000	5	15	.333	5	7	12	1.3	10	1	0	6	6	3	7	0.8



	ALLE	PERSONAL BESTS
POINT		
Career:	4	vs Alcorn State (11/06/23)
SEC:	1 (3x)	LAST vs Tennessee (02/14/24)
FG M		
Career:	1	vs Alcorn State (11/06/23)
SEC:	-	10 11101 11 011110 (11,700,20,
	TEMP	red .
Career:	2	vs Alcorn State (11/06/23)
SEC:		
	NT EG	MADE
Career:		MAJE
SEC:		
	FG AT1	TEMPTS
Career:		
SEC:		
FT MA	DE	
Career:	2	vs Alcorn State (11/06/23)
SEC:	1 (3x)	LAST vs Tennessee (02/14/24)
FT AT	TEMP1	
Career:	6	vs Alcorn State (11/06/23)
SEC:	3	at Ole Miss (01/24/24)
REBO	UNDS	200000000000000000000000000000000000000
Career:	4 (2x)	LAST vs Gardner-Webb (11/10/23)
SEC:	1 (2x)	LAST vs Tennessee (02/14/24)
ASSIS	_ ` '	2701 10 1011100000 (02/11/21/
Career:		
SEC:		
STEAL	LS	
Career:	2	vs Alcorn State (11/06/23)
SEC:	-	
	KED SI	HOTS
Career:	2 (2x)	LAST vs Gardner-Webb (11/10/23)
SEC:	1	at Mississippi State (02/17/24)
MINU1	res	
Career:	9:35	vs Gardner-Webb (11/10/23)
SEC:	6:08	at Ole Miss (01/24/24)

									BAYE	FALL	CARE	ER S1	ATIST	ICS											
Year	GP	GS	Min	Avg	FG	FGA	Pct	3FG	3FGA	Pct	FT	FTA	Pct	Off	Def	Tot	Avg	PF	F0	Ast	TO	Blk	Stl	Pts	Avg
2023-24	9	0	45	5.0	1	2	.500	0	0	.000	5	15	.333	5	7	12	1.3	10	1	0	6	6	3	7	0.8



FULL BIO/STATS

F • 6-10 • 220 • 5th Yr Sr. (1) || Phoenix, Ariz. (Mountain Pointe HS / Arizona State)

The 2023-24 season is his final year of collegiate eligibility ... Major: Sociology ... Born on April 4, 2001, in Le Grande, Ore. ... The son Susie Graham. Brother: Devin. Twin Sister:

- Second team All-PAC 12 as a junior at Arizona State (2021-22).
- · Joined the Razorback program for 2022-23 after playing three seasons at Arizona State
- Played in 31 games for the Razorbacks in 2022-23 and scored 161 points, making 74-of-113 field goals ... His season FG% of .655 (74-of-113) ranks 7th on the school's single-season list

• Has missed seven games this year due to injury ... (1) Missed 4 games - Did not play in the UNCG loss and missed the trip to the Bahamas due ti back spams ... (2) Missed 3 games - Injured his shoulder during the Tennessee game and missed each of the last three.

CAREER DOUBLE-DOUBLES (4)

SOPHOMORE (at ASU)		(3)
01/25/21 • at Arizona State	14 pts	11 reb
02/14/21 • at Oregon State 02/27/21 • WASHINGTON STATE	14 pts 11 pts	11 reb 12 reb

JUNIOR (at ASU)		(1)
02/05/22 • UCLA	16 pts	10 reb

2023-24 HIGHLIGHTS

- ALCORN: Led the team with eight rebounds (six defensive) in 13:58 played ... Only led the team in rebounding twice in 2022-23.
- OKLAHOMA: Had a strong showing with 8 points (4-of-5 FG) with five rebounds, two assists and two blocked shots.
- LIPSCOMB: Had season highs in points (11), field goals made (5), field goals attempts-tied (6) and blocked shots (2) ... Was a team-best +8.
- ACU: Scored five of his seven points in the second half to help Arkansas in the come-from-behind win ... Added two blocked shots.
- UNCW: Scored a then season-high 16 points (7-of-11 FG also season highs) with six rebounds (three offensive) and a blocked shot ... Played a season-high 26:58.
- AUBURN: Got his first start as a Razorback ... Was the only Hog with a positive plus/minus (+1) in the 32-point loss ... Had four offensive rebounds six total and added two steals.
- @ FLORIDA: Scored 10 points for his third game in double figures this season and added two blocked shots.
- @ MIZZOU: Played his best overall game as a Razorback ... Scored 13 points with four assists (his most as a Razorback), a career-high four steals and three blocked shots - tying his most in an SEC game.
- @ LSU: Had a season-high 18 points, going 8-of-14 from the field ... Played 30:27, his most as a Razorback, his ninth time to play 30-plus minutes in his career and first time since 2022 ... Eight field goals made was a season-high and his 14 attempts were one shy of his career high ... Added two steals and two blocked shots.
- GEORGIA: Played a key role in Arkansas leading by five at halftime ... Led the team with 10 points in the period, finishing with 11.

			J	ALE	N G	<u> </u>	W Z	2023	5-24	G.	ME	<u> Ale</u>	15										
Opponent	Date	GS Min i	FG	FGA	Pct	3FG	3A	Pct	FT	FTA	Pct	0	D	Tot	Avg	PF	FO	A	T0	Blk	Stl	Pts	Avg
ALCORN	11/06/23	14	4	6	.667	0	0	.000	0	2	.000	2	6	8	8.0	0	0	0	0	0	0	8	8.0
GARDNER-WEBB	11/10/23	8	2	3	.667	0	0	.000	0	1	.000	1	2	3	5.5	1	0	0	0	1	0	4	6.0
OLD DOMINION	11/13/23	6	1	3	.333	0	0	.000	0	0	.000	0	0	0	3.7	1	0	0	0	0	0	2	4.7
UNC GREENSBORO	11/17/23	DNP-Inj																					
vs Stanford	11/22/23	DNP-Inj																					
vs Memphis	11/23/23	DNP-Inj																					
vs North Carolina	11/24/23	DNP-Inj																					
DUKE	11/29/23	2	0	1	.000	0	0	.000	0	0	.000	0	0	0	2.8	2		0	0	0	1	0	3.5
FURMAN	12/04/23	9	1	3	.333	0	0	.000	0	0	.000	2	1	3	2.8	2	0	0	0	0	0	2	3.2
vs Oklahoma	12/09/23	16	4	5	.800	0	0	.000	0	0	.000	2	3	5	3.2	1	0	2	0	2	0	8	4.0
vs Lipscomb	12/16/23	15	5	6	.833	0	0	.000	1	2	.500	0	1	1	2.9	2	0	1	1	2	0	11	5.0
ABILENE CHRISTIAN	12/21/23	13	2	2		0	0	.000	3	4	.750	2	1	3	2.9	2		0	2	2	0	7	5.3
UNCW	12/30/23	26	7	11	.636	0	0	.000	2	2	1.000	3	3	6	3.2	2		0	2	1	0	16	6.4
AUBURN	01/06/24	* 20	2	8	.250	0	0	.000	0	0	.000	4	2	6	3.5	2	0	0	0	0	2	4	6.2
at Georgia	01/10/24	12	4	8	.500	0	0	.000	1	6	.167	- 1	0	1	3.3	1	0	0	1	1	0	9	6.5
at Florida	01/13/24	21	4	8	.500	0	0	.000	2	4	.500	2	3	5	3.4	1	0	0	0	2	0	10	6.8
TEXAS A&M	01/16/24	4	0	0	.000	0	0	.000	0	0	.000	0	0	0	3.2	2		0	0	1	0	0	6.2
SOUTH CAROLINA	01/20/24	6	1	1	1.000	0	0	.000	1	2	.500	0	0	0	2.9	2	0	1	1	1_	0	3	6.0
at Ole Miss	01/24/24	13	3	3	1.000	0	0	.000	0	2	.000	2	0	2	2.9	3	0	2	0	1	0	6	6.0
KENTUCKY	01/27/24	* 18	4	7	.571	0	0	.000	0	0	.000	0	2	2	2.8	4	0	0	2	1_	1	8	6.1
at Missouri	01/31/24	* 26	6	11	.545	0	0	.000	1	2	.500	1	0	1	2.7	5	1	4	3	3	4	13	6.5
at LSU	02/03/24	* 30	8	14	.571	0	_1_	.000	2	3	.667	1_	3	4	2.8	3	0	1	2	2	2	18	7.2
GEORGIA	02/10/24	14	4	7	.571	0	0	.000	3	6	.500	1_	2	3	2.8	1	0	0	0	0	0	11	7.4
TENNESSEE	02/14/24	* 23	4	9	.444	0	0	.000	0	1_	.000	1	6	7	3.0	3	0	2	2	1_	1	8	7.4
at Mississippi St.	02/17/24	DNP-Inj																					
at Texas A&M	02/20/24	DNP-Inj																					
MISSOURI	02/24/24	DNP-Inj																					
Totals		5 296	66	116	.569	0	1	.000	16	37	.432	25	35	60	3.0	40	1	13	16	21	11	148	7.4

IALEN CRAUAM 2022-24 CAME CTATO



_GRAHAM'S PERSONAL BESTS

UK	<u>:11</u>	am 3 persunal i
POINT	S	
Season:	18	at LSU (02/3/24)
Career:	26	vs Florida (02/18/23)
SEC:	26	vs Florida (02/18/23)

at LSU (02/3/24) Season: vs Florida (02/18/23) Career: 12 vs Florida (02/18/23) FG ATTEMPTED

Season:

FG MADE

at LSU (02/3/24) Career: 15 vs Florida (02/18/23) vs Florida (02/18/23)

3-POINT FG MADE

Season: Career: 1 vs Oregon (02/17/22)

3-PT FG ATTEMPTS at LSU (02/3/24) Season:

last vs Oregon (02/17/22) LAST at LSU (02/3/24) Career: FT MADE

vs Abilene Christian (12/21/23) Season: last vs Stanford (03/05/22) vs Florida (02/18/23) Career: 6 (2x)

FT ATTEMPTED vs Abilene Christian (12/21/23) Season:

last vs Stanford (03/05/22) at Auburn (01/07/23) Career: 8 (2x) REBOUNDS vs Alcorn State (11/06/23) Season:

Career: 12

vs Washington State (02/27/21) vs Florida (02/18/23) **ASSISTS** at Missouri (01/31/24) Season: vs UCLA (02/05/22)

Career: STEALS

at Missouri (01/31/24) Season: at Missouri (01/31/24) Career: at Missouri (01/31/24)

BLOCKED SHOTS

at Missouri (01/31/24) Season: Career: 5 vs Colorado (11/08/19) LAST at Missouri (01/31/24) 3 (2x)

MINUTES

Season: 30:27 at LSU (02/3/24) Career: 39:36 vs UCLA (02/05/22) 30:27 at LSU (02/3/24)

								JA	LEN (GRAHA	M CA	REER	STATI	STICS	5										
Year	GP	GS	Min	Avg	FG	FGA	Pct	3FG	3FGA	Pct	FT	FTA	Pct	Off	Def	Tot	Avg	PF	FO I	Ast	TO	Blk	Stl	Pts	Avg
2019-20 (ASU)	28	2	304	10.9	42	61	.689	0	0	.000	5	14	.357	34	43	77	2.8	49	0	11	21	29	6	89	3.2
2020-21 (ASU)	21	19	512	24.4	72	131	.550	0	1	.000	26	45	.578	37	69	106	5.0	68	4	9	27	34	9	170	8.1
2021-22 (ASU)	29	22	682	23.5	124	255	.486	1	18	.056	38	72	.528	35	97	132	4.6	85	2	50	52	27	23	287	9.9
2022-23 (ARK)	31	0	290	9.4	74	113	.655	0	3	.000	13	35	.371	23	47	70	2.3	38	0	14	35	14	12	161	5.2
2023-24 (ARK)	20	5	296	14.8	66	116	.569	0	1	.000	16	37	.432	25	35	60	3.0	40	1	13	16	21	11	148	7.4
TOTAL	129	48	2084	16.2	333	676	.493	1	23	.043	98	203	.483	154	291	445	3.4	280	7	97	151	125	61	765	5.9

Pronounced: Truh-Mon

Including 2023-24, has THREE years of collegiate eligibility ... Major: Sociology ... Born on Sept. 30, 2001, in Nassau Bay, Texas ... Son of Truitt and Vertresa Mark ... Brother: Ivery Sister: Chioe

- •1 OF 20 ON THE JERRY WEST SHOOTING GUARD OF THE YEAR PRESEASON WATCH LIST
- NAMED TO THE FIVE-MAN BATTLE 4 ATLANTIS ALL-TOURNAMENT TEAM
- Played 76 games with 41 starts in two-plus seasons at Houston (Only played 7 gms in 2021-22 due to a season-ending shoulder injury) ... Played in all 32 games as a freshman as the Cougars reached the Final Four ... Last season, helped #1 seed Cougars reached the NCAA Sweet 16

DOUBLE-DOUBLES (1)

JUNIOR (at ARK) (1)
12/21/23 • ABILENE CHRISTIAN 25 pts 11 rel

- Was injured in the final minutes vs North Carolina (after he had scored 34 points) ... Missed two games Duke (lower back) and at Ole Miss (migraine).
- •Scored in double figures in 15 of last 16 games (only scored six points at Miss State to snap a streak of 13 games
- IN 13 SEC GAMES: 17 BLKS, 26 assists, 21 steals

IN THE SEC RANKINGS

8th in PPG (16.9 avg) 6th in FG% (.502) 8th in FT Made (108 - missed 2 gms) 9th in FG Made (143 - missed 2 gms)
• In SEC Games ONLY 7th in steals (1.62) 8th in Def Reb (4.31) 10th in scoring (16.85) 9th in BLKS (1.31) 12th in FG% (.458)

2023-24 HIGHLIGHTS

- ALCORN: Made a career-high four 3-pointers (4-of-6) with three assists and a season high 6 boards
- UNCG: Scored a season-best 21 points ... Tied his career-high with nine FG made and played a career-high 37:53.
- BATTLE 4 ATLANTIS: NAMED TO THE FIVE-MAN ALL-TOURNAMENT TEAM ... STANFORD: Just missed his career high with a team-best 25 points ... Made (12) and attempted (15) career highs at the free throw line ... Scored 19 of his 25 points in the second half and the overtimes ... Made a 3-pointer with 2:06 left in regulation to tie the game at 54 ... His layup with 19 seconds left proved to be the game winner ... Played a career-high 41:08 ... UNC: Scored a then career-high 34 points, making a career-high 13 FG (13-of-17) and tied career-high with 4 3's made (4-of-6) ... Scored 20 in the first half, going 8-of-8 from the field (2-of-2 3PT) ... Also led the team with five rebounds.
- FURMAN: After missing the Duke game, came off the bench to play 26:27 ... Scored seven points with two assists and two steals.
- LIPSCOMB: Came off the bench and led the team with 17 points (15 in the first half) ... Made his first three 3's ... Added three rebounds and three assists.
- ACU: Recorded his first career double-double with 25 points and a career-high 11 rebounds ... Played all 20 minutes of the second half, scoring 17 points (7-of-9 FG / 2-of-2 3PT) and grabbing seven rebounds, as Arkansas turned a seven-point halftime deficit into a 10-point win.
- UNCW: His solid game was lost in the shuffle of three other impressive performances ... Scored 18 points (5-of-8 FG / 1-of-2 3PT / 7-of-8 FT).
- @ GEORGIA: Produced his best overall game ... Led the team in scoring 24 points), rebounds (7) and steals (3) while tying for the team lead in assists (3) and blocked shots (3) ... His three blocked shots are a career high and while both his three assists and three steals tied season highs ... Was 10-of-10 at the free throw line and is 1 of 5 Razorbacks to go at least 10-of-10 at the free throw line in an SEC game ... Scored 18 of his points in the second half (going 8-of-8 at the line).
- TEXAS A&M: Had a career-high 35 points including the game winner with 1.1 seconds left to lead Arkansas to the win ... In fact, he scored all nine of Arkansas' final 9 points inside the final 3:43 ... Had career highs in free throws made (17) and attempted (22) ... The 17 FT made ties for 5th all-time in school history and ties for 2nd in SEC game ... The 22 FTA ties for 3rd all-time by a Razorback and ties the record for SEC game. ... Played all 40 minutes ... Tied his career-high with three blocked shots and added five rebounds.
- SOUTH CAROLINA: Led Arkansas with 18 points (2-of-3 3PT and 4-4 FT), 16 coming in the second half.
- KENTUCKY: Just missed a double-double with 11 points and eight rebounds (his 2nd-best total of the season) ... Led the team with three assists and had two steals.
- @ MIZZOU: Led the team with 22 points (8-of-13 FG and 6-of-8 FT) ... Added three steals and two blocked shots ... With the Tigers making a charge, Markk scored 16 of his 22 in the second half with all four of his rebounds and two steals.
- @ LSU: Scored a team-high 20 points, going 7-fo-13 from the field and 5-of-5 at the line ... Also led the team with six rebounds and tied for the lead with two steals.
- **GEORGIA:** Scored 13 points, 11 in the second half, and tied for the team lead with five rebounds and **three steals (tying a season high)** ... Added two assists and two steals ... Scored seven pints inside the final seven minutes with a rebound, assist and a steal.
- @ TEXAS A&M: Scored 26 points, including 22 in the second half ... Made 2-of-3 3PT and 8-of-10 FT ... Dished out a season-high 5 assists ... Added six rebounds.

TDAMON MADY 2022-24 CAME STATS

• MIZZOU: Scored 10 points, making a pair of 3's, while adding seven rebounds and three assists.

					14:11	MUN	11/11	1117	<u> 4043</u>	-24	UA	ME 3	<u> 11:1</u>	Ы										
Opponent	Date	GS	Min	FG	FGA	Pct	3FG	3A	Pct	FT	FTA	Pct	0	D	Tot	Avg	PF	F0	A	TO	Blk	Stl	Pts	Avg
ALCORN	11/06/23	*	21	6	8	.750	4	6	.667	0	0	.000	0	1	1	1.0	0	0	3	1	0	1	16	16.0
GARDNER-WEBB	11/10/23	*	27	6	12	.500	0	2	.000	2	4	.500	0	3	3	2.0	2	0	2	1	1	0	14	15.0
OLD DOMINION	11/13/23	*	21	2	7	.286	1	3	.333	2	2	1.000	0	6	6	3.3	4	0	1	0	0	0	7	12.3
UNC GREENSBORO	11/17/23	*	38	9	15	.600	0	2	.000	3	5	.600	0	2	2	3.0	3	0	1	2	0	3	21	14.5
vs Stanford	11/22/23	*	41	6	15	.400	1	4	.250	12	15	.800	0	- 1	- 1	2.6	4	0	1	1	0	1	25	16.6
vs Memphis	11/23/23	*	26	4	9	.444	0	2	.000	4	5	.800	0	1	1	2.3	3	0	0	1	0	1	12	15.8
vs North Carolina	11/24/23	*	33	13	17	.765	4	6	.667	4	7	.571	0	5	5	2.7	3	0	0	1	1	0	34	18.4
DUKE	11/29/23	Di	NP-Inj																					
FURMAN	12/04/23		26	3	6	.500	0	2	.000	1	2	.500	0	3	3	2.8	3	0	2	4	1	2	7	17.0
vs Oklahoma	12/09/23	*	33	3	7	.429	0	2	.000	2	2	1.000	0	2	2	2.7	3	0	2	1	0	0	8	16.0
vs Lipscomb	12/16/23		31	6	12	.500	3	4	.750	2	2	1.000	0	3	3	2.7	3	0	3	2	1	0	17	16.1
ABILENE CHRISTIAN	12/21/23		35	9	14	.643	2	2	1.000	5	6	.833	2	9	11	3.5		0	2	2	0	0	25	16.9
UNCW	12/30/23	*	24	5	8	.625	1	2	.500	7	8	.875	1	- 1	2	3.3	5	1	1	0	1	1	18	17.0
AUBURN	01/06/24	*	29	3	8	.375	1	3	.333	3	4	.750	1	4	5	3.5	1	0	2	1	0	0	10	16.5
at Georgia	01/10/24	*	36	7	14	.500	0	4	.000	10	10	1.000	0	7	7	3.7	3	0	3	2	3	3	24	17.0
at Florida	01/13/24	*	30	6	14	.429	0	2	.000	0	0	.000	1	3	4	3.7	2	0	2	1	1	2	12	16.7
TEXAS A&M	01/16/24	*	40	8	15	.533	2	3	.667	17	22	.773	0	5	5	3.8	3	0	0	3	3	0	35	17.8
SOUTH CAROLINA	01/20/24	*	32	6	13	.462	2	3	.667	4	4	1.000	0	2	2	3.7	2	0	1	1	0	1	18	17.8
at Ole Miss	01/24/24		NP-III																					
KENTUCKY	01/27/24	*	37	5	17	.294	0	4	.000	1	2	.500	1	7	8	3.9	2	0	3	3	0	2	11	17.4
at Missouri	01/31/24	*	34	8	13	.615	0	0	.000	6	8	.750	0	4	4	3.9	4	0	1	3	2	3	22	17.7
at LSU	02/03/24	*	34	7	13	.538	1	3	.333	5	5	1.000	2	4	6	4.1	2	0	0	1	1	2	20	17.8
GEORGIA	02/10/24	*	39	4	8	.500	0	0	.000	5	8	.625	0	5	5	4.1	1	0	2	2	2	3	13	17.6
TENNESSEE	02/14/24	*	28	4	10	.400	2	6	.333	2	2	1.000	0	2	2	4.0	4	0	1	4	1	3	12	17.3
at Mississippi St.	02/17/24	*	28	2	7	.286	1	3	.333	1	1	1.000	0	3	3	4.0	5	1	0	2	2	1	6	16.8
at Texas A&M	02/20/24	*	36	8	16	.500	2	3	.667	8	10	.800	0	6	6	4.0	3	0	5	3	1	1	26	17.2
MISSOURI	02/24/24	*	36	3	7	.429	2	3	.667	2	4	.500	3	4	7	4.2	2	0	3	0	1	0	10	16.9
Totals		22	795	143	285	.502	29	74	.392	108	138	.783	11	93	104	4.2	69	2	41	42	22	30	423	16.9



MAR	1///	D 40	120	 1 10	144.7	₹

POINT	S	
Season:	35	vs Texas A&M (01/16/24)
Career:	35	vs Texas A&M (01/16/24)
SEC:	35	vs Texas A&M (01/16/24)

FG MADE

Season:	13	vs North Carolina (11/24/23)
Career:	13	vs North Carolina (11/24/23)
SEC:	8 (3x)	LAST at Texas A&M (02/20/24)

FG ATTEMPTED

 Season:
 17 (2x)
 LAST vs Kentucky (01/27/24)

 Career:
 17 (4x)
 LAST vs Kentucky (01/27/24)

 SEC:
 17 vs Kentucky (01/27/24)

3-POINT FG MADE

 Season:
 4 (2x)
 LAST vs North Carolina (11/24/23)

 Career:
 4 (2x)
 LAST vs North Carolina (11/24/23)

 SEC:
 2
 vs Texas A&M (01/16/24)

3-PT FG ATTEMPTS

Career:	8	vs South Carolina (12/05/20)
SEC:	4	at Georgia (01/10/24)
FT MA	DE	
Season:	17	vs Texas A&M (01/16/24)
Career:	17	vs Texas A&M (01/16/24)
SEC:	17	vs Texas A&M (01/16/24)

Season: 6 (2x) LAST vs North Carolina (11/24/23)

FT ATTEMPTED

Season:	22	vs Texas A&M (01/16/24)
Career:	22	vs Texas A&M (01/16/24)
SEC:	22	vs Texas A&M (01/16/24)

REBOUNDS

Galeel.	- 11	A2 Whilelie Cili I2rigii 15/51/52
SEC:	8	vs Kentucky (01/27/24)
ASSIS	TS	
Season:	5	at Texas A&M (02/20/24)
Career:	7	vs Cincinnati (03/14/21)
SEC:	5	at Texas A&M (02/20/24)

vs Abilene Christian 12/21/23

1011/04/4//04

STEALS

Season:	3 (5x)	LAST vs Tennessee (02/14/24)
Career:	4	vs Tulane (02/22/23)
SEC:	3 (4x)	LAST vs Tennessee (02/14/24)

BLOCKED SHOTS

Season:	3 (ZX)	LAST VS Texas A&M (UT/16/24)
Career:	3 (2x)	LAST vs Texas A&M (01/16/24)
SEC:	3 (2x)	LAST vs Texas A&M (01/16/24)

MINUTES

Season:	41:08	vs Stanford (11/22/23)
Career:	41:08	vs Stanford (11/22/23)
SEC:	40:00	vs Texas A&M (01/16/24)

									1. WU	M WAR	N GAL	KEEK.	<u>STATE</u>	<u> </u>)										
Year	GP	GS	Min	Avg	FG	FGA	Pct	3FG	3FGA	Pct	FT	FTA	Pct	Off	Def	Tot	Avg	PF	F0	Ast	TO	Blk	Stl	Pts	Avg
2020-21 (UH)	32	4	642	20.1	85	224	.379	19	73	.260	62	81	.765	24	71	95	3.0	55	1	55	37	5	30	251	7.8
2021-22 (UH) *	7	0	143	20.4	25	55	.455	5	18	.278	16	17	.941	3	14	17	2.4	17	0	17	10	2	10	71	10.1
2022-23 (UH)	37	37	1088	29.4	128	328	.390	29	119	.328	80	102	.784	47	134	181	4.9	71	1	67	45	15	39	375	10.1
2023-24 (ARK)	25	22	795	31.8	143	285	.502	29	74	.392	108	138	.783	11	93	104	4.2	69	2	41	42	22	30	423	16.9
TOTAL	101	63	2668	26.4	381	892	.427	82	284	.289	266	338	.787	85	312	397	3.9	212	4	180	134	44	109	1110	11.0

F/C • 6-10 • 240 • 5th Yr Sr. (1) || Washington, D.C. (Woodrow Wilson HS / Rhode Island)

The 2023-24 season is his final year of collegiate eligibility ... Major: Sociology ... Born on Jan. 31, 2000, in Washington, D.C. ... Son of Maria Mitchell ... Has a twin brother (Makhel) that plays at Little Rock

- Joined the Razorback squad with his twin Makhel for 2022-23 after they played two seasons at Rhode Island and one at Maryland ... Makhel now plays at Little Rock ... Makhi Is the older of the twins by two minutes.
- His season FG% of .662 (104-of-157) in 2022-23 ranks fourth on the Razorback single-season list ... Was 1 of 4 Hogs to play all 36 games in 2022-23 ... Started 31 games

SCORED DOUBLE-DIGITS 7 OF HIS LAST 8 thanks to going 45-of-51 (82.4%) at the free throw line ... Averaging 14. pts and 8.0 rebs with 13 blocked shots and 12 assists

- ^ Streak snapped after scoring 1 point vs Tennessee ... bounced back with a then career-high 21 points at Miss State followed by a career-high 22 at Texas A&M
- Ranks 7th in the SEC with 35 blocked shots and 7th in blocks/gm at 1.30
- ^ Has 27 blocked shots over his last 18 games including six games with three-plus rejections

2023-24 HIGHLIGHTS

- GWU: In 17 minutes, was a team-best +23 ... Had five points, five rebounds, two assists and four blocked shots.
- ODU: Had a double-double (15 points and 10 rebounds) and was 6-of-7 from the field.
- DUKE: Led the team with a +12, making all three of his shots to scored six points.
- LIPSCOMB: Was 6-of-6 from the field and scored 12 points ... Added five rebounds and a blocked shot.
- @ GEORGIA: Tied for the team lead with three assists and three blocked shots.
- @ FLORIDA: Once again had three blocked shots.
- KENTUCKY: Recorded his second double-double of the season with 12 points and 13 rebounds while adding four blocked shots ... Was 8-of-10 at the free throw line.
- @ MIZZOU: Had a career game (on his 24th birthday) in the win with his second-straight double-double (his first time to post double-doubles in back-to-back games) with 19 points and 14 rebounds ... Tied his then career-high with 19 points while making a career-high eight field goals (entered the game with three dunks for the year and had four vs the Tigers) ... His 14 rebounds were his best in an SEC game while ra

Arkansas to a 19-point halftime lead with 14 points and eight rebounds.

- @ LSU: For the third straight game, scored in double figures with 10 points (3-of-4 FG / 4-of-4 FT) and led the team with four assists, tying his SEC high.
- GEORGIA: Pumped in 14 (4-of-6 FG and 6-of-8 FT) with three blocked shots while tying for the team lead with five rebonds ... Scored 10 in the second half (3-of-3 FG) ... INSIDE THE FINAL THREE MINUTES, hit a layup to put Arkansas up one (69-68) with 2:26 left, assisted on a 3-pointer to put Arkansas up two (72-70), made a layup with 54 seconds left to put Arkansas up two (74-72) and got a defensive rebounds then hit two free throws for a five-point Arkansas lead (77-72).
- @ MISS STATE: Scored a then career-high 21 points at Mississippi State with nine rebounds ... Was 8-of-12 from the field and 5-of-5 at the line ... The 8 FG made ties his career high ... Scored 15 of his 21 in the second half, making all five FT, with six of his nine rebounds and both blocked shots ... Made several critical plays in the second half ... With 12:28 left, he converted an old-fashioned 3-point play to tie the game at 46 ... Blocked a shot and made a layup to put the Hogs up two, 48-46 ... With 3:42 left in the game, Mitchell made two free throws to knot the game at 59 ... Had a dunk to square the game at 61 ... With 2:12 left, Mitchell grabbed an offensive rebound and made the putback for a 63-61 Arkansas lead.
- @ TEXAS A&M: Tallied his fourth double-double with 22 points and 13 rebounds ... 22 points was a career high ... Also had career highs at the free throw line for makes (10) and attempts (12) ... and tied an SEC high with four blocked shots ... Had 13 first-half points with five rebounds (4-of-5 FG and 5-of-7 FT).

MAVUI MITCUELL 2022-24 CAME STATS

				Ú.	$M_{\rm L}$	Ŵ	Cill	3 4 4	202	3-24	U	AWE	211	$\pi_{\mathbf{S}}$	1									
Opponent	Date	GS	Min	FG	FGA	Pct	3FG	3A	Pct	FT	FTA	Pct	0	D	Tot	Avg	PF	F0	A	TO	Blk	StI	Pts	Avg
ALCORN	11/06/23		4	0	0	.000	0	0	.000	0	0	.000	0	0	0	0.0	1	0	0	0	0	0	0	0.0
GARDNER-WEBB	11/10/23		17	1	2	.500	0	0	.000	3	4	.750	1	4	5	2.5	1	0	2	1	4	0	5	2.5
OLD DOMINION	11/13/23		30	6	7	.857	0	0	.000	3	5	.600	3	7	10	5.0	1	0	1	0	1	0	15	6.7
UNC GREENSBORO	11/17/23		8	1	1	1.000	0	0	.000	0	0	.000	0	0	0	3.8	4	0	1	2	1	0	2	5.5
vs Stanford	11/22/23	*	17	3	7	.429	0	0	.000	0	0	.000	2	1	3	3.6	0	0	0	1	0	1	6	5.6
vs Memphis	11/23/23	*	17	2	2	1.000	0	0	.000	0	- 1	.000	0	2	2	3.3	4	0	1	2	2	0	4	5.3
vs North Carolina	11/24/23	*	11	2	5	.400	0	0	.000	1	1	1.000	0	1	- 1	3.0	5	1	0	1	0	0	5	5.3
DUKE	11/29/23		10	3	3	1.000	0	0	.000	0	0	.000	0	3	3	3.0	4	0	1	0	0	1	6	5.4
FURMAN	12/04/23		12	4	5	.800	0	0	.000	0	0	.000	1	1	2	2.9	1	0	1	3	0	1	8	5.7
vs Oklahoma	12/09/23		27	2	3	.667	0	0	.000	5	6	.833	1	5	6	3.2	1	0	2	0	3	2	9	6.0
vs Lipscomb	12/16/23		19	6	6	1.000	0	0	.000	0	0	.000	1	4	5	3.4	1	0	0	0	1	0	12	6.5
ABILENE CHRISTIAN	12/21/23		8	0	1	.000	0	0	.000	1	2	.500	0	3	3	3.3	3	0	1	2	1	0	1	6.1
UNCW	12/30/23		3	0	0	.000	0	0	.000	0	0	.000	0	- 1	- 1	3.2	1	0	0	1	2	0	0	5.6
AUBURN	01/06/24		9	1	3	.333	0	0	.000	0	0	.000	0	3	3	3.1	1	0	1	0	0	0	2	5.4
at Georgia	01/10/24	*	23	3	4	.750	0	0	.000	1	1	1.000	1	5	6	3.3	4	0	3	4	3	1	7	5.5
at Florida	01/13/24	*	23	0	3	.000	0	0	.000	0	0	.000	1	3	4	3.4	1	0	0	2	3	0	0	5.1
TEXAS A&M	01/16/24		3	0	0	.000	0	0	.000	0	0	.000	0	0	0	3.2	1	0	1	0	0	0	0	4.8
SOUTH CAROLINA	01/20/24		5	2	3	.667	0	0	.000	0	0	.000	0	1	1	3.1	3	0	1	1	0	0	4	4.8
at Ole Miss	01/24/24		12	2	4	.500	0	0	.000	0	0	.000	1	0	- 1	2.9	3	0	0	1	- 1	0	4	4.7
KENTUCKY	01/27/24		33	2	5	.400	0	0	.000	8	10	.800	4	9	13	3.5	0	0	1	1	4	1	12	5.1
at Missouri	01/31/24		34	8	13	.615	0	0	.000	3	4	.750	5	9	14	4.0	3	0	2	2	0	0	19	5.8
at LSU	02/03/24		29	3	4	.750	0	0	.000	4	4	1.000	0	3	3	3.9	3	0	4	2	0	1	10	6.0
GEORGIA	02/10/24		25	4	6	.667	0	0	.000	6	8	.750	1	4	5	4.0	2	0	1	1	3	0	14	6.3
TENNESSEE	02/14/24		11	0	1	.000	0	0	.000	1	2	.500	1	0	1	3.8	1	0	0	0	0	0	1	6.1
at Mississippi St.	02/17/24		22	8	12	.667	0	1	.000	5	5	1.000	4	5	9	4.0	5	1	1	1	2	2	21	6.7
at Texas A&M	02/20/24		33	6	9	.667	0	0	.000	10	12	.833	5	8	13	4.4	3	0	0	2	4	0	22	7.3
MISSOURI	02/24/24		28	4	8	.500	0	0	.000	5	6	.833	1	5	6	4.4	5	1	3	1	0	1	13	7.5
Totals		5	473	73	117	.624	0	1	.000	56	71	.789	33	87	120	4.4	62	3	28	31	35	11	202	7.5

CAREER DOUBLE-DO	UBLES	(14)
SOPHOMORE (at URI)		(1)
2/02/20 • SETON HALL	11 pts	11 reb
JUNIOR (at URI)		(7)
1/12/21 • BRYANT	11 pts	18 reb
1/27//21 • GEORGIA STATE	10 pts	
2/13/21 • at Milwaukee	16 pts	
01/28/2 • at Dayton		11 reb
02/05/22 • UMÁSS		13 reb
02/12/22 • DAVIDSON	16 pts	
02/19/2 • at George Washington	13 pts	10 reb
SENIOR (at ARK)		(2)
2/06/22 • UNC GREENSBORO	13 pts	14 reb
02/18/23 • FLORIDA	10 pts	10 reb
5th-YR SENIOR (at ARK)		(4)
1/13/23 • OLD DOMINION	15 pts	
01/24/24 • KENTUCKY	# 12 pts	13 reb
01/31/24 • at Missouri	# 19 pts	14 reb
02/2-/24 • at Texas A&M	22 pts	13 rebs
‡ - back-to-back games		
anking as his second-hest car	oor total	Halnad
anking as his second-best car	reer total .	негреа

PAZOREACKS
MAKHI'S PERSONAL BESTS

MA	CCH	rs i	PERS	ONA	LB	ESTS	

POINT	S	
Season:	22	at Texas A&M (02/20/24)
Career:	22	at Texas A&M (02/20/24)
CEC.	22	-t T ACM (02/20/24)

EC:	22	at Texas A&M (02/20/24
FG M/	\DE	
eason:	8 (3x)	LAST at Texas A&M (02/2

Career: 8 (3x) LAST at Texas A&M (02/20/24) 8 (3x) LAST at Texas A&M (02/20/24) **FG ATTEMPTED**

at Missouri (01/31/24)

Career: 13 at Missouri (01/31/24) at Missouri (01/31/24) 3-POINT FG MADE

Season:

Season: Career: 1 (8x) LAST at Vanderbilt (01/14/23)

at Vanderbilt (01/14/23) 3-PT FG ATTEMPTS

Career:		at Saint Joseph's (03/05/22)
SEC:	1 (2x)	LAST at Mississippi State (02/17/24)
FT M/	ADE	
Cascon.	10	at Tavac ASM (02/20/24)

at Texas A&M (02/20/24) at Texas A&M (02/20/24) FT ATTEMPTED

at Texas A&M (02/20/24) Season: Career: 12 (3x) LAST at Texas A&M (02/20/24) at Texas A&M (02/20/24) REBOUNDS

at Miccouri (01/21/24)

Jeason.	17	at missouri (01/31/24)
Career:	18	vs Bryant (11/21/21)
SEC:	14	at Missouri (01/31/24)
ASSIS	TS	
Season:	3	at Georgia (01/10/24)
Carnor	Q	at IIMacc (01/15/22)

vaicti.	0	at 0111a33 (01/13/44)
SEC:	4 (2x)	LAST at LSU (02/3/24)
STEAL	.S	
Season:	2 (2x)	LAST at Mississippi State (02/17/24
		TARE THERE WATER

vaicti.	3 (34)	LM31 V3 UNGM (IL/LI/LL)
SEC:	2	at Mississippi State (02/17/24)
BLOCI	(ED SI	HOTS
Season:	4 (3x)	LAST at Texas A&M (02/20/24)

Season:	4 (3x)	LAST at Texas A&M (02/20/24)
Career:	6	vs Saint Louis (03/03/22)
SEC:	4 (2x)	LAST at Texas A&M (02/20/24)
MINUT	'ES	

Season:		at Missouri (01/31/24)
Career:	35:53	at LSU (12/28/22)
SEC:	35:53	at LSU (12/28/22)

	MAKHI MITCHELL CAREER STATISTICS																								
Year	GP	GS	Min	Avg	FG	FGA	Pct	3FG	3FGA	Pct	FT	FTA	Pct	Off	Def	Tot	Avg	PF I	F0	Ast	TO	Blk	Stl	Pts	Avg
2019-20 (MD)	12	6	111	9.2	12	34	.353	0	0	.000	12	22	.545	10	29	39	3.3	19	0	2	8	8	2	36	3.0
2020-21 (URI)	7	2	112	16.1	12	26	.462	0	0	.000	17	28	.607	6	28	34	4.9	22	1	2	10	4	4	41	5.9
2021-22 (URI)	31	27	749	24.1	121	232	.522	7	23	.304	59	113	.522	50	175	225	7.3	91	2	48	87	43	30	308	9.9
2022-23 (ARK)	36	31	727	20.2	104	157	.662	1	1	1.000	43	66	.652	58	134	192	5.3	97	7	39	33	49	31	252	7.0
2023-24 (ARK)	27	5	473	17.5	73	117	.624	0	1	.000	56	71	.789	33	87	120	4.4	62	3	28	31	35	11	202	7.5
TOTAL	113	71	2172	19.2	322	566	.569	8	25	.320	187	300	.623	157	453	610	5.4	291	13	119	169	139	78	839	7.4

G • 6-6 • 215 • Grad Sr. (1) || Cincinnati, Ohio (Hargrave Military (Va.) Acad. / Cincinnati)

2023-24 is his final year of collegiate eligibility ... Graduated from Cincinnati (2023) - Interdisciplinary Studies ... Pursuing a second undergraduate degree from Arkansas in Arts & Sciences ... Born on Sept. 24, 1999, in Cincinnati, Ohio ... Son of the late Darren Davenport and Sheila Davenport ... Brothers: Michael & Joshua. Sisters: Gabrielle, Naomi & Deborah.

- · Comes to Arkansas after playing four seasons at Cincinnati ... For his career, he played 109 games with 61 starts and averaged 9.7 points (1,060 total) and 4.2 rebounds while shooting 34.7% (205-590) from 3-point range and 78.4% (145-185) from the free throw line
- · Comes from a basketball family with mother Sheila (Morehead State), father Darren (Alcorn State), brother Michael (St. Deborah (Northwest Florida, current) playing college basketball

CAREER DOUBLE-DOUBLES (4)

01/07/21 • at SMU	18 pts	(1) 10 reb
JUNIOR (at Cincy) 01/01/22 • TULANE 02/15/22 • MEMPHIS 02/23/22 • at UCF	19 pts 20 pts 150 pts	(3) 10 reb 11 reb 12 reb

2023-24 HIGHLIGHTS

- DUKE: Drew the start and scored six points thanks to a pair of 3-pointers late in the first half ... The second coming with 24 second left to give Arkansas a one-point lead.
- OKLAHOMA: Scored 12 points, making two 3's and four free throws.
- LIPSCOMB: Had his best stat sheet stuffer game with nine points, four rebounds, three assists and two steals.
- @ GEORGIA: Tied his season high with four rebounds.
- @ FLORIDA: Earned the start and responded with a season-high 13 points, making a pair of 3-pointers and going 5-of-7 at the line ... Tied his season high with three assists.
- SOUTH CAROLINA: Scored eight points, a team-best seven in the first half to keep Arkansas in striking distance.
- @ MISS STATE: Had five rebounds, his best a Razorback, including three offensive ... All four points came off offensive boards, a putback and later two free throws
- @ TEXAS A&M: Scored nine points, making a season-high four field goals and attempting an SEC high 10 shots ... Tied season high with two steals (entered game with six for the season).

	JEREMIAH DAVENPORT 2023-24 GAME STATS																							
Opponent	Date	GS	Min	FG	FGA	Pct	3FG	3A	Pct	FT	FTA	Pct	0	D	Tot	Avg	PF	F0	A	TO	Blk	StI	Pts	Avg
ALCORN	11/06/23		19	1	6	.167	1	6	.167	0	0	.000	2	1	3	3.0	1	0	3	0	1	0	3	3.0
GARDNER-WEBB	11/10/23		12	1	5	.200	1	3	.333	2	2	1.000	1	2	3	3.0	0	0	0	1	1	0	5	4.0
OLD DOMINION	11/13/23		13	1	4	.250	1	2	.500	0	0	.000	0	1	1	2.3	0	0	0	0	0	0	3	3.7
UNC GREENSBORO	11/17/23	*	6	0	1	.000	0	1	.000	0	0	.000	0	0	0	1.8	1	0	0	0	2	0	0	2.8
vs Stanford	11/22/23	*	10	0	1	.000	0	1	.000	0	0	.000	0	0	0	1.4	1	0	0	1	0	0	0	2.2
vs Memphis	11/23/23	DN	P-Inj																					
vs North Carolina	11/24/23		25	3	8	.375	1	5	.200	2	2	1.000	0	1	1	1.3	3	0	1	2	0	1	9	3.3
DUKE	11/29/23	*	15	2	4	.500	2	4	.500	0	0	.000	0	0	0	1.1	0	0	1	0	1	0	6	3.7
FURMAN	12/04/23	*	11	2	4	.500	0	2	.000	0	0	.000	0	0	0	1.0	1	0	1	0	1	1	4	3.8
vs Oklahoma	12/09/23		18	3	6	.500	2	5	.400	4	6	.667	0	1	1	1.0	1	0	0	1	0	1	12	4.7
vs Lipscomb	12/16/23	*	27	3	10	.300	2	6	.333	- 1	2	.500	2	2	4	1.3	1	0	3	1	0	2	9	5.1
ABILÉNE CHRISTIAN	12/21/23	*	5	0	2	.000	0	2	.000	0	0	.000	0	1	1	1.3	1	0	0	0	0	0	0	4.6
UNCW	12/30/23		4	1	2	.500	0	0	.000	0	0	.000	1	0	1	1.3	2	0	0	0	0	0	2	4.4
AUBURN	01/06/24		DNP																					
at Georgia	01/10/24		22	3	7	.429	1	5	.200	0	0	.000	1	3	4	1.5	2	0	1	0	0	0	7	4.6
at Florida	01/13/24	*	25	3	7	.429	2	3	.667	5	7	.714	0	0	0	1.4	1	0	3	0	0	1	13	5.2
TEXAS A&M	01/16/24		15	3	9	.333	2	6	.333	0	0	.000	0	1	1	1.3	2	0	0	1	1	0	8	5.4
OUTH CAROLINA	01/20/24		21	2	6	.333	1	4	.250	3	4	.750	1	0	1	1.3	3	0	1	1	0	0	8	5.6
at Ole Miss	01/24/24		16	1	5	.200	1	5	.200	0	0	.000	0	3	3	1.4	1	0	2	2	0	0	3	5.4
KENTUCKY	01/27/24		13	0	2	.000	0	2	.000	1	2	.500	0	0	0	1.3	0	0	0	0	0	0	1	5.2
at Missouri	01/31/24		14	0	1	.000	0	1	.000	0	0	.000	0	3	3	1.4	4	0	0	2	1	0	0	4.9
at LSU	02/03/24		11	1	4	.250	1	3	.333	2	2	1.000	1	2	3	1.5	4	0	1	1	0	0	5	4.9
GEORGIA	02/10/24	*	3	0	0	.000	0	0	.000	0	0	.000	0	0	0	1.4	0	0	0	1	0	0	0	4.7
TENNESSEE	02/14/24		20	3	5	.600	2	4	.500	0	0	.000	0	0	0	1.4	1	0	0	1	0	0	8	4.8
at Mississippi St.	02/17/24		26	1	6	.167	0	3	.000	2	2	1.000	3	2	5	1.5	3	0	1	0	0	0	4	4.8
at Texas A&M	02/20/24		20	4	10	.400	1	6	.167	0	0	.000	2	1	3	1.6	4	0	0	0	0	2	9	5.0
MISSOURI	02/24/24		16	2	4	.500	1	3	.333	0	0	.000	0	3	3	1.6	2	0	1	0	0	0	5	5.0
Totals		8	387	40	119	.336	22	82	.268	22	29	.759	14	27	41	1.6	39	0	19	15	8	8	124	5.0



S

DAVE	NP(ORT'S PERSONAL BE:	STS
POINT	S		
Season:	13	at Florida (01/13/24)	
Career:	27	vs Tulane (02/26/21)	
SEC:	13	at Florida (01/13/24)	
FG MA	DE		
Season:	4	at Texas A&M (02/20/24)	
Career:	10	vs Tulane (02/26/21)	
SEC:	4	at Texas A&M (02/20/24)	
FG AT	TEM	PTED	

FG AI	IEMPI	ED
Season:	10 (2x)	LAST at Texas A&M (02/20/24)
Career:	16 (2x)	LAST vs East Carolina (02/26/21)
SEC:	10	at Texas A&M (02/20/24)

3-POI	NT FG	MADE
Season:	2 (7x)	LAST vs Tennessee (02/14/24)
Career:	7 (2x)	LAST vs Tulsa (01/20/22)
SEC:	2 (2x)	LAST vs Tennessee (02/14/24)

Season:	7	at Florida (01/13/24)
Career:	11 (2x)	LAST vs Houston (03/11/22)
SEC.	7	at Florida (01/13/24)

FT MADE Season: at Florida (01/13/24) Career: 5 (7x) LAST at Florida (01/13/24) SEC: 5 at Florida (01/13/24)

FT ATTEMPTED

Season:	1	at Florida (UI/13/24)
Career:	9	vs Tulane (01/01/22)
SEC:	7	at Florida (01/13/24)
REBOU	JNDS	
Season:	5	at Mississippi State (02/17/24) at UCF (02/23/22)
Career:	12	at UCF (02/23/22)
SEC:	5	at Mississippi State (02/17/24)
ASSIS	TS	

Season:		LAST at Florida (01/13/24)								
Career:	6 (2x)	LAST vs Louisville (11/23/22)								
SEC:	3	at Florida (01/13/24)								
STEALS										

STEAL	.5	
Season:	2 (2x)	LAST at Texas A&M (02/20/24)
Career:	4	vs SMU (03/12/21)
SEC:	2	at Texas A&M (02/20/24)
DI OCI	TED C	UATE

Season:	2	vs UNC Greensboro (11/17/23)
Career:	2 (4x)	LAST vs UNCG (11/17/23)
SEC:	1 (2x)	LAST at Missouri (01/31/24)

MINU	E2	
Season:	27:11	vs Lipscomb (12/16/23)
Career:	37:16	vs Vanderbilt (03/04/21)
SEC:	25:10	at Florida (01/13/24)

	JEREMIAH DAVENPORT CAREER STATISTICS																								
Year	GP	GS	Min	Avg	FG	FGA	Pct	3FG	3FGA	Pct	FT	FTA	Pct	0ff	Def	Tot	Avg	PF	F0	Ast	TO	Blk	Stl	Pts	Avg
2019-20 (UC)	18	0	122	6.8	10	30	.333	2	14	.143	13	17	.765	6	12	18	1.0	18	0	2	11	0	6	35	1.9
2020-21 (UC)	23	14	656	28.5	96	210	.457	48	127	.378	30	39	.769	29	86	115	5.0	42	0	39	42	3	19	270	11.7
2021-22 (UC)	32	32	861	26.9	144	366	.393	83	231	.359	58	76	.763	53	122	175	5.5	80	2	24	42	11	19	429	13.4
2022-23 (UC)	36	15	919	25.5	105	299	.351	72	218	.330	44	53	.830	38	113	151	4.2	60	2	53	24	11	27	326	9.1
2023-24 (ARK)	25	8	387	15.5	40	119	.336	22	82	.268	22	29	.759	14	27	41	1.6	39	0	19	15	8	8	124	5.0
TOTAL	126	69	2945	23.4	395	1024	.386	227	672	.338	167	214	.780	140	360	500	4.0	239	4	137	134	33	79	1184	9.4

FULL BIO/STATS

G • 6-3 • 175 • Grad. Sr. (1) || Concord, Calif. (De La Salle HS / Lane (Ore.) CC)

@cadearbogast

@cadearbogast

2023-24 is his final year of collegiate eligibility Graduated from Arkansas (2023) - B.S. in Communications

Pursuing a second undergraduate degree from Arkansas in Arts & Sciences

Born on August 23, 2000, in Walnut Creek, Calif. • Son of Peter and Carol Arbogast • Sister: Riley

- Third-year walkon ... Was on scholarship for the spring semester of 2022
- · Named to the 2022-23 SEC Winter Academic Honor Roll ... On the Department's AD Honor Roll (3.5-3.99 GPA) for Fall 2023.

2022-23 (Jr.at Arkansas):

· Scored his first collegiate points - a 3-pointer (1:32 in the 2nd half) that blew the roof off Bud Walton Arena - in the San Jose State win.

2021-22 (So. at Arkansas):

- Came to Arkansas as a walkon but earned a scholarship on Jan. 21 (watch) ... Played in four games, including the NCAA second-round win over New Mexico State ... Grabbed three rebounds and added an assist in the win at Georgia.



	CADE ARBOGAST CAREER STATISTICS																								
Year	GP	GS	Min	Avg	FG	FGA	Pct	3FG	3FGA	Pct	FT	FTA	Pct	Off	Def	Tot	Avg	PF	F0	Ast	TO	Blk	Stl	Pts	Avg
2021-22	4	0	3	0.8	0	4	.000	0	2	.000	0	0	.000	2	1	3	0.8	0	0	1	0	0	0	0	0.0
2022-23	8	0	11	1.4	1	4	.250	1	4	.250	0	0	.000	0	1	- 1	0.1	1	0	0	0	0	0	3	0.4
2023-24	6	0	5	0.8	0	2	.000	0	0	.000	0	0	.000	0	0	0	0.0	1	0	0	0	0	0	0	0.0
TOTAL	19	0	21	1.1	1	10	.100	1	6	.167	0	0	.000	2	2	4	0.2	2	0	1	0	0	0	3	0.2

⋘ LAWSON BLAKE

FULL BIO/STATS



X @lawsonblake

@lawson.blake

Including 2023-24, has TWO years of collegiate eligibility Major: Exercise Science

Born on January 3, 2002, in San Antonio, Texas Son of Larry and Allison Blake • Siblings: Carolina, Walker and Macey

- · Third-year walkon
- Participated in the SEC Leadership Council in the summer of 2023.
- Named to the SEC First-Year Academic Honor Roll (2021-22) and the 2022-23 SEC Winter Academic Honor Roll.

F • 6-10 • 240 • Jr. (2) || Fayetteville, Ark. (Link Year (Mo.) Prep)

• Made the University's Chancellor's List (4.0 GPA) and the Department's Champions Honor Roll (4.0 GPA) for Fall 2022 and Fall 2023.

2023-24 (Junior):

• Grabbed a rebound and went 1-for-2 at the line versus Alcorn State

2022-23 (Sophomore):

· Played in nine games ... Scored his first career points in the win over Georgia, converting an old-fashion, 3-point play with 27 seconds left ... Grabbed his first career rebound in the win over Fordham ... Had a career-high two boards versus UNC Asheville.

2021-22 (Freshman):

· Made the team as a walkon ... Played in five games, including Arkansas' second-round NCAA Tournament win over New Mexico State.



	LAWSON BLAKE CAREER STATISTICS																								
Year	GP	GS	Min	Avg	FG	FGA	Pct	3FG	3FGA	Pct	FT	FTA	Pct	0ff	Def	Tot	Avg	PF	F0	Ast	TO	Blk	Stl	Pts	Avg
2021-22	5	0	5	1.0	0	0	.000	0	0	.000	0	0	.000	0	0	0	0.0	0	0	0	0	0	0	0	0.0
2022-23	9	0	13	1.4	1	4	.250	0	0	.000	1	3	.333	1	3	4	0.4	1	0	0	1	0	0	3	0.3
2023-24	4	0	2	0.5	0	0	.000	0	0	.000	1	2	.500	0	1	1	0.3	0	0	0	0	0	0	1	0.3
TOTAL	18	0	20	1.1	1	4	.250	0	0	.000	2	5	.400	1	4	5	0.3	1	0	0	1	0	0	4	0.2

ARKANSAS RAZORBACKS

2023-24 SEASON RESULTS & LEADERS

RECORD:	OVERALL	HOME	AWAY	NEUTRAL
ALL GAMES	14-13	10-5	2-5	2-3
CONFERENCE	5-9	3-4	2-5	0-0
NON-CONFERENCE	9-4	7-1	0-0	2-3

DATE	TIME (CT)	RA	NK	OPPONENT	TV		RESULT	ATTEND	RECORD	(SEC)	HIGH POINTS	HIGH REBOUNDS
11/06/23	7:00 pm	14/14	/	ALCORN	SEC Network Plus	W	93-59	19200	1-0		(21)Khalif Battle	(8)Jalen Graham
11/10/23	7:00 pm	14/14	/	GARDNER-WEBB	SEC Network Plus	W	86-68	19200	2-0		(21)Khalif Battle	(7)Trevon Brazile
11/13/23	7:00 pm	14/14	/	OLD DOMINION	SEC Network Plus	W	86-77	19200	3-0		(17)El Ellis	(10)Makhi Mitchell
11/17/23	7:00 pm	14/14	/	UNC GREENSBORO	SEC Network Plus		72-78 L	19200	3-1		(21)Tramon Mark	(9)Trevon Brazile
11/22/23	7:30 pm	+ 20/RV	/	vs Stanford	ESPNU	20T W	77-74	820	4-1		(25)Tramon Mark	(17)Trevon Brazile
11/23/23	5:00 pm	+ 20/RV	RV/RV	vs Memphis	ESPN		79-84 L	982	4-2		(21)Khalif Battle	(10)Trevon Brazile
11/24/23	1:00 pm	+ 20/RV	14/14	vs North Carolina	ESPN2		72-87 L	1456	4-3		(34)Tramon Mark	(5)Tramon Mark
11/29/23	8:25 pm	% RV/RV	7/7	DUKE	ESPN	W	80-75	√ 20344	5-3		(21)Khalif Battle	(11)Trevon Brazile
12/04/23	7:00 pm	RV/	/	FURMAN	SEC Network Plus	W	97-83	19200	6-3		(25)Khalif Battle	(10)Davonte Davis
12/09/23	3:00 pm	@ RV/	19/22	vs Oklahoma	ESPN2		70-79 L	17485	6-4		(13)Khalif Battle	(6)Makhi Mitchell
12/16/23	5:15 pm	&/	/	vs Lipscomb	SEC Network Plus	W	69-66	16361	7-4		(17)Tramon Mark	(6)Trevon Brazile
12/21/23	6:00 pm	/	/	ABILENE CHRISTIAN	SEC Network	W	83-73	19200	8-4		(25)Tramon Mark	(11)Tramon Mark
12/30/23	4:00 pm	/	/	UNCW	SEC Network	W	106-90	19200	9-4		(32)Keyon Menifield Jr.	(8)Trevon Brazile
01/06/24	1:00 pm	*/	25/24	AUBURN	ESPN2		51-83 L	19200	9-5	0-1	(14)Keyon Menifield Jr.	(7)Trevon Brazile
01/10/24	9:00 pm	*/	/	at Georgia	ESPNU		66-76 L	7820	9-6	0-2	(24)Tramon Mark	(7)Tramon Mark
01/13/24	4:00 pm	*/	/	at Florida	ESPN		68-90 L	10445	9-7	0-3	(14)Layden Blocker	(7)Trevon Brazile
01/16/24	8:00 pm	*/	/	TEXAS A&M	SEC Network	W	78-77	19200	10-7	1-3	(35)Tramon Mark	(6)Davonte Davis (6)El Ellis
01/20/24	12:00 pm	*/	RV/	SOUTH CAROLINA	SEC Network		64-77 L	19200	10-8	1-4	(18)Tramon Mark	(7)Chandler Lawson
01/24/24	8:00 pm	*/	RV/RV	at Ole Miss	ESPNU		51-77 L	8207	10-9	1-5	(11)Khalif Battle	(4)Trevon Brazile (4)Khalif Battle
01/27/24	5:00 pm	*/	6/6	KENTUCKY	ESPN		57-63 L	19200	10-10	1-6	(12)Makhi Mitchell	(13)Makhi Mitchell
01/31/24	7:30 pm	*/	/	at Missouri	SEC network	W	91-84	11020	11-10	2-6	(22)Tramon Mark	(14)Makhi Mitchell
02/03/24	11:00 am	*/	/	at LSU	ESPN2		74-95 L	7880	11-11	2-7	(20)Tramon Mark	(6)Tramon Mark
02/10/24	5:00 pm	*/	/	GEORGIA	SEC Network	W	78-75	19200	12-11	3-7	(15)Keyon Menifield Jr. (15)El Ellis	(5)Tramon Mark (5)El Ellis (5)Makhi Mitchell
02/14/24	8:00 pm	*/	8/9	TENNESSEE	ESPN2		63-92 L	19200	12-12	3-8	(12)Tramon Mark	(7)Jalen Graham
02/17/24	1:00 pm	*/	/	at Mississippi St.	ESPNU		67-71 L	9219	12-13	3-9	(21)Makhi Mitchell	(9)Makhi Mitchell
02/20/24		*/	/	at Texas A&M	ESPN	W	78-71	8789	13-13	4-9	(26)Tramon Mark	(13)Makhi Mitchell
02/24/24	11:00 am	*/	/	MISSOURI	ESPN2	W	88-73	19200	14-13	5-9	(42)Khalif Battle	(9)Davonte Davis

√ - Bud Walton Arena Record

Home Games in CAPS | * - Southeastern Conference game | + Bad Boy Mowers Battle 4 Atlantis (Paradise Island, Bahamas - Imperial Arena) | % - SEC/ACC Challenge | @ - played in Tulsa, Okla. (BOK Center) | & - played in North Little Rock (Simmons Bank Arena) | ^ - SEC Tournament (Nashville, Tenn. - Bridgestone Arena) |

ATTENDANCE SUMMARY	GAMES	TOTALS	AVG/GAME
HOME	15	289144	19276
AWAY	7	63380	9054
NEUTRAL	5	37104	7421
TOTAL	27	389628	14431

ARKANSAS RAZORBACKS

2023-24 COMBINED REPORT

RECORD:	OVERALL	HOME	AWAY	NEUTRAL
ALL GAMES	14-13	10-5	2-5	2-3
CONFERENCE	5-9	3-4	2-5	0-0
NON-CONFERENCE	9-4	7-1	0-0	2-3

						• T	OTAI	. •	•	3-P	rs •				• R	EB0	UND	S •								
##	Player	GP (GS	Min	Avg	FG	FGA	Pct	3FG	FGA	Pct	FT	FTA	Pct	Off	Def	Tot	Avg	PF	FO	Α	TO	Blk	Stl	Pts	Avg
12	Tramon Mark	25	22	795	31.8	143	285	.502	29	74	.392	108	138	.783	11	93	104	4.2	69	2	41	42	22	30	423	16.9
0	Khalif Battle	26	7	563	21.7	78	206	.379	38	101	.376	113	134	.843	4	63	67	2.6	59	3	30	26	3	16	307	11.8
2	Trevon Brazile	20	18	527	26.4	57	123	.463	18	52	.346	37	53	.698	33	91	124	6.2	40	1	10	35	24	14	169	8.5
1	Keyon Menifield Jr.	14	4	271	19.4	36	96	.375	13	41	.317	26	35	.743	4	25	29	2.1	17	0	22	21	4	5	111	7.9
15	Makhi Mitchell	27	5	473	17.5	73	117	.624	0	1	.000	56	71	.789	33	87	120	4.4	62	3	28	31	35	11	202	7.5
11	Jalen Graham	20	5	296	14.8	66	116	.569	0	1	.000	16	37	.432	25	35	60	3.0	40	1	13	16	21	11	148	7.4
4	Davonte Davis	24	22	692	28.8	53	145	.366	14	56	.250	28	38	.737	20	72	92	3.8	62	0	53	26	1	15	148	6.2
3	El Ellis	25	16	487	19.5	49	136	.360	14	49	.286	34	44	.773	7	41	48	1.9	25	1	42	36	3	10	146	5.8
24	Jeremiah Davenport	25	8	387	15.5	40	119	.336	22	82	.268	22	29	.759	14	27	41	1.6	39	0	19	15	8	8	124	5.0
8	Chandler Lawson	27	21	402	14.9	44	86	.512	6	14	.429	12	24	.500	22	70	92	3.4	49	1	18	12	27	9	106	3.9
6	Layden Blocker	26	5	355	13.7	31	75	.413	2	15	.133	36	58	.621	20	21	41	1.6	46	1	27	19	7	21	100	3.8
5	Joseph Pinion	17	1	102	6.0	12	30	.400	5	18	.278	16	18	.889	1	10	11	0.6	12	0	3	6	6	4	45	2.6
10	Baye Fall	9	0	45	5.0	1	2	.500	0	0	.000	5	15	.333	5	7	12	1.3	10	1	0	6	6	3	7	0.8
7	Denijay Harris	11	1	48	4.4	2	4	.500	0	0	.000	3	8	.375	4	5	9	8.0	4	0	3	3	1	0	7	0.6
45	Lawson Blake	4	0	2	0.5	0	0	.000	0	0	.000	1	2	.500	0	1	1	0.3	0	0	0	0	0	0	1	0.3
21	Cade Arbogast	6	0	5	8.0	0	2	.000	0	0	.000	0	0	.000	0	0	0	0.0	1	0	0	0	0	0	0	0.0
	TEAM														37	56	93	3.4	0	_		21			0	
	Arkansas	27				685	1542	.444	161	504	.319	513	704	.729	240	704	944	35.0	535	14	309	315	168	157	2044	75.7
	Opponents	27				718	1656	.434	200	582	.344	461	629	.733	302	686	988	36.6	570	-	344	298	80	166	2097	77.7

Team Statistics		ARK		OP	<u>P</u>
SCORING		2044		209	7
Points per game		75.7		77.	7
Scoring margin		-2.0		-	
FIELD GOALS-ATT		685-154	12	718-1	656
Field goal pct		.444		.43	4
3 POINT FG-ATT		161-50	4	200-5	582
3-point FG pct		.319		.34	4
3-pt FG made per game		6.0		7.4	1
FREE THROWS-ATT		513-70	4	461-6	529
Free throw pct		.729		.73	3
F-Throws made per game		19.0		17.	1
REBOUNDS		944		988	В
Rebounds per game		35.0		36.	6
Rebounding margin		-1.6		-	
ASSISTS		309		344	4
Assists per game		11.4		12.	7
TURNOVERS		315		298	8
Turnovers per game		11.7		11.	0
Turnover margin		-0.6		-	
Assist/turnover ratio		1.0		1.2	2
STEALS		157		160	6
Steals per game		5.8		6.1	
BLOCKS		168		80)
Blocks per game		6.2		3.0)
ATTENDANCE		28914	4	1004	84
Home games-Avg/Game		15-1927	76	7-90	54
Neutral site-Avg/Game		-		5-74	21
SCORE BY PERIODS:	1st	2nd	ОТ	OT2	<u>Total</u>
Arkansas	930	1096	7	11	2044
Opponents	935	1147	7	8	2097

		Ark.				
	Date	Rank	Opponent	Result	Score	Attend
	11/06/23	14/14	ALCORN	W	93-59	19200
	11/10/23	14/14	GARDNER-WEBB	W	86-68	19200
	11/13/23	14/14	OLD DOMINION	W	86-77	19200
	11/17/23	14/14	UNC GREENSBORO	L	72-78	19200
+	11/22/23	20/RV	vs Stanford	20T W	77-74	820
+	11/23/23	20/RV	vs Memphis	L	79-84	982
+	11/24/23	20/RV	vs #14/14 North Carolina	L	72-87	1456
%	11/29/23	RV/RV	#7/7 DUKE	W	80-75	√ 20344
	12/04/23	RV/	FURMAN	W	97-83	19200
@	12/09/23	RV/	vs #19/22 Oklahoma	L	70-79	17485
&	12/16/23	/	vs Lipscomb	W	69-66	16361
	12/21/23	/	ABILENE CHRISTIAN	W	83-73	19200
	12/30/23	/	UNCW	W	106-90	19200
*	01/06/24	/	#25/24 AUBURN	L	51-83	19200
*	01/10/24	/	at Georgia	L	66-76	7820
*	01/13/24	/	at Florida	L	68-90	10445
*	01/16/24	/	TEXAS A&M	W	78-77	19200
*	01/20/24	/	RV/ SOUTH CAROLINA	L	64-77	19200
*	01/24/24	/	at #RV/RV Ole Miss	L	51-77	8207
*	01/27/24	/	#6/6 KENTUCKY	L	57-63	19200
*	01/31/24	/	at Missouri	W	91-84	11020
*	02/03/24	/	at LSU	L	74-95	7880
*	02/10/24	/	GEORGIA	W	78-75	19200
*	02/14/24	/	#8/9 TENNESSEE	L	63-92	19200
*	02/17/24	/	at Mississippi St.	L	67-71	9219
*	02/20/24	/	at Texas A&M	W	78-71	8789
*	02/24/24	/	MISSOURI	W	88-73	19200

^{* =} SEC game || + Bad Boy Mowers Battle 4 Atlantis (Paradise Island, Bahamas (Imperial Arena) || % - Big 12/SEC Challenge @ - played in Tulsa, Okla. (BOK Center) || & - played in North Little Rock (Simmons Bank Arena)

* - SEC Tournament (Nashville, Tenn. - Bridgestone Arena)

ARKANSAS RAZORBACKS 2023-24 SEASON STATISTICS • ALL GAMES



RECORD:	OVERALL	HOME	AWAY	NEUTRAL
ALL GAMES	14-13	10-5	2-5	2-3
CONFERENCE	5-9	3-4	2-5	0-0
NON-CONFERENCE	9-4	7-1	0-0	2-3

HON COM ENEMCE		• •																						
				• T	0 T A I	L •	• ;	3 - P T	S •				• R	EB0	UND	S •								
## Player	GPGS	Min	Avg	FG	FGA	Pct	3FG	FGA	Pct	FT	FTA	Pct	Off	Def	Tot	Avg	PF	FO	Α	TO	Blk	St	Pts	Avg
12 Tramon Mark	25 22	795	31.8	143	285	.502	29	74	.392	108	138	.783	11	93	104	4.2	69	2	41	42	22	30	423	16.9
0 Khalif Battle	26 7	563	21.7	78	206	.379	38	101	.376	113	134	.843	4	63	67	2.6	59	3	30	26	3	16	307	11.8
2 Trevon Brazile	20 18	527	26.4	57	123	.463	18	52	.346	37	53	.698	33	91	124	6.2	40	1	10	35	24	14	169	8.5
1 Keyon Menifield Jr.	14 4	271	19.4	36	96	.375	13	41	.317	26	35	.743	4	25	29	2.1	17	0	22	21	4	5	111	7.9
15 Makhi Mitchell	27 5	473	17.5	73	117	.624	0	1	.000	56	71	.789	33	87	120	4.4	62	3	28	31	35	11	202	7.5
11 Jalen Graham	20 5	296	14.8	66	116	.569	0	1	.000	16	37	.432	25	35	60	3.0	40	1	13	16	21	11	148	7.4
4 Davonte Davis	24 22	692	28.8	53	145	.366	14	56	.250	28	38	.737	20	72	92	3.8	62	0	53	26	1	15	148	6.2
3 El Ellis	25 16	487	19.5	49	136	.360	14	49	.286	34	44	.773	7	41	48	1.9	25	1	42	36	3	10	146	5.8
24 Jeremiah Davenport	25 8	387	15.5	40	119	.336	22	82	.268	22	29	.759	14	27	41	1.6	39	0	19	15	8	8	124	5.0
8 Chandler Lawson	27 21	402	14.9	44	86	.512	6	14	.429	12	24	.500	22	70	92	3.4	49	1	18	12	27	9	106	3.9
6 Layden Blocker	26 5	355	13.7	31	75	.413	2	15	.133	36	58	.621	20	21	41	1.6	46	1	27	19	7	21	100	3.8
5 Joseph Pinion	17 1	102	6.0	12	30	.400	5	18	.278	16	18	.889	1	10	11	0.6	12	0	3	6	6	4	45	2.6
10 Baye Fall	9 0	45	5.0	1	2	.500	0	0	.000	5	15	.333	5	7	12	1.3	10	1	0	6	6	3	7	0.8
7 Denijay Harris	11 1	48	4.4	2	4	.500	0	0	.000	3	8	.375	4	5	9	0.8	4	0	3	3	1	0	7	0.6
45 Lawson Blake	4 0	2	0.5	0	0	.000	0	0	.000	1	2	.500	0	1	1	0.3	0	0	0	0	0	0	1	0.3
21 Cade Arbogast	6 0	5	0.8	0	2	.000	0	0	.000	0	0	.000	0	0	0	0.0	1	0	0	0	0	0	0	0.0
TEAM													37	56	93	3.4	0			21			0	
Arkansas	27			685 ′	1542	.444	161	504	.319	513	704	.729	240	704	944	35.0	535	14	309	315	168	157	2044	75.7
Opponents	27			718 ′	1656	.434	200	582	.344	461	629	.733	302	686	988	36.6	570	-	344	298	80	166	2097	77.7
SCORE BY PERIODS:	1st	2nd	ОТ	0Т2	,	Total																		
	930	1096	7	11		2044																		
	935	1147	7	8		2097																		

DEADBALL REBOUNDS: DEF

0FF 110 89 TOTAL 121 100 11 11 Arkansas **Opponents**

ARKANSAS RAZORBACKS



	٠.																			_	$\overline{}$	
		•	TOTA	L •	• 3	3 - P T	S •				• R	EB0	UND	S •								
GPGS	Min A	vg F	G FGA	Pct	3FG	FGA	Pct	FT	FTA	Pct	Off	Def	Tot	Avg	PF	0	Α	TO	Blk	St	Pts	Avg
13 13	439 3	3.8 7	1 155	.458	13	37	.351	64	80	.800	8	56	64	4.9	34	1	23	26	17	21	219	16.8
13 7	258 19	9.8 3	3 94	.351	14	44	.318	41	48	.854	3	27	30	2.3	23	1	15	6	3	10	121	9.3
14 2	290 2	0.7 4	3 75	.573	0	1	.000	43	52	.827	24	55	79	5.6	35	2	18	18	20	6	129	9.2
11 5	187 1	7.0 4	0 76	.526	0	1	.000	10	26	.385	13	18	31	2.8	27	1	10	11	13	10	90	8.2
11 3	189 1	7.2 2	3 71	.324	10	30	.333	10	14	.714	1	15	16	1.5	13	0	13	14	4	5	66	6.0
7 5	167 2	3.9 1	3 35	.371	3	17	.176	12	18	.667	6	29	35	5.0	9	0	1	11	5	4	41	5.9
12 8	265 2	2.1 2	3 67	.343	8	25	.320	14	18	.778	4	20	24	2.0	14	1	16	20	1	6	68	5.7
13 2	222 1	7.1 2	3 66	.348	12	45	.267	13	17	.765	8	18	26	2.0	27	0	10	9	2	3	71	5.5
11 9	284 2	5.8 1	9 55	.345	4	21	.190	10	12	.833	6	26	32	2.9	29	0	16	10	1	6	52	4.7
8 0	65	8.1	8 19	.421	4	12	.333	9	9	1.000	1	7	8	1.0	7	0	3	5	4	1	29	3.6
14 3	173 1	2.4 1	3 40	.325	2	11	.182	18	30	.600	11	7	18	1.3	21	0	12	8	3	9	46	3.3
14 12	206 1	4.7 1	5 37	.405	3	7	.429	4	10	.400	7	31	38	2.7	24	1	12	5	7	4	37	2.6
5 0	22	4.4	0 (.000	0	0	.000	3	7	.429	2	0	2	0.4	2	0	0	2	1	0	3	0.6
6 1	32	5.3	1 2	.500	0	0	.000	0	0	.000	1	1	2	0.3	3	0	0	0	1	0	2	0.3
3 0	1 (0.3	0 (.000	0	0	.000	0	0	.000	0	0	0	0.0	0	0	0	0	0	0	0	0.0
2 0	0	0.0	0 (.000	0	0	.000	0	0	.000	0	0	0	0.0	0	0	0	0	0	0	0	0.0
											23	26	49	3.5	0			10			0	
14		32	5 792	.410	73	251	.291	251	341	.736	118	336	454	32.4	268	7	149	155	82	85	974	69.6
14		37	7 839	.449	102	288	.354	248	323	.768	161	377	538	38.4	284	-	179	151	60	81	1104	78.9
	13 13 13 7 14 2 11 5 11 3 7 5 12 8 13 2 11 9 8 0 14 3 14 12 5 0 6 1 3 0 2 0	13 13 439 3 13 7 258 19 14 2 290 20 11 5 187 1 11 3 189 1 7 5 167 2 12 8 265 2 13 2 222 1 11 9 284 2 8 0 65 6 14 3 173 1 14 12 206 1 5 0 22 6 6 1 32 5 3 0 1 0 2 0 0 0	GPGS Min Avg FC 13 13 439 33.8 7 13 7 258 19.8 3 14 2 290 20.7 4 11 5 187 17.0 4 11 3 189 17.2 2 7 5 167 23.9 1 12 8 265 22.1 2 13 2 222 17.1 2 11 9 284 25.8 1 8 0 65 8.1 6 14 3 173 12.4 1 14 12 206 14.7 1 5 0 22 4.4 6 6 1 32 5.3 3 0 1 0.3 2 0 0 0.0	GPGS Min Avg FG FGA 13 13 439 33.8 71 155 13 7 258 19.8 33 94 14 2 290 20.7 43 75 11 5 187 17.0 40 76 11 3 189 17.2 23 71 7 5 167 23.9 13 35 12 8 265 22.1 23 67 13 2 222 17.1 23 66 11 9 284 25.8 19 55 8 0 65 8.1 8 19 14 3 173 12.4 13 40 14 12 206 14.7 15 37 5 0 22 4.4 0 0 6 1 32 5.3 1 2 3 0 1 0.3 0 0 2 0 0 0.0 0 0	13 13 439 33.8 71 155 .458 13 7 258 19.8 33 94 .351 14 2 290 20.7 43 75 .573 11 5 187 17.0 40 76 .526 11 3 189 17.2 23 71 .324 7 5 167 23.9 13 35 .371 12 8 265 22.1 23 67 .343 13 2 222 17.1 23 66 .348 11 9 284 25.8 19 55 .345 8 0 65 8.1 8 19 .421 14 3 173 12.4 13 40 .325 14 12 206 14.7 15 37 .405 5 0 22 4.4 0 0 .000 6 1 32 5.3 1 2 .500 3 0 1 0.3 0 0 .000 2 0 0 0 0 0 .000	GPGS Min Avg FG FGA Pct 3FG 13 13 439 33.8 71 155 .458 13 13 7 258 19.8 33 94 .351 14 14 2 290 20.7 43 75 .573 0 11 5 187 17.0 40 76 .526 0 11 3 189 17.2 23 71 .324 10 7 5 167 23.9 13 35 .371 3 12 8 265 22.1 23 67 .343 8 13 2 222 17.1 23 66 .348 12 11 9 284 25.8 19 55 .345 4 8 0 65 8.1 8 19 .421 4 14 3 <	GPGS Min Avg FG FGA Pct 3FG FGA 13 13 439 33.8 71 155 .458 13 37 13 7 258 19.8 33 94 .351 14 44 14 2 290 20.7 43 75 .573 0 1 11 5 187 17.0 40 76 .526 0 1 11 3 189 17.2 23 71 .324 10 30 7 5 167 23.9 13 35 .371 3 17 12 8 265 22.1 23 67 .343 8 25 13 2 222 17.1 23 66 .348 12 45 11 9 284 25.8 19 55 .345 4 21 8	GPGS Min Avg FG FGA Pct 3FG FGA Pct 13 13 439 33.8 71 155 .458 13 37 .351 13 7 258 19.8 33 94 .351 14 44 .318 14 2 290 20.7 43 75 .573 0 1 .000 11 5 187 17.0 40 76 .526 0 1 .000 11 3 189 17.2 23 71 .324 10 30 .333 7 5 167 23.9 13 35 .371 3 17 .176 12 8 265 22.1 23 67 .343 8 25 .320 13 2 222 17.1 23 66 .348 12 45 .267 11	GPGS Min Avg FG FGA Pct 3FG FGA Pct FT 13 13 439 33.8 71 155 .458 13 37 .351 64 13 7 258 19.8 33 94 .351 14 44 .318 41 14 2 290 20.7 43 75 .573 0 1 .000 43 11 5 187 17.0 40 76 .526 0 1 .000 10 11 3 189 17.2 23 71 .324 10 30 .333 10 7 5 167 23.9 13 35 .371 3 17 .176 12 12 8 265 22.1 23 67 .343 8 25 .320 14 13 2 222 17.1 23<	GPGS Min Avg FG FGA Pct 3FG FGA Pct 3FG FGA Pct FT FTA 13 13 439 33.8 71 155 .458 13 37 .351 64 80 13 7 258 19.8 33 94 .351 14 44 .318 41 48 14 2 290 20.7 43 75 .573 0 1 .000 43 52 11 5 187 17.0 40 76 .526 0 1 .000 10 26 11 3 189 17.2 23 71 .324 10 30 .333 10 14 7 5 167 23.9 13 35 .371 3 17 .176 12 18 12 8 265 22.1 23 67 .34	GPGS Min Avg FG FGA Pct 3FG FGA Pct 3FG FGA Pct 13 13 439 33.8 71 155 .458 13 37 .351 64 80 .800 13 7 258 19.8 33 94 .351 14 44 .318 41 48 .854 14 2 290 20.7 43 75 .573 0 1 .000 43 52 .827 11 5 187 17.0 40 76 .526 0 1 .000 10 26 .385 11 3 189 17.2 23 71 .324 10 30 .333 10 14 .714 7 5 167 23.9 13 35 .371 3 17 .176 12 18 .667 12 8 265 22.1	GPGS Min Avg FG FGA Pct 3FG FGA Pct 3FG FGA Pct Off 13 13 439 33.8 71 155 .458 13 37 .351 64 80 .800 8 13 7 258 19.8 33 94 .351 14 44 .318 41 48 .854 3 14 2 290 20.7 43 75 .573 0 1 .000 43 52 .827 24 11 5 187 17.0 40 76 .526 0 1 .000 10 26 .385 13 11 3 189 17.2 23 71 .324 10 30 .333 10 14 .714 1 7 5 167 23.9 13 35 .371 3 17 .176 <	GPGS Min Avg FG FGA Pct 3FG FGA Pct 3FG FGA Pct 3FG FGA Pct FT FT Pct Off Def 13 13 439 33.8 71 155 .458 13 37 .351 64 80 .800 8 56 13 7 258 19.8 33 94 .351 14 44 .318 41 48 .854 3 27 14 2 290 20.7 43 75 .573 0 1 .000 10 26 .385 13 18 11 5 187 17.0 40 76 .526 0 1 .000 10 26 .385 13 18 11 3 189 17.2 23 71 .324 10 30 .333 10 14 .714 1 15	GPGS Min Avg FG FGA Pct 3FG FGA Pct 3FG FGA Pct FG FGA Pct 3FG FGA Pct FT FTA Pct Off Def Tot 13 13 439 33.8 71 155 .458 13 37 .351 64 80 .800 8 56 64 13 7 258 19.8 33 94 .351 14 44 .318 41 48 .854 3 27 30 14 2 290 20.7 43 75 .573 0 1 .000 10 26 .385 13 18 31 11 5 187 17.0 40 76 .526 0 1 .000 10 26 .385 13 18 31 11 3 17.22.3 67 .343 8 25	GPGS Min Avg FG FGA Pct 3FG FGA Pct 3FG FGA Pct 3FG FGA Pct FT FTA Pct Off Def Tot Avg 13 13 439 33.8 71 155 .458 13 37 .351 64 80 .800 8 56 64 4.9 13 7 258 19.8 33 94 .351 14 44 .318 41 48 .854 3 27 30 2.3 14 2 290 20.7 43 75 .573 0 1 .000 10 26 .385 13 18 31 2.8 11 5 187 17.0 40 76 .526 0 1 .000 10 26 .385 13 18 31 2.8 11 5 167 23.9 13	GPGS Min Avg FG FGA Pct 3FG FGA Pct FG FGA Pct FT FT FT Pct Off Def Tot Avg PF 13 13 439 33.8 71 155 .458 13 37 .351 64 80 .800 8 56 64 4.9 34 13 7 258 19.8 33 94 .351 14 44 .318 41 48 .854 3 27 30 2.3 23 14 2 290 20.7 43 75 .573 0 1 .000 10 26 .385 13 18 31 2.8 27 11 5 187 17.0 40 76 .526 0 1 .000 10 26 .385 13 18 31 2.8 27 11 3 17.2	GPGS Min Avg FG FGA Pct 3FG FGA Pct 3FG FGA Pct FT FTA Pct Off Def Tot Avg PFFO 13 13 439 33.8 71 155 .458 13 37 .351 64 80 .800 8 56 64 4.9 34 1 13 7 258 19.8 33 94 .351 14 44 .318 41 48 .854 3 27 30 2.3 23 1 14 2 290 20.7 43 75 .573 0 1 .000 10 26 .385 13 18 31 2.8 27 1 11 5 187 17.0 40 76 .526 0 1 .000 10 26 .385 13 18 31 2.8 27 1 <td>GPGS Min Avg FG FGA Pct 3FG FGA Pct FT FTA Pct Off Def Tot Avg PFO A 13 13 439 33.8 71 155 .458 13 37 .351 64 80 .800 8 56 64 4.9 34 1 23 13 7 258 19.8 33 94 .351 14 44 .318 41 48 .854 3 27 30 2.3 23 1 15 14 2 290 20.7 43 75 .573 0 1 .000 10 26 .385 13 18 31 2.8 27 1 10 11 3 189 17.2 23 71 .324 10 30 .333 10 14 .714 1 15 16 1.5 13 17</td> <td>GPGS Min Avg FG FGA Pct 3FG FGA Pct FT FTA Pct Off Def Tot Avg PFFO A TO 13 13 439 33.8 71 155 .458 13 37 .351 64 80 .800 8 56 64 4.9 34 1 23 26 13 7 258 19.8 33 94 .351 14 44 .318 41 48 .854 3 27 30 2.3 23 1 15 6 14 2 290 20.7 43 75 .573 0 1 .000 43 52 .827 24 55 79 5.6 35 2 18 18 11 5 187 17.0 40 76 .526 0 1 .000 10 26 .385 13 18 31 2.8 27 1 10 11 11 3 189 17.2 23 71 .324 10 30 .333 10 14 .714 1 15 16 1.5 13 0 13 14 7 5 167 23.9 13 35 .371 3 17 .176 12 18 .667 6 29 35 5.0 9 0 1 11 12 8 265 22.1 23 67 .343 8 25 .320 14 18 .778 4 20 24 2.0 14 1 16 20 13 2 222 17.1 23 66 .348 12 45 .267 13 17 .765 8 18 26 2.0 27 0 10 9 11 9 284 25.8 19 55 .345 4 21 .190 10 12 .833 6 26 26 32 2.9 29 0 16 10 8 0 65 8.1 8 19 .421 4 12 .333 9 9 1.000 1 7 8 10.0 7 0 3 5 14 3 17 3 12.4 13 40 .325 2 11 .182 18 30 .600 11 7 8 10.0 7 0 3 5 14 12 206 14.7 15 37 .405 3 7 .429 4 10 .400 7 31 38 2.7 24 1 12 5 5 0 22 4.4 0 0 0 .000 0 0 .000 0 0 .000 0 1 0 .000 1 1 1 2 0.3 3 0 0 0 0 0 0 0 0 0 0 0 0 0 0 0 0 0</td> <td>GPGS Min Avg FG FGA Pct 3FG FGA Pct FT FTA Pct Off Def Tot Avg PFFO A TO Blk 13 13 439 33.8 71 155 .458 13 37 .351 64 80 .800 8 56 64 4.9 34 1 23 26 17 13 7 258 19.8 33 94 .351 14 44 .318 41 48 .854 3 27 30 2.3 23 1 15 6 3 14 2 290 20.7 43 75 .573 0 1 .000 10 26 .385 13 18 31 2.8 27 1 10 11 13 11 5 167 23.9 13 35 .371 3 17 .176<td>GPGS Min Avg FG FGA Pct 3FG FGA Pct FT FTA Pct Off Def Tot Avg PFFO A TO Blk St 13 13 439 33.8 71 155 .458 13 37 .351 64 80 .800 8 56 64 4.9 34 1 23 26 17 21 13 7 258 19.8 33 94 .351 14 44 .318 41 48 .854 3 27 30 2.3 21 15 6 3 10 14 2 290 20.7 43 75 .573 0 1 .000 10 26 .385 13 18 31 2.8 27 1 10 11 13 10 11 11 13 10 13 14 4 5</td><td>GPGS Min Avg FG FGA Pct 3FG FGA BCA Pct FT FTA Pct Off Def Tot Avg PFFO A TO Blk St Pts 13 13 33 94 .351 14 44 .318 41 48 .854 3 27 30 2.3 21 15 6 3 10 121 14 2 290 20.7 43 75 .573 0 1 .000 43 52 .827 24 55 79 5.6 35 2 18 18 20 6 129 11 3 187 1.72 18 .667 6 29</td></td>	GPGS Min Avg FG FGA Pct 3FG FGA Pct FT FTA Pct Off Def Tot Avg PFO A 13 13 439 33.8 71 155 .458 13 37 .351 64 80 .800 8 56 64 4.9 34 1 23 13 7 258 19.8 33 94 .351 14 44 .318 41 48 .854 3 27 30 2.3 23 1 15 14 2 290 20.7 43 75 .573 0 1 .000 10 26 .385 13 18 31 2.8 27 1 10 11 3 189 17.2 23 71 .324 10 30 .333 10 14 .714 1 15 16 1.5 13 17	GPGS Min Avg FG FGA Pct 3FG FGA Pct FT FTA Pct Off Def Tot Avg PFFO A TO 13 13 439 33.8 71 155 .458 13 37 .351 64 80 .800 8 56 64 4.9 34 1 23 26 13 7 258 19.8 33 94 .351 14 44 .318 41 48 .854 3 27 30 2.3 23 1 15 6 14 2 290 20.7 43 75 .573 0 1 .000 43 52 .827 24 55 79 5.6 35 2 18 18 11 5 187 17.0 40 76 .526 0 1 .000 10 26 .385 13 18 31 2.8 27 1 10 11 11 3 189 17.2 23 71 .324 10 30 .333 10 14 .714 1 15 16 1.5 13 0 13 14 7 5 167 23.9 13 35 .371 3 17 .176 12 18 .667 6 29 35 5.0 9 0 1 11 12 8 265 22.1 23 67 .343 8 25 .320 14 18 .778 4 20 24 2.0 14 1 16 20 13 2 222 17.1 23 66 .348 12 45 .267 13 17 .765 8 18 26 2.0 27 0 10 9 11 9 284 25.8 19 55 .345 4 21 .190 10 12 .833 6 26 26 32 2.9 29 0 16 10 8 0 65 8.1 8 19 .421 4 12 .333 9 9 1.000 1 7 8 10.0 7 0 3 5 14 3 17 3 12.4 13 40 .325 2 11 .182 18 30 .600 11 7 8 10.0 7 0 3 5 14 12 206 14.7 15 37 .405 3 7 .429 4 10 .400 7 31 38 2.7 24 1 12 5 5 0 22 4.4 0 0 0 .000 0 0 .000 0 0 .000 0 1 0 .000 1 1 1 2 0.3 3 0 0 0 0 0 0 0 0 0 0 0 0 0 0 0 0 0	GPGS Min Avg FG FGA Pct 3FG FGA Pct FT FTA Pct Off Def Tot Avg PFFO A TO Blk 13 13 439 33.8 71 155 .458 13 37 .351 64 80 .800 8 56 64 4.9 34 1 23 26 17 13 7 258 19.8 33 94 .351 14 44 .318 41 48 .854 3 27 30 2.3 23 1 15 6 3 14 2 290 20.7 43 75 .573 0 1 .000 10 26 .385 13 18 31 2.8 27 1 10 11 13 11 5 167 23.9 13 35 .371 3 17 .176 <td>GPGS Min Avg FG FGA Pct 3FG FGA Pct FT FTA Pct Off Def Tot Avg PFFO A TO Blk St 13 13 439 33.8 71 155 .458 13 37 .351 64 80 .800 8 56 64 4.9 34 1 23 26 17 21 13 7 258 19.8 33 94 .351 14 44 .318 41 48 .854 3 27 30 2.3 21 15 6 3 10 14 2 290 20.7 43 75 .573 0 1 .000 10 26 .385 13 18 31 2.8 27 1 10 11 13 10 11 11 13 10 13 14 4 5</td> <td>GPGS Min Avg FG FGA Pct 3FG FGA BCA Pct FT FTA Pct Off Def Tot Avg PFFO A TO Blk St Pts 13 13 33 94 .351 14 44 .318 41 48 .854 3 27 30 2.3 21 15 6 3 10 121 14 2 290 20.7 43 75 .573 0 1 .000 43 52 .827 24 55 79 5.6 35 2 18 18 20 6 129 11 3 187 1.72 18 .667 6 29</td>	GPGS Min Avg FG FGA Pct 3FG FGA Pct FT FTA Pct Off Def Tot Avg PFFO A TO Blk St 13 13 439 33.8 71 155 .458 13 37 .351 64 80 .800 8 56 64 4.9 34 1 23 26 17 21 13 7 258 19.8 33 94 .351 14 44 .318 41 48 .854 3 27 30 2.3 21 15 6 3 10 14 2 290 20.7 43 75 .573 0 1 .000 10 26 .385 13 18 31 2.8 27 1 10 11 13 10 11 11 13 10 13 14 4 5	GPGS Min Avg FG FGA Pct 3FG FGA BCA Pct FT FTA Pct Off Def Tot Avg PFFO A TO Blk St Pts 13 13 33 94 .351 14 44 .318 41 48 .854 3 27 30 2.3 21 15 6 3 10 121 14 2 290 20.7 43 75 .573 0 1 .000 43 52 .827 24 55 79 5.6 35 2 18 18 20 6 129 11 3 187 1.72 18 .667 6 29

SCORE BY PERIODS:	1st	2nd	Total
Arkansas	463	511	974
Opponents	497	607	1104
DEADBALL REBOUNDS:	0FF	DEF	TOTAL
Arkansas	56	3	59
Opponents	37	5	42

2023-24 RAZORBACK GAME-BY-GAME STATISTICS

				• TC	TAL•		• 3-P	TRS •)				•	REBO	UNDS	•							
<u>Opponent</u>	Date	Score	W/L	FG	FGA		3FG		Pct	<u>FT</u>	FTA	Pct	Off	Def	Tot	Avg		Α	TO	Blk	Stl	Pts	Avg
ALCORN	11/06/23	93-59	W	28	54	.519	12	30	.400	25	37	.676	14	30	44	44.0	22	20	15	4	10	93	93.0
GARDNER-WEBB	11/10/23	86-68	W	30	60	.500	7	18	.389	19	31	.613	7	39	46	45.0	20	11	10	15	4	86	89.5
OLD DOMINION	11/13/23	86-77	W	30	59	.508	8	19	.421	18	29	.621	8	27	35	41.7	12	15	4	6	3	86	88.3
UNC GREENSBORO	11/17/23	72-78	L	24	55	.436	4	23	.174	20	25	.800	6	24	30	38.8	22	7	13	6	4	72	84.2
vs Stanford	11/22/23	77-74	Wot	23	76	.303	5	19	.263	26	33	.788	21	31	52	41.4	23	6	13	5	9	77	82.8
vs Memphis	11/23/23	79-84	L	26	55	.473	7	18	.389	20	27	.741	13	20	33	40.0	25	7	18	2	4	79	82.2
vs North Carolina	11/24/23	72-87	L	26	55	.473	5	17	.294	15	20	.750	6	21	27	38.1	27	6	12	6	4	72	80.7
DUKE	11/29/23	80-75	W	26	53	.491	9	22	.409	19	30	.633	5	35	40	38.4	21	17	12	10	6	80	80.6
FURMAN	12/04/23	97-83	W	37	61	.607	8	19	.421	15	21	.714	6	32	38	38.3	19	21	11	10	7	97	82.4
vs Oklahoma	12/09/23	70-79	L	20	50	.400	4	18	.222	26	31	.839	6	19	25	37.0	18	8	13	6	10	70	81.2
vs Lipscomb	12/16/23	69-66	W	30	57	.526	5	15	.333	4	8	.500	8	27	35	36.8	14	17	14	5	4	69	80.1
ABILENE CHRISTIAN	12/21/23	83-73	W	27	52	.519	7	15	.467	22	28	.786	.7	38	45	37.5	17	9	17	6	2	83	80.3
UNCW	12/30/23	106-90	W	33	63	.524	7	20	.350	33	43	.767	15	25	40	37.7	27	16	8	5	5	106	82.3
AUBURN	01/06/24	51-83	Ļ	18	58	.310	7	24	.292	8	15	.533	7	25	32	37.3	11	8	13	4	4	51	80.1
at Georgia	01/10/24	66-76	L	24	60	.400	3	21	.143	15	22	.682	10	29	39	37.4	22	11	15	7	6	66	79.1
at Florida	01/13/24	68-90	L	23	61	.377	5	15	.333	17	25	.680	9	22	31	37.0	16	8	9	8	8	68	78.4
TEXAS A&M	01/16/24	78-77	W	20	51	.392	7	19	.368	31	40	.775	3	32	35	36.9	24	10	8	9	1	78	78.4
SOUTH CAROLINA	01/20/24	64-77	Ļ	23	62	.371	5	18	.278	13	16	.813	8	19	27	36.3	17	9	5	3	4	64	77.6
at Ole Miss	01/24/24	51-77	L	17	51	.333	5	22	.227	12	18	.667	9	19	28	35.9	13	13	14	8	3	51	76.2
KENTUCKY	01/27/24	57-63	L	20	60	.333	4	19	.211	13	18	.722	11	33	44	36.3	15	9	13	9	5	57	75.2
at Missouri	01/31/24	91-84	W	33	61	.541	4	6	.667	21	26	.808	12	23	35	36.2	21	14	15	6	10	91	76.0
at LSU	02/03/24	74-95	L	24	55	.436	3	13	.231	23	33	.697	9	21	30	36.0	20	10	12	3	8	74	75.9
GEORGIA	02/10/24	78-75	W	28	49	.571	5	14	.357	17	26	.654	5	23	28	35.6	15	10	12	6	9	78	76.0
TENNESSEE	02/14/24	63-92	Ļ	22	58	.379	8	23	.348	11	15	.733	9	16	25	35.2	20	9	15	3	12	63	75.5
at Mississippi St.	02/17/24	67-71	L	25	55	.455	3	17	.176	14	19	.737	8	19	27	34.8	25	10	8	6	4	67	75.1
at Texas A&M	02/20/24	78-71	W	23	59	.390	4	15	.267	28	34	.824	11	29	40	35.0	27	12	11	8	7	78	75.2
MISSOURI	02/24/24	88-73	W	25	52	.481	10	25	.400	28	34	.824	7	26	33	35.0	22	16	5	2	4	88	<u>75.7</u>
Arkansas		2044		685	1542	.444	161	504	.319	513	704	.729	240	704	944	35.0	535	309	315	168	157	2044	75.7
Opponents		2097		718	1656	.434	200	582	.344	461	629	.733	302	686	988	36.6	570	344	298	80	166	2097	77.7

Games played: 27 Points/game: 75.7 FG Pct: 44.4 3FG Pct: 31.9 FT Pct: 72.9

Rebounds/game: 35.0 Assists/game: 11.4 Turnovers/game: 11.7 Assist/turnover ratio: 1.0 Steals/game: 5.8 Blocks/game: 6.2

2023-24 OPPONENT GAME-BY-GAME STATISTICS

				• TC	TAL•		• 3-P	TRS •	,	ı				REB0	UNDS	•	ı	ı			1		
Opponent	Date	Score	W/L	FG	FGA	Pct	3FG	FGA	Pct	FT	FTA	Pct	Off	Def	Tot	Avg	PF	Α	TO	Blk	Stl	Pts	Avg
ALCORN	11/06/23	93-59	W	20	51	.392	3	9	.333	16	26	.615	7	19	26	26.Ŏ	27	7	16	3	7	59	59.Ŏ
GARDNER-WEBB	11/10/23	86-68	W	25	72	.347	6	23	.261	12	21	.571	11	29	40	33.0	19	14	10	0	9	68	63.5
OLD DOMINION	11/13/23	86-77	W	31	71	.437	11	24	.458	4	5	.800	12	27	39	35.0	22	14	10	1	3	77	68.0
UNC GREENSBORO	11/17/23	72-78	L	26	54	.481	9	24	.375	17	23	.739	5	27	32	34.2	22	15	10	1	8	78	70.5
vs Stanford	11/22/23	77-74	Wot	26	65	.400	9	30	.300	13	24	.542	12	34	46	36.6	23	16	19	0	4	74	71.2
vs Memphis	11/23/23	79-84	L	26	53	.491	8	24	.333	24	30	.800	9	15	24	34.5	20	14	13	7	10	84	73.3
vs North Carolina	11/24/23	72-87	L	28	57	.491	6	14	.429	25	35	.714	13	25	38	35.0	24	11	10	0	3	87	75.3
DUKE	11/29/23	80-75	W	24	67	.358	6	22	.273	21	31	.677	11	23	34	34.9	24	10	8	3	7	75	75.2
FURMAN	12/04/23	97-83	W	28	73	.384	12	32	.375	15	20	.750	15	20	35	34.9	20	15	11	1	7	83	76.1
vs Oklahoma	12/09/23	70-79	L	25	49	.510	7	18	.389	22	28	.786	8	25	33	34.7	22	11	15	0	6	79	76.4
vs Lipscomb	12/16/23	69-66	W	26	67	.388	7	30	.233	7	9	.778	12	22	34	34.6	13	10	9	1	8	66	75.5
ABILENE CHRISTIAN	12/21/23	83-73	W	28	72	.389	4	16	.250	13	20	.650	11	23	34	34.6	21	15	8	1	10	73	75.2
UNCW	12/30/23	106-90	W	28	66	.424	10	28	.357	24	34	.706	15	20	35	34.6	29	13	8	2	3	90	76.4
AUBURN	01/06/24	51-83	L	34	70	.486	7	18	.389	8	11	.727	11	35	46	35.4	14	16	7	5	5	83	76.9
at Georgia	01/10/24	66-76	L	25	60	.417	9	27	.333	17	22	.773	9	31	40	35.7	21	13	13	5	7	76	76.8
at Florida	01/13/24	68-90	L	33	67	.493	9	25	.360	15	20	.750	15	33	48	36.5	15	12	12	7	8	90	77.6
TEXAS A&M	01/16/24	78-77	W	24	74	.324	6	29	.207	23	33	.697	19	28	47	37.1	26	5	2	3	5	77	77.6
SOUTH CAROLINA	01/20/24	64-77	L	28	54	.519	9	18	.500	12	17	.706	8	31	39	37.2	16	20	10	1	1	77	77.6
at Ole Miss	01/24/24	51-77	L	31	66	.470	7	19	.368	8	10	.800	16	27	43	37.5	17	17	9	6	8	77	77.5
KENTUCKY	01/27/24	57-63	L	23	63	.365	9	20	.450	8	12	.667	8	31	39	37.6	19	13	9	6	8	63	76.8
at Missouri	01/31/24	91-84	W	27	59	.458	10	20	.500	20	22	.909	11	15	26	37.0	23	13	18	4	9	84	77.1
at LSU	02/03/24	74-95	L	29	53	.547	12	23	.522	25	28	.893	5	26	31	36.8	25	17	11	6	5	95	78.0
GEORGIA	02/10/24	78-75	W	26	54	.481	4	18	.222	19	23	.826	8	19	27	36.3	17	10	14	2	5	75	77.8
TENNESSEE	02/14/24	63-92	Ļ	33	58	.569	5	17	.294	21	24	.875	8	28	36	36.3	17	14	12	4	9	92	78.4
at Mississippi St.	02/17/24	67-71	L	24	50	.480	4	15	.267	19	32	.594	17	25	42	36.6	20	10	14	3	3	71	78.1
at Texas A&M	02/20/24	78-71	W	20	60	.333	6	20	.300	25	39	.641	20	27	47	37.0	26	13	12	4	5	71	77.8
MISSOURI	02/24/24	88-73	<u> W</u>	20	<u>51</u>	.392	5	19	.263	28	30	.933	6	21	27	36.6	28	6	8	4_	3	73	<u>77.7</u>
Opponents		2097		718	1656	.434	200	582	.344	461	629	.733	302	686	988	36.6	570	344	298	80	166	2097	77.7
Arkansas		2044		685	1542	.444	161	504	.319	513	704	.729	240	704	944	35.0	535	309	315	168	157	2044	75.7

Games played: 27 Points/game: 77.7 FG Pct: 43.4 3FG Pct: 34.4 FT Pct: 73.3

Rebounds/game: 36.6 Assists/game: 12.7 Turnovers/game: 11.0 Assist/turnover ratio: 1.2

Steals/game: 6.1 Blocks/game: 3.0

2023-24 ARKANSAS RAZORBACKS GAME HIGHS AND LEADERS

Opponent	DATE	SCORE	RESULT	POINTS	REBOUNDS	ASSISTS	STEALS	BLOCKED SHOTS
ALCORN	11/06/23	93-59	W	21-Khalif Battle	8-Jalen Graham	5-Davonte Davis	2-Baye Fall Joseph Pinion	2-Baye Fall
GARDNER-WEBB	11/10/23	86-68	W	21-Khalif Battle	7-Trevon Brazile	3-El Ellis	1-El Ellis Davonte Davis Baye Fall Chandler Lawson	5-Trevon Brazile
OLD DOMINION	11/13/23	86-77	W	17-El Ellis	10-Makhi Mitchell	8-El Ellis	1-El Ellis Davonte Davis Trevon Brazile	4-Trevon Brazile
UNC GREENSBORO	11/17/23	72-78	L	21-Tramon Mark	9-Trevon Brazile	3-Davonte Davis	3-Tramon Mark	2-Trevon Brazile Jeremiah Davenport
vs Stanford	11/22/23	77-74	WOT	25-Tramon Mark	17-Trevon Brazile	3-Davonte Davis	3-Layden Blocker	5-Chandler Lawson
vs Memphis	11/23/23	79-84	L	21-Khalif Battle	10-Trevon Brazile	3-El Ellis	2-Trevon Brazile	2-Makhi Mitchell
vs North Carolina	11/24/23	72-87	L	34-Tramon Mark	5-Tramon Mark	2-Chandler Lawson	3-Layden Blocker	2-Trevon Brazile
DUKE	11/29/23	80-75	W	21-Khalif Battle	11-Trevon Brazile	6-El Ellis	2-Layden Blocker	6-Chandler Lawson
FURMAN	12/04/23	97-83	W	25-Khalif Battle	10-Davonte Davis	8-Davonte Davis	2-Tramon Mark	3-Layden Blocker Chandler Lawson
vs Oklahoma	12/09/23	70-79	L	13-Khalif Battle	6-Makhi Mitchell	2-Makhi Mitchell Jalen Graham Tramon Mark	2-Makhi Mitchell Trevon Brazile	3-Makhi Mitchell
vs Lipscomb	12/16/23	69-66	W	17-Tramon Mark	6-Trevon Brazile	4-Layden Blocker	2-Jeremiah Davenport Layden Blocker	2-Jalen Graham
ABILENE CHRISTIAN	12/21/23	83-73	W	25-Tramon Mark	11-Tramon Mark	2-Tramon Mark Davonte Davis Keyon Menifield Jr.	1-Trevon Brazile Khalif Battle	2-Jalen Graham Chandler Lawson
UNCW	12/30/23	106-90	W	32-Keyon Menifield Jr.	8-Trevon Brazile	6-Davonte Davis	3-Davonte Davis	2-Makhi Mitchell
AUBURN	01/06/24	51-83	L	14-Keyon Menifield Jr.	7-Trevon Brazile	4-Keyon Menifield Jr.	2-Jalen Graham	3-Trevon Brazile
at Georgia	01/10/24	66-76	L	24-Tramon Mark	7-Tramon Mark	3-Khalif Battle Makhi Mitchell Tramon Mark	3-Tramon Mark	3-Makhi Mitchell Tramon Mark
at Florida	01/13/24	68-90	L	14-Layden Blocker	7-Trevon Brazile	3-Jeremiah Davenport	2-Trevon Brazile Tramon Mark Layden Blocker	3-Makhi Mitchell
TEXAS A&M	01/16/24	78-77	W	35-Tramon Mark	6-El Ellis Davonte Davis	4-Chandler Lawson	1-Keyon Menifield Jr.	3-Tramon Mark
SOUTH CAROLINA	01/20/24	64-77	L	18-Tramon Mark	7-Chandler Lawson	2-EI Ellis	1-Tramon Mark Layden Blocker Trevon Brazile Davonte Davis	1-Trevon Brazile Chandler Lawson Jalen Graham
at Ole Miss	01/24/24	51-77	L	11-Khalif Battle	4-Khalif Battle Trevon Brazile	3-Layden Blocker	1-Chandler Lawson Keyon Menifield Jr. Trevon Brazile	3-Joseph Pinion
KENTUCKY	01/27/24	57-63	L	12-Makhi Mitchell	13-Makhi Mitchell	3-Tramon Mark	2-Tramon Mark	4-Makhi Mitchell
at Missouri	01/31/24	91-84	W	22-Tramon Mark	14-Makhi Mitchell	4-Jalen Graham	4-Jalen Graham	3-Jalen Graham
at LSU	02/03/24	74-95	L	20-Tramon Mark	6-Tramon Mark	4-Makhi Mitchell	2-Layden Blocker Jalen Graham Tramon Mark	2-Jalen Graham
GEORGIA	02/10/24	78-75	W	15-El Ellis Keyon Menifield Jr.	5-Makhi Mitchell El Ellis Tramon Mark	3-El Ellis Davonte Davis	3-Tramon Mark El Ellis	3-Makhi Mitchell
TENNESSEE	02/14/24	63-92	L	12-Tramon Mark	7-Jalen Graham	4-Davonte Davis	3-Tramon Mark	1-Keyon Menifield Jr. Jalen Graham Tramon Mark
at Mississippi St.	02/17/24	67-71	L	21-Makhi Mitchell	9-Makhi Mitchell	4-El Ellis	2-Makhi Mitchell	2-Makhi Mitchell Tramon Mark
at Texas A&M	02/20/24	78-71	W	26-Tramon Mark	13-Makhi Mitchell	5-Tramon Mark	2-Layden Blocker Jeremiah Davenport Khalif Battle	4-Makhi Mitchell
MISSOURI	02/24/24	88-73	W	42-Khalif Battle	9-Davonte Davis	6-Davonte Davis	1-El Ellis Davonte Davis Makhi Mitchell Khalif Battle	1-Tramon Mark Davonte Davis

LED TEAM IN POINTS (including ties)		<u>LED TEAM</u> (includir		LED TEAM IN		LED TEAM IN (including		LED TEAM IN BLKS (including ties)		
Mark	12	Brazile	10	Davis	9	Mark	8	Mitchell	9	
Battle	8	Mitchell	7	Ellis	7	Brazile	7	Brazile	6	
Menifield	3	Mark	3	Mark	5	Blocker	7	Lawson	5	
Ellis	2	Davis	3	Menifield	2	Davis	5	Graham	5	
Mitchell	2	Graham	2	Mitchell	2	Ellis	4	Mark	5	
Blocker	1	Ellis	2	Lawson	2	Mitchell	3	Davenport	1	
		Lawson	1	Blocker	2	Battle	3	Fall	1	
		Battle	1	Graham	2	Fall	2	Blocker	1	
				Battle	1	Lawson	2	Pinion	1	
				Davenport	1	Menifield	2	Menifield	1	
						Graham	2	Davis	1	
						Davenport	2			
						Pinion	1			

ARKANSAS RAZORBACKS

2023-24 GAME-BY-GAME POINTS-ASSISTS-REBOUNDS

				0	1	2	3	4	5	6	7	8	10	11	12	15	21	24	45
Opponent	Date	Score	WL	Battle	Menifield	Brazile	Ellis	Davis	Pinion	Blocker	Harris	Lawson	Fall	Graham	Mark	Mitchell	Arbogast	Davenport	Blake
ALCORN	11/06/23	93-59	W	21-3-2	-	13-6-0	8-0-4	5-5-5	7-1-0	0-0-1	5-7-2	2-2-0	4-4-0	8-8-0	16-1-3	0-0-0	0-0-0	3-3-3	1-1-0
GW	11/10/23	86-68	W	21-4-1	-	10-7-0	13-6-3	4-5-2	5-0-0	DNP	0-0-1	5-3-0	0-4-0	4-3-0	14-3-2	5-5-2	0-0-0	5-3-0	0-0-0
ODU	11/13/23	86-77	W	13-2-1	-	11-4-2	17-3-8	16-5-2	DNP	0-0-0	DNP	2-2-0	DNP	2-0-0	7-6-1	15-10-1	DNP	3-1-0	DNP
UNCG	11/17/23	72-78	L	11-6-2	-	9-9-0	19-4-0	10-6-3	0-0-0	0-0-0	DNP	0-1-0	DNP	DNP-Inj	21-2-1	2-0-1	DNP	0-0-0	DNP
vs STAN	11/22/23	77-74	WOT	9-1-0	-	14-17-2	0-0-0	10-6-3	0-1-0	4-2-0	DNP	9-13-0	DNP	DNP-Inj	25-1-1	6-3-0	DNP	0-0-0	DNP
vs MEM	11/23/23	79-84	L	21-2-0	-	13-10-1	0-1-3	15-3-1	0-0-0	9-3-1	DNP	5-3-0	DNP	DNP-Inj	12-1-0	4-2-1	DNP	DNP-Inj	DNP
vs UNC	11/24/23	72-87	L	9-4-1	-	0-2-1	0-2-0	0-1-0	0-0-0	11-2-1	0-0-0	4-3-2	0-1-0	DNP-Inj	34-5-0	5-1-0	DNP	9-1-1	DNP
DUKE	11/29/23	80-75	W	21-5-5	-	19-11-0	9-3-6	3-3-2	DNP	9-3-1	DNP	7-8-1	0-1-0	0-0-0	DNP-Inj	6-3-1	DNP	6-0-1	DNP
FURMAN	12/04/23	97-83	W	25-1-1	-	13-4-0	3-3-2	7-10-8	DNP	9-5-5	DNP	19-3-1	DNP	2-3-0	7-3-2			4-0-1	DNP
vs OU	12/09/23	70-79	L	13-2-1	-	0-1-1	5-0-0	4-4-0	4-1-0	7-2-0	DNP	0-0-0	DNP	8-5-2	8-2-2	* **:::		12-1-0	DNP
vs LIP	12/16/23	69-66	W	2-2-0	2-3-2	6-6-1	0-0-0	4-3-3	0-0-0	2-4-4	0-0-0	4-1-0	DNP	11-1-1	17-3-3	12-5-0	DNP	9-4-3	DNP
ACU	12/21/23	83-73	W	18-4-0	11-6-2	8-4-0	0-0-0	4-3-2	DNP	0-0-1	DNP	9-10-1	DNP	7-3-0	25-11-2	1-3-1	DNP	0-1-0	DNP
UNCW	12/30/23	106-90	W	2-1-1	32-4-5	12-8-1	4-2-0	14-6-6	0-0-0	3-2-1	0-0-0	3-5-1	DNP	16-6-0	18-2-1	0-1-0	0-0-0	2-1-0	DNP
AUB	01/06/24	51-83	L	4-2-0	14-3-4	11-7-0	0-1-0	2-1-1	0-2-0	0-0-0	0-0-0	3-0-0	1-0-0	4-6-0	10-5-2	2-3-1	DNP	DNP	DNP
at UGA	01/10/24	66-76	L	3-1-3	0-0-1	9-6-0	0-0-0	7-6-0	DNP	0-0-0	DNP	0-0-0	DNP	9-1-0	24-7-3	7-6-3	DNP	7-4-1	DNP
at UF	01/13/24	68-90	L	0-1-0	0-0-0	7-7-1	0-0-0	0-0-0	12-2-1	14-4-1	0-0-0	0-0-0	0-0-0	10-5-0	12-4-2	0-4-0	0-0-0	13-0-3	DNP
TA&M	01/16/24	78-77	W	DNP	3-1-2	8-5-0	15-6-2	7-6-1	DNP	0-0-0	DNP	2-5-4	DNP	0-0-0	35-5-0	0-0-1	DNP-Inj	8-1-0	DNP
USC	01/20/24	64-77	L	3-0-0	2-0-0	3-6-0	9-2-2	8-3-1	2-1-0	0-1-1	0-0-0	4-7-1	DNP	3-0-1	18-2-1	4-1-1	DNP-Inj	8-1-1	DNP
at OM	01/24/24	51-77	L	11-4-2	7-1-1	3-4-0	2-3-1	0-0-0	10-1-2	0-2-3	2-1-0	2-0-0	1-1-0	6-2-2	DNP-III	4-1-0	DNP-Inj	3-3-2	DNP
UK	01/27/24	57-63	L	11-5-2	DNP	DNP-Inj	7-3-1	-	0-0-0	2-0-0	DNP	5-7-2	DNP	8-2-0	11-8-3	12-13-1	DNP	1-0-0	DNP
at MIZ	01/31/24	91-84	W	6-3-2	16-2-3	DNP-Inj	DNP	-	DNP	9-3-2	0-0-0	6-3-0	DNP	13-1-4	22-4-1	19-14-2	0-0-0	0-3-0	0-0-0
at LSU	02/03/24	74-95	L	0-1-0	4-1-1	DNP-Inj	DNP	-	2-2-0	9-3-3	0-1-0	6-2-0	DNP	18-4-1	20-6-0	10-3-4	0-0-0	5-3-1	0-0-0
UGA	02/10/24	78-75	W	0-0-0	15-4-1	DNP-Inj	15-5-3	4-4-3	DNP	2-1-0	DNP	4-0-0	DNP	11-3-0	13-5-2	14-5-1	DNP	0-0-0	DNP
UT	02/14/24	63-92	L	8-1-1	5-4-0	DNP-Inj	6-2-1	8-3-4	3-0-0	1-0-0	DNP	2-2-0	1-1-0	8-7-2	12-2-1	1-1-0	DNP	8-0-0	DNP
at MSU	02/17/24	67-71	L	18-2-2	0-0-0	DNP-Inj	8-1-4	8-0-0	0-0-0	0-0-0	DNP	2-6-2	0-0-0	DNP-Inj	6-3-0	21-9-1	DNP	4-5-1	DNP
at TA&M	02/20/24	78-71	W	15-4-2	DNP-Inj	DNP-Inj	1-1-1	0-0-0	DNP	5-3-2	DNP	0-5-2	DNP	DNP-Inj	26-6-5	22-13-0	DNP	9-3-0	DNP
MIZ	02/24/24	88-73	W	42-6-1	DNP-Inj	0-0-0	5-0-1	8-9-6	DNP	4-1-0	DNP	1-1-1	DNP	DNP-Inj	10-7-3	13-6-3	DNP	5-3-1	DNP

ARKANSAS RAZORBACKS

2023-24 STARTING LINEUPS

Date	Opponent						1st SUB(S)	Outcome
Nov. 6	Alcorn	Ellis	Davis	Mark	Brazile	Lawson	Mitchell	W, 93-59
Nov 10	GWU	Ellis	Davis	Mark	Brazile	Lawson	Battle/Mitchell	W, 86-68
Nov 13	ODU	Ellis	Davis	Mark	Brazile	Lawson	Mitchell/Battle	W, 86-77
Nov 17		Ellis	Davis	Mark	Brazile	Davenport	Battle	L, 72-78
	Stanford	Davis	Mark	Davenport	Brazile	Mitchell	Lawson 2	20T W, 77-74
	Memphis	Blocker	Davis	Mark	Brazile	Mitchell	Battle/Ellis	L, 79-84
Nov 24		Blocker	Davis	Mark	Brazile	Mitchell	Ellis/Battle	L, 72-87
Nov 29		Ellis	Davis	Davenport	Brazile	Lawson	Battle	W, 80-75
Dec. 4		Ellis	Davis	Davenport	Brazile	Lawson	Battle	W, 97-83
Dec. 9	vs Okla	Ellis	Davis	Mark	Brazile	Lawson	Battle	L, 70-79
Dec. 16		Davis	Pinion	Davenport	Brazile	Lawson	Mitchell/Mark	W, 69-66
Dec. 21		Ellis	Davis	Davenport	Brazile	Lawson	Mark	W, 83-73
Dec. 30	UNCW	Menifield	Davis	Mark	Brazile	Lawson	Battle/Graham/ Pinion/Harris/Ell	W, 106-90 is
Jan 6	AUB	Menifield	Mark	Brazile	Graham	Lawson	Davis	L, 51-83
Jan 10	@ UGA	Menifield	Davis	Mark	Brazile	Mitchell	Graham	L, 66-76
Jan 13	@ FLA	Mark	Davis	Davenport	Brazile	Mitchell	Graham	L, 68-90
	TX A&M	Ellis	Davis	Mark	Brazile	Lawson	Menifield	W, 78-77
Jan. 20		Ellis	Davis	Mark	Brazile	Lawson	Davenport/Graha	
Jan. 24		Menifield	Davis	Battle	Harris	Lawson	Mitchell	L, 51-77
Jan. 27	UK	Ellis	Battle	Mark	Graham	Lawson	Mitchell	L, 57-63
Jan. 31		Blocker	Battle	Mark	Graham	Lawson	Mitchell	W, 91-84
Feb. 3	@ LSU	Blocker	Battle	Mark	Graham	Lawson	Mitchell	L, 74-95
Feb. 10		Blocker	Ellis	Mark	Davenport	Lawson	Davis	W, 78-75
Feb. 14		Ellis	Davis	Mark	Graham	Lawson	Menifield	L, 63-92
	@ MSU	Ellis	Battle	Mark	Davis	Lawson	Menifield	L, 67-71
	@ TX A&M	Ellis	Battle	Mark	Davis	Lawson	Davenport	W, 78-71
Feb. 24	MIZ	Ellis	Battle	Mark	Davis	Lawson	Mitchell	W, 88-73

RECORD BY	LINEUP (16	Combinations a	mong 13 Play	ers):		RECORD BY	STAF	RTER
Ellis	Davis	Mark	Brazile	Lawson	4-2	Davis	22	12-10
Ellis	Davis	Mark	Davenport	Brazile	0-1	Mark	22	10-12
Davis	Mark	Davenport	Brazile	Mitchell	1-0	Lawson	21	13-8
Blocker	Davis	Mark	Brazile	Mitchell	0-2	Brazile	18	10-8
Ellis	Davis	Davenport	Brazile	Lawson	3-0	Ellis	16	10-6
Davis	Pinion	Davenport	Brazile	Lawson	1-0	Davenport	8	6-2
Menifield	Davis	Mark	Brazile	Lawson	1-0	Battle	6	3-3
Menifield	Mark	Brazile	Graham	Lawson	0-1	Mitchell	5	1-4
Menifield	Davis	Mark	Brazile	Mitchell	0-1	Blocker	5	2-3
Mark	Davis	Davenport	Brazile	Mitchell	0-1	Menifield	4	1-3
Menifield	Davis	Battle	Harris	Lawson	0-1	Graham	4	1-3
Ellis	Battle	Mark	Graham	Lawson	0-1	Pinion	- 1	1-0
Blocker	Battle	Mark	Graham	Lawson	1-1	Harris	- 1	0-1
Blocker	Ellis	Mark	Davenport	Lawson	1-0			
Ellis	Davis	Mark	Graham	Lawson	0-1	RECORD BY	1ST S	SUB
Ellis	Battle	Mark	Davis	Lawson	1-1	(includi		
						Battle	9	6-3
						Mitchell	9	7-2
						Graham	4	1-3
						Menifield	3	1-2
						Ellis	3 2 2	1-2
						Mark	2	2-0
						Davis		1-1
						Davenport	2	1-1
						Lawson	1	1-0
						Pinion	1	1-0
						Harris	1	1-0

ARKANSAS RAZORBACKS

2023-24 SPECIALTY STATS (ARKANSAS/OPPONENT)

	Pts Off	Pts in	2nd	Fast		Lead	_		4.		Ark				Орр	Ark	Орр		ARK By		OPP By H	
<u>Opponent</u>	TO	<u>Paint</u>	Chance	Break	Bench	Chng	Ties		<u>Largest L</u>	<u>.ead</u>	Run	Opp	<u>Largest</u>	Lead	Run	Led	Led	Tied	1 2	OT	1 2	<u> </u>
ALCORN	22 /11	32 / 30	8/8	18 / 13	49 / 17	0	0	37	0:50	2nd	9-0				6-0	39:41		0:19	48 48		22 37	•
GARDNER-WEBB	11 / 15	36 / 36	7 / 14	16/8	40 / 19	7	6	26	4:30	2nd	9-0	8	16:25	1st	8-0	27:24	9:55	2:41	48 38	•	36 32	•
OLD DOMINION	18 / 5	44 / 32	15 / 16	9 / 21	33 / 40	1	1	14	5:06	2nd	10-0	3	17:35	1st	8-0	36:01	2:31	1:28	37 49	•	31 46	
UNC GREENSBORO	8 / 16	30 / 32	7/7	14 / 6	13 / 27	1	2	2	19:42	1st	6-0	15	18:11	2nd	7-0	1:26	35:35	2:59	24 48		38 40	
vs Stanford	12 / 10	32 / 30	21 /7	4/7	22 / 14	10	11	4	3:45	0T1	8-0	9	15:25	2nd	8-0	14:29	26:32	9:22	22 37	7 - 11	20) 39	7 - 8
vs Memphis	10 / 27	20 / 32	14 / 14	4 / 15	26 / 22	14	9	5	5:20	1st	6-0	10	4:54	2nd	7-0	5:31	30:00	3:29	37 42		42 42	
vs North Carolina	11 / 17	36 / 24	7 / 10	17 / 15	22 / 23	7	7	3	0:565	1st	8-0	15	1:26	2nd	9-0	4:09	33:44	2:07	38 34		35 52	
DUKE	11 / 12	28 / 36	5/14	11/24	36/9	16	8	14	8:55	2nd	7-0	3	9:21	1st	6-0	25:20	7:42	6:58	33 47		32 43	
FURMAN	15 / 10	52 / 30	6/12	23/16	51 / 24	6	2	20	9:18	2nd	12-0	3	17:42	1st	6-0	36:11	2:26	1:23	40 57		35 48	•
vs Oklahoma	16 / 13	26 / 36	8 / 13	13 / 4	53 / 27	6	7	4	14:20	1st	8-0	19	15:20	2nd	12-0	3:55	29:42	6:23	25 45		37 42	
vs Lipscomb	12 / 6	36 / 32	6 / 13	14 / 6	46 / 14	1	1	20	11:59	2nd	9-0	4	18:27	1st	17-0	37:09	1:44	1:07	41 28		33 33	•
ACU	7 / 16	38 / 40	9 / 19	7 / 15	62 / 23	6	5	13	2:22	2nd	10-0	9	19:45	2nd	10-0	25:52	9:53	4:15	28 55		35 38	•
UNCW	9/9	30 / 50	21 / 25	23 / 23	27 / 47	8	8	19	6:22	2nd	7-0	6	9:22	1st	7-0	30:26	4:29	5:05	48 58		42 48	•
AUBURN	6 / 10	18 / 48	4 / 13	7 / 17	9 / 46	6	6	6	14:44	1st	8-0	32	0:26	2nd	10-0	5:48	30:30	3:25	30 (21)		37 46	
at Georgia	10 / 25	34 / 26	10/9	6 / 11	19 / 40	0	0		-		6-0	13	4:57	1st	12-0		39:02	0:58	24 42		34 42	
at Florida	13 / 6	28 / 38	8 / 17	14 / 14	36 / 29	4	1	2	18:10	1st	7-0	25	1:03	2nd	13-0	1:37	37:08	1:15	33 35		46 44	
TEXAS A&M	1 / 12	22 / 28	9/25	4 / 16	11/ 20	2	1	20	8:01	1st	9-0	1	0:07	2nd	7-0	38:07	0:06	1:48	27 37		39 38	•
SOUTH CAROLINA	8/4	32 / 38	14 / 5	8/7	22 / 17	0	0		-		6-0	19	10:03	2nd	8-0		39:19	0:41	26 31		24 39	•
at Ole Miss	4 / 22	20 / 38	11 / 17	2/12	29 / 15	0	0		-		5-0	29	2:05	2nd	10-0		39:39	0:21	26 25		38 39	
KENTUCKY	5 / 12	30 / 28	10 / 5	11 / 12	15 / 20	5	3	6	14:44	1st	6-0	10	0:39	2nd	8-0	25:28	11:00	3:32	26 31		24 39	
at Missouri	25 / 15	56 / 30	17 / 17	19 / 16	35 / 28	1	2	23	17:23	2nd	10-0	2	19:11	1st	6-0	37:18	0:19	2:23	47 44		38 56	
at LSU	10 / 19	38 / 30	8/6	19/8	21 / 31	1	1	2	19:36	1st	7-0	28	2:01	2nd	10-0	1:39	37:08	1:13	30 44		45 50	-
GEORGIA	21/8	42 44	9 / 11	19 / 15	44 / 20	10	15	12	17:38	1st	10-0	4	15:07	1st	8-0	25:45	7:05	7:45	34 44		29 46	-
TENNESSEE	12 / 27	22 / 48	8 / 12	11 / 14	27 / 22	6	1	4	18:43	1st	6-0	32	1:56	2nd	9-0	3:46	35:27	0:47	40 23		46 46	-
at Mississippi St	10 / 11	30 / 40	8 / 13	3/5	25 / 11	5	9	4	19:07	1st	7-0	8	14:46	1st	10-0	2:52	30:38	6:30	29 38		34 37	-
at Texas A&M	13 / 6	28 / 24	19/7	7/9	36 / 27	1	5	10	6:40	2nd	10-0	6	9:26	1st	8-0	25:51	10:55	3:14	35 43	•	31 40	<u> </u>
MISSOURI	13 / 6	26 / 24	6/12	13 / 7	22/ 7	11	7	15	1:29	2nd	11-0	5	9:33	1st	10-0	23:12	9:09	7:21	36 52		34 39	-

BOLD INDICATES SEASON HIGHS BLACKBOX INDICATES LARGEST UA LEAD IN A LOSS REDBOX INDICATES LARGEST UA DEFICIT IN A WIN

AST TIME AN ARKANSAS PLAYER...

• SCORING •

Scored 30 Points: 35 Tramon Mark vs Texas A&M (01/16/24) Scored 40 Points: 42 Khalif Battle vs Missouri (02/24/24) Scored 50 Points: 51 Rotnei Clarke vs. Alcorn State (11/13/09) RECORD: 51 Rotnei Clarke vs. Alcorn State (11/13/09)

• FIELD GOALS MADE •

Made 15 Field Goals: 15 (15-21) Rotnei Clarke vs. Alcorn State (11/13/09) Made 20 Field Goals: 20 (2-30) Dean Tolson vs. Texas A&M (03/02/74) RECORD: 20 (20-30) Dean Tolson vs. Texas A&M (03/02/74)

FIELD GOALS ATTEMPTED •

Attempted 20 Field Goals: 23 (9-23) Nick Smith Jr., at Alabama (02/25/23) Attempted 25 Field Goals: 26 (11-26) JD Notae vs Mercer (11/09/21) RECORD: 30 (20-30) Dean Tolson vs. Texas A&M (03/02/74)

FIELD GOAL PERCENTAGE

Shot 100% FG (Min. 8 att): 100% Moses Kingsley (8-8) at Missouri (01/12/16) RECORD (min 10 att): 100% Daryll Saulsberry (10-10) (01/14/75)

• 3-POINTERS MADE •

Made 7 3-pointers: 8 (8-11) Mason Jones at Texas A&M (03/07/20) Made 10 3-pointers: 10 (10-13) by Isaiah Joe vs. FIU (12/01/18) Made 11-Plus 3-pointers: 13 (13-17) by Rotnei Clarke vs. Alcorn State (11/13/09) RECORD: 13 (13-17) by Rotnei Clarke vs. Alcorn State (11/13/09) (SEC record)

3-POINTERS ATTEMPTED •

Attempted 15 3-Pointers: 15 (6-15) Isaiah Joe at Texas A&M (03/07/20) Attempted 20 3-Pointers: 24 (10-24) Pat Bradley vs. North Texas (12/30/98) RECORD: 24 (10-24) Pat Bradley vs. North Texas (12/30/98) (SEC record)

• FREE THROWS MADE •

Made 10 Free Throws: 14 (14-14) Khalif Battle vs Missouri (02/24/24) Made 15 Free Throws: 17 (17-22) Tramon Mark vs Texas A&M (01/16/24) Made 20 Plus Free Throws: 22 (22-24) Martin Terry vs. Texas A&M (01/22/72) RECORD: 22 (22-24) by Martin Terry vs. Texas A&M (01/22/72)

• FREE THROWS ATTEMPTED •

Attempted 15 Free Throws: 17 (13-17) Keyon Menifield Jr. vs UNCW (12/30/23) Attempted 20 Free Throws: 22 (17-22) Tramon Mark vs Texas A&M (01/16/24) Attempted 24 Plus Free Throws: 24 (22-24) Martin Terry vs. Texas A&M (01/22/72) RECORD: 24 (22-24) Martin Terry vs. Texas A&M (01/22/72)

• FREE THROW PERCENTAGE •

Shot 100% FT (min 10 att): Khalif Battle (14-14) vs Missouri (02/24/24) RECORD (min. 11 att): 9x - Best: Tommy Boyer (18-18) in 1963

REBOUNDS •

Grabbed 15-19 Rebounds: 17 Trevon Brazile vs Stanford (11/22/23) Grabbed 20-Plus Rebounds: 23 Nick Davis vs. Jackson State (11/21/97)

RECORD: 23 by Nick Davis vs. Jackson State (11/21/97) • Grabbed 10 Offensive Rebounds: 111 Justin Smith vs Oral Roberts (03/27/21)

- Grabbed 10 Defensive Rebounds: 14 Khi Mltchell & Devo Davis vs UNCG (12/06/22)

• ASSISTS •

Had 10 Assists: 10 by Jalen Tate vs Georgia (01/09/21) Had 15 Assists: 15 by Dontell Jefferson vs. Portland State (11/18/05) RECORD: 15 by Dontell Jefferson vs. Portland State (11/18/05)

• STEALS •

Had 5 Steals: 5 Anthony Black vs UConn (03/23/23) Had 6-7 Steals: 6 Jaylin Williams vs Texas A&M (01/22/22) Had 8-9 Steals: 8 JD Notae vs New Mexico State (03/19/22) RECORD: 9 by Robert Shepard at Arizona (12/06/92)

BLOCKED SHOTS •

Had 5 Blocks: 5 Chandler Lawson vs Stanford (11/22/23) Had 6-9 Blocks: 7 Makhel Mitchell vs Texas A&M (01/31/23)

Had 10 Blocks: 10 Steven Hill vs. Texas State (12/06/05)

RECORD: 10 Steven Hill vs. Texas St. (12/06/05) & Oliver Miller vs. Texas (02/04/90)

• TURNOVERS •

Committed 5-9 Turnovers: 6 Anthony Black at Tennessee (02/28/23) Committed 10 Plus Turnovers: 10 Courtney Fortson at South Carolina (02/21/09)

MINUTES PLAYED •

40 Minutes (Regulation): 40:00 Ricky Council IV vs Kansas (03/18/23) 40+ Min w/OT: 3 vs Stanford (11/22/23) - Brazile (45:52) - Davis (45:14) - Mark (41:08) 45+ Minutes: 2 vs Stanford (11/22/23) - Brazile (45:52) - Davis (45:14)

MISCELLANEOUS

2 Players Scored 20+ Pts In Same Game: Tramon Mark (26) & Makhi MItchell (22) at Texas A&M (02/20/24)

3 Players Scored 20+ Pts in Same Game: at Alabama (02/25/23)

Nick Smith Jr. (24), Davonte Davis (21) and Ricky Council IV (20) 2 Players Scored 20+ Pts In Back-To-Back Gms: Nick Smith Jr. (26/24) & Ricky Council IV (22/20)

vs Georgia (02/21/23) and at Alabama (02/25/23)

2 Players Scored 20+ Pts In 3 Straight: Mason Jones (41/20/21) & Isaiah Joe (20/21/24) vs Tulsa (12/14/19), Valpo (12/21/19) and Indiana (12/29/19)

8 Players Scored in Double Digits: Mississippi Valley State (11/25/20) Connor Vanover (25), Desi Sills (19), Moses Moody (16), Vance Jackson (15) Khalen Robinson (15), Justin Smith (13), JD Notae (13), Jalen Tate 12)

Scored 20 or More Points in Five-Plus Consecutive Games: (5) by Mason Jones 37, 26, 36, 30, 22 (02/26/20 to 03/11/20)

Scored 20 or More Points in 10-Plus Consecutive Games: (11) by Todd Day

20, 23, 26, 26, 22, 31, 23, 21, 27, 21, 20 (12/01/90 to 01/12/91)

Scored 30 or More Points in 3 Straight Games: Mason Jones (only Razorback)
34 vs. S. Carolina (01/29/20), 30 at Alabama (02/01/20), 40 vs Auburn (02/04/20)

Most Points in Back-To-Back Games: 82 by Martin Terry
35 at TCU (02/20/73) and 47 vs. SMU (02/24/73)

Consecutive Free Throws Made: 48 by Ricky Medlock (20 gms; 12/21/74 to 03/04/75)

Double-Double: Pts/Rebs: Makhi Mitchell (22 & 13) at Texas A&M (02/20/24)

Double-Double: Pts/Assists: Jalen Tate (15 & 10) vs Georgia (01/09/21)

Two Players with Double-Double in Same Game: vs UNC Greensboro (12/06/22) Khi Mitchell (13 pts & 14 rebs) and Devo Davis (10 pts & 10 rebs)

5 Straight Double-Doubles: (7) Jaylin Williams 13 & 11 vs AUB); 22 & 10 at BAMs; 13 & 11 at MIZ; 13 & 16 vs TENN; 15 & 10 at FLA; 16 & 12 vs UK; 19 & 10 vs LSU

3+ Straight Double-Doubles in SEC: (5) Jaylin Williams (AUB/@Bama/@MIZ/TEN/@FLA/UK/LSU)
Most Consecutive Double-Doubles: 9 by Dean Tolson (1973-74) and 6 by Derek Hood (1998-99) Three Players with Double-Double in Same Game: vs Alabama (01/16/10) – Marshawn Powell

18 pts, 10 rebs), Mike Washington (17 pts, 13 rebs) and Courtney Fortson (12 pts, 10 assists) Had 5-Plus Assists in 5-Plus Consecutive Games: (6) by Jalen Harris 11, 6, 10, 12, 7, 10 (11/21/81 thru 12/15/18)

Had 10 or More Assists in Back-to-Back Games: Jalen Harris
10 vs. FIU (12/01/18) and 12 at Colorado State (12/05/18)
Three-Plus Players with 5-Plus Assists in a Game: vs. Montana State (11/21/18)
Jalen Harris (11), Isaiah Joe (5) and Desi Sills (5)
Had 5 or More Steals in Back-to-Back Games: Ronnie Brewer

5 vs. Western Illinois (01/01/06) and 5 vs. Mississippi State (01/07/06)

LAST TIME AN OPPONENT PLAYER...

• SCORING •

Scored 30 Points: 33 Shawn East II vs Missouri (02/24/24) Scored 40 Points: 41 Wade Taylor IV vs Texas A&M (01/16/24)

Scored 50 Points: 56 Oscar Robertson vs. Cincinnati (03/15/58) (most on record)

FIELD GOALS MADE

Made 15 Field Goals: 17 (17-24) Jodie Meeks vs. Kentucky (02/14/09) Made 20 Field Goals: 21 Oscar Robertson vs. Cincinnati (03/15/58) (most on record)

FIELD GOALS ATTEMPTED •

Att 30 Field Goals: 32 (13-32) Wade Taylor IV vs Texas A&M (01/16/24) (record) Attempted 35 Field Goals: 36 Oscar Robertson vs. Cincinnati (03/15/58) (most on record)

FIELD GOAL PERCENTAGE

Shot 100% FG (Min. 7 att): Adam Wing (8-8) vs. Evansville (12/08/15)

3-POINTERS MADE

Made 7 3-pointers: 7 (7-15) Tyler Hall vs. Montana State (11/21/18) Made 10 3-pointers: 10 (10-19) Lance Weems at Auburn (01/06/96)

3-POINTERS ATTEMPTED •

Attempted 15 3-pointers: 15 (7-15) Tyler Hall vs. Montana State (11/21/18) Attempted 20 3-pointers: 22 (5-22) Jeff Fryer vs. Loyola Marymount (03/16/89)

FREE THROWS MADE

Made 10 Free Throws: 11 (11-12) Justin Hill vs Georgia (02/10/24) Made 15 Free Throws: 15 (15-16) Shawn ast II (02/24/24)

FREE THROWS ATTEMPTED •

Attempted 15 Free Throws: 15 (9-15) Trazarien White UNCW (12/30/23) Attempted 20 Free Throws: 24 (18-24) Frank Williams vs. Illinois (12/08/01)

FREE THROW PERCENTAGE

Shot 100% FT (min 10 att): 10-10 Tamar Bates at Missouri (01/31/24)

REBOUNDS •

Grabbed 15-19 Rebounds: 15 Andersson Garcia at Texas A&M (02/20/24)

Grabbed 20 Rebounds: 20 Antonio McDyess vs. Alabama (03/11/95)

• Grabbed 10 Offensive Rebounds: 11 Tyler Davis at Texas A&M (01/30/18)

• Grabbed 10 Defensive Rebounds: 10 Oscar Tshiebwe vs Kentucky (02/26/22)

ASSISTS •

Had 10 Assists: 11 Tremont Waters vs. LSU (01/12/19)

Had 13 Assists: 13 Chuck Evans at Mississippi State (01/27/93) (most on record)

STEALS •

Had 5 Steals: 6 Alpha Diallo at Providence (03/19/19) Had 8 Steals: 8 Terry Conerway vs. Texas State (12/21/02)

BLOCKED SHOTS

Had 6-9 Blocks: 6 Johni Broome at Auburn (01/07/23) Had 10 Plus Blocks: 10 P.J. Roberson vs. Grambling State (11/26/11)

• TURNOVERS •

Committed 7-9 Turnovers: 7 Wendell Green Jr vs Auburn (02/08/22) Committed 10 Plus Turnovers: 12 Devin Gibson vs. UTSA (12/12/07)

AST TIME ARKANSAS HIGHS...

• SCORING •

Scored 100-119 Points: 106 UNCW (12/30/23)

Scored 120-Plus Points: 142 vs. Mississippi Valley State (11/25/20)

Scored 50 Points in 1st Half: 53 at Georgia (02/02/22)

Scored 50 Points in 2nd Half: 52 vs Missouri (02/24/24)

Scored 60 or More Points in a Half: 61 (1st) vs. Miss Valley State (11/25/20)

Scored 70 or More Points in a Half: 71 (1st) vs. Alcorn (11/13/09) Scored 80 or More Points in a Half: 81 (2nd) vs. Miss Valley State (11/2520)

Most Points in a Half: 88 (2nd) vs. U.S. International (12/09/89)

FIELD GOALS MADE

Made 40 Field Goals: 40 (40-71) at Georgia (02/02/22) Made 50 Field Goals: 57 (57-99) vs. Troy (12/10/96)

RECORD: 68 (68-101) vs. U.S. International (12/09/89)

FIELD GOALS ATTEMPTED •

Attempted 80 Field Goals: 86 (48-86) vs Miss Valley State (11/25/20) Attempted 90 Field Goals: 99 (57-99) vs. Troy (12/10/96)

Attempted 100 Field Goals: 101 (68-101) vs. US International (12/09/89)

RECORD: 101 (68-101) vs. U.S. International (12/09/89)

• FIELD GOAL PERCENTAGE •

Shot 60% FG: 60.7 (37-61) vs Furman (12/04/23)

Shot 70% or Better FG: 72.7 (32-44) vs. Alabama State (12/21/83)

RECORD: 79.4 (27-34) vs. Texas Tech (1979)

• 3-POINTERS MADE •

Made 15 3-pointers: 15 (15-28) at Georgia (02/02/22)

Made 20 3-pointers: 20 (20-40) vs Miss Valley State (11/25/20)

RECORD: 21 (21-37) vs. Troy (12/10/96)

• 3-POINTERS ATTEMPTED •

Attempted 30 3-pointers: 33 (15-33) at South Carolina (02/03/21)

Attempted 40 3-pointers: 40 (20-40) vs Miss Valley State (11/25/20)

RECORD: 54 (19-54) vs. North Texas (12/30/98)

• 3-POINT PERCENTAGE •

Shot 50% 3PT FG (min. 15 att): 55.0 (11-22) vs Georgia (02/21/23)

Shot 60% or Better 3PT FG (min. 15 att): 61.1 (11-18) at Vanderbilt (03/06/19)

RECORD (min. 15 att): 66.7 (16-24) vs. Mississippi State (01/09/16)

• FREE THROWS MADE •

Made 30 Free Throws: 31 (31-40) vs Texas A&M (01/16/24)

Made 40 Free Throws: 41 (41-49) at Kentucky (01/25/92)

RECORD: 48 (48-53) vs. Ole Miss (01/17/04)

• FREE THROW ATTEMPTS •

Attempted 40 Free Throws: 40 (31-40) vs Texas A&M (01/16/24)

Attempted 50 Free Throws: 54 (36-54) vs LSU (03/04/20)

Attempted 60 Free Throws: 65 vs. TCU (1955)

RECORD: 65 vs. TCU (1955)

• FREE THROW PERCENTAGE •

Shot 80% FT (min. 10 att): 82.4 (28-34) at Texas A&M (02/20/24)

Shot 90% or Better FT (min. 10 att): 94.4 (17-18) vs. Oklahoma (12/11/21)

RECORD (min 10 att): 100 3x - Best 16-16 at Kentucky (02/27/14)

REBOUNDS •

Grabbed 40 Rebounds: 40 at Texas A&M (02/20/24)

Grabbed 50 Rebounds: 52 vs Stanford (11/22/23)

Grabbed 55-Plus Rebounds: 58 vs Oral Roberts (12/20/20)

RECORD: 77 vs. Jackson State (01/22/02)

Had 25 Assists: 26 vs Georgia (02/21/23)

Had 30 Assists: 32 vs. Jackson State (11/22/96)

Had 40 Assists: 40 vs. Troy (12/10/96)

RECORD: 47 vs. U.S. International (12/09/89)

STEALS •

Had 15 Steals: 16 vs Bradley (12/17/22)

Had 20 Steals: 24 vs. Maryland-Eastern Shore (01/02/01)

Had 25 Steals: 26 vs. Louisiana-Monroe (11/25/00)

RECORD: 26 vs. Louisiana-Monroe (11/25/00)

BLOCKED SHOTS

Had 10 Blocks: 10 vs Furman (12/04/23) Had 13 Blocks: 13 vs Texas A&M (01/31/23)

Had 15 Blocks: 15 vs Gardner-Webb (11/10/23)

RECORD: 18 vs. Missouri (12/05/95)

MOST TURNOVERS

Had 25 Turnovers: 25 at South Carolina (02/21/09)

Had 30 Turnovers: 32 vs. Providence (11/16/07)

RECORD: 32 vs. Providence (11/16/07)

FOULS •

Committed 25 Fouls: 27 at Texas A&M (02/20/24)

Committed 30 Fouls: 33 at Missouri (01/18/23) RECORD: 38 vs. Missouri (12/04/61)

.AST TIME ARKANSAS LOWS...

• SCORING •

Held to 40-45 Points: 43 at Florida (01/22/11)

Held to 46-49 Points: 46 at Mississippi State (02/09/16)

Held to 50-55 Points: 51 at Ole Miss (01/24/24)

Held to 56-59 Points: 57 vs Kentucky (01/27/24) Held to 19 Points or Less in a Half: 19 (1st half) at LSU (12/28/22)

• FIELD GOALS •

Held to Below 20 Field Goals Made: 17 (17-51) at Ole Miss (01/24/24)

• FIELD GOAL PERCENTAGE •

Held to 20-29% FG: 27.5 (14-51) vs New Mexico State (03/19/22)

Held to 30-35% FG: .333 (20-60) vs Kentucky (01/27/24)

3-POINTERS •

Did not Make a 3-pointer: 0 (0-1) vs South Carolina (01/18/22)

Held to 1-2 3-PT FG Made: 2 (2-16) at Auburn (01/07/23)

Attempted Single-Digit 3-pointers: 6 (4-6) at Missouri (01/31/24)

• 3-POINT PERCENTAGE •

Shot 10% or Worse 3PT FG: 0.0 (0-11) vs South Carolina (01/18/22) Shot 11-19% 3PT FG: 19.0 (2-16) at Auburn (01/07/23)

FREE THROWS

Made 5 or Less Free Throws: 4 (4-8) vs Lipscomb (12/16/23)

Attempted Single Digit Free Throws: 7 (4-7) at Georgia (02/02/22)

• FREE THROW PERCENTAGE •

Shot 40-49% FT: 47.1 (8-17) vs Southern (12/09/20)

Shot Below 40% FT: 26.7 (4-15) at Texas A&M (01/09/13)

• REBOUNDING •

Had 19 or Fewer Rebounds: 19 at Missouri (03/05/13) Had 20-25 Rebounds: 25 vs Oklahoma (12/10/22)

• ASSISTS •

Held to 6 Assists or less: 6 vs Stanford (11/22/23)

Had O Steals: vs Texas Tech (03/21/21) (only time on record)

Had 1 Steal: 1 vs Texas A&M (01/16/24)

Had 2-3 Steals: 3 at Vanderbilt (01/14/23)

BLOCKED SHOTS

Had No Blocked Shots: 0 vs Missouri (1/23/19)

• FEWEST TURNOVERS •

Had 1-4 Turnovers: 4 vs Old Dominion (11/13/23)

Had 5 Turnovers: 5 vs South Carolina 013/20/24)

FOULS •

Had Single Digit Fouls: 6 vs Mercer (11/09/21)

ARKANSAS IN OVERTIME...

Overall Record

· Single OT Only 61-66 20T Only 9-2 • 30T Only 0-1

LAST TIME:

Played in a 30T game:

Played in a Single OT game: 11/23/22 vs San Diego State Played in a 20T game: 11/22/23 vs Stanford

W, 78-74 (OT) W. 77-74 (2 OT) L, 90-84 (3 OT) 02/09/80 vs Houston

LAST TIME AN OPPONENT HIGHS...

• SCORING •

Scored 100 Points: 106 at Tennessee (01/15/19) Scored 110 Points: 117 at Ole Miss (12/10/73)

Scored 50 Points in 1st Half: 55 at Tennessee (01/15/19)
Scored 50 Points in 2nd Half: 56 at Missouri (01/31/24)

Scored 60 or More Points in a Half: 63 (2nd half) at Vanderbilt (01/14/23)

• FIELD GOALS MADE •

Made 30 Field Goals: 33 (33-58) vs Tennessee (02/14/24)

Made 40 Field Goals: 40 (40-68) by Texas (01/05/10) Made 45 Field Goals: 45 (45-80) vs. Pittsburgh (12/29/86)

• FIELD GOALS ATTEMPTED •

Attempted 70 Field Goals: 74 (24-74) vs Texas A&M (01/16/24)

Attempted 80 Field Goals: 80 (30-80) by Auburn (02/08/22)

• FIELD GOAL PERCENTAGE •

Shot 60% FG: 61.1 (15-23) vs. Auburn (02/17/16)

Shot 65% FG: 67.7 (4-65) vs. North Carolina (03/23/08)

Shot 69% FG: 69.8 (37-53) at Auburn (01/14/95)

• 3-POINTERS MADE •

Made 15 3-pointers: 15 (15-36) at Alabama (01/16/21)

Made 17 3-pointers: 17 (17-37) vs UNI (11/17/21) - TIES RECORD BY OPP (3x)

• 3-POINTERS ATTEMPTED •

Attempted 30 3-pointers: 30 (7-30) vs Lipscomb (12/16/23)

Attempted 35 3-pointers: 37 (17-7) vs UNI (11/17/21)

• 3-POINT PERCENTAGE •

Shot 50% 3PT FG (min 15 att): 52.2 (12-23) at LSU (02/03/24)

Shot 60% or Better 3PT FG (min 15 att): 66.7 (12-18) at Tennessee (03/05/22)

• FREE THROWS •

Made 30 Free Throws: 30 (30-40) at Missouri (01/18/23) Made 40 Free Throws: 40 (40-50) vs. UMass (11/25/94)

• FREE THROW ATTEMPTS •

Attempted 35 Free Throws: 39 (25-39) at Texas A&M (02/20/24)

Attempted 40 Free Throws: 40 (30-40) at Missouri (01/18/23)

Attempted 50 Free Throws: 50 (39-50) vs. South Carolina (03/11/04)

• FREE THROW PERCENTAGE •

Shot 85% FT (min. 10 att): .875 (21-24) vs Tennessee (02/14/24)

Shot 90% or Better FT (min. 10 att): .909 (20-22) at Missouri (01/31/24)

Shot 100% (min. 10 att): 1.000 (14-14) vs Florida (02/16/21)

• REBOUNDING •

Grabbed 45 Rebounds: 47 at Texas A&M (02/20/24)

Grabbed 50 Rebounds: 51 vs Missouri (01/02/21)

Grabbed 55-Plus Rebounds: 60 vs Auburn (02/08/22)

• Grabbed 20 Offensive Rebounds: 20 at Texas A&M (02/20/24)

• ASSISTS •

Had 25 Assists: 25 vs. Louisville (11/17/09)

Had 30 Assists: 30 at UAB (01/27/90)

• STEALS •

Had 15 Steals: 15 at LSU (02/24/10)

Had 18 Steals: 18 vs. Alcorn State (12/02/95)

BLOCKED SHOTS •

Had 10 Blocks: 10 at Tennessee (01/22/14)

Had 13 Blocks: 13 at Mississippi State (01/14/10)

• MOST TURNOVERS •

Had 20 Turnovers: 22 vs Colgate (03/19/21)

Had 25 Turnovers: 27 vs Bradley (12/17/22)

Had 30 Turnovers: 30 vs. Fordham (11/11/22)

MOST ON RECORD: 42 vs. Grambling (12/31/00) and Bethune-Cookman (12/02/97)

• FOULS •

Committed 30-plus Fouls: 32 vs Alabama (02/24/21)

RECORD: 36 vs. Centenary (12/04/82)

LAST TIME AN OPPONENT LOWS

• SCORING •

Held to 30-39 Points: 33 vs. Vanderbilt (01/12/13)

Held to 40-45 Points: 40 vs LSU (01/24/23)

Held to 46-49 Points: 48 vs Fordham (11/11/22)

Held to 50-55 Points: 50 vs Lipscomb (12/05/20) Held to 56-59 Points: 5x LAST 58 vs UNC Greensboro (12/06/22)

Held Below 20 Points in 1st Half: 14 vs LSU (01/24/23)

Held Below 20 Points in 2nd Half: 18 vs Savannah State (12/12/13) No Opponent Player Scored in Double-Digits: vs LSU (01/24/23)

• FIELD GOAL PERCENTAGE •

Held to 21% or Worse FG: .2097 (13-62) vs. Jackson State (11/22/02)

Held to 20-29% FG: .259 (14-54) vs LSU (01/24/23)

Held to 30-35% FG: .333 (20-60) at Texas A&M (02/20/24)

• 3-POINTERS •

Did not Make a 3-pointer: 0 (0-10) by Mississippi State (02/07/15) Held to 1 3-PT FG Made: 1 (1-10) vs Texas A&M (03/10/23)

Held to 2-3 3-PT FG Made: 2 (2-18) vs San Diego State (11/23/22)

• 3-POINT PERCENTAGE •

Shot 10% or Worse 3PT FG: 10.0 (1-10) vs Texas A&M (03/10/22)

Shot 11-16% 3PT FG: 11.1 (1-9) vs LSU (01/24/23)

Shot 17-19% 3PT FG: 19.0 (4-21) vs Florida (02/18/23)

• FREE THROWS •

Made 1-5 Free Throws: 4 (4-5) vs Old Dominion (11/13/23)

Made 6-9 Free Throws: 6 (6-12) at LSU (12/28/22)

• FREE THROW ATTEMPTS •

Attempted Single Digit Free Throws: 9 (7-9) vs Lipscomb (12/16/23)

• FREE THROW PERCENTAGE •

Shot Below 40% FT: 38.1 (8-21) vs. Texas State (12/22/18)

Shot 40-49% FT: 46.2 (5-13) vs Ole Miss (01/21/23)

• REBOUNDING •

Had 19 or Fewer Rebounds: 19 vs Auburn (03/09/23) Had 20-25 Rebounds: 25 vs Florida (02/18/23)

• ASSISTS •

Held 5 Assists or Fewer: 5 vs Texas A&M (01/16/24)

• STEALS •

Had No Steals: 0 vs Vanderbilt (01/15/20)

Had 1 Steal: 1 vs South Carolina (01/20/24)

Had 2 Steals: 2 vs UNCW (12/30/23)

BLOCKED SHOTS •

Had No Blocked Shots: 0 vs Fordham (11/11/22)

• FEWEST TURNOVERS •

Had 0-2 Turnovers: 2 vs Texas A&M (01/16/24)

Had 3-5 Turnovers: 5 at Tennessee (01/06/21)

• FOULS •

Had Single Digit Fouls: 8 at Michigan (12/08/12) Committed 10-14 Fouls: 14 vs UNI (11/17/21)





Alcorn State #14/14 ARKAN #14/14 ARKANSAS Nov. 6, 2023 • Fayetteville, Ark. • Bud Walton Arena

22 37 46 47 ⁵⁹ **93**





68 Gardner-Webb #14/14 ARKANSAS

86 86

-			
		_	

			Total	3-Ptr		Re	ixun	de							
#	Player		FG-FGA	FG-FGA	FT-FTA	Cfi	Def	Tot	PF	TΡ	A	то	Blk	54	Min
00	Stephen Byard	1	1-4	0.0	0-1	0	1	1	1	2	1	0	D	1	16
11	Rodrique Massenat	f	2.5	0-0	0-2	1	0	1	1	4	1	1	1	3	19
Œ	Alex Teynkevich	۰	3-3	0.0	1-2	1	D	- 1	4	7	-0	1	D	0	18
02	Byron Joshua	g	3-11	1-3	5-6	0	- 1	- 1	4	12	2	4	0	0	23
10	Jeremish Gembrell	g	6-8	2-3	3-5	0	2	2	0	17	Ð	1	D	1	28
01	Mike Pajeaud		1-3	0-0	3-4	3	4	7	3	5	0	2	0	1	18
09	Jalen Hewkins		3-8	0.2	1.1	0	2	2	1	7	2	3	D	0	23
04	Roderick Jones		1.4	0-1	0-1	0	3	3	4	2	0	0	0	0	13
05	Willie Antigraon		0-2	0.0	0-0	0	- 1	- 1	4	D	Ð	2	D	0	10
09	Jalyke Gaines-Wyatt		0.3	0-0	3-4	0	0	0	2	3	0	1	0	0	10
14	Carreson Butler		0-0	0.0	0.0	0	2	2	0	D	Ð	0	D	0	- 6
20	Trevon Stoutermire		0-0	0-0	0-0	1	2	3	3	0	1	- 1	2	1	16
	Твет					1	1	2							
	Totale		20-51	3.9	18-26	7	19	26	27	20	7	16	3	7	200

FG % 19 Half: 10-27 37.0% 2nd half: 10-24 41.7% 3FG % 19 Half: 14 25.0% 2nd half: 25 40.0% FT % 19 Half: 13 33.3% 2nd half: 15-23 45.2% Game: 20-51 39.2% Game: 3-8 33.3% Game: 16-26 61.5% Deadball Rebounds

Arkansas 93 · 1-0

			Total	3-P#		. He	DESCRIPTION OF REAL PROPERTY.	da j							
#	Player		FG-FGA	FG-FGA	FT-FTA	Off	Def	Tot	PF	TP	A	то	Blk	581	Min
02	Trevon Brazile	1	4-5	1-2	44	1	5	8	0	13	-0	1	D	1	22
80	Chandler Lawson	f	0.0	0-0	2-2	1	- 1	2	0	2	0	- 1	0	- 1	7
03	8 8 is	g	3-6	14	1-2	0	D	Ð	2	В	4	3	D	1	24
04	Davonte Davis	g	2.5	1-3	0-0	2	3	5	3	5	5	0	0	- 1	24
12	Tramon Mark	g	6-8	4-8	0.0	0	1	1	0	16	3	1	D	1	21
00	Khalif Battle		5-9	3-6	8-9	1	2	3	3	21	2	3	0	0	19
05	Joseph Pinion		1-3	1-2	44	0	- 1	- 1	0	7	Ð	0	- 1	2	12
06	Layden Blocker		0-1	0-1	0-0	0	0	0	5	0	1	1	0	- 1	10
Œ	Denijay Hamia		1-2	0.0	3.8	3	4	- 7	1	5	2	2	D	0	12
10	Baye Fall		1.2	0-0	2-6	1	3	4	5	4	0	2	2	2	9
11	Jalen Graham		4-5	0-0	0.2	2	6	8	0	В	Ð	0	D	0	14
15	Makhi Mitchell		0.0	0-0	0-0	0	0	0	1	0	0	0	0	0	4
21	Cade Arbogast		0-1	0.0	0-0	0	D	Ð	1	D	Ð	0	D	0	2
24	Jeremiah Davenport		1-6	1-6	0-0	2	1	3	1	3	3	0	1	0	19
45	Lamson Blake		0-0	0.0	1-2	0	1	1	0	1	Ð	0	D	0	1
	Team					1	2	3				1			
	Totale		28-54	12-30	25-37	14	30	44	22	93	20	15	4	10	200

FG % 151 Haif: 18-27 S2.3% 2nd haif: 12-27 44.4% Gane: 28-54 51.9% 3FG % 151 Haif: 8-15 40.0% Gane: 12-30 40.0% Gane: 12-30 40.0% Gane: 28-37 67-8%

Olicinis: Robert Feider, Wil Howard, Climals Poole Technical Bulls: Alcom-Mone, Arlanssis-TEAM, Allendance: 18200

Score by periods	144	244	Tobal]	In
Alcom	22	37	59	Pointe	Paint
Alfonsas	46	47	93	ALDONA	30 30

GAME 3	Γ
SE ==== +	



77 Old Dominion #14/14 ARKANSAS

31 46 37 49 77 **86**





Denoh 17 49

Old Dominion 77 - 1-2

		Tatal	3-Ptr		Re	boun	de							
#	Player	FG-FGA	FG-FGA	FT-FTA	CHI	Def	Tot	PF	TP	A	то	Вk	왜	Min
11	Dani Pounds 1	2-5	DO	0-D	3	3	6	5	4	0	1	a	0	21
00	Vasean Allette g	2-11	0-3	0-0	0	4	4	2	4	5	2	0	2	23
01	Jason Wade g	0-2	D-1	0-D	2	0	2	3	0	0	D	a	1	1B
02	Chaunce Jenkins g	8-19	3-6	2-2	1	6	7	2	21	3	3	0	0	36
10	Tyrone Williams g	3-8	1-2	1-2	2	3	5	D	8	1	1	a	0	21
03	Imo Essien	0-2	0-1	0-0	0	0	0	1	0	0	0	0	0	6
13	Devin Ceaser	8-12	2-3	0-0	0	3	3	2	18	1	D	a	0	15
15	R.J. Blakney	5-6	3-4	1-1	0	4	4	2	14	1	0	1	0	22
21	Leeroy Odiahi	1-1	D-O	0-D	3	1	4	4	2	0	1	a	0	19
55	Bryce Baker	2-5	2-4	0-0	0	1	1	1	6	3	1	0	0	19
	Team				1	2	3				1			
	Totals	31-71	11-24	4-5	12	27	39	22	77	14	1D	1	3	200

FG % fish Half: 13-34 38-2% 2 and half: 18-37 48.6% Game: 31-71 48.7% 3FG % fish Half: 3-11 27.3% 2 and half: 3-13 47.5% Game: 11-24 48.7% FF % fish Half: 2-3 46.7% 2 and half: 2-2 100.0% Game: 4-5 40.5%

Arkenses 88 - 3-0

			Total	3-Ptr		Re	txun	de							
#	Player		FG-FGA	FG-FGA	FT-FTA	CHI	Def	Tot	PF	ΤP	A	то	Вk	Sti	Min
02	Trevon Brazile	1	3-7	2-4	3-6	2	2	4	3	11	2	2	4	1	30
08	Chandler Lawson	f	1-1	0-0	0-0	0	2	2	1	2	0	1	1	0	7
09	8 8 is	g	7-11	1-2	2-4	0	3	3	D	17	8	D	a	1	34
04	Davonte Davis	g	6-11	1-4	3-6	2	3	5	0	16	2	0	0	1	37
12	Tramon Mark	9	2-7	1-3	2-2	0	- 6	6	4	7	1	D	a	0	21
00	Khalif Battle		3-6	2-3	5-6	0	2	2	2	13	1	1	0	0	20
06	Layden Blocker		0-2	D-1	0-D	0	0	0	D	0	0	D	a	0	2
11	Jalen Graham		1-3	0-0	0-0	0	0	0	1	2	0	0	0	0	6
15	Makhi Mitchell		6-7	D-O	3-5	3	7	10	1	15	1	D	1	0	3D
24	Jeremiah Davenport		1-4	1-2	0-0	0	- 1	1	0	3	0	0	0	0	13
	Team					1	1	2							
	Totals		30-59	B-19	18-29	8	27	35	12	86	15	4	6	3	200

FG % 151 Haft 13-29 44.8% 2nd haft 17-30 56.7% 3FG % 151 Haft 3-9 33.3% 2nd haft 5-10 50.0% FT % 151 Haft 8-14 57.1% 2nd haft 10-15 66.7% Game: 30-59 50.8%. Game: 8-19 42.1%. Game: 18-29 62.1%. Deadball Rebounds 4,1

Ollichis: Civen Short,Chuck Jones,Jine Lindsey Technical Itulis: Old Dominion-Hone, Adiamsis-Hone Alternation: 18200

Score by periods	16	2ml	Total
Citi Bossinian	31	46	77
AMONTS 85	37	49	86

Last PS - ODU 2nd-01:07, ARK 2nd-08:18. Largest lead - ODU by 8 (et-17:48, ARK by 14 1et-08:46, ODU led for 02:51, ARK led for 86:01, Game, was bed for 01:26.





Nov. 10, 2023 • Fayetteville, Ark. • Bud Walton Arena

48 38

Gen	Webb	60 ·	1-1

		Tatal	3-Ptr		Re	tx un	de							
Player		FG-FGA	FG-FGA	FT-FTA	CHI	Def	Tot	PF	TP	A	то	Blk	51	Min
Cheickna Sissoku	1	4-7	0-0	2-2	2	4	8	1	10	1	0	D	1	16
Caleb Robinson	g	6-16	0.2	6-8	2	5	7	2	18	0	1	0	1	24
Julian Saumnoro	g	5-13	3-8	2.7	1	1	2	1	15	3	0	D	2	24
DQ Nicholas	g	1.9	0.2	1.3	0	5	5	2	3	3	1	0	1	26
Lucas Stieber	g	1-4	1-2	0.0	0	4	4	1	3	1	1	D	1	24
Brendan Mykalcio		3-8	0-1	0.0	1	2	3	2	6	0	1	0	0	14
Queet Akkrishe		1.4	14	0.0	0	2	2	2	3	1	2	D	1	12
Ademide Badmus		0-1	0-0	0-0	1	0	1	4	0	1	1	0	1	10
Duryl Simmune II		1-6	0-3	1.1	0	2	2	0	3	1	1	D	1	14
Shahar Lazar		2.2	1.1	0.0	0	0	0	2	5	3	2	0	0	16
lexish Richards		1-2	0.0	0.0	0	2	2	2	2	Ð	0	D	0	14
Team					4	2	6							
Totale		25-72	8-23	12-21	11	20	40	19	æ	14	10	D	9	200
	Cheickna Sienoku Caleb Robinson Julien Scarmeror DO Nicholas Lucas Shishar Brendan Mykaloio Cuner Alkiritus Ademide Badmus Daryi Sirennase II Shahar Lazar lemish Richarde Team	Cheickna Sissoku 1 Caleb Robinson 0 Alisen Scarmaror 2 DO Nicholas 9 Lucas Shishar 0 Brendan Mykaloio Cheer Alifethia Ademide Badmus Darry Sissermase II Shahar Lazar Ismish Richards Team	Playor	Player	Player	Player FG-FGA FG-FGA FT-FTA OR Claiming to the property Caleb Robinson 1	Player FG-FGA FG-FGA FT-FTA OR Def	Proper	FG-FGA FG-FGA FT-FTA	Proper FG-FGA FG-FGA FT-FTA OR Def Tot PF TP Charickna Sissoka 1 4-7 0-0 2-2 2 4 8 1 10 10 10 10 10 10	Proper FG-FGA FG-FGA FT-FTA OR Def Tot PF TP A	Proper FG-FGA FG-FGA FT-FTA OR Def Tot PF TP A TO	Proper	Proper P

FG % 151 Half: 13-35 37.1% 2nd half: 12-37 32-9% Game: 25-72 34.7% 3FG % 151 Half: 413 30.8% 2nd half: 210 210% Game: 8-23 22.1% FT% 151 Half: 6-11 55-5% 2nd half: 6-10 610% Game: 12-21 52.1%

			Tatal	3-P#		Re	txun	de							
#	Player		FG-FGA	FG-FGA	FT-FTA	CHI	Def	Tot	PF	TP	A	то	Blk	Sti	N-
02	Trevun Brazile	1	44	1-1	1.2	1	6	7	4	10	Ð	3	5	0	23
80	Chandler Lawson	f	2.2	1.1	0.0	1	2	3	4	5	0	0	0	1	10
09	8 8 is	g	5-11	1-3	2-2	0	6	8	2	13	3	- 1	D	1	33
04	Davonte Davis	g	2-8	0-4	0-0	0	5	5	2	4	2	0	0	1	22
12	Tramon Mark	g	6-12	0.2	2-4	0	3	3	2	14	2	1	- 1	0	27
00	Khalif Battle		5.9	3-4	8-10	0	4	4	1	21	1	0	0	0	25
05	Joseph Pinion		2-3	0.0	1.2	0	D	Ð	0	5	Ð	0	1	0	
07	Denijay Harris		0-0	0-0	0-2	0	0	0	0	0	1	1	0	0	2
10	Baye Fall		0-0	0-0	0.2	1	3	4	3	D	Ð	2	2	1	10
11	Jalen Graham		2.3	0-0	0.1	1	2	3	1	4	0	0	1	0	8
15	Makhi Mitchell		1-2	0.0	3-4	1	4	5	1	5	- 2	1	4	0	17
21	Cade Arbogast		0-1	0-0	0-0	0	0	0	0	0	0	0	0	0	2
24	Jeremish Deverport		1-5	1-3	2-2	1	2	3	0	5	Ð	1	1	0	12
45	Lawson Blake		0.0	0-0	0-0	0	0	0	0	0	0	0	0	0	1
	Teem					1	2	3							
	Totale		30-60	7-18	19-31	7	39	48	20	86	11	10	15	4	200

FG % 151 Half: 18-31 51 fb% 2nd half: 14-20 48.9% Game: 30-80 50.9% 3FG % 151 Half: 14-9 44.9% 2nd half: 3-10 32.9% Game: 7-18 32.9% FF% 151 Half: 12-18 60.9% 2nd half: 7-13 53.9% Game: 18-31 61.3%

Score by puriods	141	214	Total
Gardner-Webb	36	32	68
ANOMESSS	48	38	86

Lest PS - 8/W 2nd-01 20, APRC 2nd-04/20. Largest lead - GW by 8 191-1926, APRC by 26 2nd-04/20. GW led for 08/86, APRC led for 27/24. Game was fied for 02/41.

Score Red - 8 times. Lead changed - 7 Rines.





78 UNC Greensboro #14/14 ARKANSAS

38 40 24 48 Nov. 17, 2023 • Fayetteville, Ark. • Bud Walton Arena

78 72



			Tatal	3-P#		Re	txun	de							
*	Player		FG-FGA	FG-FGA	FT-FTA	CHI	Def	Tot	PF	TP	A	то	Blk	St	Min
02	Mikeal Brown-Jones	1	6-8	1-1	4-6	0	2	2	2	17	1	1	a	0	28
12	Donovan Atwell	f	1-7	1-6	0-0	1	0	1	4	3	1	0	0	1	32
22	Jalen Breath	1	3-4	D-O	0-1	1	4	5	4	- 6	2	1	a	0	14
00	Keyshaun Langley	g	6-11	5-8	6-6	1	2	3	1	23	5	1	0	4	29
09	Kobe Langley	9	1-6	D-3	0-2	0	4	4	3	2	4	- 1	1	2	24
04	Mason So		0-0	0-0	0-0	0	0	0	0	0	0	0	0	0	1
20	Joryam Saizonou		3-8	1-2	5-6	0	5	- 5	D	12	1	4	a	0	26
24	Tim Ceaser		3-5	1-3	0-0	0	4	4	4	7	0	0	0	0	18
84	Domas Kauzonas		2-2	D-O	0-0	1	1	2	D	4	1	D	a	0	9
35	Akrum Ahemed		1-3	0-1	2-2	0	2	2	4	4	0	2	0	1	19
	Team					1	3	4							
	Totals		26-54	9-24	17-23	5	27	32	22	78	15	10	1	8	200

Arkenses 72 · 3-1

			Total	3-Ptr		Re	txun	da							
#	Player		FG-FGA	FG-FGA	FT-FTA	CHI	Def	Tot	PF	TP	A	то	Ыķ	Sti	Min.
02	Trevon Brazile	1	3-6	1-4	2-2	2	7	9	3	9	0	2	2	1	29
03	El Ellis	g	5-10	2-5	7-8	2	2	4	4	19	0	4	0	0	30
04	Davonte Davis	9	4-11	D-4	2-2	2	4	6	1	10	3	D	a	0	4D
12	Tramon Mark	g	9-15	0-2	3-5	0	2	2	3	21	1	2	0	3	38
24	Jeremiah Davenport	g	0-1	D-1	0-D	0	0	0	1	0	0	D	2	0	6
00	Khalif Battle		2-10	1-6	6-8	0	6	6	3	11	2	2	0	0	34
05	Joseph Pinion		0-1	D-1	0-D	0	0	0	D	0	0	D	a	0	3
06	Layden Blocker		0-0	0-0	0-0	0	0	0	0	0	0	0	0	0	2
09	Chandler Lawson	П	0-0	D-O	0-D	0	- 1	1	3	0	0	1	1	0	1D
15	Makhi Mitchell		1-1	0-0	0-0	0	0	0	4	2	1	2	1	0	8
	Team					0	2	2							
	Totals	T	24-55	4-23	20-25	6	24	30	22	72	7	13	6	4	200

FG % 151 Half: 10-27 37.0% 2nd half: 14-29 50.0% 3FG % 151 Half: 1-10 10.0% 2nd half: 3-13 23.1% FT % 151 Half: 3-4 75.0% 2nd half: 17-21 81.0% Game: 24-55 43.8%. Game: 4-23 17.4%. Game: 20-25 80.0%.

Ollichis: Exell Lewis, Flob Flodie, Anthony Joedan Technical Inuis: URC Greensboro-None, Adamsas-None, Alternance: 18200

Scors by partods	16	204	Total
UNC Greenstrom	38	40	78
Adursas	24	48	72

Let F3 - UNDS 2nd-0259, ARK 2nd-0025. Largest lead - UNDS by 15 2nd-18:11, ARK by 2 1et-19:42. UNDS led for 56:36. ARK led for 01:35. Game was ted for 02:59.

Score Red - 2 times. Leed changed - 1 lime.





Stanford #20/RV ARKANSAS

20 39 7 8 74 22 37 7 11 77





79 #20/RV ARKANSAS #RV/RV Memphis

37 42

Stanford 74 · 3-2

			Total	3-Ptr		Re	bawn	de							
#	Player		FG-FGA	FG-FGA	FT-FTA	Off	Def	Tot	PF	TP	A	то	Blk	Sti	Min
14	Spencer Jones	1	10-20	5-1D	2-6	2	- 6	8	4	27	1	2	a	0	42
42	Maxime Raynaud	f	3-8	0-2	2-2	5	5	10	1	8	2	5	0	0	39
01	Jared Bynum	g	5-16	1-5	2-3	1	4	5	3	13	8	3	a	0	42
02	Andrej Stojakovic	g	3-6	0-1	1-2	1	5	6	3	7	1	1	0	2	30
13	Michael Jones	g	1-5	1-5	2-4	0	3	3	5	5	1	D	a	- 1	36
10	Max Murrell		0-0	0-0	0-0	0	0	0	0	0	1	0	0	0	4
15	Benny Gealer		1-4	1-4	0-0	0	2	2	1	3	1	2	a	0	11
22	James Keefe		1-1	0-0	2-4	1	3	4	1	4	0	0	0	0	18
23	Brandon Angel		2-5	1-3	2-3	0	4	4	5	7	1	6	a	- 1	28
	Team					2	2	4							
	Testado		AP ES	D 2D	12 24	12	24	40	777	74	10	10		4	260

FG % 151 Half: 8-23 34.8% 2nd half: 14-28 50.0% OT: 4-14 28.6% Game: 28-65 40.0% Decided 3FG % 151 Half: 3-11 27.3% 2nd half: 5-11 45.5% OT: 1-8 12.5% Game: 9-30 30.0% Nebondo FT % 151 Half: 1-3 33.3% 2nd half: 6-0 80.7% OT: 6-12 50.0% Game: 13-24 54.2% 7

Arkenses 77 · 4-1

		Tatal	3-Ptr		Re	السحف	de							
#	Pinyer	FG-FGA	FG-FGA	FT-FTA	Off	Def	Tot	PF	TP	A	то	Blk	Sti	Min
02	Trevon Brazile 1	3-12	2-5	6-6	8	9	17	2	14	2	2	a	2	45
15	Makhi Mitchell	3-7	0-0	0-0	2	1	3	0	6	0	1	0	1	17
04	Davonte Davis g	3-14	1-4	3-6	0	6	6	4	10	3	5	a	1	45
12	Tramon Mark g	6-15	1-4	12-15	0	1	- 1	4	25	1	1	0	1	41
24	Jeremiah Davenport g	0-1	D-1	0-D	0	0	0	1	0	0	1	a	0	1D
00	Khalif Battle	2-11	1-4	4-4	0	1	- 1	5	9	0	1	0	1	31
03	日日底	0-4	D-1	0-0	0	O	0	1	0	0	1	a	0	6
05	Joseph Pinion	0-0	0-0	0-0	0	1	- 1	1	0	0	0	0	0	3
06	Layden Blocker	2-5	D-O	0-D	2	0	2	1	4	0	D	a	3	16
08	Chandler Lawson	4-7	0-0	1-2	5	8	13	4	9	0	0	5	0	36
	Team				4	4	8				1			
	Totals	23-76	5-19	26-33	21	31	52	23	77	6	13	5	9	250

FG % 181 Haif: 8-30 20.7% 20d haif: 10-32 31.5% 0T: 5-14 35.7% 3FG % 181 Haif: 1-8 12.5% 20d haif: 3-8 37.5% 0T: 1-9 33.3% FT % 181 Haif: 5-8 83.3% 20d haif: 14-10 73.7% 0T: 7-8 87.5% Game: 23-76 30.3% Overball Game: 5-19 26.3% Rebounds Game: 26-33 78.8% 8

Ollichis: Owen Shoril, Jeb Hariness, Tony Pholin Technical Italis: Stanlard-Brandon Angel, Arlansas-Trevon Bistzle. tance 820

Score by partods	161	200	QT.	Off	Takai		ln	Off	2nd	Feet	
Shriod	20	39	7	В	74	Pointe	Paint	T/O	Chance	Break	Bench
Alforess	22	37	7	11	77	STAN ANK	30 32	16	ź	4	22

Last PG - STAN CT2-00:45, APK CT2-00:19. Largest lead - STAN by 9 2nd-16:26, APK by 4 CT-03:45, STAN led for 28:18. APK led for 14:25, Game was fied for 09:22.

Score Red - 11 Sines. Lead chanced - 10 Sine





72 #20/RV ARKANSAS 38 34 #14/14 North Carolina 35 52

72 87 **84**





Arkenses 72 · 4-3	

			Tatal	3-Ptr		Re	XIII	de .							
#	Player		FG-FGA	FG-FGA	FT-FTA	Оff	Def	Tot	PF	TΡ	A	то	Hk	Sti	Min
02	Trevon Brazile	1	0-4	D-1	0-D	0	2	2	3	0	1	3	2	0	21
15	Makhi Mitchell	f	2-5	0-0	1-1	0	1	1	5	5	0	1	0	0	11
04	Dayonte Davis	9	0-0	DO	0-D	0	1	1	3	0	0	1	a	0	23
06	Layden Blocker	g	3-6	0-0	5-6	2	0	2	2	11	1	1	1	3	28
12	Tramon Mark	g	13-17	4-6	4-7	0	5	5	3	34	0	1	1	0	33
00	Khalif Battle		3-7	0-3	3-3	0	4	4	4	9	1	1	0	0	18
09	BBis		0-3	D-1	0-0	0	2	2	D	O	0	D	1	0	17
05	Joseph Pinion		0-0	0-0	0-0	0	0	0	1	0	0	0	0	0	2
Œ	Denijay Harris		0-0	D-O	O-D	0	0	0	D	0	0	D	a	0	0+
08	Chandler Lawson		2-5	0-1	0-1	1	2	3	3	4	2	1	0	0	19
10	Baye Fall		0-0	D-O	0-10	0	1	1	D	0	0	D	1	0	3
24	Jeremiah Davenport		3-8	1-5	2-2	0	1	1	3	9	1	2	0	1	25
	Team					3	2	5				1			
	Totals		26-55	5-17	15-20	6	21	27	27	72	6	12	6	4	200

FG % fish Half: 14-29 SD Hx 2nd half: 12-29 41-9% Game: 28-55 47-3x 3FG % fish Half: 27 20 Hz 2nd half: 310 30.0% Game: 5-70 22-4x FF % fish Half: 8-10 30.0% 2nd half: 7-10 710% Game: 15-20 72-5x

North Carolina 87 · 5-1

		Total	3-Ptr		, Re	txwn	de							
#	Player	FG-FGA	FG-FGA	FT-FTA	Off	Def	Tot	PF	TΡ	A	то	BIK	Sti	Min
05	Armando Bacot 1	3-9	D-O	3-3	1	3	4	3	9	0	1	a	0	28
24	Jae'Lyn Withers f	2-5	0-1	1-2	2	3	5	3	5	0	0	0	0	16
65	Harrison Ingram 1	5-10	D-2	3-5	2	8	10	3	13	6	2	a	2	4D
02	Elliot Cadeau g	2-4	1-1	2-4	1	1	2	5	7	3	1	0	0	26
04	RJ Davis g	9-18	2-5	10-10	0	2	2	3	30	2	1	a	1	35
07	Seth Trimble	4-5	2-2	2-4	1	3	4	4	12	0	1	0	0	25
09	Pacson Wojcik	2-5	1-3	O-D	0	0	0	2	5	0	2	a	0	19
13	Jalen Washington	1-1	0-0	4-7	2	3	5	1	6	0	1	0	0	- 11
	Team				4	2	6				1			
	Totals	28-57	6-14	25-35	13	25	35	24	87	11	10	a	3	200

FG % 151 Haft 11-28 38.3% 2nd haft 17-29 58.6% 3FG % 151 Haft 2-7 23.6% 2nd haft 4-7 57.1% FT % 151 Haft 11-18 61.1% 2nd haft 14-17 82.4% Game: 28-57 49.1%. Game: 8-14 42.9%. Game: 25-35 71.4%. Deadball Rebounde 5

Ollichis: Owen Shorti, Misquis Pelligrew, Jeb Hariness Technical touts: Arkansas-None, North Guodine-None, Alkendance, 1460

Score by partoda	16	234	Total
Adurts/85	38	34	72
Morth Carolina	35	52	87

Last PG - APRC 2nd-01:12, UNC 2nd-00:80. Largest lead - APRC by \$ 1et-00:58, UNC by 15 2nd-01:26. APRC led for 04:06, URC led for 85:44. Gerne was led for 02:07.

42 42

Arkenses 7	9 - 4-2
------------	---------

		Tate	I 3-P¥r		Re	txun	de							
#	Phyor	FG-F0	ia FG-FGA	FT-FTA	Off	Def	Tot	PF	TP	A	то	Blk	Si	Min
02	Trevon Brazile	5-10	1-3	2-2	7	3	10	4	13	1	3	a	2	39
15	Makhi Mitchell	1 2-2	0-0	0-1	0	2	2	4	4	1	2	2	0	17
04	Davonte Davis	5-14	3-7	2-2	0	3	3	3	15	1	3	a	0	38
06	Layden Blocker	g 3-5	0-0	3-4	3	0	3	4	9	1	0	0	0	27
12	Tramon Mark	4-9	D-2	4-5	0	1	1	3	12	0	1	a	1	26
00	Khalif Battle	5-8	3-4	8-11	0	2	2	5	21	0	4	0	1	30
09	日日協	0-3	0-2	0-0	0	1	1	D	O	3	2	a	0	13
05	Joseph Pinion	0-0	0-0	0-0	0	0	0	0	0	0	0	0	0	0+
09	Chandler Lawson	2-4	D-O	1-2	1	2	3	2	5	0	D	a	0	1D
	Team				2	6	8				3			
	Totals	26-5	5 7-1B	20-27	13	20	33	25	79	7	1B	2	4	200

FG % 151 Half: 11-29 42.3% 2ard batt 15-29 51.7% Game: 28-55 47.3% 3FG % 151 Half: 41-0 40.1% 2ard batt 3-13 43.75% Game: 7-18 32.9% FT% 151 Half: 11-14 73.6% 2ard batt 3-13 45.2% Game: 29-27 74.1%

Memphis 64 - 5-0

			Total	3-Ptr		Rei	مسحا	de							
#	Player		FG-FGA	FG-FGA	FT-FTA	Off	Def	Tot	PF	TP	A	πο	Blk	St	Min
09	Jordan Brown	1	2-2	DO	1-2	0	0	0	2	5	0	3	a	0	12
08	David Jones	f	10-14	4-8	12-14	1	3	4	1	36	2	2	0	5	33
00	Caleb Mills	g	1-5	1-1	1-2	0	3	3	5	4	1	D	a	0	22
10	Jaykwon Walton	g	4-8	1-4	2-3	2	1	3	1	11	2	3	- 1	1	27
11	Jahvon Quinerly	9	0-6	D-5	6-6	0	1	1	2	- 6	4	D	a	0	27
01	Jayhlon Young		1-2	0-0	2-3	0	0	0	1	4	3	0	0	1	19
02	Nick Jourdain		5-5	2-2	0-0	2	1	3	2	12	0	1	2	0	20
04	Ashton Hardaway		1-1	0-0	0-0	0	1	1	3	2	1	1	1	1	10
05	Carl Cherenfant		0-1	D-1	0-D	0	1	1	D	0	0	1	a	1	2
23	Malcolm Dandridge		1-5	0-0	0-0	0	1	1	2	2	1	1	3	1	13
25	Janyden Handawary		1-4	D-3	0-0	0	0	0	1	2	0	1	0	0	15
	Team					4	3	7							
	Totals		26-53	B-24	24-30	9	15	24	20	84	14	13	7	10	200

Ollicinis: Musquis Pelligrew, Mike Policeris, Gury Maximeli Technical Itudis: Arterisas-Leyden Blocker; Travon Bisziler, Davonte Davis. Memphis-None. Allendance: 1817

Score by partods	161	204	Total
Allonses	37	42	79
Mouphis	42	42	84

Last PG - APRK CT-01:58, MEM CT-08:25. Largest leed: - APRK by 5 fel-05:20, MEM by 10 2nd-04:54. APRK led for 06:31, MEM led for 36:00. Game was fied for 08:29.

Score Red - 9 times. Lead changed - 14 times.





75 #7/7 Duke #RV/RV ARKANSAS

32 43 75 33 47 80

80



Duke 75 · 5-2

			Tatal	3-Ptr		Re	boun	de							
#	Player		FG-FGA	FG-FGA	FT-FTA	CHI	Def	Tot	PF	TP	A	то	Blk	St	Min
25	Mark Mitchell	1	2-8	D-3	2-2	2	1	3	2	- 6	0	1	a	0	19
30	Kyle Filipowski	c	9-20	1-5	7-8	4	6	10	3	26	1	3	1	2	32
00	Jared McCain	g	1-7	1-3	2-4	3	7	10	2	5	2	D	a	2	32
03	Jeremy Roach	g	7-13	1-1	7-9	0	2	2	5	22	2	0	0	1	38
05	Tyrese Proctor	g	3-12	1-6	0-D	1	2	3	4	7	4	- 1	a	2	32
01	Caleb Foster		0-5	0-2	2-4	0	0	0	3	2	1	- 1	0	0	18
02	Jaylen Blakes		0-0	DO	0-0	0	O	0	D	O	0	D	a	0	2
12	TJ Power		2-2	2-2	0-0	0	1	1	1	6	0	0	0	0	14
13	Sean Stewart		0-0	D-O	0-2	0	0	0	D	0	0	D	a	0	3
15	Ryan Young		0-0	0-0	1-2	0	1	1	4	1	0	1	2	0	9
21	Christian Reeves		0-0	D-O	0-0	0	0	0	D	0	0	D	a	0	1
	Team					1	3	4				1			
	Totals		24-67	6-22	21-31	11	23	34	24	75	10	В	Э	7	200

FG % 151 Half: 10-29 34-5% 2nd half: 14-38 36.9% Game: 24-47 35.9% 3FG % 151 Half: 41-2 30.3% 2nd half: 21-0 210% Game: 8-22 27.3% FT % 151 Half: 8-13 61.5% 2nd half: 13-18 72-2% Game: 21-31 67.7%

		Tatal	3-Ptr		Re	bawn	de							
*	Phyer	FG-FGA	FG-FGA	FT-FTA	CHI	Def	Tot	PF	TP	A	π	Blk	Sti	Min
02	Trevon Brazile 1	6-9	4-7	3-6	0	11	11	3	19	0	2	2	0	37
08	Chandler Lawson f	3-8	0-0	1-2	3	5	8	4	7	1	1	6	1	29
09	8 Blis g	3-9	D-2	3-4	0	3	3	1	9	6	D	1	0	31
04	Davonte Davis g	1-3	0-1	1-2	1	2	3	0	3	2	2	0	1	22
24	Jeremiah Davenport g	2-4	2-4	0-0	0	O	0	D	- 6	1	D	1	0	15
00	Khalif Battle	5-13	3-8	8-11	0	5	5	4	21	5	2	0	0	31
06	Layden Blocker	3-3	D-O	3-5	0	3	3	3	9	1	4	a	2	22
10	Baye Fall	0-0	0-0	0-0	1	0	- 1	0	0	0	0	0	0	- 1
11	Jalen Graham	0-1	D-O	0-0	0	0	0	2	0	0	D	a	1	2
15	Makhi Mitchell	3-3	0-0	0-0	0	3	3	4	6	1	0	0	1	10
	Team				0	3	3				1			i
	Totals	26-53	9-22	19-30	5	35	40	21	80	17	12	10	6	200

Olichis: Sieven Antierson, Boug Shows, Teny Oglesby Technical Itulis: Dulie-None, Artensias-None, Altendence: 20344

Score by pariods	16	274	Total Total
Duke	32	43	75
Adursas	33	47	80

Lett FG - DU 2nd-00:27, APK 2nd-02:16. Letget lead - DU by 8 1et-08:21, APK by 14 2nd-08:88. DU led for 07:42. APK led for 28:20. Game was led for 08:50.

Off 2nd Feet T/O Chence Breek Bench 12 14 24 9 11 6 11 38





83 Furman #RV/-- ARKANSAS

35 48 40 57 83 **97**

Dec. 4, 2023 • Fayetteville, Ark. • Bud Walton Arena



FO % 15 Half: 8-27 20 Jr. 2 Julius: 12-23 52.2% Game: 26-50 40.5% (5-6-5-15 Half: 8-2) 72-28 Julius: 1-7 16-29 Game: 4-18 22-28 FT % 16 Half: 8-8 00 Jr. 2 Julius: 22-28 160-5 Game: 4-31 52-39 Julius: 22-38 160-5 Game: 4-31 52-39 Julius: 22-38 160-5 Game: 24-31 52-39 Julius: 24-38 160-5 Game: 24-38 160-5 G

Dec. 9. 2023 • Tulsa, Okla, • BOK Center

70 **84**



Fu	man 83 - 4-5													
		Total	3-Ptr		Re	bown	de							
#	Player	FG-FGA	FG-FGA	FT-FTA	Off	Def	Tot	PF	TP	A	то	Blk	Sil	Min
13	Garrett Hien 1	4-9	1-3	1-2	1	4	5	4	10	1	D	a	1	30
15	Tyrese Hughey	2-2	1-1	0-0	1	1	2	4	5	2	0	0	0	14
24	Alex Williams 1	7-15	5-9	1-1	1	3	4	2	20	1	2	a	1	30
00	PJay Smith g	1-6	1-3	0-0	0	1	1	1	3	3	1	0	0	19
01	JP Pegues g	4-14	3-9	10-10	0	2	2	3	21	6	3	a	1	36
04	Ben VanderWal	2-5	0-2	2-4	1	0	1	0	6	0	0	0	0	- 11
11	Carter Whitt	6-16	1-4	1-2	0	4	4	3	14	2	1	a	3	29
12	Davis Molnar	2-4	0-1	0-1	4	2	6	1	4	0	2	1	1	23
21	Cooper Bowser	0-2	D-O	0-D	2	1	3	2	0	0	2	a	0	В
	Team				5	2	7							
	Totals	28-73	12-32	15-20	15	20	35	20	83	15	11	1	7	200

FG % fish Half: 13-39 38.1% 2nd half: 15-37 40.5% Game: 28-73 38.4% 3FG % fish Half: 8-18 44.4% 2nd half: 4-14 28.6% Game: 12-22 37.5% FF % fish Half: 1-1 10.00% 2nd half: 14-19 73.7% Game: 15-20 75.5% Deadball Rebounds 3

Arkansas 97 - 6-3

	late	3-P#			XIII	•							
'layer	FG-FGA	FG-FGA	FT-FTA	Off	Def	Tot	PF	TP	A	то	Blk	Sti	Min
revon Brazile 1	5-8	2-3	1-1	0	4	4	D	13	0	D	2	0	27
Chandler Lawson f	8-10	1-2	2-2	1	2	3	1	19	1	1	3	1	18
BBlis g	1-4	D-1	1-2	1	2	3	D	3	2	2	a	1	11
Davonte Davis g	2-5	1-2	2-2	1	9	10	4	7	8	0	0	0	38
eremiah Davenport g	2-4	D-2	0-0	0	0	0	1	4	1	D	1	1	11
(halif Battle	7-11	4-7	7-8	0	1	1	3	25	1	0	0	1	24
ayden Blocker	4-5	DO	1-4	0	5	5	4	9	5	1	Э	0	24
alen Graham	1-3	0-0	0-0	2	1	3	2	2	0	0	0	0	9
ramon Marik	3-6	D-2	1-2	0	3	3	3	7	2	4	1	2	26
/lakhi Mitchell	4-5	0-0	0-0	1	1	2	1	8	1	3	0	1	12
eam				0	4	4							i
otals	37-61	B-19	15-21	6	32	35	19	97	21	11	10	7	200
	al Elika g Javonte Davis g kremisih Davenport g Khalif Battle Rayden Blocker alen Graham iramon Marik Hakhi Mitchell jeann	3 Elia g 1-4 avonte Davis g 2-5 eremisih Davenport g 2-4 halif Battle 7-11 ayden Blocker 4-5 alen Graham 1-3 ramon Mark 3-6 takhi Mitchell 4-5 esem	3 Elisa 9 1-4 10-1	3 Elia 9 1-4 0-1 1-2 2-2 2-2 2-2 2-4 0-2 0-1 1-4 0-1 1-2 2-2 2-2 2-4 0-2 0-1 1-4 1-4 7-8 3-4 0-0 1-4 3-6 0-2 1-2	3 Elia 9 1-4 0-1 1-2 1 1 1 2 2 2 2 2 2	3 Elia g 1-4 D-1 1-2 1 2 2 2 2 2 3 9 2-5 1-2 2-2 1 9 9 2-4 D-2 0-D 0 0 0 0 0 0 0 0 0	3 Elia g 1-4 D-1 1-2 1 2 3 3 2 3 3 2 3 3 2 3 3	3 Elis					

FG % 151 Haif: 18:30 60.0% 2nd haif: 19:31 81.3% Game: 37-81 60.7% 3FG % 151 Haif: 3-9 33.3% 2nd haif: 5-10 50.0% Game: 8-19 42.1% FT % 151 Haif: 1-2 50.0% 2nd haif: 14-10 73.7% Game: 15:21 71.4% Deadball Rebounds 4

Olicinis: Mike Nunce, Buri Lemos, Don Dally Technical touts: Furman-None, Adiansas-TEAM Mendance: 19200

Score by partods	161	214	Total
Furman	35	48	83
Adorsas	40	57	97

Last PG - PLYMANA 2nd-00:52, ARK 2nd-00:08. Largest lead - PLYMAN by 3 14-17-92, ARK by 20 2nd-00:14. PLYMANN led for 02:28. ARK led for 35:11. Genne was tied for 01:28.

Off 2nd Feet T/O Chance Break Bench 10 12 16 24 15 6 25 51





66 Lipscomb Arkansas

FD N 15t Halff: 14-33 42-48 2ml half: 12-34 35.3N Game: 25-67 38.85 37D N 15t Halff: 5-16 31.33 2ml half: 2-14 14.3N Game: 7-30 23.38 17t N 15t Halff: 6-0 0.08 2ml halff: 7-9 77.86 2me: 7-9 77.86

33 33 41 28 66 69





		Total	3-Ptr		Re	boun	des							
Ħ	Rayer	FG-FGA	FG-FGA	FT-FTA	Off	Def	Tot	Æ	TP	A	TO	Bik	Sti	منظا
11	Owen McCormack F	4-10	3-7	2-2	5	7	12	2	13	Z	3	0	1	ZB
35	Grant Asman	1-4	1-4	0-0	0	1	- 1	0	3	1	0	0	0	16
•	A.J. McGinnis	3-12	0-6	4-4	2	2	4	2	10	D	a	0	D	26
02	Will Pruitt	7-13	1-3	0-0	0	5	5	5	15	3	3	0	2	36
22	Joe Anderson		1-2	0-0	D	3	3	a	11	3	- 1	0	4	36
01	Rylan Houck	2-2	0-0	0-0	1	0	- 1	2	4	0	0	0	0	14
85	Cody Head	2-6	1-1	1-3	1	0	- 1	2	6	D	- 1	0	1	15
15	Dylan Faulkner	0-2	0-1	0-0	0	1	- 1	0	0	0	0	0	0	7
21	TJ Johnson	1-4	Q-3	0-0	D	2	Z	a	2	1	O	0	D	13
24	Jason Montgomery	1-6	0-3	0-0	0	1	- 1	0	2	0	1	1	0	9
	Team				3	0	3							
	Totals	2 6 6 7	7-30	7-9	12	22	34	13	66	1D	9	1	8	200

			Total	3-Ptr		Re	boun	de .							
Ħ	Mayer		FG-FGA	FG-FGA	FT-FTA	Off	Def	Tot	FF	TP	A	TO	Bik	Sti	
•	Trevon Brazile	f	3-7	Q-1	0-1	2	4	6	a	6	1	2	1	D	24
80	Chandler Lawson	f	2-3	0-1	0-0	0	- 1	- 1	0	4	0	0	0	0	7
04	Davonte Davis	5	2-2	0-0	0-0	D	3	3	2	4	3	4	0	D	24
05	Joseph Pinion	8	0-0	0-0	0-0	0	0	0	0	0	0	0	0	0	2
24	Jeremiah Davenport	5	3-10	2-6	1-2	2	2	4	1	9	3	- 1	0	Z	27
00	Khalif Battle		1-5	0-2	0-0	0	2	2	2	2	0	- 1	0	0	11
01	Keyon Menifield Jr.		1-3	Q-1	0-0	1	2	3	3	2	Z	Ð	0	D	19
03	El Ellis		0-0	0-0	0-0	0	0	0	0	0	0	0	0	0	1
26	Layden Blocker		1-3	0-0	0-1	1	3	4	a	2	4	3	0	Z	20
07	Denijay Harris		0-0	0-0	0-0	0	0	0	0	0	0	0	0	0	0+
11	Jalen Graham		5-6	0-0	1-2	D	1	1	2	11	1	- 1	2	D	15
12	Tramon Mark		6-12	3-4	2-2	0	3	3	3	17	3	2	1	0	31
15	Makhi Mitchell		6-6	0-0	0-0	1	- 4	5	1	12	D	a	1	D	19
	Team					1	2	3							
	Totals		30-57	5-15	4-8	8	27	35	14	69	17	14	5	4	200
	FD W 1st Halff: 17-29 SB.68		d half: 13	-28 46	-4% (1=		10-57		2.65					- :	
	FD W 15t Half: 4-7 57.1%				.774 Gar		5-15		3.36						etane Taren
-	FT % 1st Half: 3-5 40.08				.3% Ca		48		D.DE						1,1

Officials: Michael Swoboda, Wil Howard, Joe Lindsey Rechnical fouls: Lipscomb-Cheen McCormack. Arkansas-Gavonte Davis. Utembarce: 14361

Score by periods	1±	2md	Total
Lipscomb	33	33	66
Arkansas	41	28	69

.ex. FG - LPS 2nd-01:17, ARK 2nd-00:24. .expect lead - LPS by 4 1st-18:27, ARK by 20 2nd-11:39. .BS led for 01:44. ARK led for 37:07. Game: was ded for 01:37.

In Off Znel Fest Paint T/D Deuroe Breek Besch 32 & 13 & 14 36 12 & 14

GAME 10



RV/-- ARKANSAS #19/22 Oklahoma

37 42



	-														$\overline{}$
۸r	kansas 70 - 6-4														
			Total	3-P*		Plea	boun	de .							
*	Player		FG-FGA	FG-FGA	FT-FTA	Off		Tot	PF	TP	A	TO	BI.	94	14
œ	Trevon Boszille	1	0.2	D-1	0.0	0	1	- 1	3	0	- 1	- 1	a	2	15
08	Chandler Lawson		0-1	0-0	0-0	0	0	0	1	0	0	0	1	- 1	9
03	El Elia		1-4	1-2	2-2	0	0	0	D	5	0	2		0	В
04	Dayonte Davis	9	2-6	0-1	0-0	3	1	4	3	4	0	0	0	- 1	23
12	Traumon Mark		3-7	0-2	2-2	0	2	2	3	8	2	1	a	0	33
00	Khalif Battle		2-10	1-4	8-8	0	2	2	1	13	1	2	0	- 1	28
05	Joseph Pinion		1-3	0-2	2-3	0	1	- 1	2	4	0	- 1	u	1	5
06	Layden Blocker		2-3	0-1	3-4	0	2	2	2	7	0	- 1	0	- 1	18
11	Jalen Graham		4-5	D-O	0-0	2	3	5	1	8	2	D	2	0	16
15	Makhi Mitchell		2-3	0-0	5-6	1	5	6	1	9	2	0	3	2	27
24	Jeremish Devergoot		3-6	2.5	4-6	0	1	- 1	1	12	0	- 1	a	- 1	18
	Team					0	1	1				4			
	Totals		20-50	4-1B	26-31	6	19	25	18	70	8	13	6	10	200

		Total 3-Pt Retounds													
	Player		FG FGA	FG-FGA	FT-FTA	Off	Def	Tot	PF	TP	٨	TD	Bk	Sil	Man
10	Sam Godwin	1	2-3	0-0	3-4	2	2	4	2	7	1	1	a	1	25
14	Jalon Moore	f	0-4	0.2	0-1	0	5	5	3	0	0	- 1	0	- 1	17
œ	Javian McCollum	9	5-13	2-7	8-8	0	5	- 5	2	20	4	3	a	1	34
03	Otega Oweh	9	6-7	2-2	0-0	1	1	2	4	14	1	1	0	0	27
12	Milos Uzan	9	4-10	1-4	2-2	0	2	2	2	11	2	3	a	3	34
00	Le'Tre Darthard		3-5	1-2	0-1	0	1	1	1	7	2	- 1	0	0	22
61	John Hugley IV		2-3	DO	34	2	2	- 4	2	7	0	2	a	0	16
04	Kaden Cooper		0-0	0-0	0-0	0	0	0	0	0	0	2	0	0	0+
66	Rivaldo Source		3.4	1-1	6-8	1	6	7	5	13	1	1	a	0	25
11	Yaya Keita		0-0	0-0	0-0	0	0	0	0	0	0	0	0	0	0+
80	Jake Moser		0-0	0-0	0-0	0	0	0	D	0	0	D	a	0	G.
45	Luke Northweather		0-0	0.0	0.0	0	0	0	0	0	0	0	0	0	0+
65	Reid Lovelace		0-0	0-0	0-0	0	0	0	1	0	0	D	a	0	G+
	Team					2	- 1	3							
	Totals		25-49	7-18	22-25	8	25	33	22	79	11	15	a	6	200

FG v. hallett. 14-25 St.Dv. - Zachell. 11-24 St.Dv. - Gaust. 25-40 St.Dv. - St.Dv. - St.Dv. - Care. 25-40 St.Dv. - St.Dv. - Care. 25-30 St.Dv.Dv. - Care. 25-30 St.Dv.Dv. - Care. Olikalai, K.B. Bustell J., Owen Shurt Lifelin Kladde Fechnical India, Arlansas-Chander Lawson, TEAM 2, Ciliahoma-Rivaldo Sanes; Cilinga Chert, Jalian Moore, Albandarica, 14208

score by purods	160	204	Total		in.	Of		Feet	
Alforeses	25	45	70	Pointe	7	TAD	Chense	Dream:	
Chintons	37	42	79	APK.	2	77	ů	7	27

Last PG - APR Strot-GROSS, CU Strot-GROSA. Languel land - APR Coy 4 164-1450, CU by 19-244-16500. APR lad for 08:56. CU lad for 88:42. Came last field for 68:20.



Dec. 21, 2023 • Fayetteville, Ark. • Bud Walton Arena

73 Abilene Christian ARKANSAS

35 38 28 55 73 83 83



		Total	3-Ptr		Re	boun	de .							
Ħ	Mayer	FG-FGA	FG-FGA	FT-FTA	Off	Def	Tot	Æ	TP	A	Ю	ВЦK	Sti	Nin.
65	Cameron Steele	3-5	1-1	0-0	D	- 4	4	2	7	D	a	0	Z	20
23	Airion Simmons	2-9	0-4	3-4	3	- 1	4	3	7	5	0	0	0	23
04	Kavion McClain	4-8	2-2	0-0	1	0	- 1	2	10	5	1	1	D	76
21	Hunter Jack Madden	3-11	1-5	1-3	0	6	6	2	8	3	1	0	1	35
24	Ali Abdou Dibba	8-17	0-2	2-3	1	0	- 1	a	18	D	1	0	1	30
00	JV Seat	0-0	0-0	0-0	0	0	0	2	0	0	2	0	1	5
•	Leonardo Bettiol	5-11	0-0	4-5	3	5	8	4	14	1	1	0	1	21
10	Nasir DeGruy	0-3	0-0	0-0	0	2	2	1	0	0	0	0	0	11
11	Ma'Shy Hill	0-0	0-0	0-0	D	0	D	- 1	0	D	1	0	1	2
22	Aidan Igiehon	1-3	0-0	0-1	1	1	2	1	2	0	- 1	0	1	8
25	Immanuel Allen	2-5	0-2	3-4	D	2	Z	3	7	1	a	0	Z	19
	Team				2	2	4							
	Totals	28-72	4-16	13-20	11	23	34	Z1	73	15	8	1	1D	2DX1
		·	· 											

FD W 15t Halff: 13-34 38.28 2nd halff: 15-38 37.9W Game: 28-72 38.9% SFD W 15t Halff: 3-7 42.9% 2nd halff: 1-9 11.1% Game: 4-16 25.1% FT W 15t Halff: 6-79 66.7% 2nd halff: 7-11 63.8% Game: 13-20 66.5%

			Total	3-Ptr		Rebounds									
Ħ	Mayer		FG-FGA	FG-FGA	FT-FTA	Off	Def	Tot	FF	TP	A	TO	Bik	Sti	
	Trevon Brazile	f	3-6	1-2	1-2	2	2	4	1	8	D	2	1	1	15
80	Chandler Lawson	f	4-6	1-2	0-0	0	10	10	0	9	- 1	- 1	2	0	24
03	EL ELIS		0-1	0-0	0-0	D	0	D	0	0	D	- 1	0	D	4
04	Davonte Davis	3	0-4	0-0	4-4	0	3	3	4	4	2	0	0	0	36
24	Jeremiah Davenport		0-2	0-2	0-0	D	1	- 1	1	0	D	a	0	D	5
00	Khalif Battle		5-8	3-4	5-6	0	4	4	3	18	0	3	0	1	27
œ	Keyon Menifield Jr.		48	Q-3	3-4	1	5	6	1	11	2	4	0	D	2B
06	Layden Blocker		0-0	0-0	0-0	0	0	0	0	0	- 1	0	0	0	5
11	Jalen Graham		2-2	0-0	3-4	2	1	3	2	7	D	2	2	D	13
12	Tramon Mark		9-14	2-2	5-6	2	9	11	2	25	2	2	0	0	35
15	Makhi Mitchell		0-1	0-0	1-2	D	3	3	3	1	1	2	1	D	8
	Team					0	0	0							
	Totals		27-57	7-15	77-78	7	ૠ	45	17	RR	- P	17	- 6	7	700

FD N 15t Halff: 9-24 37.5% 2 rul halff: 18-22 64.3% Game: 27-52 51.9% 2 rul half: 5-9 55.6% Game: 7-15 40.7% FD N 15t Halff: 8-10 40.0% 2 rul halff: 14-18 7.5% Game: 22-38 78.6% Mficials: Bharat Rammanan, Patrick Evans, Anthony Jordan Rechnical fools: Abilene Christian-None, Arkansas-None, Uttendance: 19200

Score by periods	1±	200	Total
Abilene Christian	35	38	73
tolerane ne	79	EE.	92

ust PG - ACII 2mt-02:01, AIK 2mt-02:22. ungest lead - ACII by 9 2mt-72-65, ARK by 13 2mt-02:22. ICII led for 02:51. ARK half for 25:52. Surne- vars tind for 04:15.

Off Znal First T/D Diamore Break Beach 16 16 15 22 7 8 7 62 Paint 40 35





90 UNC Wilmington ARKANSAS

42 48 48 58 90 106

Dec. 30, 2023 • Fayetteville, Ark. • Bud Walton Arena

			Total	3-Ptr		Rei	ixuun	de							
#	Player		FG-FGA	FG-FGA	FT-FTA	Off	Def	Tot	PF	TP	A	то	Blk	Sti	Min
21	Khamari McGriff	1	1-2	DO	OĐ	1	2	3	4	2	0	1	a	0	1D
01	Donovan Newby	g	1-3	1-2	2-2	1	2	3	4	5	5	2	0	1	21
02	Shykeim Phillips	g	9-13	3-4	4-5	1	2	3	4	25	2	D	1	1	28
03	Maleeck Harden-Hayes	g	1-5	1-3	1-2	1	0	- 1	3	4	0	0	0	0	23
05	Noah Ross	g	1-2	1-1	4-4	0	0	0	5	7	0	D	a	0	13
00	KJ Jenkins		4-16	2-10	0-0	0	5	5	2	10	2	1	0	1	32
04	Notan Hodge		1-2	D-1	2-4	1	2	3	2	4	1	1	Q	0	14
13	Trazarien White		9-20	1-4	9-15	3	2	5	3	28	2	2	0	0	33
23	Eric Van Der Heijden		1-3	1-3	2-2	6	5	11	2	5	1	1	1	0	26
	Team					1	0	1							
	Totals		28-66	1D-28	24-34	15	20	35	29	90	13	В	2	3	200

FG % 151 Half: 14-34 41.2% 2nd half: 14-32 43.9% Game: 28-86 42.4% 3FG % 151 Half: 81-4 42.9% 2nd half: 14-32 82.9% Game: 10-23 32.7% FT% 151 Half: 81-3 61.5% 2nd half: 16-21 70.2% Game: 24-34 70.2%

Arkansas 106 - 9-4

			Total	3-Ptr		Re	ixaun	de							
#	Player		FG-FGA	FG-FGA	FT-FTA	Off	Def	Tot	PF	TP	A	то	Blk	Sal	Min
02	Trevon Brazile	1	5-8	D-1	2-3	2	- 6	8	5	12	1	1	a	0	33
80	Chandler Lawson	f	1-2	0-0	1-3	2	3	5	2	3	1	0	1	0	10
01	Keyon Menifield Jr.	g	8-14	3-7	13-17	1	3	4	D	32	5	3	a	0	35
04	Davonte Davis	g	5-7	3-5	1-2	3	3	6	4	14	6	1	0	3	36
12	Traumon Mark	g	5-8	1-2	7-B	1	1	2	5	18	1	D	1	1	24
00	Khalif Battle		0-5	0-2	2-2	0	1	- 1	0	2	1	0	0	1	7
03	日日底		1-3	D-1	2-2	0	2	2	1	4	0	D	q	0	10
05	Joseph Pinion		0-1	0-1	0-0	0	0	0	1	0	0	0	0	0	2
06	Layden Blocker		0-2	D-1	3-4	1	- 1	2	4	3	1	D	a	0	В
07	Denijay Harris		0-0	0-0	0-0	0	0	0	0	0	0	0	0	0	2
11	Jalen Graham		7-11	D-O	2-2	3	3	6	2	16	0	2	1	0	26
15	Makhi Mitchell		0-0	0-0	0-0	0	1	- 1	1	0	0	1	2	0	3
21	Cade Arbogast		0-0	D-O	0-D	0	0	0	D	0	0	D	a	0	0+
24	Jeremiah Davenport		1-2	0-0	0-0	1	0	- 1	2	2	0	0	0	0	4
	Team					1	1	2							
	Totals		33-63	7-20	33-43	15	25	40	27	106	16	В	3	5	200

FG % 151 Haif: 15:30 50.0% 2nd haif: 18:33 54.5% Game: 33:43 52:4% 3FG % 151 Haif: 5-11 46:5% 2nd haif: 20-2 22:2% Game: 7-20 23:0% FT % 151 Haif: 13-18 72.2% 2nd haif: 20-25 80.0% Game: 33:43 74.7%

Clicinis; Lucas Santos, Visalini i Voyant=Tradni, Juson Balter Technical trub; UNCW-None, Artensas-Trevon Biszile, Allendance; 18200

Score by partods	14	214	Total
UNCW	42	48	90
Adomsas	48	58	106

Lest PS - UNCW 2nd-00:30, ARK 2nd-00:00. Largest lead - UNCW by 6 1st-00:22, ARK by 19 2nd-00:22. URCW led for 04:29. ARK led for 20:26. Cleans was fied for 06:06.

Off 2nd Feat T/O Chenos Break Beroth 9 20 28 47 9 16 28 27

GAME 15 ال محدد ا



66 ARKANSAS Georgia

24 42 34 42

66 **76 76**





_	Maintain 00 - 3 0,0 2 al.C														
			Total	3-Ptr		Re	txuun	de							
#	Player		FG-FGA	FG-FGA	FT-FTA	CHI	Def	Tot	PF	TΡ	A	то	Blk	Si	Min
02	Trevon Brazile	1	3-7	1-4	2-4	3	3	6	3	9	0	3	a	0	33
15	Makhi Mitchell	f	3-4	0-0	1-1	1	5	6	4	7	3	4	3	1	23
01	Keyon Menilield Jr.	g	0-5	D-2	0-D	0	0	0	1	0	1	- 1	a	1	15
04	Davonte Davis	g	3-6	0-2	1-1	1	5	6	4	7	0	1	0	0	32
12	Tramon Mark	g	7-14	D-4	10-10	0	7	7	3	24	3	2	3	3	36
00	Khalif Battle		1-8	1-4	0-0	0	- 1	1	3	3	3	1	0	1	24
09	8 8 Bis		0.0	D-O	0-0	0	0	0	D	0	0	D	a	0	1
06	Layden Blocker		0-0	0-0	0-0	0	0	0	1	0	0	0	0	0	0+
08	Chandler Lawson		0-1	D-O	O-D	0	0	0	D	0	0	1	a	0	2
11	Jalen Graham		4-8	0-0	1-6	1	0	1	1	9	0	1	1	0	12
24	Jeremiah Davenport		3-7	1-5	0-10	1	3	4	2	7	1	D	a	0	22
	Team					3	5	8				1			
	Totals		24-60	3-21	15-22	10	29	39	22	66	11	15	7	6	200

FG % 151 Half. 10-30 33.3% 2nd half. 14-30 46.7% Game: 24-00 40.0% 3FG % 151 Half. 14 10.7% 2nd half. 215 13.3% Game: 3-21 14.3% FT % 151 Half. 3-8 37.5% 2nd half. 12-14 157.% Game: 15-22 48.3%

Dearthall Rebounds 2

Georgia 78 - 12-8,2-0 SEC

		Tatal	3-Ptr		Re	مسحا	de							
*	Player	FG-FGA	FG-FGA	FT-FTA	Off	Def	Tot	PF	TP	A	то	Blk	Sti	Min
10	RJ Sunahara 1	1-1	DO	O-D	1	0	1	2	2	1	2	a	1	11
54	Russel Tchewa c	3-5	0-0	0-0	2	6	8	5	6	1	3	0	0	21
01	Jabri Abdur-Rahim g	1-8	1-6	2-2	0	- 6	6	4	5	2	2	1	0	29
03	Noah Thomasson g	6-13	3-6	0-2	0	1	1	1	15	2	0	0	0	28
04	Silas Demany Jr. g	3-7	1-3	1-3	0	4	4	3	- 8	2	3	2	2	27
00	Blue Cain	3-4	1-1	0-0	0	2	2	1	7	1	0	0	1	19
05	Frank Anselem-Ibe	0.0	D-O	0-D	0	0	0	1	0	1	D	1	0	7
11	Justin Hill	6-13	3-7	4-5	0	3	3	0	19	2	1	0	1	24
15	R.I Melendez	1-5	D-4	8-B	3	2	5	ם	10	1	1	0	1	21
23	Jalen DeLoach	1-4	0-0	2-2	1	2	3	4	4	0	1	1	1	13
	Team				2	5	7							
	Totals	25-60	9-27	17-22	9	31	40	21	76	13	13	5	7	200

Olicinis: Michael Roberts, Bart Lenor, Bon Bally Technical Italis: Arbansas-Nime, Georgia-Nime, Albertsener: 7820

Score by partods	16	214	Total
Altonses	24	42	66
Georgia	34	42	76

Last PG - APIK 2nd-02:45, UGA 2nd-01:09, Largest lead - APIK None, UGA by 19 1et-04:57. APIK led for 00:00, UGA led for 59:02, Game 19 rne wee lied for OCSA Score Red - 0 times.

GAME 14 क्का 🗓 (



83 #7/7 Auburn Arkansas

37 46 30 21

51 Jan. 6, 2024 • Fayetteville, Ark. • Bud Walton Are

			Total	3-Ptr		Re	txwn	de							
#	Player		FG-FGA	FG-FGA	FT-FTA	Off	Daf	Tot	PF	TP	A	то	Blk	Sil	Min
02	Jaylin Williams	1	5-9	1-3	0.0	0	3	3	0	11	1	1	D	0	24
04	Johni Broome	f	7-13	0.2	0-0	3	5	8	1	14	3	2	2	2	25
05	Chris Moore	1	0-1	0.0	0.0	1	D	1	0	D	Ð	2	D	1	14
01	Aden Holloway	g	2.9	1-4	0-0	1	4	5	1	5	0	0	0	0	21
12	Denver Junes	g	2-5	1.1	2-3	0	D	Ð	0	7	1	0	1	1	19
00	K.D. Johnson		2-8	0-2	2-2	0	2	2	2	6	2	1	0	1	20
09	Tre Donaldson		5-6	1.1	0.0	0	7	7	1	11	4	1	D	0	19
10	Chad Baker-Mazara		5-9	2-3	4-4	1	3	4	2	16	3	0	0	0	21
23	Addurin Scatt		0-0	0.0	0.0	0	1	1	0	D	1	0	D	0	2
24	Lior Berman		1-2	0-1	0-0	0	- 1	- 1	1	2	1	0	0	0	7
81	Changy Johnson		2-5	1-1	0-0	0	3	3	3	5	Ð	0	D	0	15
44	Dylan Cardwell		3.3	0-0	0-2	3	5	8	3	6	0	0	2	0	13
	Teem					2	- 1	3							
	Totale		34-70	7-18	B-11	11	35	48	14	83	18	7	5	5	200

FG % fol Half: 15-37 40.5% 2nd half: 10-33 57.6% Came: 34-70 48.6% 3FG % fol Half: 5-8 62.5% 2nd half: 5-8 62.5% Came: 7-18 33.6% 7F % fol Half: 5-8 62.5% 2nd half: 5-5 62.5% 2nd half: 5

Arkenses 51 · 9-5,0-1 SEC

		Total	3-Ptr		Re	bawn	de							
*	Player	FG-FGA	FG-FGA	FT-FTA	Off	Def	Tot	PF	TP	A	то	Blk	Sil	Min
02	Trevon Brazile	5-9	1-5	0.0	1	6	7	1	11	Ð	1	3	0	33
08	Chandler Lawson	1.4	1.3	0-0	0	0	0	2	3	0	2	0	1	13
11	Jalen Gruhern	2-8	0.0	0.0	4	2	8	2	4	Ð	0	D	2	20
01	Keyon Menifield Jr.	5-15	4.9	0-3	0	3	3	0	14	4	2	0	1	32
12	Tramon Mark	3-8	1-3	3-4	1	4	5	1	10	2	1	D	0	29
00	Khalif Battle	1.4	0-1	2-4	0	2	2	1	4	0	1	1	0	17
09	8 8 is	0-2	0-1	0.0	0	- 1	1	0	D	Ð	1	D	0	7
04	Davonte Davis	0.4	0.2	2-2	0	- 1	- 1	3	2	1	2	0	0	25
05	Joseph Pinion	0-0	0.0	0.0	0	2	2	0	D	Ð	2	D	0	- 6
06	Layden Blocker	0.0	0-0	0-0	0	0	0	0	0	0	- 1	0	0	2
Œ	Denijay Hamis	0-1	0-0	0-0	0	D	Ð	0	D	Ð	0	D	0	3
10	Baye Fall	0.0	0-0	1-2	0	0	0	0	1	0	0	0	0	4
15	Makhi Mitchell	1-3	0-0	0-0	0	3	3	1	2	- 1	0	D	0	9
	Team				1	- 1	2							
	Totale	18-58	7-24	B-15	7	25	32	11	51	8	13	4	4	200

Olicinis; Churis Janes, K.R. Burdet Ju., Boug Shows Technical Indis: Autour-Charl Ballet Mazzua; Tie Doublison, Autourses-None Alternance; 19200

Autum 37 46 83						
	Pointe	Paint.		Chance	Break	Denoh
ANDONESS 30 21 51	ᄴ	18	12	18	77	7

Last PG - AUB 2nd-00:28, APK 2nd-04:07. Largest lead - AUB by 82 2nd-00:26, APK by 6 tet-14:44. AUB led for 30:30. APK led for 06:06. Game was fied for 08:25.

Score fied - 8 times. Lead changed - 6 firms

GAME 16 ESFN

68 ARKANSAS Florida

33 35 46 44

68 90 **90** Jan. 13, 2024 • Gainesville, Fla. • Exactech Arena



Arkenses 68 · 9-7,0-3 SEC

			Total	3-Ptr		Re	ixun	de							
#	Player		FG-FGA	FG-FGA	FT-FTA	Off	Def	Tot	PF	TP	A	то	Blk	51	Min
02	Trevon Brazile	1	3-1D	14	0.0	1	6	7	1	7	1	3	D	2	26
15	Makhi Mitchell	f	0.3	0-0	0.0	1	3	4	1	0	0	2	3	0	23
04	Davonte Dusia	g	0-1	0.0	0.0	0	D	Ð	2	D	Ð	0	D	0	12
12	Tramon Mark	g	6-14	0-2	0-0	1	3	4	2	12	2	1	1	2	30
24	Jeremish Deverport	g	3-7	2-3	5.7	0	D	Ð	1	13	3	0	D	1	25
00	Khalif Battle		0-2	0-1	0-0	0	- 1	1	1	0	0	0	0	0	2
01	Keyon Marifold Jr.		0-1	0.0	0.0	0	D	Ð	0	D	Ð	0	D	0	3
03	El Ellis		0-1	0-0	0-0	0	0	0	1	0	0	0	0	0	3
05	Joseph Pinion		3-7	24	44	0	2	2	2	12	1	2	1	1	21
06	Layden Blocker		4.7	0-1	6-10	2	2	4	2	14	1	1	1	2	23
Œ	Denijay Hamia		0-0	0.0	0.0	0	D	Ð	0	D	Ð	0	D	0	4
80	Chandler Lawson		0-0	0-0	0-0	0	0	0	0	0	0	0	0	0	1
10	Bayo Fall		0-0	0.0	0.0	0	D	Ð	2	D	Ð	0	D	0	5
11	Jalen Graham		4-8	0-0	2-4	2	3	5	1	10	0	0	2	0	21
21	Cade Artxogast		0-0	0-0	0.0	0	D	Ð	0	D	Ð	0	D	0	1
	Team					2	2	4							
	Totale		23-61	5.15	17-25	9	22	31	16	æ	8	9	В	8	200

Florida 90 • 11-5,1-2 SEC

		IOM	3-PF		. 1148	XIII								
#	Player	FG-FGA	FG-FGA	FT-FTA	CHI	Def	Tot	PF	TP	A	то	Blk	Sti	Min
04	Tyrees Samuel 1	8-13	1-3	0.0	4	7	11	1	17	1	3	1	1	28
03	Micah Handlogten c	2.3	0-0	1-3	4	5	9	3	5	0	0	0	2	25
00	Zyon Pulin g	4-1D	24	5.7	1	3	4	0	15	8	1	D	1	33
01	Walter Clayton Jr. g	5-10	1-3	0-0	0	3	3	2	11	2	5	0	0	24
05	Will Richard g	4-13	3-10	2-2	0	2	2	2	13	1	1	2	1	27
02	Riley Kugel	8-14	2-3	2-2	2	3	5	2	20	0	1	1	2	26
10	Thomas Haugh	0-0	0-0	0.0	0	D	Ð	0	D	Ð	0	D	0	4
11	Denzel Aberdeen	0-0	0-0	0-0	0	0	0	0	0	0	0	0	0	6
12	Alex Kluteky	0-0	0-0	0-0	0	D	Ð	0	D	Ð	0	D	0	1
20	Jack May	0-1	0-1	0-0	1	0	- 1	1	0	0	1	0	1	1
21	Alex Condon	2-3	0.1	3-4	0	Ð	g	4	7	Ð	0	3	0	23
30	Kajus Kublickas	0.0	0-0	2-2	0	0	0	0	2	0	0	0	0	2
	Teem				3	- 1	4							
	Testale	33.67	0.25	15.20	15	33	48	15	9	12	12	7	я	200

FG % his Half: 17-35 48.0% 2nd half: 16-32 50.0% Game: 33-47 48.0% 3FG % his Half: 4-10 40.0% 2nd half: 5-15 33.3% Game: 9-25 33.0% FT % his Half: 8-10 80.0% 2nd half: 7-10 710% Game: 15-20 75.0% FT % his Half: 8-10 80.0% 2nd half: 7-10 710% Game: 15-20 75.0% FT % his Half: 15-20 75.0% FT %

Olicinis: Rub Rode, Wil Howard, Joe Lindsay Technical Ituds: Arbansas-None, Florida-None, Allendance, 10446

Score by partods	161	204	Tobal
Alfonsas	33	35	68
Florida	46	44	90

Last FG - AFK 2nd-00:47, UF 2nd-01:08. Largest lead - AFK by 2 1st-10:10, UF by 25 2nd-01:08. AFK lad for 01:37. UF lad for 37:08. Game, was lad for 01:16.

OW 2nd Feet T/O Chance Break Bench 13 8 14 38 8 17 14 29

Score Red - 1 lime.





TT Texas A&M ARKANSAS

32 45 16 32 78



RV/-- South Carolina

39 38

64

Texas A&M 77 - 10-7.1-3 SEC

	•		Total	3-Ptr		Rei	bown	de							
#	Player		FG-FGA	FG-FGA	FT-FTA	Off	Def	Tot	PF	TΡ	A	то	Blk	Sti	Min
10	Wildens Leveque	1	0-2	DO	2-2	2	2	4	5	2	0	D	1	0	17
13	Solomon Washington	f	1-1	1-1	2-4	2	2	4	5	5	1	0	0	0	18
02	Hayden Helner	g	0-6	D-3	3-4	1	1	2	1	3	0	D	a	0	В
04	Wade Taylor IV	g	13-32	5-14	10-13	0	6	6	4	41	1	0	0	2	39
23	Tyrece Fladiord	g	2-15	D-5	2-2	3	2	5	3	- 6	2	D	a	0	37
00	Jace Carter		1-5	0-3	3-4	2	5	7	3	5	1	0	0	2	25
05	Eli Lawrence		2-6	D-3	1-2	0	1	1	D	5	0	D	a	0	11
11	Andersson Garcia		5-5	0-0	0-2	5	7	12	3	10	0	0	2	1	36
86	Manny Obaseki		0-2	DO	0-D	0	0	0	2	0	0	2	a	0	9
	Team					4	2	6							
	Totals		24-74	6-29	23-33	19	28	47	26	77	5	2	В	5	200

FG % 151 Half: 11-38 23.0% 2ard half: 13-38 36.1% Game: 24-74 32.4% 37-5 % 151 Half: 11-38 67.5% 2ard half: 51-4 35.7% Game: 24-74 32.7% FT % 151 Half: 6-12 75.7% 2ard half: 14-21 66.7% Game: 23-33 62.7% Deadball Rebounds 9,3

Arkenses 76 - 10-7,1-3 SEC

			Total	3-Ptr		Re	txwn	de							
#	Player		FG-FGA	FG-FGA	FT-FTA	Off	Def	Tot	PF	TΡ	A	то	Шk	Sti	Min
02	Trevon Brazile	1	1-5	D-2	6-B	0	5	5	2	8	0	1	1	0	34
80	Chandler Lawson	f	1-1	0-0	0-2	0	5	5	5	2	4	0	1	0	27
09	8 8 is	g	3-11	1-3	8-B	0	6	6	1	15	2	3	a	0	32
04	Davonte Davis	g	3-6	1-3	0-0	1	5	6	4	7	1	0	0	0	33
12	Tramon Mark	g	8-15	2-3	17-22	0	5	5	3	35	0	3	3	0	4D
01	Keyon Menifield Jr.		1-4	1-2	0-0	0	1	1	4	3	2	0	2	1	12
06	Layden Blocker		0.0	DO	0-0	0	O	0	D	0	0	D	a	0	0+
11	Jalen Graham		0-0	0-0	0-0	0	0	0	2	0	0	0	1	0	4
15	Makhi Mitchell		0.0	D-O	0-D	0	0	0	1	0	1	D	a	0	3
24	Jeremiah Davenport		3-9	2-6	0-0	0	1	1	2	8	0	1	1	0	15
	Team					2	4	6							
	Totals		20-51	7-19	31-40	3	32	35	24	78	10	В	g	1	200

FG % 151 Half: 14-28 S3.8% 2nd half: 625 24.0% Game: 20-51 38.2% 3FG % 151 Half: 5-10 50.8% 2nd half: 2-9 22.2% Game: 7-19 30.1% FT % 151 Half: 13-14 82.9% 2nd half: 18-28 80.2% Game: 31-40 77.5%

Ollichis: Chindis Poole, Doug Shows, Temy Oglesby Technical louis: Texas A&M-Norre, Arbansas-Walch Mitchell, Allendance: 18200

Score by partods	161	214	Tobal	1
Tezas AAM	32	45	77	
Adorsas	46	32	78	1

Last PS - TAEM 2nd-00:07, APK 2nd-00:01. Largest lead - TABM by 1 2nd-00:07, APK by 20 1et-09:01. TABM lad for 00:00. APK lad for 88:06. Genne was fied for 01:48.



Arkenses 51 - 10-9,1-5 SEC

51 ARKANSAS RV/RV Ole Miss

26 25 38 39

 $\overline{\eta}$





3 200





		Total	3-P#r		. He	X	de							
#	Player	FG-FGA	FG-FGA	FT-FTA	Off	Def	Tot	PF	TP	A	то	Шķ	St	Min
Œ	Donijay Hamis 1	1-1	0.0	0.0	1	D	1	0	2	Ð	0	1	0	13
80	Chandler Lawson f	1.2	0-0	0-0	0	0	0	0	2	0	0	0	1	6
00	Khalif Battle g	2-9	1-5	8.7	1	3	4	1	11	2	1	1	0	27
01	Keyon Menifield Jr. g	3-10	1-3	0-0	0	- 1	1	1	7	1	1	0	1	24
04	Davonte Davie g	0-1	0.0	0.0	0	D	Ð	0	D	Ð	1	D	0	7
02	Trevon Brazile	0-1	0-1	3-4	1	3	4	0	3	0	3	0	1	12
09	El Eliz	1.4	0.2	0.0	1	2	3	0	2	1	2	D	0	24
05	Joseph Pinion	3.6	2-5	2-2	0	- 1	1	3	10	2	0	3	0	22
06	Layden Blocker	0-5	0-1	0.0	0	2	2	1	D	3	0	1	0	18
10	Baye Fall	0.0	0-0	1.3	1	0	1	0	1	0	1	0	0	6
11	Jalen Graham	3-3	0.0	0.2	2	D	2	3	6	2	0	1	0	13
15	Makhi Mitchell	2.4	0-0	0-0	1	0	1	3	4	0	1	1	0	12
24	Jeremish Davercost	1-5	1-5	0.0	0	3	3	1	3	2	2	D	0	16

FG % 151 Haif: 8-21 38.1% 2nd haif: 9-30 38.0% SFG % 151 Haif: 2-8 25.0% 2nd haif: 3-14 21.4% FT % 151 Haif: 8-9 88.0% 2nd haif: 4-9 44.4%

Ole Miss 77 - 16-3,3-3 SEC

			Total	3-Ptr		Rei	bawn	de							
#	Phyer		FG-FGA	FG-FGA	FT-FTA	Off	Def	Tot	PF	TP	Α	то	BIK	Sti	Min
04	Jaamya Brakefield	1	4-1D	1-5	2-2	1	3	4	3	11	3	4	D	0	29
33	Moussa Cisse	c	1.2	0-0	0-0	4	3	7	3	2	1	0	0	2	16
05	Jaylan Murray	g	8-15	3-6	2-2	0	- 1	1	0	21	3	1	D	2	33
07	Allen Flanigan	g	5-12	0-2	0-0	1	10	11	2	10	3	1	0	2	26
11	Matthew Murrell	g	7-13	24	2-2	0	4	4	2	18	2	0	2	0	31
00	Brandon Murray		1.5	1-1	1-2	2	- 1	3	3	4	3	1	0	1	26
01	Austin Nunez		0-1	0.0	0-0	0	2	2	0	D	2	0	1	1	13
02	TJ Caldwell		1.2	0-0	0-0	0	- 1	1	0	2	0	0	0	0	4
03	Jamerica Shap		44	0-0	1-2	4	- 1	5	3	Ð	Ð	1	3	0	17
25	Rashaud Marshall		0-1	0-0	0-0	0	0	0	1	0	0	0	0	0	3
80	Cole McGrath		0-1	0-1	0-0	0	D	Ð	0	D	Ð	0	D	0	1
55	Cam Brent		0.0	0-0	0-0	0	0	0	0	0	0	0	0	0	1
	Твет					4	- 1	5				1			
	Testado		21.69	7 10	D 10	18	27	22	17	77	17	_	-	a	200

FG % 151 Haff: 14-31 462% 2nd haff: 17-25 48.9% Game: 31-86 47.9% 3FG % 151 Haff: 410 40.1% 2nd haff: 3-9 33.3% Game: 7-19 30.8% FT % 151 Haff: 8-8 751% 2nd haff: 2-2 100.0% Game: 8-10 30.0% Deedball Rebounds 2

Ollicinis: Robe Houke, Visolimir Voyant-Taolof, Bart Lenox Technicol Itouis: Arkansas-None. Ole Miss-None. Allendance: 8207

Score by partods	1et	204	Tobal
Alfonsas	26	25	51
CITE MASS	38	39	77

Last FG - APIK 2nd-00:27, CM 2nd-02:06. Largest lead - APIK None, OM by 29 2nd-02:06. APIK lad for 00:00. CM last by 39:28. Game use me was tind for 00:21.





ARKANSAS

27 37

ne 77 · 15-3,3-2 SEC

			Tatal	3-Ptr		Re	bawn	de							
#	Phyor		FG-FGA	FG-FGA	FT-FTA	Off	Def	Tot	PF	TP	A	то	Шķ	St	Min
02	B.J. Mack	1	6-10	3-4	3-5	1	8	9	1	18	3	D	a	0	24
30	Collin Murray-Boyles	f	4-9	0-0	3-3	2	2	4	1	11	2	1	1	0	23
05	Meechie Johnson	g	2-7	2-3	2-3	0	7	7	1	8	2	2	a	0	32
12	Zachary Davis	g	5-8	0-1	2-2	1	3	4	4	12	0	1	0	0	26
68	Tailon Cooper	g	4-5	3-3	0-D	0	4	4	1	11	5	1	a	0	36
01	Jacobi Wright	1	2-7	1-5	0-0	0	0	0	3	5	5	0	0	0	27
04	Stephen Clark		0-0	DO	1-2	2	2	4	3	1	1	1	Q	0	13
15	Morris Ugusuk		2-4	0-2	1-2	0	0	0	1	5	0	1	0	0	9
83	Josh Gray		3-4	D-O	0-D	1	3	4	1	- 6	2	2	a	1	1D
	Team	-				- 1	2	3				1			
	Totals	T	28-54	9-1B	12-17	8	31	39	16	77	20	10	1	1	200

FG % fish Half: 12-29 42-9% 2 and half: 16-20 61-5% Game: 28-54 51.9% 3FG % fish Half: 5-12 41.7% 2 and half: 4-6 60.7% Game: 9-18 50.0% FF % fish Half: 10-13 70-% 2 and half: 2-4 51.0% Game: 12-17 70-20.0%

Arkansas 64 - 10-8,1-4 SEC

			Total	3-Ptr		Rei	baun	de							
#	Player		FG-FGA	FG-FGA	FT-FTA	Off	Def	Tot	PF	TP	A	то	Шk	Sti	Min
02	Trevon Brazile	1	1-3	D-1	1-2	0	6	6	1	3	0	D	1	1	25
08	Chandler Lawson	f	2-6	0-1	0-0	1	6	7	3	4	1	0	1	0	25
09	日日底	g	3-9	1-2	2-2	1	- 1	2	2	9	2	1	a	0	24
04	Davonte Davis	g	3-13	0-4	2-2	0	3	3	1	8	1	0	0	1	34
12	Traumon Mark	9	6-13	2-3	4-4	0	2	2	2	18	1	1	a	1	32
00	Khalif Battle		1-3	1-2	0-0	0	0	0	0	3	0	0	0	0	5
01	Keyon Menifield Jr.		1-2	D-1	0-0	0	O	0	D	2	0	D	a	0	2
05	Joseph Pinion		1-1	0-0	0-0	1	0	- 1	0	2	0	0	0	0	2
06	Layden Blocker		0-2	DO	0-D	1	0	1	D	0	1	D	a	1	1B
07	Denijay Harris		0-0	0-0	0-0	0	0	0	0	0	0	0	0	0	1
11	Jalen Graham		1-1	D-O	1-2	0	0	0	2	3	1	1	1	0	6
15	Makhi Mitchell		2-3	0-0	0-0	0	1	1	3	4	1	1	0	0	5
24	Jeremiah Davenport		2-6	1-4	3-4	1	0	- 1	3	8	1	- 1	a	0	21
	Team					3	0	3							
	Totals		23-62	5-1B	13-16	8	19	27	17	64	9	5	3	4	200

FG % fish Half: 11-31 35.5% 2 and half: 12-31 38.7% Game: 23-42 37.1% 3FG % fish Half: 2.8 25.0% 2 and half: 10-31 38.7% Game: 51-8 27.5% 17-% tight 34-4 57.5% 2 and half: 10-12 8.3% Game: 13-16 81.5%

Cllichis: Lucas Sanios, Mile Nance, Don Delly Technical Itusis: Studio Carolina-Hone, Advansas-Hone, Alternance: 18200

Score by partods	14	2116	Tobal]	In	Off	2nd	
South Catolina	39	38	77	Fointe	Paint	TIO	Chence	ı
Adorsas	27	37	64	USC AMK	30	7	14	
						-		

Last PG - USC 2nd-00:29, APK 2nd-00:04. Largest lead - USC by 19 2nd-10:09, APK None. USC led for 89:19. APK led for 00:00. Game - was tied for 00:41.

Score Red - 0 times. Leed changed - 0 time





Kentucky 63 · 15-4,5-2 SEC

		Total	3-Ptr		Re	txun	de							
#	Player	FG-FGA	FG-FGA	FT-FTA	CHI	Def	Tot	PF	TP	A	то	Blk	Sti	Min
02	Aaron Bradshaw	0-1	D-O	0-0	1	2	3	3	0	1	D	a	0	12
04	Tre Mitchell	3-10	3-6	1-2	1	10	11	3	10	2	1	1	2	33
03	Adou Thiero	0-5	D-O	1-2	3	3	6	3	1	0	D	1	0	12
12	Antonio Reeves	9-20	4-8	2-3	0	4	4	2	24	1	3	0	2	37
21	D.J. Wagner	3-10	D-2	2-2	0	1	1	2	8	3	2	a	0	34
01	Justin Edwards	0-1	0-0	0-0	0	- 1	- 1	1	0	1	1	0	0	9
15	Reed Sheppard	5-12	2-3	2-3	0	4	4	2	14	5	1	1	4	35
33	Ugonna Onyenso	3-4	0-1	0-0	2	2	4	3	6	0	1	3	0	25
44	Zvanimir Ivisic	0-0	D-O	O-D	0	2	2	D	0	0	D	a	0	3
	Team				1	2	3							
	Totals	23-63	9-20	8-12	8	31	39	19	63	13	9	6	8	200

FG % fish Half: 8-31 28.0% 2and half: 14-32 43.0% Game: 23-63 38.5% 37-6 % fish Half: 2-9 22.2% 2and half: 7-11 63.0% Game: 9-20 45.0% FT% fish Half: 4-8 65.7% 2and half: 7-18 62.7% Game: 8-12 65.7% 2and half: 7-18 62.7% 2and half: 7-18 62.7%

Arkansas 57 - 10-10.1-6 SEC

	·		Total	3-Ptr		Re	bown	de							
#	Player		FG-FGA	FG-FGA	FT-FTA	Off	Def	Tot	PF	TΡ	A	πο	Blk	Sti	Min
09	Chandler Lawson	1	2-5	1-2	O-D	0	7	7	3	5	2	1	2	0	26
11	Jalen Graham	f	4-7	0-0	0-0	0	2	2	4	8	0	2	1	1	18
00	Khalif Battle	g	3-10	2-6	3-4	1	4	5	2	11	2	1	1	1	34
03	El Ellis	g	3-10	1-2	0-0	0	3	3	1	7	1	5	1	0	32
12	Traumon Mark	g	5-17	D-4	1-2	1	7	8	2	11	3	3	a	2	37
05	Joseph Pinion		0-1	0-1	0-0	0	0	0	0	0	0	0	0	0	2
06	Layden Blocker		1-3	D-2	0-0	0	O	0	3	2	0	D	a	0	5
15	Makhi Mitchell		2-5	0-0	8-10	4	9	13	0	12	1	1	4	1	33
24	Jeremiah Davenport		0-2	D-2	1-2	0	0	0	D	1	0	D	a	0	13
	Team					5	1	6							ı
	Tratale		20.80	A-19	13-12	11	33	AA	15	57	-	13	q	5	200

| FG % 151 Haif: 0-31 | 20.0% | 244 haif: 1-29 | 37.9% | Game: 20-00 | 33.3% | 37G % 151 Haif: 2-10 | 20.0% | 244 haif: 2-9 | 22.2% | Game: 4-19 | 21.1% | FT % 151 Haif: 8-9 | 60.7% | 244 haif: 77.8% | Game: 13-18 | 72.2% |

Cilicinis: Patrick Evans, Ine Undsay, Chuck Jones Technical Italis: Kenincisy-None, Arlansas-None, Allendance: 18200

Score by partods	161	204	Total
Kentucky	24	39	63
Alforties	26	31	57

Lett P3 - UK 2nd-01:27, AFK 2nd-00:01. Letgest lead - UK by 10 2nd-00:39, AFK by 10 1et-00:32. UK led for 10:45, AFK led for 25:45, Came was fied for 03:32.

Off 2nd Fast T/O Chance Break Bench 12 6 12 20 5 10 11 15

Score Red - S times. Lead changed - 6 times



Arkenses 91 · 11-10,2-6 SEC



91 ARKANSAS Missouri

28 56

91 84 **84**



Jan. 31, 2024 • Co

	•		Total	3-Ptr		Re	bawn	de							
#	Player		FG-FGA	FG-FGA	FT-FTA	Off	Def	Tot	PF	TP	A	то	Blk	Sti	Min
09	Chandler Lawson	1	3-4	DO	0-0	2	1	3	D	6	0	D	a	0	16
11	Jalen Graham	f	6-11	0-0	1-2	1	0	- 1	5	13	4	3	3	4	26
00	Khalif Battle	g	2-6	2-2	0-D	0	3	3	3	- 6	2	1	0	2	15
06	Layden Blocker	g	2-2	0-0	5-6	3	0	3	2	9	2	3	0	1	29
12	Tramon Mark	g	8-13	D-O	6-B	0	4	4	4	22	1	3	2	3	34
01	Keyon Menifield Jr.		4-11	2-3	6-6	0	2	2	0	16	3	1	0	0	32
15	Makhi Mitchell		8-13	DO	3-4	5	9	14	3	19	2	2	a	0	34
24	Jeremiah Davenport		0-1	0-1	0-0	0	3	3	4	0	0	2	1	0	14
	Team					1	1	2							
	Totals		33-61	4-6	21-26	12	23	35	21	91	14	15	6	10	200

FG % 151 Haif: 19-32 58.4% 200 mill: 14-29 48.3% 3FG % 151 Haif: 3-4 75.1% 200 mill: 1-2 51.0% FT % 151 Haif: 8-8 100.1% 200 mill: 15-20 75.0%

Missouri B4 · 8-13,0-8 SEC

		Total	3-Ptr		Re	ixwn	de							
#	Player	FG-FGA	FG-FGA	FT-FTA	Off	Def	Tot	PF	TP	A	то	Blk	Sti	Min
00	Jordan Butler 1	1-2	D-1	2-2	1	2	3	1	4	0	D	a	0	12
35	Noah Carter f	2-5	2-3	0-0	1	1	2	3	6	0	1	1	1	16
02	Tamar Bates g	9-18	1-3	10-10	2	1	3	1	29	3	6	0	5	39
10	Nick Honor g	2-4	2-2	0-0	1	0	- 1	3	6	1	1	0	0	28
66	Sean East II g	3-8	1-2	4-4	1	5	6	4	11	7	6	1	0	36
04	Curt Lewis	2-6	1-2	1-2	1	0	1	3	6	0	1	0	0	14
14	Anthony Robinson II	3-7	2-5	2-2	0	0	0	3	10	1	D	a	3	20
23	Aidan Shaw	2-4	0-0	0-0	0	1	- 1	2	4	0	0	0	0	13
45	Mabor Majak	0-0	D-O	1-2	1	3	4	1	1	0	1	1	0	В
75	Connor Vanover	3-5	1-2	0-0	2	2	4	2	7	1	1	1	0	14
	Team				1	0	1				1			
	Totals	27-59	10-20	20-22	11	15	26	23	84	13	1B	4	9	200

Ollicinis: Climais Poole, Jelkey Antierschu, K.B. Burdeti, in. Technical Ituuis: Ariamsas-Nune, Missouri-Nane, Alliendance, 11020

Score by partods	161	256	Total
ANDMERS	47	44	91
Missouri	28	56	84

Last PG - ARK 2nd-01:49, MIZ 2nd-00:07. Largest lead - ARK by 28 2nd-17 28, MIZ by 2 1st-10:11. ARK led for 87:18. MIZ led for 00:18. Genre was tied for

Off 2nd Fast T/O Chance Bearl Bench 25 15 17 16 28

Score Red - 2 times. Lead changed - 1 time.

GAME 23



75 Georgia ARKANSAS

34 44

75 **78**





Georgia 75 · 14-10,4-7 SEC

			Total	3-Ptr		Re	txun	de							
w	Player		FG-FGA	FG-FGA	FT-FTA	Off	Def	Tot	PF	TP	A	то	Blk	Sti	Min
64	Russel Tchewa	۰	3-4	DO	4-5	3	1	4	4	10	3	6	a	0	24
01	Jabri Abdur-Rahim	g	2-6	0-4	0-0	0	2	2	2	4	1	3	1	1	30
09	Noah Thomasson	9	2-8	D-3	0-D	0	3	3	2	4	0	D	a	0	24
04	Silas Demary Jr.	g	7-10	1-1	4-5	0	0	0	2	19	3	1	1	2	29
11	Justin Hill	g	3-6	1-1	11-12	0	0	0	1	18	3	2	a	0	27
00	Blue Cain		1-6	1-5	0-0	0	2	2	1	3	0	0	0	1	20
05	Frank Anselem-Ibe		0-0	DO	0-0	0	Q	0	D	O	0	D	a	0	4
13	Dylan James		3-6	1-2	0-0	2	1	3	1	7	0	0	0	0	14
15	RJ Melendez		1-4	D-2	O-D	0	4	4	1	2	0	D	a	1	16
23	Jalen DeLoach		4-4	0-0	0-1	1	3	4	3	8	0	2	0	0	12
	Team					2	3	5							
	Totals		26-54	4-1B	19-23	8	19	27	17	75	10	14	2	5	200

Arkansas 78 · 12-11,3-7 SEC

		Total	3-Ptr		Re	txun	de							
#	Player	FG-FGA	FG-FGA	FT-FTA	CHI	Def	Tot	PF	TP	A	то	Blk	Sti	Win
08	Chandler Lawson	2-2	D-O	0-0	0	0	0	3	4	0	D	0	0	7
03	El Ellis (6-11	3-6	0-0	0	5	5	1	15	3	1	0	3	37
06	Layden Blocker g	1-2	D-1	0-D	1	0	1	1	2	0	1	a	0	7
12	Tramon Mark	4-8	0-0	5-8	0	5	5	1	13	2	2	2	3	39
24	Jeremiah Davenport	0-0	D-O	0-D	0	0	0	D	0	0	1	a	0	3
00	Khalif Battle	0-1	0-1	0-0	0	0	0	1	0	0	0	0	0	3
01	Keyon Menilield Jr.	6 -11	1-5	2-2	1	3	4	3	15	1	5	1	1	3D
04	Davonte Davis	1-1	1-1	1-2	1	3	4	2	4	3	1	0	2	35
11	Jalen Graham	4-7	D-O	3-6	1	2	3	1	11	0	D	a	0	14
15	Makhi Mitchell	4-6	0-0	6-8	1	4	5	2	14	1	1	3	0	25
	Team				0	1	1							
	Totals	26-49	5-14	17-26	5	23	25	15	78	10	12	6	9	200

FG % 151 Half: 14-30 48.7% 2nd half: 14-10 73.7% Game: 28-40 57.1% 3FG % 151 Half: 24 33.3% 2nd half: 38 37.9% Game: 514 35.7% FT % 151 Half: 48 69.7% 2nd half: 13-20 67.0% Came: 17-20 63.7%

Olicinis: Rub Honke, Owen Shorit, Sleven Anderson Technical touts: Georgia-None, Arkansus-None, Alternismos: 18200

25 40 75 USA 44 8 11	Score by pariods	1¢	2md	Total		In	Off	2nd	First	
	Georgia	29	45	75	Pointe	Paint	TÆ	Chance		
75 ANK 42 19 7	Alforess	34	44	78	ANK	42	19	7	15 10	20 44

Last P3 - USA 2nd-01:18, ARK 2nd-00:54. Largest lead - USA by 4 1el-15:07, ARK by 12 2nd-17:56. UGA lad for 07:06. ARK led for 25:10. Game was lied for 07:45.





74 ARKANSAS LSU

30 44 45 50

Feb. 3, 2024 • Baton Rouge, La. • Maravich Center

95 95

Arkenses 74 · 11-11,2-7 SEC

			Total	3-Ptr		Re	basun	de							
#	Player		FG-FGA	FG-FGA	FT-FTA	Off	Def	Tot	PF	TP	A	то	Blk	54	Min
09	Chandler Lawson	1	2-4	1-1	1-4	1	1	2	1	6	0	1	a	0	20
11	Jalen Graham	f	8-14	0-1	2-3	- 1	3	4	3	18	1	2	2	2	30
00	Khalif Battle	9	0-3	D-2	O-D	0	1	1	D	0	0	D	a	1	9
06	Layden Blocker	g	2-6	0-0	5-10	1	2	3	2	9	3	1	0	2	26
12	Tramon Mark	g	7-13	1-3	5-5	2	4	6	2	20	0	1	1	2	34
01	Keyon Menifield Jr.		1-5	0-2	2-3	0	- 1	1	1	4	1	2	0	0	21
05	Joseph Pimion		0-2	D-1	2-2	0	2	2	1	2	0	D	q	0	9
07	Denijay Harris		0-0	0-0	0-0	0	- 1	1	3	0	0	0	0	0	11
15	Makhi Mitchell		3-4	D-O	4-4	0	3	3	3	10	4	2	a	1	29
21	Cade Arbogast		0-0	0-0	0-0	0	0	0	0	0	0	0	0	0	0+
24	Jeremiah Davenport		1-4	1-3	2-2	1	2	3	4	5	1	1	a	0	11
45	Lawson Blake		0-0	0-0	0-0	0	0	0	0	0	0	0	0	0	0+
	Team					3	- 1	4				2			
	Totals		24-55	3-13	23-33	9	21	30	20	74	10	12	Э	8	200

FG % 151 Haff: 11-28 38.3% 2nd haff: 13-27 48.1% Game: 24-55 42.8% 3FG % 151 Haff: 17 14.3% 2nd haff: 24 32.3% Game: 23-33 22.1% TW % 151 Haff: 79 77.9% 2nd haff: 18-24 80.7% Game: 23-33 60.7%

LSU 95 · 12-9.4-4 SEC

			Total	3-P#		He	XIII	de .							
#	Player		FG-FGA	FG-FGA	FT-FTA	Off	Def	Tot	PF	TP	A	то	Blk	581	Min
13	Jalen Reed	1	3-7	D-1	1-1	1	- 6	7	4	7	0	1	2	0	22
09	Will Baker	c	9-11	4-5	3-3	0	2	2	0	25	1	0	1	0	33
00	Trae Hannibal	g	2-2	D-O	2-2	0	6	6	3	- 6	4	D	a	2	3D
02	Mike Williams III	g	4-7	4-6	1-2	0	1	- 1	5	13	0	1	1	0	19
06	Jordan Wright	g	1-6	1-2	10-11	2	4	6	2	13	6	2	1	0	29
03	Jalen Cook	_	5-8	3-5	7-7	0	3	3	3	20	3	1	0	2	20
05	Mwani Wilkinson		0-0	D-O	O-D	0	0	0	1	0	1	D	a	1	2
12	Hunter Dean		3-4	0-0	0-0	1	1	2	1	6	0	1	0	0	7
14	Trace Young		0-0	D-O	O-D	0	0	0	1	0	0	1	a	0	2
15	Tyrell Ward		1-5	0-2	1-2	0	1	- 1	2	3	2	2	1	0	17
20	Derek Fountain		1-2	D-1	0-D	0	0	0	3	2	0	- 1	a	0	17
25	Adam Benhayoune		0-1	0-1	0-0	0	0	0	0	0	0	0	0	0	2
	Team					-1	2	3				- 1			
	Totals		29-53	12-23	25-28	5	26	31	25	95	17	11	- 6	5	200

FG % fish Half: 15-24 G2.5% 2 and half: 14-29 48.3% Game: 28-63 54.7% 3FG % fish Half: 7-12 58.3% 2 and half: 11-13 45.5% Game: 12-21 52.2% FT % fish Half: 8-11 77.7% 2 and half: 17-17 90.00% Came: 28-28 38-28.

Ollichis: Jason Baller/Wil Howard, Don Daily Technical Ituds: Arbansas-TEAM, LSU-None Allendance: 7890

Score by park	eda .	144	244	Total
ANDONESS		30	44	74
LSU		45	50	95

Lest PG - APRC 2nd-00:00, LSU 2nd-00:56. Largest lead - APRC by 2 1st-10:36, LSU by 23 2nd-02:01. APRC led for 01:39. LSU led for 37:08. Game - was lied for 01:13.

Score Red - 1 lime. Lead changed - 1 lime.

GAME 24



92 8/9 Tennessee ARKANSAS

40 23

63 92 63



	INDEPENDENCE DE LIBERTA DE COLLO														
			Total	3-Ptr		Re	İxwa	de							
#	Player		FG-FGA	FG-FGA	FT-FTA	Off	Def	Tot	PF	TP	A	то	Blk	54	Min
00	Jonas Aidoo	1	11-14	DO	1-1	3	9	12	1	23	0	3	a	0	31
03	Dalton Knecht	g	7-14	1-3	7-10	1	3	4	2	22	2	2	3	2	32
05	Zakai Zeigler	g	4-8	1-3	0-D	1	2	3	1	9	6	3	a	2	29
25	Santiago Vescovi	g	0-3	0-3	4-4	2	4	6	2	4	2	1	0	0	28
80	Josiah-Jordan James	g	4-7	1-4	3-3	0	3	3	2	12	0	D	a	1	25
01	Freddie Dilione V	Ī	0-0	0-0	0-0	0	0	0	1	0	2	1	0	1	4
02	Jordan Gainey		6-8	2-3	3-3	0	1	1	2	17	1	1	Q	2	18
11	Tobe Awaka		1-1	0-0	1-1	0	4	4	2	3	0	1	1	1	9
12	Cade Phillips		0-0	D-O	O-D	1	- 1	2	D	0	0	D	a	0	6
15	Jahmai Mashack		0-2	0-1	2-2	0	1	1	3	2	1	0	0	0	15
49	Cameron Carr		0-1	D-O	0-0	0	0	0	1	0	0	D	0	0	3
	Team					0	0	0							
	Totals		33-58	5-17	21-24	8	28	36	17	92	14	12	4	9	200

FG % 151 Half: 19-35 54.3% 2nd half: 14-23 60.9% Game: 33-83 50.9% FG % 151 Half: 2-10 20.9% 2nd half: 3-7 42.9% Game: 5-17 22.4% FT % 151 Half: 8-7 8-5% 2nd half: 15-17 82.2% Game: 21-24 87.5%

Arkenses 63 · 12-12.3-8 SEC

			Total	3-Ptr		Re	bawn	de							
#	Player		FG-FGA	FG-FGA	FT-FTA	Off	Def	Tot	PF	TP	A	то	Шk	54	Min
08	Chandler Lawson	1	0-2	D-O	2-2	2	0	2	2	2	0	D	a	1	13
11	Jalen Graham	f	4-9	0-0	0-1	- 1	6	7	3	8	2	2	1	1	23
09	日日底	g	2-5	2-4	O-D	2	0	2	D	- 6	- 1	3	a	2	20
04	Davonte Davis	g	4-9	0-2	0-0	- 1	2	3	3	8	4	0	0	2	40
12	Tramon Mark	9	4-10	2-6	2-2	0	2	2	4	12	1	4	1	3	28
00	Khalif Battle	Ī	2-5	1-3	3-3	0	1	1	2	8	1	0	0	2	15
01	Keyon Menifield Jr.		2-7	1-3	0-D	0	4	4	3	5	0	2	1	0	14
05	Joseph Pinion		1-2	0-1	1-1	0	0	0	1	3	0	1	0	0	3
06	Layden Blocker		0-3	D-O	1-2	0	0	0	D	1	0	D	0	1	9
10	Baye Fall		0-0	0-0	1-2	1	0	1	0	1	0	0	0	0	4
15	Makhi Mitchell		0-1	DO	1-2	1	0	1	1	1	0	D	a	0	11
24	Jeremiah Davenport		3-5	2-4	0-0	0	0	0	1	8	0	1	0	0	20
	Team					1	1	2				2			
	Totals		22-58	B-23	11-15	9	16	25	20	63	9	15	В	12	200

FG % 151 Half: 14-27 51.0%, 2nd half: 9-31 25.0%, Game: 22-50 37.9%, 3FG % 151 Half: 9-13 40.2%, 2nd half: 2-10 20.0%, Game: 9-22 34.0%, FT % 151 Half: 8-7 85.7%, 2nd half: 5-8 82.5%, Game: 11-15 73.3%,

Score by partods	161	254	Tobal
Terressee	46	46	92
Allunsas	40	23	63

Off 2nd Feet T/O Chence Breek Bench 27 12 14 22 12 4 11 27







29 38 34 37

Feb. 17, 2024 • Starkville, Miss. • Humphrey Coliseum



71



78 ARKANSAS Texas A&M

FG % 151 Hatt 11-28 42-2% 2nd hatt 12-34 32-5% Game: 24-56 32-0% 37-3 % 151 Hatt 11-44 72-5% 2nd hatt 27-28 150% Game: 24-56 32-5% Game: 2

31 40

71

Feb. 20, 2024 • Bryan-College Station, Texas • Reed Arena

Arkansas 67 · 12-13,3-9 SEC

			Tatal	3-Ptr		Rei	bawn	de							
#	Player		FG-FGA	FG-FGA	FT-FTA	Off	Def	Tot	PF	TΡ	A	то	Blk	Sti	Min
09	Chandler Lawson	1	1-3	D-O	0-D	1	5	6	2	2	2	D	1	1	20
00	Khalif Battle	g	7-13	0-4	4-6	0	2	2	5	18	2	0	0	0	34
09	日日版	9	3-6	D-1	2-4	0	1	1	D	8	4	1	a	0	35
04	Davonte Davis	g	3-6	2-3	0-1	0	0	0	3	8	0	1	0	0	25
12	Tramon Mark	9	2-7	1-3	1-1	0	3	3	5	- 6	0	2	2	1	28
01	Keyon Menifield Jr.		0-0	0-0	0-0	0	0	0	0	0	0	0	0	0	4
05	Joseph Pinion		0.0	DO	0-0	0	O	0	D	O	0	D	a	0	0+
06	Layden Blocker		0-2	0-2	0-0	0	0	0	2	0	0	0	0	0	3
10	Baye Fall		0-0	DO	0-D	0	0	0	D	0	0	1	1	0	3
15	Makhi Mitchell		8-12	0-1	5-5	4	5	9	5	21	1	1	2	2	22
24	Jeremiah Davenport		1-6	D-3	2-2	3	2	5	3	4	1	D	a	0	26
	Team					0	1	1				2			
	Totals		25-55	3-17	14-19	8	19	27	25	67	10	В	6	4	200

FG % 181 Half: 12-28 42.9% 2nd half: 13-27 48.1% Game: 25-55 46.5% 3FG % 181 Half: 2-11 182% 2nd half: 14-8 18.7% Game: 3-17 17.8% FT % 181 Half: 3-4 75.0% 2nd half: 11-15 73.3% Game: 14-18 73.7%

Mississippi St. 71 · 17-8,6-6 SEC

			Total	3-Ptr		Re	boun	de							
#	Player		FG-FGA	FG-FGA	FT-FTA	Off	Def	Tot	PF	ΤP	A	то	Blk	Sti	Min
01	Tolu Smith III	1	2-6	D-O	4-7	4	4	8	4	8	0	4	2	0	22
04	Cameron Matthews	f	6-7	0-1	5-10	4	6	10	4	17	3	3	1	0	37
09	Shakeel Moore	9	3-3	1-1	2-2	1	2	3	1	9	1	1	a	1	32
05	Shawn Jones, Jr.	g	2-3	0-0	3-4	2	1	3	2	7	2	1	0	0	23
13	Josh Hubbard	g	6-18	3-10	4-5	0	3	3	4	19	3	D	a	0	29
00	D.J. Jeffries		0-0	0-0	0-0	0	0	0	0	0	0	0	0	0	3
10	Dashawn Davis		2-5	D-1	0-1	0	3	3	D	4	0	1	a	2	19
12	KeShawn Murphy		2-7	0-2	0-0	3	4	7	1	4	1	2	0	0	20
15	Jimmy Bell Jr.		1-1	D-0	1-3	2	2	4	4	3	0	2	0	0	15
	Team					1	0	1							
	Totals		24-50	4-15	19-32	17	25	42	20	71	10	14	Э	3	200

FG % 181 Half: 17-28 50.0%. 2nd half: 11-24 45.8%. Game: 24-50 48.0%. 3FG % 181 Half: 1-5 20.0%. 2nd half: 17-20 48.0%. Game: 4-15 20.7%. FT % 181 Half: 7-12 58.3%. 2nd half: 12-20 48.0%. Game: 18-32 58.4%. Ollichis': Jason Baker, Palrick Evans, Terry Oglesby Technical Ituus: Ariamsass-None: Mississippi St. None. Aliendance: 8218

Score by partoda	16	204	Total
Altorisas	29	38	67
Micciccioni St	34	37	71

Lest P3 - APRC 2nd-01:07, M9U 2nd-00:58. Largest lead - APRC by 4 1et-12:07, MBU by 8 1et-14:46. APRC led for 02:52. MSU led for 30:38. Game was tied for 04:30.

Score Red - 9 times. Lead changed - 6 filmes.

GAME 27



73 Missouri Arkansas

36 52

73 88 **88**



Deadball Rebounds

Missouri 73 · 8-19.0-14 SEC

		Total	3-Ptr		Rei	bown	de							
#	Player	FG-FGA	FG-FGA	FT-FTA	СЯ	Def	Tot	PF	TΡ	A	то	Blk	Sti	Min
00	Jordan Butler 1	0-0	D-O	0-0	0	0	0	3	0	0	1	a	0	9
35	Noah Carter	3-14	0-4	2-2	1	6	7	2	8	1	1	2	0	35
02	Tamar Bates g	2-6	1-4	6-6	0	- 6	6	5	11	2	1	a	1	36
10	Nick Honor g	4-12	4-10	2-2	2	0	2	4	14	1	0	0	1	34
68	Sean East II g	9-14	D-O	15-16	1	2	3	3	33	2	4	a	0	3B
14	Anthony Robinson II	0-1	0-1	0-0	0	1	1	3	0	0	0	0	0	8
23	Aidan Shaor	1-1	DO	1-2	0	1	1	4	3	0	D	2	- 1	14
45	Mabor Majak	0-2	0-0	2-2	0	0	0	1	2	0	0	0	0	10
75	Connor Vanover	1-1	D-O	0-D	1	4	5	3	2	0	1	a	0	16
	Team				1	1	2							
	Totals	20-51	5-19	25-30	6	21	27	28	73	6	В	4	3	200

FG % 151 Half: 11-27 40.7%, 2nd half: 9-24 37.5%, Game: 20-51 32.2%, 3FG % 151 Half: 3-9 30.3%, 2nd half: 2-10 20.0%, Game: 5-19 20.3%, FT % 151 Half: 9-9 100.0%, 2nd half: 10-21 90.5%, Game: 29-30 02.3%,

Arkenses 86 - 14-13,5-9 SEC

			Total	3-Ptr		Rei	bown	de							
#	Player		FG-FGA	FG-FGA	FT-FTA	Off	Def	Tot	PF	TP	A	π	Bk	Sil	Min
09	Chandler Lawson	1	0-2	DO	1-2	0	1	1	D	1	1	D	a	0	1D
00	Khalif Battle	g	11-15	6-10	14-14	0	6	6	0	42	1	0	0	1	38
03	8 8 is	g	2-5	D-3	1-2	0	0	0	5	5	1	2	a	1	24
04	Davonte Davis	g	2-8	0-4	4-4	2	7	9	4	8	6	2	1	1	34
12	Tramon Mark	g	3-7	2-3	2-4	3	4	7	2	10	3	D	1	0	36
02	Trevon Brazile		0-0	0-0	0-0	0	0	0	1	0	0	0	0	0	4
06	Layden Blocker		1-3	1-2	1-2	1	0	1	3	4	0	D	a	0	10
15	Makhi Mitchell		4-8	0-0	5-6	1	5	6	5	13	3	1	0	1	28
24	Jeremiah Davenport		2-4	1-3	O-D	0	3	3	2	5	1	D	a	0	16
	Team					0	0	0							
	Totals		25-52	10-25	28-34	7	26	33	22	88	16	5	2	4	200

FG % 181 Half: 11-25 44.0% 201 half: 14-27 51.9% Game: 25-52 48.1% 3FG % 181 Half: 4-13 30.9% 201 half: 6-12 50.0% Game: 10-25 40.9% FT % 181 Half: 10-14 71.4% 201 half: 10-20 50.0% Game: 28-34 22.4%

Cilicinis: Wil Howard, Raib Honke, Anthony Joston Technical Italis: Missouri-Nane, Automass-Hone, Alterniance; 18200

Score by partods	161	254	Total
Missouri	34	39	73
Antowege	36	60	SUL.

Score Red - 7 times. Leed changed - 11 times.

Arkansas 78 · 13-13,4-9 SEC

		Total	1.Pe		Ro	leann	-							
Player		ı -—	1	FT-FTA				PF	ΤP	А	то	Blk	Sal	Min
Chandler Lawson	1	0-1	DO	OĐ	0	5	5	3	0	2	D	2	0	20
Khalif Battle	g	3-15	0-3	9-10	1	3	4	4	15	2	1	0	2	35
8 8 ks	9	0-3	D-1	1-2	0	1	1	3	1	1	1	a	0	26
Davonte Davis	g	0-0	0-0	0-0	0	0	0	3	0	0	2	0	0	7
Tramon Mark	9	8-16	2-3	8 -10	0	6	6	3	26	5	3	1	1	36
Layden Blocker		2-5	1-2	0-0	2	1	3	4	5	2	1	1	2	23
Makhi Mitchell		6-9	DO	10-12	5	8	13	3	22	0	2	4	0	33
Jeremiah Davenport		4-10	1-6	0-0	2	1	3	4	9	0	0	0	2	20
Team					1	4	5				1			
Totals		23-59	4-15	28-34	11	29	40	27	78	12	11	В	7	200
	Khalif Battle El Ellis Davonte Davis Tramon Marik Layden Blocker Markhi Mirchel Jeremiah Davenport Team	Chandler Lawson 1 Khalif Battle 9 Ellia 9 Davonte Davis 9 Traumon Marik 9 Layden Blocker Matchi Mitchel Jeremiah Davenport Team	Chamdler Lawson 1	Player FG-FGA F	Player FG-FGA FG-FGA FT-FTA Chandler Lawson 1	Player FG-FGA FG-FGA FT-FTA CRI	Player FG-FGA FG-FGA FT-FTA Of Def	Fig. Fig.	Player FG-FGA FG-FGA FT-FTA OH Def Tox PF	Player FG-FGA F1-FTA OH Def Tot PF TP	Player FG-FGA FG-FGA FT-FTA CH Def Tot Tot	Player FG-FGA FG-FGA FT-FTA CH Def Tot PF Tot Tot	Proper FG-FGA FG-FGA FT-FTA Orl Def Tot PF N P Def Tot PE N PE Def PE N PE	Proper FG-FGA FG-FGA FT-FTA CH Def Tot Tot

Texas A&M 71 - 15-11.6-7 SEC

			Total	3-P#		Re	السخا	de							
#	Player		FG-FGA	FG-FGA	FT-FTA	Off	Def	Tot	PF	TP	A	то	Blk	Si	Min
10	Wildens Leveque	1	0-3	DO	oĐ	1	0	1	1	0	0	D	a	0	5
13	Solomon Washington	f	1-6	0-1	5-7	4	6	10	3	7	1	2	2	0	24
00	Jace Carter	g	4-7	3-6	3-4	0	2	2	5	14	0	2	0	1	32
04	Wade Taylor IV	g	3-12	0-4	5-7	1	1	2	5	11	9	4	0	2	37
23	Tyrece Radiord	g	5-16	D-2	2-3	3	5	8	2	12	2	1	1	0	35
02	Hayden Hefner		2-5	2-5	0-0	1	0	1	0	6	0	1	0	1	8
05	Eli Lawrence		0-1	D-1	O-D	0	1	1	2	0	0	D	a	0	4
11	Andersson Garcia		2-3	1-1	3-4	7	8	15	5	8	0	2	1	1	31
15	Henry Coleman III		3-7	D-O	6-12	2	4	6	2	12	0	D	a	0	23
35	Manny Obaseki		0-0	0-0	1-2	0	0	0	1	1	1	0	0	0	1
	Team					1	0	1							
	Totals		20-60	6-20	25-39	20	27	47	26	71	13	12	4	5	200

FG % 151 Haif: 10-22 45.5%, 2nd haif: 10-38 251.5%, Game: 20-80 251.5%, 3FG % 151 Haif: 3-8 50.5%, 2nd haif: 21-4%, Game: 8-20 20.5%, FT % 151 Haif: 8-14 57.1%, 2nd haif: 17-25 680.5%, Game: 25-38 64.1%,

Cilicinis: Turid Auslin, Sleven Anderson, Don Dolly Technical Itulis: Alismans-None, Teons A&M-None. Allendance: 8788

Score by partods	161	204	Total
Alfortsas	35	43	78
Tesas AAM	31	40	71

Lest PS - APRC 2nd-01:27, TABM 2nd-00:21. Largest lead - APRCby 10 2nd-00:00, TABM by 6 1st-00:26. APRC led for 25:42. TABM led for 10:35. Genne was fied for 02:14.

Score Red - 5 times. Lead changed - 1 time.

Lett FG - MZ 2nd-01:21, APK 2nd-00:22. Largest lead - MZ by 6 1ek-06:25, APK by 15 2nd-01:20. MZ led for 00:00. APK led for 20:20. Game was tied for 07:21.