





	RAZORI	BACK			WWV	v.Ar	ka	nsas	Raz	zor
	ì	202	3-	24	SCHEDU	LE /	RI =	SULT	S	
	DATE	DAY					TV SEC +	RESULT	• AUTIM:	
				alton A	ALCORN STATE rena - Nolan Richardso	n Court	Vid	eo • Live Stat	s • Final	
	Nov. 10 Fayettevill	FTİ e, Ark.		 alton A	GARDNER-WEBB rena - Nolan Richardso		SEC + Vid	W leo • Live Stat	86 s • Final	68 Book
	Nov. 13 Fayettevill	Mon e, Ark.	14/14 Bud W		OLD DOMINION rena - Nolan Richardso		SEC +	W leo • Live Stat	<b>86</b> s • Final	77 Book
	Nov. 17	Fri	14/14		UNC GREENSBORO rena - Nolan Richardso	) !	SEC +		L 72	78
	rayetteviii	e, ark.			OY MOWERS BAT			leo • Live Stat S	S • Fillal	DOOK
	Nov. 22 Paradise I			-	vs Stanford		ESPNU Vid	₩ leo • Live Stat	20T 77	
	Nov. 23	Thurs	20/RV	RV/RV	vs Memphis		ESPN		L 79	84
	Nov. 24	Fri		-	rial Arena vs North Carolina		ESPN2	eo • Live Stat	L 72	87
a.	Paradise I. Nov. 29				rial Arena DUKE		<u>Vid</u> ESPN	<u>eo • Live Stat</u> W	<u>s • Final</u> 80	Book 75
9	Fayettevill	e, Ark.	Bud W	alton A	rena - Nolan Richardso	n Court	Vid	eo • Live Stat	s • Final	Book
	Dec. 4 Fayettevill	Mon e, Ark.			FURMAN rena - Nolan Richardso		SEC + Vid	W leo • Live Stat	<b>97</b> s • Final	83 Book
	Dec. 9 Tulsa, Okl	Sat a. // BOK		-	vs Oklahoma Rinson&Gardinal (		ESPN2 Vid	leo • Live Stat	L 70	79 Book
	Dec. 16	Sat			vs LIPSCOMB		SEC +	W	69	66
	Dec. 21	Thurs			ns Bank Arena ABILENE CHRISTIA		SEC Ne		83	73
	Fayettevill Dec. 30				rena - Nolan Richardso UNC WILMINGTON		SEC Ne	<u>leo • Live Stat</u> twork W	<u>s • Final</u> 106	<u>Book</u> 90
	Fayettevill  Jan. 6	e, Ark.   Sat			rena - Nolan Richardso AUBURN *		<u>Vid</u> ESPN2	eo • Live Stat	<u>s • Final</u> L 51	Book 83
	Fayettevill	e, Ark.	Bud W	alton A	rena - Nolan Richardso	n Court	Vid	eo • Live Stat	s • Final	
	Jan. 10 Athens, G		geman		ım			<u>eo • Live Stat</u>		Book
	<b>Jan. 13</b> Gainesville, I	Sat Fla.    Exac		<b> </b> a at Step	at Florida * ohen C. O'Connell Center - Bi		ESPN urt <u>Vid</u>	eo • Live Stat	L 68 s • Final	90 Book
	Jan. 16 Fayettevill				TEXAS A&M * rena - Nolan Richardso		SEC Ne	twork W leo • Live Stat	<b>78</b> s • Final	77 Book
	Jan. 20	Sat		RV/-	SOUTH CAROLINA rena - Nolan Richardso	* (	SEC Ne		L 64	77
	Jan. 24	Wed		RV/RV	at Ole Miss *		ESPNU		L 51	77
	Jan. 27	Sat	<b> </b>		Black Pavilion at Ole KENTUCKY *		ESPN	<u>eo • Live Stat</u>	L 57	63
	Fayettevill Jan. 31	e, Ark.   Wed		alton A 	rena - Nolan Richardso at Missouri *		<u>Vid</u> SEC Ne	<u>leo • Live Stat</u> twork W	<u>s • Final</u> 91	Book 84
	Columbia, Feb. 3	. Mo.    I Sat			Norm Stewart Court at LSU *		Vid ESPN2	eo • Live Stat	s • Final L 74	Book 95
	Baton Roug	e, La.    Pe	te Marav	ich Asse	mbly Center - Dale Brown/S	Sue Gunter Cou	rt <u>Vid</u>		s • Final	Book
			Bud W		rena - Nolan Richardso	n Court		twork W leo • Live Stat		
	Feb. 14 Fayettevill		Bud W	alton A	TENNESSEE * rena - Nolan Richardso	n Court	ESPN2 <u>Vid</u>	eo • Live Stat	<b>L 63</b> s • Final	92 Book
	Feb. 17 Starkville	Sat Miss.	<b> </b> Hump	 hrey Co	at Mississippi Sta oliseum - Adkerson Co	te * I	ESPNU Vid	<u> eo • Live Stat</u>	L 67 s • Final	
	Feb. 20	Tues		/	at Texas A&M * Reed Arena - Gary Bl		ESPN	₩ leo • Live Stat	78	71
	Feb. 24	Sat			MISSOURI *		ESPN2	W	88	73
	Feb. 27	Tues	/	/	rena - Nolan Richardso VANDERBILT *		SEC Ne		L 82	85
	Fayettevill Mar. 2	e, Ark.   Sat			rena - Nolan Richardso at Kentucky *		<u>Vid</u> CBS	leo • Live Stat	<u>s • Final</u> L 102	
	Lexington,	. Ky.    Ri <b>Wed</b>			entral Bank Center - C		rt <u>Vid</u> SEC Ne		<u>s • Final</u> 94	Book 83
	Fayettevill	e, Ark.	Bud W	alton A	rena - Nolan Richardso at Alabama *	n Court		eo • Live Stat		Book
	Mar. 9 Tuscaloos	Sat a, Ala.			iseum			eo • Live Stat		
	Mar. 13-17	7			SEC TOURNA SEC TOURNAMENT					
	Nashville,							eo • Live Stat	s • Final	Book
	Mar. 21 &		,	Uili	Charlotte • Omah	a Pittsbu	rgh • S	Spokane		
	Mar. 22 &	24			Brooklyn • Indian NCAA REGIO		it Lake	city • Mer	nphis	
	Mar. 28 &				EAST: Boston • W	EST: Los A	ngeles			
	Mar. 29 &	31			SOUTH: Dallas • N NCAA FINAL		vetroit			
	Apr. 6				SEMIFINALS	TOOK				
	Apr. 8	Iriz II S	tato Far	m Stad	CHAMPIONSHIP					

Mar. 9, 2024 • Saturday • 11:00 am (CT) • Tuscaloosa, Ala. • Cole

#### ARKANSAS RAZORBACKS OVERALL 15-15 Eric Musselman (San Diego '87)

6-11 at UA: 110-57 (5th yr)

Collegiate: 220-91 (9th yr)



### **#16/17 ALABAMA** CRIMSON TIDE

**OVERALL** 20-10 Nate Oates (Maranatha Baptist '98) 12-5 at Bama: 112-52 (5th yr)

Career: 208-95 (9th vr)

eman Coliseum (13,474	.)
TV: ESPN Tom Hart (PxP) Jimmy Dykes (Analyst)	Watch ESPN 🚑
RADIO: Learfield Razorba Chuck Barrett (PxP) Matt Zimmerman (Analyst) Arkansas Gameday App	ack Sports Network
SATELLITE RADIO: Sirius: 381    XM: 381 SXM App/Online Channel 97	(SiriusXM)
MORE: Alahama Live Stats •	Arkansas Media Guide

#### Versus Alabama

- This will be the 69th meeting between Arkansas and Alabama. All but 10 have come since Arkansas joined the SEC.
- The Razorbacks own a 36-32 advantage in the series but the series is tied 29-29 in SEC meetings.
- The home team has dominated the series. Arkansas is 20-7 versus Alabama in Fayetteville but the Crimson Tide is 22-8 in games played in Tuscaloosa (21-8 in SEC games).
- · Along those lines of home-team success, since the arrival of Eric Musselman and Nate Oates in 2019-20, Arkansas will be playing its fifth game in Tuscaloosa with the Tide coming to Arkansas just twice. Alabama holds a 4-2 advantage in the six games of the Muss era.

#### Most Wins in the SEC Since 2019-20

· Despite its struggles this season, Arkansas still ranks among the SEC best for wins since Eric Musselman arrived (2019-20).

MOST WINS OVERA	LL	MOST OVERALL HOME WINS			
1. Alabama	112	1. Arkansas	71		
2. Tennessee	111	2. Tennessee	68		
3. Arkansas	110	Auburn	68		
Auburn	110	4. Kentucky	67		
5. Kentucky	104	5. Alabama	63		

• Speaking of Muss wins, after LSU Coach Musselman has 220 collegiate wins 110 at Nevada 110 at Arkansas

#### Top 2 in the SEC in FT

· Alabama's Mark Sears and Arkansas' Khalif Battle are 1-2 in the SEC in free throws made and attempted.

Khalif Battle 2nd in the SEC in FT (157) and FTA (183) in 675 minutes Mark Sears 1st in the SEC in FT (166) and FTA (191) in 974 minutes

#### **High Power Offense**

- Arkansas has scored 80-plus in four straight games.
- Arkansas has scored 50-plus points in four-straight games.
- Arkansas scored a then season-high 24 fast break points at Kentucky then bettered it versus LSU with 26.

#### **Defending the 3 Better**

- Entering the Georgia game, Arkansas was 302nd in the nation in 3-point defense (35.7%). Also, Arkansas opponents shot over 50% in back-to-back games and shot at least 45% in 4-of-the-previous-5.
- Last Saturday, Kentucky was able to find success, going 9-of-20 (45%).
- · However, the last 8 games, the Razorbacks held their opponents to a combined 32-of-107 (29.9%). NOTE: In Muss' first year at Arkansas (2019-20), the Hogs led the NCAA in 3PT% defense at 27.2%.
- With that, Arkansas has jumped 76 spots in the NCAA rankings to 226th in 3-point percentage defense (34.3%).

#### **Battle on Record-Setting, 4-Game Scoring Spree**

- · Khalif Battle became just the second Razorback (with Mason Jones in 2020) to score at least 30 points in three straight games, getting 42 vs Missouri, 36 versus Vanderbilt and 34 at Kentucky.
- He added 29 points versus LSU.
  - ^ His 112 points over three games is a Razorback record
- ^ His 141 points over four games is both a Razorback record and the most by any SEC player over the last 20 years.
- Other than Battle's 141 points, the other top four-game performers in SEC history include Kentucky's Jodie Meeks with 134 in 2009; Tennessee's Dalton Knecht with 132 this year and Razorback Mason Jones with 129) in 2020.
- ^ Is 58-of-63 (92.1%) from the free throw line over the four games

	VS AL	ABA	MA	:	ALL	SEC
5						29-29
					20-7 8-23	
t					8-2	
-					TINGS	
s	03/08/14		L	83-58		A
ı	01/22/15		W	93-91		(OT) H
	03/02/16		W	62-61		A
:	02/01/17		W	87-68		Н
5	02/214/18		W	76-73		A
t	03/09/19		W	82-70		Н
	02/01/20		W	82-78		A
	01/16/21	-/24		90-59		A
	02/24/21	20/6	W			H
t	02/12/22		L	68-67		A
	01/11/23		L	84-69		H
	02/25/23	-/2	L	86-63		A

122-24 NCAA CTAT

	1	<b>2</b>	3-24 NCAA ST COMPARISON (BOLD = Leads Conf)	AT 🌡	A
	77.4	77th	Scoring Off.	90.8	1st
s	79.2	330th	Scoring Def.	80.1	338th
	-1.8	270th	Scoring Margin	+10.7	27th
	.451	151st	FG%	.479	34th
è	.441	202nd	FG% Def.	.438	183rd
	.323	271st	3PT%	.371	32nd
	6.1	297th	3PT Made/Gm	11.3	2nd
	.343	226th	3PT% Def.	.321	98th
-	26.5	3rd	FTA/Gm	22.7	32nd
	.745	74th	FT%	.790	8th
1	19.8	2nd	FT Made/Gm	18.0	8th
	34.6	220th	Reb./Gm	39.6	28th
t	-1.6	270th	Reb. Margin	+4.7	45th
[ (	0.99	252nd	A/TO Ratio	1.32	80th
`	11.7	287th	Assists/Gm	16.0	34th
	-0.7	240th	TO Margin	-0.4	230th
3	11.1	250th	TO Forced	11.7	192nd
	11.8	176th	TO/Gm	12.1	212th
0	20.1	337th	Fouls/Gm	19.7	333rd
	6.0	5th	Blocks/Gm	4.0	83rd
-	6.0	247th	Steals/Gm	7.3	87th
n s	30.0	13th	Bench Pts/Gm	26.8	34th





Phoenix, Ariz, Il State Farm Stadium





**ELITE EIGHTS** 

**SWEET** SIXTEENS AMERICANS

NCAA **50** BERTHS

NBA DRAFT PICKS 1995 NCAA



	HE RAZO	RBACK	S						Wing	Standing	MAX
No.	Name		Pos.	Yr.	Ht.	Wt.	Hometown	High School / Previous School	Span	Reach	Vertical
0	Khalif Battle	KAY-lif	G	Grad. Sr. (2)	6-5	185	Hillside, N.J.	Trenton Catholic / Temple	6' 4.5"	8′ 0″	39.0"
1	Keyon Menifield Jr.	Men- <b>EE</b> -field	G	So. (3)	6-1	150	Flint, Mich.	PHHoenix Prep (Ariz.) / Washington	6' 5.5"	8' 0.5"	41.5"
2	Trevon Brazile	Trev-In "Brazil"	F	R-So. (3)	6-10	220	Springfield, Mo.	Kickapoo HS / Missouri	7' 2.5"	9' 0"	42.5"
3	El Ellis		G	Grad. Sr. (1)	6-3	180	Durham, N.C.	Quality Education Academy / Louisville	6' 4''	8' 0.5"	37.5"
4	Davonte "Devo" Dav	ris	G	Sr. (2)	6-4	185	Jacksonville, Ark.	Jacksonville HS	6' 7''	8′ 2″	36.5"
5	Joseph Pinion	<b>PIN</b> -yun	G	So. (3)	6-5	190	Morrilton, Ark.	Morrilton HS	6' 6.5"	8′ 3.5″	39.0"
6	Layden Blocker		G	Fr. (4)	6-2	175	Little Rock, Ark.	Sunrise (Kan.) Christian Academy	6' 5.5"	8′ 1″	45.0"
7	Denijay Harris	Duh-nah- <b>SHAY</b>	F	Grad. Sr. (1)	6-7	200	Columbus, Miss.	Columbus HS / Southern Miss	6' 11.5"	8′ 7.5″	40.5"
8	Chandler Lawson		F	Grad. Sr. (1)	6-8	210	Memphis, Tenn.	Wooddale HS / Memphis	7' 7"	9' 4"	28.5"
10	Baye Fall	"BAY"	F	Fr. (4)	6-11	200	Dakar, Senegal	Accelerated Schools (Denver)	7′ 5″	9' 4"	34.5"
11	Jalen Graham		F	5th-Yr Sr. (1)	6-10	220	Phoenix, Ariz.	Mountain Pointe HS / Arizona State	7' 2.5"	9' 0"	36.5"
12	Tramon Mark	Truh-Mon	G	Jr. (3)	6-6	185	Dickinson, Texas	Dickinson HS / Houston	6' 8''	8' 6"	36.0"
15	Makhi Mitchell	Ma- <b>KI</b>	F/C	Sr. (2)	6-10	240	Washington, D.C.	Woodrow Wilson HS / Rhode Island	7' 4"	9' 0"	38.5"
21	Cade Arbogast		G	Grad. Sr. (2)	6-3	175	Concord, Calif.	De La Salle HS / Lane (Ore.) CC	6' 2.5"	8′ 0′′	29.0"
24	Jeremiah Davenport		G	Grad. Sr. (1)	6-6	215	Cincinnati, Ohio	Hargrave (Va.) Military Acad. / Cincinnati	6' 9.5"	8' 8"	36.0"
45	Lawson Blake		F	Jr. (2)	6-10	240	Fayetteville, Ark.	Fayetteville HS / Link Year (Mo.) Prep	6' 6.5"	8' 8.5"	31.0"

#### ( ) - Number in parenthesis indicates total years of eligibility remaining including this season

Head Coach: Eric Musselman (San Diego, 1987)

Assistant Coach: Anthony Ruta (Arizona State, 2012) • pronounced ROO-tah

Assistant Coach: Keith Smart (Indiana, 1995)

Assistant Coach: Michael Musselman (San Diego, 2018) Assistant Coach: Todd Lee (South Dakota, 1986) Assistant Coach: Ronnie Brewer Jr. (Arkansas, 2015)

Director of Internal Operations: Riley Hall (Arkansas, 2016)

Graduate Assistants: Alec Kagan • Jackson Lee • Matthew Musselman • Tony Hall • Austin Howard • Reid Roberts • Jonathan Steelman • Joey White

Assistant Director for Basketball Operations: Caleb Cline (South Dakota, 2020)
Assistant Dir. of Recruiting & Scouting: Blake Wetherington (Murray State, 2017)
Senior Advisor to the Head Coach: Matt White (Boston Univ., 1993)
Special Assistant to the Head Coach: Tommy Abdenour (Utah, 2012)
Coordinator of Creative Content: Ryan Witthoff (Florida State, 2022)
Head Athletic Trainer: Matt Townsend (Idaho, 2017)
Head Strength Coach: Dave Richardson (Louisiana-Monroe, 1989)



Khalif BATTLE
ARK: Food, Nutrition & Helath • Temple
'23: Adult & Organizational Devel.



Keyon MENIFIELD Jr. Communications



Trevon BRAZILE
Communications



EI ELLIS ARK: Arts & Sciences Louisville '23: Sport Management



Eric MUSSELMAN Head Coach



Anthony RUTA Assistant Coach



Keith SMART Assistant Coach



Davonte "Devo" DAVIS
Recreation & Sport Management



Joseph PINION Arts & Sciences



Layden BLOCKER
Arts & Sciences



Denijay HARRIS ARK: Arts & Sciences Southern Miss '23: Liberal Studies



Michael MUSSELMAN Assistant Coach



Todd LEE Assistant Coach



Ronnie BREWER Jr. Assistant Coach



Chandler LAWSON
ARK: Educational Studies • Memphis
'23: Interdisciplinary Studies



Baye FALL Arts & Sciences



Jalen GRAHAM Sociology



Tramon MARK Sociology



Riley HALL Dir. of Internal Ops



Caleb CLINE Asst Dir. of Ops



Blake WETHERINGTON Asst Dir. Scouting/Recruiting



Mahki MITCHELL Sociology



Cade ARBOGAST 2nd Degree: Arts & Sciences ARK '23: Communications



Jeremiah DAVENPORT ARK: Arts & Sciences • Cincy '23: Interdisciplinary Studies



Lawson BLAKE Exercise Sciences



Matt WHITE Senior Advisor to Head Coach



Tommy ABDENOUR Special Asst. to the Head Coach



Ryan WITTHOFF Coord. of Creative Content

#### • VERSUS MISSOURI:

- ^ **42 points are the most by an SEC player this season** and seventh-most by a Razorback all time. He was just the third Razorback to score at least 40 points in an SEC game
- ^ 14-of-14 at the free throw line is the best 100% effort in a league game ever by a Razorback.

#### • VERSUS VANDERBILT:

- ^ Led the team in points (36), rebounds (6), assists (3) and steals (3).
- ^ The 36 points ties for 8th-best by a Razorback in an SEC game.
- ^ For the second-straight game hit a 14 free throws (on then career-high 17 attempts)
- ^ Played all 20 minutes of the second half, scoring 21 points (6-10 FG, 4-7 3PT, 5-5 FT) with all three of his assists ... After Arkansas went down 16 with 5:54 left, Battle scored 11 in a 27-13 run to trim the deficit to one.

#### AT KENTUCKY

- ^ Led the team in points (34) and rebounds (8).
- ^ Was 17-of-18 at the free throw line, both career highs
- ^ His 17 makes tie for 5th in UA history and ties for 2nd by a Razorback in an SEC game
- ^ His 18 attempts tie for 10th in UA history and ties for 5th by a Razorback in an SEC game
- ^ His 94.4% for the game at the line (17-of-18) is the best in UA history with just one miss

#### VERSUS LSU:

- ^ Led the team in points (29) and tied for the team lead with a career-high three blocked shots.
- ^ Was 13-of-14 at the free throw line ... From the UK game to LSU game, made 25 consecutive free throws.

#### **Battle Named SEC POW; Then Has a Better Week**

- KHALIF BATTLE WAS NAMED THE SEC PLAYER OF THE WEEK FEB. 26, helping the Razorbacks go 2-0 thanks to his 42-point
  performance versus Missouri and scoring 15 at Texas A&M. For the week, he averaged 28.5 points, 5.0 rebounds and was
  23-of-24 from the free throw line.
- Then this past week, Battle played even better, but was not honored by the SEC as the Hogs dropped games to Vanderbilt and Kentucky. Despite the losses, Battle averaged 35.0 pts and 7.0 rebs while going 31-of-35 from the free throw line.

#### Hogs Top 3 in the NCAA in Free Throw Attempts; FTA's Are A Muss Must

- In wins at Texas A&M and versus Missouri, Arkansas went 28-of-34 at the free throw line in each game. The Razorbacks then
  went 26-of-31 at the line versus Vanderbilt, 27-of-28 at Kentucky and 27-of-33 versus LSU.
- ^ Tramon Mark (vs Texas A&M) and Khalif Battle (at Kentucky) made 17 free throws the most by an SEC player this season.
- ^ Tramon Mark (vs Texas A&M) attempted 22 free throws the most by an SEC player this season
- ^ Khalif Battle (at Kentucky) attempted 18 free throws tied for 2nd-most by an SEC player this season.
- Arkansas was 27-of-28 at the line at Kentucky and the 96.4% ranks 5th-best all-time and 2nd-best in SEC games
- ullet 4 of the top-8, most makes by the Razorbacks in the Muss era have come this year:

1. 36 vs LSU 03/04/20 **2. 33 vs UNCW 12/30/23 3. 31 vs Texas A&M 01/16/24** 

4. vs Elon 12/21/21 **T5. 28 (2x THIS SEASON) at A&M 02/20/24 and vs Missouri 02/24/24** 

- · Arkansas attempted at least 20 free throws 23x this season and made at least 15 free throws 23x this season.
- ^ Arkansas ranks 3rd in the NCAA (FIRST in the SEC) in free throw attempts (26.5 avg.).
- ^ Arkansas ranks 2nd in the NCAA (FIRST in the SEC) in free throws made (19.8 avg.).
- **However, there was one game** a win Arkansas did not have success getting to the line. The Razorbacks were just 4-of-8 at the free throw line yersus Lipscomb.
- ^ The 4 free throws made vs Lipscomb ties for the fewest by the Razorbacks in the Musselman era, making just 4-of-7 in a 99-73 win at Georgia (02/02/22) and making just 4-of-7 in an 81-77 loss at Oklahoma State (01/30/21).
- Muss' college teams have ranked among the NCAA top 20 in FTA in each of his first eight years.
- ^ Arkansas led the NCAA in FTA in 2021-22 and Nevada led the NCAA in free throws made (730) in 2015-16.
- · Below are Musselman's teams' ranking in the NCAA (first) and in their respective leagues (second) in the categories:

	<b>'15-16</b>	<b>'16-17</b>	<b>'17-18</b>	<b>'18-19</b>	<b>'19-20</b>	<b>'20-21</b>	<b>'21-22</b>	<b>'22-23</b>	<b>'23-24</b>
FT Att	2 / 1	13 / 1	16 / 2	16 / 1	8 / 2	5 / 1	1/1	17 / 3	3/1
FT Made	1 / 1	24 / 2	9 / 2	17 / 1	3 / 1	2 / 1	1 / 1	30 / 4	2/1

#### INDIVIDUALLY

- 2016-17 Jordan Caroline (Nevada): 10th in NCAA in FT Att (251)
- 2017-18 Jordan Caroline (Nevada): 8th in NCAA in FT Att (251)
- · 2019-20 Mason Jones led the NCAA in free throws made (233) and attempted (282)
- · 2020-21 Moses Moody ranked 2nd in the NCAA in free throws made (151) and attempted (186)
- 2021-22 Four Razorbacks ranked among the SEC top 15 in free throws made
- 2022-23 Ricky Council IV ranked 11th in the NCAA in FT made and 18th in FT att

#### Hogs Up to 5th in the NCAA in Blocked Shots (6.0 avg)

- Arkansas ranked second in the NCAA and atop the SEC in blocked shots a good portion of the season. However, the
  Razorbacks slipped to 3rd nationally after getting just two blocked shots versus Mizzou, fell to 5th in the NCAA after getting
  a season-low one blocked shot versus Vanderbilt and dropped again to 7th in the NCAA after one blocked shot at Kentucky.
- Arkansas rallied with 10 blocked shots versus LSU (the Tigers had zero)
- High blocked shot totals in the SEC: 10 vs LSU // 9 vs UK // 9 vs A&M // 8 at A&M // 8 at Ole Miss // 8 at FLA // 7 at UGA
- ^ Arkansas has had at least one player with 3 blocked shots in 16 of the 30 games and 10 of the 17 SEC games.
- Interestingly, ARKANSAS HAS NO PLAYERS IN THE NCAA TOP 130 NOR IN THE SEC TOP 6 IN BLOCKS.
- ^ Makhi Mitchell (4 blocks vs UK & at A&M 3 each at UGA, at FLA, vs UGA & vs LSU) is 7th with 38 blocks and 7th at 1.27/gm.
- ^ Trevon Brazile ranks 10th in the SEC in blocks/game (1.13) and ranks 15th in the SEC with 26 blocked shots.
- ^ Chandler Lawson ranks 13th in the SEC in total blocked shots (27) and 18th in blocks per game (0.90).
- ^ Tramon Mark, who has 19 blocks in 16 SEC games, ranks 11th in league games (1.19).
- · Arkansas has four games with double-digit rejections.
- ^ The Hogs had 15 blocked shots in the Gardner-Webb game
- 5 blocked shots by Trevon Brazile and 4 by Makhi Mitchell.
- The 15 blocks were the most by a Muss-coached college team, T-3rd in Razorback history for a single game and the most by the Razorbacks in 32 years.
- ^ Arkansas recorded 10 blocked shots in the win over Duke (6 by Chandler Lawson).
- ^ Arkansas recorded 10 blocked shots in the win over Furman (3 each by Chandler Lawson and Layden Blocker).
- ^ Arkansas recorded 10 blocked shots in the win over LSU (3 each by Makhi Mitchell and Tramon Mark).



#### Suits & Sneakers Gala NWA 2023

- Under the direction of Danyelle Musselman and a goal of \$600,00, the MEN'S BASKETBALL PROGRAM HELPED RAISE \$842,000 for the AMERICAN CANCER SOCIETY (10/13/23).
- It was the third-straight year the Musselmans chaired the event.

#### HOGS HELP UNITED WAY

- Arkansas hosted Purdue for a charity exhibition game on Oct. 28. The game was a sell out despite not part of the 2023-24 Arkansas season ticket package and all fans having to purchase a ticket for the game.
- On Dec. 4, during the Furman game, the athletics department presented a check for \$254,694 to Arkansas 211, part of the United Way, and will help those affected by tornadoes in Arkansas this past spring.
   Arkansas won the game, 81-77, in overtime versus the Boilermakers.

Doller Hakers.			
RAZORBACK RE	JECTIONS		
Opponent Bl	ocked Shots	Leader(s)	#
Alcorn	4	Fall	2
Gardner-Webb	15	Brazile	5
		Mitchell	4
		Fall	2
Old Dominion	6	Brazile	4
UNC Greensboro	6	Brazile	2 2
Chamfand		Davenport	<u> </u>
vs Stanford	<u>5</u> 2	Lawson Mitchell	2
vs Memphis vs North Carolina	6		2
VS NORTH CARONNA Duke	10	Brazile <b>Lawson</b>	6
Furman	10	Lawson	3
rurman	10	Blocker	
		Brazile	2
vs Oklahoma	6	Mitchell	3
		Graham	2
vs Lipscomb	5	Graham	3 2 3 2 2
Abilene Christian	6	Lawson	2
		Graham	2
UNC Wilmington	5	Mitchell	2
Auburn	4	Brazile	3
at Georgia	7	Mitchell	3
		Mark	3
at Florida	8	Mitchell	3
Towns ACM	9	Graham <b>Mark</b>	2 <b>3</b>
Texas A&M	9	<b>Mark</b> Menifield	2
South Carolina	3	Three with	1
at Ole Miss	<u> </u>	Pinion	3
Kentucky	9	Mitchell	4
Rentucky		Lawson	
at Missouri	6	Graham	2 <b>3</b>
		Mark	2
at LSU	3	Graham	2
Georgia	6	Mitchell	3
		Mark	2
Tennessee	3	Three with	1
at Miss State	6	Mitchell	2
		Mark	2
at Texas A&M	8	Mitchell	4
Min	2	Lawson	2
Missouri	2	Two with	1
Vanderbilt at Kontusky	<u>1</u> 1	Brazile	1
at Kentucky		Brazile	
LSU	10	Mitchell Battle	3
		Mark	2

#### PLAYER MISCELLANEOUS STATS

\* - Indicates played in some games but redshirted that season

LED HIS T	EAM IN	SCORII	NG (INC	LUDES T	TES)	
Player	19-20	20-21	21-22	22-23	23-24	Career
Battle	0	5	6 *	15	11	37
Blocker	-	-	-	-	1	1
Brazile	-	-	0	2 *	0	2
Davenport	0	7	12	5	0	24
Davis		3	1	8	0	12
Ellis	JC	JC	5	21	2	28
Graham	0	0	3	4	0	7
Harris	RS	0	0	2	0	2
Mark	-	0	2 *	4	12	18
Menifield	-	-	-	4	3	7
Mitchell	0	0	4	0	2	6

<b>LED HIS T</b>	EAM IN	REBOU	NDING	(INCLUI	DES TIE	S)
Player	19-20	20-21	21-22	22-23	23-24	Career
Battle	0	4	1 *	5	2	12
Brazile	-	-	7	5 *	11	23
Davenport	0	3	10	11	0	24
Davis	-	2	0	5	3	10
Ellis	JC	JC	0	0	2	2
Graham	0	6	8	2	2	18
Harris	RS	3	0	10	0	13
Lawson	4	0	0	5	1	10
Mark	-	1	0 *	1	7	9
Mitchell	0	2	15	12	8	37

LED HIS T	EAM IN	<b>ASSIS</b>	r <b>s</b> (Inc.	LUDES TI	ES)	
Player	19-20	20-21	21-22	22-23	23-24	Career
Battle	1	3	0	4	1	9
Blocker	-	-	-	-	3	3
Brazile	-	-	0	0	0	0
Davenport	0	2	2	5	1	10
Davis	-	6	10	8	10	34
Ellis	JC	JC	3	30	7	40
Graham	0	0	3	1	2	6
Harris	RS	0	1	0	0	1
Lawson	2	0	0	1	2	5
Mark	-	1	1 *	2	7	11
Menifield	-	-	-	17	2	19
Mitchell	0	0	5	3	3	11

<b>DOUBLE-</b>	FIGURE S	CORIN	IG GAN	IES		
Player	19-20	20-21	21-22	22-23	23-24	Career
Battle	2	8	6 *	23	16	55
Blocker	-	-	-	-	2	2
Brazile	-	-	4	6 *	8	18
Davenport	0	12	23	13	4	52
Davis	-	14	13	19	5	51
Ellis	-	-	13	28	7	48
Graham	1	9	15	6	5	36
Harris	RS	1	3	14	0	17
Lawson	1	1	0	3	1	6
Mark	-	10	2 *	20	22	54
Menifield	-	-	-	15	5	20
Mitchell	1	1	19	10	10	42
Pinion	-	-	-	3	2	5

DOUBLE F	IGURE R	EBOU	IDING	GAMES		
Player	19-20	20-21	21-22	22-23	23-24	Career
Battle	0	3	0 *	0	0	3
Brazile			1	2 *	3	6
Davenport	0	1	3	0	0	4
Davis	-	0	0	3	1	4
Graham	0	3	1	0	0	4
Harris	RS	3	0	3	0	6
Lawson	1	0	0	1	2	4
Mark	-	0	0 *	0	1	1
Mitchell	0	1	10	3	4	18

19-20 20-21 21-22 22-23 23-24 Career
JC JC 0 1 0 1

<b>DOUBLE-</b>	DOUBLES	;				
Player	19-20	20-21	21-22	22-23	23-24	Career
Battle	0	3	0 *	0	0	3
Brazile	-	-	0	2 *	3	5
Davenport	0	1	3	0	0	4
Davis	-	0	0	2	0	2
Ellis	JC	JC	0	1	0	1
Graham	0	3	1	0	0	4
Harris	RS	0	0	3	0	3
Lawson	1	0	0	0	0	1
Mark	-	0	0 *	0	1	1
Mitchell	0	1	7	2	4	14

TRIPLE-DOUBLES 19-20 20-21 21-22 22-23 23-24 Career Player

#### Bench Warmers

Coach Musselman has always like to have scoring punch off the bench. Most notably, in year two at Arkansas, JD Notae was second on the team in scoring and he was named National and SEC Sixth Man of the Year. Earlier this year, Khalif Battle was that person but recently, Makhi Mitchell has taken up the banner. Between the two, Mitchell (10x) and Battle (9x) have been the first Razorback subs in a game this season (including ties).

^ When Mitchell is the first sub: Arkansas is 7-4 Arkansas is 1-4 with Mitchell starting Arkansas is 4-5 with Battle statting ^ When Battle is the first sub: Arkansas is 6-3

• ARKANSAS RANKS 13th IN THE NCAA (3rd in the SEC) IN BENCH SCORING (29.97 ppg)

^ That number was bolstered in the Abilene Christian win as Arkansas scored 62 of its 83 points from the bench. • Coach Muss teams (Nevada and Arkansas) are 111-21 when out-scoring opponents' bench.

^ Arkansas in the Muss era is 58-20 when out-scoring opponents' bench ... 7 the 20 losses have come this year: - Memphis (54-18) • Oklahoma (51-27) • Florida (36-29) • South Carolina (22-17) • Ole Miss (29-15) • Tennessee (27-22) • Miss State (25-11)

· Arkansas has scored 40-plus points off the bench seven times this season.

^ 62 of 83 pts vs ACU 25 by Mark/18 by Battle/11 by Menifield

^ 53 of 70 pts vs Oklahoma 13 by Battle/12 by Davenport

^ 51 of 97 pts vs Furman 25 by Battle

21 by Battle ^ 49 of 93 pts vs Alcorn State

^ 46 of 69 pts vs Lipscomb 17 by Mark/12 By Mitchell/11 by Graham 15 by Menifield/14 by Mitchell/11 by Graham ^ 42 of 78 pts vs Georgia

^ 40 of 86 pts vs Gardner-Webb 21 by Battle

· The 62 points off the bench vs Abilene Christian ties for the most by the Razorbacks in the Musselman era.

^ Arkansas also score 62 bench points in a 142-62 win over Mississippi Valley State in the 2020-21 opener.

• In the Musselman era, 6 of the top 7 bench scoring games have come this year.

^ The other time was when Arkansas scored 48 bench points in a win over Hofstra in 2020-21.

#### Just a Minute ... or 20 ... or 40

Tramon Mark ranks 8th in the SEC in minutes at 32.14.

^ Mark played all 40 minutes in the win over Texas A&M

^ Davonte Davis played all 40 minutes versus Tennessee - his 3rd career time to play all 40 minutes in an SEC game

In the double-overtime win over Stanford three Razorbacks played over 40 minutes including all 10 minutes of both overtimes - Trevon Brazile (45:22), Devo Davis (45:14) and Tramon Mark (41:08).

• GAMES A RAZORBACK PLAYED ALL 20 MINUTES IN A HALF (indicates which half)

10 ODU (2) • UNCG (2) • Stanford (2 + all 10 in OT) • Memphis (2) • FUR (2) • ACU (2) • @UGA (2) • UT (1 AND 2) ^ Devo Davis MIZ (2)

^ Tramon Mark UNCG (2) • Duke (2) • ACU (2) • @UGA (2) • TXAM (1 AND 2) • UGA (2) • @TXAM (2) • VANDY (2)

^ El Ellis UNCG (2) • Duke (2) • vs UGA (2) • at Miss State (2) 4

^ Khalif Battle 4 UK (2) • MIZ (2) • VANDY (2) • @UK (2)

^ Keyon Menifield 2 ACU (2) • UNCW (2)

^ Trevon Brazile 1 Memphis (2)

#### On the Mark; Has Led Team in Scoring 12x

Tramon Mark was on the Jerry West Shooting Guard of the Year watch list and lived up to the billing.

^ He has led the team in scoring 12 times.

^ He leads the team and ranks 7th in the SEC in scoring (16.8 ppg).

^ He is shooting 48.8% from the field to rank 7th in the league. (Mark only shot 39% from the field last year at Houston.)

^ Ranks 8th in the SEC in free throws made (121) and 11th in field goals made (158) - DESPITE MISSING TWO GAMES.

#### • IMPRESSIVE RUN EARLY IN THE SEASON.....

^ Had 21-point effort versus UNC Greensboro despite rolling his ankle early in the game.

^ NEXT, missed a then career-high by one point vs Stanford with 25 points, going a career-best 12-of-15 from the line. - Scored 19 of his 25 vs Stanford after halftime (11 in the second half and nine in the two overtimes)

^ THEN, scored a career-high 34 in the loss to North Carolina

- Scored 20 in the first half, making 8-of-8 from the field (2-of-2 3PT).

^ Made the five-man All-Tournament Team despite Arkansas going 1-2 at the Battle for Atlantis

AFTER THE INJURY VS UNC....

^ Missed the Duke game .... THEN .... Only scored a total of 15 points in the next two games (7 vs Furman and 8 vs Oklahoma)

#### • MARK'S STREAK IN DOUBLE FIGURES ENDS AT 13 GAMES AT MISS STATE

• Tramon Mark scored in double figures in 13 straight games but had his streak snapped at Mississippi State.

^ Mark battled foul trouble and only played 27:27 at MSU before fouling out with 3:35 left (only played 9:37 in the second half) ^ Was just 2-of-7 from the field and scored six points with two blocked shots.

During the 13-game Streak, Mark's numbers were:

- 18.23 ppg • 5 20-plus point games - including career-high 35 vs TXAM

- 4.9 rebs (64 tot) • including his 1st career double-double with 11 vs ACU

- 38.9 3PT% (14-of-36) • 82.7 FT% (67-of-81)

- 21 assists • 17 blocked shots • 20 steals

Mark has restarted the streak by scoring 26 at Texas A&M, 10 vs Mizzou, 15 vs Vandy and 23 at Kentucky.

- He then scored just nine points vs LSU but he lead the team with eight rebounds, five assists and two blocks

#### Battle Has Led the Team in Scoring a 11x ... 6x off the Bench and 5x as Starter

• Khalif Battle has started 9 games and he scored double figures in 7 of those starts

Overall, he has led the Razorbacks in scoring 10 times.

THE FIRST FOUR TIMES: THE FIFTH TIME (vs Furman): THE SIXTH TIME (vs Oklahoma) ^ Scored 25 points ^ Scored 13 points ^ Scored 21 points each time ^ Made five FG each time ^ Made seven FGs ^ Made two FGs ^ Made three 3-pointers each time ^ Made four 3-pointers ^ Made one 3-pointer

^ Made eight FT

• His seventh time to lead the team was in a loss at Ole Miss when he scored 11 points (2-of-9 FG, 6-of-7 FT) with two assists.

He didn't lead the team in scoring vs Kentucky - finishing with 11 with leading scorer having 12 - but....

^ Made seven FT

^ He had five rebounds and for the first time this season, played all 20 minutes of a half (2nd half)

He didn't lead the team in scoring at Miss State - finishing with 18 with leading scorer having 21 - but....

^ Scored an then SEC-best 18 points

^ Made eight FT each time

- His 8th, 9th, 10th and 11th times to lead the team in scoring came in four straight games .... In fact, his 141 points over those four games is a school record and the most by an SEC player over the last 20 years ... He is 58-of-63 (92.1%) at the line over the span.
- ^ VERSUS MIZZOU: Scored a career-high 42 points (2nd-most by a Hog in an SEC game) ... Was 14-of-14 at the free throw line, had career-high 11 FG made, tied career-high with 6 3's made
- A VERSUS VANDY: Scored 36 points, T-8th-most by a Hog in an SEC game) ... Once again made 14 free throws
- AT KENTUCKY: Scored 34 points, led the team with a season-high 8 rebounds and had career highs at 17-of-18 free throws
- A VERSUS LSU: Scored 29 points, going 13-of-14 at the line, with a career-high three blocked shots.

#### **Bank on Battle for Free Throws**

- Khalif Battle has played a role in Arkansas ranking among the NCAA leaders in both free throw attempts and makes.
- He has made at least eight free throws in a game 10 times and had double-digit attempts 8 times.
- ^ Battle has made 1567 free throws to rank 2nd in the SEC 38th in the NCAA.
- ^ Battle has gone to the line 183 times to rank 2nd in the SEC 44th in the NCAA.
- IN THE LAST 5 GAMES ... is 67-of-73 (91.8%) from the line.
- ^ His 17 free throw made at UK ties for the most by an SEC player this season (with teammate Tramon Mark)
- Battle ranks 6th in the SEC in FT% at 85.8%.
- · Last season, Battle shot 89.9% from the line to rank 10th in the NCAA ... He is an 84.0% from the free throw line for his career.

#### Mitchell Over the Last 11

- Makhi Mitchell only scored one point in the loss to Tennessee and did not score in the loss to Vanderbilt.
- ^ However, in 9 of his last 11 games, Mitchell has scored double digits including setting, then breaking, career highs in points (19 at MIZ, 21 at Miss State and 22 at A&M) ... He also has 3 double-doubles (vs Kentucky, at Mizzou and at Miss State).
- · He scored in double figures in a career-best, four-straight games (12 vs UK, 19 at Mizzou, 10 at LSU and 14 vs UGA).
- ^ Over that four-game span, Mitchell had: 13.8 ppg • 8.8 rpg • 60.7 FG% • 80.8 FT% (21-26) • 8 AST • 7 BLK
- Mitchell shook off that 1-point game versus Tennessee with BACK-TO-BACK CAREER GAMES (at Miss State and at A&M) ^ Scored a then career-high 21 points at Miss State with nine rebounds.
- He was 8-of-12 from the field and 5-of-5 at the line ... The 8 FG made tied his career high
- Scored 15 of his 21 in the second half, making all five FT, with six of his nine rebounds and both blocked shots
- ^ Scored a career-high 22 points at Texas A&M with 13 rebounds.
- Set career highs for free throws made (10) and attempted (12) and tied his SEC career high for blocked shots (4).
- Scored 13 of his 22 in the first half
- ^ "Only" scored 13 with six rebounds in the win versus Missouri, but he added three assists
- AFTER SCORING ZERO VS VANDY ... THE LAST TWO GAMES ... 13 points at UK and 19 vs LSU
- OVER THE LAST 11 GAMES (including combined 1-point, 6-rebounds vs Tennessee and Vandy):
- ^ AVERAGING: 13.1 pts & 7.2 rebs (take out the UT and Vandy games ... he is averaging 15.2 ppg and 8.9 rebs over 9 games)
- ^ Shooting 83.3% from the line (50-60) with 13 blocked shots

#### Davenport Gets Season Highs at Kentucky and LSU

- At Kentucky, Jeremiah Davenport
- ^ Scored a season-high 14 points ... It was just his third double-figure scoring game of the season (13 at FLA and 12 vs OKLA)
- ^ Made a season-high three 3-ponters
- ^ Tied a season-high with five rebounds
- ^ He tied his season high with five rebounds vs LSU and had a season-high four assists.

#### El Magnifico Joins 1,000-Pt Club

- El Ellis did not play in the win at Missouri nor the loss at LSU. However, he started in the recent Georgia win and played 37:24. including all 20 minutes of the second half. He also played all 20 minutes of the second half in a start at Miss State.
- Vs GEORGIA, tied for the team lead in pts (15), rebs (5), assists (3) and steals (3) while making a season-high in 3-pointers (3).
- Ellis also scored 15 in the win over Texas A&M. He was just 3-of-11 from the field, but was 8-of-8 at the line.
- At MISS STATE, scored eight points, including four clutch points down the stretch, and led the team with four assists.
- Vs VANDY, tied a season-high with 19 points ... In his previous four games, he combined for 20 points ... He was 7-of-12 from the field, 3-of-6 from 3-point and had three assists ... Scored 15 of his 19 in the second half (5-of-7 FG, 3-of-5 3PT) ... After going down n 16 with 5:54 left. Ellis scored 9 (making three 3's) in a 27-13 run to trim the deficit to one.
- Vs LSU: Scored 16 points on 6-of-7 shooting (2-of-2 from 3PT) with a season-high six rebounds and three steals with an SEC high four assists
- · Earlier this year, Ellis also came up huge in the win over Duke with nine points and six assists with zero turnovers.
- Ellis, who played two years of Junior College basketball and scored 862 points, is in his third and final year of NCAA Division I basketball. He scored 843 points in two years at Louisville and has 185 points this year at Arkansas to give him 1,028 for his NCAA career.

#### Davis Reaches Milestones, Nearing Others, Ranks in UA 34th in Pts & 8th in Assists

- Davonte Davis scored 15 points versus Memphis in the Bahamas to give him 1,001 for his Razorback career.
- ^ Davis now sits at 1,096 points for 34th on the school's all-time list.
- Next: 33rd Alvin Robertson at 1,097, 32nd Michael Qualls at 1,100, 31st Rashad Madden at 1,106, 30th Brandon Dean at 1,130 ^ Davis became the 46th player to score 1,000 points in a Razorback uniform and the third in the Eric Musselman era, joining Mason Jones (1.146 points in two seasons) and JD Notae (1.070 in two seasons).
- With six assists versus Missouri, Davis moved into the Razorback top 10. He has 309 for his career to rank 8th. ^ Next: 7th Todd Day at 319 and 6th Alvin Robertson at 341.
- Davis grabbed his 500th rebound versus South Carolina and got his 300th career assist versus Tennessee. Combined with his career points, Davis became just the 2nd Hog to reach career triple of: 1,000 pts, - 500 rebs - 300 assists ^The only Hogs to accomplish the feat are Davis and Todd Day.
  - Davis 1,096 pts 522 rebs 309 assists Dav 2,395 pts 673 rebs 319 assists
- Davis has played 129 career games and is 2 games shy of entering the Razorback top 10 for games played. The record for games played is 139 by Lee Mayberry.
- ALL-TIME REBOUNDS AMONG UA "GUARDS": 1,015 Sidney Moncrief 673 Todd Day 522 DAVONTE DAVIS (HogStats)

#### TEAM MISCELLANEOUS STATS

RECORD BREAKDOWN		
At Bud Walton Arena	<b>2023-24:</b> 10-6	Muss Era: 70-15
On The Road	<b>2023-24:</b> 2-6	Muss Era: 18-30
Neutral Site	<b>2023-24:</b> 2-3	Muss Era: 21-12
White "Razorbacks" Uni	<b>2023-24:</b> 2-0	Muss Era: 21-1 *
White '94 "Razorbacks" Uni	<b>2023-24:</b> 3-1	Muss Era: 26-8!
White "Hog" Uni	<b>2023-24:</b> 2-1	Muss Era: 18-5
White "Arkansas" Uni	<b>2023-24:</b> 2-0	Muss Era: 10-1
White "Hog A" Uni	<b>2023-24:</b> 0-3	Muss Era: 3-4
White "Slobbering Hog" Uni	2023-24: 1-1	Muss Era: 1-2
White Rd "Arkansas Razorbacks"	<b>2023-24:</b> 3-0	Muss Era: 3-0
Pink "Arkansas" Uni	<b>2023-24:</b> 0-0	Muss Era: 1-0
Cardinal "Arkansas" Uni	<b>2023-24:</b> 0-2	Muss Era: 10-17
Cardinal "Razorbacks" Uni	<b>2023-24:</b> 0-2	Muss Era: 2-5
Cardinal Camo "Arkansas" Uni	<b>2023-24:</b> 0-0	Muss Era: 4-0 ^^
Cardinal "Hog" Uni	2023-24: 1-1	Muss Era: 6-4 +
Cardinal "Arkansas Razorbacks" Uni	<b>2023-24:</b> 1-1	Muss Era: 2-2
Cardinal "Slobbering Hog" Uni	<b>2023-24:</b> 0-1	Muss Era: 1-2
Cardinal '94 "Razorbacks" Uni	<b>2023-24:</b> 0-2	Muss Era: 1-4 ~
Anthracite Uni	<b>2023-24:</b> 0-0	Muss Era: 1-2
* L at Vandy '23 • ! L at	Baylor • ~ home l	W vs Fla '23

^ home W vs Fordham & Ole Miss '22-23 • + home W vs Tenn '22

#### **GENERAL**

When ARK wins tip When OPP wins tip	<b>2023-24:</b> 11-10 <b>2023-24:</b> 4-5	Muss Era: 73-29 Muss Era: 37-28
When ARK scores first When OPP scores first	<b>2023-24:</b> 9-7 <b>2023-24:</b> 6-8	Muss Era: 64-23 Muss Era: 46-34

#### **LEADS AND DEFICITS**

**2023-24:** 14-2 Leading at the half Muss Era: 86-11 • 2023-24: home: 10-1 | road: 2-0 | neutral 2-1 2023-24: 1-13 Trailing at the half Muss Era: 21-42 • 2023-24: home: 1-4 | road: 0-7 | neutral 0-2 2023-24: 0-0 Muss Era: 2-1 Tied at the half • 2023-24: home: 0-0 | road: 0-0 | neutral 0-0 '23-24 W/ 5:00 left Leading: 14-0 | Trailing: 1-15 | Tied: 0-0

Leading: 99-6 | Trailing: 10-49 | Tied: 2-2 Muss Fra **'23-24 W/ 2:00 left** Leading: 13-0 | Trailing: 1-14 | Tied: 1-1 Leading: 99-5 | Trailing: 9-47 | Tied: 2-5 Muss Era GMS decided by 1-to-5 pts 2023-24: 5-3 Muss Era: 24-19 GMS decided by 6-to-10 pts 2023-24: 4-5 Muss Era: 27-18 2023-24: 6-7 Muss Era: 59-17 GMS decided by 11 + pts

2023-24: 0-0

Muss Era: 5-3

#### Overtime games **OFFENSE**

VI I =110=		
Scoring less than 70 points	<b>2023-24:</b> 1-8	Muss Era: 20-28
Scoring 70-79 points	<b>2023-24:</b> 4-5	Muss Era: 40-21
Scoring 80-89 points	<b>2023-24:</b> 5-1	Muss Era: 30-7
Scoring 90-99 points	<b>2023-24:</b> 4-0	Muss Era: 16-0
Scoring 100+ points	2023-24: 1-1	Muss Era: 4-1
1-2 Hogs in Double Figures	<b>2023-24:</b> 2-7	Muss Era: 6-19
3 Hogs in Double Figures	<b>2023-24:</b> 8-4	Muss Era: 46-24
4 Hogs in Double Figures	<b>2023-24:</b> 2-4	Muss Era: 40-12
5-7 Hogs in Double Figures	<b>2023-24:</b> 3-0	Muss Era: 26-2
8+ Hogs in Double Figures	<b>2023-24:</b> 0-0	Muss Era: 1-0
At least 1 Hog Scores 20+	<b>2023-24:</b> 11-8	Muss Era: 56-28
2+ Hogs Score 20+	2023-24: 1-1	Muss Era: 20-10

SHOUTING PERCENTAGE		- FG I	rci	316	PCI_
50% or Better	(Muss Era)	10-1	(38-3)	1-0	(8-1)
49.9% - 40%	(Muss Era)	2-8	(56-34)	6-1	(20-6)
39.9% - 30%	(Muss Era)	3-6	(16-19)	6-4	(37-20)
29.9% or Worse	(Muss Era)	0-0	(0-1)	2-10	(45-30)

#### REBOUNDING/TURNOVERS

out-repounding opponent	2023-24: 12-2	MUSS Era: 69-11
Out-rebounded by opp.	<b>2023-24:</b> 3-13	Muss Era: 37-43
Rebounds are even	<b>2023-24:</b> 0-0	Muss Era: 4-3
Grabbing 10+ off reb	<b>2023-24:</b> 5-4	Muss Era: 55-28
Forcing 15+ turnovers	<b>2023-24:</b> 2-3	Muss Era: 53-23
Committing less than 15 TO	<b>2023-24:</b> 11-12	Muss Era: 81-33

#### BY MONTH

In November	<b>2023-24:</b> 5-3	Muss Era: 26-4
In December	<b>2023-24:</b> 4-1	Muss Era: 24-6
In January	<b>2023-24:</b> 2-5	Muss Era: 20-21
In February	<b>2023-24:</b> 3-4	Muss Era: 23-15
In March	<b>2023-24:</b> 1-1	Muss Era: 17-10
In April	<b>2023-24:</b> 0-0	Muss Era: 0-0

CODE	NG GA		-000	STA	119
19-20	20-21	21-22	22-23	23-24	Career
0	4	5 *	12	9	30
-		0			3
					9 4
					15
					1
RS	Ö	ő	i	ő	i
-	2	1 *	3	9	15
-	-	-	5	1	5
				2	2
				22.24	Career
					Career 4/1
					2/0
-	0/0	0/0 *	0/0	2/0	2/0
-	-	-	0/0	1/0	1/0
EE-POI	NTERS	MADE	IN A G	AME	
19-20	20-21	21-22	22-23	23-24	Career
9/0	9/5	6/5 *	25/17	20/8	69/35
-	-				2/0
- 2/0	-				28/4
2/0					96/41
-					44/9
					59/18 1/0
					17/0
., 3	13/0	3/0 *	24/1	17/4	57/5
0	0	7/0	1/0	0/0	8/0
-	-	-	21/18	7/2	28/20
-	-	-	7/2	3/0	10/2
NDS IN			22.00	22.51	ç
					Career
U	8	۷ *	10		26 1
-	-	16	6.*		35
1	14	19	16	3	53
-	15	14	16	9	54
JC	JC	3	2	3	8
6	9	11	7	6	39
					26
10		3			42
	8	0 *			42 9
3	4	20			59
-	-	-	1	0	1
ISTS II	I A GA	ME			
19-20	20-21	21-22	22-23	23-24	Career
1/0	5/2	0/0 *	6/1		15/1
0/0	4/3	2/0	8/3		4/1 17/6
-					55/18
JC	ĴĊ			8/2	40/18
2/0	0/0	8/2	1/0	1/0	12/2
RS	0/0	1/0	0/0	0/0	1/0
6/2					10/3
-	9/2	4/0 *			31/7
	-	5/2			21/10
-	-	-	1/0	0/0	1/0
S IN A C	AME				
19-20	20-21	21-22	22-23	23-24	Career
-	-		1	3	9
		-			1
					10 7
-		0 *			13
0	0	6	6	7	19
-	-	-	Ō	1	1
	AME				
IN A G	AWIE				_
19-20	20-21	21-22	22-23	23-24	
19-20 0	20-21 0	21-22	2	1	3
19-20 0 -	20-21 0 -	0 *	2	1 2	3 2
19-20 0	20-21 0 - 2	0 * - 1	2 - 0	1 2 0	3 2 3
19-20 0 - 0 -	20-21 0 -	0 *	2 - 0 5	1 2	3 2
19-20 0 - 0	20-21 0 - 2 3	0 * - 1 3	2 - 0	1 2 0 1	3 2 3 12
19-20 0 - 0 - JC 1 RS	20-21 0 - 2 3 JC 0 1	0 * - 1 3 0 2	2 - 0 5 3 0	1 2 0 1 2 1 0	3 2 3 12 5 4
19-20 0 - 0 - JC 1	20-21 0 - 2 3 JC 0 1	0 * - 1 3 0 2 0 0	2 - 0 5 3 0 0	1 2 0 1 2 1 0	3 2 3 12 5 4 1
19-20 0 - 0 - JC 1 RS 0	20-21 0 - 2 3 JC 0 1 0 4	0 * - 1 3 0 2 0 1 **	2 - 0 5 3 0 0 1 3	1 2 0 1 2 1 0	3 2 3 12 5 4 1 1
19-20 0 - 0 - JC 1 RS	20-21 0 - 2 3 JC 0 1	0 * - 1 3 0 2 0 1 *	2 - 0 5 3 0 0	1 2 0 1 2 1 0	3 2 3 12 5 4 1 1 14 3
19-20 0 - 0 - JC 1 RS 0 -	20-21 0 - 2 3 JC 0 1 0 4 -	0 * - 1 3 0 2 0 1 **	2 - 0 5 3 0 0 1 3 3	1 2 0 1 2 1 0 0 6	3 2 3 12 5 4 1 1
19-20 0 - 0 - JC 1 RS 0 - 0	20-21 0 - 2 3 JC 0 1 0 4 - 0	0 * - 1 3 0 2 0 0 1 * - 2	2 - 0 5 3 0 0 1 3 3 4	1 2 0 1 2 1 0 0 6	3 2 3 12 5 4 1 1 14 3 6
19-20 0 - 0 - JC 1 RS 0 -	20-21 0 - 2 3 JC 0 1 0 4 -	0 * - 1 3 0 2 0 1 *	2 - 0 5 3 0 0 1 3 3	1 2 0 1 2 1 0 0 6	3 2 3 12 5 4 1 1 14 3 6
19-20 0 - 0 - JC 1 RS 0 0 0	20-21 0 - 2 3 JC 0 1 0 4 - 0	0 * - 1 1 3 0 2 0 0 1 * - 2 2 1-22 NA * -	2 - 0 5 3 0 0 1 1 3 3 4	1 2 0 1 2 1 0 0 6 0	3 2 3 12 5 4 1 1 14 3 6
19-20 0 - 0 - JC 1 RS 0 - 0	20-21 0 - 2 3 JC 0 1 0 4 - 0 2 2 3 JC 0 1 0 1 0 4 - 0 0	0 * - 1 3 0 2 0 0 1 * - 2 2 1-22 NA * - NA	2 - 0 5 3 0 0 1 1 3 4 22-23 NA - 12 *	1 2 0 1 2 1 0 0 6 0 0 23-24 1 5 25	3 2 3 12 5 4 1 1 14 3 6 Career 1 5
19-20 0 - 0 - JC 1 RS 0 0 0	20-21 0 - 2 3 JC 0 1 0 4 - 0 20-21 NA - NA	0 * - 1 3 0 2 0 0 1 * - 2 2 1-22 NA * - NA NA	2 -0 5 3 0 0 1 1 3 3 4 22-23 NA -12 * NA	1 2 0 1 1 2 1 0 0 6 0 0 23-24 1 5 25 0 0	3 2 3 12 5 4 1 1 14 3 6 Career 1 5 37 0
19-20 0 - 0 - JC 1 RS 0 - - 0	20-21 0 - 2 3 JC 0 1 0 4 - 0 20-21 NA - NA 5	0 * - 1 3 0 2 0 0 1 * - 2 2 1-22 NA * - NA NA	2 - 0 5 3 0 0 0 1 3 3 4 4 22-23 NA - 12 * NA 4	1 2 0 1 2 1 0 0 6 0 0 23-24 1 5 25 0 2	3 2 3 12 5 4 1 1 14 3 6 Career 1 5 37 0
19-20 0 - 0 - JC 1 RS 0 - 0 - 0 - 19-20 NA - - - NA - JC	20-21 0 - 2 3 JC 0 1 0 4 - 0 NA - NA - NA - S	0 * - 1 3 0 2 0 0 1 * - 2 2 1-22 NA * - NA NA 6 NA	2 - 0 5 3 0 0 1 3 3 4 4 22-23 NA - 12 * NA 4 NA	1 2 0 1 1 2 1 0 0 6 0 0 23-24 1 5 25 0 2 1 1	3 2 3 12 5 4 1 1 14 3 6 Career 1 5 37 0 17
19-20 0 - 0 - 1 RS 0 - - 0 19-20 NA - NA - NA	20-21 0 - 2 3 JC 0 1 0 4 - 0 20-21 NA - NA 5 JC NA	0 * - 1 3 0 2 0 0 1 * - 2 21-22 NA * - NA NA NA	2 - 0 5 3 0 0 1 1 3 3 4 22-23 NA - 12 * NA 4 NA 19	1 2 0 1 2 1 0 0 6 0 0 23-24 1 5 25 0 2 2 1 13	2 3 12 5 4 1 1 14 3 6 Career 1 5 37 0 17 1 132
19-20 0 - 0 - 1 RS 0 - - 0 19-20 NA - - NA - JC 1 RS 0 - - 0 - 0 - 0 - 0 - 0 - 0 - 0 - 0 - 0 - 0 - 0 - 0 - 0 - 0 - 0 - 0 - 0 - 0 - 0 - 0 - 0 - 0 - 0 - 0 - 0 - 0 - 0 - 0 - 0 - 0 - 0 - 0 - 0 - 0 - 0 - 0 - 0 - 0 - 0 - 0 - 0 - 0 - 0 - 0 - 0 - 0 - 0 - 0 - 0 - 0 - 0 - 0 - 0 - 0 - 0 - 0 - 0 - 0 - 0 - 0 - 0 - 0 - 0 - 0 - 0 - 0 - 0 - 0 - 0 - 0 - 0 - 0 - 0 - 0 - 0 - 0 - 0 - 0 - 0 - 0 - 0 - 0 - 0 - 0 - 0 - 0 - 0 - 0 - 0 - 0 - 0 - 0 - 0 - 0 - 0 - 0 - 0 - 0 - 0 - 0 - 0 - 0 - 0 - 0 - 0 - 0 - 0 - 0 - 0 - 0 - 0 - 0 - 0 - 0 - 0 - 0 - 0 - 0 - 0 - 0 - 0 - 0 - 0 - 0 - 0 - 0 - 0 - 0 - 0 - 0 - 0 - 0 - 0 - 0 - 0 - 0 - 0 - 0 - 0 - 0 - 0 - 0 - 0 - 0 - 0 - 0 - 0 - 0 - 0 - 0 - 0 - 0 - 0 - 0 - 0 - 0 - 0 - 0 - 0 - 0 - 0 - 0 - 0 - 0 - 0 - 0 - 0 - 0 - 0 - 0 - 0 - 0 - 0 - 0 - 0 - 0 - 0 - 0 - 0 - 0 - 0 - 0 - 0 - 0 - 0 - 0 - 0 - 0 - 0 - 0 - 0 - 0 - 0 - 0 - 0 - 0 - 0 - 0 - 0 - 0 - 0 - 0 - 0 - 0 - 0 - 0 - 0 - 0 - 0 - 0 - 0 - 0 - 0 - 0 - 0 - 0 - 0 - 0 - 0 - 0 - 0 - 0 - 0 - 0 - 0 - 0 - 0 - 0 - 0 - 0 - 0 - 0 - 0 - 0 - 0 - 0 - 0 - 0 - 0 - 0 - 0 - 0 - 0 - 0 - 0 - 0 - 0 - 0 - 0 - 0 - 0 - 0 - 0 - 0 - 0 - 0 - 0 - 0 - 0 - 0 - 0 - 0 - 0 - 0 - 0 - 0 - 0 - 0 - 0 - 0 - 0 - 0 - 0 - 0 - - 0 - 0 - 0 - 0 - 0 - 0 - 0 - 0 - 0 - 0 - 0 - 0 - 0 - 0 - 0 - 0 - 0 - 0 - 0 - 0 - 0 - 0 - 0 - 0 - 0 - 0 - 0 - 0 - 0 - 0 - 0 - 0 - 0 - 0 - 0 - 0 - 0 - 0 - 0 - 0 - 0 - 0 - - 0 - 0 - 0 - 0 - 0 - 0 - 0 - 0 - 0 - 0 - 0	20-21 0 - 2 3 JC 0 1 0 4 - 0 20-21 NA - - NA 5 JC NA NA NA NA NA NA NA NA NA NA	0 *	2 - 0 5 3 0 0 1 3 3 4 4 22-23 NA - 12 * NA 4 NA 4 NA 19 NA	1 2 0 1 2 1 0 0 6 0 0 23-24 1 5 5 25 0 2 1 1 13 0 0	3 2 3 12 5 4 1 1 14 3 6 6 Career 1 5 37 0 17 1 32 0
19-20 0 - 0 - 1 RS 0 - - 0 19-20 NA - NA - NA	20-21 0 - 2 3 JC 0 1 0 4 - 0 20-21 NA - NA 5 JC NA	0 * - 1 3 0 2 0 0 1 * - 2 21-22 NA * - NA NA NA	2 - 0 5 3 0 0 1 1 3 3 4 22-23 NA - 12 * NA 4 NA 19	1 2 0 1 2 1 0 0 6 0 0 23-24 1 5 25 0 2 2 1 13	3 2 3 12 5 4 1 1 14 3 6 Career 1 5 37 0 17 1 32
	- 0	-	0 0 1 6 - 1 1 JC JC 2 0 0 0 0 RS 0 0 0 - 2 1 * 0 0 0 0  RS 0 0 0 - 2 1 * 0 0 0 0  OINT SCORING GAM  19-20 20-21 21-22 0/0 1/0 0/0 * - 0/0 0/0 * - 0/0 0/0 * - 10/0 0/0 * - 10/0 0/0 * - 10/0 20-21 21-22 9/0 9/5 6/5 * - 10/0 20-21 21-22 9/0 9/5 6/5 * - 10/0 2/0 11/1 JC JC 21/6 0/0 0/0 1/0 1/0 4/0 0/0 - 13/0 3/0 * 0 0 7/0 - 13/0 3/0 * 0 0 7/0 - 13/0 3/0 * 0 0 7/0 - 15 14 JC JC 3 6 9 11 RS 8 3 10 5 3 - 16 1 14 19 - 15 14 JC JC 3 6 9 11 RS 8 3 10 5 3 - 8 0 * - 16 1 14 19 - 15 14 JC JC 3 6 9 11 RS 8 3 10 5 3 - 8 0 * 16 1 14 19 - 15 14 JC JC 3 6 9 11 RS 8 3 10 5 3 - 8 0 * 16 1 14 19 - 15 14 JC JC 3 6 9 11 RS 8 3 10 5 3 - 8 0 * 16 1 14 19 - 15 14 JC JC 3 6 9 11 RS 8 3 10 5 3 - 8 0 * 16 1 14 19 - 15 14 JC JC 3 6 9 11 RS 8 3 10 5 3 - 8 0 * 5 ISTS IN A GAME  19-20 20-21 21-22 1/0 5/2 0/0 * - 9/4 18/6 JC JC 7/1 2/0 0/0 8/2 RS 0/0 1/0 6/2 1/1 0/0 - 9/2 4/0 *	0 3 * 0 1 6 2 - 1 1 2 JC JC JC 2 13 0 0 0 1 RS 0 0 0 1 RS 0 0 0 1 - 2 1 * 3 5 0 0 0 0 0  OINT SCORING GAMES  19-20 20-21 21-22 22-23 0/0 1/0 0/0 * 0/0 JC JC 0/0 2/0 - 0/0 0/0 * 0/0 JC JC 0/0 2/0 - 0/0 0/0 * 0/0 0/0 0/0 * 0/0 0/0 0/0 * 0/0 0/0 0/0 * 0/0 10/0 0/0 * 0/0 10/0 0/0 * 0/0 10/0 5/3 * 25/17 10/0 5/3 * 22/0 20-21 21-22 22-23 2/0 19/10 26/18 30/12 - 2/0 11/1 22/6 JC JC 21/6 26/10 0/0 0/0 1/0 0/0 1/0 0/0 1/0 0/0 1/0 0/0 1/0 0/0 1/0 0/0 1/0 0/0 1/0 0/0 1/0 0/0 1/0 0/0 1/0 0/0 1/0 0/0 1/0 0/0 1/0 0/0 1/0 0/0 1/0 0/0 1/0 0/0 1/0 0/0 1/0 0/0 1/0 0/0 1/0 0/0 1/0 0/0 1/0 0/0 1/0 0/0 1/0 0/0 1/0 1/0 0/0 - 13/0 3/0 * 24/1 0 0 7/0 1/0 21/18 10 5 10 4 GAME  19-20 20-21 21-22 22-23 0 8 2 * 10 16 6 * 1 14 19 16 - 15 14 16 JC JC JC 3 2 16 6 * 1 14 19 16 - 15 14 16 JC JC 3 3 2 6 9 11 7 RS 8 3 14 10 5 3 16 - 8 0 * 22 16 1 14 19 16 - 15 14 16 JC JC 30 3 2 6 9 9 11 7 RS 8 3 14 10 5 3 16 - 8 0 * 22 18/9 0 1  SISTS IN A GAME  19-20 20-21 21-22 22-23 1/0 5/2 0/0 * 6/1 18/9 0 0 5/2 4/0 1/0  SISTS IN A GAME  19-20 20-21 21-22 22-23 1/0 5/2 4/0 * 10/4 18/9 0 0 5/2 4/0 18/9 0 0 5/2 4/0 18/9 0 0 5/2 4/0 18/9 0 0 5/2 4/0 18/9 0 0 5/2 4/0 18/9 0 0 5/2 4/0 1/0  SIN A GAME  19-20 20-21 21-22 22-23	0 3 * 0 0 1 6 2 0 - 1 1 2 0 JC JC 2 13 0 0 0 0 1 0 RS 0 0 0 1 0 RS 0 0 0 1 0 - 2 1 * 3 9 5 1 0 0 0 0 0 2  - 2 1 * 3 9 5 5 1 0 0 0 0 0 2  - 2 1 * 3 9 5 5 1 0 0 0 0 0 2  - 2 1 * 3 9 5 1 0 0 0 0 0 2  - 2 1 * 3 9 5 1 0 0 0 0 0 2  - 2 1 * 3 9 5 1 0 0 0 0 0 2  - 2 1 * 3 9 - 0 0 0 0 2  - 2 1 * 3 9 - 0 0 0 0 2  - 2 1 * 3 9 - 0 0 0 0 2  - 2 1 * 3 9 - 0 0 0 0 0 2  - 3 1 * 3 9 - 0 0 0 0 0 2  - 4 1 * 5 1 * 6 1 * 6 1 * 6 1 * 6 1 * 6 1 * 6 1 * 6 1 * 6 1 * 6 1 * 6 1 * 6 1 * 6 1 * 6 1 * 6 1 * 6 1 * 6 1 * 6 1 * 6 1 * 6 1 * 6 1 * 6 1 * 6 1 * 6 1 * 6 1 * 6 1 * 6 1 * 6 1 * 6 1 * 6 1 * 6 1 * 6 1 * 6 1 * 6 1 * 6 1 * 6 1 * 6 1 * 6 1 * 6 1 * 6 1 * 6 1 * 6 1 * 6 1 * 6 1 * 6 1 * 6 1 * 6 1 * 6 1 * 6 1 * 6 1 * 6 1 * 6 1 * 6 1 * 6 1 * 6 1 * 6 1 * 6 1 * 6 1 * 6 1 * 6 1 * 6 1 * 6 1 * 6 1 * 6 1 * 6 1 * 6 1 * 6 1 * 6 1 * 6 1 * 6 1 * 6 1 * 6 1 * 6 1 * 6 1 * 6 1 * 6 1 * 6 1 * 6 1 * 6 1 * 6 1 * 6 1 * 6 1 * 6 1 * 6 1 * 6 1 * 6 1 * 6 1 * 6 1 * 6 1 * 6 1 * 6 1 * 6 1 * 6 1 * 6 1 * 6 1 * 6 1 * 6 1 * 6 1 * 6 1 * 6 1 * 6 1 * 6 1 * 6 1 * 6 1 * 6 1 * 6 1 * 6 1 * 6 1 * 6 1 * 6 1 * 6 1 * 6 1 * 6 1 * 6 1 * 6 1 * 6 1 * 6 1 * 6 1 * 6 1 * 6 1 * 6 1 * 6 1 * 6 1 * 6 1 * 6 1 * 6 1 * 6 1 * 6 1 * 6 1 * 6 1 * 6 1 * 6 1 * 6 1 * 6 1 * 6 1 * 6 1 * 6 1 * 6 1 * 6 1 * 6 1 * 6 1 * 6 1 * 6 1 * 6 1 * 6 1 * 6 1 * 6 1 * 6 1 * 6 1 * 6 1 * 6 1 * 6 1 * 6 1 * 6 1 * 6 1 * 6 1 * 6 1 * 6 1 * 6 1 * 6 1 * 6 1 * 6 1 * 6 1 * 6 1 * 6 1 * 6 1 * 6 1 * 6 1 * 6 1 * 6 1 * 6 1 * 6 1 * 6 1 * 6 1 * 6 1 * 6 1 * 6 1 * 6 1 * 6 1 * 6 1 * 6 1 * 6 1 * 6 1 * 6 1 * 6 1 * 6 1 * 6 1 * 6 1 * 6 1 * 6 1 * 6 1 * 6 1 * 6 1 * 6 1 * 6 1 * 6 1 * 6 1 * 6 1 * 6 1 * 6 1 * 6 1 * 6 1 * 6 1 * 6 1 * 6 1 * 6 1 * 6 1 * 6 1 * 6 1 * 6 1 * 6 1 * 6 1 * 6 1 * 6 1 * 6 1 * 6 1 * 6 1 * 6 1 * 6 1 * 6 1 * 6 1 * 6 1 * 6 1 * 6 1 * 6 1 * 6 1 * 6 1 * 6 1 * 6 1 * 6 1 * 6 1 * 6 1 * 6 1 * 6 1 * 6 1 * 6 1 * 6 1 * 6 1 * 6 1 * 6 1 * 6 1 * 6 1 * 6 1 * 6 1 * 6 1 * 6 1 * 6 1 * 6 1 * 6 1 * 6 1 * 6 1 * 6 1 * 6 1 * 6 1 * 6 1 * 6 1 * 6 1 * 6 1 * 6 1 * 6 1 * 6 1 * 6 1 * 6 1 * 6 1 * 6 1 * 6 1 * 6 1 * 6 1 * 6 1 *

\* - Indicates played some games but redshirted that season



Trevon Brazile Dec. 4, 2023 vs Duke

Double-Double (19 pts - 11 rebs) • Career-high 4 3-pointers

Keyon Menifield Jr. Jan. 1, 2024 vs UNCW

Career-high 32 points • 13-of-17 FT • 5 Assists • 4 Rebounds

Khalif Battle
Feb. 26, 20

Battle Feb. 26, 2024 vs A&M & MIZ
Career-high 42 pts vs Mizzou & 15 pts at A&M • 28.5 ppg • 5.0 rpg • 23-of-24 FT

#### Brazile Had 3 Double-Doubles in 4-Game Span (Stanford, Memphis and Duke)

- Trevon Brazile has posted five career double-doubles ... three in a four-game span this year (Stanford, Memphis and Duke).
- He ranks 6th in the SEC in double-doubles with three.
- ^ Had 14 points and 17 rebounds in the double-overtime win over Stanford.
- ^ Added 13 points and 10 rebounds versus Memphis.
- ^ Tallied 19 points and 11 rebound in the win over Duke.
- The 17 boards vs Stanford are a career high and were the most by an SEC player this season (now 3rd most).
- Brazile did a lot of his rebounding on the offensive end in the double-doubles.
- ^ Had 8 offensive boards in the Stanford win
- ^ Had 7 offensive boards in the Memphis loss

#### Brazile Named SEC Player of the Week: Then Rolls Ankle & Was Limited vs Oklahoma

- Monday Dec. 4, was an eventful day for redshirt sophomore Trevon Brazile.
- First, Brazile was named SEC Player of the Week for his impressive performance in the Duke win.
- ^ Recorded a double-double with 19 points and 11 rebounds.
- ^ Made a career-high four 3-pointers and all 11 rebounds were on the defensive end to set a career high.
- ^ It was his third double-double in a four-game span (fifth of his career).
- Later Monday, versus Furman, Brazile scored 13 points, making 2-of-3 from 3PT, before exiting the game with 2:41 left with a sprained ankle ... He did start the Oklahoma game and played 15:21. However, he only played 4:13 in the second half ... Finished with 0 points and just 1 rebound.

#### Long Arms of the Law

- · Chandler Lawson, who has a 7-7 wingspan, has 27 blocked shots this season.
- ^ Had a then career-high five blocked shots versus Stanford.
- ^ Tallied a career-high six blocked shots versus Duke All-American Kyle Filipowski.
- ^ Had three blocked shots in the win over Furman.
- ^ BTW, in the charity exhibition vs Purdue, he had three blocked shots and three steals guarding reigning Player of the Year Zach Edey.
- Lawson has 27 blocked shots this season, bettering any of his previous years' totals.
- ^ FR at Oregon (14) SO at Oregon (12) JR at Memphis (9) SR at Memphis (19) GradSR at Arkansas (27)

#### Menifield Leading Scorer 3x After Getting Waiver in December, Earns SEC Honor

- Arkansas sophomore guard Keyon Menifield Jr., was granted a waiver by the NCAA (Dec. 15) and became immediately eligible
  allowing him to make his Razorback debut against Lipscomb at Simmons Bank Arena in North Little Rock. His eligibility was
  restored following the end of the Fall academic semester.
- Versus UNCW, Menifield was named SEC PLAYER OF THE WEEK after scoring a career-high 32 points ... Played 35:05 –
  including all 20 minutes of the second half and was 1 of 2 Hogs in double-digits for plus/minus at +17 in the 16-point win.
- **Versus Auburn: Led the team in scoring with 14** thanks to tynig a career-high with 4 3-pointers made. He also led the team with four assists (team had eight total).
- Versus Georgia: Tied for the team lead with 15 points ... Scored 11 in the second half.

### RAZORBACK CLASS OF 2024



#### **ISAIAH ELOHIM**

6-6, 210. G Kingston, N.Y. Sierra Canyon HS (Calif.) X @ElohimIsaiah Instagram @isaiah\_elohim

0n3



10 SG 7 Calif.

18 SF 4 Calif.

Rivals	4 star	34 national	10 SG	
On3 Composite	4 star	41 national	10 SG	5 Calif.
247 Composite	4 star	41 national	10 SF	5 Calif.
247	4 star	42 national	10 SF	5 Calif.

4 star

4 star

•1 of 50 on the 2023-24 Jersey Mike's Naismith Trophy Boy's High School Player of the Year Preseason 50 watch list.

45 national

53 national

- · For the 2025 NBA Draft, NBADraftRoom.com has him #11 among the shooting guards and the #49 nick in the Draft
- · Ranked the 34th-best prospect in the country by Rivals and is the 12th-highest-rated Razorback recruit by 247Composite at #41 (sixth-highest in the Musselman era).
- · Participated in the 2021, '22 and '23 Pangos All-American Camps.
- · Participated in the 2022 and 2023 NBPA Top 100 camps and the 2023 Damian Lillard Formula Zero Elite Camp.
- · As a junior, he missed some time due to injury but averaged 16 points, 5 rebounds, and 3 assists per game for Sierra Canyon ... Member of the 17U Paul George Elite on the Nike EYBL circuit.
- · Was the Los Angeles Daily News 2021 Freshman of the Year ... Averaged 19.3 points (on 56.0% field goal shooting), 5.3 rebounds and 2.5 assists at Northridge (Calif.) Heritage Christian ... Led the Warriors to a 20-8 record and led the team in scoring ... Invited to the USA Men's U16 National Team minicamp this spring.



#### **JALEN SHELLEY**

F || 6-9 || 185 Frisco, Texas Link Academy (Mo.) X @JalenShelley

Instagram @jalenshelley10

ESPN Rivals 247 Composite 0n3 Composite 0n3 247	4 star	43 national	14 SF	3 Texas
Rivals	4 star	46 national	14 SF	
247 Composite	4 star	53 national	13 SF	3 Mo.
On3 Composite	4 star	55 national	17 SF	3 Mo.
0n3	4 star	63 national	22 SF	3 Mo.
247	4 star	65 national	18 SF	3 Mo.

- #43 on the 2024 Naismith Basketball Hall of Fame HoopHall Classic Elite Players list
- The ninth-highest-rated Razorback recruit by ESPN.com at #43 (sixth-highest in the Mussel man era).
- In 2023, played in 21 games for Houston Hoops and Pro Skills on the Nike EYBL circuit ... Averaged 12.4 points, 5.5 rebounds and 2.0 assists . At the Nike Peach Jam, averaged 10.2 points, 6.4 rebounds and 1.4 assists in five games.
- Attended Plano Prestonwood Christian HS as a junior and he helped lead them to a 26-6 record and win the TAPPS 6A state basketball championship Named first team 6A TAPPS All-State and second team All-Area by Dallas Morning News ... Averaged 18.3 points, 6.2 rebounds and 3.5 assists per game.
- As a sophomore and freshman, attended Frisco Lone Star HS ... Averaged 12.0 points and 4.6 rebounds as a sophomore.

Also played wide receiver in football at Prestonwood and Frisco Lone Star.



#### **ERIC MUSSELMAN LIVE RADIO SHOW**

Once again, there will be 12 Arkansas basketball radio shows, all starting at 7 pm, at Sassy's Red House (Shows 1-2) Sassy's BBQ and Grille (Shows 3-12).

Monday, Oct. 30
Tuesday, Nov. 7
Tuesday, Nov. 14
Monday, Nov. 27
Monday, Dec. 11
Monday, Dec. 18

Monday, Jan. 8 Monday, Jan. 22 Monday, Jan. 29 Monday, Feb. 5 Monday, Feb. 12 Monday, Mar. 4



#### **COURTSIDE WITH ERIC MUSSELMAN**

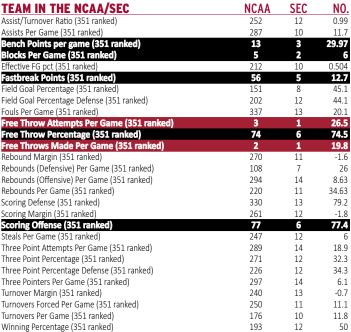
There will be 10, 30-minute TV shows featuring head coach Eric Musselman and Chuck Barrett, Each show will air on Sunday as well as on HOGS+ Please check local listings for times and channels in your area.

Sunday, Jan. 7
, ,
Sunday, Jan. 14
Sunday, Jan. 21
Sunday, Jan. 28
Sunday, Feb. 4

Sunday, Feb. 11 Sunday, Feb. 18 Sunday, Feb. 25 Sunday, Mar. 3 Sunday, Mar. 10

## ARKANSAS IN 2023-24 RANKINGS

THRU GAMES OF - Mar 6



RAZORBACKS IN THE NCAA/SEC	PLAYER	NCAA	SEC	NO.
Assist/Turnover Ratio (348 ranked)				
Assists (343 ranked)				
Assists Per Game (349 ranked)				
Blocks (338 ranked)	Makhi Mitchell	136	7	38
	Chandler Lawson	281	13	27
	Trevon Brazile	306	15	26
Blocks Per Game (346 ranked)	Makhi Mitchell	142	7	1.27
	Trevon Brazile	185	10	1.13
	Chandler Lawson	311	18	0.9
Double Doubles (591 ranked)	Makhi Mitchell	217	7	4
	Trevon Brazile	304	13	3
	Tramon Mark	591	26	1
Field Goal Attempts (346 ranked)				
Field Goal Percentage (349 ranked)	Tramon Mark	132	7	48.8
Field Goals (350 ranked)	Tramon Mark	250	11	158
Free Throw Attempts (344 ranked)	Khalif Battle	44	2	183
	Tramon Mark	115	7	153
Free Throw Percentage (349 ranked)	Khalif Battle	76	6	85.8
	Tramon Mark	247	19	79.1
Free Throws (340 ranked)	Khalif Battle	28	2	157
	Tramon Mark	92	8	121
Minutes Per Game (350 ranked)	Tramon Mark	305	7	32:20
Points (344 ranked)	Tramon Mark	184	10	470
Points Per Game (350 ranked)	Tramon Mark	134	7	16.8
0 1 1 (0.45 1 1)				

Rebounds (345 ranked) Rebounds (Defensive) Per Game (349 ranked) Rebounds (Offensive) Per Game (347 ranked) Rebounds Per Game (348 ranked) Steals (318 ranked) Steals Per Game (340 ranked) Three Point Attempts (344 ranked) Three Point Percentage (92 ranked) Three Pointers Per Game (341 ranked) Total 3-point FGM (342 ranked) Triple Doubles (6 ranked)



### **2022-23 SEC STANDINGS**

Thru Mar. 6

	SEC	PCT.	HOME	AWAY	OVERALL	PCT.	HOME	ROAD	NEUTRAL	STRK
Tennessee	14-3	.824	7-1	7-2	24-6	.800	14-1	8-3	2-2	W7
Alabama	12-5	.706	7-1	5-4	20-10	.667	13-2	5-5	2-3	L2
Auburn	12-5	.706	7-1	5-4	23-7	.767	14-1	5-5	4-1	W2
Kentucky	12-5	.706	7-2	5-3	22-8	.733	14-4	6-3	2-1	W4
South Carolina	12-5	.706	6-3	6-2	24-6	.800	14-3	7-3	3-0	L1
Florida	11-6	.647	8-1	3-5	21-9	.700	14-1	3-6	4-2	W1
LSU	8-9	.471	5-3	3-6	16-14	.533	11-5	3-7	2-2	L1
Mississippi State	8-9	.471	6-2	2-7	19-11	.633	11-3	2-8	6-0	L3
Texas A&M	8-9	.471	5-4	3-5	17-13	.567	10-5	5-6	2-2	W2
Ole Miss	7-10	.412	5-3	2-7	20-10	.667	14-3	4-7	2-0	L1
Arkansas	6-11	.353	4-5	2-6	15-15	.500	11-6	2-6	2-3	W1
Georgia	6-11	.353	3-6	3-5	16-14	.533	12-6	4-5	0-3	W1
Vanderbilt	3-14	.176	2-6	1-8	8-22	.267	7-10	1-9	0-3	L2
Missouri	0-17	.000	0-9	0-8	8-22	.267	6-11	2-9	0-2	L17

	AP (Mar.	4)	
1	Houston (52)	26-3	1539
2	UConn (6)	26-3	1462
3	Purdue (4)	26-3	1459
4	TENNESSEE	23-6	1364
5	Arizona	23-6	1252
6	Iowa State	23-6	1212
7	NORTH CAROLINA	23-6	1201
8	Marquette	22-7	1056
9	DUKE	23-6	1051
10	Creighton	22-8	983
11	Baylor	21-8	901
12	Illinois	22-7	834
13	AUBURN	22-7	746
14	Kansas	21-8	723
15	KENTUCKY	21-8	711
16	ALABAMA	20-9	592
17	SOUTH CAROLINA	24-5	579
18	Washington State	23-7	484
19	Gonzaga	24-6	396
20	BYU	21-8	343
21	San Diego State	22-7	338
22	Utah State	24-5	285
	Saint Mary's	24-7	268
24	South Florida	22-5	154
25	Dayton	22-6	50

**RECEIVING VOTES:** Nevada 42, **FLORIDA 39**, Boise St. 26, Texas 10, Texas Tech 10, Indiana St 9, Appalachian St 6, New Mexico 5, FAU 4, James Madison 4, Princeton 3, Michigan St. 2, Villanova 2, Colorado St. 2, McNeese St. 2, Richmond 1

SEC SCHEDULE							
SATURDAY, MARCH 9	TV	СТ					
Arkansas at Alabama	ESPN	11:00 am					
Texas A&M at Ole Miss	CBS	1:00 pm					
South Carolina at Mississippi St.	SEC	1:30 pm					
Kentucky at Tennessee	CBS	3:00 pm					
Florida at Vanderbilt	SEC	3:30 pm					
Georgia at Auburn	SEC	5:30 pm					
Missouri at LSU	SEC	7:30 pm					

	COACHES (N	lar. 4)	
1	Houston (28)	26-3	795
2	UConn (3)	26-3	757
3	Purdue (1)	26-3	745
4	TENNESSEE	23-6	705
5	Arizona	23-6	644
6	Iowa State	23-6	629
7	NORTH CAROLINA	23-6	628
8	DUKE	23-6	541
9	Marquette	22-7	531
10	Creighton	22-8	487
11	Baylor	21-8	452
12	Illinois	22-7	423
13	KENTUCKY	21-8	396
14	AUBURN	22-7	376
15	Kansas	21-8	366
16	SOUTH CAROLINA	24-5	298
17	ALABAMA	20-9	289
18		24-6	215
19	San Diego State	22-7	194
20	Washington State	23-7	182
21	Saint Mary's	24-7	175
22	Utah State	24-5	151
23	BYU	21-8	140
	South Florida	22-5	88
25	FLORIDA	20-9	42

RECEIVING VOTES: Dayton 31; Texas Tech 24; Nevada 24; Boise State 16; App State 13; James Madison 10; **OKLAHO-MA 8**; Northwestern 7; Indiana State 5; Clemson 5; TCU 4; Wake Forest 3; Nebraska 1

#### HOGS RANKING BY WEEK

WEEK	AP	COACH	NET
Preseason	14	14	No Poll
Nov. 13	14	14	No Poll
Nov. 20	20	<b>RV</b> (#26)	No Poll
Nov. 27	<b>RV</b> (#35)	<b>RV</b> (#43)	No Pol
Dec. 4	<b>RV</b> (#36)		117
Dec. 11			103
Dec. 18			101
Dec. 25			96
Jan. 1			89
Jan. 8			105
Jan. 15			113
Jan. 22			118
Jan. 29			130
Feb. 5			131
Feb. 12			128
Feb. 19			136
Feb. 26			121
Mar 4			121
Mar 11			
Apr. 8	No Poll		

	ARKANSAS IN THE POLLS Ranking in AP Poll unless " * " indicating only ranked in the Coaches Poll							
As	Overall	l H	Α.	N	Last Meeting	Last Win		
As #1	16-4	8-0	6-2	2-2		Same		
As #2	38-4	17-1	7-0	14-3	W, 76-72 vs #2 Duke @NCAA (4/4/94)	Same		
As #3	29-5	13-0	10-5	6-0	W, 97-79 vs Tennessee (1/7/95)	Same		
As #4	13-2	8-0	3-2	2-0	W, 94-71 at Missouri (12/3/94)	Same		
As #5	13-8	1-1	2-4	10-3		69-58 vs #20 Alabama @SEC (3/11/95)		
As #6	18-3	6-0	5-0	7-3	L, 89-78 vs #1 UCLA @NCAA (4/3/95)	75-68 vs #4 N. Carolina @NCAA (4/1/95)		
As #7	18-1	4-0	7-0	7-1	W, 68-66 vs Auburn (3/4/95)	Same		
As #8	9-10	6-1	1-5	2-4	L, 78-71 vs LSU @SEC (3/13/21)	70-64 vs Missouri @SEC (3/12/21)		
As #9	27-7	7-1 11-1	6-2 2-1	15-4 7-2	L, 60-57 at LSU (12/28/22)	88-78 vs Oklahoma (12/10/22) @ Tulsa		
As #10 As #11	22-6	12-2	2-1 6-4	7-2 4-0	W, 85-51 vs UNC Asheville (12/21/22) W, 99-58 vs San Jose St (12/03/22)	Same Same		
As #12	22-9	11-0	8-5	2-4	L, 88-66 vs Oklahoma (12/11/21)	86-66 vs Charlotte (12/8/21)		
As #13	18-6	12-1	3-5	3-0	L, 72-59 at #22 Auburn (1/7/23)	74-68 vs #20 Missouri (1/4/23)		
As #14	32-6	16-1	8-2	8-3	L, 78-72 vs UNCG (11/17*23)	86-77 vs Old Dominion (11/13/23)		
As #15	16-6	4-2	9-2	3-2	L, 97-84 at Vanderbilt (1/14/23)	90-68 vs Tennessee State (11/17/00)		
As #16	17-5	12-0	3-4	2-1	W, 93-80 vs UNI (11/17/21)	Same		
As #17	18-9	5-0	5-2 *	***8-7	W, 69-78 vs #9 Duke @NCAA (3/26/22)	74-68 vs #1 Gonzaga @NCAA (3/24/22)		
As #18	20-9	*10-4	8-4	2-1	W, 75-73 vs #6 Kentucky (2/26/22)	Same		
As #19	16-7	8-2	3-3	5-2	L, 96-82 vs Ole Miss (1/17/15)	67-45 vs Wofford (11/9/07)		
As #20		**11-0		***13-6		77-74 20T vs Stanford (11/22/23)		
As #21	6-4	3-0	0-1	3-3	L, 87-78 vs #15 N. Carolina @NCAA (3/21/15)			
As #22	8-5	4-1	2-3	2-1	L, 78-77 at Auburn (1/6/18)	84-79 (OT) vs Miss State @SEC (3/6/99)		
As #23	7-1	5-0	2-1	0-0	W, 58-48 vs #16 Tennessee (2/19/22)	Same		
As #24	7-1	4-0	3-0	0-1	L, 89-81 vs Hofstra @ NLR (12/18/21)	Same		
<u>As #25</u> <b>TOT.</b>	6-3 <b>441-131</b>	6-0 204-14	0-3	0-1	W, 69-57 vs Ole Miss (01/21/23) L, 87-72 vs #14 N. Carolina (11/24/23)	<u>Same</u> 77-74 20T vs Stanford (11/22/23)		
IVI.	441-131	204-10	111-00					
				AKK	ANSAS VERSUS THE P	OLLS		
			Rankii			e Coaches Poll		
	Overall	H	A	ng in AF N	P Poll unless * indicating only ranked in th Last Meeting	Last Win		
Vs #1	3-11	1-2	<b>A</b> 0-2	ng in AF N 2-7	P Poll unless * indicating only ranked in th Last Meeting W, 74-68 vs Gonzaga @NCAA (03/24/22)	Last Win Same		
Vs #1 Vs #2	3-11 6-9	1-2 5-2	0-2 0-6	<b>ng in AF</b> N 2-7 1-1	Poll unless * indicating only ranked in th Last Meeting W, 74-68 vs Gonzaga @NCAA (03/24/22) L, 86-83 at Alabama (2/25/23)	Last Win		
Vs #1 Vs #2 Vs #3	3-11 6-9 0-15	1-2 5-2 0-1	0-2 0-6 0-3	<b>N</b> 2-7 1-1 0-11	Poll unless * indicating only ranked in th Last Meeting W, 74-68 vs Gonzaga @NCAA (03/24/22) L, 86-83 at Alabama (2/25/23) L, 81-72 vs Baylor @ NCAA (3/29/21)	Last Win Same Same		
Vs #1 Vs #2 Vs #3 Vs #4	3-11 6-9 0-15 6-13	1-2 5-2 0-1 2-3	A 0-2 0-6 0-3 1-7	ng in AF N 2-7 1-1 0-11 3-3	Poll unless * indicating only ranked in th Last Meeting W, 74-68 vs Gonzaga @NCAA (03/24/22) L, 86-83 at Alabama (2/25/23) L, 81-72 vs Baylor @ NCAA (3/29/21) W, 72-71 vs Kansas @ NCAA (3/18/23)	Last Win Same Same Same		
Vs #1 Vs #2 Vs #3 Vs #4 Vs #5	3-11 6-9 0-15 6-13 4-4	1-2 5-2 0-1 2-3 4-1	0-2 0-6 0-3 1-7 0-1	<b>N</b> 2-7 1-1 0-11 3-3 0-2	Poll unless * indicating only ranked in th Last Meeting W, 74-68 vs Gonzaga @NCAA (03/24/22) L, 86-83 at Alabama (2/25/23) K, 81-72 vs Baylor @ NCAA (3/29/21) W, 72-71 vs Kansas @ NCAA (3/18/23) W, 74-71 vs Texas A&M (1/27/16)	Last Win Same Same		
Vs #1 Vs #2 Vs #3 Vs #4 Vs #5 Vs #6	3-11 6-9 0-15 6-13 4-4 7-12	1-2 5-2 0-1 2-3 4-1 4-4	0-2 0-6 0-3 1-7 0-1 0-5	N 2-7 1-1 0-11 3-3 0-2 3-3	Poll unless * indicating only ranked in th Last Meeting W, 74-68 vs Gonzaga @NCAA (03/24/22) L, 86-63 at Alabama (2/25/23) L, 81-72 vs Baylor @ NCAA (3/29/21) W, 72-71 vs Kansas @ NCAA (3/18/23) W, 74-71 vs Texas A&M (1/27/16) L, 63-57 vs Kentucky (1/27/24)	Last Win Same Same Same Same 75-73 vs Kentucky (2/26/22)		
Vs #1 Vs #2 Vs #3 Vs #4 Vs #5 Vs #6 Vs #7	3-11 6-9 0-15 6-13 4-4 7-12 2-5	1-2 5-2 0-1 2-3 4-1	0-2 0-6 0-3 1-7 0-1 0-5 0-1	<b>N</b> 2-7 1-1 0-11 3-3 0-2	Poll unless * indicating only ranked in th Last Meeting W, 74-68 vs Gonzaga @NCAA (03/24/22) L, 86-83 at Alabama (2/25/23) L, 81-72 vs Baylor @ NCAA (3/29/21) W, 72-71 vs Kansas @ NCAA (3/18/23) W, 74-71 vs Texas A&M (1/27/16) L, 63-57 vs Kentucky (1/27/24) W, 80-75 vs Duke *11/29/23)	Last Win Same Same Same Same Same Same Same 75-73 vs Kentucky (2/26/22) Same		
Vs #1 Vs #2 Vs #3 Vs #4 Vs #5 Vs #6	3-11 6-9 0-15 6-13 4-4 7-12	1-2 5-2 0-1 2-3 4-1 4-4 2-0	0-2 0-6 0-3 1-7 0-1 0-5	ng in AF N 2-7 1-1 0-11 3-3 0-2 3-3 0-4	Poll unless * indicating only ranked in th Last Meeting W, 74-68 vs Gonzaga @NCAA (03/24/22) L, 86-63 at Alabama (2/25/23) L, 81-72 vs Baylor @ NCAA (3/29/21) W, 72-71 vs Kansas @ NCAA (3/18/23) W, 74-71 vs Texas A&M (1/27/16) L, 63-57 vs Kentucky (1/27/24)	Last Win Same Same Same Same 75-73 vs Kentucky (2/26/22)		
Vs #1 Vs #2 Vs #3 Vs #4 Vs #5 Vs #6 Vs #7 Vs #8	3-11 6-9 0-15 6-13 4-4 7-12 2-5 3-5	1-2 5-2 0-1 2-3 4-1 4-4 2-0 2-1	0-2 0-6 0-3 1-7 0-1 0-5 0-1 1-3	ng in AF N 2-7 1-1 0-11 3-3 0-2 3-3 0-4 0-1	Poll unless * indicating only ranked in th Last Meeting W, 74-68 vs Gonzaga @NCAA (03/24/22) L, 86-83 at Alabama (2/25/23) L, 81-72 vs Baylor @ NCAA (3/29/21) W, 72-71 vs Kansas @ NCAA (3/18/23) W, 74-71 vs Texas A&M (1/27/16) L, 63-57 vs Kentucky (1/27/24) W, 80-75 vs Duke *11/29/23) L, 92-63 vs Tennessee (2/14/24)	Last Win Same Same Same Same Same Same Same 88-61 vs Alabama (1/6/07)		
Vs #1 Vs #2 Vs #3 Vs #4 Vs #5 Vs #6 Vs #7 Vs #8 Vs #9 Vs #10 Vs #11	3-11 6-9 0-15 6-13 4-4 7-12 2-5 3-5 2-6 5-6 5-8	1-2 5-2 0-1 2-3 4-1 4-4 2-0 2-1 0-0 2-2 2-2	0-2 0-6 0-3 1-7 0-1 0-5 0-1 1-3 1-4 2-1 1-4	ng in AF N 2-7 1-1 0-11 3-3 0-2 3-3 0-4 0-1 1-2 1-3 2-2	Poll unless * indicating only ranked in th Last Meeting W, 74-68 vs Gonzaga @NCAA (03/24/22) L, 86-83 at Alabama (2/25/23) W, 72-71 vs Kansas @ NCAA (3/18/23) W, 72-71 vs Kansas @ NCAA (3/18/23) W, 74-71 vs Texas A&M (1/27/16) L, 63-57 vs Kentucky (1/27/24) W, 80-75 vs Duke **11/29/23) L, 92-63 vs Tennessee (2/14/24) L, 78-69 vs Duke @NCAA (3/26/22)	Last Win Same Same Same Same T5-73 vs Kentucky (2/26/22) Same 88-61 vs Alabama (1/6/07) 91-82 vs Arizona @NCAA (4/2/94)		
Vs #1 Vs #2 Vs #3 Vs #4 Vs #5 Vs #6 Vs #7 Vs #8 Vs #9 Vs #10 Vs #11 Vs #12	3-11 6-9 0-15 6-13 4-4 7-12 2-5 3-5 2-6 5-6 5-8 7-10	1-2 5-2 0-1 2-3 4-1 4-4 2-0 2-1 0-0 2-2 2-2 2-2	0-2 0-6 0-3 1-7 0-1 0-5 0-1 1-3 1-4 2-1 1-4 2-5	ng in AF N 2-7 1-1 0-11 3-3 0-2 3-3 0-4 0-1 1-2 1-3 2-2 *3-3	Poll unless * indicating only ranked in th Last Meeting W, 74-68 vs Gonzaga @NCAA (03/24/22) L, 86-83 at Alabama (2/25/23) L, 81-72 vs Baylor @ NCAA (3/29/21) W, 72-71 vs Kansas @ NCAA (3/18/23) W, 74-71 vs Texas A&M (1/27/16) L, 63-57 vs Kentucky (1/27/24) W, 80-75 vs Duke "11/29/23) L, 92-63 vs Tennessee (2/14/24) L, 78-69 vs Duke @NCAA (3/26/22) L, 88-65 vs UConn @NCAA (3/25/23) L (017), 79-76 vs Auburn (2/4/20) L, 75-57 at Tennessee (2/28/23)	Last Win Same Same		
Vs #1 Vs #2 Vs #3 Vs #4 Vs #5 Vs #6 Vs #7 Vs #8 Vs #9 Vs #10 Vs #11 Vs #12 Vs #13	3-11 6-9 0-15 6-13 4-4 7-12 2-5 3-5 2-6 5-6 5-8 7-10 6-4	1-2 5-2 0-1 2-3 4-1 4-4 2-0 2-1 0-0 2-2 2-2 2-2 3-0	A 0-2 0-6 0-3 1-7 0-1 0-5 0-1 1-3 1-4 2-1 1-4 2-5 0-2	ng in AF N 2-7 1-1 0-11 3-3 0-2 3-3 0-4 0-1 1-2 1-3 2-2 *3-3 3-2	Poll unless * indicating only ranked in th Last Meeting W, 74-68 vs Gonzaga @NCAA (03/24/22) L, 86-83 at Alabama (2/25/23) L, 81-72 vs Baylor @ NCAA (3/18/23) W, 72-71 vs Kansas @ NCAA (3/18/23) W, 74-71 vs Texas A&M (1/21/16) L, 63-57 vs Kentucky (1/27/24) W, 80-75 vs Duke **11/29/23) L, 92-63 vs Tennessee (2/14/24) L, 78-69 vs Duke @NCAA (03/23/23) L, 001), 79-76 vs Auburn (2/4/20) L, 75-77 at Tennessee (2/28/23) L, 78-74 at Tennessee (3/5/22)	Last Win Same Same		
Vs #1 Vs #2 Vs #3 Vs #4 Vs #5 Vs #6 Vs #7 Vs #8 Vs #9 Vs #10 Vs #11 Vs #12 Vs #13 Vs #14	3-11 6-9 0-15 6-13 4-4 7-12 2-5 3-5 2-6 5-6 5-8 7-10 6-4 5-8	1-2 5-2 0-1 2-3 4-1 4-4 2-0 2-1 0-0 2-2 2-2 2-2 3-0 3-2	A 0-2 0-6 0-3 1-7 0-1 0-5 0-1 1-3 1-4 2-1 1-4 2-5 0-2 0-3	ng in AF N 2-7 1-1 0-11 3-3 0-2 3-3 0-4 0-1 1-2 1-3 2-2 *3-3 3-2 2-3	Poll unless * indicating only ranked in th Last Meeting W, 74-68 vs Gonzaga @NCAA (03/24/22) L, 86-83 at Alabama (2/25/23) W, 72-71 vs Baylor @ NCAA (3/18/23) W, 72-71 vs Kansas @ NCAA (3/18/23) W, 74-71 vs Texas A&M (1/27/16) L, 63-57 vs Kentucky (1/27/24) W, 80-75 vs Duke **11/29/23) L, 92-63 vs Tennessee (2/14/24) L, 78-69 vs Duke @NCAA (03/23/23) L (017), 79-76 vs Auburn (2/4/20) L, 75-57 at Tennessee (2/28/23) L, 78-74 at Tennessee (2/28/23) L, 78-74 tennessee (3/5/22) L, 88-72 vs North Carolina (11/24/24)	Last Win Same Same T5-73 vs Kentucky (2/26/22) Same 888-61 vs Alabama (1/6/07) 91-82 vs Arizona @NCAA (4/2/94) (0T), 86-81 at Missouri (2/13/21) 104-93 vs Missouri (12/5/95) Same 87-85 vs Kentucky (1/14/14) 91-82 vs Auburn (2/27/18)		
Vs #1 Vs #2 Vs #3 Vs #4 Vs #5 Vs #6 Vs #7 Vs #8 Vs #9 Vs #10 Vs #11 Vs #12 Vs #13 Vs #14 Vs #15	3-11 6-9 0-15 6-13 4-4 7-12 2-5 3-5 2-6 5-6 5-8 7-10 6-4 5-8 3-5	1-2 5-2 0-1 2-3 4-1 4-4 2-0 2-1 0-0 2-2 2-2 2-2 3-0 3-2 3-0	A 0-2 0-6 0-3 1-7 0-1 0-5 0-1 1-3 1-4 2-1 1-4 2-5 0-2 0-3 0-2	ng in AF N 2-7 1-1 0-11 3-3 0-2 3-3 0-4 0-1 1-2 1-3 2-2 *3-3 3-2 2-3 0-3	Poll unless * indicating only ranked in th Last Meeting W, 74-68 vs Gonzaga @NCAA (03/24/22) L, 86-83 at Alabama (2/25/23) L, 81-72 vs Baylor @ NCAA (3/29/21) W, 72-71 vs Kansas @ NCAA (3/18/23) W, 74-71 vs Texas A&M (1/27/16) L, 63-57 vs Kentucky (1/27/24) W, 80-75 vs Duke *11/29/23) L, 92-63 vs Tennessee (2/14/24) L, 78-69 vs Duke *01/26/22) L, 88-65 vs UConn @NCAA (03/23/23) L (01), 79-76 vs Auburn (2/4/20) L, 75-77 at Tennessee (3/5/22) L, 87-72 vs North Carolina (11/24/24) L, 87-78 vs N. Carolina @NCAA (3/21/15)	Last Win Same Same Same Same Same 75-73 vs Kentucky (2/26/22) Same 88-61 vs Alabama (1/6/07) 91-82 vs Arizona @NCAA (4/2/94) (0T), 86-81 at Missouri (2/13/21) 104-93 vs Missouri (12/5/95) Same 87-85 vs Kentucky (1/14/14) 91-82 vs Auburn (2/27/18) 98-88 vs Mississippi State (1/7/12)		
Vs #1 Vs #2 Vs #3 Vs #4 Vs #5 Vs #6 Vs #7 Vs #8 Vs #9 Vs #10 Vs #11 Vs #12 Vs #13 Vs #14 Vs #15	3-11 6-9 0-15 6-13 4-4 7-12 2-5 3-5 2-6 5-6 5-8 7-10 6-4 5-8 3-5 4-8	1-2 5-2 0-1 2-3 4-1 4-4 2-0 2-1 0-0 2-2 2-2 2-2 3-0 3-2 3-0	A 0-2 0-6 0-3 1-7 0-1 0-5 0-1 1-3 1-4 2-1 1-4 2-5 0-2 0-3 0-2 0-5	ng in AF  N 2-7 1-1 0-11 3-3 0-2 3-3 0-4 0-1 1-2 1-3 2-2 *3-3 3-2 2-3 0-3 2-1	Poll unless * indicating only ranked in th Last Meeting W, 74-68 vs Gonzaga @NCAA (03/24/22) L, 86-83 at Alabama (2/25/23) L, 81-72 vs Baylor @ NCAA (3/29/21) W, 72-71 vs Kansas @ NCAA (3/18/23) W, 74-71 vs Texas A&M (1/27/16) L, 63-57 vs Kentucky (1/27/24) W, 80-75 vs Duke "11/29/23) L, 92-63 vs Tennessee (2/14/24) L, 78-69 vs Duke @NCAA (3/26/22) L, 88-65 vs UConn @NCAA (3/26/22) L, 88-65 vs UConn @NCAA (3/25/23) L, 78-74 at Tennessee (3/5/22) L, 87-78 vs N. Carolina @NCAA (3/21/15) L, 111-102 at Kentucky (3/2/24)	Last Win Same Same		
Vs #1 Vs #2 Vs #3 Vs #4 Vs #5 Vs #6 Vs #7 Vs #8 Vs #9 Vs #10 Vs #11 Vs #12 Vs #14 Vs #15 Vs #15 Vs #17	3-11 6-9 0-15 6-13 4-4 7-12 2-5 3-5 2-6 5-6 5-8 7-10 6-4 5-8 3-5 4-8 4-4	1-2 5-2 0-1 2-3 4-1 4-4 2-0 2-1 0-0 2-2 2-2 2-2 3-0 3-2 3-0 2-2 1-2	A 0-2 0-6 0-3 1-7 0-1 0-5 0-1 1-3 1-4 2-1 1-4 2-5 0-2 0-3 0-2 0-5 1-1	ng in AF N 2-7 1-1 0-11 3-3 0-2 3-3 0-4 0-1 1-2 1-3 2-2 *3-3 3-2 2-3 0-3 2-1 2-1	Poll unless * indicating only ranked in th Last Meeting W, 74-68 vs Gonzaga @NCAA (03/24/22) L, 86-83 at Alabama (2/25/23) L, 81-72 vs Baylor @ NCAA (3/29/21) W, 72-71 vs Kansas @ NCAA (3/18/23) W, 74-71 vs Texas A&M (1/27/16) L, 63-57 vs Kentucky (1/27/24) W, 80-75 vs Duke **11/29/23) L, 92-63 vs Tennessee (2/14/24) L, 78-69 vs Duke @NCAA (3/26/22) L, 88-65 vs UConn @NCAA (3/26/22) L, 88-65 vs UConn @NCAA (3/25/23) L, 78-74 at Tennessee (2/28/23) L, 78-74 at Tennessee (3/5/22) L, 87-72 vs North Carolina @NCAA (3/21/15) L, 111-102 at Kentucky (3/2/24) L, 67-64 at Baylor (1/28/23)	Last Win Same Same		
Vs #1 Vs #2 Vs #3 Vs #4 Vs #5 Vs #6 Vs #7 Vs #10 Vs #11 Vs #12 Vs #14 Vs #15 Vs #15 Vs #17 Vs #18	3-11 6-9 0-15 6-13 4-4 7-12 2-5 3-5 2-6 5-6 5-8 7-10 6-4 5-8 4-8 4-4 5-8	1-2 5-2 0-1 2-3 4-1 4-4 2-0 2-1 0-0 2-2 2-2 2-2 3-0 3-2 3-0 2-2 1-2	A 0-2 0-6 0-3 1-7 0-1 0-5 0-1 1-3 1-4 2-5 0-2 0-3 0-2 0-5 1-1 2-3	ng in AP  2-7 1-1 0-11 3-3 0-2 3-3 0-4 0-1 1-2 1-3 3-2 2-2 2-3 3-3 2-1 2-1 2-3	Poll unless * indicating only ranked in th Last Meeting W, 74-68 vs Gonzaga @NCAA (03/24/22) L, 86-83 at Alabama (2/25/23) L, 81-72 vs Baylor @ NCAA (3/29/21) W, 72-71 vs Kansas @ NCAA (3/18/23) W, 74-71 vs Texas A&M (1/27/16) L, 63-57 vs Kentucky (1/27/24) W, 80-75 vs Duke **11/29/23) L, 92-63 vs Tennessee (2/14/24) L, 78-69 vs Duke @NCAA (03/23/23) L, 071, 79-76 vs Aubrum (2/4/20) L, 75-57 at Tennessee (3/5/22) L, 88-72 vs North Carolina (11/24/24) L, 87-78 vs N. Carolina @NCAA (3/2//55) L, 111-102 at Kentucky (3/2/24) L, 67-64 at Baylor (1/28/23) L, 67-61 vs Texas A&M @SEC (3/10/23)	Last Win Same Same Same T5-73 vs Kentucky (2/26/22) Same 888-61 vs Alabama (1/6/07) 91-82 vs Arizona @NCAA (4/2/94) (0T), 86-81 at Missouri (2/13/21) 104-93 vs Missouri (12/5/95) Same 87-85 vs Kentucky (1/14/14) 91-82 vs Auburn (2/27/18) 98-88 vs Mississippi State (1/7/12) Same COT), 78-74 vs San Diego St (11/23/22) 80-73 at Ole Miss (1-31-10)		
Vs #1 Vs #2 Vs #3 Vs #4 Vs #5 Vs #6 Vs #7 Vs #10 Vs #11 Vs #12 Vs #13 Vs #14 Vs #15 Vs #18 Vs #17 Vs #18 Vs #19	3-11 6-9 0-15 6-13 4-4 7-12 2-5 3-5 2-6 5-6 5-8 7-10 6-4 5-8 3-5 4-8 4-4 5-8 8-4	1-2 5-2 0-1 2-3 4-1 4-4 2-0 2-1 0-0 2-2 2-2 2-2 3-0 3-2 3-0 2-2 1-2 1-2 3-1	0-2 0-6 0-3 1-7 0-1 0-5 0-1 1-3 1-4 2-1 1-4 2-5 0-2 0-3 0-2 0-5 1-1 2-3 3-1	ng in AF N 2-7 1-1 0-11 3-3 0-2 3-3 0-4 0-1 1-2 1-3 2-2 2-3 3-3 0-3 2-2 2-3 2-3 2-3 2-3 2-3 2-3 2	Poll unless * indicating only ranked in th Last Meeting W, 74-68 vs Gonzaga @NCAA (03/24/22) L, 86-83 at Alabama (2/25/23) L, 81-72 vs Baylor @ NCAA (3/29/21) W, 72-71 vs Kansas @ NCAA (3/28/23) W, 74-71 vs Texas A&M (1/27/16) L, 63-57 vs Kentucky (1/27/64) W, 80-75 vs Duke "11/29/23) L, 92-63 vs Tennessee (2/14/24) L, 78-69 vs Duke 04/26/22) L, 78-69 vs Duke 04/26/22) L, 78-75 at Tennessee (2/28/23) L, 78-74 at Tennessee (2/28/23) L, 78-78 vs North Carolina (11/24/24) L, 87-72 vs North Carolina (11/24/24) L, 87-78 vs N. Carolina @NCAA (3/21/15) L, 111-102 at Kentucky (3/2/24) L, 67-61 vs Texas A&M @SEC (3/10/23) L, 79-70 vs Oklahoma @Tulsa (12/9/23)	Last Win Same Same		
Vs #1 Vs #2 Vs #3 Vs #4 Vs #5 Vs #6 Vs #7 Vs #10 Vs #11 Vs #15 Vs #14 Vs #15 Vs #17 Vs #18 Vs #19 Vs #19 Vs #19 Vs #19	3-11 6-9 0-15 6-13 4-4 7-12 2-5 3-5 2-6 5-6 5-8 7-10 6-4 5-8 3-5 4-8 4-4 5-8 8-4 11-5	1-2 5-2 0-1 2-3 4-1 4-4 2-0 2-1 0-0 2-2 2-2 2-2 3-0 3-2 3-0 3-2 1-2 1-2 1-2 5-2	0-2 0-6 0-3 1-7 0-1 0-5 0-1 1-3 1-4 2-1 1-4 2-5 0-2 0-3 3-1 1-1 2-3 3-1	ng in AF N 2-7 1-1 0-11 3-3 0-2 3-3 0-4 0-1 1-2 1-3 2-2 2-3 3-2 2-3 0-3 2-2 2-3 2-5 2-7 1-1 1-2 1-3 2-2 2-3 2-3 2-2 2-3 2-3 2-3 2	Poll unless * indicating only ranked in th Last Meeting W, 74-68 vs Gonzaga @NCAA (03/24/22) L, 86-83 at Alabama (2/25/23) L, 81-72 vs Baylor @ NCAA (3/29/21) W, 72-71 vs Kansas @ NCAA (3/18/23) W, 74-71 vs Texas A&M (1/27/16) L, 63-57 vs Kentucky (1/27/24) W, 80-75 vs Duke "11/29/23) L, 92-63 vs Tennessee (2/14/24) L, 78-69 vs Duke @NCAA (3/26/22) L, 88-65 vs UConn @NCAA (3/26/22) L, 88-65 vs UConn @NCAA (3/26/23) L, 78-74 at Tennessee (2/28/23) L, 78-74 at Tennessee (3/5/22) L, 87-78 vs N. Carolina @NCAA (3/21/15) L, 111-102 at Kentucky (3/2/24) L, 67-64 at Baylor (1/28/23) L, 67-61 vs Texas A&M @SEC (3/10/23) L, 79-70 vs Oklahoma @ Tulsa (12/9/23) W, 74-68 vs Missouri (1/5/23)	Last Win Same Same Same Same Same Same 75-73 vs Kentucky (2/26/22) Same 88-61 vs Alabama (1/6/07) 91-82 vs Arizona @NCAA (4/2/94) (0T), 86-81 at Missouri (2/3/21) 104-93 vs Missouri (12/5/95) Same 87-85 vs Kentucky (1/4/14) 91-82 vs Auburn (2/27/18) 98-88 vs Mississippi State (1/7/12) Same (0T), 78-74 vs San Diego St (11/23/22) 80-73 at Ole Miss (1-31-10) 90-89 at LSU (2/2/19) Same		
Vs #1 Vs #2 Vs #3 Vs #4 Vs #5 Vs #6 Vs #7 Vs #10 Vs #11 Vs #13 Vs #14 Vs #15 Vs #18 Vs #18 Vs #20 Vs #21	3-11 6-9 0-15 6-13 4-4 7-12 2-5 3-5 2-6 5-6 5-8 7-10 6-4 5-8 3-5 <b>4-8</b> 4-4 5-8 8-4 11-5 5-3	1-2 5-2 0-1 2-3 4-1 4-4 2-0 2-1 0-0 2-2 2-2 2-2 3-0 3-2 3-0 2-2 1-2 1-2 1-2 1-2 1-2	0-2 0-6 0-3 1-7 0-1 0-5 0-1 1-3 1-4 2-1 1-4 2-5 0-2 0-5 1-1 1-2 1-2 1-2	ng in AP N 2-7 1-1 0-11 3-3 0-2 3-3 0-4 0-1 1-2 1-3 2-2 3-3 0-3 2-1 2-1 2-1 2-2 2-2 2-2 2-2 2-2 2-2 2-2	Poll unless * indicating only ranked in th Last Meeting W, 74-68 vs Gonzaga @NCAA (03/24/22) L, 86-83 at Alabama (2/25/23) L, 81-72 vs Baylor @ NCAA (3/29/21) W, 72-71 vs Kansas @ NCAA (3/18/23) W, 74-71 vs Texas A&M (1/27/16) L, 63-57 vs Kentucky (1/27/24) W, 80-75 vs Duke "11/29/23) L, 92-63 vs Tennessee (2/14/24) L, 78-69 vs Duke @NCAA (3/26/22) L, 88-65 vs UCom @NCAA (03/26/22) L, 175-57 at Tennessee (2/28/23) L, 78-74 at Tennessee (2/28/23) L, 78-74 at Tennessee (3/5/22) L, 81-72 vs North Carolina (11/24/24) L, 87-78 vs N. Carolina @NCAA (3/21/15) L, 111-102 at Kentucky (3/2/24) L, 67-64 at Baylor (1/28/23) L, 79-70 vs Oklahoma @ Tulsa (12/9/23) W, 74-68 vs Missouri (1/5/23) W, 68-66 vs TX Tech @NCAA (3/21/21)	Last Win Same Same		
Vs #1 Vs #2 Vs #3 Vs #4 Vs #5 Vs #6 Vs #7 Vs #18 Vs #11 Vs #11 Vs #15 Vs #15 Vs #18 Vs #19 Vs #20 Vs #22	3-11 6-9 0-15 6-13 4-4 7-12 2-5 3-5 2-6 5-8 3-5 4-8 4-4 5-8 3-5 4-8 4-4 5-8 4-4 5-3 4-4 5-3 4-4	1-2 5-2 0-1 2-3 4-1 4-4 2-0 2-1 0-0 2-2 2-2 2-2 3-0 3-2 3-1 2-1 1-2 3-1 4-1	0-2 0-6 0-3 1-7 0-1 0-5 0-1 1-3 1-4 2-1 1-4 2-5 0-2 0-3 0-2 0-5 1-1 1-2 1-3 1-1 2-3 3-1 1-2 1-0 0-5	ng in AFP N 2-7 1-1 0-11 3-3 0-2 3-3 0-4 0-1 1-2 1-3 2-2 *3-3 3-2 2-3 0-3 2-1 2-1 2-1 2-2 0-0	Poll unless * indicating only ranked in th Last Meeting W, 74-68 vs Gonzaga @NCAA (03/24/22) L, 86-83 at Alabama (2/25/23) L, 81-72 vs Baylor @ NCAA (3/29/21) W, 72-71 vs Kansas @ NCAA (3/18/23) W, 74-71 vs Texas A&M (1/21/16) L, 63-57 vs Kentucky (1/27/24) W, 80-75 vs Duke **11/29/23) L, 92-63 vs Tennessee (2/14/24) L, 78-69 vs Duke @NCAA (3/26/22) L, 88-65 vs UConn @NCAA (03/23/23) L (0T), 79-76 vs Auburn (2/4/20) L, 75-77 at Tennessee (2/28/23) L, 78-74 at Tennessee (3/5/22) L, 87-72 vs North Carolina (11/24/24) L, 87-88 vs N. Carolina @NCAA (3/21/15) L, 111-102 at Kentucky (3/2/24) L, 67-64 at Baylor (1/28/23) L, 67-64 at Baylor (1/28/23) L, 79-70 vs Oklahoma @ Tulsa (12/9/23) W, 68-66 vs TX Tech @NCAA (3/21/21) L, 72-59 at Auburn (1/7/23) W, 68-66 vs TX Tech @NCAA (3/21/21) L, 72-59 at Auburn (1/7/23)	Last Win Same Same		
Vs #1 Vs #2 Vs #3 Vs #4 Vs #5 Vs #6 Vs #7 Vs #10 Vs #11 Vs #13 Vs #14 Vs #15 Vs #18 Vs #18 Vs #20 Vs #21	3-11 6-9 0-15 6-13 4-4 7-12 2-5 3-5 2-6 5-8 3-5 4-8 4-4 5-8 3-5 4-8 4-4 5-8 4-4 5-3 4-4 5-3 4-4	1-2 5-2 0-1 2-3 4-1 4-4 2-0 2-1 0-0 2-2 2-2 2-2 3-0 3-2 3-0 2-2 1-2 1-2 1-2 1-2 1-2	0-2 0-6 0-3 1-7 0-1 0-5 0-1 1-3 1-4 2-1 1-4 2-5 0-2 0-5 1-1 1-2 1-2 1-2	ng in AP N 2-7 1-1 0-11 3-3 0-2 3-3 0-4 0-1 1-2 1-3 2-2 3-3 0-3 2-1 2-1 2-1 2-2 2-2 2-2 2-2 2-2 2-2 2-2	Poll unless * indicating only ranked in th Last Meeting W, 74-68 vs Gonzaga @NCAA (03/24/22) L, 86-83 at Alabama (2/25/23) L, 81-72 vs Baylor @ NCAA (3/29/21) W, 72-71 vs Kansas @ NCAA (3/18/23) W, 74-71 vs Texas A&M (1/27/16) L, 63-57 vs Kentucky (1/27/24) W, 80-75 vs Duke *11/29/23) L, 92-63 vs Tennessee (2/14/24) L, 78-69 vs Duke *01/29/23) L, 001), 79-76 vs Auburn (2/4/20) L, 75-57 at Tennessee (2/28/23) L, 78-74 at Tennessee (3/5/22) L, 87-72 vs North Carolina (11/24/24) L, 87-78 vs N. Carolina @NCAA (3/21/15) L, 111-102 at Kentucky (3/2/24) L, 67-61 vs Texas A&M @SEC (3/10/23) L, 79-70 vs Oklahoma @ Tulsa (12/9/23) W, 74-68 vs Missouri (1/5/23) W, 74-68 vs Missouri (1/5/23) W, 68-66 vs TX Tech @NCAA (3/21/21) L, 72-59 at Auburn (1/7/23) L, 88-79 vs Kentucky (3/4/23)	Last Win Same Same Same T5-73 vs Kentucky (2/26/22) Same 888-61 vs Alabama (1/6/07) 91-82 vs Arizona @NCAA (4/2/94) (0T), 86-81 at Missouri (2/13/21) 104-93 vs Missouri (12/5/95) Same 87-85 vs Kentucky (1/14/14) 91-82 vs Auburn (2/27/18) 98-88 vs Mississippi State (1/7/12) Same (0T), 78-74 vs San Diego St (11/23/22) 80-73 at Ole Miss (1-31-10) 90-89 at LSU (2/2/19) Same Same (0T), 77-76 vs Kentucky (2/23/11) Same		
VS #1 VS #2 VS #4 VS #6 VS #6 VS #7 VS #8 VS #11 VS WS #11 VS WS #11 VS WS #11 VS WS #11 VS WS #11 VS WS	3-11 6-9 0-15 6-13 4-4 7-12 2-5 3-5 2-6 5-8 3-5 7-10 6-4 5-8 3-5-8 8-4 11-5-3 8-4-3 3-8	1-2 5-2 0-1 2-3 4-1 4-4 2-0 2-1 0-0 2-2 2-2 3-0 3-2 3-2 3-1 1-2 1-2 1-2 1-1 1-2	0-2 0-6 0-3 1-7 0-1 0-5 0-1 1-3 1-4 2-1 1-4 2-5 0-2 0-3 0-2 0-5 1-1 1-2 1-1 1-2 0-2 0-3 0-2 0-3 0-3 0-3 0-1 1-4 0-3 0-3 1-7 1-4 1-4 1-4 1-5 0-2 0-3 0-3 1-7 1-1 1-1 1-1 1-2 1-3 1-3 1-4 1-2 1-3 1-3 1-3 1-3 1-4 1-2 1-3 1-3 1-3 1-3 1-3 1-3 1-3 1-3	ng in AF N 2-7 1-1 0-11 3-3 0-2 3-3 0-4 0-1 1-2 1-3 2-2 *3-3 3-2 2-3 2-1 2-3 2-2 5-1 2-2 0-0 2-2	Poll unless * indicating only ranked in th Last Meeting W, 74-68 vs Gonzaga @NCAA (03/24/22) L, 86-83 at Alabama (2/25/23) L, 81-72 vs Baylor @ NCAA (3/29/21) W, 72-71 vs Kansas @ NCAA (3/18/23) W, 74-71 vs Texas A&M (1/21/16) L, 63-57 vs Kentucky (1/27/24) W, 80-75 vs Duke **11/29/23) L, 92-63 vs Tennessee (2/14/24) L, 78-69 vs Duke @NCAA (3/26/22) L, 88-65 vs UConn @NCAA (03/23/23) L (0T), 79-76 vs Auburn (2/4/20) L, 75-77 at Tennessee (2/28/23) L, 78-74 at Tennessee (3/5/22) L, 87-72 vs North Carolina (11/24/24) L, 87-88 vs N. Carolina @NCAA (3/21/15) L, 111-102 at Kentucky (3/2/24) L, 67-64 at Baylor (1/28/23) L, 67-64 at Baylor (1/28/23) L, 79-70 vs Oklahoma @ Tulsa (12/9/23) W, 68-66 vs TX Tech @NCAA (3/21/21) L, 72-59 at Auburn (1/7/23) W, 68-66 vs TX Tech @NCAA (3/21/21) L, 72-59 at Auburn (1/7/23)	Last Win Same Same		
VS #1 VS #2 VS #3 VS #4 VS #5 VS #6 VS #10 VS #11 VS #11 VS #15 VS #11 VS WS #11 VS WS #11 VS WS	3-11 6-9 0-15 6-13 4-4 2-5 3-5 2-6 5-8 7-10 6-4 5-8 3-5-8 3-5-8 4-4 4-4 4-4 11-5 3-8 8-4 11-5 3-8 8-4	1-2 5-2 0-1 2-3 4-1 4-4 2-0 2-1 0-0 2-2 2-2 2-2 3-0 3-2 3-0 2-1 1-2 3-1 5-2 1-1 4-1 1-2 1-2	0-2 0-6 0-3 1-7 0-1 0-5 0-1 1-3 1-4 2-1 1-4 2-5 0-2 0-5 1-1 2-3 3-1 1-2 1-0 0-2 0-3 **O-2 0-3 **O-2 0-3 0-2 0-3 0-2 0-3 0-3 0-4 0-4 0-5 0-5 0-5 0-5 0-5 0-5 0-5 0-5 0-5 0-5	ng in AP  N  2-7 1-1 0-11 0-11 0-13 3-3 0-2 3-3 0-4 0-1 1-2 1-3 2-2 2-3 3-3 2-1 2-1 2-2 0-0 2-2 **1-1 1-2	Poll unless * indicating only ranked in th Last Meeting W, 74-68 vs Gonzaga @NCAA (03/24/22) L, 86-83 at Alabama (2/25/23) L, 81-72 vs Baylor @ NCAA (3/29/21) W, 72-71 vs Kansas @ NCAA (3/18/23) W, 74-71 vs Texas A&M (1/27/16) L, 63-57 vs Kentucky (1/27/24) W, 80-75 vs Duke "11/29/23) L, 92-63 vs Tennessee (2/14/24) L, 78-69 vs Duke @NCAA (3/26/22) L, 78-69 vs Duke @NCAA (3/26/22) L, 78-75 vs Auburn (2/4/20) L, 75-57 at Tennessee (2/28/23) L, 78-74 at Tennessee (3/5/22) L, 87-78 vs N. Carolina @NCAA (3/21/15) L, 111-102 at Kentucky (3/2/24) L, 67-64 at Baylor (1/28/23) L, 67-61 vs Texas A&M @SEC (3/10/23) L, 79-70 vs Oklahoma @ Tulsa (12/9/23) W, 74-68 vs Missouri (1/5/23) W, 74-68 vs Missouri (1/5/23) W, 68-66 vs TX Tech @NCAA (3/21/21) L, 72-59 at Auburn (1/7/23) L, 88-79 vs Kentucky (3/4/23) **L, 90-59 at Alabama (1/16/21)	Last Win Same Same		

#### RANKED ARKANSAS VERSUS RANKED OPPONENT

 Overall
 H
 A
 N

 48-51
 18-4
 4-16
 26-31
 LAST TIME: #20 ARK vs #14 UNC - L, 72-87 (11/29/23) LAST W: 74-68 v #20 MIZ (01/04/23)

 LAST W at Home: #13 ARK v #20 MIZ - W, 74-68 (01/04/23)
 LAST W or Road: #10 ARK at #16 BAMA - W, 86-80 (2/15/95)

 LAST W vs Neutral: #9 ARK vs #17 AZTECS - W, 78-74 (01) (11/23/22)

	LASI W VS Ne	<b>utral:</b> #9 ARK vs #1i
LAST TIME H	OGS WON 🛭	S TOP 25
• HOME •	- ROAD -	• NEUTRAL •
#1: Miss State 3/5/94	LSU 3/2/94	Georgetown 11/27/94
#2: NW (La) St 12/4/93	Baylor 1/26/91	Duke 4/4/94
#3: Tennessee 1/7/95	Ole Miss 1/4/95	lowa 12/30/94
#4: Jackson St. 11/30/94	Missouri 12/03/94	
#5: Miss State 1/11/95	Tennessee 1/29/94	
#6: Montevallo 2/5/94	UAB 1/27/90	N. Carolina 4/1/95
#7: Auburn 3/4/95	Florida 2/28/95	Texas 3/24/90
#8 Montevallo 2/25/95	LSU 2/22/95	Missouri 3/12/21
#9: Oklahoma 12/10/22	S. Carolina 1/21/95	San Diego St. 11/23/22
#10: UNCA 12/21/22	Alabama 2/15/95	Oral Roberts 3/27/21
#11: San Jose St 12/03/22	S. Alabama 11/29/89	Alabama St. 12/2/91
#12: Charlotte 12/7/21	S. Carolina 3/2/21	St. Louis 12/26/97
#13: Missouri 01/04/23	S. Carolina 1/9/93	San Diego St. 12/3/81
#14: Old Dominion 11/13/23	Alabama 2/13/93	St. John's 3/20/93
#15: Tenn State 11/27/00	Miss State 1/31/98	LSU 03/11/22
#16: UNI 11/17/21	S. Alabama 12/30/91	Tennessee 3/6/98
#17: SE Mo. State 11/27/82	Florida 2/6/93	Gonzaga 3/24/22
#18: Kentucky 2/26/22	Florida 2/22/22	VCU 11/18/07
#19: Wofford 11/9/07	Wake Forest 12/23/98	N. Mexico St. 11/21/98
#20: LSU 2/27/21	LSU 1/2/99	
#21: North Texas 12/05/00	(0-1)	Wofford 3/19/15
#22: Providence 1/23/99		Miss State 3/6/99
#23: Tennessee 2/19/22		(0-1)
#24: Florida 2/16/21	Ole Miss 2/14/15	-
#25: Iona 11/30/14	(0-1)	(0-1)

···				(II/LO/LL)			
		AST T	ME	OGS W	V NO	<b>IS</b> TOP	25
ı			ME •	• RO	AD•	<ul> <li>NEUTR</li> </ul>	AL •
ı	#1:	Auburn	2/9/22	••	(0-2)	Gonzaga	3/124/22
ı	#2:	Florida	2/5/13	-	(0-6)	UCLA	3/16/78
ı	#3:		(0-1)		(0-3)		(0-11)
	#4:	Oklahoma	12/30/08	Kentucky	2/9/94	Kansas	3/18/23
۱	#5:	Texas A&M	1/27/16		(0-1)		(0-2)
۱	#6:	Kentucky	2/26/22	-	(0-5)	Duke	4/4/94
ı	#7:	Duke	11/29-23	••	(0-1)		(0-4)
ı	#8	Alabama	1/6/07	Kentucky	1/25/92		(0-1)
	#9:			Arizona	12/6/92	Arizona	4/2/94
	#10:	Florida	2/18/06	Missouri	2/13/21	LSU	3/11/00
	#11:	Missouri	12/5/95	Texas	2/1/79	Missouri	11/28/80
١	#12:	Texas	2/6/82	LSU	(2-4)	Fresno St.	11/29/97
ı	#13:	Kentucky		••	(0-1)	Virginia	3/26/95
	#14:	Auburn	2/27/18	-	(0-3)	Georgetown	11/27/94
ı	#15:	Miss State	1/7/12		(0-2)	-	(0-3)
	#16:	Tennessee	2/19/22		(0-4)	Florida	3/10/06
ı	#17:	Ole Miss	2/5/10	Kentucky	2/27/14	San Diego St	11/23/22
١	#18:	Vanderbilt		Ole Miss	1/31/10	Vanderbilt	3/14/08
	#19:	Auburn	3/5/00	LSU	2/2/19	Alabama	3/21/91
	#20:	Missouri	1/05/23	Alabama	2/28/01	Marquette	3/16/96
۱	#21:	Texas A&M	2/17/18	S. Carolina	2/15/17	Texas Tech	3/21/21
		Kentucky	2/23/11		(0-1)		
ı		LSU	3/3/92	Texas	3/3/91	Florida	3/9/18
	#24:	UAB	1/2/00		(0-1*)	Indiana *	3/21/08
ı	#25:	Vanderbilt	1/31/12	-	(0-0)	Syracuse	3/19/95

### **VERSUS 2023-24 OPPONENTS**

#### **NON-CONFERENCE**

School	Gms	Series Record	Strk	Н	Α	N	Last Meeting
Abilene Christian	2	Arkansas Leads, 2-0	W2	2-0			H - W, 83-73 (12/21/20)
Alcorn State	6	Arkansas Leads, 6-0	W6	6-0			H - W, 93-59 (11/06/23)
Duke	5	Arkansas Leads, 3-2	W1	1-0		2-2	H - W, 80-75 (11/29/23)
Furman	1	Arkansas Leads, 1-0	W1	1-0			H - W, 97-83 (12/04/23)
Gardner-Webb	3	Arkansas Leads, 3-0	W3	3-0			H - W, 86-68 (11/10/23)
Lipscomb	3	Arkansas Leads, 3-0	W3	2-0		1-0	N - W, 69-66 (12/17/23) @ NLR
Memphis	22	Series Tied, 11-11	L2	5-1	4-5	2-5	N - L, 84-79 (11/23/23) @Atlantis
Oklahoma	31	Arkansas Leads, 19-14	L1	8-5	3-7	6-2	N - L, 79-70 (12/09/23) @Tulsa
North Carolina	11	Arkansas Trails, 3-8	L5	0-0	0-0	3-8	N, L, 87-72 (11/24/23) @ Atlantis
UNC Greensboro	3	Arkansas Leads, 2-1	L1	2-1			H - L, 78-72 (11/17/23)
UNC Wilmington	1	Arkansas Leads, 1-0	W1	1-0			H, W, 106-90 (12/30/23)
Old Dominion	1	Arkansas Leads, 1-0	W1	1-0	0-0	0-0	H - W, 86-77 (11/13/23)
Stanford	3	Arkansas Trails 1-2	W1			1-2	N - W, 77-74 20T (11/23/23) @Atlantis

#### SOUTHEASTERN CONFERENCE

School	Gms	Series Record	Strk	Н	Α	N	Last Meeting
Alabama	68	Arkansas Leads, 36-32	L3	20-7	8-23	8-2	A - L, 86-83 (02/25/23)
• SEC Only	58	Series Tied, 29-29		20-7	8-21	1-1	
Auburn	60	Arkansas Leads, 38-22	L1	23-6	13-15	2-1	H - L, 83-51 (01/06/24)
<ul> <li>SEC Only</li> </ul>	59	Arkansas Leads, 38-21		23-6	13-15	2-0	
Florida	42	Arkansas Trails, 15-27	L1	10-7	3-15	2-5	A - L, 90-68 (01/13/24)
<ul> <li>SEC Only</li> </ul>	SAME						
Georgia	44	Arkansas Leads, 27-17	W1	14-3	6-11	6-3	H - W, 78-75 (02/10/24)
· SEC Only	SAME						
Kentucky	50	Arkansas Trails, 14-36	L3	8-10	5-16	1-10	A - L, 111-102 (03/02/24)
· SEC Only	45	Arkansas Trails, 14-31		8-10	5-14	1-8	
LSU	79	Arkansas Leads, 43-36	W1	24-8	13-21	6-7	H - L, 94-834 (03/06/24)
<ul> <li>SEC Only</li> </ul>	70	Arkansas Leads, 39-31		23-8	12-20	3-3	
Ole Miss	86	Arkansas Leads, 52-34	L1	18-11	10-21	24-2	A - L, 51-77 (01/24/24)
<ul> <li>SEC Only</li> </ul>	57	Arkansas Leads. 30-28		18-10	10-19	1-0	
Mississippi State	69	Arkansas Leads, 35-34	L2	23-9	7-24	5-1	A - L, 77-67 (02/18/24)
• SEC Only	60	Series Tied, 30-30		22-8	6-22	2-0	
Missouri	62	Arkansas Leads, 35-27	W2	19-10	13-17	2-0	A - W, 91-84 (01/31/24)
· SEC Only	25	Arkansas Leads, 16-9		9-2	5-7	1-0	
South Carolina	39	Arkansas Leads, 23-16	L1	12-6	8-8	3-2	H - L, 77-64 (01/20/24)
· SEC Only	SAME						
Tennessee	48	Arkansas Trails, 22-26	L1	12-5	4-16	6-5	H - L, 92-63 (02/14/24)
<ul> <li>SEC Only</li> </ul>	44	Arkansas Trails, 19-25		12-5	4-16	3-4	
Texas A&M	169	Arkansas Leads, 108-61	W2	62-15	39-40	7-6	A - W, 78-71 (02/20/24)
<ul> <li>SEC Only</li> </ul>	23	Arkansas Leads 13-10		10-1	3-7	0-2	
Vanderbilt	44	Arkansas Leads, 29-15	L3	16-5	8-9	5-1	H - L, 85-82 (02/27/24)
· SEC Only	42	Arkansas Leads 28-14		15-5	8-8	5-1	

### AT THE SEC TOURNEY

overaii:	-31
1st Rd:4-	10
2nd Rd:2-	2
Quarterfinal:16-	3
Semifinal:7	9
Final:1-	6

#### RECORD BY OPPONENT

KEGGKE	ο.	O: : O:(E:(
Opponent	Record	Last Meeting
Alabama	1-1	1995, W, 69-58 (Semis
Auburn	2-0	2023, W, 76-73 (2nd)
Florida	2-5	2019, L, 66-50 (2nd)
Georgia	6-3	2015, W, 60-49 (Semis
Kentucky	1-9	2017, L, 82-65 (Final)
LSU	3-3	2022, W, 79-67 (Semis
Ole Miss	1-0	2017, W, 73-72 (Quart)
Mississippi State	2-0	2007, W, 81-72 (Semis)
Missouri	1-0	2021, W, 70-64 (Quart)
South Carolina	3-2	2018, W, 69-64 (2nd)
Tennessee	3-4	2018, L, 84-66 (Semis)
Texas A&M	0-2	2023, L, 67-61 (Quart)
Vanderhilt	5-1	2020. W. 86-73 (1st)





#### AT THE NCAA TOURNEY

50-3!
19-8
12-10
8-6
6-5
2-4
1-1
2-1

#### NENT Record Last Meeting

1992, W, 80-60 (1st) 1998. W, 74-65 (1st)

2-4 2017, L, 72-65 (2nd) 1-0 1994, W, 94-79 (1st)

2022, W, 53-48 (2nd) 1979, W, 71-69 (Final 4)

1958, L. 65-4 (Sweet 16)

2021, W, 72-70 (Sweet 16) 1945, W, 79-76 (Elite 8) 1949, L, 56-38 (Elite 8)

1996, W. 86-80 (1st)

1983. W. 78-68 (2nd) 1993, W, 80-74 (2nd) 2017, W, 77-71 (1st)

1999, W, 94-80 (1st)

2007. L. 77-60 (1st) 1995, W, 96-94 OT (2nd) 1990, W, 88-85 (Elite 8)

1995, W, 79-78 (1st) 2021, W, 68-66 (2nd)

1998, L, 69-65 (2nd) 2022, W, 75-71 (1st)

1988. L. 82-74 (1st) 1995, W, 68-61 (Elite 8) 1977, L, 86-80 (1st)

1941. L, 64-53 (Final 4)

1980, W. 74-63 (2nd) 2015, W, 56-53 (2nd\*) 1949, W, 61-48 (Reg con)

1994, W. 103-84 (Sweet 16) 1995, L, 89-78 (Final)

1-0

1-0

0-2

1-0

1-0 1-0

1-0

1-0

0-1

1-0 1-0

1-0 1-0 1-0

0-1

0-1

2-0 1-0 2-0

		RECORD BY	OPPON
Opponent	Record	Last Meeting	Opponent
Alabama	1-0	1991, W, 93-70 (Sweet 16)	Murray State
Arizona	1-0	1994, W, 91-82 (Final 4)	Nebraska
Arizona State	1-0	1991, W, 97-90 (2nd)	New Mexico S
Baylor	0-1	2021, L, 81-72 (Elite 8)	Notre Dame
Bucknell	0-1	2006, L, 59-55 (1st)	North Carolina
Butler	0-1	2018, L, 79-62 (1st)	N.C. A&T
Cal St-Fullerton	1-0	1979, W, 61-58 (Elite 8)	Oklahoma Sta
Cincinnati	0-1	1958, L, 97-62 (Final 4 con)	Oral Roberts
Colgate	1-0	2021, W, 85-68 (1st)	Oregon
Connecticut	0-1	2023, L, 88-65 (Sweet 16)	Oregon State
Dayton	1-0	1990, W, 86-84 (2nd)	Penn State
Duke	1-2	2022, L, 78-69 (Elite 8)	Princeton
Georgetown	1-1	2001, L, 63-61 (1st)	Purdue
Georgia State	1-0	1991, W, 117-76 (1st)	St. John's
Gonzaga	1-0	2022, W, 74-68 (Sweet 16)	Seton Hall
Holy Cross	1-0	1993, W, 94-64 (1st)	Siena
Illinois	1-0	2023, W, 73-74 (1st)	Southern Cal
Indiana	1-0	2008, W, 86-72 (1st)	Syracuse
Indiana State	0-1	1979, L, 73-71 (Elite 8)	Texas
lowa	1-1	1999, L, 82-72 (2nd)	Texas Souther
Kansas	1-1	2023, W, 72-71 (2nd)	Texas Tech
Kansas State	0-2	1982, L, 65-64 (2nd)	Tulsa
Kentucky	0-1	1979, L, 64-59 (Final 4)	UCLA
LSU	0-1	1981, L, 75-56 (Sweet 16)	Utah
Louisville	2-2	1989, L, 93-74 (2nd)	Vermont
Loyola-Marymoui	nt 1-0	1989, W, 120-101 (1st)	Villanova
Marquette	1-0	1996, W, 65-56 (2nd)	Virginia
UMass	0-1	1996, L, 79-63 (Sweet 16)	Wake Forest
Memphis	1-1	1995, W, 96-91 OT (Sweet 16)	Washington S
Mercer	1-0	1981, W, 73-67 (1st)	Weber State
Miami (Fla.)	0-1	2000, L, 75-71 (1st)	Wofford
Michigan	1-0	1994 W 76-68 (Flite 8)	Wyoming

# 2023-24

**NBA Draft** Selections All-Star Game Appearances

**Team Honors** 

\* - MUSSELMAN COACHED PLAYERS



### **PATRICK BEVERLEY**

- 11th Year in NBA
- · 3x NBA All-Defensive Team





- 2023-24 2-Way Free Agent



#### **ISAIAH JOE \***

4th Year in NBA 2020 - 2nd RD/49th overall



#### **MOSES MOODY \***

3rd Year in NBA 1st Hog to be "1 & Done" · 2021 - 1st RD/14th Pick



- 1st Year in NBA
- · 2023 1st RD/27th overall



HORNETS

#### STANLEY UMUDE

- 2nd Year in NBA
- 2022-23 Free Agent

**First Round** 

**Draft Picks** 



#### **ANTHONY BLACK \***

· 1st Year in NBA

- · T2nd Highest Hog NBA Pick
- · 2023 1st RD/6th overall



#### DANIEL GAFFORD

- 5th Year in NBA
- 2019 2nd RD/38th overall



### **MASON JONES** \*

- · 3rd Year in NBA
- 2023-24 2-Way Free Agent



#### **BOBBY PORTIS**

- 9th Year in NBA
- 2021 NBA Champion
- 2015 1st RD/22nd overall
- · 2023 Team USA Member



#### **JORDAN WALSH\***

- 1st Year in NBA
- 2023 2nd RD/38th overall



#### **JAYLIN WILLIAMS \***

- 2nd Year in NBA
- 2022 2nd RD/34th overall



AII-NBA

**Selections** 

NBA Champions

### PROHOGS AROUND THE WORLD

Adrio Bailey #	BK Redstone Olomoucko (Czech)
Jaylen Barford	Lokomotiv (Russia)
Coty Clarke	San-en NP (Japan)
Jabril Durham	Start Lublin (Poland)
Courtney Fortson	Karhubasket (Finland)
Dusty Hannahs	Ironi Nes Ziona B.C. (Israel)
Delvon Johnson	Usti n/Labem (Czech Republic)
Joe Johnson	Triplets (USA BIG3)
Kamani Johnson #	Pacific Caesar (Indonesia)
Chris Lykes #	Denain Voltaire (France)
Daryl Macon	Shenzhen Leopards (China)
Rashad Madden	NH Ostrava (Czech Republic)
JD Notae #	Pallacanestro Trapani (Italy)
Justin Smith #	Hapoel Holon B.C. (Israel)
Dustin Thomas	Szolnok (Hungary)
Trey Wade #	Start Lublin (Poland)
Jimmy Whitt #	Santa Cruz Warriors (G League)
Jalen Tate #	Leuven Bears (Belgium)
Charles Thomas	Regatas (Argentina)
Au'Diese Toney #	Grand Rapids Gold (G League)
Sonny Weems	Shanxi Loongs (China)
# - Mussa	elman Coached Plavers

# - Musselman Coached Plavers





#### RIC MUSSELMAI ARKANSAS HEAD COACH San Diego, 1987

110-57 • 5th year as Arkansas head coach 220-91 • 9th year as collegiate head coach 503-291 • 14 seasons as professional head coach

- 1996 USBL Coach of the Year
- 2003 NBA Coach of the Year Runner-Up
- 2012 NBA D-League Coach of the Year
- 2016 Bleacher Report's Mountain West Coach of the Year
- 2017 USBWA District VIII Coach of the Year
- 2018 USBWA District VIII Coach of the Year
- 2018 NABC District 17 Coach of the Year
- 2018 Mountain West Coach of the Year
- 2021 Jim Phelan Coach of the Year Finalist
- 2021 Werner Ladder Naismith Coach of the Year Semifinalist
- 2021 Basketball Times Midlands District Coach of the Year

### **COLLEGIATE HEAD COACHING RECORD**

Year	Overall	Conf	Finish Co	nf Tourn	NCAA/CBI Postseason	Final/Rank
2015-16	24-14	10-8	MW (T-4th)	1-1	5-1 • CBI Champion	/
2016-17	28-7	14-4	MW (1st)	3-0 *	0-1 • #12 seed NCAA 1st Rd	/
2017-18	29-8	15-3	MW (1st)	1-1	2-1 • #7 seed NCAA Sweet 16	24/20
2018-19	29-5	15-3	MW (1st)	1-1	0-1 • #7 seed NCAA 1st Rd	20/23
2019-20	20-12	7-11	SEC (T-10th)	1-0 +	Canceled	/
2020-21	25-7	13-4	SEC (2nd)	1-1	3-1 • #3 seed NCAA Elite 8	10/6
2021-22	28-9	13-5	SEC (4th)	1-1	3-1 • #4 seed NCAA Elite 8	17/8
2022-23	22-14	8-10	SEC (T-9th)	1-1	2-1 • #8 seed NCAA Sweet 16	/21
2023-24	15-15	6-11				
Total	220-91	101-59		10-6	15-7 (10-6 NCAA / 5-1 CBI)	
* - Tourn	ament cha	mpion /	+ - SEC Tourne	ey cancele	ed after Rd 1 due to COVID	

## **MUSSELMAN'S CAREER AS HEAD COACH**

NOTE: Professional basketball DOES NOT count postseason toward season W-L record nor to head coach W-L record

Reg. Season

					nog. oodoon	
Year	Team	League	Record	Note for the Season	Div,/Conf. Finish	Postseason
1989-90	Rapid City	CBA	42-14	MOST WINS IN CBA	<b>1st</b> National Conf.	Finals (8-8) *
1991-92	Rapid City	CBA	37-19	2nd-most wins in CBA	<b>1st</b> National Conf.	Finals (9-7) *
1992-93	Rapid City	CBA	44-12	MOST WINS IN CBA	<b>1st</b> National Conf.	Conf. Finals (5-3) *
1993-94	Rapid City	CBA	37-19	MOST WINS IN CBA	<b>1st</b> National Conf.	Conf. Finals (5-5) *
1994-95	Rapid City	CBA	31-25	6th-most wins in CBA	5th National Conf.	Conf. 1st Rd (0-2) *
1995-96	Florida	CBA	41-15	MOST WINS IN CBA	<b>1st</b> National Conf.	Conf. Finals (5-3) *
1996-97	Florida	CBA	38-18	2nd-most wins in CBA	<b>1st</b> American Conf.	Finals (7-6) *
1995	Florida	USBL	25-2	MOST WINS IN USBL	1st Overall	Champion (1-0) *
1996	Florida	USBL	28-1	MOST WINS IN USBL	1st Southern Div.	Champion (3-0) *
2002-03	Golden State	NBA	38-44	6th Pacific Division	11th Western Conf.	
2003-04	Golden State	NBA	37-45	T4th Pacific Division	11th Western Conf.	
2006-07	Sacramento	NBA	33-49	5th Pacific Division	11th Western Conf.	
2010-11	Reno	D-League	34-16	2nd-most wins in NBADL	<b>1st</b> Western Conf.	Semifinals (2-3) *
2011-12	Los Angeles	D-League	38-12	MOST WINS IN NBADL	<b>1st</b> Western Conf.	Finals (5-2) *
2015-16	Nevada	NCAA	24-14	Led NCAA in FT Made	T-4th Mountain West	CBI Champion (5-1)
2016-17	Nevada	NCAA	28-7	NCAA: 13th FTA & A-TO ratio	<b>1st</b> Mountain West	#12 seed - NCAA 1st Rd (0-1)
2017-18	Nevada	NCAA	29-8	NCAA: 2nd A-TO/9th FTM	<b>1st</b> Mountain West	#7 seed - NCAA Sweet 16 (2-1)
2018-19	Nevada	NCAA	29-5	9th in NCAA in Scoring Margin	<b>1st</b> Mountain West	#7 seed - NCAA 1st Rd (0-1)
2019-20	Arkansas	NCAA	20-12	Led NCAA in 3Pt% Def	T-10th SEC	Canceled
2020-21	Arkansas	NCAA	25-7	NCAA: 2nd FTM/11th Scoring	2nd SEC	#3 seed - NCAA Elite 8 (3-1)
2021-22	Arkansas	NCAA	28-9	Led NCAA in FTM/FTA	4th SEC	#4 seed - NCAA Elite 8 (3-1)
2022-23	Arkansas	NCAA	22-14	NCAA: 14th BLKS/17th FTA	T-9th SEC	#8 seed - NCAA Sweet 16 (2-1)
2023-24	Arkansas	NCAA	15-15			
2010	Dominican To	eam	5-1	Silver Medal Centrobasket Ch	ampionship	
2011	Venezuelan 1	eam	12-9	5th FIBA Americas Champion	ship	
2012	Venezuelan 1	eam	7-4	Silver Medal FIBA South Ame	rican Championship	

#### MUSSELMAN COMPOSITE COACHING RECORD Overall Conf Conf Tourn NCAA/CBI ALL POST COLLEGIATE 9th Yr 220-91 101-59 10-6 10-6 / 5-1 25-13 4 yrs 110-34 54-18 6-3 2-3 / 5-1 Nevada Arkansas 5th yr 110-57 47-41 4-3 8-3 / --PROFESSIONAL 14 Seasons 503-291 (50-39 Postseason \*) 7 years 270-122 (39-34 Postseason\*) 5 years Rapid City (27-25 Postseason \*) 191-89 (12-9 Postseason \*) Florida 79-33 2 years **USBL** 53-3 (4-0 Postseason \*) 2 years (4-0 Postseason \*) Florida 2 years 53-3 NBA 3 years 108-138 --Golden State 75-89 2 years 33-49 Sacramento 1 year D-League 72-28 (7-5 Postseason \*) 2 years Reno 1 year 34-16 (2-3 Postseason \*) Los Angeles 1 year 28-12 (5-2 Postseason \*) INTERNATIONAL 3 Years 24-14 Dominican 1 years 5-1 Venezuelan 2 years 19-13

<sup>^ -</sup> Musselman's pro record including playoffs is 553-330

ML	JSSELM <i>i</i>	IN STOPS BY YE	AR
1988-89	General Mgr	Rapid City Thrillers	CBA
1989-90	Head Coach	Rapid City Thrillers	CBA
1990-91	Asst. Coach	Minnesota Timberwolves	NBA
1991-92	Head Coach	Rapid City Thrillers	CBA
1992-93	Head Coach	Rapid City Thrillers	CBA
1993-94	<b>Head Coach</b>	Rapid City Thrillers	CBA
1994-95	Head Coach	Rapid City Thrillers	CBA
Spring '95	<b>Head Coach</b>	Florida Sharks	USBL
1995-96	Head Coach	Florida Beachdogs	CBA
Spring '96	<b>Head Coach</b>	Florida Sharks	USBL
1996-97	Head Coach	Florida Beachdogs	CBA
1998-99	Asst. Coach	Orlando Magic	NBA
1999-00	Asst. Coach	Orlando Magic	NBA
2000-01	Asst. Coach	Atlanta Hawks	NBA
2001-02	Asst. Coach	Atlanta Hawks	NBA
2002-03	<b>Head Coach</b>	Golden State Warriors	NBA
2003-04	Head Coach	Golden State Warriors	NBA
2004-05	Asst. Coach	Memphis Grizzlies	NBA
2005-06	Asst. Coach	Memphis Grizzlies	NBA
2006-07	Head Coach	Sacramento Kings	NBA
2007-10	• DID N	OT COACH FOR 3 SEASONS •	
2010-11	Head Coach	Reno Bighorns	NBADL
2011-12	Head Coach	Los Angeles Defenders	NBADL
2012-13	Asst. Coach	Arizona State Sun Devils	NCAA
2013-14	Assoc. HC	Arizona State Sun Devils	NCAA
2014-15	Assoc. HC	LSU Tigers	NCAA
2015-16	Head Coach	Nevada Wolf Pack	NCAA
2016-17	Head Coach	Nevada Wolf Pack	NCAA
2017-18	Head Coach	Nevada Wolf Pack	NCAA
2018-19	Head Coach	Nevada Wolf Pack	NCAA
2019-20	Head Coach	Arkansas Razorbacks	NCAA
2020-21	Head Coach	Arkansas Razorbacks	NCAA
2021-22	Head Coach	Arkansas Razorbacks	NCAA
2022-23	Head Coach	Arkansas Razorbacks	NCAA
2023-24	Head Coach	Arkansas Razorbacks	NCAA

























<sup>\* -</sup> Note, professional basketball does not include playoff results in W-L record

#### **MUSSELMAN AT A GLANCE**

- Was named Arkansas' 13th head men's basketball coach on April 7, 2019. He has 31 years of coaching experience including eight years as a collegiate head coach and 14 as a professional head coach.
- In his first eight years as a collegiate head coach, has won at least 20 games each season (24, 28, 29, 29, 20, 25, 28 and 22), advanced to all seven postseasons played (including six straight NCAA tournaments) and reached four NCAA Sweet 16's, including a Elite 8 appearances with the Hogs in both 2021 and '22.
- At Arkansas, produced four "one-and-dones," three first-round draft picks including two lottery picks, and six NBA draft picks. Overall, had at least one player drafted in five years straight: Cody Martin (2nd Rd, pick 36); Isaiah Joe (2nd Rd, pick 49); Moses Moody (1st Rd, pick 14); Jaylin Williams (2nd Rd, pick 34); Anthony Black (1st Rd, pick 6); Nick Smith Jr. (1st Rd, pick 27) and Jordan Walsh (2nd Rd, pick 38). Also, free agents Caleb Martin, Mason Jones and Stanley Umude have made NBA rosters.
- Defeated AP #1 Auburn an Gonzaga in 2022 and #1 NCAA seed Kansas n 2023.
- Prior to entering the collegiate head coaching ranks, was a head coach for seven professional teams, including two seasons with the Golden State Warriors (2002-04) and one with the Sacramento Kings (2006-07). He won over 550 games as a professional head coach with a combined pro winning percentage of .626 (553-330).
- Played collegiately at the University of San Diego and helped the Toreros to NCAA Tournament berths in 1984 and 1987. He was recipient of the program's Bugelli Leadership Award as a senior.
- Is married to Danyelle Sargent Musselman, who has worked at ESPN, Fox Sports and the NFL Network as a broadcaster. Has two sons, Michael and Matthew, and he and Danyelle have a daughter, Mariah.
- Musselman's father Bill was also an NBA head coach and they were the first father-son combination to become head coaches in the NBA.

#### **MUSSELMAN DID YOU KNOWS**

- Named General Manager of CBA's Rapid City Thrillers at age of 22. The next year, became head coach of the Thrillers at he age of 23, the youngest coach in CBA history.
- From 1990-1997, had 26 players called up to the NBA, the highest number in the league during that span.
- Is the only person in CBA history to coach in five league All-Star Games (1990, 1992, 1993, 1994, 1997)
- The first coach in professional basketball history to win 100 games by the age of 28.
- At the age of 37, named head coach of the Golden State Warriors and was the youngest head coach ever hired by an NBA team at the time.
- He and his father, Bill, were first father-son combination to both become head coaches in NBA history.
- In 2003, was runner-up to Gregg Popovich for NBA Coach of the Year Award voting (231 points, including 26 first-place votes).
- Is the CBA's third all-time winningest coach (270-122 in seven seasons) and the most successful coach (54-3 in two seasons) in the history of the United States Basketball League.
- Led CBA in scoring (116.7 ppg) in 192-93 and was 2nd in NBA in scoring (102.4 ppg) in 2002-03.
- Only needed 130 games to win his 100th game as a collegiate head coach. He was the 27th-fastest coach in NCAA history to reach 100 wins but was the ninth-fastest since 1970.
- In his first season at Arkansas (2020), the Razorbacks led the NCAA in 3-point field goal percentage defense while Arkansas led the NCAA in both free throws made and attempted in 2022.

MUSSELMA	N VC	ALL OD	DONENTS
		at	at Last
Opponent Abilene Christian	Overall 2-0	Nevada O-O	Arkansas Meeting 2-0 12/20/20
Air Force	7-0	7-0	0-0 03/05/19
Akron	1-0	1-0	0-0 12/22/18
Alabama	2-4	0-0	2-4 02/25/23
Alcorn State	1-0	0-0	1-0 11/06/23
Arizona State Auburn	1-0 <b>4-3</b>	1-0 <b>0-0</b>	0-0 12/07/18 4-3 01/06/24
Austin Peav	1-0	0-0	1-0 11/12/19
Baylor	0-2	0-0	0-2 01/28/23
Boise State	7-2	7-2	0-0 02/02/19
Bradley	2-0	1-0	1-0 12/17/22
Buffalo BYU	1-0 1-0	1-0 1-0	0-0 11/25/16 0-0 11/06/18
Cal State Fullerton	0-1	0-1	0-0 11/28/15
California Baptist	1-0	1-0	0-0 11/19/18
Central Arkansas	2-0	0-0	2-0 12/01/21
Charlotte	1-0	0-0	1-0 12/11/21
Cincinnati Coastal Carolina	2-0 1-0	1-0 1-0	1-0 11/23/21 0-0 11/13/15
Colgate	1-0	0-0	1-0 03/19/21
Colorado State	7-1	7-1	0-0 02/02/19
Connecticut	0-1	0-0	0-1 03/23/23
Creighton	0-1	0-0	0-1 11/22/22
Davidson	1-0	1-0	0-0 11/21/17
Drake Duke	1-0 1-1	1-0 <b>0-0</b>	0-0 12/12/15 1-1 11/29/23
Eastern Washington	1-0	1-0	0-0 03/21/16
Elon	1-0	0-0	1-0 12/21/21
Florida	3-3	0-1	3-2 01/13/24
Fordham	1-0	0-0	1-0 11/11/22
Fresno Pacific Fresno State	1-0 6-3	1-0 6-3	0-0 12/09/15 0-0 02/23/19
Furman	1-0	0-0	1-0 12/04/23
Gardner-Webb	2-0	0-0	2-0 11/10/23
Georgia	4-2	0-0	4-2 02/10/24
Georgia Tech	1-0	0-0	1-0 11/25/19
Grand Canyon Gonzaga	1-0 1-0	1-0 0-0	0-0 12/09/18 1-0 03/24/22
Hawai'i	1-1	1-1	0-0 11/24/17
Hofstra	0-1	0-0	0-1 12/18/21
Holy Names	1-0	1-0	0-0 11/30/15
Idaho	1-0	1-0	0-0 11/10/17
Illinois Illinois State	1-0	0-0	1-0 03/16/23
Illinois State Indiana	1-0 1-0	1-0 0-0	0-0 11/29/17 1-0 12/29/19
lona	1-1	1-1	0-0 11/26/16
Iowa State	0-1	0-1	0-0 03/16/17
Kansas	1-0	0-0	1-0 3/218/23
Kansas State	1-0	0-0	1-0 11/02/21
Kentucky Lipscomb	3-4 2-0	0-0 0-0	3-4 03/02/24 2-0 12/16/23
Little Rock	1-0	0-0	1-0 12/04/21
Lipscomb	1-0	0-0	1-0 12/05/20
Little Rock	1-0	1-0	0-0 11/16/18
LSU	7-5	0-0	7-5 03/07/24
Louisville Loyola-Chicago	1-0 1-1	0-0 1-1	1-0 11/21/22 0-0 11/28/18
Loyola Marymount	1-0	1-0	0-0 11/26/16
Massachusetts	1-0	1-0	0-0 11/23/18
Mercer	1-0	0-0	2-0 11/09/21
Memphis	0-1	0-0	0-1 11/23/23
Ole Miss	4-1	0-0	4-1 01/24/24
Mississippi State Mississippi Valley	<b>2-5</b> 1-0	<b>0-0</b> 0-0	<b>2-5 02/18/24</b> 1-0 11/25/20
Missouri	8-3	0-0	8-3 02/24/24
Montana	2-0	1-0	1-0 11/16/19
Montana State	1-0	1-0	0-0 11/15/15
Morehead State	2-1	2-1	0-0 04/01/16
New Mexico New Mexico State	5-3 1-0	5-3 0-0	0-0 02/09/19 1-0 03/19/22
North Carolina	0-1	0-0	0-1 11/24/23
varviilla	٠.		0. 11/21/20

MUSSELM	AN VS. I	ALL OPF	ONEN	TS
Opponent	Overall	at	at Arkansas	Last
North Dakota State	1-0	0-0	1-()	11/07/22
North Texas	2-0	0-0	2-0	11/29/20
Northern Iowa	1-0	0-0	1-0	11/17/21
Northern Kentucky	1-0	0-0	1-0	11/30/19
Oakland	1-0	1-0	0-0	11/23/16
Oklahoma	1-2	0-0	1-1	12/09/22
Oklahoma State	0-1	0-0	0-1	01/30/21
Old Dominion	1-0	0-0	1-0	11/13/23
Oral Roberts	2-0	0-0	2-0	03/27/21
Oregon State	1-1	1-1	0-0	11/18/16
Pacific	4-0	4-0	0-0	11/09/18
Penn	1-0	0-0	1-0	11/28/21
Portland State	1-0	1-0	0-0	11/25/15
Radford	1-0	1-0	0-0	12/17/17
Rhode Island	1-0	1-0	0-0	11/13/17
Rice	1-0	0-0	1-0	11/05/19
Saint Mary's	0-1 4-7	0-1	0-0	11/11/16
San Diego State San Francisco	0-1	3-7 0-1	1-0 0-0	11/23/22 12/23/17
San Jose State	6-0	6-0	1-0	12/03/22
Santa Clara	2-0	2-0	0-0	11/15/17
South Carolina	3-2	0-0	3-2	01/20/24
South Dakota	1-0	0-0	1-0	11/22/19
South Dakota State	2-0	1-0	1-0	11/16/22
Southern	1-0	0-0	1-0	1209/20
Southern Cal	1-0	1-0	0-0	12/01/18
Southern Illinois	1-0	1-0	0-0	12/22/17
Stanford	1-0	0-0	1-0	11/22/23
Tennessee	2-5	0-0	2-5	02/14/24
Texas	1-0	1-0	0-0	03/16/18
Texas A&M	6-5	0-0	6-5	02/20/24
Texas Tech	1-0	0-0	1-0	03/21/21
TCU	1-1	0-1	1-0	01/25/20
Texas Southern	1-0	0-0	1-0	11/19/19
Texas Tech	0-1	0-1	0-0	12/05/17
Towson	1-0	1-0	0-0	12/21/16
Troy	1-0	0-0	1-0	11/28/22
Tulsa	2-0	1-0	1-0	12/14/19
UC Davis	1-0	1-0	0-0	12/19/17
UC Irvine	2-0	2-0	0-0	12/02/17
UC Santa Barbara UNC Asheville	1-0 1-0	1-0 0-0	0-0	12/22/16
	1-0 1-1	0-0 0-0	1-0 1-1	12/21/22
UNC Greensboro	1-0	0-0	1-0	11/17/23
UNC Wilmington UNLV	7-2	7-2	0-0	<b>12/30/23</b> 02/27/19
UT Arlington	1-0	0-0	1-0	12/02/20
Utah	1-0	1-0	0-0	12/29/18
Utah State	7-2	7-2	0-0	03/02/19
Valparaiso	1-0	0-0	1-0	12/21/19
Vanderbilt	3-3	0-0	3-3	02/27/24
Vermont	2-0	1-0	1-0	03/17/16
Washington	1-0	1-0	0-0	12/11/16
West Virginia	1-0	0-0	1-0	01/29/22
Western Kentucky	0-1	0-0	0-1	12/07/19
Wichita State	0-1	0-1	0-0	12/22/15
Wyoming	5-1	5-1	0-0	02/16/19
Totals	220-91	110-34	110-57	
MIISSEI MAN VS	CUNEER	PENCES		

ı						
	MUSSELMA	N V	S. CONFERE	NCES	3	
	American Athletic	4-1	CAA	3-1	Ohio Valley	3-1
	American East	2-0	C-USA	4-1	Pac-12	6-1
	ACC	4-2	Horizon League	2-0	Patriot League	1-0
	Atlantic Sun	3-0	Ind./Non D-1	2-0	SEC	50-45
	Atlantic 10	4-0	lvy League	1-0	SoCon	3-1
	Big East	0-2	MAAC	1-1	Southland	2-0
	Big Sky	6-0	Mid-American	1-0	SWAC	4-0
	Big South	5-0	MEAC	0-0	Summit League	6-0
	Big Ten	2-0	Missouri Valley	8-2	Sun Belt	6-0
	Big 12	7-8	Mountain West	62-21	WCC	9-2
	Big West	5-2	Northeast	0-0	WAC	4-0

OVERALL:		BREAKDOWN	220-91
- AT ARKANSA	S	•••••	110-57
		71-1	
		18-3	
		21-1	
CONFERENC	E GAMES:		101-59
- AT ARKANSA	\S	•••••	47-41
Home:	63-19	31-1	4 at Arkansas
Away:	38-40	16-2	7 at Arkansas
VS RANKED TEA	MS: 14-27	AS RANKED TEAL - AT ARKANSAS Home:44 Away:1	M:82-28
- AT ARKANSAS	12-24	- AT ARKANSAS	44-15
Home:6-8	/ 6-8 at Ark	Home: 44	1-3 / 26-2 at Ark
Away:2-10	/ 2-9 at Ark	Away:1	5-11 / 3-5 at Ark
Neutral:6-9		Neutral:23	-14 / 15-9 at Ark
N		BY MONTH:	4 -4 4-4
		26-	
		24- 20-2	
		20- <i>2</i>	
		17-1	
		0-	
WHEN I FADI	NG AT HAI	FTIME:	170-15
at Arka	nsas		87-11
WHEN TRAIL	ING AT HAI	.FTIME:	46-75
at Arka	nsas		21-45
WHEN TIED			4-1
OUT-REBOUR	IDING OPP:		139-21
at Arka	nsas		69-11
BEING OUT-F	REBOUNDE	):	70-65
at Arka	nsas	••••••	
REBOUNDS A			11-4
WHEN SCOR	NG FIRST:	•••••	130-41
at Arka	nsas		64-25
WHEN OPPOR	NENT SCUR	ES FIRST:	9 <b>0-50</b> 46-32
ONE-POSSES	SION GAME	S:	30-19
at Arka OVERTIME G			15-11 <b>11-6</b>
at Arka	nsas		
GAMES DECI		PTS:	48-33
		O PTS:	
		9 PTS:	
at Arka	nsas		35-11
		PLUS PTS:	24-9
SHOOTING 5	O PERCENT	OR BETTER:	76-4
		THAN OPP:	
at Arka	nsas		94-9
		THAN OPP:	
SHOOTING P	CT. SAME A	S OPP:	1-1
OUT-SCORIN	G OPP BEN	CH:	0-0 112-21
	nsas		59-20
AUT-CCAPE	. AT HEER KI		99-60
OUT-SCORED at Arka	nsas		40 30
OUT-SCORED at Arka BENCH SCOR	nsas RING EVEN:		8-1
OUT-SCORED at Arka BENCH SCOR at Arka	nsas RING EVEN: nsas		<b>8-1</b> 4-1
OUT-SCORED at Arka BENCH SCOR at Arka MOST PO	INTS BY		8-1 4-1 IN TEAM

$\perp_{V}$		MIG DI A MUG	<u> </u>	11 7.11
	NOTE: MISSING SO	ME RESULTS FROM RAPID CITY	(CBA) AND FL	ORIDA (USBL)
42	Arkansas	Mississippi Valley State	11/25/20	W, 142-62
		Erie BayHawks	02/06/12	W, 138-107
35	LA D-Fenders	Stockton Kings	11/28/11	W, 135-103
35	Sacramento	Charlotte Bobcats	02/28/07	W, 135-120
35	Golden State	Orlando Magic	11/16/02	W, 135-92
33	Golden State	at Milwaukee Bucks	03/08/03	L, 133-138 (OT)
22	IA D-Fondore	Pio Crando Valloy Vinore		

127

127 Reno

12/29/06 04/08/03 01/30/12 12/01/10 Los Angeles Lakers L, 128-132 (OT) Sacramento Golden State W, 128-102 W, 127-87 W, 127-117 Utah Jazz **LA D-Fenders Canton Charge** Idaho Stampede Rio Grande Valley Vipers 004/20/11 L. 126-134

### DI VALD CVML MICHC.

<u>PLAY</u> EI	K	GAME HIGHS:
		MOST POINTS:
at Nevada:	45	Jordan Caroline at New Mexico 01/07/17
4	40	Jordan Caroline at Colorado St 02/06/19
3	37	D.J. Fenner vs UNLV 02/08/17
3	34	Marqueze Coleman at Hawai'i 11/16/15
3	33	Caleb Martin at Utah 12/29/18
3	32	Marcus Marshall at Wyoming 01/14/17
3	32	Marcus Marshall at Washington 12/11/16
3	32	Tyron Criswell vs Eastern Washington 03/21/16
3	30	4x
	42	Khalif Battle vs Missouri 02/24/24
4	41	Mason Jones vs Tulsa 12/14/19
	40	Mason Jones vs Auburn 02/04/20
	38	Mason Jones vs Miss State 02/15/20
	37	Mason Jones vs Tennessee 02/26/20
	36	Khalif Battle vs Vanderbilt 02/27/24
	36	Mason Jones vs LSU 03/04/20
	35	Tramon Mark vs Texas A&M 01/16/24
	34	Khalif Battle at Kentucky 03/02/24
	34	Tramon Mark vs North Carolina 11/24/23
	34 34	Mason Jones vs South Carolina 01/29/20
	33	Isaiah Joe at Ole Miss 01/11/20 Isaiah Joe vs Texas Southern 11/19/19
	32	2x LAST Keyon Menifield Jr. vs UNCW 12/30/23
	3 <b>2</b> 31	2x LAST Reyon Melinield 31. vs oncw 12/30/23 2x LAST Stanley Umude at Georgia 02/02/22
	30	5x LAST JD Notae vs Kentucky 02/26/22
		son Jones vs Rice 11/05/19
		Joe & Mason Jones vs TX A&M 01/04/20
		f Battle vs Missouri 02/24/20
		s Moody vs LSU 03/13/20
		tin Smith vs Colgate 03/19/21
		lif Battle vs Missouri 02/24/20
		LAST Khalif Battle at Kentucky 03/02/24
		mon Mark vs North Carolina 11/24/23
		n Jones vs Auburn 02/04/20
		loody (Bama, USC, TX A&M, LSU)
Soph: 34 Isaiah Jo	e at	Ole Miss 01/11/20

Junior: 41 Mason Jones vs Tulsa 12/14//19 Senior+: 42, Khalif Battle vs Missouri 02/24/20

	MO	IST FIELD GOALS MADE:
at Nevada:	17	Jordan Caroline at New Mexico 01/07/17
	13	Cody Martin vs Utah State 02/17/18
	12	Jordan Caroline at UNLV 02/25/17
	12	Cameron Oliver vs Eastern Washington 03/21/16
	12	D.J. Fenner v UNLV 02/08/17
at Arkansas:	14	Jimmy Whitt Jr. vs Vanderbilt 01/15/20
	13	Tramon Mark vs North Carolina 11/24/23
	12	Jalen Graham vs Florida 02/18/23
	12	Ricky Council IV vs Troy 11/28/22
	12	Stanley Umude at Georgia 02/02/22
	12	Mason Jones vs Auburn 02/04/20
	12	Mason Jones vs Tulsa 12/14/19
	12	Mason Jones vs Rice 11/05/19
	MO	OST 3-POINTERS MADE:

MACT FIELD AGALG MADE

	165	mason dones to face hyddyny
	MC	OST 3-POINTERS MADE:
at Nevada:	8	Marcus Marshall at UNLV 02/25/17
	7	6x
at Arkansas:	8	Mason Jones at Texas A&M 03/07/20
	7	Isaiah Joe at Ole Miss 01/11/20
	6	6x - LAST: Khalif Battle vs Missouri 02/24/2
	MO	ST FREE THROWS MADE:
at Nevada:	15	Marcus Marshall vs Boise State 02/22/17
	15	Marqueze Coleman vs UNLV 01/23/16

Marqueze Coleman at Hawai'i 11/16/15

	14	Jordan Caroline vs Rhode Island 11/13/17
	14	Marcus Marshall at Wyoming 01/14/17
nt Arkansas:	18	Mason Jones vs Miss State 02/15/20
	17	Khalif Battle at Kentcuky 03/02/24
	17	Tramon Mark vs Texas A&M 01/16/24
	16	Moses Moody vs Alabama 02/24/21
	10	
	15	Mason Jones vs South Carolina 01/29/20

		MOST REBOUNDS:
at Nevada:	24	Cameron Oliver vs Fresno State 02/1/16
	21	Cameron Oliver at UNLV 02/20/16
	17	Cameron Oliver vs Colorado State 03/04/17
at Arkansas:	17	Trevon Brazile vs Stanford (11/22/23)

Justin Smith vs Oral Roberts 12/20/20 Jaylin Williams vs Tennessee 02/19/22 Connor Vanover vs North Texas 11/28/20 Jaylin Williams vs New Mexico St 03/19/22

Jaylin Williams vs West Virginia 01/29/22 Jimmy Whitt Jr. vs LSU 03/04/20 Season Opener: 12 Trevon Brazile vs North Dakota State 11/07/22 SEC Opener: 6 Mason Jones vs Texas A&M 01/04/20 SEC Game: 16 Jaylin Williams vs Tennessee 02/19/22

SEC Tourney: 11 Jaylin Williams vs LSU 03/11/22 NCAA Tourney: 15 Jaylin Williams vs New Mexico St 03/19/22 Bud Walton: 17 Justin Smith vs Oral Roberts 12/20/20 Road Game: 14 Makhi Mitchell at Missouri 01/31/24

Neutral Site: 17 Trevon Brazile vs Stanford 11/22/23 Ranked Opp: 16 Jaylin Williams vs #16 Tennessee 02/19/22 Frosh: 10 (6x) last Jordan Walsh at South Carolina 02/04/23 Soph: 17 Trevon Brazile vs Stanford 11/22/23

Junior: 12 Mason Jones vs South Carolina 01/29/20 enior+: 17 Justin Smith vs Oral Roberts 12/20/20

	MOS	T OFFENSIVE REBOUNDS:
at Nevada:	11	AJ West at Pacific 11/21/15
	8	Cameron Oliver vs Fresno State 02/1/16
at Arkansas:	11	Justin Smith vs Oral Roberts 03/27/21
	10	Justin Smith vs Oral Roberts 12/12/20
	8	Trevon Brazile vs Stanford 11/22/23
	7	Trevon Brazile vs Memphis 11/23/23
	6	Au'Diese Toney vs Cincinnati 11/23/21
	6 6	Justin Smith vs UT Arlington 12/02/20
	0	Reggie Chaney at Missouri 02/08/20
		T DEFENSIVE REBOUNDS:
at Nevada:	16	Cameron Oliver vs Fresno State 02/1/16
	14	Cameron Oliver vs Colorado State 03/04/17
	14	Cameron Oliver at Wyoming 0/14/17
	13	Cameron Oliver vs Colorado State 03/11/17
	13	Cameron Oliver at Air Force 02/15/17
at Arkansas:	15	Jaylin Williams vs Tennessee 02/19/22
	15	Jaylin Williams vs West Virginia 01/29/22
	14 14	Makhi Mitchell vs UNCG 12/06/22 Connor Vanover vs North Texas 11/28/20
	14	Jimmy Whitt Jr. vs LSU 03/04/20
	13	Jaylin Williams vs New Mexico St 03/19/22
	13	Jaylin Williams at LSU 01/15/22
		MOST ASSISTS:
at Nevada:	11	Cody Martin vs BYU 11/06/18
	- 11	Cody Martin vs Colorado State 02/25/18
	11	Margueze Coleman vs Holy Names 11/30/15
	10	Cody Martin vs Little Rock 11/16/18
	10	Cody Martin vs Pacific 11/09/18
	10	Marcus Marshall vs Colorado State 03/04/17
at Arkansas:	11	Jalen Tate vs UCA 12/12/12
	10	Jalen Tate vs Georgia 01/09/21
	9	Mason Jones at Ole Miss 01/11/20
	8	EIGHT TIMES
C 0	7 !	LAST Davonte Davis vs Furman 12/04/23
		iah Joe vs Rice 11/05/19 Iarris vs Texas A&M 01/04/20

SEC Game: 10 Jalen Tate vs Georgia 01/09/21 SEC Tourney: 6 (2x) LAST Anthony Black vs Auburn 03/09/23 NCAA Tourney: 6 (2x) LAST JD Notae vs Gonzaga 03//24/22 Bud Walton: 11 Jalen Tate vs Central Arkansas 12/12/12 Road Game: 9 Mason Jones at Ole Miss 01/11/20 Neutral Site: 6 Jalen Tate vs Oral Roberts 03/27/21 Ranked Opp: 6 (3x) last El Ellis 11/29/23 Frosh: 8 (3x) Anthony Black vs Ole Miss, at TX A&M and vs UGA

Soph: 8 Davonte Davis vs Charlotte 12/07/21 Junior: 9 Mason Jones at Ole Miss 01/11/20 Senior+: 11 Jalen Tate vs Central Arkansas 12/12/12

**MOST STEALS:** at Nevada: Caleb Martin vs California Baptist 11/19/18 Jordan Caroline at San Diego St 02/12/17 Marqueze Coleman at New Mexico 12/30/15 5 at Arkansas: JD Notae vs New Mexico St 03/19/22

JD Notae vs Mercer 11/09/21 JD Notae vs Vanderbilt 01/04/22 Jaylin Williams vs Texas A&M 01/22/22 5 10x: last Anthony Black at Kentucky 02/07/23 Season Opener: 7 JD Notae vs Mercer 11/09/21 SEC Opener 3 Mason Jones vs Texas A&M 01/04/20 SEC Gamer 7 JD Notae vs Vanderbilt 01/04/21 SEC Tourney: 4 JD Notae vs LSU 03/11/22 & Davis vs LSU 03/13/20

NCAA Tourney: 8 JD Notae vs New Mexico St 03/019/22 Bud Walton: 7 JD Notae vs Mercer 11/09/21 Road Game: 5 (2x) last JD Notae at South Carolina

Neutral Site: 8 JD Notae vs New Mexico St 03/019/22 Ranked Opp: 4 Desi Sills vs Auburn 02/04/20 Frosh: 5 (2x) Anthony Black vs Ole Miss 01/21/23 / at UK 02/07/23

Soph: 6 Jaylin Williams vs Texas A&M 01/22/22 Junior: 5 (5x) Last Davonte Davis vs Bradley 12/17/22

Senior+: 8 JD Notae vs New Mexico St 03/019/22

	N	OST BLOCKED SHOTS:
at Nevada:	6	Cameron Oliver vs Morehead State 04/01/16
	5	7x
at Arkansas:	7	Makhel Mitchell vs Texas A&M 01/31/23
	6	Chandler Lawson vs Duke (1/29/23)
	6	Connor Vanover vs North Texas 11/28/200
	5	SEVEN TIMES
		Last: Chandler Lawson vs Stanford 11/22/23

Season Opener: 3 Connor Vanover vs Miss Valley 11/25/20 SEC Opener: 3 Jaylin Williams at Mississippi State 12/29/21 SEC Game: 7 Makhel Mitchell vs Texas A&M 01/31/23 SEC Tourney: 4 (3x) last Makhi Mitchell & A. Black vs TX A&M 03/10/23 NCAA Tourney: 3 Moses Moody vs Oral Roberts 03/27/21

Bud Walton: 6 (2x) last Chandler Lawson vs Duke (11/29/23) Road Game: 5 (2x) last Makhel Mitchell at Kentucky 02/07/23 Neutral Site: 5 (2x) last Chandler Lawson vs Stanford 11/22/23

Ranked Opp: 6 Chandler Lawson vs Duke (11/29/23) Frosh: 4 Jaylin Williams vs LSU 02/27/21 Soph: 6 Connor Vanover vs North Texas 11/28/20

Junior: 3 (4x) last Tramon Mark vs LSU 03/06/24 Senior+: 7 Makhel Mitchell vs Texas A&M 01/31/23

TEAM	GAME HIGHS:		M	OST FREE THROWS ATTEMPTED:
ILAM			at Nevada:	45 vs Morehead State 04/01/16
(A)	MOST POINTS:	111 110 70		44 vs Rhode Island 11/13/17 43 at Pacific 11/21/15
at Nevada:		W, 119-70 W, 110-87		42 vs Tulsa 11/22/18
	108 vs Holy Names 11/30/15	W, 108-57	at Arkansas	54 vs LSU 03/04/20
		W, 105-104 (OT) W. 104-77		<b>43</b> vs UNCW 12/30/23 43 vs Alabama 02/24/21
		w, 104-77 L, 103-104 (20T)		40 vs Texas A&M 01/16/24
	102 vs Fresno State 01/31/18	W, 102-92		40 vs South Carolina 01/29/20
		W, 101-75 W. 100-60	at Nevada:	EST FREE THROW PERCENTAGE: .929 (13-14) vs Loyola-Chicago 03/22/18
at Arkansas:		W, 100-60 W, 142-62	at Nevaua.	.929 (13-14) vs Edyold-Cilicago 03/22/16
	106 vs UNCW 12/30/23	W, 106-90		.900 (18-20) at Pacific 11/18/17
		<b>L, 111-102</b> W, 101-73	at Arkansas	1.000 (11-11) vs Duke 03/26/22 .964 (27-28) at Kentucky 03/02/24
		W, 100-75		.944 (17-18) vs Oklahoma 12/11/21
	MOST FIELD GOALS MADE:			.944 (17-18) at LSU 01/08/20 .929 (13-14) vs Mississippi State 02/02/21
at Nevada:	40 vs UMass 11/23/18 40 vs Fresno State 12/09/15			.923 (12-13) at South Carolina 03/02/21
	40 vs Holy Names 11/30/15			MOST REBOUNDS:
	38 vs San Jose State 0/09/19		at Nevada:	61 at Pacific 11/21/15
at Arkansas	38 vs UNLV 02/08/17 48 vs Mississippi Valley 11/25/20			60 vs Fresno Pacific 12/09/15 57 vs Fresno State 02/13/16
at minarisas	40 at Georgia 02/02/22			53 at UNLV 02/20/16
	40 vs Central Arkansas 12/01/21 40 vs Central Arkansas 12/12/20		at Arkanasa	50 vs San Jose State 12/28/16 58 Oral Roberts 12/20/20
M	IOST FIELD GOALS ATTEMPTE	·D•	at Arkansas	58 Oral Roberts 12/20/20 58 vs Mississippi Valley 11/25/20
at Nevada:	80 at UNLV 02/20/16			54 vs Lipscomb 12/05/20
	77 vs Colorado State 02/25/18			52 vs Stanford 11/22/23
	75 at New Mexico 01/07/17 74 3x last vs Wyoming 01/03/18		at Nevada:	MOST OFFENSIVE REBOUNDS: 25 at Pacific 11/21/15
at Arkansas	86 vs Mississippi Valley 11/25/20		at Nevaua.	19 vs Fresno Pacific 12/09/15
	77 vs Oral Roberts 12/20/20 <b>76 vs Stanford 11/22/23</b>			19 vs Fresno State 02/13/16
	<b>76 vs Stanford 11/22/23</b> 76 at LSU 01/13/21		at Arkansas	19 vs Florida 03/21/19 24 vs Oral Roberts 12/20/20
	76 vs Central Arkansas 12/12/20		at Ai valisas	21 vs Stanford 11/22/23
	BEST FIELD GOAL PERCENTAG	E:		21 at Alabama 02/12/22
at Nevada:	.615 (40-65) vs UMass 11/23/18 .597 (40-67) vs Fresno State 12/09/15			20 at Texas A&M 01/08/22 20 vs Mississippi Valley 11/25/20
	.597 (40-67) vs Holy Names 11/30/15			MOST DEFENSIVE REBOUNDS:
	.593 (32-54) at Utah State 02/17/18		at Nevada:	43 vs Fresno State 02/13/16
at Arkansas:	.589 (33-56) vs Fresno State 01/31/18 .638 (37-58) vs Georgia 02/21/23			42 vs San Jose State 12/28/16 41 vs Fresno Pacific 12/09/15
at /ii itarioas.	.627 (32-51) at Kentucky 02/07/23			40 vs Little Rock 11/16/18
	.627 (37-59) vs San Jose State 12/03/2 .608 (31-51) vs LSU 03/06/24	22	at Arkansas	44 vs Lipscomb 12/05/20
	.607 (37-61) vs Furman 12/04/23			<b>39</b> vs Gardner-Webb 11/10/23 39 vs UNCG 12/06/22
	.593 (35-59) vs Oklahoma 12/12/22			38 vs Mississippi Valley 11/25/20
at Nevada:	DST 3-POINT FIELD GOALS MA 17 at Pacific 11/18/17	NDE:		36 vs LSU 02/27/21 36 vs Valparaiso 12/21/19
at Nevaua.	17 at Pacific 11/18/17 15 vs Pacific 11/09/18			MOST ASSISTS:
	15 at Air Force 01/06/18		at Nevada:	29 vs Holy Names 11/30/15
	15 at Santa Clara 11/15/17 15 at New Mexico 01/07/17			27 at Santa Clara 11/15/17
at Arkansas	20 vs Mississippi Valley 11/25/20			25 vs Illinois State 11/29/17 25 at New Mexico 01/07/17
	15 at Georgia 02/02/22			24 vs UC Davis 12/19/17
	15 at South Carolina 03/02/21 14 at Texas A&M 03/07/20		at Arkansas	26 vs Georgia 02/21/23
	13 vs Gardner-Webb 11/13/21			26 vs Central Arkansas 12/12/20 26 vs Mississippi Valley 11/25/20
MOST	<b>3-POINT FIELD GOALS ATTEN</b>	MPTED:		23 at Georgia 02/02/22
at Nevada:	39 vs South Dakota State 12/15/18			23 vs Gardner-Webb 11/13/21 22 vs San Jose State 12/03/22
	37 at Fesno State 01/12/19 37 vs San Jose State 02/21/18			22 vs Central Arkansas 12/01/21
	34 vs San Jose State 01/09/19			22 at Vanderbilt 01/23/21
at Arkanasa	34 at Pacific 11/18/17		at Navadar	MOST STEALS: 15 vs San Jose State 01/09/19
at Arkansas	40 vs Mississippi Valley 11/25/20 34 vs Lipscomb 12/05/20		at Nevada:	15 vs San Jose State 01/09/19 15 vs Utah State 01/02/19
	33 at South Carolina 03/02/21			13 at New Mexico 12/30/15
	33 vs Southern 12/09/20 32 at Texas A&M 03/07/20		-6 A -1	12 vs New Mexico 01/28/17
RFST	3-POINT FIELD GOAL PERCEN	NTAGE:	at Arkansas	16 vs Bradley 12/17/22 16 vs Central Arkansas 12/01/21
at Nevada:	.600 (6-10) vs Morehead State 03/30			15 vs UNC Asheville 12/21/22
	.588 (10-17) at Fresno State 12/27/17			15 at Georgia Tech 11/25/19 14 vs South Dakota State 11/16/22
	.579 (11-19) vs Southern Illinois 12/22 .550 (11/20) vs Oakland 11/23/16	2/17		14 vs Texas A&M 01/22/22
at Arkansas	.667 (4-6) at Missouri 01/31/24			14 vs Auburn 02/04/20 14 vs Rice 11/05/19
	.667 (6-9) vs TCU 01/25/20	20		MOST BLOCKED SHOTS:
	.615 (8-13) vs San Jose State 12/03/2 .571 (12-21) vs Georgia 01/09/21	22	at Nevada:	11 at Oregon State 12/05/15
	.550 (11-20) vs Georgia 02/21/23			10 at Wyoming 01/20/16
	<b>MOST FREE THROWS MADE:</b>			10 vs Holy Names 11/30/15 9 vs UNLV 03/08/18
at Nevada:	39 vs Morehead State 04/01/16			9 VS UNLV 03/08/18 9 at New Mexico 01/07/17
	36 vs Rhode Island 11/13/17 35 vs Tulsa 11/22/18		at Arkansas	15 vs Gardner-Webb 11/10/23
	31 at Wyoming 01/14/17			13 vs Texas A&M 01/31/23 11 vs Texas A&M 03/10/23
at Arkansas	36 vs LSU 03/04/20			11 vs Alabama 02/24/21
	31 vs Texas A&M 01/16/24 33 vs UNCW 12/30/23			10 vs LSU 03/06/24
	29 vs Elon 12/21/21			10 vs Furman 12/04/23 10 vs Duke 11/29/23
	28 4x LAST vs Missouri 02/24/24			10 vs Elon 12/21/21
			l ———	10 vs Texas Southern 11/19/19

	T 22UM	AMS I	N THE I	NCAA/C	ONFER	NCF S	ATS	
	2015-16	2016-17	2017-18	2018-19	2019-20	2020-21	2021-22	2022-23
A-Turnover Ratio	232 / 9	13/1	2/1	15/1	140 / 4	103 / 2	110/4	208 / 11
Assists/Gm	220/9	32/1	27/2	75/3	226 / 10	80/4	116/7	192 / 8
Blocks/Gm	7/1	64/3	74 / 2	100 / 2	84/9	17/4	71/8	14/4
FG Pct	251 / 9	146 / 5	60/3	68 / 4	147 / 6	100 / 4	218 / 10	60/2
FG Pct Defense	28/2	120 / 7	140 / 4	42/3	169 / 12	70 / 5	58 / 4	94/7
FT Attempts	2/1	13 / 1	16 / 2	16 /1	8 / 2	5/1	1/1	17/3
FT Made	12/9	24 / 2 150 / /	1/19	17 / 1	3/1	2/1	1/1	30 / 4
FT Pct Fouls/Gm	43 / <b>2</b> 275 / 8	159 / 6 35 / 1	66/ <mark>2</mark> 95/1	167 / 6 126 / <b>3</b>	102 / 6 311 / 11	68 / 4	32 / 1 189 / 6	247 / 10 326 / 14
Def Reb/Gm	10/1	31/2	92/6	31/2	287 / 12	33/2	189 / 6 52 / <b>3</b>	162 / 5
Off Reb/Gm	76/2	132/3	255/7	205/6	325 / 14	44/8	107 / 11	149 / 12
Total Rebs/Gm	18/1	41/1	171 / 6	72 / 4	322 / 14	18/2	50 / 5	146 / 10
Reb Margin	4/2	72/1	232 / 81	97/3	342 / 14	56/3	89/6	110/6
Scoring Defense	177 / 5	151/6	191/6	55/1	185 / 9	189/8	145 / 9	1113/6
Scoring Margin	117 / 5	39/1	27/1	9/1	70 / 4	24/1	53/5	77/5
Scoring Offense	113 / 5	37/1	18/2	28/1	56/5	11/2	50/4	119 / 4
Steals/Gm	98/3	262 / 8	174/6	172/4	41/1	48/4	72/8	28/3
3 Pt FG Att	176 / 8	37/2	29/2	51/2	115/5	26/3	105/7	340 / 14
3 PT FG/Game	323 / 11	33 / 2	31/3	74/3	143 / 4	169 / 5	279 / 11	342 / 14
3 PT FG Pct	314 / 11	42/1	26/2	155 / 6	175 / 5	198 / 7	320 / 11	315 / 12
3 Pt FG Defense	59/2	18/2	20/1	113/3	1/1	174 / 9	125/11	40 / 5
Turnover Margin	184 / 5	169 / 7	22/2	22/1	9/1	58/2	40/4	68 / 4
Turnovers Forced	154 / 5	306 / 10	191/6	127 / 3	29/1	52 / 7	42/5	56/3
Turnovers/Gm	208 / 7	26/2	4/1	13/1	47/1	151 / 3	133 / 4	212 / 10
W-L Pct	93/3	1//1	1//1	1/1	89 / 5	1//2	36 / 4	108 / 8
		MOS	ST TU	JRNO	VERS	:		
at Nevada:	21	at Tex	kas Tec	h 12/05	/17			
	21 20		orehead esno Pa		03/30/10 1/09/15	D		
	20	at Sa	n Diego	State	03/11/16			
at Arkansas	21 21		ssouri ce 11/05		3			
	20	vs Sc	outh Da	kota St	ate 11/16	5/22		
	20 20		issouri nnesse					
	20		ıstin Pe					
			10ST					
at Nevada:	38 30		chita St w Mexi					
	30		w Mexi					
-1 A-l	28		ah Stat					
at Arkansas	33 32		ssouri ssouri					
	30	at Va	nderbi	It 01/14,				
	28 28		ouri 01/ xas A&I		7/20			
<u> </u>	NFN	IT (	GΔN	/F	HIG	HS	at A	rk):
POINTS	111	at Ke	entuck	v 03/0	2/24	115	at A	n/•
	99	at Ge	orgia 0	2/29/20	)			
	97 <b>95</b>		nderbil S <b>U 02/</b> 0		23			
	95 92		nnesse		14/24			
	92		U 01/13/		01/40	124		
FG MADE	<b>90</b> 38		<b>AST at</b> orgia 0		a 01/13, )	124		
I O MINDL	34	at Ke	entuck	y 03/0	2/24			
	<b>34</b>		<b>iburn (</b>		24			
	34 <b>33</b>		U 01/13/ •nnesse		114/24			
FG ATTEMPTS	80	vs Au	burn 0	2/08/22	2			
	76 76		xas A&I U 02/21		/23			
	<b>74</b>		xas A8		16/24			
EC DCT	73	vs Fu	rman 1	12/04/	23	to 02/11	:/20	
FG PCT		8 (30-5 <sup>.</sup> 5 (31-53			sippi Sta ton 11/22		/20	
	.574	1 (31-54	) vs	UConn	03/23/2	3		
3 DT MADE					ma 12/1	0/22		
3 PT MADE	17 15		rthern abama					
	15	at Au	burn 12	/30/20				
	14 13		ntucky			21		
3 PT ATT	13 39				na 12/11/ y 11/25/2			
	37	vs No	rthern	Iowa 11	/17/21	-		
	33 <b>32</b>		abama I <b>rman</b> 1					
	32		burn 0					
	32		ssouri (					

2 DT DOT	(47.40.10)
3 PT PCT	.667 (12-18) at Tennessee 03/05/22
	.600 (6-10) vs Mississippi State 02/11/23
	.591 (13-22) vs Oklahoma 12/11/21
	.556 (10-18) at Vanderbilt 01/14/23
ET MADE	.538 (14-26) at Kentucky 02/09/21
FT MADE	34 at Kentucky 03/02/24
	34 at Missouri 02/08/20
	30 at Missouri 01/18/23
	29 at Vanderbilt 01/14/23
FT ATTEMPTS	44 at Missouri 02/08/20
	42 at Kentucky 03/02/24
	40 at Missouri 01/18/23
	39 at Texas A&M 02/20/24
	39 vs Missouri 01/02/21
FT PCT	1.000 (13-13 at Ole Miss 01/26/22
	1.000 (14-14) vs Florida 02/16/21
	.962 (25-26) at Ole Miss 01/11/20
	.950 (19-20) vs Texas A&M 101/22/22
	.947 (18-19) vs LSU 03/02/22
REBOUNDS	60 vs Auburn 02/08/22
	53 at LSU 01/08/20
	52 at Missouri 02/08/20
	51 vs Missouri 01/02/21
OFF REB	24 vs Texas A&M 01/31/23
	24 vs Auburn 02/08/22
	23 at LSU 01/08/20
	22 vs LSU 03/02/22
DEF REB	41 vs Missouri 01/02/21
	37 at Georgia Tech 11/25/19
	36 vs Auburn 02/08/22
	35 2x - LAST: vs Auburn 01/06/24
ASSISTS	22 vs UConn 03/23/23
	20 vs South Carolina 01/20/24
	19 at Kentucky 03/02/24
	18 at Tennessee 02/28/23
	18 vs Texas A&M 03/12/22
	18 vs Oklahoma 12/11/21
	18 at Kentucky 02/09/21
	18 at Alabama 01/16/21
STEALS	13 at Missouri 01/18/23
	12 vs Auburn 03/09/23
	12 at Mississippi State 12/29/21
	12 at Alabama 01/16/21
	11 2x - LAST at Tennessee 02/28/23
BLOCKS	9 at Texas A&M 01/08/22
	9 vs Auburn 01/20/21
	9 at Tennessee 01/06/21
	7 3x - LAST: at Auburn 01/07/23
TURNOVERS	30 vs Fordham 11/11/22
	27 vs Bradlev 12/17/22
	27 vs Rice 11/05/19
	26 vs Mississippi State 02/02/21
FOULS	35 vs LSU 03/04/20
IOULU	33 vs South Carolina 01/29/20
	32 vs Alabama 02/24/21
	31 at Kentucky 02/07/23
	or at hemacky objoined

### ARK TEAM GAME LOWS (w/Muss):

AILLY I E		
FEWEST PTS		at Ole Miss 01/24/24
	51	vs Auburn 01/06/24
	53	vs New Mexico State 03/19/22
		at Texas A&M 02/15/23
		vs Kentucky 01/27/24
		at Tennessee 02/28/23
	57	at LSU 12/28/22
FEWEST FG		vs New Mexico State 03/19/22
		at Tennessee 02/11/20
		vs Auburn 01/06/24
		at Tennessee 02/28/23
		vs UNCG 12/06/22
		vs Tennessee 02/19/22
FEWEST FGA		vs North Texas 11/12/19
		vs Austin Peay 12/03/19
	48	vs Mississippi State 02/11/23
		at Tennessee 02/28/23
		at Tennessee 02/11/20
		5x LAST vs Oklahoma 12/09/23
LOWEST FG%		(14-51) vs New Mexico State 03/19/22
	.268 (	(19-71) vs Missouri 01/02/21
		(18-59) vs Tennessee 02/19/22
		(23-76) vs Stanford 11/22/23
		(15-49) at Tennessee 02/11/20
FEWEST 3PT FG		vs South Carolina 01/18/22
		vs Oral Roberts 03/27/21
	2	vs Florida 02/18/23
	2	vs Alabama 01/11/23
	2	at Auburn 01/07/23
		vs San Diego State 11/23/22
	2	vs Fordham 11/11/22
	2	vs Mississippi State 02/02/21
FEWEST 3 FGA		at Missouri 01/31/24
		at Kentucky 02/07/23
		vs Oral Roberts 03/27/21
		vs TCU 01/25/20
	10	2 I ACT -L AL-L 02/25/22

OWEST 3 PT%	.000 (0-11) vs South Carolina 01/18/22 .111 (1-9) vs Oral Roberts 03/27/21
	.125 (2-16) at Auburn 01/07/23
	.125 (2-16) vs Fordham 11/11/22 .118 (2-17) vs Mississippi State 02/02/21
	.116 (2-17) vs Mississippi state 02/02/21 .136 (3-22) vs Kansas State 11/22/21
EWEST FT	4 vs Lipscomb 12/16/23
	4 at Georgia 02/02/22 4 at Oklahoma State 01/30/21
	5 at LSU 12/28/22
EWEST FTA	6 at Mississippi State 01/22/20 7 at Georgia 02/02/22
EMESI LIA	7 at Georgia 02/02/22 7 at Oklahoma State 01/30/21
	8 vs Lipscomb 12/16/23
	8 at Ole Miss 01/26/22 8 vs Central Arkansas 12/12/20
OWEST FT%	.471 (8-17) vs Southern 12/09/20
	.500 (4-8) vs Lipscomb 12/16/23
	.500 (7-14) at Texas A&M 02/15/23 .500 (5-10) at LSU 12/28/22
	.500 (13-26) vs Central Arkansas 12/01/21
EWECT DEDC	.529 (9-17) vs Ole Miss 01/21/23
EWEST REBS	23 vs Missouri 02/22/20 24 vs North Texas 11/12/19
	24 at LSU 01/08/20
	25 vs Tennessee 02/14/24 25 vs Oklahoma 12/09/23
	25 vs Duke 03/26/22
	25 at Texas A&M 03/07/20
EWEST OFF REB	2 vs Missouri 02/22/20 3 vs Texas A&M 01/168/24
	3 vs New Mexico State 03/19/22
	3 at LSU 01/08/20
	3 at Georgia Tech 11/25/19 4 5x - LAST: vs LSU 03/06/24
EWEST DEF REB	15 vs UConn 03/23/23
	15 at Florida 02/18/20
	16 vs Tennessee 02/14/24 17 vs Oklahoma 12/10/22
	17 vs Duke 03/26/22
EWEST ASSISTS	4 vs Illinois 03/16/23)
	4 at Texas A&M 02/15/23 4 vs Troy 11/28/22
	6 vs North Carolina 11/24/23
	6 vs Stanford 11/22/23 6 at Alabama 02/25/23
	6 at Tennessee 02/11/20
EWEST STEALS	0 vs Texas Tech 03/21/21
	1 vs Texas A&M 01/16/24 2 vs Abilene Christian 12/21/23
	2 vs New Mexico State 03/19/22
	2 at Tennessee 01/06/21 3 at Ole Miss 01/24/24
	3 at Ole Miss 01/24/24 3 vs Old Dominion 11/13/23
	3 at Vanderbilt 01/14/23
EWEST BLOCKS	0 at Alabama 02/12/22
	1 at Kentucky 03/02/24 1 vs Vanderbilt 02/27/24
	1 vs New Mexico State 03/19/22
	1 vs Texas Tech 03/21/21 1 vs Georgia 01/09/21
	1 vs Georgia 01/09/21 1 vs Northern Kentucky 11/30/19
	1 vs South Carolina 01/29/20
	1 vs Mississippi State 02/15/20 1 at Florida 02/18/20
EWEST TO	4 vs Old Dominion 11/13/23
	5 vs Missouri 02/24/24
	5 vs South Carolina 01/20/24 5 vs New Mexico State 03/19/22
	5 vs Northern Iowa 11/17/21
	5 vs LSU 03/04/20
OULS	6 vs Mercer 11/09/21
	10 vs Southern 12/09.20 12 vs Old Dominion 11/13/23
	12 vs Florida 02/18/23
	12 vs Oklahoma 12/10/22 12 vs Mississippi Valley 11/25/20
	12 va miasissippi valley 11/23/20

### OPP GAME LOWS (w/Muss at ARK):

	= = UI U (II) III USS Ut AIRIR)
40	vs LSU 01/24/23
43	vs Missouri 01/12/22
43	vs Rice 11/05/19
43	vs North Texas 11/12/19
44	vs Southern 12/09/20
14	vs LSU 01/24/23
14	vs Missouri 01/12/22
15	vs Mississippi State 02/02/21
15	vs Lipscomb 12/05/20
16	vs Tennessee 02/19/22
16	vs Rice 11/05/19
44	vs Louisville 11/21/22
45	vs Bradley 12/17/22
45	vs Fordham 11/11/22
45	vs Texas A&M 01/04/20
46	at Florida 02/18/20
	43 43 44 14 15 15 16 16 44 45 45

LOWEST FG%	.254 (15-59)	vs Lipscomb 12/05/20 vs LSU 01/24/23
	.271 (16-59)	
	.286 (18-63)	vs Southern 12/09/20
FEWEST 3PT FG		vs Rice 11/05/19 s A&M 03/10/23
		01/24/23
		Miss 01/27/21 :hern 12/09/20
	2 9x - LA	ST: vs UNC Asheville 12/21/22
FEWEST 3 FGA		issippi State 02/15/20 <b>orn State 11/06/023</b>
		01/24/23
		s A&M 03/10/23 e 03/26/22
LOWEST 3 PT%	.063 (1-116)	vs Ole Miss 01/27/21
	.077 (1-13) .080 (2-25)	vs Southern 12/09/20 vs Rice 11/05/19
	.100 (1-10)	vs Texas A&M 03/10/23
	.111 (1-9)	vs LSU 01/24/23
	.111 (2-18) .118 (2-17)	vs San Diego State 11/23/22 vs North Texas 11/12/19
FEWEST FT		ama 02/24/21
		issippi Valley 11/25/20 <b>Dominion 11/13/23</b>
		12/21/21
FEWEST FTA		T vs Ole Miss 01/21/23 ama 02/24/21
	5 vs Old	Dominion 11/13/23
		issippi Valley 11/25/20 c <b>comb 12/16/23</b>
	9 vs Elon	12/21/21
LOWEST FT%	9 vs Okla .375 (3-8)	homa 12/10/22 vs Alabama 02/24/21
LOWESTITA	.462 (6-13)	vs Ole Miss 01/21/23
	.467 (7-15) .471 (8-17)	vs Central Arkansas 12/01/21 vs Auburn 02/08/22
	500 (6-12)	at LSIL12/28/22
	.500 (9-18) .500 (12-24)	vs UNC Asheville 12/21/22 vs South Carolina 01/18/22
	.500 (12 24)	vs LSU 02/27/21
FEWEST REBS	.500 (9-18) 19 vs Aubi	at Indiana 12/29/19 urn 03/09/23
LEMES! KEDS		101 03/09/23 10tte 12/01/21
		cer 11/09/21 ouri 01/18/23
		ouri 01/16/23 ouri 01/04/23
FEWEST OFF REBS		da 02/18/23
LEMEST OLL KEDS		flotte 12/01/21 cer 11/09/21
		issippi State 02/15/20
		derbilt 01/15/20 <b>IST: at LSU 02/03/24</b>
FEWEST DEF REBS		ırn 03/09/23 ouri 01/04/23
		ouri 01/04/23 souri 01/31/24
		ouri 01/18/23
		da 02/18/23 Hotte 12/01/21
FEWEST ASSISTS		sville 11/21/22 as A&M 01/16/24
		or 01/28/.23
		hern 12/09/20 IST: vs Missouri 02/24/24
FEWEST STEALS		derbilt 01/15/20
		th Carolina 01/20/24
		nont 03/19/22 innati 11/23/21
		ucky 02/09/21 01/08/20
FEWEST BLKS		03/06/24
		th Carolina 11/24/23 nford 11/22/23
		dner-Webb 11/10/23
		ham 11/11/22
		tra 12/18/21 gia 01/09/21
		rn 12/09/20
		h Texas 11/12/19 in Peay 12/03/19
EEWEST TO	1 20x L	AST: vs South Carolina 01/20/24
FEWEST TO		essee 01/06/21
	6 vs Vern	nont 03/19/22
		comb 12/05/20 <b>souri 02/24/24</b>
	8 vs UNC	W 12/30/23
		<b>ene Christian 12/21/23</b> or 01/28/.23
	8 at Aubi	ırn 01/07/23
FEWEST FOULS		02/27/21 essee 01/06/21
	12 vs Cent	ral Arkansas 12/12/20
		c <b>omb 12/16/23</b> ST: at Georgia 02/02/22



#### **MUSSELMAN MILESTONE COLLEGIATE WINS**

#### **OVERALL**

1	11/13/15	vs Coastal Carolina (Honolulu, Hawaii)	73-56
100	01/24/19	Colorado State (Reno, Nev.)	100-60
200	02/07/23	at Kentucky (Lexington, Ky.)	88-73

#### **AT ARKANSAS**

1	11/05/19	Rice (Fayetteville, Ark.)	91-43
50	11/23/21	vs Cincinnati (Kansas City, Mo.)	73-67
100	11/29/23	vs #7 Duke (Fayetteville, Ark.)	80-75

#### **MUSSELMAN PLAYERS OF NOTE CODY MARTIN**

• Charlotte Hornets (Free Agent) • 2019-pres.

2x All-Mountain West (2018 and 2019)

#### **CALEB MARTIN**

NEVADA

NEVADA

- · Hornets (2019 2nd Rd / 36th pick) · Heat 2021-pres.
- 2x First Team All-America (2018 and 2019)

#### **JORDAN CAROLINE**

**NEVADA NEVADA** 

**NEVADA** 

ARKANSAS

ARKANSAS

**ARKANSAS** 

**ARKANSAS** 

**ARKANSAS** 

**ARKANSAS** 

**ARKANSAS** 

Neutral:

• 3x First Team All-Mountain West (2018 and 2019)

#### **CAM OLIVER**

Rockets (2021 Free Agent)

Led Australian NBL in rebounding in 2020

#### **JALEN HARRIS**

• Toronto Raptors (2nd Rd / 59th pick) • 2020

**ISAIAH JOE** • 76ers (2nd Rd • 49th pick) 2020-22: Thunder 2022-pres.

**MASON JONES** ARKANSAS

• Rockets, 76ers, Lakers & Kings (2021 Free Agent)

· 2020 All-American & 2020 SEC Player of the Year ARKANSAS **MOSES MOODY** 

#### • Golden State Warriors (1st Rd •14th pick) • 2021

- 1st "one-and-done" in Arkansas history
- 2021 All-American & 2021 SEC Freshman of the Year

#### JD NOTAF

• 2021 6th Man of the Year • Bleacher Report's National & SEC

· 2022 All-American and consensus 1st team All-SEC

#### **STANLEY UMUDE**

• Detroit Pistons (2023 free agent)

#### **JAYLIN WILLIAMS**

• OKC Thunder (2nd Rd • 34th pick)

1st team All-SEC / Defensive All-SEC

### **ANTHONY BLACK**

• Orlando Magic (1st Rd • 6th pick)

### · 2nd team All-SEC / SEC All-Freshman Team

**NICK SMITH JR.** 

· Charlotte Hornets (1st Rd · 27th pick)

#### **JORDAN WALSH**

· Boston Celtics (2nd Rd · 38th pick)

#### **RICKY COUNCIL IV**

· Philadelphia 76ers (free agent)

2nd team All-SEC

### IN HIS FIRST EIGHT YEARS AS A **COLLEGIATE HEAD COACH**

- » Twice led the NCAA in FT Made (2016 & 2022)
- Led the NCAA in FT Attempts (2022)
- Led the NCAA in 3-pt FG Pct Defense (2020)
- Ranked 1st (4x) or 2nd (3x) seven times in the league in FT Made
- Ranked 1st (5x) or 2nd (2x) seven times in the league in FT Attempts
- 8x Ranked among NCAA top 25 in FT Atts AND 7x in FT Made
- 4x Led the league in Scoring Margin (2017, '18, '19, '21)
- 4x Led the league in Fewest Turnovers (2017, '18, '19, '20)
- 3x Led the league in Overall W-L Percentage (2017, '18, '19)
- 3x Led the league in Assist-To-TO Ratio (2017, '18, '19)
- » 3x In NCAA top 20 in 3PTFG% Defense (2017, '18, '20)

#### **OTHER TEAM HIGHLIGHTS**

- 2nd in the NCAA in Assist-To-TO Ratio (2018)
- 2nd in the NCAA in Total Rebounds (2016)
- 2nd in the NCAA in Free Throws Made (2021)
- 3rd in the NCAA in Total Blocked Shots (2016)
- » 4th in the NCAA in Rebound Margin (2016)
- » 4th in the NCAA in Fewest TO Per Gm (2018)

#### **PLAYER HIGHLIGHTS**

- No Players in the NBA in 8 yrs as college coach
   Ax Players led his league in 3-PT FG Made
- 3x Player led his league in points scored
- 4 All-Americans

(Caleb Martin 2x, Mason Jones. Moses Moody, JD Notae)

- » 21 All-Conference Honors
- 7 All-Defensive Team Honors
- » 3 Conference Newcomers of the Year
- 3 Conference 6th Man Award
- » 2 Conference Players of the Year
- » 2 Conference Freshman of the Year » 1 Conference Defensive Player of the Year

## **MUSSELMAN RECORD • POINTS SCORED**

Scoring Belo	ow 50 Points:	0-0
		~ ~
Home.	0-0	0-0 at Arkansas
Away.	0-0	0-0 at Arkansas
Neutral:	0-0	0-0 at Arkansas
Scorina 50-	59 Points:	1-16
- At Arkansas		1-8
Home:	0-3	0-2 at Arkansas
Away:	0-11	0-6 at Arkansas
Neutral:	1-2	0-6 at Arkansas 1-0 at Arkansas
Scoring 60-	69 Points:	25-30
- At Arkansas	, )	18-19
		11-6 at Arkansas
Away:	6-14	4-8 at Arkansas
Neutral:	5-8	2-5 at Arkansas
	79 Points:	78-30
- At Arkansas		24-5 at Arkansas
Home:	43-7	24-5 at Arkansas
		4-9 at Arkansas
		15-5 at Arkansas
Scoring 80-	89 Points:	72-9
<ul> <li>At Arkansas</li> </ul>	89 Points:	30-7
		21-1 at Arkansas
Away:	17-5	5-4 at Arkansas
Neutral:	11-3	4-2 at Arkansas
Scoring 90-	99 Points:	31-1
<ul> <li>At Arkansas</li> </ul>	·	16-0
		12-0 at Arkansas
		4-0 at Arkansas
		0-0 at Arkansas
Scoring 100	or More Points:	12-2
- At Arkansas		4-1
Home:	8-0	3-0 at Arkansas

.1-1 at Arkansas

0-0 at Arkansas

Neutral:

### **BEST WINNING PERCENTAGE**

active NCAA Division I head coaches (min 5 yrs • Division I wins - Thru Mar. 6

12 14	Mark Few, Gonzaga Bill Self, Kansas Brian Dutcher, San Diego St. John Calipari, Kentucky Darian DeVries, Drake Chris Jans, Mississippi State Tony Bennett, Virginia Thad Matta, Butler Bruce Pearle, Auburn Randy Bennett, Saint Mary's ERIC MUSSELMAN, ARKANSAS Tom Izzo, Michigan State Rick Pitino, St. John's Chris Beard, Ole Miss	712-141 794-245 173-55 812-259 147-54 183-68 431-167 471-185 658-263 531-215 <b>220-91</b> 705-292 729-302 257-108	.835 .764 .759 .758 .731 .729 .721 .718 .714 .712 . <b>707</b> .707	25 yrs 31 yrs 7 yrs 32 yrs 6 yrs 8 yrs 19 yrs 29 yrs 29 yrs 29 yrs 36 yrs 12 yrs	
14 15		257-108 232-98	.704 .703	12 yrs 10 yrs	



MUSS	<u>elman record • f</u>	POINTS ALLOWED
Opponent Sc	cores Below 50 Point	s: 12-0
- At Arkansas		10-0
Home:	10-0	9-0 at Arkansas
Away:	1-0	0-0 at Arkansas
Neutral:	1-0	1-0 at Arkansas
Opponent So	1-0 cores 50-59 Points:	40-1
- At Arkansas	•••••	22-0
Home:	28-1	17-0 at Arkansas
Awav:	9-0	3-0 at Arkansas
Neutral:	3-0	2-0 at Arkansas
Opponent So	3-0 cores 60-69 Points:	78-12
<ul> <li>At Arkansas</li> </ul>	•••••	34-6
Home:	47-1	22-1 at Arkansas
Away:	13-6	2-4 at Arkansas
Neutral:	18-5	10-1 at Arkansas
Opponent So	ores 70-79 Points:	66-32
<ul> <li>At Arkansas</li> </ul>	•••••	34-22
Home:	35-9	18-8 at Arkansas
	18-18	
Neutral:	13-5	8-3 at Arkansas
Opponent So	ores 80-89 Points:	21-29
<ul> <li>At Arkansas</li> </ul>	•••••	8-19
Home:	9-7	4-5 at Arkansas
	9-14	
Neutral:	3-8	0-/ at Arkansas
Opponent So	ores 90-99 Points:	3-11
<ul> <li>At Arkansas</li> </ul>	•••••	2-8
Home:	3-3	2-1 at Arkansas
Away:	0-6	0-6 at Arkansas
Neutral:	0-2	0-1 at Arkansas
Opponent So	ores 100 or More Po	ints: 1-3
<ul> <li>At Arkansas</li> </ul>	•••••	0-1
	0-0	
Away:	1-3	

0-0 at Arkansas



32 pts 10 reb

18 pts 10 reb

Including 2023-24, has TWO years of collegiate eligibility ... Graduated from Temple (Summer '23) - Adult & Organizational Development ... Pursuing a second undergraduate degree from Arkansas in Food, Health & Nutrition ... Born on June 24, 2000, in Hillside, N.J. ... Son of Gary & Daniella Battle ... Brother: Tyus played at Syracuse. Sister: GiGi

• In 2022-23, Battle averaged a team-best 17.9 points in 27 games, including 13 games with 20-plus points, and ranked 10th in the NCAA in FT%

IN THE RANKINGS NCAA FT Made 157 2nd 28th FT Att 183 2nd 44th FT% .858 6th 76th

_			9		p	
	LAST 4 GMS	FG	3PT	FT	PTS	REB
	• MIZZOU:	11-15	6-10	14-14	42	6
	<ul><li>VANDY:</li></ul>	9-17	4-10	14-17	36	6
	• @ UK:	8-16	1-4	17-18	34	8
	• LSU:	7-14	2-6	13-14	29	4
	• TOTALS:	35-52	13-30	58-63	141 *	24
		56.5%	43.3%	92.1%	35.2	6.0
	*- 141 pts over	· 4 games	is UA reco	ord, most in	SEC last 2	20 yrs

<b>CAREER DOUBLE-D</b>	OUBLES	(3)
SOPHOMORE (at Temple)		(3)
01/26/21 • TULSA	22 pts	11 reb
02/21/21 • SOUTH FLORIDA	32 pts	10 reb

03/11/21 • vs South Florida

- NAMED THE SEC PLAYER OF THE WEEK (FEB. 26) ... Helped the Razorbacks go 2-0 thanks. Battle had a career-high 42-point performance versus Missouri and scored 15 points in the win at Texas A&M. For the week, Battle averaged 28.5 points, 5.0 rebounds and was 23-of-24 from the free throw line.
- Has led the team in scoring 11x
- In 10 starts, scored double-figures 8x, including 6 straight (18 at MSU, 15 at A&M, career-high 42 vs MIZ, 36 vs Vandy, 34 at UK, 29 vs LSU)


#### 2023-24 HIGHLIGHTS

- ALCORN: Led the team in scoring with 21 points (5-of-9 FG 3-of-6 3PT 8-of-9 FT) and tied for the team lead at +23.
- GWU: Once again, led the team in scoring with 21 points (5-of-9 FG 3-of-4 3PT 8-of-10 FT).
- MEMPHIS: Led the team with 21 points, making 3-of-4 3-pointers and going 8-of-11 at the line.
- DUKE: Led the team with 21 points ... Added five rebounds and five assists ... Scored 15 of his 21 in the second half including 13 during a 16-3 run.
- FURMAN: Reached 1,000 career points, making his first shot attempt a 3-pointer at 16:07 in the first half ... Led the team in scoring with a season-high 25 points, making season highs in FG (7) and 3's (4) ... Scored 20 in the second half (5-of-8 FG; 3-of-5 3PT; 7-of-8 FT).
- OKLAHOMA: Led the team with 13 points, going 8-of-8 from the free throw line.
- ACU: Scored 18 points ... Had 14 second-half points, making 3-of-4 from deep, as Arkansas erased a seven-point halftime deficit ... Was +17 for the game.
- @ OLE MISS: Led the team with 11 points and tied for the team lead with four rebounds ... Added two assists.
- @ MIZZOU: Hit two of the Hogs' four 3's and added two assists and two steals.
- @ MISS STATE: Scored an SEC best 18 points, going 7-of-13 from the field and 4-of-6 at the line ... The 7 field goals made and 13 attempts not only were SEC bests, but tied his overall season bests as well ... Played 34:09.
- SEC PLAYER OF THE WEEK: averaged 28.5 points, 5.0 rebounds and was 23-of-24 from the free throw line ... @ TEXAS A&M: Was just 3-of-15 from the field but scored 15 points, going 9-of-10 at the line ... The 9 makes were a then season-high and the 10 attempts were a then SEC best ... Added two steals, tying a season high, and played a season-high 35:12 minutes ... Scored 10 of his 15 points in the first half ... Went 5-of-6 at the line inside the final 1:15 to secure the win . MIZZOU: Scored a career-high 42 points (the most by an SEC player this season, 2nd-most my a Hog in an SEC game and seventh-most by a Razorback all time ... Was 14-of-14 at the free throw line, the best effort in a league game ever by a Razorback ... Set career highs with 11 field goals made, 14 free throws made and 14 free throws attempted while tying a career-high with six 3-pointers made ... In the second half, scored 19 in a 24-10 run to put the Hogs up 11. In the run, he had back-to-back 3's to turn a 1-point Arkansas lead into a 7-point lead and capped the run with a 4-point play.
- VANDY: Led the team in points (36), rebounds (6), assists (3) and steals (3) ... Went 9-of-17 from the field and 4-of-10 from 3-point ... For the second-straight game hit a then career-high 14 free throws (on career-high 17 attempts) and with six rebounds ... Added a season-high three steals and tied an SEC high with three assists ... Played all 20 minutes of the second half, scoring 21 points (6-10 FG, 4-7 3PT, 5-5 FT) with all three of his assists ... With Arkansas down 16 with 5:54 left, scored 11 in a 27-13 run to trim the deficit to one.
- @ KENTUCKY: Led the team in points (34) and rebounds (8) ... Had career highs for free throws made (17) and attempts (18) both are the most by an SEC player this season ... The eight boards were season high and he played a season-high 39:21.

VUALIE DATTLE 2022-24 GAME STATS

• LSU: Led the team with 29 points - 19 in the second half - with a career-high three bocked shots

					HAL	.IF B	ALL	1-1	<u> 2023</u>	724	UA	W - C	<u> 11:1</u>	9										
Opponent	Date	GS	Min	FG	FGA	Pct	3FG	3A	Pct	FT	FTA	Pct	0	D	Tot	Avg	PF	FO	A	TO	Blk	StI	Pts	Avg
ALCORN	11/06/23		19	5	9	.556	3	6	.500	8	9	.889	1	2	3	3.0	3	0	2	3	0	0	21	21.0
GARDNER-WEBB	11/10/23		25	5	9	.556	3	4	.750	8	10	.800	0	4	4	3.5	1	0	1	0	0	0	21	21.0
OLD DOMINION	11/13/23		20	3	6	.500	2	3	.667	5	6	.833	0	2	2	3.0	2	0	1	1	0	0	13	18.3
UNC GREENSBORO	11/17/23		34	2	10	.200	1	6	.167	6	8	.750	0	6	6	3.8	3	0	2	2	0	0	11	16.5
vs Stanford	11/22/23		31	2	11	.182	1	4	.250	4	4	1.000	0	- 1	- 1	3.2	5	1	0	1	0	1	9	15.0
vs Memphis	11/23/23		30	5	8	.625	3	4	.750	8	11	.727	0	2	2	3.0	5	1	0	4	0	1	21	16.0
vs North Carolina	11/24/23		18	3	7	.429	0	3	.000	3	3	1.000	0	4	4	3.1	4	0	1	1	0	0	9	15.0
DUKE	11/29/23		31	5	13	.385	3	8	.375	8	11	.727	0	5	5	3.4	4	0	5	2	0	0	21	15.8
FURMAN	12/04/23		24	7	11	.636	4	7	.571	7	8	.875	0	- 1	- 1	3.1	3	0	1	0	0	1	25	16.8
vs Oklahoma	12/09/23		28	2	10	.200	1	4	.250	8	8	1.000	0	2	2	3.0	1	0	1	2	0	1	13	16.4
vs Lipscomb	12/16/23		11	1	5	.200	0	2	.000	0	0	.000	0	2	2	2.9	2	0	0	1	0	0	2	15.1
ABILENE CHRISTIAN	12/21/23		27	5	8	.625	3	4	.750	5	6	.833	0	4	4	3.0	3	0	0	3	0	1	18	15.3
UNCW	12/30/23		7	0	5	.000	0	2	.000	2	2	1.000	0	- 1	- 1	2.8	0	0	1	0	0	1	2	14.3
AUBURN	01/06/24		17	1	4	.250	0	1	.000	2	4	.500	0	2	2	2.8	1	0	0	1	1	0	4	13.6
at Georgia	01/10/24		24	1	8	.125	1	4	.250	0	0	.000	0	- 1	- 1	2.7	3	0	3	1	0	1	3	12.9
at Florida	01/13/24		2	0	2	.000	0	1	.000	0	0	.000	0	- 1	- 1	2.6	1	0	0	0	0	0	0	12.1
TEXAS A&M	01/16/24		DNP																					
SOUTH CAROLINA	01/20/24		5	1	3	.333	1	2	.500	0	0	.000	0	0	0	2.4	0	0	0	0	0	0	3	11.5
at Ole Miss	01/24/24	*	27	2	9	.222	1	5	.200	6	7	.857	1	3	4	2.5	1	0	2	1	1	0	11	11.5
KENTUCKY	01/27/24	*	34	3	10	.300	2	6	.333	3	4	.750	1	4	5	2.6	2	0	2	1	1	1	11	11.5
at Missouri	01/31/24	*	15	2	6	.333	2	2	1.000	0	0	.000	0	3	3	2.7	3	0	2	1	0	2	6	11.2
at LSU	02/03/24	*	9	0	3	.000	0	2	.000	0	0	.000	0	- 1	- 1	2.6	0	0	0	0	0	1	0	10.7
GEORGIA	02/10/24		3	0	- 1	.000	0	1	.000	0	0	.000	0	0	0	2.5	1	0	0	0	0	0	0	10.2
TENNESSEE	02/14/24		15	2	5	.400	1	3	.333	3	3	1.000	0	- 1	- 1	2.4		0	1	0	0	2	8	10.1
at Mississippi St.	02/17/24	*	34	7	13	.538	0	4	.000	4	6	.667	0	2	2	2.4	5	1	2	0	0	0	18	10.4
at Texas A&M	02/20/24	*	35	3	15	.200	0	3	.000	9	10	.900	1	3	4	2.4	4	0	2	1	0	2	15	10.6
MISSOURI	02/24/24	*	38	11	15	.733	6	10	.600	14	14	1.000	0	6	6	2.6	0	0	1	0	0	1	42	11.8
VANDERBILT	02/27/24	*	39	9	17	.529	4	10	.400	14	17	.824	1	5	6	2.7	3	0	3	6	0	3	36	12.7
at Kentucky	03/02/24	*	39	8	16	.500	1	4	.250	17	18	.944	2	6	8	2.9	4	0	1	0	0	2	34	13.5
LSU	03/06/24	*	34	7	14	.500	2	6	.333	13	14	.929	0	4	4	2.9	2	0	2	3	3	1	29	14.0
Totals		10	675	102	253	.403	45	121	.372	157	183	.858	7	78	85	2.9	68	3	36	35	6	22	406	14.0



- 9/1		-L( < 1 o )	4-14-1	NALB	1-(3-1-(3-1-)
• ) :	1117			MALE D	EOLO
DOINT	•				

vs Missouri (02/24/24) vs Missouri (02/24/24) Season: 42 Career: 42 vs Missouri (02/24/24)

FG MADE vs Missouri (02/24/24) vs Missouri (02/24/24) Season: Career: 11 vs Missouri (02/24/24) FG ATTEMPTED

at Kentucky (03/02/24) Season: vs South Florida (02/21/21) Career: 22 at Kentucky (03/02/24)

3-POINT FG MADE Season: 6 vs Missouri (02/24/24)

Career: 6 (2x) LAST vs Missouri (02/24/24) vs Missouri (02/24/24)

3-PT FG ATTEMPTS 10 (2x) LAST vs Vanderbilt (02/27/24) 14 at Tulsa (01/10/23) Career: 14 10 (2x) LAST vs Vanderbilt (02/27/24) FT MADE

at Kentucky (03/02/24) at Kentucky (03/02/24) at Kentucky (03/02/24) Career: 17

FT ATTEMPTED at Kentucky (03/02/24) Season: 18 **at Kentucky (03/02/24)** at Kentucky (03/02/24) Career: 18 REBOUNDS

at Kentucky (03/02/24) vs Tulsa (01/26/21) Season: Career: 11 at Kentucky (03/02/24) ASSISTS

Season: vs Duke (11/29/23) vs UMES (12/20/22) LAST vs Vanderbilt (02/27/24) Career: 3 (2x) STEALS

Season: 3 (2x) LAST at Kentucky (03/02/24)

Career: 4 (2x) LAST vs UMES (12/20/22) LAST at Kentucky (03/02/24) 3 (2x) **BLOCKED SHOTS** 

vs LSU (03/06/24) vs LSU (03/06/24) Season: Career: vs LSU (03/06/24) MINUTES

Season: 39:21 at Kentucky (03/02/24)

Career: 40:00 (3x) LAST vs Ole Miss (12/17/22) at Kentucky (03/02/24)

								1/1	/AL-11-	DALL	LE GA	4444	SIALE	<u> </u>	)										
Year	GP	GS	Min	Avg	FG	FGA	Pct	3FG	3FGA	Pct	FT	FTA	Pct	0ff	Def	Tot	Avg	PF	FO I	Ast	TO	Blk	Stl	Pts	Avg
2019-20 (Butler)	24	0	262	10.9	25	75	.333	13	43	.302	9	14	.643	0	25	25	1.0	32	0	13	18	0	10	72	3.0
2020-21 (Temple	) 11	4	346	31.5	51	146	.349	23	73	.315	40	50	.800	8	62	70	6.4	34	0	26	30	2	4	165	15.0
2021-22 (Temple	) * 7	7	223	31.9	50	93	.538	21	43	.488	29	36	.806	3	24	27	3.9	16	0	7	15	0	3	150	21.4
2022-23 (Temple	e) 27	8	869	32.2	155	378	.410	77	220	.350	97	108	.898	8	88	96	3.6	53	0	49	62	3	26	484	17.9
2023-24 (ARK)	29	10	675	23.3	102	253	.403	45	121	.372	157	183	.858	7	78	85	2.9	68	3	36	35	6	22	406	14.0
TOTAL	98	29	2375	24.2	383	945	.405	179	500	.358	332	391	.849	26	277	303	3.1	203	3	131	190	11	65	1277	13.0

VUALIE DATTI E CADEED STATISTICS

**G •** 6-1 • 150 • So. (3) || Flint, Mich. (PHHoenix (Arz.) Prep / Washington)

Pronounced: Men-EE-Field

Is a walkon for the 2023-24 season ... Has THREE years of collegiate eligibility remaining including this year ... Major: Communications ... Born on Feb. 23, 2003, in Beecher, Mich. ... Son of Keyon Menifield Sr. and Shamere Lundy • Brother: Keyonta. Sisters: Diondra and Serenity

- Played one season at Washington and was named the PAC-12 All-Freshman team ... His 1.87 assist-turnover ratio led all Pac-12 freshmen
- Missed the first 10 games ... Granted a waiver by the NCAA and became eligible to play starting the Dec. 16 game versus Lipscomb.

SEC PLAYER OF THE WEEK (Jan. 1) - scored a career-high 32 points in the win over UNCW.

- LIPSCOMB: Made his debut in a Razorback uniform at 11:46 in the first half ... Scored his first basket on an offensive put-back at 4:06 ... Added three rebounds and two assists with zero turnovers.
- ACU: Had 11 points and six rebounds ... Played all 20 minutes of the second half when he scored 11 points and had five rebounds to help Arkansas erase a seven-point halftime deficit ... Led the team with a +21 for the game.
- UNCW: Scored a career-high 32 points with five assists and four rebounds to be named SEC PLAYER OF THE WEEK ... Was 8-of-14 from the field (3-of-7 3PT) and with career-high in free throws made and attempts (13-of-17) ... 1 of 2 Razorbacks to have a plus/minus in double-digits at +17 in the 6-point win ... Scored 17 first-half points (5-of-7 FG • 2-of-3 3PT • 5-of-8 FT)..
- AUBURN: For the second straight game, led the team in scoring with 14 points while tying a career-high with four 3's made ... Added a team-high four assists.
- TEXAS A&M: Had two steals and a tied his career high with two blocked shots.
- @ MIZZOU: Scored 16 points, going 6-of-6 at the line, with three assists.
- GEORGIA: Tied for the team lead with 15 points and added four rebounds ... Scored 11 of his 15 in the second half ... Also tied for team lead with a +8.

		N	LAC	1 N	1-1/1	<u> 4145</u>	<u>n a</u>	/K. 2	<u>ULJ</u>	-24	UAL	<u> 11-12</u>	11/1	19									
Opponent	Date	GS Min	FG	FGA	Pct	3FG	3A	Pct	FT	FTA	Pct	0	D	Tot	Avg	PF	F0	A	TO	Blk	Stl	Pts	Avg
ALCORN	11/06/23																						
GARDNER-WEBB	11/10/23																						
OLD DOMINION	11/13/23																						
UNC GREENSBORO	11/17/23																						
vs Stanford	11/22/23																						
vs Memphis	11/23/23																						
vs North Carolina	11/24/23																						
DUKE	11/29/23																						
FURMAN	12/04/23																						
vs Oklahoma	12/09/23																						
vs Lipscomb	12/16/23	19	1	3	.333	0	- 1	.000	0	0	.000	1	2	3	3.0	3	0	2	0	0	0	2	2.0
ABILENE CHRISTIAN	12/21/23	28	4	8	.500	0	3	.000	3	4	.750	1	5	6	4.5	1	0	2	4	0	0	11	6.5
UNCW	12/30/23	* 35	8	14	.571	3	7	.429	13	17	.765	1	3	4	4.3	0	0	5	3	0	0	32	15.0
AUBURN	01/06/24	* 32	5	15	.333	4	9	.444	0	3	.000	0	3	3	4.0	0	0	4	2	0	1	14	14.8
at Georgia	01/10/24	* 15	0	5	.000	0	2	.000	0	0	.000	0	0	0	3.2	1	0	1	1	0	1	0	11.8
at Florida	01/13/24	3	0	- 1	.000	0	0	.000	0	0	.000	0	0	0	2.7	0	0	0	0	0	0	0	9.8
TEXAS A&M	01/16/24	12	1	4	.250	1	2	.500	0	0	.000	0	1	1	2.4	4	0	2	0	2	1	3	8.9
SOUTH CAROLINA	01/20/24	2	1	2	.500	0	1	.000	0	0	.000	0	0	0	2.1	0	0	0	0	0	0	2	8.0
at Ole Miss	01/24/24	* 24	3	10	.300	1	3	.333	0	0	.000	0	1	- 1	2.0	1	0	- 1	1	0	1	7	7.9
KENTUCKY	01/27/24	DNP																					
at Missouri	01/31/24	32	4	11	.364	2	3	.667	6	6	1.000	0	2	2	2.0	0	0	3	1	0	0	16	8.7
at LSU	02/03/24	21	1	5	.200	0	2	.000	2	3	.667	0	1	- 1	1.9	1	0	1	2	0	0	4	8.3
GEORGIA	02/10/24	30	6	11	.545	1	5	.200	2	2	1.000	1	3	4	2.1	3	0	1	5	- 1	1	15	8.8
TENNESSEE	02/14/24	14	2	7	.286	1	3	.333	0	0	.000	0	4	4	2.2	3	0	0	2	- 1	0	5	8.5
at Mississippi St.	02/17/24	4	0	0	.000	0	0	.000	0	0	.000	0	0	0	2.1	0	0	0	0	0	0	0	7.9
at Texas A&M	02/20/24	DNP-Inj																					
MISSOURI	02/24/24	DNP-Inj																					
VANDERBILT	02/27/24	DNP																					
at Kentucky	03/02/24	DNP																					
LSU	03/06/24	DNP																					
Totals		4 271	36	96	.375	13	41	.317	26	35	.743	4	25	29	2.1	17	0	22	21	4	5	111	7.9

KEVON MENIEIEI D. ID. 2022-24 GAME STATS



M	137	ΠЭ	ы	D	$\mathbf{S}$	23:	SON	м	LR	ESTS	ı

POINT	S	
Season:	32	vs UNC Wilmington (12/30/23)
Career:	32	vs UNC Wilmington (12/30/23)
SEC.	16	at Missouri (01/31/24)

#### FG MADE

Season:	8	vs UNC Wilmington (12/30/23)
Career:	11	vs Oregon (02/15/23)
SEC.	5	vs Auhurn (01/06/24)

#### **FG ATTEMPTED**

1	3-POII	NT FG	MADE
	SEC:	15	vs Auburn (01/06/24)
1	Career:	21	vs North Florida (11/11/22)
i	season:	IJ	VS AUDUFN (UI/Ub/24)

#### vs Auburn (01/06/24) Season: 4 Career: 4 (3x) LAST vs Auburn (01/06/24) SEC: 4 vs Auburn (01/06/24)

020.		10 11404111 (01/00/21/
3-PT	FG	ATTEMPTS
Season:	9	vs Auburn (01/06/24)
Career:	9	vs Auburn (01/06/24)
SEC:	9	vs Auburn (01/06/24)

Season:	13	vs UNC Wilmington (12/30/23)
Career:	13	vs UNC Wilmington (12/30/23)
SEC:	6	at Missouri (01/31/24)

#### FT ATTEMPTED

Season:	17	vs UNC Wilmington (12/30/23)
Career:	17	vs UNC Wilmington (12/30/23)
SEC:	6	at Missouri (01/31/24)

### REBOUNDS

Season:	6	vs Abilene Christian (12/21/23)
Career:	8	vs Oregon State (02/18/23)
SEC:	4 (2x)	LAST vs Tennessee (02/14/24)

#### ASSISTS

eason:	5	vs UNC Wilmington (12/30/23)
areer:	8	at Arizona State (01/08/23)
EC:	4	vs Auburn (01/06/24)
TEAL	.s	

#### Sī

Season:	1 (3x)	LAST vs Texas A&M (01/16/24)
Career:	4	vs Stanford (01/12/23)
SEC:	1 (3x)	LAST vs Georgia (02/10/24)

#### BLOCKED SHOTS

Season:		vs Texas A&M 01/16/24
Career:	2 (2x)	LAST vs Texas A&M (01/16/24)
SEC:	2	vs Texas A&M 01/16/24
MINUT	TES	

Season:		vs UNC Wilmington (12/30/23)
Career:	42:49	vs Oregon (02/15/23)
SEC:	31:17	vs Auburn (01/06/24)

								KEY	ON M	ENIFIE	LD C	AREE	R STAT	ISTIC	S										
Year																									
2022-23 (WASH	) 32	21	918	28.7	121	295	.410	35	106	.330	44	63	.698	23	69	92	2.9	40	0	99	53	7	36	321	10.0
2023-24 (ARK)	14	4	271	19.4	36	96	.375	13	41	.317	26	35	.743	4	25	29	2.1	17	0	22	21	4	5	111	7.9
TOTAL	46	25	1189	25.8	157	391	.402	48	147	327	70	98	714	27	94	121	26	57	0	121	74	11	41	432	94

**SOPHOMORE (at ARK)** 

11/07/22 • NORTH DAKOTA STATE

11/16/22 • SOUTH DAKOTA STATE

R-SOPHOMORE (at ARK) 11/22/23 • vs Stanford

11/23/23 • vs Memphis

11/29/23 • DUKE

# - back-to-back games

Pronounced: Trev-In "Brazil"

13 pts

# 14 pts

# 13 pts

19 pts

Including 2023-24, has THREE years of collegiate eligibility ... Major: Communications ... Born on Jan. 7, 2003, in Springfield, Mo. ... The son of Phillip Brazile and Melissa Baldwin ... Siblings: Phillip Brazile II; Brittany Brazile; Reece Winn; Tamia Brazile; Mariah Fuller; Prince Fuller

- 1 of 50 on the Jersey Mike's Naismith Player of the Year Trophy Preseason Watch List
- •1 of 20 on the Karl Malone Power Forward of the Year Preseason Watch List
- 2023-24 First Team Preseason All-SEC by media and coaches
- SEC PLAYER OF THE WEEK (Dec. 4) for his performance vs Duke.
- Only played nine games in 2022-23 before suffering a season-ending knee injury

IN THE RANKINGS	No.	SEC
Blocks/gm	1.13	10th
Double-Doubles	3	13th
Blocked Shots	26	15th (

(Missed 8 gms)

- Has made 66 baskets this year .... 44 of the 63 have come by either dunks (25) or 3-pointers (19).
- Despite missing 8-plus games, Has led the Hogs in rebounding a team-best 11x

#### 2023-24 HIGHLIGHTS

- GWU: Had 5 blocked shots, led the team in rebounds (7) and scored 10 points (4-of-4 FG, 1-of-1 3PT).
- ODU: Blocked four shots and scored 11 points 10 in the second half as he hit 2-of-4 from deep
- STANFORD: Had a career-high 17 rebounds (career-high eight offensive) and recorded his third career double-double, adding a season-high 14 points ... Made a 3-pointer to start second OT ... Was 6-of-6 at the free throw line ... Played a career-high 45:52.
- MEMPHIS: For the second consecutive game, recorded a double-double with 13 points and 10 rebounds (seven offensive).
- DUKE: For the third time in four games, had a double-double with 19 points and 11 rebounds ... Was 6-of-9 FG, making a career-high four 3-pointers ... All 11 rebounds were on the defensive end ... Added two blocked shots ... Hit a key 3-pointer with 2:16 left to put the Hogs up 12 ... Was later named SEC Player of the
- UNCW: Just missed a double-double with 12 points and eight rebounds.
- AUBURN: Had 11 points (with three dunks) and led the team with seven rebounds and three blocked shots.
- TEXAS A&M: Tied career highs in both free throws made (6) and attempts (8).
- @ OLE MISS: Only played the first half (12:04) but still tied for the team lead with four rebounds for the game.
- VANDY: In his first full game back (8 game absence), led the team with six rebounds in just 16:40 played ... Had a blocked shot and a 3-pointer
- @ KENTUCKY: Only played 14;51 before fouling out, but scored eight points (4-of-5 FG) with a blocked shot.

Opponent	Date	GS	Min	FG	FGA	Pct	3FG	3A	Pct	FT	FTA	Pct	0	D	Tot	Avg	PF	F0	A	TO	Blk	Stl	Pts	Avg
ALCORN	11/06/23	*	22	4	5	.800	1	2	.500	4	4	1.000	1	5	6	6.0	0	0	0	1	0	1	13	13.0
GARDNER-WEBB	11/10/23	*	23	4	4 1	.000	1	1	1.000	1	2	.500	1	6	7	6.5	4	0	0	3	5	0	10	11.5
OLD DOMINION	11/13/23	*	30	3	7	.429	2	4	.500	3	6	.500	2	2	4	5.7	3	0	2	2	4	1	11	11.3
UNC GREENSBORO	11/17/23	*	29	3	6	.500	1	4	.250	2	2	1.000	2	7	9	6.5	3	0	0	2	2	1	9	10.8
vs Stanford	11/22/23	*	45	3	12	.250	2	5	.400	6	6	1.000	8	9	17	8.6	2	0	2	2	0	2	14	11.4
vs Memphis	11/23/23	*	39	5	10	.500	1	3	.333	2	2	1.000	7	3	10	8.8	4	0	1	3	0	2	13	11.7
vs North Carolina	11/24/23	*	21	0	4	.000	0	1	.000	0	0	.000	0	2	2	7.9	3	0	1	3	2	0	0	10.0
DUKE	11/29/23	*	37	6	9	.667	4	7	.571	3	6	.500	0	11	11	8.3	3	0	0	2	2	0	19	11.1
FURMAN	12/04/23	*	27	5	8	.625	2	3	.667	1	1	1.000	0	4	4	7.8	0	0	0	0	2	0	13	11.3
vs Oklahoma	12/09/23	*	15	0	2	.000	0	1	.000	0	0	.000	0	1	1	7.1	3	0	1	1	0	2	0	10.2
vs Lipscomb	12/16/23	*	24	3	7	.429	0	1	.000	0	1	.000	2	4	6	7.0	0	0	1	2	1	0	6	9.8
ABILÈNE CHRISTIAN	12/21/23	*	15	3	6	.500	1	2	.500	1	2	.500	2	2	4	6.8	1	0	0	2	1	1	8	9.7
UNCW	12/30/23	*	33	5	8	.625	0	1	.000	2	3	.667	2	6	8	6.8	5	1	1	1	0	0	12	9.8
AUBURN	01/06/24	*	33	5	9	.556	1	5	.200	0	0	.000	1	6	7	6.9	1	0	0	1	3	0	11	9.9
at Georgia	01/10/24	*	33	3	7	.429	1	4	.250	2	4	.500	3	3	6	6.8	3	0	0	3	0	0	9	9.9
at Florida	01/13/24	*	26	3	10	.300	1	4	.250	0	0	.000	1	6	7	6.8	1	0	1	3	0	2	7	9.7
TEXAS A&M	01/16/24	*	34	1	5	.200	0	2	.000	6	8	.750	0	5	5	6.7	2	0	0	1	1	0	8	9.6
SOUTH CAROLINA	01/20/24	*	25	1	3	.333	0	1	.000	1	2	.500	0	6	6	6.7	1	0	0	0	1	1	3	9.2
at Ole Miss	01/24/24		12	0	1	.000	0	1	.000	3	4	.750	1	3	4	6.5	0	0	0	3	0	1	3	8.9
KENTUCKY	01/27/24		P-Inj																					
at Missouri	01/31/24	DNI	P-Inj																					
at LSU	02/03/24	DNI	P-Inj																					
GEORGIA	02/10/24		P-Inj																					
TENNESSEE	02/14/24		P-Inj																					
at Mississippi St.	02/17/24		P-Inj																					
at Texas A&M	02/20/24	DNI	P-Inj																					
MISSOURI	02/24/24		4	0		.000	0	0	.000	0	0	.000	0	0	0	6.2	1	0	0	0	0	0	0	8.5
VANDERBILT	02/27/24		17	2	3	.667	1	1_	1.000	2	4	.500	2	4	6	6.2	5	1	0	0	_1_	0	7	8.4
at Kentucky	03/02/24	*	15	4	5	.800	0	1	.000	0	0	.000	0	2	2	6.0	5	1	0	1	1	0	8	8.4
LSU	03/06/24	*	13	3	4	.750	0	1	.000	0	0	.000	1	0	1	5.8	3	0	1	0	0	0	6	8.3
Totals		20	572	66	135	.489	19	55	.345	39	57	.684	36	97	133	5.8	53	3	11	36	26	14	190	8.3

**TREVON BRAZILE 2023-24 GAME STATS** 



#### BRAZILE'S PERSONAL BESTS

LAST vs Auburn (01/06/24)

	_	ч.	-	_
PO	Ш	17	rs	,
•				. ~

vs Duke (11/29/23) vs San Jose State (12/03/22) Career: 23

11 (2x) FG MADE

vs Duke (11/29/23) vs San Jose State (12/03/22) Career: 8 LAST vs Auburn (01/06/24)

FG ATTEMPTED

 Season:
 12
 vs Stanford (11/22/23)

 Career:
 14 (2x)
 LAST vs San Diego St (11/23/22)

 SEC:
 9 (2x)
 LAST vs Auburn (01/06/24)

3-POINT FG MADE

vs Duke (11/29/23)

Career: 4 vs Duke (11/29/23) LAST vs Vanderbilt (02/27/24)

3-PT FG ATTEMPTS

vs Duke (11/29/23) vs San Diego State (11/23/22) Career: 8

vs Auburn (01/06/24

FT MADE

Season: 6 (2x) LAST vs Teas A&M (01/16/24) Career: 6 (3x) LAST vs Texas A&M (01/16/24)
SEC: 6 vs Texas A&M (01/16/24)

FT ATTEMPTED

8 vs Texas A&M (01/16/21) 8 (2x) LAST vs Texas A&M (01/16/24) SEC:

vs Texas A&M (01/16/24)

REBOUNDS

vs Stanford (11/22/23) vs Stanford (11/22/23) Season: 17 Career: 17 vs Georgia (03/05/22)

ASSISTS

LAST vs Stanford (11/22/23) vs Alabama (01/08/22) vs Alabama (01/08/22) 2 (2x) Season: Career: 3

STEALS

Season: 2 (3x) LAST vs Oklahoma (12/09/23)

Career: 2 (8x) LAST vs Oklahoma (12/09/23)

vs Texas A&M (01/15/22) **BLOCKED SHOTS** 

vs Gardner-Webb (11/10/23) vs Illinois (12/22/21) Season: 5 Career: 6 4 (2x) vs Georgia (03/05/22)

MINUTES

Season: 45:52 vs Stanford (11/22/23) **Career:** 45:52 vs Stanford (11/22/23) SEC: 34:20 vs Texas A&M (01/16/24)

								TRE	VON	BRAZ	ILE CA	सिववः	STAT	ISTIC	S										
Year	GP	GS	Min	Avg	FG	FGA	Pct	3FG	3FGA	Pct	FT	FTA	Pct	0ff	Def	Tot	Avg	PF F	0	Ast	TO	Blk	Stl	Pts	Avg
2021-22 (MIZZOL	J) 24	22	507	21.1	57	105	.543	10	31	.323	27	46	.587	28	92	120	5.0	30	0	18	27	46	10	151	6.3
2022-23 (ARK)	* 9	0	243	27.0	37	77	.481	11	29	.379	21	31	.677	9	45	54	6.0	23	1	9	20	11	9	106	11.8
2023-24 (ARK)	23	20	572	24.9	66	135	.489	19	55	.345	39	57	.684	36	97	133	5.8	53	3	11	36	26	14	190	8.3
TOTAL	56	42	1322	23.6	160	317	.505	40	115	.348	87	134	.649	73	234	307	5.5	106	4	38	83	83	24	447	8.0



G • 6-3 • 180 • Grad. Sr. (1) • Durham, N.C. (Quality Education Acad. / Louisville)

The 2023-24 season is his final year of eligibility ... Graduated from Louisville (Spring '23) - Sport Management ... Pursuing a second undergraduate degree from Arkansas in Arts & Sciences ... Born on Dec. 18, 1999, in Durham, N.C. • Son of Elbert Ellis, Jr. and Tasha McArthur ... Dad (Elbert) was a six-time All-American track athlete at Pitt. Brothers: Deon McArthur, Mannie Ellis & Jeremiah Ellis

- Scored 843 points in two seasons at Louisville, including 565 last season ... Played two seasons at Tallahassee CC, two at Louisville.
- · 2022-23 All-ACC Honorable Mention ... 2021-22 Runner-up for Sixth Man of the Year.
- Two-time JuCo All-American
- On the Department's Honor Roll (3.0-3.49 GPA) for Fall 2023.

### **CAREER DOUBLE-DOUBLES (1)**

SENIOR (at UofL) 12/14/22 • WESTERN KENTUCKY 30 pts 10 ast

- Needed 11 points to reach 1,000 for his career and scored 19 in the Vanderbilt game to crack the plateau ... Scored 1,000 NCAA Di points in his third year (2 years at Louisville and 1 at Arkansas) ... played his freshman and sophomore years at Tallahassee CC
- Tied a season-high with an SEC-high 19 versus Vanderbilt ... In his previous four games, scored a combined 20 points.

#### 2023-24 HIGHLIGHTS

- GWU: Grabbed a career-high six rebounds and scored 13 points.
- ODU: Led Arkansas with 17 points, scoring 15 in the second half on 6-of-8 shooting ... Finished with eight assists and ZERO turnovers.
- UNCG: Scored 19 points, all in the second half, going 7-of-8 at the line.
- MEMPHIS: Led the team with three assists
- DUKE: Led the team with six assists and had zero turnovers ... Played all 20 minutes of the second half and scored all nine of his points in the period with four of his assists
- TEXAS A&M: Returned to the starting lineup and scored 15 points while tying his career high with six rebounds, which also tied for the team lead) ... Scored 8 of his 15 over a 4-minute span (11:19 to 7:25) then, at 6:03, assisted on a Devo Davis 3-pointer for a 10-point lead.
- GEORGIA: Tied for the team lead in points (15), rebounds (5), assists (3) and steals (3) ... Played a season-high 37:24 ... His assists were a SEC-high and, after entering the game with four steals for the season, had a season-high three steals versus the Bulldogs ... Scored 10 of his 15 in the second half, going 4-of-6 from the field and 2-of-4 from 3-point while collecting all three of his steals ... After going down one, drained a 3-pointer with 1:42 left to put the Hogs back on top.
- @ MISS STATE: Led the team with four assists, which was also his best total in an SEC game.
- VANDY: Tied his season-high with an SEC-high 19 points (7-of-12 FG, 3-of-6 3PT) and tied for the team high with three assists ... Hit two free throw with 6:01 left to score his 1,000th career point ... Scored 15 of his 19 in the second half (5-of-7 FG, 3-of-5 3PT) ... After going down n 16 with 5:54 left, Ellis scored 9 (making three 3's) in a 27-13 run to trim the deficit to one.
- LSU: Scored 16 points, making 6-of-7 from the field and 2-of-2 from 3-point ... Tied career highs with six rebounds ... Tied a season high with three steals and tied an SEC season-high with four assists.

FL FILIS 2022-24 GAME STATE

					- 3	9 3 3	<u>LIS 4</u>	<u> 102</u>	<u> 3-24</u>	UA	WE	SIAL	9											
Opponent	Date	GS	Min	FG	FGA	Pct	3FG	3A	Pct	FT	FTA	Pct	0	D	Tot	Avg	PF	F0	A	TO	Blk	Stl	Pts	Avg
ALCORN	11/06/23	*	24	3	6	.500	1	4	.250	1	2	.500	0	0	0	0.0	2	0	4	3	0	1	8	8.0
GARDNER-WEBB	11/10/23	*	33	5	11	.455	1	3	.333	2	2	1.000	0	6	6	3.0	2	0	3	1	0	1	13	10.5
OLD DOMINION	11/13/23	*	34	7	11	.636	1	2	.500	2	4	.500	0	3	3	3.0	0	0	8	0	0	1	17	12.7
UNC GREENSBORO	11/17/23	*	30	5	10	.500	2	5	.400	7	8	.875	2	2	4	3.3	4	0	0	4	0	0	19	14.3
vs Stanford	11/22/23		6	0	4	.000	0	1	.000	0	0	.000	0	0	0	2.6	1	0	0	1	0	0	0	11.4
vs Memphis	11/23/23		13	0	3	.000	0	2	.000	0	0	.000	0	1	1	2.3	0	0	3	2	0	0	0	9.5
vs North Carolina	11/24/23		17	0	3	.000	0	1	.000	0	0	.000	0	2	2	2.3	0	0	0	0	1	0	0	8.1
DUKE	11/29/23	*	31	3	9	.333	0	2	.000	3	4	.750	0	3	3	2.4	1	0	6	0	1	0	9	8.3
FURMAN	12/04/23	*	11	1	4	.250	0	1	.000	1	2	.500	1	2	3	2.4	0	0	2	2	0	1	3	7.7
vs Oklahoma	12/09/23	*	8	1	4	.250	1	2	.500	2	2	1.000	0	0	0	2.2	0	0	0	2	0	0	5	7.4
vs Lipscomb	12/16/23		1	0	0	.000	0	0	.000	0	0	.000	0	0	0	2.0	0	0	0	0	0	0	0	6.7
ABILENE CHRISTIAN	12/21/23	*	4	0	1	.000	0	0	.000	0	0	.000	0	0	0	1.8	0	0	0	1	0	0	0	6.2
UNCW	12/30/23		10	1	3	.333	0	1	.000	2	2	1.000	0	2	2	1.8	1	0	0	0	0	0	4	6.0
AUBURN	01/06/24		7	0	2	.000	0	1	.000	0	0	.000	0	1	1	1.8	0	0	0	1	0	0	0	5.6
at Georgia	01/10/24		1	0	0	.000	0	0	.000	0	0	.000	0	0	0	1.7	0	0	0	0	0	0	0	5.2
at Florida	01/13/24		3	0	1	.000	0	0	.000	0	0	.000	0	0	0	1.6	1	0	0	0	0	0	0	4.9
TEXAS A&M	01/16/24	*	32	3	11	.273	1	3	.333	8	8	1.000	0	6	6	1.8	1	0	2	3	0	0	15	5.5
SOUTH CAROLINA	01/20/24	*	24	3	9	.333	1	2	.500	2	2	1.000	1	1	2	1.8	2	0	2	1	0	0	9	5.7
at Ole Miss	01/24/24		24	1	4	.250	0	2	.000	0	0	.000	1	2	3	1.9	0	0	1	2	0	0	2	5.5
KENTUCKY	01/27/24	*	32	3	10	.300	1	2	.500	0	0	.000	0	3	3	2.0	1	0	1	5	1	0	7	5.6
at Missouri	01/31/24		DNP																					
at LSU	02/03/24		DNP																					
GEORGIA	02/10/24	*	37	6	11	.545	3	6	.500	0	0	.000	0	5	5	2.1	1	0	3	1	0	3	15	6.0
TENNESSEE	02/14/24	*	20	2	5	.400	2	4	.500	0	0	.000	2	0	2	2.1	0	0	1	3	0	2	6	6.0
at Mississippi St.	02/17/24	*	35	3	6	.500	0	1	.000	2	4	.500	0	1	1	2.0	0	0	4	1	0	0	8	6.1
at Texas A&M	02/20/24	*	26	0	3	.000	0	1	.000	1	2	.500	0	1	1	2.0	3	0	1	1	0	0	1	5.9
MISSOURI	02/24/24	*	24	2	5	.400	0	3	.000	1	2	.500	0	0	0	1.9	5	1	1	2	0	1	5	5.8
VANDERBILT	02/27/24	*	36	7	12	.583	3	6	.500	2	2	1.000	0	3	3	2.0	1	0	3	2	0	1	19	6.3
at Kentucky	03/02/24	*	20	2	5	.400	0	0	.000	0	0	.000	0	0	0	1.9	0	0	2	1	0	1	4	6.3
LSU	03/06/24	*	32	6	7	.857	2	2	1.000	2	3	.667	0	6	6	2.0	0	0	4	3	1	3	16	6.6
Totals		19	575	64	160	.400	19	57	.333	38	49	.776	7	50	57	2.0	26	1	51	42	4	15	185	6.6



#### **ELLIS' PERSONAL BESTS**

OIN	TS	
	- 10	(2)

vs Vanderbilt (02/27/24) at Miami (FL) (02/11/23) Career: 33 vs Vanderbilt (02/27/24)

FG MADE

Season: 7 (2x) LAST vs Vanderbilt (02/27/24)

Career: 12 (2x) LAST at Miami (FL) (02/11/23) vs Vanderbilt (02/27/24)

#### FG ATTEMPTED

Season: 12 vs Vanderbilt (02/27/24)

Career: 20 (2x) LAST at Miami (FL) (02/11/23) vs Vanderbilt (02/27/24)

#### 3-POINT FG MADE

 Season:
 3 (2x)
 LAST vs Vanderbilt (02/27/24)

 Career:
 5
 vs North Carolina (02/01/22)

 SEC:
 3 (2x)
 LAST vs Vanderbilt (02/27/24)

#### 3-PT FG ATTEMPTS

Season: 6 (2x) LAST vs Vanderbilt (02/27/24)

Career: 11 (3x) LAST vs Appa State (11/15/22) LAST vs Vanderbilt (02/27/24) 6 (2x)

#### FT MADE

vs Texas A&M (01/16/24) at NC State (12/22/22) Career: 10 vs Texas A&M (01/16/24)

#### FT ATTEMPTED

Season: 8 (2x) LAST vs Texas A&M (01/16/24)
Career: 11 (2x) LAST at NC State (12/22/22) vs Texas A&M (01/16/24)

#### REBOUNDS

Season: 6 (2x) LAST vs Texas A&M (01/16/24)
Career: 6 (4x) LAST vs Texas A&M (01/16/24) vs Texas A&M (01/16/24)

#### ASSISTS

vs Old Dominion (11/13/23) **vs Western Kentucky (12/14/22)** LAST vs LSU (03/02/24) Season: Career: 10 4 (2x)

### STEALS

Season: 3 (2x)
Career: 4 LAST vs LSU (03/02/24) at Kentucky (12/31/22) 3 2x) LAST vs LSU (03/02/24)

#### BLOCKED SHOTS

Season: 1(3x) LAST vs Kentucky (01/27/24)
Career: 1(5x) LAST vs Kentucky (01/27/24) vs Kentucky (01/27/24)

#### MINUTES

 Season:
 37:24
 vs Georgia (02/10/24)

 Career:
 40:00 (4x) LAST at Clemson (01/11/23)

 SEC:
 37:24
 vs Georgia (02/10/24)

							EL	ELLE	S CAR	EER N	CAAI	DIVIS	ON I S	MATE	STIC:	\$									
Year	GP	GS	Min	Avg	FG	FGA	Pct	3FG	3FGA	Pct	FT	FTA	Pct	Off	Def	Tot	Avg	PF	F0	Ast	TO	Blk	Stl	Pts	Avg
2021-22 (UofL)	32	9	656	20.5	96	242	.397	41	114	.360	45	65	.692	6	55	61	1.9	47	0	51	45	0	12	278	8.7
2022-23 (UofL)	32	32	1150	35.9	189	461	.410	59	185	.319	128	158	.810	10	74	84	2.6	52	0	140	120	2	31	565	17.7
2023-24 (ARK)	28	19	575	20.5	64	160	.400	19	57	.333	38	49	.776	7	50	57	2.0	26	1	51	42	4	15	185	6.6
TOTAL	92	60	2381	25.9	349	863	.404	119	356	.334	211	272	.776	23	179	202	2.2	125	1	242	207	6	58	1028	11.2

10 reb

10 pts

16 pts 10 reb

**DOUBLE-DOUBLES (2)** 

12/06/22 • UNC GREENSBORO

01/11/23 • ALABAMA

G • 6-4 • 185 • Sr. (2) || Jacksonville, Ark. (Jacksonville, HS)

Including 2023-24, has TWO years of collegiate eligibility ... Major: Recreation & Sport Management ... Born on Sept. 24, 2001, in Jacksonville, Ark. ... The son Terrie Davis and grandson of Yvette Davis

2023-24 Preseason 2nd Team All-SEC by media and coaches.

• 2023 SEC All-Defensive Team selection ... 3x SEC Academic Honor Roll ... Department's Honor Roll (3.0-3.49 GPA)

THE ONLY RAZORBACK PLAY IN ARKANSAS' BACK-TO-BACK-TO-BACK SWEET 16 RUNS.

• Just the ninth Razorback to reach 900+ points, 400+ rebounds, 200+ assists & 100+ steals

• Joined Todd Day as the only Razorbacks with at least 1,000 pts, 500 rebs - 300 assists

**Davis** 1,098 pts 34th UA all-time list 522 rebs

309 assists 9th on the UA all-time assists list Dav 2.395 pts 319 assists

• All-time Rebounds among UA "GUARDS": 1,015 Sidney Moncrief • 673 Todd Day • 522 DAVONTE DAVIS (HogStats)

Davis' first 81 career games:

• Davis' last 45 games:

29-of-126 (.230) made 2+ 3's made in a Gm: 10x 54-of-156 (.346) made 2+ 3's made in a Gm: 15x

2023-24 HIGHLIGHTS

• ODU: Scored a season-high 16 points

• UNCG: Had a season-high six rebounds with a team best three assists.

• STANFORD: Played a career-high 45:14 ... Hit two free throws with six seconds left to force the first overtime ... Had a steal late in the first overtime, was fouled and gave Arkansas a 3-point lead with four seconds left ... Led the team with three assists and added six rebounds.

• MEMPHIS: ECLIPSED THE 1,000-POINT PLATEAU with a 3-pointer with 1.9 seconds left on the game ... Became the 46th Razorback to reach the milestone .. Finished with 15 points, going 3-of-7 from 3-point range.

• FURMAN: Had a "typical" Devo Davis game ... Was a team-best +15 ... Threatened a triple-double with 7 points, 8 assists (tying career high) and 10 rebounds (tying career high) with ZERO TURNOVERS in 37:37 minutes played.

• LIPSCOMB: Only scored four points, but hit a key jumper in the lane with 26 seconds left to provide what proved to be the final score (69-66).

• ACU: Only scored four points (4-of-4 FT) but Coach Muss bragged on his defense, especially when forced to play the "4" and guard the post ... Played all 20 minutes of the second half.

• UNCW: Stuffed the stat sheet with 14 points (making 3-of-5 3-pointers) with team highs in assists (6) and steals (3) while adding six rebounds ... 1 of 2 Hogs in double-digits in plus/minus with a team-best +21 in the 16-point win ... Down 4 in the first half, Davis made 3-straoght 3's over two minutes ... The last gave Arkansas a 1-point lead and the Hogs never trailed the rest of the game.

• TEXAS A&M: Led the team with a +10, scoring 7 points while tying for the team lead with six rebounds ... Did not commit a turnover in 32:37 played.


• SOUTH CAROLINA: GRABBED HIS 500TH CAREER REBOUND early in the second half.

• GEORGIA: Played 34:34 off the bench and tied for the team lead with a +8 ... Tied for the team lead with three assists ... Added four rebounds and two steals.

• TENNESSEE: Led the team with four assists ... His fourth helper gave him HIS 300TH CAREER ASSIST to put him in elite Razorback company.

• MIZZOU: Only scored eight points but lead the team in rebounds (9) and assists (6).

				D	<u>AVO</u>	NTE	DAV	/IS	<u> 2023</u>	-24	GA	ME S	3T.	TS										
Opponent	Date	GS	Min	FG	FGA	Pct	3FG	3A	Pct	FT	FTA	Pct	0	D	Tot	Avg	PF	F0	A	TO	Blk	Stl	Pts	Avg
ALCORN	11/06/23	*	24	2	5	.400	1	3	.333	0	0	.000	2	3	5	5.0	3	0	5	0	0	1	5	5.0
GARDNER-WEBB	11/10/23	*	22	2	8	.250	0	4	.000	0	0	.000	0	5	5	5.0	2	0	2	0	0	1	4	4.5
OLD DOMINION	11/13/23	*	37	6	11	.545	1	4	.250	3	6	.500	2	3	5	5.0	0	0	2	0	0	1	16	8.3
UNC GREENSBORO	11/17/23	*	40	4	11	.364	0	4	.000	2	2	1.000	2	4	6	5.3	1	0	3	0	0	0	10	8.8
vs Stanford	11/22/23	*	45	3	14	.214	1	4	.250	3	6	.500	0	6	6	5.4	4	0	3	5	0	1	10	9.0
vs Memphis	11/23/23	*	38	5	14	.357	3	7	.429	2	2	1.000	0	3	3	5.0	3		1	3	0	0	15	10.0
vs North Carolina	11/24/23	*	23	0	0	.000	0	0	.000	0	0	.000	0	1	1	4.4	3	0	0	1	0	0	0	8.6
DUKE	11/29/23	*	22	1	3	.333	0	1	.000	1	2	.500	1	2	3	4.3	0	0	2	2	0	1	3	7.9
FURMAN	12/04/23	*	38	2	5	.400	1	2	.500	2	2	1.000	1	9	10	4.9	4		8	0	0	0	7	7.8
vs Oklahoma	12/09/23	*	23	2	6	.333	0	1	.000	0	0	.000	3	1	4	4.8	3		0	0	0	1	4	7.4
vs Lipscomb	12/16/23	*	24	2	2	1.000	0	0	.000	0	0	.000	0	3	3	4.6	2		3	4	0	0	4	7.1
ABILÈNE CHRISTIAN	12/21/23	*	36	0	4	.000	0	0	.000	4	4	1.000	0	3	3	4.5	4		2	0	0	0	4	6.8
UNCW	12/30/23	*	36	5		.714	3	5	.600	1	2	.500	3	3	6	4.6	4		6	1_	0	3	14	7.4
AUBURN	01/06/24		25	0	4	.000	0	2	.000	2	2	1.000	0	1	1	4.4	3		1	2	0	0	2	7.0
at Georgia	01/10/24	*	32	3	6	.500	0	2	.000	1	1	1.000	1	5	6	4.5	4		0	1_	0	0	7	7.0
at Florida	01/13/24	*	12	0	1_	.000	0	0	.000	0	0	.000	0	0	0	4.2	2		0	0	0	0	0	6.6
TEXAS A&M	01/16/24	*	33	3	6	.500	1	3	.333	0	0	.000	1	5	6	4.3	4	0	1	0	0	0	7	6.6
SOUTH CAROLINA	01/20/24	*	34	3	13	.231	0	4	.000	2	2	1.000	0	3	3	4.2	1	0	1	0	0	1	8	6.7
at Ole Miss	01/24/24	*	7	0	1	.000	0	0	.000	0	0	.000	0	0	0	4.0	0	0	0	1_	0	0	0	6.3
KENTUCKY	01/27/24																							
at Missouri	01/31/24																							
at LSU	02/03/24																							
GEORGIA	02/10/24		35	1		1.000	1	1	1.000	1	2	.500	1	3	4	4.0	2		3	1	0	2	4	6.2
TENNESSEE	02/14/24	*	40	4	9	.444	0	2	.000	0	0	.000	1	2	3	4.0	3	0	4	0	0	2	8	6.3
at Mississippi St.	02/17/24	*	25	3	6	.500	2	3	.667	0	1	.000	0	0	0	3.8	3	0	0	1	0	0	8	6.4
at Texas A&M	02/20/24	*	7	0	0	.000	0	0	.000	0	0	.000	0	0	0	3.6	3		0	2	0	0	0	6.1
MISSOURI	02/24/24	*	34	2	8	.250	0	4	.000	4	4	1.000	2	7	9	3.8	4	0	6	2	_1_	_1_	8	6.2
VANDERBILT	02/27/24	*	13	0	3	.000	0	1	.000	0	0	.000	0	2	2	3.8	1	0	1	1_	0	0	0	5.9
at Kentucky	03/02/24		26	1	4	.250	0	1	.000	2	2	1.000	0	2	2	3.7	4	0	2	1	0	3	4	5.8
LSU	03/06/24		12	0	1	.000	0	1	.000	3	4	.750	0	1	1	3.6	0	0	0	2	0	1	3	5.7
Totals		23	743	54	153	.353	14	59	.237	33	44	.750	20	77	97	3.6	67	0	56	30	1	19	155	5.7



DAV	S'	PΕ	RS	ON/	AL B	<b>ESTS</b>	

POINTS vs Old Dominion (11/13/23) Season: 16 vs Oklahoma (12/11/21) Career: 26 vs Georgia (01/09/2

FG MADE vs Old Dominion (11/13/23 Season: Career: 9 (3x) LAST vs Kansas (03/18/23) vs Georgia (01/09/21)

**FG ATTEMPTED** 

14 (2x) LAST vs Memphis (11/23/23)
21 vs Oklahoma (12/11/21)
18 at LSU (12/28/22) Season: Career: 21

3-POINT FG MADE

LAST vs UNC Wilmington (12/30/23) Season: 3 (2x) Career: 4 (4x) LAST at Texas A&M (02/15/23) 4 (3x) LAST at Texas A&M (02/15/23)

**3-PT FG ATTEMPTS** vs Memphis (11/23/23) Season:

10 (2x) LAST at Texas A&M (02/15/23) Career: 10 (2x) LAST at Texas A&M (02/15/23)

FT MADE

LAST vs Stanford (11/22/23 3 (2x) Season: at Texas A&M (01/08/22) Career: at Texas A&M (01/08/22)

FT ATTEMPTED

LAST vs Stanford (11/22/23) Season: 6 (2x) Career: 10 at Texas A&M (01/08/22) at Texas A&M (01/08/22) 10

REBOUNDS

vs Furman (12/804/23) Season: 10 Career: 10 (4x) LAST vs Furman (12/04/23) 10 vs Alabama (01/11/23)

**ASSISTS** 

vs Furman (12/04/23) Season: 8 (2x) LAST vs Furman (12/04/23) Career: SFC: 7 (2x) LAST at Kentucky (02/07/23)

STEALS

vs UNC Wilmington (12/30/23) Season: Career: 5 (2x) LAST vs Bradley (12/17/22)

vs Auburn (02/08/22)

**BLOCKED SHOTS** Season:

Career: 2 vs Colgate (03/19/21) 1 (4x) LAST vs Alabama (01/11/23)

MINUTES

Season: 45:14 vs Stanford (11/22/23) 45:14 vs Stanford (11/22/23) Career: 40:00 (3x) LAST vs Tennessee (02/14/24)

								DA	VONT	E DAV	<u>is ca</u>	REER	<u>STATI</u>	STIC:	5										
Year	GP	GS	Min	Avg	FG	FGA	Pct	3FG	3FGA	Pct	FT	FTA	Pct	0ff	Def	Tot	Avg	PF	F0	Ast	TO	Blk	Stl	Pts	Avg
2020-21	30	17	716	23.9	109	229	.476	2	13	.154	34	45	.756	36	98	134	4.5	70	0	64	48	5	35	254	8.5
2021-22	37	14	1021	27.6	114	266	.429	20	74	.270	58	82	.707	42	96	138	3.7	95	1	102	67	0	35	306	8.3
2022-23	35	31	1157	33.1	144	347	.415	47	136	.346	46	64	.719	24	129	153	4.4	91	4	87	72	4	48	381	10.9
2023-24	27	23	743	27.5	54	153	.353	14	59	.237	33	44	.750	20	77	97	3.6	67	0	56	30	1	19	155	5.7
TOTAL	129	85	3637	28.2	421	995	.423	83	282	.294	171	235	.728	122	400	522	4.0	323	5	309	217	10	137	1096	8.5

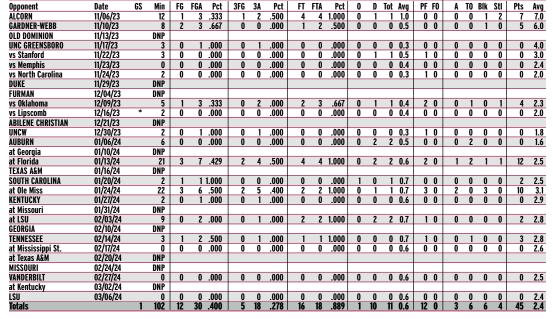


Including 2023-24, has THREE years of collegiate eligibility ... Major: Arts & Sciences ... Born on Nov. 17, 2003, in Morrilton, Ark. ... The son of Craig and Gail Pinion

- Made the Department's Honor Roll (3.0-3.49 GPA) for Fall 2022 and Fall 2023.
- · Set two Razorback records last season:
- ^ Most Free Throw Attempts in a Season without a miss (7-of-7)
- ^ Most Minutes Played in a season without a turnover (148).
- · Made his first 11 career free throw attempts (7-of-7 last year and his first four this tear) before missing his first attempt vs Gardner-Webb

#### 2023-24 HIGHLIGHTS

- ALCORN: Had a career-high two steals
- OKLAHOMA: Had a productive five minutes with four points, a rebound, a steal and was +8.
- LIPSCOMB: Earned his first career start.
- @ FLORIDA: Played a then season-high 21:30 and was praised for his effort in the loss .... Scored a season-high 12 points, making two 3-pointers and a career-high tying 4-of-4 at the line .... Added an assist, a steal and a blocked shot
- @ OLE MISS: Played a season-high 21"44 and scored in double digits for the second time for the season with 10 points (making two 3's) ... Had a career-high three blocked shots and had an SEC-high two assists.



JOSEPH PINION 2023-24 GAME STATS



#### PINION'S PERSONAL BESTS

PO	N	TS

Season: 12 at Florida (01/13/24) Career: 13 (2x) LAST vs Ole Miss (01/21/23) vs Ole Miss (01/21/

13 (2x) FG MADE

LAST at Ole Miss (01/24/24) Season: 3 (2x) vs Ole Miss (01/21/23) Career: vs Ole Miss (01/21/23)

#### **FG ATTEMPTED**

at Florida (01/13/24) Season: Career: 10 vs Ole Miss (01/21/23) vs Ole Miss (01/21/23)

#### 3-POINT FG MADE

LAST at Ole Miss (01/24/24) Season: 2 (2x) Career: 3 (2x) LAST vs Ole Miss (01/21/23) 3 (2x) LAST vs Ole Miss (01/21/23)

### 3-PT FG ATTEMPTS Season: 5 LAST at Ole Miss (01/24/24)

6 (2x) LAST vs Ole Miss (01/21/23) Career: 6 (2x) LAAST vs Ole Miss (01/21/23)

#### FT MADE

LAST at Florida (01/13/24) Season: 4(2x) Career: 4 (2x) LAST at Florida (01/13/23) SEC: 4 at Florida (01/13/24)

#### FT ATTEMPTED

Season: 4 (2x) **Career:** 4 (4x) LAST at Florida (01/13/24) LAST at Florida (01/13/23) at Florida (01/13/24)

#### REBOUNDS Season: 2 (2x)

LAST at Florida (01/13/24) Career: 5 vs Ole Miss (01/21/23) vs Ole Miss (01/21/23)

#### **ASSISTS**

at Ole Miss (01/24/24) Season: vs UNC Asheville (12/21/22) Career: at Ole Miss (01/24/24)

#### STEALS

vs Alcorn State (11/06/23) Season: vs Alcorn State (11/06/23) LAST at Florida (01/13/24) Career: 2 1(4x)

#### **BLOCKED SHOTS**

at Ole Miss (01/24/24) Season: Career: 3 at Ole Miss (01/24/24) at Ole Miss (01/24/24)

#### MINUTES

Season: 21:44 at Ole Miss (01/24/24) Career: 27:28 vs Missouri (01/04/23) 27:28 vs Missouri (01/04/23)

								JO	SEPH	PINIC	N CA	(रवव)	STATI	STICS	5										
Year	GP	GS	Min	Avg	FG	FGA	Pct	3FG	3FGA	Pct	FT	FTA	Pct	0ff	Def	Tot	Avg	PF	F0	Ast	TO	Blk	Stl	Pts	Avg
2022-23	24	0	144	6.0	21	45	.467	13	32	.406	7	7	1.000	4	11	15	0.6	20	0	3	0	1	6	62	2.6
2023-24	19	1	102	5.4	12	30	.400	5	18	.278	16	18	.889	1	10	11	0.6	12	0	3	6	6	4	45	2.4
TOTAL	45	1	250	5.6	33	77	.429	18	52	.346	23	25	.920	5	22	27	0.6	33	0	6	6	7	10	107	2.4

G • 6-2 • 180 • Fr. (4) || Little Rock, Ark. (Sunrise (Kan.) Christian Academy)

Including 2023-24, has FOUR years of collegiate eligibility ... Major: Arts & Sciences ... Born on July 2, 2005 in Memphis, Tenn. ... Son of Lenard and Shrepre Blocker ... Has twp brothers: Landren and Langsten

- The seventh-highest high school prospect Arkansas has been signed by ESPN (#1 overall) ... Was #24 nationally by Rivals
- Missed his first 11 3-pointers before making his first at Texas A&M ... Added another versus Missouri

#### 2023-24 HIGHLIGHTS

- STANFORD: Had a breakout game, providing a spark off the bench and offensive rebounding ... Led the team with three teams ... Scored his first collegiate points ... Grabbed two rebonds (both offensive).
- MEMPHIS: Earned his first career start and responded with nine points and season-high three rebounds (all offensive).
- UNC: Drew his second straight start and once again came away with three steals ... Turned in his first double-digit scoring effort with 11 points (5-of-6 FT) ... Had a steal and breakaway dunk to end the first half for a 3-point Razorback lead .. Had two rebounds (both offensive).
- DUKE: Scored nine points, making all three of his field goal attempts ... Added two steals and grabbed his first three defensive rebounds.
- FURMAN: Had season-high in rebounds (5), assists (5) and blocked shots (3) ... Led the team at +11 in the second half and he was 3-of-3 from the field with four assists and two blocked shots.
- @ FLORIDA: Led the team in scoring with a career-high 14 points (4-of7 FG and 6-of-10 FT) ... Added four rebounds, two steals and a blocked shot.
- @ **OLE MISS:** Led the team with three assists and added two rebounds and a blocked shot.
- @ MIZZOU: Drew the start and responded with nine points, going 2-of-2 from the field and 5-of-6 at the line, with three offensive rebounds.
- @ LSU: Was a team-best -4, playing 25:07 in the 21-pont loss ... Tied SEC highs with three assists, two steals and 10 free throw attempts.
- @ TEXAS A&M: Made his first career 3-pointer (entered the game 0-of-11) ... Added three rebounds (two offensive) with two assists and two steals ... Led the team with a +17 in 23:01 played.

				7.	-	11	-001	170	1-01-	9 1		- 1111	OLL	<u> </u>	'									
Opponent	Date	GS	Min	FG	FGA	Pct	3FG	3A	Pct	FT	FTA	Pct	0	D	Tot	Avg	PF	FO	A	T0	Blk	StI	Pts	Avg
ALCORN	11/06/23		10	0	1	.000	0	1	.000	0	0	.000	0	0	0	0.0	5	1	1	1	0	1	0	0.0
GARDNER-WEBB	11/10/23	DI	NP-III																					
OLD DOMINION	11/13/23		2	0	2	.000	0	1	.000	0	0	.000	0	0	0	0.0	0	0	0	0	0	0	0	0.0
UNC GREENSBORO	11/17/23		2	0	0	.000	0	0	.000	0	0	.000	0	0	0	0.0	0	0	0	0	0	0	0	0.0
vs Stanford	11/22/23		16	2	5	.400	0	0	.000	0	0	.000	2	0	2	0.5	1	0	0	0	0	3	4	1.0
vs Memphis	11/23/23	*	27	3	5	.600	0	0	.000	3	4	.750	3	0	3	1.0	4	0	1	0	0	0	9	2.6
vs North Carolina	11/24/23	*	28	3	6	.500	0	0	.000	5	6	.833	2	0	2	1.2	2	0	1	1	1	3	11	4.0
DUKE	11/29/23		22	3	3	1.000	0	0	.000	3	5	.600	0	3	3	1.4	3	0	1	4	0	2	9	4.7
FURMAN	12/04/23		24	4	5	.800	0	0	.000	1	4	.250	0	5	5	1.9	4	0	5	1	3	0	9	5.3
vs Oklahoma	12/09/23		18	2	3	.667	0	1	.000	3	4	.750	0	2	2	1.9	2	0	0	1	0	1	7	5.4
vs Lipscomb	12/16/23		20	1	3	.333	0	0	.000	0	1	.000	1	3	4	2.1	0	0	4	3	0	2	2	5.1
ABILENE CHRISTIAN	12/21/23		5	0	0	.000	0	0	.000	0	0	.000	0	0	0	1.9	0	0	1	0	0	0	0	4.6
UNCW	12/30/23		8	0	2	.000	0	1	.000	3	4	.750	1	1	2	1.9	4	0	1	0	0	0	3	4.5
AUBURN	01/06/24		2	0	0	.000	0	0	.000	0	0	.000	0	0	0	1.8	0	0	0	1	0	0	0	4.2
at Georgia	01/10/24		0	0	0	.000	0	0	.000	0	0	.000	0	0	0	1.6	1	0	0	0	0	0	0	3.9
at Florida	01/13/24		23	4	7	.571	0	1	.000	6	10	.600	2	2	4	1.8	2	0	1	1	1	2	14	4.5
TEXAS A&M	01/16/24		0	0	0	.000	0	0	.000	0	0	.000	0	0	0	1.7	0	0	0	0	0	0	0	4.3
SOUTH CAROLINA	01/20/24		18	0	2	.000	0	0	.000	0	0	.000	1	0	1	1.6	0	0	1	0	0	1	0	4.0
at Ole Miss	01/24/24		18	0	5	.000	0	1	.000	0	0	.000	0	2	2	1.7	1	0	3	0	1	0	0	3.8
KENTUCKY	01/27/24		5	1	3	.333	0	2	.000	0	0	.000	0	0	0	1.6	3	0	0	0	0	0	2	3.7
at Missouri	01/31/24	*	29	2	2	1.000	0	0	.000	5	6	.833	3	0	3	1.7	2	0	2	3	0	1	9	4.0
at LSU	02/03/24	*	26	2	6	.333	0	0	.000	5	10	.500	1	2	3	1.7	2	0	3	1	0	2	9	4.2
GEORGIA	02/10/24	*	7	1	2	.500	0	- 1	.000	0	0	.000	1	0	- 1	1.7	1	0	0	- 1	0	0	2	4.1
TENNESSEE	02/14/24		9	0	3	.000	0	0	.000	1	2	.500	0	0	0	1.6	0	0	0	0	0	1	1	4.0
at Mississippi St.	02/17/24		3	0	2	.000	0	2	.000	0	0	.000	0	0	0	1.5	2	0	0	0	0	0	0	3.8
at Texas A&M	02/20/24		23	2	5	.400	1	2	.500	0	0	.000	2	- 1	3	1.6	4	0	2	1	1	2	5	3.8
MISSOURI	02/24/24		10	1	3	.333	1	2	.500	1	2	.500	1	0	1	1.6	3	0	0	0	0	0	4	3.8
VANDERBILT	02/27/24		6	0	2	.000	0	2	.000	0	0	.000	1	0	1	1.6	0	0	0	1	0	0	0	3.7
at Kentucky	03/02/24		DNP																					
LSU	03/06/24		DNP																					
Totals		5	361	31	77	.403	2	17	.118	36	58	.621	21	21	42	1.6	46	1	27	20	7	21	100	3.7

LAYDEN BLOCKER 2023-24 GAME STATS



		R'S PERSONAL BESTS
POINT	_	
Career:	14	at Florida (01/13/24)
SEC:	14	at Florida (01/13/24)
FG MA		
Career:	4 (2x)	LAST at Florida (01/13/24)
SEC:	4	at Florida (01/13/24)
	TEMP1	
Career:	7	at Florida (01/13/24)
SEC:	7	at Florida (01/13/24)
	NT FG	
Career:	1 (2x)	
SEC:	1 (2x)	LAST vs Missouri (02/24/24)
		TEMPTS
Career:	2 (4x)	
SEC:	2 (4x)	LAST vs Missouri (02/24/24)
FT MA Career:	DE 6	at Florida (01/12/24)
SEC:	6	<b>at Florida (01/13/24)</b> at Florida (01/13/24)
	O TEMP1	
Career:		LAST at LSU (02/03/24)
SEC:	10 (2x)	at LSU (02/03/24)
REBOI	,	dt E30 (02/03/24)
Career:	5 5	vs Furman (12/04/23)
SEC:	4	at Florida (01/13/24)
ASSIS		dt Horida (Olyloy E 1)
Career:	5	vs Furman (12/04/23)
SEC:	3 (2x)	LAST at LSU (02/03/24)
STEAL		(,,,)
Career:	3 (2x)	LAST vs North Carolina (11/24/23)
SEC:	2 (3x)	LAST at Texas A&M (02/20/24)
	,	

Career:	3	vs Furman (12/04/23)
SEC:	1 (2x)	LAST at Texas A&M (02/20/24)
MINUT	TES .	
Career:	28:38	vs North Carolina (11/24/23)
SEC:	25:07	at LSU (02/03/24)

**BLOCKED SHOTS** 

								LAY	DEN E	BLOCK	KER C	AREE	R STAT	ISTIC	S										
Year	GP	GS	Min	Avg	FG	FGA	Pct	3FG	3FGA	Pct	FT	FTA	Pct	0ff	Def	Tot	Avg	PF	FO I	Ast	TO	Blk	Stl	Pts	Avg
2023-24	27	5	361	13.4	31	77	.403	2	17	118	36	58	621	21	21	42	16	46	1	27	20	7	21	100	37



F • 6-7 • 200 • Grad. Sr. (1) || Columbus, Ga. (Columbus HS / Southern Miss)

Pronounced: Duh-nah-SHAY

The 2023-24 season is his final year of collegiate eligibility ... Graduated from Southern Miss (Summer '23) - Liberal Studies ... Pursuing a second undergraduate degree from Arkansas in Arts & Sciences ... Born on May 29, 2000, in Columbus, Miss. ... Son of Desi and Denise Harris ... Brothers: Devontess & Desi Jr.

- Played three years at Southern Miss (82 games with 43 starts) and helped Southern Miss post a 28-5 record, win the Sun Belt regular-season title and earn an NIT berth in 2023
- · Was at Southwest Mississippi CC as a freshman but only payed two games before suffering an injury ... Only stayed at SW Mississippi for one semester before transferring to Southern Miss, where he took a medical
- On the Department's AD Honor Roll (3.5-3.99 GPA) for Fall 2023.

### **CAREER DOUBLE-DOUBLES (3)**

SENIOR (at Southern Miss)		(3)
01/26/23 • ARKANSAS STATE	11 pts	10 reb
02/24/23 • at Texas State	* 14 pts	10 reb
03/04/23 • vs South Alabama	* 18 pts	12 reb

#### \* - Consecutive games

#### 2023-24 HIGHLIGHTS

- ALCORN: Pulled down seven rebounds in 12 minutes played, going 3-of-6 from the line.
- @ OLE MISS: Recorded his first start as a Razorback and played a season-high 13:08 ... Scored two points and had a blocked shot.

				DE	LIN	AY	IAR	RIS	202	3-24	GA	ME	STA	TS										
Opponent	Date	GS	Min	FG	FGA	Pct	3FG	3A	Pct	FT	FTA	Pct	0	D	Tot	Avg	PF	F0	A	T0	Blk	Stl	Pts	Avg
ALCORN	11/06/23		12	1	2	.500	0	0	.000	3	6	.500	3	4	7	7.0	1	0	2	2	0	0	5	5.0
GARDNER-WEBB	11/10/23		2	0	0	.000	0	0	.000	0	2	.000	0	0	0	3.5	0	0	1	1	0	0	0	2.5
OLD DOMINION	11/13/23		DNP																					
UNC GREENSBORO	11/17/23		DNP																					
vs Stanford	11/22/23		DNP																					
vs Memphis	11/23/23		DNP																					
vs North Carolina	11/24/23		0	0	0	.000	0	0	.000	0	0	.000	0	0	0	2.3	0	0	0	0	0	0	0	1.7
DUKE	11/29/23		DNP																					
FURMAN	12/04/23		DNP																					
vs Oklahoma	12/09/23		DNP																					
vs Lipscomb	12/16/23		0	0	0	.000	0	0	.000	0	0	.000	0	0	0	1.8	0	0	0	0	0	0	0	1.3
ABILÉNE CHRISTIAN	12/21/23		DNP																					
UNCW	12/30/23		2	0	0	.000	0	0	.000	0	0	.000	0	0	0	1.4	0	0	0	0	0	0	0	1.0
AUBURN	01/06/24		3	0	1	.000	0	0	.000	0	0	.000	0	0	0	1.2	0	0	0	0	0	0	0	0.8
at Georgia	01/10/24		DNP																					
at Florida	01/13/24		4	0	0	.000	0	0	.000	0	0	.000	0	0	0	1.0	0	0	0	0	0	0	0	0.7
TEXAS A&M	01/16/24		DNP																					
SOUTH CAROLINA	01/20/24		1	0	0	.000	0	0	.000	0	0	.000	0	0	0	0.9	0	0	0	0	0	0	0	0.6
at Ole Miss	01/24/24	*	13	1	1	1.000	0	0	.000	0	0	.000	1	0	1	0.9	0	0	0	0	1	0	2	0.8
KENTUCKY	01/27/24		DNP																					
at Missouri	01/31/24		0	0	0	.000	0	0	.000	0	0	.000	0	0	0	0.9	0	0	0	0	0	0	0	0.8
at LSU	02/03/24		11	0	0	.000	0	0	.000	0	0	.000	0	1	1	0.8	3	0	0	0	0	0	0	0.6
GEORGIA	02/10/24		DNP																					
TENNESSEE	02/14/24		DNP																					
at Mississippi St.	02/17/24		DNP																					
at Texas A&M	02/20/24		DNP																					
MISSOURI	02/24/24		DNP																					
VANDERBILT	02/27/24		DNP																					
at Kentucky	03/02/24		DNP																					
LSU	03/06/24		DNP																					
Totals		1	48	2	4	.500	0	0	.000	3	8	.375	4	5	9	8.0	4	0	3	3	1	0	7	0.6



#### HARRIS' PERSONAL BESTS

POI	NTS

vs Alcorn State (11/06/23) at Arkansas State (01/23/23) Season: Career: 22 at Ole Miss (01/24/24)

#### FG MADE

LAT at Ole Miss (01/24/24) at Arkansas State (01/23/23) Career: 10 at Ole Miss (01/24/24)

### FG ATTEMPTED

vs Alcorn State (11/06/23) **at Arkansas State (01/23/23)** at Ole Miss (01/24/24) Season: 2 Career: 15

#### 3-POINT FG MADE

Career: --

#### 3-PT FG ATTEMPTS

Career: 1 (2x) LAST at Liberty (11/18/22)

#### FT MADE

Season: 3 vs Alcorn State (11/06/23)
Career: 5 (2x) LAST vs UTEP (02/19/22)

#### FT ATTEMPTED

vs Alcorn State (11/06/23) vs UAB (02/02/22) Season: 6
Career: 7

#### REBOUNDS

vs Alcorn State (11/06/23) **vs Georgia Southern (02/18/23)** LAST at LSU (02/03/24) Season: **Career: 14** SEC: 1 (2 1 (2x)

#### ASSISTS

vs Alcorn State (11/06/23) at Rice (02/26/22) Season: Career: 3

#### STEALS

Career: 3 vs UL Monroe (12/19/20)

BLOCKED SHOTS

Season: 1 at Ole Miss (01/24/24)

Career: 1 (13x) LAST at Ole Miss (01/24/24)

**MINUTES** 

Season: 13:08 at Ole Miss (01/24/24)

Career:	37:35	vs South Alabama (03/04/23)
SEC:	13:08	at Ole Miss (01/24/24)

								DEN	IIJAY	HAR	ris ca	Reer	STAT	ISTIC	S										
Year	GP	GS	Min	Avg	FG	FGA	Pct	3FG	3FGA	Pct	FT	FTA	Pct	0ff	Def	Tot	Avg	PF	F0	Ast	TO	Blk	Stl	Pts	Avg
2020-21 (USM)	22	8	376	17.1	29	60	.483	0	1	.000	16	26	.615	31	66	97	4.4	25	0	9	21	2	13	74	3.4
2021-22 (USM)	32	13	458	14.3	36	78	.462	0	0	.000	20	34	.588	21	54	75	2.3	45	0	20	32	5	14	92	2.9
2022-23 (USM)	28	22	676	24.1	104	185	.562	0	1	.000	40	59	.678	52	107	159	5.7	33	0	17	44	5	16	248	8.9
2023-24 (ARK)	11	1	48	4.4	2	4	.500	0	0	.000	3	8	.375	4	5	9	0.8	4	0	3	3	1	0	7	0.6
TOTAL	93	44	1558	16.8	171	327	.523	0	1	.000	79	127	.622	108	232	340	3.7	107	0	49	100	13	43	421	4.5



F • 6-8 • 210 • Grad. Sr. (1) || Memphis, Tenn. (Wooddale HS / Memphis)

2023-24 is his final year of collegiate eligibility ... Graduated from Memphis (2023) - Interdisciplinary Studies ... Pursuing a second undergraduate degree from Arkansas in Arts & Sciences ... Born on Oct. 3, 2000, in Memphis, Tenn. ... Son of Keelon & Dedra Lawson ... Brothers: K.J. (Memphis, Kansas, Tulane), Deric (Memphis, Kansas) & Jonathan (Memphis, Creighton). Sisters: Kristian & Daiyanas

- A four-time high school champion and has played in three NCAA Tournaments
- · Played his first two seasons at Oregon before returning home to pay for the Memphis Tigers ... Has played 111 career games with 44 starts and scored 483 points with 398 rebounds.
- On the Department's Honor Roll (3.0-3.49 GPA) for Fall 2023.

<b>CAREER DOUBLE-DO</b>	UBLES	S (1)
FRESHMAN (at Oregon)		(1)
01/18/20 • at Washington	16 pts	12 reb

N THE RANKINGS	No.	SEC
Blocked Shots	27	13h
Blocks/am	0.93	16th

#### 2023-24 HIGHLIGHTS

- STANFORD: Had a career high in rebounds (13) and had a then career-high blocked shots (5) ... In the second half, had eight rebounds and four blocked shots Added nine points.
- MEMPHIS: Tied his season high with five points versus his former team.
- UNC: Led the team with two assists.
- DUKE: Was outstanding facing All-American Kyle Filipowski with a career-high six blocked shots ... Had seven points and eight rebounds.
- FURMAN: Had a career-high 19 points (8-of-10 FG; 1-of-2 3PT) with three blocked shots.
- ACU: Just missed a double with 10 rebounds and nine points ... Added two blocked shots ... Was +18 in the second half and +17 for the game.
- TEXAS A&M: Was second on the team with a +7 as he posted a season-high four assists with five rebounds.
- SOUTH CAROLINA: Led the team with seven rebounds and added a blocked shot.
- KENTUCKY: Pulled down seven rehounds and added two assists and two steals. Also drained a 3-pointer
- @ MISS STATE: Had six rebounds, two assists and a blocked shot.
- @ TEXAS A&M: Did not score (0-of-1 FG) but, in 19:52, had five rebonds, two assists and two blocked shots.
- LSU: Scored an SEC high seven points thanks to a season-high two steals ... Sparked the Razorbacks in the second half with a steal and coast-to-coast "poster" dunk ... Two possessions later, converted an old-fashioned 3-ponit play.

CHANDLED LAWSON 2023-24 GAME STATE

				<u> </u>	TUDEEV	7:11	<u> </u>	M ZU	<u> </u>	<u> </u>	<u>U : 171</u>	<u> - ט</u>	<i>I</i> : 1	<u> </u>									
Opponent	Date	GS	Min	FG	FGA Pct	3FG	3A	Pct	ı FT	FTA	Pct	0	D	Tot	Avg	PF	F0	A	TO	Blk	Stl	Pts	Avg
ALCORN	11/06/23	*	7	0	0 .000	0	0	.000	2	2	1.000	1	1	2	2.0	0	0	0	- 1	0	1	2	2.0
GARDNER-WEBB	11/10/23	*	10	2	2 1.000	1	1	1.000	0	0	.000	1	2	3	2.5	4	0	0	0	0	1	5	3.5
OLD DOMINION	11/13/23	*	7	1	1 1.000	0	0	.000	0	0	.000	0	2	2	2.3	1	0	0	- 1	1	0	2	3.0
UNC GREENSBORO	11/17/23		10	0	0 .000	0	0	.000	0	0	.000	0	1	1	2.0	3	0	0	1	1	0	0	2.3
vs Stanford	11/22/23		36	4	7 .571	0	0	.000	1	2	.500	5	8	13	4.2	4	0	0	0	5	0	9	3.6
vs Memphis	11/23/23		10	2	4 .500	0	0	.000	1	2	.500	1	2	3	4.0	2	0	0	0	0	0	5	3.8
vs North Carolina	11/24/23		19	2	5 .400	0	- 1	.000	0	1	.000	1	2	3	3.9	3	0	2	- 1	0	0	4	3.9
DUKE	11/29/23	*	29	3	8 .375	0	0	.000	1	2	.500	3	5	8	4.4	4	0	1	1	6	1	7	4.3
FURMAN	12/04/23	*	18	8	10 .800	1	2	.500	2	2	1.000	1	2	3	4.2	1	0	1	- 1	3	1	19	5.9
vs Oklahoma	12/09/23	*	9	0	1 .000	0	0	.000	0	0	.000	0	0	0	3.8	1	0	0	0	1	1	0	5.3
vs Lipscomb	12/16/23	*	7	2	3 .667	0	1	.000	0	0	.000	0	1	1	3.5	0	0	0	0	0	0	4	5.2
ABILENE CHRISTIAN	12/21/23	*	24	4	6 .667	1	2	.500	0	0	.000	0	10	10	4.1	0	0	1	- 1	2	0	9	5.5
UNCW	12/30/23	*	10	1	2 .500	0	0	.000	1	3	.333	2	3	5	4.2	2	0	1	0	1	0	3	5.3
AUBURN	01/06/24	*	13	1	4 .250	1	3	.333	0	0	.000	0	0	0	3.9	2	0	0	2	0	1	3	5.1
at Georgia	01/10/24		2	0	1 .000	0	0	.000	0	0	.000	0	0	0	3.6	0	0	0	- 1	0	0	0	4.8
at Florida	01/13/24		1	0	0 .000	0	0	.000	0	0	.000	0	0	0	3.4	0	0	0	0	0	0	0	4.5
TEXAS A&M	01/16/24	*	27	1	1 1.000	0	0	.000	0	2	.000	0	5	5	3.5	5	1	4	0	1	0	2	4.4
SOUTH CAROLINA	01/20/24	*	25	2	6 .333	0	- 1	.000	0	0	.000	1	6	7	3.7	3	0	1	0	1	0	4	4.3
at Ole Miss	01/24/24	*	6	1	2 .500	0	0	.000	0	0	.000	0	0	0	3.5	0	0	0	0	0	1	2	4.2
KENTUCKY	01/27/24	*	26	2	5 .400	1	2	.500	0	0	.000	0	7	7	3.7	3	0	2	1	2	0	5	4.3
at Missouri	01/31/24	*	16	3	4 .750	0	0	.000	0	0	.000	2	- 1	3	3.6	0	0	0	0	0	0	6	4.3
at LSU	02/03/24	*	20	2	4 .500	1	1	1.000	1	4	.250	1	1	2	3.5	1	0	0	1	0	0	6	4.4
GEORGIA	02/10/24	*	7	2	2 1.000	0	0	.000	0	0	.000	0	0	0	3.4	3	0	0	0	0	0	4	4.4
TENNESSEE	02/14/24	*	13	0	2 .000	0	0	.000	2	2	1.000	2	0	2	3.3	2	0	0	0	0	1	2	4.3
at Mississippi St.	02/17/24	*	20	1	3 .333	0	0	.000	0	0	.000	1	5	6	3.4	2	0	2	0	1	1	2	4.2
at Texas A&M	02/20/24	*	20	0	1 .000	0	0	.000	0	0	.000	0	5	5	3.5	3	0	2	0	2	0	0	4.0
MISSOURI	02/24/24	*	10	0	2 .000	0	0	.000	1	2	.500	0	- 1	- 1	3.4	0	0	- 1	0	0	0	1	3.9
VANDERBILT	02/27/24	*	10	1	1 1.000	0	0	.000	0	0	.000	0	0	0	3.3	3	0	0	1	0	0	2	3.9
at Kentucky	03/02/24	*	24	1	2 .500	0	0	.000	0	0	.000	0	2	2	3.2	5	1	2	0	0	0	2	3.8
LSU	03/06/24	*	14	3	3 1.000	0	0	.000	1	1	1.000	0	1	1	3.2	1	0	1	0	0	2	7	3.9
Totals		24	450	49	92 .533	6	14	.429	13	25	.520	22	73	95	3.2	58	2	21	13	27	11	117	3.9



#### VSON'S PERSONAL BESTS

		44
PO	IN	TS

vs Furman (12/04/23) vs Furman (12/04/23) Season: 10 Career: SEC: 19 vs LSU (03/06/24)

FG MADE

Season: 8 vs Furman (12/04/23)

Career: 10 (2x) LAST vs Richmond (11/22/22)

3 (2x) vs LSU (03/06/24)

FG ATTEMPTED

vs Furman (12/04/23) Season: 10 vs Washington (01/18/20) vs South Carolina (01/20/24) Career: 12

3-POINT FG MADE

LAST at LS (02/03/24) vs Houston (03/05/23) LAST at LS (02/03/24) Career: 3 1 (3x)

3-PT FG ATTEMPTS

vs Auburn (01/06/24) vs Auburn (01/06/24) Career: 3 (2x) vs Auburn (01/06/24)

FT MADE

LAST vs Tennessee (02/14/24) vs Colorado (02/18/21) Season: 2 (2x) Career: 5 vs Tennessee (02/14/24

FT ATTEMPTED

at LSU (02/03/24) vs Colorado (02/18/21) Career: 7 at LSU (02/03/24) REBOUNDS

Season: 13 **Career: 13** SEC: 7 (2 vs Stanford (11/22/23) vs Stanford (11/22/23) 7 (2x) LAST vs Kentucky (01/27/24)

ASSISTS

Season:

vs Texas A&M (01/16/24) **LAST vs Washington (02/06/21)** vs Texas A&M (01/16/24) Career: 5 (3)

STEALS

vs LSU (03/06/24) LAST vs UCF (02/16/22) Career: 3 vs LSU (03/06/24)

BLOCKED SHOTS

Season: 6
Career: 6 vs Duke (11/29/23) vs Duke (11/29/23) 2 (2x) LAST at Texas A&M (02/20/24)

MINUTES

Season: 35:55 vs Stanford (11/22/23) Career: 44:51 vs Southern Cal (01/23/20) vs Texas A&M (01/16/24)

	CHANDLER LAWSON CAREER STATISTICS																								
Year	GP	GS	Min	Avg	FG	FGA	Pct	3FG	3FGA	Pct	FT	FTA	Pct	Off	Def	Tot	Avg	PF	F0	Ast	TO	Blk	Stl	Pts	Avg
2019-20 (ORE)	31	12	604	19.5	56	108	.519	1	1	1.000	26	40	.650	40	81	121	3.9	56	0	41	25	14	21	139	4.5
2020-21 (ORE)	28	8	507	18.1	50	98	.510	4	11	.364	18	36	.500	25	58	83	3.0	45	1	22	22	12	14	122	4.4
2021-22 (UM)	17	0	140	8.2	9	19	.474	0	2	.000	9	19	.474	8	29	37	2.2	12	0	8	7	9	7	27	1.6
2022-23 (UM)	35	24	683	19.5	68	120	.567	7	14	.500	32	52	.615	47	110	157	4.5	77	0	27	34	19	25	175	5.0
2023-24 (ARK)	30	24	450	15.0	49	92	.533	6	14	.429	13	25	.520	22	73	95	3.2	58	2	21	13	27	11	117	3.9
TOTAL	141	68	2384	16.9	232	437	.531	18	42	.429	98	172	.570	142	351	493	3.5	248	3	119	101	81	78	580	4.1



F • 6-11 • 200 • Fr. (4) || Dakar, Sengal (Accelerated Schools (Denver)

Including 2023-24, has FOUR years of collegiate eligibility ... Major: Arts & Sciences ... Born on Dec. 27, 2003 in Guédiawaye, Senegal ... Son of Malle Fall and Awa Ly • Brother. Take. Sister: Ndey ... SPEAKS 10 LANGUAGES/DIALCTS: French, Wolof, English, Spanish, German & dialects Jola-Fonyi, Mandinka, Mandjak, Pulaar, Serer & Soninke

• 2023 McDonald's All-American ... Selected to play in the 2023 Nike Hoop Summit ... Played in the Grind Session All-Star Game

#### 2023-24 HIGHLIGHTS

- ALCORN: Had two blocked shots and two steals and added four rebounds
   GWU: Added two more blocked shots and four more rebounds, adding one steal
   UNC: Provided some energy off the bench int he first half with a rebound and a blocked shot ... Was +4 in his 3:03 played.
   @ MISS STATE: Had a blocked shot and altered two in 2:46 played.

Opponent	Date	GS	Min	FG	FGA	Pct	3FG	3A	Pct		FTA	Pct	0	D	Tot	Avg		F0	A	TO	Blk	StI	Pts	Avg
ALCORN	11/06/23		9	1	2	.500	0	0	.000	2	6	.333	1	3	4	4.0	5		0	2	2	2	4	4.0
GARDNER-WEBB	11/10/23		10	0	0	.000	0	0	.000	0	2	.000	1	3	4	4.0	3	0	0	2	2	1	0	2.0
OLD DOMINION	11/13/23		DNP																					
UNC GREENSBORO	11/17/23		DNP																					
vs Stanford	11/22/23		DNP																					
vs Memphis	11/23/23		DNP																					
vs North Carolina	11/24/23		3	0	0	.000	0	0	.000	0	0	.000	0	1	1	3.0	0		0	0	1	0	0	1.3
DUKE	11/29/23		1	0	0	.000	0	0	.000	0	0	.000	1	0	1	2.5	0	0	0	0	0	0	0	1.0
FURMAN	12/04/23		DNP																					
vs Oklahoma	12/09/23		DNP																					
vs Lipscomb	12/16/23		DNP																					
ABILENE CHRISTIAN	12/21/23		DNP																					
UNCW	12/30/23		DNP																					
AUBURN	01/06/24		4	0	0	.000	0	0	.000	1	2	.500	0	0	0	2.0	0	0	0	0	0	0	1	1.0
at Georgia	01/10/24		DNP																					
at Florida	01/13/24		5	0	0	.000	0	0	.000	0	0	.000	0	0	0	1.7	2	0	0	0	0	0	0	0.8
TEXAS A&M	01/16/24		DNP																					
SOUTH CAROLINA	01/20/24		DNP																					
at Ole Miss	01/24/24		6	0	0	.000	0	0	.000	1	3	.333	1	0	1	1.6	0	0	0	1	0	0	1	0.9
KENTUCKY	01/27/24		DNP																					
at Missouri	01/31/24		DNP																					
at LSU	02/03/24		DNP																					
GEORGIA	02/10/24		DNP																					
TENNESSEE	02/14/24		4	0	0	.000	0	0	.000	1	2	.500	1	0	1	1.5		0	0	0	0	0	1	0.9
at Mississippi St.	02/17/24		3	0	0	.000	0	0	.000	0	0	.000	0	0	0	1.3	0	0	0	1	1	0	0	0.8
at Texas A&M	02/20/24		DNP																					
MISSOURI	02/24/24		DNP																					
VANDERBILT	02/27/24		DNP																					
at Kentucky	03/02/24		DNP																					
LSU	03/06/24		DNP																					
Totals		0	45	1	2	.500	0	0	.000	5	15	.333	5	7	12	1.3	10	1	0	6	6	3	7	0.8

**BAYE FALL 2023-24 GAME STATS** 



F	<b>ALL'S</b>	PERSONAL BESTS
POINT	'S	
Career:	4	vs Alcorn State (11/06/23)
SEC:	1 (3x)	LAST vs Tennessee (02/14/24)
FG MA	\DE	
Career:	1	vs Alcorn State (11/06/23)
SEC:		
FG AT	TEMP1	red .
Career:	2	vs Alcorn State (11/06/23)
SEC:		
3-POI	NT FG	MADE
Career:		
SEC:		
3-PT I	FG AT1	TEMPTS
Career:		
SEC:		
FT MA	DE	
Career:	2	vs Alcorn State (11/06/23)
SEC:	1 (3x)	LAST vs Tennessee (02/14/24)
FT AT	TEMPT	red .
Career:	6	vs Alcorn State (11/06/23)
SEC:	3	at Ole Miss (01/24/24)
REBOU	UNDS	
Career:	4 (2x)	LAST vs Gardner-Webb (11/10/23)
SEC:	1 (2x)	LAST vs Tennessee (02/14/24)
ASSIS	TS	
Career:		
SEC:		
STEAL	LS	
Career:	2	vs Alcorn State (11/06/23)
SEC:		
BLOCK	KED SI	HOTS
Career:	2 (2x)	LAST vs Gardner-Webb (11/10/23)
SEC:	1	at Mississippi State (02/17/24)
MINUT	ΓES	
Career:	9:35	vs Gardner-Webb (11/10/23)
SEC:	6:08	at Ole Miss (01/24/24)

	BAYE FALL CAREER STATISTICS																								
Year	GP	GS	Min	Avg	FG	FGA	Pct	3FG	3FGA	Pct	FT	FTA	Pct	0ff	Def	Tot	Avg	PF	F0	Ast	TO	Blk	Stl	Pts	Avg
2023-24	9	0	45	5.0	1	2	.500	0	0	.000	5	15	.333	5	7	12	1.3	10	1	0	6	6	3	7	0.8



F • 6-10 • 220 • 5th Yr Sr. (1) || Phoenix, Ariz. (Mountain Pointe HS / Arizona State)

The 2023-24 season is his final year of collegiate eligibility ... Major: Sociology ... Born on April 4, 2001, in Le Grande, Ore. ... The son Susie Graham. Brother: Devin. Twin Sister:

- Second team All-PAC 12 as a junior at Arizona State (2021-22).
- · Joined the Razorback program for 2022-23 after playing three seasons at Arizona State
- Played in 31 games for the Razorbacks in 2022-23 and scored 161 points, making 74-of-113 field goals ... His season FG% of .655 (74-of-113) ranks 7th on the school's single-season list

• Has missed seven games this year due to injury ... (1) Missed 4 games - Did not play in the UNCG loss and missed the trip to the Bahamas due ti back spams ... (2) Missed 3 games - Injured his shoulder during the Tennessee game and missed each of the last three.

#### **CAREER DOUBLE-DOUBLES (4)**

SOPHOMORE (at ASU)		(3)
01/25/21 • at Arizona State	14 pts	11 reb
02/14/21 • at Oregon State	14 pts	11 reb
02/27/21 • WASHINGTON STATE	11 pts	12 reb

JUNIOR (at ASU)		(1)
02/05/22 • UCLA	16 pts	10 reb

#### 2023-24 HIGHLIGHTS

- ALCORN: Led the team with eight rebounds (six defensive) in 13:58 played ... Only led the team in rebounding twice in 2022-23.
- OKLAHOMA: Had a strong showing with 8 points (4-of-5 FG) with five rebounds, two assists and two blocked shots.
- LIPSCOMB: Had season highs in points (11), field goals made (5), field goals attempts-tied (6) and blocked shots (2) ... Was a team-best +8.
- ACU: Scored five of his seven points in the second half to help Arkansas in the come-from-behind win ... Added two blocked shots.
- UNCW: Scored a then season-high 16 points (7-of-11 FG also season highs) with six rebounds (three offensive) and a blocked shot ... Played a season-high 26:58.
- AUBURN: Got his first start as a Razorback ... Was the only Hog with a positive plus/minus (+1) in the 32-point loss ... Had four offensive rebounds six total and added two steals.
- @ FLORIDA: Scored 10 points for his third game in double figures this season and added two blocked shots.
- @ MIZZOU: Played his best overall game as a Razorback ... Scored 13 points with four assists (his most as a Razorback), a career-high four steals and three blocked shots - tying his most in an SEC game.
- @ LSU: Had a season-high 18 points, going 8-of-14 from the field ... Played 30:27, his most as a Razorback, his ninth time to play 30-plus minutes in his career and first time since 2022 ... Eight field goals made was a season-high and his 14 attempts were one shy of his career high ... Added two steals and two blocked shots.
- GEORGIA: Played a key role in Arkansas leading by five at halftime ... Led the team with 10 points in the period, finishing with 11.

			U	<u> 193</u>	N GR	1:1 1 L	AW.	202:	5-24	GA	ME	<u> PLA</u>	19										
Opponent	Date	GS Min	FG	FGA	Pct	3FG	3A	Pct	FT	FTA	Pct	0	D	Tot	Avg	PF	F0	A	T0	Blk	Stl	Pts	Avg
ALCORN	11/06/23	14	4	6	.667	0	0	.000	0	2	.000	2	6	8	8.0	0	0	0	0	0	0	8	8.0
GARDNER-WEBB	11/10/23	8	2	3	.667	0	0	.000	0	1	.000	1	2	3	5.5	1	0	0	0	1	0	4	6.0
OLD DOMINION	11/13/23	6	1	3	.333	0	0	.000	0	0	.000	0	0	0	3.7	1	0	0	0	0	0	2	4.7
UNC GREENSBORO	11/17/23	DNP-Inj																					
vs Stanford	11/22/23	DNP-Inj																					
vs Memphis	11/23/23	DNP-Inj																					
vs North Carolina	11/24/23	DNP-Inj																					
DUKE	11/29/23	2	0	1_	.000	0	0	.000	0	0	.000	0	0	0	2.8		0	0	0	0	1	0	3.5
FURMAN	12/04/23	9	1	3	.333	0	0	.000	0	0	.000	2	1	3	2.8	2	0	0	0	0	0	2	3.2
vs Oklahoma	12/09/23	16	4	5	.800	0	0	.000	0	0	.000	2	3	5	3.2	1	0	2	0	2	0	8	4.0
vs Lipscomb	12/16/23	15	5	6	.833	0	0	.000	1	2	.500	0	1	1	2.9	2	0	1	_1	2	0	11	5.0
ABILENE CHRISTIAN	12/21/23	13	2		1.000	0	0	.000	3	4	.750	2	1	3	2.9		0	0	2	2	0	7	5.3
UNCW	12/30/23	26	7	11	.636	0	0	.000	2	2	1.000	3	3	6	3.2		0	0	2	1	0	16	6.4
AUBURN	01/06/24	* 20	2	8	.250	0	0	.000	0	0	.000	4	2	6	3.5	2	0	0	0	0	2	4	6.2
at Georgia	01/10/24	12	4	8	.500	0	0	.000	1	6	.167	1_	0	1	3.3	1	0	0	1	1	0	9	6.5
at Florida	01/13/24	21	4	8	.500	0	0	.000	2	4	.500	2	3	5	3.4	1		0	0	2	0	10	6.8
TEXAS A&M	01/16/24	4	0	0	.000	0	0	.000	0	0	.000	0	0	0	3.2		0	0	0	1	0	0	6.2
SOUTH CAROLINA	01/20/24	6	1		1.000	0	0	.000	1	2	.500	0	0	0	2.9	2	0	1	1	1	0	3	6.0
at Ole Miss	01/24/24	13	3	3 1	1.000	0	0	.000	0	2	.000	2	0	2	2.9	3	0	2	0	1	0	6	6.0
KENTUCKY	01/27/24	* 18	4	7	.571	0	0	.000	0	0	.000	0	2	2	2.8	4	0	0	2	1	1	8	6.1
at Missouri	01/31/24	* 26	6	11	.545	0	0	.000	1	2	.500	1	0	1	2.7	5	1	4	3	3	4	13	6.5
at LSU	02/03/24	* 30	8	14	.571	0	1_	.000	2	3	.667	1	3	4	2.8	3	0	1	2	2	2	18	7.2
GEORGIA	02/10/24	14	4	7	.571	0	0	.000	3	6	.500	1	2	3	2.8	1	0	0	0	0	0	11	7.4
TENNESSEE	02/14/24	* 23	4	9	.444	0	0	.000	0	1_	.000	1	6	7	3.0	3	0	2	2	1	1	8	7.4
at Mississippi St.	02/17/24	DNP-Inj																					
at Texas A&M	02/20/24	DNP-Inj																					
MISSOURI	02/24/24	DNP-Inj																					
VANDERBILT	02/27/24	DNP																					
at Kentucky	03/02/24	DNP																					
LSU	03/06/24	DNP																					
Totals		5 296	66	116	.569	0	1	.000	16	37	.432	25	35	60	3.0	40	1	13	16	21	11	148	7.4

JALEN CDAHAM 2023-24 CAME STAT



#### GRAHAM'S PERSONAL BESTS

		 -
POINT	S	
Season:	18	

at LSU (02/3/24) vs Florida (02/18/23) Career: 26 vs Florida (02/18/23)

FG MADE Season:

at LSU (02/3/24) vs Florida (02/18/23) Career: 12 vs Florida (02/18/23)

FG ATTEMPTED

at LSU (02/3/24) Season: Career: 15 vs Florida (02/18/23) vs Florida (02/18/23)

#### 3-POINT FG MADE

Season: Career: 1 vs Oregon (02/17/22)

#### **3-PT FG ATTEMPTS** at LSU (02/3/24) Season:

last vs Oregon (02/17/22) LAST at LSU (02/3/24) Career:

#### FT MADE

vs Abilene Christian (12/21/23) Season: last vs Stanford (03/05/22) vs Florida (02/18/23) Career: 6 (2x)

#### FT ATTEMPTED

vs Abilene Christian (12/21/23) Season: last vs Stanford (03/05/22) at Auburn (01/07/23) Career: 8 (2x) REBOUNDS

#### Season:

vs Alcorn State (11/06/23) vs Washington State (02/27/21) vs Florida (02/18/23) Career: 12

#### **ASSISTS**

at Missouri (01/31/24) Season: vs UCLA (02/05/22) Career:

#### STEALS Season: Career:

at Missouri (01/31/24) **BLOCKED SHOTS** at Missouri (01/31/24) Season: vs Colorado (11/08/19)

at LSU (02/3/24)

at Missouri (01/31/24)

at Missouri (01/31/24)

LAST at Missouri (01/31/24)

#### Career: 5 3 (2x)

30:27

**MINUTES** Season: 30:27 at LSU (02/3/24) Career: 39:36 vs UCLA (02/05/22)

JALEN GRAHAM CAREER STATISTICS																									
Year	GP	GS	Min	Avg	FG	FGA	Pct	3FG	3FGA	Pct	FT	FTA	Pct	0ff	Def	Tot	Avg	PF F	0	Ast	TO	Blk	Stl	Pts	Avg
2019-20 (ASU)	28	2	304	10.9	42	61	.689	0	0	.000	5	14	.357	34	43	77	2.8	49	0	11	21	29	6	89	3.2
2020-21 (ASU)	21	19	512	24.4	72	131	.550	0	1	.000	26	45	.578	37	69	106	5.0	68	4	9	27	34	9	170	8.1
2021-22 (ASU)	29	22	682	23.5	124	255	.486	1	18	.056	38	72	.528	35	97	132	4.6	85	2	50	52	27	23	287	9.9
2022-23 (ARK)	31	0	290	9.4	74	113	.655	0	3	.000	13	35	.371	23	47	70	2.3	38	0	14	35	14	12	161	5.2
2023-24 (ARK)	20	5	296	14.8	66	116	.569	0	1	.000	16	37	.432	25	35	60	3.0	40	1	13	16	21	11	148	7.4
TOTAL	129	48	2084	16.2	333	676	.493	1	23	.043	98	203	.483	154	291	445	3.4	280	7	97	151	125	61	765	5.9

Pronounced: Truh-Mon

G • 6-6 • 185 • Jr. (3) || Dickinson, Texas (Dickinson HS / Houston)

Including 2023-24, has THREE years of collegiate eligibility ... Major: Sociology ... Born on Sept. 30, 2001, in Nassau Bay, Texas ... Son of Truitt and Vertresa Mark ... Brother: Ivery Sister: Chloe

- •1 OF 20 ON THE JERRY WEST SHOOTING GUARD OF THE YEAR PRESEASON WATCH LIST
- NAMED TO THE FIVE-MAN BATTLE 4 ATLANTIS ALL-TOURNAMENT TEAM
- Played 76 games with 41 starts in two-plus seasons at Houston (Only played 7 gms in 2021-22 due to a season-ending shoulder injury) ... Played in all 32 games as a freshman as the Cougars reached the Final Four ... Last season, helped #1 seed Cougars reached the NCAA Sweet 16

### **DOUBLE-DOUBLES (1)**

JUNIOR (at ARK) 12/21/23 • ABILENE CHRISTIAN 25 nts 11 reb

• Was injured in the final minutes vs North Carolina (after he had scored 34 points) ... Missed two games: Duke (lower back) and at Ole Miss (migraine)

#### IN THE SEC RANKINGS

7th in PPG (16.8 avg) • In SEC Games ONLY

7th in FG% (.488)

8th in FT Made (121 - missed 2 gms)

11th in FG Made (158 - missed 2 gms)

8th in steals (1.56) 10th in scoring (16.6) 10th in Def Reb (4.5) 11th in BLKS (1.19) 13th in FG% (.443)

#### 2023-24 HIGHLIGHTS

- BATTLE 4 ATLANTIS: NAMED TO THE FIVE-MAN ALL-TOURNAMENT TEAM ... STANFORD: Just missed his career high with a team-best 25 points ... Made (12) and attempted (15) career highs at the free throw line ... Scored 19 of his 25 points in the second half and the overtimes ... Made a 3-pointer with 2:06 left in regulation to tie the game at 54 ... His layup with 19 seconds left proved to be the game winner ... Played a career-high 41:08 ... UNC: Scored a then career-high 34 points, making a career-high 13 FG (13-of-17) and tied career-high with 4 3's made (4-of-6) ... Scored 20 in the first half, going 8-of-8 from the field (2-of-2 3PT) ... Also led the team with five rebounds.
- FURMAN: After missing the Duke game, came off the bench to play 26:27 ... Scored seven points with two assists and two steals.
- LIPSCOMB: Came off the bench and led the team with 17 points (15 in the first half) ... Made his first three 3's ... Added three rebounds and three assists.
- ACU: Recorded his first career double-double with 25 points and a career-high 11 rebounds ... Played all 20 minutes of the second half, scoring 17 points (7-of-9 FG / 2-of-2 3PT) and grabbing seven rebounds, as Arkansas turned a seven-point halftime deficit into a 10-point win.
- UNCW: His solid game was lost in the shuffle of three other impressive performances ... Scored 18 points (5-of-8 FG / 1-of-2 3PT / 7-of-8 FT).
- @ GEORGIA: Produced his best overall game ... Led the team in scoring 24 points), rebounds (7) and steals (3) while tying for the team lead in assists (3) and blocked shots (3) ... His three blocked shots are a career high and while both his three assists and three steals tied season highs ... Was 10-of-10 at the free throw line and is 1 of 5 Razorbacks to go at least 10-of-10 at the free throw line in an SEC game ... Scored 18 of his points in the second half (going 8-of-8 at the line).
- TEXAS A&M: Had a career-high 35 points including the game winner with 1.1 seconds left to lead Arkansas to the win ... In fact, he scored all nine of Arkansas' final 9 points inside the final 3:43 ... Had career highs in free throws made (17) and attempted (22) ... The 17 FT made ties for 5th all-time in school history and ties for 2nd in SEC game ... The 22 FTA ties for 3rd all-time by a Razorback and ties the record for SEC game ... Played all 40 minutes ... Tied his career-high with three blocked shots and added five rebounds.
- SOUTH CAROLINA: Led Arkansas with 18 points (2-of-3 3PT and 4-4 FT), 16 coming in the second half.
- KENTUCKY: Just missed a double-double with 11 points and eight rebounds (his 2nd-best total of the season) ... Led the team with three assists and had two steals.
- @ MIZZOU: Led the team with 22 points (8-of-13 FG and 6-of-8 FT) ... Added three steals and two blocked shots ... With the Tigers making a charge, Markk scored 16 of his 22 in the second half with all four of his rebounds and two steals.
- @ LSU: Scored a team-high 20 points, going 7-fo-13 from the field and 5-of-5 at the line ... Also led the team with six rebounds and tied for the lead with two steals.
- GEORGIA: Scored 13 points, 11 in the second half, and tied for the team lead with five rebounds and three steals (tying a season high) ... Added two assists and two steals ... Scored seven pints inside the final seven minutes with a rebound, assist and a steal.
- @ TEXAS A&M: Scored 26 points, including 22 in the second half ... Made 2-of-3 3PT and 8-of-10 FT ... Dished out a season-high 5 assists ... Added six rebounds.
- MIZZOU: Scored 10 points, making a pair of 3's, while adding seven rebounds and three assists.
- VANDY: Scored 15 points, going 8-of-8 from the line ... Led the team with six rebounds.
- @ KENTUCKY: Pumped in 23 points (10-of-20 FG 3-of-6 3PT) ... Led the team with three assists and four steal ... 20 FG attempts were a career high and he tied a career high with four steals ... Scored 15 in the first half (6-of-10 FG and 3-of-4 3PT).
- LSU: Only scored nine points, but led the team with eight rebounds and five assists ... Added two blocked shots.

				T	RAN	ION	MAR	116	2023	-24	GA	ME S	TAT	S										
Opponent	Date	GS	Min	FG	FGA	Pct	3FG	3A	Pct	FT	FTA	Pct	0	D	Tot	Avg	PF	F0	A	TO	Blk	StI	Pts	Avg
ALCORN	11/06/23	*	21	6	8	.750	4	6	.667	0	0	.000	0	1	1	1.0	0	0	3	1	0	1	16	16.0
GARDNER-WEBB	11/10/23	*	27	6	12	.500	0	2	.000	2	4	.500	0	3	3	2.0	2	0	2	- 1	- 1	0	14	15.0
OLD DOMINION	11/13/23	*	21	2	7	.286	1	3	.333	2	2	1.000	0	6	6	3.3	4	0	1	0	0	0	7	12.3
UNC GREENSBORO	11/17/23	*	38	9	15	.600	0	2	.000	3	5	.600	0	2	2	3.0	3	0	1	2	0	3	21	14.5
vs Stanford	11/22/23	*	41	6	15	.400	1	4	.250	12	15	.800	0	1	1	2.6	4	0	1	1	0	1	25	16.6
vs Memphis	11/23/23	*	26	4	9	.444	0	2	.000	4	5	.800	0	1	1	2.3	3	0	0	1	0	1	12	15.8
vs North Carolina	11/24/23	*	33	13	17	.765	4	6	.667	4	7	.571	0	5	5	2.7	3	0	0	1	- 1	0	34	18.4
DUKE	11/29/23	DI	VP-Inj																					
FURMAN	12/04/23		26	3	6	.500	0	2	.000	1	2	.500	0	3	3	2.8	3	0	2	4	- 1	2	7	17.0
vs Oklahoma	12/09/23	*	33	3	7	.429	0	2	.000	2	2	1.000	0	2	2	2.7	3	0	2	1	0	0	8	16.0
vs Lipscomb	12/16/23		31	6	12	.500	3	4	.750	2	2	1.000	0	3	3	2.7	3	0	3	2	- 1	0	17	16.1
ABILENE CHRISTIAN	12/21/23		35	9	14	.643	2	2	1.000	5	6	.833	2	9	11	3.5	2	0	2	2	0	0	25	16.9
UNCW	12/30/23	*	24	5	8	.625	1	2	.500	7	8	.875	1	1	2	3.3	5	1	1	0	- 1	1	18	17.0
AUBURN	01/06/24	*	29	3	8	.375	1	3	.333	3	4	.750	1	4	5	3.5	1	0	2	1	0	0	10	16.5
at Georgia	01/10/24	*	36	7	14	.500	0	4	.000	10	10	1.000	0	7	7	3.7	3	0	3	2	3	3	24	17.0
at Florida	01/13/24	*	30	6	14	.429	0	2	.000	0	0	.000	1	3	4	3.7	2	0	2	1	- 1	2	12	16.7
TEXAS A&M	01/16/24	*	40	8	15	.533	2	3	.667	17	22	.773	0	5	5	3.8	3	0	0	3	3	0	35	17.8
SOUTH CAROLINA	01/20/24	*	32	6	13	.462	2	3	.667	4	4	1.000	0	2	2	3.7	2	0	1	1	0	1	18	17.8
at Ole Miss	01/24/24		NP-III																					
KENTUCKY	01/27/24	*	37	5	17	.294	0	4	.000	1	2	.500	1	7	8	3.9	2	0	3	3	0	2	11	17.4
at Missouri	01/31/24	*	34	8	13	.615	0	0	.000	6	8	.750	0	4	4	3.9	4	0	1	3	2	3	22	17.7
at LSU	02/03/24	*	34	7	13	.538	1	3	.333	5	5	1.000	2	4	6	4.1	2	0	0	1	- 1	2	20	17.8
GEORGIA	02/10/24	*	39	4	8	.500	0	0	.000	5	8	.625	0	5	5	4.1	1	0	2	2	2	3	13	17.6
TENNESSEE	02/14/24	*	28	4	10	.400	2	6	.333	2	2	1.000	0	2	2	4.0	4	0	1	4	- 1	3	12	17.3
at Mississippi St.	02/17/24	*	28	2	7	.286	1	3	.333	1	1	1.000	0	3	3	4.0	5	1	0	2	2	1	6	16.8
at Texas A&M	02/20/24	*	36	8	16	.500	2	3	.667	8	10	.800	0	6	6	4.0	3	0	5	3	- 1	1	26	17.2
MISSOURI	02/24/24	*	36	3	7	.429	2	3	.667	2	4	.500	3	4	7	4.2	2	0	3	0	1	0	10	16.9
VANDERBILT	02/27/24	*	37	3	11	.273	1	5	.200	8	8	1.000	0	6	6	4.2	4	0	2	2	0	0	15	16.8
at Kentucky	03/02/24	*	35	10	20	.500	3	6	.500	0	0	.000	1	3	4	4.2	2	0	3	4	0	4	23	17.1
LSU	03/06/24	*	38	2	8	.250	0	3	.000	5	7	.714	1	7	8	4.4	5	1	5	3	2	0	9	16.8
Totals		25	905	158	324	.488	33	88	.375	121	153	.791	13	109	122	4.4	80	3	51	51	24	34	470	16.8
·																								



	$\Gamma'U$		_	7	_	_				_	

POINT	S	
Season:	35	vs Texas A&M (01/16/24)
Career:	35	vs Texas A&M (01/16/24)
SEC-	35	ve Tavae ASM (01/16/24)

FG MADE Season: 13

vs North Carolina (11/24/23) vs North Carolina (11/24/23) LAST at Texas A&M (02/20/24) Career: 13 8 (3x)

#### FG ATTEMPTED

at Kentucky (03/02/24) Career: 20 at Kentucky (03/02/24) at Kentucky (03/02/24)

#### 3-POINT FG MADE

LAST vs North Carolina (11/24/23)

LAST vs North Carolina (11/24/23) Season: 4 (2x) Career: 4 (2x) SEC: 2 vs Texas A&M (01/16/24)

#### 3-PT FG ATTEMPTS LAST vs North Carolina (11/24/23) Season: 6 (2x)

career:	ŏ	vs South Carolina (12/05/20
SEC:	4	at Georgia (01/10/24)
FT MA	DE	
Season:	17	vs Texas A&M (01/16/24)
Career:	17	vs Texas A&M (01/16/24)
SEC:	17	vs Texas A&M (01/16/24)

#### FT ATTEMPTED

Season:	22	vs Texas A&M (01/16/24)
Career:	22	vs Texas A&M (01/16/24)
SEC:	22	vs Texas A&M (01/16/24)

### REBOUNDS

Career: 11	vs Abilene Christian 12/21/23
SEC: 8	vs Kentucky (01/27/24)
<b>ASSISTS</b>	
Season: 5	at Texas A&M (02/20/24)

vs Abilene Christian 12/21/23

vs Cincinnati (03/14/21)

at Texas A&M (02/20/24)

### Career: 7

STEALS at Kentucky (03/02/24) Season: LAST at Kentucky (03/02/24) Career: 4 (2x) at Kentucky (03/02/24)

#### BLOCKED SHOTS

Season:	3 (2x)	LAST vs Texas A&M (01/16/24)
Career:	3 (2x)	LAST vs Texas A&M (01/16/24)
CEU.	3 (2v)	Ι ΔΩΤ νς Τργας ΔΩΜ (Λ1/16/24)

#### MINUTES

Season:	41:08	vs Stanford (11/22/23)
Career:	41:08	vs Stanford (11/22/23)
SEC:	40:00	vs Texas A&M (01/16/24)

									AWU	i WAI	n Cal	KEEK	SIAII	<u> </u>											
Year	GP	GS	Min	Avg	FG	FGA	Pct	3FG	3FGA	Pct	FT	FTA	Pct	0ff	Def	Tot	Avg	PF	F0	Ast	TO	Blk	Stl	Pts	Avg
2020-21 (UH)	32	4	642	20.1	85	224	.379	19	73	.260	62	81	.765	24	71	95	3.0	55	1	55	37	5	30	251	7.8
2021-22 (UH) *	7	0	143	20.4	25	55	.455	5	18	.278	16	17	.941	3	14	17	2.4	17	0	17	10	2	10	71	10.1
2022-23 (UH)	37	37	1088	29.4	128	328	.390	29	119	.328	80	102	.784	47	134	181	4.9	71	1	67	45	15	39	375	10.1
2023-24 (ARK)	28	25	905	32.3	158	324	.488	33	88	.375	121	153	.791	13	109	122	4.4	80	3	51	51	24	34	470	16.8
TOTAL	104	66	2778	26.7	396	931	.425	86	298	.289	279	353	.790	87	328	415	4.0	223	5	190	143	46	113	1157	11.1

Pronounced: Ma-KI

F/C • 6-10 • 240 • 5th Yr Sr. (1) || Washington, D.C. (Woodrow Wilson HS / Rhode Island)

The 2023-24 season is his final year of collegiate eligibility ... Major: Sociology ... Born on Jan. 31, 2000, in Washington, D.C. ... Son of Maria Mitchell ... Has a twin brother (Makhel) that plays at Little Rock

- Joined the Razorback squad with his twin Makhel for 2022-23 after they played two seasons at Rhode Island and one at Maryland ... Makhel now plays at Little Rock ... Makhi Is the older of the twins by two minutes.
- His season FG% of .662 (104-of-157) in 2022-23 ranks fourth on the Razorback single-season list ... Was 1 of 4 Hogs to play all 36 games in 2022-23 ... Started 31 games

AFTER SCORING 1 point vs Tennessee ... bounced back with a then career-high 21 points at Miss State followed by a career-high 22 at Texas A&M ... AFTER SCORING 0 points vs Vandy ... bounced back with 13 at Kentucky ... Scored double figures in 8 of the last 10 ... Averaging 12.5 ppg - going 47-of-56 (83.9%) at the line - over the last 10 games

• Ranks 7th in the SEC in blocked shots (35), blocks/gm (1.21) and double-doubles (4)

#### ^ Has 7 games with three-plus rejections

#### 2023-24 HIGHLIGHTS

- GWU: In 17 minutes, was a team-best +23 ... Had five points, five rebounds, two assists and four blocked shots.
- ODU: Had a double-double (15 points and 10 rebounds) and was 6-of-7 from the field.
- DUKE: Led the team with a +12, making all three of his shots to scored six points.
- LIPSCOMB: Was 6-of-6 from the field and scored 12 points ... Added five rebounds and a blocked shot.
- @ GEORGIA: Tied for the team lead with three assists and three blocked shots.
- @ FLORIDA: Once again had three blocked shots.
- KENTUCKY: Recorded his second double-double of the season with 12 points and 13 rebounds while
  adding four blocked shots ... Was 8-of-10 at the free throw line.
- @ MIZZOU: Had a career game (on his 24th birthday) in the win with his second-straight double-double (his first time to post double-doubles in back-to-back games) with 19 points and 14 rebounds ... Tied his then career-high with 19 points while making a career-high eight field goals (entered the game with three dunks for the year and had four vs the Tigers) ... His 14 rebounds were his best in an SEC game while ranking as his second-best career total ... Helped

Arkansas to a 19-point halftime lead with 14 points and eight rebounds.

- @ LSU: For the third straight game, scored in double figures with 10 points (3-of-4 FG / 4-of-4 FT) and led the team with four assists, tying his SEC high.
- GEORGIA: Pumped in 14 (4-of-6 FG and 6-of-8 FT) with three blocked shots while tying for the team lead with five rebonds ... Scored 10 in the second half (3-of-3 FG) ... INSIDE THE FINAL THREE MINUTES, hit a layup to put Arkansas up one (69-68) with 2:26 left, assisted on a 3-pointer to put Arkansas up two (72-70), made a layup with 54 seconds left to put Arkansas up two (74-72) and got a defensive rebounds then hit two free throws for a five-point Arkansas lead (77-72).
- @ MISS STATE: Scored a then career-high 21 points at Mississippi State with nine rebounds ... Was 8-of-12 from the field and 5-of-5 at the line ... The 8 FG made ties his career high ... Scored 15 of his 21 in the second half, making all five FT, with six of his nine rebounds and both blocked shots ... Made several critical plays in the second half ... With 12:28 left, he converted an old-fashioned 3-point play to tie the game at 46 ... Blocked a shot and made a layup to put the Hogs up two, 48-46 ... With 3:42 left in the game, Mitchell made two free throws to knot the game at 59 ... Had a dunk to square the game at 61 ... With 2:12 left, Mitchell grabbed an offensive rebound and made the putback for a 63-61 Arkansas lead.
- @ TEXAS A&M: Tallied his fourth double-double with 22 points and 13 rebounds ... 22 points was a career high ... Also had career highs at the free throw line for makes (10) and attempts (12) ... and tied an SEC high with four blocked shots ... Had 13 first-half points with five rebounds (4-of-5 FG and 5-of-7 FT).

MAKUI MITCUELL 2022-24 GAME STATS

- @ KENTUCKY: Scored 13 points, going 4-of-6 from the field and 5-of-5 at the line.
- LSU: Was spectacular in the win, scoring 19 points, grabbing eight rebounds and blocking three shots ... Tied his career high with eight FG made (8-of-10)

MAINT MILETIAL ZUZZZZZ GAME STALS																								
Opponent	Date	GS	Min	FG	FGA	Pct	3FG	3A	Pct	FT	FTA	Pct	0	D	Tot	Avg	PF	F0	A	TO	Blk	Stl	Pts	Avg
ALCORN	11/06/23		4	0	0	.000	0	0	.000	0	0	.000	0	0	0	0.0	1	0	0	0	0	0	0	0.0
GARDNER-WEBB	11/10/23		17	1	2	.500	0	0	.000	3	4	.750	1	4	5	2.5	1	0	2	1	4	0	5	2.5
OLD DOMINION	11/13/23		30	6	7	.857	0	0	.000	3	5	.600	3	7	10	5.0	1	0	1	0	1	0	15	6.7
UNC GREENSBORO	11/17/23		8	1	1	1.000	0	0	.000	0	0	.000	0	0	0	3.8		0	1	2	1	0	2	5.5
vs Stanford	11/22/23	*	17	3	7	.429	0	0	.000	0	0	.000	2	1	3	3.6	0	0	0	1	0	1	6	5.6
vs Memphis	11/23/23	*	17	2	2		0	0	.000	0	1	.000	0	2	2	3.3		0	1	2	2	0	4	5.3
vs North Carolina	11/24/23	*	11	2	5	.400	0	0	.000	1	- 1	1.000	0	1	1	3.0	5	1	0	1	0	0	5	5.3
DUKE	11/29/23		10	3	3	1.000	0	0	.000	0	0	.000	0	3	3	3.0	4	0	1	0	0	1	6	5.4
FURMAN	12/04/23		12	4	5	.800	0	0	.000	0	0	.000	1	- 1	2	2.9	1	0	1	3	0	1	8	5.7
vs Oklahoma	12/09/23		27	2	3	.667	0	0	.000	5	6	.833	1	5	6	3.2	1	0	2	0	3	2	9	6.0
vs Lipscomb	12/16/23		19	6	6	1.000	0	0	.000	0	0	.000	1	4	5	3.4	1	0	0	0	1	0	12	6.5
ABILENE CHRISTIAN	12/21/23		8	0	1	.000	0	0	.000	1	2	.500	0	3	3	3.3	3	0	1	2	1	0	1	6.1
UNCW	12/30/23		3	0	0	.000	0	0	.000	0	0	.000	0	- 1	- 1	3.2	1	0	0	1	2	0	0	5.6
AUBURN	01/06/24		9	1	3	.333	0	0	.000	0	0	.000	0	3	3	3.1	1	0	1	0	0	0	2	5.4
at Georgia	01/10/24	*	23	3	4	.750	0	0	.000	1	1	1.000	1	5	6	3.3	4	0	3	4	3	1	7	5.5
at Florida	01/13/24	*	23	0	3	.000	0	0	.000	0	0	.000	1	3	4	3.4	1	0	0	2	3	0	0	5.1
TEXAS A&M	01/16/24		3	0	0	.000	0	0	.000	0	0	.000	0	0	0	3.2	1	0	1	0	0	0	0	4.8
SOUTH CAROLINA	01/20/24		5	2	3	.667	0	0	.000	0	0	.000	0	1	1	3.1	3	0	1	1	0	0	4	4.8
at Ole Miss	01/24/24		12	2	4	.500	0	0	.000	0	0	.000	1	0	- 1	2.9	3	0	0	1	1	0	4	4.7
KENTUCKY	01/27/24		33	2	5	.400	0	0	.000	8	10	.800	4	9	13	3.5		0	1	1	4	1	12	5.1
at Missouri	01/31/24		34	8	13	.615	0	0	.000	3	4	.750	5	9	14	4.0		0	2	2	0	0	19	5.8
at LSU	02/03/24		29	3	4	.750	0	0	.000	4	4	1.000	0	3	3	3.9	3	0	4	2	0	1	10	6.0
GEORGIA	02/10/24		25	4	6	.667	0	0	.000	6	8	.750	1	4	5	4.0	2	0	1	1	3	0	14	6.3
TENNESSEE	02/14/24		11	0	1	.000	0	0	.000	1	2	.500	1	0	1	3.8	1	0	0	0	0	0	1	6.1
at Mississippi St.	02/17/24		22	8	12	.667	0	- 1	.000	5	5	1.000	4	5	9	4.0	5	1	1	1	2	2	21	6.7
at Texas A&M	02/20/24		33	6	9	.667	0	0	.000	10	12	.833	5	8	13	4.4	3	0	0	2	4	0	22	7.3
MISSOURI	02/24/24		28	4	8	.500	0	0	.000	5	6	.833	1	5	6	4.4	5	1	3	1	0	1	13	7.5
VANDERBILT	02/27/24		18	0	3	.000	0	0	.000	0	0	.000	4	1	5	4.5	2	0	1	0	0	0	0	7.2
at Kentucky	03/02/24		16	4	6	.667	0	0	.000	5	5	1.000	0	2	2	4.4	4	0	2	2	0	0	13	7.4
LSU	03/06/24		29	8	10	.800	0	0	.000	3	4	.750	1	7	8	4.5		0	1	3	3	1	19	7.8
Totals		5	536	85	136	.625	0	1	.000	64	80	.800	38	97	135	4.5	72	3	32	36	38	12	234	7.8

<b>CAREER DOUBLE-DO</b>	UBLES	(14)
SOPHOMORE (at URI)		(1)
12/02/20 • SETON HALL	11 pts	11 reb
JUNIOR (at URI)		(7)
11/12/21 • BRYANT	11 pts	18 reb
11/27//21 • GEORGIA STATE	10 pts	12 reb
12/13/21 • at Milwaukee	16 pts	10 reb
01/28/2 • at Dayton	12 pts	11 reb
02/05/22 • UMASS	13 pts	13 reb
02/12/22 • DAVIDSON	16 pts	11 reb
02/19/2 • at George Washington	13 pts	10 reb
SENIOR (at ARK)		(2)
12/06/22 • UNC GREENSBORO	13 pts	14 reb
02/18/23 • FLORIDA	10 pts	10 reb
5th-YR SENIOR (at ARK)		(4)
11/13/23 • OLD DOMINION	15 pts	11 reb
01/24/24 • KENTUCKY	# 12 pts	13 reb
01/31/24 • at Missouri	# 19 pts	14 reb
02/2-/24 • at Texas A&M	22 pts	13 rebs
# - back-to-back games		

RAZIRBACKS 5
The state of the s

#### MAKHI'S PERSONAL BESTS

POINT	S	
Season:	22	at Texas A&M (02/20/24)
Career:	22	at Texas A&M (02/20/24)
CEC.	22	at Toyac ACM (02/20/24)

FG MA	DE	
Season:	8 (4x)	LAST vs LSU (03/06/24)
Career:	8 (4x)	LAST vs LSU (03/06/24)
SEC:	8 (4x)	LAST vs LSU (03/06/24)

FG AT	TEN	APTED
Season:	13	at Missouri (01/31/24)
Career:	13	at Missouri (01/31/24)
CEC.	12	at Missauri (01/21/24)

3-POII	NT FG	MADE
Season:		
Carnor	1 /Qv\	LAST of Vandorbill (01/14/22

## SEC: 1 at Vanderbilt (01/14/23) 3-PT FG ATTEMPTS

Season:

Season:

Career:	3	at Saint Joseph's (03/05/22)
SEC:	1 (2x)	LAST at Mississippi State (02/17/24)
FT MA	DE	
Season:	10	at Texas A&M (02/20/24)
Career:	10	at Texas A&M (02/20/24)
SEC:	10	at Texas A&M (02/20/24)

rı mı	I PIMIL I	
Season:		at Texas A&M (02/20/24)
Career:	12 (3x)	LAST at Texas A&M (02/20/24)
SEC:	12	at Texas A&M (02/20/24)
DEDA	INDE	

Season:	14	at Missouri (01/31/24)
Career:	18	vs Bryant (11/21/21)
SEC:	14	at Missouri (01/31/24)
ASSIS	TS	
Season:	3	at Georgia (01/10/24)
Career:	8	at UMass (01/15/22)
SEC:	4 (2x)	LAST at LSU (02/3/24)
CTEAL	•	

Career:	3 (5x)	LAST vs UNCA (12/21/22)	
SEC:	2	at Mississippi State (02/17/24)	
BLOCI	(ED SI	HOTS	
Season:	4 (3x)	LAST at Texas A&M (02/20/24)	
Career:	6	vs Saint Louis (03/03/22)	
SEC:	4 (2x)	LAST at Texas A&M (02/20/24)	

2 (2x) LAST at Mississippi State (02/17/24)

Season:	33:43	at Missouri (01/31/24)
Career:	35:53	at LSU (12/28/22)
SEC:	35:53	at LSU (12/28/22)

	MAKHI MITCHELL CAREER STATISTICS																								
Year	GP	GS	Min	Avg	FG	FGA	Pct	3FG	3FGA	Pct	FT	FTA	Pct	0ff	Def	Tot	Avg	PF	FO	Ast	TO	Blk	Stl	Pts	Avg
2019-20 (MD)	12	6	111	9.2	12	34	.353	0	0	.000	12	22	.545	10	29	39	3.3	19	0	2	8	8	2	36	3.0
2020-21 (URI)	7	2	112	16.1	12	26	.462	0	0	.000	17	28	.607	6	28	34	4.9	22	1	2	10	4	4	41	5.9
2021-22 (URI)	31	27	749	24.1	121	232	.522	7	23	.304	59	113	.522	50	175	225	7.3	91	2	48	87	43	30	308	9.9
2022-23 (ARK)	36	31	727	20.2	104	157	.662	1	- 1	1.000	43	66	.652	58	134	192	5.3	97	7	39	33	49	31	252	7.0
2023-24 (ARK)	30	5	536	17.9	85	136	.625	0	1	.000	64	80	.800	38	97	135	4.5	72	3	32	36	38	12	234	7.8
TOTAL	116	71	2235	19.3	334	585	.571	8	25	.320	195	309	.631	162	463	625	5.4	301	13	123	174	142	79	871	7.5

**X**@J24Davenport <u>@jaydav2x</u>

**FULL BIO/STATS** 

G • 6-6 • 215 • Grad Sr. (1) || Cincinnati, Ohio (Hargrave Military (Va.) Acad. / Cincinnati)

2023-24 is his final year of collegiate eligibility ... Graduated from Cincinnati (2023) - Interdisciplinary Studies ... Pursuing a second undergraduate degree from Arkansas in Arts & Sciences ... Born on Sept. 24, 1999, in Cincinnati, Ohio ... Son of the late Darren Davenport and Sheila Davenport ... Brothers: Michael & Joshua. Sisters: Gabrielle, Naomi & Deborah.

- · Comes to Arkansas after playing four seasons at Cincinnati ... For his career, he played 109 games with 61 starts and averaged 9.7 points (1,060 total) and 4.2 rebounds while shooting 34.7% (205-590) from 3-point range and 78.4% (145-185) from the free throw line
- · Comes from a basketball family with mother Sheila (Morehead State), father Darren (Alcorn State), brother Michael (St. Deborah (Northwest Florida, current) playing college basketball

### **CAREER DOUBLE-DOUBLES (4)**

01/07/21 • at SMU	18 pts	10 reb
JUNIOR (at Cincy) 01/01/22 • TULANE 02/15/22 • MEMPHIS 02/23/22 • at UCF	19 pts 20 pts 150 pts	(3) 10 reb 11 reb 12 reb

#### 2023-24 HIGHLIGHTS

- DUKE: Drew the start and scored six points thanks to a pair of 3-pointers late in the first half ... The second coming with 24 second left to give Arkansas a one-point lead.
- OKLAHOMA: Scored 12 points, making two 3's and four free throws.
- LIPSCOMB: Had his best stat sheet stuffer game with nine points, four rebounds, three assists and two steals.
- . @ GEORGIA: Tied his season high with four rebounds.
- @ FLORIDA: Earned the start and responded with a then season-high 13 points, making a pair of 3-pointers and going 5-of-7 at the line ... Tied his season high with three assists.
- SOUTH CAROLINA: Scored eight points, a team-best seven in the first half to keep Arkansas in striking distance.
- @ MISS STATE: Had five rebounds, his best a Razorback, including three offensive ... All four points came off offensive boards, a putback and later two free throws
- @ TEXAS A&M: Scored nine points, making a season-high four field goals and attempting an SEC high 10 shots ... Tied season high with two steals (entered game with six for the season).
- @ KENTUCKY: Scored a season-high 14 points and tied his season high with five rebounds ... Made a season-high three 3-poinrers.
- LSU: Brought great energy in the win ... For the second straight game, tied a season-high with five rebounds and had a season-high four assists

Opponent	Date	GS	Min	FG	FGA	Pct	3FG	3A	Pct	FT	FTA	Pct	0	D	Tot	Avg	PF	FO	A	TO	Blk	Stl	Pts	Avg
ALCORN	11/06/23		19	- 1	6	.167	1	6	.167	0	0	.000	2	1	3	3.0	1	0	3	0	1	0	3	3.0
GARDNER-WEBB	11/10/23		12	1	5	.200	1	3	.333	2	2	1.000	1	2	3	3.0	0	0	0	1	1	0	5	4.0
OLD DOMINION	11/13/23		13	1	4	.250	1	2	.500	0	0	.000	0	1	- 1	2.3	0	0	0	0	0	0	3	3.7
UNC GREENSBORO	11/17/23	*	6	0	1	.000	0	1	.000	0	0	.000	0	0	0	1.8	1	0	0	0	2	0	0	2.8
vs Stanford	11/22/23	*	10	0	1	.000	0	1	.000	0	0	.000	0	0	0	1.4	1	0	0	1	0	0	0	2.2
vs Memphis	11/23/23	DNP	'-Inj																					
vs North Carolina	11/24/23		25	3	8	.375	1	5	.200	2	2	1.000	0	1	- 1	1.3	3	0	1	2	0	1	9	3.3
DUKE	11/29/23	*	15	2	4	.500	2	4	.500	0	0	.000	0	0	0	1.1	0	0	1	0	1	0	6	3.7
FURMAN	12/04/23	*	11	2	4	.500	0	2	.000	0	0	.000	0	0	0	1.0	1	0	1	0	1	1	4	3.8
vs Oklahoma	12/09/23		18	3	6	.500	2	5	.400	4	6	.667	0	1	- 1	1.0	1	0	0	1	0	1	12	4.7
vs Lipscomb	12/16/23	*	27	3	10	.300	2	6	.333	1	2	.500	2	2	4	1.3	1	0	3	1	0	2	9	5.1
ABILENE CHRISTIAN	12/21/23	*	5	0	2	.000	0	2	.000	0	0	.000	0	1	- 1	1.3	1	0	0	0	0	0	0	4.6
UNCW	12/30/23		4	- 1	2	.500	0	0	.000	0	0	.000	1	0	- 1	1.3	2	0	0	0	0	0	2	4.4
AUBURN	01/06/24		DNP																					
at Georgia	01/10/24		22	3	7	.429	1	5	.200	0	0	.000	1	3	4	1.5	2	0	1	0	0	0	7	4.6
at Florida	01/13/24	*	25	3	7	.429	2	3	.667	5	7	.714	0	0	0	1.4	1	0	3	0	0	1	13	5.2
TEXAS A&M	01/16/24		15	3	9	.333	2	6	.333	0	0	.000	0	1	- 1	1.3	2	0	0	1	1	0	8	5.4
OUTH CAROLINA	01/20/24		21	2	6	.333	1	4	.250	3	4	.750	1	0	- 1	1.3	3	0	1	1	0	0	8	5.6
at Ole Miss	01/24/24		16	- 1	5	.200	1	5	.200	0	0	.000	0	3	3	1.4	1	0	2	2	0	0	3	5.4
KENTUCKY	01/27/24		13	0	2	.000	0	2	.000	1	2	.500	0	0	0	1.3	0	0	0	0	0	0	1	5.2
at Missouri	01/31/24		14	0	- 1	.000	0	1	.000	0	0	.000	0	3	3	1.4	4	0	0	2	1	0	0	4.9
at LSU	02/03/24		11	1	4	.250	1	3	.333	2	2	1.000	1	2	3	1.5	4	0	1	1	0	0	5	4.9
GEORGIA	02/10/24	*	3	0	0	.000	0	0	.000	0	0	.000	0	0	0	1.4	0	0	0	1	0	0	0	4.7
TENNESSEE	02/14/24		20	3	5	.600	2	4	.500	0	0	.000	0	0	0	1.4	1	0	0	1	0	0	8	4.8
at Mississippi St.	02/17/24		26	- 1	6	.167	0	3	.000	2	2	1.000	3	2	5	1.5	3	0	1	0	0	0	4	4.8
at Texas A&M	02/20/24		20	4	10	.400	1	6	.167	0	0	.000	2	1	3	1.6	4	0	0	0	0	2	9	5.0
MISSOURI	02/24/24		16	2	4	.500	1	3	.333	0	0	.000	0	3	3	1.6	2	0	1	0	0	0	5	5.0
VANDERBILT	02/27/24		24	1	5	.200	1	5	.200	0	0	.000	0	1	1	1.6	4	0	2	0	0	0	3	4.9
at Kentucky	03/02/24		25	4	6	.667	3	5	.600	3	3	1.000	1	4	5	1.7	1	0	1	2	0	0	14	5.2
LSU	03/06/24		28	2	4	.500	1	3	.333	0	0	.000	1	4	5	1.9	4	0	4	1	1	0	5	5.2
Totals		8 4	464	47	134	.351	27	95	.284	25	32	.781	16	36	52	1.9	48	0	26	18	9	8	146	5.2

**JEREMIAH DAVENPORT 2023-24 GAME STATS** 



#### **DAVENPORT'S PERSONAL BESTS**

POINT	S	
Season:	14	at Kentucky (03/02/24)
Career:	27	vs Tulane (02/26/21)
SEC:	14	at Kentucky (03/02/24)
FG MA	DE	

LAST at Kentucky (03/02/24) **vs Tulane (02/26/21)** LAST at Kentucky (03/02/24) 4 (2x) Career: 10 4 (2x)

#### FG ATTEMPTED

Season: 10 (2x) LAST at Texas A&M (02/20/24) Career: 16 (2x) LAST vs East Carolina (02/26/21) at Texas A&M (02/20/24)

## 3-POINT FG MADE

Season: 3 at Kentucky (03/02/24)

Career: 7 (2x) LAST vs Tulsa (01/20/22) at Kentucky (03/02/24) 3-PT FG ATTEMPTS

## Season: 7 at Florida (01/13/24) Career: 11 (2x) LAST vs Houston (03/11/22)

FT MADE at Florida (01/13/24) **LAST at Florida (01/13/24)** at Florida (01/13/24) Career: 5 (7x)

at Florida (01/13/24)

#### FT ATTEMPTED at Florida (01/13/24)

vs Tulane (01/01/22) Career: 9 at Florida (01/13/24) REBOUNDS Season: 5 (3x) LAST vs LSU (03/06/24) at UCF (02/23/22) Career: 12

5(3x)LAST vs LSU (03/06/24 ASSISTS vs LSU (03/06/24) **LAST vs Louisville (11/23/22)** 

#### Career: 6 (2x)

STEALS Season: 2 (2x) LAST at Texas A&M (02/20/24) vs SMU (03/12/21) at Texas A&M (02/20/24) Career: 4

vs LSU (03/06/24)

### **BLOCKED SHOTS**

Season: 2 vs UNC Greensboro (11/17/23)
Career: 2 (4x) LAST vs UNCG (11/17/23) LAST at Missouri (01/31/24) 1 (2x)

#### MINUTES

Season: 27:11 vs Lipscomb (12/16/23) vs Vanderbilt (03/04/21) Career: 37:16 at Florida (01/13/24)

	JEREMIAH DAVENPORT CAREER STATISTICS																								
Year	GP	GS	Min	Avg	FG	FGA	Pct	3FG	3FGA	Pct	FT	FTA	Pct	Off	Def	Tot	Avg	PF	F0	Ast	TO	Blk	Stl	Pts	Avg
2019-20 (UC)	18	0	122	6.8	10	30	.333	2	14	.143	13	17	.765	6	12	18	1.0	18	0	2	11	0	6	35	1.9
2020-21 (UC)	23	14	656	28.5	96	210	.457	48	127	.378	30	39	.769	29	86	115	5.0	42	0	39	42	3	19	270	11.7
2021-22 (UC)	32	32	861	26.9	144	366	.393	83	231	.359	58	76	.763	53	122	175	5.5	80	2	24	42	11	19	429	13.4
2022-23 (UC)	36	15	919	25.5	105	299	.351	72	218	.330	44	53	.830	38	113	151	4.2	60	2	53	24	11	27	326	9.1
2023-24 (ARK)	28	8	464	16.6	47	134	.351	27	95	.284	25	32	.781	16	36	52	1.9	48	0	26	18	9	8	146	5.2
TOTAL	129	69	3022	23.4	402	1039	.387	232	685	.339	170	217	.783	142	369	511	4.0	248	4	144	137	34	79	1206	9.3

### G • 6-3 • 175 • Grad. Sr. (2) || Concord, Calif. (De La Salle HS / Lane (Ore.) CC)

@cadearbogast

@cadearbogast

Has this year and one other year of collegiate eligibility Graduated from Arkansas (2023) - B.S. in Communications

Pursuing a second undergraduate degree from Arkansas in Arts & Sciences Born on August 23, 2000, in Walnut Creek, Calif. • Son of Peter and Carol Arbogast • Sister: Riley

• Third-year walkon ... Was on scholarship for the spring semester of 2022

· Named to the 2022-23 SEC Winter Academic Honor Roll ... On the Department's AD Honor Roll (3.5-3.99 GPA) for Fall 2023.

#### 2022-23 (Jr.at Arkansas):

· Scored his first collegiate points - a 3-pointer (1:32 in the 2nd half) that blew the roof off Bud Walton Arena - in the San Jose State win.

#### 2021-22 (So. at Arkansas):

- Came to Arkansas as a walkon but earned a scholarship on Jan. 21 (watch) ... Played in four games, including the NCAA second-round win over New Mexico State ... Grabbed three rebounds and added an assist in the win at Georgia.



								CA	DE AR	BOGA	ST CA	Reer	STAT	STIC	S										
Year	GP	GS	Min	Avg	FG	FGA	Pct	3FG	3FGA	Pct	FT	FTA	Pct	Off	Def	Tot	Avg	PF	F0	Ast	TO	Blk	Stl	Pts	Avg
2021-22	4	0	3	0.8	0	4	.000	0	2	.000	0	0	.000	2	1	3	0.8	0	0	1	0	0	0	0	0.0
2022-23	8	0	11	1.4	1	4	.250	1	4	.250	0	0	.000	0	1	- 1	0.1	1	0	0	0	0	0	3	0.4
2023-24	6	0	5	0.8	0	2	.000	0	0	.000	0	0	.000	0	0	0	0.0	1	0	0	0	0	0	0	0.0
TOTAL	19	0	21	1.1	1	10	.100	1	6	.167	0	0	.000	2	2	4	0.2	2	0	1	0	0	0	3	0.2

## **⋬** LAWSON BLAKE

**FULL BIO/STATS** 



**X** @lawsonblake @lawson.blake Including 2023-24, has TWO years of collegiate eligibility Major: Exercise Science

Born on January 3, 2002, in San Antonio, Texas Son of Larry and Allison Blake • Siblings: Carolina, Walker and Macey

- · Third-year walkon
- Participated in the SEC Leadership Council in the summer of 2023.
- Named to the SEC First-Year Academic Honor Roll (2021-22) and the 2022-23 SEC Winter Academic Honor Roll.

F • 6-10 • 240 • Jr. (2) || Fayetteville, Ark. (Link Year (Mo.) Prep)

· Made the University's Chancellor's List (4.0 GPA) and the Department's Champions Honor Roll (4.0 GPA) for Fall 2022 and Fall 2023.

#### Named to the SEC Community Service Team

#### 2023-24 (Junior):

· Grabbed a rebound and went 1-for-2 at the line versus Alcorn State

#### 2022-23 (Sophomore):

· Played in nine games ... Scored his first career points in the win over Georgia, converting an old-fashion, 3-point play with 27 seconds left ... Grabbed his first career rebound in the win over Fordham ... Had a career-high two boards versus UNC Asheville.

#### 2021-22 (Freshman):

· Made the team as a walkon ... Played in five games, including Arkansas' second-round NCAA Tournament win over New Mexico State.



								LA	WSON	I BLAI	KE CAI	REER	STATI:	STICS	3										
Year	GP	GS	Min	Avg	FG	FGA	Pct	3FG	3FGA	Pct	FT	FTA	Pct	0ff	Def	Tot	Avg	PF	F0	Ast	TO	Blk	Stl	Pts	Avg
2021-22	5	0	5	1.0	0	0	.000	0	0	.000	0	0	.000	0	0	0	0.0	0	0	0	0	0	0	0	0.0
2022-23	9	0	13	1.4	1	4	.250	0	0	.000	1	3	.333	1	3	4	0.4	1	0	0	1	0	0	3	0.3
2023-24	4	0	2	0.5	0	0	.000	0	0	.000	1	2	.500	0	1	1	0.3	0	0	0	0	0	0	1	0.3
TOTAL	18	0	20	1.1	1	4	.250	0	0	.000	2	5	.400	1	4	5	0.3	1	0	0	1	0	0	4	0.2

## **ARKANSAS RAZORBACKS**

### **2023-24 SEASON RESULTS & LEADERS**

NEUTRAL

AWAY

RECORD:	<u></u>		UVER		1UME	AWAI	NEUIRAL							
ALL GAME			15-		11-6	2-6	2-3							
CONFEREI			6-		4-5	2-6	0-0							
NON-CON	FERENCE		9-	·4	7-1	0-0	2-3							
DATE	TIME (CT)	R A	NK	OPPONE	NT	TV			RESULT	ATTEND	RECORD	(SEC)	HIGH POINTS	HIGH REBOUNDS
11/06/23	7:00 pm	14/14	/	ALCORN		SEC Ne	twork Plus	W	93-59	19200	1-0		(21)Khalif Battle	(8)Jalen Graham
11/10/23	7:00 pm	14/14	/	GARDNEI	R-WEBB	SEC Ne	twork Plus	W	86-68	19200	2-0		(21)Khalif Battle	(7)Trevon Brazile
11/13/23	7:00 pm	14/14		OLD DOM	IINION	SEC Ne	twork Plus	W	86-77	19200			(17)El Ellis	(10)Makhi Mitchell
11/17/23	7:00 pm	14/14	/	UNC GRE	ENSBORO	SEC Ne	twork Plus		72-78 L	. 19200	3-1		(21)Tramon Mark	(9)Trevon Brazile
11/22/23	7:30 pm	+ 20/RV	/	vs Stanfo	ord	ESPNU		20T W	77-74	820	4-1		(25)Tramon Mark	(17)Trevon Brazile
11/23/23	5:00 pm	+ 20/RV	RV/RV	vs Memp	his	ESPN			79-84 L	. 982	4-2		(21)Khalif Battle	(10)Trevon Brazile
11/24/23	1:00 pm	+ 20/RV	14/14	vs North	Carolina	ESPN2			72-87 L	. 1456	4-3		(34)Tramon Mark	(5)Tramon Mark
11/29/23	8:25 pm	% RV/RV	7/7	DUKE		ESPN		W	80-75	√ 20344	5-3		(21)Khalif Battle	(11)Trevon Brazile
12/04/23	7:00 pm	RV/	/	FURMAN		SEC Ne	twork Plus	W	97-83	19200	6-3		(25)Khalif Battle	(10)Davonte Davis
12/09/23	3:00 pm	@ RV/	19/22	vs Oklah	oma	ESPN2			70-79 L	. 17485	6-4		(13)Khalif Battle	(6)Makhi Mitchell
12/16/23	5:15 pm	&/	/	vs Lipsco	omb	SEC Ne	twork Plus	W	69-66	1636	7-4		(17)Tramon Mark	(6)Trevon Brazile
12/21/23	6:00 pm	/	/	ABILENE	CHRISTIAN	SEC Ne	etwork	W	83-73	19200	8-4		(25)Tramon Mark	(11)Tramon Mark
12/30/23	4:00 pm	/	/	UNCW		SEC Ne	etwork	W	106-90	19200	9-4		(32)Keyon Menifield Jr.	(8)Trevon Brazile
01/06/24	1:00 pm	*/	25/24	AUBURN		ESPN2			51-83 L	. 19200	9-5	0-1	(14)Keyon Menifield Jr.	(7)Trevon Brazile
01/10/24	9:00 pm	*/	/	at Georg	ia	ESPNU			66-76 L	. 7820	9-6	0-2	(24)Tramon Mark	(7)Tramon Mark
01/13/24	4:00 pm	*/	/	at Florid	a	ESPN			68-90 L	. 10445	9-7	0-3	(14)Layden Blocker	(7)Trevon Brazile
01/16/24	8:00 pm	*/	/	TEXAS A	M.	SEC Ne	etwork	W	78-77	19200	10-7	1-3	(35)Tramon Mark	(6)Davonte Davis (6)El Ellis
01/20/24	12:00 pm	*/	RV/	SOUTH C	AROLINA	SEC Ne	etwork		64-77 L	. 19200	10-8	1-4	(18)Tramon Mark	(7)Chandler Lawson
01/24/24	8:00 pm	*/	RV/RV	at Ole Mi	iss	ESPNU			51-77 L	. 8207	10-9	1-5	(11)Khalif Battle	(4)Trevon Brazile (4)Khalif Battle
01/27/24	5:00 pm	*/	6/6	KENTUCK	<b>(Y</b>	ESPN			57-63 L	. 19200	10-10	1-6	(12)Makhi Mitchell	(13)Makhi Mitchell
01/31/24	7:30 pm	*/	/	at Misso	uri	SEC ne	twork	W	91-84	11020	11-10	2-6	(22)Tramon Mark	(14)Makhi Mitchell
02/03/24	11:00 am	*/	/	at LSU		ESPN2			74-95 L	. 7880	11-11	2-7	(20)Tramon Mark	(6)Tramon Mark
02/10/24	5:00 pm	*/	/	GEORGIA	ı	SEC Ne	etwork	W	78-75	19200	12-11	3-7	(15)Keyon Menifield Jr. (15)El Ellis	(5)Tramon Mark (5)El Ellis (5)Makhi Mitchell
02/14/24	8:00 pm	*/	8/9	TENNESS	SEE	ESPN2			63-92 L	. 19200	12-12	3-8	(12)Tramon Mark	(7)Jalen Graham
02/17/24	1:00 pm	*/	/	at Missis	sippi St.	ESPNU			67-71 L	. 9219	12-13	3-9	(21)Makhi Mitchell	(9)Makhi Mitchell
02/20/24	6:00 pm	*/	/	at Texas	A&M	ESPN		W	78-71	8789	13-13	4-9	(26)Tramon Mark	(13)Makhi Mitchell
	11:00 am					ESPN2		W	88-73	19200	14-13	5-9	(42)Khalif Battle	(9)Davonte Davis
	8:00 pm					SEC Ne	etwork		82-85 L			5-10	(36)Khalif Battle	(6)Tramon Mark (6)Trevon Brazile (6)Khalif Battle
				at Kentu	cky	CBS			102-111 L			5-11	(34)Khalif Battle	(8)Khalif Battle
03/06/24	6:00 pm	*/	/	LSU		SEC Ne	etwork	W	94-83	19200	15-15	6-11	(29)Khalif Battle	(8)Makhi Mitchell (8)Tramon Mark

#### √ - Bud Walton Arena Record

Home Games in CAPS | \* - Southeastern Conference game | + Bad Boy Mowers Battle 4 Atlantis (Paradise Island, Bahamas - Imperial Arena) | % - SEC/ACC Challenge | @ - played in Tulsa, Okla. (BOK Center) | & - played in North Little Rock (Simmons Bank Arena) | ^ - SEC Tournament (Nashville, Tenn. - Bridgestone Arena) |

ATTENDANCE SUMMARY	GAMES	TOTALS	AVG/GAME
HOME	17	327544	19267
AWAY	8	83702	10463
NEUTRAL	5	37104	7421
TOTAL	30	448350	14945

OVERALL

RECORD:

HOME

## **ARKANSAS RAZORBACKS**

## 2023-24 COMBINED REPORT

RECORD:	OVERALL	HOME	AWAY	NEUTRAL
ALL GAMES	15-15	11-6	2-6	2-3
CONFERENCE	6-11	4-5	2-6	0-0
NON-CONFERENCE	9-4	7-1	0-0	2-3

					• T	0 T A I	. •	•	3-P	rs •				• R	EB0	UND	s •								
## Player	GP G	S	Min	Avg	FG	FGA	Pct	3FG	FGA	Pct	FT	FTA	Pct	Off	Def	Tot	Avg	PF	FO	Α	TO	Blk	Stl	Pts	Avg
12 Tramon Mark	28 2	25	905	32.3	158	324	.488	33	88	.375	121	153	.791	13	109	122	4.4	80	3	51	51	24	34	470	16.8
00 Khalif Battle	29 1	10	675	23.3	102	253	.403	45	121	.372	157	183	.858	7	78	85	2.9	68	3	36	35	6	22	406	14.0
02 Trevon Brazile	23 2	20	572	24.9	66	135	.489	19	55	.345	39	57	.684	36	97	133	5.8	53	3	11	36	26	14	190	8.3
01 Keyon Menifield Jr.	14	4	271	19.4	36	96	.375	13	41	.317	26	35	.743	4	25	29	2.1	17	0	22	21	4	5	111	7.9
15 Makhi Mitchell	30	5	536	17.9	85	136	.625	0	1	.000	64	80	.800	38	97	135	4.5	72	3	32	36	38	12	234	7.8
11 Jalen Graham	20	5	296	14.8	66	116	.569	0	1	.000	16	37	.432	25	35	60	3.0	40	1	13	16	21	11	148	7.4
03 El Ellis	28 1	19	575	20.5	64	160	.400	19	57	.333	38	49	.776	7	50	57	2.0	26	1	51	42	4	15	185	6.6
04 Davonte Davis	27 2	23	743	27.5	54	153	.353	14	59	.237	33	44	.750	20	77	97	3.6	67	0	56	30	1	19	155	5.7
24 Jeremiah Davenport	28	8	464	16.6	47	134	.351	27	95	.284	25	32	.781	16	36	52	1.9	48	0	26	18	9	8	146	5.2
08 Chandler Lawson	30 2	24	450	15.0	49	92	.533	6	14	.429	13	25	.520	22	73	95	3.2	58	2	21	13	27	11	117	3.9
06 Layden Blocker	27	5	361	13.4	31	77	.403	2	17	.118	36	58	.621	21	21	42	1.6	46	1	27	20	7	21	100	3.7
05 Joseph Pinion	19	1	102	5.4	12	30	.400	5	18	.278	16	18	.889	1	10	11	0.6	12	0	3	6	6	4	45	2.4
10 Baye Fall	9	0	45	5.0	1	2	.500	0	0	.000	5	15	.333	5	7	12	1.3	10	1	0	6	6	3	7	0.8
07 Denijay Harris	11	1	48	4.4	2	4	.500	0	0	.000	3	8	.375	4	5	9	0.8	4	0	3	3	1	0	7	0.6
45 Lawson Blake	4	0	2	0.5	0	0	.000	0	0	.000	1	2	.500	0	1	1	0.3	0	0	0	0	0	0	1	0.3
21 Cade Arbogast	6	0	5	0.8	0	2	.000	0	0	.000	0	0	.000	0	0	0	0.0	1	0	0	0	0	0	0	0.0
TEAM														40	59	99	3.3	0			22			0	
The Hogs	30				773	1714	.451	183	567	.323	593	<b>796</b>	.745	259	<b>780</b>	1039	34.6	602	18	352	355	180	179	2322	77.4
Opponents	30				811	1840	.441	218	636	.343	536	729	.735	331	756	1087	36.2	632	-	379	333	86	188	2376	79.2

Team Statistics		ARK		OP	P
SCORING		2322		237	6
Points per game		77.4		79.	2
Scoring margin		-1.8		-	
FIELD GOALS-ATT		773-171	4	811-1	840
Field goal pct		.451		.44	1
3 POINT FG-ATT		183-56	7	218-6	
3-point FG pct		.323		.34	3
3-pt FG made per game		6.1		7.3	3
FREE THROWS-ATT		593-79	6	536-7	729
Free throw pct		.745		.73	5
F-Throws made per game		19.8		17.	9
REBOUNDS		1039		108	7
Rebounds per game		34.6		36.	2
Rebounding margin		-1.6		-	
ASSISTS		352		379	•
Assists per game		11.7		12.	6
TURNOVERS		355		33	3
Turnovers per game		11.8		11.	1
Turnover margin		-0.7		-	
Assist/turnover ratio		1.0		1.1	
STEALS		179		188	3
Steals per game		6.0		6.3	3
BLOCKS		180		86	i
Blocks per game		6.0		2.9	)
ATTENDANCE		32754	4	1208	06
Home games-Avg/Game		17-1926	67	8-104	163
Neutral site-Avg/Game		-		5-74	21
SCORE BY PERIODS:	1st	2nd	ОТ	OT2	Total
Arkansas	1051	1253	7	11	2322

1058

**Opponents** 

1303 7

8

2376

		Ark.				
	Date	Rank	Opponent	Result	Score	Attend
	11/06/23	14/14	ALCORN	W	93-59	19200
	11/10/23	14/14	GARDNER-WEBB	W	86-68	19200
	11/13/23	14/14	OLD DOMINION	W	86-77	19200
	11/17/23	14/14	UNC GREENSBORO	L	72-78	19200
+	11/22/23	20/RV	vs Stanford	20T W	77-74	820
+	11/23/23	20/RV	vs Memphis	L	79-84	982
+	11/24/23	20/RV	vs #14/14 North Carolina	L	72-87	1456
%	11/29/23	RV/RV	#7/7 DUKE	W	80-75	<b>J</b> 20344
	12/04/23	RV/	FURMAN	W	97-83	19200
@	12/09/23	RV/	vs #19/22 Oklahoma	L	70-79	17485
&	12/16/23	/	vs Lipscomb	W	69-66	16361
	12/21/23	/	ABILENE CHRISTIAN	W	83-73	19200
	12/30/23	/	UNCW	W	106-90	19200
*	01/06/24	/	#25/24 AUBURN	L	51-83	19200
*	01/10/24	/	at Georgia	L	66-76	7820
*	01/13/24	/	at Florida	L	68-90	10445
*	01/16/24	/	TEXAS A&M	W	78-77	19200
*	01/20/24	/	RV/ SOUTH CAROLINA	L	64-77	19200
*	01/24/24	/	at #RV/RV Ole Miss	L	51-77	8207
*	01/27/24	/	#6/6 KENTUCKY	L	57-63	19200
*	01/31/24	/	at Missouri	W	91-84	11020
*	02/03/24	/	at LSU	L	74-95	7880
*	02/10/24	/	GEORGIA	W	78-75	19200
*	02/14/24	/	#8/9 TENNESSEE	L	63-92	19200
*	02/17/24	/	at Mississippi St.	L	67-71	9219
*	02/20/24	/	at Texas A&M	W	78-71	8789
*	02/24/24	/	MISSOURI	W	88-73	19200
*	02/27/24	/	VANDERBILT	L	82-85	19200
*	03/02/24	/	at #16/15 Kentucky	L	102-111	20322
*	03/06/24	/	LSU	W	94-83	19200

\* = SEC game || + Bad Boy Mowers Battle 4 Atlantis (Paradise Island, Bahamas (Imperial Arena) || % - Big 12/SEC Challenge @ - played in Tulsa, Okla. (BOK Center) || & - played in North Little Rock (Simmons Bank Arena)

^ - SEC Tournament (Nashville, Tenn. - Bridgestone Arena)

## ARKANSAS RAZORBACKS 2023-24 SEASON STATISTICS • ALL GAMES



RECORD:	OVERALL	HOME	AWAY	NEUTRAL
AALL GAMES	15-15	11-6	2-6	2-3
CONFERENCE	6-11	4-5	2-6	0-0
NON-CONFERENCE	9-4	7-1	0-0	2-3

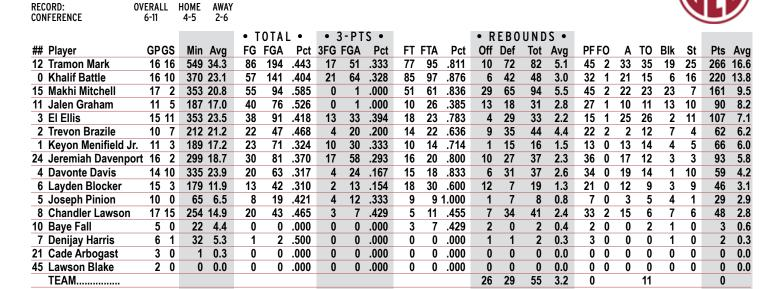
				• T	OTA	L •	• ;	3 - P T	S •				• R	EBO	UND	<b>S</b> •								
## Player	<b>GPGS</b>	Min	Avg	FG	<b>FGA</b>	Pct	3FG	FGA	Pct	FT	FTA	Pct	Off	Def	Tot	Avg	PF	FO	Α	TO	Blk	St	Pts	Avg
12 Tramon Mark	28 25	905	32.3	158	324	.488	33	88	.375	121	153	.791	13	109	122	4.4	80	3	51	51	24	34	470	16.8
0 Khalif Battle	29 10	675	23.3	102	253	.403	45	121	.372	157	183	.858	7	78	85	2.9	68	3	36	35	6	22	406	14.0
2 Trevon Brazile	23 20	572	24.9	66	135	.489	19	55	.345	39	57	.684	36	97	133	5.8	53	3	11	36	26	14	190	8.3
1 Keyon Menifield Jr.	14 4	271	19.4	36	96	.375	13	41	.317	26	35	.743	4	25	29	2.1	17	0	22	21	4	5	111	7.9
15 Makhi Mitchell	30 5	536	17.9	85	136	.625	0	1	.000	64	80	.800	38	97	135	4.5	72	3	32	36	38	12	234	7.8
11 Jalen Graham	20 5	296	14.8	66	116	.569	0	1	.000	16	37	.432	25	35	60	3.0	40	1	13	16	21	11	148	7.4
3 El Ellis	28 19	575	20.5	64	160	.400	19	57	.333	38	49	.776	7	50	57	2.0	26	1	51	42	4	15	185	6.6
4 Davonte Davis	27 23	743	27.5	54	153	.353	14	59	.237	33	44	.750	20	77	97	3.6	67	0	56	30	1	19	155	5.7
24 Jeremiah Davenport	28 8	464	16.6	47	134	.351	27	95	.284	25	32	.781	16	36	52	1.9	48	0	26	18	9	8	146	5.2
8 Chandler Lawson	30 24	450	15.0	49	92	.533	6	14	.429	13	25	.520	22	73	95	3.2	58	2	21	13	27	11	117	3.9
6 Layden Blocker	27 5	361	13.4	31	77	.403	2	17	.118	36	58	.621	21	21	42	1.6	46	1	27	20	7	21	100	3.7
5 Joseph Pinion	19 1	102	5.4	12	30	.400	5	18	.278	16	18	.889	1	10	11	0.6	12	0	3	6	6	4	45	2.4
10 Baye Fall	9 0	45	5.0	1	2	.500	0	0	.000	5	15	.333	5	7	12	1.3	10	1	0	6	6	3	7	0.8
7 Denijay Harris	11 1	48	4.4	2	4	.500	0	0	.000	3	8	.375	4	5	9	0.8	4	0	3	3	1	0	7	0.6
45 Lawson Blake	4 0	2	0.5	0	0	.000	0	0	.000	1	2	.500	0	1	1	0.3	0	0	0	0	0	0	1	0.3
21 Cade Arbogast	6 0	5	0.8	0	2	.000	0	0	.000	0	0	.000	0	0	0	0.0	1	0	0	0	0	0	0	0.0
TEAM													40	59	99	3.3	0			22			0	
Arkansas	30			773	1714	.451	183	567	.323	593	<b>796</b>	.745	259	780	1039	34.6	602	18	352	355	180	179	2322	77.4
Opponents	30			811	1840	.441	218	636	.343	536	729	.735	331	756	1087	36.2	632	-	379	333	86	188	2376	79.2
SCORE BY PERIODS:	1st	2nd	ОТ	ОТ	2	Total																		
	1051	1253	7	11		2322																		

Arkansas 1051 1253 7 11 2322 Opponents 1058 1303 7 8 2376

DEADBALL REBOUNDS: OFF DEF TOTAL Arkansas 115 13 128 Opponents 98 13 111

## **ARKANSAS RAZORBACKS**

2023-24 STATISTICS • SEC GAMES ONLY



331 433

.764

137 412

549 32.3

335 11 192 195

637 37.5 346 - 214 186

94 107 1252 73.6

SCORE BY PERIODS:	1st	2nd	Total
Arkansas	584	668	1252
Opponents	620	763	1383
DEADBALL REBOUNDS:	0FF	DEF	TOTAL
Arkansas	61	5	66
Opponents	46	7	53

17

17

413 964

.428

95 314 .303

470 1023 .459 120 342 .351 323 423 .764 190 447

Razorbacks.....

Opponents.....

## **2023-24 RAZORBACK GAME-BY-GAME STATISTICS**

Opponent         Date         Score         WIL         FG         FGA         Pct         3FG         FA         Pct         Off         Def         Tot         Avg         PF         A         TO         Blk         StI         Pts         Avg           ALCORN         111/06/23         93-99         W         28         54         .519         12         30         .40         25         37.676         14         30         44         44         22         20         15         4         10         93         93.0           OLD DOMINION         11/13/23         86-77         W         30         59         .508         8         19         421         18         27         35         41.7         12         15         4         6         3         86         88.3           UNC GREENSBORO         11/17/23         72-78         L         24         55         .436         4         23         .174         20         25         .800         6         24         30         .88         22         7         13         .6         4         72         .84.2           vs Stanford         11/12/23         72-87 <t< th=""></t<>
GARDNER-WEBB 11/10/23 86-68 W 30 60 .500 7 18 .389 19 .31 .613 7 39 46 45.0 20 11 10 15 4 86 89.5 OLD DOMINION 11/13/23 86-77 W 30 59 .508 8 19 .421 18 29 .621 8 27 35 41.7 12 15 4 6 3 86 88.3 UNC GREENSBORD 11/17/23 72-78 L 24 55 .436 4 23 .174 20 25 .800 6 24 30 38.8 22 7 13 6 4 72 84.2 VS Stanford 11/12/23 77-74 Wot 23 76 .303 5 19 .263 .26 33 .788 21 31 52 41.4 23 6 13 5 9 77 82.8 VS Memphis 11/23/23 79-84 L 26 55 .473 7 18 .389 20 27 .741 13 20 33 40.0 25 7 18 2 4 79 82.2 VS North Carolina 11/24/23 72-87 L 26 55 .473 5 17 .294 15 20 .750 6 21 27 38.1 27 6 12 6 4 72 80.7 DUKE 11/12/23 80-75 W 26 53 .491 9 22 .409 19 30 .633 5 35 40 38.4 21 17 12 10 6 80 80.6 FURMAN 12/04/23 97-83 W 37 61 .607 8 19 .421 1 52 1 .714 6 32 38 38.3 19 21 11 10 7 97 82.4 VS OKIAhoma 12/09/23 70-79 L 20 50 .400 4 18 .222 26 51 .838 6 19 .25 37.0 18 8 13 6 10 70 81.2 VS Lipscomb 12/16/23 69-66 W 30 57 .526 5 15 .333 4 8 .500 8 27 35 36.8 14 17 14 5 4 69 80.1 ABILENE CHRISTIAN 12/21/23 83-73 W 27 52 .519 7 15 .467 22 28 .786 7 38 45 37.5 17 9 17 6 2 83 80.3 UNCW 12/30/23 106-90 W 33 63 .524 7 20 .350 33 43 .767 15 25 40 37.7 27 16 8 5 5 106 82.3 AUBURN 01/06/24 51-83 L 18 58 .310 7 24 .292 8 15 .533 7 25 .680 9 22 31 37.0 18 8 13 4 4 51 80.1 at Georgia 01/10/124 66-76 L 24 60 .400 3 21 .143 15 22 .682 10 29 39 37.4 22 11 15 7 6 66 79.1 at Florida 01/13/24 68-90 L 23 61 .377 5 15 .333 17 25 .680 9 22 31 37.0 16 8 9 8 8 68 78.4 TEXAS ASM 01/16/24 78-77 W 20 51 .392 7 19 .386 31 40 .775 3 3 22 .35 36.9 24 10 8 9 9 8 8 68 78.4 TEXAS ASM 01/16/24 78-77 W 20 51 .392 7 19 .386 31 40 .775 3 3 22 .35 36.9 24 10 8 9 9 8 8 68 78.4 TEXAS ASM 01/16/24 78-77 W 20 51 .392 7 19 .386 31 40 .775 3 3 22 .35 36.9 24 10 8 9 9 5 57 75.2 at Missouri 01/31/24 78-75 U 2 28 55 .436 3 13 .231 23 33 .809 9 21 30 .86.0 20 10 12 3 8 77 .50.2 at Missouri 01/31/24 78-75 U 2 25 55 .455 3 17.76 14 .19 .737 8 19 .77 34.8 25 10 8 6 4 6 6 6 75.1
OLD DOMINION 11/13/23 86-77 W 30 59 .508 8 19 .421 18 29 .621 8 27 35 41.7 12 15 4 6 3 86 88.3 UNC GREENSBORO 11/17/23 72-78 L 24 55 .436 4 23 .174 20 25 .800 6 24 30 38.8 22 7 13 6 4 72 84.2 vs Stanford 11/12/23 77-74 Wot 23 76 .303 5 19 .263 26 33 .788 21 31 52 41.4 23 6 13 5 9 77 82.8 vs Memphis 11/12/23 79-84 L 26 55 .473 7 18 .389 20 27 .741 13 20 33 40.0 25 7 18 2 4 79 82.2 vs North Carolina 11/24/23 72-87 L 26 55 .473 7 18 .389 20 27 .741 13 20 33 40.0 25 7 18 2 4 79 82.2 vs North Carolina 11/24/23 72-87 L 26 55 .473 5 17 .294 15 20 .750 6 21 27 38.1 27 6 12 6 4 72 80.7 DUKE 11/29/23 80-75 W 26 53 .491 9 22 .409 19 30 .633 5 35 40 38.4 21 17 12 10 6 80 80.6 FURMAN 12/04/23 97-83 W 37 61 .607 8 19 .421 15 21 .714 6 32 38 38.3 19 21 11 10 7 9 97 82.4 vs Oklahoma 12/09/23 70-79 L 20 50 .400 4 18 .222 26 31 8 .500 8 27 35 36.8 14 17 14 5 4 69 80.1 ABILENE CHRISTIAN 12/21/23 83-73 W 27 52 .519 7 15 .467 22 28 .786 7 38 45 37.5 17 9 17 6 2 83 80.3 UNCW 12/30/23 106-90 W 33 63 .524 7 20 .350 33 48 .500 8 27 35 36.8 14 17 14 5 4 69 80.1 ABILENE CHRISTIAN 01/06/24 51-83 L 18 58 .310 7 24 .292 8 15 .533 7 .25 32 37.3 II 8 13 4 4 59 80.3 UNCW 12/30/23 106-90 W 33 63 .524 7 20 .350 33 48 .500 8 27 35 36.8 14 17 14 5 5 4 69 80.1 ABILENE CHRISTIAN 01/06/24 51-83 L 18 58 .310 7 24 .292 8 15 .533 7 .25 32 37.3 II 8 13 4 4 5 80.3 40 80.3 UNCW 12/30/23 106-90 W 33 63 .524 7 20 .350 33 43 .767 15 25 40 37.7 27 16 8 5 5 106 82.3 AUBURN 01/06/24 51-83 L 18 58 .310 7 24 .292 8 15 .533 7 .25 32 37.3 II 8 13 4 4 5 80.3 40 80.3 40 80.3 40 80.3 40 80.3 40 80.3 40 80.3 40 80.3 40 80.3 40 80.3 40 80.3 40 80.3 40 80.3 40 80.3 40 80.3 40 80.3 40 80.3 40 80.3 40 80.3 40 80.3 40 80.3 40 80.3 40 80.3 40 80.3 40 80.3 40 80.3 40 80.3 40 80.3 40 80.3 40 80.3 40 80.3 40 80.3 40 80.3 40 80.3 40 80.3 40 80.3 40 80.3 40 80.3 40 80.3 40 80.3 40 80.3 40 80.3 40 80.3 40 80.3 40 80.3 40 80.3 40 80.3 40 80.3 40 80.3 40 80.3 40 80.3 40 80.3 40 80.3 40 80.3 40 80.3 40 80.3 40 80.3 40 80.3 40 80.3 40 80.3 40 80.3 40 80.3 40 80.3 40 80.3 40 80.3 40 80.
UNC GREENSBORO  11/17/23  72-78  L  24  55  436  4  23  174  20  25  800  6  24  30  38.8  22  7  13  6  4  72  84.2  95  77  82.8  95  977  82.8  95  977  82.8  95  977  82.8  95  977  82.8  95  977  82.8  95  977  82.8  95  977  82.8  95  977  82.8  95  977  82.8  978  978  978  978  982  978  978  97
vs Stanford  11/22/23  77-74  Wot  23  76  303  5  19  263  26  33  788  21  31  52  41.4  23  6  13  5  9  77  82.8  vs Memphis  11/23/23  79-84  L  26  55  473  7  18  389  20  27  741  13  20  33  40.0  25  7  18  24  4  79  82.2  vs North Carolina  11/24/23  72-87  L  26  55  473  5  17  294  15  20  750  6  21  27  38.1  27  6  12  6  12  6  4  72  80.7  DUKE  11/29/23  80-75  W  26  53  491  9  22  409  19  30  633  5  35  40  38  82  17  17  12  10  6  80  80.6  80.6  80  80  80  80  80  80  80  80  80  8
vs Memphis 11/23/23 79-84 L 26 55 .473 7 18 .389 20 27 .741 13 20 33 40.0 25 7 18 2 4 79 82.2 vs North Carolina 11/24/23 72-87 L 26 55 .473 5 17 .294 15 20 .750 6 21 27 38.1 27 6 12 6 4 72 80.7 DUKE 11/29/23 80-75 W 26 53 .491 9 22 .409 19 30 .633 5 35 40 38.4 21 17 12 10 6 80 80.6 FURMAN 12/04/23 97-83 W 37 61 .607 8 19 .421 15 21 .714 6 32 38 38.3 19 21 11 10 7 97 82.4 vs Oklahoma 12/09/23 70-79 L 20 50 .400 4 18 .222 26 31 .839 6 19 25 37.0 18 8 13 6 10 70 81.2 vs Lipscomb 12/16/23 69-66 W 30 57 .526 5 15 .333 4 8 .500 8 27 35 36.8 14 17 14 5 4 69 80.1 ABILENE CHRISTIAN 12/21/23 83-73 W 27 52 .519 7 15 .467 22 28 .786 7 38 45 37.5 17 9 17 6 2 83 80.3 UNCW 12/30/23 106-90 W 33 63 .524 7 20 .350 33 43 .767 15 25 40 37.7 27 16 8 5 5 106 82.3 AUBURN 01/06/24 51-83 L 18 58 .310 7 24 .292 8 15 .533 7 25 32 37.3 11 8 13 4 4 51 80.1 at Georgia 01/10/24 66-76 L 24 60 .400 3 21 .143 15 22 .682 10 29 39 37.4 22 11 15 7 6 66 79.1 at FIORIDA 01/16/24 78-77 W 20 51 .392 7 19 .368 31 40 .775 3 32 35 36.9 24 10 8 9 8 8 68 78.4 SOUTH CAROLINA 01/20/24 64-77 L 23 62 .371 5 18 .278 13 16 .813 8 19 27 36.3 17 9 5 3 4 64 77.6 at Ole Miss 01/21/24 57-63 L 20 60 .333 4 19 .211 13 18 .722 11 33 44 36.3 15 9 13 9 5 57 75.2 at Missouri 01/31/24 63-92 L 22 58 .379 8 23 .348 11 15 .733 9 16 25 35.2 0 9 15 3 12 63 .755 at Mississippi St. 02/17/24 67-71 L 25 55 .455 3 17 .76 64 19 .776 14 19 .737 8 19 27 34.8 25 10 8 6 4 67 75.1
VS North Carolina  11/24/23 72-87 L 26 55 .473 5 17 .294 15 20 .750 6 21 27 38.1 27 6 12 6 4 72 80.7  DUKE  11/29/23 80-75 W 26 53 .491 9 22 .409 19 30 .633 5 35 40 38.4 21 17 12 10 6 80 80.6  FURMAN  12/04/23 97-83 W 37 61 .607 8 19 .421 15 21 .714 6 32 38 38.3 19 21 11 10 7 97 82.4  VS OKIshoma  12/09/23 70-79 L 20 50 .400 4 18 .222 26 31 .839 6 19 .25 37.0 18 8 13 6 10 70 81.2  VS Lipscomb  12/16/23 69-66 W 30 57 .526 5 15 .333 4 8 .500 8 27 35 36.8 14 17 14 5 4 69 80.1  ABILENE CHRISTIAN  12/21/23 83-73 W 27 52 .519 7 15 .467 22 28 .786 7 38 45 37.5 17 9 17 6 2 83 80.3  AUBURN  12/30/23 106-90 W 33 63 .524 7 20 .350 33 43 .767 15 25 40 37.7 27 16 8 5 5 106 82.3  AUBURN  01/16/24 51-83 L 18 58 .310 7 24 .292 8 15 .533 7 25 32 37.3 11 8 13 4 4 5 180.1  at Georgia  01/10/24 66-76 L 24 60 .400 3 21 .143 15 22 .682 10 29 39 37.4 22 11 15 7 6 66 79.1  at Florida  01/13/24 68-90 L 23 61 .377 5 15 .333 17 25 .680 9 22 31 37.0 16 8 9 8 8 68 78.4  TEXAS A&M  01/16/24 78-77 W 20 51 .392 7 19 .368 31 40 .775 3 32 35 36.9 24 10 8 9 1 78 78.4  SOUTH CAROLINA  01/20/24 64-77 L 23 62 .371 5 18 .278 13 16 .813 8 19 27 36.3 17 9 5 3 4 64 77.6  at Ole Miss  01/21/24 57-63 L 20 60 .333 4 19 .211 13 18 .722 11 33 44 36.3 15 9 13 9 5 57 75.2  at Misssouri  01/31/24 78-75 W 28 49 .571 5 14 .357 17 26 .654 5 23 28 .35.6 15 10 12 6 9 78 76.0  TENNESSEE  02/14/24 63-92 L 22 58 .379 8 23 .348 11 15 .733 9 16 25 .35.2 20 9 15 3 12 63 .75.5  at Mississippi St.  02/17/24 67-71 L 25 55 .455 3 17 .766 14 19 .737 8 19 27 34.8 25 10 8 6 4 67 75.1
DUKE 11/29/23 80-75 W 26 53 .491 9 22 .409 19 30 .633 5 35 40 38.4 21 17 12 10 6 80 80.6 FURMAN 12/04/23 97-83 W 37 61 .607 8 19 .421 15 21 .714 6 32 38 38.3 19 21 11 10 7 97 82.4 vs Oklahoma 12/09/23 70-79 L 20 50 .400 4 18 .222 26 31 .839 6 19 .25 37.0 18 8 13 6 10 70 81.2 vs Lipscomb 12/16/23 69-66 W 30 57 .526 5 15 .333 4 8 .500 8 27 35 36.8 14 17 14 5 4 69 80.1 ABILENE CHRISTIAN 12/21/23 83-73 W 27 52 .519 7 15 .467 22 28 .786 7 38 45 37.5 17 9 17 6 2 83 80.3 UNCW 12/30/23 106-90 W 33 63 .524 7 20 .350 33 43 .767 15 25 40 37.7 27 16 8 5 5 106 82.3 AUBURN 01/16/24 51-83 L 18 58 .310 7 24 .292 8 15 .533 7 25 .32 37.3 11 8 13 4 4 51 80.1 at Georgia 01/10/24 66-76 L 24 60 .400 3 21 .143 15 22 .682 10 29 39 37.4 22 11 15 7 6 66 79.1 at Florida 01/13/24 68-90 L 23 61 .377 5 15 .333 17 25 .680 9 22 31 37.0 16 8 9 8 8 68 78.4 TEXAS A&M 01/16/24 78-77 W 20 51 .392 7 19 .368 31 40 .775 3 32 35 36.9 24 10 8 9 1 78 78.4 SOUTH CAROLINA 01/20/24 64-77 L 23 62 .371 5 18 .278 13 16 .813 8 19 27 36.3 17 9 5 3 4 64 77.6 at Ole Miss 01/24/24 51-77 L 17 51 .333 5 22 .227 12 18 .667 9 19 28 35.9 13 13 14 8 3 51 76.2 KENTUCKY 01/27/24 57-63 L 20 60 .333 4 19 .211 13 18 .722 11 33 44 36.3 15 9 13 9 5 57 75.2 at Missouri 01/31/24 69-92 L 24 55 .436 3 13 .231 23 33 .697 9 21 30 36.0 20 10 12 3 8 74 75.9 GEORGIA 02/10/24 78-75 W 28 49 .571 5 14 .357 17 26 .664 5 23 38 .99 27 34.8 25 10 8 6 4 67 75.1
FURMAN 12/04/23 97-83 W 37 61 .607 8 19 .421 15 21 .714 6 32 38 38.3 19 21 11 10 7 97 82.4 vs Oklahoma 12/09/23 70-79 L 20 50 .400 4 18 .222 26 31 .839 6 19 .25 37.0 18 8 13 6 10 70 81.2 vs Lipscomb 12/16/23 69-66 W 30 57 .526 5 15 .333 4 8 .500 8 27 35 36.8 14 17 14 5 4 69 80.1 ABILENE CHRISTIAN 12/21/23 83-73 W 27 52 .519 7 15 .467 22 28 .786 7 38 45 37.5 17 9 17 6 2 83 80.3 UNCW 12/30/23 106-90 W 33 63 .524 7 20 .350 33 43 .767 15 25 40 37.7 27 16 8 5 5 106 82.3 AUBURN 01/06/24 51-83 L 18 58 .310 7 24 .292 8 15 .533 7 25 32 37.3 11 8 13 4 4 51 80.1 at Georgia 01/10/24 66-76 L 24 60 .400 3 21 .143 15 22 .682 10 29 39 37.4 22 11 15 7 6 66 79.1 at Florida 01/13/24 68-90 L 23 61 .377 5 15 .333 17 25 .680 9 22 31 37.0 16 8 9 8 8 68 78.4 TEXAS A&M 01/16/24 78-77 W 20 51 .392 7 19 .368 31 40 .775 3 32 35 36.9 24 10 8 9 1 78 78.4 SOUTH CAROLINA 01/20/24 64-77 L 23 62 .371 5 18 .278 13 16 .813 8 19 27 36.3 17 9 5 3 4 64 77.6 KENTUCKY 01/27/24 57-63 L 20 60 .333 4 19 .211 13 18 .722 11 33 44 36.3 15 9 13 9 5 57 75.2 at Missouri 01/31/24 63-92 L 22 58 .379 8 23 .348 11 15 .733 9 16 25 35.2 20 9 15 3 12 63 75.5 at Mississippi St. 02/17/24 67-71 L 25 55 .455 3 17 .176 14 19 .737 8 19 27 34.8 25 10 8 6 4 67 75.1
vs Oklahoma         12/09/23         70-79         L         20         50         400         4         18         .222         26         31         .839         6         19         25         37.0         18         8         13         6         10         70         81.2           vs Lipscomb         12/16/23         69-66         W         30         57         .526         5         15         .333         4         8         .500         8         27         .35         36.8         14         17         14         5         4         69         80.1           ABILENE CHRISTIAN         12/21/23         83-73         W         27         52         .519         7         15         .467         22         28         .786         7         38         45         37.5         17         9         17         6         2         83         80.3           UNCW         12/30/23         106-90         W         33         63         .524         7         20         .350         33         43         .767         15         .25         40         37.7         27         16         8         5         106
VS Lipscomb 12/16/23 69-66 W 30 57 .526 5 15 .333 4 8 .500 8 27 35 36.8 14 17 14 5 4 69 80.1  ABILENE CHRISTIAN 12/21/23 83-73 W 27 52 .519 7 15 .467 22 28 .786 7 38 45 37.5 17 9 17 6 2 83 80.3  UNCW 12/30/23 106-90 W 33 63 .524 7 20 .350 33 43 .767 15 25 40 37.7 27 16 8 5 5 106 82.3  AUBURN 01/06/24 51-83 L 18 58 .310 7 24 .292 8 15 .533 7 25 32 37.3 11 8 13 4 4 51 80.1  at Georgia 01/10/24 66-76 L 24 60 .400 3 21 .143 15 22 .682 10 29 39 37.4 22 11 15 7 6 66 79.1  at Florida 01/13/24 68-90 L 23 61 .377 5 15 .333 17 25 .680 9 22 31 37.0 16 8 9 8 8 68 78.4  TEXAS A&M 01/16/24 78-77 W 20 51 .392 7 19 .368 31 40 .775 3 32 35 36.9 24 10 8 9 1 78 78.4  SOUTH CAROLINA 01/20/24 64-77 L 23 62 .371 5 18 .278 13 16 .813 8 19 27 36.3 17 9 5 3 4 64 77.6  at Ole Miss 01/24/24 51-77 L 17 51 .333 5 22 .227 12 18 .667 9 19 28 35.9 13 13 14 8 3 51 76.2  KENTUCKY 01/27/24 57-63 L 20 60 .333 4 19 .211 13 18 .722 11 33 44 36.3 15 9 13 9 5 57 75.2  at Missouri 01/31/24 91-84 W 33 61 .541 4 6 .667 21 26 .808 12 23 35 36.2 21 14 15 6 10 91 76.0  at LSU 02/03/24 74-95 L 24 55 .436 3 13 .231 23 33 .697 9 21 30 36.0 20 10 12 3 8 74 75.9  GEORGIA 02/10/24 78-75 W 28 49 .571 5 14 .357 17 26 .654 5 23 28 35.6 15 10 12 6 9 78 76.0  TENNESSEE 02/14/24 63-92 L 22 58 .379 8 23 .348 11 15 .733 9 16 25 35.2 20 9 15 3 12 63 75.5  at Mississippi St. 02/17/24 67-71 L 25 55 .455 3 17 .176 14 19 .737 8 19 27 34.8 25 10 8 6 4 67 75.1
ABILÉNE CHRISTIAN 12/21/23 83-73 W 27 52 .519 7 15 .467 22 28 .786 7 38 45 37.5 17 9 17 6 2 83 80.3 UNCW 12/30/23 106-90 W 33 63 .524 7 20 .350 33 43 .767 15 25 40 37.7 27 16 8 5 5 106 82.3 AUBURN 01/06/24 51-83 L 18 58 .310 7 24 .292 8 15 .533 7 25 32 37.3 11 8 13 4 4 51 80.1 at Georgia 01/10/24 66-76 L 24 60 .400 3 21 .143 15 22 .682 10 29 39 37.4 22 11 15 7 6 66 79.1 at Florida 01/13/24 68-90 L 23 61 .377 5 15 .333 17 25 .680 9 22 31 37.0 16 8 9 8 8 68 78.4 TEXAS A&M 01/16/24 78-77 W 20 51 .392 7 19 .368 31 40 .775 3 32 35 36.9 24 10 8 9 1 78 78.4 SOUTH CAROLINA 01/20/24 64-77 L 23 62 .371 5 18 .278 13 16 .813 8 19 27 36.3 17 9 5 3 4 64 77.6 at Ole Miss 01/24/24 51-77 L 17 51 .333 5 22 .227 12 18 .667 9 19 28 35.9 13 13 14 8 3 51 76.2 KENTUCKY 01/27/24 57-63 L 20 60 .333 4 19 .211 13 18 .722 11 33 44 36.3 15 9 13 9 5 57 75.2 at Missouri 01/31/24 91-84 W 33 61 .541 4 6 .667 21 26 .808 12 23 35 .36.2 21 14 15 6 10 91 76.0 at LSU 02/03/24 74-95 L 24 55 .436 3 13 .231 23 .348 11 15 .733 9 16 25 .35.2 20 9 15 3 12 63 75.5 at Mississispip St. 02/17/24 67-71 L 25 55 .455 3 17 .176 14 19 .737 8 19 27 34.8 25 10 8 6 4 67 75.1
UNCW 12/30/23 106-90 W 33 63 .524 7 20 .350 33 43 .767 15 25 40 37.7 27 16 8 5 5 106 82.3 AUBURN 01/06/24 51-83 L 18 58 .310 7 24 .292 8 15 .533 7 25 32 37.3 11 8 13 4 4 51 80.1 at Georgia 01/10/24 66-76 L 24 60 .400 3 21 .143 15 22 .682 10 29 39 37.4 22 11 15 7 6 66 79.1 at Florida 01/13/24 68-90 L 23 61 .377 5 15 .333 17 25 .680 9 22 31 37.0 16 8 9 8 68 78.4 TEXAS A&M 01/16/24 78-77 W 20 51 .392 7 19 .368 31 40 .775 3 32 35 36.9 24 10 8 9 1 78 78.4 SOUTH CAROLINA 01/20/24 64-77 L 23 62 .371 5 18 .278 13 16 .813 8 19 27 36.3 17 9 5 3 4 64 77.6 at Ole Miss 01/24/24 51-77 L 17 51 .333 5 22 .227 12 18 .667 9 19 28 35.9 13 13 14 8 3 51 76.2 KENTUCKY 01/27/24 57-63 L 20 60 .333 4 19 .211 13 18 .722 11 33 44 36.3 15 9 13 9 5 57 75.2 at Missouri 01/31/24 91-84 W 33 61 .541 4 6 .667 21 26 .808 12 23 35 36.0 20 10 12 3 8 74 75.9 GEORGIA 02/10/24 78-75 W 28 49 .571 5 14 .357 17 26 .654 5 23 28 35.6 15 10 12 6 9 78 76.0 TENNESSEE 02/14/24 63-92 L 22 58 .379 8 23 .348 11 15 .733 9 16 25 35.2 20 9 15 3 12 63 75.5 at Mississispip St. 02/17/24 67-71 L 25 55 .455 3 17 .176 14 19 .737 8 19 27 34.8 25 10 8 6 4 67 75.1
AUBURN 01/06/24 51-83 L 18 58 .310 7 24 .292 8 15 .533 7 25 32 37.3 11 8 13 4 4 51 80.1 at Georgia 01/10/24 66-76 L 24 60 .400 3 21 .143 15 22 .682 10 29 39 37.4 22 11 15 7 6 66 79.1 at Florida 01/13/24 68-90 L 23 61 .377 5 15 .333 17 25 .680 9 22 31 37.0 16 8 9 8 8 68 78.4 TEXAS A&M 01/16/24 78-77 W 20 51 .392 7 19 .368 31 40 .775 3 32 35 36.9 24 10 8 9 1 78 78.4 SOUTH CAROLINA 01/20/24 64-77 L 23 62 .371 5 18 .278 13 16 .813 8 19 27 36.3 17 9 5 3 4 64 77.6 at Ole Miss 01/24/24 51-77 L 17 51 .333 5 22 .227 12 18 .667 9 19 28 35.9 13 13 14 8 3 51 76.2 KENTUCKY 01/27/24 57-63 L 20 60 .333 4 19 .211 13 18 .722 11 33 44 36.3 15 9 13 9 5 57 75.2 at Missouri 01/31/24 91-84 W 33 61 .541 4 6 .667 21 26 .808 12 23 35 36.2 21 14 15 6 10 91 76.0 at LSU 02/03/24 74-95 L 24 55 .436 3 13 .231 23 33 .697 9 21 30 36.0 20 10 12 3 8 74 75.9 GEORGIA 02/10/24 78-75 W 28 49 .571 5 14 .357 17 26 .654 5 23 28 35.6 15 10 12 6 9 78 76.0 TENNESSEE 02/14/24 63-92 L 22 58 .379 8 23 .348 11 15 .733 9 16 25 35.2 20 9 15 3 12 63 75.5 at Mississispip St. 02/17/24 67-71 L 25 55 .455 3 17 .176 14 19 .737 8 19 27 34.8 25 10 8 6 4 67 75.1
at Georgia 01/10/24 66-76 L 24 60 .400 3 21 .143 15 22 .682 10 29 39 37.4 22 11 15 7 6 66 79.1 at Florida 01/13/24 68-90 L 23 61 .377 5 15 .333 17 25 .680 9 22 31 37.0 16 8 9 8 8 68 78.4 TEXAS A&M 01/16/24 78-77 W 20 51 .392 7 19 .368 31 40 .775 3 32 35 36.9 24 10 8 9 1 78 78.4 SOUTH CAROLINA 01/20/24 64-77 L 23 62 .371 5 18 .278 13 16 .813 8 19 27 36.3 17 9 5 3 4 64 77.6 at Ole Miss 01/24/24 51-77 L 17 51 .333 5 22 .227 12 18 .667 9 19 28 35.9 13 13 14 8 3 51 76.2 KENTUCKY 01/27/24 57-63 L 20 60 .333 4 19 .211 13 18 .722 11 33 44 36.3 15 9 13 9 5 57 75.2 at Missouri 01/31/24 91-84 W 33 61 .541 4 6 .667 21 26 .808 12 23 35 36.2 21 14 15 6 10 91 76.0 at LSU 02/03/24 74-95 L 24 55 .436 3 13 .231 23 33 .697 9 21 30 36.0 20 10 12 3 8 74 75.9 GEORGIA 02/10/24 78-75 W 28 49 .571 5 14 .357 17 26 .654 5 23 28 35.6 15 10 12 6 9 78 76.0 TENNESSEE 02/14/24 63-92 L 22 58 .379 8 23 .348 11 15 .733 9 16 25 35.2 20 9 15 3 12 63 75.5 at Mississispip St. 02/17/24 67-71 L 25 55 .455 3 17 .176 14 19 .737 8 19 27 34.8 25 10 8 6 4 67 75.1
at Florida 01/13/24 68-90 L 23 61 .377 5 15 .333 17 25 .680 9 22 31 37.0 16 8 9 8 8 68 78.4  TEXAS A&M 01/16/24 78-77 W 20 51 .392 7 19 .368 31 40 .775 3 32 35 36.9 24 10 8 9 1 78 78.4  SOUTH CAROLINA 01/20/24 64-77 L 23 62 .371 5 18 .278 13 16 .813 8 19 27 36.3 17 9 5 3 4 64 77.6  at Ole Miss 01/24/24 51-77 L 17 51 .333 5 22 .227 12 18 .667 9 19 28 35.9 13 13 14 8 3 51 76.2  KENTUCKY 01/27/24 57-63 L 20 60 .333 4 19 .211 13 18 .722 11 33 44 36.3 15 9 13 9 5 57 75.2  at Missouri 01/31/24 91-84 W 33 61 .541 4 6 .667 21 26 .808 12 23 35 36.0 20 10 12 3 8 74 75.9  GEORGIA 02/10/24 78-75 W 28 49 .571 5 14 .357 17 26 .654 5 23 28 35.6 15 10 12 6 9 78 76.0  TENNESSEE 02/14/24 63-92 L 22 58 .379 8 23 .348 11 15 .733 9 16 25 35.2 20 9 15 3 12 63 75.5  at Mississispi St. 02/17/24 67-71 L 25 55 .455 3 17 .176 14 19 .737 8 19 27 34.8 25 10 8 6 4 67 75.1
TEXAS A&M 01/16/24 78-77 W 20 51 392 7 19 368 31 40 .775 3 32 35 36.9 24 10 8 9 1 78 78.4 SOUTH CAROLINA 01/20/24 64-77 L 23 62 .371 5 18 .278 13 16 .813 8 19 27 36.3 17 9 5 3 4 64 77.6 at Ole Miss 01/24/24 51-77 L 17 51 .333 5 22 .227 12 18 .667 9 19 28 35.9 13 13 14 8 3 51 76.2 KENTUCKY 01/27/24 57-63 L 20 60 .333 4 19 .211 13 18 .722 11 33 44 36.3 15 9 13 9 5 57 75.2 at Missouri 01/31/24 91-84 W 33 61 .541 4 6 .667 21 26 .808 12 23 35 36.2 21 14 15 6 10 91 76.0 at LSU 02/03/24 74-95 L 24 55 .436 3 13 .231 23 33 .697 9 21 30 36.0 20 10 12 3 8 74 75.9 GEORGIA 02/10/24 78-75 W 28 49 .571 5 14 .357 17 26 .654 5 23 28 35.6 15 10 12 6 9 78 76.0 TENNESSEE 02/14/24 63-92 L 22 58 .379 8 23 .348 11 15 .733 9 16 25 35.2 20 9 15 3 12 63 75.5 at Mississispip St. 02/17/24 67-71 L 25 55 .455 3 17 .176 14 19 .737 8 19 27 34.8 25 10 8 6 4 67 75.1
SOUTH CAROLINA 01/20/24 64-77 L 23 62 .371 5 18 .278 13 16 .813 8 19 27 36.3 17 9 5 3 4 64 77.6 at Ole Miss 01/24/24 51-77 L 17 51 .333 5 22 .227 12 18 .667 9 19 28 35.9 13 13 14 8 3 51 76.2 KENTUCKY 01/27/24 57-63 L 20 60 .333 4 19 .211 13 18 .722 11 33 44 36.3 15 9 13 9 5 57 75.2 at Missouri 01/31/24 91-84 W 33 61 .541 4 6 .667 21 26 .808 12 23 35 36.2 21 14 15 6 10 91 76.0 at LSU 02/03/24 74-95 L 24 55 .436 3 13 .231 23 33 .697 9 21 30 36.0 20 10 12 3 8 74 75.9 GEORGIA 02/10/24 78-75 W 28 49 .571 5 14 .357 17 26 .654 5 23 28 35.6 15 10 12 6 9 78 76.0 TENNESSEE 02/14/24 63-92 L 22 58 .379 8 23 .348 11 15 .733 9 16 25 35.2 20 9 15 3 12 63 75.5 at Mississispip St. 02/17/24 67-71 L 25 55 .455 3 17 .176 14 19 .737 8 19 27 34.8 25 10 8 6 4 67 75.1
at Ole Miss 01/24/24 51-77 L 17 51 .333 5 22 .227 12 18 .667 9 19 28 35.9 13 13 14 8 3 51 76.2 KENTUCKY 01/27/24 57-63 L 20 60 .333 4 19 .211 13 18 .722 11 33 44 36.3 15 9 13 9 5 57 75.2 at Missouri 01/31/24 91-84 W 33 61 .541 4 6 .667 21 26 .808 12 23 35 36.2 21 14 15 6 10 91 76.0 at LSU 02/03/24 74-95 L 24 55 .436 3 13 .231 23 33 .697 9 21 30 36.0 20 10 12 3 8 74 75.9 GEORGIA 02/10/24 78-75 W 28 49 .571 5 14 .357 17 26 .654 5 23 28 35.6 15 10 12 6 9 78 76.0 TENNESSEE 02/14/24 63-92 L 22 58 .379 8 23 .348 11 15 .733 9 16 25 35.2 20 9 15 3 12 63 75.5 at Mississispip St. 02/17/24 67-71 L 25 55 .455 3 17 .176 14 19 .737 8 19 27 34.8 25 10 8 6 4 67 75.1
KENTUCKY 01/27/24 57-63 L 20 60 .333 4 19 .211 13 18 .722 11 33 44 36.3 15 9 13 9 5 57 75.2 at Missouri 01/31/24 91-84 W 33 61 .541 4 6 .667 21 26 .808 12 23 35 36.2 21 14 15 6 10 91 76.0 at LSU 02/03/24 74-95 L 24 55 .436 3 13 .231 23 33 .697 9 21 30 36.0 20 10 12 3 8 74 75.9 GEORGIA 02/10/24 78-75 W 28 49 .571 5 14 .357 17 26 .654 5 23 28 35.6 15 10 12 6 9 78 76.0 TENNESSEE 02/14/24 63-92 L 22 58 .379 8 23 .348 11 15 .733 9 16 25 35.2 20 9 15 3 12 63 75.5 at Mississispip St. 02/17/24 67-71 L 25 55 .455 3 17 .176 14 19 .737 8 19 27 34.8 25 10 8 6 4 67 75.1
at Missouri 01/31/24 91-84 W 33 61 .541 4 6 .667 21 26 .808 12 23 35 36.2 21 14 15 6 10 91 76.0 at LSU 02/03/24 74-95 L 24 55 .436 3 13 .231 23 33 .697 9 21 30 36.0 20 10 12 3 8 74 75.9 GEORGIA 02/10/24 78-75 W 28 49 .571 5 14 .357 17 26 .654 5 23 28 35.6 15 10 12 6 9 78 76.0 TENNESSEE 02/14/24 63-92 L 22 58 .379 8 23 .348 11 15 .733 9 16 25 35.2 20 9 15 3 12 63 75.5 at Mississippi St. 02/17/24 67-71 L 25 55 .455 3 17 .176 14 19 .737 8 19 27 34.8 25 10 8 6 4 67 75.1
at LSU     02/03/24     74-95     L     24     55     .436     3     13     .231     23     33     .697     9     21     30     36.0     20     10     12     3     8     74     75.9       GEORGIA     02/10/24     78-75     W     28     49     .571     5     14     .357     17     26     .654     5     23     28     35.6     15     10     12     6     9     78     76.0       TENNESSEE     02/14/24     63-92     L     22     58     .379     8     23     .348     11     15     .733     9     16     25     35.2     20     9     15     3     12     63     75.5       at Mississispipi St.     02/17/24     67-71     L     25     55     .455     3     17     .176     14     19     .737     8     19     27     34.8     25     10     8     6     4     67     75.1
GEORGIA 02/10/24 78-75 W 28 49 .571 5 14 .357 17 26 .654 5 23 28 35.6 15 10 12 6 9 78 76.0 TENNESSEE 02/14/24 63-92 L 22 58 .379 8 23 .348 11 15 .733 9 16 25 35.2 20 9 15 3 12 63 75.5 at Mississippi St. 02/17/24 67-71 L 25 55 .455 3 17 .176 14 19 .737 8 19 27 34.8 25 10 8 6 4 67 75.1
TENNESSEE 02/14/24 63-92 L 22 58 .379 8 23 .348 11 15 .733 9 16 25 35.2 20 9 15 3 12 63 75.5 at Mississippi St. 02/17/24 67-71 L 25 55 .455 3 17 .176 14 19 .737 8 19 27 34.8 25 10 8 6 4 67 75.1
at Mississippi St. 02/17/24 67-71 L 25 55 .455 3 17 .176 14 19 .737 8 19 27 34.8 25 10 8 6 4 67 75.1
-4 T A Q M
at Texas A&M 02/20/24 78-71 W 23 59 .390 4 15 .267 28 34 .824 11 29 40 35.0 27 12 11 8 7 78 75.2
MISSOURI 02/24/24 88-73 W 25 52 .481 10 25 .400 28 34 .824 7 26 33 35.0 22 16 5 2 4 88 75.7
VANDERBILT 02/27/24 82-85 L 23 57 .404 10 30 .333 26 31 .839 11 23 34 34.9 23 12 13 1 4 82 75.9
at Kentucky 03/02/24 102-111 L 34 64 .531 7 17 .412 27 28 .964 4 23 27 34.7 25 13 12 1 10 102 76.8
LSU 03/06/24 94-83 W 31 51 .608 5 16 .313 27 33 .818 4 30 34 34.6 19 18 15 10 8 94 77.4
Arkansas 2322   773   1714   .451   183   567   .323   593   796   .745   259   780   1039   34.6   602   352   355   180   179   2322   77.4
Opponents 2376   811 1840 .441   218 636 .343   536 729 .735   331 756 1087 36.2   632   379 333 86 188   2376 79.2

Games played: 30 Points/game: 77.4 FG Pct: 45.1 3FG Pct: 32.3 FT Pct: 74.5

Rebounds/game: 34.6 Assists/game: 11.7 Turnovers/game: 11.8 Assist/turnover ratio: 1.0 Steals/game: 6.0 Blocks/game: 6.0

## **2023-24 OPPONENT GAME-BY-GAME STATISTICS**

				• TC	TAL•		• 3-P	TRS •	)	ı				REBC	UNDS	•	I	I					
<u>Opponent</u>	Date	Score	W/L	FG	FGA	Pct	3FG	FGA	Pct		FTA	Pct	Off	Def	Tot	Avg	PF	Α	TO	Blk	Stl	Pts	Avg
ALCORN	11/06/23	93-59	W	20	51	.392	3	9	.333	16	26	.615	7	19	26	26.Ŏ	27	7	16	3	7	59	59.Ö
GARDNER-WEBB	11/10/23	86-68	W	25	72	.347	6	23	.261	12	21	.571	11	29	40	33.0	19	14	10	0	9	68	63.5
OLD DOMINION	11/13/23	86-77	W	31	71	.437	11	24	.458	4	5	.800	12	27	39	35.0	22	14	10	1	3	77	68.0
UNC GREENSBORO	11/17/23	72-78	L	26	54	.481	9	24	.375	17	23	.739	5	27	32	34.2	22	15	10	1	8	78	70.5
vs Stanford	11/22/23	77-74	Wot	26	65	.400	9	30	.300	13	24	.542	12	34	46	36.6	23	16	19	0	4	74	71.2
vs Memphis	11/23/23	79-84	L	26	53	.491	8	24	.333	24	30	.800	9	15	24	34.5	20	14	13	7	10	84	73.3
vs North Carolina	11/24/23	72-87	L	28	57	.491	6	14	.429	25	35	.714	13	25	38	35.0	24	11	10	0	3	87	75.3
DUKE	11/29/23	80-75	W	24	67	.358	6	22	.273	21	31	.677	11	23	34	34.9	24	10	8	3	7	75	75.2
FURMAN	12/04/23	97-83	W	28	73	.384	12	32	.375	15	20	.750	15	20	35	34.9	20	15	11	1	7	83	76.1
vs Oklahoma	12/09/23	70-79	L	25	49	.510	7	18	.389	22	28	.786	8	25	33	34.7	22	11	15	0	6	79	76.4
vs Lipscomb	12/16/23	69-66	W	26	67	.388	7	30	.233	7	9	.778	12	22	34	34.6	13	10	9	1	8	66	75.5
ABILENE CHRISTIAN	12/21/23	83-73	W	28	72	.389	4	16	.250	13	20	.650	11	23	34	34.6	21	15	8	1	10	73	75.2
UNCW	12/30/23	106-90	W	28	66	.424	10	28	.357	24	34	.706	15	20	35	34.6	29	13	8	2	3	90	76.4
AUBURN	01/06/24	51-83	L	34	70	.486	7	18	.389	8	11	.727	11	35	46	35.4	14	16	7	5	5	83	76.9
at Georgia	01/10/24	66-76	L	25	60	.417	9	27	.333	17	22	.773	9	31	40	35.7	21	13	13	5	7	76	76.8
at Florida	01/13/24	68-90	L	33	67	.493	9	25	.360	15	20	.750	15	33	48	36.5	15	12	12	7	8	90	77.6
TEXAS A&M	01/16/24	78-77	W	24	74	.324	6	29	.207	23	33	.697	19	28	47	37.1	26	5	2	3	5	77	77.6
SOUTH CAROLINA	01/20/24	64-77	Ļ	28	54	.519	9	18	.500	12	17	.706	8	31	39	37.2	16	20	10	1	1	77	77.6
at Ole Miss	01/24/24	51-77	L	31	66	.470	7	19	.368	8	10	.800	16	27	43	37.5	17	17	9	6	8	77	77.5
KENTUCKY	01/27/24	57-63	L	23	63	.365	9	20	.450	8	12	.667	8	31	39	37.6	19	13	9	6	8	63	76.8
at Missouri	01/31/24	91-84	W	27	59	.458	10	20	.500	20	22	.909	11	15	26	37.0	23	13	18	4	9	84	77.1
at LSU	02/03/24	74-95	L	29	53	.547	12	23	.522	25	28	.893	5	26	31	36.8	25	17	11	6	5	95	78.0
GEORGIA	02/10/24	78-75	W	26	54	.481	4	18	.222	19	23	.826	8	19	27	36.3	17	10	14	2	5	75	77.8
TENNESSEE	02/14/24	63-92	Ļ	33	58	.569	5	17	.294	21	24	.875	8	28	36	36.3	17	14	12	4	9	92	78.4
at Mississippi St.	02/17/24	67-71	L	24	50	.480	4	15	.267	19	32	.594	17	25	42	36.6	20	10	14	3	3	71	78.1
at Texas A&M	02/20/24	78-71	W	20	60	.333	6	20	.300	25	39	.641	20	27	47	37.0	26	13	12	4	5	71	77.8
MISSOURI	02/24/24	88-73	W	20	51	.392	5	19	.263	28	30	.933	6	21	27	36.6	28	6	8	4	3	73	77.7
VANDERBILT	02/27/24	82-85	Ļ	29	57	.509	4	16	.250	23	32	.719	9	26	35	36.5	23	1	10	3	6	85	77.9
at Kentucky	03/02/24	102-111	L	34	60	.567	9	20	.450	34	42	.810	8	26	34	36.4	18	19	15	3	1	111	79.1
LSU	03/06/24	94-83	W	30	67	.448	5	18	.278	18	26	.692	12	18	30	36.2	21	9	10	0	9	83	79.2
Opponents		2376		811	1840	.441	218	636	.343	536	729	.735	331	756	1087	36.2	632	379	333	86	188	2376	79.2
Arkansas		2322		773	1714	.451	183	567	.323	593	796	.745	259	780	1039	34.6	602	352	355	180	179	2322	77.4

Games played: 30 Points/game: 79.2 FG Pct: 44.1 3FG Pct: 34.3 FT Pct: 73.5

Rebounds/game: 36.2 Assists/game: 12.6 Turnovers/game: 11.1 Assist/turnover ratio: 1.1

Steals/game: 6.3 Blocks/game: 2.9

## **2023-24 ARKANSAS RAZORBACKS GAME HIGHS AND LEADERS**

Opponent	DATE	SCORE	RESULT	POINTS	REBOUNDS	ASSISTS	STEALS	BLOCKED SHOTS
ALCORN	11/06/23	93-59	W	21-Khalif Battle	8-Jalen Graham	5-Davonte Davis	2-Baye Fall Joseph Pinion	2-Baye Fall
GARDNER-WEBB	11/10/23	86-68	W	21-Khalif Battle	7-Trevon Brazile	3-El Ellis	1-El Ellis Davonte Davis Baye Fall Chandler Lawson	5-Trevon Brazile
OLD DOMINION	11/13/23	86-77	W	17-El Ellis	10-Makhi Mitchell	8-El Ellis	1-El Ellis Davonte Davis Trevon Brazile	4-Trevon Brazile
UNC GREENSBORO	11/17/23	72-78	L	21-Tramon Mark	9-Trevon Brazile	3-Davonte Davis	3-Tramon Mark	2-Trevon Brazile Jeremiah Davenport
vs Stanford	11/22/23	77-74	WOT	25-Tramon Mark	17-Trevon Brazile	3-Davonte Davis	3-Layden Blocker	5-Chandler Lawson
vs Memphis	11/23/23	79-84	L	21-Khalif Battle	10-Trevon Brazile	3-El Ellis	2-Trevon Brazile	2-Makhi Mitchell
vs North Carolina	11/24/23	72-87	L	34-Tramon Mark	5-Tramon Mark	2-Chandler Lawson	3-Layden Blocker	2-Trevon Brazile
DUKE	11/29/23	80-75	W	21-Khalif Battle	11-Trevon Brazile	6-El Ellis	2-Layden Blocker	6-Chandler Lawson
FURMAN	12/04/23	97-83	W	25-Khalif Battle	10-Davonte Davis	8-Davonte Davis	2-Tramon Mark	3-Layden Blocker Chandler Lawson
vs Oklahoma	12/09/23	70-79	L	13-Khalif Battle	6-Makhi Mitchell	2-Makhi Mitchell Jalen Graham Tramon Mark	2-Makhi Mitchell Trevon Brazile	3-Makhi Mitchell
vs Lipscomb	12/16/23	69-66	W	17-Tramon Mark	6-Trevon Brazile	4-Layden Blocker	2-Jeremiah Davenport Layden Blocker	2-Jalen Graham
ABILENE CHRISTIAN	12/21/23	83-73	W	25-Tramon Mark	11-Tramon Mark	2-Tramon Mark Davonte Davis Keyon Menifield Jr.	1-Trevon Brazile Khalif Battle	2-Jalen Graham Chandler Lawson
UNCW	12/30/23	106-90	W	32-Keyon Menifield Jr.	8-Trevon Brazile	6-Davonte Davis	3-Davonte Davis	2-Makhi Mitchell
AUBURN	01/06/24	51-83	L	14-Keyon Menifield Jr.	7-Trevon Brazile	4-Keyon Menifield Jr.	2-Jalen Graham	3-Trevon Brazile
at Georgia	01/10/24	66-76	L	24-Tramon Mark	7-Tramon Mark	3-Khalif Battle Makhi Mitchell Tramon Mark	3-Tramon Mark	3-Makhi Mitchell Tramon Mark
at Florida	01/13/24	68-90	L	14-Layden Blocker	7-Trevon Brazile	3-Jeremiah Davenport	2-Trevon Brazile Tramon Mark Layden Blocker	3-Makhi Mitchell
TEXAS A&M	01/16/24	78-77	W	35-Tramon Mark	6-El Ellis Davonte Davis	4-Chandler Lawson	1-Keyon Menifield Jr.	3-Tramon Mark
SOUTH CAROLINA	01/20/24	64-77	L	18-Tramon Mark	7-Chandler Lawson	2-El Ellis	1-Tramon Mark Layden Blocker Trevon Brazile Davonte Davis	1-Trevon Brazile Chandler Lawson Jalen Graham
at Ole Miss	01/24/24	51-77	L	11-Khalif Battle	4-Khalif Battle Trevon Brazile	3-Layden Blocker	1-Chandler Lawson Keyon Menifield Jr. Trevon Brazile	3-Joseph Pinion
KENTUCKY	01/27/24	57-63	L	12-Makhi Mitchell	13-Makhi Mitchell	3-Tramon Mark	2-Tramon Mark	4-Makhi Mitchell
at Missouri	01/31/24	91-84	W	22-Tramon Mark	14-Makhi Mitchell	4-Jalen Graham	4-Jalen Graham	3-Jalen Graham
at LSU	02/03/24	74-95	L	20-Tramon Mark	6-Tramon Mark	4-Makhi Mitchell	2-Layden Blocker Jalen Graham Tramon Mark	2-Jalen Graham
GEORGIA	02/10/24	78-75	W	15-El Ellis Keyon Menifield Jr.	5-Makhi Mitchell El Ellis Tramon Mark	3-El Ellis Davonte Davis	3-Tramon Mark El Ellis	3-Makhi Mitchell
TENNESSEE	02/14/24	63-92	L	12-Tramon Mark	7-Jalen Graham	4-Davonte Davis	3-Tramon Mark	1-Keyon Menifield Jr. Jalen Graham Tramon Mark
at Mississippi St.	02/17/24	67-71	L	21-Makhi Mitchell	9-Makhi Mitchell	4-El Ellis	2-Makhi Mitchell	2-Makhi Mitchell Tramon Mark
at Texas A&M	02/20/24	78-71	W	26-Tramon Mark	13-Makhi Mitchell	5-Tramon Mark	2-Layden Blocker Jeremiah Davenport Khalif Battle	4-Makhi Mitchell
MISSOURI	02/24/24	88-73	W	42-Khalif Battle	9-Davonte Davis	6-Davonte Davis	1-EI Ellis Davonte Davis Makhi Mitchell Khalif Battle	1-Tramon Mark Davonte Davis
VANDERBILT	02/27/24	82-85	L	36-Khalif Battle	6-Khalif Battle Trevon Brazile Tramon Mark	3-El Ellis Khalif Battle	3-Khalif Battle	1-Trevon Brazile
at Kentucky	03/02/24	102-111	L	34-Khalif Battle	8-Khalif Battle	3-Tramon Mark	4-Tramon Mark	1-Trevon Brazile
LSU	03/06/24		W	29-Khalif Battle	8-Tramon Mark Makhi Mitchell	5-Tramon Mark	3-El Ellis	3-Khalif Battle Makhi Mitchell

LED TEAM IN (including		<u>LED TEAM</u> (includir		LED TEAM II		LED TEAM II (includin		LED TEAM	na ties)
Mark	12	Brazile	11	Davis	9	Mark	9	Mitchell	10
Battle	11	Mitchell	8	Ellis	8	Brazile	7	Brazile	8
Menifield	3	Mark	5	Mark	7	Blocker	7	Lawson	5
Ellis	2	Battle	3	Menifield	2	Davis	5	Graham	5
Mitchell	2	Davis	3	Mitchell	2	Ellis	5	Mark	5
Blocker	1	Graham	2	Lawson	2	Battle	4	Battle	1
		Ellis	2	Blocker	2	Mitchell	3	Davenport	1
		Lawson	1	Graham	2	Fall	2	Fall	1
				Battle	2	Lawson	2	Blocker	1
				Davenport	1	Menifield	2	Pinion	1
						Graham	2	Menifield	1
						Davenport	2	Davis	1
						Pinion	1		

# **ARKANSAS RAZORBACKS**

# **2023-24 GAME-BY-GAME POINTS-ASSISTS-REBOUNDS**

				0	1	2	3	4	5	6	7	8	10	11	12	15	21	24	45
Opponent	Date	Score	WL	Battle	Menifield	Brazile	Ellis	Davis	Pinion	Blocker	Harris	Lawson	Fall	Graham	Mark	Mitchell	Arbogast	Davenport	Blake
ALCORN	11/06/23	93-59	W	21-3-2		13-6-0	8-0-4	5-5-5	7-1-0	0-0-1	5-7-2	2-2-0	4-4-0	8-8-0	16-1-3	0-0-0	0-0-0	3-3-3	1-1-0
GW	11/10/23	86-68	W	21-4-1	-	10-7-0	13-6-3	4-5-2	5-0-0	DNP	0-0-1	5-3-0	0-4-0	4-3-0	14-3-2	5-5-2	0-0-0	5-3-0	0-0-0
ODU	11/13/23	86-77	W	13-2-1	-	11-4-2	17-3-8	16-5-2	DNP	0-0-0	DNP	2-2-0	DNP	2-0-0	7-6-1	15-10-1	DNP	3-1-0	DNP
UNCG	11/17/23	72-78	L	11-6-2	-	9-9-0	19-4-0	10-6-3	0-0-0	0-0-0	DNP	0-1-0	DNP	DNP-Inj	21-2-1	2-0-1	DNP	0-0-0	DNP
vs STAN	11/22/23	77-74	WOT	9-1-0	-	14-17-2	0-0-0	10-6-3	0-1-0	4-2-0	DNP	9-13-0	DNP	DNP-Inj	25-1-1	6-3-0	DNP	0-0-0	DNP
vs MEM	11/23/23	79-84	L	21-2-0	-	13-10-1	0-1-3	15-3-1	0-0-0	9-3-1	DNP	5-3-0	DNP	DNP-Inj	12-1-0	4-2-1	DNP	DNP-Inj	DNP
vs UNC	11/24/23	72-87	L	9-4-1	-	0-2-1	0-2-0	0-1-0	0-0-0	11-2-1	0-0-0	4-3-2	0-1-0	DNP-Inj	34-5-0	5-1-0	DNP	9-1-1	DNP
DUKE	11/29/23	80-75	W	21-5-5	-	19-11-0	9-3-6	3-3-2	DNP	9-3-1	DNP	7-8-1	0-1-0	0-0-0	DNP-Inj	6-3-1	DNP	6-0-1	DNP
FURMAN	12/04/23	97-83	W	25-1-1	-	13-4-0	3-3-2	7-10-8	DNP	9-5-5	DNP	19-3-1	DNP	2-3-0	7-3-2	8-2-1	DNP	4-0-1	DNP
vs OU	12/09/23	70-79	L	13-2-1	-	0-1-1	5-0-0	4-4-0	4-1-0	7-2-0	DNP	0-0-0	DNP	8-5-2	8-2-2	9-6-2	DNP	12-1-0	DNP
vs LIP	12/16/23	69-66	W	2-2-0	2-3-2	6-6-1	0-0-0	4-3-3	0-0-0	2-4-4	0-0-0	4-1-0	DNP	11-1-1	17-3-3	12-5-0	DNP	9-4-3	DNP
ACU	12/21/23	83-73	W	18-4-0	11-6-2	8-4-0	0-0-0	4-3-2	DNP	0-0-1	DNP	9-10-1	DNP	7-3-0	25-11-2	1-3-1	DNP	0-1-0	DNP
UNCW	12/30/23	106-90	W	2-1-1	32-4-5	12-8-1	4-2-0	14-6-6	0-0-0	3-2-1	0-0-0	3-5-1	DNP	16-6-0	18-2-1	0-1-0	0-0-0	2-1-0	DNP
AUB	01/06/24	51-83	L	4-2-0	14-3-4	11-7-0	0-1-0	2-1-1	0-2-0	0-0-0	0-0-0	3-0-0	1-0-0	4-6-0	10-5-2	2-3-1	DNP	DNP	DNP
at UGA	01/10/24	66-76	L	3-1-3	0-0-1	9-6-0	0-0-0	7-6-0	DNP	0-0-0	DNP	0-0-0	DNP	9-1-0	24-7-3	7-6-3	DNP	7-4-1	DNP
at UF	01/13/24	68-90	L	0-1-0	0-0-0	7-7-1	0-0-0	0-0-0	12-2-1	14-4-1	0-0-0	0-0-0	0-0-0	10-5-0	12-4-2	0-4-0	0-0-0	13-0-3	DNP
TA&M	01/16/24	78-77	W	DNP	3-1-2	8-5-0	15-6-2	7-6-1	DNP	0-0-0	DNP	2-5-4	DNP	0-0-0	35-5-0	0-0-1	DNP-Inj	8-1-0	DNP
USC	01/20/24	64-77	L	3-0-0	2-0-0	3-6-0	9-2-2	8-3-1	2-1-0	0-1-1	0-0-0	4-7-1	DNP	3-0-1	18-2-1	4-1-1	DNP-Inj	8-1-1	DNP
at OM	01/24/24	51-77	L	11-4-2	7-1-1	3-4-0	2-3-1	0-0-0	10-1-2	0-2-3	2-1-0	2-0-0	1-1-0	6-2-2	DNP-III	4-1-0	DNP-Inj	3-3-2	DNP
UK	01/27/24	57-63	L	11-5-2	DNP	DNP-Inj	7-3-1	-	0-0-0	2-0-0	DNP	5-7-2	DNP	8-2-0	11-8-3	12-13-1	DNP	1-0-0	DNP
at MIZ	01/31/24	91-84	W	6-3-2	16-2-3	DNP-Inj	DNP	-	DNP	9-3-2	0-0-0	6-3-0	DNP	13-1-4	22-4-1	19-14-2	0-0-0	0-3-0	0-0-0
at LSU	02/03/24	74-95	L	0-1-0	4-1-1	DNP-Inj	DNP	-	2-2-0	9-3-3	0-1-0	6-2-0	DNP	18-4-1	20-6-0	10-3-4	0-0-0	5-3-1	0-0-0
UGA	02/10/24	78-75	W	0-0-0	15-4-1	DNP-Inj	15-5-3	4-4-3	DNP	2-1-0	DNP	4-0-0	DNP	11-3-0	13-5-2	14-5-1	DNP	0-0-0	DNP
UT	02/14/24	63-92	L	8-1-1	5-4-0	DNP-Inj	6-2-1	8-3-4	3-0-0	1-0-0	DNP	2-2-0	1-1-0	8-7-2	12-2-1	1-1-0	DNP	8-0-0	DNP
at MSU	02/17/24	67-71	L	18-2-2	0-0-0	DNP-Inj	8-1-4	8-0-0	0-0-0	0-0-0	DNP	2-6-2	0-0-0	DNP-Inj	6-3-0	21-9-1	DNP	4-5-1	DNP
at TA&M	02/20/24	78-71	W	15-4-2	DNP-Inj	DNP-Inj	1-1-1	0-0-0	DNP	5-3-2	DNP	0-5-2	DNP	DNP-Inj	26-6-5	22-13-0	DNP	9-3-0	DNP
MIZ	02/24/24	88-73	W	42-6-1	DNP-Inj	0-0-0	5-0-1	8-9-6	DNP	4-1-0	DNP	1-1-1	DNP	DNP-Inj	10-7-3	13-6-3	DNP	5-3-1	DNP
VANDY	02/27/24	82-85	L	36-6-3	DNP	7-6-0	19-3-3	0-2-1	0-0-0	0-1-0	DNP	2-0-0	DNP	DNP	15-6-2	0-5-1	DNP	3-1-2	DNP
at UK	03/02/24	102-111	L	34-8-1	DNP	8-2-0	4-0-2	4-2-2	DNP	DNP	DNP	2-2-2	DNP	DNP	23-4-3	13-2-2	DNP	14-5-1	DNP
LSU	03/06/24	94-83	W	29-4-2	DNP	6-1-1	16-6-4	3-1-0	0-0-0	DNP	DNP	7-1-1	DNP	DNP	9-8-5	19-8-1	DNP	5-5-4	DNP

# **ARKANSAS RAZORBACKS**

# **2023-24 STARTING LINEUPS**

Date	Opponent						1st SUB(S)	Outcome
Nov. 6	Alcorn	Ellis	Davis	Mark	Brazile	Lawson	Mitchell	W, 93-59
Nov 10	GWU	Ellis	Davis	Mark	Brazile	Lawson	Battle/Mitchell	W, 86-68
Nov 13	ODU	Ellis	Davis	Mark	Brazile	Lawson	Mitchell/Battle	W, 86-77
Nov 17	UNCG	Ellis	Davis	Mark	Brazile	Davenport	Battle	L, 72-78
	Stanford	Davis	Mark	Davenport	Brazile	Mitchell	Lawson 2	OT W, 77-74
Nov 23	Memphis	Blocker	Davis	Mark	Brazile	Mitchell	Battle/Ellis	L, 79-84
Nov 24	UNC	Blocker	Davis	Mark	Brazile	Mitchell	Ellis/Battle	L, 72-87
Nov 29	DUKE	Ellis	Davis	Davenport	Brazile	Lawson	Battle	W, 80-75
Dec. 4	FUR	Ellis	Davis	Davenport	Brazile	Lawson	Battle	W, 97-83
Dec. 9	vs Okla	Ellis	Davis	Mark	Brazile	Lawson	Battle	L, 70-79
Dec. 16	vs Lip	Davis	Pinion	Davenport	Brazile	Lawson	Mitchell/Mark	W, 69-66
Dec. 21		Ellis	Davis	Davenport	Brazile	Lawson	Mark	W, 83-73
Dec. 30	UNCW	Menifield	Davis	Mark	Brazile	Lawson	Battle/Graham/ Pinion/Harris/Elli	W, 106-90 s
Jan 6	AUB	Menifield	Mark	Brazile	Graham	Lawson	Davis	L, 51-83
Jan 10	@ UGA	Menifield	Davis	Mark	Brazile	Mitchell	Graham	L, 66-76
Jan 13	@ FLA	Mark	Davis	Davenport	Brazile	Mitchell	Graham	L, 68-90
	TX A&M	Ellis	Davis	Mark	Brazile	Lawson	Menifield	W, 78-77
Jan. 20		Ellis	Davis	Mark	Brazile	Lawson	Davenport/Grahan	
Jan. 24		Menifield	Davis	Battle	Harris	Lawson	Mitchell	L, 51-77
Jan. 27		Ellis	Battle	Mark	Graham	Lawson	Mitchell	L, 57-63
Jan. 31		Blocker	Battle	Mark	Graham	Lawson	Mitchell	W, 91-84
Feb. 3	@ LSU	Blocker	Battle	Mark	Graham	Lawson	Mitchell	L, 74-95
Feb. 10		Blocker	Ellis	Mark	Davenport	Lawson	Davis	W, 78-75
Feb. 14		Ellis	Davis	Mark	Graham	Lawson	Menifield	L, 63-92
Feb. 17	@ MSU	Ellis	Battle	Mark	Davis	Lawson	Menifield	L, 67-71
	@ TX A&M	Ellis	Battle	Mark	Davis	Lawson	Davenport	W, 78-71
Feb. 24		Ellis	Battle	Mark	Davis	Lawson	Mitchell	W, 88-73
Feb. 27		Ellis	Battle	Mark	Davis	Lawson	Mitchell/Davenpor	
Mar. 2	@ UK	Ellis	Battle	Mark	Brazile	Lawson	Mitchell	L, 102-111
Mar. 6	LSU	Ellis	Battle	Mark	Brazile	Lawson	Davis	

RECORD BY	LINEUP (17	Combinations a	mong 13 Play	ers):		RECORD BY	STAF	RTER
Ellis	Davis	Mark	Brazile	Lawson	4-2	Mark	25	11-14
Ellis	Davis	Mark	Davenport	Brazile	0-1	Lawson	24	14-10
Davis	Mark	Davenport	Brazile	Mitchell	1-0	Davis	23	12-11
Blocker	Davis	Mark	Brazile	Mitchell	0-2	Brazile	20	11-9
Ellis	Davis	Davenport	Brazile	Lawson	3-0	Ellis	19	11-8
Davis	Pinion	Davenport	Brazile	Lawson	1-0	Battle	10	4-6
Menifield	Davis	Mark	Brazile	Lawson	1-0	Davenport	8	6-2
Menifield	Mark	Brazile	Graham	Lawson	0-1	Mitchell	5	1-4
Menifield	Davis	Mark	Brazile	Mitchell	0-1	Graham	5 5	1-3
Mark	Davis	Davenport	Brazile	Mitchell	0-1	Blocker		2-3
Menifield	Davis	Battle	Harris	Lawson	0-1	Menifield	4	1-3
Ellis	Battle	Mark	Graham	Lawson	0-1	Pinion	- 1	1-0
Blocker	Battle	Mark	Graham	Lawson	1-1	Harris	- 1	0-1
Blocker	Ellis	Mark	Davenport	Lawson	1-0			
Ellis	Davis	Mark	Graham	Lawson	0-1	RECORD BY	1ST	SUB
Ellis	Battle	Mark	Davis	Lawson	2-2	(includi	ng tie	
Ellis	Battle	Mark	Brazile	Lawson	1-1	Mitchell	11	7-4
						Battle	9	6-3
						Graham	4	1-3
						Davis	3	2-1
						Menifield	3	1-2
						Ellis	3	1-2
						Davenport	3	1-2
						Mark	2	2-0
						Lawson	1	1-0
						Pinion	1	1-0
						Harris	1	1-0

# **ARKANSAS RAZORBACKS**

# **2023-24 SPECIALTY STATS (ARKANSAS/OPPONENT)**

0	Pts Off	Pts in	2nd	Fast	Damah	Lead	Tee	A.d. I			Ark	<b>^</b>	I	الممدا	Орр	Ark	Орр	The al	ARK	(Ву Н		OPP	By Hal	
Opponent	TO	Paint	Chance	Break	Bench	Chng	Ties		<u>Largest l</u>		Run	Upp	<u>Largest l</u>	Lead	Run	Led	Led	Tied	1	<u>Z</u>	OT	1	<u> 2 0</u>	4
ALCORN	22/11	32 / 30	8/8	18 / 13	49 / 17	0	0	37	0:50	2nd	9-0	-			6-0	39:41		0:19	_	48	•		37	_
GARDNER-WEBB	11 / 15	36 / 36	7/14	16 / 8	40 / 19	1	6	26	4:30	2nd	9-0	8	16:25	1st	8-0	27:24	9:55	2:41		38	•		32)	•
OLD DOMINION	18 / 5	44 / 32	15 / 16	9 / 21	33 / 40	1	1	14	5:06	2nd	10-0	3	17:35	1st	8-0	36:01	2:31	1:28		49	•	_	16	
UNC GREENSBORO	8 / 16	30 / 32	7/7	14 / 6	13 / 27	1	2	2	19:42	1st	6-0	15	18:11	2nd	7-0	1:26	35:35	2:59		48	•		10	•
vs Stanford	12 / 10	32 / 30	<b>21</b> /7	4/7	22 / 14	10	11	4	3:45	OT1	8-0	9	15:25	2nd	8-0	14:29	26:32	9:22	$\overline{}$		7 - 11	$\sim$		- 8
vs Memphis	10 / 27	20 / 32	14 / 14	4 / 15	26 / 22	14	9	5	5:20	1st	6-0	10	4:54	2nd	7-0	5:31	30:00	3:29		42	•		12	
vs North Carolina	11 / 17	36 / 24	7 / 10	17 / 15	22 / 23	7	7	3	0:565	1st	8-0	15	1:26	2nd	9-0	4:09	33:44	2:07		34	-		2	
DUKE	11 / 12	28 / 36	5 / 14	11 / <b>24</b>	36 / 9	16	8	14	8:55	2nd	7-0	3	9:21	1st	6-0	25:20	7:42	6:58	33	47	-	32	13	
FURMAN	15 / 10	52 / 30	6 / 12	23 / 16	51 / 24	6	2	20	9:18	2nd	12-0	3	17:42	1st	6-0	36:11	2:26	1:23		57	•	35 4	18	
vs Oklahoma	16 / 13	26 / 36	8 / 13	13 / 4	53 / 27	6	7	4	14:20	1st	8-0	19	15:20	2nd	12-0	3:55	29:42	6:23	25	45		37	12	
vs Lipscomb	12/6	36 / 32	6 / 13	14 / 6	46 / 14	1	1	20	11:59	2nd	9-0	4	18:27	1st	17-0	37:09	1:44	1:07	41	28	•	33 3	33	
ACU	7 / 16	38 / 40	9 / 19	7 / 15	<b>62</b> / 23	6	5	13	2:22	2nd	10-0	9	19:45	2nd	10-0	25:52	9:53	4:15	28	55		35	38	
UNCW	9/9	30 / <b>50</b>	21 / 25	23 / 23	27   47	8	8	19	6:22	2nd	7-0	6	9:22	1st	7-0	30:26	4:29	5:05	48	58		42	18	
AUBURN	6/10	18 / 48	4 / 13	7 / 17	9 / 46	6	6	6	14:44	1st	8-0	32	0:26	2nd	10-0	5:48	30:30	3:25	30 (	21)	-	37	16	
at Georgia	10 / 25	34 / 26	10/9	6 / 11	19 / 40	0	0		-		6-0	13	4:57	1st	12-0	-	39:02	0:58	24	42	-	34	12	
at Florida	13 / 6	28 / 38	8 / 17	14 / 14	36 / 29	4	1	2	18:10	1st	7-0	25	1:03	2nd	13-0	1:37	37:08	1:15	33	35		46	14	
TEXAS A&M	1/12	22 / 28	9/25	4/16	11/ 20	2	1	20	8:01	1st	9-0	1	0:07	2nd	7-0	38:07	0:06	1:48	27	37	-	39 :	38 -	
SOUTH CAROLINA	8/4	32 / 38	14 / 5	8/7	22 / 17	0	0				6-0	19	10:03	2nd	8-0		39:19	0:41	26	31		24 :	39	
at Ole Miss	4 / 22	20 / 38	11 / 17	2/12	29 / 15	0	0				5-0	29	2:05	2nd	10-0		39:39	0:21	26	25		38 3	39	
KENTUCKY	5/12	30 / 28	10 / 5	11 / 12	15 / 20	5	3	6	14:44	1st	6-0	10	0:39	2nd	8-0	25:28	11:00	3:32	26	31		24 :	39	
at Missouri	25 / 15	<b>56</b> / 30	17 / 17	19 / 16	35 / 28	1	2	23	17:23	2nd	10-0	2	19:11	1st	6-0	37:18	0:19	2:23	47	44		38	6	
at LSU	10 / 19	38 / 30	8/6	19 / 8	21 / 31	1	1	2	19:36	1st	7-0	28	2:01	2nd	10-0	1:39	37:08	1:13	30	44		45	50	
GEORGIA	21/8	42 / 44	9 / 11	19 / 15	44 / 20	10	15	12	17:38	1st	10-0	4	15:07	1st	8-0	25:45	7:05	7:45	34	44		29	16	
TENNESSEE	12 / <b>27</b>	22 / 48	8 / 12	11 / 14	27 / 22	6	1	4	18:43	1st	6-0	32	1:56	2nd	9-0	3:46	35:27	0:47	40	23		46	16	
at Mississippi St	10 / 11	30 / 40	8 / 13	3/5	25 / 11	5	9	4	19:07	1st	7-0	8	14:46	1st	10-0	2:52	30:38	6:30	29	38		34 :	37	
at Texas A&M	13 / 6	28 / 24	19 / 7	7/9	36 / 27	1	5	10	6:40	2nd	10-0	6	9:26	1st	8-0	25:51	10:55	3:14	35	43		31 4	10	
MISSOURI	13 / 6	26 / 24	6 / 12	13 / 7	22/ 7	11	7	15	1:29	2nd	11-0	5	9:33	1st	10-0	23:12	9:09	7:21	36	52		34 :	39	
VANDERBILT	11 / 17	26 / 44	3 / 15	15 / 22	10 / 19	1	1	10	12:46	1st	7-0	16	6:33	2nd	10-0	15:24	23:46	0:50		51		35	50	
at Kentucky	18 / 13	48 / 38	6/7	24 / 20	31 / 54	17	12	9	9:06	2nd	10-0	11	0:45	2nd	10-0	14:23	20:07	5:30		54		53		
LSU	12 / 12	46 / 48	8 / 17	<b>26</b> / 16	27 / 17	2	2	14	4:08	2nd	8-0	1	17:03	1st	6-0	37:57	0:28	1:35		52			18	
																								_

BOLD INDICATES SEASON HIGHS BLACK BOX INDICATES LARGEST UA LEAD IN A LOSS RED BOX INDICATES LARGEST UA DEFICIT IN A WIN

## LAST TIME AN ARKANSAS PLAYER...

#### • SCORING •

Scored 30 Points: 34 Khalif Battle at Kentucky (03/02/24) Scored 40 Points: 42 Khalif Battle vs Missouri (02/24/24) Scored 50 Points: 51 Rotnei Clarke vs. Alcorn State (11/13/09) RECORD: 51 Rotnei Clarke vs. Alcorn State (11/13/09)

#### • FIELD GOALS MADE •

Made 15 Field Goals: 15 (15-21) Rotnei Clarke vs. Alcorn State (11/13/09) Made 20 Field Goals: 20 (2-30) Dean Tolson vs. Texas A&M (03/02/74) RECORD: 20 (20-30) Dean Tolson vs. Texas A&M (03/02/74)

#### FIELD GOALS ATTEMPTED •

Attempted 20 Field Goals: 20 (10-20) Tramon Mark at Kentucky (03/02/24) Attempted 25 Field Goals: 26 (11-26) JD Notae vs Mercer (11/09/21) RECORD: 30 (20-30) Dean Tolson vs. Texas A&M (03/02/74)

#### FIELD GOAL PERCENTAGE

Shot 100% FG (Min. 8 att): 100% Moses Kingsley (8-8) at Missouri (01/12/16) RECORD (min 10 att): 100% Daryll Saulsberry (10-10) (01/14/75)

#### • 3-POINTERS MADE •

Made 7 3-pointers: 8 (8-11) Mason Jones at Texas A&M (03/07/20) Made 10 3-pointers: 10 (10-13) by Isaiah Joe vs. FIU (12/01/18) Made 11-Plus 3-pointers: 13 (13-17) by Rotnei Clarke vs. Alcorn State (11/13/09) RECORD: 13 (13-17) by Rotnei Clarke vs. Alcorn State (11/13/09) (SEC record)

#### 3-POINTERS ATTEMPTED •

Attempted 15 3-Pointers: 15 (6-15) Isaiah Joe at Texas A&M (03/07/20) Attempted 20 3-Pointers: 24 (10-24) Pat Bradley vs. North Texas (12/30/98) RECORD: 24 (10-24) Pat Bradley vs. North Texas (12/30/98) (SEC record)

#### • FREE THROWS MADE •

Made 10 Free Throws: 14 (14-17) Khalif Battle vs Vanderbilt (02/27/24) Made 15 Free Throws: 17 (17-18) Khalif Battle (03/02/24) Made 20 Plus Free Throws: 22 (22-24) Martin Terry vs. Texas A&M (01/22/72) RECORD: 22 (22-24) by Martin Terry vs. Texas A&M (01/22/72)

#### • FREE THROWS ATTEMPTED •

Attempted 15 Free Throws: 18 (17-18) Khalif Battle at Kentucky (03/02/24) Attempted 20 Free Throws: 22 (17-22) Tramon Mark vs Texas A&M (01/16/24) Attempted 24 Plus Free Throws: 24 (22-24) Martin Terry vs. Texas A&M (01/22/72) RECORD: 24 (22-24) Martin Terry vs. Texas A&M (01/22/72)

## • FREE THROW PERCENTAGE •

Shot 94% FT (min 15 att): 94.4% (17-18) Khalif Battle at Kentucky (03/02/24) Shot 100% FT (min 10 att): 100% (14-14) Khalif Battle vs Missouri (02/24/24) RECORD (min. 11 att): 9x - Best: Tommy Boyer (18-18) in 1963

## • REBOUNDS •

Grabbed 15-19 Rebounds: 17 Trevon Brazile vs Stanford (11/22/23)

Grabbed 20-Plus Rebounds: 23 Nick Davis vs. Jackson State (11/21/97)

RECORD: 23 by Nick Davis vs. Jackson State (11/21/97)

- Grabbed 10 Offensive Rebounds: 111 Justin Smith vs Oral Roberts (03/27/21)
- Grabbed 10 Defensive Rebounds: 14 Khi Mltchell & Devo Davis vs UNCG (12/06/22)

## ASSISTS •

Had 10 Assists: 10 by Jalen Tate vs Georgia (01/09/21) Had 15 Assists: 15 by Dontell Jefferson vs. Portland State (11/18/05) RECORD: 15 by Dontell Jefferson vs. Portland State (11/18/05)

## STEALS •

Had 5 Steals: 5 Anthony Black vs UConn (03/23/23) Had 6-7 Steals: 6 Jaylin Williams vs Texas A&M (01/22/22) Had 8-9 Steals: 8 JD Notae vs New Mexico State (03/19/22) RECORD: 9 by Robert Shepard at Arizona (12/06/92)

#### BLOCKED SHOTS •

Had 5 Blocks: 5 Chandler Lawson vs Stanford (11/22/23) Had 6-9 Blocks: 7 Makhel Mitchell vs Texas A&M (01/31/23)

Had 10 Blocks: 10 Steven Hill vs. Texas State (12/06/05)

RECORD: 10 Steven Hill vs. Texas St. (12/06/05) & Oliver Miller vs. Texas (02/04/90)

#### • TURNOVERS •

Committed 5-9 Turnovers: 6 Anthony Black at Tennessee (02/28/23) Committed 10 Plus Turnovers: 10 Courtney Fortson at South Carolina (02/21/09)

## MINUTES PLAYED •

40 Minutes (Regulation): 40:00 Ricky Council IV vs Kansas (03/18/23) 40+ Min w/OT: 3 vs Stanford (11/22/23) - Brazile (45:52) - Davis (45:14) - Mark (41:08) 45+ Minutes: 2 vs Stanford (11/22/23) - Brazile (45:52) - Davis (45:14)

#### MISCELLANEOUS

2 Players Scored 20+ Pts In Same Game:

Khalif Battle (34) & Tramon Mark (23) at Kentucky (03/02/24)

3 Players Scored 20+ Pts in Same Game: at Alabama (02/25/23) Nick Smith Jr. (24), Davonte Davis (21) and Ricky Council IV (20)

2 Players Scored 20+ Pts In Back-To-Back Gms: Nick Smith Jr. (26/24) & Ricky Council IV (22/20)

vs Georgia (02/21/23) and at Alabama (02/25/23)

2 Players Scored 20+ Pts In 3 Straight: Mason Jones (41/20/21) & Isaiah Joe (20/21/24)

vs Tulsa (12/14/19), Valpo (12/21/19) and Indiana (12/29/19)

8 Players Scored in Double Digits: Mississippi Valley State (11/25/20) Connor Vanover (25), Desi Sills (19), Moses Moody (16), Vance Jackson (15) Khalen Robinson (15), Justin Smith (13), JD Notae (13), Jalen Tate 12)

Scored 20-Plus in 5-Plus Consecutive Games: (5) by Mason Jones 37, 26, 36, 30, 22 (02/26 to 03/11/20) Scored 20 or More Points in 10-Plus Consecutive Games: (11) by Todd Day

20, 23, 26, 26, 22, 31, 23, 21, 27, 21, 20 (12/01/90 to 01/12/91)
Scored 30-plus Points in 3 Straight Games: Khalif Battle and Mason Jones (only Razorbacks)

LAST - Battle; 42 vs. Mizzou (02/24/24), 36 vs Vandy (02/27/24), 34 at UK (03/02/ Most Pts Consecutive Gms: 82 by Martin Terry 35 at TCU (02/20/73) & 47 vs. SMU (02/24/73) Most Pts 3-Straight: 112 by Khalif Battle 2024 43 vs MIZ (2/24), 36 vs VU (2/27), 8 44 UK (3/2) Most Pts 4-Straight: 141 by Khalif Battle 2024 - 43 vs MIZ (2/24), 36 vs VU (2/27), 34 at UK (3/2) ys USU (3/6)

Two Players with Double-Double in Same Game: vs UNC Greensboro (12/06/22)

Khi Mitchell (13 pts & 14 rebs) and Devo Davis (10 pts & 10 rebs)

5 Straight Double-Doubles: (7) Jaylin Williams 13 & 11 vs AUB); 22 & 10 at BAMs; 13 & 11 at MIZ; 13 & 16 vs TENN; 15 & 10 at FLA; 16 & 12 vs UK; 19 & 10 vs LSU

3+ Straight Double-Doubles in SEC: (5) Jaylin Williams (AUB/@Bama/@MIZ/TEN/@FLA/UK/LSU)
Most Consecutive Double-Doubles: 9 by Dean Tolson (1973-74) and 6 by Derek Hood (1998-99) Three Players with Double-Double in Same Game: vs Alabama (01/16/10) – Marshawn Powell

18 pts, 10 rebs), Mike Washington (17 pts, 13 rebs) and Courtney Fortson (12 pts, 10 assists) Had 5-Plus Assists in 5-Plus Consecutive Games: (6) by Jalen Harris 11, 6, 10, 12, 7, 10 (11/21/81 thru 12/15/18)

II, 6, IU, Iz, 7, IU (1/2/J01 LITIU Iz/17/J01)
Had 10 or More Assists in Back-to-Back Games: Jalen Harris
10 vs. FIU (12/01/18) and 12 at Colorado State (12/05/18)
Three-Plus Players with 5-Plus Assists in a Game: vs. Montana State (11/21/18)
Jalen Harris (11), Isaiah Joe (5) and Desi Sills (5)
Had 5 or More Steals in Back-to-Back Games: Ronnie Brewer

5 vs. Western Illinois (01/01/06) and 5 vs. Mississippi State (01/07/06)

## LAST TIME AN OPPONENT PLAYER...

#### • SCORING •

Scored 30 Points: 33 Shawn East II vs Missouri (02/24/24) Scored 40 Points: 41 Wade Taylor IV vs Texas A&M (01/16/24)

Scored 50 Points: 56 Oscar Robertson vs. Cincinnati (03/15/58) (most on record)

## FIELD GOALS MADE

Made 15 Field Goals: 17 (17-24) Jodie Meeks vs. Kentucky (02/14/09) Made 20 Field Goals: 21 Oscar Robertson vs. Cincinnati (03/15/58) (most on record)

#### FIELD GOALS ATTEMPTED •

Att 30 Field Goals: 32 (13-32) Wade Taylor IV vs Texas A&M (01/16/24) (record) Attempted 35 Field Goals: 36 Oscar Robertson vs. Cincinnati (03/15/58) (most on record)

#### FIELD GOAL PERCENTAGE

Shot 100% FG (Min. 7 att): Adam Wing (8-8) vs. Evansville (12/08/15)

#### 3-POINTERS MADE

Made 7 3-pointers: 7 (7-15) Tyler Hall vs. Montana State (11/21/18) Made 10 3-pointers: 10 (10-19) Lance Weems at Auburn (01/06/96)

#### 3-POINTERS ATTEMPTED •

Attempted 15 3-pointers: 15 (7-15) Tyler Hall vs. Montana State (11/21/18) Attempted 20 3-pointers: 22 (5-22) Jeff Fryer vs. Loyola Marymount (03/16/89)

#### FREE THROWS MADE

Made 10 Free Throws: 11 (11-12) Justin Hill vs Georgia (02/10/24) Made 15 Free Throws: 15 (15-16) Shawn ast II (02/24/24)

## FREE THROWS ATTEMPTED •

Attempted 15 Free Throws: 15 (9-15) Trazarien White UNCW (12/30/23) Attempted 20 Free Throws: 24 (18-24) Frank Williams vs. Illinois (12/08/01)

#### FREE THROW PERCENTAGE

Shot 100% FT (min 10 att): 10-10 Tamar Bates at Missouri (01/31/24)

### REBOUNDS •

Grabbed 15-19 Rebounds: 15 Andersson Garcia at Texas A&M (02/20/24)

Grabbed 20 Rebounds: 20 Antonio McDyess vs. Alabama (03/11/95)

• Grabbed 10 Offensive Rebounds: 11 Tyler Davis at Texas A&M (01/30/18)

• Grabbed 10 Defensive Rebounds: 10 Oscar Tshiebwe vs Kentucky (02/26/22)

#### ASSISTS •

Had 10 Assists: 11 Tremont Waters vs. LSU (01/12/19)

Had 13 Assists: 13 Chuck Evans at Mississippi State (01/27/93) (most on record)

## STEALS •

Had 5 Steals: 6 Alpha Diallo at Providence (03/19/19) Had 8 Steals: 8 Terry Conerway vs. Texas State (12/21/02)

#### BLOCKED SHOTS

Had 6-9 Blocks: 6 Johni Broome at Auburn (01/07/23)

Had 10 Plus Blocks: 10 P.J. Roberson vs. Grambling State (11/26/11)

### • TURNOVERS •

Committed 7-9 Turnovers: 7 Wendell Green Jr vs Auburn (02/08/22) Committed 10 Plus Turnovers: 12 Devin Gibson vs. UTSA (12/12/07)

## AST TIME ARKANSAS HIGHS...

#### • SCORING •

Scored 100-119 Points: 102 at Kentucky (03/02/24)
Scored 120-Plus Points: 142 vs. Mississippi Valley State (11/25/20)

Scored 50 Points in 1st Half: 53 at Georgia (02/02/22)

Scored 50 Points in 2nd Half: 52 vs LSU (03/06/24)

Scored 60 or More Points in a Half: 61 (1st) vs. Miss Valley State (11/25/20)

Scored 70 or More Points in a Half: 71 (1st) vs. Alcorn (11/13/09)

Scored 80 or More Points in a Half: 81 (2nd) vs. Miss Valley State (11/2520) Most Points in a Half: 88 (2nd) vs. U.S. International (12/09/89)

#### FIELD GOALS MADE

Made 40 Field Goals: 40 (40-71) at Georgia (02/02/22) Made 50 Field Goals: 57 (57-99) vs. Troy (12/10/96)

RECORD: 68 (68-101) vs. U.S. International (12/09/89)

#### FIELD GOALS ATTEMPTED •

Attempted 80 Field Goals: 86 (48-86) vs Miss Valley State (11/25/20) Attempted 90 Field Goals: 99 (57-99) vs. Troy (12/10/96)

Attempted 100 Field Goals: 101 (68-101) vs. US International (12/09/89)

RECORD: 101 (68-101) vs. U.S. International (12/09/89)

#### • FIELD GOAL PERCENTAGE •

Shot 60% FG: 60.8 (31-51) vs LSU (03/06/24)

Shot 70% or Better FG: 72.7 (32-44) vs. Alabama State (12/21/83)

RECORD: 79.4 (27-34) vs. Texas Tech (1979)

## • 3-POINTERS MADE •

Made 15 3-pointers: 15 (15-28) at Georgia (02/02/22)

Made 20 3-pointers: 20 (20-40) vs Miss Valley State (11/25/20)

RECORD: 21 (21-37) vs. Troy (12/10/96)

## • 3-POINTERS ATTEMPTED •

Attempted 30 3-pointers: 33 (15-33) at South Carolina (02/03/21)

Attempted 40 3-pointers: 40 (20-40) vs Miss Valley State (11/25/20)

RECORD: 54 (19-54) vs. North Texas (12/30/98)

## • 3-POINT PERCENTAGE •

Shot 50% 3PT FG (min. 15 att): 55.0 (11-22) vs Georgia (02/21/23)

Shot 60% or Better 3PT FG (min. 15 att): 61.1 (11-18) at Vanderbilt (03/06/19)

RECORD (min. 15 att): 66.7 (16-24) vs. Mississippi State (01/09/16)

#### • FREE THROWS MADE •

Made 30 Free Throws: 31 (31-40) vs Texas A&M (01/16/24)

Made 40 Free Throws: 41 (41-49) at Kentucky (01/25/92)

RECORD: 48 (48-53) vs. Ole Miss (01/17/04)

## • FREE THROW ATTEMPTS •

Attempted 40 Free Throws: 40 (31-40) vs Texas A&M (01/16/24)

Attempted 50 Free Throws: 54 (36-54) vs LSU (03/04/20)

Attempted 60 Free Throws: 65 vs. TCU (1955)

RECORD: 65 vs. TCU (1955)

### • FREE THROW PERCENTAGE •

Shot 80% FT (min. 20 att): 81.8 (27-33) vs LSU (03/06/24)

Shot 90% or Better FT (min. 20 att): 96.4 (27-28) at Kentucky (03/02/24)

RECORD (min 10 att): 100 3x - Best 16-16 at Kentucky (02/27/14)

### REBOUNDS •

Grabbed 40 Rebounds: 40 at Texas A&M (02/20/24)

Grabbed 50 Rebounds: 52 vs Stanford (11/22/23)

Grabbed 55-Plus Rebounds: 58 vs Oral Roberts (12/20/20)

RECORD: 77 vs. Jackson State (01/22/02)

Had 25 Assists: 26 vs Georgia (02/21/23)

Had 30 Assists: 32 vs. Jackson State (11/22/96)

Had 40 Assists: 40 vs. Troy (12/10/96)

RECORD: 47 vs. U.S. International (12/09/89)

#### STEALS •

Had 15 Steals: 16 vs Bradley (12/17/22)

Had 20 Steals: 24 vs. Maryland-Eastern Shore (01/02/01)

Had 25 Steals: 26 vs. Louisiana-Monroe (11/25/00)

RECORD: 26 vs. Louisiana-Monroe (11/25/00)

#### BLOCKED SHOTS

Had 10 Blocks: 10 vs LSU (03/06/23) Had 13 Blocks: 13 vs Texas A&M (01/31/23)

Had 15 Blocks: 15 vs Gardner-Webb (11/10/23)

RECORD: 18 vs. Missouri (12/05/95)

## MOST TURNOVERS

Had 25 Turnovers: 25 at South Carolina (02/21/09)

Had 30 Turnovers: 32 vs. Providence (11/16/07)

RECORD: 32 vs. Providence (11/16/07)

## FOULS •

Committed 25 Fouls: 27 at Texas A&M (02/20/24)

Committed 30 Fouls: 33 at Missouri (01/18/23) RECORD: 38 vs. Missouri (12/04/61)

## .AST TIME ARKANSAS LOWS...

## • SCORING •

Held to 40-45 Points: 43 at Florida (01/22/11)

Held to 46-49 Points: 46 at Mississippi State (02/09/16)

Held to 50-55 Points: 51 at Ole Miss (01/24/24)

Held to 56-59 Points: 57 vs Kentucky (01/27/24)

Held to 19 Points or Less in a Half: 19 (1st half) at LSU (12/28/22)

#### • FIELD GOALS •

Held to Below 20 Field Goals Made: 17 (17-51) at Ole Miss (01/24/24)

#### • FIELD GOAL PERCENTAGE •

Held to 20-29% FG: 27.5 (14-51) vs New Mexico State (03/19/22)

Held to 30-35% FG: .333 (20-60) vs Kentucky (01/27/24)

#### 3-POINTERS •

Did not Make a 3-pointer: 0 (0-1) vs South Carolina (01/18/22)

Held to 1-2 3-PT FG Made: 2 (2-16) at Auburn (01/07/23)

Attempted Single-Digit 3-pointers: 6 (4-6) at Missouri (01/31/24)

## • 3-POINT PERCENTAGE •

Shot 10% or Worse 3PT FG: 0.0 (0-11) vs South Carolina (01/18/22) Shot 11-19% 3PT FG: 19.0 (2-16) at Auburn (01/07/23)

#### FREE THROWS

Made 5 or Less Free Throws: 4 (4-8) vs Lipscomb (12/16/23)

Attempted Single Digit Free Throws: 7 (4-7) at Georgia (02/02/22)

#### • FREE THROW PERCENTAGE •

Shot 40-49% FT: 47.1 (8-17) vs Southern (12/09/20)

Shot Below 40% FT: 26.7 (4-15) at Texas A&M (01/09/13)

## • REBOUNDING •

Had 19 or Fewer Rebounds: 19 at Missouri (03/05/13)

Had 20-25 Rebounds: 25 vs Oklahoma (12/10/22)

## • ASSISTS •

Held to 6 Assists or less: 6 vs Stanford (11/22/23)

Had O Steals: vs Texas Tech (03/21/21) (only time on record)

Had 1 Steal: 1 vs Texas A&M (01/16/24)

Had 2-3 Steals: 3 at Vanderbilt (01/14/23)

#### BLOCKED SHOTS

Had No Blocked Shots: 0 vs Missouri (1/23/19)

## • FEWEST TURNOVERS •

Had 1-4 Turnovers: 4 vs Old Dominion (11/13/23)

Had 5 Turnovers: 5 vs South Carolina 013/20/24)

## FOULS •

Had Single Digit Fouls: 6 vs Mercer (11/09/21)

## ARKANSAS IN OVERTIME...

Overall Record · Single OT Only 61-66

 20T Only 9-2 • 30T Only 0-1

LAST TIME:

Played in a 30T game:

Played in a Single OT game: 11/23/22 vs San Diego State Played in a 20T game: 11/22/23 vs Stanford

W, 78-74 (OT) W. 77-74 (2 OT) L, 90-84 (3 OT) 02/09/80 vs Houston

## LAST TIME AN OPPONENT HIGHS...

#### • SCORING •

Scored 100 Points: 106 at Tennessee (01/15/19)
Scored 111 Points: 111 at Kentucky (03/02/24)

Scored 50 Points in 1st Half: 53 at Kentucky (03/02/24) Scored 50 Points in 2nd Half: 58 at Kentucky (03/02/24)

Scored 60 or More Points in a Half: 63 (2nd half) at Vanderbilt (01/14/23)

#### • FIELD GOALS MADE •

Made 30 Field Goals: 34 (34-60) at Kentucky (03/02/24)

Made 40 Field Goals: 40 (40-68) by Texas (01/05/10) Made 45 Field Goals: 45 (45-80) vs. Pittsburgh (12/29/86)

## • FIELD GOALS ATTEMPTED •

Attempted 70 Field Goals: 74 (24-74) vs Texas A&M (01/16/24)

Attempted 80 Field Goals: 80 (30-80) by Auburn (02/08/22)

#### • FIELD GOAL PERCENTAGE •

Shot 60% FG: 61.1 (15-23) vs. Auburn (02/17/16) Shot 65% FG: 67.7 (4-65) vs. North Carolina (03/23/08) Shot 69% FG: 69.8 (37-53) at Auburn (01/14/95)

#### • 3-POINTERS MADE •

Made 15 3-pointers: 15 (15-36) at Alabama (01/16/21)

Made 17 3-pointers: 17 (17-37) vs UNI (11/17/21) - TIES RECORD BY OPP (3x)

## • 3-POINTERS ATTEMPTED •

Attempted 30 3-pointers: 30 (7-30) vs Lipscomb (12/16/23)

Attempted 35 3-pointers: 37 (17-7) vs UNI (11/17/21)

#### • 3-POINT PERCENTAGE •

Shot 50% 3PT FG (min 15 att): 52.2 (12-23) at LSU (02/03/24)

Shot 60% or Better 3PT FG (min 15 att): 66.7 (12-18) at Tennessee (03/05/22)

## • FREE THROWS •

Made 30 Free Throws: 34 (34-42) at Kentucky (03/02/24)

Made 40 Free Throws: 40 (40-50) vs. UMass (11/25/94)

## • FREE THROW ATTEMPTS •

Attempted 35 Free Throws: 39 (25-39) at Texas A&M (02/20/24) Attempted 40 Free Throws: 42 (34-42) at Kentucky (03/02/24)

Attempted 40 Free Throws: 42 (34-42) at Refitucky (03/02/24 Attempted 50 Free Throws: 50 (39-50) vs. South Carolina (03/11/04)

#### • FREE THROW PERCENTAGE •

Shot 85% FT (min. 10 att): .875 (21-24) vs Tennessee (02/14/24)

Shot 90% or Better FT (min. 10 att): .909 (20-22) at Missouri (01/31/24)

Shot 100% (min. 10 att): 1.000 (14-14) vs Florida (02/16/21)

## • REBOUNDING •

Grabbed 45 Rebounds: 47 at Texas A&M (02/20/24)

Grabbed 50 Rebounds: 51 vs Missouri (01/02/21)

Grabbed 55-Plus Rebounds: 60 vs Auburn (02/08/22)

• Grabbed 20 Offensive Rebounds: 20 at Texas A&M (02/20/24)

## • ASSISTS •

Had 25 Assists: 25 vs. Louisville (11/17/09)

Had 30 Assists: 30 at UAB (01/27/90)

## • STEALS •

Had 15 Steals: 15 at LSU (02/24/10)

Had 18 Steals: 18 vs. Alcorn State (12/02/95)

#### BLOCKED SHOTS

Had 10 Blocks: 10 at Tennessee (01/22/14)

Had 13 Blocks: 13 at Mississippi State (01/14/10)

## • MOST TURNOVERS •

Had 20 Turnovers: 22 vs Colgate (03/19/21)

Had 25 Turnovers: 27 vs Bradley (12/17/22)

Had 30 Turnovers: 30 vs. Fordham (11/11/22)

MOST ON RECORD: 42 vs. Grambling (12/31/00) and Bethune-Cookman (12/02/97)

#### • FOULS •

Committed 30-plus Fouls: 32 vs Alabama (02/24/21)

RECORD: 36 vs. Centenary (12/04/82)

# **LAST TIME AN OPPONENT LOWS**

#### • SCORING •

Held to 30-39 Points: 33 vs. Vanderbilt (01/12/13)

Held to 40-45 Points: 40 vs LSU (01/24/23)

Held to 46-49 Points: 48 vs Fordham (11/11/22)

Held to 50-55 Points: 50 vs Lipscomb (12/05/20) Held to 56-59 Points: 5x LAST 58 vs UNC Greensboro (12/06/22)

Held Below 20 Points in 1st Half: 14 vs LSU (01/24/23)

Held Below 20 Points in 2nd Half: 18 vs Savannah State (12/12/13)

No Opponent Player Scored in Double-Digits: vs LSU (01/24/23)

## • FIELD GOAL PERCENTAGE •

Held to 21% or Worse FG: .2097 (13-62) vs. Jackson State (11/22/02)

Held to 20-29% FG: .259 (14-54) vs LSU (01/24/23)

Held to 30-35% FG: .333 (20-60) at Texas A&M (02/20/24)

## • 3-POINTERS •

Did not Make a 3-pointer: 0 (0-10) by Mississippi State (02/07/15) Held to 1 3-PT FG Made: 1 (1-10) vs Texas A&M (03/10/23)

Held to 2-3 3-PT FG Made: 2 (2-18) vs San Diego State (11/23/22)

## • 3-POINT PERCENTAGE •

Shot 10% or Worse 3PT FG: 10.0 (1-10) vs Texas A&M (03/10/22)

Shot 11-16% 3PT FG: 11.1 (1-9) vs LSU (01/24/23)

Shot 17-19% 3PT FG: 19.0 (4-21) vs Florida (02/18/23)

## • FREE THROWS •

Made 1-5 Free Throws: 4 (4-5) vs Old Dominion (11/13/23)

Made 6-9 Free Throws: 6 (6-12) at LSU (12/28/22)

#### • FREE THROW ATTEMPTS •

Attempted Single Digit Free Throws: 9 (7-9) vs Lipscomb (12/16/23)

## • FREE THROW PERCENTAGE •

Shot Below 40% FT: 38.1 (8-21) vs. Texas State (12/22/18)

Shot 40-49% FT: 46.2 (5-13) vs Ole Miss (01/21/23)

#### • REBOUNDING •

Had 19 or Fewer Rebounds: 19 vs Auburn (03/09/23)

Had 20-25 Rebounds: 25 vs Florida (02/18/23)

#### • ASSISTS •

Held 5 Assists or Fewer: 5 vs Texas A&M (01/16/24)

#### • STEALS •

Had No Steals: 0 vs Vanderbilt (01/15/20)

Had 1 Steal: 1 vs South Carolina (01/20/24)

Had 2 Steals: 2 vs UNCW (12/30/23)

#### BLOCKED SHOTS •

Had No Blocked Shots: 0 vs LSU (03/06/24)

#### • FEWEST TURNOVERS •

Had 0-2 Turnovers: 2 vs Texas A&M (01/16/24)

Had 3-5 Turnovers: 5 at Tennessee (01/06/21)

### • FOULS •

Had Single Digit Fouls: 8 at Michigan (12/08/12) Committed 10-14 Fouls: 14 vs UNI (11/17/21)







22 37 46 47 93







68 Gardner-Webb #14/14 ARKANSAS

32

86

## Alcorn 59 · 0-1

			Total	3-Ptr		Re	boun	ds							
##	Player		FG-FGA	FG-FGA	FT-FTA	Off	Def	Tot	PF	TP	Α	TO	Blk	Stl	Min
00	Stephen Byard	f	1-4	0-0	0-1	0	1	1	1	2	1	0	0	1	16
11	Rodrique Massenat	f	2-5	0-0	0-2	1	0	1	1	4	1	- 1	- 1	3	19
07	Alex Tsynkevich	С	3-3	0-0	1-2	1	0	1	4	7	0	1	0	0	18
02	Byron Joshua	g	3-11	1-3	5-6	0	- 1	1	4	12	2	4	0	0	23
10	Jeremiah Gambrell	g	6-8	2-3	3-5	0	2	2	0	17	0	- 1	0	- 1	28
01	Mike Pajeaud		1-3	0-0	3-4	3	4	7	3	5	0	2	0	- 1	18
03	Jalen Hawkins		3-8	0-2	1-1	0	2	2	1	7	2	3	0	0	23
04	Roderick Jones		1-4	0-1	0-1	0	3	3	4	2	0	0	0	0	13
05	Willie Anderson		0-2	0-0	0-0	0	- 1	1	4	0	0	2	0	0	10
09	Jalyke Gaines-Wyatt		0-3	0-0	3-4	0	0	0	2	3	0	- 1	0	0	10
14	Cameron Butler		0-0	0-0	0-0	0	2	2	0	0	0	0	0	0	6
20	Trevon Stoutermire		0-0	0-0	0-0	1	2	3	3	0	- 1	- 1	2	- 1	16
	Team					1	- 1	2							
	Totals		20-51	3-9	16-26	7	19	26	27	59	7	16	3	7	200
3	FG % 1st Half: 10-27 37.0% FG % 1st Half: 1-4 25.0% FT % 1st Half: 1-3 33.3%	2r	d half: 2	0-24 41. 2-5 40. 5-23 65.	0% Gai	me:	20-51 3-9 16-26	3	9.2% 3.3% 1.5%						Deadball lebounds 4

## 3FG % 1st Half: 1-4 FT % 1st Half: 1-3 Arkansas 93 · 1-0

			Total	3-Ptr		Rel	boun	ds							
##	Player		FG-FGA	FG-FGA	FT-FTA	Off	Def	Tot	PF	TP	Α	TO	Blk	Stl	Min
02	Trevon Brazile	f	4-5	1-2	4-4	1	5	6	0	13	0	- 1	0	1	22
08	Chandler Lawson	f	0-0	0-0	2-2	1	- 1	2	0	2	0	- 1	0	1	7
03	El Ellis	g	3-6	1-4	1-2	0	0	0	2	8	4	3	0	1	24
04	Davonte Davis	g	2-5	1-3	0-0	2	3	5	3	5	5	0	0	1	24
12	Tramon Mark	g	6-8	4-6	0-0	0	1	1	0	16	3	1	0	1	21
00	Khalif Battle		5-9	3-6	8-9	1	2	3	3	21	2	3	0	0	19
05	Joseph Pinion		1-3	1-2	4-4	0	1	1	0	7	0	0	1	2	12
06	Layden Blocker		0-1	0-1	0-0	0	0	0	5	0	1	- 1	0	1	10
07	Denijay Harris		1-2	0-0	3-6	3	4	7	1	5	2	2	0	0	12
10	Baye Fall		1-2	0-0	2-6	1	3	4	5	4	0	2	2	2	9
11	Jalen Graham		4-6	0-0	0-2	2	6	8	0	8	0	0	0	0	14
15	Makhi Mitchell		0-0	0-0	0-0	0	0	0	1	0	0	0	0	0	4
21	Cade Arbogast		0-1	0-0	0-0	0	0	0	1	0	0	0	0	0	2
24	Jeremiah Davenport		1-6	1-6	0-0	2	1	3	1	3	3	0	- 1	0	19
45	Lawson Blake		0-0	0-0	1-2	0	1	1	0	1	0	0	0	0	1
	Team					1	2	3				1			
	Totals		28-54	12-30	25-37	14	30	44	22	93	20	15	4	10	200
	FG % 1st Half: 16-27 59.39 3FG % 1st Half: 6-15 40.09 FT % 1st Half: 8-15 53.39	6 2n	d half: 6-	-27 44.4 -15 40.0 -22 77.0	0% Gai	me:	28-54 12-30 25-37	4	1.9% 0.0% 7.6%						Deadball lebounds 5

Officials: Robert Felder,Wil Howard,Olandis Poole Technical fouls: Alcorn-None. Arkansas-TEAM. Attendance: 19200

Score by periods	1st	2nd	Total
Alcorn	22	37	59
Arkaneae	46	47	93

Last FG - ALCORN 2nd-00:20, ARK 2nd-01:55. Largest lead - ALCORN None, ARK by 37 2nd-00:50. ALCORN led for 00:00. ARK led for 39:41. Game was tied for 00:19.

Score tied - 0 times. Lead changed - 0 times.









77 86





Deadball Rebounds

## Old Dominion 77 · 1-2

			Total	3-Ptr		Re	boun	ds .							
##	Player		FG-FGA	FG-FGA	FT-FTA	Off	Def	Tot	PF	TP	Α	TO	Blk	Stl	Min
11	Dani Pounds	f	2-5	0-0	0-0	3	3	6	5	4	0	1	0	0	21
00	Vasean Allette	g	2-11	0-3	0-0	0	4	4	2	4	5	2	0	2	23
01	Jason Wade	g	0-2	0-1	0-0	2	0	2	3	0	0	0	0	1	18
02	Chaunce Jenkins	g	8-19	3-6	2-2	1	6	7	2	21	3	3	0	0	36
10	Tyrone Williams	g	3-8	1-2	1-2	2	3	5	0	8	1	1	0	0	21
03	Imo Essien		0-2	0-1	0-0	0	0	0	1	0	0	0	0	0	6
13	Devin Ceaser		8-12	2-3	0-0	0	3	3	2	18	1	0	0	0	15
15	R.J. Blakney		5-6	3-4	1-1	0	4	4	2	14	1	0	1	0	22
21	Leeroy Odiahi		1-1	0-0	0-0	3	1	4	4	2	0	1	0	0	19
55	Bryce Baker		2-5	2-4	0-0	0	1	1	1	6	3	1	0	0	19
	Team					1	2	3				1			
	Totals		31-71	11-24	4-5	12	27	39	22	77	14	10	1	3	200
3	FG % 1st Half: 13-34 BFG % 1st Half: 3-11 FT % 1st Half: 2-3	27.3% 2	nd half: 8	3-37 48. -13 61. 2-2 100.	5% Gai	me:	31-71 11-24 4-5	4	3.7% 5.8% 0.0%						Deadball Rebounds 1,1

Game: 30-59

Game: 8-19 Game: 18-29

#### Arkansas 86 · 3-0

			Total	3-Ptr		Re	boun	ds							
##	Player		FG-FGA	FG-FGA	FT-FTA	Off	Def	Tot	PF	TP	Α	TO	Blk	Stl	Min
02	Trevon Brazile	f	3-7	2-4	3-6	2	2	4	3	11	2	2	4	1	30
08	Chandler Lawson	f	1-1	0-0	0-0	0	2	2	1	2	0	- 1	1	0	7
03	El Ellis	g	7-11	1-2	2-4	0	3	3	0	17	8	0	0	1	34
04	Davonte Davis	g	6-11	1-4	3-6	2	3	5	0	16	2	0	0	1	37
12	Tramon Mark	g	2-7	1-3	2-2	0	6	6	4	7	1	0	0	0	21
00	Khalif Battle		3-6	2-3	5-6	0	2	2	2	13	1	- 1	0	0	20
06	Layden Blocker		0-2	0-1	0-0	0	0	0	0	0	0	0	0	0	2
11	Jalen Graham		1-3	0-0	0-0	0	0	0	1	2	0	0	0	0	6
15	Makhi Mitchell		6-7	0-0	3-5	3	7	10	1	15	1	0	1	0	30
24	Jeremiah Davenport		1-4	1-2	0-0	0	1	1	0	3	0	0	0	0	13
	Team					1	1	2							
	Totals		30-59	8-19	18-29	8	27	35	12	86	15	4	6	3	200

Officials: Owen Short, Chuck Jones, Joe Lindsey Technical fouls: Old Dominion-None. Arkansas-None. Attendance: 19200

Score by periods	1st	2nd	Total
Old Dominion	31	46	77
Arkansas	37	49	86

FG % 1st Half: 13-29 44.8% 2nd half: 17-30 56.7%

3FG % 1st Half: 3-9 33.3% 2nd half: 5-10 50.0% FT % 1st Half: 8-14 57.1% 2nd half: 10-15 66.7%

Last FG - ODU 2nd-01:07, ARK 2nd-03:13. Largest lead - ODU by 3 1st-17:43, ARK by 14 1st-06:46. ODU led for 02:31. ARK led for 36:01. Game was tied for 01:28.

 Off
 2nd
 Fast

 T/O
 Chance
 Break
 Bench

 5
 14
 21
 40

 18
 15
 9
 33

Score tied - 1 time. Lead changed - 1 time.





Nov. 10, 2023 • Fayetteville, Ark. • Bud Walton Aren

48 38

Gardner-Webb 68 · 1-1

			Total	3-Ptr		Re	boun	ds							
##	Player		FG-FGA	FG-FGA	FT-FTA	Off	Def	Tot	PF	TP	Α	TO	Blk	StI	Min
15	Cheickna Sissoko	f	4-7	0-0	2-2	2	4	6	1	10	1	0	0	1	16
00	Caleb Robinson	g	6-16	0-2	6-8	2	5	7	2	18	0	- 1	0	1	24
01	Julien Soumaoro	g	5-13	3-8	2-7	- 1	1	2	1	15	3	0	0	2	24
04	DQ Nicholas	g	1-9	0-2	1-3	0	5	5	2	3	3	- 1	0	1	26
13	Lucas Stieber	g	1-4	1-2	0-0	0	4	4	1	3	1	- 1	0	1	24
02	Brendan Mykalcio		3-8	0-1	0-0	- 1	2	3	2	6	0	- 1	0	0	14
03	Quest Aldridge		1-4	1-4	0-0	0	2	2	2	3	1	2	0	1	18
05	Ademide Badmus		0-1	0-0	0-0	- 1	0	- 1	4	0	1	- 1	0	1	10
08	Darryl Simmons II		1-6	0-3	1-1	0	2	2	0	3	1	- 1	0	1	14
14	Shahar Lazar		2-2	1-1	0-0	0	0	0	2	5	3	2	0	0	16
24	Isaiah Richards		1-2	0-0	0-0	0	2	2	2	2	0	0	0	0	14
	Team					4	2	6							
	Totals		25-72	6-23	12-21	11	29	40	19	68	14	10	0	9	200
	FG % 1st Half: 13-35 FG % 1st Half: 4-13 FT % 1st Half: 6-11	30.8% 2n	d half: 2	2-37 32.4 -10 20.4 -10 60.4	0% Gai	ne:	25-72 6-23 12-21	2	4.7% 6.1% 7.1%						Deadball Rebounds 3

#### Arkansas 86 · 2-0

			Total	3-Ptr		Re	boun	ds .							
##	Player		FG-FGA	FG-FGA	FT-FTA	Off	Def	Tot	PF	TP	Α	TO	Blk	Stl	Min
02	Trevon Brazile	f	4-4	1-1	1-2	1	6	7	4	10	0	3	5	0	23
08	Chandler Lawson	f	2-2	1-1	0-0	- 1	2	3	4	5	0	0	0	1	10
03	El Ellis	g	5-11	1-3	2-2	0	6	6	2	13	3	- 1	0	- 1	33
04	Davonte Davis	g	2-8	0-4	0-0	0	5	5	2	4	2	0	0	- 1	22
12	Tramon Mark	g	6-12	0-2	2-4	0	3	3	2	14	2	- 1	1	0	27
00	Khalif Battle		5-9	3-4	8-10	0	4	4	- 1	21	- 1	0	0	0	25
05	Joseph Pinion		2-3	0-0	1-2	0	0	0	0	5	0	0	1	0	8
07	Denijay Harris		0-0	0-0	0-2	0	0	0	0	0	- 1	- 1	0	0	2
10	Baye Fall		0-0	0-0	0-2	- 1	3	4	3	0	0	2	2	- 1	10
11	Jalen Graham		2-3	0-0	0-1	- 1	2	3	- 1	4	0	0	- 1	0	8
15	Makhi Mitchell		1-2	0-0	3-4	- 1	4	5	1	5	2	- 1	4	0	17
21	Cade Arbogast		0-1	0-0	0-0	0	0	0	0	0	0	0	0	0	2
24	Jeremiah Davenport		1-5	1-3	2-2	- 1	2	3	0	5	0	- 1	1	0	12
45	Lawson Blake		0-0	0-0	0-0	0	0	0	0	0	0	0	0	0	1
	Team					- 1	2	3							
	Totals		30-60	7-18	19-31	7	39	46	20	86	11	10	15	4	200

FG % 1st Half: 16-31 51.6% 3FG % 1st Half: 4-9 44.4% 2nd half: 3-9 33.3% FT % 1st Half: 12-18 66.7% 2nd half: 7-13 53.8%

2nd half: 14-29 48.3%

Officials: Matt Jarman, Chris Ford, Todd Austin Technical fouls: Gardner-Webb-None. Arkansas-Makhi Mitchell. Attendance: 19200

Score by periods	1st	2nd	Total
Gardner-Webb	36	32	68
Arkanaaa	18	38	98

Last FG - GW 2nd-01:30, ARK 2nd-04:30. Largest lead - GW by 8 1st-16:25, ARK by 26 2nd-04:30. GW led for 09:55. ARK led for 27:24. Game was tied for 02:41.

Score tied - 6 times. Lead changed - 7 times.

والمراس

78 UNC Greensboro #14/14 ARKANSAS 38

40 24 48

78 72



#### UNC Greensboro 78 · 2-1

			Total	3-Ptr	1 1 1										
##	Player		FG-FGA	FG-FGA	FT-FTA	Off	Def	Tot	PF	TP	Α	TO	Blk	StI	Min
02	Mikeal Brown-Jones	f	6-8	1-1	4-6	0	2	2	2	17	1	1	0	0	28
12	Donovan Atwell	f	1-7	1-6	0-0	1	0	- 1	4	3	- 1	0	0	1	32
22	Jalen Breath	f	3-4	0-0	0-1	1	4	5	4	6	2	1	0	0	14
00	Keyshaun Langley	g	6-11	5-8	6-6	- 1	2	3	1	23	5	- 1	0	4	29
03	Kobe Langley	g	1-6	0-3	0-2	0	4	4	3	2	4	1	1	2	24
04	Mason So		0-0	0-0	0-0	0	0	0	0	0	0	0	0	0	1
20	Joryam Saizonou		3-8	1-2	5-6	0	5	5	0	12	- 1	4	0	0	26
24	Tim Ceaser		3-5	1-3	0-0	0	4	4	4	7	0	0	0	0	18
34	Domas Kauzonas		2-2	0-0	0-0	1	1	2	0	4	1	0	0	0	9
35	Akrum Ahemed		1-3	0-1	2-2	0	2	2	4	4	0	2	0	1	19
	Team					1	3	4							
	Totals		26-54	9-24	17-23	5	27	32	22	78	15	10	1	8	200
3	FG % 1st Half: 13-28 46.4% FG % 1st Half: 6-15 40.0% FT % 1st Half: 6-6 100.0%	2r	nd half: 3	3-26 50.0 3-9 33.0 -17 64.1	3% Gai	ne:	26-54 9-24 17-23	3	8.1% 7.5% 3.9%						Deadball ebounds 4

#### Arkansas 72 · 3-1

		lotal	3-Ptr		Hebounds									
##	Player	FG-FGA	FG-FGA	FT-FTA	Off	Def	Tot	PF	TP	Α	TO	Blk	Stl	Min
02	Trevon Brazile	f 3-6	1-4	2-2	2	7	9	3	9	0	2	2	1	29
03	El Ellis	5-10	2-5	7-8	2	2	4	4	19	0	4	0	0	30
04	Davonte Davis	4-11	0-4	2-2	2	4	6	1	10	3	0	0	0	40
12	Tramon Mark	9-15	0-2	3-5	0	2	2	3	21	- 1	2	0	3	38
24	Jeremiah Davenport	9 0-1	0-1	0-0	0	0	0	1	0	0	0	2	0	6
00	Khalif Battle	2-10	1-6	6-8	0	6	6	3	11	2	2	0	0	34
05	Joseph Pinion	0-1	0-1	0-0	0	0	0	0	0	0	0	0	0	3
06	Layden Blocker	0-0	0-0	0-0	0	0	0	0	0	0	0	0	0	2
08	Chandler Lawson	0-0	0-0	0-0	0	1	- 1	3	0	0	1	1	0	10
15	Makhi Mitchell	1-1	0-0	0-0	0	0	0	4	2	- 1	2	1	0	8
	Team				0	2	2							
	Totals	24-55	4-23	20-25	6	24	30	22	72	7	13	6	4	200

23.1%

Game: 24-55

Game: 4-23 17.4% Game: 20-25 80.0%

Officials: Erroll Lewis,Rob Rorke,Anthony Jordan Technical fouls: UNC Greensboro-None. Arkansas-None. Attendance: 19200

FG % 1st Half: 10-27 37.0% 2nd half: 14-28 50.0%

3FG % 1st Half: 1-10 10.0% 2nd half: 3-13 23.1% FT % 1st Half: 3-4 75.0% 2nd half: 17-21 81.0%

Score by periods	1st	2nd	Total
UNC Greensboro	38	40	78
Arkanaaa	24	48	72

Last FG - UNCG 2nd-02:59. ARK 2nd-00:25. Largest lead - UNCG by 15 2nd-18:11, ARK by 2 1st-19:42.
UNCG led for 35:35. ARK led for 01:26. Game was tied for 02:59.

Deadball Rebounds 3,1

Score tied - 2 times. Lead changed - 1 time.





34.8%

74 | Stantord #20/RV ARKANSAS

20 39 7 8 74 22 37 7 11 77



Game: 26-65 40.0%

37 42

Stanford 74 · 3-2

			Total	3-Ptr											
##	Player		FG-FGA	FG-FGA	FT-FTA	Off	Def	Tot	PF	TP	Α	TO	Blk	Stl	Min
14	Spencer Jones	f	10-20	5-10	2-6	2	6	8	4	27	1	2	0	0	42
42	Maxime Raynaud	f	3-8	0-2	2-2	5	5	10	1	8	2	5	0	0	39
01	Jared Bynum	g	5-16	1-5	2-3	- 1	4	5	3	13	8	3	0	0	42
02	Andrej Stojakovic	g	3-6	0-1	1-2	- 1	5	6	3	7	- 1	- 1	0	2	30
13	Michael Jones	g	1-5	1-5	2-4	0	3	3	5	5	1	0	0	1	36
10	Max Murrell		0-0	0-0	0-0	0	0	0	0	0	- 1	0	0	0	4
15	Benny Gealer		1-4	1-4	0-0	0	2	2	1	3	1	2	0	0	11
22	James Keefe		1-1	0-0	2-4	- 1	3	4	1	4	0	0	0	0	18
23	Brandon Angel		2-5	1-3	2-3	0	4	4	5	7	- 1	6	0	1	28
	Team					2	2	4							
	Totals		26-65	9-30	13-24	12	34	46	23	74	16	19	0	4	250

2nd half: 14-28 50.0% OT: 4-14 28.6% 3FG % 1st Half: 3-11 FT % 1st Half: 1-3 27.3% 33.3% Game: 9-30 Game: 13-24

#### Arkansas 77 · 4-1

FG % 1st Half: 8-23

		Total	3-Ptr											
##	Player	FG-FGA	FG-FGA	FT-FTA	Off	Def	Tot	PF	TP	Α	TO	Blk	Stl	Min
02	Trevon Brazile	3-12	2-5	6-6	8	9	17	2	14	2	2	0	2	45
15	Makhi Mitchell	3-7	0-0	0-0	2	- 1	3	0	6	0	- 1	0	1	17
04	Davonte Davis	3-14	1-4	3-6	0	6	6	4	10	3	5	0	1	45
12	Tramon Mark	6-15	1-4	12-15	0	1	1	4	25	1	1	0	1	41
24	Jeremiah Davenport	0-1	0-1	0-0	0	0	0	- 1	0	0	1	0	0	10
00	Khalif Battle	2-11	1-4	4-4	0	1	1	5	9	0	1	0	1	31
03	El Ellis	0-4	0-1	0-0	0	0	0	- 1	0	0	1	0	0	6
05	Joseph Pinion	0-0	0-0	0-0	0	1	1	1	0	0	0	0	0	3
06	Layden Blocker	2-5	0-0	0-0	2	0	2	- 1	4	0	0	0	3	16
08	Chandler Lawson	4-7	0-0	1-2	5	8	13	4	9	0	0	5	0	36
	Team				4	4	8				1			
	Totals	23-76	5-19	26-33	21	31	52	23	77	6	13	5	9	250

FG % 1st Half: 8-30 26.7% 2nd half: 10-32 31.3% 3FG % 1st Half: 1-8 12.5% 2nd half: 3-8 37.5% FT % 1st Half: 5-6 83.3% 2nd half: 14-19 73.7% OT: 5-14 OT: 1-3 OT: 7-8 35.7% 33.3% 87.5% Game: 23-76 Game: 5-19 Game: 26-33 78.8%

Officials: Owen Shortt.Jeb Hartness.Tony Padilla

Technical fouls: Stanford-Brandon Angel. Arkansas-Trevon Brazile.

Attendance: 820

Score by periods	1st	2nd	ОТ	OT2	Total	]	In	Off
Stanford	20	39	7	8	74	Points	Paint	T/O
Arkansas	22	37	7	11	77	STAN ARK	30 32	10 16

Last FG - STAN OT2-00:45, ARK OT2-00:19. Largest lead - STAN by 9 2nd-15:25, ARK by 4 OT-03:45 STAN led for 26:13. ARK led for 14:25. Game was tied for tied for 09:22



**72** #20/RV ARKANSAS #14/14 North Carolina

38 34 35 52









#### Arkansas 72 · 4-3

**GAME 7** 

		· IOIai	. 5-1 11		. 110	DOUII	uo .							
##	Player	FG-FGA	FG-FGA	FT-FTA	Off	Def	Tot	PF	TP	Α	TO	Blk	Stl	Min
02	Trevon Brazile f	0-4	0-1	0-0	0	2	2	3	0	1	3	2	0	21
15	Makhi Mitchell f	2-5	0-0	1-1	0	1	1	5	5	0	- 1	0	0	11
04	Davonte Davis	0-0	0-0	0-0	0	1	1	3	0	0	- 1	0	0	23
06	Layden Blocker	3-6	0-0	5-6	2	0	2	2	11	1	- 1	1	3	28
12	Tramon Mark	13-17	4-6	4-7	0	5	5	3	34	0	1	1	0	33
00	Khalif Battle	3-7	0-3	3-3	0	4	4	4	9	- 1	- 1	0	0	18
03	El Ellis	0-3	0-1	0-0	0	2	2	0	0	0	0	1	0	17
05	Joseph Pinion	0-0	0-0	0-0	0	0	0	1	0	0	0	0	0	2
07	Denijay Harris	0-0	0-0	0-0	0	0	0	0	0	0	0	0	0	0+
08	Chandler Lawson	2-5	0-1	0-1	1	2	3	3	4	2	- 1	0	0	19
10	Baye Fall	0-0	0-0	0-0	0	1	1	0	0	0	0	1	0	3
24	Jeremiah Davenport	3-8	1-5	2-2	0	1	1	3	9	1	2	0	1	25
	Team				3	2	5				1			
	Totals	26-55	5-17	15-20	6	21	27	27	72	6	12	6	4	200

FG % 1st Half: 14-26 53.8% 2nd half: 12-29 41.4% FG % 1st Half: 2-7 28.6% 2nd half: 3-10 30.0% FT % 1st Half: 8-10 80.0% 2nd half: 7-10 70.0% Game: 26-55 47.3% Deadball Rebounds 3FG % 1st Half: 2-7 28.6% FT % 1st Half: 8-10 80.0% Game: 29.4% Game: 15-20

## North Carolina 87 · 5-1

		Total	3-Ptr	1 1 1										
##	Player	FG-FGA	FG-FGA	FT-FTA	Off	Def	Tot	PF	TP	Α	TO	Blk	Stl	Min
05	Armando Bacot	3-9	0-0	3-3	1	3	4	3	9	0	- 1	0	0	28
24	Jae'Lyn Withers	2-5	0-1	1-2	2	3	5	3	5	0	0	0	0	16
55	Harrison Ingram	5-10	0-2	3-5	2	8	10	3	13	6	2	0	2	40
02	Elliot Cadeau	2-4	1-1	2-4	1	1	2	5	7	3	- 1	0	0	26
04	RJ Davis	9-18	2-5	10-10	0	2	2	3	30	2	1	0	1	35
07	Seth Trimble	4-5	2-2	2-4	1	3	4	4	12	0	- 1	0	0	25
08	Paxson Wojcik	2-5	1-3	0-0	0	0	0	2	5	0	2	0	0	19
13	Jalen Washington	1-1	0-0	4-7	2	3	5	1	6	0	- 1	0	0	11
	Team				4	2	6				1			
	Totals	28-57	6-14	25-35	13	25	38	24	87	11	10	0	3	200

Game: 28-57

Game: 6-14 Game: 25-35

Officials: Owen Shortt, Marquis Pettigrew, Jeb Hartness Technical fouls: Arkansas-None. North Carolina-None. Attendance: 1456

Score by periods	1st	2nd	Total
Arkansas	38	34	72
North Carolina	35	52	87

FG % 1st Half: 11-28 39.3% 2nd half: 17-29 58.6%

3FG % 1st Half: 2-7 28.6% 2nd half: 4-7 57.1% FT % 1st Half: 11-18 61.1% 2nd half: 14-17 82.4%

Last FG - ARK 2nd-01:12, UNC 2nd-00:30. Largest lead - ARK by 3 1st-00:58, UNC by 15 2nd-01:26. ARK led for 04:09. UNC led for 33:44. Game was tied for 02:07.

Deadball Rebounds

Score tied - 7 times. Lead changed - 7 times.





79 #20/RV ARKANSAS #RV/RV Mamphie #RV/RV Memphis

42 42

Nov. 23, 2023 • Paradise Island, Bahamas • Imperial Ar

Arkansas 79 · 4-2

			Total	3-Ptr											
##	Player		FG-FGA	FG-FGA	FT-FTA	Off	Def	Tot	PF	TP	Α	TO	Blk	Stl	Min
02	Trevon Brazile	f	5-10	1-3	2-2	7	3	10	4	13	1	3	0	2	39
15	Makhi Mitchell	f	2-2	0-0	0-1	0	2	2	4	4	1	2	2	0	17
04	Davonte Davis	g	5-14	3-7	2-2	0	3	3	3	15	1	3	0	0	38
06	Layden Blocker	g	3-5	0-0	3-4	3	0	3	4	9	1	0	0	0	27
12	Tramon Mark	g	4-9	0-2	4-5	0	1	1	3	12	0	1	0	1	26
00	Khalif Battle		5-8	3-4	8-11	0	2	2	5	21	0	4	0	1	30
03	El Ellis		0-3	0-2	0-0	0	1	1	0	0	3	2	0	0	13
05	Joseph Pinion		0-0	0-0	0-0	0	0	0	0	0	0	0	0	0	0+
08	Chandler Lawson		2-4	0-0	1-2	1	2	3	2	5	0	0	0	0	10
	Team					2	6	8				3			
	Totals		26-55	7-18	20-27	13	20	33	25	79	7	18	2	4	200
FG % 1st Half: 11-26 42.3% 2nd half: 15-29 51.7% Game: 26-55 47.3% Deadball															

#### Memphis 84 · 5-0

			Total	3-Ptr		Re	boun	ds							
##	Player		FG-FGA	FG-FGA	FT-FTA	Off	Def	Tot	PF	TP	Α	TO	Blk	StI	Min
03	Jordan Brown	f	2-2	0-0	1-2	0	0	0	2	5	0	3	0	0	12
08	David Jones	f	10-14	4-8	12-14	1	3	4	1	36	2	2	0	5	33
09	Caleb Mills	g	1-5	1-1	1-2	0	3	3	5	4	1	0	0	0	22
10	Jaykwon Walton	g	4-8	1-4	2-3	2	1	3	1	11	2	3	1	1	27
11	Jahvon Quinerly	g	0-6	0-5	6-6	0	1	1	2	6	4	0	0	0	27
01	Jayhlon Young		1-2	0-0	2-3	0	0	0	1	4	3	0	0	1	19
02	Nick Jourdain		5-5	2-2	0-0	2	1	3	2	12	0	1	2	0	20
04	Ashton Hardaway		1-1	0-0	0-0	0	1	1	3	2	1	1	1	1	10
05	Carl Cherenfant		0-1	0-1	0-0	0	1	1	0	0	0	1	0	1	2
23	Malcolm Dandridge		1-5	0-0	0-0	0	1	1	2	2	1	1	3	1	13
25	Jayden Hardaway		1-4	0-3	0-0	0	0	0	1	2	0	1	0	0	15
	Team					4	3	7							
	Totals		26-53	8-24	24-30	9	15	24	20	84	14	13	7	10	200
3	FG % 1st Half: 15-32 46.9% FG % 1st Half: 5-15 33.3% FT % 1st Half: 7-9 77.8%	2r	nd half: 3	-21 52. -9 33. -21 81.	3% Gai	ne:	26-53 8-24 24-30	3	9.1% 3.3% 0.0%						Deadball lebounds 4,1

Officials: Marquis Pettigrew, Mike Roberts, Gary Maxwell Technical fouls: Arkansas-Layden Blocker; Trevon Brazile; Davonte Davis. Memphis-None. Attendance: 982

Score by periods	1st	2nd	Total
Arkansas	37	42	79
Momphia	12	12	9/1

Off T/O 10 27 Chance Break 16 4 10 15 ARK MEM

Last FG - ARK OT-01:53, MEM OT-02:25. Largest lead - ARK by 5 1st-05:20, MEM by 10 2nd-04:54. ARK led for 06:31. MEM led for 35:00. Game was tied for 03:29.

75 #7/7 Duke #RV/RV ARKANSAS **GAME 8** 





32 43 75 33 47 80 Nov. 29, 2023 • Fayetteville, Ark. • Bud Walton Arena





#### Duke 75 · 5-2

			lotai	3-Ptr		. He	boun	as .							
##	Player		FG-FGA	FG-FGA	FT-FTA	Off	Def	Tot	PF	TP	Α	TO	Blk	Stl	Min
25	Mark Mitchell	f	2-8	0-3	2-2	2	1	3	2	6	0	1	0	0	19
30	Kyle Filipowski	С	9-20	1-5	7-8	4	6	10	3	26	1	3	1	2	32
00	Jared McCain	g	1-7	1-3	2-4	3	7	10	2	5	2	0	0	2	32
03	Jeremy Roach	g	7-13	1-1	7-9	0	2	2	5	22	2	0	0	1	38
05	Tyrese Proctor	g	3-12	1-6	0-0	1	2	3	4	7	4	- 1	0	2	32
01	Caleb Foster		0-5	0-2	2-4	0	0	0	3	2	1	- 1	0	0	18
02	Jaylen Blakes		0-0	0-0	0-0	0	0	0	0	0	0	0	0	0	2
12	TJ Power		2-2	2-2	0-0	0	1	1	1	6	0	0	0	0	14
13	Sean Stewart		0-0	0-0	0-2	0	0	0	0	0	0	0	0	0	3
15	Ryan Young		0-0	0-0	1-2	0	1	1	4	1	0	- 1	2	0	9
21	Christian Reeves		0-0	0-0	0-0	0	0	0	0	0	0	0	0	0	1
	Team					1	3	4				- 1			
	Totals		24-67	6-22	21-31	11	23	34	24	75	10	8	3	7	200
	FG % 1st Half: 10-29 34.5%	2n	d half: 14	-38 36.8	3% Gar	me:	24-67	3	5.8%						Deadbal

FG % 1st Half: 10-29 3FG % 1st Half: 4-12 FT % 1st Half: 8-13 Game: 24-67 Game: 6-22 Game: 21-31 2nd half: 2-10 20.0% 2nd half: 13-18 72.2%

## Arkansas 80 · 5-3

		· IOIAI	. อ-คแ		. ne	Douil	us .							
##	Player	FG-FGA	FG-FGA	FT-FTA	Off	Def	Tot	PF	TP	Α	TO	Blk	Stl	Min
02	Trevon Brazile f	6-9	4-7	3-6	0	11	11	3	19	0	2	2	0	37
08	Chandler Lawson f	3-8	0-0	1-2	3	5	8	4	7	- 1	1	6	1	29
03	El Ellis g	3-9	0-2	3-4	0	3	3	1	9	6	0	1	0	31
04	Davonte Davis g	1-3	0-1	1-2	1	2	3	0	3	2	2	0	1	22
24	Jeremiah Davenport g	2-4	2-4	0-0	0	0	0	0	6	1	0	1	0	15
00	Khalif Battle	5-13	3-8	8-11	0	5	5	4	21	5	2	0	0	31
06	Layden Blocker	3-3	0-0	3-5	0	3	3	3	9	1	4	0	2	22
10	Baye Fall	0-0	0-0	0-0	1	0	1	0	0	0	0	0	0	- 1
11	Jalen Graham	0-1	0-0	0-0	0	0	0	2	0	0	0	0	1	2
15	Makhi Mitchell	3-3	0-0	0-0	0	3	3	4	6	1	0	0	1	10
	Team				0	3	3				1			
	Totals	26-53	9-22	19-30	5	35	40	21	80	17	12	10	6	200

3FG % 1st Half: 5-14 35.7% 2nd half: 4-8 FT % 1st Half: 4-8 50.0% 2nd half: 15-22 50.0% 68.2% Game: Game: 9-22 19-30

Officials: Steven Anderson, Doug Shows, Terry Oglesby Technical fouls: Duke-None. Arkansas-None. Attendance: 20344

Score by periods	1st	2nd	Total
Duke	32	43	75
Arkansas	33	47	80

Last FG - DU 2nd-00:27, ARK 2nd-02:16. Largest lead - DU by 3 1st-09:21, ARK by 14 2nd-08:55. DU led for 07:42. ARK led for 25:20. Game was tied for 06:58.





Furman #RV/-- ARKANSAS

35 48 40 57

Dec. 4, 2023 • Fayetteville, Ark. • Bud Walton Arena

9 97

**GAME 10** 

Deadball Rebounds

RV/-- ARKANSAS #19/22 Oklahoma 25 45 37 42

Dec. 9, 2023 • Tulsa, Okla. • BOK Center

Rebounds

1 0 0 0-0

TP

20

13

4 2 1 2 14 11 1 2 2 0

0

33 22 25

> In Pain 26 36 Off T/O 16 13

6

0

0

0 0

0 0 0 0 0+

79 11 15 0

73

83

15

10 200

A TO Blk Stl

0 0

0 0 1

0

Min

34

27 34 22

16

25

0+

6 200

79

## Furman 83 · 4-5

			Total	3-Ptr		Re	boun	ds							
##	Player		FG-FGA	FG-FGA	FT-FTA	Off	Def	Tot	PF	TP	Α	TO	Blk	StI	Min
13	Garrett Hien	f	4-9	1-3	1-2	- 1	4	5	4	10	- 1	0	0	1	30
15	Tyrese Hughey	f	2-2	1-1	0-0	- 1	1	2	4	5	2	0	0	0	14
24	Alex Williams	f	7-15	5-9	1-1	1	3	4	2	20	- 1	2	0	1	30
00	PJay Smith	g	1-6	1-3	0-0	0	1	- 1	1	3	3	1	0	0	19
01	JP Pegues	g	4-14	3-9	10-10	0	2	2	3	21	6	3	0	1	36
04	Ben VanderWal		2-5	0-2	2-4	1	0	- 1	0	6	0	0	0	0	11
11	Carter Whitt		6-16	1-4	1-2	0	4	4	3	14	2	1	0	3	29
12	Davis Molnar		2-4	0-1	0-1	4	2	6	1	4	0	2	- 1	1	23
21	Cooper Bowser		0-2	0-0	0-0	2	1	3	2	0	0	2	0	0	8
	Team					5	2	7							
	Totals		28-73	12-32	15-20	15	20	35	20	83	15	11	1	7	200

FG % 1st Half: 13-36 36.1% 3FG % 1st Half: 8-18 44.4% FT % 1st Half: 1-1 100.0% 2nd half: 15-37 40.5% 2nd half: 4-14 28.6% 2nd half: 14-19 73.7% Game: 28-73 38.4% 37.5% Game: 12-32 Game: 15-20 75.0%

Oklahoma 79 · 9-0

Player

10 Sam Godwin 14 Jalon Moore 02 Javian McCollum

Otega Oweh Milos Uzan

Le'Tre Darthard

John Hugley IV Kaden Cooper

Rivaldo Soares

Reid Lovelace

FG % 1st Half: 14-25 3FG % 1st Half: 1-6 FT % 1st Half: 8-10

Luke Northweather

Yaya Keita Jake Moser

Team Totals

Score by periods

Oklahoma

Player Cameron Steele

21

00 JV Seat

10

23 Airion Simmons

Kavion McClain

Leonardo Bettiol

Nasir DeGruy

Immanuel Allen Team

Ma'Shy Hill

22 Aidan Igiehon

Totals

Hunter Jack Madden Ali Abdou Dibba

Arkansas 70 · 6-4

			Total	3-Ptr		Re	boun	ds							
##	Player		FG-FGA	FG-FGA	FT-FTA	Off	Def	Tot	PF	TP	Α	TO	Blk	Stl	Min
02	Trevon Brazile	f	0-2	0-1	0-0	0	1	1	3	0	1	1	0	2	15
08	Chandler Lawson	f	0-1	0-0	0-0	0	0	0	1	0	0	0	1	- 1	9
03	El Ellis	g	1-4	1-2	2-2	0	0	0	0	5	0	2	0	0	8
04	Davonte Davis	g	2-6	0-1	0-0	3	- 1	4	3	4	0	0	0	- 1	23
12	Tramon Mark	g	3-7	0-2	2-2	0	2	2	3	8	2	1	0	0	33
00	Khalif Battle		2-10	1-4	8-8	0	2	2	1	13	- 1	2	0	1	28
05	Joseph Pinion		1-3	0-2	2-3	0	1	1	2	4	0	1	0	- 1	5
06	Layden Blocker		2-3	0-1	3-4	0	2	2	2	7	0	- 1	0	- 1	18
11	Jalen Graham		4-5	0-0	0-0	2	3	5	1	8	2	0	2	0	16
15	Makhi Mitchell		2-3	0-0	5-6	1	5	6	1	9	2	0	3	2	27
24	Jeremiah Davenpo	ort	3-6	2-5	4-6	0	1	1	1	12	0	1	0	- 1	18
	Team					0	1	1				4			
	Totals		20-50	4-18	26-31	6	19	25	18	70	8	13	6	10	200
	FG % 1st Half: 8-27			2-23 52.			20-50		0.0%						Deadball
	3FG % 1st Half: 3-11			-7 14.		ne:	4-18		2.2% 3.9%					Я	lebounds 4
	FT % 1st Half: 6-6	100.0% 2	nd half: 20	)-25 80.	J% Gal	me:	26-31	8	3.9%						-

Total

2-3 0-4 5-13

6-7 4-10

3-5 2-3

3-4

0-0

0-0

0-0

0-0

2nd half: 11-24 2nd half: 6-12 2nd half: 14-18

1st 2nd Total 25 45 70

56.0% 16.7% 80.0%

Olikalas, R.B. Bollotet Br., Ower Stort, Reth Killible
Technical fouls: Arkansas-Chandler Lawson; TEAM 2. Oklahoma-Rivaldo Soares
Otega Oweh; Jalon Moore.
Attendance: 14235

37 42

Officials: K.B. Burdett Jr., Owen Shortt, Keith Kimble

Last FG - ARK 2nd-00:05, OU 2nd-01:24. Largest lead - ARK by 4 1st-14:20, OU by 19 2nd-15:20. ARK led for 03:55. OU led for 29:42. Game was tied for 06:23.

3-Ptr

0-0

0-2

2-7

2-2 1-4 1-2

0-0

0-0

1-1

0-0

0-0

0-0

0-0

25-49 7-18 22-28

45.8% 50.0% 77.8%

Abilene Christian

ARKANSAS

FG-FGA FG-FGA FT-FTA Off Def Tot PF

0-1 0

8-8

2-2 0-1

6-8

0-0 0 0

0-0

0-0 0 0 0 0

0-0

#### Arkansas 97 · 6-3

			IUIAI	J=F11		. ne	Douil	us							
##	Player		FG-FGA	FG-FGA	FT-FTA	Off	Def	Tot	PF	TP	Α	TO	Blk	Stl	Min
02	Trevon Brazile	f	5-8	2-3	1-1	0	4	4	0	13	0	0	2	0	27
08	Chandler Lawson	f	8-10	1-2	2-2	1	2	3	1	19	- 1	- 1	3	- 1	18
03	El Ellis	g	1-4	0-1	1-2	1	2	3	0	3	2	2	0	- 1	11
04	Davonte Davis	g	2-5	1-2	2-2	1	9	10	4	7	8	0	0	0	38
24	Jeremiah Davenport	g	2-4	0-2	0-0	0	0	0	1	4	- 1	0	1	- 1	11
00	Khalif Battle		7-11	4-7	7-8	0	1	- 1	3	25	- 1	0	0	- 1	24
06	Layden Blocker		4-5	0-0	1-4	0	5	5	4	9	5	1	3	0	24
11	Jalen Graham		1-3	0-0	0-0	2	1	3	2	2	0	0	0	0	9
12	Tramon Mark		3-6	0-2	1-2	0	3	3	3	7	2	4	1	2	26
15	Makhi Mitchell		4-5	0-0	0-0	1	1	2	- 1	8	- 1	3	0	- 1	12
	Team					0	4	4							
	Totals		37-61	8-19	15-21	6	32	38	19	97	21	11	10	7	200
3	FG % 1st Half: 18-30 60.0% FG % 1st Half: 3-9 33.3% FT % 1st Half: 1-2 50.0%	2n	d half: 5	9-31 61.: -10 50.: I-19 73.	0% Gai	me:	37-61 8-19 15-21	4	0.7% 2.1% 1.4%						Deadball lebounds 4


Officials: Mike Nance, Bart Lenox, Don Daily Technical fouls: Furman-None. Arkansas-TEAM

Score by periods	1st	2nd	Total
Furman	35	48	83
Arkansas	40	57	97

Last FG - FURMAN 2nd-00:52, ARK 2nd-00:08. Largest lead - FURMAN by 3 1st-17:42, ARK by 20 2nd-09:16. FURMAN led for 02:26. ARK led for 36:11. Game was tied for s tied for 01:23

	In	Off	2nd	Fast	
Points	Paint	T/O	Chance	Break	Bench
FURMAN	30	10	12	16	24
ARK	52	15	6	23	51

52 15 6 23 Score tied - 2 times.







66 Lipscomb Arkansas Dec. 16, 2023 • N. Little Rock, Ark. • Simmons Bank Arena





**GAME 12** 

				-						_		
Total	3-Ptr		Re	boun	ds							
FG-FGA	FG-FGA	FT-FTA	Off	Def	Tot	PF	TP	Α	TO	Blk	Stl	Min
3-5	1-1	0-0	0	4	4	2	7	0	0	0	2	20
2-9	0-4	3-4	3	1	4	3	7	5	0	0	0	23
4-8	2-2	0-0	1	0	1	2	10	5	1	1	0	26
3-11	1-5	1-3	0	6	6	2	8	3	1	0	1	35
8-17	0-2	2-3	1	0	1	0	18	0	1	0	1	30
0-0	0-0	0-0	0	0	0	2	0	0	2	0	1	5
5-11	0-0	4-5	3	5	8	4	14	1	1	0	1	21
0-3	0-0	0-0	0	2	2	1	0	0	0	0	0	11
0-0	0-0	0-0	0	0	0	1	0	0	1	0	1	2
1-3	0-0	0-1	1	1	2	1	2	0	1	0	1	8
2-5	0-2	3-4	0	2	2	3	7	1	0	0	2	19

35 38

28 55

Dec. 21, 2023 • Fayetteville, Ark. • Bud Walton Aren

FG % 1st Half: 13-34 3FG % 1st Half: 3-7 FT % 1st Half: 6-9 2nd half: 15-38 2nd half: 1-9 2nd half: 7-11 39.5% 11.1% 63.6% Game: 28-72 Game: 4-16 Game: 13-20 38.2% 42.9% 66.7%

Lipscomb 66 • 7-6

Attendance: 19200

			· Iotat				Douil	us .							
##	Player		FG-FGA	FG-FGA	FT-FTA	Off	Def	Tot	PF	TP	Α	TO	Blk	Stl	Min
11	Owen McCormack		f 4-10	3-7	2-2	5	7	12	2	13	2	3	0	1	28
35	Grant Asman		1-4	1-4	0-0	0	1	1	0	3	1	0	0	0	16
00	A.J. McGinnis		g 3-12	0-6	4-4	2	2	4	2	10	0	0	0	0	26
02	Will Pruitt		g 7-13	1-3	0-0	0	5	5	5	15	3	3	0	2	36
22	Joe Anderson		g 5-8	1-2	0-0	0	3	3	0	11	3	1	0	4	36
01	Rylan Houck		2-2	0-0	0-0	1	0	1	2	4	0	0	0	0	14
05	Cody Head		2-6	1-1	1-3	1	0	1	2	6	0	1	0	1	15
15	Dylan Faulkner		0-2	0-1	0-0	0	1	1	0	0	0	0	0	0	7
21	TJ Johnson		1-4	0-3	0-0	0	2	2	0	2	1	0	0	0	13
24	Jason Montgomery		1-6	0-3	0-0	0	1	1	0	2	0	1	1	0	9
	Team					3	0	3							
	Totals		26-67	7-30	7-9	12	22	34	13	66	10	9	1	8	200
	FG % 1st Half: 14-33 3FG % 1st Half: 5-16 FT % 1st Half: 0-0	31.3%	nd half: 2	-14 14.	.3% Gar	ne: ne: ne:	26-67 7-30 7-9	2	8.8% 3.3% 7.8%						eadball ebounds 3

#### Arkansas 69 • 7-4

			Total	3-Ptr		Re	boun	ds .							
##	Player		FG-FGA	FG-FGA	FT-FTA	Off	Def	Tot	PF	TP	Α	TO	Blk	Stl	Min
02	Trevon Brazile	f	3-7	0-1	0-1	2	4	6	0	6	1	2	1	0	24
08	Chandler Lawson	f	2-3	0-1	0-0	0	1	1	0	4	0	0	0	0	7
04	Davonte Davis	g	2-2	0-0	0-0	0	3	3	2	4	3	4	0	0	24
05	Joseph Pinion	g	0-0	0-0	0-0	0	0	0	0	0	0	0	0	0	2
24	Jeremiah Davenport	g	3-10	2-6	1-2	2	2	4	1	9	3	1	0	2	27
00	Khalif Battle		1-5	0-2	0-0	0	2	2	2	2	0	1	0	0	11
01	Keyon Menifield Jr.		1-3	0-1	0-0	1	2	3	3	2	2	0	0	0	19
03	El Ellis		0-0	0-0	0-0	0	0	0	0	0	0	0	0	0	1
06			1-3	0-0	0-1	1	3	4	0	2	4	3	0	2	20
07	Denijay Harris		0-0	0-0	0-0	0	0	0	0	0	0	0	0	0	0+
11	Jalen Graham		5-6	0-0	1-2	0	1	1	2	11	1	1	2	0	15
12	Tramon Mark		6-12	3-4	2-2	0	3	3	3	17	3	2	1	0	31
15	Makhi Mitchell		6-6	0-0	0-0	1	4	5	1	12	0	0	1	0	19
	Team					1	2	3							
	Totals		30-57	5-15	4-8	8	27	35	14	69	17	14	5	4	200
	FG % 1st Half: 17-29 58.6% 3FG % 1st Half: 4-7 57.1% FT % 1st Half: 3-5 60.0%	2n	d half: 1	-8 12.	5% Gar		30-57 5-15 4-8	3	2.6% 3.3% 0.0%						Deadball ebounds 1,1

Officials: Michael Swoboda, Wil Howard, Joe Lindsey Fechnical fouls: Lipscomb-Owen McCormack. Arkansas-Davonte Davis. Attendance: 16361

Score by periods	1st	2nd	Total
Lipscomb	33	33	66
Arkansas	41	28	69

ast FG - LIPS 2nd-01:17. ARK 2nd-00:26. argest lead - LIPS by 4 1st-18:27, ARK by 20 2nd-11:59. IPS led for 01:44. ARK led for 37:09. Game was tied for 01:07

2nd Chance 13 6 Fast Break 6 14 Bench 14 46 Points LIPS ARK

Score tied - 1 time. Lead changed - 1 time.

# Arkansas 83 • 8-4

				Total	3-Ptr		Rebounds FTA Off Def Tot PF									
##	Player			FG-FGA	FG-FGA	FT-FTA	Off	Def	Tot	PF	TP	Α	TO	Blk	Stl	Min
02	Trevon Brazile		f	3-6	1-2	1-2	2	2	4	1	8	0	2	1	1	15
08	Chandler Lawson		f	4-6	1-2	0-0	0	10	10	0	9	1	1	2	0	24
03	El Ellis		g	0-1	0-0	0-0	0	0	0	0	0	0	1	0	0	4
04	Davonte Davis		g	0-4	0-0	4-4	0	3	3	4	4	2	0	0	0	36
24	Jeremiah Davenport		g	0-2	0-2	0-0	0	1	1	1	0	0	0	0	0	5
00	Khalif Battle			5-8	3-4	5-6	0	4	4	3	18	0	3	0	1	27
01	Keyon Menifield Jr.			4-8	0-3	3-4	1	5	6	1	11	2	4	0	0	28
06	Layden Blocker			0-0	0-0	0-0	0	0	0	0	0	1	0	0	0	5
11	Jalen Graham			2-2	0-0	3-4	2	1	3	2	7	0	2	2	0	13
12	Tramon Mark			9-14	2-2	5-6	2	9	11	2	25	2	2	0	0	35
15	Makhi Mitchell			0-1	0-0	1-2	0	3	3	3	1	1	2	1	0	8
	Team						0	0	0							
	Totals			27-52	7-15	22-28	7	38	45	17	83	9	17	6	2	200
	3FG % 1st Half: 2-6	2-6 33.3% 2r		d half:	5-9 55	.6% Gar	ne:	27-52 7-15 22-28	4	1.9% 6.7% 8.6%						Deadball ebounds 1,1

Officials: Bharat Ramnanan, Patrick Evans, Anthony Jordan Fechnical fouls: Abilene Christian-None. Arkans Attendance: 19200

Score by periods	1st	2nd	Total
Abilene Christian	35	38	73
Arkansas	28	55	83

.ast FG - ACU 2nd-00:08, ARK 2nd-02:22. .argest lead - ACU by 9 2nd-19:45, ARK by 13 2nd-02:22. ACU led for 09:53. ARK led for 25:52. Game was tied for 04:15.

2nd Chance 16 8 Points ACU ARK

Score tied - 5 times. Lead changed - 6 times.





UNC Wilmington ARKANSAS

42 48 48 58 90 106

Dec. 30, 2023 • Fayetteville, Ark. • Bud Walton Arena

UNCW 90 · 9-3

			Total	3-Ptr		Re	boun	ds							
##	Player		FG-FGA	FG-FGA	FT-FTA	Off	Def	Tot	PF	TP	Α	TO	Blk	StI	Min
21	Khamari McGriff	f	1-2	0-0	0-0	- 1	2	3	4	2	0	1	0	0	10
01	Donovan Newby	g	1-3	1-2	2-2	1	2	3	4	5	5	2	0	1	21
02	Shykeim Phillips	g	9-13	3-4	4-5	1	2	3	4	25	2	0	1	- 1	28
03	Maleeck Harden-Hayes	g	1-5	1-3	1-2	1	0	1	3	4	0	0	0	0	23
05	Noah Ross	g	1-2	1-1	4-4	0	0	0	5	7	0	0	0	0	13
00	KJ Jenkins		4-16	2-10	0-0	0	5	5	2	10	2	1	0	- 1	32
04	Nolan Hodge		1-2	0-1	2-4	1	2	3	2	4	- 1	1	0	0	14
13	Trazarien White		9-20	1-4	9-15	3	2	5	3	28	2	2	0	0	33
23	Eric Van Der Heijden		1-3	1-3	2-2	6	5	11	2	5	- 1	1	1	0	26
	Team					1	0	1							
	Totals		28-66	10-28	24-34	15	20	35	29	90	13	8	2	3	200

2nd half: 14-32 43.8% 2nd half: 4-14 28.6% 2nd half: 16-21 76.2%

Arkansas 106 · 9-4

			Total	3-Ptr		Rebounds									
##	Player		FG-FGA	FG-FGA	FT-FTA	Off	Def	Tot	PF	TP	Α	TO	Blk	StI	Min
02	Trevon Brazile	f	5-8	0-1	2-3	2	6	8	5	12	1	1	0	0	33
08	Chandler Lawson	f	1-2	0-0	1-3	2	3	5	2	3	- 1	0	1	0	10
01	Keyon Menifield Jr.	g	8-14	3-7	13-17	1	3	4	0	32	5	3	0	0	35
04	Davonte Davis	g	5-7	3-5	1-2	3	3	6	4	14	6	- 1	0	3	36
12	Tramon Mark	g	5-8	1-2	7-8	1	1	2	5	18	- 1	0	1	1	24
00	Khalif Battle		0-5	0-2	2-2	0	1	1	0	2	- 1	0	0	1	7
03	El Ellis		1-3	0-1	2-2	0	2	2	1	4	0	0	0	0	10
05	Joseph Pinion		0-1	0-1	0-0	0	0	0	1	0	0	0	0	0	2
06	Layden Blocker		0-2	0-1	3-4	1	- 1	2	4	3	- 1	0	0	0	8
07	Denijay Harris		0-0	0-0	0-0	0	0	0	0	0	0	0	0	0	2
11	Jalen Graham		7-11	0-0	2-2	3	3	6	2	16	0	2	1	0	26
15	Makhi Mitchell		0-0	0-0	0-0	0	- 1	1	1	0	0	- 1	2	0	3
21	Cade Arbogast		0-0	0-0	0-0	0	0	0	0	0	0	0	0	0	0+
24	Jeremiah Davenport		1-2	0-0	0-0	1	0	1	2	2	0	0	0	0	4
	Team					1	1	2							
	Totals		33-63	7-20	33-43	15	25	40	27	106	16	8	5	5	200

FG % 1st Half: 15-30 50.0% 2nd half: 18-33 54.5% 3FG % 1st Half: 5-11 45.5% 2nd half: 29-9 22.2% FT % 1st Half: 13-18 72.2% 2nd half: 20-25 80.0% Officials: Lucas Santos, Vladimir Voyard=Tadal, Jason Baker Technical fouls: UNCW-None. Arkansas-Trevon Brazile. Attendance: 19200

Score by periods	1st	2nd	Total
UNCW	42	48	90
Arkansas	48	58	106

Last FG - UNCW 2nd-00:30, ARK 2nd-00:00. Largest lead - UNCW by 6 1st-09:22, ARK by 19 2nd-06:22. UNCW led for 04:29. ARK led for 30:26. Game was tied for 05:05.

**GAME 15** 14577 **U** 



66 ARKANSAS Georgia

24 42 34 42

76 Jan. 10, 2024 • Athens, Ga. • Stegeman Coliseum











		Tota	l 3-Ptr		. Re	boun	ds							
##	Player	FG-FG	A FG-FGA	FT-FTA	Off	Def	Tot	PF	TP	Α	TO	Blk	Stl	Min
54	Russel Tchewa	3-4	0-0	4-5	3	1	4	4	10	3	6	0	0	24
01	Jabri Abdur-Rahim	2-6	0-4	0-0	0	2	2	2	4	1	3	1	- 1	30
03	Noah Thomasson	2-8	0-3	0-0	0	3	3	2	4	0	0	0	0	24
04	Silas Demary Jr.	7-10	1-1	4-5	0	0	0	2	19	3	1	- 1	2	29
11	Justin Hill	3-6	1-1	11-12	0	0	0	1	18	3	2	0	0	27
00	Blue Cain	1-6	1-5	0-0	0	2	2	1	3	0	0	0	- 1	20
05	Frank Anselem-Ibe	0-0	0-0	0-0	0	0	0	0	0	0	0	0	0	4
13	Dylan James	3-6	1-2	0-0	2	1	3	1	7	0	0	0	0	14
15	RJ Melendez	1-4	0-2	0-0	0	4	4	- 1	2	0	0	0	- 1	16
23	Jalen DeLoach	4-4	0-0	0-1	1	3	4	3	8	0	2	0	0	12
	Team				2	3	5							
	Totals	26-5	4 4-18	19-23	8	19	27	17	75	10	14	2	5	200

FG % 1st Half: 10-28 35.7% 3FG % 1st Half: 1-12 8.3% FT % 1st Half: 8-10 80.0% 2nd half: 16-26 61.5% 2nd half: 3-6 50.0% 2nd half: 11-13 84.6% Game: 26-54 Game: 4-18 Game: 19-23

Deadball Rebounds

#### Arkansas 78 · 12-11,3-7 SEC

		Total	3-Ptr		Re	boun	ds							
##	Player	FG-FGA	FG-FGA	FT-FTA	Off	Def	Tot	PF	TP	Α	TO	Blk	Stl	Min
08	Chandler Lawson f	2-2	0-0	0-0	0	0	0	3	4	0	0	0	0	7
03	El Ellis g	6-11	3-6	0-0	0	5	5	1	15	3	- 1	0	3	37
06	Layden Blocker g	1-2	0-1	0-0	1	0	1	1	2	0	- 1	0	0	7
12	Tramon Mark g	4-8	0-0	5-8	0	5	5	1	13	2	2	2	3	39
24	Jeremiah Davenport g	0-0	0-0	0-0	0	0	0	0	0	0	- 1	0	0	3
00	Khalif Battle	0-1	0-1	0-0	0	0	0	1	0	0	0	0	0	3
01	Keyon Menifield Jr.	6-11	1-5	2-2	- 1	3	4	3	15	1	5	1	- 1	30
04	Davonte Davis	1-1	1-1	1-2	1	3	4	2	4	3	- 1	0	2	35
11	Jalen Graham	4-7	0-0	3-6	1	2	3	1	11	0	0	0	0	14
15	Makhi Mitchell	4-6	0-0	6-8	1	4	5	2	14	1	- 1	3	0	25
	Team				0	1	1							
	Totals	28-49	5-14	17-26	5	23	28	15	78	10	12	6	9	200

Game: 28-49 57.1%

Game: 5-14 Game: 17-26

3FG % 1st Half: 2-6 33.3% 2nd half: 3-8 37.5% FT % 1st Half: 4-6 66.7% 2nd half: 13-20 65.0% Officials: Rob Rorke, Owen Shortt, Steven Anderson Technical fouls: Georgia-None. Arkansas-None. Attendance: 19200

Score by periods	1st	2nd	Total
Georgia	29	46	75
Arkansas	34	44	78

FG % 1st Half: 14-30 46.7% 2nd half: 14-19 73.7%

Last FG - UGA 2nd-01:18, ARK 2nd-00:54. Largest lead - UGA by 4 1st-15:07, ARK by 12 2nd-17:38. UGA led for 07:05. ARK led for 25:10. Game was tied for 07:45.

Off 2nd Fast T/O Chance Break Bench 8 11 15 20 19 7 19 44

Deadball Rebounds

Score tied - 15 times. Lead changed - 10 times.



83 #7/7 Auburn Arkansas ARKANSAS

37 46 30 21 51

Au	Duiii 00 12 2,1 0 0 0 0														
			Total	3-Ptr		Re	boun	ds							
##	Player		FG-FGA	FG-FGA	FT-FTA	Off	Def	Tot	PF	TP	Α	TO	Blk	Stl	Min
02	Jaylin Williams	f	5-9	1-3	0-0	0	3	3	0	11	1	1	0	0	24
04	Johni Broome	f	7-13	0-2	0-0	3	5	8	1	14	3	2	2	2	25
05	Chris Moore	f	0-1	0-0	0-0	1	0	1	0	0	0	2	0	1	14
01	Aden Holloway	g	2-9	1-4	0-0	1	4	5	1	5	0	0	0	0	21
12	Denver Jones	g	2-5	1-1	2-3	0	0	0	0	7	1	0	1	1	19
00	K.D. Johnson		2-8	0-2	2-2	0	2	2	2	6	2	- 1	0	1	20
03	Tre Donaldson		5-6	1-1	0-0	0	7	7	1	11	4	1	0	0	19
10	Chad Baker-Mazara		5-9	2-3	4-4	1	3	4	2	16	3	0	0	0	21
23	Addarin Scott		0-0	0-0	0-0	0	- 1	1	0	0	1	0	0	0	2
24	Lior Berman		1-2	0-1	0-0	0	- 1	1	1	2	1	0	0	0	7
31	Chaney Johnson		2-5	1-1	0-0	0	3	3	3	5	0	0	0	0	15
44	Dylan Cardwell		3-3	0-0	0-2	3	5	8	3	6	0	0	2	0	13
	Team					2	- 1	3							
	Totals		34-70	7-18	8-11	11	35	46	14	83	16	7	5	5	200

FG % 1st Half: 15-37 40.5% 2nd half: 19-33 57.6% 3FG % 1st Half: 2-10 20.0% 2nd half: 5-8 62.5% FT % 1st Half: 5-6 83.3% 2nd half: 3-5 60.0%

Arkansas 51 · 9-5,0-1 SEC

			Total	3-Ptr		Re	boun	ds							
##	Player		FG-FGA	FG-FGA	FT-FTA	Off	Def	Tot	PF	TP	Α	ТО	Blk	Stl	Min
02	Trevon Brazile	f	5-9	1-5	0-0	1	6	7	1	11	0	- 1	3	0	33
80	Chandler Lawson	f	1-4	1-3	0-0	0	0	0	2	3	0	2	0	- 1	13
11	Jalen Graham	f	2-8	0-0	0-0	4	2	6	2	4	0	0	0	2	20
01	Keyon Menifield Jr.	g	5-15	4-9	0-3	0	3	3	0	14	4	2	0	- 1	32
12	Tramon Mark	g	3-8	1-3	3-4	1	4	5	1	10	2	- 1	0	0	29
00	Khalif Battle		1-4	0-1	2-4	0	2	2	1	4	0	1	- 1	0	17
03	El Ellis		0-2	0-1	0-0	0	1	1	0	0	0	- 1	0	0	7
04	Davonte Davis		0-4	0-2	2-2	0	- 1	- 1	3	2	- 1	2	0	0	25
05	Joseph Pinion		0-0	0-0	0-0	0	2	2	0	0	0	2	0	0	6
06	Layden Blocker		0-0	0-0	0-0	0	0	0	0	0	0	- 1	0	0	2
07	Denijay Harris		0-1	0-0	0-0	0	0	0	0	0	0	0	0	0	3
10	Baye Fall		0-0	0-0	1-2	0	0	0	0	1	0	0	0	0	4
15	Makhi Mitchell		1-3	0-0	0-0	0	3	3	1	2	- 1	0	0	0	9
	Team					1	_1	2							
	Totals		18-58	7-24	8-15	7	25	32	11	51	8	13	4	4	200

22.2% 33.3% 75.0% 3FG % 1st Half: 4-15 26.7% 2nd half: 3-9 FT % 1st Half: 2-7 28.6% 2nd half: 6-8 Game: 7-24 Game: 8-15

Officials: Chuck Jones,K.B. Burdett Jr.,Doug Shows Technical fouls: Auburn-Chad Baker-Mazara; Tre Donaldson. Arkansas-None Attendance: 19200

Score by periods	1st	2nd	Total		In	Off	
Auburn	37	46	83	Points AUB	Paint 48	T/O 12	
Arkansas	30	21	51	ARK	18	6	

Last FG - AUB 2nd-00:26, ARK 2nd-04:07. Largest lead - AUB by 32 2nd-00:26, ARK by 6 1st-14:44. AUB led for 30:30. ARK led for 06:05. Game was tied for 03:25.

Score tied - 6 times. Lead changed - 6 times.

**GAME 16** SSFII



Total 3-Ptr

68 ARKANSAS Florida

33 35 46 44

68 90 Jan. 13, 2024 • Gainesville, Fla. • Exactech Arena



Arkansas 68 · 9-7,0-3 SEC

			Total	3-Ptr		Re	boun	ds							
##	Player		FG-FGA	FG-FGA	FT-FTA	Off	Def	Tot	PF	TP	Α	TO	Blk	Stl	Min
02	Trevon Brazile	f	3-10	1-4	0-0	1	6	7	1	7	1	3	0	2	26
15	Makhi Mitchell	f	0-3	0-0	0-0	1	3	4	1	0	0	2	3	0	23
04	Davonte Davis	g	0-1	0-0	0-0	0	0	0	2	0	0	0	0	0	12
12	Tramon Mark	g	6-14	0-2	0-0	1	3	4	2	12	2	- 1	1	2	30
24	Jeremiah Davenport	g	3-7	2-3	5-7	0	0	0	1	13	3	0	0	1	25
00	Khalif Battle		0-2	0-1	0-0	0	1	1	1	0	0	0	0	0	2
01	Keyon Menifield Jr.		0-1	0-0	0-0	0	0	0	0	0	0	0	0	0	3
03	El Ellis		0-1	0-0	0-0	0	0	0	1	0	0	0	0	0	3
05	Joseph Pinion		3-7	2-4	4-4	0	2	2	2	12	- 1	2	- 1	- 1	21
06	Layden Blocker		4-7	0-1	6-10	2	2	4	2	14	1	- 1	1	2	23
07	Denijay Harris		0-0	0-0	0-0	0	0	0	0	0	0	0	0	0	4
08	Chandler Lawson		0-0	0-0	0-0	0	0	0	0	0	0	0	0	0	1
10	Baye Fall		0-0	0-0	0-0	0	0	0	2	0	0	0	0	0	5
11	Jalen Graham		4-8	0-0	2-4	2	3	5	1	10	0	0	2	0	21
21	Cade Arbogast		0-0	0-0	0-0	0	0	0	0	0	0	0	0	0	1
	Team					2	2	4							
	Totals		23-61	5-15	17-25	9	22	31	16	68	8	9	8	8	200

Game: 23-61 37.7% Game: 5-15 33.3% Game: 17-25 68.0%

Rebounds

Florida 90 · 11-5,1-2 SEC

##	Player		FG-FGA	FG-FGA	FT-FTA	Off	Def	Tot	PF	TP	Α	TO	Blk	Stl	Min
04	Tyrese Samuel	f	8-13	1-3	0-0	4	7	11	1	17	1	3	1	1	28
03	Micah Handlogten	С	2-3	0-0	1-3	4	5	9	3	5	0	0	0	2	25
00	Zyon Pullin	g	4-10	2-4	5-7	1	3	4	0	15	8	- 1	0	- 1	33
01	Walter Clayton Jr.	g	5-10	1-3	0-0	0	3	3	2	-11	2	5	0	0	24
05	Will Richard	g	4-13	3-10	2-2	0	2	2	2	13	1	- 1	2	1	27
02	Riley Kugel		8-14	2-3	2-2	2	3	5	2	20	0	- 1	1	2	26
10	Thomas Haugh		0-0	0-0	0-0	0	0	0	0	0	0	0	0	0	4
11	Denzel Aberdeen		0-0	0-0	0-0	0	0	0	0	0	0	0	0	0	6
12	Alex Klatsky		0-0	0-0	0-0	0	0	0	0	0	0	0	0	0	1
20	Jack May		0-1	0-1	0-0	1	0	- 1	1	0	0	- 1	0	- 1	1
21	Alex Condon		2-3	0-1	3-4	0	9	9	4	7	0	0	3	0	23
30	Kajus Kublickas		0-0	0-0	2-2	0	0	0	0	2	0	0	0	0	2
	Team					3	- 1	4							
	Totals		33-67	9-25	15-20	15	33	48	15	90	12	12	7	8	200

Officials: Rob Rorke, Wil Howard, Joe Lindsay Technical fouls: Arkansas-None. Florida-None. Attendance: 10445

Score by periods	1st	2nd	Total
Arkansas	33	35	68
Florida	46	44	90

Last FG - ARK 2nd-00:47, UF 2nd-01:03. Largest lead - ARK by 2 1st-18:10, UF by 25 2nd-01:03. ARK led for 01:37. UF led for 37:08. Game was tied for 01:15.

Score tied - 1 time. Lead changed - 4 times



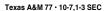








ARKANSAS



		Total	3-Ptr		Re	boun	ds							
##	Player	FG-FGA	FG-FGA	FT-FTA	Off	Def	Tot	PF	TP	Α	TO	Blk	Stl	Min
10	Wildens Leveque f	0-2	0-0	2-2	2	2	4	5	2	0	0	1	0	17
13	Solomon Washington f	1-1	1-1	2-4	2	2	4	5	5	- 1	0	0	0	18
02	Hayden Hefner	0-6	0-3	3-4	1	1	2	1	3	0	0	0	0	8
04	Wade Taylor IV	13-32	5-14	10-13	0	6	6	4	41	- 1	0	0	2	39
23	Tyrece Radford	2-15	0-5	2-2	3	2	5	3	6	2	0	0	0	37
00	Jace Carter	1-5	0-3	3-4	2	5	7	3	5	- 1	0	0	2	25
05	Eli Lawrence	2-6	0-3	1-2	0	1	- 1	0	5	0	0	0	0	11
11	Andersson Garcia	5-5	0-0	0-2	5	7	12	3	10	0	0	2	1	36
35	Manny Obaseki	0-2	0-0	0-0	0	0	0	2	0	0	2	0	0	9
	Team				4	2	6							
	Totals	24-74	6-29	23-33	19	28	47	26	77	5	2	3	5	200

FG % 1st Half: 11-38 28.9% 2nd half: 13-36 36.1% 3FG % 1st Half: 1-15 6.7% 2nd half: 5-14 35.7% FT % 1st Half: 9-12 75.0% 2nd half: 14-21 66.7% Game: 24-74 32.4%

#### Arkansas 78 · 10-7,1-3 SEC

layer														
		FG-FGA	FG-FGA	FT-FTA	Off	Def	Tot	PF	TP	Α	TO	Blk	StI	Min
revon Brazile	f	1-5	0-2	6-8	0	5	5	2	8	0	- 1	1	0	34
handler Lawson	f	1-1	0-0	0-2	0	5	5	5	2	4	0	1	0	27
I Ellis	g	3-11	1-3	8-8	0	6	6	1	15	2	3	0	0	32
avonte Davis	g	3-6	1-3	0-0	1	5	6	4	7	- 1	0	0	0	33
ramon Mark	g	8-15	2-3	17-22	0	5	5	3	35	0	3	3	0	40
eyon Menifield Jr.		1-4	1-2	0-0	0	1	1	4	3	2	0	2	1	12
ayden Blocker		0-0	0-0	0-0	0	0	0	0	0	0	0	0	0	0+
alen Graham		0-0	0-0	0-0	0	0	0	2	0	0	0	1	0	4
lakhi Mitchell		0-0	0-0	0-0	0	0	0	1	0	- 1	0	0	0	3
eremiah Davenport		3-9	2-6	0-0	0	- 1	1	2	8	0	1	1	0	15
eam					2	4	6							
otals		20-51	7-19	31-40	3	32	35	24	78	10	8	9	1	200
1	evon Brazile handler Lawson I Ellis avonte Davis ramon Mark eyon Menifield Jr. ayden Blocker alen Graham akhi Mitchell reremiah Davenport aam	evon Brazile f handler Lawson f IEIlis g avonte Davis g ramon Mark g eyon Menifield Jr. ayden Blocker alen Graham akhi Mitchell eremiah Davenport	revon Brazile f 1-5 handler Lawson f 1-1 Ellis g 3-11 avonte Davis g 3-6 ramon Mark g 8-15 eyon Menifield Jr. 1-4 ayden Blocker 0-0 alen Graham 0-0 akhi Mitchell 0-0 gremiah Davenport 3-9	revon Brazile	revon Brazile f 1-5 0-2 6-8 handler Lawson f 1-1 0-0 0-2 1 Ellis g 3-11 1-3 8-8 avonte Davis g 3-6 1-3 0-0 ramon Mark g 8-15 2-3 17-22 eyon Menifield Jr. 1-4 1-2 0-0 ayden Blocker 0-0 0-0 0-0 alen Graham 0-0 0-0 0-0 akhi Mitchell 0-0 0-0 0-0 akhi Mitchell 0-0 0-0 0-0 oremiah Davenport 3-9 2-6 0-0	revon Brazile f 1-5 0-2 6-8 0 handler Lawson f 1-1 0-0 0-2 0 0-2 0 avonte Davis g 3-61 1-3 0-0 1 ramon Mark g 8-15 2-3 17-22 0 eyon Menifield Jr. 1-4 1-2 0-0 0-0 0-0 1 elen Graham 0-0 0-0 0-0 0 0 akhi Mitchell 0-0 0-0 0-0 0 0 akhi Mitchell 3-9 2-6 0-0 0-0 0 0 0 awn 9-2 0 0-0 0 0 0 0 0 0 0 0 0 0 0 0 0 0 0 0	revon Brazile f 1-5 0-2 6-8 0 5 handler Lawson f 1-1 0-0 0-2 0 5 lEllis g 3-11 1-3 8-8 0 6 avonte Davis g 3-6 1-3 0-0 1 5 aramon Mark g 8-15 2-3 17-22 0 5 aramon Mark g 8-15 2-3 17-22 0 5 avonte Davis g 3-6 1-3 0-0 1 5 aramon Mark g 8-15 2-3 17-22 0 5 avonte Davis G 9-15 0-0 0 0 0 1 avonte G 9-15 0-15 0-15 0-15 0-15 0-15 0-15 0-15 0	revon Brazile r 1-5 0-2 6-8 0 5 5 handler Lawson r 1-1 0-0 0-2 0 5 5 handler Lawson r 1-1 1 0-0 0-2 0 5 5 5 lEllis g 3-11 1-3 8-8 0 6 6 6 avonte Davis g 3-6 1-3 0-0 1 5 6 famon Mark g 8-15 2-3 17-22 0 5 5 5 eyon Menifield Jr. 1-4 1-2 0-0 0 1 1 eyon Menifield Jr. 1-4 1-2 0-0 0 1 1 eyon Menifield Jr. 1-4 1-2 0-0 0 0 0 1 ellen Graham 0-0 0-0 0-0 0 0 0 0 akhi Mitchell 0-0 0-0 0-0 0 0 0 0 akhi Mitchell 3-9 2-6 0-0 0 0 1 1 eyon Menifield Davenport 3-9 2-6 0-0 0 1 1 1 eyon Menifield Davenport 3-9 2-6 0-0 0 1 1 2 4 6	evon Brazile r 1-5 0-2 6-8 0 5 5 2 handler Lawson r 1-1 0-0 0-2 0 5 5 5 Ellis g 3-11 1-3 8-8 0 6 6 1 avonte Davis g 3-6 1-3 0-0 1 5 6 4 aramon Mark g 8-15 2-3 17-22 0 5 5 3 eyon Menifield Jr. 1-4 1-2 0-0 0 1 1 4 ayden Blocker 0-0 0-0 0-0 0 0 0 0 alen Graham 0-0 0-0 0-0 0 0 0 0 2 akhi Mitchell 0-0 0-0 0-0 0 0 0 1 1 peremiah Davenport 3-9 2-6 0-0 0 1 1 2 eam	evon Brazile r 1-5 0-2 6-8 0 5 5 2 8 handler Lawson r 1-1 0-0 0-2 0 5 5 5 2 8 handler Lawson r 1-1 0-0 0-2 0 5 5 5 5 2 8 lEllis g 3-11 1-3 8-8 0 6 6 1 1 5 avonte Davis g 3-6 1-3 0-0 1 5 6 4 7 aramon Mark g 8-15 2-3 17-22 0 5 5 3 35 avonte Davis eyon Menifield Jr. 1-4 1-2 0-0 0 1 1 4 3 avolen Blocker 0-0 0-0 0-0 0 0 0 0 0 0 0 akhi Mitchell 0-0 0-0 0-0 0 0 0 0 1 0 akhi Mitchell 0-0 0-0 0-0 0 0 0 0 1 0 akhi Mitchell 3-9 2-6 0-0 0 1 1 2 8 avam	evon Brazile         f         1-5         0-2         6-8         0         5         5         2         8         0           handler Lawson         f         1-1         0-0         0-2         0         5         5         5         2         4           IEIlis         g         3-11         1-3         8-8         0         6         6         1         15         2         2         4         15         2         4         7         1         5         6         4         7         7         1         5         6         4         7         7         1         3         0         0         0         0         0         0         0         0         0         0         0         0         0         0         0         0         0         0         0         0         0         0         0         0         0         0         0         0         0         0         0         0         0         0         0         0         0         0         0         0         0         0         0         0         0         0         0         0         0         <	evon Brazile r 1-5 0-2 6-8 0 5 5 2 8 0 1 handler Lawson r 1-1 0-0 0-2 0 5 5 5 2 4 0 1 lEllis g 3-11 1-3 8-8 0 6 6 1 15 2 3 avonte Davis g 3-6 1-3 0-0 1 5 6 4 7 1 0 avonte Davis g 8-15 2-3 17-22 0 5 5 3 35 0 3 evon Mark g 8-15 2-3 17-22 0 5 5 3 35 0 3 evon Menifield Jr. 1-4 1-2 0-0 0 1 1 4 3 2 0 0 0 2 4 0 0 0 0 0 0 0 0 0 0 0 0 0 0	evon Brazile r 1-5 0-2 6-8 0 5 5 2 8 0 1 1 1 handler Lawson r 1-1 0-0 0-2 0 5 5 5 2 4 0 1 1 Ellis g 3-11 1-3 8-8 0 6 6 1 15 2 3 0 0 2 2 0 0 5 5 5 2 2 4 0 1 1 1 1 1 1 1 1 1 1 1 1 1 1 1 1 1 1	evon Brazile

FG % 1st Half: 14-26 53.8% 2nd half: 6-25 24.0% 3FG % 1st Half: 5-10 50.0% 2nd half: 2-9 22.2% FT % 1st Half: 13-14 92.9% 2nd half: 18-26 69.2% Game: 20-51 39.2%

Officials: Olandis Poole, Doug Shows, Terry Oglesby Technical fouls: Texas A&M-None. Arkansas-Makhi Mitchell. Attendance: 19200

Score by periods	1st	2nd	Total
Texas A&M	32	45	77
Arkansas	46	32	78

Last FG - TA&M 2nd-00:07. ARK 2nd-00:01. Largest lead - TA&M by 1 2nd-00:07, ARK by 20 1st-08:01. TA&M led for 00:00. ARK led for 38:06. Game was tied for 01:48.

Bench 20 11 Points TA&M

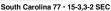
Score tied - 1 time





RV/-- South Carolina

39 38 27 37



		Total	3-Ptr		Re	boun	ds							
##	Player	FG-FGA	FG-FGA	FT-FTA	Off	Def	Tot	PF	TP	Α	TO	Blk	Stl	Min
02	B.J. Mack	6-10	3-4	3-5	1	8	9	1	18	3	0	0	0	24
30	Collin Murray-Boyles	4-9	0-0	3-3	2	2	4	1	11	2	1	1	0	23
05	Meechie Johnson	2-7	2-3	2-3	0	7	7	1	8	2	2	0	0	32
12	Zachary Davis	5-8	0-1	2-2	1	3	4	4	12	0	1	0	0	26
55	Ta'lon Cooper	4-5	3-3	0-0	0	4	4	1	11	5	1	0	0	36
01	Jacobi Wright	2-7	1-5	0-0	0	0	0	3	5	5	0	0	0	27
04	Stephen Clark	0-0	0-0	1-2	2	2	4	3	1	- 1	1	0	0	13
15	Morris Ugusuk	2-4	0-2	1-2	0	0	0	1	5	0	1	0	0	9
33	Josh Gray	3-4	0-0	0-0	1	3	4	1	6	2	2	0	1	10
	Team				1	2	3				1			
	Totals	28-54	9-18	12-17	8	31	39	16	77	20	10	1	1	200

FG % 1st Half: 12-28 42.9% 3FG % 1st Half: 5-12 41.7% FT % 1st Half: 10-13 76.9% 2nd half: 16-26 2nd half: 4-6 2nd half: 2-4 61.5% 66.7% 50.0% Game: 28-54 Game: 9-18 Game: 12-17

Rehounds

#### Arkansas 64 · 10-8,1-4 SEC

			rotai	3-Ptr		. He	Doun	us .							
##	Player		FG-FGA	FG-FGA	FT-FTA	Off	Def	Tot	PF	TP	Α	TO	Blk	StI	Min
02	Trevon Brazile	f	1-3	0-1	1-2	0	6	6	1	3	0	0	1	1	25
08	Chandler Lawson	f	2-6	0-1	0-0	1	6	7	3	4	1	0	1	0	25
03	El Ellis	g	3-9	1-2	2-2	1	1	2	2	9	2	- 1	0	0	24
04	Davonte Davis	g	3-13	0-4	2-2	0	3	3	1	8	1	0	0	1	34
12	Tramon Mark	g	6-13	2-3	4-4	0	2	2	2	18	1	- 1	0	1	32
00	Khalif Battle		1-3	1-2	0-0	0	0	0	0	3	0	0	0	0	5
01	Keyon Menifield Jr.		1-2	0-1	0-0	0	0	0	0	2	0	0	0	0	2
05	Joseph Pinion		1-1	0-0	0-0	1	0	1	0	2	0	0	0	0	2
06	Layden Blocker		0-2	0-0	0-0	1	0	1	0	0	1	0	0	1	18
07	Denijay Harris		0-0	0-0	0-0	0	0	0	0	0	0	0	0	0	1
11	Jalen Graham		1-1	0-0	1-2	0	0	0	2	3	1	- 1	1	0	6
15	Makhi Mitchell		2-3	0-0	0-0	0	1	1	3	4	1	1	0	0	5
24	Jeremiah Davenport		2-6	1-4	3-4	1	0	1	3	8	1	1	0	0	21
	Team					3	0	3							
	Totals		23-62	5-18	13-16	8	19	27	17	64	9	5	3	4	200

3.Ptr

FG % 1st Half: 11-31 35.5% 2nd half: 12-31 3FG % 1st Half: 2-8 25.0% 2nd half: 3-10 FT % 1st Half: 3-4 75.0% 2nd half: 10-12 38.7% 30.0% 83.3% Game: 23-62 Game: 5-18 Game: 13-16

Officials: Lucas Santos.Mike Nance.Don Daily Technical fouls: South Carolina-None, Arkansas-None Attendance: 19200

Score by periods	1st	2nd	Total
South Carolina	39	38	77
Arkansas	27	37	64

Last FG - USC 2nd-00:29, ARK 2nd-00:04. Largest lead - USC by 19 2nd-10:03, ARK None. USC led for 39:19. ARK led for 00:00. Game was tied for 00:41.

In Paint 38 32 2nd Fast Chance Break 5 7 14 8





51 ARKANSAS RV/RV Ole Miss

26 25 38 39

Jan. 24, 2024 • Oxford, Miss. • The Pavilion

51 77 l







2nd half: 14-32

6/6 Kentucky ARKANSAS

24 39 26 31

USC

63 57



Deadhall

#### Arkansas 51 · 10-9.1-5 SEC

			Total	3-Ptr		Re	boun	ds							
##	Player		FG-FGA	FG-FGA	FT-FTA	Off	Def	Tot	PF	TP	Α	TO	Blk	Stl	Min
07	Denijay Harris	f	1-1	0-0	0-0	- 1	0	1	0	2	0	0	1	0	13
08	Chandler Lawson	f	1-2	0-0	0-0	0	0	0	0	2	0	0	0	1	6
00	Khalif Battle	g	2-9	1-5	6-7	1	3	4	1	11	2	1	1	0	27
01	Keyon Menifield Jr.	g	3-10	1-3	0-0	0	- 1	1	1	7	- 1	- 1	0	1	24
04	Davonte Davis	g	0-1	0-0	0-0	0	0	0	0	0	0	1	0	0	7
02	Trevon Brazile		0-1	0-1	3-4	1	3	4	0	3	0	3	0	1	12
03	El Ellis		1-4	0-2	0-0	1	2	3	0	2	- 1	2	0	0	24
05	Joseph Pinion		3-6	2-5	2-2	0	- 1	1	3	10	2	0	3	0	22
06	Layden Blocker		0-5	0-1	0-0	0	2	2	1	0	3	0	1	0	18
10	Baye Fall		0-0	0-0	1-3	- 1	0	1	0	1	0	- 1	0	0	6
11	Jalen Graham		3-3	0-0	0-2	2	0	2	3	6	2	0	- 1	0	13
15	Makhi Mitchell		2-4	0-0	0-0	1	0	1	3	4	0	- 1	- 1	0	12
24	Jeremiah Davenport		1-5	1-5	0-0	0	3	3	1	3	2	2	0	0	16
	Team					1	4	5				2			
	Totals		17-51	5-22	12-18	9	19	28	13	51	13	14	8	3	200
	FG % 1st Half: 8-21 38.1 3FG % 1st Half: 2-8 25.0 FT % 1st Half: 8-9 88.9	1% 2n	nd half: 3	-30 30.0 -14 21.4 -9 44.4	4% Gai	me:	17-51 5-22 12-18	2	3.3% 2.7% 6.7%						Deadball lebounds 4

#### Ole Miss 77 • 16-3,3-3 SEC

			Total	3-Ptr		Re	boun	ds							
##	Player		FG-FGA	FG-FGA	FT-FTA	Off	Def	Tot	PF	TP	Α	TO	Blk	Stl	Min
04	Jaemyn Brakefield	f	4-10	1-5	2-2	1	3	4	3	11	3	4	0	0	29
33	Moussa Cisse	С	1-2	0-0	0-0	4	3	7	3	2	- 1	0	0	2	16
05	Jaylen Murray	g	8-15	3-6	2-2	0	- 1	1	0	21	3	- 1	0	2	33
07	Allen Flanigan	g	5-12	0-2	0-0	1	10	11	2	10	3	- 1	0	2	26
11	Matthew Murrell	g	7-13	2-4	2-2	0	4	4	2	18	2	0	2	0	31
00	Brandon Murray		1-5	1-1	1-2	2	- 1	3	3	4	3	- 1	0	- 1	26
01	Austin Nunez		0-1	0-0	0-0	0	2	2	0	0	2	0	- 1	- 1	13
02	TJ Caldwell		1-2	0-0	0-0	0	- 1	1	0	2	0	0	0	0	4
03	Jamarion Sharp		4-4	0-0	1-2	4	- 1	5	3	9	0	- 1	3	0	17
25	Rashaud Marshall		0-1	0-0	0-0	0	0	0	1	0	0	0	0	0	3
30	Cole McGrath		0-1	0-1	0-0	0	0	0	0	0	0	0	0	0	1
55	Cam Brent		0-0	0-0	0-0	0	0	0	0	0	0	0	0	0	1
	Team					4	- 1	5				1			
	Totals		31-66	7-19	8-10	16	27	43	17	77	17	9	6	8	200
	FG % 1st Half: 14-31	45.2% 2	nd half: 17	-35 48.	6% Gai	me:	31-66	4	7.0%						Deadball
3	FG % 1st Half: 4-10	40.0% 2	nd half: 3	33.	3% Gai	me:	7-19	3	6.8%					F	Rebound:
	FT % 1st Half: 6-8	75.0% 2	nd half: 2	2-2 100.	0% Gai	me:	8-10	8	0.0%						2

Officials: Robe Rorke, Vladimir Voyard-Tadal, Bart Lenox Technical fouls: Arkansas-None. Ole Miss-None. Attendance: 8207

Score by periods	1st	2nd	Total
Arkansas	26	25	51
Ole Mice	38	39	77

Last FG - ARK 2nd-00:27, OM 2nd-02:05. Largest lead - ARK None, OM by 29 2nd-02:05. ARK led for 00:00. OM led for 39:39. Game was tied for 00:21.

In Paint 20 38 
 Off T/O
 2nd Chance
 Fast Break Break
 Bench Bench 2

 4
 9
 2
 29

 22
 17
 12
 15

## Kentucky 63 · 15-4,5-2 SEC

		Total	3-Ptr		Re	boun	ds							
##	Player	FG-FGA	FG-FGA	FT-FTA	Off	Def	Tot	PF	TP	Α	TO	Blk	Stl	Min
02	Aaron Bradshaw	0-1	0-0	0-0	1	2	3	3	0	1	0	0	0	12
04	Tre Mitchell	3-10	3-6	1-2	1	10	11	3	10	2	- 1	1	2	33
03	Adou Thiero	0-5	0-0	1-2	3	3	6	3	1	0	0	1	0	12
12	Antonio Reeves	9-20	4-8	2-3	0	4	4	2	24	1	3	0	2	37
21	D.J. Wagner	3-10	0-2	2-2	0	1	1	2	8	3	2	0	0	34
01	Justin Edwards	0-1	0-0	0-0	0	- 1	1	1	0	1	1	0	0	9
15	Reed Sheppard	5-12	2-3	2-3	0	4	4	2	14	5	1	1	4	35
33	Ugonna Onyenso	3-4	0-1	0-0	2	2	4	3	6	0	1	3	0	25
44	Zvonimir Ivisic	0-0	0-0	0-0	0	2	2	0	0	0	0	0	0	3
	Team				1	2	3							
	Totals	23-63	9-20	8-12	8	31	39	19	63	13	9	6	8	200

43.8%

Game: 23-63

#### Arkansas 57 · 10-10,1-6 SEC

29.0%

FG % 1st Half: 9-31

			Total	3-Ptr		Re	boun	ds .							
##	Player		FG-FGA	FG-FGA	FT-FTA	Off	Def	Tot	PF	TP	Α	TO	Blk	Stl	Min
08	Chandler Lawson	f	2-5	1-2	0-0	0	7	7	3	5	2	1	2	0	26
11	Jalen Graham	f	4-7	0-0	0-0	0	2	2	4	8	0	2	1	1	18
00	Khalif Battle	g	3-10	2-6	3-4	1	4	5	2	11	2	- 1	1	1	34
03	El Ellis	g	3-10	1-2	0-0	0	3	3	-1	7	- 1	5	- 1	0	32
12	Tramon Mark	g	5-17	0-4	1-2	1	7	8	2	11	3	3	0	2	37
05	Joseph Pinion		0-1	0-1	0-0	0	0	0	0	0	0	0	0	0	2
06	Layden Blocker		1-3	0-2	0-0	0	0	0	3	2	0	0	0	0	5
15	Makhi Mitchell		2-5	0-0	8-10	4	9	13	0	12	- 1	- 1	4	1	33
24	Jeremiah Davenport		0-2	0-2	1-2	0	0	0	0	1	0	0	0	0	13
	Team					5	- 1	6							
	Totals		20-60	4-19	13-18	11	33	44	15	57	9	13	9	5	200

FG % 1st Half: 9-31 3FG % 1st Half: 2-10 29.0% 2nd half: 11-29 37.9% 20.0% 2nd half: 2-9 22.2% Game: 4-19 Rebounds FT % 1st Half: 6-9 66.7% 2nd half: 77.8% 13-18 72.2%

Officials: Patrick Evans, Joe Lindsay, Chuck Jones Technical fouls: Kentucky-None. Arkansas-None. Attendance: 19200

Score by periods	1st	2nd	Total
Kentucky	24	39	63
Arkansas	26	31	57

Last FG - UK 2nd-01:27, ARK 2nd-00:01. Largest lead - UK by 10 2nd-00:39, ARK by 10 1st-09:32. UK led for 10:45. ARK led for 25:43. Game was tied for 03:32.

Score tied - 3 times. Lead changed - 5 times







47 44 28 56





Feb. 3, 2024 • Baton Rouge, La. • Maravich Center

74 ARK ARKANSAS 30 44 45 50 95

#### Arkansas 91 · 11-10,2-6 SEC

			Total	3-Ptr Rebounds											
##	Player		FG-FGA	FG-FGA	FT-FTA	Off	Def	Tot	PF	TP	Α	TO	Blk	Stl	Min
08	Chandler Lawson	f	3-4	0-0	0-0	2	1	3	0	6	0	0	0	0	16
11	Jalen Graham	f	6-11	0-0	1-2	1	0	1	5	13	4	3	3	4	26
00	Khalif Battle	g	2-6	2-2	0-0	0	3	3	3	6	2	1	0	2	15
06	Layden Blocker	g	2-2	0-0	5-6	3	0	3	2	9	2	3	0	1	29
12	Tramon Mark	g	8-13	0-0	6-8	0	4	4	4	22	1	3	2	3	34
01	Keyon Menifield Jr.		4-11	2-3	6-6	0	2	2	0	16	3	1	0	0	32
15	Makhi Mitchell		8-13	0-0	3-4	5	9	14	3	19	2	2	0	0	34
24	Jeremiah Davenport		0-1	0-1	0-0	0	3	3	4	0	0	2	1	0	14
	Team					1	1	2							
	Totals		33-61	4-6	21-26	12	23	35	21	91	14	15	6	10	200
3	FG % 1st Half: 19-32 59.4% BFG % 1st Half: 3-4 75.0% FT % 1st Half: 6-6 100.0%	2r	nd half: 1	1-29 48.0 1-2 50.0 3-20 75.0	0% Gai	ne:	33-61 4-6 21-26	6	4.1% 6.7% 0.8%						Deadball lebounds 5

Missouri 84 · 8-13,0-8 SEC

			Total	3-Ptr											
##	Player		FG-FGA	FG-FGA	FT-FTA	Off	Def	Tot	PF	TP	Α	TO	Blk	Stl	Min
00	Jordan Butler	f	1-2	0-1	2-2	- 1	2	3	1	4	0	0	0	0	12
35	Noah Carter	f	2-5	2-3	0-0	1	1	2	3	6	0	1	1	- 1	16
02	Tamar Bates	g	9-18	1-3	10-10	2	1	3	1	29	3	6	0	5	39
10	Nick Honor	g	2-4	2-2	0-0	1	0	1	3	6	1	- 1	0	0	28
55	Sean East II	g	3-8	1-2	4-4	- 1	5	6	4	11	7	6	1	0	36
04	Curt Lewis		2-6	1-2	1-2	1	0	1	3	6	0	- 1	0	0	14
14	Anthony Robinson II		3-7	2-5	2-2	0	0	0	3	10	1	0	0	3	20
23	Aidan Shaw		2-4	0-0	0-0	0	- 1	1	2	4	0	0	0	0	13
45	Mabor Majak		0-0	0-0	1-2	1	3	4	1	- 1	0	- 1	1	0	8
75	Connor Vanover		3-5	1-2	0-0	2	2	4	2	7	1	1	1	0	14
	Team					- 1	0	1				1			
	Totals		27-59	10-20	20-22	11	15	26	23	84	13	18	4	9	200

FG % 1st Half: 9-28 32.1% 2nd half: 18-31 58.1% 3FG % 1st Half: 4-9 44.4% 2nd half: 6-11 54.5% FT % 1st Half: 6-6 100.0% 2nd half: 14-16 87.5% Game: 27-59 Game: 10-20 Game: 20-22

Officials: Olandis Poole, Jeffrey Anderson, K.B. Burdett Jr. Technical fouls: Arkansas-None. Missouri-None. Attendance: 11020

Score by periods	1st	2nd	Total
Arkansas	47	44	91
Missouri	28	56	84

Last FG - ARK 2nd-01:49, MIZ 2nd-00:07. Largest lead - ARK by 23 2nd-17:23, MIZ by 2 1st-19:11. ARK led for 37:18. MIZ led for 00:19. Game was tied for 02:23.

	In	Off	2nd	Fast	
Points	Paint	T/O	Chance	Break	Bench
ARK	56	25	15	19	35
MIZ	30	15	17	16	28

Score tied - 2 times. Lead changed - 1 time.







29 34 44 Feb. 10, 2024 • Fayetteville, Ark. • Bud Walton Arena







Rebounds

Deadball Rebounds 0,1



**GAME 23** 

		Total	J-P11		. ne	Doun	us .							
##	Player	FG-FGA	FG-FGA	FT-FTA	Off	Def	Tot	PF	TP	Α	TO	Blk	Stl	Min
54	Russel Tchewa c	3-4	0-0	4-5	3	1	4	4	10	3	6	0	0	24
01	Jabri Abdur-Rahim g	2-6	0-4	0-0	0	2	2	2	4	1	3	1	1	30
03	Noah Thomasson g	2-8	0-3	0-0	0	3	3	2	4	0	0	0	0	24
04	Silas Demary Jr. g	7-10	1-1	4-5	0	0	0	2	19	3	1	1	2	29
11	Justin Hill g	3-6	1-1	11-12	0	0	0	1	18	3	2	0	0	27
00	Blue Cain	1-6	1-5	0-0	0	2	2	1	3	0	0	0	1	20
05	Frank Anselem-Ibe	0-0	0-0	0-0	0	0	0	0	0	0	0	0	0	4
13	Dylan James	3-6	1-2	0-0	2	1	3	1	7	0	0	0	0	14
15	RJ Melendez	1-4	0-2	0-0	0	4	4	1	2	0	0	0	1	16
23	Jalen DeLoach	4-4	0-0	0-1	1	3	4	3	8	0	2	0	0	12
	Team				2	3	5							
	Totals	26-54	4-18	19-23	8	19	27	17	75	10	14	2	5	200

FG % 1st Half: 10-28 35.7% 2nd half: 16-26 61.5% 3FG % 1st Half: 1-12 FT % 1st Half: 8-10 8.3% 80.0% 2nd half: 3-6 2nd half: 11-13

#### Arkansas 78 · 12-11,3-7 SEC

			Total	3-Ptr		Re	boun	ds							
##	Player		FG-FGA	FG-FGA	FT-FTA	Off	Def	Tot	PF	TP	Α	TO	Blk	Stl	Min
08	Chandler Lawson	f	2-2	0-0	0-0	0	0	0	3	4	0	0	0	0	7
03	El Ellis	g	6-11	3-6	0-0	0	5	5	1	15	3	1	0	3	37
06	Layden Blocker	g	1-2	0-1	0-0	1	0	1	1	2	0	1	0	0	7
12	Tramon Mark	g	4-8	0-0	5-8	0	5	5	1	13	2	2	2	3	39
24	Jeremiah Davenport	g	0-0	0-0	0-0	0	0	0	0	0	0	1	0	0	3
00	Khalif Battle		0-1	0-1	0-0	0	0	0	1	0	0	0	0	0	3
01	Keyon Menifield Jr.		6-11	1-5	2-2	1	3	4	3	15	1	5	1	1	30
04	Davonte Davis		1-1	1-1	1-2	1	3	4	2	4	3	1	0	2	35
11	Jalen Graham		4-7	0-0	3-6	1	2	3	1	-11	0	0	0	0	14
15	Makhi Mitchell		4-6	0-0	6-8	1	4	5	2	14	1	1	3	0	25
	Team					0	1	1							
	Totals		28-49	5-14	17-26	5	23	28	15	78	10	12	6	9	200

FG % 1st Half: 14-30 46.7% 2nd half: 14-19 73.7% 3FG % 1st Half: 2-6 33.3% 2nd half: 3-8 37.5% FT % 1st Half: 4-6 66.7% 2nd half: 13-20 65.0%

Officials: Rob Rorke, Owen Shortt, Steven Anderson Technical fouls: Georgia-None. Arkansas-None. Attendance: 19200

Score by periods	1st	2nd	Total
Georgia	29	46	75
Arkansas	34	44	78

Last FG - UGA 2nd-01:18, ARK 2nd-00:54. Largest lead - UGA by 4 1st-15:07, ARK by 12 2nd-17:38. UGA led for 07:05. ARK led for 25:10. Game was tied for 07:45.

Chance Break 11 15 7 19

Score tied - 15 times. Lead changed - 10 times

## Arkaneae 74 • 11-11 2-7 SEC

			Total	3-Ptr		Re	boun	ds							
##	Player		FG-FGA	FG-FGA	FT-FTA	Off	Def	Tot	PF	TP	Α	TO	Blk	StI	Min
08	Chandler Lawson	f	2-4	1-1	1-4	1	1	2	1	6	0	1	0	0	20
11	Jalen Graham	f	8-14	0-1	2-3	1	3	4	3	18	- 1	2	2	2	30
00	Khalif Battle	g	0-3	0-2	0-0	0	1	- 1	0	0	0	0	0	- 1	9
06	Layden Blocker	g	2-6	0-0	5-10	1	2	3	2	9	3	- 1	0	2	26
12	Tramon Mark	g	7-13	1-3	5-5	2	4	6	2	20	0	1	1	2	34
01	Keyon Menifield Jr.		1-5	0-2	2-3	0	- 1	- 1	1	4	- 1	2	0	0	21
05	Joseph Pinion		0-2	0-1	2-2	0	2	2	1	2	0	0	0	0	9
07	Denijay Harris		0-0	0-0	0-0	0	- 1	- 1	3	0	0	0	0	0	- 11
15	Makhi Mitchell		3-4	0-0	4-4	0	3	3	3	10	4	2	0	- 1	29
21	Cade Arbogast		0-0	0-0	0-0	0	0	0	0	0	0	0	0	0	0+
24	Jeremiah Davenport		1-4	1-3	2-2	1	2	3	4	5	- 1	1	0	0	11
45	Lawson Blake		0-0	0-0	0-0	0	0	0	0	0	0	0	0	0	0+
	Team					3	1	4				2			
	Totals		24-55	3-13	23-33	9	21	30	20	74	10	12	3	8	200
3	FG % 1st Half: 11-28 39.3% FG % 1st Half: 1-7 14.3%	2r	nd half: 2	3-27 48. 2-6 33.0	3% Gai	ne:	24-55 3-13	2	3.6%						Deadball Rebounds 6
	FG % 1st Half: 1-7 14.3% FT % 1st Half: 7-9 77.8%			2-6 33.0 3-24 66.1			3-13 23-33		3.1% 9.7%						

LSU 95 · 12-9.4-4 SEC

			Total	3-Ptr		Re	boun	ds							
##	Player		FG-FGA	FG-FGA	FT-FTA	Off	Def	Tot	PF	TP	Α	TO	Blk	StI	Min
13	Jalen Reed	f	3-7	0-1	1-1	1	6	7	4	7	0	1	2	0	22
09	Will Baker	С	9-11	4-5	3-3	0	2	2	0	25	- 1	0	- 1	0	33
00	Trae Hannibal	g	2-2	0-0	2-2	0	6	6	3	6	4	0	0	2	30
02	Mike Williams III	g	4-7	4-6	1-2	0	- 1	- 1	5	13	0	- 1	- 1	0	19
06	Jordan Wright	g	1-6	1-2	10-11	2	4	6	2	13	6	2	1	0	29
03	Jalen Cook		5-8	3-5	7-7	0	3	3	3	20	3	- 1	0	2	20
05	Mwani Wilkinson		0-0	0-0	0-0	0	0	0	1	0	1	0	0	- 1	2
12	Hunter Dean		3-4	0-0	0-0	1	1	2	1	6	0	- 1	0	0	7
14	Trace Young		0-0	0-0	0-0	0	0	0	1	0	0	1	0	0	2
15	Tyrell Ward		1-5	0-2	1-2	0	1	- 1	2	3	2	2	1	0	17
20	Derek Fountain		1-2	0-1	0-0	0	0	0	3	2	0	1	0	0	17
25	Adam Benhayoune		0-1	0-1	0-0	0	0	0	0	0	0	0	0	0	2
	Team					1	2	3				1			1
	Totals		29-53	12-23	25-28	5	26	31	25	95	17	11	6	5	200
	FG % 1st Half: 15-24 62.59	% 2r	nd half: 14	-29 48.	3% Ga	me: :	29-53	5	4.7%					,	Deadball
	FG % 1st Half: 7-12 58.3°			-11 45.			12-23		2.2%					F	Rebounds
	FT % 1st Half: 8-11 72.79	% 2r	nd half: 17	'-17 100.	0% Ga	me:	25-28	8	9.3%						1

Officials: Jason Baker,Wil Howard,Don Daily Technical fouls: Arkansas-TEAM. LSU-None Attendance: 7880

Score by periods	1st	2nd	Total
Arkansas	30	44	74
LSU	45	50	95

Last FG - ARK 2nd-00:00, LSU 2nd-00:58. Largest lead - ARK by 2 1st-19:36, LSU by 28 2nd-02:01. ARK led for 01:39. LSU led for 37:08. Game was tied for 01:13. Off T/O 10 19

Score tied - 1 time. Lead changed - 1 time.

**GAME 24** F11 2



92 8/9 Tennessee ARKANSAS Feb. 14, 2024 • Fayetteville, Ark. • Bud Walton Arena

46 46 40 23

92 63



Tennessee 92 · 18-6.8-3 SEC

		Total	3-Ptr		Re	boun	ds							
##	Player	FG-FGA	FG-FGA	FT-FTA	Off	Def	Tot	PF	TP	Α	TO	Blk	Stl	Min
00	Jonas Aidoo	11-14	0-0	1-1	3	9	12	1	23	0	3	0	0	31
03	Dalton Knecht	7-14	1-3	7-10	1	3	4	2	22	2	2	3	2	32
05	Zakai Zeigler	4-8	1-3	0-0	1	2	3	1	9	6	3	0	2	29
25	Santiago Vescovi	0-3	0-3	4-4	2	4	6	2	4	2	- 1	0	0	28
30	Josiah-Jordan James	4-7	1-4	3-3	0	3	3	2	12	0	0	0	- 1	25
01	Freddie Dilione V	0-0	0-0	0-0	0	0	0	1	0	2	- 1	0	1	4
02	Jordan Gainey	6-8	2-3	3-3	0	1	1	2	17	- 1	- 1	0	2	18
11	Tobe Awaka	1-1	0-0	1-1	0	4	4	2	3	0	- 1	1	- 1	9
12	Cade Phillips	0-0	0-0	0-0	1	1	2	0	0	0	0	0	0	6
15	Jahmai Mashack	0-2	0-1	2-2	0	1	1	3	2	- 1	0	0	0	15
43	Cameron Carr	0-1	0-0	0-0	0	0	0	- 1	0	0	0	0	0	3
	Team				0	0	0							
	Totals	33-58	5-17	21-24	8	28	36	17	92	14	12	4	9	200

FG % 1st Half: 19-35 3FG % 1st Half: 2-10 FT % 1st Half: 6-7 54.3% 20.0% 85.7% 2nd half: 14-23 60.9% 2nd half: 3-7 42.9% 2nd half: 15-17 88.2% Game: 33-58 Game: 5-17 Game: 21-24

#### Arkansas 63 · 12-12,3-8 SEC

			Total	3-Ptr		Re	boun	ds į							
##	Player		FG-FGA	FG-FGA	FT-FTA	Off	Def	Tot	PF	TP	Α	TO	Blk	Stl	Min
08	Chandler Lawson	f	0-2	0-0	2-2	2	0	2	2	2	0	0	0	1	13
11	Jalen Graham	f	4-9	0-0	0-1	1	6	7	3	8	2	2	1	1	23
03	El Ellis	g	2-5	2-4	0-0	2	0	2	0	6	1	3	0	2	20
04	Davonte Davis	g	4-9	0-2	0-0	1	2	3	3	8	4	0	0	2	40
12	Tramon Mark	g	4-10	2-6	2-2	0	2	2	4	12	1	4	1	3	28
00	Khalif Battle		2-5	1-3	3-3	0	1	1	2	8	1	0	0	2	15
01	Keyon Menifield Jr.		2-7	1-3	0-0	0	4	4	3	5	0	2	1	0	14
05	Joseph Pinion		1-2	0-1	1-1	0	0	0	1	3	0	- 1	0	0	3
06	Layden Blocker		0-3	0-0	1-2	0	0	0	0	- 1	0	0	0	1	9
10	Baye Fall		0-0	0-0	1-2	1	0	1	0	1	0	0	0	0	4
15	Makhi Mitchell		0-1	0-0	1-2	- 1	0	1	- 1	1	0	0	0	0	11
24	Jeremiah Davenport		3-5	2-4	0-0	0	0	0	1	8	0	- 1	0	0	20
	Team					1	1	2				2			
	Totals		22-58	8-23	11-15	9	16	25	20	63	9	15	3	12	200

FG % 1st Half: 14-27 51.9% 2nd half: 8-31 3FG % 1st Half: 6-13 46.2% 2nd half: 2-10 FT % 1st Half: 6-7 85.7% 2nd half: 5-8

Officials: Olandis Poole, Joe Lindsey, Doug Shows Technical fouls: Tennessee-None. Arkansas-None. Attendance: 19200

Score by periods	1st	2nd	Total
Tennessee	46	46	92
Arkansas	40	23	63

Last FG - UT 2nd-01:56, ARK 2nd-00:16. Largest lead - UT by 32 2nd-01:56, ARK by 4 1st-16:43. UT led for 35:27. ARK led for 03:46. Game was tied for 00:47.

2nd Chance 12 4







29 34 37





**ARKANSAS** Texas A&M

31 40

71 Feb. 20, 2024 • Bryan-College Station, Texas • Reed Ar

Arkansas 67 · 12-13,3-9 SEC

			Total	3-Ptr		Re	boun	ds							
##	Player		FG-FGA	FG-FGA	FT-FTA	Off	Def	Tot	PF	TP	Α	TO	Blk	Stl	Min
08	Chandler Lawson	f	1-3	0-0	0-0	1	5	6	2	2	2	0	1	1	20
00	Khalif Battle	g	7-13	0-4	4-6	0	2	2	5	18	2	0	0	0	34
03	El Ellis	g	3-6	0-1	2-4	0	1	1	0	8	4	- 1	0	0	35
04	Davonte Davis	g	3-6	2-3	0-1	0	0	0	3	8	0	- 1	0	0	25
12	Tramon Mark	g	2-7	1-3	1-1	0	3	3	5	6	0	2	2	1	28
01	Keyon Menifield Jr.		0-0	0-0	0-0	0	0	0	0	0	0	0	0	0	4
05	Joseph Pinion		0-0	0-0	0-0	0	0	0	0	0	0	0	0	0	0+
06	Layden Blocker		0-2	0-2	0-0	0	0	0	2	0	0	0	0	0	3
10	Baye Fall		0-0	0-0	0-0	0	0	0	0	0	0	- 1	1	0	3
15	Makhi Mitchell		8-12	0-1	5-5	4	5	9	5	21	- 1	- 1	2	2	22
24	Jeremiah Davenport		1-6	0-3	2-2	3	2	5	3	4	1	0	0	0	26
	Team					0	1	1				2			
	Totals		25-55	3-17	14-19	8	19	27	25	67	10	8	6	4	200

FG % 1st Half: 12-28 42.9% 2nd half: 13-27 48.1% Game: 25-55 45.5% 3FG % 1st Half: 2-11 18.2% 2nd half: 1-6 16.7% Game: 3-17 17.6% FT % 1st Half: 3-4 75.0% 2nd half: 11-15 73.3% Game: 14-19 73.7%

Mississippi St. 71 · 17-8,6-6 SEC

		Total	3-Ptr											
##	Player	FG-FGA	FG-FGA	FT-FTA	Off	Def	Tot	PF	TP	Α	TO	Blk	Stl	Min
01	Tolu Smith III	2-6	0-0	4-7	4	4	8	4	8	0	4	2	0	22
04	Cameron Matthews	6-7	0-1	5-10	4	6	10	4	17	3	3	1	0	37
03	Shakeel Moore	3-3	1-1	2-2	- 1	2	3	1	9	1	1	0	- 1	32
05	Shawn Jones, Jr.	2-3	0-0	3-4	2	1	3	2	7	2	1	0	0	23
13	Josh Hubbard	6-18	3-10	4-5	0	3	3	4	19	3	0	0	0	29
00	D.J. Jeffries	0-0	0-0	0-0	0	0	0	0	0	0	0	0	0	3
10	Dashawn Davis	2-5	0-1	0-1	0	3	3	0	4	0	1	0	2	19
12	KeShawn Murphy	2-7	0-2	0-0	3	4	7	1	4	- 1	2	0	0	20
15	Jimmy Bell Jr.	1-1	0-0	1-3	2	2	4	4	3	0	2	0	0	15
	Team				1	0	1							
	Totals	24-50	4-15	19-32	17	25	42	20	71	10	14	3	3	200

FG % 1st Half: 13-26 50.0% 2nd half: 11-24 45.8% 3FG % 1st Half: 1-5 20.0% 2nd half: 3-10 30.0% FT % 1st Half: 7-12 58.3% 2nd half: 12-20 60.0%

Officials: Jason Baker,Patrick Evans,Terry Oglesby Technical fouls: Arkansas-None. Mississippi St.-None. Attendance: 9219

Score by periods	1st	2nd	Total
Arkansas	29	38	67
Mississippi St.	34	37	71

Last FG - ARK 2nd-01:07, MSU 2nd-00:58. Largest lead - ARK by 4 1st-19:07, MSU by 8 1st-14:46. ARK led for 02:52. MSU led for 30:38. Game was tied for 06:30.

2nd Fast Chance Break Paint 30 40 8 13 3 5







3-Ptr Total

36 52 Feb. 24, 2024 • Fayetteville, Ark. • Bud Walton Arena

Rebounds









85 Vanderbilt ARKANSAS

31 51

Off 2nd Fast T/O Chance Break 13 19 7 6 5 9



Missouri 73 · 8-19.0-14 SEC

								٠.							
##	Player		FG-FGA	FG-FGA	FT-FTA	Off	Def	Tot	PF	TP	Α	TO	Blk	Stl	Min
00	Jordan Butler	f	0-0	0-0	0-0	0	0	0	3	0	0	- 1	0	0	9
35	Noah Carter	f	3-14	0-4	2-2	1	6	7	2	8	1	- 1	2	0	35
02	Tamar Bates	g	2-6	1-4	6-6	0	6	6	5	11	2	1	0	1	36
10	Nick Honor	g	4-12	4-10	2-2	2	0	2	4	14	1	0	0	1	34
55	Sean East II	g	9-14	0-0	15-16	1	2	3	3	33	2	4	0	0	38
14	Anthony Robinson II		0-1	0-1	0-0	0	- 1	1	3	0	0	0	0	0	8
23	Aidan Shaw		1-1	0-0	1-2	0	- 1	1	4	3	0	0	2	1	14
45	Mabor Majak		0-2	0-0	2-2	0	0	0	1	2	0	0	0	0	10
75	Connor Vanover		1-1	0-0	0-0	1	4	5	3	2	0	- 1	0	0	16
	Team					1	- 1	2							
	Totals		20-51	5-19	28-30	6	21	27	28	73	6	8	4	3	200
													Deadba		

2nd half: 19-21 90.5% Game: 28-30 93.3%

FT % 1st Half: 9-9 100.0% Arkansas 88 · 14-13,5-9 SEC

			Total	3-Ptr		Re	boun	ds .							
##	Player		FG-FGA	FG-FGA	FT-FTA	Off	Def	Tot	PF	TP	Α	TO	Blk	Stl	Min
08	Chandler Lawson	f	0-2	0-0	1-2	0	1	1	0	- 1	1	0	0	0	10
00	Khalif Battle	g	11-15	6-10	14-14	0	6	6	0	42	- 1	0	0	1	38
03	El Ellis	g	2-5	0-3	1-2	0	0	0	5	5	- 1	2	0	1	24
04	Davonte Davis	g	2-8	0-4	4-4	2	7	9	4	8	6	2	- 1	1	34
12	Tramon Mark	g	3-7	2-3	2-4	3	4	7	2	10	3	0	1	0	36
02	Trevon Brazile		0-0	0-0	0-0	0	0	0	1	0	0	0	0	0	4
06	Layden Blocker		1-3	1-2	1-2	1	0	1	3	4	0	0	0	0	10
15	Makhi Mitchell		4-8	0-0	5-6	1	5	6	5	13	3	- 1	0	1	28
24	Jeremiah Davenport		2-4	1-3	0-0	0	3	3	2	5	- 1	0	0	0	16
	Team					0	0	0							
	Totals		25-52	10-25	28-34	7	26	33	22	88	16	5	2	4	200

FG % 1st Half: 11-25 44.0% 2nd half: 14-27 51.9% 3FG % 1st Half: 4-13 30.8% 2nd half: 6-12 50.0% Game: 25-52 48.1% FT % 1st Half: 10-14 71.4% 2nd half: 18-20 90.0%

Officials: Wil Howard, Rob Rorke, Anthony Jordan Technical fouls: Missouri-None. Arkansas-None. Attendance: 19200

Score by periods	1st	2nd	Total
Missouri	34	39	73
Arkansas	36	52	88

Last FG - MIZ 2nd-01:21, ARK 2nd-00:22. Largest lead - MIZ by 5 1st-09:33, ARK by 15 2nd-01:29. MIZ led for 09:09. ARK led for 23:30. Game was tied for 07:21.

Off 2nd T/O Chance 6 12 13 6

Score tied - 7 times Lead changed - 11 times. Arkansas 78 · 13-13,4-9 SEC

			Total	3-Ptr		Re	boun	ds							
##	Player		FG-FGA	FG-FGA	FT-FTA	Off	Def	Tot	PF	TP	Α	TO	Blk	Stl	Min
08	Chandler Lawson	f	0-1	0-0	0-0	0	5	5	3	0	2	0	2	0	20
00	Khalif Battle	g	3-15	0-3	9-10	1	3	4	4	15	2	- 1	0	2	35
03	El Ellis	g	0-3	0-1	1-2	0	1	1	3	- 1	- 1	- 1	0	0	26
04	Davonte Davis	g	0-0	0-0	0-0	0	0	0	3	0	0	2	0	0	7
12	Tramon Mark	g	8-16	2-3	8-10	0	6	6	3	26	5	3	1	1	36
06	Layden Blocker		2-5	1-2	0-0	2	- 1	3	4	5	2	- 1	- 1	2	23
15	Makhi Mitchell		6-9	0-0	10-12	5	8	13	3	22	0	2	4	0	33
24	Jeremiah Davenport		4-10	1-6	0-0	2	1	3	4	9	0	0	0	2	20
	Team					1	4	5				- 1			
	Totals		23-59	4-15	28-34	11	29	40	27	78	12	11	8	7	200

FG % 1st Half: 11-26 42.3% 2nd half: 12-33 36.4% 3FG % 1st Half: 2-6 33.3% 2nd half: 2-9 22.2% FT % 1st Half: 11-14 78.6% 2nd half: 17-20 85.0% Game: 23-59 Game: 4-15 Game: 28-34 Rebounds

Texas A&M 71 · 15-11.6-7 SEC

			Total	3-Ptr											
##	Player		FG-FGA	FG-FGA	FT-FTA	Off	Def	Tot	PF	TP	Α	TO	Blk	Stl	Min
10	Wildens Leveque	f	0-3	0-0	0-0	1	0	-1	1	0	0	0	0	0	5
13	Solomon Washington	f	1-6	0-1	5-7	4	6	10	3	7	- 1	2	2	0	24
00	Jace Carter	g	4-7	3-6	3-4	0	2	2	5	14	0	2	0	1	32
04	Wade Taylor IV	g	3-12	0-4	5-7	1	- 1	2	5	11	9	4	0	2	37
23	Tyrece Radford	g	5-16	0-2	2-3	3	5	8	2	12	2	1	1	0	35
02	Hayden Hefner		2-5	2-5	0-0	1	0	- 1	0	6	0	- 1	0	- 1	8
05	Eli Lawrence		0-1	0-1	0-0	0	- 1	- 1	2	0	0	0	0	0	4
11	Andersson Garcia		2-3	1-1	3-4	7	8	15	5	8	0	2	1	1	31
15	Henry Coleman III		3-7	0-0	6-12	2	4	6	2	12	0	0	0	0	23
35	Manny Obaseki		0-0	0-0	1-2	0	0	0	1	- 1	- 1	0	0	0	- 1
	Team					1	0	- 1							
	Totals		20-60	6-20	25-39	20	27	47	26	71	13	12	4	5	200
	FG % 1st Half: 10-22 45.5% FG % 1st Half: 3-6 50.0% FT % 1st Half: 8-14 57.1%	21	nd half: 3	0-38 26.0 -14 21.4 7-25 68.0	4% Gai	me:	20-60 6-20 25-39	3	3.3% 0.0% 4.1%						Deadball Rebounds 5

Officials: Todd Austin, Steven Anderson, Don Daily Technical fouls: Arkansas-None. Texas A&M-None Attendance: 8789

Score by periods	1st	2nd	Total
Arkansas	35	43	78
Texas A&M	31	40	71

Last FG - ARK 2nd-01:27, TA&M 2nd-00:31. Largest lead - ARK by 10 2nd-06:40, TA&M by 6 1st-09:26. ARK led for 25:42. TA&M led for 10:55. Game was tied for 03:14.

Score tied - 5 times. Lead changed - 1 time.

Feb. 27, 2024 • Fayetteville, Ark. • Bud Walton Arena

Points ARK TA&M

Vanderbilt 85 · 8-20.3-12 SEC

			Total	3-Ptr		Re	boun	ds							
##	Player		FG-FGA	FG-FGA	FT-FTA	Off	Def	Tot	PF	TP	Α	TO	Blk	Stl	Min
02	Ven-Allen Lubin	f	9-10	0-0	1-1	5	7	12	4	19	0	3	2	0	35
00	Tyrin Lawrence	g	5-12	1-2	10-14	0	5	5	4	21	0	2	0	- 1	35
04	Isaiah West	g	1-2	0-1	0-0	0	1	1	1	2	0	0	0	0	7
05	Ezra Manjon	g	8-16	1-1	5-7	0	4	4	3	22	3	0	0	0	36
12	Evan Taylor	g	1-5	0-4	0-0	1	1	2	3	2	0	0	0	0	24
03	Paul Lewis		4-9	2-7	1-2	0	1	1	1	11	1	0	1	- 1	22
10	Jordan Williams		0-0	0-0	0-0	1	1	2	1	0	1	0	0	0	6
13	Malik Presley		1-1	0-0	0-0	0	0	0	1	2	0	1	0	0	3
23	Jason Rivera-Torres		0-2	0-1	4-6	0	5	5	2	4	1	2	0	2	16
24	JaQualon "JQ" Robert		0-0	0-0	2-2	0	1	1	2	2	1	1	0	2	11
35	Carter Lang		0-0	0-0	0-0	0	0	0	1	0	0	1	0	0	5
	Team					2	0	2							
	Totals		29-57	4-16	23-32	9	26	35	23	85	7	10	3	6	200
	FG % 1st Half: 14-28 50.0% FG % 1st Half: 2-8 25.0% FT % 1st Half: 5-8 62.5%	2r	nd half: 2	5-29 51. 2-8 25. 3-24 75.	0% Gai	me:	29-57 4-16 23-32	2	0.9% 5.0% 1.9%						Deadball Rebounds 4,1

Arkansas 82 · 14-14,5-10 SEC

			lotai	3-Ptr		. He	boun	as .							
##	Player		FG-FGA	FG-FGA	FT-FTA	Off	Def	Tot	PF	TP	Α	TO	Blk	Stl	Min
08	Chandler Lawson	f	1-1	0-0	0-0	0	0	0	3	2	0	- 1	0	0	10
00	Khalif Battle	g	9-17	4-10	14-17	1	5	6	3	36	3	6	0	3	39
03	El Ellis	g	7-12	3-6	2-2	0	3	3	1	19	3	2	0	1	36
04	Davonte Davis	g	0-3	0-1	0-0	0	2	2	1	0	1	1	0	0	13
12	Tramon Mark	g	3-11	1-5	8-8	0	6	6	4	15	2	2	0	0	37
02	Trevon Brazile		2-3	1-1	2-4	2	4	6	5	7	0	0	1	0	17
05	Joseph Pinion		0-0	0-0	0-0	0	0	0	0	0	0	0	0	0	0+
06	Layden Blocker		0-2	0-2	0-0	1	0	1	0	0	0	1	0	0	6
15	Makhi Mitchell		0-3	0-0	0-0	4	1	5	2	0	1	0	0	0	18
24	Jeremiah Davenport		1-5	1-5	0-0	0	1	1	4	3	2	0	0	0	24
	Team					3	1	4							
	Totals		23-57	10-30	26-31	11	23	34	23	82	12	13	1	4	200

FG % 1st Half: 8-27 29.6% 2nd half: 15-30 3FG % 1st Half: 1-12 8.3% 2nd half: 9-18 FT % 1st Half: 14-18 77.8% 2nd half: 12-13

Officials: Chuck Jones.K.B. Burdett Jr., Bart Lenox Technical fouls: Vanderbilt-Ven-Allen Lubin. Arkansas-Khalif Battle; Davonte

Davis. Attendance: 19200

Deadball Rebounds

 
 1st
 2nd
 Total

 35
 50
 85

 31
 51
 82
 Score by periods Vanderbilt

Last FG - VANDY 2nd-00:20, ARK 2nd-00:05. Largest lead - VANDY by 16 2nd-06:33, ARK by 10 1st-12:46. VANDY led for 23:46. ARK led for 15:24. Game was tied for 00:50.

2nd Fast Chance Break 14 22 3 15



#### Arkansas 102 · 14-15,5-11 SEC

			Total	3-Ptr		Re	boun	ds							
##	Player		FG-FGA	FG-FGA	FT-FTA	Off	Def	Tot	PF	TP	Α	TO	Blk	Stl	Min
02	Trevon Brazile	f	4-5	0-1	0-0	0	2	2	5	8	0	1	1	0	15
08	Chandler Lawson	f	1-2	0-0	0-0	0	2	2	5	2	2	0	0	0	24
00	Khalif Battle	g	8-16	1-4	17-18	2	6	8	4	34	1	0	0	2	39
03	El Ellis	g	2-5	0-0	0-0	0	0	0	0	4	2	- 1	0	- 1	20
12	Tramon Mark	g	10-20	3-6	0-0	1	3	4	2	23	3	4	0	4	35
04	Davonte Davis		1-4	0-1	2-2	0	2	2	4	4	2	- 1	0	3	26
15	Makhi Mitchell		4-6	0-0	5-5	0	2	2	4	13	2	2	0	0	16
24	Jeremiah Davenport		4-6	3-5	3-3	-1	4	5	- 1	14	- 1	2	0	0	25
	Team					0	2	2				- 1			
	Totals		34-64	7-17	27-28	4	23	27	25	102	13	12	1	10	200

Game: 34-64 53.1%

FG % 1st Half: 19-33 57.6% 2nd half: 15-31 48.4% 3FG % 1st Half: 4-10 40.0% 2nd half: 3-7 42.9% FT % 1st Half: 6-7 85.7% 2nd half: 21-21 100.0% Game: 7-17 41.2% Game: 27-28 96.4%

Deadball Rebounds

#### Kentucky 111 · 21-8,11-5 SEC

		Total	3-Ptr		Re	boun	ds į							
##	Player	FG-FGA	FG-FGA	FT-FTA	Off	Def	Tot	PF	TP	Α	TO	Blk	Stl	Min
03	Adou Thiero f	2-4	0-1	1-2	1	1	2	1	5	3	1	1	0	18
33	Ugonna Onyenso f	0-2	0-0	1-2	2	- 1	3	0	- 1	- 1	0	0	0	9
01	Justin Edwards g	3-4	1-1	3-4	0	- 1	1	2	10	1	- 1	0	3	13
12	Antonio Reeves g	8-10	1-2	5-6	0	4	4	1	22	- 1	5	0	1	29
21	D.J. Wagner g	6-7	4-5	3-4	0	1	1	4	19	0	1	0	0	26
00	Rob Dillingham	5-13	0-3	5-5	0	2	2	3	15	5	1	0	1	24
02	Aaron Bradshaw	4-4	1-1	6-8	1	4	5	2	15	- 1	1	0	0	12
04	Tre Mitchell	0-5	0-3	2-2	1	2	3	1	2	1	2	0	1	16
15	Reed Sheppard	3-7	2-4	2-2	0	- 1	1	2	10	5	3	0	0	34
44	Zvonimir Ivisic	3-4	0-0	6-7	1	8	9	2	12	- 1	0	2	1	19
	Team				2	1	3							
	Totals	34-60	9-20	34-42	8	26	34	18	111	19	15	3	7	200

FG % 1st Half: 16-31 51.6% 2nd half: 18-29 62.1% 3FG % 1st Half: 7-14 50.0% 2nd half: 2-6 33.3% FT % 1st Half: 14-16 87.5% 2nd half: 20-26 76.9% Game: 34-60 56.7% Game: 9-20 45.0% Game: 34-42 81.0% Deadball Rebounds 3

Officials: Jeb Hartness, Vladimir Voyard-Tadal, Doug Shows Technical flour. Arkansas-Trevon Brazile; Makhi Mitchell; Davonte Davis; TEAM. Kentucky-Rob Dillingham; Aaron Bradshaw.

Attendance: 20322

Score by periods	1st	2nd	Total		Ir
Arkansas	48	54	102	Points	Pai
Kentucky	53	58	111	ARK UK	48 38

Last FG - ARK 2nd-00:09, UK 2nd-00:45. Largest lead - ARK by 9 2nd-09:06, UK by 11 2nd-00:45. ARK led for 14:23. UK led for 20:07. Game was tied for 05:30.

Score tied - 12 times. Lead changed - 17 times





35 48 42 52 94

LSU 83 · 16-14,8-9 SEC

			Total	3-Ptr		Re	boun	ds							
##	Player		FG-FGA	FG-FGA	FT-FTA	Off	Def	Tot	PF	TP	Α	TO	Blk	Stl	Min
15	Tyrell Ward	f	7-14	2-5	3-4	2	3	5	2	19	1	- 1	0	2	34
20	Derek Fountain	f	5-9	0-3	0-2	2	- 1	3	1	10	- 1	0	0	0	22
09	Will Baker	С	1-4	0-2	1-3	0	2	2	4	3	0	- 1	0	- 1	20
00	Trae Hannibal	g	3-7	0-0	4-7	4	6	10	3	10	2	4	0	0	33
06	Jordan Wright	g	6-14	2-5	10-10	0	3	3	3	24	4	1	0	1	37
02	Mike Williams III		2-5	0-1	0-0	1	0	1	1	4	1	1	0	2	10
05	Mwani Wilkinson		1-1	1-1	0-0	0	0	0	4	3	0	0	0	- 1	6
12	Hunter Dean		1-2	0-0	0-0	1	0	1	1	2	0	0	0	2	17
13	Jalen Reed		4-11	0-1	0-0	1	3	4	2	8	0	2	0	0	21
	Team					1	0	1							
	Totals		30-67	5-18	18-26	12	18	30	21	83	9	10	0	9	200

 
 FG % 1st Half:
 14-33
 42.4%
 2nd half:
 16-34
 47.1%

 3FG % 1st Half:
 2-9
 22.2%
 2nd half:
 3-9
 33.3%

 FT % 1st Half:
 5-7
 71.4%
 2nd half:
 13-19
 68.4%
 Game: 30-67 44.8% Game: 5-18 27.8% Game: 18-26 69.2%

\_ . . \_ \_ .

#### Arkansas 94 · 15-15,6-11 SEC

			l otal	3-Ptr		Re	boun	ds .							
##	Player		FG-FGA	FG-FGA	FT-FTA	Off	Def	Tot	PF	TP	Α	TO	Blk	Stl	Min
02	Trevon Brazile	f	3-4	0-1	0-0	1	0	- 1	3	6	- 1	0	0	0	13
08	Chandler Lawson	f	3-3	0-0	1-1	0	1	1	1	7	- 1	0	0	2	14
00	Khalif Battle	g	7-14	2-6	13-14	0	4	4	2	29	2	3	3	- 1	34
03	El Ellis	g	6-7	2-2	2-3	0	6	6	0	16	4	3	- 1	3	32
12	Tramon Mark	g	2-8	0-3	5-7	1	7	8	5	9	5	3	2	0	38
04	Davonte Davis		0-1	0-1	3-4	0	- 1	1	0	3	0	2	0	- 1	12
05	Joseph Pinion		0-0	0-0	0-0	0	0	0	0	0	0	0	0	0	0+
15	Makhi Mitchell		8-10	0-0	3-4	1	7	8	4	19	- 1	3	3	- 1	29
24	Jeremiah Davenport		2-4	1-3	0-0	1	4	5	4	5	4	- 1	1	0	28
	Team					0	0	0							
	Totals		31-51	5-16	27-33	4	30	34	19	94	18	15	10	8	200

FG % 1st Half: 14-23 60.9% 2nd half: 17-28 60.7% 3FG % 1st Half: 2-5 40.0% 2nd half: 3-11 27.3% FT % 1st Half: 12-14 85.7% 2nd half: 15-19 78.9% Game: 31-51 60.8% Game: 5-16 31.3% Game: 27-33 81.8%

Points LSU ARK

Officials: K.B. Burdett Jr., Todd Austin, Terry Oglesby Technical fouls: LSU-None. Arkansas-None. Attendance: 19200

Score by periods	1st	2nd	Total
LSU	35	48	83
Arkansas	42	52	94

Last FG - LSU 2nd-00:31, ARK 2nd-02:15. Largest lead - LSU by 1 1st-17:03, ARK by 14 2nd-04:08. LSU led for 00:28. ARK led for 37:57. Game was tied for 01:35.

Score tied - 2 times. Lead changed - 2 times.

 Off
 2nd
 Fast

 T/O
 Chance
 Break
 Bench

 16
 17
 16
 17

 12
 8
 26
 27