





23-24 SCHEDULE / RESULTS RESULT • ALLTIMES (ET) **"**OPPONENT 14/14 --/- ALCORN STATE 93 59 SEC Vidon Live Stats • Final Book 14/14 --/- GARDNER-WEBB SEC + 86 Nov. 10 Fri Live Stats • Final Book 86 77

	Nov. 13	Mon	14/14 -		OLD DOMINION	SEC		W		77
	Nov. 17	iie, Ark. Fri	14/14		ena - Nolan Richardson Court UNC GREENSBORO	SEC	Video • Live	Stats • I		<u>ok</u> 78
				•	ena - Nolan Richardson Court	JEU	Video • Live	-		-
	,	,			Y MOWERS BATTLE 4 A	ПΑ				
	Nov. 22	Wed			vs Stanford	ESP		W 20T	77	74
	Paradise	Island, B	ahamas	-			Video • Live			ok
	Nov. 23	Thurs	20/RV R	V/RV	vs Memphis	ESP	N	L	79 8	34
	Paradise	Island, B	ahamas	Imper	ial Arena		Video • Live	Stats • I	inal Bo	ok
	Nov. 24	Fri	20/RV 14		vs North Carolina	ESP		L		87
e i			ahamas			FCD	<u>Video • Live</u>			
Ì	Nov. 29	Wed	RV/RV 7		DUKE ena - Nolan Richardson Court	ESP	N Video • Live	W State • I	•••	75 ok
	Dec. 4	Mon	RV/		FURMAN	SEC		W		33
					ena - Nolan Richardson Court	OL.	Video • Live	••		•
	Dec. 9	Sat	RV/ 19)/22	vs Oklahoma	ESP	N2	L	70 7	79
	Tulsa, Ol	da. B01	K Center	Gr	IIMSON & CARDINAL CLASSIC		Video • Live	Stats • I	inal Bo	ok
	Dec. 16	Sat			vs LIPSCOMB	SEC		W		66
					Bank Arena	CEC	Video • Live			_
	Dec. 21		 Bud Wali		ABILENE CHRISTIAN ena - Nolan Richardson Court	716	Network Video • Live	W Stats • I	•••	73 ok
	Dec. 30	Sat			UNC WILMINGTON	SEC	Network			90
					ena - Nolan Richardson Court		Video • Live			ok
	Jan. 6	Sat			AUBURN *	ESP		L	•••	33
					ena - Nolan Richardson Court	ECD	Video • Live			
	Jan. 10	Wed Ga. II Ste	 egeman Co		at Georgia *	ESP	NU Video • Live	Stats • I		76 ok
	Jan. 13	Sat			at Florida *	ESP		L		90
		, Fla. Exa	ctech Arena a		en C. O'Connell Center - Billy Donovan C	Court	Video • Live	Stats • I	inal Bo	ok
	Jan. 16	Tues			TEXAS A&M *	SEC	Network	W		77
	Jan. 20	sat	<u> Bud Wall</u> R		ena - Nolan Richardson Court SOUTH CAROLINA *	CEU	Video • Live Network	Stats • I		<u>ок</u> 77
					ena - Nolan Richardson Court	JEU	Video • Live	Stats • I	• • •	
	Jan. 24	Wed			at Ole Miss *	ESP		Ĺ		77
					Black Pavilion at Ole Miss		Video • Live			_
	Jan. 27	Sat	(KENTUCKY * ena - Nolan Richardson Court	ESP	N Video • Live	Ctate • I		53
	Jan. 31	Wed	 		at Missouri *	SEC	Network	W		34
					Norm Stewart Court	ULU ULU	Video • Live			44
	Feb. 3	Sat			at LSU *	ESP		L		95
					bly Center - Dale Brown/Sue Gunter C			Stats • I		
	Feb. 10	Sat ille, Ark.	 Bud Wali		GEORGIA * ena - Nolan Richardson Court	956	Network Video • Live	•••		7 5 ok
	Feb. 14	Wed			TENNESSEE *	ESP		ī		92
					ena - Nolan Richardson Court		<u>Video • Live</u>	Stats • I		- 73
	Feb. 17	Sat	 -		at Mississippi State * liseum - Adkerson Court	ESP		L Ctata a l		71 **
	Feb. 20	Tues			at Texas A&M *	ESP	<u>Video • Live</u> N	W		71
					Reed Arena - Gary Blair Court	LUI	Video • Live			
	Feb. 24	Sat		-	MISSOURI *	ESP		W		73
					ena - Nolan Richardson Court	CEC	Video • Live	Stats • I		_
	Feb. 27	Tues			VANDERBILT ** ena - Nolan Richardson Court	9FC	Network Video • Live	L Stats • I		35 ok
	Mar. 2	Sat	/ 16		at Kentucky *	CBS				11
					ntral Bank Center - Cawood's Co			Stats • I		
	Mar. 6	Wed				SEC	Network	W		33
	Fayettevi Mar. 9	ille, Ark. Sat			ena - Nolan Richardson Court at Alabama *	ESP	Video • Live	Stats • I		<u>ok</u> 92
	mai. 7	Jal	/ 10	U/II	at vianailla	E)[17	VI L	00 3	L

SEC TOURNAMENT SEC Network Wed. --/-- vs #13 seed Vanderbilt Video • Live Stats • Final Book Nashville, Tenn. || Bridgestone Arena

WITH A WIN...

ARKANSAS WOULD FACE #5 SEED SOUTH CAROLINA IN GAME 4 Approx tip of 2:30 pm (CT) - or 20 minutes after the conclusion of GM3



NAISMITH HALL

OF FAMERS

Mar. 13, 2024 • Wednesday • 6:00 pm (CT) • Nashville, Tenn. • Bridgestone Arena (19,891)

ARKANSAS RAZORBACKS

OVERALL 15-16 Eric Musselman (San Diego '87) 6-12 at UA: 110-58 (5th yr)

Collegiate: 220-92 (9th yr)

VANDERBILT COMMODORES

9-22 Jerry Stackhouse (North Carolina '99) 4-14 at Vandy: 70-91 (5th yr) at Vandy: 70-91 (5th yr)

Career: Same

TV: SEC NETWORK Tom Hart (PxP) Dane Bradshaw (Analyst)

latch ESPN RADIO: Learfield Razorback Sports Network

Chuck Barrett (PxP) Matt Zimmerman (Analyst) Arkansas Gameday App SATELLITE RADIO:

Sirius: 160 || XM: 1901 SXM App/Online Channel <u>961</u>

30-30

2-2

16-3

1-6

72-71 2nd Rd

81-75 2nd Rd

72-75 2nd Rd

76-62

ALL

16-5.

.8-9.

SEC

15-5

..8-8

N (Nashville)

N (Nashville)

MORE: SEC Live Stats • Arkansas Media Guide

ARK AT THE SEC TOURNEY

VS VANDY @ SEC TOURNEY (5-1)

ARK

ARK

ARK

ARK

.. (ARK-OPP)

MOST RECENT MEETINGS:

W

L 72-59

76-62

72-54

69-66

84-48

75-55

86-73

92-71

75-74

97-84

85-82

Overall: ..

1st Rd

Final:

1995 (ATL) 2007 (ATL)

2008 (ATL)

2013 (Nash)

2017 (Nash)

2019 (Nash)

02/07/17

03/11/17

02/10/18

02/05/19

03/06/19

01/15/20

03/11/20

01/23/21

01/04/22

01/14/23

02/27/24

VS VANDY:

OVERALL ... (ARK-OPP) Home:.... (ARK-OPP)

Neutral: .. (ARK-OPP) ..

2nd Rd

Quarterfinal: .

Semifinal:.

Versus Vanderbilt

- This will be the 55th meeting between Arkansas and Vanderbilt all-time, the second this year and the seventh in the SEC Tournament.
- Vandy has won three straight in the series, including an 85-82 win 13 days ago in Bud Walton Arena. However, the Razorbacks own a 39-15 advantage in the series
- Arkansas is 5-1 versus the Commodores in the SEC Tournament, including a 2-1 mark in games played in Nashville.

EARLIER THIS YEAR: VU 85 - ARK 82 (Feb. 27 in Bud)

- Down 15 with 5:54 to play, Arkansas made seven straight baskets late and trailed by one (83-82) with five seconds to play after a Khalif Battle 3-pointer. After a foul on the ensuing inbounds, Vanderbilt's Ezra Manjon made two free throws with 3.5 seconds left to put the Commodores up three, 85-82. The Razorbacks got one final look to tie the game, but Tramon Mark's 3-pointer did not go in to give Vanderbilt the win.
- · However, perhaps the play of the game came with 22 seconds left. Vandy was up three and Tyrin Lawrence missed two free throws. Ven-Allen Lubin knifed in, got the offensive rebound on the second miss and converted an old-fashion 3-point play to give the Commodores a six-point cushion.
- · Arkansas scored first and was in command early. Then, after a Jeremiah Davenport 3-pointer gave the Razorbacks a 20-10 lead with 12:46 remaining in the first half, Arkansas missed 16 of its last 17 shots of the half and watched a 10-point advantage turn into a four-point deficit at halftime.
- In the second half, with 12:11 left, Vandy went on a 17-6 run with two Battle 3-pointers - to take its largest lead of 16 with 6:33 to play.
- · Manjon finished with 22 points while Lawrence and Lubin contributed 21 and 19 points, respectively, to lead the Commodores.
- · For the second straight game, Arkansas was led by Battle with 36 points. He drew 12 fouls and was 14-of-17 at the free throw line while adding six rebounds, three steals and three assists.

Most Wins in the SEC Since 2019-20

• Despite its struggles this season, Arkansas still ranks among the SEC best for wins since Eric Musselman arrived (2019-20).

MOST WINS OVERALL		MOST OVERALL HO	MOST OVERALL HOME WINS						
1. Alabama	113	1. Arkansas	71						
2. Tennessee	111	2. Auburn	69						
Auburn	111	Tennessee	68						
4. Arkansas	110	4. Kentucky	67						
5. Kentucky	105	5. Alabama	64						

• Speaking of Muss wins, after the LSU win in Arkansas' home finale, Coach Musselman has 220 collegiate wins 110 at Nevada ... 110 at Arkansas.

Defending the 3 Better

6:00 pm

ELITE

EIGHTS

Entering the Georgia game, Arkansas was 302nd in the nation in 3-point defense (35.7%). Also, Arkansas opponents shot over 50% in back-to-back games and shot at least 45% in 4-of-the-previous-5.

- Over the final nine games, Kentucky has been the only team to find success from deep, going 9-of-20 (45%).
- · In fact, over the last 9 games, the Razorbacks held their opponents to a combined 41-of-137 (29.9%). NOTE: In Muss' first year at Arkansas (2019-20), the Hogs led the NCAA in 3PT% defense at 27.2%
- · With that, Arkansas has jumped 95 spots in 9 games in the NCAA rankings to 207th in 3-point percentage defense (34.1%).

Charity Notes

- · In the last six games (since Feb. 29), thanks largely to Khalif Battle, not many (if any) teams nor players have been hotter from the free throw line, - Team Last 6: 160-of-187 (85.6%) Battle Last 6: 78-of-84 (92.9%)
 - Mark Last 6: 29-of-35 (82.9%)

NBA

DRAFT PICKS

NCAA

50 BERTHS

29.9 | 11th | Bench Pts/Gm | 18.4 | 198th 1995 NCAA RUNNER-UP

	To the same of the	,'2: ,	3-24 NCAA ST COMPARISON (BOLD = Leads Conf)	AT \	\bigvee
	77.7	71st	Scoring Off.	67.4	314th
:	79.6	334th	Scoring Def.	75.4	274th
	-1.7	273rd	Scoring Margin	-8.1	333rd
	.451	150th	FG%	.394	344th
	.441	198th	FG% Def.	.456	291st
	.319	286th	3PT%	.281	347th
	6.0	302md	3PT Made/Gm	6.5	257th
	.341	207th	3PT% Def.	.374	342nd
	26.5	2nd	FTA/Gm	20.6	109th
	.750	56th	FT%	.712	210th
	19.9	2nd	FT Made/Gm	14.7	119th
:	34.8	205th	Reb./Gm	34.4	235th
	-1.7	273rd	Reb. Margin	-2.8	302nd
'	0.97	266th	A/TO Ratio	0.90	311th
,	11.6	290th	Assists/Gm	9.3	348th
	-0.9	250th	TO Margin	0.5	150th
	11.1	249th	TO Forced	10.8	269th
	12.0	189th	TO/Gm	10.3	56th
	20.1	339th	Fouls/Gm	15.2	49th
	6.1	5th	Blocks/Gm	2.9	252nd
,	6.0	248th	Steals/Gm	6.0	236th

SWEET

Mitchell Last 6: 27-of-33 (81.8%)

ALL

1994 N<u>CA</u>A

FINAL

	HE RAZO	RBACK	S						Wing	Standing	MAX
No.	Name		Pos.	Yr.	Ht.	Wt.	Hometown	High School / Previous School	Span	Reach	Vertical
0	Khalif Battle	KAY-lif	G	Grad. Sr. (2)	6-5	185	Hillside, N.J.	Trenton Catholic / Temple	6' 4.5"	8′ 0″	39.0"
1	Keyon Menifield Jr.	Men- EE -field	G	So. (3)	6-1	150	Flint, Mich.	PHHoenix Prep (Ariz.) / Washington	6' 5.5"	8' 0.5"	41.5"
2	Trevon Brazile	Trev-In "Brazil"	F	R-So. (3)	6-10	220	Springfield, Mo.	Kickapoo HS / Missouri	7' 2.5"	9' 0"	42.5"
3	El Ellis		G	Grad. Sr. (1)	6-3	180	Durham, N.C.	Quality Education Academy / Louisville	6' 4''	8' 0.5"	37.5"
4	Davonte "Devo" Dav	ris	G	Sr. (2)	6-4	185	Jacksonville, Ark.	Jacksonville HS	6' 7''	8′ 2″	36.5"
5	Joseph Pinion	PIN -yun	G	So. (3)	6-5	190	Morrilton, Ark.	Morrilton HS	6' 6.5"	8′ 3.5″	39.0"
6	Layden Blocker		G	Fr. (4)	6-2	175	Little Rock, Ark.	Sunrise (Kan.) Christian Academy	6' 5.5"	8′ 1″	45.0"
7	Denijay Harris	Duh-nah- SHAY	F	Grad. Sr. (1)	6-7	200	Columbus, Miss.	Columbus HS / Southern Miss	6' 11.5"	8′ 7.5″	40.5"
8	Chandler Lawson		F	Grad. Sr. (1)	6-8	210	Memphis, Tenn.	Wooddale HS / Memphis	7' 7"	9' 4"	28.5"
10	Baye Fall	"BAY"	F	Fr. (4)	6-11	200	Dakar, Senegal	Accelerated Schools (Denver)	7′ 5″	9' 4"	34.5"
11	Jalen Graham		F	5th-Yr Sr. (1)	6-10	220	Phoenix, Ariz.	Mountain Pointe HS / Arizona State	7' 2.5"	9' 0"	36.5"
12	Tramon Mark	Truh-Mon	G	Jr. (3)	6-6	185	Dickinson, Texas	Dickinson HS / Houston	6' 8''	8' 6"	36.0"
15	Makhi Mitchell	Ma- KI	F/C	Sr. (2)	6-10	240	Washington, D.C.	Woodrow Wilson HS / Rhode Island	7' 4"	9' 0"	38.5"
21	Cade Arbogast		G	Grad. Sr. (2)	6-3	175	Concord, Calif.	De La Salle HS / Lane (Ore.) CC	6' 2.5"	8′ 0″	29.0"
24	Jeremiah Davenport		G	Grad. Sr. (1)	6-6	215	Cincinnati, Ohio	Hargrave (Va.) Military Acad. / Cincinnati	6' 9.5"	8' 8"	36.0"
45	Lawson Blake		F	Jr. (2)	6-10	240	Fayetteville, Ark.	Fayetteville HS / Link Year (Mo.) Prep	6' 6.5"	8' 8.5"	31.0"

() - Number in parenthesis indicates total years of eligibility remaining including this season

Head Coach: Eric Musselman (San Diego, 1987)

Assistant Coach: Anthony Ruta (Arizona State, 2012) • pronounced ROO-tah

Assistant Coach: Keith Smart (Indiana, 1995)

Assistant Coach: Michael Musselman (San Diego, 2018) Assistant Coach: Todd Lee (South Dakota, 1986) Assistant Coach: Ronnie Brewer Jr. (Arkansas, 2015)

Director of Internal Operations: Riley Hall (Arkansas, 2016)

Graduate Assistants: Alec Kagan • Jackson Lee • Matthew Musselman • Tony Hall • Austin Howard • Reid Roberts • Jonathan Steelman • Joey White

Assistant Director for Basketball Operations: Caleb Cline (South Dakota, 2020)
Assistant Dir. of Recruiting & Scouting: Blake Wetherington (Murray State, 2017)
Senior Advisor to the Head Coach: Matt White (Boston Univ., 1993)
Special Assistant to the Head Coach: Tommy Abdenour (Utah, 2012)
Coordinator of Creative Content: Ryan Witthoff (Florida State, 2022)
Head Athletic Trainer: Matt Townsend (Idaho, 2017)
Head Strength Coach: Dave Richardson (Louisiana-Monroe, 1989)



Khalif BATTLE
ARK: Food, Nutrition & Helath • Temple
'23: Adult & Organizational Devel.



Keyon MENIFIELD Jr. Communications



Trevon BRAZILE
Communications



EI ELLIS ARK: Arts & Sciences Louisville '23: Sport Management



Eric MUSSELMAN Head Coach



Anthony RUTA Assistant Coach



Keith SMART Assistant Coach



Davonte "Devo" DAVIS
Recreation & Sport Management



Joseph PINION Arts & Sciences



Layden BLOCKER
Arts & Sciences



Denijay HARRIS ARK: Arts & Sciences Southern Miss '23: Liberal Studies



Michael MUSSELMAN Assistant Coach



Todd LEE Assistant Coach



Ronnie BREWER Jr. Assistant Coach



Chandler LAWSON
ARK: Educational Studies • Memphis
'23: Interdisciplinary Studies



Baye FALL Arts & Sciences



Jalen GRAHAM Sociology



Tramon MARK Sociology



Riley HALL Dir. of Internal Ops



Caleb CLINE Asst Dir. of Ops



Blake WETHERINGTON Asst Dir. Scouting/Recruiting



Mahki MITCHELL Sociology



Cade ARBOGAST 2nd Degree: Arts & Sciences ARK '23: Communications



Jeremiah DAVENPORT ARK: Arts & Sciences • Cincy '23: Interdisciplinary Studies



Lawson BLAKE Exercise Sciences



Matt WHITE Senior Advisor to Head Coach



Tommy ABDENOUR Special Asst. to the Head Coach



Ryan WITTHOFF Coord. of Creative Content

· Alabama's Mark Sears and Arkansas' Khalif Battle are 1-2 in the SEC in free throws made and attempted, Battle trails Sears by 3 makes and 4 attempts but has played 300 less minutes.

Mark Sears 1st in the SEC in FT (171) and FTA (198) in 1017 minutes Khalif Battle 2nd in the SEC in FT (168) and FTA (194) in 712 minutes

currently **9th** on the school's single-season Battle 168 FT makes overall 74.97 FT% overall currently 5th on the school's single-season list Team • Team 617 FT makes overall currently 6th on the school's single-season list 823 FT attempts overall Team currently 11th on the school's single-season list

 Team 355 FT makes in SEC games SCHOOL RECORD \cdot Team 77.1% FT% in SEC games SCHOOL RECORD Team 460 FT attempts in SEC games 2nd in school history.

Hogs Top 2 in the NCAA in Free Throw Attempts: FTA's Are A Muss Must

- · Arkansas attempted at least 25 free throws 19x this season and made at least 20 free throws 16x this season.
- ^ Arkansas ranks 2nd in the NCAA (FIRST in the SEC) in free throw attempts (26.5 avg.).
- ^ Arkansas ranks 2nd in the NCAA (FIRST in the SEC) in free throws made (19.9 avg.).
- · In wins at Texas A&M and versus Missouri, Arkansas went 28-of-34 at the free throw line in each game. The Razorbacks then went 26-of-31 at the line versus Vanderbilt, 27-of-28 at Kentucky, 27-of-33 versus LSU and 24-of-27 at Alabama.
- ^ Tramon Mark (vs Texas A&M) and Khalif Battle (at Kentucky) made 17 free throws the most by an SEC player this season.
- ^ Tramon Mark (vs Texas A&M) attempted 22 free throws the most by an SEC player this season
- ^ Khalif Battle (at Kentucky) attempted 18 free throws tied for 2nd-most by an SEC player this season.
- Arkansas attempted at least 40 free throws twice: 33-of-43 vs UNCW
 31-of-40 vs A&M
- Arkansas was 27-of-28 at the line at Kentucky and the 96.4% ranks 5th-best all-time and 2nd-best in SEC games
- ^ In three SEC games this year, a Razorback has attempted at least 10 free throws and did not miss
- 4 of the top-8, most makes by the Razorbacks in the Muss era have come this year:

Mark 10-of-10 at UGA • Battle 14-of-14 vs Mizzou • Battle 11-of-11 at Bama

1. 36 vs LSU 03/04/20

2. 33 vs UNCW 12/30/23

3. 31 vs Texas A&M 01/16/24

4. vs Elon 12/21/21 T5. 28 (2x THIS SEASON) at A&M 02/20/24 and vs Missouri 02/24/24

- However, there was one game a win Arkansas did not have success getting to the line. The Razorbacks were just 4-of-8 at the free throw line versus Lipscomb.
- ^ The 4 free throws made vs Lipscomb ties for the fewest by the Razorbacks in the Musselman era, making just 4-of-7 in a 99-73 win at Georgia (02/02/22) and making just 4-of-7 in an 81-77 loss at Oklahoma State (01/30/21).
- Muss' college teams have ranked among the NCAA top 20 in FTA in each of his first eight years.
- ^ Arkansas led the NCAA in FTA in 2021-22 and Nevada led the NCAA in free throws made (730) in 2015-16.
- · Below are Musselman's teams' ranking in the **NCAA (first)** and in their respective **leagues (second)** in the categories:

	'15-16	'16-17	'17-18	'18-19	'19-20	'20-21	'21-22	'22-23	'23-24	
FT Att	2 / 1	13 / 1	16 / 2	16 / 1	8 / 2	5 / 1	1/1	17 / 3	2/1	
FT Made	1 / 1	24 / 2	9 / 2	17 / 1	3 / 1	2 / 1	1/1	30 / 4	2/1	

INDIVIDUALLY

- 2016-17 Jordan Caroline (Nevada): 10th in NCAA in FT Att (251)
- 2017-18 Jordan Caroline (Nevada): 8th in NCAA in FT Att (251)
- · 2019-20 Mason Jones led the NCAA in free throws made (233) and attempted (282)
- · 2020-21 Moses Moody ranked 2nd in the NCAA in free throws made (151) and attempted (186)
- 2021-22 Four Razorbacks ranked among the SEC top 15 in free throws made
- 2022-23 Ricky Council IV ranked 11th in the NCAA in FT made and 18th in FT att 2023-24 Khalif Battle ranks second in the SEC and 23rd in the NCAA in free throws made at 168
- Hogs 5th in the NCAA in Blocked Shots (6.1 avg)
- Arkansas ranked second in the NCAA and atop the SEC in blocked shots a good portion of the season. However, the Razorbacks slipped to 3rd nationally after getting just two blocked shots versus Mizzou, fell to 5th in the NCAA after getting a season-low one blocked shot versus Vanderbilt and dropped again to 7th in the NCAA after one blocked shot at Kentucky.
- Arkansas rallied with 10 blocked shots versus LSU (the Tigers had zero) and added nine at Alabama.
- High blocked shot totals in the SEC: 10 vs LSU // 9 at BAMA // 9 vs UK // 9 vs A&M // 8 at A&M // 8 at Ole Miss // 8 at FLA
- ^ Arkansas has had at least one player with 3 blocked shots in 17 of the 31 games and 11 of the 18 SEC games.
- Interestingly, ARKANSAS HAS NO PLAYERS IN THE NCAA TOP 115 NOR IN THE SEC TOP 6 IN BLOCKS. ^ Makhi Mitchell (4 vs UK, at A&M & at Bama • 3 at UGA, at FLA, vs UGA & vs LSU) is 7th with 42 blocks and 7th at 1.35/gm.
- ^ Trevon Brazile ranks 9th in the SEC in blocks/game (1.17) and ranks 14th in the SEC with 28 blocked shots (and missed 8 gms).
- ^ Chandler Lawson ranks 12th in the SEC in total blocked shots (29) and 16th in blocks per game (0.94).
- ^ Tramon Mark, who has 19 blocks in 17 SEC games, ranks 12th in league games (1.12).
- Arkansas has four games with double-digit rejections.
- ^ The Hogs had 15 blocked shots in the Gardner-Webb game
- 5 blocked shots by Trevon Brazile and 4 by Makhi Mitchell.
- The 15 blocks were the most by a Muss-coached college team, T-3rd in Razorback history for a single game and the most by the Razorbacks in 32 years.
- ^ Arkansas recorded 10 blocked shots in the win over Duke (6 by Chandler Lawson).
- ^ Arkansas recorded 10 blocked shots in the win over Furman (3 each by Chandler Lawson and Layden Blocker).
- ^ Arkansas recorded 10 blocked shots in the win over LSU (3 each by Makhi Mitchell and Tramon Mark).

Battle on 5-Game Scoring Spree

- Over the last five games, Khalif Battle:
- ^ 32.6 ppg 6.2 rpg 8 steals 8 BLKS 51.3 FG% (40-78) 38.9 3PT% (14-36) 93.2 FT% (69-74)
- ^ Just the second Razorback with Mason Jones (2020) to score at least 30 points in three straight games, getting 42 vs Missouri, 36 versus Vanderbilt and 34 at Kentucky.
- ^ The first Razorback since Mason Jones (2020) to score 20-plus points in five straight games.
- ^ His 112 points over three games is a Razorback record
- ^ His 141 points over four games is both a Razorback record and the most by any SEC player over the last 20 years.
- Other than Battle's 141 points, the other top four-game performers in SEC history include Kentucky's Jodie Meeks with 134 in 2009; Tennessee's Dalton Knecht with 132 this year and Razorback Mason Jones with 129) in 2020.
- ^ Is 69-of-74 (93.2%) from the free throw line over the five games



Suits & Sneakers Gala NWA 2023

- Under the direction of Danyelle Musselman and a goal of \$600,00, the MEN'S BASKETBALL PROGRAM HELPED RAISE \$842,000 for the AMERICAN CANCER SOCIETY (10/13/23).
- It was the 3rd-straight year the Musselmans chaired the event.

HOGS HELP UNITED WAY

- · Arkansas hosted Purdue for a charity exhibition game on Oct. 28. The game was a sell out despite not part of the 2023-24 Arkansas season ticket package and all fans having to purchase a ticket for the game.
- · Arkansas won the game, 81-77, in overtime versus the Boilermakers.
- On Dec. 4, during the Furman game, the athletics department presented a check for \$254,694 to Arkaneae 211 nart of the United Way

Arkansas 2	11, part of the U	Inited Way	
RAZORBACK	REJECTIONS		
Opponent	Blocked Shots	Leader(s)	#
Alcorn	4	Fall	2
Gardner-Webb	15	Brazile	5
		Mitchell	4
		Fall	2
Old Dominion	6	Brazile	4
UNC Greensboro	6	Brazile	2
		Davenport	2
vs Stanford	5	Lawson	5
vs Memphis	2	Mitchell	2
vs North Carolin	a 6	Brazile	2
Duke	10	Lawson	6
Furman	10	Lawson	3
		Blocker	3 2
		Brazile	2
vs Oklahoma	6	Mitchell	3
		Graham	2
vs Lipscomb	5	Graham	2
Abilene Christia	n 6	Lawson	2
UNIC Wilmington	5	Graham	2
UNC Wilmington		Mitchell	3
Auburn	<u>4</u> 7	Brazile	3
at Georgia	1	Mitchell Mark	3
at Florida	8	Mitchell	3
		Graham	2
Texas A&M	9	Mark	3
		Menifield	2
South Carolina	3	Three with	1
at Ole Miss	8	Pinion	3
Kentucky	9	Mitchell	4
		Lawson	2
at Missouri	6	Graham	3
1.1.011		Mark	2
at LSU	3	Graham	2
Georgia	6	Mitchell Mark	3 2
Toppossoo	3	Three with	1
Tennessee at Miss State	<u> </u>	Mitchell	2
at MISS State	0	Mark	2
at Texas A&M	8	Mitchell	4
at lexas wall	0	Lawson	2
Missouri	2	Two with	1
Vanderbilt	1	Brazile	1
at Kentucky	1	Brazile	1
LSU	10	Mitchell	3
		Battle	3
		Mark	3 2 4
at Alabama	9	Mitchell	4
		Brazile	2
		Lawcon	2

Lawson

PLAYER MISCELLANEOUS STATS

* - Indicates played in some games but redshirted that season

LED HIS T	EAM IN	SCORI	NG (INC	LUDES T	TES)	
Player	19-20	20-21	21-22	22-23	23-24	Career
Battle	0	5	6 *	15	12	38
Blocker	-	-	-	-	1	1
Brazile	-	-	0	2 *	0	2
Davenport	0	7	12	5	0	24
Davis		3	1	8	0	12
Ellis	JC	JC	5	21	2	28
Graham	0	0	3	4	0	7
Harris	RS	0	0	2	0	2
Mark	-	0	2 *	4	12	18
Menifield	-	-	-	4	3	7
Mitchell	0	0	4	0	2	6

LED HIS T	EAM IN	REBOU	NDING	(INCLUI	DES TIE	S)
Player	19-20	20-21	21-22	22-23	23-24	Career
Battle	0	4	1 *	5	3	13
Brazile	-	-	7	5 *	11	23
Davenport	0	3	10	11	0	24
Davis	-	2	0	5	3	10
Ellis	JC	JC	0	0	2	2
Graham	0	6	8	2	2	18
Harris	RS	3	0	10	0	13
Lawson	4	0	0	5	1	10
Mark	-	1	0 *	1	7	9
Mitchell	0	2	15	12	8	37
LEB IIIC S	PAMEN.	A COLO	CO CINIC	LUDEC T	FC)	

LED HIS 1	EAM IN	ASSIS	TS (INC.	LUDES TI	ES)	
Player	19-20	20-21	21-22	22-23	23-24	Career
Battle	1	3	0	4	1	9
Blocker	-	-	-	-	3	3
Brazile	-	-	0	0	0	0
Davenport	0	2	2	5	1	10
Davis	-	6	10	8	10	34
Ellis	JC	JC	3	30	8	41
Graham	0	0	3	1	2	6
Harris	RS	0	1	0	0	1
Lawson	2	0	0	1	2	5
Mark	-	1	1 *	2	7	11
Menifield	-	-	-	17	2	19
Mitchell	0	0	5	3	3	11

DOUBLE-	FIGURE S	CORIN	IG GAN	IES		
Player	19-20	20-21	21-22	22-23	23-24	Career
Battle	2	8	6 *	23	17	56
Blocker	-	-	-	-	2	2
Brazile	-	-	4	6 *	9	19
Davenport	0	12	23	13	4	52
Davis	-	14	13	19	5	51
Ellis	-	-	13	28	8	49
Graham	1	9	15	6	5	36
Harris	RS	1	3	14	0	17
Lawson	1	1	0	3	1	6
Mark	-	10	2 *	20	23	55
Menifield	-	-	-	15	5	20
Mitchell	1	1	19	10	11	43
Pinion	-	-	-	3	2	5

DOUBLE F	IGURE R	REBOU	IDING	GAMES		
Player	19-20	20-21	21-22	22-23	23-24	Career
Battle	0	3	0 *	0	0	3
Brazile			1	2 *	3	6
Davenport	0	1	3	0	0	4
Davis	-	0	0	3	1	4
Graham	0	3	1	0	0	4
Harris	RS	3	0	3	0	6
Lawson	1	0	0	1	2	4
Mark	-	0	0 *	0	1	1
Mitchell	0	1	10	3	4	18
DATE				_		

DOUBLE F	IGURE A	SSIST	S GAM	ES		
Player	19-20	20-21	21-22	22-23	23-24	Career
Ellis	JC	JC	0	1	0	1

DOUBLE-D	OUBLES	5				
Player	19-20	20-21	21-22	22-23	23-24	Career
Battle	0	3	0 *	0	0	3
Brazile	-	-	0	2 *	3	5
Davenport	0	1	3	0	0	4
Davis	-	0	0	2	0	2
Ellis	JC	JC	0	1	0	1
Graham	0	3	1	0	0	4
Harris	RS	0	0	3	0	3
Lawson	1	0	0	0	0	1
Mark	-	0	0 *	0	1	1
Mitchell	0	1	7	2	4	14

TRIPLE-DOUBLES 19-20 20-21 21-22 22-23 23-24 Career Player

- Was perfect at the line twice (14-14 vs MIZ and 11-11 at Bama)

^ In UA history in SEC games, 9 times a Razorback has been 100% at the line with at least 10 att ... BATTLE IS THE ONLY ONE TO DO IT TWICE

• VERSUS MISSOURI:

^ 42 points are the most by an SEC player this season and seventh-most by a Razorback all time. He was just the third Razorback to score at least 40 points in an SEC game

^ Second on the team with seven rebounds.

^14-of-14 at the free throw

VERSUS VANDERBILT:

^ Led the team in points (36), rebounds (6), assists (3) and steals (3).

^ The 36 points ties for 8th-best by a Razorback in an SEC game.

^ For the second-straight game hit a 14 free throws (on then career-high 17 attempts)

^ Played all 20 minutes of the second half, scoring 21 points (6-10 FG, 4-7 3PT, 5-5 FT) with all three of his assists ... After Arkansas went down 16 with 5:54 left, Battle scored 11 in a 27-13 run to trim the deficit to one.

• AT KENTUCKY:

^ Led the team in points (34) and rebounds (8).

^ Was 17-of-18 at the free throw line, both career highs

^ His 17 makes tie for 5th in UA history and ties for 2nd by a Razorback in an SEC game

^ His 18 attempts tie for 10th in UA history and ties for 5th by a Razorback in an SEC game

^ His 94.4% for the game at the line (17-of-18) is the best in UA history with just one miss

• VERSUS LSU:

^ Led the team in points (29) and tied for the team lead with a career-high three blocked shots.

^ Was 13-of-14 at the free throw line ... From the UK game to LSU game, made 25 consecutive free throws.

AT ALABAMA:

^ Led the team in points (22) and rebounds (7).

^ Was 11-of-11 at the free throw line

Battle Named SEC POW; Then Has a Better Week; Then Was Pretty Good Again in Final Week

· KHALIF BATTLE WAS NAMED THE SEC PLAYER OF THE WEEK FEB. 26, helping the Razorbacks go 2-0 thanks to his 42-point performance versus Missouri and scoring 15 at Texas A&M. For the week, he averaged 28.5 points, 5.0 rebounds and was 23-of-24 from the free throw line.

Then the next week, Battle played even better, but was not honored by the SEC as the Hogs dropped games to Vanderbilt and Kentucky. Despite the losses, Battle averaged 35.0 pts and 7.0 rebs while going 31-of-35 from the free throw line.

In the final week, Battle averaged 25.5 ppg and 5.5 rebounds while going 24-of-25 at the line ... He had a career-high three blocked shots vs LSU and added one at Bama to give him four blocks for the week ... Entering the week, he had a grand total of three blocks for the year and 8 for his four-year career.

Bench Warmers

· Coach Musselman has always like to have scoring punch off the bench. Most notably, in year two at Arkansas, JD Notae was second on the team in scoring and he was named National and SEC Sixth Man of the Year. Earlier this year, Khalif Battle was that person but recently, Makhi Mitchell has taken up the banner. Between the two, Mitchell (10x) and Battle (9x) have been the first Razorback subs in a game this season (including ties).

Arkansas is 1-4 with Mitchell starting ^ When Mitchell is the first sub: Arkansas is 7-4 ^ When Battle is the first sub: Arkansas is 6-3 Arkansas is 4-5 with Battle starting

• ARKANSAS RANKS 11th IN THE NCAA (3rd in the SEC) IN BENCH SCORING (29.9 ppg)

^ That number was bolstered in the Abilene Christian win as Arkansas scored 62 of its 83 points from the bench.

Coach Muss teams (Nevada and Arkansas) are 111-22 when out-scoring opponents' bench.

^ Arkansas in the Muss era is 58-21 when out-scoring opponents' bench ... 8 the 21 losses have come this year:

- vs Memphis (54-18) · vs Oklahoma (51-27) · at Florida (36-29) · South Carolina (22-17) - at Ole Miss (29-15) • Tennessee (27-22) • at Miss State (25-11) • at Alabama (28-16)

Arkansas has scored 40-plus points off the bench seven times this season. ^ 62 of 83 pts vs ACU 25 by Mark/18 by Battle/11 by Menifield

^ 53 of 70 pts vs Oklahoma 13 by Battle/12 by Davenport

^ 51 of 97 pts vs Furman 25 by Battle

^ 49 of 93 pts vs Alcorn State 21 by Battle

17 by Mark/12 By Mitchell/11 by Graham ^ 46 of 69 pts vs Lipscomb ^ 42 of 78 pts vs Georgia 15 by Menifield/14 by Mitchell/11 by Graham

^ 40 of 86 pts vs Gardner-Webb 21 by Battle

The 62 points off the bench vs Abilene Christian ties for the most by the Razorbacks in the Musselman era.

^ Arkansas also score 62 bench points in a 142-62 win over Mississippi Valley State in the 2020-21 opener.

• In the Musselman era, 6 of the top 7 bench scoring games have come this year.

^ The other time was when Arkansas scored 48 bench points in a win over Hofstra in 2020-21.

Just a Minute ... or 20 ... or 40

• Tramon Mark ranks 7th in the SEC in minutes at 32.27.

^ Mark played all 40 minutes in the win over Texas A&M

^ Davonte Davis played all 40 minutes versus Tennessee - his 3rd career time to play all 40 minutes in an SEC game

In the double-overtime win over Stanford three Razorbacks played over 40 minutes including all 10 minutes of both overtimes - Trevon Brazile (45:22), Devo Davis (45:14) and Tramon Mark (41:08).

GAMES A RAZORBACK PLAYED ALL 20 MINUTES IN A HALF (indicates which half)

^ Devo Davis 10 ODU (2) • UNCG (2) • Stanford (2 + all 10 in OT) • Memphis (2) • FUR (2) • ACU (2) • @UGA (2) • UT (1 AND 2)

^ Tramon Mark 9 UNCG (2) • Duke (2) • ACU (2) • @UGA (2) • TXAM (1 AND 2) • UGA (2) • @TXAM (2) • VANDY (2)

^ El Ellis 4 UNCG (2) • Duke (2) • vs UGA (2) • at Miss State (2)

4 UK (2) • MIZ (2) • VANDY (2) • @UK (2) ^ Khalif Battle

^ Keyon Menifield 2 ACU (2) • UNCW (2) ^ Trevon Brazile 1 Memphis (2)

Late Offensive Season Surge ... Last 11 vs the First 20

Offensively:

Last 11 82.3 ppg 47.5 FG% 32.1 3PT% 80 4 FT% 12.1 assists/gm 7.5 STLS/gm (82 total) 1st 20 75.2 ppg 43.8 FG% 31.7 3PT% 71.8 FG% 11.4 assists/gm 5.2 STLS/gm (103 total)

On the Mark; Has Led Team in Scoring 12x

- Tramon Mark was on the Jerry West Shooting Guard of the Year watch list and lived up to the billing.
- ^ He has led the team in scoring 12 times.
- ^ He leads the team and ranks 8th in the SEC in scoring (16.7 ppg).
- ^ He is shooting 48.2% from the field to rank 7th in the league. (Mark only shot 39% from the field last year at Houston.)
- ^ Ranks 8th in the SEC in free throws made (127) and 11th in field goals made (161) DESPITE MISSING TWO GAMES.

• IMPRESSIVE EARLY-SEASON RUN.....

- ^ Had 21-point effort versus UNC Greensboro despite rolling his ankle early in the game.
- ^ NEXT, missed a then career-high by one point vs Stanford with 25 points, going a career-best 12-of-15 from the line.
- Scored 19 of his 25 vs Stanford after halftime (11 in the second half and nine in the two overtimes)
- ^ THEN, scored a career-high 34 in the loss to North Carolina
- Scored 20 in the first half, making 8-of-8 from the field (2-of-2 3PT).
- ^ Made the five-man All-Tournament Team despite Arkansas going 1-2 at the Battle for Atlantis
- AFTER THE INJURY VS UNC....
- ^ Missed the Duke game THEN Only scored a total of 15 points in the next two games (7 vs Furman and 8 vs Oklahoma)

• MARK'S STREAK IN DOUBLE FIGURES ENDS AT 13 GAMES AT MISS STATE

- Tramon Mark scored in double figures in 13 straight games but had his streak snapped at Mississippi State.
- ^ Mark battled foul trouble and only played 27:27 at MSU before fouling out with 3:35 left (only played 9:37 in the second half) ^ Was just 2-of-7 from the field and scored six points with two blocked shots.
- During the 13-game Streak, Mark's numbers were:
- 18.23 ppg 5 20-plus point games including career-high 35 vs TXAM
- 4.9 rebs (64 tot) including his 1st career double-double with 11 vs ACU
- 38.9 3PT% (14-of-36) 82.7 FT% (67-of-81)
- 21 assists 17 blocked shots 20 steals
- Mark has scoring in double figures in 5 of his last 6
- ^ 26 at Texas A&M 10 vs Mizzou 15 vs Vandy 23 at Kentucky 13 at Alabama
- ^ Scored just nine points vs LSU but he lead the team with eight rebounds, five assists and two blocks

Battle Has Led the Team in Scoring a 12x ... 6x off the Bench and 6x as Starter

- Khalif Battle has started 10 games and he scored double figures in 8 of those starts
- · Overall he has led the Razorhacks in scoring 12 times

o roran, no nao roa uno nazorbaono in coor	9	
THE FIRST FOUR TIMES:	THE FIFTH TIME (vs Furman):	THE SIXTH TIME (vs Oklahoma)
^ Scored 21 points each time	^ Scored 25 points	^ Scored 13 points
^ Made five FG each time	^ Made seven FGs	^ Made two FGs
^ Made three 3-pointers each time	^ Made four 3-pointers	^ Made one 3-pointer
^ Made eight FT each time	^ Made seven FT	^ Made eight FT

- His seventh time to lead the team was in a loss at Ole Miss when he scored 11 points (2-of-9 FG, 6-of-7 FT) with two assists.
- He didn't lead the team in scoring vs Kentucky finishing with 11 with leading scorer having 12 but....
- ^ He had five rebounds and for the first time this season, played all 20 minutes of a half (2nd half)
- He didn't lead the team in scoring at Miss State finishing with 18 with leading scorer having 21 but.... ^ Scored an then SEC-best 18 points
- His 8th, 9th, 10th, 11th and 12th times to lead the team in scoring came in five straight games In fact, he scored 20-plus in all five to be the first Razorback since Mason Jones (2020) to accomplish the feat.
- ^ VERSUS MIZZOU: Scored a career-high 42 points (2nd-most by a Hog in an SEC game) ... Was 14-of-14 at the free throw line, had career-high 11 FG made, tied career-high with 6 3's made
- A VERSUS VANDY: Scored 36 points (T-8th-most by a Hog in an SEC game) ... Once again made 14 free throws
- ^ AT KENTUCKY: Scored 34 points, led the team with a season-high 8 rebounds and had career highs at 17-of-18 free throws
- **^ VERSUS LSU:** Scored 29 points, going 13-of-14 at the line, with a career-high three blocked shots.
- ^ AT ALABAMA: Scored 22 points, going 11-of-11 at the line, with a team-best seven rebounds.

Bank on Battle for Free Throws

- · Khalif Battle has played a role in Arkansas ranking among the NCAA leaders in both free throw attempts and makes.
- He has made at least eight free throws in a game 11 times and had double-digit attempts 9 times.
- ^ Battle has made 168 free throws to rank 2nd in the SEC 23rd in the NCAA.
- ^ Battle has gone to the line 194 times to rank 2nd in the SEC 43rd in the NCAA.
- IN THE LAST 6 GAMES ... is 78-of-84 (92.9%) from the line.

• 168 free throws made currently 9th on the school's single-season list

• 96 free throws made in SEC games 3rd on the school's single-season list • 88.9 FT% in SEC games 6th on the school's single-season list • 108 free throws att in SEC games 7th on the school's single-season list

- ^ His 17 free throw made at UK ties for the most by an SEC player this season (with teammate Tramon Mark)
- Battle ranks 5th in the SEC (58th in the NCAA) in FT% at 86.6%.
- Last season, Battle shot 89.9% from the line to rank 10th in the NCAA
- ^ He is an 85.3% (343-of-402) from the free throw line for his career.

Mitchell Over the Last 12

- Makhi Mitchell only scored one point in the loss to Tennessee and did not score in the loss to Vanderbilt.
- ^ However, in 10 of his last 12 games, Mitchell scored double digits including setting a career-high in points, then twice breaking that career-high in points with 19 at Mizzou, 21 at Miss State and 22 at Texas A&M) ... He also has 3 double-doubles (vs Kentucky, at Mizzou and at Miss State).
- OVER THE LAST 12 GAMES (including combined 1-point, 6-rebounds vs Tennessee and Vandy):
- ^ AVERAGING: 13.5 pts & 7.0 rebs (take out the UT and Vandy games ... he is averaging 16.1 ppg and 7.8 rebs over 10 games)
- ^ Shooting 81.8% from the line (54-66) with 20 blocked shots
- Mitchell shook off that 1-point game versus Tennessee with BACK-TO-BACK CAREER GAMES (at Miss State and at A&M)
- ^ Scored a then career-high 21 points at Miss State with nine rebounds.

TEAM MISCELLANEOUS STATS

RECORD BREAKDOWN		
At Bud Walton Arena	2023-24: 10-6	Muss Era: 71-15
On The Road	2023-24: 2-7	Muss Era: 18-31
Neutral Site	2023-24: 2-3	Muss Era: 21-12
White "Razorbacks" Uni	2023-24: 2-0	Muss Era: 21-1 *
White '94 "Razorbacks" Uni	2023-24: 3-1	Muss Era: 26-8!
White "Hog" Uni	2023-24: 2-1	Muss Era: 18-5
White "Arkansas" Uni	2023-24: 2-1>	Muss Era: 10-2 >
White "Hog A" Uni	2023-24: 0-3	Muss Era: 3-4
White "Slobbering Hog" Uni	2023-24: 1-1	Muss Era: 1-2
White Rd "Arkansas Razorbacks"	2023-24: 3-0	Muss Era: 3-0
Pink "Arkansas" Uni	2023-24: 0-0	Muss Era: 1-0
Cardinal "Arkansas" Uni	2023-24: 0-2	Muss Era: 10-17
Cardinal "Razorbacks" Uni	2023-24: 0-2	Muss Era: 2-5
Cardinal Camo "Arkansas" Uni	2023-24: 0-0	Muss Era: 4-0 ^^
Cardinal "Hog" Uni	2023-24: 1-1	Muss Era: 6-4 +
Cardinal "Arkansas Razorbacks" Uni	2023-24: 1-1	Muss Era: 2-2
Cardinal "Slobbering Hog" Uni	2023-24: 0-1	Muss Era: 1-2
Cardinal '94 "Razorbacks" Uni	2023-24: 0-2	Muss Era: 1-4 ~
Anthracite Uni	2023-24: 0-0	Muss Era: 1-2
* L at Vandy '23 ● ! L at Baylor '23		
^ home W vs Fordham & Ole N	Aiss '22-23 ● + hom	ne W vs Tenn '22

GENERAL

When ARK wins tip	2023-24: 11-11	Muss Era: 73-30
When OPP wins tip	2023-24: 4-5	Muss Era: 37-28
When ARK scores first	2023-24: 9-8	Muss Era: 64-24
When OPP scores first	2023-24: 6-8	Muss Era: 46-34

LEADS AND DEFICITS		
Leading at the half	2023-24: 14-3	Muss Era: 86-12
• 2023-24: home:	10-1 road: 2-1 ne	eutral 2-1
Trailing at the half	2023-24: 1-13	Muss Era: 21-42
• 2023-24: home:	1-4 road: 0-7 ne	utral 0-2
Tied at the half	2023-24: 0-0	Muss Era: 2-1
• 2023-24: home: (0-0 road: 0-0 ne	eutral 0-0
'23-24 W/ 5:00 left Lea	ading: 14-1 Trailin	g: 1-15 Tied: 0-0
		g: 10-49 Tied: 2-2
'23-24 W/ 2:00 left Lea	ading: 13-1 Trailin	g: 1-14 Tied: 1-1
• Muss Era Lea	ading: 99-6 Trailir	ng: 9-47 Tied: 2-5
GMS decided by 1-to-5 pts	2023-24: 5-4	Muss Era: 24-20
GMS decided by 6-to-10 pts	2023-24: 4-5	Muss Era: 27-18
GMS decided by 11 + pts	2023-24: 6-7	Muss Era: 59-20
Overtime games	2023-24: 1-1	Muss Era: 5-4
OFFENSE		
Scoring less than 70 points	2023-24: 1-8	Muss Era: 20-28
Scoring 70-79 points	2023-24: 4-5	Muss Era: 40-21

Scoring 80-89 points 2023-24: 5-2 Muss Era: 30-8 Scoring 90-99 points 2023-24: 4-0 Muss Era: 16-0 Scoring 100+ points 2023-24: 1-1 Muss Era: 4-1 1-2 Hogs in Double Figures 2023-24: 2-7 Muss Era: 6-19 3 Hoas in Double Figures 2023-24: 8-4 Muss Era: 46-24 4 Hogs in Double Figures 2023-24: 2-5 Muss Era: 40-13 5-7 Hogs in Double Figures **2023-24:** 3-0 Muss Era: 26-2 8+ Hogs in Double Figures **2023-24:** 0-0 Muss Era: 1-0 2023-24: 11-9 At least 1 Hog Scores 20+ Muss Era: 56-29 2+ Hogs Score 20+ 2023-24: 1-1 Muss Era: 20-10

SHOOTING PERCENTAGE		FG I	PCT	3FG	<u>PCT</u>
50% or Better	(Muss Era)	10-1	(38-3)	1-0	(8-1)
49.9% - 40%	(Muss Era)	2-9	(56-35)	6-1	(20-6)
39.9% - 30%	(Muss Era)	3-6	(16-19)	6-4	(37-20)
29.9% or Worse	(Muss Era)	0-0	(0-1)	2-11	(45-31)

REBOUNDING/TURNOVERS

Out-repounding opponent	2023-24: 12-2	MUSS Era: 69-11
Out-rebounded by opp.	2023-24: 3-14	Muss Era: 37-44
Rebounds are even	2023-24: 0-0	Muss Era: 4-3
Grabbing 10+ off reb	2023-24: 5-4	Muss Era: 55-28
Forcing 15+ turnovers	2023-24: 2-3	Muss Era: 53-23
Committing less than 15 TO	2023-24: 11-12	Muss Era: 81-33

BY MONTH

iii noveiiibei	2023-24: 5-3	MUSS Era: 26-4
In December	2023-24: 4-1	Muss Era: 24-6
In January	2023-24: 2-5	Muss Era: 20-2
In February	2023-24: 3-4	Muss Era: 23-15
In March	2023-24: 1-2	Muss Era: 17-11
In April	2023-24: 0-0	Muss Era: 0-0

20+ POIN	ER MI			-003	JIA	13
Player	19-20	20-21	21-22	22-23	23-24	Career
Battle	0	4	5 *	12 3 *	10	31 3
Brazile Davenport	0	1	0 6	2	0	9
Davis	-	1	1	2	0	4
Ellis	JC	JC	2	13	0	15
Graham Harris	O RS	0	0	1	0	1
Mark	-	2	1 *	3	9	15
Menifield	-	-	-	5	1	5
Mitchell	0	0	0	0	2	2
30+/40+ Player	19-20	20-21	21-22	22-23	23-24	Career
Battle	0/0	1/0	0/0 *	0/0	3/1	4/1
Ellis Mark	JC	JC 0/0	0/0 0/0 *	2/0 0/0	0/0 2/0	2/0 2/0
Menifield	-	-	-	0/0	1/0	1/0
1+/3+ THR	REE-POI	NTERS	MADE	IN A G	AME	
Player	19-20	20-21	21-22	22-23	23-24	Career
Battle	9/0	9/5	6/5 *	25/17	21/8	70/35
Blocker Brazile	-	-	10/0	5/3 *	2/0 13/1	2/0 28/4
Davenport	2/0	19/10	26/18	30/12	20/1	97/41
Davis .	-	2/0	11/1	22/6	9/2	44/9
Ellis	JC O/O	JC 0/0	21/6 1/0	26/10 0/0	12/2 0/0	59/18
Graham Lawson	0/0 1/0	4/0	0/0	6/0	6/0	1/0 17/0
Mark	-	13/0	3/0 *	24/1	18/4	58/5
Mitchell	0	0	7/0	1/0	0/0	8/0
Menifield Pinion	-	-	-	21/18 7/2	7/2 3/0	28/20
5+ REBOU	NDS IN	A GAM	E			
Player	19-20	20-21	21-22	22-23	23-24	Career
Battle Blocker	0	8	2 *	10	7	27 1
Brazile	-	-	16	6 *	14	36
Davenport	1	14	19	16	3	53
Davis	-	15	14	16	9	54
Ellis Graham	JC 6	JC 9	3 11	2 7	3 6	8 39
Harris	RS	8	3	14	1	26
Lawson	10	5	3	16	9	43
Mark Menifield	-	8	0 *	22 8	12 1	42 9
Mitchell	3	4	20	19	14	60
Pinion	-	-	-	1	0	1
		N A GA		22-22	22-24	Caroon
3+/5+ AS: Player Battle	19-20 1/0	N A GA 20-21 5/2	21-22 0/0 *	22-23 6/1	23-24 3/1	Career 15/1
Player Battle Blocker	19-20 1/0 -	20-21 5/2 -	21-22 0/0 * -	6/1 -	3/1 4/1	15/1 4/1
Player Battle Blocker Davenport	19-20	20-21 5/2 - 4/3	21-22 0/0 * - 2/0	6/1 - 8/3	3/1 4/1 4/0	15/1 4/1 17/6
Player Battle	19-20 1/0 -	20-21 5/2 -	21-22 0/0 * -	6/1 -	3/1 4/1	15/1 4/1 17/6
Player Battle Blocker Davenport Davis Ellis Graham	19-20 1/0 - 0/0 - JC 2/0	20-21 5/2 - 4/3 9/4 JC 0/0	21-22 0/0 * - 2/0 18/6 7/1 8/2	6/1 - 8/3 18/4 25/15 1/0	3/1 4/1 4/0 10/4 9/2 1/0	15/1 4/1 17/6 55/18 41/18 12/2
Player Battle Blocker Davenport Davis Ellis Graham Harris	19-20 1/0 - 0/0 - JC 2/0 RS	20-21 5/2 - 4/3 9/4 JC 0/0 0/0	21-22 0/0 * - 2/0 18/6 7/1 8/2 1/0	6/1 - 8/3 18/4 25/15 1/0 0/0	3/1 4/1 4/0 10/4 9/2 1/0 0/0	15/1 4/1 17/6 55/18 41/18 12/2 1/0
Player Battle Blocker Davenport Davis Ellis Graham Harris Lawson	19-20 1/0 - 0/0 - JC 2/0	20-21 5/2 - 4/3 9/4 JC 0/0 0/0 1/1	21-22 0/0 * - 2/0 18/6 7/1 8/2 1/0 0/0	6/1 - 8/3 18/4 25/15 1/0 0/0 2/0	3/1 4/1 4/0 10/4 9/2 1/0 0/0 1/0	15/1 4/1 17/6 55/18 41/18 12/2 1/0 10/3
Player Battle Blocker Davenport Davis Ellis Graham Harris Lawson Mark	19-20 1/0 - 0/0 - JC 2/0 RS	20-21 5/2 - 4/3 9/4 JC 0/0 0/0	21-22 0/0 * - 2/0 18/6 7/1 8/2 1/0	6/1 - 8/3 18/4 25/15 1/0 0/0	3/1 4/1 4/0 10/4 9/2 1/0 0/0	15/1 4/1 17/6 55/18 41/18 12/2 1/0 10/3 31/7
Player Battle Blocker Davenport Davis Ellis Graham Harris Lawson Mark Menifield Mitchell	19-20 1/0 - 0/0 - JC 2/0 RS 6/2 - -	20-21 5/2 - 4/3 9/4 JC 0/0 0/0 1/1 9/2 - 0	21-22 0/0 * - 2/0 18/6 7/1 8/2 1/0 0/0 4/0 * - 5/2	6/1 - 8/3 18/4 25/15 1/0 0/0 2/0 10/4 18/9 4/0	3/1 4/1 4/0 10/4 9/2 1/0 0/0 1/0 8/1 3/1 3/0	15/1 4/1 17/6 55/18 41/18 12/2 1/0 10/3 31/7 21/10 12/2
Player Battle Blocker Davenport Davis Ellis Graham Harris Lawson Mark Menifield Mitchell	19-20 1/0 - 0/0 - JC 2/0 RS 6/2 - - 0	20-21 5/2 - 4/3 9/4 JC 0/0 0/0 1/1 9/2 - 0	21-22 0/0 * - 2/0 18/6 7/1 8/2 1/0 0/0 4/0 * -	6/1 - 8/3 18/4 25/15 1/0 0/0 2/0 10/4 18/9	3/1 4/1 4/0 10/4 9/2 1/0 0/0 1/0 8/1 3/1	15/1 4/1 17/6 55/18 41/18 12/2 1/0 10/3 31/7 21/10
Player Battle Blocker Davenport Davis Ellis Graham Harris Lawson Mark Menifield Mitchell Pinion 3+ BLOCK	19-20 1/0 - 0/0 - JC 2/0 RS 6/2 - 0 - S IN A 6	20-21 5/2 - 4/3 9/4 JC 0/0 0/0 1/1 9/2 - 0 -	21-22 0/0 * - 2/0 18/6 7/1 8/2 1/0 0/0 4/0 * - 5/2 -	6/1 - 8/3 18/4 25/15 1/0 0/0 2/0 10/4 18/9 4/0 1/0	3/1 4/1 4/0 10/4 9/2 1/0 0/0 1/0 8/1 3/1 3/0 0/0	15/1 4/1 17/6 55/18 41/18 12/2 1/0 10/3 31/7 21/10 12/2 1/0
Player Battle Blocker Davenport Davis Ellis Graham Harris Lawson Mark Menifield Mitchell Pinion 3 * BLOCK Player	19-20 1/0 - 0/0 - JC 2/0 RS 6/2 - 0 0 19-20	20-21 5/2 - 4/3 9/4 JC 0/0 0/0 1/1 9/2 - 0 -	21-22 0/0 * - 2/0 18/6 7/1 8/2 1/0 0/0 4/0 * - 5/2	6/1 - 8/3 18/4 25/15 1/0 0/0 2/0 10/4 18/9 4/0	3/1 4/1 4/0 10/4 9/2 1/0 0/0 1/0 8/1 3/1 3/0 0/0	15/1 4/1 17/6 55/18 41/18 12/2 1/0 10/3 31/7 21/10 12/2 1/0
Player Battle Battle Davenport Davis Ellis Graham Harris Lawson Mark Menifield Mitchell Pinion 3+ BLOCK Player Brazile Blocker	19-20 1/0 0/0 - JC 2/0 RS 6/2 - 0 - 0 - 19-20	20-21 5/2 - 4/3 9/4 JC 0/0 0/0 1/1 9/2 - 0 - 20-21 -	21-22 0/0 * - 2/0 18/6 7/1 8/2 1/0 0/0 4/0 * - 5/2 - 21-22 5 * -	6/1 - 8/3 18/4 25/15 1/0 0/0 2/0 10/4 18/9 4/0 1/0	3/1 4/1 4/0 10/4 9/2 1/0 0/0 1/0 8/1 3/1 3/0 0/0 23-24 3	15/1 4/1 17/6 55/18 41/18 12/2 1/0 10/3 31/7 21/10 12/2 1/0 Career 9
Player Battle Battle Blocker Davenport Davis Ellis Graham Harris Lawson Mark Menifield Mitchell Pinion 3 * BLOCK Player Brazile Blocker Graham	19-20 1/0 - 0/0 - JC 2/0 RS 6/2 - 0 - 0 - 19-20	20-21 5/2 - 4/3 9/4 JC 0/0 0/0 1/1 9/2 - 0 - 20-21 - 4	21-22 0/0 * - 2/0 18/6 7/1 8/2 1/0 0/0 4/0 * - 5/2 - 21-22 5 * - 2	6/1 - 8/3 18/4 25/15 1/0 0/0 2/0 10/4 18/9 4/0 1/0	3/1 4/1 4/0 10/4 9/2 1/0 0/0 1/0 8/1 3/1 3/0 0/0 23-24 3 1	15/1 4/1 17/6 55/18 41/18 12/2 1/0 10/3 31/7 21/10 12/2 1/0 Career 9 1
Player Battle Battle Davenport Davis Ellis Graham Harris Lawson Mark Menifield Mitchell Pinion 3+ BLOCK Player Brazile Blocker Graham Lawson Mark	19-20 1/0 - 0/0 - JC 2/0 RS 6/2 - 0 0 - 19-20 - 2 0	20-21 5/2 - 4/3 9/4 JC 0/0 0/0 1/1 9/2 0 - 20-21 - 4 0 0	21-22 0/0 * - 2/0 18/6 7/1 8/2 1/0 0/0 4/0 * - 5/2 - 21-22 5 * - 2 1 0 *	6/1 - 8/3 18/4 25/15 1/0 0/0 10/4 18/9 4/0 1/0 22-23 1 - 1 3 0	3/1 4/1 4/0 10/4 9/2 1/0 0/0 1/0 8/1 3/1 3/0 0/0 23-24 3 1 1 3 3	15/1 4/1 17/6 55/18 41/18 12/2 1/0 10/3 31/7 21/10 12/2 1/0 Career 9 1 10 7
Player Battle Blocker Davenport Davis Ellis Graham Harris Lawson Mark Menifield Mitchell Pinion 3+ BLOCK Player Brazile Brazile Graham Lawson Mark Mitchell Mitchell Mitchell Mitchell Mitchell Mitchell Mitchell	19-20 1/0 - 0/0 - JC 2/0 RS 6/2 0 - 19-20 - 19-20 - 2 0	20-21 5/2 - 4/3 9/4 JC 0/0 1/1 9/2 - 0 - 20-21 - 4	21-22 0/0 * - 2/0 18/6 7/1 8/2 1/0 0/0 4/0 * - 5/2 - 21-22 5 * - 2 1	6/1 -8/3 18/4 25/15 1/0 0/0 2/0 10/4 18/9 4/0 1/0 22-23 1 - 1 3 0 6	3/1 4/1 4/0 10/4 9/2 1/0 0/0 1/0 8/1 3/1 3/0 0/0 23-24 3 1 1 3 3 8	15/1 4/1 17/6 55/18 41/18 12/2 1/0 10/3 31/7 21/10 12/2 1/0 Career 9 1 10 7 7
Player Battle Blocker Davenport Davis Ellis Graham Harris Lawson Mark Menifield Mitchell Pinion 3+ BLOCK Player Brazile Blocker Graham Lawson Mark Mitchell Pinion	19-20 1/0 - 0/0 - JC 2/0 RS 6/2 0 - 19-20 - 2 0 - 2 0 2 0 0	20-21 5/2 - 4/3 9/4 JC 0/0 0/0 1/1 9/2 - 0 - 20-21 - 4 0 0 0	21-22 0/0 * - 2/0 18/6 7/1 8/2 1/0 0/0 4/0 * - 5/2 - 21-22 5 * - 2 1 0 *	6/1 - 8/3 18/4 25/15 1/0 0/0 10/4 18/9 4/0 1/0 22-23 1 - 1 3 0	3/1 4/1 4/0 10/4 9/2 1/0 0/0 1/0 8/1 3/1 3/0 0/0 23-24 3 1 1 3 3	15/1 4/1 17/6 55/18 41/18 12/2 1/0 10/3 31/7 21/10 12/2 1/0 Career 9 1 10 7
Player Battle Blocker Davenport Davis Ellis Graham Harris Lawson Mark Menifield Mitchell Pinion 3+ BLOCK Player Brazile Blocker Graham Lawson Mark Mitchell Pinion 3+ STEAL	19-20 1/0 - 0/0 - JC 2/0 RS 6/2 - 0 0 - 19-20 - 2 0	20-21 5/2 - 4/3 9/4 JC 0/0 0/0 1/1 9/2 - 0 - 20-21 - 4 0 0	21-22 0/0 * - 2/0 18/6 7/1 8/2 1/0 0/0 4/0 * - 5/2 - 21-22 5 * - 2 1 0 *	6/1 -8/3 18/4 25/15 1/0 0/0 2/0 10/4 18/9 4/0 1/0 22-23 1 - 1 3 0 6	3/1 4/1 4/0 10/4 9/2 1/0 0/0 1/0 8/1 3/1 3/0 0/0 23-24 3 1 1 3 3 8	15/1 4/1 17/6 55/18 41/18 12/2 1/0 10/3 31/7 21/10 12/2 1/0 Career 9 1 10 7 13 20 1
Player Battle Battle Blocker Davenport Davis Ellis Graham Harris Lawson Mark Menifield Mitchell Pinion 3+ BLOCK Player Brazile Blocker Graham Lawson Mark Mitchell Pinion 3+ STEAL Player Battle	19-20 1/0 - 0/0 - JC 2/0 RS 6/2 0 19-20 - 2 0 - 5 IN A G 19-20 0 - 5 IN A G 19-20 0 - 0 - 0 - 0 - 0 - 0 - 0 - 0 - 0 -	20-21 5/2 - 4/3 9/4 JC 0/0 0/0 1/1 9/2 - 0 - 20-21 - 4 0 0 0 - - - - - - - - - - - - -	21-22 0/0 * - 2/0 18/6 7/1 8/2 1/0 0/0 4/0 * - 5/2 2 1 0 * 6 - 21-22 0 *	6/1 -8/3 18/4 25/15 1/0 0/0 2/0 10/4 18/9 4/0 1/0 22-23 1 - 1 3 0 6 0	3/1 4/10 10/4 9/2 1/0 0/0 1/0 8/1 3/1 3/0 0/0 23-24 3 1 1 3 8 1	15/1 4/1 17/6 55/18 41/18 12/2 1/0 10/3 31/7 21/10 12/2 1/0 Career 9 1 10 7 7 13 20 1
Player Battle Blocker Davenport Davis Ellis Graham Harris Lawson Mark Menifield Mitchell Pinion 3+ BLOCK Player Brazile Blocker Graham Lawson Mark Mitchell Pinion 3+ STEAL Player Blattle Blocker	19-20 1/0 - 0/0 - JC 2/0 RS 6/2 - 0 - 19-20 2 0 0 - 19-20 - 0 - 0 - 0 - 0 - 0 - 0 - 0 - 0 - 0	20-21 5/2 - 4/3 9/4 JC 0/0 0/0 1/1 9/2 - 0 - 20-21 - 4 0 0 0 0	21-22 0/0 * - 2/0 18/6 7/1 8/2 1/0 0/0 4/0 * - 5/2 - 21-22 5 * - 21-22 0 * 6 -	6/1 8/3 18/4 25/15 1/0 0/0 2/0 10/4 18/9 4/0 1/0 22-23 1 3 0 6 0	3/1 4/10 10/4 9/2 1/0 0/0 1/0 8/1 3/1 3/0 0/0 23-24 3 1 1 3 3 8 1	15/1 4/1 17/6 55/18 41/18 12/2 1/0 10/3 331/7 21/10 12/2 1/0 7 1 1 3 20 1
Player Battle Blocker Davenport Davis Ellis Graham Harris Lawson Mark Menifield Mitchell Pinion 3+ BLOCK Brazile Blocker Graham Lawson Mark Mitchell Pinion 3+ STEAL Player Battle Blocker Davenport	19-20 1/0 - 0/0 - JC 2/0 RS 6/2 0 19-20 - 2 0 - 5 IN A G 19-20 0 - 5 IN A G 19-20 0 - 0 - 0 - 0 - 0 - 0 - 0 - 0 - 0 -	20-21 5/2 - 4/3 9/4 JC 0/0 0/0 1/1 9/2 - 0 - 20-21 - 4 0 0 0 - - - - - - - - - - - - -	21-22 0/0 * - 2/0 18/6 7/1 8/2 1/0 0/0 4/0 * - 5/2 2 1 0 * 6 - 21-22 0 *	6/1 -8/3 18/4 25/15 1/0 0/0 2/0 10/4 18/9 4/0 1/0 22-23 1 - 1 3 0 6 0	3/1 4/10 10/4 9/2 1/0 0/0 1/0 8/1 3/1 3/0 0/0 23-24 3 1 1 3 8 1	15/1 4/1 17/6 55/18 41/18 12/2 1/0 10/3 31/7 21/10 12/2 1/0 Career 9 1 10 7 7 13 20 1
Player Battle Blocker Davenport Davis Ellis Graham Harris Lawson Mark Menifield Mitchell Pinion 3+ BLOCK Player Brazile Blocker Graham Lawson Mark Mitchell Pinion 3+ STEAL Player Battle Blocker Davenport Davis Ellis	19-20 1/0 - 0/0 - JC 2/0 RS 6/2 - 0 - 19-20 - 2 0 - 19-20 0 - 5 IN A G 19-20 0 - JC	20-21 5/2 - 4/3 9/4 JC 0/0 0/0 0/0 1/1 9/2 - 0 - 20-21 - 4 0 0 0 - 20-21 - 20-21 - 20-21 - 20-21 - 3 JC 3 JC 4 4 4 5 5 6 7 8 9 9 9 9 9 9 9 9 9 9 9 9 9	21-22 0/0 * - 2/0 18/6 7/1 8/2 1/0 0/0 4/0 * - 5/2 - 21-22 0 * 6 - 21-22 0 * 1 3 0	6/1 8/3 18/4 25/15 1/0 0/0 10/4 18/9 4/0 22-23 1 1 3 0 6 0 22-23 2 0 5 3	3/1 4/1 4/1 4/0 10/4 9/2 1/0 0/0 0/0 1/0 3/1 3/1 3/0 3/0 3/0 3 1 1 1 3 3 3 8 1 1 2 3-24 1 2 2 3-24 1 2 2 0 0 0 0 0 0 0 0 0 0 0 0 0 0 0 0 0	15/1 4/1 17/6 55/18 41/18 1/2/2 1/0 10/3 31/7 21/10 10/2 1/0 7 7 13 2 2 3 2 3 12 2 5
Player Battle Blocker Davenport Davis Ellis Graham Harris Lawson Mark Menifield Mitchell Pinion 3 * BLOCK Blocker Graham Lawson Mark Mitchell Pinion 3 * STEAL Player Battle Blocker Davenport Davis Ellis Graham	19-20 1/0 - 0/0 - JC 2/0 RS 6/2 0 - 19-20 - 2 0 - 0 - 19-20 - 0 - JC 19-20 - JC 19-20 - JC 19-20 - JC 19-20 - JC 1	20-21 5/2 - 4/3 9/4 JC 0/0 0/0 1/1 9/2 - 0 - 20-21 - 4 0 0 0 0 - 20-21 -	21-22 0/0 * - 2/0 18/6 7/1 8/2 1/0 0/0 4/0 * - 5/2 - 2 1 0 * 6 - 21-22 0 * - 1 3 0 2	6/1 -8/3 18/4 25/15 1/0 0/0 2/0 10/4 18/9 4/0 	3/1 4/10 10/4 9/2 1/0 0/0 0/0 1/0 3/1 3/1 1 1 1 2 23-24 1 2 0 1 1	15/1 4/1 17/6 55/184 41/184 11/8 11/8 11/8 11/8 11/8 11/
Player Battle Blocker Davenport Davis Ellis Graham Harris Lawson Mark Menifield Mitchell Pinion 3+ BLOCK Player Brazile Blocker Graham Lawson Mark Mitchell Pinion 3+ STEAL Player Blocker Davenport Davenport Davis Ellis Graham Harris	19-20 1/0 - 0/0 - JC 2/0 RS 6/2 - 0 - 19-20 - 2 0 - 19-20 0 - 5 IN A G 19-20 0 - JC	20-21 5/2 - 4/3 9/4 JC 0/0 0/0 0/0 1/1 9/2 - 0 - 20-21 - 4 0 0 0 - 20-21 - 20-21 - 20-21 - 20-21 - 3 JC 3 JC 4 4 4 5 5 6 7 8 9 9 9 9 9 9 9 9 9 9 9 9 9	21-22 0/0 * - 2/0 18/6 7/1 8/2 1/0 0/0 4/0 * - 5/2 - 21-22 0 * 6 - 21-22 0 * 1 3 0	6/1 8/3 18/4 25/15 1/0 0/0 10/4 18/9 4/0 22-23 1 1 3 0 6 0 22-23 2 0 5 3	3/1 4/1 4/1 4/0 10/4 9/2 1/0 0/0 0/0 1/0 3/1 3/1 3/0 3/0 3/0 3 1 1 1 3 3 3 8 1 1 2 3-24 1 2 2 3-24 1 2 2 0 0 0 0 0 0 0 0 0 0 0 0 0 0 0 0 0	15/1 4/1 17/6 55/18 41/18 1/2/2 1/0 10/3 31/7 21/10 10 7 7 13 2 0 1 1 Career 3 2 3 1 2 2 3
Player Battle Blocker Davenport Davis Ellis Graham Harris Lawson Mark Menifield Mitchell Pinion 3 * BLOCK Player Brazile Blocker Graham Lawson Mark Mitchell Pinion 3 * STEAL Player Battle Blocker Davenport Davis Ellis Graham Harris Lawson Mark	19-20 1/0 - 0/0 - JC 2/0 RS 6/2 0 - 19-20 - 2 0 - 0 - 19-20 - 0 - JC 19-20 - 0 - 19-20 - 0 - 0 - 19-20 - 0 - 0 - 0 - 0 - JC 1 RS 0 -	20-21 5/2 - 4/3 9/4 JC 0/0 0/0 1/1 9/2 - 0 - 20-21 - 4 0 0 0 0 - 20-21 - 20-21 - 20-21 - 4 0 0 0 0 0 0 0 0 0 0 0 1/1 1/1	21-22 0/0 * - 2/0 18/6 7/1 8/2 1/0 0/0 4/0 * - 5/2 - 2 1 0 * 6 - 21-22 0 * - 1 3 0 2 0 1 1 1 1 1 1 1 1 1 1 1 1 1	6/1 -8/3 18/4 25/15 1/0 0/0 2/0 10/4 18/9 4/0 1/0 22-23 1 - 1 3 0 6 0 22-23 2 - 0 5 3 0 0 1 1 3	3/1 4/10 10/4 9/2 1/0 0/0 0/0 0/0 1/0 3/1 3/1 3/1 3/1 3/1 3/1 3/1 3/1 3/1 3/1	15/1 4/1 17/6 55/184 41/1 17/6 55/184 41/184 11/182 1/0 10/3 31/7 21/10 10/2 1/0 7 13 20 1 Career 3 2 3 12 5 4 1 1 14
Player Battle Blocker Davenport Davis Ellis Graham Harris Lawson Mark Menifield Mitchell Pinion 3+ BLOCK Player Brazile Blocker Graham Lawson Mark Mitchell Pinion 3+ STEAL Blocker Davenport Davis Ellis Graham Harris Lawson Mark Menifield	19-20 1/0 - 0/0 - JC 2/0 RS 6/2 - 0 - 19-20 - 2 0 0 - 5 IN A G 19-20 0 JC 19-20 0 - IP-20 0 - IP-2	20-21 5/2 - 4/3 9/4 JC 0/0 0/0 1/1 9/2 - 0 - 20-21 - 4 0 0 0 - 20-21 - 20-21 - 20-21 - 3 JC 0 0 0 0 0 0 0 0 0 0 0 0 0	21-22 0/0 * - 2/0 18/6 7/1 8/2 1/0 0/0 4/0 * - 5/2 - 21-22 0 * 6 - 21-22 0 * - 1 3 0 2 0 0	6/1 8/3 18/4 25/15 1/0 0/0 10/4 18/9 4/0 1/0 22-23 1 1 3 0 6 0 22-23 2 - 0 5 3 0 0	3/1 4/1 4/1 4/0 10/4 9/2 1/0 0/0 0/0 1/0 3/1 3/1 1 1 3 3 3 3 8 1 1 2 23-24 1 2 0 0 0 0 0 0 0 0 0 0 0 0 0 0 0 0 0 0	15/1 4/1 17/6 55/18 41/18 17/6 55/18 41/18 17/6 17/6 17/6 17/6 17/6 18 18 19 19 10 10 10 10 10 10 10 10 10 10 10 10 10
Player Battle Blocker Davenport Davis Ellis Graham Harris Lawson Mark Menifield Mitchell Pinion 3+ BLOCK Player Brazile Blocker Graham Lawson Mark Mitchell Pinion 3+ STEAL Player Battle Blocker Davenport Davis Ellis Graham Harris Lawson Mark Mitchell Mitchell Mitchell Mitchell	19-20 1/0 - 0/0 - JC 2/0 RS 6/2 - 0 - 19-20 - 2 0 - 0 - 19-20 0 - JC 19-20 0 - JC 18S 0 JC 1	20-21 5/2 - 4/3 9/4 JC 0/0 0/0 1/1 9/2 - 0 - 20-21 - 4 0 0 0 - 20-21 0 - 20-21 0 0 0 0 0 0 0 0 0 0 0 0 0	21-22 0/0 * - 2/0 18/6 7/1 8/2 1/0 0/0 4/0 * - 5/2 - 2 21-22 5 * - 2 21-22 0 * 6 - 1 3 0 2 1 0 0 0 0 0 0 0 0 0 0 0 0 0	6/1 -8/3 18/4 25/15 1/0 0/0 2/0 10/4 18/9 4/0 1/0 22-23 1 - 1 3 0 6 0 22-23 - 0 5 3 0 0 1 3 0 1 0 1 1 1 1 1 1 1 1 1 1 1 1 1	3/1 4/10 4/10 10/4 9/2 1/0 0/0 0/0 1/0 3/1 3/1 3/1 3/1 3/1 3/1 3/1 3/1 3/1 3/1	15/1 4/1 17/6 55/184 41/1 17/6 55/184 41/184 11/182 1/0 10/3 31/7 21/10 10/2 1/0 7 13 20 1 Career 3 2 3 12 5 4 1 1 14
Player Battle Blocker Davenport Davis Ellis Graham Harris Lawson Mark Menifield Mitchell Pinion 3 * BLOCK Player Brazile Blocker Graham Lawson Mark Mitchell Pinion 3 * STEAL Player Brazile Blocker Graham Lawson Mark Mitchell Pinion 3 * STEAL Ellis Graham Harris Lawson Mark Menifield Mitchell Dunks Player	19-20 1/0 - 0/0 - JC 2/0 RS 6/2 - 0 - 19-20 - 2 0 - 0 - 19-20 - 0 - 19-20 - 0 - 0 - 19-20 - 0 - 0 - 19-20 - 0 - 0 - 0 - 0 - 0 - 0 - 0 - 0 - 0	20-21 5/2 - 4/3 9/4 JC 0/0 0/0 1/1 9/2 - 0 - 20-21 - 4 0 0 0 0 - 20-21 0 - 20-21 0 - 20-21 0 - 20-21 0 0 0 0 0 0 0 0 0 0 0 0 0	21-22 0/0 * - 2/0 18/6 7/1 8/2 1/0 0/0 4/0 * - 5/2 - 2 1 0 * 6 - 2 1 0 * 6 - 2 1 0 * 0 * 1 0 * 1 0 * 1 0 * 1 0 * 1 1 0 * 1 1 0 * 1 1 1 1 1 1 1 1 1 1 1 1 1	6/1 -8/3 18/4 25/15 1/0 0/0 2/0 10/4 18/9 4/0 	3/1 4/10 4/10 10/4 9/2 1/0 0/0 0/0 1/0 3/1 3/1 3/1 3/1 3/1 3/1 3/1 3/1 3/1 3/1	15/1 4/1 17/6 55/184 41/18 11/6 55/184 41/18 11/2 1/0 10/3 31/7 21/10 10 7 13 20 1 10 Career 3 2 2 3 11 14 11 14 3 6
Player Battle Blocker Davenport Davis Ellis Graham Harris Lawson Mark Menifield Mitchell Pinion 3+ BLOCK Player Brazile Blocker Graham Lawson Mark Mitchell Pinion 3+ STEAL Player Battle Blocker Davis Ellis Graham Harris Lawson Mark Menifield Mitchell DUNKS Player Battle	19-20 1/0 - 0/0 - JC 2/0 RS 6/2 0 - 19-20 - 2 0 - 0 - 19-20 0 - JC 18S 0 - JC 19-20 0 - NA	20-21 5/2 - 4/3 9/4 JC 0/0 0/0 1/1 9/2 - 0 - 20-21 - 4 0 0 0 - 20-21 - 20-21 - 20-21 - 3 JC 0 0 0 0 0 0 0 0 0 0 0 0 0	21-22 0/0 * - 2/0 18/6 7/1 8/2 1/0 0/0 4/0 * - 5/2 - 2 1 0 * 6 - 21-22 0 * - 1 3 0 0 1 1 1 1 1 1 1 1 1 1 1 1 1	6/1 -8/3 18/4 25/15 1/0 0/0 10/4 18/9 4/0 1/0 22-23 1 - 1 3 0 6 0 22-23 2 - 0 5 3 0 0 1 3 4 4 4 6 7 8 9 1 1 1 1 1 1 1 1 1 1 1 1 1	3/1 4/1 4/10 10/4 9/2 1/0 0/0 1/0 3/1 3/1 3/1 3/1 3/1 3/1 3/1 3/1 1 1 2 2 3-24 1 2 0 0 0 0 0 0 0 0 0 0 0 0 0 0 0 0 0 0	15/1 4/1 17/6 55/18 41/18 11/6 55/18 41/18 11/8 11/8 11/8 11/8 11/8 11/8
Player Battle Blocker Davenport Davis Ellis Graham Harris Lawson Mark Menifield Mitchell Pinion 3+ BLOCK Player Brazile Blocker Graham Lawson Mark Mitchell Pinion 3+ STEAL Player Battle Blocker Davenport Davis Ellis Graham Harris Lawson Mark Mitchell Blocker Davenport Davis Ellis Brazile Blocker Davenport Davis Ellis Blocker Davis Ellis Brazile Blocker Davenport Davis Ellis Blocker Davenport Davis Ellis Blocker Battle Blocker	19-20 1/0 - 0/0 - JC 2/0 RS 6/2 - 0 - 19-20 - 2 0 - 0 - 19-20 - 0 - 19-20 - 0 - 0 - 19-20 - 0 - 0 - 19-20 - 0 - 0 - 0 - 0 - 0 - 0 - 0 - 0 - 0	20-21 5/2 - 4/3 9/4 JC 0/0 0/0 1/1 9/2 - 0 - 20-21 - 4 0 0 0 0 - 20-21 0 - 20-21 0 - 20-21 0 - 20-21 0 0 0 0 0 0 0 0 0 0 0 0 0	21-22 0/0 * - 2/0 18/6 7/1 8/2 1/0 0/0 4/0 * - 5/2 - 2 1 0 * 6 - 2 1 0 * 0 0 1 1 2 1 0 1 0 1 0 1 0 1 0 1 0 1 0 1 0 1 0 1 0 1 0 1 0 1 0 1 1 0 1 1 1 1 1 1 1 1 1 1 1 1 1	6/1 -8/3 18/4 25/15 1/0 0/0 10/4 18/9 4/0 	3/1 4/1 4/10 10/4 9/2 1/0 0/0 1/0 3/1 3/1 3/0 0/0 23-24 1 1 2 2 1 0 0 6 0	15/1 4/1 17/6 55/184 41/18 11/6 55/184 41/18 11/6 10/3 10/3 31/7 21/100 Career 9 1 10 7 13 20 1 10 Career 3 2 2 3 11 14 3 6 Career
Player Battle Blocker Davenport Davis Ellis Graham Harris Lawson Mark Menifield Mitchell Pinion 3 * BLOCK Player Brazile Blocker Graham Lawson Mark Mitchell Pinion 3 * STEAL Player Brazile Blocker Craham Lawson Mark Mitchell Pinion 3 * STEAL Player Battle Blocker Davis Ellis Graham Harris Lawson Mark Menifield Mitchell DUNKS Player Battle Blocker Brazile	19-20 1/0 - 0/0 - JC 2/0 RS 6/2 - 0 - 19-20 - 2 0 - 0 - 19-20 0 - 1 RS 0 - 0 - 19-20 NA -	20-21 5/2 - 4/3 9/4 JC 0/0 0/0 1/1 9/2 - 0 - 20-21 - 4 0 0 0 - 20-21 - 20-21 0 0 0 0 0 0 0 0 0 0 0 0 0	21-22 0/0 * - 2/0 18/6 7/1 8/2 1/0 0/0 4/0 * - 5/2 - 2 1 0 * 6 - 2 1 0 * 6 - 2 1 0 * 0 * 1 0 * 1 0 * 1 0 * 1 0 * 1 1 0 * 1 1 0 * 1 1 1 1 1 1 1 1 1 1 1 1 1	6/1 -8/3 18/4 25/15 1/0 0/0 2/0 10/4 18/9 4/0 	3/1 4/1 4/10 10/4 9/2 1/0 0/0 1/0 3/1 3/1 3/1 3/1 3/1 3/1 3/1 3/1 1 1 2 2 3-24 1 2 0 0 0 0 0 0 0 0 0 0 0 0 0 0 0 0 0 0	15/1 4/1 17/6 55/18 41/18 11/6 55/18 41/18 11/8 11/8 11/8 11/8 11/8 11/8
Player Battle Blocker Davenport Davis Ellis Graham Harris Lawson Mark Menifield Mitchell Pinion 3+ BLOCK Player Brazile Blocker Graham Lawson Mark Mitchell Pinion 3+ STEAL Player Battle Blocker Davenport Davis Ellis Graham Harris Lawson Mark Mitchell Blocker Davenport Davis Ellis Brazile Bocker Davenport Davis Ellis DUNKS Player Battle Blocker Brazile Davenport Davenport Davenport Davenport	19-20 1/0 - 0/0 - JC 2/0 RS 6/2 - 0 - 19-20 - 2 0 - 0 - 19-20 - 1 RS 0 - 0 - 19-20 NA - NA -	20-21 5/2 - 4/3 9/4 JC 0/0 0/0 1/1 9/2 - 0 - 20-21 - 4 0 0 0 - 20-21 - 20-21 0 0 0 0 0 0 0 0 0 0 0 0 0	21-22 0/0 * - 2/0 18/6 7/1 8/2 1/0 0/0 4/0 * - 5/2 - 2 1 0 * 6 - 2 21-22 0 * - 1 3 0 0 1 2 0 1 1 1 1 1 1 1 1 1 1 1 1 1	6/1 -8/3 18/4 25/15 1/0 0/0 10/4 18/9 4/0 	3/1 4/1 4/10 10/4 9/2 1/0 0/0 0/0 1/0 3/1 3/1 1 1 3 3 3 3 3 8 1 1 2 2 1 0 0 0 0 0 0 0 0 0 0 0 0 0 0 0	15/1 4/1 17/6 55/184 41/18 17/6 55/184 41/18 12/2 1/0 10/3 31/7 21/100 Career 9 1 10 7 13 20 1 10 Career 3 2 2 3 11 5 4 1 14 3 6 Career 1 5 38 0 17
Player Battle Blocker Davenport Davis Ellis Graham Harris Lawson Mark Menifield Mitchell Pinion 3+ BLOCK Player Brazile Blocker Graham Lawson Mark Mitchell Pinion 3+ STFAL Player Battle Blocker Davenport Davis Ellis Graham Harris Lawson Mark Mitchell Dink Dunk Blocker Davenport Davis Ellis Blocker Davenport Davis Ellis Dunk Blocker Battle Blocker Battle Blocker Battle Blocker Blocker Battle Blocker Blocker Battle Blocker Blocker Battle Blocker Blocker Battle Blocker Blo	19-20 1/0 - 0/0 - JC 2/0 RS 6/2 0 19-20 - 2 0 - 19-20 0 - 19-20 0 - 19-20 NA NA JC	20-21 5/2 - 4/3 9/4 JC 0/0 0/0 0/0 1/1 9/2 - - 20-21 - 4 0 0 0 0 - 20-21 0 - 20-21 0 - 20-21 0 0 0 0 0 0 0 0 0 0 0 0 0	21-22 0/0 * - 2/0 18/6 7/1 8/2 1/0 0/0 4/0 * - 5/2 - 2 1 0 * 6 - 2 1 0 * 6 - 2 1 0 * 6 - 2 1 0 * 0 * 1 0 * 1 0 * 1 0 * 1 0 * 1 1 0 * 1 1 0 * 1 1 1 1 1 1 1 1 1 1 1 1 1	6/1 -8/3 -18/4 -25/15 -1/0 -1/0 -1/0 -1/0 -1/0 -1/0 -1/0 -1/0	3/1 4/10 10/4 9/2 1/0 0/0 0/0 1/0 3/1 3/1 3/0 0/0 23-24 1 2 0 0 1 0 0 0 0 0 23-24 1 0 0 0 0 0 0 0 0 0 0 0 0 0 0 0 0 0 0	15/1 4/1 17/6 55/18 41/18 11/6 55/18 41/18 11/6 11/6 11/6 11/6 11/6 11/6 11/6
Player Battle Blocker Davenport Davis Ellis Graham Harris Lawson Mark Menifield Mitchell Pinion 3+ BLOCK Player Brazile Blocker Graham Lawson Mark Mitchell Pinion 3+ STEAL Player Battle Blocker Davenport Davis Ellis Graham Harris Lawson Mark Mitchell Pinion 3+ STEAL Player Battle Blocker Davenport Davis Ellis Graham Battle Blocker Brazile Davenport Davis Ellis Graham Blocker	19-20 1/0 - 0/0 - 2/0 RS 6/2 - 0 19-20 - 2 0 - 19-20 0 - JC 19-20 0 - U 19-20 NA - U NA - NA - NA - NA	20-21 5/2 - 4/3 9/4 JC 0/0 0/0 0/0 1/1 9/2 - 0 4 0 0 0 4 0 0 0	21-22 0/0 * - 2/0 18/6 7/1 8/2 1/0 0/0 4/0 * - 5/2 - 2 21-22 5 * - 2 1 0 * 6 - 21-22 0 * - 1 3 0 0 1 1 2 1/0 2 1/0 2 1/0 2 1/0 2 1/0 2 1/0 2 1/0 1/0 1/0 1/0 1/0 1/0 1/0 1/0	6/1 -8/3 -18/4 -25/15 -1/0 0/0 2/0 10/4 -18/9 4/0 -1/0	3/1 4/1 4/1 4/1 10/4 9/2 1/0 0/0 0/0 1/0 8/1 3/1 3 3 3 1 1 1 2 3 23-24 1 2 0 0 0 0 0 0 0 0 0 0 0 0 0 0 0 0 0 0	15/1 4/1 17/6 55/184 41/18 11/6 55/184 41/18 12/2 1/0 10/3 31/7 21/100 Career 9 1 10 7 13 20 1 1 10 10 13 20 1 11 14 3 6 15 38 0 17 1 13 32 17 1 13 32 31 17 11 18 33 34 35 38 36 38 38 30 31 32 38 38 38 38 38 38 38 38 38 38 38 38 38
Player Battle Blocker Davenport Davis Ellis Graham Harris Lawson Mark Menifield Mitchell Pinion 3+ BLOCK Player Brazile Blocker Graham Lawson Mark Mitchell Pinion 3+ STEAL Player Battle Blocker Davenport Davis Ellis Graham Harris Lawson Mark Menifield Mitchell DUNKS Player Battle Blocker Davenport Davis Ellis Graham Harris Lawson Mark Menifield Mitchell DUNKS Player Battle Blocker Brazile Davenport Davis Ellis Graham Harris Lawson Blocker Brazile Davenport Davis Ellis Graham Harris Lawson	19-20 1/0 - 0/0 - JC 2/0 RS 6/2 0 19-20 - 2 0 - 19-20 0 - 19-20 0 - 19-20 NA NA JC	20-21 5/2 - 4/3 9/4 JC 0/0 1/1 9/2 - 0 - 20-21 - 4 0 0 - 20-21 0 - 20-21 0 1 0 - 20-21 0 - 20-21 0 0 - 20-21 0 - 20-21 0 - 20-21 0 - 20-21 0 - 20-21 0 0 - 20-21 0 - 20-21 0 0 - 20-21 0 0 - 20-21 0 0 - 20-21 0 0 0 - 20-21 0 0 0 0 0 0 0 0 0 0 0 0 0	21-22 0/0 * - 2/0 18/6 7/1 8/2 1/0 0/0 4/0 * - 5/2 - 2 1 0 * - 2 21-22 0 * - 1 3 0 0 0 1 * - 2 21-22 NA * - NA * NA NA NA NA NA NA	6/1 -8/3 18/4 25/15 1/0 0/0 2/0 10/4 18/9 4/0	3/1 4/10 10/4 9/2 1/0 0/0 0/0 1/0 3/1 3/1 3/0 0/0 23-24 1 1 2 0 0 1 5 6 0 0 2 2 1 1 5 6 0 0 8 1 1 2 0 0 0 0 0 0 0 0 0 0 0 0 0 0 0 0 0	4/1 17/6 55/18 41/
Player Battle Blocker Davenport Davis Ellis Graham Harris Lawson Mark Menifield Mitchell Pinion 3+ BLOCK Player Brazile Blocker Graham Lawson Mark Mitchell Pinion 3+ STEAL Player Battle Blocker Davenport Davis Ellis Graham Harris Davenport Davenport Davenport Davenport Davenport Davenport Brazile Blocker Brazile	19-20 1/0 - 0/0 - JC 2/0 RS 6/2 - 0 - 19-20 - 2 0 - 0 - 19-20 - 0 - 19-20 NA NA RS	20-21 5/2 - 4/3 9/4 JC 0/0 0/0 1/1 9/2 - 0 0 - 20-21 - 4 0 0 0 - 20-21 - 20-21 0 0 0 0 0 0 0 0 0 0 0 0 0	21-22 0/0 * - 2/0 18/6 7/1 8/2 1/0 0/0 4/0 * - 5/2 - 2 1 0 * 6 - 2 21-22 0 * - 1 3 0 2 0 1 * - 2 1 * 0 * 0 * 0 * 0 * 1 * 0 * 0 * 0 * 1 * 0 * 0 * 1 * 1 * 1 * 1 * 1 * 1 * 1 * 1	6/1 -8/3 18/4 25/15 1/0 0/0 10/4 18/9 4/0 	3/1 4/1 4/10 10/4 9/2 1/0 0/0 0/0 1/0 3/1 3/1 1 1 3 3 3 3 8 1 2 23-24 1 0 0 0 0 0 0 0 0 0 0 0 0 0 0 0 0 0 0	15/1 4/1 17/6 55/184 41/18 11/6 55/184 41/18 11/2/2 1/0 10/3 33/7 7 21/10 10 7 13 20 1 10 Career 3 2 3 12 5 4 1 14 3 6 Career 1 5 38 0 17 1 32 0

^{* -} Indicates played some games but redshirted that season

B SEC PLAYERS OF THE WEEK

Trevon Brazile Dec. 4, 2023 vs Duke

Double-Double (19 pts - 11 rebs) • Career-high 4 3-pointers

Keyon Menifield Jr. Jan. 1, 2024 vs UNCW

Career-high 32 points • 13-of-17 FT • 5 Assists • 4 Rebounds

Khalif Battle Feb. 26, 2024 vs A&M & MIZ

Career-high 42 pts vs Mizzou & 15 pts at A&M • 28.5 ppg • 5.0 rpg • 23-of-24 FT

- He was 8-of-12 from the field and 5-of-5 at the line ... The 8 FG made tied his career high
- Scored 15 of his 21 in the second half, making all five FT, with six of his nine rebounds and both blocked shots
- ^ Scored a career-high 22 points at Texas A&M with 13 rebounds.
- Set career highs for free throws made (10) and attempted (12) and tied his SEC career high for blocked shots (4).
- Scored 13 of his 22 in the first half
- ^ "Only" scored 13 with six rebounds in the win versus Missouri, but he added three assists
- AFTER SCORING ZERO VS VANDY ... THE LAST THREE GAMES ... 13 points at UK ... 19 vs LSU ... 18 at Bama

Brazile Back to Being Brazile

- Trevon Brazile missed eight-plus games due to right knee soreness. He played 4 minutes in his return versus Mizzou and 17 versus Vandy. He then started the last three games.
- In his first four games back, Brazile scored 21 points with 9 rebounds and two blocked shots
 In his last game at Bama, Brazile scored 12 points with 6 rebounds and two blocked shots

Brazile Had 3 Double-Doubles in 4-Game Span (Stanford, Memphis and Duke)

- Trevon Brazile has posted five career double-doubles ... three in a four-game span this year (Stanford, Memphis and Duke).
- He ranks 6th in the SEC in double-doubles with three.
- ^ Had 14 points and 17 rebounds in the double-overtime win over Stanford.
- ^ Added 13 points and 10 rebounds versus Memphis.
- ^ Tallied 19 points and 11 rebound in the win over Duke.
- The 17 boards vs Stanford are a career high and were the most by an SEC player this season (now 3rd most).
- Brazile did a lot of his rebounding on the offensive end in the double-doubles.
- ^ Had 8 offensive boards in the Stanford win
- ^ Had 7 offensive boards in the Memphis loss

Brazile Named SEC Player of the Week: Then Rolls Ankle & Was Limited vs Oklahoma

- Monday Dec. 4, was an eventful day for redshirt sophomore Trevon Brazile.
- First, Brazile was named SEC Player of the Week for his impressive performance in the Duke win.
- ^ Recorded a double-double with 19 points and 11 rebounds.
- ^ Made a career-high four 3-pointers and all 11 rebounds were on the defensive end to set a career high.
- ^ It was his third double-double in a four-game span (fifth of his career).
- Later Monday, versus Furman, Brazile scored 13 points, making 2-of-3 from 3PT, before exiting the game with 2:41 left with a sprained ankle ... He did start the Oklahoma game and played 15:21. However, he only played 4:13 in the second half ... Finished with 0 points and just 1 rebound.

Davenport Plays Well in Last 3 - Gets Season Highs at Kentucky and vs LSU

- · At Kentucky, Jeremiah Davenport
- ^ Scored a season-high 14 points ... It was just his third double-figure scoring game of the season (13 at FLA and 12 vs OKLA)
- ^ Made a season-high three 3-ponters
- ^ Tied a season-high with five rebounds
- Versus LSU, he tied his season high with five rebounds and had a season-high four assists.
- LAST 3 GAMES: 27 pts (9.0 ppg) 12 rebs (4.0 rpg) 64.3 FG% (9-of-14) 54.5 3P% (6-of-11) 5 assists

El Magnifico Joins 1,000-Pt Club

- EI Ellis did not play in the win at Missouri nor the loss at LSU. However, he started in the recent Georgia win and played 37:24, including all 20 minutes of the second half. He also played all 20 minutes of the second half in a start at Miss State.
- Vs GEORGIA, tied for the team lead in pts (15), rebs (5), assists (3) and steals (3) while making a season-high in 3-pointers (3).
- Ellis also scored 15 in the win over Texas A&M. He was just 3-of-11 from the field, but was 8-of-8 at the line.
- At MISS STATE, scored eight points, including four clutch points down the stretch, and led the team with four assists.
- Vs VANDY, tied a season-high with 19 points ... In his previous four games, he combined for 20 points ... He was 7-of-12 from the field, 3-of-6 from 3-point and had three assists ... Scored 15 of his 19 in the second half (5-of-7 FG, 3-of-5 3PT) ... After going down n 16 with 5:54 left, Ellis scored 9 (making three 3's) in a 27-13 run to trim the deficit to one.
- Vs LSU: Scored 16 points on 6-of-7 shooting (2-of-2 from 3PT) with a season-high six rebounds and three steals with an SEC high four assists
- At BAMA: Scored 11 points and had four boards with a team-best three assists while playing a team-best 40:08
- Earlier this year, Ellis also came up huge in the win over **Duke** with nine points and six assists with zero turnovers.
- Ellis, who played two years of Junior College basketball and scored 862 points, is in his third and final year of NCAA Division I basketball. He scored 843 points in two years at Louisville and has 196 points this year at Arkansas to give him 1,039 for his NCAA career.

Davis Reaches Milestones, Nearing Others, Ranks in UA 33rd in Pts & 8th in Assists

- Davonte Davis scored 15 points versus Memphis in the Bahamas to give him 1,001 for his Razorback career.
- ^ Davis now sits at 1,098 points for 33rd on the school's all-time list.
- Next: 32nd Michael Qualls at 1,100, 31st Rashad Madden at 1,106, 30th Brandon Dean at 1,130
- ^ Davis became the 46th player to score 1,000 points in a Razorback uniform and the third in the Eric Musselman era, joining Mason Jones (1,146 points in two seasons) and JD Notae (1,070 in two seasons).
- With six assists versus Missouri, Davis moved into the Razorback top 10. He has 311 for his career to rank 8th.
 Next: 7th Todd Dav at 319 and 6th Alvin Robertson at 341.
- Davis grabbed his 500th rebound versus South Carolina and got his 300th career assist versus Tennessee. Combined
 with his career points. Davis became just the 2nd Hog to reach career triple of: 1.000 pts. 500 rebs 300 assists

^The only Hogs to accomplish the feat are Davis and Todd Day.

Davis 1,098 pts 525 rebs 311 assists 2,395 pts 673 rebs 319 assists

- Davis has played 130 career games and is 1 game shy of entering the Razorback top 10 for games played. The record for games played is 139 by Lee Mayberry.
- ALL-TIME REBOUNDS AMONG UA "GUARDS": (HogStats)

1. 1,015 Sidney Moncrief 2.673 Todd Day 3. 522 DAVONTE DAVIS

Long Arms of the Law

- · Chandler Lawson, who has a 7-7 wingspan, has 29 blocked shots this season.
- ^ Had a then career-high five blocked shots versus Stanford.
- ^ Tallied a career-high six blocked shots versus Duke All-American Kyle Filipowski.
- ^ Had three blocked shots in the win over Furman.
- ^ BTW, in the charity exhibition vs Purdue, he had three blocked shots and three steals guarding reigning Player of the Year Zach Edey.
- Lawson has 29 blocked shots this season, bettering any of his previous years' totals.
- ^ FR at ORE (14) SO at ORE (12) JR at MEM (9) SR at MEM (19) GradSR at ARK (27)

RAZORBACK CLASS OF



ISAIAH ELOHIM

6-6, 210, G Kingston, N.Y. Sierra Canyon HS (Calif.) X @ElohimIsaiah Instagram @isaiah_elohim



Rivals	4 star	34 national	10 SG	
On3 Composite	4 star	41 national	10 SG	5 Calif.
247 Composite	4 star	41 national	10 SF	5 Calif.
247	4 star	42 national	10 SF	5 Calif.
0n3	4 star	45 national	10 SG	7 Calif.
ESPN	4 star	53 national	18 SF	4 Calif.

- •1 of 50 on the 2023-24 Jersey Mike's Naismith Trophy Boy's High School Player of the Year Preseason 50 watch list.
- · For the 2025 NBA Draft, NBADraftRoom.com has him #11 among the shooting guards and the #49 pick in the Draft.
- Ranked the 34th-best prospect in the country by Rivals and is the 12th-highest-rated Razorback recruit by 247Composite at #41 (sixth-highest in the Musselman era).
- Participated in the 2021, '22 and '23 Pangos All-American Camps.
- · Participated in the 2022 and 2023 NBPA Top 100 camps and the 2023 Damian Lillard Formula Zero Elite Camp.
- · As a junior, he missed some time due to injury but averaged 16 points, 5 rebounds, and 3 assists per game for Sierra Canyon ... Member of the 17U Paul George Elite on the Nike EYBL circuit.
- · Was the Los Angeles Daily News 2021 Freshman of the Year ... Averaged 19.3 points (on 56.0% field goal shooting), 5.3 rebounds and 2.5 assists at Northridge (Calif.) Heritage Christian ... Led the Warriors to a 20-8 record and led the team in scoring ... Invited to the USA Men's U16 National Team minicamp this spring.



JALEN SHELLEY

F || 6-9 || 185 Frisco, Texas Link Academy (Mo.) X @JalenShelley

Instagram @jalenshelley10

ESPN	4 star	43 national	14 SF	3 Texas
Rivals	4 star	46 national	14 SF	
247 Composite	4 star	53 national	13 SF	3 Mo.
On3 Composite	4 star	55 national	17 SF	3 Mo.
0n3	4 star	63 national	22 SF	3 Mo.
247	4 star	65 national	18 SF	3 Mo.

- #43 on the 2024 Naismith Basketball Hall of Fame HoopHall Classic Elite Players list
- The ninth-highest-rated Razorback recruit by ESPN.com at #43 (sixth-highest in the Mussel-
- In 2023, played in 21 games for Houston Hoops and Pro Skills on the Nike EYBL circuit ... Averaged 12.4 points, 5.5 rebounds and 2.0 assists .. At the Nike Peach Jam, averaged 10.2 points, 6.4 rebounds and 1.4 assists in five games.
- Attended Plano Prestonwood Christian HS as a junior and he helped lead them to a 26-6 record and win the TAPPS 6A state basketball championship ... Named first team 6A TAPPS All-State and second team All-Area by Dallas Morning News ... Averaged 18.3 points, 6.2 rebounds and 3.5 assists per game.
- As a sophomore and freshman, attended Frisco Lone Star HS ... Averaged 12.0 points and 4.6 rebounds as a sophomore.
- Also played wide receiver in football at Prestonwood and Frisco Lone Star.

ARKANSAS IN 2023-24 RANKINGS THRU GAMES OF - Mar 10





TEAM IN THE NCAA/SEC	NCAA	SEC	NO.
Assist/Turnover Ratio (351 ranked)	266	12	0.97
Assists Per Game (351 ranked)	290	11	11.6
Bench Points per game (351 ranked)	11	3	29.9
Blocks Per Game (351 ranked)	5	2	6.1
Effective FG pct (351 ranked)	217	11	0.503
Fastbreak Points (351 ranked)	61	6	12.48
Field Goal Percentage (351 ranked)	150	7	45.1
Field Goal Percentage Defense (351 ranked)	198	11	44.1
Fouls Per Game (351 ranked)	339	13	20.1
Free Throw Attempts Per Game (351 ranked)	2	1	26.5
Free Throw Percentage (351 ranked)	56	5	75
Free Throws Made Per Game (351 ranked)	2	1	19.9
Rebound Margin (351 ranked)	273	11	-1.7
Rebounds (Defensive) Per Game (351 ranked)	98	6	26.13
Rebounds (Offensive) Per Game (351 ranked)	290	14	8.65
Rebounds Per Game (351 ranked)	205	11	34.77
Scoring Defense (351 ranked)	334	13	79.6
Scoring Margin (351 ranked)	262	12	-1.9
Scoring Offense (351 ranked)	71	6	77.7
Steals Per Game (351 ranked)	248	13	6
Three Point Attempts Per Game (351 ranked)	285	14	18.9
Three Point Percentage (351 ranked)	286	12	31.9
Three Point Percentage Defense (351 ranked)	207	12	34.1
Three Pointers Per Game (351 ranked)	302	14	6
Turnover Margin (351 ranked)	250	13	-0.9
Turnovers Forced Per Game (351 ranked)	249	11	11.1
Turnovers Per Game (351 ranked)	189	10	12
Winning Percentage (351 ranked)	206	12	48.4

RAZORBACKS IN THE NCAA/SEC	PLAYER	NCAA	SEC	NO.
Assist/Turnover Ratio (348 ranked)		110/1/1	010	110.
Assists (343 ranked)				
Assists PerAssist/Turnover Ratio (349 ranked)				
Assists (348 ranked)				
Assists Per Game (350 ranked)				
Blocks (339 ranked)	Makhi Mitchell	118	7	42
	Chandler Lawson	263	12	29
	Trevon Brazile	284	14	28
Blocks Per Game (348 ranked)	Makhi Mitchell	121	7	1.35
,	Trevon Brazile	164	9	1.17
	Chandler Lawson	281	16	0.94
Double Doubles (313 ranked)	Makhi Mitchell	231	9	4
	Trevon Brazile	313	14	3
Field Goal Attempts (348 ranked)				
Field Goal Percentage (350 ranked)	Tramon Mark	140	7	48.2
Field Goals (350 ranked)	Tramon Mark	276	11	161
Free Throw Attempts (343 ranked)	Khalif Battle	43	2	194
	Tramon Mark	113	7	159
Free Throw Percentage (347 ranked)	Khalif Battle	59	5	86.6
	Tramon Mark	216	17	79.9
Free Throws (348 ranked)	Khalif Battle	23	2	168
	Tramon Mark	89	8	127
Minutes Per Game (350 ranked)	Tramon Mark	317	7	32:16
Points (347 ranked)	Tramon Mark	192	10	483
	Khalif Battle	347	17	428
Points Per Game (350 ranked)	Tramon Mark	145	8	16.7
Rebounds (349 ranked)				
Dahaunda (Dafansiya) Dar Cama (240 rankad)				

Rebounds (Defensive) Per Game (349 ranked) Rebounds (Offensive) Per Game (347 ranked) Rebounds Per Game (348 ranked) Steals (318 ranked) Steals Per Game (340 ranked) Three Point Attempts (344 ranked) Three Point Percentage (92 ranked) Three Pointers Per Game (341 ranked) Total 3-point FGM (342 ranked) Triple Doubles (6 ranked)



2022-23 SEC STANDINGS

Thru Mar. 10

•										V.	
Seed		SEC	PCT.	HOME	AWAY	OVERALL	PCT.	HOME	ROAD	NEUTRAL	STRK
1	Tennessee	14-4	.778	7-2	7-2	24-7	.774	14-2	8-3	2-2	L1
2	Kentucky	13-5	.722	7-2	6-3	23-8	.742	14-4	7-3	2-1	W5
3	Alabama	13-5	.722	8-1	5-4	21-10	.677	14-2	5-5	2-3	W1
4	Auburn	13-5	.722	8-1	5-4	24-7	.774	15-1	5-5	4-1	W3
5	South Carolina	13-5	.706	6-3	7-2	25-6	.807	14-3	8-3	3-0	W1
6	Florida	11-7	.611	8-1	3-6	21-10	.677	14-1	3-7	4-2	L1
7	Texas A&M	9-9	.500	5-4	4-5	18-13	.581	10-5	6-6	2-2	W3
8	LSU	9-9	.500	6-3	3-6	17-14	.548	12-5	3-7	2-2	W1
9	Mississippi State	8-10	.444	6-3	2-7	19-12	.613	11-4	2-8	6-0	L4
10	Ole Miss	7-11	.389	5-4	2-7	20-11	.645	14-4	4-7	2-0	L2
11	Georgia	6-12	.333	3-6	3-6	16-15	.516	12-6	4-6	0-3	L1
12	Arkansas	6-12	.333	4-5	2-7	15-16	.484	11-6	2-7	2-3	L1
13	Vanderbilt	4-14	.222	3-6	1-8	9-22	.290	8-10	1-9	0-3	W1
14	Missouri	0-18	.000	0-9	0-9	8-23	.288	6-11	2-10	0-2	L18

	AP (Mar.	11)	
1	Houston (52)	28-3	1540
2	UConn (6)	28-3	1471
3	Purdue (4)	28-3	1453
4	NORTH CAROLINA	25-6	1361
5	TENNESSEE	24-7	1291
6	Arizona	24-7	1125
7	Iowa State	24-7	1120
8	Creighton	23-8	1094
9	KENTUCKY	23-8	1018
10	Marquette	23-8	1011
11	DUKE	24-7	976
12	AUBURN	24-7	914
13		23-8	802
14	Baylor	22-9	786
15	SOUTH CAROLINA	25-6	567
16		22-9	558
17	,	24-6	511
18	Utah State	26-5	486
19	ALABAMA	21-10	432
20	BYU	22-9	381
21	Saint Mary's	24-7	306
22		23-8	223
23		26-6	223
24	Dayton	24-6	155
25	Texas Tech	22-9	149

RECEIVING VOTES: Boise St. 46. South Florida 27, San Diego St. 21, Drake 16, Texas 14, James Madison 14, FAU 11, FLORIDA 8, Princeton 7, Nebraska 6, New Mexico 4, Colorado 2, McNeese St. 2, Colorado St. 1, Wake Forest 1, Indiana St 1.

SEC TOURNEY SCHEDULE

WEDNESDAY, MARCH 8	TV	СТ			
GM1 - 12 Arkansas vs 13 Vanderbilt	SEC	6:00 pm			
GM2 - 11 Georgia vs 14 Missouri	SEC	@ 8:00 pm			
THURSDAY, MARCH 9	TV	СТ			
GM3 - 8 LSU vs 9 Miss State	SEC	Noon			
GM4 - 5 South Carolina vs W, GM1	SEC	@ 2:00 pm			
GM5 - 7 Texas A&M vs 10 Ole Miss	SEC	6:00 pm			
GM6 - 6 Florida vs. W, GM2	SEC	@ 8:00 pm			
FRIDAY, MARCH 10	TV	СТ			
GM7 1 Tennessee vs W, GM3	ESPN	Noon			
GM8 4 Auburn vs W, GM4	ESPN	@ 2:00 pm			
GM 9 - 2 Kentucky vs. W, GM5	SEC	6:00 pm			
GM10 - 3 Alabama vs. W, GM6	SEC	@ 8:00 pm			
SATURDAY, MARCH 11	TV	СТ			
GM11 - W, GM7 vs W, GM8	ESPN	Noon			
GM12 - W, GM9 vs W, GM10	ESPN	@ 1:00 pm			
SUNDAY, MARCH 12					
GM13 - W, GM11 vs W, GM12	ESPN	Noon			
$\ensuremath{\text{@}}$ - or 30 min. after the conclusion of the previous game					

	OO A OUEC /	Man. 445	
	COACHES (mar. II)	
1	Houston (29)	28-3	772
2	UConn	28-3	732
3	Purdue (2)	28-3	728
4	North Carolina	25-6	671
5	Tennessee	24-7	653
6	Creighton	23-8	569
7	Arizona	24-7	566
8	Iowa State	24-7	546
9	Kentucky	23-8	513
10	Marquette	23-8	487
11	Duke	24-7	481
12	Auburn	24-7	423
13	Baylor	22-9	387
14	Illinois	23-8	385
15	Gonzaga	24-6	274
16	South Carolina	25-6	273
17	Kansas	22-9	256
18	Utah State	26-5	249
19	Alabama	21-10	217
20	Saint Mary's	24-7	193
21	BYU	22-9	166
22		26-6	109
23	Texas Tech	22-9	104
24	Dayton	24-6	103
25	Washington State	23-8	82

Vs #13 Vs #14 Vs #15 Vs #16

Vs #17

Vs #18 Vs #19 Vs #20 5-8 8-4

Vs #21 Vs #22 5-3 4-3

Vs #24 Vs #25 **TOT.**

6-4

5-8

3-5 4-9 4-4

11-5

3-8 2-4 Vs #23

4-6 **114-174**

3-0 0-2

3-0 2-2 1-2 1-2 3-1 5-2

2-1 4-1 1-2 1-2 1-0 2-2

*3-3 **58-41**

0-3 2-3

0-2 0-3

1-1 2-1

2-3 3-1 2-3 2-2

1-2 5-1

0-2

0-3 2-2

*0-1

RECEIVING VOTES: Boise State 30; San Diego State 19; James Madison 19; FLOR-IDA 17; Drake 15; South Florida 11; Nebraska 7; **OKLAHOMA 6**; Florida Atlantic 6; Colorado 3; Princeton 1; Northwestern 1; Indiana State 1

HOGS RANKING BY WEEK

WEEK	AP	COACH	NET
Preseason	14	14	No Poll
Nov. 13	14	14	No Poll
Nov. 20	20	RV (#26)	No Poll
Nov. 27	RV (#35)	RV (#43)	No Pol
Dec. 4	RV (#36)		117
Dec. 11			103
Dec. 18			101
Dec. 25			96
<u>Jan. 1</u>			89
Jan. 8			105
<u>Jan. 15</u>			113
Jan. 22			118
Jan. 29			130
Feb. 5			131
Feb. 12			128
Feb. 19			136
Feb. 26			121
Mar 4			121
Mar 11			109
Apr. 8	No Poll		

					ARKANSAS IN THE POLL	
				j in AP F	Poll unless " * " indicating <u>only ranked</u> in	the Coaches Poll
	Overall	H	A	N	Last Meeting	<u>Last Win</u>
As #1	16-4	8-0	6-2	2-2	W, 97-79 vs #14 Georgetown @MEM (11/27/94)	Same
As #2	38-4	17-1	7-0	14-3	W, 76-72 vs #2 Duke @NCAA (4/4/94)	Same
As #3	29-5	13-0	10-5		W, 97-79 vs Tennessee (1/7/95)	Same
As #4	13-2	8-0	3-2			Same
As #5	13-8	1-1	2-4		L (0T), 95-93 vs #3 Kentucky @SEC (3/12/95)	
As #6	18-3 18-1	6-0 4-0	5-0 7-0	7-3 7-1	L, 89-78 vs #1 UCLA @NCAA (4/3/95)	75-68 vs #4 N. Carolina @NCAA (4/1/95)
As #7 As #8	9-10	6-1	1-5		W, 68-66 vs Auburn (3/4/95) L, 78-71 vs LSU @SEC (3/13/21)	Same 70-64 vs Missouri @SEC (3/12/21)
AS #9	27-7	7-1	6-2		L, 60-57 at LSU (12/28/22)	88-78 vs Oklahoma (12/10/22) @ Tulsa
As #10		11-1	2-1		W, 85-51 vs UNC Asheville (12/21/22)	Same
As #11		12-2	6-4		W, 99-58 vs San Jose St (12/03/22)	Same
As #12		11-0	8-5	2-4	L. 88-66 vs Oklahoma (12/11/21)	86-66 vs Charlotte (12/8/21)
As #13		12-1	3-5		L, 72-59 at #22 Auburn (1/7/23)	74-68 vs #20 Missouri (1/4/23)
As #14		16-1	8-2			86-77 vs Old Dominion (11/13/23)
As #15		4-2	9-2		L, 97-84 at Vanderbilt (1/14/23)	90-68 vs Tennessee State (11/17/00)
As #16	17-5	12-0	3-4	2-1	W, 93-80 vs UNI (11/17/21)	Same
As #17		5-0			W, 69-78 vs #9 Duke @NCAA (3/26/22)	74-68 vs #1 Gonzaga @NCAA (3/24/22)
As #18		*10-4	8-4		W, 75-73 vs #6 Kentucky (2/26/22)	Same
As #19		8-2	3-3	5-2	L, 96-82 vs Ole Miss (1/17/15)	67-45 vs Wofford (11/9/07)
As #20		**11-0			L, 87-72 vs #14 N. Carolina @Atlantis (11/24/23)	
As #21		3-0	0-1		L, 87-78 vs #15 N. Carolina @NCAA (3/21/15)	
As #22		4-1	2-3	2-1	L, 78-77 at Auburn (1/6/18)	84-79 (OT) vs Miss State @SEC (3/6/99)
As #23 As #24		5-0 4-0	2-1 3-0	0-0 0-1	W, 58-48 vs #16 Tennessee (2/19/22)	Same Same
AS #25 AS #25		6-0	0-3	0-1 0-1	L, 89-81 vs Hofstra @ NLR (12/18/21) W, 69-57 vs Ole Miss (01/21/23)	Same
TOT.	441-131				L, 87-72 vs #14 N. Carolina (11/24/23)	77-74 20T vs Stanford (11/22/23)
101.	TT1 101	201 10	111 00		ANSAS VERSUS THE P	
			Ranki		Poll unless * indicating only ranked in th	
Vs	Overall	Н	A	N	Last Meeting	Last Win
Vs #1	3-11	1-2	0-2	2-7	W, 74-68 vs Gonzaga @NCAA (03/24/22)	Same
Vs #2	6-9	5-2	0-6	1-1	L, 86-83 at Alabama (2/25/23)	Same
Vs #3	0-15	0-1	0-3		L, 81-72 vs Baylor @ NCAA (3/29/21)	
Vs #4	6-13	2-3	1-7		W, 72-71 vs Kansas @ NCAA (3/18/23)	Same
Vs #5	4-4	4-1	0-1	0-2	W, 74-71 vs Texas A&M (1/27/16)	Same
Vs #6	7-12	4-4	0-5		L, 63-57 vs Kentucky (1/27/24)	75-73 vs Kentucky (2/26/22)
Vs #7	2-5	2-0	0-1		W, 80-75 vs Duke *11/29/23)	Same
Vs #8	3-5 2-6	2-1 0-0	1-3 1-4	0-1 1-2	L, 92-63 vs Tennessee (2/14/24)	88-61 vs Alabama (1/6/07)
Vs #9 Vs #10		0-0 2-2	1 -4 2-1		L, 78-69 vs Duke @NCAA (3/26/22)	91-82 vs Arizona @NCAA (4/2/94) (OT), 86-81 at Missouri (2/13/21)
VS #10 Vs #11		2-2	1-4		L, 88-65 vs UConn @NCAA (03/23/23) L (0T), 79-76 vs Auburn (2/4/20)	104-93 vs Missouri (12/5/95)
VS #11 VS #12		2-2	2-5		L, 75-57 at Tennessee (2/28/23)	Same
Vo #12		2.0	L J		L, 13 31 at 15111153355 (L/L0/L3)	07 0F Vanhualii. (1/14/14)

W, 14-08 VS MISSOUIT (1/3/23) W, 68-66 VS TX Tech @NCAA (3/21/21) L, 72-59 at Auburn (1/7/23) L, 88-79 VS Kentucky (3/4/23) *L, 90-59 at Alabama (1/16/21) L, 83-51 VS Auburn (1/6/24) 5 L, 92-88 OT at #16 Alabama (3/9/24) RANKED ARKANSAS VERSUS RANKED OPPONENT

L, 78-74 at Tennessee (3/5/22)

L, 87-72 vs North Carolina (11/24/24)

L, 92-88 OT at Alabama (3/9/24)

L, 67-64 at Baylor (1/28/23)

W, 74-68 vs Missouri (1/5/23)

L, 87-78 vs N. Carolina @NCAA (3/21/15)

L, 67-61 vs Texas A&M @SEC (3/10/23)

L, 79-70 vs Oklahoma @ Tulsa (12/9/23)

Overall H A N 48-51 18-4 4-16 26-31 LAST TIME: #20 ARK vs #14 UNC - L, 72-87 (11/29/23) LAST W: 74-68 v #20 MIZ (01/04/23)
LAST W at Home: #13 ARK v #20 MIZ - W, 74-68 (01/04/23)
LAST W on Road: #10 ARK at #18 BAMA - W, 86-80 (2/15/95)
LAST W vs Neutral: #9 ARK vs #17 AZTECS - W, 78-74 (ot) (11/23/22)

	LAGI II VƏ NU	uti αι. π / Λιιι νο πιι
LAST TIME H	DGS WON 🛭	S TOP 25
• HOME •	• ROAD •	• NEUTRAL •
#1: Miss State 3/5/94	LSU 3/2/94	Georgetown 11/27/94
#2: NW (La) St 12/4/93	Baylor 1/26/91	Duke 4/4/94
#3: Tennessee 1/7/95		lowa 12/30/94
#4: Jackson St. 11/30/94	Missouri 12/03/94	SMU 3/2/78
#5: Miss State 1/11/95		
#6: Montevallo 2/5/94	UAB 1/27/90	N. Carolina 4/1/95
#7: Auburn 3/4/95	Florida 2/28/95	Texas 3/24/90
#8 Montevallo 2/25/95		Missouri 3/12/21
#9: Oklahoma 12/10/22		San Diego St. 11/23/22
#10: UNCA 12/21/22	Alabama 2/15/95	Oral Roberts 3/27/21
#11: San Jose St 12/03/22		
#12: Charlotte 12/7/21		
#13: Missouri 01/04/23		San Diego St. 12/3/81
#14: Old Dominion 11/13/23		St. John's 3/20/93
#15: Tenn State 11/27/00		LSU 03/11/22
#16: UNI 11/17/21		Tennessee 3/6/98
#17: SE Mo. State 11/27/82		Gonzaga 3/24/22
#18: Kentucky 2/26/22		VCU 11/18/07
#19: Wofford 11/9/07		N. Mexico St. 11/21/98
#19. Wolford 11/9/07 #20: LSU 2/27/21	LSU 1/2/99	
#21: North Texas 12/05/00		
#22: Providence 1/23/99		Miss State 3/6/99
#23: Tennessee 2/19/22	Missouri 2/15/22	(0-1)
#24: Florida 2/16/21	Ole Miss 2/14/15	-
#25: Iona 11/30/14	(0-1)	(0-1)

3-2

0-0

 7121			(II/LO/LL)			
1	AST T	IME H	OGS W	77 NO	🙉 TOP	25
Н	• H0	ME •	• RO/	D •	• NEUTR	AL •
#1:	Auburn	2/9/22	-		Gonzaga	3/124/22
#2:	Florida	2/5/13	-	(0-6)	UCLA	3/16/78
#3:	-	(0-1)	-	(0-3)	-	(0-11)
	Oklahoma		Kentucky	2/9/94	Kansas	3/18/23
#5:	Texas A&M	1/27/16		(0-1)		(0-2)
#6:	Kentucky	2/26/22	-	(0-5)	Duke	4/4/94
#7:	Duke	11/29-23	-	(0-1)	-	(0-4)
#8	Alabama	1/6/07	Kentucky	1/25/92	-	(0-1)
#9:	-		Arizona	12/6/92	Arizona	4/2/94
#10:	Florida	2/18/06	Missouri	2/13/21	LSU	3/11/00
#11:	Missouri	12/5/95	Texas	2/1/79	Missouri	11/28/80
#12:	Texas	2/6/82	LSU	(2-4)	Fresno St.	11/29/97
#13:	Kentucky	1/14/14	-	(0-1)	Virginia	3/26/95
#14:	Auburn	2/27/18	-	(0-3)	Georgetown	11/27/94
#15:	Miss State	1/7/12	-	(0-2)	-	(0-3)
#16:	Tennessee	2/19/22	-	(0-4)	Florida	3/10/06
#17:	Ole Miss	2/5/10	Kentucky	2/27/14	San Diego St	11/23/22
#18:	Vanderbilt	3/1/08	Ole Miss	1/31/10	Vanderbilt	3/14/08
#19:	Auburn	3/5/00	LSU	2/2/19	Alabama	3/21/9
#20:	Missouri	1/05/23	Alabama	2/28/01	Marquette	3/16/96
#21:	Texas A&M	2/17/18	S. Carolina	2/15/17	Texas Tech	3/21/2
#22:	Kentucky	2/23/11		(0-1)		
#23:	LSU	3/3/92	Texas	3/3/91	Florida	3/9/18
#24:	UAB	1/2/00		(0-1*)	Indiana *	3/21/08
#25:	Vanderbilt	1/31/12	-	(0-0)	Syracuse	3/19/95

Same

Same

87-85 vs Kentucky (1/14/14)

91-82 vs Auburn (2/27/18)

80-73 at Ole Miss (1-31-10) 90-89 at LSU (2/2/19)

98-88 vs Mississippi State (1/7/12)

(OT), 77-76 vs Kentucky (2/23/11)

Same *86-72 vs Indiana @NCAA (3/21/08)

82-74 vs Vanderbilt (1/31/12) 80-75 vs #7 Duke (11/29/23)

(OT), 78-74 vs San Diego St (11/23/22)

VERSUS 2023-24 OPPONENTS

NON-CONFERENCE

School	Gms	Series Record	Strk	Н	Α	N	Last Meeting
Abilene Christian	2	Arkansas Leads, 2-0	W2	2-0			H - W, 83-73 (12/21/20)
Alcorn State	6	Arkansas Leads, 6-0	W6	6-0			H - W, 93-59 (11/06/23)
Duke	5	Arkansas Leads, 3-2	W1	1-0		2-2	H - W, 80-75 (11/29/23)
Furman	1	Arkansas Leads, 1-0	W1	1-0			H - W, 97-83 (12/04/23)
Gardner-Webb	3	Arkansas Leads, 3-0	W3	3-0			H - W, 86-68 (11/10/23)
Lipscomb	3	Arkansas Leads, 3-0	W3	2-0		1-0	N - W, 69-66 (12/17/23) @ NLR
Memphis	22	Series Tied, 11-11	L2	5-1	4-5	2-5	N - L, 84-79 (11/23/23) @Atlantis
Oklahoma	31	Arkansas Leads, 19-14	L1	8-5	3-7	6-2	N - L, 79-70 (12/09/23) @Tulsa
North Carolina	11	Arkansas Trails, 3-8	L5	0-0	0-0	3-8	N, L, 87-72 (11/24/23) @ Atlantis
UNC Greensboro	3	Arkansas Leads, 2-1	L1	2-1			H - L, 78-72 (11/17/23)
UNC Wilmington	1	Arkansas Leads, 1-0	W1	1-0			H, W, 106-90 (12/30/23)
Old Dominion	1	Arkansas Leads, 1-0	W1	1-0	0-0	0-0	H - W, 86-77 (11/13/23)
Stanford	3	Arkansas Trails 1-2	W1			1-2	N - W, 77-74 20T (11/23/23) @Atlantis

SOUTHEASTERN CONFERENCE

School	Gms	Series Record	Strk	Н	Α	N	Last Meeting
Alabama	69	Arkansas Leads, 36-31	L4	20-7	8-24	8-2	A - L, 90-88 OT (03/09/24)
 SEC Only 	59	Arkansas Trails, 29-30		20-7	8-22	1-1	
Auburn	60	Arkansas Leads, 38-22	L1	23-6	13-15	2-1	H - L, 83-51 (01/06/24)
 SEC Only 	59	Arkansas Leads, 38-21		23-6	13-15	2-0	
Florida	42	Arkansas Trails, 15-27	L1	10-7	3-15	2-5	A - L, 90-68 (01/13/24)
 SEC Only 	SAME	·					
Georgia	44	Arkansas Leads, 27-17	W1	14-3	6-11	6-3	H - W, 78-75 (02/10/24)
· SEC Only	SAME						
Kentucky	50	Arkansas Trails, 14-36	L3	8-10	5-16	1-10	A - L, 111-102 (03/02/24)
• SEC Only	45	Arkansas Trails, 14-31		8-10	5-14	1-8	
LSU	79	Arkansas Leads, 43-36	W1	24-8	13-21	6-7	H - L, 94-834 (03/06/24)
 SEC Only 	70	Arkansas Leads, 39-31		23-8	12-20	3-3	
Ole Miss	86	Arkansas Leads, 52-34	L1	18-11	10-21	24-2	A - L, 51-77 (01/24/24)
 SEC Only 	57	Arkansas Leads. 30-28		18-10	10-19	1-0	
Mississippi State	69	Arkansas Leads, 35-34	L2	23-9	7-24	5-1	A - L, 77-67 (02/18/24)
• SEC Only	60	Series Tied, 30-30		22-8	6-22	2-0	
Missouri	62	Arkansas Leads, 35-27	W2	19-10	13-17	2-0	A - W, 91-84 (01/31/24)
 SEC Only 	25	Arkansas Leads, 16-9		9-2	5-7	1-0	
South Carolina	39	Arkansas Leads, 23-16	L1	12-6	8-8	3-2	H - L, 77-64 (01/20/24)
 SEC Only 	SAME						
Tennessee	48	Arkansas Trails, 22-26	L1	12-5	4-16	6-5	H - L, 92-63 (02/14/24)
 SEC Only 	44	Arkansas Trails, 19-25		12-5	4-16	3-4	
Texas A&M	169	Arkansas Leads, 108-61	W2	62-15	39-40	7-6	A - W, 78-71 (02/20/24)
· SEC Only	23	Arkansas Leads 13-10		10-1	3-7	0-2	
Vanderbilt	44	Arkansas Leads, 29-15	L3	16-5	8-9	5-1	H - L, 85-82 (02/27/24)
• SEC Only	42	Arkansas Leads 28-14		15-5	8-8	5-1	

AT THE SEC TOURNEY

Overaii:	30-31
1st Rd:	4-10
2nd Rd:	2-2
Quarterfinal:	16-3
Semifinal:	7-9
Final:	1-6

RECORD BY OPPONENT

Opponent	Record	Last Meeting
Alabama	1-1	1995, W, 69-58 (Semis)
Auburn	2-0	2023, W, 76-73 (2nd)
Florida	2-5	2019, L, 66-50 (2nd)
Georgia	6-3	2015, W, 60-49 (Semis)
Kentucky	1-9	2017, L, 82-65 (Final)
LSU	3-3	2022, W, 79-67 (Semis)
Ole Miss	1-0	2017, W, 73-72 (Quart)
Mississippi State	2-0	2007, W, 81-72 (Semis)
Missouri	1-0	2021, W, 70-64 (Quart)
South Carolina	3-2	2018, W, 69-64 (2nd)
Tennessee	3-4	2018, L, 84-66 (Semis)
Texas A&M	0-2	2023, L, 67-61 (Quart)
Vanderbilt	5-1	2020, W, 86-73 (1st)





AT THE NCAA TOURNEY

Overall:	50-3
1st Rd:	
2nd Rd:	12-10
Sweet 16:	8-6
Elite 8:	6-5
Final Four:	2-4
Championship:	1-1
- Regional/Final Consolations:	2-1

RECORD BY OPPONENT

				•
l	Opponent	Record	Last Meeting	0p
l	Alabama	1-0	1991, W, 93-70 (Sweet 16)	Mu
l	Arizona	1-0	1994, W, 91-82 (Final 4)	Ne
l	Arizona State	1-0	1991, W, 97-90 (2nd)	Ne
l	Baylor	0-1	2021, L, 81-72 (Elite 8)	No
l	Bucknell	0-1	2006, L, 59-55 (1st)	No
l	Butler	0-1	2018, L, 79-62 (1st)	N.C
l	Cal St-Fullerton	1-0	1979, W, 61-58 (Elite 8)	0k
l	Cincinnati	0-1	1958, L, 97-62 (Final 4 con)	0ra
l	Colgate	1-0	2021, W, 85-68 (1st)	0re
l	Connecticut	0-1	2023, L, 88-65 (Sweet 16)	Ore
l	Dayton	1-0	1990, W, 86-84 (2nd)	Pei
l	Duke	1-2	2022, L, 78-69 (Elite 8)	Pri
l	Georgetown	1-1	2001, L, 63-61 (1st)	Pu
l	Georgia State	1-0	1991, W, 117-76 (1st)	St.
l	Gonzaga	1-0	2022, W, 74-68 (Sweet 16)	Set
l	Holy Cross	1-0	1993, W, 94-64 (1st)	Sie
l	Illinois	1-0	2023, W, 73-74 (1st)	So
l	Indiana	1-0	2008, W, 86-72 (1st)	Syl
l	Indiana State	0-1	1979, L, 73-71 (Elite 8)	Tex
l	lowa	1-1	1999, L, 82-72 (2nd)	Te)
l	Kansas	1-1	2023, W, 72-71 (2nd)	Te)
l	Kansas State	0-2	1982, L, 65-64 (2nd)	Tul
l	Kentucky	0-1	1979, L, 64-59 (Final 4)	UC
l	LSU	0-1	1981, L, 75-56 (Sweet 16)	Uta
l	Louisville	2-2	1989, L, 93-74 (2nd)	Vei
l	Loyola-Marymour		1989, W, 120-101 (1st)	Vil
l	Marquette	1-0	1996, W, 65-56 (2nd)	Vir
l	UMass	0-1	1996, L, 79-63 (Sweet 16)	Wa
l	Memphis	1-1	1995, W, 96-91 OT (Sweet 16)	Wa
l	Mercer	1-0	1981, W, 73-67 (1st)	We
l	Miami (Fla.)	0-1	2000, L, 75-71 (1st)	Wo
l	Michigan	1-0	1994, W, 76-68 (Elite 8)	Wy

Record Last Meeting 1992, W, 80-60 (1st) 1998, W. 74-65 (1st) braska 1-0 w Mexico State 1-0 2022, W, 53-48 (2nd) 1979, W, 71-69 (Final 4) tre Dame orth Carolina 2-4 2017, L, 72-65 (2nd) C. A&T 1-0 1994, W, 94-79 (1st) klahoma State 0-2 1958. L, 65-4 (Sweet 16) lahoma State 0-2 al Roberts 2021, W, 72-70 (Sweet 16) 1945, W, 79-76 (Elite 8) 1949, L, 56-38 (Elite 8) regon regon State nn State 1-0 1996, W. 86-80 (1st) nceton rdue 1-0 1983. W. 78-68 (2nd) . John's eton Hall 1993, W, 80-74 (2nd) 2017, W, 77-71 (1st) 1-0 1999, W, 94-80 (1st) uthern Cal 2007. L. 77-60 (1st) 1995, W, 96-94 OT (2nd) 1990, W, 88-85 (Elite 8) racuse 1995, W, 79-78 (1st) 2021, W, 68-66 (2nd) xas Southern 1-0 1-0 xas Tech 1-0 1994, W. 103-84 (Sweet 16) 1995, L, 89-78 (Final) 0-1 1998. L. 69-65 (2nd) 2022, W, 75-71 (1st) lanova 0-1 1988. L. 82-74 (1st) rginia ake Forest 1995, W, 68-61 (Elite 8) 1977, L, 86-80 (1st) 0-1 shington State 0-1 1941. L, 64-53 (Final 4) 2-0 1980, W, 74-63 (2nd) 1-0 2015, W, 56-53 (2nd*) 2-0 1949, W, 61-48 (Reg con) ber State offord omina

2023-24 HUU





All-Star Game Appearances

All-Defensive Team Honors

* - MUSSELMAN COACHED PLAYERS



HORNETS

PATRICK BEVERLEY

• 11th Year in NBA

1st Year in NBA

4th Year in NBA

3rd Year in NBA

1st Year in NBA

2nd Year in NBA

First Round

Draft Picks

2022-23 Free Agent

- · 3x NBA All-Defensive Team
- · 2009 2nd RD/42nd overall **RICKY COUNCIL IV**

2023-24 2-Way Free Agent

ISAIAH JOE *

2020 - 2nd RD/49th overall

MOSES MOODY *

1st Hog to be "1 & Done"

NICK SMITH JR. *

· 2023 - 1st RD/27th overall

STANLEY UMUDE

2021 - 1st RD/14th Pick

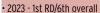
2022 NBA Champion



ANTHONY BLACK *

· 1st Year in NBA

T2nd Highest Hog NBA Pick





DANIEL GAFFORD

- 5th Year in NBA
- 2019 2nd RD/38th overall



MASON JONES *

- · 3rd Year in NBA
- 2023-24 2-Way Free Agent



BOBBY PORTIS

- 9th Year in NBA
- 2021 NBA Champion
- 2015 1st RD/22nd overall
- · 2023 Team USA Member



JORDAN WALSH*

- 1st Year in NBA
- 2023 2nd RD/38th overall



JAYLIN WILLIAMS *

- 2nd Year in NBA
- 2022 2nd RD/34th overall



Selections

AII-NBA

NBA Champions

PROHOGS AROUND THE WORLD

Adrio Bailey #	BK Redstone Olomoucko (Czech)
Jaylen Barford	Lokomotiv (Russia)
Coty Clarke	San-en NP (Japan)
Jabril Durham	Start Lublin (Poland)
Courtney Fortson	Karhubasket (Finland)
Dusty Hannahs	Ironi Nes Ziona B.C. (Israel)
Delvon Johnson	Usti n/Labem (Czech Republic)
Joe Johnson	Triplets (USA BIG3)
Kamani Johnson #	Pacific Caesar (Indonesia)
Chris Lykes #	Denain Voltaire (France)
Daryl Macon	Shenzhen Leopards (China)
Rashad Madden	NH Ostrava (Czech Republic)
JD Notae #	Pallacanestro Trapani (Italy)
Justin Smith #	Hapoel Holon B.C. (Israel)
Dustin Thomas	Szolnok (Hungary)
Trey Wade #	Start Lublin (Poland)
Jimmy Whitt #	Santa Cruz Warriors (G League)
Jalen Tate #	Leuven Bears (Belgium)
Charles Thomas	Regatas (Argentina)
Au'Diese Toney #	Grand Rapids Gold (G League)
Sonny Weems	Shanxi Loongs (China)
# - Musse	elman Coached Players





RIC MUSSELMAI ARKANSAS HEAD COACH San Diego, 1987

110-58 • 5th year as Arkansas head coach 220-92 • 9th year as collegiate head coach 503-291 • 14 seasons as professional head coach

- 1996 USBL Coach of the Year
- 2003 NBA Coach of the Year Runner-Up
- 2012 NBA D-League Coach of the Year
- 2016 Bleacher Report's Mountain West Coach of the Year
- 2017 USBWA District VIII Coach of the Year
- 2018 USBWA District VIII Coach of the Year
- 2018 NABC District 17 Coach of the Year
- 2018 Mountain West Coach of the Year
- 2021 Jim Phelan Coach of the Year Finalist
- 2021 Werner Ladder Naismith Coach of the Year Semifinalist
- 2021 Basketball Times Midlands District Coach of the Year

COLLEGIATE HEAD COACHING RECORD

Year	Overall	Conf	Finish Co	nf Tourn	NCAA/CBI Postseason	Final/Rank
2015-16	24-14	10-8	MW (T-4th)	1-1	5-1 • CBI Champion	/
2016-17	28-7	14-4	MW (1st)	3-0 *	0-1 • #12 seed NCAA 1st Rd	/
2017-18	29-8	15-3	MW (1st)	1-1	2-1 • #7 seed NCAA Sweet 16	24/20
2018-19	29-5	15-3	MW (1st)	1-1	0-1 • #7 seed NCAA 1st Rd	20/23
2019-20	20-12	7-11	SEC (T-10th)	1-0 +	Canceled	/
2020-21	25-7	13-4	SEC (2nd)	1-1	3-1 • #3 seed NCAA Elite 8	10/6
2021-22	28-9	13-5	SEC (4th)	1-1	3-1 • #4 seed NCAA Elite 8	17/8
2022-23	22-14	8-10	SEC (T-9th)	1-1	2-1 • #8 seed NCAA Sweet 16	/21
2023-24	15-16	6-12				
Total	220-92	101-60		10-6	15-7 (10-6 NCAA / 5-1 CBI)	
* - Tourn	ament cha	mpion /	+ - SEC Tourne	ey cancele	ed after Rd 1 due to COVID	

MUSSELMAN'S CAREER AS HEAD COACH

NOTE: Professional basketball DOES NOT count postseason toward season W-L record nor to head coach W-L record

Reg. Season

Year	Team	League	Record	Note for the Season	Div,/Conf. Finish	Postseason
1989-90	Rapid City	CBA	42-14	MOST WINS IN CBA	1st National Conf.	Finals (8-8) *
1991-92	Rapid City	CBA	37-19	2nd-most wins in CBA	1st National Conf.	Finals (9-7) *
1992-93	Rapid City	CBA	44-12	MOST WINS IN CBA	1st National Conf.	Conf. Finals (5-3) *
1993-94	Rapid City	CBA	37-19	MOST WINS IN CBA	1st National Conf.	Conf. Finals (5-5) *
1994-95	Rapid City	CBA	31-25	6th-most wins in CBA	5th National Conf.	Conf. 1st Rd (0-2) *
1995-96	Florida	CBA	41-15	MOST WINS IN CBA	1st National Conf.	Conf. Finals (5-3) *
1996-97	Florida	CBA	38-18	2nd-most wins in CBA	1st American Conf.	Finals (7-6) *
1995	Florida	USBL	25-2	MOST WINS IN USBL	1st Overall	Champion (1-0) *
1996	Florida	USBL	28-1	MOST WINS IN USBL	1st Southern Div.	Champion (3-0) *
2002-03	Golden State	NBA	38-44	6th Pacific Division	11th Western Conf.	
2003-04	Golden State	NBA	37-45	T4th Pacific Division	11th Western Conf.	
2006-07	Sacramento	NBA	33-49	5th Pacific Division	11th Western Conf.	
2010-11	Reno	D-League	34-16	2nd-most wins in NBADL	1st Western Conf.	Semifinals (2-3) *
2011-12	Los Angeles	D-League	38-12	MOST WINS IN NBADL	1st Western Conf.	Finals (5-2) *
2015-16	Nevada	NCAA	24-14	Led NCAA in FT Made	T-4th Mountain West	CBI Champion (5-1)
2016-17	Nevada	NCAA	28-7	NCAA: 13th FTA & A-TO ratio	1st Mountain West	#12 seed - NCAA 1st Rd (0-1)
2017-18	Nevada	NCAA	29-8	NCAA: 2nd A-TO/9th FTM	1st Mountain West	#7 seed - NCAA Sweet 16 (2-1)
2018-19	Nevada	NCAA	29-5	9th in NCAA in Scoring Margin	1st Mountain West	#7 seed - NCAA 1st Rd (0-1)
2019-20	Arkansas	NCAA	20-12	Led NCAA in 3Pt% Def	T-10th SEC	Canceled
2020-21	Arkansas	NCAA	25-7	NCAA: 2nd FTM/11th Scoring	2nd SEC	#3 seed - NCAA Elite 8 (3-1)
2021-22	Arkansas	NCAA	28-9	Led NCAA in FTM/FTA	4th SEC	#4 seed - NCAA Elite 8 (3-1)
2022-23	Arkansas	NCAA	22-14	NCAA: 14th BLKS/17th FTA	T-9th SEC	#8 seed - NCAA Sweet 16 (2-1)
2023-24	Arkansas	NCAA	15-16			
2010	Dominican To	eam	5-1	Silver Medal Centrobasket Ch	nampionship	
2011	Venezuelan 1	Team .	12-9	5th FIBA Americas Champion	ship	
2012	Venezuelan 1	Team .	7-4	Silver Medal FIBA South Ame	rican Championship	

MUSSELMAN COMPOSITE COACHING RECORD Overall Conf Conf Tourn NCAA/CBI ALL POST COLLEGIATE 9th Yr 220-91 101-60 10-6 10-6 / 5-1 25-13 4 yrs 110-34 54-18 6-3 2-3 / 5-1 Nevada Arkansas 5th yr 110-58 47-42 4-3 8-3 / --PROFESSIONAL 14 Seasons 503-291 (50-39 Postseason *) 7 years 270-122 (39-34 Postseason*) Rapid City 5 years (27-25 Postseason *) 191-89 Florida 79-33 (12-9 Postseason *) 2 years **USBL** 53-3 (4-0 Postseason *) 2 years (4-0 Postseason *) Florida 2 years 53-3 NBA 3 years 108-138 --Golden State 75-89 2 years 33-49 Sacramento 1 year D-League 72-28 (7-5 Postseason *) 2 years Reno 1 year 34-16 (2-3 Postseason *) Los Angeles 1 year 28-12 (5-2 Postseason *) INTERNATIONAL 3 Years 24-14 Dominican 1 years 5-1 Venezuelan 2 years 19-13

^{^ -} Musselman's pro record including playoffs is 553-330

ML	JSSELM <i>i</i>	AN STOPS BY YI	AR
1988-89	General Mgr	Rapid City Thrillers	CBA
1989-90	Head Coach	Rapid City Thrillers	CBA
1990-91	Asst. Coach	Minnesota Timberwolves	NBA
1991-92	Head Coach	Rapid City Thrillers	CBA
1992-93	Head Coach	Rapid City Thrillers	CBA
1993-94	Head Coach	Rapid City Thrillers	CBA
1994-95	Head Coach	Rapid City Thrillers	CBA
Spring '95	Head Coach	Florida Sharks	USBL
1995-96	Head Coach	Florida Beachdogs	CBA
Spring '96	Head Coach	Florida Sharks	USBL
1996-97	Head Coach	Florida Beachdogs	CBA
1998-99	Asst. Coach	Orlando Magic	NBA
1999-00	Asst. Coach	Orlando Magic	NBA
2000-01	Asst. Coach	Atlanta Hawks	NBA
2001-02	Asst. Coach	Atlanta Hawks	NBA
2002-03	Head Coach	Golden State Warriors	NBA
2003-04	Head Coach	Golden State Warriors	NBA
2004-05	Asst. Coach	Memphis Grizzlies	NBA
2005-06	Asst. Coach	Memphis Grizzlies	NBA
2006-07	Head Coach	Sacramento Kings	NBA
2007-10	• DID N	OT COACH FOR 3 SEASONS •	
2010-11	Head Coach	Reno Bighorns	NBADL
2011-12	Head Coach	Los Angeles Defenders	NBADL
2012-13	Asst. Coach	Arizona State Sun Devils	NCAA
2013-14	Assoc. HC	Arizona State Sun Devils	NCAA
2014-15	Assoc. HC	LSU Tigers	NCAA
2015-16	Head Coach	Nevada Wolf Pack	NCAA
2016-17	Head Coach	Nevada Wolf Pack	NCAA
2017-18	Head Coach	Nevada Wolf Pack	NCAA
2018-19	Head Coach	Nevada Wolf Pack	NCAA
2019-20	Head Coach	Arkansas Razorbacks	NCAA
2020-21	Head Coach	Arkansas Razorbacks	NCAA
2021-22	Head Coach	Arkansas Razorbacks	NCAA
2022-23	Head Coach	Arkansas Razorbacks	NCAA
2023-24	Head Coach	Arkansas Razorbacks	NCAA



























^{* -} Note, professional basketball does not include playoff results in W-L record

MUSSELMAN AT A GLANCE

- Was named Arkansas' 13th head men's basketball coach on April 7, 2019. He has 31 years of coaching experience including eight years as a collegiate head coach and 14 as a professional head coach.
- In his first eight years as a collegiate head coach, has won at least 20 games each season (24, 28, 29, 29, 20, 25, 28 and 22), advanced to all seven postseasons played (including six straight NCAA tournaments) and reached four NCAA Sweet 16's, including a Elite 8 appearances with the Hogs in both 2021 and '22.
- At Arkansas, produced four "one-and-dones," three first-round draft picks including two lottery picks, and six NBA draft picks. Overall, had at least one player drafted in five years straight: Cody Martin (2nd Rd, pick 36); Isaiah Joe (2nd Rd, pick 49); Moses Moody (1st Rd, pick 14); Jaylin Williams (2nd Rd, pick 34); Anthony Black (1st Rd, pick 6); Nick Smith Jr. (1st Rd, pick 27) and Jordan Walsh (2nd Rd, pick 38). Also, free agents Caleb Martin, Mason Jones and Stanley Umude have made NBA rosters.
- Defeated AP #1 Auburn an Gonzaga in 2022 and #1 NCAA seed Kansas n 2023.
- Prior to entering the collegiate head coaching ranks, was a head coach for seven professional teams, including two seasons with the Golden State Warriors (2002-04) and one with the Sacramento Kings (2006-07). He won over 550 games as a professional head coach with a combined pro winning percentage of .626 (553-330).
- Played collegiately at the University of San Diego and helped the Toreros to NCAA Tournament berths in 1984 and 1987. He was recipient of the program's Bugelli Leadership Award as a senior.
- Is married to Danyelle Sargent Musselman, who has worked at ESPN, Fox Sports and the NFL Network as a broadcaster. Has two sons, Michael and Matthew, and he and Danyelle have a daughter, Mariah.
- Musselman's father Bill was also an NBA head coach and they were the first father-son combination to become head coaches in the NBA.

MUSSELMAN DID YOU KNOWS

- Named General Manager of CBA's Rapid City Thrillers at age of 22. The next year, became head coach of the Thrillers at he age of 23, the youngest coach in CBA history.
- From 1990-1997, had 26 players called up to the NBA, the highest number in the league during that span.
- Is the only person in CBA history to coach in five league All-Star Games (1990, 1992, 1993, 1994, 1997)
- The first coach in professional basketball history to win 100 games by the age of 28.
- At the age of 37, named head coach of the Golden State Warriors and was the youngest head coach ever hired by an NBA team at the time.
- He and his father, Bill, were first father-son combination to both become head coaches in NBA history.
- In 2003, was runner-up to Gregg Popovich for NBA Coach of the Year Award voting (231 points, including 26 first-place votes).
- Is the CBA's third all-time winningest coach (270-122 in seven seasons) and the most successful coach (54-3 in two seasons) in the history of the United States Basketball League.
- Led CBA in scoring (116.7 ppg) in 192-93 and was 2nd in NBA in scoring (102.4 ppg) in 2002-03.
- Only needed 130 games to win his 100th game as a collegiate head coach. He was the 27th-fastest coach in NCAA history to reach 100 wins but was the ninth-fastest since 1970.
- In his first season at Arkansas (2020), the Razorbacks led the NCAA in 3-point field goal percentage defense while Arkansas led the NCAA in both free throws made and attempted in 2022.

MUSSELMA	N VC	ALL NPI	PUNENTS
Opponent	Overall	at Nevada	at Last Arkansas Meeting
Abilene Christian	2-0	0-0	2-0 12/20/20
Air Force	7-0	7-0	0-0 03/05/19
Akron Alabama	1-0 2-5	1-0 0-0	0-0 12/22/18 2-5 03/09/24
Alcorn State	1-0	0-0	1-0 11/06/23
Arizona State	1-0	1-0	0-0 12/07/18
Auburn	4-3	0-0	4-3 01/06/24
Austin Peay Baylor	1-0 0-2	0-0	1-0 11/12/19 0-2 01/28/23
Boise State	7-2	7-2	0-0 02/02/19
Bradley	2-0	1-0	1-0 12/17/22
Buffalo	1-0	1-0	0-0 11/25/16
BYU Cal State Fullerton	1-0 0-1	1-0 0-1	0-0 11/06/18 0-0 11/28/15
California Baptist	1-0	1-0	0-0 11/19/18
Central Arkansas	2-0	0-0	2-0 12/01/21
Charlotte	1-0	0-0	1-0 12/11/21
Cincinnati	2-0	1-0	1-0 11/23/21
Coastal Carolina Colgate	1-0 1-0	1-0 0-0	0-0 11/13/15 1-0 03/19/21
Colorado State	7-1	7-1	0-0 02/02/19
Connecticut	0-1	0-0	0-1 03/23/23
Creighton	0-1	0-0	0-1 11/22/22
Davidson	1-0	1-0	0-0 11/21/17
Drake Duke	1-0 1-1	1-0 0-0	0-0 12/12/15 1-1 11/29/23
Eastern Washington	1-0	1-0	0-0 03/21/16
Elon	1-0	0-0	1-0 12/21/21
Florida	3-3	0-1	3-2 01/13/24
Fordham France Pacific	1-0 1-0	0-0 1-0	1-0 11/11/22 0-0 12/09/15
Fresno Pacific Fresno State	6-3	6-3	0-0 12/09/15
Furman	1-0	0-0	1-0 12/04/23
Gardner-Webb	2-0	0-0	2-0 11/10/23
Georgia	4-2	0-0	4-2 02/10/24
Georgia Tech Grand Canyon	1-0 1-0	0-0 1-0	1-0 11/25/19 0-0 12/09/18
Gonzaga	1-0	0-0	1-0 03/24/22
Hawai'i	1-1	1-1	0-0 11/24/17
Hofstra	0-1	0-0	0-1 12/18/21
Holy Names Idaho	1-0 1-0	1-0 1-0	0-0 11/30/15 0-0 11/10/17
Illinois	1-0	0-0	1-0 03/16/23
Illinois State	1-0	1-0	0-0 11/29/17
Indiana	1-0	0-0	1-0 12/29/19
lona	1-1	1-1	0-0 11/26/16
lowa State Kansas	0-1 1-0	0-1 0-0	0-0 03/16/17 1-0 3/218/23
Kansas State	1-0	0-0	1-0 3/210/23
Kentucky	3-4	0-0	3-4 03/02/24
Lipscomb	2-0	0-0	2-0 12/16/23
Little Rock	1-0	0-0	1-0 12/04/21 1-0 12/05/20
Lipscomb Little Rock	1-0 1-0	0-0 1-0	1-0 12/05/20 0-0 11/16/18
LSU	7-5	0-0	7-5 03/07/24
Louisville	1-0	0-0	1-0 11/21/22
Loyola-Chicago	1-1	1-1	0-0 11/28/18
Loyola Marymount Massachusetts	1-0 1-0	1-0 1-0	0-0 11/14/16 0-0 11/23/18
Mercer	1-0	0-0	2-0 11/09/21
Memphis	0-1	0-0	0-1 11/23/23
Ole Miss	4-1	0-0	4-1 01/24/24
Mississippi State	2-5	0-0	2-5 02/18/24
Mississippi Valley Missouri	1-0 8-3	0-0 0-0	1-0 11/25/20 8-3 02/24/24
Montana	2-0	1-0	1-0 11/16/19
Montana State	1-0	1-0	0-0 11/15/15
Morehead State	2-1	2-1	0-0 04/01/16
New Mexico	5-3 1-0	5-3	0-0 02/09/19
New Mexico State North Carolina	1-0 0-1	0-0 0-0	1-0 03/19/22 0-1 11/24/23
	U I	0 0	0 1 11/14/12

MUSSELM	AN VS. I	ALL OPF	ONEN	TS
Opponent	Overall	at	at Arkansas	Last
North Dakota State	1-0	0-0	1-()	11/07/22
North Texas	2-0	0-0	2-0	11/29/20
Northern Iowa	1-0	0-0	1-0	11/17/21
Northern Kentucky	1-0	0-0	1-0	11/30/19
Oakland	1-0	1-0	0-0	11/23/16
Oklahoma	1-2	0-0	1-1	12/09/22
Oklahoma State	0-1	0-0	0-1	01/30/21
Old Dominion	1-0	0-0	1-0	11/13/23
Oral Roberts	2-0	0-0	2-0	03/27/21
Oregon State	1-1	1-1	0-0	11/18/16
Pacific	4-0	4-0	0-0	11/09/18
Penn	1-0	0-0	1-0	11/28/21
Portland State	1-0	1-0	0-0	11/25/15
Radford	1-0	1-0	0-0	12/17/17
Rhode Island	1-0	1-0	0-0	11/13/17
Rice	1-0	0-0	1-0	11/05/19
Saint Mary's	0-1 4-7	0-1	0-0	11/11/16
San Diego State San Francisco	0-1	3-7 0-1	1-0 0-0	11/23/22 12/23/17
San Jose State	6-0	6-0	1-0	12/03/22
Santa Clara	2-0	2-0	0-0	11/15/17
South Carolina	3-2	0-0	3-2	01/20/24
South Dakota	1-0	0-0	1-0	11/22/19
South Dakota State	2-0	1-0	1-0	11/16/22
Southern	1-0	0-0	1-0	1209/20
Southern Cal	1-0	1-0	0-0	12/01/18
Southern Illinois	1-0	1-0	0-0	12/22/17
Stanford	1-0	0-0	1-0	11/22/23
Tennessee	2-5	0-0	2-5	02/14/24
Texas	1-0	1-0	0-0	03/16/18
Texas A&M	6-5	0-0	6-5	02/20/24
Texas Tech	1-0	0-0	1-0	03/21/21
TCU	1-1	0-1	1-0	01/25/20
Texas Southern	1-0	0-0	1-0	11/19/19
Texas Tech	0-1	0-1	0-0	12/05/17
Towson	1-0	1-0	0-0	12/21/16
Troy	1-0	0-0	1-0	11/28/22
Tulsa	2-0	1-0	1-0	12/14/19
UC Davis	1-0	1-0	0-0	12/19/17
UC Irvine	2-0	2-0	0-0	12/02/17
UC Santa Barbara UNC Asheville	1-0 1-0	1-0 0-0	0-0	12/22/16
UNC Ashevine UNC Greensboro	1-0 1-1	0-0	1-0 1-1	12/21/22 11/17/23
UNC Wilmington	1-0	0-0	1-0	12/30/23
UNLV	7-2	7-2	0-0	02/27/19
UT Arlington	1-0	0-0	1-0	12/02/20
Utah	1-0	1-0	0-0	12/29/18
Utah State	7-2	7-2	0-0	03/02/19
Valparaiso	1-0	0-0	1-0	12/21/19
Vanderbilt	3-3	0-0	3-3	02/27/24
Vermont	2-0	1-0	1-0	03/17/16
Washington	1-0	1-0	0-0	12/11/16
West Virginia	1-0	0-0	1-0	01/29/22
Western Kentucky	0-1	0-0	0-1	12/07/19
Wichita State	0-1	0-1	0-0	12/22/15
Wyoming	5-1	5-1	0-0	02/16/19
Totals	220-92	110-34	110-58	
NIISSEI MAN VS	CONFE	ENCES		

ı						
	MUSSELMA	N V	S. CONFERE	NCES	3	
	American Athletic	4-1	CAA	3-1	Ohio Valley	3-1
	American East	2-0	C-USA	4-1	Pac-12	6-1
	ACC	4-2	Horizon League	2-0	Patriot League	1-0
	Atlantic Sun	3-0	Ind./Non D-1	2-0	SEC	50-46
	Atlantic 10	4-0	Ivy League	1-0	SoCon	3-1
	Big East	0-2	MAAC	1-1	Southland	2-0
	Big Sky	6-0	Mid-American	1-0	SWAC	4-0
	Big South	5-0	MEAC	0-0	Summit League	6-0
	Big Ten	2-0	Missouri Valley	8-2	Sun Belt	6-0
	Big 12	7-8	Mountain West	62-21	WCC	9-2
	Big West	5-2	Northeast	0-0	WAC	4-0

OVERALL		BREAKDOWN 220-9
AT ARKANS	AS	110-5
		71-15 at Arkansa
Away:	52-50	18-31 at Arkansa
Neutral:	39-22	21-12 at Arkansa
CONFERENC	E GAMES:	101-60 47-4
- AT ARKANS	AS	47-4
		31-14 at Arkansa
Away:	38-41	16-28 at Arkansa
VS RANKED TEA	MS: 14-28	AS RANKED TEAM:82-2: - AT ARKANSAS44-1 Home:44-3 / 26-2 at Ar Away:15-11 / 3-5 at Ar Neutral:23-14 / 15-9 at Ar
· AT AKKANSA	1.C 0 at Ark	- AT ARKANSAS44-1
10111e0-0 Nwave 2-11	/ 0-0 dl AIK / 2-10 at Ark	ΠΟΙΤΙΕ44-3 / 20-2 dt AI
Away	/ Δ 10 dt A1 k	Noutral 23-14 / 15-9 at Ar
1Cutral	DECODO	BY MONTH:
		26-4 at Arkansa
		24-6 at Arkansa
		20-21 at Arkansa
		23-15 at Arkansa
March:	33-22	17-11 at Arkansa
April:	1-0	0-0 at Arkansa
WHEN LEAD	ING AT HAL	FTIME: 170-10 87-1
at Ark	ansas	87-1
WHEN TRAIL	ING AT HAI	LFTIME: 46-7 ! 21-4
at Ark	ansas	21-4
WHEN TIED	Af HALFTIN	1E: 4- 2
dt Ark	AIDING ODD	
UU I-KEBUUI at Ark	NDING UPP:	139-2 69-1
BEING OUT-		n· 70-6
at Ark	ansas	70-6 637-4
REBOUNDS	ARE EVEN:	11-4
at Ark	ansas	4-
WHEN SCOR	ING FIRST:	130-4
at Ark:	ancac	64-2
WHEN OPPO	NENT SCOR	ES FIRST: 90-50
at Ark	ansas	46-3
ONE-POSSES	SSION GAMI	ES: 30-1
OVERTIME G	AMES:	5-
GAMES DECI	INEN DV 1-E	PTS: 48-3
		24-2
GAMES DEC	DFD RY 6-1	0 PTS: 42-2
at Ark	ansas	27-1
GAMES DEC	IDED BY 11- 1	19 PTS: 68-19
at Ark	ansas	35-1
GAMES DEC	IDED BY 20-	-PLUS PTS: 52-1
at Ark	ansas	24-
SHOOTING 5	O PERCENT	OR BETTER: 76-
at Ark	ansas	
SHUUIING P	CI. BEITER	R THAN OPP: 183-1
at Afk D Shiting D	CT WODEE	THAN OPP: 35-76
		15-4
		S OPP: 1-
at Ark	ansas	0-
OUT-SCORIN	IG OPP BEN	CH: 112-2
at Ark	ansas	59-2
OUT-SCORE	BY OPP B	ENCH: 99-60
at Ark	ansas	46-3
BENCH SCO	RING EVEN:	8-
at Ark	ansas	4·
MACT DA	INTO DV	A MUSSELMAN TEAM
		・ ロー・ トラン・ ロー・ ロー・ ロー・ ロー・ ロー・ ロー・ ロー・ ロー・ ロー・ ロー
MUSI PU	COME DECILITE EDOL	I DADID CITY (CDA) AND ELODIDA (IJCDL)
NOTE: MISSING S	SOME RESULTS FROM	I RAPID CITY (CBA) AND FLORIDA (USBL) lley State 11/25/20 W, 142-62

		HIO DI A MOO		7.17
	NOTE: MISSING SO	ME RESULTS FROM RAPID CITY	(CBA) AND FL	ORIDA (USBL)
142	Arkansas	Mississippi Valley State	11/25/20	W, 142-62
138	LA D-Fenders	Erie BayHawks	02/06/12	W, 138-107
135	LA D-Fenders	Stockton Kings	11/28/11	W, 135-103
135	Sacramento	Charlotte Bobcats	02/28/07	W, 135-120
135	Golden State	Orlando Magic	11/16/02	W, 135-92
133	Golden State	at Milwaukee Bucks	03/08/03	L, 133-138 (OT)
132	LA D-Fenders	Rio Grande Valley Vipers	12/05/11	W, 132-126
128	Sacramento	Los Angeles Lakers	12/29/06	L, 128-132 (OT)
128	Golden State	Utah Jázz	04/08/03	W, 128-102
127	LA D-Fenders	Canton Charge	01/30/12	W, 127-87
127	Reno	Idaho Stampede	12/01/10	W, 127-117
126	Reno	Rio Grande Valley Vipers	004/20/11	L, 126-134

PLAYE	ER	GAME HIGHS:	L
		MOST POINTS:	
at Nevada:	45	Jordan Caroline at New Mexico 01/07/17	П
	40	Jordan Caroline at Colorado St 02/06/19	
	37	D.J. Fenner vs UNLV 02/08/17	
	34	Marqueze Coleman at Hawai'i 11/16/15	
	33	Caleb Martin at Utah 12/29/18	
	32	Marcus Marshall at Wyoming 01/14/17	
	32	Marcus Marshall at Washington 12/11/16	Ŀ
	32	Tyron Criswell vs Eastern Washington 03/21/16	П
	30	4x	ŀ
at Arkansas:	42	Khalif Battle vs Missouri 02/24/24	
	41	Mason Jones vs Tulsa 12/14/19	
	40	Mason Jones vs Auburn 02/04/20	
	38 37	Mason Jones vs Miss State 02/15/20	I.
	31 36	Mason Jones vs Tennessee 02/26/20 Khalif Battle vs Vanderbilt 02/27/24	ŀ
	36	Mason Jones vs LSU 03/04/20	
	35		
	34		
	34		
	34	Mason Jones vs South Carolina 01/29/20	
	34	Isaiah Joe at Ole Miss 01/11/20	Ŀ
	33		П
		2x LAST Keyon Menifield Jr. vs UNCW 12/30/23	ŀ
	31	2x LAST Stanley Umude at Georgia 02/02/22	
_	30		
		ason Jones vs Rice 11/05/19	
		Joe & Mason Jones vs TX A&M 01/04/20	
		if Battle vs Missouri 02/24/20	ı.
		rs Moody vs LSU 03/13/20 stin Smith vs Colgate 03/19/21	ŀ
		nlif Battle vs Missouri 02/24/20	
		LAST Khalif Battle at Kentucky 03/02/24	
		amon Mark vs North Carolina 11/24/23	
		n Jones vs Auburn 02/04/20	l.
		Moody (Bama, USC, TX A&M, LSU)	
		t Ole Miss 01/11/20	
Junior: 41 Maso	n Jon	es vs Tulsa 12/14//19	L

Senior+: 42, Khalif Battle vs Missouri 02/24/20

	MO	ST FIELD GOALS MADE:
at Nevada:	17	Jordan Caroline at New Mexico 01/07/17
	13	Cody Martin vs Utah State 02/17/18
	12	Jordan Caroline at UNLV 02/25/17
	12	Cameron Oliver vs Eastern Washington 03/21/16
	12	D.J. Fenner v UNLV 02/08/17
at Arkansas:	14	Jimmy Whitt Jr. vs Vanderbilt 01/15/20
	13	Tramon Mark vs North Carolina 11/24/23
	12	Jalen Graham vs Florida 02/18/23
	12	Ricky Council IV vs Troy 11/28/22
	12	Stanley Umude at Georgia 02/02/22
	12	Mason Jones vs Auburn 02/04/20
	12	Mason Jones vs Tulsa 12/14/19
	12	Mason Jones vs Rice 11/05/19
	MC	OST 3-POINTERS MADE:
at Nevada:	8	Marcus Marshall at UNLV 02/25/17

	14	Mason Jones vs Mice 11/03/17
	MC	OST 3-POINTERS MADE:
at Nevada:	8	Marcus Marshall at UNLV 02/25/17
	7	6x
at Arkansas:	8	Mason Jones at Texas A&M 03/07/20
	7	Isaiah Joe at Ole Miss 01/11/20
	6	6x - LAST: Khalif Battle vs Missouri 02/24/2
	MOS	ST FREE THROWS MADE:
at Nevada:	15	Marcus Marshall vs Boise State 02/22/17
	15	Marqueze Coleman vs UNLV 01/23/16
	15	Marqueze Coleman at Hawai'i 11/16/15

	14	Marcus Marshall at Wyoming 01/14/17
t Arkansas:	18	Mason Jones vs Miss State 02/15/20
	17	Khalif Battle at Kentcuky 03/02/24
	17	Tramon Mark vs Texas A&M 01/16/24
	16	Moses Moody vs Alabama 02/24/21
	15	Mason Jones vs South Carolina 01/29/20

		MO21 KEROOND2:
at Nevada:	24	Cameron Oliver vs Fresno State 02/1/16
	21	Cameron Oliver at UNLV 02/20/16
	17	Cameron Oliver vs Colorado State 03/04/17
at Arkansas:	17	Trevon Brazile vs Stanford (11/22/23)

Jordan Caroline vs Rhode Island 11/13/17

at Arkansas:	17	Trevon Brazile vs Stanford (11/22/23)
	17	Justin Smith vs Oral Roberts 12/20/20
	16	Jaylin Williams vs Tennessee 02/19/22
	16	Connor Vanover vs North Texas 11/28/20
	15	Jaylin Williams vs New Mexico St 03/19/22
	15	Jaylin Williams vs West Virginia 01/29/22
	15	Jimmy Whitt Jr. vs LSU 03/04/20

Season Opener: 12 Trevon Brazile vs North Dakota State 11/07/22 SEC Opener: 6 Mason Jones vs Texas A&M 01/04/20 SEC Game: 16 Jaylin Williams vs Tennessee 02/19/22 SEC Tourney: 11 Jaylin Williams vs LSU 03/11/22 NCAA Tourney: 15 Jaylin Williams vs New Mexico St 03/19/22 Bud Walton: 17 Justin Smith vs Oral Roberts 12/20/20

Road Game: 14 Makhi Mitchell at Missouri 01/31/24 Neutral Site: 17 Trevon Brazile vs Stanford 11/22/23 Ranked Opp: 16 Jaylin Williams vs #16 Tennessee 02/19/22

Frosh: 10 (6x) last Jordan Walsh at South Carolina 02/04/23 Soph: 17 Trevon Brazile vs Stanford 11/22/23 Junior: 12 Mason Jones vs South Carolina 01/29/20 enior+: 17 Justin Smith vs Oral Roberts 12/20/20

	MUC	T OFFENSIVE REBOUNDS:
at Nevada:	MU3	AJ West at Pacific 11/21/15
at Nevaua.	8	Cameron Oliver vs Fresno State 02/1/16
at Arkansas:	11	Justin Smith vs Oral Roberts 03/27/21
ut Arkurisus.	10	Justin Smith vs Oral Roberts 12/12/20
	8	Trevon Brazile vs Stanford 11/22/23
	7	Trevon Brazile vs Memphis 11/23/23
	6	Au'Diese Toney vs Cincinnati 11/23/21
	6	Justin Smith vs UT Arlington 12/02/20
	6	Reggie Chaney at Missouri 02/08/20
	MOS	T DEFENSIVE REBOUNDS:
at Nevada:	16	Cameron Oliver vs Fresno State 02/1/16
	14	Cameron Oliver vs Colorado State 03/04/17
	14	Cameron Oliver at Wyoming 0/14/17
	13	Cameron Oliver vs Colorado State 03/11/17
	13	Cameron Oliver at Air Force 02/15/17
at Arkansas:	15	Jaylin Williams vs Tennessee 02/19/22
	15	Jaylin Williams vs West Virginia 01/29/22
	14 14	Makhi Mitchell vs UNCG 12/06/22
	14 14	Connor Vanover vs North Texas 11/28/20 Jimmy Whitt Jr. vs LSU 03/04/20
	13	Jaylin Williams vs New Mexico St 03/19/22
	13	Jaylin Williams at LSU 01/15/22
		MOST ASSISTS:
at Nevada:	11	Cody Martin vs BYU 11/06/18
	11	Cody Martin vs Colorado State 02/25/18
	11	Marqueze Coleman vs Holy Names 11/30/15
	10	Cody Martin vs Little Rock 11/16/18
	10	Cody Martin vs Pacific 11/09/18
	10	Marcus Marshall vs Colorado State 03/04/17
at Arkansas:	11	Jalen Tate vs UCA 12/12/12
	10	Jalen Tate vs Georgia 01/09/21
	9	Mason Jones at Ole Miss 01/11/20
	8	EIGHT TIMES
Sassan Onana	r. 7 Ica	LAST Davonte Davis vs Furman 12/04/23 iah Joe vs Rice 11/05/19
		larris vs Texas A&M 01/04/20
		1d1115 V5 1EXd5 A&M U1/U4/ZU

SEC Game: 10 Jalen Tate vs Georgia 01/09/21 SEC Tourney: 6 (2x) LAST Anthony Black vs Auburn 03/09/23 NCAA Tourney: 6 (2x) LAST JD Notae vs Gonzaga 03//24/22 Bud Walton: 11 Jalen Tate vs Central Arkansas 12/12/12 Road Game: 9 Mason Jones at Ole Miss 01/11/20 Neutral Site: 6 Jalen Tate vs Oral Roberts 03/27/21

Ranked Opp: 6 (3x) last El Ellis 11/29/23 Frosh: 8 (3x) Anthony Black vs Ole Miss, at TX A&M and vs UGA Soph: 8 Davonte Davis vs Charlotte 12/07/21 Junior: 9 Mason Jones at Ole Miss 01/11/20 Senior+: 11 Jalen Tate vs Central Arkansas 12/12/12

		MOST STEALS:
at Nevada:	5	Caleb Martin vs California Baptist 11/19/18
	5	Jordan Caroline at San Diego St 02/12/17
	5	Marqueze Coleman at New Mexico 12/30/15
	4	17x
at Arkansas:	8	JD Notae vs New Mexico St 03/19/22
	7	JD Notae vs Mercer 11/09/21
	7	JD Notae vs Vanderbilt 01/04/22

Jaylin Williams vs Texas A&M 01/22/22 5 10x: last Anthony Black at Kentucky 02/07/23 Season Opener: 7 JD Notae vs Mercer 11/09/21 SEC Opener 3 Mason Jones vs Texas &M 01/04/20 SEC Gamer 7 JD Notae vs Vanderbilt 01/04/21 SEC Tourney: 4 JD Notae vs LSU 03/11/22 & Davis vs LSU 03/13/20 NCAA Tourney: 8 JD Notae vs New Mexico St 03/019/22 Bud Walton: 7 JD Notae vs Mercer 11/09/21 Road Game: 5 (2x) last JD Notae at South Carolina

Neutral Site: 8 JD Notae vs New Mexico St 03/019/22 Ranked Opp: 4 Desi Sills vs Auburn 02/04/20 Frosh: 5 (2x) Anthony Black vs Ole Miss 01/21/23 / at UK 02/07/23

Soph: 6 Jaylin Williams vs Texas A&M 01/22/22 Junior: 5 (5x) Last Davonte Davis vs Bradley 12/17/22 Senior+: 8 JD Notae vs New Mexico St 03/019/22

	N	NOST BLOCKED SHOTS:
at Nevada:	6	Cameron Oliver vs Morehead State 04/01/16
	5	7x
at Arkansas:	7	Makhel Mitchell vs Texas A&M 01/31/23
	6	Chandler Lawson vs Duke (1/29/23)
	6	Connor Vanover vs North Texas 11/28/200
	5	SEVEN TIMES
		Last: Chandler Lawson vs Stanford 11/22/23

Season Opener: 3 Connor Vanover vs Miss Valley 11/25/20 SEC Opener: 3 Jaylin Williams at Mississippi State 12/29/21

SEC Game: 7 Makhel Mitchell vs Texas A&M 01/31/23 SEC Tourney: 4 (3x) last Makhi Mitchell & A. Black vs TX A&M 03/10/23 NCAA Tourney: 3 Moses Moody vs Oral Roberts 03/27/21

Bud Walton: 6 (2x) last Chandler Lawson vs Duke (11/29/23) Road Game: 5 (2x) last Makhel Mitchell at Kentucky 02/07/23 Neutral Site: 5 (2x) last Chandler Lawson vs Stanford 11/22/23

Ranked Opp: 6 Chandler Lawson vs Duke (11/29/23) Frosh: 4 Jaylin Williams vs LSU 02/27/21

Soph: 6 Connor Vanover vs North Texas 11/28/20 Junior: 3 (4x) last Tramon Mark vs LSU 03/06/24 Senior+: 7 Makhel Mitchell vs Texas A&M 01/31/23

## Nevode ## Nevode ## 19 vs Freson State (2019)** ## Nevode ## N	TEAM	GAME HIGHS:		IOST FREE THROWS ATTEMPTED:
at Neroada. 19 vs. Fream State (1997)5 100 vs. Volless (1927)5 100 vs. Volless (1927)6 100 vs. Volless (1927)6 100 vs. Volless (1927)6 100 vs. Volless (1927)6 100 vs. Volless (1927)7 100 vs. Volles			at Nevada:	
## Arkansas	at Nevada:		-70	43 at Pacific 11/21/15
10 10 10 10 10 10 10 10				
104 vs UNIN CORRET W. 104-77 103 at Wymning OUZ/8/B L. 103-94 (201) 102 vs Fresso Sales OUZ/8/B W. 102-72 W. 102-7			7 51	43 vs UNCW 12/30/23
10 10 10 10 10 10 10 10		104 vs UNLV 02/08/17 W, 104	I-77	
10 at UNIV 0728/18 W. 100-50 Tarkinanses V. 20 Schorado State 0/127/19 W. 100-60 Tarkinanses V. 20 W. 100-60 W. 120-22 W. 100-75 W. 120-22 W. 100-75 W. 120-22 W. 100-75 W. 120-22 W. 100-75 W. 120-75 W. 120-				
## Ariansas 142		101 at UNLV 02/28/18 W, 101		
100	at Arkaneae:			
101 af South Carolina G9(02/21) W. 10075 N. 10075 Central Arkansas (2/02) W. 10075 W.	at Arkarisas.	106 vs UNCW 12/30/23 W, 10	6-90	
100 vs Central Arkansass 12/12/12 W. 10075 FIELD GOALS MADE: 40 vs UMass 11/2/18 40 vs UMass 11/2/18 40 vs UMass 11/2/18 40 vs Holy Names 11/2/0/15 40 vs Holy Names 11/2/0/15 40 vs Holy Names 11/2/0/15 40 vs Missasspop Vallety PUS/2/10 40 vs Central Arkansass 12/12/20 41 vs UMISSASSpop Vallety PUS/20 42 vs Losson State 12/2/17 43 vs Last 12/4/2/20 41 vs UMISSASSpop Vallety PUS/20 42 vs UMISSASSpop Vallety PUS/20 42 vs UMISSASSpop Vallety PUS/20 43 vs Missasspop Vallety PUS/20 42 vs UMISSASSpop Vallety PUS/20 43 vs Missasspop Vallety PUS/20 44 vs Lipscomb 12/0/2/2 45 vs Central Arkansass 12/12/20 45 vs Central Arkansass 12/12/20 47 vs Paudict 11/0/18 47 vs Central Arkansass 12/12/20 47 vs Paudict 11/0/18 47 vs Central Arkansass 12/12/20 47 vs Paudict 11/0/18 47 vs Paudict 11				
at Nevado: 40 vs Iffixas 102/16 40 vs Iffor Names 17/30/15 40 vs Iffor Names 17/30/15 40 vs Iffor Names 17/30/15 41 Arkansas 48 vs Mississipp Valley 11/25/20 40 vs Gentral Arkansas 17/02/20 41 vs Colorado State 02/25/18 42 vs Colorado State 02/25/18 43 vs Mississipp Valley 11/05/20 44 vs Gentral Arkansas 17/02/20 45 vs Gentral Arkansas 17/02/20 46 vs Gentral Arkansas 17/02/20 47 vs Oral Roberts 12/20/20 48 vs Mississipp Valley 11/05/20 49 vs Gentral Arkansas 17/02/20 40 vs Gentral Arkansas 17/02/20 40 vs Gentral Arkansas 17/02/20 41 Arkansas 17/03/40 42 vs Stanford 11/22/23 43 d Arkansas 17/03/40 44 vs Gentral Arkansas 17/02/20 45 vs Gentral Arkansas 17/02/20 46 vs Gentral Arkansas 17/02/20 47 vs Oral Roberts 12/20/20 48 to Mississipp Valley 11/05/20 57 vs Oral Roberts 12/20/20 58 vs Stanford 11/22/23 69 d at USU 01/32/1 70 vs Central Arkansas 17/02/20 40 vs Gentral Arkansas 17/02/20 41 Arkansas 24 vs Oral Roberts 12/20/20 42 vs Stanford 11/22/23 43 d Arkansas 24 vs Oral Roberts 12/20/20 44 vs Fresno State 02/18/6 45 vs Gentral Arkansas 17/02/20 46 vs Gentral Arkansas 17/02/20 47 vs Fresno State 02/18/6 48 Arkansas 24 vs Oral Roberts 12/20/20 49 vs Fresno State 02/18/6 40 vs Fresno State 02/18/6 40 vs Fresno State 02/18/6 41 Arkansas 24 vs Oral Roberts 12/20/20 42 vs Fresno State 02/18/6 43 vs Fresno State 02/18/6 44 vs Fresno State 02/18/6 45 vs Fresno State 02/18/6 46 vs Fresno State 02/18/6 47 vs Fresno State 02/18/6 48 Arkansas 24 vs Oral Roberts 12/20/20 49 vs Fresno State 02/18/6 40 vs Fresno State 02/18/6 40 vs Fresno State 02/18/6 41 vs Fresno State 02/18/6 41 vs Fresno State 02/18/6 42 vs Stanford 11/22/23 43 Arkansas 24 vs Oral Roberts 12/20/20 44 Vs Fresno State 02/18/6 45 vs Fresno State 02/18/6 46 Vs Fresno State 02/18/6 47 vs Fresno State 02/18/6 48 Vs Fresno State 02/18/6 49 vs Fresno State 02/18/6 40 vs				
## Newdord ## Newdord State 12/19/15 ## Newdord ## Newdord State 12/19/16 ## Newdord ## Newdord State 12/19/19 ## Newdord ## Newdord State 12/				
40 vs bioly Names II/30/15 38 vs San Jose State 10/919 39 vs UNIV (2/06/17 40 of Cercing Arrival (2/07/22 41 of Cercing Arrival (2/07/22) 42 of Line (2/07/22) 43 of Line (2/07/22) 44 of Line (2/07/22) 45 of Line (2/07/22) 46 of Line (2/07/22) 47 vs Conflance (2/07/22) 48 of Line (2/07/22) 49 vs Stanford II/22/23 40 of Line (2/07/22) 40 of Cercing Arrival (2/07/22) 40 of Line (2/07/22) 41 of Line (2/07/22) 42 vs Stanford II/22/23 43 of Line (2/07/22) 44 Arrival (2/07/22) 45 of Line (2/07/22) 46 of Cercing Arrival (2/07/22) 46 of Cercing Arrival (2/07/22) 47 vs Cercing Arrival (2/07/22) 48 of Line (2/07/22) 49 vs Cercing Arrival (2/07/22) 40 of Cercing Arrival (2/07/22) 41 Arrival (2/07/22) 42 vs Cercing Arrival (2/07/22) 43 of Line (2/07/22) 44 of Line (2/07/22) 45 of Line (2/07/22) 46 of Cercing Arrival (2/07/22) 47 vs Cercing Arrival (2/07/22) 48 of Line (2/07/22) 49 vs Cercing Arrival (2/07/22) 40 of Cercing Arrival (2/07/22) 40 of Cercing Arrival (2/07/22) 41 Arrival (2/07/22) 42 vs Cercing Arrival (2/07/22) 43 vs Cercing Arrival (2/07/22) 44 vs Cercing (2/07/22) 45 of Cercing (2/07/22) 46 of Cercing (2/07/22) 47 vs Cercing Arrival (2/07/22) 48 of Cercing (2/07/22) 49 vs Cercing Arrival (2/07/22) 40 of Cercing (2/07/22) 40 of Cercing (2/07/22) 41 Arrival (2/07/22) 42 vs Cercing Arrival (2/07/22) 43 vs Cercing Arrival (2/07/22) 44 vs Cercing (2/07/22) 45 of Cercing (2/07/22) 46 of Cercing (2/07/22) 47 vs Cercing (2/07/22) 48 of Cercing (2/07/22) 49 vs Cercing (2/07/22) 40 of Cercing (2/07/22) 40 of Cercing (2/07/22) 41 of Cercing (2/07/22) 42 vs Cercing (2/07/22) 43 vs Cercing (2/07/22) 44 vs Cercing (2/07/22) 45 vs Cercing (2/07/22) 46 of Cercing (2/07/22) 47 vs Cercing	at Nevada:			
at Arkansas 3				
## Arkansas			at Nevada:	
40 v Scentral Arkansas 2/0/20 41 v Scentral Arkansas 2/0/20 42 v Scentral Arkansas 2/0/20 43 kest sey Seming UNG/18 57 s at New Mexico 0/0/0/17 67 v Scentral Arkansas 2/0/20 68 v Seming UNG/18 69 v S Markots 2/0/20 76 v Scentral Arkansas 2/0/20 77 v Scentral Arkansas 2/0/20 78 v Scentral Arkansas 2/0/20 88 EST FIELD GOAL PERCENTAGE: at Nevada: 597 (40-67) v Scentral Arkansas 2/0/20 88 EST FIELD GOAL PERCENTAGE: at Nevada: 598 (40-65) v Scentral Arkansas 2/0/20 89 v Scentral Arkansas 2/0/20 80 ST FIELD GOAL SCENTRA 2/0/20 80 ST FIELD GOAL SCENTR	at Arkansas			
## A vising the property of th		40 at Georgia 02/02/22		
at Newada: 0 at Junity 02/02/16 77 vs Coincrado State 02/25/18 78 vs Coincrado State 02/25/18 79 vs Coincrado State 02/25/18 79 vs Coincrado State 02/25/18 79 vs Coincrado State 02/25/18 70 vs Coincrado State 02/25/18 71 vs Coincrado State 02/25/18 72 vs Coincrado State 02/25/18 73 vs Coincrado State 02/25/18 74 vs Coincrado State 02/25/18 75 vs Mostro State 02/25/20 76 vs Staterod 11/22/23 76 at LSU 0/13/21 76 at LSU 0/13/21 76 vs Central Arkansas 12/12/20 77 vs Coincrado State 12/26/02 78 vs Central Arkansas 12/12/20 8ESST FIELD GOAL PERCENTAGE: at Newada: 5597 (40-67) vs Presno State 12/09/15 593 (32-54) at Utah State 02/71/18 593 (32-54) at Utah State 02/71/18 593 (32-54) vs State 12/09/12 593 (32-54) vs State 12/09/12 593 (32-54) vs State 12/09/12 50 vs Mostra 3-POINT FIELD GOALS MADE: at Newada: 17 at Pacific In/18/17 15 vs Pacific In/09/18 15 at Santa Clara In/15/17 16 at Teas ASM 03/07/20 17 at Teas Coincrado State 12/09/12 18 at Hewada: 19 vs San Jose State 02/07/18 19 vs Freeno State 02/17/18 10 vs Pacific In/09/18 10 at Santa Clara In/15/17 11 at Teas ASM 03/07/20 11 at Hewada: 19 vs San Jose State 02/07/18 11 at Wewada: 19 vs San Jose State 02/07/19 12 at Arkansas 20 vs Misssispip Valley In/25/20 13 vs San Jose State 00/09/19 14 at Arkansas 20 vs Misssispip Valley In/25/20 15 at South Carolina 03/02/21 16 at Arkansas 20 vs Misssispip Valley In/25/20 18 at Newada: 39 vs South Dakota State 12/15/18 17 vs San Jose State 00/09/19 18 at Arkansas 20 vs Misssispip Valley In/25/20 20 vs Misssispip Valley In/25/20 21 at Revada: 39 vs South Dakota State 12/15/18 21 Arkansas 20 vs Misssispip Valley In/25/20 22 vs Central Arkansas 21/2/20 23 vs Gardner-Webb In/13/21 24 Arkansas 20 vs Misssispip Valley In/25/20 25 vs Gardner-Webb In/13/21 26 vs San Jose State 00/09/19 27 vs San Jose State 00/09/19 28 at Teas ASM 00/16/24 29 vs Counter Arkansas 21/2/20 29 vs Counter Arkansas 21/2/20 29 vs Counter Arkansas 21/2/20 20 vs Dakota State 12/20/17 25 vs Unud San State 12/20/17 25 vs Unud San State 12/20/17 25 vs Unud Sa			at Arkansas	
Section Proceedings Proc	M	IOST FIELD GOALS ATTEMPTED:	dt /iiidisds	58 vs Mississippi Valley 11/25/20
## A site New Mexics Oli/07/17 ## A site New Mexics Oli/07/18 ## A site New Mexics Oli/07/19 ## A site New Mexics Oli/07/19	at Nevada:			
at Arkansas				
77 vs Oral Roberts 12/20/20 76 vs Stanford 11/22/23 76 at LSU 0/13/21 76 at LSU 0/13/21 76 vs Central Arkansas 12/12/20 77 vs Central Arkansas 12/12/20 8EST FIELD GOAL PERCENTAGE: at Nevada: 56/16 (0-55) vs Freno State 12/09/15 59/16 (0-67) vs Freno State 12/03/18 at Arkansas: 63/8 (07-87) vs Freno State 12/03/12 59/16 (0-67) vs Freno State 12/03/12 50/16 (0-67) vs Freno State		74 3x last vs Wyoming 01/03/18	at Nevada:	25 at Pacific 11/21/15
To vs Stanford 11/22/23 76 vs Central Arkansas 72 vs Stanford 11/22/23 76 vs Central Arkansas 72 vs Undes 11/22/23 76 vs Central Arkansas 72 vs Undes 11/22/23 76 vs Central Arkansas 76 vs Central Arkansas 77 vs Undes 11/22/23 77 vs Undes 11/22/23 78 v	at Arkansas			
## Revada: 1 Arkansas 2/0 vs Misssispip Valley II/25/20 ## Revada: 39 vs South Dakota State U/09/15 ## Arkansas 2 O vs Misssispip Valley II/25/20 ## Arkansas 3 O vs Misssispip Valley II/25/20 ## Arkansas 3 O vs Misssispip Valley II/25/20 ## Arkansas 3 O vs Misssispip Valley II/25/20 ## Arkansas 4 O vs Misssispip Valley II/25/20 ## Arkansas 5 O vs Misssispip Valley II/25/20 ## Arkansas 6 O of Grid O of Color Of C		76 vs Stanford 11/22/23		
BEST FIELD GOAL PERCENTAGE: at Nevada:			at Arkansas	
at Nevada: 615 (40-65) vs UMass II/23/18 597 (40-67) vs Holy Names II/30/15 597 (40-67) vs Holy Names II/30/15 593 (32-54) at Utah State 02/17/18 593 (32-54) vs Fresno State 00/13/18 at Arkansas: 638 (37-59) vs Georgia 02/21/23 607 (37-59) vs San Jose State 12/03/22 608 (37-5) vs Lut Ou/30/62/44 607 (37-6) vs Furman 12/04/23 593 (35-59) vs Oukdhoma 12/12/22 MOST 3-POINT FIELD GOALS MADE: at Nevada: 17	В			21 at Alabama 02/12/22
## MOST DEFENSIVE REBOUNDS: 593 (32-54) at Utah State 02/17/18 599 (33-56) vs Fresno State 02/17/18 599 (33-56) vs Fresno State 02/17/18 677 (37-59) vs San Jose State 12/03/12 678 (31-59) vs San Jose State 12/03/12 678 (31-59) vs San Jose State 12/03/12 679 (31-59) vs San Jose State 12/03/12 679 (31-59) vs San Jose State 12/03/12 679 (31-59) vs San Jose State 12/03/12 879 (35-59) vs Sudhama 12/12/12 879 (35-59) vs Sudhama 12/12/12 870 (31-59) vs Parrian 12/04/23 870 (31-59) vs		.615 (40-65) vs UMass 11/23/18		
## Nevada: 43 vs Fresno State 02/13/16 ## Sp8 (33-56) ws Fresno State 02/13/16 ## Arkansas: 6.38 (37-58) ws Georgia 02/21/23 ## 6.677 (37-59) ws San Jose State 12/03/22 ## 6.606 (31-5) ws SU 03/06/24 ## 05/07 (37-69) ws Sum Jose State 12/03/22 ## 6.607 (37-6) ws Furman 12/04/23 ## 1.593 (35-59) ws Oklahoma 12/02/23 ## 1.594 (19/18)				
at Arkansas: 6.38 (37-58) vs Georgia 02/21/23 (27-57) vs San Jose State 12/03/22 (27-57) vs San Jose State 12/03/24 (27-67) vs San Jose State 12/05/18 (27-67) vs San Jose State 12/05/19 (27-67) (2		.593 (32-54) at Utah State 02/17/18	at Nevada:	
## Arkansas ## V vs Little Rock 11/6/19 ## Arkansas ## Arkansas ## Vs Bactific 11/8/17 ## Arkansas #	at Arkancac			
.62/ (37-99) vs San Jose State 12/03/22 s.607 (37-60) vs LSU 03/06/24 s.607 (37-60) vs Furman 12/04/23 s.93 (35-99) vs Oklahoma 12/0/22 s.95 (35-99) vs Ukloci 12/06/22 s.95 (35-99) vs Oklahoma 12/0/22 s.95 (35-99) vs Oklahoma 12/0/23 s.95 (35-99) vs Oklahoma 12/0/	at Arkarisas.	.627 (32-51) at Kentucky 02/07/23		
Section Sect			at Arkansas	44 vs Lipscomb 12/05/20
MOST 3-POINT FIELD GOALS MADE: 36 vs LSU 0/22/72 36 vs LSU 0/22/72 37 vs LSU 0/22/72 38 vs LSU 0/22/72 38 vs LSU 0/22/72 39 vs LSU 0/22/72 39 vs LSU 0/22/72 30 vs LSU CSU 0/22/72 30 vs LSU 0/22/72 30 vs LSU 0/22/72 30 vs LSU 0/22/72 30 vs LSU 0/22/72 30 vs CSU ND LSU 0/22/72 30 vs CSU 0/22/72 30 vs		.607 (37-61) vs Furman 12/04/23		
at Nevada: 17 at Pacific (1/18/17 15 v Spacific (1/19/18 15 at Air Force (1/10/6/18 15 at Santa Clara (1/15/17 15 at New Mexico (1/07/17 at Arkansas 20 vs Mississippi Valley (1/125/20) 15 at Georgia (2/02/22 15 at South Carolina (3/02/21) 14 at Texas A&M (3/07/20) 15 at South Carolina (3/02/21) 15 at South Carolina (3/07/20) 16 at Nevada: 29 vs Holy Names (1/13/07/17 25 vs Illinois State (1/29/17 26 vs Georgia (2/02/22) 27 at Santa Clara (1/15/17) 28 vs Gerdner Webb (1/13/2) 29 vs South Dakota State 12/15/18 21 at Force State (1/27/18) 22 vs South Dakota State 12/15/18 23 vs South Dakota State 12/15/18 24 vs San Jose State (1/18/17 25 at Arkansas 34 vs San Jose State (1/18/17) 27 at Force State (1/20/22) 28 at Santa Clara (1/18/17) 29 vs Mississippi Valley (1/125/20) 29 vs San Jose State (1/18/17) 20 vs Morehead State (1/20/17) 21 at Force Olymen (1/18/17) 21 at Nevada: 15 vs San Jose State (1/20/17) 22 vs New Mexico (1/09/19) 23 at Texas A&M (0/16/24) 24 vs Sun Jose State (1/20/17) 25 of (1/120) vs Dakland (1/13/17) 25 vs Central Arkansas (1/18/17) 27 vs Morehead State (1/18/17) 28 vs Lista State (1/18/17) 29 vs Morehead State (1/18/17) 21 vs Norehead State (1/18/17) 21 vs Norehead State (1/18/17) 22 vs Norehead State (1/18/17) 23 vs South Dakota State (1/18/17) 24 vs Lista (1/18/17) 25 vs Lista (1/18/17) 26 vs Central Arkansas (1/18/17) 27 vs Lista (1/18/17) 28 vs Lista (1/18/17) 29 vs South Dakota State (1/18/17) 21 vs Norehead State (1/18/17) 21 vs Norehead State (1/18/17) 22 vs New Mexico (1/18/17) 23 vs South Olyolofi 24 vs Norehead State (1/18/17) 25 vs Lista (1/18/17) 26 vs Central Arkansas (1/18/17) 27 vs Lista (1/18/17) 28 vs Lista (1/18/17) 29 vs Lista (1/18/17) 21 vs Lista (1/18/17) 21 vs Lista (1/18/17) 22 vs New Mexico (1/18/17) 23 at New Mexico (1/18/17) 24 vs South Dakota State (1/18/17) 25 vs Lista (1/18/17) 26 vs Lista (1/18/17) 27 vs Lista (1/18/17) 28 vs Lista (1/18/17) 29 vs Lista (1/18/17) 21 vs Lista (1/18/17) 21 vs Lista (1/18/17) 22 vs New Mexico (1/18/17) 23 vs Lista (1/18/18/17) 24 vs	MO			
15 vs Pacific II/09/18 15 at Air Force OI/06/18 15 at New Mexico OI/07/17 15 at South Carolina O3/02/21 15 at Georgia O2/02/22 15 at Georgia O2/02/22 15 at South Carolina O3/02/21 16 at South Carolina O3/02/21 17 at Fesno State OI/07/19 18 vs Gardner-Webb II/13/21 18 vs Fasa A&M O1/16/24 19 vs Gardner-Webb II/10/23 19 vs LSU O3/04/20				
15 at Santa Clara 11/15/17 27 at New Mexico 01/07/17 27 at New Mexico 01/07/17 28 27 28 29 29 29 29 29 29 29		15 vs Pacific 11/09/18		MOST ASSISTS:
15 at New Mexico 01/07/17 at Arkansas 20 vs Mississippi Valley II/25/20 15 at South Carolina 03/02/21 15 at Georgia 02/02/22 15 at South Carolina 03/02/21 16 at Sew Mexico 01/07/17 17 24 vs Uc Davis 12/19/17 18 14 at Texas A&M 03/07/20 13 vs Gardner-Webb 11/13/21 18 14 at Texas A&M 03/07/20 13 vs Gardner-Webb 11/13/21 18 14 15 15 15 15 16 16 17 18 17 18 18 18 18 18 18 18 18 18 18 18 18 18			at Nevada:	
15 at Georgia 02/02/22 34 Suth Carolina 03/02/21 34 at Texas A&M 03/07/20 32 vs Gardner-Webb 11/13/21 34 vs Gardner-Webb 11/13/21 37 vs Sard Jose State 12/15/18 37 vs Sard Jose State 02/21/18 34 vs Sard Jose State 02/21/18 34 vs Sard Jose State 02/21/18 34 vs Sard Jose State 02/21/18 35 vs Lipscomb 12/05/20 33 at South Carolina 03/02/21 33 vs Southern 12/09/20 33 at South Carolina 03/02/21 33 vs Southern 12/09/20 34 vs Lipscomb 12/05/20 35 vs Suthern 12/09/20 35 vs Suthern 12/09/20 36 November 12/09/20 37 vs Sard Jose State 01/09/19 34 Newada:		15 at New Mexico 01/07/17		
15	at Arkansas			
At		15 at South Carolina 03/02/21	at Arkansas	
MOST 3-POINT FIELD GOALS ATTEMPTED: at Nevada: 39				26 vs Central Arkansas 12/12/20
at Nevada: 39 vs South Dakota State 12/15/18 37 at Fesno State 01/12/19 38 at Pacific 11/18/17 39 at San Jose State 02/21/18 30 vs San Jose State 01/09/19 31 at Arkansas 40 vs Mississispi Valley 11/25/20 32 at San Jose State 01/09/19 33 at South Carolina 03/02/21 33 vs Southern 12/09/20 33 at South Carolina 03/02/21 33 vs Southern 12/09/20 34 vs Liexas A&M 03/07/20 BEST 3-POINT FIELD GOAL PERCENTAGE: at Nevada: 6.00 (6-10) vs Morehead State 03/30/16 5.88 (10-17) at Fresno State 12/27/17 5.79 (11-19) vs Southern Illinois 12/22/17 5.59 (11/20) vs Oakland 11/23/16 at Arkansas 6.667 (4-6) at Missouri 01/31/24 6.67 (6-9) vs TCU 01/25/20 6.615 (8-13) vs San Jose State 03/30/16 at Arkansas 7.607 (4-6) at Missouri 01/31/24 5.550 (11/20) vs Georgia 01/09/21 5.550 (11/20) vs Georgia 01/09/21 31 vs Rhode Island 11/13/17 35 vs Tulsa 11/22/18 31 at Wyoming 01/14/17 31 vs Texas A&M 01/16/24 33 vs UNCW 12/30/23 31 vs Texas A&M 01/16/24 33 vs UNCW 12/30/23 31 vs Texas A&M 01/16/24 33 vs UNCW 12/30/23 29 vs Elon 12/21/21 20 vs Souther Webs at 12/05/15 22 vs Sentral Arkansas 12/01/21 22 at Vanderbitt 01/23/21 22 vs Central Arkansas 12/01/21 22 at Vanderbitt 01/23/21 23 at Nevada: 15 vs San Jose State 01/09/19 22 vs Central Arkansas 12/01/21 23 at Nevada: 15 vs Sun Jose State 01/09/19 24 t Arkansas 16 vs Baradley 12/17/22 25 vs Central Arkansas 16 vvs Bradley 12/17/22 26 vs Central Arkansas 16 vs Bradley 12/17/22 26 vs Central Arkansas 16 vs Bradley 12/17/22 27 vs Central Arkansas 16 vs Bradley 12/17/22 28 t Arkansas 16 vs Bradley 12/17/22 28 t Arkansas 16 vs Bradley 12/17/22 28 t Arkansas 16 vs Bradley 12/17/22 29 vs Lounderbitt 01/23/21 20 vs Lounderbitt 01/23/21 21 vs New Mexico 01/28/17 22 vs Central Arkansas 12/01/21 22 at Vanderbitt 01/23/21 23 at Nevada: 15 vs San Jose State 01/09/19 24 t Arkansas 16 vs Bradley 12/17/22 25 vs Central Arkansas 12/01/21 26 vs Detral Arkansas 12/01/21 27 vs New Mexico 01/28/17 28 t Arkansas 16 vs Bradley 12/17/22 29 vs Elon 12/21/21 29 vs Elon 12/21/21 20 vs Detral Arkansas 12/01/21 21 t Ark	MOST		ED:	23 at Georgia 02/02/22
22 vs Central Arkansas 12/01/21 37 vs San Jose State 02/21/18 38 vs San Jose State 01/09/19 34 vs San Jose State 01/09/19 35 at Pacific 11/18/17 36 vs Central Arkansas 12/01/21 37 vs San Jose State 01/09/19 38 vs San Jose State 01/09/20 39 vs Southern 12/09/20 30 vs Southern 11/09/20 3		39 vs South Dakota State 12/15/18		
34 vs San Jose State 01/09/19 34 at Pacific 11/18/17 at Arkansas 40 vs Mississippi Valley 11/25/20 34 vs Lipscomb 12/05/20 35 vs Southern 12/09/20 36 vs Southern 12/09/20 37 at Texas A&M 03/07/20 38 BEST 3-POINT FIELD GOAL PERCENTAGE: 39 at Nevada: 40 vs Mississippi Valley 11/25/20 40 to Kentral Arkansas 16 vs Bradley 12/17/22 41 Arkansas 16 vs Bradley 12/17/22 42 at Arkansas 16 vs Bradley 12/17/22 43 t Arkansas 16 vs Bradley 12/17/22 44 vs Central Arkansas 12/01/21 45 vs Outh Dakota State 11/16/22 46 vs Abdurn 02/04/20 47 vs Rice 11/05/19 48 t Nevada: 48 Arkansas 16 vs Bradley 12/17/22 49 vs South Dakota State 11/16/22 40 vs Oakland 11/23/16 40 vs Abdurn 02/04/20 41 vs Rice 11/05/19 40 NOST BLOCKED SHOTS: 41 vs Rice 11/05/19 42 At Arkansas 12/01/21 43 vs Morehead State 04/01/16 44 vs Rice 11/05/19 48 Nevada: 40 vs Mississispipi Valley 11/25/20 49 vs Elon 12/21/21 40 vs Central Arkansas 12/01/21 41 vs Rice 11/05/19 40 NOST BLOCKED SHOTS: 41 vs Rice 11/05/19 42 At Arkansas 11/01/21 43 at Nevada: 41 at Oregon State 12/05/15 43 t Nevada: 41 Nevada: 41 at Oregon State 12/05/15 43 t Nevada: 41 at Oregon State 12/05/15 43 t Nevada: 41 vs Rice 11/05/19 42 At Arkansas 17 vs Rice A&M 01/16/24 43 vs Woming 01/24/17 44 vs Rice 11/05/19 45 Vs Gardner-Webb 11/10/23 46 Arkansas 15 vs Gardner-Webb 11/10/23 47 vs Rice 34 A&M 01/31/23 48 t Nevada: 48 Nevada: 49 vs Morehead State 04/01/16 49 vs Nouth Dakota State 11/06/22 40 vs Rice 11/05/19 40 vs Rice 11/05/19 41 vs Rice 11/05/19 41 vs Rice 11/05/19 42 vs Rice 11/05/19 43 at Newada: 41 at Oregon State 12/05/15 40 vs Handley 12/02/20 41 vs Rice 11/05/19 41 vs Rice 11/05/19 40 vs Hansas 11/30/15 41 vs Rice 11/05/19 41 vs Rice 11/05/19 42 vs Rice 11/05/20 43 vs Rice 12/05/15 44 vs Rice 11/05/19 45 vs Rice 11/05/19 46 vs Rice 12/05/19 47 vs Rice 11/05/19 47 vs Rice 11/05/19 48 Vs Rice 11/05/19 49 vs UNC Asheville 12/21/20 40 vs Rice 12/05/15 40 vs Rice 12/05/15 41 vs Rice 11/05/19 40 vs Rice 12/05/15 41 vs Rice 11/05/19 41 vs Rice 11/05/19 41 vs Rice 11/05/1				22 vs Central Arkansas 12/01/21
at Arkansas			I —	
34 vs Lipscomb 12/05/20 33 at South Carolina 03/02/21 33 at South Carolina 03/02/21 33 at Southern 12/09/20 32 at Texas A&M 03/07/20 BEST 3-POINT FIELD GOAL PERCENTAGE: at Nevada: 600 (6-10) vs Morehead State 03/30/16 5-88 (10-17) at Fresno State 12/27/17 5-579 (11-9) vs Southern Illinois 12/22/17 5-550 (11/20) vs Oakland 11/23/16 at Arkansas 667 (4-6) at Missouri 01/31/24 667 (6-9) vs TCU 01/25/20 667 (6-9) vs SCU 01/25/20 667 (6-9) vs SCU 01/25/20 7-570 (11-20) vs Georgia 01/09/21 7-550 (11-20) vs Georgia 02/21/23 MOST FREE THROWS MADE: at Nevada: 39 vs Morehead State 04/01/16 36 vs Rhode Island 11/13/17 35 vs Tulsa 11/22/18 31 at Wyoming 01/41/17 at Arkansas 36 vs LSU 03/04/20 31 vs Texas A&M 01/16/24 33 vs UNCW 12/30/23 29 vs Elon 12/21/21 28 4x LAST vs Missouri 02/24/24	at Arkaneae		at Novada:	
33 vs Southern 12/09/20 32 at Texas A&M 03/07/20 BEST 3-POINT FIELD GOAL PERCENTAGE: at Nevada:	dt Alkalisas		at Nevaud.	
32 at Texas A&M 03/07/20 BEST 3-POINT FIELD GOAL PERCENTAGE: at Nevada:				
BEST 3-POINT FIELD GOAL PERCENTAGE: at Nevada:			at Arkansas	
Solution	BEST	3-POINT FIELD GOAL PERCENTA		16 vs Central Arkansas 12/01/21
at Arkansas	at Nevada:			
.550 (11/20) vs Oakland 11/23/16 at Arkansas .667 (4-6) at Missouri 01/31/24 .667 (6-9) vs TCU 01/25/20 .615 (8-13) vs San Jose State 12/03/22 .571 (12-21) vs Georgia 01/09/21 .550 (11-20) vs Georgia 02/21/23 **MOST FREE THROWS MADE:** at Nevada: 39 vs Morehead State 04/01/16 36 vs Rhode Island 11/13/17 35 vs Tulsa 11/22/18 31 at Wyoming 01/41/17 at Arkansas 36 vs LSU 03/04/20 31 vs Texas A&M 01/16/24 33 vs UNCW 12/30/23 29 vs Elon 12/21/21 28 4x LAST vs Missouri 02/24/24 14 vs Auburn 02/04/20 10 vs Holy Names 11/30/15 9 vs UNLV 03/08/18 at Arkansas 15 vs Gardner-Webb 11/10/23 11 vs Texas A&M 01/31/023 11 vs Texas A&M 01/31/023 11 vs Texas A&M 01/31/023 11 vs Lexas A&M 03/10/23 11 vs Lexas A&M 03/10/23 11 vs Lexas A&M 03/10/23 12 vs Lexas A&M 03/10/23 13 vs Lexas A&M 03/10/23 14 vs Auburn 02/04/20 16 vs Holy Names 11/30/15 10 vs Gardner-Webb 11/10/23 11 vs Texas A&M 03/10/23 11 vs Lexas A&M 03/10/23 11 vs Lexas A&M 03/10/23 11 vs Lexas A&M 03/10/23 12 vs Lexas A&M 03/10/23 13 vs Lexas A&M 03/10/23 14 vs Auburn 02/04/20 16 vs Holy Names 11/30/15 10 vs Lexas A&M 03/10/23 11 vs Lexas A&M 03/10/23 11 vs Lexas A&M 03/10/23 11 vs Lexas A&M 03/10/23 12 vs Lexas A&M 03/10/23 13 vs Lexas A&M 03/10/23 14 vs Auburn 02/04/20 10 vs Lexas A&M 03/15 10 vs Lexas A&M 03/10/23 10 vs Lexas A&M 03/10/23 10 vs Lexas A&M 03/10/23 11 vs Lexas A&M 03/10/23 11 vs Lexas A&M 03/10/23 12 vs Lexas A&M 03/10/23 13 vs Lexas A&M 03/10/23 14 vs Auburn 02/10/15 16 vs Lexas A&M 03/10/20 17 vs Lexas A&M 03/10/23 18 vs Lexas A&M 03/10/23 19 vs Lexas A&M 03/10/23 10 vs Lexas A&M 03/10/23 10 vs Lexas A&M 03/10/23 10 vs Lexas A&M 03/10/23 11 vs Lexas A&M 03/10/23 11 vs Lexas A&M 03/10/23 11 vs Lexas A&M 03/10/23 12 vs Lexas A&M 03/10/23 13 vs Lexas A&M 03/10/23 14 vs Lexas A&M 03/10/23 15 vs Lexas A&M 03/10/23 16 vs Lexas A&M 03/10/23 17 vs Lexas A&M 03/10/23 19 vs Lexas A&M 03/10/23 10 vs Lexas				14 vs South Dakota State 11/16/22
Act Color	111			
.615 (8-13) vs San Jose State 12/03/22 .571 (12-21) vs Georgia 01/09/21 .550 (11-20) vs Georgia 02/21/23 MOST FREE THROWS MADE: at Nevada:	at Arkansas		l —	
10 at Wyoming 01/20/16		.615 (8-13) vs San Jose State 12/03/22	at Novada:	
MOST FREE THROWS MADE: 10 vs Holy Names 11/30/15 ys UNILV 03/08/18 39 vs Morehead State 04/01/16 36 vs Rhode Island 11/13/17 35 vs Tulsa 11/22/18 31 at Wyoming 01/14/17 31 vs Texas A&M 01/31/23 11 vs Texas A&M 01/16/24 33 vs UNCW 12/30/23 31 vs Texas A&M 01/16/24 10 vs LSU 03/06/24 vs LSU 03/06/24 10 vs LSU 03/06/24 10 vs Furman 12/04/23 10 vs Furman 12/04/23 10 vs Duke 11/29/23 10 vs Duke 11/			dt Nevdud.	
at Nevada: 39 vs Morehead State 04/U/1/6 36 vs Rhode Island 11/13/17 35 vs Tulsa 11/22/18 31 at Wyoming 01/14/17 at Arkansas 36 vs LSU 03/04/20 31 vs Texas A&M 01/16/24 33 vs UNCW 12/30/23 29 vs Elon 12/21/21 28 4x LAST vs Missouri 02/24/24 31 vs Texas A&M 03/10/23 32 vs LSU 03/06/24 33 vs UNCW 12/30/23 34 vs LSU 03/06/24 35 vs UNCW 12/30/23 36 vs LSU 03/06/24 37 vs LSU 03/06/24 38 vs UNCW 12/30/23 39 vs Elon 12/21/21 10 vs LSU 03/06/24 10 vs LSU 03/06/24 10 vs Duke 11/29/23 10 vs Duke 11/29/23				
at Arkansas	at Nevada:	39 vs Morehead State 04/01/16		
31 at Wyoming 01/14/17 11 vs Texas A&M 03/10/23 11 vs Texas A&M 01/16/24 11 vs Alabama 02/24/21 12 vs Alabama 02/24/21 13 vs Texas A&M 01/16/24 10 vs LSU 03/06/24 10 vs LSU 03/06/24 10 vs LSU 03/06/24 10 vs LSU 03/06/24 10 vs Furman 12/04/23 12 vs Elon 12/21/21 10 vs Duke 11/29/23 10 vs Duke 11/29/23 10 vs Elon 12/21/21 10 v			at Arkansas	15 vs Gardner-Webb 11/10/23
at Arkansas 36 vs LSU 03/04/20 11 vs Alabama 02/24/21 31 vs Texas A&M 01/16/24 10 vs LSU 03/06/24 10 vs LSU 03/06/24 10 vs LSU 03/06/24 10 vs Elon 12/21/21 10 vs Elon 12/21/21 10 vs Elon 12/21/21 10 vs Duke 11/29/23 10 vs Elon 12/21/21 10 vs Elon		31 at Wyoming 01/14/17		
33 vs UNCW 12/30/23 10 vs Furman 12/04/23 29 vs Elon 12/21/21 10 vs Duke 11/29/23 10 vs Elon 12/21/21	at Arkansas			11 vs Alabama 02/24/21
29 vs Elon 12/21/21 28 4x LAST vs Missouri 02/24/24 10 vs Duke 11/29/23 10 vs Elon 12/21/21		33 vs UNCW 12/30/23		
10 VS LIOH 12/21/21				10 vs Duke 11/29/23
		To impoon! Objetjet		

	MICO T	'AMA H	ر جارات ا		AUPEDI	NAE A	ATC.	
	MUSS 1							2022 22
A-Turnover Ratio	2015-16 232 / 9	2016-17 13/1	2017-18 2/1	2018-19 15/1	2019-20 140 / 4	2020-21 103 / 2	2021-22 110 / 4	2022-23 208 / 11
Assists/Gm	220/9	32/1	27/2	75/3	226/10	80/4	116/7	192 / 8
Blocks/Gm	7/1	64/3	74/2	100/2	84/9	17/4	71/8	14/4
FG Pct	251/9	146 / 5	60/3	68 / 4	147 / 6	100 / 4	218 / 10	60/2
FG Pct Defense FT Attempts	28/2 2/1	120 / 7 13 / 1	140 / 4	42 / 3 16 / 1	169 / 12 8 / 2	70 / 5 5 / 1	58 / 4 1 / 1	94/7
FT Made	1/1	24 / 2	9/2	17 / 1	3/1	2/1	1/1	30/4
FT Pct	43/2	159/6	66/2	167 / 6	102/6	68/4	32/1	247 / 10
Fouls/Gm Dof Dob/Cm	275 / 8	35/1	95/1	126/3	311 / 11	131/3	189 / 6	326 / 14
Def Reb/Gm Off Reb/Gm	19/1 76/2	31 / Z 132 / 3	92 / 6 255 / 7	31 / 2 205 / 6	287 / 12 325 / 14	33 / 2 44 / 8	52 / 3 107 / 11	162 / 5 149 / 12
Total Rebs/Gm	18/1	41/1	171/6	72/4	322 / 14	18/2	50/5	146 / 10
Reb Margin	4/2	72/1	232 / 81	97/3	342 / 14	56/3	89/6	110/6
Scoring Defense	177 / 5	151/6 39/1	191 / 6 27 / 1	55/1	185 / 9 70 / A	189 / 8	145 / 9	1113 / 6
Scoring Margin Scoring Offense	117 / 5 113 / 5	37/1 37/1	27/1 18/2	28/1	70 / 4 56 / 5	24/1 11/2	53 / 5 50 / 4	77 / 5 119 / 4
Steals/Gm	98/3	262 / 8	174/6	172/4	41/1	48/4	72/8	28/3
3 Pt FG Att	176 / 8	37/2	29/2	51/2	115/5	26/3	105/7	340 / 14
3 PT FG/Game	323 / 11 314 / 11	33 / 2	31/3	74/3	143 / 4	169 / 5	279 / 11 320 / 11	342 / 14
3 PT FG Pct 3 Pt FG Defense	314 / 11 59 / 2	42/1 18/2	26/2 20/1	155 / 6 113 / 3	175 / 5 1 / 1	198 / 7 174 / 9	320 / 11 125 / 11	315 / 12 40 / 5
Turnover Margin	184/5	169/7	22/2	22/1	9/1	58/2	40/4	68/4
Turnovers Forced	154/5	306/10	191/6	127/3	29/1	52/7	42/5	56/3
Turnovers/Gm W-L Pct	208 / 7 93 / 3	26/2 17/1	4/1 17/1	13/1 7/1	47 / 1 89 / 5	151 / 3 17 / 2	133 / 4	212 / 10 108 / 8
III L TUL	70 3	17/1	,-	1/1		,-	36 / 4	100 / 0
at Nevada:	21		ST TU kas Tec		VERS /17			
	21	vs Mo	orehead	State	03/30/16	5		
	20 20	at Sa		State	03/11/16			
at Arkansas	21 21		ssouri ce 11/05		3			
	20 20	vs Sc		kota St	ate 11/16 1	/22		
	20	at Te	nnesse	e 01/06	/21			
	20		ustin Pe AOST					
at Nevada:	38 30	at Wi	chita St w Mexi	ate 12/	22/15			
	30	at Ne	w Mexi	co 12/3	0/15			
at Arkansas	28 33		ah Stat ssouri					
	32 30		ssouri nderbi					
	28 28	Misso	ouri 01/ xas A&I	02/21				
	20	ut 18	nus ΜαΙ	11 UJ/UI	ILU			-
<u> </u>		IT (<u>GAN</u>	<u> 1E</u>	<u>HIG</u>	HS (at A	rk):
POINTS	111 99	at Ke	entuck orgia 0	y 03/0	2/24			
	97	at Va	nderbil	t 01/14/				
	95 92	at Al		03/09	/24 01	•		
	92 92	vs Te	nness U 01/13/	e 02/				
EC MADE	90	5x L/	AST at	Florida	a 01/13/	/24		
FG MADE	38 34	at Ke	orgia 0 entuck	y 03/0	2/24			
	34 34	vs Au	ıburn (U 01/13/	1/06/				
	33	at Al	abama	03/09				
FG ATTEMPTS			nnesse burn 0					
	76 76		xas A&I U 02/21		23			
	75	at Al	abama	03/09				
FG PCT	.588	vs Te 8 (30-5	xas A8 1) vs		16/24 sippi Sta	te 02/15	/20	-
	.585	5 (31-53 1 (31-54	s) vs	Creigh	ton 11/22 03/23/2	/22		
	.571	(32-56) vs	Oklaho	ma 12/10			
3 PT MADE	17 15		rthern abama					
	15	at Au	burn 12	/30/20				
	14 13	5x LA		klahon	na 12/11/			
3 PT ATT	39 37		ssissipį rthern		y 11/25/2 /17/21	0		
	33	vs Ala	abama	02/24/2	21			
	32 32	vs Au	i rman 1 iburn 0	2/08/22	2			
	32	at Mi	ssouri (02/13/21				

3 PT PCT	.667 (12-18) at Tennessee 03/05/22
	.600 (6-10) vs Mississippi State 02/11/23
	.591 (13-22) vs Oklahoma 12/11/21
	.556 (10-18) at Vanderbilt 01/14/23
FT MADE	.538 (14-26) at Kentucky 02/09/21
FIMADE	34 at Kentucky 03/02/24 34 at Missouri 02/08/20
	34 at Missouri 02/08/20 30 at Missouri 01/18/23
FT ATTEMPTS	29 at Vanderbilt 01/14/23 44 at Missouri 02/08/20
FI ALLEMPIS	
	42 at Kentucky 03/02/24 40 at Missouri 01/18/23
	39 at Texas A&M 02/20/24
	39 vs Missouri 01/02/21
FT PCT	1.000 (13-13 at Ole Miss 01/26/22
11101	1.000 (13-13
	.962 (25-26) at Ole Miss 01/11/20
	.950 (19-20) vs Texas A&M 101/22/22
	.947 (18-19) vs LSU 03/02/22
REBOUNDS	60 vs Auburn 02/08/22
	53 at LSU 01/08/20
	52 at Missouri 02/08/20
	51 vs Missouri 01/02/21
OFF REB	24 vs Texas A&M 01/31/23
	24 vs Auburn 02/08/22
	23 at LSU 01/08/20
	22 vs LSU 03/02/22
DEF REB	41 vs Missouri 01/02/21
	37 at Georgia Tech 11/25/19
	36 vs Auburn 02/08/22
	35 2x - LAST: vs Auburn 01/06/24
ASSISTS	22 vs UConn 03/23/23
	20 vs South Carolina 01/20/24
	19 at Alabama 03/09/24
	19 at Kentucky 03/02/24
	18 5x LAST at Tennessee 02/28/23
STEALS	
JILALJ	13 at Missouri 01/18/23
JILALS	13 at Missouri 01/18/23 12 vs Auburn 03/09/23
STERES	13 at Missouri 01/18/23 12 vs Auburn 03/09/23 12 at Mississippi State 12/29/21
STERES	13 at Missouri 01/18/23 12 vs Auburn 03/09/23 12 at Mississippi State 12/29/21 12 at Alabama 01/16/21
	13 at Missouri 01/18/23 12 vs Auburn 03/09/23 12 at Mississip State 12/29/21 12 at Alabama 01/16/21 11 2x - LAST at Tennessee 02/28/23
BLOCKS	13 at Missouri 01/18/23 12 vs Auburn 03/09/23 12 at Mississippi State 12/29/21 12 at Alabama 01/16/21 11 2x - LAST at Tennessee 02/28/23 9 at Texas A&M 01/08/22
	13 at Missouri 01/18/23 12 vs Auburn 03/09/23 12 at Mississippi State 12/29/21 12 at Alabama 01/16/21 11 2x - LAST at Tennessee 02/28/23 9 at Texas A&M 01/08/22 9 vs Auburn 01/20/21
	13 at Missouri 01/18/23 12 vs Auburn 03/09/23 12 at Mississippi State 12/29/21 12 at Alabama 01/16/21 11 2x - LAST at Tennessee 02/28/23 9 at Texas A&M 01/08/22 9 vs Auburn 01/20/21 9 at Tennessee 01/06/21
	13 at Missouri 01/18/23 12 vs Auburn 03/09/23 12 at Mississippi State 12/29/21 12 at Alabama 01/16/21 11 2x - LAST at Tennessee 02/28/23 9 at Texas A&M 01/08/22 9 vs Auburn 01/20/21 9 at Tennessee 01/06/21 8 at Alabama 03/09/24
BLOCKS	13 at Missouri 01/18/23 12 vs Auburn 03/09/23 12 at Mississippi State 12/29/21 12 at Alabama 01/16/21 11 2x - LAST at Tennessee 02/28/23 9 at Texas A&M 01/08/22 9 vs Auburn 01/20/21 9 at Tennessee 01/06/21 8 at Alabama 03/09/24 7 3x - LAST: at Auburn 01/07/23
	13 at Missouri 01/18/23 12 vs Auburn 03/09/23 12 at Mississippi State 12/29/21 12 at Alabama 01/16/21 12 x- LAST at Tennessee 02/28/23 9 at Texas A&M 01/08/22 9 vs Auburn 01/20/21 9 at Tennessee 01/06/21 at Alabama 03/09/24 7 3x- LAST: at Auburn 01/07/23 30 vs Fordham 11/11/22
BLOCKS	13 at Missouri 01/18/23 12 vs Auburn 03/09/23 12 at Mississippi State 12/29/21 12 at Alabama 01/16/21 11 2x - LAST at Tennessee 02/28/23 9 at Texas A&M 01/08/22 9 vs Auburn 01/20/21 9 at Tennessee 01/16/21 8 at Alabama 03/09/24 7 3x - LAST: at Auburn 01/07/23 30 vs Fordham 11/11/22 27 vs Bradley 12/17/22
BLOCKS	13 at Missouri 01/18/23 12 vs Auburn 03/09/23 12 at Mississippi State 12/29/21 13 at Alabama 01/16/21 11 2x - LAST at Tennessee 02/28/23 14 Texas A&M 01/08/22 15 vs Auburn 01/20/21 16 at Alabama 03/09/24 17 3x - LAST: at Auburn 01/07/23 18 at Alabama 03/09/24 19 vs Fordham 11/1/22 17 vs Bradley 12/17/22 18 vs Rice 11/05/19
BLOCKS TURNOVERS	13 at Missouri 01/18/23 12 vs Auburn 03/09/23 12 at Mississippi State 12/29/21 12 at Alabama 01/16/21 11 2x - LAST at Tennessee 02/28/23 9 at Texas A&M 01/08/22 vs Auburn 01/20/21 9 at Tennessee 01/06/21 8 at Alabama 03/09/24 7 3x - LAST: at Auburn 01/07/23 30 vs Fordham 11/11/22 27 vs Bradley 12/17/22 27 vs Rice 11/05/19 26 vs Mississippi State 02/02/21
BLOCKS	13 at Missouri 01/18/23 12 vs Auburn 03/09/23 12 at Mississippi State 12/29/21 12 at Alabama 01/16/21 11 2x - LAST at Tennessee 02/28/23 9 at Texas A&M 01/08/22 9 vs Auburn 01/20/21 9 at Tennessee 01/06/21 8 at Alabama 03/09/24 7 3x - LAST: at Auburn 01/07/23 30 vs Fordham 11/11/22 27 vs Rice 11/05/19 2 vs Rississippi State 02/02/21 35 vs LSU 03/04/20
BLOCKS TURNOVERS	13 at Missouri 01/18/23 12 vs Auburn 03/09/23 12 at Mississippi State 12/29/21 13 at Alabama 01/16/21 11 2x - LAST at Tennessee 02/28/23 14 Texas A&M 01/08/22 15 vs Auburn 01/20/21 16 at Alabama 03/09/24 17 ax - LAST at Auburn 01/07/23 18 at Alabama 03/09/24 18 vs Fordham 11/11/22 17 vs Fordham 11/11/22 17 vs Rice 11/05/19 18 vs Mississippi State 02/02/21 19 vs Mississippi State 02/02/21 19 vs South Carolina 01/29/20
BLOCKS TURNOVERS	13 at Missouri 01/18/23 12 vs Auburn 03/09/23 12 at Mississippi State 12/29/21 12 at Alabama 01/16/21 11 2x - LAST at Tennessee 02/28/23 9 at Texas A&M 01/08/22 9 vs Auburn 01/20/21 9 at Tennessee 01/06/21 8 at Alabama 03/09/24 7 3x - LAST: at Auburn 01/07/23 30 vs Fordham 11/11/22 27 vs Rice 11/05/19 2 vs Rississippi State 02/02/21 35 vs LSU 03/04/20

ARK TEAM GAME LOWS (w/Muss):

AKK IE	:AN	I GAME LOWS (w/Muss):
FEWEST PTS	51	at Ole Miss 01/24/24
	51	vs Auburn 01/06/24
	53	vs New Mexico State 03/19/22
		at Texas A&M 02/15/23
		vs Kentucky 01/27/24
		at Tennessee 02/28/23
		at LSU 12/28/22
FEWEST FG		vs New Mexico State 03/19/22
		at Tennessee 02/11/20
		vs Auburn 01/06/24
		at Tennessee 02/28/23
		vs UNCG 12/06/22
		vs Tennessee 02/19/22
FEWEST FGA		vs North Texas 11/12/19
	46	vs Austin Peay 12/03/19
		vs Mississippi State 02/11/23
		at Tennessee 02/28/23
		at Tennessee 02/11/20
LOWEST FOR		5x LAST vs Oklahoma 12/09/23
LOWEST FG%		14-51) vs New Mexico State 03/19/22
		(19-71) vs Missouri 01/02/21
		(18-59) vs Tennessee 02/19/22
		(23-76) vs Stanford 11/22/23
FEWEST 3PT FG		(15-49) at Tennessee 02/11/20
LEMEST SELLE		vs South Carolina 01/18/22
		vs Oral Roberts 03/27/21 vs Florida 02/18/23
	2	vs Alabama 01/11/23
	2	at Auburn 01/07/23
	2	vs San Diego State 11/23/22
	2	vs Fordham 11/11/22
	2	vs Mississippi State 02/02/21
FEWEST 3 FGA		at Missouri 01/31/24
LITEOTOTOR		at Kentucky 02/07/23
		vs Oral Roberts 03/27/21
		vs TCU 01/25/20
	10	3x LAST at Alabama 02/25/23

OWEST 3 PT%	.000 (0-11) .111 (1-9)	vs South Carolina 01/18/22 vs Oral Roberts 03/27/21
	.117 (1-9)	at Auburn 01/07/23
	.125 (2-16)	vs Fordham 11/11/22
	.118 (2-17) .136 (3-22)	vs Mississippi State 02/02/21 vs Kansas State 11/22/21
FEWEST FT	4 vs Lips	comb 12/16/23
		gia 02/02/22 noma State 01/30/21
	5 at LSU 1	
FEWEST FTA		ssippi State 01/22/20
LEMESI LIA		gia 02/02/22 noma State 01/30/21
	8 vs Lips	comb 12/16/23
		liss 01/26/22 ral Arkansas 12/12/20
LOWEST FT%	.471 (8-17)	vs Southern 12/09/20
	.500 (4-8) .500 (7-14)	vs Lipscomb 12/16/23 at Texas A&M 02/15/23
	.500 (5-10)	at LSU 12/28/22
	.500 (13-26) .529 (9-17)	vs Central Arkansas 12/01/21 vs Ole Miss 01/21/23
FEWEST REBS		ouri 02/22/20
	24 vs Nort	n Texas 11/12/19
		01/08/20 Jessee 02/14/24
	25 vs Okla	homa 12/09/23
		03/26/22 3 A&M 03/07/20
FEWEST OFF REB	2 vs Miss	ouri 02/22/20
		s A&M 01/168/24 Mexico State 03/19/22
		11/08/20
		gia Tech 11/25/19
FEWEST DEF REB		ST: vs LSU 03/06/24 in 03/23/23
. Emedi Del Med	15 at Flori	da 02/18/20
		lessee 02/14/24 noma 12/10/22
	17 vs Duke	03/26/22
FEWEST ASSISTS		is 03/16/23)
	4 at Texas 4 vs Troy	s A&M 02/15/23 11/28/22
	6 vs Nort	h Carolina 11/24/23
		ford 11/22/23 ama 02/25/23
	6 at Tenn	essee 02/11/20
FEWEST STEALS		s Tech 03/21/21 s A&M 01/16/24
		ene Christian 12/21/23
	2 vs New	Mexico State 03/19/22
		essee 01/06/21 Miss 01/24/24
	3 vs Old	Dominion 11/13/23
FEWEST BLOCKS		erbilt 01/14/23 nma 02/12/22
TEWEST DEOCKS	1 at Kent	ucky 03/02/24
		lerbilt 02/27/24 Mexico State 03/19/22
		s Tech 03/21/21
		gia 01/09/21
		nern Kentucky 11/30/19 h Carolina 01/29/20
	1 vs Missi	ssippi State 02/15/20
FEWEST TO		da 02/18/20 Dominion 11/13/23
LITEST TO	5 vs Miss	ouri 02/24/24
	5 vs Sout	h Carolina 01/20/24
		Mexico State 03/19/22 nern Iowa 11/17/21
	5 vs LSU	03/04/20
FOULS		er 11/09/21 hern 12/09.20
	12 vs Old	Dominion 11/13/23
	12 vs Flori	da 02/18/23 noma 12/10/22
	12 vs Oklal	

UPP G	<u>AM</u>	L LUW5 (w/Muss at ARK):
FEWEST PTS	40	vs LSU 01/24/23
	43	vs Missouri 01/12/22
	43	vs Rice 11/05/19
	43	vs North Texas 11/12/19
	44	vs Southern 12/09/20
FEWEST FG	14	vs LSU 01/24/23
	14	vs Missouri 01/12/22
	15	vs Mississippi State 02/02/21
	15	vs Lipscomb 12/05/20
	16	vs Tennessee 02/19/22
	16	vs Rice 11/05/19
FEWEST FGA	44	vs Louisville 11/21/22
	45	vs Bradley 12/17/22
	45	vs Fordham 11/11/22
	45	vs Texas A&M 01/04/20
	46	at Florida 02/18/20

LOWEST FG%	.254 (15-59) vs Lipscomb 12/05/20
	.259 (14-54) vs LSU 01/24/23 .271 (16-59) vs Tennessee 02/19/22
	.286 (18-63) vs Southern 12/09/20
FEWEST 3PT FG	.286 (16-56) vs Rice 11/05/19 1 vs Texas A&M 03/10/23
ILWEST SETTO	1 vs LSU 01/24/23
	1 vs Ole Miss 01/27/21 1 vs Southern 12/09/20
	2 9x - LAST: vs UNC Asheville 12/21/22
FEWEST 3 FGA	7 vs Mississippi State 02/15/20
	9 vs Alcorn State 11/06/023 9 vs LSU 01/24/23
	10 vs Texas A&M 03/10/23
LOWEST 3 PT%	10 vs Duke 03/26/22 .063 (1-116) vs Ole Miss 01/27/21
	.077 (1-13) vs Southern 12/09/20
	.080 (2-25) vs Rice 11/05/19 .100 (1-10) vs Texas A&M 03/10/23
	.111 (1-9) vs LSU 01/24/23
	.111 (2-18) vs San Diego State 11/23/22 .118 (2-17) vs North Texas 11/12/19
FEWEST FT	3 vs Alabama 02/24/21
	3 vs Mississippi Valley 11/25/20 4 vs Old Dominion 11/13/23
	5 vs Elon 12/21/21
FEWEST FTA	6 5x LAST vs Ole Miss 01/21/23 3 vs Alabama 02/24/21
ILWESTITA	5 vs Old Dominion 11/13/23
	6 vs Mississippi Valley 11/25/20 9 vs Lipscomb 12/16/23
	9 vs Lipscomb 12/16/23 9 vs Elon 12/21/21
LOWEST FTO	9 vs Oklahoma 12/10/22
LOWEST FT%	.375 (3-8) vs Alabama 02/24/21 .462 (6-13) vs Ole Miss 01/21/23
	.467 (7-15) vs Central Arkansas 12/01/21
	.471 (8-17) vs Auburn 02/08/22 .500 (6-12) at LSU 12/28/22
	.500 (9-18) vs UNC Asheville 12/21/22
	.500 (12-24) vs South Carolina 01/18/22 .500 (6-12) vs LSU 02/27/21
	.500 (9-18) at Indiana 12/29/19
FEWEST REBS	19 vs Auburn 03/09/23 21 vs Charlotte 12/01/21
	22 vs Mercer 11/09/21
	23 at Missouri 01/18/23 23 vs Missouri 01/04/23
	25 vs Florida 02/18/23
FEWEST OFF REBS	4 vs Charlotte 12/01/21 4 vs Mercer 11/09/21
	4 vs Mississippi State 02/15/20
	4 vs Vanderbilt 01/15/20 5 8x - LAST: at LSU 02/03/24
FEWEST DEF REBS	13 vs Auburn 03/09/23
	14 vs Missouri 01/04/23 15 at Missouri 01/31/24
	16 at Missouri 01/18/23
	17 vs Florida 02/18/23 17 vs Charlotte 12/01/21
FEWEST ASSISTS	4 vs Louisville 11/21/22
	5 vs Texas A&M 01/16/24 5 at Baylor 01/28/.23
	5 vs Southern 12/09/20
FEWEST STEALS	6 6x - LAST: vs Missouri 02/24/24 0 vs Vanderbilt 01/15/20
LEMESI SIEVES	0 vs Vanderbilt 01/15/20 1 vs South Carolina 01/20/24
	1 vs Vermont 03/19/22
	1 vs Cincinnati 11/23/21 1 at Kentucky 02/09/21
FEWFOT DI VO	1 at LSU 01/08/20
FEWEST BLKS	0 vs LSU 03/06/24 0 vs North Carolina 11/24/23
	0 vs Stanford 11/22/23
	0 vs Gardner-Webb 11/10/23 0 vs Fordham 11/11/22
	0 vs Hofstra 12/18/21
	0 vs Georgia 01/09/21 0 Southern 12/09/20
	0 vs North Texas 11/12/19
	0 vs Austin Peay 12/03/19 1 20x LAST: vs South Carolina 01/20/24
FEWEST TO	2 vs Texas A&M 01/16/24
	5 at Tennessee 01/06/21 6 vs Vermont 03/19/22
	7 vs Lipscomb 12/05/20
	8 vs Missouri 02/24/24 8 vs UNCW 12/30/23
	8 vs Abilene Christian 12/21/23
	8 at Baylor 01/28/.23 8 at Auburn 01/07/23
EEUET -	8 vs LSU 02/27/21
FEWEST FOULS	12 at Tennessee 01/06/21 12 vs Central Arkansas 12/12/20
	13 vs Lipscomb 12/16/23
	14 6x - LAST: at Georgia 02/02/22



MUSSELMAN MILESTONE COLLEGIATE WINS

OVERALL

1	11/13/15	vs Coastal Carolina (Honolulu, Hawaii)	73-56
100	01/24/19	Colorado State (Reno, Nev.)	100-60
200	02/07/23	at Kentucky (Lexington, Ky.)	88-73

AT ARKANSAS

1	11/05/19	Rice (Fayetteville, Ark.)	91-43
50	11/23/21	vs Cincinnati (Kansas City, Mo.)	73-67
100	11/29/23	vs #7 Duke (Fayetteville, Ark.)	80-75

MUSSELMAN PLAYERS OF NOTE CODY MARTIN

· Charlotte Hornets (Free Agent) · 2019-pres.

2x All-Mountain West (2018 and 2019)

CALEB MARTIN

NEVADA

NEVADA

NEVADA

NEVADA

- · Hornets (2019 2nd Rd / 36th pick) · Heat 2021-pres.
- 2x First Team All-America (2018 and 2019)

JORDAN CAROLINE

NEVADA

• 3x First Team All-Mountain West (2018 and 2019) **CAM OLIVER**

Rockets (2021 Free Agent)

Led Australian NBL in rebounding in 2020

JALEN HARRIS

• Toronto Raptors (2nd Rd / 59th pick) • 2020

ISAIAH JOE

ARKANSAS • 76ers (2nd Rd • 49th pick) 2020-22: Thunder 2022-pres.

MASON JONES ARKANSAS

- Rockets, 76ers, Lakers & Kings (2021 Free Agent)
- · 2020 All-American & 2020 SEC Player of the Year

MOSES MOODY

ARKANSAS

- Golden State Warriors (1st Rd •14th pick) 2021
- 1st "one-and-done" in Arkansas history
- · 2021 All-American & 2021 SEC Freshman of the Year

JD NOTAF

- 2021 6th Man of the Year Bleacher Report's National & SEC
- · 2022 All-American and consensus 1st team All-SEC

STANLEY UMUDE

ARKANSAS

- Detroit Pistons (2023 free agent)
- **JAYLIN WILLIAMS**
- OKC Thunder (2nd Rd 34th pick)

1st team All-SEC / Defensive All-SEC **ANTHONY BLACK**

ARKANSAS

ARKANSAS

ARKANSAS

ARKANSAS

ARKANSAS

- Orlando Magic (1st Rd 6th pick)
- · 2nd team All-SEC / SEC All-Freshman Team

NICK SMITH JR.

· Charlotte Hornets (1st Rd · 27th pick)

JORDAN WALSH

· Boston Celtics (2nd Rd · 38th pick)

RICKY COUNCIL IV

· Philadelphia 76ers (free agent)

2nd team All-SEC

IN HIS FIRST EIGHT YEARS AS A **COLLEGIATE HEAD COACH**

- » Twice led the NCAA in FT Made (2016 & 2022)
- Led the NCAA in FT Attempts (2022)
- Led the NCAA in 3-pt FG Pct Defense (2020)
- Ranked 1st (4x) or 2nd (3x) seven times in the league in FT Made
- Ranked 1st (5x) or 2nd (2x) seven times in the league in FT Attempts
- 8x Ranked among NCAA top 25 in FT Atts AND 7x in FT Made
- 4x Led the league in Scoring Margin (2017, '18, '19, '21)
- 4x Led the league in Fewest Turnovers (2017, '18, '19, '20)
- 3x Led the league in Overall W-L Percentage (2017, '18, '19) 3x - Led the league in Assist-To-TO Ratio
- (2017, '18, '19) » 3x - In NCAA top 20 in 3PTFG% Defense

OTHER TEAM HIGHLIGHTS

(2017, '18, '20)

- 2nd in the NCAA in Assist-To-TO Ratio (2018)
- 2nd in the NCAA in Total Rebounds (2016)
- 2nd in the NCAA in Free Throws Made (2021)
- 3rd in the NCAA in Total Blocked Shots (2016)
- » 4th in the NCAA in Rebound Margin (2016)
- » 4th in the NCAA in Fewest TO Per Gm (2018)

PLAYER HIGHLIGHTS

- No Players in the NBA in 8 yrs as college coach
 Ax Players led his league in 3-PT FG Made
- 3x Player led his league in points scored
- 4 All-Americans

(Caleb Martin 2x, Mason Jones. Moses Moody, JD Notae)

» 21 All-Conference Honors

Scoring Below 50 Points:

Scoring 50-59 Points:

Scoring 60-69 Points:

Scoring 70-79 Points:

Scoring 80-89 Points:

Scoring 90-99 Points:

Scoring 100 or More Points:

- At Arkansas:......

- At Arkansas

- At Arkansas

- At Arkansas

At Arkansas

At Arkansas

- At Arkansas

Home:..

Away:

Neutral:

Home:..

Away. Neutral:

Home.

Awav:

Neutral:

Home:.

Away:

Neutral:

Home:

Away:

Neutral:

Home:

Neutral:

Home:

Away:

Neutral

- 7 All-Defensive Team Honors
- » 3 Conference Newcomers of the Year
- 3 Conference 6th Man Award
- » 2 Conference Players of the Year
- » 2 Conference Freshman of the Year

MUSSELMAN RECORD • POINTS SCORED

.0-0.

.0-0.

0-11

6-14

5-8

16-15

19-8

.11-3.

.10-1.

....1-0..

» 1 Conference Defensive Player of the Year

0-0

.0-0

1-16

...1-8 .0-2 at Arkansas

25-30

.. 18-19

78-30

.40-19

.30-8

31-1

.16-0

12-2

...4-1

Away:

Neutral:

0-0 at Arkansas

0-0 at Arkansas

0-0 at Arkansas

.0-6 at Arkansas

.1-0 at Arkansas

11-6 at Arkansas

4-8 at Arkansas

.2-5 at Arkansas

24-5 at Arkansas

.4-9 at Arkansas

15-5 at Arkansas

21-1 at Arkansas

.5-5 at Arkansas

4-2 at Arkansas

12-0 at Arkansas

.4-0 at Arkansas

0-0 at Arkansas

3-0 at Arkansas

.1-1 at Arkansas

0-0 at Arkansas

BEST WINNING PERCENTAGE

active NCAA Division I head coaches (min 5 yrs • Division I wins - Thru Mar. 10

	(IIIIII 5 YI 5 DIVISIOII I WI	iiiə iiiiu iii	ui. iv	
1	Mark Few, Gonzaga	712-141	.835	25 yrs
2	Bill Self, Kansas	794-246	.763	31 yrs
3	John Calipari, Kentucky	813-259	.758	32 yrs
4	Brian Dutcher, San Diego St.	173-56	.755	7 yrs
5	Darian DeVries, Drake	150-54	.735	6 yrs
6	Chris Jans, Mississippi State	183-69	.726	8 yrs
7	Tony Bennett, Virginia	432-167	.721	18 yrs
8	Thad Matta, Butler	471-185	.718	19 yrs
9	Bruce Pearle, Auburn	659-263	.715	29 yrs
10	Randy Bennett, Saint Mary's	531-215	.712	23 yrs
11	Rick Pitino, St. John's	730-302	.707	36 yrs
12	Tom Izzo, Michigan State	705-293	.706	29 yrs
13	ERIC MUSSELMÁN, ARKANSAS	220-92	.705	9 yrs
14	Grant McCasland, Texas Tech	233-98	.704	10 yrs
15	Chris Beard, Ole Miss	257-109	.702	12 yrs



MUSSELMAN RECORD • POINTS ALLOWED

	LIMAN KLCOKD - I OI	
Opponent Sco	ores Below 50 Points:	12-0
 At Arkansas 		10-0
Home:	10-0	9-0 at Arkansas
Away:	1-0	0-0 at Arkansas
Neutral:	1-0	1-0 at Arkansas
Opponent Sco	ores 50-59 Points:	40-1
- At Arkansas	28-1	22-0
	9-0	
Neutral:	3-0	2-0 at Arkansas
Opponent Sco	ores 60-69 Points:	78-12
- At Arkansas	•••••	34-6
Home:	47-1	22-1 at Arkansas
Away:	13-6	2-4 at Arkansas
Neutral:	18-5	10-1 at ∆rkansas
Opponent Sco	ores 70-79 Points:	66-32
- At Arkansas	•••••	34-22
Home:	35-9	18-8 at Arkansas
Away:	18-18	8-11 at Arkansas
	13-5	
Opponent Sco	ores 80-89 Points:	21-29
- At Arkansas	9-7	8-19
Home:	9-7	4-5 at Arkansas
Away:	9-14	4-7 at Arkansas
	3-8	
Opponent Sco	ores 90-99 Points:	3-12
- At Arkansas	•••••	2-9
Home:	3-3	2-1 at Arkansas
Awav:	0-7	0-/ at Arkansas
Neutral:	0-2	0-1 at Arkansas
Opponent Sco	res 100 or More Point	s: 1-3
- At Arkansas	•••••	0-1
Home:	0-0	0-0 at Arkansas

.0-1 at Arkansas

0-0 at Arkansas

Pronounced: KAY-lif

🧩 G • 6-5 • 185 • Grad. Sr. (2) || Hillside, N.J. (Trenton Catholic / Temple)

Including 2023-24, has TWO years of collegiate eligibility ... Graduated from Temple (Summer '23) - Adult & Organizational Development ... Pursuing a second undergraduate degree from Arkansas in Food, Health & Nutrition ... Born on June 24, 2000, in Hillside, N.J. ... Son of Gary & Daniella Battle ... Brother: Tyus played at Syracuse. Sister: GiGi

 In 2022-23, Battle averaged a team-best 17.9 points in 27 games, including 13 games with 20-plus points, and ranked 10th in the NCAA in FT%.

IN THE RANKINGS	No.	SEC	NCAA
FT Made	168	2nd	23rd
FT Att	194	2nd	43rd
FT%	.866	6th	59th

CAREER DOUBLE-DOUBLES (3) SOPHOMORE (at Temple) (3)

SUPHUMUKE (at lemple)		(3)
01/26/21 • TULSA	22 pts	11 reb
02/21/21 • SOUTH FLORIDA	32 pts	10 reb
03/11/21 • vs South Florida	18 pts	10 reb

- NAMED THE SEC PLAYER OF THE WEEK (FEB. 26) ... Helped the Razorbacks go 2-0 thanks. Battle had a career-high 42-point performance versus Missouri and scored 15 points in the win at Texas A&M. For the week, Battle averaged 28.5 points, 5.0 rebounds and was 23-of-24 from the free throw line.
- Currently 9th on the UA single-season list for FT made at 168 ... IN SEC GAMES, his 96 FT makes ranks 3rd in US history and jhis 88.9 FT% is 6th
- Has led the team in scoring 12x
- In 10 starts, scored double-figures 8x, including 6 straight (18 at MSU, 15 at A&M, career-high 42 vs MIZ, 36 vs Vandy, 34 at UK, 29 vs LSU)

2023-24 HIGHLIGHTS

- ALCORN: Led the team in scoring with 21 points (5-of-9 FG 3-of-6 3PT 8-of-9 FT) and tied for the team lead at +23.
- GWU: Once again, led the team in scoring with 21 points (5-of-9 FG 3-of-4 3PT 8-of-10 FT).
- MEMPHIS: Led the team with 21 points, making 3-of-4 3-pointers and going 8-of-11 at the line.
- DUKE: Led the team with 21 points ... Added five rebounds and five assists ... Scored 15 of his 21 in the second half including 13 during a 16-3 run.
- FURMAN: Reached 1,000 career points, making his first shot attempt a 3-pointer at 16:07 in the first half ... Led the team in scoring with a season-high 25 points, making season highs in FG (7) and 3's (4) ... Scored 20 in the second half (5-of-8 FG; 3-of-5 3PT; 7-of-8 FT).
- OKLAHOMA: Led the team with 13 points, going 8-of-8 from the free throw line.
- ACU: Scored 18 points ... Had 14 second-half points, making 3-of-4 from deep, as Arkansas erased a seven-point halftime deficit ... Was +17 for the game.
- @ OLE MISS: Led the team with 11 points and tied for the team lead with four rebounds ... Added two assists.
- @ MIZZOU: Hit two of the Hogs' four 3's and added two assists and two steals.
- @ MISS STATE: Scored an SEC best 18 points, going 7-of-13 from the field and 4-of-6 at the line ... The 7 field goals made and 13 attempts not only were SEC bests, but tied his overall season bests as well ... Played 34:09.
- SEC PLAYER OF THE WEEK: averaged 28.5 points, 5.0 rebounds and was 23-of-24 from the free throw line ... @ TEXAS A&M: Was just 3-of-15 from the field but scored 15 points, going 9-of-10 at the line ... The 9 makes were a then season-high and the 10 attempts were a then SEC best ... Added two steals, tying a season high, and played a season-high 35:12 minutes ... Scored 10 of his 15 points in the first half ... Went 5-of-6 at the line inside the final 1:15 to secure the win ... MIZZOU: Scored a career-high 42 points (the most by an SEC player this season, 2nd-most my a Hog in an SEC game and seventh-most by a Razorback all time ... Was 14-of-14 at the free throw line, the best effort in a league game ever by a Razorback ... Set career highs with 11 field goals made, 14 free throws made and 14 free throws attempted while tying a career-high with six 3-pointers made ... In the second half, scored 19 in a 24-10 run to put the Hogs up 11. In the run, he had back-to-back 3's to turn a 1-point Arkansas lead into a 7-point lead and capped the run with a 4-point play.
- VANDY: Led the team in points (36), rebounds (6), assists (3) and steals (3) ... Went 9-of-17 from the field and 4-of-10 from 3-point ... For the second-straight game hit a then career-high 14 free throws (on career-high 17 attempts) and with six rebounds ... Added a season-high three steals and tied an SEC high with three assists ... Played all 20 minutes of the second half, scoring 21 points (6-10 FG, 4-7 3PT, 5-5 FT) with all three of his assists ... With Arkansas down 16 with 5:54 left, scored 11 in a 27-13 run to trim the deficit to one.
- @ KENTUCKY: Led the team in points (34) and rebounds (8) ... Had career highs for free throws made (17) and attempts (18) both are the most by an SEC player this season ... The eight boards were season high and he played a season-high 39:21.

KHALIF RATTLE 2022-24 GAME STATS

- LSU: Led the team with 29 points 19 in the second half with a career-high three bocked shots
- @ ALABAMA: Led the team in both points (22) and rebounds (7) ... Was 11-of-11 at the line.

Deponent Date 6S Min FG FGA Pct 3FG 3A Pct FT FTA Pct 0 D Tot Avg Pct FT A TO BIK StI Pts Avg ALCORN 11/06/23 19 5 9 .556 3 6 .500 8 10 .800 0 4 4 .3.5 1 0 1 0 0 0 21 21.0					- 1	1/:1	<u> 16 6</u>		1-1	<u> 40/4</u>	724	U:	IM -) I A	19										
GARDMER-WEBB 11/10/23 25 5 9 .556 3 4 .750 8 10 .800 0 4 4 .35 1 0 1 0 0 0 21 21 0 0 0 DOMINION 11/3/23 34 2 10 .200 1 6 .676 6 .833 0 2 2 3.0 2 0 1 1 0 0 0 21 21	Opponent		GS		FG	FGA		3FG	3A		FT	FTA		0		Tot			F0	A	TO	Blk	Stl	Pts	
OLD DOMINION 11/13/23 20 3 6 500 2 3 .667 5 6 .833 0 2 2 0 1 1 0 0 13 18.3 UNC GREENSBORO 11/17/23 34 2 10 200 1 6 167 6 8 750 0 6 3.8 3 0 2 2 0 0 11 10 0 19 19 19 19 19 19 19 10 1 9 15 1 0 0 1 1 2 2 0 0 1 1 1 0 0 1 1 0 0 1 1 0 0 1 1 0 0 1 1 0 0 1 1 1 0 0 1 1 1 0 0 1 1 1 0 0	ALCORN				5	9		3	6		8	9		1	2	3		3	0	2	3	0	0	21	21.0
UNC GREENSBORO 11/17/23 34 2 10 200 1 6 6 8 .750 0 6 6 3.8 3 0 2 2 0 0 0 11 16.5 vs Stanford 11/22/23 31 2 11 .182 1 4 .250 4 4 1.000 0 1 1 3.2 5 1 0 1 0 1 9 15.0 vs Memphis 11/23/23 30 5 8 .625 3 4 .750 8 11 .727 0 2 2 3.0 5 1 0 4 0 1 21 16.0 vs North Carolina 11/24/23 18 3 7 .429 0 3 .000 3 3 1.000 0 4 4 3.1 4 0 1 1 0 0 9 15.0 vs North Carolina 11/29/23 31 5 13 .385 3 8 .375 8 11 .727 0 5 5 3.4 4 0 5 2 0 0 21 15.8 FURMAN 12/04/23 24 7 11 .636 4 7 .571 7 8 .875 0 1 1 3.1 3 0 1 0 0 1 25 16.8 vs Oklahoma 12/09/23 28 2 10 .200 1 4 .250 8 8 1.000 0 2 2 3.0 1 0 1 2 0 1 13 16.4 vs Lipscomb 12/16/23 11 1 5 .200 0 2 .000 0 0 .000 0 2 2 2 3.0 1 0 1 2 0 1 13 16.4 vs Lipscomb 12/16/23 11 1 5 .200 0 2 .000 0 0 .000 0 2 2 2 .90 2 0 0 1 0 0 2 15.1 ABILENE CHRISTIAN 12/21/23 27 5 8 .625 3 4 .750 5 6 .833 0 4 4 3.0 3 0 0 3 0 1 18 15.3 UNCW 12/30/23 7 0 5 .000 0 2 .000 2 .000 2 2 1.000 0 1 1 2.8 0 0 1 0 0 1 2 14.3 ABBURN 01/06/24 17 1 4 .250 0 1 .000 2 4 .500 0 2 2 .8 1 0 0 1 0 0 1 2 14.3 ABBURN 01/06/24 17 1 4 .250 0 1 .000 2 4 .500 0 2 2 .8 1 0 0 1 0 0 1 2 14.3 ABBURN 01/16/24 DNP 12/EXAS ARM 01/16/24 DNP 12/EXAS ARM 01/16/24 ONP 13/18 15 2 5 .300 0 2 .000 0 0 .000 0 0 .000 0 0 .2 .4 0 0 0 0 0 0 0 0 0 0 .001 0 .001 1 1 .2 .6 1 0 0 0 0 0 0 .001 1 .1 .1 .1 .1 .1 .1 .1 .1 .1 .1 .1 .1	GARDNER-WEBB	11/10/23		25	5	9	.556	3	4	.750	8	10	.800	0	4	4	3.5	1	0	- 1	0	0	0	21	21.0
VS Stanford 11/22/23 31	OLD DOMINION	11/13/23		20	3	6	.500	2	3	.667	5	6	.833	0	2	2	3.0	2	0	1	1	0	0	13	18.3
vs Memphis 11/23/23 30 5 8 .625 3 4 .750 8 11 .727 0 2 2 3.0 5 1 0 4 0 1 21 16.0 vs Notation 11/24/23 31 3 7 429 0 3 0.000 3 1.000 0 4 3.1 4 0 1 1 0 0 9 15.0 BUKE 11/29/23 31 5 13 .855 3 8 .375 8 .875 0 1 3 0 1 0 0 1 2 0 1 1 2 0 1 1 3.1 3 0 1 0 1 2 1 1 2.0 0 2 0 0 0 0 0 0 0 0 0 0 0 0 0 0 1	UNC GREENSBORO	11/17/23		34	2	10	.200	1	6	.167	6	8	.750	0	6	6	3.8	3	0	2	2	0	0	11	16.5
VS NORTH CAROLINA 11/24/23 18 3 7 4.29 0 3 .000 3 1,000 0 4 4 3.1 4 0 1 1 0 0 9 15.0 DUKE 11/29/23 31 5 13 .385 3 8 .375 8 11 .727 0 5 5 3.4 4 0 5 2 0 0 2 1 15.8 VS Oklahoma 12/09/23 28 2 10 .200 1 4 .250 8 8 1.000 0 2 2 3.0 1 0 1 0 1 2 0 1 1 3 1 1 1 0 0 0 1 1 2 1 1 3 1 1 1 1 1 0 0 0 1 1 2 1 1 3 1 1 1 1 1 1 1 1 1 1 1 1 1 1	vs Stanford	11/22/23		31	2	11	.182	1	4	.250	4	4	1.000	0	- 1	1	3.2	5	1	0	1	0	1	9	15.0
DUKE 11/29/23 31 5 13 .385 3 8 .375 8 11 .727 0 5 5 3.4 4 0 5 2 0 0 21 15.8 FURMAN 12/09/23 24 7 11 .636 4 7 .571 7 8 .875 0 1 1 0 0 1 25 16.8 vs Oklahoma 12/2/16/23 11 1 5 .200 0 2.000 0 .000 0 2 2 0 0 1 13 16.4 vs Lipscomb 12/16/23 11 1 5 200 0 2.000 0 0.000 2 2 2.9 2 0 0 1 16.4 ABILENE CHRISTIAN 12/21/23 27 5 8 .625 3 4 .750 5 6 .833 0 4 4	vs Memphis				5	8		3				11	.727	0	2	2		5	1	0	4	0	1	21	
FURMAN 12/04/23 24 7 11 .636 4 7 .571 7 8 .875 0 1 1 3.1 3 0 1 0 0 1 25 16.8 VS OKIAhoma 12/09/23 28 2 10 .200 1 4 .250 8 8 1.000 0 2 2 3.0 1 0 1 2 0 1 1 3 16.4 VS OKIAhoma 12/16/23 11 1 5 .200 0 2 .000 0 0 .000 0 2 2 3.0 1 0 1 2 0 1 1 3 16.4 BABILENE CHRISTIAN 12/21/23 27 5 8 .625 3 4 .750 5 6 .833 0 4 4 3.0 3 0 0 3 0 1 1 18 15.3 UNCW 12/30/23 7 0 5 .000 0 2 .000 0 2 .000 0 1 1 2.8 0 0 1 0 0 1 2 14.3 UNCW 12/30/23 7 0 5 .000 0 2 .000 0 2 .000 0 1 1 2.8 0 0 1 1 0 0 1 2 14.3 BABILENE CHRISTIAN 01/06/24 17 1 4 .250 0 1 .000 2 4 .500 0 2 2 2.8 1 0 0 1 1 0 0 1 2 14.3 BABURM 01/10/24 24 1 8 .125 1 4 .250 0 0 .000 0 1 1 2.7 3 0 3 1 0 1 3 12.9 BATTORIAN 01/10/24 24 1 8 .125 1 4 .250 0 0 .000 0 1 1 2.7 3 0 3 1 0 1 3 12.9 BATTORIAN 01/16/24 DNP SUTTERAS A&M 01/16/24 SDNP SUTTERAS A&M 01/16/24 SDNP SUTTERAS A&M 01/16/24 SDNP SUTTERAS A&M 01/20/24 5 1 3 .333 1 2 .500 0 0 .000 0 0 0 0 2.4 0 0 0 0 0 0 0 0 0 1 11.5 BATTORIAN 01/20/24 * 27 2 9 .222 1 5 .200 6 7 .857 1 3 4 2.5 1 0 2 1 1 0 0 11 11.5 BATTORIAN 01/20/24 * 3 1 0 .300 0 2 6 .333 3 4 .750 1 4 5 2.6 2 0 2 1 1 1 0 111.15 BATTORIAN 01/20/24 * 3 1 0 .300 0 2 2 .000 0 0 .000 0 0 0 0 2.4 0 0 0 0 0 0 0 0 0 0 1 1.15 BATTORIAN 01/20/24 * 3 1 0 .300 0 0 2 0 .000 0 0 0 0 0 0 0 0 0 0 0 0	vs North Carolina				3	7		0	3		3	3		0	4	4	3.1	4	0	1	1	0	0	9	
VS OKIAĥoma 12/09/23 28 2 10 .200 1 4 .250 8 8 1.000 0 2 2 3.0 1 0 1 2 0 1 13 16.4 VS LISSCOMD 12/16/23 11 1 5 .200 0 2 .000 0 0 .000 0 0 2 2 2 .9 2 0 0 1 0 0 2 .15.1 BAILENE CHRISTIAN 12/21/23 27 5 8 .625 3 4 .750 5 6 .833 0 4 4 3.0 3 0 0 3 0 1 18 15.3 UNCW 12/30/23 7 0 5 .000 0 2 .000 2 .200 0 2 .000 0 1 1 2 .8 0 0 1 0 0 1 2 14.3 AUBURN 01/10/24 24 1 8 .125 1 4 .250 0 1 .000 2 4 .500 0 2 2 2 .8 1 0 0 1 0 0 1 2 14.3 AUBURN 01/10/24 24 1 8 .125 1 4 .250 0 0 0 .000 0 1 1 2 .7 3 0 3 1 0 1 3 12.9 TEXAS ABM 01/16/24 DNP SOUTH CAROLINA 01/20/24 5 1 3 .333 1 2 .500 0 0 0 .000 0 0 0 0 0 2 .4 0 0 0 0 0 0 0 0 0 1.1 TEXAS CARM 01/16/24 DNP SOUTH CAROLINA 01/20/24 5 1 3 .333 1 2 .500 6 7 .857 1 3 4 2.5 1 0 2 1 1 0 11 15.5 at Ole Miss 01/24/24 27 2 9 .222 1 5 .200 6 7 .857 1 3 4 2.5 1 0 2 1 1 0 11 11.5 at Missouri 01/31/24 3 10 .300 2 6 .333 3 4 .750 1 4 5 2.6 2 0 2 2 1 1 0 1 1 11.5 at Missouri 01/31/24 3 10 .000 0 1 .000 0 0 .000 0 1 1 2 .6 0 0 0 0 0 0 0 0 0 0 0 0 0 0 0 0 0 0 0	DUKE	11/29/23		31	5	13	.385	3	8	.375	8	11	.727	0	5	5	3.4	4	0	5	2	0	0	21	15.8
VS Lipscomb 12/16/23 11	FURMAN				7				7					0	1	1		3	0	1		0	1		
ABILÉNE CHRISTIAN 12/21/23 27 5 8 .625 3 4 .750 5 6 .833 0 4 4 3.0 3 0 0 3 0 1 18 15.3 UNCW 12/30/23 7 0 5 .000 0 2 .000 2 2 1.000 0 1 1 2.8 0 0 1 0 0 1 2 14.3 ABUBURN 01/06/24 17 1 4 .250 0 1 .000 2 2 4 .500 0 2 2 .8 1 0 0 1 1 0 0 1 2 14.3 at Georgia 01/10/24 24 1 8 .125 1 4 .250 0 0 .000 0 1 1 2.7 3 0 3 1 0 1 3 12.9 at Florida 01/13/24 2 0 2 .000 0 1 .000 0 0 .000 0 1 1 2.7 3 0 3 1 0 1 3 12.9 at Florida 01/13/24 DNP SOUTH CAROLINA 01/20/24 5 1 3 .333 1 2 .500 0 0 .000 0 1 1 2.6 1 0 0 0 0 0 0 0 1 2.1 EKANS A&M 01/20/24 * 27 2 9 .222 1 5 .200 6 7 .857 1 3 4 2.5 1 0 2 1 1 0 0 11 11.5 at Ole Miss 01/21/24 * 34 3 10 .300 2 6 .333 3 4 .750 1 4 5 2.6 2 0 2 1 1 0 1 11.15 at Missouri 01/31/24 * 15 2 6 .333 2 2 1.000 0 0 .000 0 1 1 2.6 0 0 0 0 0 0 1 1 12.6 at LSU 02/03/24 * 9 0 3 .000 0 2 .000 0 0 0 .000 0 1 1 2.6 0 0 0 0 0 0 1 1 11.5 at LSU 02/03/24 * 9 0 3 .000 0 2 .000 0 0 0 .000 0 0 0 2.5 1 0 0 2 1 1 0 1 11.5 at LSU 02/03/24 * 9 0 3 .000 0 2 .000 0 0 0 .000 0 0 0 0 0 0 0	vs Oklahoma			28	2	10		1			8	8	1.000	0					0	1	2	0	1	13	
UNCW	vs Lipscomb	12/16/23		11	1	5	.200	0	2	.000	0	0	.000	0	2	2	2.9	2	0	0	1	0	0	2	15.1
AUBURN 01/06/24 17 1 4 .250 0 1 .000 2 4 .500 0 2 2 2 .8 1 0 0 1 1 0 4 13.6 at Georgia 01/10/24 24 1 8 .125 1 4 .250 0 0 .000 0 1 1 2.7 3 0 3 1 0 1 3 12.9 TEXAS A&M 01/16/24 DNP SOUTH CAROLINA 01/20/24 5 1 3 .333 1 2 .500 0 0.000 0 0 0 0 2 .4 0 0 0 0 0 0 0 0 1 1 1 2.6 1 0 0 0 0 0 0 3 11.5 at Oile Miss 01/24/24 * 27 2 9 .222 1 5 .500 0 6 .7 .857 1 3 4 2.5 1 0 2 1 1 0 0 1 1 1 11.5 at Missouri 01/31/24 * 15 2 6 .333 2 2 1.000 0 0 0.000 0 0 3 3 2.7 3 0 2 1 0 2 1 1 1 11 11.5 at Missouri 01/31/24 * 15 2 6 .333 2 2 1.000 0 0 0.000 0 1 1 2.6 0 0 0 0 0 0 1 1 1 1.0 2 6 11.2 at LSU 02/03/24 * 9 0 3 .000 0 2 .000 0 0 0.000 0 1 1 2.6 0 0 0 0 0 0 1 1 1 1.5 at Missouri 01/31/24 * 15 2 6 .333 2 2 1.000 0 0 .000 0 0 3 3 2.7 3 0 2 1 0 2 6 11.2 at LSU 02/03/24 * 9 0 3 .000 0 2 .000 0 0 0.000 0 1 1 2.6 0 0 0 0 0 1 1 0 10.7 at Missouri 01/31/24 * 3 10 .000 0 1 .000 0 0 0 .000 0 1 1 2.6 0 0 0 0 0 0 1 0 0 0 0 0 0 0 0 0 0 0 0				27	5	8		3	4		5	6		0	4	4		3	0	0	3	0	1	18	15.3
at Georgia	UNCW				0	5	.000	0	2		2	2	1.000	0	1	1		0	0	- 1	0	0	1	2	
TEXAS A&M O1/16/24 DNP TEXAS A&M O1/16/24 TEXAS A&M O1/16	AUBURN				1	4		0	1		2	4		0	2	2		1	0		1	1	0		
TEXAS A&M O1/16/24 DNP SOUTH CAROLINA O1/20/24 5 1 3 .333 1 2 .500 0 0 .000 0 0 0 2.4 0 0 0 0 0 0 0 3 11.5 RENTUCKY O1/27/24 34 3 10 .300 2 6 .333 3 4 .750 1 4 5 2.6 2 0 2 1 1 1 1 11 11.5 RENTUCKY O1/31/24 15 2 6 .333 2 2 1.000 0 0 .000 0 3 3 2.7 3 0 2 1 0 2 6 11.2 at Missouri O1/31/24 15 2 6 .333 2 2 1.000 0 0 .000 0 1 1 2.6 0 0 0 0 0 1 1 1 2.6 EGORGIA O2/10/24 3 0 1 .000 0 1 .000 0 0 .000 0 1 1 2.6 0 0 0 0 0 0 1 0 10.00 EGORGIA O2/10/24 15 2 5 .400 1 3 .333 3 3 1.000 0 1 1 2.4 2 0 1 0 0 0 0 0 0.00 TENNESSEE O2/14/24 15 2 5 .400 1 3 .333 3 3 1.000 0 1 1 2.4 2 0 1 0 0 0 0 0 0.00 TENNESSEE O2/14/24 15 2 5 .400 1 3 .333 3 3 1.000 0 1 1 2.4 2 0 1 0 0 0 0 0 0.00 TENNESSEE O2/14/24 15 2 5 .400 1 3 .333 3 3 1.000 0 1 1 2.4 2 0 1 0 0 0 0 10.2 TENNESSEE O2/14/24 15 2 5 .400 1 3 .333 3 3 1.000 0 1 1 2.4 2 0 1 0 0 0 0 0 0 0.00 TENNESSEE O2/14/24 15 2 5 .400 1 3 .333 3 3 1.000 0 1 1 2.4 2 0 1 0 0 2 8 10.1 At Texas A&M O2/20/24 35 3 15 .200 0 3 .000 9 10 .900 1 3 4 2.4 4 0 2 1 0 2 1 5 10.4 At Texas A&M O2/20/24 38 11 15 .733 6 10 .600 14 14 1.000 0 6 6 2.6 0 0 1 1 0 0 1 1 4 2 11.8 VANDERBILT O2/21/24 39 8 16 .500 1 4 .250 17 18 .944 2 6 8 2.9 4 0 1 0 0 2 2 34 13.5 EU O3/06/24 37 5 16 .313 1 6 .616 11 11 1.000 0 7 7 3.1 2 0 1 6 1 1 2 2 14.3 At Alabama O3/09/24 37 5 16 .313 1 6 .616 11 11 1.000 0 7 7 3.1 2 0 1 6 1 1 22 14.3	at Georgia	01/10/24		24	1	8		1	4	.250	0	0	.000	0	1	1	2.7	3	0	3	1	0	1	3	
SOUTH CAROLINA					0	2	.000	0	- 1	.000	0	0	.000	0	1	1	2.6	1	0	0	0	0	0	0	12.1
at Ole Miss				DNP																					
RENTUCKY	SOUTH CAROLINA	01/20/24			1	3		1	2		0	0		0	0	0		0	0	0	0	0	0	3	
AT MISSOURI 01/31/24 * 15 2 6 .333 2 2 1.000 0 0.000 0 3 3 2.7 3 0 2 1 0 2 6 11.2 at LSU 02/03/24 * 9 0 3 .000 0 1 .000 0 0 0.000 0 0 1 1 2.6 0 0 0 0 0 0 1 0 10.7 GEORGIA 02/10/24 15 2 5 .400 1 3 .333 3 3 1.000 0 1 1 2.4 2 0 1 0 0 0 0 10.2 at Mississippi St. 02/17/24 * 34 7 13 .538 0 4 .000 4 6 .667 0 2 2 2 2.4 5 1 2 0 0 0 1 8 10.4 at Missouri 02/20/24 * 35 3 15 .200 0 3 .000 9 10 .900 1 3 4 2.4 4 0 2 1 0 2 1 0 2 15 10.6 MISSOURI 02/27/24 * 35 3 11 5 .200 0 3 .000 9 10 .900 1 3 4 2.4 4 0 2 1 0 2 1 0 2 15 10.6 MISSOURI 02/27/24 * 39 8 11 5 .733 6 10 .600 14 14 1.000 0 6 6 2.6 0 0 1 1 0 0 1 1 2 1.8 VANDERBILT 02/27/24 * 39 9 17 .529 4 10 .400 14 17 .824 1 5 6 2.7 3 0 3 6 0 3 36 12.7 at Kentucky 03/02/24 * 39 8 16 .500 1 4 .250 17 18 .944 2 6 8 2.9 4 0 1 0 0 2 2 3 3 1 .29 14.0 at Alabama 03/09/24 * 37 5 16 .313 1 6 .167 11 11 1.000 0 7 7 3.1 2 0 1 6 1 1 2 2 14.3					2	9		1	5		6	7		1	3	4	2.5	1	0		1	1	0	11	
TEMESSEE 02/14/24 * 34 7 13 .538 0 4 .000 4 6 .667 0 2 2 2.4 5 1 2 0 0 0 18 10.4 16 18 10.5 18 18 18 18 18 18 18 18 18 18 18 18 18	KENTUCKY			34	3	10		2	6		3	4	.750	1	4	5		2	0	2	1	1	1	11	
SEORGIA O2/10/24 3 0 1 .000 0 1 .000 0 0 .000 0 1 1 .2.4 2 0 1 0 0 0 0 10.2					2	6		2			0	0	.000	0	3	3		3	0	2	1	0	2	6	
TENNESSEE 02/14/24 15 2 5 .400 1 3 .333 3 3 1.000 0 1 1 2.4 2 0 1 0 0 2 8 10.1 at Mississippi St. 02/17/24 * 34 7 13 .538 0 4 .000 4 6 .667 0 2 2 2.4 5 1 2 0 0 0 0 18 10.4 at Texas A&M 02/20/24 * 35 3 15 .200 0 3 .000 9 10 .900 1 3 4 2.4 4 0 2 1 0 2 15 10.6 MISSOURI 02/24/24 * 38 11 15 .733 6 10 .600 14 14 1.000 0 6 6 2.6 0 0 1 1 0 0 1 42 11.8 VANDERBILT 02/27/24 * 39 9 17 .529 4 10 .400 14 17 .824 1 5 6 2.7 3 0 3 6 0 3 36 12.7 at Kentucky 03/02/24 * 39 8 16 .500 1 4 .250 17 18 .944 2 6 8 2.9 4 0 1 0 0 2 2 34 13.5 LSU 03/06/24 * 34 7 14 .500 2 6 .333 13 14 .929 0 4 4 2.9 2 0 2 3 3 1 29 14.0 at Alabama 03/09/24 * 37 5 16 .313 1 6 .167 11 11 1.000 0 7 7 3.1 2 0 1 6 1 1 22 14.3			*			3		0	2		0	0		0	1	1		0	0	0	0	0	1	0	
at Mississippi St. 02/17/24 * 34 7 13 .538 0 4 .000 4 6 .667 0 2 2 2 .4 5 1 2 0 0 0 18 10.4 at Texas A&M 02/20/24 * 35 3 15 .200 0 3 .000 9 10 .900 1 3 4 2.4 4 0 2 1 0 2 15 10.6 MISSOURI 02/24/24 * 38 11 15 .733 6 10 .600 14 14 1.000 0 6 6 2.6 0 0 1 0 0 1 42 11.8 VANDERBILT 02/27/24 * 39 9 17 .529 4 10 .400 14 17 .824 1 5 6 2.7 3 0 3 6 0 3 36 12.7 at Kentucky 03/02/24 * 39 8 16 .500 1 4 .250 17 18 .944 2 6 8 2.9 4 0 1 0 0 2 2 34 13.5 LSU 03/06/24 * 34 7 14 .500 2 6 .333 13 14 .929 0 4 4 2.9 2 0 2 3 3 1 29 14.0 at Alabama 03/09/24 * 37 5 16 .313 1 6 .167 11 11 1.000 0 7 7 3.1 2 0 1 6 1 1 22 14.3					0	1		0	1					0	0	0		1	0	0	0	0		0	
At Texas MeM 02/20/24 * 35 3 15 .200 0 3 .000 9 10 .900 1 3 4 .24 4 0 2 1 0 2 15 10.6 MISSOURI 02/24/24 * 38 11 15 .733 6 10 .600 14 14 1.000 0 6 6 2.6 0 0 1 1 0 0 1 42 11.8 VANDERBILT 02/27/24 * 39 9 17 .529 4 10 .400 14 17 .824 1 5 6 2.7 3 0 3 6 0 3 36 12.7 at Kentucky 03/02/24 * 39 8 16 .500 1 4 .250 17 18 .944 2 6 8 2.9 4 0 1 0 0 2 2 34 13.5 USU 03/06/24 * 34 7 14 .500 2 6 .333 13 14 .929 0 4 4 2.9 2 0 2 3 3 1 29 14.0 at Alabama 03/09/24 * 37 5 16 .313 1 6 .167 11 11 .000 0 7 7 3.1 2 0 1 6 1 1 22 14.3	TENNESSEE				2	5		1	3		3	3	1.000	0	1	1			0	1	0	0	2	8	
NESSOURI 02/21/24 * 38 11 15 .733 6 10 .600 14 14 1.000 0 6 6 2.6 0 0 1 0 0 1 42 11.8 0 1 1 1 1 1 1 1 1 1 1 1 1 1 1 1 1 1 1	at Mississippi St.				7			0						0		2		5	1	2	0	0	0		
WANDERBILT 02/27/24 * 39 9 17 .529 4 10 .400 14 14 1.000 0 0 0 0 0 0 0 0 1 0 0 1 42 11.0 0 1 42 11.0 0 1 42 11.0 0 2 3 3 6 12.7 3 0 3 6 12.7 4 1 5 0 2 2 2 3 3 6 12.7 3 0 3 3 6 12.7 3 0 3 3 6 12.7 4 1 0 0 2 3 3 6 12.7 3 0 3 3 6 12.7 3 0 0 2 3 1 13.5 13.5 1 0 1 1 1 1 2 2 4 0 1 0	at Texas A&M				3	15		0				10		1	3	4		4	0	2	1	0	2	15	
at Kentucky 03/02/24 * 39 8 16 .500 1 4 .250 17 18 .944 2 6 8 2.9 4 0 1 0 0 2 34 13.5 LSU 03/06/24 * 34 7 14 .500 2 6 .333 13 14 .929 0 4 4 2.9 2 0 2 3 3 1 29 14.0 at Alabama 03/09/24 * 37 5 16 .313 1 6 .167 11 11 1.000 0 7 7 3.1 2 0 1 6 1 1 22 14.3	MISSOURI				11	15		6	10					0		6			0	1	0	0			
LSU 03/06/24 * 34 7 14 .500 2 6 .333 13 14 .929 0 4 4 2.9 2 0 2 3 3 1 29 14.0 at Alabama 03/09/24 * 37 5 16 .313 1 6 .167 11 11 1.000 0 7 7 3.1 2 0 1 6 1 1 22 14.3	VANDERBILT		*		9			4	10		14			1	5	6		3	0	3	6	0	3		
130 03/09/24 * 37 5 16 333 1 6 167 11 11 1.000 0 7 7 3.1 2 0 1 6 1 1 22 14.3	at Kentucky	03/02/24	*	39	8	16	.500	1	4	.250	17	18	.944	2	6	8	2.9	4	0	- 1	0	0	2	34	13.5
at Alabania 03/07/24 31 3 10 .313 1 0 .101 11 11 1.000 0 1 1 3.1 2 0 1 0 1 1 22 14.3	LSU				7	14		2	6			14		0	4	4			0	2	3	3	1		
Totals 11 712 107 269 .398 46 127 .362 168 194 .866 7 85 92 3.1 70 3 37 41 7 23 428 14.3		03/09/24						1						0	7	7			0	1	6	1	1		
	Totals		11	712	107	269	.398	46	127	.362	168	194	.866	7	85	92	3.1	70	3	37	41	7	23	428	14.3



BATTLE'S PERSONAL BESTS

POINT	S	
Season:	42	vs Missouri (02/24/24)
Career:	42	vs Missouri (02/24/24)
SEC:	42	vs Missouri (02/24/24)

FG MADE
Season: 11 vs Missouri (02/24/24)
Career: 11 vs Missouri (02/24/24)
SEC: 11 vs Missouri (02/24/24)
FG ATTEMPTED

 Season:
 16
 at Kentucky (03/02/24)

 Career:
 22
 vs South Florida (02/21/21)

 SEC:
 16
 at Kentucky (03/02/24)

3-POINT FG MADE Season: 6 vs Missouri (02/24/24)

career:	0 (ZX)	LAST VS MISSOURI (UZ/Z4/Z4)
SEC:	6	vs Missouri (02/24/24)
3-PT	FG ATT	EMPTS
Season.	10 (2y)	LAST vs Vanderhilt (02/27/24)

Career: 14 at Tulsa (01/10/23)
SEC: 10 (2x) LAST vs Vanderbilt (02/27/24)
FT MADE
Season: 17 at Kentucky (03/02/24)
Career: 17 at Kentucky (03/02/24)

 Career:
 17
 at Kentucky (03/02/24)

 SEC:
 17
 at Kentucky (03/02/24)

 FT ATTEMPTED
 at Kentucky (03/02/24)

 Season:
 18
 at Kentucky (03/02/24)

 SEC:
 18
 at Kentucky (03/02/24)

 REBOUNDS

 Season:
 8

 Career:
 11

 VS Tulsa (01/26/21)

 SEC:
 8

 ASSISTS

 Season:
 5
 vs Duke (11/29/23)

 Career:
 6
 vs UMES (12/20/22)

 SEC:
 3 (2x)
 LAST vs Vanderbilt (02/27/24)

 Season:
 3 (2x)
 LAST at Kentucky (03/02/24)

 Career:
 4 (2x)
 LAST vs UMES (12/20/22)

 SEC:
 3 (2x)
 LAST at Kentucky (03/02/24)

 BLOCKED SHOTS

 Season: 3 vs LSU (03/06/24)

 Career: 3 vs LSU (03/06/24)

 SEC: 3 vs LSU (03/06/24)

RHALIF BAITLE CAKEER STATISTICS																									
Year	GP	GS	Min	Avg	FG	FGA	Pct	3FG	3FGA	Pct	FT	FTA	Pct	Off	Def	Tot	Avg	PF	F0	Ast	TO	Blk	Stl	Pts	Avg
2019-20 (Butler) 24	0	262	10.9	25	75	.333	13	43	.302	9	14	.643	0	25	25	1.0	32	0	13	18	0	10	72	3.0
2020-21 (Templ	le) 11	4	346	31.5	51	146	.349	23	73	.315	40	50	.800	8	62	70	6.4	34	0	26	30	2	4	165	15.0
2021-22 (Templ	e) * 7	7	223	31.9	50	93	.538	21	43	.488	29	36	.806	3	24	27	3.9	16	0	7	15	0	3	150	21.4
2022-23 (Temp	le) 27	8	869	32.2	155	378	.410	77	220	.350	97	108	.898	8	88	96	3.6	53	0	49	62	3	26	484	17.9
2023-24 (ARK)	30	11	712	23.7	107	269	.398	46	127	.362	168	194	.866	7	85	92	3.1	70	3	37	41	7	23	428	14.3
TOTAL	99	30	2412	24.4	388	961	.404	180	506	.356	343	402	.853	26	284	310	3.1	205	3	132	196	12	66	1299	13.1

G • 6-1 • 150 • So. (3) || Flint, Mich. (PHHoenix (Arz.) Prep / Washington)

Is a walkon for the 2023-24 season ... Has THREE years of collegiate eligibility remaining including this year ... Major: Communications ... Born on Feb. 23, 2003, in Beecher, Mich. ... Son of Keyon Menifield Sr. and Shamere Lundy • Brother: Keyonta. Sisters: Diondra and Serenity

- Played one season at Washington and was named the PAC-12 All-Freshman team ... His 1.87 assist-turnover ratio led all Pac-12 freshmen
- Missed the first 10 games ... Granted a waiver by the NCAA and became eligible to play starting the Dec. 16 game versus Lipscomb.

SEC PLAYER OF THE WEEK (Jan. 1) - scored a career-high 32 points in the win over UNCW.

- LIPSCOMB: Made his debut in a Razorback uniform at 11:46 in the first half ... Scored his first basket on an offensive put-back at 4:06 ... Added three rebounds and two assists with zero turnovers.
- ACU: Had 11 points and six rebounds ... Played all 20 minutes of the second half when he scored 11 points and had five rebounds to help Arkansas erase a seven-point halftime deficit ... Led the team with a +21 for the game.
- UNCW: Scored a career-high 32 points with five assists and four rebounds to be named SEC PLAYER OF THE WEEK ... Was 8-of-14 from the field (3-of-7 3PT) and with career-high in free throws made and attempts (13-of-17) ... 1 of 2 Razorbacks to have a plus/minus in double-digits at +17 in the 6-point win ... Scored 17 first-half points (5-of-7 FG • 2-of-3 3PT • 5-of-8 FT)...
- AUBURN: For the second straight game, led the team in scoring with 14 points while tying a career-high with four 3's made ... Added a team-high four assists.
- TEXAS A&M: Had two steals and a tied his career high with two blocked shots.
- @ MIZZOU: Scored 16 points, going 6-of-6 at the line, with three assists.
- GEORGIA: Tied for the team lead with 15 points and added four rebounds ... Scored 11 of his 15 in the second half ... Also tied for team lead with a +8 .

			EV	N N	1371	3133	D J	R. 2	<u>U23</u>	24	GAN	IE S	<u> 1/1</u>	<u> 15</u>									
Opponent	Date	GS Min	FG	FGA	Pct	3FG	3A	Pct	FT	FTA	Pct	0	D	Tot	Avg	PF	FO	A	TO	Blk	StI	Pts	Avg
ALCORN	11/06/23																						
GARDNER-WEBB	11/10/23																						
OLD DOMINION	11/13/23																						
UNC GREENSBORO	11/17/23	-																					
vs Stanford	11/22/23																						
vs Memphis	11/23/23																						
vs North Carolina	11/24/23																						
DUKE	11/29/23	-																					
FURMAN	12/04/23																						
vs Oklahoma	12/09/23																						
vs Lipscomb	12/16/23	19	1	3	.333	0	1	.000	0	0	.000	1	2	3	3.0	3	0	2	0	0	0	2	2.0
ABILENE CHRISTIAN	12/21/23	28	4	8	.500	0	3	.000	3	4	.750	1	5	6	4.5	1	0	2	4	0	0	11	6.5
UNCW	12/30/23	* 35	8	14	.571	3	7	.429	13	17	.765	1	3	4	4.3	0	0	5	3	0	0	32	15.0
AUBURN	01/06/24	* 32	5	15	.333	4	9	.444	0	3	.000	0	3	3	4.0	0	0	4	2	0	1	14	14.8
at Georgia	01/10/24	* 15	0	5	.000	0	2	.000	0	0	.000	0	0	0	3.2	1	0	1	1	0	1	0	11.8
at Florida	01/13/24	3	0	1	.000	0	0	.000	0	0	.000	0	0	0	2.7	0		0	0	0	0	0	9.8
TEXAS A&M	01/16/24	12	1	4	.250	1	2	.500	0	0	.000	0	1	1	2.4	4	0	2	0	2	1	3	8.9
SOUTH CAROLINA	01/20/24	2	1	2	.500	0	1	.000	0	0	.000	0	0	0	2.1	0	0	0	0	0	0	2	8.0
at Ole Miss	01/24/24	* 24	3	10	.300	1	3	.333	0	0	.000	0	1	1	2.0	1	0	1	1	0	1	7	7.9
KENTUCKY	01/27/24	DNP																					
at Missouri	01/31/24	32	4	11	.364	2	3	.667	6	6	1.000	0	2	2	2.0	0	0	3	1	0	0	16	8.7
at LSU	02/03/24	21	1	5	.200	0	2	.000	2	3	.667	0	1	1	1.9	1	0	1	2	0	0	4	8.3
GEORGIA	02/10/24	30	6	11	.545	1	5	.200	2	2	1.000	1	3	4	2.1	3		1	5	1	1	15	8.8
TENNESSEE	02/14/24	14	2	7	.286	1	3	.333	0	0	.000	0	4	4	2.2	3		0	2	1	0	5	8.5
at Mississippi St.	02/17/24	4	0	0	.000	0	0	.000	0	0	.000	0	0	0	2.1	0	0	0	0	0	0	0	7.9
at Texas A&M	02/20/24	DNP-Inj																					
MISSOURI	02/24/24	DNP-Inj																					
VANDERBILT	02/27/24	DNP																					
at Kentucky	03/02/24	DNP																					
LSU	03/06/24	DNP																					
at Alabama	03/09/24	DNP																					
Totals		4 271	36	96	.375	13	41	.317	26	35	.743	4	25	29	2.1	17	0	22	21	4	5	111	7.9

VEVAN MENIFIELD. ID. 2022-24 CAME STATS



MENIFIELD'S PERSONAL BESTS

		THE STREET
POINT	S	
Season:	32	vs UNC Wilmington (12/30/23)
Career:	32	vs UNC Wilmington (12/30/23)
SEC:	16	at Missouri (01/31/24)

FG MADE vs UNC Wilmington (12/30/23) Season: Career: 11 vs Oregon (02/15/23) vs Auburn (01/06/24)

FG ATTEMPTED vs Auburn (01/06/24) Season: vs North Florida (11/11/22) Career: vs Auburn (01/06/24)

3-POINT FG MADE vs Auburn (01/06/24) Season: **LAST vs Auburn (01/06/24)** vs Auburn (01/06/24) Career: 4 (3x) SEC:

3-PT FG ATTEMPTSSeason: 9 vs Auburn (01/06/24) Career: 9 vs Auburn (01/06/24) vs Auburn (01/06/24)

FT MADE vs UNC Wilmington (12/30/23) vs UNC Wilmington (12/30/23) at Missouri (01/31/24) Season: 13 Career: 13 SEC:

FT ATTEMPTED Season:

		1 25
Season:	17	vs UNC Wilmington (12/30/23)
Career:	17	vs UNC Wilmington (12/30/23)
SEC:	6	at Missouri (01/31/24)
DEDA		

vs Abilene Christian (12/21/23)

at Arizona State (01/08/23)

vs Auburn (01/06/24)

Season: 6

Career:	8	vs Oregon State (02/18/23)
SEC:	4 (2x)	LAST vs Tennessee (02/14/24)
ASSIS	TS	
Cascon.	5	vs LINC Wilmington (12/30/23)

Career: 8 STEALS

Season:	1 (3x)	LAST vs Texas A&M (01/16/24)
Career:	4	vs Stanford (01/12/23)
SEC:	1 (3x)	LAST vs Georgia (02/10/24)

BLOCKED SHOTS

Season:	2	vs Texas A&M 01/16/24
Career:	2 (2x)	LAST vs Texas A&M (01/16/24)
SEC:	2	vs Texas A&M 01/16/24
MINIT	FEE	

Season:		vs UNC Wilmington (12/30/23)
Career:	42:49	vs Oregon (02/15/23)
SEC:	31:17	vs Auburn (01/06/24)

KEYON MENIFIELD CAREER STATISTICS																								
Year	GP	GS	Min	Avg	FG	FGA	Pct	3FG	3FGA	Pct	FT	FTA	Pct	0ff	Def	Tot	Avg	PF F0	Ast	TO	Blk	Stl	Pts	Avg
2022-23 (WASH) 32	21	918	28.7	121	295	.410	35	106	.330	44	63	.698	23	69	92	2.9	40 0	99	53	7	36	321	10.0
2023-24 (ARK)	14	4	271	19.4	36	96	.375	13	41	.317	26	35	.743	4	25	29	2.1	17 0	22	21	4	5	111	7.9
TOTAL	46	25	1189	25.8	157	391	.402	48	147	.327	70	98	.714	27	94	121	2.6	57 0	121	74	11	41	432	9.4



X@trevonbrazile2 @thetrevonbrazile

CAREER DOUBLE-DOUBLES (5)

SOPHOMORE (at ARK)

11/07/22 • NORTH DAKOTA STATE

11/16/22 • SOUTH DAKOTA STATE

R-SOPHOMORE (at ARK) 11/22/23 • vs Stanford

11/23/23 • vs Memphis

11/29/23 • DUKE

- back-to-back games

Pronounced: Trev-In "Brazil"

(2)

12 reb

17 reb

10 reb

13 pts 10 reb

14 pts

13 pts

19 pts 11 reb

Including 2023-24, has THREE years of collegiate eligibility ... Major: Communications ... Born on Jan. 7, 2003, in Springfield, Mo. ... The son of Phillip Brazile and Melissa Baldwin ... Siblings: Phillip Brazile II; Brittany Brazile; Reece Winn; Tamia Brazile; Mariah Fuller; Prince Fuller

- 1 of 50 on the Jersey Mike's Naismith Player of the Year Trophy Preseason Watch List
- •1 of 20 on the Karl Malone Power Forward of the Year Preseason Watch List
- 2023-24 First Team Preseason All-SEC by media and coaches
- SEC PLAYER OF THE WEEK (Dec. 4) for his performance vs Duke.
- Only played nine games in 2022-23 before suffering a season-ending knee injury

IN THE RANKINGS	No.	SEC	
Blocks/gm	1.17	9th	
Double-Doubles	3	14th	
Blocked Shots	28	14th	(Missed 8 gms)

- Has made 72 baskets this year 45 of the 72 have come by either dunks (26) or 3-pointers (19).
- Despite missing 8-plus games, Has led the Hogs in rebounding a team-best 11x

2023-24 HIGHLIGHTS

- GWU: Had 5 blocked shots, led the team in rebounds (7) and scored 10 points (4-of-4 FG, 1-of-1 3PT).
- ODU: Blocked four shots and scored 11 points 10 in the second half as he hit 2-of-4 from deep
- STANFORD: Had a career-high 17 rebounds (career-high eight offensive) and recorded his third career double-double, adding a season-high 14 points ... Made a 3-pointer to start second OT ... Was 6-of-6 at the free throw line ... Played a career-high 45:52.
- MEMPHIS: For the second consecutive game, recorded a double-double with 13 points and 10 rebounds (seven offensive).
- DUKE: For the third time in four games, had a double-double with 19 points and 11 rebounds ... Was 6-of-9 FG, making a career-high four 3-pointers ... All 11 rebounds were on the defensive end ... Added two blocked shots ... Hit a key 3-pointer with 2:16 left to put the Hogs up 12 ... Was later named SEC Player of the
- UNCW: Just missed a double-double with 12 points and eight rebounds.
- AUBURN: Had 11 points (with three dunks) and led the team with seven rebounds and three blocked shots.
- TEXAS A&M: Tied career highs in both free throws made (6) and attempts (8).
- @ OLE MISS: Only played the first half (12:04) but still tied for the team lead with four rebounds for the game.
- VANDY: In his first full game back (8 game absence), led the team with six rebounds in just 16:40 played ... Had a blocked shot and a 3-pointer
- @ KENTUCKY: Only played 14;51 before fouling out, but scored eight points (4-of-5 FG) with a blocked shot.
- @ ALABAMA: Had his best game since returning from injury ... Scored 12 points, tying a season-highs and getting an SEC career-highs in field goals made (6) and attempted (12) ... Added six rebounds - five offensive.

TREVON BRAZILE 2023-24 GAME STATS

					177	м.	11.12	ш 7 -	LUL	<u> </u>	4.7	: W -	\mathbf{c}	<u> </u>										
Opponent	Date	GS	Min	FG	FGA	Pct	3FG	3A	Pct	FT	FTA	Pct	0	D	Tot	Avg	PF	F0	A	TO	Blk	Stl	Pts	Avg
ALCORN	11/06/23	*	22	4	5	.800	1	2	.500	4	4	1.000	1	5	6	6.0	0	0	0	- 1	0	1	13	13.0
GARDNER-WEBB	11/10/23	*	23	4	4	1.000	1	1	1.000	1	2	.500	1	6	7	6.5	4	0	0	3	5	0	10	11.5
OLD DOMINION	11/13/23	*	30	3	7	.429	2	4	.500	3	6	.500	2	2	4	5.7	3	0	2	2	4	1	11	11.3
UNC GREENSBORO	11/17/23	*	29	3	6	.500	1	4	.250	2	2	1.000	2	7	9	6.5	3	0	0	2	2	1	9	10.8
vs Stanford	11/22/23	*	45	3	12	.250	2	5	.400	6	6	1.000	8	9	17	8.6	2	0	2	2	0	2	14	11.4
vs Memphis	11/23/23	*	39	5	10	.500	1	3	.333	2	2	1.000	7	3	10	8.8	4	0	- 1	3	0	2	13	11.7
vs North Carolina	11/24/23	*	21	0	4	.000	0	1	.000	0	0	.000	0	2	2	7.9	3	0	1	3	2	0	0	10.0
DUKE	11/29/23	*	37	6	9	.667	4	7	.571	3	6	.500	0	11	11	8.3	3	0	0	2	2	0	19	11.1
FURMAN	12/04/23	*	27	5	8	.625	2	3	.667	1	1	1.000	0	4	4	7.8	0	0	0	0	2	0	13	11.3
vs Oklahoma	12/09/23	*	15	0	2	.000	0	1	.000	0	0	.000	0	1	1	7.1	3	0	1	1	0	2	0	10.2
vs Lipscomb	12/16/23	*	24	3	7	.429	0	1	.000	0	1	.000	2	4	6	7.0	0	0	1	2	1	0	6	9.8
ABILENE CHRISTIAN	12/21/23	*	15	3	6	.500	1	2	.500	1	2	.500	2	2	4	6.8	1	0	0	2	1	1	8	9.7
UNCW	12/30/23	*	33	5	8	.625	0	1	.000	2	3	.667	2	6	8	6.8	5	1	1	1	0	0	12	9.8
AUBURN	01/06/24	*	33	5	9	.556	1	5	.200	0	0	.000	1	6	7	6.9	1	0	0	_1	3	0	11	9.9
at Georgia	01/10/24	*	33	3	7	.429	1	4	.250	2	4	.500	3	3	6	6.8	3	0	0	3	0	0	9	9.9
at Florida	01/13/24	*	26	3	10	.300	1	4	.250	0	0	.000	1	6	7	6.8	1	0	1	3	0	2	7	9.7
TEXAS A&M	01/16/24	*	34	1	5	.200	0	2	.000	6	8	.750	0	5	5	6.7	2	0	0	1	1	0	8	9.6
SOUTH CAROLINA	01/20/24	*	25	1	3	.333	0	1	.000	1	2	.500	0	6	6	6.7	1	0	0	0	1	1	3	9.2
at Ole Miss	01/24/24		12	0	1	.000	0	1	.000	3	4	.750	1	3	4	6.5	0	0	0	3	0	1	3	8.9
KENTUCKY	01/27/24		IP-Inj																					
at Missouri	01/31/24	DN	IP-Inj																					
at LSU	02/03/24	DN	IP-Inj																					
GEORGIA	02/10/24	DN	IP-Inj																					
TENNESSEE	02/14/24	DN	IP-Inj																					
at Mississippi St.	02/17/24	DN	IP-Inj																					
at Texas A&M	02/20/24	DN	IP-Inj																					
MISSOURI	02/24/24		4	0	0	.000	0	0	.000	0	0	.000	0	0	0	6.2	1	0	0	0	0	0	0	8.5
VANDERBILT	02/27/24		17	2	3	.667	1	1	1.000	2	4	.500	2	4	6	6.2	5	1	0	0	1	0	7	8.4
at Kentucky	03/02/24	*	15	4	5	.800	0	1	.000	0	0	.000	0	2	2	6.0	5	1	0	1	1	0	8	8.4
LSU	03/06/24	*	13	3	4	.750	0	1	.000	0	0	.000	1	0	1	5.8	3	0	1	0	0	0	6	8.3
at Alabama	03/09/24	*	30	6	12	.500	0	3	.000	0	0	.000	5	1	6	5.8	1	0	0	2	2	1	12	8.4
Totals		21	602	72	147	.490	19	58	.328	39	57	.684	41	98	139	5.8	54	3	11	38	28	15	202	8.4



BRAZILE'S PERSONAL BESTS

LAST vs Auburn (01/06/24)

P	DI	N	TS	
^			44	_

vs Duke (11/29/23) vs San Jose State (12/03/22) Career: 23

11 (2x) FG MADE

LAST at Alabama (03/09/24) vs San Jose State (12/03/22) 6 (2x) Career: 8 at Alabama (013/09/24)

FG ATTEMPTED

Season: 12 (2x) LAST at Alabama (03/09/24) Career: 14 (2x) LAST vs San Diego St (11/23/22) at Alabama (013/09/24)

3-POINT FG MADE

vs Duke (11/29/23) **vs Duke (11/29/23)** LAST vs Vanderbilt (02/27/24) Career: 4

3-PT FG ATTEMPTS

vs Duke (11/29/23) vs San Diego State (11/23/22) Career: vs Auburn (01/06/24

FT MADE

Season: 6 (2x) LAST vs Teas A&M (01/16/24) Career: 6 (3x) LAST vs Texas A&M (01/16/24)
SEC: 6 vs Texas A&M (01/16/24)

FT ATTEMPTED

8 vs Texas A&M (01/16/21) 8 (2x) LAST vs Texas A&M (01/16/24) SEC: vs Texas A&M (01/16/24)

REBOUNDS Season: 17

vs Stanford (11/22/23) vs Stanford (11/22/23) Career: 17 vs Georgia (03/05/22) ASSISTS

2 (2x) Season: Career: 3

LAST vs Stanford (11/22/23) vs Alabama (01/08/22) vs Alabama (01/08/22) STEALS Season: 2 (3x) LAST vs Oklahoma (12/09/23)

Career: 2 (8x) LAST vs Oklahoma (12/09/23)

vs Texas A&M (01/15/22) BLOCKED SHOTS vs Gardner-Webb (11/10/23) vs Illinois (12/22/21)

vs Georgia (03/05/22)

Season: 5 Career: 6 4 (2x)

MINUTES Season: 45:52 vs Stanford (11/22/23) **Career:** 45:52 vs Stanford (11/22/23) SEC: 34:20 vs Texas A&M (01/16/24)

								TRE	VON	BRAZ	ILE CA	सिवदा	STAT	ISTIC	S										
Year	GP	GS	Min	Avg	FG	FGA	Pct	3FG	3FGA	Pct	FT	FTA	Pct	Off	Def	Tot	Avg	PF F	0	Ast	TO	Blk	Stl	Pts	Avg
2021-22 (MIZZO)	U) 24	22	507	21.1	57	105	.543	10	31	.323	27	46	.587	28	92	120	5.0	30	0	18	27	46	10	151	6.3
2022-23 (ARK)	* 9	0	243	27.0	37	77	.481	11	29	.379	21	31	.677	9	45	54	6.0	23	1	9	20	11	9	106	11.8
2023-24 (ARK)	24	21	602	25.1	72	147	.490	19	58	.328	39	57	.684	41	98	139	5.8	54	3	11	38	28	15	202	8.4
TOTAL	57	43	1352	23.7	166	329	.505	40	118	.339	87	134	.649	78	235	313	5.5	107	4	38	85	85	25	459	8.1



FULL BIO/STATS

G • 6-3 • 180 • Grad. Sr. (1) • Durham, N.C. (Quality Education Acad. / Louisville)

The 2023-24 season is his final year of eligibility ... Graduated from Louisville (Spring '23) - Sport Management ... Pursuing a second undergraduate degree from Arkansas in Arts & Sciences ... Born on Dec. 18, 1999, in Durham, N.C. • Son of Elbert Ellis, Jr. and Tasha McArthur ... Dad (Elbert) was a six-time All-American track athlete at Pitt. Brothers: Deon McArthur, Mannie Ellis & Jeremiah Ellis

- Scored 843 points in two seasons at Louisville, including 565 last season ... Played two seasons at Tallahassee CC, two at Louisville.
- · 2022-23 All-ACC Honorable Mention ... 2021-22 Runner-up for Sixth Man of the Year.
- Two-time JuCo All-American
- On the Department's Honor Roll (3.0-3.49 GPA) for Fall 2023.

CAREER DOUBLE-DOUBLES (1)

SENIOR (at UofL)
12/14/22 • WESTERN KENTUCKY 30 pts 10 ast

- Needed 11 points to reach 1,000 for his career and scored 19 in the Vanderbilt game to crack the plateau ... Scored 1,000 NCAA Di points in his third year (2 years at Louisville and 1 at Arkansas) ... played his freshman and sophomore years at Tallahassee CC
- Tied a season-high with an SEC-high 19 versus Vanderbilt ... In his previous four games, scored a combined 20 points
- Scored in double figures in 3 of his last 4 games

2023-24 HIGHLIGHTS

- GWU: Grabbed a career-high six rebounds and scored 13 points.
- ODU: Led Arkansas with 17 points, scoring 15 in the second half on 6-of-8 shooting ... Finished with eight assists and ZERO turnovers.
- UNCG: Scored 19 points, all in the second half, going 7-of-8 at the line.
- . MEMPHIS: Led the team with three assists
- DUKE: Led the team with six assists and had zero turnovers ... Played all 20 minutes of the second half and scored all nine of his points in the period with four of his assists.
- TEXAS A&M: Returned to the starting lineup and scored 15 points while tying his career high with six rebounds, which also tied for the team lead) ... Scored 8 of his 15 over a 4-minute span (11:19 to 7:25) then, at 6:03, assisted on a Devo Davis 3-pointer for a 10-point lead.
- GEORGIA: Tied for the team lead in points (15), rebounds (5), assists (3) and steals (3) ... Played a season-high 37:24 ... His assists were a SEC-high and, after entering the game with four steals for the season, had a season-high three steals versus the Bulldogs ... Scored 10 of his 15 in the second half, going 4-of-6 from the field and 2-of-4 from 3-point while collecting all three of his steals ... After going down one, drained a 3-pointer with 1:42 left to put the Hogs back on top.
- @ MISS STATE: Led the team with four assists, which was also his best total in an SEC game.
- VANDY: Tied his season-high with an SEC-high 19 points (7-of-12 FG, 3-of-6 3PT) and tied for the team high with three assists ... Hit two free throw with 6:01 left to score his 1,000th career point ... Scored 15 of his 19 in the second half (5-of-7 FG, 3-of-5 3PT) ... After going down n 16 with 5:54 left, Ellis scored 9 (making three 3's) in a 27-13 run to trim the deficit to one.
- LSU: Scored 16 points, making 6-of-7 from the field and 2-of-2 from 3-point ... Tied career highs with six rebounds ... Tied a season high with three steals and tied an SEC season-high with four assists.

EL ELLIC 2022-24 CAME CTATO

• @ ALABAMA: Had 11 points with four rebounds and a team-high three assists.

					3	. 34	LIS 2	0^2	3-24	GA	WΕ	STAI	[5]											
Opponent	Date	GS	Min	FG	FGA	Pct	3FG	3A	Pct	FT	FTA	Pct	0	D		Avg	PF	FO	A	TO	Blk	Stl	Pts	Avg
ALCORN	11/06/23	*	24	3	6	.500	1	4	.250	1	2	.500	0	0	0	0.0	2	0	4	3	0	1	8	8.0
GARDNER-WEBB	11/10/23	*	33	5	11	.455	1	3	.333	2	2	1.000	0	6	6	3.0	2	0	3	1	0	1	13	10.5
OLD DOMINION	11/13/23	*	34	7	11	.636	1	2	.500	2	4	.500	0	3	3	3.0	0	0	8	0	0	1	17	12.7
UNC GREENSBORO	11/17/23	*	30	5	10	.500	2	5	.400	7	8	.875	2	2	4	3.3	4	0	0	4	0	0	19	14.3
vs Stanford	11/22/23		6	0	4	.000	0	1	.000	0	0	.000	0	0	0	2.6	1	0	0	1	0	0	0	11.4
vs Memphis	11/23/23		13	0	3	.000	0	2	.000	0	0	.000	0	- 1	- 1	2.3	0	0	3	2	0	0	0	9.5
vs North Carolina	11/24/23		17	0	3	.000	0	1	.000	0	0	.000	0	2	2	2.3	0	0	0	0	1	0	0	8.1
DUKE	11/29/23	*	31	3	9	.333	0	2	.000	3	4	.750	0	3	3	2.4	1	0	6	0	1	0	9	8.3
FURMAN	12/04/23	*	11	1	4	.250	0	1	.000	1	2	.500	1	2	3	2.4	0	0	2	2	0	1	3	7.7
vs Oklahoma	12/09/23	*	8	1	4	.250	1	2	.500	2	2	1.000	0	0	0	2.2	0	0	0	2	0	0	5	7.4
vs Lipscomb	12/16/23		1	0	0	.000	0	0	.000	0	0	.000	0	0	0	2.0	0	0	0	0	0	0	0	6.7
ABILENE CHRISTIAN	12/21/23	*	4	0	1	.000	0	0	.000	0	0	.000	0	0	0	1.8	0	0	0	1	0	0	0	6.2
UNCW	12/30/23		10	1	3	.333	0	1	.000	2	2	1.000	0	2	2	1.8	1	0	0	0	0	0	4	6.0
AUBURN	01/06/24		7	0	2	.000	0	1	.000	0	0	.000	0	1	_ 1	1.8	0	0	0	1	0	0	0	5.6
at Georgia	01/10/24		1	0	0	.000	0	0	.000	0	0	.000	0	0	0	1.7	0	0	0	0	0	0	0	5.2
at Florida	01/13/24		3	0	1	.000	0	0	.000	0	0	.000	0	0	0	1.6	1	0	0	0	0	0	0	4.9
TEXAS A&M	01/16/24	*	32	3	11	.273	1	3	.333	8	8	1.000	0	6	6	1.8	1	0	2	3	0	0	15	5.5
SOUTH CAROLINA	01/20/24	*	24	3	9	.333	1	2	.500	2	2	1.000	1	- 1	2	1.8	2	0	2	1	0	0	9	5.7
at Ole Miss	01/24/24		24	1	4	.250	0	2	.000	0	0	.000	1	2	3	1.9	0	0	1	2	0	0	2	5.5
KENTUCKY	01/27/24	*	32	3	10	.300	1	2	.500	0	0	.000	0	3	3	2.0	1	0	1	5	1	0	7	5.6
at Missouri	01/31/24		DNP																					
at LSU	02/03/24		DNP																					
GEORGIA	02/10/24	*	37	6	11	.545	3	6	.500	0	0	.000	0	5	5	2.1	1	0	3	1	0	3	15	6.0
TENNESSEE	02/14/24	*	20	2	5	.400	2	4	.500	0	0	.000	2	0	2	2.1	0	0	1	3	0	2	6	6.0
at Mississippi St.	02/17/24	*	35	3	6	.500	0	_1_	.000	2	4	.500	0	_1_	1	2.0	0	0	4	1_	0	0	8	6.1
at Texas A&M	02/20/24	*	26	0	3	.000	0	1	.000	1	2	.500	0	1	_ 1	2.0	3	0	1	1	0	0	1	5.9
MISSOURI	02/24/24	*	24	2	5	.400	0	3	.000	1	2	.500	0	0	0	1.9	5	1	1	2	0	1	5	5.8
VANDERBILT	02/27/24	*	36	7	12	.583	3	6	.500	2	2	1.000	0	3	3	2.0	1	0	3	2	0	1	19	6.3
at Kentucky	03/02/24	*	20	2	5	.400	0	0	.000	0	0	.000	0	0	0	1.9	0	0	2	_1_	0	1	4	6.3
LSU	03/06/24	*	32	6	7	.857	2	2	1.000	2	3	.667	0	6	6	2.0	0	0	4	3	1	3	16	6.6
at Alabama	03/09/24	*	40	5	11	.455	0	1	.000	1	2	.500	0	4	4	2.1	4	0	3	2	0	1	11	6.8
Totals		20	615	69	171	.404	19	58	.328	39	51	.765	7	54	61	2.1	30	1	54	44	4	16	196	6.8
· · · · · · · · · · · · · · · · · · ·																								



ELLIS' PERSONAL BESTS

	4	ь
POIN	T	S

Season: 19 (2x) vs Vanderbilt (02/27/24) at Miami (FL) (02/11/23) Career: 33 vs Vanderbilt (02/27/24)

FG MADE

Season: 7 (2x) LAST vs Vanderbilt (02/27/24)

Career: 12 (2x) LAST at Miami (FL) (02/11/23) vs Vanderbilt (02/27/24)

FG ATTEMPTED

Season: 12 vs Vanderbilt (02/27/24)

Career: 20 (2x) LAST at Miami (FL) (02/11/23) vs Vanderbilt (02/27/24)

3-POINT FG MADE

 Season:
 3 (2x)
 LAST vs Vanderbilt (02/27/24)

 Career:
 5
 vs North Carolina (02/01/22)

 SEC:
 3 (2x)
 LAST vs Vanderbilt (02/27/24)

3-PT FG ATTEMPTS

Season: 6 (2x) LAST vs Vanderbilt (02/27/24)

Career: 11 (3x) LAST vs Appa State (11/15/22) LAST vs Vanderbilt (02/27/24) 6 (2x)

FT MADE

vs Texas A&M (01/16/24) at NC State (12/22/22) Career: 10 vs Texas A&M (01/16/24)

FT ATTEMPTED

LAST vs Texas A&M (01/16/24 Career: 11 (2x) LAST at NC State (12/22/22) vs Texas A&M (01/16/24)

REBOUNDS

Season: 6 (2x) LAST vs Texas A&M (01/16/24)
Career: 6 (4x) LAST vs Texas A&M (01/16/24) vs Texas A&M (01/16/24)

ASSISTS Season:

vs Old Dominion (11/13/23) **vs Western Kentucky (12/14/22)** LAST vs LSU (03/02/24) Career: 10 4 (2x) STEALS

Season: 3 (2x)
Career: 4 LAST vs LSU (03/02/24) at Kentucky (12/31/22) 3 2x) LAST vs LSU (03/02/24)

BLOCKED SHOTS

Season: 1 (3x) LAST vs Kentucky (01/27/24)

Career: 1 (5x) LAST vs Kentucky (01/27/24) vs Kentucky (01/27/24)

MINUTES

 Season:
 37:24
 vs Georgia (02/10/24)

 Career:
 40:00 (4x) LAST at Clemson (01/11/23)

 SEC:
 37:24
 vs Georgia (02/10/24)

							EL	ELLE	CAR	REER N	CAAI	DIVIS	ION I S	MATE	STIC	5									
Year	GP	GS	Min	Avg	FG	FGA	Pct	3FG	3FGA	Pct	FT	FTA	Pct	0ff	Def	Tot	Avg	PF	FO	Ast	TO	Blk	StI	Pts	Avg
2021-22 (UofL)	32	9	656	20.5	96	242	.397	41	114	.360	45	65	.692	6	55	61	1.9	47	0	51	45	0	12	278	8.7
2022-23 (UofL)	32	32	1150	35.9	189	461	.410	59	185	.319	128	158	.810	10	74	84	2.6	52	0	140	120	2	31	565	17.7
2023-24 (ARK)	29	20	615	21.2	69	171	.404	19	58	.328	39	51	.765	7	54	61	2.1	30	1	54	44	4	16	196	6.8
TOTAL	93	61	2421	26.0	354	874	.405	119	357	.333	212	274	.774	23	183	206	2.2	129	1	245	209	6	59	1039	11.2

10 reb

10 pts

16 pts 10 reb

DOUBLE-DOUBLES (2)

G • 6-4 • 185 • Sr. (2) || Jacksonville, Ark. (Jacksonville, HS)

Including 2023-24, has TWO years of collegiate eligibility ... Major: Recreation & Sport Management ... Born on Sept. 24, 2001, in Jacksonville, Ark. ... The son Terrie Davis and grandson of Yvette Davis

2023-24 Preseason 2nd Team All-SEC by media and coaches.

• 2023 SEC All-Defensive Team selection ... 3x SEC Academic Honor Roll ... Department's Honor Roll (3.0-3.49 GPA)

THE ONLY RAZORBACK PLAY IN ARKANSAS' BACK-TO-BACK-TO-BACK SWEET 16 RUNS.

• Just the ninth Razorback to reach 900+ points, 400+ rebounds, 200+ assists & 100+ steals

• Joined Todd Day as the only Razorbacks with at least 1,000 pts, 500 rebs - 300 assists

Davis 1,098 pts 33rd UA all-time list 525 rebs 311 assists 9th on the UA all-time assists list

Dav 2.395 pts 673 rebs 319 assists

• All-time Rebounds among UA "GUARDS": 1,015 Sidney Moncrief • 673 Todd Day • 525 DAVONTE DAVIS (HogStats)

Davis' first 81 career games:

Davis' last 45 games:

29-of-126 (.230) made 2+ 3's made in a Gm: 10x 54-of-159 (.340) made 2+ 3's made in a Gm: 15x


12/06/22 • UNC GREENSBORO

01/11/23 • ALABAMA

2023-24 HIGHLIGHTS

- ODU: Scored a season-high 16 points
- UNCG: Had a season-high six rebounds with a team best three assists.
- STANFORD: Played a career-high 45:14 ... Hit two free throws with six seconds left to force the first overtime ... Had a steal late in the first overtime, was fouled and gave Arkansas a 3-point lead with four seconds left ... Led the team with three assists and added six rebounds.
- MEMPHIS: ECLIPSED THE 1,000-POINT PLATEAU with a 3-pointer with 1.9 seconds left on the game ... Became the 46th Razorback to reach the milestone .. Finished with 15 points, going 3-of-7 from 3-point range.
- FURMAN: Had a "typical" Devo Davis game ... Was a team-best +15 ... Threatened a triple-double with 7 points, 8 assists (tying career high) and 10 rebounds (tying career high) with ZERO TURNOVERS in 37:37 minutes played.
- LIPSCOMB: Only scored four points, but hit a key jumper in the lane with 26 seconds left to provide what proved to be the final score (69-66).
- ACU: Only scored four points (4-of-4 FT) but Coach Muss bragged on his defense, especially when forced to play the "4" and guard the post ... Played all 20 minutes of the second half.
- UNCW: Stuffed the stat sheet with 14 points (making 3-of-5 3-pointers) with team highs in assists (6) and steals (3) while adding six rebounds ... 1 of 2 Hogs in double-digits in plus/minus with a team-best +21 in the 16-point win ... Down 4 in the first half, Davis made 3-straoght 3's over two minutes ... The last gave Arkansas a 1-point lead and the Hogs never trailed the rest of the game.
- TEXAS A&M: Led the team with a +10, scoring 7 points while tying for the team lead with six rebounds ... Did not commit a turnover in 32:37 played.
- SOUTH CAROLINA: GRABBED HIS 500TH CAREER REBOUND early in the second half.
- GEORGIA: Played 34:34 off the bench and tied for the team lead with a +8 ... Tied for the team lead with three assists ... Added four rebounds and two steals.
- TENNESSEE: Led the team with four assists ... His fourth helper gave him HIS 300TH CAREER ASSIST to put him in elite Razorback company.
- MIZZOU: Only scored eight points but lead the team in rebounds (9) and assists (6).

ALCORN 11/06/23 * 24 2 5 .400 1 3 .333 0 0 0 .000 2 3 5 5.0 3 0 5 0 0 1 5 5.0 EARDNER-WEBB 11/10/23 * 22 2 8 .250 0 4 .000 0 0 .000 0 5 5 5 5.0 2 0 2 0 0 1 4 4.5 10D DOMINION 11/13/23 * 37 6 11 .545 1 4 .250 3 6 .500 2 3 5 5.0 0 0 2 0 0 1 6 8.3 UNC GREENSBORO 11/17/23 * 40 4 11 .364 0 4 .000 2 2 1.000 2 4 6 5.3 1 0 3 0 0 0 10 8.8 VS Stanford 11/22/23 * 45 3 14 .214 1 4 .250 3 6 .500 0 6 6 5.4 4 0 3 5 0 1 10 9.0 VS Memphis 11/23/23 * 38 5 14 .357 3 7 .429 2 2 1.000 0 6 6 5.4 4 0 3 5 0 1 10 9.0 VS NOrth Carolina 11/24/23 * 23 0 0 .000 0 0 .000 0 0 .000 0 1 1 4 4 3 0 0 1 0 0 0 8.6 VS NORTH Carolina 11/24/23 * 23 0 0 .000 0 0 .000 0 0 .000 0 1 1 4 4 3 0 0 1 0 0 0 8.6 VS Stanford 11/29/23 * 22 1 3 .333 0 1 .000 1 2 .500 1 2 3 4 3 3 0 0 2 2 0 1 3 7.9 FURMAN 12/04/23 * 38 2 5 .400 1 2 .500 2 2 1.000 1 9 10 4 9 4 0 8 0 0 7 7.8 VS OKIAINOMA 12/04/23 * 38 2 5 .400 1 .000 0 0 .000 0 0 .000 1 9 .00 4 .9 4 0 8 0 0 0 7 7.8 VS OKIAINOMA 12/04/23 * 36 0 4 .000 0 0 0 .000 0 0 .000 0 3 3 4 .6 2 0 3 4 0 0 4 7.1 BBILENE CHRISTIAN 12/16/23 * 24 2 2 1.000 0 0 0 .000 0 0 .000 0 3 3 4 .6 2 0 3 4 0 0 4 7.1 BBILENE CHRISTIAN 12/21/23 * 36 0 4 .000 0 2 .000 1 1 1.000 0 3 3 4 .5 4 0 2 0 0 0 4 6.8 WINCW 12/30/23 * 36 5 7 7.14 3 5 .600 1 2 .500 2 1.000 0 1 1 4 .4 4 3 0 1 2 0 0 2 7.0 ARBURN 01/06/24 * 32 3 6 .500 0 2 .000 1 1 1.000 0 0 .000 0 0 0 0 0 0 0 0					D)	AVO	NTE	DAV		<u> 2025</u>	-24	GA	ME S	<u> 1416</u>	TS										
SARDNER-WEBB 11/09/23 * 22 2 8 250 0 4 .000 0 0 .000 0 5 5 5.0 2 0 2 0 0 1 4 4.5 0 1 0 1 0 1 0 1 6 8.3 UNC GREENSBORD 11/17/23 * 40 4 11 .545 1 4 .250 3 6 .500 2 3 5 5.0 0 0 2 2 0 0 1 1 4 4.5 0 1 0 1 0 1 0 8 6.7 0 1 1 1 1 1 1 1 1 1 1 1 1 1 1 1 1 1 1	Opponent	Date	GS	Min	FG	FGA	Pct	3FG	3A	Pct	FT	FTA	Pct	0	D	Tot	Avg	PF	F0	A	TO	Blk	StI	Pts	Avg
DURD DOMINION 11/13/23 * 37 6 11 .545 1 4 .250 3 6 .500 2 3 5 5.0 0 2 0 0 1 1 6 8.3 UNC GREENSBORO 11/17/23 * 40 4 11 .364 0 4 .000 2 2 1.000 2 4 6 5.3 1 0 3 0 0 0 10 8.8 VS Stanford 11/22/23 * 45 3 14 .214 1 4 .250 3 6 .500 0 6 6 5.4 4 0 3 5 0 1 10 9.0 VS Memphis 11/23/23 * 38 5 14 .357 3 7 .429 2 2 1.000 0 3 3 5.0 3 0 1 3 0 0 0 15 10.0 VS Morth Carolina 11/24/23 * 23 0 0 .000 0 0 .000 0 0 .000 0 1 1 4 .4 3 0 0 1 0 0 0 15 10.0 VS North Carolina 11/24/23 * 22 1 3 .333 0 1 .000 1 2 .500 1 2 3 .43 0 0 2 2 0 1 1 3 .79 VS Morth Carolina 11/24/23 * 28 2 1 3 .333 0 1 .000 1 2 .500 1 2 3 .43 0 0 2 2 0 0 1 4 .74 VS Lipscomb 12/04/23 * 23 2 6 .333 0 1 .000 0 0 .000 0 1 .000 3 3 4 .6 4 0 8 0 0 0 7 .78 VS Lipscomb 12/16/23 * 24 2 2 1.000 0 0 .000 0 0 .000 0 3 3 4 .5 4 0 2 0 0 0 4 .71 ABILENE CHRISTIAN 12/21/23 * 36 0 4 .000 0 2 .000 0 4 4 .1000 0 3 3 4 .5 4 0 2 0 0 0 4 .71 ABILENE CHRISTIAN 12/21/23 * 36 0 4 .000 0 2 .000 1 1 1 1 4.4 3 0 0 1 2 0 0 2 .70 At Elorida 01/13/24 * 25 0 4 .000 0 2 .000 1 1 1 1 .00 0 1 2 .500 0 1 2 .500 0 0 0 0 .00 0 0 0 0 0 0 0 0 0 0 0	ALCORN	11/06/23	*	24	2	5	.400	1	3	.333	0	0	.000	2	3	5	5.0	3	0	5	0	0	1	5	5.0
STATE OF THIS STATE OF THE CHRISTIAN 12/21/23 * 36	GARDNER-WEBB	11/10/23	*	22	2	8	.250	0	4	.000	0	0	.000	0	5	5	5.0	2	0	2	0	0	1	4	4.5
UNIC MECHASION 11/17/23 40 4 11 .304 0 4 .300 2 2 .1000 2 4 6 3.5 1 0 3 0 0 10 5.5	OLD DOMINION	11/13/23		37	6	11	.545	1	4	.250	3	6	.500	2	3	5	5.0	0	0	2	0	0	1	16	8.3
VISING MEMBINS 11/23/23 * 38 5 14 .357 3 7 .429 2 2 1.000 0 3 3 5.0 3 0 1 3 0 0 15 10.0 VISING MEMBINS 11/24/23 * 23 0 0 .000 0 0 .000 0 1 2 5.00 1 2 3 4.3 0 0 1 0 0 0 8.6 OI 1/24/24 * 40 4 9 .444 0 2 .000 0 0 .000 0 1 2 .500 1 2 3 4.3 0 0 0 2 2 0 0 1 3 7.9 OI 1/20/24 * 34 0 0 0 0 0 0 0 0 0 0 0 0 0 0 0 0 0 0	UNC GREENSBORO	11/17/23	*	40	4	11	.364	0	4	.000	2	2	1.000	2	4	6	5.3	1	0	3	0	0	0	10	8.8
INCHIPMENT IN TABLET CHRISTIAN 12/21/23 * 32 3 0 0.000 0 0 0.000 0 0 0.000 0 1 1 4.4 3 0 0 1 0 0 0 8.6 FIRMAN 12/04/23 * 22 1 3.333 0 1 0.000 1 2.500 1 2 3 4.3 0 0 0 2 2 0 1 3 7.9 FURMAN 12/04/23 * 23 2 6.333 0 1 0.000 0 0 0.000 0 1 9 10 4.9 4 0 8 0 0 0 7 7.8 FURMAN 12/04/23 * 23 2 6.333 0 1 0.000 0 0 0.000 1 9 10 4.9 4 0 8 0 0 0 0 7 7.8 FURMAN 12/16/23 * 24 2 2 1.000 0 0 0.000 0 3 1 4 4.8 3 0 0 0 0 1 4 7.4 FURMAN 12/16/23 * 24 2 2 1.000 0 0 0.000 0 3 1 4 4.8 3 0 0 0 0 1 4 7.4 FURMAN 12/16/23 * 24 2 2 1.000 0 0 0.000 0 0 0.000 0 3 3 4.6 2 0 3 4 0 0 4 7.1 FURMAN 12/16/23 * 36 0 4 0.00 0 0 0.000 0 0 0.000 0 3 3 4.6 2 0 3 4 0 0 4 7.1 FURMAN 12/16/23 * 36 0 4 0.00 0 0 0.000 0 0 0.000 0 3 3 4.6 2 0 3 4 0 0 4 7.1 FURMAN 12/16/23 * 36 0 4 0.00 0 0 0.000 0 1 1 2 5.00 3 3 6 4.6 4 0 6 1 0 3 1 4.7 FURMAN 12/16/23 * 36 5 7 7.714 3 5 5.600 1 2 5.000 3 3 6 4.6 4 0 6 1 0 3 1 4.7 FURMAN 12/16/24 * 32 3 6 5.00 0 2 0.000 2 2 1.000 0 1 1 4.4 3 0 1 2 0 0 0 4 6.8 FURMAN 12/16/24 * 32 3 6 5.00 0 2 0.000 1 1 1 1.000 1 1 5 6 4.5 4 0 0 1 0 0 7 7.0 FURMAN 12/16/24 * 34 3 13 2.31 0 4 0.000 2 2 1.000 0 1 5 6 4.3 4 0 1 0 0 0 7 7.6 FURMAN 12/16/24 * 34 3 13 2.31 0 4 0.000 2 2 1.000 0 1 5 6 4.3 4 0 1 0 0 0 7 7.6 FURMAN 12/16/24 * 34 3 13 2.31 0 4 0.000 2 2 1.000 0 1 5 6 4.3 4 0 1 0 0 0 7 7.6 FURMAN 12/16/24 * 34 3 13 2.31 0 4 0.000 2 2 1.000 0 3 3 3 4.2 1 0 1 0 0 1 8 6.7 FURMAN 12/16/24 * 34 3 13 2.31 0 4 0.000 2 2 1.000 0 3 3 3 4.2 1 0 1 0 0 1 8 6.7 FURMAN 12/16/24 * 34 3 13 2.31 0 4 0.000 2 2 1.000 0 3 3 3 4.2 1 0 1 0 0 1 8 6.7 FURMAN 12/16/24 * 34 3 13 2.31 0 4 0.000 0 0 0.000 0 0 0 0 0 0 0 0 0 0	vs Stanford	11/22/23	*	45	3	14	.214	1	4	.250	3	6	.500	0	6	6	5.4	4	0	3	5	0	1	10	9.0
11/29/23	vs Memphis				5	14		3	7		2	2		0	3	3	5.0			1	3	0	0	15	
FURMAN 12/04/23 * 38 2 5 .400 1 2 .500 2 2 1.000 1 9 10 4.9 4 0 8 0 0 0 7 7.8 VS OKIAHOMA 12/09/23 * 23 2 6 .333 0 1 .000 0 0 .000 3 1 4 4.8 3 0 0 0 0 1 1 4 7.4 AS LIPSCOMB 12/16/23 * 24 2 2 1.000 0 0 .000 0 0 .000 0 3 3 4.6 2 0 3 4 0 0 4 7.1 ABILENE CHRISTIAN 12/21/23 * 36 0 4 .000 0 0 .000 4 4 1.000 0 3 3 4.5 4 0 2 0 0 0 4 6.8 UNCW 12/30/23 * 36 5 7 .714 3 5 .600 1 2 .500 3 3 6 4.6 4 0 6 1 0 3 14 7.4 AUBURN 101/06/24 25 0 4 .000 0 2 .000 1 2 .500 3 3 6 4.6 4 0 6 1 0 3 14 7.4 AUBURN 101/06/24 25 0 4 .000 0 2 .000 1 1 1 1.000 1 5 6 4.5 4 0 0 1 0 0 7 7.0 at Florida 101/13/24 * 12 0 1 .000 0 0 .000 0 1 1 1 1.000 1 5 6 4.5 4 0 0 1 1 0 0 7 7.0 at Florida 101/13/24 * 12 0 1 .000 0 0 .000 0 1 1 1 1.000 1 5 6 4.5 4 0 0 1 1 0 0 7 7.0 at Florida 101/13/24 * 33 3 6 .500 1 3 3.333 0 0 .000 1 5 6 4.5 4 0 0 1 1 0 0 0 7 6.6 SOUTH CAROLINA 101/20/24 * 34 3 13 .231 0 4 .000 2 2 1.000 0 1 5 6 4.3 4 0 1 1 0 0 0 7 6.6 SOUTH CAROLINA 101/20/24 * 7 0 0 1.000 0 0 .000 0 0 .000 0 0 0 0 0 0	vs North Carolina	11/24/23	*		0	0	.000	0	0	.000	0	0	.000	0	- 1	- 1	4.4	3	0	0	1	0	0	0	
Commission 12/09/23	DUKE				1			0	1			2		1				0	0		2	0	1	3	
ABILENE CHRISTIAN 12/21/23 * 36 0	FURMAN					5		1	2		2	2		1	9	10	4.9		0	8	0	0		7	
ABILÉNE CHRISTIAN 12/21/23 * 36 0 4 .000 0 0 0.000 4 4 1.000 0 3 3 4.5 4 0 2 0 0 0 4 6.8 UNCW 12/30/23 * 36 5 7 .714 3 5 .600 1 2 .500 3 3 6 4.6 4 0 6 1 0 3 14 7.4 ABUBURN 01/06/24 25 0 4 .000 0 2 .000 2 2 1.000 0 1 1 4.4 3 0 1 2 0 0 2 7.0 at Georgia 01/10/24 * 32 3 6 .500 0 2 .000 1 1 1.000 1 5 6 4.5 4 0 0 1 0 0 7 7.0 at Florida 01/13/24 * 12 0 1 .000 0 0 0.000 0 0 .000 0 0 0 4.2 2 0 0 0 0 0 0 0 0 0 6.6 TEXAS ABM 01/16/24 * 33 3 6 .500 1 3 3.33 0 0 .000 1 5 6 4.5 4 0 0 1 0 0 7 6.6 SEXAS ABM 01/16/24 * 34 3 13 .231 0 4 .000 2 2 1.000 0 1 5 6 4.5 4 0 1 0 0 0 7 6.6 SEXINDER CARDLINA 01/20/24 * 34 3 13 .231 0 4 .000 2 2 1.000 0 1 5 6 4.5 4 0 0 1 0 0 0 7 6.6 TEXAS ABM 01/20/24 * 7 0 1 .000 0 0 .000 0 0 .000 0 0 0 0 0 0	vs Oklahoma				2			0	1		0	0		3	1	4	4.8			0	0	0	1	4	
NORTHE CHRISTIAN 1/2/1/23 * 36	vs Lipscomb				2	2 1		0	0		0	0		0		3	4.6	2	0	3	4	0	0	4	
AUBURN 01/06/24 25 0 4 .000 0 2 .000 2 2 1.000 0 1 1 4.4 3 0 1 2 0 0 2 7.0 at Georgia 01/10/24 32 3 6 .500 0 2 .000 1 1 1.000 1 5 6 4.5 4 0 0 1 0 0 7 7.0 at Georgia 01/10/24 32 3 6 .500 0 2 .000 1 1 1.000 1 5 6 4.5 4 0 0 1 0 0 7 7.0 0 1 1 1 1 1 1 1 1 1 1 1 1 1 1 1 1 1 1						4					4			0		3					0				
at Georgia	UNCW		*		5	7		3			1	2		3	3	6	4.6		0	6	1	0	3		
at Florida	AUBURN				0	4		0	2		2	2		0	1	1	4.4	3	0	1	2	0	0	2	
TEXAS A&M	at Georgia					6						1		1							1				
SOUTH CAROLINA 01/20/24 * 34 3 13 .231 0 4 .000 2 2 1.000 0 3 3 4.2 1 0 1 0 0 1 8 6.7 at Ole Miss 01/24/24 * 7 0 1 .000 0 0 .000 0 0 .000 0 0 0 4.0 0 0 0	at Florida				0	1		0	0		0	0		0		0	4.2	2	0	0	0	0	0	0	
at DIE Miss	TEXAS A&M				3	6		1	3		0	0		1		6		4	0	1	0	0	0	7	
RENTUCKY				34		13		0				2		0				1		1	0	0	1	8	
at Missouri 01/31/24	at Ole Miss		*	7	0	1	.000	0	0	.000	0	0	.000	0	0	0	4.0	0	0	0	1	0	0	0	6.3
at LSU 02/03/24 GEORGIA 02/10/24 35 1 1 1.000 1 1 1.000 1 2 .500 1 3 4 4.0 2 0 3 1 0 2 4 6.2 TENNESSEE 02/14/24 * 40 4 9 .444 0 2 .000 0 0 .000 1 2 3 4.0 3 0 4 0 0 2 8 6.3 at Mississippi St. 02/17/24 * 25 3 6 .500 2 3 .667 0 1 .000 0 0 3.8 3 0 0 1 0 0 8 6.4 at Texas ARM 02/20/24 * 7 0 0 .000 0 0 .000 0 0 .000 0 0 3.6 3 0 0 2 0 0 0 6.1 MISSOURI 02/24/24 * 34 2 8 .250 0 4 .000 4 4 1.000 2 7 9 3.8 4 0 6 2 1 1 8 6.2	KENTUCKY																								
GEORGÍA 02/10/24 35 1 11.000 1 1 10.000 1 2.500 1 3 4 4.0 2 0 3 1 0 2 4 6.2 TENNESSEE 02/14/24 4 40 4 9.444 0 2 0.000 0 0 0.000 1 2 3 4.0 3 0 4 0 0 2 8 6.3 at Mississippi St. 02/17/24 25 3 6.500 2 3 .667 0 1 .000 0 0 0 3.8 3 0 0 1 0 0 8 6.4 at Texas A&M 02/20/24 7 7 0 0.000 0 0 0.000 0 0 0.000 0 0 3.6 3 0 0 2 0 0 0 6.1 MISSOURI 02/24/24 3 4 2 8 .250 0 4 .000 4 4 1.000 2 7 9 3.8 4 0 6 2 1 1 8 6.2	at Missouri																								
TENNESSEE 02/14/24 * 40 4 9 .444 0 2 .000 0 0 .000 1 2 3 4.0 3 0 4 0 0 2 8 6.3 at Mississippi St. 02/17/24 * 25 3 6 .500 2 3 .667 0 1 .000 0 0 3.8 3 0 0 1 0 0 8 6.4 at Texas A&M 02/20/24 * 7 0 0 .000 0 0 0 .000 0 0 0.000 0 0 3.6 3 0 0 2 0 0 0 6.1 MISSOURI 02/24/24 * 34 2 8 .250 0 4 .000 4 4 1.000 2 7 9 3.8 4 0 6 2 1 1 8 6.2	at LSU																								
at Mississippi St. 02/17/24 * 25 3 6 .500 2 3 .667 0 1 .000 0 0 0 3.8 3 0 0 1 0 0 8 6.4 at Texas A&M 02/20/24 * 7 0 0 .000 0 0 .000 0 0 .000 0 0 0 3.6 3 0 0 2 0 0 0 6.1 MISSOURI 02/24/24 * 34 2 8 .250 0 4 .000 4 4 1.000 2 7 9 3.8 4 0 6 2 1 1 8 6.2	GEORGIA				1	11		<u> </u>	1		-			1					0		1	0			
at Texas A&M 02/20/24 * 7 0 0 .000 0 0 .000 0 0 .000 0 0 3.6 3 0 0 2 0 0 0 6.1 MISSOURI 02/24/24 * 34 2 8 .250 0 4 .000 4 4 1.000 2 7 9 3.8 4 0 6 2 1 1 8 6.2					4	9						0		1	2	3			0	4	0	0	2	8	
MISSOURI 02/24/24 * 34 2 8 .250 0 4 .000 4 4 1.000 2 7 9 3.8 4 0 6 2 1 1 8 6.2	at Mississippi St.				3	6	.500	2	3	.667	0	1		0	0	0	3.8	3	0	0	1	0	0	8	
MISSOURI UL/L4/L4 34 L 0 .L30 U 4 .U0U 4 4 I.UUU L 1 7 3.0 4 U U L I I 0 U.L	at Texas A&M					0			0			0										0			
									4					2				4		6	2	_1_			
	VANDERBILT		*		0	3		_	1_					0				1		1	1			0	
	at Kentucky				1	4			1_			2		0	2	2			0		_1_	0			
	LSU					1_			1_					0	1	1			0				1_	_	
	at Alabama	03/09/24			_																	0	1		
Totals 23 773 54 156 .346 14 62 .226 35 46 .761 20 80 100 3.6 69 0 58 30 1 20 157 5.6	<u>Totals</u>		23	773	54	156	.346	14	62	.226	35	46	.761	20	80	100	3.6	69	0	58	30	1	20	157	5.6



DAVIS' PERSONAL BESTS

POINT	S	
Season:	16	vs Old Dominion (11/13/2
Career:	26	vs Oklahoma (12/11/21)
SEC:	20	vs Georgia (01/09/21)

FG MADE vs Old Dominion (11/13/23 Season: 6 Career: 9 (3x) LAST vs Kansas (03/18/23) vs Georgia (01/09/21)

FG ATTEMPTED

14 (2x) LAST vs Memphis (11/23/23)
21 vs Oklahoma (12/11/21)
18 at LSU (12/28/22) Season: Career: 21

3-POINT FG MADE Season: 3 (2x)

LAST vs UNC Wilmington (12/30/23) Career: 4 (4x) LAST at Texas A&M (02/15/23) 4 (3x) LAST at Texas A&M (02/15/23)

10 (2x) LAST at Texas A&M (02/15/23)

3-PT FG ATTEMPTS vs Memphis (11/23/23) Season:

Career:

10 (2x) LAST at Texas A&M (02/15/23) FT MADE LAST vs Stanford (11/22/23 3 (2x) Season: at Texas A&M (01/08/22) Career:

at Texas A&M (01/08/22)

FT ATTEMPTED LAST vs Stanford (11/22/23) Season: 6 (2x) at Texas A&M (01/08/22) at Texas A&M (01/08/22) Career: 10

REBOUNDS

vs Furman (12/804/23) Season: Career: 10 (4x) LAST vs Furman (12/04/23) 10 vs Alabama (01/11/23)

ASSISTS

vs Furman (12/04/23) Season: 8 (2x) LAST vs Furman (12/04/23) Career: SEC: 7 (2x) LAST at Kentucky (02/07/23)

STEALS

vs UNC Wilmington (12/30/23) Season: Career: 5 (2x) LAST vs Bradley (12/17/22) vs Auburn (02/08/22)

BLOCKED SHOTS

Season: Career: 2

vs Colgate (03/19/21) 1 (4x) LAST vs Alabama (01/11/23)

MINUTES

Season: 45:14 vs Stanford (11/22/23) 45:14 vs Stanford (11/22/23) Career: 40:00 (3x) LAST vs Tennessee (02/14/24)

								DA	VONT	E DAV	IS CA	REER	STATI	<u>STIC:</u>	5										
Year	GP	GS	Min	Avg	FG	FGA	Pct	3FG	3FGA	Pct	FT	FTA	Pct	0ff	Def	Tot	Avg	PF	F0	Ast	TO	Blk	StI	Pts	Avg
2020-21	30	17	716	23.9	109	229	.476	2	13	.154	34	45	.756	36	98	134	4.5	70	0	64	48	5	35	254	8.5
2021-22	37	14	1021	27.6	114	266	.429	20	74	.270	58	82	.707	42	96	138	3.7	95	-1	102	67	0	35	306	8.3
2022-23	35	31	1157	33.1	144	347	.415	47	136	.346	46	64	.719	24	129	153	4.4	91	4	87	72	4	48	381	10.9
2023-24	28	23	773	27.6	54	156	.346	14	62	.226	35	46	.761	20	80	100	3.6	69	0	58	30	1	20	157	5.6
TOTAL	130	85	3667	28.2	421	998	.422	83	285	.291	173	237	.730	122	403	525	4.0	325	5	311	217	10	138	1098	8.4

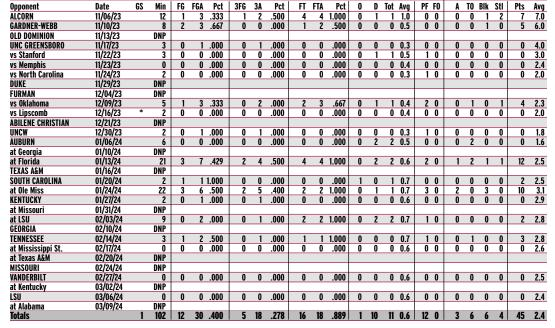
🧩 G • 6-5 • 195 • So. (3) || Morrilton, Ark. (Morrilton HS)

Including 2023-24, has THREE years of collegiate eligibility ... Major: Arts & Sciences ... Born on Nov. 17, 2003, in Morrilton, Ark. ... The son of Craig and Gail Pinion

- Made the Department's Honor Roll (3.0-3.49 GPA) for Fall 2022 and Fall 2023.
- · Set two Razorback records last season:
- ^ Most Free Throw Attempts in a Season without a miss (7-of-7)
- ^ Most Minutes Played in a season without a turnover (148).
- · Made his first 11 career free throw attempts (7-of-7 last year and his first four this tear) before missing his first attempt vs Gardner-Webb

2023-24 HIGHLIGHTS

- ALCORN: Had a career-high two steals
- OKLAHOMA: Had a productive five minutes with four points, a rebound, a steal and was +8.
- LIPSCOMB: Earned his first career start.
- @ FLORIDA: Played a then season-high 21:30 and was praised for his effort in the loss Scored a season-high 12 points, making two 3-pointers and a career-high tying 4-of-4 at the line Added an assist, a steal and a blocked shot
- @ OLE MISS: Played a season-high 21"44 and scored in double digits for the second time for the season with 10 points (making two 3's) ... Had a career-high three blocked shots and had an SEC-high two assists.



JOSEPH PINION 2023-24 GAME STATS



PINION'S PERSONAL BESTS

PO	IN	TS

Season: 12 at Florida (01/13/24) Career: 13 (2x) LAST vs Ole Miss (01/21/23) vs Ole Miss (01/21/2

13 (2x) FG MADE

LAST at Ole Miss (01/24/24) 3 (2x) Season: vs Ole Miss (01/21/23) Career: vs Ole Miss (01/21/23)

FG ATTEMPTED

at Florida (01/13/24) Season: Career: 10 vs Ole Miss (01/21/23) vs Ole Miss (01/21/23)

3-POINT FG MADE

LAST at Ole Miss (01/24/24) Season: 2 (2x) Career: 3 (2x) LAST vs Ole Miss (01/21/23) 3 (2x) LAST vs Ole Miss (01/21/23)

3-PT FG ATTEMPTS Season: 5 LAST at Ole Miss (01/24/24)

6 (2x) LAST vs Ole Miss (01/21/23) Career: 6 (2x) LAAST vs Ole Miss (01/21/23) FT MADE LAST at Florida (01/13/24) Season: 4(2x)

Career: 4 (2x) LAST at Florida (01/13/23) SEC: 4 at Florida (01/13/24) FT ATTEMPTED LAST at Florida (01/13/24)

Season: 4 (2x) Career: 4 (4x)

LAST at Florida (01/13/23) at Florida (01/13/24) REBOUNDS LAST at Florida (01/13/24) Season: 2 (2x) Career: 5 vs Ole Miss (01/21/23)

ASSISTS

at Ole Miss (01/24/24) Season: vs UNC Asheville (12/21/22) Career: at Ole Miss (01/24/24)

vs Ole Miss (01/21/23)

STEALS

vs Alcorn State (11/06/23) Season: vs Alcorn State (11/06/23) LAST at Florida (01/13/24) Career: 2 1(4x)

BLOCKED SHOTS

at Ole Miss (01/24/24) Season: Career: 3 at Ole Miss (01/24/24) at Ole Miss (01/24/24)

MINUTES

Season: 21:44 at Ole Miss (01/24/24) Career: 27:28 vs Missouri (01/04/23) 27:28 vs Missouri (01/04/23)

								JO	SEPH	PINIO	N CA	सम्बद्ध	STATI	STICS	3										
Year	GP	GS	Min	Avg	FG	FGA	Pct	3FG	3FGA	Pct	FT	FTA	Pct	Off	Def	Tot	Avg	PF	F0	Ast	TO	Blk	Stl	Pts	Avg
2022-23	24	0	144	6.0	21	45	.467	13	32	.406	7	7	1.000	4	11	15	0.6	20	0	3	0	1	6	62	2.6
2023-24	19	1	102	5.4	12	30	.400	5	18	.278	16	18	.889	1	10	11	0.6	12	0	3	6	6	4	45	2.4
TOTAL	45	1	250	5.6	33	77	.429	18	52	.346	23	25	.920	5	22	27	0.6	33	0	6	6	7	10	107	2.4

G • 6-2 • 180 • Fr. (4) || Little Rock, Ark. (Sunrise (Kan.) Christian Academy)

Including 2023-24, has FOUR years of collegiate eligibility ... Major: Arts & Sciences ... Born on July 2, 2005 in Memphis, Tenn. ... Son of Lenard and Shrepre Blocker ... Has twp brothers: Landren and Langsten

- The seventh-highest high school prospect Arkansas has been signed by ESPN (#1 overall) ... Was #24 nationally by Rivals
- Missed his first 11 3-pointers before making his first at Texas A&M ... Added another versus Missouri

2023-24 HIGHLIGHTS

- STANFORD: Had a breakout game, providing a spark off the bench and offensive rebounding ... Led the team with three teams ... Scored his first collegiate points ... Grabbed two rebonds (both offensive).
- MEMPHIS: Earned his first career start and responded with nine points and season-high three rebounds (all offensive).
- UNC: Drew his second straight start and once again came away with three steals ... Turned in his first double-digit scoring effort with 11 points (5-of-6 FT) ... Had a steal and breakaway dunk to end the first half for a 3-point Razorback lead .. Had two rebounds (both offensive).
- DUKE: Scored nine points, making all three of his field goal attempts ... Added two steals and grabbed his first three defensive rebounds.
- FURMAN: Had season-high in rebounds (5), assists (5) and blocked shots (3) ... Led the team at +11 in the second half and he was 3-of-3 from the field with four assists and two blocked shots.
- @ FLORIDA: Led the team in scoring with a career-high 14 points (4-of7 FG and 6-of-10 FT) ... Added four rebounds, two steals and a blocked shot.
- @ **OLE MISS:** Led the team with three assists and added two rebounds and a blocked shot.
- @ MIZZOU: Drew the start and responded with nine points, going 2-of-2 from the field and 5-of-6 at the line, with three offensive rebounds.
- @ LSU: Was a team-best -4, playing 25:07 in the 21-pont loss ... Tied SEC highs with three assists, two steals and 10 free throw attempts.
- @ TEXAS A&M: Made his first career 3-pointer (entered the game 0-of-11) ... Added three rebounds (two offensive) with two assists and two steals ... Led the team with a +17 in 23:01 played.

				LA	YDE	N BI	LOCI	(ER	202	3-2	4 G/	AME	ST/	ITS										
Opponent	Date	GS	Min	FG	FGA	Pct	3FG	3A	Pct	FT	FTA	Pct	0	D	Tot	Avg	PF	F0	A	TO	Blk	Stl	Pts	Avg
ALCORN	11/06/23		10	0	1	.000	0	1	.000	0	0	.000	0	0	0	0.0	5	1	1	1	0	1	0	0.0
GARDNER-WEBB	11/10/23	D	NP-III																					
OLD DOMINION	11/13/23		2	0	2	.000	0	1	.000	0	0	.000	0	0	0	0.0	0	0	0	0	0	0	0	0.0
UNC GREENSBORO	11/17/23		2	0	0	.000	0	0	.000	0	0	.000	0	0	0	0.0	0	0	0	0	0	0	0	0.0
vs Stanford	11/22/23		16	2	5	.400	0	0	.000	0	0	.000	2	0	2	0.5	1	0	0	0	0	3	4	1.0
vs Memphis	11/23/23	*	27	3	5	.600	0	0	.000	3	4	.750	3	0	3	1.0	4	0	1	0	0	0	9	2.6
vs North Carolina	11/24/23	*	28	3	6	.500	0	0	.000	5	6	.833	2	0	2	1.2	2	0	1	_1	_1	3	11	4.0
DUKE	11/29/23		22	3		1.000	0	0	.000	3	5	.600	0	3	3	1.4	3	0	1	4	0	2	9	4.7
FURMAN	12/04/23		24	4	5	.800	0	0	.000	1	4	.250	0	5	5	1.9	4	0	5	_1_	3	0	9	5.3
vs Oklahoma	12/09/23		18	2	3	.667	0	1_	.000	3	4	.750	0	2	2	1.9	2	0	0	1_	0	1	7	5.4
vs Lipscomb	12/16/23		20	1_	3	.333	0	0	.000	0	1_	.000	1	3	4	2.1	0	0	4	3	0	2	2	5.1
ABILENE CHRISTIAN	12/21/23		5	0	0	.000	0	0	.000	0	0	.000	0	0	0	1.9	0	0	1	0	0	0	0	4.6
UNCW	12/30/23		8	0	2	.000	0	1_	.000	3	4	.750	1	1_	2	1.9	4	0	1	0	0	0	3	4.5
AUBURN	01/06/24		2	0	0	.000	0	0	.000	0	0	.000	0	0	0	1.8	0	0	0	1	0	0	0	4.2
<u>at Georgia</u>	01/10/24		0	0	0	.000	0	0	.000	0	0	.000	0	0	0	1.6	1	0	0	0	0	0	0	3.9
at Florida	01/13/24		23	4	7	.571	0	1_	.000	6	10	.600	2	2	4	1.8	2	0	1	1_	1	2	14	4.5
TEXAS A&M	01/16/24		0	0	0	.000	0	0	.000	0	0	.000	0	0	0	1.7	0	0	0	0	0	0	0	4.3
SOUTH CAROLINA	01/20/24		18	0	2	.000	0	0	.000	0	0	.000	1	0	1	1.6	0	0	1	0	0	1	0	4.0
at Ole Miss	01/24/24		18	0	5	.000	0	1_	.000	0	0	.000	0	2	2	1.7	1	0	3	0	1_	0	0	3.8
KENTUCKY	01/27/24		5	1	3	.333	0	2	.000	0	0	.000	0	0	0	1.6	3	0	0	0	0	0	2	3.7
at Missouri	01/31/24	*	29	2	2		0	0	.000	5	6	.833	3	0	3	1.7	2	0	2	3	0	1	9	4.0
at LSU	02/03/24	*	26	2	6	.333	0	0	.000	5	10	.500	1	2	3	1.7	2		3	1_	0	2	9	4.2
GEORGIA	02/10/24	*	7	1	2	.500	0	1_	.000	0	0	.000	1	0	1	1.7	1	0	0	1_	0	0	2	4.1
TENNESSEE	02/14/24		9	0	3	.000	0	0	.000	1	2	.500	0	0	0	1.6	0	0	0	0	0	1	1_	4.0
at Mississippi St.	02/17/24		3	0	2	.000	0	2	.000	0	0	.000	0	0	0	1.5	2	0	0	0	0	0	0	3.8
at Texas A&M	02/20/24		23	2	5	.400	1	2	.500	0	0	.000	2	1	3	1.6	4	0	2	1_	1_	2	5	3.8
MISSOURI	02/24/24		10	1_	3	.333	1	2	.500	1	2	.500	1	0	1	1.6	3	0	0	0	0	0	4	3.8
VANDERBILT	02/27/24		6	0	2	.000	0	2	.000	0	0	.000	1	0	1	1.6	0	0	0	1_	0	0	0	3.7
at Kentucky	03/02/24		DNP																					
LSU	03/06/24		DNP																					
at Alabama	03/09/24		DNP																					
Totals		5	361	31	77	.403	2	17	.118	36	58	.621	21	21	42	1.6	46	1	27	20	7	21	100	3.7



DI 6	YEWE	'S PERSONAL BESTS
POINT		S PERSUNAL BESTS
Career:	14	at Florida (01/13/24)
SEC:	14	at Florida (01/13/24)
FG MA	DE	
Career:	4 (2x)	LAST at Florida (01/13/24)
SEC:	4	at Florida (01/13/24)
	TEMPT	
Career:	7	at Florida (01/13/24)
SEC:	7	at Florida (01/13/24)
	NT FG	
Career:		LAST vs Missouri (02/24/24)
SEC:	1 (2x)	LAST vs Missouri (02/24/24)
Career:		EMPTS LAST vs Missouri (02/24/24)
SEC:	2 (4x)	LAST vs Missouri (02/24/24) LAST vs Missouri (02/24/24)
FT MA	. ,	EAST VS IIIISSOUTT (OE/ET/ET/
Career:	6	at Florida (01/13/24)
SEC:	6	at Florida (01/13/24)
FT AT	TEMPT	
Career:	10 (2x)	LAST at LSU (02/03/24)
SEC:	10 (2x)	at LSU (02/03/24)
REBOU		
Career:	5	vs Furman (12/04/23)
SEC:	4	at Florida (01/13/24)
ASSIS		
Career:	5	vs Furman (12/04/23)
SEC:	3 (2x)	LAST at LSU (02/03/24)
STEAL Career:	3 (2x)	LAST vs North Carolina (11/24/23)
SEC:	2 (3x)	LAST at Texas A&M (02/20/24)
	(ED SH	
Career:	3	vs Furman (12/04/23)
SEC:	1 (2x)	LAST at Texas A&M (02/20/24)
	. ,	

Career: 28:38 vs North Carolina (11/24/23)

MINUTES

								LAY	DEN E	BLOCK	KER C	AREE	R STAT	ISTIC	S									
Year	GP	GS	Min	Avg	FG	FGA	Pct	3FG	3FGA	Pct	FT	FTA	Pct	0ff	Def	Tot	Avg	PF F0	Ast	TO	Blk	Stl	Pts	Avg
2023-24	27	5	361	13.4	31	77	403	2	17	118	36	58	621	21	21	42	16	46 1	27	20	7	21	100	37



Pronounced: Duh-nah-SHAY

F • 6-7 • 200 • Grad. Sr. (1) || Columbus, Ga. (Columbus HS / Southern Miss)

The 2023-24 season is his final year of collegiate eligibility ... Graduated from Southern Miss (Summer '23) - Liberal Studies ... Pursuing a second undergraduate degree from Arkansas in Arts & Sciences ... Born on May 29, 2000, in Columbus, Miss. ... Son of Desi and Denise Harris ... Brothers: Devontess & Desi Jr.

• Played three years at Southern Miss (82 games with 43 starts) and helped Southern Miss post a 28-5 record, win the Sun Belt regular-season title and earn an NIT berth in 2023

- Was at Southwest Mississippi CC as a freshman but only payed two games before suffering an injury ... Only stayed at SW Mississippi for one semester before transferring to Southern Miss, where he took a medical
- On the Department's AD Honor Roll (3.5-3.99 GPA) for Fall 2023.

CAREER DOUBLE-DOUBLES (3)

SENIOR (at Southern Miss)		(3)
01/26/23 • ARKANSAS STATE	11 pts	10 reb
02/24/23 • at Texas State	* 14 pts	10 reb
03/04/23 • vs South Alabama	* 18 pts	12 reb

* - Consecutive games

2023-24 HIGHLIGHTS

- ALCORN: Pulled down seven rebounds in 12 minutes played, going 3-of-6 from the line.
- @ OLE MISS: Recorded his first start as a Razorback and played a season-high 13:08 ... Scored two points and had a blocked shot.

			D	ENIJ	AY	AR	RIS	202	3-2 4	1 G/	ME	<u>Sta</u>	TS										
Opponent	Date	GS Min	FG	FGA	Pct	3FG	3A	Pct	FT	FTA	Pct	0	D	Tot	Avg	PF	F0	A	T0	Blk	StI	Pts	Avg
ALCORN	11/06/23	12	1	2	.500	0	0	.000	3	6	.500	3	4	7	7.0	1	0	2	2	0	0	5	5.0
GARDNER-WEBB	11/10/23	2	0	0	.000	0	0	.000	0	2	.000	0	0	0	3.5	0	0	1	1	0	0	0	2.5
OLD DOMINION	11/13/23	DNP																					
UNC GREENSBORO	11/17/23	DNP																					
vs Stanford	11/22/23	DNP																					
vs Memphis	11/23/23	DNP																					
vs North Carolina	11/24/23	0	0	0	.000	0	0	.000	0	0	.000	0	0	0	2.3	0	0	0	0	0	0	0	1.7
DUKE	11/29/23	DNP																					
FURMAN	12/04/23	DNP																					
vs Oklahoma	12/09/23	DNP																					
vs Lipscomb	12/16/23	0	0	0	.000	0	0	.000	0	0	.000	0	0	0	1.8	0	0	0	0	0	0	0	1.3
ABILÉNE CHRISTIAN	12/21/23	DNP																					
UNCW	12/30/23	2			.000	0	0	.000	0	0	.000	0	0	0	1.4	0		0	0	0	0	0	1.0
AUBURN	01/06/24	3	0	1	.000	0	0	.000	0	0	.000	0	0	0	1.2	0	0	0	0	0	0	0	0.8
at Georgia	01/10/24	DNP																					
at Florida	01/13/24	4	0	0	.000	0	0	.000	0	0	.000	0	0	0	1.0	0	0	0	0	0	0	0	0.7
TEXAS A&M	01/16/24	DNP																					
SOUTH CAROLINA	01/20/24	1	0		.000	0	0	.000	0	0	.000	0	0	0	0.9	0	0	0	0	0	0	0	0.6
at Ole Miss	01/24/24	* 13		1	1.000	0	0	.000	0	0	.000	1	0	1	0.9	0	0	0	0	1	0	2	0.8
KENTUCKY	01/27/24	DNP																					
at Missouri	01/31/24	0	0		.000	0	0	.000	0	0	.000	0	0	0	0.9	0		0	0	0	0	0	0.8
at LSU	02/03/24	11	0	0	.000	0	0	.000	0	0	.000	0	1	1	0.8	3	0	0	0	0	0	0	0.6
GEORGIA	02/10/24	DNP																					
TENNESSEE	02/14/24	DNP																					
at Mississippi St.	02/17/24	DNP																					
at Texas A&M	02/20/24	DNP																					
MISSOURI	02/24/24	DNP																					
VANDERBILT	02/27/24	DNP																					
at Kentucky	03/02/24	DNP																					
LSU	03/06/24	DNP																					
at Alabama	03/09/24	DNP																					
Totals		1 48	2	4	.500	0	0	.000	3	8	.375	4	5	9	0.8	4	0	3	3	1	0	7	0.6



HARRIS' PERSONAL BESTS

POI	NTS

vs Alcorn State (11/06/23) at Arkansas State (01/23/23) Season: Career: 22 at Ole Miss (01/24/24)

FG MADE

LAT at Ole Miss (01/24/24) at Arkansas State (01/23/23) Career: 10 at Ole Miss (01/24/24)

FG ATTEMPTED

vs Alcorn State (11/06/23) **at Arkansas State (01/23/23)** at Ole Miss (01/24/24) Season: 2 Career: 15

3-POINT FG MADE

Career: --

3-PT FG ATTEMPTS

Career: 1 (2x) LAST at Liberty (11/18/22)

FT MADE

Season: 3 vs Alcorn State (11/06/23)
Career: 5 (2x) LAST vs UTEP (02/19/22)

FT ATTEMPTED

vs Alcorn State (11/06/23) vs UAB (02/02/22) Season: 6
Career: 7

REBOUNDS

vs Alcorn State (11/06/23) **vs Georgia Southern (02/18/23)** LAST at LSU (02/03/24) Season: **Career: 14** SEC: 1 (2 1 (2x)

ASSISTS

vs Alcorn State (11/06/23) at Rice (02/26/22) Season: Career: 3

STEALS

Career: 3 vs UL Monroe (12/19/20)

BLOCKED SHOTS

Season: 1 at Ole Miss (01/24/24)

Career: 1 (13x) LAST at Ole Miss (01/24/24)

MINUTES

 Season:
 13:08
 at Ole Miss (01/24/24)

 Career:
 37:35
 vs South Alabama (03/04/23)

 SEC:
 13:08
 at Ole Miss (01/24/24)

								DEN	IIJAY	HAR	ris ca	सिववः	STAT	ISTIC	S										
Year	GP	GS	Min	Avg	FG	FGA	Pct	3FG	3FGA	Pct	FT	FTA	Pct	Off	Def	Tot	Avg	PF	FO	Ast	TO	Blk	Stl	Pts	Avg
2020-21 (USM)	22	8	376	17.1	29	60	.483	0	1	.000	16	26	.615	31	66	97	4.4	25	0	9	21	2	13	74	3.4
2021-22 (USM)	32	13	458	14.3	36	78	.462	0	0	.000	20	34	.588	21	54	75	2.3	45	0	20	32	5	14	92	2.9
2022-23 (USM)	28	22	676	24.1	104	185	.562	0	1	.000	40	59	.678	52	107	159	5.7	33	0	17	44	5	16	248	8.9
2023-24 (ARK)	11	1	48	4.4	2	4	.500	0	0	.000	3	8	.375	4	5	9	0.8	4	0	3	3	1	0	7	0.6
TOTAL	93	44	1558	16.8	171	327	.523	0	1	.000	79	127	.622	108	232	340	3.7	107	0	49	100	13	43	421	4.5



FULL BIO/STATS

F • 6-8 • 210 • Grad. Sr. (1) || Memphis, Tenn. (Wooddale HS / Memphis)

2023-24 is his final year of collegiate eligibility ... Graduated from Memphis (2023) - Interdisciplinary Studies ... Pursuing a second undergraduate degree from Arkansas in Arts & Sciences ... Born on Oct. 3, 2000, in Memphis, Tenn. ... Son of Keelon & Dedra Lawson ... Brothers: K.J. (Memphis, Kansas, Tulane), Deric (Memphis, Kansas) & Jonathan (Memphis, Creighton). Sisters: Kristian & Daiyanas

- A four-time high school champion and has played in three NCAA Tournaments
- · Played his first two seasons at Oregon before returning home to pay for the Memphis Tigers ... Has played 111 career games with 44 starts and scored 483 points with 398 rebounds.
- On the Department's Honor Roll (3.0-3.49 GPA) for Fall 2023.

CAREER DOUBLE-DOU	BLES	(1)
FRESHMAN (at Oregon)		(1)
01/18/20 • at Washington	16 pts	12 reb

N THE RANKINGS	No.	SEC
Blocked Shots	29	12h
Blocks/am	0.94	16th

2023-24 HIGHLIGHTS

- STANFORD: Had a career high in rebounds (13) and had a then career-high blocked shots (5) ... In the second half, had eight rebounds and four blocked shots Added nine points.
- MEMPHIS: Tied his season high with five points versus his former team.
- UNC: Led the team with two assists.
- DUKE: Was outstanding facing All-American Kyle Filipowski with a career-high six blocked shots ... Had seven points and eight rebounds.
- FURMAN: Had a career-high 19 points (8-of-10 FG; 1-of-2 3PT) with three blocked shots.
- ACU: Just missed a double with 10 rebounds and nine points ... Added two blocked shots ... Was +18 in the second half and +17 for the game.
- TEXAS A&M: Was second on the team with a +7 as he posted a season-high four assists with five rebounds.
- SOUTH CAROLINA: Led the team with seven rebounds and added a blocked shot.
- KENTUCKY: Pulled down seven rehounds and added two assists and two steals. Also drained a 3-pointer
- @ MISS STATE: Had six rebounds, two assists and a blocked shot.
- @ TEXAS A&M: Did not score (0-of-1 FG) but, in 19:52, had five rebonds, two assists and two blocked shots.
- LSU: Scored an SEC high seven points thanks to a season-high two steals ... Sparked the Razorbacks in the second half with a steal and coast-to-coast "poster" dunk ... Two possessions later, converted an old-fashioned 3-point play.
- @ ALABAMA: Had six rebounds in 15 minutes played and was a team-best +9.

			(CH.	IND	LER	LAW	<u> 50</u>	<u>n 20</u>	<u> 23-2</u>	24 (GAM	<u> </u>	<u> (A</u>)	S									
Opponent	Date	GS	Min	FG	FGA	Pct	3FG	3A	Pct	FT	FTA	Pct	0	D	Tot	Avg	PF	F0	A	TO	Blk	Stl	Pts	Avg
ALCORN	11/06/23	*	7	0	0	.000	0	0	.000	2	2	1.000	1	1	2	2.0	0	0	0	1	0	1	2	2.0
GARDNER-WEBB	11/10/23	*	10	2	2 1	.000	1	1	1.000	0	0	.000	1	2	3	2.5	4	0	0	0	0	1	5	3.5
OLD DOMINION	11/13/23	*	7	1	11	.000	0	0	.000	0	0	.000	0	2	2	2.3	1	0	0	1	1	0	2	3.0
UNC GREENSBORO	11/17/23		10	0	0	.000	0	0	.000	0	0	.000	0	1	1	2.0	3	0	0	1	1	0	0	2.3
vs Stanford	11/22/23		36	4	7	.571	0	0	.000	1	2	.500	5	8	13	4.2	4	0	0	0	5	0	9	3.6
vs Memphis	11/23/23		10	2	4	.500	0	0	.000	1	2	.500	1	2	3	4.0	2	0	0	0	0	0	5	3.8
vs North Carolina	11/24/23		19	2	5	.400	0	1	.000	0	1	.000	1	2	3	3.9	3	0	2	1	0	0	4	3.9
DUKE	11/29/23	*	29	3	8	.375	0	0	.000	1	2	.500	3	5	8	4.4	4	0	1	1	6	1	7	4.3
FURMAN	12/04/23	*	18	8	10	.800	1	2	.500	2	2	1.000	1	2	3	4.2	1	0	1_	_1_	3	1	19	5.9
vs Oklahoma	12/09/23	*	9	0	1_	.000	0	0	.000	0	0	.000	0	0	0	3.8	1	0	0	0	1	1	0	5.3
vs Lipscomb	12/16/23	*	7	2	3	.667	0	1	.000	0	0	.000	0	1	1	3.5	0	0	0	0	0	0	4	5.2
ABILENE CHRISTIAN	12/21/23	*	24	4	6	.667	1	2	.500	0	0	.000	0	10	10	4.1	0	0	1_	1	2	0	9	5.5
UNCW	12/30/23	*	10	1	2	.500	0	0	.000	1	3	.333	2	3	5	4.2	2	0	1_	0	1	0	3	5.3
AUBURN	01/06/24	*	13	1	4	.250	1	3	.333	0	0	.000	0	0	0	3.9	2	0	0	2	0	1	3	5.1
at Georgia	01/10/24		2	0	1_	.000	0	0	.000	0	0	.000	0	0	0	3.6	0	0	0	1_	0	0	0	4.8
at Florida	01/13/24		1	0	0	.000	0	0	.000	0	0	.000	0	0	0	3.4	0	0	0	0	0	0	0	4.5
TEXAS A&M	01/16/24	*	27	1	11	.000	0	0	.000	0	2	.000	0	5	5	3.5	5	1	4	0	_1_	0	2	4.4
SOUTH CAROLINA	01/20/24	*	25	2	6	.333	0	1	.000	0	0	.000	1	6	7	3.7	3	0	1	0	1	0	4	4.3
at Ole Miss	01/24/24	*	6	1	2	.500	0	0	.000	0	0	.000	0	0	0	3.5	0	0	0	0	0	1	2	4.2
KENTUCKY	01/27/24	*	26	2	5	.400	1	2	.500	0	0	.000	0	7	7	3.7	3	0	2	1	2	0	5	4.3
at Missouri	01/31/24	*	16	3	4	.750	0	0	.000	0	0	.000	2	1_	3	3.6	0	0	0	0	0	0	6	4.3
at LSU	02/03/24	*	20	2	4	.500	1	1	1.000	1	4	.250	1	1	2	3.5	1	0	0	1	0	0	6	4.4
GEORGIA	02/10/24	*	7	2			0	0	.000	0	0	.000	0	0	0	3.4	3	0	0	0	0	0	4	4.4
TENNESSEE	02/14/24	*	13	0		.000	0	0	.000	2	2	1.000	2	0	2	3.3	2	-	0	0	0	1	2	4.3
at Mississippi St.	02/17/24	*	20	1	3	.333	0	0	.000	0	0	.000	1	5	6	3.4	2	0	2	0	_1_	1	2	4.2
at Texas A&M	02/20/24	*	20	0	1_	.000	0	0	.000	0	0	.000	0	5	5	3.5	3	0	2	0	2	0	0	4.0
MISSOURI	02/24/24	*	10	0	2	.000	0	0	.000	1	2	.500	0	1_	1	3.4	0	0	1_	0	0	0	1_	3.9
VANDERBILT	02/27/24	*	10	1	11	.000	0	0	.000	0	0	.000	0	0	0	3.3	3	0	0	_1_	0	0	2	3.9
at Kentucky	03/02/24	*	24	1	2	.500	0	0	.000	0	0	.000	0	2	2	3.2	5	1	2	0	0	0	2	3.8
LSU	03/06/24	*	14	3			0	0	.000	1	1	1.000	0	_1	1	3.2	1	0	1	0	0	2	7	3.9
at Alabama	03/09/24	*	15	1	2	.500	0	0	.000	0	0	.000	0	6	6	3.3	2	0	0	0	2	1	2	3.8
<u>Totals</u>		25	465	50	94	.532	6	14	.429	13	25	.520	22	79	101	3.3	60	2	21	13	29	12	119	3.8



LAWSON'S PERSONAL BESTS

	_	-	1	ш	K
PO	I	N	T	S	

vs Furman (12/04/23) vs Furman (12/04/23) Season: Career: 19 SEC: 7 vs LSU (03/06/24)

FG MADE

Season: 8 vs Furman (12/04/23)

Career: 10 (2x) LAST vs Richmond (11/22/22)

3 (2x) vs LSU (03/06/24)

FG ATTEMPTED

vs Furman (12/04/23) Season: 10 vs Washington (01/18/20) vs South Carolina (01/20/24) Career: 12

3-POINT FG MADE

LAST at LS (02/03/24) vs Houston (03/05/23) Career: 3 LAST at LS (02/03/24) 1 (3x)

3-PT FG ATTEMPTS

vs Auburn (01/06/24) vs Auburn (01/06/24) Career: 3 (2x) vs Auburn (01/06/24)

FT MADE

2 (2x) LAST vs Tennessee (02/14/24) Career: 5 vs Colorado (02/18/21) vs Tennessee (02/14/24

FT ATTEMPTED

at LSU (02/03/24) vs Colorado (02/18/21) Career: 7 at LSU (02/03/24) REBOUNDS

Season: 13 **Career: 13** SEC: 7 (2 vs Stanford (11/22/23) vs Stanford (11/22/23) 7 (2x) LAST vs Kentucky (01/27/24)

ASSISTS

Season:

vs Texas A&M (01/16/24) **LAST vs Washington (02/06/21)** vs Texas A&M (01/16/24) Career: 5 (3)

STEALS

vs LSU (03/06/24) LAST vs UCF (02/16/22) Career: 3

vs LSU (03/06/24) BLOCKED SHOTS

Season: 6
Career: 6 vs Duke (11/29/23) vs Duke (11/29/23) 2 (2x) LAST at Texas A&M (02/20/24)

MINUTES

Season: 35:55 vs Stanford (11/22/23) vs Southern Cal (01/23/20) Career: 44:51 vs Texas A&M (01/16/24)

								CHAI	NDLE	R LAW	<u>son c</u>	ARE	R STA	TISTI	<u>cs</u>										
Year	GP	GS	Min	Avg	FG	FGA	Pct	3FG	3FGA	Pct	FT	FTA	Pct	0ff	Def	Tot	Avg	PF	F0	Ast	TO	Blk	Stl	Pts	Avg
2019-20 (ORE)	31	12	604	19.5	56	108	.519	1	1	1.000	26	40	.650	40	81	121	3.9	56	0	41	25	14	21	139	4.5
2020-21 (ORE)	28	8	507	18.1	50	98	.510	4	11	.364	18	36	.500	25	58	83	3.0	45	1	22	22	12	14	122	4.4
2021-22 (UM)	17	0	140	8.2	9	19	.474	0	2	.000	9	19	.474	8	29	37	2.2	12	0	8	7	9	7	27	1.6
2022-23 (UM)	35	24	683	19.5	68	120	.567	7	14	.500	32	52	.615	47	110	157	4.5	77	0	27	34	19	25	175	5.0
2023-24 (ARK)	31	25	465	15.0	50	94	.532	6	14	.429	13	25	.520	22	79	101	3.3	60	2	21	13	29	12	119	3.8
TOTAL	142	69	2399	16.9	233	439	.531	18	42	.429	98	172	.570	142	357	499	3.5	250	3	119	101	83	79	582	4.1

F • 6-11 • 200 • Fr. (4) || Dakar, Sengal (Accelerated Schools (Denver)

Including 2023-24, has FOUR years of collegiate eligibility ... Major: Arts & Sciences ... Born on Dec. 27, 2003 in Guédiawaye, Senegal ... Son of Malle Fall and Awa Ly • Brother. Take. Sister: Ndey ... SPEAKS 10 LANGUAGES/DIALCTS: French, Wolof, English, Spanish, German & dialects Jola-Fonyi, Mandinka, Mandjak, Pulaar, Serer & Soninke

• 2023 McDonald's All-American ... Selected to play in the 2023 Nike Hoop Summit ... Played in the Grind Session All-Star Game

2023-24 HIGHLIGHTS

- ALCORN: Had two blocked shots and two steals and added four rebounds
- GWU: Added two more blocked shots and two steals and added from reporting one steal
 UNC: Provided some energy off the bench int he first half with a rebound and a blocked shot ... Was +4 in his 3:03 played.
 @ MISS STATE: Had a blocked shot and altered two in 2:46 played.

Opponent	Date	GS	Min	FG	FGA	Pct	3FG	3A	Pct	FT	FTA	Pct	0	D	Tot	Avg		F0	A		Blk	StI	Pts	Avg
ALCORN	11/06/23		9	1	2	.500	0	0	.000	2	6	.333	1	3	4	4.0	5		0	2	2	2	4	4.0
GARDNER-WEBB	11/10/23		10	0	0	.000	0	0	.000	0	2	.000	1	3	4	4.0	3	0	0	2	2	1	0	2.0
OLD DOMINION	11/13/23		DNP																					
UNC GREENSBORO	11/17/23		DNP																					
vs Stanford	11/22/23		DNP																					
vs Memphis	11/23/23		DNP																					
vs North Carolina	11/24/23		3	0	0	.000	0	0	.000	0	0	.000	0	1	1	3.0	0	0	0	0	1	0	0	1.3
DUKE	11/29/23		1	0	0	.000	0	0	.000	0	0	.000	1	0	1	2.5	0	0	0	0	0	0	0	1.0
FURMAN	12/04/23		DNP																					
vs Oklahoma	12/09/23		DNP																					
vs Lipscomb	12/16/23		DNP																					
ABILÉNE CHRISTIAN	12/21/23		DNP																					
UNCW	12/30/23		DNP																					
AUBURN	01/06/24		4	0	0	.000	0	0	.000	1	2	.500	0	0	0	2.0	0	0	0	0	0	0	1	1.0
at Georgia	01/10/24		DNP																					
at Florida	01/13/24		5	0	0	.000	0	0	.000	0	0	.000	0	0	0	1.7	2	0	0	0	0	0	0	0.8
TEXAS A&M	01/16/24		DNP																					
SOUTH CAROLINA	01/20/24		DNP																					
at Ole Miss	01/24/24		6	0	0	.000	0	0	.000	1	3	.333	1	0	1	1.6	0	0	0	1	0	0	1	0.9
KENTUCKY	01/27/24		DNP																					
at Missouri	01/31/24		DNP																					
at LSU	02/03/24		DNP																					
GEORGIA	02/10/24		DNP																					
TENNESSEE	02/14/24		4	0	0	.000	0	0	.000	1	2	.500	1	0	1	1.5	0	0	0	0	0	0	1	0.9
at Mississippi St.	02/17/24		3	0	0	.000	0	0	.000	0	0	.000	0	0	0	1.3	0	0	0	1	1	0	0	0.8
at Texas A&M	02/20/24		DNP																					
MISSOURI	02/24/24		DNP																					
VANDERBILT	02/27/24		DNP																					
at Kentucky	03/02/24		DNP																					
LSU	03/06/24		DNP																					
at Alabama	03/09/24		DNP																					
Totals		0	45	1	2	.500	0	0	.000	5	15	.333	5	7	12	1.3	10	1	0	6	6	3	7	0.8

BAYE FALL 2023-24 GAME STATS



_		PERSONAL BESTS
POINT	_	11 01 1 14 10 4 100
Career:	4	vs Alcorn State (11/06/23)
SEC:	1 (3x)	LAST vs Tennessee (02/14/24)
FG MA		
Career:	1	vs Alcorn State (11/06/23)
SEC:		
FG AT	TEMP1	
Career:	2	vs Alcorn State (11/06/23)
SEC:		
3-POI	NT FG	MADE
Career:		
SEC:		
3-PT	FG AT1	TEMPTS
Career:		
SEC:		
FT MA	DE	
Career:	2	vs Alcorn State (11/06/23)
SEC:	1 (3x)	LAST vs Tennessee (02/14/24)
FT AT	TEMP1	red .
Career:	6	vs Alcorn State (11/06/23)
SEC:	3	at Ole Miss (01/24/24)
REBOU	UNDS	
Career:	4 (2x)	LAST vs Gardner-Webb (11/10/23)
SEC:	1 (2x)	LAST vs Tennessee (02/14/24)
ASSIS	TS	
Career:		
SEC:		
STEAL	.s	
Career:	2	vs Alcorn State (11/06/23)
SEC:		
BLOCI	KED SI	HOTS
Career:	2 (2x)	LAST vs Gardner-Webb (11/10/23)
SEC:	1	at Mississippi State (02/17/24)
MINUT	res	(
Career:	9:35	vs Gardner-Webb (11/10/23)
SEC:	6:08	at Ole Miss (01/24/24)

									BAYE	FALL	CARE	ER S1	ATIST	ICS											
Year	GP	GS	Min	Avg	FG	FGA	Pct	3FG	3FGA	Pct	FT	FTA	Pct	Off	Def	Tot	Avg	PF	F0	Ast	TO	Blk	Stl	Pts	Avg
2023-24	9	0	45	5.0	1	2	.500	0	0	.000	5	15	.333	5	7	12	1.3	10	1	0	6	6	3	7	0.8



FULL BIO/STATS

F • 6-10 • 220 • 5th Yr Sr. (1) || Phoenix, Ariz. (Mountain Pointe HS / Arizona State)

The 2023-24 season is his final year of collegiate eligibility ... Major: Sociology ... Born on April 4, 2001, in Le Grande, Ore. ... The son Susie Graham. Brother: Devin. Twin Sister:

- Second team All-PAC 12 as a junior at Arizona State (2021-22).
- · Joined the Razorback program for 2022-23 after playing three seasons at Arizona State
- · Played in 31 games for the Razorbacks in 2022-23 and scored 161 points, making 74-of-113 field goals ... His season FG% of .655 (74-of-113) ranks 7th on the school's single-season list
- \cdot Has missed seven games this year due to injury ... (1) Missed 4 games Did not play in the UNCG loss and missed the trip to the Bahamas due ti back spams ... (2) Missed 3 games - Injured his shoulder during the Tennessee game and missed each of the last three.

CAREER DOUBLE-DOUBLES (4)

SOPHOMORE (at ASU)		(3)
01/25/21 • at Arizona State	14 pts	11 reb
02/14/21 • at Oregon State 02/27/21 • WASHINGTON STATE	14 pts 11 pts	11 reb 12 reb

JUNIOR (at ASU)		(1)
02/05/22 • UCLA	16 pts	10 reb

2023-24 HIGHLIGHTS

- ALCORN: Led the team with eight rebounds (six defensive) in 13:58 played ... Only led the team in rebounding twice in 2022-23.
- OKLAHOMA: Had a strong showing with 8 points (4-of-5 FG) with five rebounds, two assists and two blocked shots.
- LIPSCOMB: Had season highs in points (11), field goals made (5), field goals attempts-tied (6) and blocked shots (2) ... Was a team-best +8.
- ACU: Scored five of his seven points in the second half to help Arkansas in the come-from-behind win ... Added two blocked shots.
- UNCW: Scored a then season-high 16 points (7-of-11 FG also season highs) with six rebounds (three offensive) and a blocked shot ... Played a season-high 26:58.
- AUBURN: Got his first start as a Razorback ... Was the only Hog with a positive plus/minus (+1) in the 32-point loss ... Had four offensive rebounds six total and added two steals.
- @ FLORIDA: Scored 10 points for his third game in double figures this season and added two blocked shots.
- @ MIZZOU: Played his best overall game as a Razorback ... Scored 13 points with four assists (his most as a Razorback), a career-high four steals and three blocked shots - tying his most in an SEC game.
- @ LSU: Had a season-high 18 points, going 8-of-14 from the field ... Played 30:27, his most as a Razorback, his ninth time to play 30-plus minutes in his career and first time since 2022 ... Eight field goals made was a season-high and his 14 attempts were one shy of his career high ... Added two steals and two blocked shots.
- GEORGIA: Played a key role in Arkansas leading by five at halftime ... Led the team with 10 points in the period, finishing with 11.

				JA	13	N GF	7417	AM	202	3=24	GA	ME	STA	TS										
Opponent	Date	GS Mi	in ı	FG F	GA	Pct	3FG	3A	Pct	FT	FTA	Pct	0	D	Tot	Avg	ı PF	F0	A	T0	Blk	Stl	Pts	Avg
ALCORN	11/06/23	1	4	4	6	.667	0	0	.000	0	2	.000	2	6	8	8.0	0	0	0	0	0	0	8	8.0
GARDNER-WEBB	11/10/23		8	2	3	.667	0	0	.000	0	1	.000	1	2	3	5.5	1	0	0	0	1	0	4	6.0
OLD DOMINION	11/13/23		6	1	3	.333	0	0	.000	0	0	.000	0	0	0	3.7	1	0	0	0	0	0	2	4.7
UNC GREENSBORO	11/17/23	DNP-I	nj																					
vs Stanford	11/22/23	DNP-I	nj																					
vs Memphis	11/23/23	DNP-I	nį																					
vs North Carolina	11/24/23	DNP-I	nį 📗																					
DUKE	11/29/23		2	0	1	.000	0	0	.000	0	0	.000	0	0	0	2.8	2	0	0	0	0	1	0	3.5
FURMAN	12/04/23		9	1	3	.333	0	0	.000	0	0	.000	2	1	3	2.8	2	0	0	0	0	0	2	3.2
vs Oklahoma	12/09/23	1	6	4	5	.800	0	0	.000	0	0	.000	2	3	5	3.2	1	0	2	0	2	0	8	4.0
vs Lipscomb	12/16/23	1	5	5	6	.833	0	0	.000	1	2	.500	0	1	1	2.9	2	0	1	1	2	0	11	5.0
ABILÉNE CHRISTIAN	12/21/23	1	3	2	2 1	.000	0	0	.000	3	4	.750	2	1	3	2.9	2	0	0	2	2	0	7	5.3
UNCW	12/30/23	2	6	7	11	.636	0	0	.000	2	2	1.000	3	3	6	3.2	2	0	0	2	1	0	16	6.4
AUBURN	01/06/24	* 2	0	2	8	.250	0	0	.000	0	0	.000	4	2	6	3.5	2	0	0	0	0	2	4	6.2
at Georgia	01/10/24	1	2	4	8	.500	0	0	.000	1	6	.167	1	0	1	3.3	1	0	0	1	1	0	9	6.5
at Florida	01/13/24	7	21	4	8	.500	0	0	.000	2	4	.500	2	3	5	3.4	1	0	0	0	2	0	10	6.8
TEXAS A&M	01/16/24		4	0	0	.000	0	0	.000	0	0	.000	0	0	0	3.2	2	0	0	0	1	0	0	6.2
SOUTH CAROLINA	01/20/24		6	1	11	.000	0	0	.000	1	2	.500	0	0	0	2.9	2	0	1	1	1	0	3	6.0
at Ole Miss	01/24/24	1	3	3	3 1	.000	0	0	.000	0	2	.000	2	0	2	2.9	3	0	2	0	1	0	6	6.0
KENTUCKY	01/27/24	* 1	8	4	7	.571	0	0	.000	0	0	.000	0	2	2	2.8	4	0	0	2	1	1	8	6.1
at Missouri	01/31/24	* 2	26	6	11	.545	0	0	.000	1	2	.500	1	0	1	2.7	5	1	4	3	3	4	13	6.5
at LSU	02/03/24	* 3	0	8	14	.571	0	1	.000	2	3	.667	1	3	4	2.8	3	0	1	2	2	2	18	7.2
GEORGIA	02/10/24	1	4	4	7	.571	0	0	.000	3	6	.500	1	2	3	2.8	1	0	0	0	0	0	11	7.4
TENNESSEE	02/14/24	* 2	3	4	9	.444	0	0	.000	0	1	.000	1	6	7	3.0	3	0	2	2	1	1	8	7.4
at Mississippi St.	02/17/24	DNP-I	nj																					
at Texas A&M	02/20/24	DNP-I	nj																					
MISSOURI	02/24/24	DNP-I	nj																					
VANDERBILT	02/27/24	DN	P																					
at Kentucky	03/02/24	DN																						
LSU	03/06/24	DN	P																					
at Alabama	03/09/24	DN	P																					
Totals		5 29		66	116	.569	0	1	.000	16	37	.432	25	35	60	3.0	40	1	13	16	21	11	148	7.4



GRAHAM'S PERSONAL BESTS

POINT	'S	
Season:	18	a

at LSU (02/3/24) vs Florida (02/18/23) Career: 26 vs Florida (02/18/23)

FG MADE Season:

at LSU (02/3/24) vs Florida (02/18/23) Career: 12 vs Florida (02/18/23)

FG ATTEMP TED

at LSU (02/3/24) Season: Career: 15 vs Florida (02/18/23) vs Florida (02/18/23

3-POINT FG MADE

Season: Career: 1 vs Oregon (02/17/22)

3-PT FG ATTEMPTS at LSU (02/3/24) Season:

last vs Oregon (02/17/22) LAST at LSU (02/3/24) Career:

FT MADE

vs Abilene Christian (12/21/23) Season: last vs Stanford (03/05/22) vs Florida (02/18/23) Career: 6 (2x)

FT ATTEMPTED vs Abilene Christian (12/21/23) Season:

last vs Stanford (03/05/22) at Auburn (01/07/23) Career: 8 (2x) REBOUNDS vs Alcorn State (11/06/23) Season:

vs Washington State (02/27/21) vs Florida (02/18/23) Career: 12 **ASSISTS** at Missouri (01/31/24) Season:

vs UCLA (02/05/22)

Career:

STEALS at Missouri (01/31/24) Season: at Missouri (01/31/24) Career: at Missouri (01/31/24)

BLOCKED SHOTS

at Missouri (01/31/24) Season: Career: 5 vs Colorado (11/08/19) LAST at Missouri (01/31/24)

MINUTES

Season: 30:27 at LSU (02/3/24) Career: 39:36 vs UCLA (02/05/22) 30:27 at LSU (02/3/24)

								JA	LEN (RAHA	M CA	REER	STATI	STICS	5										
Year	GP	GS	Min	Avg	FG	FGA	Pct	3FG	3FGA	Pct	FT	FTA	Pct	Off	Def	Tot	Avg	PF	FO	Ast	TO	Blk	Stl	Pts	Avg
2019-20 (ASU)	28	2	304	10.9	42	61	.689	0	0	.000	5	14	.357	34	43	77	2.8	49	0	11	21	29	6	89	3.2
2020-21 (ASU)	21	19	512	24.4	72	131	.550	0	1	.000	26	45	.578	37	69	106	5.0	68	4	9	27	34	9	170	8.1
2021-22 (ASU)	29	22	682	23.5	124	255	.486	1	18	.056	38	72	.528	35	97	132	4.6	85	2	50	52	27	23	287	9.9
2022-23 (ARK)	31	0	290	9.4	74	113	.655	0	3	.000	13	35	.371	23	47	70	2.3	38	0	14	35	14	12	161	5.2
2023-24 (ARK)	20	5	296	14.8	66	116	.569	0	1	.000	16	37	.432	25	35	60	3.0	40	1	13	16	21	11	148	7.4
TOTAL	129	48	2084	16.2	333	676	.493	1	23	.043	98	203	.483	154	291	445	3.4	280	7	97	151	125	61	765	5.9

Pronounced: Truh-Mon

Including 2023-24, has THREE years of collegiate eligibility ... Major: Sociology ... Born on Sept. 30, 2001, in Nassau Bay, Texas ... Son of Truitt and Vertresa Mark ... Brother: Ivery Sister: Chloe

- •1 OF 20 ON THE JERRY WEST SHOOTING GUARD OF THE YEAR PRESEASON WATCH LIST
- NAMED TO THE FIVE-MAN BATTLE 4 ATLANTIS ALL-TOURNAMENT TEAM
- Played 76 games with 41 starts in two-plus seasons at Houston (Only played 7 gms in 2021-22 due to a season-ending shoulder injury) ... Played in all 32 games as a freshman as the Cougars reached the Final Four ... Last season, helped #1 seed Cougars reached the NCAA Sweet 16

DOUBLE-DOUBLES (1)

JUNIOR (at ARK) 12/21/23 • ABILENE CHRISTIAN 25 nts 11 reh

• Was injured in the final minutes vs North Carolina (after he had scored 34 points) Missed two games: Duke (lower back) and at Ole Miss (migraine)

• ALL GAMES 8th in PPG (16.7 avg) 7th in FG% (.482) 8th in FT Made (127 - missed 2 gms) 11th in FG Made (161 - missed 2 gms) 7th in steals (1.53) 11th in scoring (16.4) 10th in Def Reb (4.35) 12th in BLKS (1.12) 14th in FG% (.436) 15th in FT% (.822) SEC ONLY

2023-24 HIGHLIGHTS

- BATTLE 4 ATLANTIS: NAMED TO THE FIVE-MAN ALL-TOURNAMENT TEAM ... STANFORD: Just missed his career high with a team-best 25 points ... Made (12) and attempted (15) career highs at the free throw line ... Scored 19 of his 25 points in the second half and the overtimes ... Made a 3-pointer with 2:06 left in regulation to tie the game at 54 ... His layup with 19 seconds left proved to be the game winner ... Played a career-high 41:08 ... UNC: Scored a then career-high 34 points, making a career-high 13 FG (13-of-17) and tied career-high with 4 3's made (4-of-6) ... Scored 20 in the first half, going 8-of-8 from the field (2-of-2 3PT) ... Also led the team with five rebounds.
- FURMAN: After missing the Duke game, came off the bench to play 26:27 ... Scored seven points with two assists and two steals.
 LIPSCOMB: Came off the bench and led the team with 17 points (15 in the first half) ... Made his first three 3's ... Added three rebounds and three assists.
- ACU: Recorded his first career double-double with 25 points and a career-high 11 rebounds ... Played all 20 minutes of the second half, scoring 17 points (7-of-9 FG / 2-of-2 3PT) and grabbing seven rebounds, as Arkansas turned a seven-point halftime deficit into a 10-point win.
- UNCW: His solid game was lost in the shuffle of three other impressive performances ... Scored 18 points (5-of-8 FG / 1-of-2 3PT / 7-of-8 FT).
- @ GEORGIA: Produced his best overall game ... Led the team in scoring 24 points), rebounds (7) and steals (3) while tying for the team lead in assists (3) and blocked shots (3) ... His three blocked shots are a career high and while both his three assists and three steals tied season highs ... Was 10-of-10 at the free throw line and is 1 of 5 Razorbacks to go at least 10-of-10 at the free throw line in an SEC game ... Scored 18 of his points in the second half (going 8-of-8 at the line).
- TEXAS A&M: Had a career-high 35 points including the game winner with 1.1 seconds left to lead Arkansas to the win ... In fact, he scored all nine of Arkansas' final 9 points inside the final 3:43 ... Had career highs in free throws made (17) and attempted (22) ... The 17 FT made ties for 5th all-time in school history and ties for 2nd in SEC game ... The 22 FTA ties for 3rd all-time by a Razorback and ties the record for SEC game. ... Played all 40 minutes ... Tied his career-high with three blocked shots and added five rebounds.
- **SOUTH CAROLINA:** Led Arkansas with 18 points (2-of-3 3PT and 4-4 FT), 16 coming in the second half.
- KENTUCKY: Just missed a double-double with 11 points and eight rebounds (his 2nd-best total of the season) ... Led the team with three assists and had two steals.
- @ MIZZOU: Led the team with 22 points (8-of-13 FG and 6-of-8 FT) ... Added three steals and two blocked shots ... With the Tigers making a charge, Markk scored 16 of his 22 in the second half with all four of his rebounds and two steals.
- @ LSU: Scored a team-high 20 points, going 7-fo-13 from the field and 5-of-5 at the line ... Also led the team with six rebounds and tied for the lead with two steals.
- GEORGIA: Scored 13 points, 11 in the second half, and tied for the team lead with five rebounds and three steals (tying a season high) ... Added two assists and two steals ... Scored seven pints inside the final seven minutes with a rebound, assist and a steal.
 @ TEXAS A&M: Scored 26 points, including 22 in the second half ... Made 2-of-3 3PT and 8-of-10 FT ... Dished out a season-high 5 assists ... Added six rebounds.
- MIZZOU: Scored 10 points, making a pair of 3's, while adding seven rebounds and three assists.
- VANDY: Scored 15 points, going 8-of-8 from the line ... Led the team with six rebounds.
- @ KENTUCKY: Pumped in 23 points (10-of-20 FG 3-of-6 3PT) ... Led the team with three assists and four steal ... 20 FG attempts were a career high and he tied a career high with four steals ... Scored 15 in the first half (6-of-10 FG and 3-of-4 3PT).

TRAMON MARK 2023-24 GAME STATS

- LSU: Only scored nine points, but led the team with eight rebounds and five assists ... Added two blocked shots.
 @ ALABAMA: Scored 13 points, going 6-of-6 at the line, and was +8 in his 30:13 played (best among players that played over 20 minutes).

	Pct FT FTA Pct O D Tot Avg PF FO A TO BIK Sti Pts Avg
	67 0 0 .000 0 1 1 1.0 0 0 3 1 0 1 16 16.0
GARDNER-WEBB 11/10/23 * 27 6 12 .500 0 2 .0	00 2 4 .500 0 3 3 2.0 2 0 2 1 1 0 14 15.0
OLD DOMINION 11/13/23 * 21 2 7 .286 1 3 .3	33 2 2 1.000 0 6 6 3.3 4 0 1 0 0 0 7 12.3
UNC GREENSBORO 11/17/23 * 38 9 15 .600 0 2 .0	00 3 5 .600 0 2 2 3.0 3 0 1 2 0 3 21 14.5
vs Stanford 11/22/23 * 41 6 15 .400 1 4 .2	50 12 15 .800 0 1 1 2.6 4 0 1 1 0 1 25 16.4
	00 4 5 .800 0 1 1 2.3 3 0 0 1 0 1 12 15.4
	67 4 7 .571 0 5 5 2.7 3 0 0 1 1 0 34 18.4
DUKE 11/29/23 DNP-Inj	
	00 1 2 .500 0 3 3 2.8 3 0 2 4 1 2 7 17.1
	00 2 2 1.000 0 2 2 2.7 3 0 2 1 0 0 8 16.1
	50 2 2 1.000 0 3 3 2.7 3 0 3 2 1 0 17 16.
	00 5 6 .833 2 9 11 3.5 2 0 2 2 0 0 25 16.9
	00 7 8 .875 1 1 2 3.3 5 1 1 0 1 1 18 17.1
	33 3 4 .750 1 4 5 3.5 1 0 2 1 0 0 10 16.5
	<u>00 10 10 1.000 0 7 7 3.7 3 0 3 2 3 3 24 17.1</u>
	00 0 0 .000 1 3 4 3.7 2 0 2 1 1 2 12 16.1
	67 17 22 .773 0 5 5 3.8 3 0 0 3 3 0 35 17.1
	<u>67 4 4 1.000 0 2 2 3.7 2 0 1 1 0 1 18 17.1</u>
at Ole Miss 01/24/24 DNP-III	
	00 1 2 .500 1 7 8 3.9 2 0 3 3 0 2 11 17.4
	00 6 8 .750 0 4 4 3.9 4 0 1 3 2 3 22 17.1
	33 5 5 1.000 2 4 6 4.1 2 0 0 1 1 2 20 17.1
	00 5 8 .625 0 5 5 4.1 1 0 2 2 2 3 13 17.0
	33 2 2 1.000 0 2 2 4.0 4 0 1 4 1 3 12 17.3
	33 1 1 1.000 0 3 3 4.0 5 1 0 2 2 1 6 16.1
	67 8 10 .800 0 6 6 4.0 3 0 5 3 1 1 26 17.3
	67 2 4 .500 3 4 7 4.2 2 0 3 0 1 0 10 16.9
	00 8 8 1.000 0 6 6 4.2 4 0 2 2 0 0 15 16.1
	00 0 0 .000 1 3 4 4.2 2 0 3 4 0 4 23 17.
	00 5 7 .714 1 7 8 4.4 5 1 5 3 2 0 9 16.1
	50 6 6 1.000 1 2 3 4.3 4 0 1 1 0 1 13 16.1
Totals 26 935 161 334 .482 34 92 .3	70 127 159 .799 14 111 125 4.3 84 3 52 52 24 35 483 16.1



M	AR	('S PERSONAL BESTS
POINT	S	
Season:	35	vs Texas A&M (01/16/24)
Career:	35	vs Texas A&M (01/16/24)

vs Texas A&M (01/16/24)

FG MADE

Season: 13 vs North Carolina (11/24/23) **Career: 13** SEC: 8 (3 vs North Carolina (11/24/23) LAST at Texas A&M (02/20/24) 8 (3x)

FG ATTEMPTED Season:

at Kentucky (03/02/24) at Kentucky (03/02/24) Career: 20 at Kentucky (03/02/24) 3-POINT FG MADE

Season: 4 (2x)

LAST vs North Carolina (11/24/23) LAST vs North Carolina (11/24/23) vs Texas A&M (01/16/24) **Career: 4 (2x)** SEC: 2

3-PT FG ATTEMPTS Season:

Career: 8

LAST vs North Carolina (11/24/23) vs South Carolina (12/05/20) at Georgia (01/10/24) FT MADE vs Texas A&M (01/16/24) vs Texas A&M (01/16/24) Season: 17 Career: 17 vs Texas A&M (01/16/24)

FT ATTEMP

Career: 22 SEC: vs Texas A&M (01/16/24) vs Texas A&M (01/16/24) vs Texas A&M (01/16/24)

REBOUNDS Season:

vs Abilene Christian 12/21/23 Career: 11 SEC: 8 vs Abilene Christian 12/21/23 vs Kentucky (01/27/24)

ASSISTS Season:

at Texas A&M (02/20/24) vs Cincinnati (03/14/21) Career: 7 at Texas A&M (02/20/24)

STEALS

Season: 4 at Kentucky (03/02/24)

Career: 4 (2x) LAST at Kentucky (03/02/24) at Kentucky (03/02/24)

BLOCKED SHOTS

 Season:
 3 (2x)
 LAST vs Texas A&M (01/16/24)

 Career:
 3 (2x)
 LAST vs Texas A&M (01/16/24)

 SEC:
 3 (2x)
 LAST vs Texas A&M (01/16/24)

MINUTES 41:08

41:08 vs Stanford (11/22/23)
41:08 vs Stanford (11/22/23) Season: Career: 40:00 vs Texas A&M (01/16/24)

										V 14 1	N GAL	KEEK	<u> PIAII</u>	<u> 2011 (</u>)										
Year	GP	GS	Min	Avg	FG	FGA	Pct	3FG	3FGA	Pct	FT	FTA	Pct	0ff	Def	Tot	Avg	PF	F0	Ast	TO	Blk	Stl	Pts	Avg
2020-21 (UH)	32	4	642	20.1	85	224	.379	19	73	.260	62	81	.765	24	71	95	3.0	55	1	55	37	5	30	251	7.8
2021-22 (UH) *	7	0	143	20.4	25	55	.455	5	18	.278	16	17	.941	3	14	17	2.4	17	0	17	10	2	10	71	10.1
2022-23 (UH)	37	37	1088	29.4	128	328	.390	29	119	.328	80	102	.784	47	134	181	4.9	71	1	67	45	15	39	375	10.1
2023-24 (ARK)	29	26	935	32.2	161	334	.482	34	92	.370	127	159	.799	14	111	125	4.3	84	3	52	52	24	35	483	16.7
TOTAL	105	67	2808	26.7	399	941	.424	87	302	.288	285	359	.794	88	330	418	4.0	227	5	191	144	46	114	1170	11.1

TRAMON MARY CAREER STATISTICS

Pronounced: Ma-KI

F/C • 6-10 • 240 • 5th Yr Sr. (1) || Washington, D.C. (Woodrow Wilson HS / Rhode Island)

The 2023-24 season is his final year of collegiate eligibility ... Major: Sociology ... Born on Jan. 31, 2000, in Washington, D.C. ... Son of Maria Mitchell ... Has a twin brother (Makhel) that plays at Little Rock

- Joined the Razorback squad with his twin Makhel for 2022-23 after they played two seasons at Rhode Island and one at Maryland ... Makhel now plays at Little Rock ... Makhi Is the older of the twins by two minutes.
- His season FG% of .662 (104-of-157) in 2022-23 ranks fourth on the Razorback single-season list ... Was 1 of 4 Hogs to play all 36 games in 2022-23 ... Started 31 games
- AFTER SCORING 1 point vs Tennessee ... bounced back with a then career-high 21 points at Miss State followed by a career-high 22 at Texas A&M
- Scored double figures in 10 of the last 12 ... Averaging 13.5 pts thnx to 54-of-66 (81.8%) FT
- Ranks 7th in the SEC in blocked shots (42) & blocks/gm (1.35) ... 9th in double-doubles (4)
 Has 8 games with three-plus rejections

2023-24 HIGHLIGHTS

- GWU: In 17 minutes, was a team-best +23 ... Had five points, five rebounds, two assists and four blocked shots.
- ODU: Had a double-double (15 points and 10 rebounds) and was 6-of-7 from the field.
- DUKE: Led the team with a +12, making all three of his shots to scored six points.
- LIPSCOMB: Was 6-of-6 from the field and scored 12 points ... Added five rebounds and a blocked shot.
- @ GEORGIA: Tied for the team lead with three assists and three blocked shots.
- @ FLORIDA: Once again had three blocked shots.
- KENTUCKY: Recorded his second double-double of the season with 12 points and 13 rebounds while
 adding four blocked shots ... Was 8-of-10 at the free throw line.
- @ MIZZOU: Had a career game (on his 24th birthday) in the win with his second-straight double-double
 (his first time to post double-doubles in back-to-back games) with 19 points and 14 rebounds ... Tied his
 then career-high with 19 points while making a career-high eight field goals (entered the game with
 three dunks for the year and had four vs the Tigers) ... His 14 rebounds were his best in an SEC game while
 ranking as his second-best career total ... Helped Arkansas to a 19-point halftime lead with 14 points and
 eight rebounds.
- @ LSU: For the third straight game, scored in double figures with 10 points (3-of-4 FG / 4-of-4 FT) and led the team with four assists, tying his SEC high.
- GEORGIA: Pumped in 14 (4-of-6 FG and 6-of-8 FT) with three blocked shots while tying for the team lead with five rebonds ... Scored 10 in the second half (3-of-3 FG) ... INSIDE THE FINAL THREE MINUTES, hit a layup to put Arkansas up one (69-68) with 2:26 left, assisted on a 3-pointer to put Arkansas up two (72-70), made a layup with 54 seconds left to put Arkansas up two (74-72) and got a defensive rebounds then hit two free throws for a five-point Arkansas lead (77-72).
- @ MISS STATE: Scored a then career-high 21 points at Mississippi State with nine rebounds ... Was 8-of-12 from the field and 5-of-5 at the line ... The 8 FG made ties his career high ... Scored 15 of his 21 in the second half, making all five FT, with six of his nine rebounds and both blocked shots ... Made several critical plays in the second half ... With 12:28 left, he converted an old-fashioned 3-point play to tie the game at 46 ... Blocked a shot and made a layup to put the Hogs up two, 48-46 ... With 3:42 left in the game, Mitchell made two free throws to knot the game at 59 ... Had a dunk to square the game at 61 ... With 2:12 left, Mitchell grabbed an offensive rebound and made the putback for a 63-61 Arkansas lead.
- @ TEXAS A&M: Tallied his fourth double-double with 22 points and 13 rebounds ... 22 points was a career high ... Also had career highs at the free throw line for makes (10) and attempts (12) ... and tied an SEC high with four blocked shots ... Had 13 first-half points with five rebounds (4-of-5 FG and 5-of-7 FT).
- @ KENTUCKY: Scored 13 points, going 4-of-6 from the field and 5-of-5 at the line.
- LSU: Was spectacular in the win, scoring 19 points, grabbing eight rebounds and blocking three shots ... Tied his career high with eight FG made (8-of-10).
- @ ALABAMA: Tied his season and SEC high with four blocked shots ... Scored 18 points (7-of-9 FG, 4-of-6 FT).

				M	AKG	MI	ICHI	344	202	3-24	I G	AME	STAT	S									
Opponent	Date	GS	Min	FG	FGA	Pct	3FG	3A	Pct	FT	FTA	Pct	0	D To	t Avg	PF	F0	A	TO	Blk	Stl	Pts	Avg
ALCORN	11/06/23		4	0	0	.000	0	0	.000	0	0	.000	0	0	0.0	1	0	0	0	0	0	0	0.0
GARDNER-WEBB	11/10/23		17	1	2	.500	0	0	.000	3	4	.750	1	4	5 2.5	1	0	2	1	4	0	5	2.5
OLD DOMINION	11/13/23		30	6	7	.857	0	0	.000	3	5	.600	3	7 1	0 5.0	1	0	1	0	1	0	15	6.7
UNC GREENSBORO	11/17/23		8	1	1	1.000	0	0	.000	0	0	.000	0	0	0 3.8	4	0	1	2	1	0	2	5.5
vs Stanford	11/22/23	*	17	3	7	.429	0	0	.000	0	0	.000	2	1	3 3.6	0	0	0	- 1	0	1	6	5.6
vs Memphis	11/23/23	*	17	2	2		0	0	.000	0	1	.000	0	2	2 3.3	4	0	1	2	2	0	4	5.3
vs North Carolina	11/24/23	*	11	2	5	.400	0	0	.000	1	1	1.000	0	1	1 3.0	5	1	0	- 1	0	0	5	5.3
DUKE	11/29/23		10	3	3		0	0	.000	0	0	.000	0	3	3 3.0	4	0	1	0	0	1	6	5.4
FURMAN	12/04/23		12	4	5	.800	0	0	.000	0	0	.000	1	1	2 2.9	1	0	1	3	0	1	8	5.7
vs Oklahoma	12/09/23		27	2	3	.667	0	0	.000	5	6	.833	1	•	6 3.2	1	0	2	0	3	2	9	6.0
vs Lipscomb	12/16/23		19	6	6	1.000	0	0	.000	0	0	.000	1		5 3.4	1	0	0	0	- 1	0	12	6.5
ABILENE CHRISTIAN	12/21/23		8	0	1	.000	0	0	.000	1	2	.500	0	3	3 3.3	3	0	1	2	_1	0	1	6.1
UNCW	12/30/23		3	0	0	.000	0	0	.000	0	0	.000	0	1	1 3.2	1	0	0	1	2	0	0	5.6
AUBURN	01/06/24		9	1	3	.333	0	0	.000	0	0	.000	0	3	3 3.1	1	0	1	0	0	0	2	5.4
at Georgia	01/10/24	*	23	3	4	.750	0	0	.000	1	1	1.000	1		6 3.3	4	0	3	4	3	1	7	5.5
at Florida	01/13/24	*	23	0	3	.000	0	0	.000	0	0	.000	1	3	4 3.4	1	0	0	2	3	0	0	5.1
TEXAS A&M	01/16/24		3	0	0	.000	0	0	.000	0	0	.000	0	0	0 3.2	1	0	1	0	0	0	0	4.8
SOUTH CAROLINA	01/20/24		5	2	3	.667	0	0	.000	0	0	.000	0	1	1 3.1	3		1	1	0	0	4	4.8
at Ole Miss	01/24/24		12	2	4	.500	0	0	.000	0	0	.000	1	0	1 2.9	3	0	0	1	1_	0	4	4.7
KENTUCKY	01/27/24		33	2	5	.400	0	0	.000	8	10	.800	4	9 1		0	0	1	1	4	1	12	5.1
at Missouri	01/31/24		34	8	13	.615	0	0	.000	3	4	.750	5		4 4.0	3	0	2	2	0	0	19	5.8
at LSU	02/03/24		29	3	4	.750	0	0	.000	4	4	1.000	0		3 3.9	3	0	4	2	0	1	10	6.0
GEORGIA	02/10/24		25	4	6	.667	0	0	.000	6	8	.750	1		5 4.0	2	0	1	1_	3	0	14	6.3
TENNESSEE	02/14/24		11	0	1	.000	0	0	.000	1	2	.500	1	0	1 3.8	1	0	0	0	0	0	1_	6.1
at Mississippi St.	02/17/24		22	8	12	.667	0	1_	.000	5	5	1.000	4		9 4.0	5	1_	1	1	2	2	21	6.7
at Texas A&M	02/20/24		33	6	9	.667	0	0	.000	10	12	.833	5	8 1		3	0	0	2	4	0	22	7.3
MISSOURI	02/24/24		28	4	8	.500	0	0	.000	5	6	.833	1	5	6 4.4	5	1_	3	1	0	1	13	7.5
VANDERBILT	02/27/24		18	0	3	.000	0	0	.000	0	0	.000	4		5 4.5	2		1	0	0	0	0	7.2
at Kentucky	03/02/24		16	4	6	.667	0	0	.000	5	5	1.000	0		2 4.4	4	0	2	2	0	0	13	7.4
LSU	03/06/24		29	8	10	.800	0	0	.000	3	4	.750	1		8 4.5	4	0	1	3	3	1	19	7.8
at Alabama	03/09/24		27	7	9	.778	0	0	.000	4	6	.667	2		5 4.5	4	0	1	4	4	0	18	8.1
Totals		5	563	92	145	.634	0	1	.000	68	86	.791	40 10	00 14	0 4.5	76	3	33	40	42	12	252	8.1

CAREER DOUBLE-DO	UBLES	(14)
SOPHOMORE (at URI)		(1)
12/02/20 • SETON HALL	11 pts	11 reb
JUNIOR (at URI)		(7)
11/12/21 • BRYANT	11 pts	18 reb
11/27//21 • GEORGIA STATE	10 pts	12 reb
12/13/21 • at Milwaukee	16 pts	10 reb
01/28/2 • at Dayton	12 pts	11 reb
02/05/22 • UMASS	13 pts	13 reb
02/12/22 • DAVIDSON	16 pts	11 reb
02/19/2 • at George Washington	13 pts	10 reb
SENIOR (at ARK)		(2)
12/06/22 • UNC GREENSBORO	13 pts	14 reb
02/18/23 • FLORIDA	10 pts	10 reb
5th-YR SENIOR (at ARK)		(4)
11/13/23 • OLD DOMINION	15 pts	11 reb
01/24/24 • KENTUCKY	# 12 pts	13 reb
01/31/24 • at Missouri	# 19 pts	14 reb
02/2-/24 • at Texas A&M	22 pts	13 rebs
# - back-to-back games		

1	(Q) 60 60 60 60 60 60 60 60 60 60 60 60 60 6
	RAZORBACKS

MAK	(HI'S F	PERSON	AL BESTS

POINT	S	
Season:	22	at Texas A&M (02/20/24)
Career:	22	at Texas A&M (02/20/24
CEC.	22	at Tayan ACM (02/20/24)

FG MADE
Season: 8 (4x) LAST vs LSU (03/06/24)
Career: 8 (4x) LAST vs LSU (03/06/24)
SEC: 8 (4x) LAST vs LSU (03/06/24)

FG ATTEMPTED
Season: 13 at Missouri (01/31/24)
Career: 13 at Missouri (01/31/24)
SEC: 13 at Missouri (01/31/24)

3-POINT FG MADE

Season: -Career: 1 (8x) LAST at Vanderbilt (01/14/23)
SEC: 1 at Vanderbilt (01/14/23)

at Saint Joseph's (03/05/22)

3-PT FG ATTEMPTS Season: --

Season:

vaicti.	3	ar gaille gogebii g (ng/ng/er)
SEC:	1 (2x)	LAST at Mississippi State (02/17/24)
FT MA	DE	
Season:	10	at Texas A&M (02/20/24)
Career:	10	at Texas A&M (02/20/24)

SEC: 10 at Texas A&M (02/20/24)

FT ATTEMPTED

Season: 12 at Texas A&M (02/20/24) Career: 12 (3x) LAST at Texas A&M (02/20/24) EEC: 12 at Texas A&M (02/20/24) REBOUNDS 12

at Missouri (01/31/24)

Career: 18 vs Bryant (11/21/21)
SEC: 14 at Missouri (01/31/24)

ASSISTS
Season: 3 at Georgia (01/10/24)

Season: 3 at Georgia (01/10/24)

Career: 8 at UMass (01/15/22)

SEC: 4 (2x) LAST at LSU (02/3/24)

STEALS

 Season:
 2 (2x)
 LAST at Mississippi State (02/17/24)

 Career:
 3 (5x)
 LAST at Mississippi State (02/17/24)

 SEC:
 2
 at Mississippi State (02/17/24)

 BLOCKED SHOTS

Season:	4 (4x)	LAST at Alabama (03/09/24)
Career:	6	vs Saint Louis (03/03/22)
SEC:	4 (3x)	LAST at Alabama (03/09/24)

MIRU!	ES	
Season:	33:43	at Missouri (01/31/24)
Career:	35:53	at LSU (12/28/22)
SEC:	35:53	at LSU (12/28/22)

								WA	Δ ill L	ALL CHE	LL UA	<u> 1843-18</u>	SIAL	<u> 15116</u>	5										
Year	GP	GS	Min	Avg	FG	FGA	Pct	3FG	3FGA	Pct	FT	FTA	Pct	0ff	Def	Tot	Avg	PF	F0	Ast	TO	Blk	Stl	Pts	Avg
2019-20 (MD)	12	6	111	9.2	12	34	.353	0	0	.000	12	22	.545	10	29	39	3.3	19	0	2	8	8	2	36	3.0
2020-21 (URI)	7	2	112	16.1	12	26	.462	0	0	.000	17	28	.607	6	28	34	4.9	22	1	2	10	4	4	41	5.9
2021-22 (URI)	31	27	749	24.1	121	232	.522	7	23	.304	59	113	.522	50	175	225	7.3	91	2	48	87	43	30	308	9.9
2022-23 (ARK)	36	31	727	20.2	104	157	.662	1	1	1.000	43	66	.652	58	134	192	5.3	97	7	39	33	49	31	252	7.0
2023-24 (ARK)	31	5	563	18.2	92	145	.634	0	1	.000	68	86	.791	40	100	140	4.5	76	3	33	40	42	12	252	8.1
TOTAL	117	71	2262	19.3	341	594	.574	8	25	.320	199	315	.632	164	466	630	5.4	305	13	124	178	146	79	889	7.6



FULL BIO/STATS

G • 6-6 • 215 • Grad Sr. (1) || Cincinnati, Ohio (Hargrave Military (Va.) Acad. / Cincinnati)

2023-24 is his final year of collegiate eligibility ... Graduated from Cincinnati (2023) - Interdisciplinary Studies ... Pursuing a second undergraduate degree from Arkansas in Arts & Sciences ... Born on Sept. 24, 1999, in Cincinnati, Ohio ... Son of the late Darren Davenport and Sheila Davenport ... Brothers: Michael & Joshua. Sisters: Gabrielle, Naomi & Deborah.

- · Comes to Arkansas after playing four seasons at Cincinnati ... For his career, he played 109 games with 61 starts and averaged 9.7 points (1,060 total) and 4.2 rebounds while shooting 34.7% (205-590) from 3-point range and 78.4% (145-185) from the free throw line
- · Comes from a basketball family with mother Sheila (Morehead State), father Darren (Alcorn State), brother Michael (St. Deborah (Northwest Florida, current) playing college basketball

CAREER DOUBLE-DOUBLES (4) CODUMNDE (at Cincy)

SUPPLY (at CHICY)		(1)
01/07/21 • at SMU	18 pts	10 reb
JUNIOR (at Cincy)		(3)
01/01/22 • TULANE	19 pts	10 reb
02/15/22 • MEMPHIS	20 pts	11 reb
02/23/22 • at UCF	150 pts	12 reb

2023-24 HIGHLIGHTS

- DUKE: Drew the start and scored six points thanks to a pair of 3-pointers late in the first half ... The second coming with 24 second left to give Arkansas a one-point lead.
- OKLAHOMA: Scored 12 points, making two 3's and four free throws.
- LIPSCOMB: Had his best stat sheet stuffer game with nine points, four rebounds, three assists and two steals.
- . @ GEORGIA: Tied his season high with four rebounds.
- @ FLORIDA: Earned the start and responded with a then season-high 13 points, making a pair of 3-pointers and going 5-of-7 at the line ... Tied his season high with three assists.
- SOUTH CAROLINA: Scored eight points, a team-best seven in the first half to keep Arkansas in striking distance.
- @ MISS STATE: Had five rebounds, his best a Razorback, including three offensive ... All four points came off offensive boards, a putback and later two free throws
- @ TEXAS A&M: Scored nine points, making a season-high four field goals and attempting an SEC high 10 shots ... Tied season high with two steals (entered game with six for the season).
- @ KENTUCKY: Scored a season-high 14 points and tied his season high with five rebounds ... Made a season-high three 3-poinrers.
- LSU: Brought great energy in the win ... For the second straight game, tied a season-high with five rebounds and had a season-high four assists
- @ Alabama: Very efficient in his 15:45 played, going 3-of-4 from the field including 2-of-3 from 3-point ... Finished with eight points and was +6.

0	D-4-	00	Min	- 50	FOA	D-4	250	24	D-4		ETA	0-4	_	-		A	DE EA		ΤO	DII.	CFI	DI-	Acces
Opponent	Date	GS	Min	FG	FGA	Pct	3FG	3A	Pct	FŢ	FTA	Pct	0	D	Tot	Avg	PF FO	A	TO_	Blk	Stl	Pts	Avg
ALCORN	11/06/23		19	1		.167	_ !	6	.167	0	0	.000	2	!	3	3.0	1 0	3	0	!	0	3	3.0
GARDNER-WEBB	11/10/23		12	1	5	.200	1_	3	.333	2	2	1.000	_1_	2	3	3.0	0 0	0	_1	_1_	0	5	4.0
OLD DOMINION	11/13/23		13	1	4	.250	1_	2	.500	0	0	.000	0	1_	1	2.3	0 0	0	0	0	0	3	3.7
UNC GREENSBORO	11/17/23	*	6	0	1	.000	0	1_	.000	0	0	.000	0	0	0	1.8	1 0	0	0	2	0	0	2.8
vs Stanford	11/22/23	*	10	0	1	.000	0	1_	.000	0	0	.000	0	0	0	1.4	1 0	0	1	0	0	0	2.2
vs Memphis	11/23/23	DI	NP-Inj																				
vs North Carolina	11/24/23		25	3	8	.375	1	5	.200	2			0	1	1	1.3	3 0	1	2	0	1_	9	3.3
DUKE	11/29/23	*	15	2	4	.500	2	4	.500	0	0	.000	0	0	0	1.1	0 0	1	0	1	0	6	3.7
FURMAN	12/04/23	*	11	2	4	.500	0	2	.000	0	0	.000	0	0	0	1.0	1 0	1	0	1	1_	4	3.8
vs Oklahoma	12/09/23		18	3	6	.500	2	5	.400	4	6	.667	0	1	1	1.0	1 0	0	1	0	1	12	4.7
vs Lipscomb	12/16/23	*	27	3	10	.300	2	6	.333	1	2	.500	2	2	4	1.3	1 0	3	- 1	0	2	9	5.1
ABILENE CHRISTIAN	12/21/23	*	5	0	2	.000	0	2	.000	0	0	.000	0	- 1	- 1	1.3	1 0	0	0	0	0	0	4.6
UNCW	12/30/23		4	1	2	.500	0	0	.000	0	0	.000	1	0	1	1.3	2 0	0	0	0	0	2	4.4
AUBURN	01/06/24		DNP																				
at Georgia	01/10/24		22	3	7	.429	1	5	.200	0	0	.000	- 1	3	4	1.5	2 0	1	0	0	0	7	4.6
at Florida	01/13/24	*	25	3	7	.429	2	3	.667	5	7	.714	0	0	0	1.4	1 0	3	0	0	1	13	5.2
TEXAS A&M	01/16/24		15	3	9	.333	2	6	.333	0	0	.000	0	1	1	1.3	2 0	0	1	1	0	8	5.4
OUTH CAROLINA	01/20/24		21	2	6	.333	1	4	.250	3	4	.750	- 1	0	1	1.3	3 0	1	1	0	0	8	5.6
at Ole Miss	01/24/24		16	1	5	.200	1	5	.200	0	0	.000	0	3	3	1.4	1 0	2	2	0	0	3	5.4
KENTUCKY	01/27/24		13	0	2	.000	0	2	.000	1	2	.500	0	0	0	1.3	0 0	0	0	0	0	1	5.2
at Missouri	01/31/24		14	0	1	.000	0	1	.000	0	0	.000	0	3	3	1.4	4 0	0	2	1	0	0	4.9
at LSU	02/03/24		11	1	4	.250	1	3	.333	2	2	1.000	1	2	3	1.5	4 0	1	1	0	0	5	4.9
GEORGIA	02/10/24	*	3	0	0	.000	0	0	.000	0	0	.000	0	0	0	1.4	0 0	0	1	0	0	0	4.7
TENNESSEE	02/14/24		20	3	5	.600	2	4	.500	0	0	.000	0	0	0	1.4	1 0	0	1	0	0	8	4.8
at Mississippi St.	02/17/24		26	1	6	.167	0	3	.000	2	2	1.000	3	2	5	1.5	3 0	1	0	0	0	4	4.8
at Texas A&M	02/20/24		20	4	10	.400	1	6	.167	0	0	.000	2	1	3	1.6	4 0	0	0	0	2	9	5.0
MISSOURI	02/24/24		16	2	4	.500	1	3	.333	0	0	.000	0	3	3	1.6	2 0	1	0	0	0	5	5.0
VANDERBILT	02/27/24		24	1	5	.200	1	5	.200	0	0	.000	0	1	1	1.6	4 0	2	0	0	0	3	4.9
at Kentucky	03/02/24		25	4	6	.667	3	5	.600	3	3	1.000	1	4	5	1.7	1 0	1	2	Ō	Ō	14	5.2
LSU	03/06/24		28	2	4	.500	1	3	.333	Ō	Ō	.000	1	4	5	1.9	4 0	4	1	1	0	5	5.2
LSU	03/06/24		28	2	4	.500	1	3	.333	0	Ō	.000	1	4	5	1.9	4 0	4	1	1	Ō	5	5.2
at Alabama	03/09/24		16	3	4	.750	2	3	.667	Ŏ	Ŏ	.000	0	2	2	1.9	1 0	1	0	0	Ŏ	8	5.3
-																							

JEREMIAH DAVENPORT 2023-24 GAME STATS



ESTS

DAVE	NPU	RT'S PERSONAL BI
POINT	S	
Season:	14	at Kentucky (03/02/24)
Career:	27	vs Tulane (02/26/21)
SEC:	14	at Kentucky (03/02/24)
FG MA	DE	
Season:	4 (2x)	LAST at Kentucky (03/02/24) vs Tulane (02/26/21)
Career:	10	vs Tulane (02/26/21)

4 (2x) LAST at Kentucky (03/02/24) FG ATTEMPTED

 Season:
 10 (2x)
 LAST at Texas A&M (02/20/24)

 Career:
 16 (2x)
 LAST vs East Carolina (02/26/21)

 SEC:
 10
 at Texas A&M (02/20/24)

3-POINT FG MADE Season: 3 at Kentucky (03/02/24) Career: 7 (2x) LAST vs Tulsa (01/20/22)

at Kentucky (03/02/24) 3-PT FG ATTEMPTS Season: 7 at Florida (01/13/24)
Career: 11 (2x) LAST vs Houston (03/11/22)

FT MADE at Florida (01/13/24) **LAST at Florida (01/13/24)** at Florida (01/13/24) Career: 5 (7x)

at Florida (01/13/24)

FT ATTEMPTED at Florida (01/13/24)

vs Tulane (01/01/22) Career: 9 at Florida (01/13/24) REBOUNDS Season: 5 (3x) LAST vs LSU (03/06/24) at UCF (02/23/22) Career: 12

5(3x)LAST vs LSU (03/06/24 ASSISTS vs LSU (03/06/24) **LAST vs Louisville (11/23/22)**

Career: 6 (2x)

vs LSU (03/06/24) STEALS LAST at Texas A&M (02/20/24) vs SMU (03/12/21) at Texas A&M (02/20/24) 2 (2x) Career: 4

1 (2x)

BLOCKED SHOTS Season: 2 vs UNC Greensboro (11/17/23)

Career: 2 (4x) LAST vs UNCG (11/17/23) LAST at Missouri (01/31/24)

MINUTES

Season: vs Lipscomb (12/16/23) vs Vanderbilt (03/04/21) Career: 37:16 at Florida (01/13/24)

							J	EREM	IAH	DAVEN	PORT	CARI	ER ST	ATIS	rics										
Year	GP	GS	Min	Avg	FG	FGA	Pct	3FG	3FGA	Pct	FT	FTA	Pct	Off	Def	Tot	Avg	PF F	-0 I	Ast	TO	Blk	Stl	Pts	Avg
2019-20 (UC)	18	0	122	6.8	10	30	.333	2	14	.143	13	17	.765	6	12	18	1.0	18	0	2	11	0	6	35	1.9
2020-21 (UC)	23	14	656	28.5	96	210	.457	48	127	.378	30	39	.769	29	86	115	5.0	42	0	39	42	3	19	270	11.7
2021-22 (UC)	32	32	861	26.9	144	366	.393	83	231	.359	58	76	.763	53	122	175	5.5	80	2	24	42	11	19	429	13.4
2022-23 (UC)	36	15	919	25.5	105	299	.351	72	218	.330	44	53	.830	38	113	151	4.2	60	2	53	24	11	27	326	9.1
2023-24 (ARK)	29	8	480	16.6	50	138	.362	29	98	.296	25	32	.781	16	38	54	1.9	49	0	27	18	9	8	154	5.3
TOTAL	130	69	3038	23.4	405	1043	.388	234	688	.340	170	217	.783	142	371	513	3.9	249	4	145	137	34	79	1214	9.3

FULL BIO/STATS

G • 6-3 • 175 • Grad. Sr. (2) || Concord, Calif. (De La Salle HS / Lane (Ore.) CC)

@cadearbogast

@cadearbogast

Has this year and one other year of collegiate eligibility Graduated from Arkansas (2023) - B.S. in Communications

Pursuing a second undergraduate degree from Arkansas in Arts & Sciences

Born on August 23, 2000, in Walnut Creek, Calif. • Son of Peter and Carol Arbogast • Sister: Riley

- Third-year walkon ... Was on scholarship for the spring semester of 2022
- · Named to the 2022-23 SEC Winter Academic Honor Roll ... On the Department's AD Honor Roll (3.5-3.99 GPA) for Fall 2023.

2022-23 (Jr.at Arkansas):

· Scored his first collegiate points - a 3-pointer (1:32 in the 2nd half) that blew the roof off Bud Walton Arena - in the San Jose State win.

2021-22 (So. at Arkansas):

- Came to Arkansas as a walkon but earned a scholarship on Jan. 21 (watch) ... Played in four games, including the NCAA second-round win over New Mexico State ... Grabbed three rebounds and added an assist in the win at Georgia.



								CA	DE AR	BOGA	ST CA	Reer	STAT	STIC	S										
Year	GP	GS	Min	Avg	FG	FGA	Pct	3FG	3FGA	Pct	FT	FTA	Pct	Off	Def	Tot	Avg	PF	F0	Ast	TO	Blk	Stl	Pts	Avg
2021-22	4	0	3	0.8	0	4	.000	0	2	.000	0	0	.000	2	1	3	0.8	0	0	1	0	0	0	0	0.0
2022-23	8	0	11	1.4	1	4	.250	1	4	.250	0	0	.000	0	1	- 1	0.1	1	0	0	0	0	0	3	0.4
2023-24	6	0	5	0.8	0	2	.000	0	0	.000	0	0	.000	0	0	0	0.0	1	0	0	0	0	0	0	0.0
TOTAL	19	0	21	1.1	1	10	.100	1	6	.167	0	0	.000	2	2	4	0.2	2	0	1	0	0	0	3	0.2

⋬ LAWSON BLAKE

FULL BIO/STATS



F • 6-10 • 240 • Jr. (2) || Fayetteville, Ark. (Link Year (Mo.) Prep)

X @lawsonblake

Including 2023-24, has TWO years of collegiate eligibility Major: Exercise Science

Born on January 3, 2002, in San Antonio, Texas Son of Larry and Allison Blake • Siblings: Carolina, Walker and Macey @lawson.blake

- · Third-year walkon
- Participated in the SEC Leadership Council in the summer of 2023.
- Named to the SEC First-Year Academic Honor Roll (2021-22) and the 2022-23 SEC Winter Academic Honor Roll.
- · Made the University's Chancellor's List (4.0 GPA) and the Department's Champions Honor Roll (4.0 GPA) for Fall 2022 and Fall 2023.

NAMED TO THE SEC COMMUNITY SERVICE TEAM

2023-24 (Junior):

· Grabbed a rebound and went 1-for-2 at the line versus Alcorn State

2022-23 (Sophomore):

· Played in nine games ... Scored his first career points in the win over Georgia, converting an old-fashion, 3-point play with 27 seconds left ... Grabbed his first career rebound in the win over Fordham ... Had a career-high two boards versus UNC Asheville.

2021-22 (Freshman):

· Made the team as a walkon ... Played in five games, including Arkansas' second-round NCAA Tournament win over New Mexico State.



								LA	WSOI	I BLAI	(E CA	REER	STATI	STICS											
Year	GP	GS	Min	Avg	FG	FGA	Pct	3FG	3FGA	Pct	FT	FTA	Pct	Off	Def	Tot	Avg	PF	F0	Ast	T0	Blk	Stl	Pts	Avg
2021-22	5	0	5	1.0	0	0	.000	0	0	.000	0	0	.000	0	0	0	0.0	0	0	0	0	0	0	0	0.0
2022-23	9	0	13	1.4	1	4	.250	0	0	.000	1	3	.333	1	3	4	0.4	1	0	0	1	0	0	3	0.3
2023-24	4	0	2	0.5	0	0	.000	0	0	.000	1	2	.500	0	1	1	0.3	0	0	0	0	0	0	1	0.3
TOTAL	18	0	20	1.1	1	4	.250	0	0	.000	2	5	.400	1	4	5	0.3	1	0	0	- 1	0	0	4	0.2

ARKANSAS RAZORBACKS

2023-24 SEASON RESULTS & LEADERS

RECORD:	<u> </u>		UVE		TUME.	AWAT	NEUIKAL							
ALL GAME			15.		11-6	2-7	2-3							
CONFEREN			6-		4-5	2-7	0-0							
NON-CON	EKENCE		9-	·4	7-1	0-0	2-3							
DATE	TIME (CT)	R A	NK	OPPON	ENT	TV			RESULT	ATTEND	RECORD	(SEC)	HIGH POINTS	HIGH REBOUNDS
11/06/23	7:00 pm	14/14	/	ALCOR	N	SEC Ne	etwork Plus	W	93-59	19200	1-0		(21)Khalif Battle	(8)Jalen Graham
11/10/23	7:00 pm	14/14	/	GARDN	ER-WEBB	SEC Ne	etwork Plus	W	86-68	19200	2-0		(21)Khalif Battle	(7)Trevon Brazile
11/13/23	7:00 pm	14/14	/	OLD DO	MINION	SEC Ne	etwork Plus	W	86-77	19200	3-0		(17)El Ellis	(10)Makhi Mitchell
11/17/23	7:00 pm	14/14	/	UNC GF	REENSBORO	SEC Ne	etwork Plus		72-78 L	19200	3-1		(21)Tramon Mark	(9)Trevon Brazile
11/22/23	7:30 pm	+ 20/RV	/	vs Stan	nford	ESPNU		20T W	77-74	820	4-1		(25)Tramon Mark	(17)Trevon Brazile
11/23/23	5:00 pm	+ 20/RV	RV/RV	vs Mem	nphis	ESPN			79-84 L	982	4-2		(21)Khalif Battle	(10)Trevon Brazile
11/24/23	1:00 pm	+ 20/RV	14/14	vs Nort	th Carolina	ESPN2			72-87 L	1456	4-3		(34)Tramon Mark	(5)Tramon Mark
11/29/23	8:25 pm	% RV/RV	7/7	DUKE		ESPN		W	80-75	√ 20344	5-3		(21)Khalif Battle	(11)Trevon Brazile
12/04/23	7:00 pm	RV/	/	FURMA	.N	SEC Ne	etwork Plus	W	97-83	19200	6-3		(25)Khalif Battle	(10)Davonte Davis
12/09/23	3:00 pm	@ RV/	19/22	vs Okla	ihoma	ESPN2			70-79 L	17485	6-4		(13)Khalif Battle	(6)Makhi Mitchell
12/16/23	5:15 pm	&/	/	vs Lips	comb	SEC Ne	etwork Plus	W	69-66	16361	7-4		(17)Tramon Mark	(6)Trevon Brazile
12/21/23	6:00 pm	/	/	ABILEN	IE CHRISTIAN	SEC Ne	etwork	W	83-73	19200	8-4		(25)Tramon Mark	(11)Tramon Mark
12/30/23	4:00 pm	/	/	UNCW		SEC Ne	etwork	W	106-90	19200	9-4		(32)Keyon Menifield Jr.	(8)Trevon Brazile
01/06/24	1:00 pm	*/	25/24	AUBUR	N	ESPN2			51-83 L	19200	9-5	0-1	(14)Keyon Menifield Jr.	(7)Trevon Brazile
01/10/24	9:00 pm	*/	/	at Geo	rgia	ESPNU			66-76 L	7820	9-6	0-2	(24)Tramon Mark	(7)Tramon Mark
01/13/24	4:00 pm	*/	/	at Flori	ida	ESPN			68-90 L	10445	9-7	0-3	(14)Layden Blocker	(7)Trevon Brazile
01/16/24	8:00 pm	*/		TEXAS		SEC No	etwork	W	78-77	19200	10-7	1-3	(35)Tramon Mark	(6)Davonte Davis (6)El Ellis
01/20/24	12:00 pm				CAROLINA	SEC Ne	etwork		64-77 L	19200	10-8	1-4	(18)Tramon Mark	(7)Chandler Lawson
01/24/24	8:00 pm	*/	RV/RV	at Ole I	Miss	ESPNU			51-77 L	8207	10-9	1-5	(11)Khalif Battle	(4)Trevon Brazile (4)Khalif Battle
01/27/24	5:00 pm		6/6	KENTU	CKY	ESPN			57-63 L	19200	10-10	1-6	(12)Makhi Mitchell	(13)Makhi Mitchell
01/31/24	7:30 pm	*/	/	at Miss	ouri	SEC ne	twork	W	91-84	11020	11-10	2-6	(22)Tramon Mark	(14)Makhi Mitchell
	11:00 am					ESPN2			74-95 L	7880	11-11	2-7	(20)Tramon Mark	(6)Tramon Mark
	5:00 pm					SEC No		W		19200	12-11	3-7	(15)Keyon Menifield Jr. (15)El Ellis	(5)Tramon Mark (5)El Ellis (5)Makhi Mitchell
02/14/24	8:00 pm	*/	8/9	TENNES	SSEE	ESPN2			63-92 L	19200	12-12	3-8	(12)Tramon Mark	(7)Jalen Graham
02/17/24	1:00 pm				issippi St.	ESPNU			67-71 L	9219	12-13	3-9	(21)Makhi Mitchell	(9)Makhi Mitchell
	6:00 pm		/	at Texa	ıs A&M	ESPN		W	78-71	8789	13-13	4-9	(26)Tramon Mark	(13)Makhi Mitchell
02/24/24	11:00 am	*/	/	MISSOL	JRI	ESPN2		W	88-73	19200	14-13	5-9	(42)Khalif Battle	(9)Davonte Davis
	8:00 pm		·			SEC Ne	etwork		82-85 L	19200	14-14	5-10	(36)Khalif Battle	(6)Tramon Mark (6)Trevon Brazile (6)Khalif Battle
	1:30 pm		16/15	at Kent	tucky	CBS			102-111 L	20322	14-15	5-11	(34)Khalif Battle	(8)Khalif Battle
03/06/24	6:00 pm	*/	/	LSU		SEC No	etwork	W	94-83	19200	15-15	6-11	(29)Khalif Battle	(8)Makhi Mitchell (8)Tramon Mark
03/09/24	11:00 am	*/	16/17	at Alab	ama	ESPN			88-92 L (T 11031	15-16	6-12	(22)Khalif Battle	(7)Khalif Battle

√ - Bud Walton Arena Record

RECORD:

OVERALL

HOME

AWAY

NEUTRAL

Home Games in CAPS | * - Southeastern Conference game | + Bad Boy Mowers Battle 4 Atlantis (Paradise Island, Bahamas - Imperial Arena) | % - SEC/ACC Challenge | @ - played in Tulsa, Okla. (BOK Center) | & - played in North Little Rock (Simmons Bank Arena) | ^ - SEC Tournament (Nashville, Tenn. - Bridgestone Arena) |

ATTENDANCE SUMMARY	GAMES	TOTALS	AVG/GAME
HOME	17	327544	19267
AWAY	9	94733	10526
NEUTRAL	5	37104	7421
TOTAL	31	459381	14819

ARKANSAS RAZORBACKS

2023-24 COMBINED REPORT

RECORD:	OVERALL	HOME	AWAY	NEUTRAL
ALL GAMES	115-16	11-6	2-7	2-3
CONFERENCE	6-12	4-5	2-7	0-0
NON-CONFERENCE	9-4	7-1	0-0	2-3

						• T	OTAI		•	3-P	ΓS •				• R	EB0	UND	S •								
##	Player	GP	GS	Min	Avg	FG	FGA	Pct	3FG	FGA	Pct	FT	FTA	Pct	Off	Def	Tot	Avg	PF	FO.	Α	TO	Blk	Stl	Pts	Avg
12	Tramon Mark	29	26	935	32.2	161	334	.482	34	92	.370	127	159	.799	14	111	125	4.3	84	3	52	52	24	35	483	16.7
0	Khalif Battle	30	11	712	23.7	107	269	.398	46	127	.362	168	194	.866	7	85	92	3.1	70	3	37	41	7	23	428	14.3
2	Trevon Brazile	24	21	602	25.1	72	147	.490	19	58	.328	39	57	.684	41	98	139	5.8	54	3	11	38	28	15	202	8.4
15	Makhi Mitchell	31	5	563	18.2	92	145	.634	0	1	.000	68	86	.791	40	100	140	4.5	76	3	33	40	42	12	252	8.1
_1	Keyon Menifield Jr.	14	4	271	19.4	36	96	.375	13	41	.317	26	35	.743	4	25	29	2.1	17	0	22	21	4	5	111	7.9
11	Jalen Graham	20	5	296	14.8	66	116	.569	0	1	.000	16	37	.432	25	35	60	3.0	40	1	13	16	21	11	148	7.4
3	El Ellis	29	20	615	21.2	69	171	.404	19	58	.328	39	51	.765	7	54	61	2.1	30	1	54	44	4	16	196	6.8
4	Davonte Davis	28	23	773	27.6	54	156	.346	14	62	.226	35	46	.761	20	80	100	3.6	69	0	58	30	1	20	157	5.6
24	Jeremiah Davenport	29	8	480	16.6	50	138	.362	29	98	.296	25	32	.781	16	38	54	1.9	49	0	27	18	9	8	154	5.3
8	Chandler Lawson	31	25	465	15.0	50	94	.532	6	14	.429	13	25	.520	22	79	101	3.3	60	2	21	13	29	12	119	3.8
6	Layden Blocker	27	5	361	13.4	31	77	.403	2	17	.118	36	58	.621	21	21	42	1.6	46	1	27	20	7	21	100	3.7
5	Joseph Pinion	19	1	102	5.4	12	30	.400	5	18	.278	16	18	.889	1	10	11	0.6	12	0	3	6	6	4	45	2.4
10	Baye Fall	9	0	45	5.0	1	2	.500	0	0	.000	5	15	.333	5	7	12	1.3	10	1	0	6	6	3	7	0.8
7	Denijay Harris	11	1	48	4.4	2	4	.500	0	0	.000	3	8	.375	4	5	9	0.8	4	0	3	3	1	0	7	0.6
45	Lawson Blake	4	0	2	0.5	0	0	.000	0	0	.000	1	2	.500	0	1	1	0.3	0	0	0	0	0	0	1	0.3
21	Cade Arbogast	6	0	5	0.8	0	2	.000	0	0	.000	0	0	.000	0	0	0	0.0	1	0	0	0	0	0	0	0.0
	TEAM														41	61	102	3.3	0	_		23			0	
	Total	31				803	1781	.451	187	587	.319	617	823	.750	268	810	1078	34.8	622	18	•••	371	189	185	2410	77.7
	Opponents	31				844	1915	.441	227	666	.341	553	754	.733	345	786	1131	36.5	651	-	398	344	94	197	2468	79.6

Team Statistics		ARK		OP	<u>P</u>
SCORING		2410		246	8
Points per game		77.7		79.	6
Scoring margin		-1.9		-	
FIELD GOALS-ATT		803-178	1	844-1	915
Field goal pct		.451		.44	1
3 POINT FG-ATT		187-587	7	227-6	666
3-point FG pct		.319		.34	1
3-pt FG made per game		6.0		7.3	
FREE THROWS-ATT		617-823	3	553-7	754
Free throw pct		.750		.73	3
F-Throws made per game		19.9		17.	8
REBOUNDS		1078		113	1
Rebounds per game		34.8		36.	5
Rebounding margin		-1.7		-	
ASSISTS		361		398	3
Assists per game		11.6		12.	8
TURNOVERS		371		344	4
Turnovers per game		12.0		11.	1
Turnover margin		-0.9		-	
Assist/turnover ratio		1.0		1.2	<u>)</u>
STEALS		185		197	7
Steals per game		6.0		6.4	ļ
BLOCKS		189		94	1
Blocks per game		6.1		3.0)
ATTENDANCE		327544		1318	37
Home games-Avg/Game		17-1926	7	9-105	526
Neutral site-Avg/Game		-		5-74	21
SCORE BY PERIODS:	1st	2nd	ОТ	OT2	Total

Arkansas Opponents

		Ark.				
	Date	Rank	Opponent	Result	Score	Attend
	11/06/23	14/14	ALCORN	W	93-59	19200
	11/10/23	14/14	GARDNER-WEBB	W	86-68	19200
	11/13/23	14/14	OLD DOMINION	W	86-77	19200
	11/17/23	14/14	UNC GREENSBORO	L	72-78	19200
+	11/22/23	20/RV	vs Stanford	20T W	77-74	820
+	11/23/23	20/RV	vs Memphis	L	79-84	982
+	11/24/23	20/RV	vs #14/14 North Carolina	L	72-87	1456
%	11/29/23	RV/RV	#7/7 DUKE	W	80-75	√ 20344
	12/04/23	RV/	FURMAN	W	97-83	19200
@	12/09/23	RV/	vs #19/22 Oklahoma	L	70-79	17485
&	12/16/23	/	vs Lipscomb	W	69-66	16361
	12/21/23	/	ABILENE CHRISTIAN	W	83-73	19200
	12/30/23	/	UNCW	W	106-90	19200
*	01/06/24	/	#25/24 AUBURN	L	51-83	19200
*	01/10/24	/	at Georgia	L	66-76	7820
*	01/13/24	/	at Florida	L	68-90	10445
*	01/16/24	/	TEXAS A&M	W	78-77	19200
*	01/20/24	/	RV/ SOUTH CAROLINA	L	64-77	19200
*	01/24/24	/	at #RV/RV Ole Miss	L	51-77	8207
*	01/27/24	/	#6/6 KENTUCKY	L	57-63	19200
*	01/31/24	/	at Missouri	W	91-84	11020
*	02/03/24	/	at LSU	L	74-95	7880
*	02/10/24	/	GEORGIA	W	78-75	19200
*	02/14/24	/	#8/9 TENNESSEE	L	63-92	19200
*	02/17/24	/	at Mississippi St.	L	67-71	9219
*	02/20/24	/	at Texas A&M	W	78-71	8789
*	02/24/24	/	MISSOURI	W	88-73	19200
*	02/27/24	/	VANDERBILT	L	82-85	19200
*	03/02/24	/	at #16/15 Kentucky	L	102-111	20322
*	03/06/24	/	LSU	W	94-83	19200
*	03/09/24	/	at #16/17 at Alabama	L OT	88-92	11031

* = SEC game || + Bad Boy Mowers Battle 4 Atlantis (Paradise Island, Bahamas (Imperial Arena) || % - Big 12/SEC Challenge @ - played in Tulsa, Okla. (BOK Center) || & - played in North Little Rock (Simmons Bank Arena)

^ - SEC Tournament (Nashville, Tenn. - Bridgestone Arena)

ARKANSAS RAZORBACKS 2023-24 SEASON STATISTICS • ALL GAMES

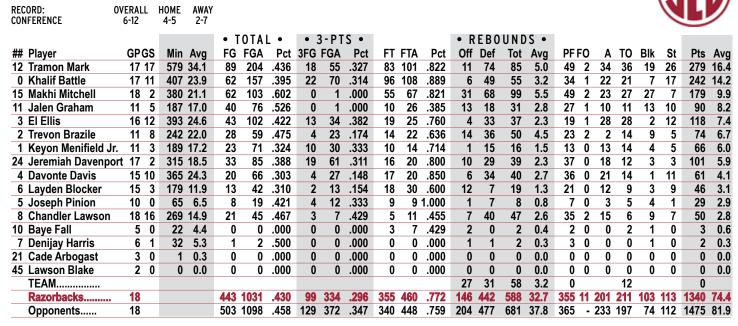


RECORD:	OVERALL	HOME	AWAY	NEUTRAL
ALL GAMES	15-16	11-6	2-7	2-3
CONFERENCE	6-12	4-5	2-7	0-0
NON-CONFERENCE	9-4	7-1	0-0	2-3

HON COM ENEMCE	, ,		0 0	۲.	,																			
				• T	0 T A	L •	• ;	3 - P T	S •				• R	EBO	UND	S •								
## Player	GPGS	Min	Avg	FG	FGA	Pct	3FG	FGA	Pct	FT	FTA	Pct	Off	Def	Tot	Avg	PFI	FO	Α	TO	Blk	St	Pts	Avg
12 Tramon Mark	29 26	935	32.2	161	334	.482	34	92	.370	127	159	.799	14	111	125	4.3	84	3	52	52	24	35	483	16.7
0 Khalif Battle	30 11	712	23.7	107	269	.398	46	127	.362	168	194	.866	7	85	92	3.1	70	3	37	41	7	23	428	14.3
2 Trevon Brazile	24 21	602	25.1	72	147	.490	19	58	.328	39	57	.684	41	98	139	5.8	54	3	11	38	28	15	202	8.4
15 Makhi Mitchell	31 5	563	18.2	92	145	.634	0	1	.000	68	86	.791	40	100	140	4.5	76	3	33	40	42	12	252	8.1
1 Keyon Menifield Jr.	14 4	271	19.4	36	96	.375	13	41	.317	26	35	.743	4	25	29	2.1	17	0	22	21	4	5	111	7.9
11 Jalen Graham	20 5	296	14.8	66	116	.569	0	1	.000	16	37	.432	25	35	60	3.0	40	1	13	16	21	11	148	7.4
3 El Ellis	29 20	615	21.2	69	171	.404	19	58	.328	39	51	.765	7	54	61	2.1	30	1	54	44	4	16	196	6.8
4 Davonte Davis	28 23	773	27.6	54	156	.346	14	62	.226	35	46	.761	20	80	100	3.6	69	0	58	30	1	20	157	5.6
24 Jeremiah Davenport	29 8	480	16.6	50	138	.362	29	98	.296	25	32	.781	16	38	54	1.9	49	0	27	18	9	8	154	5.3
8 Chandler Lawson	31 25	465	15.0	50	94	.532	6	14	.429	13	25	.520	22	79	101	3.3	60	2	21	13	29	12	119	3.8
6 Layden Blocker	27 5	361	13.4	31	77	.403	2	17	.118	36	58	.621	21	21	42	1.6	46	1	27	20	7	21	100	3.7
5 Joseph Pinion	19 1	102	5.4	12	30	.400	5	18	.278	16	18	.889	1	10	11	0.6	12	0	3	6	6	4	45	2.4
10 Baye Fall	9 0	45	5.0	1	2	.500	0	0	.000	5	15	.333	5	7	12	1.3	10	1	0	6	6	3	7	0.8
7 Denijay Harris	11 1	48	4.4	2	4	.500	0	0	.000	3	8	.375	4	5	9	0.8	4	0	3	3	1	0	7	0.6
45 Lawson Blake	4 0	2	0.5	0	0	.000	0	0	.000	1	2	.500	0	1	1	0.3	0	0	0	0	0	0	1	0.3
21 Cade Arbogast	6 0	5	0.8	0	2	.000	0	0	.000	0	0	.000	0	0	0	0.0	1	0	0	0	0	0	0	0.0
TEAM													41	61	102	3.3	0			23			0	
Arkansas	31			803	<u> 1781</u>	.451	187	587	.319	617	823	.750	268	810	1078	34.8	622	18	361	371	189	185	2410	77.7
Opponents	31			844	1915	.441	227	666	.341	553	754	.733	345	786	1131	36.5	651	-	398	344	94	197	2468	79.6
SCORE BY PERIODS:	1st	2nd	OT	OT 2	2 .	Total																		
	1093	1285	21	11		2410																		
Opponents 1	1094	1341	25	8	i	2468																		

ARKANSAS RAZORBACKS

2023-24 STATISTICS • SEC GAMES ONLY



 SCORE BY PERIODS:
 1st
 2nd
 0T
 Total Arkansas

 Opponents
 626
 700
 14
 1340

 14
 1340
 1475
 1475

DEADBALL REBOUNDS: OFF DEF TOTAL Arkansas 62 5 67 Opponents 52 7 59

DEADBALL REBOUNDS:

Arkansas

Opponents

0FF

116

104

DEF

13

13

TOTAL

129

117

2023-24 RAZORBACK GAME-BY-GAME STATISTICS

					TAL•			TRS •						REBO	OUNDS								
<u>Opponent</u>	Date	Score	W/L	FG	FGA		3FG	_	Pct		FTA	Pct	Off	Def	Tot	Avg		Α	TO	Blk	Stl	Pts	Avg
ALCORN	11/06/23	93-59	W	28	54	.519	12	30	.400	25	37	.676	14	30	44	44.0	22	20	15	4	10	93	93.0
GARDNER-WEBB	11/10/23	86-68	W	30	60	.500	7	18	.389	19	31	.613	7	39	46	45.0	20	11	10	15	4	86	89.5
OLD DOMINION	11/13/23	86-77	W	30	59	.508	8	19	.421	18	29	.621	8	27	35	41.7	12	15	4	6	3	86	88.3
UNC GREENSBORO	11/17/23	72-78	L	24	55	.436	4	23	.174	20	25	.800	6	24	30	38.8	22	7	13	6	4	72	84.2
vs Stanford	11/22/23	77-74	Wot	23	76	.303	5	19	.263	26	33	.788	21	31	52	41.4	23	6	13	5	9	77	82.8
vs Memphis	11/23/23	79-84	L	26	55	.473	7	18	.389	20	27	.741	13	20	33	40.0	25	7	18	2	4	79	82.2
vs North Carolina	11/24/23	72-87	L	26	55	.473	5	17	.294	15	20	.750	6	21	27	38.1	27	6	12	6	4	72	80.7
DUKE	11/29/23	80-75	W	26	53	.491	9	22	.409	19	30	.633	5	35	40	38.4	21	17	12	10	6	80	80.6
FURMAN	12/04/23	97-83	W	37	61	.607	8	19	.421	15	21	.714	6	32	38	38.3	19	21	11	10	7	97	82.4
vs Oklahoma	12/09/23	70-79	L	20	50	.400	4	18	.222	26	31	.839	6	19	25	37.0	18	8	13	6	10	70	81.2
vs Lipscomb	12/16/23	69-66	W	30	57	.526	5	15	.333	4	8	.500	8	27	35	36.8	14	17	14	5	4	69	80.1
ABILENE CHRISTIAN	12/21/23	83-73	W	27	52	.519	7	15	.467	22	28	.786	7	38	45	37.5	17	9	17	6	2	83	80.3
UNCW	12/30/23	106-90	W	33	63	.524	7	20	.350	33	43	.767	15	25	40	37.7	27	16	8	5	5	106	82.3
AUBURN	01/06/24	51-83	L	18	58	.310	7	24	.292	8	15	.533	7	25	32	37.3	11	8	13	4	4	51	80.1
at Georgia	01/10/24	66-76	L	24	60	.400	3	21	.143	15	22	.682	10	29	39	37.4	22	11	15	7	6	66	79.1
at Florida	01/13/24	68-90	L	23	61	.377	5	15	.333	17	25	.680	9	22	31	37.0	16	8	9	8	8	68	78.4
TEXAS A&M	01/16/24	78-77	W	20	51	.392	7	19	.368	31	40	.775	3	32	35	36.9	24	10	8	9	1	78	78.4
SOUTH CAROLINA	01/20/24	64-77	L	23	62	.371	5	18	.278	13	16	.813	8	19	27	36.3	17	9	5	3	4	64	77.6
at Ole Miss	01/24/24	51-77	L	17	51	.333	5	22	.227	12	18	.667	9	19	28	35.9	13	13	14	8	3	51	76.2
KENTUCKY	01/27/24	57-63	L	20	60	.333	4	19	.211	13	18	.722	11	33	44	36.3	15	9	13	9	5	57	75.2
at Missouri	01/31/24	91-84	W	33	61	.541	4	6	.667	21	26	.808	12	23	35	36.2	21	14	15	6	10	91	76.0
at LSU	02/03/24	74-95	L	24	55	.436	3	13	.231	23	33	.697	9	21	30	36.0	20	10	12	3	8	74	75.9
GEORGIA	02/10/24	78-75	W	28	49	.571	5	14	.357	17	26	.654	5	23	28	35.6	15	10	12	6	9	78	76.0
TENNESSEE	02/14/24	63-92	L	22	58	.379	8	23	.348	11	15	.733	9	16	25	35.2	20	9	15	3	12	63	75.5
at Mississippi St.	02/17/24	67-71	L	25	55	.455	3	17	.176	14	19	.737	8	19	27	34.8	25	10	8	6	4	67	75.1
at Texas A&M	02/20/24	78-71	W	23	59	.390	4	15	.267	28	34	.824	11	29	40	35.0	27	12	11	8	7	78	75.2
MISSOURI	02/24/24	88-73	W	25	52	.481	10	25	.400	28	34	.824	7	26	33	35.0	22	16	5	2	4	88	75.7
VANDERBILT	02/27/24	82-85	L	23	57	.404	10	30	.333	26	31	.839	11	23	34	34.9	23	12	13	1	4	82	75.9
at Kentucky	03/02/24	102-111	L	34	64	.531	7	17	.412	27	28	.964	4	23	27	34.7	25	13	12	1	10	102	76.8
LSU	03/06/24	94-83	W	31	51	.608	5	16	.313	27	33	.818	4	30	34	34.6	19	18	15	10	8	94	77.4
at Alabama	03/09/24	88-92	Lot	30	67	.448	4	20	.200	24	27	.889	9	30	39	34.8	20	9	16	9	6_	88	77.7
Arkansas		2410		803	1781	.451	187	587	.319	617	823	.750	268	810	1078	34.8	622	361	371	189	185	2410	77.7
Opponents		2468		844	1915	.441	227	666	.341	553	754	.733	345	786	1131	36.5	651	398	344	94	197	2468	79.6

Games played: 31 Points/game: 77.7 FG Pct: 45.1 3FG Pct: 31.9 FT Pct: 75.0

Rebounds/game: 34.8 Assists/game: 11.6 Turnovers/game: 12.0 Assist/turnover ratio: 1.0 Steals/game: 6.0 Blocks/game: 6.1

2023-24 OPPONENT GAME-BY-GAME STATISTICS

					TAL•		• 3-P	TRS •	ı	ı				REBO	UNDS	•	I	I			ı		
<u>Opponent</u>	Date	Score		FG	FGA	Pct	3FG	FGA	Pct	FT	FTA	Pct	Off	Def	Tot	Avg	PF	Α	TO	Blk	Stl	Pts	Avg
ALCORN	11/06/23	93-59	W	20	51	.392	3	9	.333	16	26	.615	7	19	26	26.Ŏ	27	7	16	3	7	59	59.Ŏ
GARDNER-WEBB	11/10/23	86-68	W	25	72	.347	6	23	.261	12	21	.571	11	29	40	33.0	19	14	10	0	9	68	63.5
OLD DOMINION	11/13/23	86-77	W	31	71	.437	11	24	.458	4	5	.800	12	27	39	35.0	22	14	10	1	3	77	68.0
UNC GREENSBORO	11/17/23	72-78	L	26	54	.481	9	24	.375	17	23	.739	5	27	32	34.2	22	15	10	1	8	78	70.5
vs Stanford	11/22/23	77-74	Wot	26	65	.400	9	30	.300	13	24	.542	12	34	46	36.6	23	16	19	0	4	74	71.2
vs Memphis	11/23/23	79-84	L	26	53	.491	8	24	.333	24	30	.800	9	15	24	34.5	20	14	13	7	10	84	73.3
vs North Carolina	11/24/23	72-87	L	28	57	.491	6	14	.429	25	35	.714	13	25	38	35.0	24	11	10	0	3	87	75.3
DUKE	11/29/23	80-75	W	24	67	.358	6	22	.273	21	31	.677	11	23	34	34.9	24	10	8	3	7	75	75.2
FURMAN	12/04/23	97-83	W	28	73	.384	12	32	.375	15	20	.750	15	20	35	34.9	20	15	11	1	7	83	76.1
vs Oklahoma	12/09/23	70-79	L	25	49	.510	7	18	.389	22	28	.786	8	25	33	34.7	22	11	15	0	6	79	76.4
vs Lipscomb	12/16/23	69-66	W	26	67	.388	7	30	.233	7	9	.778	12	22	34	34.6	13	10	9	1	8	66	75.5
ABILENE CHRISTIAN	12/21/23	83-73	W	28	72	.389	4	16	.250	13	20	.650	11	23	34	34.6	21	15	8	1	10	73	75.2
UNCW	12/30/23	106-90	W	28	66	.424	10	28	.357	24	34	.706	15	20	35	34.6	29	13	8	2	3	90	76.4
AUBURN	01/06/24	51-83	L	34	70	.486	7	18	.389	8	11	.727	11	35	46	35.4	14	16	7	5	5	83	76.9
at Georgia	01/10/24	66-76	L	25	60	.417	9	27	.333	17	22	.773	9	31	40	35.7	21	13	13	5	7	76	76.8
at Florida	01/13/24	68-90	L	33	67	.493	9	25	.360	15	20	.750	15	33	48	36.5	15	12	12	7	8	90	77.6
TEXAS A&M	01/16/24	78-77	W	24	74	.324	6	29	.207	23	33	.697	19	28	47	37.1	26	5	2	3	5	77	77.6
SOUTH CAROLINA	01/20/24	64-77	L	28	54	.519	9	18	.500	12	17	.706	8	31	39	37.2	16	20	10	1	1	77	77.6
at Ole Miss	01/24/24	51-77	L	31	66	.470	7	19	.368	8	10	.800	16	27	43	37.5	17	17	9	6	8	77	77.5
KENTUCKY	01/27/24	57-63	L	23	63	.365	9	20	.450	8	12	.667	8	31	39	37.6	19	13	9	6	8	63	76.8
at Missouri	01/31/24	91-84	W	27	59	.458	10	20	.500	20	22	.909	11	15	26	37.0	23	13	18	4	9	84	77.1
at LSU	02/03/24	74-95	L	29	53	.547	12	23	.522	25	28	.893	5	26	31	36.8	25	17	11	6	5	95	78.0
GEORGIA	02/10/24	78-75	W	26	54	.481	4	18	.222	19	23	.826	8	19	27	36.3	17	10	14	2	5	75	77.8
TENNESSEE	02/14/24	63-92	L	33	58	.569	5	17	.294	21	24	.875	8	28	36	36.3	17	14	12	4	9	92	78.4
at Mississippi St.	02/17/24	67-71	L	24	50	.480	4	15	.267	19	32	.594	17	25	42	36.6	20	10	14	3	3	71	78.1
at Texas A&M	02/20/24	78-71	W	20	60	.333	6	20	.300	25	39	.641	20	27	47	37.0	26	13	12	4	5	71	77.8
MISSOURI	02/24/24	88-73	W	20	51	.392	5	19	.263	28	30	.933	6	21	27	36.6	28	6	8	4	3	73	77.7
VANDERBILT	02/27/24	82-85	Ĺ	29	57	.509	4	16	.250	23	32	.719	9	26	35	36.5	23	7	10	3	6	85	77.9
at Kentucky	03/02/24	102-111	L	34	60	.567	9	20	.450	34	42	.810	8	26	34	36.4	18	19	15	3	7	111	79.1
LSU	03/06/24	94-83	W	30	67	.448	5	18	.278	18	26	.692	12	18	30	36.2	21	9	10	Ō	9	83	79.2
at Alabama	03/09/24	88-92	Lot	33	75	.440	9	30	.300	17	25	.680	14	30	44	36.5	19	19	11	8	9	92	79.6
Opponents		2468		844	1915	.441	227	666	.341	553	754	.733	345	786	1131	36.5	651	398	344	94	197	2468	79.6
Arkansas		2410		803	1781	.451	187	587	.319	617	823	.750	268	810	1078	34.8	622	361	371	189	185	2410	77.7
							• .	•••		• • • •						JJ			•			•	

Games played: 31 Points/game: 79.6 FG Pct: 44.1 3FG Pct: 34.1 FT Pct: 73.3

Rebounds/game: 36.5

Assists/game: 12.8 Turnovers/game: 11.1 Assist/turnover ratio: 1.2 Steals/game: 6.4 Blocks/game: 3.0

2023-24 ARKANSAS RAZORBACKS GAME HIGHS AND LEADERS

Opponent	DATE		RESULT	POINTS	REBOUNDS	ASSISTS	STEALS	BLOCKED SHOTS
ALCORN	11/06/23	93-59	W	21-Khalif Battle	8-Jalen Graham	5-Davonte Davis	2-Baye Fall Joseph Pinion	2-Baye Fall
GARDNER-WEBB	11/10/23	86-68	w	21-Khalif Battle	7-Trevon Brazile	3-El Ellis	1-El Ellis Davonte Davis Baye Fall Chandler Lawson	5-Trevon Brazile
OLD DOMINION	11/13/23	86-77	W	17-El Ellis	10-Makhi Mitchell	8-EI EIlis	1-El Ellis Davonte Davis Trevon Brazile	4-Trevon Brazile
UNC GREENSBORO	11/17/23	72-78	L	21-Tramon Mark	9-Trevon Brazile	3-Davonte Davis	3-Tramon Mark	2-Trevon Brazile Jeremiah Davenport
vs Stanford	11/22/23	77-74	WOT	25-Tramon Mark	17-Trevon Brazile	3-Davonte Davis	3-Layden Blocker	5-Chandler Lawson
vs Memphis	11/23/23	79-84	L	21-Khalif Battle	10-Trevon Brazile	3-El Ellis	2-Trevon Brazile	2-Makhi Mitchell
vs North Carolina	11/24/23	72-87	L	34-Tramon Mark	5-Tramon Mark	2-Chandler Lawson	3-Layden Blocker	2-Trevon Brazile
DUKE	11/29/23	80-75	W	21-Khalif Battle	11-Trevon Brazile	6-El Ellis	2-Layden Blocker	6-Chandler Lawson
FURMAN	12/04/23	97-83	W	25-Khalif Battle	10-Davonte Davis	8-Davonte Davis	2-Tramon Mark	3-Layden Blocker Chandler Lawson
vs Oklahoma	12/09/23	70-79	L	13-Khalif Battle	6-Makhi Mitchell	2-Makhi Mitchell Jalen Graham Tramon Mark	2-Makhi Mitchell Trevon Brazile	3-Makhi Mitchell
vs Lipscomb	12/16/23	69-66	W	17-Tramon Mark	6-Trevon Brazile	4-Layden Blocker	2-Jeremiah Davenport Layden Blocker	2-Jalen Graham
ABILENE CHRISTIAN	12/21/23	83-73	W	25-Tramon Mark	11-Tramon Mark	2-Tramon Mark Davonte Davis Keyon Menifield Jr.	1-Trevon Brazile Khalif Battle	2-Jalen Graham Chandler Lawson
UNCW	12/30/23	106-90	W	32-Keyon Menifield Jr.	8-Trevon Brazile	6-Davonte Davis	3-Davonte Davis	2-Makhi Mitchell
AUBURN	01/06/24	51-83	L	14-Keyon Menifield Jr.	7-Trevon Brazile	4-Keyon Menifield Jr.	2-Jalen Graham	3-Trevon Brazile
at Georgia	01/10/24	66-76	L	24-Tramon Mark	7-Tramon Mark	3-Khalif Battle Makhi Mitchell Tramon Mark	3-Tramon Mark	3-Makhi Mitchell Tramon Mark
at Florida	01/13/24	68-90	L	14-Layden Blocker	7-Trevon Brazile	3-Jeremiah Davenport	2-Trevon Brazile Tramon Mark Layden Blocker	3-Makhi Mitchell
TEXAS A&M	01/16/24	78-77	W	35-Tramon Mark	6-El Ellis Davonte Davis	4-Chandler Lawson	1-Keyon Menifield Jr.	3-Tramon Mark
SOUTH CAROLINA	01/20/24	64-77	L	18-Tramon Mark	7-Chandler Lawson	2-El Ellis	1-Tramon Mark Layden Blocker Trevon Brazile Davonte Davis	1-Trevon Brazile Chandler Lawson Jalen Graham
at Ole Miss	01/24/24	51-77	L	11-Khalif Battle	4-Khalif Battle Trevon Brazile	3-Layden Blocker	1-Chandler Lawson Keyon Menifield Jr. Trevon Brazile	3-Joseph Pinion
KENTUCKY	01/27/24	57-63	L	12-Makhi Mitchell	13-Makhi Mitchell	3-Tramon Mark	2-Tramon Mark	4-Makhi Mitchell
at Missouri	01/31/24	91-84	W	22-Tramon Mark	14-Makhi Mitchell	4-Jalen Graham	4-Jalen Graham	3-Jalen Graham
at LSU	02/03/24	74-95	L	20-Tramon Mark	6-Tramon Mark	4-Makhi Mitchell	2-Layden Blocker Jalen Graham Tramon Mark	2-Jalen Graham
GEORGIA	02/10/24	78-75	W	15-El Ellis Keyon Menifield Jr.	5-Makhi Mitchell El Ellis Tramon Mark	3-El Ellis Davonte Davis	3-Tramon Mark El Ellis	3-Makhi Mitchell
TENNESSEE	02/14/24	63-92	L	12-Tramon Mark	7-Jalen Graham	4-Davonte Davis	3-Tramon Mark	1-Keyon Menifield Jr. Jalen Graham Tramon Mark
at Mississippi St.	02/17/24	67-71	L	21-Makhi Mitchell	9-Makhi Mitchell	4-El Ellis	2-Makhi Mitchell	2-Makhi Mitchell Tramon Mark
at Texas A&M	02/20/24	78-71	W	26-Tramon Mark	13-Makhi Mitchell	5-Tramon Mark	2-Layden Blocker Jeremiah Davenport Khalif Battle	4-Makhi Mitchell
MISSOURI	02/24/24	88-73	W	42-Khalif Battle	9-Davonte Davis	6-Davonte Davis	1-El Ellis Davonte Davis Makhi Mitchell Khalif Battle	1-Tramon Mark Davonte Davis
VANDERBILT	02/27/24	82-85	L	36-Khalif Battle	6-Khalif Battle Trevon Brazile Tramon Mark	3-El Ellis Khalif Battle	3-Khalif Battle	1-Trevon Brazile
at Kentucky	03/02/24		L	34-Khalif Battle	8-Khalif Battle	3-Tramon Mark	4-Tramon Mark	1-Trevon Brazile
LSU	03/06/24	94-83	W	29-Khalif Battle	8-Tramon Mark Makhi Mitchell	5-Tramon Mark	3-El Ellis	3-Khalif Battle Makhi Mitchell
at Alabama	03/09/24	88-92	LOT	22-Khalif Battle	7-Khalif Battle	3-El Ellis	1-Tramon Mark Davonte Davis Khalif Battle Chandler Lawson Trevon Brazile El Ellis	4-Makhi Mitchell

LED TEAM IN (including		LED TEAM (includir		LED TEAM IN		LED TEAM IN (includin		LED TEAM (includir	
Mark	12	Brazile	11	Davis	9	Mark	10	Mitchell	11
Battle	12	Mitchell	8	Ellis	9	Brazile	8	Brazile	8
Menifield	3	Mark	5	Mark	7	Blocker	7	Lawson	5
Ellis	2	Battle	4	Menifield	2	Davis	6	Graham	5
Mitchell	2	Davis	3	Mitchell	2	Ellis	6	Mark	5
Blocker	1	Graham	2	Lawson	2	Battle	5	Battle	1
		Ellis	2	Blocker	2	Mitchell	3	Davenport	1
		Lawson	1	Graham	2	Lawson	3	Fall	1
				Battle	2	Fall	2	Blocker	1
				Davenport	1	Menifield	2	Pinion	1
						Graham	2	Menifield	1
						Davenport	2	Davis	1
						Pinion	1		

ARKANSAS RAZORBACKS

2023-24 GAME-BY-GAME POINTS-ASSISTS-REBOUNDS

				0	1	2	3	4	5	6	7	8	10	11	12	15	21	24	45
Opponent	Date	Score	WL	Battle	Menifield	Brazile	Ellis	Davis	Pinion	Blocker	Harris	Lawson	Fall	Graham	Mark	Mitchell	Arbogast	Davenport	Blake
ALCORN	11/06/23	93-59	W	21-3-2	-	13-6-0	8-0-4	5-5-5	7-1-0	0-0-1	5-7-2	2-2-0	4-4-0	8-8-0	16-1-3	0-0-0	0-0-0	3-3-3	1-1-0
GW	11/10/23	86-68	W	21-4-1	-	10-7-0	13-6-3	4-5-2	5-0-0	DNP	0-0-1	5-3-0	0-4-0	4-3-0	14-3-2	5-5-2	0-0-0	5-3-0	0-0-0
ODU	11/13/23	86-77	W	13-2-1	-	11-4-2	17-3-8	16-5-2	DNP	0-0-0	DNP	2-2-0	DNP	2-0-0	7-6-1	15-10-1	DNP	3-1-0	DNP
UNCG	11/17/23	72-78	L	11-6-2	-	9-9-0	19-4-0	10-6-3	0-0-0	0-0-0	DNP	0-1-0	DNP	DNP-Inj	21-2-1	2-0-1	DNP	0-0-0	DNP
vs STAN	11/22/23	77-74	WOT	9-1-0	-	14-17-2	0-0-0	10-6-3	0-1-0	4-2-0	DNP	9-13-0	DNP	DNP-Inj	25-1-1	6-3-0	DNP	0-0-0	DNP
vs MEM	11/23/23	79-84	L	21-2-0	-	13-10-1	0-1-3	15-3-1	0-0-0	9-3-1	DNP	5-3-0	DNP	DNP-Inj	12-1-0	4-2-1	DNP	DNP-Inj	DNP
vs UNC	11/24/23	72-87	L	9-4-1	-	0-2-1	0-2-0	0-1-0	0-0-0	11-2-1	0-0-0	4-3-2	0-1-0	DNP-Inj	34-5-0	5-1-0	DNP	9-1-1	DNP
DUKE	11/29/23	80-75	W	21-5-5	-	19-11-0	9-3-6	3-3-2	DNP	9-3-1	DNP	7-8-1	0-1-0	0-0-0	DNP-Inj	6-3-1	DNP	6-0-1	DNP
FURMAN	12/04/23	97-83	W	25-1-1	-	13-4-0	3-3-2	7-10-8	DNP	9-5-5	DNP	19-3-1	DNP	2-3-0	7-3-2	8-2-1	DNP	4-0-1	DNP
vs OU	12/09/23	70-79	L	13-2-1	-	0-1-1	5-0-0	4-4-0	4-1-0	7-2-0	DNP	0-0-0	DNP	8-5-2	8-2-2	9-6-2	DNP	12-1-0	DNP
vs LIP	12/16/23	69-66	W	2-2-0	2-3-2	6-6-1	0-0-0	4-3-3	0-0-0	2-4-4	0-0-0	4-1-0	DNP	11-1-1	17-3-3	12-5-0	DNP	9-4-3	DNP
ACU	12/21/23	83-73	W	18-4-0	11-6-2	8-4-0	0-0-0	4-3-2	DNP	0-0-1	DNP	9-10-1	DNP	7-3-0	25-11-2	1-3-1	DNP	0-1-0	DNP
UNCW	12/30/23	106-90	W	2-1-1	32-4-5	12-8-1	4-2-0	14-6-6	0-0-0	3-2-1	0-0-0	3-5-1	DNP	16-6-0	18-2-1	0-1-0	0-0-0	2-1-0	DNP
AUB	01/06/24	51-83	L	4-2-0	14-3-4	11-7-0	0-1-0	2-1-1	0-2-0	0-0-0	0-0-0	3-0-0	1-0-0	4-6-0	10-5-2	2-3-1	DNP	DNP	DNP
at UGA	01/10/24	66-76	L	3-1-3	0-0-1	9-6-0	0-0-0	7-6-0	DNP	0-0-0	DNP	0-0-0	DNP	9-1-0	24-7-3	7-6-3	DNP	7-4-1	DNP
at UF	01/13/24	68-90	L	0-1-0	0-0-0	7-7-1	0-0-0	0-0-0	12-2-1	14-4-1	0-0-0	0-0-0	0-0-0	10-5-0	12-4-2	0-4-0	0-0-0	13-0-3	DNP
TA&M	01/16/24	78-77	W	DNP	3-1-2	8-5-0	15-6-2	7-6-1	DNP	0-0-0	DNP	2-5-4	DNP	0-0-0	35-5-0	0-0-1	DNP-Inj	8-1-0	DNP
USC	01/20/24	64-77	L	3-0-0	2-0-0	3-6-0	9-2-2	8-3-1	2-1-0	0-1-1	0-0-0	4-7-1	DNP	3-0-1	18-2-1	4-1-1	DNP-Inj	8-1-1	DNP
at OM	01/24/24	51-77	L	11-4-2	7-1-1	3-4-0	2-3-1	0-0-0	10-1-2	0-2-3	2-1-0	2-0-0	1-1-0	6-2-2	DNP-III	4-1-0	DNP-Inj	3-3-2	DNP
UK	01/27/24	57-63	L	11-5-2	DNP	DNP-Inj	7-3-1	-	0-0-0	2-0-0	DNP	5-7-2	DNP	8-2-0	11-8-3	12-13-1	DNP	1-0-0	DNP
at MIZ	01/31/24	91-84	W	6-3-2	16-2-3	DNP-Inj	DNP	-	DNP	9-3-2	0-0-0	6-3-0	DNP	13-1-4	22-4-1	19-14-2	0-0-0	0-3-0	0-0-0
at LSU	02/03/24	74-95	L	0-1-0	4-1-1	DNP-Inj	DNP	-	2-2-0	9-3-3	0-1-0	6-2-0	DNP	18-4-1	20-6-0	10-3-4	0-0-0	5-3-1	0-0-0
UGA	02/10/24	78-75	W	0-0-0	15-4-1	DNP-Inj	15-5-3	4-4-3	DNP	2-1-0	DNP	4-0-0	DNP	11-3-0	13-5-2	14-5-1	DNP	0-0-0	DNP
UT	02/14/24	63-92	L	8-1-1	5-4-0	DNP-Inj	6-2-1	8-3-4	3-0-0	1-0-0	DNP	2-2-0	1-1-0	8-7-2	12-2-1	1-1-0	DNP	8-0-0	DNP
at MSU	02/17/24	67-71	L	18-2-2	0-0-0	DNP-Inj	8-1-4	8-0-0	0-0-0	0-0-0	DNP	2-6-2	0-0-0	DNP-Inj	6-3-0	21-9-1	DNP	4-5-1	DNP
at TA&M	02/20/24	78-71	W	15-4-2	DNP-Inj	DNP-Inj	1-1-1	0-0-0	DNP	5-3-2	DNP	0-5-2	DNP	DNP-Inj	26-6-5	22-13-0	DNP	9-3-0	DNP
MIZ	02/24/24	88-73	W	42-6-1	DNP-Inj	0-0-0	5-0-1	8-9-6	DNP	4-1-0	DNP	1-1-1	DNP	DNP-Inj	10-7-3	13-6-3	DNP	5-3-1	DNP
VANDY	02/27/24	82-85	L	36-6-3	DNP	7-6-0	19-3-3	0-2-1	0-0-0	0-1-0	DNP	2-0-0	DNP	DNP	15-6-2	0-5-1	DNP	3-1-2	DNP
at UK	03/02/24	102-111	L	34-8-1	DNP	8-2-0	4-0-2	4-2-2	DNP	DNP	DNP	2-2-2	DNP	DNP	23-4-3	13-2-2	DNP	14-5-1	DNP
LSU	03/06/24	94-83	W	29-4-2	DNP	6-1-1	16-6-4	3-1-0	0-0-0	DNP	DNP	7-1-1	DNP	DNP	9-8-5	19-8-1	DNP	5-5-4	DNP
at BAMA	03/09/24	88-92	LOT	22-7-1	DNP	12-6-0	11-4-3	2-3-2	DNP	DNP	DNP	2-6-0	DNP	DNP	13-3-1	18-5-1	DNP	8-2-1	DNP

ARKANSAS RAZORBACKS

2023-24 STARTING LINEUPS

Date	Opponent						1st SUB(S)	Outcome
Nov. 6	Alcorn	Ellis	Davis	Mark	Brazile	Lawson	Mitchell	W, 93-59
Nov 10	GWU	Ellis	Davis	Mark	Brazile	Lawson	Battle/Mitchell	W, 86-68
Nov 13	ODU	Ellis	Davis	Mark	Brazile	Lawson	Mitchell/Battle	W, 86-77
Nov 17	UNCG	Ellis	Davis	Mark	Brazile	Davenport	Battle	L, 72-78
Nov 22	Stanford	Davis	Mark	Davenport	Brazile	Mitchell	Lawson 2	20T W, 77-74
Nov 23	Memphis	Blocker	Davis	Mark	Brazile	Mitchell	Battle/Ellis	L, 79-84
Nov 24		Blocker	Davis	Mark	Brazile	Mitchell	Ellis/Battle	L, 72-87
Nov 29	DUKE	Ellis	Davis	Davenport	Brazile	Lawson	Battle	W, 80-75
Dec. 4	FUR	Ellis	Davis	Davenport	Brazile	Lawson	Battle	W, 97-83
Dec. 9	vs Okla	Ellis	Davis	Mark	Brazile	Lawson	Battle	L, 70-79
Dec. 16	vs Lip	Davis	Pinion	Davenport	Brazile	Lawson	Mitchell/Mark	W, 69-66
Dec. 21		Ellis	Davis	Davenport	Brazile	Lawson	Mark	W, 83-73
Dec. 30	UNCW	Menifield	Davis	Mark	Brazile	Lawson	Battle/Graham/	W, 106-90
							Pinion/Harris/Ell	
Jan 6	AUB	Menifield	Mark	Brazile	Graham	Lawson	Davis	L, 51-83
Jan 10	@ UGA	Menifield	Davis	Mark	Brazile	Mitchell	Graham	L, 66-76
Jan 13	@ FLA	Mark	Davis	Davenport	Brazile	Mitchell	Graham	L, 68-90
	TX A&M	Ellis	Davis	Mark	Brazile	Lawson	Menifield	W, 78-77
Jan. 20		Ellis	Davis	Mark	Brazile	Lawson	Davenport/Graha	
Jan. 24		Menifield	Davis	Battle	Harris	Lawson	Mitchell	L, 51-77
Jan. 27		Ellis	Battle	Mark	Graham	Lawson	Mitchell	L, 57-63
Jan. 31		Blocker	Battle	Mark	Graham	Lawson	Mitchell	W, 91-84
Feb. 3	@ LSU	Blocker	Battle	Mark	Graham	Lawson	Mitchell	L, 74-95
Feb. 10		Blocker	Ellis	Mark	Davenport	Lawson	Davis	W, 78-75
		Ellis	Davis	Mark	Graham	Lawson	Menifield	L, 63-92
Feb. 17	@ MSU	Ellis	Battle	Mark	Davis	Lawson	Menifield	L, 67-71
Feb. 20		Ellis	Battle	Mark	Davis	Lawson	Davenport	W, 78-71
Feb. 24		Ellis	Battle	Mark	Davis	Lawson	Mitchell	W, 88-73
Feb. 27		Ellis	Battle	Mark	Davis	Lawson	Mitchell/Davenpo	
Mar. 2	@ UK	Ellis	Battle	Mark	Brazile	Lawson	Mitchell	L, 102-111
Mar. 6	LSU	Ellis	Battle	Mark	Brazile	Lawson	Davis	W, 94-83
Mar. 9	@ Bama	Ellis	Battle	Mark	Brazile	Lawson	Davenport	OT L, 88-92

Ellis Davis Mark Davenport Brazile 0-1 Lawson 25 14	1-15 4-11 2-11 1-10
	2-11
Davis Mark Davennert Prazile Mitchell 1-0 Davis 22 10	
Davis Mark Davenport Brazile Mitchell 1-0 Davis 23 17	1_10
Blocker Davis Mark Brazile Mitchell 0-2 Brazile 21 11	1 10
	11-9
	4-7
	6-2
	1-4
	1-3
	2-3
	1-3
	1-0
	0-1
Blocker Ellis Mark Davenport Lawson 1-0	
Ellis Davis Mark Graham Lawson 0-1 RECORD BY 1ST SUE	В
Ellis Battle Mark Davis Lawson 2-2 (including ties)	
	7-4
	6-3
	1-3
	1-3
	2-1
Menifield 3	1-2
	1-2
	2-0
	1-0
	1-0
Harris 1	1-0

ARKANSAS RAZORBACKS

2023-24 SPECIALTY STATS (ARKANSAS/OPPONENT)

Onnonont	Pts Off TO	Pts In Paint	2nd Chance	Fast Break	Bench	Lead Chng	Ties	A = L I	.argest L	aad	Ark Run	Onn	Largest I	and	Opp Run	Ark Led	Opp Led	Tied	ARK	By Half 2 OT	OPP	ВуН	lalf OT
<u>Opponent</u> ALCORN	22 /11	32 / 30	8/8	18 / 13	49 / 17	0	1162	37	. <u>aryesi i</u> 0:50	<u>zeau</u> 2nd	9-0	Opp	<u></u>		6-0	39:41	Leu 	0:19	48 4	<u>2 01</u> 8 -	22	37	<u> </u>
GARDNER-WEBB	11 / 15	36 / 36	7/14	16/8	40 / 19	7	6	26	4:30	2nd	9-0	8	16:25	 1st	8-0	27:24	9:55	2:41		18 -		(32)	÷
OLD DOMINION	18/5	44 / 32	15/16	9/21	33 / 40	1	1	14	5:06	2nd	10-0	3	17:35	1st	8-0	36:01	2:31	1:28		9 -		46	÷
UNC GREENSBORO	8/16	30 / 32	7/7	14/6	13 / 27	1	2	2	19:42	1st	6-0	15	18:11	2nd	7-0	1:26	35:35	2:59	_	18 -	38	40	÷
vs Stanford	12 / 10	32 / 30	21/7	4/7	22 / 14	10	11	4	3:45	0T1	8-0	9	15:25	2nd	8-0	14:29	26:32	9:22		. 0 - 37 7-11			7-8
vs Memphis	10 / 27	20 / 32	14 / 14	4/15	26 / 22	14	9	5	5:20	1st	6-0	10	4:54	2nd	7-0	5:31	30:00	3:29		2 -		42	••
vs North Carolina	11 / 17	36 / 24	7/10	17 / 15	22 / 23	7	7	3	0:565	1st	8-0	15	1:26	2nd	9-0	4:09	33:44	2:07		4 -		52	_
DUKE	11 / 12	28 / 36	5/14	11/24	36/9	16	8	14	8:55	2nd	7-0	3	9:21	1st	6-0	25:20	7:42	6:58		17 -		43	_
FURMAN	15 / 10	52 / 30	6/12	23 / 16	51 / 24	6	2	20	9:18	2nd	12-0	3	17:42	1st	6-0	36:11	2:26	1:23		7	35	48	
vs Oklahoma	16 / 13	26 / 36	8 / 13	13 / 4	53 / 27	6	7	4	14:20	1st	8-0	19	15:20	2nd	12-0	3:55	29:42	6:23		5 -	37	42	
vs Lipscomb	12/6	36 / 32	6 / 13	14/6	46 / 14	1	1	20	11:59	2nd	9-0	4	18:27	1st	17-0	37:09	1:44	1:07		28 -	33	33	-
ACU	7 / 16	38 / 40	9 / 19	7 / 15	62 / 23	6	5	13	2:22	2nd	10-0	9	19:45	2nd	10-0	25:52	9:53	4:15	28 :	5 -	35	38	-
UNCW	9/9	30 / 50	21 / 25	23 / 23	27 / 47	8	8	19	6:22	2nd	7-0	6	9:22	1st	7-0	30:26	4:29	5:05	48 5	8 -	42	48	
AUBURN	6/10	18 / 48	4 / 13	7 / 17	9 / 46	6	6	6	14:44	1st	8-0	32	0:26	2nd	10-0	5:48	30:30	3:25	30 (2	<u>. (1) </u>	37	46	•
at Georgia	10 / 25	34 / 26	10/9	6 / 11	19 / 40	0	0	-		-	6-0	13	4:57	1st	12-0	-	39:02	0:58	24	2 -	34	42	•
at Florida	13 / 6	28 / 38	8 / 17	14 / 14	36 / 29	4	1	2	18:10	1st	7-0	25	1:03	2nd	13-0	1:37	37:08	1:15	33 3	5 -	46	44	•
TEXAS A&M	1 / 12	22 / 28	9/25	4 / 16	11/ 20	2	1	20	8:01	1st	9-0	1	0:07	2nd	7-0	38:07	0:06	1:48	27 (37 -	39	38	•
SOUTH CAROLINA	8/4	32 / 38	14 / 5	8/7	22 / 17	0	0				6-0	19	10:03	2nd	8-0		39:19	0:41	26 3	31 -	24	39	•
at Ole Miss	4 / 22	20 / 38	11 / 17	2 / 12	29 / 15	0	0			-	5-0	29	2:05	2nd	10-0		39:39	0:21		25 -	38	39	
KENTUCKY	5/12	30 / 28	10 / 5	11 / 12	15 / 20	5	3	6	14:44	1st	6-0	10	0:39	2nd	8-0	25:28	11:00	3:32		81 -	24	39	
at Missouri	25 / 15	56 / 30	17 / 17	19 / 16	35 / 28	1	2	23	17:23	2nd	10-0	2	19:11	1st	6-0	37:18	0:19	2:23		4 -	38	56	
at LSU	10 / 19	38 / 30	8/6	19 / 8	21 / 31	1	1	2	19:36	1st	7-0	28	2:01	2nd	10-0	1:39	37:08	1:13		4 -	45	50	•
GEORGIA	21 / 8	42 / 44	9 / 11	19 / 15	44 / 20	10	15	12	17:38	1st	10-0	4	15:07	1st	8-0	25:45	7:05	7:45		4 -	29	46	•
TENNESSEE	12 / 27	22 / 48	8 / 12	11 / 14	27 22	6	1	4	18:43	1st	6-0	32	1:56	2nd	9-0	3:46	35:27	0:47		.3 -	46	46	•
at Mississippi St	10 / 11	30 / 40	8 / 13	3/5	25 / 11	5	9	4	19:07	1st	7-0	8	14:46	1st	10-0	2:52	30:38	6:30		8 -	34	37	•
at Texas A&M	13 / 6	28 / 24	19 / 7	7/9	36 / 27	1	5	10	6:40	2nd	10-0	6	9:26	1st	8-0	25:51	10:55	3:14		3 -		40	•
MISSOURI	13 / 6	26 / 24	6 / 12	13 / 7	22/ 7	11	7	15	1:29	2nd	11-0	5	9:33	1st	10-0	23:12	9:09	7:21		2 -		<u>39</u>	•
VANDERBILT	11 / 17	26 / 44	3 / 15	15 / 22	10 / 19	1	1	10	12:46	1st	7-0	16	6:33	2nd	10-0	15:24	23:46	0:50	31 (35		•
at Kentucky	18 / 13	48 / 38	6/7	24 / 20	31 / 54	17	12	9	9:06	2nd	10-0	11	0:45	2nd	10-0	14:23	20:07	5:30	48		53	_	•
LSU	12 / 12	46 / 48	8 / 17	26/16	27 / 17	2	2	14	4:08	2nd	8-0	1	17:03	1st	6-0	37:57	0:28	1:35		2 .	35	48	•
at Alabama	15 / 15	42 / 40	6/16	6 / 13	28 / 16	3	3	15	6:24	1st	7-9	5	0:12	OT	8-0	38:35	3:19	3:05	42 3	2 14	36	38	18

BOLD INDICATES SEASON HIGHS BLACKIBOX INDICATES LARGEST UA LEAD IN A LOSS

REDBOX INDICATES LARGEST UA DEFICIT IN A WIN

LAST TIME AN ARKANSAS PLAYER...

• SCORING •

Scored 30 Points: 34 Khalif Battle at Kentucky (03/02/24) Scored 40 Points: 42 Khalif Battle vs Missouri (02/24/24) Scored 50 Points: 51 Rotnei Clarke vs. Alcorn State (11/13/09) RECORD: 51 Rotnei Clarke vs. Alcorn State (11/13/09)

• FIELD GOALS MADE •

Made 15 Field Goals: 15 (15-21) Rotnei Clarke vs. Alcorn State (11/13/09) Made 20 Field Goals: 20 (2-30) Dean Tolson vs. Texas A&M (03/02/74) RECORD: 20 (20-30) Dean Tolson vs. Texas A&M (03/02/74)

FIELD GOALS ATTEMPTED •

Attempted 20 Field Goals: 20 (10-20) Tramon Mark at Kentucky (03/02/24) Attempted 25 Field Goals: 26 (11-26) JD Notae vs Mercer (11/09/21) RECORD: 30 (20-30) Dean Tolson vs. Texas A&M (03/02/74)

FIELD GOAL PERCENTAGE

Shot 100% FG (Min. 8 att): 100% Moses Kingsley (8-8) at Missouri (01/12/16) RECORD (min 10 att): 100% Daryll Saulsberry (10-10) (01/14/75)

• 3-POINTERS MADE •

Made 7 3-pointers: 8 (8-11) Mason Jones at Texas A&M (03/07/20) Made 10 3-pointers: 10 (10-13) by Isaiah Joe vs. FIU (12/01/18) Made 11-Plus 3-pointers: 13 (13-17) by Rotnei Clarke vs. Alcorn State (11/13/09) RECORD: 13 (13-17) by Rotnei Clarke vs. Alcorn State (11/13/09) (SEC record)

3-POINTERS ATTEMPTED •

Attempted 15 3-Pointers: 15 (6-15) Isaiah Joe at Texas A&M (03/07/20) Attempted 20 3-Pointers: 24 (10-24) Pat Bradley vs. North Texas (12/30/98) RECORD: 24 (10-24) Pat Bradley vs. North Texas (12/30/98) (SEC record)

• FREE THROWS MADE •

Made 10 Free Throws: 14 (14-17) Khalif Battle vs Vanderbilt (02/27/24) Made 15 Free Throws: 17 (17-18) Khalif Battle (03/02/24) Made 20 Plus Free Throws: 22 (22-24) Martin Terry vs. Texas A&M (01/22/72) RECORD: 22 (22-24) by Martin Terry vs. Texas A&M (01/22/72)

• FREE THROWS ATTEMPTED •

Attempted 15 Free Throws: 18 (17-18) Khalif Battle at Kentucky (03/02/24) Attempted 20 Free Throws: 22 (17-22) Tramon Mark vs Texas A&M (01/16/24) Attempted 24 Plus Free Throws: 24 (22-24) Martin Terry vs. Texas A&M (01/22/72) RECORD: 24 (22-24) Martin Terry vs. Texas A&M (01/22/72)

• FREE THROW PERCENTAGE •

Shot 94% FT (min 15 att): 94.4% (17-18) Khalif Battle at Kentucky (03/02/24) Shot 100% FT (min 10 att): 100% (11-11) Khalif Battle at Alabama (03/09/24) RECORD (min. 11 att): 9x - Best: Tommy Boyer (18-18) in 1963

• REBOUNDS •

Grabbed 15-19 Rebounds: 17 Trevon Brazile vs Stanford (11/22/23)

Grabbed 20-Plus Rebounds: 23 Nick Davis vs. Jackson State (11/21/97)

RECORD: 23 by Nick Davis vs. Jackson State (11/21/97)

- Grabbed 10 Offensive Rebounds: 111 Justin Smith vs Oral Roberts (03/27/21)
- Grabbed 10 Defensive Rebounds: 14 Khi Mltchell & Devo Davis vs UNCG (12/06/22)

ASSISTS •

Had 10 Assists: 10 by Jalen Tate vs Georgia (01/09/21) Had 15 Assists: 15 by Dontell Jefferson vs. Portland State (11/18/05) RECORD: 15 by Dontell Jefferson vs. Portland State (11/18/05)

STEALS •

Had 5 Steals: 5 Anthony Black vs UConn (03/23/23) Had 6-7 Steals: 6 Jaylin Williams vs Texas A&M (01/22/22) Had 8-9 Steals: 8 JD Notae vs New Mexico State (03/19/22) RECORD: 9 by Robert Shepard at Arizona (12/06/92)

BLOCKED SHOTS •

Had 5 Blocks: 5 Chandler Lawson vs Stanford (11/22/23) Had 6-9 Blocks: 7 Makhel Mitchell vs Texas A&M (01/31/23)

Had 10 Blocks: 10 Steven Hill vs. Texas State (12/06/05)

RECORD: 10 Steven Hill vs. Texas St. (12/06/05) & Oliver Miller vs. Texas (02/04/90)

• TURNOVERS •

Committed 5-9 Turnovers: 6 Anthony Black at Tennessee (02/28/23) Committed 10 Plus Turnovers: 10 Courtney Fortson at South Carolina (02/21/09)

MINUTES PLAYED •

40 Minutes (Regulation): 40:00 Ricky Council IV vs Kansas (03/18/23) 40+ Min w/OT: 40:08 El Ellis at Alabama (03/09/24) 45+ Minutes: 2 vs Stanford (11/22/23) - Brazile (45:52) - Davis (45:14)

• MISCELLANEOUS •

2 Players Scored 20+ Pts In Same Game:

Khalif Battle (34) & Tramon Mark (23) at Kentucky (03/02/24)

3 Players Scored 20+ Pts in Same Game: at Alabama (02/25/23) Nick Smith Jr. (24), Davonte Davis (21) and Ricky Council IV (20)

2 Players Scored 20+ Pts In Back-To-Back Gms: Nick Smith Jr. (26/24) & Ricky Council IV (22/20)

vs Georgia (02/21/23) and at Alabama (02/25/23) 2 Players Scored 20+ Pts In 3 Straight: Mason Jones (41/20/21) & Isaiah Joe (20/21/24)

vs Tulsa (12/14/19), Valpo (12/21/19) and Indiana (12/29/19)

8 Players Scored in Double Digits: Mississippi Valley State (11/25/20) Connor Vanover (25), Desi Sills (19), Moses Moody (16), Vance Jackson (15) Khalen Robinson (15), Justin Smith (13), JD Notae (13), Jalen Tate 12)

Scored 20-Plus in 5-Plus Consecutive Gms: (5) Khalif Battle 42, 36, 34, 29, 22 (02/24 to 03/09/24) Scored 20 or More Points in 10-Plus Consecutive Games: (11) Todd Day

20, 23, 26, 26, 22, 31, 23, 21, 27, 21, 20 (12/01/90 to 01/12/91)

Scored 30-plus Points in 3 Straight Games: Khalif Battle and Mason Jones (only Razorbacks) LAST - Battle; 42 vs. Mizzou (02/24/24), 36 vs Vandy (02/27/24), 34 at UK (03/02 Most Pts Consecutive Gms: 82 Martin Terry 35 at TCU (02/20/73) & 47 vs. SMU (02/24/73)

Most Pts 3-Straight: 112 Khalif Battle 2024 43 vs MIZ (2/24), 36 vs VU (2/27), & 34 at UK (3/2) Most Pts 4-Straight: 141 Khalif Battle 2024 - 43 vs MIZ (2/24), 36 vs VU (2/27), 34 at UK (3/2), 29 vs LSU (3/6)

Consecutive Free Throws Made: 48 Ricky Medlock (20 gms; 12/21/74 to 03/04/75)

Double-Double: Pts/Rebs: Makhi Mitchell (22 & 13) at Texas A&M (02/20/24)

Double-Double: Pts/Rebs: Jalen Tate (15 & 10) vs Georgia (01/09/21)

Two Players with Double-Double in Same Game: vs UNC Greensboro (12/06/22)

Khi Mitchell (13 pts & 14 rebs) and Devo Davis (10 pts & 10 rebs) 5 Straight Double-Doubles: (7) Jaylin Williams 13 & 11 vs AUB); 22 & 10 at BAMs; 13 & 11 at MIZ; 13 & 16 vs TENN; 15 & 10 at FLA; 16 & 12 vs UK; 19 & 10 vs LSU

3+ Straight Double-Doubles in SEC: (5) Jaylin Williams (AUB/@Bama/@MIZ/TEN/@FLA/UK/LSU)
Most Consecutive Double-Doubles: 9 Dean Tolson (1973-74) and 6 by Derek Hood (1998-99)

Three Players with Double-Double in Same Game: vs Alabama (01/16/10) – Marshawn Powell 18 pts, 10 rebs), Mike Washington (17 pts, 13 rebs) and Courtney Fortson (12 pts, 10 assists)
Had 5-Plus Assists in 5-Plus Consecutive Games: (6) Jalen Harris
11, 6, 10, 12, 7, 10 (11/21/81 thru 12/15/18)

II, 6, IU, Iz, 7, IU (1/2/J01 LITIU Iz/17/J01)
Had 10 or More Assists in Back-to-Back Games: Jalen Harris
10 vs. FIU (12/01/18) and 12 at Colorado State (12/05/18)
Three-Plus Players with 5-Plus Assists in a Game: vs. Montana State (11/21/18)
Jalen Harris (11), Isaiah Joe (5) and Desi Sills (5)
Had 5 or More Steals in Back-to-Back Games: Ronnie Brewer

5 vs. Western Illinois (01/01/06) and 5 vs. Mississippi State (01/07/06)

LAST TIME AN OPPONENT PLAYER...

• SCORING •

Scored 30 Points: 33 Shawn East II vs Missouri (02/24/24) Scored 40 Points: 41 Wade Taylor IV vs Texas A&M (01/16/24)

Scored 50 Points: 56 Oscar Robertson vs. Cincinnati (03/15/58) (most on record)

FIELD GOALS MADE

Made 15 Field Goals: 17 (17-24) Jodie Meeks vs. Kentucky (02/14/09) Made 20 Field Goals: 21 Oscar Robertson vs. Cincinnati (03/15/58) (most on record)

FIELD GOALS ATTEMPTED •

Att 30 Field Goals: 32 (13-32) Wade Taylor IV vs Texas A&M (01/16/24) (record) Attempted 35 Field Goals: 36 Oscar Robertson vs. Cincinnati (03/15/58) (most on record)

FIELD GOAL PERCENTAGE

Shot 100% FG (Min. 7 att): Adam Wing (8-8) vs. Evansville (12/08/15)

3-POINTERS MADE

Made 7 3-pointers: 7 (7-15) Tyler Hall vs. Montana State (11/21/18) Made 10 3-pointers: 10 (10-19) Lance Weems at Auburn (01/06/96)

3-POINTERS ATTEMPTED •

Attempted 15 3-pointers: 15 (7-15) Tyler Hall vs. Montana State (11/21/18) Attempted 20 3-pointers: 22 (5-22) Jeff Fryer vs. Loyola Marymount (03/16/89)

FREE THROWS MADE

Made 10 Free Throws: 11 (11-12) Justin Hill vs Georgia (02/10/24) Made 15 Free Throws: 15 (15-16) Shawn ast II (02/24/24)

FREE THROWS ATTEMPTED •

Attempted 15 Free Throws: 15 (9-15) Trazarien White UNCW (12/30/23) Attempted 20 Free Throws: 24 (18-24) Frank Williams vs. Illinois (12/08/01)

FREE THROW PERCENTAGE

Shot 100% FT (min 10 att): 10-10 Tamar Bates at Missouri (01/31/24)

REBOUNDS •

Grabbed 15-19 Rebounds: 15 Andersson Garcia at Texas A&M (02/20/24)

Grabbed 20 Rebounds: 20 Antonio McDyess vs. Alabama (03/11/95)

• Grabbed 10 Offensive Rebounds: 11 Tyler Davis at Texas A&M (01/30/18)

• Grabbed 10 Defensive Rebounds: 10 Oscar Tshiebwe vs Kentucky (02/26/22)

ASSISTS •

Had 10 Assists: 11 Tremont Waters vs. LSU (01/12/19)

Had 13 Assists: 13 Chuck Evans at Mississippi State (01/27/93) (most on record)

STEALS •

Had 5 Steals: 6 Alpha Diallo at Providence (03/19/19) Had 8 Steals: 8 Terry Conerway vs. Texas State (12/21/02)

BLOCKED SHOTS

Had 6-9 Blocks: 6 Johni Broome at Auburn (01/07/23)

Had 10 Plus Blocks: 10 P.J. Roberson vs. Grambling State (11/26/11)

• TURNOVERS •

Committed 7-9 Turnovers: 7 Wendell Green Jr vs Auburn (02/08/22) Committed 10 Plus Turnovers: 12 Devin Gibson vs. UTSA (12/12/07)

AST TIME ARKANSAS HIGHS...

SCORING •

Scored 100-119 Points: 102 at Kentucky (03/02/24)
Scored 120-Plus Points: 142 vs. Mississippi Valley State (11/25/20)

Scored 50 Points in 1st Half: 53 at Georgia (02/02/22)

Scored 50 Points in 2nd Half: 52 vs LSU (03/06/24)

Scored 60 or More Points in a Half: 61 (1st) vs. Miss Valley State (11/25/20)

Scored 70 or More Points in a Half: 71 (1st) vs. Alcorn (11/13/09) Scored 80 or More Points in a Half: 81 (2nd) vs. Miss Valley State (11/2520)

Most Points in a Half: 88 (2nd) vs. U.S. International (12/09/89)

FIELD GOALS MADE

Made 40 Field Goals: 40 (40-71) at Georgia (02/02/22) Made 50 Field Goals: 57 (57-99) vs. Troy (12/10/96)

RECORD: 68 (68-101) vs. U.S. International (12/09/89)

FIELD GOALS ATTEMPTED •

Attempted 80 Field Goals: 86 (48-86) vs Miss Valley State (11/25/20) Attempted 90 Field Goals: 99 (57-99) vs. Troy (12/10/96)

Attempted 100 Field Goals: 101 (68-101) vs. US International (12/09/89)

RECORD: 101 (68-101) vs. U.S. International (12/09/89)

• FIELD GOAL PERCENTAGE •

Shot 60% FG: 60.8 (31-51) vs LSU (03/06/24)

Shot 70% or Better FG: 72.7 (32-44) vs. Alabama State (12/21/83)

RECORD: 79.4 (27-34) vs. Texas Tech (1979)

• 3-POINTERS MADE •

Made 15 3-pointers: 15 (15-28) at Georgia (02/02/22)

Made 20 3-pointers: 20 (20-40) vs Miss Valley State (11/25/20)

RECORD: 21 (21-37) vs. Troy (12/10/96)

• 3-POINTERS ATTEMPTED •

Attempted 30 3-pointers: 33 (15-33) at South Carolina (02/03/21)

Attempted 40 3-pointers: 40 (20-40) vs Miss Valley State (11/25/20)

RECORD: 54 (19-54) vs. North Texas (12/30/98)

• 3-POINT PERCENTAGE •

Shot 50% 3PT FG (min. 15 att): 55.0 (11-22) vs Georgia (02/21/23)

Shot 60% or Better 3PT FG (min. 15 att): 61.1 (11-18) at Vanderbilt (03/06/19)

RECORD (min. 15 att): 66.7 (16-24) vs. Mississippi State (01/09/16)

• FREE THROWS MADE •

Made 30 Free Throws: 31 (31-40) vs Texas A&M (01/16/24)

Made 40 Free Throws: 41 (41-49) at Kentucky (01/25/92)

RECORD: 48 (48-53) vs. Ole Miss (01/17/04)

• FREE THROW ATTEMPTS •

Attempted 40 Free Throws: 40 (31-40) vs Texas A&M (01/16/24)

Attempted 50 Free Throws: 54 (36-54) vs LSU (03/04/20)

Attempted 60 Free Throws: 65 vs. TCU (1955)

RECORD: 65 vs. TCU (1955)

• FREE THROW PERCENTAGE •

Shot 85% FT (min. 20 att): 88.9 (24-27) at Alabama (03/09/24)

Shot 90% or Better FT (min. 20 att): 96.4 (27-28) at Kentucky (03/02/24)

RECORD (min 10 att): 100 3x - Best 16-16 at Kentucky (02/27/14)

REBOUNDS •

Grabbed 40 Rebounds: 40 at Texas A&M (02/20/24)

Grabbed 50 Rebounds: 52 vs Stanford (11/22/23)

Grabbed 55-Plus Rebounds: 58 vs Oral Roberts (12/20/20)

RECORD: 77 vs. Jackson State (01/22/02)

Had 25 Assists: 26 vs Georgia (02/21/23)

Had 30 Assists: 32 vs. Jackson State (11/22/96)

Had 40 Assists: 40 vs. Troy (12/10/96)

RECORD: 47 vs. U.S. International (12/09/89)

STEALS •

Had 15 Steals: 16 vs Bradley (12/17/22)

Had 20 Steals: 24 vs. Maryland-Eastern Shore (01/02/01)

Had 25 Steals: 26 vs. Louisiana-Monroe (11/25/00)

RECORD: 26 vs. Louisiana-Monroe (11/25/00)

BLOCKED SHOTS

Had 10 Blocks: 10 vs LSU (03/06/23) Had 13 Blocks: 13 vs Texas A&M (01/31/23)

Had 15 Blocks: 15 vs Gardner-Webb (11/10/23)

RECORD: 18 vs. Missouri (12/05/95)

MOST TURNOVERS

Had 25 Turnovers: 25 at South Carolina (02/21/09)

Had 30 Turnovers: 32 vs. Providence (11/16/07)

RECORD: 32 vs. Providence (11/16/07)

FOULS •

Committed 25 Fouls: 27 at Texas A&M (02/20/24)

Committed 30 Fouls: 33 at Missouri (01/18/23) RECORD: 38 vs. Missouri (12/04/61)

.AST TIME ARKANSAS LOWS...

• SCORING •

Held to 40-45 Points: 43 at Florida (01/22/11)

Held to 46-49 Points: 46 at Mississippi State (02/09/16)

Held to 50-55 Points: 51 at Ole Miss (01/24/24)

Held to 56-59 Points: 57 vs Kentucky (01/27/24)

Held to 19 Points or Less in a Half: 19 (1st half) at LSU (12/28/22)

• FIELD GOALS •

Held to Below 20 Field Goals Made: 17 (17-51) at Ole Miss (01/24/24)

• FIELD GOAL PERCENTAGE •

Held to 20-29% FG: 27.5 (14-51) vs New Mexico State (03/19/22)

Held to 30-35% FG: .333 (20-60) vs Kentucky (01/27/24)

3-POINTERS •

Did not Make a 3-pointer: 0 (0-1) vs South Carolina (01/18/22)

Held to 1-2 3-PT FG Made: 2 (2-16) at Auburn (01/07/23)

Attempted Single-Digit 3-pointers: 6 (4-6) at Missouri (01/31/24)

• 3-POINT PERCENTAGE •

Shot 10% or Worse 3PT FG: 0.0 (0-11) vs South Carolina (01/18/22) Shot 11-19% 3PT FG: 19.0 (2-16) at Auburn (01/07/23)

FREE THROWS

Made 5 or Less Free Throws: 4 (4-8) vs Lipscomb (12/16/23)

Attempted Single Digit Free Throws: 7 (4-7) at Georgia (02/02/22)

• FREE THROW PERCENTAGE •

Shot 40-49% FT: 47.1 (8-17) vs Southern (12/09/20) Shot Below 40% FT: 26.7 (4-15) at Texas A&M (01/09/13)

• REBOUNDING • Had 19 or Fewer Rebounds: 19 at Missouri (03/05/13)

Had 20-25 Rebounds: 25 vs Oklahoma (12/10/22)

• ASSISTS •

Held to 6 Assists or less: 6 vs Stanford (11/22/23)

Had O Steals: vs Texas Tech (03/21/21) (only time on record)

Had 1 Steal: 1 vs Texas A&M (01/16/24)

Had 2-3 Steals: 3 at Vanderbilt (01/14/23)

BLOCKED SHOTS

Had No Blocked Shots: 0 vs Missouri (1/23/19)

• FEWEST TURNOVERS •

Had 1-4 Turnovers: 4 vs Old Dominion (11/13/23)

Had 5 Turnovers: 5 vs South Carolina 013/20/24)

FOULS

Had Single Digit Fouls: 6 vs Mercer (11/09/21)

ARKANSAS IN OVERTIME...

Overall Record · Single OT Only 61-66

 20T Only 9-2 • 30T Only 0-1

LAST TIME:

Played in a 30T game:

Played in a Single OT game: 11/23/22 vs San Diego State Played in a 20T game:

11/22/23 vs Stanford 02/09/80 vs Houston

W, 78-74 (OT) W. 77-74 (2 OT) L, 90-84 (3 OT)

LAST TIME AN OPPONENT HIGHS...

• SCORING •

Scored 100 Points: 106 at Tennessee (01/15/19)
Scored 111 Points: 111 at Kentucky (03/02/24)

Scored 50 Points in 1st Half: 53 at Kentucky (03/02/24) Scored 50 Points in 2nd Half: 58 at Kentucky (03/02/24)

Scored 60 or More Points in a Half: 63 (2nd half) at Vanderbilt (01/14/23)

• FIELD GOALS MADE •

Made 40 Field Goals: 40 (40-68) by Texas (01/05/10) Made 45 Field Goals: 45 (45-80) vs. Pittsburgh (12/29/86)

• FIELD GOALS ATTEMPTED •

Attempted 70 Field Goals: 75 (33-75) at Alabama (03/09/24)

Attempted 80 Field Goals: 80 (30-80) by Auburn (02/08/22)

• FIELD GOAL PERCENTAGE •

Shot 60% FG: 61.1 (15-23) vs. Auburn (02/17/16)

Shot 65% FG: 67.7 (4-65) vs. North Carolina (03/23/08)

Shot 69% FG: 69.8 (37-53) at Auburn (01/14/95)

• 3-POINTERS MADE •

Made 15 3-pointers: 15 (15-36) at Alabama (01/16/21)

Made 17 3-pointers: 17 (17-37) vs UNI (11/17/21) - TIES RECORD BY OPP (3x)

• 3-POINTERS ATTEMPTED •

Attempted 30 3-pointers: 30 (9-30) at Alabama (03/09/24)

Attempted 35 3-pointers: 37 (17-7) vs UNI (11/17/21)

• 3-POINT PERCENTAGE •

Shot 50% 3PT FG (min 15 att): 52.2 (12-23) at LSU (02/03/24)

Shot 60% or Better 3PT FG (min 15 att): 66.7 (12-18) at Tennessee (03/05/22)

• FREE THROWS •

Made 30 Free Throws: 34 (34-42) at Kentucky (03/02/24)

Made 40 Free Throws: 40 (40-50) vs. UMass (11/25/94)

FREE THROW ATTEMPTS

Attempted 35 Free Throws: 39 (25-39) at Texas A&M (02/20/24)

Attempted 40 Free Throws: 42 (34-42) at Kentucky (03/02/24)

Attempted 50 Free Throws: 50 (39-50) vs. South Carolina (03/11/04)

• FREE THROW PERCENTAGE •

Shot 85% FT (min. 10 att): .875 (21-24) vs Tennessee (02/14/24)

Shot 90% or Better FT (min. 10 att): .909 (20-22) at Missouri (01/31/24)

Shot 100% (min. 10 att): 1.000 (14-14) vs Florida (02/16/21)

• REBOUNDING •

Grabbed 45 Rebounds: 47 at Texas A&M (02/20/24)

Grabbed 50 Rebounds: 51 vs Missouri (01/02/21)

Grabbed 55-Plus Rebounds: 60 vs Auburn (02/08/22)

Grabbed 20 Offensive Rebounds: 20 at Texas A&M (02/20/24)

• ASSISTS •

Had 25 Assists: 25 vs. Louisville (11/17/09)

Had 30 Assists: 30 at UAB (01/27/90)

• STEALS •

Had 15 Steals: 15 at LSU (02/24/10)

Had 18 Steals: 18 vs. Alcorn State (12/02/95)

BLOCKED SHOTS •

Had 10 Blocks: 10 at Tennessee (01/22/14)

Had 13 Blocks: 13 at Mississippi State (01/14/10)

MOST TURNOVERS

Had 20 Turnovers: 22 vs Colgate (03/19/21)

Had 25 Turnovers: 27 vs Bradley (12/17/22)

Had 30 Turnovers: 30 vs. Fordham (11/11/22)

MOST ON RECORD: 42 vs. Grambling (12/31/00) and Bethune-Cookman (12/02/97)

• FOULS •

Committed 30-plus Fouls: 32 vs Alabama (02/24/21)

RECORD: 36 vs. Centenary (12/04/82)

LAST TIME AN OPPONENT LOWS

• SCORING •

Held to 30-39 Points: 33 vs. Vanderbilt (01/12/13)

Held to 40-45 Points: 40 vs LSU (01/24/23)

Held to 46-49 Points: 48 vs Fordham (11/11/22) Held to 50-55 Points: 50 vs Lipscomb (12/05/20)

Held to 56-59 Points: 5x LAST 58 vs UNC Greensboro (12/06/22)

Held Below 20 Points in 1st Half: 14 vs LSU (01/24/23)

Held Below 20 Points in 2nd Half: 18 vs Savannah State (12/12/13) No Opponent Player Scored in Double-Digits: vs LSU (01/24/23)

• FIELD GOAL PERCENTAGE •

Held to 21% or Worse FG: .2097 (13-62) vs. Jackson State (11/22/02)

Held to 20-29% FG: .259 (14-54) vs LSU (01/24/23)

Held to 30-35% FG: .333 (20-60) at Texas A&M (02/20/24)

• 3-POINTERS •

Did not Make a 3-pointer: 0 (0-10) by Mississippi State (02/07/15) Held to 1 3-PT FG Made: 1 (1-10) vs Texas A&M (03/10/23)

Held to 2-3 3-PT FG Made: 2 (2-18) vs San Diego State (11/23/22)

• 3-POINT PERCENTAGE •

Shot 10% or Worse 3PT FG: 10.0 (1-10) vs Texas A&M (03/10/22)

Shot 11-16% 3PT FG: 11.1 (1-9) vs LSU (01/24/23)

Shot 17-19% 3PT FG: 19.0 (4-21) vs Florida (02/18/23)

• FREE THROWS •

Made 1-5 Free Throws: 4 (4-5) vs Old Dominion (11/13/23)

Made 6-9 Free Throws: 6 (6-12) at LSU (12/28/22)

• FREE THROW ATTEMPTS •

Attempted Single Digit Free Throws: 9 (7-9) vs Lipscomb (12/16/23)

• FREE THROW PERCENTAGE •

Shot Below 40% FT: 38.1 (8-21) vs. Texas State (12/22/18)

Shot 40-49% FT: 46.2 (5-13) vs Ole Miss (01/21/23)

• REBOUNDING •

Had 19 or Fewer Rebounds: 19 vs Auburn (03/09/23)

Had 20-25 Rebounds: 25 vs Florida (02/18/23)

• ASSISTS •

Held 5 Assists or Fewer: 5 vs Texas A&M (01/16/24)

• STEALS •

Had No Steals: 0 vs Vanderbilt (01/15/20)

Had 1 Steal: 1 vs South Carolina (01/20/24)

Had 2 Steals: 2 vs UNCW (12/30/23)

BLOCKED SHOTS •

Had No Blocked Shots: 0 vs LSU (03/06/24)

• FEWEST TURNOVERS •

Had 0-2 Turnovers: 2 vs Texas A&M (01/16/24)

Had 3-5 Turnovers: 5 at Tennessee (01/06/21)

• FOULS •

Had Single Digit Fouls: 8 at Michigan (12/08/12) Committed 10-14 Fouls: 14 vs UNI (11/17/21)







22 37 46 47 93







68 Gardner-Webb #14/14 ARKANSAS

32

86

Alcorn 59 · 0-1

			Total	3-Ptr		Re	boun	ds							
##	Player		FG-FGA	FG-FGA	FT-FTA	Off	Def	Tot	PF	TP	Α	TO	Blk	Stl	Min
00	Stephen Byard	f	1-4	0-0	0-1	0	1	1	1	2	1	0	0	1	16
11	Rodrique Massenat	f	2-5	0-0	0-2	1	0	1	1	4	1	- 1	- 1	3	19
07	Alex Tsynkevich	С	3-3	0-0	1-2	1	0	1	4	7	0	1	0	0	18
02	Byron Joshua	g	3-11	1-3	5-6	0	- 1	1	4	12	2	4	0	0	23
10	Jeremiah Gambrell	g	6-8	2-3	3-5	0	2	2	0	17	0	- 1	0	- 1	28
01	Mike Pajeaud		1-3	0-0	3-4	3	4	7	3	5	0	2	0	- 1	18
03	Jalen Hawkins		3-8	0-2	1-1	0	2	2	1	7	2	3	0	0	23
04	Roderick Jones		1-4	0-1	0-1	0	3	3	4	2	0	0	0	0	13
05	Willie Anderson		0-2	0-0	0-0	0	- 1	1	4	0	0	2	0	0	10
09	Jalyke Gaines-Wyatt		0-3	0-0	3-4	0	0	0	2	3	0	- 1	0	0	10
14	Cameron Butler		0-0	0-0	0-0	0	2	2	0	0	0	0	0	0	6
20	Trevon Stoutermire		0-0	0-0	0-0	1	2	3	3	0	- 1	- 1	2	- 1	16
	Team					1	- 1	2							
	Totals		20-51	3-9	16-26	7	19	26	27	59	7	16	3	7	200
3	FG % 1st Half: 10-27 37.0% FG % 1st Half: 1-4 25.0% FT % 1st Half: 1-3 33.3%	2r	d half: 2	0-24 41. 2-5 40. 5-23 65.	0% Gai	me:	20-51 3-9 16-26	3	9.2% 3.3% 1.5%						Deadball lebounds 4

3FG % 1st Half: 1-4 FT % 1st Half: 1-3 Arkansas 93 · 1-0

			Total	3-Ptr		Re	boun	ds							
##	Player		FG-FGA	FG-FGA	FT-FTA	Off	Def	Tot	PF	TP	Α	TO	Blk	Stl	Min
02	Trevon Brazile	f	4-5	1-2	4-4	- 1	5	6	0	13	0	- 1	0	1	22
08	Chandler Lawson	f	0-0	0-0	2-2	1	- 1	2	0	2	0	- 1	0	1	7
03	El Ellis	g	3-6	1-4	1-2	0	0	0	2	8	4	3	0	1	24
04	Davonte Davis	g	2-5	1-3	0-0	2	3	5	3	5	5	0	0	1	24
12	Tramon Mark	g	6-8	4-6	0-0	0	1	1	0	16	3	1	0	1	21
00	Khalif Battle		5-9	3-6	8-9	1	2	3	3	21	2	3	0	0	19
05	Joseph Pinion		1-3	1-2	4-4	0	1	1	0	7	0	0	1	2	12
06	Layden Blocker		0-1	0-1	0-0	0	0	0	5	0	1	- 1	0	1	10
07	Denijay Harris		1-2	0-0	3-6	3	4	7	1	5	2	2	0	0	12
10	Baye Fall		1-2	0-0	2-6	1	3	4	5	4	0	2	2	2	9
11	Jalen Graham		4-6	0-0	0-2	2	6	8	0	8	0	0	0	0	14
15	Makhi Mitchell		0-0	0-0	0-0	0	0	0	1	0	0	0	0	0	4
21	Cade Arbogast		0-1	0-0	0-0	0	0	0	1	0	0	0	0	0	2
24	Jeremiah Davenport		1-6	1-6	0-0	2	- 1	3	1	3	3	0	- 1	0	19
45	Lawson Blake		0-0	0-0	1-2	0	1	1	0	- 1	0	0	0	0	1
	Team					1	2	3				1			
	Totals		28-54	12-30	25-37	14	30	44	22	93	20	15	4	10	200
	FG % 1st Half: 16-27 59.39 3FG % 1st Half: 6-15 40.09 FT % 1st Half: 8-15 53.39	% 2n	d half: 6-	-27 44.4 -15 40.0 -22 77.0	0% Gai	me:	28-54 12-30 25-37	4	1.9% 0.0% 7.6%						Deadball Rebounds 5

Officials: Robert Felder,Wil Howard,Olandis Poole Technical fouls: Alcorn-None. Arkansas-TEAM. Attendance: 19200

Score by periods	1st	2nd	Total
Alcorn	22	37	59
Arkaneae	46	47	93

Last FG - ALCORN 2nd-00:20, ARK 2nd-01:55. Largest lead - ALCORN None, ARK by 37 2nd-00:50. ALCORN led for 00:00. ARK led for 39:41. Game was tied for 00:19.

Score tied - 0 times. Lead changed - 0 times.









77 86





Deadball Rebounds

Old Dominion 77 · 1-2

			Total	3-Ptr		Re	boun	ds .							
##	Player		FG-FGA	FG-FGA	FT-FTA	Off	Def	Tot	PF	TP	Α	TO	Blk	Stl	Min
11	Dani Pounds	f	2-5	0-0	0-0	3	3	6	5	4	0	1	0	0	21
00	Vasean Allette	g	2-11	0-3	0-0	0	4	4	2	4	5	2	0	2	23
01	Jason Wade	g	0-2	0-1	0-0	2	0	2	3	0	0	0	0	1	18
02	Chaunce Jenkins	g	8-19	3-6	2-2	1	6	7	2	21	3	3	0	0	36
10	Tyrone Williams	g	3-8	1-2	1-2	2	3	5	0	8	1	1	0	0	21
03	Imo Essien		0-2	0-1	0-0	0	0	0	1	0	0	0	0	0	6
13	Devin Ceaser		8-12	2-3	0-0	0	3	3	2	18	1	0	0	0	15
15	R.J. Blakney		5-6	3-4	1-1	0	4	4	2	14	1	0	1	0	22
21	Leeroy Odiahi		1-1	0-0	0-0	3	1	4	4	2	0	1	0	0	19
55	Bryce Baker		2-5	2-4	0-0	0	1	1	1	6	3	1	0	0	19
	Team					1	2	3				1			
	Totals		31-71	11-24	4-5	12	27	39	22	77	14	10	1	3	200
3	FG % 1st Half: 13-34 BFG % 1st Half: 3-11 FT % 1st Half: 2-3	27.3% 2	nd half: 8	3-37 48. -13 61. 2-2 100.	5% Gai	me:	31-71 11-24 4-5	4	3.7% 5.8% 0.0%						Deadball Rebounds 1,1

Game: 30-59

Game: 8-19 Game: 18-29

Arkansas 86 · 3-0

			Total	3-Ptr		Re	boun	ds							
##	Player		FG-FGA	FG-FGA	FT-FTA	Off	Def	Tot	PF	TP	Α	TO	Blk	Stl	Min
02	Trevon Brazile	f	3-7	2-4	3-6	2	2	4	3	11	2	2	4	1	30
08	Chandler Lawson	f	1-1	0-0	0-0	0	2	2	1	2	0	- 1	1	0	7
03	El Ellis	g	7-11	1-2	2-4	0	3	3	0	17	8	0	0	1	34
04	Davonte Davis	g	6-11	1-4	3-6	2	3	5	0	16	2	0	0	1	37
12	Tramon Mark	g	2-7	1-3	2-2	0	6	6	4	7	1	0	0	0	21
00	Khalif Battle		3-6	2-3	5-6	0	2	2	2	13	1	- 1	0	0	20
06	Layden Blocker		0-2	0-1	0-0	0	0	0	0	0	0	0	0	0	2
11	Jalen Graham		1-3	0-0	0-0	0	0	0	1	2	0	0	0	0	6
15	Makhi Mitchell		6-7	0-0	3-5	3	7	10	1	15	1	0	1	0	30
24	Jeremiah Davenport		1-4	1-2	0-0	0	1	1	0	3	0	0	0	0	13
	Team					1	1	2							
	Totals		30-59	8-19	18-29	8	27	35	12	86	15	4	6	3	200

Officials: Owen Short, Chuck Jones, Joe Lindsey Technical fouls: Old Dominion-None. Arkansas-None. Attendance: 19200

Score by periods	1st	2nd	Total
Old Dominion	31	46	77
Arkansas	37	49	86

FG % 1st Half: 13-29 44.8% 2nd half: 17-30 56.7%

3FG % 1st Half: 3-9 33.3% 2nd half: 5-10 50.0% FT % 1st Half: 8-14 57.1% 2nd half: 10-15 66.7%

Last FG - ODU 2nd-01:07, ARK 2nd-03:13. Largest lead - ODU by 3 1st-17:43, ARK by 14 1st-06:46. ODU led for 02:31. ARK led for 36:01. Game was tied for 01:28.

 Off
 2nd
 Fast

 T/O
 Chance
 Break
 Bench

 5
 14
 21
 40

 18
 15
 9
 33

Score tied - 1 time. Lead changed - 1 time.





Nov. 10, 2023 • Fayetteville, Ark. • Bud Walton Aren

48 38

Gardner-Webb 68 · 1-1

			Total	3-Ptr		Re	boun	ds							
##	Player		FG-FGA	FG-FGA	FT-FTA	Off	Def	Tot	PF	TP	Α	TO	Blk	StI	Min
15	Cheickna Sissoko	f	4-7	0-0	2-2	2	4	6	1	10	1	0	0	1	16
00	Caleb Robinson	g	6-16	0-2	6-8	2	5	7	2	18	0	- 1	0	1	24
01	Julien Soumaoro	g	5-13	3-8	2-7	- 1	1	2	1	15	3	0	0	2	24
04	DQ Nicholas	g	1-9	0-2	1-3	0	5	5	2	3	3	- 1	0	1	26
13	Lucas Stieber	g	1-4	1-2	0-0	0	4	4	1	3	1	- 1	0	1	24
02	Brendan Mykalcio		3-8	0-1	0-0	- 1	2	3	2	6	0	- 1	0	0	14
03	Quest Aldridge		1-4	1-4	0-0	0	2	2	2	3	1	2	0	1	18
05	Ademide Badmus		0-1	0-0	0-0	- 1	0	- 1	4	0	1	- 1	0	1	10
08	Darryl Simmons II		1-6	0-3	1-1	0	2	2	0	3	1	- 1	0	1	14
14	Shahar Lazar		2-2	1-1	0-0	0	0	0	2	5	3	2	0	0	16
24	Isaiah Richards		1-2	0-0	0-0	0	2	2	2	2	0	0	0	0	14
	Team					4	2	6							
	Totals		25-72	6-23	12-21	11	29	40	19	68	14	10	0	9	200
	FG % 1st Half: 13-35 FG % 1st Half: 4-13 FT % 1st Half: 6-11	30.8% 2n	d half: 2	2-37 32.4 -10 20.4 -10 60.4	0% Gai	ne:	25-72 6-23 12-21	2	4.7% 6.1% 7.1%						Deadball Rebounds 3

Arkansas 86 · 2-0

			Total	3-Ptr		Re	boun	ds .							
##	Player		FG-FGA	FG-FGA	FT-FTA	Off	Def	Tot	PF	TP	Α	TO	Blk	Stl	Min
02	Trevon Brazile	f	4-4	1-1	1-2	1	6	7	4	10	0	3	5	0	23
08	Chandler Lawson	f	2-2	1-1	0-0	- 1	2	3	4	5	0	0	0	1	10
03	El Ellis	g	5-11	1-3	2-2	0	6	6	2	13	3	- 1	0	- 1	33
04	Davonte Davis	g	2-8	0-4	0-0	0	5	5	2	4	2	0	0	- 1	22
12	Tramon Mark	g	6-12	0-2	2-4	0	3	3	2	14	2	- 1	1	0	27
00	Khalif Battle		5-9	3-4	8-10	0	4	4	- 1	21	- 1	0	0	0	25
05	Joseph Pinion		2-3	0-0	1-2	0	0	0	0	5	0	0	1	0	8
07	Denijay Harris		0-0	0-0	0-2	0	0	0	0	0	- 1	- 1	0	0	2
10	Baye Fall		0-0	0-0	0-2	- 1	3	4	3	0	0	2	2	- 1	10
11	Jalen Graham		2-3	0-0	0-1	- 1	2	3	- 1	4	0	0	1	0	8
15	Makhi Mitchell		1-2	0-0	3-4	- 1	4	5	1	5	2	- 1	4	0	17
21	Cade Arbogast		0-1	0-0	0-0	0	0	0	0	0	0	0	0	0	2
24	Jeremiah Davenport		1-5	1-3	2-2	- 1	2	3	0	5	0	- 1	1	0	12
45	Lawson Blake		0-0	0-0	0-0	0	0	0	0	0	0	0	0	0	1
	Team					- 1	2	3							
	Totals		30-60	7-18	19-31	7	39	46	20	86	11	10	15	4	200

FG % 1st Half: 16-31 51.6% 3FG % 1st Half: 4-9 44.4% 2nd half: 3-9 33.3% FT % 1st Half: 12-18 66.7% 2nd half: 7-13 53.8%

2nd half: 14-29 48.3%

Officials: Matt Jarman, Chris Ford, Todd Austin Technical fouls: Gardner-Webb-None. Arkansas-Makhi Mitchell. Attendance: 19200

Score by periods	1st	2nd	Total
Gardner-Webb	36	32	68
Arkanaaa	18	38	86

Last FG - GW 2nd-01:30, ARK 2nd-04:30. Largest lead - GW by 8 1st-16:25, ARK by 26 2nd-04:30. GW led for 09:55. ARK led for 27:24. Game was tied for 02:41.

Score tied - 6 times. Lead changed - 7 times.

والمراس

78 UNC Greensboro #14/14 ARKANSAS 38

40 24 48

78 72



UNC Greensboro 78 · 2-1

			Total	3-Ptr	1 1 1										
##	Player		FG-FGA	FG-FGA	FT-FTA	Off	Def	Tot	PF	TP	Α	TO	Blk	Stl	Min
02	Mikeal Brown-Jones	f	6-8	1-1	4-6	0	2	2	2	17	1	1	0	0	28
12	Donovan Atwell	f	1-7	1-6	0-0	1	0	- 1	4	3	1	0	0	1	32
22	Jalen Breath	f	3-4	0-0	0-1	1	4	5	4	6	2	1	0	0	14
00	Keyshaun Langley	g	6-11	5-8	6-6	- 1	2	3	1	23	5	1	0	4	29
03	Kobe Langley	g	1-6	0-3	0-2	0	4	4	3	2	4	1	1	2	24
04	Mason So		0-0	0-0	0-0	0	0	0	0	0	0	0	0	0	1
20	Joryam Saizonou		3-8	1-2	5-6	0	5	5	0	12	1	4	0	0	26
24	Tim Ceaser		3-5	1-3	0-0	0	4	4	4	7	0	0	0	0	18
34	Domas Kauzonas		2-2	0-0	0-0	1	1	2	0	4	1	0	0	0	9
35	Akrum Ahemed		1-3	0-1	2-2	0	2	2	4	4	0	2	0	1	19
	Team					1	3	4							
	Totals		26-54	9-24	17-23	5	27	32	22	78	15	10	1	8	200
3	FG % 1st Half: 13-28 46.4% FG % 1st Half: 6-15 40.0% FT % 1st Half: 6-6 100.0%	2r	nd half: 3	3-26 50.0 3-9 33.0 -17 64.1	3% Gai	ne:	26-54 9-24 17-23	3	8.1% 7.5% 3.9%						Deadball lebounds 4

Arkansas 72 · 3-1

		lotal	3-Ptr		Hebounds									
##	Player	FG-FGA	FG-FGA	FT-FTA	Off	Def	Tot	PF	TP	Α	TO	Blk	Stl	Min
02	Trevon Brazile	f 3-6	1-4	2-2	2	7	9	3	9	0	2	2	1	29
03	El Ellis	5-10	2-5	7-8	2	2	4	4	19	0	4	0	0	30
04	Davonte Davis	4-11	0-4	2-2	2	4	6	1	10	3	0	0	0	40
12	Tramon Mark	9-15	0-2	3-5	0	2	2	3	21	- 1	2	0	3	38
24	Jeremiah Davenport	9 0-1	0-1	0-0	0	0	0	1	0	0	0	2	0	6
00	Khalif Battle	2-10	1-6	6-8	0	6	6	3	11	2	2	0	0	34
05	Joseph Pinion	0-1	0-1	0-0	0	0	0	0	0	0	0	0	0	3
06	Layden Blocker	0-0	0-0	0-0	0	0	0	0	0	0	0	0	0	2
08	Chandler Lawson	0-0	0-0	0-0	0	1	- 1	3	0	0	1	1	0	10
15	Makhi Mitchell	1-1	0-0	0-0	0	0	0	4	2	- 1	2	1	0	8
	Team				0	2	2							
	Totals	24-55	4-23	20-25	6	24	30	22	72	7	13	6	4	200

23.1%

Game: 24-55

Game: 4-23 17.4% Game: 20-25 80.0%

Officials: Erroll Lewis,Rob Rorke,Anthony Jordan Technical fouls: UNC Greensboro-None. Arkansas-None. Attendance: 19200

FG % 1st Half: 10-27 37.0% 2nd half: 14-28 50.0%

3FG % 1st Half: 1-10 10.0% 2nd half: 3-13 23.1% FT % 1st Half: 3-4 75.0% 2nd half: 17-21 81.0%

Score by periods	1st	2nd	Total
UNC Greensboro	38	40	78
Arkanaaa	24	48	72

Last FG - UNCG 2nd-02:59. ARK 2nd-00:25. Largest lead - UNCG by 15 2nd-18:11, ARK by 2 1st-19:42.
UNCG led for 35:35. ARK led for 01:26. Game was tied for 02:59.

Deadball Rebounds 3,1

Score tied - 2 times. Lead changed - 1 time.





34.8%

74 | Stantord #20/RV ARKANSAS

20 39 7 8 74 22 37 7 11 77



Game: 26-65 40.0%

37 42

Stanford 74 · 3-2

			Total	3-Ptr											
##	Player		FG-FGA	FG-FGA	FT-FTA	Off	Def	Tot	PF	TP	Α	TO	Blk	Stl	Min
14	Spencer Jones	f	10-20	5-10	2-6	2	6	8	4	27	1	2	0	0	42
42	Maxime Raynaud	f	3-8	0-2	2-2	5	5	10	1	8	2	5	0	0	39
01	Jared Bynum	g	5-16	1-5	2-3	- 1	4	5	3	13	8	3	0	0	42
02	Andrej Stojakovic	g	3-6	0-1	1-2	- 1	5	6	3	7	- 1	- 1	0	2	30
13	Michael Jones	g	1-5	1-5	2-4	0	3	3	5	5	1	0	0	1	36
10	Max Murrell		0-0	0-0	0-0	0	0	0	0	0	- 1	0	0	0	4
15	Benny Gealer		1-4	1-4	0-0	0	2	2	1	3	1	2	0	0	11
22	James Keefe		1-1	0-0	2-4	- 1	3	4	1	4	0	0	0	0	18
23	Brandon Angel		2-5	1-3	2-3	0	4	4	5	7	- 1	6	0	1	28
	Team					2	2	4							
	Totals		26-65	9-30	13-24	12	34	46	23	74	16	19	0	4	250

2nd half: 14-28 50.0% OT: 4-14 28.6% 3FG % 1st Half: 3-11 FT % 1st Half: 1-3 27.3% 33.3% Game: 9-30 Game: 13-24

Arkansas 77 · 4-1

FG % 1st Half: 8-23

		Total	3-Ptr											
##	Player	FG-FGA	FG-FGA	FT-FTA	Off	Def	Tot	PF	TP	Α	TO	Blk	Stl	Min
02	Trevon Brazile	3-12	2-5	6-6	8	9	17	2	14	2	2	0	2	45
15	Makhi Mitchell	3-7	0-0	0-0	2	- 1	3	0	6	0	- 1	0	1	17
04	Davonte Davis	3-14	1-4	3-6	0	6	6	4	10	3	5	0	1	45
12	Tramon Mark	6-15	1-4	12-15	0	1	1	4	25	1	1	0	1	41
24	Jeremiah Davenport	0-1	0-1	0-0	0	0	0	- 1	0	0	1	0	0	10
00	Khalif Battle	2-11	1-4	4-4	0	1	1	5	9	0	1	0	1	31
03	El Ellis	0-4	0-1	0-0	0	0	0	- 1	0	0	1	0	0	6
05	Joseph Pinion	0-0	0-0	0-0	0	1	1	1	0	0	0	0	0	3
06	Layden Blocker	2-5	0-0	0-0	2	0	2	- 1	4	0	0	0	3	16
08	Chandler Lawson	4-7	0-0	1-2	5	8	13	4	9	0	0	5	0	36
	Team				4	4	8				1			
	Totals	23-76	5-19	26-33	21	31	52	23	77	6	13	5	9	250

FG % 1st Half: 8-30 26.7% 2nd half: 10-32 31.3% 3FG % 1st Half: 1-8 12.5% 2nd half: 3-8 37.5% FT % 1st Half: 5-6 83.3% 2nd half: 14-19 73.7% OT: 5-14 OT: 1-3 OT: 7-8 35.7% 33.3% 87.5% Game: 23-76 Game: 5-19 Game: 26-33 78.8%

Officials: Owen Shortt.Jeb Hartness.Tony Padilla

Technical fouls: Stanford-Brandon Angel. Arkansas-Trevon Brazile.

Attendance: 820

Score by periods	1st	2nd	ОТ	OT2	Total]	In	Off
Stanford	20	39	7	8	74	Points	Paint	T/O
Arkansas	22	37	7	11	77	STAN ARK	30 32	10 16

Last FG - STAN OT2-00:45, ARK OT2-00:19. Largest lead - STAN by 9 2nd-15:25, ARK by 4 OT-03:45 STAN led for 26:13. ARK led for 14:25. Game was tied for tied for 09:22



72 #20/RV ARKANSAS #14/14 North Carolina

38 34 35 52









Arkansas 72 · 4-3

GAME 7

		· IUlai	. 5-1 11		. 110	Douil	us							
##	Player	FG-FGA	FG-FGA	FT-FTA	Off	Def	Tot	PF	TP	Α	TO	Blk	Stl	Min
02	Trevon Brazile	0-4	0-1	0-0	0	2	2	3	0	1	3	2	0	21
15	Makhi Mitchell	2-5	0-0	1-1	0	- 1	1	5	5	0	- 1	0	0	11
04	Davonte Davis	0-0	0-0	0-0	0	1	- 1	3	0	0	- 1	0	0	23
06	Layden Blocker	3-6	0-0	5-6	2	0	2	2	11	1	- 1	1	3	28
12	Tramon Mark	13-17	4-6	4-7	0	5	5	3	34	0	1	1	0	33
00	Khalif Battle	3-7	0-3	3-3	0	4	4	4	9	- 1	- 1	0	0	18
03	El Ellis	0-3	0-1	0-0	0	2	2	0	0	0	0	1	0	17
05	Joseph Pinion	0-0	0-0	0-0	0	0	0	1	0	0	0	0	0	2
07	Denijay Harris	0-0	0-0	0-0	0	0	0	0	0	0	0	0	0	0+
08	Chandler Lawson	2-5	0-1	0-1	1	2	3	3	4	2	- 1	0	0	19
10	Baye Fall	0-0	0-0	0-0	0	1	- 1	0	0	0	0	1	0	3
24	Jeremiah Davenport	3-8	1-5	2-2	0	1	1	3	9	1	2	0	- 1	25
	Team				3	2	5				1			
	Totals	26-55	5-17	15-20	6	21	27	27	72	6	12	6	4	200

FG % 1st Half: 14-26 53.8% 2nd half: 12-29 41.4% FG % 1st Half: 2-7 28.6% 2nd half: 3-10 30.0% FT % 1st Half: 8-10 80.0% 2nd half: 7-10 70.0% Game: 26-55 47.3% Deadball Rebounds 3FG % 1st Half: 2-7 28.6% FT % 1st Half: 8-10 80.0% Game: 29.4% Game: 15-20

North Carolina 87 · 5-1

		Total	3-Ptr											
##	Player	FG-FGA	FG-FGA	FT-FTA	Off	Def	Tot	PF	TP	Α	TO	Blk	Stl	Min
05	Armando Bacot	3-9	0-0	3-3	1	3	4	3	9	0	- 1	0	0	28
24	Jae'Lyn Withers	2-5	0-1	1-2	2	3	5	3	5	0	0	0	0	16
55	Harrison Ingram	5-10	0-2	3-5	2	8	10	3	13	6	2	0	2	40
02	Elliot Cadeau	2-4	1-1	2-4	1	1	2	5	7	3	- 1	0	0	26
04	RJ Davis	9-18	2-5	10-10	0	2	2	3	30	2	1	0	1	35
07	Seth Trimble	4-5	2-2	2-4	1	3	4	4	12	0	- 1	0	0	25
08	Paxson Wojcik	2-5	1-3	0-0	0	0	0	2	5	0	2	0	0	19
13	Jalen Washington	1-1	0-0	4-7	2	3	5	1	6	0	- 1	0	0	11
	Team				4	2	6				1			
	Totals	28-57	6-14	25-35	13	25	38	24	87	11	10	0	3	200

Game: 28-57

Game: 6-14 Game: 25-35

Officials: Owen Shortt, Marquis Pettigrew, Jeb Hartness Technical fouls: Arkansas-None. North Carolina-None. Attendance: 1456

Score by periods	1st	2nd	Total
Arkansas	38	34	72
North Carolina	35	52	87

FG % 1st Half: 11-28 39.3% 2nd half: 17-29 58.6%

3FG % 1st Half: 2-7 28.6% 2nd half: 4-7 57.1% FT % 1st Half: 11-18 61.1% 2nd half: 14-17 82.4%

Last FG - ARK 2nd-01:12, UNC 2nd-00:30. Largest lead - ARK by 3 1st-00:58, UNC by 15 2nd-01:26. ARK led for 04:09. UNC led for 33:44. Game was tied for 02:07.

Deadball Rebounds

Score tied - 7 times. Lead changed - 7 times.





79 #20/RV ARKANSAS #RV/RV Mamphie #RV/RV Memphis

42 42

Nov. 23, 2023 • Paradise Island, Bahamas • Imperial Ar

Arkansas 79 · 4-2

			Total	3-Ptr											
##	Player		FG-FGA	FG-FGA	FT-FTA	Off	Def	Tot	PF	TP	Α	TO	Blk	Stl	Min
02	Trevon Brazile	f	5-10	1-3	2-2	7	3	10	4	13	1	3	0	2	39
15	Makhi Mitchell	f	2-2	0-0	0-1	0	2	2	4	4	1	2	2	0	17
04	Davonte Davis	g	5-14	3-7	2-2	0	3	3	3	15	1	3	0	0	38
06	Layden Blocker	g	3-5	0-0	3-4	3	0	3	4	9	1	0	0	0	27
12	Tramon Mark	g	4-9	0-2	4-5	0	1	1	3	12	0	1	0	1	26
00	Khalif Battle		5-8	3-4	8-11	0	2	2	5	21	0	4	0	1	30
03	El Ellis		0-3	0-2	0-0	0	1	1	0	0	3	2	0	0	13
05	Joseph Pinion		0-0	0-0	0-0	0	0	0	0	0	0	0	0	0	0+
08	Chandler Lawson		2-4	0-0	1-2	1	2	3	2	5	0	0	0	0	10
	Team					2	6	8				3			
	Totals		26-55	7-18	20-27	13	20	33	25	79	7	18	2	4	200
FG % 1st Half: 11-26 42.3% 2nd half: 15-29 51.7% Game: 26-55 47.3% Deadball															

Memphis 84 · 5-0

			Total	3-Ptr		Re	boun	ds							
##	Player		FG-FGA	FG-FGA	FT-FTA	Off	Def	Tot	PF	TP	Α	TO	Blk	StI	Min
03	Jordan Brown	f	2-2	0-0	1-2	0	0	0	2	5	0	3	0	0	12
08	David Jones	f	10-14	4-8	12-14	1	3	4	1	36	2	2	0	5	33
09	Caleb Mills	g	1-5	1-1	1-2	0	3	3	5	4	1	0	0	0	22
10	Jaykwon Walton	g	4-8	1-4	2-3	2	1	3	1	11	2	3	1	1	27
11	Jahvon Quinerly	g	0-6	0-5	6-6	0	1	1	2	6	4	0	0	0	27
01	Jayhlon Young		1-2	0-0	2-3	0	0	0	1	4	3	0	0	1	19
02	Nick Jourdain		5-5	2-2	0-0	2	1	3	2	12	0	1	2	0	20
04	Ashton Hardaway		1-1	0-0	0-0	0	1	1	3	2	1	1	1	1	10
05	Carl Cherenfant		0-1	0-1	0-0	0	1	1	0	0	0	1	0	1	2
23	Malcolm Dandridge		1-5	0-0	0-0	0	1	1	2	2	1	1	3	1	13
25	Jayden Hardaway		1-4	0-3	0-0	0	0	0	1	2	0	1	0	0	15
	Team					4	3	7							
	Totals		26-53	8-24	24-30	9	15	24	20	84	14	13	7	10	200
3	FG % 1st Half: 15-32 46.9% FG % 1st Half: 5-15 33.3% FT % 1st Half: 7-9 77.8%	2r	nd half: 3	-21 52. -9 33. -21 81.	3% Gai	ne:	26-53 8-24 24-30	3	9.1% 3.3% 0.0%						Deadball lebounds 4,1

Officials: Marquis Pettigrew, Mike Roberts, Gary Maxwell Technical fouls: Arkansas-Layden Blocker; Trevon Brazile; Davonte Davis. Memphis-None. Attendance: 982

Score by periods	1st	2nd	Total
Arkansas	37	42	79
Momphia	12	12	9/1

Off T/O 10 27 Chance Break 16 4 10 15 ARK MEM

Last FG - ARK OT-01:53, MEM OT-02:25. Largest lead - ARK by 5 1st-05:20, MEM by 10 2nd-04:54. ARK led for 06:31. MEM led for 35:00. Game was tied for 03:29.

75 #7/7 Duke #RV/RV ARKANSAS **GAME 8**





32 43 75 33 47 80 Nov. 29, 2023 • Fayetteville, Ark. • Bud Walton Arena





Duke 75 · 5-2

			lotai	3-Ptr		. He	boun	as .							
##	Player		FG-FGA	FG-FGA	FT-FTA	Off	Def	Tot	PF	TP	Α	TO	Blk	Stl	Min
25	Mark Mitchell	f	2-8	0-3	2-2	2	1	3	2	6	0	1	0	0	19
30	Kyle Filipowski	С	9-20	1-5	7-8	4	6	10	3	26	- 1	3	1	2	32
00	Jared McCain	g	1-7	1-3	2-4	3	7	10	2	5	2	0	0	2	32
03	Jeremy Roach	g	7-13	1-1	7-9	0	2	2	5	22	2	0	0	1	38
05	Tyrese Proctor	g	3-12	1-6	0-0	1	2	3	4	7	4	- 1	0	2	32
01	Caleb Foster		0-5	0-2	2-4	0	0	0	3	2	1	- 1	0	0	18
02	Jaylen Blakes		0-0	0-0	0-0	0	0	0	0	0	0	0	0	0	2
12	TJ Power		2-2	2-2	0-0	0	1	1	1	6	0	0	0	0	14
13	Sean Stewart		0-0	0-0	0-2	0	0	0	0	0	0	0	0	0	3
15	Ryan Young		0-0	0-0	1-2	0	1	1	4	1	0	- 1	2	0	9
21	Christian Reeves		0-0	0-0	0-0	0	0	0	0	0	0	0	0	0	1
	Team					1	3	4				- 1			
	Totals		24-67	6-22	21-31	11	23	34	24	75	10	8	3	7	200
	FG % 1st Half: 10-29 34.5%	2n	d half: 14	-38 36.8	3% Gar	me:	24-67	3	5.8%						Deadbal

FG % 1st Half: 10-29 3FG % 1st Half: 4-12 FT % 1st Half: 8-13 Game: 24-67 Game: 6-22 Game: 21-31 2nd half: 2-10 20.0% 2nd half: 13-18 72.2%

Arkansas 80 · 5-3

		· IOIAI	J-F11		. ne	Douil	us .							
##	Player	FG-FGA	FG-FGA	FT-FTA	Off	Def	Tot	PF	TP	Α	TO	Blk	Stl	Min
02	Trevon Brazile f	6-9	4-7	3-6	0	11	11	3	19	0	2	2	0	37
08	Chandler Lawson f	3-8	0-0	1-2	3	5	8	4	7	- 1	1	6	1	29
03	El Ellis g	3-9	0-2	3-4	0	3	3	1	9	6	0	1	0	31
04	Davonte Davis g	1-3	0-1	1-2	1	2	3	0	3	2	2	0	1	22
24	Jeremiah Davenport g	2-4	2-4	0-0	0	0	0	0	6	1	0	1	0	15
00	Khalif Battle	5-13	3-8	8-11	0	5	5	4	21	5	2	0	0	31
06	Layden Blocker	3-3	0-0	3-5	0	3	3	3	9	1	4	0	2	22
10	Baye Fall	0-0	0-0	0-0	1	0	1	0	0	0	0	0	0	- 1
11	Jalen Graham	0-1	0-0	0-0	0	0	0	2	0	0	0	0	1	2
15	Makhi Mitchell	3-3	0-0	0-0	0	3	3	4	6	1	0	0	1	10
	Team				0	3	3				1			
	Totals	26-53	9-22	19-30	5	35	40	21	80	17	12	10	6	200

3FG % 1st Half: 5-14 35.7% 2nd half: 4-8 FT % 1st Half: 4-8 50.0% 2nd half: 15-22 50.0% 68.2% Game: Game: 9-22 19-30

Officials: Steven Anderson, Doug Shows, Terry Oglesby Technical fouls: Duke-None. Arkansas-None. Attendance: 20344

Score by periods	1st	2nd	Total
Duke	32	43	75
Arkansas	33	47	80

Last FG - DU 2nd-00:27, ARK 2nd-02:16. Largest lead - DU by 3 1st-09:21, ARK by 14 2nd-08:55. DU led for 07:42. ARK led for 25:20. Game was tied for 06:58.





Furman #RV/-- ARKANSAS

35 48 40 57

Dec. 4, 2023 • Fayetteville, Ark. • Bud Walton Arena

9 97

GAME 10

Deadball Rebounds

RV/-- ARKANSAS #19/22 Oklahoma 25 45 37 42

Dec. 9, 2023 • Tulsa, Okla. • BOK Center

Rebounds

1 0 0 0-0

TP

20

13

4 2 1 2 14 11 1 2 2 0

0

33 22 25

> In Pain 26 36 Off T/O 16 13

6

0

0

0 0

0 0 0 0 0+

79 11 15 0

73

83

15

10 200

A TO Blk Stl

0 0

0 0 1

0

Min

34

27 34 22

16

25

0+

6 200

79

Furman 83 · 4-5

			Total	3-Ptr		Re	boun	ds							
##	Player		FG-FGA	FG-FGA	FT-FTA	Off	Def	Tot	PF	TP	Α	TO	Blk	StI	Min
13	Garrett Hien	f	4-9	1-3	1-2	- 1	4	5	4	10	- 1	0	0	1	30
15	Tyrese Hughey	f	2-2	1-1	0-0	- 1	1	2	4	5	2	0	0	0	14
24	Alex Williams	f	7-15	5-9	1-1	1	3	4	2	20	- 1	2	0	1	30
00	PJay Smith	g	1-6	1-3	0-0	0	1	- 1	1	3	3	1	0	0	19
01	JP Pegues	g	4-14	3-9	10-10	0	2	2	3	21	6	3	0	1	36
04	Ben VanderWal		2-5	0-2	2-4	1	0	- 1	0	6	0	0	0	0	11
11	Carter Whitt		6-16	1-4	1-2	0	4	4	3	14	2	1	0	3	29
12	Davis Molnar		2-4	0-1	0-1	4	2	6	1	4	0	2	- 1	1	23
21	Cooper Bowser		0-2	0-0	0-0	2	1	3	2	0	0	2	0	0	8
	Team					5	2	7							
	Totals		28-73	12-32	15-20	15	20	35	20	83	15	11	1	7	200

FG % 1st Half: 13-36 36.1% 3FG % 1st Half: 8-18 44.4% FT % 1st Half: 1-1 100.0% 2nd half: 15-37 40.5% 2nd half: 4-14 28.6% 2nd half: 14-19 73.7% Game: 28-73 38.4% 37.5% Game: 12-32 Game: 15-20 75.0%

Oklahoma 79 · 9-0

Player

10 Sam Godwin 14 Jalon Moore 02 Javian McCollum

Otega Oweh Milos Uzan

Le'Tre Darthard

John Hugley IV Kaden Cooper

Rivaldo Soares

Reid Lovelace

FG % 1st Half: 14-25 3FG % 1st Half: 1-6 FT % 1st Half: 8-10

Luke Northweather

Yaya Keita Jake Moser

Team Totals

Score by periods

Oklahoma

Player Cameron Steele

21

00 JV Seat

10

23 Airion Simmons

Kavion McClain

Leonardo Bettiol

Nasir DeGruy

Immanuel Allen Team

Ma'Shy Hill

22 Aidan Igiehon

Totals

Hunter Jack Madden Ali Abdou Dibba

Arkansas 70 · 6-4

			Total	3-Ptr		Re	boun	ds							
##	Player		FG-FGA	FG-FGA	FT-FTA	Off	Def	Tot	PF	TP	Α	TO	Blk	Stl	Min
02	Trevon Brazile	f	0-2	0-1	0-0	0	1	1	3	0	1	1	0	2	15
08	Chandler Lawson	f	0-1	0-0	0-0	0	0	0	1	0	0	0	1	- 1	9
03	El Ellis	g	1-4	1-2	2-2	0	0	0	0	5	0	2	0	0	8
04	Davonte Davis	g	2-6	0-1	0-0	3	- 1	4	3	4	0	0	0	- 1	23
12	Tramon Mark	g	3-7	0-2	2-2	0	2	2	3	8	2	1	0	0	33
00	Khalif Battle		2-10	1-4	8-8	0	2	2	1	13	- 1	2	0	1	28
05	Joseph Pinion		1-3	0-2	2-3	0	1	1	2	4	0	1	0	- 1	5
06	Layden Blocker		2-3	0-1	3-4	0	2	2	2	7	0	- 1	0	- 1	18
11	Jalen Graham		4-5	0-0	0-0	2	3	5	1	8	2	0	2	0	16
15	Makhi Mitchell		2-3	0-0	5-6	1	5	6	1	9	2	0	3	2	27
24	Jeremiah Davenpo	ort	3-6	2-5	4-6	0	1	1	1	12	0	1	0	- 1	18
	Team					0	1	1				4			
	Totals		20-50	4-18	26-31	6	19	25	18	70	8	13	6	10	200
	FG % 1st Half: 8-27			2-23 52.			20-50		0.0%						Deadball
	3FG % 1st Half: 3-11			-7 14.		ne:	4-18		2.2% 3.9%					Я	lebounds 4
	FT % 1st Half: 6-6	100.0% 2	nd half: 20)-25 80.	J% Gal	me:	26-31	8	3.9%						-

Total

2-3 0-4 5-13

6-7 4-10

3-5 2-3

3-4

0-0

0-0

0-0

0-0

2nd half: 11-24 2nd half: 6-12 2nd half: 14-18

1st 2nd Total 25 45 70

56.0% 16.7% 80.0%

Olikalas, R.B. Bollotet Br., Ower Stort, Reth Killible
Technical fouls: Arkansas-Chandler Lawson; TEAM 2. Oklahoma-Rivaldo Soares
Otega Oweh; Jalon Moore.
Attendance: 14235

37 42

Officials: K.B. Burdett Jr., Owen Shortt, Keith Kimble

Last FG - ARK 2nd-00:05, OU 2nd-01:24. Largest lead - ARK by 4 1st-14:20, OU by 19 2nd-15:20. ARK led for 03:55. OU led for 29:42. Game was tied for 06:23.

3-Ptr

0-0

0-2

2-7

2-2 1-4 1-2

0-0

0-0

1-1

0-0

0-0

0-0

0-0

25-49 7-18 22-28

45.8% 50.0% 77.8%

Abilene Christian

ARKANSAS

FG-FGA FG-FGA FT-FTA Off Def Tot PF

0-1 0

8-8

2-2 0-1

6-8

0-0 0 0

0-0

0-0 0 0 0 0

0-0

Arkansas 97 · 6-3

			IUIAI	J=F11		. ne	Douil	us							
##	Player		FG-FGA	FG-FGA	FT-FTA	Off	Def	Tot	PF	TP	Α	TO	Blk	Stl	Min
02	Trevon Brazile	f	5-8	2-3	1-1	0	4	4	0	13	0	0	2	0	27
08	Chandler Lawson	f	8-10	1-2	2-2	1	2	3	- 1	19	- 1	- 1	3	- 1	18
03	El Ellis	g	1-4	0-1	1-2	1	2	3	0	3	2	2	0	- 1	11
04	Davonte Davis	g	2-5	1-2	2-2	1	9	10	4	7	8	0	0	0	38
24	Jeremiah Davenport	g	2-4	0-2	0-0	0	0	0	- 1	4	- 1	0	1	- 1	11
00	Khalif Battle		7-11	4-7	7-8	0	1	- 1	3	25	- 1	0	0	- 1	24
06	Layden Blocker		4-5	0-0	1-4	0	5	5	4	9	5	- 1	3	0	24
11	Jalen Graham		1-3	0-0	0-0	2	1	3	2	2	0	0	0	0	9
12	Tramon Mark		3-6	0-2	1-2	0	3	3	3	7	2	4	1	2	26
15	Makhi Mitchell		4-5	0-0	0-0	1	1	2	1	8	- 1	3	0	- 1	12
	Team					0	4	4							
	Totals		37-61	8-19	15-21	6	32	38	19	97	21	11	10	7	200
3	FG % 1st Half: 18-30 60.0% FG % 1st Half: 3-9 33.3% FT % 1st Half: 1-2 50.0%	2n	d half: 5	9-31 61.: -10 50.: I-19 73.	0% Gai	me:	37-61 8-19 15-21	4	0.7% 2.1% 1.4%						Deadball lebounds 4


Officials: Mike Nance, Bart Lenox, Don Daily Technical fouls: Furman-None. Arkansas-TEAM

Score by periods	1st	2nd	Total
Furman	35	48	83
Arkansas	40	57	97

Last FG - FURMAN 2nd-00:52, ARK 2nd-00:08. Largest lead - FURMAN by 3 1st-17:42, ARK by 20 2nd-09:16. FURMAN led for 02:26. ARK led for 36:11. Game was tied for s tied for 01:23

	In	Off	2nd	Fast	
Points	Paint	T/O	Chance	Break	Bench
FURMAN	30	10	12	16	24
ARK	52	15	6	23	51

52 15 6 23 Score tied - 2 times.







66 Lipscomb Arkansas Dec. 16, 2023 • N. Little Rock, Ark. • Simmons Bank Arena





GAME 12

				-						_		
Total	3-Ptr		Re	boun	ds							
FG-FGA	FG-FGA	FT-FTA	Off	Def	Tot	PF	TP	Α	TO	Blk	Stl	Min
3-5	1-1	0-0	0	4	4	2	7	0	0	0	2	20
2-9	0-4	3-4	3	1	4	3	7	5	0	0	0	23
4-8	2-2	0-0	1	0	1	2	10	5	1	1	0	26
3-11	1-5	1-3	0	6	6	2	8	3	1	0	1	35
8-17	0-2	2-3	1	0	1	0	18	0	1	0	1	30
0-0	0-0	0-0	0	0	0	2	0	0	2	0	1	5
5-11	0-0	4-5	3	5	8	4	14	1	1	0	1	21
0-3	0-0	0-0	0	2	2	1	0	0	0	0	0	11
0-0	0-0	0-0	0	0	0	1	0	0	1	0	1	2
1-3	0-0	0-1	1	1	2	1	2	0	1	0	1	8
2-5	0-2	3-4	0	2	2	3	7	1	0	0	2	19

35 38

28 55

Dec. 21, 2023 • Fayetteville, Ark. • Bud Walton Aren

FG % 1st Half: 13-34 3FG % 1st Half: 3-7 FT % 1st Half: 6-9 2nd half: 15-38 2nd half: 1-9 2nd half: 7-11 39.5% 11.1% 63.6% Game: 28-72 Game: 4-16 Game: 13-20 38.2% 42.9% 66.7%

Lipscomb 66 • 7-6

Attendance: 19200

			Total				Douil	us .							
##	Player		FG-FGA	FG-FGA	FT-FTA	Off	Def	Tot	PF	TP	Α	TO	Blk	Stl	Min
11	Owen McCormack		f 4-10	3-7	2-2	5	7	12	2	13	2	3	0	1	28
35	Grant Asman		c 1-4	1-4	0-0	0	1	1	0	3	1	0	0	0	16
00	A.J. McGinnis		g 3-12	0-6	4-4	2	2	4	2	10	0	0	0	0	26
02	Will Pruitt		g 7-13	1-3	0-0	0	5	5	5	15	3	3	0	2	36
22	Joe Anderson		g 5-8	1-2	0-0	0	3	3	0	11	3	1	0	4	36
01	Rylan Houck		2-2	0-0	0-0	1	0	1	2	4	0	0	0	0	14
05	Cody Head		2-6	1-1	1-3	1	0	1	2	6	0	1	0	1	15
15	Dylan Faulkner		0-2	0-1	0-0	0	1	1	0	0	0	0	0	0	7
21	TJ Johnson		1-4	0-3	0-0	0	2	2	0	2	1	0	0	0	13
24	Jason Montgomery		1-6	0-3	0-0	0	1	1	0	2	0	1	1	0	9
	Team					3	0	3							
	Totals		26-67	7-30	7-9	12	22	34	13	66	10	9	1	8	200
	FG % 1st Half: 14-33 3FG % 1st Half: 5-16 FT % 1st Half: 0-0	31.3%	2nd half: 2	-14 14	.3% Gar	ne: ne: ne:	26-67 7-30 7-9	2	8.8% 3.3% 7.8%						Deadball ebounds 3

Arkansas 69 • 7-4

			Total	3-Ptr		Re	boun	ds .							
##	Player		FG-FGA	FG-FGA	FT-FTA	Off	Def	Tot	PF	TP	Α	TO	Blk	Stl	Min
02	Trevon Brazile	f	3-7	0-1	0-1	2	4	6	0	6	1	2	1	0	24
08	Chandler Lawson	f	2-3	0-1	0-0	0	1	1	0	4	0	0	0	0	7
04	Davonte Davis	g	2-2	0-0	0-0	0	3	3	2	4	3	4	0	0	24
05	Joseph Pinion	g	0-0	0-0	0-0	0	0	0	0	0	0	0	0	0	2
24	Jeremiah Davenport	g	3-10	2-6	1-2	2	2	4	1	9	3	1	0	2	27
00	Khalif Battle		1-5	0-2	0-0	0	2	2	2	2	0	1	0	0	11
01	Keyon Menifield Jr.		1-3	0-1	0-0	1	2	3	3	2	2	0	0	0	19
03	El Ellis		0-0	0-0	0-0	0	0	0	0	0	0	0	0	0	1
06			1-3	0-0	0-1	1	3	4	0	2	4	3	0	2	20
07	Denijay Harris		0-0	0-0	0-0	0	0	0	0	0	0	0	0	0	0+
11	Jalen Graham		5-6	0-0	1-2	0	1	1	2	11	1	1	2	0	15
12	Tramon Mark		6-12	3-4	2-2	0	3	3	3	17	3	2	1	0	31
15	Makhi Mitchell		6-6	0-0	0-0	1	4	5	1	12	0	0	1	0	19
	Team					1	2	3							
	Totals		30-57	5-15	4-8	8	27	35	14	69	17	14	5	4	200
	FG % 1st Half: 17-29 58.6% 3FG % 1st Half: 4-7 57.1% FT % 1st Half: 3-5 60.0%	2n	d half: 1	-8 12.	5% Gar		30-57 5-15 4-8	3	2.6% 3.3% 0.0%						Deadball ebounds 1,1

Officials: Michael Swoboda, Wil Howard, Joe Lindsey Fechnical fouls: Lipscomb-Owen McCormack. Arkansas-Davonte Davis. Attendance: 16361

Score by periods	1st	2nd	Total
Lipscomb	33	33	66
Arkansas	41	28	69

ast FG - LIPS 2nd-01:17. ARK 2nd-00:26. argest lead - LIPS by 4 1st-18:27, ARK by 20 2nd-11:59. IPS led for 01:44. ARK led for 37:09. Game was tied for 01:07

2nd Chance 13 6 Fast Break 6 14 Bench 14 46 Points LIPS ARK

Score tied - 1 time. Lead changed - 1 time.

Arkansas 83 • 8-4

			Total	3-Ptr		Rebounds									
##	Player		FG-FGA	FG-FGA	FT-FTA	Off	Def	Tot	PF	TP	Α	TO	Blk	Stl	Min
02	Trevon Brazile		3-6	1-2	1-2	2	2	4	1	8	0	2	1	1	15
08	Chandler Lawson		4-6	1-2	0-0	0	10	10	0	9	1	1	2	0	24
03	El Ellis		0-1	0-0	0-0	0	0	0	0	0	0	1	0	0	4
04	Davonte Davis		0-4	0-0	4-4	0	3	3	4	4	2	0	0	0	36
24	Jeremiah Davenport		0-2			0	1	1	1	0	0	0	0	0	5
00	Khalif Battle		5-8	3-4	5-6	0	4	4	3	18	0	3	0	1	27
01	Keyon Menifield Jr.		4-8	0-3	3-4	1	5	6	1	11	2	4	0	0	28
06	Layden Blocker		0-0	0-0	0-0	0	0	0	0	0	1	0	0	0	5
11	Jalen Graham		2-2	0-0	3-4	2	1	3	2	7	0	2	2	0	13
12	Tramon Mark		9-14	2-2	5-6	2	9	11	2	25	2	2	0	0	35
15	Makhi Mitchell		0-1	0-0	1-2	0	3	3	3	1	1	2	1	0	8
	Team					0	0	0							
	Totals		27-52	7-15	22-28	7	38	45	17	83	9	17	6	2	200
	3FG % 1st Half: 2-6	i % 1st Half: 2-6 33.3%		5-9 55	.6% Ga	me:	27-52 7-15 22-28	4	1.9% 6.7% 8.6%						Deadball ebounds 1,1

Officials: Bharat Ramnanan, Patrick Evans, Anthony Jordan Fechnical fouls: Abilene Christian-None. Arkans Attendance: 19200

Score by periods	1st	2nd	Total
Abilene Christian	35	38	73
Arkansas	28	55	83

.ast FG - ACU 2nd-00:08, ARK 2nd-02:22. .argest lead - ACU by 9 2nd-19:45, ARK by 13 2nd-02:22. ACU led for 09:53. ARK led for 25:52. Game was tied for 04:15.

2nd Chance 16 8 Points ACU ARK

Score tied - 5 times. Lead changed - 6 times.





UNC Wilmington ARKANSAS

42 48 48 58 90 106

Dec. 30, 2023 • Fayetteville, Ark. • Bud Walton Arena

UNCW 90 · 9-3

			Total	3-Ptr		Re	boun	ds							
##	Player		FG-FGA	FG-FGA	FT-FTA	Off	Def	Tot	PF	TP	Α	TO	Blk	StI	Min
21	Khamari McGriff	f	1-2	0-0	0-0	- 1	2	3	4	2	0	1	0	0	10
01	Donovan Newby	g	1-3	1-2	2-2	1	2	3	4	5	5	2	0	1	21
02	Shykeim Phillips	g	9-13	3-4	4-5	1	2	3	4	25	2	0	1	- 1	28
03	Maleeck Harden-Hayes	g	1-5	1-3	1-2	1	0	1	3	4	0	0	0	0	23
05	Noah Ross	g	1-2	1-1	4-4	0	0	0	5	7	0	0	0	0	13
00	KJ Jenkins		4-16	2-10	0-0	0	5	5	2	10	2	1	0	- 1	32
04	Nolan Hodge		1-2	0-1	2-4	1	2	3	2	4	- 1	1	0	0	14
13	Trazarien White		9-20	1-4	9-15	3	2	5	3	28	2	2	0	0	33
23	Eric Van Der Heijden		1-3	1-3	2-2	6	5	11	2	5	- 1	1	1	0	26
	Team					1	0	1							
	Totals		28-66	10-28	24-34	15	20	35	29	90	13	8	2	3	200

2nd half: 14-32 43.8% 2nd half: 4-14 28.6% 2nd half: 16-21 76.2%

Arkansas 106 · 9-4

			Total	3-Ptr		Rebounds									
##	Player		FG-FGA	FG-FGA	FT-FTA	Off	Def	Tot	PF	TP	Α	TO	Blk	StI	Min
02	Trevon Brazile	f	5-8	0-1	2-3	2	6	8	5	12	1	1	0	0	33
08	Chandler Lawson	f	1-2	0-0	1-3	2	3	5	2	3	- 1	0	1	0	10
01	Keyon Menifield Jr.	g	8-14	3-7	13-17	1	3	4	0	32	5	3	0	0	35
04	Davonte Davis	g	5-7	3-5	1-2	3	3	6	4	14	6	- 1	0	3	36
12	Tramon Mark	g	5-8	1-2	7-8	1	1	2	5	18	- 1	0	1	1	24
00	Khalif Battle		0-5	0-2	2-2	0	1	1	0	2	- 1	0	0	1	7
03	El Ellis		1-3	0-1	2-2	0	2	2	1	4	0	0	0	0	10
05	Joseph Pinion		0-1	0-1	0-0	0	0	0	1	0	0	0	0	0	2
06	Layden Blocker		0-2	0-1	3-4	1	- 1	2	4	3	- 1	0	0	0	8
07	Denijay Harris		0-0	0-0	0-0	0	0	0	0	0	0	0	0	0	2
11	Jalen Graham		7-11	0-0	2-2	3	3	6	2	16	0	2	1	0	26
15	Makhi Mitchell		0-0	0-0	0-0	0	- 1	1	1	0	0	- 1	2	0	3
21	Cade Arbogast		0-0	0-0	0-0	0	0	0	0	0	0	0	0	0	0+
24	Jeremiah Davenport		1-2	0-0	0-0	1	0	1	2	2	0	0	0	0	4
	Team					1	1	2							
	Totals		33-63	7-20	33-43	15	25	40	27	106	16	8	5	5	200

FG % 1st Half: 15-30 50.0% 2nd half: 18-33 54.5% 3FG % 1st Half: 5-11 45.5% 2nd half: 29-9 22.2% FT % 1st Half: 13-18 72.2% 2nd half: 20-25 80.0% Officials: Lucas Santos, Vladimir Voyard=Tadal, Jason Baker Technical fouls: UNCW-None. Arkansas-Trevon Brazile. Attendance: 19200

Score by periods	1st	2nd	Total
UNCW	42	48	90
Arkansas	48	58	106

Last FG - UNCW 2nd-00:30, ARK 2nd-00:00. Largest lead - UNCW by 6 1st-09:22, ARK by 19 2nd-06:22. UNCW led for 04:29. ARK led for 30:26. Game was tied for 05:05.

GAME 15 14577 **U**



66 ARKANSAS Georgia

24 42 34 42

76 Jan. 10, 2024 • Athens, Ga. • Stegeman Coliseum











		Tota	l 3-Ptr		Rebounds									
##	Player	FG-FG	A FG-FGA	FT-FTA	Off	Def	Tot	PF	TP	Α	TO	Blk	Stl	Min
54	Russel Tchewa	3-4	0-0	4-5	3	1	4	4	10	3	6	0	0	24
01	Jabri Abdur-Rahim	2-6	0-4	0-0	0	2	2	2	4	1	3	1	- 1	30
03	Noah Thomasson	2-8	0-3	0-0	0	3	3	2	4	0	0	0	0	24
04	Silas Demary Jr.	7-10	1-1	4-5	0	0	0	2	19	3	1	- 1	2	29
11	Justin Hill	3-6	1-1	11-12	0	0	0	1	18	3	2	0	0	27
00	Blue Cain	1-6	1-5	0-0	0	2	2	1	3	0	0	0	- 1	20
05	Frank Anselem-Ibe	0-0	0-0	0-0	0	0	0	0	0	0	0	0	0	4
13	Dylan James	3-6	1-2	0-0	2	1	3	1	7	0	0	0	0	14
15	RJ Melendez	1-4	0-2	0-0	0	4	4	- 1	2	0	0	0	- 1	16
23	Jalen DeLoach	4-4	0-0	0-1	1	3	4	3	8	0	2	0	0	12
	Team				2	3	5							
	Totals	26-5	4 4-18	19-23	8	19	27	17	75	10	14	2	5	200

FG % 1st Half: 10-28 35.7% 3FG % 1st Half: 1-12 8.3% FT % 1st Half: 8-10 80.0% 2nd half: 16-26 61.5% 2nd half: 3-6 50.0% 2nd half: 11-13 84.6% Game: 26-54 Game: 4-18 Game: 19-23

Deadball Rebounds

Arkansas 78 · 12-11,3-7 SEC

		Total	3-Ptr	1 1 1										
##	Player	FG-FGA	FG-FGA	FT-FTA	Off	Def	Tot	PF	TP	Α	TO	Blk	Stl	Min
08	Chandler Lawson f	2-2	0-0	0-0	0	0	0	3	4	0	0	0	0	7
03	El Ellis g	6-11	3-6	0-0	0	5	5	1	15	3	- 1	0	3	37
06	Layden Blocker g	1-2	0-1	0-0	1	0	1	1	2	0	- 1	0	0	7
12	Tramon Mark g	4-8	0-0	5-8	0	5	5	1	13	2	2	2	3	39
24	Jeremiah Davenport g	0-0	0-0	0-0	0	0	0	0	0	0	- 1	0	0	3
00	Khalif Battle	0-1	0-1	0-0	0	0	0	1	0	0	0	0	0	3
01	Keyon Menifield Jr.	6-11	1-5	2-2	1	3	4	3	15	1	5	1	- 1	30
04	Davonte Davis	1-1	1-1	1-2	1	3	4	2	4	3	- 1	0	2	35
11	Jalen Graham	4-7	0-0	3-6	1	2	3	1	11	0	0	0	0	14
15	Makhi Mitchell	4-6	0-0	6-8	1	4	5	2	14	- 1	- 1	3	0	25
	Team				0	1	1							
	Totals	28-49	5-14	17-26	5	23	28	15	78	10	12	6	9	200

Game: 28-49 57.1%

Game: 5-14 Game: 17-26

3FG % 1st Half: 2-6 33.3% 2nd half: 3-8 37.5% FT % 1st Half: 4-6 66.7% 2nd half: 13-20 65.0% Officials: Rob Rorke, Owen Shortt, Steven Anderson Technical fouls: Georgia-None. Arkansas-None. Attendance: 19200

Score by periods	1st	2nd	Total
Georgia	29	46	75
Arkansas	34	44	78

FG % 1st Half: 14-30 46.7% 2nd half: 14-19 73.7%

Last FG - UGA 2nd-01:18, ARK 2nd-00:54. Largest lead - UGA by 4 1st-15:07, ARK by 12 2nd-17:38. UGA led for 07:05. ARK led for 25:10. Game was tied for 07:45.

Off 2nd Fast T/O Chance Break Bench 8 11 15 20 19 7 19 44

Deadball Rebounds

Score tied - 15 times. Lead changed - 10 times.



83 #7/7 Auburn Arkansas ARKANSAS

37 46 30 21 51

Au	Juin 00 12 2,1 0 020														
			Total	3-Ptr		Re	boun	ds							
##	Player		FG-FGA	FG-FGA	FT-FTA	Off	Def	Tot	PF	TP	Α	TO	Blk	Stl	Min
02	Jaylin Williams	f	5-9	1-3	0-0	0	3	3	0	11	1	1	0	0	24
04	Johni Broome	f	7-13	0-2	0-0	3	5	8	1	14	3	2	2	2	25
05	Chris Moore	f	0-1	0-0	0-0	1	0	1	0	0	0	2	0	1	14
01	Aden Holloway	g	2-9	1-4	0-0	1	4	5	1	5	0	0	0	0	21
12	Denver Jones	g	2-5	1-1	2-3	0	0	0	0	7	1	0	- 1	1	19
00	K.D. Johnson		2-8	0-2	2-2	0	2	2	2	6	2	- 1	0	1	20
03	Tre Donaldson		5-6	1-1	0-0	0	7	7	1	11	4	1	0	0	19
10	Chad Baker-Mazara		5-9	2-3	4-4	1	3	4	2	16	3	0	0	0	21
23	Addarin Scott		0-0	0-0	0-0	0	1	1	0	0	1	0	0	0	2
24	Lior Berman		1-2	0-1	0-0	0	- 1	1	1	2	- 1	0	0	0	7
31	Chaney Johnson		2-5	1-1	0-0	0	3	3	3	5	0	0	0	0	15
44	Dylan Cardwell		3-3	0-0	0-2	3	5	8	3	6	0	0	2	0	13
	Team					2	- 1	3							
	Totals		34-70	7-18	8-11	11	35	46	14	83	16	7	5	5	200

FG % 1st Half: 15-37 40.5% 2nd half: 19-33 57.6% 3FG % 1st Half: 2-10 20.0% 2nd half: 5-8 62.5% FT % 1st Half: 5-6 83.3% 2nd half: 3-5 60.0%

Arkansas 51 · 9-5,0-1 SEC

			Total	3-Ptr		Re	boun	ds							
##	Player		FG-FGA	FG-FGA	FT-FTA	Off	Def	Tot	PF	TP	Α	TO	Blk	Stl	Min
02	Trevon Brazile	f	5-9	1-5	0-0	- 1	6	7	1	11	0	- 1	3	0	33
80	Chandler Lawson	f	1-4	1-3	0-0	0	0	0	2	3	0	2	0	1	13
11	Jalen Graham	f	2-8	0-0	0-0	4	2	6	2	4	0	0	0	2	20
01	Keyon Menifield Jr.	g	5-15	4-9	0-3	0	3	3	0	14	4	2	0	1	32
12	Tramon Mark	g	3-8	1-3	3-4	1	4	5	1	10	2	- 1	0	0	29
00	Khalif Battle		1-4	0-1	2-4	0	2	2	1	4	0	- 1	1	0	17
03	El Ellis		0-2	0-1	0-0	0	1	1	0	0	0	- 1	0	0	7
04	Davonte Davis		0-4	0-2	2-2	0	- 1	- 1	3	2	- 1	2	0	0	25
05	Joseph Pinion		0-0	0-0	0-0	0	2	2	0	0	0	2	0	0	6
06	Layden Blocker		0-0	0-0	0-0	0	0	0	0	0	0	- 1	0	0	2
07	Denijay Harris		0-1	0-0	0-0	0	0	0	0	0	0	0	0	0	3
10	Baye Fall		0-0	0-0	1-2	0	0	0	0	1	0	0	0	0	4
15	Makhi Mitchell		1-3	0-0	0-0	0	3	3	1	2	1	0	0	0	9
	Team					1	1	2							
	Totals		18-58	7-24	8-15	7	25	32	11	51	8	13	4	4	200

22.2% 33.3% 75.0% 3FG % 1st Half: 4-15 26.7% 2nd half: 3-9 FT % 1st Half: 2-7 28.6% 2nd half: 6-8 Game: 7-24 Game: 8-15

Officials: Chuck Jones,K.B. Burdett Jr.,Doug Shows Technical fouls: Auburn-Chad Baker-Mazara; Tre Donaldson. Arkansas-None Attendance: 19200

Score by periods	1st	2nd	Total		In	Off	
Auburn	37	46	83	Points AUB	Paint 48	T/O 12	
Arkansas	30	21	51	ARK	18	6	

Last FG - AUB 2nd-00:26, ARK 2nd-04:07. Largest lead - AUB by 32 2nd-00:26, ARK by 6 1st-14:44. AUB led for 30:30. ARK led for 06:05. Game was tied for 03:25.

Score tied - 6 times. Lead changed - 6 times.

GAME 16 SSFII



Total 3-Ptr

68 ARKANSAS Florida

33 35 46 44

68 90 Jan. 13, 2024 • Gainesville, Fla. • Exactech Arena



Arkansas 68 · 9-7,0-3 SEC

			Total	3-Ptr		Re	boun	ds							
##	Player		FG-FGA	FG-FGA	FT-FTA	Off	Def	Tot	PF	TP	Α	TO	Blk	Stl	Min
02	Trevon Brazile	f	3-10	1-4	0-0	1	6	7	1	7	1	3	0	2	26
15	Makhi Mitchell	f	0-3	0-0	0-0	1	3	4	1	0	0	2	3	0	23
04	Davonte Davis	g	0-1	0-0	0-0	0	0	0	2	0	0	0	0	0	12
12	Tramon Mark	g	6-14	0-2	0-0	1	3	4	2	12	2	- 1	- 1	2	30
24	Jeremiah Davenport	g	3-7	2-3	5-7	0	0	0	1	13	3	0	0	1	25
00	Khalif Battle		0-2	0-1	0-0	0	1	1	1	0	0	0	0	0	2
01	Keyon Menifield Jr.		0-1	0-0	0-0	0	0	0	0	0	0	0	0	0	3
03	El Ellis		0-1	0-0	0-0	0	0	0	1	0	0	0	0	0	3
05	Joseph Pinion		3-7	2-4	4-4	0	2	2	2	12	1	2	1	- 1	21
06	Layden Blocker		4-7	0-1	6-10	2	2	4	2	14	1	- 1	1	2	23
07	Denijay Harris		0-0	0-0	0-0	0	0	0	0	0	0	0	0	0	4
08	Chandler Lawson		0-0	0-0	0-0	0	0	0	0	0	0	0	0	0	1
10	Baye Fall		0-0	0-0	0-0	0	0	0	2	0	0	0	0	0	5
11	Jalen Graham		4-8	0-0	2-4	2	3	5	1	10	0	0	2	0	21
21	Cade Arbogast		0-0	0-0	0-0	0	0	0	0	0	0	0	0	0	1
	Team					2	2	4							
	Totals		23-61	5-15	17-25	9	22	31	16	68	8	9	8	8	200

Game: 23-61 37.7% Game: 5-15 33.3% Game: 17-25 68.0%

Rebounds

Florida 90 · 11-5,1-2 SEC

##	Player		FG-FGA	FG-FGA	FT-FTA	Off	Def	Tot	PF	TP	Α	TO	Blk	Stl	Min
04	Tyrese Samuel	f	8-13	1-3	0-0	4	7	11	1	17	1	3	1	1	28
03	Micah Handlogten	С	2-3	0-0	1-3	4	5	9	3	5	0	0	0	2	25
00	Zyon Pullin	g	4-10	2-4	5-7	1	3	4	0	15	8	- 1	0	- 1	33
01	Walter Clayton Jr.	g	5-10	1-3	0-0	0	3	3	2	-11	2	5	0	0	24
05	Will Richard	g	4-13	3-10	2-2	0	2	2	2	13	1	- 1	2	1	27
02	Riley Kugel		8-14	2-3	2-2	2	3	5	2	20	0	- 1	1	2	26
10	Thomas Haugh		0-0	0-0	0-0	0	0	0	0	0	0	0	0	0	4
11	Denzel Aberdeen		0-0	0-0	0-0	0	0	0	0	0	0	0	0	0	6
12	Alex Klatsky		0-0	0-0	0-0	0	0	0	0	0	0	0	0	0	1
20	Jack May		0-1	0-1	0-0	1	0	- 1	1	0	0	- 1	0	- 1	1
21	Alex Condon		2-3	0-1	3-4	0	9	9	4	7	0	0	3	0	23
30	Kajus Kublickas		0-0	0-0	2-2	0	0	0	0	2	0	0	0	0	2
	Team					3	- 1	4							
	Totals		33-67	9-25	15-20	15	33	48	15	90	12	12	7	8	200

Officials: Rob Rorke, Wil Howard, Joe Lindsay Technical fouls: Arkansas-None. Florida-None. Attendance: 10445

Score by periods	1st	2nd	Total
Arkansas	33	35	68
Florida	46	44	90

Last FG - ARK 2nd-00:47, UF 2nd-01:03. Largest lead - ARK by 2 1st-18:10, UF by 25 2nd-01:03. ARK led for 01:37. UF led for 37:08. Game was tied for 01:15.

Score tied - 1 time. Lead changed - 4 times



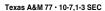








ARKANSAS



		Total	3-Ptr		Re	boun	ds							
##	Player	FG-FGA	FG-FGA	FT-FTA	Off	Def	Tot	PF	TP	Α	TO	Blk	Stl	Min
10	Wildens Leveque f	0-2	0-0	2-2	2	2	4	5	2	0	0	1	0	17
13	Solomon Washington f	1-1	1-1	2-4	2	2	4	5	5	- 1	0	0	0	18
02	Hayden Hefner	0-6	0-3	3-4	1	1	2	1	3	0	0	0	0	8
04	Wade Taylor IV	13-32	5-14	10-13	0	6	6	4	41	- 1	0	0	2	39
23	Tyrece Radford	2-15	0-5	2-2	3	2	5	3	6	2	0	0	0	37
00	Jace Carter	1-5	0-3	3-4	2	5	7	3	5	- 1	0	0	2	25
05	Eli Lawrence	2-6	0-3	1-2	0	1	- 1	0	5	0	0	0	0	11
11	Andersson Garcia	5-5	0-0	0-2	5	7	12	3	10	0	0	2	1	36
35	Manny Obaseki	0-2	0-0	0-0	0	0	0	2	0	0	2	0	0	9
	Team				4	2	6							
	Totals	24-74	6-29	23-33	19	28	47	26	77	5	2	3	5	200

FG % 1st Half: 11-38 28.9% 2nd half: 13-36 36.1% 3FG % 1st Half: 1-15 6.7% 2nd half: 5-14 35.7% FT % 1st Half: 9-12 75.0% 2nd half: 14-21 66.7% Game: 24-74 32.4%

Arkansas 78 · 10-7,1-3 SEC

layer														
		FG-FGA	FG-FGA	FT-FTA	Off	Def	Tot	PF	TP	Α	TO	Blk	StI	Min
revon Brazile	f	1-5	0-2	6-8	0	5	5	2	8	0	- 1	1	0	34
handler Lawson	f	1-1	0-0	0-2	0	5	5	5	2	4	0	1	0	27
I Ellis	g	3-11	1-3	8-8	0	6	6	1	15	2	3	0	0	32
avonte Davis	g	3-6	1-3	0-0	1	5	6	4	7	- 1	0	0	0	33
ramon Mark	g	8-15	2-3	17-22	0	5	5	3	35	0	3	3	0	40
eyon Menifield Jr.		1-4	1-2	0-0	0	1	1	4	3	2	0	2	1	12
ayden Blocker		0-0	0-0	0-0	0	0	0	0	0	0	0	0	0	0+
alen Graham		0-0	0-0	0-0	0	0	0	2	0	0	0	1	0	4
lakhi Mitchell		0-0	0-0	0-0	0	0	0	1	0	- 1	0	0	0	3
eremiah Davenport		3-9	2-6	0-0	0	- 1	1	2	8	0	1	1	0	15
eam					2	4	6							
otals		20-51	7-19	31-40	3	32	35	24	78	10	8	9	1	200
1	evon Brazile handler Lawson I Ellis avonte Davis ramon Mark eyon Menifield Jr. ayden Blocker alen Graham akhi Mitchell reremiah Davenport aam	evon Brazile f handler Lawson f IEIlis g avonte Davis g ramon Mark g eyon Menifield Jr. ayden Blocker alen Graham akhi Mitchell eremiah Davenport	revon Brazile f 1-5 handler Lawson f 1-1 Ellis g 3-11 avonte Davis g 3-6 ramon Mark g 8-15 eyon Menifield Jr. 1-4 ayden Blocker 0-0 alen Graham 0-0 akhi Mitchell 0-0 gremiah Davenport 3-9	revon Brazile	revon Brazile f 1-5 0-2 6-8 handler Lawson f 1-1 0-0 0-2 1 Ellis g 3-11 1-3 8-8 avonte Davis g 3-6 1-3 0-0 ramon Mark g 8-15 2-3 17-22 eyon Menifield Jr. 1-4 1-2 0-0 ayden Blocker 0-0 0-0 0-0 alen Graham 0-0 0-0 0-0 akhi Mitchell 0-0 0-0 0-0 akhi Mitchell 0-0 0-0 0-0 oremiah Davenport 3-9 2-6 0-0	revon Brazile f 1-5 0-2 6-8 0 handler Lawson f 1-1 0-0 0-2 0 0-2 0 avonte Davis g 3-61 1-3 0-0 1 ramon Mark g 8-15 2-3 17-22 0 eyon Menifield Jr. 1-4 1-2 0-0 0-0 0-0 1 elen Graham 0-0 0-0 0-0 0 0 akhi Mitchell 0-0 0-0 0-0 0 0 akhi Mitchell 3-9 2-6 0-0 0-0 0 0 0 awn 9-2 0 0-0 0 0 0 0 0 0 0 0 0 0 0 0 0 0 0 0	revon Brazile f 1-5 0-2 6-8 0 5 handler Lawson f 1-1 0-0 0-2 0 5 lEllis g 3-11 1-3 8-8 0 6 avonte Davis g 3-6 1-3 0-0 1 5 aramon Mark g 8-15 2-3 17-22 0 5 aramon Mark g 8-15 2-3 17-22 0 5 avonte Davis g 3-6 1-3 0-0 1 5 aramon Mark g 8-15 2-3 17-22 0 5 avonte Davis G 9-15 0-0 0 0 0 1 avonte G 9-15 0-0 0 0 0 0 0 0 0 0 0 0 0 0 0 0 0 0 0	revon Brazile r 1-5 0-2 6-8 0 5 5 handler Lawson r 1-1 0-0 0-2 0 5 5 handler Lawson r 1-1 1 0-0 0-2 0 5 5 5 lEllis g 3-11 1-3 8-8 0 6 6 6 avonte Davis g 3-6 1-3 0-0 1 5 6 famon Mark g 8-15 2-3 17-22 0 5 5 5 eyon Menifield Jr. 1-4 1-2 0-0 0 1 1 eyon Menifield Jr. 1-4 1-2 0-0 0 1 1 eyon Menifield Jr. 1-4 1-2 0-0 0 0 0 1 ellen Graham 0-0 0-0 0-0 0 0 0 0 akhi Mitchell 0-0 0-0 0-0 0 0 0 0 akhi Mitchell 3-9 2-6 0-0 0 0 1 1 eyon Menifield Davenport 3-9 2-6 0-0 0 1 1 1 eyon Menifield Davenport 3-9 2-6 0-0 0 1 1 2 4 6	evon Brazile r 1-5 0-2 6-8 0 5 5 2 handler Lawson r 1-1 0-0 0-2 0 5 5 5 Ellis g 3-11 1-3 8-8 0 6 6 1 avonte Davis g 3-6 1-3 0-0 1 5 6 4 aramon Mark g 8-15 2-3 17-22 0 5 5 3 eyon Menifield Jr. 1-4 1-2 0-0 0 1 1 4 ayden Blocker 0-0 0-0 0-0 0 0 0 0 alen Graham 0-0 0-0 0-0 0 0 0 0 2 akhi Mitchell 0-0 0-0 0-0 0 0 0 1 1 eyom Menifield Jr. 1-2 0-0 0 1 1 2 akhi Mitchell 3-9 2-6 0-0 0 1 1 2 eyam	evon Brazile r 1-5 0-2 6-8 0 5 5 2 8 handler Lawson r 1-1 0-0 0-2 0 5 5 5 2 8 handler Lawson r 1-1 0-0 0-2 0 5 5 5 5 2 8 lEllis g 3-11 1-3 8-8 0 6 6 1 1 5 avonte Davis g 3-6 1-3 0-0 1 5 6 4 7 aramon Mark g 8-15 2-3 17-22 0 5 5 3 35 avonte Davis eyon Menifield Jr. 1-4 1-2 0-0 0 1 1 4 3 avolen Blocker 0-0 0-0 0-0 0 0 0 0 0 0 0 akhi Mitchell 0-0 0-0 0-0 0 0 0 0 1 0 akhi Mitchell 0-0 0-0 0-0 0 0 0 0 1 0 akhi Mitchell 3-9 2-6 0-0 0 1 1 2 8 avam	evon Brazile f 1-5 0-2 6-8 0 5 5 2 8 0 handler Lawson f 1-1 0-0 0-2 0 5 5 5 2 4 IEIlis g 3-11 1-3 8-8 0 6 6 1 15 2 2 4 15 2 4 7 1 5 6 4 7 7 1 5 6 4 7 7 1 3 0 <	evon Brazile r 1-5 0-2 6-8 0 5 5 2 8 0 1 handler Lawson r 1-1 0-0 0-2 0 5 5 5 2 4 0 1 lEllis g 3-11 1-3 8-8 0 6 6 1 15 2 3 avonte Davis g 3-6 1-3 0-0 1 5 6 4 7 1 0 avonte Davis g 8-15 2-3 17-22 0 5 5 3 35 0 3 evon Mark g 8-15 2-3 17-22 0 5 5 3 35 0 3 evon Menifield Jr. 1-4 1-2 0-0 0 1 1 4 3 2 0 0 0 2 4 0 0 0 0 0 0 0 0 0 0 0 0 0 0	evon Brazile r 1-5 0-2 6-8 0 5 5 2 8 0 1 1 1 handler Lawson r 1-1 0-0 0-2 0 5 5 5 2 4 0 1 1 Ellis g 3-11 1-3 8-8 0 6 6 1 15 2 3 0 0 2 2 0 0 5 5 5 2 2 4 0 1 1 1 1 1 1 1 1 1 1 1 1 1 1 1 1 1 1	evon Brazile

FG % 1st Half: 14-26 53.8% 2nd half: 6-25 24.0% 3FG % 1st Half: 5-10 50.0% 2nd half: 2-9 22.2% FT % 1st Half: 13-14 92.9% 2nd half: 18-26 69.2% Game: 20-51 39.2%

Officials: Olandis Poole, Doug Shows, Terry Oglesby Technical fouls: Texas A&M-None. Arkansas-Makhi Mitchell. Attendance: 19200

Score by periods	1st	2nd	Total
Texas A&M	32	45	77
Arkansas	46	32	78

Last FG - TA&M 2nd-00:07. ARK 2nd-00:01. Largest lead - TA&M by 1 2nd-00:07, ARK by 20 1st-08:01. TA&M led for 00:00. ARK led for 38:06. Game was tied for 01:48.

Bench 20 11 Points TA&M

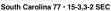
Score tied - 1 time





RV/-- South Carolina

39 38 27 37



		Total	3-Ptr		Re	boun	ds							
##	Player	FG-FGA	FG-FGA	FT-FTA	Off	Def	Tot	PF	TP	Α	TO	Blk	Stl	Min
02	B.J. Mack	6-10	3-4	3-5	1	8	9	1	18	3	0	0	0	24
30	Collin Murray-Boyles	4-9	0-0	3-3	2	2	4	1	11	2	1	1	0	23
05	Meechie Johnson	2-7	2-3	2-3	0	7	7	1	8	2	2	0	0	32
12	Zachary Davis	5-8	0-1	2-2	1	3	4	4	12	0	1	0	0	26
55	Ta'lon Cooper	4-5	3-3	0-0	0	4	4	1	11	5	1	0	0	36
01	Jacobi Wright	2-7	1-5	0-0	0	0	0	3	5	5	0	0	0	27
04	Stephen Clark	0-0	0-0	1-2	2	2	4	3	1	- 1	1	0	0	13
15	Morris Ugusuk	2-4	0-2	1-2	0	0	0	1	5	0	1	0	0	9
33	Josh Gray	3-4	0-0	0-0	1	3	4	1	6	2	2	0	1	10
	Team				1	2	3				1			
	Totals	28-54	9-18	12-17	8	31	39	16	77	20	10	1	1	200

FG % 1st Half: 12-28 42.9% 3FG % 1st Half: 5-12 41.7% FT % 1st Half: 10-13 76.9% 2nd half: 16-26 2nd half: 4-6 2nd half: 2-4 61.5% 66.7% 50.0% Game: 28-54 Game: 9-18 Game: 12-17

Rehounds

Arkansas 64 · 10-8,1-4 SEC

			rotai	3-Ptr		. He	Doun	us .							
##	Player		FG-FGA	FG-FGA	FT-FTA	Off	Def	Tot	PF	TP	Α	TO	Blk	StI	Min
02	Trevon Brazile	f	1-3	0-1	1-2	0	6	6	1	3	0	0	1	1	25
08	Chandler Lawson	f	2-6	0-1	0-0	1	6	7	3	4	1	0	1	0	25
03	El Ellis	g	3-9	1-2	2-2	1	1	2	2	9	2	- 1	0	0	24
04	Davonte Davis	g	3-13	0-4	2-2	0	3	3	1	8	1	0	0	1	34
12	Tramon Mark	g	6-13	2-3	4-4	0	2	2	2	18	1	- 1	0	1	32
00	Khalif Battle		1-3	1-2	0-0	0	0	0	0	3	0	0	0	0	5
01	Keyon Menifield Jr.		1-2	0-1	0-0	0	0	0	0	2	0	0	0	0	2
05	Joseph Pinion		1-1	0-0	0-0	1	0	1	0	2	0	0	0	0	2
06	Layden Blocker		0-2	0-0	0-0	1	0	1	0	0	1	0	0	1	18
07	Denijay Harris		0-0	0-0	0-0	0	0	0	0	0	0	0	0	0	1
11	Jalen Graham		1-1	0-0	1-2	0	0	0	2	3	1	- 1	1	0	6
15	Makhi Mitchell		2-3	0-0	0-0	0	1	1	3	4	1	1	0	0	5
24	Jeremiah Davenport		2-6	1-4	3-4	1	0	1	3	8	1	1	0	0	21
	Team					3	0	3							
	Totals		23-62	5-18	13-16	8	19	27	17	64	9	5	3	4	200

3.Ptr

FG % 1st Half: 11-31 35.5% 2nd half: 12-31 3FG % 1st Half: 2-8 25.0% 2nd half: 3-10 FT % 1st Half: 3-4 75.0% 2nd half: 10-12 38.7% 30.0% 83.3% Game: 23-62 Game: 5-18 Game: 13-16

Officials: Lucas Santos.Mike Nance.Don Daily Technical fouls: South Carolina-None, Arkansas-None Attendance: 19200

Score by periods	1st	2nd	Total
South Carolina	39	38	77
Arkansas	27	37	64

Last FG - USC 2nd-00:29, ARK 2nd-00:04. Largest lead - USC by 19 2nd-10:03, ARK None. USC led for 39:19. ARK led for 00:00. Game was tied for 00:41.

In Paint 38 32 2nd Fast Chance Break 5 7 14 8





51 ARKANSAS RV/RV Ole Miss

26 25 38 39

Jan. 24, 2024 • Oxford, Miss. • The Pavilion

51 77 l







2nd half: 14-32

6/6 Kentucky ARKANSAS

24 39 26 31

USC

63 57



Deadhall

Arkansas 51 · 10-9.1-5 SEC

			Total	3-Ptr		Re	boun	ds							
##	Player		FG-FGA	FG-FGA	FT-FTA	Off	Def	Tot	PF	TP	Α	ТО	Blk	Stl	Min
07	Denijay Harris	f	1-1	0-0	0-0	- 1	0	1	0	2	0	0	1	0	13
08	Chandler Lawson	f	1-2	0-0	0-0	0	0	0	0	2	0	0	0	1	6
00	Khalif Battle	g	2-9	1-5	6-7	1	3	4	1	11	2	1	1	0	27
01	Keyon Menifield Jr.	g	3-10	1-3	0-0	0	- 1	1	1	7	- 1	- 1	0	1	24
04	Davonte Davis	g	0-1	0-0	0-0	0	0	0	0	0	0	1	0	0	7
02	Trevon Brazile		0-1	0-1	3-4	1	3	4	0	3	0	3	0	1	12
03	El Ellis		1-4	0-2	0-0	1	2	3	0	2	- 1	2	0	0	24
05	Joseph Pinion		3-6	2-5	2-2	0	- 1	1	3	10	2	0	3	0	22
06	Layden Blocker		0-5	0-1	0-0	0	2	2	1	0	3	0	1	0	18
10	Baye Fall		0-0	0-0	1-3	- 1	0	1	0	1	0	- 1	0	0	6
11	Jalen Graham		3-3	0-0	0-2	2	0	2	3	6	2	0	- 1	0	13
15	Makhi Mitchell		2-4	0-0	0-0	1	0	1	3	4	0	- 1	- 1	0	12
24	Jeremiah Davenport		1-5	1-5	0-0	0	3	3	1	3	2	2	0	0	16
	Team					1	4	5				2			
	Totals		17-51	5-22	12-18	9	19	28	13	51	13	14	8	3	200
	FG % 1st Half: 8-21 38.1 3FG % 1st Half: 2-8 25.0 FT % 1st Half: 8-9 88.9	1% 2n	nd half: 3	-30 30.0 -14 21.4 -9 44.4	4% Gai	me:	17-51 5-22 12-18	2	3.3% 2.7% 6.7%						Deadball lebounds 4

Ole Miss 77 • 16-3,3-3 SEC

			Total	3-Ptr		Re	boun	ds							
##	Player		FG-FGA	FG-FGA	FT-FTA	Off	Def	Tot	PF	TP	Α	TO	Blk	Stl	Min
04	Jaemyn Brakefield	f	4-10	1-5	2-2	1	3	4	3	11	3	4	0	0	29
33	Moussa Cisse	С	1-2	0-0	0-0	4	3	7	3	2	- 1	0	0	2	16
05	Jaylen Murray	g	8-15	3-6	2-2	0	- 1	1	0	21	3	- 1	0	2	33
07	Allen Flanigan	g	5-12	0-2	0-0	1	10	11	2	10	3	- 1	0	2	26
11	Matthew Murrell	g	7-13	2-4	2-2	0	4	4	2	18	2	0	2	0	31
00	Brandon Murray		1-5	1-1	1-2	2	- 1	3	3	4	3	- 1	0	- 1	26
01	Austin Nunez		0-1	0-0	0-0	0	2	2	0	0	2	0	- 1	- 1	13
02	TJ Caldwell		1-2	0-0	0-0	0	- 1	1	0	2	0	0	0	0	4
03	Jamarion Sharp		4-4	0-0	1-2	4	- 1	5	3	9	0	- 1	3	0	17
25	Rashaud Marshall		0-1	0-0	0-0	0	0	0	1	0	0	0	0	0	3
30	Cole McGrath		0-1	0-1	0-0	0	0	0	0	0	0	0	0	0	1
55	Cam Brent		0-0	0-0	0-0	0	0	0	0	0	0	0	0	0	1
	Team					4	- 1	5				1			
	Totals		31-66	7-19	8-10	16	27	43	17	77	17	9	6	8	200
	FG % 1st Half: 14-31	45.2% 2r	nd half: 17	-35 48.	6% Gai	me:	31-66	4	7.0%						Deadball
3	FG % 1st Half: 4-10	40.0% 2r	nd half: 3	33.	3% Gai	me:	7-19	3	6.8%					F	Rebound:
	FT % 1st Half: 6-8	75.0% 2r	nd half: 2	2-2 100.	0% Gai	me:	8-10	8	0.0%						2

Officials: Robe Rorke, Vladimir Voyard-Tadal, Bart Lenox Technical fouls: Arkansas-None. Ole Miss-None. Attendance: 8207

Score by periods	1st	2nd	Total
Arkansas	26	25	51
Ole Miss	38	30	77

Last FG - ARK 2nd-00:27, OM 2nd-02:05. Largest lead - ARK None, OM by 29 2nd-02:05. ARK led for 00:00. OM led for 39:39. Game was tied for 00:21.

In Paint 20 38
 Off T/O
 2nd Chance
 Fast Break Break 9
 Bench 2

 4
 9
 2
 29

 22
 17
 12
 15

Kentucky 63 · 15-4,5-2 SEC

		Total	3-Ptr		Re	boun	ds							
##	Player	FG-FGA	FG-FGA	FT-FTA	Off	Def	Tot	PF	TP	Α	TO	Blk	Stl	Min
02	Aaron Bradshaw	0-1	0-0	0-0	1	2	3	3	0	1	0	0	0	12
04	Tre Mitchell	3-10	3-6	1-2	1	10	11	3	10	2	- 1	1	2	33
03	Adou Thiero	0-5	0-0	1-2	3	3	6	3	1	0	0	1	0	12
12	Antonio Reeves	9-20	4-8	2-3	0	4	4	2	24	1	3	0	2	37
21	D.J. Wagner	3-10	0-2	2-2	0	1	1	2	8	3	2	0	0	34
01	Justin Edwards	0-1	0-0	0-0	0	- 1	1	1	0	1	1	0	0	9
15	Reed Sheppard	5-12	2-3	2-3	0	4	4	2	14	5	1	1	4	35
33	Ugonna Onyenso	3-4	0-1	0-0	2	2	4	3	6	0	1	3	0	25
44	Zvonimir Ivisic	0-0	0-0	0-0	0	2	2	0	0	0	0	0	0	3
	Team				1	2	3							
	Totals	23-63	9-20	8-12	8	31	39	19	63	13	9	6	8	200

43.8%

Game: 23-63

Arkansas 57 · 10-10,1-6 SEC

29.0%

FG % 1st Half: 9-31

			Total	3-Ptr		Rebounds									
##	Player		FG-FGA	FG-FGA	FT-FTA	Off	Def	Tot	PF	TP	Α	TO	Blk	Stl	Min
08	Chandler Lawson	f	2-5	1-2	0-0	0	7	7	3	5	2	1	2	0	26
11	Jalen Graham	f	4-7	0-0	0-0	0	2	2	4	8	0	2	1	1	18
00	Khalif Battle	g	3-10	2-6	3-4	1	4	5	2	11	2	- 1	1	1	34
03	El Ellis	g	3-10	1-2	0-0	0	3	3	-1	7	1	5	- 1	0	32
12	Tramon Mark	g	5-17	0-4	1-2	1	7	8	2	11	3	3	0	2	37
05	Joseph Pinion		0-1	0-1	0-0	0	0	0	0	0	0	0	0	0	2
06	Layden Blocker		1-3	0-2	0-0	0	0	0	3	2	0	0	0	0	5
15	Makhi Mitchell		2-5	0-0	8-10	4	9	13	0	12	- 1	- 1	4	1	33
24	Jeremiah Davenport		0-2	0-2	1-2	0	0	0	0	1	0	0	0	0	13
	Team					5	- 1	6							
	Totals		20-60	4-19	13-18	11	33	44	15	57	9	13	9	5	200

FG % 1st Half: 9-31 3FG % 1st Half: 2-10 29.0% 2nd half: 11-29 37.9% 20.0% 2nd half: 2-9 22.2% Game: 4-19 Rebounds FT % 1st Half: 6-9 66.7% 2nd half: 77.8% 13-18 72.2%

Officials: Patrick Evans, Joe Lindsay, Chuck Jones Technical fouls: Kentucky-None. Arkansas-None. Attendance: 19200

Score by periods	1st	2nd	Total
Kentucky	24	39	63
Arkansas	26	31	57

Last FG - UK 2nd-01:27, ARK 2nd-00:01. Largest lead - UK by 10 2nd-00:39, ARK by 10 1st-09:32. UK led for 10:45. ARK led for 25:43. Game was tied for 03:32.

Score tied - 3 times. Lead changed - 5 times







47 44 28 56





Feb. 3, 2024 • Baton Rouge, La. • Maravich Center

74 ARK ARKANSAS 30 44 45 50 95

Arkansas 91 · 11-10,2-6 SEC

			Total	3-Ptr		Re	boun	ds							
##	Player		FG-FGA	FG-FGA	FT-FTA	Off	Def	Tot	PF	TP	Α	TO	Blk	Stl	Min
08	Chandler Lawson	f	3-4	0-0	0-0	2	1	3	0	6	0	0	0	0	16
11	Jalen Graham	f	6-11	0-0	1-2	1	0	1	5	13	4	3	3	4	26
00	Khalif Battle	g	2-6	2-2	0-0	0	3	3	3	6	2	1	0	2	15
06	Layden Blocker	g	2-2	0-0	5-6	3	0	3	2	9	2	3	0	1	29
12	Tramon Mark	g	8-13	0-0	6-8	0	4	4	4	22	1	3	2	3	34
01	Keyon Menifield Jr.		4-11	2-3	6-6	0	2	2	0	16	3	1	0	0	32
15	Makhi Mitchell		8-13	0-0	3-4	5	9	14	3	19	2	2	0	0	34
24	Jeremiah Davenport		0-1	0-1	0-0	0	3	3	4	0	0	2	1	0	14
	Team					1	1	2							
	Totals		33-61	4-6	21-26	12	23	35	21	91	14	15	6	10	200
3	FG % 1st Half: 19-32 59.4% BFG % 1st Half: 3-4 75.0% FT % 1st Half: 6-6 100.0%	2r	nd half: 1	1-29 48.0 1-2 50.0 3-20 75.0	0% Gai	ne:	33-61 4-6 21-26	6	4.1% 6.7% 0.8%						Deadball lebounds 5

Missouri 84 · 8-13,0-8 SEC

			Total	3-Ptr		Re	boun	ds							
##	Player		FG-FGA	FG-FGA	FT-FTA	Off	Def	Tot	PF	TP	Α	TO	Blk	Stl	Min
00	Jordan Butler	f	1-2	0-1	2-2	- 1	2	3	1	4	0	0	0	0	12
35	Noah Carter	f	2-5	2-3	0-0	1	1	2	3	6	0	1	1	- 1	16
02	Tamar Bates	g	9-18	1-3	10-10	2	1	3	1	29	3	6	0	5	39
10	Nick Honor	g	2-4	2-2	0-0	1	0	1	3	6	- 1	1	0	0	28
55	Sean East II	g	3-8	1-2	4-4	- 1	5	6	4	11	7	6	1	0	36
04	Curt Lewis		2-6	1-2	1-2	1	0	1	3	6	0	- 1	0	0	14
14	Anthony Robinson II		3-7	2-5	2-2	0	0	0	3	10	- 1	0	0	3	20
23	Aidan Shaw		2-4	0-0	0-0	0	- 1	1	2	4	0	0	0	0	13
45	Mabor Majak		0-0	0-0	1-2	1	3	4	1	- 1	0	1	1	0	8
75	Connor Vanover		3-5	1-2	0-0	2	2	4	2	7	- 1	- 1	1	0	14
	Team					- 1	0	1				1			
	Totals		27-59	10-20	20-22	11	15	26	23	84	13	18	4	9	200

FG % 1st Half: 9-28 32.1% 2nd half: 18-31 58.1% 3FG % 1st Half: 4-9 44.4% 2nd half: 6-11 54.5% FT % 1st Half: 6-6 100.0% 2nd half: 14-16 87.5% Game: 27-59 Game: 10-20 Game: 20-22

Officials: Olandis Poole, Jeffrey Anderson, K.B. Burdett Jr. Technical fouls: Arkansas-None. Missouri-None. Attendance: 11020

Score by periods	1st	2nd	Total
Arkansas	47	44	91
Missouri	28	56	84

Last FG - ARK 2nd-01:49, MIZ 2nd-00:07. Largest lead - ARK by 23 2nd-17:23, MIZ by 2 1st-19:11. ARK led for 37:18. MIZ led for 00:19. Game was tied for 02:23.

	In	Off	2nd	Fast	
Points	Paint	T/O	Chance	Break	Bench
ARK	56	25	15	19	35
MIZ	30	15	17	16	28

Score tied - 2 times. Lead changed - 1 time.







29 34 44 Feb. 10, 2024 • Fayetteville, Ark. • Bud Walton Arena







Rebounds

Deadball Rebounds 0,1



GAME 23

		Total	J-P11		. ne	Doun	us .							
##	Player	FG-FGA	FG-FGA	FT-FTA	Off	Def	Tot	PF	TP	Α	TO	Blk	Stl	Min
54	Russel Tchewa c	3-4	0-0	4-5	3	1	4	4	10	3	6	0	0	24
01	Jabri Abdur-Rahim g	2-6	0-4	0-0	0	2	2	2	4	1	3	1	1	30
03	Noah Thomasson g	2-8	0-3	0-0	0	3	3	2	4	0	0	0	0	24
04	Silas Demary Jr. g	7-10	1-1	4-5	0	0	0	2	19	3	1	1	2	29
11	Justin Hill g	3-6	1-1	11-12	0	0	0	1	18	3	2	0	0	27
00	Blue Cain	1-6	1-5	0-0	0	2	2	1	3	0	0	0	1	20
05	Frank Anselem-Ibe	0-0	0-0	0-0	0	0	0	0	0	0	0	0	0	4
13	Dylan James	3-6	1-2	0-0	2	1	3	1	7	0	0	0	0	14
15	RJ Melendez	1-4	0-2	0-0	0	4	4	1	2	0	0	0	1	16
23	Jalen DeLoach	4-4	0-0	0-1	1	3	4	3	8	0	2	0	0	12
	Team				2	3	5							
	Totals	26-54	4-18	19-23	8	19	27	17	75	10	14	2	5	200

FG % 1st Half: 10-28 35.7% 2nd half: 16-26 61.5% 3FG % 1st Half: 1-12 FT % 1st Half: 8-10 8.3% 80.0% 2nd half: 3-6 2nd half: 11-13

Arkansas 78 · 12-11,3-7 SEC

			Total	3-Ptr		Re	boun	ds							
##	Player		FG-FGA	FG-FGA	FT-FTA	Off	Def	Tot	PF	TP	Α	TO	Blk	Stl	Min
08	Chandler Lawson	f	2-2	0-0	0-0	0	0	0	3	4	0	0	0	0	7
03	El Ellis	g	6-11	3-6	0-0	0	5	5	1	15	3	1	0	3	37
06	Layden Blocker	g	1-2	0-1	0-0	1	0	1	1	2	0	1	0	0	7
12	Tramon Mark	g	4-8	0-0	5-8	0	5	5	1	13	2	2	2	3	39
24	Jeremiah Davenport	g	0-0	0-0	0-0	0	0	0	0	0	0	1	0	0	3
00	Khalif Battle		0-1	0-1	0-0	0	0	0	1	0	0	0	0	0	3
01	Keyon Menifield Jr.		6-11	1-5	2-2	1	3	4	3	15	1	5	1	1	30
04	Davonte Davis		1-1	1-1	1-2	1	3	4	2	4	3	1	0	2	35
11	Jalen Graham		4-7	0-0	3-6	1	2	3	1	-11	0	0	0	0	14
15	Makhi Mitchell		4-6	0-0	6-8	1	4	5	2	14	1	1	3	0	25
	Team					0	1	1							
	Totals		28-49	5-14	17-26	5	23	28	15	78	10	12	6	9	200

FG % 1st Half: 14-30 46.7% 2nd half: 14-19 73.7% 3FG % 1st Half: 2-6 33.3% 2nd half: 3-8 37.5% FT % 1st Half: 4-6 66.7% 2nd half: 13-20 65.0%

Officials: Rob Rorke, Owen Shortt, Steven Anderson Technical fouls: Georgia-None. Arkansas-None. Attendance: 19200

Score by periods	1st	2nd	Total
Georgia	29	46	75
Arkansas	34	44	78

Last FG - UGA 2nd-01:18, ARK 2nd-00:54. Largest lead - UGA by 4 1st-15:07, ARK by 12 2nd-17:38. UGA led for 07:05. ARK led for 25:10. Game was tied for 07:45.

Chance Break 11 15 7 19

Score tied - 15 times. Lead changed - 10 times

Arkaneae 74 • 11-11 2-7 SEC

			Total	3-Ptr		Re	boun	ds							
##	Player		FG-FGA	FG-FGA	FT-FTA	Off	Def	Tot	PF	TP	Α	TO	Blk	StI	Min
08	Chandler Lawson	f	2-4	1-1	1-4	1	1	2	1	6	0	1	0	0	20
11	Jalen Graham	f	8-14	0-1	2-3	1	3	4	3	18	- 1	2	2	2	30
00	Khalif Battle	g	0-3	0-2	0-0	0	1	- 1	0	0	0	0	0	- 1	9
06	Layden Blocker	g	2-6	0-0	5-10	1	2	3	2	9	3	- 1	0	2	26
12	Tramon Mark	g	7-13	1-3	5-5	2	4	6	2	20	0	1	1	2	34
01	Keyon Menifield Jr.		1-5	0-2	2-3	0	- 1	- 1	1	4	- 1	2	0	0	21
05	Joseph Pinion		0-2	0-1	2-2	0	2	2	1	2	0	0	0	0	9
07	Denijay Harris		0-0	0-0	0-0	0	- 1	- 1	3	0	0	0	0	0	- 11
15	Makhi Mitchell		3-4	0-0	4-4	0	3	3	3	10	4	2	0	- 1	29
21	Cade Arbogast		0-0	0-0	0-0	0	0	0	0	0	0	0	0	0	0+
24	Jeremiah Davenport		1-4	1-3	2-2	1	2	3	4	5	- 1	1	0	0	11
45	Lawson Blake		0-0	0-0	0-0	0	0	0	0	0	0	0	0	0	0+
	Team					3	1	4				2			
	Totals		24-55	3-13	23-33	9	21	30	20	74	10	12	3	8	200
3	FG % 1st Half: 11-28 39.3% FG % 1st Half: 1-7 14.3%	2r	nd half: 2	3-27 48. 2-6 33.0	3% Gai	ne:	24-55 3-13	2	3.6%						Deadball Rebounds 6
	FG % 1st Half: 1-7 14.3% FT % 1st Half: 7-9 77.8%			2-6 33.0 3-24 66.1			3-13 23-33		3.1% 9.7%						

LSU 95 · 12-9.4-4 SEC

			Total	3-Ptr		Re	boun	ds							
##	Player		FG-FGA	FG-FGA	FT-FTA	Off	Def	Tot	PF	TP	Α	TO	Blk	StI	Min
13	Jalen Reed	f	3-7	0-1	1-1	1	6	7	4	7	0	1	2	0	22
09	Will Baker	С	9-11	4-5	3-3	0	2	2	0	25	- 1	0	- 1	0	33
00	Trae Hannibal	g	2-2	0-0	2-2	0	6	6	3	6	4	0	0	2	30
02	Mike Williams III	g	4-7	4-6	1-2	0	1	- 1	5	13	0	1	1	0	19
06	Jordan Wright	g	1-6	1-2	10-11	2	4	6	2	13	6	2	1	0	29
03	Jalen Cook		5-8	3-5	7-7	0	3	3	3	20	3	1	0	2	20
05	Mwani Wilkinson		0-0	0-0	0-0	0	0	0	1	0	1	0	0	- 1	2
12	Hunter Dean		3-4	0-0	0-0	1	1	2	1	6	0	1	0	0	7
14	Trace Young		0-0	0-0	0-0	0	0	0	1	0	0	1	0	0	2
15	Tyrell Ward		1-5	0-2	1-2	0	1	- 1	2	3	2	2	1	0	17
20	Derek Fountain		1-2	0-1	0-0	0	0	0	3	2	0	1	0	0	17
25	Adam Benhayoune		0-1	0-1	0-0	0	0	0	0	0	0	0	0	0	2
	Team					1	2	3				1			
	Totals		29-53	12-23	25-28	5	26	31	25	95	17	11	6	5	200
	FG % 1st Half: 15-24 62.5%	2r	nd half: 14	-29 48.	3% Ga	me: :	29-53	5	4.7%						Deadball
	FG % 1st Half: 7-12 58.3%			-11 45.			12-23		2.2%					F	Rebounds
	FT % 1st Half: 8-11 72.7%	2r	nd half: 17	-17 100.0	0% Ga	me: 2	25-28	8	9.3%						1

Officials: Jason Baker,Wil Howard,Don Daily Technical fouls: Arkansas-TEAM. LSU-None Attendance: 7880

Score by periods	1st	2nd	Total
Arkansas	30	44	74
LSU	45	50	95

Last FG - ARK 2nd-00:00, LSU 2nd-00:58. Largest lead - ARK by 2 1st-19:36, LSU by 28 2nd-02:01. ARK led for 01:39. LSU led for 37:08. Game was tied for 01:13. Off T/O 10 19

Score tied - 1 time. Lead changed - 1 time.

GAME 24 F11 2



92 8/9 Tennessee ARKANSAS Feb. 14, 2024 • Fayetteville, Ark. • Bud Walton Arena

46 46 40 23

92 63



Tennessee 92 · 18-6.8-3 SEC

		Total	3-Ptr		Re	boun	ds							
##	Player	FG-FGA	FG-FGA	FT-FTA	Off	Def	Tot	PF	TP	Α	TO	Blk	Stl	Min
00	Jonas Aidoo	11-14	0-0	1-1	3	9	12	1	23	0	3	0	0	31
03	Dalton Knecht	7-14	1-3	7-10	1	3	4	2	22	2	2	3	2	32
05	Zakai Zeigler	4-8	1-3	0-0	1	2	3	1	9	6	3	0	2	29
25	Santiago Vescovi	0-3	0-3	4-4	2	4	6	2	4	2	- 1	0	0	28
30	Josiah-Jordan James	4-7	1-4	3-3	0	3	3	2	12	0	0	0	- 1	25
01	Freddie Dilione V	0-0	0-0	0-0	0	0	0	1	0	2	- 1	0	1	4
02	Jordan Gainey	6-8	2-3	3-3	0	1	1	2	17	- 1	- 1	0	2	18
11	Tobe Awaka	1-1	0-0	1-1	0	4	4	2	3	0	- 1	1	- 1	9
12	Cade Phillips	0-0	0-0	0-0	1	1	2	0	0	0	0	0	0	6
15	Jahmai Mashack	0-2	0-1	2-2	0	1	1	3	2	- 1	0	0	0	15
43	Cameron Carr	0-1	0-0	0-0	0	0	0	- 1	0	0	0	0	0	3
	Team				0	0	0							
	Totals	33-58	5-17	21-24	8	28	36	17	92	14	12	4	9	200

FG % 1st Half: 19-35 3FG % 1st Half: 2-10 FT % 1st Half: 6-7 54.3% 20.0% 85.7% 2nd half: 14-23 60.9% 2nd half: 3-7 42.9% 2nd half: 15-17 88.2% Game: 33-58 Game: 5-17 Game: 21-24

Arkansas 63 · 12-12,3-8 SEC

			Total	3-Ptr		Re	boun	ds į							
##	Player		FG-FGA	FG-FGA	FT-FTA	Off	Def	Tot	PF	TP	Α	TO	Blk	Stl	Min
08	Chandler Lawson	f	0-2	0-0	2-2	2	0	2	2	2	0	0	0	1	13
11	Jalen Graham	f	4-9	0-0	0-1	1	6	7	3	8	2	2	1	1	23
03	El Ellis	g	2-5	2-4	0-0	2	0	2	0	6	1	3	0	2	20
04	Davonte Davis	g	4-9	0-2	0-0	1	2	3	3	8	4	0	0	2	40
12	Tramon Mark	g	4-10	2-6	2-2	0	2	2	4	12	1	4	1	3	28
00	Khalif Battle		2-5	1-3	3-3	0	1	1	2	8	1	0	0	2	15
01	Keyon Menifield Jr.		2-7	1-3	0-0	0	4	4	3	5	0	2	1	0	14
05	Joseph Pinion		1-2	0-1	1-1	0	0	0	1	3	0	- 1	0	0	3
06	Layden Blocker		0-3	0-0	1-2	0	0	0	0	1	0	0	0	1	9
10	Baye Fall		0-0	0-0	1-2	1	0	1	0	1	0	0	0	0	4
15	Makhi Mitchell		0-1	0-0	1-2	1	0	1	1	1	0	0	0	0	11
24	Jeremiah Davenport		3-5	2-4	0-0	0	0	0	1	8	0	- 1	0	0	20
	Team					- 1	1	2				2			
	Totals		22-58	8-23	11-15	9	16	25	20	63	9	15	3	12	200

FG % 1st Half: 14-27 51.9% 2nd half: 8-31 3FG % 1st Half: 6-13 46.2% 2nd half: 2-10 FT % 1st Half: 6-7 85.7% 2nd half: 5-8

Officials: Olandis Poole, Joe Lindsey, Doug Shows Technical fouls: Tennessee-None. Arkansas-None. Attendance: 19200

Score by periods	1st	2nd	Total
Tennessee	46	46	92
Arkansas	40	23	63

Last FG - UT 2nd-01:56, ARK 2nd-00:16. Largest lead - UT by 32 2nd-01:56, ARK by 4 1st-16:43. UT led for 35:27. ARK led for 03:46. Game was tied for 00:47.

2nd Chance 12 4







29 34 37





ARKANSAS Texas A&M

31 40

71 Feb. 20, 2024 • Bryan-College Station, Texas • Reed Ar

Arkansas 67 · 12-13,3-9 SEC

			Total	3-Ptr		Re	boun	ds							
##	Player		FG-FGA	FG-FGA	FT-FTA	Off	Def	Tot	PF	TP	Α	TO	Blk	Stl	Min
08	Chandler Lawson	f	1-3	0-0	0-0	1	5	6	2	2	2	0	1	1	20
00	Khalif Battle	g	7-13	0-4	4-6	0	2	2	5	18	2	0	0	0	34
03	El Ellis	g	3-6	0-1	2-4	0	1	1	0	8	4	- 1	0	0	35
04	Davonte Davis	g	3-6	2-3	0-1	0	0	0	3	8	0	- 1	0	0	25
12	Tramon Mark	g	2-7	1-3	1-1	0	3	3	5	6	0	2	2	1	28
01	Keyon Menifield Jr.		0-0	0-0	0-0	0	0	0	0	0	0	0	0	0	4
05	Joseph Pinion		0-0	0-0	0-0	0	0	0	0	0	0	0	0	0	0+
06	Layden Blocker		0-2	0-2	0-0	0	0	0	2	0	0	0	0	0	3
10	Baye Fall		0-0	0-0	0-0	0	0	0	0	0	0	- 1	1	0	3
15	Makhi Mitchell		8-12	0-1	5-5	4	5	9	5	21	- 1	- 1	2	2	22
24	Jeremiah Davenport		1-6	0-3	2-2	3	2	5	3	4	1	0	0	0	26
	Team					0	1	1				2			
	Totals		25-55	3-17	14-19	8	19	27	25	67	10	8	6	4	200

FG % 1st Half: 12-28 42.9% 2nd half: 13-27 48.1% Game: 25-55 45.5% 3FG % 1st Half: 2-11 18.2% 2nd half: 1-6 16.7% Game: 3-17 17.6% FT % 1st Half: 3-4 75.0% 2nd half: 11-15 73.3% Game: 14-19 73.7%

Mississippi St. 71 · 17-8,6-6 SEC

		Total	3-Ptr											
##	Player	FG-FGA	FG-FGA	FT-FTA	Off	Def	Tot	PF	TP	Α	TO	Blk	Stl	Min
01	Tolu Smith III	2-6	0-0	4-7	4	4	8	4	8	0	4	2	0	22
04	Cameron Matthews	6-7	0-1	5-10	4	6	10	4	17	3	3	- 1	0	37
03	Shakeel Moore	3-3	1-1	2-2	- 1	2	3	1	9	1	1	0	- 1	32
05	Shawn Jones, Jr.	2-3	0-0	3-4	2	1	3	2	7	2	1	0	0	23
13	Josh Hubbard	6-18	3-10	4-5	0	3	3	4	19	3	0	0	0	29
00	D.J. Jeffries	0-0	0-0	0-0	0	0	0	0	0	0	0	0	0	3
10	Dashawn Davis	2-5	0-1	0-1	0	3	3	0	4	0	1	0	2	19
12	KeShawn Murphy	2-7	0-2	0-0	3	4	7	1	4	- 1	2	0	0	20
15	Jimmy Bell Jr.	1-1	0-0	1-3	2	2	4	4	3	0	2	0	0	15
	Team				1	0	1							
	Totals	24-50	4-15	19-32	17	25	42	20	71	10	14	3	3	200

FG % 1st Half: 13-26 50.0% 2nd half: 11-24 45.8% 3FG % 1st Half: 1-5 20.0% 2nd half: 3-10 30.0% FT % 1st Half: 7-12 58.3% 2nd half: 12-20 60.0%

Officials: Jason Baker,Patrick Evans,Terry Oglesby Technical fouls: Arkansas-None. Mississippi St.-None. Attendance: 9219

Score by periods	1st	2nd	Total
Arkansas	29	38	67
Mississippi St.	34	37	71

Last FG - ARK 2nd-01:07, MSU 2nd-00:58. Largest lead - ARK by 4 1st-19:07, MSU by 8 1st-14:46. ARK led for 02:52. MSU led for 30:38. Game was tied for 06:30.

2nd Fast Chance Break Paint 30 40 8 13 3 5







3-Ptr Total

36 52 Feb. 24, 2024 • Fayetteville, Ark. • Bud Walton Arena

Rebounds









85 Vanderbilt ARKANSAS

31 51

Off 2nd Fast T/O Chance Break 13 19 7 6 5 9



Missouri 73 · 8-19.0-14 SEC

								٠.							
##	Player		FG-FGA	FG-FGA	FT-FTA	Off	Def	Tot	PF	TP	Α	TO	Blk	Stl	Min
00	Jordan Butler	f	0-0	0-0	0-0	0	0	0	3	0	0	- 1	0	0	9
35	Noah Carter	f	3-14	0-4	2-2	1	6	7	2	8	1	- 1	2	0	35
02	Tamar Bates	g	2-6	1-4	6-6	0	6	6	5	11	2	1	0	1	36
10	Nick Honor	g	4-12	4-10	2-2	2	0	2	4	14	1	0	0	1	34
55	Sean East II	g	9-14	0-0	15-16	1	2	3	3	33	2	4	0	0	38
14	Anthony Robinson II		0-1	0-1	0-0	0	- 1	1	3	0	0	0	0	0	8
23	Aidan Shaw		1-1	0-0	1-2	0	- 1	1	4	3	0	0	2	1	14
45	Mabor Majak		0-2	0-0	2-2	0	0	0	1	2	0	0	0	0	10
75	Connor Vanover		1-1	0-0	0-0	1	4	5	3	2	0	- 1	0	0	16
	Team					1	1	2							
	Totals		20-51	5-19	28-30	6	21	27	28	73	6	8	4	3	200
	FG % 1st Half: 11-27 40.7%														

2nd half: 19-21 90.5% Game: 28-30 93.3%

FT % 1st Half: 9-9 100.0% Arkansas 88 · 14-13,5-9 SEC

			Total	3-Ptr		Re	boun	ds .							
##	Player		FG-FGA	FG-FGA	FT-FTA	Off	Def	Tot	PF	TP	Α	TO	Blk	Stl	Min
08	Chandler Lawson	f	0-2	0-0	1-2	0	1	1	0	- 1	1	0	0	0	10
00	Khalif Battle	g	11-15	6-10	14-14	0	6	6	0	42	- 1	0	0	1	38
03	El Ellis	g	2-5	0-3	1-2	0	0	0	5	5	- 1	2	0	1	24
04	Davonte Davis	g	2-8	0-4	4-4	2	7	9	4	8	6	2	- 1	1	34
12	Tramon Mark	g	3-7	2-3	2-4	3	4	7	2	10	3	0	1	0	36
02	Trevon Brazile		0-0	0-0	0-0	0	0	0	1	0	0	0	0	0	4
06	Layden Blocker		1-3	1-2	1-2	1	0	1	3	4	0	0	0	0	10
15	Makhi Mitchell		4-8	0-0	5-6	1	5	6	5	13	3	- 1	0	1	28
24	Jeremiah Davenport		2-4	1-3	0-0	0	3	3	2	5	- 1	0	0	0	16
	Team					0	0	0							
	Totals		25-52	10-25	28-34	7	26	33	22	88	16	5	2	4	200

FG % 1st Half: 11-25 44.0% 2nd half: 14-27 51.9% 3FG % 1st Half: 4-13 30.8% 2nd half: 6-12 50.0% Game: 25-52 48.1% FT % 1st Half: 10-14 71.4% 2nd half: 18-20 90.0%

Officials: Wil Howard, Rob Rorke, Anthony Jordan Technical fouls: Missouri-None. Arkansas-None. Attendance: 19200

Score by periods	1st	2nd	Total
Missouri	34	39	73
Arkansas	36	52	88

Last FG - MIZ 2nd-01:21, ARK 2nd-00:22. Largest lead - MIZ by 5 1st-09:33, ARK by 15 2nd-01:29. MIZ led for 09:09. ARK led for 23:30. Game was tied for 07:21.

Off 2nd T/O Chance 6 12 13 6

Score tied - 7 times Lead changed - 11 times. Arkansas 78 · 13-13,4-9 SEC

			Total	3-Ptr		Re	boun	ds							
##	Player		FG-FGA	FG-FGA	FT-FTA	Off	Def	Tot	PF	TP	Α	TO	Blk	Stl	Min
08	Chandler Lawson	f	0-1	0-0	0-0	0	5	5	3	0	2	0	2	0	20
00	Khalif Battle	g	3-15	0-3	9-10	1	3	4	4	15	2	- 1	0	2	35
03	El Ellis	g	0-3	0-1	1-2	0	1	1	3	- 1	- 1	- 1	0	0	26
04	Davonte Davis	g	0-0	0-0	0-0	0	0	0	3	0	0	2	0	0	7
12	Tramon Mark	g	8-16	2-3	8-10	0	6	6	3	26	5	3	1	1	36
06	Layden Blocker		2-5	1-2	0-0	2	1	3	4	5	2	- 1	1	2	23
15	Makhi Mitchell		6-9	0-0	10-12	5	8	13	3	22	0	2	4	0	33
24	Jeremiah Davenport		4-10	1-6	0-0	2	1	3	4	9	0	0	0	2	20
	Team					1	4	5				- 1			
	Totals		23-59	4-15	28-34	11	29	40	27	78	12	11	8	7	200

FG % 1st Half: 11-26 42.3% 2nd half: 12-33 36.4% 3FG % 1st Half: 2-6 33.3% 2nd half: 2-9 22.2% FT % 1st Half: 11-14 78.6% 2nd half: 17-20 85.0% Game: 23-59 Game: 4-15 Game: 28-34 Rebounds

Texas A&M 71 · 15-11.6-7 SEC

			Total	3-Ptr											
##	Player		FG-FGA	FG-FGA	FT-FTA	Off	Def	Tot	PF	TP	Α	TO	Blk	Stl	Min
10	Wildens Leveque	f	0-3	0-0	0-0	1	0	-1	1	0	0	0	0	0	5
13	Solomon Washington	f	1-6	0-1	5-7	4	6	10	3	7	- 1	2	2	0	24
00	Jace Carter	g	4-7	3-6	3-4	0	2	2	5	14	0	2	0	1	32
04	Wade Taylor IV	g	3-12	0-4	5-7	1	- 1	2	5	11	9	4	0	2	37
23	Tyrece Radford	g	5-16	0-2	2-3	3	5	8	2	12	2	1	1	0	35
02	Hayden Hefner		2-5	2-5	0-0	1	0	- 1	0	6	0	- 1	0	- 1	8
05	Eli Lawrence		0-1	0-1	0-0	0	- 1	- 1	2	0	0	0	0	0	4
11	Andersson Garcia		2-3	1-1	3-4	7	8	15	5	8	0	2	1	- 1	31
15	Henry Coleman III		3-7	0-0	6-12	2	4	6	2	12	0	0	0	0	23
35	Manny Obaseki		0-0	0-0	1-2	0	0	0	1	- 1	- 1	0	0	0	- 1
	Team					1	0	- 1							
	Totals		20-60	6-20	25-39	20	27	47	26	71	13	12	4	5	200
	FG % 1st Half: 10-22 45.5% FG % 1st Half: 3-6 50.0% FT % 1st Half: 8-14 57.1%	21	nd half: 3	0-38 26.0 -14 21.4 7-25 68.0	4% Gai	me:	20-60 6-20 25-39	3	3.3% 0.0% 4.1%						Deadball Rebounds 5

Officials: Todd Austin, Steven Anderson, Don Daily Technical fouls: Arkansas-None. Texas A&M-None Attendance: 8789

Score by periods	1st	2nd	Total
Arkansas	35	43	78
Texas A&M	31	40	71

Last FG - ARK 2nd-01:27, TA&M 2nd-00:31. Largest lead - ARK by 10 2nd-06:40, TA&M by 6 1st-09:26. ARK led for 25:42. TA&M led for 10:55. Game was tied for 03:14.

Score tied - 5 times. Lead changed - 1 time.

Feb. 27, 2024 • Fayetteville, Ark. • Bud Walton Arena

Points ARK TA&M

Vanderbilt 85 · 8-20.3-12 SEC

			Total	3-Ptr		Re	boun	ds							
##	Player		FG-FGA	FG-FGA	FT-FTA	Off	Def	Tot	PF	TP	Α	TO	Blk	Stl	Min
02	Ven-Allen Lubin	f	9-10	0-0	1-1	5	7	12	4	19	0	3	2	0	35
00	Tyrin Lawrence	g	5-12	1-2	10-14	0	5	5	4	21	0	2	0	- 1	35
04	Isaiah West	g	1-2	0-1	0-0	0	1	1	1	2	0	0	0	0	7
05	Ezra Manjon	g	8-16	1-1	5-7	0	4	4	3	22	3	0	0	0	36
12	Evan Taylor	g	1-5	0-4	0-0	1	1	2	3	2	0	0	0	0	24
03	Paul Lewis		4-9	2-7	1-2	0	1	1	1	11	1	0	1	- 1	22
10	Jordan Williams		0-0	0-0	0-0	1	1	2	1	0	1	0	0	0	6
13	Malik Presley		1-1	0-0	0-0	0	0	0	1	2	0	1	0	0	3
23	Jason Rivera-Torres		0-2	0-1	4-6	0	5	5	2	4	1	2	0	2	16
24	JaQualon "JQ" Robert		0-0	0-0	2-2	0	1	1	2	2	1	1	0	2	11
35	Carter Lang		0-0	0-0	0-0	0	0	0	1	0	0	1	0	0	5
	Team					2	0	2							
	Totals		29-57	4-16	23-32	9	26	35	23	85	7	10	3	6	200
	FG % 1st Half: 14-28 50.0% FG % 1st Half: 2-8 25.0% FT % 1st Half: 5-8 62.5%	2r	nd half: 2	-29 51.1 -8 25.0 -24 75.0	0% Gai	me:	29-57 4-16 23-32	2	0.9% 5.0% 1.9%						Deadball Rebounds 4,1

Arkansas 82 · 14-14,5-10 SEC

			lotai	3-Ptr		. He	boun	as .							
##	Player		FG-FGA	FG-FGA	FT-FTA	Off	Def	Tot	PF	TP	Α	TO	Blk	Stl	Min
08	Chandler Lawson	f	1-1	0-0	0-0	0	0	0	3	2	0	- 1	0	0	10
00	Khalif Battle	g	9-17	4-10	14-17	1	5	6	3	36	3	6	0	3	39
03	El Ellis	g	7-12	3-6	2-2	0	3	3	1	19	3	2	0	1	36
04	Davonte Davis	g	0-3	0-1	0-0	0	2	2	1	0	1	1	0	0	13
12	Tramon Mark	g	3-11	1-5	8-8	0	6	6	4	15	2	2	0	0	37
02	Trevon Brazile		2-3	1-1	2-4	2	4	6	5	7	0	0	1	0	17
05	Joseph Pinion		0-0	0-0	0-0	0	0	0	0	0	0	0	0	0	0+
06	Layden Blocker		0-2	0-2	0-0	1	0	1	0	0	0	1	0	0	6
15	Makhi Mitchell		0-3	0-0	0-0	4	1	5	2	0	1	0	0	0	18
24	Jeremiah Davenport		1-5	1-5	0-0	0	1	1	4	3	2	0	0	0	24
	Team					3	1	4							
	Totals		23-57	10-30	26-31	11	23	34	23	82	12	13	1	4	200

FG % 1st Half: 8-27 29.6% 2nd half: 15-30 3FG % 1st Half: 1-12 8.3% 2nd half: 9-18 FT % 1st Half: 14-18 77.8% 2nd half: 12-13

Officials: Chuck Jones.K.B. Burdett Jr., Bart Lenox Technical fouls: Vanderbilt-Ven-Allen Lubin. Arkansas-Khalif Battle; Davonte

Davis. Attendance: 19200

Deadball Rebounds

 1st
 2nd
 Total

 35
 50
 85

 31
 51
 82
 Score by periods Vanderbilt

Last FG - VANDY 2nd-00:20, ARK 2nd-00:05. Largest lead - VANDY by 16 2nd-06:33, ARK by 10 1st-12:46. VANDY led for 23:46. ARK led for 15:24. Game was tied for 00:50.

2nd Fast Chance Break 14 22 3 15









Mar. 2, 2024 • Lexington, Ky. • Rupp Arena







Arkansas 102 · 14-15,5-11 SEC

			Total	3-Ptr		Re	boun	ds							
##	Player		FG-FGA	FG-FGA	FT-FTA	Off	Def	Tot	PF	TP	Α	TO	Blk	Stl	Min
02	Trevon Brazile	f	4-5	0-1	0-0	0	2	2	5	8	0	- 1	1	0	15
08	Chandler Lawson	f	1-2	0-0	0-0	0	2	2	5	2	2	0	0	0	24
00	Khalif Battle	g	8-16	1-4	17-18	2	6	8	4	34	1	0	0	2	39
03	El Ellis	g	2-5	0-0	0-0	0	0	0	0	4	2	- 1	0	1	20
12	Tramon Mark	g	10-20	3-6	0-0	1	3	4	2	23	3	4	0	4	35
04	Davonte Davis		1-4	0-1	2-2	0	2	2	4	4	2	- 1	0	3	26
15	Makhi Mitchell		4-6	0-0	5-5	0	2	2	4	13	2	2	0	0	16
24	Jeremiah Davenport		4-6	3-5	3-3	1	4	5	1	14	1	2	0	0	25
	Team					0	2	2				- 1			
	Totals		34-64	7-17	27-28	4	23	27	25	102	13	12	1	10	200

FG % 1st Half: 19-33 57.6% 2nd half: 15-31 48.4% Game: 34-64 53.1% 3FG % 1st Half: 4-10 40.0% 2nd half: 3-7 42.9% FT % 1st Half: 6-7 85.7% 2nd half: 21-21 100.0% Game: 7-17 Game: 27-28

Deadball Rebounds

Kentucky 111 • 21-8,11-5 SEC

		Total	3-Ptr		Re	boun	ds .							
##	Player	FG-FGA	FG-FGA	FT-FTA	Off	Def	Tot	PF	TP	Α	TO	Blk	Stl	Min
03	Adou Thiero	2-4	0-1	1-2	1	1	2	1	5	3	- 1	1	0	18
33	Ugonna Onyenso	0-2	0-0	1-2	2	1	3	0	1	1	0	0	0	9
01	Justin Edwards	3-4	1-1	3-4	0	1	1	2	10	1	1	0	3	13
12	Antonio Reeves	8-10	1-2	5-6	0	4	4	1	22	1	5	0	1	29
21	D.J. Wagner	6-7	4-5	3-4	0	1	1	4	19	0	1	0	0	26
00	Rob Dillingham	5-13	0-3	5-5	0	2	2	3	15	5	1	0	- 1	24
02	Aaron Bradshaw	4-4	1-1	6-8	1	4	5	2	15	1	1	0	0	12
04	Tre Mitchell	0-5	0-3	2-2	1	2	3	1	2	1	2	0	- 1	16
15	Reed Sheppard	3-7	2-4	2-2	0	1	1	2	10	5	3	0	0	34
44	Zvonimir Ivisic	3-4	0-0	6-7	1	8	9	2	12	1	0	2	1	19
	Team				2	1	3							
	Totals	34-60	9-20	34-42	8	26	34	18	111	19	15	3	7	200

FG % 1st Half: 16-31 51.6% 2nd half: 18-29 62.1% 3FG % 1st Half: 7-14 50.0% 2nd half: 2-6 33.3% FT % 1st Half: 14-16 87.5% 2nd half: 20-26 76.9% Game: 34-60 56.7% Game: 9-20 45.0% Game: 34-42 81.0%

Officials: Jeb Hartness, Vladimir Voyard-Tadal, Doug Shows Technical fouls: Arkansas-Trevon Brazile; Makhi Mitchell; Davonte Davis;

TEAM. Kentucky-Rob Dillingham; Aaron Bradshaw. Attendance: 20322

Score by periods	1st	2nd	Total
Arkansas	48	54	102
	=0	=0	

Kentucky 53 | 58 | 111 Last FG - ARK 2nd-00:09, UK 2nd-00:45. Largest lead - ARK by 9 2nd-09:06, UK by 11 2nd-00:45. ARK led for 14:23. UK led for 20:07. Game was tied for 05:30.

Off T/O 18 13 Fast Break 24 20 31 54





88 ARKANSAS 16/17 Alabama

88 **92** 42 32 14 36 38 18



Deadball Rebounds 3

Arkansas 88 · 15-16,6-12 SEC

			Total	3-Ptr		Re	boun	ds							
##	Player		FG-FGA	FG-FGA	FT-FTA	Off	Def	Tot	PF	TP	Α	TO	Blk	StI	Min
02	Trevon Brazile	f	6-12	0-3	0-0	5	1	6	1	12	0	2	2	1	30
08	Chandler Lawson	f	1-2	0-0	0-0	0	6	6	2	2	0	0	2	1	15
00	Khalif Battle	g	5-16	1-6	11-11	0	7	7	2	22	- 1	6	1	1	37
03	El Ellis	g	5-11	0-1	1-2	0	4	4	4	11	3	2	0	1	40
12	Tramon Mark	g	3-10	1-4	6-6	1	2	3	4	13	- 1	1	0	1	30
04	Davonte Davis		0-3	0-3	2-2	0	3	3	2	2	2	0	0	1	30
15	Makhi Mitchell		7-9	0-0	4-6	2	3	5	4	18	- 1	4	4	0	27
24	Jeremiah Davenport		3-4	2-3	0-0	0	2	2	- 1	8	- 1	0	0	0	16
	Team					1	2	3				1			
	Totals		30-67	4-20	24-27	9	30	39	20	88	9	16	9	6	225

FG % 1st Half: 17-33 51.5% 2nd half: 9-27 33.3% 0T: 4-7 57.1% 3FG % 1st Half: 2-8 25.0% 2nd half: 1-9 11.1% 0T: 1-3 33.3% FT % 1st Half: 6-8 75.0% 2nd half: 13-13 100.0% 0T: 5-6 83.3% Game: 30-67 44.8% Deadball Game: 4-20 20.0% Rebounds Game: 24-27 88.9% 1

Alabama 92 • 21-10,13-5 SEC

		Total	3-Ptr		Re	boun	ds							
##	Player	FG-FGA	FG-FGA	FT-FTA	Off	Def	Tot	PF	TP	Α	TO	Blk	Stl	Min
02	Grant Nelson f	6-11	1-4	1-2	3	10	13	4	14	1	1	3	2	30
23	Nick Pringle f	2-6	0-0	6-10	2	8	10	2	10	3	2	2	2	36
01	Mark Sears	7-16	3-7	5-7	0	1	- 1	3	22	6	0	0	- 1	42
12	Latrell Wrightsell J	8-12	4-8	0-0	0	3	3	4	20	2	- 1	0	2	39
55	Aaron Estrada	4-14	0-5	2-2	1	3	4	1	10	7	5	0	2	40
04	Davin Cosby Jr.	0-1	0-1	0-0	0	- 1	- 1	0	0	0	2	0	0	4
10	Mouhamed Dioubate	1-2	0-0	0-0	0	0	0	0	2	0	0	1	0	4
11	Mohamed Wague	0-1	0-0	0-0	2	- 1	3	2	0	0	0	1	0	4
15	Jarin Stevenson	1-4	0-1	2-2	0	0	0	2	4	0	0	1	0	12
24	Sam Walters	4-8	1-4	1-2	1	- 1	2	1	10	0	0	0	0	14
	Team				5	2	7							
	Totale	33-75	0-30	17-25	1/	30	11	10	92	10	11	Ω	a	225

FG % 1st Half: 12-33 36.4% 2nd half: 14-33 42.4% OT: 7-9 77.8% Game: 33-75 44.0% Deadball 9FG % 1st Half: 4-12 33.3% 2nd half: 4-15 26.7% OT: 1-3 33.3% Game: 9-30 30.0% Rebounds 3FG % 1st Half: 4-12 FT % 1st Half: 8-12 33.3% 2nd half: 4-15 26.7% OT: 1-3 33.3% 66.7% 2nd half: 6-9 66.7% OT: 3-4 75.0% Game: 9-30 30.0% Game: 17-25 68.0%

Officials: 5 6,3 4,1 2 Technical fouls: Arkansas-None. Alabama-None. Attendance: 11031

Last FG - ARK OT-00:08. BAMA OT-00:03.

Score by periods	1st	2nd	OT	Total
Arkansas	42	32	14	88
Alahama	36	38	18	92

Largest lead - ARK by 15 1st-06:24, BAMA by 5 OT-00:12.

ARK led for 38:36. BAMA led for 03:19. Game was tied for 03:05.

 Off
 2nd
 Fast

 T/O
 Chance
 Break
 Bench

 15
 6
 6
 28

 15
 16
 13
 16
 Points Paint ARK BAMA 42 40

> Score tied - 3 times Lead changed - 3 times.



LSU ARKANSAS

35 48 42 52

94

LSU 83 · 16-14,8-9 SEC

			Total	3-Ptr		Re	boun	ds							
##	Player		FG-FGA	FG-FGA	FT-FTA	Off	Def	Tot	PF	TP	Α	TO	Blk	Stl	Min
15	Tyrell Ward	f	7-14	2-5	3-4	2	3	5	2	19	1	- 1	0	2	34
20	Derek Fountain	f	5-9	0-3	0-2	2	- 1	3	1	10	1	0	0	0	22
09	Will Baker	С	1-4	0-2	1-3	0	2	2	4	3	0	1	0	1	20
00	Trae Hannibal	g	3-7	0-0	4-7	4	6	10	3	10	2	4	0	0	33
06	Jordan Wright	g	6-14	2-5	10-10	0	3	3	3	24	4	1	0	1	37
02	Mike Williams III		2-5	0-1	0-0	1	0	1	1	4	1	1	0	2	10
05	Mwani Wilkinson		1-1	1-1	0-0	0	0	0	4	3	0	0	0	- 1	6
12	Hunter Dean		1-2	0-0	0-0	1	0	1	1	2	0	0	0	2	17
13	Jalen Reed		4-11	0-1	0-0	1	3	4	2	8	0	2	0	0	21
	Team					1	0	1							
	Totals		30-67	5-18	18-26	12	18	30	21	83	9	10	0	9	200

 FG % 1st Half:
 14-33
 42.4%
 2nd half:
 6-34
 47.1%

 3FG % 1st Half:
 2-9
 22.2%
 2nd half:
 3-9
 33.3%

 FT % 1st Half:
 5-7
 71.4%
 2nd half:
 13-19
 68.4%
 Game: 30-67 Game: 5-18 Game: 18-26 44.8%

Arkansas 94 · 15-15.6-11 SEC

			Total	3-Ptr		Re	boun	ds							
##	Player		FG-FGA	FG-FGA	FT-FTA	Off	Def	Tot	PF	TP	Α	TO	Blk	Stl	Min
02	Trevon Brazile	f	3-4	0-1	0-0	1	0	- 1	3	6	1	0	0	0	13
08	Chandler Lawson	f	3-3	0-0	1-1	0	1	1	1	7	1	0	0	2	14
00	Khalif Battle	g	7-14	2-6	13-14	0	4	4	2	29	2	3	3	- 1	34
03	El Ellis	g	6-7	2-2	2-3	0	6	6	0	16	4	3	1	3	32
12	Tramon Mark	g	2-8	0-3	5-7	1	7	8	5	9	5	3	2	0	38
04	Davonte Davis		0-1	0-1	3-4	0	1	1	0	3	0	2	0	- 1	12
05	Joseph Pinion		0-0	0-0	0-0	0	0	0	0	0	0	0	0	0	0+
15	Makhi Mitchell		8-10	0-0	3-4	1	7	8	4	19	1	3	3	- 1	29
24	Jeremiah Davenport		2-4	1-3	0-0	1	4	5	4	5	4	- 1	1	0	28
	Team					0	0	0							
	Totals		31-51	5-16	27-33	4	30	34	19	94	18	15	10	8	200

FG % 1st Half: 14-23 60.9% 2nd half: 17-28 60.7% 3FG % 1st Half: 2-5 40.0% 2nd half: 3-11 27.3% FT % 1st Half: 12-14 85.7% 2nd half: 15-19 78.9% Game: 5-16 Game: 27-33

Officials: K.B. Burdett Jr., Todd Austin, Terry Oglesby Technical fouls: LSU-None. Arkansas-None. Attendance: 19200

Score by periods	1st	2nd	Total
LSU	35	48	83
Arkansas	42	52	94

Last FG - LSU 2nd-00:31, ARK 2nd-02:15. Largest lead - LSU by 1 1st-17:03, ARK by 14 2nd-04:08. LSU led for 00:28. ARK led for 37:57. Game was tied for 01:35.

Off T/O 16 12 Chance Break 17 16 8 26 Score tied - 2 times

Lead changed - 2 times





2024 SEC Men's **Basketball Tournament** Mar. 13-17, 2024 **Bridgestone Arena** Nashville, Tenn.

ARKANSAS SEC TOURNAMENT HISTORY

1992 (Bir	mingham	ı, Ala.)	
vs Georgia	2nd Rd	W 73 60	V
vs Alabama	Semi	W 73 60 L 89 90	۷
	exington		
	2nd Rd		۷
vs Kentucky	Semi	L 82 92	
1994 (M	emphis, 1	Tenn.)	V:
vs Georgia	2nd Rd	W 95 83	
	Semi		
,			V
1995 (Atlanta,	Ga.)	
vs Vanderbilt	2nd Rd	W 73 72	
vs Alabama	Semi	W 69 58	V:
vs Kentucky	Final	(OT) L 94 95	_
1996 (Ne	w Orlaan	c la \	V
vs South Carolina			V:
vs Kentucky			۷.
vs Reillucky	Seiiii	L 13 73	
1997 (M	emphis, 1	Tenn.)	V
	2nd Rd	L 63 65	V
,			V
1998 (Atlanta,	Ga.)	V
	2nd Rd		
vs Kentucky	Semi	L 74 99	
•			V

Kentucky	Semi Final	(OT) L	69 94		vs iennessee	IST KO	L	46	65
,		(, -			2006 (Na	shville, Ten	n.)		
1996 (Nev	v Orlean	s, La.)			vs Georgia	1st Rd	W	80	67
South Carolina	2nd Rd	W		58	vs Florida	2nd Rd	L	71	74
Kentucky	Semi	L	75	95	2007 (_
						\tlanta, Ga.	•		
1997 (Me	mphis, 1	enn.)			vs South Carolina	1st Rd	W	82	52
Georgia	2nd Rd	L	63	65	vs Vanderbilt	2nd Rd	W	72	71
					vs Mississippi State	Semi	W	81	72
1998 (A	tlanta, (Ga.)			vs Florida	Final	L	56	77
Tennessee	2nd Rd	W	102	96					
Kentucky	Semi	L	74	99	2008 (Atlanta, Ga.)		
					vs Vanderbilt	2nd Rd	W	81	75
1999 (A	tlanta, (Ga.)			vs Tennessee	Semi	W	92	91
Florida	2nd Rd	W	75	74	vs Georgia	Final	L	57	66
Mississippi State	Semi	(OT) W	84	79					
Kentucky	Final	L	63	76	2009 (Tampa, Fla.)		
,					vs Florida	1st Rd	L	58	73
2000 (\tlanta,	Ga.)							
Georgia	1st Rd	W	71	64	2010 (Na	shville, Ten	n.)		
Kentucky	2nd Rd	W	86	72	vs Georgia	1st Rd	L	64	77
LSU	Semi	W	69	67					
Auburn	Final	W	75	67	2011 (A	tlanta, Ga.))		
					vs Tennessee	1st Rd	L	68	74

2001 (Na	shville, Teni	n)		2012 (Na	w Orleans, L	a l
vs LSU	2nd Rd		77 72		1st Rd	1 54 70
vs Kentucky	Semi		78 87	V3 L30	ist itu	L 34 10
vs heritacky	Jeilii	_	10 01	2013 (Na	shville, Ten	n.)
2002 (/	Atlanta, Ga.)		vs Vanderbilt		L 72 75
vs Tennessee	1st Rd		61 68			
				2014 (Atlanta, Ga.)
2003 (Ne	w Orleans, L	.a.)		vs South Carolina		L 69 71
vs LSU	1st Rd	L	56 85			
				2015 (Na	shville, Ten	n.)
	Atlanta, Ga.			vs Tennessee	Quarter	W 80 72
vs South Carolina	1st Rd	L	81 91	vs Georgia	Semi	W 60 49
				vs Kentucky	Final	L 63 78
	Atlanta, Ga.					
vs Tennessee	1st Rd	L	46 65		shville, Ten	
2222				vs Florida	2nd Rd	L 61 68
	shville, Ten		00 (7	2247 (1)	=	
vs Georgia	1st Rd		80 67		shville, Ten	
vs Florida	2nd Rd	L	71 74	vs Ole Miss	Quarter	W 73 72
2007 (Manta Ca			vs Vanderbilt	Semi	W 76 62
vs South Carolina	\tlanta, Ga.) 1st Rd		82 52	vs Kentucky	Final	L 65 82
vs Vanderbilt	2nd Rd		oz 5z 72 71	2010 /6	St. Louis Mo.	`
vs Mississippi State		W	81 72	vs South Carolina		W 69 64
vs Florida	Final	•••	56 77	vs Florida	Quarter	W 80 72
vs i iui iua	ı ıııaı	L	J0 11	vs Tennessee	Semi	L 66 84
2008 (Atlanta, Ga.)		vs iciliessee	Jeiiii	L 00 04
vs Vanderbilt	2nd Rd	w	81 75	2019 (Na	shville, Ten	n.)
vs Tennessee	Semi	•••	92 91	vs Florida	2nd Rd	
vs Georgia	Final		57 66	Vollorida	Liid iid	11 00 00
		_		2020 (Na	ashville, Ten	n.)
2009 (Tampa, Fla.)			vs Vanderbilt		W 86 73
vs Florida	1st Rd		58 73	vs South Carolina	2nd Rd	Canceled
2010 (Na	shville, Teni	1.)		2021 (Na	shville, Ten	n.)
vs Georgia	1st Rd		64 77	vs Missouri	Quarter	W 70 64
				vs LSU	Semi	L 71 78

vs LSU

vs Texas A&M

2022 (Tampa, Fla.)

Quarter

Semi

W 79 67

L 64821

2023 (Nashville, Ten	n.)		
vs Auburn	2nd Rd	W	76	73
vs Texas A&M	Quarter	L	61	67
ADKANEAE	RECORD BY	, DOI	IMP	
	EC TOURNE		, INL	•
		-		

Round	Record
First Round	4-7
Second Round	13-6
Quarterfinals	5-1
Semifinals	7-9
Finals	1-6

ARKANSAS RECORD BY OPPONENT AT SEC TOURNEY

<u>Opponent</u>	Record	Last Meeting
Alabama	1-1	1995, W, 69-58 (semi)
Auburn	2-0	2022, W, 76-73 (2nd)
Florida	2-5	2019, L, 66-50 (2nd)
Georgia	6-3	2015, W, 60-49 (semi)
Kentucky	1-9	2017, L, 82-65 (final)
LSU	3-3	2022, W, 79-67 (semi)
Ole Miss	1-0	2017, W, 73-72 (quarter)
Mississippi State	2-0	2007, W, 81-72 (semi)
Missouri	1-0	2021, W, 70-64 (quarter)
South Carolina	3-2	2018, W, 69-64 (2nd)
Tennessee	3-4	2018, L 84-66 (semifinals)
Texas A&M	0-2	2023, L 67-61 (quarter)
Vanderbilt	5-1	2020, W 86-73 (1st)



 ${\tt VS}$ ٧S ٧S ٧S ۷S

٧S

٧S

			SE	C TOURNAMENT HISTORY		
Year	CHAMPIONS	RUNNER-UP	SCORE	SITE	Razorbacks Named	
1933	Kentucky	Mississippi State	46-27	Atlanta Athletic Club (Atlanta, Ga.)	SEC All-Tournament	
1934	Alabama	Florida	41-25	Atlanta Athletic Club (Atlanta, Ga.)	Todd Day, G 1992	
1936	Tennessee	Alabama	41-25	Alumni Memorial Gym (Knoxville, Tenn.)	Brandon Dean, G 2000 *	
1937	Kentucky	Tennessee	39-25	Alumni Memorial Gym (Knoxville, Tenn.)	Derek Hood, F 1999	
1938	Georgia Tech	Mississippi	58-47	Huey Long Field House (Baton Rouge, La.)	Joe Johnson, G/F 2000	2001
1939	Kentucky	Tennessee	46-38	Alumni Memorial Gym (Knoxville, Tenn.)	Daryl Macon, G 2017	
1940	Kentucky	Georgia	51-43	Alumni Memorial Gym (Knoxville, Tenn.)	Michael Qualls, G 2015	
1941	Tennessee	Kentucky	36-33	Louisville Gardens (Louisville, Ky.)	Kareem Reid, G 1999 Charles Thomas, F 2008	
1942 1943	Kentucky Tennessee	Alabama Kentucky	36-34 33-30	Louisville Gardens (Louisville, Ky.)	Scotty Thurman, F 1995	
1943	Kentucky	Tulane	62-46	Louisville Gardens (Louisville, Ky.) Louisville Gardens (Louisville, Ky.)	Darian Townes, F 2008	
1944	Kentucky	Tennessee	39-35	Louisville Gardens (Louisville, Ky.) Louisville Gardens (Louisville, Ky.)	Sonny Weems, F 2007	
1946	Kentucky	LSU	59-36	Louisville Gardens (Louisville, Ky.)	Corliss Williamson, F 1994	1995
1947	Kentucky	Tulane	55-38	Louisville Gardens (Louisville, Ky.)	• - named MVP	
1948	Kentucky	Georgia Tech	54-43	Louisville Gardens (Louisville, Ky.)		
1949	Kentucky	Tulane	68-52	Louisville Gardens (Louisville, Ky.)	Razorback Coaches a	t
1950	Kentucky	Tennessee	95-58	Louisville Gardens (Louisville, Ky.)	SEC All-Tournament	
1951	Vanderbilt	Kentucky	61-57	Louisville Gardens (Louisville, Ky.)	Coach No. W-L	
1952	Kentucky	LSU	44-43	Louisville Gardens (Louisville, Ky.)	Nolan Richardson 10 14-9	.609
1979	Tennessee	Kentucky	75-69 OT	BJCC Coliseum (Birmingham, Ala.)	Eric Musselman 4 4-3	.571
1980	LSU	Kentucky	80-78	BJCC Coliseum (Birmingham, Ala.)	Stan Heath 5 4-5	.444
1981	Mississippi	Georgia	66-62	BJCC Coliseum (Birmingham, Ala.)	Mike Anderson 9 6-9	.400
1982	Alabama	Kentucky	48-46	Rupp Arena (Lexington, Ky.)	John Pelphrey 4 2-4	.333
1983	Georgia	Alabama	86-71	BJCC Coliseum (Birmingham, Ala.)		
1984	Kentucky	Auburn	51-49	Memorial Gymnasium (Nashville, Tenn.)	Razorback Bests at	
1985	Auburn		53-49 OT	BJCC Coliseum (Birmingham, Ala.)	SEC All-Tournament	
1986	Kentucky	Alabama	83-72 69-62	Rupp Arena (Lexington, Ky.)	MOST POINTS	
1987 1988	Alabama	LSU	69-62 62-57	Omni Coliseum (Atlanta, Ga.) Pete Maravich Assembly Center (Baton Rouge, La.)	104 vs Tennessee	1998
1989	Kentucky Alabama	Georgia Florida	72-60	Thompson-Boling Arena (Knoxville, Tenn.)	39 Todd Day vs Alabama	1992
1990	Alabama	Mississippi	70-51	Orlando Arena (Orlando, Fla.)	MOST FG MADE	1992
1991	Alabama	Tennessee	88-69	Memorial Gymnasium (Nashville, Tenn.)	36 vs Alabama 14 Todd Day vs Alabama	1992
1992	Kentucky	Alabama	80-54	BJCC Coliseum (Birmingham, Ala.)	MOST FG ATT	1772
1993	Kentucky	LSU	82-65	Rupp Arena (Lexington, Ky.)	78 vs Mississippi State	1999
1994	Kentucky	Florida	73-60	The Pyramid (Memphis, Tenn.)	26 Todd Day vs Alabama MOST 3's MADE	1992
1995	Kentucky	Arkansas	95-93 OT	Georgia Dome (Atlanta, Ga.)	12 vs Vanderbilt	2020
1996	Mississippi State	Kentucky	84-73	Louisiana Superdome (New Orleans, La.)	7 Pat Bradley vs South Carolina	1996
1997	Kentucky	Georgia	95-68	The Pyramid (Memphis, Tenn.)	MOST 3's ATT	1000
1998	Kentucky	South Carolina	86-56	Georgia Dome (Atlanta, Ga.)	33 vs Kentucky14 Pat Bradley vs Mississippi St.	1999 1999
1999	Kentucky	Arkansas	76-63	Georgia Dome (Atlanta, Ga.)	MOST FT MADE	1777
2000	Arkansas	Auburn	75-67	Georgia Dome (Atlanta, Ga.)	32 vs Tennessee	2015
2001	Kentucky	Mississippi	77-55	Gaylord Entertainment Center (Nashville, Tenn.)	10 JD Notae vs LSU	2022
2002	Mississippi State	Alabama	61-58	Georgia Dome (Atlanta, Ga.)	Mason Jones vs Vanderbilt Mike Washington vs Georiga	2020 2010
2003	Kentucky	Mississippi State	64-57	Louisiana Superdome (New Orleans, La.)	MOST FT ATT	2010
2004	Kentucky	Florida	89-73 70-52	Georgia Dome (Atlanta, Ga.)	39 vs Tennessee	2015
2005	Florida	Kentucky	70-53	Georgia Dome (Atlanta, Ga.)	15 Marshawn Powell vs Vanderbilt	2013
2006 2007	Florida Florida	South Carolina Arkansas	49-47 77-56	Gaylord Entertainment Center (Nashville, Tenn.) Georgia Dome (Atlanta, Ga.)	MOST OFF REB 22 vs Vanderbilt	2008
2008	Georgia	Arkansas	66-57	Georgia Dome and Alexander Coliseum (Atlanta, Ga.)	11 Corliss Williamson vs Kentucky	1994
2009	Mississippi State	Tennessee	64-61	St. Pete Times Forum (Tampa, Fla.)	MOST DEF REB	
2010	Kentucky	Mississippi State		Bridgestone Arena (Nashville, Tenn.)	32 vs Florida	2016
2011	Kentucky	Florida	70-54	Georgia Dome (Atlanta, Ga.)	12 Moses Kingsley vs Vanderbilt MOST TOTAL REB	2017
2012	Vanderbilt	Kentucky	71-64	New Orleans Arena (New Orleans, La.)	50 vs Kentucky	1994
2013	Mississippi	Florida	66-63	Bridgestone Arena (Nashville, Tenn.)	18 Mike Washington vs Florida	2009
2014	Florida	Kentucky	61-60	Georgia Dome (Atlanta, Ga.)	MOST ASSISTS	1995
2015	Kentucky	Arkansas	78-63	Bridgestone Arena (Nashville, Tenn.)	23 vs Kentucky 9 Kareem Reid vs Kentucky	1995
2016	Kentucky	Texas A&M	82-770T	Bridgestone Arena (Nashville, Tenn.)	Kareem Reid vs Tennessee	1998
2017	Kentucky	Arkansas	82-65	Bridgestone Arena (Nashville, Tenn.)	MOST BLOCKED SHOTS	000-
2018	Kentucky	Tennessee	77-72	Scottrade Center (St. Louis, Mo.)	11 VS Texas A&M	2023 1998
2019	Auburn	Tennessee	84-64	Bridgestone Arena (Nashville, Tenn.)	6 Nick Davis vs Tennessee MOST STEALS	סללו
2020	CANCELED AFTER 1			Bridgestone Arena (Nashville, Tenn.)	13 5 times	
2021	Alabama	LSU	80-79	Bridgestone Arena (Nashville, Tenn.)	LAST: vs Kentucky	2000
2022	Tennessee	Texas A&M	65-50	Amalie Arena (Tampa, Fla.)	7 T.J. Cleveland vs LSU	2000
2023	Alabama	Texas A&M	82-63	Bridgestone Arena (Nashville, Tenn.)		